KATE GUERRA Vice President of Communications & Corporate Affairs | ROBBIE BOHREN Vice President of Football Communications

DWIGHT SPRADLIN Director of Football Communications | JARED PUFFER Associate Director of Football Communications | KAYLEE CONNORS Coordinator of Football Communications

SAVANNA HOWIE Manager of Communications & Corporate Affairs | TRAVIS McDANIEL Football Communications Assistant

ASCENSION SAINT THOMAS SPORTS PARK • 460 GREAT CIRCLE ROAD • NASHVILLE, TN 37228 • 615-565-4100 • TENNESSEETITANS.COM • @TITANS

FOR IMMEDIATE RELEASE

SEPTEMBER 2, 2024



TITANS OPEN 2024 SEASON AT CHICAGO; NOON GAME TELEVISED ON FOX

Tennessee Titans (0-0) at Chicago Bears (0-0)

Sunday, Sept. 8, 2024 • Noon CDT • Soldier Field • Chicago, III. • TV: FOX

NASHVILLE — The Tennessee Titans (0-0) launch the franchise's 65th season this week on the road against the Chicago Bears (0-0). Kickoff at Soldier Field (capacity 61,500) is scheduled for noon CDT on Sunday, Sept. 8.

The Titans own a 32-32 all-time record in season openers. This is their first time playing the Bears in a Week 1 matchup.

While the Titans have traveled to the Windy City as recently as the 2023 preseason, the last time they encountered the Bears during the regular season was at Nissan Stadium on Nov. 8, 2020. The Titans won 24-17 to build a 7-6 lead in the all-time series.

THE BROADCAST

The contest will be regionally televised on FOX, including Nashville affiliate WZTV FOX 17. The broadcast team includes play-by-play announcer **Adam Amin**, analyst **Mark Sanchez** and reporter **Kristina Pink**.

Fans in Nashville can stream live Titans games on mobile devices with NFL+, which offers access to local games and all primetime games on phones and tablets. Out of market, fans can watch every Sunday afternoon game with Sunday Ticket. More information on ways to watch NFL games can be found at nfl.com/ways-to-watch.

The Titans Radio Network and Nashville flagship 104.5 The Zone carry all Titans action across the Mid-South with the "Voice of the Titans" **Mike Keith**, analyst **Dave McGinnis**, sideline reporter **Ramon Foster**, executive producer/gameday host **Rhett Bryan** and co-host **Amie Wells**.

CALLAHAN ERA BEGINS

This week marks the beginning of **Brian Callahan's** tenure as the 20th head coach in Titans/Oilers history. He spent the past five seasons with the Cincinnati Bengals as offensive coordinator. Callahan, offensive coordinator **Nick Holz**, defensive coordinator **Dennard Wilson** and special teams coordinator **Colt Anderson** are among the 20 new coaches on the Tennessee staff.

In addition to Callahan and his assistants, Tennessee's roster includes a number of players in their first season in two-tone blue. Second-year general manager Ran Carthon spearheaded the acquisitions of free agents such as cornerback Chidobe Awuzie (formerly with the Bengals); linebacker Kenneth Murray Jr. (Chargers); defensive lineman Sebastian Joseph-Day (49ers); center Lloyd Cushenberry III (Broncos); running back Tony Pollard (Cowboys); safeties Jamal Adams and Quandre Diggs (Seahawks); and wide receivers Calvin Ridley (Jaguars) and Tyler Boyd (Bengals). Former Chiefs cornerback L'Jarius Sneed was acquired in a trade, as was former Los Angeles Rams linebacker Ernest Jones IV. In the draft, the team used its first selection (seventh overall) on Alabama tackle JC Latham.

Quarterback **Will Levis** is set to begin his second season and his first as the team's starting signal caller. The 33rd-overall pick in the 2023 NFL Draft stepped into the lineup seven games into his rookie season and eventually totaled nine starts. He completed 149 of 255 passes for 1,808 yards with eight touchdowns and four interceptions.

During the preseason, the Titans went 3-0 with victories over the San Francisco 49ers, Seattle Seahawks and New Orleans Saints. Callahan's preseason offense paced the AFC and ranked second in the NFL with an average of 373.0 yards per game.

THE BEARS

The Bears enter their third season under head coach **Matt Eberflus**. In 2023, they finished 7-10, an improvement of four wins from the previous season. The Bears led the NFL in rushing defense (86.4 yards allowed per game) and tied for the NFL lead with 22 interceptions in 2023. On offense, they ranked second in rushing (141.1 yards per game).

With the first pick in the 2024 NFL Draft, the Bears selected University of Southern California quarterback and 2022 Heisman Trophy winner **Caleb Williams**. In two seasons at USC, he passed for 8,170 yards and 72 touchdowns and added 21 rushing touchdowns.

Former Titans safety **Kevin Byard** is in his first season in Chicago. He was traded from the Titans to the Philadelphia Eagles during the 2023 campaign after appearing in 120 games and tying for fourth place in Titans/Oilers history with 27 interceptions. He signed with the Bears as a free agent during the 2024 offseason.

2024 TITANS SCHEDULE

| | | PRESEASON | TOTAL STATE OF THE | |
|---------|-------|------------------|--|-------|
| Day | Date | Opponent | Result | Score |
| Sat | 8/10 | SAN FRANCISCO | W | 17-13 |
| Sat | 8/17 | SEATTLE | W | 16-15 |
| Sun | 8/25 | at New Orleans | W | 30-27 |
| | | REGULAR SEAS | SON | |
| Day | Date | Opponent | Kickoff | TV |
| Sun | 9/8 | at Chicago | Noon | FOX |
| Sun | 9/15 | N.Y. JETS | Noon | CBS |
| Sun | 9/22 | GREEN BAY | Noon | FOX |
| Mon | 9/30 | at Miami | 6:30 p.m. | ESPN |
| Sun | 10/6 | BYE | | |
| Sun | 10/13 | INDIANAPOLIS | Noon* | CBS |
| Sun | 10/20 | at Buffalo | Noon* | CBS |
| Sun | 10/27 | at Detroit | Noon* | FOX |
| Sun | 11/3 | NEW ENGLAND | Noon* | FOX |
| Sun | 11/10 | at L.A. Chargers | 3:05 p.m.* | FOX |
| Sun | 11/17 | MINNESOTA | Noon* | CBS |
| Sun | 11/24 | at Houston | Noon* | CBS |
| Sun | 12/1 | at Washington | Noon* | CBS |
| Sun | 12/8 | JACKSONVILLE | Noon* | CBS |
| Sun | 12/15 | CINCINNATI | Noon* | FOX |
| Sun | 12/22 | at Indianapolis | Noon* | CBS |
| Sun | 12/29 | at Jacksonville | Noon* | CBS |
| Sat/Sun | 1/4-5 | HOUSTON | TBD | TBD |

All kickoff times Central | All games on Titans Radio * Time, TV subject to change

PRESEASON AFC SOUTH STANDINGS

| Team | W | $\mathbf{L}_{\mathbf{k}}$ | T Pct |
|----------------------|---|---------------------------|---------|
| Tennessee Titans | 3 | 0 | 0 1.000 |
| Jacksonville Jaguars | 3 | 0 | 0 1.000 |
| Houston Texans | 3 | 1 | 0 .750 |
| Indianapolis Colts | 2 | | 0 667 |

THIS WEEK (CT): TEN at CHI (Sun 12:00), HOU at IND (Sun 12:00), JAX at MIA (Sun 12:00)

NEXT WEEK (CT): IND at GB (Sun 12:00), CLE at JAX (Sun 12:00), NYJ at TEN (Sun 12:00), CHI at HOU (Sun 7:20)

GAME INFORMATION

Date of Game Sunday, Sept. 8, 2024 Kickoff Time Noon CDT Venue Soldier Field Location Chicago, III. Opened in 1924 Surface Natural Grass

Capacity 61,500

Visiting Team Tennessee Titans (0-0)

Website.....www.TennesseeTitans.com

Media Guide www.tennesseetitans.com/mediaguide

Tennessee Oilers)

Ownership Amy Adams Strunk (Controlling Owner/

Co-Chairman, Board of Directors); Kenneth S. Adams, IV (Board of Directors

Co-Chair); Barclay Adams; Susan Lewis

President/CEO Burke Nihill President/Football Operations.. Chad Brinker

EVP/General Manager Ran Carthon (since 2023) Head Coach Brian Callahan (since 2024)

Special Teams Coordinator . . . Colt Anderson Offensive Coordinator. Nick Holz

Defensive Coordinator Dennard Wilson

2023 Record 6-11 (4th Place, AFC South) 2023 NFL Offensive Rank 28 (Total), 17 (Rush), 29 (Pass) **2023 NFL Defensive Rank**. 18 (Total), 13 (Rush), 18 (Pass)

Website..... www.chicagobears.com

Franchise since 1920 (Decatur Staleys 1920, Chicago

Staleys 1921) Chairman George H. McCaskey

Secretary Virginia H. McCaskey President and CEO Kevin Warren

General Manager Ryan Poles

Head Coach Matt Eberflus (since 2022)

Special Teams Coordinator . . . Richard Hightower Offensive Coordinator. Shane Waldron **Defensive Coordinator** Eric Washington

2023 Record 7-10 (4th Place, NFC North) 2023 NFL Offensive Rank 20 (Total), 2 (Rush), 27 (Pass) 2023 NFL Defensive Rank. 12 (Total), 1 (Rush), 25 (Pass)

Referee.....Shawn Smith

Television......FOX

In Nashville WZTV FOX 17

* Live local and primetime games only. Subscription required.

Play-by-Play Adam Amin Analyst Mark Sanchez Reporter Kristina Pink

Radio Titans Radio Network

Flagship WGFX 104.5 FM-The Zone

Streaming..... <u>Titans Mobile App</u> (Nashville market

only), TennesseeTitans.com (Nashville),

NFL+ (outside of Nashville)

Satellite Radio SiriusXM 113 or 384, SXM App, Internet 830

Play-by-Play Mike Keith Analyst Dave McGinnis

Gameday Hosts Rhett Bryan, Amie Wells

Reporter Ramon Foster





SERIES AT A GLANCE

- Overall series (regular & postseason): Titans lead 7-6
- Regular season series: Titans lead 7-6
- Postseason series: None
- Total points: Titans 296, Bears 276
- **Current streak: Two wins by Titans**
- Titans at home vs. Bears: 3-4
- Titans on road vs. Bears: 4-2
- Longest winning streak by Titans: 2 (last 2016-present)
- Longest losing streak by Titans: 3 (last 1995–2004)
- Titans vs. Bears at Nissan Stadium: 1-2
- Last time at Nissan Stadium: Bears 17 at TITANS 24 (11-8-20)
- Titans vs. Bears at Soldier Field: 4-2
- Last time at Soldier Field: TITANS 27 at Bears 21 (11-27-16)
- First time: Oilers 14 at BEARS 35 (10-28-73)
- Brian Callahan's record vs. Bears: 0-0
- Matt Eberflus' record vs. Titans: 0-0
- Brian Callahan's record vs. Matt Eberflus: 0-0

A TITANS VICTORY WOULD ...

- Give Brian Callahan a win in his first game as a head coach.
- Improve QB Will Levis' starting record in the regular season
- Improve the franchise's all-time opening game record to 33-32.
- Give the Titans their sixth win in their last eight Week 1 road
- Improve the Titans' all-time record against the Bears to 8-6.

WATCH PARTY AT NISSAN STADIUM

Fans are invited to the Titans Watch Party presented by DraftKings Sportsbook at Nissan Stadium for the Sept. 8 season opener against the Chicago Bears. The free event will run from 11 a.m. to 3 p.m., and fans can attend by claiming a free ticket online at TennesseeTitans.com/watchparty.

The free ticket will offer fans general admission seating in the lower bowl of the stadium, as well as first-come, first-served limited seating on the field. The live game broadcast will be streamed on the stadium jumbotrons.

In addition to enjoying the game, fans can take part in face painting, photo opportunities with Titans mascot T-Rac and Titans Cheer, discounted food and drink, games and more.

Gates open at 11 a.m. Season ticket members wanting to park at the stadium can select a free parking pass while supplies last when claiming their tickets online. Others must pre-purchase a parking spot for \$5, with proceeds benefiting the Titans Foundation. All stadium parking passes must be preclaimed; parking sales will not be available on-site. Lots open at 9 a.m.

Guests also are encouraged to utilize rideshare, nearby parking lots and garages, and other transportation options as outlined on nissanstadium. com/transportation. All Nissan Stadium policies, including the clear bag policy, will be in effect. More information can be found at nissanstadium. com/stadium-policies.

Titans fans are invited to enjoy the rest of the afternoon at DraftKings Sports & Social (128 2nd Avenue North, Nashville, TN. 37201) for gameday discounts and postgame festivities.





QUICK CLICKS

From Last Week's Game

Game Center

Gamebook (PDF)

Watch Highlights

Postgame Press Conference Video: Brian Callahan

Jim Wyatt: Six Things That Stood Out

Game Photos

Titans Information

Latest News

Most Recent Press Conferences

New Nissan Stadium Information

Titans Media Guide

Titans Tickets

Titans in the Community

Current Nissan Stadium & Game Day Information

Titans Podcasts and Titans Radio

SERIES HISTORY

This week marks the 14th all-time meeting between the Titans and Bears franchises and the first such clash to begin a season. The Titans have a 7-6 edge in the series, including a current two-game winning streak.

Most recently, the Bears visited Nissan Stadium in Week 9 of the 2020 campaign. The Titans built a 24-3 lead and despite a late charge by the Bears held on for a 24-17 victory. Tennessee's three touchdowns came on a pair of **Ryan Tannehill** touchdown passes and a 63-yard fumble return for a touchdown by cornerback **Desmond King II**.

The last time the Titans traveled to Chicago in the regular season was a Week 12 battle in 2016, when they escaped with a 27-21 victory. After falling behind 7-0, they scored 27 unanswered points and withstood a furious fourth-quarter rally by the Bears to clinch the win. Quarterback **Marcus Mariota** completed 15 of 23 passes for 226 yards with two touchdowns and added 46 rushing yards.

On Nov. 4, 2012, the Bears visited Tennessee and cruised to a 51-20 victory. Their point total remains the most ever scored by a visiting team at Nissan Stadium.

The two teams engaged in a memorable contest in Nashville on Nov. 14, 2004. Chicago prevailed in the game 19-17 when defensive end **Adewale Ogunleye** registered a safety in overtime. Titans tackle **Fred Miller** recovered a **Billy Volek** fumble but was tackled in the end zone, resulting at the time in one of two games in NFL history that ended with a safety.

Some of the other matchups in the series were not as hotly contested, in addition to the Bears' convincing 2012 win. The first ever Bears-Oilers matchup, played Oct. 28, 1973 in Chicago, was won by the Bears 35-14. In the following meeting on Nov. 6, 1977, the Bears were on the receiving end of the second-largest victory in Oilers/Titans history, a 47-0 final at the Astrodome.



MOST RECENT MATCHUPS

2008 Week 10 • Nov. 9, 2008 • TITANS 21 at Bears 14

Titans quarterback Kerry Collins leads Tennessee in an aerial attack, completing 30-of-41 passes for 289 yards, two touchdowns and no interceptions ... Tight end Bo Scaife and receiver Brandon Jones combine for 160 yards on 18 catches ... The Titans defense keeps Chicago contained by forcing eight consecutive punts spanning the second and third quarters ... The Titans special teams limit Bears return specialist Devin Hester to a 6.5-yard average on punt returns and block a key field goal in the fourth quarter.

2012 Week 9 • Nov. 4, 2012 • BEARS 51 at Titans 20

The Bears score 28 points in the first quarter en route to scoring the most points by an opponent at Nissan Stadium ... The Titans turn the ball over on four fumbles and one interception ... The Bears score first on a blocked punt for a touchdown ... Jay Cutler and Brandon Marshall connect three times for touchdowns ... The Titans score touchdowns on a 30-yard pass from Matt Hasselbeck to Nate Washington and on an 80-yard run by Chris Johnson.

2016 Week 12 • Nov. 27, 2016 • TITANS 27 at Bears 21

After the Bears take a 7-0 lead, the Titans score 27 unanswered points and hold off a late rally ... Chicago quarterback Matt Barkley makes his first career start and passes for 316 yards ... Marcus Mariota throws two touchdown passes ... With less than a minute to play, the Titans defense stops the Bears seven yards from the end zone on four consecutive incompletions ... Wesley Woodyard and Da'Norris Searcy record interceptions inside their own 20-yard line.

2020 Week 9 • Nov. 8, 2020 • Bears 17 at TITANS 24

On a 77-degree day in November, the Titans jump out to a 24-3 lead in the fourth quarter and withstand two late touchdown drives by the Bears ... Ryan Tannehill completes touchdown passes of 40 yards to A.J. Brown and two yards to Jonnu Smith ... Brown totals 101 yards on the day ... The Titans defense sacks Nick Foles three times and recovers two Bears fumbles ... Cornerback Desmond King II, making his Titans debut after being acquired in a trade, returns a fumble 63 yards for a touchdown ... The Titans limit the Bears to 56 rushing yards and 2-of-15 (13.3 percent) on third down.

ALL-TIME SERIES RESULTS

TITANS vs. BEARS Titans lead 7-6

| Date | Site | W/L | Score | |
|----------|------|-----|------------|--|
| 10-28-73 | Chi | L | 14-35 | |
| 11-6-77 | Hou | W | 47-0 | |
| 11-16-80 | Chi | W | 10-6 | |
| 10-12-86 | Hou | L | 7-20 | |
| 10-15-89 | Chi | W | 33-28 | |
| 12-7-92 | Hou | W | 24-7 | |
| 10-22-95 | Chi | L | 32-35 | |
| 10-25-98 | Ten | L | 20-23 | |
| 11-14-04 | Ten | L | 17-19 (OT) | |
| 11-9-08 | Chi | W | 21-14 | |
| 11-4-12 | Ten | L | 20-51 | |
| 11-27-16 | Chi | W | 27-21 | |
| 11-8-20 | Ten | W | 24-17 | |
| | | | | |





WHAT TO LOOK FOR THIS WEEK

HEAD COACH BRIAN CALLAHAN

Begins his tenure as the 20th head coach in franchise history.

THE TENNESSEE TITANS

> The franchise launches the 65th season in franchise history and the 26th campaign in its "Titans era" (1999–present).

S JAMAL ADAMS

Needs seven tackles to reach 500 career tackles (currently 493).

S QUANDRE DIGGS

- Enters the game with a streak of 67 consecutive games started, which is tied (Patrick Queen, Daron Payne) for the third-longest active streak among NFL defensive players behind only Kevin Byard (121) and Maxx Crosby (76).
- Needs one interception to join seven other active NFL players to reach 25 for his career. Diggs is tied with **Jordan Poyer** (24) for the eighthmost interceptions among active players.

K NICK FOLK

- Set to begin his 17th NFL season.
- > Enters the game with an all-time NFL-record streak of 78 consecutive field goals made on attempts from less than 40 yards.
- With 382 career field goals, he needs two more to surpass Nick Lowery (383) for 18th place in NFL history and five more to surpass David Akers (386) for 17th place.

S AMANI HOOKER

Has an interception in each of the Titans' past two Week 1 games. He can become the first player in franchise history with a streak of three consecutive Week 1 games with an interception. Only Gregg Bingham has recorded three total Week 1 games for the organization with at least one interception.

WR Deandre Hopkins

- Can extend his active streak to 163 consecutive games with a reception—every game he has played since he entered the NFL. He owns the third-longest such streak to begin a career in NFL history behind only Marvin Harrison (190 consecutive games) and Keyshawn Johnson (167).
- > Can register his 43rd career 100-yard receiving game and his fourth 100-yard game as a member of the Titans.
- Needs one reception (928 entering the game) to break a tie with Antonio Brown (928) for 21st place on the NFL's all-time receptions list.
- Needs one touchdown reception to become the sixth NFL player since 1960 with at least 10 touchdown receptions in Week 1 games, joining Tim Brown (11), Irving Fryar (11), Rob Gronkowski (10), Randy Moss (10) and Andre Reed (10).

OLB HAROLD LANDRY III

Enters the game with 41.5 career sacks, ranking 11th in franchise history. He needs three sacks to tie **Derrick Morgan** (44.5) for 10th place. He would also be tied with Morgan for the third-highest sack total for the team in its "Titans era" (1999–present), trailing only **Jevon Kearse** (52) and **Jurrell Casey** (51).

T JC LATHAM

Slated to become the first Titans rookie to start at left tackle in Week 1 since Michael Roos in 2005.

QB WILL LEVIS

> Scheduled to make his first Week 1 start and his 10th career start.

TE CHIG OKONKWO

Needs 22 receiving yards to reach 1,000 career receiving yards (978 entering the game). He would become the franchise's 15th tight end to reach the plateau.

RB TONY POLLARD

- Needs 60 scrimmage yards to reach 5,000 for his career (3,621 rushing yards and 1,319 receiving yards entering the game).
- Needs one touchdown to reach 30 career touchdowns (23 rushing, five receiving, one kickoff return).
- Needs two rushing touchdowns to reach 25 for his career.

WR CALVIN RIDLEY

Enters the game with an active streak of eight consecutive games with at least four receptions. It is tied for the NFL's seventh-longest active streak of its kind.

DT JEFFERY SIMMONS

Owns an active streak of three consecutive Week 1 games with at least one sack. He is tied with Myles Garrett, T.J. Watt, Jonathan Allen, B.J. Hill and Danielle Hunter for the NFL's longest such active streak.

CB L'JARIUS SNEED


> Slated to record his fifth consecutive Week 1 start to begin his career.

RB TYJAE SPEARS

Can become the first player in franchise history to record at least one receiving touchdown and at least one rushing touchdown in consecutive games. He did so in the 2023 season finale against Jacksonville.

PRYAN STONEHOUSE

- > Expected to play in the regular season for the first time since suffering a season-ending knee injury on Dec. 3, 2023.
- Can record his seventh consecutive game with at least one punt of 60-plus yards. Currently at six games, he holds the NFL's longest such active streak and the team's longest such streak during its "Titans era" (1999–present).



Click to access the 2024 Titans Media Guide





TITANS-BEARS: THE LAST MEETING



2020 Week 9: Titans 24, Bears 17 Sunday, Nov. 8, 2020 • 12:00 p.m. CT • Nissan Stadium



In Week 9 of the 2020 season the Titans hosted the Chicago Bears and won by a session. Nall added two first-down receptions, and Robinson contributed an 11-yard score of 24-17. Tennessee's defense limited Chicago to two third-down conversions on 15 attempts and allowed the Bears to rush for just 56 yards.

Tennessee got on the board first with an eight-play, 56-yard scoring drive and never relinquished the lead. WR A.J. Brown caught a 38-yard pass to help move the chains before K Stephen Gostkowski ultimately made a 40-yard field goal for an early 3-0

In the second quarter, the Titans extended the lead with a 91-yard scoring drive. RB Derrick Henry carried the ball for five consecutive plays, and Brown added a 17-yard reception before he then bulldozed his way into the end zone on a 40-yard touchdown catch to make it 10-0 Tennessee.

In the third quarter with Chicago driving toward the red zone, Bears QB ${\bf Nick\ Foles}$ threw a short pass to Bears RB David Montgomery, but DL Jeffery Simmons forced him to fumble. CB Desmond King II scooped up the fumble and returned it for a 63-yard touchdown to extend the Titans lead, 17-0.

Chicago got on the board in the fourth guarter on a 15-play scoring drive. Bears WR Allen Robinson II contributed a 23-yard catch to help move the sticks but Chicago was halted at the Tennessee four-yard line. Bears K Cairo Santos converted a 23-yard field goal to make it a 17-3 game. On the ensuing Titans possession, Tennessee quickly added another touchdown. Henry broke free for a 26-yard gain, and QB Ryan Tannehill threw a 30-yard pass to TE Jonnu Smith to give the Titans a first down at the Chicago two-yard line. On the next play, Tannehill tossed a two-yard touchdown pass to Smith to put Tennessee up, 24-3.

Chicago responded on the next possession with a touchdown of their own. Robinson contributed a 27-yard catch to bring the Bears into Titans territory before Foles ultimately connected with Bears RB Ryan Nall for a six-yard touchdown. Chicago moved closer,

Later in the fourth quarter, the Bears tacked on another score on an 80-yard pos-

first down, before Foles threw an eight-yard touchdown to Bears TE Jimmy Graham. Chicago made it a one possession game at 24-17 but could not recover an onside kick as the Titans advanced to 6-2 on the season.

| S | c | o | R | ı | N | G |
|---|---|---|---|---|---|---|
| | | | | | | |

| | 1 | 2 | 3 | 4 | Final | |
|-----------|---|---|---|----|-------|--|
| Chicago | 0 | 0 | 0 | 17 | 17 | |
| Tennessee | 3 | 7 | 7 | 7 | 24 | |


| TEAM | SCORING PLAY | TIME |
|--------|---|---------|
| Titans | S.Gostkowski 40 yd. Field Goal | 1-4:22 |
| Titans | A.Brown 40 yd. pass from R.Tannehill (S.Gostkowski kick |)2-4:39 |
| Titans | D.King 63 yd. fumble return (S.Gostkowski kick) | 3-4:41 |
| Bears | C.Santos 22 yd. Field Goal | 4-12:30 |
| Titans | J.Smith 2 yd. pass from R.Tannehill (S.Gostkowski kick) | 4-8:10 |
| Bears | R.Nall 6 yd. pass from N.Foles (C.Santos kick) | 4-5:06 |
| Bears | J.Graham 8 yd. pass from N.Foles (C.Santos kick) | 4-1:04 |

Missed FGs: None Attendance: 13,871 Time of Game: 3:07

Weather: 77°, Sunny, wind SE 14 mph

Referee: Ronald Torbert

CLICK TO WATCH HIGHLIGHTS



TEAM STATISTICS

| | Bears | Titans |
|----------------------------|----------|----------|
| TOTAL FIRST DOWNS | 22 | 11 |
| THIRD DOWN EFFICIENCY | 2-15-13% | 6-15-40% |
| FOURTH DOWN EFFICIENCY | 3-4-75% | 0-0-0% |
| TOTAL NET YARDS | 375 | 228 |
| Plays - Avg. | 75 | 55 |
| NET YARDS RUSHING | 56 | 92 |
| Rushes - Avg. | 20-2.8 | 31-3.0 |
| NET YARDS PASSING | 319 | 136 |
| Sacks - Yards Lost | 3-16 | 3-22 |
| PASS ATT-COMP-INT | 52-36-0 | 21-10-0 |
| PUNTS - Avg. | 6-49.7 | 8-50.5 |
| Net Punting Average | 38.2 | 40.0 |
| PUNT RETURNS - Yards | 6-64 | 3-49 |
| KICKOFF RETURNS - Yards | 3-53 | 2-37 |
| INTERCEPTIONS - Yards | 0-0 | 0-0 |
| PENALTIES Number and Yards | 5-35 | 6-57 |
| FUMBLES - Lost | 3-2 | 0-0 |
| TOUCHDOWNS | 2 | 3 |
| EXTRA POINTS Made-Attempts | 2-2 | 3-3 |
| FIELD GOALS Made-Attempts | 1-1 | 1-1 |
| RED ZONE EFFICIENCY | 2-3-67% | 1-1-100% |
| GOAL TO GO EFFICIENCY | 2-3-67% | 1-1-100% |
| SAFETIES | 0 | 0 |
| GIVEAWAYS | 2 | 0 |
| TAKEAWAYS | 0 | 2 |
| TIME OF POSSESSION | 33:54 | 26:06 |

| BEARS STARTERS | | | | | | | TITANS STARTERS | | | | |
|----------------|-----|-------------|------|-----|-------------|----|-----------------|----------------|-----|----|--------------|
| OFF | ENS | E | DEFE | NSE | OFFENS | | | FFENSE DEFENSE | | | |
| WR | 12 | A.Robinson | DT | 96 | A.Hicks | WR | 84 | C.Davis | DE | 94 | J.Crawford |
| TE | 80 | J.Graham | NT | 98 | B.Nichols | TE | 81 | J.Smith | NT | 90 | D.Jones |
| RT | 69 | R.Coward | DE | 92 | B.Urban | LT | 70 | T.Sambrailo | DT | 98 | J.Simmons |
| RG | 74 | G.Ifedi | OLB | 52 | K.Mack | LG | 76 | R.Saffold III | ILB | 54 | R.Evans |
| С | 64 | A.Bars | ILB | 58 | R.Smith | С | 60 | B.Jones | ILB | 55 | J.Brown |
| LG | 71 | A.Hambright | ILB | 59 | D.Trevathan | RG | 64 | N.Davis | OLB | 58 | H.Landry III |
| LT | 72 | C.Leno | OLB | 94 | R.Quinn | RT | 71 | D.Kelly | CB | 39 | B.Borders |
| QB | 9 | N.Foles | CB | 23 | K.Fuller | WR | 11 | A.Brown | CB | 33 | D.King |
| WR | 88 | R.Ridley | S | 38 | Ta.Gipson | QB | 17 | R.Tannehill | SS | 24 | K.Vaccaro |
| WR | 84 | C.Patterson | S | 39 | E.Jackson | FB | 41 | K.Blasingame | FS | 31 | K.Byard |
| WR | 11 | D.Mooney | CB | 33 | J.Johnson | RB | 22 | D.Henry | CB | 21 | M.Butler |

| BEARS INDIVIDUAL STATISTICS | | | | | | | | | | | |
|-----------------------------|-----|-----|------|----|----|--|--|--|--|--|--|
| Rushing | Att | Yds | Avg | Lg | TD | | | | | | |
| D.Montgomery | 14 | 30 | 2.1 | 5 | 0 | | | | | | |
| C.Patterson | 3 | 13 | 4.3 | 6 | 0 | | | | | | |
| B.Mingo | 1 | 11 | 11.0 | 11 | 0 | | | | | | |
| N.Foles | 2 | 2 | 1.0 | 2 | 0 | | | | | | |
| Total | 20 | 56 | 2.8 | 11 | 0 | | | | | | |

BEADS INDIVIDUAL STATISTICS

| Passing | Att | Cmp | Yds | TD | Lg | IN | Rt |
|------------|-----|-----|-----|------|----|----|------|
| N.Foles | 52 | 36 | 335 | 2 | 34 | 0 | 99.4 |
| Total | 52 | 36 | 335 | 2 | 34 | 0 | 99.4 |
| Receiving | | No | Yds | Avg | | Lg | TD |
| A.Robinson | | 7 | 81 | 11.6 | | 27 | 0 |
| I Graham | | 6 | 55 | 92 | | 24 | 1 |

| A.Robinson | 7 | 81 | 11.6 | 27 | 0 |
|--------------|----|-----|------|----|---|
| J.Graham | 6 | 55 | 9.2 | 24 | 1 |
| A.Miller | 5 | 59 | 11.8 | 34 | 0 |
| D.Mooney | 5 | 43 | 8.6 | 22 | 0 |
| R.Nall | 4 | 35 | 8.8 | 16 | 1 |
| C.Patterson | 4 | 27 | 6.8 | 9 | 0 |
| D.Montgomery | 3 | 12 | 4.0 | 13 | 0 |
| R.Ridley | 2 | 23 | 11.5 | 18 | 0 |
| Total | 36 | 335 | 9.3 | 34 | 2 |
| | | | | | |

Interceptions Yds Lg TD **Leading Tacklers (Press Box Totals)**

R. Smith 11-9-2; A. Hicks 6-4-2; B. Skrine 6-4-2 Sacks: R. Smith 1; M. Edwards 1; B. Nichols 1 FF: None FR: None

TITANS INDIVIDUAL STATISTICS

| Rushing | Att | Yds | Avg | Lg | TD |
|-------------|-----|-----|-----|----|----|
| D.Henry | 21 | 68 | 3.2 | 26 | 0 |
| D.Foreman | 5 | 11 | 2.2 | 3 | 0 |
| J.McNichols | 2 | 10 | 5.0 | 5 | 0 |
| R.Tannehill | 3 | 3 | 1.0 | 5 | 0 |
| Total | 31 | 92 | 3.0 | 26 | 0 |

| Passing | Att | Cmp | Yds | TD | Lg | IN | Rt |
|-------------|-----|-----|-----|------|----|----|------|
| R.Tannehill | 21 | 10 | 158 | 2 | 40 | 01 | 04.9 |
| Total | 21 | 10 | 158 | 2 | 40 | 01 | 04.9 |
| Receiving | | No | Yds | Avg | | Lg | TD |
| A Proum | | 1 | 101 | 25.2 | | 40 | 1 |

| Receiving | No | Yds | Avg | Lg | TD |
|---------------|----|-----|------|----|----|
| A.Brown | 4 | 101 | 25.3 | 40 | 1 |
| A.Firkser | 3 | 19 | 6.3 | 12 | 0 |
| J.Smith | 2 | 32 | 16.0 | 30 | 1 |
| C.Batson | 1 | 6 | 6.0 | 6 | 0 |
| Total | 10 | 158 | 15.8 | 40 | 2 |
| Interceptions | No | Yds | Avg | Lg | TD |

Leading Tacklers (Press Box Totals)

J. Brown 10-6-4; B. Borders 9-7-2; D. Jones 7-5-2; A. Hooker 7-5-2

Sacks: J Brown 1; H. Landry 1; R. Evans 0.5; D.

FF: J. Brown 1; J. Simmons 1 FR: J. Simmons 1; D. King 1





2023 TALE OF THE TAPE

| 2023 TALE | OFTH | | |
|------------------------------------|---------------|---------------|-----------------|
| OFFENSE | Tenn. | Chi. | NFL/Avg |
| GAMES (Won-Lost) | 6-11 | 7-10 | |
| FIRST DOWNS Rushing | 298 103 | 322 137 | 327.4 109.5 |
| Passing | 158 | 169 | 188.4 |
| Penalty | 37 | 16 | 29.5 |
| YDS GAINED (tot) Avg per Game | 4913 289.0 | 5495 323.2 | 5636.9 331.6 |
| RUSHING (net) | 1846 | 2399 | 1915.2 |
| Avg per Game | 108.6 | 141.1 | 112.7 |
| Rushes Yards per Rush | 444 4.2 | 534 4.5 | 456.4 4.2 |
| PASSING (net) | 3067 | 3096 | 3721.7 |
| Avg per Game | 180.4 | 182.1 | 218.9 |
| Passes Att. Completed | 494 304 | 513 321 | 572.3 369.0 |
| Pct Completed | 61.5 | 62.6 | 64.5 |
| Yards Gained | 3512 | 3421 | 4017.7 |
| Sacked Yards Lost | 64 445 | 50 325 | 44.1 296.0 |
| Had intercepted | 11 | 15 | 13.4 |
| Yards Opp Ret | 101 | 137 | 170.2 |
| Opp TDs on Int PUNTS | 1 80 | 2 67 | 1.4 70.7 |
| Avg Yards | 50.1 | 46.1 | 47.3 |
| PUNT RETURNS | 42 | 23 | 30.5 |
| Avg Return Returned for TD | 7.9 0 | 8.2 0 | 9.6 0.3 |
| KICKOFF RETURNS | 18 | 23 | 18.3 |
| Avg Return | 20.7 | 23.6 | 23.0 |
| Returned for TD PENALTIES | 0 110 | 0 99 | 0.1 97.1 |
| Yards Penalized | 882 | 853 | 800.6 |
| FUMBLES BY | 19 | 24 | 20.3 |
| Fumbles Lost Opp Fumbles | 9 19 | 10 19 | 9.5 20.3 |
| Opp Fum Lost | 8 | 6 | 9.5 |
| POSS. TIME (avg) | 29:14 | 31:58 | 30:00 |
| TOUCHDOWNS Rushing | 31 16 | 37 16 | 40.7 14.7 |
| Passing | 14 | 19 | 23.6 |
| Returns | 1 | 2 | 2.4 |
| EXTRA-PT KICKS 2-PT CONVERSIONS | 28/30 1/1 | 31/33 1/4 | 96% 55% |
| FIELD GOALS/FGA | 29/30 | 35/38 | 28/33 |
| POINTS SCORED | 305 | 360 | 370.1 |
| DEFENSE | Tenn. | Chi. | NFL/Avg |
| POINTS ALLOWED | 367 | 379 | 370.1 |
| OPP FIRST DOWNS | 334 103 | 307 88 | 327.4 109.5 |
| Rushing Passing | 189 | 196 | 188.4 |
| Penalty | 42 | 23 | 29.5 |
| OPP YARDS GAINED Avg per Game | 5697 335.1 | 5511 324.2 | 5636.9 331.6 |
| OPP RUSHING(net) | 335.1 1831 | 1468 | 1915.2 |
| Avg per Game | 107.7 | 86.4 | 112.7 |
| Rushes Yards per Rush | 480 3.8 | 388 3.8 | 456.4 4.2 |
| OPP PASSING(net) | 3866 | 4043 | 4.2 3721.7 |
| Avg per Game | 227.4 | 237.8 | 218.9 |
| Passes Att. Completed | 571 387 | 617 410 | 572.3 369.0 |
| Pct Completed | 67.8 | 66.5 | 64.5 |
| Sacked | 45 | 30 | 44.1 |
| Yards Lost INTERCEPTED BY | 315 6 | 202 22 | 296.0 13.4 |
| Yards Returned | 86 | 245 | 170.2 |
| Returned for TD | 1 | 2 | 1.4 |
| OPP PUNT RETURNS Avg return | 29 11.3 | 30 12.7 | 30.5 9.6 |
| OPP KICKOFF RET | 35 | 15 | 18.3 |
| Avg return | 23.3 | 24.7 | 23.0 |
| OPP TOUCHDOWNS Rushing | 33 10 | 44 8 | 40.7 14.7 |
| Passing | 20 | 31 | 23.6 |
| Returns | 3 | 5 | 2.4 |

2024 SCHEDULE & RESULTS

PRESEASON

| Date | Opponent | W/L | Score |
|-------|----------------|-----|-------|
| 08/10 | San Francisco | W | 17-13 |
| 08/17 | Seattle | W | 16-15 |
| 08/25 | at New Orleans | W | 30-27 |

REGULAR SEASON

| | 11200271110271 | | |
|-------|------------------|-----|-------|
| Date | Opponent | W/L | Score |
| 09/08 | at Chicago | | |
| 09/15 | N.Y. Jets | | |
| 09/22 | Green Bay | | |
| 09/30 | at Miami | | |
| 10/13 | Indianapolis | | |
| 10/20 | at Buffalo | | |
| 10/27 | at Detroit | | |
| 11/03 | New England | | |
| 11/10 | at L.A. Chargers | | |
| 11/17 | Minnesota | | |
| 11/24 | at Houston | | |
| 12/01 | at Washington | | |
| 12/08 | Jacksonville | | |
| 12/15 | Cincinnati | | |
| 12/22 | at Indianapolis | | |
| 12/29 | at Jacksonville | | |
| TBD | Houston | | |
| | | | |

PRESEASON W/L

| Date | Opponent | VV/L | Score |
|-------|------------------|------|-------|
| 08/01 | Houston (HOF) | W | 21-17 |
| 08/10 | at Buffalo | W | 33-6 |
| 08/17 | Cincinnati | W | 27-3 |
| 08/22 | at Kansas City | W | 34-21 |
| | REGULAR SE | ASON | |
| Date | Opponent | W/L | Score |
| 09/08 | Tennessee | | |
| 09/15 | at Houston | | |
| 09/22 | at Indianapolis | | |
| 09/29 | L.A. Rams | | |
| 10/06 | Carolina | | |
| 10/13 | Jacksonville | | |
| 10/27 | at Washington | | |
| 11/03 | at Arizona | | |
| 11/10 | New England | | |
| 11/17 | Green Bay | | |
| 11/24 | Minnesota | | |
| 11/28 | at Detroit | | |
| 12/08 | at San Francisco | | |
| 12/16 | at Minnesota | | |
| 12/22 | Detroit | | |
| 12/26 | Seattle | | |
| TBD | at Green Bay | | |
| | | | |

| Titans W. Levis 255 149 1,808 58.4 7.1 8 4 61t 28/185 84 R. Tannehill 230 149 1,616 64.8 7.0 4 7 70 32/230 78 | | Att | Cmn | 2hY | Pct | Y/Att | TD | Int | La | Sack/Lost | Rte |
|---|---|--|---|---|--|--|--|---|---|---|--|
| R. Tannehill 230 | W. Levis | | | | | | | | | | 84. |
| Rushing | | | | , | | | | 7 | | | 78. |
| Titans | | | | , | | | | 9 | | | 86. |
| Titans | | Ma | Vda | Aven | Lana | TD | | | | | |
| T. Spears | D. Hanna | | | | | | | | | | |
| Bears | | | | | | | | | | | |
| K. Herbert 132 611 4.6 38 2 2 4 | | | | | | | | | | | |
| D. Foreman 109 425 3.9 22 4 | | | | | | | | | | | |
| D. Hopkins | | | | | | | | | | | |
| D. Hopkins | | Na | Vala | A.,, | Lana | TD | | | | | |
| C. Okonkwo | D. Hankins | | | | | | | | | | |
| T. Spears 52 385 7.4 48 1 N. Westbrook-lkhine 28 370 13.2 33t 3 3 3 3 3 3 3 3 | | | | | | | | | | | |
| N. Westbrook-lkhine 28 370 13.2 33t 3 | | | | | | | | | | | |
| D. Moore | | | | | | | | | | | |
| C. Kmet R. Johnson 34 209 6.1 24 0 R. Johnson 34 209 6.1 24 0 | | | | | | | | | | | |
| R. Johnson 34 209 6.1 24 0 | | | | | | | | | | | |
| Titans S. Murphy-Bunting 2 12 6.0 10 0 Bears J. Johnson, T. Edmunds, T. Stevenson tied with 4 Punting No. Yds Avg Net TB In Lg B Punting No. Yds Avg Net TB In Lg B Titans R. Stonehouse 53 2,812 53.1 43.9 10 28 74 1 Bears T. Gill 67 3,088 46.1 38.0 8 18 76 0 Punt Returns No. FC Yds Avg Lg TD TD Titans E. Garror 21 5 159 7.6 15 0 0 Bears T. Taylor 23 21 188 8.2 31 0 Kickoff Returns No. Yds Avg Lg TD Titans T. Spears 13 270 20.8 33 0 Scoring/Kickers PAT FG Pts < | | | | | | | | | | | |
| Titans S. Murphy-Bunting 2 12 6.0 10 0 Bears J. Johnson, T. Edmunds, T. Stevenson tied with 4 Punting No. Yds Avg Net TB In Lg B Punting No. Yds Avg Net TB In Lg B Titans R. Stonehouse 53 2,812 53.1 43.9 10 28 74 1 Bears T. Gill 67 3,088 46.1 38.0 8 18 76 0 Punt Returns No. FC Yds Avg Lg TD TD Titans E. Garror 21 5 159 7.6 15 0 0 Bears T. Taylor 23 21 188 8.2 31 0 Kickoff Returns No. Yds Avg Lg TD Titans T. Spears 13 270 20.8 33 0 Scoring/Kickers PAT FG Pts < | | | | | | | | | | | |
| Punting | | | | | | | | | | | |
| Punting | | | | | | - | | | | | |
| Titans R. Stonehouse 53 2,812 53.1 43.9 10 28 74 1 Bears T. Gill 67 3,088 46.1 38.0 8 18 76 0 Punt Returns No. FC Yds Avg Lg TD Titans E. Garror 21 5 159 7.6 15 0 Bears T. Taylor 23 21 188 8.2 31 0 Kickoff Returns No. Yds Avg Lg TD Titans T. Spears 13 270 20.8 33 0 Bears V. Jones 16 435 27.2 37 0 Scoring/Kickers PAT FG Pts Titans N. Folk 28/30 29/30 115 Bears C. Santos 31/33 35/38 136 Sacks Tot Tot | J. Jonnson, I. | Eamund | is, I. Ste | evenson | tied wit | n 4 | | | | | |
| Bears T. Gill 67 3,088 46.1 38.0 8 18 76 0 Punt Returns No. FC Yds Avg Lg TD Titans E. Garror 21 5 159 7.6 15 0 Bears T. Taylor 23 21 188 8.2 31 0 Kickoff Returns No. Yds Avg Lg TD Titans T. Spears 13 270 20.8 33 0 Bears V. Jones 16 435 27.2 37 0 Scoring/Kickers PAT FG Pts Titans N. Folk 28/30 29/30 115 Bears C. Santos 31/33 35/38 136 Sacks Tot Tot Titans D. Autry 11.5 Bears M. Sweat 6.0 Tackles Tot Solo Asst < | | | | | | | | | | | |
| Punt Returns No. FC Yds Avg Lg TD Titans E. Garror 21 5 159 7.6 15 0 Bears T. Taylor 23 21 188 8.2 31 0 Kickoff Returns No. Yds Avg Lg TD Titans T. Spears 13 270 20.8 33 0 Bears V. Jones 16 435 27.2 37 0 Scoring/Kickers PAT FG Pts Titans N. Folk 28/30 29/30 115 Bears C. Santos 31/33 35/38 136 Sacks Tot Tot Tot Solo Asst Titans D. Autry 11.5 Bears M. Sweat 6.0 Tackles Tot Solo Asst Titans A. Al-Shaair 163 84 79 | | | , | | | | | | | | |
| Titans E. Garror 21 5 159 7.6 15 0 Bears T. Taylor 23 21 188 8.2 31 0 Kickoff Returns No. Yds Avg Lg TD Titans T. Spears 13 270 20.8 33 0 Bears V. Jones 16 435 27.2 37 0 Scoring/Kickers PAT FG Pts Titans N. Folk 28/30 29/30 115 Bears C. Santos 31/33 35/38 136 Sacks Tot Tot Tot Solo Asst Titans D. Autry 11.5 Bears M. Sweat 6.0 Tackles Tot Solo Asst Titans A. Al-Shaair 163 84 79 | T. Gill | 67 | 3,088 | 46.1 | 38.0 | 8 | 18 | 76 | 0 | | |
| Bears T. Taylor 23 21 188 8.2 31 0 Kickoff Returns No. Yds Avg Lg TD Titans T. Spears 13 270 20.8 33 0 Bears V. Jones 16 435 27.2 37 0 Scoring/Kickers PAT FG Pts Titans N. Folk 28/30 29/30 115 Bears C. Santos 31/33 35/38 136 Sacks Tot Tot Tot Solo Asst Titans D. Autry 11.5 Bears M. Sweat 6.0 Tackles Tot Solo Asst Titans A. Al-Shaair 163 84 79 | ns | No. | FC | Yds | Avg | Lg | TD | | | | |
| Kickoff Returns No. Yds Avg Lg TD Titans T. Spears 13 270 20.8 33 0 Bears V. Jones 16 435 27.2 37 0 Scoring/Kickers PAT FG Pts Titans N. Folk 28/30 29/30 115 Bears C. Santos 31/33 35/38 136 Sacks Tot Tot Tot Tot Titans D. Autry 11.5 Bears M. Sweat 6.0 Tackles Tot Solo Asst Titans A. Al-Shaair 163 84 79 | E. Garror | 21 | 5 | 159 | 7.6 | 15 | 0 | | | | |
| Titans T. Spears 13 270 20.8 33 0 Bears V. Jones 16 435 27.2 37 0 Scoring/Kickers PAT FG Pts Titans N. Folk 28/30 29/30 115 Bears C. Santos 31/33 35/38 136 Sacks Tot Tot Tot Titans D. Autry 11.5 Bears M. Sweat 6.0 Tackles Tot Solo Asst Titans A. Al-Shaair 163 84 79 | T. Taylor | 23 | 21 | 188 | 8.2 | 31 | 0 | | | | |
| Titans T. Spears 13 270 20.8 33 0 Bears V. Jones 16 435 27.2 37 0 Scoring/Kickers PAT FG Pts Titans N. Folk 28/30 29/30 115 Bears C. Santos 31/33 35/38 136 Sacks Tot Tot Tot Titans D. Autry 11.5 Bears M. Sweat 6.0 Tackles Tot Solo Asst Titans A. Al-Shaair 163 84 79 | turns | No | Vda | A | La | TD | | | | | |
| Bears V. Jones 16 435 27.2 37 0 Scoring/Kickers PAT FG Pts Titans N. Folk 28/30 29/30 115 Bears C. Santos 31/33 35/38 136 Sacks Tot Tot Tot Titans D. Autry 11.5 Bears M. Sweat 6.0 Tot Solo Asst Titans A. Al-Shaair 163 84 79 | | INO. | TUS | Ava | | | | | | | |
| Titans N. Folk 28/30 29/30 115 Bears C. Santos 31/33 35/38 136 Sacks Tot Tot Tot Titans D. Autry 11.5 Bears M. Sweat 6.0 Tackles Tot Solo Asst Titans A. Al-Shaair 163 84 79 | T. Spears | | | | | | | | | | |
| Titans N. Folk 28/30 29/30 115 Bears C. Santos 31/33 35/38 136 Sacks Tot Tot Tot Titans D. Autry 11.5 Bears M. Sweat 6.0 Tackles Tot Solo Asst Titans A. Al-Shaair 163 84 79 | | 13 | 270 | 20.8 | 33 | 0 | | | | | |
| Bears C. Santos 31/33 35/38 136 Sacks Tot Titans D. Autry 11.5 Bears Bears M. Sweat 6.0 Tackles Tot Titans Solo Asst A. Al-Shaair 163 84 79 | V. Jones | 13 16 | 270 435 | 20.8 27.2 | 33 | 0 | | | | | |
| Titans D. Autry 11.5 Bears M. Sweat 6.0 Tackles Tot Solo Asst Titans A. Al-Shaair 163 84 79 | V. Jones | 13 16 PAT | 270 435 FG | 20.8 27.2 Pts | 33 | 0 | | | | | |
| Titans D. Autry 11.5 Bears M. Sweat 6.0 Tackles Tot Solo Asst Titans A. Al-Shaair 163 84 79 | V. Jones ckers N. Folk | 13 16 PAT 28/30 | 270 435 FG 29/30 | 20.8 27.2 Pts 115 | 33 | 0 | | | | | |
| Bears M. Sweat 6.0 Tackles Tot Solo Asst Titans A. Al-Shaair 163 84 79 | V. Jones ckers N. Folk | 13 16 PAT 28/30 31/33 | 270 435 FG 29/30 | 20.8 27.2 Pts 115 | 33 | 0 | | | | | |
| Titans A. Al-Shaair 163 84 79 | V. Jones ckers N. Folk C. Santos | 13 16 PAT 28/30 31/33 | 270 435 FG 29/30 | 20.8 27.2 Pts 115 | 33 | 0 | | | | | |
| Titans A. Al-Shaair 163 84 79 | V. Jones ckers N. Folk C. Santos D. Autry | 13 16 PAT 28/30 31/33 Tot 11.5 | 270 435 FG 29/30 | 20.8 27.2 Pts 115 | 33 | 0 | | | | | |
| | V. Jones ckers N. Folk C. Santos D. Autry | 13 16 PAT 28/30 31/33 Tot 11.5 6.0 | 270 435 FG 29/30 35/38 | 20.8 27.2 Pts 115 136 | 33 | 0 | | | | | |
| | V. Jones ckers N. Folk C. Santos D. Autry M. Sweat | 13 16 PAT 28/30 31/33 Tot 11.5 6.0 | 270 435 FG 29/30 35/38 | 20.8 27.2 Pts 115 136 | 33 | 0 | | | | | |
| Bears Scoring/Kill Titans Bears Sacks Titans Bears Tackles Titans | | R. Tannehill J. Fields D. Henry T. Spears J. Fields K. Herbert D. Foreman D. Hopkins C. Okonkwo T. Spears N. Westbrook-lk D. Moore C. Kmet R. Johnson ss S. Murphy-But J. Johnson, T. R. Stonehouse T. Gill ns E. Garror T. Taylor | R. Tannehill 230 J. Fields 370 No. | W. Levis 255 149 R. Tannehill 230 149 J. Fields 370 227 | W. Levis 255 149 1,808 R. Tannehill 230 149 1,616 J. Fields 370 227 2,562 No. Yds Avg D. Henry 280 1,167 4.2 T. Spears 100 453 4.5 J. Fields 124 657 5.3 K. Herbert 132 611 4.6 D. Foreman 109 425 3.9 Mo. Yds Avg D. Hopkins 75 1,057 14.1 C. Okonkwo 54 528 9.8 T. Spears 52 385 7.4 N. Westbrook-lkhine 28 370 13.2 D. Moore 96 1364 14.2 C. Kmet 73 719 9.8 R. Johnson 34 209 6.1 ns No. Yds Avg S. Murphy-Bunting 2 12 6.0 <td> W. Levis 255 149 1,808 58.4 R. Tannehill 230 149 1,616 64.8 J. Fields 370 227 2,562 61.4 No. Yds Avg Long D. Henry 280 1,167 4.2 69 T. Spears 100 453 4.5 23 J. Fields 124 657 5.3 39 K. Herbert 132 611 4.6 38 D. Foreman 109 425 3.9 22 No. Yds Avg Long D. Hopkins 75 1,057 14.1 61t C. Okonkwo 54 528 9.8 39 T. Spears 52 385 7.4 48 N. Westbrook-lkhine 28 370 13.2 33t D. Moore 96 1364 14.2 58 C. Kmet 73 719 9.8 53 R. Johnson 34 209 6.1 24 Ns No. Yds Avg Long S. Murphy-Bunting 2 12 6.0 10 J. Johnson, T. Edmunds, T. Stevenson tied with R. Stonehouse 53 2,812 53.1 43.9 T. Gill 67 3,088 46.1 38.0 No. FC Yds Avg E. Garror 21 5 159 7.6 T. Taylor 23 21 188 8.2 Stonehouse 15 159 7.6 T. Taylor 23 21 188 8.2 T. Taylor 23 24 188 8.2 T. Taylor 23 24 188 8.2 T. Taylor 25 159 7.6 T. Taylor 27 27 188 8.2 </td> <td> W. Levis 255 149 1,808 58.4 7.1 R. Tannehill 230 149 1,616 64.8 7.0 J. Fields 370 227 2,562 61.4 6.9 </td> <td> W. Levis 255 149 1,808 58.4 7.1 8 R. Tannehill 230 149 1,616 64.8 7.0 4 J. Fields 370 227 2,562 61.4 6.9 16 </td> <td> W. Levis 255 149 1,808 58.4 7.1 8 4 R. Tannehill 230 149 1,616 64.8 7.0 4 7 J. Fields 370 227 2,562 61.4 6.9 16 9 </td> <td> W. Levis 255 149 1,808 58.4 7.1 8 4 61t R. Tannehill 230 149 1,616 64.8 7.0 4 7 70 J. Fields 370 227 2,562 61.4 6.9 16 9 58 </td> <td> W. Levis 255 149 1,808 58.4 7.1 8 4 61t 28/185 R. Tannehill 230 149 1,616 64.8 7.0 4 7 70 32/230 J. Fields 370 227 2,562 61.4 6.9 16 9 58 44/285 </td> | W. Levis 255 149 1,808 58.4 R. Tannehill 230 149 1,616 64.8 J. Fields 370 227 2,562 61.4 No. Yds Avg Long D. Henry 280 1,167 4.2 69 T. Spears 100 453 4.5 23 J. Fields 124 657 5.3 39 K. Herbert 132 611 4.6 38 D. Foreman 109 425 3.9 22 No. Yds Avg Long D. Hopkins 75 1,057 14.1 61t C. Okonkwo 54 528 9.8 39 T. Spears 52 385 7.4 48 N. Westbrook-lkhine 28 370 13.2 33t D. Moore 96 1364 14.2 58 C. Kmet 73 719 9.8 53 R. Johnson 34 209 6.1 24 Ns No. Yds Avg Long S. Murphy-Bunting 2 12 6.0 10 J. Johnson, T. Edmunds, T. Stevenson tied with R. Stonehouse 53 2,812 53.1 43.9 T. Gill 67 3,088 46.1 38.0 No. FC Yds Avg E. Garror 21 5 159 7.6 T. Taylor 23 21 188 8.2 Stonehouse 15 159 7.6 T. Taylor 23 21 188 8.2 T. Taylor 23 24 188 8.2 T. Taylor 23 24 188 8.2 T. Taylor 25 159 7.6 T. Taylor 27 27 188 8.2 | W. Levis 255 149 1,808 58.4 7.1 R. Tannehill 230 149 1,616 64.8 7.0 J. Fields 370 227 2,562 61.4 6.9 | W. Levis 255 149 1,808 58.4 7.1 8 R. Tannehill 230 149 1,616 64.8 7.0 4 J. Fields 370 227 2,562 61.4 6.9 16 | W. Levis 255 149 1,808 58.4 7.1 8 4 R. Tannehill 230 149 1,616 64.8 7.0 4 7 J. Fields 370 227 2,562 61.4 6.9 16 9 | W. Levis 255 149 1,808 58.4 7.1 8 4 61t R. Tannehill 230 149 1,616 64.8 7.0 4 7 70 J. Fields 370 227 2,562 61.4 6.9 16 9 58 | W. Levis 255 149 1,808 58.4 7.1 8 4 61t 28/185 R. Tannehill 230 149 1,616 64.8 7.0 4 7 70 32/230 J. Fields 370 227 2,562 61.4 6.9 16 9 58 44/285 |





2023 INDIVIDUAL NFL RANKINGS

(qualifiers only, where applicable)

| Category | Team | Player | Stat | NFL Rank |
|------------------------|--------|-----------------------|-------|----------|
| Passer Rating | Titans | Will Levis | 84.2 | 24 |
| | Bears | Justin Fields | 86.3 | 22 |
| Passing Yards | Titans | Will Levis | 1,808 | 31 |
| | Bears | Justin Fields | 2,562 | 22 |
| Passing TDs | Titans | Will Levis | 8 | 31t |
| | Bears | Justin Fields | 16 | 20 |
| Rushing Yards | Titans | Derrick Henry | 1,167 | 2 |
| | Bears | Justin Fields | 657 | 35 |
| Rushing Average | Titans | Derrick Henry | 4.2 | 21 |
| | Bears | Justin Fields | 5.3 | 4t |
| Rushing TDs | Titans | Derrick Henry | 12 | 7t |
| | Bears | J. Fields, D. Foreman | 4 | 31t |
| Receptions | Titans | DeAndre Hopkins | 75 | 31t |
| | Bears | D.J. Moore | 96 | 13 |
| Receiving Yards | Titans | DeAndre Hopkins | 1,057 | 21 |
| | Bears | D.J. Moore | 1,364 | 6 |
| Receiving TDs | Titans | DeAndre Hopkins | 7 | 18t |
| | Bears | D.J. Moore | 8 | 8t |
| Sacks | Titans | Denico Autry | 11.5 | 12t |
| | Bears | Montez Sweat (League) | 12.5 | 10t |
| Interceptions | Titans | Sean Murphy-Buntin | g 2 | 44t |
| | Bears | (three tied) | 4 | 7t |

2023 SITUATIONAL RECORDS

| TENNESSE | E TITANS | CHICAGO BEARS | | |
|--------------|----------|---------------|--------|--|
| Total | 6 - 11 | Total | 7 - 10 | |
| Home | 5 - 4 | Home | 5 - 3 | |
| Away | 1 - 7 | Away | 2 - 7 | |
| Grass | 1 - 4 | Grass | 6 - 7 | |
| Turf | 5 - 7 | Turf | 1 - 3 | |
| AFC | 4 - 8 | AFC | 1 - 4 | |
| NFC | 2 - 3 | NFC | 6 - 6 | |
| In Division | 1 - 5 | In Division | 2 - 4 | |
| Out Division | 5 - 6 | Out Division | 5 - 6 | |
| Indoor | 0 - 2 | Indoor | 1 - 2 | |
| Outdoor | 6 - 9 | Outdoor | 6 - 8 | |
| January | 1 - 0 | January | 0 - 1 | |
| September | 1 - 2 | September | 0 - 3 | |
| October | 2 - 2 | October | 2 - 3 | |
| November | 1 - 3 | November | 2 - 2 | |
| December | 1 - 4 | December | 3 - 1 | |
| Sunday | 5 - 10 | Sunday | 4 - 10 | |
| Monday | 1 - 0 | Monday | 1 - 0 | |
| Thursday | 0 - 1 | Thursday | 2 - 0 | |



NOTABLE PERFORMANCES VS. THE BEARS

WR TYLER BOYD

On 9/19/21 at Chicago, Boyd totaled seven receptions for 73 yards for the Cincinnati Bengals.

S QUANDRE DIGGS

- In eight career games against Chicago, Diggs has recorded 26 tackles, one sack and one interception.
- On 12/16/17 against Chicago, Diggs registered his first career sack and added three tackles, an interception and two passes defensed for the Detroit Lions.

K NICK FOLK

On 9/22/14, Folk made all four of his field goal attempts against Chicago as a member of the New York Jets.

WR DeANDRE HOPKINS

- On 9/11/16 against Chicago, Hopkins caught five passes for 54 yards, including a 23-yard touchdown, as a member of the Houston Texans.
- On 12/5/21 at Chicago, Hopkins' two catches for 32 yards included a 20yard score for the Arizona Cardinals.

OLB HAROLD LANDRY III

On 11/8/20 against Chicago, Landry tallied four tackles, including a sack, a team-best four quarterback pressures and a pass defensed.

WR CALVIN RIDLEY

On 9/27/20 against Chicago, Ridley had five receptions for 110 yards for the Atlanta Falcons.

RB TONY POLLARD

On 10/30/22 against Chicago, Pollard carried the ball 14 times for 131 yards and a career-best three rushing scores for the Dallas Cowboys.

DT JEFFERY SIMMONS

On 11/8/20 against Chicago, Simmons tallied three tackles, a forced fumble, a fumble recovery and a pass defensed. Forced a David Montgomery fumble that was scooped up by Desmond King II and returned 63 yards for a touchdown in the win for the Titans. He was named AFC Defensive Player of the Week for his efforts.

THIS WEEK'S NFL SCHEDULE

All Times Central

| Thursday, Sept. | <u>5</u> | | |
|-----------------|----------------------|-------------|----------|
| Baltimore | at Kansas City | 7:20 | NBC |
| | | | |
| Friday, Sept. 6 | | | |
| Green Bay | vs Philadelphia (Sao | Paulo) 7:15 | Peacock |
| | | | |
| Sunday, Sept. 8 | | | |
| Pittsburgh | at Atlanta | 12:00 | FOX |
| Arizona | at Buffalo | 12:00 | CBS |
| Tennessee | at Chicago | 12:00 | FOX |
| New England | at Cincinnati | 12:00 | CBS |
| Houston | at Indianapolis | 12:00 | CBS |
| Jacksonville | at Miami | 12:00 | CBS |
| Carolina | at New Orleans | 12:00 | FOX |
| Minnesota | at N.Y. Giants | 12:00 | FOX |
| Las Vegas | at L.A. Chargers | 3:05 | CBS |
| Denver | at Seattle | 3:05 | CBS |
| Dallas | at Cleveland | 3:25 | FOX |
| Washington | at Tampa Bay | 3:25 | FOX |
| L.A. Rams | at Detroit | 7:20 | NBC |
| | | | |
| Monday, Sept. 9 | | | |
| N.Y. Jets | at San Francisco | 7:15 | ESPN/ABC |



WHERE THE TEAMS RANKED IN 2023

| 2023 <u>OFFENSIVE</u> STATISTICS AND NFL RANKING | | | 2023 <u>DEFENSIVE</u> STATISTICS AND NFL RANKING | | | |
|--|-------------|--------------|--|-------------|-------------|--|
| | TITANS | BEARS | | TITANS | BEARS | |
| OFFENSIVE CATEGORY | STAT (RANK) | STAT (RANK) | DEFENSIVE CATEGORY | STAT (RANK) | STAT (RANK) | |
| Yards / Game | 289.0 (28) | 323.2 (20) | Yards / Game | 335.1 (18) | 324.2 (12) | |
| Yards / Play | 4.90 (26) | 5.01 (24) | Yards / Play | 5.20 (14) | 5.32 (18) | |
| Rushing Yards / Game | 108.6 (17) | 141.1 (2) | Rushing Yards / Game | 107.7 (13) | 86.4 (1) | |
| Rushing Yards / Play | 4.16 (15) | 4.49 (6) | Rushing Yards / Play | 3.81 (7) | 3.78 (5) | |
| Passing Yards / Game | 180.4 (29) | 182.1 (27) | Passing Yards / Game | 227.4 (18) | 237.8 (25) | |
| Passing Yards / Play | 6.21 (23) | 6.04 (25) | Passing Yards / Play | 6.77 (23) | 6.55 (14) | |
| Interception Rate | 2.23% (15) | 2.92% (25) | Interception Rate | 1.05% (32) | 3.57% (1) | |
| Sacks / Pass Attempt | 12.96% (31) | 9.75% (26) | Sacks / Pass Attempt | 7.88% (16) | 4.86% (32) | |
| First Downs / Game | 17.5 (26) | 18.9 (20) | First Downs / Game | 19.6 (20) | 18.1 (7) | |
| Punt Return Avg | 7.9 (26) | 8.2 (23) | Punt Return Avg | 11.3 (24) | 12.7 (30) | |
| Kickoff Return Avg | 20.7 (25) | 23.6 (14) | Kickoff Return Avg | 23.3 (16) | 24.7 (23) | |
| Field Goals Made | 96.67% (1) | 92.11% (9) | 3rd Down Pct | 38.53% (17) | 44.14% (29) | |
| 3rd Down Pct | 33.49% (28) | 41.18% (12) | 4th Down Pct | 57.14% (26) | 43.48% (4) | |
| 4th Down Pct | 55.00% (13) | 50.00% (16t) | Red Zone Pct | 37.70% (1) | 68.89% (31) | |
| Red Zone Pct | 47.92% (26) | 57.14% (13) | Goal to Go% | 42.86% (1) | 86.96% (30) | |
| Goal to Go% | 63.64% (28) | 81.48% (8) | Points / Game | 21.6 (16) | 22.3 (20) | |
| Avg Time of Possession | 29:14 (24) | 31:58 (2) | Point Differential / Game | -3.6 (26) | -1.1 (19t) | |
| Points / Game | 17.9 (27t) | 21.2 (18) | Yard Differential / Game | -46.1 (27) | -0.9 (15) | |
| Turnover Ratio | -6 (23t) | +3 (11) | | | | |

BEARS HEAD COACH MATT EBERFLUS

MATT EBERFLUS AT A GLANCE

- Regular season record: 10-24
- Postseason record: 0-0
- Overall record: 10-24
- vs. Titans: 0-0
- on the road vs. Titans: 0-0
- at home vs. Titans: 0-0
- vs. Brian Callahan: 0-0
- Year as Bears head coach: 3
- Year as NFL head coach: 3



Matt Eberflus' Assistant Coaching Staff:

Jim Arthur Head Strength and Conditioning **Chris Beatty** Wide Receivers Bryan Bing Assistant Defensive Line Dave Borgonzi Linebackers Offensive Passing Game Coordinator **Thomas Brown** Zach Cable Offensive Quality Control Andre Curtis Safeties Jim Dray Tight Ends Director of Research and Analysis Harrison Freid Offensive Assistant Ryan Griffin Richard Hightower Special Teams Coordinator Jon Hoke Cornerbacks/Passing Game Coordinator Jason Houghtaling Assistant Offensive Line Kerry Joseph Quarterbacks Jennifer King Offensive Assistant Kevin Koch **Defensive Quality Control** Noble Landry Assistant Strength and Conditioning Chris Morgan Offensive Line/Run Game Coordinator Chad Morton **Running Backs** Assistant Strength and Conditioning Pierre Ngo Kenny Norton III **Defensive Quality Control** David Overstreet II Nickelbacks Matt Pees **Defensive Analyst**

Offensive Assistant

Defensive Line

Assistant Special Teams

Offensive Coordinator

Defensive Coordinator

Matt Eberflus is entering his third season as Bears head coach after being hired in January 2022. In his second season in Chicago, the Bears finished with a 7-10 record, winning four of their last six contests and posting a four-win improvement from the 2022 season.

The Bears defense improved in 2022 with a league-best 1,486 rushing yards allowed, following a 2022 season in which they ranked 31st in rushing defense. Offensively, Chicago ranked second in the NFL in total rushing yards (2,399) and rushing yards per game (141.1) in 2023.

Eberflus came to Chicago with 30 years of coaching experience, including 13 in the NFL, and earned his first head coaching opportunity after completing his fourth season as defensive coordinator for the Indianapolis Colts in 2021.

Under Eberflus, the Colts were the only NFL defensive unit to be ranked in the top 10 in scoring, run defense and takeaways in each of his final two seasons with the team. The Colts finished in the top 10 in the NFL in run defense and takeaways in all four of his years, top 10 in scoring defense in three of the four and were the least penalized defense in the league in 2019 and 2021.

After inheriting a Colts defense that finished 30th in the NFL in both scoring and total yards in 2017, Eberflus helped the unit improve to 10th in scoring and 11th in yards in his first year in 2018. With a coaching background rooted in the linebacker position, Eberflus helped develop linebacker **Shaquille Leonard** into one of the most productive linebackers in the NFL. Since being selected by the Colts in the second round of the 2018 NFL Draft, Leonard is a three-time Associated Press All-Pro and three-time Pro Bowler. For his efforts, Eberflus finished third in the voting for the 2018 Associated Press NFL Assistant Coach of the Year

Eberflus began his NFL career as linebackers coach with the Browns (2009-10) before spending seven seasons with the Cowboys as linebackers coach (2011-17)—and adding passing game coordinator to his duties from 2016-17.

Before entering the NFL, Eberflus was a college coach for 17 years. He started his career at Toledo, his alma mater, as a student assistant (1992), graduate assistant (1993), outside linebackers coach (1994-98), defensive backs coach (1999-2000) and recruiting coordinator (1994-95).

After leaving Toledo, Eberflus spent eight seasons at Missouri from 2001-08, serving as the team's defensive coordinator/defensive backs coach (2001-05) and associate head coach/defensive coordinator/safeties coach (2006-08).

As a player, Eberflus was a four-year letterman and three-year starting linebacker at Toledo. He earned first-team All-MAC honors and led his team in tackles as both a junior and senior. As a senior, he was voted team captain and was awarded the Nicholson Award as the team's Most Valuable Player. Eberflus earned a degree in education in 1993 and was inducted into Toledo's Athletic Hall of Fame in 2004.

MATT EBERFLUS' COACHING BACKGROUND:

2022-24: Chicago Bears - Head Coach

2018-21: Indianapolis Colts - Defensive Coordinator

2011-17: Dallas Cowboys - Linebackers
 2009-10: Cleveland Browns - Linebackers
 2001-08: Missouri - Defensive Coordinator

1993-00: Toledo - Graduate Assistant, Outside Linebackers,

Defensive Backs, Recruiting Coordinator



Robbie Picazo

Shane Waldron

Eric Washington

Carlos Polk

Travis Smith



TITANS-BEARS CONNECTIONS

TEAM AND LOCAL CONNECTIONS

FORMER TITANS

- Bears safety Kevin Byard III (see right).
- Bears offensive lineman Nate Davis was drafted in the third round (82nd overall) of the 2019 NFL Draft by the Titans and played four seasons with the team from 2019-22. Davis played in 55 games with 54 starts and contributed to an offense that ranked top five in rushing for three straight seasons (2019-21).
- ➤ Bears fullback **Khari Blasingame** appeared in 32 career games with 13 starts at fullback for the Titans during three seasons in Tennessee (2019-21). His totals include 10 receptions for 97 yards and six rushing yards.
- Bears defensive lineman **Demarcus Walker** played in 17 games for the Titans in 2022, recording 32 tackles, 10 tackles for loss and seven sacks.
- Bears kicker Cairo Santos played five games for the Titans in 2019, making four field goals and 12 extra points.
- Bears assistant offensive line coach Jason Houghtaling served as the Titans offensive line coach in 2023.
- Bears defensive analyst Matt Pees was a quality control coach with the Titans from 2018-19.

FORMER BEARS

- > Titans quarterbacks coach Bo Hardegree spent one season as an offensive assistant with the Bears in 2015.
- Titans passing game coordinator and cornerbacks coach Chris Harris was selected in the sixth-round (181st overall) of the 2005 NFL Draft by the Bears and played four seasons over two separate stints (2005-06, 10-11) with the team. In 2010, Harris was a second team All Pro selection with the help of Jon Hoke, who served as the team's defensive backs coach from 2009-14 and is now the Bears' passing game coordinator/ cornerbacks coach.
- Titans wide receivers coach Tyke Tobert served in the same position with the Bears from 2022-23.
- > Titans defensive coordinator Dennard Wilson began his NFL career as a non-player with a stint as a pro scout for the Bears from 2008-11.

TITANS WITH CHICAGO/ILLINOIS AREA CONNECTIONS

- > Titans head coach Brian Callahan was born in Champaign, III.
- > Titans offensive line coach Bill Callahan was born in Chicago, Ill., and attended Mendel Catholic High School. He started at quarterback for Illinois Benedictine from 1975-77 and earned honorable mention All-American honors in 1976 and 1977. Callahan began his coaching career in the Chicago-area prep ranks before spending seven years with the University of Illinois coaching special teams, tight ends (1982-83), offensive line (1984-85), and quarterbacks (1986) after starting as an associate coach in 1980. He spent one season as offensive coordinator at Southern Illinois in 1989. He is a member of the Chicago Catholic League Hall of Fame as well as the Mendel Catholic High School Hall
- Titans assistant offensive line coach Scott Fuchs served as offensive line coach at Southern Illinois in 2008.
- Titans assistant offensive line coach Matt Jones is a native of Chicago, III., and earned his bachelor's degree from Eastern Illinois University in 2008. Jones began his coaching career at the University of Saint Francis in Joliet, III., as an offensive line/tight ends coach.
- Titans offensive lineman Andrew Rupcich was born and raised in Wonder Lake, III., and attended McHenry High School, where he was a dual-sport athlete playing football and basketball.
- > Titans offensive lineman Peter Skoronski was born in Chicago, III., and is a native of Park Ridge, III. He attended Maine South High School (Park Ridge) where he was a four-star prospect and the No. 2 player in the state, according to 247Sports.com. After leading Main South to a three-peat of CSL conference championships, he played collegiately at Northwestern University. Skoronski started all 33 games at left tackle for the Wildcats and earned All-Big Ten honors all three years. He was the school's highest NFL draft selection since 1983 (Chris Hinton, Denver).

S KEVIN BYARD III

Bears safety Kevin Byard III was drafted in the third round (64th overall) of the 2016 NFL Draft by the Titans and played eight seasons with the team from 2016-23. In 120 games as a Titan, Byard registered 655 tackles, four sacks, three forced fumbles, four fumble recoveries and 27 interceptions, which ranks tied for fourth in team history. Byard also played in seven postseason games with the Titans, collecting 43 tackles and an interception.



Prior to entering the NFL, Byard played four seasons at Middle Tennessee State University (2012-15), appearing in 49 games with 46 starts. Upon leaving for the NFL, Byard ranked first in school history in career interceptions (19) and interception return touchdowns (four), and sixth in total tackles (312).

BEARS WITH TENNESSEE AREA CONNECTIONS

- > Bears defensive back Kevin Byard III (see above).
- > Bears wide receiver Velus Jones Jr. played his final two season of college at Tennessee (2020-21), where he was named All-SEC First Team and SEC co-Special Team Player of the Year in 2021. Was the only player in the nation with 800-plus receiving yards, 200-plus punt return yards and 600-plus kickoff return yards in 2021.
- Bears offensive lineman Darnell Wright played collegiately at Tennessee, and started 42 of 47 games played from 2019-22.
- Bears offensive passing game coordinator Thomas Brown coached running backs at Tennessee-Chattanooga in 2012.
- Bears assistant special teams coach Carlos Polk is a native of Memphis, Tenn.

FORMER COLLEGE TEAMMATES





TE Josh Whyle (2018-22)WR Tyler Scott (2020-22)







RB D'Andre Swift



(2021-22)

(2017-19)





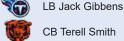




CB Tyrique Stevenson (2021-22)

















(2017-18)**DL Montez Sweat**





TITANS-BEARS CONNECTIONS

| F | ORMER | R COLLEGE TEAMMAT | ES |
|-----------|------------|--|-------------------------------------|
| N | * | OL Peter Skoronski Kevin Koch | (2020-22) (2019-21) |
| ObMiss | | LB Otis Reese IV DB Jaylon Jones | (2020-22) (2017-21) |
| OHIOSTATE | * | OL Nicholas Petit-Frere Noble Landry | (2018-21) (2019) |
| L | | QB Mason Rudolph OL Teven Jenkins LB Amen Ogbongbemiga | (2014-17) (2017-20) (2017-20 |
| | * | Nick Holz Grant Thorne Robbie Picazo | (2008-11) (2011) (2009-12) |
| T | * © | Tracy Rocker WR Velus Jones Jr. OL Darnell Wright | (2017-19) (2020-21) (2019-22) |
| • | *** | DT T'Vondre Sweat DL Keondre Coburn RB Roschon Johnson | (2019-23) (2018-22) (2019-22) |

| 1 |
|---|
|---|





Payton McCollum John Shaw

(2020-21)(2023)

WR Rome Odunze

(2020-23)

FORMER NFL TEAMMATES





WR DeAndre Hopkins (2020-22)

Jim Dray (2020-21)





OL Daniel Brunskill (2017-18)WR Calvin Ridley (2018-22)Steve Jackson (2022-23)Frank Bush (2021-23)Justin Outten (2016-18)Luke Stocker (as player) (2019-20)



Jon Hoke (2021-22)Matt Pees (2021-23)





LS Morgan Cox (2010-20)Anthony Levine Sr. (as player) (2013-20)



LS Partick Scales

(2014)

FORMER NFL TEAMMATES





Ben Bloom

Matt Eberflus

(2009)Thomas Brown (as player)

(2009-10)(2009)

(2016-23)





WR Tyler Boyd Brian Callahan

(2017-19) OL Andrew Billings (2017-19)





Bill Callahan (2012-14)Ben Bloom (2011-19)

Matt Eberflus (2011-17)





C Lloyd Cushenberry III (2020-23)TE Nick Vannett (2020)Justin Outten (2022)Tyke Tolbert (2011-17)



DL Demarcus Walker (2017-20)



(2018-22)

(2009-13)

(2013-19)

(2023)





Mark Lovat Justin Outten Grant Thorne (2013-23)Zac Woodfin (2011-13)







WR DeAndre Hopkins

WR DeAndre Carter (2018-20





OLB Arden Key Brian Callahan Nick Holz Bo Hardegree Tom Jones

(2018)(2012-21)(2022-23)(1996-23)

(2018-20)



WR DeAndre Carter **OL Andrew Billings** Zach Cable Chris Morgan Travis Smith

(2022)(2018-21) (2009-11)(2012-21)

(2023)





(2022-23)(2020-23)(2023)(2016-19)





WR Keenan Allen WR DeAndre Carter TE Gerald Everett LB Amen Ogbongbemiga OL Cameron Shelton Chris Beatty

(2013-23)(2022)(2022-23) (2021-23)(2019-23)(2021-23)





TITANS-BEARS CONNECTIONS

FORMER NFL TEAMMATES



LB Ernest Jones IV (2021-23)DL Sebastian Joseph-Day (2022-23)



DL Daniel Hardy (2022)**OL Cameron Shelton** (2019-23)Thomas Brown (2020-22)Shane Waldron (2017-20)



Frank Bush (2017-18) Bo Hardegree (2016-18) Steven Donatell








K Nick Folk

Pierre Ngo



(2016-21)





Tracy Rocker (2021-23)Dennard Wilson (2021-22)



DB Kevin Byard III (2023)LB T.J. Edwards (2019-22)RB D'Andre Swift (2023)





QB Mason Rudolph TE Nick Vannett

Chris Morgan

(2019)(2021)

(2023)

(2023)

(2018-23)





DL Sebastian Joseph-Day

OL Matt Pryor



S Jamal Adams (2020-23)S Quandre Diggs (2019-23)TE Nick Vannett (2016-19)



TE Gerald Everett (2021)**RB Travis Homer** (2019-22) **DL Darrell Taylor** (2021-23)Andre Curtis (2015-21)Robbie Picazo (2023)Shane Waldron (2021-23)



Bill Callahan (2015-19)Chris Harris (2020-22)Randy Jordan (2014-23)Steve Jackson (2004-11) Dennard Wilson (2004)



WR DeAndre Carter (2021)**DL Montez Sweat** (2019-23)Richard Hightower (2010-13)(2020-23) Jennifer King Chris Morgan (2011)Chad Morton (as player) (2003-04)Shane Waldron (2016)

Coach or Personnel Staff

CAREER GAME-BY-GAME STATS VS. THE BEARS: TITANS OFFENSE

QUARTERBACKS

| Will | Levis | (Passing) |
|------|-------|-----------|

| <u>Date</u> | Opp | W-L | G/S | Att | Cmp | Pct | Yds | Yd/A | TD | TD% | Int | Int% | Lg | Sk | Lst | Rate |
|-------------|-----------|-----|-----|-----|-----|-----|-----|------|----|-----|-----|------|----|----|-----|------|
| None | | | | | | | | | | | | | | | | |
| Totals | | 0-0 | 0/0 | 0 | 0 | 0.0 | 0 | 0 | 0 | 0 | 0 | 0.0 | 0 | 0 | 0 | 0 |
| | | | | | | | | | | | | | | | | |
| Will Levis | (Rushing) | | | | | | | | | | | | | | | |
| Date | Opp | W-L | G/S | Att | Yds | Avg | Lg | TD | | | | | | | | |

Date Opp

| None | | | | | | | |
|--------|-----|-----|---|---|-----|---|---|
| Totals | 0-0 | 0/0 | 0 | 0 | 0.0 | 0 | 0 |

Mason Rudolph (Passing)

| Date | Opp | W-L | G/S | Att | Cmp | Pct | Yds | Yd/A | TD | TD% | Int | Int% | Lg | Sk | Lst | Rate |
|--------|-----|-----|-----|-----|-----|-----|-----|------|----|-----|-----|------|----|----|-----|------|
| None | | | | | | | | | | | | | | | | |
| Totals | | 0-0 | 0/0 | 0 | 0 | 0.0 | 0 | 0 | 0 | 0 | 0 | 0.0 | 0 | 0 | 0 | 0 |

Mason Rudolph (Rushing)

| Date | Opp | W-L | G/S | Att | Yds | Avg | Lg | טו |
|--------|-----|-----|-----|-----|-----|-----|----|----|
| None | | | | | | | | |
| Totals | | 0-0 | 0/0 | 0 | 0 | 0.0 | 0 | 0 |





CAREER GAME-BY-GAME STATS VS. THE BEARS: TITANS OFFENSE

RUNNING BACKS

| Julius Ches | tnut | | | | R | ushing | | | | R | eceiving | | |
|--------------|------|-----|-----|--------|--------|--------|-----|----|----------|----------|----------|----|----|
| Date | Орр | W-L | G/S | Att | Yds | Avg | Lg | TD | Rec | Yds | Avg | Lg | TD |
| None | | | | | | | | | | | | | |
| Totals | | 0-0 | 0/0 | 0 | 0 | - | - | 0 | 0 | 0 | - | - | 0 |
| | | | | | | | | | | | | | |
| Tony Pollard | b | | Rι | ıshing | | | | R | eceiving | l | | | |
| Date | Opp | W-L | G/S | Att | Yds | Avg | Lg | TD | Rec | Yds | Avg | Lg | TD |
| 10/30/22 | Chi | W | RB | 14 | 131 | 9.4 | 54t | 3 | 1 | 16 | 16.0 | 16 | 0 |
| Totals | | 1-0 | 1/1 | 14 | 131 | 9.4 | 54t | 3 | 1 | 16 | 16.0 | 16 | 0 |
| Tyjae Spear | s | | | Rı | ushing | | | | R | eceiving | 1 | | |
| Date | Орр | W-L | G/S | Att | Yds | Avg | Lg | TD | Rec | Yds | Avg | Lg | TD |
| None | | | | | | | | | | | | | |
| Totals | | 0-0 | 0/0 | 0 | 0 | - | - | 0 | 0 | 0 | - | - | 0 |

WIDE RECEIVERS

| Tyler Boyd | | | | | | | | |
|------------|--------|-----|-----|-----|-----|------|-----|----|
| Date | Орр | W-L | G/S | Rec | Yds | Avg | Lg | TD |
| 12/10/17 | Chi | L | | 1 | 15 | 15.0 | 15 | 0 |
| 9/19/21 | @Chi | L | WR | 7 | 73 | 10.4 | 22 | 0 |
| Totals | | 0-2 | 2/1 | 8 | 88 | 11.0 | 22 | 0 |
| Treylon Bu | rks | | | | | | | |
| Date | Орр | W-L | G/S | Rec | Yds | Avg | Lg | TD |
| None | | | | | | | | |
| Totals | | 0-0 | 0/0 | 0 | 0 | - | - | 0 |
| DeAndre H | opkins | | | | | | | |
| Date | Орр | W-L | G/S | Rec | Yds | Avg | Lg | TD |
| 9/11/16 | Chi | W | WR | 5 | 54 | 10.8 | 23t | 1 |
| 12/5/21 | @Chi | W | WR | 2 | 32 | 16.0 | 20t | 1 |
| Totals | _ | 2-0 | 2/2 | 7 | 86 | 12.3 | 23t | 2 |

| Jha'Quan | Jackson | | | | | | | |
|------------|--------------|-----|-----|-----|-----|------|----|-----------|
| Date | Орр | W-L | G/S | Rec | Yds | Avg | Lg | TD |
| None | | | | | | | | |
| Totals | | 0-0 | 0/0 | 0 | 0 | - | - | 0 |
| Calvin Ric | dley | | | | | | | |
| Date | Орр | W-L | G/S | Rec | Yds | Avg | Lg | <u>TD</u> |
| 9/27/20 | Chi | L | WR | 5 | 110 | 22.0 | 63 | 0 |
| Totals | | 0-1 | 1/1 | 5 | 110 | 22.0 | 63 | 0 |
| Nick West | tbrook-lkhii | ne | | | | | | |
| Date | Орр | W-L | G/S | Rec | Yds | Avg | Lg | TD |
| 11/8/20 | Chi | W | | 0 | 0 | - | - | 0 |
| Totals | | 1-0 | 1/0 | 0 | 0 | - | - | 0 |

TIGHT ENDS

| David Mar | tin-Robins | on | | | | | | |
|-----------|------------|-----|-----|-----|-----|-----|----|----|
| Date | Орр | W-L | G/S | Rec | Yds | Avg | Lg | TD |
| None | | | | | | | | |
| Totals | | 0-0 | 0/0 | 0 | 0 | - | - | 0 |
| Thomas C | dukoya | | | | | | | |
| Date | Орр | W-L | G/S | Rec | Yds | Avg | Lg | TD |
| None | | | | | | | | |
| Totals | | 0-0 | 0/0 | 0 | 0 | - | - | 0 |
| Chig Oko | nkwo | | | | | | | |
| Date | Орр | W-L | G/S | Rec | Yds | Avg | Lg | TD |
| None | | | | | | | | |
| Totals | | 0-0 | 0/0 | 0 | 0 | - | - | 0 |

| NICK Vann | ett | | | | | | | |
|-----------|------|-----|-----|-----|-----|-----|----|----|
| Date | Opp | W-L | G/S | Rec | Yds | Avg | Lg | TD |
| 9/17/18 | @Chi | L | TE | 3 | 23 | 7.7 | 11 | 0 |
| Totals | | 0-1 | 1/1 | 3 | 23 | 7.7 | 11 | 0 |
| Josh Why | le | | | | | | | |
| Date | Орр | W-L | G/S | Rec | Yds | Avg | Lg | TD |
| None | | | | | | | | |
| Totals | | 0-0 | 0/0 | 0 | 0 | - | - | 0 |
| | | | | | | | | |



CAREER GAME-BY-GAME STATS VS. THE BEARS: TITANS SPECIALISTS

RETURNERS

| Jha'Quan J | ackson | | | | | | | | | | | | |
|------------|--------|-----|----|----|-----|-----|----|----|----|-----|-----|----|----|
| Date | Орр | W-L | PR | FC | Yds | Avg | Lg | TD | KR | Yds | Avg | Lg | TD |
| None | | | | | | | | | | | | | |
| Totals | | 0-0 | 0 | 0 | 0 | - | - | 0 | 0 | 0 | - | - | 0 |
| Tyjae Spea | rs | | | | | | | | | | | | |
| Date | Орр | W-L | PR | FC | Yds | Avg | Lg | TD | KR | Yds | Avg | Lg | TD |
| None | | | | | | | | | | | | | |
| Totals | | 0-0 | 0 | 0 | 0 | - | - | 0 | 0 | 0 | - | - | 0 |

KICKERS

| NICK FOIK | | | | | | | | | | | | | | | |
|-----------|------|-----|-----|-----|-------|-----|-----|------|-------|-------|-------|-----|----|----|----|
| Date | Opp | W-L | FGM | FGA | Pct | XPM | XPA | 1-19 | 20-29 | 30-39 | 40-49 | 50+ | Lg | KO | TB |
| 9/23/07 | @Chi | W | 2 | 3 | 66.7 | 4 | 4 | 0-0 | 0-1 | 1-1 | 1-1 | 0-0 | 44 | 7 | 0 |
| 12/26/10 | @Chi | L | 2 | 2 | 100.0 | 4 | 4 | 0-0 | 1-1 | 1-1 | 0-0 | 0-0 | 34 | 7 | 0 |
| 9/22/14 | Chi | L | 4 | 4 | 100.0 | 1 | 1 | 0-0 | 2-2 | 0-0 | 2-2 | 0-0 | 43 | 6 | 2 |
| 9/17/17 | Chi | W | 3 | 3 | 100.0 | 2 | 3 | 0-0 | 1-1 | 0-0 | 1-1 | 1-1 | 50 | 6 | 4 |
| 10/24/22 | Chi | L | 0 | 0 | - | 2 | 2 | 0-0 | 0-0 | 0-0 | 0-0 | 0-0 | - | 0 | 0 |
| Totals | | 2-3 | 11 | 12 | 91.7 | 13 | 14 | 0-0 | 4-5 | 2-2 | 4-4 | 1-1 | 50 | 26 | 6 |

PUNTERS

| Date | Opp | W-L I | Num | Blk | Yds | Avg | Lg | TB | In20 Ne | tAvg |
|--------|-----|-------|-----|-----|-----|-----|----|----|---------|------|
| None | | | | | | | | | | |
| Totals | | 0-0 | 0 | 0 | 0 | - | - | 0 | 0 | - |

CAREER GAME-BY-GAME STATS VS. THE BEARS: TITANS DEFENSE

| Jamal Adan | Jamal Adams (S) | | | | | | | | | | | |
|---------------------|------------------------|-----|------|--------|------|-----|----|----|--|--|--|--|
| Date | Орр | W-L | G/S | Tackle | Sack | Int | FF | FR | | | | |
| 10/28/18 | @Chi | L | SS | 6 | 0.0 | 0 | 0 | 0 | | | | |
| Totals | | 0-1 | 1/1 | 6 | 0.0 | 0 | 0 | 0 | | | | |
| | . (27) | | | | | | | | | | | |
| Chidobe Aw | , , | | - 10 | | | | | | | | | |
| Date | Орр | W-L | G/S | Tackle | Sack | Int | FF | FR | | | | |
| 12/5/19 | @Chi | L | CB | 5 | 0.0 | 0 | 0 | 0 | | | | |
| 9/19/21 | @Chi | L | CB | 2 | 0.0 | 0 | 0 | 0 | | | | |
| Totals | | 0-2 | 2/2 | 7 | 0.0 | 0 | 0 | 0 | | | | |
| | | | | | | | | | | | | |
| Darrell Bake | Darrell Baker Jr. (CB) | | | | | | | | | | | |
| Date | Орр | W-L | G/S | Tackle | Sack | Int | FF | FR | | | | |
| None | | | | | | | | | | | | |
| Totals | | 0-0 | 0/0 | 0 | 0.0 | 0 | 0 | 0 | | | | |
| | | | | | | | | | | | | |
| Mike Brown | (S) | | | | | | | | | | | |
| Date | Орр | W-L | G/S | Tackle | Sack | Int | FF | FR | | | | |
| None | | | | | | | | | | | | |
| Totals | | 0-0 | 0/0 | 0 | 0.0 | 0 | 0 | 0 | | | | |
| | | | | | | | | | | | | |
| Jarvis Brow | nlee Jr. (C | B) | | | | | | | | | | |
| Date | Орр | W-L | G/S | Tackle | Sack | Int | FF | FR | | | | |
| None | | | | | | | | | | | | |
| Totals | | 0-0 | 0/0 | 0 | 0.0 | 0 | 0 | 0 | | | | |
| | | | | | | | | | | | | |
| Keondre Coburn (DL) | | | | | | | | | | | | |
| Date | Opp | W-L | G/S | Tackle | Sack | Int | FF | FR | | | | |
| None | | | | | | | | | | | | |
| Totals | | 0-0 | 0/0 | 0 | 0.0 | 0 | 0 | 0 | | | | |
| | | | | | | | | | | | | |

| Quandre D | .99~ (~) | | | | | | | |
|---|--------------------------------------|-------------------------|-------------------|-----------------------|---------------------------|-----------------|-------------------|--|
| Date | Орр | W-L | G/S | Tackle | Sack | Int | FF | FR |
| 10/18/15 | Chi | W | | 0 | 0.0 | 0 | 0 | 0 |
| 1/3/16 | @Chi | W | | 2 | 0.0 | 0 | 0 | 0 |
| 10/2/16 | @Chi | L | | 5 | 0.0 | 0 | 0 | 0 |
| 11/19/17 | @Chi | W | NB | 3 | 0.0 | 0 | 0 | 0 |
| 12/16/17 | Chi | W | SS | 3 | 1.0 | 1 | 0 | 0 |
| 11/11/18 | @Chi | L | SS | 3 | 0.0 | 0 | 0 | 0 |
| 11/22/18 | Chi | L | SS | 5 | 0.0 | 0 | 0 | 0 |
| 12/26/21 | Chi | L | FS | 5 | 0.0 | 0 | 0 | 0 |
| Totals | | 4-4 | 8/5 | 26 | 1.0 | 1 | 0 | 0 |
| Ali Gaye (C | DLB) | | | | | | | |
| Date | Орр | W-L | G/S | Tackle | Sack | Int | FF | FR |
| None | | | | | | | | |
| | | | | | | | | |
| Totals | | 0-0 | 0/0 | 0 | 0.0 | 0 | 0 | 0 |
| | ens (LB) | 0-0 | 0/0 | 0 | 0.0 | 0 | 0 | 0 |
| Jack Gibbe | , , | | | | | | | |
| | ens (LB) Opp | 0-0 W-L | 0/0 G/S | 0 Tackle | 0.0 Sack | 0 Int | 0 FF | |
| Jack Gibbe Date | , , | | | | | | | FR |
| Jack Gibbe <u>Date</u> None Totals | Орр | W-L | G/S | Tackle | Sack | Int | FF | FR |
| Jack Gibbe Date None | Орр | W-L | G/S | Tackle | Sack | Int | FF | FR 0 |
| Jack Gibbe <u>Date</u> None Totals Luke Giffor | Opp | W-L 0-0 | G/S 0/0 | Tackle 0 | Sack 0.0 | Int 0 | FF 0 | FR 0 FR |
| Jack Gibbe Date None Totals Luke Giffor Date | Opp rd (LB) Opp | W-L 0-0 W-L | G/S 0/0 | Tackle 0 Tackle | Sack 0.0 Sack | Int 0 Int | FF 0 | FR 0 FR 0 |
| Jack Gibbe Date None Totals Luke Gifford Date 12/5/19 | Opp rd (LB) Opp @Chi | W-L 0-0 W-L | G/S 0/0 | Tackle 0 Tackle 0 | 0.0 Sack 0.0 | Int 0 Int 0 | FF 0 | FR 0 0 0 0 0 0 0 0 0 0 0 0 0 0 0 0 0 0 0 |
| Jack Gibbe Date None Totals Luke Gifford Date 12/5/19 10/30/22 Totals | Opp rd (LB) Opp @Chi Chi | W-L W-L W-L | G/S 0/0 G/S | Tackle 0 Tackle 0 1 | Sack 0.0 Sack 0.0 0.0 | Int | FF 0 0 0 0 | FR 0 0 0 0 0 0 0 0 0 0 0 0 0 0 0 0 0 0 0 |
| Jack Gibbe Date None Totals Luke Gifford Date 12/5/19 10/30/22 | Opp rd (LB) Opp @Chi Chi | W-L W-L W-L | G/S 0/0 G/S | Tackle 0 Tackle 0 1 | Sack 0.0 Sack 0.0 0.0 | Int | FF 0 0 0 0 | FR 0 0 0 0 0 0 |
| Jack Gibbe Date None Totals Luke Gifford Date 12/5/19 10/30/22 Totals Jaylen Har | Opp rd (LB) Opp @Chi Chi rell (OLB) | W-L 0-0 W-L L W 1-1 | G/S 0/0 G/S | Tackle 0 Tackle 0 1 1 | Sack 0.0 Sack 0.0 0.0 0.0 | Int | FF 0 0 0 0 0 0 | FR 0 0 0 FR FR |





| | | CAR | EER | GAMI | E-BY- | -GAN | ΛΕ S | TATS | | | | |
|-------------|---------------------------|-----|-----|--------|-------|------|------|------|--|--|--|--|
| Amani Hoo | ker (S) | | | | | | | | | | | |
| Date | Opp | W-L | G/S | Tackle | Sack | Int | FF | FR | | | | |
| 11/8/20 | Chi | W | | 7 | 0.0 | 0 | 0 | 0 | | | | |
| Totals | | 1-0 | 1/0 | 7 | 0.0 | 0 | 0 | 0 | | | | |
| Ernest Jon | es IV (LB) | | | | | | | | | | | |
| Date | Орр | W-L | G/S | Tackle | Sack | Int | FF | FR | | | | |
| 9/12/21 | Chi | W | | 0 | 0.0 | 0 | 0 | 0 | | | | |
| Totals | | 1-0 | 1/0 | 0 | 0.0 | 0 | 0 | 0 | | | | |
| Sebastian - | Sebastian Joseph-Day (DL) | | | | | | | | | | | |
| Date | Орр | W-L | G/S | Tackle | Sack | Int | FF | FR | | | | |
| 11/17/19 | Chi | W | NT | 5 | 0.0 | 0 | 0 | 0 | | | | |
| 10/26/20 | Chi | W | NT | 0 | 0.0 | 0 | 0 | 0 | | | | |
| 9/12/21 | Chi | W | NT | 2 | 0.0 | 0 | 0 | 0 | | | | |
| 10/29/23 | Chi | W | DT | 2 | 0.0 | 0 | 0 | 0 | | | | |
| Totals | | 4-0 | 4/4 | 9 | 0.0 | 0 | 0 | 0 | | | | |
| Arden Key | (OLB) | | | | | | | | | | | |
| Date | Орр | W-L | G/S | Tackle | Sack | Int | FF | FR | | | | |
| 10/6/19 | Chi | W | | 0 | 0.0 | 0 | 0 | 0 | | | | |
| 10/31/21 | @Chi | W | | 0 | 0.0 | 0 | 0 | 0 | | | | |
| Totals | | 2-0 | 2/0 | 0 | 0.0 | 0 | 0 | 0 | | | | |
| Harold Lan | dry III (OLI | В) | | | | | | | | | | |
| Date | Орр | W-L | G/S | Tackle | Sack | Int | FF | FR | | | | |
| 11/8/20 | Chi | W | LB | 4 | 1.0 | 0 | 0 | 0 | | | | |
| Totals | | 1-0 | 1/1 | 4 | 1.0 | 0 | 0 | 0 | | | | |
| Roger McC | reary (CB) | | | | | | | | | | | |
| Date | Орр | W-L | G/S | Tackle | Sack | Int | FF | FR | | | | |
| None | | | | | | | | | | | | |
| Totals | | 0-0 | 0/0 | 0 | 0.0 | 0 | 0 | 0 | | | | |
| Caleb Murp | ohy (OLB) | | | | | | | | | | | |
| Date | Орр | W-L | G/S | Tackle | Sack | Int | FF | FR | | | | |
| None | | | | | | | | | | | | |
| Totals | | 0-0 | 0/0 | 0 | 0.0 | 0 | 0 | 0 | | | | |

| | /lurray Jr. (L | • | 0.10 | | | | | |
|----------------|----------------|-------|------|--------|------|------|-----|---|
| Date | Opp | W-L | G/S | Tackle | | Int_ | FF_ | |
| 10/29/23 | Chi | W | LB | 9 | 0.0 | 0 | 0 | |
| Totals | | 1-0 | 1/1 | 9 | 0.0 | 0 | 0 | |
| Otis Rees | e IV (LB) | | | | | | | |
| Date | Орр | W-L | G/S | Tackle | Sack | Int | FF | |
| None | | | | | | | | |
| Totals | | 0-0 | 0/0 | 0 | 0.0 | 0 | 0 | |
| Jeffery Sir | nmons (DT |) | | | | | | |
| Date | Орр | W-L | G/S | Tackle | Sack | Int | FF | |
| 11/8/20 | Chi | W | DT | 3 | 0.0 | 0 | 1 | |
| Totals | | 1-0 | 1/1 | 3 | 0.0 | 0 | 1 | |
| | | | | | | | | |
| L'Jarius S | need (CB) | | | | | | | |
| Date | Орр | W-L | G/S | Tackle | Sack | Int | FF | |
| 9/24/23 | Chi | W | CB | 1 | 0.0 | 0 | 0 | |
| Totals | | 1-0 | 1/1 | 1 | 0.0 | 0 | 0 | |
| T'Vondre | Sweat (DT) | | | | | | | |
| Date | Opp | W-L | G/S | Tackle | Sack | Int | FF | |
| None | | | | | | | | |
| Totals | | 0-0 | 0/0 | 0 | 0.0 | 0 | 0 | |
| James Wil | lliams (LB) | | | | | | | |
| Date | Opp | W-L | G/S | Tackle | Sack | Int | FF | |
| None | | | | | | | | |
| Totals | | 0-0 | 0/0 | 0 | 0.0 | 0 | 0 | |
| | . (2.2) | | | | | | | |
| Julius Wo | ` ' | 14/ 1 | 0/0 | T14- | 01- | 11 | | |
| Date | Орр | W-L | G/S | Tackle | Sack | Int | FF | _ |
| None Totals | | 0-0 | 0/0 | 0 | 0.0 | 0 | 0 | |







REGULAR TITANS LINEUP

OFFENSIVE STARTERS

WR 0-<u>Calvin Ridley</u> (6-1, 190, 6th Year/1st with Titans, Alabama) - The former first-round pick signed in Tennessee in 2024 after previously playing for Atlanta (2018-21) and Jacksonville (2023). He totaled 324 receptions for 4,358 yards and 36 touchdowns prior to joining the Titans.

| | G | GS | Kec | Yas | Avg | Lg | עו |
|--------|----|----|-----|-------|------|-----|----|
| 2023 | 17 | 17 | 76 | 1,016 | 13.4 | 59t | 8 |
| Career | 66 | 52 | 324 | 4,358 | 13.5 | 75t | 36 |

TE 85-<u>Chig Okonkwo</u> (6-3, 238, 3rd Year/3rd with Titans, Maryland) - Okonkwo (pronounced "oh-KAHN-kwo"), a 2022 fourth-rounder, appeared in every game over his first two seasons. He totaled 54 receptions for 528 yards in 2023 after setting the franchise rookie tight end record with 450 receiving yards in 2022.

| | G | GS | Rec | Yds | Avg | Lg | TD |
|--------|----|----|-----|-----|------|----|----|
| 2023 | 17 | 11 | 54 | 528 | 9.8 | 39 | 1 |
| Career | 34 | 19 | 86 | 978 | 11.4 | 48 | 4 |

- LT 55-JC Latham (6-6, 342, Rookie, Alabama) The seventh overall pick played in 41 games with 27 consecutive starts at right tackle for Alabama over three seasons (2021-23). He was a second-team All-American in 2023.
- LG 77-Peter Skoronski (6-4, 313, 2nd Year/2nd with Titans, Northwestern) -The 11th overall pick in 2023 started 14 games at left guard as a rookie. He transitioned from playing left tackle at Northwestern, where he never missed a game or start.

2023 & Career G/GS: 14/14

C 79-<u>Lloyd Cushenberry III</u> (6-4, 315, 5th Year/1st with Titans, Louisiana State) - The former third-round pick played his first four seasons in Denver before signing in Tennessee as an unrestricted free agent in 2024. He totaled 57 starts at center with the Broncos.

2023 G/GS: 17/17, Career G/GS: 57/57

- RG 75-<u>Dillon Radunz</u> (6-6, 301, 4th Year/4th with Titans, North Dakota State) The 2021 second-round draft pick appeared in 39 games with 16 starts in his first three seasons. In 2023, he tallied career highs with 16 games played and 11 starts, including the final seven games at right tackle. 2023 G/GS: 16/11, Career G/GS: 39/16
- RT 78-Nicholas Petit-Frere (6-5, 316, 3rd Year/3rd with Titans, Ohio State) The third-round draft pick started 16 games at right tackle as a rookie but was limited to three games in 2023. Last name pronounced "puh-TEET FRAIR." 2023 G/GS: 3/2, Career G/GS: 19/18
- WR 83-Tyler Boyd (6-2, 203, 9th Year/1st with Titans, Pittsburgh) Boyd signed in Tennessee in 2024 after spending eight seasons in Cincinnati, where he totaled 6,000 yards and 31 touchdowns on 513 receptions, primarily as the team's slot receiver.

| | G | GS | Rec | Yds | Avg | Lg | TI |
|--------|-----|----|-----|-------|------|----|----|
| 2023 | 17 | 13 | 67 | 667 | 10.0 | 64 | |
| Career | 120 | 77 | 513 | 6,000 | 11.7 | 72 | 3 |

WR 10-DeAndre Hopkins (6-1, 212, 12th Year/2nd with Titans, Clemson) - The five-time Pro Bowler played in Houston from 2013-19 and in Arizona from 2020-22. From 2013-23, he led the NFL in receptions (928) and receiving yards (12,355). In 2023, he recorded the seventh season in team history with at least 75 receptions, 1,000 receiving yards and seven receiving touchdowns.

| | G | GS | Rec | Yds | Avg | Lg | TD |
|--------|-----|-----|-----|--------|------|-----|----|
| 2023 | 17 | 16 | 75 | 1,057 | 14.1 | 61t | 7 |
| Career | 162 | 161 | 928 | 12.355 | 13.3 | 76t | 78 |

QB 8-Will Levis (6-4, 229, 2nd Year/2nd with Titans, Kentucky) - The second-round pick (33rd overall) started nine games as a rookie. He was the third-leading rookie passer in franchise history with 1,808 yards and eight touchdowns. Prior to the NFL, he was 17-7 as a starter in two years at Kentucky after beginning his collegiate career at Penn State.

| | G | GS | Att | Cmp | Pct | Yds | TD | Int | Lg | Sk | Rate |
|------------|---|----|-----|-----|------|-------|----|-----|-----|----|------|
| '23/Career | 9 | 9 | 255 | 149 | 58.4 | 1.808 | 8 | 4 | 61t | 28 | 84.2 |

RB 20-Tony Pollard (6-0, 209, 6th Year/1st with Titans, Memphis) - The Memphis native was a fourth-round pick in 2019 and spent five seasons in Dallas. He posted consecutive 1,000-yard rushing campaigns in 2022 and 2023 and started a career-high 17 contests in 2023.

| | G | GS | Att | Yds | Avg | Lg | TD | Rec | Yds | Avg | Lg | TD |
|--------|----|----|-----|-------|-----|-----|----|-----|-------|-----|-----|----|
| 2023 | 17 | 17 | 252 | 1,005 | 4.0 | 31 | 6 | 55 | 311 | 5.7 | 60 | 0 |
| Career | 79 | 23 | 762 | 3,621 | 4.8 | 58t | 23 | 176 | 1,319 | 7.5 | 68t | 5 |

OFFENSIVE RESERVES

OL 60-<u>Daniel Brunskill</u> (6-5, 300, 6th Year/2nd with Titans, San Diego St.) After entering the NFL as a rookie free agent in 2017, he spent two years with
Atlanta before joining the 49ers in 2019. After arriving in Tennessee in 2023,
he started 14 games at right guard.

2023 G/GS: 14/14, Career G/GS: 75/56

WR 16-<u>Treylon Burks</u> (6-2, 225, 3rd Year/3rd with Titans, Arkansas) - The 18th overall pick in 2022 tied for third on the team in receiving yards (444) and tied for third in receptions (33) as a rookie. In his second year, he appeared in 11 games and contributed 16 catches for 221 yards.

| | G | GS | Rec | Yds | Avg | Lg | TD |
|--------|----|----|-----|-----|------|----|----|
| 2023 | 11 | 9 | 16 | 221 | 13.8 | 70 | 0 |
| Career | 22 | 15 | 49 | 665 | 13.6 | 70 | 1 |

RB 36-Julius Chestnut (5-11, 228, 3rd Year/3rd with Titans, Sacred Heart) -The undrafted rookie appeared in six games as a rookie in 2022. In 2023, he was placed on injured reserve after three games.

| | G | GS | Att | Yds | Avg | Lg | TD | Rec | Yds | Avg | Lg | TD |
|--------|---|----|-----|-----|-----|----|----|-----|-----|------|----|----|
| 2023 | 3 | 0 | 0 | 0 | - | 0 | 0 | 0 | 0 | - | 0 | 0 |
| Career | 9 | 0 | 9 | 12 | 1.3 | 5 | 0 | 3 | 41 | 13.7 | 33 | 0 |

T 71-Jaelyn Duncan (6-6, 306, 2nd Year/2nd with Titans, Maryland) - The sixth-round pick appeared in 10 games with five starts as a rookie in 2023. At Maryland, he appeared in 42 games with 39 starts at left tackle over five seasons.

2023 & Career G/GS: 10/5

- WR/KR19-Jha'Quan Jackson (5-9, 188, Rookie, Tulane) The sixth-round pick played five seasons at Tulane (2019-23), where he posted 109 receptions for 1,743 yards and 17 touchdowns. Additionally, he averaged 11.3 yards on 60 punt returns with a touchdown and averaged 21.4 yards on 36 kickoff returns.
- **TE** 88-<u>David Martin-Robinson</u> (6-3, 247, Rookie, Temple) The undrafted rookie free agent earned a roster spot during 2024 training camp following a six-year collegiate career. In 47 games at Temple (2018-23), he caught 94 passes for 1,177 yards and six touchdowns.
- TE 89-Thomas Odukoya (6-3, 238, 1st Year, Eastern Michigan) The Netherlands native joined the Titans in 2022 through the International Pathway Program. He attended Eastern Michigan following stops at West Hills-Coalinga Junior College and Garden City (Kan.) Community College. Last name pronounced "OH-doo-KOY-uh."

| | G | GS | Rec | Yds | Avg | Lg | טו |
|--------|---|----|-----|-----|-----|----|----|
| 2023 | 0 | 0 | 0 | 0 | - | - | 0 |
| Career | 0 | 0 | 0 | 0 | - | - | 0 |

- T 61-John Ojukwu (6-5, 309, 1st Year, Boise State) As an undrafted free agent signee in 2023, Ojukwu (pronounced "oh-JOO-koo") tallied three starts as a jumbo tight end. At Boise State, he appeared in 56 games in six seasons, totaling 51 starts as a right tackle and left tackle.
 2023 & Career G/GS: 3/3
- QB 11-Mason Rudolph (6-5, 235, 7th Year/1st with Titans, Oklahoma State) -Acquired as a free agent in 2024, the former third-round pick spent his first six seasons with the Steelers. He totaled 13 starts in Pittsburgh, including a careerhigh eight starts in 2019 and three starts in 2023.

| | G | GS | Att | Cmp | Pct | Yds | TD | Int | Lg | Sk | Rate |
|--------|----|----|-----|-----|------|-------|----|-----|-----|----|-------|
| 2023 | 4 | 3 | 74 | 55 | 74.3 | 719 | 3 | 0 | 86t | 6 | 118.0 |
| Career | 21 | 13 | 458 | 291 | 63.5 | 3.085 | 19 | 11 | 86t | 22 | 86.9 |

- OL 76-Andrew Rupcich (6-6, 318, 1st Year, Culver-Stockton) Rupcich (pronounced "RUP-sitch") appeared in five games with two starts in 2023 after entering the NFL as a rookie free agent. He made 48 consecutive starts at left tackle over five seasons at Culver-Stockton.

 2023 G/GS: 5/2, Career G/GS: 5/2
- RB 2-Tyjae Spears (5-11, 195, 2nd Year/2nd with Titans, Tulane) The third-round pick was fourth among rookie running backs in 2023 with 838 scrimmage yards and second with 385 receiving yards. At Tulane, he totaled 2,910 yards and 31 touchdowns on 427 carries. First name pronounced "TAH-zhay."

| G | GS | Att | Yds | Avg | Lg | TD | Rec | Yds | Avg | Lg | TD |
|---------------|----|-----|-----|-----|----|----|-----|-----|-----|----|----|
| '23/Career 17 | 1 | 100 | 453 | 4.5 | 23 | 2 | 52 | 385 | 7.4 | 48 | 1 |

TE 84-Nick Vannett (6-5, 257, 9th Year/1st with Titans, Ohio State) - A third-round pick in 2016, Vannett was with the Seahawks from 2016 to 2019. He later played with the Steelers, Broncos, Saints and Giants before spending 2023 with the Chargers. He signed with the Titans in 2024.

| | G | GS | Rec | Yds | Avg | Lg | וט |
|--------|----|----|-----|-----|-----|----|----|
| 2023 | 8 | 5 | 1 | 3 | 3.0 | 3 | 0 |
| Career | 94 | 43 | 91 | 877 | 9.6 | 32 | 6 |





REGULAR TITANS LINEUP

WR 15-Nick Westbrook-Ikhine (6-2, 211, 5th Year/5th with Titans, Indiana) - The former undrafted free agent emerged as a regular on offense in 2021, contributing at least 25 receptions, 370 yards and three touchdowns every season from 2021 to 2023. He finished the 2023 campaign on injured reserve. Last name pronounced "uh-KEEN-ay."

| | G | GS | Rec | Yds | Avg | Lg | TD |
|--------|----|----|-----|-------|------|-----|----|
| 2023 | 14 | 9 | 28 | 370 | 13.2 | 33t | 3 |
| Career | 61 | 30 | 94 | 1,276 | 13.6 | 63t | 10 |

TE 81-Josh Whyle (6-7, 248, 2nd Year/2nd with Titans, Cincinnati) - The fifthround pick appeared in 11 games with three starts as a rookie. In college, he participated in 52 games over five seasons, and his 15 career tou

| | G | GS | Rec | Yds | Avg | Lg | TD |
|-------------|----|----|-----|-----|------|----|----|
| 2023/Career | 11 | 3 | 9 | 94 | 10.4 | 24 | 1 |

SPECIALISTS

LS 46-Morgan Cox (6-4, 233, 15th Year/4th with Titans, Tennessee) - The five-time Pro Bowl selection did not miss a game in his first three seasons in Tennessee. He was signed as an unrestricted free agent in 2021 after playing his first 11 seasons in Baltimore.


2023 G/GS: 17/0, Career G/GS: 216/0

6-Nick Folk (6-1, 225, 17th Year/2nd with Titans, Arizona) - Folk spent 15 previous seasons with Dallas (2007-09), New York Jets (2010-2016), Tampa Bay (2017) and New England (2019-22) before a 2023 trade sent him from the Patriots to the Titans. In 2023, he led the NFL and set a franchise record with a 96.7 field goal percentage (29 of 30).

| | G | FGM | FGA | Pct | Lg | XPM | XPA | Pts |
|--------|-----|-----|-----|------|----|-----|-----|-------|
| 2023 | 17 | 29 | 30 | 96.7 | 53 | 28 | 30 | 115 |
| Career | 228 | 382 | 456 | 83.8 | 56 | 486 | 503 | 1,632 |

P 4-Ryan Stonehouse (5-10, 193, 3rd Year/3rd with Titans, Colorado State) - As an undrafted rookie in 2022, he was named second-team All-Pro after setting the NFL record for gross punting average (53.1) as well as the rookie record for net average (44.0). He finished 2023 on injured reserve but still led the NFL in gross average for the second consecutive season (53.1).

| | G | Punt | Yds | Avg | TB | In20 | Lg | Blk | NetAvg |
|--------|----|------|-------|------|----|------|----|-----|--------|
| 2023 | 12 | 53 | 2,812 | 53.1 | 10 | 28 | 74 | 1 | 43.8 |
| Career | 29 | 143 | 7,591 | 53.1 | 19 | 58 | 74 | 1 | 44.0 |



DEFENSIVE STARTERS

69-<u>Sebastian Joseph-Day</u> (6-4, 310, 6th Year/1st with Titans, Rutgers) - The former sixth-round pick was added as an unrestricted free agent after previous time with the Rams (2018-21), Chargers (2022-23) and 49ers (2023). In 2023, he started 14 games with the Chargers before finishing the campaign with the 40ers

| | GP | GS | Tackle | Sack | QBP | TFL | Int | PD | FF | FR | |
|--------|----|----|--------|------|-----|-----|-----|----|----|----|--|
| 2023 | 16 | 14 | 37 | 3.0 | 25 | 3 | 0 | 0 | 0 | 0 | |
| Career | 71 | 68 | 230 | 11.0 | 77 | 21 | 1 | 5 | 2 | 1 | |

NT 93-<u>T'Vondre Sweat</u> (6-4, 366, Rookie, Texas) - Sweat was selected in the second round (38th overall) of the 2024 NFL Draft after winning the 2023 Outland Trophy at Texas. He appeared in 62 games with 17 starts in college, totaling 17.5 tackles for loss and five sacks.

DT 98-Jeffery Simmons (6-4, 305, 6th Year/6th with Titans, Mississippi State) - The 19th overall draft pick in 2019 appeared in 68 games with 66 starts in his first five seasons, totaling 26.5 sacks. He earned Pro Bowl berths in 2021 and 2022. In 2023, he finished the season on injured reserve after participating in 12 games.

| | GP | GS | Tackle | Sack | QBP | TFL | Int | PD | FF | FR |
|--------|----|----|--------|------|-----|-----|-----|----|----|----|
| 2023 | 12 | 12 | 44 | 5.5 | 38 | 11 | 0 | 1 | 1 | 1 |
| Career | 68 | 66 | 240 | 26.5 | 173 | 37 | 0 | 20 | 3 | 4 |

OLB 49-Arden Key (6-5, 240, 7th Year/2nd with Titans, Louisiana State) - The former third-round pick signed in Tennessee in 2023 following stops in Oakland/ Las Vegas (2018-20), San Francisco (2021) and Jacksonville (2022). He totaled 14 sacks in 71 career games before arriving in Tennessee and added six sacks in his first year with the Titans.

| | GP | GS | Tackle | Sack | QBP | TFL | Int | PD | FF | FR |
|--------|----|----|--------|------|-----|-----|-----|----|----|----|
| 2023 | 17 | 9 | 30 | 6.0 | 57 | 4 | 0 | 2 | 2 | 0 |
| Career | 88 | 22 | 128 | 20.0 | 175 | 22 | 0 | 7 | 2 | 1 |

LB 56-Kenneth Murray Jr. (6-2, 241, 5th Year/1st with Titans, Oklahoma) - The 2020 first-round pick signed with the Titans in 2024 after appearing in 59 games with 53 starts in four seasons with the Chargers. In 2023, his 107 tackles tied his career high, and his three sacks established a new high.

| | GP | GS | Tackle | Sack | QBP | TFL | Int | PD | FF | FR |
|--------|----|----|--------|------|-----|-----|-----|----|----|----|
| 2023 | 15 | 15 | 107 | 3.0 | 13 | 7 | 1 | 4 | 0 | 0 |
| Career | 59 | 53 | 321 | 5.0 | 33 | 21 | 2 | 10 | 1 | 0 |

LB 50-Jack Gibbens (6-3, 242, 3rd Year/3rd with Titans, Minnesota) - The 2022 undrafted rookie emerged as a full-time starter in his second season. His 2023 totals included 13 starts and 92 tackles in 14 games. In college, he played one season at Minnesota after four seasons at Abilene Christian.

| | GP | GS | Tackle | Sack | QBP | TFL | Int | PD | FF | <u>FR</u> |
|--------|----|----|--------|------|-----|-----|-----|----|----|-----------|
| 2023 | 14 | 13 | 92 | 1.0 | 7 | 3 | 0 | 3 | 0 | 0 |
| Career | 19 | 15 | 119 | 1.0 | 7 | 3 | 1 | 4 | 0 | 0 |

OLB 58-Harold Landry III (6-2, 252, 7th Year/7th with Titans, Boston College) - The 41st overall draft pick in 2018 totaled a team-high 41.5 sacks from 2018-23. After a career-high 12 sacks and a Pro Bowl berth in 2021, he missed the 2022 campaign while on injured reserve. In 2023, he came back to rank second on the team in sacks (10.5) and third in quarterback pressures (48).

| | GP | GS | Tackle | Sack | QBP | TFL | Int | PD | FF | FR |
|--------|----|----|--------|------|-----|-----|-----|----|----|----|
| 2023 | 17 | 10 | 69 | 10.5 | 48 | 14 | 0 | 0 | 0 | 0 |
| Career | 81 | 62 | 340 | 41.5 | 175 | 44 | 2 | 8 | 3 | 2 |

CB 13-Chidobe Awuzie (6-0, 202, 8th Year/1st with Titans, Colorado) - The 2017 second-rounder spent four seasons in Dallas and three seasons in Cincinnati before signing with the Titans in 2024. He arrived in Tennessee with 74 career starts and six career interceptions.

| | GP | GS | Tackle | Sack | QBP | TFL | Int | PD | FF | FR |
|--------|----|----|--------|------|-----|-----|-----|----|----|----|
| 2023 | 15 | 10 | 57 | 0.0 | 1 | 2 | 0 | 6 | 1 | 1 |
| Career | 86 | 74 | 369 | 0.0 | 2 | 7 | 6 | 62 | 4 | 3 |

NCB 21-Roger McCreary (5-11, 190, 3rd Year/3rd with Titans, Auburn) - The 2022 second-rounder appeared in 32 games with 28 starts during his first two seasons, playing on the outside and on the inside of the defense. In 2023, he led the team's defensive backs with 86 tackles.

| | GP | GS | Tackle | Sack | QBP | TFL | Int | PD | FF | FR |
|--------|----|----|--------|------|-----|-----|-----|----|----|----|
| 2023 | 15 | 11 | 86 | 2.0 | 4 | 7 | 1 | 6 | 1 | 0 |
| Career | 32 | 28 | 170 | 2.0 | 5 | 9 | 2 | 14 | 1 | 0 |

S 37-<u>Amani Hooker</u> (5-11, 210, 6th Year/6th with Titans, lowa) - The 2019 fourth-round pick played in 66 games with 37 starts in his first five seasons, and his seven total interceptions from 2020-23 ranked second on the team. He set career highs in 2023 with 13 starts and 80 tackles.

| | GP | GS | таскіе | Sack | QBP | IFL | Int | PD | FF | FK |
|--------|----|----|--------|------|-----|-----|-----|----|----|----|
| 2023 | 13 | 13 | 80 | 0.0 | 2 | 3 | 1 | 7 | 0 | 0 |
| Career | 66 | 37 | 245 | 0.0 | 6 | 6 | 7 | 22 | 2 | 1 |





REGULAR TITANS LINEUP

S 28-Quandre Diggs (5-9, 197, 10th Year/1st with Titans, Texas) - The threetime Pro Bowler was signed during training camp in 2024. He previously played for Detroit (2015-19) and Seattle (2019-23) after being drafted in the sixth round in 2015. He totaled 24 career interceptions prior to joining the Titans.

| | GP | GS | Tackle | Sack | QBP | TFL | Int | PD | FF | FR |
|--------|-----|-----|--------|------|-----|-----|-----|----|----|----|
| 2023 | 17 | 17 | 95 | 0.0 | 1 | 1 | 1 | 5 | 0 | 0 |
| Career | 137 | 117 | 574 | 1.0 | 7 | 15 | 24 | 56 | 5 | 2 |

CB 38-L'Jarius Sneed (6-1, 192, 5th Year/1st with Titans, Louisiana Tech) -Sneed was acquired in a trade in 2024 after he spent his first four campaigns with the Kansas City Chiefs. The former fourth-round pick tallied 10 interceptions and contributed to two Super Bowl titles in Kansas City.

| | GP | GS | Tackle | Sack | QBP | TFL | Int | PD | FF | FR |
|--------|----|----|--------|------|-----|-----|-----|----|----|----|
| 2023 | 16 | 16 | 78 | 0.0 | 4 | 5 | 2 | 14 | 0 | 1 |
| Career | 57 | 54 | 303 | 6.5 | 29 | 19 | 10 | 40 | 4 | 3 |

DEFENSIVE RESERVES

33-Jamal Adams (6-1, 213, 8th Year/1st with Titans, Louisiana State) - Originally a first-round pick by the Jets in 2017, he spent three seasons with the Jets before playing for the Seahawks from 2020-23. The three-time Pro Bowl selection (2018-20) arrived in Tennessee with four career interceptions and 21.5 sacks

| | GP | GS | Tackle | Sack | QBP | TFL | Int | PD | FF | FR | |
|--------|----|----|--------|------|-----|-----|-----|----|----|----|--|
| 2023 | 9 | 9 | 48 | 0.0 | 8 | 7 | 0 | 2 | 0 | 0 | |
| Career | 80 | 80 | 493 | 21.5 | 78 | 50 | 4 | 36 | 7 | 4 | |

CB 39-<u>Darrell Baker Jr.</u> (6-1, 190, 2nd Year/1st with Titans, Georgia Southern)
- Baker was claimed off waivers from the Colts prior to the 2024 season. He entered the NFL in 2022 as a rookie free agent with Arizona before joining the Colts and totaling 17 games played and six starts in his first two seasons.

| | GP | GS | Tackle | Sack | QBP | TFL | Int | PD | FF | FR |
|--------|----|----|--------|------|-----|-----|-----|----|----|----|
| 2023 | 14 | 6 | 34 | 0.0 | 0 | 0 | 0 | 7 | 0 | 0 |
| Career | 17 | 6 | 34 | 0.0 | 0 | 0 | 0 | 7 | 0 | 1 |

\$ 44-Mike Brown (6-1, 215, 2nd Year/2nd with Titans, Miami (Ohio)) - After totaling four interceptions in college, he entered the NFL as a rookie free agent and spent time in 2022 with Minnesota, Green Bay and Cleveland before joining the Titans. He appeared in nine contests with one start in 2023.

| | GP | GS | Tackle | Sack | QBP | TFL | Int | PD | FF | FR |
|--------|----|----|--------|------|-----|-----|-----|----|----|----|
| 2023 | 9 | 1 | 7 | 0.0 | 1 | 0 | 0 | 1 | 0 | 0 |
| Career | 12 | 1 | 7 | 0.0 | 1 | 0 | 0 | 1 | 0 | 0 |

- CB 29-Jarvis Brownlee Jr. (5-10, 194, Rookie, Louisville) The fifth-round draft pick (146th overall) was a two-year starter at Louisville, where he totaled 21 passes defensed, including three interceptions, during his final two collegiate campaigns after transferring from Florida State.
- DL 91-Keondre Coburn (6-2, 322, 2nd Year/2nd with Titans, Texas) Drafted in 2023 by Kansas City in the sixth round, the Titans signed him off the Chiefs' practice squad as a rookie. He also had a stint with Denver in 2023. He appeared in 51 games with 45 starts at Texas.

| GF | GS | Tackie | Sack | WDF | ILL | IIIL | ΓD | ГГ | - FR |
|----------------------|----|--------|------|-----|-----|------|----|----|------|
| 2023/Career 5 | 0 | 8 | 0.0 | 3 | 1 | 0 | 0 | 0 | 0 |

OLB 59-<u>Ali Gaye</u> (6-6, 265, 1st Year, Louisiana State) - The former undrafted free agent spent his 2023 rookie season on Houston's practice squad. He was claimed off waivers from Houston prior to the 2024 season. At LSU, he totaled seven sacks in 27 games over three seasons.

| GP | GS | Tackle | Sack | QBP | TFL | Int | PD | FF | FR |
|----------------------|----|--------|------|-----|-----|-----|----|----|----|
| 2023/Career 0 | 0 | 0 | 0.0 | 0 | 0 | 0 | 0 | 0 | 0 |

LB 57-<u>Luke Gifford</u> (6-3, 243, 6th Year/2nd with Titans, Nebraska) - Gifford was signed as an unrestricted free agent in 2023 after totaling 30 special teams tackles in four seasons with Dallas. In 2023, he appeared in 11 games with one start before finishing the campaign on injured reserve.

| | GP | GS | Tackle | Sack | QBP | TFL | Int | PD | FF | FR |
|--------|----|----|--------|------|-----|-----|-----|----|----|----|
| 2023 | 11 | 1 | 0 | 0.0 | 0 | 0 | 0 | 0 | 0 | 0 |
| Career | 57 | 1 | 11 | 0.0 | 0 | 1 | 0 | 0 | 1 | 0 |

- OLB 92-<u>Jaylen Harrell</u> (6-4, 247, Rookie, Michigan) The seventh-round draft pick (252nd overall) was a three-time Academic All-Big Ten selection and twice earned All-Big Ten honorable mention. He collected eight sacks in 46 collegiate games and helped Michigan to the 2023 national title.
- LB 53-Ernest Jones IV (6-2, 233, 4th Year/1st with Titans, South Carolina) The former third-round pick was acquired in a 2024 trade after spending his
 first three NFL seasons with the Rams. His totals with the Rams included 316
 tackles, 5.5 sacks, and three interceptions in 47 games. As a team captain in
 2023, he was a 15-game starter and tallied 145 tackles.

| | GP | GS | Tackle | Sack | QBP | TFL | Int | PD | FF | FR | |
|--------|----|----|--------|------|-----|-----|-----|----|----|----|--|
| 2023 | 15 | 15 | 145 | 4.5 | 28 | 14 | 0 | 6 | 0 | 0 | |
| Career | 47 | 33 | 316 | 5.5 | 39 | 19 | 3 | 12 | 1 | 0 | |

OLB 42-Caleb Murphy (6-3, 254, 2nd Year/2nd with Titans, Ferris State) The 2023 undrafted rookie participated in three contests as a rookie and
contributed two tackles on special teams. He totaled 40 sacks in three
seasons at Ferris State after a year at Grand Valley State.

| GP | GS | Tackle | Sack | QBP | TFL | Int | PD | FF | FR |
|----------------------|----|--------|------|-----|-----|-----|----|----|----|
| 2023/Career 3 | 0 | 0 | 0.0 | 0 | 0 | 0 | 0 | 0 | 0 |

LB 41-Otis Reese IV (6-3, 214, 2nd Year/2nd with Titans, Mississippi) - The undrafted rookie appeared in seven games with three starts in 2023. In college, he saw action in 29 games with 27 starts at Mississippi after transferring from Georgia.

| Ū | GP | GS | Tackle | Sack | QBP | TFL | Int | PD | FF | FR |
|----------|-------|----|--------|------|-----|-----|-----|----|----|----|
| 2023/Car | eer 7 | 3 | 15 | 0.0 | 0 | 0 | 0 | 0 | 0 | 0 |

- LB 52-James Williams (6-4, 232, Rookie, Miami (Fla.)) The seventh-round draft pick (242nd overall) saw action in 33 games as a safety for the Hurricanes and amassed 162 tackles with four interceptions over three seasons. He transitioned to linebacker upon entering the NFL.
- CB 24-Julius Wood (6-1, 193, Rookie, East Carolina) The undrafted rookie was claimed off waivers from the Cowboys prior to the 2024 season. Wood's three-year totals at East Carolina included 189 tackles, four interceptions, three forced fumbles and eight passes defensed in 37 career games.







KICKOFF WEEKEND

This is the first all-time meeting between the Titans and Bears franchises on Kickoff Weekend.

In last year's opener, the Titans traveled to New Orleans and fell by a final score of 16-15. Kicker **Nick Folk** provided the only scoring of the day for the Titans, connecting on five field goals. The Saints' one touchdown against the Titans defense, a 19-yard touchdown pass from **Derek Carr** to wide receiver **Rashid Shaheed**, broke a 9-9 tie in the third quarter and proved to be the difference in the contest.

The Titans are 32-32 all-time as a franchise in Week 1, including a 5-7 Kickoff Weekend record at Nissan Stadium.

Since the NFL went to a 16-game schedule in 1978 (now a 17-game schedule as of 2021), the Titans have won their opener 22 times. In those seasons, they have made the playoffs 11 times (50.0 percent) and missed the playoffs 11 times (50.0 percent). The Titans have lost their opener 24 times since 1978, and in those seasons, they have made the playoffs nine times (37.5 percent) and missed the playoffs 15 times (62.5 percent).



Titans all-time on Kickoff Weekend (1960-present):

| L | ong | est | Str | eaks | |
|---|-----|-----|-----|------|--|

| W | L | Т | Pct. | Win | Loss | Current |
|----|----|---|------|-----|------|---------|
| 32 | 32 | 0 | .500 | 4 | 3 | L-3 |

TITANS KICKOFF WEEKEND RESULTS

Titans/Oilers opening day results:

| Date | Орр | W/L |
|-----------------------|----------------------|------------|
| 9/11/60 | at Oakland | W, 37-22 |
| 9/9/61 | Oakland | W, 55-0 |
| 9/9/62 | at Buffalo | W, 28-23 |
| 9/7/63 | Oakland | L, 13-24 |
| 9/12/64 | at San Diego | L, 21-27 |
| 9/12/65 | NY Jets | W, 27-21 |
| 9/3/66 | Denver | W, 45-7 |
| 9/9/67 | Kansas City | L, 20-25 |
| 9/9/68 | Kansas City | L, 21-26 |
| 9/14/69 | at Oakland | L, 17-21 |
| 9/20/70 | at Pittsburgh | W, 19-7 |
| 9/19/71 | at Cleveland | L, 0-31 |
| 9/17/72 | at Denver | L, 17-30 |
| 9/16/73 | at NY Giants | L, 14-34 |
| 9/15/74 | San Diego | W, 21-14 |
| 9/21/75 | at New England | W, 7-0 |
| 9/12/76 | Tampa Bay | W, 20-0 |
| 9/18/77 | NY Jets | W, 20-0 |
| 9/3/78 | at Atlanta | L, 14-20 |
| 9/2/79 | at Washington | W, 29-27 |
| 9/7/80 | at Pittsburgh | L, 17-31 |
| 9/6/81 | at LA Rams | W, 27-20 |
| 9/12/82 | at Cincinnati | L, 6-27 |
| 9/4/83 | Green Bay (OT) | L, 38-41 |
| 9/2/84 | LA Raiders | L, 14-24 |
| 9/8/85 | Miami | W, 26-23 |
| 9/7/86 | at Green Bay | W, 31-3 |
| 9/13/87 | LA Rams | W, 20-16 |
| 9/4/88 | at Indianapolis (OT) |) W, 17-14 |
| 9/10/89 | at Minnesota | L, 7-38 |
| 9/9/90 | at Atlanta | L, 27-47 |
| 9/1/91 | LA Raiders | W, 47-17 |
| 9/6/92 | Pittsburgh | L, 24-29 |
| 9/5/93 ^{SNF} | at New Orleans | L, 21-33 |
| 9/4/94 | at Indianapolis | L, 21-45 |

| Date | Орр | W/L |
|---------|-----------------|----------|
| 9/3/95 | at Jacksonville | W, 10-3 |
| 9/1/96 | Kansas City | L, 19-20 |
| 8/31/97 | Oakland | W, 24-21 |
| 9/6/98 | at Cincinnati | W, 23-14 |

Titans Era (1999-Present)

| Titans Era (1999-Present) | | | | | | | |
|---------------------------|---------------------|----------|--|--|--|--|--|
| Date | Орр | W/L | | | | | |
| 9/12/99 | Cincinnati | W, 36-35 | | | | | |
| 9/3/00 ^{SNF} | at Buffalo | L, 13-16 | | | | | |
| 9/9/01 ^{SNF} | Miami | L, 23-31 | | | | | |
| 9/8/02 | Philadelphia | W, 27-24 | | | | | |
| $9/7/03^{\text{SNF}}$ | Oakland | W, 25-20 | | | | | |
| 9/11/04 ^{SAT} | at Miami | W, 17-7 | | | | | |
| 9/11/05 | at Pittsburgh | L, 7-34 | | | | | |
| 9/10/06 | NY Jets | L, 16-23 | | | | | |
| 9/9/07 | at Jacksonville | W, 13-10 | | | | | |
| 9/7/08 | Jacksonville | W, 17-10 | | | | | |
| 9/10/09 ^{THI} | Jat Pittsburgh (OT) | L, 10-13 | | | | | |
| 9/12/10 | Oakland | W, 38-13 | | | | | |
| 9/11/11 | at Jacksonville | L, 14-16 | | | | | |
| 9/9/12 | New England | L, 13-34 | | | | | |
| 9/8/13 | at Pittsburgh | W, 16-9 | | | | | |
| 9/7/14 | at Kansas City | W, 26-10 | | | | | |
| 9/13/15 | at Tampa Bay | W, 42-14 | | | | | |
| 9/11/16 | Minnesota | L, 16-25 | | | | | |
| 9/10/17 | Oakland | L, 16-26 | | | | | |
| 9/9/18 | at Miami | L, 20-27 | | | | | |
| 9/8/19 | at Cleveland | W, 43-13 | | | | | |
| 9/14/20 ^{MN} | Fat Denver | W, 16-14 | | | | | |
| 9/12/21 | Arizona | L, 13-38 | | | | | |
| 9/11/22 | NY Giants | L, 20-21 | | | | | |
| 9/10/23 | at New Orleans | L, 15-16 | | | | | |

KICKOFF WEEKEND ON THE ROAD

The Titans will open their regular season schedule on the road for the 14th time in the "Titans era" (1999-present). The Titans are 12-13 overall on Kickoff Weekend in that time period, including a 5-7 mark at Nissan Stadium and a 7-6 record on the road.

Titans on the road for Kickoff Weekend in the "Titans era" (1999-present):

| Date | Stadium (current name) | Opponent | Result |
|----------------------|----------------------------|--------------------|----------|
| 9/3/00 (Sun. night) | New Era Field | at Buffalo | L, 13-16 |
| 9/11/04 (Sat.) | Hard Rock Stadium | at Miami | W, 17-7 |
| 9/11/05 | Heinz Field | at Pittsburgh | L, 7-34 |
| 9/9/07 | TIAA Bank Field | at Jacksonville | W, 13-10 |
| 9/10/09 (Thu. night) | Heinz Field | at Pittsburgh (OT) | L, 10-13 |
| 9/11/11 | TIAA Bank Field | at Jacksonville | L, 14-16 |
| 9/8/13 | Heinz Field | at Pittsburgh | W, 16-9 |
| 9/7/14 | Arrowhead Stadium | at Kansas City | W, 26-10 |
| 9/13/15 | Raymond James Stadium | at Tampa Bay | W, 42-14 |
| 9/9/18 | Hard Rock Stadium | at Miami | L, 20-27 |
| 9/8/19 | FirstEnergy Stadium | at Cleveland | W, 43-13 |
| 9/14/20 (Mon. night) | Empower Field at Mile High | at Denver | W, 16-14 |
| 9/10/23 | Caesars Superdome | at New Orleans | L, 15-16 |
| | | | |

TOP WEEK 1 PERFORMANCES SINCE 1999

The best Titans performances in Week 1 games during the "Titans era" (1999–present):

Rushing

Attempts: 31 - by Derrick Henry at Denver, 9/14/20
Yards: 175 - by Chris Brown at Jacksonville, 9/9/07
Touchdowns: 2 - by Chris Johnson vs. Oakland, 9/12/10; by Travis

Henry vs. N.Y. Jets, 9/10/06

Passing

Attempts: 43 - by Ryan Tannehill at Denver, 9/14/20
Yards: 341 - by Steve McNair vs. Cincinnati, 9/12/99
Touchdowns: 4 - by Marcus Mariota at Tampa Bay, 9/13/15

Passer Rating: 158.3 - by Marcus Mariota at Tampa Bay, 9/13/15 (13-15,

209 yds, 4 TD, 0 Int)

Receiving

Receptions: 10 - by Derrick Mason vs. Oakland, 9/7/03 Yards: 162 - by Kevin Dyson vs. Cincinnati, 9/12/99

Touchdowns: 2 - by Dontrell Hilliard vs. N.Y. Giants, 9/11/22; by Delanie Walker at Cleveland, 9/8/19; by DeMarco Murray

vs. Minnesota, 9/11/16; by Kenny Britt at Jacksonville,

9/11/11; by Kevin Dyson vs. Cincinnati, 9/12/99

<u>Defense</u>

Sacks: 3 - by Carlos Hall vs. Philadelphia, 9/8/02 Interceptions: 2 - by Jason McCourty at Kansas City, 9/7/14; by Cortland Finnegan vs. Jacksonville, 9/7/08

Team Yards

Most by Offense: 404 - at Kansas City, 9/7/14

Fewest Allowed by Defense: 189 vs. Jacksonville, 9/7/08

Points

Scored by Titans: 43 - at Cleveland, 9/8/19 Margin of Victory: 30 - at Cleveland, 9/8/19





LAST WEEK VS. THE SAINTS



Preseason Week 3: Titans 30, Saints 27 Sunday, Aug. 25, 2024 • 1:00 p.m. CDT • Caesars Superdome



The Titans closed out the 2024 preseason with a 30-27 win at Caesars Superdome against the Saints to finish the preseason undefeated for the first time since 2003.

After the Titans defense forced a punt on the opening possession, the offense took over at their own 16-yard line. QB Will Levis engineered an nine-play, 84-yard touchdown drive where he went a perfect four-for-four for 65 yards before RB Tony Pollard punched in the one-yard score to take a 7-0 lead.

On the team's next offensive possession, Levis found WR Calvin Ridley for a 33-yard gain on the first play of the drive. Tennessee marched down to the New Orleans 21-yard line before K Nick Folk capped it off with a 39-yard field goal.

The Saints answered on the next possession with a nine-play, 70-yard touchdown drive. QB Spencer Rattler found WR Equanimeous St. Brown for the score.

QB Mason Rudolph then took over for the Titans. He guided Tennessee on a 16-play, 67yard drive that culminated in a 26-yard field goal by K Brayden Narveson to make it 13-7 with 1:52 left in the half.

A 54-yard field goal by K Blake Grupe made it 13-10 with 35 seconds left in the half. Rudolph and the Titans offense drove to the Saints 40-yard line before Narveson went out to attempt the 58-yard field goal. His kick was short on the attempt and WR Samson Nacua returned the miss 106 yards before being pushed out of bounds at the three-yard line by TE Thomas Odukoya who had ran the length of the field to save the score.

Both teams scored field goals to make it 16-13 heading into the fourth quarter.

The Saints took their first lead of the game on an 11-yard touchdown run by RB Jacob Kibodi with 13:54 left in the game.

The Titans and QB Malik Willis answered on the next possession. Willis connected with WR Bryce Oliver on a 34-yard touchdown strike, which capped a seven-play, 70-yard drive, to give the Titans a 23-20 lead with 9:40 remaining.

Saints responded with another touchdown of their own. This time a two-yard run by Kibodi

capped off a seven-play, 70 yard drive and gave the Saints the 27-23 lead.

The Titans offense punted on the next possession and P Ryan Stonehouse pinned the

Saints at their own eight-yard line. The Titans defense then stepped up to force a three-andout. DB Eric Garror took the punt 22 yards to the Saints 25-yard line. Willis found Oliver for another touchdown this time from five yards out on fourth down to take the 30-27 lead with 1:25 left. Tennessee defense stopped the Saints and the Titans left with the win.

| SCORING 1 2 3 4 Final Tennessee 7 6 3 14 30 | | | | | | | |
|---|-------------|---|----|-----|----|----------|--|
| Tennessee 7 6 3 14 30 | SCORING | | | | | | |
| Tennessee 7 6 3 14 30 | | 1 | 2 | 3 | 4 | Final | |
| | Tonnocco | 7 | | - 3 | 11 | | |
| | New Orleans | | 10 | 3 | 14 | 30 27 | |

| TEAM | SCORING PLAY | TIME | |
|--------|---|---------|--|
| Titans | T.Pollard 1 yd. run (N.Folk kick) | 1-6:23 | |
| Titans | N.Folk 39 yd. Field Goal | 2-14:11 | |
| Saints | E.St. Brown 21 yd. pass from S.Rattler (B.Grupe kick) | 2-9:49 | |
| Titans | B.Narveson 26 yd. Field Goal | 2-1:52 | |
| Saints | B.Grupe 54 yd. Field Goal | 2-0:30 | |
| Saints | B.Grupe 38 yd. Field Goal | 3-11:57 | |
| Titans | B.Narveson 31 yd. Field Goal | 3-5:21 | |
| Saints | J.Kibodi 11 yd. run (B.Grupe kick) | 4-13:54 | |
| Titans | B.Oliver 34 yd. pass from M.Willis (B.Narveson kick) | 4-9:40 | |
| Saints | J.Kibodi 2 yd. run (B.Grupe kick) | 4-6:26 | |
| Titans | B.Oliver 5 yd. pass from M.Willis (B.Narveson kick) | 4-1:25 | |

Missed FGs: B.Narveson 58SH Attendance: 70.005

Time of Game: 3:03 Weather: Indoors Referee: Land Clark

CLICK TO WATCH HIGHLIGHTS



TEAM STATISTICS

| | Titans | Saints |
|----------------------------|------------|------------|
| TOTAL FIRST DOWNS | 26 | 22 |
| THIRD DOWN EFFICIENCY | 5-12-41.7% | 3-10-30.0% |
| FOURTH DOWN EFFICIENCY | 2-2-100.0% | 0-1-0.0% |
| TOTAL NET YARDS | 445 | 300 |
| Plays - Avg. | 68-6.5 | 55-5.5 |
| NET YARDS RUSHING | 171 | 124 |
| Rushes - Avg. | 39-4.4 | 24-5.2 |
| NET YARDS PASSING | 274 | 176 |
| Sacks - Yards Lost | 2-9 | 1-16 |
| PASS ATT-COMP-INT | 27-21-0 | 30-15-0 |
| PUNTS - Avg. | 2-43.5 | 4-46.8 |
| Net Punting Average | 35.5 | 32.3 |
| PUNT RETURNS - Yards | 4-58 | 1-16 |
| KICKOFF RETURNS - Yards | 2-49 | 4-86 |
| INTERCEPTIONS - Yards | 0-0 | 0-0 |
| PENALTIES Number and Yards | 8-67 | 6-42 |
| FUMBLES Number and Lost | 1-1 | 1-0 |
| TOUCHDOWNS | 3 | 3 |
| EXTRA POINTS Made-Attempts | 3-3 | 3-3 |
| RED ZONE EFFICIENCY | 2-4-50% | 3-4-75% |
| GOAL TO GO EFFICIENCY | 1-1-100% | 1-1-100% |
| SAFETIES | 0 | 0 |
| GIVEAWAYS | 1 | 0 |
| TAKEAWAYS | 0 | 1 |
| TIME OF POSSESSION | 35:51 | 24:09 |

| TITANS STARTERS | | SAII | NTS | STARTERS | | | | | | |
|---------------------|-------|---------|--------------|----------|---------|-------------|----|---------|----------------|--|
| OFFENSE | DEFEN | DEFENSE | | OFF | OFFENSE | | | DEFENSE | | |
| WR 0 C.Ridley | DL 9 | 91 | K.Coburn | TE | 83 | J.Johnson | DE | 55 | I.Foskey | |
| TE 84 N.Vannett | DL 6 | 69 | S.Joseph-Day | LT | 75 | T.Fuaga | DT | 97 | K.Boyd | |
| LT 55 J.Latham | DT 9 | 93 | T.Sweat | LG | 67 | L.Young | DT | 91 | K.Vickers | |
| LG 77 P.Skorosnki | OLB 9 | 92 | J.Harrell | С | 66 | S.Lemieux | DE | 98 | P.Turner | |
| C 79 L.Cushenberry | OLB 9 | 99 | R.Weaver | RG | 74 | O.Udoh | LB | 54 | M.Rose | |
| RG 75 D.Radunz | LB 5 | 56 | K.Murray | RT | 70 | T.Penning | LB | 47 | K.Hudson | |
| RT 78 N.Petit-Frere | LB 5 | 50 | J.Gibbens | WR | 13 | E.St. Brown | LB | 58 | A.Orji | |
| TE 85 C.Okonkwo | CB 2 | 29 | J.Brownlee | WR | 16 | B.Means | CB | 28 | R.Wright | |
| WR 16 T.Burks | CB 2 | 21 | R.McCreary | QB | 3 | J.Haener | DB | 31 | J.Howden | |
| QB 8 W.Levis | S 2 | 26 | Q.Diggs | FB | 46 | A.Prentice | DB | 27 | S.Jean-Charles | |
| RB 20 T.Pollard | S 3 | 37 | A.Hooker | RB | 33 | J.Mims | DB | 5 | W.Harris | |

| TITANS | INDIVI | DUAL S | TATIST | ICS |
|--------|--------|--------|--------|-----|
| ina | Λ++ | Vde | Δνα | 1. |

| Rushing | Att | Yds | Avg | Lg | ΙD |
|------------|-----|-----|------|----|----|
| J.Small | 10 | 64 | 6.4 | 20 | 0 |
| H.Haskins | 10 | 31 | 3.1 | 9 | 0 |
| M.Willis | 3 | 29 | 9.7 | 15 | 0 |
| J.Chestnut | 4 | 24 | 6.0 | 9 | 0 |
| T.Pollard | 5 | 17 | 3.4 | 7 | 1 |
| T.Spears | 4 | 12 | 3.0 | 6 | 0 |
| M.Rudolph | 2 | -1 | -0.5 | 2 | 0 |
| J.Jackson | 1 | -5 | -5.0 | -5 | 0 |
| Total | 39 | 171 | 4.4 | 20 | 1 |
| | | | | | |

| Passing | Att | Cmp | Yds | TD | Lg | IN | R |
|-----------|-----|-----|-----|----|----|----|-------|
| M.Rudolph | 15 | 11 | 114 | 0 | 21 | 0 | 94.9 |
| W.Levis | 8 | 7 | 118 | 0 | 33 | 01 | 118.8 |
| M.Willis | 4 | 3 | 51 | 2 | 34 | 01 | 156.2 |
| Total | 27 | 21 | 283 | 2 | 34 | 01 | 35.0 |

| Receiving | No | Yds | Avg | Lg | TD |
|-------------------|----|-----|------|----|----|
| D.Martin-Robinson | 4 | 45 | 11.3 | 21 | 0 |
| B.Oliver | 3 | 52 | 17.3 | 34 | 2 |
| C.Ridley | 2 | 39 | 19.5 | 33 | 0 |
| N.Vannett | 2 | 30 | 15.0 | 22 | 0 |
| T.Pollard | 2 | 27 | 13.5 | 14 | 0 |
| T.Boyd | 1 | 22 | 22.0 | 22 | 0 |
| N.Westbrook-Ikine | 1 | 13 | 13.0 | 13 | 0 |
| J.Small | 1 | 12 | 12.0 | 12 | 0 |
| T.Spears | 1 | 12 | 12.0 | 12 | 0 |
| T.Burks | 1 | 11 | 11.0 | 11 | 0 |
| T.Odukoya | 1 | 10 | 10.0 | 10 | 0 |
| J.Jackson | 1 | 6 | 6.0 | 6 | 0 |
| J.Chestnut | 1 | 4 | 4.0 | 4 | 0 |
| Total | 21 | 283 | 13.5 | 34 | 2 |
| Interceptions | No | Yds | Ava | La | TD |

Leading Tacklers (Press Box Totals)

J.Williams 6-5-1, M.Jones 4-3-1. Sacks: S.Ray 1

FF: S.Ray 1 FR: None

None

SAINTS INDIVIDUAL STATISTICS

| Rushing | Att | Yds | Avg | Lg | TD |
|------------|-----|-----|------|----|----|
| J.Kibodi | 12 | 59 | 4.9 | 14 | 2 |
| J.Mims | 5 | 33 | 6.6 | 11 | 0 |
| J.Robinson | 3 | 14 | 4.7 | 14 | 0 |
| S.Rattler | 2 | 13 | 6.5 | 8 | 0 |
| J.Haener | 1 | 6 | 6.0 | 6 | 0 |
| B.Means | 1 | -1 | -1.0 | -1 | 0 |
| Total | 24 | 124 | 5.2 | 14 | 2 |
| | | | | | |

| Passing | Att | Cmp | Yds | TD | Lg | IN | Rt |
|-----------|-----|-----|-----|----|----|----|-------|
| J.Haener | 17 | 8 | 87 | 0 | 24 | 0 | 62.6 |
| S.Rattler | 13 | 7 | 105 | 1 | 43 | 0. | 106.2 |
| Total | 30 | 15 | 192 | 1 | 43 | 0 | 81.5 |

| Receiving | No | Yds | Avg | Lg | TD |
|-------------|----|-----|------|----|----|
| E.St. Brown | 3 | 40 | 13.3 | 21 | 1 |
| S.Morgan | 3 | 34 | 11.3 | 19 | 0 |
| A.Perry | 2 | 67 | 33.5 | 43 | 0 |
| B.Means | 2 | 17 | 8.5 | 13 | 0 |
| J.Mims | 2 | 14 | 7.0 | 10 | 0 |
| J.Kibodi | 1 | 13 | 13.0 | 13 | 0 |
| A.Prentice | 1 | 5 | 5.0 | 5 | 0 |
| J.Robinson | 1 | 2 | 2.0 | 2 | 0 |
| Total | 15 | 192 | 12.8 | 43 | 1 |
| | | | | | |

| Interceptions | No | Yds | Avg | Lg | TE |
|---------------|----|-----|-----|----|----|
| None | | | | | |

Leading Tacklers (Press Box Totals) A.Orji 9-4-5, Jo.Williams 7-5-2

Sacks: R.Payton 1; I.Foskey 0.5; K.Vickers 0.5

FF: M.Rice 1 FR: None





NOTES FROM LAST WEEK'S GAME

TEAM NOTES

- ➤ The Titans' 30-27 victory at New Orleans gave the team a 3-0 record in the first preseason under head coach **Brian Callahan**.
- The win evened the Titans' all-time preseason record against New Orleans at 15-15-1.
- The Titans now own a five-game winning streak in the preseason, including a 3-0 mark in 2024 and victories in their final two preseason games in 2023.
- The Titans captains for the game were punter Ryan Stonehouse and four Louisiana natives: wide receiver Jha'Quan Jackson, running back Tyjae Spears, defensive back Shyheim Carter and center Lloyd Cushenberry III.
- The majority of the Titans' regular starters on offense were in the lineup. The starters included quarterback Will Levis; running back Tony Pollard; tight ends Chig Okonkwo and Nick Vannett; wide receivers Calvin Ridley and Treylon Burks; left tackle JC Latham; left guard Peter Skoronski; center Lloyd Cushenberry III; right guard Dillon Radunz; and right tackle Nicholas Petit-Frere.
- The defensive starters were cornerbacks Jarvis Brownlee Jr. and Roger McCreary; safeties Amani Hooker and Quandre Diggs; inside linebackers Kenneth Murray Jr. and Jack Gibbens; outside linebackers Rashad Weaver and Jaylen Harrell; and defensive linemen T'Vondre Sweat, Keondre Coburn and Sebastian Joseph-Day.
- Twenty-one players on the Titans roster did not participate in the game.
- The starting offensive line was on the field for all four possessions through the first two quarters, which resulted in a touchdown, two field goals and a missed 58-yard field goal attempt as time expired in the first half.
- The Titans did not attempt a punt until the second-to-last play of the third quarter.
- For the third consecutive week, the Titans won the time-of-possession battle by more than 10 minutes, controlling the ball for 35 minutes and 51 seconds, compared to 24 minutes and 9 seconds by New Orleans. The Titans finished the preseason with an average time of possession of 36:20.
- The Titans offense totaled a preseason-best 445 yards, including 171 rushing yards and 274 net passing yards.
- The Titans allowed six sacks in three preseason games, including two sacks in the second half at New Orleans. They allowed only one total first-half sack during the three preseason contests.
- The Titans defense limited the Saints to three conversions on 10 total third-down attempts. Their three preseason opponents were nine-of-30 on third down (30.0 percent).



WR TYLER BOYD

- Saw action during the first two offensive drives of the game.
- Picked up 22 yards in the first quarter on his first catch of the preseason.

WR TREYLON BURKS

- Started and posted one reception for 11 yards.
- Finished the preseason with two receptions for 23 yards in two games.

S QUANDRE DIGGS

Started in his Titans preseason debut.

K NICK FOLK

Made his only field goal attempt from 39 yards and also made his only extra point attempt.

CB ERIC GARROR

- Totaled 39 yards on two punt returns, including a 22-yarder to the New Orleans 25-yard line to put the Titans in position for the game-winning drive in the fourth quarter.
- Added a pass defensed on defense.

WR JHA'QUAN JACKSON

- Returned two kickoffs for 49 yards and returned two punts for 19 yards.
- Added a six-yard reception.
- Led the team during the preseason with 59 yards on four punt returns (14.8 avg.) and ranked second on the club with 68 yards on three kickoff returns (22.7 avg.).

QB WILL LEVIS

- Directed the offense for the first two possessions, resulting in a touchdown and a field goal. He completed seven of eight passes for 118 yards with a passer rating of 118.8.
- Completed his first seven passes of the game.
- Led a nine-play, 84-yard touchdown drive on the team's first possession. On the drive, he completed all four of his passes for 65 yards, including 22-yard passes to both **Nick Vannett** and **Tony Pollard**.
- Tossed a 33-yard pass to Calvin Ridley during the offense's second possession, which was a nine-play, 57-yard drive that resulted in a field goal.
- During the preseason, he appeared in two games and led four total drives, which resulted in three touchdowns and one field goal. His preseason statistics included 11 completions on 13 attempts (84.6 percent) for 153 yards with a team-best 115.7 passer rating.

TE DAVID MARTIN-ROBINSON

- Led the offense with four receptions and ranked second with 45 receiving yards.
- Caught a 21-yard pass from **Mason Rudolph** in the second quarter.
- Led the Titans during the preseason with nine receptions and 113 receiving yards.

TE THOMAS ODUKOYA

- Caught one pass for 10 yards.
- Contributed a touchdown-saving tackle at the end the first half at New Orleans, forcing **Samson Nacua** out of bounds at the three-yard line following a 106-yard return of a missed field goal. Odukoya ran a total of 163 yards before making the stop. In the Next Gen Stats player-tracking era (since 2016), it was the longest distance covered to make a tackle by any player in any preseason, regular season or postseason game.





NOTES FROM LAST WEEK'S GAME

TE CHIG OKONKWO

Made his second appearance of the preseason and notched his first start

WR BRYCE OLIVER

- Led the team with 52 receiving yards and two touchdowns on three total receptions.
- Caught a 34-yard touchdown pass from Malik Willis in the fourth quarter, and later, with 1:25 on the clock, he caught the game-winning five-yard touchdown pass from Willis on fourth-and-one.
- Finished the preseason with eight receptions for 90 yards and two scores.

RB TONY POLLARD

- Started and totaled five carries for 17 yards and a touchdown. He added two receptions for 27 yards, giving him 44 scrimmage yards.
- Scored on a one-yard plunge to cap the team's first offensive series. On the drive, he totaled 17 yards on five rushing attempts in addition to 13 yards on one reception.
- Converted a fourth-and-one with a 14-yard reception.
- During the preseason, he appeared in two games and totaled 52 yards on nine carries in addition to four receptions for 38 yards.

WR CALVIN RIDLEY

- Started and totaled 39 yards on a pair of receptions.
- Caught a 33-yard pass from Will Levis in the first quarter.
- Finished the preseason with three catches for 61 yards in two appearances.

QB MASON RUDOLPH

- Entered the game in the second quarter and completed 11 of 15 passes for 114 yards, amounting to a 94.9 passer rating.
- Finished the preseason with a team-high 365 yards, one touchdown and no interceptions on 31-of-49 passing. His passer rating over three games was 92.6.

RB JABARI SMALL

- Led the offense with 64 rushing yards on 10 attempts, including a 20yard run in the fourth quarter. He added a 12-yard reception.
- Led all Titans running backs during the preseason with 95 rushing yards on 27 attempts.

RB TYJAE SPEARS

Carried the ball four times for 12 yards and added a 12-yard reception.

P RYAN STONEHOUSE

- Saw live action for the first time since suffering a season-ending knee injury on Dec. 3, 2023.
- Recorded two punts for a 43.5-yard average and a 35.5-yard net average with one punt placed inside the 20.

TE NICK VANNETT

- Started and totaled two receptions for 30 yards.
- Turned a screen pass into a 22-yard gain in the first quarter.

WR NICK WESTBROOK-IKHINE

- Caught one pass for 13 yards.
 - Finished the preseason with 33 yards and a touchdown on three catches.

LB JAMES WILLIAMS

Led the defense with six total tackles.

SELECT TITANS POSTGAME QUOTES

SUNDAY AUG. 25, 2024

HEAD COACH BRIAN CALLAHAN

(Opening Statement on injuries)

Just two injury-wise. Chance Campbell had a left knee. He's in the MRI, so we'll see. We'll get some more information on that. All I can say about that is we'll see. I don't know the severity of it. Hopeful, but we'll see. And then, Elijah Molden was evaluated for a concussion. Those really the two injuries we had. We came out pretty clean thankfully. That was positive.

(Opening Statement on the preseason and today's game)

Just unbelievable effort and work by our team this preseason. I understand that preseason records have no bearing on regular season success, it's not predictive in any way, shape, or form, but for the guys that suit up and play and give everything they have in the back of the roster, it means something. So, that was really cool. And just to see how hard our team has played in the preseason gave us chances to win all of these games—and that was what I think the most important part of all this is—the effort that they've shown has given us an opportunity at the end of games to win, and so that's been really cool. I've got to point out Thomas Odukoya and both Nick Petit-(Frere) on that cover down field goal. I think everyone got excited about last week's field goal, and this is the consequence of long field goals, sometimes is, you put yourself in a little bit of harm's way. But that effort, that relentless effort, to go chase that play down really saved the touchdown and, ultimately, probably won us the game. So, really awesome by them. It's good to see our ones start the drive. Opening drive, we went seven first downs, zero third downs. Again, I understand their starters weren't playing but our operation was good, we executed the right way. And then, we scored on three possessions in the first half, put our defense in a tough spot to open the second half. They handled the sudden change well, held them to a field goal in plus-territory and then we didn't punt until the third quarter. So, I apologize to (Ryan) Stonehouse. We attempted to get him some punts, but we didn't have too many of them early on which is great. Too many penalties in the second half. We need to get touchdowns, not field goals, when we're close. We had some possessions at the 21-(yard line), the 8- and the 13- that we needed to get seven instead of three so those are four-point losses to us, and that's what it is. But overall, pretty good day for us. I think offensively and defensively it's good to finish out the preseason the way we did.

(On being pleased with the offense)

Encouraged. Again, I hesitate to make any sort of prediction on preseason operations, but for us, just to see guys go out and play well, execute well, and then go score points, that's the job. That's part of what playing offense in the NFL is. To see that is a positive first step, and it's really encouraging to see those guys play well in those spots. So, I'm happy with that.

(On if the starting offensive line playing most of the first half was by design) That was by design. We wanted to play our skill guys for two series for sure. We got two long drives and pulled most of them out. The intent for the offensive line was to play a considerable amount more. We wanted those guys to play. We have a young line; they need reps together. We didn't get any reps against Seattle because we were trying to make sure—there were a lot of reps for those

guys during the week. It was good to see them play a good extended amount of time, it'll be good film to watch. And they just need to play together, so we wanted to make sure they could do that.





SELECT TITANS POSTGAME QUOTES

(On if the competition on the right side of the offensive line is completed)
Yeah, I think the guys that finished that first half at this point are probably our starting five for Week One. So, again there's things to be talked about still, but at this point, yeah.

(On what he told the team before or after the game about this being the last time for everyone to be together before roster cuts)

I said it last night in our team meeting and I said it to the guys here in our locker room today, just you know, you develop relationships with these guys, and they work really hard. And so, you see their development. A lot of guys have improved dramatically. They've done really good things. You just thank them for their effort, you thank them for what they put into it. I'm appreciative. They've done everything we've asked, from top-to-bottom, every guy on this roster. And so really, really pleased with that, I think that's the makings of a good team. I told them in the locker room afterwards here that part of the reason that we've been able to win the preseason games is the performance of the guys that have had to play at the end of games. To see those guys, there is a pride factor in that, for them to be able to go out and close out some preseason games this year which was really good to see. I thank them for their effort, appreciated everything they've given us. And again, worst part of the job probably comes Tuesday and Wednesday and we got to cut the roster down but that's life in the NFL. We got to get to 53 and that's just how it goes.

(On Caleb Farley's performance)

He did a nice job. Just for all the things that he's been through, the ups and downs of his career, his personal life, just really cool to see him have a chance to go play. He hasn't been able to play much, so that was cool to see him play. I think that there's a little bit of joy in that too for him just to be able to go, not think about anything, and just go play football. And I thought he played pretty well from just what I saw with my eyes on the sideline. So, it was good for him. I was happy for him.

(On if he's seen Malik Willis lead scoring drives like he did today)

It was good to see, certainly. He hadn't had an opportunity at that point. Obviously threw that pick against Seattle, we needed that drive. But to see him bounce back and play—he threw an unbelievable throw on that third down to Bryce (Oliver)—the slant route to Bryce for the second touchdown was fantastic. He made some plays with his feet, so Malik (Willis) showed really well for himself tonight. He made some really big time throws, and again the job of the quarterback is to score touchdowns, lead the offense to touchdowns and points. He did that tonight, so that was really good to see.

(On how today's performance affects each of the backup QBs roster status) Yeah, that factors in. It certainly factors in and those are conversations we're going to have to have over the next couple of days. But to Malik's (Willis) credit and to Mason's (Rudolph) credit, they've made it very challenging decision because they've both played really well. I think that that's a good problem to have. But it's going to be—that decision again isn't necessarily related to their play, though, I think is the point that I need to make. Whatever we decide to do there, it's probably based on whatever else we need to do on the roster and not necessarily just their play. However that shakes out, I think those guys have both shown that they're very capable NFL quarterbacks.

(On team confidence after the performance)

Yeah, it gives me quite a bit of confidence. I know I want to make sure TB (Tyler Boyd) got a good target or two too early. I want to make sure Calvin (Ridley) got his and then Tony (Pollard) and Tyjae (Spears) got their touches. That part was really good to see, and it gives me a lot of confidence into what we're capable of. Again, potential doesn't really mean much, right? We got to go do it. We got to prove it. We got to prove it every week. But I think we leave training camp in a good spot. We got a lot, a lot to work on still, we still got to improve in a lot of areas. But I think to cap training camp in the preseason the way we did, I think shows us that we got a chance to be competitive.

(On fans waiting to see T'Vondre Sweat be as disruptive as he was today) Yeah, I was too. It was good to see. That's what he does, and that's why we drafted him where we did. Because he's got the ability to really be a tremendously disruptive player in the interior, both in the run game and pushing the pocket. I mean he had a hell of a rush in there too. That's what he does. You put him and Jeff (Simmons) next to each other and makes you feel pretty good about what they'll be able to accomplish and how hard they'll make life on offenses. Really positive to see that show up in a game. He's starting to get it. You see him getting his feet underneath him. You see it start to slow down for him. Everything's starting to make a little more sense. He's come a long way. I think that that's going to be really good for our football team.



QUARTERBACK WILL LEVIS

(On today's game)

It went how we wanted it to. We played great from top to bottom. It was great watching guys go out there and make plays. We got the win. It doesn't necessarily mean anything in preseason, but it feels good.

(On his play)

It was good. I felt comfortable back there. Everything was happening in rhythm. The guys did a good job of separating and I felt like we were on the same page.

(On moving toward the regular season and losing some of the guys) It's the business of the game. As the days have wound down, this is our final moment as a full group. They are going to have to make those tough decisions on Tuesday. We obviously can't keep everyone. We have a bunch of dogs in here from top to bottom. I know if they don't work out with us then they are going to find another opportunity.

TIGHT END THOMAS ODUKOYA

(On the touchdown saving play at the end of the half)

We attempted a long field goal there. Prior to the play, I saw that there was a returner back there. After we kicked it, I knew that we had to go cover it. I was on the left side. I tried to set an edge to contain my side of the field. He went to our right and I started running. I felt the cutback. I felt like I didn't have a chance. I was close. I knew I had to keep running. They slowed down and I made the play at the three-yard line. It was awesome to stop them and not give up a touchdown at the end of the first half. It brought the momentum on our side. It was important for the game.

(On getting swarmed by his teammates)

They were excited. Coach (Brian Callahan) said before the game that there is one word that we need to think about and that is finish. That play kind of exemplified that. Leaving it all out on the field for our last preseason game. Guys like me are fighting for a roster spot. I wanted to leave it all out there. My teammates obviously in that moment knew how big that play was. We thought we were going to get three points with the field goal attempt and then all of a sudden, they were about to get seven points. It was a huge momentum swing.





2024 TITANS SCHEDULE NOTES

SEASON NOTES

- PLAYOFF OPPONENTS: The Titans have six total games against five playoff teams from last season. They have home games against Green Bay and Houston and road contests at Miami, Buffalo, Detroit and Houston. Four of those six games are against 2023 division winners: Houston twice (AFC South), Buffalo (AFC East) and Detroit (NFC North). The six games against reigning playoff clubs are the fewest for the Titans since they had five such games entering the 2020 campaign.
- > TV BREAKDOWN: Excluding their Week 18 matchup with the Texans, which has yet to be assigned a broadcasting network, the Titans are currently scheduled for nine contests on CBS, six games on FOX, and one game on ESPN. Due to the NFL's flex scheduling, some contests could be moved to a different network from the one appearing on the initial schedule.
- TIME (ZONE) TRAVEL: Besides a trip to Los Angeles to face the Chargers in Week 10, the Titans stay in either the central time zone (10 games) or eastern time zone (six) for the duration of 2024, including the preseason. Other than Los Angeles, the farthest west they travel is Houston.
- ➤ HIGH NOON: During the regular season, 14 of the Titans' 16 games prior to Week 18 are scheduled for Sundays at noon CT.
- FIRST-YEAR COACHES: Brian Callahan is one of eight NFL head coaches in their first season with their current team. He and the Titans face three of the others, all within a five-week span: Jerod Mayo's New England Patriots, Jim Harbaugh's Los Angeles Chargers, and Dan Quinn's Washington Commanders. Additionally, the Titans go against the Seattle Seahawks and new head coach Mike Macdonald in the second week of the preseason.
- ➤ QUARTERBACKS 1-2-3: The 2024 NFL Draft featured quarterbacks in the top three selections, beginning with Caleb Williams going first to Chicago, followed by Jayden Daniels to Washington and Drake Maye to New England. The Titans face each of those teams this season, in addition to the Minnesota Vikings, who drafted J.J. McCarthy with the 11th overall selection
- DIVISIONAL WAITING GAMES: The Titans must wait until Week 6 against Indianapolis to play their first AFC South matchup of 2024. It is their longest wait for a divisional game since 2010 (Week 6 at Jacksonville). However, the Titans conclude 2024 with divisional games in five of the final seven weeks, including three consecutive division battles to conclude the schedule.
- THREE GAMES BASED UPON 2023 FINISH: Every NFL team has two intraconference games and one interconference matchup based on the previous year's standings. As a result of the Titans' fourth-place finish in 2023, they host the AFC North's fourth-place Bengals, and they visit the fourth-place Chargers from the AFC West and the Washington Commanders from the NFC East. Overall, the Titans' strength of schedule is .491 (142-147) based upon their opponents' combined 2023 record, which is tied for the 21st most difficult schedule out of 32 NFL teams.
- ➤ FACING TOP OFFENSES AND DEFENSES: The Titans face four of the NFL's top 10 offenses from last season: Miami (No. 1 overall offense), Buffalo (No. 4), Detroit (No. 3) and Minnesota (No. 10). They also contend with four of the top 10 defenses from 2023: the New York Jets (No. 3 overall defense), Miami (No. 10), Buffalo (No. 9) and New England (No. 7).

WEEK-BY-WEEK NOTES

▶ WEEK 1 at CHICAGO: The Brian Callahan head coaching era begins for the Titans with a visit to Soldier Field, which opened in 1924 ... FOX is scheduled to televise the game ... It is the first time the Titans and Bears franchises will play on Kickoff Weekend ... The Titans enter 2024 with an all-time record of 32-32 in season openers ... Although the Titans and Bears have clashed in the preseason four times in a seven-year span (2017, 2019, 2021 and 2023), this is the Titans' first appearance at Soldier Field during the regular season since a 27-21 victory on Nov. 27, 2016. Tennessee also took the last regular season meeting at Nissan Stadium on Nov. 8, 2020 by a score of 24-17 ... With a pair of top 10 picks in the 2024 NFL Draft, the Bears selected University of Southern

- California quarterback Caleb Williams first overall and University of Washington wide receiver Rome Odunze ninth overall ... The Bears fielded the NFL's top-ranked rushing defense in 2023 (86.4 opponent rushing yards per game).
- ▶ WEEK 2 vs. NEW YORK JETS: Tennessee owns a 12-13 record in home openers at Nissan Stadium since the venue opened in 1999 ... The Jets make their first appearance at Nissan Stadium since Dec. 21, 2018, when the Titans won 26-22 ... Jets quarterback Aaron Rodgers, a four-time league MVP, returns for his second season with the team after suffering a season-ending injury in Week 1 of the 2023 campaign.
- ➤ WEEK 3 vs. GREEN BAY: The Packers have not made an appearance at Nissan Stadium since a 47-25 Titans victory on Nov. 13, 2016 ... Green Bay is led by head coach Matt LaFleur, who was the offensive coordinator in Tennessee in 2018 before going to Green Bay the following season ... Packers quarterback Jordan Love enters his second full season as the team's starting quarterback. He passed for 4,159 yards and 32 touchdowns in 2023 ... Titans president of football operations Chad Brinker was employed by the Packers from 2010 through 2022 ... The Titans own an 8-6 all-time record against Green Bay, including a 5-2 mark since 1999.
- ➤ WEEK 4 at MIAMI (MONDAY NIGHT FOOTBALL): The Titans trek to South Florida for a rematch of a 2023 Monday night thriller (Dec. 11), when quarterback Will Levis engineered a comeback victory for Tennessee. The Titans scored 15 points in a span of 51 seconds, erasing a 14-point deficit to win 28-27. They became the first NFL team since the Oakland Raiders in 1976 (vs. Pittsburgh) to win in regulation after trailing by 14 or more points with less than three minutes to go in the fourth quarter ... The Titans own a 26-19 all-time record on Monday Night Football, including nine wins in their past 12 appearances ... Featuring quarterback Tua Tagovailoa and wide receiver Tyreek Hill, the Dolphins produced the NFL's top-ranked overall offense (401.3 total yards per game) and passing offense (265.5) in 2023.
- ▶ WEEK 5 (BYE): The Titans are set for a bye during the first weekend in October, marking their earliest bye since Week 4 in 2020 ... They enter the year with an eight-game winning streak in contests after the bye, sharing the NFL's best current streak with the Buffalo Bills.
- ➤ WEEKS 6 & 16 vs. INDIANAPOLIS: Two second-year quarterbacks— Tennessee's Will Levis and Indianapolis' Anthony Richardson—could meet for the first time in their careers. Richardson's rookie season came to a premature end in a game against the Titans (Oct. 8, 2023), three weeks before Levis made his NFL debut ... Colts second-year head coach Shane Steichen served as the offensive coordinator of the Philadelphia Eagles at the same time that new Titans defensive coordinator Dennard Wilson was on the Eagles staff as defensive backs coach (2021) and defensive backs coach/defensive passing game coordinator (2022), culminating with Philadelphia's appearance in Super Bowl LVII ... First-year Titans general manager Ran Carthon spent the majority of his three NFL seasons as a player (2004-06) with the Colts.
- ➤ WEEK 7 at BUFFALO: Two original AFL rivals meet for the sixth time in a seven-year span ... In 50 previous all-time meetings with the Bills, including playoffs, the Titans own a 30-20 record ... The Titans won consecutive home games against the Bills in 2020 and 2021 before the Bills took the most recent matchup at Highmark Stadium on Sept. 19, 2022 ... Buffalo carries a streak of five consecutive playoff seasons and four straight AFC East titles into 2024 ... Bills quarterback Josh Allen enters his seventh NFL season and is one of only two NFL quarterbacks (Patrick Mahomes) who have passed for more than 4,000 yards in each of the past four campaigns.
- ➤ WEEK 8 at DETROIT: The Titans make their third all-time appearance at Ford Field, where they are 2-0 with wins in 2008 and 2016 ... The Titans are 10-3 all-time against Detroit, and their current six-game winning streak against the Lions is their longest active winning streak against any opponent. Most recently, the Titans won 46-25 at Nissan Stadium on Dec. 20, 2020 ... New Titans head coach Brian Callahan was the quarterbacks coach for the Lions in 2016 and 2017 ... Led by head coach Dan Campbell and quarterback Jared Goff, the Lions won the NFC North in 2023, marking the organization's first division title since 1993. They advanced to their first NFC Championship game since 1991, ultimately falling to the San Francisco 49ers.
- > WEEK 9 vs. NEW ENGLAND: Led by new head coach Jerod Mayo,





2024 TITANS SCHEDULE NOTES

who attended the University of Tennessee from 2004 through 2007, the Patriots make their first visit to Nissan Stadium in the regular season since Nov. 11, 2018, a game won by the Titans 34-10 ... Mayo takes over the reins in New England after playing and coaching under previous head coach Bill Belichick ... Patriots rookie and former North Carolina Tar Heels quarterback Drake Maye was the third-overall draft pick in 2024 ... Titans quarterback and Madison, Conn., native Will Levis could make his first career appearance against the Patriots.

- WEEK 10 at LOS ANGELES CHARGERS: The Titans and Chargers meet for the third consecutive season ... In their only previous encounter at SoFi Stadium, the Chargers defeated the Titans 17-14 on Dec. 18, 2022 ... Most recently, Tennessee won 27-24 in overtime at Nissan Stadium on Sept. 17, 2023 ... Head coach Jim Harbaugh is in his first season with the Chargers after leading the University of Michigan to a national title in 2023. Harbaugh was the head coach of the San Francisco 49ers from 2011 to 2014 prior to coaching at Michigan. His father, Jack Harbaugh, was the head coach at Western Kentucky University from 1989 to 2002 ... The Titans look for their first road victory against the Chargers since 1990.
- WEEK 11 vs. MINNESOTA: The Vikings are scheduled to make their third all-time appearance at Nissan Stadium and their first since 2016 ... The most recent Titans-Vikings matchup in the regular season was at Minnesota on Sept. 27, 2020. Then-rookie Vikings wide receiver Justin Jefferson recorded his first career start, touchdown and 100-yard game, but the Titans won 31-30 ... In the 2024 NFL Draft, the Vikings selected Michigan quarterback J.J. McCarthy with the 11th overall pick.
- ➤ WEEKS 12 & 18 vs. HOUSTON: The Texans and Titans collectively feature a pair of top quarterbacks from the 2023 rookie class: C.J. Stroud (first round, second overall) and Will Levis (second round, 33rd overall), respectively ... Stroud won the 2023 AP Offensive Rookie of the Year Award, and his teammate, defensive end Will Anderson, was named the AP Defensive Rookie of the Year ... During the 2024 offseason, the Texans signed former Titans defensive end Denico Autry and linebacker Azeez Al-Shaair as unrestricted free agents ... The Titans, who lead the all-time series 23-21 heading into 2024, look to end the Texans' three-game winning streak in the rivalry ... Week 18 marks the fourth time in a six-year span the two rivals conclude the regular season against each other.
- > WEEK 13 at WASHINGTON COMMANDERS: The Titans and Commanders clash in 2024 as a result of their respective divisional finishes in 2023 ... The Titans have won the past two contests in the series, including most recently a 21-17 victory at Washington on Oct. 9, 2022 ... During the 2024 offseason, the Commanders hired a new general manager, Adam Peters, and a new head coach, Dan Quinn ... Peters and Titans executive vice president/general manager Ran Carthon previously worked together at the San Francisco 49ers ... Quinn, who was the head coach of the Atlanta Falcons from 2015 to 2020, arrives in Washington following his role as the defensive coordinator of the Dallas Cowboys.
- ➤ WEEKS 14 & 17 vs. JACKSONVILLE: The annual Titans-Jaguars series heads into its 30th season since the Jaguars' inaugural 1995 campaign ... The two rivals face each other twice in the month of December ... The Titans won the most recent contest, a 28-20 victory in the 2023 season finale at Nissan Stadium ... During the 2024 offseason, former Jaguars wide receiver Calvin Ridley was signed by the Titans as an unrestricted free agent. In 2023, during his only season with the Jaguars, Ridley started every contest and caught 76 passes for 1,016 yards and eight touchdowns ... New Titans offensive coordinator Nick Holz also arrives from Jacksonville, where he was the Jaguars' passing game coordinator.
- ➤ WEEK 15 vs. CINCINNATI: Early in the 2024 offseason, the Titans made Brian Callahan the 20th head coach in franchise history after he spent the previous five campaigns as Cincinnati's offensive coordinator. During his tenure in Cincinnati, Callahan served under head coach Zac Taylor, helping the Bengals to two AFC North titles, two AFC Championship appearances and a Super Bowl berth ... Wide receiver Tyler Boyd spent the first eight seasons of his career with the Bengals before signing with the Titans as a free agent in 2024 ... This is the fourth consecutive season in which the Bengals have visited Tennessee in either the postseason (2021) or regular season (2022-24) ... The Titans took last year's contest on Oct. 1 by a final score of 27-3.

WHAT TO LOOK FOR IN 2024

WHAT TO LOOK FOR - TEAM

- ➤ The Titans franchise is set to embark on its 65th season—the 26th campaign as the Titans after 39 seasons as the Oilers
- > The Titans can earn their fifth playoff berth in an eight-year span.
- ➤ The Titans are slated to play the 1,000th regular season game in franchise history in the season finale against Houston (Jan. 4-5).

HEAD COACH BRIAN CALLAHAN

> Begins his tenure as the 20th head coach in franchise history.

S JAMAL ADAMS

Needs 3.5 sacks (21.5 entering 2024) to reach 25 career sacks. He would become the sixth defensive back to reach the mark since individual sacks became an official statistic in 1982, joining Rodney Harrison (30.5), Ronde Barber (28), Brian Dawkins (26), Adrian Wilson (25.5) and Carnell Lake (25).

WR TYLER BOYD

Can record his seventh consecutive season with at least 50 receptions and 500 receiving yards. He is tied for the NFL's seventh-longest such active streak entering 2024.

LS MORGAN COX

- > Enters 2024 ranked 10th in the NFL in career games played among active players (216 entering 2024).
- ➤ By appearing in all 17 contests in 2024, which would give him 233 career games, Cox would rank fourth in career NFL games among all players from the University of Tennessee. He would trail only Jason Witten (271), Peyton Manning (266) and Dustin Colquitt (255).

S QUANDRE DIGGS

Enters 2024 as the NFL's only player with an active streak of 17 starts and at least one interception in three consecutive seasons.

K NICK FOLK

- Enters 2024 ranked seventh in the NFL in career games played among active players (228 entering 2024).
- Needs 18 field goals to reach 400 for his career. Entering 2024, only 13 players in NFL history previously reached the mark. His 382 career field goals through 2023 ranked 19th in NFL annals.
- Goes into 2024 with an NFL-record streak of 78 consecutive field goals made from under 40 yards. His last miss in that range was a 31-yarder against New England on Oct. 5, 2017, when he played for the Tampa Bay Buccaneers.

WR Deandre Hopkins

- > Enters 2024 with more receptions (928) and receiving yards (12,355) than any other player since he entered the NFL in 2013.
- Needs 72 receptions to reach 1,000 in his first 12 seasons. Only Jerry Rice (1,050), Marvin Harrison (1,042), Larry Fitzgerald (1,018) and Andre Johnson (1,012) have previously reached the mark in their first 12 seasons. Hopkins recorded 928 receptions in his first 11 seasons. Through 2023, only 14 total players in NFL history had reached the 1,000 career reception plateau.
- A 72-reception season also would make Hopkins the second player in NFL history with 1,000 receptions prior to his 33rd birthday, joining Larry Fitzgerald. Hopkins will turn 33 on June 6, 2025.
- Needs 72 receptions, 645 receiving yards and seven touchdown catches in 2024 to become the ninth player in NFL history to total at least 1,000 receptions, 13,000 receiving yards and 85 touchdown catches during his career. Hopkins would join Jerry Rice, Marvin Harrison and Larry Fitzgerald as the only players to reach all three marks within their first 12 NFL seasons.
- ➤ Has at least one reception in every game he has played during his career—162 consecutive games entering 2024. With a reception in his first six games of 2024, he will pass **Keyshawn Johnson** (167) for the NFL's second-longest catch streak to begin a career during the Super Bowl era (1966–present). Hopkins' streak of games with a reception to begin his career ranks third behind only Johnson and **Marvin Harrison** (190).





WHAT TO LOOK FOR IN 2024

OLB HAROLD LANDRY III

- Enters the 2024 season ranked 11th in franchise history with 41.5 career sacks. With 8.5 more sacks, he would become only the eighth defender in franchise annals to be credited with 50 sacks.
- With 11 sacks in 2024 (41.5 entering the season), Landry will pass Jevon Kearse (52) for the most sacks by a player in the franchise's "Titans era" (1999–present).

QB WILL LEVIS

- Can become the third player in franchise history to start at least nine games in each of his first two NFL seasons, joining Vince Young and Marcus Mariota.
- Can become the third player in franchise history to average at least 12.0 yards per completion in each of his first two NFL seasons, joining Warren Moon and Marcus Mariota.

TE CHIG OKONKWO

- Can join Frank Wycheck (six consecutive seasons) and Delanie Walker (five) as the only tight ends in franchise history to record consecutive seasons with at least 50 receptions and 500 receiving yards.
- Can become the franchise's first tight end to begin his NFL career with three consecutive seasons in which he posted at least 30 receptions and 400 receiving yards.

RB TONY POLLARD

- Needs 60 scrimmage yards to reach 5,000 for his career (3,621 rushing yards and 1,319 receiving yards entering 2024).
- Can notch his third consecutive season with at least 1,000 rushing vards.
- Looks to extend his streak to four consecutive seasons with at least 1,000 scrimmage yards.

WR CALVIN RIDLEY

- Needs 642 receiving yards in 2024 to reach 5,000 for his career (4,358 entering 2024).
- Needs 76 receptions in 2024 to reach 400 for his career (324 entering 2024).

DT JEFFERY SIMMONS

- Needs 3.5 sacks in 2024 to reach 30 career sacks (26.5 entering 2024). He would be the franchise's 10th player to do so since individual sacks became an official NFL statistic in 1982, as well as the organization's sixth player in its "Titans era" (1999–present) to reach 30 sacks.
- Enters 2024 on a streak of three consecutive seasons with at least 5.5 sacks. With 5.5 or more sacks in 2024, he would become the franchise's first player to reach the number in four consecutive seasons since Ray Childress (eight consecutive seasons from 1987–1994).

CB L'JARIUS SNEED

- Can record his fifth consecutive season to begin his career with at least two interceptions.
- Can become the NFL's only player since the beginning of the 2008 season to register three consecutive seasons with at least 11 passes defensed and five tackles for loss. In that span, only Sneed, Chris Harris (2013–2014), Troy Polamalu (2010–2011) and Charles Woodson (2009–2010) have recorded two such consecutive campaigns.

PRYAN STONEHOUSE

- Can become the first player since the 1970 NFL-AFL merger to lead the league in gross punting average for three consecutive seasons.
- After averaging an NFL-record 53.1-yards per punt as a rookie in 2022 and then averaging 53.1 yards per attempt in 2023, Stonehouse can become the first player since the 1970 NFL-AFL merger to record three career seasons with an average of 50.0 yards per punt. AJ Cole (Las Vegas) could also accomplish the feat in 2023.

EVP/GENERAL MANAGER RAN CARTHON

<u>Video: Ran Carthon and Anthony Robinson Recap</u> the 2024 NFL Draft

Jim Wyatt: Ran Carthon Discusses Team's Moves in Free Agency

GM Ran Carthon Motivated to Turn Titans Around, and Prove Ownership Right

Video: Ran Carthon Introduced as Titans GM



Ran Carthon was named the 14th general manager in franchise history on Jan. 18, 2023. He joined the Titans after spending six seasons with the San Francisco 49ers, including the last two as the team's director of player personnel.

A year after initially joining the franchise, Carthon was promoted to executive vice president/general manager. His duties expanded to include all areas that impact the football team: roster control, team activities and personnel decisions including draft and free agency acquisitions, oversight of head coach **Brian Callahan** and his coaching staff, scouting, sports medicine, and player engagement.

"Over the past year, Ran has impressed me and our staff with his innovative approach to roster building," said Titans controlling owner Amy Adams Strunk upon Carthon's promotion in 2024. "Ran's exceptional reputation around the league as a talent evaluator and culture builder was a clear competitive advantage during last year's free agency and draft process, as well as our recent search for a head coach. Simply put, Ran Carthon makes the Tennessee Titans a destination for the league's top talent. By expanding his role to include full roster control and oversight of the coaching staff, our organization will now benefit more completely from Ran's unique ability to build and lead a championship-caliber football team."

Shortly after receiving his promotion, Carthon and his staff embarked upon the 2024 offseason. Their efforts resulted in several notable signings in free agency: cornerback Chidobe Awuzie, linebacker Kenneth Murray Jr., defensive lineman Sebastian Joseph-Day, center Lloyd Cushenberry III, running back Tony Pollard, quarterback Mason Rudolph and wide receiver Calvin Ridley. The Titans then used a trade to acquire former Kansas City Chiefs cornerback L'Jarius Sneed before circling back in free agency to add wide receiver Tyler Boyd and safety Jamal Adams. Prior to the start of the 2024 season, another trade brought linebacker Ernest Jones IV to the Titans from the Los Angeles Rams.

During the 2024 NFL Draft, Carthon orchestrated the selection of seven total players. With the seventh overall pick in the first round, the Titans chose Alabama tackle **JC Latham**, and at No. 38 in the second round, they took Texas nose tackle **T'Vondre Sweat**.

In his first year with the Titans, Carthon re-worked the roster with several veteran additions who would become key starters for the team in 2023, including wide receiver **DeAndre Hopkins**, outside linebacker **Arden Key**, linebacker **Azeez Al-Shaair**, cornerback **Sean Murphy-Bunting** and offensive lineman **Daniel Brunskill** in free agency. In his first draft, offensive lineman **Peter Skoronski**, quarterback **Will Levis** and running back **Tyjae Spears** were selected in the first three rounds, respectively. Carthon also used a trade to acquire kicker **Nick Folk**.

Carthon arrived in Tennessee with a range of experience from multiple teams. In San Francisco, he was the 49ers director of pro personnel for four seasons (2017-20) and then promoted to director of player personnel in 2021, serving in that capacity until joining the Titans. In his role as director of player personnel, Carthon was responsible for evaluating the top college prospects and assisting in the construction of the pro free agent board and evaluations. He joined the 49ers when head coach **Kyle Shanahan** and general manager **John Lynch** took over in 2017 and played a part in the team's three playoff appearances, two division titles and an NFC championship in 2019. Additionally, the 49ers had nine players account for 13 total Pro Bowl selections from 2021 (seven selections) to 2022 (six selections)—evidence of the talented roster the personnel staff amassed.

Before joining San Francisco, Carthon spent five seasons (2012-16) with the St. Louis/Los Angeles Rams as their director of pro personnel. He entered the NFL scouting world as a pro scout with the Atlanta Falcons for four years (2008-11).

As a player, Carthon spent three seasons in the NFL (2004-06) primarily with the Indianapolis Colts, after entering the league as an





undrafted college free agent. At the University of Florida, he tallied 1,353 career rushing yards over four seasons and was part of the Gators' 2000 SEC Championship team.

Carthon was raised in an NFL family with his father, **Maurice Carthon**, having a distinguished playing and coaching career. Maurice Carthon played for the Colts and New York Giants, and he coached for New England, the New York Jets, Detroit, Dallas, Cleveland, Arizona and Kansas City.

Following his playing career, Ran Carthon received his bachelor's degree in sociology from the University of Florida in 2008. As a member of the Rams (2013) and 49ers (2018) he was selected to participate in the NFL Career Development Symposium at the Wharton School of Business, and in 2022, he took part in the inaugural NFL coach and front office accelerator program.

Born Arandic Kornell Carthon in February of 1981, in Osceola, Ark., he attended Key West High School in Key West, Fla.

RAN CARTHON'S BACKGROUND:

2024: Tennessee Titans - Executive Vice President/General Manager

2023: Tennessee Titans - General Manager

2021-22: San Francisco 49ers - Director of Player Personnel
2017-20: San Francisco 49ers - Director of Pro Personnel
2012-16: St. Louis/Los Angeles Rams - Director of Pro Personnel

2008-11: Atlanta Falcons - Pro Scout **2004-06:** Indianapolis Colts* - Running Back

1999-03: University of Florida - Running Back

FRANCHISE GENERAL MANAGER HISTORY

Ran Carthon became the 14th general manager in franchise history when he was hired in 2023. In the "Titans era," which began in 1999, he is the team's fifth general manager.

Franchise general managers (records include postseason):

| General Manager | Seasons | W | L | Т | Pct |
|---------------------|-----------|-----|-----|---|------|
| Ran Carthon | 2023-2024 | 6 | 11 | 0 | .353 |
| Jon Robinson | 2016-2022 | 69 | 47 | 0 | .595 |
| Ruston Webster | 2012-2015 | 18 | 46 | 0 | .281 |
| Mike Reinfeldt | 2007-2011 | 46 | 36 | 0 | .561 |
| Floyd Reese | 1994-2006 | 111 | 106 | 0 | .512 |
| Mike Holovak | 1989-1993 | 52 | 34 | 0 | .605 |
| Ladd Herzeg | 1981-1988 | 44 | 80 | 0 | .355 |
| O.A. "Bum" Phillips | 1975-1980 | 59 | 38 | 0 | .608 |
| Sid Gillman | 1973-1974 | 8 | 20 | 0 | .286 |
| John Breen | 1971-1972 | 5 | 22 | 1 | .196 |
| Don Klosterman | 1966-1969 | 25 | 30 | 3 | .457 |
| Carroll Martin | 1964-1965 | 8 | 20 | 0 | .286 |
| Pop Ivy | 1963 | 6 | 8 | 0 | .429 |
| Don Suman | 1961-1962 | 22 | 7 | 1 | .750 |

Note: No general manager title was held in 1960 or 1970.



TITANS PLAYER PERSONNEL

Chad Brinker President of Football Operations

Ran Carthon Executive Vice President/General Manager

Anthony Robinson . Assistant General Manager Brian Gardner Director, Pro Scouting AJ Highsmith Director, Scouting

Jon Salge Director, College Scouting

Rob Riederer Assistant Director, Football Strategy Dale Thompson Assistant Director, College Scouting Kevin Turks Assistant Director, Pro Scouting

Mike Boni Senior National Scout Sam Summerville .. Senior National Scout

Casey Callahan ... College Scout
Patrick Callaway ... College Scout
T.J. Earley ... College Scout
Matt Miller ... College Scout
Wes Slay ... College Scout
Brandon Taylor ... College Scout

Max Curtis Player Personnel Coordinator Mical Johnson Pro Scouting Coordinator Patrick Woo College Scouting Coordinator

Keenan Agnew Scouting Assistant Corey Cooper Scouting Assistant Kalan Reed Personnel Scout

FREE AGENCY UNDER RAN CARTHON

2024

| Free Agents Signed | Former Team |
|-------------------------|---------------|
| S Jamal Adams | Seattle |
| CB Chidobe Awuzie | Cincinnati |
| WR Tyler Boyd | Cincinnati |
| OL Saahdiq Charles | Washington |
| T Geron Christian Sr. | Cleveland |
| C Lloyd Cushenberry III | Denver |
| S Quandre Diggs | Seattle |
| DL Sebastian Joseph-Day | San Francisco |
| LB Kenneth Murray Jr. | L.A. Chargers |
| RB Tony Pollard | Dallas |
| WR Calvin Ridley | Jacksonville |
| QB Mason Rudolph | Pittsburgh |
| TE Nick Vannett | L.A. Chargers |

| Free Agents Lost | New Team |
|------------------------|---------------|
| LB Azeez Al-Shaair | Houston |
| DL Denico Autry | Houston |
| C Aaron Brewer | Miami |
| S Terrell Edmunds | Jacksonville |
| CB Kristian Fulton | L.A. Chargers |
| OLB Trevis Gipson | Jacksonville |
| RB Derrick Henry | Baltimore |
| T Chris Hubbard | San Francisco |
| WR Chris Moore | Arizona |
| CB Sean Murphy-Bunting | Arizona |
| OL Calvin Throckmorton | Denver |
| S K'Von Wallace | Seattle |

2023

Free Agents Signed Former Team

LB Azeez Al-Shaair San Francisco

OL Daniel Brunskill San Francisco

OL Andre Dillard Philadelphia

LB Luke Gifford Dallas





^{*} Also spent time with the Green Bay Packers, Seattle Seahawks and Detroit Lions

| WR DeAndre Hopkins | Arizona |
|------------------------|--------------|
| DT Jaleel Johnson | Atlanta |
| OLB Arden Key | Jacksonville |
| WR Chris Moore | Houston |
| CB Sean Murphy-Bunting | Tampa Bay |
| LB Ben Niemann | Arizona |
| TE Trevon Wesco | Chicago |

| Free Agents Lost | New Team |
|-----------------------|---------------|
| OLB Tarell Basham | Cincinnati |
| T Le'Raven Clark | Pittsburgh |
| LB Dylan Cole | Chicago |
| WR Chris Conley | San Francisco |
| T Dennis Daley | Arizona |
| G Nate Davis | Chicago |
| QB Joshua Dobbs | Cleveland |
| DE Mario Edwards Jr. | Seattle |
| TE Austin Hooper | Las Vegas |
| DB Lonnie Johnson Jr. | New Orleans |
| LB David Long Jr. | Miami |
| DT Kevin Strong | Arizona |
| DE DeMarcus Walker | Chicago |

TITANS DRAFTS UNDER RAN CARTHON

2024

| Rd. | Pick | Player | Pos. | College |
|-----|------|-------------------------|------|----------------|
| 1 | 7 | JC Latham | Τ | Alabama |
| 2 | 38 | T'Vondre Sweat | NT | Texas |
| 3 | 71 | (Traded to Arizona) | | |
| 4 | 106 | Cedric Gray | LB | North Carolina |
| 5a | 142 | (Traded to Carolina) | | |
| 5b | 146 | Jarvis Brownlee Jr. | CB | Louisville |
| 6 | 182 | Jha'Quan Jackson | WR | Tulane |
| 7a | 221 | (Traded to Kansas City) | | |
| 7b | 227 | (Traded to Cleveland) | | |
| 7c | 242 | James Williams | LB | Miami (Fla.) |
| 7d | 252 | Jaylen Harrell | OLB | Michigan |

Draft Notes

General Manager: Ran Carthon

- 3 Pick traded to Arizona in 2023 (see 2023, 2a)
- 5a Pick traded to Carolina in 2022 for 7a and OL Dennis Daley
- \bullet 5b, 6 Picks and S Terrell Edmunds acquired (6 reacquired; see 7c) from Philadelphia in 2023 for S Kevin Byard
- 7a Pick and OL Dennis Daley acquired from Carolina in 2022 for 5a; traded to Kansas City in 2024 (see 7d)
- 7b Pick traded to Cleveland in 2024 for T Leroy Watson
- 7c Pick and DB Ugo Amadi acquired from Philadelphia in 2022 for 6 (see 5b)
- 7d Pick and CB L'Jarius Sneed acquired from Kansas City in 2024 for 7a and a third-round pick in 2025

2023

| Rd. | Pick | Player | Pos. | College |
|-----|------|-----------------------|------|------------------|
| 1 | 11 | Peter Skoronski | OL | Northwestern |
| 2a | 33 | Will Levis | QB | Kentucky |
| 2b | 41 | (Traded to Arizona) | | |
| 3a | 72 | (Traded to Arizona) | | |
| 3b | 81 | Tyjae Spears | RB | Tulane |
| 4 | 110 | (Traded to Atlanta) | | |
| 5 | 147 | Josh Whyle | TE | Cincinnati |
| 6a | 186 | Jaelyn Duncan | OL | Maryland |
| 6b | 189 | (Traded to L.A. Rams) | | |
| 7 | 228 | Colton Dowell | WR | Tennessee-Martin |

Draft Notes

General Manager: Ran Carthon

- 2a, 3b Picks acquired from Arizona for 2b, 3a and a third-round pick in 2024
- 4 Pick traded to Atlanta in 2021 (see 2022, 2b)
- 6a Pick acquired from Atlanta in 2021 (see 2022, 2b)
- 6b Pick traded to L.A. Rams in 2022 for WR Robert Woods

TITANS ROSTER BREAKDOWN

The following is a breakdown of the 53-man roster as of Sept. 2, 2024:

| Years in NFL (in | cluding 2024): |
|------------------|----------------|
| 17th | 1 |
| 15th | 1 |
| 12th | 1 |
| 10th | 1 |
| 9th | 2 |
| 8th | 2 |
| 7th | 3 |
| 6th | 7 |
| 5th | 4 |
| 4th | 2 |
| 3rd | 6 |
| 2nd | 11 |
| 1st | 4 |
| Rookie | 8 |
| | |

| By Age (as of Se | pt. 8, 2024): |
|------------------|---------------|
| 20-24 | 20 |
| 25-28 | 21 |
| 29-32 | 10 |
| 33+ | 2 |

| By Position: | |
|--------------|---|
| OL | 9 |
| ILB | 6 |
| WR | 6 |
| CB | 5 |
| OLB | 5 |
| S | 5 |
| TE | 5 |
| DL | 4 |
| Specialists | 3 |
| RB | 3 |
| QB | 2 |
| | |

| By Draft Round: | |
|-----------------|----|
| First Round | 8 |
| Second Round | 7 |
| Third Round | 7 |
| Fourth Round | 4 |
| Fifth Round | 2 |
| Sixth Round | 6 |
| Seventh Round | 2 |
| Undrafted | 17 |

First-Round Draft Picks:

T JC Latham (2024) G Peter Skoronski (2023) WR Treylon Burks (2022) LB Kenneth Murray Jr. (2020) DT Jeffery Simmons (2019) WR Calvin Ridley (2018) S Jamal Adams (2017) WR DeAndre Hopkins (2013)

Pro Bowl Seasons:

S Jamal Adams (2018-20) LS Morgan Cox (2015-16, 2019-20, 2022) S Quandre Diggs (2020-22) K Nick Folk (2007) WR DeAndre Hopkins (2015, 2017-20) RB Tony Pollard (2022)

DT Jeffery Simmons (2021-22)

Drafted by the Titans: 19

New players in 2024: 23

Oldest player:

K Nick Folk (11/5/84)

Youngest player:

LB James Williams (2/15/03)

Tallest player:

TE Josh Whyle (6-7)

Shortest player:

S Quandre Diggs (5-9) WR Jha'Quan Jackson (5-9)

* Injured Reserve

** PUP

States that produced the most current Titans (high school location):

Florida - 6 (Jarvis Brownlee Jr., Jaylen Harrell, Nicholas Petit-Frere, Calvin Ridley, James Williams, Nick Westbrook-Ikhine)

Texas - 5 (Jamal Adams, Keondre Coburn, Quandre Diggs, Jack Gibbens, Kenneth Murray Jr., T'Vondre Sweat)

Georgia - 5 (Darrell Baker Jr., Ernest Jones IV, Arden Key, Chig Okonkwo, Otis Reese IV)

Universities that produced the most current Titans:

Louisiana State - 4 (Jamal Adams, Lloyd Cushenberry III, Arden Key, Ali Gave)

Texas - 3 (Quandre Diggs, Keondre Coburn, T'Vondre Sweat)
Alabama, Maryland, Ohio State, Tulane - 2



RECENT TITANS TRADE HISTORY

2024 TRADES

| Trade Date/Teams | Compensation | (| Overall | Player Selected | Note |
|------------------------|--------------------------------|-------------------------------------|---------|--------------------|--|
| 1. March 29, 2024 | • | | | - | |
| Tennessee Receives: | Player: Draft Choice: | CB L'Jarius Sneed Round 7, 2024 | #252 | OLB Jaylen Harrell | |
| Kansas City Receives: | Draft Choice: Draft Choice: | Round 7, 2024 Round 3, 2025 | #221 | (T Travis Clayton) | Pick originally from Carolina; traded to Buffalo |
| 2. April 12, 2024 | | | | | |
| Tennessee Receives: | Player: | T Leroy Watson | | | |
| Cleveland Receives: | Draft Choice: | Round 7, 2024 | #227 | CB Myles Harden | |
| 3. Aug. 27, 2024 | | | | | |
| Tennessee Receives: | Draft Choice: | Round 7, 2025 | | | |
| Green Bay Receives: | Player: | QB Malik Willis | | | |
| 4. Aug. 28, 2024 | | | | | |
| Tennessee Receives: | Player: Draft Choice: | LB Ernest Jones IV Round 6, 2026 | / | | Conditional |
| L.A. Rams Receive: | Draft Choice: | Round 5, 2026 | | | |
| 5. Aug. 29, 2024 | | | | | |
| Tennessee Receives: | Draft Choice: | Round 7, 2026 | | | |
| L.A. Chargers Receive: | Player: | DB Elijah Molden | | | |

2023 TRADES

| Trade Date/Teams | Compensation | | Overal | I Player Selected | Note | | |
|-------------------------------------|---------------|------------------|--------|------------------------|--------------------------------------|--|--|
| 1. April 28, 2023 (Draft Day Trade) | | | | | | | |
| Tennessee Receives: | Draft Choice: | Round 2, 2023 | #33 | QB Will Levis | Pick originally from Houston | | |
| | Draft Choice: | Round 3, 2023 | #81 | RB Tyjae Spears | Pick originally from Detroit | | |
| Arizona Receives: | Draft Choice: | Round 2, 2023 | #41 | OLB B.J. Ojulari | | | |
| | Draft Choice: | Round 3, 2023 | #72 | DB Garrett Williams | | | |
| | Draft Choice: | Round 3, 2024 | #71 | G Isaiah Adams | | | |
| | | | | | | | |
| 2. Aug. 29, 2023 | | | | | | | |
| Tennessee Receives: | Player: | K Nick Folk | | | | | |
| New England Receives: | Draft Choice: | Round 7, 2025 | | | | | |
| | | | | | | | |
| 3. Oct. 23, 2023 | | | | | | | |
| Tennessee Receives: | Player: | S Terrell Edmund | ls | | | | |
| | Draft Choice: | Round 5, 2024 | #146 | CB Jarvis Brownlee Jr. | Pick originally from Minnesota | | |
| | Draft Choice: | Round 6, 2024 | #182 | WR Jha'Quan Jackson | Tennessee's original pick reacquired | | |
| Philadelphia Receives: | Player: | S Kevin Byard | | | | | |

2022 TRADES

| Trade Date/Teams | Compensation | | Overa | II Player Selected | Note |
|----------------------------|---|---|--------------------|---|--|
| 1. March 23, 2022 | - | | | - | |
| Tennessee Receives: | Player: | WR Robert Woo | ds | | |
| L.A. Rams Receive: | Draft Choice: | Round 6, 2023 | #189 | OLB Ochaun Mathis | |
| 2. April 28, 2022 (Draft I | Day Trade) | | | | |
| Tennessee Receives: | Draft Choice: Draft Choice: | Round 1, 2022 Round 3, 2022 | #18 #101 | WR Treylon Burks (TE Jeremy Ruckert) | Pick originally from New Orleans Pick originally a New Orleans compensatory selection; traded to NY Jets |
| Philadelphia Receives: | Player: | WR A.J. Brown | | | |
| 3. April 28, 2022 (Draft I | Day Trade) | | | | |
| Tennessee Receives: | Draft Choice: Draft Choice: Draft Choice: | Round 2, 2022 Round 3, 2022 Round 5, 2022 | #35 #69 #163 | CB Roger McCreary OL Nicholas Petit-Frere WR Kyle Philips | Pick originally from Pittsburgh |
| N.Y. Jets Receive: | Draft Choice: Draft Choice: | Round 1, 2022 Round 3, 2022 | #26 #101 | OLB Jermaine Johnson TE Jeremy Ruckert | Pick originally a New Orleans compensatory selection |





| | | RECENTI | ΊΤΛΝ | S TRADE HISTOR | Y |
|------------------------------------|--------------------------------|----------------------------------|---------------|---------------------------------------|--|
| | | RECENT | HAN | 3 IKADE HISTOR | (I |
| 4. April 29, 2022 (Draft D | | | | | |
| Tennessee Receives: | Draft Choice: | Round 3, 2022 | #86 | QB Malik Willis | |
| Las Vegas Receives: | Draft Choice: Draft Choice: | Round 3, 2022 Round 5, 2022 | #90 #169 | G Dylan Parham (RB Ty Chandler) | Pick traded to Minnesota |
| 5. Aug. 17, 2022 | | | | | |
| Tennessee Receives: | Player: | S Tyree Gillespie | | | |
| Las Vegas Receives: | Draft Choice: | Round 7, 2024 | | | Trade conditions not met |
| 0. 4 04. 0000 | | | | | |
| 6. Aug. 24, 2022 | Dlaver | DD Has Amadi | | | |
| Tennessee Receives: | Player: Draft Choice: | DB Ugo Amadi Round 7, 2024 | #242 | LB James Williams | |
| Philadelphia Receives: | Draft Choice: | Round 6, 2024 | #242 | (WR Jha'Quan Jackson) | Pick reacquired by Tennessee on Oct. 23, 2023 |
| r maadipma r toodivoo. | Brait Gridioo. | 1 (04)14 0, 202 1 | # 10 <u>2</u> | (Wittend Qualifolicity) | Tion roadquirou by Toriniooddo on Ooi. 20, 2020 |
| 7. Aug. 29, 2022 | | | | | |
| Tennessee Receives: | Player: | OL Dennis Daley | 11004 | (T.T. : Ol. () | D' 1 4 1 1 1 D W 1 11 1 1 1 4 0 0 11 |
| Caralina Dagaiyaa | Draft Choice: | Round 7, 2024 | #221 | (T Travis Clayton) | Pick traded to Buffalo through Kansas City |
| Carolina Receives: | Draft Choice: | Round 5, 2024 | #142 | (WR Anthony Gould) | Pick traded to Indianapolis |
| | | | 2021 | TRADES | |
| | | | | | |
| Trade Date/Teams 1. March 17, 2021 | Compensation | | Overal | I Player Selected | Note |
| Tennessee Receives: | Draft Choice: | Round 7, 2021 | #232 | (DT Phil Hoskins) | Pick originally from Atlanta; traded to Carolina |
| Miami Receives: | Player: | T Isaiah Wilson | ,,_0_ | (21111001) | . ion originally month thanka, hadou to outomia |
| | Draft Choice: | Round 7, 2022 | #247 | QB Skylar Thompson | |
| | | | | | |
| 2. April 30, 2021 (Draft D | • . | | | | |
| Tennessee Receives: | Draft Choice: | Round 3, 2021 | #92 | ILB Monty Rice | |
| Croon Pay Possiyos: | Draft Choice: | Round 4, 2021 Round 3, 2021 | #135 #85 | OLB Rashad Weaver WR Amari Rodgers | |
| Green Bay Receives: | Draft Choice: | Round 3, 2021 | #63 | WK Alliali Kougeis | |
| 3. May 1, 2021 (Draft Da | y Trade) | | | | |
| Tennessee Receives: | Draft Choice: | Round 4, 2021 | #109 | WR Dez Fitzpatrick | Pick originally from Houston |
| Carolina Receives: | Draft Choice: | Round 4, 2021 | #126 | RB Chuba Hubbard | |
| | Draft Choice: | Round 5, 2021 | #166 | DB Keith Taylor | |
| | Draft Choice: | Round 7, 2021 | #232 | DT Phil Hoskins | Pick originally from Atlanta through Miami |
| 4 1 0 0004 | | | | | |
| 4. June 6, 2021 | Diaman | M/D Iulia Jamas | | | |
| Tennessee Receives: | Player: | WR Julio Jones | #106 | Ol Jackin Duncan | |
| Atlanta Receives: | Draft Choice: | Round 6, 2023 | #186 #50 | OL Jaelyn Duncan LB Troy Andersen | |
| Aliania Receives. | Draft Choice: Draft Choice: | Round 2, 2022 Round 4, 2023 | #58 #110 | , | e) Pick traded to Indianapolis |
| | J. a | | | , | , |
| | | | <u>2020</u> | <u>TRADES</u> | |
| Trade Date/Teams | Compensation | | Overal | Player Selected | Note |
| 1. March 19, 2020 | 1 | | | * | |
| Tennessee Receives: | Draft Choice: | Round 7, 2020 | #237 | (CB Thakarius Keyes) | Pick originally from New England; traded to Kansas Cit |
| Denver Receives: | Player: | DT Jurrell Casey | | | |
| 2. April 25, 2020 (Draft D |)av Trade) | | | | |
| Tennessee Receives: | Draft Choice: | Round 6, 2021 | #215 | S Brady Breeze | |
| Kansas City Receives: | Draft Choice: | Round 7, 2020 | #213 | CB Thakarius Keyes | Pick originally from New England through Denver |
| | Dian Onolog. | | ,,_01 | 55 manana noyos | ong.nany nom How England unough Denvel |
| 3. Oct. 14, 2020 | | | | | |
| Tennessee Receives: | Draft Choice: | Round 6, 2021 | #185 | (LB Nick Niemann) | Pick traded to L.A. Chargers |
| Jacksonville Receives: | Draft Choice: | Round 7, 2021 OLB Kamalei Cor | #249 | (WR Ben Skowronek) | Pick traded to L.A. Rams |
| | Player: | OLD Namalei Col | ıca | | |
| 4. Nov. 2, 2020 | | | | | |
| Tennessee Receives: | Player: | CB Desmond Kin | g II | | |
| L.A. Chargers Receive: | Draft Choice: | Round 6, 2021 | #185 | LB Nick Niemann | Pick originally from Jacksonville |
| Ç | | -, - | | | , |





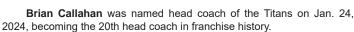
HEAD COACH BRIAN CALLAHAN

The OTP with Brian Callahan: Part I | Part II

Jim Wyatt: Callahan Follows in His Father's Footsteps

Jim Wyatt: Callahan Feels Like He Found the Perfect Fit With Titans

<u>Video: Brian Callahan's Introductory Press</u> Conference



"This is an exciting time for our franchise, and we're thrilled to have Brian as our head coach," said Titans controlling owner **Amy Adams Strunk**. "We went through a thorough candidate search and Brian stood out as the best person to lead our football team. I want to thank the other candidates who were part of this process and wish them well moving forward.

"Brian has a track record of success and a range of experience that has prepared him for this opportunity. His football knowledge and his enthusiasm for the game really stand out, and beyond that, we think his ability to lead will make him the ideal fit for our franchise.

"If you look at his history, Brian has been a part of a Super Bowl winning team (Denver, 2015) and another team that advanced to the Super Bowl (Cincinnati, 2021). He's worked in a variety of dynamic offenses with top-flight quarterbacks. At each step of his career, he's shown the flexibility and intelligence to make an impact.

"During his time with the Bengals, he was trusted with a number of responsibilities—offensive design, quarterback development, a contributor to the free agency and draft processes—and showed the ability to be a resource in all of those areas. As we seek sustained success and pursue a championship, Brian has seen firsthand what that looks like, and he is the right person to lead us there.

"To our fans, thank you for your support and for sticking with us. You deserve a championship team, and we're going to get there. I can't wait for you to get to know Brian and his family."

Callahan arrived in Tennessee with 18 years of coaching experience and 14 years of NFL coaching experience, including the previous five

BRIAN CALL<u>AHAN AT A GLANCE</u>

- Year as Titans head coach: 1
- Year as NFL head coach: 1
- Overall year as NFL coach: 15
- Regular season record: 0-0
- Regular season home record: 0-0
- Regular season road record: 0-0
- vs. Bears: 0-0
- At home vs. Bears: 0-0
- On the road vs. Bears: 0-0
- vs. Matt Eberflus: 0-0

| Years | Team | Position |
|---------|--------------------|---------------------------|
| 2024 | Tennessee Titans | Head Coach |
| 2019-23 | Cincinnati Bengals | Offensive Coordinator |
| 2018 | Oakland Raiders | Quarterbacks Coach |
| 2016-17 | Detroit Lions | Quarterbacks Coach |
| 2015 | Denver Broncos | Offensive Assistant/ |
| | | Quarterbacks Coach |
| 2013-14 | Denver Broncos | Offensive Assistant |
| 2011-12 | Denver Broncos | Offensive Quality Control |
| 2010 | Denver Broncos | Coaching Assistant |
| 2008-09 | Junipero Serra HS | Offensive Coordinator/ |
| | | Quarterbacks Coach |
| 2006-07 | UCLA | Graduate Assistant |
| 2002-05 | UCLA | Quarterback |
| | | |



| Head Coach | 2024 Team | 2023 Team |
|----------------|------------------------------|------------------------|
| Brian Callahan | Tennessee Titans | Cincinnati Bengals |
| Dave Canales | Carolina Panthers | Tampa Bay Buccaneers |
| Jim Harbaugh | Los Angeles Chargers | University of Michigan |
| Jerod Mayo | New England Patriots | New England Patriots |
| Mike Macdonald | Seattle Seahawks | Baltimore Ravens |
| Raheem Morris | Atlanta Falcons | Los Angeles Rams |
| Antonio Pierce | Las Vegas Raiders | Las Vegas Raiders |
| Dan Quinn | Washington Commanders | Dallas Cowboys |
| | | |

seasons as the offensive coordinator for the Cincinnati Bengals.

During his time in Cincinnati, Callahan served under head coach Zac Taylor and was part of two AFC North titles, two AFC Championship appearances and a Super Bowl berth. He also helped guide quarterback Joe Burrow from the No. 1 overall draft pick in 2020 to multiple single-season franchise records by his second year and Pro Bowl honors within three years.

Over Callahan's final three seasons in Cincinnati (2021-23), the Bengals offense ranked in the NFL's top 10 in several categories: sixth in scoring (24.9), seventh in passing (250.8 yards per game), seventh in redzone efficiency (61.5 percent), 10th in third-down percentage (41.0) and sixth in time of possession (31:00).

From the time Burrow entered the NFL in 2020 through the 2023 campaign, he recorded the league's seventh-best passer rating (98.6) and tied for the third-best completion percentage (68.0). His 270.8 passing yards per game in that period ranked fifth.

Additionally, Cincinnati's offense under Callahan featured a trio of 1,000-yard wide receivers in **Ja'Marr Chase** (2021-23), **Tee Higgins** (2021-22) and **Tyler Boyd** (2019). Chase quickly emerged as one of the NFL's top wide receivers after being drafted in the first round in 2021. He earned three consecutive Pro Bowl nods and became the eighth player in NFL history to reach 1,000 receiving yards in each of his first three career seasons, including 1,216 yards on a career-high 100 receptions in 2023. Boyd's statistical highlights included 1,046 receiving yards in 2019, while Higgins contributed 1,091 yards in 2021 and 1,029 yards in 2022.

Bengals running back **Joe Mixon** exceeded 1,000 scrimmage yards four times in five seasons with Callahan as his offensive coordinator. From 2019 through 2023, he joined **Christian McCaffrey** and **Aaron Jones** as the NFL's only players with at least 4,500 rushing yards (4,618) and 1,500 receiving yards (1,556). Mixon was named to the Pro Bowl in 2021.

In 2023, Burrow was limited to 10 total games due to multiple injuries. Backup **Jake Browning** stepped into the lineup, and in the first action of his career, he registered a season passer rating of 98.4—qualifying as the seventh-best number in the NFL.

In 2022, the Bengals ranked seventh in the NFL in points per game (26.1), eighth in total offense (360.5 yards per game) and fifth in passing offense (265.0). Burrow earned his first career Pro Bowl selection while setting single-season franchise records for completions (414) and touchdown passes (35). The third-year signal caller also placed fifth in the NFL with 4,475 passing yards. The team's new-look offensive line came together during the season and did not allow more than two sacks in any of the final eight games of the regular season.

En route to an appearance in Super Bowl LVI, the 2021 Bengals ranked seventh in passing offense (259.0 yards per game) and tied for seventh in points per game (27.1). Burrow, after returning from a knee injury suffered in 2020, led the NFL in completion percentage (70.4) and established single-season Bengals records for passing yards (4,611) and passer rating (108.3). Chase was named the AP Offensive Rookie of the Year after posting a team-record 1,455 receiving yards, while Mixon placed





third in the NFL in rushing yards (1,205).

In 2020, Callahan helped develop Burrow as a rookie despite facing the challenges associated with the COVID-19 pandemic, including the cancellation of all in-person NFL offseason programs. Before a knee injury ended his rookie campaign in Week 11, Burrow's 264 completions were the most ever by an NFL quarterback through his first 10 career games, while his 2,688 passing yards were fifth.

Callahan joined the Bengals after spending 2018 as the quarterbacks coach for the Oakland Raiders. Under his tutelage, Raiders quarterback **Derek Carr** passed for a then-career-high 4,049 yards and led the AFC with a 68.9 completion percentage.

From 2016 to 2017, Callahan was the quarterbacks coach for the Detroit Lions. Working with **Matthew Stafford**, he helped the veteran finish third in passing yards (4,446) and fourth in passing touchdowns (29) in 2017, while posting a then-career-best 99.3 passer rating. In 2016, Stafford's eight game-winning drives were the most by a quarterback in a season since the 1970 AFL-NFL merger.

Callahan broke into the NFL with the Denver Broncos in 2010 and served in multiple roles for the franchise through 2015. He began as a coaching assistant (2010) before transitioning to offensive quality control coach (2011-12), offensive assistant coach (2013-14) and finally offensive assistant/quarterbacks coach (2015). In 2013, Broncos quarterback **Peyton Manning** won the Associated Press NFL MVP award after completing a league-record 55 touchdown passes. Callahan's tenure in Denver was capped by the team's victory in Super Bowl 50 following the 2015 campaign. Before reaching the NFL, Callahan spent time at his alma mater, UCLA, as a graduate assistant in 2006 and 2007. He then spent two years (2008-09) as the offensive coordinator and quarterbacks coach for Junipero Serra High School in San Mateo, Calif.

As a former walk-on quarterback at UCLA, he appeared in 13 games as a holder on PATs. He earned a bachelor's degree in sociology in 2006 and added a master's in education in 2008.

Born in Champaign, Ill., Callahan attended De La Salle High School in Concord, Calif., where he was a part of the school's national-record 151-game winning streak and a No. 1 national ranking.

He and his wife, Allyson, have a son, Ronan, and a daughter, Norah. He is the son of longtime NFL coach **Bill Callahan**, the current Titans offensive line coach.



2024 TITANS COACHING STAFF

Brian Callahan Head Coach

Colt Anderson Special Teams Coordinator
Nick Holz Offensive Coordinator
Dennard Wilson Defensive Coordinator

Brian Bell Assistant Director of Sports Performance

Ben Bloom Outside Linebackers

Frank Bush Linebackers
Kylan Butler Offensive Assistant
Bill Callahan Offensive Line
Steve Donatell Defensive Assistant
Scott Fuchs Assistant Offensive Line

Bo Hardegree Quarterbacks

Chris Harris Defensive Passing Game Coordinator/

Cornerbacks

Steve Jackson..... Secondary/Safeties
Matt Jones Offensive Assistant
Tom Jones Assistant to the Head Coach

Randy Jordan..... Running Backs

Anthony Levine Sr.... Assistant Special Teams Lori Locust....... Defensive Quality Control

Mark Lovat Assistant Strength and Conditioning

Payton McCollum Assistant Wide Receivers

Clinton McMillan.... Assistant Defensive Line/Pass Rush

Specialist

Justin Outten..... Tight Ends

Haley Roberts Sports Performance Assistant

Tracy Rocker Defensive Line

John Shaw Assistant Sports Performance -

Speed Training
Luke Stocker Assistant Tight Ends

Grant Thorne..... Assistant Strength and Conditioning

Tyke Tolbert..... Wide Receivers

Zac Woodfin Director of Sports Performance

TITANS/OILERS HEAD COACH HISTORY

| Head Coach | Years | Won | Lost | Tied | Pct. |
|---------------------|---------------|-----|------|------|------|
| Brian Callahan | 2024 | 0 | 0 | 0 | - |
| Mike Vrabel | 2018-23 | 56 | 48 | 0 | .538 |
| Mike Mularkey | 2015-17 | 21 | 22 | 0 | .488 |
| Ken Whisenhunt | 2014-15 | 3 | 20 | 0 | .130 |
| Mike Munchak | 2011-13 | 22 | 26 | 0 | .458 |
| Jeff Fisher | 1994-2010 | 147 | 126 | 0 | .538 |
| Jack Pardee | 1990-94 | 44 | 35 | 0 | .556 |
| Jerry Glanville | 1985-89 | 35 | 35 | 0 | .500 |
| Hugh Campbell | 1984-85 | 8 | 22 | 0 | .266 |
| Chuck Studley | 1983 | 2 | 8 | 0 | .200 |
| Ed Biles | 1981-83 | 8 | 23 | 0 | .258 |
| O.A. "Bum" Phillips | 1975-80 | 59 | 38 | 0 | .608 |
| Sid Gillman | 1973-74 | 8 | 15 | 0 | .347 |
| Bill Peterson | 1972-73 | 1 | 18 | 0 | .052 |
| Ed Hughes | 1971 | 4 | 9 | 1 | .321 |
| Wally Lemm | 1961, 1966-70 | 38 | 40 | 4 | .487 |
| Hugh "Bones" Taylor | 1965 | 4 | 10 | 0 | .285 |
| Sammy Baugh | 1964 | 4 | 10 | 0 | .285 |
| Frank "Pop" Ivy | 1962-63 | 17 | 12 | 0 | .586 |
| Lou Rymkus | 1960-61 | 12 | 7 | 1 | .625 |

Records include postseason





COLT ANDERSON SPECIAL TEAMS COORDINATOR

Click For Complete Online Bio

- Anderson arrived in Tennessee in 2024 with four years (2020-23) of NFL coaching experience following a nine-year NFL playing career (2009-17) as a safety and special teams standout.
- Prior to joining the Titans, Anderson spent four years as an assistant special teams coach with the Cincinnati Bengals alongside head coach Zac Taylor and assistant head coach/special teams coordinator Darrin Simmons. Current Titans head coach Brian Callahan also served on the staff.
- ➢ In 2023, Cincinnati's special teams units ranked in the NFL's top 10 in several categories: 10th in punt return average (10.2 yards per return), eighth in opponent punt return average (7.0 yards per return), second in opponent kickoff return average (17.0) and fifth in opponent net punting average (40.2 yards per punt).
- As a player, Anderson was a rotational safety whose impact was felt most on special teams. Over his nine seasons as an NFL player, he spent time with the Minnesota Vikings, Philadelphia Eagles, Indianapolis Colts and Buffalo Bills. He played in 84 career games (seven starts), and recorded 109 tackles, one interception and two forced fumbles on defense, along with 58 stops on special teams.
- Anderson played collegiately at the University of Montana. He originally joined the Grizzlies' program as a walk-on safety and went on to become a four-time All-Big Sky performer—three times as a safety and once as a special teams player. As a senior in 2008, he set a school record with 129 tackles.

NICK HOLZ OFFENSIVE COORDINATOR

Click For Complete Online Bio

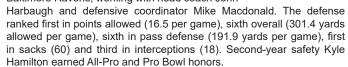
- Holz (pronounced "HOLTS") arrived in Tennessee in 2024 with 11 years of NFL coaching experience and 16 total years of coaching experience.
- He joined the Titans after spending the 2023 campaign as the passing game coordinator for the Jacksonville Jaguars. Working in an offense
 - that featured quarterback Trevor Lawrence, he helped the unit rank ninth in passing (242.7 yards per game) and 13th in points scored (22.2 points per game). Calvin Ridley posted 1,016 receiving yards and eight touchdowns, while Evan Engram led all NFL tight ends with 114 receptions for 963 yards.
- ➢ Before his stint in Jacksonville, Holz was the offensive coordinator for UNLV in 2022, which followed 10 campaigns with the Oakland/Las Vegas Raiders (2012-21). With the Raiders, he served in a variety of roles on offense, mostly focused on wide receivers. He served on the staff of three different Raiders head coaches and worked with a notable list of offensive minds, including Greg Knapp, Greg Olson, Bill Musgrave and Jon Gruden.
- Prior to joining the Raiders, Holz was an assistant at Stanford under head coach Jim Harbaugh (2008-10) and David Shaw (2011). As an assistant quarterbacks coach, he helped Andrew Luck earn first-team All-American honors and finish as the runner-up in Heisman Trophy voting two times.
- ➢ Holz began his collegiate coaching career in 2007 at Nebraska, where he served as offensive quality control coach and video intern for the Cornhuskers under head coach Bill Callahan.
- At the University of Colorado, Holz was a three-year letter winner (2004-06) as a wide receiver and holder.



DENNARD WILSON DEFENSIVE COORDINATOR

Click For Complete Online Bio

- Wilson arrived in Tennessee in 2024 with 12 years of NFL coaching experience, including nine seasons leading defensive back units.
- Prior to joining the Titans, Wilson spent the 2023 campaign as the defensive backs coach with the Baltimore Ravens, working with head coach John



- Before he joined the Ravens, Wilson spent two seasons with the Philadelphia Eagles, where he served as defensive passing game coordinator/defensive backs (2022) and a defensive backs coach (2021). In 2022, the Eagles ranked first in the NFL in pass defense (179.8 yards per game)en route to an appearance in Super Bowl LVII.
- Wilson spent four total seasons (2017-20) with the New York Jets—initially as defensive backs coach (2017-18) and then passing game coordinator/defensive backs (2019-20). While there he oversaw the development of safeties Jamal Adams and Marcus Maye.
- ➤ Wilson's initial NFL coaching job was with the St. Louis/Los Angeles Rams under head coach Jeff Fisher. He began his tenure with the Rams as a defensive quality control coach (2012-14) and then spent two years as the defensive backs coach (2015-16).
- From 2008 to 2011, he was employed by the Chicago Bears as a pro scout.
- ➤ The Upper Marlboro, Md., native was a three-year starter and team captain as a corner and safety at the University of Maryland. He entered the NFL in 2004 as a rookie free agent with Washington.

BRIAN BELL ASSISTANT DIRECTOR OF SPORTS PERFORMANCE

Click For Complete Online Bio

- Bell joined the Titans in 2018 after spending three seasons with the Houston Texans as assistant strength and conditioning coach.
- After originally joining the Titans as a strength and conditioning assistant, he was named sports performance coordinator in 2022 and then promoted to his current title of assistant director of sports performance in 2023.
- > He was a member of back-to-back AFC South Division Championships in his first two campaigns in Houston.
- ➢ Bell was an assistant strength and conditioning coach at Penn State from 2012-13 and the head football strength and conditioning coach at his high school alma mater, DeMatha Catholic, in Hyattsville, Md., from 2011-12.
- Bell was a tight end and fullback at Kent State from 2002-06. In 2007, Bell signed with the Washington Commanders as an undrafted free agent and served on the team's practice squad.

BEN BLOOM OUTSIDE LINEBACKERS

- Bloom arrived in Tennessee in 2024 with 15 years of experience coaching in the NFL. He was hired after spending the previous four campaigns with the Cleveland Browns.
- During his most recent stint with the Browns, Bloom served as senior defensive assistant in 2020, run game coordinator in 2021 and 2022, and defensive line coach in 2023. He broke into the NFL with the Browns from 2009 to 2010 and then worked nine seasons on the Dallas Cowboys staff (2011-19) before heading back to Cleveland.
- In 2023, Bloom worked with Browns defensive end Myles Garrett, who was named the AP Defensive Player of the Year after leading the Browns







- and tying for seventh in the NFL with 14 sacks. As a unit, the Browns led the NFL in total defense (270.2 opponent yards per game), passing defense (164.7) and third-down defense (29.1 percent).
- Bloom was the linebackers coach for the Cowboys in his final two seasons with the organization (2018-19) and was instrumental in Leighton Vander Esch and Jaylon Smith earning Pro Bowl honors.
- Prior to entering the NFL, Bloom spent four years in the college coaching ranks, lastly as the assistant defensive line coach at Harvard University in 2008. That followed three years (2005-07) as defensive line/graduate assistant at Tufts University, where he earned a bachelor's degree in history in 2005 and master's in education in 2008.
- A native of Wellesley, Mass., Bloom was a three-year letter winner on the Tufts offensive line.

FRANK BUSH LINEBACKERS

Click For Complete Online Bio

Bush rejoined the Titans as linebackers coach in 2024, beginning his third coaching stint with the franchise that also drafted him as a player in 1985. Prior to 2024, he spent 39 total NFL seasons as a player (1985-86), scout (1987-91) and coach (1992-present).



- ➤ From 2021 to 2023, Bush coached the Atlanta Falcons linebackers. In his final season there, his platoon was part of an overall unit that ranked eighth in passing defense (202.9 opponent yards per game), third in third-down efficiency (33.8 percent) and fourth in red-zone efficiency (45.3 touchdown percent).
- Prior to joining Atlanta's staff, Bush spent two seasons (2019-20) with the New York Jets as assistant head coach defense/linebackers coach and was promoted to defensive coordinator for the final four games of the 2020 season.
- Prior to joining the Jets, Bush served two seasons with the Dolphins as the team's assistant head coach/linebackers coach (2017-18).
- ➤ Returning to the Oilers/Titans organization in 2011, Bush spent two seasons in Tennessee (2011-12) and helped a trio of young linebackers—Akeem Ayers, Colin McCarthy and Zach Brown—earn starting roles.
- Bush also coached for the St. Louis/Los Angeles Rams (2013-16), Arizona Cardinals (2004-06) and Denver Broncos (1995-03). In his time with Denver, Bush earned two Super Bowl rings (XXXII and XXXIII).
- The Athens, Ga., native was a three-year starter at North Carolina State and was selected in the fifth round by the Oilers in the 1985 NFL Draft. A starter at linebacker as a rookie, Bush earned All-Rookie honors before an injury in his second season and subsequent diagnosis of a narrow spinal canal forced an early end to his playing career.
- ➤ Following his on-field career with the Oilers, he joined the team as a college scout for five seasons (1987-91) before transitioning to the coaching staff, initially as the team's linebackers coach (1992) and then as the defensive quality control/linebackers coach (1993-94).

KYLAN BUTLER OFFENSIVE ASSISTANT

Click For Complete Online Bio

- Butler joined the Titans for the 2021 season as part of the NFL Bill Walsh Diversity Coaching Fellowship and earned a full-time role in 2022. He previously spent seven years coaching at the collegiate level.
- ➢ Before arriving in Tennessee, he spent two seasons coaching wide receivers at Morehead State University. He also served as co-special teams coordinator in 2019 and was promoted to associate head coach for 2020-21. After the fall 2020 season was postponed due to the COVID-19 pandemic, Butler helped coach the team in its games during the spring of 2021.
- He spent two years at Glenville (W.Va.) State College, first as running backs coach in 2017 and then as offensive coordinator/wide receivers coach in 2018.
- Butler began his coaching career in 2014 at his alma mater, the University of Arizona, and spent three total seasons as an offensive

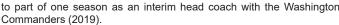
graduate assistant.

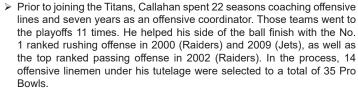
A native of Antioch, Calif., he appeared in 35 career games as a running back and on special teams for the Arizona Wildcats.

BILL CALLAHAN OFFENSIVE LINE

Click For Complete Online Bio

- Callahan was hired by the Titans as offensive line coach in 2024, arriving with 46 years of coaching experience, including 25 years in the NFL.
- ➤ He spent a total of six seasons as a head coach with the Oakland Raiders (2002-03) and the University of Nebraska (2004-07), in addition to part of one season as an interim head coach





- When he joined the Titans, it marked the first time that he and his son, Titans head coach Brian Callahan, were employed by the same organization.
- ➤ Before venturing to Tennessee, he spent four years as the offensive line coach for the Cleveland Browns (2020-23). During that span, the Browns qualified for the playoffs twice and ranked third in the NFL with an average of 139.6 rushing yards per game.
- Callahan was on Washington's coaching staff from 2015 to 2019, working mostly with the offensive line and serving as interim head coach for the final 11 games in 2019.
- Callahan spent six seasons with the Oakland Raiders from 1998 to 2003, first as offensive coordinator before becoming the 13th head coach in Raiders history in 2002. The 2002 squad set a franchise record for total offense with an NFL-best 6,237 yards and led the NFL in passing yards (4,689) en route to an appearance in Super Bowl XXXVII. He became the fourth rookie head coach in NFL history to earn a Super Bowl berth.
- His time in the NFL also includes stints with the Dallas Cowboys (2012-14), New York Jets (2008-11) and Philadelphia Eagles (1995-97).
- Callahan served as head coach at the University of Nebraska from 2004 to 2007. He led the Cornhuskers to a Big 12 Conference Championship Game appearance in 2006 and two bowl invitations in his four seasons.
- His collegiate coaching experience also involved stops at Illinois (1980-86), Northern Arizona (1987-88), Southern Illinois (1989) and Wisconsin (1990-94).
- The Chicago, Ill., native started at quarterback for three seasons (1975-77) at Illinois Benedictine (lisle, Ill.), where he earned honorable-mention All-America honors in 1976 and 1977.

STEVE DONATELL DEFENSIVE ASSISTANT

- Donatell arrived in Tennessee in 2024 with two prior seasons coaching in the NFL.
- He spent the 2023 campaign with the Miami Dolphins as a defensive assistant. He was part of a Miami Dolphins staff that helped the Dolphins finish the season with a No. 10 overall defensive
 - ranking (318.3 opponent yards per game) and a ranking of seventh against the run (97.1). The Dolphins' 56 sacks amounted to the third-highest mark in the league.
- Donatell began his NFL coaching career as a defensive quality control assistant with the Minnesota Vikings in 2022. The Vikings tied for eighth in the NFL in takeaways (25) and tied for 10th in interceptions (15).
- Prior to Minnesota, Donatell was in the college coaching ranks for four years, most recently as a defensive quality control analyst at Stanford University for three seasons (2019-21) under head coach David Shaw.
- > Donatell's first coaching job was in 2018 at the University of Tennessee



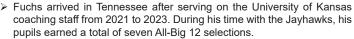


- at Chattanooga, where he coached outside linebackers.
- A native of Lone Tree, Colo., Donatell began his collegiate playing career at Wake Forest playing linebacker and tight end. In 2016, he was a graduate transfer tight end at Western Kentucky University.
- ➤ His father, Ed Donatell, is a longtime defensive coordinator who began coaching in the NFL in 1990. Steve's brother, Tom, is the defensive backs coach for the Washington Commanders.

SCOTT FUCHS ASSISTANT OFFENSIVE LINE

Click For Complete Online Bio

- Fuchs (pronunciation rhymes with "books") was hired by Tennessee in 2024 as assistant offensive line coach after spending 30 seasons coaching at the collegiate level.
- During his eight seasons prior to jumping to the NFL level, his teams went to a total of six bowl games: 2016 and 2017 at Wyoming; 2019 and 2020 at Buffalo; and 2022 and 2023 at Kansas.



- In 2023, Kansas finished 8-4 to secure a winning record for the first time since 2008. The Jayhawks garnered a second consecutive bowl berth (Guaranteed Rate Bowl) for only the second time in program history.
- In 2022, Fuchs assisted as the Jayhawks qualified for a bowl game (AutoZone Liberty Bowl) for the first time since 2008 and reached the Associated Press Top 25 for the first time since 2009.
- Prior to joining the Jayhawks staff, Fuchs spent two years (2019-20) at Buffalo. His stops also included time at Wyoming (2014-18), North Dakota State (2009-13, 1994-96), Southern Illinois (2008), Grand Valley State (2007), Nebraska Omaha (2003-06), Minnesota Crookston (2000-02), Wisconsin-Eau Claire (1999) and Valley City State (1997-98).
- ➤ A native of Minot, N.D., he was a student athlete at North Dakota State and was named to the 1993 Kodak/American Football Coaches Association first-team All-America squad as a senior offensive guard.

BO HARDEGREE QUARTERBACKS

Click For Complete Online Bio

- Hardegree was hired by the Titans in 2024 after spending two campaigns (2022-23) with the Las Vegas Raiders.
- A Jackson, Tenn., native and University of Tennessee product, Hardegree arrived at the Titans with 16 total years of coaching experience and 10 seasons coaching in the NFL.
- ➢ Hardegree joined the Raiders as quarterbacks coach in 2022 and was promoted to interim offensive coordinator for the final nine games of 2023. Under Hardegree's tutelage as an offensive coordinator, fourth-round rookie Aidan O'Connell passed for 1,905 yards and 11 touchdowns while posting the third-best passer rating (83.9) among all qualifying 2023 rookies.
- ➤ With the Patriots in 2021, Hardegree played a key role in the development of Patriots first-round pick Mac Jones, who led all rookie quarterbacks with 3,801 passing yards and 22 touchdowns.
- Prior to joining the Patriots, Hardegree logged two years with the New York Jets (2019-20) and three seasons as quarterbacks coach of the Miami Dolphins (2016-18).
- ➤ After beginning his coaching career at Duke (2008-10), he was on the staff at Louisiana State (2011-13) before his initial NFL stints with the Denver Broncos (2014) and Chicago Bears (2015).
- At the University of Tennessee, Hardegree played quarterback and was a member of SEC Eastern Division championship teams in 2004 and 2007.

CHRIS HARRIS DEFENSIVE PASS GAME COORDINATOR/ CORNERBACKS

Click For Complete Online Bio

- > Harris was hired in 2023 as defensive pass game coordinator/cornerbacks coach.
- He arrived in Tennessee with nine previous seasons in the NFL as a coach in addition to eight NFL seasons as a player.

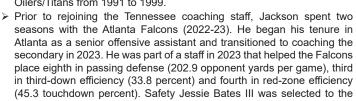


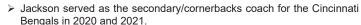
- ➤ In his first season with the Titans, the defense tied for the eighth-fewest passing touchdowns allowed (20) and yielded the fifth-fewest overall opponent touchdowns (33). The defense also ranked first in the NFL in red-zone efficiency (37.7 percent).
- From 2020 to 2022, he was the defensive backs coach for the Washington Commanders.
- From 2020-22, the Commanders defense ranked eighth in the NFL in passing yards allowed (213.1 yards per game) and fourth in total yards allowed (323.4 yards per game).
- Prior to his time in Washington, Harris spent four seasons (2016-19) with the Los Angeles Chargers as assistant defensive backs coach.
- He began his coaching career as a defensive quality control coach for the Chicago Bears from 2013 to 2014.
- ➤ Harris played eight seasons at safety with Chicago (2005-06, 2010-11), Carolina (2007-08), Detroit (2011) and Jacksonville (2012). He earned Associated Press second-team All-Pro honors in 2010 with the Bears. His career totals included 16 interceptions in 101 games (88 starts).
- Harris was selected by the Bears in the sixth round of the 2005 NFL Draft following his collegiate playing career at Louisiana-Monroe.

STEVE JACKSON SECONDARY/SAFETIES

Click For Complete Online Bio

- Jackson returned to the Titans in 2024 as secondary/safeties coach after previously serving on the staff as assistant secondary coach in 2016 and 2017.
- ➤ A former Houston Oilers draft pick, Jackson played nine seasons in the NFL—all with the Oilers/Titans from 1991 to 1999.





Pro Bowl and earned second-team AP All-Pro honors.

- His coaching stops also include time with the Buffalo Bills (2001-03), Washington Commanders (2004-11), Detroit Lions (2013) and New York Jets (2018-19).
- Jackson recorded 14 interceptions and nine sacks in his NFL career. In his final season, he helped the Titans make an appearance in Super Bowl XXXIV.
- > The Houston, Texas, native was a four-year starter at Purdue University.

MATT JONES OFFENSIVE ASSISTANT

- Jones joined the Titans in 2023 as an offensive line assistant before taking the title of offensive assistant in 2024.
- Prior to arriving at the Titans, he spent four seasons (2019-22) at the University of Tennessee-Martin as the team's run game coordinator and tight end/offensive tackle coach.
- He helped the UT-Martin Skyhawks to back-to-back Ohio Valley





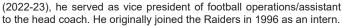


- Conference titles in 2021 and 2022.
- Prior to joining UT-Martin, Jones had stops as an offensive line coach at Texas Southern (2017-18), Jackson State (2016), Tulane (2014-15), Villanova (tight ends, 2013), Avila University (2011-12) and the University of Saint Francis (Illinois) (2009-10).
- A native of Chicago, Ill., Jones attended Eastern Illinois University.

TOM JONES ASSISTANT TO THE HEAD COACH

Click For Complete Online Bio

- Jones was hired by Tennessee in 2024 after spending 25 seasons with the Oakland/Las Vegas Raiders.
- During his time with the Raiders, Jones filled multiple roles with a wide range of responsibilities. In his final two seasons with the organization (2022-23), he served as vice president of football of



- Jones oversaw several areas for the Raiders, including day-to-day football operations, scheduling, the football calendar, CBA compliance, the Bill Walsh Fellowship Program, and communication with players, coaches and other departments. His involvement in coaching through the years included managing the affairs of 10 different head coaches and their respective staffs.
- A Bay Area native, Jones earned a bachelor's degree in political science and criminal justice from Chico State before moving on to the University of San Francisco to obtain a master's degree in sport management.

RANDY JORDAN RUNNING BACKS

Click For Complete Online Bio

- Randy Jordan arrived in Tennessee in 2024 with 21 total years of coaching experience in addition to a nine-year NFL playing career as a running back.
- Prior to joining the Titans, Jordan spent 10 seasons (2014-23) as the running backs coach for the Washington Commanders and added the title of senior offensive assistant in 2023.
- ➤ The Commanders ranked seventh in the NFL in 2023 with an average of 4.43 rushing yards per attempt. Second-year running back Brian Robinson Jr. surpassed the 1,000-yard scrimmage mark (1,101) for the first time in his career and also led the club with nine total touchdowns.
- ➤ Before joining Washington, Jordan spent two years (2012-13) as the running backs coach at his alma mater, the University of North Carolina. Giovani Bernard produced one of the best seasons in UNC history in 2012, averaging 122.8 rushing yards per game to lead the ACC.
- Jordan coached running backs at Texas A&M for four seasons from 2008 to 2011.
- His first collegiate coaching position was at the University of Nebraska, where he served as the running backs coach for the Cornhuskers under head coach Bill Callahan from 2004 to 2007.
- Jordan began his coaching career with the Oakland Raiders as a special teams assistant midway through the 2003 season.
- As a running back in the NFL, Jordan appeared in 122 career games with the Raiders (1993, 1998-02) and Jacksonville Jaguars (1995-97), accumulating 152 rushing attempts for 574 yards and seven touchdowns, as well as 58 receptions for 596 yards and two scores.
- > A native of Manson, N.C., Jordan attended the University of North Carolina under head coach Mack Brown from 1989 to 1992.

ANTHONY LEVINE SR. ASSISTANT SPECIAL TEAMS

Click For Complete Online Bio

- Levine joined the Titans in 2023 after spending the 2022 campaign working in coaching and scouting for the Baltimore Ravens.
- During Levine's first campaign with the Titans, the team had the eighth-best net punting average (43.0) in the NFL and ranked first in field goal

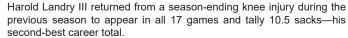


- ➢ He spent 10 years playing for the Ravens (2012-21), gaining notoriety as one of the league's top performers on special teams.
- ➤ He originally entered the NFL in 2010 as an undrafted rookie with the Green Bay Packers and spent two campaigns on Green Bay's practice squad.
- During his playing career, he appeared in 146 games and recorded 62 special teams stops, one forced fumble and one fumble recovery. As a defensive back/linebacker, he additionally tallied five starts, 149 tackles and two interceptions.
- In Baltimore, he earned the nickname "Co-Cap" for his status as special teams captain.
- ➤ A native of Abbeville, La., Levine was a defensive back for four seasons at Tennessee State University (2006-09).

LORI LOCUST DEFENSIVE QUALITY CONTROL

Click For Complete Online Bio

- Locust joined the Titans in 2023 after four seasons (2019-22) as the assistant defensive line coach for the Tampa Bay Buccaneers.
- In her first year with the Titans, Locust worked with the outside linebackers and helped Denico Autry lead the team with a career-high 11.5 sacks.



- ➢ During her four-year tenure in Tampa Bay, the Buccaneers led the NFL in rushing defense, allowing only 92.3 yards per game. Additionally, the team ranked fifth in sacks (187), third in tackles for loss (348), first in quarterback hits (452) and fifth in takeaways (102). Nose tackle Vita Vea earned his first Pro Bowl selection (2021), while totaling 15 sacks between 2019 and 2022, a total that led all nose tackles. Locust joined fellow Buccaneers assistant Maral Javadifar in becoming the first women on an NFL coaching staff to win a Super Bowl (LV).
- Prior to joining Tampa Bay, Locust served as the assistant defensive line coach for the Birmingham Iron of the Alliance of American Football and served as a coaching intern with the Baltimore Ravens during their 2018 training camp.
- Locust also spent time coaching with the Lehigh Valley Steelhawks (National Arena League), Central Penn Capitals (NAL), the York Capitals (American Indoor Football), the Central Penn Piranha (semiprofessional) and her high school alma mater, Susquehanna Township (Harrisburg, Pa.) High School.
- She attended Temple University and also played football (2004-08) for the Central Penn Vipers in the Independent Women's Football League.

MARK LOVAT ASSISTANT STRENGTH AND CONDITIONING Click For Complete Online Bio

- Lovat was hired by Tennessee as assistant strength and conditioning coach in 2024 after 25 years with the Green Bay Packers.
- ➤ Lovat (pronounced "luh-VOTT") began with the Packers in 1999 as a strength and conditioning assistant, a title he held for a total of 16 seasons
 - with the team. He was the club's strength and conditioning coordinator from 2010 to 2018.





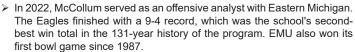


- During his time with the Packers, he was a part of 17 playoff teams, 12 division titles and one Super Bowl championship (Super Bowl XLV). In 2011, Lovat was named the NFL Strength Coach of the Year by the Professional Football Strength and Conditioning Coaches Society. The same organization honored him with the Super Bowl Achievement Award in 2010
- ➢ He was named the NFL Strength Coach of the Year for his work in 2011 by the Professional Football Strength and Conditioning Coaches Society, an award based on a vote of his peers in the field. In 2010, he was honored by the Professional Football Strength and Conditioning Coaches Society with the Super Bowl Achievement Award.
- > A native of Pocatello, Idaho, Lovat earned a Division I baseball scholarship to Butler University in Indianapolis.
- He is the son of longtime NFL offensive line coach Tom Lovat.

PAYTON McCOLLUM ASSISTANT WIDE RECEIVERS

Click For Complete Online Bio

- McCollum arrived in Tennessee in 2024 with nine previous seasons in coaching and two prior campaigns coaching in the NFL.
- He was hired by Tennessee after one season as a defensive assistant with the Indianapolis Colts. He helped coach a defensive unit in Indianapolis that ranked fifth in the NFL with 51 total sacks and posted the league's 11th-best third-down percentage (37.1).



- Prior to EMU, McCollum was the quarterbacks coach at the University of Washington for two seasons (2020-21). In 2020, the Huskies won the PAC-12 North
- His coaching stops also include time at North Carolina Central University (2019), North Carolina (2018), the Detroit Lions (2016-17) and Campbell University (2015).
- ➤ He was a three-year letterman at Catawba College.

CLINTON McMILLAN DEFENSIVE LINE ASSISTANT

Click For Complete Online Bio

McMillan initially joined the Titans in 2021 as a defensive assistant through the NFL's Bill Walsh Coaching Fellowship. He was a defensive line assistant from 2022 to 2023 before switching titles in 2024 to assistant defensive line/pass rush specialist.



- With McMillan working with the defensive line in 2023, the Titans finished seventh in the NFL in opponent rushing average (3.81 yards per attempt) and also ranked first in the NFL in defensive red-zone efficiency (37.7 percent). With 5.5 sacks in 12 games, defensive tackle Jeffery Simmons registered his third consecutive season with at least 5.5 sacks.
- Working with the defensive line in 2022, he helped the Titans finish first in the NFL in rushing defense (76.9 opponent rushing yards per game). Jeffery Simmons was named to the Pro Bowl after posting 7.5 sacks.
- In 2021, McMillan primarily worked with the Titans outside linebackers. Harold Landry III's 12 sacks led the team, set a career high and ranked 10th in the NFL. Landry was named to his first career Pro Bowl.
- McMillan was a senior analyst at Florida State from 2020 until joining the Titans in 2021.
- McMillan was defensive line coach at the University of Tennessee at Martin from 2017-19 and also held the titles of defensive run game coordinator and co-special teams coordinator in his time with the Skyhawks. He coached four all-conference performers during his tenure and in 2019 helped UTM lead the conference with 25 sacks.
- ➢ He began his coaching career at Sanford Seminole High School and Winter Park High School before stints at Weber State (2012-14), Marshall (2014-16) and Ohio Dominican (2017).
- McMillan played four years at defensive tackle for the University of

Florida, appearing in 48 games and helping the Gators win the 2006 national championship.

JUSTIN OUTTEN TIGHT ENDS

Click For Complete Online Bio

- Outten (pronounced "OW-ten") joined the Titans coaching staff in 2023 as run game coordinator/ running backs coach. In 2024, he moved to tight ends coach.
- He arrived in Tennessee with 17 years of coaching experience, including seven seasons in the NFL. His most recent stop prior to Tennessee was as the offensive coordinator with the Denver Broncos in 2022.
- ➤ In 2023, Outten's work with the Titans running backs helped Derrick Henry finish second in the NFL with 1,167 rushing yards. Henry started 17 games for the first time in his career and was selected to his fourth career Pro Bowl. Rookie Tyjae Spears' 838 scrimmage yards (453 rushing and 385 receiving) ranked seventh in franchise history among rookie running backs, and the total also placed fourth among rookie running backs in 2023.
- In 2022, the Broncos tied for fifth place in the NFL in completions of 25-plus yards. Outten called plays for the Broncos in the last two games of the season.
- Outten coached tight ends with the Green Bay Packers from 2019 through 2021, during which time the unit collectively tallied 60-plus catches and 700-plus receiving yards in each of his three seasons. During his tenure in Green Bay, six different tight ends registered at least one touchdown reception, which tied for the second-most in the NFL during that span.
- ➤ In 2020, Outten coached tight end Robert Tonyan, who totaled 11 touchdown receptions to set the single-season franchise mark for the position and tie All-Pro Travis Kelce for the league lead among tight ends.
- Outten joined the Atlanta Falcons in 2016 as an offensive intern and then as an offensive assistant in 2017 and 2018, helping to coach the offensive line.
- ➤ In addition to his time in the NFL, Outten spent eight seasons (2008-15) coaching at Westfield High School in Houston after beginning his coaching career at his alma mater, Syracuse University (2007).
- The Doylestown, Pa., native was a three-year letterwinner at Syracuse, and over his final two seasons as a player (2005-06), he appeared in all 23 games (22 starts) at center and was named team captain as a senior.

HALEY ROBERTS SPORTS PERFORMANCE ASSISTANT

- ➤ Roberts originally joined the Titans as a sports performance intern in May 2023 and was promoted to sports performance assistant by the end of her first training camp.
- > Prior to joining the Titans, Roberts spent two years (2021-22) as an assistant strength and
 - conditioning coach at Sam Houston State University. The Bearkats won the Western Athletic Conference in 2021. In addition to working with the football team, she served the women's basketball, softball, tennis and soccer teams, and she also served as an adjunct instructor on campus.
- In 2020, Roberts was a strength and conditioning graduate assistant at the University of North Alabama, and the year prior she worked as a strength and conditioning intern for the football team at her alma mater, University of Nevada-Las Vegas.
- > At the 2024 NFL Combine, Roberts served on a panel of speakers at the eighth annual NFL Women's Forum presented by AWS.
- A native of Las Vegas, Nev., Roberts received her bachelor's degree in kinesiology and exercise science from the University of Nevada-Las Vegas. She earned her Master of Science in kinesiology from Sam Houston State in December 2023.







TITANS 2024 ASSISTANT COACHES

TRACY ROCKER **DEFENSIVE LINE**

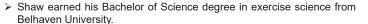
Click For Complete Online Bio

- > Rocker returned to the Titans in 2024 with 32 previous years of coaching experience, including six in the NFL and three with the Titans. He coached the Titans defensive line from 2011 to 2013
- > Prior to rejoining the Titans, Rocker spent three seasons as the defensive line coach for the Philadelphia Eagles (2021-23). In that period, the Eagles tied for third in the NFL with 142 total sacks and earned three consecutive postseason berths.
- In 2023, Rocker was part of an Eagles playoff team that ranked 10th in the league in rushing defense (103.4 opponent yards per game), while defensive end Josh Sweat registered his third consecutive season with at least 6.5 sacks. Meanwhile, defensive tackle Fletcher Cox started 15 games and notched five sacks in his 12th NFL season.
- In 2022, Rocker was a member of an Eagles coaching staff that guided the team to an NFC title and an appearance in Super Bowl LVII. The Eagles fielded the league's second-ranked total defense (301.5 yards per game) and registered the third-most sacks (70, tied) in NFL history.
- > Prior to joining the Eagles' coaching staff, he served on the staffs at South Carolina (2020), the University of Tennessee (2017-19) and Georgia (2014-16).
- In 2012, during his first stint with the Titans, the defense produced the 10th-most sacks (39) in the league, while defensive end Derrick Morgan enjoyed a breakout year. The prior campaign, Rocker led a young group that included Karl Klug, who ranked first among rookie defensive tackles with seven sacks, as well as rookie Jurrell Casey.
- > Returning to his alma mater, Rocker coached the defensive line at Auburn for two years (2009-10) following stints at Mississippi (2008) Arkansas (2003-07), Cincinnati (2002), Troy State (1997-01) and West Alabama.
- The Atlanta, Ga., native and former Auburn defensive tackle was inducted into the College Football Hall of Fame in 2004. A two-time All-American, he was honored with the Lombardi Award (nation's top college football player) and Outland Trophy (nation's top interior lineman) in 1988, becoming the first player in SEC history to earn both accolades.
- > He was selected by Washington in the third round (66th overall) of the 1989 NFL Draft and played two seasons before sustaining a knee injury. He concluded his professional career with the Orlando Thunder of the World Football League in 1991.

JOHN SHAW SPORTS PERFORMANCE - SPEED TRAINING

Click For Complete Online Bio

- > Shaw was hired in 2024 to fill the newly created coaching role of assistant sports performance speed training.
- Prior to joining the Titans, Shaw spent five years in college coaching. Before a brief stint as the
 - director of speed development at the University of Washington (January 2024 to March 2024), he was the director of speed development for two seasons on the strength and conditioning staff at the University of Arizona (2022-23).
- > He was an assistant strength and conditioning coach for a pair of seasons at the University of Missouri (2020-21) and one campaign at the University of Kansas (2019). At Mizzou, he also served as director of sport science and mental conditioning.
- The Mobile, Ala., native began his collegiate playing career as a defensive back at the University of Alabama at Birmingham (2001-04) before transferring to Belhaven University in Jackson, Miss., to finish his career (2005-06). He then took his first steps into coaching at Belhaven as a graduate assistant/cornerbacks coach and assistant strength and conditioning coach. For the next eight years, he coached athletes at the high school level in Alabama and Mississippi, including the final six years as a strength and conditioning coach and defensive backs coach for St. Paul's Episcopal (Mobile, Ala.) High School, where he was part of three AHSAA State Championships.



LUKE STOCKER **ASSISTANT TIGHT ENDS**

Click For Complete Online Bio

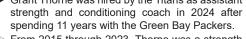
- Stocker joined the coaching staff in 2023 following 11 years in the NFL as a player.
- > He initially joined the Titans staff as an intern during the 2023 offseason and then earned a fulltime role as offensive assistant. In 2024, he was promoted to assistant tight ends coach.

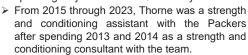


- With Stocker working with the Titans tight ends in 2023, second-year tight end Chig Okonkwo finished second on the team in receptions (54) and receiving yards (528), which were career highs. Stocker also helped the development of fifth-round rookie Josh Whyle.
- > As a player, Stocker was signed by the Titans as a free agent during the 2017 campaign and stayed with the club through 2018, head coach Mike Vrabel's first season in Tennessee. He also returned for training camp in 2021. In 19 games with the Titans (13 starts), he totaled 16 receptions for 177 yards and two touchdowns, while serving in a key role as a blocker in the running game.
- A fourth-round pick by the Tampa Bay Buccaneers in the 2011 NFL Draft, Stocker spent six-plus seasons with the Buccaneers until joining the Titans. He later appeared in games for the Atlanta Falcons (2019-20) and Minnesota Vikings (2021). In 142 career games, he registered 91 starts and 85 receptions for 705 yards and five touchdowns. He also participated in two playoff games with the Titans in 2017.
- The Berea, Ky., native attended the University of Tennessee (2007-10), where he tied a then-school record with 52 career games played, totaling 85 receptions for 956 yards and eight touchdowns.

GRANT THORNE ASSISTANT STRENGTH AND CONDITIONING Click For Complete Online Bio

> Grant Thorne was hired by the Titans as assistant







- > Prior to working in Green Bay, Thorne served as a sports performance coach at Purdue University (2011-14). He also served as an instructor for clinical students while working toward his master's degree in health and kinesiology sport performance, focusing on sports-science technology and methodology.
- In 2011, Thorne gained his initial collegiate coaching experience at Stanford University, where he served as an assistant performance coach for the Cardinal football and rugby teams.
- > Thorne served as a performance and monitoring assistant for the New York Jets in 2010.
- > A college running back, wide receiver and kick returner, Thorne played two seasons at Long Beach City College (2004-05) before finishing at Nicholls State University (2006-07).
- He played wide receiver in the Arena Football League before joining the Rugby Union's Sedgley Park Tigers as a winger. In 2009, he participated in the USA Eagles National Rugby Team selection camp at the Olympic training center in Chula Vista, Calif.
- > He also served as an assistant performance coach for Everton Football Club of the English Premier League before returning to the United States in 2009 to serve as a performance coach at Velocity Sports Performance in Manhattan Beach, Calif.
- > He is a native of Tucson, Ariz.



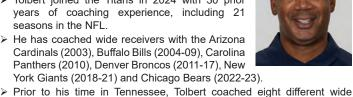


TITANS 2024 ASSISTANT COACHES

TYKE TOLBERT WIDE RECEIVERS

Click For Complete Online Bio

- > Tolbert joined the Titans in 2024 with 30 prior years of coaching experience, including 21 seasons in the NFL.
- > He has coached wide receivers with the Arizona Cardinals (2003), Buffalo Bills (2004-09), Carolina Panthers (2010), Denver Broncos (2011-17), New York Giants (2018-21) and Chicago Bears (2022-23).



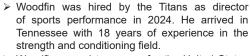


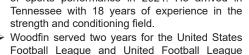
- receivers to 16 total 1,000-yard seasons: Anguan Boldin (2003), Eric Moulds (2004), Lee Evans (2006, 2008), Demaryius Thomas (2012-16), Eric Decker (2012-13), Emmanuel Sanders (2014-16), Odell Beckham Jr. (2018) and DJ Moore (2023). The grouping of Boldin (2003), Thomas (2012-16) and Sanders (2014, 2016) combined for eight Pro Bowls under Tolbert's direction.
- > Tolbert's two years as wide receivers coach in Chicago also included the title of pass game coordinator. Most recently in 2023, he helped Moore tie for second in the NFL in receptions of at least 25 yards (16). Moore, in his first season in Chicago, also ranked sixth in receiving yards (1,364).
- > Tolbert's first professional coaching experience was with the NFL's Bill Walsh Minority Internship Program. He first interned with the Lions during training camp in 1997 before interning again in 2001 with the Cardinals.
- ➤ Before establishing himself in the NFL, Tolbert began his coaching career as a graduate assistant at Louisiana State (1994) before moving on to Northeast Louisiana (1994, 1995-97), Ohio University (1995), Auburn (1998), Louisiana-Lafayette (1999-01) and Florida (2002).
- The Conroe, Texas, native was a wide receiver and three-year letterman at Louisiana State University (1986-90).

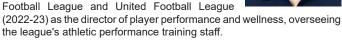
ZAC WOODFIN

DIRECTOR OF SPORTS PERFORMANCE

Click For Complete Online Bio







- > Prior to his time with the USFL/UFL, Woodfin was the director of athletic performance at the University of Missouri (2020-21), the University of Kansas (2017-19) and the University of Southern Mississippi (2015-16).
- ➤ Near the end of his time at Southern Miss, Woodfin was named interim director of athletics while the university conducted a search for its permanent director.
- ➤ In 2014, Woodfin served as the head strength and conditioning coach at his alma mater, the University of Alabama at Birmingham, where he won FootballScoop's Strength and Conditioning Coach of the Year award.
- From 2011 to 2013, he received his first NFL coaching experience as an assistant strength and conditioning coach with the Green Bay Packers.
- A native of Prattville, Ala., Woodfin played linebacker at UAB and became the football program's all-time leading tackler (372 career tackles). He entered the NFL in 2005 as a rookie free agent with the Packers and also spent time with the New Orleans Saints (2005), Baltimore Ravens (2005-06) and Houston Texans (2007). He also played in NFL Europe for the Frankfurt Galaxy (2007). Woodfin started at linebacker for the Galaxy and helped lead the team to the 2007 World Bowl.
- ▶ In 2006, he got his start in the strength and conditioning field as an intern at UAB and then worked as a volunteer at the University of Alabama (2007) before becoming a performance specialist for three years at Athletes' Performance (2007-10), based in Los Angeles.
- > Woodfin graduated from UAB in 2007 with a bachelor's degree in exercise science and a concentration in fitness leadership. He is certified by the NSCA and USAW.



NEW FACES IN 2024

The following lists include coaches and players who joined the Titans after the 2023 season ended.

Coaching Staff

Brian Callahan Head Coach Colt Anderson Special Teams Coordinator Nick Holz Offensive Coordinator Dennard Wilson **Defensive Coordinator** Ben Bloom Outside Linebackers Frank Bush Linebackers Bill Callahan Offensive Line Steve Donatell **Defensive Assistant** Scott Fuchs Assistant Offensive Line

Bo Hardegree Quarterbacks Steve Jackson Secondary/Safeties

Assistant to the Head Coach Tom Jones

Randy Jordan Running Backs

Mark Lovat Assistant Strength and Conditioning

Payton McCollum Assistant Wide Receivers

Tracy Rocker Defensive Line

John Shaw Assistant Sports Performance - Speed Training

Assistant Strength and Conditioning **Grant Thorne**

Tyke Tolbert Wide Receivers

Zac Woodfin Director of Sports Performance

| Veteran Players – One or More Years of Prior Experience | | | | | | | | | | | |
|---|----|----------------------|----|--|--|--|--|--|--|--|--|
| Jamal Adams | S | Sebastian Joseph-Day | DL | | | | | | | | |
| Chidobe Awuzie | CB | Kenneth Murray Jr. | LB | | | | | | | | |
| Darrell Baker Jr. | CB | Tony Pollard | RB | | | | | | | | |
| Tyler Boyd | WR | Calvin Ridley | WR | | | | | | | | |
| Lloyd Cushenberry III | С | Mason Rudolph | QB | | | | | | | | |
| Quandre Diggs | S | L'Jarius Sneed | CB | | | | | | | | |
| Ernest Jones IV | LB | Nick Vannett | TE | | | | | | | | |

Draft Picks (Round)

| JC Latham (1) | Τ | Jha'Quan Jackson (6) | WR |
|-------------------------|----|----------------------|-----|
| T'Vondre Sweat (2) | NT | James Williams (7) | LB |
| Cedric Gray (4) | LB | Jaylen Harrell (7) | OLB |
| Jarvis Brownlee Jr. (5) | CB | | |

Undrafted Rookies (R) and First-Year Players (1)

| Ali Gaye (1) | OLB | Julius Wood (R) | DB |
|----------------------|----------|-----------------|----|
| David Martin-Robinso | n (R) TF | | |

Players on Injured Reserve in itallics

As of Sept. 2, 2024







NISSAN STADIUM

In 2015, the Titans and Nissan North America announced the formation of an exclusive naming-rights partnership that rebranded

NISSAN

STADIUM

Nashville's downtown stadium as Nissan Stadium.

Eight years later, on Nov. 17, 2023, the Titans and Nissan North America announced a new agreement: a 20-year, exclusive naming-rights partnership that brands the new Titans home venue as 'Nissan Stadium.'

Slated for completion in 2027, the new Nissan Stadium will host Titans home games, Tennessee State University football games, concerts, large-scale events and other community events.

"This partnership is a natural extension of our already longstanding friendship with Nissan," said Burke Nihill, Titans President and CEO. "Our mission at the Titans is to Win, Serve, and Entertain. We pride ourselves on collaborating with organizations who love this city and state as much as we do, and for the past 40 years, Nissan has invested more than \$10.5 billion statewide, serving as a great example of an outstanding corporate steward and community advocate. We look forward to the continued positive impact of this relationship for the Titans organization and the City of Nashville."

"Since 2015 our fans and organization have called our home 'Nissan Stadium,' and we are proud to continue that tradition in the new stadium as we deepen and expand our relationship with them," said Titans Chief Revenue Officer Adam Nuse. "The new stadium will host the world's largest events, as well as serve as a community hub for our local neighbors. We're excited to have a partner like Nissan embark on this journey with us as we look towards the future."

The partnership will feature dedicated areas in the new stadium for brand experiences and displays, innovative technology integration, and involvement in Titans broadcast platforms. Nissan also will support a to-be-determined program in the Titans' ONE Community philanthropic platform, which reaches Nashville's most underrepresented and marginalized communities with a focus on three areas – Opportunity, Neighborhoods and Education.

"Nissan Stadium is a centerpiece of the Nashville skyline and has become a household name in Middle Tennessee. It is important for Nissan to keep our name on the new stadium," said Jérémie Papin, chairperson, Nissan Americas. "As more people come to Nashville both to visit and to live in this wonderful city, Nissan Stadium is true showcase for our brand and for the career opportunities we've offered here for more than four decades. This partnership sends a strong message about the bright future for Nissan, the Titans, Nashville and the State of Tennessee."

Nissan's ever-growing footprint in Tennessee includes vehicle and powertrain manufacturing facilities in Smyrna and Decherd respectively, along with its North American headquarters in Franklin. Nissan is home to more than 11,000 employees across all three locations.

"Nissan has been a strong partner to middle Tennessee for four decades, and I'm thrilled that the Titans have united with a partner that invests in our community and its people," said Nashville Mayor Freddie O'Connell. "The familiarity and trust they've established with the Titans in the last eight years will undoubtedly be a great asset as we plan for the stadium's opening in 2027."





The new Nissan stadium will be built on the east side of the current stadium campus, along Nashville's East Bank. Features of the building include: a circular translucent roof; exterior porches with panoramic views of Nashville; improved sightlines for all spectators through a range of diverse seating experiences; and a 12,000 square foot community space available for use year-round. A waitlist for those interested in purchasing PSLs or suites is now open at NewNissanStadium.com.

Titans/Oilers all-time regular-season record by home venue:

| Stadium | Seasons | W-L-T | Pct. |
|-----------------------------------|-----------|-----------|------|
| Jeppesen Stadium | 1960-1964 | 25-11-0 | .694 |
| Rice Stadium | 1965-1967 | 11-10-0 | .524 |
| Astrodome | 1968-1996 | 113-103-2 | .523 |
| Liberty Bowl | 1997 | 6-2-0 | .750 |
| Dudley Field (Vanderbilt Stadium) | 1998 | 3-5-0 | .375 |
| Nissan Stadium | 1999-2024 | 115-86-0 | .572 |

NISSAN STADIUM RECORD WHEN ...

The Titans at Nissan Stadium (1999-present):

| | Games | Record | Pct. | |
|----------------|-------|--------|------|--|
| Regular Season | 201 | 115-86 | .572 | |
| Postseason | 6 | 2-4 | .333 | |
| Combined | 207 | 117-90 | .565 | |

| Record When | Reg. Season | Playoffs |
|--------------------------|-------------|----------|
| September | 23-17 | |
| October | 28-21 | |
| November | 26-19 | |
| December | 34-28 | |
| January | 4-1 | 2-4 |
| Thursday | 5-4 | |
| Friday | 0-1 | |
| Saturday | 2-2 | 2-2 |
| Sunday | 100-76 | 0-2 |
| Monday | 7-3 | |
| Tuesday | 1-0 | |
| Against own division | 45-36 | 0-1 |
| Against AFC | 83-66 | 2-4 |
| Against NFC | 32-20 | |
| Overtime games | 8-8 | 1-0 |
| In primetime | 14-12 | |
| Temperature 80+ | 8-6 | |
| Temperature <40 | 10-11 | 1-2 |
| Titans score 20 points | 95-35 | 2-0 |
| Titans score 30 points | 39-6 | 1-0 |
| Titans allow <20 points | 73-15 | 1-2 |
| Titans allow <10 points | 17-0 | |
| Titans net 300 yards | 85-51 | 1-3 |
| Opponents net <300 yar | ds 54-13 | 1-2 |
| Titans commit 0 turnove | rs 39-13 | |
| Titans force 2 turnovers | 72-26 | |



TITANS/OILERS ALL-TIME RECORD Regular Season: 476 501 6 2 Home 273 217 4 Road 203 284 As Titans (1999-present) 209 194 0 As Oilers (1960-1998) 267 307 6 Postseason: 17 23 0 Home 6 7 0 15 11 0 Road Super Bowl (XXXIV) 0 1 0

8

10

13

0

0

All-time playoff appearances by the Oilers/Titans: 1960, 1961, 1962, 1967, 1969, 1978, 1979, 1980, 1987, 1988, 1989, 1990, 1991, 1992, 1993, 1999, 2000, 2002, 2003, 2007, 2008, 2017, 2019, 2020, 2021

As Titans (1999-present)

As Oilers (1960-1998)

All-time division titles by the Oilers/Titans: 1960, 1961, 1962, 1967, 1991, 1993, 2000, 2002, 2008, 2020, 2021



KEY NUMBERS

4

Seasons by Calvin Ridley since 2018 with at least 60 receptions, 800 receiving yards and seven touchdown catches. Among all NFL wide receivers, only Stefon Diggs (five), Mike Evans (five), Tyreek Hill (five), Davante Adams (five), Tyler Lockett (four) and Amari Cooper (four) have as many.

5

Permanent Titans team captains elected by their teammates in 2024: quarterback Will Levis, center Lloyd Cushenberry III, defensive tackle Jeffery Simmons, linebacker Kenneth Murray Jr. and long snapper Morgan Cox.

5

NFL players since 2000 with at least 75 tackles, two sacks and seven passes defensed in the postseason: **Ray Lewis**, **James Farrior**, **Brian Dawkins**, **Rodney Harrison** and new Titans cornerback **L'Jarius Sneed**.

6

Total trades (three) and waiver claims (three) made by the Titans and general manager **Ran Carthon** from Aug. 27-29.

7

Overall selection used by the Titans in the first round of the 2024 NFL Draft on former Alabama tackle **JC Latham**.

11.4

Yards per reception in **Chig Okonkwo's** initial two NFL seasons, which led all qualifying tight ends in his draft class and also tied **Travis Kelce** and **Dallas Goedert** for the sixth-best average in the NFL among all NFL tight ends with a minimum of 60 receptions.

12.13

Average yards per completion by **Will Levis** in 2023. He ranked fourth in the NFL among qualifiers behind only **Brock Purdy** (13.90), **C.J. Stroud** (12.88) and **Matthew Stafford** (12.16).

23

Players on the current Titans 53-man roster who have been added since the end of the 2023 season (as of Sept. 2).

41.5

Career sacks by outside linebacker **Harold Landry III**, who passed **Kyle Vanden Bosch** (38.5) in 2023 for 11th place on the franchise's all-time career sack list.

53.06

League-leading gross punting average in 2023 by **Ryan Stonehouse**, who in two NFL seasons recorded the NFL's top two single-season gross punting averages in NFL history.

57

Starts by center **Lloyd Cushenberry III** during the first four years of his career in Denver before joining the Titans as an unrestricted free agent in 2024.

65

Seasons by the Titans franchise, including 2024. It is the 26th campaign as the Titans after 39 seasons as the Oilers.

96.7

Percentage on field goals in 2023 by Titans kicker **Nick Folk**, who made 29 of his 30 attempts. The percentage led the NFL, established Folk's career high, and set a new franchise record.

117

Total wins by the Titans at Nissan Stadium (117-90), including regular season and postseason contests, since the venue opened in 1999. The Titans now have won more games at Nissan Stadium than any other venue, including the Astrodome (116-105-2).

373 N

Average total yards per game by the Titans during the 2024 preseason. They ranked second in the NFL and first in the AFC in total offense.

838

Scrimmage yards by **Tyjae Spears** as a rookie in 2023 (453 rushing, 385 receiving). He ranked fourth among all rookie running backs.

928

NFL-leading number of receptions by **DeAndre Hopkins** since 2013. Since then he also leads the league in receiving yards (12,355) and receptions for first downs (642), and he is tied for third in receiving touchdowns (78).





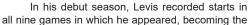


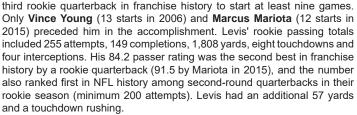
| No. | Name | Ht | Wt | Exp | College |
|-----|----------------|-----|-----|-----|----------------|
| 8 | Levis, Will | 6-4 | 229 | 2 | Kentucky |
| 11 | Rudolph, Mason | 6-5 | 235 | 7 | Oklahoma State |

#8 • QB WILL LEVIS

6-4, 229, 2nd Year/2nd with Titans, Kentucky Click for complete bio

Quarterback **Will Levis** was selected by the Titans in the second round (33rd overall) of the 2023 NFL Draft. He was the fourth quarterback chosen in the draft after the Titans traded up in the second round to select him.





Prior to entering the NFL, Levis spent two seasons at the University of Kentucky after transferring from Penn State. In four combined college seasons, he appeared in 39 games with 26 starts. He completed 479 of his 738 passes (64.9 percent) for 5,876 yards with 46 touchdowns and 25 interceptions. He also rushed for 742 yards and 17 touchdowns.

At Kentucky, Levis went 17-7 as a starter, tying Terry Wilson for the second-most quarterback wins since 1993. The two-time team captain completed 418 of 636 passes for 5,233 yards with 43 passing touchdowns and 11 rushing scores for the Wildcats. His six 300-yard passing games were the fourth-most in school history.

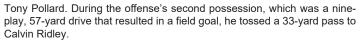
As a senior in 2022, he started 11 games at quarterback and connected on 185 of 283 passes for 2,406 yards with 19 passing scores, while ranking fourth in the SEC in pass efficiency (151.9). He finished fifth in the SEC with 19 passing scores.

As a junior in 2021, he transferred from Penn State to Kentucky and started in all 13 games, helping to lead UK to 10 wins for the fourth time in school history. He totaled 3,203 yards total offense, becoming the seventh player in school history to reach 3,000 yards of total offense in a season. He was 233-of-353 passing for 2,826 yards and 24 touchdowns, and he also registered 107 rushes for 376 yards and a team-high tying nine rushing touchdowns.

He is a native of Madison, Conn.

2024 Game Notes:

- ➤ Against San Francisco (8/10), started and remained in the game through the offense's first two drives, resulting in a pair of touchdowns. He completed four of five passes for 35 yards (95.8 passer rating). Additionally, he rushed for three yards on two attempts, including a one-yard quarterback sneak for a touchdown. He completed a 22-yard pass to Calvin Ridley.
- > At New Orleans (8/25), directed the offense for the first two possessions, resulting in a touchdown and a field goal. He completed seven of eight passes for 118 yards with a passer rating of 118.8. He completed his first seven passes of the game. On the team's first possession, he led a nine-play, 84-yard touchdown drive, during which he completed all four of his passes for 65 yards, including 22-yard passes to both Nick Vannett and



> During the 2024 preseason, he led four total drives in two appearances, which resulted in three touchdowns and one field goal. His preseason statistics included 11 completions on 13 attempts (84.6 percent) for 153 yards with a team-best 115.7 passer rating. He added one rushing touchdown.

SECOND-ROUND QUARTERBACKS

From the first common draft in 1967 to 2023, there were 63 quarterbacks selected in the second round of the NFL Draft. Among those with at least 200 passing attempts in their rookie season, Titans quarterback **Will Levis** delivered the highest passer rating. Levis was 149-of-255 passing for 1,808 yards with eight touchdowns and four interceptions, amounting to an 84.2 passer rating. The previous leader was **Charlie Batch**, who had an 83.5 passer rating as a rookie with the Detroit Lions in 1998.

Levis' 58.4 completion percentage also ranked as the best of any second-rounder in his rookie campaign. Former Cincinnati Bengals quarterback **Andy Dalton** previously held the top spot with a 58.1 completion percentage as a rookie in 2011.

Best passer rating by second-round rookies, 1967–2023 (minimum 200 attempts):

| | . , | | | Pick | | | Cmp | | | | |
|------|---------------|------|------|---------|-----|-----|------|-------|----|-----|------|
| Play | er | Team | Year | (Rnd 2) | Att | Cmp | Pct | Yards | TD | INT | Rtg |
| 1. | Will Levis | Ten | 2023 | 33 | 255 | 149 | 58.4 | 1,808 | 8 | 4 | 84.2 |
| 2. | Charlie Batch | Det | 1998 | 60 | 303 | 173 | 57.1 | 2,178 | 11 | 6 | 83.5 |
| 3. | Andy Dalton | Cin | 2011 | 35 | 516 | 300 | 58.1 | 3,398 | 20 | 13 | 80.4 |
| 4. | Derek Carr | Oak | 2014 | 36 | 599 | 348 | 58.1 | 3,270 | 21 | 12 | 76.6 |
| 5. | Jake Plummer | Ari | 1997 | 42 | 296 | 157 | 53.0 | 2,203 | 15 | 15 | 73.1 |
| 6. | Tony Banks | StL | 1996 | 42 | 368 | 192 | 52.2 | 2,544 | 15 | 15 | 71.0 |
| 7. | Geno Smith | NYJ | 2013 | 39 | 443 | 247 | 55.8 | 3,046 | 12 | 21 | 66.5 |
| 8. | Dennis Shaw | Buf | 1970 | 30 | 321 | 178 | 55.5 | 2,507 | 10 | 20 | 65.3 |
| 9. | DeShone Kizer | Cle | 2017 | 52 | 476 | 255 | 53.6 | 2,894 | 11 | 22 | 60.5 |
| 10. | Neil Lomax | StL | 1981 | 33 | 236 | 119 | 50.4 | 1,575 | 4 | 10 | 59.9 |

WILL LEVIS' STARTING RECORD WHEN ...

| Record When Levis | 2024 | 2023 | Career |
|-------------------------------|------|------|--------|
| Starts at quarterback | 0-0 | 3-6 | 3-6 |
| Starts vs. division opponents | 0-0 | 0-4 | 0-4 |
| Passes for 300 or more yards | 0-0 | 1-0 | 1-0 |
| Completes 1 or more TD passes | 0-0 | 2-2 | 2-2 |
| Completes 2 or more TD passes | 0-0 | 1-1 | 1-1 |
| Completes 3 or more TD passes | 0-0 | 1-0 | 1-0 |
| Starts and passes for no INTs | 0-0 | 2-3 | 2-3 |
| Completes 70.0% of his passes | 0-0 | 0-1 | 0-1 |
| Has a passer rating of 80.0+ | 0-0 | 3-2 | 3-2 |
| Has a passer rating of 90.0+ | 0-0 | 1-1 | 1-1 |
| Has a passer rating of 100.0+ | 0-0 | 1-1 | 1-1 |
| Sacked 0 times | 0-0 | 0-0 | 0-0 |
| Rushes for 1 or more TDs | 0-0 | 0-1 | 0-1 |
| Rushes for 2 or more TDs | 0-0 | 0-0 | 0-0 |
| Rushes and Passes for 1 TD | 0-0 | 0-0 | 0-0 |





| Will Levi | is' 2024 <u> </u> | Prese | ason | Statisti | | assing | | | | | | | | | | I | R | ushing | | |
|-----------|-------------------|-------|---------|----------|----------|--------|--------|----|-----|-----|------|----|------|------|-------|-----|-----|--------|----|----|
| Year | G | S | Att | Cmp | Pct | Yds | Yd/Att | TD | TD% | Int | Int% | Lg | Sack | Lost | Rate | Att | Yds | Avg | Lg | TD |
| 2024 | 2 | 2 | 13 | 11 | 84.6 | 153 | 11.8 | 0 | 0.0 | 0 | 0.0 | 33 | 0 | 0 | 115.7 | 2 | 3 | 1.5 | 2 | 1 |
| Will Levi | is' Caree | r Rec | ıular S | Season | Statisti | cs: | | | | | | | | | | | | | | |

| | | | | | F | assing | | | | | | | | | | 1 | R | ushing | | |
|--------|---|---|-----|-----|------|--------|--------|----|-----|-----|------|-----|------|------|------|-----|-----|--------|----|----|
| Year | G | S | Att | Cmp | Pct | Yds | Yd/Att | TD | TD% | Int | Int% | Lg | Sack | Lost | Rate | Att | Yds | Avg | Lg | TD |
| 2023 | 9 | 9 | 255 | 149 | 58.4 | 1,808 | 7.1 | 8 | 3.1 | 4 | 1.6 | 61t | 28 | 185 | 84.2 | 25 | 57 | 2.3 | 11 | 1 |
| 2024 | 0 | 0 | 0 | 0 | - | 0 | - | 0 | - | 0 | - | - | 0 | 0 | - | 0 | 0 | _ | _ | 0 |
| Totals | 9 | 9 | 255 | 149 | 58.4 | 1,808 | 7.1 | 8 | 3.1 | 4 | 1.6 | 61t | 28 | 185 | 84.2 | 25 | 57 | 2.3 | 11 | 1 |

Levis' Regular Season Single-Game Highs:

Attempts - 39 (Twice, last at Tampa Bay, 11/12/23)

Completions - 23 at Miami (12/11/23)

Passing Yards - 327 at Miami (12/11/23)

Touchdown Passes - 4 vs. Atlanta (10/29/23)

Long Completion - 61t vs. Atlanta (10/29/23)

Completion Percentage - 65.5 vs. Atlanta (10/29/23) **Passer Rating (min. 20 att.) -** 130.5 vs. Atlanta (10/29/23)

Rushing Attempts - 7 vs. Atlanta (10/29/23) Rushing Yards - 25 vs. Houston (12/17/23) Long Rush - 11 (Twice, last vs. Houston 12/17/23) Rushing Touchdowns - 1 vs. Houston (12/17/23)

YARDS PER COMPLETION

Will Levis averaged 12.13 yards per completed pass in 2023, accounting for 1,808 yards on 149 completions. His average per completion ranked fourth in the NFL for the 2023 season behind only San Francisco's **Brock Purdy** (13.90), Houston's **C.J. Stroud** (12.88) and the Los Angeles Rams' **Matthew Stafford** (12.16).

Most average yards per completion in 2023:

| | | • | | | | Yards/ |
|------|------------------|---------------|-----|-----|-------|--------|
| Play | ver | Team | Att | Cmp | Yards | Cmp |
| 1. | Brock Purdy | San Francisco | 444 | 308 | 4,280 | 13.90 |
| 2. | C.J. Stroud * | Houston | 499 | 319 | 4,108 | 12.88 |
| 3. | Matthew Stafford | LA Rams | 521 | 326 | 3,965 | 12.16 |
| 4. | Will Levis * | Tennessee | 255 | 149 | 1,808 | 12.13 |
| 5. | Lamar Jackson | Baltimore | 457 | 307 | 3,678 | 11.98 |
| 6. | Tua Tagovailoa | Miami | 560 | 388 | 4,624 | 11.92 |
| 7. | Desmond Ridder | Atlanta | 388 | 249 | 2,836 | 11.39 |
| 8. | Jake Browning | Cincinnati | 243 | 171 | 1,936 | 11.32 |
| 9. | Justin Fields | Chicago | 370 | 227 | 2,562 | 11.29 |
| 10. | Jared Goff | Detroit | 605 | 407 | 4,575 | 11.24 |

^{*} Rookie

EXPLOSIVE PASSING, 2023 WEEKS 8-18

After **Will Levis** stepped into the starting lineup on Oct. 29, 2023 against the Atlanta Falcons, he totaled 32 completions of at least 20 yards in the nine games he played. Among all NFL quarterbacks, his 32 such completions from Week 8 to Week 18 ranked seventh in the NFL and second among all rookies behind only Houston's **C.J. Stroud** (41).

Most completions of 20-plus yards in 2023, Weeks 8-18:

| Play | yer | Team 2 | 20+ Yard Completions |
|------|------------------|----------------------|----------------------|
| 1. | Brock Purdy | San Francisco 49ers | 49 |
| 2. | Dak Prescott | Dallas Cowboys | 44 |
| 3. | Jordan Love | Green Bay Packers | 41 |
| | Baker Mayfield | Tampa Bay Buccane | ers 41 |
| | C.J. Stroud * | Houston Texans | 41 |
| 6. | Jared Goff | Detroit Lions | 37 |
| 7. | Will Levis * | Tennessee Titans | 32 |
| 8. | Josh Allen | Buffalo Bills | 31 |
| | Matthew Stafford | Los Angeles Rams | 31 |
| | Tua Tagovailoa | Miami Dolphins | 31 |
| | Trevor Lawrence | Jacksonville Jaguars | 31 |

^{*} Rookie

ROOKIE QBs, FRANCHISE HISTORY

In 2023, **Will Levis** became the third rookie quarterback in franchise history to start at least nine games, joining **Marcus Mariota** (12 in 2015) and **Vince Young** (13 in 2006).

Levis finished his rookie campaign with an 84.2 passer rating, which ranked second in franchise history by a rookie signal caller. Only Mariota (91.5) fared better in his debut season.

Rookie starting quarterbacks, franchise history (by passer rating):

| | Season | | | | | | | | |
|-------------------|---|--|---|---|--|---|--|--|--|
| е | (Round) | G/S | W-L | Att | Cmp | Yards | TD | INT | Rtg |
| Marcus Mariota | 2015 (1) | 12/12 | 3-9 | 370 | 230 | 2,818 | 19 | 10 | 91.5 |
| Will Levis | 2023 (2) | 9/9 | 3-6 | 255 | 149 | 1,808 | 8 | 4 | 84.2 |
| Zach Mettenberger | 2014 (6) | 7/6 | 0-6 | 179 | 107 | 1,412 | 8 | 7 | 83.4 |
| Steve McNair | 1995 (1) | 4/2 | 2-0 | 80 | 41 | 569 | 3 | 1 | 81.7 |
| Jacky Lee | 1960 (-) | 14/3 | 2-1 | 77 | 41 | 842 | 5 | 6 | 81.2 |
| Vince Young | 2006 (1) | 15/13 | 8-5 | 357 | 184 | 2,199 | 12 | 13 | 66.7 |
| Brent Pease | 1987 (11* |) 7/3 | 2-1 | 113 | 56 | 728 | 3 | 5 | 60.6 |
| Dan Pastorini | 1971 (1) | 14/8 | 4-4 | 270 | 127 | 1,702 | 7 | 21 | 43.8 |
| Malik Willis | 2022 (3) | 8/3 | 1-2 | 61 | 31 | 276 | 0 | 3 | 42.8 |
| Rusty Smith | 2010 (6) | 2/1 | 0-1 | 40 | 20 | 200 | 0 | 4 | 25.0 |
| Bob Davis | 1967 (2) | 2/2 | 1-0-1 | 19 | 9 | 71 | 0 | 2 | 17.5 |
| Lynn Dickey | 1971 (3) | 7/2 | 0-1-1 | 57 | 19 | 315 | 0 | 9 | 13.3 |
| | Marcus Mariota Will Levis Zach Mettenberger Steve McNair Jacky Lee Vince Young Brent Pease Dan Pastorini Malik Willis Rusty Smith Bob Davis | de (Round) Marcus Mariota 2015 (1) Will Levis 2023 (2) Zach Mettenberger 2014 (6) Steve McNair 1995 (1) Jacky Lee 1960 (-) Vince Young 2006 (1) Brent Pease 1987 (11* Dan Pastorini 1971 (1) Malik Willis 2022 (3) Rusty Smith 2010 (6) Bob Davis 1967 (2) | de (Round) G/S Marcus Mariota 2015 (1) 12/12 Will Levis 2023 (2) 9/9 Zach Mettenberger 2014 (6) 7/6 Steve McNair 1995 (1) 4/2 Jacky Lee 1960 (-) 14/3 Vince Young 2006 (1) 15/13 Brent Pease 1987 (11*) 7/3 Dan Pastorini 1971 (1) 14/8 Malik Willis 2022 (3) 8/3 Rusty Smith 2010 (6) 2/1 Bob Davis 1967 (2) 2/2 | de (Round) G/S W-L Marcus Mariota 2015 (1) 12/12 3-9 Will Levis 2023 (2) 9/9 3-6 Zach Mettenberger 2014 (6) 7/6 0-6 Steve McNair 1995 (1) 4/2 2-0 Jacky Lee 1960 (-) 14/3 2-1 Vince Young 2006 (1) 15/13 8-5 Brent Pease 1987 (11*) 7/3 2-1 Dan Pastorini 1971 (1) 14/8 4-4 Malik Willis 2022 (3) 8/3 1-2 Rusty Smith 2010 (6) 2/1 0-1 Bob Davis 1967 (2) 2/2 1-0-1 | de (Round) G/S W-L Att Marcus Mariota 2015 (1) 12/12 3-9 370 Will Levis 2023 (2) 9/9 3-6 255 Zach Mettenberger 2014 (6) 7/6 0-6 179 Steve McNair 1995 (1) 4/2 2-0 80 Jacky Lee 1960 (-) 14/3 2-1 77 Vince Young 2006 (1) 15/13 8-5 357 Brent Pease 1987 (11*) 7/3 2-1 113 Dan Pastorini 1971 (1) 14/8 4-4 270 Malik Willis 2022 (3) 8/3 1-2 61 Rusty Smith 2010 (6) 2/1 0-1 40 Bob Davis 1967 (2) 2/2 1-0-1 19 | Re (Round) G/S W-L Att Cmp Marcus Mariota 2015 (1) 12/12 3-9 370 230 Will Levis 2023 (2) 9/9 3-6 255 149 Zach Mettenberger 2014 (6) 7/6 0-6 179 107 Steve McNair 1995 (1) 4/2 2-0 80 41 Jacky Lee 1960 (-) 14/3 2-1 77 41 Vince Young 2006 (1) 15/13 8-5 357 184 Brent Pease 1987 (11*) 7/3 2-1 113 56 Dan Pastorini 1971 (1) 14/8 4-4 270 127 Malik Willis 2022 (3) 8/3 1-2 61 31 Rusty Smith 2010 (6) 2/1 0-1 40 20 Bob Davis 1967 (2) 2/2 1-0-1 19 9 | de (Round) G/S W-L Att Cmp Yards Marcus Mariota 2015 (1) 12/12 3-9 370 230 2,818 Will Levis 2023 (2) 9/9 3-6 255 149 1,808 Zach Mettenberger 2014 (6) 7/6 0-6 179 107 1,412 Steve McNair 1995 (1) 4/2 2-0 80 41 569 Jacky Lee 1960 (-) 14/3 2-1 77 41 842 Vince Young 2006 (1) 15/13 8-5 357 184 2,199 Brent Pease 1987 (11*) 7/3 2-1 113 56 728 Dan Pastorini 1971 (1) 14/8 4-4 270 127 1,702 Malik Willis 2022 (3) 8/3 1-2 61 31 276 Rusty Smith 2010 (6) 2/1 0-1 40 20 200 Bob Davis 1967 (2) | Re (Round) G/S W-L Att Cmp Yards TD Marcus Mariota 2015 (1) 12/12 3-9 370 230 2,818 19 Will Levis 2023 (2) 9/9 3-6 255 149 1,808 8 Zach Mettenberger 2014 (6) 7/6 0-6 179 107 1,412 8 Steve McNair 1995 (1) 4/2 2-0 80 41 569 3 Jacky Lee 1960 (-) 14/3 2-1 77 41 842 5 Vince Young 2006 (1) 15/13 8-5 357 184 2,199 12 Brent Pease 1987 (11*) 7/3 2-1 113 56 728 3 Dan Pastorini 1971 (1) 14/8 4-4 270 127 1,702 7 Malik Willis 2022 (3) 8/3 1-2 61 31 276 0 Rusty Smith <t< td=""><td>Re (Round) G/S W-L Att Cmp Yards TD INT Marcus Mariota 2015 (1) 12/12 3-9 370 230 2,818 19 10 Will Levis 2023 (2) 9/9 3-6 255 149 1,808 8 4 Zach Mettenberger 2014 (6) 7/6 0-6 179 107 1,412 8 7 Steve McNair 1995 (1) 4/2 2-0 80 41 569 3 1 Jacky Lee 1960 (-) 14/3 2-1 77 41 842 5 6 Vince Young 2006 (1) 15/13 8-5 357 184 2,199 12 13 Brent Pease 1987 (11*) 7/3 2-1 113 56 728 3 5 Dan Pastorini 1971 (1) 14/8 4-4 270 127 1,702 7 21 Malik Willis 2022 (3)</td></t<> | Re (Round) G/S W-L Att Cmp Yards TD INT Marcus Mariota 2015 (1) 12/12 3-9 370 230 2,818 19 10 Will Levis 2023 (2) 9/9 3-6 255 149 1,808 8 4 Zach Mettenberger 2014 (6) 7/6 0-6 179 107 1,412 8 7 Steve McNair 1995 (1) 4/2 2-0 80 41 569 3 1 Jacky Lee 1960 (-) 14/3 2-1 77 41 842 5 6 Vince Young 2006 (1) 15/13 8-5 357 184 2,199 12 13 Brent Pease 1987 (11*) 7/3 2-1 113 56 728 3 5 Dan Pastorini 1971 (1) 14/8 4-4 270 127 1,702 7 21 Malik Willis 2022 (3) |

* with Minnesota





#11 • OB MASON RUDOLPH

6-5, 235, 7th Year/1st with Titans, Oklahoma State Click for complete bio

Mason Rudolph is in his seventh NFL season and his first campaign with the Titans. He was signed as an unrestricted free agent on March 15, 2024.

Rudolph joined the Titans after spending his first six seasons with the Pittsburgh Steelers. In 21 games during his time in Pittsburgh, he started at



13 times, throwing for 3,085 yards and 19 touchdowns with a completion percentage of 63.5.

In 2023, Rudolph started three games during the regular season, passing for 719 yards and three touchdowns. He also started Pittsburgh's playoff game at Buffalo.

In 2019, in relief of the injured Ben Roethlisberger, he went 5-3 as Pittsburgh's starter while throwing for 1,765 yards and 13 touchdowns in 10 total games played.

Rudolph was originally drafted by the Steelers in the third round (76th overall) of the 2018 NFL Draft.

In four seasons at Oklahoma State (2014-17), led the Cowboys to a 32-9 record as a starter to become the winningest quarterback in school history. His 13,618 career passing yards ranked fourth in Big-12 history and he was the recipient of the 2017 Johnny Unitas Golden Arm Award, awarded to the top upperclassmen quarterback in the country.

He is a native of Rock Hill, S.C.

2024 Game Notes:

> During the 2024 preseason, he recorded a team-high 365 passing yards, one touchdown and no interceptions on 31-of-49 passing. His passer rating over three games was 92.6.

Rudolph's Career Regular Season Passing Statistics (2018-23 with Pittsburgh):

| Year | G | GS | Att | Cmp | Pct | Yds | TD | Int | Lg S | Sack | Rate |
|--------|----|----|-----|-----|------|-------|----|-----|------|------|-------|
| 2018 | 0 | 0 | 0 | 0 | - | 0 | 0 | 0 | - | 0 | - |
| 2019 | 10 | 8 | 283 | 176 | 62.2 | 1,765 | 13 | 9 | 76t | 15 | 82.0 |
| 2020 | 5 | 1 | 43 | 25 | 58.1 | 324 | 2 | 1 | 47 | 1 | 87.7 |
| 2021 | 2 | 1 | 58 | 35 | 60.3 | 277 | 1 | 1 | 36 | 0 | 70.8 |
| 2022 | 0 | 0 | 0 | 0 | - | 0 | 0 | 0 | - | 0 | - |
| 2023 | 4 | 3 | 74 | 55 | 74.3 | 719 | 3 | 0 | 86t | 6 | 118.0 |
| 2024 | 0 | 0 | 0 | 0 | - | 0 | 0 | 0 | - | 0 | |
| Totals | 21 | 13 | 458 | 291 | 63.5 | 3,085 | 19 | 11 | 86t | 22 | 86.9 |

Rudolph's Career <u>Postseason</u> Passing Statistics (2018-23 with Pittsburgh):

| Year | G | GS | Att (| Cmp | Pct | Yds | TD | Int | Lg S | ack | Rate |
|--------|---|----|-------|-----|------|-----|----|-----|------|-----|------|
| 2023 | 1 | 1 | 39 | 22 | 56.4 | 229 | 2 | 1 | 33 | 1 | 80.0 |
| Totals | 1 | 1 | 39 | 22 | 56.4 | 229 | 2 | 1 | 33 | 1 | 80.0 |

Rudolph's Regular Season Single-Game Highs:

Attempts - 50 vs. Detroit (11/14/21) **Completions -** 30 vs. Detroit (11/14/21)

Passing Yards - 315 at Cleveland (1/3/21)

Touchdown Passes - 2 (Six times, last vs. Cincinnati, 12/23/23)

Long Completion - 86t vs. Cincinnati (12/23/23)
Completion Percentage - 90.0 at Baltimore (1/6/24)
Passer Rating - 124.6 vs. Cincinnati (9/30/19)

Rushing Yards - 36 vs. Detroit (11/14/21)

Playoff Single-Game Highs

Attempts - 39 at Buffalo (1/15/24) Completions - 22 at Buffalo (1/15/24) Passing Yards - 229 at Buffalo (1/15/24) Touchdown Passes - 2 at Buffalo (1/15/24)

Long Completion - 33 at Buffalo (1/15/24)

Completion Percentage - 56.4 at Buffalo (1/15/24)

Passer Rating - 80.0 at Buffalo (1/15/24) Rushing Yards - 16 at Buffalo (1/15/24)



TITANS RUNNING BACKS

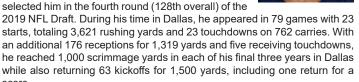
| No. | Name | Ht | Wt | Exp | College |
|-----|------------------|------|-----|-----|--------------|
| 36 | Chestnut, Julius | 5-11 | 228 | 3 | Sacred Heart |
| 20 | Pollard, Tony | 6-0 | 209 | 6 | Memphis |
| 2 | Spears, Tyjae | 5-11 | 195 | 2 | Tulane |

#20 • RB TONY POLLARD

6-0, 209, 6th Year/1st with Titans, Memphis Click for complete bio

Running back **Tony Pollard** is in his sixth NFL season and his first campaign with the Titans. The Memphis native was signed as an unrestricted free agent on March 14, 2024.

Prior to joining the Titans, Pollard spent five seasons (2019-23) with the Dallas Cowboys, who selected him in the fourth round (128th overall) of the



In 2023, his first season as the lead running back in Dallas, Pollard started all 17 games for the first time in his career and led the team with 1,005 rushing yards on a career-high 252 carries (4.0 avg.) with six touchdowns.

In 2022, he set career marks with 193 carries for 1,007 yards and nine scores, averaging 5.2 yards-per-carry to rank third in the NFL and earn his first $Pro\ Bowl\ nod.$

At the University of Memphis, he played in 40 games at running back and wide receiver, amassing 2,233 yards and 18 touchdowns on offense. He also averaged 30.1 yards per kickoff return and tied an NCAA record with seven kickoff returns for touchdowns.

2024 Game Notes:

- ➤ Against San Francisco (8/10), started in his Titans preseason debut and rushed for 35 yards on four carries, including a 24-yard gain in the first quarter to help set up a touchdown. He added 11 yards on a pair of receptions to tie for the team lead with 46 scrimmage yards.
- > At New Orleans (8/25), started and totaled five carries for 17 yards and a touchdown. He added two receptions for 27 yards, giving him 44 scrimmage yards. To cap the team's first offensive series, he scored on a one-yard plunge. On the drive, he totaled 17 yards on five rushing attempts in addition to 13 yards on one reception. He later converted a fourth-and-one with a 14-yard reception.

Pollard's 2024 Preseason Statistics:

| Year | GP | GS | Att | Yds | Avg | Lg | TD | Rec | Yds | Avg | Lg | ID |
|------|----|----|-----|-----|-----|----|----|-----|-----|-----|----|----|
| 2024 | 2 | 2 | 9 | 52 | 5.8 | 24 | 1 | 4 | 38 | 9.5 | 14 | 0 |

Pollard's Career Regular Season Statistics (Dallas 2019-23):

| Year | GP | GS | Att | Yds | Avg | Lg | TD [`] | Rec | Yds | Ávg | Lg | TD |
|--------|----|----|-----|-------|-----|-----|-----------------|-----|-------|-----|-----|----|
| 2019 | 15 | 0 | 86 | 455 | 5.3 | 44t | 2 | 15 | 107 | 7.1 | 21t | 1 |
| 2020 | 16 | 2 | 101 | 435 | 4.3 | 42t | 4 | 28 | 193 | 6.9 | 30 | 1 |
| 2021 | 15 | 0 | 130 | 719 | 5.5 | 58t | 2 | 39 | 337 | 8.6 | 32 | 0 |
| 2022 | 16 | 4 | 193 | 1,007 | 5.2 | 57t | 9 | 39 | 371 | 9.5 | 68t | 3 |
| 2023 | 17 | 17 | 252 | 1,005 | 4.0 | 31 | 6 | 55 | 311 | 5.7 | 60 | 0 |
| 2024 | 0 | 0 | 0 | 0 | - | - | 0 | 0 | 0 | - | - | 0 |
| Totals | 79 | 23 | 762 | 3,621 | 4.8 | 58t | 23 | 176 | 1,319 | 7.5 | 68t | 5 |





Pollard's Career Postseason Statistics (Dallas 2019-23):

| Year | GP | GS | Att | Yds | Avg | Lg | TD | Rec | Yds | Avg | Lg | TD |
|--------|----|----|-----|-----|-----|----|----|-----|-----|-----|----|----|
| 2021 | 1 | 0 | 4 | 14 | 3.5 | 8 | 0 | 2 | 12 | 6.0 | 10 | 0 |
| 2022 | 2 | 0 | 21 | 99 | 4.7 | 18 | 0 | 5 | 23 | 4.6 | 8 | 0 |
| 2023 | 1 | 1 | 15 | 56 | 3.7 | 11 | 1 | 7 | 29 | 4.1 | 9 | 0 |
| Totals | 4 | 1 | 40 | 169 | 4.2 | 18 | 1 | 14 | 64 | 4.6 | 10 | 0 |

Pollard's Regular Season Single-Game Highs:

Rushes - 25 vs. N.Y. Jets (9/17/23)

Rushing Yards - 131 (Twice, last vs. Chicago 10/30/22)

Long Rush - 58t at New Orleans (12/2/21)

Touchdowns - 3 vs. Chicago (10/30/22)

Receptions - 7 (Twice, last vs. Philadelphia 12/10/23)

Receiving Yards - 109 at Minnesota (11/20/22)

Long Reception - 68t at Minnesota (11/20/22)

Receiving Touchdowns - 2 at Minnesota (11/20/22)

Pollard's Postseason Single-Game Highs:

Rushes - 15 (Twice, last vs. Green Bay 1/14/24)

Rushing Yards - 77 at Tampa Bay (1/16/24)

Long Rush - 18 at Tampa Bay (1/16/23)

Touchdowns - 1 vs. Green Bay (1/14/24)

Receptions - 7 vs. Green Bay (1/14/24)

Receiving Yards - 29 vs. Green Bay (1/14/24) Long Reception - 10 vs. San Francisco (1/16/22)

RB SCRIMMAGE YARDS, 2021–2023

From 2021 through 2023, **Tony Pollard** ranked in the NFL's top 10 in scrimmage yards among running backs. He generated 3,750 scrimmage yards to rank ninth in his position group, despite not being the Cowboys' lead running back until 2023.

Most scrimmage yards among running backs, 2021-23:

| | | Rushing | Receiving | Scrimmage |
|------|---------------------|---------|-----------|-----------|
| Play | er er | Yards | Yards | Yards |
| 1. | Christian McCaffrey | 3,040 | 1,648 | 4,688 |
| 2. | Derrick Henry | 3,642 | 766 | 4,408 |
| 3. | Josh Jacobs | 3,330 | 1,044 | 4,374 |
| 4. | Austin Ekeler | 2,454 | 1,805 | 4,259 |
| 5. | Joe Mixon | 3,053 | 1,131 | 4,184 |
| 6. | Najee Harris | 3,269 | 866 | 4,135 |
| 7. | Jonathan Taylor | 3,413 | 656 | 4,069 |
| 8. | Alvin Kamara | 2,489 | 1,395 | 3,884 |
| 9. | Tony Pollard | 2,731 | 1,019 | 3,750 |
| 10. | Saquon Barkley | 2,867 | 881 | 3,748 |



#2 • RB TYJAE SPEARS

5-11, 195, 2nd Year/2nd with Titans, Tulane *Click for complete bio*

Running back **Tyjae Spears** was selected by the Titans in the third round (81st overall) of the 2023 NFL Draft.

As a rookie, Spears did not miss a game and registered one start. He carried the ball 100 times for 453 yards and two touchdowns, and he added 52 receptions for 385 yards and one score. His 838



scrimmage yards ranked seventh in franchise history among rookie running backs, and the total also placed fourth among rookie running backs in 2023 behind Atlanta's **Bijan Robinson**, Detroit's **Jahmyr Gibbs** and Miami's **De'Von Achane**. Spears became the franchise's first rookie running back with at least 50 receptions since **Sid Blanks** in 1964 (56).

Spears spent four years at Tulane (2019-22) prior to entering the NFL. He appeared in 33 games with 20 starts at running back for the Green Wave, totaling 2,910 yards and 31 touchdowns on 427 carries with an additional 48 receptions for 564 yards and three scores. He ended his career as the school's all-time leader in yards per carry (6.8), tied for second in 100-yard rushing games (15), tied for third in rushing touchdowns (31), fourth in rushing yards per game (85.6) and sixth in rushing yards (2,910) and total touchdowns (34). His 6.8 yards per carry from 2019 to 2022 ranked second in the FBS behind only Alabama-Birmingham running back **DeWayne McBride's** 7.3-yard average (minimum 400 attempts).

As a junior in 2022, he started all 14 games for the Green Wave, totaling 1,581 yards and 19 touchdowns on 229 rushing attempts and adding 22 receptions for 256 yards and two touchdowns. He tied for the national lead with 21 total touchdowns and tied for third in the country with 19 rushing touchdowns, a total that ranked second in Tulane single-season history. His 1,581 rushing yards led the conference and made up the Green Wave's all-time second-highest single-season total. His nine 100-yard rushing games included eight consecutive such efforts to finish the season. He was named the American Athletic Conference Offensive Player of the Year and also earned first-team All-AAC honors. His efforts helped Tulane earn a 12-2 record and win an American Athletic Conference title.

He is a native of Ponchatoula, La.

2024 Game Notes:

> Against San Francisco (8/10), carried the ball three times for a total of two yards, including a four-yard touchdown run on the opening play of the second quarter. He added a two-yard reception.

> At New Orleans (8/25), carried the ball four times for 12 yards and added a 12-yard reception.

Spears' 2024 Preseason Statistics:

| Year | GP | GS | Att | Yds | Avg | Lg | TD | Rec | Yds | Avg | Lg | TD |
|------|----|----|-----|-----|-----|----|----|-----|-----|-----|----|----|
| 2024 | 2 | 0 | 7 | 14 | 2.0 | 6 | 1 | 2 | 14 | 7.0 | 12 | 0 |

Spears' Career Regular Season Statistics:

| Year | GP | GS | Att | Yds | Avg | Lg | TD | Rec | Yds | Avg | Lg | <u>TD</u> |
|--------|----|----|-----|-----|-----|----|----|-----|-----|-----|----|-----------|
| 2023 | 17 | 1 | 100 | 453 | 4.5 | 23 | 2 | 52 | 385 | 7.4 | 48 | 1 |
| 2024 | 0 | 0 | 0 | 0 | - | - | 0 | 0 | 0 | - | - | 0 |
| Totals | 17 | 1 | 100 | 453 | 4.5 | 23 | 2 | 52 | 385 | 7.4 | 48 | 1 |

Spears' Regular Season Single-Game Highs:

Rushing Attempts - 16 vs. Indianapolis (12/3/23)

Rushing Yards - 75 vs. Indianapolis (12/3/23)

Long Rush - 23 vs. Atlanta (10/29/23)

Rushing Touchdowns - 1 (Twice, last vs. Jacksonville, 1/7/24)

Receptions - 6 at Miami (12/11/23)

Receiving Yards - 89 at Miami (12/11/23)

Long Reception - 48 vs. Baltimore (10/15/23)

Receiving Touchdowns - 1 vs. Jacksonville (1/7/24)







SCRIMMAGE YARDS, 2023 ROOKIE RBs

Titans running back **Tyjae Spears** was the fifth of 19 running backs selected in the 2023 NFL Draft. As a rookie, Spears totaled 838 scrimmage yards, including 453 rushing yards and 385 receiving yards. His scrimmage yardage total ranked fourth in the league among rookie running backs behind **Bijan Robinson** (1,463), **Jahmyr Gibbs** (1,261) and **De'Von Achane** (997).

Most scrimmage yards by rookie running backs in 2023:

| | | | Round | Rush | Rec | Scrim |
|------|-------------------|------------|-----------|-------|-------|-------|
| Play | ver | Team | (Overall) | Yards | Yards | Yards |
| 1. | Bijan Robinson | Atlanta | 1 (8) | 976 | 487 | 1,463 |
| 2. | Jahmyr Gibbs | Detroit | 1 (12) | 945 | 316 | 1,261 |
| 3. | De'Von Achane | Miami | 3 (84) | 800 | 197 | 997 |
| 4. | Tyjae Spears | Tennessee | 3 (81) | 453 | 385 | 838 |
| 5. | Zach Charbonnet | Seattle | 2 (52) | 462 | 209 | 671 |
| 6. | Jaleel McLaughlin | Denver | - | 410 | 160 | 570 |
| 7. | Roschon Johnson | Chicago | 4 (115) | 352 | 209 | 561 |
| 8. | Keaton Mitchell | Baltimore | - | 396 | 93 | 489 |
| 9. | Emari Demercado | Arizona | - | 284 | 119 | 403 |
| 10. | Chase Brown | Cincinnati | 5 (163) | 179 | 156 | 335 |

FIRST DOWNS BY ROOKIES IN 2023

Tyjae Spears ranked seventh among all rookies and third among all rookie running backs in total first downs (rushing and receiving) in 2023. He moved the chains 17 times as a receiver and 24 times as a rusher to give him 41 total first downs. The only rookie running backs that fared better were Atlanta's **Bijan Robinson** (74) and Detroit's **Jahmyr Gibbs** (62).

Most total first downs earned by rookies in 2023:

| | | | | Rouna | FIF | St Downs | · |
|------|-----------------|-----|-------------|---------|-----|----------|-------|
| Play | er | Pos | Team | Overall | Rec | Rush | Total |
| 1. | Bijan Robinson | RB | Atlanta | 1 (8) | 24 | 50 | 74 |
| 2. | Puka Nacua | WR | LA Rams | 5 (177) | 68 | 5 | 73 |
| 3. | Jahmyr Gibbs | RB | Detroit | 1 (12) | 20 | 42 | 62 |
| 4. | Sam LaPorta | TE | Detroit | 2 (34) | 48 | 0 | 48 |
| 5. | Rashee Rice | WR | Kansas City | 2 (55) | 44 | 0 | 44 |
| 6. | Zay Flowers | WR | Baltimore | 1 (22) | 41 | 1 | 42 |
| 7. | Tyjae Spears | RB | Tennessee | 3 (81) | 17 | 24 | 41 |
| 8. | De'Von Achane | RB | Miami | 3 (84) | 10 | 30 | 40 |
| 9. | Zach Charbonnet | RB | Seattle | 2 (52) | 7 | 32 | 39 |
| 10. | Jordan Addison | WR | Minnesota | 1 (23) | 38 | 0 | 38 |
| | Jayden Reed | WR | Green Bay | 2 (50) | 32 | 6 | 38 |
| | | | | | | | |

3RD-DOWN CONVERSIONS AMONG ALL RBs

On third down in 2023, **Tyjae Spears** not only led all NFL rookie running backs in conversions, but he also led all other running backs in the category as well. His 20 third-down conversions, which included 11 receptions and nine rushing attempts, ranked first among players at his position.

Most third-down conversions by all running backs in 2023:

| | | | | Third | Down Con | versions | |
|---|------|---------------------|--------------|-----------|----------|----------|--|
| | Play | ver | Team | Receiving | Rushing | Total | |
| | 1. | Tyjae Spears | Tennessee | 11 | 9 | 20 | |
| | 2. | Rachaad White | Tampa Bay | 9 | 10 | 19 | |
| | 3. | Latavius Murray | Buffalo | 6 | 12 | 18 | |
| | | Bijan Robinson | Atlanta | 11 | 7 | 18 | |
| | 5. | David Montgomery | Detroit | 2 | 15 | 17 | |
| | | Tony Pollard | Dallas | 4 | 13 | 17 | |
| | | Christian McCaffrey | San Francisc | o 5 | 12 | 17 | |
| | | Kyren Williams | LA Rams | 1 | 16 | 17 | |
| | 9. | Saquon Barkley | NY Giants | 8 | 8 | 16 | |
| | | Chuba Hubbard | Carolina | 2 | 14 | 16 | |
| 1 | | | | | | | |

MORE TITANS RUNNING BACKS

36 - RB JULIUS CHESTNUT

5-11, 228, 3rd Year/3rd with Titans, Sacred Heart

- ➤ Julius Chestnut was signed by the Titans as an undrafted free agent on May 13, 2022. He spent the first three games of his rookie season on the 53-man roster before being added to the practice squad on Oct. 4, 2022.
- > In 2023, Chestnut was limited to three games after suffering a season-ending injury. He registered a pair of special teams tackles.
- ➤ In 2022, he appeared in six games as a rookie. He rushed for 12 yards on nine attempts and added 41 yards on three catches. He also ranked second on the team with 10 kickoff returns for 215 yards (21.5 avg.).
- ➤ In four seasons at Sacred Heart (2018-21), he saw action in 32 games and logged 593 carries for 3,467 yards (5.8 avg.) and 29 touchdowns. He added 28 receptions for 412 yards (14.7 avg.) and five scores, plus 10 kickoff returns for 108 yards and two punt returns for 10 yards.
- > As a senior in 2021, played in five games and posted 91 rushes for 542 yards (6.0 avg.) and three touchdowns.
- > As a junior in 2020, appeared in four games and rushed 93 times for 717 yards (7.7 avg.) and eight scores.
- > He is a native of Bowie, Md.





Eirct Downe



TITANS TIGHT ENDS

| No. | Name | Ht | Wt | Exp | College |
|-----|------------------------|-----|-----|-----|------------------|
| 88 | Martin-Robinson, David | 6-3 | 247 | R | Temple |
| 89 | Odukoya, Thomas | 6-6 | 253 | 1 | Eastern Michigan |
| 85 | Okonkwo, Chig | 6-3 | 238 | 3 | Maryland |
| 84 | Vannett, Nick | 6-5 | 257 | 9 | Ohio State |
| 81 | Whyle, Josh | 6-7 | 248 | 2 | Cincinnati |

#85 • TE CHIG OKONKWO

6-3, 238, 3rd Year/3rd with Titans, Maryland Click for complete bio

Tight end **Chig Okonkwo** (pronounced "CHIGG oh-KAHN-kwoh") is in his third NFL season in 2024. He was selected by the Titans in the fourth round (143rd overall) of the 2022 NFL Draft.

In his first two campaigns, Okonkwo did not miss a game and totaled 19 starts. His two-year statistics included 86 receptions for 978 yards and

four touchdowns. His 11.4-yard receiving average tied for sixth among all NFL tight ends from 2022 to 2023.

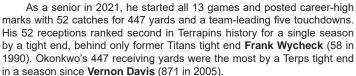
Okonkwo started 11 games in 2023 and finished the season with 54 receptions for 528 yards and one touchdown. He ranked second on the team in receptions and receiving yards.

During his rookie season, Okonkwo appeared in all 17 games with eight starts and totaled 32 receptions for 450 yards (14.1 avg.) and three touchdowns. His yardage total ranked second on the team. He also tied for fifth on the team with seven special teams tackles. He was named to the Pro Football Writers of America All-Rookie team.

Okonkwo's 450 receiving yards in 2022 established a new record for franchise rookie tight ends, surpassing **Ben Troupe's** 329 yards in 2004. Okonkwo tied **Chris Dressel** (32 receptions in 1983) for the third-best reception total among all Titans/Oilers rookie tight ends, trailing only **Bo Scaife** (37 in 2005) and Troupe (33 in 2004), and he became the second rookie tight end in franchise history with at least three touchdown catches, joining Dressel (four in 1983).

The Powder Springs, Ga., native appeared in 37 games with 20 starts over four seasons (2018-21) at Maryland and caught 77 passes for 717 yards and eight touchdowns. He added three carries for 72 yards and three touchdowns, including a career-long rush of 54 yards.





He sat out the 2020 season with myocarditis due to COVID-19. Prior to then, he saw action in 12 games (four starts) as a freshman and 12 games (three starts) as a sophomore.

Okonkwo's 2024 Preseason Statistics:

| Year | Team | GP | GS | Rec | Yds | Avg | Lg | TD |
|------|------|----|----|-----|-----|-----|----|----|
| 2024 | Ten | 2 | 1 | 0 | 0 | - | _ | 0 |

Okonkwo's Career Regular Season Statistics:

| Year | Team | GP | GS | Rec | Yds | Avg | Lg | TD |
|--------|------|----|----|-----|-----|------|----|----|
| 2022 | Ten | 17 | 8 | 32 | 450 | 14.1 | 48 | 3 |
| 2023 | Ten | 17 | 11 | 54 | 528 | 9.8 | 39 | 1 |
| 2024 | Ten | 0 | 0 | 0 | 0 | - | - | 0 |
| Totals | | 34 | 19 | 86 | 978 | 11.4 | 48 | 4 |

Okonkwo's Regular Season Single-Game Highs:

Receptions - 6 (Twice, last vs. Seattle, 12/24/23)

Receiving Yards - 68 at Philadelphia (12/4/22)

Long Reception - 48 at Kansas City (11/6/22)

Receiving Touchdowns - 1 (Four times, last vs. Seattle, 12/24/23)

TE RECEIVING AVERAGE SINCE 2022

Chig Okonkwo averaged 11.4 yards per reception in his initial two NFL seasons, collecting 978 yards on 86 catches. That not only led all qualifying tight ends in his draft class but also tied with **Travis Kelce** and **Dallas Goedert** for the sixth-best average in the NFL among all NFL tight ends with a minimum of 60 receptions.

Best receiving average among all NFL tight ends from 2022 to 2023:

| Play | /er | Team | Receptions | Yards | Average |
|------|----------------|---------------------------|------------|-------|---------|
| 1. | George Kittle | San Francisco 49ers | 125 | 1,785 | 14.3 |
| 2. | Kyle Pitts | Atlanta Falcons | 81 | 1,023 | 12.6 |
| 3. | Mark Andrews | Baltimore Ravens | 118 | 1,391 | 11.8 |
| | Darren Waller | New York Giants | 80 | 940 | 11.8 |
| 5. | Travis Kelce | Kansas City Chiefs | 203 | 2,322 | 11.4 |
| | Chig Okonkwo | Tennessee Titans | 86 | 978 | 11.4 |
| | Dallas Goedert | Philadelphia Eagles | 114 | 1,294 | 11.4 |
| 8. | Hunter Henry | New England Patriot | s 83 | 928 | 11.2 |
| 9. | Juwan Johnson | New Orleans Saints | 79 | 876 | 11.1 |
| 10. | Noah Fant | Seattle Seahawks | 82 | 900 | 11.0 |
| | | | | | |

THE 2022 TIGHT END DRAFT CLASS

Chig Okonkwo was selected by the Titans in the fourth round of the 2022 NFL Draft with the 143rd overall pick. He was the 10th tight end selected in the draft. Among the 19 tight ends in his class, the former Maryland Terrapin ranked second from 2022 to 2023 with 978 career receiving yards, trailing only Arizona's **Trey McBride** (1,090). Okonkwo's 86 receptions ranked fourth in the group, and his 47 receptions for first downs were third.

Most receiving yards by a member of the 2022 tight end draft class:

| | | | Round | | | | | Rec 1st |
|------|------------------|--------------|-----------|-----|-------|------|----|---------|
| Play | /er | Team | (Overall) | Rec | Yards | Avg | TD | Downs |
| 1. | Trey McBride | Arizona | 2 (55) | 110 | 1,090 | 9.9 | 4 | 54 |
| 2. | Chig Okonkwo | Tennessee | 4 (143) | 86 | 978 | 11.4 | 4 | 47 |
| 3. | Jake Ferguson | Dallas | 4 (129) | 90 | 935 | 10.4 | 7 | 48 |
| 4. | Cade Otton | Tampa Bay | 4 (106) | 89 | 846 | 9.5 | 6 | 41 |
| 5. | Isaiah Likely | Baltimore | 4 (139) | 66 | 784 | 11.9 | 8 | 33 |
| 6. | Daniel Bellinger | NY Giants | 4 (112) | 55 | 523 | 9.5 | 2 | 20 |
| 7. | Greg Dulcich | Denver | 3 (80) | 36 | 436 | 12.1 | 2 | 20 |
| 8. | Connor Heyward | Pittsburgh | 6 (208) | 35 | 318 | 9.1 | 1 | 14 |
| 9. | Jelani Woods | Indianapolis | 3 (73) | 25 | 312 | 12.5 | 3 | 16 |
| 10. | Jeremy Ruckert | NY Jets | 3 (101) | 17 | 159 | 9.4 | 0 | 6 |





ROOKIE TIGHT ENDS IN 2022

Chig Okonkwo led all tight ends in his rookie class with 450 receiving yards. His 32 receptions ranked fourth within the group, while his three touchdown catches tied for the lead (**Isaiah Likely** and **Jelani Woods**).

Among rookies at all positions, Okonkwo's 450 receiving yards ranked eighth.

Most receiving yards by rookie tight ends in 2022:

| | | | Draft Round | i | | | |
|------|-------------------|------|-------------|-----|-------|------|----|
| Play | yer | Team | (Overall) | Rec | Yards | Avg | TD |
| 1. | Chig Okonkwo | Ten | 4 (143) | 32 | 450 | 14.1 | 3 |
| 2. | Greg Dulcich | Den | 3 (80) | 33 | 411 | 12.5 | 2 |
| 3. | Cade Otton | TB | 4 (106) | 42 | 391 | 9.3 | 2 |
| 4. | Isaiah Likely | Bal | 4 (139) | 36 | 373 | 10.4 | 3 |
| 5. | Jelani Woods | Ind | 3 (73) | 25 | 312 | 12.5 | 3 |
| 6. | Daniel Bellinger | NYG | 4 (112) | 30 | 268 | 8.9 | 2 |
| 7. | Trey McBride | Ari | 2 (55) | 29 | 265 | 9.1 | 1 |
| 8. | Jake Ferguson | Dal | 4 (129) | 19 | 174 | 9.2 | 2 |
| 9. | Connor Heyward | Pit | 6 (208) | 12 | 151 | 12.6 | 1 |
| 10. | Teagan Quitoriano | Hou | 5 (170) | 7 | 113 | 16.1 | 2 |
| | James Mitchell | Det | 5 (177) | 11 | 113 | 10.3 | 1 |

FRANCHISE ROOKIE TIGHT ENDS

In 2022, **Chig Okonkwo** had one of the most productive seasons in franchise history by a rookie tight end. His 450 receiving yards established a new record for Titans/Oilers rookies at his position, while his 32 receptions tied for the third-best total among the organization's rookies at his position. The fourth-round pick from the University of Maryland also became the second Titans/Oilers rookie tight end with three or more touchdown receptions, joining **Chris Dressel**, who had four touchdown catches after entering the NFL in 1983.

Most receiving yards by a rookie tight end in franchise history:

| Player | | Rookie Year | Receiving Yards | |
|--------|----------------|-------------|-----------------|--|
| 1. | Chig Okonkwo | 2022 | 450 | |
| 2. | Ben Troupe | 2004 | 329 | |
| 3. | Chris Dressel | 1983 | 316 | |
| 4. | Bo Scaife | 2005 | 273 | |
| 5. | Willie Frazier | 1964 | 227 | |

Most receptions by a rookie tight end in franchise history:

| Player | | Rookie Year | Receptions | |
|--------|---------------|-------------|------------|--|
| 1. | Bo Scaife | 2005 | 37 | |
| 2. | Ben Troupe | 2004 | 33 | |
| 3. | Chig Okonkwo | 2022 | 32 | |
| | Chris Dressel | 1983 | 32 | |
| 5. | Erron Kinney | 2000 | 19 | |

Most touchdown receptions by a rookie tight end in franchise history:

| Pla | yer | Rookie Year | TD Receptions | |
|-----|----------------|-------------|---------------|--|
| 1. | Chris Dressel | 1983 | 4 | |
| 2. | Chig Okonkwo | 2022 | 3 | |
| 3. | Jonnu Smith | 2017 | 2 | |
| | Bo Scaife | 2005 | 2 | |
| | Willie Frazier | 1964 | 2 | |

#81 • TE JOSH WHYLE

6-7, 248, 2nd Year/2nd with Titans, Cincinnati Click for complete bio

Tight end **Josh Whyle** (pronounced "WHY-lee") is in his second NFL season in 2024. He was selected by the Titans in the fifth round (147th overall) of the 2023 NFL Draft.

As a rookie in 2023, Whyle appeared in 11 games with three starts. He totaled nine receptions for 94 yards and a touchdown and added a special

teams tackle. He was placed on injured reserve on Dec. 30, 2023.

In five seasons at the University of Cincinnati (2018-22), Whyle appeared in 52 games with 20 starts and tallied 88 receptions for 1,062 yards with 15 touchdowns with all but two catches coming in his final three seasons. He set the Cincinnati school record for career touchdown receptions by a tight end (15), breaking Brent Celek's mark.

As a senior in 2022, he appeared in 12 games with 10 starts and collected All-AAC first-team honors. As a team captain, he hauled in 32 passes for 326 yards with three touchdowns.

He is a native of Cincinnati, Ohio.

| Whyle's 202 | 4 Preseason | Statistics: |
|-------------|-------------|-------------|
|-------------|-------------|-------------|

| Year | Team | GP | GS | Rec | Yds | Avg | Lg | TD |
|------|------|----|----|-----|-----|-----|----|----|
| 2024 | Ten | 1 | 0 | 0 | 0 | - | - | 0 |

Whyle's Career Regular Season Statistics:

| Year | Team | GP | GS | Rec | Yds | Avg | Lg | TD |
|--------|------|----|----|-----|-----|------|----|----|
| 2023 | Ten | 11 | 3 | 9 | 94 | 10.4 | 24 | 1 |
| 2024 | Ten | 0 | 0 | 0 | 0 | - | - | 0 |
| Totals | | 11 | 3 | 9 | 94 | 10.4 | 24 | 1 |


Whyle's Regular Season Single-Game Highs:

Receptions - 2 (Twice, last at Tampa Bay, 11/12/23)

Receiving Yards - 26 vs. Cincinnati (10/1/23)

Long Reception - 24 vs. Cincinnati (10/1/23)

Receiving Touchdowns - 1 vs. Cincinnati (10/1/23)





MORE TITANS TIGHT ENDS

88 - TE DAVID MARTIN-ROBINSON

6-3, 247, Rookie, Temple

- > David Martin-Robinson was signed by the Titans as an undrafted free agent on May 10, 2024.
- He spent six seasons at Temple (2018-23), during which time he appeared in 47 games. His career totals included 94 receptions for 1,177 yards and six touchdowns for the Owls. He became the third Temple tight end to eclipse 1,000 career receiving



yards and the first tight end in school history to have 90 career receptions.

- As a graduate in 2023, he appeared in all 12 games, totaling 40 receptions for 537 yards and four touchdowns. He earned second team All-AAC after leading the team in receptions and tying for the lead in receiving scores.
- He is a native of Landisville, Pa.

89 - TE THOMAS ODUKOYA

6-6, 253, 1st Year/1st with Titans, Eastern Michigan

- > Thomas Odukoya was signed by the Titans as an undrafted free agent on May 3, 2022.
- > A native of Almere, Netherlands, Odukoya spent the entire 2022 and 2023 seasons on the Titans practice squad as part of the NFL's International Player Pathway program.



- 21), during which time he appeared in 40 games with 30 starts. His statistics at EMU included 21 career catches for 194 yards and four touchdowns.
- ➤ In 2021, he earned third-team All-MAC recognition after logging careerbest marks in receptions (13) and receiving yards (130) and tying his career high in touchdowns (two).
- ➤ He spent one season (2016) at West Hills-Coalinga Junior College and one season (2017) at Garden City (Kan.) Community College.

84 - TE NICK VANNETT

6-5, 257, 9th Year/1st with Titans, Ohio State

- Nick Vannett was signed by the Titans as an unrestricted free agent on May 13, 2024.
- He arrived in Tennessee with eight years of NFL experience. In 94 career games from 2016 through 2023, he logged 43 starts and totaled 91 receptions for 877 yards and six touchdowns.
- After being selected by the Seattle Seahawks in
- the third round of the 2016 NFL Draft, he remained in Seattle until being traded to the Pittsburgh Steelers during the 2019 season. He later spent time with the Denver Broncos (2020), New Orleans Saints (2021-22), New York Giants (2022), Houston Texans (2023) and the Los Angeles Chargers (2023).
- After spending the 2023 preseason with the Texans, he began the regular season on the Chargers practice squad before eventually being elevated to the 53-man roster to serve primarily as a blocking tight end and special teams contributor. In eight games, he recorded five starts and caught one pass for three yards.
- > A native of Westerville, Ohio, he appeared in 53 games during a fouryear career at Ohio State (2012-15). He was a member of the Buckeyes' 2014 College Football Playoff National Championship team.





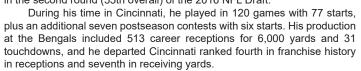
| No. | Name | Ht | Wt | Exp | College |
|-----|--------------------------|------|-----|-----|------------------|
| 83 | Boyd, Tyler | 6-2 | 203 | 9 | Pittsburgh |
| 16 | Burks, Treylon | 6-2 | 225 | 3 | Arkansas |
| 14 | Dowell, Colton (PUP) | 6-3 | 212 | 2 | Tennessee-Martin |
| 82 | Harrison, Tre'Shaun (IR) | 5-11 | 188 | 1 | Oregon State |
| 10 | Hopkins, DeAndre | 6-1 | 212 | 12 | Clemson |
| 19 | Jackson, Jha'Quan | 5-9 | 188 | R | Tulane |
| 0 | Ridley, Calvin | 6-1 | 190 | 6 | Alabama |
| 15 | Westbrook-Ikhine, Nick | 6-2 | 211 | 5 | Indiana |
| | | | | | |

#83 • WR TYLER BOYD

6-2, 203, 9th Year/1st with Titans, Pittsburgh Click for complete bio

Wide receiver Tyler Boyd is in his ninth NFL season and his first campaign with the Titans in 2024. He was signed as an unrestricted free agent on May 14, 2024.

Prior to joining the Titans, Boyd spent the first eight seasons of his career with the Cincinnati Bengals. He was originally selected by the Bengals in the second round (55th overall) of the 2016 NFL Draft.



From 2016 through 2023, Boyd ranked first in the NFL in receptions (390), receiving yards (4,813) and first downs (233) among wide receivers from the slot formation, per Next Gen Stats.

During his final campaign in Cincinnati in 2023, Boyd ranked second on Cincinnati's offense with 67 receptions and 667 receiving yards, including two touchdown grabs. It was his sixth consecutive season with a minimum of 58 receptions and 667 receiving yards, and he was one of only nine NFL players to do so each year from 2018 through 2023. Boyd appeared in all but four contests during that six-year stretch.

In 2019, Boyd achieved career highs with 15 starts, 90 receptions and 1,046 receiving yards during his fourth NFL season.







A native of Clairton, Pa., Boyd attended the University of Pittsburgh, where he played three seasons (2013-15) and was named first-team All-Atlantic Coast Conference in each of his final two seasons. He finished his collegiate career as Pittburgh's all-time leader in both receptions (254) and receiving yards (3,361) and finished second at Pitt in career all-purpose yards (5,243), trailing only Tony Dorsett (7,117).

2024 Game Notes:

- > Against San Francisco (8/10), started at wide receiver in his Titans preseason debut.
- > At New Orleans (8/25), gained 22 yards in the first quarter on his first catch of the preseason.

Boyd's 2024 Preseason Statistics:

| Year | Team | GP | GS | Rec | Yds | Avg | Lg | TD |
|------|------|----|----|-----|-----|------|----|----|
| 2024 | Ten | 2 | 1 | 1 | 22 | 22.0 | 22 | 0 |

Boyd's Career Regular Season Statistics:

| Year | Team | GP | GS | Rec | Yds | Avg | Lg | TD |
|--------|------|-----|----|-----|-------|------|----|----|
| 2016 | Cin | 16 | 2 | 54 | 603 | 11.2 | 30 | 1 |
| 2017 | Cin | 10 | 1 | 22 | 225 | 10.2 | 49 | 2 |
| 2018 | Cin | 14 | 14 | 76 | 1,028 | 13.5 | 49 | 7 |
| 2019 | Cin | 16 | 15 | 90 | 1,046 | 11.6 | 47 | 5 |
| 2020 | Cin | 15 | 8 | 79 | 841 | 10.6 | 72 | 4 |
| 2021 | Cin | 16 | 10 | 67 | 828 | 12.4 | 68 | 5 |
| 2022 | Cin | 16 | 14 | 58 | 762 | 13.1 | 60 | 5 |
| 2023 | Cin | 17 | 13 | 67 | 667 | 10.0 | 64 | 2 |
| 2024 | Ten | 0 | 0 | 0 | 0 | - | - | 0 |
| Totals | | 120 | 77 | 513 | 6,000 | 11.7 | 72 | 31 |

Boyd's Career Postseason Statistics:

| Year | Team | GP | GS | Rec | Yds | Avg | Lg | <u>TD</u> |
|--------|-------|----|----|-----|-----|------|----|-----------|
| 2021 | Cin | 4 | 3 | 15 | 110 | 7.3 | 16 | 1 |
| 2022 | Cin | 3 | 3 | 6 | 89 | 14.8 | 24 | 0 |
| NFL To | otals | 7 | 6 | 21 | 199 | 9.5 | 24 | 1 |

Boyd's Regular Season Single-Game Highs:

Receptions - 11 (Twice, last vs. Cleveland, 10/25/20)

Receiving Yards - 155 vs. Atlanta (10/23/22)

Long Reception - 72t at Miami (12/6/20)

Touchdowns - 2 (Twice, last at Miami, 12/22/19)

Rushes - 2 (Twice, last vs. Tennessee 11/1/20)

Rushing Yards - 40 at Cleveland (12/11/16)

Longest Rush - 39 at Cleveland (12/11/16)

Boyd's Postseason Single-Game Highs:

Receptions - 5 vs. L.A. Rams (2/13/22)

Receiving Yards - 48 vs. L.A. Rams (2/13/22)

Long Reception - 24 at Kansas City (1/29/23)

Touchdowns - 1 vs. Las Vegas (1/15/22)

SLOT RECEIVING, 2016-2023

From the time he entered the NFL in 2016 through the end of the 2023 campaign, no NFL wide receiver had more receptions (390), receiving yards (4,813) and first downs (233) from the slot position than **Tyler Boyd**.

Most receptions from the slot by wide receivers, 2016-2023*:

| Play | /er | Receptions | |
|------|------------------|------------|--|
| 1. | Tyler Boyd | 390 | |
| 2. | Cole Beasley | 339 | |
| 3. | Keenan Allen | 324 | |
| 4. | Cooper Kupp | 311 | |
| 5. | Jarvis Landry | 298 | |
| 6. | Tyreek Hill | 292 | |
| 7. | Larry Fitzgerald | 266 | |
| 8. | Jamison Crowder | 262 | |
| 9. | Adam Thielen | 260 | |
| 10. | Chris Godwin | 258 | |
| | | | |

Most receiving yards from the slot by wide receivers, 2016–2023*:

| Play | /er | Receiving Yards |
|------|-----------------|-----------------|
| 1. | Tyler Boyd | 4,813 |
| 2. | Cooper Kupp | 4,159 |
| 3. | Tyreek Hill | 3,894 |
| 4. | Keenan Allen | 3,704 |
| 5. | Cole Beasley | 3,658 |
| 6. | Jarvis Landry | 3,608 |
| 7. | Tyler Lockett | 3,212 |
| 8. | Chris Godwin | 3,139 |
| 9. | Jamison Crowder | 3,120 |
| 10. | Adam Thielen | 2,971 |

Most receiving first downs from the slot by wide receivers, 2016-2023*:

| Play | /er | Receiving 1st Downs |
|------|------------------|---------------------|
| 1. | Tyler Boyd | 233 |
| 2. | Keenan Allen | 208 |
| 3. | Cole Beasley | 194 |
| 4. | Tyreek Hill | 179 |
| 5. | Jarvis Landry | 174 |
| | Cooper Kupp | 174 |
| 7. | Chris Godwin | 157 |
| 8. | Adam Thielen | 155 |
| 9. | Larry Fitzgerald | 154 |
| 10. | Randall Cobb | 150 |

^{*} Next Gen Stats

#16 • WR TREYLON BURKS

6-2, 225, 3rd Year/3rd with Titans, Arkansas Click for complete bio

Wide receiver **Treylon Burks** is in his third NFL season in 2024. He was selected by the Titans in the first round (18th overall) of the 2022 NFL Draft.

Through his first two seasons, Burks totaled 49 receptions for 665 yards and one touchdown in 22 games (15 starts). That included 16 catches for 221 yards in 2023.



As a rookie, Burks appeared in 11 games with six starts, totaling 33 receptions for 444 yards and one touchdown. His reception total tied for third place on the team, while his yardage total tied for third on the squad. Among NFL rookies in 2022, Burks' 444 receiving yards ranked ninth.

In three seasons (2019-21) at the University of Arkansas, Burks appeared in 32 career games with 30 starts. He totaled 146 receptions for 2,399 yards and 18 touchdowns to go along with 32 rushing attempts for 222 yards and one score. He returned 13 punts for 134 yards (10.3-yard average) and returned 11 kickoff returns for 226 yards (20.5 avg.).

At the conclusion of his collegiate career, he ranked sixth in Razorbacks history in career receptions and receiving yards, and his touchdown reception total tied for fifth all-time. He set an Arkansas record with 10 career 100-yard receiving games, including a school-record six 100-yard receiving performances in his final year.

Burks earned All-SEC honors in each of his three seasons: in 2019, second-team All-SEC as a returner and All-Freshman as a receiver; second-team All-SEC in 2020; and first-team All-SEC in 2021.

The Warren, Ark., native was drafted with the highest pick of any Arkansas player since **Darren McFadden** was taken fourth overall in 2008, and Burks was the first Arkansas wide receiver to be selected in the first round since **Matt Jones** was taken 21st overall by Jacksonville in 2006.

As a junior in 2021, Burks was named first-team All-SEC after totaling 66 receptions (seventh in the SEC) for 1,104 yards (fourth) and 11 touchdowns (fourth). His 92.0 receiving yards per game ranked third in the SEC behind only **Jameson Williams** (104.8) and **Wan'Dale Robinson** (102.6).

As a sophomore in 2020, he was named second-team All-SEC after contributing 51 receptions for 820 yards and seven touchdowns. His 91.1 receiving yards per game ranked third in the SEC behind only **Elijah Moore** (149.1) and **DeVonta Smith** (142.8).







2024 Game Notes

> Against San Francisco (8/10), started and caught one pass for 12 yards.

Burks' 2024 Preseason Statistics:

| Year | Team | GP | GS | Rec | Yds | Avg | Lg | TD |
|------|------|----|----|-----|-----|------|----|----|
| 2024 | Ten | 1 | 1 | 1 | 12 | 12.0 | 12 | 0 |

Burks' Career Regular Season Statistics:

| Year | Team | GP | GS | Rec | Yds | Avg | Lg | TD |
|--------|------|----|----|-----|-----|------|----|----|
| 2022 | Ten | 11 | 6 | 33 | 444 | 13.5 | 51 | 1 |
| 2023 | Ten | 11 | 9 | 16 | 221 | 13.8 | 70 | 0 |
| 2024 | Ten | 0 | 0 | 0 | 0 | - | - | 0 |
| Totals | | 22 | 15 | 49 | 665 | 13.6 | 70 | 1 |

Burks' Regular Season Single-Game Highs:

Receptions - 7 at Green Bay (11/17/22)

Receiving Yards - 111 at Green Bay (11/17/22)

Long Reception - 70 vs. Los Angeles Chargers (9/17/23)

Receiving Touchdowns - 1 at Philadelphia (12/4/22)

#10 • WR DeANDRE HOPKINS

6-1, 212, 12th Year/2nd with Titans, Clemson Click for complete bio

Wide receiver **DeAndre Hopkins** is in his 12th NFL season and his second campaign with the Titans in 2024. He was signed by the team prior to training camp in 2023.

Hopkins entered the league as the 27th overall pick in the 2013 NFL Draft out of Clemson and spent his first seven seasons with the Houston Texans before being traded to the Arizona Cardinals in 2020.

Over NFL 11 seasons, Hopkins established himself as one of the premier receivers in NFL history. Among all players during that 11-year period, he ranked first in receptions (928), first in first-down receptions (642), first in receiving yards (12,355), third in receiving touchdowns (78), and first in receptions of 25-plus yards (113). He has been named to five Pro Bowls (2015, 2017-20) and received AP All-Pro honors four times—first-team All-Pro from 2017 to 2019 and second-team All-Pro in 2020.

From 2013 through 2023, Hopkins surpassed 100 receptions four times, had seven seasons reaching 1,000 receiving yards, recorded three seasons with at least 10 touchdowns, and posted 100 or more receiving yards in a game 42 times. Hopkins was the only NFL player to have 100-plus receptions every season between from 2018 to 2020.

Hopkins became one of 17 players in NFL history to reach 900 receptions, 12,000 receiving yards and 75 touchdown catches during a career. Only five players—Hopkins, Marvin Harrison, Jerry Rice, Brandon Marshall and Larry Fitzgerald—reached all three milestones within their first 11 NFL seasons.

He concluded the 2023 season tied with **Antonio Brown** for 21st place in NFL history with 928 career receptions. His 12,355 career receiving

yards ranked 23rd all-time, and his 78 touchdown receptions were 35th in history.

Through 2023, he had at least one reception in all 162 career games he played during the regular season. That represents the longest active streak in the NFL at the conclusion of 2023 and the third-longest streak in NFL history to begin a career behind only **Marvin Harrison** (190 consecutive games) and **Keyshawn Johnson** (167).

During the 2022 campaign with the Cardinals, Hopkins finished with a team-high 64 receptions for 717 yards (second on the team) and three touchdowns despite being limited to nine contests. His average of 7.1 receptions per game ranked fourth in the NFL among all players. His three games with 10-plus receptions matched the second most in franchise annals behind **Larry Fitzgerald's** four such performances in 2017.

At the conclusion of his tenure with the Texans (2013-19), Hopkins owned several franchise records, including franchise marks for career receiving average (13.6), receptions in a season (115 in 2018; tied Andre Johnson, 2008), receiving touchdowns in a season (13 in 2017) and receiving first downs in a season (83 in 2015). When he left Houston, he ranked second on the franchise's all-time career charts in receptions (632), receiving yards (8,602) and touchdown catches (54), trailing only **Andre Johnson** in each category.

The Central, S.C., native appeared in 39 games with 32 starts over three seasons (2010-12) at Clemson and totaled 206 receptions for 3,020 yards and 27 touchdowns. He left Clemson ranked first in school history in receiving yards, first in receiving touchdowns, first in 100-yard receiving games (12) and second in receptions. As a junior (2012), he led the team with 82 receptions for 1,405 yards and 18 touchdowns.

Hopkins' 2024 Preseason Statistics:

| Year | Team | GP | GS | Rec | Yds | Avg | Lg | TD |
|------|------|----|----|-----|-----|-----|----|----|
| 2024 | Ten | 0 | 0 | 0 | 0 | - | - | 0 |

Hopkins' Career Regular Season Statistics:

| Year | Team | GP | GS | Rec | Yds | Avg | Lg | TD |
|--------|------|-----|-----|-----|--------|------|-----|----|
| 2013 | Hou | 16 | 16 | 52 | 802 | 15.4 | 66 | 2 |
| 2014 | Hou | 16 | 16 | 76 | 1,210 | 15.9 | 76t | 6 |
| 2015 | Hou | 16 | 16 | 111 | 1,521 | 13.7 | 61t | 11 |
| 2016 | Hou | 16 | 16 | 78 | 954 | 12.2 | 51 | 4 |
| 2017 | Hou | 15 | 15 | 96 | 1,378 | 14.4 | 72t | 13 |
| 2018 | Hou | 16 | 16 | 115 | 1,572 | 13.7 | 49t | 11 |
| 2019 | Hou | 15 | 15 | 104 | 1,165 | 11.2 | 43t | 7 |
| 2020 | Ari | 16 | 16 | 115 | 1,407 | 12.2 | 60 | 6 |
| 2021 | Ari | 10 | 10 | 42 | 572 | 13.6 | 55 | 8 |
| 2022 | Ari | 9 | 9 | 64 | 717 | 11.2 | 33t | 3 |
| 2023 | Ten | 17 | 16 | 75 | 1,057 | 14.1 | 61t | 7 |
| 2024 | Ten | 0 | 0 | 0 | 0 | - | - | 0 |
| Totals | | 162 | 161 | 928 | 12,355 | 13.3 | 76t | 78 |

Hopkins' Career Postseason Statistics:

| Year | Team | GP | GS | Rec | Yds | Avg | Lg | TD |
|---------|--------|----|----|-----|-----|------|----|----|
| 2015 | Hou | 1 | 1 | 6 | 69 | 11.5 | 17 | 0 |
| 2016 | Hou | 2 | 2 | 11 | 132 | 12.0 | 38 | 1 |
| 2018 | Hou | 1 | 1 | 5 | 37 | 7.4 | 13 | 0 |
| 2019 | Hou | 2 | 2 | 15 | 208 | 13.9 | 41 | 0 |
| Playoff | Totals | 6 | 6 | 37 | 446 | 12.1 | 41 | 1 |

Hopkins' Regular Season Single-Game Highs:

Receptions - 14 at San Francisco (9/13/20)

Receiving Yards - 238 vs. Tennessee (11/30/14)

Long Reception - 76t vs. Washington (9/7/14)

Touchdowns - 3 (Twice, last vs. Atlanta, 10/29/23)

Hopkins' Postseason Single-Game Highs:

Receptions - 9 at Kansas City (1/12/20)

Receiving Yards - 118 at Kansas City (1/12/20)

Long Reception - 41 vs. Buffalo (1/4/20)

Touchdowns - 1 vs. Oakland (1/7/17)







NFL LEADERS SINCE 2013

Since entering the NFL as a first-round pick in 2013, Titans wide receiver **DeAndre Hopkins** ranks among the league leaders in several receiving categories.

Most receptions since 2013:

| Play | /er | Current/Last Team | Receptions | |
|------|-----------------|----------------------|------------|--|
| 1. | DeAndre Hopkins | Tennessee Titans | 928 | |
| 2. | Travis Kelce | Kansas City Chiefs | 907 | |
| 3. | Keenan Allen | Chicago Bears | 904 | |
| 4. | Davante Adams | Las Vegas Raiders | 872 | |
| 5. | Stefon Diggs | Houston Texans | 810 | |
| 6. | Julio Jones | Philadelphia Eagles | 781 | |
| 7. | Antonio Brown | Tampa Bay Buccaneers | 777 | |
| 8. | Mike Evans | Tampa Bay Buccaneers | 762 | |
| 9. | Tyreek Hill | Miami Dolphins | 717 | |
| 10. | Jarvis Landry | New Orleans Saints | 713 | |

Most receiving yards since 2013:

| Play | /er | Current/Last Team | Receiving Yards |
|------|------------------------|----------------------|-----------------|
| 1. | DeAndre Hopkins | Tennessee Titans | 12,355 |
| 2. | Mike Evans | Tampa Bay Buccaneers | 11,680 |
| 3. | Julio Jones | Philadelphia Eagles | 11,546 |
| 4. | Travis Kelce | Kansas City Chiefs | 11,328 |
| 5. | Davante Adams | Las Vegas Raiders | 10,781 |
| 6. | Keenan Allen | Chicago Bears | 10,530 |
| 7. | Antonio Brown | Tampa Bay Buccaneers | 10,229 |
| 8. | Tyreek Hill | Miami Dolphins | 10,139 |
| 9. | Stefon Diggs | Houston Texans | 9,995 |
| 10. | Amari Cooper | Cleveland Browns | 9,486 |

Most receiving touchdowns since 2013:

| Play | /er | Current/Last Team | Receiving TDs |
|------|------------------------|----------------------|---------------|
| 1. | Davante Adams | Las Vegas Raiders | 95 |
| 2. | Mike Evans | Tampa Bay Buccaneers | 94 |
| 3. | DeAndre Hopkins | Tennessee Titans | 78 |
| 4. | Antonio Brown | Tampa Bay Buccaneers | 76 |
| | Tyreek Hill | Miami Dolphins | 76 |
| 6. | Travis Kelce | Kansas City Chiefs | 74 |
| 7. | Stefon Diggs | Houston Texans | 67 |
| 8. | Jimmy Graham | New Orleans Saints | 64 |
| 9. | Amari Cooper | Cleveland Browns | 60 |
| 10. | Odell Beckham Jr. | Miami Dolphins | 59 |
| | Tyler Lockett | Seattle Seahawks | 59 |
| | Keenan Allen | Chicago Bears | 59 |
| | Adam Thielen | Carolina Panthers | 59 |

Most receiving first downs since 2013:

| Play | /er | Current/Last Team | Rec 1st Downs |
|------|-----------------|----------------------|---------------|
| 1. | DeAndre Hopkins | Tennessee Titans | 642 |
| 2. | Travis Kelce | Kansas City Chiefs | 600 |
| 3. | Mike Evans | Tampa Bay Buccaneers | 586 |
| 4. | Keenan Allen | Chicago Bears | 556 |
| 5. | Julio Jones | Philadelphia Eagles | 554 |
| 6. | Davante Adams | Las Vegas Raiders | 532 |
| 7. | Antonio Brown | Tampa Bay Buccaneers | 495 |
| 8. | Stefon Diggs | Houston Texans | 479 |
| 9. | Tyreek Hill | Miami Dolphins | 463 |
| 10. | Amari Cooper | Cleveland Browns | 437 |

Most receptions of <u>25+ yards</u> since 2013:

| Play | er | Current/Last Team | 25+ Yard Rec |
|------|-----------------|----------------------|--------------|
| 1. | DeAndre Hopkins | Tennessee Titans | 113 |
| 2. | Mike Evans | Tampa Bay Buccaneers | 111 |
| 3. | Tyreek Hill | Miami Dolphins | 110 |
| 4. | T.Y. Hilton | Dallas Cowboys | 99 |
| 5. | Julio Jones | Philadelphia Eagles | 98 |
| 6. | Antonio Brown | Tampa Bay Buccaneers | 96 |
| 7. | Brandin Cooks | Dallas Cowboys | 94 |
| 8. | Amari Cooper | Cleveland Browns | 93 |
| 9. | Davante Adams | Las Vegas Raiders | 92 |
| 10. | Travis Kelce | Kansas City Chiefs | 87 |

Most 100-yard receiving games since 2013:

| | | | 100-Yard |
|------|------------------------|----------------------|-----------|
| Play | ver | Current/Last Team | Rec Games |
| 1. | Julio Jones | Philadelphia Eagles | 50 |
| 2. | Antonio Brown | Tampa Bay Buccaneers | 43 |
| 3. | DeAndre Hopkins | Tennessee Titans | 42 |
| | Davante Adams | Las Vegas Raiders | 42 |
| 5. | Keenan Allen | Chicago Bears | 38 |
| 6. | Travis Kelce | Kansas City Chiefs | 37 |
| 7. | Stefon Diggs | Houston Texans | 36 |
| | Mike Evans | Tampa Bay Buccaneers | 36 |
| 9. | Amari Cooper | Cleveland Browns | 35 |
| 10. | Tyreek Hill | Miami Dolphins | 33 |

PLAYERS WITH 900/12,000/75

Wide receiver **DeAndre Hopkins** is one of 17 players in NFL history to reach 900 receptions, 12,000 receiving yards and 75 touchdown catches during a career.

Players in NFL history with 900 receptions, 12,000 receiving yards and 75 touchdown catches:

| Player | Games | Receptions | Yards | Rec TDs |
|---------------------|-------|------------|--------|---------|
| Jerry Rice HOF | 303 | 1,549 | 22,895 | 197 |
| Larry Fitzgerald | 263 | 1,432 | 17,492 | 121 |
| Tony Gonzalez HOF | 270 | 1,325 | 15,127 | 111 |
| Marvin Harrison HOF | 190 | 1,102 | 14,580 | 128 |
| Cris Carter HOF | 234 | 1,101 | 13,899 | 130 |
| Tim Brown HOF | 255 | 1,094 | 14,934 | 100 |
| Terrell Owens HOF | 219 | 1,078 | 15,934 | 153 |
| Anquan Boldin | 202 | 1,076 | 13,779 | 82 |
| Reggie Wayne | 211 | 1,070 | 14,345 | 82 |
| Steve Smith Sr. | 219 | 1,031 | 14,731 | 81 |
| Isaac Bruce HOF | 223 | 1,024 | 15,208 | 91 |
| Hines Ward | 217 | 1,000 | 12,083 | 85 |
| Randy Moss HOF | 218 | 982 | 15,292 | 156 |
| Brandon Marshall | 179 | 970 | 12,351 | 83 |
| Andre Reed HOF | 234 | 951 | 13,198 | 87 |
| DeAndre Hopkins | 161 | 928 | 12,355 | 78 |
| Antonio Brown | 146 | 928 | 12,291 | 83 |

HOF - Member of the Pro Football Hall of Fame





Among the players to accomplish the feat, Hopkins joined Marvin Harrison, Jerry Rice, Brandon Marshall and Larry Fitzgerald as the NFL's only players to reach each of the milestones—900 receptions, 12,000 receiving yards and 75 receiving touchdowns—within his first 11 seasons.

Players in NFL history with 900 receptions, 12,000 receiving yards and 75 receiving touchdowns in their first 11 seasons:

| | First 11 | | | |
|------------------------|-----------|------------|--------|---------|
| Player | Seasons | Receptions | Yards | Rec TDs |
| Marvin Harrison | 1996-2006 | 1,022 | 13,697 | 122 |
| Jerry Rice | 1985-1995 | 942 | 15,123 | 146 |
| Brandon Marshall | 2006-2016 | 941 | 12,061 | 82 |
| DeAndre Hopkins | 2013-2023 | 928 | 12,355 | 78 |
| Larry Fitzgerald | 2004-2014 | 909 | 12,151 | 89 |

QUICKEST TO 900

On Dec. 3, 2023 against the Indianapolis Colts, **DeAndre Hopkins** recorded his 900th career reception in his 157th career game. He tied **Brandon Marshall** for the fifth-fewest games needed to reach the mark in NFL history.

Fewest games needed to reach 900 career receptions, NFL history:

| Pla | yer | Games to Reach 900 Receptions |
|-----|------------------|-------------------------------|
| 1. | Antonio Brown | 143 |
| 2. | Marvin Harrison | 149 |
| 3. | Andre Johnson | 150 |
| 4. | Julio Jones | 153 |
| 5. | DeAndre Hopkins | s 157 |
| | Brandon Marshall | 157 |
| | | |

CONSECUTIVE GAMES WITH RECEPTION

DeAndre Hopkins has at least one reception in every game he has played during his career. He owns the longest active streak in the NFL, and he owns the third-longest streak to begin a career in the Super Bowl era (since 1966).

Most consecutive games with at least one reception, active streak:

| essee Titans 162 as City Chiefs 158 |
|--|
| e City Chiefe 158 |
| 3 Oity Officia 100 |
| on Texans 136 |
| egas Raiders 131 |
| ngton Commanders 123 |
| rancisco 49ers 98 |
| onville Jaguars 94 |
| a Bay Buccaneers 72 |
| go Bears 71 |
| Dolphins 70 |
| ֡ |

Consecutive games with a reception to begin a career, Super Bowl era (1966-present):

| Play | /er | Position | Games | |
|------|------------------|----------|--------------|--|
| 1. | Marvin Harrison | WR | 190 | |
| 2. | Keyshawn Johnson | WR | 167 | |
| 3. | DeAndre Hopkins | WR | 162 (active) | |
| 4. | Marshall Faulk | RB | 158 | |
| 5. | Stefon Diggs | WR | 136 (active) | |
| | Jeremy Shockey | TE | 136 | |
| 7. | Calvin Johnson | WR | 135 | |
| 8. | Michael Crabtree | WR | 120 | |
| 9. | Allen Robinson | WR | 116 | |
| 10. | Randy Moss | WR | 101 | |

HOPKINS' CAREER 100-YARD RECEIVING GAMES

| Date | Орр | W/L | Rec. | Yds. | Avg. | Lg | <u>TD</u> |
|---------------|-----------------|-----|------|--------|------|-----|-----------|
| 11/30/14 | Tennessee | W | 9 | 238 | 26.4 | 58t | 2 |
| 10/29/17 | at Seattle | | 8 | 224 | 28.0 | 72t | 1 |
| 12/15/18 | at NY Jets | W | 10 | 170 | 17.0 | 45t | 2 |
| 10/8/15 | Indianapolis | | 11 | 169 | 15.4 | 34 | 0 |
| 9/30/18 | at Indianapolis | W | 10 | 169 | 16.9 | 30 | |
| 12/20/20 | Philadelphia | W | 9 | 169 | 18.8 | 45 | 1 |
| 10/30/22 | at Minnesota | | 12 | 159 | 13.3 | 33 | 1 |
| 10/4/15 | at Atlanta | | 9 | 157 | 17.4 | 28 | 0 |
| 10/7/18 | Dallas | W | 9 | 151 | 16.8 | 49 | 0 |
| 9/13/20 | at San Francisc | o W | 14 | 151 | 10.8 | 33 | 0 |
| 12/10/17 | San Francisco | L | 11 | 149 | 13.5 | 29t | 2 |
| 10/18/15 | at Jacksonville | W | 10 | 148 | 14.8 | 29 | 2 |
| 12/30/18 | Jacksonville | W | 12 | 147 | 12.3 | 43 | 0 |
| 10/8/23 | at Indianapolis | L | 8 | 140 | 17.5 | 36 | 0 |
| 9/27/20 | Detroit | L | 10 | 137 | 13.7 | 30 | 0 |
| 12/13/20 | at NY Giants | W | 9 | 136 | 15.1 | 41 | 0 |
| 10/11/20 | at NY Jets | W | 6 | 131 | 21.8 | 45 | 1. |
| 10/29/23 | Atlanta | W | 4 | 128 | 32.0 | 61t | 3 |
| 11/15/20 | Buffalo | W | 7 | 127 | 18.1 | 43t | 1 |
| 11/27/17 | at Baltimore | | 7 | 125 | 17.9 | 39 | 0 |
| 12/11/23 | at Miami | W | 7 | 124 | 17.7 | 45 | 1 |
| 1/1/17 | at Tennessee | L | 7 | 123 | 17.6 | 51 | 0 |
| 12/8/19 | Denver | | 7 | 120 | 17.1 | 43t | 1 |
| 12/15/19 | at Tennessee | w | 6 | < 119 | 19.8 | 35 | 0 |
| 11/22/15 | NY Jets | W | 5 | 118 | 23.6 | 61t | 2 |
| 1/12/20 * | at Kansas City | | 9 | 118 | 13.1 | 38 | 0 |
| 9/15/13 | Tennessee | W | 7 | 117 | 16.7 | 28 | 1 |
| 12/27/15 | at Tennessee | W | 7 | 117 | 16.7 | 44 | 1 |
| 9/21/14 | at NY Giants | L | 6 | 116 | 19.3 | 49 | 0 |
| 11/2/14 | Philadelphia | L | 6 | 115 | 19.2 | 45 | 1 |
| 9/18/16 | Kansas City | W. | 7 | 113 | 16.1 | 35 | -1 |
| 11/12/17 | at LA Rams | L | 7 | 111 | 15.9 | 36 | 0 |
| 9/9/19 | at New Orleans | L | 8 | 111 | 13.9 | 38 | 2 |
| 9/16/18 | at Tennessee | L | 6 | 110 | 18.3 | 31 | 1 |
| 10/27/19 | Oakland | W | 11 | 109 | 9.9 | 21 | 0 |
| 10/20/14 | at Pittsburgh | L | 6 | 108 | 18.0 | 32 | 0 |
| 10/1/17 | Tennessee | W | 10 | 107 | 10.7 | 21 | 1 |
| 10/20/19 | at Indianapolis | T.L | 9 | 106 | 11.8 | 21 | 1 |
| 11/4/18 | at Denver | W | 10 | 105 | 10.5 | 16t | 1 |
| 12/23/18 | at Philadelphia | L | 9 | 104 | 11.6 | 18 | 0 |
| 10/25/20 | Seattle | W | 10 | 103 | 10.3 | 35t | 1 |
| 10/20/22 | New Orleans | W | 10 | 103 | 10.3 | 18 | 0 |
| 9/27/15 | Tampa Bay | W | 8 | 101 | 12.6 | 29 | - 1 |
| 3,441, (0.34) | | | | DEC VE | | | O. Lander |

^{*} Playoffs







YOUNGEST TO 12,000

On Dec. 3, 2023, **DeAndre Hopkins** had 75 yards against the Indianapolis Colts to surpass 12,000 receiving yards for his career. At 31 years, 180 days old, he became the fourth-youngest player in NFL history to reach the milestone.

Youngest players in NFL history to reach 12,000 career receiving yards:

| Player | | Age Reaching 12,000 Yards |
|--------|------------------|---------------------------|
| 1. | Randy Moss | 30 years, 306 days |
| 2. | Julio Jones | 30 years, 317 days |
| 3. | Larry Fitzgerald | 31 years, 77 days |
| 4. | DeAndre Hopkins | 31 years, 180 days |
| | | |

RECEPTIONS PER GAME IN 2022

DeAndre Hopkins totaled 64 receptions for 717 yards and three touchdowns in 2022 despite being limited to nine games. His average of 7.1 receptions per game ranked fourth in the NFL among all players.

Most receptions per game in 2022:

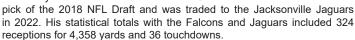
| | | | | | Receptions |
|------|-------------------|-------------|-------|------------|------------|
| Play | yer | Team | Games | Receptions | Per Game |
| 1. | Cooper Kupp | LA Rams | 9 | 75 | 8.3 |
| 2. | Justin Jefferson | Minnesota | 17 | 128 | 7.5 |
| 3. | Ja'Marr Chase | Cincinnati | 12 | 87 | 7.3 |
| 4. | DeAndre Hopkins | Arizona | 9 | 64 | 7.1 |
| 5. | Tyreek Hill | Miami | 17 | 119 | 7.0 |
| 6. | Chris Godwin | Tampa Bay | 15 | 104 | 6.9 |
| 7. | Stefon Diggs | Buffalo | 16 | 108 | 6.8 |
| 8. | Amon-Ra St. Brown | Detroit | 16 | 106 | 6.6 |
| | Keenan Allen | LA Chargers | s 10 | 66 | 6.6 |
| 10. | Travis Kelce (TE) | Kansas City | 17 | 110 | 6.5 |
| | | | | | |

#0 • WR CALVIN RIDLEY

6-1, 190, 6th Year/1st with Titans, Alabama Click for complete bio

Wide receiver **Calvin Ridley** is in his sixth NFL season and his first season with the Titans in 2024. He was signed by the Titans as an unrestricted free agent on March 15, 2024.

Prior to joining the Titans, Ridley appeared in 66 NFL games with 52 starts. He was originally drafted by the Atlanta Falcons with the 26th overall



In 2023, Ridley started a career-high 17 games for the Jaguars and led the team with 1,016 yards and eight receiving touchdowns on 76 catches.

From 2018 through 2020, no member of the 2018 draft class had more receptions or touchdown catches than Ridley, who totaled 217 grabs and 26 scores for the Falcons during that span. His 3,061 receiving yards ranked second in his draft class behind only DJ Moore's 3,156. Ridley's 90 receptions and 1,374 yards in 2020 were career highs.

As a rookie in 2018, Ridley played in all 16 games and accumulated 64 receptions. He led all rookie receivers in the NFL with 821 receiving yards and a team-high 10 receiving touchdowns, including an NFL-rookie record six receiving scores in the team's first four games. He was named to the All-Rookie team by the Professional Football Writers of America.

A native of Fort Lauderdale, Fla., Ridley attended the University of Alabama, where he played in 44 games over three seasons (2015-17. he finished his career second in Crimson Tide history with 224 receptions and 19 receiving touchdowns. He also ranked third with 2,781 receiving yards, while totaling eight career 100-yard receiving games to tie for third in the Alabama record books.

2024 Game Notes:

2024

- > Against San Francisco (8/10), started in his Titans preseason debut and caught a 22-yard pass from Will Levis in the first quarter.
- > At New Orleans (8/25), started and totaled 39 yards on a pair of receptions, including a 33-yarder in the first quarter.

Ridley's 2024 <u>Preseason</u> Statistics: Year Team GP GS Rec

| Ridley's Career Regular Season Statistics: | | | | | | | | | | |
|--|---------|----|----|-----|-------|------|-----|----|--|--|
| Year | Team | GP | GS | Rec | Yds | Avg | Lg | TD | | |
| 2018 | Atl | 16 | 5 | 64 | 821 | 12.8 | 75t | 10 | | |
| 2019 | Atl | 13 | 10 | 63 | 866 | 13.7 | 36 | 7 | | |
| 2020 | Atl | 15 | 15 | 90 | 1,374 | 15.3 | 63 | 9 | | |
| 2021 | Atl | 5 | 5 | 31 | 281 | 9.1 | 22 | 2 | | |
| 2022 | Atl/Jax | 0 | 0 | 0 | 0 | - | 0 | 0 | | |
| 2023 | Jax | 17 | 17 | 76 | 1,016 | 13.4 | 59t | 8 | | |
| 2024 | Ten | 0 | 0 | 0 | 0 | - | - | 0 | | |
| Totals | | 66 | 52 | 324 | 4.358 | 13.5 | 75t | 36 | | |







Ridley's Regular Season Single-Game Highs: Receptions - 10 vs. Tampa Bay (12/20/20) Receiving Yards - 163 vs. Tampa Bay (12/20/20) Long Reception - 75t (Twice, last at Carolina, 12/23/18) Touchdowns - 3 at New Orleans (9/23/18)

RIDLEY'S CAREER 100-YARD RECEIVING GAMES

| Date | Орр | W/L | Rec. | Yds. | Avg. | Lg | TD. |
|----------|---|------------|------|--------------------|------|-----|-----|
| 12/20/20 | Tampa Bay | L | 10 | 163 | 16.3 | 33 | 1 |
| 9/23/18 | New Orleans | L | 7 | 146 | 20.9 | 75t | 3 |
| 11/17/19 | at Carolina | W | 8 | 143 | 17.9 | 36 | 1 |
| 10/11/20 | Carolina | <u>L</u> . | 8 | 136 | 17 | 26 | 0 |
| 9/13/20 | Seattle | L | 9 | 130 | 14.4 | 22 | 2 |
| 12/27/20 | at Kansas City | L | 5 | 130 | 26 | 54 | 0 |
| 12/13/20 | at LA Chargers | L | 8 | 124 | 15.5 | 39t | 1 |
| 10/8/23 | at Buffalo | W | 7 | 122 | 17.4 | 32 | 0 |
| 9/27/20 | Chicago | L | 5 | 110 | 22 | 63 | 0 |
| 9/20/20 | at Dallas | L | 7 | 109 | 15.6 | 25 | 2 |
| 12/6/20 | New Orleans | L | 5 | 108 | 21.6 | 31 | 0 |
| 1/7/24 | at Tennessee | L | 6 | 106 | 17.7 | 59t | 1 |
| 9/15/19 | Philadelphia | W | 8 | 105 | 13.1 | 34t | 1 |
| 11/19/23 | Tennessee | W | 7 | 103 | 14.7 | 34 | 2 |
| 9/10/23 | at Indianapolis | W | 8 | 101 | 12.6 | 29 | 1 |
| | THE REAL PROPERTY AND PARTY OF THE PARTY OF | | - | MATERIAL PROPERTY. | | | |



#15 • WR NICK WESTBROOK-IKHINE

6-2, 211, 5th Year/5th with Titans, Indiana Click for complete bio

Wide receiver **Nick Westbrook-Ikhine** is in his fifth NFL season in 2024. He was originally signed by the Titans as a rookie free agent on May 7, 2020.

During his first four seasons in the NFL, no player appeared in more games in a Titans uniform than Westbrook-Ikhine, who logged 61 games in that stretch with 30 starts. He totaled 94 receptions for 1,276 yards and 10 touchdowns.



From the beginning of his second year in the NFL (2021) through 2023, Westbrook-Ikhine led the Titans in receptions (91), receiving yards (1,243), touchdown catches (10) and receptions for first downs (59).

The 2023 campaign was the third consecutive season for Westbrook-Ikhine with at least 25 receptions, 370 receiving yards and three touchdowns. He registered 28 catches for 370 yards and three scores in 14 games (nine starts) before finishing the season on injured reserve.

In 2022, Westbrook-Ikhine appeared in all 17 games with a career-high 13 starts. He posted 25 catches for 397 yards and three touchdowns.

In 2021, he played in 16 games with seven starts. He ranked second on the team and set career highs with 38 receptions, 476 receiving yards and four touchdown catches, and he added three tackles on special teams. Westbrook-Ikhine was named the team's 2021 recipient of the Ed Block Courage Award.

As a rookie in 2020, he appeared in 14 games with one start and totaled three receptions for 33 yards, two special teams tackles and one reception for a two-point conversion. In one playoff game, he registered two catches for 17 yards and a special teams tackle.

A native of Lake Mary, Fla., he appeared in 52 games with 36 starts at Indiana University, where he totaled 144 receptions for 2,226 yards with 16 touchdowns over four seasons. He ranked sixth in school history in catches, seventh in yardage and touchdowns, and tied for seventh in 100-yard receiving games (six). He became the seventh Hoosier to reach 125 receptions and 2,000 yards. As a senior in 2019, he caught 42 passes for 572 yards and five touchdowns.

2024 Game Notes:

> Against Seattle (8/17), started and totaled 20 yards on a pair of receptions, including the team's only touchdown of the game. He crossed the goal line on a 15-yard pass from Mason Rudolph in the second quarter.

> At New Orleans (8/25), caught one pass for 13 yards.

Westbrook-Ikhine's 2024 Preseason Statistics:

| Year | Team | GP | GS | Rec | Yds | Avg | Lg | TD |
|------|------|----|----|-----|-----|------|-----|----|
| 2024 | Ten | 3 | 1 | 3 | 33 | 11.0 | 15t | 1 |

Westbrook-Ikhine's Career Regular Season Statistics:

| Year | Team | GP | GS | Rec | Yds | Avg | Lg | TD |
|--------|------|----|----|-----|------|------|-----|----|
| 2020 | Ten | 14 | 1 | 3 | 33 | 11.0 | 19 | 0 |
| 2021 | Ten | 16 | 7 | 38 | 476 | 12.5 | 46 | 4 |
| 2022 | Ten | 17 | 13 | 25 | 397 | 15.9 | 63t | 3 |
| 2023 | Ten | 14 | 9 | 28 | 370 | 13.2 | 33t | 3 |
| Totals | | 61 | 30 | 94 | 1276 | 13.6 | 63t | 10 |

Westbrook-Ikhine's Career Postseason Statistics:

| Year | leam | GP | GS | Rec | Yds | Avg | Lg | TD |
|--------|------|----|----|-----|-----|-----|----|----|
| 2020 | Ten | 1 | 0 | 2 | 17 | 8.5 | 12 | 0 |
| 2021 | Ten | 1 | 0 | 0 | 0 | - | 0 | 0 |
| Totals | | 2 | 0 | 2 | 17 | 8.5 | 12 | 0 |

Westbrook-Ikhine's Regular Season Single-Game Highs:

Receptions - 7 vs. Houston (11/21/21)

Receiving Yards - 119 vs. Denver (11/13/22)

Long Reception - 63t vs. Denver (11/13/22)

Receiving Touchdowns - 2 vs. Denver (11/13/22)

Westbrook-Ikhine's Postseason Single-Game Highs:

Receptions - 2 vs. Baltimore (1/10/21)

Receiving Yards - 17 vs. Baltimore (1/10/21)

Long Reception - 12 vs. Baltimore (1/10/21)







TITANS RECEIVING, 2021-2023

Titans wide receiver **Nick Westbrook-Ikhine** totaled 91 receptions for 1,243 yards and 10 touchdowns from the beginning of his second NFL season in 2021 through the 2023 campaign. All three statistics led the team during that three-year span.

Most receptions by a Titans player from 2021 to 2023:

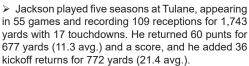
| Play | /er | Pos | Games | Rec | Yards | TD |
|------|------------------------|-----|-------|-----|-------|----|
| 1. | Nick Westbrook-Ikhine* | WR | 47 | 91 | 1,243 | 10 |
| 2. | Chig Okonkwo | TE | 34 | 86 | 978 | 4 |
| 3. | Derrick Henry | RB | 41 | 79 | 766 | 0 |
| 4. | DeAndre Hopkins | WR | 17 | 75 | 1,057 | 7 |
| 5. | A.J. Brown | WR | 13 | 63 | 869 | 5 |
| 6. | Robert Woods | WR | 17 | 53 | 527 | 2 |
| 7. | Tyjae Spears | RB | 17 | 52 | 385 | 1 |
| 8. | Treylon Burks | WR | 22 | 49 | 665 | 1 |
| 9. | Geoff Swaim | TE | 33 | 43 | 268 | 4 |
| 10. | Austin Hooper | TE | 17 | 41 | 444 | 2 |
| | | | | | | |

^{*} Also led the team in receiving yards and touchdown catches.

MORE TITANS WIDE RECEIVERS

19 - WR JHA'QUAN JACKSON 5-9, 188, Rookie, Tulane

> Jha'Quan Jackson was selected by the Titans in the sixth round (182nd overall) of the 2024 NFL Draft.





- ➤ As a graduate in 2023, Jackson finished the season with 26 catches for 439 yards and four touchdown catches. He earned an All-AAC third team at punt returner after bringing back nine punts for 110 yards with a long return of 36 yards. He ranked seventh in the league in yards per reception (16.88).
- ➤ As a senior in 2022, he appeared in all 14 games with nine starts at wide receiver and caught 33 passes for 554 yards and three touchdowns. He also returned 21 punts for 213 yards and a touchdown and was named second team All-AAC as a returner. His 886 all-purpose yards (554 receiving, 111 punt, eight rush and 213 kick) were the third-most on the team.
- > His uncle is NFL Hall of Fame safety Ed Reed, and he was the college roommate of Titans running back Tyjae Spears.
- He is a native of Luling, La.



TITANS OFFENSIVE LINEMEN

CENTERS

| No. | Name | Ht | Wt | Exp | College |
|-----|------------------------|-----|-----|-----|-----------------|
| 60 | Brunskill, Daniel | 6-5 | 300 | 6 | San Diego State |
| 79 | Cushenberry III, Lloyd | 6-4 | 315 | 5 | Louisiana State |

GUARDS

| No. | Name | Ht | Wt | Exp | College |
|-----|--------------------------|-----|-----|-----|--------------------|
| 75 | Radunz, Dillon | 6-6 | 301 | 4 | North Dakota State |
| 76 | Rupcich, Andrew | 6-6 | 318 | 1 | Culver-Stockton |
| 73 | Simmons, Lachavious (IR) | 6-5 | 315 | 3 | Tennessee State |
| 77 | Skoronski, Peter | 6-4 | 313 | 2 | Northwestern |

TACKLES

| IAC | NLES | | | | |
|-----|-----------------------|-----|-----|-----|-------------|
| No. | Name | Ht | Wt | Exp | College |
| 71 | Duncan, Jaelyn | 6-6 | 306 | 2 | Maryland |
| 55 | Latham, JC | 6-6 | 342 | R | Alabama |
| 61 | Ojukwu, John | 6-5 | 309 | 1 | Boise State |
| 78 | Petit-Frere, Nicholas | 6-5 | 316 | 3 | Ohio State |
| | | | | | |

#79 • C LLOYD CUSHENBERRY III

6-4, 315, 5th Year/1st with Titans, Louisiana State Click for complete bio

Lloyd Cushenberry III is in his fifth NFL season and his first campaign with the Titans in 2024. He was signed by the Titans as an unrestricted free agent on March 14, 2014.

Prior to arriving in Tennessee, Cushenberry played his first four NFL seasons with the Denver Broncos after the team selected him in the third round (83rd overall) of the 2020 NFL Draft.



He started at center in all 57 games in which he appeared during his time in Denver, beginning with starts in all 16 games as a rookie. In 2021, he started 16 games, followed by eight starts in 2022 and 17 starts in 2023.

A native of Carville, La., Cushenberry played four seasons at Louisiana State (2016-19), starting in 28 of his 39 total games played. He was a member of the Tigers' 15-0 national championship season in 2019.

Cushenberry's 2024 <u>Preseason</u> Games Played/Games Started:

| Year | Team | GP | GS | Starts by Position | |
|------|------|----|----|--------------------|--|
| 2024 | Ten | 2 | 2 | C-2 | |

Cushenberry's Career Regular Season Games Played/Games Started:

| Year | Team | GP | GS | Starts by Position | |
|--------|------|----|----|--------------------|--|
| 2020 | Den | 16 | 16 | C-16 | |
| 2021 | Den | 16 | 16 | C-16 | |
| 2022 | Den | 8 | 8 | C-8 | |
| 2023 | Den | 17 | 17 | C-17 | |
| 2024 | Ten | 0 | 0 | | |
| NFL To | tals | 57 | 57 | C-57 | |



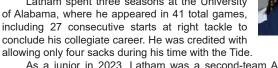


#55 • T JC LATHAM

6-6, 342, Rookie, Alabama Click for complete bio

JC Latham was drafted by the Titans with the seventh overall pick in the first round of the 2024 NFI Draft

Latham spent three seasons at the University



As a junior in 2023, Latham was a second-team All-American and a first-team All-SEC selection at right tackle. He recorded 41 knockdown blocks and allowed only two sacks.

A native of Oak Creek, Wis., Latham attended IMG Academy for the final two years of high school. He began his high school career as a defensive lineman before finishing as one of the nation's top left tackle

Latham's 2024 Preseason Games Played/Games Started:

| Year | Team | GP | GS | Starts by Position |
|------|------|----|----|--------------------|
| 2024 | Ten | 2 | 2 | LT-2 |

Latham's College Games Played/Games Started:

| Year | Team | GP | GS | Starts by Position |
|----------------|---------|----|----|--------------------|
| 2021 | Alabama | 14 | 0 | - |
| 2022 | Alabama | 13 | 13 | RT-13 |
| 2023 Alabama | | 14 | 14 | RT-14 |
| College Totals | | 41 | 27 | RT-27 |

#78 • T NICHOLAS PETIT-FRERE

6-5, 316, 3rd Year/3rd with Titans, Ohio State Click for complete bio

Nicholas Petit-Frere (pronounced "puh-TEET FRAIR") is in his third NFL season in 2024. He was selected by the Titans with the 69th overall pick in the third round of the 2022 NFL Draft.

In 2023, Petit-Frere was limited to three games and two starts. He started one game at right tackle and one contest at left tackle before he was placed on injured reserve on Nov. 11.

As a rookie, Petit-Frere started 16 games at right tackle. He joined Michael Roos (2005), Chance Warmack (2013) and Jack Conklin (2016) as the only offensive linemen in the franchise's "Titans era" (1999–present) to start at least 16 games as a rookie. Petit-Frere helped running back Derrick Henry rush for 1,538 yards, which ranked second in the NFL.

In four seasons at Ohio State, Petit-Frere saw action in 35 career games with 20 starts. He was a member of three consecutive Big Ten Conference championship teams (2018-20) and was a part of two Ohio State teams that qualified for the College Football Playoffs (2019-2020).

As a junior in 2021, he was named first team All-Big Ten by both the coaches and media after starting all 12 games at left tackle, helping Ohio State lead the nation in total offense and scoring offense. He added firstteam All-American honors by the Football Writers Association of America

As a sophomore in 2020, he received second-team All-Big Ten honors after starting seven games at right tackle for the eighth-ranked rushing attack in the country. He was an Academic All-Big Ten selection.

Petit-Frere is a native of Tampa, Fla.

Petit-Frere's Career Regular Season Games Played/Games Started:

| Year | Team | GP | GS | Starts by Position | |
|--------|-------|----|----|--------------------|--|
| 2022 | Ten | 16 | 16 | RT-16 | |
| 2023 | Ten | 3 | 2 | RT-1, LT-1 | |
| 2024 | Ten | 0 | 0 | | |
| NFL To | otals | 19 | 18 | RT-17, LT-1 | |

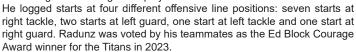


#75 • G DILLON RADUNZ

6-6, 301, 4th Year/4th with Titans, North Dakota State Click for complete bio

Dillon Radunz (pronounced "RAY-dinz") is in his fourth NFL season in 2024. He was selected by the Titans with the 53rd overall pick in the second round of the 2021 NFL Draft.

In 2023, he returned from a season-ending knee injury during the previous season to record career highs with 16 games played and 11 starts.



In 2022, he appeared in 11 games, including four starts. He started two games at left guard and two games at right guard. His season came to an end on Dec. 21 when he was placed on injured reserve.

As a rookie in 2021, he appeared in 12 games with one start at left tackle.

A native of Becker, Minn., Radunz declared for the NFL Draft after North Dakota State's lone fall game his senior season, choosing to forego the Bisons' spring football schedule.

He started 32 collegiate games—all at left tackle—at NDSU and was a member of four Missouri Valley Football Conference championship teams and three NCAA Division I football national championships.

Radunz's 2024 Preseason Games Played/Games Started:

| Year | Team | GP | GS | Starts by Position |
|------|------|----|----|--------------------|
| 2024 | Ten | 2 | 2 | RG-2 |

Radunz's Career Regular Season Games Played/Games Started:

| Year | Team | GP | GS | Starts by Position |
|--------|------|----|----|------------------------|
| 2021 | Ten | 12 | 1 | LT-1 |
| 2022 | Ten | 11 | 4 | RG-2, LG-2 |
| 2023 | Ten | 16 | 11 | RT-7, LG-2, RG-1, LT-1 |
| 2024 | Ten | 0 | 0 | |
| NFL To | tals | 39 | 16 | RT-7, LG-4, RG-3, LT-2 |

#77 • G PETER SKORONSKI

6-4, 313, 2nd Year/2nd with Titans, Northwestern Click for complete bio

Peter Skoronski was selected by the Titans with the 11th overall pick in the first round of the 2023 NFL Draft.

As a rookie in 2023, Skoronski started 14 games at left guard and helped running back Derrick Henry finish second in the NFL with 1,167 rushing yards. He was one of nine NFL rookie offensive linemen

in 2023 to register 14 or more starts, and he joined Nicholas Petit-Frere (2022), Jack Conklin (2016), Chance Warmack (2013), Michael Roos (2005) and Jacob Bell (2004) as the only rookie offensive linemen to record at least 14 starts for the franchise during its "Titans era" (1999-present).

During a three-year career at Northwestern University, Skoronski started all 33 games at left tackle without missing a game. He earned second-team All-Big Ten honors as a freshman and first-team recognition in each of the next two seasons. He became the first offensive lineman in program history to earn two All-Big Ten first-team awards.

As a junior in 2022, he was named the Rimington-Pace Big Ten Offensive Lineman of the Year—the first ever by a Northwestern lineman after starting all 12 games at left tackle. He was the first player in school history to become a unanimous first-team All-American and was named first-team All-Big Ten by coaches and media. He finished as a finalist for the 2022 Outland Trophy.

When the Titans drafted Skoronski, he became Northwestern's highest draft selection since guard Chris Hinton went to Denver with the fourth pick in 1983, and he was the 11th player in program history to be picked in the first round.







His grandfather, **Bob Skoronski Sr.**, was a left tackle for the Green Bay Packers, playing nine total seasons with the franchise. He was a permanent offensive captain for the Packers under **Vince Lombardi** and played on five NFL championship teams. In 1976, he was inducted into the Packers Hall of Fame. **Bob Skoronski Jr.**, Peter's father, was an All-Ivy League football player at Yale.

Peter Skoronski attended Maine South High School in Park Ridge, III.

Skoronski's 2024 Preseason Games Played/Games Started:

| Year | Team | GP | GS | Starts by Position | |
|------|------|----|----|--------------------|---|
| 2024 | Ten | 2 | 2 | LG-2 | _ |

Skoronski's Career Regular Season Games Played/Games Started:

| Year | Team | GP | GS | Starts by Position | |
|--------|------|----|----|--------------------|--|
| 2023 | Ten | 14 | 14 | LG-14 | |
| 2024 | Ten | 0 | 0 | | |
| Totals | | 14 | 14 | LG-14 | |

MORE TITANS OFFENSIVE LINEMEN

60 - OL DANIEL BRUNSKILL

6-5, 300, 6th Year/2nd with Titans, San Diego State

- > Daniel Brunskill was signed as an unrestricted free agent on March 20, 2023.
- ➤ In his first season in Tennessee, Brunskill started 14 games at right guard. He helped running back Derrick Henry finish second in the NFL with 1,167 rushing yards.
- \succ He joined the Titans after spending four seasons (2019-22) with the San Francisco 49ers. In San

before signing with San Francisco in 2019.

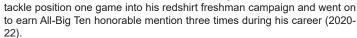
- Francisco, he appeared in 61 games and totaled 42 starts, including starts at every offensive line position: one at left tackle, one at left guard, eight at center, 28 at right guard and four at right tackle. During his four years with San Francisco, the 49ers ranked fifth in the NFL in rushing yards (8,7720) and third in rushing touchdowns (84).
- > Brunskill also arrived in Tennessee with nine games of postseason experience, including a Super Bowl appearance during the 2019 season.
- > In 2022, his final season in San Francisco, he played in 14 contests with one start at left guard and one start at right guard. He contributed to an offense that ranked fifth in the league in total yards and sixth in scoring.
- In 2021, he recorded a career-high 17 starts, all at right guard.
 In 2017, Brunskill entered the NFL as an undrafted college free agent with the Atlanta Falcons. He spent two years on Atlanta's practice squad

➤ The Valley Center, Calif., native played four seasons at San Diego State University (2013-16), where he appeared in 54 games with 32 starts. He switched from tight end to offensive line prior to his senior season and finished his college career with 15 receptions for 143 yards and three touchdowns.

71 - OL JAELYN DUNCAN

6-6, 306, 2nd Year/2nd with Titans, Maryland

- > Jaelyn Duncan was selected by the Tennessee Titans in the sixth round (186th overall) of the 2023 NFL Draft.
- ➤ As a rookie in 2023, Duncan saw action in 10 games and registered five starts at left tackle.
- > In five seasons at Maryland (2018-22), Duncan appeared in 42 games with 39 starts. A four-year starter on the offensive line, he won the starting left



- ➤ As a senior in 2022, he played and started in 12 games at left tackle. He blocked for a Maryland passing offense that ranked third in the Big Ten in 2022 by averaging 259.8 yards per game through the air. Following the season, he was named honorable mention All-Big Ten and selected to participate in the Reese's Senior Bowl.
- ➤ As a junior in 2021, Duncan appeared in all 13 games with 11 starts at left tackle. He was part of an offense that set a program record for most passing yards in a season with 3,960, protecting quarterback Taulia Tagovailoa, who broke program records in passing yards (3,860), passing touchdowns (26), completions (328), completion percentage (69.2%) and 300-yard passing games (seven). Duncan was named honorable mention All-Big Ten.
- Duncan is a native of New Carrollton, Md.

<u>61 - OL JOHN OJUKWU</u>

6-5, 309, 1st Year/1st with Titans, Boise State

- ➤ John Ojukwu (last name pronounced "oh-JOO-koo") was signed by the Titans as a rookie free agent on May 12, 2023.
- ➤ As a rookie in 2023, he spent the beginning of the campaign on the practice squad before being promoted to the 53-man roster in Week 16. He appeared in three games, logging three starts as a jumbo tight end.
- > In six seasons at Boise State (2017-22), he played in 56 games with 51 starts. He made 18 starts as a right tackle during his first two seasons and then transitioned to left tackle and started in all 33 games he played in his final three seasons. He ended his career with 43 consecutive starts.
- ➤ As a graduate in 2022, he was the only Bronco to start all 14 games on offense. He did not allow a sack and did not commit a false start or a holding penalty. He was a team captain and was named to the All-Mountain West first team.
- \succ As a senior in 2021, he started all 12 games at left tackle and was named to the All-Mountain West first team.
- > He is a native of Boise, Idaho.

76 - OL ANDREW RUPCICH

6-6, 318, 1st Year/1st with Titans, Culver-Stockton

- ➤ Andrew Rupcich (last name pronounced "RUPPsitch") was signed by the Titans as a rookie free agent on May 13, 2022.
- ➤ In 2023, he spent the majority of the campaign on the practice squad before finishing the season on the 53-man roster. He appeared in five games and notched two starts at right guard.
- In 2022, he spent all 17 games on the Titans
 practice squad. He spent most of the 2023 campaign on the practice squad prior to being promoted to the 53-man roster in Week 16.
- During his college career, Rupcich appeared in 48 games, registering 48 consecutive starts at left tackle. He became the first three-time All-American at the same position in the NAIA.
- > As a fifth-year senior in 2021, he started all 11 games at left tackle and earned first-team All-American honors from the Associated Press, NAIA, and the American Football Coaches Association.
- ➤ He is a native of Wonder Lake. III.









TITANS DEFENSIVE LINEMEN

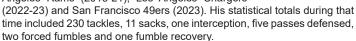
| No. | Name | Ht | Wt | Exp | College |
|-----|-----------------------|-----|-----|-----|-------------------|
| 91 | Coburn, Keondre | 6-2 | 332 | 2 | Texas |
| 90 | Davidson, Marlon (IR) | 6-3 | 303 | 4 | Auburn |
| 69 | Joseph-Day, Sebastian | 6-4 | 310 | 6 | Rutgers |
| 96 | McLendon Jr., TK (IR) | 6-4 | 275 | 2 | Eastern Kentucky |
| 98 | Simmons, Jeffery | 6-4 | 305 | 6 | Mississippi State |
| 93 | Sweat, T'Vondre | 6-4 | 366 | R | Texas |
| | | | | | |

#69 • DL SEBASTIAN JOSEPH-DAY

6-4, 310, 6th Year/1st with Titans, Rutgers Click for complete bio

Defensive lineman **Sebastian Joseph-Day** is in his sixth NFL season and his first season with the Titans in 2024. He was signed by the Titans as an unrestricted free agent on March 20, 2024.

Prior to arriving in Tennessee, Joseph-Day totaled 71 games played and 68 starts for the Los Angeles Rams (2018-21), Los Angeles Chargers



In 2023, Joseph-Day started the first 14 games of the season with the Chargers and collected 32 tackles, three sacks and 25 quarterback pressures. After being released by the Chargers, he was signed by the 49ers as a free agent on Dec. 27 and saw action as a reserve in the final two regular season contests, amassing five tackles. He then appeared as a reserve in all three of the 49ers' postseason contests and registered three tackles, including a tackle in Super Bowl LVIII.

Joseph-Day originally entered the NFL as a sixth-round pick (195th overall) of the Rams in 2018. After not seeing game action his entire rookie campaign, he totaled 38 starts and six sacks over the next three seasons with the Rams, culminating with an appearance in the Rams' Super Bowl LVI victory. He then joined the Chargers during the 2022 offseason and played in 30 regular season games with the club before heading to San Francisco

The Stroudsburg, Pa., native played five seasons at Rutgers, where he amassed 90 total tackles, 3.5 sacks, two passes defensed, two forced fumbles and one fumble recovery.

2024 Game Notes:

> Against San Francisco (8/10), started in his Titans preseason debut.

Joseph-Day's 2024 Preseason Statistics:

| Year | Team | GP | GS | Tackle | Sack | QBP | TFL | Int | PD | FF | FR |
|------|------|----|----|--------|------|-----|-----|-----|----|----|----|
| 2024 | Ten | 2 | 2 | 2 | 0.0 | 1 | 1 | 0 | 0 | 0 | 0 |
| | | | | | | | | | | | |

Joseph-Day's Career Regular Season Statistics:

| Year | Team | GP | GS | Tackle | Sack | QBP | TFL | Int | PD | FF | FR |
|--------|-------|------|----|--------|------|-----|-----|-----|----|----|----|
| 2018 | LAR | 0 | 0 | 0 | 0.0 | 0 | 0 | 0 | 0 | 0 | 0 |
| 2019 | LAR | 16 | 15 | 44 | 2.0 | 10 | 5 | 0 | 1 | 0 | 0 |
| 2020 | LAR | 16 | 16 | 55 | 1.0 | 9 | 1 | 0 | 3 | 1 | 0 |
| 2021 | LAR | 7 | 7 | 38 | 3.0 | 14 | 3 | 0 | 0 | 0 | 0 |
| 2022 | LAC | 16 | 16 | 56 | 2.0 | 19 | 9 | 1 | 1 | 1 | 1 |
| 2023 | LAC/S | F 16 | 14 | 37 | 3.0 | 25 | 3 | 0 | 0 | 0 | 0 |
| 2024 | Ten | 0 | 0 | 0 | 0.0 | 0 | 0 | 0 | 0 | 0 | 0 |
| Totals | | 71 | 68 | 230 | 11.0 | 77 | 21 | 1 | 5 | 2 | 1 |

Joseph-Day's Career Postseason Statistics:

| Year | Team | GP | GS | Tackle | Sack | QBP | TFL | Int | PD | FF | FR |
|--------|------|----|----|--------|------|-----|----------|-----|----|----|----|
| 2018 | LAR | 0 | 0 | 0 | 0.0 | 0 | 0 | 0 | 0 | 0 | 0 |
| 2020 | LAR | 2 | 2 | 8 | 0.0 | 0 | 0 | 0 | 0 | 0 | 0 |
| 2021 | LAR | 1 | 0 | 0 | 0.0 | 0 | 0 | 0 | 0 | 0 | 0 |
| 2022 | LAC | 1 | 1 | 3 | 0.5 | 1 | 0 | 0 | 1 | 0 | 0 |
| 2023 | SF | 3 | 0 | 3 | 0.0 | 0 | 0 | 0 | 0 | 0 | 0 |
| Totals | | 7 | 3 | 14 | 0.5 | 1 | <u> </u> | 0 | 1 | 0 | |

Joseph-Day's Regular Season Single-Game Highs:

Tackles - 9 at Indianapolis (9/19/21)

Sacks - 1 (11 times, last at Green Bay, 11/19/23)

Interceptions - 1 at Denver (1/8/23)

Forced Fumbles - 1 (Twice, last vs. Kansas City, 11/20/22)

Fumble Recoveries - 1 at Arizona (11/27/22)

Passes Defensed - 1 (Five times, last at Denver, 1/8/23)

Joseph-Day's Postseason Single-Game Highs:

Tackles - 6 at Green Bay (1/16/21)

Sacks - 0.5 at Jacksonville (1/14/23)

Passes Defensed - 1 at Jacksonville (1/14/23)

#98 • DT JEFFERY SIMMONS

6-4, 305, 6th Year/6th with Titans, Mississippi State Click for complete bio

Defensive lineman **Jeffery Simmons** is in his sixth NFL season in 2024. He was selected by the Titans in the first round (19th overall) of the 2019 NFL Draft.

During his first five seasons, Simmons appeared in 68 games with 66 starts and earned two Pro Bowl berths. The three-time team captain (2021-

23) accumulated 240 tackles, 26.5 sacks, 20 passes defensed, three forced fumbles and four fumble recoveries. He was third on the defense in sacks during that span behind only **Harold Landry III** (37) and **Denico Autry** (28.5).

In 2023, although he was limited to 12 games and finished the season on injured reserve, he managed to register 5.5 sacks, marking his third consecutive season to reach that number or higher. He added 44 tackles, 38 quarterback pressures, 11 tackles for loss, one forced fumble, one fumble recovery and one pass defensed. For the first time in his career, he received the honor of the team's nomination for the Walter Payton NFL Man of the Year award.

In 2022, Simmons appeared in 15 games and anchored a unit that ranked first in the NFL in rushing defense (76.9 opponent rushing yards per game). En route to his second consecutive Pro Bowl appearance, he totaled 53 tackles, 7.5 sacks, 43 quarterback pressures, nine tackles for loss, one forced fumble and a career-high seven passes defensed, which tied for the fourth-best mark among all NFL defensive linemen. Simmons and Arizona's J.J. Watt were the NFL's only players in 2022 with at least seven sacks and seven passes defensed.

Before the start of the 2021 season, Simmons was named a team captain for the first time in his career, and he went on to become one of six players on the roster to start all 17 games. He was named to his first career Pro Bowl and added Associated Press second-team All-Pro honors after setting career highs in several categories, including sacks (8.5), tackles (54), quarterback pressures (58), tackles for loss (12) and passes defensed (six). He led the squad in pressures and placed third in sacks. Among all defensive tackles in the NFL, his 8.5 sacks ranked sixth. In the divisional playoffs, he set a franchise postseason record with three sacks.

In 2020, Simmons appeared and started in 15 games. With three defensive fumble recoveries, he tied **Chase Young** for the most in the NFL in 2020 and was the first Titans defender with three fumble recoveries in a season since 2005, when linebacker **Brad Kassell** accomplished the feat. Simmons ranked second on the team with 19 quarterback pressures and added 49 tackles, three sacks, three tackles for loss, five passes defensed and one forced fumble. In the franchise's "Titans era" (since 1999), he became the first player to post at least three fumble recoveries, three sacks and five passes defensed in the same season. He also had three tackles and a tackle for loss in one playoff contest.





Simmons began his rookie season on the non-football injury list due to a knee injury he suffered during training in February 2019. He missed the first six games of the season before joining the 53-man roster in Week 7.

His rookie totals included 40 tackles, two sacks, two tackles for loss, 14 quarterback pressures and one pass defensed in nine games (seven starts). He added four tackles, three quarterback pressures and a fumble recovery in three playoff contests.

During a three-year career as a defensive tackle at Mississippi State, Simmons appeared in 38 contests with 28 starts. He finished his career ranked sixth in school history with 32.5 tackles for loss. He also tied for sixth in MSU annals with five forced fumbles and tied for fourth with three blocked kicks. His totals also included 163 tackles, seven sacks, seven passes defensed and two defensive touchdowns.

He was a first-team All-SEC selection as a sophomore and junior and was one of two players in the nation to be named a Bednarik Award Semifinalist in both 2017 and 2018.

As a junior in 2018, Simmons was named second-team All-American after totaling 63 tackles, 17 tackles for loss and two sacks. His 17 tackles for loss led the team, ranked fourth in the SEC and were the third-most in single-season school history.

During his sophomore season (2017), he set a career high with five sacks and added 12 tackles for loss. With three total blocked kicks and punts, he became the first SEC player since 2004 to lead the nation in the category.

Simmons is a native of Macon, Miss.

Simmons' 2024 Preseason Statistics:


| Year | Team | GP | GS | Tackle | Sack | QBP | TFL | Int | PD | FF | FR |
|------|------|----|----|--------|------|-----|-----|-----|----|----|----|
| 2024 | Ten | 0 | 0 | 0 | 0.0 | 0 | 0 | 0 | 0 | 0 | 0 |

| Simmons' | Career | Regular | <u>Season</u> | Statistics: |
|----------|--------|---------|---------------|-------------|
|----------|--------|---------|---------------|-------------|

| Year | ream | GP | GS | lackie | Sack | QBP | IFL | Int | עץ | <u>FF</u> | <u>FK</u> |
|---------------|------|----|----|--------|------|-----|-----|-----|----|-----------|-----------|
| 2019 | Ten | 9 | 7 | 40 | 2.0 | 14 | 2 | 0 | 1 | 0 | 0 |
| 2020 | Ten | 15 | 15 | 49 | 3.0 | 20 | 3 | 0 | 5 | 1 | 3 |
| 2021 | Ten | 17 | 17 | 54 | 8.5 | 58 | 12 | 0 | 6 | 0 | 0 |
| 2022 | Ten | 15 | 15 | 53 | 7.5 | 43 | 9 | 0 | 7 | 1 | 0 |
| 2023 | Ten | 12 | 12 | 44 | 5.5 | 38 | 11 | 0 | 1 | 1 | 1 |
| 2024 | Ten | 0 | 0 | 0 | 0.0 | 0 | 0 | 0 | 0 | 0 | 0 |
| Totals | | 68 | 66 | 240 | 26.5 | 173 | 37 | 0 | 20 | 3 | 4 |

Simmons' Career Postseason Statistics:

| Year | Team | GP | GS | Tackle | Sack | QBP | TFL | Int | PD | FF | FR |
|--------|------|----|----|--------|------|-----|-----|-----|----|----|----|
| 2019 | Ten | 3 | 0 | 4 | 0.0 | 3 | 0 | 0 | 0 | 0 | 1 |
| 2020 | Ten | 1 | 1 | 3 | 0.0 | 0 | 1 | 0 | 0 | 0 | 0 |
| 2021 | Ten | 1 | 1 | 8 | 3.0 | 3 | 3 | 0 | 0 | 0 | 0 |
| Totals | | 5 | 2 | 15 | 3.0 | 6 | 4 | 0 | 0 | 0 | 1 |



Simmons' Regular Season Single-Game Highs:

Tackles - 7 vs. Cleveland (12/6/20)

Sacks - 3 at Los Angeles Rams (11/7/21)

Forced Fumbles - 1 (Twice, last vs. N.Y. Giants, 9/11/22)

Fumble Recoveries - 1 (Four times, last vs. Carolina, 11/26/23)

Simmons' Postseason Single-Game Highs:

Tackles - 8 vs. Cincinnati (1/22/22)

Sacks - 3 vs. Cincinnati (1/22/22)

Forced Fumbles - 1 (Twice, last vs. N.Y. Giants, 9/11/22)

Fumble Recoveries - 1 at Baltimore (1/11/20)

2019-23 TACKLES, SACKS & PASSES DEFENSED

From the time **Jeffery Simmons** entered the NFL as a first-round pick in 2019 through the end of the 2023 campaign, he was one of only four NFL players with at least 200 total tackles, 25 sacks and 20 passes defensed. The rest of the group included **T.J. Watt, Cameron Heyward** and **Kyle Van Noy**. Simmons and Heyward were the only interior defensive linemen in the league to accomplish the feat.

NFL players with a minimum of 200 tackles, 25 sacks and 20 passes defensed from 2019 to 2023:

| | | Total | | Passes | |
|-----------------|----------------|---------|-------|----------|--|
| Player | Team | Tackles | Sacks | Defensed | |
| T.J. Watt | Pittsburgh | 279 | 76.5 | 35 | |
| Cameron Heyward | Pittsburgh | 333 | 35.5 | 23 | |
| Kyle Van Noy | NE/Mia/LAC/Bal | 267 | 31.5 | 26 | |
| Jeffery Simmons | Tennessee | 233 | 26.5 | 20 | |

SACKS BY DEFENSIVE TACKLES SINCE 2020

Since the beginning of **Jeffery Simmons'** second NFL season in 2020, his totals include 24.5 sacks. In that time, he ranks seventh in the NFL in sacks among defensive tackles (or nose tackles).

Most sacks by defensive tackles (or nose tackles) from 2020 to 2023:

| Defe | ensive Tackle | Sacks | |
|------|------------------|-------|--|
| 1. | Chris Jones | 42.5 | |
| 2. | Aaron Donald | 39.0 | |
| 3. | DeForest Buckner | 32.5 | |
| 4. | Quinnen Williams | 30.5 | |
| 5. | Javon Hargrave | 30.0 | |
| 6. | Cameron Heyward | 26.5 | |
| 7. | Jeffery Simmons | 24.5 | |
| 8. | Jonathan Allen | 24.0 | |
| 9. | Daron Payne | 23.0 | |
| 10. | Fletcher Cox | 22.0 | |
| | | | |







#93 • DT T'VONDRE SWEAT

6-4, 366, Rookie, Texas Click for complete bio

Defensive tackle **T'Vondre Sweat** was selected by the Titans in the second round (38th overall) of the 2024 NFL Draft.

During his five-year career at the University of Texas, Sweat appeared in 62 games with 17 starts. He finished his collegiate career with 128 tackles, 17.5 tackles for loss, five sacks, 14 passes defensed,



one forced fumble, two fumble recoveries and one blocked extra point.

In 2023, Sweat's final collegiate campaign, he played in all 14 games with eight starts. His 45 tackles, 18 solo tackles, eight tackles for loss, two sacks, four pass breakups and one blocked kick all established career highs, and he added a two-yard touchdown reception on offense. His efforts earned him the 2023 Outland Trophy, which is presented to the nation's top interior lineman. He also garnered unanimous first-team All-American, Big 12 Defensive Player of the Year and unanimous first-team All-Big 12 honors. He was the fifth Texas defensive tackle to be a unanimous All-American.

As a senior in 2022, Sweat played in all 13 games with nine starts and established a then-career high with 30 tackles and added 2.5 tackles for loss, seven quarterback hurries and four pass breakups. He was named honorable mention All-Big 12 by the league's coaches.

He is a native of Huntsville, Texas.

2024 Game Notes:

> Against San Francisco (8/10), started in his first preseason appearance as a rookie.

Sweat's 2024 Preseason Statistics:

| Year | Team | GP | GS | Tackle | Sack | QBP | TFL | Int | PD | FF | FR |
|------|------|----|----|--------|------|-----|-----|-----|----|----|----|
| 2024 | Ten | 2 | 2 | 2 | 0.0 | 1 | 0 | 0 | 0 | 0 | 0 |

Sweat's College Career Statistics:

| Year | Team | GP | GS | Tackle | Sack | TFL | Int | PD | FF | FR |
|--------|-------|----|----|--------|------|------|-----|----|----|----|
| 2019 | Texas | 13 | 0 | 9 | 1.0 | 1.0 | 0 | 2 | 0 | 1 |
| 2020 | Texas | 10 | 0 | 22 | 1.0 | 4.0 | 0 | 1 | 1 | 1 |
| 2021 | Texas | 12 | 0 | 22 | 1.0 | 2.0 | 0 | 3 | 0 | 0 |
| 2022 | Texas | 13 | 9 | 30 | 0.0 | 2.5 | 0 | 4 | 0 | 0 |
| 2023 | Texas | 14 | 8 | 45 | 2.0 | 8.0 | 0 | 4 | 0 | 0 |
| Totals | | 62 | 17 | 128 | 5.0 | 17.5 | 0 | 14 | 1 | 2 |

MORE TITANS DEFENSIVE LINEMEN

91 - DL KEONDRE COBURN

6-2, 332, 2nd Year/2nd with Titans, Texas

- > Signed to the Titans active roster from the Chiefs' practice squad on Dec. 13, 2023.
- ➤ In 2023, Coburn participated in four games for the Titans after appearing in one contest with the Kansas City Chiefs. He registered seven tackles for the Titans defense.
- ➤ Originally drafted by the Chiefs in the sixth round (193rd overall) of the 2023 NFL Draft.
- > Saw action as a reserve in one game with the Chiefs and recorded a tackle for loss.
- > Played in 51 career games with 45 starts at the University of Texas and was named second-team All-Big 12 by the league's coaches and the Associated Press in 2022.
- Native of Houston, Texas.



TITANS INSIDE LINEBACKERS

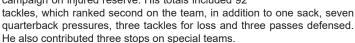
| No. | Name | Ht | Wt | Exp | College |
|-----|-----------------------|-----|-----|-----|-----------------|
| 45 | Campbell, Chance (IR) | 6-2 | 232 | 3 | Mississippi |
| 47 | Domann, JoJo (IR) | 6-1 | 230 | 2 | Nebraska |
| 50 | Gibbens, Jack | 6-3 | 242 | 2 | Minnesota |
| 57 | Gifford, Luke | 6-3 | 243 | 6 | Nebraska |
| 51 | Gray, Cedric (IR) | 6-2 | 234 | R | North Carolina |
| 53 | Jones IV, Ernest | 6-2 | 233 | 4 | South Carolina |
| 56 | Murray Jr., Kenneth | 6-2 | 241 | 5 | Oklahoma |
| 41 | Reese IV, Otis | 6-3 | 214 | 2 | Mississippi |
| 54 | Wallow, Garret (IR) | 6-2 | 230 | 4 | Texas Christian |
| 52 | Williams, James | 6-4 | 232 | R | Miami (Fla.) |
| | | | | | |

#50 · LB JACK GIBBENS

6-3, 242, 3rd Year/3rd with Titans, Minnesota Click for complete bio

Linebacker **Jack Gibbens** is in his third NFL season in 2024. He was originally signed by the Titans as a rookie free agent on May 13, 2022.

In 2023, he won a starting job at inside linebacker during training camp. He appeared in 14 games with 13 starts before finishing the campaign on injured reserve. His totals included 92



As a rookie in 2022, he rejoined the Titans on the practice squad after one game (Sept. 12) after being waived in the final roster cutdown. He then appeared in five games with two starts during the season and totaled 27 tackles, one interception and one special teams tackle.

Prior to reaching the NFL, he appeared in 13 games with 13 starts in one season at Minnesota (2021), totaling 92 tackles, 4.5 tackles for loss, three passes defensed and one forced fumble.

The Bulverde, Texas, native transferred to Minnesota after playing four seasons at Abilene Christian (2017-20) where he saw action in 39 games and recorded 257 tackles, 22 tackles for loss, seven sacks, five interceptions, 11 passes defensed, one forced fumble, three fumble recoveries and one blocked kick.

2024 Game Notes:

> Against San Francisco (8/10), started and posted two tackles.

Gibbens' 2024 Preseason Statistics:

| Year | Team | GP | GS | Tackle | Sack | QBP | TFL | Int | PD | FF | FR |
|------|------|----|----|--------|------|-----|-----|-----|----|----|----|
| 2024 | Ten | 2 | 2 | 4 | 0.0 | 0 | 0 | 0 | 0 | 0 | 0 |

Gibbens' Career Regular Season Statistics:

| Year | Team | GP | GS | Tackle | Sack | QBP | TFL | Int | PD | FF | FR |
|--------|------|----|----|--------|------|-----|-----|-----|----|----|----|
| 2022 | Ten | 5 | 2 | 27 | 0.0 | 0 | 0 | 1 | 1 | 0 | 0 |
| 2023 | Ten | 14 | 13 | 92 | 1.0 | 7 | 3 | 0 | 3 | 0 | 0 |
| 2024 | Ten | 0 | 0 | 0 | 0.0 | 0 | 0 | 0 | 0 | 0 | 0 |
| Totals | | 19 | 15 | 119 | 1.0 | 7 | 3 | 1 | 4 | 0 | 0 |

Gibbens' Regular Season Single-Game Highs:

Tackles - 13 vs. Indianapolis (12/3/23)

Sacks - 1 vs. Atlanta (10/29/23)

Interceptions - 1 vs. Houston (12/24/22)

Passes Defensed - 1 (Four times, last vs. Indianapolis 12/3/23)



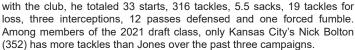


#53 • LB ERNEST JONES IV

6-2, 233, 4th Year/1st with Titans, South Carolina Click for complete bio

Linebacker **Ernest Jones IV** is in his fourth NFL season and his first campaign with the Titans in 2024. He was acquired in a trade with the Los Angeles Rams on Aug. 28, 2024.

Jones spent his first three NFL seasons with the Rams after he was selected in the third round (103rd overall) of the 2021 NFL Draft. In 47 games



As a team captain for the Rams in 2023, Jones appeared and started in 15 games. He was credited with 145 tackles, placing 11th in the NFL and breaking James Laurinaitis' single-season franchise record of 142 total tackles (2011 and 2012). Additionally, he produced a career-high 4.5 sacks, 14 tackles for loss and six passes defensed. From 2019 through 2023, Jones and Roquan Smith (2022) were the NFL's only players to produce at least 145 tackles and 4.5 sacks in a single campaign.

Jones was a member of playoff teams with the Rams in 2021 and 2023. As a rookie, he was a starter and recorded a sack in the Rams' victory over the Cincinnati Bengals in Super Bowl LVI.

The Waycross, Ga., native attended the University of South Carolina, where he appeared in 26 games in three seasons. His statistics with the Gamecocks included 199 tackles, two sacks and two interceptions. He was a Butkus Award semifinalist in 2020.

Jones' 2024 Preseason Statistics:

| Year | Team | GP | GS | Tackle | Sack | QBP | TFL | Int | PD | FF | FR |
|------|------|----|----|--------|------|-----|-----|-----|----|----|----|
| 2024 | LAR | 0 | 0 | 0 | 0.0 | 0 | 0 | 0 | 0 | 0 | 0 |

Jones' Career Regular Season Statistics:

| Year | ream | GP | GS | таскіе | Sack | QBP | IFL | Int | עץ | FF | FK |
|--------|------|----|----|--------|------|-----|-----|-----|----|----|----|
| 2021 | LAR | 15 | 7 | 58 | 1.0 | 6 | 1 | 2 | 4 | 0 | 0 |
| 2022 | LAR | 17 | 11 | 113 | 0.0 | 5 | 4 | 1 | 2 | 1 | 0 |
| 2023 | LAR | 15 | 15 | 145 | 4.5 | 28 | 14 | 0 | 6 | 0 | 0 |
| 2024 | Ten | 0 | 0 | 0 | 0.0 | 0 | 0 | 0 | 0 | 0 | 0 |
| Totals | | 47 | 33 | 316 | 5.5 | 39 | 19 | 3 | 12 | 1 | 0 |

Jones' Career Postseason Statistics:

| Year | Team | GP | GS | Tackle | Sack | QBP | TFL | Int | PD | FF | FR |
|---------------|------|----|----|--------|------|-----|-----|-----|----|----|----|
| 2021 | LAR | 2 | 1 | 9 | 1.0 | 3 | 2 | 0 | 1 | 0 | 0 |
| 2023 | LAR | 1 | 1 | 9 | 2.0 | 3 | 1 | 0 | 0 | 1 | 0 |
| Totals | | 3 | 2 | 18 | 3.0 | 6 | 3 | 0 | 1 | 1 | 0 |

Jones' Regular Season Single-Game Highs:

Tackles - 15 (Twice, last vs. Cleveland, 12/3/23)

Sacks - 1 (Four times, last vs. New Orleans, 12/21/23)

Interceptions - 1 (Three times, last vs. Last Vegas, 12/8/22)

Forced Fumbles - 1 vs. Buffalo (12/8/22)

Jones' Career Postseason Single-Game Highs:

Tackles - 9 at Detroit (1/14/24)

Sacks - 2 at Detroit (1/14/24)

Forced Fumbles - 1 at Detroit (1/14/24)

#56 • LB KENNETH MURRAY JR.

6-2, 241, 5th Year/1st with Titans, Oklahoma Click for complete bio

Linebacker **Kenneth Murray Jr.** is in his fifth NFL season and his first campaign with the Titans in 2024. He was signed as an unrestricted free agent on March 14, 2024.

Prior to joining the Titans, Murray spent four years (2020-23) with the Los Angeles Chargers. During his time in Los Angeles, he played in 59

games with 53 starts and recorded 321 tackles, five sacks, two interceptions, 10 passes defensed and a forced fumble.

In 2023, Murray started 15 games and tied a pair of career highs with 107 tackles and seven tackles for loss. He also set a career high with three sacks.

Murray was selected by the Chargers in the first round (23rd overall) of the 2020 NFL Draft.

At the University of Oklahoma, Murray earned first-team All-Big 12 recognition and was a semifinalist in 2019 for the Bednarik and Butkus awards. He finished his Sooners career tied for 11th in school history in career tackles (335) and eighth among linebackers in sacks (9.5).

He is a native of Missouri City, Texas.

2024 Game Notes:

> Against San Francisco (8/10), finished with two tackles and a quarterback hit in his Titans preseason debut.

Murray's 2024 Preseason Statistics:

| Year | Team | GP | GS | Tackle | Sack | QBP | TFL | Int | PD | FF | FR |
|------|------|----|----|--------|------|-----|-----|-----|----|----|----|
| 2024 | Ten | 2 | 2 | 4 | 0.0 | 1 | 0 | 0 | 0 | 0 | 0 |

Murray's Career Regular Season Statistics:

| Year | Team | GP | GS | Tackle | Sack | QBP | TFL | Int | PD | FF | FR |
|---------------|------|----|----|--------|------|-----|-----|-----|----|----|----|
| 2020 | LAC | 16 | 16 | 107 | 1.0 | 4 | 5 | 0 | 3 | 0 | 0 |
| 2021 | LAC | 11 | 6 | 31 | 0.0 | 7 | 2 | 0 | 0 | 0 | 0 |
| 2022 | LAC | 17 | 16 | 76 | 1.0 | 9 | 7 | 1 | 3 | 1 | 0 |
| 2023 | LAC | 15 | 15 | 107 | 3.0 | 13 | 7 | 1 | 4 | 0 | 0 |
| 2024 | Ten | 0 | 0 | 0 | 0.0 | 0 | 0 | 0 | 0 | 0 | 0 |
| Totals | | 59 | 53 | 321 | 5.0 | 33 | 21 | 2 | 10 | 1 | 0 |

Murray's Career Postseason Statistics:

| Year | Team | GP | GS | Tackle | Sack | QBP | TFL | Int | PD | FF | FR |
|--------|------|----|----|--------|------|-----|-----|-----|----|----|----|
| 2022 | LAC | 1 | 1 | 8 | 0.5 | 1 | 0 | 0 | 0 | 0 | 0 |
| Totals | | 1 | 1 | 8 | 0.5 | 1 | 0 | 0 | 0 | 0 | 0 |

Murray's Regular Season Single-Game Highs:

Tackles - 14 vs. New England (12/6/20)

Sacks - 1 (Five times, last vs. Denver, 12/10/23)

Tackle For Loss - 2 (Four times, last at Kansas City, 10/22/23)

Interceptions - 1 (Twice, last at Minnesota,9/24/23)

Passes Defensed - 1 (10 times, last at Las Vegas, 12/14/23)

Forced Fumbles - 1 at Las Vegas (12/4/22)

Murray's Career Postseason Single-Game Highs:

Tackles - 8 at Jacksonville (1/14/23) **Sacks -** 0.5 at Jacksonville (1/14/23)







MORE TITANS INSIDE LINEBACKERS

<u>57 - LB LUKE GIFFORD</u>

6-3, 243, 6th Year/2nd with Titans, Nebraska

> Luke Gifford was signed by the Titans as an unrestricted free agent on March 20, 2023.

➤ In 2023, Gifford saw action in 11 games with one start before finishing the season on injured reserve. He contributed primarily on special teams and finished third on the squad with six special teams tackles.



> Gifford joined the Titans after playing four years

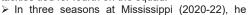
(2019-22) with the Dallas Cowboys as a standout special teams player. He totaled 40 tackles on defense and 30 special teams stops in 46 games. In 2022, he led the Cowboys with 12 special teams tackles and forced a fumble

- ➤ In both 2021 and 2020, he was second on the team in special teams tackles with a combined 12 stops and a blocked punt.
- ➤ He played four seasons at Nebraska (2015-18), appearing in 29 games with 19 starts and totaling 109 tackles, seven sacks, 19 tackles for loss and three interceptions.
- > As a senior captain, he tallied 62 tackles, 13 tackles for loss, 5.5 sacks, two interceptions and a forced fumble in 12 games, earning All-Big Ten honorable mention. His 5.5 sacks were the most by a Cornhusker linebacker since 2005
- > He is a native of Lincoln, Neb.

41 - LB OTIS REESE IV

6-3, 214, 2nd Year/2nd with Titans, Mississippi

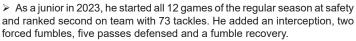
- > Otis Reese IV was signed by the Titans as a rookie free agent on May 12, 2023.
- ➤ In 2023, Reese appeared in seven games as a rookie, including starts at inside linebacker in each of the season's final three contests. He contributed 16 tackles on defense, and his five special teams tackles tied for fourth on the squad.



- played in 29 games with 27 starts and recorded 198 tackles, 10 tackles for loss, 4.5 sacks, two interceptions, eight passes defensed, one forced fumble and one fumble recovery.
- > As a graduate in 2022, he started all 11 games and finished second on the team with 84 total tackles, including eight tackles for loss. He added three sacks, one interception, one fumble recovery and four passes defensed.
- ➤ He transferred to Mississippi from Georgia following the 2019 season. At Georgia, he saw action in 25 games with one start over two seasons (2018-19) and recorded 16 tackles.
- ➤ He is a native of Leesburg, Ga.

52 - LB JAMES WILLIAMS 6-4, 232, Rookie, Miami (Fla.)

- James Williams was drafted by the Titans in the seventh round (242nd overall) of the 2024 NFL Draft.
 Upon being drafted by the Titans, he converted from a college safety to an NFL linebacker.
- ➤ In three seasons at Miami (Fla.), Williams played in 33 games with 29 starts and recorded 162 tackles, four interceptions, 17 passes defensed, three forced fumbles and three fumble recoveries.



- > During his sophomore season (2022), he played in 11 games with 10 starts at safety and ranked second on team with 58 total tackles. He also tallied a tackle for loss, an interception, seven passes defensed, two fumble recoveries and one forced fumble.
- He is a native of Fort Lauderdale, Fla.





TITANS OUTSIDE LINEBACKERS

| No. | Name | Ht | Wt | Ехр | College |
|-----|--------------------|-----|-----|-----|-----------------|
| 59 | Gaye, Ali | 6-6 | 265 | 1 | Louisiana State |
| 92 | Harrell, Jaylen | 6-4 | 247 | R | Michigan |
| 49 | Key, Arden | 6-5 | 240 | 7 | Louisiana State |
| 58 | Landry III, Harold | 6-2 | 252 | 7 | Boston College |
| 42 | Murphy, Caleb | 6-3 | 254 | 2 | Ferris State |
| | | | | | |

#49 • OLB ARDEN KEY

6-5, 240, 7th Year/2nd with Titans, Louisiana State Click for complete bio

Outside linebacker **Arden Key** is in his seventh NFL season and his second campaign with the Titans in 2024. He was signed by the Titans as an unrestricted free agent on March 20, 2023.

In 2023, Key appeared in 17 games for the third consecutive season and registered nine starts—the most since starting 10 times in 2018 as a rookie with

Oakland. He ranked second on the team with a career-high 57 quarterback pressures, and his six sacks provided the second-best total of his career. He added 30 tackles, four tackles for loss, two passes defensed and two forced fumbles.

Key originally entered the NFL as a third-round pick (87th overall) of the Oakland Raiders in 2018 and spent his first three campaigns with the organization. He then spent the 2021 campaign with the San Francisco 49ers and the 2022 season with the Jacksonville Jaguars. His statistical totals during his first five NFL seasons included 98 tackles and 14 sacks in 71 games (13 starts).

In 2022, Key played 17 games with three starts for the Jaguars and totaled 27 tackles, 4.5 sacks, 38 quarterback pressures, five tackles for loss and a fumble recovery. His 38 pressures ranked second for the Jaguars, and over the last five weeks of the season, he posted 25 pressures, which ranked second in the league behind Nick Bosa over that time frame. He was a key figure in helping the Jaguars win the AFC South and advance to the divisional round of the playoffs.

In 2021, Key notched a career-best 6.5 sacks to go along with 22 tackles and 25 quarterback pressures in his lone season with the 49ers.

During a three-year career at Louisiana State University, Key totaled 21 sacks and 26.5 tackles for loss. As a sophomore, he earned all-conference honors, while setting the school record for sacks in a season (12.0).

He is a native of Atlanta, Ga.

2024 Game Notes:

> Against San Francisco (8/10), started and registered one tackle.

Key's 2024 Preseason Statistics:

| Year | Team | GP | GS | Tackle | Sack | QBP | TFL | Int | PD | FF | FR |
|------|------|----|----|--------|------|-----|-----|-----|----|----|----|
| 2024 | Ten | 1 | 1 | 1 | 0.0 | 0 | 0 | 0 | 0 | 0 | 0 |

Key's Career Regular Season Statistics:

| Year | Team | GP | GS | Tackle | Sack | QBP | TFL | Int | PD | FF | FR |
|-------|-------|----|----|--------|------|-----|-----|-----|----|----|----|
| 2018 | Oak | 16 | 10 | 30 | 1.0 | 13 | 4 | 0 | 0 | 0 | 0 |
| 2019 | Oak | 7 | 0 | 4 | 2.0 | 14 | 2 | 0 | 0 | 0 | 0 |
| 2020 | LV | 14 | 0 | 15 | 0.0 | 28 | 2 | 0 | 2 | 0 | 0 |
| 2021 | SF | 17 | 0 | 22 | 6.5 | 25 | 5 | 0 | 1 | 0 | 0 |
| 2022 | Jax | 17 | 3 | 27 | 4.5 | 38 | 5 | 0 | 2 | 0 | 1 |
| 2023 | Ten | 17 | 9 | 30 | 6.0 | 57 | 4 | 0 | 2 | 2 | 0 |
| 2024 | Ten | 0 | 0 | 0 | 0.0 | 0 | 0 | 0 | 0 | 0 | 0 |
| NFL T | otals | 88 | 22 | 128 | 20.0 | 175 | 22 | 0 | 7 | 2 | 1 |







Key's Career Postseason Statistics:

| Year | Team | GP | GS | Tackle | Sack | QBP | TFL | Int | PD | FF | FR |
|--------|-----------|----|----|--------|------|-----|-----|-----|----|----|----|
| 2021 | SF | 3 | 0 | 2 | 0.0 | 3 | 0 | 0 | 0 | 0 | 0 |
| 2022 | Jax | 2 | 0 | 2 | 0.0 | 2 | 0 | 0 | 1 | 0 | 0 |
| Playof | ff Totals | 5 | 0 | 4 | 0.0 | 5 | 0 | 0 | 1 | 0 | 0 |

Key's Regular Season Single-Game Highs:

Tackles - 4 (Four times, last at New Orleans, 9/10/23)

Sacks - 1.5 (Two times, last at New Orleans, 9/10/23) Quarterback Pressures - 11 at New Orleans (9/10/23)

Forced Fumbles - 1 vs. Carolina (11/26/23)

Fumble Recovery - 1 at Tennessee 12/11/22)

Passes Defensed - 1 (Six times, last at New Orleans, 9/10/23)

Key's Playoff Single-Game Highs:

Tackles - 1 (Four times, last at Kansas City, 1/21/23)

Passes Defensed - 1 vs. L.A. Chargers (1/14/23)

#58 • OLB HAROLD LANDRY III

6-2, 252, 7th Year/7th with Titans, Boston College Click for complete bio

Outside linebacker Harold Landry III is in his seventh NFL season in 2024. He was selected by the Titans in the second round (41st overall) of the 2018 NFL Draft after the Titans traded up 16 spots in the second round (57 to 41) in order to take the former Boston College standout.



During his first six NFL seasons, Landry totaled

a team-leading 41.5 sacks. He finished the 2023 season ranked 11th for the franchise in career sacks, and in the organization's "Titans era" (1999present), his total trailed only Jevon Kearse (52), Jurrell Casey (51) and Derrick Morgan (44.5).

In 2023, Landry played in all 17 games (10 starts) after missing the entire 2022 campaign due to injury. He ranked second on the team with 10.5 sacks, producing his second-best career total (12 sacks in 2021). In doing so, he became the NFL's third veteran player since 1982 to miss an entire NFL season and come back the next year to record at least 10 sacks. The only previous players to do so were a pair of New Orleans Saints: Joe Johnson in 2000 (12 sacks) and Charlie Clemons in 2001 (13.5 sacks). Landry's 14 tackles for loss led the defense and matched his career high, and his 48 quarterback pressures were third on the squad and were one off his career high in 2021 (49). His statistics also included 70 tackles.

Landry was placed on injured reserve on Sept. 2, 2022, ending his fifth NFL season before Week 1. Prior to the injury, he recorded 64 consecutive games played and 52 consecutive starts.

From the start of his rookie campaign through 2021, Landry's 31 total

sacks led the Titans. Other than Jevon Kearse (37), Landry produced the highest sack total by a Titans/Oilers player in his first four NFL seasons since individual sacks became an official NFL statistic in 1982.

From 2018 to 2021, Landry joined Pittsburgh's Cameron Heyward as the NFL's only players to be credited with at least 250 tackles (press box statistics), 30 sacks and two interceptions.

In 2021, Landry was named to his first Pro Bowl after starting all 17 games. He registered his third consecutive season to start every contest, extending his streaks to 64 consecutive games played and 52 consecutive starts. At the conclusion of 2021, his starting streak was the sixth-longest active streak in the NFL among all defensive players.

Landry's 12 sacks in 2021 led the Titans, ranked 10th in the NFL and established a career high. He became the first Titans player to record double-digit sacks in a season since Brian Orakpo (10.5) in 2016 and the first Titans player with 12 sacks in a season since Jason Babin (12.5) in 2010. Landry tied for second on the squad with 75 tackles, ranked second with a career-high 49 quarterback pressures, led the team with 14 tackles for loss, and added a forced fumble. He joined Micah Parsons, Aaron Donald and Heyward as the only NFL players in 2021 to post at least 75 tackles and 10 sacks.

Then, in the team's 2021 divisional playoff contest, he recorded 1.5 sacks. He improved his postseason career total to 4.5 sacks, becoming the organization's first player with at least four career postseason sacks since individual sacks became an official statistic in 1982.

In 2020, Landry recorded 16 starts for the second consecutive season. He led the team with 5.5 sacks, a then-career-high 32 quarterback pressures and a then-career-high 10 tackles for loss. He totaled 69 tackles and added one interception and a career-high five passes defensed. In one playoff contest, he led the team with 10 tackles and two sacks.

Landry started all 16 games in 2019 and led the Titans with nine sacks. His 28 quarterback pressures ranked second, and he added 81 tackles, four tackles for loss, one pass defensed, one forced fumble and two fumble recoveries. He also started all three postseason games and registered a sack and a team-high eight quarterback pressures.

As a rookie in 2018, he played in 15 games with three starts. His 4.5 sacks tied for third place on the team, and he also tied for second on the defense with 18 quarterback pressures.

In 46 career games playing defensive end for Boston College, Landry totaled 160 tackles, 26 sacks, 47.5 tackles for loss, seven passes defensed, 10 forced fumbles, one fumble recovery and one interception. His 26 career sacks were exceeded in school history by only Mathias Kiwanuka (37.5 from 2002-05).

As a senior in 2017, Landry played and started eight games before a season-ending ankle injury ended his year. He finished second on the team with five sacks and totaled 38 tackles, 8.5 tackles for loss and two passes defensed.

In 2016, Landry set the school's single-season record with 16.5 sacks, which led the nation. He added seven forced fumbles, which also led the country, while his 22 tackles for loss ranked fifth nationally and ranked second all-time for the Eagles. His numerous honors included Walter Camp second-team All-America, AP second-team All-America and second-team All-ACC by the Atlantic Coast Sports Media Association and the league's head coaches.

He is a native of Spring Lake, N.C.

Landry's 2024 Preseason Statistics:

| Year | Team | GP | GS T | <u>Tackle</u> | Sack | QBP | TFL | Int | PD | FF | <u>FR</u> |
|------|------|----|------|---------------|------|-----|-----|-----|----|----|-----------|
| 2024 | Ten | 0 | 0 | 0 | 0.0 | 0 | 0 | 0 | 0 | 0 | 0 |

Landry's Career Regular Season Statistics:

| <u> Year</u> | leam | GP | GS | lackie | Sack | QBP | IFL | Int | שי | <u>FF</u> | <u>FR</u> |
|--------------|------|----|----|--------|------|--------|--------|-----|----|-----------|-----------|
| 2018 | Ten | 15 | 3 | 46 | 4.5 | 18 | 2 | 0 | 2 | 1 | 0 |
| 2019 | Ten | 16 | 16 | 81 | 9.0 | 28 | 4 | 1 | 1 | 1 | 2 |
| 2020 | Ten | 16 | 16 | 69 | 5.5 | 29 | 10 | 1 | 5 | 0 | 0 |
| 2021 | Ten | 17 | 17 | 75 | 12.0 | 49 | 14 | 0 | 0 | 1 | 0 |
| 2022 | Ten | 0 | 0 | | - 1 | njured | Reserv | е | | | |
| 2023 | Ten | 17 | 10 | 69 | 10.5 | 48 | 14 | 0 | 0 | 0 | 0 |
| 2024 | Ten | 0 | 0 | 0 | 0.0 | 0 | 0 | 0 | 0 | 0 | 0 |
| Totals | | 81 | 62 | 340 | 41.5 | 175 | 44 | 2 | 8 | 3 | 2 |





Landry's Career Postseason Statistics:

| Year | Team | GP | GS | Tackle | Sack | QBP | TFL | Int | PD | FF | FR |
|--------|------|----|----|--------|------|-----|-----|-----|----|----|----|
| 2019 | Ten | 3 | 3 | 8 | 1.0 | 8 | 1 | 0 | 1 | 0 | 0 |
| 2020 | Ten | 1 | 1 | 10 | 2.0 | 4 | 1 | 0 | 0 | 0 | 0 |
| 2021 | Ten | 1 | 1 | 6 | 1.5 | 5 | 1 | 0 | 0 | 0 | 0 |
| Totals | | 5 | 5 | 24 | 4.5 | 17 | 3 | 0 | 1 | 0 | 0 |

Landry's Regular Season Single-Game Highs:

Tackles - 9 at Tampa Bay (11/12/23)

Sacks - 3 at Miami (12/11/23)

Quarterback Pressures - 9 at N.Y. Giants (12/16/18) **Interceptions -** 1 (Twice, last vs. Jacksonville, 9/20/20)

Forced Fumbles - 1 (Three times, last at Indianapolis, 10/31/21)

Fumble Recovery - 1 (Twice, last vs. Tampa Bay, 10/27/19)

Landry's Postseason Single-Game Highs:

Tackles - 10 vs. Baltimore (1/10/21)

Sacks - 2 vs. Baltimore (1/10/21)

Quarterback Pressures - 5 vs. Cincinnati (1/22/22)

FRANCHISE SACK LEADERS

In his sixth NFL season, **Harold Landry III** ranks in the top 11 in franchise history in career sacks. In the franchise's "Titans era" (1999–present), his sack total ranks behind only **Jevon Kearse** (52), **Jurrell Casey** (51) and **Derrick Morgan** (44.5).

Franchise career sack leaders*:

| Play | yer | Seasons | Sacks |
|------|-------------------|----------------------|-------|
| 1. | Elvin Bethea | 1968–1983 | 105.0 |
| 2. | Ray Childress | 1985–1995 | 75.5 |
| 3. | Jesse Baker | 1979–1987 | 66.0 |
| 4. | William Fuller | 1986–1993 | 59.0 |
| 5. | Sean Jones | 1988–1993 | 57.5 |
| 6. | Jevon Kearse | 1999–2003, 2008–2009 | 52.0 |
| 7. | Jurrell Casey | 2011–2019 | 51.0 |
| 8. | Robert Brazile | 1975–1984 | 48.0 |
| 9. | Ted Washington | 1973–1982 | 45.0 |
| 10. | Derrick Morgan | 2010–2018 | 44.5 |
| 11. | Harold Landry III | 2018-2023 | 41.5 |
| 12. | Kyle Vanden Bosch | 2005–2009 | 38.5 |
| 13. | Curley Culp | 1974–1980 | 31.0 |

^{*} Individual sacks did not become an official NFL statistic until 1982.

LANDRY'S TRIUMPHANT COMEBACK

In 2021, **Harold Landry III** was named to his first career Pro Bowl, finishing his fourth NFL season with a career-high 12 sacks. Then, poised to follow up on his career year, he suffered a knee injury before the start of the 2022 regular season. It forced him to spend all 17 games on injured reserve

In 2023, Landry bounced back from the injury to participate in every game and record 10.5 sacks. In doing so, he became the NFL's third veteran player since 1982 to miss an entire NFL season and come back the next year to record at least 10 sacks. The only previous players to do so were a pair of New Orleans Saints: **Joe Johnson** in 2000 (12 sacks) and **Charlie Clemons** in 2001 (13.5 sacks).

NFL players with 10 or more sacks in a season after missing the entire previous season, 1982 to 2023:

| | | Season | Season with | |
|-------------------|--------------------|--------|-------------|-------|
| Player | Team | Missed | 10+ Sacks | Sacks |
| Harold Landry III | Tennessee Titans | 2022 | 2023 | 10.5 |
| Charlie Clemons | New Orleans Saints | 2000 | 2001 | 13.5 |
| Joe Johnson | New Orleans Saints | 1999 | 2000 | 12.0 |

Note: Rookie seasons with 10-plus sacks excluded

TACKLES FOR LOSS, 2023 WEEKS 6-18

In 2023, from the time the Titans traveled to London for their Week 6 game against the Ravens through the end of the season, Harold Landry III was one of the NFL's most productive defenders. In that span, he not only tied for ninth place in the NFL with 9.5 sacks, but he also tied for sixth in the league with 13 total tackles for loss.

Most tackles for loss in 2023, Weeks 6-18:

| Play | ver er | Team | Tackles For Loss |
|------|-------------------------|-----------------------------|------------------|
| 1. | Khalil Mack | Los Angeles Chargers | s 16 |
| 2. | Maxx Crosby | Las Vegas Raiders | 15 |
| | Jeremiah Owusu-Koramoah | Cleveland Browns | 15 |
| 4. | Lavonte David | Tampa Bay Buccanee | ers 14 |
| | Danielle Hunter | Minnesota Vikings | 14 |
| 6. | Harold Landry III | Tennessee Titans | 13 |
| | Anfernee Jennings | New England Patriots | 13 |
| 8. | (seven tied) | | 12 |

FOURTH-QUARTER SACKS IN 2023

In 2023, Titans outside linebacker **Harold Landry III** recorded 10.5 total sacks, and 8.5 of his sacks came in the fourth quarter. His fourth-quarter total was more than any other NFL player.

Most sacks in the fourth quarter in 2023:

| Pla | yer | Team | 4th Quarter Sacks |
|-----|-------------------|----------------------|----------------------|
| 1. | Harold Landry | Tennessee Titans | 8.5 |
| 2. | Trey Hendrickson | Cincinnati Bengals | 8.0 |
| 3. | Josh Allen | Jacksonville Jaguars | 6.5 |
| 4. | Danielle Hunter | Minnesota Vikings | 6.0 |
| 5. | Justin Madubuike | Baltimore Ravens | 5.5 |
| | Haason Reddick | Philadelphia Eagles | 5.5 |
| 7. | Myles Garrett | Cleveland Browns | 5.0 |
| | Jadeveon Clowney | Baltimore Ravens | 5.0 |
| | Jonathan Greenard | Houston Texans | 5.0 |
| | Kwity Paye | Indianapolis Colts | 5.0 |

Since 1991, Landry's 8.5 fourth-quarter sacks in 2023 were more than any other Titans/Oilers player had in a season. The previous mark was 5.5 by **Jevon Kearse** in 2000.

Most fourth-quarter sacks by a Titans/Oilers player in a single season, 1991–2023:

| | | | 4th Quarter | |
|------|-------------------|--------|-------------|--|
| Play | yer | Season | Sacks | |
| 1. | Harold Landry III | 2023 | 8.5 | |
| 2. | Jevon Kearse | 2000 | 5.5 | |
| 3. | Ray Childress | 1991 | 5.0 | |
| | William Fuller | 1991 | 5.0 | |
| | Sean Jones | 1993 | 5.0 | |
| | Kyle Vanden Bosch | 2007 | 5.0 | |
| 7. | Jevon Kearse | 2003 | 4.5 | |
| 8. | (six tied) | | 4.0 | |





MORE TITANS OUTSIDE LINEBACKERS

59 - OLB ALI GAYE

6-6, 265, 1st Year/1st with Titans, Louisiana State


- > Ali Gaye was claimed by the Titans off waivers from the Houston Texans on Aug. 28, 2024.
- ➤ Gaye entered the NFL in 2023 as a rookie free agent with the Texans. He spent his entire rookie campaign on the team's practice squad.
- In three seasons at Louisiana State (2020-22), he appeared in 27 games with 26 starts and amassed 87 career tackles, 18 tackles for loss and seven sacks.



- > As a super senior in 2022, he was a team captain and collected 36 tackles, six tackles for loss and 2.5 sacks in 13 games (12 starts).
- > Prior to his time at LSU, he attended Arizona Western Community College (2018) and Garden City (Kan.) Community College (2019).
- ➤ He is a native of The Gambia and moved with his family to the United States when he was 12 years old.

92 - OLB JAYLEN HARRELL 6-4, 247, Rookie, Michigan

> Jaylen Harrell was selected by the Titans in the seventh round (252nd overall) of the 2024 NFL Draft. In four seasons at the University of Michigan, Harrell appeared in 46 games with 31 starts off the edge. He compiled 78 tackles, 19 tackles for loss, eight sacks, two forced fumbles and three pass breakups in a career that ended in three straight Big Ten Championships (2021-23) and the 2023 College Football Playoff National Championship.



- During his time in Ann Arbor, Harrell was Academic All-Big Ten three times (2021-23) and All-Big Ten honorable mention twice (2022-23).
- As a senior in 2023, he started all 15 games for the national champion Wolverines, totaling 31 tackles, nine tackles for loss, 6.5 sacks, two forced fumbles and one pass breakup.
- > His father, James Harrell, played linebacker in the NFL for the Detriot Lions (1979-83, 85-86) and the Kansas City Chiefs (1987). He also played for the USFL's Tampa Bay Bandits from 1984-85.
- > He is a native of Tampa, Fla.

42 - OLB CALEB MURPHY

6-3, 254, 2nd Year/2nd with Titans, Ferris State

- > Caleb Murphy was signed by the Titans as a rookie free agent on May 12, 2023.
- As a rookie in 2023, Murphy participated in three contests and contributed two tackles on special teams.
- Murphy played in 29 games over three seasons at Ferris State (2020-22), where he totaled 156 tackles, 40 sacks, 60.5 tackles for loss and eight forced fumbles.



- > As a senior in 2022, he started in 15 games at Ferris State and accumulated 93 tackles. 25.5 sacks. 39 tackles for loss and three forced fumbles. His 25.5 sacks set an NCAA single-season record. He also tied the NCAA record with 39 tackles for loss. His efforts helped Ferris State repeat as DII national champions.
- > Murphy became the first DII player ever to win the Ted Hendricks Award, given to the nation's top defensive end. He also was named GLIAC Player of the Year; won the Gene Upshaw Award, given to the best DII lineman; and won the Cliff Harris award as the nation's small college defensive player of the year.
- As a junior in 2021, he recorded 63 tackles, 14.5 sacks, 21.5 tackles for loss, five forced fumbles and one interception en route to being named the GLIAC Defensive Lineman of the Year and helping his team to the DII title. ➤ In 2019, he transferred to Ferris State from Grand Valley State, where he played in eight games and recorded 13 tackles and one sack.
- ➤ He is a native of Dowagiac, Mich.

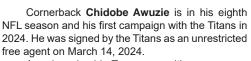


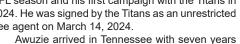
TITANS CORNERBACKS

| No. | Name | Ht | Wt | Ехр | College |
|-----|----------------------|------|-----|-----|------------------|
| 13 | Awuzie, Chidobe | 6-0 | 202 | 8 | Colorado |
| 39 | Baker Jr., Darrell | 6-1 | 190 | 2 | Georgia Southern |
| 29 | Brownlee Jr., Jarvis | 5-10 | 194 | R | Louisville |
| 21 | McCreary, Roger | 5-11 | 190 | 3 | Auburn |
| 38 | Sneed, L'Jarius | 6-1 | 192 | 5 | Louisiana Tech |
| | | | | | |

#13 • CB CHIDOBE AWUZIE

6-0, 202, 8th Year/1st with Titans, Colorado Pronunciation: CHIH-doe-bay ah-WOOZ-yay Click for complete bio





of experience and 86 total games with the Dallas Cowboys (2017-20) and Cincinnati Bengals (2021-23). His totals during that time included 74 starts, 369 tackles, six interceptions, 62 passes defensed, four forced fumbles and three fumble recoveries.

In his three seasons with the Bengals, Awuzie recorded two interceptions and broke up 25 passes, including six passes defensed in 15 games during the 2023 campaign.

Awuzie was a member of the 2021 Bengals squad that won the AFC and advanced to Super Bowl LVI. After recording a career-high two interceptions and tying his career high with 14 passes defensed during the regular season, he added an interception in the Super Bowl.

Awuzie was originally drafted by the Dallas Cowboys in the second round (60th overall) of the 2017 NFL Draft. In four seasons with the Cowboys, he played in 49 games with 42 starts and recorded 213 tackles, 37 passed defensed, four interceptions, two forced fumbles and two fumble

A native of San Jose, Calif., Awuzie attended the University of Colorado. In four collegiate seasons, he appeared in 47 games with 42 starts and tallied 35 passes defensed, three interceptions, five forced fumbles and three fumble recoveries.

Awuzie's 2024 Preseason Statistics:

| 2024 | Ten | 0 | 0 | 0 | 0.0 | 0 | 0 | 0 | 0 | 0 | 0 |
|------|------------------|---|---|---|-----|---|-----|-----|----|----|-----|
| | e's Care Team | | | | _ | | TFL | Int | PD | FF | FR_ |

Year Team GP GS Tackle Sack QBP TFL Int PD FF FR

| Totals | | 86 | 74 | 369 | 0.0 | 2 | 7 | 6 | 62 | 4 | 3 |
|--------|-----|----|----|-----|-----|---|---|---|----|---|---|
| 2024 | Ten | 0 | 0 | 0 | 0.0 | 0 | 0 | 0 | 0 | 0 | 0 |
| 2023 | Cin | 15 | 10 | 57 | 0.0 | 1 | 2 | 0 | 6 | 1 | 1 |
| 2022 | Cin | 8 | 8 | 35 | 0.0 | 0 | 0 | 0 | 5 | 1 | 0 |
| 2021 | Cin | 14 | 14 | 64 | 0.0 | 0 | 4 | 2 | 14 | 0 | 0 |
| 2020 | Dal | 8 | 6 | 38 | 0.0 | 0 | 0 | 1 | 5 | 0 | 1 |
| 2019 | Dal | 16 | 16 | 79 | 0.0 | 0 | 1 | 1 | 14 | 0 | 1 |
| 2018 | Dal | 15 | 14 | 71 | 0.0 | 1 | 0 | 1 | 11 | 1 | 0 |
| 2017 | Dal | 10 | 6 | 25 | 0.0 | 0 | 0 | 1 | 7 | 1 | 0 |

Awuzie's Career Postseason Statistics:

| Year | Team | GP | GS | Tackle | Sack | QBP | TFL | Int | PD | FF | FR |
|--------|------|----|----|--------|------|-----|-----|-----|----|----|----|
| 2018 | Dal | 2 | 2 | 12 | 0.0 | 0 | 0 | 0 | 2 | 0 | 0 |
| 2021 | Cin | 4 | 4 | 24 | 0.0 | 0 | 0 | 1 | 1 | 0 | 0 |
| Totals | | 6 | 6 | 36 | 0.0 | 0 | 0 | 1 | 3 | 0 | 0 |





Awuzie's Regular Season Single-Game Highs:

Tackles - 10 vs. Kansas City (1/2/22)

Interceptions - 1 (Six times, last vs. L.A. Chargers, 12/5/21)

Passes Defensed - 3 (Twice, last at N.Y. Jets, 9/25/22)

Forced Fumble - 1 (Four times, last at Pittsburgh, 12/23/23)

Fumble Recovery - 1 (Three times, last at Cleveland, 9/10/23)

Awuzie's Postseason Single-Game Highs:

Tackles - 8 at Kansas City (1/30/22)

Interceptions - 1 vs. L.A. Rams (2/13/22)

Passes Defensed - 1 (Three times, last vs. L.A. Rams, 2/13/22)

#21 • CB ROGER McCREARY

5-11, 190, 3rd Year/3rd with Titans, Auburn Click for complete bio

Cornerback **Roger McCreary** is in his third NFL season in 2024. He was selected by the Titans in the second round (35th overall) of the 2022 NFL Draft.

In his first two seasons, McCreary's totals included two interceptions and 170 tackles in 32 games (28 starts). His 170 tackles from 2022 to 2023 made up the NFL's third-highest total among



cornerbacks, trailing Buffalo's **Taron Johnson** (187) and former Chiefs cornerback and current Titan **L'Jarius Sneed** (186).

In 2023, McCreary ranked third on the team and led all Titans defensive backs with 86 tackles. Among all NFL cornerbacks, his 86 tackles tied Las Vegas' **Nate Hobbs** for the third-highest total behind Johnson (98) and Indianapolis' **Kenny Moore II** (93). McCreary added one interception, six passes defensed, two sacks, four quarterback pressures, seven tackles for loss and one forced fumble.

As a rookie, McCreary was one of three players on the team to start all 17 games (**Kevin Byard**, **Aaron Brewer**), and he became the first Titans rookie cornerback since **Adoree' Jackson** in 2017 to start every game. Only two other rookie cornerbacks in the NFL—Seattle's **Tariq Woolen** and the New York Jets' **Sauce Gardner**—started all 17 games in 2022. McCreary finished third on the Titans defense with 85 tackles, ranked second on the defense with eight passes defensed, and added one interception, two tackles for loss and one quarterback pressure.

During four seasons at Auburn (2018-21), McCreary appeared in 43 games with 23 starts and posted 135 tackles, five interceptions, 35 passes defensed, 10 stops for loss, a forced fumble and two fumble recoveries.



As a senior in 2021, McCreary started 12 games at cornerback for the Tigers and collected a career-best 49 tackles, an interception, a sack, two stops for loss and a team-best 16 passes defensed. He was a first-team All-America selection by The Athletic, Associated Press, ESPN and Reese's Senior Bowl.

As a junior in 2020, he established career highs with three interceptions and seven tackles for loss.

McCreary is a native of Mobile, Ala.

2024 Game Notes:

- > Against San Francisco (8/10), started and registered one tackle.
- > At New Orleans (8/25), started and registered one pass defensed.

McCreary's 2024 Preseason Statistics:

| Year | Team | GP | GS | Tackle | Sack | QBP | TFL | Int | PD | FF | FR |
|------|------|----|----|--------|------|-----|-----|-----|----|----|----|
| 2024 | Ten | 2 | 2 | 1 | 0.0 | 0 | 0 | 0 | 1 | 0 | 0 |

McCreary's Career Regular Season Statistics:

| Year | Team | GP | GS | Tackle | Sack | QBP | TFL | Int | PD | FF | FR |
|--------|------|----|----|--------|------|-----|-----|-----|----|----|----|
| 2022 | Ten | 17 | 17 | 85 | 0.0 | 1 | 2 | 1 | 8 | 0 | 0 |
| 2023 | Ten | 15 | 11 | 86 | 2.0 | 4 | 7 | 1 | 6 | 1 | 0 |
| 2024 | Ten | 0 | 0 | 0 | 0.0 | 0 | 0 | 0 | 0 | 0 | 0 |
| Totals | | 32 | 28 | 170 | 2.0 | 5 | 9 | 2 | 14 | 1 | 0 |

McCreary's Regular Season Single-Game Highs:

Tackles - 11 at Buffalo (9/19/22)

Sacks - 1 (Twice, last at Indianapolis, 10/8/23) Interceptions - 1 (Twice, last at Tampa Bay, 11/12/23)

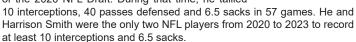
Passes Defensed - 2 at L.A. Chargers (12/18/22)

#38 • CB L'JARIUS SNEED

6-1, 192, 5th Year/1st with Titans, Louisiana Tech Click for complete bio

Cornerback **L'Jarius Sneed** is in his fifth NFL season and his first campaign with the Titans in 2024. He was acquired by the Titans in a trade with the Kansas City Chiefs on April 1, 2024.

Sneed spent four seasons with the Chiefs after they selected him in the fourth round (138th overall) of the 2020 NFL Draft. During that time, he tallied



Sneed also arrived in Tennessee with 13 games of postseason experience. He helped the Chiefs win two Super Bowls (LVII, LVIII), and his seven passes defensed tied for third in the postseason from 2020 to 2023. He became one of five NFL players from 2000 to 2023 with at least 75 tackles, two sacks and seven passes defensed in the postseason, joining Ray Lewis, James Farrior, Brian Dawkins and Rodney Harrison.

In 2023, he started 16 games at cornerback and amassed 78 tackles, two interceptions, a career-best 14 passes defensed and a fumble recovery. He was in the starting lineup for all four Chiefs postseason games and generated 17 tackles, three passes defensed and a forced fumble while helping the Chiefs to their second consecutive Super Bowl championship.

As a rookie in 2020, Sneed was named to the Pro Football Writers Association's All-Rookie team after notching 41 tackles, three interceptions, two sacks and seven passes defensed in nine games.

As a college player at Louisiana Tech, Sneed was named second-team All-Conference USA as a senior in 2019. He played safety and cornerback in college, and in 51 games, he registered 177 tackles, eight interceptions and 19 passed defensed.

He is a native of Minden, La.

Sneed's 2024 Preseason Statistics:

| l | Year | Team | GP | GS | Tackle | Sack | QBP | TFL | Int | PD | FF | FR |
|---|------|------|----|----|--------|------|-----|-----|-----|----|----|----|
| l | 2024 | Ten | 0 | 0 | 0 | 0.0 | 0 | 0 | 0 | 0 | 0 | 0 |







Sneed's Career Regular Season Statistics:

| Year | Team | GP | GS | Tackle | Sack | QBP | TFL | Int | PD | FF | FR |
|--------|------|----|----|--------|------|-----|-----|-----|----|----|----|
| 2020 | KC | 9 | 6 | 41 | 2.0 | 4 | 2 | 3 | 7 | 0 | 0 |
| 2021 | KC | 15 | 15 | 76 | 1.0 | 8 | 7 | 2 | 8 | 1 | 1 |
| 2022 | KC | 17 | 17 | 108 | 3.5 | 13 | 5 | 3 | 11 | 3 | 1 |
| 2023 | KC | 16 | 16 | 78 | 0.0 | 4 | 5 | 2 | 14 | 0 | 1 |
| Totals | | 57 | 54 | 303 | 6.5 | 29 | 19 | 10 | 40 | 4 | 3 |

Sneed's Career Postseason Statistics:

| Year | Team | GP | GS | Tackle | Sack | QBP | TFL | Int | PD | FF | FR |
|--------|------|----|----|--------|------|-----|-----|-----|----|----|----|
| 2020 | KC | 3 | 3 | 14 | 2.0 | 2 | 3 | 0 | 0 | 0 | 0 |
| 2021 | KC | 3 | 3 | 27 | 0.0 | 0 | 1 | 1 | 2 | 0 | 0 |
| 2022 | KC | 3 | 3 | 17 | 0.0 | 0 | 0 | 0 | 2 | 0 | 0 |
| 2023 | KC | 4 | 4 | 17 | 0.0 | 0 | 0 | 0 | 3 | 1 | 0 |
| Totals | | 13 | 13 | 75 | 2.0 | 2 | 4 | 1 | 7 | 1 | 0 |

Sneed's Regular Season Single-Game Highs:

Tackles - 9 (Three times, last at New England, 12/17/23) Interceptions - 1 (10 times, last vs. Philadelphia,11/20/23) Passes Defensed - 3 (Three times, last vs. Buffalo, 12/10/23)

Sacks - 1 (Six times, last at Tampa Bay, 10/2/22)

Tackles For Loss - 2 (Twice, last at New England, 12/17/23)
Forced Fumble - 1 (Four times, last vs. Las Vegas, 10/10/22)
Fumble Recovery - 1 (Three times, last at Jacksonville, 9/17/23)

Sneed's <u>Postseason</u> Single-Game Highs:

Tackles - 10 vs. Cincinnati (1/30/22) **Interceptions -** 1 vs. Cincinnati (1/30/22)

Passes Defensed - 2 (Twice, last vs. Miami, 1/13/24)

Sacks - 1 (Twice, last vs. Buffalo, 1/24/21)
Tackles For Loss - 2 vs. Cleveland (1/17/21)
Forced Fumble - 1 at Baltimore (1/28/24)

MORE TITANS CORNERBACKS

39 - CB DARRELL BAKER JR.

6-1, 190, 2nd Year/1st with Titans, Georgia Southern

> Darrell Baker Jr. was claimed by the Titans off waivers from the Indianapolis Colts on Aug. 29, 2024.

➤ Prior to joining the Titans, he spent two seasons (2022-23) with the Colts, playing in a total of 17 games with six starts. During that time, he posted 34 tackles, seven passes defensed and one fumble recovery



- > In 2023, Baker played in 14 games with six starts for the Colts, totaling 34 tackles and seven passes defensed.
- ➤ Baker entered the NFL in 2022 as an undrafted college free agent with the Arizona Cardinals. He was released at the end of his rookie training camp and then joined the Colts practice squad.
- > During his college career at Georgia Southern, he tallied 111 tackles, 4.5 tackles for loss, three interceptions, 17 passes defensed and two forced fumbles.
- > He is a native of Hephzibah, Ga.

29 - CB JARVIS BROWNLEE JR. 5-10, 194, Rookie, Louisville

- ➤ Jarvis Brownlee Jr. was selected by the Titans in the fifth round (146th overall) of the 2024 NFL Draft. ➤ He was a two-year starter at Louisville after spending three seasons at Florida State.
- > In five total collegiate seasons (2019-23), he appeared in 48 games with 37 starts and tallied 174 tackles, 7.5 tackles for loss, one sack, six interceptions, 28 passes defensed, one forced fumble and one fumble recovery.
- ➤ As a senior at Louisville in 2023, he played in 11 games with nine starts and recorded 28 tackles, one tackle for loss, one interception and one fumble recovery.
- > As a junior at Louisville in 2022, he started all 13 games at cornerback and finished third on the team with 66 tackles. He added 2.5 tackles for loss, two interceptions, and 12 pass breakups.
- He is a native of Miami, Fla.









TITANS SAFETIES

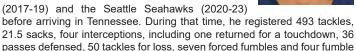
| No. | Name | Ht | Wt | Exp | College |
|-----|----------------|------|-----|-----|-----------------|
| 33 | Adams, Jamal | 6-1 | 213 | 8 | Louisiana State |
| 44 | Brown, Mike | 6-1 | 218 | 2 | Miami (Ohio) |
| 28 | Diggs, Quandre | 5-9 | 197 | 10 | Texas |
| 37 | Hooker, Amani | 5-11 | 210 | 6 | Iowa |
| 24 | Wood, Julius | 6-1 | 193 | R | East Carolina |
| | | | | | |

#33 • S JAMAL ADAMS

6-1, 213, 8th Year/1st with Titans, Louisiana State Click for complete bio

Safety **Jamal Adams** is in his eighth NFL season and his first campaign with the Titans in 2024. He was signed by the Titans as a free agent on July 11, 2024.

A three-time Pro Bowler (2018-20), Adams totaled seven seasons with the New York Jets (2017-19) and the Seattle Seahawks (2020-23)



recoveries in 80 starts.

From 2017 to 2023, his 21.5 sacks were the most in the NFL by a defensive back.

In 2023, Adams started nine games for Seattle and tallied 48 tackles, seven tackles for loss and two passes defensed.

Adams was traded to the Seattle Seahawks prior to the 2020 season. That year, he registered an NFL record for most sacks by a defensive back in a single season with a career-high 9.5 on his way to being named to his third Pro Bowl and second-team AP All-Pro.

Adams was selected by the New York Jets in the first round (sixth overall) of the 2017 NFL Draft. During his time with the Jets, he earned second-team AP All-Pro honors in 2018 and was a first-team selection in 2019

A native of Lewisville, Texas, Adams played three seasons (2014-16) at Louisiana State University and was named to the AP All-SEC first team as a junior.

Adams' 2024 Preseason Statistics:

| Year | Team | GP | GS | Tackle | Sack | QBP | TFL | Int | PD | FF | FR |
|------|------|----|----|--------|------|-----|-----|-----|----|----|----|
| 2024 | Ten | 0 | 0 | 0 | 0.0 | 0 | 0 | 0 | 0 | 0 | 0 |

Adams' Career Regular Season Statistics:

| Year | Team | GP | GS | Tackle | Sack | QBP | TFL | Int | PD | FF | FR |
|--------|------|----|----|--------|------|-----|-----|-----|----|----|----|
| 2017 | NYJ | 16 | 16 | 82 | 2.0 | 5 | 9 | 0 | 6 | 1 | 2 |
| 2018 | NYJ | 16 | 16 | 115 | 3.5 | 16 | 4 | 1 | 11 | 3 | 1 |
| 2019 | NYJ | 14 | 14 | 75 | 6.5 | 17 | 10 | 1 | 7 | 2 | 1 |
| 2020 | Sea | 12 | 12 | 83 | 9.5 | 25 | 11 | 0 | 3 | 1 | 0 |
| 2021 | Sea | 12 | 12 | 87 | 0.0 | 6 | 4 | 2 | 5 | 0 | 0 |
| 2022 | Sea | 1 | 1 | 3 | 0.0 | 1 | 0 | 0 | 1 | 0 | 0 |
| 2023 | Sea | 9 | 9 | 48 | 0.0 | 8 | 7 | 0 | 2 | 0 | 0 |
| 2024 | Ten | 0 | 0 | 0 | 0.0 | 0 | 0 | 0 | 0 | 0 | 0 |
| Totals | | 80 | 80 | 493 | 21.5 | 78 | 50 | 4 | 36 | 7 | 4 |

Adams' Career Postseason Statistics:

| Year | Team | GP | GS | Tackle | Sack | QBP | TFL | Int | PD | FF | FR |
|--------|------|----|----|--------|------|-----|-----|-----|----|----|----|
| 2020 | Sea | 1 | 1 | 4 | 0.0 | 0 | 0 | 0 | 3 | 0 | 0 |
| Totals | | 1 | 1 | 4 | 0.0 | 0 | 0 | 0 | 3 | 0 | 0 |

Adams' Regular Season Single-Game Highs:

Tackles - 12 (Three times, last at Minnesota, 9/26/21)

Interceptions - 1 (Four times, last at Washington, 12/29/21)

Passes Defensed - 3 (Three times, last at New England, 11/24/18)

Tackles For Loss - 3 (Twice, last at Washington, 11/17/19)

Forced Fumble - 2 vs. N.Y. Giants (11/10/19)

Fumble Recovery - 1 (Four times, last vs. N.Y. Giants, 11/10/19)

Adams' Postseason Single-Game Highs:

Tackles - 4 vs. L.A. Rams (1/9/21)

Passes Defensed - 3 vs. L.A. Rams (1/9/21)

SACKS BY DEFENSIVE BACKS, 2017-2023

From the time he entered the NFL as a first-round pick in 2017 through the end of the 2023 campaign, **Jamal Adams** registered 21.5 sacks to lead all NFL defensive backs.

Most sacks by defensive backs, 2017-2023:

| Def | ensive Back | Sacks | |
|-----|------------------|-------|--|
| 1. | Jamal Adams | 21.5 | |
| 2. | Antoine Winfield | 15.0 | |
| 3. | Harrison Smith | 12.0 | |
| 4. | Mike Hilton | 11.5 | |
| | Derwin James | 11.5 | |
| 6. | Jordan Poyer | 11.0 | |
| 7. | Logan Ryan | 10.5 | |
| 8. | Kenny Moore | 9.5 | |
| | Desmond King | 9.5 | |
| 10. | (three tied) | 8.5 | |
| | | | |

#28 • S QUANDRE DIGGS

5-9, 197, 10th Year/1st with Titans, Texas Click for complete bio

Three-time Pro Bowl safety **Quandre Diggs** is in his 10th NFL season and his first campaign with the Titans in 2024. He was signed by the Titans as a free agent on Aug. 6, 2024.

Prior to arriving in Tennessee, Diggs totaled nine seasons between his time with the Detroit Lions (2015-19) and Seattle Seahawks (2019-23). He was

originally drafted by the Lions in the sixth round (200th overall) of the 2015 NFL Draft and later traded to the Seahawks during the 2019 campaign. His career totals with the Lions and Seahawks included 137 games played, 112 starts, 24 interceptions, 56 passes defensed, 574 tackles, one sack, five forced fumbles and two fumble recoveries. He was named to three consecutive Pro Bowls from 2020 to 2022.

In 2023, Diggs started every game for the Seahawks for the fourth consecutive season. He totaled a career-high 95 tackles to go along with one interception and five passes defensed.

From 2017 through 2022, Diggs was the NFL's only player to record at least three interceptions every season. He set a career benchmark with five interceptions in 2020 and matched the number in 2021.

Diggs started a total of eight games in his first two years in Detroit. In his third season, he registered 11 starts before starting 16 games for the first time in 2018.

A native of Houston, Texas, Diggs played cornerback at the University of Texas, where he never missed a game in four seasons, appearing in 52 games with 49 starts. He finished his collegiate career tied for ninth in Longhorns history with 11 interceptions, while his 37 career passes defensed tied for ninth on the all-time list. He earned All-Big 12 honors three times (2011, 2013, 2014).

2024 Game Notes:

> At New Orleans (8/25), started in his Titans preseason debut.







Diggs' 2024 Preseason Statistics:

| Year | Team | GP | GS | Tackle | Sack | QBP | TFL | Int | PD | FF | FR |
|------|------|----|----|--------|------|-----|-----|-----|----|----|----|
| 2024 | Ten | 1 | 1 | 0 | 0.0 | 0 | 0 | 0 | 0 | 0 | 0 |

Diggs' Career Regular Season Statistics:

| Year | Team | GP | GS | Tackle | Sack | QBP | TFL | Int | PD | FF | FR |
|--------|--------|------|-----|--------|------|-----|-----|-----|----|----|----|
| 2015 | Det | 16 | 4 | 35 | 0.0 | | 2 | 0 | 6 | 1 | 1 |
| 2016 | Det | 12 | 4 | 42 | 0.0 | | 2 | 0 | 1 | 1 | 0 |
| 2017 | Det | 16 | 11 | 54 | 1.0 | 3 | 5 | 3 | 9 | 1 | 0 |
| 2018 | Det | 16 | 16 | 78 | 0.0 | 1 | 3 | 3 | 8 | 0 | 0 |
| 2019 | Det/Se | a 10 | 10 | 41 | 0.0 | 0 | 0 | 3 | 3 | 1 | 1 |
| 2020 | Sea | 16 | 16 | 64 | 0.0 | 0 | 0 | 5 | 10 | 0 | 0 |
| 2021 | Sea | 17 | 17 | 94 | 0.0 | 0 | 1 | 5 | 7 | 0 | 0 |
| 2022 | Sea | 17 | 17 | 71 | 0.0 | 0 | 1 | 4 | 7 | 1 | 0 |
| 2023 | Sea | 17 | 17 | 95 | 0.0 | 1 | 1 | 1 | 5 | 0 | 0 |
| 2024 | Ten | 0 | 0 | 0 | 0.0 | 0 | 0 | 0 | 0 | 0 | 0 |
| Totals | | 137 | 112 | 574 | 1.0 | 5 | 15 | 24 | 56 | 5 | 2 |

Diggs' Career <u>Postseason</u> Statistics:

| Year | Team | GP | GS | Tackle | Sack | QBP | TFL | Int | PD | FF | FR |
|---------------|------|----|----|--------|------|-----|-----|-----|----|----|----|
| 2019 | Sea | 2 | 2 | 8 | 0.0 | 0 | 0 | 0 | 0 | 0 | 0 |
| 2020 | Sea | 1 | 1 | 5 | 0.0 | 0 | 0 | 0 | 0 | 0 | 0 |
| 2022 | Sea | 1 | 1 | 5 | 0.0 | 0 | 0 | 0 | 0 | 0 | 0 |
| Totals | | 4 | 4 | 18 | 0.0 | 0 | 0 | 0 | 0 | 0 | 0 |

Diggs' Regular Season Single-Game Highs:

Tackles - 13 at L.A. Rams (11/19/23)

Interceptions - 2 (Twice, last vs. Las Vegas, 11/27/22)

Passes Defensed - 3 vs. Arizona (9/10/17)

Diggs' Postseason Single-Game Highs:

Tackles - 5 (Twice, last at San Francisco, 1/14/23)

INTERCEPTIONS, 2017-2023

From 2017, which was **Quandre Digs'** third NFL season, through the end of the 2023 campaign, he tied **Tyrann Mathieu** for fifth in the NFL with 24 total interceptions. Only **Xavien Howard** (29), **Kevin Byard** (28), **Justin Simmons** (28) and **J.C. Jackson** (26) had more during that span.

Most interceptions from 2017 to 2023:

| Play | yer | Interceptions | |
|------|----------------|---------------|--|
| 1. | Xavien Howard | 29 | |
| 2. | Kevin Byard | 28 | |
| | Justin Simmons | 28 | |
| 4. | J.C. Jackson | 26 | |
| 5. | Quandre Diggs | 24 | |
| | Tyrann Mathieu | 24 | |
| 7. | Jordan Poyer | 22 | |
| | Darius Slay | 22 | |
| | Harrison Smith | 22 | |
| 10. | (three tied) | 20 | |
| | | | |

#37 • S AMANI HOOKER

5-11, 210, 6th Year/6th with Titans, Iowa Click for complete bio

Safety **Amani Hooker** is in his sixth NFL season in 2024. He was selected by the Titans in the fourth round (116th overall) of the 2019 NFL Draft.

During his first five seasons, Hooker's totals included seven interceptions, 22 passes defensed, and 245 tackles in 66 games (37 starts). Only **Kevin Byard** had more interceptions for the team from 2019 through 2023.



In 2023, Hooker played in 13 games and recorded a career-high 13 starts. He also established a career high with 80 tackles, which ranked fourth on the defense, and added one interception, seven passes defensed, two quarterback pressures and three tackles for loss. He finished the campaign on injured reserve.

In 2022, Hooker was limited to nine games due to injuries. He contributed 46 tackles, one interception, three passes defensed, one forced fumble, one fumble recovery, four quarterback pressures and one tackle for loss.

Hooker appeared in 12 games in 2021 with a career-high 12 starts. He totaled a career-best 62 tackles, one tackle for loss, one interception, four passes defensed and one forced fumble. He added seven tackles and an interception in the team's divisional playoff contest.

In 2020, Hooker played 16 games with three starts. He tied **Malcolm Butler** for the team lead with four interceptions and ranked fourth on the team with seven special teams tackles. Additionally, he totaled one tackle for loss and eight passes defensed.

As a rookie in 2019, Hooker played as a reserve safety in all 16 games and collected 13 tackles while ranking third on the team with eight special teams tackles.

During a three-year career at lowa, Hooker played in 36 games with 19 starts and totaled 125 tackles, six interceptions, a sack, 3.5 tackles for loss and nine passes defensed. He declared for the NFL Draft following his junior campaign.

Hooker is a native of Minneapolis, Minn.

Team GP GS Tackle Sack QBP

2024 Game Notes:

> Against San Francisco (8/10), started and recorded a tackle.

Hooker's 2024 Preseason Statistics:

| 2024 | ien | 2 | 2 | 1 | 0.0 | 0 | 0 | 0 | 0 | 0 | 0 |
|------------------|-------------|--------------|-------|--------------|----------|--------|-----|-----|----|----|----|
| Hooke | er's Care | er <u>Re</u> | gular | Seaso | n Statis | stics: | | | | | |
| | | | | | | | | | | | |
| Year | Team | GP | GS | Tackle | Sack | QBP | TFL | Int | PD | FF | FR |
| Year 2019 | Team Ten | | | Tackle 13 | | _ | | | | | |

| 2019 | Ten | 16 | 0 | 13 | 0.0 | 0 | 0 | 0 | 0 | 0 | 0 |
|--------|-----|----|----|-----|-----|---|---|---|----|---|---|
| 2020 | Ten | 16 | 3 | 44 | 0.0 | 0 | 1 | 4 | 8 | 0 | 0 |
| 2021 | Ten | 12 | 12 | 62 | 0.0 | 0 | 1 | 1 | 4 | 1 | 0 |
| 2022 | Ten | 9 | 9 | 46 | 0.0 | 4 | 1 | 1 | 3 | 1 | 1 |
| 2023 | Ten | 13 | 13 | 80 | 0.0 | 2 | 3 | 1 | 7 | 0 | 0 |
| 2024 | Ten | 0 | 0 | 0 | 0.0 | 0 | 0 | 0 | 0 | 0 | 0 |
| Totals | | 66 | 37 | 245 | 0.0 | 6 | 6 | 7 | 22 | 2 | 1 |
| | | | | | | | | | | | |







Hooker's Career Postseason Statistics:

| Year | Team | GP | GS T | <u>Tackle</u> | Sack | QBP | TFL | Int | PD | FF | <u>FR</u> |
|---------------|------|----|------|---------------|------|-----|-----|-----|----|----|-----------|
| 2019 | Ten | 3 | 0 | 3 | 0.0 | 0 | 0 | 0 | 0 | 0 | 0 |
| 2020 | Ten | 1 | 0 | 0 | 0.0 | 0 | 0 | 0 | 0 | 0 | 0 |
| 2021 | Ten | 1 | 1 | 7 | 0.0 | 0 | 0 | 1 | 2 | 0 | 0 |
| Totals | | 5 | 1 | 10 | 0.0 | 0 | 0 | 1 | 2 | 0 | 0 |

Hooker's Regular Season Single-Game Highs:

Tackles - 12 at L.A. Rams (11/7/21)

Interceptions - 1 (Seven times, last at New Orleans, 9/10/23)

Passes Defensed - 2 (Three times, last vs. Indianapolis, 12/3/23)

Hooker's Playoff Single-Game Highs:

Tackles - 7 vs. Cincinnati (1/22/22) Interceptions - 1 vs. Cincinnati (1/22/22) Passes Defensed - 2 vs. Cincinnati (1/22/22)

MORE TITANS SAFETIES

44 - S MIKE BROWN

6-1, 218, 2nd Year/2nd with Titans, Miami (Ohio)

- > Mike Brown was signed by the Titans off the practice squad of the Cleveland Browns on Jan. 2, 2023.
- > In 2023, Brown appeared in nine contests with one start. He produced seven tackles and one pass defensed.
- > With the Titans in 2022, he was inactive for the only game he was on the 53-man roster.
- ➤ Brown originally signed with the Minnesota Vikings as a rookie free agent on May 1, 2022. He spent training camp with the Vikings before being released. After a stint on Green Bay's practice squad, he rejoined the Vikings practice squad on Oct. 5, was released on Oct. 18, and then joined the Browns on Oct. 25. He appeared in three games with the Browns and registered one special teams tackle.
- > During his career at the Miami University (Ohio), he played in 54 games, tallying 196 total tackles, 15.5 tackles for loss and four interceptions.
- ➤ As a senior in 2021, he appeared in 13 games and posted a career high in tackles (64), tackles for loss (9.5) and sacks (1.5).
- > He is a native of Grand Rapids, Mich.

24 - DB JULIUS WOOD 6-1, 193, Rookie, East Carolina

- > Julius Wood was acquired off waivers from the Dallas Cowboys on Aug. 28, 2024.
- > Wood entered the NFL in 2024 as a rookie free agent with the Cowboys.
- ➤ Wood spent three seasons at East Carolina (2021-23) after two years at Blinn College (2019-20).
- At East Carolina, he appeared in 37 games with 24 starts. His statistics with the Pirates included 189
- tackles, 5.5 tackles for loss, four interceptions, three forced fumbles and eight passes defensed.
- As a super senior in 2023, he was named team co-captain and earned first-team All-AAC honors after starting all 12 games and leading the team with 86 tackles. He added a team-high two interceptions, three tackles for loss and a pass breakup.
- He is a native of Columbus, Ohio.





TITANS SPECIALISTS

PUNTERS

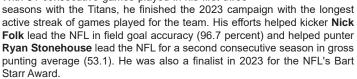
| No. | Name | Ht | Wt | Exp | College |
|-----|------------------|------|-----|-----|----------------|
| 4 | Stonehouse, Ryan | 5-10 | 193 | 3 | Colorado State |
| | | | | | |
| KIC | KERS | | | | |
| No. | Name | Ht | Wt | Exp | College |
| 6 | Folk, Nick | 6-1 | 225 | 17 | Arizona |
| | | | | | |
| LON | NG SNAPPERS | | | | |
| No. | Name | Ht | Wt | Exp | College |
| 46 | Cox, Morgan | 6-4 | 233 | 15 | Tennessee |

#46 • LS MORGAN COX

6-4, 233, 15th Year/4th with Titans, Tennessee Click for complete bio

Long snapper **Morgan Cox** is in his 15th NFL season and his fourth campaign with the Titans in 2024. He was signed by the Titans as an unrestricted free agent on March 19, 2021.

In 2023, Cox handled all of the team's long snapping duties for the third consecutive season. With 51 consecutive games played in his first three



In 2022, Cox was named to his fifth career Pro Bowl. He has more Pro Bowl appearances than any other player at his position since the league began naming long snappers to the Pro Bowl in 2004.

His steady play in 2022 helped Stonehouse, a rookie, lead the league and set a new NFL record with a 53.1-yard gross punting average. Stonehouse also finished fourth in the NFL and set a rookie record with a 44.0-yard net average. Meanwhile, kicker **Randy Bullock** made 17 of 20 field goals (85.0 percent) and made all 28 extra point attempts.

In 2021, Cox handled all of the team's long snapping duties in 17 regular season games and one postseason game. He helped Bullock finish ninth in franchise history with 120 points in a single season, including three game-winning field goals (Sept. 19 at Seattle, Oct. 31 at Indianapolis and Dec. 23 against San Francisco). He also snapped for punter **Brett Kern**, who had the league's third-best ratio of punts inside the 20 to touchbacks (18:1).

In his first 11 seasons, Cox appeared in 165 regular season games for the Baltimore Ravens, serving as the team's primary long snapper after entering the NFL as an undrafted free agent in 2010. He was selected to four Pro Bowls and was a part of five playoff teams in Baltimore, totaling 10 postseason games played.

In 2020, he earned his fourth career Pro Bowl selection. He helped kicker **Justin Tucker** record his fifth consecutive season with at least 130 points, tying the NFL record of consecutive seasons with 130-plus points. Tucker connected on 26 of 29 field goals (89.7 percent) and was 52 of 53 on extra points (98.1 percent). Cox also snapped on all 51 of **Sam Koch's** 51 punts, as Koch was the NFL's only punter to place at least 20 punts (22) inside in the 20-yard line and have no more than one touchback.

A native of Collierville, Tenn., Cox played 38 games in three seasons (2007-09) as the primary long snapper at the University of Tennessee.







Cox's 2024 Preseason Statistics:

| Year | Team | GP | GS | SpT Tackles |
|------|------|----|----|-------------|
| 2024 | Ten | 2 | 0 | 0 |

Cox's Career Regular Season Statistics:

| OUX 3 | Carcer I | tegulai e | cason c | tatiotics. | |
|-------|----------|----------------------|---------|-------------|---|
| Year | Team | GP | GS | SpT Tackles | _ |
| 2010 | Bal | 15 | 0 | 1 | |
| 2011 | Bal | 16 | 0 | 0 | |
| 2012 | Bal | 16 | 0 | 2 | |
| 2013 | Bal | 16 | 0 | 2 | |
| 2014 | Bal | 7 | 0 | 0 | |
| 2015 | Bal | 16 | 0 | 0 | |
| 2016 | Bal | 16 | 0 | 2 | |
| 2017 | Bal | 16 | 0 | 1 | |
| 2018 | Bal | 16 | 0 | 1 | |
| 2019 | Bal | 16 | 0 | 0 | |
| 2020 | Bal | 15 | 0 | 2 | |
| 2021 | Ten | 17 | 0 | 1 | |
| 2022 | Ten | 17 | 0 | 1 | |
| 2023 | Ten | 17 | 0 | 1 | |
| 2024 | Ten | 0 | 0 | 0 | _ |
| NFL T | otals | 216 | 0 | 14 | |

Cox's Career Postseason Statistics:

| Year | Team | GP | GS | SpT Tackles |
|--------|----------|----|----|-------------|
| 2011 | Bal | 2 | 0 | 0 |
| 2012 | Bal | 4 | 0 | 0 |
| 2018 | Bal | 1 | 0 | 0 |
| 2019 | Bal | 1 | 0 | 0 |
| 2020 | Bal | 2 | 0 | 0 |
| 2021 | Ten | 1 | 0 | 0 |
| Plavof | f Totals | 11 | 0 | 0 |

MOST GAMES BY ACTIVE NFL PLAYERS

Two current members of the Titans roster are included in the top 10 in the NFL's list of most career games by active players: long snapper **Morgan Cox** and kicker **Nick Folk**.

Most career games by active NFL players:

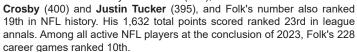
| Player | | Pos | Current Team | Career Games |
|--------|-----------------|-----|---------------------|--------------|
| 1. | Marcedes Lewis | TE | Chicago Bears | 268 |
| 2. | Matt Prater | K | Arizona Cardinals | 250 |
| 3. | Calais Campbell | DL | Atlanta Falcons | 244 |
| 4. | J.J. Jansen | LS | Carolina Panthers | 243 |
| 5. | Thomas Morstead | Р | New York Jets | 238 |
| 6. | Aaron Rodgers | QB | New York Jets | 231 |
| 7. | Nick Folk | K | Tennessee Titans | 228 |
| 8. | Jon Weeks | LS | Houston Texans | 227 |
| 9. | Jerry Hughes | DL | Houston Texans | 218 |
| 10. | Morgan Cox | LS | Tennessee Titans | 216 |

#6 • K NICK FOLK

6-1, 225, 17th Year/2nd with Titans, Arizona Click for complete bio

Kicker **Nick Folk** is in his 17th NFL season and his second campaign with the Titans in 2024. He was acquired by the Titans in a trade with the New England Patriots on Aug. 29, 2023.

At the conclusion of the 2023 season, Folk's 382 career field goals ranked fourth among all active kickers behind only **Matt Prater** (401), **Mason**



Through 2023, Folk carried an all-time NFL-record streak of 78 consecutive field goals from under 40 yards—a streak going back to 2017. Tucker previously owned the record with 70 straight under-40-yarders from 2016 to 2020.

In his first season in Tennessee, Folk appeared in all 17 games and made 29 field goals on 30 attempts. His career-best 96.7 percent accuracy on field goals led the NFL and tied for the 14th-best single-season mark in NFL history. It also established a new franchise record for a single season, breaking the record of 92.3 percent by Al Del Greco (1998) and Rob Bironas (2010). Folk's initial season with the Titans also included 28 extra points on 30 attempts. His 115 total points tied for the 13th-best single-season total in franchise history.

In his first 15 NFL seasons prior to joining the Titans, Folk spent time with the Dallas Cowboys (2007-09), New York Jets (2010-2016), Tampa Bay Buccaneers (2017) and Patriots (2019-22). During that time, he connected on 82.9 percent (353 of 426) of his field goal attempts and 96.8 percent of his extra point attempts (458 of 473). He had 10 seasons with at least 100 points, including a league-leading 150 points in 2021 with the Patriots. He registered 11 game-winning field goals in the regular season and one in postseason play.

Over his four years with New England, Folk made 108 of his 121 field goal attempts (89.3 percent) in 57 games. He departed the Patriots in fifth place on the New England all-time field goal list and tied for seventh place on the franchise's all-time scoring list with 440 total points.

In 2022, he played in all 17 games for New England and totaled 128 points on 32-of-37 field goal attempts. He was also 32-of-35 on extra points. Folk became one of six all-time NFL players to have at least five seasons with 30 field goals, joining Tucker (eight), **Stephen Gostkowski** (five), **Robbie Gould** (five), **John Carney** (five) and **David Akers** (five).

Folk established the NFL record for consecutive field goals made under 50 yards with a streak of 64 such kicks from Oct. 5, 2017 to Oct. 16, 2022. He broke the record (56 consecutive) set by **Ryan Succop** of the Titans from 2014 to 2017.

While with the Patriots, he also set the franchise mark for consecutive field goals made (36) during a streak that spanned from 2020 to 2021 and posted the third-highest field goal percentage for a season by a Patriot in 2020 (92.9).

Folk entered the NFL as a sixth-round selection by the Dallas in the 2007 NFL Draft. As a rookie for the Cowboys, he earned a Pro Bowl selection and all-rookie honors.

A native of Sherman Oaks, Calif., Folk attended the University of Arizona, where he earned All-PAC 10 accolades in his final season.

Folk's 2024 Preseason Statistics:

| Year | Team | GP | FGM | FGA | Pct | Lg | XPM | XPA | Pts |
|------|------|----|-----|-----|------|----|-----|-----|-----|
| 2024 | Ten | 3 | 1 | 2 | 50.0 | 39 | 4 | 4 | 7 |







| Folk's | Career | Regular | Seaso | n Stati | stics: |
|--------|--------|---------|------------|---------|--------|
| Year | Team | GP | FGM | FGA | Pct |
| 2007 | Dal | 16 | 26 | 31 | 83 9 |

| Year | Team | GP | FGM | FGA | Pct | Lg | XPM | XPA | Pts |
|-------|-------|-----|-----|-----|------|----|-----|-----|-------|
| 2007 | Dal | 16 | 26 | 31 | 83.9 | 53 | 53 | 53 | 131 |
| 2008 | Dal | 16 | 20 | 22 | 90.9 | 52 | 42 | 42 | 102 |
| 2009 | Dal | 14 | 18 | 28 | 64.3 | 51 | 36 | 36 | 90 |
| 2010 | NYJ | 16 | 30 | 39 | 76.9 | 56 | 37 | 37 | 127 |
| 2011 | NYJ | 16 | 19 | 25 | 76.0 | 51 | 44 | 44 | 101 |
| 2012 | NYJ | 16 | 21 | 27 | 77.8 | 54 | 30 | 30 | 93 |
| 2013 | NYJ | 16 | 33 | 36 | 91.7 | 54 | 27 | 27 | 126 |
| 2014 | NYJ | 16 | 32 | 39 | 82.1 | 55 | 23 | 23 | 119 |
| 2015 | NYJ | 8 | 13 | 16 | 81.3 | 55 | 19 | 19 | 58 |
| 2016 | NYJ | 16 | 27 | 31 | 87.1 | 51 | 24 | 26 | 105 |
| 2017 | TB | 4 | 6 | 11 | 54.5 | 50 | 7 | 9 | 25 |
| 2019 | NE | 7 | 14 | 17 | 82.4 | 51 | 12 | 12 | 54 |
| 2020 | NE | 16 | 26 | 28 | 92.9 | 51 | 30 | 33 | 108 |
| 2021 | NE | 17 | 36 | 39 | 92.3 | 53 | 42 | 47 | 150 |
| 2022 | NE | 17 | 32 | 37 | 86.5 | 54 | 32 | 35 | 128 |
| 2023 | Ten | 17 | 29 | 30 | 96.7 | 53 | 28 | 30 | 115 |
| 2024 | Ten | 0 | 0 | 0 | - | _ | 0 | 0 | 0 |
| NFL 1 | otals | 228 | 382 | 456 | 83.8 | 56 | 486 | 503 | 1,632 |

Folk's Career Postseason Statistics:

| Year | Team | GP | FGM | FGA | Pct | Lg | XPM | XPA | Pts |
|-------|-----------|----|-----|-----|-------|----|-----|-----|-----|
| 2007 | Dal | 1 | 1 | 1 | 100.0 | 34 | 2 | 2 | 5 |
| 2010 | NYJ | 3 | 2 | 3 | 66.7 | 42 | 8 | 8 | 14 |
| 2019 | NE | 1 | 2 | 2 | 100.0 | 36 | 1 | 1 | 7 |
| 2021 | NE | 1 | 1 | 1 | 100.0 | 44 | 2 | 2 | 5 |
| Playo | ff Totals | 6 | 6 | 7 | 85.7 | 44 | 13 | 13 | 31 |

Folk's Regular Season Single-Game Highs:

Field Goals Made - 5 (six times, last at New Orleans, 9/10/23)

Field Goal Attempts - 6 vs. Tennessee (11/28/21)

Longest Field Goal - 56 at Denver (10/17/10)

PATs Made - 6 (five times, last vs. Cleveland, 11/14/21)

PATs Attempted - 7 vs. N.Y. Jets (10/24/21)

Points - 18 vs. Tennessee (11/28/21)

Folk's Playoff Single-Game Highs:


Field Goals Made - 2 vs. Tennessee (1/4/20)

Field Goal Attempts - 2 vs. Tennessee (1/4/20)

Longest Field Goal - 44 at Buffalo (1/15/22)

PATs Made - 4 at New England (1/16/11) PATs Attempted - 4 at New England (1/16/11)

Points - 6 vs. Tennessee (1/4/20)



FIELD GOAL LEADERS, ACTIVE PLAYERS

Among all active NFL kickers (finished 2023 on an active roster, practice squad or reserve list), Nick Folk ranks behind only Arizona's Matt Prater and Baltimore's Justin Tucker in career field goals.

Through 2023, Folk's 382 career field goals ranked 19th in NFL history.

Most field goals among active NFL players:

| Kicl | cer | Current Team | Career FGs |
|------|-----------------|---------------------|------------|
| 1. | Matt Prater | Arizona Cardinals | 401 |
| 2. | Justin Tucker | Baltimore Ravens | 395 |
| 3. | Nick Folk | Tennessee Titans | 382 |
| 4. | Greg Zuerlein | New York Jets | 329 |
| 5. | Graham Gano | New York Giants | 324 |
| 6. | Chris Boswell | Pittsburgh Steelers | 231 |
| 7. | Jason Myers | Seattle Seahawks | 230 |
| 8. | Dustin Hopkins | Cleveland Browns | 223 |
| 9. | Cairo Santos | Chicago Bears | 220 |
| 10. | Harrison Butker | Kansas City Chiefs | 197 |

FIELD GOAL ACCURACY IN 2023

In his first season in Tennessee, kicker Nick Folk made 29 of his 30 field goal attempts. His 96.7 percent accuracy led the NFL. Folk's percentage qualified as the best of his career and tied for the 13th-best single-season mark in NFL history among qualifiers.

NFL field goal percentage leaders in 2023:

| THE HOLD GOLD POTOCHIAGO TOUGOTO III 2020. | | | | Field Goals | | | |
|--|------------------|----------------------|------|-------------|-------|--|--|
| Player | | Team | Made | Attempts | Pct | | |
| 1. | Nick Folk | Tennessee Titans | 29 | 30 | 96.7% | | |
| 2. | Ka'imi Fairbairn | Houston Texans | 27 | 28 | 96.4% | | |
| 3. | Brandon Aubrey | Dallas Cowboys | 36 | 38 | 94.7% | | |
| 4. | Harrison Butker | Kansas City Chiefs | 33 | 35 | 94.3% | | |
| 5. | Cameron Dicker | Los Angeles Chargers | 31 | 33 | 93.9% | | |
| 6. | Jake Elliott | Philadelphia Eagles | 30 | 32 | 93.8% | | |
| 7. | Chris Boswell | Pittsburgh Steelers | 29 | 31 | 93.5% | | |
| | Chase McLaughlin | Tampa Bay Buccaneers | 29 | 31 | 93.5% | | |
| 9. | Cairo Santos | Chicago Bears | 35 | 38 | 92.1% | | |
| | Greg Zuerlein | New York Jets | 35 | 38 | 92.1% | | |

FRANCHISE RECORD, FG PERCENTAGE

In 2023, Nick Folk set the franchise record for single-season field goal accuracy, connecting on 29 of his 30 attempts for a rate of 96.7 percent.

Al Del Greco established the previous club benchmark in 1998 with 36 successful field goals on 39 attempts for a rate of 92.3 percent. In 2010, Rob Bironas matched Del Greco's mark by making 24 of his 26 attempts.

Highest field goal percentage in a season, franchise history:

| Pla | yer | Season | Made | Attempts | FG Pct |
|-----|---------------|--------|------|----------|--------|
| 1. | Nick Folk | 2023 | 29 | 30 | 96.7 |
| 2. | Al Del Greco | 1998 | 36 | 39 | 92.3 |
| | Rob Bironas | 2010 | 24 | 26 | 92.3 |
| 4. | Ryan Succop | 2016 | 22 | 24 | 91.7 |
| 5. | Rob Bironas | 2011 | 29 | 32 | 90.6 |
| 6. | Rob Bironas | 2007 | 35 | 39 | 89.7 |
| 7. | Rob Bironas | 2008 | 29 | 33 | 87.9 |
| 8. | Ryan Succop | 2015 | 14 | 16 | 87.5 |
| 9. | Gary Anderson | 2003 | 27 | 31 | 87.1 |
| | Al Del Greco | 1995 | 27 | 31 | 87.1 |







CONSECUTIVE FGs, FRANCHISE HISTORY

After joining the Titans in a trade on Aug. 29, 2023, **Nick Folk** made his first 20 field goals he attempted before his first miss from 51 yards at Tampa Bay on Nov. 12, 2023. His 20 straight field goals tied for the longest streak in franchise history. **Al Del Greco** established the benchmark from 1998 to 1999, and **Rob Bironas** later matched the record on three different occasions.

Folk's 20 consecutive field goals made to start a season are the most in franchise history.

Most consecutive field goals made, franchise history:

| | | | Consecutive |
|------|--------------|------------------------------|-------------|
| Play | yer | Dates | Field Goals |
| 1. | Nick Folk | Sept. 10, 2023-Nov. 12, 2023 | 20 |
| | Rob Bironas | Nov. 27, 2011-Sept. 23, 2012 | 20 |
| | Rob Bironas | Oct. 3, 2010–Jan. 2, 2011 | 20 |
| | Rob Bironas | Dec. 16, 2007-Oct. 27, 2008 | 20 |
| | Al Del Greco | Nov. 15, 1998-Sept. 19, 1999 | 20 |
| 6. | Ryan Succop | Oct. 23, 2016-Sept. 10, 2017 | 19 |
| | Rob Bironas | Oct. 14, 2007-Nov. 25, 2007 | 19 |
| 8. | Al Del Greco | Oct. 29, 1995-Sept. 1, 1996 | 18 |
| 9. | Ryan Succop | Sept. 17, 2017–Oct. 22, 2017 | 16 |
| 10. | Ryan Succop | Dec. 14, 2014-Nov. 8, 2015 | 15 |
| | | | |

^{*} Franchise record for consecutive field goals made to start a season

CONSECUTIVE FGs FROM UNDER 40 YARDS

Titans kicker **Nick Folk** has continued a streak that began six years ago by making more than 70 field goals from under 40 yards. His last miss in that range was a 31-yarder against New England on Oct. 5, 2017, when he played for the Tampa Bay Buccaneers.

On Nov. 2 at Pittsburgh, Folk broke the NFL record for most consecutive field goals made from under 40 yards. Baltimore's **Justin Tucker** previously owned the record with 70 straight under-40-yarders from 2016 to 2020.

Most consecutive field goals made from under 40 yards, NFL history:

Field Cools

| | | Field Goals | |
|---------------|----------------------------|---------------------|---|
| /er | Seasons | Under 40 Yards | |
| Nick Folk | 2017-2023 | 78 | active streak |
| Justin Tucker | 2016-2020 | 70 | |
| Shayne Graham | 2009–2015 | 67 | |
| | Nick Folk Justin Tucker | Nick Folk 2017–2023 | Nick Folk 2017–2023 78 Justin Tucker 2016–2020 70 |

FIVE SEASONS WITH 30 FIELD GOALS

As a member of the Patriots in 2022, Titans kicker **Nick Folk** became one of six NFL players to have at least five seasons with 30 field goals.

Most NFL seasons with 30 or more field goals:

| Play | er | Seasons | _ |
|------|--------------------|---------|---|
| 1. | Justin Tucker | 9 | |
| 2. | Nick Folk | 5 | |
| | Stephen Gostkowski | 5 | |
| | Robbie Gould | 5 | |
| | John Carney | 5 | |
| | David Akers | 5 | |
| 7. | (eight tied) | 4 | |

CONSECUTIVE FGs, NFL HISTORY

From 2020 to 2021, Nick Folk made 36 consecutive field goals as a member of the New England Patriots. Through the 2023 campaign, Folk's streak was tied for the sixth-longest such streak in NFL history.

Most consecutive field goals in NFL history (through 2023):

| Play | er | Team | Season(s) | Consecutive Field Goals |
|------|-----------------------|-------------------------|-----------|-------------------------|
| 1. | Adam Vinatieri | Indianapolis | 2015-2016 | 44 |
| 2. | Mike Vanderjagt | Indianapolis | 2002-2004 | 42 |
| 3. | Gary Anderson | San Francisco/Minnesota | 1997-1998 | 40 |
| 4. | Graham Gano | New York Giants | 2020-2021 | 37 |
| | Jason Myers | Seattle | 2019-2021 | 37 |
| 6. | Nick Folk | New England | 2020-2021 | 36 |
| | Matt Stover | Baltimore | 2005-2006 | 36 |
| 8. | Brandon Aubrey | Dallas | 2023 | 35 |
| | Justin Tucker | Baltimore | 2015-2016 | 35 |
| | Adam Vinatieri | Indianapolis | 2013–2014 | 35 |

#4 • P RYAN STONEHOUSE

5-10, 193, 3rd Year/3rd with Titans, Colorado State Click for complete bio

Punter **Ryan Stonehouse** is in his third NFL season in 2024. He was signed by the Titans as a rookie free agent on May 13, 2022.

In only two NFL seasons, Stonehouse recorded the top two single-season gross punting averages in NFL history, and he also recorded two of the top three single-season net averages in franchise

history. He became the first punter in NFL annals to lead the league in gross punting average in each of his first two seasons.

In 2023, he appeared in the first 12 games of the season before missing the final five contests on injured reserve. Despite his missed time, he averaged a league-high 53.06 yards per punt, grossing 2,812 yards on 53 attempts. The average qualified as the second-highest figure in NFL history behind his own record-setting 53.10 yards per punt as a rookie in 2022. He also finished sixth in the NFL with a 43.87-yard net punting average, which ranked third in franchise history.

In 2022, Stonehouse finished the season with a gross average of 53.10 yards per punt on 90 total punts (4,779 total yards). In doing so, he broke **Sammy Baugh's** single-season NFL record of 51.40 yards per punt, which was established in 1940 and was never matched among qualifiers (2.5 punts per team game) until Stonehouse's rookie campaign. Stonehouse's mark also surpassed **Brett Kern's** franchise record of 49.7 yards per punt in 2017.

With a net punting average of 44.0 yards per punt in 2022, Stonehouse also established a new NFL record for the highest net average by a rookie punter. He broke the record set by Indianapolis' **Rigoberto Sanchez**, who averaged 42.64 net yards per punt as a rookie in 2017. Stonehouse finished fourth in the NFL in net punting behind veterans **Tommy Townsend** (45.6),



Michael Dickson (44.5) and **Johnny Hekker** (44.1). In franchise history, his net average ranked second for a single season, trailing only Kern's 44.6 net average in 2017.

Stonehouse's 90 punts in 2022 made up the NFL's second-highest total. Only Denver's **Corliss Waitman** (96) had more. The 90 punts by Stonehouse tied **Craig Hentrich's** 1999 number for the fourth-highest total in team annals behind **Rich Camarillo** (96 punts in 1994) and **Cliff Parsley** (93 in 1979; 91 in 1978).

Stonehouse appeared in 53 games over five seasons at Colorado State (2017-21) and set an NCAA career record with a 47.8-yard gross punting average. His career totals included 244 punts for 11,656 yards with 91 punts inside the 20. He totaled 106 punts of 50-plus yards and became the first player in Colorado State history to log 11,000 punting yards in a career.

During his final college season in 2021, Stonehouse appeared in 12 games and averaged 50.9 yards per attempt on 58 punts, including a careerlong 81-yard punt. He placed 27 punts inside the 20-yard line and totaled 32 punts of 50-plus yards en route to being named a second-team All-Mountain West selection and a Ray Guy Award semifinalist.

He is a native of La Verne, Calif.

Stonehouse's 2024 Preseason Statistics:

| Year | Team | GP | No | Yds | Avg | TB | In20 | Lg | Blk | Net |
|------|------|----|----|-----|-----|----|------|----|-----|-----|
| | Ten | | | | | | | | | |

Stonehouse's Career Regular Season Statistics:

| Year | Team | GP | No | Yds | Avg | TB | In20 | Lg | Blk | Net |
|--------|------|----|-----|-------|------|----|------|----|-----|------|
| 2022 | Ten | 17 | 90 | 4,779 | 53.1 | 9 | 30 | 74 | 0 | 44.0 |
| 2023 | Ten | 12 | 53 | 2,812 | 53.1 | 10 | 28 | 74 | 1 | 43.8 |
| 2024 | Ten | 0 | 0 | 0 | - | 0 | 0 | - | 0 | |
| Totals | | 29 | 143 | 7,591 | 53.1 | 19 | 58 | 74 | 1 | 44.0 |

Stonehouse's Regular Season Single-Game Highs:

Punts - 8 (Four times, last vs. Atlanta, 10/29/23)

Gross Avg. - 61.2 vs. L.A. Chargers (9/17/23)

Net Avg. - 48.5 at Jacksonville (11/19/23)

Long Punt - 74 (Twice, last at Cleveland, 9/24/23)

In20 - 6 vs. Atlanta (10/29/23)



NFL RECORD: SINGLE-SEASON AVERAGE

In 1940, Washington's **Sammy Baugh** punted 35 times for 1,799 yards, averaging 51.40 yards per punt. Eighty-two seasons later, the mark still stood as the best qualifying single-season punting average in NFL history, until Titans rookie punter **Ryan Stonehouse** broke the record in 2022.

Stonehouse, an undrafted rookie from Colorado State University, averaged 53.10 yards per attempt on 90 total punts—1.70 yards per punt ahead of Baugh's number.

Then, in his second season, Stonehouse averaged an NFL-high 53.06 yards per punt. His 53 attempts (2,812 yards) qualified him for the single-season charts, and as a result, he owns the top two numbers of all-time in his first two NFL seasons.

Prior to Stonehouse's rookie campaign, Baugh's mark was one of the NFL's longest-held records. In the 2022 NFL Record & Fact Book, only three single-season individual records predated Baugh's punting mark, and all three of those were later tied: most safeties in a season (two by Green Bay's **Tom Nash** in 1932 and subsequently tied 18 times), most fumbles returned for a touchdown in a season (two by Boston's **Harold McPhail** in 1934 and tied 44 times), and most opponent fumbles returned for a touchdown in a season (two by McPhail in 1934 and tied 41 times).

To qualify for the single-season average record, a punter needs a minimum of 2.5 attempts per team game.

Highest single-season punting average (gross average) in NFL history (minimum 2.5 punts per team game):

| | | | | | | Punting |
|------|-----------------|---------------|--------|-------|-------|---------|
| Play | /er | Team | Season | Punts | Yards | Average |
| 1. | Ryan Stonehouse | Tennessee | 2022 | 90 | 4,779 | 53.10 |
| 2. | Ryan Stonehouse | Tennessee | 2023 | 53 | 2,812 | 53.06 |
| 3. | Bryan Anger | Dallas | 2023 | 44 | 2,262 | 51.41 |
| 4. | Sammy Baugh | Washington | 1940 | 35 | 1,799 | 51.40 |
| 5. | Shane Lechler | Oakland | 2009 | 96 | 4,909 | 51.14 |
| 6. | Andy Lee | San Francisco | 2011 | 78 | 3,970 | 50.90 |
| 7. | Corey Bojorquez | Buffalo | 2020 | 41 | 2,082 | 50.78 |
| 8. | Shane Lechler | Oakland | 2011 | 78 | 3,960 | 50.77 |
| 9. | Blake Gillikin | Arizona | 2023 | 51 | 2,580 | 50.59 |
| 10. | A.J. Cole | Las Vegas | 2023 | 75 | 3,783 | 50.44 |
| | | | | | | |

GROSS AVERAGE, 2022–2023

Since he entered the NFL in 2022, Tennessee's **Ryan Stonehouse** has a higher gross punting average than every other NFL punter.

NFL gross punting average leaders from 2022 to 2023:

| Player | | /er | Current Team | Gross Punt Avg. |
|--------|-----|-------------------|----------------------|-----------------|
| | 1. | Ryan Stonehouse | Tennessee Titans | 53.1 |
| | 2. | AJ Cole | Las Vegas Raiders | 49.8 |
| | 3. | Bryan Anger | Dallas Cowboys | 49.6 |
| | 4. | Jake Camarda | Tampa Bay Buccanee | rs 49.4 |
| | 5. | Michael Dickson | Seattle Seahawks | 49.3 |
| | 6. | Ethan Evans | Los Angeles Rams | 49.2 |
| | 7. | Corey Bojorquez | Cleveland Browns | 49.0 |
| | 8. | Tommy Townsend | Kansas City Chiefs | 48.6 |
| | 9. | Logan Cooke | Jacksonville Jaguars | 48.4 |
| | 10. | Rigoberto Sanchez | Indianapolis Colts | 48.3 |
| | | | | |







FRANCHISE SINGLE-SEASON LEADERS

As a rookie in 2022, **Ryan Stonehouse** set franchise and NFL records with a 53.10 gross punting average. His 44.03 net average ranked second in franchise history, while his 90 punts tied for the fourth-highest figure for the organization.

Highest gross punting average in a season, franchise history:

| Player | | Season | Gross Average | |
|--------|-----------------|--------|---------------|--|
| 1. | Ryan Stonehouse | 2022 | 53.10 | |
| 2. | Ryan Stonehouse | 2023 | 53.06 | |
| 3. | Brett Kern | 2017 | 49.71 | |
| 4. | Brett Kern | 2012 | 47.59 | |
| 5. | Brett Kern | 2015 | 47.44 | |
| 6. | Craig Hentrich | 1998 | 47.22 | |
| 7. | Brett Kern | 2019 | 47.08 | |
| 8. | Brett Kern | 2018 | 47.07 | |
| 9. | Greg Montgomery | 1992 | 46.92 | |
| 10. | Brett Kern | 2014 | 46.80 | |

Highest net punting average in a season, franchise history:

| Play | yer | Season | Net Average | |
|------|-----------------|--------|-------------|--|
| 1. | Brett Kern | 2017 | 44.56 | |
| 2. | Ryan Stonehouse | 2022 | 44.03 | |
| 3. | Ryan Stonehouse | 2023 | 43.87 | |
| 3. | Brett Kern | 2019 | 43.12 | |
| 4. | Brett Kern | 2018 | 41.69 | |
| 5. | Brett Kern | 2014 | 40.76 | |
| 6. | Brett Kern | 2021 | 40.43 | |
| 7. | Brett Kern | 2012 | 40.36 | |
| 8. | Brett Kern | 2015 | 40.34 | |
| 9. | Brett Kern | 2013 | 39.70 | |
| 10. | Brett Kern | 2011 | 39.37 | |
| | | | | |

Most punts in a season, franchise history:

| Play | yer | Season | Punt | |
|------|-----------------|--------|------|--|
| 1. | Rich Camarillo | 1994 | 96 | |
| 2. | Cliff Parsley | 1979 | 93 | |
| 3. | Cliff Parsley | 1978 | 91 | |
| 4. | Ryan Stonehouse | 2022 | 90 | |
| | Craig Hentrich | 1999 | 90 | |
| 6. | Craig Hentrich | 2006 | 88 | |
| | John James | 1984 | 88 | |
| | Lee Johnson | 1986 | 88 | |
| | Brett Kern | 2015 | 88 | |
| | Brett Kern | 2014 | 88 | |
| | | | | |

2023 NFL PUNTING LEADERS

In 2023, Titans punter **Ryan Stonehouse** led the NFL in punting average. He became the first player in history to lead the NFL in gross punting average in each of his first two NFL seasons.

Stonehouse also ranked sixth in the NFL in 2023 with a 43.9-yard net punting average.

NFL gross punting average leaders in 2023:

| Play | yer | Team | Gross Punt Avg. |
|------|-----------------|---------------------|-----------------|
| 1. | Ryan Stonehouse | Tennessee Titans | 53.06 |
| 2. | Matt Haack | Cleveland Browns | 51.67 |
| 3. | Bryan Anger | Dallas Cowboys | 51.41 |
| 4. | Blake Gillikin | Arizona Cardinals | 50.59 |
| 5. | AJ Cole | Las Vegas Raiders | 50.44 |
| 6. | Jake Camarda | Tampa Bay Buccaneer | rs 50.05 |
| | Michael Dickson | Seattle Seahawks | 50.05 |
| 8. | Braden Mann | Philadelphia Eagles | 49.77 |
| 9. | Corey Bojorquez | Cleveland Browns | 49.36 |
| 10. | Ethan Evans | Los Angeles Rams | 49.22 |
| | | | |

NFL ROOKIE RECORD: NET AVERAGE

In addition to the NFL single-season gross punting average record he set in 2022, Titans punter **Ryan Stonehouse** also established a new record for net punting average in a season by a rookie. His 44.03 net yards per attempt exceeded the previous record of 42.64 yards, set by Indianapolis Colts rookie punter **Rigoberto Sanchez** in 2017.

Highest net punting average by a rookie, NFL history:

| Pla | yer | Team | Season | Net Avg | | |
|-----|-------------------|--------------------|--------|---------|--|--|
| 1. | Ryan Stonehouse | Tennessee Titans | 2022 | 44.03 | | |
| 2. | Rigoberto Sanchez | Indianapolis Colts | 2017 | 42.64 | | |
| 3. | Michael Dickson | Seattle Seahawks | 2018 | 42.47 | | |
| 4. | Jamie Gillan | Cleveland Browns | 2019 | 41.59 | | |

SINGLE-GAME GROSS AVERAGE, TEAM HISTORY

Against the Los Angeles Chargers on Sept. 17, 2023, **Ryan Stonehouse** established a new franchise single-game record with a gross average of 61.2 yards per punt (minimum four punts to qualify), totaling 306 yards on five punts. It topped **Brett Kern's** previous franchise record of 60.5 yards, set on Oct. 25, 2020 against Pittsburgh.

In only his second season, Stonehouse has recorded six of the franchise's top 12 single-game gross punting averages (minimum four punts).

Highest single-game gross punting average, franchise history (min. 4 punts):

| | | | | | Gross |
|------|-----------------|----------|------------------|-------|-------|
| Play | /er | Date | Opponent | Punts | Avg |
| 1. | Ryan Stonehouse | 9/17/23 | L.A. Chargers | 5 | 61.2 |
| 2. | Brett Kern | 10/25/20 | Pittsburgh | 4 | 60.5 |
| 3. | Greg Montgomery | 12/27/92 | Buffalo | 5 | 59.2 |
| 4. | Greg Montgomery | 9/19/93 | at San Diego | 5 | 57.6 |
| 5. | Craig Hentrich | 11/4/01 | Jacksonville | 4 | 57.5 |
| 6. | Ryan Stonehouse | 12/4/22 | at Philadelphia | 7 | 57.3 |
| 7. | Ryan Stonehouse | 9/11/22 | N.Y. Giants | 6 | 57.0 |
| 8. | Ryan Stonehouse | 11/12/23 | at Tampa Bay | 4 | 56.8 |
| | Brett Kern | 9/24/17 | Seattle | 6 | 56.8 |
| 10. | Brett Kern | 11/12/17 | Cincinnati | 6 | 56.5 |
| 11. | Ryan Stonehouse | 12/18/22 | at L.A. Chargers | 7 | 56.0 |
| 12. | Ryan Stonehouse | 9/19/22 | at Buffalo | 6 | 55.5 |





2022 NFL PUNTING LEADERS

Despite being a rookie, Titans punter **Ryan Stonehouse** led the NFL in punting average in 2022 and ranked fourth among the leaders in net punting average. He maintained his gross and net averages despite being ranked second in the NFL with 90 total punts. Only Denver's **Corliss Waitman** (96) had more punts than Stonehouse in 2022.

NFL gross punting average leaders in 2022:

| Play | yer | Team | Gross Punt Avg. | | | | |
|------|-----------------|----------------------|-----------------|--|--|--|--|
| 1. | Ryan Stonehouse | Tennessee Titans | 53.10 | | | | |
| 2. | Tommy Townsend | Kansas City Chiefs | 50.42 | | | | |
| 3. | Logan Cooke | Jacksonville Jaguars | 49.34 | | | | |
| 4. | AJ Cole | Las Vegas Raiders | 48.88 | | | | |
| 5. | Jake Camarda | Tampa Bay Buccaneer | rs 48.85 | | | | |
| 6. | Jack Fox | Detroit Lions | 48.56 | | | | |
| 7. | Corey Bojorquez | Cleveland Browns | 48.51 | | | | |
| 8. | Michael Dickson | Seattle Seahawks | 48.47 | | | | |
| 9. | Johnny Hekker | Carolina Panthers | 48.46 | | | | |
| 10. | Bryan Anger | Dallas Cowboys | 48.40 | | | | |

NFL net punting average leaders in 2022:

| Play | /er | Team | Net Punt Avg. | | | | |
|------|------------------|----------------------|---------------|--|--|--|--|
| 1. | Tommy Townsend | Kansas City Chiefs | 45.58 | | | | |
| 2. | Michael Dickson | Seattle Seahawks | 44.42 | | | | |
| 3. | Johnny Hekker | Carolina Panthers | 44.12 | | | | |
| 4. | Ryan Stonehouse | Tennessee Titans | 44.03 | | | | |
| 5. | AJ Cole | Las Vegas Raiders | 43.90 | | | | |
| 6. | Logan Cooke | Jacksonville Jaguars | 43.78 | | | | |
| 7. | Tress Way | Washington Commande | ers 42.89 | | | | |
| 8. | Bryan Anger | Dallas Cowboys | 42.84 | | | | |
| 9. | Cameron Johnston | Houston Texans | 42.59 | | | | |
| 10. | Drue Chrisman | Cincinnati Bengals | 42.57 | | | | |



TITANS PRACTICE SOUAD CAPSULES



| No. | Name | Pos | Ht | Wt | Ехр | College |
|-----|--------------------|-----|------|-----|-----|-------------------|
| 94 | Anderson, Abdullah | DL | 6-4 | 295 | 4 | Bucknell |
| 23 | Avery, Tre | CB | 5-11 | 185 | 3 | Rutgers |
| 30 | Brooks, Kendell | DB | 6-0 | 206 | 1 | Michigan State |
| 47 | Duke, Khalid | OLB | 6-3 | 246 | R | Kansas State |
| 95 | Iton, Isaiah | DL | 6-2 | 277 | R | Rutgers |
| 32 | Jeudy-Lally, Gabe | CB | 6-1 | 189 | R | Tennessee |
| 40 | Kendall, Anthony | CB | 5-10 | 188 | 2 | Baldwin Wallace |
| 12 | Kinsey, Mason | WR | 5-11 | 200 | 2 | Berry College |
| 62 | Levin, Corey | C/G | 6-4 | 307 | 6 | Chattanooga |
| 97 | Lynch, James | DL | 6-4 | 295 | 5 | Baylor |
| 80 | Oliver, Bryce | WR | 6-1 | 214 | R | Youngstown State |
| 31 | Small, Jabari | RB | 5-9 | 198 | R | Tennessee |
| 70 | Spencer, Cole | G | 6-3 | 307 | R | Texas Tech |
| 72 | Watson IV, Leroy | Т | 6-5 | 310 | 2 | Texas-San Antonio |
| | | | | | | |

94 - DL ABDULLAH ANDERSON

6-4, 295, 4th NFL Season, Bucknell

- ➤ Abdullah Anderson was signed by the Titans on Aug. 16, 2024. He previously had a four-week stint on the team's practice squad in 2021.
- ➤ Prior to rejoining the Titans, Anderson played in 33 NFL games with eight starts. His experience included six games with the Bears (2019), one game with the Minnesota Vikings (2020), three games with the Green Bay Packers (2021), 16 games with the Atlanta Falcons (2022) and seven games with the Washington Commanders (2023).
- > As a member of the Commanders in 2023, he totaled eight tackles, a half sack, a tackle for loss and a fumble recovery in seven appearances.
- ➤ In 2022, Anderson achieved career highs as a member of the Falcons with eight starts, 40 tackles, one sack and two tackles for loss.
- > He entered the NFL in 2018 as a rookie free agent with the Bears.
- > During a four-year playing career at Bucknell University, he was credited with 15.5 career sacks and was a three-time All-Patriot League first-team selection.
- Anderson was born in Atlantic City, NJ.

23 - CB TRE AVERY

5-11, 185, 3rd NFL Season, Rutgers

- > Tre Avery signed with the Titans as a rookie free agent following the 2022
- > From 2022 to 2023, he played in 29 games with five starts for the Titans. Collected 54 tackles, 11 passes defensed and three tackles for loss in his career
- ➤ In 2023, Avery played in 15 games with two starts, posting a career-high eight tackles against the Chargers (9/17).
- > Has also registered eight special teams tackles.
- > Appeared in 35 games with 22 starts during his time at Rutgers (2018-22), where he totaled 97 tackles, four interceptions and 17 passes defensed.
- > Native of Baltimore, Md.

30 - S KENDELL BROOKS

6-0, 206, 1st NFL Season, Michigan State

- ➤ Kendell Brooks was signed to the Titans practice squad on Sept. 2, 2024.
- ➤ Spent time with the Commanders and Colts during the 2024 preseason after signing with the Cardinals as a rookie free agent following the 2023 NFL Draft.
- ➤ Brooks played in 24 games in two seasons at Michigan State, recording 100 tackles, 3.5 tackles for loss, three passes defensed and three forced fumbles.
- > Transferred to Michigan State after three seasons at North Greenville (2018-20).
- Brooks is a native of Swansea, SC.





TITANS PRACTICE SQUAD CAPSULES

47 - OLB KHALID DUKE

6-3, 246, Rookie, Kansas State

- > Khalid Duke was signed by the Titans as a rookie free agent following the 2024 NFL Draft.
- > Duke appeared in 46 games with 34 starts over five seasons (2019-23) at Kansas State, where he tallied 102 tackles, 21 tackles for loss, 14 sacks, two passes defensed, one forced fumble and one fumble recovery.
- ➤ He prepped at Riverside Military Academy (Ga.) and earned first team all-state honors from the Atlanta Journal Constitution in 2018, the school's first all-state honor since 2013.
- Also played basketball and was a state champion in the triple jump.
- > Duke is a native of Atlanta, Ga.

95 - DL ISAIAH ITON

6-2, 277, Rookie, Rutgers

- > Isiah Iton (last name pronounced "EYE-tin") was signed by the Titans as a rookie free agent following the 2024 NFL Draft.
- > Started in all 13 games in one season at Rutgers (2023), where tallied 38 tackles, 1.5 tackles for loss, one sack, one pass defensed and one fumble recovery.
- > Transferred to Rutgers after playing two seasons at Mississippi (2021-22), one season at Hutchinson Community College (2020), and his redshirt freshman season at Northern Colorado (2019).
- > Iton attended Pearland (Texas) High School, where he was a two-time all-district selection and helped lead the Oilers to a district title and an undefeated record as a senior.
- > Iton is a native of Houston, Texas.

32 - CB GABE JEUDY-LALLY

6-1, 189, Rookie, Tennessee

- \succ Gabe Jeudy-Lally was signed by the Titans as a rookie free agent following the 2024 NFL Draft.
- > Jeudy-Lally appeared in 13 games with 11 starts in one season at Tennessee (2023), where he tallied 41 tackles, four tackles for loss, one sack, one interception, one forced fumble and five pass breakups.
- > Transferred to Tennessee after one season at Brigham-Young (2022) and three seasons at Vanderbilt (2019-21). He totaled 152 tackles, 6.5 tackles for loss, one sack, 16 pass breakups, three interceptions and one forced fumble during his collegiate career.
- > Prepped at Ardrey Kell (N.C.) High School, where he was a three-star prospect by ESPN.com, Rivals.com and 247Sports.com
- Native of Austin, Texas.

40 - CB ANTHONY KENDALL

5-10, 188, 2nd NFL Season, Baldwin Wallace

- > Anthony Kendall was signed by the Titans as a rookie free agent following the 2023 NFL Draft
- > As a rookie in 2023, he appeared in 16 games as a core member of the special teams unit, tying for the team lead in special teams tackles with nine.
- > During five seasons at Baldwin Wallace, Kendall appeared in 31 games and recorded 127 tackles, 20 pass breakups, six interceptions, a forced fumble and a sack.
- > Kendall was the first Baldwin Wallace alum to sign with an NFL team since linebacker Keith Darbut in 2011.
- > Native of Port Richey, Fla.

12 - WR MASON KINSEY

5-11, 200, 2nd NFL Season, Berry College

- > Mason Kinsey initially signed with the Titans as a rookie free agent following the 2020 NFL Draft before spending time on the Patriots' practice squad and returning to Tennessee during the 2021 offseason.
- ➤ In 2023, played in six games and returned 11 punts for 100 total yards. Added a catch on offense for six yards.
- ➤ In 2022, he spent the entire season with the Titans on the practice squad. He appeared in two games, totaling one reception for three yards and two punt returns for no yards.
- ➤ A native of Demorest, Ga., he appeared in 43 games with 35 starts over four seasons at Berry College (2016-19). Totaled 203 receptions for 3,343 yards and 50 touchdowns, all of which rank first in program history. His career receiving yardage and touchdowns set Southern Athletic Association records.
- > As a senior (2019), he started all 11 games and caught 65 passes for

1,221 yards and 16 touchdowns. Returned 13 kicks for 375 yards and one touchdown and returned 17 punts for 181 yards. Earned All-SAA first team recognition.

62 - C/G COREY LEVIN

6-4, 307, 6th year, Chattanooga

- > Corey Levin was originally selected by the Titans in the sixth round (217th overall) of the 2017 NFL Draft.
- > After appearing in 16 games for the Titans in 2023, Levin was re-signed as a free agent during training camp in 2024.
- > In 2022, he appeared in all 17 games, including starts at center in the final three games of the season.
- ➤ He played in 16 games during his previous stint with the Titans (2017-18) before spending time with Denver and Chicago in 2019 and New England in 2020. He signed with the Jets during the 2021 offseason and was there through the 2021 preseason. He was claimed by the Titans off waivers from the Jets on Sept. 1, 2021.
- ➤ In 2018, he appeared in all 16 games for the Titans with one start (Oct. 21 vs. the Chargers in London).
- > As a rookie in 2017, Levin spent the entire season on the 53-man roster but did not see game action. He was inactive 14 times and did not play in two other contests.
- > A native of Dacula, Ga., he appeared in 52 career games with 51 starts at Chattanooga, 45 of which were consecutive. He developed versatility over his four-year collegiate career, making starts at left guard, and both tackle spots.

97 - DL JAMES LYNCH

6-4, 295, 5th Season, Baylor

- \succ James Lynch was signed to the Titans practice squad on August 29, 2024.
- > Lynch was initially selected in the fourth round (130th overall) of the 2020 NFL Draft by the Minnesota Vikings. He appeared in 37 games in four seasons (2020-23) with the Vikings, racking up 53 tackles, two sacks, four tackles for loss and a fumble recovery.
- > Spent the entirety of the 2023 season on injured reserve after suffering a knee injury in training camp.
- Played in 15 games in 2022, recording 20 tackles.
- > Racked up 30 tackles and a sack in 2021.
- > Lynch played in 38 games in three seasons at Baylor (2017-19), totaling 101 tackles, 33.5 tackles for loss and 22 sacks, including 13.5 in 2019.
- Lynch is a native of Round Rock, Texas.

80 - WR BRYCE OLIVER

6-1, 214, Rookie, Youngstown State

- > Bryce Oliver was signed by the Titans as a rookie free agent following the 2024 NFL Draft.
- ➤ Oliver appeared in 33 games over three seasons at Youngstown State (2021-23), where he caught 147 balls for 2,065 yards and 26 touchdowns.
- > Transferred to Youngstown State after three seasons at Kentucky (2018-20), where he played in 20 games and compiled eight receptions for 125 yards and one score.
- > He broke the YSU record for career receiving touchdowns (26) after having at least eight scores in each of his three seasons at the school.
- > Attended Dillard (Fla.) High, where he was a dual-sport athlete, also playing basketball.
- > Oliver is a native of Fort Lauderdale, Fla.

31 - RB JABARI SMALL

5-9, 205, Rookie, Tennessee

- > Jabari Small was signed by the Titans as a rookie free agent following the 2023 NFL Draft.
- > Appeared in 45 games with 24 starts over four seasons at Tennessee (2020-23). Small rushed 419 times for 2,122 rushing yards and 24 touchdowns as a Vol. Also caught 32 passes for 247 yards and two receiving touchdowns.
- > Small attended Briarcrest Christian (Tenn.) High, where he was rated a three-star prospect and the No. 17 all-purpose back in the 247 composite rankings.
- Born in Memphis, Tenn.





TITANS PRACTICE SQUAD CAPSULES

70 - G COLE SPENCER

6-3, 307, Rookie, Texas Tech

- > Cole Spencer was signed by the Titans as a rookie free agent following the 2024 NFL Draft.
- ➤ Spencer started in six games at left guard during his final season (2023) at Texas Tech after medically redshirting following a preseason injury that knocked him out of the 2022 campaign.
- ➤ He transferred to Texas Tech after spending his first five seasons (2017-21) at Western Kentucky, where he appeared in 46 games with 44 starts (41 at left tackle and five at right tackle).
- > Attended Trinity High School (Ky.) where he was a three-year letter-winner for one of the top high school programs in the state of Kentucky and helped push the team to two Class 6A state titles his sophomore and senior seasons.

Spencer is a native of Louisville, Ky.

72 - T LEROY WATSON IV

6-5, 310, 2nd Season, Texas-San Antonio

- > The Titans acquired Leroy Watson IV in a trade with the Cleveland Browns during the 2024 offseason.
- > Prior to joining the Titans, Watson appeared in seven games in his career, all in 2023 with the Browns.
- > He initially started his career as a rookie free agent signed by the Falcons in 2022 before spending the season on the 49ers practice squad.
- > Appeared in 37 games at UTSA (2019-21), where he played tight end. Watson recorded 25 receptions for 297 yards and two touchdowns in his college career.
- > The Snellville, Ga., native transferred to UTSA after beginning his college career at Hutchinson (Kansas) Community College (2017-18).

TITANS TIDBITS: THE BEST OF TITANS OFF-THE-FIELD NOTES

33 - S JAMAL ADAMS

- > Jamal's father, George, was a first-round selection of the New York Giants in 1985. George played six NFL seasons with the Giants (1985-89) and Patriots (1990-91) after starring at the University of Kentucky where he still ranks in the top 10 in rushing yards for the school and is tied for fifth in rushing touchdowns for the Wildcats with 25.
- > George Adams and Maurice Carthon, father of Titans general manager Ran Carthon, were teammates on the Giants from 1985-89 as Carthon played fullback.

13 - CB CHIDOBE AWUZIE

- Awuzie is an avid chess player who says chess helps him in his daily life and in making connections with others. In July 2022, he won Chess.com's BlitzChamps tournament, a rapid tournament for NFL player.
- > Awuzie was named the 2023 Cincinnati Bengals recipient of Ed Block Courage Award, in recognition of professionalism and dedication during recovery from a 2022 knee injury.
- Awuzie is the son of Nigerian immigrants.

39 - CB DARRELL BAKER JR.

➤ Baker's parents, Darrell Baker Sr. and Johnetta Dixon, are both retired Army veterans. Despite growing up and playing high school football in Hephzibah, Ga., he was born in Panama City, Panama.

83 - WR TYLER BOYD

- > During the 2017 season, Boyd caught a 49-yard touchdown from quarterback Andy Dalton against the Ravens on a fourth-and-12 with 44 seconds left in the game that gave Bengals the lead and the eventual win; the victory vaulted Buffalo to a playoff berth, prompting Bills fans to donate more than an estimated \$100,000 to Boyd's charity of choice, the Western Pennsylvania Youth Athletic Association, which his mom used to convert to a year-round, multi-sport organization.
- > At Clairton (Pa.) High School, he played running back, wide receiver, quarterback, defensive back and punt returner, and his team went 63-1 during his high school career.

44 - S MIKE BROWN

- ➤ Brown's best friend and teammate at Grand Rapids Central Catholic (Mich.) High School, offensive lineman Jalen Mayfield, was selected by the Atlanta Falcons in the third round of the 2021 NFL Draft.
- > He chose No. 3 for his college jersey to represent him, his brother and his mother.

29 - JARVIS BROWNLEE JR.

- ➤ In the summer of 2023, Brownlee did an internship serving kids with disabilities. He is looking forward to continuing this work.
- > Brownlee is a huge animal lover. At one point he had a gecko as well as a bearded dragon.

60 - DANIEL BRUNSKILL

➤ Brunskill went to San Diego State as a walk-on offensive lineman in 2012 but then switched to tight end for his first three collegiate seasons and earned a scholarship after the spring semester of 2015. After being named honorable-mention All-Mountain West as a tight end during his junior

campaign, Brunskill switched back to offensive line for his final season.

- > At the conclusion of his first season in Tennessee, Brunskill was voted by the Nashville media as the recipient of the 2023 Eddie George Good Guy award. The honor is given each season to a player who is helpful in the local reporters' coverage of the Titans.
- > In February 2020, Brunskill joined current and former NFL players in Budapest, Hungary, where the group conducted two days of free football camps for men, women and children, while additionally hosting community activities. The camps were organized by American Football Without Barriers, a nonprofit foundation that was co-created by former NFL tight end Gary Barnidge to teach American football around the globe.

16 - WR TREYLON BURKS

- > Burks is a hunting and fishing enthusiast. He is an experienced wild boar hunter, which involves hunting the animals with only his dogs and a knife, and he also is an avid turkey hunter.
- > Some of Burks' work ethic was developed on the farm of his greatgrandfather, Joe Burks, as he would do everything from bailing hay to working in the chicken house.
- > Burks has two dogs, a pair of American bullies named Zara and Zazu.

36 - RB JULIUS CHESTNUT

- > While at Sacred Heart, Chestnut interned for the school's athletic department and assisted with statistical analysis, marketing and ticket sales.
- > His father, Keith, owns a landscaping company. Throughout high school and college summer breaks, Chestnut would wake up at 5 a.m. to help load trucks and lay mulch.
- ➤ In 2022, Chestnut became the second player from Sacred Heart University to appear in an NFL game, joining former Bills defensive back Jon Corto (2008-10).

91 - KEONDRE COBURN

- > Coburn's daughter was born just days before he was drafted by the Kansas City Chiefs in 2023.
- > Coburn's hidden talents include singing, dancing and playing board games and video games.

46 - LS MORGAN COX

- > March 7, 2013 was proclaimed "Morgan Cox Day" in his hometown of Collierville, Tenn.
- > Cox's wife, Lauren, is an actress and has appeared in Baltimore filmed TV shows "House of Cards" and "Veep" and on the drama "To-Do."
- ➤ Cox played an integral part in the Baltimore Ravens' social justice initiatives. In 2018, he participated in the announcement of the HVAC donation from the Players' Social Justice Fund at Lakewood Elementary in Baltimore. In 2017, Cox took part in a police ride along with law enforcement officials in West Baltimore to meet with local youth and discuss topics surrounding social justice.

79 - C LLOYD CUSHENBERRY III

➤ At Louisiana State, Cushenberry was the first offensive lineman to be awarded the No. 18 jersey, which is given to the player that best represents what it means to be an LSU football player – on and off the field.





TITANS TIDBITS: THE BEST OF TITANS OFF-THE-FIELD NOTES

> During his time in Denver, Cushenberry spent time volunteering with Food Bank of the Rockies and Denver Rescue Mission.

28 - S QUANDRE DIGGS

- ➤ Diggs' half-brother, Quentin Jammer, was a three-year starter and All-American defensive back at Texas (1997-98, 2000, 01) and played for the Denver Broncos in 2013 after 11 seasons with the San Diego Chargers (2002-12)
- ➤ He was a four-year starter at Angleton (Texas) High School and finished his career with 8,265 all-purpose yards and 83 touchdowns on offense. He also lettered three years in track and was a two-year letterman in basketball.

71 - OL JAELYN DUNCAN

- > Growing up, Duncan didn't play organized sports and wasn't introduced to football until he was a freshman at Northern High School. As a freshman, Duncan played travel football for the Patuxent Rhinos 15-U team. He then joined the varsity team at Northern as a sophomore where he played until transferring for his senior year to St. Frances Academy in Baltimore.
- > Duncan said he relied on his sheer physical advantages until his redshirt freshman year of college when he really began to understand and implement different techniques into his game.

6 - K NICK FOLK

- Folk is a dual citizen of both the United States and Germany.
- > His mother is a direct descendant of William Bradford, an original Mayflower passenger and governor of Plymouth Colony.
- > The Children's Tumor Foundation has a special place in Folk's heart. His cousin, Blake, has neurofibromatosis (NF), a genetic disorder that causes tumors to grow on nerves throughout the body. The term NF represents three distinct disorders: NF1, NF2 and schwannomatosis. For Blake, his NF impacts him most where his optic nerves cross in his brain. He currently has five brain tumors. Though NF affects over 2.5 million people worldwide, it is still relatively unknown in the general public. The Children's Tumor Foundation's MAKE NF VISIBLE campaign brings awareness and inclusion to all NF patients. Those with visible signs of NF struggle to be seen as more than just their NF, while patients whose NF is invisible struggle to make others understand. MAKE NF VISIBLE is about seeing NF, and seeing the person living with it.

59 - OLB ALI GAYE

- > Gaye was born in The Gambia and immigrated to the United States with his family when he was 12, settling in Everett, Wash. He began playing American football in eighth grade a the age of 14.
- ➤ Gaye was a soccer player when he moved to the United States. He stood just 5-foot-5 when he was 12 and had more of a soccer player's body. Trying out for the football team in eighth grade was an "experiment" with the sport. The following year is when Gaye started to grow, shooting up about five inches and putting on around 50 pounds during his freshman year.

50 - LB JACK GIBBENS

- > As a rookie, he was nicknamed 'Dr. Gibby' by then-head coach Mike Vrabel because of Gibbens' intelligence.
- > Gibbens spent time working as a financial analysis intern and served as a teaching and research assistant during college.

57 - LUKE GIFFORD

> Gifford was the recipient of Nebraska's prestigious Sam Foltz Hero 27 Award in 2018 for exceptional leadership, consistent and dedicated community service, and positive influence on the team.

92 - JAYLEN HARRELL

- ➤ His father, James Harrell, played linebacker in the NFL for the Detriot Lions (1979-83, 85-86) and the Kansas City Chiefs (1987). He also played for the USFL's Tampa Bay Bandits from 1984-85.
- > Harrell played with Titans offensive lineman Nicholas Petit-Frere at Berkeley Preparatory School in Tampa, Fla.

37 - S AMANI HOOKER

➤ Hooker was named a finalist for Minnesota's Mr. Football in 2015. Yet he had just two FBS scholarship offers. When the in-state university showed hesitancy after multiple workouts, Hooker knew he belonged at lowa saying, "love who loves me."

> Amani's brother, Quinton, played basketball for North Dakota and helped take the team to the NCAA tournament his senior year. Quinton was Minnesota's Mr. Basketball in high school and currently plays basketball professionally in France.

10 - WR DEANDRE HOPKINS

- > Started his annual NFL FLAG Football League in 2021, a program that teaches the fundamentals of football through a no-contact rule and team-oriented environment.
- > Hopkins' mother, Sabrina Greenlee, established the SMOOOTH Foundation to assist survivors of domestic violence. In addition to providing financial assistance to the foundation, Hopkins also spends time meeting with women his mother mentors and speaking to high school students about his past experiences.
- > Following his freshman season at Clemson, Hopkins joined the basketball team. He appeared in seven games for the Tigers, recording a rebound, steal, block and an assist.

19 - WR JHA'QUAN JACKSON

- Jackson's uncle is NFL Hall of Fame safety Ed Reed.
- > Jackson is a close friend and former roommate of Titans current running back Tyjae Spears at Tulane.
- > Jackson is also close with former Titans running back/returner and Hahnville High School alumnus Darius Reynaud. Jackson and Reynaud speak "about once a week ever since I was in high school."

53 - LB ERNEST JONES IV

- > During the past two offseasons, Jones hosted a Back to School Giveaway in his hometown of Waycross, Ga. He provided the youth in the community essential school supplies, backpacks and resources to help kickstart the academic year on a positive note.
- ➤ Jones made a cameo in Episode 9 of the Peacock series BelAir in 2023.

69 - DL SEBASTIAN JOSEPH-DAY

- > While in Los Angeles, Joseph-Day was a co-host of a podcast with boxing legend Mike Tyson. On the podcast, Hotboxin' with Mike Tyson, Joseph-Day and Tyson interviewed Ne-Yo, Hasbulla, The Undertaker, Terrell Owens, T-Pain and Tony Hawk, among others.
- > Joseph-Day, whose nickname is 'Bash,' has hosted a digital series called 'Dine N Bash.' The show combines his passion for food and culture, highlighting local Los Angeles restaurants and sharing their origin stories, top dishes and what makes them unique. Joseph-Day began the show during the COVID-19 pandemic as a way to showcase local businesses.

49 - OLB ARDEN KEY

- > Key comes from a large family that includes four sets of twins, all who share in his athleticism on the basketball court. Arden's twin, Angel, was a cheerleader for her brother's football team.
- > His father, Arden Key Sr., played point guard and shooting guard at Jacksonville State and also coached Arden Jr. in football.

58 - HAROLD LANDRY III

- ➤ Landry could have entered the NFL Draft following his 16.5-sack junior season at Boston College. However, he chose to stay in school and received his degree in communications in December 2017.
- Landry enjoys traveling. One of his favorite getaways is Destin, Fla.
- > He and his wife, Danielle, have two sons, Greyson and Ollie. He and Greyson share the same June 5 birthday.

55 - T JC LATHAM

- ➤ Latham enrolled at IMG Academy intending to play defensive line, but injuries to three teammates forced him to move to offensive line two weeks before the start of his junior season.
- > One of Latham's talents off the field his cooking. He believes 'no one can make your food the way you like it better than you.' His go-to dish is hot honey jerk chicken over rice and mac and cheese.

8 - QB WILL LEVIS

> Levis' great grandfather, Alva Kelley, was an All-America football player at Cornell University and won a National Championship in 1939. His mother, Beth Kelley Levis, was a two-time All-America soccer player at Yale and has been inducted into the Connecticut Girls' Soccer Association Hall of Fame.





TITANS TIDBITS: THE BEST OF TITANS OFF-THE-FIELD NOTES

His father, Mike, was a tight end at Denison University. His uncle, David Kelley, also was an Academic All-America football player at Yale.

- ➤ Levis has used his platform to make a difference in the community. He set up a Cameo campaign to raise money for flood victims in eastern Kentucky in 2022 and organized an autograph signing with fellow teammates to gather funds for tornado victims in western Kentucky in 2021. He has also volunteered with Amachi, an organization that aims to assist children affected by incarceration.
- ➤ Levis was a special guest at Special Olympics of Tennessee's Summer Games Opening Ceremonies in 2024. He shook hands, took photos, signed autographs and had conversations with a majority of the athletes participating in the games.
- > Levis has an endorsement deal with Hellmann's Mayonnaise that resulted in the 2024 release of the world's first parfum de mayonnaise, Will Levis No. 8, and a humorous accompanying ad campaign.

88 - TE DAVID MARTIN-ROBINSON

- Martin-Robinson spent 2022 spring break in Rome as part of Temple University's Study Abroad program.
- His nickname is "DMR."
- > Martin-Robinson was a three-sport athlete at Hempfield (Landisville, Pa.) High School playing football, baseball and track and field.

21 - CB ROGER McCREARY

- > McCreary's pregame ritual in college was eating two plates of baked beans with sugar the night before a game. The tradition started when he got to Auburn and he says Bush's baked beans are his favorite.
- His uncle, Angelo James, was a defensive back for the Philadelphia Eagles.

42 - OLB CALEB MURPHY

- > Murphy became the first DII player ever to win the Ted Hendricks Award, given to the nation's top defensive end.
- Murphy was a two-time National Champion with the Ferris State Bulldogs.

56 - LB KENNETH MURRAY JR.

- > Murray's family adopted three special needs children when he was 10 years old, and he has used his love for them and his family to motivate his success on the gridiron.
- Murray is a certified scuba diver.
- > In the summer of 2019, Murray performed CPR to revive an unresponsive woman on a street corner in Norman, Okla.

89 - TE THOMAS ODUKOYA

- > Odukoya joined the Titans in 2022 as part of the NFL's International Player Pathway program. He was born in the Netherlands to a Dutch mother and Nigerian father.
- ➤ A play made by Odukoya in the Titans' final game of the 2024 preseason at New Orleans garnered national attention. He made a touchdown-saving tackle at the end the first half, forcing Samson Nacua out of bounds at the three-yard line following a 106-yard return of a missed field goal. Odukoya ran a total of 163 yards before making the stop. In the Next Gen Stats player-tracking era (since 2016), it was the longest distance covered to make a tackle by any player in any preseason, regular season or postseason game.

61 - OL JOHN OJUKWU

- > As a junior at Boise State (Idaho) High School, Ojukwu weighed only 185 pounds. Knowing that he needed to gain weight to have a chance in college, he ate large amounts of food and constantly worked out. He gained close to 100 pounds in nine months with a diet that included a daily gallon of milk and sometimes whole pizzas.
- > In high school, Ojukwu interned for Boise State University's sports performance department.

85 - TE CHIG OKONKWO

> Okonkwo's father, Charlton, passed away of a heart attack when Okonkwo was 15. According to his mother, Isioma, who emigrated from Nigeria, "In our culture, the boys, even if they're young or not, they're always considered more important. When my husband passed, the people who came let him know that he's the man and now he has the responsibility to take care of his mom and his sisters." According to Okonkwo, "In our culture, [being] the man in the house is a really big deal. As the only male, I

was the one giving my mom support."

- Okonkwo sat out the 2020 season with myocarditis due to COVID.
- > Okonkwo is a cat lover and has a feline named Sage.
- In his free time, Okonkwo enjoys watching anime.

78 - OL NICHOLAS PETIT-FRERE

- ➤ Petit-Frere was about 270 pounds when he arrived at Ohio State, and it took him a while to get to his current weight of around 315 pounds. During the COVID-19 pandemic, he learned how to cook to help him continue his weight progress. He still enjoys cooking to this day, especially a lot of pastas, but says he can cook anything. He really enjoys trying out new recipes.
- > Petit-Frere is trying to learn how to play the piano after playing the cello in middle school.
- > He worked for Metropolitan Ministries in high school and would like to continue to be involved in education and causes to help underprivileged children and victims of domestic violence.

20 - RB TONY POLLARD

- ➤ Pollard's family owns Pollard's Bar-B-Q restaurant in his hometown of Memphis. Starting from humble beginnings, Pollard's was first established as a mobile catering business in 1995. As the demand for their unique southern style of Memphis BBQ grew, Pollard's reopened in the fall of 1996 as a small carry-out catering business. In 2011, Pollard's answered the overwhelming demands of its growing customer base by becoming a dine-in restaurant. With the new expansion came bigger and better things, such as an expanded menu and an upscale renovation by Food Network's Robert Irvine from Restaurant Impossible.
- > Pollard was a dynamic kickoff returner at the collegiate level, tying a FBS record with seven career kickoff returns for touchdowns during his Memphis career.

75 - OL DILLON RADUNZ

- > Radunz has a long history with the jersey number 75. At Becker (Minn.) High School, No. 75 was passed down from the previous player of the year to him. After he won the player of the year award, he passed it on to the next winner. Then he was issued the number at North Dakota State and later passed it on to his younger brother, Nick.
- > The community fellowship program Alcoholics Anonymous has a special place in Radunz's life due to his father's struggles with alcoholism. His father, Jeff, passed away at the age of 45 in an alcohol-related incident when Dillon was 12.
- > He was voted by his teammates as the Ed Block Courage Award winner for the Titans in 2023 after coming back from a knee injury that he suffered in 2022.

41 - LB OTIS REESE IV

- > Reese played safety during his college career, but made the transition to linebacker once he arrived with the Titans.
- > When asked what he would be if not an NFL player, Reese said he never considered a plan B. "If I didn't make it, I was going to keep trying until I did."

0 - WR CALVIN RIDLEY

- ➤ Ridley and his younger brothers spent parts of their childhood growing up in foster homes in Fort Lauderdale, Fla. He says that's when football saved his life. The Ridley brothers were moved to SOS Children's Village in Coconut Creek, Fla., a small complex with 10 houses and around 150 apartments. He used to wake up in the morning and bang on all the doors, rounding up everybody to play football. At that time, he realized if he had football, he would be all right.
- > When he was younger, Ridley played Pop Warner football in the same league as Baltimore Ravens quarterback Lamar Jackson, Kansas City Chiefs wide receiver Marquise Brown and Ravens cornerback Trayvon Mullen, in the Pompano Beach area of Florida just four miles from the high school he would attend.
- ➢ His younger brother, Riley, played college football at Georgia and was drafted by the Chicago Bears in the fourth round of the 2019 NFL Draft.

11 - QB MASON RUDOLPH

Rudolph comes from an athletic family. His mother, Jamie, ran track at Liberty University and his dad, Brett, played football at the University of North Carolina. His younger brother, Logan, played on the defensive line





TITANS TIDBITS: THE BEST OF TITANS OFF-THE-FIELD NOTES

at Clemson from 2017-19.

> Rudolph has a strong connection to 2024 first-round quarterback Drake Maye. In the mid-1980s, Drake's father, Mark, was the starting quarterback at North Carolina and his roommate was Mason's dad, Brett, a linebacker on the Tar Heels. The two fathers have stayed close in the years since college, and their children grew up together. When the Rudolphs lived in Virginia, the families would go on vacation together once or twice each year. After the Rudolphs moved to Rock Hill, S.C., when Mason was in middle school, they were a 45-minute drive from the Mayes' home in Huntersville, N.C. The boys went to each other's basketball and football games.

76 - OL ANDREW RUPCICH

> Rupcich was the only NAIA player to play in the 2022 NFLPA Collegiate Bowl Game. The game was held at the Rose Bowl, which holds a very special place in his heart because it was where he "watched his first-ever live football game... so it was amazing to see it come full circle." Rupcich was also the only NAIA player to participate in the NFL Combine that year.

98 - DT JEFFERY SIMMONS

➤ In 2023, Simmons was named the Titans nominee for the NFL's Walter Payton Man of the Year Award that recognizes a player for outstanding community service, as well as excellence on the field. "To be in a position to be able to give back, it means a lot. I want to be a light in the community." ➤ In July 2023, Simmons paid homage to his hometown of Macon, Miss., with his first 'Community Fun Day,' which included local food vendors, games, inflatables and fireworks. He was then honored by city officials with a key to the city. He also holds an annual youth football camp in Mississippi. ➤ In July 2022, the official ribbon cutting was held at the Jeffery B. Simmons Field House at Noxubee County High School in Macon, Miss. Simmons donated more than \$50,000 to upgrade his former high school's athletic facilities. During the same week, he donated \$75,000 to Starkville (Miss.) Parks and Recreation to be used for a new turf field at the Starkville Sportsplex. The field was also named in his honor.

- > Simmons' brother, Dylan Bradley, played football at Southern Miss and then spent time with the Minnesota Vikings. His uncle, Jason Hatcher, played 10 total seasons with the Dallas Cowboys and Washington Commanders.
- Away from football, Simmons enjoys fishing and spending time outdoors.

77 - G PETER SKORONSKI

- ➤ His grandfather, Bob Skoronski, was a left tackle for the Green Bay Packers, playing nine total seasons with the franchise. He missed two seasons while serving in the U.S. Air Force. He was a permanent offensive captain for the Packers under Vince Lombardi from 1964 to 1968 and played on five NFL championship teams. In 1976, he was inducted into the Packers Hall of Fame.
- > Among all offensive linemen at the 2023 NFL Scouting Combine, Skoronski placed second in the vertical jump (34.50 inches), second in the broad jump (9 feet 7 inches), fifth in the bench press (30 reps) and ninth in the 10-yard split (1.75 seconds).
- Minored in history in college and considers himself a "history nerd."
- > Has a black lab named Slim.

38 - CB L'JARIUS SNEED

- > After playing wide receiver at Minden (La.) High School, Sneed converted to cornerback at Louisiana Tech and saw playing time in his true freshman season. His initial collegiate campaign was highlighted by an interception return touchdown against Western Kentucky in the Conference USA Championship Game.
- > Sneed's brother, T.Q. Mims, played football at Arkansas-Pine Bluff from 2010 to 2013.

2 - RB TYJAE SPEARS

- ➤ In the sixth round of the 2024 NFL Draft, the Titans selected one of Spears' best friends and his former college roommate, Tulane wide receiver Jha'Quan Jackson. Spears was with Jackson when he received the phone call from general manager Ran Carthon during the draft.
- > Spears has worked with a non-profit organization in New Orleans called Son of a Saint, which provides "mentorship, education, recreation, camaraderie, cultural enrichment, emotional support and helping to fill the void for dozens of fatherless young men."
- > His first job as a teenager was working at Walmart.

4 - P RYAN STONEHOUSE

- > Stonehouse comes from a lineage of punters. His father, Paul, was an All-American punter for Stanford. His uncle, John Stonehouse was an All-American punter at Southern California and was signed by the New York Giants as a rookie free agent in 1996. His uncle, Jeff Banks, was a punter at Washington State. His younger cousin, Jack, is a punter at Missouri.
- > Stonehouse's father, Paul, and uncle, John, used to teach punting at their camp, The Kicking Game, and through private lessons. The camp's website houses testimonials from coaches Bill Walsh, John Robinson, Paul Pasqualoni and Mike Price.
- > As a craftsman, Stonehouse built an outdoor kitchen in his home, that is owned by his grandmother, and it is complete with two different cooking areas, a sink, granite countertops, it is made out of wood and brick and is even wired for lighting.

93 - DT T'VONDRE SWEAT

- > Sweat considers fellow Titans defensive lineman Keondre Coburn a close friend and mentor after playing together at Texas.
- Away from football, Sweat enjoys playing video games, including Madden, NBA 2K and Call of Duty: Warzone.
- > The son of Lashunda Ross, Sweat is a self-proclaimed 'Momma's boy" and chose to go to Texas to be closer to her. After being drafted and signing his first NFL contract, he surprised his mother by purchasing her a home in their hometown of Houston.

84 - TE NICK VANNETT

- > Vannett played a role in the development of a product called "Screen Skinz," a tempered glass screen protector that shows logos of professional and major college sports teams while a phone is off.
- > He graduated from Ohio State in August 2015 with a degree in sport industry.

15 - WR NICK WESTBROOK-IKHINE

- > As an avid dog lover, Westbrook-Ikhine took care of dogs while in college through the popular app "Rover." Westbrook-Ikhine joined Rover the summer before his senior year at Indiana, and he would set his rate \$10-15 lower than the average price to ensure he was selected as a dog-sitter. Westbrook-Ikhine would bring the dogs everywhere with him, even to Indiana's indoor field, and would let the dogs run around on the turf. He has his own rescue dog now named Winston.
- > In 2021, Westbrook-Ikhine was named the team's Ed Block Courage Award recipient.
- > Westbrook-Ikhine and his wife have become involved with Destiny Rescue, a "global, faith-based organization that rescues children out of sexual exploitation and human trafficking and most importantly helps them stay free." He chose to represent the organization through the NFL's My Cause My Cleats initiative.

81 - TE JOSH WHYLE

- > Whyle had the chance to meet Titans great Delanie Walker at the 2023 NFL Combine and the two tight ends enjoyed dinner together one evening.
- ➢ He loves country music and his all-time favorite artists are Johnny Cash, Luke Combs and Kenny Chesney.
- > He has two cats named Boots and Georgie.
- ➤ Whyle and fellow Titans tight end Chig Okonkwo were born on the same day: Sept. 8, 1999.

52 - LB JAMES WILLIAMS

- > Williams played against fellow 2024 Titans draftee Jarvis Brownlee Jr. since they were both young from pee wee ball through high school in the Fort Lauderdale, Fla., area.
- Williams' hidden talent is writing poetry.

24 - DB JULIUS WOOD

➤ Wood is familiar with he new professional surroundings having trained at X3 Performance and Physical Therapy in Nashville during the 2024 predraft process.





TITANS TV RATINGS

2024 Titans television ratings in the Nashville market:

| | | | Rating/ | HH | |
|-----------------|----------------|---------|---------|-------|------|
| Date/Opp | Day/Time | Network | Share | (000) | Rank |
| 9/8 at Chi | Sun. noon | FOX | | | |
| 9/15 vs. NYJ | Sun. noon | CBS | | | |
| 9/22 vs. GB | Sun. noon | FOX | | | |
| 9/30 at Mia | Mon. 6:30 p.m. | ESPN | | | |
| 10/13 vs. Ind | Sun. noon | CBS | | | |
| 10/20 at Buf | Sun. noon | CBS | | | |
| 10/27 at Det | Sun. noon | FOX | | | |
| 11/3 vs. NE | Sun. noon | FOX | | | |
| 11/10 at LAC | Sun. 3:05 p.m. | FOX | | | |
| 11/17 vs.Min | Sun. noon | CBS | | | |
| 11/24 at Hou | Sun. noon | CBS | | | |
| 12/1 at Was | Sun. noon | CBS | | | |
| 12/8 vs. Jax | Sun. noon | CBS | | | |
| 12/15 vs. Cin | Sun. noon | FOX | | | |
| 12/22 at Ind | Sun. noon | CBS | | | |
| 12/29 at Jax | Sun. noon | CBS | | | |
| 1/4-5 vs. Hou | (TBD) | (TBD) | | | |
| 2024 Regular Se | eason Average | | -/- | - | |

Previous yearly Titans television ratings in the Nashville market (regular season only):

| Season | Rtg/Shr/(000) | Season | Rtg/Shr/(000) | Season | Rta/Shr | | |
|--------|----------------|--------|----------------|--------|---------|--|--|
| Season | Ktg/Stil/(000) | Season | Ktg/Stil/(000) | Season | Rigioni | | |
| 2023* | 18.2/52/215 | 2014 | 20.7/36/209 | 2005 | 21.8/42 | | |
| 2022* | 21.2/50/245 | 2013 | 25.0/41/259 | 2004 | 26.5/48 | | |
| 2021 | 27.1/50/239 | 2012 | 23.5/39/239 | 2003 | 33.4/57 | | |
| 2020 | 25.8/47/239 | 2011 | 27.7/46/285 | 2002 | 26.8/49 | | |
| 2019 | 24.1/44/238 | 2010 | 30.2/50/313 | 2001 | 24.5/42 | | |
| 2018 | 22.7/39/232 | 2009 | 30.9/50/315 | 2000 | 29.1/50 | | |
| 2017 | 19.9/35/204 | 2008 | 32.4/55/327 | 1999 | 19.8/35 | | |
| 2016 | 22.0/38/221 | 2007 | 28.6/49/276 | | | | |
| 2015 | 21.3/37/211 | 2006 | 23.0/42/217 | | | | |

^{*} New ratings methodology instituted in January 2022, resulting in less meaningful comparisons to prior years across all programming.

TITANS PODCAST



The OTP: Official Titans Podcast

Sponsored by Farm Bureau Health Plans

Wednesdays year-round at 8pm at www.tennesseetitans.com, the Titans YouTube channel and wherever you get your podcasts.

With the 2024 football campaign, The OTP is now its seventh season. Hosted by Amie Wells and Mike Keith, The OTP features appearances by current Titans, Titans legends, members of the front office, national media, local celebrities, Jim Wyatt, and Titans Radio's Rhett Bryan, Ramon Foster and Dave McGinnis. A new OTP posts every Wednesday at 8 p.m. CT, but special episodes drop frequently, particularly around the NFL Combine, the NFL Draft, the Titans off-season program and training camp.

TITANS TV PROGRAMMING



Titans All Access

Airs locally on Nashville's FOX 17 on Friday nights at 10:35 p.m. It also airs Saturdays in Nashville on MyTV 30 at 11:00 a.m.

Titans All Access has affiliates in Chattanooga (FOX 17, MYTV 30, CW 58), Knoxville (CBS 8, MYTV 2), Memphis (CBS 3), Jackson (E+ TV6), Huntsville (CBS 19) and Paducah (WDKA).

You can also watch all previous episodes on the Titans App, TennesseeTitans.com and the Titans YouTube channel.



Titans Gameday

Titans Gameday airs live Sundays at 10:30 a.m. CT on WSMV.

Mike Keith, Dave McGinnis and Jim Wyatt join WSMV's Chris Harris and Lauren Walsh for Season 3 of the Titans first-ever live Sunday morning show.



Titans Football with Brian Callahan

Titans Football with Brian Callahan airs Tuesdays 6:30-7 p.m. CT on WKRN.

Titans head coach Brian Callahan joins Mike Keith to break down Titans game tape, to look at the big plays from the most recent game, to examine the most important issues around the NFL and to introduce fans to Titans players, coaches and staff.





TITANS RADIO



Titans Radio brings football to fans across the Mid-South in one of the NFL's largest radio networks, including Nashville flagship 104.5 The Zone. Play-by-play announcer **Mike Keith** connection with pro football across the Mid-South dates back to 1996, a year before the Oilers arrived in Tennessee, and he became the "Voice of the Titans" in 1999. Former Titans assistant coach and NFL head coach **Dave McGinnis** began serving as Titans Radio's color analyst in 2017, while Titans Radio gameday host **Rhett Bryan's** involvement with the broadcast dates back to 1997. **Amie Wells** has been a part of the broadcast since 2018, and former Tennessee Volunteer and NFL offensive lineman **Ramon Foster** joined the Titans Radio crew in 2023.

TITANS RADIO WEEKLY PROGRAMMING

Monday:

"The Brian Callahan Show" | 6-7 p.m. | Titans Radio/104.5 The Zone

Tuesday:

"Mac Talk" with Dave McGinnis & Rhett Bryan | 6-7 p.m. | 104.5 The Zone

Wednesday:

"Titans Tonight" with Keith Bulluck | 6-7 p.m. | Titans Radio/104.5 The Zone

Sunday (Noon Kickoff):

"Countdown to Kickoff" | 10-11 a.m. | 104.5 The Zone

"Titans Countdown" | 11 a.m.-12 p.m. | Titans Radio/104.5 The Zone

"Titans Talkback" | 3-5 p.m. | 104.5 The Zone

TITANS RADIO AFFILIATES

Tannassaa

| Flagship | | | |
|-------------|------|----|-------|
| Nashville | WGFX | FM | 104.5 |
| | | | |
| Tennessee | | | |
| Camden | WRJB | FM | 95.9 |
| Chattanooga | WGOW | FM | 102.3 |
| | | AM | 1150 |
| Clarksville | WKFN | AM | 540 |
| | | FM | 104.1 |
| Cleveland | WCLE | FM | 104.1 |
| Columbia | WKOM | FM | 101.7 |
| Cookeville | WKXD | FM | 106.9 |
| Franklin | WAKM | AM | 950 |
| Greeneville | WIKQ | FM | 103.1 |
| Jackson | WZDQ | FM | 102.3 |
| Knoxville | WOKI | FM | 98.7 |
| Lebanon | WANT | FM | 98.9 |
| Lebanon | WCOR | AM | 1490 |
| Lewisburg | WJJM | FM | 94.3 |
| Manchester | WMSR | FM | 107.9 |
| | | AM | 1320 |
| Memphis | WKIM | FM | 98.9 |
| Morristown | WCRK | FM | 105.7 |
| Nashville | WGFX | FM | 104.5 |
| Shelbyville | WZNG | FM | 100.9 |
| - | | AM | 1400 |

| rennessee | | | |
|------------|------|----|-------|
| Tri-Cities | WXSM | AM | 640 |
| Union City | WQAK | FM | 105.7 |
| Waverly | WQMV | FM | 93.5 |
| | | AM | 1060 |
| Winchester | WCDT | AM | 1340 |
| | | | |
| Alabama | | | |
| Birmingham | WJOX | FM | 94.5 |
| Bridgeport | WJTW | AM | 1480 |
| Florence | WQLT | FM | 107.3 |
| Huntsville | WUMP | AM | 730 |
| | | FM | 103.9 |
| Huntsville | WVNN | AM | 770 |
| | | FM | 92.5 |
| Scottsboro | WWIC | AM | 1050 |
| Kentucky | | | |
| Benton | WCBL | AM | 1290 |
| Cadiz | WKDZ | FM | 106.5 |
| Columbia | WAIN | FM | 101.9 |
| | | AM | 1270 |
| Henderson | WSON | AM | 860 |
| | | FM | 96.5 |
| | | | |
| | | | |

CONTACT INFORMATION

Titans Practice Facility/Training Camp Site: Ascension Saint Thomas Sports Park 460 Great Circle Road Nashville, TN 37228

Nissan Stadium: One Titans Way Nashville, TN 37213

Media Resources:

www.TennesseeTitans.com/media

Phone:

(615) 565-4000 (main)

(615) 565-4100 (media relations)

(615) 565-4200 (ticket office)

Titans Communications:

Kate Guerra

Vice President of Communications & Corporate Affairs Kate.Guerra@titans.nfl.com

Robbie Bohren

Vice President of Football Communications

Robbie.Bohren@titans.NFL.com

Jim Wyatt

Senior Writer/Editor

Jim.Wyatt@titans.nfl.com

Dwight Spradlin

Director of Football Communications

Dwight.Spradlin@titans.NFL.com

Jared Puffer

Associate Director of Football Communications

Jared.Puffer@titans.NFL.com

Kaylee Connors

Coordinator of Football Communications

Kaylee.Connors@titans.nfl.com

Travis McDaniel

Football Communications Assistant

Travis.McDaniel@titans.nfl.com

Savanna Howie

Manager of Communications & Corporate Communications Savanna.Howie@titans.nfl.com







NISSAN STADIUM GAMEDAY MEDIA INFORMATION

MEDIA RELATIONS CONTACTS

Titans Media Relations (Press Box Seats 1-7): (615) 565-4450

Robbie Bohren, Vice President, Football Communications

Dwight Spradlin, Director of Football Communications

Jared Puffer, Associate Director of Football Communications (Field Contact)

Kaylee Connors, Coordinator of Football Communications

Travis McDaniel, Football Communications Assistant (Media Will Call) Visiting Team Media Relations (Press Box Seats 29-32): (615) 565-4452

DIRECTIONS TO NISSAN STADIUM

FROM AIRPORT TO NISSAN STADIUM (APPROXIMATELY 15 MINUTES): Take I-40 West toward Nashville/Memphis to I-24 West (before downtown). Exit at James Robertson Parkway (Exit 48). Turn left at first light (Interstate Drive). Turn right on Woodland Street. Nissan Stadium will be on the left. Follow signs to parking lot ("M" lot on northwest corner/river side of stadium).

NISSAN STADIUM MEDIA WILL CALL/MEDIA ENTRANCE

The media will call window and media entrance are located in the northwest corner of Nissan Stadium near Gate 6. The media will call window opens three hours prior to kickoff.

FIELD MEDIA VESTS

All members of the media with field access during the game must wear a media vest. Still and video photographers will be issued tan vests, while team-affiliated photographers and videographers (scoreboard, social, coaches' shows, etc.) will be issued gray vests. Additionally, media with in-game field access will be issued an armband. All vests and armbands must be obtained prior to each game at the checkin table. Vest check-in is located on the third-floor landing near the press box. All vests must be returned at the conclusion of the game to Titans personnel or to the vest check-in table.

NISSAN STADIUM PRESS BOX INTERNET ACCESS

Wireless internet access is available free of charge in the Nissan Stadium press box. The login information will be available upon arrival in the press box. A limited number of ethernet lines also are available. Accessing the wireless network works the same in the Nissan Stadium press box as it does in most areas with free connectivity. Titans staff may be able to assist in a limited manner, but you should first contact your company's I.T. department with any questions.

FROM NISSAN STADIUM PRESS BOX TO INTERVIEW ROOMS

Take the press box elevator (Level 3) to field level (Level 1). The Titans interview room is immediately on the right. Turn left and continue straight along the concourse to reach the visiting team's interview room (white line).

POSTGAME POLICIES

Reporters with press box credentials will not be allowed on the field during pre-game activities or during the game itself. Press box credentials do NOT provide access to the field at the two-minute warning in the fourth quarter. Media will be allowed to gather in the Titans interview room to watch the end of the game or remain in the press box to make the short walk down to the field level at the conclusion of the game. Interviews with Titans players are not permitted on the field following the game. The press conference will begin approximately 10 minutes following the conclusion of the game and will be held in the interview room across from the Titans locker room. Key players also will be brought to the interview room. Simultaneously, the locker room will open to credentialed media members with a working function. The press conference audio will be played live over the press box speakers.

POSTGAME QUOTES

Quotes from each team's head coach and key players will be transcribed and distributed throughout the Nissan Stadium press box following the game. The quotes also will be available at www.TennesseeTitans.com/media.

POOL REPORTS

Pool reporters are assigned by the Pro Football Writers of America. Requests for pool reports with game officials must be made in advance through the home team's media relations. Interviews will be conducted virtually. Pool reports will be recorded, transcribed and then distributed in the press box.

EXITING NISSAN STADIUM

FROM NISSAN STADIUM PRESS BOX TO STADIUM EXIT: Cross the press box catwalk to the third floor lobby. Take the stairs or elevator one floor down to Level 2. Exit through the doors and walk right to get to the "M" lot.

FROM NISSAN STADIUM TO AIRPORT (APPROXIMATELY 15 MINUTES): Take I-24 East toward Chattanooga to I-40 East toward Knoxville. The airport is at Exit 216A.

NISSAN STADIUM PARKING AND MEDIA ENTRANCE

The media will call window and media entrance are located in the northwest corner of Nissan Stadium near Gate 6. The media will call window opens three hours prior to kickoff. Photographers' vests can be picked up near the entrance to the press box on Level 3.







| 2024 NFL SCHEDULE | | | | | | | | | | | |
|-------------------|-------------------|---------------|----------------------|-----------------------------|-------------|-------------------|-------------|-------------|--|--|--|
| Games grouped by | y start times and | listed alpha- | Was at Cin (Mon) | 8:15p (ET) | ABC | Sunday, October 2 | 20, 2024 | | | | |
| betically by home | • | | , , | , , | | NE at Jax (Wemble | • | NFLN | | | |
| | | | | WEEK 4 | | Sea at Atl | 1:00p (ET) | FOX | | | |
| | WEEK 1 | | Thursday, Septem | ber 26, 2024 | | Ten at Buf | 1:00p (ET) | CBS | | | |
| Thursday, Septen | nber 05, 2024 | | Dal at NYG (Thu) | 8:15p (ET) | Prime Video | Cin at Cle | 1:00p (ET) | CBS | | | |
| Bal at KC (Thu) | 7:20p (CT) | NBC | Sunday, Septembe | er 29, 2024 | | Hou at GB | 12:00p (CT) | CBS | | | |
| Friday, Septembe | • | | NO at Atl | 1:00p (ET) | FOX | Mia at Ind | 1:00p (ET) | FOX | | | |
| GB at Phi (Sao Pa | | Peacock | Cin at Car | 1:00p (ET) | FOX | Det at Min | 12:00p (CT) | FOX | | | |
| Sunday, Septemb | er 08, 2024 | | LAR at Chi | 12:00p (CT) | FOX | Phi at NYG | 1:00p (ET) | FOX | | | |
| Pit at Atl | 1:00p (ET) | FOX | Min at GB | 12:00p (CT) | CBS | LV at LAR | 1:05p (PT) | CBS | | | |
| Ari at Buf | 1:00p (ET) | CBS | Jax at Hou | 12:00p (CT) | CBS | Car at Was | 4:05p (ET) | CBS | | | |
| Ten at Chi | 12:00p (CT) | FOX | Pit at Ind | 1:00p (ET) | CBS | KC at SF | 1:25p (PT) | FOX | | | |
| NE at Cin | 1:00p (ET) | CBS | Den at NYJ | 1:00p (ET) | CBS | NYJ at Pit | 8:20p (ET) | NBC* | | | |
| Hou at Ind | 1:00p (ET) | CBS | Phi at TB | 1:00p (ET) | FOX | Monday, October 2 | 21, 2024 | | | | |
| Jax at Mia | 1:00p (ET) | CBS | Was at Ari | 1:05p (MT) | FOX | Bal at TB (Mon) | 8:15p (ET) | ESPN | | | |
| Car at NO | 12:00p (CT) | FOX | NE at SF | 1:05p (PT) | FOX | LAC at Ari (Mon) | 6:00p (MT) | ESPN+ | | | |
| Min at NYG | 1:00p (ET) | FOX | KC at LAC | 1:25p (PT) | CBS | | | | | | |
| LV at LAC | 1:05p (PT) | CBS | Cle at LV | 1:25p (PT) | CBS | | WEEK 8 | | | | |
| Den at Sea | 1:05p (PT) | CBS | Buf at Bal | 8:20p (ET) | NBC | Thursday, Octobe | r 24, 2024 | | | | |
| Dal at Cle | 4:25p (ET) | FOX | Monday, Septembe | er 30, 2024 | | Min at LAR (Thu) | 5:15p (PT) | Prime Video | | | |
| Was at TB | 4:25p (ET) | FOX | Ten at Mia (Mon) | 7:30p (ET) | ESPN | Sunday, October 2 | 27, 2024 | | | | |
| LAR at Det | 8:20p (ET) | NBC | Sea at Det (Mon) | 8:15p (ET) | ABC | Bal at Cle | 1:00p (ET) | CBS | | | |
| Monday, Septemb | • | | | | | Ten at Det | 1:00p (ET) | FOX | | | |
| NYJ at SF (Mon) | 5:15p (PT) | ESPN/ABC | | | | Ind at Hou | 12:00p (CT) | CBS | | | |
| | | | | WEEK 5 | | GB at Jax | 1:00p (ET) | FOX | | | |
| | WEEK 2 | | Thursday, October | 03, 2024 | | Ari at Mia | 1:00p (ET) | FOX | | | |
| Thursday, Septen | • | | TB at Atl (Thu) | 8:15p (ET) | Prime Video | NYJ at NE | 1:00p (ET) | CBS | | | |
| Buf at Mia (Thu) | 8:15p (ET) | Prime Video | Sunday, October 0 | 6, 2024 | | Atl at TB | 1:00p (ET) | FOX | | | |
| Sunday, Septemb | er 15, 2024 | | NYJ vs Min (Tottenh | nam) 2:30p (BS ⁻ | Γ) NFLN | Chi at Was | 1:00p (ET) | CBS | | | |
| LV at Bal | 1:00p (ET) | CBS | Car at Chi | 12:00p (CT) | FOX | NO at LAC | 1:05p (PT) | FOX | | | |
| LAC at Car | 1:00p (ET) | CBS | Bal at Cin | 1:00p (ET) | CBS | Buf at Sea | 1:05p (PT) | FOX | | | |
| NO at Dal | 12:00p (CT) | FOX | Buf at Hou | 12:00p (CT) | CBS | Phi at Cin | 4:25p (ET) | CBS | | | |
| TB at Det | 1:00p (ET) | FOX | Ind at Jax | 1:00p (ET) | CBS | Car at Den | 2:25p (MT) | CBS | | | |
| Ind at GB | 12:00p (CT) | FOX | Mia at NE | 1:00p (ET) | FOX | KC at LV | 1:25p (PT) | CBS | | | |
| Cle at Jax | 1:00p (ET) | CBS | Cle at Was | 1:00p (ET) | FOX | Dal at SF | 5:20p (PT) | NBC* | | | |
| SF at Min | 12:00p (CT) | CBS | LV at Den | 2:05p (MT) | FOX | Monday, October 2 | 28, 2024 | | | | |
| Sea at NE | 1:00p (ET) | FOX | Ari at SF | 1:05p (PT) | FOX | NYG at Pit (Mon) | 8:15p (ET) | ESPN/ABC | | | |
| NYJ at Ten | 12:00p (CT) | CBS | GB at LAR | 1:25p (PT) | CBS | | | | | | |
| NYG at Was | 1:00p (ET) | FOX | NYG at Sea | 1:25p (PT) | CBS | | WEEK 9 | | | | |
| LAR at Ari | 1:05p (MT) | FOX | Dal at Pit | 8:20p (ET) | NBC* | Thursday, Octobe | r 31, 2024 | | | | |
| Pit at Den | 2:25p (MT) | CBS | Monday, October 0 | 07, 2024 | | Hou at NYJ (Thu) | 8:15p (ET) | Prime Video | | | |
| Cin at KC | 3:25p (CT) | CBS | NO at KC (Mon) | 7:15p (CT) | ESPN | Sunday, Novembe | r 03, 2024 | | | | |
| Chi at Hou | 7:20p (CT) | NBC | | | | Dal at Atl | 1:00p (ET) | FOX | | | |
| Monday, Septemb | per 16, 2024 | | | WEEK 6 | | Den at Bal | 1:00p (ET) | CBS | | | |
| Atl at Phi (Mon) | 8:15p (ET) | ESPN | Thursday, October | r 10, 2024 | | Mia at Buf | 1:00p (ET) | CBS | | | |
| | | | SF at Sea (Thu) | 5:15p (PT) | Prime Video | NO at Car | 1:00p (ET) | CBS | | | |
| | WEEK 3 | | Sunday, October 1 | | | LV at Cin | 1:00p (ET) | FOX | | | |
| Thursday, Septen | | | Jax vs Chi (Tottenha | | | LAC at Cle | 1:00p (ET) | CBS | | | |
| NE at NYJ (Thu) | 8:15p (ET) | Prime Video | Was at Bal | 1:00p (ET) | CBS | Ind at Min | 12:00p (CT) | CBS | | | |
| Sunday, Septemb | | | Ari at GB | 12:00p (CT) | FOX | Was at NYG | 1:00p (ET) | FOX | | | |
| NYG at Cle | 1:00p (ET) | FOX | Hou at NE | 1:00p (ET) | CBS | NE at Ten | 12:00p (CT) | FOX | | | |
| Chi at Ind | 1:00p (ET) | CBS | TB at NO | 12:00p (CT) | FOX | Chi at Ari | 2:05p (MT) | CBS | | | |
| Hou at Min | 12:00p (CT) | CBS | Cle at Phi | 1:00p (ET) | FOX | Det at GB | 3:25p (CT) | FOX | | | |
| Phi at NO | 12:00p (CT) | FOX | Ind at Ten | 12:00p (CT) | CBS | LAR at Sea | 1:25p (PT) | FOX | | | |
| LAC at Pit | 1:00p (ET) | CBS | LAC at Den | 2:05p (MT) | CBS | Jax at Phi | 8:20p (ET) | NBC* | | | |
| Den at TB | 1:00p (ET) | FOX | Pit at LV | 1:05p (PT) | CBS | Monday, November | er 04, 2024 | | | | |
| GB at Ten | 12:00p (CT) | FOX | Atl at Car | 4:25p (ET) | FOX | TB at KC (Mon) | 7:15p (CT) | ESPN | | | |
| Car at LV | 1:05p (PT) | CBS | Det at Dal | 3:25p (CT) | FOX | | - • | | | | |
| Mia at Sea | 1:05p (PT) | CBS | Cin at NYG | 8:20p (ET) | NBC* | | WEEK 10 | | | | |
| Det at Ari | 1:25p (MT) | FOX | Monday, October 1 | 14, 2024 | | Thursday, Novemb | | | | | |
| Bal at Dal | 3:25p (CT) | FOX | Buf at NYJ (Mon) | 8:15p (ET) | ESPN | Cin at Bal (Thu) | 8:15p (ET) | Prime Video | | | |
| SF at LAR | 1:25p (PT) | FOX | | | | Sunday, Novembe | , | | | | |
| KC at Atl | 8:20p (ET) | NBC | | WEEK 7 | | NYG vs Car (Munic | | NFLN | | | |
| Monday, Septemb | per 23, 2024 | | Thursday, October | | | NE at Chi | 12:00p (CT) | FOX | | | |
| Jax at Buf (Mon) | 7:30p (ET) | ESPN | Den at NO (Thu) | 7:15p (CT) | Prime Video | Buf at Ind | 1:00p (ET) | CBS | | | |





| | | | 2024 | NFL SCHEDU | JLE | | | |
|--------------------|-------------|-------------|------------------|---------------|-------------|----------------------|----------------|-----------------|
| Min at law | 1.00m (ET) | FOY | | | | TD at Dal | 7.00m (CT) | NDC* |
| Min at Jax | 1:00p (ET) | FOX | TB at Car | 4:05p (ET) | FOX | TB at Dal | 7:20p (CT) | NBC* |
| Den at KC | 12:00p (CT) | CBS | LAR at NO | 3:05p (CT) | FOX | Monday, December | • | |
| Atl at NO | 12:00p (CT) | FOX | Phi at Bal | 4:25p (ET) | CBS | NO at GB (Mon) | 7:15p (CT) | |
| SF at TB | 1:00p (ET) | FOX | SF at Buf | 8:20p (ET) | NBC* | ESPN* | MEEK 47 | |
| Pit at Was | 1:00p (ET) | CBS | Monday, Decem | | | | WEEK 17 | |
| Ten at LAC | 1:05p (PT) | FOX | Cle at Den (Mon) | 6:15p (MT) | ESPN* | Wednesday, Dece | | |
| NYJ at Ari | 2:25p (MT) | CBS | | | | KC at Pit (Wed) | 1:00p (ET) | Netflix |
| Phi at Dal | 3:25p (CT) | CBS | | WEEK 14 | | Bal at Hou (Wed) | 3:30p (CT) | Netflix |
| Det at Hou | 7:20p (CT) | NBC* | Thursday, Decer | mber 05, 2024 | | Thursday, Decemi | | |
| Monday, Novembe | r 11, 2024 | | GB at Det (Thu) | 8:15p (ET) P | rime Video* | Sea at Chi (Thu) | 7:15p (CT) | Prime Video* |
| Mia at LAR (Mon) | 5:15p (PT) | ESPN | Sunday, Decemb | per 08, 2024 | | Saturday, Decemb | er 28, 2024 | |
| | | | NYJ at Mia | 1:00p (ET) | CBS | Pool Date/Time/Ne | etwork TBD | |
| , | WEEK 11 | | Atl at Min | 12:00p (CT) | FOX | Den at Cin | TBD | TBD |
| Thursday, Novemb | | | NO at NYG | 1:00p (ET) | FOX | Ari at LAR | TBD | TBD |
| Was at Phi (Thu) | 8:15p (ET) | Prime Video | Car at Phi | 1:00p (ET) | FOX | LAC at NE | TBD | TBD |
| Sunday, November | , | | Cle at Pit | 1:00p (ET) | CBS | Ind at NYG | TBD | TBD |
| GB at Chi | 12:00p (CT) | FOX | LV at TB | 1:00p (ET) | CBS | Atl at Was | TBD | TBD |
| Jax at Det | 1:00p (ET) | CBS | Jax at Ten | 12:00p (CT) | CBS | Sunday, Decembe | | 100 |
| | , | CBS | | , | CBS | NYJ at Buf | 1:00p (ET) | CBS |
| LV at Mia | 1:00p (ET) | | Sea at Ari | 2:05p (MT) | | Ten at Jax | , | CBS |
| LAR at NE | 1:00p (ET) | FOX | Buf at LAR | 1:25p (PT) | FOX | | 1:00p (ET) | |
| Cle at NO | 12:00p (CT) | FOX | Chi at SF | 1:25p (PT) | FOX | GB at Min | 12:00p (CT) | |
| Bal at Pit | 1:00p (ET) | CBS | LAC at KC | 7:20p (CT) | NBC* | LV at NO | 12:00p (CT) | |
| Min at Ten | 12:00p (CT) | CBS | Monday, Decem | • | | Car at TB | 1:00p (ET) | CBS |
| Atl at Den | 2:05p (MT) | FOX | Cin at Dal (Mon) | 7:15p (CT) E | ESPN/ABC* | Dal at Phi | 4:25p (ET) | FOX |
| Sea at SF | 1:05p (PT) | FOX | | | | Mia at Cle | 8:20p (ET) | NBC* |
| KC at Buf | 4:25p (ET) | CBS | | WEEK 15 | | Monday, December | er 30, 2024 | |
| Cin at LAC | 1:25p (PT) | CBS | Thursday, Decer | mber 12, 2024 | | Det at SF (Mon) | 5:15p (PT) | ESPN/ABC* |
| Ind at NYJ | 8:20p (ET) | NBC* | LAR at SF (Thu) | 5:15p (PT) F | Prime Video | | | |
| Monday, Novembe | r 18, 2024 | | Sunday, Decemb | per 15, 2024 | | | WEEK 18 | |
| Hou at Dal (Mon) | 7:15p (CT) | ESPN | Dal at Car | 1:00p (ET) | FOX | Saturday, January | 04, 2024 | |
| , , | , | | KC at Cle | 1:00p (ET) | CBS | Game TBD | TBD | ESPN/ABC* |
| 1 | WEEK 12 | | Mia at Hou | 12:00p (CT) | CBS | Game TBD | TBD | ESPN/ABC* |
| Thursday, Novemb | er 21. 2024 | | NYJ at Jax | 1:00p (ET) | FOX | Sunday, January | 7. 2024 | |
| Pit at Cle (Thu) | 8:15p (ET) | Prime Video | Was at NO | 12:00p (CT) | FOX | Games TBD | TBD | CBS* |
| Sunday, November | | | Bal at NYG | 1:00p (ET) | CBS | Games TBD | TBD | FOX* |
| KC at Car | 1:00p (ET) | CBS | Cin at Ten | 12:00p (CT) | FOX | Games TBD | TBD | CBS* |
| Min at Chi | 12:00p (CT) | FOX | NE at Ari | 2:25p (MT) | CBS | Games TBD | TBD | FOX* |
| Ten at Hou | 12:00p (CT) | CBS | Ind at Den | 2:25p (MT) | CBS | Game TBD | TBD | NBC* |
| Det at Ind | 1:00p (ET) | FOX | Buf at Det | 4:25p (ET) | CBS | Week 18 Game Po | | |
| | , | CBS | TB at LAC | | FOX | | | |
| NE at Mia | 1:00p (ET) | | | 1:25p (PT) | | SF at Ari | TBD | TBD |
| TB at NYG | 1:00p (ET) | CBS | Pit at Phi | 4:25p (ET) | FOX | Car at Atl | TBD | TBD |
| Dal at Was | 1:00p (ET) | FOX | GB at Sea | 5:20p (PT) | NBC* | Cle at Bal | TBD | TBD |
| Den at LV | 1:05p (PT) | CBS | Monday, Decem | | | Was at Dal | TBD | TBD |
| SF at GB | 3:25p (CT) | FOX | Chi at Min (Mon) | 7:00p (CT) | ABC* | KC at Den | TBD | TBD |
| Ari at Sea | 1:25p (PT) | FOX | Atl at LV (Mon) | 5:30p (PT) | ESPN* | Min at Det | TBD | TBD |
| Phi at LAR | 5:20p (PT) | NBC* | | | | Chi at GB | TBD | TBD |
| Monday, Novembe | r 25, 2024 | | | WEEK 16 | | Jax at Ind | TBD | TBD |
| Bal at LAC (Mon) | 5:15p (PT) | ESPN* | Thursday, Decer | • | | Sea at LAR | TBD | TBD |
| | | | Cle at Cin (Thu) | 8:15p (ET) P | rime Video* | LAC at LV | TBD | TBD |
| 1 | WEEK 13 | | Saturday, Decen | nber 21, 2024 | | Buf at NE | TBD | TBD |
| Thursday, Novemb | er 28, 2024 | | Hou at KC (Sat) | 12:00p (CT) | NBC | Mia at NYJ | TBD | TBD |
| Chi at Det | 12:30p (ET) | CBS | Pit at Bal (Sat) | 4:30p (ET) | FOX | NYG at Phi | TBD | TBD |
| NYG at Dal | 3:30p (CT) | FOX | Sunday, Decemb | | | Cin at Pit | TBD | TBD |
| Mia at GB | 7:20p (CT) | NBC | NYG at Atl | 1:00p (ET) | FOX | NO at TB | TBD | TBD |
| Friday, November 2 | , | | NE at Buf | 1:00p (ET) | CBS | Hou at Ten | TBD | TBD |
| LV at KC (Fri) | 2:00p (CT) | Prime Video | Ari at Car | 1:00p (ET) | FOX | | | |
| Sunday, December | , | | Det at Chi | 12:00p (CT) | FOX | * - Select Prime Tin | ne dames subie | ct to change. |
| LAC at Atl | 1:00p (ET) | CBS | Ten at Ind | 1:00p (ET) | CBS | Week 18 games TE | | or to origingo, |
| Pit at Cin | 1:00p (ET) | CBS | LAR at NYJ | , | CBS | 10 gailles IL | | |
| Hou at Jax | 1:00p (ET) | FOX | | 1:00p (ET) | | | | |
| Ari at Min | , | FOX | Phi at Was | 1:00p (ET) | FOX | | | |
| | 12:00p (CT) | | Den at LAC | 1:05p (PT) | FOX | | | |
| Ind at NE | 1:00p (ET) | CBS | Min at Sea | 1:05p (PT) | FOX | | | |
| Sea at NYJ | 1:00p (ET) | FOX | Jax at LV | 1:25p (PT) | CBS | | | |
| Ten at Was | 1:00p (ET) | CBS | SF at Mia | 4:25p (ET) | CBS | | | |
| | | | I | | | l | | |





| | 2023 NFL DIV | | | | | | | | | | | | | | | | |
|-----------------------|--------------|----|---|------|-------|-------|-------|-------|------------------------|----|----|---|------|-------|-------|--------|-------|
| AFC East | W | L | Т | Pct | Home | Road | Conf | Div | NFC East | W | L | Т | Pct | Home | Road | Conf | Div |
| y-Buffalo Bills | 11 | 6 | 0 | .647 | 7-2-0 | 4-4-0 | 7-5-0 | 4-2-0 | y-Dallas Cowboys | 12 | 5 | 0 | .706 | 8-0-0 | 4-5-0 | 9-3-0 | 5-1-0 |
| x-Miami Dolphins | 11 | 6 | 0 | .647 | 7-2-0 | 4-4-0 | 7-5-0 | 4-2-0 | x-Philadelphia Eagles | 11 | 6 | 0 | .647 | 6-2-0 | 5-4-0 | 7-5-0 | 4-2-0 |
| New York Jets | 7 | 10 | 0 | .412 | 4-5-0 | 3-5-0 | 4-8-0 | 2-4-0 | New York Giants | 6 | 11 | 0 | .353 | 4-4-0 | 2-7-0 | 5-7-0 | 3-3-0 |
| New England Patriots | 4 | 13 | 0 | .235 | 1-8-0 | 3-5-0 | 4-8-0 | 2-4-0 | Washington Commanders | 4 | 13 | 0 | .235 | 1-7-0 | 3-6-0 | 2-10-0 | 0-6-0 |
| AFC North | w | L | Т | Pct | Home | Road | Conf | Div | NFC North | w | L | Т | Pct | Home | Road | Conf | Div |
| z-Baltimore Ravens | 13 | 4 | 0 | .765 | 6-3-0 | 7-1-0 | 8-4-0 | 3-3-0 | y-Detroit Lions | 12 | 5 | 0 | .706 | 6-2-0 | 6-3-0 | 8-4-0 | 4-2-0 |
| x-Cleveland Browns | 11 | 6 | 0 | .647 | 8-1-0 | 3-5-0 | 8-4-0 | 3-3-0 | x-Green Bay Packers | 9 | 8 | 0 | .529 | 5-3-0 | 4-5-0 | 7-5-0 | 4-2-0 |
| x-Pittsburgh Steelers | 10 | 7 | 0 | .588 | 5-4-0 | 5-3-0 | 7-5-0 | 5-1-0 | Minnesota Vikings | 7 | 10 | 0 | .412 | 2-6-0 | 5-4-0 | 6-6-0 | 2-4-0 |
| Cincinnati Bengals | 9 | 8 | 0 | .529 | 6-3-0 | 3-5-0 | 4-8-0 | 1-5-0 | Chicago Bears | 7 | 10 | 0 | .412 | 5-3-0 | 2-7-0 | 6-6-0 | 2-4-0 |
| AFC South | w | L | Т | Pct | Home | Road | Conf | Div | NFC South | W | L | Т | Pct | Home | Road | Conf | Div |
| y-Houston Texans | 10 | 7 | 0 | .588 | 6-3-0 | 4-4-0 | 7-5-0 | 4-2-0 | y-Tampa Bay Buccaneers | 9 | 8 | 0 | .529 | 4-4-0 | 5-4-0 | 7-5-0 | 4-2-0 |
| Jacksonville Jaguars | 9 | 8 | 0 | .529 | 4-5-0 | 5-3-0 | 6-6-0 | 4-2-0 | New Orleans Saints | 9 | 8 | 0 | .529 | 5-3-0 | 4-5-0 | 6-6-0 | 4-2-0 |
| Indianapolis Colts | 9 | 8 | 0 | .529 | 4-5-0 | 5-3-0 | 7-5-0 | 3-3-0 | Atlanta Falcons | 7 | 10 | 0 | .412 | 5-3-0 | 2-7-0 | 4-8-0 | 3-3-0 |
| Tennessee Titans | 6 | 11 | 0 | .353 | 5-4-0 | 1-7-0 | 4-8-0 | 1-5-0 | Carolina Panthers | 2 | 15 | 0 | .118 | 2-6-0 | 0-9-0 | 1-11-0 | 1-5-0 |
| AFC West | w | L | Т | Pct | Home | Road | Conf | Div | NFC West | w | L | Т | Pct | Home | Road | Conf | Div |
| y-Kansas City Chiefs | 11 | 6 | 0 | .647 | 5-4-0 | 6-2-0 | 9-3-0 | 4-2-0 | z-San Francisco 49ers | 12 | 5 | 0 | .706 | 5-3-0 | 7-2-0 | 10-2-0 | 5-1-0 |
| Las Vegas Raiders | 8 | 9 | 0 | .471 | 6-3-0 | 2-6-0 | 6-6-0 | 4-2-0 | x-Los Angeles Rams | 10 | 7 | 0 | .588 | 5-3-0 | 5-4-0 | 8-4-0 | 5-1-0 |
| Denver Broncos | 8 | 9 | 0 | .471 | 5-4-0 | 3-5-0 | 5-7-0 | 3-3-0 | Seattle Seahawks | 9 | 8 | 0 | .529 | 5-3-0 | 4-5-0 | 7-5-0 | 2-4-0 |
| Los Angeles Chargers | 5 | 12 | 0 | .294 | 2-7-0 | 3-5-0 | 3-9-0 | 1-5-0 | Arizona Cardinals | 4 | 13 | 0 | .235 | 2-6-0 | 2-7-0 | 3-9-0 | 0-6-0 |

x - Clinched Playoffs; y - Clinched Division; z - Clinched Home Field

| TITANIO OFFENION/F | AND DEFENOUSE DANKINGO D | VITUE WEEK AND DVITUE OF ACON |
|--------------------|--------------------------|-------------------------------|
| III ANS OFFENSIVE | AND DEFENSIVE RANKINGS B | Y THE WEEK AND BY THE SEASON |

| 0004.0 | | | I OFFE | 0.5 | | -0.05551 | 0.5 | 1 0004 0 | | | I DEFEN | 25 | | O DEFE | 05 |
|----------------------|-------------------|-----------|-------------------------|-------------------|----------|-------------------------|---------------------|----------------------|-------------------|----------|------------------------|-------------------|----------|------------------------|---------------------|
| 2024 S Week | eason Opp. | Tot | FL <u>OFFEN</u> Rush | <u>SE</u> Pass | Tot | FC <u>OFFEN</u> Rush | I <u>SE</u> Pass | 2024 S Week | eason Opp. | Tot | L <u>DEFEN</u> Rush | <u>SE</u> Pass | Tot | C <u>DEFEN</u> Rush | I <u>SE</u> Pass |
| 1 | at Chi | 101 | Rusii | газз | 101 | Rusii | <u> </u> | 1 | at Chi | 101 | Rusii | газэ | 101 | Rusii | газэ |
| 2 | NYJ | | | | | | | 2 | NYJ | | | | | | |
| 3 | GB | | | | | | | 3 | GB | | | | | | |
| 4 | at Mia | | | | | | | 4 | at Mia | | | | | | |
| 5 | Bye | | | | | | | 5 | Bye | | | | | | |
| 6 | Ind | | | | | | | 6 | Ind | | | | | | |
| 7 | at Buf | | | | | | | 7 | at Buf | | | | | | |
| 8 | at Det | | | | | | | 8 | at Det | | | | | | |
| 9 | NE | | | | | | | 9 | NE | | | | | | |
| 10 | at LAC | | | | | | | 10 | at LAC | | | | | | |
| 11 | Min | | | | | | | 11 | Min | | | | | | |
| 12 | at Hou | | | | | | | 12 | at Hou | | | | | | |
| 13 | at Was | | | | | | | 13 | at Was | | | | | | |
| 14 | Jax | | | | | | | 14 | Jax | | | | | | |
| 15 | Cin | | | | | | | 15 | Cin | | | | | | |
| 16 | at Ind | | | | | | | 16 | at Ind | | | | | | |
| 17 | at Jax | | | | | | | 17 | at Jax | | | | | | |
| 18 Final r | Hou egular sea | son offor | neivo rank | inae: | | | | 18 Final re | Hou egular sea | son dofo | neivo ranl | ringe: | 1 | | |
| Titans i | • | 28 | 17 | 29 | 14 | 7 | 15 | Titans i | • | 18 | 13 | 18 | 10 | 6 | 11 |
| Titans i | | 30 | 13 | 30 | 15 | 4 | 16 | Titans i | | 23 | 1 | 32 | 13 | 1 | 16 |
| Titans i | | 17 | 5 | 24 | 9 | 4 | 13 | Titans i | | 12 | 2 | 25 | 5 | 2 | 12 |
| Titans i | | 2T | 2 | 23 | 2T | 2 | 10 | Titans i | | 28 | 19 | 29 | 14 | 9 | 16 |
| Titans i | n 2019 | 12 | 3 | 21 | 5 | 2 | 9 | Titans i | n 2019 | 21 | 12 | 24 | 11 | 7 | 13 |
| Titans i | n 2018 | 25 | 7 | 29 | 11 | 3 | 14 | Titans i | n 2018 | 8 | 18 | 6 | 5 | 8 | 4 |
| Titans i | n 2017 | 23 | 15 | 23 | 9 | 8 | 11 | Titans i | n 2017 | 13 | 4 | 25 | 5 | 1 | 12 |
| Titans i | n 2016 | 11 | 3 | 25 | 5 | 2 | 11 | Titans i | n 2016 | 20 | 2 | 30 | 11 | 1 | 16 |
| Titans i | n 2015 | 30 | 25 | 25T | 16 | 10 | 14 | Titans i | n 2015 | 12 | 18 | 7 | 8 | 12 | 3 |
| Titans i | n 2014 | 29 | 26 | 22 | 14 | 14 | 11 | Titans i | | 27 | 31 | 15 | 16 | 15 | 9 |
| Titans i | | 22 | 14 | 21 | 11 | 7 | 11 | Titans i | | 14 | 20 | 11 | 8 | 8 | 6 |
| Titans i | | 26 | 21 | 22 | 12 | 10 | 11 | Titans i | | 27 | 24 | 26 | 15 | 11 | 14 |
| Titans i | | 17 | 31 | 12 | 8 | 16 | 5 | Titans i | | 18T | 24 | 14 | 11 | 11 | 10 |
| Titans i | | 27 | 17 | 25 | 15 | 10 | 13 | Titans i | | 26 | 20 | 29 | 13 | 10 | 14 |
| Titans i | | 12 | 2 | 23 | 6 | 2 | 10 | Titans i | | 28 | 11T | 31 | 14 | 5T | 16 |
| Titans i | | 21 | 7 | 27 | 10 | 3 | 12 | Titans i | | 7 | 6 | 9 | 3 | 3 | 4 |
| Titans i | | 21 | 5 | 27 | 10 | 3 | 14 | Titans i | | 5 | 5 | 10 | 4 | 3 | 9 15 |
| Titans i Titans i | | 27 17 | 5 23 | 30 9 | 12 10 | 3 12 | 15 5 | Titans i Titans i | | 32 19 | 30 22 | 27 17 | 16 10 | 15 11 | 7 |
| Titans i | | 11 | 23 14 | 10 | 6 | 10 | 5 | Titans i | | 27 | 22 18 | 26 | 13 | 11 | 12 |
| Titans i | | 8 | 26 | 5 | 4 | 14 | 3 | Titans i | | 12 | 10 | 30 | 9 | 1 | 15 |
| Titans i | | 17 | 11 | 20 | 9 | 7 | 11 | Titans i | | 10 | 2 | 25 | 5 | 2 | 13 |
| Titans i | | 8 | 12 | 20 8T | 5 | 8 | 4 | Titans i | | 25 | 5 | 31 | 15 | 3 | 16 |
| Titans i | | 14 | 7 | 16 | 8 | 6 | 8 | Titans i | | 1 | 3 | 1 | 1 | 2 | 10 |
| Titans i | | 13 | 13 | 13T | 6 | 9 | 5T | Titans i | | 17 | 10 | 25 | 12 | 6 | 15 |
| | 1000 | | | 101 | | • | ٠. | 11101101 | 000 | | 10 | | | • | 10 |



TENNESSEE TITANS OFFENSIVE AND DEFENSIVE STATS, 1999–2023 (REGULAR SEASON) 1999–2023 TITANS - OFFENSE | 2023 | 2022 | 2021 | 2020 | 2019 | 2018 | 2017 | 2016 | 2015 | 2014 | 2013 | 2012 | 2011 | 2010 | 2009 | 2008 | 2007 | 2006 | 2005 | 2004 | 2003 | 2002 | 2001 | 2000 | 1985

| | | | | | | | | | | 1999–20 | 023 111 | ANS - <u>C</u> | OFFENS | <u>SE</u> | | | | | | | | | | | |
|------------------|-------|-------|-------|-------|-------|-------|-------|-------|-------|---------|---------|----------------|--------|-----------|-------|-------|-------|-------|-------|-------|-------|-------|-------|-------|-------|
| OFFENSE | 2023 | 2022 | 2021 | 2020 | 2019 | 2018 | 2017 | 2016 | 2015 | 2014 | 2013 | 2012 | 2011 | 2010 | 2009 | 2008 | 2007 | 2006 | 2005 | 2004 | 2003 | 2002 | 2001 | 2000 | 1999 |
| GAMES (Won-Lost) | 6-11 | 7-10 | 12-5 | 11-5 | 9-7 | 9-7 | 9-7 | 9-7 | 3-13 | 2-14 | 7-9 | 6-10 | 9-7 | 6-10 | 8-8 | 13-3 | 10-6 | 8-8 | 4-12 | 5-11 | 12-4 | 11-5 | 7-9 | 13-3 | 13-3 |
| FIRST DOWNS | 298 | 277 | 362 | 381 | 317 | 289 | 290 | 322 | 298 | 258 | 311 | 260 | 281 | 252 | 288 | 268 | 306 | 261 | 279 | 308 | 310 | 312 | 288 | 299 | 294 |
| Rushing | 103 | 104 | 134 | 142 | 104 | 106 | 97 | 115 | 66 | 75 | 103 | 70 | 71 | 73 | 115 | 108 | 118 | 105 | 72 | 85 | 84 | 112 | 87 | 107 | 109 |
| Passing | 158 | 153 | 194 | 203 | 177 | 156 | 157 | 175 | 195 | 159 | 172 | 166 | 185 | 155 | 154 | 143 | 171 | 133 | 191 | 200 | 211 | 182 | 179 | 167 | 167 |
| Penalty | 37 | 20 | 34 | 36 | 36 | 27 | 36 | 32 | 37 | 24 | 36 | 24 | 25 | 24 | 19 | 17 | 17 | 23 | 16 | 23 | 15 | 18 | 22 | 25 | 18 |
| YDS GAINED (tot) | 4,913 | 5,045 | 5,822 | 6,343 | 5,805 | 4,998 | 5,024 | 5,728 | 4,988 | 4,859 | 5,390 | 5,010 | 5,361 | 4,834 | 5,623 | 5,018 | 4,987 | 4,810 | 5,122 | 5,487 | 5,501 | 5,272 | 5,352 | 5,350 | 5,296 |
| Avg per Game | 289.0 | 296.8 | 342.5 | 396.4 | 362.8 | 312.4 | 314.0 | 358.0 | 311.8 | 303.7 | 336.9 | 313.1 | 335.1 | 302.1 | 351.4 | 313.6 | 311.7 | 300.6 | 320.1 | 342.9 | 343.8 | 329.5 | 334.5 | 334.4 | 331.0 |
| RUSHING (net) | 1,846 | 2,131 | 2,404 | 2,690 | 2,223 | 2,023 | 1,833 | 2,187 | 1,485 | 1,447 | 1,894 | 1,687 | 1,438 | 1,727 | 2,592 | 2,199 | 2,109 | 2,214 | 1,525 | 1,871 | 1,623 | 1,952 | 1,794 | 2,085 | 1,811 |
| Avg per Game | 108.6 | 125.4 | 141.4 | 168.1 | 138.9 | 126.4 | 114.6 | 136.7 | 92.8 | 90.4 | 118.4 | 105.4 | 89.9 | 107.9 | 162.0 | 137.4 | 131.8 | 138.4 | 95.3 | 116.9 | 101.4 | 122.0 | 112.1 | 130.3 | 113.2 |
| Rushes | 444 | 487 | 551 | 521 | 445 | 454 | 443 | 476 | 371 | 356 | 462 | 378 | 376 | 406 | 499 | 508 | 543 | 469 | 397 | 420 | 486 | 511 | 468 | 546 | 459 |
| Yards per Rush | 4.2 | 4.4 | 4.4 | 5.2 | 5.0 | 4.5 | 4.1 | 4.6 | 4.0 | 4.1 | 4.1 | 4.5 | 3.8 | 4.3 | 5.2 | 4.3 | 3.9 | 4.7 | 3.8 | 4.5 | 3.3 | 3.8 | 3.8 | 3.8 | 3.9 |
| PASSING (net) | 3,067 | 2,914 | 3,418 | 3,653 | 3,582 | 2,975 | 3,191 | 3,541 | 3,503 | 3,412 | 3,496 | 3,323 | 3,923 | 3,107 | 3,031 | 2,819 | 2,878 | 2,596 | 3,597 | 3,616 | 3,878 | 3,320 | 3,558 | 3,265 | 3,485 |
| Avg per Game | 180.4 | 171.4 | 201.1 | 228.3 | 223.9 | 185.9 | 199.4 | 221.3 | 218.9 | 213.3 | 218.5 | 207.7 | 245.2 | 194.2 | 189.4 | 176.2 | 179.9 | 162.3 | 224.8 | 226.0 | 242.4 | 207.5 | 222.4 | 204.1 | 217.8 |
| Passes Att. | 494 | 456 | 535 | 485 | 448 | 437 | 496 | 504 | 551 | 513 | 533 | 540 | 584 | 474 | 476 | 453 | 464 | 447 | 594 | 589 | 502 | 500 | 515 | 462 | 527 |
| Completed | 304 | 285 | 359 | 316 | 297 | 293 | 306 | 307 | 342 | 299 | 328 | 318 | 353 | 273 | 271 | 265 | 288 | 226 | 358 | 356 | 315 | 306 | 307 | 286 | 304 |
| Pct Completed | 61.5 | 62.5 | 67.1 | 65.2 | 66.3 | 67.0 | 61.7 | 60.9 | 62.1 | 58.3 | 61.5 | 58.9 | 60.4 | 57.6 | 56.9 | 58.5 | 62.1 | 50.6 | 60.3 | 60.4 | 62.7 | 61.2 | 59.6 | 61.9 | 57.7 |
| Yards Gained | 3,512 | 3,227 | 3,745 | 3,826 | 3,956 | 3,255 | 3,394 | 3,720 | 3,893 | 3,738 | 3,710 | 3,577 | 4,113 | 3,278 | 3,104 | 2,902 | 3,077 | 2,748 | 3,797 | 3,933 | 4,031 | 3,441 | 3,867 | 3,430 | 3,622 |
| Sacked | 64 | 49 | 47 | 25 | 56 | 47 | 35 | 28 | 54 | 50 | 37 | 39 | 24 | 27 | 15 | 12 | 30 | 29 | 31 | 44 | 25 | 21 | 43 | 28 | 25 |
| Yards Lost | 445 | 313 | 327 | 173 | 374 | 280 | 203 | 179 | 390 | 326 | 214 | 254 | 190 | 171 | 73 | 83 | 199 | 152 | 200 | 317 | 153 | 121 | 309 | 165 | 137 |
| Had intercepted | 11 | 11 | 14 | 7 | 8 | 12 | 17 | 11 | 17 | 16 | 16 | 16 | 14 | 15 | 15 | 9 | 17 | 19 | 14 | 19 | 9 | 15 | 17 | 16 | 13 |
| Yards Opp Ret | 101 | 179 | 252 | 81 | 204 | 219 | 262 | 203 | 263 | 214 | 132 | 260 | 167 | 120 | 121 | 88 | 116 | 250 | 293 | 306 | 264 | 179 | 163 | 236 | 227 |
| Opp TDs on Int | 1 | 1 | 0 | 0 | 0 | 1 | 2 | 3 | 3 | 1 | 1 | 4 | 3 | 1 | 0 | 0 | 0 | 2 | 4 | 2 | 3 | 2 | 2 | 3 | 2 |
| PUNTS | 80 | 90 | 58 | 50 | 78 | 75 | 75 | 77 | 88 | 89 | 79 | 83 | 86 | 77 | 69 | 87 | 73 | 88 | 78 | 79 | 71 | 66 | 85 | 76 | 90 |
| Avg Yards | 50.1 | 53.1 | 44.3 | 45.1 | 47.1 | 46.4 | 49.7 | 44.2 | 47.4 | 46.3 | 42.9 | 46.4 | 43.6 | 42.9 | 43.4 | 42.8 | 41.9 | 42.7 | 43.2 | 42.9 | 43.9 | 41.3 | 42.0 | 40.8 | 42.5 |
| PUNT RETURNS | 42 | 36 | 30 | 23 | 22 | 27 | 36 | 30 | 38 | 30 | 31 | 31 | 47 | 27 | 33 | 34 | 42 | 37 | 45 | 40 | 37 | 28 | 36 | 53 | 40 |
| Avg Return | 7.9 | 8.4 | 9.8 | 9.0 | 7.7 | 8.8 | 8.5 | 7.9 | 8.1 | 6.9 | 7.7 | 15.3 | 10.4 | 12.2 | 6.7 | 9.7 | 8.7 | 12.6 | 9.3 | 4.3 | 11.6 | 7.8 | 7.8 | 12.7 | 9.0 |
| Returned for TD | 0 | 0 | 0 | 0 | 0 | 0 | 0 | 0 | 0 | 0 | 0 | 3 | 1 | 1 | 0 | 0 | 0 | 3 | 1 | 0 | 1 | 0 | 0 | 1 | 1 |
| KICKOFF RETURNS | 18 | 37 | 40 | 38 | 30 | 23 | 28 | 33 | 33 | 48 | 44 | 63 | 32 | 64 | 69 | 52 | 52 | 79 | 70 | 79 | 68 | 50 | 71 | 47 | 56 |
| Avg Return | 20.7 | 21.4 | 19.5 | 20.2 | 21.3 | 32.0 | 22.1 | 19.1 | 20.6 | 23.4 | 24.9 | 23.6 | 26.0 | 24.3 | 20.5 | 25.4 | 21.1 | 23.2 | 24.2 | 19.7 | 19.1 | 19.6 | 19.9 | 26.1 | 18.6 |
| Returned for TD | 0 | 0 | 0 | 1 | 0 | 1 | 0 | 0 | 0 | 0 | 0 | 1 | 1 | 1 | 0 | 0 | 0 | 0 | 0 | 0 | 0 | 0 | 1 | 0 | 0 |
| PENALTIES | 110 | 111 | 103 | 86 | 99 | 82 | 85 | 110 | 93 | 111 | 101 | 106 | 104 | 128 | 98 | 108 | 101 | 94 | 125 | 110 | 110 | 112 | 119 | 107 | 114 |
| Yards Penalized | 882 | 956 | 973 | 783 | 932 | 727 | 785 | 1,012 | 779 | 961 | 900 | 847 | 960 | 1,040 | 821 | 855 | 773 | 803 | 1,002 | 923 | 887 | 891 | 1,025 | 870 | 1,069 |
| FUMBLES BY | 19 | 23 | 25 | 15 | 21 | 18 | 10 | 17 | 25 | 23 | 27 | 21 | 17 | 22 | 27 | 18 | 32 | 29 | 27 | 33 | 24 | 20 | 18 | 24 | 17 |
| Fumbles Lost | 9 | 12 | 11 | 5 | 9 | 6 | 8 | 7 | 16 | 10 | 9 | 12 | 8 | 14 | 16 | 8 | 17 | 7 | 12 | 12 | 12 | 10 | 11 | 14 | 9 |
| Opp Fumbles | 19 | 19 | 21 | 21 | 16 | 14 | 23 | 12 | 16 | 7 | 24 | 15 | 20 | 25 | 20 | 28 | 26 | 19 | 20 | 22 | 21 | 22 | 21 | 39 | 39 |
| Opp Fum Lost | 8 | 6 | 6 | 8 | 9 | 6 | 9 | 6 | 8 | 4 | 12 | 5 | 12 | 8 | 7 | 11 | 12 | 11 | 11 | 12 | 13 | 11 | 11 | 13 | 24 |
| POSS. TIME (avg) | 29:14 | 29:16 | 32:40 | 28:28 | 28:31 | 29:28 | 29:51 | 30:32 | 29:25 | 27:31 | 30:00 | 27:18 | 27:52 | 25:54 | 28:27 | 29:09 | 31:38 | 27:17 | 31:13 | 31:40 | 32:52 | 32:47 | 31:29 | 33:48 | 31:30 |
| TOUCHDOWNS | 31 | 34 | 49 | 62 | 54 | 34 | 33 | 46 | 37 | 28 | 41 | 36 | 34 | 40 | 39 | 41 | 28 | 36 | 33 | 41 | 48 | 42 | 39 | 38 | 46 |
| Rushina | 16 | 16 | 23 | 26 | 21 | 15 | 18 | 16 | 10 | 6 | 16 | 10 | 8 | 13 | 19 | 24 | 17 | 15 | 8 | 12 | 11 | 16 | 12 | 14 | 19 |
| Passing | 14 | 16 | 22 | 33 | 29 | 16 | 14 | 29 | 25 | 20 | 22 | 17 | 22 | 24 | 16 | 13 | 9 | 13 | 20 | 27 | 30 | 22 | 23 | 18 | 23 |
| Returns | 1 | 2 | 4 | 3 | 4 | 3 | 1 | 1 | 2 | 2 | 3 | 9 | 4 | 3 | 4 | 4 | 2 | 8 | 5 | 2 | 7 | 4 | 4 | 6 | 4 |
| EXTRA-PT KICKS | 28/30 | 32/33 | 43/47 | 51/53 | 50/52 | 28/31 | 31/33 | 39/41 | 29/31 | 27/27 | 41/41 | 35/35 | 34/34 | 38/38 | 37/37 | 40/40 | 28/28 | 32/32 | 30/32 | 39/39 | 43/44 | 36/36 | 34/35 | 37/38 | 43/43 |
| 2-PT CONVERSIONS | 1/1 | 1/1 | 2/2 | 4/7 | 1/2 | 0/1 | 0/0 | 0/5 | 3/5 | 0/1 | 0/0 | 1/1 | 0/0 | 1/2 | 1/2 | 1/1 | 0/0 | 3/3 | 0/1 | 1/2 | 3/4 | 2/6 | 3/4 | 0/0 | 1/3 |
| FIELD GOALS/FGA | 29/30 | 20/24 | 26/32 | 20/28 | 8/18 | 26/30 | 35/42 | 22/24 | 14/16 | 19/22 | 25/29 | 25/31 | 29/32 | 24/26 | 27/32 | 29/33 | 35/39 | 22/28 | 23/29 | 19/27 | 32/37 | 25/31 | 20/28 | 27/33 | 21/25 |
| POINTS SCORED | 305 | 298 | 419 | 491 | 402 | 310 | 334 | 381 | 299 | 254 | 362 | 330 | 325 | 356 | 354 | 375 | 301 | 324 | 299 | 344 | 435 | 367 | 336 | 346 | 392 |
| TUDNOVED DIEE | -6 | -2 | -2 | 771 | 402 | | 007 | 0 | -1/ | -10 | 0 | | 020 | 000 | | 0/0 | 0 | .2 | -6 | 0.77 | 700 | 001 | 000 | 040 | 002 |

1999-2023 TITANS - DEFENSE

| | | | | | | | | | | 1999–20 |)23 TIT | ANS - <u>[</u> | <u>EFENS</u> | <u>E</u> | | | | | | | | | | | |
|------------------|-------|-------|-------|-------|-------|-------|-------|-------|-------|---------|---------|----------------|--------------|----------|-------|-------|-------|-------|-------|-------|-------|-------|-------|-------|-------|
| DEFENSE | 2023 | 2022 | 2021 | 2020 | 2019 | 2018 | 2017 | 2016 | 2015 | 2014 | 2013 | 2012 | 2011 | 2010 | 2009 | 2008 | 2007 | 2006 | 2005 | 2004 | 2003 | 2002 | 2001 | 2000 | 1999 |
| POINTS ALLOWED | 367 | 359 | 354 | 439 | 331 | 303 | 356 | 378 | 423 | 438 | 381 | 471 | 317 | 339 | 402 | 234 | 297 | 400 | 421 | 439 | 324 | 324 | 388 | 191 | 324 |
| OPP FIRST DOWNS | 334 | 339 | 331 | 391 | 335 | 298 | 323 | 324 | 317 | 357 | 329 | 358 | 324 | 356 | 323 | 276 | 268 | 329 | 294 | 318 | 275 | 297 | 300 | 215 | 300 |
| Rushing | 103 | 93 | 90 | 113 | 95 | 98 | 68 | 70 | 101 | 119 | 108 | 122 | 111 | 107 | 89 | 81 | 80 | 121 | 89 | 99 | 79 | 75 | 79 | 62 | 81 |
| Passing | 189 | 215 | 204 | 247 | 213 | 182 | 231 | 227 | 192 | 211 | 191 | 210 | 187 | 214 | 210 | 166 | 165 | 181 | 180 | 189 | 167 | 197 | 192 | 134 | 193 |
| Penalty | 42 | 31 | 37 | 31 | 27 | 18 | 24 | 27 | 24 | 27 | 30 | 26 | 26 | 35 | 24 | 29 | 23 | 27 | 25 | 30 | 29 | 25 | 29 | 19 | 26 |
| OPP YARDS GAINED | 5,697 | 5,978 | 5,607 | 6,372 | 5,752 | 5,334 | 5,248 | 5,720 | 5,475 | 5,968 | 5,407 | 5,999 | 5,682 | 5,883 | 5,850 | 4,698 | 4,665 | 5,915 | 5,110 | 5,724 | 4,901 | 4,964 | 5,515 | 3,814 | 5,245 |
| Avg per Game | 335.1 | 351.6 | 329.8 | 398.3 | 359.5 | 333.4 | 328.0 | 357.5 | 342.2 | 373.0 | 337.9 | 374.9 | 355.1 | 367.7 | 365.6 | 293.6 | 291.6 | 369.7 | 319.4 | 357.8 | 306.3 | 310.3 | 344.7 | 238.4 | 327.8 |
| OPP RUSHING(net) | 1,831 | 1,307 | 1,438 | 1,933 | 1,672 | 1,863 | 1,420 | 1,413 | 1,797 | 2,195 | 1,795 | 2,035 | 2,053 | 1,851 | 1,711 | 1,502 | 1,478 | 2,313 | 1,894 | 1,917 | 1,295 | 1,424 | 1,431 | 1,390 | 1,550 |
| Avg per Game | 107.7 | 76.9 | 84.6 | 120.8 | 104.5 | 116.4 | 88.8 | 88.3 | 112.3 | 137.2 | 112.2 | 127.2 | 128.3 | 115.7 | 106.9 | 93.9 | 92.4 | 144.6 | 118.4 | 119.8 | 80.9 | 89.0 | 89.4 | 86.9 | 96.9 |
| Rushes | 480 | 390 | 368 | 427 | 415 | 429 | 398 | 356 | 462 | 515 | 446 | 483 | 461 | 474 | 402 | 403 | 369 | 506 | 449 | 421 | 342 | 372 | 405 | 387 | 383 |
| Yards per Rush | 3.8 | 3.4 | 3.9 | 4.5 | 4.0 | 4.3 | 3.6 | 4.0 | 3.9 | 4.3 | 4.0 | 4.2 | 4.5 | 3.9 | 4.3 | 3.7 | 4.0 | 4.6 | 4.2 | 4.6 | 3.8 | 3.8 | 3.5 | 3.6 | 4.0 |
| OPP PASSING(net) | 3866 | 4,671 | 4,169 | 4,439 | 4,080 | 3,471 | 3,828 | 4,307 | 3,678 | 3,773 | 3,612 | 3,964 | 3,629 | 4,032 | 4,139 | 3,196 | 3,187 | 3,602 | 3,216 | 3,807 | 3,606 | 3,540 | 4,084 | 2,424 | 3,695 |
| Avg per Game | 227.4 | 274.8 | 245.2 | 277.4 | 255.0 | 216.9 | 239.3 | 269.2 | 229.9 | 235.8 | 225.8 | 247.8 | 226.8 | 252.0 | 258.7 | 199.8 | 199.2 | 225.1 | 201.0 | 237.9 | 225.4 | 221.3 | 255.3 | 151.5 | 230.9 |
| Passes Att. | 571 | 671 | 628 | 630 | 598 | 533 | 605 | 635 | 502 | 545 | 545 | 564 | 591 | 625 | 604 | 575 | 569 | 530 | 470 | 524 | 546 | 562 | 559 | 466 | 557 |
| Completed | 387 | 439 | 395 | 423 | 386 | 337 | 369 | 388 | 319 | 347 | 344 | 374 | 369 | 410 | 404 | 342 | 349 | 335 | 296 | 333 | 332 | 339 | 328 | 242 | 312 |
| Pct Completed | 67.8 | 65.4 | 62.9 | 67.1 | 64.5 | 63.2 | 61.0 | 61.1 | 63.5 | 63.7 | 63.1 | 66.3 | 62.4 | 65.6 | 66.9 | 59.5 | 61.3 | 63.2 | 63.0 | 63.5 | 60.8 | 60.3 | 58.7 | 51.9 | 56.0 |
| Sacked | 45 | 39 | 43 | 19 | 43 | 39 | 43 | 40 | 39 | 39 | 36 | 39 | 28 | 40 | 32 | 44 | 40 | 26 | 41 | 32 | 38 | 40 | 32 | 55 | 54 |
| Yards Lost | 315 | 264 | 316 | 154 | 276 | 248 | 272 | 278 | 271 | 222 | 227 | 241 | 180 | 272 | 224 | 262 | 241 | 148 | 246 | 220 | 223 | 213 | 175 | 337 | 305 |
| INTERCEPTED BY | 6 | 14 | 16 | 15 | 14 | 11 | 12 | 12 | 11 | 12 | 13 | 19 | 11 | 17 | 20 | 20 | 22 | 17 | 9 | 18 | 21 | 18 | 13 | 17 | 16 |
| Yards Returned | 86 | 149 | 128 | 189 | 158 | 120 | 154 | 68 | 164 | 122 | 113 | 358 | 179 | 198 | 433 | 351 | 358 | 282 | 129 | 285 | 312 | 198 | 78 | 285 | 257 |
| Returned for TD | 1 | 1 | 2 | 0 | 1 | 2 | 0 | 0 | 1 | 1 | 1 | 4 | 1 | 1 | 4 | 3 | 2 | 2 | 2 | 1 | 3 | 3 | 0 | 4 | 1 |
| OPP PUNT RETURNS | 29 | 59 | 22 | 20 | 30 | 33 | 41 | 36 | 47 | 43 | 35 | 39 | 36 | 35 | 29 | 32 | 31 | 33 | 32 | 31 | 30 | 28 | 36 | 28 | 45 |
| Avg return | 11.3 | 10.8 | 10.1 | 8.6 | 9.0 | 9.0 | 7.0 | 9.6 | 12.9 | 8.1 | 6.0 | 10.4 | 6.1 | 6.1 | 7.2 | 9.1 | 8.8 | 8.4 | 4.5 | 6.3 | 9.2 | 13.9 | 7.3 | 5.7 | 7.4 |
| OPP KICKOFF RET | 35 | 32 | 40 | 37 | 37 | 25 | 32 | 21 | 22 | 31 | 45 | 33 | 30 | 56 | 71 | 61 | 58 | 58 | 57 | 69 | 81 | 74 | 57 | 76 | 76 |
| Avg return | 23.3 | 20.3 | 20.3 | 22.2 | 23.7 | 27.8 | 23.4 | 22.0 | 27.2 | 27.6 | 24.4 | 26.1 | 22.7 | 24.8 | 24.1 | 25.0 | 24.2 | 21.8 | 22.6 | 20.1 | 18.8 | 20.0 | 24.9 | 20.9 | 21.0 |
| OPP TOUCHDOWNS | 33 | 41 | 38 | 55 | 39 | 32 | 36 | 43 | 51 | 48 | 40 | 55 | 34 | 32 | 48 | 25 | 35 | 46 | 51 | 52 | 35 | 40 | 46 | 20 | 39 |
| Rushing | 10 | 9 | 14 | 18 | 14 | 9 | 5 | 10 | 11 | 17 | 21 | 16 | 10 | 7 | 16 | 12 | 11 | 20 | 12 | 18 | 10 | 7 | 17 | 7 | 8 |
| Passing | 20 | 29 | 24 | 36 | 25 | 21 | 27 | 25 | 34 | 28 | 15 | 31 | 21 | 23 | 31 | 12 | 21 | 24 | 33 | 29 | 20 | 27 | 27 | 10 | 26 |
| Deturne | ا ء | 2 | 0 | 4 | 0 | 2 | 4 | 0 | 6 | 2 | 1 | 0 | 2 | 2 | 4 | 1 4 | 2 | 2 | 6 | _ | - | 6 | 2 | 2 | 5 |





2024 TENNESSEE TITANS PRESEASON STATISTICS

| TENNESSEE TITANS: | WON 3. LO | ST 0 | | | | | | | | RUSHING | | AT | т | YDS | AVG | LONG | TD |
|--------------------------|----------------|----------------------|------------|---------|-----------|-----------|-----------|----------|--------|---------------------|-----|----------|------|----------|-------|-----------|----------|
| | RESULT | | OPF | ONE | NT | | т | IME/AT | TEND | Willis | | 1 | | 101 | 9.2 | 28 | 0 |
| W2- 8/10 | N 17-13 | | SAN | FRAI | NCISCO |) | | . 6 | 52,832 | Small | | 2 | 7 | 95 | 3.5 | 20 | 0 |
| W3- 8/17 | N 16-15 | | SEA | TTLE | | | | | 50,200 | Chestnut | | 2 | 22 | 78 | 3.5 | 22 | 0 |
| | N 30-27 | | | ew Or | | | | | 70,005 | Haskins | | 2 | 23 | 71 | 3.1 | 9 | 0 |
| TEAM TOTALS | | | | | | AM | | OPPON | | Pollard | | | 9 | 52 | 5.8 | 24 | 1 |
| FIRST DOWNS | | | | | | 68 | | | 50 | Rudolph | | | 8 | 16 | 2.0 | 10 | 0 |
| Rushing | | | | | | 24 | | | 15 | Spears | | | 7 | 14 | 2.0 | 6 | 1 |
| Passing | | | | | | 37 | | | 30 | Levis | | | 2 | 3 | 1.5 | 2 | 1 |
| Penalty | | | | | | 7 | | | 5 | J. Jackson | | | 1 | -5 | -5.0 | -5 | 0 |
| 3rd Downs | | | | 19 | 9-44 (43. | 2%) | | 9-30 (3 | | TEAM | | 11 | 0 | 425 | 3.9 | 28 | 3 |
| 4th Downs | | | | | 3-5 (60. | , | | , | (0.0%) | OPPONENTS | | 6 | | 255 | 4.2 | 21 | 4 |
| AVG. POSSESSION PE | R 60 MINS | | | | , | 6:20 | | , | 23:40 | RECEIVING | | RE | | YDS | AVG | LONG | TD |
| TOTAL NET YARDS | | | | | | 1119 | | | 825 | Martin-Robinson | | | 9 | 113 | 12.6 | 21 | 0 |
| Avg. Per Game | | | | | | 73.0 | | | 275.0 | Oliver | | | 8 | 90 | 11.3 | 34t | 2 |
| Total Plays | | | | | | 205 | | | 152 | Chestnut | | | 5 | 70 | 14.0 | 36 | 0 |
| Avg. Per Play | | | | | | 5.5 | | | 5.4 | J. Jackson | | | 6 | 69 | 11.5 | 24 | 0 |
| NET YARDS RUSHING | | | | | | 425 | | | 255 | Ridley | | | 3 | 61 | 20.3 | 33 | 0 |
| Avg. Per Game | | | | | 1 | 41.7 | | | 85.0 | Kinsey | | | 4 | 58 | 14.5 | 17 | 0 |
| Attempts | | | | | | 110 | | | 61 | Pollard | | | 4 | 38 | 9.5 | 14 | 0 |
| NET YARDS PASSING | | | | | | 694 | | | 570 | Small | | | 5 | 36 | 7.2 | 16 | 0 |
| Avg. Per Game | | | | | 2 | 31.3 | | | 190.0 | Westbrook-Ikhine | | | 3 | 33 | 11.0 | 15t | 1 |
| Sacked/Yards Lost | | | | | | 6/29 | | | 6/57 | Vannett | | | 2 | 30 | 15.0 | 22 | 0 |
| Gross Yards | | | | | | 723 | | | 627 | Schnee | | | 2 | 24 | 12.0 | 14 | 0 |
| Att-Comp | | | | 62 | 2-89 (69. | | | 51-85 (6 | | Odukoya | | | 3 | 24 | 8.0 | 10 | 0 |
| Had Intercepted | | | | 02 | -00 (00. | 1 | , | 00 (0 | 1 | Burks | | | 2 | 23 | 11.5 | 12 | 0 |
| PUNTS/AVERAGE | | | | | Ω/ | 44.3 | | 1 | 4/47.1 | Boyd | | | 1 | 22 | 22.0 | 22 | 0 |
| PUNTS/NET AVERAGE | : | | | | | 38.6 | | | 4/37.2 | Philips | | | 3 | 18 | 6.0 | 7 | 0 |
| PENALTIES/YARDS | - | | | | | /172 | | | 21/128 | Spears | | | 2 | 14 | 7.0 | , 12 | 0 |
| FUMBLES/LOST | | | | | 21 | 2/2 | | | 3/0 | TEAM | | | 52 | 723 | 11.7 | 36 | 3 |
| TOUCHDOWNS | | | | | | 6 | | | 6 | OPPONENTS | | 5 | | 627 | 12.3 | 43 | 2 |
| Rushing | | | | | | 3 | | | 4 | INTERCEPTIONS | | IN | | YDS | AVG | LONG | TD |
| Passing | | | | | | 3 | | | 2 | Campbell | | | 1 | 0 | 0.0 | 0 | 0 |
| Returns | | | | | | 0 | | | 0 | TEAM | | | 1 | 0 | 0.0 | 0 | 0 |
| SCORE BY PERIOD | | | Q | 4 | Q2 | Q3 | Q4 | ОТ | TOT | OPPONENTS | | | 1 | 4 | 4.0 | 4 | 0 |
| TEAM | | | 1 | | 20 | 3 | 26 | 0 | 63 | PUNTING | TOT | YDS | AVG | NET | TB | IN20 LONG | BLK |
| OPPONENTS | | | 1 | | 16 | 3 | 23 | 0 | 55 | Zentner | 6 | 267 | 44.5 | 39.7 | 1 | 3 48 | DLN 0 |
| OFFONENTS | - | OLIOLIDA OLIOLIDA | | | 10 | 3 | 23 | U | 55 | Stonehouse | 2 | 87 | 43.5 | 35.5 | 0 | 1 53 | 0 |
| SCORING | TOT | OUCHDO RU | DWNS PA | RT | XPK | XP2 | FG | SAF | PTS | TEAM | 8 | 354 | 44.3 | 38.6 | 1 | 4 53 | 0 |
| Narveson | 0 | 0 | 0 | 0 | 2/2 | 0 | 6/7 | 0 | 20 | OPPONENTS | 14 | 659 | 47.1 | 37.2 | 2 | 4 71 | 0 |
| Oliver | 2 | 0 | 2 | 0 | 0/0 | 0 | 0/0 | 0 | 12 | PUNT RETURNS | RET | 059 F | | YDS | AVG | LONG | TD |
| Folk | 0 | 0 | 0 | 0 | 4/4 | 0 | 1/2 | 0 | 7 | J. Jackson | 4 | | 2 | 59 | 14.8 | 26 | 0 |
| Levis | 1 | 1 | 0 | 0 | 0/0 | 0 | 0/0 | 0 | 6 | Garror | 2 | | 0 | 39 | 19.5 | 22 | 0 |
| Pollard | 1 | 1 | 0 | 0 | 0/0 | 0 | 0/0 | 0 | 6 | K. Jackson | 1 | | 0 | 0 | 0.0 | 0 | 0 |
| | 1 | 1 | 0 | 0 | 0/0 | 0 | 0/0 | 0 | 6 | TEAM | 7 | | 2 | 98 | 14.0 | 26 | 0 |
| Spears | 1 | 0 | 1 | 0 | 0/0 | 0 | 0/0 | 0 | 6 | | 3 | | 4 | 96 25 | 8.3 | | 0 |
| Westbrook-Ikhine | | | ' | U | 0/0 | U | 0/0 | U | ь | OPPONENTS | 3 | | | | | 16 | |
| Defensive 2-Pt Runback | | OPP- 0 | | | | | | | | KICKOFF RETURNS | | RE | | YDS | AVG | LONG | TD |
| Safety On Try After TD: | | OPP- 0 | • | 0 | 0.10 | 0.0 | 7/0 | _ | 00 | K. Jackson | | | 3 | 111 | 37.0 | 63 | 0 |
| TEAM | 6 | 3 | 3 | 0 | 6/6 | 0-0 | 7/9 | 0 | 63 | J. Jackson | | | 3 | 68 | 22.7 | 26 | 0 |
| OPPONENTS | 6 | 4 | 2 | 0 | 4/5 | 0-1 | 5/5 | 0 | 55 | TEAM | | | 6 | 179 | 29.8 | 63 | 0 |
| SACKS | 40 11 | | | | | 0.5 | | 000 0 | • | OPPONENTS | • | | 1 | 273 | 24.8 | 41 | 0 |
| Harrell- 2.0; Campbell- | 1.U; Iton- 1.0 |); Ray- 1. | u; Cob | ourn- (|).5; Duk | e- 0.5; T | IVI- 6.0; | OPP- 6 | .0 | FIELD GOALS | <20 | 20-2 | | 30-39 | 40-49 | 50+ | TOT |
| FUMBLES/LOST | T. 1 0/0 * | NDD 2/5 | | | | | | | | Narveson | 0/0 | 2/ | | 2/2 | 1/1 | 1/2 | 6/7 |
| Rudolph- 1/1; Small- 1/1 | ı; IM- 2/2; C | JPP- 3/0 | | | | | | | | Folk | 0/0 | 0/ | | 1/1 | 0/0 | 0/1 | 1/2 |
| | | | | | | | | | | TEAM | 0/0 | 2/ | | 3/3 | 1/1 | 1/3 | 7/9 |
| | | | | | | | | | | OPPONENTS | 0/0 | 1/ | /1 | 1/1 | 1/1 | 2/2 | 5/5 |
| | | | | | | | | | | EIELD COAL ATTEMPTS | | | | | | | |

FIELD GOAL ATTEMPTS

Narveson: W2-34G; W3-21G,59G,46G; W4-26G,58N,31G

Folk: W2-52N; W4-39G

TEAM: W2-52N,34G; W3-21G,59G,46G; W4-39G,26G,58N,31G OPPONENTS: W2-; W3-27G,48G,50G; W4-54G,38G

| | | | | | OFFC | NILINIO. VVZ- | , W3-21 G,400 | 3,30G, VV 4- 3 | 40,500 | | | |
|-----------|-----|------|-----|-------|---------|---------------|---------------|---------------------------|--------|------|---------|--------|
| PASSING | ATT | COMP | YDS | COMP% | YDS/ATT | TD | TD% | INT | INT% | LONG | SAC/LST | RATING |
| Rudolph | 49 | 31 | 365 | 63.3 | 7.45 | 1 | 2.0 | 0 | 0.0 | 36 | 1/3 | 92.6 |
| Willis | 27 | 20 | 205 | 74.1 | 7.59 | 2 | 7.4 | 1 | 3.7 | 34t | 5/26 | 104.7 |
| Levis | 13 | 11 | 153 | 84.6 | 11.77 | 0 | 0.0 | 0 | 0.0 | 33 | 0/0 | 115.7 |
| TEAM | 89 | 62 | 723 | 69.7 | 8.12 | 3 | 3.4 | 1 | 1.1 | 36 | 6/29 | 100.5 |
| OPPONENTS | 85 | 51 | 627 | 60.0 | 7.38 | 2 | 2.4 | 1 | 1.2 | 43 | 6/57 | 85.8 |





2024 TENNESSEE TITANS PRESEASON DEFENSIVE STATISTICS

| | | TACKLE | S | SA | CKS | | | INTER | RCEPTI | ONS | | F | UMBLE | S |
|----------------------|-----|---------------|------|----|-----|-----|----|-------|--------|-----|----|----|-------|-----|
| PLAYER | Tot | Solo | Asst | Sk | Yds | TFL | No | Yds | Lg | TD | PD | FF | FR | Yds |
| Campbell, Chance | 16 | 11 | 5 | 1 | 10 | 2 | 1 | 0 | 0 | 0 | 1 | 0 | 0 | 0 |
| Williams, James | 10 | 8 | 2 | 0 | 0 | 1 | 0 | 0 | 0 | 0 | 0 | 0 | 0 | 0 |
| Brown, Mike | 7 | 5 | 2 | 0 | 0 | 0 | 0 | 0 | 0 | 0 | 0 | 0 | 0 | 0 |
| Carter, Shyheim | 7 | 5 | 2 | 0 | 0 | 0 | 0 | 0 | 0 | 0 | 0 | 0 | 0 | 0 |
| Jeudy-Lally, Gabe | 7 | 6 | 1 | 0 | 0 | 0 | 0 | 0 | 0 | 0 | 0 | 0 | 0 | 0 |
| Molden, Elijah | 7 | 5 | 2 | 0 | 0 | 0 | 0 | 0 | 0 | 0 | 1 | 0 | 0 | 0 |
| Avery, Tre | 6 | 3 | 3 | 0 | 0 | 0 | 0 | 0 | 0 | 0 | 2 | 0 | 0 | 0 |
| Ellis, Keaton | 6 | 3 | 3 | 0 | 0 | 0 | 0 | 0 | 0 | 0 | 0 | 0 | 0 | 0 |
| Harrell, Jaylen | 5 | 4 | 1 | 2 | 14 | 2 | 0 | 0 | 0 | 0 | 0 | 1 | 0 | 0 |
| Reese, Otis | 5 | 2 | 3 | 0 | 0 | 1 | 0 | 0 | 0 | 0 | 0 | 0 | 0 | 0 |
| Coburn, Keondre | 4 | 1 | 3 | 1 | 7.5 | 0 | 0 | 0 | 0 | 0 | 0 | 1 | 0 | 0 |
| Gibbens, Jack | 4 | 2 | 2 | 0 | 0 | 0 | 0 | 0 | 0 | 0 | 0 | 0 | 0 | 0 |
| Gowan, Tay | 4 | 2 | 2 | 0 | 0 | 0 | 0 | 0 | 0 | 0 | 1 | 0 | 0 | 0 |
| Jones, Mikel | 4 | 3 | 1 | 0 | 0 | 0 | 0 | 0 | 0 | 0 | 0 | 0 | 0 | 0 |
| McLendon, T.K. | 4 | 4 | 0 | 0 | 0 | 0 | 0 | 0 | 0 | 0 | 0 | 0 | 0 | 0 |
| Murphy, Caleb | 4 | 2 | 2 | 0 | 0 | 0 | 0 | 0 | 0 | 0 | 0 | 0 | 0 | 0 |
| Murray, Kenneth | 4 | 2 | 2 | 0 | 0 | 0 | 0 | 0 | 0 | 0 | 0 | 0 | 0 | 0 |
| Ray, Shane | 4 | 3 | 1 | 1 | 16 | 1 | 0 | 0 | 0 | 0 | 0 | 1 | 0 | 0 |
| Anderson, Abdullah | 3 | 2 | 1 | 0 | 0 | 1 | 0 | 0 | 0 | 0 | 0 | 0 | 0 | 0 |
| Bohanna, Quinton | 3 | 3 | 0 | 0 | 0 | 0 | 0 | 0 | 0 | 0 | 0 | 0 | 0 | 0 |
| Brownlee, Jarvis | 3 | 2 | 1 | 0 | 0 | 0 | 0 | 0 | 0 | 0 | 1 | 0 | 0 | 0 |
| Davidson, Marlon | 3 | 3 | 0 | 0 | 0 | 0 | 0 | 0 | 0 | 0 | 0 | 0 | 0 | 0 |
| Garror, Eric | 3 | 1 | 2 | 0 | 0 | 0 | 0 | 0 | 0 | 0 | 1 | 0 | 0 | 0 |
| Iton, Isaiah | 3 | 2 | 1 | 1 | 2 | 1 | 0 | 0 | 0 | 0 | 0 | 0 | 0 | 0 |
| Jackson, Matthew | 3 | 2 | 1 | 0 | 0 | 0 | 0 | 0 | 0 | 0 | 0 | 0 | 0 | 0 |
| Joseph-Day, Sebastia | n 2 | 1 | 1 | 0 | 0 | 1 | 0 | 0 | 0 | 0 | 0 | 0 | 0 | 0 |
| Sweat, T'Vondre | 2 | 1 | 1 | 0 | 0 | 0 | 0 | 0 | 0 | 0 | 0 | 0 | 0 | 0 |
| Duke, Khalid | 1 | 0 | 1 | 1 | 7.5 | 0 | 0 | 0 | 0 | 0 | 0 | 0 | 0 | 0 |
| Farley, Caleb | 1 | 1 | 0 | 0 | 0 | 0 | 0 | 0 | 0 | 0 | 0 | 0 | 0 | 0 |
| Hooker, Amani | 1 | 1 | 0 | 0 | 0 | 0 | 0 | 0 | 0 | 0 | 0 | 0 | 0 | 0 |
| Kendall, Anthony | 1 | 1 | 0 | 0 | 0 | 0 | 0 | 0 | 0 | 0 | 0 | 0 | 0 | 0 |
| Key, Arden | 1 | 0 | 1 | 0 | 0 | 0 | 0 | 0 | 0 | 0 | 0 | 0 | 0 | 0 |
| McCreary, Roger | 1 | 1 | 0 | 0 | 0 | 0 | 0 | 0 | 0 | 0 | 1 | 0 | 0 | 0 |
| Rush, Thomas | 1 | 1 | 0 | 0 | 0 | 0 | 0 | 0 | 0 | 0 | 0 | 0 | 0 | 0 |
| Weaver, Rashad | 1 | 0 | 1 | 0 | 0 | 0 | 0 | 0 | 0 | 0 | 1 | 0 | 0 | 0 |
| TEAM TOTALS | 141 | 93 | 48 | 6 | 57 | 10 | 1 | 0 | 0 | 0 | 9 | 3 | 0 | 0 |

| | |
|---------|------------------------|
| OOOM DD | EQIAL TEAMS STATISTICS |
| /U/4 PR | FCIAL TEAMS STATISTICS |

| | | TACKLE | S | FUM | BLES | В | LOCKS | ; |
|-------------------|-----|--------|------|-----|------|-----|-------|------|
| PLAYER | Tot | Solo | Asst | FF | FR | PAT | FG | PUNT |
| Brownlee, Jarvis | 2 | 2 | 0 | 0 | 0 | 0 | 0 | 0 |
| Kendall, Anthony | 2 | 0 | 2 | 0 | 0 | 0 | 0 | 0 |
| Molden, Elijah | 2 | 2 | 0 | 0 | 0 | 0 | 0 | 0 |
| Avery, Tre | 1 | 1 | 0 | 0 | 0 | 0 | 0 | 0 |
| Brown, Mike | 1 | 1 | 0 | 0 | 0 | 0 | 0 | 0 |
| Campbell, Chance | 1 | 0 | 1 | 0 | 0 | 0 | 0 | 0 |
| Farley, Caleb | 1 | 0 | 1 | 0 | 0 | 0 | 0 | 0 |
| Gifford, Luke | 1 | 1 | 0 | 0 | 0 | 0 | 0 | 0 |
| Harrell, Jaylen | 1 | 1 | 0 | 0 | 0 | 0 | 0 | 0 |
| Haskins, Hassan | 1 | 0 | 1 | 0 | 0 | 0 | 0 | 0 |
| Jackson, Matthew | 1 | 1 | 0 | 0 | 0 | 0 | 0 | 0 |
| Javier, Robert | 1 | 1 | 0 | 0 | 0 | 0 | 0 | 0 |
| Murphy, Caleb | 1 | 1 | 0 | 0 | 0 | 0 | 0 | 0 |
| Narveson, Brayden | 1 | 1 | 0 | 0 | 0 | 0 | 0 | 0 |
| Odukoya, Thomas | 1 | 1 | 0 | 0 | 0 | 0 | 0 | 0 |
| TEAM TOTALS: | 18 | 13 | 5 | 0 | 0 | 0 | 0 | 0 |

MISCELLANEOUS STATISTICS

| | | TACKLI | ES | FUM | BLES |
|----------------|-----|--------|------|-----|-------------|
| PLAYER | Tot | Solo | Asst | FF | FR |
| Duncan, Jaelyn | 1 | 1 | 0 | 0 | 0 |
| Schnee, Sam | 1 | 1 | 0 | 0 | 0 |
| TEAM TOTALS: | 2 | 2 | 0 | 0 | 0 |

<u>Legend</u>:

Tot... Total Tackles
Solo. Unassisted Tackles
Asst. Assisted Tackles
Sk. Quarterback Sacks

Yds Yards Lost on Sack
QBP Quarterback Pressure
TFL Tackle for Loss

Int Interceptions
Yds . . . Interception Return Yards

TD Interceptions Return Touchdowns
PD Passes Defensed
FF Forced Fumble
FR Fumble Recoveries

FR Fumble Recoveries **Yds** Yards on Fumble Returns





2023 TENNESSEE TITANS REGULAR SEASON STATISTICS

| TENNESSEE TITANS | : WON 6, L | OST 11 | | | | | | | | RUSHING | | ATT | | YDS | AVG | LONG | TD |
|---------------------------------|-------------------|-----------|----------|---------------|----------------------|---------------|------------|----------|------------------|---------------------------|-----|------------------|------|------------|-------------|------------|----------------|
| DATE | RESULT | | | ONE | | | T | IME/A | | Henry | | 280 | | 1167 | 4.2 | 69 | 12 |
| W1- 9/10 | L 15-16 | | | | rleans | | -00 | | 70,024 | Spears | | 100 | | 453 | 4.5 | 23 | 2 |
| W2- 9/17 | W 27-24 (C |)1) | | | ELES C | HARGI | =RS | | 67,438 | Tannehill | | 17 | | 74 | 4.4 | 23 | 1 |
| | L 3-27 | | | levela | | | | | 67,919 | Levis | | 25 | | 57 39 | 2.3 19.5 | 11 38 | 1 0 |
| W4- 10/1 W5- 10/8 | W 27-3 L 16-23 | | | CINN diana | | | | | 68,951 65,287 | Moore Willis | | 2 5 | | 21 | 4.2 | 36 11 | 0 |
| | L 16-23 | | | TIMC | • | | | | 61,011 | Burks | | 5 | | 18 | 3.6 | 9 | 0 |
| W8- 10/13 W8- 10/29 | W 28-23 | | | ANT/ | | | | | 68,008 | Ward | | 3 | | 11 | 3.7 | 8 | 0 |
| | L 16-20 | | | ittsbu | | | | | 65,969 | Hopkins | | 2 | | 9 | 4.5 | 5 | 0 |
| | L 6-20 | | | ampa | - | | | | 62,725 | Okonkwo | | 2 | | 6 | 3.0 | 4 | 0 |
| W11- 11/19 | L 14-34 | | | | nville | | | | 67,175 | Hooker | | 1 | | 2 | 2.0 | 2 | 0 |
| W12- 11/26 | W 17-10 | | | ROLIN | | | | | 62,493 | Zentner (LG) | | 1 | | 0 | 0.0 | 0 | 0 |
| W13- 12/3 | L 28-31 (O | T) | | | POLIS | | | | 65,262 | Zentner (TM) | | 1 | | 0 | 0.0 | 0 | 0 |
| W14- 12/11 | W 28-27 | , | at M | | | | | | 66,068 | Stonehouse | | 1 | | -11 | -11.0 | -11 | 0 |
| W15- 12/17 | L 16-19 (O | T) | HOU | JSTO | N | | | | 66,219 | TEAM | | 444 | | 1846 | 4.2 | 69 | 16 |
| W16- 12/24 | L 17-20 | | SEA | TTLE | | | | | 60,181 | OPPONENTS | | 480 | | 1831 | 3.8 | 56t | 10 |
| W17- 12/31 | L 3-26 | | at H | ousto | n | | | | 71,517 | RECEIVING | | REC | | YDS | AVG | LONG | TD |
| W18- 1/7 | W 28-20 | | JAC | KSOI | NVILLE | | | | 63,744 | Hopkins | | 75 | | 1057 | 14.1 | 61t | 7 |
| TEAM TOTALS | | | | | Т | EAM | | OPPO | | Okonkwo | | 54 | | 528 | 9.8 | 39 | 1 |
| FIRST DOWNS | | | | | | 298 | | | 334 | Moore | | 22 | | 424 | 19.3 | 49 | 0 |
| Rushing | | | | | | 103 | | | 103 | Spears | | 52 | | 385 | 7.4 | 48 | 1 |
| Passing | | | | | | 158 | | | 189 | Westbrook-Ikhine | | 28 | | 370 | 13.2 | 33t | 3 |
| Penalty | | | | 71 | 242 (22 | 37 | 0 | 0 224 / | 42 | Burks | | 16 | | 221 214 | 13.8 | 70 | 0 |
| 3rd Downs 4th Downs | | | | | -212 (33 1-20 (55 | | | 9-231 (i | , | Henry | | 28 15 | | 181 | 7.6 12.1 | 46 29 | 0 |
| AVG. POSSESSION P | PER 60 MIN | 9 | | ' | , | 9:14 | | 12-21 (| 30:46 | Philips Whyle | | 9 | | 94 | 10.4 | 29 | 1 |
| TOTAL NET YARDS | LIX OO WIII V | J | | | | 4913 | | | 5697 | Wesco | | 1 | | 21 | 21.0 | 21 | 0 |
| Avg. Per Game | | | | | | 189.0 | | | 335.1 | Kinsey | | 1 | | 6 | 6.0 | 6 | 0 |
| Total Plays | | | | | | 1002 | | | 1096 | Rader | | 1 | | 6 | 6.0 | 6 | 0 |
| Avg. Per Play | | | | | | 4.9 | | | 5.2 | Dowell | | 1 | | 3 | 3.0 | 3 | 0 |
| NET YARDS RUSHING | G | | | | | 1846 | | | 1831 | J. Simmons | | 1 | | 2 | 2.0 | 2t | 1 |
| Avg. Per Game | | | | | 1 | 08.6 | | | 107.7 | TEAM | | 304 | | 3512 | 11.6 | 70 | 14 |
| Attempts | | | | | | 444 | | | 480 | OPPONENTS | | 387 | | 4181 | 10.8 | 59t | 20 |
| NET YARDS PASSING | G | | | | : | 3067 | | | 3866 | INTERCEPTIONS | | INT | | YDS | AVG | LONG | TD |
| Avg. Per Game | | | | | 1 | 80.4 | | | 227.4 | Murphy-Bunting | | 2 | | 12 | 6.0 | 10 | 0 |
| Sacked/Yards Lost | | | | | 64 | /445 | | | 45/315 | Molden | | 1 | | 44 | 44.0 | 44t | 1 |
| Gross Yards | | | | | | 3512 | | | 4181 | McCreary | | 1 | | 18 | 18.0 | 18 | 0 |
| Att-Comp | | | | 304 | -494 (61 | , | 38 | 7-571 (| , | Hooker | | 1 | | 10 | 10.0 | 10 | 0 |
| Had Intercepted | | | | | | 11 | | | 6 | Edmunds (LG) | | 1 | | 2 | 2.0 | 2 | 0 |
| PUNTS/AVERAGE | _ | | | | | /50.1 | | | 39/46.8 | Edmunds (TM) | | 1 | | 2 | 2.0 | 2 | 0 |
| PUNTS/NET AVERAG | iE | | | | | 43.0 | | | 39/41.5 | Wallace (LG) | | 1 | | 2 | 2.0 | 2 | 0 |
| PENALTIES/YARDS FUMBLES/LOST | | | | | 110 |)/882 19/9 | | | 98/776 19/8 | TEAM OPPONENTS | | 6 11 | | 86 101 | 14.3 9.2 | 44t 29 | 1 1 |
| TOUCHDOWNS | | | | | | 31 | | | 33 | PUNTING | тот | | AVG | NET | 7B | IN20 LONG | BLK |
| Rushing | | | | | | 16 | | | 10 | Stonehouse | 53 | 2812 | 53.1 | 43.9 | 10 | 28 74 | 1 |
| Passing | | | | | | 14 | | | 20 | Zentner (LG) | 38 | 1705 | 44.9 | 40.4 | 4 | 10 64 | 0 |
| Returns | | | | | | 1 | | | 3 | Zentner (TM) | 24 | 1115 | 46.5 | 41.4 | 2 | 8 64 | 0 |
| SCORE BY PERIOD | | | Q | 1 | Q2 | Q3 | Q4 | ОТ | TOT | Folk | 2 | 81 | 40.5 | 39 | 0 | 0 41 | 0 |
| TEAM | | | 5 | 8 | 118 | 59 | 64 | 6 | 305 | TEAM | 80 | 4008 | 50.1 | 43 | 12 | 36 74 | 1 |
| OPPONENTS | | | 6 | 2 | 97 | 88 | 111 | 9 | 367 | OPPONENTS | 69 | 3231 | 46.8 | 41.5 | 2 | 26 63 | 0 |
| | | тоисн | | | | | | | | PUNT RETURNS | RET | FC | | YDS | AVG | LONG | TD |
| SCORING | TOT | RU | PA | RT | | XP2 | FG | SAF | PTS | Garror | 21 | 5 | | 159 | 7.6 | 15 | 0 |
| Folk | 0 | 0 | 0 | 0 | 28/30 | 0 | 29/30 | 0 | 115 | Kinsey | 11 | 6 | | 100 | 9.1 | 21 | 0 |
| Henry | 12 | 12 | 0 | 0 | | 0 | 0/0 | 0 | 72 | K. Jackson | 6 | 3 | | 48 | 8.0 | 14 | 0 |
| Hopkins | 7 | 0 | 7 | 0 | | 0 | 0/0 | 0 | 42 | Philips | 4 | 0 | | 23 | 5.8 | 12 | 0 |
| Westbrook-Ikhine | 3 | 0 | 3 | 0 | 0/0 | 1 | 0/0 | 0 | 20 | TEAM | 42 | 14 | | 330 | 7.9 | 21 | 0 |
| Spears Levis | 3 1 | 2 1 | 1 0 | 0 | 0/0 0/0 | 0 | 0/0 0/0 | 0 | 18 6 | OPPONENTS KICKOFF RETURNS | 29 | 19 RET | | 328 YDS | 11.3 AVG | 70 LONG | 0 TD |
| Molden | 1 | 0 | 0 | 1 | 0/0 | 0 | 0/0 | 0 | 6 | Spears | | 13 | | 270 | 20.8 | 33 | 0 |
| Okonkwo | 1 | 0 | 1 | 0 | 0/0 | 0 | 0/0 | 0 | 6 | Moore | | 4 | | 89 | 22.3 | 26 | 0 |
| J. Simmons | 1 | 0 | 1 | 0 | 0/0 | 0 | 0/0 | 0 | 6 | Philips | | 1 | | 13 | 13.0 | 13 | 0 |
| Tannehill | 1 | 1 | 0 | 0 | 0/0 | 0 | 0/0 | 0 | 6 | TEAM | | 18 | | 372 | 20.7 | 33 | 0 |
| Whyle | 1 | 0 | 1 | 0 | 0/0 | 0 | 0/0 | 0 | 6 | OPPONENTS | | 35 | | 815 | 23.3 | 36 | 0 |
| Hooker | 0 | 0 | 0 | 0 | 0/0 | 0 | 0/0 | 0 | 2 | FIELD GOALS | <20 | 20-29 | | 30-39 | 40-49 | 50+ | TOT |
| Defensive 2-Pt Runbac | ck: Hook | er- 1; TM | I- 1; OP | P- 0 | | | | | | Folk | 0/0 | 9/9 | | 9/9 | 6/6 | 5/6 | 29/30 |
| Safety On Try After TD |): TM-0 |); OPP- (|) | | | | | | | TEAM | 0/0 | 9/9 | | 9/9 | 6/6 | 5/6 | 29/30 |
| TEAM | 31 | 16 | 14 | 1 | | 1-1 | 29/30 | 0 | 305 | OPPONENTS | 0/0 | 22/22 | | 12/12 | 6/7 | 6/6 | 46/47 |
| OPPONENTS | 33 | 10 | 20 | 3 | 29/30 | 1-2 | 46/47 | 0 | 367 | FIELD GOAL ATTEMPTS | | | | | | | |

SACKS

Autry- 11.5; Landry- 10.5; Key- 6.0; J. Simmons- 5.5; Edmunds (LG)- 2.5; Edmunds (TM)- 2.5; Al-Shaair- 2.0; McCreary- 2.0; Davidson (LG)- 1.0; Davidson (TM)- 1.0; Gibbens- 1.0; Gipson- 1.0; Johnson- 1.0; Tart (TM)- 1.0; TM- 45.0; OPP- 64.0

Levis- 7/4; Tannehill- 4/0; Garror- 2/2; Philips- 1/1; Stonehouse- 1/1; Willis- 1/1; Moore- 1/0; Spears- 1/0; Zentner (LG)- 1/0; Zentner (TM)- 1/0; TM- 19/9; OPP- 19/8

FIELD GOAL ATTEMPTS
Folk: W1-50G,27G,31G,45G,29G; W2-33G,41G; W3-44G; W4-53G,35G; W5-27G,53G,34G; W6-26G,27G,38G; W9-36G,36G,48G; W10-38G,51N,27G; W12-53G; W13-24G,46G; W14-28G,23G; W15-45G; W16-33G; W17-53G
TEAM: W1-50G,27G,31G,45G,29G; W2-33G,41G; W3-44G; W4-53G,35G; W5-27G,53G,34G; W6-26G,27G,38G; W8-38G,36G,48G; W10-38G,51N,27G; W11-; W12-53G; W13-24G,46G; W14-28G,23G; W15-45G; W16-33G; W17-53G; W18- W1-26G,33G,52G; W2-27G,30G,33G; W3-48G,52G; W4-21G; W5-43G,35G,28G; W6-41G,28G,23G,29G,20G,36G; W8-29G,49G,39G; W9-29G,30G; W10-25G,35G; W11-30G,25G; W12-50G; W13-23G,46G,23G,28G; W14-44B,20G,31G; W15-23G,27G,53G,54G; W16-28G,27G; W17-28G,38G,27G,51G; W18-44G,30G

| | | | | | 230,27 | G,55G,54G, | VV 10-20G,27 | G, W17-20G | ,366,276,3 | IG, W 10-44 | G,30G | |
|-----------|-----|------|------|-------|---------|------------|--------------|------------|------------|-------------|---------|--------|
| PASSING | ATT | COMP | YDS | COMP% | YDS/ATT | TD | TD% | INT | INT% | LONG | SAC/LST | RATING |
| Levis | 255 | 149 | 1808 | 58.4 | 7.09 | 8 | 3.1 | 4 | 1.6 | 61t | 28/185 | 84.2 |
| Tannehill | 230 | 149 | 1616 | 64.8 | 7.03 | 4 | 1.7 | 7 | 3.0 | 70 | 32/230 | 78.5 |
| Willis | 5 | 4 | 74 | 80.0 | 14.80 | 0 | 0.0 | 0 | 0.0 | 48 | 4/30 | 118.8 |
| Henry | 3 | 2 | 14 | 66.7 | 4.67 | 2 | 66.7 | 0 | 0.0 | 12t | 0/0 | 116.7 |
| Hopkins | 1 | 0 | 0 | 0.0 | 0.00 | 0 | 0.0 | 0 | 0.0 | 0 | 0/0 | 39.6 |
| TEAM | 494 | 304 | 3512 | 61.5 | 7.11 | 14 | 2.8 | 11 | 2.2 | 70 | 64/445 | 83.2 |
| OPPONENTS | 571 | 387 | 4181 | 67.8 | 7.32 | 20 | 3.5 | 6 | 1.1 | 59t | 45/315 | 96.4 |





2023 TENNESSEE TITANS REGULAR SEASON DEFENSIVE STATISTICS

| | Т | ACKLES | S | SAC | CKS | I | | | INTER | CEPTIC | ONS | | ı F | UMBLE | S |
|----------------------|-------|--------|------|------|-------|-----|-----|----|-------|--------|-----|----|-----|-------|-----|
| PLAYER | Tot | Solo | Asst | Sk | Yds | QBP | TFL | No | Yds | Lg | TD | PD | FF | FR | Yds |
| Al-Shaair, Azeez | 163 | 84 | 79 | 2.0 | 2.0 | 11 | 9 | 0 | 0 | 0 | 0 | 4 | 0 | 1 | 0 |
| Gibbens, Jack | 92 | 54 | 38 | 1.0 | 9.0 | 7 | 3 | 0 | 0 | 0 | 0 | 3 | 0 | 0 | 0 |
| McCreary, Roger | 86 | 62 | 24 | 2.0 | 25.0 | 4 | 7 | 1 | 18 | 18 | 0 | 6 | 1 | 0 | 0 |
| Hooker, Amani | 80 | 65 | 15 | 0.0 | 0.0 | 2 | 3 | 1 | 10 | 10 | 0 | 7 | 0 | 0 | 0 |
| Molden, Elijah | 72 | 46 | 26 | 0.0 | 0.0 | 4 | 1 | 1 | 44 | 44t | 1 | 4 | 1 | 1 | 1 |
| Landry III, Harold | 70 | 45 | 25 | 10.5 | 72.5 | 48 | 14 | 0 | 0 | 0 | 0 | 0 | 0 | 0 | 0 |
| Murphy-Bunting, Sean | 57 | 42 | 15 | 0.0 | 0.0 | 3 | 3 | 2 | 12 | 10 | 0 | 8 | 2 | 1 | 5 |
| Autry, Denico | 50 | 30 | 20 | 11.5 | 87.5 | 58 | 12 | 0 | 0 | 0 | 0 | 4 | 2 | 0 | 0 |
| Byard, Kevin | 47 | 30 | 17 | 0.0 | 0.0 | 1 | 0 | 0 | 0 | 0 | 0 | 0 | 0 | 1 | 0 |
| Fulton, Kristian | 46 | 37 | 9 | 0.0 | 0.0 | 0 | 2 | 0 | 0 | 0 | 0 | 5 | 0 | 0 | 0 |
| Simmons, Jeffery | 44 | 30 | 14 | 5.5 | 37.0 | 38 | 11 | 0 | 0 | 0 | 0 | 1 | 1 | 1 | 2 |
| Wallace, K'Von | 42 | 33 | 9 | 0.0 | 0.0 | 1 | 0 | 0 | 0 | 0 | 0 | 2 | 0 | 0 | 0 |
| Avery, Tre | 31 | 27 | 4 | 0.0 | 0.0 | 0 | 2 | 0 | 0 | 0 | 0 | 2 | 0 | 0 | 0 |
| Key, Arden | 30 | 17 | 13 | 6.0 | 43.0 | 57 | 4 | 0 | 0 | 0 | 0 | 2 | 2 | 0 | 0 |
| Johnson, Jaleel | 24 | 11 | 13 | 1.0 | 5.0 | 2 | 0 | 0 | 0 | 0 | 0 | 0 | 1 | 0 | 0 |
| Garror, Eric | 22 | 19 | 3 | 0.0 | 0.0 | 2 | 1 | 0 | 0 | 0 | 0 | 2 | 0 | 0 | 0 |
| Peko, Kyle | 22 | 12 | 10 | 0.0 | 0.0 | 5 | 2 | 0 | 0 | 0 | 0 | 1 | 0 | 0 | 0 |
| Tart, Teair | 21 | 15 | 6 | 1.0 | 7.0 | 12 | 7 | 0 | 0 | 0 | 0 | 0 | 0 | 0 | 0 |
| Rice, Monty | 17 | 8 | 9 | 0.0 | 0.0 | 0 | 1 | 0 | 0 | 0 | 0 | 0 | 0 | 0 | 0 |
| Reese IV, Otis | 16 | 8 | 8 | 0.0 | 0.0 | 0 | 0 | 0 | 0 | 0 | 0 | 0 | 0 | 0 | 0 |
| Weaver, Rashad | 16 | 8 | 8 | 0.0 | 0.0 | 6 | 4 | 0 | 0 | 0 | 0 | 1 | 0 | 0 | 0 |
| Edmunds, Terrell | 15 | 12 | 3 | 2.5 | 11.0 | 5 | 2 | 1 | 2 | 2 | 0 | 2 | 0 | 0 | 0 |
| Davidson, Marlon | 10 | 6 | 4 | 1.0 | 8.0 | 4 | 2 | 0 | 0 | 0 | 0 | 0 | 0 | 0 | 0 |
| Jones, Naguan | 8 | 0 | 8 | 0.0 | 0.0 | 4 | 0 | 0 | 0 | 0 | 0 | 0 | 0 | 0 | 0 |
| McLendon, TK | 8 | 3 | 5 | 0.0 | 0.0 | 2 | 0 | 0 | 0 | 0 | 0 | 0 | 0 | 1 | 0 |
| Brown, Mike | 7 | 5 | 2 | 0.0 | 0.0 | 1 | 0 | 0 | 0 | 0 | 0 | 1 | 0 | 0 | 0 |
| Coburn, Keondre | 7 | 2 | 5 | 0.0 | 0.0 | 3 | 0 | 0 | 0 | 0 | 0 | 0 | 0 | 0 | 0 |
| Gipson, Trevis | 6 | 1 | 5 | 1.0 | 8.0 | 6 | 0 | 0 | 0 | 0 | 0 | 0 | 1 | 0 | 0 |
| Wallow, Garret | 6 | 5 | 1 | 0.0 | 0.0 | 0 | 0 | 0 | 0 | 0 | 0 | 0 | 0 | 0 | 0 |
| Bohanna, Quinton | 4 | 2 | 2 | 0.0 | 0.0 | 0 | 0 | 0 | 0 | 0 | 0 | 0 | 0 | 0 | 0 |
| Blacklock, Ross | 2 | 1 | 1 | 0.0 | 0.0 | 3 | 0 | 0 | 0 | 0 | 0 | 0 | 0 | 0 | 0 |
| Campbell, Chance | 2 | 1 | 1 | 0.0 | 0.0 | 0 | 0 | 0 | 0 | 0 | 0 | 0 | 0 | 0 | 0 |
| Carter, Shyheim | 2 | 1 | 1 | 0.0 | 0.0 | 0 | 0 | 0 | 0 | 0 | 0 | 0 | 0 | 0 | 0 |
| Jackson, Matthew | 1 | 0 | 1 | 0.0 | 0.0 | 0 | 0 | 0 | 0 | 0 | 0 | 0 | 0 | 0 | 0 |
| Vildor, Kindle | 1 | 1 | 0 | 0.0 | 0.0 | 0 | 0 | 0 | 0 | 0 | 0 | 0 | 0 | 0 | 0 |
| Stallworth, Taylor | 0 | 0 | 0 | 0.0 | 0.0 | 1 | 0 | 0 | 0 | 0 | 0 | 0 | 0 | 0 | 0 |
| TEAM TOTALS: | 1,127 | 723 | 404 | 45.0 | 315.0 | 290 | 90 | 6 | 86 | 44 | 1 | 55 | 11 | 6 | 8 |

| OOOO TITANIC | CDECIAL | FAMS STATISTICS |
|--------------|-----------|-----------------|
| 7073 IIIANS | SPECIAL I | FAMS STATISTICS |

| | | TACKLE | S | FUM | BLES | BLOCKS | | | |
|---------------------|-----|--------|------|-----|------|--------|----|------|--|
| PLAYER | Tot | Solo | Asst | FF | FR | PAT | FG | PUNT | |
| Kendall, Anthony | 9 | 5 | 4 | 0 | 0 | 0 | 0 | 0 | |
| Rice, Monty | 9 | 6 | 3 | 0 | 0 | 0 | 0 | 0 | |
| Gifford, Luke | 6 | 3 | 3 | 0 | 0 | 0 | 0 | 0 | |
| Edmunds, Terrell | 5 | 2 | 3 | 0 | 0 | 0 | 0 | 0 | |
| Jackson, Matthew | 5 | 3 | 2 | 0 | 0 | 0 | 0 | 0 | |
| Reese IV, Otis | 5 | 4 | 1 | 0 | 0 | 0 | 0 | 0 | |
| Hooker, Amani | 4 | 3 | 1 | 1 | 1 | 0 | 0 | 0 | |
| Rader, Kevin | 4 | 2 | 2 | 0 | 0 | 0 | 0 | 0 | |
| Wallace, K'Von | 4 | 3 | 1 | 0 | 0 | 0 | 0 | 0 | |
| Weaver, Rashad | 4 | 3 | 1 | 0 | 0 | 0 | 0 | 0 | |
| Domann, Jojo | 3 | 1 | 2 | 0 | 0 | 0 | 0 | 0 | |
| Dowell, Colton | 3 | 2 | 1 | 0 | 0 | 0 | 0 | 0 | |
| Gibbens, Jack | 3 | 1 | 2 | 0 | 0 | 0 | 0 | 0 | |
| Avery, Tre | 2 | 1 | 1 | 0 | 0 | 0 | 0 | 0 | |
| Chestnut, Julius | 2 | 1 | 1 | 0 | 0 | 0 | 0 | 0 | |
| Jones, Joe | 2 | 0 | 2 | 0 | 0 | 0 | 0 | 0 | |
| Moore, Chris | 2 | 1 | 1 | 1 | 0 | 0 | 0 | 0 | |
| Murphy, Caleb | 2 | 1 | 1 | 0 | 0 | 0 | 0 | 0 | |
| Campbell, Chance | 1 | 0 | 1 | 0 | 0 | 0 | 0 | 0 | |
| Carter, Shyheim | 1 | 0 | 1 | 0 | 0 | 0 | 0 | 0 | |
| Cox, Morgan | 1 | 1 | 0 | 0 | 0 | 0 | 0 | 0 | |
| Molden, Elijah | 1 | 1 | 0 | 0 | 0 | 0 | 0 | 0 | |
| Okonkwo, Chig | 1 | 0 | 1 | 0 | 0 | 0 | 0 | 0 | |
| Stonehouse, Ryan | 1 | 1 | 0 | 0 | 0 | 0 | 0 | 0 | |
| Ward, Jonathan | 1 | 1 | 0 | 0 | 0 | 0 | 0 | 0 | |
| Whyle, Josh | 1 | 1 | 0 | 0 | 0 | 0 | 0 | 0 | |
| Autry, Denico | 0 | 0 | 0 | 0 | 0 | 1 | 1 | 0 | |
| TEAM TOTALS: | 82 | 47 | 35 | 2 | 1 | 1 | 1 | 0 | |

MISCELLANEOUS STATISTICS

| | | TACKLE | ES | FUM | BLES |
|------------------|-----|--------|------|-----|------|
| PLAYER | Tot | Solo | Asst | FF | FR |
| Hopkins, DeAndre | 3 | 3 | 0 | 0 | 0 |
| Spears, Tyjae | 2 | 2 | 0 | 0 | 1 |
| Dowell, Colton | 1 | 1 | 0 | 0 | 0 |
| Hooker, Amani | 1 | 1 | 0 | 0 | 0 |
| Moore, Chris | 1 | 1 | 0 | 0 | 0 |
| Tannehill, Ryan | 1 | 1 | 0 | 0 | 2 |
| Levis, Will | 0 | 0 | 0 | 0 | 2 |
| Henry, Derrick | 0 | 0 | 0 | 0 | 1 |
| Okonkwo, Chig | 0 | 0 | 0 | 0 | 1 |
| Zentner, Ty | 0 | 0 | 0 | 0 | 1 |
| TEAM TOTALS: | 9 | 9 | 0 | 0 | 8 |
| | | | | | |

| Leg | end | ŀ |
|-----|-----|---|
| | | |

Tot... Total Tackles
Solo... Unassisted Tackles
Asst... Assisted Tackles
Sk... Quarterback Sacks
Yds... Yards Lost on Sack
QBP... Quarterback Pressure
TFL... Tackle for Loss

Int ... Interceptions

Yds ... Interception Return Yards

TD ... Interceptions Return Touchdowns

PD Passes Defensed

FF ... Forced Fumble

FR ... Fumble Recoveries

Yds ... Yards on Fumble Returns





2024 CHICAGO BEARS PRESEASON STATISTICS

| CHICAGO BEARS: W | | T 0 | | | | | | | | RUSHING | | ATT | | YDS | AVG | LONG | TD |
|-------------------------------------|----------------|-------------|----------|----------------|------------|-------------|------------|----------|----------|---------------------------|-----|--------|------|-----------|--------------|-----------|----------------|
| | RESULT | | | PONE | | | T | IME/AT | | V. Jones | | 25 | | 158 | 6.3 | 39t | 2 |
| | W 21-17 | | | OTZ | V | | | | 17,528 | Herbert | | 18 | | 97 | 5.4 | 21 | 0 |
| | W 33-6 | | | uffalo | | | | | 69,126 | Wheeler | | 12 | | 52 | 4.3 | 21 | 2 |
| | W 27-3 | | | CINNA | | | | | 59,829 | Homer | | 12 | | 34 | 2.8 | 11 | 0 |
| | W 34-21 | | at K | ansas | | | | | 72,717 | R. Johnson | | 6 | | 24 | 4.0 | 9 | 0 |
| TEAM TOTALS | | | | | 11 | EAM | | OPPON | | Scott | | 2 | | 21 | 10.5 | 17 | 0 |
| FIRST DOWNS | | | | | | 65 26 | | | 58 17 | Ca. Williams | | 2 | | 20 | 10.0 | 13 | 1 |
| Rushing Passing | | | | | | 34 | | | 37 | Odunze | | 3 | | 16 15 | 16.0 5.0 | 16 10 | 1 |
| Penalty | | | | | | 5 | | | 4 | Bagent Felton (TM) | | 4 | | 13 | 3.3 | 5 | 0 |
| 3rd Downs | | | | 13 | -38 (34. | | | 16-48 (| | Webster | | 1 | | 9 | 9.0 | 9 | 0 |
| 4th Downs | | | | | 2-3 (66. | , | | | 50.0%) | Jackson | | 1 | | 7 | 7.0 | 7 | 0 |
| AVG. POSSESSION P | ER 60 MIN | S | | | , | 8:13 | | 00(| 31:47 | Rypien | | 5 | | 7 | 1.4 | 9 | 0 |
| TOTAL NET YARDS | | | | | | 1307 | | | 941 | Blasingame | | 1 | | 4 | 4.0 | 4 | 0 |
| Avg. Per Game | | | | | | 26.8 | | | 235.3 | Swift | | 1 | | 3 | 3.0 | 3 | 0 |
| Total Plays | | | | | | 199 | | | 227 | Reed | | 8 | | 1 | 0.1 | 2 | 0 |
| Avg. Per Play | | | | | | 6.6 | | | 4.1 | TEAM | | 102 | | 481 | 4.7 | 39t | 6 |
| NET YARDS RUSHING | 3 | | | | | 481 | | | 348 | OPPONENTS | | 99 | | 348 | 3.5 | 31 | 1 |
| Avg. Per Game | | | | | 1 | 20.3 | | | 87.0 | RECEIVING | | REC | | YDS | AVG | LONG | TD |
| Attempts | | | | | | 102 | | | 99 | Scott | | 7 | | 116 | 16.6 | 37 | 0 |
| NET YARDS PASSING | 3 | | | | | 826 | | | 593 | B. Bates | | 6 | | 100 | 16.7 | 27 | 0 |
| Avg. Per Game | | | | | 2 | 06.5 | | | 148.3 | Pettis | | 5 | | 98 | 19.6 | 34 | 2 |
| Sacked/Yards Lost | | | | | | 2/9 | | | 12/63 | Webster | | 5 | | 89 | 17.8 | 44 | 0 |
| Gross Yards | | | | | | 835 | _ | | 656 | Sweeney | | 9 | | 86 | 9.6 | 25 | 2 |
| Att-Comp | | | | 63 | -95 (66 | , | 7 | 3-116 (6 | | C. Johnson | | 3 | | 56 | 18.7 | 27 | 2 |
| Had Intercepted | | | | | | 0 | | | 5 | Odunze | | 1 | | 45 | 45.0 | 45 | 0 |
| PUNTS/AVERAGE | _ | | | | | 46.2 | | | 19/47.8 | Swift | | 1 | | 42 | 42.0 | 42 | 0 |
| PUNTS/NET AVERAG PENALTIES/YARDS | E | | | | | 41.8 | | | 19/42.7 | Carlson | | 5 | | 36 | 7.2 | 10 | 0 |
| | | | | | 21 | /146 5/3 | | | 34/314 | Kmet | | 2 | | 35 30 | 17.5 | 26 25 | 0 |
| FUMBLES/LOST TOUCHDOWNS | | | | | | 14 | | | 3/1 5 | Swain D. Moore | | 2 | | 27 | 10.0 13.5 | 25 15 | 0 |
| Rushing | | | | | | 6 | | | 1 | Wheeler | | 2 | | 14 | 7.0 | 9 | 0 |
| Passing | | | | | | 6 | | | 4 | V. Jones | | 2 | | 11 | 5.5 | 7 | 0 |
| Returns | | | | | | 2 | | | 0 | Everett | | 2 | | 10 | 5.0 | 7 | 0 |
| SCORE BY PERIOD | | | Q | 1 | Q2 | Q3 | Q4 | ОТ | TOT | Felton (TM) | | 2 | | 10 | 5.0 | 9 | 0 |
| TEAM | | | | 3 | 37 | 42 | 23 | 0 | 115 | Jackson | | 2 | | 9 | 4.5 | 11 | 0 |
| OPPONENTS | | | | 7 | 23 | 3 | 14 | 0 | 47 | LeBlanc | | 1 | | 8 | 8.0 | 8 | 0 |
| | | TOUCHD | owns | | | | | | | R. Johnson | | 1 | | 7 | 7.0 | 7 | 0 |
| SCORING | TOT | RU | PA | RT | XPK | XP2 | FG | SAF | PTS | D. Carter | | 1 | | 6 | 6.0 | 6 | 0 |
| Santos | 0 | 0 | 0 | 0 | 13/14 | 0 | 6/6 | 0 | 31 | Blasingame | | 1 | | 0 | 0.0 | 0 | 0 |
| C. Johnson | 2 | 0 | 2 | 0 | 0/0 | 0 | 0/0 | 0 | 12 | TEAM | | 63 | | 835 | 13.3 | 45 | 6 |
| V. Jones | 2 | 2 | 0 | 0 | 0/0 | 0 | 0/0 | 0 | 12 | OPPONENTS | | 73 | | 656 | 9.0 | 49 | 4 |
| Pettis | 2 | 0 | 2 | 0 | 0/0 | 0 | 0/0 | 0 | 12 | INTERCEPTIONS | | INT | | YDS | AVG | LONG | TD |
| Sweeney | 2 | 0 | 2 | 0 | 0/0 | 0 | 0/0 | 0 | 12 | Steward | | 2 | | 59 | 29.5 | 48t | 1 |
| Wheeler | 2 | 2 | 0 | 0 | 0/0 | 0 | 0/0 | 0 | 12 | Baskerville | | 1 | | 53 | 53.0 | 53t | 1 |
| Bagent | 1 | 1 | 0 | 0 | 0/0 | 0 | 0/0 | 0 | 6 | Smith | | 1 | | 19 | 19.0 | 19 | 0 |
| Baskerville Steward | 1 1 | 0 0 | 0 | 1 | 0/0 | 0 | 0/0 | 0 | 6 | Ogbongbemiga | | 1 | | 10 141 | 10.0 28.2 | 10 53t | 0 2 |
| Ca. Williams | 1 | 1 | 0 | 0 | 0/0 0/0 | 0 | 0/0 0/0 | 0 | 6 6 | TEAM OPPONENTS | | 5 0 | | 0 | 20.2 | 0 | 0 |
| Defensive 2-Pt Runbac | |); OPP- 0 | U | U | 0/0 | U | 0/0 | U | U | PUNTING | тот | | AVG | NET | тв | IN20 LONG | - |
| Safety On Try After TD | |); OPP- 0 | | | | | | | | Waitman | 9 | | 44.6 | 40.1 | 1 | 3 53 | |
| TEAM | 14 | 6 | 6 | 2 | 13/14 | 0-0 | 6/6 | 0 | 115 | T. Taylor | 5 | | 49.2 | 44.8 | 0 | 2 57 | 0 |
| OPPONENTS | 5 | 1 | 4 | 0 | 5/5 | 0-0 | 4/6 | 0 | 47 | TEAM | 14 | | 46.2 | 41.8 | 1 | 5 57 | |
| SACKS | | | | | | | | | | OPPONENTS | 19 | 909 | 47.8 | 42.7 | 0 | 7 66 | 0 |
| Hardy- 3.5; Booker- 2.5 | | | | | | | ; Kare | em- 1.0 | ; | PUNT RETURNS | RET | FC | | YDS | AVG | LONG | TD |
| Mallory- 1.0; Ogbongbe | emiga- 1.0; | Pickens- | 1.0; TN | 1- 12.0 | ; OPP- | 2.0 | | | | Webster | 2 | 0 | | 27 | 13.5 | 17 | 0 |
| FUMBLES/LOST | 1/1. Dotti | 1/1. Dos | ant 1 | /O. C | | 1/O. TM | E/2: OI | DD 2/1 | | Blackwell | 3 | 0 | | 27 | 9.0 | 20 | 0 |
| D. Carter- 1/1; Jackson | i- 1/1, Pettis | s- I/I, Dag | gent- 1/ | 0, SW | eeney- | 1/0, 1101- | 5/3, Ur | -P- 3/ I | | D. Carter | 3 | 0 | | 25 | 8.3 | 16 | 0 |
| | | | | | | | | | | Stroman | 2 | 0 | | 21 | 10.5 | 16 | 0 |
| | | | | | | | | | | Pettis | 2 | 2 | | -3 | -1.5 | 0 | 0 |
| | | | | | | | | | | TEAM | 12 | 2 | | 97 | 8.1 | 20 | 0 |
| | | | | | | | | | | OPPONENTS KICKOFF RETURNS | 5 | 4 | | 42 | 8.4 | 16 | 0 |
| | | | | | | | | | | | | RET | | YDS | AVG | LONG | TD 0 |
| | | | | | | | | | | Scott Jackson | | 4 2 | | 89 59 | 22.3 29.5 | 25 31 | 0 |
| | | | | | | | | | | V. Jones | | 2 | | 31 | 15.5 | 18 | 0 |
| | | | | | | | | | | D. Carter | | 1 | | 27 | 27.0 | 27 | 0 |
| | | | | | | | | | | TEAM | | 9 | | 206 | 22.9 | 31 | 0 |
| | | | | | | | | | | OPPONENTS | | 21 | | 513 | 24.4 | 43 | 0 |
| | | | | | | | | | | FIELD GOALS | <20 | 20-29 | | 30-39 | 40-49 | 50+ | TOT |
| | | | | | | | | | | Santos | 0/0 | 0/0 | | 5/5 | 0/0 | 1/1 | 6/6 |
| | | | | | | | | | | TEAM | 0/0 | 0/0 | | 5/5 | 0/0 | 1/1 | 6/6 |
| | | | | | | | | | | OPPONENTS | 0/0 | 1/1 | | 1/1 | 1/1 | 1/3 | 4/6 |
| | | | | | | | | | | FIELD GOAL ATTEMPTS | | | | | | | |
| | | | | | | | | | | Santos: W2-30G,31G; W3-3 | | | | _ | | | |
| | | | | | | | | | | TEAM: W1-; W2-30G,31G; V | | | | | J | | |

OPPONENTS: W1-33G,58N; W2-24G,49G; W3-54G; W4-59N

| PASSING | ATT | COMP | YDS | COMP% | YDS/ATT | TD | TD% | INT | INT% | LONG | SAC/LST | RATING |
|--------------|-----|------|-----|-------|---------|----|-----|-----|------|------|---------|--------|
| Rypien | 34 | 24 | 335 | 70.6 | 9.85 | 3 | 8.8 | 0 | 0.0 | 37 | 0/0 | 131.4 |
| Bagent | 25 | 17 | 207 | 68.0 | 8.28 | 2 | 8.0 | 0 | 0.0 | 44 | 1/3 | 119.9 |
| Ca. Williams | 20 | 10 | 170 | 50.0 | 8.50 | 0 | 0.0 | 0 | 0.0 | 45 | 1/6 | 79.2 |
| Reed | 16 | 12 | 123 | 75.0 | 7.69 | 1 | 6.3 | 0 | 0.0 | 34 | 0/0 | 117.4 |
| TEAM | 95 | 63 | 835 | 66.3 | 8.79 | 6 | 6.3 | 0 | 0.0 | 45 | 2/9 | 115.0 |
| OPPONENTS | 116 | 73 | 656 | 62.9 | 5.66 | 4 | 3.4 | 5 | 4.3 | 49 | 12/63 | 71.6 |





2023 CHICAGO BEARS REGULAR SEASON STATISTICS

| CHICAGO BEARS: WO | | Г 10 | | | | | | | | RUSHING | | A1 | | YDS | AVG | LONG | TD |
|----------------------------------|--------------------|----------|--------|--------------|--------------|--------------|--------------|----------|------------------|---|----------|----------|-----------------|---------------------|----------------------|------------------|-----------------|
| | RESULT | | | ONE | | | Т | IME/AT | | Fields | | 12 | | 657 | 5.3 | 39 | 4 |
| | L 20-38 L 17-27 | | | EN B ampa | | | | | 62,456 62,976 | Herbert Foreman | | 10 10 | | 611 425 | 4.6 3.9 | 38 22 | 2 4 |
| | L 17-27 L 10-41 | | | ansas | - | | | | 73,562 | R. Johnson | | | 31 | 352 | 4.3 | 29 | 2 |
| | L 28-31 | | | IVER | 0.1, | | | | 62,220 | Bagent | | | 23 | 109 | 4.7 | 20 | 2 |
| W5- 10/5 | W 40-20 | | at W | ashin | gton | | | | 63,727 | Evans (TM) | | : | 30 | 105 | 3.5 | 12 | 1 |
| W6- 10/15 L | L 13-19 | | MIN | NESC | TA | | | 6 | 62,167 | V. Jones | | | 8 | 51 | 6.4 | 17 | 0 |
| | W 30-12 | | | VEG. | | | | | 62,199 | Scott | | | 7 | 41 | 5.9 | 16 | 0 |
| | L 13-30 | | | | geles Ch | argers | | | 70,240 | Blasingame | | | 8 | 26 | 3.3 | 6 | 0 |
| | L 17-24 | | | | leans | | | | 70,006 | Moore | | | 4 2 | 21 | 5.3 | 16t 3 | 1 |
| | W 16-13 L 26-31 | | at D | OLIN | A | | | | 61,200 63,873 | Mooney Kmet | | | 3 | 5 2 | 2.5 0.7 | 1 | 0 |
| | W 12-10 | | | innes | ota | | | | 66,843 | Taylor | | | 1 | -2 | -2.0 | -2 | 0 |
| | W 28-13 | | | ROIT | | | | | 62,185 | Peterman | | | 2 | -4 | -2.0 | -2 | 0 |
| W15- 12/17 | L 17-20 | | at Cl | evela | nd | | | 6 | 67,919 | TEAM | | 53 | 34 | 2399 | 4.5 | 39 | 16 |
| | W 27-16 | | | ZONA | | | | | 59,978 | OPPONENTS | | 38 | | 1468 | 3.8 | 36 | 8 |
| | W 37-17 | | | ANTA | | | | | 61,752 | RECEIVING | | RE | | YDS | AVG | LONG | TD |
| | L 9-17 | | at G | reen l | | - ^ 84 | | | 78,188 | Moore | | | 96 | 1364 | 14.2 | 58 | 8 |
| TEAM TOTALS FIRST DOWNS | | | | | 16 | 322 | | OPPON | 307 | Kmet Mooney | | | 73 31 | 719 414 | 9.8 13.4 | 53 41 | 6 1 |
| Rushing | | | | | | 137 | | | 88 | R. Johnson | | | 34 | 209 | 6.1 | 24 | 0 |
| Passing | | | | | | 169 | | | 196 | Scott | | | 17 | 168 | 9.9 | 30 | 0 |
| Penalty | | | | | | 16 | | | 23 | Herbert | | 2 | 20 | 134 | 6.7 | 23 | 1 |
| 3rd Downs | | | | 98- | 238 (41. | .2%) | 9 | 8-222 (4 | 14.1%) | Tonyan | | | 11 | 112 | 10.2 | 24 | 0 |
| 4th Downs | | | | 13 | 3-26 (50. | | | 10-23 (4 | | Foreman | | • | 11 | 77 | 7.0 | 17 | 1 |
| AVG. POSSESSION PE | ER 60 MIN | S | | | | 1:58 | | | 28:02 | St. Brown | | | 5 | 62 | 12.4 | 21 | 0 |
| TOTAL NET YARDS | | | | | | 5495 23.2 | | | 5511 324.2 | Claypool (TM) Evans (TM) | | | 4 7 | 51 49 | 12.8 7.0 | 20t 17 | 1 0 |
| Avg. Per Game Total Plavs | | | | | | 23.2 1097 | | | 1035 | Lewis | | | 4 | 29 | 7.0 | 16 | 1 |
| Avg. Per Play | | | | | | 5.0 | | | 5.3 | V. Jones | | | 4 | 20 | 5.0 | 11 | 0 |
| NET YARDS RUSHING | ; | | | | 2 | 2399 | | | 1468 | C. Johnson | | | 1 | 11 | 11.0 | 11 | 0 |
| Avg. Per Game | | | | | 1 | 41.1 | | | 86.4 | Blasingame | | | 3 | 2 | 0.7 | 4 | 0 |
| Attempts | | | | | | 534 | | | 388 | TEAM | | 32 | | 3421 | 10.7 | 58 | 19 |
| NET YARDS PASSING | | | | | | 3096 | | | 4043 | OPPONENTS | | 4 | | 4245 | 10.4 | 75t | 31 |
| Avg. Per Game | | | | | | 82.1 | | , | 237.8 | INTERCEPTIONS | | IN | | YDS | AVG | LONG | TD |
| Sacked/Yards Lost Gross Yards | | | | | | /325 3421 | | | 30/202 4245 | J. Johnson Edmunds | | | 4 | 65 61 | 16.3 15.3 | 39t 45t | 1 1 |
| Att-Comp | | | | 321- | 513 (62 | | 41 | 0-617 (6 | | Stevenson | | | 4 | 46 | 11.5 | 34 | 0 |
| Had Intercepted | | | | 02. | 0.0 (02 | 15 | | 0 0 (0 | 22 | Edwards | | | 3 | 4 | 1.3 | 2 | 0 |
| PUNTS/AVERAGE | | | | | 67/ | 46.1 | | 6 | 2/46.6 | Gordon | | | 2 | 0 | 0.0 | 0 | 0 |
| PUNTS/NET AVERAGE | | | | | 67/ | 38.0 | | 6 | 2/41.9 | Sanborn | | | 1 | 42 | 42.0 | 42 | 0 |
| PENALTIES/YARDS | | | | | | /853 | | 7 | 72/530 | Jackson | | | 1 | 27 | 27.0 | 27 | 0 |
| FUMBLES/LOST | | | | | 2 | 4/10 | | | 19/6 | Brisker | | | 1 | 0 | 0.0 | 0 | 0 |
| TOUCHDOWNS | | | | | | 37 | | | 44 | Q. Johnson | | | 1 | 0 | 0.0 | 0 | 0 |
| Rushing Passing | | | | | | 16 19 | | | 8 31 | Stroman TEAM | | | 1 | 0 245 | 0.0 11.1 | 45t | 0 2 |
| Returns | | | | | | 2 | | | 5 | OPPONENTS | | | 15 | 137 | 9.1 | 37t | 2 |
| SCORE BY PERIOD | | | Q | 1 | Q2 | Q3 | Q4 | OT | TOT | PUNTING | TOT | YDS | AVG | | ТВ | IN20 LONG | |
| TEAM | | | 7 | 1 | 121 | 73 | 95 | 0 | 360 | Gill | 67 | 3088 | 46.1 | 38 | 8 | 18 76 | 0 |
| OPPONENTS | | | 5 | 5 | 133 | 75 | 116 | 0 | 379 | TEAM | 67 | 3088 | 46.1 | 38 | 8 | 18 76 | |
| | | TOUCHD | | | | | | | | OPPONENTS | 62 | 2887 | 46.6 | | 5 | 26 77 | 0 |
| SCORING | тот | RU | PA | RT | XPK | XP2 | FG | SAF | PTS | PUNT RETURNS | RET | | C 21 | YDS | AVG | LONG | TD |
| Santos Moore | 0 9 | 0 1 | 0 8 | 0 | 31/33 0/0 | 0 | 35/38 0/0 | 0 | 136 54 | Taylor TEAM | 23 23 | | 21 21 | 188 188 | 8.2 8.2 | 31 31 | 0 |
| Kmet | 6 | 0 | 6 | 0 | 0/0 | 0 | 0/0 | 0 | 36 | OPPONENTS | 30 | | 13 | 381 | 12.7 | 79t | 1 |
| Foreman | 5 | 4 | 1 | 0 | 0/0 | 0 | 0/0 | 0 | 30 | KICKOFF RETURNS | 00 | RE | | YDS | AVG | LONG | TD |
| Fields | 4 | 4 | 0 | 0 | 0/0 | 0 | 0/0 | 0 | 24 | V. Jones | | | 16 | 435 | 27.2 | 37 | 0 |
| Herbert | 3 | 2 | 1 | 0 | 0/0 | 1 | 0/0 | 0 | 20 | Scott | | | 5 | 108 | 21.6 | 33 | 0 |
| Bagent | 2 | 2 | 0 | 0 | 0/0 | 0 | 0/0 | 0 | 12 | R. Johnson | | | 1 | 0 | 0.0 | 0 | 0 |
| R. Johnson | 2 | 2 | 0 | 0 | 0/0 | 0 | 0/0 | 0 | 12 | Kmet | | | 1 | 0 | 0.0 | 0 | 0 |
| Claypool (TM) | 1 | 0 | 1 | 0 | 0/0 | 0 | 0/0 | 0 | 6 | TEAM | | | 23 | 543 | 23.6 | 37 | 0 |
| Edmunds Evans (TM) | 1 | 0 1 | 0 | 1 | 0/0 0/0 | 0 | 0/0 0/0 | 0 | 6 6 | OPPONENTS FIELD GOALS | <20 | 20-2 | 15 29 | 371 30-39 | 24.7 40-49 | 40 50+ | 0 TOT |
| J. Johnson | 1 | 0 | 0 | 1 | 0/0 | 0 | 0/0 | 0 | 6 | Santos | 0/0 | | /9 | 11/11 | 8/10 | 7/8 | 35/38 |
| Lewis | 1 | 0 | 1 | 0 | 0/0 | 0 | 0/0 | 0 | 6 | TEAM | 0/0 | | /9 | 11/11 | 8/10 | 7/8 | 35/38 |
| Mooney | 1 | 0 | 1 | 0 | 0/0 | 0 | 0/0 | 0 | 6 | OPPONENTS | 0/0 | | /4 | 8/8 | 4/10 | 8/11 | 24/33 |
| Defensive 2-Pt Runback | | ; OPP- 0 | | | | | | | | FIELD GOAL ATTEMPTS | | | | | | | |
| Safety On Try After TD: | | ; OPP- 0 | | _ | 04: | | | _ | | Santos: W1-47G,29G; W2- W9-40N,31G; W10-54G,36 | | | | | | | |
| TEAM | 37 | 16 | 19 | | 31/33 | 1-4 | | 0 | 360 | W14-46G,25G,28G; W15-4 | | | | | | | |
| OPPONENTS SACKS | 44 | 8 | 31 | 5 | 37/39 | ∠-5 | 24/33 | 1 | 379 | TEAM: W1-47G,29G; W2-5 | 2G; W3-2 | 1G; W4- | ; W5-2 | 2G,36G,4 | 3G,37G; \ | W6-22G,53G; | |

Sweat (CG)- 12.5; Sweat (TM)- 6.0; Ju. Jones- 4.5; Ngakoue- 4.0; Walker- 3.5; Dexter- 2.5; Edwards- 2.5; Green- 2.0; Brisker- 1.0; Gordon- 1.0; Sanborn- 1.0; Stroman- 1.0; Pickens- 0.5; Robinson- 0.5; TM- 30.0; OPP- 50.0

FUMBLES/LOST

OPPONENTS

Fields- 10/4; Bagent- 3/2; Taylor- 2/1; Herbert- 1/1; Moore- 1/1; Scott- 1/1; Foreman- 1/0; J. Johnson- 1/0; R. Johnson- 1/0; Kmet- 1/0; Patrick- 1/0; Peterman- 1/0; TM- 24/10; OPP- 19

617

410

4245

| PASSING | ATT | COMP | YDS | COMP% | YDS/ATT | TD | TD% | INT | INT% | LONG | S |
|----------|-----|------|------|-------|---------|----|-----|-----|------|------|---|
| Fields | 370 | 227 | 2562 | 61.4 | 6.92 | 16 | 4.3 | 9 | 2.4 | 58 | |
| Bagent | 143 | 94 | 859 | 65.7 | 6.01 | 3 | 2.1 | 6 | 4.2 | 41 | |
| Peterman | 0 | 0 | 0 | | | 0 | | 0 | | 0 | |
| TEAM | 513 | 321 | 3421 | 62.6 | 6.67 | 19 | 3.7 | 15 | 2.9 | 58 | |

TEAM: W1-4/G,29G; W2-52G; W3-21G; W4-; W5-22G,35G,34G,37G; W6-22G,53G; W7-54G; W8-; W9-40N,31G; W10-54G,36G; W3-64G,39G; W12-48N,25G,39G,55G,30G; W14-46G,25G,28G; W15-41G; W16-49G,29G; W17-55N,22G,42G,42G; W18-50G,39G,35G

OPPONENTS: W1-52G; W2-26G,40B,25G; W3-41G,38G; W4-51G; W5-51G,32G,46N; W6-53G,51G,57N; W7-41N,40G,25G; W8-43G,53G,46G; W9-55G,47N; W10-33G,39G,59N; W11-; W12-34G; W14-; W15-33G,34G; W16-55G; W17-50N,42N,38G; W18-41N,25G

| OPP- | 19/6 | | • | | • | | | |
|------|---------|----|-----|-----|------|------|---------|--------|
| MP% | YDS/ATT | TD | TD% | INT | INT% | LONG | SAC/LST | RATING |
| 61.4 | 6.92 | 16 | 4.3 | 9 | 2.4 | 58 | 44/285 | 86.3 |
| 65.7 | 6.01 | 3 | 2.1 | 6 | 4.2 | 41 | 5/35 | 71.4 |
| | | 0 | | 0 | | 0 | 1/5 | 0.0 |
| 62.6 | 6.67 | 19 | 3.7 | 15 | 2.9 | 58 | 50/325 | 82.2 |
| 66.5 | 6.88 | 31 | 5.0 | 22 | 3.6 | 75t | 30/202 | 88.0 |





REGULAR SEASON: THE LAST TIME THE TENNESSEE TITANS ...

GAMES WON

WON BY SCORING IN THE LAST TWO MINUTES OF REGULATION

By Titans—Derrick Henry 3-yard run and Nick Folk PAT (1:49 remaining) at Miami, 12/11/23 (W)

By Opponents—Colby Parkinson 5-yard reception (0:57 remaining), vs. Seattle, 12/24/23 (L)

WON OVERTIME GAME

By Titans—at Tennessee 27, L.A. Chargers 24, 9/17/23 (W)

By Opponents—Houston 19, at Tennessee 16, 12/17/23 (L)

WON BY 20 OR MORE POINTS

By Titans—at Tennessee 27, Cincinnati 3, 10/1/23 (W)

By Opponents—Tennessee 3, at Houston 26, 12/31/23 (L)

WON BY SHUTOUT

By Titans—at Tennessee 20, Jacksonville 0, 12/12/21 (W)

By Opponents—at Denver 16, Tennessee 0, 10/13/19 (L)

TEAM SCORING

SCORED 50 POINTS

By Titans—Never in Titans era (since 1999)

By Oilers—Houston 58, vs. Cleveland 14, 12/9/90 (W)

By Opponents—at Houston 57, Tennessee 14, 10/1/17 (L)

SCORED 40 POINTS

By Titans—at Houston 38, Tennessee 41, 1/3/21 (W)

By Opponents—Tennessee 7, at Buffalo 41, 9/19/22 (L)

SCORED 20 POINTS IN A QUARTER

By Titans—21 points in second quarter, vs. Cincinnati, 10/1/23 (W)

By Opponents—24 points in third quarter, at Buffalo, 9/19/22 (L)

SCORED 30 POINTS IN A HALF

By Titans—35 points in first half, at Indianapolis, 11/29/20 (W)

By Opponents—38 points in first half, vs. Cleveland, 12/6/20 (L)

SCORED TOUCHDOWNS ON OFFENSE, DEFENSE AND SPECIAL TEAMS

By Titans—One rushing, two interception returns, two punt returns, vs. Jacksonville, 12/30/12 (W)

By Opponents—Four passing, one interception return, two punt returns, at Oakland, 9/29/02 (L)

SCORED A TOUCHDOWN ON FIRST OFFENSIVE POSSESSION

By Titans—Tyjae Spears 28-yard reception, vs. Jacksonville, 1/7/24 (W)

By Opponents—Alec Pierce 36-yard reception, vs. Indianapolis, 12/3/23 (L)

TEAM YARDAGE TOTALS

500 TOTAL NET YARDS

By Titans—at Seattle (532 yards), 9/19/21 (W)
By Opponents—vs. Kansas City (530 yards), 11/10/19 (W)

400 TOTAL NET YARDS

By Titans—at Miami (403 yards), 12/11/23 (W)
By Opponents—at Indianapolis (429 yards), 10/8/23 (L)

TEAM DEFENSE

HELD OPPONENT WITHOUT A TOUCHDOWN

By Titans—at Tennessee 27, Cincinnati 3, 10/1/23 (W)

By Opponents—at Houston 26, Tennessee 3, 12/31/23 (L)

HELD OPPONENT TO 200 OR FEWER NET YARDS OF OFFENSE

By Titans—at Houston (161 yards), 10/30/22 (W)

By Opponents—at Houston (187 net yards), 12/31/23 (L)

HELD OPPONENT TO 50 OR FEWER YARDS RUSHING

By Titans—at Jacksonville (19 yards), 1/7/23 (L)
By Opponents—at Tampa Bay (42 yards), 11/12/23 (L)

HELD OPPONENT TO 100 OR FEWER NET YARDS PASSING

By Titans—at Miami (78 net yards), 10/8/17 (L) By Opponents—at Cleveland (68 net yards), 9/24/23 (L)

SEVEN OR MORE SACKS BY TEAM (DEFENSE)

By Titans—at Arizona (8 sacks), 12/10/17 (L)
By Opponents—vs. Houston (7 sacks), 12/17/23 (L)

SIX OR MORE SACKS BY TEAM (DEFENSE)

By Titans—vs. Atlanta (6 sacks), 10/29/23 (W)
By Opponents—at Houston (6 sacks), 12/31/23 (L)

FIVE OR MORE SACKS BY TEAM (DEFENSE)

By Titans—at Miami (5 sacks), 12/11/23 (W) By Opponents—at Houston (6 sacks), 12/31/23

FORCED FIVE OR MORE OPPONENT TURNOVERS

By Titans—vs. N.Y. Jets (4 interceptions, 1 fumble), 12/17/12 (W)

By Opponents—vs. Houston (4 interceptions, 1 fumble), 11/21/21 (L)

FORCED FOUR OR MORE OPPONENT TURNOVERS

By Titans—vs. Jacksonville (4 interceptions, 0 fumbles), 12/12/21 (W)

By Opponents—vs. Jacksonville (1 interception, 3 fumbles), 12/11/22 (L)

SPECIAL TEAMS

KICKOFF RETURNED FOR TOUCHDOWN

By Titans—A.J. Brown (42 yards) at Indianapolis, 11/29/20 (W)

By Opponents—Jakeem Grant (102 yards) at Miami, 9/9/18 (L)

OPENING KICKOFF RETURNED FOR TOUCHDOWN

By Titans—Derrick Mason (101 yards) at Cincinnati, 11/18/01 (W)

By Opponents—Josh Huff (107 yards) at Philadelphia, 11/23/14 (L)

PUNT RETURNED FOR TOUCHDOWN

By Titans—Darius Reynaud (twice—69 yards and 81 yards) vs. Jacksonville, 12/30/12 (W)

By Opponents—Jakeem Grant (74 yards) at Miami, 10/9/16 (W)

FIELD GOAL BLOCKED

By Titans—Denico Autry at Miami (Jason Sanders), 12/11/23 (W)

By Opponents—Justin Reid, vs. Houston (Stephen Gostkowski), 10/18/20 (W)

FIELD GOAL BLOCKED, RETURNED FOR TD

By Titans—Tye Smith (63 yards) at Indianapolis (Adam Vinatieri's FG blocked by Dane Cruikshank), 12/1/19 (W)

By Opponents—Rob Morris (68 yards) at Indianapolis (Gary Anderson's FG blocked by Montae Reagor), 12/5/04 (L)

PUNT BLOCKED

By Titans—Tim Shaw vs. Pittsburgh (Drew Butler), 10/11/12 (W)

By Opponents—Nick Cross, vs. Indianapolis (Ryan Stonehouse), 12/3/23 (L)

PUNT BLOCKED AND RETURNED FOR TD

By Titans—Jason McCourty vs. Indianapolis (Pat McAfee's punt blocked by Patrick Bailey and recovered in end zone by McCourty), 10/30/11 (W)

By Opponents—Grant Stuard (18 yards), vs. Indianapolis (Ryan Stonehouse's punt blocked by Nick Cross), 12/3/23 (L)

FIVE FIELD GOALS

By Titans—Nick Folk (5) at New Orleans, 9/10/23 (L)

By Opponents—Justin Tucker (6), vs. Baltimore, 10/15/23 (L)

FOUR FIELD GOALS

By Titans—Nick Folk (5) at New Orleans, 9/10/23 (L)

By Opponents—Ka'imi Fairbairn (4), at Houston, 12/31/23 (L)

THREE FIELD GOALS

By Titans—Nick Folk (3) at Pittsburgh, 11/2/23





(L)

REGULAR SEASON: THE LAST TIME THE TENNESSEE TITANS ...

By Opponents—Ka'imi Fairbairn (4), at Houston, 12/31/23 (L)

SUCCESSFUL ONSIDE KICK

By Titans—Rob Bironas kicks and Daimion Stafford recovers, vs. Arizona, 12/15/13 (L)

By Opponents—Connar Barth kicks and Adrian Amos recovers, at Chicago, 11/27/16 (W)

MISSED PAT

By Titans—Nick Folk vs. Houston, 12/17/23 (L) By Opponents—Justin Tucker (kick blocked), vs. Baltimore, 10/15/23 (L)

TWO-POINT CONVERSIONS

TWO-POINT CONVERSION MADE

By Titans—Nick Westbrook-Ikhine (pass from Will Levis) at Miami, 12/11/23 (W)

By Opponents—Trey Pipkins (pass from Justin Herbert), vs. L.A. Chargers, 9/17/23 (W)

TWO-POINT CONVERSION FAILED

By Titans—vs. Cleveland (run failed), 12/6/20 (L)

By Opponents—vs. Houston (pass failed, 12/24/22 (L)

DEFENSIVE TWO-POINT CONVERSION

By Titans—Amani Hooker vs. Indianapolis, 12/3/23 (L)

INDIVIDUAL OFFENSIVE PERFORMANCES

INDIVIDUAL WITH 200 SCRIMMAGE YARDS

By Titans—Derrick Henry (228 yards) at Houston, 10/30/22 (W)

By Opponents—Todd Gurley (276 yards), vs. Los Angeles Rams, 12/24/17 (L)

RUSHING TOUCHDOWN AND RECEIVING TOUCHDOWN

By Titans—Tyjae Spears (1 rushing, 1 receiving) vs. Jacksonville, 1/7/24 (W)

By Opponents—Jerome Ford (1 rushing, 1 receiving), at Cleveland, 9/24/23 (L)

RUSHING TOUCHDOWN AND PASSING TOUCHDOWN

By Titans—Derrick Henry (1 passing, 1 rushing) vs. Seattle, 12/24/23 (W)

By Opponents—Trevor Lawrence (2 passing, 2 rushing), at Jacksonville, 11/19/23 (L)

INDIVIDUAL RUSHING

200 YARDS RUSHING

By Titans—Derrick Henry (219 yards) at Houston, 10/30/22 (W)

By Opponents—Le'Veon Bell (204 yards) vs. Pittsburgh, 11/17/14 (L)

150 YARDS RUSHING

By Titans—Derrick Henry (153 yards) vs. Jacksonville, 1/7/24 (W)

By Opponents—Zack Moss (165 yards), at Indianapolis, 10/8/23 (L)

100 YARDS RUSHING

By Titans—Derrick Henry (153 yards) vs. Jacksonville, 1/7/24 (W)

By Opponents—Devin Singletary (121 yards), vs. Houston, 12/17/23 (L)

CONSECUTIVE 100-YARD RUSHING GAMES

By Titans—Derrick Henry vs. Jacksonville, 12/11/22 (L); at Los Angeles Chargers, 12/18/22 (L); vs. Houston, 12/24/22 (L)

30 OR MORE CARRIES

By Titans—Derrick Henry (30 carries) at Jacksonville, 1/7/23 (L)

By Opponents—Melvin Gordon (32 carries) at San Diego, 11/6/16 (L)

RUSHING PLAY OF 80 OR MORE YARDS

By Titans—Derrick Henry (94 yards) vs. Houston, 10/18/20 (W)

By Opponents—Lamar Miller (97 yards), at Houston, 11/26/18 (L)

RUSHING PLAY OF 50 OR MORE YARDS

By Titans—Derrick Henry (69 yards) vs. Jacksonville, 1/7/24 (W)

By Opponents—Zack Moss (56 yards), at Indianapolis, 10/8/23 (L)

THREE TOUCHDOWNS RUSHING

By Titans—Derrick Henry (3) vs. Buffalo, 10/18/21 (W)

By Opponents—Corey Dillon (4) at Cincinnati, 12/4/97 (L)

TWO TOUCHDOWNS RUSHING

By Titans—Derrick Henry (2) at Miami, 12/11/23 (W)

By Opponents—Raheem Mostert (2), at Miami, 12/11/23 (W)

INDIVIDUAL PASSING

400 YARDS PASSING

By Titans—Ryan Fitzpatrick (402 yards) vs. Arizona, 12/15/13 (L)

By Opponents—Patrick Mahomes (446 yards), at Kansas City, 11/6/22 (L)

300 YARDS PASSING

By Titans—Will Levis (327 yards) at Miami, 12/11/23 (W)

By Opponents—Gardner Minshew II (312 yards), vs. Indianapolis, 12/3/23 (L)

CONSECUTIVE 300-YARD PASSING GAMES

By Titans—Matt Hasselbeck vs. Baltimore (358 yards), 9/18/11 (W), vs. Denver (311 yards), 9/25/11 (W)

FIVE TOUCHDOWN PASSES

By Titans—Steve McNair vs. Jacksonville, 12/26/99 (W)

By Opponents—Blake Bortles vs. Jacksonville, 12/6/15 (W)

FOUR TOUCHDOWN PASSES

By Titans—Will Levis vs. Atlanta, 10/29/23 (W) **By Opponents**—Josh Allen, at Buffalo, 9/19/22

50 OR MORE PASS ATTEMPTS

By Titans—Ryan Tannehill (52 att) vs. Houston, 11/21/21 (L)

By Opponents—Patrick Mahomes (68), at Kansas City, 11/6/22 (L)

40 OR MORE PASS ATTEMPTS

By Titans—Ryan Tannehill (52 att) vs. Houston, 11/21/21 (L)

By Opponents—Trevor Lawrence (43), vs. Jacksonville, 1/7/24 (W)

30 OR MORE COMPLETIONS

By Titans—Ryan Tannehill (35 comp) vs. Houston, 11/21/21 (L)

By Opponents—Trevor Lawrence (30 comp), vs. Jacksonville, 12/11/22 (L)

NO SACKS ALLOWED

By Titans—vs. Buffalo, 10/18/21 (W)

By Opponents—vs. Jacksonville, 1/7/24 (W)

COMPLETION OF 80 OR MORE YARDS

By Titans—Ryan Tannehill (91 yards) at Oakland, 12/8/19 (W)

By Opponents—Jared Goff (80 yards), vs. Los Angeles Rams, 12/24/17 (L)

COMPLETION OF 50 OR MORE YARDS

By Titans—Will Levis (61 yards) vs. Atlanta, 10/29/23 (W)

By Opponents—Trevor Lawrence (59 yards), vs. Jacksonville, 1/7/24 (W)

INDIVIDUAL RECEIVING

200 YARDS RECEIVING

By Titans—Kenny Britt (225 yards) vs. Philadelphia, 10/24/10 (W)

By Opponents—DeAndre Hopkins (238 yards) at Houston, 11/30/14 (L)

150 YARDS RECEIVING

By Titans—A.J. Brown (155 yards) at Indianapolis, 10/31/21 (W)

By Opponents—Evan Engram (162 yards), vs. Jacksonville, 12/11/22 (L)

100 YARDS RECEIVING

By Titans—DeAndre Hopkins (124 yards) at Miami, 12/11/23 (W)

By Opponents—Calvin Ridley (106 yards), vs. Jacksonville, 1/7/24 (W)

CONSECUTIVE 100-YARD RECEIVING GAMES

By Titans—A.J. Brown vs. Kansas City (133 yards), 10/24/21 (W), at Indianapolis (155 yards), 10/31/21 (W)

10 OR MORE RECEPTIONS

By Titans—A.J. Brown (11 rec.) vs. San Francisco, 12/23/21 (W)





REGULAR SEASON: THE LAST TIME THE TENNESSEE TITANS ...

By Opponents—Evan Engram (10 rec.), vs. Jacksonville, 1/7/24 (W)

RECEPTION OF 80 OR MORE YARDS

By Titans—A.J. Brown (91 yards) at Oakland, 12/8/19 (W)

By Opponents—Todd Gurley (80 yards), vs. Los Angeles Rams, 12/24/17 (L)

RECEPTION OF 50 OR MORE YARDS

By Titans—DeAndre Hopkins (61 yards) vs. Atlanta, 10/29/23 (W)

By Opponents—Calvin Ridley (59 yards), vs. Jacksonville, 1/7/24 (W)

THREE TOUCHDOWN RECEPTIONS

By Titans—DeAndre Hopkins vs. Atlanta, 10/29/23 (W)

By Opponents—Stefon Diggs, at Buffalo, 9/19/22 (L)

TWO TOUCHDOWN RECEPTIONS

By Titans—DeAndre Hopkins (3) vs. Atlanta, 10/29/23 (W)

By Opponents—Calvin Ridley (2), at Jacksonville, 11/19/23 (L)

COMBINED OFFENSIVE PERFORMANCES BY TEAMMATES

100-YARD RUSHER AND 100-YARD RECEIVER IN A GAME

By Titans—Derrick Henry (101 rush.) and DeAndre Hopkins (128 rec.) DeAndre Hopkins vs. Atlanta, 10/29/23 (W)

By Opponents—AJ Dillon (124 rush.) and Davante Adams (142 rec.), at Green Bay, 12/27/20 (L)

By One Player (Opponent)—Todd Gurley (118 rush. and 158 receiving), vs. Los Angeles Rams, 12/24/17 (L)

100-YARD RUSHER, 100-YARD RECEIVER AND 300-YARD PASSER IN A GAME

By Titans—Derrick Henry (182 rush.), Julio Jones (128 rec.) and Ryan Tannehill (347 pass.) at Seattle, 9/19/21 (W)

By Opponents—Todd Gurley (118 rush. and 158 rec.) and Jared Goff (301 pass.), vs. Los Angeles Rams, 12/24/17 (L)

300-YARD PASSER AND 100-YARD RECEIVER IN A GAME

By Titans—Will Levis (327 pass.) and DeAndre Hopkins (124 rec.) at Miami, 12/11/23 (W)

By Opponents—Gardner Minshew II (312 pass.), Michael Pittman Jr. (105 rec.) and Alec Pierce (100 rec.), vs. Indianapolis, 12/3/23 (L)

100-YARD RUSHER AND 300-YARD PASSER IN A GAME

By Titans—Derrick Henry (182 rush.) and Ryan Tannehill (347 pass.) at Seattle, 9/19/21 (W)

By Opponents— Gardner Minshew II (339 pass.) and James Robinson (102 rush.), vs. Jacksonville, 9/20/20 (W)

TWO 100-YARD RUSHERS IN A GAME

By Titans—Dontrell Hilliard (131 yards) and D'Onta Foreman (109), at New England, 11/28/21 (L)

By Opponents—Arian Foster (115 yards) and Ben Tate (104 yards) vs. Houston, 10/23/11 (L)

TWO 100-YARD RECEIVERS IN A GAME

By Titans—Justin Hunter (109 yards) and Kendall Wright (103 yards) at Oakland, 11/24/13 (W)

By Opponents—Michael Pittman Jr. (105 rec.) and Alec Pierce (100 rec.), vs. Indianapolis, 12/3/23 (L)

INDIVIDUAL DEFENSE

INTERCEPTION RETURNED FOR TOUCHDOWN

By Titans—Elijah Molden (44 yards) vs. Houston, 12/17/23 (L)

By Opponents—Zach Sieler (5 yards), at Miami, 12/11/23 (W)

FUMBLE RETURNED FOR TOUCHDOWN

By Titans—Kevin Byard (30 yards) at Jacksonville, 10/10/21 (W)

By Opponents—Sheldon Rankins (13 yards) at Houston, 12/31/23 (L)

SAFETY SCORED

By Titans—Browns quarterback Baker Mayfield sacked in end zone by Cameron Wake, at Cleveland, 9/8/19 (W)

By Opponents—Ryan Tannehill sacked in end zone by Romeo Okwara vs. Detroit, 12/20/20 (W)

THREE INTERCEPTIONS

By Titans—Kevin Byard (3) at Cleveland, 10/22/17 (W)

By Opponents—Glover Quin (3) at Houston, 11/28/10 (L)

TWO INTERCEPTIONS

By Titans—Kevin Byard (2) vs. Dallas, 12/29/22 (L)

By Opponents—Desmond King (2), vs. Houston, 11/21/21 (L)

THREE SACKS

By Titans—Harold Landry III (3.0) at Miami, 12/11/23 (W)

By Opponents—Myles Garrett (3.5), at Cleveland, 9/24/23 (L)

POSTSEASON: THE LAST TIME THE TENNESSEE TITANS ...

GAMES WON (PLAYOFFS)

WON BY SCORING IN THE LAST TWO MINUTES OF REGULATION

By Titans—Gary Anderson 46-yard field goal with 0:29 remaining, at Baltimore, 1/3/04 (W)

By Opponents—Evan McPherson 52-yard field goal with 0:00 remaining, vs. Cincinnati, 1/22/22 (L)

WON OVERTIME GAME

By Titans—Tennessee 34, vs. Pittsburgh 31, 1/11/03 (W)

By Opponents—at Buffalo 41, Houston 38, 1/3/93 (L)

WON BY 20 OR MORE POINTS

By Titans/Oilers—Never Happened

By Opponents—at New England 35, Tennessee 14, 1/13/18 (L)

WON BY SHUTOUT

By Titans/Oilers—Never Happened

By Opponents—Never Happened

TEAM SCORING (PLAYOFFS)

SCORED 50 POINTS

By Titans/Oilers—Never Happened

By Opponents—at Oakland 56, Houston 7, 12/21/69 (L)

SCORED 40 POINTS

By Titans/Oilers—Never Happened

By Opponents—at Oakland 41, Tennessee 24, 1/19/03 (L)

SCORED 20 POINTS IN A QUARTER

By Titans—Never in Titans era (since 1999)

By Oilers—21 points in second quarter, at Buffalo, 1/3/93 (L)

By Opponents—21 points in second quarter, at New England, 1/13/18 (L)

SCORED 30 POINTS IN A HALF

By Titans/Oilers—Never Happened

By Opponents—35 points in second half, at Buffalo, 1/3/93 (L)

SCORED TOUCHDOWNS ON OFFENSE, DEFENSE AND SPECIAL TEAMS

By Titans/Oilers—Never Happened

By Opponents—Never Happened

SCORED A TOUCHDOWN ON FIRST OFFENSIVE POSSESSION

By Titans—Anthony Firkser 12-yard pass from Ryan Tannehill, at New England, 1/4/20 (W)

By Opponents—Bethel Johnson 41-yard pass from Tom Brady, at New England, 1/10/04 (L)

TEAM YARDAGE TOTALS (PLAYOFFS)

500 TOTAL NET YARDS





POSTSEASON: THE LAST TIME THE TENNESSEE TITANS ...

By Titans/Oilers—Never Happened

By Opponents—at Baltimore (530 yards), 1/11/20 (W)

400 TOTAL NET YARDS

By Titans—vs. Pittsburgh (430 yards), 1/11/03 (W)

By Opponents—vs Baltimore (401 yards), 1/10/21 (L)

TEAM DEFENSE (PLAYOFFS)

HELD OPPONENT WITHOUT A TOUCHDOWN

By Titans—Never in Titans era (since 1999)

By Oilers—Houston 10, at San Diego 3, 12/24/61 (W)

By Opponents—at San Diego 17, Tennessee 6, 1/6/08 (L)

HELD OPPONENT TO 200 OR FEWER NET YARDS OF OFFENSE

By Titans—vs. Baltimore (134 net yards), 1/7/01 (L)

By Opponents—vs. Buffalo (194 net yards), 1/8/00 (W)

HELD OPPONENT TO 50 OR FEWER YARDS RUSHING

By Opponents—vs. Kansas City (39 yards), 1/10/09 (L)

HELD OPPONENT TO 100 OR FEWER NET YARDS PASSING

By Titans—vs. Buffalo (97 net yards), 1/8/00 (W)

By Opponents—at Baltimore (83 net yards), 1/11/20 (W)

SEVEN OR MORE SACKS BY TEAM

By Titans/Oilers—vs. Cincinnati (9 sacks), 1/22/22 (L)

By Opponents—at New England (8 sacks), 1/13/18 (L)

SPECIAL TEAMS (PLAYOFFS)

KICKOFF RETURNED FOR TOUCHDOWN

By Titans—Derrick Mason (80 yards) at Jacksonville, 1/23/00 (W)

By Opponents—Never Happened

RETURNED OPENING KICKOFF FOR TOUCHDOWN

By Titans/Oilers—Never Happened

By Opponents—Never Happened

PUNT RETURNED FOR TOUCHDOWN

By Titans/Oilers—Never Happened

By Opponents—Never Happened

FIELD GOAL BLOCKED

By Titans/Oilers—Never Happened

By Opponents—Richard Seymour at New England (Gary Anderson), 1/10/04 (L)

FIELD GOAL BLOCKED, RETURNED FOR TD

By Titans/Oilers—Never Happened

By Opponents—Anthony Mitchell (90 yards) vs. Baltimore (Al Del Greco's FG blocked by Keith Washington), 1/7/01 (L)

PUNT BLOCKED

By Titans—Chris Coleman vs. Baltimore (Kyle Richardson, twice), 1/7/01 (L)

By Opponents—Jerry Olsavsky vs. Pittsburgh (Greg Montgomery), 12/31/89 (L)

PUNT BLOCKED AND RETURNED FOR TD

By Titans/Oilers—Never Happened

By Opponents—Never Happened

FIVE FIELD GOALS

By Titans/Oilers—Never Happened

By Opponents—Never Happened

FOUR FIELD GOALS

By Titans—Al Del Greco at Indianapolis, 1/16/00 (W)

By Opponents—Evan McPherson, vs Cincinnati, 1/22/22 (L)

THREE FIELD GOALS

By Titans—Al Del Greco (4) at Indianapolis, 1/16/00 (W)

By Opponents—Evan McPherson (4), vs. Cincinnati, 1/22/22 (L)

MISSED PAT (KICK)

By Titans/Oilers—Never Happened

By Opponents—David Treadwell (Wide Left) at Denver, 1/4/92 (L)

TWO-POINT CONVERSIONS (PLAYOFFS)

TWO-POINT CONVERSION MADE

By Titans/Oilers—Never Happened

By Opponents—Plaxico Burress (pass from Hines Ward) vs. Pittsburgh, 1/11/03 (W)

TWO-POINT CONVERSION FAILED

By Titans—vs. Cincinnati (run failed), 1/22/22 (L)

By Opponents—at Baltimore (pass failed), 1/11/20 (W)

INDIVIDUAL OFFENSIVE PERFORMANCES (PLAYOFFS)

INDIVIDUAL WITH 200 SCRIMMAGE YARDS

By Titans—Derrick Henry (202 yards) at Baltimore, 1/11/20 (W)

By Opponents—Never Happened

RUSHING TOUCHDOWN AND RECEIVING TOUCHDOWN

By Titans—Never in Titans era (since 1999)

By Oilers—Allen Pinkett at Cleveland, 12/24/88 (W)

By Opponents—James White at New England, 1/13/18 (L)

RUSHING TOUCHDOWN AND PASSING TOUCHDOWN

By Titans—Ryan Tannehill at Baltimore, 1/11/20 (W)

By Opponents—Patrick Mahomes at Kansas City, 1/19/20 (L)

INDIVIDUAL RUSHING (PLAYOFFS)

200 YARDS RUSHING

By Titans/Oilers—Never Happened

By Opponents—Never Happened

150 YARDS RUSHING

By Titans—Derrick Henry (195 yards) at Baltimore, 1/11/20 (W)

By Opponents—Paul Lowe (165 yards) vs. Los Angeles Chargers, 1/1/61 (W)

100 YARDS RUSHING

By Titans—Derrick Henry (195 yards) at Baltimore, 1/11/20 (W)

By Opponents—Lamar Jackson (136 yards), vs. Baltimore, 1/10/21 (L)

CONSECUTIVE 100-YARD RUSHING GAMES

By Titans—Derrick Henry at New England (182 yards), 1/4/20 (W), at Baltimore (195 yards), 1/11/20 (W)

30 OR MORE CARRIES

By Titans—Derrick Henry (30) at Baltimore, 1/11/20 (W)

By Opponents—Never Happened

RUSHING PLAY OF 80 OR MORE YARDS

By Titans/Oilers—Never Happened

By Opponents—Never Happened

RUSHING PLAY OF 50 OR MORE YARDS

By Titans—Derrick Henry (66 yards) at Baltimore, 1/11/20 (W)

By Opponents—Never Happened

THREE TOUCHDOWNS RUSHING

By Titans/Oilers—Never Happened

By Opponents—Never Happened

TWO TOUCHDOWNS RUSHING

By Titans—Steve McNair at Oakland, 1/19/03

By Opponents—Antowain Smith vs. Buffalo, 1/8/00 (W)

INDIVIDUAL PASSING (PLAYOFFS)

400 YARDS PASSING

By Titans/Oilers—Never Happened

By Opponents—Kurt Warner (414 yards) vs. St. Louis, 1/30/00 (L)





POSTSEASON: THE LAST TIME THE TENNESSEE TITANS ...

300 YARDS PASSING

By Titans—Steve McNair (338 yards) vs. Pittsburgh, 1/11/03 (W)

By Opponents—Joe Burrow (348 yards), vs. Cincinnati, 1/22/22 (L)

CONSECUTIVE 300-YARD PASSING GAMES Playoffs:

By Titans/Oilers—Never Happened

FIVE TOUCHDOWN PASSES

By Titans/Oilers—Never Happened

By Opponents—Daryle Lamonica (6) at Oakland, 12/21/69 (L)

FOUR TOUCHDOWN PASSES

By Titans—Never in Titans era (since 1999)

By Oilers—Warren Moon at Buffalo, 1/3/93 (L)

By Opponents—Frank Reich at Buffalo, 1/3/93 (L)

50 OR MORE PASS ATTEMPTS

By Titans—Never in Titans era (since 1999)

By Oilers—Warren Moon (50 att) at Buffalo, 1/3/93 (L)

By Opponents—Lamar Jackson (59 att), at Baltimore, 1/11/20 (W)

40 OR MORE PASS ATTEMPTS

By Titans—Kerry Collins (42 att) vs. Baltimore, 1/10/09 (L)

By Opponents—Lamar Jackson (59 att), at Baltimore, 1/11/20 (W)

30 OR MORE COMPLETIONS

By Titans—Never in Titans era (since 1999)

By Oilers— Warren Moon (32 comp) vs. Kansas City, 1/16/94 (L)

By Opponents—Lamar Jackson (31 comp), at Baltimore, 1/11/20 (W)

NO SACKS ALLOWED

By Titans—at Baltimore, 1/3/04 (W)

By Opponents—at New England, 1/4/20 (W)

COMPLETION OF 80 OR MORE YARDS

By Titans/Oilers—Never Happened

By Opponents—Never Happened

COMPLETION OF 50 OR MORE YARDS

By Titans—Never in Titans era (since 1999)

By Oilers— Dan Pastorini (71 yards) at New England, 12/31/78 (L)

By Opponents—Joe Burrow (57 yards), vs. Cincinnati, 1/22/22 (L)

INDIVIDUAL RECEIVING (PLAYOFFS)

200 YARDS RECEIVING

By Titans/Oilers—Never Happened

By Opponents—Never Happened

150 YARDS RECEIVING

By Titans/Oilers—Never Happened

By Opponents—Isaac Bruce (162 yards) vs. St. Louis, 1/30/00 (L)

100 YARDS RECEIVING

By Titans—A.J. Brown (142 yards) vs. Cincinnati, 1/22/22 (L)

By Opponents—Ja'Marr Chase (109 yards), vs. Cincinnati, 1/22/22 (L)

CONSECUTIVE 100-YARD RECEIVING GAMES

By Titans—Never in Titans era (since 1999)

By Oilers—Ernest Givins at Denver (111 yards), 1/4/92 (L), at Buffalo (117 yards), 1/3/93 (L)

10 OR MORE RECEPTIONS

By Titans—Justin Gage (11 rec.) vs. Baltimore, 1/10/09 (L)

By Opponents—Danny Amendola (11 rec.) at New England, 1/13/18 (L)

RECEPTION OF 80 OR MORE YARDS

By Titans/Oilers—Never Happened

By Opponents—Never Happened

RECEPTION OF 50 OR MORE YARDS

By Titans—Never in Titans era (since 1999)

By Oilers—Ken Burrough (71 yards) at New England, 12/31/78 (L)

By Opponents—Ja'Marr Chase (57 yards), vs. Cincinnati, 1/22/22 (L)

THREE TOUCHDOWN RECEPTIONS

By Titans/Oilers—Never Happened

By Opponents—Andre Reed at Buffalo, 1/3/93 (L)

TWO TOUCHDOWN RECEPTIONS

By Titans/Oilers—Corey Davis at New England, 1/13/18 (L)

By Opponents—Tyreek Hill, at Kansas City, 1/19/20 (L)

COMBINED OFFENSIVE PERFORMANCES BY TEAMMATES (PLAYOFFS)

100-YARD RUSHER AND 100-YARD RECEIVER IN A GAME

By Titans/Oilers—Never Happened

By Opponents—Lamar Jackson (136 rush.) and Marquise Brown (109 rec.), vs. Baltimore, 1/10/21 (L)

100-YARD RUSHER, 100-YARD RECEIVER AND 300-YARD PASSER IN A GAME

By Titans/Oilers—Never Happened

By Opponents—Lamar Jackson (143 rush.), Lamar Jackson (365 pass.) and Marquis Brown (126 rec.), at Baltimore, 1/11/20 (W)

300-YARD PASSER AND 100-YARD RECEIVER IN A GAME

By Titans—Steve McNair (338 pass.) and Frank Wycheck (123 rec.) vs. Pittsburgh, 1/11/03 (W)

By Opponents—Joe Burrow (348 pass.) and Ja'Marr Chase (109 rec.), vs. Cincinnati, 1/22/22 (L)

100-YARD RUSHER AND 300-YARD PASSER IN A GAME

By Titans/Oilers—Never Happened

By Opponents—Lamar Jackson (143 rush. and 365 pass.), at Baltimore, 1/11/20 (W)

TWO 100-YARD RUSHERS IN A GAME

By Titans/Oilers—Never Happened

By Opponents—Hewritt Dixon (144 yards) and Pete Banaszak (116 yards) at Oakland, 12/31/67 (L)

TWO 100-YARD RECEIVERS IN A GAME

By Titans—Never in Titans era (since 1999)

By Oilers—Mike Barber (112 yards) and Ken Burrough (103 yards) at Miami, 12/24/78 (W)

By Opponents—Chris Chambers (121 yards) and Vincent Jackson (114 yards) at San Diego, 1/6/08 (L)

INDIVIDUAL DEFENSE (PLAYOFFS)

INTERCEPTION RETURNED FOR TOUCHDOWN

By Titans—Logan Ryan (9 yards) at New England, 1/4/20 (W)

By Opponents—Will Demps (56 yards), at Baltimore, 1/3/04 (W)

FUMBLE RETURNED FOR TOUCHDOWN

By Titans/Oilers—Never Happened

By Opponents—Never Happened

SAFETY SCORED

By Titans—Josh Evans and Jason Fisk (sacked Mark Brunell), at Jacksonville, 1/23/00 (W)

By Opponents—Dan Pastorini ran out of the End Zone, at Miami, 12/24/78 (W)

THREE INTERCEPTIONS

By Titans—Never in Titans era (since 1999)

By Oilers—Vernon Perry (4*) at San Diego, 12/29/79 (W)

By Opponents—Never Happened

TWO INTERCEPTIONS

By Titans—Never in Titans era (since 1999)

By Oilers—Bubba McDowell vs. N.Y. Jets, 12/29/91 (W)

By Opponents—Johnny Robinson vs. Dallas Texans, 12/23/62 (L)

THREE SACKS

By Titans—Jeffery Simmons vs. Cincinnati, 1/22/22 (L)

By Opponents—Willie McGinest at New England, 1/10/04 (L)





LAST TIME IN A SEASON THE TITANS ...

TEAM OFFENSE

Ranked 1st in Overall Offense — 1990 Ranked 1st in Rushing Offense — 1967 (AFL) Ranked 1st in Passing Offense — 1992

TEAM DEFENSE

 $\begin{array}{l} \textbf{Ranked 1st in Overall Defense} - 2000 \\ \textbf{Ranked 1st in Rushing Defense} - 2022 \\ \textbf{Ranked 1st in Passing Defense} - 2000 \\ \end{array}$

GAMES WON (REGULAR SEASON)

10 Wins — 2021 (12-5) 11 Wins — 2021 (12-5) 12 Wins — 2021 (12-5) 13 Wins — 2008 (13-3)

ADVANCED IN PLAYOFFS

Wild Card Round — 2021 Divisional Round — 2021 Conference Championship — 2019 Super Bowl — 1999

RUSHING

1,000 Yards — Derrick Henry (1,167), 2023 1,500 Yards — Derrick Henry (1,538), 2022 2,000 Yards — Derrick Henry (2,027), 2020 300 Attempts — Derrick Henry (349), 2022 400 Attempts — Eddie George (403), 2000 10 Touchdowns — Derrick Henry (12), 2023 15 Touchdowns — Derrick Henry (17), 2020

PASSING

3,000 Yards — Ryan Tannehill (3,734), 2021
3,500 Yards — Ryan Tannehill (3,734), 2021
4,000 Yards — Warren Moon (4,690), 1991
400 Attempts — Ryan Tannehill (531), 2021
500 Attempts — Ryan Tannehill (531), 2021
600 Attempts — Warren Moon (655), 1991
20 Touchdowns — Ryan Tannehill (21), 2021
30 Touchdowns — Ryan Tannehill (33), 2020
90.0 Passer Rating — Ryan Tannehill (94.6), 2022
100.0 Passer Rating — Ryan Tannehill (106.5), 2020

RECEIVING

80 Receptions — Delanie Walker (94), 2015 90 Receptions — Delanie Walker (94), 2015 100 Receptions — Haywood Jeffires (100), 1991 1,000 Yards — DeAndre Hopkins (1,057), 2023 1,500 Yards — Charlie Hennigan (1,546), 1964 10 Touchdowns — A.J. Brown (11), 2020 15 Touchdowns — Bill Groman (17), 1961

SCORING

100 Points — Nick Folk (115), 2023 110 Points — Nick Folk (115), 2023 120 Points — Randy Bullock (120), 2021 130 Points — Ryan Succop (136), 2017 30 Field Goals — Ryan Succop (35), 2017 35 Field Goals — Ryan Succop (35), 2017 10 Touchdowns — Derrick Henry (12), 2023 15 Touchdowns — Derrick Henry (17), 2020

DEFENSE

7 Interceptions — Kevin Byard (8), 2017
8 Interceptions — Kevin Byard (8), 2017
9 Interceptions — Mike Reinfeldt (12), 1979
10 Interceptions — Mike Reinfeldt (12), 1979
10 Sacks — Denico Autry (11.5), Harold Landry III (10.5), 2023
12 Sacks — Harold Landry III (12), 2021
14 Sacks — Jevon Kearse (14.5), 1999
150 Tackles — Azeez Al-Shaair (163), 2023
175 Tackles — Keith Bulluck (180), 2002
200 Tackles — Gregg Bingham (212), 1980

TITANS RECORDS AT A GLANCE

Team record holders in major statistical categories

SCORING

Points (Game) — 30 by Billy Cannon (5 TDs) at N.Y. Titans, 12/10/61 Points (Season) — 136 by Al Del Greco, 1998; by Ryan Succop, 2017 Points (Career) — 1,060 by Al Del Greco, 1991-00 Touchdowns (Game) — 5 by Billy Cannon at N.Y. Titans, 12/10/61 Touchdowns (Season) — 19 by Earl Campbell, 1979 Touchdowns (Career) — 93 by Derrick Henry, 2016-23 Field Goals (Game) — 8 by Rob Bironas at Hou., 10/21/07 Field Goals (Season) — 36 by Al Del Greco, 1998 Field Goals (Career) — 246 by Al Del Greco, 1991-00

RUSHING

Rushing Yards (Game) — 250 by Derrick Henry at Hou., 1/3/21 Rushing Yards (Season) — 2,027 by Derrick Henry, 2020 Rushing Yards (Career) — 10,009 by Eddie George, 1996-03 Rushing Touchdowns (Game) — 4 by Earl Campbell vs. Mia., 11/20/78; Lorenzo White vs. Cle., 12/9/90; Derrick Henry vs. Jax, 12/6/18 Rushing Touchdowns (Season) — 19 by Earl Campbell, 1979 Rushing Touchdowns (Career) — 90 by Derrick Henry, 2016-23

PASSING

Passing Yards (Season) — 4,690 by Warren Moon, 1991
Passing Yards (Career) — 33,685 by Warren Moon, 1984-93
Passing Touchdowns (Game) — 7 by George Blanda vs. N.Y. Titans, 11/19/61
Passing Touchdowns (Season) — 36 by George Blanda, 1961
Passing Touchdowns (Career) — 196 by Warren Moon, 1984-93
Passer Rating (Game) — 158.3 by Chris Chandler at Cin., 9/24/95
Passer Rating (Season) — 117.5 by Ryan Tannehill, 2019
Passer Rating (Career) — 97.8 by Ryan Tannehill, 2019-23

Passing Yards (Game) — 527 by Warren Moon at K.C., 12/16/90

RECEIVING

Receptions (Game) — 13 (three times, last by Drew Bennett at Oak., (12/19/04)

Receptions (Season) — 101 by Charlie Hennigan, 1964
Receptions (Career) — 542 by Ernest Givins, 1986-94
Receiving Yards (Game) — 272 by Charlie Hennigan at Bos., 10/13/61
Receiving Yards (Season) — 1,746 by Charlie Hennigan, 1961
Receiving Yards (Career) — 7,935 by Ernest Givins, 1986-94
Receiving Touchdowns (Game) — 3 (18 times, last by DeAndre Hopkins vs. Atl., 10/29/23)
Receiving Touchdowns (Season) — 17 by Bill Groman, 1961

Receiving Touchdowns (Career) — 51 by Charlie Hennigan, 1960-66

PUNTING

Punts (Game) — 11 (twice by Rich Camarillo, last at Pit., 12/3/95) Punts (Season) — 96 by Rich Camarillo, 1994 Punts (Career) — 923 by Brett Kern, 2009-21

PUNT RETURNS

Punt Return Yards (Game) — 160 by Darius Reynaud vs. Jax., 12/30/12 Punt Return Average (Season) — 15.4 by Billy Johnson, 1977 Punt Return Average (Career) — 13.2 by Billy Johnson, 1974-80

KICKOFF RETURNS

Kickoff Return Yards (Game) — 240 by Bobby Jancik at Oak., 12/22/63

Kickoff Return Average (Season) — 31.7 by Darius Jennings, 2018 Kickoff Return Average (Career) — 26.5 by Bobby Jancik, 1962-67

INTERCEPTIONS

Interceptions (Game) — 3 (nine times, last by Kevin Byard at Cle., 10/22/17)
Interceptions (Season) — 12 by Freddy Glick, 1963; by Mike

Reinfeldt, 1979 Interceptions (Career) — 45 by Jim Norton, 1960-68

SACKS

Sacks (Game) — 4 (five times, last by William Fuller vs. Pit., 11/28/93) Sacks (Season) — 17 by Elvin Bethea, 1973 Sacks (Career) — 105 by Elvin Bethea, 1968-83





2024 TENNESSEE TITANS TRANSACTIONS

January 6

Placed on injured reserve – WR COLTON DOWELL

Signed to the active roster from the practice squad – S MATTHEW JACKSON
Activated from the practice squad to the active roster standard elevation – LB TAE
CROWDER, DB KENDALL SHEFFIELD

January 8

Signed to future contracts – DB SHYHEIM CARTER, DB TAY GOWAN, WR TRE'SHAUN HARRISON, TE THOMAS ODUKOYA, OLB THOMAS RUSH, OL LACHAVIOUS SIMMONS

January 9

Relieved of his duties - HEAD COACH MIKE VRABEL

January 24

Hired – **BRIAN CALLAHAN** as the 20th head coach in franchise history Promoted – **CHAD BRINKER** to President of Football Operations and **RAN CARTHON** to Executive Vice President/General Manager

February 5

Hired as offensive coordinator - NICK HOLZ

Hired as defensive coordinator - DENNARD WILSON

February 13

Hired as offensive line coach - BILL CALLAHAN

Hired as wide receivers coach - TYKE TOLBERT

Hired as running backs coach - RANDY JORDAN

Hired as quarterbacks coach - BO HARDEGREE

Hired as assistant wide receivers coach - PAYTON McCOLLUM

Hired as linebackers coach - FRANK BUSH

Hired as secondary/safeties coach - STEVE JACKSON

Hired as defensive line coach – $\ensuremath{\mathsf{TRACY}}$ $\ensuremath{\mathsf{ROCKER}}$

Hired as outside linebackers coach - BEN BLOOM

Hired as assistant to the head coach - TOM JONES

Moved to tight ends coach - JUSTIN OUTTEN

Moved to offensive assistant - MATT JONES

Elevated to assistant defensive line coach/pass rush specialist – CLINTON

McMILLAN

Elevated to assistant tight ends coach - LUKE STOCKER

February 20

Hired as special teams coordinator - COLT ANDERSON

Hired as assistant offensive line coach - SCOTT FUCHS

Hired as defensive assistant – ${f STEVE}$ DONATELL

March 14

Signed as unrestricted free agents – CB CHIDOBE AWUZIE, C LLOYD CUSHENBERRY III, LB KENNETH MURRAY JR., RB TONY POLLARD

Signed as exclusive rights free agent - LB JACK GIBBENS

March 15

Signed as unrestricted free agents – OL SAAHDIQ CHARLES, WR CALVIN RIDLEY,

QB MASON RUDOLPH, WR NICK WESTBROOK-IKHINE

Terminated vested veteran – T ANDRE DILLARD

March 20

Signed as unrestricted free agents – K NICK FOLK, DL SEBASTIAN JOSEPH-DAY

March 21

Hired as director of sports performance – ${\bf ZAC\ WOODFIN}$

Hired as assistant strength and conditioning – MARK LOVAT, GRANT THORNE

Hired as assistant sports performance – speed training – JOHN SHAW

April 1

Traded – a 2024 seventh-round pick (221st overall) and a 2025 third-round pick to the Kansas City Chiefs for **CB L'JARIUS SNEED** and a 2024 seventh-round pick (252nd overall)

April 12

Traded – a 2024 seventh-round pick (227th overall) to the Cleveland Browns for ${\bf T}$ LEROY WATSON IV

April 25

Drafted - T JC LATHAM (first round, 7th overall)

April 26

Drafted - DT T'VONDRE SWEAT (second round, 38th overall)

April 27

Drafted – LB CEDRIC GRAY (fourth round, 106th overall), CB JARVIS BROWNLEE JR. (fifth round, 146th overall), WR JHA'QUAN JACKSON (sixth round, 182nd overall), LB JAMES WILLIAMS (seventh round, 242nd overall), OLB JAYLEN HARRELL (seventh round, 252nd overall)

May 6

Signed as free agent - DT MARLON DAVIDSON

<u>May 7</u>

Waived - DT SHAKEL BROWN

May 10

Signed - fifth-round choice CB JARVIS BROWNLEE JR., sixth-round choice WR JHA'QUAN JACKSON, seventh-round choice LB JAMES WILLIAMS and seventh-round choice OLB JAYLEN HARRELL

Signed undrafted free agents – T BRIAN DOOLEY, OLB KHALID DUKE, S KEATON

ELLIS, C X'ZAUVEA GADLIN, CB ROD GATTISON, DL ISAIAH ITON, CB ROBERT JAVIER, CB GABE JEUDY-LALLY, RB DILLON JOHNSON, TE DAVID MARTIN-ROBINSON, K BRAYDEN NARVESON, WR BRYCE OLIVER, WR SAM SCHNEE, RB JABARI SMALL, G CODY SPENCER, TE STEVEN STILIANOS

May 11

Signed - first-round choice T JC LATHAM

May 13

Waived – CB ROD GATTISON

Signed as free agent - TE NICK VANNETT

May 14

Signed as free agent - WR TYLER BOYD

May 29

Signed - fourth-round choice LB CEDRIC GRAY

June 5

Signed - second-round choice DT T'VONDRE SWEAT

June 12

Signed as free agent – T GERON CHRISTIAN SR. June 13

ounc it

Waived with injury waiver – C X'ZAUVEA GADLIN

<u>July 11</u>

Signed as free agent - S JAMAL ADAMS

July 23

Declared physically unable to perform – WR COLTON DOWELL, T NICHOLAS PETIT-FRERE

July 25

Waived - RB DILLON JOHNSON

Signed as free agent - C/G COREY LEVIN, OLB SHANE RAY

August 2

Passed physical – T NICHOLAS PETIT-FRERE

August 6

Placed on reserve/retired - OL SAAHDIQ CHARLES

Signed as free agent - S QUANDRE DIGGS

August 16

Placed on injured reserve – DT MARLON DAVIDSON

Signed as free agent – **DL ABDULLAH ANDERSON**

August 20

Placed on injured reserve - LB GARRET WALLOW

Signed as free agent – LB MIKEL JONES

August 26

Waived injured – LB JOJO DOMANN, WR TRE'SHAUN HARRISON
Waived – T BRIAN DOOLEY, CB TAY GOWAN, LB MIKEL JONES, OLB THOMAS

RUSH, WR SAM SCHNEE, TE STEVEN STILIANOS, P TY ZENTNER

August 27

Traded – QB MALIK WILLIS to the Green Bay Packers for a 2025 seventh-round pick Terminated vested veterans – DL ABDULLAH ANDERSON, T GERON CHRISTIAN SR., C/G COREY LEVIN, OLB SHANE RAY

Waived injured – WR KYLE PHILIPS, OL LACHAVIOUS SIMMONS
Waived – CB TRE AVERY, DL QUINTON BOHANNA, DB SHYHEIM CARTER,
OLB KHALID DUKE, S KEATON ELLIS, CB CALEB FARLEY, DB ERIC GARROR,
RB HASSAN HASKINS, DL ISAIAH ITON, WR KEARIS JACKSON, S MATTHEW
JACKSON, CB ROBERT JAVIER, CB GABE JEUDY-LALLY, CB ANTHONY
KENDALL, WR MASON KINSEY, K BRAYDEN NARVESON, WR BRYCE OLIVER,

RB JABARI SMALL, G CODY SPENCER, T LEROY WATSON IV
Placed on injured reserve – LB CHANCE CAMPBELL, DE TK McLENDON JR.

Placed on reserve/physically unable to perform – WR COLTON DOWELL August 28

Traded – a 2026 fifth-round pick to the Los Angeles Rams for LB ERNEST JONES IV and a conditional 2026 sixth-round pick

Claimed - OLB ALI GAYE off waivers from the Houston Texans

Claimed - DB JULIUS WOOD off waivers from the Dallas Cowboys

Terminated vested veteran – TE NICK VANNETT

Waived – OLB RASHAD WEAVER

Signed to the practice squad – DL ABDULLAH ANDERSON, CB TRE AVERY, OLB KHALID DUKE, DL ISAIAH ITON, CB GABE JEUDY-LALLY, CB ANTHONY KENDALL, WR MASON KINSEY, C/G COREY LEVIN, WR BRYCE OLIVER, RB JABARI SMALL, G CODY SPENCER, T LEROY WATSON IV

August 29

Traded – DB ELIJAH MOLDEN to the Los Angeles Chargers for a 2026 seventh-round pick

Signed as free agent - TE NICK VANNETT

Signed to the practice squad - DL JAMES LYNCH

Placed on injured reserve – LB CEDRIC GRAY Waived with an injury settlement – WR KYLE PHILIPS

 ${\sf Claimed-CB\ DARRELL\ BAKER\ JR.\ off\ waivers\ from\ the\ Indianapolis\ Colts}$

September 2

Signed to the practice squad - DB KENDELL BROOKS





TENNESSEE TITANS UNOFFICIAL DEPTH CHART

OFFENSE

| WR | 0 | Calvin Ridley | 15 | Nick Westbrook-Ikhine |
|----|-----------|-------------------------------|----|-----------------------|
| TE | 85 | Chig Okonkwo / 81 Josh Whyle | 84 | Nick Vannett |
| | | | | |
| LT | <u>55</u> | JC Latham | 71 | Jaelyn Duncan |
| LG | 77 | Peter Skoronski | 76 | Andrew Rupcich |
| С | 79 | Lloyd Cushenberry III | 60 | Daniel Brunskill |
| RG | 75 | Dillon Radunz | 76 | Andrew Rupcich |
| RT | 78 | Nicholas Petit-Frere | 61 | John Ojukwu |
| WR | 83 | Tyler Boyd | 19 | Jha'Quan Jackson |
| WR | 10 | DeAndre Hopkins | 16 | Treylon Burks |
| QB | 8 | Will Levis | 11 | Mason Rudolph |
| RB | 20 | Tony Pollard / 2 Tyjae Spears | 36 | Julius Chestnut |
| | | | | |

DEFENSE

| DE | 69 | Sebastian Joseph-Day | 91 | Keondre Coburn |
|-----|----|----------------------|----|---------------------|
| NT | 93 | T'Vondre Sweat | | |
| DT | 98 | Jeffery Simmons | | |
| OLB | 49 | Arden Key | 92 | Jaylen Harrell |
| ILB | 56 | Kenneth Murray Jr. | 41 | Otis Reese IV |
| ILB | 50 | Jack Gibbens | 53 | Ernest Jones IV |
| OLB | 58 | Harold Landry III | 42 | Caleb Murphy |
| СВ | 13 | Chidobe Awuzie | 29 | Jarvis Brownlee Jr. |
| NCB | 21 | Roger McCreary | 29 | Jarvis Brownlee Jr. |
| S | 37 | Amani Hooker | 33 | Jamal Adams |
| S | 28 | Quandre Diggs | 44 | Mike Brown |
| СВ | 38 | L'Jarius Sneed | 39 | Darrell Baker Jr. |

24 Julius Wood

59

Ali Gaye Luke Gifford 52 James Williams

Thomas Odukoya

David Martin Robinson

88

SPECIAL TEAMS

| K | 6 | Nick Folk | 4 | Ryan Stonehouse |
|-----|-----------|------------------|----|-----------------|
| KO | 6 | Nick Folk | 4 | Ryan Stonehouse |
| Р | 4 | Ryan Stonehouse | 6 | Nick Folk |
| Н | 4 | Ryan Stonehouse | | |
| PR | <u>19</u> | Jha'Quan Jackson | 83 | Tyler Boyd |
| KOR | <u>19</u> | Jha'Quan Jackson | 2 | Tyjae Spears |
| LS | 46 | Morgan Cox | 50 | Jack Gibbens |
| | | | | |

Rookies are underlined

As of Sept. 2, 2024

TITANS PRONUNCIATION GUIDE

CHIDOBE AWUZIE (CHIH-doe-bay ah-WOOZ-yay); TREYLON Burks (TRAY-lin); KEONDRE Coburn (kee-AHN-dray); QUANDRE Diggs (KWAN-dray); Thomas ODUKOYA (OH-due-COY-ah); John OJUKWU (oh-JOO-koo); Chig OKONKWO (oh-KAHN-kwoh); Nicholas PETIT-FRERE (puh-TEET FRAIR); Dillon RADUNZ (RAY-dinz); Andrew RUPCICH (RUP-sitch); Peter SKORONSKI (skuh-RON-ski); TYJAE Spears (TAH-zhay); Nick Westbrook-IKHINE (uh-KEEN-ay); Josh WHYLE (WHY-lee)





| | | TENNESSEE TIT | ANS R | OSTER BY EXPERIE | NCE | | | |
|-------------------|-----|-----------------------|-------|-------------------------|-----|-------------------------|-----|--|
| 17TH YEAR | | 6TH YEAR | | 3RD YEAR | | 1ST YEAR | | |
| Nick Folk | K | Daniel Brunskill | OL | Treylon Burks | WR | Ali Gaye | OLB | |
| | | Luke Gifford | LB | Chance Campbell (IR) | LB | Tre'Shaun Harrison (IR) | WR | |
| 15TH YEAR | | Amani Hooker | S | Julius Chestnut | RB | Thomas Odukoya ` ´ | TE | |
| Morgan Cox | LS | Sebastian Joseph-Day | DL | Roger McCreary | CB | John Ojukwu | OL | |
| · · | | Tony Pollard | RB | Chig Okonkwo | TE | Andrew Rupcich | OL | |
| 12TH YEAR | | Calvin Ridley | WR | Nicholas Petit-Frere | OL | · | | |
| DeAndre Hopkins | WR | Jeffery Simmons | DT | Lachavious Simmons (IR) | OL | ROOKIE DRAFT PIO | CKS | |
| | | | | Ryan Stonehouse | Р | Jarvis Brownlee Jr. | CB | |
| 10TH YEAR | | 5TH YEAR | | | | Cedric Gray (IR) | LB | |
| Quandre Diggs | S | Lloyd Cushenberry III | С | 2ND YEAR | | Jaylen Harrell | OLB | |
| | | Kenneth Murray Jr. | LB | Darrell Baker Jr. | CB | Jha'Quan Jackson | WR | |
| 9TH YEAR | | L'Jarius Sneed | CB | Mike Brown | S | JC Latham | Т | |
| Tyler Boyd | WR | Nick Westbrook-Ikhine | WR | Keondre Coburn | DL | T'Vondre Sweat | NT | |
| Nick Vannett | TE | | | JoJo Domann (IR) | LB | James Williams | LB | |
| | | 4TH YEAR | | Colton Dowell (PUP) | WR | | | |
| 8TH YEAR | | Marlon Davidson (IR) | DT | Jaelyn Duncan | OL | ROOKIE FREE AGE | NTS | |
| Jamal Adams | S | Ernest Jones IV | LB | Jack Gibbens | LB | David Martin-Robinson | TE | |
| Chidobe Awuzie | CB | Dillon Radunz | OL | Will Levis | QB | Julius Wood (by Dal) | DB | |
| | | Garret Wallow (IR) | LB | TK McLendon Jr. (IR) | DE | | | |
| 7TH YEAR | | | | Caleb Murphy | OLB | As of Sept. 2, 2024 | | |
| Arden Key | OLB | | | Otis Reese IV | LB | | | |
| Harold Landry III | OLB | | | Peter Skoronski | OL | | | |
| Mason Rudolph | QB | | | Tyjae Spears | RB | | | |
| | | | | Josh Whyle | TE | | | |

| | | | " | OSII VVII | iyie | 1 | | |
|--------------------------------------|------------|---------------------------|----------------------------------|-------------|---------------------|-------------------------|------|------------|
| | | TENNES | SSEE TITANS ROS | TFR F | Y DRAFT | ROUND | | |
| ROUND 1 | _ | | ROUND 4 | | | UNDRAFTED | | |
| Player | Pos. | Year | Player | Pos. | Year | Player | Pos. | Year |
| JC Latham | T | 2024 | Cedric Gray (IR) | LB | 2024 | David Martin-Robinson | TE | 2024 |
| Peter Skoronski | OL | 2023 | Chig Okonkwo | TE | 2022 | Julius Wood | DB | 2024 (Dal) |
| Treylon Burks | WR | 2022 | L'Jarius Sneed | СВ | 2020 (KC) | Ali Gaye | OLB | 2023 (Hou) |
| Kenneth Murray Jr. | LB | 2020 (LAC) | Amani Hooker | S | 2019 | Tre'Shaun Harrison (IR) | WR | 2023 |
| Jeffery Simmons | DT | 2019 | Tony Pollard | RB | 2019 (Dal) | TK McLendon Jr. (IR) | DE | 2023 |
| Calvin Ridley | WR | 2018 (Atl) | | | | Caleb Murphy | OLB | 2023 |
| Jamal Adams | S | 2017 (NYJ) | ROUND 5 | _ | ., | John Ojukwu | OL | 2023 |
| DeAndre Hopkins | WR | 2013 (Hou) | Player | Pos. | Year | Otis Reese IV | LB | 2023 |
| | | | Jarvis Brownlee Jr. | CB | 2024 | Darrell Baker Jr. | СВ | 2022 (Ari) |
| ROUND 2 | _ | | Josh Whyle | TE | 2023 | Mike Brown | S | 2022 (Min) |
| Player | Pos. | Year | Garret Wallow (IR) | LB | 2021 (Hou) | Julius Chestnut | RB | 2022 |
| T'Vondre Sweat | NT | 2024 | DOUND 6 | | | JoJo Domann (IR) | LB | 2022 (Ind) |
| Will Levis | QB | 2023 | ROUND 6 | D | V | Jack Gibbens | LB | 2022 |
| Roger McCreary | СВ | 2022 | Player | Pos. | Year | Thomas Odukoya | TE | 2022 |
| Dillon Radunz | T | 2021 | Jha'Quan Jackson | WR | 2024 | Andrew Rupcich | OL | 2022 |
| Marlon Davidson (IR) | DT | 2020 (Atl) | Keondre Coburn | DL | 2023 (KC) | Ryan Stonehouse | P | 2022 |
| Harold Landry III | OLB | 2018 | Jaelyn Duncan | OL | 2023 | Nick Westbrook-Ikhine | WR | 2020 |
| Chidobe Awuzie | CB | 2017 (Dal) | Chance Campbell (IR) | LB | 2022 | Luke Gifford | LB | 2019 (Dal) |
| Tyler Boyd | WR | 2016 (Cin) | Sebastian Joseph-Day | DL | 2018 (LAR) | Daniel Brunskill | OL | 2017 (Atl) |
| DOLLNID 0 | | | Quandre Diggs | S | 2015 (Det) | Morgan Cox | LS | 2010 (Bal) |
| ROUND 3 | Daa | V | Nick Folk | K | 2007 (Dal) | A + C + - 0 - 2024 | | |
| Player Trian Charte | Pos. RB | Year 2023 | ROUND 7 | | | As of Sept. 2, 2024 | | |
| Tyjae Spears Nicholas Petit-Frere | | 2023 | | Dee | Vaar | | | |
| Ernest Jones IV | OL LB | | Player Jaylen Harrell | Pos. OLB | <u>Year</u> 2024 | | | |
| Lloyd Cushenberry III | С | 2021 (LAR) 2020 (Den) | Jaylen Harrell James Williams | LB | 2024 | | | |
| Arden Key | OLB | 2020 (Dell) 2018 (Oak) | Colton Dowell (PUP) | WR | 2024 | | | |
| Mason Rudolph | QB | 2018 (Oak) 2018 (Pit) | Lachavious Simmons (IR) | OL | 2023 2020 (Chi) | | | |
| Nick Vannett | TE | 2016 (Fit) 2016 (Sea) | Lacriavious Similions (IK) | OL | 2020 (CIII) | | | |
| INION VAIIIIOU | 16 | 2010 (364) | | | | | | |



| | | | | NNESSEE TITANS WERE | | |
|------|----------------------------------|---|--|---|-----------------------------|--|
| YEAR | DR | AFTEES (19) | FRE | EE AGENTS (28) | TRA | ADES/WAIVERS (6 |
| 2024 | T DT CB WR LB OLB | JC Latham (1) T'Vondre Sweat (2) Jarvis Brownlee Jr. (5) Jha'Quan Jackson (6) James Williams (7a) Jaylen Harrell (7b) | CB C LB RB WR QB DL TE TE WR S S | Chidobe Awuzie (UFA-CIN) Lloyd Cushenberry III (UFA-DEN) Kenneth Murray Jr. (UFA-LAC) Tony Pollard (UFA-DAL) Calvin Ridley (UFA-JAX) Mason Rudolph (UFA-PIT) Sebastian Joseph-Day (UFA-SF) David Martin-Robinson (FA) Nick Vannett (FA) Tyler Boyd (FA) Jamal Adams (FA) Quandre Diggs (FA) | CB LB OLB DB CB | L'Jarius Sneed (T-KC) Ernest Jones IV (T-LAR) Ali Gaye (W-HOU) Julius Wood (W-DAL) Darrell Baker Jr. (W-IND) |
| 2023 | OL QB RB TE OL | Peter Skoronski (1) Will Levis (2) Tyjae Spears (3) Josh Whyle (5) Jaelyn Duncan (6) | OL LB OLB OLB OL LB WR DL | Daniel Brunskill (UFA-SF) Luke Gifford (UFA-DAL) Arden Key (UFA-JAX) | К | Nick Folk (T-NE) |
| 2022 | WR CB OL TE | Treylon Burks (1) Roger McCreary (2) Nicholas Petit-Frere (3a) Chig Okonkwo (4b) | RB LB TE P OL S | Julius Chestnut (FA) Jack Gibbens (FA) Thomas Odukoya (FA) Ryan Stonehouse (FA) Andrew Rupcich (FA) Mike Brown (FA) | | |
| 2021 | OL | Dillon Radunz (2) | LS | Morgan Cox (UFA-BAL) | | |
| 2020 | | | WR | Nick Westbrook-Ikhine (FA) | | |
| 2019 | DT S | Jeffery Simmons (1) Amani Hooker (4) | | | | |
| 2018 | OLB | Harold Landry III (2) | | | | |

As of Sept. 2, 2024



| Substitution Control | | TENNESSEE TITANS POSITIONAL ROSTER - OFFENSE | | | | | | | | | | | |
|--|---|--|------------------|------|------|----------|--------|--------------------|-----------------------|---------------|--------|--|--|
| Levis, Will QB 6-4 229 6/27/99 2 Kentucky Madison, Conn. D2-'23 Tutor New Year New Yea | QUAF | RTERBACKS (2) | | | | | | | | | | | |
| Number N | | | QB | 6-4 | 229 | 6/27/99 | 2 | Kentuckv | Madison, Conn. | D2-'23 | | | |
| 36 Chestnut, Julius RB 5-11 228 10/26/00 3 Sacred Heart Bowle, Md. FA-22 20 Pollard, Tony RB 6-0 209 4/30/97 6 Memphis Memphis, Tenn. UFA (DAL)-'24 2 Spears, Tyjae RB 5-11 195 6/15/01 2 Tulane Ponchatoula, La. D3-23 WIDE RECEIVERS (6) 83 Boyd, Tyler WR 6-2 203 11/15/94 9 Pittsburgh Clairton, Pa. FA-24 16 Burks, Treylon WR 6-2 225 3/23/00 3 Arkansas Warren, Ark. D1-22 19 Jackson, Jha'Quan WR 6-9 188 5/15/00 R Tulane Luling, La. D6-24 19 Jackson, Jha'Quan WR 6-1 190 12/20/94 6 Alabama Fort Lauderdale, Fla. LFA-20 Till Hill Hill Hill Hill Hill Hill Hill | 11 | , | | 6-5 | 235 | 7/17/95 | | , | • | | | | |
| 36 Chestnut, Julius RB 5-11 228 10/26/00 3 Sacred Heart Bowle, Md. FA-22 20 Pollard, Tony RB 6-0 209 4/30/97 6 Memphis Memphis, Tenn. UFA (DAL)-'24 2 Spears, Tyjae RB 5-11 195 6/15/01 2 Tulane Ponchatoula, La. D3-23 WIDE RECEIVERS (6) 83 Boyd, Tyler WR 6-2 203 11/15/94 9 Pittsburgh Clairton, Pa. FA-24 16 Burks, Treylon WR 6-2 225 3/23/00 3 Arkansas Warren, Ark. D1-22 19 Jackson, Jha'Quan WR 6-9 188 5/15/00 R Tulane Luling, La. D6-24 19 Jackson, Jha'Quan WR 6-1 190 12/20/94 6 Alabama Fort Lauderdale, Fla. LFA-20 Till Hill Hill Hill Hill Hill Hill Hill | | | | | | | | | | | | | |
| 20 Pollard, Tony Spears, Tyjae RB 6-0 209 4/30/97 6 Memphis Memphis, Tenn. Ponchatoula, La. UFA (DAL)-'24 D3-'23 WIDE RECEIVERS (6) 83 Boyd, Tyler WR 6-2 203 11/15/94 9 Pittsburgh Clairton, Pa. FA-'24 16 Burks, Treylon WR 6-2 225 3/23/00 3 Arkansas Warren, Ark. D1-'22 10 Hopkins, DeAndre WR 6-1 212 6/6/92 12 Clemson Central, S.C. FA-'23 19 Jackson, Jha'Quan WR 6-1 190 12/20/94 6 Alabama Fort Lauderdale, Fla. UFA (JAX)-'24 15 Westbrock-Ikhine, Nick WR 6-2 211 3/21/97 5 Indiana Lake Mary, Fla. FA-'24 16 Hidey, Calvin WR 6-2 211 3/21/97 5 Indiana Lake Mary, Fla. FA-'24 15 Westbrock-Ikhine, Nick TE 6-3 | | | DD | F 44 | 000 | 40/00/00 | 0 | 0 | Davida Mil | FA 100 | | | |
| Note | | , | | | | | | | , | | | | |
| MIDE RECEIVERS (6) | | • | | | | | | • | | , , | | | |
| 83 Boyd, Tyler WR 6-2 203 11/16/94 9 Pittsburgh Clairton, Pa. FA-24 16 Burks, Treylon WR 6-2 225 3/23/00 3 Arkansas Warren, Ark. D1-22 10 Hopkins, DeAndre WR 6-1 212 6/6/92 12 Clemson Central, S.C. FA-23 19 Jackson, JharQuan WR 6-9 188 5/15/00 R Tulane Lulling, La. D6-24 0 Ridley, Calvin WR 6-1 190 12/20/94 6 Alabama Fort Lauderdale, Fla. UFA (JAX)-'24 15 Westbrook-likhine, Nick WR 6-1 211 3/21/97 5 Indiana Lake Mary, Fla. FA-20 Tibest Finds Wartin-Robinson, David TE 6-3 247 12/26/99 R Temple Landisville, Fla. FA-'24 89 Odukoya, Thomas TE 6-6 23 238 9/8/99 3 | 2 | Spears, Tyjae | KB | 5-11 | 195 | 6/15/01 | 2 | lulane | Ponchatoula, La. | D3-23 | | | |
| 16 Burks, Treylon WR 6-2 225 3/23/00 3 Arkansas Warren, Ark. D1-'22 10 Hopkins, DeAndre WR 6-1 212 6/6/92 12 Clemson Central, S.C. FA-'23 19 Jackson, Jha'Quan WR 6-1 190 12/20/94 6 Alabama Fort Lauderdale, Fla. UFA (JAX)-'24 15 Westbrook-Ikhine, Nick WR 6-2 211 3/21/97 5 Indiana Lardisville, Pa. FA-'20 TIGHT ENDS (5) 88 Martin-Robinson, David TE 6-3 247 12/26/99 R Temple Landisville, Pa. FA-'24 89 Odukoya, Thomas TE 6-6 253 5/5/97 1 Eastern Michigan Almere, Netherlands FA-'22 85 Okonkwo, Chig TE 6-6 253 5/6/97 1 Eastern Michigan Almere, Netherlands FA-'22 84 Vannett, Nick TE 6-5 <t< td=""><td>WIDE</td><td>RECEIVERS (6)</td><td></td><td></td><td></td><td></td><td></td><td></td><td></td><td></td></t<> | WIDE | RECEIVERS (6) | | | | | | | | | | | |
| Hopkins, DeAndre WR 6-1 212 6/6/92 12 Clemson Central, S.C. FA-'23 Jackson, Jha'Quan WR 5-9 188 5/15/00 R Tulane Lulling, La. D6-'24 D6-'24 D6-'24 D6-'24 D7-'24 D7- | 83 | Boyd, Tyler | WR | 6-2 | 203 | 11/15/94 | 9 | Pittsburgh | Clairton, Pa. | FA-'24 | | | |
| 19 Jackson, Jha'Quan WR 5-9 188 5/15/00 R Tulane Luling, La. D6-'24 0 Ridley, Calvin WR 6-1 190 12/2/09/4 6 Alabama Fort Lauderdale, Fla. UFA (JAX)-'24 15 Westbrook-likhine, Nick WR 6-2 211 3/21/97 5 Indiana Lake Mary, Fla. UFA (JAX)-'24 TIGHT ENDS (5) 88 Martin-Robinson, David TE 6-3 247 12/26/99 R Temple Landisville, Pa. FA-'24 89 Odukoya, Thomas TE 6-6 253 5/5/97 1 Eastern Michigan Almere, Netherlands FA-'24 85 Okonkwo, Chig TE 6-3 238 9/8/99 3 Maryland Powder Springs, Ga. D4b-'22 84 Vannett, Nick TE 6-5 257 3/6/93 9 Ohio State Westerville, Ohio FA-'24 EVENTERS (2) Tennskill, Daniel OL | 16 | Burks, Treylon | WR | 6-2 | 225 | 3/23/00 | 3 | Arkansas | Warren, Ark. | D1-'22 | | | |
| Name Ridley, Calvin WR 6-1 190 12/20/94 6 Alabama Fort Lauderdale, Fla. UFA (JAX)-'24 15 Westbrook-lkhine, Nick WR 6-2 211 3/21/97 5 Indiana Fort Lauderdale, Fla. UFA (JAX)-'24 TIGHT ENDS (5) 88 Martin-Robinson, David TE 6-3 247 12/26/99 R Temple Landisville, Pa. FA-'24 89 Odukoya, Thomas TE 6-6 253 5/5/97 1 Eastern Michigan Almere, Netherlands FA-'22 85 Okonkwo, Chig TE 6-3 238 9/8/99 3 Maryland Powder Springs, Ga. D4b-'22 84 Vannett, Nick TE 6-5 257 3/6/93 9 Ohio State Westerville, Ohio FA-'24 81 Whyle, Josh TE 6-7 248 9/8/99 2 Cincinnati Cincinnati, Ohio D5-'23 CENTERS (2) Cusheline Indicated State State <td row<="" td=""><td>10</td><td>Hopkins, DeAndre</td><td>WR</td><td>6-1</td><td>212</td><td>6/6/92</td><td>12</td><td>Clemson</td><td>Central, S.C.</td><td>FA-'23</td></td> | <td>10</td> <td>Hopkins, DeAndre</td> <td>WR</td> <td>6-1</td> <td>212</td> <td>6/6/92</td> <td>12</td> <td>Clemson</td> <td>Central, S.C.</td> <td>FA-'23</td> | 10 | Hopkins, DeAndre | WR | 6-1 | 212 | 6/6/92 | 12 | Clemson | Central, S.C. | FA-'23 | | |
| Tight Far Fa | 19 | Jackson, Jha'Quan | WR | 5-9 | 188 | 5/15/00 | R | Tulane | Luling, La. | D6-'24 | | | |
| Tight Fight Tight Tigh | 0 | Ridley, Calvin | WR | 6-1 | 190 | 12/20/94 | 6 | Alabama | Fort Lauderdale, Fla. | UFA (JAX)-'24 | | | |
| 88 Martin-Robinson, David TE 6-3 247 12/26/99 R Temple Landisville, Pa. FA-'24 89 Odukoya, Thomas TE 6-6 253 5/5/97 1 Eastern Michigan Almere, Netherlands FA-'24 85 Okonkwo, Chig TE 6-5 257 3/6/93 9 Ohio State Westerville, Ohio FA-'24 84 Vannett, Nick TE 6-5 257 3/6/93 9 Ohio State Westerville, Ohio FA-'24 81 Whyle, Josh TE 6-7 248 9/8/99 2 Cincinnati Cincinnati, Ohio D5-'23 CENTERS (2) 60 Brunskill, Daniel OL 6-5 300 1/27/94 6 San Diego State Valley Center, Calif. UFA (SF)-'23 CENTERS (2) 60 Brunskill, Daniel OL 6-6 301 3/28/98 4 North Dakota State Becker, Minn. D2-'21 CENTERS (3) Ala | 15 | Westbrook-Ikhine, Nick | WR | 6-2 | 211 | 3/21/97 | 5 | Indiana | | | | | |
| 88 Martin-Robinson, David TE 6-3 247 12/26/99 R Temple Landisville, Pa. FA-'24 89 Odukoya, Thomas TE 6-6 253 5/5/97 1 Eastern Michigan Almere, Netherlands FA-'24 85 Okonkwo, Chig TE 6-5 257 3/6/93 9 Ohio State Westerville, Ohio FA-'24 84 Vannett, Nick TE 6-5 257 3/6/93 9 Ohio State Westerville, Ohio FA-'24 81 Whyle, Josh TE 6-7 248 9/8/99 2 Cincinnati Cincinnati, Ohio D5-'23 CENTERS (2) 60 Brunskill, Daniel OL 6-5 300 1/27/94 6 San Diego State Valley Center, Calif. UFA (SF)-'23 CENTERS (2) 60 Brunskill, Daniel OL 6-6 301 3/28/98 4 North Dakota State Becker, Minn. D2-'21 CENTERS (3) Ala | T 1011 | T = 1100 (5) | | | | | | | | | | | |
| 89 Odukoya, Thomas TE 6-6 253 5/5/97 1 Eastern Michigan Almere, Netherlands FA-'22 85 Okonkwo, Chig TE 6-3 238 9/8/99 3 Maryland Powder Springs, Ga. D4b-'22 84 Vannett, Nick TE 6-5 257 3/6/93 9 Ohio State Westerville, Ohio FA-'22 81 Whyle, Josh TE 6-7 248 9/8/99 2 Cincinnati Cincinnati, Ohio D5-'23 CENTERS (2) 60 Brunskill, Daniel OL 6-5 300 1/27/94 6 San Diego State Valley Center, Calif. UFA (DFN)-'23 Cushenberry III, Lloyd C 6-4 315 11/22/97 5 Louisiana State Carville, La. UFA (DFN)-'23 GUARDS (3) 75 Radunz, Dillon OL 6-6 318 4/1/99 1 Culver-Stockton Worth Dakota State Becker, Minn. D2-'21 | | | T E | 0.0 | 0.47 | 40/00/00 | - | T | Laurellaudilla Da | EA 10.4 | | | |
| 85 Okonkwo, Chig TE 6-3 238 9/8/99 3 Maryland Powder Springs, Ga. D4b-'22 84 Vannett, Nick TE 6-5 257 3/6/93 9 Ohio State Westerville, Ohio FA-'24 81 Whyle, Josh TE 6-7 248 9/8/99 2 Cincinnati Cincinnati, Ohio D5-'23 CENTERS (2) 60 Brunskill, Daniel OL 6-5 300 1/27/94 6 San Diego State Valley Center, Calif. UFA (SF)-'23 C9 Cushenberry III, Lloyd C 6-4 315 11/22/97 5 Louisiana State Carville, La. UFA (DEN)-'23 GUARDS (3) 75 Radunz, Dillon OL 6-6 301 3/28/98 4 North Dakota State Becker, Minn. D2-'21 76 Rupcich, Andrew OL 6-6 318 4/1/99 1 Culver-Stockton Wonder Lake, III. FA-'22 77 | | | | | | | | • | , | = : | | | |
| 84 Vannett, Nick TE 6-5 257 3/6/93 9 Ohio State Cincinnati Westerville, Ohio Cincinnati, Ohio FA-'24 81 Whyle, Josh TE 6-7 248 9/8/99 2 Cincinnati Cincinnati, Ohio D5-'23 CENTERS (2) 60 Brunskill, Daniel OL 6-5 300 1/27/94 6 San Diego State Carville, La. Valley Center, Calif. UFA (SF)-'23 79 Cushenberry III, Lloyd C 6-4 315 11/22/97 5 Louisiana State Valley Center, Calif. UFA (SF)-'23 75 Radunz, Dillon OL 6-6 301 3/28/98 4 North Dakota State Becker, Minn. D2-'21 75 Radunz, Dillon OL 6-6 318 4/1/99 1 Culver-Stockton Wonder Lake, III. FA-'22 75 Radunz, Deter OL 6-4 313 7/31/01 2 Maryland New Carrollton, Md. D6-'23 <td c<="" td=""><td></td><td>•</td><td></td><td></td><td></td><td></td><td></td><td>•</td><td></td><td></td></td> | <td></td> <td>•</td> <td></td> <td></td> <td></td> <td></td> <td></td> <td>•</td> <td></td> <td></td> | | • | | | | | | • | | | | |
| EENTERS (2) 60 Brunskill, Daniel OL 6-5 300 1/27/94 6 San Diego State Valley Center, Calif. UFA (SF)-'23 79 Cushenberry III, Lloyd C 6-4 315 11/22/97 5 Louisiana State Valley Center, Calif. UFA (SF)-'23 GUARDS (3) 75 Radunz, Dillon OL 6-6 301 3/28/98 4 North Dakota State Becker, Minn. D2-'21 76 Rupcich, Andrew OL 6-6 318 4/1/99 1 Culver-Stockton Wonder Lake, III. FA-'22 77 Skoronski, Peter OL 6-4 313 7/31/01 2 Northwestern Park Ridge, III. D1-'23 TACKLES (4) 71 Duncan, Jaelyn OL 6-6 342 2/8/03 R Alabama Oak Creek, Wis. D1-'24 61 Ojukwu, John OL 6-5 309 1/9/99 1 Boise State Boise, Idaho <td< td=""><td></td><td>, 0</td><td></td><td></td><td></td><td></td><td></td><td>,</td><td></td><td></td></td<> | | , 0 | | | | | | , | | | | | |
| CENTERS (2) 60 Brunskill, Daniel OL 6-5 300 1/27/94 6 San Diego State Louisiana State Valley Center, Calif. Carville, La. UFA (SF)-'23 79 Cushenberry III, Lloyd C 6-4 315 11/22/97 5 Louisiana State Carville, La. UFA (SF)-'23 GUARDS (3) 75 Radunz, Dillon OL 6-6 301 3/28/98 4 North Dakota State Becker, Minn. D2-'21 76 Rupcich, Andrew OL 6-6 318 4/1/99 1 Culver-Stockton Wonder Lake, III. FA-'22 77 Skoronski, Peter OL 6-4 313 7/31/01 2 Northwestern Park Ridge, III. D1-'23 TACKLES (4) 71 Duncan, Jaelyn OL 6-6 306 7/8/00 2 Maryland New Carrollton, Md. D6-'23 55 Latham, JC T 6-6 342 2/8/03 R Alabama Oak Creek | | * | | | | | | | , | | | | |
| 60 Brunskill, Daniel OL 6-5 300 1/27/94 6 San Diego State Valley Center, Calif. UFA (SF)-'23 79 Cushenberry III, Lloyd C 6-4 315 11/22/97 5 Louisiana State Carville, La. UFA (DEN)-'24 GUARDS (3) 75 Radunz, Dillon OL 6-6 301 3/28/98 4 North Dakota State Becker, Minn. D2-'21 76 Rupcich, Andrew OL 6-6 318 4/1/99 1 Culver-Stockton Wonder Lake, III. FA-'22 77 Skoronski, Peter OL 6-4 313 7/31/01 2 Northwestern Park Ridge, III. D1-'23 TACKLES (4) 71 Duncan, Jaelyn OL 6-6 342 2/8/03 R Alabama Oak Creek, Wis. D1-'24 61 Ojukwu, John OL 6-5 309 1/9/99 1 Boise State Boise, Idaho FA-'23 78 Petit-Frere, Nicholas OL 6-5 316 9/15/99 3 Ohio State Tampa, Fla. D3a-'22 LONG SNAPPER (1) 46 Cox, Morgan LS 6-4 233 4/26/86 15 Tennessee Collierville, Tenn. UFA (BAL)-'21 | 81 | Whyle, Josh | TE | 6-7 | 248 | 9/8/99 | 2 | Cincinnati | Cincinnati, Ohio | D5-'23 | | | |
| GUARDS (3) 75 Radunz, Dillon OL 6-6 301 3/28/98 4 North Dakota State Becker, Minn. D2-'21 76 Rupcich, Andrew OL 6-6 318 4/1/99 1 Culver-Stockton Wonder Lake, Ill. FA-'22 77 Skoronski, Peter OL 6-4 313 7/31/01 2 Northwestern Park Ridge, Ill. D1-'23 TACKLES (4) 71 Duncan, Jaelyn OL 6-6 306 7/8/00 2 Maryland New Carrollton, Md. D6-'23 55 Latham, JC T 6-6 342 2/8/03 R Alabama Oak Creek, Wis. D1-'24 61 Ojukwu, John OL 6-5 309 1/9/99 1 Boise State Boise, Idaho FA-'23 78 Petit-Frere, Nicholas OL 6-5 316 9/15/99 3 Ohio State Tampa, Fla. D3a-'22 LONG SNAPPER (1) 46 Cox, Mo | CENT | | | | | | | | | | | | |
| GUARDS (3) 75 Radunz, Dillon OL 6-6 301 3/28/98 4 North Dakota State Becker, Minn. D2-'21 76 Rupcich, Andrew OL 6-6 318 4/1/99 1 Culver-Stockton Wonder Lake, Ill. FA-'22 77 Skoronski, Peter OL 6-4 313 7/31/01 2 Northwestern Park Ridge, Ill. D1-'23 TACKLES (4) 71 Duncan, Jaelyn OL 6-6 306 7/8/00 2 Maryland New Carrollton, Md. D6-'23 55 Latham, JC T 6-6 342 2/8/03 R Alabama Oak Creek, Wis. D1-'24 61 Ojukwu, John OL 6-5 309 1/9/99 1 Boise State Boise, Idaho FA-'23 78 Petit-Frere, Nicholas OL 6-5 316 9/15/99 3 Ohio State Tampa, Fla. D3a-'22 LONG SNAPPER (1) | 60 | Brunskill, Daniel | | | 300 | 1/27/94 | | • | Valley Center, Calif. | UFA (SF)-'23 | | | |
| 75 Radunz, Dillon OL 6-6 301 3/28/98 4 North Dakota State Becker, Minn. D2-'21 76 Rupcich, Andrew OL 6-6 318 4/1/99 1 Culver-Stockton Wonder Lake, Ill. FA-'22 77 Skoronski, Peter OL 6-4 313 7/31/01 2 Northwestern Park Ridge, Ill. D1-'23 TACKLES (4) 71 Duncan, Jaelyn OL 6-6 306 7/8/00 2 Maryland New Carrollton, Md. D6-'23 55 Latham, JC T 6-6 342 2/8/03 R Alabama Oak Creek, Wis. D1-'24 61 Ojukwu, John OL 6-5 309 1/9/99 1 Boise State Boise, Idaho FA-'23 78 Petit-Frere, Nicholas OL 6-5 316 9/15/99 3 Ohio State Tampa, Fla. D3a-'22 LONG SNAPPER (1) 46 Cox, Morgan LS <td>79</td> <td>Cushenberry III, Lloyd</td> <td>С</td> <td>6-4</td> <td>315</td> <td>11/22/97</td> <td>5</td> <td>Louisiana State</td> <td>Carville, La.</td> <td>UFA (DEN)-'24</td> | 79 | Cushenberry III, Lloyd | С | 6-4 | 315 | 11/22/97 | 5 | Louisiana State | Carville, La. | UFA (DEN)-'24 | | | |
| 76 Rupcich, Andrew OL 6-6 318 4/1/99 1 Culver-Stockton Wonder Lake, III. FA-'22 77 Skoronski, Peter OL 6-4 313 7/31/01 2 Northwestern Park Ridge, III. D1-'23 TACKLES (4) 71 Duncan, Jaelyn OL 6-6 306 7/8/00 2 Maryland New Carrollton, Md. D6-'23 55 Latham, JC T 6-6 342 2/8/03 R Alabama Oak Creek, Wis. D1-'24 61 Ojukwu, John OL 6-5 309 1/9/99 1 Boise State Boise, Idaho FA-'23 78 Petit-Frere, Nicholas OL 6-5 316 9/15/99 3 Ohio State Tampa, Fla. D3a-'22 LONG SNAPPER (1) 46 Cox, Morgan LS 6-4 233 4/26/86 15 Tennessee Collierville, Tenn. UFA (BAL)-'21 | GUAF | RDS (3) | | | | | | | | | | | |
| TACKLES (4) | 75 | Radunz, Dillon | OL | 6-6 | 301 | 3/28/98 | 4 | North Dakota State | Becker, Minn. | D2-'21 | | | |
| TACKLES (4) 71 Duncan, Jaelyn OL 6-6 306 7/8/00 2 Maryland New Carrollton, Md. D6-'23 55 Latham, JC T 6-6 342 2/8/03 R Alabama Oak Creek, Wis. D1-'24 61 Ojukwu, John OL 6-5 309 1/9/99 1 Boise State Boise, Idaho FA-'23 78 Petit-Frere, Nicholas OL 6-5 316 9/15/99 3 Ohio State Tampa, Fla. D3a-'22 LONG SNAPPER (1) 46 Cox, Morgan LS 6-4 233 4/26/86 15 Tennessee Collierville, Tenn. UFA (BAL)-'21 | 76 | Rupcich, Andrew | OL | 6-6 | 318 | 4/1/99 | 1 | Culver-Stockton | Wonder Lake, III. | FA-'22 | | | |
| 71 Duncan, Jaelyn OL 6-6 306 7/8/00 2 Maryland New Carrollton, Md. D6-'23 55 Latham, JC T 6-6 342 2/8/03 R Alabama Oak Creek, Wis. D1-'24 61 Ojukwu, John OL 6-5 309 1/9/99 1 Boise State Boise, Idaho FA-'23 78 Petit-Frere, Nicholas OL 6-5 316 9/15/99 3 Ohio State Tampa, Fla. D3a-'22 LONG SNAPPER (1) 46 Cox, Morgan LS 6-4 233 4/26/86 15 Tennessee Collierville, Tenn. UFA (BAL)-'21 | 77 | Skoronski, Peter | OL | 6-4 | 313 | 7/31/01 | 2 | Northwestern | Park Ridge, III. | D1-'23 | | | |
| 71 Duncan, Jaelyn OL 6-6 306 7/8/00 2 Maryland New Carrollton, Md. D6-'23 55 Latham, JC T 6-6 342 2/8/03 R Alabama Oak Creek, Wis. D1-'24 61 Ojukwu, John OL 6-5 309 1/9/99 1 Boise State Boise, Idaho FA-'23 78 Petit-Frere, Nicholas OL 6-5 316 9/15/99 3 Ohio State Tampa, Fla. D3a-'22 LONG SNAPPER (1) 46 Cox, Morgan LS 6-4 233 4/26/86 15 Tennessee Collierville, Tenn. UFA (BAL)-'21 | TACK | T EC (4) | | | | | | | | | | | |
| 55 Latham, JC T 6-6 342 2/8/03 R Alabama Oak Creek, Wis. D1-'24 61 Ojukwu, John OL 6-5 309 1/9/99 1 Boise State Boise, Idaho FA-'23 78 Petit-Frere, Nicholas OL 6-5 316 9/15/99 3 Ohio State Tampa, Fla. D3a-'22 LONG SNAPPER (1) 46 Cox, Morgan LS 6-4 233 4/26/86 15 Tennessee Collierville, Tenn. UFA (BAL)-'21 | | | OI | 6.6 | 306 | 7/8/00 | 2 | Maryland | Now Carrollton Md | D6 133 | | | |
| 61 Ojukwu, John OL 6-5 309 1/9/99 1 Boise State Boise, Idaho FA-'23 78 Petit-Frere, Nicholas OL 6-5 316 9/15/99 3 Ohio State Tampa, Fla. D3a-'22 LONG SNAPPER (1) 46 Cox, Morgan LS 6-4 233 4/26/86 15 Tennessee Collierville, Tenn. UFA (BAL)-'21 | | , , | | | | | | , | - , | | | | |
| 78 Petit-Frere, Nicholas OL 6-5 316 9/15/99 3 Ohio State Tampa, Fla. D3a-'22 LONG SNAPPER (1) 46 Cox, Morgan LS 6-4 233 4/26/86 15 Tennessee Collierville, Tenn. UFA (BAL)-'21 | | • | | | | | | | , | | | | |
| LONG SNAPPER (1) 46 Cox, Morgan LS 6-4 233 4/26/86 15 Tennessee Collierville, Tenn. UFA (BAL)-'21 | | | | | | | | | | | | | |
| 46 Cox, Morgan LS 6-4 233 4/26/86 15 Tennessee Collierville, Tenn. UFA (BAL)-'21 | 78 | Petit-Frere, Nicholas | OL | 6-5 | 316 | 9/15/99 | 3 | Onio State | татра, гта. | D3a-22 | | | |
| | LONG | SNAPPER (1) | | | | | | | | | | | |
| PLACEKICKERS (1) | 46 | Cox, Morgan | LS | 6-4 | 233 | 4/26/86 | 15 | Tennessee | Collierville, Tenn. | UFA (BAL)-'21 | | | |
| | PLAC | EKICKERS (1) | | | | | | | | | | | |
| 6 Folk, Nick K 6-1 225 11/5/84 17 Arizona Sherman Oaks, Calif. T (NE)-'23 | | | K | 6-1 | 225 | 11/5/84 | 17 | Arizona | Sherman Oaks, Calif. | T (NE)-'23 | | | |

As of Sept. 2, 2024





| TENNESSEE TITANS POSITIONAL ROSTER - DEFENSE | | | | | | | | | | | | |
|--|-----------------------|-----|------|-----|----------|----|-------------------|-----------------------|---------------|--|--|--|
| DEFENSIVE LINEMEN (4) | | | | | | | | | | | | |
| 91 | Coburn, Keondre | DL | 6-2 | 332 | 5/23/00 | 2 | Texas | Houston, Texas | FA-'23 | | | |
| 69 | Joseph-Day, Sebastian | DL | 6-4 | 310 | 3/21/95 | 6 | Rutgers | Stroudsburg, Pa. | UFA (SF)-'24 | | | |
| 98 | Simmons, Jeffery | DT | 6-4 | 305 | 7/28/97 | 6 | Mississippi State | Macon, Miss. | D1-'19 | | | |
| 93 | Sweat, T'Vondre | DT | 6-4 | 366 | 7/11/01 | R | Texas | Hunstville, Texas | D2-'24 | | | |
| LINE | LINEBACKERS (11) | | | | | | | | | | | |
| 59 | Gaye, Ali | OLB | 6-6 | 265 | 11/29/97 | 1 | Louisiana State | Lynnwood, Wash. | W (HOU)-'24 | | | |
| 50 | Gibbens, Jack | LB | 6-3 | 242 | 11/24/98 | 2 | Minnesota | Bulverde, Texas | FA-'22 | | | |
| 57 | Gifford, Luke | LB | 6-3 | 243 | 8/28/95 | 6 | Nebraska | Lincoln, Neb. | UFA (DAL)-'23 | | | |
| 92 | Harrell, Jaylen | OLB | 6-4 | 247 | 5/1/02 | R | Michigan | Tampa, Fla. | D7b-'24 | | | |
| 53 | Jones IV, Ernest | LB | 6-2 | 233 | 11/22/99 | 4 | South Carolina | Waycross, Ga. | T (LAR)-'24 | | | |
| 49 | Key, Arden | OLB | 6-5 | 240 | 5/3/96 | 7 | Louisiana State | Atlanta, Ga. | UFA (JAX)-'23 | | | |
| 58 | Landry III, Harold | OLB | 6-2 | 252 | 6/5/96 | 7 | Boston College | Spring Lake, N.C. | D2-'18 | | | |
| 42 | Murphy, Caleb | OLB | 6-3 | 254 | 12/15/99 | 2 | Ferris State | Dowagiac, Mich. | FA-'23 | | | |
| 56 | Murray Jr., Kenneth | LB | 6-2 | 241 | 11/16/98 | 5 | Oklahoma | Missouri City, Texas | UFA (LAC)-'24 | | | |
| 41 | Reese IV, Otis | LB | 6-3 | 214 | 7/2/98 | 2 | Mississippi | Leesburg, Ga. | FA-'23 | | | |
| 52 | Williams, James | LB | 6-4 | 232 | 2/15/03 | R | Miami (Fla.) | Fort Lauderdale, Fla. | D7a-'24 | | | |
| COR | NERBACKS (5) | | | | | | | | | | | |
| 13 | Awuzie, Chidobe | CB | 6-0 | 202 | 5/24/95 | 8 | Colorado | San Jose, Calif. | UFA (CIN)-'24 | | | |
| 39 | Baker Jr., Darrell | CB | 6-1 | 190 | 3/27/98 | 2 | Georgia Southern | Hephzibah, Ga. | W (IND)-'24 | | | |
| 29 | Brownlee Jr., Jarvis | CB | 5-10 | 194 | 7/13/01 | R | Louisville | Miami Gardens, Fla. | D5-'24 | | | |
| 21 | McCreary, Roger | CB | 5-11 | 190 | 2/10/00 | 3 | Auburn | Mobile, Ala. | D2-'22 | | | |
| 38 | Sneed, L'Jarius | СВ | 6-1 | 192 | 1/21/97 | 5 | Louisiana Tech | Minden, La. | T (KC)-'24 | | | |
| SAF | ETIES (5) | | | | | | | | | | | |
| 33 | Adams, Jamal | S | 6-1 | 213 | 10/17/95 | 8 | Louisiana State | Lewisville, Texas | FA-'24 | | | |
| 44 | Brown, Mike | S | 6-1 | 218 | 4/7/99 | 2 | Miami (Ohio) | Grand Rapids, Mich. | FA-'22 | | | |
| 28 | Diggs, Quandre | S | 5-9 | 197 | 1/22/93 | 10 | Texas | Houston, Texas | FA-'24 | | | |
| 37 | Hooker, Amani | S | 5-11 | 210 | 6/14/98 | 6 | Iowa | Minneapolis, Minn. | D4-'19 | | | |
| 24 | Wood, Julius | DB | 6-1 | 193 | 5/2/01 | R | East Carolina | Columbus, Ohio | W (DAL)-'24 | | | |
| PUN | TERS (1) | | | | | | | | | | | |
| 4 | Stonehouse, Ryan | Р | 5-10 | 193 | 5/11/99 | 3 | Colorado State | La Verne, Calif. | FA-'22 | | | |

As of Sept. 2, 2024



| | 2024 TENNESSEE TITANS ALPHABETICAL ROSTER | | | | | | | | | | | |
|---------------|---|-----------|-------------|------------|--------------------|--------|-----------------------------------|---|-------------------------|--|--|--|
| NO. | NAME | POS. | HT. | WT. | BIRTHDATE | EXP. | COLLEGE | HOMETOWN | ACQUIRED | | | |
| 33 | Adams, Jamal | S | 6-1 | 213 | 10/17/95 | 8 | Louisiana State | Lewisville, Texas | FA-'24 | | | |
| 13 | Awuzie, Chidobe | CB | 6-0 | 202 | 5/24/95 | 8 | Colorado | San Jose, Calif. | UFA (CIN)-'24 | | | |
| 39 | Baker Jr., Darrell | CB | 6-1 | 190 | 3/27/98 | 2 | Georgia Southern | Hephzibah, Ga. | W (IND)-'24 | | | |
| 83 | Boyd, Tyler | WR | 6-2 | 203 | 11/15/94 | 9 | Pittsburgh | Clairton, Pa. | FA-'24 | | | |
| 44 | Brown, Mike | S | 6-1 | 218 | 4/7/99 | 2 | Miami (Ohio) | Grand Rapids, Mich. | FA-'22 | | | |
| 29 | Brownlee Jr., Jarvis | CB | 5-10 | 194 | 7/13/01 | R | Louisville | Miami Gardens, Fla. | D5-'24 | | | |
| 60 16 | Brunskill, Daniel Burks, Treylon | OL WR | 6-5 6-2 | 300 225 | 1/27/94 3/23/00 | 6 3 | San Diego State Arkansas | Valley Center, Calif. Warren, Ark. | UFA (SF)-'23 D1-'22 | | | |
| 36 | Chestnut, Julius | RB | 5-11 | 228 | 10/26/00 | 3 | Sacred Heart | Bowie, Md. | FA-'22 | | | |
| 91 | Coburn, Keondre | DL | 6-2 | 332 | 5/23/00 | 2 | Texas | Houston, Texas | FA-'23 | | | |
| 46 | Cox, Morgan | LS | 6-4 | 233 | 4/26/86 | 15 | Tennessee | Collierville, Tenn. | UFA (BAL)-'21 | | | |
| 79 | Cushenberry III, Lloyd | С | 6-4 | 315 | 11/22/97 | 5 | Louisiana State | Carville, La. | UFA (DEN)-'24 | | | |
| 28 | Diggs, Quandre | S | 5-9 | 197 | 1/22/93 | 10 | Texas | Houston, Texas | FA-'24 | | | |
| 71 | Duncan, Jaelyn | OL | 6-6 | 306 | 7/8/00 | 2 | Maryland | New Carrollton, Md. | D6-'23 | | | |
| 6 | Folk, Nick | K | 6-1 | 225 | 11/5/84 | 17 | Arizona | Sherman Oaks, Calif. | T (NE)-'23 | | | |
| 59 | Gaye, Ali | OLB | 6-6 | 265 | 11/29/97 | 1 | Louisiana State | Lynnwood, Wash. | W (HOU)-'24 | | | |
| 50 | Gibbens, Jack | LB | 6-3 | 242 | 11/24/98 | 2 | Minnesota | Bulverde, Texas | FA-'22 | | | |
| 57 | Gifford, Luke | LB | 6-3 | 243 | 8/28/95 | 6 | Nebraska | Lincoln, Neb. | UFA (DAL)-'23 | | | |
| 92 37 | Harrell, Jaylen Hooker, Amani | OLB S | 6-4 5-11 | 247 210 | 5/1/02 6/14/98 | R 6 | Michigan Iowa | Tampa, Fla. Minneapolis, Minn. | D7b-'24 D4-'19 | | | |
| 10 | Hopkins, DeAndre | WR | 6-1 | 212 | 6/6/92 | 12 | Clemson | Central, S.C. | FA-'23 | | | |
| 19 | Jackson, Jha'Quan | WR | 5-9 | 188 | 5/15/00 | R | Tulane | Luling, La. | D6-'24 | | | |
| 53 | Jones IV, Ernest | LB | 6-2 | 233 | 11/22/99 | 4 | South Carolina | Wavcross. Ga. | T (LAR)-'24 | | | |
| 69 | Joseph-Day, Sebastian | DL | 6-4 | 310 | 3/21/95 | 6 | Rutgers | Stroudsburg, Pa. | UFA (SF)-'24 | | | |
| 49 | Key, Arden | OLB | 6-5 | 240 | 5/3/96 | 7 | Louisiana State | Atlanta, Ga. | UFA (JAX)-'23 | | | |
| 58 | Landry III, Harold | OLB | 6-2 | 252 | 6/5/96 | 7 | Boston College | Spring Lake, N.C. | D2-'18 | | | |
| 55 | Latham, JC | T | 6-6 | 342 | 2/8/03 | R | Alabama | Oak Creek, Wis. | D1-'24 | | | |
| 8 | Levis, Will | QB | 6-4 | 229 | 6/27/99 | 2 | Kentucky | Madison, Conn. | D2-'23 | | | |
| 88 | Martin-Robinson, David | TE | 6-3 | 247 | 12/26/99 | R | Temple | Landisville, Pa. | FA-'24 | | | |
| 21 | McCreary, Roger | CB | 5-11 | 190 | 2/10/00 | 3 | Auburn | Mobile, Ala. | D2-'22 | | | |
| 42 | Murphy, Caleb | OLB LB | 6-3 6-2 | 254 241 | 12/15/99 | 2 5 | Ferris State | Dowagiac, Mich. | FA-'23 UFA (LAC)-'24 | | | |
| 56 89 | Murray Jr., Kenneth Odukoya, Thomas | TE | 6-2 6-6 | 253 | 11/16/98 5/5/97 | 5 1 | Oklahoma Eastern Michigan | Missouri City, Texas Almere, Netherlands | FA-'22 | | | |
| 61 | Ojukwu, John | OL | 6-5 | 309 | 1/9/99 | 1 | Boise State | Boise, Idaho | FA-'23 | | | |
| 85 | Okonkwo, Chig | TE | 6-3 | 238 | 9/8/99 | 3 | Maryland | Powder Springs, Ga. | D4b-'22 | | | |
| 78 | Petit-Frere, Nicholas | OL | 6-5 | 316 | 9/15/99 | 3 | Ohio State | Tampa, Fla. | D3a-'22 | | | |
| 20 | Pollard, Tony | RB | 6-0 | 209 | 4/30/97 | 6 | Memphis | Memphis, Tenn. | UFA (DAL)-'24 | | | |
| 75 | Radunz, Dillon | OL | 6-6 | 301 | 3/28/98 | 4 | North Dakota State | Becker, Minn. | D2-'21 | | | |
| 41 | Reese IV, Otis | LB | 6-3 | 214 | 7/2/98 | 2 | Mississippi | Leesburg, Ga. | FA-'23 | | | |
| 0 | Ridley, Calvin | WR | 6-1 | 190 | 12/20/94 | 6 | Alabama | Fort Lauderdale, Fla. | UFA (JAX)-'24 | | | |
| 11 | Rudolph, Mason | QB | 6-5 | 235 | 7/17/95 | 7 | Oklahoma State | Rock Hill, S.C. | UFA (PIT)-'24 | | | |
| 76 | Rupcich, Andrew | OL DT | 6-6 | 318 | 4/1/99 | 1 | Culver-Stockton | Wonder Lake, III. | FA-'22 D1-'19 | | | |
| 98 77 | Simmons, Jeffery Skoronski, Peter | OL | 6-4 6-4 | 305 313 | 7/28/97 7/31/01 | 6 2 | Mississippi State Northwestern | Macon, Miss. Park Ridge, III. | D1-19 D1-'23 | | | |
| 38 | Sneed, L'Jarius | CB | 6-1 | 192 | 1/21/97 | 5 | Louisiana Tech | Minden, La. | T (KC)-'24 | | | |
| 2 | Spears, Tyjae | RB | 5-11 | 195 | 6/15/01 | 2 | Tulane | Ponchatoula, La. | D3-'23 | | | |
| 4 | Stonehouse, Ryan | P | 5-10 | 193 | 5/11/99 | 3 | Colorado State | La Verne, Calif. | FA-'22 | | | |
| 93 | Sweat, T'Vondre | DT | 6-4 | 366 | 7/11/01 | R | Texas | Hunstville, Texas | D2-'24 | | | |
| 84 | Vannett, Nick | TE | 6-5 | 257 | 3/6/93 | 9 | Ohio State | Westerville, Ohio | FA-'24 | | | |
| 15 | Westbrook-Ikhine, Nick | WR | 6-2 | 211 | 3/21/97 | 5 | Indiana | Lake Mary, Fla. | FA-'20 | | | |
| 81 | Whyle, Josh | TE | 6-7 | 248 | 9/8/99 | 2 | Cincinnati | Cincinnati, Ohio | D5-'23 | | | |
| 52 | Williams, James | LB | 6-4 | 232 | 2/15/03 | R | Miami (Fla.) | Fort Lauderdale, Fla. | D7a-'24 | | | |
| 24 | Wood, Julius PRACTICE SQUAD (14): | DB | 6-1 | 193 | 5/2/01 | R | East Carolina | Columbus, Ohio | W (DAL)-'24 | | | |
| 94 | Anderson, Abdullah | DL | 6-4 | 295 | 1/24/96 | 4 | Bucknell | Atlantic City, N.J. | FA-'24 | | | |
| 94 23 | Anderson, Abdullan Avery, Tre | CB | 5-4 5-11 | 185 | 2/26/97 | 3 | Rutgers | Baltimore, Md. | FA-'22 | | | |
| 30 | Brooks, Kendell | DB | 6-0 | 206 | 3/3/00 | 1 | Michigan State | Swansea, S.C. | FA-'24 | | | |
| 47 | Duke, Khalid | OLB | 6-3 | 246 | 2/27/01 | R | Kansas State | Atlanta, Ga. | FA-'24 | | | |
| 95 | Iton, Isaiah | DL | 6-2 | 277 | 8/23/01 | R | Rutgers | Houston, Texas | FA-'24 | | | |
| 32 | Jeudy-Lally, Gabe | СВ | 6-1 | 189 | 2/16/01 | R | Tennessee | Austin, Texas | FA-'24 | | | |
| 40 | Kendall, Anthony | CB | 5-10 | 188 | 12/17/99 | 2 | Baldwin Wallace | Port Richey, Fla. | FA-'23 | | | |
| 12 | Kinsey, Mason | WR | 5-11 | 200 | 8/29/98 | 2 | Berry College | Demorest, Ga. | FA-'21 | | | |
| 62 | Levin, Corey | C/G | 6-4 | 307 | 8/12/94 | 6 | Chattanooga | Dacula, Ga. | W (NYJ)-'21 | | | |
| 97 | Lynch, James | DL | 6-4 | 295 | 1/20/99 | 5 | Baylor State | Round Rock, Texas | FA-'24 | | | |
| 80 31 | Oliver, Bryce Small, Jabari | WR RB | 6-1 5-9 | 214 198 | 5/19/00 1/31/01 | R R | Youngstown State Tennessee | Fort Lauderdale, Fla. Memphis, Tenn. | FA-'24 FA-'24 | | | |
| 31 70 | Small, Japari Spencer, Cole | G | 5-9 6-3 | 307 | 4/12/99 | R R | Texas Tech | метрпіs, тепп. Louisville, Ky. | FA-'24 FA-'24 | | | |
| 70 72 | Watson IV, Leroy | T | 6-5 | 310 | 6/10/98 | 2 | Texas-San Antonio | Snellville, Ga. | T (CLE)-'24 | | | |
| - | RESERVE/INJURED (8): | • | 0.0 | 3.0 | 5, .0,00 | - | .o carr mone | 557mo, Od. | . (/ | | | |
| 45 | Campbell, Chance | LB | 6-2 | 232 | 10/8/99 | 3 | Mississippi | Ellicott City, Md. | D6b-'22 | | | |
| 90 | Davidson, Marlon | DT | 6-3 | 303 | 5/11/98 | 4 | Auburn | Greenville, Ala. | FA-'23 | | | |
| 47 | Domann, JoJo | LB | 6-1 | 230 | 7/28/97 | 2 | Nebraska | Colorado Springs, Colo. | FA-'23 | | | |
| 51 | Gray, Cedric * (8/29) | LB | 6-2 | 234 | 10/30/02 | R | North Carolina | Charlotte, N.C. | D4-'24 | | | |
| 82 | Harrison, Tre'Shaun | WR | 5-11 | 188 | 6/26/00 | 1 | Oregon State | Seattle, Wash. | FA-'23 | | | |
| 96 | McLendon Jr., TK | DE | 6-4 | 275 | 2/27/99 | 2 | Eastern Kentucky | Soperton, Ga. | FA-'23 | | | |
| 73 | Simmons, Lachavious | OL | 6-5 | 315 | 9/12/96 | 3 | Tennessee State | Selma, Ala. | FA-'23 | | | |
| 54 | Wallow, Garret | LB | 6-2 | 230 | 1/25/99 | 4 | Texas Christian | New Orleans, La. | FA-'23 | | | |
| 11 | RESERVE/PHYSICALLY U | | | | 4/10/00 | 2 | Tonnoccoo Martin | Lohanon Tonn | D7 122 | | | |
| 14 | Dowell, Colton | WR | 6-3 | 212 | 4/19/99 | 2 | Tennessee-Martin | Lebanon, Tenn. | D7-'23 | | | |

Active Roster Count: 53 As of Sept. 2, 2024 * - Eligible to Return From Reserve/Injured; () - date placed on IR

HEAD COACH; BRIAN CALLAHAN

ASSISTANT COACHES: COLT ANDERSON (special teams coordinator), NICK HOLZ (offensive coordinator), DENNARD WILSON (defensive coordinator), BRIAN BELL (assistant director of sports performance), BEN BLOOM (outside linebackers), FRANK BUSH (linebackers), KYLAN BUTLER (offensive assistant), BILL CALLAHAN (offensive line), STEVE DONATELL (defensive assistant), SCOTT FUCHS (assistant offensive line), BO HARDEGREE (quarterbacks), CHRIS HARRIS (defensive passing game coordinator/cornerbacks), STEVE JACKSON (secondary/safeties), MATT JONES (offensive assistant), TOM JONES (assistant to the head coach), RANDY JORDAN (running backs), ANTHONY LEVINE SR. (assistant special teams), LORI LOCUST (defensive quality control), MARK LOVAT (assistant strength and conditioning), PAYTON McCOLLUM (assistant wide receivers), CLINTON McMILLAN (assistant defensive line/pass rush specialist), JUSTIN OUTTEN (tight ends), HALEY ROBERTS (sports performance assistant), TRACY ROCKER (defensive Line), JOHN SHAW (assistant sports performance - speed training), LUKE STOCKER (offensive assistant), GRANT THORNE (assistant strength and conditioning), TYKE TOLBERT (wide receivers), ZAC WOODFIN (director of sports performance)





| | 2024 TENNESSEE TITANS NUMERICAL ROSTER | | | | | | | | | | | |
|----------|---|-----------|--------------|------------|----------|---------|-----------------------------------|--|-------------------------|--|--|--|
| NO. | NAME | POS. | HT. | WT. | AGE | | COLLEGE | HOMETOWN | ACQUIRED | | | |
| 0 | Calvin Ridley | WR | 6-1 | 190 | 29 | 6 | Alabama | Fort Lauderdale, Fla. | UFA (JAX)-'24 | | | |
| 2 4 | Tyjae Spears Ryan Stonehouse | RB P | 5-11 5-10 | 195 193 | 23 25 | 2 | Tulane Colorado State | Ponchatoula, La. La Verne, Calif. | D3-'23 FA-'22 | | | |
| 6 | Nick Folk | K | 6-1 | 225 | 39 | 17 | Arizona | Sherman Oaks, Calif. | T (NE)-'23 | | | |
| 8 | Will Levis | QB | 6-4 | 229 | 25 | 2 | Kentucky | Madison, Conn. | D2-'23 | | | |
| 10 11 | DeAndre Hopkins Mason Rudolph | WR QB | 6-1 6-5 | 212 235 | 32 29 | 12 7 | Clemson Oklahoma State | Central, S.C. Rock Hill, S.C. | FA-'23 UFA (PIT)-'24 | | | |
| 13 | Chidobe Awuzie | CB | 6-0 | 202 | 29 | 8 | Colorado | San Jose, Calif. | UFA (CIN)-'24 | | | |
| 15 | Nick Westbrook-Ikhine | WR | 6-2 | 211 | 27 | 5 | Indiana | Lake Mary, Fla. | FA-'20 | | | |
| 16 19 | Treylon Burks | WR WR | 6-2 5-9 | 225 188 | 24 24 | 3 R | Arkansas Tulane | Warren, Ark. | D1-'22 D6-'24 | | | |
| 20 | Jha'Quan Jackson Tony Pollard | RB | 5-9 6-0 | 209 | 27 | 6 | Memphis | Luling, La. Memphis, Tenn. | UFA (DAL)-'24 | | | |
| 21 | Roger McCreary | CB | 5-11 | 190 | 24 | 3 | Auburn | Mobile, Ala. | D2-'22 | | | |
| 24 | Julius Wood | DB | 6-1 | 193 | 23 | R | East Carolina | Columbus, Ohio | W (DAL)-'24 | | | |
| 28 29 | Quandre Diggs Jarvis Brownlee Jr. | S CB | 5-9 5-10 | 197 194 | 31 23 | 10 R | Texas Louisville | Houston, Texas Miami Gardens, Fla. | FA-'24 D5-'24 | | | |
| 33 | Jamal Adams | S | 6-1 | 213 | 28 | 8 | Louisiana State | Lewisville, Texas | FA-'24 | | | |
| 36 | Julius Chestnut | RB | 5-11 | 228 | 23 | 3 | Sacred Heart | Bowie, Md. | FA-'22 | | | |
| 37 38 | Amani Hooker L'Jarius Sneed | S CB | 5-11 6-1 | 210 192 | 26 27 | 6 5 | Iowa Louisiana Tech | Minneapolis, Minn. Minden, La. | D4-'19 T (KC)-'24 | | | |
| 39 | Darrell Baker Jr. | CB | 6-1 | 190 | 26 | 2 | Georgia Southern | Hephzibah, Ga. | W (IND)-'24 | | | |
| 41 | Otis Reese IV | LB | 6-3 | 214 | 26 | 2 | Mississippi | Leesburg, Ga. | FA-'23 | | | |
| 42 | Caleb Murphy | OLB S | 6-3 | 254 | 24 | 2 | Ferris State | Dowagiac, Mich. | FA-123 | | | |
| 44 46 | Mike Brown Morgan Cox | S LS | 6-1 6-4 | 218 233 | 25 38 | 2 15 | Miami (Ohio) Tennessee | Grand Rapids, Mich. Collierville, Tenn. | FA-'22 UFA (BAL)-'21 | | | |
| 49 | Arden Key | OLB | 6-5 | 240 | 28 | 7 | Louisiana State | Atlanta, Ga. | UFA (JAX)-'23 | | | |
| 50 | Jack Gibbens | LB | 6-3 | 242 | 25 | 2 | Minnesota | Bulverde, Texas | FA-'22 | | | |
| 52 53 | James Williams Ernest Jones IV | LB LB | 6-4 6-2 | 232 233 | 21 24 | R 4 | Miami (Fla.) South Carolina | Fort Lauderdale, Fla. Waycross, Ga. | D7a-'24 T (LAR)-'24 | | | |
| 55 | JC Latham | T | 6-6 | 342 | 21 | R | Alabama | Oak Creek, Wis. | D1-'24 | | | |
| 56 | Kenneth Murray Jr. | LB | 6-2 | 241 | 25 | 5 | Oklahoma | Missouri City, Texas | UFA (LAC)-'24 | | | |
| 57 | Luke Gifford | LB OLB | 6-3 6-2 | 243 252 | 29 28 | 6 7 | Nebraska Restan Callega | Lincoln, Neb. | UFA (DAL)-'23 D2-'18 | | | |
| 58 59 | Harold Landry III Ali Gaye | OLB | 6-2 6-6 | 265 | 26 26 | 1 | Boston College Louisiana State | Spring Lake, N.C. Lynnwood, Wash. | W (HOU)-'24 | | | |
| 60 | Daniel Brunskill | OL | 6-5 | 300 | 30 | 6 | San Diego State | Valley Center, Calif. | UFA (SF)-'23 | | | |
| 61 | John Ojukwu | OL | 6-5 | 309 | 25 | 1 | Boise State | Boise, Idaho | FA-'23 | | | |
| 69 71 | Sebastian Joseph-Day Jaelyn Duncan | DL OL | 6-4 6-6 | 310 306 | 29 24 | 6 2 | Rutgers Maryland | Stroudsburg, Pa. New Carrollton, Md. | UFA (SF)-'24 D6-'23 | | | |
| 75 | Dillon Radunz | OL | 6-6 | 301 | 26 | 4 | North Dakota State | Becker, Minn. | D2-'21 | | | |
| 76 | Andrew Rupcich | OL | 6-6 | 318 | 25 | 1 | Culver-Stockton | Wonder Lake, III. | FA-'22 | | | |
| 77 78 | Peter Skoronski Nicholas Petit-Frere | OL OL | 6-4 6-5 | 313 316 | 23 24 | 2 | Northwestern Ohio State | Park Ridge, III. Tampa, Fla. | D1-'23 D3a-'22 | | | |
| 79 | Lloyd Cushenberry III | C | 6-4 | 315 | 26 | 5 | Louisiana State | Carville, La. | UFA (DEN)-'24 | | | |
| 81 | Josh Whyle | TE | 6-7 | 248 | 24 | 2 | Cincinnati | Cincinnati, Ohio | D5-'23 | | | |
| 83 84 | Tyler Boyd Nick Vannett | WR TE | 6-2 6-5 | 203 257 | 29 31 | 9 | Pittsburgh Ohio State | Clairton, Pa. Westerville, Ohio | FA-'24 FA-'24 | | | |
| 85 | Chig Okonkwo | TE | 6-3 | 238 | 24 | 3 | Maryland | Powder Springs, Ga. | D4b-'22 | | | |
| 88 | David Martin-Robinson | TE | 6-3 | 247 | 24 | R | Temple | Landisville, Pa. | FA-'24 | | | |
| 89 91 | Thomas Odukoya | TE DL | 6-6 6-2 | 253 332 | 27 24 | 1 2 | Eastern Michigan | Almere, Netherlands | FA-'22 FA-'23 | | | |
| 92 | Keondre Coburn Jaylen Harrell | OLB | 6-4 | 247 | 22 | R | Texas Michigan | Houston, Texas Tampa, Fla. | D7b-'24 | | | |
| 93 | T'Vondre Sweat | DT | 6-4 | 366 | 23 | R | Texas | Hunstville, Texas | D2-'24 | | | |
| 98 | Jeffery Simmons | DT | 6-4 | 305 | 27 | 6 | Mississippi State | Macon, Miss. | D1-'19 | | | |
| 12 | PRACTICE SQUAD (14): Mason Kinsey | WR | 5-11 | 200 | 26 | 2 | Berry College | Demorest, Ga. | FA-'21 | | | |
| 23 | Tre Avery | CB | 5-11 | 185 | 27 | 3 | Rutgers | Baltimore, Md. | FA-'22 | | | |
| 30 | Kendell Brooks | DB | 6-0 | 206 | 24 | 1 | Michigan State | Swansea, S.C. | FA-'24 | | | |
| 31 32 | Jabari Small Gabe Jeudy-Lally | RB CB | 5-9 6-1 | 198 189 | 23 23 | R R | Tennessee Tennessee | Memphis, Tenn. Austin, Texas | FA-'24 FA-'24 | | | |
| 40 | Anthony Kendall | CB | 5-10 | 188 | 24 | 2 | Baldwin Wallace | Port Richey, Fla. | FA-'23 | | | |
| 47 | Khalid Duke | OLB | 6-3 | 246 | 23 | R | Kansas State | Atlanta, Ga. | FA-'24 | | | |
| 62 | Corey Levin | C/G | 6-4 | 307 | 30 | 6 | Chattanooga | Dacula, Ga. | W (NYJ)-'21 | | | |
| 70 72 | Cole Spencer Leroy Watson IV | G T | 6-3 6-5 | 307 310 | 25 26 | R 2 | Texas Tech Texas-San Antonio | Louisville, Ky. Snellville, Ga. | FA-'24 T (CLE)-'24 | | | |
| 80 | Bryce Oliver | WR | 6-1 | 214 | 24 | R | Youngstown State | Fort Lauderdale, Fla. | FA-'24 | | | |
| 94 | Abdullah Anderson | DL | 6-4 | 295 | 28 | 4 P | Butgers | Atlantic City, N.J. | FA-'24 | | | |
| 95 97 | Isaiah Iton James Lynch | DL DL | 6-2 6-4 | 277 295 | 23 25 | R 5 | Rutgers Baylor | Houston, Texas Round Rock, Texas | FA-'24 FA-'24 | | | |
| 51 | RESERVE/INJURED (8): | DL | 0-4 | 233 | 20 | | Dayloi | Nouna Noon, Idaas | | | | |
| 45 | Chance Campbell | LB | 6-2 | 232 | 24 | 3 | Mississippi | Ellicott City, Md. | D6b-'22 | | | |
| 47 51 | JoJo Domann Cedric Gray * (8/29) | LB LB | 6-1 6-2 | 230 234 | 27 21 | 2 R | Nebraska North Carolina | Colorado Springs, Colo. Charlotte, N.C. | FA-'23 D4-'24 | | | |
| 54 | Garret Wallow | LB | 6-2 | 234 | 25 | 4 | Texas Christian | New Orleans, La. | D4- 24 FA-'23 | | | |
| 73 | Lachavious Simmons | OL | 6-5 | 315 | 27 | 3 | Tennessee State | Selma, Ala. | FA-'23 | | | |
| 82 | Tre'Shaun Harrison | WR | 5-11 | 188 | 24 | 1 | Oregon State | Seattle, Wash. | FA-'23 | | | |
| 90 96 | Marlon Davidson TK McLendon Jr. | DT DE | 6-3 6-4 | 303 275 | 26 25 | 4 2 | Auburn Eastern Kentucky | Greenville, Ala. Soperton, Ga. | FA-'23 FA-'23 | | | |
| 55 | RESERVE/PHYSICALLY U | | | | | | | 55p5.1011, Ou. | | | | |
| 14 | Colton Dowell | WR | 6-3 | 212 | 25 | 2 | Tennessee-Martin | Lebanon, Tenn. | D7-'23 | | | |

Active Roster Count: 53 As of Sept. 2, 2024 * - Eligible to Return From Reserve/Injured; () - date placed on IR

HEAD COACH: BRIAN CALLAHAN

ASSISTANT COACHES: COLT ANDERSON (special teams coordinator), NICK HOLZ (offensive coordinator), DENNARD WILSON (defensive coordinator), BRIAN BELL (assistant director of sports performance), BEN BLOOM (outside linebackers), FRANK BUSH (linebackers), KYLAN BUTLER (offensive assistant), BILL CALLAHAN (offensive line), STEVE DONATELL (defensive assistant), SCOTT FUCHS (assistant offensive line), BO HARDEGREE (quarterbacks), CHRIS HARRIS (defensive passing game coordinator/cornerbacks), STEVE JACKSON (secondary/safeties), MATT JONES (offensive assistant), TOM JONES (assistant to the head coach), RANDY JORDAN (running backs), ANTHONY LEVINE SR. (assistant special teams), LORI LOCUST (defensive quality control), MARK LOVAT (assistant strength and conditioning), PAYTON McCOLLUM (assistant wide receivers), CLINTON McMILLAN (assistant defensive line/pass rush specialist), JUSTIN OUTTEN (tight ends), HALEY ROBERTS (sports performance assistant), TRACY ROCKER (defensive Line), JOHN SHAW (assistant sports performance), LUKE STOCKER (offensive assistant), GRANT THORNE (assistant strength and conditioning), TYKE TOLBERT (wide receivers), ZAC WOODFIN (director of sports performance)

HOW ACQUIRED KEY: FA (free agent), UFA (unrestricted free agent), RFA (restricted free agent), D (draft pick), W (waivers), T (trade)



