







Steelers at Dolphins

Sunday, Oct. 23 8:20 p.m. ET Miami Gardens, FL Hard Rock Stadium TABLE OF CONTENTS Steelers

PITTSBURGH STEELERS COMMUNICATIONS

Burt Lauten - Senior Director of Communications Michael Bertsch - Communications Manager Angela Tegnelia - Communications Coordinator MacKaiya Cherry - Communications Assistant/Social Media Emily Mears - Communications Intern



UPMC ROONEY SPORTS COMPLEX

PITTSBURGH STEELERS

3400 South Water Street • Pittsburgh, PA 15203 412-432-7820

Lilling Inica	<i>.</i> 115 C	ommunicacio	115 1110	ciii							412-432-7820			
PITT	'SBI	JRGH ST	ΓΕΕ	LERS G	AME RELEA	SE WEEK 7				MIAM	I DOLPHINS			
		C.A	ME	INFORM	ATION		21	ווסם חבכוו	LAR SEASON	CCREDIII	E (3-4)			
	C			INFURIM	Hard Rock Stadium						Time/Result			
		y, October 23 .m. ET	i		Miami Gardens, FL		Day	Date	Opponent	TV				
	ο.20 μ	.III. L1			Capacity 64,767 // N	Sun.	Sept. 11	at Cincinnati	<u> </u>	W, 23-20 (ot)				
\perp	NBC				Mike Tirico (play-by		Sun.	Sept. 18	New England	<u> </u>	L, 14-17			
		y WPXI-TV	SUN	IDAY NIGHT	Cris Collinsworth (a		Thur.	Sept. 22	at Cleveland		L, 17-29			
	Steelers Radio Network (48 affiliates)		DOTBALL	Melissa Stark (sideli		Sun.	Oct. 2	N.Y. Jets	0	L, 20-24				
			48 affiliates)	Bill Hillgrove (play-		Sun.	0ct. 9	at Buffalo*		L, 3-38				
		WDVE-FM (P			Craig Wolfley (analy	/ / //	Sun.	Oct. 16	Tampa Bay*	FOX	W, 20-18			
		BGG-AM (Pit		,	Missi Matthews (sid		Sun.	Oct. 23	at Miami*	1	8:20 p.m.			
		•			Max Starks (sideline	·)	Sun.	Oct. 30	at Philadelphia*	◉	1 p.m.			
\	Westwood One Ryan Radtke (play-by-play)				y-play)	BYE WEEK								
2	Sports	i		Westwood One SPORTS	Mike Mayock (analy	sis)	Sun.	Nov. 13	New Orleans*	FOX	1 p.m.			
	THE SERIES					Sun.	Nov. 20	Cincinnati*	3 2	8:20 p.m.				
All-Time	C+	eelers lead, 1			ers Win, 27-14 (Oct. 2	0 2010)	Mon.	Nov. 28	at Indianapolis	ESPIT	8:15 p.m.			
		,			, ,		Sun.	Dec. 4	at Atlanta*	<u> </u>	1 p.m.			
Home	_	eelers lead, 9		_	ers Win, 27-14 (Oct. 2		Sun.	Dec. 11	Baltimore*	•	1 p.m.			
Away	_	Iphins lead, 9			ins Win, 30-15 (Oct.		Sun.	Dec. 18	at Carolina*	•	1 p.m.			
Playoffs	Se	ries tied, 2-2			ers Win, 30-12 (Jan. 8	, 2017)	Sat.	Dec. 24	Las Vegas	WETWORK	8:15 p.m.			
			TF	IE COACH	ES		Sun.	Jan. 1	at Baltimore*	•	1 p.m.			
		Head Coac	h	At Franchise	e Overall	vs. Opp	TBD	TBD	Cleveland*		TBD			
Steelers	;	Mike Tomlin	1	156-89-2 (16) 156-89-2 (16)	4-2	* *Times a	nd TV networ	k may change due i	to flexible sch	eduling			
Dolphin	s	Mike McDar	niel	3-3 (1)	3-3 (1)	0-0	NOTE: All ti	mes are Easteri	1					
		сомі	HIIN	IICATION	S STAFF		Home game	es in BOLD						
Senior D)irect			Lauten	lautenb@steelers.nt	fl.com		2022	POSTSEASON	SCHEDUL	.E			
Commu			Duit	Lauten	412-432-7821	ii.com	Day	Date	Game					
Commu	nicat	ions	Mich	ael Bertsch	bertschm@steelers.	nfl.com	SatMon.	Jan. 14-16	Wildcard Playoff G	iames				
Manage					412-432-7822		Sun.	Jan. 22	Divisional Playoff					
Commu		ions	Ana	ela Tegnelia	tegneliaa@steelers.	nfl.com	Sun.	Jan. 29		Conference Championships				
Coordina			9	/cgca	412-432-7820		Sun.	Feb. 12	Super Bowl LVII (Glendale, AZ)					
Commu	nicat	ions	Mac	Kaiya Cherry	cherrym@steelers.n	fl.com				. ,				
		ial Media			412-432-7893									

	112 152 7000 80017									
			WHAT'S	S INSIDI	E					
3	Covering The Steelers	50	Alphabetical Roster	191	Big Plays/Opp. (GBG)	213	Defense (GBG)			
4	Connections	51	Numerical Roster	192	Big Returns/Opp. Big Returns	214-215	Turnover Chart			
5	Countdown To Kickoff	52	Roster by Position	193-195	Drive Charts	216	Ind. GBG (Passing)			
6-9	Miami Series History	53	Roster by Experience	196	Drive Production (GBG)	217	Ind. GBG (Rushing)			
10-12	Rookie QB/First Time Starter	54	How the Steelers Were Built	197	Drive Production/Opp. (GBG)	218	Ind. GBG (Receiving)			
13-14	Sunday Night Football	55	Depth Chart	198	Scoring Drives	219-220	Ind. GBG (Defense)			
14-20	Team Notes	56-57	Depth Chart/Transactions	199	Scoring Drives/Opp.	221	Ind. GBG (Fumble Returns)			
21	Mike Tomlin's Record When	58-179	Updated Player Bios	200-201	Longest Drives	222	Ind. GBG (Int. Returns)			
22-25	Mike Tomlin Notes	180-182	Results/Individual Statistics	202-203	Red-Zone Efficiency	223	Ind. GBG (Special Teams)			
25-26	Team Offense Notes	183	Game-by-Game Starters	204	Yards Gained by Down	224	Ind. GBG (Punting)			
26-32	Individual Offense Notes	184	Participation	205	Third Down Eff./Opp.	225	Ind. GBG (Field Goals)			
32-36	Team Defense Notes	185-186	Individual Game Highs	206	Fourth Down Eff./Opp.	226	Ind. GBG (Kickoff Returns)			
36-45	Individual Defense Notes	187	Big Yardage Games	207-208	Defensive Summaries	227	Ind. GBG (Punt Returns)			
45-47	Special Teams Notes	188	Big Pass Plays (20+)	209	Defensive Stats (GBG)	228-233	Game Summaries			
48	NFL Standings	189	Big Run Plays (10+)	210-211	Team Rankings	234-236	The Last Time			
49	Steelers Record When	190	Big Plays (GBG)	212	Offense (GBG)]				

Communications

Intern

Emily Mears

mearse@steelers.nfl.com

412-432-7800 x6019

COVERING THE STEELERS

WEEKLY MEDIA SCHEDULE

The Steelers will make head coach Mike Tomlin available for a press conference at Noon on Tuesday, Oct. 18. Tomlin will be available in the new media work room at the UPMC Rooney Sports Complex.

Tuesday, Oct. 18

- · Mike Tomlin press conference: Noon
- No player availability: day off

Wednesday, Oct. 19

- Pre-practice open locker room: 10:45 11 a.m.
- Practice: 12:15 2:15 p.m.
- Mike Tomlin available upon request after practice on the field
- Post-practice open locker room: 2:15 2:45 p.m.

Thursday, Oct. 20

- Pre-practice open locker room: 10:45 11 a.m.
- Matt Canada, Teryl Austin available after walk thru on the field: approx. 11:45 a m FT
- Practice: 12:15 2:15 p.m.
- Post-practice open locker room: 2:15 2:45 p.m.

Friday, Oct. 21

- Practice: 10:30 a.m. 12:30 p.m.
- Mike Tomlin available upon request after practice on the field
- Post-practice open locker room: 12:30 1:15 p.m.

Saturday, Oct. 22

· No media availability: day before game

Sunday, Oct. 23

Pittsburgh Steelers at Miami Dolphins: 8:20 p.m. (NBC, locally WPXI-TV)

*Schedule subject to change

PITTSBURGH STEELERS ON OMG

- · The Steelers media website is www.NFLOMG.com. Please follow the link and click on the Steelers logo to access the team's page.
- · For general access to the NFL OMG site, use the following user name (steelersmedia) and password (steelersmedia).
- · For customized access to the NFL OMG site, please email Michael Bertsch at BertschM@steelers.nfl.com, Angela Tegnelia at TegneliaA@steelers.nfl.com and/or Emily Mears at MearsE@steelers.nfl.com. An account will be setup that utilizes your email address as your username and "SteelersMedia" as your
- The Steelers interactive site will contain the complete 2022 Media Guide, all weekly game releases, player bios and rosters, Steelers staff information and bios, weekly flip cards, a game tracker, all Steelers team and individual records and statistics, Steelers historical information, daily press releases and transcripts
- · The game releases and media guide are updated weekly during the season and available in a PDF format. Team notes, player bios, team and individual records. miscellaneous stats and game summaries are updated following each game and
- On gamedays, the site will host live statistics, updated player notes, postgame quotes and more. It is an easy-to use, one-stop shop for all media needs and information regarding the Steelers.
- Starting in 2022, the Steelers Communications department will accept credential requests through https://www.nflomg.com/members/main/credentialing for all home games. The credential site will be available 24 hours a day, seven days a week. The site serves as the team's only media credentialing system. A credential must be requested by an editor through the website in order to cover Steelers' home games. Emailed requests will not be accepted.

STEELERS RADIO COVERAGE

Steelers

For the 24th consecutive year, WDVE-FM (102.5) and WBGG-AM (970) are carrving all Steelers games.

Additionally, Steelers games can be heard on a 48-station network spanning Pennsylvania, West Virginia, Ohio, Maryland, New York and South Carolina. All Steelers games will be broadcast in both English and Spanish on Steelers.com.

For the 29th straight season, Bill Hillgrove serves as the "Voice of the Steelers" and handles play-by-play duties for the broadcast. Joining Hillgrove for his 21st season is former Steelers offensive lineman Craig Wolfley, who provides analysis. In her fourth year, Missi Matthews will be on the sideline throughout the regular season. Former Steelers offensive lineman Max Starks will provide sideline analysis.

Fans in Mexico can also listen to Steelers broadcasts on Grupo Imagen and games are heard on www.steelers.com/espanol. Stations on the Steelers Radio Network include:

FLAGSHIP STATIONS

WDVE-FM (102.5), WBGG-AM (970)

AFFILIATES

PENNSYLVANIA

Altoona-WVAM (1430) Altoona-WRKY (104.9)

Beaver Falls-WBVP (1230)

Beaver Falls-WMBA (1460)

Bedford-WBVE (107.5)

Butler-WISR (680)

Chambersburg-WCHA (800) Clarendon-WKNB (104.3)

Clarion-WCCR (92.7)

Cooperstown-WUUZ (107.7)

DuBois-WIFT (102.1)

DuBois-WKFT (101.3)

Erie-WRKT (104.9) Johnstown-WNTJ (1490)

Johnstown-WRKW (99.1)

Latrobe-WCNS (1480) Milton-WVLY (100.9)

Saegertown-WUZZ (94.3)

Somerset-WNTI (990)

Starview-WONN (92.7)

State College-WQWK (1450)

Uniontown-WMBS (590) Washington-WJPA (1450)

Williamsport-WCXR (99.3)

Williamsport-WZXR (103.7)

MARYLAND

Cumberland-WR0E (106.1) Hagerstown-WHAG (1410)

OHIO

Fremont-WOHF (92.1) Marietta-WJAW (630) Youngstown-WNIO (1390)

VIRGINIA

Vienna-WDMX (100.1)

WEST VIRGINIA

Fairmont-WRLF (94.3) Fairmont-WMMN (920) New Martinsville-WXCR (92.3)

NFLCOMMUNICATIONS.COM

· Journalists worldwide have access to the dedicated media website featuring news from the NFL and its teams. Daily releases, statistics, domestic and international NFL updates and other information about the NFL are available.

OFFICIAL STEELERS WEBSITE

Media and fans can read about the latest Steelers news on the official Steelers website. The site, www.steelers.com, features breaking news statistics, player biographies and much more.

STEELERS NATION HD RADIO

- Steelers Nation Radio is a 24-hour/day HD radio station dedicated specifically to the Pittsburgh Steelers. It can be heard on www.steelers.com, the official Steelers app or the iheart app on your smartphone, and at 102.5 WDVE HD2.
- · A daily schedule of what is on Steelers Nation HD Radio is available at www. facebook.com/steelersnationradio.

@STEELERSPRDEPT

The Steelers Communications Department has created a Twitter account for media to follow for news and information. The department's Twitter account is the primary platform for how the team disseminates news and information including press releases, media advisories, practice and media availability times and more.

COLLEGE CONNECTIONS

- Pittsburgh FB Derek Watt and Miami FB Alec Ingold and OL Michael Deiter played together at the University of Wisconsin in 2015.
- Steelers DE Isaiahh Loudermilk and Miami LB Andrew Van Ginkel manned the Wisconsin defense together from 2017-18.
- Pittsburgh LB T.J. Watt played with Miami FB Alec Ingold and OL Michael Deiter from 2015-16.
- Steelers WR George Pickens and Dolphins LB Channing Tindall played together at Georgia from 2019-21, winning a national championship in 2021.
- · Steelers QB Mason Rudolph and Dolphins DE Emmanuel Ogbah played together at Oklahoma State from 2014-15.
- · Pittsburgh LB Marcus Allen played with Miami TE Mike Gesicki at Penn State from 2014-17.
- · Pittsburgh WRs Chase Claypool and Miles Boykin and Miami TE Durham Smythe and OL Liam Eichenberg all spent the 2016 season together at Notre
- Steelers RB Najee Harris and Dolphins QB Tua Tagovailoa and WR Jaylen Waddle all played together as key pieces of the Alabama offense from 2018-19.
- Pittsburgh CB Levi Wallace and S Minkah Fitzpatrick manned the Alabama defense alongside Miami DL Raekwon Davis from 2016-17.

FORMER STEELERS/DOLPHINS

- Steelers S Minkah Fitzpatrick was drafted 11th overall by the Dolphins in 2018 and spent one season there before being traded to Pittsburgh in September of
- · Pittsburgh senior defensive assistant and linebackers coach Brian Flores served as Miami's head coach from 2019-21.
- Dolphins LB Melvin Ingram spent part of the 2021 season with the Steelers.
- Pittsburgh OL Jesse Davis played for Miami from 2016-21, starting 72 games.

AREA CONNECTIONS

- CB James Pierre is from Deerfield Beach, Fla. just outside of Miami.
- LB Devin Bush is from Pembroke Pines, Fla. just outside of Miami.
- Steelers tight ends coach Alfredo Roberts played tight end for the University of Miami from 1983-87.
- Dolphins DT Jaylen Twyman played at the University of Pittsburgh from 2018-
- Miami special teams coordinator Danny Crossman played defensive back for the University of Pittsburgh from 1987-89.

	COUNTDOWN TO KICKOFF		COUNTDOWN TO KICKOFF
	The Steelers have either led the NFL or tied for the League lead in sacks		K Chris Boswell has made 13 field goals of 50+ yards since the start of
1989	dating back to the start of every season since 1989 (except 2021).	13	the 2021 season, which is tied for the most in the NFL over the span.
	RB Najee Harris opened his NFL career with 430 scrimmage touches (347		Pittsburgh limited Tampa Bay QB Tom Brady to just 25 of 40 (62.5%) for
420	rushes and 83 receptions) without a fumble, which was the seventh-most		243 yards and an 87.8 passer rating. In his 16 career meetings vs. the
430	scrimmage touches (sixth among running backs) without a fumble to	TB 12	Steelers, Brady's 62.5% completion percentage was his second-lowest,
	open a career in NFL history.		243 yards passing was his third-lowest and 87.3 passer rating was his
	RB Najee Harris has 390 career rushes without a fumble, which is the		third-lowest.
390	fifth-most rushes (fourth among running backs) without a fumble to open		QB Kenny Pickett snapped Tom Brady's 12-game winning streak when
	a career in NFL history.	12	starting against rookie QBs. The last rookie to beat Brady was Geno Smith
227	QB Kenny Pickett's 327 passing yards in Week 5 at Buffalo are the		in Week 7, 2013. The first rookie to beat Brady was the last QB the Steelers drafted in the 1st round, Ben Roethlisberger in Week 8, 2004.
327	eighth-most by a rookie quarterback in their first career start since the 1970 NFL-AFL merger.		K Chris Boswell has made 12 of 15 career field goals (80.0%) in the final
	Pittsburgh held Tampa Bay to just 304 yards of total offense in Week 6.	12	two minutes of regulation and overtime.
011	The Steelers have held 24 opponents to 311 total yards or less since the	10.	The Steelers have won four games when trailing at halftime by 10+ points
311	start of the 2019 season, which is tied for the fifth-most in the NFL over	10+	since the start of the 2020 season, which is the most in the NFL.
	the span		K Chris Boswell has registered 10 career game-winning field goals
300+	Pittsburgh has allowed 300+ passing yards in a game just five times since	10	(last five min. of the fourth quarter or overtimes), which ranks second in
300.	the start of the 2019 season, which is the fewest in the NFL over the span.		franchise history.
	WR Diontae Johnson has played in 53 career games for the Steelers. He	0.5	LB Alex Highsmith has recorded 9.5 sacks in his last nine games, which
282	has registered 287 catches for 3,059 yards and 20 TDs. His 287 receptions	9.5	dates back to Week 16 of the 2021 season. His 9.5 sacks are the third-most
	are the most by a player in franchise history and the 10th-most in NFL		in the NFL over the span. The Steelers have won eight games when trailing at the end of the third
-	history over their first 53 career games played. Pittsburgh has scored 197 points in the fourth quarter since the start of the	8	quarter since the start of 2020, which is the most in the NFL.
197	2021 season, which is the third-most in the NFL.		TE Pat Freiermuth's eight TD receptions are tied for the fifth-most
	Pittsburgh has registered 97 takeaways in the regular season since the	8	among tight ends since the start of the 2021 season.
97	start of the 2019 campaign, which is the second-most in the NFL in that		DT Cameron Heyward has registered at least 7.0 sacks in a season
	span.	7.0+	six different times in his career, which is tied for the eighth-most by a
	WR Steven Sims registered an 89-yard kickoff return and 24-yard punt		defensive tackle since 1982.
	return in Week 6 vs. Tampa Bay. He is the second player in franchise	_	Pittsburgh has won seven games when trailing at halftime since the start
80-50	history and first since Antonio Brown (vs. Tennessee, Sept. 19, 2010) to	7	of the 2020 season, which is tied for the second-most in the NFL over the
	have an 80+ yard kickoff return and 20+ yard punt return in the same		span.
	game. TE Pat Freiermuth's 80 career receptions are the most by a tight end in	6	QB Kenny Pickett became the sixth rookie signal caller to lead their team to a victory over a Tom Brady-led team (Geno Smith, 2013; Russell Wilson,
80	franchise history and tied for the 10th-most in NFL history over their first	"	2012; Colt McCoy, 2010; Mark Sanchez, 2009; Ben Roethlisberger, 2004).
00	21 career games played.		Pittsburgh led the NFL with 55.0 sacks in 2021. The Steelers have led the
	DT Cameron Heyward's 70.0 career sacks are the most by a Steelers	5	League in sacks in each of the last five seasons (2017-21). The Steelers
70.0	defensive lineman since 1982, third-most by an active defensive tackle,	ם	are the first team in NFL history to lead the NFL in sacks in four straight
	fifth-most in franchise history and fourth-most by a Steeler since 1982.		seasons, let alone five.
	WR Diontae Johnson eclipsed 3,000 career receiving yards in Week 5 at	6.5	LB Alex Highsmith leads the NFL with 6.5 sacks, and ranks tied for
52	Buffalo his 52nd game in the NFL, which was tied for the sixth-fewest		seventh in tackles for loss (six) and tied for 10th in QB hits (nine).
-	games needed to reach 3,000 yards in franchise history.		DT Cameron Heyward was selected as a defensive captain for the eighth
58	LB Myles Jack leads the Steelers and ranks tied for seventh in the NFL	4	consecutive year (2015-22). Only four players in franchise history have been selected captain more than Heyward Ben Roethlisberger (13),
30	with 58 tackles over the first six games. His 58 tackles are the second-most through six games in franchise history.		Sam Davis (11), Andy Russell (10) and Mike Webster (nine).
	Prior to Pittsburgh's, 20-18, victory in Week 6 vs. Tampa Bay, the Steelers		S Minkah Fitzpatrick became the fourth player in NFL history with an
ar.	were 0-6 in the Super Bowl era in the ensuing game after a loss by 35+	4TH	interception return for TD in four of his first five seasons, joining Nate
35+	points. The last time Pittsburgh rebounded from a 35+ point loss with a		Clements, Pro Football Hall of Famer Ken Houston and Deion Jones.
	win in its next game was in Week 2 of 1962.	3RD	S Minkah Fitzpatrick's five defensive TDs rank tied for third in the NFL
	QB Kenny Pickett's 34 completions in Week 5 at Buffalo are the most	OWD	among active players.
34	by a rookie quarterback in their first career start since the 1970 NFL-AFL	OND	Tampa Bay QB Tom Brady averaged 6.08 yards per pass attempt in Week
	merger.	SND	6 vs. Pittsburgh, which was his second-lowest against the Steelers in his
	Pittsburgh is 26-11 (.703) in the regular season when starting a rookie quarterback since the 1970 AFL-NFL merger. The Steelers' 26 regular-		Career. Since joining the Steelers in 2015, K Chris Boswell is 191-of-219 field
26-11	season victories when starting a rookie quarterback are tied for the fifth-	SND	goal attempts (87.2%). He ranks second in field goal percentage among
	most since the 1970 AFL-NFL merger.	LIND	all NFL kickers with at least 200 field goal attempts since 2015.
	K Chris Boswell has made 22 of 27 field goal attempts (81.5%) in his NFL		LB T.J. Watt registered six tackles (all solo), three for loss, two passes
55	career from 50+ yards. His 22 field goals made from 50+ yards are the	IST	defensed, one interception, one quarterback hit and 1.0 sack at Cincinnati
66	most in franchise history. He ranks second in 50-yard field goal percentage	151	in Week 1. He is the first player since 1982 with 70.0+ sacks and five+
	among all NFL kickers in the Super Bowl era.		interceptions in his first six NFL seasons.
19	S Minkah Fitzpatrick's 19 takeaways (14 INT, five FR) are the second-		LB T.J. Watt has missed eight games in his career due to injury. The
F-	most in the NFL since the start of the 2019 season.	0	Steelers have lost all eight of those games. Pittsburgh is 52-24-2 (.679)
	Pittsburgh's 17 victories in one-score games are the most in the NFL since the start of the 2020 season. The Staelers', 729 (17-6-1) winning		when Watt plays since entering the League in 2017.
17	since the start of the 2020 season. The Steelers' .729 (17-6-1) winning percentage in one-score games is the second-highest in the NFL (min. 15		
1	percentage in one score games is the second-ingliest in the ME (IIIII). IS		

games) since the start of the 2020 season.

STEELERS-DOLPHINS SERIES HISTORY

- Sunday's game will mark the 29th overall and 25th regular-season meeting between Pittsburgh and Miami.
- The Steelers own a two-game advantage in the overall series (15-13) and twogame advantage in the regular-season series (13-11).
- Pittsburgh and Miami have split their four meetings in the postseason.
- · Sunday's game will be the 16th overall and 15th regular-season meeting between the two teams in Miami.
- The Dolphins own a three-game advantage in the overall series in Miami (9-6) and two-game advantage in the regular-season series in Miami (8-6).
- The Dolphins captured their only postseason meeting in Miami (45-28, 1984 AFC Championship).
- The Steelers (497) and Dolphins (464) rank first and fourth, respectively, in the most regular-season victories in the League since the 1970 AFL-NFL merger.
- Pittsburgh (.612) and Miami (.571) rank first and fourth, respectively, in the highest regular-season winning percentage in the League since the 1970 AFL-NFL merger.
- The Steelers (16) and Dolphins (seven) rank first and tied for fifth, respectively, in the most AFC Title game appearances since the 1970 AFL-NFL merger.
- · Pittsburgh (eight) and Miami (five) rank second and fourth, respectively, in the most Super Bowl appearances since the 1970 AFL-NFL merger.
- The Steelers are one of four teams in the NFL with a winning record in the regular season against the Dolphins.
- Pittsburgh's .542 winning percentage against Miami is the highest by a Dolphins opponent (min. 20 games) in their franchise history.
- Pittsburgh and Miami have met five times in the month of October. The Dolphins have captured three of those five meetings, including two of the three matchups in Miami (W. 30-15, Week 6 of 2016; W. 24-20, Week 5 of 1985). The Steelers did defeat the Dolphins, 23-22, in Miami in Week 7 of 2010.

INSIDE THE SERIES

CATEGORY	RECORD
Series History	Started in 1971
Overall	Steelers lead, 15-13
In Pittsburgh	Steelers lead, 9-4
At Miami	Dolphins lead, 9-6
Neutral	n/a
Overall Regular Season	Steelers lead, 13-11
In Pittsburgh	Steelers lead, 7-3
At Miami	Dolphins lead, 8-6
Neutral	n/a
Streak	Steelers won the last meeting
Last Regular-Season Game	W, 27-14 (Oct. 28, 2019 in Pittsburgh)
Postseason Series	Series tied, 2-2
In Pittsburgh	Steelers lead, 2-1
At Miami	Dolphins lead, 1-0
Last Postseason Game	W, 30-12 (Jan. 8, 2017 in Pittsburgh)

2022 STATS COMPARISON

	STEELERS	DOLPHINS
Total Games	6	6
Total Drives	68	64
Total Drives per Game	11.3	10.7
First downs	107	122
Rushing 1st downs	30	28
Passing 1st downs	70	82
1st downs from penalties	7	12
3rd down eff. (Made-Att-Pct)	31-81-38%	26-68-38%
4th down eff. (Made-Att-Pct)	2-5-40%	4-8-50%
Total Net Yards	1,749	2,197
Avg. Yards per Game	291.5	366.2
Total Plays	367	362
Yards per play	4.8	6.1
Net Yards Rushing	520	487
Rush Attempts	143	126
Yards per rush	3.64	3.87
Net Yards Passing	1229	1710
Sacks-Yards lost	13-82	15-102
Gross Yards	1311	1812
Comp-Att-Pct	133-211-63%	143-221-65%
Yards per pass	5.82	7.74
Interceptions thrown	6	7
Punts (Num-Yds)	30-1348	23-1071
Punts blocked	0	0
Net Punting Avg Yds	41.6	45.1
Gross Punting Avg Yds	44.9	46.6

	STEELERS	
Total Return Yds (no Kickoffs)	163	45
Punt Returns (Num-Yds)	8-59	6-14
Kickoff Returns (Num-Yds)	8-157	9-167
Int. Returns (Num-Yds)	8-104	1-31
Penalties-Yards	37-258	43-331
Turnovers	9	9
Fumbles lost	3	2
Interceptions thrown	6	7
Total Net Yards	1,749	2,197
Touchdowns	9	16
Rushing	4	4
Passing	4	11
Interceptions	1	0
Kickoff Returns	0	0
Fumble Returns	0	1
Punt Returns	0	0
Defensive/Special Teams TDs	1	1
Extra Points (Made-Att)	9-9	14-16
Kicking (Made-Att)	8-8	14-15
2Pt Conversions (Made-Att)	1-1	0-1
Safeties	0	0
Kickoffs (Num-EZ-TB)	24-17-12	31-26-24
Field Goals (Made-Att)	11-15	7-10
FGs Blocked - PATs Blocked	0-0	1-0
Goal to Go (Made-Att-Pct)	6-7-86%	8-9-89%
Red Zone (Made-Att-Pct)	8-16-50%	12-17-71%

ALL-TIME SERIES RESULTS								
	Steelers le	ead, 15-13 (H: 9	9-4, A: 6-9)					
Date	Site	Week	Result					
10/28/2019	Н	8	W, 27-14					
01/08/2017	Н	WC	W, 30-12					
10/16/2016	A	6	L, 15-30					
12/08/2013	Н	14	L, 28-34					
10/24/2010	A	7	W, 23-22					
01/03/2010	A	17	W, 30-24					
11/26/2007	Н	12	W, 3-0					
09/07/2006	Н	1	W, 28-17					
09/26/2004	A	3	W, 13-3					
09/20/1998	A	3	L, 0-21					
11/25/1996	A	13	W, 24-17					
09/18/1995	A	3	L, 10-23					
11/20/1994	Н	12	W, 16-13					
12/13/1993	A	15	W, 21-20					
09/30/1990	Н	4	L, 6-28					
11/26/1989	A	12	W, 34-14					
12/18/1988	Н	16	W, 40-24					
11/01/1987	A	8	L, 24-35					
10/06/1985	A	5	L, 20-24					
01/06/1985	A	LC	L, 28-45					
10/07/1984	Н	6	L, 7-31					
09/10/1981	A	2	L, 10-30					
11/30/1980	Н	13	W, 23-10					
12/30/1979	Н	DIV	W, 34-14					
11/14/1976	Н	10	W, 14-3					
12/03/1973	A	12	L, 26-30					
12/31/1972	Н	LC	L, 17-21					
11/14/1971	A	9	L, 21-24					
Indicates playof	f game							

	STEELERS VS. DO	I PHINS SIIP	FRI A'	TIVES	
		sing Yards	LILLA	11413	
	Name	Date	Site	Wk	Result
349	Ben Roethlisberger	12/08/2013	Н	14	L, 28-34
343	Mike Tomczak	11/20/1994	Н	12	W, 16-13
312	Mark Malone	01/06/1985	Α	LC	L, 28-45
	Pass	Completions			,
26	Mike Tomczak	11/20/1994	Н	12	W, 16-13
25	Terry Bradshaw	11/14/1971	Α	9	L, 21-24
23	Ben Roethlisberger	12/08/2013	Н	14	L, 28-34
	Pas	s Attempts			
42	Mark Malone	10/07/1984	Н	6	L, 7-31
	Mike Tomczak	11/20/1994	Н	12	W, 16-13
39	Ben Roethlisberger	12/08/2013	Н	14	L, 28-34
	Passin	g Touchdowns			
3	Five times				
	Last: Ben Roethlisberger	12/08/2013	Н	14	L, 28-34
		ong Pass			,
87	Charlie Batch	09/07/2006	Н	1	W, 28-17
67	Ben Roethlisberger	12/08/2013	Н	14	L, 28-34
62	Ben Roethlisberger	01/08/2017	Н	WC	W, 30-12
	Completion Perce		pass a	att.)	11,00
85.7	Ben Roethlisberger	11/26/2007	Н	12	W, 3-0
72.2	Ben Roethlisberger	01/08/2017	Н	WC	W, 30-12
70.4	Ben Roethlisberger	10/24/2010	A	7	W, 23-22
		g (min. 14 pas		1.	1.,
132.0	Ben Roethlisberger	10/24/2010	A	7	W, 23-22
128.6	Ben Roethlisberger	01/03/2010	Α	17	W, 30-24
126.5	Charlie Batch	09/07/2006	Н	1	W, 28-17
12015		hing Yards			11,20 11
167	Le'Veon Bell	01/08/2017	Н	WC	W, 30-12
145	James Conner	10/28/2019	Н	8	W, 27-14
119	Jerome Bettis	11/25/1996	Α	13	W, 24-17
117		ing Attempts	17.	113	11,211/
31	Barry Foster	11/20/1994	Н	12	W, 16-13
29	Willie Parker	09/07/2006	Н	1	W, 28-17
	Le'Veon Bell	01/08/2017	Н	WC	W, 30-12
		g Touchdowns		1110	11, 30 12
3	Merril Hoge	11/26/1989	Α	12	W, 34-14
2	Leroy Thompson	12/13/1993	A	15	W, 21-20
	Le'Veon Bell	01/08/2017	Н	wc	W, 30-12
		ong Rush	1	1110	11, 30 12
60	Darrius Heyward-Bey	10/16/2016	Α	6	L, 15-30
38	Duce Staley	09/26/2004	A	3	W, 13-3
36	Rashard Mendenhall	01/03/2010	A	17	W, 30-24
30		eceptions	111	117	11, 30 21
10	Andre Hastings	09/18/1995	Α	3	L, 10-23
9	Hines Ward	09/26/2004	A	3	W, 13-3
	Hines Ward	11/26/2007	Н	12	W, 3-0
		eiving Yards	1	1.2	1.7,50
173	Theo Bell	11/30/1980	Н	13	W, 23-10
138	Antonio Brown	12/08/2013	Н	14	L, 28-34
131	Hines Ward	10/24/2010	A	7	W, 23-22
151	····ics maid	10/27/2010	111		11,23 22

	STEELERS VS. DO	LPHINS SIIP	ERLA	TIVE	3
		ng Touchdown			
2	Dave Smith	11/14/1971	ĪA.	9	L, 21-24
	John Stallworth	01/06/1985	A	LC	L, 28-45
	Antonio Brown	01/08/2017	Н	WC	W, 30-12
	Long	Reception			,,,,,,,,,,,,,,,,,,,,,,,,,,,,,,,,,,,,,,,
87	Heath Miller	09/07/2006	Н	1	W, 28-17
62	Antonio Brown	09/26/2010	Α	3	W, 38-13
56	Antonio Brown	12/08/2013	Н	14	L, 28-34
	Scrim	mage Yards			
174	Le'Veon Bell	01/08/2017	Н	WC	W, 30-12
173	Theo Bell	11/30/1980	Н	13	W, 23-10
150	James Conner	10/28/2019	Н	8	W, 27-14
		Tackles			
14	Lawrence Timmons	01/08/2017	Н	WC	W, 30-12
12	Tyrone Carter	11/26/2007	Н	12	W, 3-0
11	James Farrior	11/26/2007	Н	12	W, 3-0
		Sacks			
2.0	Six times				
	Last: Lawrence Timmons	01/08/2017	Н	WC	W, 30-12
	Inte	erceptions			
2	Minkah Fitzpatrick	10/28/2019	Н	8	W, 27-14
	Poi	nts Scored			
40	12/18/1988		Н	16	W, 40-24
34	11/26/1989		Α	12	W, 34-14
	12/30/1979		Н	DIV	W, 34-14
	Fewest	Points Scored			
0	09/20/1998		Α	3	L, 0-21
3	11/26/2007		Н	12	W, 3-0
6	09/30/1990		Н	4	L, 6-28
	Most P	oints Allowed			
45	01/06/1985		Α	LC	L, 28-45
35	11/01/1987		Α	8	L, 24-35
34	12/08/2013		Н	14	L, 28-34
	Fewest	Points Allowed	i		
0	11/26/2007		Н	12	W, 3-0
3	11/14/1976		Н	10	W, 14-3
	09/26/2004		Α	3	W, 13-3
	Marg	in of Victory	•		
20	11/26/1989		Α	12	W, 34-14
	12/30/1979		Н	DIV	W, 34-14
18	01/08/2017		Н	WC	W, 30-12
		in of Defeat			
24	10/07/1984		Н	6	L, 7-31
22	09/30/1990		Н	4	L, 6-28



2019 WEEK 8 Miami Dolphins 14, Pittsburgh Steelers 27 59,244 Heinz Field Oct 28, 2019



AVG

6.3

2.6

25

5

145

13

TD

1

0

RESULTS

(42, 54, 41)

Miami Dolphins 14 0 0 0 Pittsburgh Steelers 0 10 10

SCORING DRIVES																		
TEAM	QTR	TIME	SCOR	ING P	.AY												MIA	PIT
Dolphins	1	10:55	A.Wil	son 5	d. pass	from	R.Fit	zpatri	ck (J.Sa	nders kick) (4-26, 2:00)							7	0
Dolphins	1	01:34	A.Hur	ns 12	s 12 yd. pass from R.Fitzpatrick (J.Sanders kick) (11-63, 6:00)							14	0					
Steelers	2	02:45	C.Bos	swell 4	ell 42 yd. Field Goal (12-70, 6:20)								14	3				
Steelers	2	00:17	D.Joh	nson 4	nson 45 yd. pass from M.Rudolph (C.Boswell kick) (6-50, 0:56)								14	10				
Steelers	3	03:16	J.Smi	nith-Schuster 26 yd. pass from M.Rudolph (C.Boswell kick) (12-97, 7:47)								14	17					
Steelers	4	12:01	J.Con	onner 9 yd. run (C.Boswell kick) (5-53, 3:17)							14	24						
Steelers	4	05:32	C.Bos	swell 4	1 yd. Fie	ld Go	al (4	-1, 1	:41)								14	27
		MIA	MI D	OLPHI	NS						PITTSB	URG	H STE	ELERS				
PASSING		ATI	CP	YDS	SK/YD	TD	LG	INT	RTG	PASSING	ATT	CP	YDS	SK/YD	TD	LG	INT	RTG
Ryan Fitzpati	ick	34	21	190	4/20	2	17	2	71.9	Mason Rudolph	36	20	251	2/15	2	45t	1	84.4
TOTAL		34	21	190	4/20	2	17	2	71.9	TOTAL	36	20	251	2/15	2	45T	1	84.4

RUSHING

James Conner

Benny Snell Jr.

FIELD GOALS

Chris Boswell

5/45

24:42

3/2

TOTAL

PASSING	ATT	CP	YDS	SK/YD	TD	LG	INT	RTG
Ryan Fitzpatrick	34	21	190	4/20	2	17	2	71.9
TOTAL	34	21	190	4/20	2	17	2	71.9
RUSHING		ATT	YE	ns	AVG		LG	TD
Mark Walton	,	11		35	3.2		9	
Ryan Fitzpatrick		5		17	3.4		8	0
Kalen Ballage		3	-	8	2.7		4	C
TOTAL		19	6	60	3.2		9	0
RECEIVING		NO	YD	•	***		LG	TD
DeVante Parker	Г	6	5	-	AVG		15	
Dovanto i antoi		_		-	9.8 10.5			C
Preston Williams		4	4:		6.3		14	C
Mark Walton		3		19 32			9	C
Jakeem Grant Sr.		2			L6.0		17	C
Mike Gesicki		2	1	-	5.0		5	C
Allen Hurns		1	1:		L2.0		12t	1
Kalen Ballage		1	1:	1 1	L1.0		11	C
Albert Wilson		1		5	5.0		5t	1
Michael Deiter		1	(0	0.0		0	C
TOTAL	:	21	19	0	9.0		17	2
TOP DEFENSE	TO	Т	SOLO	AST	SC	K	YDS	INT
Jerome Baker		9	8	1	0.	0	0.0	C
Vince Biegel	9	9	4	5	0.	0	0.0	C
Raekwon McMillan		7	4	3	0.	0	0.0	C
FIELD GOALS		FGM/F		PE	RCEN	г	RE	SULTS
No Field Goals								

Penalties/Yards Fumbles/Lost

Possession Time

Trey Edmunds	1	0		0.0	0	0
TOTAL	29	158		5.4	25	1
RECEIVING	NO	YDS	A۱	/G	LG	TD
JuJu Smith-Schuster	5	103	20	.6	34	1
Diontae Johnson	5	84	16	.8	45t	1
Vance McDonald	3	19	6	.3	14	0
James Conner	3	5	1	.7	9	0
Roosevelt Nix	2	4	2	.0	4	0
James Washington	1	21	21	.0	21	0
Nick Vannett	1	15	15	15.0 15		0
TOTAL	20	251	12	.6	45T	2
TOP DEFENSE	TOT	S0L0	AST	SCK	YDS	INT
Joe Haden	8	7	1	0.0	0.0	0
Devin Bush	7	6	1	0.0	0.0	0
Cameron Heyward	6	3	3	1.0	4.0	0

FGM/FGA

9/70

1/0

35:18

2-3

2-3

PERCENT

66.7

66.0

5

Team Statistics	Dolphins	Steelers
First Downs	16	21
3rd-Down Eff. (Made/Att/Pct)	3/8/38%	6/13/46%
4th-Down Eff. (Made/Att/Pct)	0/2/0%	0/1/0%
Total Net Yards	230	394
Total Plays	57	67
Yards Per Play	4.0	5.9
Rushes/Net Yards	19/60	29/158
Net Passing	170	236
Pass Attempts/Completions	34/21	36/20
Had Intercepted	2	1
Sacked/Yards Lost	4/20	2/15
Punts/Average	2/46.5	3/46.7

	STEEL	ERS, QB ST.	ATS IN FIR	ST START	WITH TEA	M (SINCE 1	952)	
Player	Date	Opponent	Result	Comp-Att	Comp. Pct.	Yards	TD	INT
Kenny Pickett	10/09/2022	at Bills	L, 3-38	34-52	65.4	327	0	1
Mitch Trubisky	09/11/2022	at Bengals	W, 23-20 (ot)	21-38	55.3	194	1	0
Devlin Hodges	10/13/2019	at Chargers	W, 24-17	15-20	75.0	132	1	1
Mason Rudolph	09/22/2019	at 49ers	L, 20-24	14-27	51.9	174	2	1
Landry Jones	10/25/2015	at Chiefs	L, 13-23	16-29	55.2	209	1	2
Mike Vick	10/01/2015	vs. Ravens	L, 20-23	19-26	73.1	124	1	0
Byron Leftwich	11/18/2012	vs. Ravens	L, 10-13	18-39	46.2	199	0	1
Dennis Dixon	11/29/2009	at Ravens	L, 17-20	12-26	46.2	145	1	1
Charlie Batch	11/06/2005	at Packers	W, 20-10	9-16	56.3	65	0	1
Ben Roethlisberger	09/26/2004	at Dolphins	W, 13-3	12-22	54.5	163	1	1
Tommy Maddox	10/06/2002	at Saints	L, 29-32	22-38	57.9	268	3	1
Kent Graham	09/03/2000	vs. Ravens	L, 0-16	17-38	44.7	199	0	0
Kordell Stewart	08/31/1997	vs. Cowboys	L, 7-37	13-28	46.4	104	1	1
Jim Miller	09/01/1996	at Jaguars	L, 9-24	9-17	52.9	83	0	0
Mike Tomczak	09/05/1993	vs. 49ers	L, 13-24	4-11	36.4	46	0	2
Neil O'Donnell	10/20/1991	vs. Seahawks	L, 7-27	14-22	63.6	184	1	1
Todd Blackledge	10/09/1988	at Cardinals	L, 14-31	8-20	40.0	114	0	0
Steve Bono	10/04/1987	at Falcons	W, 28-12	12-23	52.2	164	1	1
Bubby Brister	10/13/1986	at Bengals	L, 22-24	12-33	36.4	191	0	0
Scott Campbell	11/24/1985	vs. Redskins	L, 23-30	15-35	42.9	224	2	3
David Woodley	09/02/1984	vs. Chiefs	L, 27-37	11-17	64.7	225	2	1
Mark Malone	12/13/1981	vs. Bengals	L, 10-17	15-30	50.0	137	1	2
Cliff Stoudt	10/26/1980	at Browns	L, 26-27	18-37	48.6	310	0	1
Mike Kruczek	10/17/1976	vs. Bengals	W, 23-6	5-12	41.7	58	0	1
Joe Gilliam	12/03/1973	at Dolphins	L, 26-30	0-7	0	0	0	3
Terry Bradshaw	09/20/1970	vs. Oilers	L, 7-19	4-16	25.0	70	0	1
Terry Hanratty	10/26/1969	vs. Redskins	L, 7-14	11-28	39.3	156	1	2
Dick Shiner	10/05/1968	at Browns	L, 24-31	11-24	45.8	141	2	1
Kent Nix	10/01/1967	at Eagles	L, 24-34	12-26	46.2	159	1	3
George Izo	10/16/1966	vs. Eagles	L, 14-31	10-28	35.7	105	1	2
Ron Smith	09/25/1966	vs. Redskins	L, 27-33	12-24	50.0	276	2	3
Tom Wade	11/21/1965	vs. Redskins	L, 3-31	1-7	14.3	15	0	2
Bill Nelsen	11/15/1964	vs. Redskins	L, 0-30	4-15	26.7	69	0	1
Ed Brown	09/16/1962	at Lions	L, 7-45	4-12	33.3	83	1	1
Rudy Bukich	10/23/1960	at Redskins	T, 27-27	14-28	50.0	265	2	0
Bobby Layne	10/12/1958	vs. Eagles	W, 24-3	10-20	50.0	81	0	1
Len Dawson	12/01/1957	at Eagles	L, 6-7	2-4	50.0	25	0	0
Earl Morrall	09/29/1957	vs. Redskins	W, 28-7	15-32	46.9	249	3	0
Jack Scarbath	12/02/1956	vs. Rams	W, 30-13	6-14	42.9	117	2	1
Ted Marchibroda	09/30/1956	vs. Redskins	W, 30-13	6-10	60.0	83	1	0
Bill Mackrides	11/29/1953	vs. Redskins	L, 9-17	23-43	53.5	238	0	3
Jim Finks	09/28/1952	vs. Eagles	L, 25-31	13-24	54.2	235	1	2
indicates Steelers via		, 5	,	1	1	1	1.5	

indicates Steelers victory

WHEN QB MAKING FIRST START FOR STEELERS

- Pittsburgh owns a 10-31-1 (.250) record since 1952 when its quarterback makes his Steelers starting debut, including 5-14-1 (.275) mark on the road.
- The 10 signal callers to pick up victories in their first career start with the franchise include: Mitch Trubisky (2022), Devlin Hodges (2019), Charlie Batch (2005), Ben Roethlisberger (2004), Steve Bono (1987), Mike Kruczek (1976), Bobby Layne (1958), Earl Morrall (1957), Jack Scarbath (1956) and Ted Marchibroda (1956).
- The five signal callers to pick up road victories in their first career start with the franchise include: Mitch Trubisky (2022), Devlin Hodges (2019), Charlie Batch (2005), Ben Roethlisberger (2004) and Steve Bono (1987).
- QB Kenny Pickett completed 34-of-52 passes (65.4 percent) for 327 yards, one interception and a 74.8 rating in Week 5 at Buffalo.
- Pickett set franchise records for pass completions, pass attempts and passing yards by quarterbacks in Steelers starting debut.

FRANCHISE QB RECORDS IN TEAM STARTING DEBUT

CATEGORY	NAME	STAT
Completions	Kenny Pickett	34
Attempts	Kenny Pickett	52
Completion Percentage	Devlin Hodges	75.0%
Passing Yards	Kenny Pickett	327
Passing TDs	Tommy Maddox	3
	Earl Morrall	3
Quarterback Rating	Ted Marchibroda	120.0
Passing Yards/Attempt	Ron Smith	11.50

	STE	ELERS WIT	H A FIRST-	TIME STA	RTING QB (SINCE 1952)		
Player	Date	Opponent	Result	Comp-Att	Comp. Pct.	Yards	TD	INT
Kenny Pickett	10/09/2022	at Bills	L, 3-38	34-52	65.4	327	0	1
Devlin Hodges	10/13/2019	at Chargers	W, 24-17	15-20	75.0	132	1	1
Mason Rudolph	09/22/2019	at 49ers	L, 20-24	14-27	51.9	174	2	1
Landry Jones	10/25/2015	at Chiefs	L, 13-23	16-29	55.2	209	1	2
Dennis Dixon	11/29/2009	at Ravens	L, 17-20	12-26	46.2	145	1	1
Ben Roethlisberger	09/26/2004	at Dolphins	W, 13-3	12-22	54.5	163	1	1
Kordell Stewart	08/31/1997	vs. Cowboys	L, 7-37	13-28	46.4	104	1	1
Jim Miller	09/01/1996	at Jaguars	L, 9-24	9-17	52.9	83	0	0
Neil O'Donnell	10/20/1991	vs. Seahawks	L, 7-27	14-22	63.6	184	1	1
Steve Bono	10/04/1987	at Falcons	W, 28-12	12-23	52.2	164	1	1
Bubby Brister	10/13/1986	at Bengals	L, 22-24	12-33	36.4	191	0	0
Scott Campbell	11/24/1985	vs. Redskins	L, 23-30	15-35	42.9	224	2	3
Mark Malone	12/13/1981	vs. Bengals	L, 10-17	15-30	50.0	137	1	2
Cliff Stoudt	10/26/1980	at Browns	L, 26-27	18-37	48.6	310	0	1
Mike Kruczek	10/17/1976	vs. Bengals	W, 23-6	5-12	41.7	58	0	1
Joe Gilliam	12/03/1973		L, 26-30		0		0	
Terry Bradshaw	09/20/1970	vs. Oilers	L, 7-19	4-16	25.0	70	0	1
Terry Hanratty	10/26/1969	vs. Redskins	L, 7-14	11-28	39.3	156	1	2
Kent Nix	10/01/1967	at Eagles	L, 24-34	12-26	46.2	159	1	3
Ron Smith	09/25/1966	vs. Redskins	L, 27-33	12-24	50.0	276	2	3
Tom Wade	11/21/1965	vs. Redskins	L, 3-31	1-7	14.3	15	0	2
Bill Nelsen	11/15/1964	vs. Redskins	L, 0-30	4-15	26.7	69	0	1
Rudy Bukich	10/23/1960	at Redskins	T, 27-27	14-28	50.0	265	2	0
Len Dawson	12/01/1957	at Eagles	L, 6-7	2-4	50.0	25	0	0
Ted Marchibroda	09/30/1956	vs. Redskins	W, 30-13	6-10	60.0	83	1	0
Bill Mackrides	11/29/1953	vs. Redskins	L, 9-17	23-43	53.5	238	0	3
Jim Finks	09/28/1952	vs. Eagles	L, 25-31	13-24	54.2	235	1	2
indicates Steelers victo	ndicates Steelers victory							

STEELERS WITH A FIRST-TIME STARTING QB

- Pittsburgh owns a 5-21-1 (.204) all-time record with a first-time starting quarterback. The five signal callers to register victories in their first career starts include: Devlin Hodges (2019), Ben Roethlisberger (2004), Steve Bono (1987), Mike Kruczek (1976) and Ted Marchibroda (1956).
- QB Kenny Pickett completed 34-of-52 passes (65.4 percent) for 327 yards, one interception and a 74.8 rating in Week 5 at Buffalo.
- Pickett set franchise records for pass completions, pass attempts and passing yards in first career start.

FRANCHISE QB RECORDS IN CAREER STARTING DEBUT

CATEGORY	NAME	STAT
Completions	Kenny Pickett	34
Attempts	Kenny Pickett	52
Completion Percentage	Devlin Hodges	75.0%
Passing Yards	Kenny Pickett	327
Passing TDs	Mason Rudolph	2
	Ron Smith	2
	Rudy Bukich	2
	Scott Campbell	2
Quarterback Rating	Ted Marchibroda	120.0
Passing Yards/Attempt	Ron Smith	11.50

- · Pickett's 34 completions are the most by a rookie quarterback in their first career start since the 1970 NFL-AFL merger (previous record was 32, Sam Bradford, St. Louis Rams, vs. Arizona Cardinals in 2010).
- · Pickett's 52 pass attempts are tied for the third-most by a rookie quarterback in their first career start since the 1970 NFL-AFL merger (record is 55, Sam Bradford, St. Louis Rams, vs. Arizona Cardinals in 2010).

· Pickett's 327 passing yards are the eighth-most by a rookie quarterback in their first career start since the 1970 NFL-AFL merger (record is 422, Cam Newton, Carolina Panthers, at Arizona Cardinals in 2011).

NFL ROOKIE OB RECORDS IN CAREER STARTING DEBUT

CATEGORY	NAME	STAT
Completions	Kenny Pickett, 2022	34
Attempts	Sam Bradford, 2010	55
Completion Percentage	Marcus Mariota, 2015	86.7%
Passing Yards	Cam Newton, 2011	422
Passing TDs	Marcus Mariota, 2015	4
	Todd Bouman, 2001	4
Quarterback Rating	Marcus Mariota, 2015	158.3
Passing Yards/Attempt	Dennis Shaw	15.10

KENNY PICKETT RANKS IN NFL ROOKIE QB CAREER STARTING DEBUT

CATEGORY	STAT	RANK
Completions	34	1st
Attempts	52	2nd
Passing Yards	327	8th

STE	STEELERS ROOKIE QB IN FIRST START AT HOME (SINCE 1970 AFL-NFL MERGER)							
Player	Date	Opponent	Result	Comp-Att	Comp. Pct.	Yards	TD	INT
Kenny Pickett	10/16/2022	vs. Buccaneers	W, 20-18	11-18	61.1	67	1	0
Devin Hodges	12/01/2019	vs. Browns	W, 20-13	14-21	66.7	212	1	1
Ben Roethlisberger	10/03/2004	vs. Bengals	W, 28-17	17-25	68.0	174	1	0
Bubby Brister	10/19/1986	vs. Patriots	L, 0-34	9-27	33.3	100	0	2
Mike Kruczek	10/17/1976	vs. Bengals	W, 23-6	5-12	41.7	58	0	1
Terry Bradshaw	09/20/1970	vs. Oilers	L, 7-19	4-16	25.0	70	0	1
indicates Steelers victo	indicates Steelers victory							

STEELERS WITH A STARTING ROOKIE QUARTERBACK

- Pittsburgh is 26-11 (.703) in the regular season when starting a rookie
 STARTING OB SINCE 1970 AFL-NFL MERGER guarterback since the 1970 AFL-NFL merger.
- The Steelers' 26 regular-season victories when starting a rookie quarterback are tied for the fifth-most since the 1970 AFL-NFL merger.

MOST REGULAR-SEASON WINS WITH ROOKIE STARTING OB SINCE 1970 AFL-NFL MERGER

RANK	TEAM	WINS
1.	Indianapolis Colts	29
2.	Chicago Bears	28
	New England Patriots	28
4.	Buffalo Bills	27
5.	Pittsburgh Steelers	26
	Miami Dolphins	26
	N.Y. Jets	26
8.	Arizona Cardinals	25
9.	Tampa Bay Buccaneers	24
10.	Cleveland Browns	23
	Baltimore Ravens	23

- Pittsburgh's .703 regular-season winning percentage when starting a rookie quarterback is the highest since the 1970 AFL-NFL merger.
- Only four franchises have a winning record when starting a rookie quarterback since the 1970 AFL-NFL merger.

BEST REGULAR-SEASON WIN PERCENTAGE WITH ROOKIE STARTING OB **SINCE 1970 AFL-NFL MERGER**

RANK	TEAM	RECORD	WIN PCT.
1.	Pittsburgh Steelers	26-11	.703
2.	Baltimore Ravens	23-11	.676
3.	Seattle Seahawks	19-15	.559
	Miami Dolphins		
5.	Green Bay Packers	9-10-2	.475

- Pittsburgh is 15-3 (.833) in regular-season home games when starting a rookie quarterback since the 1970 AFL-NFL merger.
- The Steelers' .833 regular-season home winning percentage when starting a rookie quarterback is the highest since the 1970 AFL-NFL merger.

BEST REGULAR-SEASON HOME WIN PERCENTAGE WITH ROOKIE

RANK	TEAM	RECORD	WIN PCT.
1.	Pittsburgh Steelers	15-3	.833
2.	Baltimore Ravens	14-3	.824
3.	Seattle Seahawks	13-4	.765
5.	Atlanta Falcons	13-8	.619

- QB Kenny Pickett became the fourth rookie quarterback to pick up a victory in their first start at home since the 1970 AFL-NFL merger.
- Pittsburgh improved to 4-2 (.667) in franchise history when a rookie quarterback made their first start at home since the 1970 AFL-NFL merger.
- The Steelers have started a rookie guarterback in 37 games since the 1970 AFL-NFL merger, which is the 10th-fewest in the League over the span.

FEWEST REGULAR-SEASON GAMES WITH ROOKIE STARTING OR SINCE 1970 AFL-NFL MERGER

RANK	TEAM	GAMES
1.	Kansas City Chiefs	16
2.	Green Bay Packers	21
3.	Las Vegas Raiders	25
4.	Minnesota Vikings	30
5.	Denver Broncos	32
6.	New Orleans Saints	33
7.	Seattle Seahawks	34
	Baltimore Ravens	34
9.	San Francisco 49ers	35
10.	Pittsburgh Steelers	37

 The Steelers have started a rookie quarterback in just eight games since 2007. Mike Tomlin's first year as Pittsburgh head coach, which is the fourth-fewest in the League over the span.

FEWEST REGULAR-SEASON GAMES WITH ROOKIE STARTING OB SINCE

RANK	TEAM	GAMES
1.	Kansas City Chiefs	1
	New Orleans Saints	1
3.	San Francisco 49ers	7
4.	Pittsburgh Steelers	8
5.	Denver Broncos	10

	SUNDAY NIGHT FO	OTBALL	(30-26)	
	Home: 14-10 •	Away: 16-	16	
Date	Opponent	Week	Game	Result
11/21/2021	at L.A. Chargers	11	10	L, 37-41
10/17/2021	Seattle Seahawks	6	6	W, 23-20 (ot)
12/13/2020	at Buffalo Bills	14	13	L, 15-26
12/15/2019	Buffalo Bills	15	14	L, 10-17
10/13/2019	at L.A. Chargers	6	6	W, 24-17
09/08/2019	at New England Patriots	1	1	L, 3-33
12/02/2018	L.A. Chargers	13	12	L, 30-33
09/30/2018	Baltimore Ravens	4	4	L, 14-26
12/10/2017	Baltimore Ravens	14	13	W, 39-38
11/26/2017	Green Bay Packers	12	11	W, 31-28
10/29/2017	at Detriot Lions	8	8	W, 20-15
10/02/2016	Kansas City Chiefs	4	4	W, 43-14
12/06/2015	Indianapolis Colts	13	12	W, 45-10
12/28/2014	Cincinnati Bengals	17	16	W, 27-17
11/02/2014	Baltimore Ravens	9	9	W, 43-23
09/21/2014	at Carolina Panthers	3	3	W, 37-19
12/15/2013	Cincinnati Bengals	15	14	W, 30-20
09/22/2013	Chicago Bears	3	3	L, 23-40
11/18/2012	Baltimore Ravens	11	10	L, 10-13
10/21/2012	at Cincinnati Bengals	7	6	W, 24-17
09/09/2012	at Denver Broncos	1	1	L, 19-31
11/27/2011	at Kansas City Chiefs	12	11	W, 13-9
11/06/2011	Baltimore Ravens	9	9	L, 20-23
09/25/2011	at Indianapolis Colts	3	3	W, 23-20
12/05/2010	at Baltimore Ravens	13	12	W, 13-10
11/14/2010	New England Patriots	10	9	L, 26-39
10/31/2010	at New Orleans Saints	8	7	L, 10-20
11/29/2009	at Baltimore Ravens	12	11	L, 17-20 (ot)

S	TEEL	.ERS	ON	SUND	AY	NIGHT
---	------	------	----	------	----	-------

- Since Sunday Night Football debuted in 1978, the Steelers have played in 56 contests and hold a 30-26 (.536) mark under the lights on Sunday.
- Pittsburgh is scheduled to make two appearances in 2022 (Week 7 at Miami; Week 11 vs. Cincinnati).
- Mike Tomlin has guided the Steelers to an 19-14 (.576) record on Sunday Night Football, including 10-7 (.588) at home and 9-7 (.563) on the road.
- Pittsburgh's 56 appearances on Sunday Night Football are the second-most in the NFL.

MOST SUNDAY NIGHT FOOTBALL APPEARANCES

RANK	TEAM	APPEARANCES
1.	Dallas Cowboys	75
2.	Pittsburgh Steelers	56
3.	New England Patriots	55
4.	N.Y. Giants	54
5.	Denver Broncos	52

· Pittsburgh's 30 victories on Sunday Night Football are the fourth-most in the NFL.

MOST SUNDAY NIGHT FOOTBALL VICTORIES

RANK	TEAM	WINS
1.	Dallas Cowboys	37
2.	Green Bay Packers	34
3.	New England Patriots	32
4.	Pittsburgh Steelers	30
5.	Denver Broncos	28

	SUNDAY NIGHT FO	OTBALL	(30-26)		
Home: 14-10 • Away: 16-16					
Date	Opponent	Week	Game	Result	
10/05/2008	at Jacksonville Jaguars	5	5	W, 26-21	
09/14/2008	at Cleveland Browns	2	2	W, 10-6	
12/02/2007	Cincinnati Bengals	13	12	W, 24-10	
10/21/2007	at Denver Broncos	7	6	L, 28-31	
10/08/2006	at San Diego Chargers	5	4	L, 13-23	
11/13/2005	Cleveland Browns	10	9	W, 34-21	
12/05/2004	at Jacksonville Jaguars	13	12	W, 17-16	
				W, 13-3	
12/28/2003	at Baltimore Ravens	17	16	L, 10-13 (ot)	
10/05/2003	Cleveland Browns	5	5	L, 13-33	
09/15/2002	Oakland Raiders	2	2	L, 17-30	
12/16/2001	at Baltimore Ravens	14	13	W, 26-21	
11/19/2000	Jacksonville Jaguars	12	11	L, 24-34	
09/12/1999	at Cleveland Browns	1	1	W, 43-0	
11/09/1997	Baltimore Ravens	11	10	W, 37-0	
10/12/1997	Indianapolis Colts	7	6	W, 24-22	
10/30/1994	at Arizona Cardinals	9	8	L, 17-20 (ot)	
11/28/1993	at Houston Oilers	13	11	L, 3-23	
10/25/1992	at Kansas City Chiefs	8	7	W, 27-3	
11/03/1991	at Denver Broncos	10	9	L, 13-20	
10/06/1991	at Indianapolis Colts	6	5	W, 21-3	
12/30/1990	at Houston Oilers	17	16	L, 14-34	
11/18/1990	at Cincinnati Bengals	11	10	L, 3-27	
09/16/1990	Houston Oilers	2	2	W, 20-9	
12/04/1988	at Houston Oilers	14	14	W, 37-34	
12/08/1985	at San Diego Chargers	14	14	L, 44-54	
11/12/1978	at L.A. Rams	11	11	L, 7-10	

· Pittsburgh's .536 winning percentage on Sunday Night Football is the sixthhighest in the NFL (min. 45 games played).

HIGHEST SUNDAY NIGHT FOOTBALL WINNING PERCENTAGE (MIN. 45 **GAMES PLAYED)**

RANK	TEAM	RECORD	WIN PCT.
1.	Green Bay Packers	34-16	.680
2.	Seattle Seahawks	26-17-1	.602
3.	New England Patriots	32-23	.582
4.	Philadelphia Eagles	27-23	.540
5.	Denver Broncos	28-24	.538
6	Pittshurgh Steelers	30-26	536

· Pittsburgh's 16 road victories on Sunday Night Football are the second-most in the NFL.

MOST ROAD SUNDAY NIGHT FOOTBALL VICTORIES

RANK	TEAM	WINS
1.	Dallas Cowboys	17
2.	Pittsburgh Steelers	16
	Philadelphia Eagles	16
4.	Green Bay Packers	15
5.	Indianapolis Colts	14
	Las Vegas Raiders	14
	New England Patriots	14

• Pittsburgh's .500 road winning percentage on Sunday Night Football is tied for • The Steelers' 92 victories in primetime since the 1970 AFL-NFL merger is the the third-highest in the NFL (min. 25 games played).

HIGHEST SUNDAY NIGHT FOOTBALL WINNING PERCENTAGE (MIN. 25 MOST REGULAR-SEASON PRIMETIME WINS SINCE 1970 AFL-NFL GAMES PLAYED)

RANK	TEAM	RECORD	WIN PCT.
1.	Indianapolis Colts	14-12	.538
2.	Green Bay Packers	15-13	.536
3.	Pittsburgh Steelers	16-16	.500
	Philadelphia Eagles	16-16	.500
5.	Las Vegas Raiders	14-15	.483
	New England Patriots	14-15	.483

NEXT MAN UP

- In Week 6's 20-18 victory over Tampa Bay, Pittsburgh played without the following starters on defense: LB T.J. Watt, CB Cam Sutton, CB Ahkello Witherspoon and S Minkah Fitzpatrick. The Steelers were also without the services of CB Levi Wallace, who has started multiple games in 2022.
- LB Malik Reed, S Tre Norwood, CB Josh Jackson, CB James Pierre, S Elijah Riley and CB Arthur Maulet (in those six players absences) combined for 21 tackles and one pass defensed.
- Reed, Jackson and Riley all opened the 2022 season on another NFL roster.
- Reed was acquired, via trade with Denver, along with the Broncos seventh-round selection in the 2023 draft in exchange for the Steelers' sixth-round selection in the 2023 draft.
- · Jackson and Riley were both promoted from the Pittsburgh practice squad in the last two weeks.
- Jackson and Pierre each made their first start of the 2022 season.
- Jackson had not started an NFL game since Nov. 15, 2020 vs. Jacksonville (as a member of Green Bay).
- · Pierre, who has started just five career games, had not started an NFL game since Nov. 28, 2021 at Cincinnati.
- · Pierre was one of six outside cornerbacks that played at least 25 coverage snaps in Week 6 and allowed only one reception as the nearest defender.

UNDER THE LIGHTS

- Pittsburgh is 92-66 (.582) in regular-season primetime games since the 1970 AFL-NFL merger.
- The Steelers already played one primetime game (L, 29-17, Week 3, at
- Pittsburgh is scheduled to make four more primetime appearances in 2022 (Week 7 at Miami; Week 11 vs. Cincinnati; Week 12 at Indianapolis; Week 16 vs. Las Vegas).
- The Steelers' 158 primetime appearances since the 1970 AFL-NFL merger are the second-most in the League.

MOST REGULAR-SEASON PRIMETIME GAMES SINCE 1970 AFL-NFL MERGER

RANK	TEAM	GAMES
1.	Dallas Cowboys	180
2.	Pittsburgh Steelers	158
3.	Denver Broncos	151
4.	N.Y. Giants	147
5.	Las Vegas Raiders	139
	Green Bay Packers	139
	Chicago Bears	139

second-most in the League.

MERGER

RANK	TEAM	WINS
1.	Dallas Cowboys	98
2.	Pittsburgh Steelers	92
3.	San Francisco 49ers	82
4.	Green Bay Packers	81
5.	Philadelphia Eagles	78

· Pittsburgh's .582 winning percentage in primetime since the 1970 AFL-NFL merger is the fifth-highest in the League.

BEST REGULAR-SEASON PRIMETIME WIN PERCENTAGE SINCE 1970 AFL-NFL MERGER (MIN. 100 GAMES)

RANK	TEAM	W	L	T	WIN PCT.
1.	Seattle Seahawks	64	36	1	.639
2.	Kansas City Chiefs	67	40	0	.626
3.	San Francisco 49ers	82	56	0	.594
4.	Green Bay Packers	81	57	1	.586
5.	Pittsburgh Steelers	92	66	0	.582

Pittsburgh's 90 road primetime games are the third-most since the 1970 AFL-NFL merger.

MOST REGULAR-SEASON ROAD PRIMETIME GAMES SINCE 1970 AFL-NFL MERGER

RANK	TEAM	GAMES
1.	Dallas Cowboys	99
2.	N.Y. Giants	93
3.	Pittsburgh Steelers	90
4.	Las Vegas Raiders	84
5.	Chicago Bears	81

Pittsburgh's 41 regular-season road victories in primetime since the 1970 AFL-NFL merger are the second-most in the League.

MOST REGULAR-SEASON HOME PRIMETIME WINS SINCE 1970 AFL-NFL MERGER

RANK	TEAM	WINS
1.	Dallas Cowboys	53
2.	Pittsburgh Steelers	41
3.	Las Vegas Raiders	39
4.	Philadelphia Eagles	37
5.	Green Bay Packers	36
	Indianapolis Colts	36

WHEN FACING TOM BRADY WITH A ROOKIE QB

- Rookie quarterbacks have started 29 games vs. Tom Brady over his 23-year NFL career and own a 6-23 (.207) record.
- The six rookie signal callers to lead their teams to victories over a Tom Brady-led team include Kenny Pickett (2022), Geno Smith (2013), Russell Wilson (2012), Colt McCoy (2010), Mark Sanchez (2009) and Ben Roethlisberger (2004).
- Pickett snapped Brady's 12-game winning streak when starting against a rookie QBs. The last rookie to ever beat Brady was Geno Smith in Week 7, 2013. The first rookie to ever beat Brady was the last QB the Steelers drafted in the 1st round, Ben Roethlisberger in Week 8, 2004.
- Brady is 10-3 in his career against quarterbacks making their 1st or 2nd career start. The losses include today vs. Pittsburgh (Kenny Pickett), Week 2, 2009 at N.Y. Jets (Mark Sanchez) and Week 12, 2015 at Denver Broncos (Brock Osweiler). Ironically, all three signal callers were making their 2nd career start.

WINNING ROOKIE OB VS. TOM BRADY

PLAYER	DATE	RESULT	C-A-YDS-TD- INT
Kenny Pickett	11/16/2022	vs. TB (W, 20-18)	11-18-67-1-0
Geno Smith, NYJ	10/20/2013	vs. NE (W, 30-27)	17-33-233-1-1
Russell Wilson, SEA	10/14/2012	vs. NE (W, 24-23)	16-27-293-3-0
Colt McCoy, CLE	11/07/2010	vs. NE (W, 34-14)	14-19-174-0-0
Mark Sanchez, NYJ	09/20/2009	vs. NE (W, 16-9)	14-22-163-1-0
Ben Roethlisberger	10/31/2004	vs. NE (W, 34-20)	18-24-196-2-0

STEELERS CIRCLE THE WAGONS

- Prior to Pittsburgh's, 20-18, victory over Tampa Bay in Week 6, Tom Brady was 15-0 in his career against opponents that entered the game with one or fewer wins and four or more losses.
- Prior to Pittsburgh's, 20-18, victory over Tampa Bay in Week 6, the Steelers were
 0-6 in the Super Bowl era in the ensuing game after a loss by 35 or more points.
 The last time Pittsburgh rebonded from a 35 or more-point loss with a win in
 its next game was in Week 2 of 1962. The Steelers lost the season opener that
 season to Detroit. 45-7. only to knock off Dallas a week later. 30-28.
- Pittsburgh is 5-5 (.500) when entering a regular-season game with an singleseason four-game losing streak since the 1970 AFL-NFL merger.
- Pittsburgh has entered 10 regular-season games with an in-season four-game losing streak since the 1970 AFL-NFL merger, which is tied for the second-fewest in the Leaque over the span.

FEWEST REGULAR-SEASON GAMES WITH IN-SEASON FOUR-GAME LOSING STREAK SINCE 1970 AFL-NFL MERGER

RANK	TEAM	GAMES
1.	Baltimore Ravens	6
2.	Pittsburgh Steelers	10
	Miami Dolphins	
4.	Houston Texans	12
5.	Minnesota Vikings	13
	Dallas Cowboys	13

 Pittsburgh is 3-1 (.667) in the regular season when entering a game with an in-season four-game losing streak since 2007, Mike Tomlin's first year as Pittsburgh head coach, which is the fifth-highest in the League over the span.

BEST REGULAR-SEASON WIN PERCENTAGE WITH IN-SEASON FOUR-GAME LOSING STREAK SINCE 2007

RANK	TEAM	RECORD	WIN PCT.
1.	New England Patriots	1-0	1.000
2.	Pittsburgh Steelers	3-1	.750
	Minnesota Vikings	3-1	.750
	New Orleans Saints	3-1	.750
5.	Denver Broncos	5-2	.714

NO T.J. WATT

LB T.J. Watt has missed nine games in his career due to injury. The Steelers
dropped their first eight games without Watt before Week 6's victory vs. Tampa
Bav.

NINE GAMES WITHOUT T.J. WATT

DATE	OPP. (SCORE)	SACKS	QBH	TFL	PA
10/16/2022	vs. Tampa Bay (W, 20-18)	2.0	5	4	18
10/09/2022	at Buffalo (L, 3-38)	0.0	2	1	38
10/02/2022	vs. N.Y. Jets (L, 20-24)	1.0	6	5	24
09/22/2022	at Cleveland (L, 17-29)	2.0	4	3	29
09/18/2022	New England (L, 14-17)	0.0	3	1	17
11/21/2021	at L.A. Chargers (L, 37-41)	2.0	5	2	41
09/26/2021	vs. Cincinnati (L, 10-24)	0.0	0	2	24
01/03/2021	at Cleveland (L, 22-24)	4.0	4	6	24
09/24/2017	at Chicago (L, 17-23)	2.0	3	7	23
Steelers witho	ut Watt (1-8)	1.4	3.6	3.4	26.4
Steelers with \	Watt (52-24-2)	3.5	7.1	5.9	20.4

DATE	OPP. (SCORE)	TOTAL DEF.	RUSH DEF.
10/16/2022	vs. Tampa Bay	68-304-4.5	26-75-2.9
10/09/2022	at Buffalo	54-552-10.2	18-120-6.7
10/02/2022	vs. N.Y. Jets	67-348-5.2	29-98-3.4
09/22/2022	at Cleveland	71-376-5.3	38-171-4.5
09/18/2022	New England	66-376-5.7	31-124-4.0
11/21/2021	at L.A. Chargers	69-533-7.7	26-159-6.1
09/26/2021	vs. Cincinnati	42-268-6.4	24-96-4.0
01/03/2021	at Cleveland	62-358-5.8	31-192-6.2
09/24/2017	at Chicago	62-306-4.9	38-222-4.9
Steelers without Watt (1-8)		62.3-380.1-6.1	29.0-139.7-4.8
Steelers with \	Watt (52-24-2)	63.2-230.6-5.1	26.2-111.7-4.3

STARTING 2-4

- Pittsburgh has opened eight seasons in franchise history with a 2-4 record, including 1976 when the Steelers still reached the playoffs.
- Pittsburgh has finished with a .500 record in each of the last three seasons in which it opened with a 2-4 record (2019, 2013 and 2006).

EIGHT TIMES STEELERS STARTED 2-4 SINCE 1970 AFL-NFL MERGER

YEAR	W	L	T	PCT.	PLAYOFF RESULT
2022	-	-	-	-	-
2019	8	8	0	.500	-
2013	8	8	0	.500	-
2006	8	8	0	.500	-
2003	6	10	0	.375	-
1985	7	9	0	.438	-
1976	10	4	0	.714	Lost Conference Title
1970	5	9	0	.357	-
Indicates reached playoffs					

GAME NOTES

• Fifteen teams that opened the season with a 1-4 record since 1970 have reached MOST VICTORIES IN ONE-SCORE GAMES SINCE 2021 the playoffs.

FIFTEEN TIMES NFL TEAM STARTED 1-4 AND REACHED PLAYOFFS

YEAR	TEAM	REC.	PLAYOFF RESULT
2020	Washington Commanders	7-9	Lost WC
2018	Indianapolis Colts	10-6	Lost Div
2016	Miami Dolphins	10-6	Lost WC
2015	Houston Texans	9-7	Lost WC
2015	Kansas City Chiefs	11-5	Lost Div
2011	Denver Broncos	8-8	Lost Div
2004	Green Bay Packers	10-6	Lost WC
2002	New York Jets	9-7	Lost Div
2002	Tennessee Titans	11-5	Lost Conf
1993	Houston Oilers	12-4	Lost Div
1992	San Diego Chargers	11-5	Lost Div
1983	Detroit Lions	9-7	Lost Div
1976	Pittsburgh Steelers	10-4	Lost Conf
1975	Baltimore Colts	10-4	Lost Div
1970	Cincinnati Bengals	8-6	Lost Div

DON'T LEAVE EARLY

- · Pittsburgh opened 2022 with consecutive games decided by one score (eight points or less). The Steelers edged Cincinnati, 23-20, in overtime in Week 1 and lost to New England, 17-14, in Week 2.
- Pittsburgh played its third game of 2022 decided by one score in Week 4 vs. N.Y. Jets (L, 24-20).
- The Steelers picked up their second one-score victory of the season in Week 6. Pittsburgh edged Tampa Bay, 20-18.
- · The Steelers have played four one-score games already in 2022. The four onescore games are tied for the fifth-most in the NFL this season.

MOST ONE-SCORE GAMES IN 2022

RANK	TEAM	GAMES
1.	N.Y. Giants	6
2.	Indianapolis Colts	5
	New Orleans Saints	5
	Atlanta Falcons	5
t-5.	Pittsburgh Steelers	4

· Pittsburgh's 15 one-score games are tied for the third-most in the NFL since the start of the 2021 season.

MOST ONE-SCORE GAMES SINCE 2021

RANK	TEAM	GAMES
1.	Minnesota Vikings	18
2.	Baltimore Ravens	16
3.	Pittsburgh Steelers	15
	Cleveland Browns	15
5.	Atlanta Falcons	14

- The Steelers own a 10-4-1 (.700) record in one-score games since the start of the 2021 season.
- · Pittsburgh's 10 victories in one-score games are tied for the most in the NFL since the start of the 2021 season.

RANK	TEAM	WINS
1.	Pittsburgh Steelers	10
	Minnesota Vikings	10
3.	Atlanta Falcons	9
	Tennessee Titans	9
5.	Green Bay Packers	8
	N.Y. Giants	8

· The Steelers' .700 winning percentage in one-score games is tied for the secondhighest in the NFL (min. 10 games) since the start of the 2021 season.

HIGHEST WIN PERCENTAGE IN ONE-SCORE GAMES SINCE 2021 (MIN. 10 GAMES)

RANK	TEAM	RECORD	WIN PCT.
1.	Tennessee Titans	9-3	.750
2.	Pittsburgh Steelers	10-4-1	.700
	Dallas Cowboys	7-3	.700
4.	Green Bay Packers	8-4	.667
	N.Y. Giants	8-4	.667

· Pittsburgh's 17 victories in one-score games are the most in the NFL since the start of the 2020 season.

MOST VICTORIES IN ONE-SCORE GAMES SINCE 2020

RANK	TEAM	WINS
1.	Pittsburgh Steelers	17
2.	Tennessee Titans	16
	Minnesota Vikings	16
4.	Kansas City Chiefs	15
5.	Cleveland Browns	13
	Seattle Seahawks	13
	N.Y. Giants	13

 The Steelers' .729 winning percentage in one-score games is the second-highest in the NFL (min. 15 games) since the start of the 2020 season.

HIGHEST WIN PERCENTAGE IN ONE-SCORE GAMES SINCE 2020 (MIN. 15 GAMES)

RANK	TEAM	RECORD	WIN PCT.
1.	Tennessee Titans	16-5	.762
2.	Pittsburgh Steelers	17-6-1	.729
3.	Kansas City Chiefs	15-6	.714
4.	Green Bay Packers	12-6	.667
	Tampa Bay Buccaneers	10-5	.667

HALFTIME GOT YOU DOWN

 Pittsburgh has won seven games when trailing at halftime since the start of the 2020 season, which is tied for the second-most in the NFL over the span.

MOST VICTORIES WHEN TRAILING AT HALFTIME SINCE 2020

RANK	TEAM	WINS
1.	Kansas City Chiefs	10
2.	Pittsburgh Steelers	7
	Tampa Bay Buccaneers	7
4.	Tennessee Titans	6
	Arizona Cardinals	6
	Indianapolis Colts	6

 Pittsburgh has won four games in which it trailed by 10 or more points at halftime since the start of the 2020 season, which is the most in the League.

MOST VICTORIES WHEN TRAILING BY 10+ POINTS AT HALFTIME SINCE

RANK	TEAM	WINS
1.	Pittsburgh Steelers	4
2.	Tampa Bay Buccaneers	3
3.	Six teams tied with	2

 Pittsburgh's .444 winning percentage in games in which it trailed by 10 or more points at halftime is the highest in the NFL since the start of the 2020 season.

BEST WIN PERCENTAGE WHEN TRAILING BY 10+ POINTS AT HALFTIME SINCE 2020

RANK	TEAM	RECORD	WIN PCT.
1.	Pittsburgh Steelers	4-5	.444
2.	Kansas City Chiefs	2-4	.333
	Tampa Bay Buccaneers	3-6	.333
	Arizona Cardinals	2-4	.333
5.	Seattle Seahawks	1-3	.250
	Buffalo Bills	1-3	.250

 Pittsburgh has won five games in which it trailed by 10 or more points in the second half since the start of the 2020 season, which is the most in the League.

MOST VICTORIES WHEN TRAILING BY 10+ POINTS IN SECOND HALF SINCE 2020

RANK	TEAM	WINS
1.	Pittsburgh Steelers	5
2.	Kansas City Chiefs	4
	Tampa Bay Buccaneers	4
	Chicago Bears	4
	Tennessee Titans	4
	N.Y. Giants	4
	Minnesota Vikings	4

 Pittsburgh's .313 winning percentage in games in which it trailed by 10 or more points in the second-highest in the NFL since the start of the 2020 season (min. 10 games).

BEST WIN PERCENTAGE WHEN TRAILING BY 10+ POINTS IN SECOND HALF SINCE 2020 (MIN. 10 GAMES)

RANK	TEAM	RECORD	WIN PCT.
1.	Tampa Bay Buccaneers	4-8	.333
2.	Pittsburgh Steelers	5-11	.313
3.	Tennessee Titans	4-9	.308
4.	Baltimore Ravens	3-8	.273
5.	Minnesota Vikings	4-12	.250

 The Steelers have won six games in which they trailed by 10 or more points since the start of the 2020 season, which is tied for the most in the NFL over the span.

MOST VICTORIES WHEN TRAILING BY 10+ POINTS SINCE 2020

RANK	TEAM	WINS
1.	Pittsburgh Steelers	6
	Tampa Bay Buccaneers	6
	Kansas City Chiefs	6
4.	Six teams tied with	5

FOURTH QUARTER IS WINNING TIME

 The Steelers have won eight games when trailing at the end of the third quarter since the start of the 2020 season, which is the most in the NFL over the span.

MOST VICTORIES WHEN TRAILING AFTER 3RD QUARTER SINCE 2020

RANK	TEAM	WINS
1.	Pittsburgh Steelers	8
2.	Chicago Bears	6
	L.A. Chargers	6
4.	Tennessee Titans	5
	Kansas City Chiefs	5
	Miami Dolphins	5
	Indianapolis Colts	5
	Washington Commanders	5

 Pittsburgh's .386 winning percentage when trailing at the end of the third quarter is the highest in the NFL since the start of the 2020 season (min. 10 qames).

BEST WIN PERCENTAGE WHEN TRAILING AT HALFTIME SINCE 2020 (MIN. 10 GAMES)

RANK	TEAM	RECORD	WIN PCT.
1.	Pittsburgh Steelers	8-13-1	.386
2.	L.A. Chargers	6-11	.353
3.	Indianapolis Colts	5-10-1	.344
4.	Tennessee Titans	5-10	.333
5.	Baltimore Ravens	4-9	.308

OCTOBER REIGN

- Since 1995, Pittsburgh owns the NFL's best record in the month of October with a 75-31 (.708) mark.
- Since 1995, Pittsburgh has been undefeated in October seven times (1997, 2000, 2001, 2004, 2009, 2018, 2020).

BEST OCTOBER WIN PERCENTAGE SINCE 1995

RANK	TEAM	W	L	T	WIN PCT.
1.	Pittsburgh Steelers	75	31	0	.708
2.	New England Patriots	80	36	0	.690
3.	Green Bay Packers	65	35	0	.650
4.	New Orleans Saints	67	42	0	.615
5.	Kansas City Chiefs	63	44	0	.589
	Philadelphia Eagles	63	44	0	.589

• Since 1995, Pittsburgh is 33-19 (.635) in road games in the month of October.

BEST OCTOBER ROAD WIN PERCENTAGE SINCE 1995

RANK	TEAM	W	L	Т	WIN PCT.
1.	New England Patriots	37	20	0	.649
2.	Pittsburgh Steelers	33	19	0	.635
3.	New Orleans Saints	30	19	0	.612
4.	Green Bay Packers	28	22	0	.560
5.	Kansas City Chiefs	27	22	0	.551

• Since 1995, Pittsburgh is 42-12 (.778) in home games in the month of October.

BEST OCTOBER HOME WIN PERCENTAGE SINCE 1995

RANK	TEAM	W	L	T	WIN PCT.
1.	Pittsburgh Steelers	42	12	0	.778
2.	Green Bay Packers	37	13	0	.740
3.	New England Patriots	43	16	0	.729
4.	Indianapolis Colts	35	16	0	.686
5.	Philadelphia Eagles	36	18	0	.667

- Pittsburgh owns a 42-17 (.712) record in the month of October since 2007.
- The Steelers' 42 victories in the month of October since 2007 are tied for the third-most in the NFL over the span.

MOST OCTOBER VICTORIES SINCE 2007

RANK	TEAM	WINS
1.	New England Patriots	52
2.	New Orleans Saints	45
3.	Pittsburgh Steelers	42
	Green Bay Packers	42
5.	Indianapolis Colts	35
	N.Y. Giants	35

• Pittsburgh's .712 winning percentage in the month of October since 2007 is the fourth-highest in the NFL over the span.

BEST OCTOBER WIN PERCENTAGE SINCE 2007

RANK	TEAM	W	L	T	WIN PCT.
1.	New England Patriots	52	14	0	.788
2.	New Orleans Saints	45	15	0	.750
3.	Green Bay Packers	42	16	0	.724
4.	Pittsburgh Steelers	42	17	0	.712
5.	Indianapolis Colts	35	26	0	.574

• Pittsburgh's 25 home victories in the month of October since 2007 are tied for the second-most in the NFL over the span.

MOST OCTOBER HOME VICTORIES SINCE 2007

RANK	TEAM	WINS
1.	New England Patriots	28
2.	Pittsburgh Steelers	25
	New Orleans Saints	25
4.	Green Bay Packers	23
5.	Houston Texans	21

Pittsburgh is 25-7 (.781) in home games in the month of October, which is the • The franchise record for points in any quarter is 28, accomplished five times in third-highest in the NFL since 2007.

HIGHEST OCTOBER HOME WINNING PERCENTAGE SINCE 2007

RANK	TEAM	RECORD	WIN PCT.
1.	New England Patriots	28-6	.824
2.	New Orleans Saints	25-6	.806
3.	Pittsburgh Steelers	25-7	.781
4.	Green Bay Packers	23-7	.767
5.	Indianapolis Colts	19-7	.731

· Pittsburgh's 17 road victories in the month of October since 2007 are tied for the fifth-most in the NFL over the span.

MOST OCTOBER ROAD VICTORIES SINCE 2007

RANK	TEAM	WINS
1.	New England Patriots	24
2.	New Orleans Saints	20
3.	Seattle Seahawks	19
	Green Bay Packers	19
5.	Pittsburgh Steelers	17
	Buffalo Bills	17
	Philadelphia Eagles	17

• Pittsburgh is 17-10 (.630) in road games in the month of October, which is the fourth-highest in the NFL since 2007.

HIGHEST OCTORER ROAD WINNING PERCENTAGE SINCE 2007

RANK	TEAM	RECORD	WIN PCT.
1.	New England Patriots	24-8	.750
2.	New Orleans Saints	20-9	.690
3.	Green Bay Packers	19-9	.679
4.	Pittsburgh Steelers	17-10	.630
5.	Kansas City Chiefs	16-12	.571

FOURTH QUARTER EXPLOSION

 Pittsburgh has scored 197 points in the fourth quarter since the start of the 2021 season, which is the third-most in the NFL.

MOST FOURTH-QUARTER POINTS SINCE 2021

RANK	TEAM	PTS
1.	New Orleans Saints	222
2.	L.A. Chargers	198
3.	Pittsburgh Steelers	197
4.	New England Patriots	195
5.	Buffalo Bills	184

· Pittsburgh owns a 42-point scoring margin (197-155) in the fourth quarter since the start of the 2021 season, which is the seventh-best in the NFL.

LARGEST FOURTH-OUARTER SCORING MARGIN SINCE 2021

RANK	TEAM	MARGIN
1.	New England Patriots	+94
2.	Buffalo Bills	+80
3.	New Orleans Saints	+73
4.	Dallas Cowboys	+57
5.	Tampa Bay Buccaneers	+56
7.	Pittsburgh Steelers	+42

- Steelers' history. The Steelers' 27 fourth-quarter points vs. Los Angeles in Week 11 are tied for the sixth-most in any quarter in franchise history.
- · Pittsburgh's 27 fourth-quarter points vs. Los Angeles in Week 11 are the secondmost in the fourth quarter of a road game and second-most in any quarter of a road game in franchise history.

MOST POINTS IN 4TH QUARTER IN FRANCHISE HISTORY

RANK	UPP, DATE	PTS
1.	at N.Y. Jets, 12/13/1986	28
	vs. N.Y. Giants, 11/30/1952	28
3.	at L.A. Chargers, 11/21/2021	27
4.	at Cincinnati, 12/7/2014	25
5.	vs. Tennessee, 11/1/1998	24

MOST POINTS IN ANY QUARTER IN FRANCHISE HISTORY

RANK	OPP. DATE (QUARTER)	PTS
1.	vs. Indianapolis, 10/26/2014 (2nd)	28
	vs. Cincinnati, 12/4/2011 (2nd)	28
	at N.Y. Jets, 12/13/1986 (4th)	28
	vs. Chicago Cardinals, 12/13/1959 (2nd)	28
	vs. N.Y. Giants, 11/30/1952 (4th)	28
6.	at L.A. Chargers, 11/21/2021 (4th)	27
	vs. Cleveland, 10/17/1954 (2nd)	27

STEELERS 2022 TEAM CAPTAINS

- The Steelers selected five players to serve as team captains for the 2022 season determined by a vote of their teammates.
- QB Mitch Trubisky and RB Najee Harris were selected to serve as offensive captains, DT Cameron Heyward and LB T.J. Watt were picked to serve as defensive captains and S Miles Killebrew was chosen to serve as the special
- Heyward was selected as a defensive captain for the eighth consecutive year
 BEST REGULAR-SEASON WIN PERCENTAGE IN THE FREE AGENCY ERA (2015-22).
- Only four players in franchise history have been selected captain more than Heyward -- Ben Roethlisberger (13), Sam Davis (11), Andy Russell (10) and Mike Webster (nine).
- · Watt was named captain for the second time in his career.
- · Harris, Killebrew and Trubisky were each named captain for the first time.

OUT OF THE GATES

- The Steelers first TD of the 2022 season was a S Minkah Fitzpatrick 31-vard interception return. It was the first non-offensive TD to open the regular season since Sept. 10, 2017 at Cleveland when Anthony Chickillo recovered a blocked punt for a TD.
- It was the first defensive TD to open the regular season since Sept. 13, 1987 vs. San Francisco when Delton Hall returned a fumble 50 yards for a TD.
- The Steelers had never previously opened the regular season with an interception return for TD in franchise history.

WALKOFF WIN

- Pittsburgh defeated Cincinnati in Week 1 after K Chris Boswell connected on a 53-vard field goal in overtime to win the game, 23-20.
- The Steelers played in three overtime games in 2021. Pittsburgh went 2-0-1 in
- The Steelers four overtime games are tied for the second-most in the NFL since the start of the 2021 season.

MOST OVERTIME GAMES SINCE 2021

RANK	TEAM	GAMES
1.	Las Vegas Raiders	5
2.	Pittsburgh Steelers	4
	Baltimore Ravens	4
	Cincinnati Bengals	4
	Indianapolis Colts	4

Pittsburgh's .875 winning percentage in overtime games is the third-highest in the NFL (min. two games) since the start of the 2021 season.

HIGHEST OVERTIME WIN PERCENTAGE SINCE 2021 (MIN. TWO GAMES)

RANK	TEAM	RECORD	WIN PCT.
1.	San Francisco 49ers	2-0	1.000
	Green Bay Packers	2-0	1.000
3.	Pittsburgh Steelers	3-0-1	.875
4.	Las Vegas Raiders	4-1	.800
5.	Tennessee Titans	2-1	.667

 The Steelers are 26-21-4 (.541) in overtime games in franchise history (14-4-2. .750. at home) and to 8-4-2 (.682) at Acrisure Stadium.

WINNING ERA OF FREE AGENCY

- · Pittsburgh has the third-best regular-season record in the NFL during the free agency era (since 1993) with a 294-174-3 (.627) mark.
- . The Steelers are one of three teams (New England, 316; Green Bay, 300) with at least 275 regular-season wins since 1993.

MOST REGULAR-SEASON WINS IN THE FREE AGENCY ERA

RANK	TEAM	WINS
1.	New England Patriots	316
2.	Green Bay Packers	300
3.	Pittsburgh Steelers	294
4.	Indianapolis Colts	269
5.	Kansas City Chiefs	267

RANK	TEAM	RECORD	WIN PCT.
1.	New England Patriots	316-155	.671
2.	Green Bay Packers	300-169-2	.639
3.	Pittsburgh Steelers	294-174-3	.627
4.	Indianapolis Colts	269-201-1	.572
5.	Kansas City Chiefs	267-204	.567

Pittsburgh's 167 regular-season home victories during the free agency era (since 1993) are the third-most in the League.

MOST REGULAR-SEASON HOME WINS IN THE FREE AGENCY ERA

RANK	TEAM	WINS
1.	Green Bay Packers	179
2.	New England Patriots	174
3.	Pittsburgh Steelers	167
4.	Minnesota Vikings	157
5.	Denver Broncos	155

• Pittsburgh's .712 regular-season home winning percentage during the free agency era (since 1993) is the third-highest in the League.

BEST REGULAR-SEASON HOME RECORD IN THE FREE AGENCY ERA

RANK	TEAM	RECORD	WIN PCT.
1.	Green Bay Packers	179-55-2	.763
2.	New England Patriots	174-61	.740
3.	Pittsburgh Steelers	167-67-2	.712
4.	Baltimore Ravens	144-67-1	.682
5.	Minnesota Vikings	157-78	.668

· Pittsburgh's 127 regular-season road victories during the free agency era (since 1993) are the second-most in the League.

MOST REGULAR-SEASON ROAD WINS IN THE FREE AGENCY ERA

RANK	TEAM	WINS
1.	New England Patriots	142
2.	Pittsburgh Steelers	127
3.	Green Bay Packers	121
4.	New Orleans Saints	120
	Philadelphia Eagles	120

 Pittsburgh's .543 regular-season road winning percentage during the free
 BEST REGULAR-SEASON HOME WIN PERCENTAGE SINCE 1970 AFL-NFL agency era (since 1993) is the second-highest in the League.

BEST REGULAR-SEASON ROAD RECORD IN THE FREE AGENCY ERA

RANK	TEAM	RECORD	WIN PCT.
1.	New England Patriots	142-94	.602
2.	Pittsburgh Steelers	127-107-1	.543
3.	Green Bay Packers	121-114	.515
4.	Philadelphia Eagles	120-114-2	.513
5.	New Orleans Saints	120-115	.511

SINCE THE 1970 AFL-NFL MERGER

- Pittsburgh recorded its 497th regular-season win since the 1970 AFL-NFL merger in Week 6 vs. Tampa Bay.
- The Steelers are 497-314-4 (.612) during the regular season since 1970.
- The Steelers are the only team with at least 480 regular-season wins since the 1970 AFL-NFL merger.
- · Pittsburgh's 497 victories since the 1970 AFL-NFL merger are the most in the League.

MOST REGULAR-SEASON WINS SINCE 1970 AFL-NFL MERGER

RANK	TEAM	WINS
1.	Pittsburgh Steelers	497
2.	Dallas Cowboys	475
3.	New England Patriots	469
4.	Miami Dolphins	464
5.	Denver Broncos	458

• Pittsburgh's .612 winning percentage since the 1970 AFL-NFL merger is the highest in the League.

BEST REGULAR-SEASON WIN PERCENTAGE SINCE 1970 AFL-NFL MFRGFR

RANK	TEAM	RECORD	WIN PCT.
1.	Pittsburgh Steelers	497-314-4	.612
2.	Dallas Cowboys	475-340	.583
3.	New England Patriots	469-346	.575
	Miami Dolphins		
5.	Denver Broncos	458-350-6	.567

- · The Steelers own the best regular-season home record in the NFL with a 292-114-2 mark (.718) since 1970.
- The Steelers are the only team with at least 275 regular-season home wins since the 1970 AFL-NFL merger.
- Pittsburgh's 292 regular-season home victories since the 1970 AFL-NFL merger are the most in the League.

MOST REGULAR-SEASON HOME WINS SINCE 1970 AFL-NFL MERGER

RANK	TEAM	WINS
1.	Pittsburgh Steelers	292
2.	Denver Broncos	274
3.	Minnesota Vikings	272
4.		266
5.	New England Patriots	265

 Pittsburgh's .718 regular-season home winning percentage since the 1970 AFL-NFL merger is the highest in the League.

MERGER

RANK	TEAM	RECORD	WIN PCT.
1.	Pittsburgh Steelers	292-114-2	.718
2.	Baltimore Ravens	144-67-1	.682
3.	Denver Broncos	274-131-4	.676
4.	Minnesota Vikings	272-135-1	.668
5.	Miami Dolphins	266-140-1	.655

- · The Steelers own the second-best regular-season road record in the NFL with a 205-200-2 mark (.506) since 1970.
- The Steelers are one of four teams (Dallas, 211: New England, 204: San Francisco 203) with at least 200 regular-season road wins since the 1970 AFL-NFL merger.
- Pittsburgh's 205 regular-season road victories since the 1970 AFL-NFL merger are the second-most in the League.

MOST REGULAR-SEASON ROAD WINS SINCE 1970 AFL-NFL MERGER

RANK	TEAM	WINS
1.	Dallas Cowboys	211
2.	Pittsburgh Steelers	205
3.	New England Patriots	204
4.	San Francisco 49ers	203
5.	Miami Dolphins	198

 Pittsburgh's .506 regular-season road winning percentage since the 1970 AFL-NFL merger is the second-highest in the League.

BEST REGULAR-SEASON ROAD WIN PERCENTAGE SINCE 1970 AFL-NFL MERGER

RANK	TEAM	RECORD	WIN PCT.
1.	Dallas Cowboys	211-197	.517
2.	Pittsburgh Steelers	205-200-2	.506
3.	New England Patriots	204-204	.500
4.	San Francisco 49ers	203-205-1	.498
5.			

THE STANDARD IS THE STANDARD

 Pittsburgh has recorded 18 consecutive seasons with a .500 record or better. which is the longest active streak in the NFL and the longest streak in team history (previous record was 13, 1972-1984).

MOST ACTIVE CONSECUTIVE NON-LOSING SEASONS

RANK	TEAM	SEASONS	YEARS
1.	Pittsburgh Steelers	18	2004-21
2.	Kansas City Chiefs	9	2013-21
3.	Tennessee Titans	6	2016-21
4.	L.A. Rams	5	2017-21

MOST CONSECUTIVE NON-LOSING SEASONS SINCE 1970 AFL-NFL MFRGFR

RANK	TEAM	SEASONS	YEARS
1.	New England Patriots	19	2001-19
2.	Pittsburgh Steelers	18	2004-21
3.	San Francisco 49ers	16	1983-98
	Dallas Cowboys	16	1970-85
5.			
6.	Pittsburgh Steelers	13	1972-84
	Green Bay Packers	13	1992-2004

TOMLIN'S RECOR	_		
Overall	156	89	2
Home	89	34	1
Away	67	55	1
In overtime	9	7	2
Grass	124	64	2
Turf	32	25	0
Indoors	11	6	0
Outdoors	145	83	2
AFC	116	68	1
AFC North	63	28	1
AFC East	15	18	0
AFC South	23	7	0
AFC West	15	15	0
NFC	40	21	1
NFC North	9	6	1
NFC East	10	6	0
NFC South	9	4	0
NFC West	12	5	0
Playoffs	8	9	0
Wild Card	2	5	0
Divisional	3	2	0
Title Game	2	1	0
Super Bowl	1	1	0
On Sunday Night Football	18	13	0
On Monday Night Football	18	3	0
On Thursday Night Football	8	9	0
On Saturday	1	0	0
On Sunday at 1 pm ET	83	37	2
On Sunday at 4:25 pm ET	26	26	1
In September	28	25	1
In October	41	17	0
In November	39	21	1
In December	41	25	0
In January	7	1	0
Coming off a loss	54	32	0
Coming off a win	92	50	1
Coming off a tie	0	2	0
Opponent Coming off a loss	68	46	1
Opponent Coming off a win	77	38	0
Opponent Coming off a tie	1	0	0
Coming off a Bye	11	4	0
Opponent coming off a Bye	9	5	1
Scoring first	95	34	2
Opponent scores first	61	55	0
Leading at any point	154	54	2
Trailing at any point	91	88	1
Leading at halftime	110	21	1
Tied at halftime	12	9	1
Trailing at halftime	33	59	0
Decided by 3 points or fewer	34	28	2
Decided by 7 points or fewer	77	55	2
Decided by 8 pts or fewer	84	56	2
*Opp. Missed Playoffs	92	50	2
*Opp. Lost Wild Card	23	13	0
*Opp. Lost Divisional Playoff	27	11	0
*Opp. Lost Title Game	8	7	0
*Opp. Lost Title Game *Opp. Lost Super Bowl	4		0
*Opp. Won Super Bowl	14	6	0

TOMLIN'S RECORD WHEN	1 0 1 0
Tied after three quarters 10 8 Trailing after three quarters 26 64 Scoring 40+ points 11 0 Scoring 30-39 points 37 8 Scoring 20-29 points 80 28 Scoring 0-19 points 28 53 Allowing 40+ points 0 5 Allowing 30-39 points 5 23	0 1 0
Trailing after three quarters 26 64 Scoring 40+ points 11 0 Scoring 30-39 points 37 8 Scoring 20-29 points 80 28 Scoring 0-19 points 28 53 Allowing 40+ points 0 5 Allowing 30-39 points 5 23	0
Scoring 40+ points 11 0 Scoring 30-39 points 37 8 Scoring 20-29 points 80 28 Scoring 0-19 points 28 53 Allowing 40+ points 0 5 Allowing 30-39 points 5 23	+
Scoring 20-29 points 80 28 Scoring 0-19 points 28 53 Allowing 40+ points 0 5 Allowing 30-39 points 5 23	0
Scoring 0-19 points 28 53 Allowing 40+ points 0 5 Allowing 30-39 points 5 23	
Allowing 40+ points 0 5 Allowing 30-39 points 5 23	1
Allowing 30-39 points 5 23	1
	0
Allowing 20-29 points 46 46	0
	1
Allowing 0-19 Points 106 14	1
3 days rest 7 8	0
4 days rest 1 1	0
5 days rest 12 8	1
6 days rest 87 56	0
7 days rest 15 2	0
9 days rest 12 4	0
10 days rest 1 1	0
12 days rest 0 1	0
13 days rest 9 3	0
14 days rest 2 0	0
Opp. 3 days rest 7 8	0
Opp. 5 days rest 8 8	0
Opp. 6 days rest 98 54	0
Opp. 7 days rest 15 3	0
Opp. 8 days rest 1 0	0
Opp. 9 days rest 6 5	0
Opp. 10 days rest 2 1	0
Opp. 13 days rest 8 5	1
Opp. 14 days rest 1 0	0
Outrushing opponent 108 23	0
Getting outrushed 47 66	2
Rushing Yards tied 1 0	0
Passing for more yards 47 36	0
Passing for fewer yards 109 53	2
Outgaining opponent 119 40	2
Outgained by opponent 37 49	0
Clear 134 79	1
Rain 19 7	1
Snow 3 3	0
Below 32-degrees 14 6	0
Above 32-degrees 142 83	2
Winning time of possession 116 38	2
	0
Losing time of possession 40 51	0
Losing time of possession 40 51 Scoring a defensive TD 29 2	+
Scoring a defensive TD 29 2	10
Scoring a defensive TD 29 2 Allowing a defensive TD 7 13	0
Scoring a defensive TD292Allowing a defensive TD713Scoring a special teams TD110	0
Scoring a defensive TD 29 2 Allowing a defensive TD 7 13 Scoring a special teams TD 11 0 Allowing a special teams TD 6 7	0
Scoring a defensive TD 29 2 Allowing a defensive TD 7 13 Scoring a special teams TD 11 0 Allowing a special teams TD 6 7 Fewer penalty yards 83 52	0 0 1
Scoring a defensive TD 29 2 Allowing a defensive TD 7 13 Scoring a special teams TD 11 0 Allowing a special teams TD 6 7 Fewer penalty yards 83 52 More penalty yards 73 37	0 0 1
Scoring a defensive TD 29 2 Allowing a defensive TD 7 13 Scoring a special teams TD 11 0 Allowing a special teams TD 6 7 Fewer penalty yards 83 52 More penalty yards 73 37 Winning turnover battle 87 13	0 0 1 1 0
Scoring a defensive TD 29 2 Allowing a defensive TD 7 13 Scoring a special teams TD 11 0 Allowing a special teams TD 6 7 Fewer penalty yards 83 52 More penalty yards 73 37 Winning turnover battle 87 13 Losing turnover battle 26 57	0 0 1 1 0 2
Scoring a defensive TD 29 2 Allowing a defensive TD 7 13 Scoring a special teams TD 11 0 Allowing a special teams TD 6 7 Fewer penalty yards 83 52 More penalty yards 73 37 Winning turnover battle 87 13 Losing turnover battle 26 57 Tied turnover battled 43 19	0 0 1 1 0 2
Scoring a defensive TD 29 2 Allowing a defensive TD 7 13 Scoring a special teams TD 11 0 Allowing a special teams TD 6 7 Fewer penalty yards 83 52 More penalty yards 73 37 Winning turnover battle 87 13 Losing turnover battle 26 57 Tied turnover battled 43 19 -1 Turnovers 20 25	0 0 1 1 0 2 0
Scoring a defensive TD 29 2 Allowing a defensive TD 7 13 Scoring a special teams TD 11 0 Allowing a special teams TD 6 7 Fewer penalty yards 83 52 More penalty yards 73 37 Winning turnover battle 87 13 Losing turnover battle 26 57 Tied turnover battled 43 19 -1 Turnovers 20 25 -2 Turnovers 3 13	0 0 1 1 0 2 0 0
Scoring a defensive TD 29 2 Allowing a defensive TD 7 13 Scoring a special teams TD 11 0 Allowing a special teams TD 6 7 Fewer penalty yards 83 52 More penalty yards 73 37 Winning turnover battle 87 13 Losing turnover battle 26 57 Tied turnover battled 43 19 -1 Turnovers 20 25 -2 Turnovers 3 13 -3 Turnovers 3 8	0 0 1 1 0 2 0 0 0
Scoring a defensive TD 29 2 Allowing a defensive TD 7 13 Scoring a special teams TD 11 0 Allowing a special teams TD 6 7 Fewer penalty yards 83 52 More penalty yards 73 37 Winning turnover battle 87 13 Losing turnover battle 26 57 Tied turnover battled 43 19 -1 Turnovers 20 25 -2 Turnovers 3 13	0 0 1 1 0 2 0 0

TOMLIN'S RECORD	WE	EN	
-7 Turnovers	0	2	0
+1 Turnovers	39	11	0
+2 Turnovers	29	1	0
+3 Turnovers	11	1	0
+4 Turnovers	6	0	0
+5 Turnovers	1	0	0
+6 Turnovers	1	0	0
100-yard rusher	53	8	2
100-yard receiver	62	41	1
200-yard passer	119	65	2
200-yard rusher	2	0	0
200-yard receiver	2	1	0
300-yard passer	38	27	1
400-yard passer	4	7	0
500-yard passer	3	0	0
Opp. 100-yard rusher	13	23	2
Opp. 100-yard receiver	42	32	1
Opp. 200-yard passer	91	57	0
Opp. 200-yard rusher	0	2	0
Opp. 200-yard receiver	2	0	0
Opp. 300-yard passer	21	20	0
	4	1	0
Opp. 400-yard passer Opp. 500-yard passer	0	0	0
	_	4	0
Rookie Starting QB	3		
Vs. Rookie Starting QB	23	4	0
Arizona Cardinals	3	1	0
Atlanta Falcons	3	0	0
Baltimore Ravens	16	14	0
Buffalo Bills	5	3	0
Carolina Panthers	3	0	0
Chicago Bears	1	3	0
Cincinnati Bengals	23	8	0
Cleveland Browns	24	5	1
Dallas Cowboys	2	2	0
Denver Broncos	4	3	0
Detroit Lions	3	0	1
Green Bay Packers	3	1	0
Houston Texans	4	1	0
Indianapolis Colts	7	1	0
Jacksonville Jaguars	5	2	0
Kansas City Chiefs	5	4	0
Las Vegas Raiders	2	5	0
L.A. Chargers	4	3	0
L.A. Rams	4	0	0
Miami Dolphins	4	2	0
Minnesota Vikings	2	2	0
New England Patriots	3	8	0
New Orleans Saints	0	3	0
N.Y. Giants	3	1	0
N.Y. Jets	3	5	0
Philadelphia Eagles	2	2	0
San Francisco 49ers	2	2	0
Seattle Seahawks	3	2	0
Tampa Bay Buccaneers	3	1	0
Tennessee Titans	7	3	0
Washington Football Team	3	1	0
J			

TOMLIN AMONG THE BEST

- Mike Tomlin has led Pittsburgh to a 156-89-2 (.636) record in the regular season since becoming the team's head coach in 2007.
- Tomlin ranks 12th in NFL history with a regular-season record of 67 games over
 HEAD COACH WIN PERCENTAGE IN NFL HISTORY (MIN. 100 GAMES) 500

MOST GAMES ABOVE .500 BY HEAD COACH IN NFL HISTORY

RANK	COACH	GAMES > .500
8.	Marty Schottenheimer, 1984-2006	74
9.	John Madden, 1969-1978	71
10.	Tony Dungy, 1996-2008	70
11.	George Allen, 1966-1977	69
12.	Mike Tomlin, 2007-2022	67

- · Tomlin, Bill Belichick, Andy Reid and Marty Schottenheimer are the only coaches in NFL history with career records of 60 or more games over .500 not in the Pro Football Hall of Fame.
- Tomlin's 156 regular-season victories are the third-most in the NFL since 2007.

NFL HEAD COACH RECORDS SINCE 2007

RANK	COACH	RECORD		SUPER BOWL APPS.
1.	Bill Belichick	182-65	13	6
2.	Andy Reid	157-89-1	11	2
3.	Mike Tomlin	156-89-2	10	2
4.	John Harbaugh	140-91	9	1
5.	Mike McCarthy	139-86-2	10	1

· His 156 regular-season victories are the third-most among active coaches in the NFL.

MOST REGULAR-SEASON WINS BY AN ACTIVE NEL HEAD COACH

RANK	COACH	WINS
1.	Bill Belichick	293
2.	Andy Reid	237
3.	Mike Tomlin	156
4.	Pete Carroll	155
5.	Mike McCarthy	147

· Tomlin's 156 regular-season victories are the 18th-most in NFL history.

MOST REGULAR-SEASON WINS BY HEAD COACH IN NFL HISTORY

RANK	COACH	WINS
16.	Mike Holmgren	161
17.	Bud Grant	158
18.	Mike Tomlin	156
19.	Pete Carroll	155
20.	Joe Gibbs	154

 Tomlin's .636 regular-season win percentage is the 10th-highest in NFL history (minimum 100 games).

RANK	COACH	W	L	T	WIN PCT.
1.	John Madden	103	32	7	.759
2.	Vince Lombardi	96	34	6	.738
3.	George Allen	116	47	5	.712
4.	Blanton Collier	76	34	2	.691
5.	George Halas	318	148	31	.682
	Don Shula	328			.677
7.	Tony Dungy	139	69	0	.668
8.	Bill Belichick	293	146	0	.667
9.	George Seifert	114	62	0	.648
10.	Mike Tomlin	156	89	2	.636

· Tomlin's .636 regular-season win percentage is tied for the second-highest among active NFL head coaches (minimum 100 games).

ACTIVE HEAD COACH WINNING PERCENTAGE (MIN. 100 GAMES)

RANK	COACH	W	L	T	WIN PCT.
1.	Bill Belichick	293	146	0	.667
2.	Mike Tomlin	156	89	2	.636
3.	Andy Reid	237	137	1	.633
4.	Mike McCarthy	147	94	2	.609
5.	John Harbaugh	140	91	0	.606

PRIMETIME SPECIALIST

- Mike Tomlin has guided Pittsburgh to a 45-26 (.634) record in regular-season primetime games.
- Tomlin's 71 games coached in primetime (7 p.m. ET or later) are the third-most in the NFL since 2000.
- · Tomlin's 45 victories and .634 winning percentage (min. 50 games) in primetime games are the third-most and third-highest, respectively, in the NFL since 2000.

MOST NFL REGULAR-SEASON PRIMETIME GAMES COACHED

RANK	COACH	GAMES
1.	Andy Reid	95
2.	Bill Belichick	89
3.	Mike Tomlin	71
4.	Mike McCarthy	69
5.	Tom Coughlin	61

MOST NFL REGULAR-SEASON PRIMETIME WINS

RANK	COACH	WINS
1.	Bill Belichick	58
2.	Andy Reid	57
3.	Mike Tomlin	45
4.	Sean Payton	36
5.	Mike McCarthy	35

BEST REGULAR-SEASON PRIMETIME WIN PERCENTAGE (MIN. 50 GAMES)

RANK	COACH	W	L	T	WIN PCT.
1.	Bill Belichick	58	31	0	.652
2.	Sean Payton	36	20	0	.643
3.	Mike Tomlin	45	26	0	.634
4.	Andy Reid	57	38	0	.600
5.	Mike McCarthy	35	34	0	.507

- Tomlin's 45 victories in regular-season primetime games are the second-most in the NFL since 2007.
- Tomlin's .634 winning percentage in regular-season primetime games is the second-highest in the NFL since 2007 (min. 50 games).

MOST REGULAR-SEASON PRIMETIME WINS SINCE 2007

RANK	COACH	WINS
1.	Bill Belichick	46
2.	Mike Tomlin	45
3.	Andy Reid	40
4.	Sean Payton	34
5.	Mike McCarthy	33
	John Harbaugh	33
	Pete Carroll	33

BEST REGULAR-SEASON PRIMETIME WIN PERCENTAGE SINCE 2007 (MIN. 50 GAMES)

RANK	COACH	RECORD	WIN PCT.
1.	Bill Belichick	46-22	.676
2.	Mike Tomlin	45-26	.634
3.	Sean Payton	34-20	.630
4.	Andy Reid	40-31	.563
5.	Mike McCarthy	33-32	.508

TOMLIN VS. AFC

- During his career, Mike Tomlin's regular-season record against the AFC is 116-68-1 (.630).
- · Tomlin's 116 regular-season victories against the AFC are tied for the fifth-most in NFL history.

MOST REGULAR-SEASON WINS VS. AFC BY HEAD COACH IN NFL HISTORY

RANK	COACH	WINS
1.	Bill Belichick	219
	Don Shula	190
3.	Chuck Noll	147
4.	Marty Schottenheimer	142
5.	Mike Tomlin	116
	Mike Shanahan	116
7.	Bill Cowher	115
8.	Marv Levy	112
9.	Andy Reid	110
10.	Chuck Knox	109

• Tomlin's .630 regular-season winning percentage against the AFC is the fifthhighest in NFL history (min. 100 games).

BEST REGULAR-SEASON WIN PERCENTAGE VS. AFC BY HEAD COACH IN NFL HISTORY (MIN. 100 GAMES)

RANK	COACH	W	L	T	WIN PCT.
1.	Tony Dungy	79	29	0	.731
2.	John Madden	70	26	5	.724
3.	Bill Belichick	219	109	0	.668
4.	Andy Reid	110	57	1	.658
5.	Mike Tomlin	116	68	1	.630
6.					
7.	Bill Cowher	115	68	0	.628
8.	John Harbaugh	104	69	0	.601
9.	Marty Schottenheimer	142	95	1	.599
10.	Chuck Noll	147	105	1	.583

- Tomlin's regular-season home record against the AFC is 65-27 (.707).
- Tomlin's 65 regular-season home victories against the AFC are the seventh-most in NFL history.

MOST REGULAR-SEASON HOME WINS VS. AFC BY HEAD COACH IN NFL HISTORY

RANK	COACH	WINS
1.	Bill Belichick	122
2.		110
3.	Chuck Noll	91
4.	Marty Schottenheimer	84
5.	Mike Shanahan	68
6.	Chuck Knox	67
7.	Mike Tomlin	65
8.	Bill Cowher	64
	Marv Levy	64
	Dan Reeves	64

• Tomlin's .707 regular-season home winning percentage against the AFC is the ninth-highest in NFL history.

BEST REGULAR-SEASON HOME WIN PERCENTAGE VS. AFC BY HEAD COACH IN NFL HISTORY (MIN. 50 GAMES)

RANK	COACH	W	L	T	WIN PCT.
1.	John Madden	37	11	2	.765
2.	Tony Dungy	41	13	0	.759
3.	Bill Belichick	122	41	0	.748
4.					
5.	Chuck Noll	91	36	0	.717
6.	Chuck Knox	67	27	0	.713
7.	Marty Schottenheimer	84	34	0	.712
8.	Bill Cowher	64	26	0	.711
9.	Mike Tomlin	65	26	0	.714
10.	John Harbaugh	60	26	0	.698
8. 9.	Bill Cowher Mike Tomlin	64 65	26 26	0	.711 .714

Tomlin's regular-season road record against the AFC is 51-41-1 (.554).

• Tomlin's 51 regular-season road victories against the AFC are tied for the sixthmost in NFL history.

MOST REGULAR-SEASON ROAD WINS VS. AFC BY HEAD COACH IN NFL HISTORY

RANK	COACH	WINS
1.	Bill Belichick	97
	Don Shula	
3.	Marty Schottenheimer	58
4.	Chuck Noll	56
5.	Andy Reid	52
6.	Mike Tomlin	51
	Bill Cowher	51
8.	Jeff Fisher	49
9.	Mike Shanahan	48
	Marv Levy	48

• Tomlin's .554 regular-season road winning percentage against the AFC is the fifth-highest in NFL history (min. 50 games).

BEST REGULAR-SEASON ROAD WIN PERCENTAGE VS. AFC BY HEAD COACH IN NFL HISTORY (MIN. 50 GAMES)

RANK	COACH	W	L	T	WIN PCT.
1.	Tony Dungy	38	16	0	.704
2.	John Madden	33	15	3	.684
3.	Andy Reid	52	30	1	.633
4.	Bill Belichick	97	68	0	.588
5.	Mike Tomlin	51	41	1	.554
6.	Bill Cowher	51	42	0	.548
	Don Shula	80	70		
8.	John Harbaugh	43	43	0	.500
	Bill Parcells	32	32	0	.500
10.	Marty Schottenheimer	58	61	1	.487

• Tomlin's 116 regular-season victories against the AFC are the second-most in the NFL since 2007.

MOST REGULAR-SEASON WINS VS. AFC SINCE 2007

RANK	COACH	WINS
1.	Bill Belichick	137
2.	Mike Tomlin	116
3.	John Harbaugh	104
4.	Andy Reid	93
5.	Marvin Lewis	71

• Pittsburgh's 116 regular-season victories against the AFC under Tomlin are the second-most among AFC teams since 2007.

MOST REGULAR-SEASON WINS VS. AFC SINCE 2007

RANK	TEAM	WINS
1.	New England Patriots	137
2.	Pittsburgh Steelers	116
3.	Indianapolis Colts	108
4.	Baltimore Ravens	106
5.	L.A. Chargers	98

· Tomlin's .630 regular-season winning percentage against the AFC is the thirdhighest since 2007.

100 GAMES)

RANK	COACH	W	L	T	WIN PCT.
1.	Bill Belichick	137	47	0	.745
2.	Andy Reid	93	42	1	.688
3.	Mike Tomlin	116	68	1	.630
4.	John Harbaugh	104	69	0	.601
5.	Gary Kubiak	55	50	0	.524

· Pittsburgh's .630 regular-season winning percentage against the AFC under Tomlin is the second-highest among AFC teams since 2007.

BEST REGULAR-SEASON WIN PERCENTAGE VS. AFC SINCE 2007

RANK	TEAM	W	L	T	WIN PCT.
1.	New England Patriots	137	47	0	.745
2.	Pittsburgh Steelers	116	68	1	.630
3.	Indianapolis Colts	108	77	1	.583
4.	Baltimore Ravens	106	79	0	.573
5.	Kansas City Chiefs	98	87	0	.530

• Pittsburgh's 65 regular-season home victories against the AFC under Tomlin are the second-most among AFC teams since 2007.

MOST REGULAR-SEASON HOME WINS VS. AFC SINCE 2007

RANK	TEAM	WINS
1.	New England Patriots	78
2.	Pittsburgh Steelers	65
3.	Baltimore Ravens	63
4.	Indianapolis Colts	61
5.	Houston Texans	52
	L.A. Chargers	52

· Pittsburgh's .707 regular-season home winning percentage against the AFC under Tomlin is the second-highest among AFC teams since 2007.

BEST REGULAR-SEASON HOME WIN PERCENTAGE VS. AFC SINCE 2007

RANK	TEAM	W	L	T	WIN PCT.
1.	New England Patriots	78	13	0	.857
2.	Pittsburgh Steelers	65	27	0	.707
3.	Baltimore Ravens	63	30	0	.677
4.	Indianapolis Colts	61	32	0	.656
5.	Houston Texans	52	39	1	.571

· Pittsburgh's 51 regular-season road victories against the AFC under Tomlin are the second-most among AFC teams since 2007.

MOST REGULAR-SEASON ROAD WINS VS. AFC SINCE 2007

RANK	TEAM	WINS
1.	New England Patriots	59
2.	Pittsburgh Steelers	51
3.	Kansas City Chiefs	48
4.	Indianapolis Colts	47
5.	L.A. Chargers	46

• Pittsburgh's .554 regular-season road winning percentage against the AFC under • Tomlin's .643 career regular-season winning percentage is the seventh-highest Tomlin is the second-highest among AFC teams since 2007.

BEST REGULAR-SEASON ROAD WIN PERCENTAGE VS. AFC SINCE 2007

RANK	TEAM	W	L	T	WIN PCT.
1.	New England Patriots	59	34	0	.635
2.	Pittsburgh Steelers	51	41	1	.554
3.	Kansas City Chiefs	48	43	0	.527
4.	Indianapolis Colts	47	45	1	.511
5.	L.A. Chargers	46	47	0	.495

 Including the postseason, Tomlin has a .618 winning percentage (123-76-1) against the AFC during his 16 years.

TOMLIN IN 15

- In his first 15 seasons as the head coach of the Steelers. Mike Tomlin has an extensive list of accomplishments.
- · Tomlin's 154 regular-season wins in his first 15 seasons rank as the most wins in team history for any coach in his first 15 campaigns, and his two Super Bowl appearances rank second in the franchise for a coach in his first 15 seasons.
- Tomlin's 10 postseason berths rank tied for first in a coach's first 15 seasons with the Steelers and his seven division titles rank tied for second.

STEELERS HEAD COACHES RECORD THROUGH 15 SEASONS

RANK	COACH	RECORD	YEARS
1.	Mike Tomlin	154-85-1 (.643)	2007-21
2.	Bill Cowher	149-90-1 (.623)	1992-2006
3.	Chuck Noll	133-81-1 (.621)	1969-1983
RANK	COACH	SUPER BOWL APP.	SUPER BOWL WINS
1.	Chuck Noll	4 (1974, '75, '78, '79)	4 (1974, '75, '78, '79)
2.	Mike Tomlin	2 (2008, '10)	1 (2008)
	Bill Cowher	2 (1995, 2006)	1 (2006)
RANK	COACH	PLAYOFF APP.	YEARS
1.	Mike Tomlin	10	2007-08, '10-11, '14-17, '20-'21
	Bill Cowher	10	1992-97, 2001-02, '04-'05
	Chuck Noll	10	1972-79, 1982-83
RANK	COACH	DIVISION TITLES	YEARS
1.	Bill Cowher	8 (AFC Central/North)	1992, '94-97, 2001, '02, '04
2.	Mike Tomlin	7 (AFC North)	2007-08, '10, '14, '16-17, '20
	Chuck Noll	7 (AFC Central)	1972, '74-79

AMONG COACHES IN FIRST 15 YEARS

- Mike Tomlin earned his 154th regular-season victory in Week 18 of 2021 at Baltimore, and has accumulated a 154-85-2 regular-season record in his first 15 seasons as a head coach in the NFL (2007-21).
- Tomlin's 154 career regular-season victories are tied Pro Football Hall of Famer Don Shula (1963-77) for the most in a coach's first 15 career seasons.

MOST WINS AMONG NEL HEAD COACHES DURING FIRST 15 SEASONS

RANK	COACH	YEARS	WINS
1.	Mike Tomlin	2007-21	154
	Don Shula		
3.	Sean Payton	2006-21	152*
4.	Bill Cowher	1992-2006	149
5.	Bill Belichick	1991-95, 2000-09	148
*Does not i	nclude 2012 suspended season in	15 seasons count	

by a head coach in his first 15 career seasons.

BEST WIN PERCENTAGE AMONG NFL HEAD COACHES DURING FIRST 15 SEASONS

RANK	COACH	YEARS	WIN PCT.		
1.	George Halas	1920-29, 1933-37	.762		
2.					
3.	Curly Lambeau	1921-35	.693		
4.	Steve Owen	1930-44	.667		
5.	Paul Brown	1946-60	.648		
6.	Bud Grant	1967-81	.647		
7.	Mike Tomlin	2007-21	.643		
8.	Sean Payton	2006-21	.631*		
9.	Marty Schottenheimer	1984-98	.630		
10.	Chuck Knox	1973-87	.628		
*Does not i	*Does not include 2012 suspended season in 15 seasons count				

TOMLIN T-150 COACH

Mike Tomlin is the 20th head coach in NFL history to reach 150 career wins.

Tomlin registered 150 career victories in the fourth-fewest game in League

FEWEST GAMES COACHED TO 150 CAREER VICTORIES

RANK	PLAYER	GAMES
1.	Don Shula	204
2.	George Halas	223
3.	Curly Lambeau	228
4.	Mike Tomlin	232
5.	Bud Grant	239

WIN NO. 140

- Mike Tomlin earned his 140th regular-season win with the Steelers in the 28-24 victory at Baltimore in Week 8 of 2020.
- The game was Tomlin's 215th of his regular-season tenure, tying him with Curly Lambeau for the third-fewest games by an NFL head coach to secure 140 wins.

FEWEST NFL GAMES COACHED TO 140 WINS

RANK	HEAD COACH	TEAMS	GAMES
1.			
2.	George Halas	Chicago	210
3.	Mike Tomlin	Pittsburgh	215
	Curly Lambeau	Green Bay	215
5.	Joe Gibbs	Washington	216

LIMITING SACKS

· Since the start of the 2020 season, Pittsburgh ranks fourth in sacks allowed per pass attempt (4.1%) and ranks tied for fifth in the NFL in most games without allowing a sack (seven).

NFL FEWEST SACKS ALLOWED PER PASS ATTEMPT SINCE 2020

TEAM	SACKS ALLOWED PCT.
Tampa Bay Buccaneers	3.3
Kansas City Chiefs	3.9
Buffalo Bills	4.0
Pittsburgh Steelers	4.1
L.A. Chargers	4.5
	Kansas City Chiefs Buffalo Bills Pittsburgh Steelers

NEL MOST GAMES WITHOUT ALLOWING A SACK SINCE 2020

RANK	TEAM	GAMES
1.	Tampa Bay Buccaneers	12
2.	Buffalo Bills	9
3.	Kansas City Chiefs	8
	Cleveland Browns	8
5.	Pittsburgh Steelers	7
	San Francisco 49ers	7

· Pittsburgh has allowed 97 sacks since the start of the 2019 season, which is the second-fewest in the NFL over the span.

NFL FEWEST SACKS ALLOWED SINCE 2019

RANK	TEAM	SACKS ALLOWED	
1.	Kansas City Chiefs	88	
2.	Pittsburgh Steelers	97	
3.	L.A. Rams	100	
4.	Tampa Bay Buccaneers	101	
5.	Buffalo Bills	103	

PICKETT NO LONGER ON THE FENCE

- QB Kenny Pickett completed 34-of-52 passes (65.4 percent) for 327 yards, one interception and a 74.8 rating in first career start (Week 5 at Buffalo).
- Pickett set franchise records for pass completions, pass attempts and passing vards in first career start.

FRANCHISE OR RECORDS IN TEAM STARTING DEBUT

CATEGORY	NAME	STAT
Completions	Kenny Pickett	34
Attempts	Kenny Pickett	52
Completion Percentage	Devlin Hodges	75.0%
Passing Yards	Kenny Pickett	327
Passing TDs	Tommy Maddox	3
-	Earl Morrall	3
Quarterback Rating	Ted Marchibroda	120.0
Passing Yards/Attempt	Ron Smith	11.50

FRANCHISE OB RECORDS IN CAREER STARTING DEBUT

CATEGORY	NAME	STAT
Completions	Kenny Pickett	34
Attempts	Kenny Pickett	52
Completion Percentage	Devlin Hodges	75.0%
Passing Yards	Kenny Pickett	327
Passing TDs	Mason Rudolph	2
	Ron Smith	2
	Rudy Bukich	2
	Scott Campbell	2
Quarterback Rating	Ted Marchibroda	120.0
Passing Yards/Attempt	Ron Smith	11.50

- · Pickett's 34 completions are the most by a rookie quarterback in their first career start since the 1970 NFL-AFL merger (previous record was 32, Sam Bradford, St. Louis Rams, vs. Arizona Cardinals in 2010).
- Pickett's 52 pass attempts are tied for the third-most by a rookie quarterback in their first career start since the 1970 NFL-AFL merger (record is 55, Sam Bradford, St. Louis Rams, vs. Arizona Cardinals in 2010).
- Pickett's 327 passing yards are the eighth-most by a rookie quarterback in their first career start since the 1970 NFL-AFL merger (record is 422, Cam Newton, Carolina Panthers, at Arizona Cardinals in 2011).

NFL ROOKIE OB RECORDS IN CAREER STARTING DEBUT

CATEGORY	NAME	STAT
Completions	Kenny Pickett, 2022	34
Attempts	Sam Bradford, 2010	55
Completion Percentage	Marcus Mariota, 2015	86.7%
Passing Yards	Cam Newton, 2011	422
Passing TDs	Marcus Mariota, 2015	4
	Todd Bouman, 2001	4
Quarterback Rating	Marcus Mariota, 2015	158.3
Passing Yards/Attempt	Dennis Shaw	15.10

KENNY PICKETT RANKS IN NFL ROOKIE OB CAREER STARTING DEBUT

CATEGORY	STAT	RANK
Completions	34	1st
Attempts	52	2nd
Passing Yards	327	8th

- Pickett completed 11-of-18 passes (61.1 percent) for 67 yards, one TD and an 87.0 rating in Week 6 vs. Tampa Bay prior to leaving the game with an injury in the third quarter.
- Pickett threw a six-yard TD pass to RB Najee Harris on the Steelers opening drive of the game to give Pittsburgh a 7-0 lead with 7:38 remaining in the first
- Pickett was the 29th rookie guarterback to start vs. Tom Brady over his 23-year NFL career and rookie signal callers are 6-23 (.207) record vs. Brady.
- The six rookie signal callers to lead their teams to victories over a Tom Brady-led team include Kenny Pickett (2022), Geno Smith (2013), Russell Wilson (2012). Colt McCoy (2010), Mark Sanchez (2009) and Ben Roethlisberger (2004).
- Pickett snapped Brady's 12-game winning streak when starting against a rookie quarterback. The last rookie quarterback to ever beat Brady was Geno Smith in Week 7, 2013. The first rookie to ever beat Brady was the last guarterback the Steelers drafted in the 1st round, Ben Roethlisberger in Week 8, 2004.
- Brady is 10-3 in his career against quarterbacks making their first or second career start. The losses include today vs. Pittsburgh (Kenny Pickett), Week 2, 2009 at N.Y. Jets (Mark Sanchez) and Week 12, 2015 at Denver Broncos (Brock Osweiler). Ironically, all three signal callers were making their second career
- Pickett made his NFL debut in Week 4 vs. N.Y. Jets. He entered the game following halftime and completed 10-of-13 passes (76.9 percent) for 120 yards and a 65.1 rating.
- Pickett registered a one-yard TD run (the first of his career) with 7:22 remaining in the third guarter that gave the Steelers a 13-10 lead.
- Pickett became the first quarterback since the 1970 AFL-NFL merger to have multiple rushing TDs in his first career game
- · Pickett registered a two-yard TD run (the second of his career) with 13:41 remaining in the fourth quarter that gave the Steelers a 20-10 lead.
- Pickett is the first rookie quarterback in franchise history with multiple rushing TDs in a single game.
- · Pickett is the fifth guarterback in franchise history with multiple rushing TDs in a single game and first since Kordell Stewart at San Diego Chargers (12/24/2000).
- Pickett joins Kordell Stewart (six times), Bubby Brister (once), Mark Malone (once) and Terry Bradshaw (three times) as quarterbacks in franchise history with multiple rushing TDs in a single game.

MITCH TRUBISKY

- QB Mitch Trubisky completed 9-of-12 passes (75.0 percent) for 144 yards, one TD and a 142.4 rating in Week 6 vs. Tampa Bay after entering the game following a third-quarter injury to Kenny Pickett.
- Trubisky threw a six-yard TD pass to WR Chase Claypool to give Pittsburgh a 20-12 lead with 9:55 remaining in the fourth quarter.
- Trubisky was lights out on third down against the Buccaneers. He completed 5-of-7 passes (71.4 percent) for 118 yards on third down, including five completions that netted a first down.

TRURISKY ON THIRD DOWN VS. TAMPA RAY

QTR	LOS	DIST	PLAY	
3	PIT 20	3rd-15	Pass to Chase Claypool to PIT 36 for 16 yards	
3	PIT 41	3rd-5	Pass incomplete to Diontae Johnson	
3	TB 47	3rd-5	Pass incomplete to Jaylen Warren	
4	PIT 26	3rd-13	Pass to George Pickens to PIT 40 for 14 yards	
4	PIT 44	3rd-6	Pass to Co. Heyward to TB 11 for 45 yards	
4	PIT 20	3rd-15	Pass to Chase Claypool to PIT 37 for 17 yards	
4	PIT 36	3rd-11	Pass to Chase Claypool to TB 38 for 26 yards	

- Trubisky converted a guartet of third down plays of longer than 11 yards in the second half vs. Tampa Bay in Week 6.
- The four such third-down conversions (11+ yards) are the most by a Steelers guarterback since Ben Roethlisberger had four at Denver in Week 1 of 2012.

MOST THIRD-DOWN PASS CONVERSIONS OF 11+ YARDS BY STEELERS **QB SINCE 2000**

RK	PLAYER, OPP.	YEAR	3RD 11+ YDS
1.	Mitch Trubisky vs. Tampa Bay	2022, Wk 6	4
	Ben Roethlisberger at Denver	2012, Wk 1	4
3.	Ben Roethlisberger vs. Tennessee	2020, Wk 7	3
	Mason Rudolph vs. Miami	2019, Wk 8	3
	Ben Roethlisberger vs. New England	2011, Wk 8	3
	Tommy Maddox vs. Cincinnati	2003, Wk 13	3

- Trubisky is 30-24 (.556) in his career as a starter, including a 26-16 (.619) mark since the start of 2018.
- His .556 career winning percentage is the ninth-highest by an active QB in the League with a minimum of 50 starts.

HIGHEST CAREER WIN PERCENTAGE (ACTIVE OB. MIN. 50 STARTS)

RANK	PLAYER	W	L	T	WIN PCT.
1.	Patrick Mahomes	54	15	0	.783
2.	Tom Brady	246	76	0	.764
3.	Lamar Jackson	40	15	0	.727
4.	Jimmy Garoppolo	35	16	0	.686
5.	Aaron Rodgers	142	69	1	.672
6.	Josh Allen	44	22	0	.667
7.	Russell Wilson	106	56	1	.653
8.	Dak Prescott	53	33	0	.616
9.	Mitch Trubisky	30	24	0	.556
10.	Joe Flacco	99	80	0	.553

- · Pittsburgh owns an 10-30-1 (.256) record since 1952 when its quarterback makes his Steelers starting debut, including 5-13-1 (.289) mark on the road.
- The 10 signal callers to pick up victories in their first career start with the franchise include: Trubisky (2022), Devlin Hodges (2019), Charlie Batch (2005), Ben Roethlisberger (2004), Steve Bono (1987), Mike Kruczek (1976), Bobby Layne (1958), Earl Morrall (1957), Jack Scarbath (1956) and Ted Marchibroda (1956).
- The five signal callers to pick up road victories in their first career start with the franchise include: Trubisky (2022), Devlin Hodges (2019), Charlie Batch (2005), Ben Roethlisberger (2004) and Steve Bono (1987).
- The Steelers are 3-8 (.273) in season openers when its quarterback makes his Steelers starting debut.
- · The three signal callers to pick up season-opening victories in their first career start with the franchise include: Trubisky (2022), Earl Morrall (1957) and Ted Marchibroda (1956).
- · Pittsburgh is 2-2 (.500) against Cincinnati when its guarterback makes his Steelers starting debut.

- The two signal callers to pick up season-opening victories in their first career start with the franchise include against Cincinnati: Trubisky (2022) and Mike Kruczek (1976).
- Trubisky is the first quarterback to not throw an interception in his Steelers starting debut since Michael Vick vs. Baltimore on Oct. 1, 2015.
- · Trubisky is the first quarterback to not throw an interception in his Steelers starting debut (on the road) since Jim Miller at Jacksonville on Sept. 1, 1996.

PICK(ENS) OF THE LITTER

WR George Pickens has caught 20 passes for 271 yards in 2022. His 20 receptions and 271 yards rank tied for fifth and eighth, respectively, by a player in franchise history over their first six career games played.

MOST RECEPTIONS BY STEELERS PLAYER IN FIRST SIX GAMES

RANK	PLAYER	REC.
1.	Najee Harris	34
2.	Troy Edwards	25
3.	Eli Rogers	23
4.	Louis Lipps	21
5.	George Pickens	20
	Diontae Johnson	20
	Le'Veon Bell	20
	Dennis Hughes	20
	Antwaan Randle El	20

MOST RECEIVING YARDS BY STEELERS PLAYER IN FIRST SIX GAMES

RANK	PLAYER	YDS
1.	Louis Lipps	463
2.	Ron Shanklin	424
3.	Martavis Bryant	344
4.	Chase Claypool	333
5.	Mike Wallace	296
6.	Troy Edwards	285
7.	Eli Rogers	280
8.	George Pickens	277
9.	Najee Harris	244
10.	Antwaan Randle El	243

- · Pickens caught six passes for a team-high 83 yards, including a 29-yard reception, in Week 5 at Buffalo.
- Pickens caught six passes for 102 vards in Week 4 vs. N.Y. Jets. He set singlegame career highs in both receptions and receiving yards.
- Pickens recorded the first 100-yard receiving game by a Steelers wideout since Diontae Johnson in 2021 vs. Baltimore (12/05/21).
- Pickens registered the first 100-vard receiving game by a Steelers rookie since Najee Harris in 2021 vs. Cincinnati (09/26/21).
- Pickens recorded the first 100-yard receiving game by a Steelers rookie wideout since Chase Claypool in 2020 at Cleveland (01/03/21).
 - Pickens is the sixth player (fifth wideout) in franchise history to register a 100vard receiving game prior to Week 5 of his rookie season.

STEELERS WITH 100-YD REC. GAME BEFORE WEEK 5 OF ROOKIE SEASON

YEAR	PLAYER, OPP.	REC	YDS	TD
2022, Week 4	George Pickens vs. N.Y. Jets	6	102	0
2021, Week 3	Najee Harris vs. Cincinnati Bengals	14	102	0
2009, Week 3	Mike Wallace at Cincinnati Bengals	7	102	0
1987, Week 3	Joey Clinkscales at Atlanta Falcons	6	150	1
1984, Week 1	Louis Lipps vs. Kansas City Chiefs	6	183	2
1970, Week 2	Ron Shanklin at Denver Broncos	6	123	0

 Pickens is the third rookie wide receiver to register a 100-yard receiving game
 PLAYERS WITH 1,000+ RUSH YARDS, 500+ REC. YARDS SINCE 2021 this season.

ROOKIE WIDE RECEIVERS WITH 100-YD REC. GAME

WEEK	PLAYER, OPP.	REC	YDS	TD
Week 4	George Pickens vs. N.Y. Jets	6	102	0
Week 3	Chris Olave at Carolina Panthers	9	147	0
Week 2	Garrett Wilson at Cleveland Browns	8	102	2

NAJEE HARRIS (ING) OPPOSING DEFENSES

- RB Najee Harris connected with QB Kenny Pickett for a six-yard TD pass that gave the Steelers a 7-0 lead with 7:38 left in the first quarter in Week 6 vs. Tampa Bay. He registered his third scrimmage TD of the season and 13th of his career. Harris recorded his second TD catch of the season and fifth of his career. He has registered 418 scrimmage vards (104.5 per game) in his past four home games.
- · Harris went 430 scrimmage touches (347 rushes and 83 receptions) to open his career without a fumble, which was tied for the seventh-most scrimmage touches (sixth among running backs) without a fumble to open a career in NFL history.
- · Harris' only career fumble came when the Steelers were attempting multiple laterals on the final play of the Week 3 loss at Cleveland.

MOST CONSECUTIVE SCRIMMAGE TOUCHES TO BEGIN CAREER WITHOUT FUMBLE (SINCE 1991)

RANK	PLAYER	TOUCHES	START	END
1.	Jamaal Williams	747	09/10/2017	12/05/2021
2.	Phillip Lindsay	717	09/09/2018	Active
3.	James White	631	09/29/2014	11/09/2020
4.	BenJarvus Green-Ellis	590	10/12/2008	09/23/2012
5.	Marvin Jones Jr.	533	09/30/2012	Active
6.	Jerick McKinnon	433	09/07/2014	10/01/2017
7.	Najee Harris	430	09/12/2021	09/22/2022
	Darnay Scott	430	09/04/1994	12/29/2002
9.	Deion Branch	409	09/09/2002	09/26/2010
10.	Cordarrelle Patterson	401	09/08/2013	09/19/2021

· Harris has 390 career rushes without a fumble, which is the fifth-most rushes without a fumble to open a career in NFL history.

MOST CONSECUTIVE RUSHES TO BEGIN CAREER WITHOUT FUMBLE (SINCE 1991)

RANK	PLAYER	TOUCHES	START	END
1.	Phillip Lindsay	636	09/09/2018	Active
2.	Saquon Barkley	606	09/09/2018	12/19/2021
3.	Jamaal Williams	603	09/10/2017	12/05/2021
4.	BenJarvus Green-Ellis	560	10/20/2008	09/23/2012
5.	Najee Harris	390	09/12/2021	Active
6.	Scottie Graham	364	12/20/1992	11/16/1997
7.	Darrell Henderson Jr.	372	09/08/2019	Active
8.	Jerick McKinnon	334	09/07/2014	10/01/2017
9.	Jackie Battle	326	12/23/2007	12/28/2014
10.	C.J. Anderson	320	10/27/2013	12/28/2015

 Harris is one of five players in the NFL with 1,000 or more rushing yards and 500 or more receiving yards since the start of the 2021 season.

PLAYER. TEAM	RUSH YDS	REC YDS
Najee Harris, Pittsburgh Steelers	1,464	538
Austin Ekeler, L.A. Chargers	1,224	861
Aaron Jones, Green Bay	1,200	574
Alvin Kamara, New Orleans Saints	1,200	574
Leonard Fournette, Tampa Bay Buccaneers	1,155	686

· Harris' 2,002 scrimmage yards are the fifth-most by a running back in the NFL since the start of the 2021 season.

MOST SCRIMMAGE YARDS SINCE 2021

RANK	PLAYER. TEAM	YDS
1.	Jonathan Taylor, Indianapolis Colts	2,543
2.	Nick Chubb, Cleveland Browns	2,133
3.	Austin Ekeler, L.A. Chargers	2,085
4.	Joe Mixon, Cincinnati Bengals	2,015
5.	Najee Harris, Pittsburgh Steelers	2,002
6.	Dalvin Cook, Minnesota Vikings	1,913
7.	Leonard Fournette, Tampa Bay Buccaneers	1,841
8.	Josh Jacobs, Las Vegas Raiders	1,839
9.	Alvin Kamara, New Orleans Saints	1,774
10.	Aaron Jones, Green Bay Packers	1,722

· Harris' 381 touches in 2021 were the sixth-most by a running back without a fumble since 1999.

MOST TOUCHES BY RUNNING BACK WITHOUT A FUMBLE SINCE 1999

RANK	PLAYER, YEAR	TOUCHES
1.	Edgerrin James, 1999	431
2.	LaDainian Tomlinson, 2003	413
3.	Curtis Martin, 1999	412
	Curtis Martin, 2004	412
5.	Christian McCaffrey, 2019	403
6.	Najee Harris, 2021	381
7.	LaDainian Tomlinson, 2007	375
8.	Le'Veon Bell, 2014	373
9.	Ray Rice, 2010	370
10.	Jerome Bettis, 2000	373

 Harris' 381 touches in 2021 were the sixth-most by a rookie running back since the 1970 AFL-NFL merger.

MOST SINGLE-SEASON TOUCHES BY ROOKIE RUNNING BACK SINCE 1970 AFL-NFL MERGER

RANK	PLAYER, YEAR	TUUCHES
1.	Eric Dickerson, 1983	441
2.	Edgerrin James, 1999	431
3.	Curtis Martin, 1995	398
	LaDainian Tomlinson, 2001	398
5.	George Rogers, 1981	394
6.	Najee Harris, 2021	381
7.	Matt Forte, 2008	379
8.	Curt Warner, 1983	377
9.	Ottis Anderson, 1979	372
10.	Doug Martin, 2012	368

- Harris rushed for a career-high 188 yards on 28 carries, including a 37-yard TD. run with 0:51 remaining in the fourth quarter that extended the Steelers lead, 26-14, in Week 17 of 2021 vs. Cleveland.
- Harris caught 14 passes for 102 yards and rushed for 40 yards on 14 carries vs. Cincinnati in Week 3 of 2021.
- His 14 receptions are the most in franchise history by a running back and tied for the third-most in Steelers history by any player.

MOST RECEPTIONS BY RUNNING BACK IN SINGLE-GAME FRANCHISE HISTORY

RANK	PLAYER	REC.
1.	Najee Harris vs. Cincinnati, 9/26/2021	14
2.	Jaylen Samuels vs. Indianapolis, 11/3/2019	13
3.	Le'Veon Bell vs. Green Bay, 11/26/2017	12
4.	Franco Harris vs. Cincinnati, 9/19/1982	11
5.	Le'Veon Bell vs. New England, 10/23/2016	10
	Le'Veon Bell vs. Jacksonville, 10/8/2017	10

MOST RECEPTIONS IN SINGLE-GAME FRANCHISE HISTORY

RANK	PLAYER	REC.
1.	Antonio Brown vs. Oakland, 11/8/2015	17
2.	Antonio Brown vs. Denver, 12/20/2015	16
3.	Najee Harris vs. Cincinnati, 9/26/2021	14
	Antonio Brown vs. Dallas, 11/13/2016	14
	Antonio Brown at New Orleans, 12/23/2018	14
	Courtney Hawkins vs. Tennessee, 11/1/1998	14

· His 14 receptions are tied for the seventh-most in League history by a running back.

MOST RECEPTIONS IN SINGLE-GAME NFL HISTORY

RANK	PLAYER	REC.
1.	Clark Gaines vs. San Francisco, 9/21/1980	17
2.	William Andrews vs. Pittsburgh, 11/15/1981	15
	Austin Ekeler vs. Denver, 10/6/2019	15
	Alvin Kamara at Atlanta, 9/23/2018	15
	Christian McCaffrey at Indianapolis, 12/22/2019	15
	Ricky Young vs. New England, 12/16/1979	15
t-7.	Najee Harris vs. Cincinnati, 9/26/2021	14

· Harris' 14 catches are tied with Saguon Barkley (September 16, 2018) and Roy Helu (November 6, 2011) for the most receptions by a rookie running back in single-game NFL history.

MOST RECEPTIONS BY ROOKIE RUNNING BACK IN SINGLE-GAME NFL HISTORY

RANK	PLAYER	REC.
1.	Najee Harris vs. Cincinnati, 9/26/2021	14
	Saquon Barkley at Dallas, 9/16/2018	14
	Roy Helu vs. San Francisco, 9/26/2011	14
4.	LaDainian Tomlinson vs. Arizona, 11/25/2001	13
5.	Four players tied with	12

· Harris registered the sixth 100-yard receiving game by a running back in franchise history. It marked the first 100-yard receiving game by a running back since Le'Veon Bell vs. Cincinnati on Dec. 4, 2017.

Harris is the fourth running back in franchise history to post a 100-yard receiving

MOST RECEIVING YARDS BY RUNNING BACK IN SINGLE-GAME FRANCHISE HISTORY

RANK	PLAYER	YDS
1.	Le'Veon Bell vs. New Orleans, 11/30/2014	159
2.	French Fuqua vs. Cleveland, 11/29/1970	116
3.	Le'Veon Bell at Cincinnati, 12/4/2017	106
4.	Isaac Redman at Tennessee, 10/11/2012	105
5.	Najee Harris vs. Cincinnati, 9/26/2021	102

FREIERMUTH, FLYING HIGH

- TE Pat Freiermuth caught an eight-yard TD pass from QB Mitch Trubisky on the first play of the fourth quarter that cut the Patriots lead to 17-12 in Week 2. The TD catch was his first of the season and eighth of his career.
- · His eight TD receptions are tied for the fifth-most among tight ends since the start of the 2021 season.

MOST TO RECEPTIONS BY TIGHT FND SINCE 2021

RANK	PLAYER	TDS
1.	Mark Andrews, Baltimore Ravens	13
2.	Travis Kelce, Kansas City Chiefs	12
3.	Dawson Knox, Buffalo Bills	9
	Hunter Henry, Cincinnati Bengals	9
5.	Pat Freiermuth, Pittsburgh Steelers	8
	Dalton Schultz, Dallas Cowboys	8

· His 80 receptions are the most by a tight end in franchise history over their first 21 career games played.

MOST RECEPTIONS BY STEELERS TIGHT END IN FIRST 21 GAMES

RANK	PLAYER	REC.
1.	Pat Freiermuth	80
2.	Eric Green	62
3.	Heath Miller	49
4.	Jesse James	41
5.	Mark Bruener	33

· His 80 receptions are tied for the ninth-most by a tight end in NFL history over their first 21 career games played.

MOST RECEPTIONS BY NFL TIGHT END IN FIRST 21 GAMES

RANK	PLAYER	REC.
1.	Kellen Winslow, Cleveland Browns	110
2.	Jeremy Shockey, N.Y. Giants	108
3.	Keith Jackson, Philadelphia Eagles	105
4.	Jordan Reed, Washington Commanders	102
5.	Kellen Winslow, San Diego Chargers	98
6.	Jordan Matthews, Philadelphia Eagles	97
7.	Travis Kelce, Kansas City Chiefs	88
8.	Evan Engram, N.Y. Giants	85
9.	Aaron Hernandez, New England Patriots	82
10.	Pat Freiermuth, Pittsburgh Steelers	80
	Brandon Pettigrew, Detroit Lions	80

 His 732 receiving yards are the second-most by a tight end in franchise history over their first 21 career games played.

MOST RECEIVING YARDS BY STEELERS TIGHT END IN FIRST 21 GAMES

RANK	PLAYER	TDS
1.	Eric Green	812
2.	Pat Freiermuth	732
3.	Heath Miller	643
4.	John McMakin	335
5.	Dennis Hughes	332

 His eight TD catches are the second-most by a tight end in franchise history over their first 21 career games played.

MOST TD RECEPTIONS BY STEELERS TIGHT END IN FIRST 21 GAMES

RANK	PLAYER	TDS
1.	Eric Green	11
2.	Pat Freiermuth	8
3.	Heath Miller	7
4.	Jesse James	4
	Adrian Cooper	4

 His eight TD catches are tied for the 15th-most by a tight end in NFL history over their first 21 career games played.

MOST TD RECEPTIONS BY NFL TIGHT END IN FIRST 21 GAMES

RANK	PLAYER	TDS
1.	Rob Gronkowski, New England Patriots	15
2.	Eric Green, Pittsburgh Steelers	11
	Julius Thomas, Denver Broncos	11
	Kellen Winslow, San Diego Chargers	11
	Raymond Chester, Las Vegas Raiders	11
	Aaron Hernandez, New England Patriots	11
7.	Jerry Smith, Washington Commanders	10
	Hunter Henry, L.A. Chargers	10
	Joe Senser, Minnesota Vikings	10
10.	Jordan Matthews, Philadelphia Eagles	9
	Keith Jackson, Philadelphia Eagles	9
	Junior Miller, Atlanta Falcons	9
	Jim Mitchell, Atlanta Falcons	9
	O.J. Howard, Tampa Bay Buccaneers	9
t-15.	Pat Freiermuth, Pittsburgh Steelers	8

- Freiermuth caught seven passes for 85 yards in Week 4 vs. N.Y. Jets. He set single-game career highs in both receptions (seven) and receiving yards (tied).
- Freiermuth is one of five tight ends in the League this season with multiple games of at least 75 yards receiving.

MOST 75-YARD RECEIVING GAMES BY TE IN 2022

RANK	PLAYER	TDS
1.	Mark Andrews, Baltimore Ravens	4
2.	Travis Kelce, Kansas City Chiefs	3
3.	Pat Freiermuth, Pittsburgh Steelers	2
	David Njoku, Cleveland Browns	2
	Dallas Goedert, Philadelphia Eagles	2

- In Week 1 at Cincinnati, Freiermuth had five catches for a career-high 75 yards, including a career-best 31-yard grab. His 15.0 yards/catch was also a career high.
- Freiermuth was the first Steelers tight end to average at least 15 yards/reception
 with five catches since Jesse James on Sept. 16, 2018 vs. Kansas City. James
 caught five passes for 138 yards.

JOHNSON LEADS WIDE RECEIVER CORP

- WR Diontae Johnson recorded five or more catches in 15 straight games, which
 was the longest active streak in the NFL, before it ended in Week 4 vs. N.Y. Jets.
- The 15-game streak was the second-longest streak in franchise history.

LONGEST STREAK WITH 5+ RECEPTIONS IN FRANCHISE HISTORY

RANK	PLAYER	GAMES
1.	Antonio Brown, 2013-15	36
2.	Diontae Johnson, 2021-22	15
3.	Antonio Brown, 2018	13
4.	Antonio Brown, 2015-16	11
5.	Hines Ward, 2002	8

• The 15-game streak was the tied for the 14th-longest streak in NFL history.

LONGEST NEL STREAK WITH 5+ RECEPTIONS

RANK	PLAYER	GAMES
1.	Antonio Brown	36
2.	Cooper Kupp	23
	DeAndre Hopkins	23
4.	Michael Thomas	20
	Jarvis Landry	20
6.	Laveranues Coles	19
7.	Jimmy Smith	18
	Sterling Sharpe	18
9.	Davante Adams	17
	Pierre Garcon	17
	Herman Moore	17
	Jerry Rice	17
t-14.	Diontae Johnson, Pittsburgh Steelers	15

- Johnson has now played in 53 career games for the Steelers. He has registered 287 catches for 3,059 yards and 20 TDs.
- His eclipsed 3,000 career receiving yards in his 52nd game in the NFL, which was tied for the sixth-fewest games needed to reach 3,000 yards in franchise history.

FEWEST GAMES TO 3,000 RECEIVING YARDS IN FRANCHISE HISTORY

RANK	PLAYER	GP
1.	JuJu Smith-Schuster	44
2.	Mike Wallace	45
3.	Antonio Brown	48
4.	Plaxico Burris	50
5.	Santonio Holmes	51
6.	Diontae Johnson	52
	Louis Lipps	52
8.	Ron Shanklin	64
9.	Lynn Swann	65
10.	Charles Johnson	69

• Johnson's 3,059 receiving yards are the sixth-most by a player in franchise history over their first 53 career games played.

MOST RECEIVING YARDS IN FIRST 53 GAMES FRANCHISE HISTORY

RANK	PLAYER	YDS
1.	Mike Wallace	3,551
2.	JuJu Smith-Schuster	3,474
3.	Antonio Brown	3,467
4.	Santonio Holmes	3,265
5.	Plaxico Burress	3,133
6.	Diontae Johnson	3,059
7.	Louis Lipps	3,053
8.	Ron Shanklin	2,690
9.	Eric Green	2,352
10.	Lynn Swann	2,305

· Johnson's 287 receptions are the most by a player in franchise history over their first 53 career games played.

MOST RECEPTIONS IN FIRST 53 GAMES FRANCHISE HISTORY

RANK	PLAYER	REC.
1.	Diontae Johnson	287
2.	JuJu Smith-Schuster	277
3.	Le'Veon Bell	257
4.	Antonio Brown	252
5.	Plaxico Burress	202

 Johnson's 287 receptions are the 10th-most by a player in NFL history over their first 53 career games played.

MOST RECEPTIONS IN FIRST 53 GAMES IN NEI HISTORY

RANK	PLAYER	REC.
1.	Michael Thomas	374
2.	Odell Beckham Jr.	358
3.	Christian McCaffrey	334
4.	Anquan Boldin	329
5.	Jarvis Landry	326
6.	Julio Jones	316
7.	Keenan Allen	314
8.	Alvin Kamara	303
9.	Stefon Diggs	292
10.	Diontae Johnson	287

- In 2021 Johnson registered the ninth 100-reception season in franchise history.
- Johnson was the fourth wide receiver in franchise history with 100 receptions in a season
- Johnson's 107 receptions were the sixth-most in single-season franchise history.

MOST RECEPTIONS IN SINGLE-SEASON IN FRANCHISE HISTORY

RANK	PLAYER, YEAR	REC.
1.	Antonio Brown, 2015	136
2.	Antonio Brown, 2014	129
3.	Hines Ward, 2002	112
4.	JuJu Smith-Schuster, 2018	111
5.	Diontae Johnson, 2021	107
6.	Antonio Brown, 2013	110
7.	Antonio Brown, 2016	106
8.	Antonio Brown, 2018	104
9.	Antonio Brown, 2017	101
10.	JuJu Smith-Schuster, 2020	97

- Johnson registered his first career 1.000-vard receiving season in 2021. He recorded the 31st 1,000-yard receiving season in franchise history. Johnson is the 13th player in franchise history to register a 1,000-yard receiving season.
- · Johnson was the fourth Steelers' wideout with multiple TD grabs in the fourth guarter of a game in franchise history and first since Antonio Brown in Week 13 of 2014 vs. New Orleans.

MOST FOURTH-OUARTER TD RECEPTIONS IN SINGLE-GAME FRANCHISE HISTORY

RANK	PLAYER	TDS
1.	Diontae Johnson vs. Baltimore, 12/5/2021	2
	Vance McDonald vs. Seattle, 9/15/2019	2
	Antonio Brown vs. New Orleans, 11/30/2014	2
	Mike Wallace vs. New England, 11/14/2010	2

 Johnson has registered 75+ yards receiving in nine games since the start of the 2021 season, which is tied for the 13th-most in the NFL over the span.

MOST 75+ YARD RECEIVING GAMES SINCE 2021

RANK	PLAYER	GAMES
1.	Cooper Kupp, L.A. Rams	21
2.	Justin Jefferson, Minnesota Vikings	15
3.	Davante Adams, Las Vegas Raiders	14
4.		12
5.	Tyler Lockett, Seattle Seahawks	11
	Ja'Marr Chase, Cincinnati Bengals	11
	Mark Andrews, Baltimore Ravens	11
8.	CeeDee Lamb, Dallas Cowboys	10
	Mike Evans, Tampa Bay Buccaneers	10
	Mike Williams, L.A. Chargers	10
	Deebo Samuel, San Francisco 49ers	10
	Stefon Diggs, Buffalo Bills	10
t-13.	Diontae Johnson, Pittsburgh Steelers	9

CLAYPOOL COMES UP BIG ON THIRD DOWN

- In the 20-18 victory over Tampa Bay in Week 6, WR Chase Claypool caught seven passes for 96 yards (13.7 avg.), including a 26-yard reception and a sixyard TD grab with 9:55 left in the fourth guarter that extended the Steelers' lead
- · Claypool's seven receptions and 96 yards were both season highs.
- His TD reception was his first of the season (first by a Pittsburgh wideout in 2022) and 12th of his career.
- Six of Claypool's seven receptions garnered a Steelers' first down, including a trio of third-down conversions.
- Claypool converted a pair of third down and 15-yard plays as well as a third down and 11-yard play. All three conversions came in the second half, including two in the fourth quarter.

CLAYPOOL ON THIRD DOWN VS. TAMPA BAY

QTR	LOS	DIST	PLAY
3	PIT 20	3rd-15	Pass to Chase Claypool to PIT 36 for 16 yards
4	PIT 20	3rd-15	Pass to Chase Claypool to PIT 37 for 17 yards
4	PIT 36	3rd-11	Pass to Chase Claypool to TB 38 for 26 yards

• The three such third-down conversions (11+ yards) are the most by a Steelers' wide receiver in a single game since 2000.

MOST THIRD-DOWN CONVERSIONS OF 11+ YARDS BY STEELERS WR IN A SINGLE GAME SINCE 2000

RK	PLAYER, OPP.	YEAR	3RD 11+ YDS
1.	Chase Claypool vs. Tampa Bay	2022, Wk 6	3
2.	Diontae Johnson vs. Miami	2019, Wk 8	2
	Plaxico Burress vs. Carolina	2002, Wk 15	2
	Santonio Holmes vs. Dallas	2019, Wk 8	3
	Cedrick Holmes vs. Seattle	2011, Wk 8	3

• The three such third-down conversions (11+ yards) are tied for the most by an NFL wide receiver in a single game since 2000 (last accomplished by Malcolm Floyd in Week 3 of 2010).

MOST THIRD-DOWN CONVERSIONS OF 11+ YARDS BY NFL WR IN A SINGLE GAME SINCE 2000

RK	PLAYER, OPP.	YEAR	3RD 11+ YDS
1.	Chase Claypool vs. Tampa Bay	2022, Wk 6	3
	Malcolm Floyd, San Diego Chargers	2010, Wk 3	3
	Randy Moss, Oakland Raiders	2006, Wk 7	3
	Cole Beasley, Buffalo Bills	2021, Wk 8	3

· Claypool has five career such third-down conversions (11+ yards), which are the sixth-most Steelers' wide receiver since 2000

MOST CAREER THIRD-DOWN CONVERSIONS OF 11+ YARDS BY **STEELERS OB SINCE 2000**

PLAYER	3RD 11+ YDS
Antonio Brown	17
Hines Ward	16
Plaxico Burress	11
Santonio Holmes	10
Diontae Johnson	6
Chase Claypool	5
JuJu Smith-Schuster	3
Antwaan Randle El	3
Mike Wallace	3
	Hines Ward Plaxico Burress Santonio Holmes Diontae Johnson Chase Claypool JuJu Smith-Schuster Antwaan Randle El

SIMS SETS UP STEELERS

- In the 20-18 victory over Tampa Bay in Week 6, WR Steven Sims returned three kickoffs for 112 yards (37.3 avg.), including an 89-yard return on the opening kick of the second half.
- Sims returned three punts for 23 yards (7.7 avg.), including a 24-yard return.
- · Sims is the second player in franchise history and first since Antonio Brown (vs. Tennessee, Sept. 19, 2010) to have an 80+ yard kickoff return and 20+ yard punt return in the same game.

STEELERS WITH 80+YD KR, 20+YD PR IN SINGLE GAME

PLAYER	
Steven Sims vs. Tampa Bay (Oct. 16, 2022)	
Antonio Brown vs. Tennessee (Sept. 19, 2010)	

STACKING UP SACKS

- The Steelers have registered a sack in 93 of their last 97 games, dating back to Nov. 6, 2016 at Baltimore (LB T.J. Watt did not play in three of the four games without a sack).
- · Pittsburgh has recorded a sack in 224 of Mike Tomlin's 247 career games as head coach.
- · The Steelers' 7.0 sacks vs. Cincinnati in Week 1 are tied for the most by the franchise in a season opener. The Steelers also registered 7.0 in 2018 (at Cleveland), 2017 (at Cleveland), 1990 (at Cleveland) and 1983 (vs. Denver).
- Pittsburgh has registered 25 strip sacks since the start of the 2019 season, which is tied for the third-most in the NFL over the span.

MOST STRIP SACKS SINCE 2019

RANK	TEAM	STRIP SACKS
1.	Arizona Cardinals	30
2.	Tampa Bay Buccaneers	28
3.	Pittsburgh Steelers	25
	Philadelphia Eagles	25
5.	L.A. Rams	22

 Pittsburgh has registered at least 3.0 sacks in 22 games since the start of the 2020 season, which is tied for the second-most in the NFL over the span.

MOST GAMES WITH 3.0 SACKS SINCE 2020

RANK	TEAM	GAMES
1.	L.A. Rams	23
2.	Pittsburgh Steelers	22
	Tampa Bay Buccaneers	22
	New Orleans Saints	22
5.	Washington Commanders	21

 The Steelers have registered at least 3.0 sacks in 32 games since the start of the 2019 season, which is the second-most in the NFL over the span.

MOST GAMES WITH 3.0 SACKS SINCE 2019

RANK	TEAM	GAMES
1.	L.A. Rams	33
2.	Pittsburgh Steelers	32
3.	Tampa Bay Buccaneers	30
	New Orleans Saints	30
5.	Washington Commanders	29

 Pittsburgh has recorded at least 4.0 sacks in 15 games since the start of the 2020 season, which is the most in the NFL over the span.

MOST GAMES WITH 4.0 SACKS SINCE 2020

RANK	TEAM	GAMES
1.	Pittsburgh Steelers	15
2.	Tampa Bay Buccaneers	13
3.	L.A. Rams	12
	Washington Commanders	12
5.	Chicago Bears	10
	Dallas Cowboys	10

• Pittsburgh has recorded at least 4.0 sacks in 24 games since the start of the 2019, LONGEST STREAK OF CONSECUTIVE GAMES WITH AT LEAST 1 SACK IN which is the most in the NFL over the span.

MOST GAMES WITH 4.0 SACKS SINCE 2019

RANK	TEAM	GAMES
1.	Pittsburgh Steelers	24
2.	Tampa Bay Buccaneers	18
3.	L.A. Rams	17
	Washington Commanders	17
5.	San Francisco 49ers	15
	Minnesota Vikings	15

• Pittsburgh has registered at least 5.0 sacks in eight games since the start of the 2020 season, which is the second-most in the NFL over the span.

MOST GAMES WITH 5.0 SACKS SINCE 2020

RANK	TEAM	GAMES
1.	Tampa Bay Buccaneers	9
2.	Pittsburgh Steelers	8
3.	L.A. Rams	7
4.	Miami Dolphins	6
	Buffalo Bills	6
	Dallas Cowboys	6
	Arizona Cardinals	6

• The Steelers have also registered 5.0 or more sacks in 13 games since the start of the 2019 season, which is tied for the most in the NFL over the span.

MOST GAMES WITH 5.0 SACKS SINCE 2019

RANK	TEAM	GAMES
1.	Tampa Bay Buccaneers	14
2.	Pittsburgh Steelers	13
3.	L.A. Rams	12
4.	New Orleans Saints	8
	Buffalo Bills	8
	Denver Broncos	8
	Dallas Cowboys	8
	Washington Commanders	8
	Arizona Cardinals	8

- Pittsburgh's NFL record streak of 75 consecutive regular-season games with a sack came to an end in Week 3 of 2021 vs. Cincinnati
- The Steelers' streak started on Nov. 6, 2016 at Baltimore.
- Pittsburgh's previous game that did not include a defensive sack came on Oct. 23, 2016 vs. New England.

STEELERS LONGEST STREAK OF CONSECUTIVE GAMES WITH AT LEAST 1 SACK

RANK	DATES	STRK
1.	Nov. 6, 2016 - Sept. 19, 2021	75
2.	Nov. 3, 2008 - Nov. 8, 2010	33
3.	Jan. 2, 2005 - Nov. 19, 2006	27
4.	Dec. 21, 1997 - Nov. 14, 1999	26
	Sept. 13, 1992 - Nov. 28, 1993	26

• The previous NFL record for consecutive games with at least 1.0 sack was 69 games by Tampa Bay (Oct. 10, 1999 to Nov. 9, 2003). Head coach Mike Tomlin was on the Buccaneers staff during the final three seasons of the streak.

NEI HISTORY

RANK	TEAM (YEARS)	GAMES
1.	Pittsburgh Steelers (2016-2021)	75
2.	Tampa Bay Buccaneers (1999-2003)	69
3.	New Orleans Saints (1994–98)	60
	Washington Commanders (1984-87)	60
5.	Arizona Cardinals (2015-19)	59

BLITZBURGH

- · In the Week 1 victory at Cincinnati, Pittsburgh became the first team with four or more interceptions, five or more takeaways, 7.0 or more sacks and an interception return for TD in the same game since Atlanta in Week 12 of 2002.
- The Steelers had not previously accomplished this feat in franchise history and no team in the NFL has done it Week 1 since 1967 (Detroit).
- The Steelers either lead the NFL or tied for the League lead in sacks dating back to the start of every season since 1989 (except 2021).

MOST SACKS DATING BACK TO START OF EVERY SEASON SINCE 1989

YEAR	SACKS	NFL RANK	SECOND IN NFL
2021-	67	4th	San Francisco, 71 (1st)
2020-	123	1st	Tampa Bay, 116
2019-	177	1st	L.A. Rams, 165
2018-	229	1st	L.A. Rams, 206
2017-	285	1st	L.A. Rams, 254
2016-	323	1st	L.A. Rams, 285
2015-	371	1st	L.A. Rams, 326
2014-	404	1st	L.A. Rams, 366
2013-	438	1st	L.A. Rams, 419
2012-	475	1st	L.A. Rams, 471
2011-	510	t-1st	L.A. Rams, 510
2010-	558	1st	L.A. Rams, 553
2009-	605	1st	L.A. Rams, 578
2008-	656	1st	Minnesota, 610
2007-	692	1st	Minnesota, 648
2006-	731	1st	Minnesota, 678
2005-	778	1st	L.A. Rams, 714
2004-	819	1st	L.A. Rams, 748
2003-	854	1st	L.A. Rams, 790
2002-	904	1st	Philadelphia, 835
2001-	959	1st	Philadelphia, 880
2000-	998	1st	Philadelphia, 930
1999-	1,037	1st	L.A. Rams, 980
1998-	1,078	1st	L.A. Rams, 1,030
1997-	1,127	1st	L.A. Rams, 1,068
1996-	1,177	1st	L.A. Rams, 1,100
1995-	1,219	1st	Philadelphia, 1,140
1994-	1,274	1st	Philadelphia, 1,182
1993-	1,316	1st	Philadelphia, 1,218
1992-	1,352	1st	Philadelphia, 1,273
1991-	1,390	1st	Philadelphia, 1,328
1990-	1,424	1st	Philadelphia, 1,373
1989-	1,455	1st	Philadelphia, 1,435

- · The Steelers are the first team in the NFL to record 50 or more sacks in five consecutive seasons since Washington, Chicago and Dallas (1983-87).
- Pittsburgh is the fourth team to accomplish the feat since sacks became an official statistic in 1982.
- The five-year streak with 50 or more sacks is tied for the longest in NFL history.

NEL MOST CONSECUTIVE 50-SACK SEASONS SINCE 1982

RANK	TEAM	SEASONS
1.	Pittsburgh Steelers (2017-21)	5
	Washington (1983-87)	5
	Chicago Bears (1983-87)	5
	Dallas Cowboys (1983-87)	5
5.	N.Y. Giants (1985-88)	4
	Philadelphia Eagles (1984-87)	4
	San Francisco 49ers (1983-86)	4
	L.A. Raiders (1983-86)	4

• The Steelers have eclipsed the 50-sack plateau 11 times since sacks became an official statistic in 1982. No NFL team has registered more 50-sack seasons over that span.

NFL MOST 50-SACK SEASONS SINCE 1982

RANK	TEAM	SEASONS
1.	Pittsburgh Steelers	11
2.	Philadelphia Eagles	10
3.	New Orleans Saints	9
	L.A. Rams	9
5.	N.Y. Giants	7

- · Pittsburgh led the NFL with 55.0 sacks in 2021. The Steelers have led the League in sacks in each of the previous five seasons (2017-21). The Steelers are the first team in NFL history to lead the NFL in sacks in four straight seasons, let alone
- Pittsburgh registered 9.0 sacks in Week 17 of 2021 vs. Cleveland, which is the most since Oct. 21, 2001 at Tampa Bay when the Steelers had a franchise-tying record 10 and tied for the fifth-most in franchise history.

MOST STEELERS SACKS IN SINGLE-GAME SINCE 1982

RANK	OPP., DATE	SACKS
1.	at Cincinnati, 11/29/1992	10.0
	at Tampa Bay, 10/21/2001	10.0
	at Arizona, 11/30/1997	10.0
	vs. Cincinnati, 10/13/1996	10.0
5.	vs. Cleveland, 1/3/2022	9.0
	at Cincinnati, 10/13/1996	9.0

STEELERS GROUND THE PASSING GAME

· N.Y. Jets QB Zach Wilson completed just 50.0% of his passes (18-of-36) in Week 4. The Steelers have limited 20 opponents at or below a 60.0 completion percentage since the start of the 2020 season, which is the most in the NFL over the span.

MOST GAMES WITH 60.0 OR LESS OPPONENT COMPLETION **PERCENTAGE SINCE 2020**

RANK	TEAM	GAMES
1.	Pittsburgh Steelers	20
2.	Buffalo Bills	19
3.	New Orleans Saints	18
4.	Cincinnati Bengals	15
5.	Cleveland Browns	14
	Washington Commanders	14
	Dallas Cowboys	14
	New England Patriots	14

 Pittsburgh has limited 28 opponents at or below a 60.0 completion percentage since the start of the 2019 season, which leads the NFL over the span.

MOST GAMES WITH 60.0 OR LESS OPPONENT COMPLETION PERCENTAGE SINCE 2019

RANK	TEAM	GAMES
1.	Pittsburgh Steelers	28
2.	New Orleans Saints	25
3.	Buffalo Bills	24
	New England Patriots	24
5.	Cincinnati Bengals	23

Baltimore QB Tyler Huntley threw for just 141 yards in Week 18 of 2021. Pittsburgh has limited 25 opponents to 200 passing yards or less since the start of the 2019 season, which is tied for the fifth-most in the NFL over the span.

MOST GAMES OF 200 PASSING YARDS ALLOWED OR LESS SINCE 2019

RANK	TEAM	GAMES
1.	Buffalo Bills	32
2.	San Francisco 49ers	31
3.	New England Patriots	29
4.	Denver Broncos	26
5.	Pittsburgh Steelers	25
	Carolina Panthers	25

· Pittsburgh has allowed 300 or more passing yards in a game just three times since the start of the 2020 season, which is tied for the second-fewest in the NFL over the span. The teams to throw for 300 yards against the Steelers over the last 33 games, include Buffalo (2022), L.A. Chargers (2021) and Las Vegas Raiders (2021).

FEWEST 300-YARD+ PASSING YARDS ALLOWED SINCE 2020

RANK	TEAM	GAMES
1.	Green Bay Packers	2
2.	Pittsburgh Steelers	3
	New Orleans Saints	3
4.	Five teams with	4

 Pittsburgh has allowed 300 or more passing yards in a game just five times since the start of the 2019 season, which is tied for the fewest in the NFL over the span. The teams to throw for 300 yards against the Steelers over their last 52 games, include Buffalo (2022), L.A. Chargers (2021), Las Vegas Raiders (2021), New England (2019) and L.A. Chargers (2019).

FEWEST 300-YARD+ PASSING YARDS ALLOWED SINCE 2019

RANK	TEAM	GAMES
1.	Pittsburgh Steelers	5
	Green Bay Packers	5
	New England Patriots	5
	New Orleans Saints	5
5.	Four teams with	6

STEELERS TAKEAWAYS

- · Pittsburgh forced five turnovers at Cincinnati in Week 1, which is the most turnovers forced by the Steelers since Sept. 22, 2019 at San Francisco.
- · The five takeaways are tied for the most by the franchise in a season opener. The Steelers also registered five in 2007 (at Cleveland), 1992 (at Houston Oilers) and 1980 (vs. Houston Oilers).

• Pittsburgh has registered 97 takeaways since the start of the 2019 season, which • Pittsburgh has forced four or more turnovers in seven different games since the is the most in the NFL over the span.

NFL MOST TAKEAWAYS SINCE 2019

RANK	TEAM	TAKEAWAYS
1.	New England Patriots	100
2.	Pittsburgh Steelers	97
3.	Buffalo Bills	92
4.	Tampa Bay Buccaneers	91
5.	Indianapolis Colts	87
	Minnesota Vikings	87

• Pittsburgh has registered 299 points off turnovers since the start of the 2019 season, which is the third-most in the NFL over the span.

NFL MOST POINTS OFF TURNOVERS SINCE 2019

RANK	TEAM	PTS OFF TO
1.	Tampa Bay Buccaneers	361
2.	New England Patriots	322
3.	Pittsburgh Steelers	299
4.	Baltimore Ravens	291
5.	Indianapolis Colts	283

 The Steelers have forced a turnover in 44 games since the start of the 2019 season, which is tied for the sixth-most in the NFL over the span.

NFL MOST GAMES WITH AT LEAST ONE TAKEAWAY SINCE 2019

D.1.11		
KANK	TEAM	GAMES
1.	Tampa Bay Buccaneers	47
	Minnesota Vikings	47
3.	Seattle Seahawks	45
	New England Patriots	45
	Baltimore Ravens	45
6.	Pittsburgh Steelers	44
	Buffalo Bills	44
	Indianapolis Colts	44

• The Steelers have forced multiple turnovers in 32 games since the start of the 2019 season, which leads the NFL over the span.

NFL MOST GAMES WITH MULTIPLE TAKEAWAYS SINCE 2019

RANK	TEAM	GAMES
1.	Pittsburgh Steelers	32
2.	Indianapolis Colts	29
3.	New England Patriots	28
4.	Tampa Bay Buccaneers	26
	Buffalo Bills	26

 Pittsburgh has forced three or more turnovers in 12 different games since the start of the 2019 season, which is the third-most in the NFL over the span.

MOST GAMES WITH THREE TAKEAWAYS SINCE 2019

RANK	TEAM	GAMES
1.	New England Patriots	15
2.	New Orleans Saints	13
3.	Pittsburgh Steelers	12
	Dallas Cowboys	12
5.	Buffalo Bills	11
	Tennessee Titans	11
	Arizona Cardinals	11
	Atlanta Falcons	11

start of the 2019 season, which is tied for the third-most in the NFL over the span.

MOST GAMES WITH FOUR TAKEAWAYS SINCE 2019

RANK	TEAM	GAMES
1.	New England Patriots	9
2.	Buffalo Bills	8
3.	Pittsburgh Steelers	7
	Dallas Cowboys	7
5.	Tampa Bay Buccaneers	6

- Pittsburgh picked off Cincinnati OB Joe Burrow four times in Week 1. The four interceptions are tied for the second-most by the franchise in a season opener. The Steelers registered five in 1992 (at Houston Oilers) and 1980 (vs. Houston Oilers).
- Pittsburgh registered four interceptions in a game for the first time since Nov. 22, 2020 (at Jacksonville).
- S Minkah Fitzpatrick, LB T.J. Watt, CB Ahkello Witherspoon and CB Cam **Sutton** all registered interceptions against the Bengals.
- · The Steelers had not had four different players registered interceptions in the same game since Nov. 16, 2017, at Tennessee (Robert Golden, Mike Hilton, Sean Davis and Coty Sensabaugh).
- · Pittsburgh has recorded 59 interceptions since the start of the 2019 season, which is the second-most in the NFL over the span.

NFL MOST INTERCEPTIONS SINCE 2019

RANK	TEAM	INT
1.	New England Patriots	72
2.	Pittsburgh Steelers	59
3.	Buffalo Bills	58
4.	Minnesota Vikings	53
5.	Indianapolis Colts	52

 Pittsburgh has recovered 35 opponent fumbles since the start of the 2019 season, which is the second-most in the NFL over the span.

NFL MOST FUMBLE RECOVERIES SINCE 2019

RANK	TEAM	FR
1.	Tampa Bay Buccaneers	40
2.	Pittsburgh Steelers	35
	Arizona Cardinals	35
4.	Baltimore Ravens	34
5.	Indianapolis Colts	32

 Pittsburgh has registered 51 forced fumbles since the start of the 2019 season, which is tied for the fourth-most in the NFL over the span.

NFL MOST FORCED FUMBLES SINCE 2019

RANK	TEAM	FF
1.	Arizona Cardinals	58
2.	San Francisco 49ers	57
3.	Tampa Bay Buccaneers	56
4.	Pittsburgh Steelers	51
	Baltimore Ravens	51

PITTSBURGH 311

Pittsburgh limited Tampa Bay to just 304 yards of total offense in Week 6. The Steelers have held 24 opponents to 311 total yards or less since the start of the 2019 season, which is tied for the seventh-most in the NFL over the span.

MOST GAMES OF 311 VARDS ALLOWED OR LESS SINCE 2019

RANK	TEAM	GAMES
1.	San Francisco 49ers	35
2.	Buffalo Bills	31
3.	New England Patriots	26
4.	Baltimore Ravens	25
5.	Pittsburgh Steelers	24
	New Orleans Saints	24
	Philadelphia Eagles	24
	Tampa Bay Buccaneers	24
	L.A. Rams	24

TAKE DOWN FOR WATT

- · LB T.J. Watt was placed on the Injured/Reserved List on Sept. 15.
- · Watt registered six tackles (all solo), three for loss, two passes defensed, one interception, one quarterback hit and 1.0 sack at Cincinnati in Week 1 before leaving the game with an injury.
- Watt is the first player since 1982 with 70.0 or more sacks and five or more NFL SACK LEADERS IN 2021 interceptions in his first six NFL seasons.
- · He joins Pro Football Hall of Famer Lawrence Taylor as the only players to accomplish the feat in their first 100 games since 1982.
- · Watt led the NFL with 22.5 sacks, tied with Pro Football Hall of Famer Michael Strahan (22.5 sacks in 2001) for the most in a season since 1982, when the individual sack became an official statistic
- · Watt became the second player since 1982 with at least 13.0 sacks in four consecutive NFL seasons (2018-21), joining Pro Football Hall of Famer Reggie White (1985-88: 1990-93).
- · Watt also joined White (1987-88) and Mark Gastineau (1983-84) as the only players to lead the NFL in sacks in back-to-back seasons.
- · Watt had nine games with at least 1.5 sacks in 2021 (most in NFL). He joined White (1987 – NFL Defensive Player of the Year) as the only players to have nine games with 1.5+ sacks in a season.
- Pittsburgh was 8-2-1 in games in which Watt had 1.0+ sack and 1-5 in games he didn't record a sack.
- Watt had 12.5 sacks in the second half and overtime last season (most in NFL).

MOST SACKS IN SECOND HALF/OVERTIME IN 2021

RANK	PLAYER	SACKS
1.	T.J. Watt	12.5
2.	Trey Hendrickson	10.5
3.	Nick Bosa	10.0
4.	Myles Garrett	9.0
5.	Aaron Donald	8.5

· Since 2000, only four players have more sacks in the second half and overtime than Watt

MOST SACKS IN SECOND HALF/OVERTIME SINCE 2000

RANK	PLAYER. YEAR	SACKS
1.	Aaron Donald, 2018	13.5
	J.J. Watt, 2015	13.5
	Von Miller, 2012	13.5
4.	Justin Houston, 2014	13.0
5.	T.J. Watt, 2021	12.5
	Elvis Dumervil, 2009	12.5

 Watt was the fifth player to reach 22.0 sacks in a single season since 1982, when the individual sack became an official NFL statistic.

NFL SINGLE-SEASON SACK LEADERS

RANK	PLAYER, YEAR	SACKS
1.	T.J. Watt, 2021	22.5
	Michael Strahan, 2001	22.5
3.	Jared Allen, 2011	22.0
	Mark Gastineau, 1984	22.0
	Justin Houston, 2014	22.0
6.	Chris Doleman, 1989	21.0
	Reggie White, 1987	21.0
8.	Aaron Donald, 2018	20.5
	Lawrence Taylor, 1986	20.5
	J.J. Watt, 2012	20.5
	J.J. Watt. 2014	20.5

- Watt was the 12th player (13th season) to reach 20.0 sacks in a single season since 1982, when the individual sack became an official NFL statistic.
- · Watt's 22.5 sacks lead the NFL in 2021, despite missing two full games and portions of four others.

RANK	PLAYER	SACKS
1.	T.J. Watt	22.5
2.	Robert Quinn	18.5
3.	Myles Garrett	16.0
4.	Nick Bosa	15.5
5.	Trey Hendrickson	14.0

Watt led the NFL in 2021 with 1.50 sacks per game (min. 12 games).

SACKS/GAME LEADERS IN 2021 (MIN. 12 GAMES)

RANK	PLAYER	SACKS/GM
1.	T.J. Watt	1.50
2.	Robert Quinn	1.16
3.	Myles Garrett	0.94
	Nick Bosa	0.91
5.	Trey Hendrickson	0.88

· Watt's average of 1.50 sacks per game in 2021 was the second-highest in single season NFL history (min. 12 games).

SINGLE-SEASON SACKS/GAME LEADERS NFL HISTORY (MIN. 12 GAMES)

RANK	PLAYER, YEAR	SACKS/GM
1.	Reggie White, 1987	1.75
2.	T.J. Watt, 2021	1.50
3.	Shawne Merriman, 2006	1.42
4.	Michael Strahan, 2001	1.41
5.	Justin Houston, 2014	1.38
	Mark Gastineau, 1984	1.38
	Jared Allen, 2011	1.38

- Watt registered 22.5 sacks, 21 tackles for loss and 39 quarterback hits in 2021 -- all led the NFL.
- · Watt was the seventh player to lead the NFL in sacks, tackles for loss and quarterback hits in the same season since 2006 when quarterback hits became an officially recognized statistic.
- Five of the seven players, including Watt, captured NFL Defensive Player of the Year.

LED THE NFL IN SACKS, TACKLES FOR LOSS AND QUARTERBACK HITS

YEAR	PLAYER	SACKS	TFL	QB HITS
2021	T.J. Watt	22.5	21	39
2018	Aaron Donald	20.5	25	41
2017	Chandler Jones	17.0	28	33
2015	J.J. Watt	17.5	29	50
2014	J.J. Watt	20.5	29	51
2012	J.J. Watt	20.5	39	43
2008	DeMarcus Ware	20.0	27	30
NFL Defensive Player of the Year				

- Watt has recorded at least 1.5 sacks in 20 career games.
- Watt has registered at least 2.0 sacks in 16 career games.
- · Watt has recorded at least 3.0 sacks in five career games.
- · Watt registered five tackles, including a career-high 4.0 sacks, three tackles for loss, two passes defensed and five QB hits in Week 17 vs. Cleveland.

MOST SACKS IN SINGLE-GAME FRANCHISE HISTORY

RANK	PLAYER	SACKS
1.	Joe Greene (12/10/72 at Houston)	5.0
2.	Chad Brown (10/13/96 vs. Cincinnati)	4.5
	L.C. Greenwood (11/25/79 vs. Cleveland)	4.5
4.	T.J. Watt (1/3/22 vs. Cleveland)	4.0
	Joey Porter (10/14/01 at Tampa Bay)	4.0
	Jerrol Williams (12/22/91 vs. Cleveland)	4.0
	Edmund Nelson (9/16/84 vs. L.A. Rams)	4.0
8.	T.J. Watt (12/5/21 vs. Baltimore)	3.5
	James Harrison (11/5/07 vs. Baltimore)	3.5
	Keith Willis (10/23/83 at Seattle)	3.5

• Watt reached the 70.0 sack plateau in his 76th career game, which is the thirdfewest games to that total in NFL history.

FEWEST GAMES TO 70 SACKS IN NFL CAREER - SINCE 1982

RANK	PLAYER	GP	DATE
1.	Reggie White	57	12/18/1988 Phi at Dal
2.	J.J. Watt	75	11/29/2015 Hou vs NO
3.	T.J. Watt	76	1/3/2022 Pit vs Cle
4.	Derrick Thomas	82	9/18/1994 KC at Atl
5.	Von Miller	83	11/27/2016 Den vs KC
	Bruce Smith	83	11/26/1990 Buf at Hou
7.	DeMarcus Ware	84	10/10/2010 Dal vs Ten
8.	Richard Dent	86	11/13/1988 Chi at Was
9.	Leslie O'Neal	87	9/12/1993 SD at Den
	Andre Tippett	87	11/13/1988 NE at NYJ

· Watt eclipsed the 60.0 sack plateau in his 69th career game, which is the fourthfewest games to that total in NFL history.

FEWEST GAMES TO 60 SACKS IN NFL CAREER - SINCE 1982

RANK	PLAYER	GP	DATE
1.	Reggie White	50	10/30/1988 Phi vs Atl
2.	J.J. Watt	66	9/20/2015 Hou at Car
3.	Derrick Thomas	67	10/3/1993 KC vs Oak
4.	T.J. Watt	69	11/8/2021 Pit vs Chi
5.	Von Miller	72	1/3/2016 Den vs SD
6.	DeMarcus Ware	73	11/15/2009 Dal at GB
	Justin Houston	73	12/4/2016 KC at Atl
8.	Andre Tippett	74	11/15/1987 NE vs Dal
9.	Richard Dent	75	12/27/1987 Chi vs LAR
	Bruce Smith	75	9/24/1990 Buf at NYJ

· Watt eclipsed the 50.0 sack plateau in his 63rd career game, which ranks tied with Bruce Smith for 11th-fastest to 50 or more sacks in the NFL since 1982.

FEWEST GAMES TO 50 SACKS IN NEL CAREER - SINCE 1982

RANK	PLAYER	GP	DATE
1.	Reggie White	40	12/20/1987 Phi at NYJ
2.	Derrick Thomas	54	10/18/1992 KC at Dal
3.	Myles Garrett	57	10/17/2021 Ari at Cle
4.	Von Miller	58	9/17/2015 Den at KC
5.	Justin Houston	61	9/17/2015 KC vs Den
	J.J. Watt	61	12/7/2014 Hou at Jax
	Dwight Freeney	61	12/18/2005 Ind vs SD
8.	Aldon Smith	62	9/27/2020 Dal at Sea
	DeMarcus Ware	62	12/14/2008 Dal vs NYG
	Tim Harris	62	9/16/1990 GB vs Chi
11.	T.J. Watt	63	9/12/2021 Pit at BUF
	Bruce Smith	63	10/22/1989 Buf vs NYJ

- · Watt has sacked QB Baker Mayfield 8.5 times in his career, more than he's sacked any other quarterback. Watt has brought down 34 different passers in his career, including 19 more than once.
- · Below is a look at his career regular-season sacks by quarterback:

SACKS	PLAYER	MOST RECENT
8.5	Baker Mayfield	vs. Cleveland, Jan. 3, 2022
5.5	Lamar Jackson	vs. Baltimore, Dec. 5, 2021
3.5	Jeff Driskel	vs. Denver, Sept. 20, 2020
3.0	Jared Goff	vs. Detroit, Nov. 14, 2021
3.0	Justin Fields	vs. Chicago, Nov. 8, 2021
3.0	Philip Rivers	vs. Indianapolis, Dec. 27, 2020
3.0	Blake Bortles	at Jacksonville, Nov. 18, 2018
3.0	Matt Ryan	vs. Atlanta, Oct. 7, 2018
3.0	Tyrod Taylor	at Cleveland, Sept. 9, 2018
3.0	DeShone Kizer	vs. Cleveland, Dec. 31, 2017
2.5	Josh Allen	at Buffalo, Sept. 12, 2022
2.5	Ryan Tannehill	vs. Tennessee. Dec. 19, 2021
2.5	Robert Griffin III	vs. Baltimore, Dec. 2, 2020
2.5	Andy Dalton	vs. Cincinnati, Sept. 30, 2019
2.0	Geno Smith	vs. Seattle, Oct. 17, 2021
2.0	Aaron Rodgers	at Green Bay, Oct. 3, 2021
2.0	Ryan Finley	at Cincinnati, Dec. 21, 2020
2.0	Joe Burrow	vs. Cincinnati, Nov. 15, 2020
2.0		
1.5	Brian Hoyer	vs. Indianapolis, Nov. 3, 2019
1.0	Joe Burrow	at Cincinnati, Sept. 11, 2022
1.0	Tyler Huntley	at Baltimore, Jan. 9, 2021
1.0	Derek Carr	vs. Las Vegas, Sept. 19, 2021
1.0	Alex Smith	vs. Washington, Dec. 7, 2020
1.0	Carson Wentz	vs. Philadelphia, Oct. 11, 2020
1.0	Deshaun Watson	vs. Houston, Sept. 27, 2020
1.0	Sam Darnold	at N.Y. Jets, Dec. 22, 2019
1.0	Russell Wilson	vs. Seattle, Sept. 15, 2019
1.0	Drew Brees	at New Orleans, Dec. 23, 2018
1.0	Tom Brady	vs. New England, Dec. 16, 2018
1.0	Cam Newton	at Carolina, Nov. 8, 2018
1.0	Joe Flacco	vs. Baltimore, Dec. 10, 2017
1.0	Brett Hundley	vs. Green Bay, Nov. 26, 2017
0.5	Garrett Gilbert	at Dallas, Nov. 8, 2020

· Watt is off to a record-setting pace for sacks to open his NFL career. He has averaged 0.94 sacks/game since entering the League back in 2017, which is the best in NFL history (min. 75 games played).

SACKS PER GAME LEADERS IN NFL HISTORY (MIN. 75 GAMES PLAYED)

RANK	PLAYER	SACKS/GM
1.	T.J. Watt	0.94
2.	Reggie White	0.85
3.	Mark Gastineau	0.83
4.	Lawrence Taylor	0.79
5.	Von Miller	0.78
	DeMarcus Ware	0.78
7.	Aaron Donald	0.77
	Dexter Manley	0.77
9.	J.J. Watt	0.75
	Chandler Jones	0.75
	Derrick Thomas	0.75

 Watt's 73.0 career sacks are the second-most over a player's first 78 career regular-season games in NFL history.

MOST SACKS IN NFL HISTORY OVER FIRST 78 REGULAR-SEASON GAMES

RANK	PLAYER	SACKS
1.	Reggie White	88.0
2.	T.J. Watt	73.0
3.	J.J. Watt	70.5
4.	Von Miller	67.5
5.	Derrick Thomas	66.0

 Watt's 73.0 career sacks are the most by a linebacker over his first 78 career regular-season games in NFL history.

MOST SACKS BY LINEBACKER IN NFL HISTORY OVER FIRST 78 REGULAR-SEASON GAMES

RANK	PLAYER	SACKS
1.	T.J. Watt	73.0
2.	Von Miller	67.5
3.	Derrick Thomas	66.0
4.	DeMarcus Ware	64.5
5.	Justin Houston	64.0
	Andre Tippett	64.0

Watt's 23.5 sacks lead the NFL since the start of the 2021 season.

NFL SACK LEADERS SINCE 2021

RANK	PLAYER	SACKS
1.	T.J. Watt	23.5
2.	Nick Bosa	21.5
3.	Myles Garrett	21.0
4.	Robert Quinn	19.5
5.	Micah Parsons	19.0

• Watt's 38.5 sacks lead the NFL since the start of the 2020 season.

NFL SACK LEADERS SINCE 2020

RANK	PLAYER	SACKS
1.	T.J. Watt	38.5
2.	Myles Garrett	33.0
3.	Trey Hendrickson	30.0
	Aaron Donald	30.0
5.	Haason Reddick	28.0

Watt's 53.0 sacks lead the NFL since the start of the 2019 season.

NFL SACK LEADERS SINCE 2019

RANK	PLAYER	SACKS
1.	T.J. Watt	53.0
2.	Myles Garrett	43.0
3.	Aaron Donald	42.5
4.	Shaquill Barrett	39.5
5.	Cameron Jordan	39.0

· Watt's 66.0 sacks lead the NFL since the start of the 2018 season.

NFL SACK LEADERS SINCE 2018

RANK	PLAYER	SACKS
1.	T.J. Watt	66.0
2.	Aaron Donald	63.0
3.	Myles Garrett	56.5
4.	Cameron Jordan	51.0
5.	Chandler Jones	44.0

 Watt's 73.0 career sacks are the second-most NFL since the start of the 2017 season.

NFL SACK LEADERS SINCE 2017

RANK	PLAYER	SACKS
1.	Aaron Donald	74.0
2.	T.J. Watt	73.0
3.	Cameron Jordan	64.0
4.	Myles Garrett	63.5
5.	Chandler Jones	60.5

 Watt ranks in the top 10 for the most sacks over any two, three, four and fiveyear span in NFL history.

YEARS	SACKS	NFL RANK (LEADER)
2020-21 (two-year)	37.5	5th (Mark Gastineau, 41.0)
2019-21 (three-year)	52.0	t-3rd (Reggie White, 57.0)
2018-21 (four-year)	65.0	5th (Reggie White, 70.0)
2017-21 (five-year)	72.0	t-8th (Reggie White, 82.0)

- Watt is the first player in franchise history with 14.0 or more sacks in three or more seasons.
- Watt is the third player in NFL history with at least 14.5 sacks in three consecutive seasons, joining Jared Allen (2007-09) and Reggie White (1986-88).
- Watt's 22.5 sacks in 2021, not only led the NFL but are the most in single-season franchise history (James Harrison, 16.0, 2008). His previous single-season high in sacks was 15.0 in 2020.
- Watt's 15.0 sacks in 2020 rank tied for third in single-season franchise history.
 His 14.5 sacks in 2019 rank fifth and his 13.0 sacks in 2018 rank tied for 10th in a season by a Steelers' defender since the statistic became official in 1982.
- Watt is the only player in franchise history with 13.0 sacks or more in multiple seasons.

STEELERS SINGLE-SEASON SACK LEADERS

RANK	PLAYER, YEAR	SACKS
1.	T.J. Watt, 2021	22.5
2.	James Harrison, 2008	16.0
3.	T.J. Watt, 2020	15.0
	Mike Merriweather, 1984	15.0
5.	T.J. Watt, 2019	14.5
6.	Kevin Greene, 1994	14.0
	Keith Willis, 1983	14.0
8.	LaMarr Woodley, 2009	13.5
	Jason Gildon, 2000	13.5
10.	T.J. Watt, 2018	13.0
	Chad Brown, 1996	13.0

 Watt, who has registered at least 13.0 sacks in four of his five seasons in the NFL, is already tied for the fourth-most 13.0 or more sack seasons in League history.

MOST SEASONS WITH 13.0+ SACKS IN NFL HISTORY

RANK	PLAYER	SEASONS
1.	Reggie White	9
2.	Bruce Smith	7
3.	Kevin Greene	6
4.	T.J. Watt	4
	Nine players tied with	4

· Watt's 73.0 sacks are the fourth-most in franchise history.

STEELERS CAREER SACK LEADERS

RANK	PLAYER, YEARS	SACKS
1.	James Harrison, 2002, 2004-12, 2014-17	80.5
2.	Jason Gildon, 1994-2003	77.0
3.	L.C. Greenwood, 1969-81	73.5
4.	T.J. Watt, 2017-22	73.0
5.	Cameron Heyward, 2011-22	70.0
6.	Joe Greene, 1969-81	66.0
7.	Joey Porter, 1999-2006	60.0
8.	Keith Willis, 1982-91	59.0
9.	LaMarr Woodley, 2007-13	57.0
10.	Greg Lloyd, 1998-97	53.5

 Watt has collected 73.0 sacks over his first six seasons in the NFL, which is the most by a Steelers player in their first six seasons in the League.

MOST SACKS BY STEELER IN FIRST SIX NEL SEASONS

RANK	PLAYER, YEARS	SACKS
1.	T.J. Watt, 2017-22	73.0
2.	LaMarr Woodley, 2007-12	54.0
3.	Joey Porter, 1999-2004	42.5
4.	Keith Willis, 1982-87	40.5
5.	Bud Dupree, 2015-20	39.5

 Watt (72.0) is the third player since 1982 to record at least 70 sacks over his first five seasons, joining Reggie White (81) and J.J. Watt (74.5).

MOST SACKS IN FIRST FIVE SEASONS IN NFL HISTORY

RANK	PLAYER. YEARS	SACKS
1.	Reggie White, 1985-1989	81.0
2.	J.J. Watt, 2011-15	74.5
3.	T.J. Watt, 2017-21	72.0
4.	Derrick Thomas, 1989-93	66.0
5.	DeMarcus Ware, 2005-09	64.5

 Watt (73.0) is the seventh player since 1982 to record at least 73.0 sacks over his first six seasons.

MOST SACKS IN FIRST SIX SEASONS IN NFL HISTORY

RANK	PLAYER, YEARS	SACKS
1.	Reggie White, 1985-1990	95.0
2.	DeMarcus Ware, 2005-10	80.0
3.	Derrick Thomas, 1989-94	77.0
4.	Bruce Smith, 1985-1990	76.5
5.	J.J. Watt, 2011-15	76.0
6.	Von Miller, 2011-16	73.5
7.	T.J. Watt, 2017-22	73.0
8.	Aaron Donald, 2014-19	72.0
	Richard Dent, 1983-88	72.0
	Jared Allen, 2004-09	72.0

Watt (four seasons) has joined Pro Football Hall of Famers Reggie White (four) as the only players to record at least 13 sacks in four of their first five seasons since 1982, when the individual sack became an official NFL statistic. Watt recorded 13 sacks in 2018. 14.5 sacks in 2019. 15.0 sacks in 2020 and 16.0 sacks in 2021.

NFL PLAYERS WITH FOUR OR MORE 13.0+ SACK SEASONS IN FIRST FIVE YEARS

PLAYER	YEARS
Reggie White	4 (1985-88)
T.J. Watt	4 (2018-21)

 Watt is the only active player in the NFL with at least 13.0 sacks in each of the last four seasons.

NFL PLAYERS WITH FOUR STRAIGHT 13.0+ SACK SEASONS

PLAYER	YEARS
Reggie White	4 (1990-93)
Reggie White	4 (1985-88)
T.J. Watt	4 (2018-21)

PLAYERS WITH 4 SACKS, 3 TFL AND 2 PD IN GAME SINCE 2005

PLAYER
T.J. Watt, Pittsburgh vs. Cleveland (Jan. 3, 2022)
Justin Houston, Kansas City at Philadelphia (Sept. 19, 2013)
Shaun Phillips, San Diego vs. Arizona (Oct. 3, 2010)

PLAYERS WITH 3 TFL, 3 PDS, 2.0 SACKS, 1 FF IN GAME SINCE 2005

PLAYER
T.J. Watt, Pittsburgh vs. Seattle (Oct. 17, 2021)
Justin Houston, Kansas City at Philadelphia (Sept. 19, 2013)

 Watt is the fourth player in the NFL to register at least three passes defensed, 2.0 sacks and one forced fumble in the same game since 2005.

PLAYERS WITH 3 PDS, 2.0 SACKS, 1 FF IN GAME SINCE 2005

PLAYER T.J. Watt, Pittsburgh vs. Seattle (Oct. 17, 2021) Anthony Lanier, Washington vs. Arizona (Dec. 17, 2017) Alex Brown, Chicago at Tampa Bay (Nov. 27, 2005) Justin Houston, Kansas City at Philadelphia (Sept. 19, 2003)

- Watt has recorded 50.0 sacks in 40 career games at Acrisure Stadium. He has collected at least half a sack in 27 of the last 30 home games.
- No player (Derrick Thomas had 45.5) has registered more sacks over the first 40 career home games in NFL history.

MOST SACKS IN NFL HISTORY OVER FIRST 40 CAREER HOME GAMES

RANK	PLAYER	SACKS
1.	T.J. Watt	50.0
2.	Derrick Thomas	45.5
3.	Reggie White	43.0
4.	J.J. Watt	39.0
5.	Dwight Freeney	36.0

T.J. (S)WATT THE QUARTERBACK

LB T.J. Watt's has registered 151 QB hits since entering the NFL in 2017, which
is tied for the most in the League over the span.

NFL QUARTERBACK HIT LEADERS SINCE 2017

RANK	PLAYER	QB HITS
1.	T.J. Watt	151
	Aaron Donald	151
3.	Matt Judon	130
4.	Myles Garrett	122
5.	Cameron Jordan	118

Watt's 138 OB hits lead the NFL since the start of the 2018 season.

NFL QUARTERBACK HIT LEADERS SINCE 2018

RANK	PLAYER	QB HITS
1.	T.J. Watt	138
2.	Aaron Donald	124
3.	Matt Judon	111
4.	Myles Garrett	104
5.	Chris Jones	101

• Watt's 117 QB hits lead the NFL since the start of the 2019 season.

NFL QUARTERBACK HIT LEADERS SINCE 2019

RANK	PLAYER	QB HITS
1.	T.J. Watt	117
2.	Matt Judon	91
3.	Aaron Donald	83
4.	Joey Bosa	82
5.	Shaquil Barrett	80

• Watt's 81 QB hits lead the NFL since the start of the 2020 season.

NFL QUARTERBACK HIT LEADERS SINCE 2020

RANK	PLAYER	QB HITS
1.	T.J. Watt	81
2.	Trey Hendrickson	63
3.	Aaron Donald	59
4.	Matt Judon	58
5.	Myles Garrett	57

 Watt's 151 QB hits are the second-most over a player's first 78 career regularseason games in NFL history.

MOST QB HITS IN NFL HISTORY OVER FIRST 78 REGULAR-SEASON GAMES

RANK	PLAYER	QB HITS
1.	J.J. Watt	202
2.	T.J. Watt	151
3.	Aaron Donald	148
4.	Von Miller	134
5 —	Joev Bosa	129

 Watt's 151 QB hits are the most by a linebacker over his first 78 career regularseason games in NFL history.

MOST QB HITS BY LINEBACKER IN NFL HISTORY OVER FIRST 78 REGULAR-SEASON GAMES

RANK	PLAYER	QB HITS
1.	T.J. Watt	151
2.	Von Miller	134
3.	Joey Bosa	129
		118
5.	Clay Matthews	115

T.J. WATT KNOWS THE TFL

 LB T.J. Watt's has registered 84 tackles for loss since entering the NFL in 2017, which is the second-most in the League.

NFL TFL LEADERS SINCE 2017

RANK	PLAYER	TFLS
1.	Aaron Donald	99
2.	T.J. Watt	84
3.	Cameron Jordan	80
4.	Matt Judon	69
5.	Von Miller	68

 Watt's 74 tackles for loss are the second-most in NFL since the start of the 2018 season.

NFL TFL LEADERS SINCE 2018

RANK	PLAYER	TFLS
1.	Aaron Donald	84
2.	T.J. Watt	74
3.	Cameron Jordan	63
4.	Myles Garrett	56
5.	Maxx Crosby	54

· Watt's 61 tackles for loss lead the NFL since the start of the 2019 season.

NFL TFL LEADERS SINCE 2019

RANK	PLAYER	TFLS
1.	T.J. Watt	61
2.	Aaron Donald	59
3.	Maxx Crosby	54
4.	Cameron Jordan	45
5.	Shaquil Barrett	44
	Myles Garrett	44

• Watt's 47 tackles for loss lead the NFL since the start of the 2020 season.

NFL TFL LEADERS SINCE 2020

RANK	PLAYER	TFL
1.	T.J. Watt	47
2.	Aaron Donald	39
3.	Maxx Crosby	38
4.	Roquan Smith	33
	Myles Garrett	33

games in NFL history.

MOST TFL IN NFL HISTORY OVER FIRST 78 REGULAR-SEASON GAMES

RANK	PLAYER	TFL
1.	J.J. Watt	129
2.	Aaron Donald	97
3.	Lavonte David	86
4.	Von Miller	85
5.	T.J. Watt	84

 Watt's 84 TFL are the third-most by a linebacker over his first 78 career regularseason games in NFL history.

MOST TFL BY LINEBACKER IN NFL HISTORY OVER FIRST 78 REGULAR-SEASON GAMES

RANK	PLAYER	TFL
1.	Lavonte David	86
2.	Von Miller	85
3.	T.J. Watt	84
4.	Khalil Mack	80
5.	Justin Houston	78

WATT WRESTLES AWAY THE FOOTBALL

• LB T.J. Watt's has registered 22 forced fumbles since entering the NFL in 2017. which is the most in the League.

NFL FORCED FUMBLE LEADERS SINCE 2017

RANK	PLAYER	FF
1.	T.J. Watt	22
2.	Aaron Donald	20
3.	Chandler Jones	19
4.	Shaquille Leonard	17
5.	Yannick Ngakoue	16
	Khalil Mack	16

• Watt's 22 career forced fumbles are the most by a Steelers player since 1994.

STEELERS FORCED FUMBLE LEADERS SINCE 1994

RANK	PLAYER	GP	FF
1.	James Harrison	177	32
2.	T.J. Watt	78	22
3.	Joey Porter	122	18
	Jason Gildon	158	18
5.	Levon Kirkland	144	14

• Watt's 22 career forced fumbles are the fifth-most over a player's first 78 career • regular-season games.

MOST FORCED FUMBLES IN NFL HISTORY OVER FIRST 78 REGULAR-**SEASON GAMES**

RANK	PLAYER	FF
1.	Dwight Freeney	27
2.	Robert Mathis	25
3.	John Abraham	23
	DeMarcus Ware	23
5.	T.J. Watt	22

• Watt's 84 TFL are the fifth-most over a player's first 78 career regular-season • His 22 career forced fumbles are tied for the second-most by a linebacker over his first 78 career regular-season games.

MOST FORCED FUMBLES BY LINEBACKER IN NFL HISTORY OVER FIRST 78 REGULAR-SEASON GAMES

RANK	PLAYER	FF
1.	Robert Mathis	25
2.	John Abraham	23
	DeMarcus Ware	23
4.	T.J. Watt	22
5.	Robert Quinn	18
	Tamba Hali	18

Watt's 21 forced fumbles lead the NFL since the start of the 2018 season.

NFL FORCED FUMBLE LEADERS SINCE 2018

RANK	PLAYER	FF
1.	T.J. Watt	21
2.	Chandler Jones	17
	Shaquille Leonard	17
4.	Khalil Mack	15
	Aaron Donald	15

Watt's 15 forced fumbles lead the NFL since the start of the 2019 season.

NFL FORCED FUMBLE LEADERS SINCE 2019

RANK	PLAYER	FF
1.	T.J. Watt	15
2.	Chandler Jones	14
3.	Shaquille Leonard	13
4.	Shaquil Barrett	12
5.	Marlon Humphrey	11
	Haason Reddick	11
	Aaron Donald	11

· Watt's seven fumble recoveries are the second-most in the NFL since the start of the 2019 season.

NFL FUMBLE RECOVERIES LEADERS BY SINCE 2019

RANK	PLAYER	FR
1.	Vonn Bell	8
2.	T.J. Watt	7
3.	Devin White	6
	Justin Houston	6
	DeForest Buckner	6

Watt's 26 combined interceptions (four), forced fumbles (15) and fumble recoveries (seven) are the second-most in the NFL since the start of the 2019 season.

NFL COMBINED (INT, FF, FR) LEADERS SINCE 2019

RANK	PLAYER	INT.	FF	FR	TOT.
1.	Shaquille Leonard	9	13	5	27
2.	T.J. Watt	4	15	7	26
3.	J.C. Jackson	22	1	2	25
4.	Minkah Fitzpatrick	14	4	5	23

LET MY CAMERON GO

• DT Cameron Heyward's 70.0 career sacks are the most by a Steelers' defensive lineman since 1982, third-most by an active NFL defensive tackle, fifth-most in franchise history and fourth-most by a Steeler since 1982.

STEELERS DEFENSIVE LINEMAN CAREER SACK LEADERS SINCE 1982

RANK	PLAYER, YEARS	SACKS
1.	Cameron Heyward, 2011-22	70.0
2.	Keith Willis, 1982-91	59.0
3.	Aaron Smith, 1999-2011	44.0
4.	Stephon Tuitt, 2014-20	34.5
5.	Brett Keisel, 2002-14	30.0

STEELERS CAREER SACK LEADERS

RANK	PLAYER. YEARS	SACKS
1.	James Harrison, 2002, 2004-12, 2014-17	80.5
2.	Jason Gildon, 1994-2003	77.0
3.	L.C. Greenwood, 1969-81	73.5
4.	T.J. Watt, 2017-22	73.0
5.	Cameron Heyward, 2011-22	70.0
6.	Joe Greene, 1969-81	66.0
7.	Joey Porter, 1999-2006	60.0
8.	Keith Willis, 1982-91	59.0
9.	LaMarr Woodley, 2007-13	57.0
10.	Greg Lloyd, 1998-97	53.5

ACTIVE NFL SACK LEADERS BY DEFENSIVE TACKLES

RANK	PLAYER	SACKS
1.	Aaron Donald	102.0
2.	Calais Campbell	95.5
3.	Cameron Heyward	70.0
4.	Fletcher Cox	61.0
5.	Chris Jones	52.5

· Heyward's 101 tackles for loss are the third-most by an active NFL defensive tackle.

ACTIVE NFL TFL LEADERS BY DEFENSIVE TACKLES

RANK	PLAYER	TFL
1.	Calais Campbell	163
2.	Aaron Donald	156
3.	Cameron Heyward	101
4.	Fletcher Cox	79
5.	Akiem Hicks	73

Hevward's 564 tackles are the second-most by an active NFL defensive tackle.

ACTIVE NFL TACKLE LEADERS BY DEFENSIVE TACKLES

RANK	PLAYER	TACKLES
1.	Calais Campbell	781
2.	Cameron Heyward	564
3.	Aaron Donald	466
4.	Fletcher Cox	456
5.	DeForest Buckner	413

Heyward's 43 passes defended rank second among active NFL defensive tackles.

ACTIVE NFL PASSES DEFENDED LEADERS BY DEFENSIVE TACKLES

RANK	PLAYER	PDS
1.	Calais Campbell	56
2.	Cameron Heyward	43
3.	Chris Jones	32
4.	DeForest Buckner	18
5.	Jordan Phillips	17
	A'Shawn Robinson	17
	Aaron Donald	17

 Heyward's 250 tackles lead the NFL among defensive tackles since the start of the 2019 season

NFL TACKLE LEADERS BY DEFENSIVE TACKLES SINCE 2019

RANK	PLAYER	TACKLES
1.	Cameron Heyward	250
2.		
3.	Jonathan Allen	216
4.	DeForest Buckner	212
5.	Grady Jarrett	203

 Heyward's 19 passes defended lead all defensive tackles in the NFL since the start of the 2019 season.

NEL PASSES DEFENDED LEADERS BY DEFENSIVE TACKLES SINCE 2019

RANK	PLAYER	PDS
1.	Cameron Heyward	19
2.	Chris Jones	16
3.	Jeffrey Simmons	15
4.	Derrick Brown	14
4.	Derrick Brown	14

· Heyward's 25.0 sacks are the fourth-most among defensive tackles in the NFL since the start of the 2019 season.

NFL SACK LEADERS BY DEFENSIVE TACKLES SINCE 2019

RANK	PLAYER	SACKS
1.	Aaron Donald	42.5
2.	Chris Jones	28.5
3.	DeForest Buckner	27.0
4.	Cameron Heyward	25.0
5.	Arik Armstead	20.5
	Jonathan Allen	20.5

· Heyward's 35 tackles for loss are the second-most among defensive tackles in the NFL since the start of the 2019 season.

NFL TACKLES FOR LOSS LEADERS BY DEFENSIVE TACKLES SINCE 2019

RANK	PLAYER	TFLS
1.	Aaron Donald	59
2.	Cameron Heyward	36
3.	DeForest Buckner	32
4.	Larry Ogunjobi	29
5.	Grady Jarrett	28

- · Heyward registered his 10th sack of the season in Week 18 at Baltimore, which secured his second career (had 12.0 in 2017) double-digit sack season.
- · Heyward is the only defensive lineman in franchise history with 9.0 or more sacks in at least four seasons.

STEELERS DEFENSIVE LINEMAN SINGLE-SEASON SACK LEADERS

RANK	PLAYER, YEAR	SACKS
1.	Keith Willis, 1983	14.0
2.	Cameron Heyward, 2017	12.0
	Keith Willis, 1986	12.0
4.	Stephon Tuitt, 2020	11.0
5.	Cameron Heyward, 2021	10.0
6.	Cameron Heyward, 2019	9.0
7.	Ray Seals, 1995	8.5
8.	Cameron Heyward, 2018	8.0
	Aaron Smith, 2004	8.0
	Kimo von Oelhoffen, 2003	8.0
	Aaron Smith, 2001	8.0

 Heyward's six seasons of 7.0 or more sacks are tied for the eighth-most by a defensive tackle since 1982.

MOST 7.0+ SACK SEASONS BY DEFENSIVE TACKLE SINCE 1982

RANK	PLAYER, YEARS	SEASONS
1.	John Randle	12
2.	Steve McMichael	9
3.	Aaron Donald	8
4.	Calais Campbell	7
	Warren Sapp	7
	Henry Thomas	7
	Trevor Pryce	7
8.	Cameron Heyward	6
	Geno Atkins	6
	Ray Childress	6
	Justin Smith	6

FITZPATRICK DOES IT AGAIN

- S Minkah Fitzpatrick registered eight tackles (five solo), two passes defensed
 and one interception in Week 4 vs. N.Y. Jets. He intercepted QB Zach Wilson at
 the Jets' 38-yard line and returned it to the four-yard line (Steelers scored three
 plays later to take a 13-10 lead in the third quarter).
- Fitzpatrick registered his third interception of the season and 16th of his career.
- Fitzpatrick posted his third season for the Steelers with at least three interceptions.
- Fitzpatrick's 14 interceptions are tied for the fourth-most in the NFL since the start of the 2019 season.

NFL INTERCEPTION LEADERS SINCE 2019

RANK	PLAYER	INTS
1.	J.C. Jackson	22
2.	Xavien Howard	16
	Trevon Diggs	16
4.	Minkah Fitzpatrick	14
	Justin Simmons	14
	Tyrann Mathieu	14

 Fitzpatrick's 19 total takeaways (14 interceptions and five fumble recoveries) are the second-most in the NFL since the start of the 2019 season.

NFL TAKEAWAY (INT AND FR) LEADERS SINCE 2019

RANK	PLAYER	INT.	FR	TOT.
1.	J.C. Jackson	22	2	24
2.	Minkah Fitzpatrick	14	5	19
3.				
	Tyrann Mathieu	14	4	18
5.	Justin Simmons	14	2	16
	Jordan Poyer	13	3	16
	Trevon Diggs	16	0	16

 Fitzpatrick's 23 combined interceptions (14), forced fumbles (four) and fumble recoveries (five) are the fourth-most in the NFL since the start of the 2019 season.

NFL COMBINED (INT, FF, FR) LEADERS SINCE 2019

RANK	PLAYER	INT.	FF	FR	TOT.
1.	Shaquille Leonard	9	13	5	27
2.	T.J. Watt	4	15	7	26
3.	J.C. Jackson	22	1	2	25
4.	Minkah Fitzpatrick	14	4	5	23
5.					

- Fitzpatrick recorded six tackles (two solo), one pass defensed and one interception in Week 2 vs. New England. He intercepted a pass from Patriots' QB Mac Jones at the Steelers' 21-yard line and returned it 13 yards.
- Fitzpatrick was the first Steelers player with an interception in each of the first two games of the season since Troy Polamalu in 2010.
- Fitzpatrick is the 10th player in franchise history to pick off passes in each of the Steelers first two games.

STEELERS WITH INTERCEPTIONS IN FIRST TWO GAMES OF SEASON

PLAYER, SPAN
Minkah Fitzpatrick, 09/11/2022 - 09/18/2022
Troy Polamalu, 09/12/2010 - 09/19/2010
Troy Polamalu, 09/07/2018 - 09/14/2008
Rod Woodson, 09/01/1996 - 09/08/1996
Darren Perry, 09/04/1994 - 09/11/1994
Rod Woodson, 09/05/1993 - 09/12/1993
Darren Perry, 09/06/1992 - 09/13/1992
Larry Griffin, 09/06/1992 - 09/13/1992
Dwayne Woodruff, 09/08/1985 - 09/16/1985
Donnie Shell, 09/07/1980 - 09/14/1980
Jack Lambert, 09/03/1979 - 09/09/1979
Glen Edwards, 09/16/1973 - 09/23/1973
Jack Ham, 09/17/1972 - 09/24/1972

- Fitzpatrick recorded 14 tackles (10 solo), one interception return for TD, one pass defensed and blocked the Bengals game-wining PAT to send the game into overtime in Week 1.
- Fitzpatrick intercepted a pass from Cincinnati QB Joe Burrow at the Bengals' 31yard line and returned it for a TD that gave the Steelers a 7-0 first-quarter lead.
- He became the fourth player in NFL history with an interception return for TD in four of his first five seasons, joining Nate Clements, Pro Football Hall of Famer Ken Houston and Deion Jones.

• Fitzpatrick's five defensive TDs rank tied for third in the NFL among active MOST SACKS THROUGH SEVEN GAMES IN FRANCHISE HISTORY players.

NEL ACTIVE DEFENSIVE TOUCHDOWN LEADERS

RANK	PLAYER	TDS
1.	Marcus Peters	7
2.	Eddie Jackson	6
3.	Minkah Fitzpatrick	5
	Deion Jones	5
5.	Eight players tied with	4

Fitzpatrick's five defensive TDs lead the NFL since he entered the League in 2018.

NFL DEFENSIVE TOUCHDOWN LEADERS SINCE 2018

RANK	PLAYER	TDS
1.	Minkah Fitzpatrick	5
2.	Eddie Jackson	4
	Marcus Peters	4
	Darius Slay	4
5.	Seven players tied with	3

• Fitzpatrick has two career multi-interception games (2018-22).

ALEX(ANDER) THE GREAT

 LB Alex Highsmith leads the NFL with 6.5 sacks, and ranks tied for eighth in tackles for loss (six) and tied for 10th in QB hits (nine).

NFL SACK LEADERS IN 2022

RANK	PLAYER	SACKS
1.	Alex Highsmith	6.5
2.	Nick Bosa	6.0
	Matt Judon	6.0
	Micah Parsons	6.0
	Khalil Mack	6.0
	Von Miller	6.0
	Maxx Crosby	6.0
	Rashan Gary	6.0

· His 6.5 sacks are tied for the fourth-most in franchise history through the first six games of the season.

MOST SACKS THROUGH SIX GAMES IN FRANCHISE HISTORY

RANK	PLAYER, YEAR	SACKS
1.	James Harrison, 2008	8.5
2.	LaMarr Woodley, 2008	7.5
3.	T.J. Watt, 2021	7.0
4.	Alex Highsmith, 2022	6.5
5.	Five players tied with	6.0

• Highsmith needs 1.0 sack this week to move into a tie for fourth, 1.5 sacks to move into a tie for third and 2.0 sacks to move into a tie for the most sacks through seven games in franchise history.

RANK	PLAYER. YEAR	SACKS
1.	T.J. Watt, 2021	8.5
	James Harrison, 2008	8.5
3.	James Harrison, 2009	8.0
4.	LaMarr Woodley, 2008	7.5
5.	T.J. Watt, 2018	7.0
	Joey Porter, 2001	7.0
	LaMarr Woodley, 2011	7.0

- Highsmith has recorded 9.5 sacks in his last nine games, which dates back to Week 16 of the 2021 season
- · His 9.5 sacks are the third-most in the NFL over the span.

NFL SACK LEADERS SINCE WEEK 16 OF 2021

RANK	PLAYER	SACKS
1.	Cameron Jordan	10.0
	Von Miller	10.0
3.	Alex Highsmith	9.5
4.	Rashan Gary	9.0
	Maxx Crosby	9.0

- Highsmith has also recorded three strip sacks in his last nine games, which dates back to Week 16 of the 2021 season.
- His three strip sacks are tied for the most in the NFL over the span.

NFL STRIP SACK LEADERS SINCE WEEK 16 OF 2021

RANK	PLAYER	STRIP SACKS
1.	Alex Highsmith	3
	Trevis Gipson	3
	Jadeveon Clowney	3
	Hasson Reddick	3
5.	10 players tied with	2

- · Highsmith recorded nine tackles (six solo), 3.0 sacks, four QB hits, two tackles for loss and one forced fumble in the Week 1 victory at Cincinnati.
- · His 3.0 sacks and four QB hits were both career highs.
- · Highsmith registered 2.0 sacks, tackle for loss, three QB hits and forced fumble in the first half against the Bengals, including a forced fumble that led to a DT Cam Heyward fumble recovery.
- · Highsmith recorded eight tackles (six solo), 1.5 sacks, two QB hits and two tackles for loss in the Week 3 loss at Cleveland.
- Highsmith recorded his second multi-sack game of the season and fifth of his career (last came at Cincinnati in Week 1).

NEW JACK CITY

- LB Myles Jack leads the Steelers and ranks tied for seventh in the NFL with 58 tackles.
- · His 58 tackles are the second-most through six games in franchise history.

MOST TACKLES THROUGH SIX GAMES IN FRANCHISE HISTORY

R	ANK	PLAYER. YEAR	TACKLES
1.		Lawrence Timmons, 2010	60
2.		Myles Jack, 2022	58
3.		James Farrior, 2005	54
4.		Devin Bush, 2019	52
4.		Lawrence Timmons, 2013	51

 Jack needs one stop this week to move into a tie for fourth, four stops to move into a tie for third, five stops to move into a tie for second and 14 to equal Lawrence Timmons' total of 72 (2010) for the most tackles through seven games in franchise history.

MOST TACKLES THROUGH SEVEN GAMES IN FRANCHISE HISTORY

RANK	PLAYER, YEAR	TACKLES
1.	Lawrence Timmons, 2010	72
2.	James Farrior, 2005	63
3.	Lawrence Timmons, 2014	62
4.	Devin Bush, 2019	59
	Lawrence Timmons, 2013	59

- Jack has registered 10 or more tackles in three of the first five games this season (Bengals, 10; Patriots, 13; Browns, 12).
- Jack is the first player in franchise history with 10 or more tackles in the first three games of a season.
- Jack is the first Steelers player with 10 or more tackles in three consecutive games since James Farrior in 2008.
- Jack is the third player in franchise history with 10 or more tackles in three consecutive games (Earl Holmes, 2001, and James Farrior, 2006, 2008, 2008).
- Jack and Jonathan Owens (Houston) are the only players in the NFL with 10 or more tackles in each of the first three games this season.

BOZ IN THE CLUTCH

 K Chris Boswell has registered 10 career game-winning field goals (last five min, of the fourth guarter or overtimes), which ranks second in franchise history.

MOST GAME-WINNING FG IN LAST 5 MINUTES OF 4TH QUARTER OR OVERTIME (REGULAR AND POSTSEASON) IN FRANCHISE HISTORY

RANK	KICKER, YEARS	FGM
1.	Jeff Reed, 2002-10	11
2.	Chris Boswell, 2015-current	10
3.	Gary Anderson, 1982-94	9
4.	Shaun Suisham, 2010-14	7
5.	Norm Johnson, 1995-98	4

BOSWELL GAME-WINNING FG IN LAST 5 MINUTES OF 4TH QUARTER OR OVERTIME (REGULAR AND POSTSEASON)

YD	DATE	OPP	Q	TIME	PRE	POST	FINAL
18	11/8/2015	vs Oak	4	0:02	35-35	38-35	W, 38-35
35	1/9/2016	at Cin	4	0:14	15-16	18-16	W, 18-16
33	11/12/2017	at Ind	4	0:00	17-17	20-17	W, 20-17
53	11/26/2017	vs GB	4	0:00	28-28	31-28	W, 31-28
38	12/4/2017	at Cin	4	0:00	20-20	23-20	W, 23-20
46	12/10/2017	vs Bal	4	0:42	36-38	39-38	W, 39-38
35	12/30/2018	vs Cin	4	1:56	13-13	16-13	W, 16-13
37	10/17/2021	vs Sea	0T		20-20	23-20	W, 23-20 (ot)
40	11/8/2021	vs Chi	4	0:26	26-27	29-27	W, 29-27
36	12/9/2021	at Bal	0T	1:56	13-13	16-13	W, 16-13
53	9/11/2022	at Cin	0T	0:00	20-20	23-20	W, 23-20

- Boswell has made 12 of 15 career field goals (80.0%) in the final two minutes of regulation and overtime.
- Boswell was one of two kickers in the NFL in 2021 with three or more field goals made in a single quarter (and both came in the fourth quarter, Week 9 vs. Chicago. and Week 15 vs. Tennessee).
- Boswell was the first kicker in the NFL with three or more field goals made in multiple fourth quarters in the same season since Cairo Santos (Kansas City) in Week 2 and Week of 2016.

WIZARD OF BOZ

- K Chris Boswell connected on field goals of 55 and 25-yards in Week 6 vs.
 Tampa Bay.
- Since joining the Steelers in 2015, Boswell is 193-of-221 field goal attempts (87.3%), including 84-of-105 (80.0%) on attempts of 40 yards or longer.
- Boswell ranks second in field goal percentage (87.3%) among all NFL kickers with at least 200 field goal attempts since the start of the 2015 season.

FG PERCENTAGE LEADERS SINCE 2015 (MIN. 200 ATTEMPTS)

RANK	KICKER	M-A	FG%
1.	Justin Tucker	240-262	91.6
2.	Chris Boswell	193-221	87.3
3.	Robbie Gould	183-210	87.1
4.	Jason Myers	173-203	85.2
5.	Dustin Hopkins	190-224	84.8

- Boswell connected on field goals of 51 and 59-yards in Week 4 vs. N.Y. Jets. He registered the second game of his career with multiple field goals of 50 yards or longer (Nov. 8, 2021 vs. Chicago).
- Boswell is one of five kickers in the NFL with multiple field goals of 50 yards or longer in a single game since the start of the 2021 season.
- Boswell connected on three field goals (20, 48 and 53 yards) at Cincinnati in Week 1, including the 53-yarder with 0:00 remaining in overtime that gave the Steelers a 23-20 victory.
- Boswell's 87.3 field goal percentage is the second-highest in Steelers history among kickers with at least 100 field goal attempts.

STEELERS ALL-TIME FG PERCENTAGE LEADERS (MIN. 100 ATTEMPTS)

RANK	KICKER, YEARS	FGM-FGA	FG%
1.	Shaun Suisham, 2010-14	124-141	87.9
2.	Chris Boswell, 2015-current	193-221	87.3
3.	Norm Johnson, 1995-98	105-127	82.7
4.	Jeff Reed, 2002-10	204-249	81.9
5.	Gary Anderson, 1982-94	309-395	78.2

 Boswell became the third player in team history with at least 150 field goals made in Week 2 of 2021.

STEELERS ALL-TIME FG MADE LEADERS

RANK	KICKER, YEARS	FGM
1.	Gary Anderson, 1982-94	309
2.	Jeff Reed, 2002-10	204
3.	Chris Boswell, 2015-current	193
4.	Roy Gerela, 1971-78	146
5.	Shaun Suisham, 2010-14	124

- Boswell has registered 32 career games with three or more field goals made.
- Boswell has connected on four or more field goals in a single game 12 times in his career.
- Boswell made a franchise record 25 consecutive field goals, which was the longest active streak in the NFL when it ended in Week 11 of 2020 at Jacksonville.
- Boswell's streak of 20 consecutive field goals made was snapped in Week 14 at Minnesota. His 20 consecutive field goals made is the fourth-longest in franchise history.

MOST CONSECUTIVE EG IN STEEL ERS HISTORY

RANK	KICKER, YEARS	CONSECUTIVE FGS
1.	Chris Boswell, 2019-20	25
2.	Shaun Suisham, 2013-14	24
3.	Jeff Reed, 2004-05	22
4.	Chris Boswell, 2021	20
5.	Gary Anderson, 1994	19
	Jeff Reed, 2007-08	19
7.	Gary Anderson, 1985	18
8.	Chris Boswell, 2016-17	17
	Norm Johnson, 1997	17
10.	Chris Boswell, 2017	16
	Shaun Suisham, 2012-13	16

BOZ FROM 50-PLUS

- K Chris Boswell connected on a 55-yard field goal with 4:12 remaining in the second quarter that gave the Steelers a 10-6 lead in Week 6 vs. Tampa Bay.
- Boswell connected on field goals of 51 and 59-vards in Week 4 vs. N.Y. Jets. He registered the second game of his career with multiple field goals of 50 yards or longer (Nov. 8, 2021 vs. Chicago).
- Boswell is one of five kickers in the NFL with multiple field goals of 50 yards or longer in a single game since the start of the 2021 season.
- Boswell has connected on 20 of his last 23 field goals of 50+ vards, including 15 of his last 17
- Boswell's recent streak of nine straight made field goals of 50+ yards was the longest such streak in franchise history.

MOST CONSECUTIVE FG MADE FROM 50+ YARDS IN STEELERS HISTORY

RANK	KICKER, SPAN	STREAK
1.	Chris Boswell, 11/03/2019 - 12/5/2021	9
2.	Chris Boswell, 11/16/2017 - 11/08/2018	5
3.	Jeff Reed, 12/01/2002 - 10/17/2004	4
4.	Kris Brown, 11/12/2000 - 10/14/2001	3

· Boswell's nine straight made field goals of 50+ yards was tied for the 10thlongest such streak in the NFL since the start of the 1983 season.

MOST CONSECUTIVE FG MADE FROM 50+ YARDS SINCE 1983

RANK	KICKER, TEAM (SPAN)	STREAK
1.	Stephen Hauschka, Sea-Buf (9/20/2015-11/19/2017)	13
2.	Robbie Gould, Chi (11/18/2010 - 10/10/2013)	12
	Blair Walsh, Min (09/09/2012 - 09/29/2013)	12
	Justin Tucker, Bal (12/27/2015 - 12/18/2016)	12
	Matt Prater, Det (01/03/2016 - 09/24/2017)	12
5.	Younghoe Koo, Atl (12/08/2019 - 10/31/2021)	11
	Tony Zendejas, Hou-LAN (11/13/1988 - 10/31/1993)	11
7.	Jason Hanson, Det (11/22/2007 - 11/08/2009)	10
	Ryan Longwell, Min (09/14/2008 - 10/23/2011)	10
10.	Chris Boswell, Pit (11/03/2019 - 12/5/2021)	9
	Adam Vinatieri, Ind (10/04/2015 - 10/09/2016)	9
	Justin Tucker, Bal (10/15/2017 - 11/18/2018)	9
	Matt Bryant, Atl (11/11/2010 - 11/10/2013)	9
	Matt Bryant, Atl (11/05/2017 - 11/18/2018)	9
15.	Morten Andersen, Atl (10/01/1995 - 10/20/1996)	8
	Phil Dawson, SF (11/10/2013 - 10/13/2014)	8
	Robbie Gould, Chi-SF (12/20/2015 - 11/12/2018)	8
	Harrison Butker, KC (12/01/2019 - 10/17/2021)	8
	Brandon McManus, Den (09/27/2020 - 12/06/2020)	8
	Stephen Gostkowski, NE (12/01/2013 - 11/15/2015)	8

- Boswell has made 22-of-27 (81.5%) field goal attempts in his NFL career from 50 yards or further, including franchise-best 59-yards in Week 9 of 2020 at AT&T Stadium against Dallas and Week 4 of 2022 at Acrisure Stadium against N.Y. Jets.
- No kicker made a field goal of at least 50 yards in the first nine seasons of Acrisure Stadium (2001-09). Prior to Boswell joining the Steelers in 2015, Acrisure Stadium witnessed just four field goals of at least 50 yards.
- Boswell has 18 field goals of at least 50 yards at Acrisure Stadium in his career.
- Boswell's 22 field goals made from 50-plus vards are the most in Steelers history (Gary Anderson and Jeff Reed shared the previous franchise record with eight).

HIGHEST 50+ YARD FG PERCENTAGE FRANCHISE HISTORY (MIN. 15 50+ FGA)

RANK	PLAYER	FG-FGA	PCT.
1.	Chris Boswell	22-27	81.5
2.	Jeff Reed	8-17	47.1
3.	Gary Anderson	8-27	29.6

HIGHEST 50+ YARD FG PERCENTAGE DURING SUPER BOWL ERA (MIN. 20 50+ FGA)

RANK	PLAYER	FG-FGA	PCT.
1.	Jeff Wilkins	20-24	83.3
2.	Chris Boswell	22-27	81.5
3.	Stephen Gostkowski	32-43	74.4
4.	Matt Prater	66-89	74.2
5.	Justin Tucker	51-69	73.9

LONGEST FG IN FRANCHISE HISTORY

RANK	PLAYER (DATE, OPP.)	FG
1.	Chris Boswell (10/2/22 vs. N.Y. Jets)	59
	Chris Boswell (11/8/20 at Dallas)	59
3.	Chris Boswell (9/19/21 vs. Las Vegas)	56
4.	Chris Boswell (10/16/22 vs. Tampa Bay)	55
	Gary Anderson (11/25/84 vs. San Diego)	55
	Kris Brown (10/14/01 at Kansas City)	55
7.	Chris Boswell (11/8/21 vs. Chicago)	54
	Gary Anderson (12/8/91 at Houston)	54
9.	Chris Boswell (9/1/22 at Cincinnati)	53
	Chris Boswell (12/5/21 vs. Baltimore)	53
	Chris Boswell (11/26/17 vs. Green Bay)	53
	Gary Anderson (10/21/84 at Indianapolis)	53
	Jeff Reed (11/8/10 at Cincinnati)	53
	Jeff Reed (9/21/08 at Philadelphia)	53
	Shaun Suisham (11/9/14 at N.Y. Jets)	53

LONGEST FG IN ACRISURE STADIUM HISTORY

RANK	PLAYER, TEAM (DATE, OPP.)	FG
1.	Chris Boswell, Pittsburgh (10/2/22 vs. N.Y. Jets)	59
2.	Chris Boswell, Pittsburgh (9/19/21 vs. Las Vegas)	56
3.	Chris Boswell (10/16/22 vs. Tampa Bay)	55
4.	Chris Boswell, Pittsburgh (11/8/21 vs. Chicago)	54
5.	Chris Boswell, Pittsburgh (12/5/21 vs. Baltimore)	53
	Chris Boswell, Pittsburgh (11/26/17 vs. Green Bay)	53
	Dan Bailey, Dallas (11/13/16 at Pittsburgh)	53
8.	Chris Boswell, Pittsburgh (9/18/22 vs. New England)	52
	Chris Boswell, Pittsburgh (11/8/21 vs. Chicago)	52
	Chris Boswell, Pittsburgh (10/17/21 vs. Seattle)	52
	Chris Boswell, Pittsburgh (12/10/17 vs. Baltimore)	52
	Jeff Reed, Pittsburgh (9/12/10 vs. Atlanta)	52
	Justin Tucker, Baltimore (10/1/15 at Pittsburgh)	52

 Boswell has made five field goals of 50 yards or longer in 2022 (on six attempts), which is the most in the NFL this season.

MOST 50+ YARD FIELD GOALS IN 2022

RANK	KICKER	FGM
1.	Chris Boswell	5
2.	Brett Maher	4
	Graham Gano	4
	Justin Tucker	4
	Daniel Carlson	4
	Evan McPherson	4

 Boswell has made 13 field goals of 50 yards or longer since the start of the 2021 season, which is tied for the most in the NFL over the span.

MOST 50+ YARD FIELD GOALS SINCE 2021

RANK	KICKER	FGM
1.	Chris Boswell	13
	Evan McPherson	13
3.	Graham Gano	11
4.	Justin Tucker	10
	Daniel Carlson	10

 Boswell made eight field goals of 50 yards or longer in 2021 – the most by a Steelers kicker in a single season and second-most in the NFL.

MOST 50+ YARD FIELD GOALS IN SINGLE-SEASON STEELERS HISTORY

RANK	KICKER, YEAR	FGM
1.	Chris Boswell, 2021	8
2.	Chris Boswell, 2022	4
	Chris Boswell, 2017	4
4.	Chris Boswell, 2015	2
	Kris Brown, 2001	2
	Jeff Reed, 2010	2
	Jeff Reed, 2004	2

 His eight 50+-yard field goals in 2021 were tied for the fifth-most in an NFL single season since 2000.

MOST 50+ YARD FIELD GOALS SINCE 2000

RANK	KICKER, YEAR	FGM
1.	Brandon McManus, 2020	10
	Justin Tucker, 2016	10
	Blaire Walsh, 2012	10
4.	Evan McPherson, 2021	9
t-5.	Chris Boswell, 2021	8

				<u> </u>	MERICAN	FOOTBALL	CONFEREN	CF				
EAST DIVISION					ERIOAIT	OOTBALL	OOM ENEM	-				
TEAM	W	L	Т	PCT	PF	PA	NET PTS	HOME	AWAY	CONF	DIV	STREAK
Buffalo Bills	5	1	0	.833	176	81	95	2-0-0	3-1-0	4-1-0	0-1-0	Won 3
New York Jets	4	2	0	.667	143	128	15	1-2-0	3-0-0	3-2-0	1-0-0	Won 3
Miami Dolphins	3	3	0	.500	131	155	-24	2-1-0	1-2-0	3-2-0	2-1-0	Lost 3
New England Patriots	3	3	0	.500	141	113	28	1-1-0	2-2-0	2-2-0	0-1-0	Won 2
NORTH DIVISION	IORTH DIVISION											
TEAM	W	L	т	PCT	PF	PA	NET PTS	HOME	AWAY	CONF	DIV	STREAK
Baltimore Ravens	3	3	0	.500	158	141	17	1-2-0	2-1-0	3-2-0	1-0-0	Lost 1
Cincinnati Bengals	3	3	0	.500	138	115	23	1-1-0	2-2-0	2-2-0	0-2-0	Won 1
Cleveland Browns	2	4	0	.333	148	163	-15	1-3-0	1-1-0	1-3-0	1-0-0	Lost 3
Pittsburgh Steelers	2	4	0	.333	97	146	-49	1-2-0	1-2-0	1-4-0	1-1-0	Won 1
SOUTH DIVISION												
TEAM	W	L	Т	PCT	PF	PA	NET PTS	HOME	AWAY	CONF	DIV	STREAK
Tennessee Titans	3	2	0	.600	96	118	-22	1-1-0	2-1-0	2-1-0	1-0-0	Won 3
Indianapolis Colts	3	2	1	.583	103	121	-18	2-1-0	1-1-1	3-2-1	1-2-1	Won 2
Jacksonville Jaguars	2	4	0	.333	138	114	24	1-1-0	1-3-0	2-2-0	1-2-0	Lost 3
Houston Texans	1	3	1	.300	86	99	-13	0-1-1	1-2-0	1-2-1	1-0-1	Won 1
WEST DIVISION												
TEAM	W	L	Т	PCT	PF	PA	NET PTS	HOME	AWAY	CONF	DIV	STREAK
Kansas City Chiefs	4	2	0	.667	179	149	30	2-1-0	2-1-0	2-2-0	2-0-0	Lost 1
Los Angeles Chargers	4	2	0	.667	141	152	-11	2-1-0	2-1-0	4-2-0	2-1-0	Won 3
Denver Broncos	2	4	0	.333	91	99	-8	2-1-0	0-3-0	1-3-0	0-2-0	Lost 3
Las Vegas Raiders	1	4	0	.200	125	130	-5	1-1-0	0-3-0	1-3-0	1-2-0	Lost 1
				1	NATIONAL I	FOOTBALL	CONFEREN	CE				
EAST DIVISION												
TEAM	W	L	Т	PCT	PF	PA	NET PTS	HOME	AWAY	CONF	DIV	STREAK
Philadelphia Eagles	6	0	0	1.000	161	105	56	3-0-0	3-0-0	5-0-0	2-0-0	Won 6
New York Giants	5	1	0	.833	127	113	14	3-1-0	2-0-0	3-1-0	0-1-0	Won 3
Dallas Cowboys	4	2	0	.667	110	98	12	2-1-0	2-1-0	3-2-0	2-1-0	Lost 1
Washington Commanders	2	4	0	.333	102	135	-33	1-2-0	1-2-0	1-3-0	0-2-0	Won 1
NORTH DIVISION												
TEAM	W	L	Т	PCT	PF	PA	NET PTS	HOME	AWAY	CONF	DIV	STREAK
Minnesota Vikings	5	1	0	.833	139	118	21	3-0-0	2-1-0	4-1-0	3-0-0	Won 4
Green Bay Packers	3	3	0	.500	107	123	-16	2-2-0	1-1-0	2-2-0	1-1-0	Lost 2
Chicago Bears	2	4	0	.333	93	118	-25	2-1-0	0-3-0	1-4-0	0-2-0	Lost 3
Detroit Lions	1	4	0	.200	140	170	-30	1-2-0	0-2-0	1-3-0	0-1-0	Lost 3
SOUTH DIVISION												
TEAM	W	L	Т	PCT	PF	PA	NET PTS	HOME	AWAY	CONF	DIV	STREAK
Tampa Bay Buccaneers	3	3	0	.500	121	103	18	1-2-0	2-1-0	3-1-0	2-0-0	Lost 1
Atlanta Falcons	3	3	0	.500	146	136	10	2-1-0	1-2-0	2-3-0	0-2-0	Won 1
New Orleans Saints	2	4	0	.333	141	158	-17	1-3-0	1-1-0	2-3-0	1-2-0	Lost 1
Carolina Panthers	1	5	0	.167	103	146	-43	1-3-0	0-2-0	1-4-0	1-0-0	Lost 3
WEST DIVISION												
TEAM	W	L	Т	PCT	PF	PA	NET PTS	HOME	AWAY	CONF	DIV	STREAK
San Francisco 49ers	3	3	0	.500	122	89	33	2-0-0	1-3-0	3-2-0	2-0-0	Lost 1
Los Angeles Rams	3	3	0	.500	104	126	-22	2-2-0	1-1-0	3-2-0	1-1-0	Won 1
Seattle Seahawks	3	3	0	.500	146	163	-17	2-1-0	1-2-0	2-3-0	1-1-0	Won 1
			_				-28					

STEELERS 2	022 REGULAR SEA	SON RECORD WHEN	
	2022 SEASON		2022 SEASON
CATEGORY	W-L	CATEGORY	W-L
STEELERS AT ACRISURE STADIUM	1-2	IN SEPTEMBER	1-2
STEELERS ON THE ROAD	1-2	IN OCTOBER	1-2
STEELERS ON GRASS	1-3	IN NOVEMBER	0-0
STEELERS ON ARTIFICIAL TURF	1-1	IN DECEMBER	0-0
STEELERS IN DOMES	0-0	IN JANUARY	0-0
STEELERS IN RETRACTABLE ROOF STADIUMS	0-0		
STEELERS OUTDOORS	0-0	ON SUNDAY NIGHT	0-0
STEELERS INDOORS	0-0	ON THURSDAY NIGHT	0-1
ACRISURE STADIUM ROOF OPEN	0-0	ON MONDAY NIGHT	0-0
ACRISURE STADIUM ROOF CLOSED	0-0	ON SATURDAY	0-0
STEELERS SCORE FIRST	1-0	DAY GAMES	2-3
OPPONENT SCORES FIRST	1-4	KICKOFF AT 12:00 EDT	0-0
STEELERS SCORE ON FIRST POSSESSION	1-0	KICKOFF AT 3:00/3:05/3:15/3:35 EDT	0-0
STEELERS SCORE 20 OR MORE POINTS	2-1	NIGHT GAMES	0-1
STEELERS SCORE 19 OR LESS POINTS	0-3		
STEELERS ALLOW 20 OR MORE	1-3	VS. AFC NORTH OVERALL	1-1
STEELERS ALLOW 19 OR LESS POINTS	1-1	VS. AFC NORTH AT HOME	0-0
		VS. AFC NORTH ON THE ROAD	1-1
STEELERS LEAD AFTER 1ST QUARTER	2-0		
STEELERS TRAIL AFTER 1ST QUARTER	0-4	VS. AFC	1-4
SCORE TIED AFTER 1ST QUARTER	0-0	VS. AFC EAST	0-3
STEELERS LEAD AT HALFTIME	2-1	VS. AFC SOUTH	0-0
STEELERS TRAIL AT HALFTIME	0-3	VS. AFC WEST	0-0
SCORE TIED AT HALFTIME	0-0		
STEELERS LEAD AFTER 3RD QUARTER	2-1	VS. NFC	1-0
STEELERS TRAIL AFTER 3RD QUARTER	0-3	VS. NFC EAST	0-0
SCORE TIED AFTER 3RD QUARTER	0-0	VS. NFC SOUTH	1-0
GAME GOES TO OVERTIME	1-0	VS. NFC NORTH	0-0
		VS. NFC WEST	0-0
STEELERS HAVE + TURNOVER RATIO	1-0		
STEELERS HAVE - TURNOVER RATIO	0-3		
TURNOVER RATIO EVEN	1-1		
STEELERS HAVE 30:00+TOP	0-2		
STEELERS HAVE LESS THAN 30:00 TOP	2-2		
STEELERS HAVE 100-YARD RUSHER	0-0		
STEELERS HAVE 300 NET PASSING YARDS	0-1		
STEELERS HAVE 1 100-YARD RECEIVER	0-1		
STEELERS HAVE 2 100-YARD RECEIVERS	0-0		
STEELERS WIN COIN TOSS	1-1		
STEELERS LOSE COIN TOSS	1-3		

NO.	NAME			WT	DOB	EXP	COLLEGE	HOMETOWN	HOW ACQ
57	Adams Sr., Montravius	DT	6-4	304	7/24/1995	6	Auburn	Vienna, GA	FA '21
27 94	Allen, Marcus Alualu, Tyson	LB DE	6-2 6-3	215 304	8/7/1996 5/12/1987	4 13	Penn State California	Silver Spring, MD Honolulu, HI	D5a '18 UFA '17
54	Anderson, Ryan	LB	6-2	255	8/12/1994	4	Alabama	Daphne, Ala.	FA '22
9	Boswell, Chris	K	6-2	185	3/16/1991	8	Rice	Fort Worth, TX	FA '15
13	Boykin, Miles	WR	6-4	220	10/12/1996		Notre Dame	New Lenox, IL	W '22 (BAL)
55	Bush, Devin	LB	5-11		7/18/1998	4	Michigan	Pembroke Pines, FL	D1 '19
11	Claypool, Chase	WR	6-4	238	7/7/1998	3	Notre Dame	Abbotsford, British Columbia, Canada	D2 '20
61	Cole, Mason	0L	6-5	298	3/28/1996	5	Michigan	Tarpon Springs, FL	UFA '22
78	Daniels, James	0L	6-4	327	9/13/1997	5	lowa	Warren, OH	UFA '22
77	Davis, Jesse	OL	6-6	318	9/15/1991	6	Idaho	Asotin, WA	TR '22 (MIN)
69	Dotson, Kevin	0L	6-4	321	9/18/1996	3	Louisiana	Plaquemine, LA	D4b '20
34 39	Edmunds, Terrell	S	6-1	217	1/20/1997	5	Virginia Tech	Danville, VA	D1 '18
88	Fitzpatrick, Minkah Freiermuth, Pat	S TE	6-1 6-5	207 258	11/17/1996 10/25/1998		Alabama Penn State	Old Bridge, NJ Merrimac, MA	TR '19 (MIA) D2 '21
81	Gentry, Zach	TE	6-8	265	9/10/1996	4	Michigan	Albuquerque, NM	D5 '19
53	Green, Kendrick	G	6-4	315	12/22/1998		Illinois	Peoria, IL	D3 '21
22	Harris, Najee	RB	6-1	242	3/9/1998	2	Alabama	Antioch, CA	D1 '21
6	Harvin III, Pressley	Р	6-0	255	9/17/1998	2	Georgia Tech	Alcolu, SC	D7b '21
60	Hassenauer, J.C.	С	6-2	295	9/15/1995	3	Alabama	Woodbury, MN	FA '19
97	Heyward, Cameron	DT	6-5	295	5/6/1989	12	Ohio State	Pittsburgh, PA	D1 '11
83	Heyward, Connor	TE/FB		230	1/22/1999	R	Michigan State	Duluth, GA	D6 '22
56	Highsmith, Alex	LB		242	8/7/1997	3	Charlotte	Wilmington, NC	D3 '20
51	Jack, Myles	LB		255	9/3/1995	7	UCLA	Scottsdale, AZ	FA '22
16	Jackson, Josh	DB	6-0	196	4/3/1996	4	lowa	Corinth, Texas	FA-21
18 48	Johnson, Diontae Jones, Jamir	WR LB	5-10 6-3	183 255	7/5/1996 6/14/1998	4	Toledo Notre Dame	Ruskin, FL Rochester, NY	D3a '19 W '22 (JAX)
48 28	Jones, Jamir Killebrew, Miles	S FR	6-2	255	5/10/1998	7	Notre Dame Southern Utah	Henderson, NV	W 22 (JAX) D4 '16
46	Kuntz, Christian	LS	6-1	228	4/13/1994	2	Duquesne	Pittsburgh, PA	FA '20
92	Loudermilk, Isaiahh	DT	6-7	293	10/10/1997	2	Wisconsin	Howard, KS	D5 '21
35	Maulet, Arthur	CB	5-10		7/13/1993	6	Memphis	New Orleans, LA	FA '21
65	Moore Jr., Dan	OT	6-5	315	9/28/1998	2	Texas A&M	Beaumont, TX	D4a '21
21	Norwood, Tre	DB	6-0	194	4/19/1999	2	Oklahoma	Fort Smith, AR	D7a '21
99	Ogunjobi, Larry	DT	6-3	305	6/3/1994	6	Charlotte	Greensboro, NC	FA '22
76	Okorafor, Chukwuma	0L	6-6	320	8/8/1997	5	Western Michigan	Southfield, MI	D3b '18
89	Olszewski, Gunner	WR	6-0	190	11/26/1996		Bemidji State	Alvin, TX	UFA '22
14	Pickens, George	WR	6-3	200	3/4/2001	R	Georgia	Hoover, AL	D2 '22
8 42	Pickett, Kenny	QB CB	6-3 6-2	220 185	6/6/1998 9/16/1996	R 3	Pittsburgh	Oakhurst, NJ Deerfield Beach, FL	D1 '22 UDFA '20
50	Pierre, James Reed, Malik	OLB	6-2	235	8/5/1996	4	Florida Atlantic Nevada	Dothan, AL	TR '22 (DEN)
93	Robinson, Mark	LB	5-11		8/14/1999	R	Mississippi	Leesburg, GA	D7a '22
2	Rudolph, Mason	QB	6-5	235	6/17/1995	5	Oklahoma State	Rock Hill, SC	D3a '18
72	Scott, Trent	OL.	6-5	320	1/25/1994	5	Grambling State	Huntsville, AL	FA '22
82	Sims, Steven	WR		176	3/31/1997	3	Kansas	Houston, TX	FA '21
24	Snell Jr., Benny	RB		224	2/26/1998	4	Kentucky	Columbus, OH	D4 '19
41	Spillane, Robert	LB	6-1	229	12/14/1995	4	Western Michigan	Oak Park, IL	FA '19
20	Sutton, Cameron	CB	5-11		2/27/1995	6	Tennessee	Jonesboro, GA	D3a '17
10	Trubisky, Mitch	QB	6-2	220	8/20/1994	6	North Carolina	Mentor, OH	UFA '22
29	Wallace, Levi	CB RB	6-0	179	6/12/1995 11/1/1998	5	Alabama	Tucson, AZ	UFA '22 UDFA '22
30 44	Warren, Jaylen Watt, Derek	FB	5-8 6-2	215	11/7/1998	R	Oklahoma State Wisconsin	Cottonwoods Heights, UT Pewaukee, WI	UFA '20
25	Witherspoon, Ahkello	CB	6-2	195	3/21/1995	6	Colorado	Sacramento, CA	TR '21 (SEA)
95	Wormley, Chris	DL	6-5	300	10/25/1993		Michigan	Toledo, OH	TR '20 (BAL)
,,	rronniej, onno			000	10,20,1330	·	mongan	101000, 011	111 20 (0112)
Injured	Reserve (8)						•		
19	Austin III, Calvin	WR	5-0	162	3/24/1999	R	Memphis	Memphis, TN	D4 '22
38	Joseph, Karl	S		200	9/8/1993	7	West Virginia	Orlando, FL	FA '21
23	Kazee, Damontae	S		174	6/5/1993	6	San Diego State	San Bernardino, CA	FA '22
98	Leal, DeMarvin	DE	6-4	290	7/1/2000	R	Texas A&M	San Antonio, TX	D3 '22
33	McNichols, Jeremy	RB	5-9	205	12/26/1995	2	Boise State	Santa Margarita, Calif.	FA '20
17	Miller, Anthony	WR	5-11		10/9/1994	5	Memphis	Memphis, TN	FA '21
30	Platel, Carlins	DB	6-1	205	8/15/1999	R	South Carolina	Everett, MA	UDFA '22
90	Watt, T.J.	LB	6-4	252	10/11/1994	6	Wisconsin	Pewaukee, WI	D1 '17
	Squad (15)								
96	Anenih, David	LB		245	8/15/1999	R	Houston	Arlington, Texas	FA '22
73 33	Davis, Carlos Dawson, Duke	DT CB	6-2 5-10		8/22/1996 10/13/1995	3 4	Nebraska Florida	Blue Springs, MO Cross City, FL	D7 '20 FA '22
68	Dawson, Duke Dunkle, William	G	6-5	330	12/30/1999		San Diego State	Cross City, FL Chula Vista, CA	FA 22 FA '22
40	Gilbert, Mark	CB	6-1	192	6/1/1997	2	Duke	Fayetteville, NC	FA 22 FA '22
74	Leglue, John	OL	6-7	310	4/17/1996	2	Tulane	Alexandria, LA	FA '20
62	McCollum, Ryan	C		300	3/4/1998	2	Texas A&M	Spring, TX	W '22 (DET)
26	McFarland Jr., Anthony	RB		193	3/4/1999	3	Maryland	Hyattsville, MD	D4a '20
17	Nelson, Scott	SS	6-2	203	7/20/1999	Ř	Wisconsin	Detroit, Mich.	FA-'22
37	Riley, Elijah	S	6-0	205	6/12/1998	3	Army	Port Jefferson, NY	W '22 (NYJ)
49	Russell, Chapelle	MLB	6-1		1/20/1997	3	Temple	Lakewood, NJ	FA '22
15	White, Cody	WR		215	11/28/1998		Michigan State	Novi, MI	FA '20
87	Williams, Rodney	TE		235	4/10/2000	R	UT Martin	Memphis, TN	FA '22
31	Wilson, Quincy	CB		193	8/16/1996	6	Florida	Fort Lauderdale, FL	FA '22 FA '22
79	Wren, Renell	DT	0-5	315	10/23/1995	3	Arizona State	St. Louis, MO	FA ZZ
							-		
	Squad Injured (1) Rashed, Hamilcar	LP	60	251	1/2/1000	2	Orogon State	Dhooniy A7	W '99 (NV I)
45	NG STAFF	LB	U-Z	201	1/2/1998	2	Oregon State	Phoenix, AZ	W '22 (NYJ)
PONULL	IIV VIAII								

EOACHING STAFF
HEAD COACH: Mike Tomlin
HEAD COACH: Mik

NO.	NAME	POS	нт	WT	DOB	EXP	COLLEGE	HOMETOWN	HOW ACO
2	Rudolph, Mason	QB			6/17/1995	5	Oklahoma State	Rock Hill, SC	D3a '18
6	Harvin III, Pressley	P	6-0		9/17/1998	2	Georgia Tech	Alcolu, SC	D7b '21
8	Pickett, Kenny	QB	6-3	220	6/6/1998	R	Pittsburgh	Oakhurst, NJ	D1 '22
9	Boswell, Chris	K	6-2	185	3/16/1991	8	Rice	Fort Worth, TX	FA '15
10	Trubisky, Mitch	QB	6-2		8/20/1994	6	North Carolina	Mentor, OH	UFA '22
11	Claypool, Chase	WR	6-4	238	7/7/1998	3	Notre Dame	Abbotsford, British Columbia, Canada	D2 '20
13	Boykin, Miles	WR	6-4	220	10/12/1996	4	Notre Dame	New Lenox, IL	W '22 (BAL)
14	Pickens, George	WR	6-3	200	3/4/2001	R	Georgia	Hoover, AL	D2 '22
16	Jackson, Josh	DB	6-0	196	4/3/1996	4	lowa	Corinth, Texas	FA-21
18	Johnson, Diontae	WR	5-10	183	7/5/1996	4	Toledo	Ruskin, FL	D3a '19
20	Sutton, Cameron	CB	5-11	188	2/27/1995	6	Tennessee	Jonesboro, GA	D3a '17
21	Norwood, Tre	DB	6-0	194	4/19/1999	2	Oklahoma	Fort Smith, AR	D7a '21
22	Harris, Najee	RB	6-1	242	3/9/1998	2	Alabama	Antioch, CA	D1 '21
24	Snell Jr., Benny	RB	5-10	224	2/26/1998	4	Kentucky	Columbus, OH	D4 '19
25	Witherspoon, Ahkello	CB	6-2	195	3/21/1995	6	Colorado	Sacramento, CA	TR '21 (SEA)
27	Allen, Marcus	LB	6-2	215	8/7/1996	4	Penn State	Silver Spring, MD	D5a '18
28	Killebrew, Miles	S	6-2		5/10/1993	7	Southern Utah	Henderson, NV	D4 '16
29	Wallace, Levi	CB	6-0	179	6/12/1995	5	Alabama	Tucson, AZ	UFA '22
30	Warren, Jaylen	RB	5-8	215	11/1/1998	R	Oklahoma State	Cottonwoods Heights, UT	UDFA '22
34	Edmunds, Terrell	S	6-1	217	1/20/1997	5	Virginia Tech	Danville, VA	D1 '18
35	Maulet, Arthur	CB	5-10	190	7/13/1993	6	Memphis	New Orleans, LA	FA '21
39	Fitzpatrick, Minkah	S	6-1		11/17/1996	5	Alabama	Old Bridge, NJ	TR '19 (MIA)
41	Spillane, Robert	LB	6-1	229	12/14/1995		Western Michigan	Oak Park, IL	FA '19 `
42	Pierre, James	CB	6-2	185	9/16/1996	3	Florida Atlantic	Deerfield Beach, FL	UDFA '20
44	Watt, Derek	FB	6-2		11/7/1992	7	Wisconsin	Pewaukee, WI	UFA '20
46	Kuntz, Christian	LS	6-1		4/13/1994	2	Duquesne	Pittsburgh, PA	FA '20
48	Jones, Jamir	LB	6-3		6/14/1998	2	Notre Dame	Rochester, NY	W '22 (JAX)
50	Reed, Malik	OLB	6-2		8/5/1996	4	Nevada	Dothan, AL	TR '22 (DEN)
51	Jack, Myles	LB	6-1	255	9/3/1995	7	UCLA	Scottsdale, AZ	FA '22
53	Green, Kendrick	G	6-4		12/22/1998	2	Illinois	Peoria, IL	D3 '21
54	Anderson, Ryan	LB	6-2		8/12/1994	4	Alabama	Daphne, Ala.	FA '22
55	Bush, Devin	LB	5-11		7/18/1998	4	Michigan	Pembroke Pines, FL	D1 '19
56	Highsmith, Alex	LB	6-4		8/7/1997	3	Charlotte	Wilmington, NC	D3 '20
57	Adams Sr., Montravius	DT	6-4		7/24/1995	6	Auburn	Vienna, GA	FA '21
60	Hassenauer, J.C.	C	6-2		9/15/1995	3	Alabama	Woodbury, MN	FA '19
61	Cole, Mason	OL.	6-5		3/28/1996	5	Michigan	Tarpon Springs, FL	UFA '22
65	Moore Jr., Dan	OT	6-5		9/28/1998	2	Texas A&M	Beaumont, TX	D4a '21
69	Dotson, Kevin	OL.	6-4		9/18/1996	3	Louisiana	Plaquemine, LA	D4b '20
72	Scott, Trent	OL	6-5		1/25/1994	5	Grambling State	Huntsville, AL	FA '22
76	Okorafor, Chukwuma	OL	6-6		8/8/1997	5	Western Michigan	Southfield, MI	D3b '18
77	Davis, Jesse	OL	6-6		9/15/1991	6	Idaho	Asotin, WA	TR '22 (MIN)
78	Daniels, James	OL.	6-4		9/13/1997	5	lowa	Warren, OH	UFA '22
81	Gentry, Zach	TE	6-8		9/10/1996	4	Michigan	Albuquerque, NM	D5 '19
82	Sims, Steven			176	3/31/1997	3	Kansas	Houston, TX	FA '21
83	Heyward, Connor	TE/FB			1/22/1999	R	Michigan State	Duluth, GA	D6 '22
88	Freiermuth, Pat	TE	6-5		10/25/1998		Penn State	Merrimac, MA	D2 '21
89	Olszewski, Gunner	WR	6-0	190	11/26/1996	4	Bemidji State	Alvin, TX	UFA '22
92	Loudermilk, Isaiahh	DT	6-7	293	10/10/1997	2	Wisconsin	Howard, KS	D5 '21
93	Robinson, Mark	LB	5-11	235	8/14/1999	R	Mississippi	Leesburg, GA	D7a '22
94	Alualu, Tyson	DE	6-3	304	5/12/1987	13	California	Honolulu, HI	UFA '17
95	Wormley, Chris	DL	6-5	300	10/25/1993	6	Michigan	Toledo, OH	TR '20 (BAL)
97	Heyward, Cameron	DT	6-5		5/6/1989	12	Ohio State	Pittsburgh, PA	D1 '11 `
99	Ogunjobi, Larry	DT		305	6/3/1994	6	Charlotte	Greensboro, NC	FA '22
	• • • •								
Indiana d	D (0)						•		
	Reserve (8)	WD	E 11	100	10/0/1004	-	Manadia	Managhia TNI	EA 101
17	Miller, Anthony	WR		199	10/9/1994	5	Memphis	Memphis, TN	FA '21
19	Austin III, Calvin	WR		162	3/24/1999	R	Memphis	Memphis, TN	D4 '22
23 30	Kazee, Damontae	S DB	6-1	174 205	6/5/1993	6 R	San Diego State	San Bernardino, CA	FA '22 UDFA '22
33	Platel, Carlins McNichols, Jeremy	RB	5-9		8/15/1999 12/26/1995	2	South Carolina Boise State	Everett, MA Santa Margarita, Calif.	FA '20
38	Joseph, Karl	S		200	9/8/1993	7	West Virginia	Orlando, FL	FA '21
90	Josepn, Kari Watt, T.J.	LB	6-4		10/11/1994		West virginia Wisconsin	Pewaukee, WI	D1 '17
98	waττ, ι.J. Leal. DeMarvin	DE		252	7/1/2000	R	Wisconsin Texas A&M	San Antonio, TX	D1 17 D3 '22
30	Leai, Dewid[VIII	DE	U-4	290	// 1/2000	r.	I CX dS MQIVI	Jan Antonio, 1A	D3 22
Practice	Squad (15)								
15	White, Cody	WR	6-3		11/28/1998	2	Michigan State	Novi, MI	FA '20
17	Nelson, Scott	SS	6-2		7/20/1999	R	Wisconsin	Detroit, Mich.	FA-'22
26	McFarland Jr., Anthony	RB	5-8		3/4/1999	3	Maryland	Hyattsville, MD	D4a '20
31	Wilson, Quincy	CB		193	8/16/1996	6	Florida	Fort Lauderdale, FL	FA '22
33	Dawson, Duke	CB		198	10/13/1995		Florida	Cross City, FL	FA '22
37	Riley, Elijah	S	6-0		6/12/1998	3	Army	Port Jefferson, NY	W '22 (NYJ)
40	Gilbert, Mark	CB	6-1	192	6/1/1997	2	Duke	Fayetteville, NC	FA '22
49	Russell, Chapelle	MLB	6-1		1/20/1997	3	Temple	Lakewood, NJ	FA '22
62	McCollum, Ryan	С	6-5	300	3/4/1998	2	Texas A&M	Spring, TX	W '22 (DET)
68	Dunkle, William	G	6-5	330	12/30/1999	R	San Diego State	Chula Vista, CA	FA '22
73	Davis, Carlos	DT	6-2	320	8/22/1996	3	Nebraska	Blue Springs, MO	D7 '20
74	Leglue, John	OL	6-7	310	4/17/1996	2	Tulane	Alexandria, LA	FA '20
79	Wren, Renell	DT	6-5		10/23/1995	3	Arizona State	St. Louis, MO	FA '22
87	Williams, Rodney	TE	6-4	235	4/10/2000	R	UT Martin	Memphis, TN	FA '22
96	Anenih, David	LB	6-2		8/15/1999	R	Houston	Arlington, Texas	FA '22
Dractica	Squad Injured (1)						•		
	Rashed, Hamilcar	LB	6-2	251	1/2/1009	2	Oregon State	Phoenix, AZ	W '22 (NYJ)
COACHI	NG STAFF	LD	U*Z	201	1/2/1998		Oregon State	i nocilia, AL	11 42 (N1J)
OUNUNI	HO OTATT								

EOACHING STAFF
HEAD COACH: Mike Tomlin
HEAD COACH: Mik

QUARTERBACKS (3)		
2 Mason Rudolph		8 Kenny PickettQB
RUNNING BACKS (4)		
22 Najee Harris 30 Jaylen Warren		24 Benny Snell Jr RB 44 Derek Watt FB
WIDE RECEIVERS (6)		
11 Chase Claypool	WR	13 Miles Boykin
TIGHT ENDS (3)		
81 Zach Gentry 88 Pat Freiermuth		83 Connor Heyward TE/FB
OFFENSIVE LINE (9)		
53 Kendrick Green	OL OL OL	60 J.C. Hassenauer C 65 Dan Moore Jr. OT 72 Trent Scott OL 77 Jesse Davis OL
LINEBACKERS (9)		
27 Marcus Allen	LB LB LB	41 Robert Spillane LB 50 Malik Reed OLB 54 Ryan Anderson LB 56 Alex Highsmith LB
DEFENSIVE BACKS (10)		
16 Josh Jackson 21 Tre Norwood 28 Miles Killebrew 34 Terrell Edmunds 39 Minkah Fitzpatrick	DB S S	20 Cameron Sutton CB 25 Ahkello Witherspoon CB 29 Levi Wallace CB 35 Arthur Maulet CB 42 James Pierre CB
DEFENSIVE LINE (6)		
57 Montravius Adams Sr. 94 Tyson Alualu	DE	92 Isaiahh Loudermilk DT 95 Chris Wormley DL 99 Larry Ogunjobi DT
SPECIALISTS (3)		
6 Pressley Harvin III 46 Christian Kuntz		9 Chris Boswell K

			20	22 PI	TTSBURG	1 STE	ELER	S EXPERIENCE (AS	OF OCTOBER 23, 2022)				
NO	NAME	POS	HT	WT	DOB	AGE	EXP	COLLEGE	HOMETOWN	HOW ACQ	GP	GS	DPN	INA
94	Tyson Alualu	DE	6-3	304	05/12/87	35		IRTEENTH SEASON (1) California	Honolulu, HI	UFA '17	6	2	0	0
							Т	WELFTH SEASON (1)						
97	Cameron Heyward	DT	6-5	295	05/06/89	33	12	Ohio State	Pittsburgh, PA	D1 '11	6	6	0	0
9	Chris Boswell	K	6-2	185	03/16/91	31	8	Rice	Fort Worth, TX	FA '15	6	0	0	0
44	Derek Watt	FB	6-2	234	11/07/92	29	S	EVENTH SEASON (4) Wisconsin	Pewaukee, WI	UFA '20	6	1	0	0
	Karl Joseph	S	5-10	200	09/08/93	29	7	West Virginia	Orlando, FL	FA '21	0	0	0	0
28	Miles Killebrew	S	6-2	222	05/10/93	29	7	Southern Utah	Henderson, NV	D4 '16	6	0	0	0
51	Myles Jack	LB	6-1	255	09/03/95	27	7	UCLA	Scottsdale, AZ	FA '22	6	6	0	0
25	Ahkello Witherspoon	СВ	6-2	195	03/21/95	27	6	SIXTH SEASON (11) Colorado	Sacramento, CA	TR '21 (SEA)	3	3	0	3
35	Arthur Maulet	CB	5-10	190	07/13/93	29	6	Memphis	New Orleans, LA	FA '21	6	3	0	0
20	Cameron Sutton	CB	5-11	188	02/27/95	27	6	Tennessee	Jonesboro, GA	D3a '17	5	5	0	1
95		DL	6-5	300	10/25/93	28	6	Michigan	Toledo, OH	TR '20 (BAL)	6	0	0	0
23	Damontae Kazee	S	5-11	174	06/05/93	29	6	San Diego State	San Bernardino, CA	FA '22	0	0	0	0
77 99		OL DT	6-6	318	09/15/91 06/03/94	31 28	6	Idaho Charlotte	Asotin, WA Greensboro, NC	TR '22 (MIN)	3	0	0	0
10	Larry Ogunjobi Mitch Trubisky	OB	6-3	220	08/20/94	28	6	North Carolina	Mentor, OH	FA '22 UFA '22	5	6	1	0
57		DT	6-4	304	07/24/95	27	6	Auburn	Vienna, GA	FA '21	6	1	0	0
31	Quincy Wilson	CB	6-2	193	08/16/96	26	6	Florida	Fort Lauderdale, FL	FA '22	1	0	0	0
	T.J. Watt	LB	6-4	252	10/11/94	28	6	Wisconsin	Pewaukee, WI	D1 '17	1	1	0	0
								FIFTH SEASON (9)						
	Anthony Miller	WR	5-11	199	10/09/94	28	5	Memphis	Memphis, TN	FA '21	0	0	0	0
76		OL.	6-6	320	08/08/97	25	5	Western Michigan	Southfield, MI	D3b '18	6	6	0	0
78 29	James Daniels Levi Wallace	OL CB	6-4	327 179	09/13/97 06/12/95	25 27	5	lowa Alabama	Warren, OH Tucson, AZ	UFA '22 UFA '22	5	6	0	0
61		CR	6-5	298	06/12/95	26	5	Alabama Michigan	Tarpon Springs, FL	UFA '22 UFA '22	6	6	0	0
2	Mason Rudolph	OB	6-5	235	06/17/95	27	5	Oklahoma State	Rock Hill, SC	D3a '18	0	0	0	6
39		S	6-1	207	11/17/96	25	5	Alabama	Old Bridge, NJ	TR '19 (MIA)	5	5	0	1
34	Terrell Edmunds	S	6-1	217	01/20/97	25	5	Virginia Tech	Danville, VA	D1 '18	5	5	0	1
72	Trent Scott	0L	6-5	320	01/25/94	28	5	Grambling State	Huntsville, AL	FA '22	2	0	4	0
								OURTH SEASON (12)		la cons				
	Benny Snell Jr.	RB	5-10	224	02/26/98	24	4	Kentucky	Columbus, OH	D4 '19	6	0	0	0
	Devin Bush	LB WR	5-11	234 183	07/18/98	24 26	4	Michigan	Pembroke Pines, FL Ruskin, FL	D1 '19 D3a '19	6	6	0	0
18 33		CB	5-10 5-10	198	10/13/95	27	4	Toledo Florida	Cross City, FL	FA '22	6	6	0	0
89		WR	6-0	190	11/26/96	25	4	Bemidji State	Alvin, TX	UFA '22	5	0	0	1
16	Josh Jackson	DB	6-0	196	04/03/96	26	4	lowa	Corinth, Texas	FA-21	0	0	0	0
50		OLB	6-2	235	08/05/96	26	4	Nevada	Dothan, AL	TR '22 (DEN)	5	2	0	0
27	Marcus Allen	LB	6-2	215	08/07/96	26	4	Penn State	Silver Spring, MD	D5a '18	6	0	0	0
13	Miles Boykin	WR	6-4	220	10/12/96	26	4	Notre Dame	New Lenox, IL	W '22 (BAL)	6	0	0	0
41		LB	6-1	229	12/14/95	26	4	Western Michigan	Oak Park, IL	FA '19	6	0	0	0
	Ryan Anderson Zach Gentry	LB TE	6-2	255 265	08/12/94 09/10/96	28 26	4	Alabama Michigan	Daphne, Ala. Albuquerque, NM	FA '22 D5 '19	6	0 4	0	0
			0-6					THIRD SEASON (11)			- 0	-4		10
	Alex Highsmith	LB	6-4	242	08/07/97	25	3	Charlotte	Wilmington, NC	D3 '20	6	6	0	0
	Anthony McFarland Jr.	RB	5-8	193	03/04/99	23	3	Maryland Nebraska	Hyattsville, MD	D4a '20	0	0	0	0
73 49	Carlos Davis Chapelle Russell	MLB	6-2	230	08/22/96	26 25	3	Temple	Blue Springs, MO Lakewood, NJ	D7 '20 FA '22	0	0	0	0
11	Chase Claypool	WR	6-4	238	07/07/98	24	3	Notre Dame	Abbotsford, British	D2 '20	6	6	0	0
•	опазе отауроот	""X	0 4	230		24	"	Notic Dame	Columbia, Canada	DZ 20	"	"	"	"
37		S	6-0	205	06/12/98	24	3	Army	Port Jefferson, NY	W '22 (NYJ)	1	0	1	0
60	J.C. Hassenauer	С	6-2	295	09/15/95	27	3	Alabama	Woodbury, MN	FA '19	6	0	0	0
	James Pierre	CB	6-2	185	09/16/96	26	3	Florida Atlantic	Deerfield Beach, FL	UDFA '20 D4h '20	6	1	0	0
69 79	Kevin Dotson Renell Wren	OL DT	6-4	321 315	10/23/95	26 26	3	Louisiana Arizona State	Plaquemine, LA St. Louis, MO	FA '22	6	6	0	0
82		WR	5-10	176	03/31/97	25	3	Kansas	Houston, TX	FA '21	2	0	0	4
-					20/21/11		S	ECOND SEASON (15)	,	111111		-	-	-
46		LS	6-1	228	04/13/94	28	2	Duquesne	Pittsburgh, PA	FA '20	6	0	0	0
	Cody White	WR	6-3	215	11/28/98	23	2	Michigan State	Novi, MI	FA '20	0	0	0	0
65	Dan Moore Jr.	OT	6-5	315	09/28/98	24	2	Texas A&M	Beaumont, TX	D4a '21	6	6	0	0
45		LB	6-2	251	01/02/98	24 25	2	Oregon State	Phoenix, AZ	W '22 (NYJ)	0	0	0	0
92 48		LB	6-7	255	06/14/98	25	2	Wisconsin Notre Dame	Howard, KS Rochester, NY	D5 '21 W '22 (JAX)	0	0	0	5
33		RB	5-9	205	12/26/95	26	2	Boise State	Santa Margarita, Calif.	FA '20	0	0	0	0
74	John Leglue	OL.	6-7	310	04/17/96	26	2	Tulane	Alexandria, LA	FA '20	0	0	0	0
53		G	6-4	315	12/22/98	23	2	Illinois	Peoria, IL	D3 '21	0	0	0	6
40		CB	6-1	192	06/01/97	25	2	Duke	Fayetteville, NC	FA '22	0	0	0	0
	Najee Harris	RB	6-1	242	03/09/98	24	2	Alabama	Antioch, CA	D1 '21	6	6	0	0
22	Pat Freiermuth	TE	6-5	258	10/25/98	23	2	Penn State	Merrimac, MA	D2 '21	5	4	0	1
88		P	6-0	255	09/17/98	24	2	Georgia Tech	Alcolu, SC	D7b '21	6	0	0	0
88 6	Pressley Harvin III	C	6-5	300 194	03/04/98	24	2	Texas A&M Oklahoma	Spring, TX Fort Smith, AR	W '22 (DET) D7a '21	6	3	0	0
88 6 62	Ryan McCollum	nn	U-U	194	04/13/33			ROOKIE (12)						
88 6 62 21	Ryan McCollum Tre Norwood	DB					R	Memphis	Memphis, TN	D4 '22	0	0	0	0
88 6 62 21	Ryan McCollum Tre Norwood Calvin Austin III	WR	5-9	162	03/24/99	23								0
88 6 62 21 19 30	Ryan McCollum Tre Norwood Calvin Austin III Carlins Platel	WR DB	6-1	205	08/15/99	23	R	South Carolina	Everett, MA	UDFA '22	0	0	0	
88 62 21 19 30 83	Ryan McCollum Tre Norwood Calvin Austin III Carlins Platel Connor Heyward	WR DB TE/FB	6-1 6-0	205 230	08/15/99 01/22/99	23 23	R	Michigan State	Duluth, GA	D6 '22	6	0	0	0
88 6 62 21 19 30 83 96	Ryan McCollum Tre Norwood Calvin Austin III Carlins Platel Connor Heyward David Anenih	WR DB TE/FB LB	6-1 6-0 6-2	205 230 245	08/15/99 01/22/99 08/15/99	23 23 23	R R R	Michigan State Houston	Duluth, GA Arlington, Texas	D6 '22 FA '22	6	0	0	2
88 6 62 21 19 30 83 96 98	Ryan McCollum Tre Norwood Calvin Austin III Carlins Platel Connor Heyward David Anenih DeMarvin Leal	WR DB TE/FB LB DE	6-1 6-0 6-2 6-4	205 230 245 290	08/15/99 01/22/99 08/15/99 07/01/00	23 23 23 22	R R R	Michigan State Houston Texas A&M	Duluth, GA Arlington, Texas San Antonio, TX	D6 '22 FA '22 D3 '22	6 0 5	0 0 1	0 0	0
88 6 62 21 19 30 83 96 98 14	Ryan McCollum Tre Norwood Calvin Austin III Carlins Platel Connor Heyward David Anenih DeMarvin Leal George Pickens	WR DB TE/FB LB DE WR	6-1 6-0 6-2 6-4 6-3	205 230 245 290 200	08/15/99 01/22/99 08/15/99 07/01/00 03/04/01	23 23 23 22 21	R R R R	Michigan State Houston Texas A&M Georgia	Duluth, GA Arlington, Texas San Antonio, TX Hoover, AL	D6 '22 FA '22 D3 '22 D2 '22	6 0 5 6	0 0 1 3	0 0 0	0 0
88 6 62 21 19 30 83 96 98 14 30	Ryan McCollum Tre Norwood Calvin Austin III Carlins PlateI Connor Heyward David Anenih DeMarvin Leal George Pickens Jaylen Warren	WR DB TE/FB LB DE WR RB	6-1 6-0 6-2 6-4 6-3 5-8	205 230 245 290 200 215	08/15/99 01/22/99 08/15/99 07/01/00 03/04/01 11/01/98	23 23 23 22 21 23	R R R R R	Michigan State Houston Texas A&M Georgia Oklahoma State	Duluth, GA Arlington, Texas San Antonio, TX Hoover, AL Cottonwoods Heights, UT	D6 '22 FA '22 D3 '22 D2 '22 UDFA '22	6 0 5 6	0 0 1 3 0	0 0 0 0 0	0 0 0
88 6 62 21 19 30 83 96 98 14	Ryan McCollum Tre Norwood Calvin Austin III Carlins Platel Connor Heyward David Anenih DeMarvin Leal George Pickens	WR DB TE/FB LB DE WR	6-1 6-0 6-2 6-4 6-3	205 230 245 290 200	08/15/99 01/22/99 08/15/99 07/01/00 03/04/01	23 23 23 22 21	R R R R	Michigan State Houston Texas A&M Georgia Oklahoma State Pittsburgh	Duluth, GA Arlington, Texas San Antonio, TX Hoover, AL Cottonwoods Heights, UT Oakhurst, NJ	D6 '22 FA '22 D3 '22 D2 '22	6 0 5 6	0 0 1 3	0 0 0	0 0
88 6 62 21 19 30 83 96 98 14 30 8	Ryan McCollum Tre Norwood Calvin Austin III Carlins Platel Connor Heyward David Anenih DeMarvin Leal George Pickens Jaylen Warren Kenny Pickett Mark Robinson	WR DB TE/FB LB DE WR RB QB	6-1 6-0 6-2 6-4 6-3 5-8 6-3	205 230 245 290 200 215 220	08/15/99 01/22/99 08/15/99 07/01/00 03/04/01 11/01/98 06/06/98	23 23 23 22 21 23 24	R R R R R	Michigan State Houston Texas A&M Georgia Oklahoma State	Duluth, GA Arlington, Texas San Antonio, TX Hoover, AL Cottonwoods Heights, UT Oakhurst, NJ Leesburg, GA	D6 '22 FA '22 D3 '22 D2 '22 UDFA '22 D1 '22 D7a '22	6 0 5 6 6 3	0 0 1 3 0 2	0 0 0 0 0	0 0 0 0 0 5
88 6 62 21 19 30 83 96 98 14 30 8	Ryan McCollum Tre Norwood Calvin Austin III Carlins Platel Connor Heyward David Anenih DeMarvin Leal George Pickens Jaylen Warren Kenny Pickett Mark Robinson	WR DB TE/FB LB DE WR RB QB LB	6-1 6-0 6-2 6-4 6-3 5-8 6-3 5-11	205 230 245 290 200 215 220 235	08/15/99 01/22/99 08/15/99 07/01/00 03/04/01 11/01/98 06/06/98 08/14/99	23 23 23 22 21 23 24 23	R R R R R R	Michigan State Houston Texas A&M Georgia Oklahoma State Pittsburgh Mississippi	Duluth, GA Arlington, Texas San Antonio, TX Hoover, AL Cottonwoods Heights, UT Oakhurst, NJ	D6 '22 FA '22 D3 '22 D2 '22 UDFA '22 D1 '22	6 0 5 6 6 3	0 0 1 3 0 2	0 0 0 0 0 0 3	0 0 0 0

ROSTER/HOW BUILT

YEAR	DRAFTEES (25)	FREE AGENTS (18)	COLLEGE FREE AGENTS (2)	TRADES/WAIVERS (6)
2022	QB Kenny Pickett (1) WR George Pickens (2) TE/FB Connor Heyward (6) LB Mark Robinson (7a)	LB Ryan Anderson (FA '22) OL Mason Cole (UFA '22) OL James Daniels (UFA '22) LB Myles Jack (FA '22) DT Larry Ogunjobi (FA '22) WR Gunner '0lszewski (UFA '22) OL Trent Scott (FA '22) QB Mitch Trubisky (UFA '22) CB Levi Wallace (UFA '22)	RB Jaylen Warren (UDFA '22)	WR Miles Boykin (W '22 BAL) LB Jamir Jones (W '22 JAX) OLB Malik Reed (TR '22 DEN)
2021	RB Najee Harris (1) TE Pat Freiermuth (2) G Kendrick Green (3) OT Dan Moore Jr. (4a) DT Isaiahh Loudermilk (5) DB Tre Norwood (7a) P Pressley Harvin III (7b)	DT Montravius Adams Sr. (FA '21) CB Arthur Maulet (FA '21) WR Steven Sims (FA '21)		CB Ahkello Witherspoon (TR '21 SEA)
2020	WR Chase Claypool (2) LB Alex Highsmith (3) OL Kevin Dotson (4)	LS Christian Kuntz (FA '20) FB Derek Watt (UFA '20)	CB James Pierre (UDFA '20)	DL Chris Wormley (TR '20 BAL)
2019	LB Devin Bush (1) WR Diontae Johnson (3) RB Benny Snell Jr. (4) TE Zach Gentry (5)	C J.C. Hassenauer (FA '19) LB Robert Spillane (FA '19)		S Minkah Fitzpatrick (TR '19 MIA)
2018	S Terrell Edmunds (1) OL Chukwuma Okorafor (3) QB Mason Rudolph (3) LB Marcus Allen (5)			
2017	CB Cameron Sutton (3)	DE Tyson Alualu (UFA '17)		
2016	S Miles Killebrew (4)			
2015		K Chris Boswell (FA '15)		
2011	DT Cameron Heyward (1)			

Steelers

				As of October 18,	2022)	
				OFFENSE		
WR WR LT LG C RG RT TE QB RB FB	18 11 65 69 61 78 76 88 8	George Pickens Diontae Johnson Chase Claypool Dan Moore Jr. Kevin Dotson Mason Cole James Daniels Chukwuma Okorafor Pat Freiermuth Kenny Pickett Najee Harris Derek Watt	82 13 72 53 60 77 81 10	Gunner Olszewsk Steven Sims Miles Boykin Trent Scott Kendrick Green J.C. Hassenauer Jesse Davis Zach Gentry Mitch Trubisky Jaylen Warren		83 Connor Heyward 2 Mason Rudolph 24 Benny Snell Jr.
				DEFENSE		
DE DT NT LOLB LILB RILB ROLB LCB RCB SS FS NB	97 50 55 51 56 25 20 34 39	Larry Ogunjobi Cameron Heyward Montravius Adams Sr. Malik Reed Devin Bush Myles Jack Alex Highsmith Ahkello Witherspoon Cameron Sutton Terrell Edmunds Minkah Fitzpatrick Arthur Maulet	92 94 54 41 <u>93</u> 48 42 29	Chris Wormley Isaiahh Louderm Tyson Alualu Ryan Anderson Robert Spillane Mark Robinson Jamir Jones James Pierre Levi Wallace Miles Killebrew Tre Norwood	ilk	27 Marcus Allen 16 Josh Jackson
				SPECIALIST	S	
K H P LS PR KR	6 6 46 82	Chris Boswell Pressley Harvin III Pressley Harvin III Christian Kuntz Steven Sims Steven Sims		Gunner Olszewski Gunner Olszewski	í	
			Р	RONUNCIATION	GUIDE	
Pat Freie Najee Ha Miles Kill Arthur M	rmut rris ebre aulet	hw		Friar-mooth NAH-jee KILLA-brew mah-LETT	Robert Spillane Mitch Trubisky Levi Wallace	O-sheh-ski Spuh-LANE truh-BISS-kee LEE-vye (like the jeans) uh-KELL-oh

DATE POS.		TRANSACTION		PLAYER	TRANSACTION
10/2 LB	Ryan Anderson	Restored to Practice Squad	CB	Josh Jackson	Restored to Practice Squad
10/1 LB	Ryan Anderson	Elevated to Active/Inactive Roster	CB	Josh Jackson	Elevated to Active/Inactive Roster
9/30 DB	Mark Gilbert	Signed to Practice Squad	C LB	Ryan McCollum	Released from Practice Squad
9/ 27 P 9/ 23 LB	Jordan Berry Delontae Scott	Signed to Practice Squad Restored to Practice Squad	LD	Delontae Scott	Released from Practice Squad
9/23 LB	Delontae Scott	Elevated to Active/Inactive Roster			
9/ 21 DB	Quincy Wilson	Signed to Practice Squad			
9/20 WR	Jaquarii Roberson	Signed to Practice Squad	CB	Mark Gilbert	Released from Practice Squad
9/ 18 LB	Delontae Scott	Restored to Practice Squad			
9/17 LB	Delontae Scott	Elevated to Active/Inactive Roster			
9/ 15 LB	David Anenih	Signed to 53-man roster (off Tennessee Practice	LB	T.J. Watt	Placed on Reserve/Injured List
		Squad)			
9/13 LB	Ryan Anderson	Signed to Practice Squad	WR	Jaquarii Roberson	Released from Practice Squad
TE	Justin Rigg	Released from Practice Squad			BI 1 B 1: 0 1/1: 11:
/7 WR	Jaquarii Roberson	Signed to Practice Squad	LB	Hamilcar Rashed	Placed on Practice Squad/Injured Li
/5 S	Andrew Adams Delontae Scott	Signed to Practice Squad	СВ	Josh Jackson	Signed to Practice Squad
LB /2 RB		Signed to Practice Squad	DT	Renell Wren	Cidnad to Droation Cauad
/2 RB /1 LB	Jason Huntley Marcus Allen	Signed to Practice Squad Signed to 53-man roster	T	Trent Scott	Signed to Practice Squad Signed to 53-man roster
WR	Calvin Austin	Placed on Reserve/Injured List	S	Damontae Kazee	Placed on Reserve/Injured List
CB	Mark Gilbert	Signed to Practice Squad	LB	Chapelle Russell	Signed to Practice Squad
TE	Justin Rigg	Signed to Practice Squad	LD	Onapolio Nassoli	Signed to Fractice Squad
/31 RB		Signed to Practice Squad	WR	Cody White	Signed to Practice Squad
G	William Dunkle	Signed to Practice Squad	OL	John Leglue	Signed to Practice Squad
Č	Ryan McCollum	Signed to Practice Squad	DT	Carlos Davis	Signed to Practice Squad
LB	Hamilcar Rashed	Signed to Practice Squad	S	Elijah Riley	Signed to Practice Squad
3/30 T	Trent Scott	Released	RB	Anthony McFarland Jr.	
S	Elijah Riley	Released	CB	Chris Steele	Released
DB	Linden Stephens	Released	DT	Carlos Davis	Released
DT	Khalil Davis	Released	NT	Donovan Jeter	Released
DE	Henry Mondeaux	Released	LB	Ron'Dell Carter	Released
LB	Buddy Johnson	Released	LB	Hamilcar Rashed	Released
LB	Delontae Scott	Released	LB	James Vaughters	Released
G	William Dunkle	Released	T	Adrian Ealy	Released
T	Chaz Green	Released	OL	John Leglue	Released
С	Ryan McCollum	Released	RB	Max Borghi	Released
TE	Kevin Rader	Released	TE	Jace Sternberger	Released
WR	Tyler Snead	Released	WR	Tyler Vaughns	Released
WR	Cody White	Released	DB	Carlins Platel	Waived/Injured
T CB	Jesse Davis	Acquired via Trade (MIN)	LB	Marcus Allen Joe Haeg	Released
LB	Justin Layne Malik Reed	Released	T	лое наев	Released
3/23 LB	Genard Avery	Acquired via Trade (DEN) Released	WR	Christian Blake	Released
RB	Mataeo Durant	Released	QB	Chris Oladokun	Released
K	Nick Sciba	Released	QD	Cilis Oladokuli	Neicaseu
3/22 T	Adrian Ealy	Signed to one-year contract	Т	Jordan Tucker	Waived
3/ 18 RB	Max Borghi	Signed to one-year contract	RB	Master Teague	Waived/Injured
3/16 C	Ryan McCollum	Claimed off waivers (DET)	G	Nate Gilliam	Waived
G	William Dunkle	Signed to one-year contract	S	Karl Joseph	Placed on Reserve/Injured List
WR	Anthony Miller	Placed on Reserve/Injured List			, , ,
3/ 15 LB	Tuzar Skipper	Waived/Injured	LB	James Vaughters	Signed to one-year contract
3/11 LB	Hamilcar Rashed	Claimed off waivers (NYJ)	LB	Ulysees Gilbert III	Waived/Injured
WR	Javon McKinley	Waived/Injured	WR	Christian Blake	Signed to one-year contract
/8 DE	Tyson Alualu	Activated from Active/PUP List	LB	T.D. Moultry	Waived/Injured
LB	Ron'Dell Carter	Signed to one-year contract			
3/4 S	Minkah Fitzpatrick	Activated from Active/NFI List	WR	Diontae Johnson	Signed to three-year contract
3/3 RB	Master Teague	Signed to one-year contract	RB	Jeremy McNichols	Placed on Reserve/Injured List
/1 WR	Javon McKinley	Signed to one-year contract	LB	Tyree Johnson	Waived
/26 DE	Tyson Alualu	Placed on Active/PUP List	S	Minkah Fitzpatrick	Placed on Active/NFI List
RB	Jeremy McNichols	Signed to one-year contract	RB	Trey Edmunds	Released
/19 DT	Doug Costin	Signed to one-year contract			
6/23 QB	Kenny Pickett	Signed to four-year contract			
/21 DT	Larry Ogunjobi	Signed to one-year contract			
/15 S	Minkah Fitzpatrick	Signed to five-year contract			
/6 WR	Calvin Austin Tuzar Skipper	Signed to four-year contract Signed to one-year contract			
/2 LB	Stephon Tuitt	Retired			
/ 31 DT	Trevon Mason	Waived			
6/ 20 DL	DeMarvin Leal	Signed to four-year contract			
/16 DT	Trevon Mason	Signed to one-year contract	DB	Carlins Platel	Signed to one-year contract
K	Nick Sciba	Signed to one-year contract	WR	Tyler Snead	Signed to one-year contract
ĸ	Sam Sloman	Waived	WR	Rico Bussey	Waived
	B Connor Heyward	Signed to four-year contract	LB	Mark Robinson	Signed to four-year contract
QB	Chris Oladokun	Signed to four-year contract			
/13 WR	George Pickens	Signed to four-year contract	OL	Trent Scott	Signed to one-year contract
G	Malcolm Pridgeon	Waived			
/10 LS	Rex Sunahara	Waived	LB	Tegray Scales	Waived
CB	Isaiah Johnson	Waived/Injured			
/ 3 S	Damontae Kazee	Signed to one-year contract			
/1 OL	Jake Dixon	Agreed to terms	RB	Mataeo Durant	Agreed to terms
DL	Donovan Jeter	Agreed to terms	LB	Tyree Johnson	Agreed to terms
LB	T.D. Moultry	Agreed to terms	С	Chris Owens	Agreed to terms
CB	Chris Steele	Agreed to terms	OL	Jordan Tucker	Agreed to terms
RB	Jaylen Warren	Agreed to terms	CB	Bryce Watts	Agreed to terms
/30 WR	Calvin Austin	Drafted in 4th round of 2022 NFL Draft (138th	TE/FE	Connor Heyward	Drafted in 6th round of 2022 NFL
		overall)	0.0	01 : 01 1 1	Draft (208th overall)
LB	Mark Robinson	Drafted in 7th round of 2022 NFL Draft (225th overall)	QB	Chris Oladokun	Drafted in 7th round of 2022 NFL
					Draft (241st overall)
1/29 WR	George Pickens	Drafted in 2nd round of 2022 NFL Draft (52nd	DL	DeMarvin Leal	Drafted in 3rd round of 2022 NFL

ROSTER/TRANSACTIONS

4/28		Kenny Pickett	Drafted in 1st round of 2022 NFL Draft (20th overall)			
4/25		Terrell Edmunds	Signed to one-year contract			
4/19		Marcus Allen	Signed to one-year exclusive rights tender	WR	Miles Boykin	Claimed off waivers (BAL)
4/12	2 C	J.C. Hassenauer	Signed to one-year exclusive rights tender			
4/8		Robert Spillane	Signed to one-year restricted free agent tender			
3/31		Genard Avery	Signed to one-year contract	S	Karl Joseph	Signed to one-year contract
3/25	CB	Ahkello Witherspoon	Signed to two-year contract			
3/22	DL.	Montravius Adams	Signed to two-year contract			
3/21	. WR	Gunner Olszewski	Signed to two-year contract			
3/17	' QB	Mitchell Trubisky	Signed to two-year contract	G	James Daniels	Signed to three-year contract
	OL	Mason Cole	Signed to three-year contract	LB	Joe Schobert	Released
	CB	Levi Wallace	Signed to two-year contract			
3/16	QB	Dwayne Haskins Jr.	Signed to one-year restricted free agent tender	T	Zach Banner	Released
3/15	S	Miles Killebrew	Signed to two-year contract			
3/14	ΙT	Chukwuma Okorafor	Signed to three-year contract	CB	Arthur Maulet	Signed to two-year contract
1/27	'LB	John Simon	Signed Reserve/Future Contract			
1/26	P	Cameron Nizialek	Signed Reserve/Future Contract			
1/24	WR	Anthony Miller	Signed Reserve/Future Contract			
1/21	T	Chaz Green	Signed Reserve/Future Contract	RB	Trey Edmunds	Signed Reserve/Future Contract
1/19		Christian Kuntz	Signed to one-year contract	DB	Isaiah Johnson	Signed Reserve/Future Contract
-,	WR	Steven Sims Sr.	Signed Reserve/Future Contract			-8
1/18		Daniel Archibong	Signed Reserve/Future Contract	WR	Rico Bussey	Signed Reserve/Future Contract
_,	DT	Khalil Davis	Signed Reserve/Future Contract	G	Nate Gilliam	Signed Reserve/Future Contract
	G.	Malcolm Pridgeon	Signed Reserve/Future Contract	LB	Delontae Scott	Signed Reserve/Future Contract
	K	Sam Sloman	Signed Reserve/Future Contract	DB	Linden Stephens	Signed Reserve/Future Contract
	TE	Jace Stemberger	Signed Reserve/Future Contract	S	Donovan Stiner	Signed Reserve/Future Contract
	LS	Rex Sunahara	Signed Reserve/Future Contract	WR	Tyler Vaughns	Signed Reserve/Future Contract
1/15		JuJu Smith-Schuster	Activated from Reserve/Injured List	P	Corliss Waitman	Released
1/14		Sam Sloman	Signed to Practice Squad	WR	Tyler Vaughns	Released from Practice Squad
1/14	CB	James Pierre	Placed on Reserve/COVID 19 List	WVI	Tyler vaugillis	Released Holli Flactice Squad
1/13		James Washington	Activated from the Reserve/COVID List	LB	Buddy Johnson	Placed on Practice Squad/COVID 19
1/10	****	James Washington	Activated from the Reservey GOVID List	LD	buddy Johnson	List
1/10	WR	Tyler Vaughns	Signed to Practice Squad	K	Sam Sloman	Released from Practice Squad
1/8		Joe Haden	Activated from the Reserve/COVID List	WR	Diontae Johnson	Activated from the Reserve/COVID
_, -			,			List
	WR	James Washington	Placed on Reserve/COVID 19 List	G	Rashaad Coward	Elevated to the Active/Inactive Roster
	DL	Isaiah Buggs	Released	WR	Tyler Vaughns	Released from Practice Squad
	K	Sam Sloman	Signed to Practice Squad			
1/7	WR	Diontae Johnson	Activated from the Reserve/COVID List	G	Nate Gilliam	Signed to Practice Squad
	LB	Buddy Johnson	Placed on Reserve/Injured List	WR	Rico Bussey	Released from Practice Squad
	WR	Damion Willis	Released from Practice Squad		,	·
1/6	DL	Daniel Archibong	Restored to Practice Squad	WR	Diontae Johnson	Placed on Reserve/COVID 19 List
,	С	Kendrick Green	Placed on Reserve/COVID 19 List			, , , , , , , , , , , , , , , , , , , ,
1/5	CB	Joe Haden	Placed on Reserve/COVID 19 List	LB	Joe Schobert	Activated from the Reserve/COVID
_, -						List
	DL	Chris Wormley	Activated from the Reserve/COVID List	T	Zach Banner	Activated from the Reserve/COVID
		•	<u>'</u>			List
	LB	Devin Bush	Activated from the Reserve/COVID List	DB	Arthur Maulet	Activated from the Reserve/COVID
						List
	RB		. Activated from the Reserve/COVID List			
1/4	WR	Anthony Miller	Restored to Practice Squad	WR	Steven Sims Sr.	Restored to Practice Squad
	WR	Tyler Vaughns	Restored to Practice Squad	P	Cameron Nizialek	Released from Practice Squad
	K	Sam Sloman	Released from Practice Squad	LB	Jacob Tuioti-Mariner	Terminated his own Practice Squad contract
1/3	G	Rashaad Coward	Elevated to the Active/Inactive Roster as a COVID-19 Replacement	RB	Trey Edmunds	Elevated to Active/Inactive Roster as COVID-19 Replacement
			Signed to Practice Squad	WR	Damion Willis	Placed on Practice Squad/COVID 19
	K	Sam Sloman	Signed to Fractice Squad	WVI	Darmon Willis	
			· ·	WIX	Bullion Willis	List
1/1	WR	Darrius Shepherd	Released from Practice Squad			List
1/1	WR		· ·	S	Karl Joseph	



57 MONTRAVIUS ADAMS SR.

DEFENSIVE TACKLE

HEIGHT: 6-4 WEIGHT: 304 COLLEGE: Auburn BORN: July 24, 1995 BIRTHPLACE Vienna, GA HOW ACQUIRED: FA '21 NFL EXPERIENCE: 6th year

h year X

REGULAR SEASON COMPARISON: DEFENSIVE - MIAMI DOLPHINS

			1	ACKLES									MISC	
DATE OPP	W/L	GP/GS	TOT	SOLO	ASST	SACK	YDS.	INT	TFL	PD	QBH	TD	FF	FR
11/11/18 GB vs. MIA	W	P	1	1	0	1.0	2.0	0	1	0	1	0	0	0
TOTALS	1/0	1/0	1	1	0	1.0	2.0	0	1	0	1	0	0	0

			MON	TRA	/IUS	ADA	IMS S	R.'S	NFL	REGU	LAR SI	EASO	N DEI	FENS	IVE	STAT	ISTI	CS									
							TA	CKLES				ll ll	NTERC	EPTI	ONS			0. F	JMB				ST			MIS	С
DATE	TEAM	GP	GS	TK	S	Α	TFL	YDS	SK	YDS	QBH	NO	YDS	LG	TD	PD	FF	FR	TD	YDS	TK	S	Α	FF	FR	S	Α
2017	Packers	7	0	2	- 1	1	0	0	0.0	0.0	1	0	0	0	0	0	0	0	0	0	0	0	0	0	0	0	0
2018	Packers	16	1	20	11	9	1	2	1.5	3.5	0	0	0	0	0	0	1	0	0	0	0	0	0	0	0	0	0
2019	Packers	14	2	11	4	7	0	0	0.0	0.0	2	0	0	0	0	3	0	1	0	0	0	0	0	0	0	0	0
2020	Packers	8	0	11	6	5	2	1	0.0	0.0	0	0	0	0	0	0	0	0	0	0	0	0	0	0	0	0	0
2021	Patriots	0	0	0	0	0	0	0	0.0	0.0	0	0	0	0	0	0	0	0	0	0	0	0	0	0	0	0	0
							Wen	t from	New	Engla	nd to Ń	ew O	rleans	. '													
2021	Saints	5	1	7	1	6	1	2	0.0		0	0	0	0	0	1	0	0	0	0	0	0	0	0	0	0	0
							We	nt fror	n Ne	w Orlea	ans to I	Pittsb	urgh.														
2021	Steelers	5	3	8	6	2	1	3	0.0	0.0	3	0	0	0	0	1	0	0	0	0	0	0	0	0	0	0	0
2021	TOTAL	10	4	15	7	8	2	5	0.0	0.0	3	0	0	0	0	2	0	0	0	0	0	0	0	0	0	0	0
2022	Steelers	6	1	5	3	2	0	0	0.0	0.0	0	0	0	0	0	1	0	0	0	0	0	0	0	0	0	0	0
NFL TO	TALS	61	8	64	32	32	5	8	1.5	3.5	6	0	0	0	0	6	1	1	0	0	0	0	0	0	0	0	0

			M	DNTI	RAV	IUS	ADA	MS SI	R.'S I	NFL PO	OSTSE	ASON	I DEFI	ENSI	IE SI	IATIS	TICS										
							T.	ACKLE	S			- 1	NTERO	EPTI	ONS			0. F	UMB				ST			MIS	C
DATE	TEAM	GP	GS	TK	S	Α	TFL	YDS	SK	YDS	QBH	NO	YDS	LG	TD	PD	FF	FR	TD	YDS	TK	S	Α	FF	FR	S	Α
2019	Packers	2	0	0	0	0	0	0	0.0	0.0	1	0	0	0	0	0	0	0	0	0	0	0	0	0	0	0	0
2020	Packers	0	0	0	0	0	0	0	0.0	0.0	0	0	0	0	0	0	0	0	0	0	0	0	0	0	0	0	0
2021	Steelers	1	0	2	2	0	1	10	1.0	10.0	1	0	0	0	0	0	0	0	0	0	0	0	0	0	0	0	0
NFL TO	TALS	3	0	2	2	0	1	10	1.0	10.0	2	0	0	0	0	0	0	0	0	0	0	0	0	0	0	0	0

SINGLE-GAME HIGHS: DEFENSIVE

Forced Fumbles

Tackles For Loss

Fumble Recoveries

1 at Chicago Bears, Dec 16, 2018

2 at New York Jets, Dec 23, 2018

2 at Chicago Bears, Dec 16, 2018

1 vs. Carolina Panthers, Nov 10, 2019

Total Tackles 7 vs. Detroit Lions, Dec 30, 2018

5 at Los Angeles Chargers, Nov 03, 2019 Solo Tackles 5 at Los Angeles Chargers, Nov 03, 2019

4 vs. Detroit Lions, Dec 30, 2018

1.0 vs. Miami Dolphins, Nov 11, 2018

0.5 at Chicago Bears, Dec 16, 2018

Passes Defensed 1 vs. Baltimore Ravens, Dec 05, 2021

1 at Washington Football Team, Oct 10, 2021

...3 more at 1.

SINGLE-GAME HIGHS - POSTSEASON: DEFENSIVE

 Total Tackles
 2 at Kansas City Chiefs, Jan 16, 2022
 Sacks
 1.0 at Kansas City Chiefs, Jan 16, 2022

 Solo Tackles
 2 at Kansas City Chiefs, Jan 16, 2022
 Tackles For Loss
 1 at Kansas City Chiefs, Jan 16, 2022

2022 GAME-BY-GAME REGULAR-SEASON STATISTICS (STEELERS)

						T	ACKL	ES			ll ll	NTERC	EPT	ONS			0. F	UMB				ST			MIS	C		
DATE	OPPONENT	P/S	TK	S	Α	SK	YDS	TFL	YDS	QBH	NO	YDS	LG	TD	PD	FF	FR	TD	YDS	TK	S	Α	FF	FR	S	Α	W/L	SCORE
09/11	at Bengals	P	1	1	0	0.0	0.0	0	0	0	0	0	0	0	0	0	0	0	0	0	0	0	0	0	0	0	W	23-20+
09/18	Patriots	P	1	0	1	0.0	0.0	0	0	0	0	0	0	0	0	0	0	0	0	0	0	0	0	0	0	0	L	14-17
09/22	at Browns	P	0	0	0	0.0	0.0	0	0	0	0	0	0	0	1	0	0	0	0	0	0	0	0	0	0	0	L	17-29
10/02	Jets	S	2	2	0	0.0	0.0	0	0	0	0	0	0	0	0	0	0	0	0	0	0	0	0	0	0	0	L	20-24
10/09	at Bills	P	0	0	0	0.0	0.0	0	0	0	0	0	0	0	0	0	0	0	0	0	0	0	0	0	0	0	L	3-38
10/16	Buccaneers	P	1	0	1	0.0	0.0	0	0	0	0	0	0	0	0	0	0	0	0	0	0	0	0	0	0	0	W	20-18
2022 TO	PINTA	6-1	5	2	2	0.0	0.0	0	n	n	n	n	n	n	1	n	n	n	n	n	n	n	n	n	n	n	2-4	

+ - Overtime

Sacks

2021 GAME-BY-GAME REGULAR-SEASON STATISTICS (PATRIOTS/SAINTS/STEELERS)

						-	ACKL				- 10	ITERC	EDTI	ONC	_		^ F	UMB	_			ST		_	MIS	^		
				÷	÷				MBG						_				WDO					_				
DATE	OPPONENT	P/S	TK	S	A	SK	YDS	TFL	YDS	QBH	NO	YDS			PD	FF	FR	TD	YDS	TK	S	Α	FF	FR	S	Α	W/L	SCORE
09/12	Dolphins													T PLA													L	16-17
											Wer	t from				aints										- 1		
09/19	at Panthers											ONI	NAC	LIVE L	.IST												L	7-26
09/26	at Patriots	P	1	0	1	0.0	0.0	0	0	0	0	0	0	0	0	0	0	0	0	0	0	0	0	0	0	0	W	28-13
10/03	Giants											ONI	NACT	TIVE L	IST												L	21-27+
10/10	at Football	P	3	1	2	0.0	0.0	1	2	0	0	0	0	0	1	0	0	0	0	0	0	0	0	0	0	0	W	33-22
	Team																											
10/25	at Seahawks	S	2	0	2	0.0	0.0	0	0	0	0	0	0	0	0	0	0	0	0	0	0	0	0	0	0	0	W	13-10
10/31	Buccaneers	P	1	0	1	0.0	0.0	0	0	ol	0	0	0	0	0	0	0	0	0	0	0	0	0	0	0	0	W	36-27
11/07	Falcons		1									ONI	NACT	TIVE L	ISŤ											- 1	L	25-27
11/14	at Titans	Р	0	0	0	0.0	0.0	0	0	0	0	0	0	0	0	0	0	0	0	0	0	0	0	0	0	0	L	21-23
11/21	at Eagles											PRA	CTIC	E SQL	IAD											- 1	L	29-40
11/25	Bills											PRA	CTIC	E SQL	IAD											- 1	L	6-31
											Wen	t from	Sain	ts to	Stee	elers										- 1		
12/05	Ravens	S	2	1	1	0.0	0.0	0	0	0	0	0	0	0	1	0	0	0	0	0	0	0	0	0	0	0	W	20-19
12/09	at Vikings	P	2	1	1	0.0	0.0	1	3	2	0	0	0	0	0	0	0	0	0	0	0	0	0	0	0	0	L	28-36
12/19	Titans											RESE	RVE/	COVII	D-19)											W	19-13
12/26	at Chiefs	Р	2	2	0	0.0	0.0	0	0	1	0	0	0	0	0	0	0	0	0	0	0	0	0	0	0	0	L	10-36
01/03	Browns	S	0	0	0	0.0	0.0	0	0	ol	0	0	0	0	0	0	0	0	0	0	0	0	0	0	0	0	W	26-14
01/09	at Ravens	S	2	2	0	0.0	0.0	0	0	0	0	0	0	0	0	0	0	0	0	0	0	0	0	0	0	0	W	16-13+
2021 TO	TALS	10-4	15	7	8	0.0	0.0	2	5	3	0	0	0	0	2	0	0	0	0	0	0	0	0	0	0	0	8-9	
+ - Overtin	ne																											

2020 GAME-BY-GAME REGULAR-SEASON STATISTICS (PACKERS)

						T.	ACKLE	S			IN	TERC	EPTI	ONS			0. F	UMB				ST			MIS	C		
DATE	OPPONENT	P/S	TK	S	Α		YDS	TFL	YDS	QBH	NO	YDS	LG		PD		FR	TD	YDS	TK	S	Α	FF	FR	S	Α	W/L	SCORE
09/13	at Vikings									- '	G/	AME II	NACT	IVE/	INJL	IRY											W	43-34
09/20	Lions	P	1	0	1	0.0	0.0	0	0	0	0	0	0	0	0	0	0	0	0	0	0	0	0	0	0	0	W	42-21
09/27	at Saints	Р	1	0	1	0.0	0.0	0	0	0	0	0	0	0	0	0	0	0	0	0	0	0	0	0	0	0	W	37-30
10/05	Falcons	P	1	0	1	0.0	0.0	0	0	0	0	0	0	0	0	0	0	0	0	0	0	0	0	0	0	0	W	30-16
10/18	at Buccaneers	P	4	3	1	0.0	0.0	1	0	0	0	0	0	0	0	0	0	0	0	0	0	0	0	0	0	0	L	10-38
10/25	at Texans	P	1	0	1	0.0	0.0	0	0	0	0	0	0	0	0	0	0	0	0	0	0	0	0	0	0	0	W	35-20
11/01	Vikings	P	0	0	0	0.0	0.0	0	0	0	0	0	0	0	0	0	0	0	0	0	0	0	0	0	0	0	L	22-28
11/05	at 49ers	P	2	2	0	0.0	0.0	1	1	0	0	0	0	0	0	0	0	0	0	0	0	0	0	0	0	0	W	34-17
11/15	Jaguars	P	1	1	0	0.0	0.0	0	0	0	0	0	0	0	0	0	0	0	0	0	0	0	0	0	0	0	W	24-20
11/22	at Colts										G/	AME II	NACT	IVE/	INJL	IRY											L	31-34+
11/29	Bears											INJU	RED	RESE	RVE												W	41-25
12/06	Eagles											INJU	RED	RESE	RVE												W	30-16
12/13	at Lions											INJU	RED	RESE	RVE												W	31-24
12/19	Panthers											INJU	RED	RESE	RVE												W	24-16
12/27	Titans											INJU	RED	RESE	RVE												W	40-14
01/03	at Bears											INJU	RED	RESE	RVE												W	35-16
2020 TO	TALS	8-0	11	6	5	0.0	0.0	2	1	0	0	0	0	0	0	0	0	0	0	0	0	0	0	0	0	0	13-3	
+ - Overtin	ne																											

2019 GAME-BY-GAME REGULAR-SEASON STATISTICS (PACKERS)

																			-									
						T.	ACKLI	S			IN	ITERC	EPTI	ONS			0. F	UMB				ST			MIS	C		
DATE	OPPONENT	P/S	TK	S	Α	SK	YDS	TFL	YDS	QBH	NO	YDS	LG	TD	PD	FF	FR	TD	YDS	TK	S	Α	FF	FR	S	Α	W/L	SCORE
09/05	at Bears	S	1	1	0	0.0	0.0	0	0	0	0	0	0	0	0	0	0	0	0	0	0	0	0	0	0	0	W	10-3
09/15	Vikings	S	1	0	1	0.0	0.0	0	0	0	0	0	0	0	0	0	0	0	0	0	0	0	0	0	0	0	W	21-16
09/22	Broncos										G	AME I	NACT	TIVE/	INJÜ	RY											W	27-16
09/26	Eagles										G	AME I	NACT	TIVE/	INJU	RY											L	27-34
10/06	at Cowboys	P	0	0	0	0.0	0.0	0	0	0	0	0	0	0	0	0	0	0	0	0	0	0	0	0	0	0	W	34-24
10/14	Lions	P	0	0	0	0.0	0.0	0	0	0	0	0	0	0	1	0	0	0	0	0	0	0	0	0	0	0	W	23-22
10/20	Raiders	P	2	1	1	0.0	0.0	0	0	0	0	0	0	0	0	0	0	0	0	0	0	0	0	0	0	0	W	42-24
10/27	at Chiefs	P	0	0	0	0.0	0.0	0	0	0	0	0	0	0	1	0	0	0	0	0	0	0	0	0	0	0	W	31-24
11/03	at Chargers	P	3	1	2	0.0	0.0	0	0	0	0	0	0	0	0	0	0	0	0	0	0	0	0	0	0	0	L	11-26
11/10	Panthers	P	2	1	1	0.0	0.0	0	0	0	0	0	0	0	1	0	1	0	0	0	0	0	0	0	0	0	W	24-16
11/24	at 49ers	P	1	0	1	0.0	0.0	0	0	0	0	0	0	0	0	0	0	0	0	0	0	0	0	0	0	0	L	8-37
12/01	at Giants	P	1	0	1	0.0	0.0	0	0	0	0	0	0	0	0	0	0	0	0	0	0	0	0	0	0	0	W	31-13
12/08	Redskins	P	0	0	0	0.0	0.0	0	0	0	0	0	0	0	0	0	0	0	0	0	0	0	0	0	0	0	W	20-15
12/15	Bears	P	0	0	0	0.0	0.0	0	0	0	0	0	0	0	0	0	0	0	0	0	0	0	0	0	0	0	W	21-13
12/23	at Vikings	P	0	0	0	0.0	0.0	0	0	0	0	0	0	0	0	0	0	0	0	0	0	0	0	0	0	0	W	23-10
12/29	at Lions	P	0	0	0	0.0	0.0	0	0	0	0	0	0	0	0	0	0	0	0	0	0	0	0	0	0	0	W	23-20
2019 TO	DTALS	14-2	11	4	7	0.0	0.0	0	0	0	0	0	0	n	3	Ω	1	0	0	0	n	n	n	n	n	n	13-3	

2018 GAME-BY-GAME REGULAR-SEASON STATISTICS (PACKERS)

						T#	CKLE	S			11	TERC	EPTI	ONS			0. Fl	UMB				ST			MIS	C		
DATE	OPPONENT	P/S	TK	S	Α	SK	YDS	TFL	YDS	QBH	NO	YDS	LG	TD	PD	FF	FR	TD	YDS	TK	S	Α	FF	FR	S	Α	W/L	SCORE
09/09	Bears	Р	1	1	0	0.0	0.0	0	0	0	0	0	0	0	0	0	0	0	0	0	0	0	0	0	0	0	W	24-23
09/16	Vikings	P	0	0	0	0.0	0.0	0	0	0	0	0	0	0	0	0	0	0	0	0	0	0	0	0	0	0	T	29-29
09/23	at Redskins	P	0	0	0	0.0	0.0	0	0	0	0	0	0	0	0	0	0	0	0	0	0	0	0	0	0	0	L	17-31
09/30	Bills	P	0	0	0	0.0	0.0	0	0	0	0	0	0	0	0	0	0	0	0	0	0	0	0	0	0	0	W	22-0
10/07	at Lions	P	0	0	0	0.0	0.0	0	0	0	0	0	0	0	0	0	0	0	0	0	0	0	0	0	0	0	L	23-31
10/15	49ers	P	0	0	0	0.0	0.0	0	0	0	0	0	0	0	0	0	0	0	0	0	0	0	0	0	0	0	W	33-30
10/28	at Rams	P	1	0	1	0.0	0.0	0	0	0	0	0	0	0	0	0	0	0	0	0	0	0	0	0	0	0	L	27-29
11/04	at Patriots	P	0	0	0	0.0	0.0	0	0	0	0	0	0	0	0	0	0	0	0	0	0	0	0	0	0	0	L	17-31
11/11	Dolphins	P	1	1	0	1.0	2.0	1	2	1	0	0	0	0	0	0	0	0	0	0	0	0	0	0	0	0	W	31-12
11/15	at Seahawks	Р	0	0	0	0.0	0.0	0	0	0	0	0	0	0	0	0	0	0	0	0	0	0	0	0	0	0	L	24-27
11/25	at Vikings	P	3	2	1	0.0	0.0	0	0	0	0	0	0	0	0	0	0	0	0	0	0	0	0	0	0	0	L	17-24
12/02	Cardinals	Р	1	1	0	0.0	0.0	0	0	0	0	0	0	0	0	0	0	0	0	0	0	0	0	0	0	0	L	17-20
12/09	Falcons	Р	1	1	0	0.0	0.0	0	0	0	0	0	0	0	0	0	0	0	0	0	0	0	0	0	0	0	W	34-20
12/16	at Bears	Р	3	2	1	0.5	1.5	0	0	1	0	0	0	0	0	1	0	0	0	0	0	0	0	0	0	0	L	17-24
12/23	at Jets	S	2	0	2	0.0	0.0	0	0	0	0	0	0	0	0	0	0	0	0	0	0	0	0	0	0	0	W	44-38+
12/30	Lions	P	7	3	4	0.0	0.0	0	0	0	0	0	0	0	0	0	0	0	0	0	0	0	0	0	0	0	L	0-31
2018 TO	TALS	16-1	20	11	9	1.5	3.5	1	2	2	0	0	0	0	0	1	0	0	0	0	0	0	0	0	0	0	6-9-1	

^{+ -} Overtime

2017 GAME-BY-GAME REGULAR-SEASON STATISTICS (PACKERS)

						T	ACKLE	S			II.	ITERC	EPTI	ONS			0. FI	UMB				ST			MIS	C		
DATE	OPPONENT	P/S	TK	S	Α	SK	YDS	TFL	YDS	QBH	NO	YDS	LG	TD	PD	FF	FR	TD	YDS	TK	S	Α	FF	FR	S	Α	W/L	SCORE
09/10	Seahawks												INAC	TIVE													W	17-9
09/17	at Falcons												INAC	TIVE													L	23-34
09/24	Bengals	P	0	0	0	0.0	0.0	0	0	0	0	0	0	0	0	0	0	0	0	0	0	0	0	0	0	0	W	27-24+
09/28	Bears												INAC	TIVE													W	35-14
10/08	at Cowboys												INAC	TIVE													W	35-31
10/15	at Vikings												INAC	TIVE													L	10-23
10/22	Saints												INAC	TIVE													L	17-26
11/06	Lions	P	0	0	0	0.0	0.0	0	0	0	0	0	0	0	0	0	0	0	0	0	0	0	0	0	0	0	L	17-30
11/12	at Bears	P	0	0	0	0.0	0.0	0	0	1	0	0	0	0	0	0	0	0	0	0	0	0	0	0	0	0	W	23-16
11/19	Ravens												INAC	TIVE													L	0-23
11/26	at Steelers	P	1	0	1	0.0	0.0	0	0	0	0	0	0	0	0	0	0	0	0	0	0	0	0	0	0	0	L	28-31
12/03	Buccaneers												INAC	TIVE													W	26-20+
12/10	at Browns	P	1	1	0	0.0	0.0	0	0	0	0	0	0	0	0	0	0	0	0	0	0	0	0	0	0	0	W	27-21+
12/17	at Panthers												INAC	TIVE													L	24-31
12/23	Vikings	P	0	0	0	0.0	0.0	0	0	0	0	0	0	0	0	0	0	0	0	0	0	0	0	0	0	0	L	0-16
12/31	at Lions	P	0	0	0	0.0	0.0	0	0	0	0	0	0	0	0	0	0	0	0	0	0	0	0	0	0	0	L	11-35
2017 TO	TALS	7-0	2	1	1	0.0	0.0	0	0	1	0	0	0	0	0	0	0	0	0	0	0	0	0	0	0	0	7-9	

^{+ -} Overtime



MARCUS ALLEN

HEIGHT: 6-2 WEIGHT: 215 COLLEGE: Penn State BORN: August 7, 1996

> 0.0 0.0

> 0.0 0.0

BIRTHPLACE Silver Spring, MD HOW ACQUIRED: 05a'18 NFL EXPERIENCE: 4th year



				N	IAR	CU:	S ALL	EN'S I	NFL F	POSTS	EASON	l DEF	ENSI	IE S	IATIS	TICS											
							T.	ACKLE	S				NTER	EPT	IONS			0. F	UMB				ST			MIS	SC
DATE	TEAM	GP	GS	TK	S	Α	TFL	YDS	SK	YDS	QBH	NO	YDS	LG	TD	PD	FF	FR	TD	YDS	TK	S	Α	FF	FR	S	Α
2020	Steelers	1	0	0	0	0	0	0	0.0	0.0	0	0	0	0	0	0	0	0	0	0	0	0	0	0	0	0	0
2021	Steelers	1	0	- 1	0	1	0	0	0.0	0.0	0	0	0	0	0	0	0	0	0	0	- 1	0	1	0	0	0	0
NFL TO	TALS	2	0	1	0	1	0	0	0.0	0.0	0	0	0	0	0	0	0	0	0	0	1	0	1	0	0	0	0

SINGLE-GAME HIGHS: DEFENSIVE

Total Tackles 8 at Buffalo Bills, Dec 13, 2020 Tackles For Loss 1 at Cleveland Browns, Jan 03, 2021 1 at Buffalo Bills, Dec 13, 2020 7 at Cleveland Browns, Jan 03, 2021 3 at Baltimore Ravens, Jan 09, 2022 Solo Tackles 6 at Cleveland Browns, Jan 03, 2021 Special Teams Tackles 5 at Buffalo Bills, Dec 13, 2020 2 vs. Houston Texans, Sep 27, 2020

SINGLE-GAME HIGHS - POSTSEASON: DEFENSIVE

Total Tackles 1 at Kansas City Chiefs, Jan 16, 2022 Special Teams Tackles 1 at Kansas City Chiefs, Jan 16, 2022

2022 GAME-BY-GAME REGULAR-SEASON STATISTICS (STEELERS)

																	-		-									
						T	ACKL	ES			Ш	ITERC	EPT	ONS			0. F	UMB				ST			MIS	C		
DATE	OPPONENT	P/S	TK	S	Α	SK	YDS	TFL	YDS	QBH	NO	YDS	LG	TD	PD	FF	FR	TD	YDS	TK	S	Α	FF	FR	S	Α	W/L	SCORE
09/11	at Bengals	P	0	0	0	0.0	0.0	0	0	0	0	0	0	0	0	0	0	0	0	0	0	0	0	0	0	0	W	23-20+
09/18	Patriots	P	0	0	0	0.0	0.0	0	0	0	0	0	0	0	0	0	0	0	0	1	1	0	0	0	0	0	L	14-17
09/22	at Browns	P	0	0	0	0.0	0.0	0	0	0	0	0	0	0	0	0	0	0	0	0	0	0	0	0	0	0	L	17-29
10/02	Jets	P	0	0	0	0.0	0.0	0	0	0	0	0	0	0	0	0	0	0	0	0	0	0	0	0	0	0	L	20-24
10/09	at Bills	P	0	0	0	0.0	0.0	0	0	0	0	0	0	0	0	0	0	0	0	0	0	0	0	0	0	0	L	3-38
10/16	Buccaneers	P	0	0	0	0.0	0.0	0	0	0	0	0	0	0	0	0	0	0	0	1	0	1	0	0	0	0	W	20-18
2022 TO	TALS	6-0	0	0	0	0.0	0.0	0	0	0	0	0	0	0	0	0	0	0	0	2	1	1	0	0	0	0	2-4	

^{+ -} Overtime

2018

2019

2020

2021

2022

NFL TOTALS

Steelers

Steelers

Steelers

Steelers

Steelers

2

14

16

6

2021 GAME-BY-GAME REGULAR-SEASON STATISTICS (STEELERS)

						T.	ACKLE	S			IN	ITERC	EPTI	ONS			0. F	UMB				ST			MIS			
DATE	OPPONENT	P/S	TK	S	Α	SK	YDS	TFL	YDS	QBH	NO	YDS	LG	TD	PD	FF	FR	TD	YDS	TK	S	Α	FF	FR	S	Α	W/L	SCORE
09/12	at Bills	Р	0	0	0	0.0	0.0	0	0	0	0	0	0	0	0	0	0	0	0	0	0	0	0	0	0	0	W	23-16
09/19	Raiders	P	0	0	0	0.0	0.0	0	0	0	0	0	0	0	0	0	0	0	0	0	0	0	0	0	0	0	L	17-26
09/26	Bengals	P	0	0	0	0.0	0.0	0	0	0	0	0	0	0	0	0	0	0	0	0	0	0	0	0	0	0	L	10-24
10/03	at Packers	P	0	0	0	0.0	0.0	0	0	0	0	0	0	0	0	0	0	0	0	0	0	0	0	0	0	0	L	17-27
10/10	Broncos	P	0	0	0	0.0	0.0	0	0	0	0	0	0	0	0	0	0	0	0	0	0	0	0	0	0	0	W	27-19
10/17	Seahawks	P	0	0	0	0.0	0.0	0	0	0	0	0	0	0	0	0	0	0	0	0	0	0	0	0	0	0	W	23-20+
10/31	at Browns	P	0	0	0	0.0	0.0	0	0	0	0	0	0	0	0	0	0	0	0	0	0	0	0	0	0	0	W	15-10
11/08	Bears	P	0	0	0	0.0	0.0	0	0	0	0	0	0	0	0	0	0	0	0	0	0	0	0	0	0	0	W	29-27
11/14	Lions	Р	0	0	0	0.0	0.0	0	0	0	0	0	0	0	0	0	0	0	0	1	1	0	0	0	0	0	T	16-16
11/21	at Chargers	Р	0	0	0	0.0	0.0	0	0	0	0	0	0	0	0	0	0	0	0	1	1	0	0	0	0	0	L	37-41
11/28	at Bengals	Р	0	0	0	0.0	0.0	0	0	0	0	0	0	0	0	0	0	0	0	0	0	0	0	0	0	0	L	10-41
12/05	Ravens	Р	0	0	0	0.0	0.0	0	0	0	0	0	0	0	0	0	0	0	0	0	0	0	0	0	0	0	W	20-19
12/09	at Vikings	Р	1	0	1	0.0	0.0	0	0	0	0	0	0	0	0	0	0	0	0	0	0	0	0	0	0	0	L	28-36
12/19	Titans	Р	1	1	0	0.0	0.0	0	0	0	0	0	0	0	0	0	0	0	0	0	0	0	0	0	0	0	W	19-13
12/26	at Chiefs											RESE	RVE/	COVI	ID-19	9											L	10-36
01/03	Browns	S	4	2	2	0.0	0.0	0	0	0	0	0	0	0	0	0	0	0	0	1	0	1	0	0	0	0	W	26-14
01/09	at Ravens	P	1	0	1	0.0	0.0	0	0	0	0	0	0	0	0	0	0	0	0	3	1	2	0	0	0	0	W	16-13+
2021 TO	TALS	16-1	7	3	4	0.0	0.0	0	0	0	0	0	0	0	0	0	0	0	0	6	3	3	0	0	0	0	9-7-1	

61

2021 GAME-BY-GAME POSTSEASON STATISTICS (STEELERS)

						T	ACKL	S			ll ll	NTERC	EPT	ONS			0. F	UMB				ST			MIS	C		
DATE	OPPONENT	P/S	TK	S	Α	SK	YDS	TFL	YDS	QBH	NO	YDS	LG	TD	PD	FF	FR	TD	YDS	TK	S	Α	FF	FR	S	Α	W/L	SCORE
01/16	at Chiefs	P	1	0	1	0.0	0.0	0	0	0	0	0	0	0	0	0	0	0	0	1	0	1	0	0	0	0	L	21-42
2021 TC	TALS	1-0	1	0	1	0.0	0.0	0	0	0	0	0	0	0	0	0	0	0	0	1	0	1	0	0	0	0	0-1	

2020 GAME-BY-GAME POSTSEASON STATISTICS (STEELERS)

						T.	ACKL	S			ll ll	ITERC	EPT	ONS			0. F	UMB				ST			MISC	;		
DATE	OPPONENT	P/S	TK	S	Α	SK	YDS	TFL	YDS	QBH	NO	YDS	LG	TD	PD	FF	FR	TD	YDS	TK	S	Α	FF	FR	S	Α	W/L	SCORE
01/10	Browns	P	0	0	0	0.0	0.0	0	0	0	0	0	0	0	0	0	0	0	0	0	0	0	0	0	0	0	L	37-48
2020 TC	TALS	1-0	0	0	0	0.0	0.0	0	0	0	0	0	0	0	0	0	0	0	0	0	0	0	0	0	0	0	0-1	



YSON ALUALU

WEIGHT: 304 COLLEGE: California

BIRTHPLACE Honolulu, HI HOW ACQUIRED: UFA '17 NFL EXPERIENCE: 13th year

REGULAR SEASON COMPARISON: DEFENSIVE - MIAMI DOLPHINS

			1	ACKLES									MISC	
DATE OPP	W/L	GP/GS	TOT	SOLO	ASST	SACK	YDS.	INT	TFL	PD	QBH	TD	FF	FR
12/16/12 JAX @ MIA	L	S	2	1	1	0.5	5.5	0	0	0	0	0	0	1
10/26/14 JAX vs. MIA	L	P	3	2	1	0.0	0.0	0	0	0	1	0	0	0
9/20/15 JAX vs. MIA	W	S	1	1	0	0.0	0.0	0	0	0	1	0	0	0
10/28/19 PIT vs. MIA	W	S	2	1	1	0.0	0.0	0	0	0	1	0	0	0
TOTALS	2/2	4/3	8	5	3	0.5	5.5	0	0	0	3	0	0	1

				TYSO	ON AL	UALU	'S N	FL RE	GULAI	R SEAS	ON DI	EFEN	SIVE	STAT	ISTIC	CS										
							TA	CKLES				IN	ITERC	EPTI	ONS			0. FI	UMB			ST			MIS	C
DATE	TEAM	GP	GS	TK	S	Α	TFL	YDS	SK	YDS	QBH	NO	YDS	LG	TD	PD	FF	FR	TD	YDS	TK S	Α	FF	FR	S	Α
2010	Jaguars	16	16	38	29	9	7	0	3.5	24.5	9	0	0	0	0	1	0	0	0	0	0 0	0	0	0	0	0
2011	Jaguars	16	16	40	21	19	3	0	2.5	8.5	8	0	0	0	0	1	1	1	0	7	0 0	0	0	0	0	0
2012	Jaguars	16	16	45	34	11	3	0	3.5	21.5	4	0	0	0	0	1	0	1	0	0	0 0	0	0	0	0	0
2013	Jaguars	16	16	42	33	9	3	12	1.5	12.5	9	0	0	0	0	1	0	0	0	0	0 0	0	0	0	0	0
2014	Jaguars	16	0	30	13	17	2	3	2.0	3.0	5	0	0	0	0	0	0	0	0	0	0 0	0	0	0	0	0
2015	Jaguars	16	13	26	18	8	6	27	2.0	17.0	10	0	0	0	0	2	0	1	0	0	0 0	0	0	0	0	0
2016	Jaguars	14	10	36	28	8	6	31	2.5	14.0	6	0	0	0	0	0	1	0	0	0	1 1	0	0	0	0	0
2017	Steelers	16	5	39	25	14	6	27	4.0	27.0	6	0	0	0	0	1	0	0	0	0	0 0	0	0	0	0	0
2018	Steelers	15	2	22	12	10	1	1	0.0	0.0	1	0	0	0	0	0	0	0	0	0	0 0	0	0	0	0	0
2019	Steelers	16	5	41	21	20	4	15	1.0	8.0	3	0	0	0	0	2	1	0	0	0	0 0	0	0	0	0	0
2020	Steelers	15	10	38	17	21	4	16	2.0	18.0	5	0	0	0	0	5	1	0	0	0	0 0	0	0	0	0	0
2021	Steelers	2	2	5	2	3	0	0	0.0	0.0	1	0	0	0	0	0	0	0	0	0	0 0	0	0	0	0	0
2022	Steelers	6	2	7	4	3	0	0	0.0	0.0	1	0	0	0	0	0	0	0	0	0	0 0	0	0	0	0	0
NFL TO	TALS	180	113	409	257	152	45	132	24.5	154.0	68	0	0	0	0	14	4	3	0	7	1 1	0	0	0	0	0

				ľ	YSO	N A	ALUAL	U'S N	IFL P	OSTSE	ASON	DEF	ENSIV	E ST	ATIS	TICS											
							T/	ACKLE	S				NTERC	EPTI	ONS			0. F	UMB				ST			MIS	C
DATE	TEAM	GP	GS	TK	S	Α	TFL	YDS	SK	YDS	QBH	NO	YDS	LG	TD	PD	FF	FR	TD	YDS	TK	S	Α	FF	FR	S	Α
2017	Steelers	1	0	1	1	0	0	0	0.0	0.0	0	0	0	0	0	0	0	0	0	0	0	0	0	0	0	0	0
2020	Steelers	1	1	3	2	1	0	0	0.0	0.0	0	0	0	0	0	0	0	0	0	0	0	0	0	0	0	0	0
2021	Steelers	0	0	0	0	0	0	0	0.0	0.0	0	0	0	0	0	0	0	0	0	0	0	0	0	0	0	0	0
NFL TO	TALS	2	1	4	3	1	0	0	0.0	0.0	0	0	0	0	0	0	0	0	0	0	0	0	0	0	0	0	0

SINGLE-GAME HIGHS: DEFENSIVE

8 vs. Cleveland Browns, Dec 31, 2017 Fumble Recoveries 1 at Baltimore Ravens, Nov 15, 2015 Total Tackles 7 at Jacksonville Jaguars, Nov 18, 2018 1 at Miami Dolphins, Dec 16, 2012 ...1 more at 7. 1 more at 1

> 6 vs. Cleveland Browns, Dec 31, 2017 Tackles For Loss

2 at New York Giants, Sep 14, 2020 6 vs. San Diego Chargers, Oct 20, 2013 ...1 more at 6. ...3 more at 2. 1 vs. Baltimore Ravens, Sep 25, 2016

Sacks 2.0 vs. Cleveland Browns, Dec 31, 2017 Special Teams Tackles 1.0 at Buffalo Bills, Dec 13, 2020 Longest Opponent's Fumble Return 7 at Indianapolis Colts, Nov 13, 2011

...19 more at 1.0. Passes Defensed 1 at Cleveland Browns, Jan 03, 2021 1 at Jacksonville Jaguars, Nov 22, 2020

...12 more at 1.

Forced Fumbles 1 at Buffalo Bills, Dec 13, 2020

1 vs. Buffalo Bills, Dec 15, 2019

...2 more at 1.

SINGLE-GAME HIGHS - POSTSEASON: DEFENSIVE

Total Tackles 3 vs. Cleveland Browns, Jan 10, 2021 Solo Tackles 2 vs. Cleveland Browns, Jan 10, 2021

1 vs. Jacksonville Jaguars, Jan 14, 2018 1 vs. Jacksonville Jaguars, Jan 14, 2018

Solo Tackles

4 vs. Cleveland Browns, Dec 31, 2017

Receiving Yards

SINGLE-GAME HIGHS: RUSHING/RECEIVING

Rush Attempts 1 vs. Buffalo Bills, Oct 25, 2015
Receptions 1 at Tennessee Titans, Dec 06, 2015

1 vs. Miami Dolphins, Sep 20, 2015 16 at Tennessee Titans, Dec 06, 2015 3 vs. Miami Dolphins, Sep 20, 2015

Longest Receptions 16 at Tennessee Titans, Dec 06, 2015 3 vs. Miami Dolphins, Sep 20, 2015 16 at Tennessee Titans, Dec 06, 2015 12 at Baltimore Ravens, Dec 14, 2014 Kickoff Return 1 at Baltimore Ravens, Dec 14, 2014
Kickoff Return Yards 12 at Baltimore Ravens, Dec 14, 2014
Longest Kickoff Return 12 at Baltimore Ravens, Dec 14, 2014
Special Teams Tackles 1 vs. Baltimore Ravens, Sep 25, 2016

2022 GAME-BY-GAME REGULAR-SEASON STATISTICS (STEELERS)

				TACKLES							II.	ITERC	EPTI	ONS			0. F	UMB				ST			MIS	C		
DATE	OPPONENT	P/S	TK	S	Α	SK	YDS	TFL	YDS	QBH	NO	YDS	LG	TD	PD	FF	FR	TD	YDS	TK	S	Α	FF	FR	S	Α	W/L	SCORE
09/11	at Bengals	P	1	0	1	0.0	0.0	0	0	0	0	0	0	0	0	0	0	0	0	0	0	0	0	0	0	0	W	23-20+
09/18	Patriots	S	2	0	2	0.0	0.0	0	0	1	0	0	0	0	0	0	0	0	0	0	0	0	0	0	0	0	L	14-17
09/22	at Browns	S	3	3	0	0.0	0.0	0	0	0	0	0	0	0	0	0	0	0	0	0	0	0	0	0	0	0	L	17-29
10/02	Jets	P	0	0	0	0.0	0.0	0	0	0	0	0	0	0	0	0	0	0	0	0	0	0	0	0	0	0	L	20-24
10/09	at Bills	P	0	0	0	0.0	0.0	0	0	0	0	0	0	0	0	0	0	0	0	0	0	0	0	0	0	0	L	3-38
10/16	Buccaneers	Р	1	1	0	0.0	0.0	0	0	0	0	0	0	0	0	0	0	0	0	0	0	0	0	0	0	0	W	20-18
2022 TC	TALS	6-2	7	4	3	0.0	0.0	0	0	1	0	0	0	0	0	0	0	0	0	0	0	0	0	0	0	0	2-4	

2021 GAME-BY-GAME REGULAR-SEASON STATISTICS (STEELERS)

																- (,									
						T	ACKLE	S			- II	ITERC	EPTION	S		0. F	UMB				T			MIS	C		
DATE	OPPONENT	P/S	TK	S	Α	SK	YDS	TFL	YDS	QBH	NO	YDS	LG T) PD	FF	FR	TD	YDS	TK	S	Α	FF	FR	S	Α	W/L	SCORE
09/12	at Bills	S	5	2	3	0.0	0.0	0	0	1	0	0	0	0 (0	0	0	0	0	0	0	0	0	0	0	W	23-16
09/19	Raiders											INJU	IRED RE	SERVE	Ė											L	17-26
09/26	Bengals											INJU	IRED RE	SERVE												L	10-24
10/03	at Packers											INJU	IRED RE	SERVE												L	17-27
10/10	Broncos											INJU	IRED RE	SERVE												W	27-19
10/17	Seahawks											INJU	IRED RE	SERVE												W	23-20+
10/31	at Browns											INJU	IRED RE	SERVE												W	15-10
11/08	Bears											INJU	IRED RE	SERVE												W	29-27
11/14	Lions											INJU	IRED RE	SERVE												T	16-16
11/21	at Chargers											INJU	IRED RE	SERVE												L	37-41
11/28	at Bengals											INJU	IRED RE	SERVE												L	10-41
12/05	Ravens											INJU	IRED RE	SERVE												W	20-19
12/09	at Vikings											INJU	IRED RE	SERVE												L	28-36
12/19	Titans											INJU	IRED RE	SERVE												W	19-13
12/26	at Chiefs											INJU	IRED RE	SERVE												L	10-36
01/03	Browns											INJU	IRED RE	SERVE												W	26-14
01/09	at Ravens											INJL	IRED RE	SERVE												W	16-13+
2021 TO	OTALS	1-1	5	2	3	0.0	0.0	0	0	1	0	0	0	0 (0	0	0	0	0	0	0	0	0	0	0	9-7-1	

⁺ Overtime

+ - Overtime

2020 GAME-BY-GAME REGULAR-SEASON STATISTICS (STEELERS)

						TA	CKLES	3			- 11	ITERC	EPTI	ONS		(0. FL	JMB				ST			MIS	C		
DATE	OPPONENT	P/S	TK	S	Α	SK	YDS	TFL	YDS	QBH	NO	YDS	LG	TD	PD	FF	FR	TD	YDS	TK	S	Α	FF	FR	S	Α	W/L	SCORE
09/14	at Giants	S	4	3	1	0.0	0.0	2	4	1	0	0	0	0	0	0	0	0	0	0	0	0	0	0	0	0	W	26-16
09/20	Broncos	P	5	3	2	1.0	10.0	1	10	2	0	0	0	0	1	0	0	0	0	0	0	0	0	0	0	0	W	26-21
09/27	Texans	P	1	1	0	0.0	0.0	0	0	0	0	0	0	0	1	0	0	0	0	0	0	0	0	0	0	0	W	28-21
10/11	Eagles	S	2	0	2	0.0	0.0	0	0	0	0	0	0	0	0	0	0	0	0	0	0	0	0	0	0	0	W	38-29
10/18	Browns	S	2	1	1	0.0	0.0	0	0	0	0	0	0	0	1	0	0	0	0	0	0	0	0	0	0	0	W	38-7
10/25	at Titans	S	2	1	1	0.0	0.0	0	0	0	0	0	0	0	0	0	0	0	0	0	0	0	0	0	0	0	W	27-24
11/01	at Ravens	S	0	0	0	0.0	0.0	0	0	0	0	0	0	0	0	0	0	0	0	0	0	0	0	0	0	0	W	28-24
11/08	at Cowboys											ON IN	ACTI	VE LI	ST												W	24-19
11/15	Bengals	P	3	1	2	0.0	0.0	0	0	0	0	0	0	0	0	0	0	0	0	0	0	0	0	0	0	0	W	36-10
11/22	at Jaguars	S	0	0	0	0.0	0.0	0	0	0	0	0	0	0	1	0	0	0	0	0	0	0	0	0	0	0	W	27-3
12/02	Ravens	S	1	1	0	0.0	0.0	0	0	1	0	0	0	0	0	0	0	0	0	0	0	0	0	0	0	0	W	19-14
12/07	Football Team	P	4	0	4	0.0	0.0	0	0	0	0	0	0	0	0	0	0	0	0	0	0	0	0	0	0	0	L	17-23
12/13	at Bills	P	4	2	2	1.0	8.0	0	0	1	0	0	0	0	0	1	0	0	0	0	0	0	0	0	0	0	L	15-26
12/21	at Bengals	S	5	2	3	0.0	0.0	0	0	0	0	0	0	0	0	0	0	0	0	0	0	0	0	0	0	0	L	17-27
12/27	Colts	S	3	2	1	0.0	0.0	1	2	0	0	0	0	0	0	0	0	0	0	0	0	0	0	0	0	0	W	28-24
01/03	at Browns	S	2	0	2	0.0	0.0	0	0	0	0	0	0	0	1	0	0	0	0	0	0	0	0	0	0	0	L	22-24
2020 TO	TALS	15-10	38	17	21	2.0	18.0	4	16	5	0	0	0	0	5	1	0	0	0	0	0	0	0	0	0	0	12-4	

2019 GAME-BY-GAME REGULAR-SEASON STATISTICS (STEELERS)

						TA	CKLE	S			IN	TERC	EPTI	ONS			0. F	JMB				ST			MIS	C		
DATE	OPPONENT	P/S	TK	S	Α	SK	YDS	TFL	YDS	QBH	NO	YDS	LG	TD	PD	FF	FR	TD	YDS	TK	S	Α	FF	FR	S	Α	W/L	SCORE
09/08	at Patriots	Р	3	2	1	0.0	0.0	0	0	0	0	0	0	0	0	0	0	0	0	0	0	0	0	0	0	0	L	3-33
09/15	Seahawks	P	2	2	0	0.0	0.0	0	0	0	0	0	0	0	0	0	0	0	0	0	0	0	0	0	0	0	L	26-28
09/22	at 49ers	P	2	1	1	0.0	0.0	0	0	0	0	0	0	0	0	0	0	0	0	0	0	0	0	0	0	0	L	20-24
09/30	Bengals	P	1	1	0	1.0	8.0	1	8	1	0	0	0	0	0	0	0	0	0	0	0	0	0	0	0	0	W	27-3
10/06	Ravens	P	1	0	1	0.0	0.0	0	0	0	0	0	0	0	0	0	0	0	0	0	0	0	0	0	0	0	L	23-26+
10/13	at Chargers	Р	3	1	2	0.0	0.0	0	0	0	0	0	0	0	1	0	0	0	0	0	0	0	0	0	0	0	W	24-17
10/28	Dolphins	S	2	1	1	0.0	0.0	0	0	1	0	0	0	0	0	0	0	0	0	0	0	0	0	0	0	0	W	27-14
11/03	Colts	P	1	1	0	0.0	0.0	0	0	0	0	0	0	0	0	0	0	0	0	0	0	0	0	0	0	0	W	26-24
11/10	Rams	P	4	1	3	0.0	0.0	0	0	0	0	0	0	0	0	0	0	0	0	0	0	0	0	0	0	0	W	17-12
11/14	at Browns	S	4	2	2	0.0	0.0	2	4	0	0	0	0	0	0	0	0	0	0	0	0	0	0	0	0	0	L	7-21
11/24	at Bengals	P	0	0	0	0.0	0.0	0	0	0	0	0	0	0	0	0	0	0	0	0	0	0	0	0	0	0	W	16-10
12/01	Browns	S	4	2	2	0.0	0.0	0	0	0	0	0	0	0	0	0	0	0	0	0	0	0	0	0	0	0	W	20-13
12/08	at Cardinals	S	1	1	0	0.0	0.0	0	0	1	0	0	0	0	0	0	0	0	0	0	0	0	0	0	0	0	W	23-17
12/15	Bills	S	4	2	2	0.0	0.0	0	0	0	0	0	0	0	1	1	0	0	0	0	0	0	0	0	0	0	L	10-17
12/22	at Jets	P	5	1	4	0.0	0.0	1	3	0	0	0	0	0	0	0	0	0	0	0	0	0	0	0	0	0	L	10-16
12/29	at Ravens	P	4	3	1	0.0	0.0	0	0	0	0	0	0	0	0	0	0	0	0	0	0	0	0	0	0	0	L	10-28
2019 TO	TALS	16-5	41	21	20	1.0	8.0	4	15	3	0	0	0	0	2	1	0	0	0	0	0	0	0	0	0	0	8-8	

^{+ -} Overtime

2018 GAME-BY-GAME REGULAR-SEASON STATISTICS (STEELERS)

																			.,									
						TA	CKLES	S			- 11	ITERC	EPTI	ONS			0. F	UMB				ST			MIS	C		
DATE	OPPONENT	P/S	TK	S	Α	SK	YDS	TFL	YDS	QBH	NO	YDS	LG	TD	PD	FF	FR	TD	YDS	TK	S	Α	FF	FR	S	Α	W/L	SCORE
09/09	at Browns	Р	1	0	1	0.0	0.0	0	0	0	0	0	0	0	0	0	0	0	0	0	0	0	0	0	0	0	T	21-21
09/16	Chiefs											- 11	IAC1	IVE													L	37-42
09/24	at Buccaneers	Р	2	1	1	0.0	0.0	0	0	0	0	0	0	0	0	0	0	0	0	0	0	0	0	0	0	0	W	30-27
09/30	Ravens	Р	1	0	1	0.0	0.0	0	0	0	0	0	0	0	0	0	0	0	0	0	0	0	0	0	0	0	L	14-26
10/07	Falcons	Р	0	0	0	0.0	0.0	0	0	0	0	0	0	0	0	0	0	0	0	0	0	0	0	0	0	0	W	41-17
10/14	at Bengals	Р	1	0	1	0.0	0.0	0	0	0	0	0	0	0	0	0	0	0	0	0	0	0	0	0	0	0	W	28-21
10/28	Browns	Р	1	1	0	0.0	0.0	- 1	1	0	0	0	0	0	0	0	0	0	0	0	0	0	0	0	0	0	W	33-18
11/04	at Ravens	Р	0	0	0	0.0	0.0	0	0	0	0	0	0	0	0	0	0	0	0	0	0	0	0	0	0	0	W	23-16
11/08	Panthers	Р	1	1	0	0.0	0.0	0	0	0	0	0	0	0	0	0	0	0	0	0	0	0	0	0	0	0	W	52-21
11/18	at Jaguars	S	7	5	2	0.0	0.0	0	0	0	0	0	0	0	0	0	0	0	0	0	0	0	0	0	0	0	W	20-16
11/25	at Broncos	S	2	1	1	0.0	0.0	0	0	0	0	0	0	0	0	0	0	0	0	0	0	0	0	0	0	0	L	17-24
12/02	Chargers	Р	0	0	0	0.0	0.0	0	0	0	0	0	0	0	0	0	0	0	0	0	0	0	0	0	0	0	L	30-33
12/09	at Raiders	P	1	1	0	0.0	0.0	0	0	1	0	0	0	0	0	0	0	0	0	0	0	0	0	0	0	0	L	21-24
12/16	Patriots	P	2	1	1	0.0	0.0	0	0	0	0	0	0	0	0	0	0	0	0	0	0	0	0	0	0	0	W	17-10
12/23	at Saints	Р	1	1	0	0.0	0.0	0	0	0	0	0	0	0	0	0	0	0	0	0	0	0	0	0	0	0	L	28-31
12/30	Bengals	Р	2	0	2	0.0	0.0	0	0	0	0	0	0	0	0	0	0	0	0	0	0	0	0	0	0	0	W	16-13
2018 TO	TALS	15-2	22	12	10	0.0	0.0	1	1	1	0	0	0	0	0	0	0	0	0	0	0	0	0	0	0	0	9-6-1	

2017 GAME-BY-GAME REGULAR-SEASON STATISTICS (STEELERS)

						T/	CKLES	3			IN	TERC	EPTI	ONS			0. F	JMB				ST			MIS	C		
DATE	OPPONENT	P/S	TK	S	Α	SK	YDS	TFL	YDS	QBH	NO	YDS	LG	TD	PD	FF	FR	TD	YDS	TK	S	Α	FF	FR	S	Α	W/L	SCORE
09/10	at Browns	Р	5	2	3	0.0	0.0	0	0	0	0	0	0	0	0	0	0	0	0	0	0	0	0	0	0	0	W	21-18
09/17	Vikings	S	3	1	2	0.0	0.0	0	0	1	0	0	0	0	0	0	0	0	0	0	0	0	0	0	0	0	W	26-9
09/24	at Bears	S	3	2	1	0.0	0.0	0	0	0	0	0	0	0	0	0	0	0	0	0	0	0	0	0	0	0	L	17-23+
10/01	at Ravens	Р	1	- 1	0	0.0	0.0	0	0	0	0	0	0	0	0	0	0	0	0	0	0	0	0	0	0	0	W	26-9
10/08	Jaguars	Р	4	2	2	0.0	0.0	0	0	0	0	0	0	0	0	0	0	0	0	0	0	0	0	0	0	0	L	9-30
10/15	at Chiefs	Р	0	0	0	0.0	0.0	0	0	0	0	0	0	0	0	0	0	0	0	0	0	0	0	0	0	0	W	19-13
10/22	Bengals	S	4	4	0	1.0	11.0	1	11	1	0	0	0	0	0	0	0	0	0	0	0	0	0	0	0	0	W	29-14
10/29	at Lions	S	3	2	1	1.0	1.0	1	1	1	0	0	0	0	1	0	0	0	0	0	0	0	0	0	0	0	W	20-15
11/12	at Colts	P	1	0	1	0.0	0.0	0	0	0	0	0	0	0	0	0	0	0	0	0	0	0	0	0	0	0	W	20-17
11/16	Titans	Р	0	0	0	0.0	0.0	0	0	0	0	0	0	0	0	0	0	0	0	0	0	0	0	0	0	0	W	40-17
11/26	Packers	Р	1	0	1	0.0	0.0	0	0	0	0	0	0	0	0	0	0	0	0	0	0	0	0	0	0	0	W	31-28
12/04	at Bengals	Р	0	0	0	0.0	0.0	0	0	0	0	0	0	0	0	0	0	0	0	0	0	0	0	0	0	0	W	23-20
12/10	Ravens	P	2	2	0	0.0	0.0	0	0	0	0	0	0	0	0	0	0	0	0	0	0	0	0	0	0	0	W	39-38
12/17	Patriots	Р	2	2	0	0.0	0.0	0	0	1	0	0	0	0	0	0	0	0	0	0	0	0	0	0	0	0	L	24-27
12/25	at Texans	Р	2	1	1	0.0	0.0	0	0	0	0	0	0	0	0	0	0	0	0	0	0	0	0	0	0	0	W	34-6
12/31	Browns	S	8	6	2	2.0	15.0	4	15	2	0	0	0	0	0	0	0	0	0	0	0	0	0	0	0	0	W	28-24
2017 TO	DTALS	16-5	39	25	14	4.0	27.0	6	27	6	0	0	0	0	1	0	0	0	0	0	0	0	0	0	0	0	13-3	
+ - Overtin	me																											

⁻⁻⁻⁻⁻

2016 GAME-BY-GAME REGULAR-SEASON STATISTICS (JAGUARS)

						T/	ACKLE	S			IN	TERC	EPTI	ONS			0. Fl	JMB				ST			MIS	C		
DATE	OPPONENT	P/S	TK	S	Α	SK	YDS	TFL	YDS	QBH	NO	YDS	LG	TD	PD	FF	FR	TD	YDS	TK	S	Α	FF	FR	S	Α	W/L	SCORE
09/11	Packers											11	NACT	IVE													L	23-27
09/18	at Chargers											- 11	NACT	IVE													L	14-38
09/25	Ravens	S	2	1	1	0.0	0.0	0	0	0	0	0	0	0	0	0	0	0	0	1	1	0	0	0	0	0	L	17-19
10/02	Colts	S	2	1	1	1.0	8.0	1	8	1	0	0	0	0	0	0	0	0	0	0	0	0	0	0	0	0	W	30-27
10/16	at Bears	P	2	2	0	0.0	0.0	0	0	1	0	0	0	0	0	0	0	0	0	0	0	0	0	0	0	0	W	17-16
10/23	Raiders	P	2	2	0	0.0	0.0	0	0	0	0	0	0	0	0	0	0	0	0	0	0	0	0	0	0	0	L	16-33
10/27	at Titans	S	3	1	2	0.0	0.0	1	12	0	0	0	0	0	0	0	0	0	0	0	0	0	0	0	0	0	L	22-36
11/06	at Chiefs	S	1	1	0	0.0	0.0	1	1	0	0	0	0	0	0	0	0	0	0	0	0	0	0	0	0	0	L	14-19
11/13	Texans	P	4	4	0	0.0	0.0	0	0	0	0	0	0	0	0	0	0	0	0	0	0	0	0	0	0	0	L	21-24
11/20	at Lions	P	2	1	1	1.0	6.0	1	6	1	0	0	0	0	0	0	0	0	0	0	0	0	0	0	0	0	L	19-26
11/27	at Bills	S	5	4	1	0.5	0.0	1	2	1	0	0	0	0	0	0	0	0	0	0	0	0	0	0	0	0	L	21-28
12/04	Broncos	S	3	3	0	0.0	0.0	1	2	0	0	0	0	0	0	0	0	0	0	0	0	0	0	0	0	0	L	10-20
12/11	Vikings	S	3	3	0	0.0	0.0	0	0	0	0	0	0	0	0	0	0	0	0	0	0	0	0	0	0	0	L	16-25
12/18	at Texans	S	4	3	1	0.0	0.0	0	0	1	0	0	0	0	0	1	0	0	0	0	0	0	0	0	0	0	L	20-21
12/24	Titans	S	2	1	1	0.0	0.0	0	0	0	0	0	0	0	0	0	0	0	0	0	0	0	0	0	0	0	W	38-17
01/01	at Colts	S	1	1	0	0.0	0.0	0	0	1	0	0	0	0	0	0	0	0	0	0	0	0	0	0	0	0	L	20-24
2016 TO	OTALS	14-10	36	28	8	2.5	14.0	6	31	6	0	0	0	0	0	1	0	0	0	1	1	0	0	0	0	0	3-13	

2015 GAME-BY-GAME REGULAR-SEASON STATISTICS (JAGUARS)

						T/	ACKLE	S			IN	ITERC	EPTI	ONS			0. F	UMB				ST			MIS	0		
DATE	OPPONENT	P/S	TK	S	Α	SK	YDS	TFL	YDS	QBH	NO	YDS	LG	TD	PD	FF	FR	TD	YDS	TK	S	Α	FF	FR	S	Α	W/L	SCORE
09/13	Panthers	S	2	2	0	0.0	0.0	0	0	0	0	0	0	0	0	0	0	0	0	0	0	0	0	0	0	0	L	9-20
09/20	Dolphins	S	1	1	0	0.0	0.0	0	0	1	0	0	0	0	0	0	0	0	0	0	0	0	0	0	0	0	W	23-20
09/27	at Patriots	S	1	0	1	0.0	0.0	0	0	0	0	0	0	0	0	0	0	0	0	0	0	0	0	0	0	0	L	17-51
10/04	at Colts	S	2	1	1	0.0	0.0	0	0	0	0	0	0	0	0	0	0	0	0	0	0	0	0	0	0	0	L	13-16+
10/11	at Buccaneers	S	4	4	0	0.0	0.0	1	0	1	0	0	0	0	0	0	0	0	0	0	0	0	0	0	0	0	L	31-38
10/18	Texans	S	1	1	0	0.0	0.0	0	0	0	0	0	0	0	0	0	0	0	0	0	0	0	0	0	0	0	L	20-31
10/25	Bills	S	1	1	0	1.0	9.0	1	9	1	0	0	0	0	0	0	0	0	0	0	0	0	0	0	0	0	W	34-31
11/08	at Jets	P	3	0	3	0.0	0.0	0	0	0	0	0	0	0	0	0	0	0	0	0	0	0	0	0	0	0	L	23-28
11/15	at Ravens	P	2	1	1	0.0	0.0	0	0	0	0	0	0	0	0	0	1	0	0	0	0	0	0	0	0	0	W	22-20
11/19	Titans	S	1	1	0	0.0	0.0	1	3	0	0	0	0	0	0	0	0	0	0	0	0	0	0	0	0	0	W	19-13
11/29	Chargers	P	0	0	0	0.0	0.0	0	0	1	0	0	0	0	0	0	0	0	0	0	0	0	0	0	0	0	L	25-31
12/06	at Titans	S	2	2	0	1.0	8.0	2	9	1	0	0	0	0	0	0	0	0	0	0	0	0	0	0	0	0	L	39-42
12/13	Colts	S	1	1	0	0.0	0.0	0	0	0	0	0	0	0	1	0	0	0	0	0	0	0	0	0	0	0	W	51-16
12/20	Falcons	S	0	0	0	0.0	0.0	0	0	2	0	0	0	0	1	0	0	0	0	0	0	0	0	0	0	0	L	17-23
12/27	at Saints	S	2	2	0	0.0	0.0	1	6	3	0	0	0	0	0	0	0	0	0	0	0	0	0	0	0	0	L	27-38
01/03	at Texans	S	3	1	2	0.0	0.0	0	0	0	0	0	0	0	0	0	0	0	0	0	0	0	0	0	0	0	L	6-30
2015 TO	Z I A T	16-13	26	18	8	2.0	17 0	6	27	10	0	0	0	0	2	0	1	0	0	0	U	n	n	U	0	U	5-11	

⁺ Overtime

2014 GAME-BY-GAME REGULAR-SEASON STATISTICS (JAGUARS)

																			.,									
						TA	CKLE	S			- II	ITERC	EPTI	ONS			0. F	UMB				ST			MIS	C		
DATE	OPPONENT	P/S	TK	S	Α	SK	YDS	TFL	YDS	QBH	NO	YDS	LG	TD	PD	FF	FR	TD	YDS	TK	S	Α	FF	FR	S	Α	W/L	SCORE
09/07	at Eagles	Р	1	1	0	0.0	0.0	0	0	0	0	0	0	0	0	0	0	0	0	0	0	0	0	0	0	0	L	17-34
09/14	at Redskins	P	7	3	4	0.0	0.0	0	0	0	0	0	0	0	0	0	0	0	0	0	0	0	0	0	0	0	L	10-41
09/21	Colts	P	1	1	0	0.0	0.0	0	0	0	0	0	0	0	0	0	0	0	0	0	0	0	0	0	0	0	L	17-44
09/28	at Chargers	P	0	0	0	0.0	0.0	0	0	1	0	0	0	0	0	0	0	0	0	0	0	0	0	0	0	0	L	14-33
10/05	Steelers	P	2	0	2	0.0	0.0	0	0	0	0	0	0	0	0	0	0	0	0	0	0	0	0	0	0	0	L	9-17
10/12	at Titans	Р	0	0	0	0.0	0.0	0	0	0	0	0	0	0	0	0	0	0	0	0	0	0	0	0	0	0	L	14-16
10/19	Browns	P	0	0	0	0.0	0.0	0	0	0	0	0	0	0	0	0	0	0	0	0	0	0	0	0	0	0	W	24-6
10/26	Dolphins	P	3	2	1	0.0	0.0	0	0	1	0	0	0	0	0	0	0	0	0	0	0	0	0	0	0	0	L	13-27
11/02	at Bengals	P	4	0	4	0.0	0.0	0	0	0	0	0	0	0	0	0	0	0	0	0	0	0	0	0	0	0	L	23-33
11/09	Cowboys	P	1	1	0	0.0	0.0	0	0	0	0	0	0	0	0	0	0	0	0	0	0	0	0	0	0	0	L	17-31
11/23	at Colts	P	1	1	0	0.0	0.0	0	0	0	0	0	0	0	0	0	0	0	0	0	0	0	0	0	0	0	L	3-23
11/30	Giants	P	1	1	0	1.0	1.0	1	1	2	0	0	0	0	0	0	0	0	0	0	0	0	0	0	0	0	W	25-24
12/07	Texans	P	0	0	0	0.0	0.0	0	0	0	0	0	0	0	0	0	0	0	0	0	0	0	0	0	0	0	L	13-27
12/14	at Ravens	P	4	1	3	0.0	0.0	0	0	0	0	0	0	0	0	0	0	0	0	0	0	0	0	0	0	0	L	12-20
12/18	Titans	P	1	0	1	0.0	0.0	0	0	0	0	0	0	0	0	0	0	0	0	0	0	0	0	0	0	0	W	21-13
12/28	at Texans	Р	4	2	2	1.0	2.0	1	2	1	0	0	0	0	0	0	0	0	0	0	0	0	0	0	0	0	L	17-23
2014 TC	TALS	16-0	30	13	17	2.0	3.0	2	3	5	0	0	0	0	0	0	0	0	0	0	0	0	0	0	0	0	3-13	

2013 GAME-BY-GAME REGULAR-SEASON STATISTICS (JAGUARS)

						T/	ACKLE	S			IN	ITERC	EPTI	ONS			0. Fl	JMB				ST			MIS	C		
DATE	OPPONENT	P/S	TK	S	Α	SK	YDS	TFL	YDS	QBH	NO	YDS	LG	TD	PD	FF	FR	TD	YDS	TK	S	Α	FF	FR	S	Α	W/L	SCORE
09/08	Chiefs	S	0	0	0	0.0	0.0	0	0	0	0	0	0	0	0	0	0	0	0	0	0	0	0	0	0	0	L	2-28
09/15	at Raiders	S	3	2	1	0.5	2.5	0	0	0	0	0	0	0	0	0	0	0	0	0	0	0	0	0	0	0	L	9-19
09/22	at Seahawks	S	5	2	3	0.0	0.0	0	0	0	0	0	0	0	0	0	0	0	0	0	0	0	0	0	0	0	L	17-45
09/29	Colts	S	1	1	0	1.0	10.0	1	10	2	0	0	0	0	0	0	0	0	0	0	0	0	0	0	0	0	L	3-37
10/06	at Rams	S	3	3	0	0.0	0.0	0	0	0	0	0	0	0	0	0	0	0	0	0	0	0	0	0	0	0	L	20-34
10/13	at Broncos	S	1	1	0	0.0	0.0	0	0	1	0	0	0	0	0	0	0	0	0	0	0	0	0	0	0	0	L	19-35
10/20	Chargers	S	6	6	0	0.0	0.0	0	0	0	0	0	0	0	0	0	0	0	0	0	0	0	0	0	0	0	L	6-24
10/27	49ers	S	3	3	0	0.0	0.0	0	0	0	0	0	0	0	1	0	0	0	0	0	0	0	0	0	0	0	L	10-42
11/10	at Titans	S	3	2	1	0.0	0.0	0	0	0	0	0	0	0	0	0	0	0	0	0	0	0	0	0	0	0	W	29-27
11/17	Cardinals	S	1	1	0	0.0	0.0	0	0	0	0	0	0	0	0	0	0	0	0	0	0	0	0	0	0	0	L	14-27
11/24	at Texans	S	3	3	0	0.0	0.0	0	0	1	0	0	0	0	0	0	0	0	0	0	0	0	0	0	0	0	W	13-6
12/01	at Browns	S	1	1	0	0.0	0.0	1	1	1	0	0	0	0	0	0	0	0	0	0	0	0	0	0	0	0	W	32-28
12/05	Texans	S	3	3	0	0.0	0.0	0	0	2	0	0	0	0	0	0	0	0	0	0	0	0	0	0	0	0	W	27-20
12/15	Bills	S	6	4	2	0.0	0.0	1	1	1	0	0	0	0	0	0	0	0	0	0	0	0	0	0	0	0	L	20-27
12/22	Titans	S	1	1	0	0.0	0.0	0	0	1	0	0	0	0	0	0	0	0	0	0	0	0	0	0	0	0	L	16-20
12/29	at Colts	S	2	0	2	0.0	0.0	0	0	0	0	0	0	0	0	0	0	0	0	0	0	0	0	0	0	0	L	10-30
2013 TO	TALS	16-16	42	33	9	1.5	12.5	3	12	9	0	0	0	0	1	0	0	0	0	0	0	0	0	0	0	0	4-12	

2012 GAME-BY-GAME REGULAR-SEASON STATISTICS (JAGUARS)

						TA	CKLES	•			- II	ITERC	EPTI	ONS		1	O. Fl	JMB				ST			MIS	C		
DATE	OPPONENT	P/S	TK	S	Α	SK	YDS	TFL	YDS	QBH	NO	YDS	LG	TD	PD	FF	FR	TD	YDS	TK	S	Α	FF	FR	S	Α	W/L	SCORE
09/09	at Vikings	S	4	3	1	1.0	0.0	0	0	1	0	0	0	0	0	0	0	0	0	0	0	0	0	0	0	0	L	23-26+
09/16	Texans	S	6	6	0	0.0	0.0	1	0	0	0	0	0	0	0	0	0	0	0	0	0	0	0	0	0	0	L	7-27
09/23	at Colts	S	2	1	1	0.0	0.0	0	0	0	0	0	0	0	0	0	0	0	0	0	0	0	0	0	0	0	W	22-17
09/30	Bengals	S	3	1	2	0.0	0.0	0	0	0	0	0	0	0	0	0	0	0	0	0	0	0	0	0	0	0	L	10-27
10/07	Bears	S	2	2	0	0.0	0.0	0	0	0	0	0	0	0	0	0	0	0	0	0	0	0	0	0	0	0	L	3-41
10/21	at Raiders	S	1	1	0	0.0	0.0	0	0	0	0	0	0	0	0	0	0	0	0	0	0	0	0	0	0	0	L	23-26+
10/28	at Packers	S	1	1	0	0.0	0.0	0	0	0	0	0	0	0	0	0	0	0	0	0	0	0	0	0	0	0	L	15-24
11/04	Lions	S	3	3	0	0.0	0.0	0	0	0	0	0	0	0	0	0	0	0	0	0	0	0	0	0	0	0	L	14-31
11/08	Colts	S	5	5	0	1.0	6.0	1	0	1	0	0	0	0	1	0	0	0	0	0	0	0	0	0	0	0	L	10-27
11/18	at Texans	S	2	2	0	0.0	0.0	0	0	1	0	0	0	0	0	0	0	0	0	0	0	0	0	0	0	0	L	37-43+
11/25	Titans	S	1	1	0	0.0	0.0	0	0	0	0	0	0	0	0	0	0	0	0	0	0	0	0	0	0	0	W	24-19
12/02	at Bills	S	6	1	5	0.0	0.0	0	0	0	0	0	0	0	0	0	0	0	0	0	0	0	0	0	0	0	L	18-34
12/09	Jets	S	3	3	0	0.0	0.0	0	0	0	0	0	0	0	0	0	0	0	0	0	0	0	0	0	0	0	L	10-17
12/16	at Dolphins	S	2	1	1	0.5	5.5	0	0	0	0	0	0	0	0	0	1	0	0	0	0	0	0	0	0	0	L	3-24
12/23	Patriots	S	2	2	0	1.0	10.0	1	0	1	0	0	0	0	0	0	0	0	0	0	0	0	0	0	0	0	L	16-23
12/30	at Titans	S	2	1	1	0.0	0.0	0	0	0	0	0	0	0	0	0	0	0	0	0	0	0	0	0	0	0	L	20-38
2012 TO	TALS	16-16	45	34	11	3.5	21.5	3	0	4	0	0	0	0	1	0	1	0	0	0	0	0	0	0	0	0	2-14	

2011 GAME-BY-GAME REGULAR-SEASON STATISTICS (JAGUARS)

						TA	CKLE	\$			IN	ITERC	EPTI	ONS			0. F	UMB				ST			MIS	C		
DATE	OPPONENT	P/S	TK	S	Α	SK	YDS	TFL	YDS	QBH	NO	YDS	LG	TD	PD	FF	FR	TD	YDS	TK	S	Α	FF	FR	S	Α	W/L	SCORE
09/11	Titans	S	2	1	1	0.0	0.0	0	0	0	0	0	0	0	1	0	0	0	0	0	0	0	0	0	0	0	W	16-14
09/18	at Jets	S	4	4	0	0.0	0.0	0	0	1	0	0	0	0	0	0	0	0	0	0	0	0	0	0	0	0	L	3-32
09/25	at Panthers	S	3	1	2	0.0	0.0	1	0	0	0	0	0	0	0	0	0	0	0	0	0	0	0	0	0	0	L	10-16
10/02	Saints	S	2	2	0	0.0	0.0	0	0	0	0	0	0	0	0	0	0	0	0	0	0	0	0	0	0	0	L	10-23
10/09	Bengals	S	4	0	4	0.0	0.0	0	0	1	0	0	0	0	0	0	0	0	0	0	0	0	0	0	0	0	L	20-30
10/16	at Steelers	S	3	3	0	1.0	3.0	1	0	1	0	0	0	0	0	0	0	0	0	0	0	0	0	0	0	0	L	13-17
10/24	Ravens	S	0	0	0	0.0	0.0	0	0	0	0	0	0	0	0	0	0	0	0	0	0	0	0	0	0	0	W	12-7
10/30	at Texans	S	4	4	0	0.0	0.0	0	0	1	0	0	0	0	0	0	0	0	0	0	0	0	0	0	0	0	L	14-24
11/13	at Colts	S	3	0	3	0.0	0.0	0	0	0	0	0	0	0	0	0	1	0	7	0	0	0	0	0	0	0	W	17-3
11/20	at Browns	S	3	1	2	0.5	3.5	0	0	1	0	0	0	0	0	0	0	0	0	0	0	0	0	0	0	0	L	10-14
11/27	Texans	S	4	1	3	0.0	0.0	0	0	0	0	0	0	0	0	0	0	0	0	0	0	0	0	0	0	0	L	13-20
12/05	Chargers	S	2	2	0	0.0	0.0	0	0	2	0	0	0	0	0	0	0	0	0	0	0	0	0	0	0	0	L	14-38
12/11	Buccaneers	S	3	2	1	1.0	2.0	1	0	1	0	0	0	0	0	1	0	0	0	0	0	0	0	0	0	0	W	41-14
12/15	at Falcons	S	2	0	2	0.0	0.0	0	0	0	0	0	0	0	0	0	0	0	0	0	0	0	0	0	0	0	L	14-41
12/24	at Titans	S	0	0	0	0.0	0.0	0	0	0	0	0	0	0	0	0	0	0	0	0	0	0	0	0	0	0	L	17-23
01/01	Colts	S	1	0	1	0.0	0.0	0	0	0	0	0	0	0	0	0	0	0	0	0	0	0	0	0	0	0	W	19-13
2011 TO	TALS	16-16	40	21	19	2.5	8.5	3	0	8	0	0	0	0	1	1	1	0	7	0	0	0	0	0	0	0	5-11	

2010 GAME-BY-GAME REGULAR-SEASON STATISTICS (JAGUARS)

																			,									
						T/	CKLE	S			IN	TERC	EPTI	ONS			0. F	UMB				ST			MIS	C		
DATE	OPPONENT	P/S	TK	S	Α	SK	YDS	TFL	YDS	QBH	NO	YDS	LG	TD	PD	FF	FR	TD	YDS	TK	S	Α	FF	FR	S	Α	W/L	SCORE
09/12	Broncos	S	3	3	0	1.0	6.0	1	0	1	0	0	0	0	0	0	0	0	0	0	0	0	0	0	0	0	W	24-17
09/19	at Chargers	S	3	2	1	0.0	0.0	0	0	0	0	0	0	0	0	0	0	0	0	0	0	0	0	0	0	0	L	13-38
09/26	Eagles	S	3	2	1	0.5	3.5	0	0	3	0	0	0	0	0	0	0	0	0	0	0	0	0	0	0	0	L	3-28
10/03	Colts	S	0	0	0	0.0	0.0	0	0	0	0	0	0	0	0	0	0	0	0	0	0	0	0	0	0	0	W	31-28
10/10	at Bills	S	3	3	0	0.0	0.0	1	0	0	0	0	0	0	0	0	0	0	0	0	0	0	0	0	0	0	W	36-26
10/18	Titans	S	5	4	1	0.0	0.0	0	0	1	0	0	0	0	0	0	0	0	0	0	0	0	0	0	0	0	L	3-30
10/24	at Chiefs	S	4	1	3	0.0	0.0	0	0	0	0	0	0	0	0	0	0	0	0	0	0	0	0	0	0	0	L	20-42
10/31	at Cowboys	S	2	2	0	1.0	8.0	2	0	1	0	0	0	0	0	0	0	0	0	0	0	0	0	0	0	0	W	35-17
11/14	Texans	S	1	1	0	0.0	0.0	0	0	0	0	0	0	0	0	0	0	0	0	0	0	0	0	0	0	0	W	31-24
11/21	Browns	S	2	2	0	1.0	7.0	1	0	1	0	0	0	0	1	0	0	0	0	0	0	0	0	0	0	0	W	24-20
11/28	at Giants	S	3	1	2	0.0	0.0	1	0	0	0	0	0	0	0	0	0	0	0	0	0	0	0	0	0	0	L	20-24
12/05	at Titans	S	1	1	0	0.0	0.0	0	0	1	0	0	0	0	0	0	0	0	0	0	0	0	0	0	0	0	W	17-6
12/12	Raiders	S	1	1	0	0.0	0.0	0	0	0	0	0	0	0	0	0	0	0	0	0	0	0	0	0	0	0	W	38-31
12/19	at Colts	S	2	2	0	0.0	0.0	0	0	1	0	0	0	0	0	0	0	0	0	0	0	0	0	0	0	0	L	24-34
12/26	Redskins	S	2	2	0	0.0	0.0	1	0	0	0	0	0	0	0	0	0	0	0	0	0	0	0	0	0	0	L	17-20+
01/02	at Texans	S	3	2	1	0.0	0.0	0	0	0	0	0	0	0	0	0	0	0	0	0	0	0	0	0	0	0	L	17-34
2010 TO	TALS	16-16	38	29	9	3.5	24.5	7	0	9	0	0	0	0	1	0	0	0	0	0	0	0	0	0	0	0	8-8	
+ - Overtim	ne																											





REGULAR SEASON COMPARISON: DEFENSIVE - MIAMI DOLPHINS

			1	ACKLES									MISC	
DATE OPP	W/L	GP/GS	TOT	SOLO	ASST	SACK	YDS.	INT	TFL	PD	QBH	TD	FF	FR
10/13/19 WAS @ MIA	Ŵ	P	2	1	1	0.0	0.0	0	0	0	1	0	0	0
TOTALS	1/0	1/0	2	1	1	0.0	0.0	0	0	0	1	0	0	0

			F	RYAN	I AN	DER	SON	S NFL	REG	ULAR	SEASO	N DI	EFENS	SIVE	STAT	ISTIC	:S										
							TA	CKLES				- 11	ITERC	EPTI	IONS			0. F	JMB				ST			MIS	C
DATE	TEAM	GP	GS	TK	S	Α	TFL	YDS	SK	YDS	QBH	NO	YDS	LG	TD	PD	FF	FR	TD	YDS	TK	S	Α	FF	FR	S	Α
2017	Redskins	14	0	14	11	3	1	1	0.0	0.0	2	0	0	0	0	0	0	0	0	0	1	1	0	0	0	0	0
2018	Redskins	13	0	14	5	9	1	4	2.0	4.0	4	0	0	0	0	0	0	0	0	0	4	2	2	0	0	0	0
2019	Redskins	16	4	43	29	14	4	13	4.0	22.0	9	0	0	0	0	1	4	2	0	0	1	1	0	1	0	0	0
2020	Football Team	9	0	7	4	3	1	11	0.0	0.0	0	0	0	0	0	0	0	0	0	0	2	2	0	0	0 0 0 0 0 0 0 0 1 0 0 0		0
2021	Giants	0	0	0	0	0	0	0	0.0	0.0	0	0	0	0	0	0	0	0	0	0	0	0	0	0	0	0	0
2022	Steelers	3	0	0	0	0	0	0	0.0	0.0	0	0	0	0	0	0	0	0	0	0	0	0	A FF FR S A 0 0 0 0 0 0 2 0 0 0 0 0 1 0 0 0 0 0 0 0 0 0 0 0 0 0 0 0 0 0		0		
NFL TO	TALS	55	4	78	49	29	7	29	6.0	26.0	15	0	0	0	0	1	4	2	0	0	8	6	2	1	0	0	0

				RY	AN	AN	DERS	ON'S	NFL	POSTS	EASO	N DE	FENS	VE S	TATI	STIC	S										
							T/	ACKLE	S				NTERO	EPTI	ONS			0. F	UMB				ST			MIS	SC
DATE	TEAM	GP	GS	TK	S	Α	TFL	YDS	SK	YDS	QBH	NO	YDS	LG	TD	PD	FF	FR	TD	YDS	TK	S	Α	FF	FR	S	Α
2020	Football Team	0	0	0	0	0	0	0	0.0	0.0	0	0	0	0	0	0	0	0	0	0	0	0	0	0	0	0	0
NFL TO	TALS	0	0	0	0	0	0	0	0.0	0.0	0	0	0	0	0	0	0	0	0	0	0	0	0	0	0	0	0

SINGLE-GAME HIGHS: DEFENSIVE

Total Tackles	6 at Carolina Panthers, Dec 01, 2019	Fumble Recoveries	1 at Green Bay Packers, Dec 08, 2019
	6 vs. Detroit Lions, Nov 24, 2019		1 at Minnesota Vikings, Oct 24, 2019
Solo Tackles	6 vs. Detroit Lions, Nov 24, 2019	Tackles For Loss	1 vs. Baltimore Ravens, Oct 04, 2020
	5 at Los Angeles Chargers, Dec 10, 2017		1 vs. Philadelphia Eagles, Dec 15, 2019
Sacks	2.0 vs. Philadelphia Eagles, Dec 15, 2019		5 more at 1.
	1.0 at Green Bay Packers, Dec 08, 2019	Special Teams Tackles	1 at Detroit Lions, Nov 15, 2020
	3 more at 1.0.		1 at Cleveland Browns, Sep 27, 2020
Passes Defensed	1 vs. San Francisco 49ers, Oct 20, 2019		6 more at 1.
Forced Fumbles	3 vs. Philadelphia Eagles, Dec 15, 2019	Special Teams Forced Fumbles	1 vs. New York Jets, Nov 17, 2019
	1 at Green Bay Packers, Dec 08, 2019		

2022 GAME-BY-GAME REGULAR-SEASON STATISTICS (STEELERS)

						T	ACKL	S				NTERC	EPTI	ONS			0. F	UMB				ST			MIS	C		
DATE	OPPONENT	P/S	TK	S	Α	SK	YDS	TFL	YDS	QBH	NO	YDS	LG	TD	PD	FF	FR	TD	YDS	TK	S	Α	FF	FR	S	Α	W/L	SCORE
09/18	Patriots											PRA	CTIC	E SQ	UAD												L	14-17
09/22	at Browns											PRA	CTIC	E SQ	UAD											- 1	L	17-29
10/02	Jets											PRA	CTIC	E SQ	UAD											- 1	L	20-24
10/09	at Bills	P	0	0	0	0.0	0.0	0	0	0	0	0	0	0	0	0	0	0	0	0	0	0	0	0	0	0	L	3-38
10/16	Buccaneers	P	0	0	0	0.0	0.0	0	0	0	0	0	0	0	0	0	0	0	0	0	0	0	0	0	0	0	W	20-18
2022 TO	PIATO	2-0	n	n	n	0.0	0.0	n	n	n	n	n	n	n	n	n	n	n	n	n	n	n	n	n	n	n	1-4	

2021 GAME-BY-GAME REGULAR-SEASON STATISTICS (GIANTS)

																	- (,									
						T.	ACKL	ES			l II	ITERC	EPTI	ONS			0. F	UMB				ST			MIS	C		
DATE	OPPONENT	P/S	TK	S	Α	SK	YDS	TFL	YDS	QBH	NO	YDS	LG	TD	PD	FF	FR	TD	YDS	TK	S	Α	FF	FR	S	Α	W/L	SCORE
09/12	Broncos											DI	D NO	T PL	AY												L	13-27
2021 TO	PINT		n	n	n	0.0	0.0	0	0	n	n	n	n	n	n	n	n	n	n	n	n	Λ	n	n	n	n	0-1	

2020 GAME-BY-GAME REGULAR-SEASON STATISTICS (FOOTBALL TEAM)

						T	ACKLI	S			ll ll	ITERC	EPTI	ONS			0. F	UMB				ST			MIS	C		
DATE	OPPONENT	P/S	TK	S	Α	SK	YDS	TFL	YDS	QBH	NO	YDS	LG	TD	PD	FF	FR	TD	YDS	TK	S	Α	FF	FR	S	Α	W/L	SCORE
09/13	Eagles	P	1	0	1	0.0	0.0	0	0	0	0	0	0	0	0	0	0	0	0	0	0	0	0	0	0	0	W	27-17
09/20	at Cardinals	P	0	0	0	0.0	0.0	0	0	0	0	0	0	0	0	0	0	0	0	0	0	0	0	0	0	0	L	15-30
09/27	at Browns	P	3	1	2	0.0	0.0	0	0	0	0	0	0	0	0	0	0	0	0	1	1	0	0	0	0	0	L	20-34
10/04	Ravens	P	1	1	0	0.0	0.0	1	11	0	0	0	0	0	0	0	0	0	0	0	0	0	0	0	0	0	L	17-31
10/11	Rams	P	0	0	0	0.0	0.0	0	0	0	0	0	0	0	0	0	0	0	0	0	0	0	0	0	0	0	L	10-30
10/18	at Giants	P	0	0	0	0.0	0.0	0	0	0	0	0	0	0	0	0	0	0	0	0	0	0	0	0	0	0	L	19-20
10/25	Cowboys	P	1	1	0	0.0	0.0	0	0	0	0	0	0	0	0	0	0	0	0	0	0	0	0	0	0	0	W	25-3
11/08	Giants	P	1	1	0	0.0	0.0	0	0	0	0	0	0	0	0	0	0	0	0	0	0	0	0	0	0	0	L	20-23
11/15	at Lions	P	0	0	0	0.0	0.0	0	0	0	0	0	0	0	0	0	0	0	0	1	1	0	0	0	0	0	L	27-30
11/22	Bengals		l									ONI	NAC	TIVE	LIST											- 1	W	20-9
11/26	at Cowboys		l										INAC	TIVE												- 1	W	41-16
12/07	at Steelers		l									ONI	NAC	TIVE	LIST											- 1	W	23-17
12/13	at 49ers		l									DI	D NO	T PL	ΑY											- 1	W	23-15
12/20	Seahawks		l									DI	D NO	T PL	ΑY											- 1	L	15-20
12/27	Panthers		l									DI	D NO	T PL	ΑY											- 1	L	13-20
01/03	at Eagles		l									DI	D NO	T PL	ΑY											- 1	W	20-14
2020 TO	PIATO	9-0	7	4	3	0.0	0.0	1	11	n	n	n	n	n	n	Λ	n	n	n	2	2	n	n	n	Λ	n	7-9	

2019 GAME-BY-GAME REGULAR-SEASON STATISTICS (REDSKINS)

																			-									
						T/	CKLE	S			- II	ITERC	EPTI	ONS			0. F	UMB				ST			MIS	C		
DATE	OPPONENT	P/S	TK	S	Α	SK	YDS	TFL	YDS	QBH	NO	YDS	LG	TD	PD	FF	FR	TD	YDS	TK	S	Α	FF	FR	S	Α	W/L	SCORE
09/08	at Eagles	P	0	0	0	0.0	0.0	0	0	0	0	0	0	0	0	0	0	0	0	0	0	0	0	0	0	0	L	27-32
09/15	Cowboys	P	3	2	1	0.0	0.0	0	0	0	0	0	0	0	0	0	0	0	0	0	0	0	0	0	0	0	L	21-31
09/23	Bears	P	2	2	0	0.0	0.0	0	0	0	0	0	0	0	0	0	0	0	0	0	0	0	0	0	0	0	L	15-31
09/29	at Giants	P	2	1	1	0.0	0.0	0	0	0	0	0	0	0	0	0	0	0	0	0	0	0	0	0	0	0	L	3-24
10/06	Patriots	P	1	1	0	0.0	0.0	0	0	1	0	0	0	0	0	0	0	0	0	0	0	0	0	0	0	0	L	7-33
10/13	at Dolphins	P	2	1	1	0.0	0.0	0	0	1	0	0	0	0	0	0	0	0	0	0	0	0	0	0	0	0	W	17-16
10/20	49ers	P	3	2	1	0.0	0.0	0	0	0	0	0	0	0	1	0	0	0	0	0	0	0	0	0	0	0	L	0-9
10/24	at Vikings	P	2	0	2	0.0	0.0	0	0	0	0	0	0	0	0	0	1	0	0	0	0	0	0	0	0	0	L	9-19
11/03	at Bills	P	2	1	1	0.0	0.0	1	8	0	0	0	0	0	0	0	0	0	0	0	0	0	0	0	0	0	L	9-24
11/17	Jets	P	2	0	2	0.0	0.0	0	0	0	0	0	0	0	0	0	0	0	0	1	1	0	1	0	0	0	L	17-34
11/24	Lions	P	6	6	0	1.0	1.0	1	1	1	0	0	0	0	0	0	0	0	0	0	0	0	0	0	0	0	W	19-16
12/01	at Panthers	S	6	2	4	0.0	0.0	1	2	1	0	0	0	0	0	0	0	0	0	0	0	0	0	0	0	0	W	29-21
12/08	at Packers	P	2	2	0	1.0	13.0	0	0	1	0	0	0	0	0	1	1	0	0	0	0	0	0	0	0	0	L	15-20
12/15	Eagles	S	5	4	1	2.0	8.0	1	2	2	0	0	0	0	0	3	0	0	0	0	0	0	0	0	0	0	L	27-37
12/22	Giants	S	1	1	0	0.0	0.0	0	0	1	0	0	0	0	0	0	0	0	0	0	0	0	0	0	0	0	L	35-41+
12/29	at Cowboys	S	4	4	0	0.0	0.0	0	0	1	0	0	0	0	0	0	0	0	0	0	0	0	0	0	0	0	L	16-47
2019 TO	OTALS	16-4	43	29	14	4.0	22.0	4	13	9	0	0	0	0	1	4	2	0	0	1	1	0	1	0	0	0	3-13	

^{+ -} Overtime

2018 GAME-BY-GAME REGULAR-SEASON STATISTICS (REDSKINS)

																	,		,									
						T.	ACKLI	S			ll ll	ITERC	EPTI	DNS			0. F	UMB				ST			MIS	C		
DATE	OPPONENT	P/S	TK	S	Α	SK	YDS	TFL	YDS	QBH	NO	YDS	LG	TD	PD	FF	FR	TD	YDS	TK	S	Α	FF	FR	S	Α	W/L	SCORE
09/09	at Cardinals	Р	1	1	0	1.0	4.0	1	4	1	0	0	0	0	0	0	0	0	0	0	0	0	0	0	0	0	W	24-6
09/16	Colts	Р	0	0	0	0.0	0.0	0	0	0	0	0	0	0	0	0	0	0	0	0	0	0	0	0	0	0	L	9-21
09/23	Packers	Р	1	0	1	0.0	0.0	0	0	1	0	0	0	0	0	0	0	0	0	0	0	0	0	0	0	0	W	31-17
10/08	at Saints	Р	2	1	1	0.0	0.0	0	0	0	0	0	0	0	0	0	0	0	0	- 1	0	1	0	0	0	0	L	19-43
10/14	Panthers	Р	1	0	1	0.0	0.0	0	0	0	0	0	0	0	0	0	0	0	0	0	0	0	0	0	0	0	W	23-17
10/21	Cowboys	Р	1	1	0	1.0	0.0	0	0	2	0	0	0	0	0	0	0	0	0	- 1	0	1	0	0	0	0	W	20-17
10/28	at Giants	P	1	0	1	0.0	0.0	0	0	0	0	0	0	0	0	0	0	0	0	0	0	0	0	0	0	0	W	20-13
11/04	Falcons	P	1	1	0	0.0	0.0	0	0	0	0	0	0	0	0	0	0	0	0	0	0	0	0	0	0	0	L	14-38
11/11	at Buccaneers	P	0	0	0	0.0	0.0	0	0	0	0	0	0	0	0	0	0	0	0	1	1	0	0	0	0	0	W	16-3
11/18	Texans	Р	4	0	4	0.0	0.0	0	0	0	0	0	0	0	0	0	0	0	0	0	0	0	0	0	0	0	L	21-23
11/22	at Cowboys	P	0	0	0	0.0	0.0	0	0	0	0	0	0	0	0	0	0	0	0	1	1	0	0	0	0	0	L	23-31
12/03	at Eagles	P	1	1	0	0.0	0.0	0	0	0	0	0	0	0	0	0	0	0	0	0	0	0	0	0	0	0	L	13-28
12/09	Giants												INAC	TIVE													L	16-40
12/16	at Jaguars												INAC	TIVE													W	16-13
12/22	at Titans	Р	1	0	1	0.0	0.0	0	0	0	0	0	0	0	0	0	0	0	0	0	0	0	0	0	0	0	L	16-25
12/30	Eagles											ONI	NACT	IVE I	_IST												L	0-24
2018 TO	TALS	13-0	14	5	9	2.0	4.0	1	4	4	0	0	0	0	0	0	0	0	0	4	2	2	0	0	0	0	7-9	

2017 GAME-BY-GAME REGULAR-SEASON STATISTICS (REDSKINS)

						T/	CKLE	S			IN	TERC	EPTI	ONS			0. F	UMB				ST			MIS	C		
DATE	OPPONENT	P/S	TK	S	Α	SK	YDS	TFL	YDS	QBH	NO	YDS	LG	TD	PD	FF	FR	TD	YDS	TK	S	Α	FF	FR	S	Α	W/L	SCORE
09/10	Eagles	Р	0	0	0	0.0	0.0	0	0	0	0	0	0	0	0	0	0	0	0	0	0	0	0	0	0	0	L	17-30
09/17	at Rams	P	0	0	0	0.0	0.0	0	0	0	0	0	0	0	0	0	0	0	0	0	0	0	0	0	0	0	W	27-20
09/24	Raiders	Р	2	2	0	0.0	0.0	1	1	0	0	0	0	0	0	0	0	0	0	0	0	0	0	0	0	0	W	27-10
10/02	at Chiefs	Р	0	0	0	0.0	0.0	0	0	0	0	0	0	0	0	0	0	0	0	0	0	0	0	0	0	0	L	20-29
10/15	49ers	Р	0	0	0	0.0	0.0	0	0	0	0	0	0	0	0	0	0	0	0	0	0	0	0	0	0	0	W	26-24
10/23	at Eagles	Р	0	0	0	0.0	0.0	0	0	0	0	0	0	0	0	0	0	0	0	0	0	0	0	0	0	0	L	24-34
10/29	Cowboys	Р	0	0	0	0.0	0.0	0	0	0	0	0	0	0	0	0	0	0	0	0	0	0	0	0	0	0	L	19-33
11/05	at Seahawks	Р	1	0	1	0.0	0.0	0	0	1	0	0	0	0	0	0	0	0	0	0	0	0	0	0	0	0	W	17-14
11/12	Vikings	Р	1	0	1	0.0	0.0	0	0	0	0	0	0	0	0	0	0	0	0	0	0	0	0	0	0	0	L	30-38
11/19	at Saints	Р	1	1	0	0.0	0.0	0	0	0	0	0	0	0	0	0	0	0	0	0	0	0	0	0	0	0	L	31-34+
11/23	Giants	P	1	1	0	0.0	0.0	0	0	0	0	0	0	0	0	0	0	0	0	0	0	0	0	0	0	0	W	20-10
11/30	at Cowboys	Р	1	0	1	0.0	0.0	0	0	0	0	0	0	0	0	0	0	0	0	1	1	0	0	0	0	0	L	14-38
12/10	at Chargers	Р	5	5	0	0.0	0.0	0	0	1	0	0	0	0	0	0	0	0	0	0	0	0	0	0	0	0	L	13-30
12/17	Cardinals	Р	2	2	0	0.0	0.0	0	0	0	0	0	0	0	0	0	0	0	0	0	0	0	0	0	0	0	W	20-15
12/24	Broncos											- 1	NAC'	ΓIVE													W	27-11
12/31	at Giants											- 1	NAC'	ΓΙΥΕ													L	10-18
2017 TO	TALS	14-0	14	11	3	0.0	0.0	1	1	2	0	0	0	0	0	0	0	0	0	1	1	0	0	0	0	0	7-9	
+ - Overtin	ne																											

UPDATED PLAYER BIOS

2020 GAME-BY-GAME POSTSEASON STATISTICS (FOOTBALL TEAM)

						T.	ACKL	ES			I	NTERC	EPT	IONS			0. F	UMB				ST			MIS	C		
DATE	OPPONENT	P/S	TK	S	Α	SK	YDS	TFL	YDS	QBH	NO	YDS	LG	TD	PD	FF	FR	TD	YDS	TK	S	Α	FF	FR	S	Α	W/L	SCORE
01/09	Buccaneers											DI	D NO	T PL	AY .												L	23-31
2020 TO	OTALS		0	0	0	0.0	0.0	0	0	0	0	0	0	0	0	0	0	0	0	0	0	0	0	0	0	0	0-1	



9 0

CHRIS BOSWELL

HEIGHT: 6-2 WEIGHT: 185 COLLEGE: Rice BORN: March 16, 1991 BIRTHPLACE Fort Worth, TX HOW ACQUIRED: FA 15 NFL EXPERIENCE: 8th year



REGULAR SEASON COMPARISON: KICKING - MIAMI DOLPHINS

DATE OPP	W/L	GP/GS	FGM	FGA	PCT	LONG	XPM	XPA	PTS	1-19	20-29	30-39	40-49	50+	KO	TB
10/28/19 PIT vs. MIA	W	Р	2	3	66.7%	42	3	3	9	0-0	0-0	0-0	0-0	0-1	6	2
10/16/16 PIT @ MIA	L	P	0	0	0%	0	1	1	1	0-0	0-0	0-0	0-0	0-0	3	2
TOTALS	1/1	2/0	2	3	66.7%	42	4	4	10	0-0	0-0	0-0	0-0	0-1	9	4

POSTSEASON COMPARISON: KICKING - MIAMI DOLPHINS

DATE	OPP	W/L	GP/GS	FGM	FGA	PCT	LONG	XPM	XPA	PTS	1-19	20-29	30-39	40-49	50÷	КО	TB
1/8/17	PIT vs. MIA	W	Р	1	1	100%	34	3	4	6	0-0	0-0	1-1	0-0	0-0	6	2
TOTALS		1/0	1/0	1	1	100%	34	3	4	6	0-0	0-0	1-1	0-0	0-0	6	2

			CHRIS	BOSWELL'S I	NFL REGULAR	SEASON KI	CKING STATIS	STICS			
DATE	TEAM	GP	FGM	FGA	PCT.	LG	XP	XPA	PCT.	BLK	PTS
2015	Steelers	12	29	32	90.6	51	26	27	96.3	0	113
2016	Steelers	15	21	25	84.0	49	36	36	100.0	1	99
2017	Steelers	16	35	38	92.1	53	37	39	94.9	1	142
2018	Steelers	15	13	20	65.0	50	43	48	89.6	1	82
2019	Steelers	16	29	31	93.5	51	28	28	100.0	0	115
2020	Steelers	13	19	20	95.0	59	34	38	89.5	0	91
2021	Steelers	17	36	40	90.0	56	27	29	93.1	0	135
2022	Steelers	6	11	15	73.3	59	8	8	100.0	0	41
NFL TO	TALS	110	193	221	87.3	59	239	253	94.5	3	818

			CHR	IS BOSWELL'	S NFL POSTSE	ASON KICKI	NG STATISTI	cs			
DATE	TEAM	GP	FGM	FGA	PCT.	LG	XP	XPA	PCT.	BLK	PTS
2015	Steelers	2	7	7	100.0	47	1	1	100.0	0	22
2016	Steelers	3	8	8	100.0	45	3	5	60.0	0	27
2017	Steelers	1	0	0	0.0	0	6	6	100.0	0	6
2020	Steelers	1	1	1	100.0	49	2	2	100.0	0	5
2021	Steelers	1	0	0	0.0	0	3	3	100.0	0	3
NFL TO	TALS	8	16	16	100.0	49	15	17	88.2	0	63

		CH	RIS BOSWEL	L'S NFL REGI	JLAR SEASON	I FIELD-GOAI	L ACCURACY	STATISTICS			
DATE	TEAM	1-19	PCT.	20-29	PCT.	30-39	PCT.	40-49	PCT.	50+	PCT.
2015	Steelers	1-1	100.0	9-9	100.0	8-8	100.0	9-12	75.0	2-2	100.0
2016	Steelers	0-0	0.0	2-2	100.0	8-9	88.9	11-12	91.7	0-2	0.0
2017	Steelers	0-0	0.0	10-10	100.0	12-14	85.7	9-10	90.0	4-4	100.0
2018	Steelers	0-0	0.0	3-3	100.0	4-6	66.7	5-10	50.0	1-1	100.0
2019	Steelers	1-1	100.0	11-11	100.0	7-7	100.0	9-10	90.0	1-2	50.0
2020	Steelers	0-0	0.0	5-5	100.0	6-6	100.0	7-8	87.5	1-1	100.0
2021	Steelers	0-0	0.0	9-9	100.0	8-9	88.9	11-13	84.6	8-9	88.9
2022	Steelers	0-0	0.0	3-3	100.0	2-3	66.7	1-3	33.3	5-6	83.3
NFL TO	TALS	2-2	100.0	52-52	100.0	55-62	88.7	62-78	79.5	22-27	81.5

		(HRIS BOSW	ELL'S NFL PO	STSEASON F	IELD-GOAL AC	CURACY STA	ISTICS			
DATE	TEAM	1-19	PCT.	20-29	PCT.	30-39	PCT.	40-49	PCT.	50+	PCT.
2015	Steelers	0-0	0.0	1-1	100.0	4-4	100.0	2-2	100.0	0-0	0.0
2016	Steelers	0-0	0.0	2-2	100.0	3-3	100.0	3-3	100.0	0-0	0.0
2017	Steelers	0-0	0.0	0-0	0.0	0-0	0.0	0-0	0.0	0-0	0.0
2020	Steelers	0-0	0.0	0-0	0.0	0-0	0.0	1-1	100.0	0-0	0.0
2021	Steelers	0-0	0.0	0-0	0.0	0-0	0.0	0-0	0.0	0-0	0.0
NFL TO	TALS	0-0	0.0	3-3	100.0	7-7	100.0	6-6	100.0	0-0	0.0

Longest Field Goals Made

68.0 vs. Kansas City Chiefs, Oct 02, 2016

SINGLE-GAME HIGHS: KICKER

Field Goals Made 6 at Cincinnati Bengals, Dec 18, 2016 Points 18 at Cincinnati Bengals, Dec 18, 2016
5 vs. Cincinnati Bengals, Oct 22, 2017
Field Goal Attempts 6 at Cincinnati Bengals, Dec 18, 2016
5 vs. Tennessee Titans, Dec 19, 2021
5 vs. Tennessee Titans, Dec 19, 2021
1 vs. Cleveland Browns, Oct 28, 2018

5 vs. Tennessee Titans, Dec 19, 2021 1 vs. Cleveland Browns, Oct 28

59 vs. New York Jets. Oct 02, 2022

59 at Dallas Cowboys, Nov 08, 2020 67.4 vs. Minnesota Vikings, Sep 17, 2017 Longest Field Goals Attempt 59 vs. New York Jets, Oct 02, 2022 ...1 more at 67.4.

Kickoff Average

59 at Dallas Cowboys, Nov 08, 2020 Extra Point Attempt Percentage 100.0 vs. Cleveland Browns, Oct 18, 2020
PATs Made 7 vs. Carolina Panthers, Nov 08, 2018 100.0 vs. Philadelphia Eagles, Oct 11, 2020

5 vs. Cleveland Browns, Oct 18, 20203 more at 100.0.
...4 more at 5. Field Goal Percentage 100.0 vs. Cleveland Browns, Jan 03, 2022

PAT Attempts 7 vs. Carolina Panthers, Nov 08, 2018 100.0 vs. Indianapolis Colts, Nov 03, 2019 6 vs. Atlanta Falcons, Oct 07, 2018 ...7 more at 100.0.

SINGLE-GAME HIGHS - POSTSEASON: KICKER

Field Goals Made 6 at Kansas City Chiefs, Jan 15, 2017 PAT Attempts 6 vs. Jacksonville Jaguars, Jan 14, 2018 4 at Cincinnati Bengals, Jan 09, 2016 4 vs. Miami Dolphins, Jan 08, 2017 3 at Denver Broncos, Jan 17, 2016 3 at Kansas City Chiefs, Jan 16, 2022 1 vs. Cleveland Browns, Jan 10, 2021 2 vs. Cleveland Browns, Jan 10, 2021 1 at New England Patriots, Jan 22, 2017 1 at New England Patriots, Jan 22, 201

...1 more at 1. ...1 more at 1

4 at Cincinnati Berigais, Jan 09, 2016
3 at Deniver Broncos, Jan 17, 2016
1 vs. Cleveland Browns, Jan 10, 2021
1 at New England Patriots, Jan 22, 2017
...1 more at 1. Kickoff Average
66.3 at Cincinnati Berigais, Jan 09, 2016
1 of the Proncos, Jan 17, 2016
6 vs. Jacksonville Jaguars, Jan 14, 2018
6 of S. Jacksonville Jaguars, Jan 14, 2018
6 of S. Jacksonville Jaguars, Jan 19, 2016

 Longest Field Goals Made
 49 vs. Cleveland Browns, Jan 10, 2021
 62.0 at Kansas City Chiefs, Jan 15, 2017

 47 at Denver Broncos, Jan 17, 2016
 60.2 vs. Miami Dolphins, Jan 08, 2017

 45 at Kansas City Chiefs, Jan 15, 2017
 57.2 at Denver Broncos, Jan 17, 2016

 39 at Cincinnati Bengals, Jan 09, 2016
 54.2 vs. Cleveland Browns, Jan 10, 2021

34 vs. Miami Dolphins, Jan 08, 2017

Star Point Attempt Percentage 100.0 vs. Jacksonville Jaguars, Jan 12, 2018

Longest Field Goals Attempt 49 vs. Cleveland Browns, Jan 10, 2021

Field Goal Percentage 100.0 at Kansas City Chiefs, Jan 15, 2017

47 at Denver Broncos, Jan 15, 2017
45 at Kansas City Chiefs, Jan 15, 2017

43 at Kansas City Chiefs, Jan 15, 2017 43 at Kansas City Chiefs, Jan 15, 2017

PATs Made 6 vs. Jacksonville Jaguars, Jan 14, 2018
3 at Kansas City Chiefs, Jan 16, 2022
3 vs. Miami Dolphins, Jan 08, 2017
2 vs. Cleveland Browns, Jan 10, 2021

...1 more at 43.

1 at Denver Broncos, Jan 17, 2016

2022 GAME-BY-GAME REGULAR-SEASON STATISTICS (STEELERS)

			FIELD GOALS				EXTRA POINTS						
DATE	OPPONENT		FGM	FGA	PCT	LG	XP	XPA	PCT	BLK	PTS	W/L	SCORE
09/11	at Bengals	Р	3	4	75.0	53	2	2	100.0	0	11	W	23-20+
09/18	Patriots	P	2	2	100.0	52	0	0	0.0	0	6	L	14-17
09/22	at Browns	Р	1	2	50.0	34	2	2	100.0	0	5	L	17-29
10/02	Jets	P	2	2	100.0	59	2	2	100.0	0	8	L	20-24
10/09	at Bills	P	1	3	33.3	29	0	0	0.0	0	3	L	3-38
10/16	Buccaneers	Р	2	2	100.0	55	2	2	100.0	0	8	W	20-18
2022 TOTALS		6	11	15	73.3	59	8	8	100.0	0	41	2-4	

+ - Overtime

2021 GAME-BY-GAME REGULAR-SEASON STATISTICS (STEELERS)

	FIELD GOALS						EXTRA POINTS						
DATE	OPPONENT		FGM	FGA	PCT	LG	XP	XPA	PCT	BLK	PTS	W/L/T	SCORE
09/12	at Bills	Р	3	3	100.0	45	2	2	100.0	0	11	W	23-16
09/19	Raiders	P	1	1	100.0	56	2	2	100.0	0	5	L	17-26
09/26	Bengals	P	1	2	50.0	26	1	1	100.0	0	4	L	10-24
10/03	at Packers	P	1	1	100.0	52	2	2	100.0	0	5	L	17-27
10/10	Broncos	P	2	2	100.0	48	3	3	100.0	0	9	W	27-19
10/17	Seahawks	P	3	3	100.0	52	2	2	100.0	0	11	W	23-20+
10/31	at Browns	Р	1	1	100.0	31	0	0	0.0	0	3	W	15-10
11/08	Bears	Р	3	3	100.0	54	2	3	66.7	0	11	W	29-27
11/14	Lions	Р	3	3	100.0	51	1	1	100.0	0	10	T	16-16
11/21	at Chargers	Р	3	3	100.0	45	4	4	100.0	0	13	L	37-41
11/28	at Bengals	Р	1	1	100.0	40	1	1	100.0	0	4	L	10-41
12/05	Ravens	Р	2	2	100.0	53	0	1	0.0	0	6	W	20-19
12/09	at Vikings	P	0	1	0.0	0	2	2	100.0	0	2	L	28-36
12/19	Titans	P	4	5	80.0	48	1	1	100.0	0	13	W	19-13
12/26	at Chiefs	P	1	2	50.0	34	1	1	100.0	0	4	L	10-36
01/03	Browns	P	4	4	100.0	50	2	2	100.0	0	14	W	26-14
01/09	at Ravens	P	3	3	100.0	40	1	1	100.0	0	10	W	16-13+
2021 TOTALS		17	36	40	90.0	56	27	29	93.1	0	135	9-7-1	
+ - Overtir	ne												

				FIELD GOA	LS			EXT	RA POINTS				
DATE	OPPONENT		FGM	FGA	PCT	LG	XP	XPA	PCT	BLK	PTS	W/L	SCORE
09/14	at Giants	Р	2	2	100.0	41	2	3	66.7	0	8	W	26-16
09/20	Broncos	P	1	1	100.0	21	3	3	100.0	0	6	W	26-21
09/27	Texans	P	2	2	100.0	33	2	2	100.0	0	8	W	28-21
10/11	Eagles	P	1	1	100.0	41	5	5	100.0	0	8	W	38-29
10/18	Browns	P	1	1	100.0	35	5	5	100.0	0	8	W	38-7
10/25	at Titans	P	2	2	100.0	38	3	3	100.0	0	9	W	27-24
11/01	at Ravens	P	0	0	0.0	0	4	4	100.0	0	4	W	28-24
11/08	at Cowboys	P	2	2	100.0	59	0	2	0.0	1	6	W	24-19
11/15	Bengals	P	3	3	100.0	45	3	3	100.0	0	12	W	36-10
11/22	at Jaguars	P	2	1 100.0 21 3 3 100.0 0 6 W 2 100.0 33 2 2 100.0 0 8 W 1 100.0 41 5 5 100.0 0 8 W 1 100.0 35 5 5 100.0 0 8 W 2 100.0 38 3 3 100.0 0 9 W 0 0.0 0 4 4 100.0 0 4 W 2 100.0 59 0 2 0.0 1 6 W								27-3	
12/02	Ravens	P	2	2	100.0	27	1	2	50.0	0	7	W	19-14
12/07	Football Team					ON IN	NACTIVE LIST					L	17-23
12/13	at Bills	P	0	0	0.0	0	1	1	100.0	0	1	L	15-26
12/21	at Bengals	P	1	1	100.0	25	2	2	100.0	0	5	L	17-27
12/27	Colts				1 100.0 41 5 5 100.0 0 8 W 38-29 1 100.0 35 5 5 100.0 0 8 W 38-72 2 100.0 38 3 3 100.0 0 9 W 27-24 0 0.0 0 4 4 100.0 0 4 W 28-24 3 100.0 45 3 3 100.0 0 12 W 36-10 3 66-7 47 3 3 100.0 0 9 W 27-3 2 100.0 27 1 2 50.0 0 7 W 19-14 0 0.0 0 1 1 100.0 0 1 1 17-23 0 0.0 1 1 1 100.0 0 5 L 17-27 0 0.0							28-24	
01/03	715 Bengals 722 at Jaguars 702 Ravens 707 Football Team 713 at Bills 721 at Bengals 727 Colts 703 at Browns					ONIN	NACTIVE LIST					L	22-24
2020 TC	TALS	13	19	20	95.0	59	34	38	89.5	1	91	12-4	

2019 GAME-BY-GAME REGULAR-SEASON STATISTICS (STEELERS)

				FIELD GOA	LS			EXT	RA POINTS				
DATE	OPPONENT		FGM	FGA	PCT	LG	XP	XPA	PCT	BLK	PTS	W/L	SCORE
09/08	at Patriots	Р	1	1	100.0	19	0	0	0.0	0	3	L	3-33
09/15	Seahawks	P	2	2	100.0	41	2	2	100.0	0	8	L	26-28
09/22	at 49ers	P	2	2	100.0	46	2	2	100.0	0	8	L	20-24
09/30	Bengals	P	2	2	100.0	49	3	3	100.0	0	9	W	27-3
10/06	Ravens	P	3	3	100.0	41	2	2	100.0	0	11	L	23-26+
10/13	at Chargers	Р	1	1	100.0	20	3	3	100.0	0	6	W	24-17
10/28	Dolphins	P	2	3	66.7	42	3	3	100.0	0	9	W	27-14
11/03	Colts	P	4	4	100.0	51	2	2	100.0	0	14	W	26-24
11/10	Rams	P	1	1	100.0	33	2	2	100.0	0	5	W	17-12
11/14	at Browns	P	0	1	0.0	0	1	1	100.0	0	1	L	7-21
11/24	at Bengals	P	3	3	100.0	47	1	1	100.0	0	10	W	16-10
12/01	Browns	P	2	2	100.0	39	2	2	100.0	0	8	W	20-13
12/08	at Cardinals	P	3	3	100.0	37	2	2	100.0	0	11	W	23-17
12/15	Bills	P	1	1	100.0	49	1	1	100.0	0	4	L	10-17
12/22	at Jets	P	1	1	100.0	49	1	1	100.0	0	4	L	10-16
12/29	at Ravens	P	1	1	100.0	26	1	1	100.0	0	4	L	10-28
2019 TO	OTALS	16	29	31	93.5	51	28	28	100.0	0	115	8-8	

^{+ -} Overtime

2018 GAME-BY-GAME REGULAR-SEASON STATISTICS (STEELERS)

				FIELD GOA	LS			EXT	RA POINTS				
DATE	OPPONENT		FGM	FGA	PCT	LG	XP	XPA	PCT	BLK	PTS	W/L/T	SCORE
09/09	at Browns	Р	0	1	0.0	0	3	3	100.0	0	3	T	21-21
09/16	Chiefs	Р	0	1	0.0	0	3	4	75.0	0	3	L	37-42
09/24	at Buccaneers	Р	1	2	50.0	38	3	4	75.0	0	6	W	30-27
09/30	Ravens	Р	2	2	100.0	39	0	0	0.0	0	6	L	14-26
10/07	Falcons	Р	0	0	0.0	0	5	6	83.3	0	5	W	41-17
10/14	at Bengals	P	2	2	100.0	24	2	2	100.0	0	8	W	28-21
10/28	Browns	P	1	1	100.0	42	4	4	100.0	0	7	W	33-18
11/04	at Ravens	P	1	1	100.0	29	2	3	66.7	0	5	W	23-16
11/08	Panthers	P	1	1	100.0	50	7	7	100.0	0	10	W	52-21
11/18	at Jaguars	P	0	0	0.0	0	2	2	100.0	0	2	W	20-16
11/25	at Broncos	P	1	2	50.0	41	2	2	100.0	0	5	L	17-24
12/02	Chargers	P	1	1	100.0	48	3	4	75.0	0	6	L	30-33
12/09	at Raiders	P	0	2	0.0	0	3	3	100.0	0	3	L	21-24
12/16	Patriots	Р	1	2	50.0	48	2	2	100.0	0	5	W	17-10
12/23	at Saints	Р	2	2	100.0	49	2	2	100.0	0	8	L	28-31
12/30	Bengals					DID	NOT PLAY					W	16-13
2018 TO	TALS	15	13	20	65.0	50	43	48	89.6	0	82	9-6-1	

				FIELD GOA	LS			EXT	RA POINTS				
DATE	OPPONENT		FGM	FGA	PCT	LG	XP	XPA	PCT	BLK	PTS	W/L	SCORE
09/10	at Browns	Р	0	0	0.0	0	3	3	100.0	0	3	W	21-18
09/17	Vikings	Р	4	4	100.0	46	2	2	100.0	0	14	W	26-9
09/24	at Bears	Р	1	2	50.0	32	2	2	100.0	0	5	L	17-23+
10/01	at Ravens	P	2	3	66.7	49	2	2	100.0	0	8	W	26-9
10/08	Jaguars	P	3	3	100.0	34	0	0	0.0	0	9	L	9-30
10/15	at Chiefs	Р	1	1	100.0	24	2	2	100.0	0	5	W	19-13
10/22	Bengals	Р	5	5	100.0	49	2	2	100.0	0	17	W	29-14
10/29	at Lions	Р	2	2	100.0	38	2	2	100.0	0	8	W	20-15
11/12	at Colts	Р	2	3	66.7	41	0	1	0.0	1	6	W	20-17
11/16	Titans	Р	4	4	100.0	50	4	4	100.0	0	16	W	40-17
11/26	Packers	Р	1	1	100.0	53	2	3	66.7	0	5	W	31-28
12/04	at Bengals	Р	3	3	100.0	38	2	2	100.0	0	11	W	23-20
12/10	Ravens	Р	4	4	100.0	52	3	3	100.0	0	15	W	39-38
12/17	Patriots	Р	1	1	100.0	51	3	3	100.0	0	6	L	24-27
12/25	at Texans	Р	2	2	100.0	36	4	4	100.0	0	10	W	34-6
12/31	Browns	Р	0	0	0.0	0	4	4	100.0	0	4	W	28-24
2017 TO	TALS	16	35	38	92.1	53	37	39	94.9	1	142	13-3	

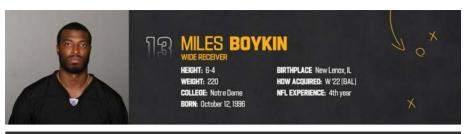
^{+ -} Overtime

				FIELD GOA	LS			EXT	RA POINTS				
DATE	OPPONENT		FGM	FGA	PCT	LG	XP	XPA	PCT	BLK	PTS	W/L	SCORE
09/12	at Redskins	Р	1	1	100.0	46	5	5	100.0	0	8	W	38-16
09/18	Bengals	P	1	1	100.0	49	3	3	100.0	0	6	W	24-16
09/25	at Eagles	P	1	2	50.0	40	0	0	0.0	0	3	L	3-34
10/02	Chiefs	P	0	0	0.0	0	5	5	100.0	0	5	W	43-14
10/09	Jets	P	1	1	100.0	47	4	4	100.0	0	7	W	31-13
10/16	at Dolphins	P	0	0	0.0	0	1	1	100.0	0	1	L	15-30
10/23	Patriots	P	3	5	60.0	46	1	1	100.0	0	10	L	16-27
11/06	at Ravens	P	0	0	0.0	0	2	2	100.0	0	2	L	14-21
11/13	Cowboys	P	2	3	66.7	39	0	0	0.0	0	6	L	30-35
11/20	at Browns	P	3	3	100.0	33	1	1	100.0	0	10	W	24-9
11/24	at Colts	P	0	0	0.0	0	4	4	100.0	0	4	W	28-7
12/04	Giants						INACTIVE					W	24-14
12/11	at Bills	P	2	2	100.0	39	3	3	100.0	0	9	W	27-20
12/18	at Bengals	P	6	6	100.0	49	0	0	0.0	0	18	W	24-20
12/25	Ravens	P	1	1	100.0	36	4	4	100.0	0	7	W	31-27
01/01	Browns	Р	0	0	0.0	0	3	3	100.0	0	3	W	27-24+
2016 TC	TALS	15	21	25	84.0	49	36	36	100.0	0	99	11-5	

⁺ Overtime

				FIELD GOA	LS			EXT	RA POINTS					
DATE	OPPONENT		FGM	FGA	PCT	LG	XР	XPA	PCT	BLK	PTS	W/L	SCORE	
09/10	at Patriots					NO ⁻	T ON ROSTER					L	21-28	
09/20	49ers					NO ³	T ON ROSTER					W	43-18	
09/27	at Rams					NO ³	T ON ROSTER					W	12-6	
10/01	Ravens					NO.	T ON ROSTER					L	20-23+	
10/12	at Chargers	Р	1	1	100.0	47	3	3	100.0	0	6	W	24-20	
10/18	Cardinals	Р	4	4 4 100.0 51 1 1 100.0 0 13 2 2 100.0 36 1 1 100.0 0 7										
10/25	at Chiefs	Р	2	2 2 100.0 36 1 1 100.0 0 7										
11/01	Bengals	Р	1	1 100.0 32 1 1 100.0 0 4										
11/08	Raiders	P	3	4	75.0	38	3	3	100.0	0	12	W	38-35	
11/15	Browns	P	3	3	100.0	34	1	2	50.0	0	10	W	30-9	
11/29	at Seahawks	P	3	3	100.0	44	1	1	100.0	0	10	L	30-39	
12/06	Colts	P	3	4	75.0	51	4	4	100.0	0	13	W	45-10	
12/13	at Bengals	P	4	4	100.0	47	3	3	100.0	0	15	W	33-20	
12/20	Broncos	P	2	2	100.0	41	4	4	100.0	0	10	W	34-27 17-20	
12/27	at Ravens	P	1	1 1 100.0 34 2 2 100.0 0 5										
01/03	at Browns	P	2	3	66.7	39	2	2	100.0	0	8	W	28-12	
2015 TO	OTALS	12	29	32	90.6	51	26	27	96.3	0	113	10-6		

^{+ -} Overtime



COMMUNITY SERVICE

- ♦ Participated in Crucial Catch PSA to encourage fans to get early detection cancer screenings (2020)
- Joined teammates to converse and play games (virtually) during the Ravens' A Purple Evening, the team's annual event dedicated to female fans (2020)
- ♦ Hosted virtual meet & greets with fans to raise money for the United Way's COVID-19 Relief Fund (2020)
- Attended the Ravens' annual Holiday Helpers event at Target to shop for gifts with Baltimore youth in need (2019)
- Supported teammates Willie Snead IV and former teammate Seth Roberts at their Turkey Giveaway at Zion Baptist Church for Baltimore City residents during Thanksgiving (2019)
- Supported children of service members at Fort Meade by participating in the Ravens' Salute to Service Military Kids Clinic (2019)
- Alongside teammates, participated in the St. John Baptist 5K Run, Walk and Roll/Walk for Bobbi Engram Foundation, hosted by tight ends coach Bobby Engram (2019)
- Signed autographs and played games at the Ravens' A Purple Evening, the team's annual event dedicated to female fans (2019)
- Participated as a celebrity bowler in Anthony Levine Sr.'s Celebrity Bowling Night to benefit his 4every1 Foundation (2019)
- Participated in the organization-wide day of service, Caw to Action a celebration of the NFL's Huddle for 100 initiative (2019)
- ♦ Participated in Anthony Levine Sr.'s 10th Annual Home Run Derby & Softball Game with Ravens teammates (2019)
- Participated in the Ravens' Signature Project with M&T Bank to renovate the facility and visit with children at the Webster Kendrick Boys & Girls Club
 in Baltimore (2019)

REGULAR SEASON COMPARISON: RECEIVING - MIAMI DOLPHINS

DATE	OPP	W/L	GP/GS	REC	YDS.	AVG.	TD	LG	TGTS	YAC
9/8/19	BLT @ MIA	W	S	1	5	5.0	1	5t	1	0
TOTALS		1/0	1/1	1	5	5.0	1	5t	1	0

			MILES	BOYKIN'S I	NFL REGULA	R SEASON	RUSHING/	RECEIVIN	G STATISTIC	:S			
					REC	EIVING				RU:	SHING		
DATE	TEAM	GP	GS	NO.	YDS.	AVG.	LG	TD	NO.	YDS.	AVG.	LG	TD
2019	Ravens	16	11	13	198	15.2	50	3	0	0	0.0	0	0
2020	Ravens	16	13	19	266	14.0	43t	4	0	0	0.0	0	0
2021	Ravens	8	0	1	6	6.0	6	0	0	0	0.0	0	0
2022	Steelers	6	0	1	11	11.0	11	0	0	0	0.0	0	0
NFL TO	TALS	46	24	34	481	14.1	50	7	0	0	0.0	0	0

			MILE	S BOYKIN'	S NFL POST	SEASON RU	SHING/RE	CEIVING	STATISTICS				
					REC	EIVING				RU:	SHING		
DATE	TEAM	GP	GS	NO.	YDS.	AVG.	LG	TD	NO.	YDS.	AVG.	LG	TD
2019	Ravens	1	0	3	26	8.7	13	0	0	0	0.0	0	0
2020	Ravens	2	2	3	20	6.7	11	0	0	0	0.0	0	0
NFL TO	TALS	3	2	6	46	7.7	13	0	0	0	0.0	0	0

			MILES	BOYKIN'S NE	L REGULAI	R SEASON	RETURN STA	ATISTICS				
			KICKOFF	RETURNS					PUNT RETU	RNS		
DATE	TEAM	RET.	YDS.	AVG.	LG	TD	NO.	FC	YDS.	AVG.	LG	TD
2019	Ravens	0	0	0.0	0	0	0	0	0	0.0	0	0
2020	Ravens	0	0	0.0	0	0	0	0	0	0.0	0	0
2021	Ravens	0	0	0.0	0	0	0	0	0	0.0	0	0
2022	Steelers	0	0	0.0	0	0	0	0	0	0.0	0	0
NFL TO	TALS	0	0	0.0	0	0	0	0	0	0.0	0	0

			MILE	S BOYKIN'S	NFL POSTS	EASON RE	TURN STATI	STICS						
	KICKOFF RETURNS PUNT RETURNS													
DATE	TEAM	RET.	YDS.	AVG.	LG	TD	NO.	FC	YDS.	AVG.	LG	TD		
2019	Ravens	0	0	0.0	0	0	0	0	0	0.0	0	0		
2020	Ravens	0	0	0.0	0	0	0	0	0	0.0	0	0		
NFL TO	TALS	0	0	0.0	0	0	0	0	0	0.0	0	0		

SINGLE-GAME HIGHS: RECEIVING

Receptions 4 at Houston Texans, Sep 20, 2020

3 vs. Cleveland Browns, Sep 13, 2020

...1 more at 3.

Receiving Yards 55 at Seattle Seahawks, Oct 20, 2019 54 at Los Angeles Rams, Nov 25, 2019

Receiving Average 12.3 vs. Cleveland Browns, Sep 13, 2020 10.7 vs. Cleveland Browns, Sep 29, 2019

Longest Receptions 50 at Seattle Seahawks, Oct 20, 2019

43t at Cincinnati Bengals, Jan 03, 2021
Receiving TDs 1 at Cincinnati Bengals, Jan 03, 2021

Receiving TDs 1 at Cincinnati Bengals, Jan 03, 2021 1 vs. Jacksonville Jaguars, Dec 20, 2020

...5 more at 1.

All-Purpose Yards

Most TDs

55 at Seattle Seahawks, Oct 20, 2019 54 at Los Angeles Rams, Nov 25, 2019

Special Teams Tackles 2 vs. New England Patriots, Sep 18, 2022 2 at Clincinnati Bengals, Sep 11, 2022

> 1 at Cincinnati Bengals, Jan 03, 2021 1 vs. Jacksonville Jaguars, Dec 20, 2020

5 more at 1

Miscellaneous Tackles 1 at Washington Football Team, Oct 04, 2020

SINGLE-GAME HIGHS - POSTSEASON: RECEIVING

Receptions 3 at Buffalo Bills, Jan 16, 2021

Receiving Yards

3 vs. Tennessee Titans, Jan 11, 2020 26 vs. Tennessee Titans, Jan 11, 2020 20 at Buffalo Bills, Jan 16, 2021

Receiving Average 8.7 vs. Tennessee Titans, Jan 11, 2020 6.7 at Buffalo Bills, Jan 16, 2021 Longest Receptions 13 vs. Tennessee Titans, Jan 11, 2020

11 at Buffalo Bills, Jan 16, 2021 9 vs. Tennessee Titans, Jan 11, 2020 5 at Buffalo Bills, Jan 16, 2021 4 at Buffalo Bills, Jan 16, 2021

...1 more at 4.

All-Purpose Yards 26 vs. Tennessee Titans, Jan 11, 2020
20 at Buffalo Bills, Jan 16, 2021

Miscellaneous Tackles 1 at Tennessee Titans, Jan 10, 2021 1 vs. Tennessee Titans, Jan 11, 2020

2022 GAME-BY-GAME REGULAR-SEASON STATISTICS (STEELERS)

				REC	EIVING				RU:	SHING				
DATE	OPPONENT	P/S	NO.	YDS.	AVG.	LG	TD	NO.	YDS.	AVG.	LG	TD	W/L	SCORE
09/11	at Bengals	Р	0	0	0.0	0	0	0	0	0.0	0	0	W	23-20+
09/18	Patriots	P	0	0	0.0	0	0	0	0	0.0	0	0	L	14-17
09/22	at Browns	P	0	0	0.0	0	0	0	0	0.0	0	0	L	17-29
10/02	Jets	Р	0	0	0.0	0	0	0	0	0.0	0	0	L	20-24
10/09	at Bills	P	1	11	11.0	11	0	0	0	0.0	0	0	L	3-38
10/16	Buccaneers	P	0	0	0.0	0	0	0	0	0.0	0	0	W	20-18
2022 TO	TALS	6-0	1	11	11.0	11	0	0	0	0.0	0	0	2-4	

^{+ -} Overtime

2021 GAME-BY-GAME REGULAR-SEASON STATISTICS (RAVENS)

				REC	EIVING				RU:	SHING				
DATE	OPPONENT	P/S	NO.	YDS.	AVG.	LG	TD	NO.	YDS.	AVG.	LG	TD	W/L	SCORE
09/13	at Raiders					IN	JURED RES	SERVE					L	27-33+
09/19	Chiefs					IN	JURED RES	SERVE					W	36-35
09/26	at Lions					IN	JURED RES	SERVE					W	19-17
10/03	at Broncos				INJUR	ED RESER	VE - DESIGN	NATED FOR	RETURN				W	23-7
10/11	Colts	Р	0	0	0.0	0	0	0	0	0.0	0	0	W	31-25+
10/17	Chargers	Р	1	6	6.0	6	0	0	0	0.0	0	0	W	34-6
10/24	Bengals	P	0	0	0.0	0	0	0	0	0.0	0	0	L	17-41
11/07	Vikings	Р	0	0	0.0	0	0	0	0	0.0	0	0	W	34-31+
11/11	at Dolphins	P	0	0	0.0	0	0	0	0	0.0	0	0	L	10-22
11/21	at Bears					01	N INACTIVE	LIST					W	16-13
11/28	Browns					01	NINACTIVE	LIST					W	16-10
12/05	at Steelers					01	NINACTIVE	LIST					L	19-20
12/12	at Browns					01	NINACTIVE	LIST					L	22-24
12/19	Packers	P	0	0	0.0	0	0	0	0	0.0	0	0	L	30-31
12/26	at Bengals	Р	0	0	0.0	0	0	0	0	0.0	0	0	L	21-41
01/02	Rams					01	N INACTIVE	LIST					L	19-20
01/09	Steelers	Р	0	0	0.0	0	0	0	0	0.0	0	0	L	13-16+
2021 TO + - Overtin		8-0	1	6	6.0	6	0	0	0	0.0	0	0	8-9	

2020 GAME-BY-GAME REGULAR-SEASON STATISTICS (RAVENS)

				REC	EIVING				RUS	HING				
DATE	OPPONENT	P/S	NO.	YDS.	AVG.	LG	TD	NO.	YDS.	AVG.	LG	TD	W/L	SCORE
09/13	Browns	S	3	37	12.3	25	0	0	0	0.0	0	0	W	38-6
09/20	at Texans	S	4	38	9.5	14	0	0	0	0.0	0	0	W	33-16
09/28	Chiefs	Р	1	8	8.0	8	0	0	0	0.0	0	0	L	20-34
10/04	at Football Team	S	2	28	14.0	15	0	0	0	0.0	0	0	W	31-17
10/11	Bengals	Р	0	0	0.0	0	0	0	0	0.0	0	0	W	27-3
10/18	at Eagles	S	1	11	11.0	11	0	0	0	0.0	0	0	W	30-28
11/01	Steelers	S	2	20	10.0	14	1	0	0	0.0	0	0	L	24-28
11/08	at Colts	S	1	11	11.0	11	0	0	0	0.0	0	0	W	24-10
11/15	at Patriots	S	0	0	0.0	0	0	0	0	0.0	0	0	L	17-23
11/22	Titans	Р	0	0	0.0	0	0	0	0	0.0	0	0	L	24-30+
12/02	at Steelers	S	0	0	0.0	0	0	0	0	0.0	0	0	L	14-19
12/08	Cowboys	S	1	38	38.0	38t	1	0	0	0.0	0	0	W	34-17
12/14	at Browns	S	1	15	15.0	15	0	0	0	0.0	0	0	W	47-42
12/20	Jaguars	S	1	4	4.0	4t	1	0	0	0.0	0	0	W	40-14
12/27	Giants	S	1	13	13.0	13	0	0	0	0.0	0	0	W	27-13
01/03	at Bengals	S	1	43	43.0	43t	1	0	0	0.0	0	0	W	38-3
2020 TO		16-13	19	266	14.0	43T	4	0	0	0.0	0	0	11-5	

2019 GAME-BY-GAME REGULAR-SEASON STATISTICS (RAVENS)

				REC	EIVING				RUS	HING				
DATE	OPPONENT	P/S	NO.	YDS.	AVG.	LG	TD	NO.	YDS.	AVG.	LG	TD	W/L	SCORE
09/08	at Dolphins	S	1	5	5.0	5t	1	0	0	0.0	0	0	W	59-10
09/15	Cardinals	S	1	11	11.0	11	0	0	0	0.0	0	0	W	23-17
09/22	at Chiefs	S	0	0	0.0	0	0	0	0	0.0	0	0	L	28-33
09/29	Browns	S	3	32	10.7	18	1	0	0	0.0	0	0	L	25-40
10/06	at Steelers	S	0	0	0.0	0	0	0	0	0.0	0	0	W	26-23+
10/13	Bengals	S	2	28	14.0	18	0	0	0	0.0	0	0	W	23-17
10/20	at Seahawks	P	2	55	27.5	50	0	0	0	0.0	0	0	W	30-16
11/03	Patriots	S	0	0	0.0	0	0	0	0	0.0	0	0	W	37-20
11/10	at Bengals	Р	0	0	0.0	0	0	0	0	0.0	0	0	W	49-13
11/17	Texans	S	0	0	0.0	0	0	0	0	0.0	0	0	W	41-7
11/25	at Rams	S	2	54	27.0	39	0	0	0	0.0	0	0	W	45-6
12/01	49ers	P	0	0	0.0	0	0	0	0	0.0	0	0	W	20-17
12/08	at Bills	S	0	0	0.0	0	0	0	0	0.0	0	0	W	24-17
12/12	Jets	P	1	5	5.0	5t	1	0	0	0.0	0	0	W	42-21
12/22	at Browns	P	1	8	8.0	8	0	0	0	0.0	0	0	W	31-15
12/29	Steelers	S	0	0	0.0	0	0	0	0	0.0	0	0	W	28-10
2019 TO	TALS	16-11	13	198	15.2	50	3	0	0	0.0	0	0	14-2	

^{+ -} Overtime



COMMUNITY

♦ Serves on the Steelers Social Justice Committee

Forced Fumbles 1 at Buffalo Bills, Sep 12, 2021

1 at Cincinnati Bengals, Nov 24, 2019

♦ Was honored as the Steelers recipient of the 2021 Ed Block Courage Award

REGULAR SEASON COMPARISON: DEFENSIVE - MIAMI DOLPHINS

			1	TACKLES									MISC	
DATE OPP	W/L	GP/GS	TOT	SOLO	ASST	SACK	YDS.	INT	TFL	PD	QBH	TD	FF	FR
10/28/19 PIT vs. MIA	Ŵ	S	7	6	1	0.0	0.0	0	0	0	0	0	0	0
TOTALS	1/0	1/1	7	6	1	0.0	0.0	0	0	0	0	0	0	0

				DEV	/IN B	USH	'S NF	L REC	GULA	R SEA	SON [)EFE	NSIVE	STA	TIST	ICS											
							TAC	KLES				l I	NTERC	EPT	IONS			0. F	UMB				ST			MIS	C
DATE	TEAM	GP	GS	TK	S	Α	TFL	YDS	SK	YDS	QBH	NO	YDS	LG	TD	PD	FF	FR	TD	YDS	TK	S	Α	FF	FR	S	Α
2019	Steelers	16	15	109	72	37	9	17	1.0	9.0	2	2	6	6	0	4	1	4	1	20	0	0	0	0	0	0	0
2020	Steelers	5	5	26	16	10	0	0	1.0	6.5	2	0	0	0	0	3	0	0	0	0	0	0	0	0	0	0	0
2021	Steelers	14	14	70	41	29	2	18	2.0	18.0	4	0	0	0	0	4	1	1	0	0	0	0	0	0	0	0	0
2022	Steelers	6	6	35	22	13	0	0	0.0	0.0	1	0	0	0	0	0	0	0	0	0	0	0	0	0	0	0	0
NFL TO	TALS	41	40	240	151	89	11	DATE TEAM GP GS TK S A TFL YOS SK YDS QBH NO YDS LG TD PD FF RTD YDS TK S A FF FR S A 2019 Steelers 16 15 109 72 37 9 17 1.0 9.0 2 2 6 6 0 4 1 4 1 20 0		2	5	1	20	0	0	0	0	0	0	0							

					DE۱	VIN	BUSI	ł'S NI	L PO	STSE	SON	DEFE	NSIVE	STA	TIST	ICS											
							T	ACKLE	S				NTERO	EPTI	ONS			0. F	UMB				ST			MIS	C
DATE	TEAM	GP	GS	TK	S	Α	TFL	YDS	SK	YDS	QBH	NO	YDS	LG	TD	PD	FF	FR	TD	YDS	TK	S	Α	FF	FR	S	Α
2020	Steelers	0	0	0	0	0	0	0	0.0	0.0	0	0	0	0	0	0	0	0	0	0	0	0	0	0	0	0	0
2021	Steelers	1	1	1	1	0	0	0	0.0	0.0	0	1	10	10	0	1	0	0	0	0	0	0	0	0	0	0	0
NFL TO	TALS	1	1	1	1	0	0	0	0.0	0.0	0	1	10	10	0	1	0	0	0	0	0	0	0	0	0	0	0

SINGLE-GAME HIGHS: DEFENSIVE

Total Tackles	12 at Baltimore Ravens, Dec 29, 2019	Fumble Recoveries	2 at San Francisco 49ers, Sep 22, 2019
	11 at Cleveland Browns, Sep 22, 2022		1 vs. Seattle Seahawks, Oct 17, 2021
	1 more at 11.		2 more at 1.
Solo Tackles	11 at Baltimore Ravens, Dec 29, 2019	Tackles For Loss	3 vs. Cincinnati Bengals, Sep 30, 2019
	7 at San Francisco 49ers, Sep 22, 2019		2 vs. Buffalo Bills, Dec 15, 2019
	1 more at 7.	Interceptions	1 at Los Angeles Chargers, Oct 13, 2019
Sacks	1.0 vs. Denver Broncos, Oct 10, 2021		1 vs. Baltimore Ravens, Oct 06, 2019
	1.0 at Green Bay Packers, Oct 03, 2021	Interception Return Yards	6 at Los Angeles Chargers, Oct 13, 2019
	1 more at 1.0.	Longest Opponent's Fumble Re	eturn 11 vs. Seattle Seahawks, Sep 15, 2019
Passes Defensed	2 at Minnesota Vikings, Dec 09, 2021		9 at Los Angeles Chargers, Oct 13, 2019
	2 vs. Denver Broncos, Sep 20, 2020		

SINGLE-GAME HIGHS - POSTSEASON: DEFENSIVE

Total Tackles	1 at Kansas City Chiefs, Jan 16, 2022	Interceptions	1 at Kansas City Chiefs, Jan 16, 2022
Solo Tackles	1 at Kansas City Chiefs, Jan 16, 2022	Interception Return Yards	10 at Kansas City Chiefs, Jan 16, 2022
Passes Defensed	1 at Kansas City Chiefs, Jan 16, 2022		

						TA	CKLE	S			IN	TERC	EPTI	ONS			0. F	UMB				ST			MIS	C		
DATE	OPPONENT	P/S	TK	S	Α	SK	YDS	TFL	YDS	QBH	NO	YDS	LG	TD	PD	FF	FR	TD	YDS	TK	S	Α	FF	FR	S	Α	W/L	SCORE
09/11	at Bengals	S	5	2	3	0.0	0.0	0	0	0	0	0	0	0	0	0	0	0	0	0	0	0	0	0	0	0	W	23-20+
09/18	Patriots	S	4	2	2	0.0	0.0	0	0	0	0	0	0	0	0	0	0	0	0	0	0	0	0	0	0	0	L	14-17
09/22	at Browns	S	11	6	5	0.0	0.0	0	0	0	0	0	0	0	0	0	0	0	0	0	0	0	0	0	0	0	L	17-29
10/02	Jets	S	6	5	1	0.0	0.0	0	0	1	0	0	0	0	0	0	0	0	0	0	0	0	0	0	0	0	L	20-24
10/09	at Bills	S	4	3	1	0.0	0.0	0	0	0	0	0	0	0	0	0	0	0	0	0	0	0	0	0	0	0	L	3-38
10/16	Buccaneers	S	5	4	1	0.0	0.0	0	0	0	0	0	0	0	0	0	0	0	0	0	0	0	0	0	0	0	W	20-18
2022 TO	TALS	6-6	35	22	13	0.0	0.0	0	0	1	0	0	0	0	0	0	0	0	0	0	0	0	0	0	0	0	2-4	

						т,	CKLES				- 10	TERCI		ONC			, r	UMB	Ė			ST		_	MIS			
																										L		
DATE	OPPONENT	P/S	TK	S	Α	SK	YDS	TFL	YDS	QBH	NO	YDS	LG	TD	PD	FF	FR	TD	YDS	TK	S	Α	FF	FR	S	Α	W/L	SCORE
09/12	at Bills	S	10	6	4	0.0	0.0	0	0	0	0	0	0	0	0	1	0	0	0	0	0	0	0	0	0	0	W	23-16
09/19	Raiders											NI NC	ACTI	VE L	ST												L	17-26
09/26	Bengals	S	2	0	2	0.0	0.0	0	0	0	0	0	0	0	0	0	0	0	0	0	0	0	0	0	0	0	L	10-24
10/03	at Packers	S	6	5	1	1.0	6.0	1	6	2	0	0	0	0	0	0	0	0	0	0	0	0	0	0	0	0	L	17-27
10/10	Broncos	S	1	1	0	1.0	12.0	1	12	2	0	0	0	0	0	0	0	0	0	0	0	0	0	0	0	0	W	27-19
10/17	Seahawks	S	6	3	3	0.0	0.0	0	0	0	0	0	0	0	0	0	1	0	0	0	0	0	0	0	0	0	W	23-20+
10/31	at Browns	S	5	3	2	0.0	0.0	0	0	0	0	0	0	0	0	0	0	0	0	0	0	0	0	0	0	0	W	15-10
11/08	Bears	S	3	2	1	0.0	0.0	0	0	0	0	0	0	0	1	0	0	0	0	0	0	0	0	0	0	0	W	29-27
11/14	Lions	S	9	5	4	0.0	0.0	0	0	0	0	0	0	0	0	0	0	0	0	0	0	0	0	0	0	0	T	16-16
11/21	at Chargers	S	4	4	0	0.0	0.0	0	0	0	0	0	0	0	0	0	0	0	0	0	0	0	0	0	0	0	L	37-41
11/28	at Bengals	S	5	2	3	0.0	0.0	0	0	0	0	0	0	0	0	0	0	0	0	0	0	0	0	0	0	0	L	10-41
12/05	Ravens	S	2	2	0	0.0	0.0	0	0	0	0	0	0	0	0	0	0	0	0	0	0	0	0	0	0	0	W	20-19
12/09	at Vikings	S	8	3	5	0.0	0.0	0	0	0	0	0	0	0	2	0	0	0	0	0	0	0	0	0	0	0	L	28-36
12/19	Titans	S	5	3	2	0.0	0.0	0	0	0	0	0	0	0	1	0	0	0	0	0	0	0	0	0	0	0	W	19-13
12/26	at Chiefs										F	ESER	/E/C	OVID)-19												L	10-36
01/03	Browns										F	ESER	/E/C	OVID	-19												W	26-14
01/09	at Ravens	S	4	2	2	0.0	0.0	0	0	0	0	0	0	0	0	0	0	0	0	0	0	0	0	0	0	0	W	16-13+
2021 TO	TALS	14-14	70	41	29	2.0	18.0	2	18	4	0	0	0	0	4	1	1	0	0	0	0	0	0	0	0	0	9-7-1	

2020 GAME-BY-GAME REGULAR-SEASON STATISTICS (STEELERS)

						TA	CKLE	S			- II	ITERC	EPTI	ONS			0. F	UMB				šΤ			MIS	C		
DATE	OPPONENT	P/S	TK	S	Α	SK	YDS	TFL	YDS	QBH	NO	YDS	LG	TD	PD	FF	FR	TD	YDS	TK	S	Α	FF	FR	S	Α	W/L	SCORE
09/14	at Giants	S	7	5	2	0.0	0.0	0	0	0	0	0	0	0	0	0	0	0	0	0	0	0	0	0	0	0	W	26-16
09/20	Broncos	S	7	6	1	0.0	0.0	0	0	0	0	0	0	0	2	0	0	0	0	0	0	0	0	0	0	0	W	26-21
09/27	Texans	S	4	2	2	0.5	3.0	0	0	1	0	0	0	0	1	0	0	0	0	0	0	0	0	0	0	0	W	28-21
10/11	Eagles	S	3	1	2	0.0	0.0	0	0	0	0	0	0	0	0	0	0	0	0	0	0	0	0	0	0	0	W	38-29
10/18	Browns	S	5	2	3	0.5	3.5	0	0	1	0	0	0	0	0	0	0	0	0	0	0	0	0	0	0	0	W	38-7
10/25	at Titans											DID	NOT	PLA'	Υ												W	27-24
11/01	at Ravens											DID	NOT	PLA'	Υ												W	28-24
11/08	at Cowboys											DID	NOT	PLA'	Υ												W	24-19
11/15	Bengals											DID	NOT	PLA'	Υ												W	36-10
11/22	at Jaguars											DID	NOT	PLA'	Υ												W	27-3
12/02	Ravens											DID	NOT	PLA'	Υ												W	19-14
12/07	Football Team											DID	NOT	PLA'	Υ												L	17-23
12/13	at Bills											DID	NOT	PLA'	Υ												L	15-26
12/21	at Bengals											DID	NOT	PLA'	Υ												L	17-27
12/27	Colts											DID	NOT	PLA'	Υ												W	28-24
01/03	at Browns											DID	NOT	PLA'	Y												L	22-24
2020 TO	TALS	5-5	26	16	10	1.0	6.5	0	0	2	0	0	0	0	3	0	0	0	0	0	0	0	0	0	0	0	12-4	

						TA	CKLES	•			- IN	ITERC	EPT	ONS			0. F	UMB				ST			MIS	C		
DATE	OPPONENT	P/S	TK	S	Α	SK	YDS	TFL	YDS	QBH	NO	YDS	LG	TD	PD	FF	FR	TD	YDS	TK	S	Α	FF	FR	S	Α	W/L	SCORE
09/08	at Patriots	S	11	7	4	0.0	0.0	0	0	0	0	0	0	0	0	0	0	0	0	0	0	0	0	0	0	0	L	3-33
09/15	Seahawks	Р	7	3	4	0.0	0.0	0	0	0	0	0	0	0	0	0	1	0	11	0	0	0	0	0	0	0	L	26-28
09/22	at 49ers	S	10	7	3	0.0	0.0	0	0	0	0	0	0	0	0	0	2	0	0	0	0	0	0	0	0	0	L	20-24
09/30	Bengals	S	9	6	3	1.0	9.0	3	13	1	0	0	0	0	1	0	0	0	0	0	0	0	0	0	0	0	W	27-3
10/06	Ravens	S	8	5	3	0.0	0.0	0	0	0	1	0	0	0	1	0	0	0	0	0	0	0	0	0	0	0	L	23-26+
10/13	at Chargers	S	7	4	3	0.0	0.0	0	0	0	1	6	6	0	1	0	1	1	9	0	0	0	0	0	0	0	W	24-17
10/28	Dolphins	S	7	6	1	0.0	0.0	0	0	0	0	0	0	0	0	0	0	0	0	0	0	0	0	0	0	0	W	27-14
11/03	Colts	S	7	4	3	0.0	0.0	1	0	0	0	0	0	0	1	0	0	0	0	0	0	0	0	0	0	0	W	26-24
11/10	Rams	S	3	2	1	0.0	0.0	0	0	0	0	0	0	0	0	0	0	0	0	0	0	0	0	0	0	0	W	17-12
11/14	at Browns	S	6	2	4	0.0	0.0	1	1	0	0	0	0	0	0	0	0	0	0	0	0	0	0	0	0	0	L	7-21
11/24	at Bengals	S	4	3	1	0.0	0.0	0	0	1	0	0	0	0	0	1	0	0	0	0	0	0	0	0	0	0	W	16-10
12/01	Browns	S	7	5	2	0.0	0.0	1	0	0	0	0	0	0	0	0	0	0	0	0	0	0	0	0	0	0	W	20-13
12/08	at Cardinals	S	2	0	2	0.0	0.0	0	0	0	0	0	0	0	0	0	0	0	0	0	0	0	0	0	0	0	W	23-17
12/15	Bills	S	4	4	0	0.0	0.0	2	2	0	0	0	0	0	0	0	0	0	0	0	0	0	0	0	0	0	L	10-17
12/22	at Jets	S	5	3	2	0.0	0.0	1	1	0	0	0	0	0	0	0	0	0	0	0	0	0	0	0	0	0	L	10-16
12/29	at Ravens	S	12	11	1	0.0	0.0	0	0	0	0	0	0	0	0	0	0	0	0	0	0	0	0	0	0	0	L	10-28
2019 TO		16-15	109	72	37	1.0	9.0	9	17	2	2	6	6	0	4	1	4	1	20	0	0	0	0	0	0	0	8-8	
+ - Overtin	ne																											



ๆๆ CHASE CLAYPOOL

HEIGHT: 6-4 WEIGHT: 238 COLLEGE: Notre Dame BORN: July 7, 1998 BIRTHPLACE Abbotsford, British Columbia, Canada HOW ACQUIRED: 02'20 NFL EXPERIENCE: 3rd year

			CHASE C	LAYPOOL'S	NFL REGUL	AR SEASON	RUSHING/	RECEIVIN	IG STATISTI	CS			
					REC	EIVING				RU:	SHING		
DATE	TEAM	GP	GS	NO.	YDS.	AVG.	LG	TD	NO.	YDS.	AVG.	LG	TD
2020	Steelers	16	6	62	873	14.1	84t	9	10	16	1.6	8	2
2021	Steelers	15	13	59	860	14.6	59	2	14	96	6.9	25	0
2022	Steelers	6	6	23	225	9.8	26	1	8	55	6.9	15	0
NFL TO	TALS	37	25	144	1,958	13.6	84T	12	32	167	5.2	25	2

			CHASE	CLAYPOOI	L'S NFL POS	TSEASON R	USHING/R	ECEIVING	STATISTICS	;			
					REC	EIVING				RU:	SHING		
DATE	TEAM	GP	GS	NO.	YDS.	AVG.	LG	TD	NO.	YDS.	AVG.	LG	TD
2020	Steelers	1	1	5	59	11.8	29t	2	0	0	0.0	0	0
2021	Steelers	1	1	3	25	8.3	16	0	0	0	0.0	0	0
NFL TO	TALS	2	2	8	84	10.5	29T	2	0	0	0.0	0	0

			CHASE C	LAYPOOL'S N	IFL REGUL	AR SEASON	N RETURN S	TATISTICS				
			KICKOFF	RETURNS					PUNT RETU	RNS		
DATE	TEAM	RET.	YDS.	AVG.	LG	TD	NO.	FC	YDS.	AVG.	LG	TD
2020	Steelers	0	0	0.0	0	0	0	0	0	0.0	0	0
2021	Steelers	0	0	0.0	0	0	0	0	0	0.0	0	0
2022	Steelers	0	0	0.0	0	0	0	0	0	0.0	0	0
NFL TO	TALS	0	0	0.0	0	0	0	0	0	0.0	0	0

			CHASE	CLAYPOOL	S NFL POST	ISEASON	RETURN STAT	ISTICS				
			KICKOFF	RETURNS					PUNT RETUR	RNS		
DATE	TEAM	RET.	YDS.	AVG.	LG	TD	NO.	FC	YDS.	AVG.	LG	TD
2020	Steelers	0	0	0.0	0	0	0	0	0	0.0	0	0
2021	Steelers	0	0	0.0	0	0	0	0	0	0.0	0	0
NFL TO	TALS	0	0	0.0	0	0	0	0	0	0.0	0	0

SINGLE-GAME HIGHS: RUSHING/RECEIVING

Rush Attempts	6 at Cincinnati Bengals, Sep 11, 2022 3 at Baltimore Ravens, Jan 09, 2022	Receiving Average	29.3 vs. Denver Broncos, Sep 20, 2020 27.3 at Cincinnati Bengals, Nov 28, 2021
	1 more at 3.	Longest Receptions	84t vs. Denver Broncos, Sep 20, 2020
Rushing Yards	36 at Cincinnati Bengals, Sep 11, 2022		59 vs. Denver Broncos, Oct 10, 2021
	33 at Baltimore Ravens, Jan 09, 2022	Receiving TDs	3 vs. Philadelphia Eagles, Oct 11, 2020
Longest Runs	25 at Buffalo Bills, Sep 12, 2021		2 vs. Cincinnati Bengals, Nov 15, 2020
	17 at Baltimore Ravens, Jan 09, 2022	All-Purpose Yards	130 vs. Denver Broncos, Oct 10, 2021
Rushing TDs	1 vs. Cleveland Browns, Oct 18, 2020		116 vs. Philadelphia Eagles, Oct 11, 2020
	1 vs. Philadelphia Eagles, Oct 11, 2020	Special Teams Tackles	3 vs. Denver Broncos, Sep 20, 2020
Receptions	9 vs. Cincinnati Bengals, Sep 26, 2021		1 at Cleveland Browns, Jan 03, 2021
	8 at Minnesota Vikings, Dec 09, 2021		2 more at 1.
	1 more at 8.	Most TDs	4 vs. Philadelphia Eagles, Oct 11, 2020
Receiving Yards	130 vs. Denver Broncos, Oct 10, 2021		2 vs. Cincinnati Bengals, Nov 15, 2020
	110 vs. Philadelphia Eagles, Oct 11, 2020		

SINGLE-GAME HIGHS - POSTSFASON - RECFIVING

	SINULE-UNIVE TIL	INO - PUSISEASUN. KELEIV	INU
Receptions	5 vs. Cleveland Browns, Jan 10, 2021	Receiving TDs	2 vs. Cleveland Browns, Jan 10, 2021
	3 at Kansas City Chiefs, Jan 16, 2022	All-Purpose Yards	59 vs. Cleveland Browns, Jan 10, 2021
Receiving Yards	59 vs. Cleveland Browns, Jan 10, 2021		25 at Kansas City Chiefs, Jan 16, 2022
	25 at Kansas City Chiefs, Jan 16, 2022	Most TDs	2 vs. Cleveland Browns, Jan 10, 2021
Receiving Average	11.8 vs. Cleveland Browns, Jan 10, 2021		
	8.3 at Kansas City Chiefs, Jan 16, 2022		
Longest Receptions	29t vs. Cleveland Browns, Jan 10, 2021		
	16 at Kansas City Chiefs, Jan 16, 2022		
	15 vs. Cleveland Browns, Jan 10, 2021		
	7t vs. Cleveland Browns, Jan 10, 2021		
	7 vs. Cleveland Browns, Jan 10, 2021		

100-YARD RECEIVING GAMES (3): REGULAR SEASON

DATE	TEAM	NO.	YDS.	AVG.	LG	TD
10/11/20	EAGLES	7	110	15.7	35t	3
01/03/21	at Browns	5	101	20.2	41	1
10/10/21	BRONCOS	5	130	26.0	59	1

2022 GAME-BY-GAME REGULAR-SEASON STATISTICS (STEELERS)

				REC	EIVING				RU:	SHING				
DATE	OPPONENT	P/S	NO.	YDS.	AVG.	LG	TD	NO.	YDS.	AVG.	LG	TD	W/L	SCORE
09/11	at Bengals	S	4	18	4.5	6	0	6	36	6.0	15	0	W	23-20+
09/18	Patriots	S	4	26	6.5	11	0	0	0	0.0	0	0	L	14-17
09/22	at Browns	S	3	35	11.7	20	0	1	11	11.0	11	0	L	17-29
10/02	Jets	S	0	0	0.0	0	0	0	0	0.0	0	0	L	20-24
10/09	at Bills	S	5	50	10.0	20	0	0	0	0.0	0	0	L	3-38
10/16	Buccaneers	S	7	96	13.7	26	1	1	8	8.0	8	0	W	20-18
2022 TO	TALS	6-6	23	225	9.8	26	1	8	55	6.9	15	0	2-4	
+ - Overtin	ne													

2021 GAME-BY-GAME REGULAR-SEASON STATISTICS (STEELERS)

				REC	EIVING				RU:	SHING				
DATE	OPPONENT	P/S	NO.	YDS.	AVG.	LG	TD	NO.	YDS.	AVG.	LG	TD	W/L/T	SCORE
09/12	at Bills	Р	3	45	15.0	22	0	1	25	25.0	25	0	W	23-16
09/19	Raiders	S	3	70	23.3	52	0	1	-3	-3.0	-3	0	L	17-26
09/26	Bengals	s	9	96	10.7	29	0	0	0	0.0	0	0	L	10-24
10/03	at Packers					01	NINACTIV	E LIST					L	17-27
10/10	Broncos	S	5	130	26.0	59	1	0	0	0.0	0	0	W	27-19
10/17	Seahawks	s	2	17	8.5	12	0	0	0	0.0	0	0	W	23-20+
10/31	at Browns	S	4	45	11.3	16	0	2	16	8.0	16	0	W	15-10
11/08	Bears	S	3	30	10.0	26	0	2	13	6.5	11	0	W	29-27
11/14	Lions					01	NINACTIV	E LIST					Т	16-16
11/21	at Chargers	S	5	93	18.6	37	0	2	1	0.5	3	0	L	37-41
11/28	at Bengals	S	3	82	27.3	41	0	0	0	0.0	0	0	L	10-41
12/05	Ravens	P	2	52	26.0	40	0	1	2	2.0	2	0	W	20-19
12/09	at Vikings	S	8	93	11.6	38	0	1	2	2.0	2	0	L	28-36
12/19	Titans	s	0	12	0.0	12	0	1	7	7.0	7	0	W	19-13
12/26	at Chiefs	s	4	41	10.3	24	0	0	0	0.0	0	0	L	10-36
01/03	Browns	s	3	17	5.7	8	0	0	0	0.0	0	0	w	26-14
01/09	at Ravens	s	5	37	7.4	10	1	3	33	11.0	17	0	W	16-13+
2021 TO + - Overtin		15-13	59	860	14.6	59	2	14	96	6.9	25	0	9-7-1	

				REC	EIVING				RU:	SHING				
DATE	OPPONENT	P/S	NO.	YDS.	AVG.	LG	TD	NO.	YDS.	AVG.	LG	TD	W/L	SCORE
09/14	at Giants	Р	2	39	19.5	28	0	1	8	8.0	8	0	W	26-16
09/20	Broncos	P	3	88	29.3	84t	1	0	0	0.0	0	0	W	26-21
09/27	Texans	P	1	24	24.0	24	0	0	0	0.0	0	0	W	28-21
10/11	Eagles	S	7	110	15.7	35t	3	3	6	2.0	3	1	W	38-29
10/18	Browns	P	4	74	18.5	36	0	2	7	3.5	4	1	W	38-7
10/25	at Titans	S	1	-2	-2.0	-2	0	0	0	0.0	0	0	W	27-24
11/01	at Ravens	P	5	42	8.4	10	1	0	0	0.0	0	0	W	28-24
11/08	at Cowboys	P	8	69	8.6	14	0	1	4	4.0	4	0	W	24-19
11/15	Bengals	P	4	56	14.0	15	2	2	-3	-1.5	0	0	W	36-10
11/22	at Jaguars	P	4	59	14.8	31t	1	0	0	0.0	0	0	W	27-3
12/02	Ravens	P	6	52	8.7	22	0	0	0	0.0	0	0	W	19-14
12/07	Football Team	S	2	38	19.0	30	0	0	0	0.0	0	0	L	17-23
12/13	at Bills	S	3	15	5.0	6	0	0	0	0.0	0	0	L	15-26
12/21	at Bengals	Р	3	54	18.0	37	0	1	-6	-6.0	-6	0	L	17-27
12/27	Colts	S	4	54	13.5	34	0	0	0	0.0	0	0	W	28-24
01/03	at Browns	S	5	101	20.2	41	1	0	0	0.0	0	0	L	22-24
2020 TC	TALS	16-6	62	873	14.1	84T	9	10	16	1.6	8	2	12-4	



RI MASON COLE

HEIGHT: 6-5 WEIGHT: 298 COLLEGE: Michigan BORN: March 28, 1996 BIRTHPLACE Tarpon Springs, FL HOW ACQUIRED: UFA '22 NFL EXPERIENCE: 5th year



				MASON COLE'S NFL REGULAR SEASON STATISTICS
DATE	TEAM	GP	GS	
2018	Cardinals	16	16	
2019	Cardinals	16	2	
2020	Cardinals	14	14	
2021	Vikings	14	7	
2022	Steelers	6	6	
NFL TO	TALS	66	45	

	OPPONENT	P/S	W/L	SC
1	at Bengals	S	W	23
18	Patriots	S	L	14
/22	at Browns	S	L	17
/02	Jets	S	L	20
0/09	at Bills	S	L	3-
0/16	Buccaneers	S	w	20
022 TO	TALS	6-6	2-4	

^{+ -} Overtime



JAMES DANIELS

HEIGHT: 6-4

WEIGHT: 327 COLLEGE: lowa BORN: September 13, 1997 BIRTHPLACE Warren, OH HOW ACQUIRED: UFA '22

×

				JAMES DANIELS' NFL REGULAR SEASON STATISTICS
DATE	TEAM	GP	GS	
2018	Bears	16	10	
2019	Bears	16	16	
2020	Bears	5	5	
2021	Bears	17	17	
2022	Steelers	6	6	
NFL TO	TALS	60	54	

				JAMES DANIELS' NFL POSTSEASON STATISTICS
DATE	TEAM	GP	GS	
2018 2020	Bears	1	1	
2020	Bears	0	0	
NFL TO	TALS	1	1	

ATE	OPPONENT	P/S	W/L	:
9/11	at Bengals	S	W	
09/18	Patriots	s	L	Ĺ
09/22	at Browns	s	L	Ĺ
10/02	Jets	s	L	Ĺ
10/09	at Bills	s	L	Ĺ
10/16	Buccaneers	s	W	Ĺ
2022 TO	TALS	6-6	2-4	



COMMUNITY SERVICE

- ♦ Rode the 14-mile Dolphins Ride in the 2020 Dolphins Cancer Challenge
- Annually participated in the AARP Foundation Million Meal Pack to pack more than one million meals in a single day for older adults in the South Florida community
- In 2019, packed meals with the Parkland community following the shooting at Marjory Stoneman Douglas High School
- ◆ Participated in the 2019 DCC 5K
- Participated in the 2018 Dolphins Cancer Challenge Golf Tournament
- Fished in the 2017 Fins Weekend Fishing Tournament

	JESSE DAVIS' NFL REGULAR SEASON STATISTICS								
DATE	TEAM	GP	GS						
2017	Dolphins	16	10						
2018	Dolphins	16	16						
2019	Dolphins	15	15						
2020	Dolphins	15	14						
2021	Dolphins	17	16						
2022	Vikings	0	0						
	•			Went from Minnesota to Pittsburgh.					
2022	Steelers	3	0	•					
2022	TOTAL	3	0						
NFL TO	TALS	82	71						

			(
DATE	OPPONENT	P/S		W/L	SCORE
09/11	Packers		DID NOT PLAY	W	23-7
		I	Went from Vikings to Steelers.		
09/18	Patriots		DID NOT PLAY (NON-INJURY)	L	14-17
09/22	at Browns		DID NOT PLAY (NON-INJURY)	L	17-29
10/02	Jets	P		L	20-24
10/09	at Bills	P		L	3-38
10/16	Buccaneers	P		W	20-18
2022 TC	TALS	3-0		2-4	





				KEVIN DOTSON'S NFL REGULAR SEASON STATISTICS
DATE	TEAM	GP	GS	
2020	Steelers	13	4	
2021	Steelers	9	9	
2022	Steelers	6	6	
NFL TO	TALS	28	19	

				KEVIN DOTSON'S NFL POSTSEASON STATISTICS
DATE	TEAM	GP	GS	
2020	Steelers	1	0	
2021	Steelers	0	0	
NFL TO	TALS	1	0	

OPPONENT P/S at Bengals S Patriots L Jets S at Browns S Jets L at Bills S Buccaneers S MIS 6-6				
Patriots S at Browns S Jets S at Bills S Buccaneers S W	ATE	OPPONENT	P/S	W/L
at Browns S L Jets S L at Bills S L Buccaneers S W	9/11	at Bengals	S	W
Jets S at Bills S Buccaneers S W W	9/18	Patriots	s	L
at Bills S L L Buccaneers S W	9/22	at Browns	s	L
Buccaneers S W	0/02	Jets	s	L
	0/09	at Bills	s	L
TAIS 6-6	0/16	Buccaneers	s	W
	022 TO	TALS	6-6	2-4
	Overtin		0-0	

85



TERRELL **EDMUNDS**

HEIGHT: 6-1 WEIGHT: 217 COLLEGE: Virginia Tech BORN: January 20, 1997 BIRTHPLACE Danville, VA HOW ACQUIRED: 01'18 NFL EXPERIENCE: 5th year



COMMUNITY

Helped My Brother's Keeper Outreach Center pack a truck for Texas relief full of water and non-perishables. Co-authored a children's book with his brothers called My Brother's Keeper

REGULAR SEASON COMPARISON: DEFENSIVE - MIAMI DOLPHINS

			1	ACKLES									MISC	
DATE OPP	W/L	GP/GS	TOT	SOLO	ASST	SACK	YDS.	INT	TFL	PD	QBH	TD	FF	FR
10/28/19 PIT vs. MIA	W	S	4	3	1	0.0	0.0	0	0	0	0	0	0	0
TOTALS	1/0	1/1	4	3	1	0.0	0.0	0	0	0	0	0	0	0

			I	ERRE	LL ED	MUN	DS' I	IFL R	EGUI	LAR SI	EASON	DEI	ENSI	VE S	TATI	STIC	S										
							TAC	(LES				ı II	ITERC	EPT	ONS			0. Fl	JMB				ST			MIS	SC
DATE	TEAM	GP	GS	TK	S	Α	TFL	YDS	SK	YDS	QBH	NO	YDS	LG	TD	PD	FF	FR	TD	YDS	TK	S	Α	FF	FR	S	A
2018	Steelers	16	15	73	52	21	1	9	1.0	9.0	3	1	35	35	0	4	0	1	0	0	5	3	2	0	0	0	0
2019	Steelers	16	16	105	71	34	2	7	0.0	0.0	2	0	0	0	0	3	0	0	0	0	0	0	0	0	0	0	0
2020	Steelers	15	12	68	46	22	1	11	1.0	11.0	1	2	11	7	0	8	0	0	0	0	0	0	0	0	0	0	0
2021	Steelers	17	17	89	63	26	8	29	1.0	13.0	1	2	15	15	0	6	0	0	0	0	0	0	0	0	0	0	0
2022	Steelers	5	5	23	15	8	1	2	0.0	0.0	0	0	0	0	0	1	0	0	0	0	0	0	0	0	0	0	0
NFL TO	TALS	69	65	358	247	111	13	58	3.0	33.0	7	5	61	35	0	22	0	1	0	0	5	3	2	0	0	0	0

				TEI	RRE	LL I	EDML	INDS'	NFL	POST	SEASO	N DI	FENS	IVE S	TAT	ISTIC	S										
							T	ACKLE	S				NTERO	EPTI	ONS			0. F	UMB				ST			MIS	SC
DATE	TEAM	GP	GS	TK	S	Α	TFL	YDS	SK	YDS	QBH	NO	YDS	LG	TD	PD	FF	FR	TD	YDS	TK	S	Α	FF	FR	S	A
2020	Steelers	1	1	6	3	3	1	1	0.0	0.0	0	0	0	0	0	1	0	0	0	0	0	0	0	0	0	0	0
2021	Steelers	1	1	6	6	0	0	0	0.0	0.0	0	0	0	0	0	0	0	0	0	0	0	0	0	0	0	0	0
NFL TO	TALS	2	2	12	9	3	1	1	0.0	0.0	0	0	0	0	0	1	0	0	0	0	0	0	0	0	0	0	0

SINGLE-GAME HIGHS: DEFENSIVE

Total Tackles	11 vs. Buffalo Bills, Dec 15, 2019	Tackles For Loss	2 vs. Tennessee Titans, Dec 19, 2021
	11 vs. Seattle Seahawks, Sep 15, 2019		2 vs. Detroit Lions, Nov 14, 2021
Solo Tackles	10 vs. Buffalo Bills, Dec 15, 2019		1 more at 2.
	8 vs. Seattle Seahawks, Sep 15, 2019	Interceptions	2 at Jacksonville Jaguars, Nov 22, 2020
	1 more at 8.		1 at Baltimore Ravens, Jan 09, 2022
Sacks	1.0 vs. Detroit Lions, Nov 14, 2021		2 more at 1.
	1.0 vs. Denver Broncos, Sep 20, 2020	Interception Return Yards	35 at Tampa Bay Buccaneers, Sep 24, 2018
	1 more at 1.0.		15 vs. Cincinnati Bengals, Sep 26, 2021
Passes Defensed	3 at Baltimore Ravens, Jan 09, 2022	Special Teams Tackles	1 vs. Cincinnati Bengals, Dec 30, 2018
	2 at Jacksonville Jaguars, Nov 22, 2020		1 vs. Los Angeles Chargers, Dec 02, 2018
	1 more at 2.		3 more at 1.
Fumble Recoveries	1 vs. Baltimore Ravens, Sep 30, 2018		

SINGLE-GAME HIGHS - POSTSEASON: DEFENSIVE

Total Tackles	6 at Kansas City Chiefs, Jan 16, 2022	Passes Defensed	1 vs. Cleveland Browns, Jan 10, 2021
	6 vs. Cleveland Browns, Jan 10, 2021	Tackles For Loss	1 vs. Cleveland Browns, Jan 10, 2021
Solo Tackles	6 at Kansas City Chiefs, Jan 16, 2022		

2022 GAME-BY-GAME REGULAR-SEASON STATISTICS (STEELERS)

						T#	ACKLE	S			- 11	ITERC	EPTI	ONS			0. F	UMB				ST			MIS	C		
DATE	OPPONENT	P/S	TK	S	Α	SK	YDS	TFL	YDS	QBH	NO	YDS	LG	TD	PD	FF	FR	TD	YDS	TK	S	Α	FF	FR	S	Α	W/L	SCORE
09/11	at Bengals	S	6	5	1	0.0	0.0	0	0	0	0	0	0	0	0	0	0	0	0	0	0	0	0	0	0	0	W	23-20+
09/18	Patriots	S	4	3	1	0.0	0.0	0	0	0	0	0	0	0	1	0	0	0	0	0	0	0	0	0	0	0	L	14-17
09/22	at Browns	S	2	1	1	0.0	0.0	0	0	0	0	0	0	0	0	0	0	0	0	0	0	0	0	0	0	0	L	17-29
10/02	Jets	S	1	0	1	0.0	0.0	0	0	0	0	0	0	0	0	0	0	0	0	0	0	0	0	0	0	0	L	20-24
10/09	at Bills											ONIN	VACT	IVE I	.IST												L	3-38
10/16	Buccaneers	S	10	6	4	0.0	0.0	1	2	0	0	0	0	0	0	0	0	0	0	0	0	0	0	0	0	0	W	20-18
2022 TO	TALS	5-5	23	15	8	0.0	0.0	1	2	0	0	0	0	0	1	0	0	0	0	0	0	0	0	0	0	0	2-4	
+ - Overtin	ne																											

3 vs. Cleveland Browns, Jan 10, 2021

						TA	CKLES	3			IN	TERC	EPTI	ONS		-	0. Fl	JMB				ST.			MIS	C		
DATE	OPPONENT	P/S	TK	S	Α	SK	YDS	TFL	YDS	QBH	NO	YDS	LG	TD	PD	FF	FR	TD	YDS	TK	S	Α	FF	FR	S	Α	W/L	SCORE
09/12	at Bills	S	5	4	1	0.0	0.0	0	0	0	0	0	0	0	0	0	0	0	0	0	0	0	0	0	0	0	W	23-16
09/19	Raiders	S	6	5	1	0.0	0.0	2	2	0	0	0	0	0	0	0	0	0	0	0	0	0	0	0	0	0	L	17-26
09/26	Bengals	S	5	2	3	0.0	0.0	1	0	0	1	15	15	0	1	0	0	0	0	0	0	0	0	0	0	0	L	10-24
10/03	at Packers	S	7	6	1	0.0	0.0	0	0	0	0	0	0	0	0	0	0	0	0	0	0	0	0	0	0	0	L	17-27
10/10	Broncos	S	7	4	3	0.0	0.0	0	0	0	0	0	0	0	0	0	0	0	0	0	0	0	0	0	0	0	W	27-19
10/17	Seahawks	S	3	2	1	0.0	0.0	0	0	0	0	0	0	0	0	0	0	0	0	0	0	0	0	0	0	0	W	23-20+
10/31	at Browns	S	5	4	1	0.0	0.0	0	0	0	0	0	0	0	0	0	0	0	0	0	0	0	0	0	0	0	W	15-10
11/08	Bears	S	4	4	0	0.0	0.0	0	0	0	0	0	0	0	0	0	0	0	0	0	0	0	0	0	0	0	W	29-27
11/14	Lions	S	5	4	1	1.0	13.0	2	16	1	0	0	0	0	1	0	0	0	0	0	0	0	0	0	0	0	T	16-16
11/21	at Chargers	S	4	3	1	0.0	0.0	0	0	0	0	0	0	0	0	0	0	0	0	0	0	0	0	0	0	0	L	37-41
11/28	at Bengals	S	6	5	1	0.0	0.0	1	4	0	0	0	0	0	0	0	0	0	0	0	0	0	0	0	0	0	L	10-41
12/05	Ravens	S	4	3	1	0.0	0.0	0	0	0	0	0	0	0	0	0	0	0	0	0	0	0	0	0	0	0	W	20-19
12/09	at Vikings	S	5	4	1	0.0	0.0	0	0	0	0	0	0	0	1	0	0	0	0	0	0	0	0	0	0	0	L	28-36
12/19	Titans	S	10	7	3	0.0	0.0	2	7	0	0	0	0	0	0	0	0	0	0	0	0	0	0	0	0	0	W	19-13
12/26	at Chiefs	S	5	2	3	0.0	0.0	0	0	0	0	0	0	0	0	0	0	0	0	0	0	0	0	0	0	0	L	10-36
01/03	Browns	S	5	1	4	0.0	0.0	0	0	0	0	0	0	0	0	0	0	0	0	0	0	0	0	0	0	0	W	26-14
01/09	at Ravens	S	3	3	0	0.0	0.0	0	0	0	1	0	0	0	3	0	0	0	0	0	0	0	0	0	0	0	W	16-13+
2021 TO		17-17	89	63	26	1.0	13.0	8	29	1	2	15	15	0	6	0	0	0	0	0	0	0	0	0	0	0	9-7-1	

2020 GAME-BY-GAME REGULAR-SEASON STATISTICS (STEELERS)

																	,		,									
						TA	CKLES	8			- IN	ITERC	EPTI	ONS			0. F	UMB				ST			MIS	C		
DATE	OPPONENT	P/S	TK	S	Α	SK	YDS	TFL	YDS	QBH	NO	YDS	LG	TD	PD	FF	FR	TD	YDS	TK	S	Α	FF	FR	S	Α	W/L	SCORE
09/14	at Giants	S	8	7	1	0.0	0.0	0	0	0	0	0	0	0	0	0	0	0	0	0	0	0	0	0	0	0	W	26-16
09/20	Broncos	S	4	2	2	1.0	11.0	1	11	1	0	0	0	0	1	0	0	0	0	0	0	0	0	0	0	0	W	26-21
09/27	Texans	S	4	4	0	0.0	0.0	0	0	0	0	0	0	0	0	0	0	0	0	0	0	0	0	0	0	0	W	28-21
10/11	Eagles	P	5	5	0	0.0	0.0	0	0	0	0	0	0	0	1	0	0	0	0	0	0	0	0	0	0	0	W	38-29
10/18	Browns	S	2	- 1	1	0.0	0.0	0	0	0	0	0	0	0	1	0	0	0	0	0	0	0	0	0	0	0	W	38-7
10/25	at Titans	S	2	2	0	0.0	0.0	0	0	0	0	0	0	0	2	0	0	0	0	0	0	0	0	0	0	0	W	27-24
11/01	at Ravens	S	2	2	0	0.0	0.0	0	0	0	0	0	0	0	0	0	0	0	0	0	0	0	0	0	0	0	W	28-24
11/08	at Cowboys	P	5	3	2	0.0	0.0	0	0	0	0	0	0	0	0	0	0	0	0	0	0	0	0	0	0	0	W	24-19
11/15	Bengals	S	8	5	3	0.0	0.0	0	0	0	0	0	0	0	0	0	0	0	0	0	0	0	0	0	0	0	W	36-10
11/22	at Jaguars	S	4	2	2	0.0	0.0	0	0	0	2	11	7	0	2	0	0	0	0	0	0	0	0	0	0	0	W	27-3
12/02	Ravens	S	4	3	1	0.0	0.0	0	0	0	0	0	0	0	0	0	0	0	0	0	0	0	0	0	0	0	W	19-14
12/07	Football Team	S	5	3	2	0.0	0.0	0	0	0	0	0	0	0	1	0	0	0	0	0	0	0	0	0	0	0	L	17-23
12/13	at Bills	S	8	3	5	0.0	0.0	0	0	0	0	0	0	0	0	0	0	0	0	0	0	0	0	0	0	0	L	15-26
12/21	at Bengals	S	3	2	1	0.0	0.0	0	0	0	0	0	0	0	0	0	0	0	0	0	0	0	0	0	0	0	L	17-27
12/27	Colts	P	4	2	2	0.0	0.0	0	0	0	0	0	0	0	0	0	0	0	0	0	0	0	0	0	0	0	W	28-24
01/03	at Browns											ON IN	ACTI	VE LI	ST												L	22-24
2020 TO	TALS	15-12	68	46	22	1.0	11.0	1	11	1	2	11	7	0	8	0	0	0	0	0	0	0	0	0	0	0	12-4	

2019 GAME-BY-GAME REGULAR-SEASON STATISTICS (STEELERS)

																	•											
						TA	CKLES	•			- 11	ITERC	EPTI	ONS			0. F	UMB			- 1	ST			MIS	С		
DATE	OPPONENT	P/S	TK	S	Α	SK	YDS	TFL	YDS	QBH	NO	YDS	LG	TD	PD	FF	FR	TD	YDS	TK	S	Α	FF	FR	S	Α	W/L	SCORE
09/08	at Patriots	S	7	5	2	0.0	0.0	0	0	0	0	0	0	0	0	0	0	0	0	0	0	0	0	0	0	0	L	3-33
09/15	Seahawks	S	11	8	3	0.0	0.0	0	0	0	0	0	0	0	1	0	0	0	0	0	0	0	0	0	0	0	L	26-28
09/22	at 49ers	S	10	7	3	0.0	0.0	0	0	2	0	0	0	0	0	0	0	0	0	0	0	0	0	0	0	0	L	20-24
09/30	Bengals	S	4	1	3	0.0	0.0	0	0	0	0	0	0	0	0	0	0	0	0	0	0	0	0	0	0	0	W	27-3
10/06	Ravens	S	5	4	1	0.0	0.0	0	0	0	0	0	0	0	0	0	0	0	0	0	0	0	0	0	0	0	L	23-26+
10/13	at Chargers	S	5	3	2	0.0	0.0	0	0	0	0	0	0	0	1	0	0	0	0	0	0	0	0	0	0	0	W	24-17
10/28	Dolphins	S	4	3	1	0.0	0.0	0	0	0	0	0	0	0	0	0	0	0	0	0	0	0	0	0	0	0	W	27-14
11/03	Colts	S	8	4	4	0.0	0.0	0	0	0	0	0	0	0	0	0	0	0	0	0	0	0	0	0	0	0	W	26-24
11/10	Rams	S	8	4	4	0.0	0.0	1	0	0	0	0	0	0	1	0	0	0	0	0	0	0	0	0	0	0	W	17-12
11/14	at Browns	S	3	3	0	0.0	0.0	0	0	0	0	0	0	0	0	0	0	0	0	0	0	0	0	0	0	0	L	7-21
11/24	at Bengals	S	5	3	2	0.0	0.0	0	0	0	0	0	0	0	0	0	0	0	0	0	0	0	0	0	0	0	W	16-10
12/01	Browns	S	6	4	2	0.0	0.0	0	0	0	0	0	0	0	0	0	0	0	0	0	0	0	0	0	0	0	W	20-13
12/08	at Cardinals	S	7	6	1	0.0	0.0	1	7	0	0	0	0	0	0	0	0	0	0	0	0	0	0	0	0	0	W	23-17
12/15	Bills	S	11	10	1	0.0	0.0	0	0	0	0	0	0	0	0	0	0	0	0	0	0	0	0	0	0	0	L	10-17
12/22	at Jets	S	4	1	3	0.0	0.0	0	0	0	0	0	0	0	0	0	0	0	0	0	0	0	0	0	0	0	L	10-16
12/29	at Ravens	S	7	5	2	0.0	0.0	0	0	0	0	0	0	0	0	0	0	0	0	0	0	0	0	0	0	0	L	10-28
2019 TO	TALS	16-16	105	71	34	0.0	0.0	2	7	2	0	0	0	0	3	0	0	0	0	0	0	0	0	0	0	0	8-8	

+ - Overtime

						I A	CKLES	S			IN	ILEKC	EPII	ONS			O. H	NMR				SI			MIS			
DATE	OPPONENT	P/S	TK	S	Α	SK	YDS	TFL	YDS	QBH	NO	YDS	LG	TD	PD	FF	FR	TD	YDS	TK	S	Α	FF	FR	S	Α	W/L	SCORE
09/09	at Browns	S	0	0	0	0.0	0.0	0	0	1	0	0	0	0	1	0	0	0	0	0	0	0	0	0	0	0	T	21-21
09/16	Chiefs	P	3	3	0	0.0	0.0	0	0	0	0	0	0	0	0	0	0	0	0	1	1	0	0	0	0	0	L	37-42
09/24	at Buccaneers	S	1	1	0	0.0	0.0	0	0	0	1	35	35	0	1	0	0	0	0	0	0	0	0	0	0	0	W	30-27
09/30	Ravens	S	7	4	3	0.0	0.0	0	0	0	0	0	0	0	0	0	1	0	0	0	0	0	0	0	0	0	L	14-26
10/07	Falcons	S	7	5	2	0.0	0.0	0	0	0	0	0	0	0	0	0	0	0	0	0	0	0	0	0	0	0	W	41-17
10/14	at Bengals	S	3	3	0	0.0	0.0	0	0	0	0	0	0	0	0	0	0	0	0	0	0	0	0	0	0	0	W	28-21
10/28	Browns	S	3	2	1	0.0	0.0	0	0	0	0	0	0	0	0	0	0	0	0	1	1	0	0	0	0	0	W	33-18
11/04	at Ravens	S	4	2	2	0.0	0.0	0	0	0	0	0	0	0	1	0	0	0	0	0	0	0	0	0	0	0	W	23-16
11/08	Panthers	S	4	3	1	0.0	0.0	0	0	0	0	0	0	0	0	0	0	0	0	0	0	0	0	0	0	0	W	52-21
11/18	at Jaguars	S	4	3	1	0.0	0.0	0	0	1	0	0	0	0	0	0	0	0	0	0	0	0	0	0	0	0	W	20-16
11/25	at Broncos	S	8	8	0	0.0	0.0	0	0	0	0	0	0	0	0	0	0	0	0	1	0	1	0	0	0	0	L	17-24
12/02	Chargers	S	7	5	2	1.0	9.0	1	9	1	0	0	0	0	1	0	0	0	0	1	0	1	0	0	0	0	L	30-33
12/09	at Raiders	S	7	4	3	0.0	0.0	0	0	0	0	0	0	0	0	0	0	0	0	0	0	0	0	0	0	0	L	21-24
12/16	Patriots	S	7	2	5	0.0	0.0	0	0	0	0	0	0	0	0	0	0	0	0	0	0	0	0	0	0	0	W	17-10
12/23	at Saints	S	4	4	0	0.0	0.0	0	0	0	0	0	0	0	0	0	0	0	0	0	0	0	0	0	0	0	L	28-31
12/30	Bengals	S	4	3	1	0.0	0.0	0	0	0	0	0	0	0	0	0	0	0	0	1	1	0	0	0	0	0	W	16-13
2018 TO	TALS	16-15	73	52	21	1.0	9.0	1	9	3	1	35	35	0	4	0	1	0	0	5	3	2	0	0	0	0	9-6-1	





COMMUNITY

- Raised \$59,000 for KidsVoice last season through his Unshackled Foundation tackle campaign
- Worked with UPMC Children's Hospital of Pittsburgh Family Connection Center to have a holiday cookie decorating party. Also partnered with Giant Eagle to provide the families who attend groceries and gift cards
- + Hosted a bike giveaway, providing 35 bikes to youth serviced by KidsVoice. In addition to the bikes, the youth also received helmets and shoes.

REGULAR SEASON COMPARISON: DEFENSIVE - MIAMI DOLPHINS

			1	TACKLES									MISC	
DATE OPP	W/L	GP/GS	TOT	SOLO	ASST	SACK	YDS.	INT	TFL	PD	QBH	TD	FF	FR
10/28/19 PIT vs. MIA	W	S	2	1	1	0.0	0.0	2	0	2	0	0	0	0
TOTALS	1/0	1/1	2	1	1	0.0	0.0	2	n	2	n	n	n	n

			MI	NKAH	FIIZ	PATR	ICK'S	NFL	REG	ULAR	SEAS	ON E	EFEN	SIVE	STAT	ISTI	CS										
							TAC	(LES					NTERO	CEPTI	ONS			0. FI	JMB				ST		П	MIS	SC
DATE	DATE TEAM GP GS TK S A TFL YDS SK YDS QBH NO YDS LG TD PD FF FR TD YDS TK S A FF FR S A 2018 Dolphins 16 11 79 50 29 2 5 0.0 0.0 0 2 2 64 501 19 0 0 0 0 1 1 0 0 1 1 0 0 0 0 0 0 2019 Dolphins 2 2 1 11 7 4 0 0 0 0.0 0.0 0 0 0 0 0 0 0 0 1 1 1 0 0 1 1 1 0 0 0 0 0 0																										
DATE TEAM GP GS TK S A TFL YDS SK YDS QBH NO YDS LG TD PD FF FR TD YDS TK S A FF FR S A 2018 Dolphins 16 11 79 50 29 2 5 0.0 0.0 0 2 2 64 501 19 0 0 0 0 1 1 1 0 0 1 0 0 0 0 0 0 0																											
2019	2018 Dolphins 16 11 79 50 29 2 5 0.0 0.0 0 2 64 50t 1 9 0 0 0 0 1 1 0 0 0 0 0 0 0 0 0 0 0 0																										
	018 Dolphins 16 11 79 50 29 2 5 0.0 0.0 0 2 64 50t 1 9 0 0 0 0 1 1 0 0 0 0 0 0 0 0 0 0 0 0																										
2019	Steelers	14	14	57	36	21	1	1	0.0	0.0	1	5	130	96t	1	9	1	2	1	79	0	0	0	0	0	0	0
2019	TOTAL	16	16	68	43	25	1	1	0.0	0.0	1	5	130	96t	1	9	2	3	1	79	1	1	0	0	0	0	0
2020	Steelers	16	16	79	60	19	1	1	0.0	0.0	0	4	77	37	1	11	1	1	0	-1	0	0	0	0	0	0	0
2021	Steelers	16	16	124	84	40	1	1	0.0	0.0	0	2	18	18	0	7	1	1	0	-1	0	0	0	0	0	0	0
2022	Steelers	5	5	33	19	14	0	0	0.0	0.0	1	3	78	34	1	4	0	0	0	0	0	0	0	0	0	0	0
NFL TO	TALS	69	64	383	256	127	5	8	0.0	0.0	2	16	367	96T	4	40	4	5	1	77	2	2	0	0	0	0	0

				MIN	KAŀ	l Fí	IZPAI	RICK	S NF	L POS	TSEAS	ON I	DEFEN	SIVE	STA	TIST	ICS										
							T	ACKLE	S				NTERO	EPT	IONS			0. F	UMB				ST			MIS	SC
DATE	TEAM	GP	GS	TK	S	Α	TFL	YDS	SK	YDS	QBH	NO	YDS	LG	TD	PD	FF	FR	TD	YDS	TK	S	Α	FF	FR	S	Α
2020	Steelers	1	1	6	4	2	0	0	0.0	0.0	0	0	0	0	0	0	0	0	0	0	0	0	0	0	0	0	0
2021	Steelers	1	1	6	5	1	0	0	0.0	0.0	0	0	0	0	0	0	0	0	0	0	0	0	0	0	0	0	0
NFL TO	TALS	2	2	12	9	3	0	0	0.0	0.0	0	0	0	0	0	0	0	0	0	0	0	0	0	0	0	0	0

SINGLE-CAME HIGHS: DEFENSIVE

	JINULL-U	AWIL IIIUIIJ. DEI ENJIYE	
Total Tackles	14 at Cincinnati Bengals, Sep 11, 2022	Tackles For Loss	1 vs. Denver Broncos, Oct 10, 2021
	14 vs. Tennessee Titans, Dec 19, 2021		1 at Cincinnati Bengals, Dec 21, 2020
Solo Tackles	12 vs. Tennessee Titans, Dec 19, 2021		3 more at 1.
	10 at Cincinnati Bengals, Sep 11, 2022	Interceptions	2 at Jacksonville Jaguars, Nov 22, 2020
Passes Defensed	2 vs. New York Jets, Oct 02, 2022		2 vs. Miami Dolphins, Oct 28, 2019
	2 vs. Baltimore Ravens, Dec 02, 2020	Interception Return Yards	96 vs. Indianapolis Colts, Nov 03, 2019
	7 more at 2.		50 at Minnesota Vikings, Dec 16, 2018
Forced Fumbles	1 vs. Seattle Seahawks, Oct 17, 2021	Special Teams Tackles	1 vs. Baltimore Ravens, Sep 08, 2019
	1 at Baltimore Ravens, Nov 01, 2020		1 vs. Detroit Lions, Oct 21, 2018
	2 more at 1.	Longest Opponent's Fumble Re	eturn 43 vs. Los Angeles Rams, Nov 10, 2019
Fumble Recoveries	1 vs. Tennessee Titans, Dec 19, 2021		36 at Cincinnati Bengals, Nov 24, 2019
	1 at Dallas Cowboys, Nov 08, 2020		
	3 more at 1		

SINGLE-GAME HIGHS - POSTSEASON: DEFENSIVE

88

Total Tackles	6 at Kansas City Chiefs, Jan 16, 2022	Solo Tackles	5 at Kansas City Chiefs, Jan 16, 2022
	6 vs. Cleveland Browns, Jan 10, 2021		4 vs. Cleveland Browns, Jan 10, 2021

																			-									
						T/	CKLE	S			ll II	ITERC	EPT	ONS			0. F	UMB				ŝΤ			MIS	C		í
DATE	OPPONENT	P/S	TK	S	Α	SK	YDS	TFL	YDS	QBH	NO	YDS	LG	TD	PD	FF	FR	TD	YDS	TK	S	Α	FF	FR	S	Α	W/L	SCORE
09/11	at Bengals	S	14	10	4	0.0	0.0	0	0	0	1	31	31	1	1	0	0	0	0	0	0	0	0	0	0	0	W	23-20+
09/18	Patriots	S	6	2	4	0.0	0.0	0	0	0	1	13	13	0	1	0	0	0	0	0	0	0	0	0	0	0	L	14-17
09/22	at Browns	S	4	2	2	0.0	0.0	0	0	0	0	0	0	0	0	0	0	0	0	0	0	0	0	0	0	0	L	17-29
10/02	Jets	S	8	5	3	0.0	0.0	0	0	0	1	34	34	0	2	0	0	0	0	0	0	0	0	0	0	0	L	20-24
10/09	at Bills	S	1	0	1	0.0	0.0	0	0	1	0	0	0	0	0	0	0	0	0	0	0	0	0	0	0	0	L	3-38
10/16	Buccaneers											ONIN	IACT	IVE L	IST												W	20-18
2022 TO	PIATO	5-5	33	19	14	0.0	0.0	n	Λ	1	3	78	34	1	4	n	n	n	n	n	Λ	n	n	U	n	U	2-4	

^{+ -} Overtime

2021 GAME-BY-GAME REGULAR-SEASON STATISTICS (STEELERS)

						TA	CKLES	•			- IN	ITERC	EPTI	ONS			0. F	JMB				ST			MIS	C		
DATE	OPPONENT	P/S	TK	S	Α	SK	YDS	TFL	YDS	QBH	NO	YDS	LG	TD	PD	FF	FR	TD	YDS	TK	S	Α	FF	FR	S	Α	W/L	SCORE
09/12	at Bills	S	10	6	4	0.0	0.0	0	0	0	0	0	0	0	0	0	0	0	0	0	0	0	0	0	0	0	W	23-16
09/19	Raiders	S	6	4	2	0.0	0.0	0	0	0	0	0	0	0	0	0	0	0	0	0	0	0	0	0	0	0	L	17-26
09/26	Bengals	S	4	3	1	0.0	0.0	0	0	0	0	0	0	0	0	0	0	0	0	0	0	0	0	0	0	0	L	10-24
10/03	at Packers	S	8	6	2	0.0	0.0	0	0	0	0	0	0	0	0	0	0	0	0	0	0	0	0	0	0	0	L	17-27
10/10	Broncos	S	10	5	5	0.0	0.0	1	1	0	0	0	0	0	0	0	0	0	0	0	0	0	0	0	0	0	W	27-19
10/17	Seahawks	S	9	7	2	0.0	0.0	0	0	0	0	0	0	0	0	1	0	0	0	0	0	0	0	0	0	0	W	23-20+
10/31	at Browns	S	4	3	1	0.0	0.0	0	0	0	0	0	0	0	1	0	0	0	0	0	0	0	0	0	0	0	W	15-10
11/08	Bears	S	8	8	0	0.0	0.0	0	0	0	0	0	0	0	0	0	0	0	0	0	0	0	0	0	0	0	W	29-27
11/14	Lions	S	5	2	3	0.0	0.0	0	0	0	0	0	0	0	0	0	0	0	0	0	0	0	0	0	0	0	T	16-16
11/21	at Chargers										F	RESERV	/E/C	OVID	-19												L	37-41
11/28	at Bengals	S	9	5	4	0.0	0.0	0	0	0	1	18	18	0	1	0	0	0	0	0	0	0	0	0	0	0	L	10-41
12/05	Ravens	S	9	7	2	0.0	0.0	0	0	0	1	0	0	0	1	0	0	0	0	0	0	0	0	0	0	0	W	20-19
12/09	at Vikings	S	6	3	3	0.0	0.0	0	0	0	0	0	0	0	1	0	0	0	0	0	0	0	0	0	0	0	L	28-36
12/19	Titans	S	14	12	2	0.0	0.0	0	0	0	0	0	0	0	0	0	1	0	-1	0	0	0	0	0	0	0	W	19-13
12/26	at Chiefs	S	12	5	7	0.0	0.0	0	0	0	0	0	0	0	1	0	0	0	0	0	0	0	0	0	0	0	L	10-36
01/03	Browns	S	4	3	1	0.0	0.0	0	0	0	0	0	0	0	1	0	0	0	0	0	0	0	0	0	0	0	W	26-14
01/09	at Ravens	S	6	5	1	0.0	0.0	0	0	0	0	0	0	0	1	0	0	0	0	0	0	0	0	0	0	0	W	16-13+
2021 TO + - Overtin		16-16	124	84	40	0.0	0.0	1	1	0	2	18	18	0	7	1	1	0	-1	0	0	0	0	0	0	0	9-7-1	

2020 GAME-BY-GAME REGULAR-SEASON STATISTICS (STEELERS)

						TA	CKLES	3			IN	ITERC	EPTI	ONS			0. Fl	JMB				ST			MIS	C		
DATE	OPPONENT	P/S	TK	S	Α	SK	YDS	TFL	YDS	QBH	NO	YDS	LG	TD	PD	FF	FR	TD	YDS	TK	S	Α	FF	FR	S	Α	W/L	SCORE
09/14	at Giants	S	2	2	0	0.0	0.0	0	0	0	0	0	0	0	0	0	0	0	0	0	0	0	0	0	0	0	W	26-16
09/20	Broncos	S	6	4	2	0.0	0.0	0	0	0	0	0	0	0	0	0	0	0	0	0	0	0	0	0	0	0	W	26-21
09/27	Texans	S	5	5	0	0.0	0.0	0	0	0	0	0	0	0	0	0	0	0	0	0	0	0	0	0	0	0	W	28-21
10/11	Eagles	S	4	3	1	0.0	0.0	0	0	0	0	0	0	0	0	0	0	0	0	0	0	0	0	0	0	0	W	38-29
10/18	Browns	S	1	0	1	0.0	0.0	0	0	0	1	33	33	1	1	0	0	0	0	0	0	0	0	0	0	0	W	38-7
10/25	at Titans	S	5	3	2	0.0	0.0	0	0	0	0	0	0	0	0	0	0	0	0	0	0	0	0	0	0	0	W	27-24
11/01	at Ravens	S	7	4	3	0.0	0.0	0	0	0	0	0	0	0	1	1	0	0	0	0	0	0	0	0	0	0	W	28-24
11/08	at Cowboys	S	6	5	1	0.0	0.0	0	0	0	1	7	7	0	2	0	1	0	-1	0	0	0	0	0	0	0	W	24-19
11/15	Bengals	S	6	6	0	0.0	0.0	0	0	0	0	0	0	0	0	0	0	0	0	0	0	0	0	0	0	0	W	36-10
11/22	at Jaguars	S	5	3	2	0.0	0.0	0	0	0	2	37	37	0	2	0	0	0	0	0	0	0	0	0	0	0	W	27-3
12/02	Ravens	S	3	3	0	0.0	0.0	0	0	0	0	0	0	0	2	0	0	0	0	0	0	0	0	0	0	0	W	19-14
12/07	Football Team	S	3	2	1	0.0	0.0	0	0	0	0	0	0	0	1	0	0	0	0	0	0	0	0	0	0	0	L	17-23
12/13	at Bills	S	6	4	2	0.0	0.0	0	0	0	0	0	0	0	0	0	0	0	0	0	0	0	0	0	0	0	L	15-26
12/21	at Bengals	S	7	6	1	0.0	0.0	1	1	0	0	0	0	0	0	0	0	0	0	0	0	0	0	0	0	0	L	17-27
12/27	Colts	S	8	6	2	0.0	0.0	0	0	0	0	0	0	0	1	0	0	0	0	0	0	0	0	0	0	0	W	28-24
01/03	at Browns	S	5	4	1	0.0	0.0	0	0	0	0	0	0	0	1	0	0	0	0	0	0	0	0	0	0	0	L	22-24
2020 TO	TALS	16-16	79	60	19	0.0	0.0	1	1	0	4	77	37	1	11	1	1	0	-1	0	0	0	0	0	0	0	12-4	

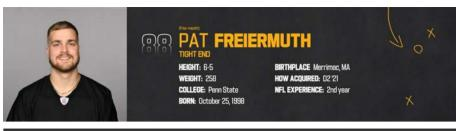
						TA	CKLE	S			ll ll	NTERO	EPTI	ONS			0. Fl	JMB				ST.			MIS	C		
DATE	OPPONENT	P/S	TK	S	Α	SK	YDS	TFL	YDS	QBH	NO	YDS	LG	TD	PD	FF	FR	TD	YDS	TK	S	Α	FF	FR	S	Α	W/L	SCORE
09/08	Ravens	S	5	3	2	0.0	0.0	0	0	0	0	0	0	0	0	0	0	0	0	1	1	0	0	0	0	0	L	10-59
09/15	Patriots	S	6	4	2	0.0	0.0	0	0	0	0	0	0	0	0	1	1	0	0	0	0	0	0	0	0	0	L	0-43
09/22	at Cowboys												NOT														L	6-31
										V	lent f	rom D	olphir	ıs to	Ste	elers												
09/30	Bengals	S	4	2	2	0.0	0.0	0	0	0	0	0	0	0	0	0	0	0	0	0	0	0	0	0	0	0	W	27-3
10/06	Ravens	S	7	6	1	0.0	0.0	0	0	0	0	0	0	0	1	0	0	0	0	0	0	0	0	0	0	0	L	23-26+
10/13	at Chargers	S	5	5	0	0.0	0.0	0	0	0	0	0	0	0	1	0	0	0	0	0	0	0	0	0	0	0	W	24-17
10/28	Dolphins	S	2	1	1	0.0	0.0	0	0	0	2	6	6	0	2	0	0	0	0	0	0	0	0	0	0	0	W	27-14
11/03	Colts	S	7	4	3	0.0	0.0	0	0	0	1	96	96	1	1	0	0	0	0	0	0	0	0	0	0	0	W	26-24
11/10	Rams	S	4	3	1	0.0	0.0	0	0	0	1	14	14	0	2	0	1	1	43	0	0	0	0	0	0	0	W	17-12
11/14	at Browns	S	2	0	2	0.0	0.0	0	0	0	0	0	0	0	0	0	0	0	0	0	0	0	0	0	0	0	L	7-21
11/24	at Bengals	S	6	1	5	0.0	0.0	0	0	0	0	0	0	0	0	0	1	0	36	0	0	0	0	0	0	0	W	16-10
12/01	Browns	S	3	2	1	0.0	0.0	0	0	0	0	0	0	0	1	0	0	0	0	0	0	0	0	0	0	0	W	20-13
12/08	at Cardinals	S	1	1	0	0.0	0.0	1	1	0	0	0	0	0	0	0	0	0	0	0	0	0	0	0	0	0	W	23-17
12/15	Bills	S	2	2	0	0.0	0.0	0	0	0	0	0	0	0	0	0	0	0	0	0	0	0	0	0	0	0	L	10-17
12/22	at Jets	S	5	2	3	0.0	0.0	0	0	0	0	0	0	0	0	0	0	0	0	0	0	0	0	0	0	0	L	10-16
12/29	at Ravens	S	4	3	1	0.0	0.0	0	0	0	0	0	0	0	0	0	0	0	0	0	0	0	0	0	0	0	L	10-28
2019 TO		15-15	63	39	24	0.0	0.0	1	1	0	4	116	96T	1	8	1	3	1	79	1	1	0	0	0	0	0	8-8	

^{+ -} Overtime

2018 GAME-BY-GAME REGULAR-SEASON STATISTICS (DOLPHINS)

						TA	CKLE	S			- 1	ITERO	CEPTIO	DNS		-	0. Fl	JMB				ST			MIS	C		
DATE	OPPONENT	P/S	TK	S	Α	SK	YDS	TFL	YDS	QBH	NO	YDS	LG	TD	PD	FF	FR	TD	YDS	TK	S	Α	FF	FR	S	Α	W/L	SCORE
09/09	Titans	P	6	3	3	0.0	0.0	0	0	0	0	0	0	0	1	0	0	0	0	0	0	0	0	0	0	0	W	27-20
09/16	at Jets	P	3	2	1	0.0	0.0	0	0	0	0	0	0	0	0	0	0	0	0	0	0	0	0	0	0	0	W	20-12
09/23	Raiders	S	10	2	8	0.0	0.0	0	0	0	0	0	0	0	0	0	0	0	0	0	0	0	0	0	0	0	W	28-20
09/30	at Patriots	S	10	4	6	0.0	0.0	0	0	0	1	14	14	0	2	0	0	0	0	0	0	0	0	0	0	0	L	7-38
10/07	at Bengals	P	5	4	1	0.0	0.0	1	4	0	0	0	0	0	0	0	0	0	0	0	0	0	0	0	0	0	L	17-27
10/14	Bears	S	3	2	1	0.0	0.0	0	0	0	0	0	0	0	1	0	0	0	0	0	0	0	0	0	0	0	W	31-28+
10/21	Lions	P	2	2	0	0.0	0.0	0	0	0	0	0	0	0	0	0	0	0	0	1	1	0	0	0	0	0	L	21-32
10/25	at Texans	P	4	2	2	0.0	0.0	0	0	0	0	0	0	0	0	0	0	0	0	0	0	0	0	0	0	0	L	23-42
11/04	Jets	S	6	3	3	0.0	0.0	0	0	0	0	0	0	0	0	0	0	0	0	0	0	0	0	0	0	0	W	13-6
11/11	at Packers	S	2	1	1	0.0	0.0	0	0	0	0	0	0	0	1	0	0	0	0	0	0	0	0	0	0	0	L	12-31
11/25	at Colts	S	3	3	0	0.0	0.0	0	0	0	0	0	0	0	0	0	0	0	0	0	0	0	0	0	0	0	L	24-27
12/02	Bills	S	5	4	1	0.0	0.0	0	0	0	0	0	0	0	2	0	0	0	0	0	0	0	0	0	0	0	W	21-17
12/09	Patriots	S	7	6	1	0.0	0.0	0	0	0	0	0	0	0	0	0	0	0	0	0	0	0	0	0	0	0	W	34-33
12/16	at Vikings	S	6	6	0	0.0	0.0	0	0	0	1	50	50	1	2	0	0	0	0	0	0	0	0	0	0	0	L	17-41
12/23	Jaguars	S	5	5	0	0.0	0.0	1	1	0	0	0	0	0	0	0	0	0	0	0	0	0	0	0	0	0	L	7-17
12/30	at Bills	S	2	1	1	0.0	0.0	0	0	0	0	0	0	0	0	0	0	0	0	0	0	0	0	0	0	0	L	17-42
2018 TC	TALS	16-11	79	50	29	0.0	0.0	2	5	0	2	64	50T	1	9	0	0	0	0	1	1	0	0	0	0	0	7-9	

^{+ -} Overtime



COMMUNITY SERVICE

- Provided a holiday shopping trip for kids from the North Hills area
- * As a rookie, helped with Tomlins Thanksgiving distribution, distributed backpacks for a back to school event with the Charlie Batch Foundation, and packed nonperishables for Greater Pittsburgh Community Food Bank
- ◆ Served as the keynote speaker for the Brockway Youth Sports Luncheon

PAT FREIERMUTH'S NFL REGULAR SEASON RUSHING/RECEIVING STATISTICS TEAM 2021 Steelers 16 60 497 8.3 24 0 0 0.0 0 0 2022 Steelers 20 235 11.8 31 0 0 0.0 0 0 NFL TOTALS 0.0

			PAT F	REIERMUTH	I'S NFL POS	TSEASON R	USHING/R	ECEIVING	G STATISTICS				
					REC	EIVING				RUS	SHING		
DATE	TEAM	GP	GS	NO.	YDS.	AVG.	LG	TD	NO.	YDS.	AVG.	LG	TD
2021	Steelers	1	1	4	25	6.3	9	0	0	0	0.0	0	0
NFL TO	TALS	1	1	4	25	6.3	9	0	0	0	0.0	0	0

			PAT FREI	ERMUTH'S N	IFL REGUL	AR SEASOI	N RETURN S	TATISTICS				
			KICKOFF	RETURNS					PUNT RETU	RNS		
DATE	TEAM	RET.	YDS.	AVG.	LG	TD	NO.	FC	YDS.	AVG.	LG	TD
2021	Steelers	0	0	0.0	0	0	0	0	0	0.0	0	0
2022	Steelers	0	0	0.0	0	0	0	0	0	0.0	0	0
NFL TO	TALS	0	0	0.0	0	0	0	0	0	0.0	0	0

			PAT FF	REIERMUTH'	S NFL POST	ISEASON	I RETURN STAT	TISTICS				
			KICKOFF	RETURNS					PUNT RETU	RNS		
DATE	TEAM	RET.	YDS.	AVG.	LG	TD	NO.	FC	YDS.	AVG.	LG	TD
2021	Steelers	0	0	0.0	0	0	0	0	0	0.0	0	0
NFL TO	TALS	0	0	0.0	0	0	0	0	0	0.0	0	0

SINGLE-GAME HIGHS: RECEIVING

Receptions	7 vs. New York Jets, Oct 02, 2022	Receiving TDs	2 vs. Chicago Bears, Nov 08, 2021
	7 vs. Seattle Seahawks, Oct 17, 2021		1 vs. New England Patriots, Sep 18, 2022
Receiving Yards	85 vs. New York Jets, Oct 02, 2022		5 more at 1.
	75 at Cincinnati Bengals, Sep 11, 2022	All-Purpose Yards	85 vs. New York Jets, Oct 02, 2022
Receiving Average	15.0 at Cincinnati Bengals, Sep 11, 2022		75 at Cincinnati Bengals, Sep 11, 2022
	12.1 vs. New York Jets, Oct 02, 2022	Most TDs	2 vs. Chicago Bears, Nov 08, 2021
Longest Receptions	31 at Cincinnati Bengals, Sep 11, 2022		1 vs. New England Patriots, Sep 18, 2022
	26 at Cleveland Browns, Sep 22, 2022		5 more at 1.
	4+ 00	Miccellanceus Tooldes	4 01

	1 more at 26.	wiscellaneous Tackle	s 1 vs. Cieveland Browns, Jan 03, 2022
	SINGLE-GAME HIG	GHS - POSTSEASON: RECEIVII	NG
Receptions Receiving Yards	4 at Kansas City Chiefs, Jan 16, 2022 25 at Kansas City Chiefs, Jan 16, 2022	Longest Receptions	9 at Kansas City Chiefs, Jan 16, 2022 8 at Kansas City Chiefs, Jan 16, 2022
Receiving Average	6.3 at Kansas City Chiefs, Jan 16, 2022		5 at Kansas City Chiefs, Jan 16, 2022 3 at Kansas City Chiefs, Jan 16, 2022
		All-Purpose Yards	25 at Kansas City Chiefs, Jan 16, 2022

				REC	EIVING				RUS	SHING				
DATE	OPPONENT	P/S	NO.	YDS.	AVG.	LG	TD	NO.	YDS.	AVG.	LG	TD	W/L	SCORE
09/11	at Bengals	S	5	75	15.0	31	0	0	0	0.0	0	0	W	23-20+
09/18	Patriots	S	4	22	5.5	8t	1	0	0	0.0	0	0	L	14-17
09/22	at Browns	S	2	41	20.5	26	0	0	0	0.0	0	0	L	17-29
10/02	Jets	S	7	85	12.1	24	0	0	0	0.0	0	0	L	20-24
10/09	at Bills	P	2	12	6.0	8	0	0	0	0.0	0	0	L	3-38
10/16	Buccaneers					10	INACTIV	/E LIST					W	20-18
2022 TO	TALS	5-4	20	235	11.8	31	1	0	0	0.0	0	0	2-4	

^{+ -} Overtime

				REC	EIVING				RUS	SHING				
DATE	OPPONENT	P/S	NO.	YDS.	AVG.	LG	TD	NO.	YDS.	AVG.	LG	TD	W/L/T	SCORE
09/12	at Bills	S	1	24	24.0	24	0	0	0	0.0	0	0	W	23-16
09/19	Raiders	S	4	36	9.0	14	0	0	0	0.0	0	0	L	17-26
09/26	Bengals	P	3	22	7.3	15	1	0	0	0.0	0	0	L	10-24
10/03	at Packers	S	1	11	11.0	11	0	0	0	0.0	0	0	L	17-27
10/10	Broncos	P	2	7	3.5	4	0	0	0	0.0	0	0	W	27-19
10/17	Seahawks	P	7	58	8.3	12	0	0	0	0.0	0	0	W	23-20+
10/31	at Browns	P	4	44	11.0	22	1	0	0	0.0	0	0	W	15-10
11/08	Bears	S	5	43	8.6	13	2	0	0	0.0	0	0	W	29-27
11/14	Lions	S	5	31	6.2	10	0	0	0	0.0	0	0	T	16-16
11/21	at Chargers	S	4	11	2.8	5t	1	0	0	0.0	0	0	L	37-41
11/28	at Bengals	S	4	40	10.0	15t	1	0	0	0.0	0	0	L	10-41
12/05	Ravens	S	3	26	8.7	17	0	0	0	0.0	0	0	W	20-19
12/09	at Vikings	P	2	32	16.0	17	1	0	0	0.0	0	0	L	28-36
12/19	Titans	S	4	37	9.3	14	0	0	0	0.0	0	0	W	19-13
12/26	at Chiefs					10	INACTIV	E LIST					L	10-36
01/03	Browns	P	5	22	4.4	12	0	0	0	0.0	0	0	W	26-14
01/09	at Ravens	Р	6	53	8.8	14	0	0	0	0.0	0	0	W	16-13+
2021 TO	TALS	16-9	60	497	8.3	24	7	0	0	0.0	0	0	9-7-1	

^{+ -} Overtime



PACH GENTRY

HEIGHT: 6-8
WEIGHT: 265
COLLEGE: Michigan
BORN: September 10, 1996

BIRTHPLACE Albuquerque, NM HOW ACQUIRED: 05'19 NFL EXPERIENCE: 4th year



ZACH GENTRY'S NFL REGULAR SEASON RUSHING/RECEIVING STATISTICS 2019 Steelers 4.0 0 0.0 0 2020 Steelers 0 0 0.0 0 0 0 0 0 0.0 0 0 2021 Steelers 17 12 19 167 8.8 25 0 0.0 0 0 2022 Steelers 9 89 9.9 32 0 0 0.0 0 0 **NFL TOTALS** 17 9.0 0.0 0

			ZACH	I GENTRY'S	NFL POSTS	SEASON RUS	SHING/RE	CEIVING S	TATISTICS				
					REC	EIVING				RUS	SHING		
DATE	TEAM	GP	GS	NO.	YDS.	AVG.	LG	TD	NO.	YDS.	AVG.	LG	TD
2020	Steelers	0	0	0	0	0.0	0	0	0	0	0.0	0	0
2021	Steelers	1	0	4	33	8.3	11	0	0	0	0.0	0	0
NFL TO	TALS	1	0	4	33	8.3	11	0	0	0	0.0	0	0

			ZACH G	ENTRY'S NF	L REGULAR	SEASON I	RETURN STA	TISTICS							
	KICKOFF RETURNS PUNT RETURNS														
DATE	TEAM	RET.	YDS.	AVG.	LG	TD	NO.	FC	YDS.	AVG.	LG	TD			
2019	Steelers	0	0	0.0	0	0	0	0	0	0.0	0	0			
2020	Steelers	0	0	0.0	0	0	0	0	0	0.0	0	0			
2021	Steelers	0	0	0.0	0	0	0	0	0	0.0	0	0			
2022	Steelers	0	0	0.0	0	0	0	0	0	0.0	0	0			
NFL TO	TALS	0	0.0	0	0	0	0	0	0.0	0	0				

			ZACI	I GENTRY'S I	NFL POSTS	EASON RE	TURN STATIS	STICS							
	KICKOFF RETURNS PUNT RETURNS														
DATE	TEAM	RET.	YDS.	AVG.	LG	TD	NO.	FC	YDS.	AVG.	LG	TD			
2020	Steelers	0	0	0.0	0	0	0	0	0	0.0	0	0			
2021	Steelers	0	0	0.0	0	0	0	0	0	0.0	0	0			
NFL TO	TALS	0	0	0.0	0	0	0	0	0	0.0	0	0			

SINGLE-GAME HIGHS: RECEIVING

5 at Buffalo Bills, Oct 09, 2022 Longest Receptions Receptions 32 at Cincinnati Bengals, Sep 11, 2022 4 at Baltimore Ravens, Jan 09, 2022 25 at Baltimore Ravens, Jan 09, 2022 ...1 more at 4. All-Purpose Yards 43 at Buffalo Bills, Oct 09, 2022 43 at Buffalo Bills, Oct 09, 2022 40 at Cincinnati Bengals, Sep 11, 2022 Receiving Yards 40 at Cincinnati Bengals, Sep 11, 2022 Miscellaneous Tackles 1 at Kansas City Chiefs, Dec 26, 2021 13.0 at Cleveland Browns, Oct 31, 2021 1 at San Francisco 49ers, Sep 22, 2019 Receiving Average 9.8 at Baltimore Ravens, Jan 09, 2022

SINGLE-GAME HIGHS - POSTSEASON: RECEIVING

Receptions 4 at Kansas City Chiefs, Jan 16, 2022 Longest Receptions 11 at Kansas City Chiefs, Jan 16, 2022 10 at Kansas City Chiefs, Ja

				RECEIVING					RUSHING					
DATE	OPPONENT	P/S	NO.	YDS.	AVG.	LG	TD	NO.	YDS.	AVG.	LG	TD	W/L	SCORE
09/11	at Bengals	Р	2	40	20.0	32	0	0	0	0.0	0	0	W	23-20+
09/18	Patriots	S	0	0	0.0	0	0	0	0	0.0	0	0	L	14-17
09/22	at Browns	S	0	0	0.0	0	0	0	0	0.0	0	0	L	17-29
10/02	Jets	P	1	2	2.0	2	0	0	0	0.0	0	0	L	20-24
10/09	at Bills	S	5	43	8.6	11	0	0	0	0.0	0	0	L	3-38
10/16	Buccaneers	S	1	4	4.0	4	0	0	0	0.0	0	0	W	20-18
2022 TO	022 TOTALS 6-4		9	89	9.9	32	n	n	n	0.0	n	n	2-4	

^{+ -} Overtime

2021 GAME-BY-GAME REGULAR-SEASON STATISTICS (STEELERS)

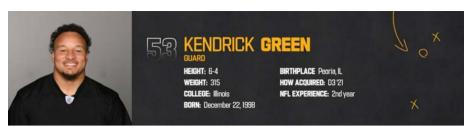
				REC	EIVING				RUS	HING				
DATE	OPPONENT	P/S	NO.	YDS.	AVG.	LG	TD	NO.	YDS.	AVG.	LG	TD	W/L/T	SCORE
09/12	at Bills	Р	1	-2	-2.0	-2	0	0	0	0.0	0	0	W	23-16
09/19	Raiders	P	0	0	0.0	0	0	0	0	0.0	0	0	L	17-26
09/26	Bengals	S	0	0	0.0	0	0	0	0	0.0	0	0	L	10-24
10/03	at Packers	Р	1	10	10.0	10	0	0	0	0.0	0	0	L	17-27
10/10	Broncos	S	1	13	13.0	13	0	0	0	0.0	0	0	W	27-19
10/17	Seahawks	S	0	0	0.0	0	0	0	0	0.0	0	0	W	23-20+
10/31	at Browns	S	3	39	13.0	24	0	0	0	0.0	0	0	W	15-10
11/08	Bears	s	0	0	0.0	0	0	0	0	0.0	0	0	W	29-27
11/14	Lions	Р	0	0	0.0	0	0	0	0	0.0	0	0	T	16-16
11/21	at Chargers	P	0	0	0.0	0	0	0	0	0.0	0	0	L	37-41
11/28	at Bengals	s	1	10	10.0	10	0	0	0	0.0	0	0	L	10-41
12/05	Ravens	s	2	10	5.0	5	0	0	0	0.0	0	0	W	20-19
12/09	at Vikings	s	0	0	0.0	0	0	0	0	0.0	0	0	L	28-36
12/19	Titans	s	1	17	17.0	17	0	0	0	0.0	0	0	W	19-13
12/26	at Chiefs	s	4	31	7.8	12	0	0	0	0.0	0	0	L	10-36
01/03	Browns	s	1	0	0.0	0	0	0	0	0.0	0	0	w	26-14
01/09	at Ravens	s	4	39	9.8	25	0	0	0	0.0	0	0	W	16-13+
2021 TO	TALS	17-12	19	167	8.8	25	0	0	0	0.0	0	0	9-7-1	

^{+ -} Overtime

2020 GAME-BY-GAME REGULAR-SEASON STATISTICS (STEELERS)

DESCRIPTION														
				REC	EIVING				RUS	SHING				
DATE	OPPONENT	P/S	NO.	YDS.	AVG.	LG	TD	NO.	YDS.	AVG.	LG	TD	W/L	SCORE
09/14	at Giants					01	N INACTIVE	LIST					W	26-16
09/20	Broncos					01	N INACTIVE	LIST					W	26-21
09/27	Texans					01	N INACTIVE	LIST					W	28-21
10/11	Eagles						INACTIVE						W	38-29
10/18	Browns					01	NINACTIVE	LIST					W	38-7
10/25	at Titans					01	N INACTIVE	LIST					W	27-24
11/01	at Ravens			ON INACTIVE LIST										
11/08	at Cowboys		ON INACTIVE LIST											24-19
11/15	Bengals	Р	0	0	0.0	0	0	0	0	0.0	0	0	W	36-10
11/22	at Jaguars	S	0	0	0.0	0	0	0	0	0.0	0	0	W	27-3
12/02	Ravens						DID NOT PL	AY					W	19-14
12/07	Football Team						DID NOT PL	AY					L	17-23
12/13	at Bills			DID NOT PLAY								L	15-26	
12/21	at Bengals		DID NOT PLAY									L	17-27	
12/27	Colts						DID NOT PL	AY					W	28-24
01/03	at Browns						DID NOT PL	AY					L	22-24
2020 TO	TALS	2-1	0	0	0.0	0	0	0	0	0.0	0	0	12-4	

				REC	EIVING				RU:	SHING				
DATE	OPPONENT	P/S	NO.	YDS.	AVG.	LG	TD	NO.	YDS.	AVG.	LG	TD	W/L	SCORE
09/08	at Patriots					C	N INACTIVE	LIST					L	3-33
09/15	Seahawks						INACTIVE						L	26-28
09/22	at 49ers	Р	0	0	0.0	0	0	0	0	0.0	0	0	L	20-24
09/30	Bengals	P	0	0	0.0	0	0	0	0	0.0	0	0	W	27-3
10/06	Ravens						INACTIVE						L	23-26+
10/13	at Chargers	P	0	0	0.0	0	0	0	0	0.0	0	0	W	24-17
10/28	Dolphins						INACTIVE						W	27-14
11/03	Colts						INACTIVE						W	26-24
11/10	Rams						INACTIVE						W	17-12
11/14	at Browns						INACTIVE						L	7-21
11/24	at Bengals						INACTIVE						W	16-10
12/01	Browns						INACTIVE						W	20-13
12/08	at Cardinals						INACTIVE						W	23-17
12/15	Bills	P	1	4	4.0	4	0	0	0	0.0	0	0	L	10-17
12/22	at Jets						INACTIVE						L	10-16
12/29	at Ravens					C	N INACTIVE	LIST					L	10-28
2019 TO + - Overtin		4-0	1	4	4.0	4	0	0	0	0.0	0	0	8-8	



				KENDRICK GREEN'S NFL REGULAR SEASON STATISTICS
DATE	TEAM	GP	GS	
2021	Steelers	15	15	
2022	Steelers	0	0	
NFL TO	TALS	15	15	

				KENDRICK GREEN'S NFL POSTSEASON STATISTICS
DATE	TEAM	GP	GS	
2021	Steelers	0	0	
NFL TO	TALS	0	0	

DATE	OPPONENT	P/S		W/L	SCORE
09/11	at Bengals		ON INACTIVE LIST	W	23-20+
09/18	Patriots		ON INACTIVE LIST	L	14-17
09/22	at Browns		INACTIVE	L	17-29
10/02	Jets		ON INACTIVE LIST	L	20-24
10/09	at Bills		ON INACTIVE LIST	L	3-38
10/16	Buccaneers		ON INACTIVE LIST	W	20-18
2022 TO	TALS	0-0		2-4	



COMMUNITY

- His foundation partnered with Lowes to help renovate his childhood shelter Helped installed new appliances in the facility
- Helped pack and sort food for North Texas Food Bank
- ♦ Recorded videos to sick children staying at the Children's Hospital of Mobile, Alabama
- ◆ Da' Bigger Picture Foundation supports underserved families with areas of focus in education, homelessness, addressing hunger and utilizing sports a platform to develop life skills.

NAJEE HARRIS' NFL REGULAR SEASON RUSHING/RECEIVING STATISTICS 2021 Steelers 307 1,200 3.9 37t 6.3 25t 467 2022 Steelers 6 83 264 3.2 16 15 4.7 14 NFL TOTALS 23 37T 390 1.464 3.8 538 6.0 25T

			NAJ	EE HARRIS'	NFL POSTS	EASON RUS	HING/RE	CEIVING S	TATISTICS				
RUSHING RECEIVING													
DATE	TEAM	GP	GS	NO.	YDS.	AVG.	LG	TD	NO.	YDS.	AVG.	LG	TD
2021	Steelers	1	1	12	29	2.4	8	0	2	-1	-0.5	0	0
NFL TO	TALS	1	1	12	29	2.4	8	0	2	-1	-0.5	0	0

	NAJEE HARRIS' NFL REGULAR SEASON RETURN STATISTICS													
KICKOFF RETURNS PUNT RETURNS														
DATE	TEAM	RET.	YDS.	AVG.	LG	TD	NO.	FC	YDS.	AVG.	LG	TD		
2021	Steelers	0	0	0.0	0	0	0	0	0	0.0	0	0		
2022	Steelers	0	0	0.0	0	0	0	0	0	0.0	0	0		
NFL TO	TALS	0	0	0.0	0	0	0	0	0	0.0	0	0		

	NAJEE HARRIS' NFL POSTSEASON RETURN STATISTICS														
			KICKOFF	RETURNS		PUNT RETURNS									
DATE	TEAM	RET.	YDS.	AVG.	LG	TD	NO.	FC	YDS.	AVG.	LG	TD			
2021	Steelers	0	0	0.0	0	0	0	0	0	0.0	0	0			
NFL TO	TALS	0	0	0.0	0	0	0	0	0	0.0	0	0			

SINGLE-GAME HIGHS: RUSHING/RECEIVING

Rush Attempts	28 vs. Cleveland Browns, Jan 03, 2022	Receiving Average	9.7 at Cleveland Browns, Oct 31, 2021
	26 vs. Detroit Lions, Nov 14, 2021		8.6 vs. Las Vegas Raiders, Sep 19, 2021
	1 more at 26.	Longest Receptions	25t vs. Las Vegas Raiders, Sep 19, 2021
Rushing Yards	188 vs. Cleveland Browns, Jan 03, 2022		21 vs. Cincinnati Bengals, Sep 26, 2021
	122 vs. Denver Broncos, Oct 10, 2021	Receiving TDs	1 at Minnesota Vikings, Dec 09, 2021
Rushing Average	6.7 vs. Cleveland Browns, Jan 03, 2022		1 vs. Seattle Seahawks, Oct 17, 2021
	5.3 vs. Denver Broncos, Oct 10, 2021		1 more at 1.
Longest Runs	37t vs. Cleveland Browns, Jan 03, 2022	All-Purpose Yards	206 vs. Cleveland Browns, Jan 03, 2022
	30 vs. Cleveland Browns, Jan 03, 2022		142 vs. Denver Broncos, Oct 10, 2021
Rushing TDs	1 at Cleveland Browns, Sep 22, 2022		1 more at 142.
	1 vs. Cleveland Browns, Jan 03, 2022	Most TDs	2 at Minnesota Vikings, Dec 09, 2021
	6 more at 1.		1 vs. Tampa Bay Buccaneers, Oct 16, 2022
Receptions	14 vs. Cincinnati Bengals, Sep 26, 2021		10 more at 1.
	6 vs. Seattle Seahawks, Oct 17, 2021	Miscellaneous Tackles	1 at Minnesota Vikings, Dec 09, 2021
	1 more at 6.		1 at Cincinnati Bengals, Nov 28, 2021
Receiving Yards	102 vs. Cincinnati Bengals, Sep 26, 2021		1 more at 1.
	46 vs. Seattle Seahawks, Oct 17, 2021		

SINGLE-GAME HIGHS - POSTSEASON: RUSHING/RECEIVING

Rush Attempts 12 at Kansas City Chiefs, Jan 16, 2022 29 at Kansas City Chiefs, Jan 16, 2022 Rushing Yards Rushing Average

2.4 at Kansas City Chiefs, Jan 16, 2022

Longest Runs 8 at Kansas City Chiefs, Jan 16, 2022 4 at Kansas City Chiefs, Jan 16, 2022

4 at Kansas City Chiefs, Jan 16, 2022 4 at Kansas City Chiefs, Jan 16, 2022

...1 more at 4.

Receptions 2 at Kansas City Chiefs, Jan 16, 2022 All-Purpose Yards 28 at Kansas City Chiefs, Jan 16, 2022

100-YARD RECEIVING GAMES (1): REGULAR SEASON

DATE	TEAM	NO.	YDS.	AVG.	LG	TD
09/26/21	BENGALS	14	102	7.3	21	0
		100-YARD RUS	HING GAMES (3): REGUL	AR SEASON		
DATE	TEAM	ATT.	YDS.	AVG.	LG	TD
10/10/21	BRONCOS	23	122	5.3	20	1
11/14/21	LIONS	26	105	4.0	12	0
01/03/22	BROWNS	28	188	6.7	37t	1

2022 GAME-BY-GAME REGULAR-SEASON STATISTICS (STEELERS)

				RU:	SHING				REC	EIVING				
DATE	OPPONENT	P/S	NO.	YDS.	AVG.	LG	TD	NO.	YDS.	AVG.	LG	TD	W/L	SCORE
09/11	at Bengals	S	10	23	2.3	11	0	2	3	1.5	2	1	W	23-20+
09/18	Patriots	S	15	49	3.3	8	0	5	40	8.0	14	0	L	14-17
09/22	at Browns	S	15	56	3.7	10	1	3	5	1.7	9	0	L	17-29
10/02	Jets	S	18	74	4.1	16	0	0	0	0.0	0	0	L	20-24
10/09	at Bills	S	11	20	1.8	6	0	3	16	5.3	9	0	L	3-38
10/16	Buccaneers	S	14	42	3.0	14	0	2	7	3.5	6t	1	W	20-18
2022 TO	TALS	6-6	83	264	3.2	16	1	15	71	4.7	14	2	2-4	

^{+ -} Overtime

				RU:	SHING				REC	EIVING				
DATE	OPPONENT	P/S	NO.	YDS.	AVG.	LG	TD	NO.	YDS.	AVG.	LG	TD	W/L/T	SCORE
09/12	at Bills	S	16	45	2.8	18	0	1	4	4.0	4	0	W	23-16
09/19	Raiders	S	10	38	3.8	14	0	5	43	8.6	25t	1	L	17-26
09/26	Bengals	S	14	40	2.9	20	0	14	102	7.3	21	0	L	10-24
10/03	at Packers	S	15	62	4.1	11	1	6	29	4.8	9	0	L	17-27
10/10	Broncos	S	23	122	5.3	20	1	2	20	10.0	14	0	W	27-19
10/17	Seahawks	S	24	81	3.4	10	0	6	46	7.7	12	1	W	23-20+
10/31	at Browns	S	26	91	3.5	11	1	3	29	9.7	20	0	W	15-10
11/08	Bears	S	22	62	2.8	13	1	3	16	5.3	9	0	W	29-27
11/14	Lions	S	26	105	4.0	12	0	4	28	7.0	10	0	T	16-16
11/21	at Chargers	S	12	39	3.3	12	1	5	20	4.0	7	0	L	37-41
11/28	at Bengals	S	8	23	2.9	5	0	3	14	4.7	12	0	L	10-41
12/05	Ravens	S	21	71	3.4	13	0	5	36	7.2	18	0	W	20-19
12/09	at Vikings	S	20	94	4.7	23	1	3	10	3.3	6	1	L	28-36
12/19	Titans	S	12	18	1.5	7	0	2	8	4.0	5	0	W	19-13
12/26	at Chiefs	S	19	93	4.9	21	0	5	17	3.4	6	0	L	10-36
01/03	Browns	S	28	188	6.7	37t	1	3	18	6.0	13	0	W	26-14
01/09	at Ravens	S	11	28	2.5	15	0	4	27	6.8	11	0	W	16-13+
2021 TO	TALS	17-17	307	1,200	3.9	37T	7	74	467	6.3	25T	3	9-7-1	

^{+ -} Overtime



PRESSLEY HARVIN III

HEIGHT: 6-0 WEIGHT: 255 COLLEGE: Georgia Tech BORN: September 17, 1998 BIRTHPLACE Alcolu, SC HOW ACQUIRED: D7b 21 NFL EXPERIENCE: 2nd year



PRESSLEY HARVIN III'S NFL REGULAR SEASON PUNTING STATISTICS TEAM GP ΔVG vns ΔVG ТВ ıc RET VDS RK 70 2,982 1.348 2021 Steelers 15 42.6 27 261 2,661 38.0 3 25 64 0 2022 Steelers 30 11 Q 12 77 1.231 41 N 2 69 0 NFL TOTALS 4.330 21 100 43.3 40 338 3.892 38 9 32 69 n

				PRESSLEY	HARVIN III'	S NFL POST	SEASON PU	INTING STATI	STICS				
DATE	TEAM	GP	NO.	YDS.	AVG.	OPP. RET.	YDS.	NET YDS.	AVG.	ТВ	IN20	LG	ВК
2021	Steelers	1	7	348	49.7	4	62	286	40.9	0	1	56	0
NFL TO	TALS	1	7	348	49.7	4	62	286	40.9	0	1	56	0

SINGLE-GAME HIGHS: PUNTER

Punts 8 at Cincinnati Bengals, Sep 11, 2022 8 at Baltimore Ravens, Jan 09, 2022 **Gross Punting Yards** 388 at Cincinnati Bengals, Sep 11, 2022

335 vs. Seattle Seahawks, Oct 17, 2021 51.5 vs. New England Patriots, Sep 18, 2022 49.3 vs. Las Vegas Raiders, Sep 19, 2021

Net Punting Yards 337 at Cincinnati Bengals, Sep 11, 2022 298 at Baltimore Ravens, Jan 09, 2022

Net Punting Avg 43.8 at Cleveland Browns, Oct 31, 2021 42.8 vs. Las Vegas Raiders, Sep 19, 2021

69 at Buffalo Bills, Oct 09, 2022

69 vs. New England Patriots, Sep 18, 2022 4 vs. Seattle Seahawks, Oct 17, 2021 3 at Baltimore Ravens, Jan 09, 2022

...2 more at 3.

Special Teams Tackles 1 vs. Detroit Lions, Nov 14, 2021

SINGLE-GAME HIGHS - POSTSEASON: PUNTER

Punts 7 at Kansas City Chiefs, Jan 16, 2022 **Gross Punting Yards** 348 at Kansas City Chiefs, Jan 16, 2022 Gross Punting Avg 49.7 at Kansas City Chiefs, Jan 16, 2022 Net Punting Yards 286 at Kansas City Chiefs, Jan 16, 2022

Net Punting Avg Longest Punts Inside the 20

Longest Punts

Incide the 20

40.9 at Kansas City Chiefs, Jan 16, 2022 56 at Kansas City Chiefs, Jan 16, 2022 1 at Kansas City Chiefs, Jan 16, 2022

2022 GAME-BY-GAME REGULAR-SEASON STATISTICS (STEELERS)

						OPP.		NET							
DATE	OPPONENT		NO.	YDS.	AVG.	RET.	YDS.	YDS.	AVG	TB	IN20	LG	BK	W/L	SCORE
09/11	at Bengals	P	8	388	48.5	5	31	337	42.1	1	1	60	0	W	23-20+
09/18	Patriots	P	4	206	51.5	3	21	165	41.3	1	0	69	0	L	14-17
09/22	at Browns	P	5	212	42.4	2	11	201	40.2	0	1	48	0	L	17-29
10/02	Jets	P	4	158	39.5	0	0	158	39.5	0	2	51	0	L	20-24
10/09	at Bills	P	4	163	40.8	0	0	163	40.8	0	1	69	0	L	3-38
10/16	Buccaneers	P	5	221	44.2	3	14	207	41.4	0	2	53	0	W	20-18
2022 TO	TALS	6	30	1.348	44.9	13	77	1.231	41.0	2	7	69	0	2-4	

^{+ -} Overtime

Gross Punting Avg

						OPP.		NET							
DATE	OPPONENT		NO.	YDS.	AVG.	RET.	YDS.	YDS.	AVG	TB	IN20	LG	BK	W/L/T	SCORE
09/12	at Bills	Р	5	207	41.4	1	1	206	41.2	0	2	51	0	W	23-16
09/19	Raiders	P	4	197	49.3	2	26	171	42.8	0	3	59	0	L	17-26
09/26	Bengals	P	4	162	40.5	2	9	153	38.3	0	1	50	0	L	10-24
10/03	at Packers	P	3	102	34.0	1	0	102	34.0	0	1	45	0	L	17-27
10/10	Broncos	P	2	119	59.5	2	26	93	46.5	0	0	63	0	W	27-19
10/17	Seahawks	P	7	335	47.9	3	20	295	42.1	1	4	58	0	W	23-20+
10/31	at Browns	P	4	176	44.0	2	1	175	43.8	0	1	56	0	W	15-10
11/08	Bears	P	5	196	39.2	0	0	176	35.2	1	2	46	0	W	29-27
11/14	Lions	P	6	280	46.7	3	71	189	31.5	1	3	61	0	T	16-16
11/21	at Chargers	P	1	46	46.0	1	-1	47	47.0	0	0	46	0	L	37-41
11/28	at Bengals	P	5	190	38.0	2	17	173	34.6	0	2	42	0	L	10-41
12/05	Ravens	P	5	217	43.4	2	12	205	41.0	0	1	64	0	W	20-19
12/09	at Vikings	P	6	258	43.0	3	31	227	37.8	0	1	49	0	L	28-36
12/19	Titans	P	5	199	39.8	2	48	151	30.2	0	1	51	0	W	19-13
12/26	at Chiefs	l					ON INACT	IVE LIST						L	10-36
01/03	Browns	l					ON INACT	IVE LIST						W	26-14
01/09	at Ravens	P	8	298	37.3	1	0	298	37.3	0	3	49	0	W	16-13+
2021 TO	TALS	15	70	2,982	42.6	27	261	2,661	38.0	3	25	64	0	9-7-1	
+ - Overtim	ne														





HEIGHT: 6-2 WEIGHT: 295 COLLEGE: Alabama

BORN: September 15, 1995

BIRTHPLACE Woodbury, MN HOW ACQUIRED: FA 19 NFL EXPERIENCE: 3rd year



J.C. HASSENAUER'S NFL REGULAR SEASON STATISTICS **GS** 0 0 DATE TEAM 2018 Falcons 0 2019 Steelers 0 2020 Steelers 15 4 2021 Steelers 13 2022 Steelers 6 0 **NFL TOTALS**

				J.C. HASSENAUER'S NFL POSTSEASON STATISTICS
DATE	TEAM	GP	GS	
2020	Steelers	1	0	
2021	Steelers	1	1	
NFL TO	TALS	2	1	

DATE	OPPONENT	P/S	W/L	SCO
09/11	at Bengals	P	W	23-20
09/18	Patriots	P	L	14-1
09/22	at Browns	P	L	17-2
10/02	Jets	P	L	20-2
10/09	at Bills	P	L	3-38
10/16	Buccaneers	P	W	20-1
2022 TC	TALS	6-0	2-4	



COMMUNITY

- ◆ Three-time Steelers Walter Payton Man of the Year (2015, 2018, 2021)
- ◆ Created his foundation, The Heyward House, in 2015, which supports Pittsburghers in need through a variety of programs and partnerships.
- Began the Rufus and Judy Jordan Literacy Program in 2020, and as part of the program, built Little Free Libraries where he stocks books in underserved communities.
- → Built the Heyward Performance Center field house for his high school, Peachtree Ridge, in 2020.
- Created a birthday club, Cam's Birthday Bash, where every year on his birthday, he throws a birthday party at Dave and Buster's complete with food, games and gifts, for children who often don't get the opportunity to celebrate their birthdays.
- Through Craig's Closet, a program he named after his father, high school boys in the Pittsburgh area with free dress clothes for interviews, internships, banquets, and more.
- + Partners with Blessings in a Backpack to provide backpacks of food for students to take home over the weekend.
- Began Voices of Hope Scholarship to provide brain tumor patients, or the family members of those affected by a brain tumor diagnosis, the
 opportunity to pursue a post-secondary education.
- Annually treats 200 families per year to Thanksgiving dinner through his food distribution with Greater Pittsburgh Food Bank.
- ✦ Has donated \$150,000 over the last two seasons to the Steelers Social Justice Fund.
- ♦ Serves on the Steelers Social Justice Committee and led one of the Social Justice Film Series nights.

REGULAR SEASON COMPARISON: DEFENSIVE - MIAMI DOLPHINS

					T	ACKLES									MISC	
D	ATE	OPP	W/L	GP/GS	TOT	SOLO	ASST	SACK	YDS.	INT	TFL	PD	QBH	TD	FF	FR
1	2/8/13	PIT vs. MIA	L	S	10	7	3	1.0	8.0	0	1	1	1	0	0	0
1	0/28/19	PIT vs. MIA	W	S	6	3	3	1.0	4.0	0	1	1	2	0	0	0
T	OTALS		1/1	2/2	16	10	6	2.0	12.0	0	2	2	3	0	0	0

			CA	MER	DN H	EYW <i>i</i>	\RD'S	NFL	REGU	LAR SE	ASON	DEF	ENSI	VE S	TATI	STIC	S									
							TA	CKLES				IN	TERC	EPTI	ONS			0. F	UMB			ST			MIS	C
DATE	TEAM	GP	GS	TK	S	Α	TFL	YDS	SK	YDS	QBH	NO	YDS	LG	TD	PD	FF	FR	TD	YDS	TK S	A	FF	FR	S	Α
2011	Steelers	16	0	11	10	1	0	0	1.0	8.0	3	0	0	0	0	1	1	0	0	0	0 0	0	0	0	0	0
2012	Steelers	16	0	20	13	7	2	0	1.5	5.0	3	0	0	0	0	0	0	0	0	0	0 0	0	0	0	0	0
2013	Steelers	16	13	59	35	24	7	51	5.0	41.0	10	0	0	0	0	7	0	1	0	8	0 0	0	0	0	0	0
2014	Steelers	16	16	53	33	20	11	54	7.5	47.0	16	0	0	0	0	4	0	0	0	0	0 0	0	0	0	0	0
2015	Steelers	16	16	54	39	15	15	69	7.0	35.0	13	0	0	0	0	2	1	0	0	0	0 0	0	0	0	0	0
2016	Steelers	7	7	21	17	4	4	18	3.0	16.0	5	0	0	0	0	4	0	1	0	1	0 0	0	0	0	0	0
2017	Steelers	15	15	45	30	15	16	78	12.0	71.0	22	0	0	0	0	3	2	1	0	0	0 0	0	0	0	0	0
2018	Steelers	16	16	51	29	22	10	55	8.0	60.0	18	0	0	0	0	3	1	1	0	0	0 0	0	0	0	0	0
2019	Steelers	16	16	83	51	32	11	53	9.0	61.0	23	0	0	0	0	6	1	1	0	0	0 0	0	0	0	0	0
2020	Steelers	15	15	54	30	24	7	20	4.0	28.5	19	1	0	0	0	3	0	0	0	0	0 0	0	0	0	0	0
2021	Steelers	17	17	89	53	36	15	58	10.0	55.5	17	1	0	0	0	9	1	1	0	0	0 0	0	0	0	0	0
2022	Steelers	6	6	24	12	12	3	12	2.0	10.0	5	0	0	0	0	2	1	1	0	0	0 0	0	0	0	0	0
NFL TO	TALS	172	137	564	352	212	101	468	70.0	438.0	154	2	0	0	0	44	8	7	0	9	0 0	0	0	0	0	0

				CAM	ERO	N F	łEYW	ARD'S	NFL	POST	SEASO	N DI	EFENS	IVE	STAT	ISTIC	CS										
							T/	CKLES	3			l I	NTERO	EPT	IONS			0. FI	JMB				ST			MIS	C
DATE	TEAM	GP	GS	TK	S	Α	TFL	YDS	SK	YDS	QBH	NO	YDS	LG	TD	PD	FF	FR	TD	YDS	TK	S	Α	FF	FR	S	Α
2011	Steelers	1	0	4	3	1	0	0	0.0	0.0	0	0	0	0	0	0	0	0	0	0	0	0	0	0	0	0	0
2014	Steelers	1	1	2	2	0	0	ol	0.0	0.0	2	0	0	0	0	0	0	0	0	0	0	0	0	0	0	0	0
2015	Steelers	2	2	1	1	0	0	0	1.0	11.0	4	0	0	0	0	0	1	0	0	0	0	0	0	0	o	0	0
2017	Steelers	1	1	1	1	0	1	2	0.0	0.0	0	0	0	0	0	0	0	0	0	0	0	0	0	0	ol	0	0
2020	Steelers	1	1	1	1	ol	0	0	0.0	0.0	0	0	0	ol	0	1	ol	0	0	ol	0	ol	ol	ol	ol	0	0
2021	Steelers	1	1	4	2	2	0	0	0.0	0.0	0	0	0	ol	0	0	1	0	0	ol	0	ol	0	ol	ol	0	0
NFL TO	TALS	7	6	13	10	3	1	2	1.0	11.0	6	0	0	0	0	1	2	0	0	0	0	0	0	0	0	0	0

SINGLE-GAME HIGHS: DEFENSIVE

Total Tackles 10 vs. Miami Dolphins, Dec 08, 2013

9 vs. Seattle Seahawks, Oct 17, 2021

...1 more at 9.

Solo Tackles 7 vs. Kansas City Chiefs, Oct 02, 2016

7 vs. Baltimore Ravens, Oct 01, 2015

Sacks 3.0 vs. Kansas City Chiefs, Oct 02, 2016 2.5 vs. Cincinnati Bengals, Sep 30, 2019

2 vs. Cleveland Browns, Jan 03, 2022

2 vs. Denver Broncos, Oct 10, 2021

...5 more at 2.

Forced Fumbles 1 at Buffalo Bills, Oct 09, 2022

1 at Buffalo Bills, Sep 12, 2021

...6 more at 1.

Fumble Recoveries 1 at Cincinnati Bengals, Sep 11, 2022

1 at Buffalo Bills, Sep 12, 2021

...5 more at 1.

Tackles For Loss 3 vs. Kansas City Chiefs, Oct 02, 2016

2 at Baltimore Ravens, Jan 09, 2022

...19 more at 2.

Intercentions 1 vs. Chicago Bears, Nov 08, 2021 1 at New York Giants, Sep 14, 2020

Longest Opponent's Fumble Return 8 at Cleveland Browns, Nov 24, 2013

1 vs. Cincinnati Bengals, Sep 18, 2016

SINGLE-GAME HIGHS - POSTSEASON: DEFENSIVE

Total Tackles 4 at Kansas City Chiefs, Jan 16, 2022

4 at Denver Broncos, Jan 08, 2012 2 vs. Baltimore Ravens, Jan 03, 2015 1 vs. Cleveland Browns, Jan 10, 2021 1 vs. Jacksonville Jaguars, Jan 14, 2018

...1 more at 1.

Solo Tackles 3 at Denver Broncos, Jan 08, 2012

2 at Kansas City Chiefs, Jan 16, 2022 2 vs. Baltimore Ravens, Jan 03, 2015 1 vs. Cleveland Browns, Jan 10, 2021 1 vs. Jacksonville Jaguars, Jan 14, 2018

...1 more at 1.

Sacks 1.0 at Cincinnati Rengals, Jan 09, 2016

Paccas Dafancad 1 vs. Cleveland Browns, Jan 10, 2021 1 at Kansas City Chiefs, Jan 16, 2022 Forced Fumbles

1 at Cincinnati Bengals, Jan 09, 2016 Tackles For Loss 1 vs. Jacksonville Jaguars, Jan 14, 2018

SINGLE-GAME HIGHS: RUSHING/RECEIVING

All-Purpose Yards 11 vs. Baltimore Ravens, Oct 20, 2013 8 at Cleveland Browns, Nov 24, 2013 Kickoff Returns 1 vs. Baltimore Ravens, Oct 20, 2013

Kickoff Return Yards Longest Kickoff Return 11 vs. Baltimore Ravens, Oct 20, 2013

11 vs. Baltimore Ravens, Oct 20, 2013

2022 GAME-BY-GAME REGULAR-SEASON STATISTICS (STEELERS)

						T/	CKLE	S			- 10	ITERC	EPTI	ONS			0. F	UMB				ST			MIS	C		
DATE	OPPONENT	P/S	TK	S	Α	SK	YDS	TFL	YDS	QBH	NO	YDS	LG	TD	PD	FF	FR	TD	YDS	TK	S	Α	FF	FR	S	Α	W/L	SCORE
09/11	at Bengals	S	2	2	0	1.0	5.0	1	5	3	0	0	0	0	0	0	1	0	0	0	0	0	0	0	0	0	W	23-20+
09/18	Patriots	S	5	3	2	0.0	0.0	0	0	0	0	0	0	0	1	0	0	0	0	0	0	0	0	0	0	0	L	14-17
09/22	at Browns	S	7	4	3	0.0	0.0	1	2	0	0	0	0	0	0	0	0	0	0	0	0	0	0	0	0	0	L	17-29
10/02	Jets	S	2	0	2	0.0	0.0	0	0	0	0	0	0	0	0	0	0	0	0	0	0	0	0	0	0	0	L	20-24
10/09	at Bills	S	5	1	4	0.0	0.0	0	0	0	0	0	0	0	1	1	0	0	0	0	0	0	0	0	0	0	L	3-38
10/16	Buccaneers	S	3	2	1	1.0	5.0	1	5	2	0	0	0	0	0	0	0	0	0	0	0	0	0	0	0	0	W	20-18
2022 TO	TALS	6-6	24	12	12	2.0	10.0	3	12	5	0	0	0	0	2	1	1	0	0	0	0	0	0	0	0	0	2-4	

						IA	CKLES				II.	HERC	EPII	UNS			U. FL	NMR			ः	51			MIS	U		
DATE	OPPONENT	P/S	TK	S	Α	SK	YDS	TFL	YDS	QBH	NO	YDS	LG	TD	PD	FF	FR	TD	YDS	TK	S	Α	FF	FR	S	Α	W/L	SCORE
09/12	at Bills	S	4	2	2	1.0	6.0	1	6	1	0	0	0	0	2	1	1	0	0	0	0	0	0	0	0	0	W	23-16
09/19	Raiders	S	7	4	3	0.0	0.0	1	0	0	0	0	0	0	1	0	0	0	0	0	0	0	0	0	0	0	L	17-26
09/26	Bengals	S	5	1	4	0.0	0.0	0	0	0	0	0	0	0	0	0	0	0	0	0	0	0	0	0	0	0	L	10-24
10/03	at Packers	S	8	5	3	0.0	0.0	1	1	1	0	0	0	0	0	0	0	0	0	0	0	0	0	0	0	0	L	17-27
10/10	Broncos	S	3	2	1	0.0	0.0	0	0	0	0	0	0	0	2	0	0	0	0	0	0	0	0	0	0	0	W	27-19
10/17	Seahawks	S	9	6	3	1.0	8.0	2	12	1	0	0	0	0	0	0	0	0	0	0	0	0	0	0	0	0	W	23-20+
10/31	at Browns	S	4	3	1	0.5	2.5	0	0	2	0	0	0	0	0	0	0	0	0	0	0	0	0	0	0	0	W	15-10
11/08	Bears	S	2	2	0	0.0	0.0	0	0	3	1	0	0	0	1	0	0	0	0	0	0	0	0	0	0	0	W	29-27
11/14	Lions	S	5	3	2	2.0	18.0	2	18	2	0	0	0	0	0	0	0	0	0	0	0	0	0	0	0	0	T	16-16
11/21	at Chargers	S	2	2	0	0.0	0.0	0	0	0	0	0	0	0	1	0	0	0	0	0	0	0	0	0	0	0	L	37-41
11/28	at Bengals	S	8	3	5	1.0	6.0	1	6	1	0	0	0	0	0	0	0	0	0	0	0	0	0	0	0	0	L	10-41
12/05	Ravens	S	4	3	1	1.0	3.0	2	5	1	0	0	0	0	0	0	0	0	0	0	0	0	0	0	0	0	W	20-19
12/09	at Vikings	S	6	3	3	0.0	0.0	1	2	0	0	0	0	0	0	0	0	0	0	0	0	0	0	0	0	0	L	28-36
12/19	Titans	S	6	2	4	0.5	5.0	0	0	1	0	0	0	0	0	0	0	0	0	0	0	0	0	0	0	0	W	19-13
12/26	at Chiefs	S	6	3	3	1.0	4.0	1	4	1	0	0	0	0	0	0	0	0	0	0	0	0	0	0	0	0	L	10-36
01/03	Browns	S	4	4	0	1.0	1.0	1	1	2	0	0	0	0	2	0	0	0	0	0	0	0	0	0	0	0	W	26-14
01/09	at Ravens	S	6	5	1	1.0	2.0	2	3	1	0	0	0	0	0	0	0	0	0	0	0	0	0	0	0	0	W	16-13+
2021 TO	TALS	17-17	89	53	36	10.0	55.5	15	58	17	1	0	0	0	9	1	1	0	0	0	0	0	0	0	0	0	9-7-1	

						T#	CKLE	S			IN	TERC	EPTI	ONS			0. F	UMB				ST			MIS			
DATE	OPPONENT	P/S	TK	S	Α	SK	YDS	TFL	YDS	QBH	NO	YDS	LG	TD	PD	FF	FR	TD	YDS	TK	S	Α	FF	FR	S	Α	W/L	SCORE
09/08	at Patriots	S	7	3	4	0.0	0.0	0	0	0	0	0	0	0	0	0	0	0	0	0	0	0	0	0	0	0	L	3-33
09/15	Seahawks	S	3	3	0	0.0	0.0	1	0	0	0	0	0	0	1	0	0	0	0	0	0	0	0	0	0	0	L	26-28
09/22	at 49ers	S	5	4	1	0.0	0.0	1	1	0	0	0	0	0	0	0	0	0	0	0	0	0	0	0	0	0	L	20-24
09/30	Bengals	S	6	4	2	2.5	23.0	1	11	3	0	0	0	0	0	1	0	0	0	0	0	0	0	0	0	0	W	27-3
10/06	Ravens	S	4	4	0	1.0	3.0	1	3	2	0	0	0	0	0	0	0	0	0	0	0	0	0	0	0	0	L	23-26+
10/13	at Chargers	S	3	2	1	0.0	0.0	0	0	0	0	0	0	0	0	0	0	0	0	0	0	0	0	0	0	0	W	24-17
10/28	Dolphins	S	6	3	3	1.0	4.0	1	4	2	0	0	0	0	1	0	0	0	0	0	0	0	0	0	0	0	W	27-14
11/03	Colts	S	6	4	2	0.0	0.0	0	0	1	0	0	0	0	0	0	0	0	0	0	0	0	0	0	0	0	W	26-24
11/10	Rams	S	3	2	1	1.0	10.0	1	10	3	0	0	0	0	2	0	0	0	0	0	0	0	0	0	0	0	W	17-12
11/14	at Browns	S	6	5	1	0.0	0.0	1	1	1	0	0	0	0	0	0	0	0	0	0	0	0	0	0	0	0	L	7-21
11/24	at Bengals	S	6	2	4	1.0	8.0	1	8	5	0	0	0	0	0	0	0	0	0	0	0	0	0	0	0	0	W	16-10
12/01	Browns	S	6	3	3	0.5	1.0	1	3	1	0	0	0	0	0	0	1	0	0	0	0	0	0	0	0	0	W	20-13
12/08	at Cardinals	S	3	2	1	1.0	5.0	1	5	1	0	0	0	0	0	0	0	0	0	0	0	0	0	0	0	0	W	23-17
12/15	Bills	S	9	5	4	0.0	0.0	0	0	1	0	0	0	0	1	0	0	0	0	0	0	0	0	0	0	0	L	10-17
12/22	at Jets	S	6	2	4	0.0	0.0	0	0	1	0	0	0	0	0	0	0	0	0	0	0	0	0	0	0	0	L	10-16
12/29	at Ravens	S	4	3	1	1.0	7.0	1	7	2	0	0	0	0	1	0	0	0	0	0	0	0	0	0	0	0	L	10-28
2010 TO	PIATO	16-16	02	51	22	0.0	61 0	11	52	22	n	n	n	n	6	1	1	n	n	n	n	n	Λ	n	n	n	0_0	

^{+ -} Overtime

2018 GAME-BY-GAME REGULAR-SEASON STATISTICS (STEELERS)

																			.,									
						TA	CKLES	3			- II	ITERC	EPTI	ONS			0. F	UMB				ST			MIS	C		
DATE	OPPONENT	P/S	TK	S	Α	SK	YDS	TFL	YDS	QBH	NO	YDS	LG	TD	PD	FF	FR	TD	YDS	TK	S	Α	FF	FR	S	Α	W/L	SCORE
09/09	at Browns	S	7	5	2	1.0	11.0	- 1	11	1	0	0	0	0	0	0	0	0	0	0	0	0	0	0	0	0	T	21-21
09/16	Chiefs	S	3	3	0	0.0	0.0	0	0	2	0	0	0	0	0	1	0	0	0	0	0	0	0	0	0	0	L	37-42
09/24	at Buccaneers	S	1	1	0	0.0	0.0	1	0	1	0	0	0	0	0	0	0	0	0	0	0	0	0	0	0	0	W	30-27
09/30	Ravens	S	5	2	3	0.0	0.0	0	0	0	0	0	0	0	0	0	0	0	0	0	0	0	0	0	0	0	L	14-26
10/07	Falcons	S	3	2	1	1.5	8.5	1	6	2	0	0	0	0	0	0	0	0	0	0	0	0	0	0	0	0	W	41-17
10/14	at Bengals	S	0	0	0	0.0	0.0	0	0	0	0	0	0	0	0	0	0	0	0	0	0	0	0	0	0	0	W	28-21
10/28	Browns	S	1	0	1	0.0	0.0	0	0	0	0	0	0	0	0	0	0	0	0	0	0	0	0	0	0	0	W	33-18
11/04	at Ravens	S	1	0	1	0.0	0.0	0	0	2	0	0	0	0	0	0	0	0	0	0	0	0	0	0	0	0	W	23-16
11/08	Panthers	S	3	2	1	2.0	15.0	2	15	2	0	0	0	0	0	0	0	0	0	0	0	0	0	0	0	0	W	52-21
11/18	at Jaguars	S	5	4	1	1.0	7.0	2	8	1	0	0	0	0	0	0	1	0	0	0	0	0	0	0	0	0	W	20-16
11/25	at Broncos	S	3	2	1	0.5	3.5	0	0	1	0	0	0	0	1	0	0	0	0	0	0	0	0	0	0	0	L	17-24
12/02	Chargers	S	4	1	3	0.0	0.0	1	0	2	0	0	0	0	1	0	0	0	0	0	0	0	0	0	0	0	L	30-33
12/09	at Raiders	S	6	4	2	0.0	0.0	0	0	0	0	0	0	0	0	0	0	0	0	0	0	0	0	0	0	0	L	21-24
12/16	Patriots	S	4	1	3	0.0	0.0	0	0	2	0	0	0	0	0	0	0	0	0	0	0	0	0	0	0	0	W	17-10
12/23	at Saints	S	3	0	3	0.0	0.0	0	0	0	0	0	0	0	1	0	0	0	0	0	0	0	0	0	0	0	L	28-31
12/30	Bengals	S	2	2	0	2.0	15.0	2	15	2	0	0	0	0	0	0	0	0	0	0	0	0	0	0	0	0	W	16-13
2018 TO	TALS	16-16	51	29	22	8.0	60.0	10	55	18	0	0	0	0	3	1	1	0	0	0	0	0	0	0	0	0	9-6-1	

2017 GAME-BY-GAME REGULAR-SEASON STATISTICS (STEELERS)

																			-									
						TA	CKLES				- II	ITERC	EPTI	ONS			0. F	UMB				ST			MIS	C		
DATE	OPPONENT	P/S	TK	S	Α	SK	YDS	TFL	YDS	QBH	NO	YDS	LG	TD	PD	FF	FR	TD	YDS	TK	S	Α	FF	FR	S	Α	W/L	SCORE
09/10	at Browns	S	3	1	2	1.0	4.0	1	4	1	0	0	0	0	0	0	0	0	0	0	0	0	0	0	0	0	W	21-18
09/17	Vikings	S	6	2	4	0.0	0.0	1	0	2	0	0	0	0	0	0	0	0	0	0	0	0	0	0	0	0	W	26-9
09/24	at Bears	S	3	3	0	0.0	0.0	0	0	0	0	0	0	0	0	0	0	0	0	0	0	0	0	0	0	0	L	17-23+
10/01	at Ravens	S	4	3	1	2.0	14.0	2	14	2	0	0	0	0	0	1	1	0	0	0	0	0	0	0	0	0	W	26-9
10/08	Jaguars	S	2	1	1	0.0	0.0	0	0	1	0	0	0	0	0	0	0	0	0	0	0	0	0	0	0	0	L	9-30
10/15	at Chiefs	S	2	2	0	0.0	0.0	0	0	1	0	0	0	0	0	0	0	0	0	0	0	0	0	0	0	0	W	19-13
10/22	Bengals	S	4	4	0	1.0	1.0	2	1	1	0	0	0	0	0	0	0	0	0	0	0	0	0	0	0	0	W	29-14
10/29	at Lions	S	3	3	0	1.0	11.0	2	12	2	0	0	0	0	0	0	0	0	0	0	0	0	0	0	0	0	W	20-15
11/12	at Colts	S	2	1	1	0.0	0.0	0	0	2	0	0	0	0	0	0	0	0	0	0	0	0	0	0	0	0	W	20-17
11/16	Titans	S	3	2	1	2.0	23.0	2	23	3	0	0	0	0	0	0	0	0	0	0	0	0	0	0	0	0	W	40-17
11/26	Packers	S	6	3	3	2.0	7.0	2	7	3	0	0	0	0	0	0	0	0	0	0	0	0	0	0	0	0	W	31-28
12/04	at Bengals	S	1	1	0	0.0	0.0	1	1	0	0	0	0	0	1	0	0	0	0	0	0	0	0	0	0	0	W	23-20
12/10	Ravens	S	1	0	1	0.0	0.0	0	0	0	0	0	0	0	1	0	0	0	0	0	0	0	0	0	0	0	W	39-38
12/17	Patriots	S	1	1	0	1.0	8.0	1	8	2	0	0	0	0	1	0	0	0	0	0	0	0	0	0	0	0	L	24-27
12/25	at Texans	S	4	3	1	2.0	3.0	2	8	2	0	0	0	0	0	1	0	0	0	0	0	0	0	0	0	0	W	34-6
12/31	Browns											IN	ACT	ΙVΕ													W	28-24
2017 TO	TALS	15-15	45	30	15	12 0	71 0	16	78	22	0	0	n	0	3	2	1	U	0	0	n	n	n	U	n	n	13-3	

^{+ -} Overtime

						T/	ACKLE	S			- II	ITERC	EPTI	ONS			0. F	UMB				ST			MIS	C		
DATE	OPPONENT	P/S	TK	S	Α	SK	YDS	TFL	YDS	QBH	NO	YDS	LG	TD	PD	FF	FR	TD	YDS	TK	S	Α	FF	FR	S	Α	W/L	SCORE
09/12	at Redskins	S	2	1	1	0.0	0.0	0	0	0	0	0	0	0	0	0	0	0	0	0	0	0	0	0	0	0	W	38-16
09/18	Bengals	S	2	2	0	0.0	0.0	0	0	0	0	0	0	0	2	0	1	0	1	0	0	0	0	0	0	0	W	24-16
09/25	at Eagles	S	5	4	1	0.0	0.0	0	0	0	0	0	0	0	0	0	0	0	0	0	0	0	0	0	0	0	L	3-34
10/02	Chiefs	S	7	7	0	3.0	16.0	3	16	3	0	0	0	0	2	0	0	0	0	0	0	0	0	0	0	0	W	43-14
10/09	Jets	S	1	1	0	0.0	0.0	0	0	1	0	0	0	0	0	0	0	0	0	0	0	0	0	0	0	0	W	31-13
10/16	at Dolphins											ON IN	IACT	IVE L	IST												L	15-30
10/23	Patriots											- 11	VAC.	ΓΙΥΕ													L	16-27
11/06	at Ravens	S	2	1	1	0.0	0.0	1	2	1	0	0	0	0	0	0	0	0	0	0	0	0	0	0	0	0	L	14-21
11/13	Cowboys	S	2	1	1	0.0	0.0	0	0	0	0	0	0	0	0	0	0	0	0	0	0	0	0	0	0	0	L	30-35
2016 TO	TALS	7-7	21	17	4	3.0	16.0	4	18	5	0	0	0	0	4	0	1	0	1	0	0	0	0	0	0	0	4-5	

						T#	CKLES	3			IN	TERC	EPTI	ONS			0. F	JMB				ST			MIS	C		
DATE	OPPONENT	P/S	TK	S	Α	SK	YDS	TFL	YDS	QBH	NO	YDS	LG	TD	PD	FF	FR	TD	YDS	TK	S	Α	FF	FR	S	Α	W/L	SCORE
09/10	at Patriots	S	4	1	3	0.0	0.0	0	0	0	0	0	0	0	0	0	0	0	0	0	0	0	0	0	0	0	L	21-28
09/20	49ers	S	5	5	0	1.0	7.0	2	11	1	0	0	0	0	0	0	0	0	0	0	0	0	0	0	0	0	W	43-18
09/27	at Rams	S	1	0	1	0.0	0.0	0	0	0	0	0	0	0	0	0	0	0	0	0	0	0	0	0	0	0	W	12-6
10/01	Ravens	S	7	7	0	1.0	0.0	2	15	1	0	0	0	0	0	1	0	0	0	0	0	0	0	0	0	0	L	20-23+
10/12	at Chargers	S	1	1	0	0.0	0.0	0	0	2	0	0	0	0	0	0	0	0	0	0	0	0	0	0	0	0	W	24-20
10/18	Cardinals	S	2	2	0	0.0	0.0	2	5	2	0	0	0	0	0	0	0	0	0	0	0	0	0	0	0	0	W	25-13
10/25	at Chiefs	S	4	3	1	1.0	5.0	- 1	5	1	0	0	0	0	0	0	0	0	0	0	0	0	0	0	0	0	L	13-23
11/01	Bengals	S	3	1	2	0.0	0.0	1	1	0	0	0	0	0	1	0	0	0	0	0	0	0	0	0	0	0	L	10-16
11/08	Raiders	S	8	6	2	0.0	0.0	1	0	0	0	0	0	0	0	0	0	0	0	0	0	0	0	0	0	0	W	38-35
11/15	Browns	S	3	2	1	1.0	3.0	2	8	1	0	0	0	0	0	0	0	0	0	0	0	0	0	0	0	0	W	30-9
11/29	at Seahawks	S	3	1	2	1.0	8.0	1	8	2	0	0	0	0	0	0	0	0	0	0	0	0	0	0	0	0	L	30-39
12/06	Colts	S	2	1	1	0.0	0.0	0	0	0	0	0	0	0	0	0	0	0	0	0	0	0	0	0	0	0	W	45-10
12/13	at Bengals	S	2	2	0	1.0	4.0	1	4	1	0	0	0	0	1	0	0	0	0	0	0	0	0	0	0	0	W	33-20
12/20	Broncos	S	2	1	1	1.0	8.0	1	8	2	0	0	0	0	0	0	0	0	0	0	0	0	0	0	0	0	W	34-27
12/27	at Ravens	S	6	5	1	0.0	0.0	- 1	4	0	0	0	0	0	0	0	0	0	0	0	0	0	0	0	0	0	L	17-20
01/03	at Browns	S	1	1	0	0.0	0.0	0	0	0	0	0	0	0	0	0	0	0	0	0	0	0	0	0	0	0	W	28-12
2015 TO	TALS	16-16	54	39	15	7.0	35.0	15	69	13	0	0	0	0	2	1	0	0	0	0	0	0	0	0	0	0	10-6	

⁺ Overtime

2014 GAME-BY-GAME REGULAR-SEASON STATISTICS (STEELERS)

						T#	CKLE	S			IN	TERC	EPTI	ONS		-	0. F	UMB				ST			MIS	C		
DATE	OPPONENT	P/S	TK	S	Α	SK	YDS	TFL	YDS	QBH	NO	YDS	LG	TD	PD	FF	FR	TD	YDS	TK	S	Α	FF	FR	S	Α	W/L	SCORE
09/07	Browns	S	4	3	1	1.0	6.0	2	8	1	0	0	0	0	0	0	0	0	0	0	0	0	0	0	0	0	W	30-27
09/11	at Ravens	S	7	2	5	0.0	0.0	0	0	0	0	0	0	0	0	0	0	0	0	0	0	0	0	0	0	0	L	6-26
09/21	at Panthers	S	1	1	0	0.0	0.0	0	0	2	0	0	0	0	0	0	0	0	0	0	0	0	0	0	0	0	W	37-19
09/28	Buccaneers	S	2	2	0	1.0	15.0	2	19	1	0	0	0	0	0	0	0	0	0	0	0	0	0	0	0	0	L	24-27
10/05	at Jaguars	S	1	0	1	0.0	0.0	0	0	0	0	0	0	0	0	0	0	0	0	0	0	0	0	0	0	0	W	17-9
10/12	at Browns	S	4	2	2	1.0	7.0	1	7	1	0	0	0	0	0	0	0	0	0	0	0	0	0	0	0	0	L	10-31
10/20	Texans	S	3	3	0	0.0	0.0	0	0	0	0	0	0	0	0	0	0	0	0	0	0	0	0	0	0	0	W	30-23
10/26	Colts	S	0	0	0	0.0	0.0	0	0	0	0	0	0	0	1	0	0	0	0	0	0	0	0	0	0	0	W	51-34
11/02	Ravens	S	2	2	0	0.0	0.0	1	2	1	0	0	0	0	0	0	0	0	0	0	0	0	0	0	0	0	W	43-23
11/09	at Jets	S	6	4	2	1.0	0.0	1	0	2	0	0	0	0	0	0	0	0	0	0	0	0	0	0	0	0	L	13-20
11/17	at Titans	S	2	1	1	0.0	0.0	0	0	1	0	0	0	0	0	0	0	0	0	0	0	0	0	0	0	0	W	27-24
11/30	Saints	S	4	3	1	0.0	0.0	1	4	1	0	0	0	0	1	0	0	0	0	0	0	0	0	0	0	0	L	32-35
12/07	at Bengals	S	4	1	3	1.0	2.0	1	0	1	0	0	0	0	0	0	0	0	0	0	0	0	0	0	0	0	W	42-21
12/14	at Falcons	S	2	1	1	0.0	0.0	0	0	1	0	0	0	0	1	0	0	0	0	0	0	0	0	0	0	0	W	27-20
12/21	Chiefs	S	4	2	2	1.5	10.0	1	7	3	0	0	0	0	0	0	0	0	0	0	0	0	0	0	0	0	W	20-12
12/28	Bengals	S	7	6	1	1.0	7.0	1	7	1	0	0	0	0	1	0	0	0	0	0	0	0	0	0	0	0	W	27-17
2014 TO	TALS	16-16	53	33	20	7.5	47.0	11	54	16	0	0	0	0	4	0	0	0	0	0	0	0	0	0	0	0	11-5	

2013 GAME-BY-GAME REGULAR-SEASON STATISTICS (STEELERS)

						T/	CKLES	S			- II	ITERC	EPT	ONS			0. FI	JMB				ŝΤ			MIS	C		
DATE	OPPONENT	P/S	TK	S	Α	SK	YDS	TFL	YDS	QBH	NO	YDS	LG	TD	PD	FF	FR	TD	YDS	TK	S	Α	FF	FR	S	Α	W/L	SCORE
09/08	Titans	P	1	1	0	0.0	0.0	0	0	0	0	0	0	0	0	0	0	0	0	0	0	0	0	0	0	0	L	9-16
09/16	at Bengals	P	0	0	0	0.0	0.0	0	0	2	0	0	0	0	1	0	0	0	0	0	0	0	0	0	0	0	L	10-20
09/22	Bears	S	1	1	0	0.0	0.0	0	0	0	0	0	0	0	0	0	0	0	0	0	0	0	0	0	0	0	L	23-40
09/29	at Vikings	P	0	0	0	0.0	0.0	0	0	0	0	0	0	0	1	0	0	0	0	0	0	0	0	0	0	0	L	27-34
10/13	at Jets	S	2	1	1	0.0	0.0	0	0	1	0	0	0	0	0	0	0	0	0	0	0	0	0	0	0	0	W	19-6
10/20	Ravens	S	1	1	0	0.0	0.0	0	0	0	0	0	0	0	0	0	0	0	0	0	0	0	0	0	0	0	W	19-16
10/27	at Raiders	S	6	3	3	0.0	0.0	0	0	0	0	0	0	0	1	0	0	0	0	0	0	0	0	0	0	0	L	18-21
11/03	at Patriots	S	5	2	3	1.0	8.0	1	8	2	0	0	0	0	0	0	0	0	0	0	0	0	0	0	0	0	L	31-55
11/10	Bills	S	6	5	1	1.0	11.0	1	11	1	0	0	0	0	0	0	0	0	0	0	0	0	0	0	0	0	W	23-10
11/17	Lions	S	6	5	1	0.0	0.0	0	0	0	0	0	0	0	2	0	0	0	0	0	0	0	0	0	0	0	W	37-27
11/24	at Browns	S	2	1	1	1.0	7.0	1	7	1	0	0	0	0	0	0	1	0	8	0	0	0	0	0	0	0	W	27-11
11/28	at Ravens	S	7	2	5	0.0	0.0	1	8	0	0	0	0	0	0	0	0	0	0	0	0	0	0	0	0	0	L	20-22
12/08	Dolphins	S	10	7	3	1.0	8.0	1	8	1	0	0	0	0	1	0	0	0	0	0	0	0	0	0	0	0	L	28-34
12/15	Bengals	S	3	1	2	0.0	0.0	0	0	0	0	0	0	0	0	0	0	0	0	0	0	0	0	0	0	0	W	30-20
12/22	at Packers	S	6	3	3	0.0	0.0	0	0	0	0	0	0	0	1	0	0	0	0	0	0	0	0	0	0	0	W	38-31
12/29	Browns	S	3	2	1	1.0	7.0	2	9	2	0	0	0	0	0	0	0	0	0	0	0	0	0	0	0	0	W	20-7
2013 TO	OTALS	16-13	59	35	24	5.0	41.0	7	51	10	0	0	0	0	7	0	1	0	8	0	0	0	0	0	0	0	8-8	

						T/	CKLE	S			IN	TERC	EPTI	ONS			0. F	UMB				ST			MIS	C		
DATE	OPPONENT	P/S	TK	S	Α	SK	YDS	TFL	YDS	QBH	NO	YDS	LG	TD	PD	FF	FR	TD	YDS	TK	S	Α	FF	FR	S	Α	W/L	SCORE
09/09	at Broncos	Р	3	2	1	0.0	0.0	0	0	0	0	0	0	0	0	0	0	0	0	0	0	0	0	0	0	0	L	19-31
09/16	Jets	P	1	1	0	1.0	3.0	1	0	1	0	0	0	0	0	0	0	0	0	0	0	0	0	0	0	0	W	27-10
09/23	at Raiders	P	0	0	0	0.0	0.0	0	0	0	0	0	0	0	0	0	0	0	0	0	0	0	0	0	0	0	L	31-34
10/07	Eagles	P	0	0	0	0.0	0.0	0	0	0	0	0	0	0	0	0	0	0	0	0	0	0	0	0	0	0	W	16-14
10/11	at Titans	P	1	0	1	0.0	0.0	0	0	0	0	0	0	0	0	0	0	0	0	0	0	0	0	0	0	0	L	23-26
10/21	at Bengals	P	1	1	0	0.0	0.0	0	0	0	0	0	0	0	0	0	0	0	0	0	0	0	0	0	0	0	W	24-17
10/28	Redskins	P	3	2	1	0.0	0.0	0	0	0	0	0	0	0	0	0	0	0	0	0	0	0	0	0	0	0	W	27-12
11/04	at Giants	P	0	0	0	0.0	0.0	0	0	0	0	0	0	0	0	0	0	0	0	0	0	0	0	0	0	0	W	24-20
11/12	Chiefs	P	0	0	0	0.0	0.0	0	0	0	0	0	0	0	0	0	0	0	0	0	0	0	0	0	0	0	W	16-13+
11/18	Ravens	P	2	2	0	0.0	0.0	0	0	0	0	0	0	0	0	0	0	0	0	0	0	0	0	0	0	0	L	10-13
11/25	at Browns	P	1	1	0	0.0	0.0	0	0	0	0	0	0	0	0	0	0	0	0	0	0	0	0	0	0	0	L	14-20
12/02	at Ravens	P	0	0	0	0.0	0.0	0	0	0	0	0	0	0	0	0	0	0	0	0	0	0	0	0	0	0	W	23-20
12/09	Chargers	P	1	1	0	0.0	0.0	0	0	1	0	0	0	0	0	0	0	0	0	0	0	0	0	0	0	0	L	24-34
12/16	at Cowboys	P	1	1	0	0.0	0.0	0	0	0	0	0	0	0	0	0	0	0	0	0	0	0	0	0	0	0	L	24-27+
12/23	Bengals	P	2	1	1	0.0	0.0	1	0	0	0	0	0	0	0	0	0	0	0	0	0	0	0	0	0	0	L	10-13
12/30	Browns	P	4	1	3	0.5	2.0	0	0	1	0	0	0	0	0	0	0	0	0	0	0	0	0	0	0	0	W	24-10
2012 TO	TALS	16-0	20	13	7	1.5	5.0	2	0	3	0	0	0	0	0	0	0	0	0	0	0	0	0	0	0	0	8-8	

						T/	ACKLE	S			- 11	ITERC	EPTI	ONS			0. F	UMB				ST			MIS	C		
DATE	OPPONENT	P/S	TK	S	Α	SK	YDS	TFL	YDS	QBH	NO	YDS	LG	TD	PD	FF	FR	TD	YDS	TK	S	Α	FF	FR	S	Α	W/L	SCORE
09/11	at Ravens	P	1	1	0	0.0	0.0	0	0	0	0	0	0	0	0	0	0	0	0	0	0	0	0	0	0	0	L	7-35
09/18	Seahawks	P	0	0	0	0.0	0.0	0	0	0	0	0	0	0	0	0	0	0	0	0	0	0	0	0	0	0	W	24-0
09/25	at Colts	P	0	0	0	0.0	0.0	0	0	0	0	0	0	0	0	0	0	0	0	0	0	0	0	0	0	0	W	23-20
10/02	at Texans	P	2	2	0	0.0	0.0	0	0	1	0	0	0	0	0	0	0	0	0	0	0	0	0	0	0	0	L	10-17
10/09	Titans	P	2	2	0	1.0	8.0	0	0	1	0	0	0	0	0	1	0	0	0	0	0	0	0	0	0	0	W	38-17
10/16	Jaguars	P	0	0	0	0.0	0.0	0	0	0	0	0	0	0	0	0	0	0	0	0	0	0	0	0	0	0	W	17-13
10/23	at Cardinals	P	0	0	0	0.0	0.0	0	0	0	0	0	0	0	0	0	0	0	0	0	0	0	0	0	0	0	W	32-20
10/30	Patriots	P	0	0	0	0.0	0.0	0	0	0	0	0	0	0	0	0	0	0	0	0	0	0	0	0	0	0	W	25-17
11/06	Ravens	P	0	0	0	0.0	0.0	0	0	0	0	0	0	0	0	0	0	0	0	0	0	0	0	0	0	0	L	20-23
11/13	at Bengals	P	0	0	0	0.0	0.0	0	0	0	0	0	0	0	0	0	0	0	0	0	0	0	0	0	0	0	W	24-17
11/27	at Chiefs	P	2	2	0	0.0	0.0	0	0	0	0	0	0	0	0	0	0	0	0	0	0	0	0	0	0	0	W	13-9
12/04	Bengals	P	1	0	1	0.0	0.0	0	0	0	0	0	0	0	0	0	0	0	0	0	0	0	0	0	0	0	W	35-7
12/08	Browns	P	0	0	0	0.0	0.0	0	0	1	0	0	0	0	0	0	0	0	0	0	0	0	0	0	0	0	W	14-3
12/19	at 49ers	P	0	0	0	0.0	0.0	0	0	0	0	0	0	0	1	0	0	0	0	0	0	0	0	0	0	0	L	3-20
12/24	Rams	P	3	3	0	0.0	0.0	0	0	0	0	0	0	0	0	0	0	0	0	0	0	0	0	0	0	0	W	27-0
01/01	at Browns	P	0	0	0	0.0	0.0	0	0	0	0	0	0	0	0	0	0	0	0	0	0	0	0	0	0	0	W	13-9
2011 TO	TALS	16-0	11	10	1	1.0	8.0	0	0	3	0	0	0	0	1	1	0	0	0	0	0	0	0	0	0	0	12-4	



ূল্ব CONNOR HEYWARD

TIGHT END/FULLBACK

HEIGHT: 6-0 WEIGHT: 230 COLLEGE: Michigan State BORN: January 22, 1999 BIRTHPLACE Duluth, GA HOW ACQUIRED: 06'22 NFL EXPERIENCE: R



			CONNOR	HEYWARD'S	NFL REGUI	LAR SEAS(ON RETURN S	STATISTICS				
			KICKOFF	RETURNS					PUNT RETU	RNS		
DATE	TEAM	RET.	YDS.	AVG.	LG	TD	NO.	FC	YDS.	AVG.	LG	TD
2022	Steelers	0	0	0.0	0	0	0	0	0	0.0	0	0
NFL TO	TALS	0	0	0.0	0	0	0	0	0	0.0	0	0

SINGLE-GAME HIGHS: RECEIVING

Receptions 2 vs. Tampa Bay Buccaneers, Oct 16, 2022

2 at Buffalo Bills, Oct 09, 2022

49 vs. Tampa Bay Buccaneers, Oct 16, 2022

12 at Buffalo Bills, Oct 09, 2022

Longest Receptions 45 vs. Tampa Bay Buccaneers, Oct 16, 2022

7 at Buffalo Bills, Oct 09, 2022

All-Purpose Yards 49 vs. Tampa Bay Buccaneers, Oct 16, 2022 12 at Buffalo Bills, Oct 09, 2022

2022 GAME-BY-GAME REGULAR-SEASON STATISTICS (STEELERS)

				REC	EIVING				RU:	HING				
DATE	OPPONENT	P/S	NO.	YDS.	AVG.	LG	TD	NO.	YDS.	AVG.	LG	TD	W/L	SCORE
09/11	at Bengals	Р	0	0	0.0	0	0	0	0	0.0	0	0	W	23-20+
09/18	Patriots	Р	0	0	0.0	0	0	0	0	0.0	0	0	L	14-17
09/22	at Browns	P	0	0	0.0	0	0	0	0	0.0	0	0	L	17-29
10/02	Jets	P	0	0	0.0	0	0	0	0	0.0	0	0	L	20-24
10/09	at Bills	Р	2	12	6.0	7	0	0	0	0.0	0	0	L	3-38
10/16	Buccaneers	P	2	49	24.5	45	0	0	0	0.0	0	0	W	20-18
2022 TO	PIATO	6-0	4	61	15.3	45	n	n	n	0.0	n	n	2-4	

^{+ -} Overtime

Receiving Yards



COMMUNITY

Foundation supports development in physical and family involvement, athletic participation, academic support, social/emotional support, and family involvement

Has hosted youth football camps during the past two off-season's

Donated backpacks and school supplies to Clairton Elementary school last season.

Serves on the Steelers Social Justice Committee and led one of the Social Justice Film Series nights.

			I	ALEX I	HIG	HSM	ITH'S	NFL	REGU	LAR S	EASOI	N DE	FENSI	VE S	TATI	STIC	S										
							TA	CKLES	\$				NTERC	EPT	IONS			O. Fl	JMB				ST			MIS	SC
DATE	TEAM	GP	GS	TK	S	Α	TFL	YDS	SK	YDS	QBH	NO	YDS	LG	TD	PD	FF	FR	TD	YDS	TK	S	Α	FF	FR	S	Α
2020	Steelers	16	5	42	26	16	5	22	2.0	16.0	6	- 1	2	2	0	1	0	0	0	0	6	4	2	0	0	0	0
2021	Steelers	16	16	74	46	28	15	54	6.0	35.5	15	0	0	0	0	0	1	0	0	0	0	0	0	0	0	0	0
2022	Steelers	6	6	26	17	9	6	34	6.5	47.0	9	0	0	0	0	1	2	0	0	0	0	0	0	0	0	0	0
NFL TO	TALS	38	27	142	89	53	26	110	14.5	98.5	30	1	2	2	0	2	3	0	0	0	6	4	2	0	0	0	0

				AL	EX I	HIG	HSM	ITH'S	NFL	POSTS	EASO	N DE	FENSI	VE S	TATI	STICS	6										
							T.	ACKLE	S				NTER	EPTI	ONS			0. F	UMB				ST			MIS	SC
DATE	TEAM	GP	GS	TK	S	Α	TFL	YDS	SK	YDS	QBH	NO	YDS	LG	TD	PD	FF	FR	TD	YDS	TK	S	Α	FF	FR	S	Α
2020	Steelers	1	1	2	1	1	0	0	0.0	0.0	0	0	0	0	0	0	0	0	0	0	0	0	0	0	0	0	0
2021	Steelers	1	1	3	2	1	1	10	1.0	10.0	1	0	0	0	0	0	0	0	0	0	0	0	0	0	0	0	0
NFL TO	TALS	2	2	5	3	2	1	10	1.0	10.0	1	0	0	0	0	0	0	0	0	0	0	0	0	0	0	0	0

SINGLE-GAME HIGHS: DEFENSIVE

Total Tackles	11 vs. Detroit Lions, Nov 14, 2021	Tackles For Loss	3 vs. Cleveland Browns, Jan 03, 2022
	9 at Cincinnati Bengals, Sep 11, 2022		2 at Cleveland Browns, Sep 22, 2022
	1 more at 9.		5 more at 2.
Solo Tackles	8 vs. Detroit Lions, Nov 14, 2021	Interceptions	1 at Baltimore Ravens, Nov 01, 2020
	7 vs. Cleveland Browns, Jan 03, 2022	Interception Return Yards	2 at Baltimore Ravens, Nov 01, 2020
Sacks	3.0 at Cincinnati Bengals, Sep 11, 2022	Special Teams Tackles	3 vs. Cleveland Browns, Oct 18, 2020
	2.0 vs. Clavaland Prowns, Jan 02, 2022		1 ve Indianapolie Colte Doc 27, 2020

Passes Defensed 1 at Baltimore Ravens, Nov 01, 2020 Forced Fumbles

1 vs. Indianapolis Colts, Dec 27, 2020 ...2 more at 1.

1 vs. Tampa Bay Buccaneers, Oct 16, 2022 1 at Cincinnati Bengals, Sep 11, 2022

...1 more at 1.

SINGLE-GAME HIGHS - POSTSEASON: DEFENSIVE

Total Tackles 3 at Kansas City Chiefs, Jan 16, 2022 Sacks 1.0 at Kansas City Chiefs, Jan 16, 2022 2 vs. Cleveland Browns, Jan 10, 2021 1 at Kansas City Chiefs, Jan 16, 2022 Tackles For Loss Solo Tackles 2 at Kansas City Chiefs, Jan 16, 2022

1 vs. Cleveland Browns, Jan 10, 2021

2022 GAME-BY-GAME REGULAR-SEASON STATISTICS (STEELERS)

						T/	ACKLE	S			- 1	ITERC	EPTI	ONS			0. F	UMB				ST			MIS			
DATE	OPPONENT	P/S	TK	S	Α	SK	YDS	TFL	YDS	QBH	NO	YDS	LG	TD	PD	FF	FR	TD	YDS	TK	S	Α	FF	FR	S	Α	W/L	SCORE
09/11	at Bengals	S	9	6	3	3.0	23.0	2	14	4	0	0	0	0	0	1	0	0	0	0	0	0	0	0	0	0	W	23-20+
09/18	Patriots	S	3	2	1	0.0	0.0	0	0	1	0	0	0	0	0	0	0	0	0	0	0	0	0	0	0	0	L	14-17
09/22	at Browns	S	8	6	2	1.5	11.0	2	12	2	0	0	0	0	0	0	0	0	0	0	0	0	0	0	0	0	L	17-29
10/02	Jets	S	4	1	3	1.0	4.0	1	4	1	0	0	0	0	0	0	0	0	0	0	0	0	0	0	0	0	L	20-24
10/09	at Bills	S	1	1	0	0.0	0.0	1	4	0	0	0	0	0	0	0	0	0	0	0	0	0	0	0	0	0	L	3-38
10/16	Buccaneers	S	1	1	0	1.0	9.0	0	0	1	0	0	0	0	1	1	0	0	0	0	0	0	0	0	0	0	W	20-18
2022 TO	TALS	6-6	26	17	9	6.5	47.0	6	34	9	0	0	0	0	1	2	0	0	0	0	0	0	0	0	0	0	2-4	1

+ - Overtime

						T/	CKLES	3			IN	TERC	EPTI	ONS			0. FI	UMB				ST			MIS	C		
DATE	OPPONENT	P/S	TK	S	Α	SK	YDS	TFL	YDS	QBH	NO	YDS	LG	TD	PD	FF	FR	TD	YDS	TK	S	Α	FF	FR	S	Α	W/L	SCORE
09/12	at Bills	S	4	3	1	0.0	0.0	0	0	0	0	0	0	0	0	0	0	0	0	0	0	0	0	0	0	0	W	23-16
09/19	Raiders	S	4	3	1	0.0	0.0	1	4	0	0	0	0	0	0	0	0	0	0	0	0	0	0	0	0	0	L	17-26
09/26	Bengals											NI NC	ACTI	VE L	ST												L	10-24
10/03	at Packers	S	5	2	3	0.0	0.0	0	0	0	0	0	0	0	0	0	0	0	0	0	0	0	0	0	0	0	L	17-27
10/10	Broncos	S	1	1	0	0.0	0.0	0	0	0	0	0	0	0	0	0	0	0	0	0	0	0	0	0	0	0	W	27-19
10/17	Seahawks	S	7	2	5	1.5	15.5	2	9	4	0	0	0	0	0	0	0	0	0	0	0	0	0	0	0	0	W	23-20+
10/31	at Browns	S	4	1	3	0.0	0.0	- 1	1	0	0	0	0	0	0	0	0	0	0	0	0	0	0	0	0	0	W	15-10
11/08	Bears	S	3	0	3	0.0	0.0	0	0	2	0	0	0	0	0	0	0	0	0	0	0	0	0	0	0	0	W	29-27
11/14	Lions	S	11	8	3	0.0	0.0	2	9	1	0	0	0	0	0	0	0	0	0	0	0	0	0	0	0	0	T	16-16
11/21	at Chargers	S	6	3	3	1.5	6.0	- 1	4	3	0	0	0	0	0	0	0	0	0	0	0	0	0	0	0	0	L	37-41
11/28	at Bengals	S	5	3	2	0.0	0.0	2	8	0	0	0	0	0	0	0	0	0	0	0	0	0	0	0	0	0	L	10-41
12/05	Ravens	S	3	3	0	0.0	0.0	2	3	0	0	0	0	0	0	0	0	0	0	0	0	0	0	0	0	0	W	20-19
12/09	at Vikings	S	1	1	0	0.0	0.0	1	0	0	0	0	0	0	0	0	0	0	0	0	0	0	0	0	0	0	L	28-36
12/19	Titans	S	4	4	0	0.0	0.0	0	0	1	0	0	0	0	0	0	0	0	0	0	0	0	0	0	0	0	W	19-13
12/26	at Chiefs	S	5	2	3	1.0	0.0	0	0	1	0	0	0	0	0	1	0	0	0	0	0	0	0	0	0	0	L	10-36
01/03	Browns	S	7	7	0	2.0	14.0	3	16	2	0	0	0	0	0	0	0	0	0	0	0	0	0	0	0	0	W	26-14
01/09	at Ravens	S	4	3	1	0.0	0.0	0	0	1	0	0	0	0	0	0	0	0	0	0	0	0	0	0	0	0	W	16-13+
2021 TC	OTALS	16-16	74	46	28	6.0	35.5	15	54	15	0	0	0	0	0	1	0	0	0	0	0	0	0	0	0	0	9-7-1	

+ - Overtime

						т,	CKLES				II.	TEDC	HOTE	ONE			0 E	UMB	_			ет		_	MIS			
						1 8	UNLE				III	TERC				_	_	_				ST			_	-		
DATE	OPPONENT	P/S	TK	S	Α	SK	YDS	TFL	YDS	QBH	NO	YDS	LG	TD	PD	FF	FR	TD	YDS	TK	S	Α	FF	FR	S	Α	W/L	SCORE
09/14	at Giants	P	1	1	0	0.0	0.0	0	0	0	0	0	0	0	0	0	0	0	0	0	0	0	0	0	0	0	W	26-16
09/20	Broncos	P	0	0	0	0.0	0.0	0	0	0	0	0	0	0	0	0	0	0	0	0	0	0	0	0	0	0	W	26-21
09/27	Texans	P	1	1	0	0.0	0.0	1	1	0	0	0	0	0	0	0	0	0	0	0	0	0	0	0	0	0	W	28-21
10/11	Eagles	P	1	1	0	0.0	0.0	0	0	0	0	0	0	0	0	0	0	0	0	0	0	0	0	0	0	0	W	38-29
10/18	Browns	P	0	0	0	0.0	0.0	0	0	0	0	0	0	0	0	0	0	0	0	3	2	1	0	0	0	0	W	38-7
10/25	at Titans	P	4	3	1	0.0	0.0	0	0	0	0	0	0	0	0	0	0	0	0	0	0	0	0	0	0	0	W	27-24
11/01	at Ravens	P	2	0	2	0.0	0.0	0	0	0	1	2	2	0	1	0	0	0	0	0	0	0	0	0	0	0	W	28-24
11/08	at Cowboys	P	2	2	0	1.0	6.0	1	6	1	0	0	0	0	0	0	0	0	0	1	1	0	0	0	0	0	W	24-19
11/15	Bengals	P	1	1	0	0.0	0.0	1	1	0	0	0	0	0	0	0	0	0	0	0	0	0	0	0	0	0	W	36-10
11/22	at Jaguars	P	2	2	0	0.0	0.0	0	0	0	0	0	0	0	0	0	0	0	0	0	0	0	0	0	0	0	W	27-3
12/02	Ravens	P	1	0	1	0.0	0.0	0	0	0	0	0	0	0	0	0	0	0	0	1	0	1	0	0	0	0	W	19-14
12/07	Football Team	S	5	2	3	0.0	0.0	0	0	0	0	0	0	0	0	0	0	0	0	0	0	0	0	0	0	0	L	17-23
12/13	at Bills	S	1	1	0	0.0	0.0	1	4	1	0	0	0	0	0	0	0	0	0	0	0	0	0	0	0	0	L	15-26
12/21	at Bengals	S	5	3	2	0.0	0.0	0	0	1	0	0	0	0	0	0	0	0	0	0	0	0	0	0	0	0	L	17-27
12/27	Colts	S	7	3	4	0.0	0.0	0	0	2	0	0	0	0	0	0	0	0	0	1	1	0	0	0	0	0	W	28-24
01/03	at Browns	S	9	6	3	1.0	10.0	1	10	1	0	0	0	0	0	0	0	0	0	0	0	0	0	0	0	0	L	22-24
2020 TO	OTALS	16-5	42	26	16	2.0	16.0	5	22	6	1	2	2	0	1	0	0	0	0	6	4	2	0	0	0	0	12-4	





REGULAR SEASON COMPARISON: DEFENSIVE - MIAMI DOLPHINS

			Т	ACKLES									MISC	
DATE OPP	W/L	GP/GS	TOT	SOLO	ASST	SACK	YDS.	INT	TFL	PD	QBH	TD	FF	FR
12/23/18 JAX @ MIA	W	S	8	7	1	0.0	0.0	0	0	0	0	0	0	0
9/24/20 JAX vs. MIA	L	S	11	7	4	0.0	0.0	0	0	0	0	0	0	0
TOTALS	1/1	2/2	19	14	5	0.0	0.0	0	0	0	0	0	0	0

				MY	LES J	ACK'	S NFL	. REG	ULAF	R SEAS	SON D	EFEI	ISIVE	STAT	ISTIC	z											
							TAC	KLES				- 1	NTER	CEPTI	DNS			O. Fl	JMB				ST			MIS	SC.
DATE	TEAM	GP	GS	TK	S	Α	TFL	YDS	SK	YDS	QBH	NO	YDS	LG	TD	PD	FF	FR	TD	YDS	TK	S	Α	FF	FR	S	Δ
2016	Jaguars	16	10	22	16	6	1	1	0.5	0.0	2	0	0	0	0	2	0	0	0	0	2	2	0	0	0	0	C
2017	Jaguars	16	16	90	66	24	5	11	2.0	11.5	5	0	0	0	0	3	0	1	1	81	0	0	0	0	0	0	0
2018	Jaguars	16	16	107	75	32	1	11	2.5	15.0	4	1	32	32t	1	1	1	1	0	0	0	0	0	0	0	0	0
2019	Jaguars	11	11	66	42	24	3	13	0.5	4.0	2	1	14	14	0	4	0	0	0	0	0	0	0	0	0	0	C
2020	Jaguars	14	14	118	72	46	6	11	1.0	6.0	2	1	0	0	0	5	1	2	0	16	0	0	0	0	0	0	C
2021	Jaguars	16	16	108	62	46	3	5	0.0	0.0	2	0	0	0	0	0	0	0	0	0	0	0	0	0	0	0	C
2022	Steelers	6	6	58	34	24	2	3	0.0	0.0	1	0	0	0	0	2	0	0	0	0	0	0	0	0	0	0	0
NFL TO	TALS	95	89	569	367	202	21	55	6.5	36.5	18	3	46	32T	1	17	2	4	1	97	2	2	0	0	0	0	0

					MYL	ES	JACK	'S NFI	L POS	STSEA	SON D	EFEI	ISIVE	STAT	ISTI	CS											
							TA	CKLES	S				NTERC	EPT	ONS			0. F	UMB				ST			MI	SC
DATE	TEAM	GP	GS	TK	S	Α	TFL	YDS	SK	YDS	QBH	NO	YDS	LG	TD	PD	FF	FR	TD	YDS	TK	S	Α	FF	FR	S	Α
2017	Jaguars	3	3	19	16	3	2	8	1.0	7.0	2	1	0	0	0	3	1	1	0	0	0	0	0	0	0	0	0
NFL TO	TALS	3	3	19	16	3	2	8	1.0	7.0	2	1	0	0	0	3	1	1	0	0	0	0	0	0	0	0	0

SINGLE-GAME HIGHS: DEFENSIVE

Total Tackles	14 at Houston Texans, Sep 10, 2017 13 vs. New England Patriots, Sep 18, 2022 1 more at 13.	Tackles For Loss	1 vs. New England Patriots, Sep 18, 2022 1 at Cincinnati Bengals, Sep 11, 2022 19 more at 1.
Solo Tackles	8 vs. Indianapolis Colts, Sep 13, 2020 8 at Tennessee Titans, Dec 06, 2018 3 more at 8.	Interceptions	1 at Cincinnati Bengals, Oct 04, 2020 1 at Cincinnati Bengals, Oct 20, 2019 1 more at 1.
Sacks	1.0 vs. Indianapolis Colts, Sep 13, 2020 1.0 at Tennessee Titans, Dec 06, 2018	Interception Return Ya	rds 32 at New York Giants, Sep 09, 2018 14 at Cincinnati Bengals, Oct 20, 2019
	3 more at 1.0.	Special Teams Tackles	1 vs. Houston Texans, Nov 13, 2016
Passes Defensed	2 at Cincinnati Bengals, Oct 20, 2019		1 at Chicago Bears, Oct 16, 2016
	2 at Carolina Panthers, Oct 06, 2019	Longest Opponent's Fu	ımble Return 81 at New York Jets, Oct 01, 2017
Forced Fumbles	1 vs. Houston Texans, Nov 08, 2020		16 at Green Bay Packers, Nov 15, 2020
	1 at Buffalo Bills, Nov 25, 2018		
Fumble Recoveries	1 at Minnesota Vikings, Dec 06, 2020		
	1 at Green Bay Packers, Nov 15, 2020		
	2 more at 1.		
	SINGLE-GAME HIGH	S - POSTSEASON: DEFENSIN	/E
Total Tackles	7 at New England Patriots, Jan 21, 2018	Forced Fumbles	1 at New England Patriots, Jan 21, 2018
	6 at Pittshurgh Steelers, Ian 17, 2018	Fumble Recoveries	1 at New England Patriots Ian 21 2018

	SINULE-UAME III	ans - pusiseasum. Defensi	VC.
Total Tackles	7 at New England Patriots, Jan 21, 2018	Forced Fumbles	1 at New England Patriots, Jan 21, 2018
	6 at Pittsburgh Steelers, Jan 14, 2018	Fumble Recoveries	1 at New England Patriots, Jan 21, 2018
	6 vs. Buffalo Bills, Jan 07, 2018	Tackles For Loss	1 at Pittsburgh Steelers, Jan 14, 2018
Solo Tackles	6 at New England Patriots, Jan 21, 2018		1 vs. Buffalo Bills, Jan 07, 2018
	5 at Pittsburgh Steelers, Jan 14, 2018	Interceptions	1 at Pittsburgh Steelers, Jan 14, 2018
	5 vs. Buffalo Bills, Jan 07, 2018		
Sacks	1.0 vs. Buffalo Bills, Jan 07, 2018		
Passes Defensed	2 vs. Buffalo Bills, Jan 07, 2018		
	1 at Pittsburgh Steelers, Jan 14, 2018		

						T/	CKLE	S			- 16	ITERC	EPT	ONS			0. F	UMB				ST			MIS	C		
DATE	OPPONENT	P/S	TK	S	Α	SK	YDS	TFL	YDS	QBH	NO	YDS	LG	TD	PD	FF	FR	TD	YDS	TK	S	Α	FF	FR	S	Α	W/L	SCORE
09/11	at Bengals	S	10	6	4	0.0	0.0	1	3	0	0	0	0	0	1	0	0	0	0	0	0	0	0	0	0	0	W	23-20+
09/18	Patriots	S	13	6	7	0.0	0.0	1	0	0	0	0	0	0	0	0	0	0	0	0	0	0	0	0	0	0	L	14-17
09/22	at Browns	S	12	7	5	0.0	0.0	0	0	0	0	0	0	0	0	0	0	0	0	0	0	0	0	0	0	0	L	17-29
10/02	Jets	S	9	5	4	0.0	0.0	0	0	1	0	0	0	0	0	0	0	0	0	0	0	0	0	0	0	0	L	20-24
10/09	at Bills	S	6	4	2	0.0	0.0	0	0	0	0	0	0	0	0	0	0	0	0	0	0	0	0	0	0	0	L	3-38
10/16	Buccaneers	S	8	6	2	0.0	0.0	0	0	0	0	0	0	0	1	0	0	0	0	0	0	0	0	0	0	0	W	20-18
2022 TO	TALC	6.6	EO	24	24	0.0	0.0	2	2	- 1	0	0	0	0	2	0	0	0	0	0	0	Λ	0	n	0	n	2.4	

^{+ -} Overtime

2021 GAME-BY-GAME REGULAR-SEASON STATISTICS (JAGUARS)

						TAC	CKLES	3			IN	ITERC	EPTI	ONS			0. F	UMB				ST			MIS	C		
DATE	OPPONENT	P/S	TK	S	Α	SK	YDS	TFL	YDS	QBH	NO	YDS	LG	TD	PD	FF	FR	TD	YDS	TK	S	Α	FF	FR	S	Α	W/L	SCORE
09/12	at Texans	S	9	6	3	0.0	0.0	1	4	0	0	0	0	0	0	0	0	0	0	0	0	0	0	0	0	0	L	21-37
09/19	Broncos	S	6	3	3	0.0	0.0	0	0	0	0	0	0	0	0	0	0	0	0	0	0	0	0	0	0	0	L	13-23
09/26	Cardinals	S	10	6	4	0.0	0.0	0	0	0	0	0	0	0	0	0	0	0	0	0	0	0	0	0	0	0	L	19-31
09/30	at Bengals	S	7	2	5	0.0	0.0	0	0	0	0	0	0	0	0	0	0	0	0	0	0	0	0	0	0	0	L	21-24
10/10	Titans	S	4	2	2	0.0	0.0	0	0	0	0	0	0	0	0	0	0	0	0	0	0	0	0	0	0	0	L	19-37
10/17	Dolphins											IN	ACT	VΕ													W	23-20
10/31	at Seahawks	S	8	5	3	0.0	0.0	1	0	0	0	0	0	0	0	0	0	0	0	0	0	0	0	0	0	0	L	7-31
11/07	Bills	S	7	5	2	0.0	0.0	1	1	1	0	0	0	0	0	0	0	0	0	0	0	0	0	0	0	0	W	9-6
11/14	at Colts	S	4	4	0	0.0	0.0	0	0	1	0	0	0	0	0	0	0	0	0	0	0	0	0	0	0	0	L	17-23
11/21	49ers	S	12	5	7	0.0	0.0	0	0	0	0	0	0	0	0	0	0	0	0	0	0	0	0	0	0	0	L	10-30
11/28	Falcons	S	8	4	4	0.0	0.0	0	0	0	0	0	0	0	0	0	0	0	0	0	0	0	0	0	0	0	L	14-21
12/05	at Rams	S	7	3	4	0.0	0.0	0	0	0	0	0	0	0	0	0	0	0	0	0	0	0	0	0	0	0	L	7-37
12/12	at Titans	S	9	6	3	0.0	0.0	0	0	0	0	0	0	0	0	0	0	0	0	0	0	0	0	0	0	0	L	0-20
12/19	Texans	S	6	5	1	0.0	0.0	0	0	0	0	0	0	0	0	0	0	0	0	0	0	0	0	0	0	0	L	16-30
01/02	at Patriots	S	6	4	2	0.0	0.0	0	0	0	0	0	0	0	0	0	0	0	0	0	0	0	0	0	0	0	L	10-50
01/09	Colts	S	5	2	3	0.0	0.0	0	0	0	0	0	0	0	0	0	0	0	0	0	0	0	0	0	0	0	W	26-11
2021 TO	TALS	15-15	108	62	46	0.0	0.0	3	5	2	0	0	0	0	0	0	0	0	0	0	0	0	0	0	0	0	3-13	

2020 GAME-BY-GAME REGULAR-SEASON STATISTICS (JAGUARS)

					_														,									
						TA	CKLES				IN	ITERC	EPTI	ONS		- 1	0. F	UMB				ST			MIS	C		
DATE	OPPONENT	P/S	TK	S	Α	SK	YDS	TFL	YDS	QBH	NO	YDS	LG	TD	PD	FF	FR	TD	YDS	TK	S	Α	FF	FR	S	Α	W/L	SCORE
09/13	Colts	S	11	8	3	1.0	6.0	1	6	2	0	0	0	0	0	0	0	0	0	0	0	0	0	0	0	0	W	27-20
09/20	at Titans	S	11	5	6	0.0	0.0	0	0	0	0	0	0	0	1	0	0	0	0	0	0	0	0	0	0	0	L	30-33
09/24	Dolphins	S	11	7	4	0.0	0.0	0	0	0	0	0	0	0	0	0	0	0	0	0	0	0	0	0	0	0	L	13-31
10/04	at Bengals	S	4	3	1	0.0	0.0	0	0	0	1	0	0	0	1	0	0	0	0	0	0	0	0	0	0	0	L	25-33
10/11	at Texans											IN	ACT	IVE													L	14-30
10/18	Lions	S	4	3	1	0.0	0.0	1	1	0	0	0	0	0	0	0	0	0	0	0	0	0	0	0	0	0	L	16-34
10/25	at Chargers											IN	ACT	IVE													L	29-39
11/08	Texans	S	11	6	5	0.0	0.0	1	2	0	0	0	0	0	1	1	0	0	0	0	0	0	0	0	0	0	L	25-27
11/15	at Packers	S	8	3	5	0.0	0.0	0	0	0	0	0	0	0	0	0	1	0	16	0	0	0	0	0	0	0	L	20-24
11/22	Steelers	S	5	3	2	0.0	0.0	1	0	0	0	0	0	0	0	0	0	0	0	0	0	0	0	0	0	0	L	3-27
11/29	Browns	S	9	3	6	0.0	0.0	1	1	0	0	0	0	0	0	0	0	0	0	0	0	0	0	0	0	0	L	25-27
12/06	at Vikings	S	11	6	5	0.0	0.0	0	0	0	0	0	0	0	0	0	1	0	0	0	0	0	0	0	0	0	L	24-27+
12/13	Titans	S	10	7	3	0.0	0.0	1	1	0	0	0	0	0	0	0	0	0	0	0	0	0	0	0	0	0	L	10-31
12/20	at Ravens	S	10	7	3	0.0	0.0	0	0	0	0	0	0	0	1	0	0	0	0	0	0	0	0	0	0	0	L	14-40
12/27	Bears	S	8	6	2	0.0	0.0	0	0	0	0	0	0	0	0	0	0	0	0	0	0	0	0	0	0	0	L	17-41
01/03	at Colts	S	5	5	0	0.0	0.0	0	0	0	0	0	0	0	1	0	0	0	0	0	0	0	0	0	0	0	L	14-28
2020 TC	TALS	14-14	118	72	46	1.0	6.0	6	11	2	1	0	0	0	5	1	2	0	16	0	0	0	0	0	0	0	1-15	

^{+ -} Overtime

2019 GAME-BY-GAME REGULAR-SEASON STATISTICS (JAGUARS)

						TA	CKLE:	S			- 11	TERC	EPTI	ONS			0. F	UMB				ST			MIS	C		
DATE	OPPONENT	P/S	TK	S	Α	SK	YDS	TFL	YDS	QBH	NO	YDS	LG	TD	PD	FF	FR	TD	YDS	TK	S	Α	FF	FR	S	Α	W/L	SCORE
09/08	Chiefs	S	2	2	0	0.0	0.0	0	0	0	0	0	0	0	0	0	0	0	0	0	0	0	0	0	0	0	L	26-40
09/15	at Texans	S	7	4	3	0.5	4.0	0	0	1	0	0	0	0	0	0	0	0	0	0	0	0	0	0	0	0	L	12-13
09/19	Titans	S	2	2	0	0.0	0.0	1	1	0	0	0	0	0	0	0	0	0	0	0	0	0	0	0	0	0	W	20-7
09/29	at Broncos	S	6	3	3	0.0	0.0	0	0	0	0	0	0	0	0	0	0	0	0	0	0	0	0	0	0	0	W	26-24
10/06	at Panthers	S	9	3	6	0.0	0.0	1	12	0	0	0	0	0	2	0	0	0	0	0	0	0	0	0	0	0	L	27-34
10/13	Saints	S	8	3	5	0.0	0.0	0	0	0	0	0	0	0	0	0	0	0	0	0	0	0	0	0	0	0	L	6-13
10/20	at Bengals	S	5	3	2	0.0	0.0	0	0	0	1	14	14	0	2	0	0	0	0	0	0	0	0	0	0	0	W	27-17
10/27	Jets	S	4	3	1	0.0	0.0	0	0	0	0	0	0	0	0	0	0	0	0	0	0	0	0	0	0	0	W	29-15
11/03	Texans	S	7	6	1	0.0	0.0	0	0	0	0	0	0	0	0	0	0	0	0	0	0	0	0	0	0	0	L	3-26
11/17	at Colts	S	9	7	2	0.0	0.0	0	0	1	0	0	0	0	0	0	0	0	0	0	0	0	0	0	0	0	L	13-33
11/24	at Titans	S	7	6	1	0.0	0.0	1	0	0	0	0	0	0	0	0	0	0	0	0	0	0	0	0	0	0	L	20-42
12/01	Buccaneers											11	NACT	IVE													L	11-28
12/08	Chargers											DID	NOT	PLA	Υ												L	10-45
12/15	at Raiders											DID	NOT	PLA	Υ												W	20-16
12/22	at Falcons											INJUF	RED F	ESE	RVE												L	12-24
12/29	Colts											INJUF	RED F	ESE	RVE												W	38-20
2019 TC	TALS	11-11	66	42	24	0.5	4.0	3	13	2	1	14	14	0	4	0	0	0	0	0	0	0	0	0	0	0	6-10	

2018 GAME-BY-GAME REGULAR-SEASON STATISTICS (JAGUARS)

						TA	CKLES	6			- 11	ITERO	EPTI	DNS			O. FI	UMB			5	ST			MIS	C		
DATE	OPPONENT	P/S	TK	S	Α	SK	YDS	TFL	YDS	QBH	NO	YDS	LG	TD	PD	FF	FR	TD	YDS	TK	S	Α	FF	FR	S	Α	W/L	SCORE
09/09	at Giants	S	10	7	3	0.0	0.0	0	0	0	1	32	32	1	1	0	0	0	0	0	0	0	0	0	0	0	W	20-15
09/16	Patriots	S	8	7	1	0.0	0.0	0	0	0	0	0	0	0	0	0	0	0	0	0	0	0	0	0	0	0	W	31-20
09/23	Titans	S	3	2	1	0.0	0.0	0	0	0	0	0	0	0	0	0	0	0	0	0	0	0	0	0	0	0	L	6-9
09/30	Jets	S	5	4	1	0.0	0.0	0	0	0	0	0	0	0	0	0	0	0	0	0	0	0	0	0	0	0	W	31-12
10/07	at Chiefs	S	10	5	5	0.0	0.0	0	0	0	0	0	0	0	0	0	0	0	0	0	0	0	0	0	0	0	L	14-30
10/14	at Cowboys	S	5	3	2	0.0	0.0	0	0	0	0	0	0	0	0	0	0	0	0	0	0	0	0	0	0	0	L	7-40
10/21	Texans	S	6	5	1	0.0	0.0	0	0	0	0	0	0	0	0	0	0	0	0	0	0	0	0	0	0	0	L	7-20
10/28	Eagles	S	5	2	3	1.0	11.0	1	11	1	0	0	0	0	0	0	0	0	0	0	0	0	0	0	0	0	L	18-24
11/11	at Colts	S	3	3	0	0.0	0.0	0	0	0	0	0	0	0	0	0	0	0	0	0	0	0	0	0	0	0	L	26-29
11/18	Steelers	S	1	1	0	0.0	0.0	0	0	0	0	0	0	0	0	0	0	0	0	0	0	0	0	0	0	0	L	16-20
11/25	at Bills	S	4	3	1	0.0	0.0	0	0	1	0	0	0	0	0	1	0	0	0	0	0	0	0	0	0	0	L	21-24
12/02	Colts	S	10	7	3	0.0	0.0	0	0	0	0	0	0	0	0	0	1	0	0	0	0	0	0	0	0	0	W	6-0
12/06	at Titans	S	13	8	5	1.0	0.0	0	0	1	0	0	0	0	0	0	0	0	0	0	0	0	0	0	0	0	L	9-30
12/16	Redskins	S	6	5	1	0.0	0.0	0	0	0	0	0	0	0	0	0	0	0	0	0	0	0	0	0	0	0	L	13-16
12/23	at Dolphins	S	8	7	1	0.0	0.0	0	0	0	0	0	0	0	0	0	0	0	0	0	0	0	0	0	0	0	W	17-7
12/30	at Texans	S	10	6	4	0.5	4.0	0	0	1	0	0	0	0	0	0	0	0	0	0	0	0	0	0	0	0	L	3-20
2018 TO	TALS	16-16	107	75	32	2.5	15.0	1	11	4	1	32	32T	1	1	1	1	0	0	0	0	0	0	0	0	0	5-11	

2017 GAME-BY-GAME REGULAR-SEASON STATISTICS (JAGUARS)

						TA	CKLES	3			IN	TERC	EPTI	ONS			0. FI	JMB				ST			MIS	C		
DATE	OPPONENT	P/S	TK	S	Α	SK	YDS	TFL	YDS	QBH	NO	YDS	LG	TD	PD	FF	FR	TD	YDS	TK	S	Α	FF	FR	S	Α	W/L	SCORE
09/10	at Texans	S	14	8	6	0.0	0.0	1	1	0	0	0	0	0	0	0	0	0	0	0	0	0	0	0	0	0	W	29-7
09/17	Titans	S	6	5	1	1.0	4.0	1	4	1	0	0	0	0	0	0	0	0	0	0	0	0	0	0	0	0	L	16-37
09/24	Ravens	S	4	4	0	0.0	0.0	0	0	0	0	0	0	0	0	0	0	0	0	0	0	0	0	0	0	0	W	44-7
10/01	at Jets	S	9	8	1	0.0	0.0	1	4	1	0	0	0	0	0	0	1	1	81	0	0	0	0	0	0	0	L	20-23+
10/08	at Steelers	S	9	5	4	0.0	0.0	0	0	0	0	0	0	0	0	0	0	0	0	0	0	0	0	0	0	0	W	30-9
10/15	Rams	S	6	5	1	0.0	0.0	1	1	0	0	0	0	0	0	0	0	0	0	0	0	0	0	0	0	0	L	17-27
10/22	at Colts	S	8	4	4	1.0	7.5	0	0	2	0	0	0	0	1	0	0	0	0	0	0	0	0	0	0	0	W	27-0
11/05	Bengals	S	1	1	0	0.0	0.0	0	0	0	0	0	0	0	0	0	0	0	0	0	0	0	0	0	0	0	W	23-7
11/12	Chargers	S	9	8	1	0.0	0.0	1	1	0	0	0	0	0	0	0	0	0	0	0	0	0	0	0	0	0	W	20-17+
11/19	at Browns	S	2	1	1	0.0	0.0	0	0	0	0	0	0	0	1	0	0	0	0	0	0	0	0	0	0	0	W	19-7
11/26	at Cardinals	S	3	3	0	0.0	0.0	0	0	0	0	0	0	0	0	0	0	0	0	0	0	0	0	0	0	0	L	24-27
12/03	Colts	S	5	3	2	0.0	0.0	0	0	0	0	0	0	0	0	0	0	0	0	0	0	0	0	0	0	0	W	30-10
12/10	Seahawks	S	6	5	1	0.0	0.0	0	0	0	0	0	0	0	0	0	0	0	0	0	0	0	0	0	0	0	W	30-24
12/17	Texans	S	2	1	1	0.0	0.0	0	0	0	0	0	0	0	1	0	0	0	0	0	0	0	0	0	0	0	W	45-7
12/24	at 49ers	S	3	3	0	0.0	0.0	0	0	0	0	0	0	0	0	0	0	0	0	0	0	0	0	0	0	0	L	33-44
12/31	at Titans	S	3	2	1	0.0	0.0	0	0	1	0	0	0	0	0	0	0	0	0	0	0	0	0	0	0	0	L	10-15
2017 TO	TALS	16-16	90	66	24	2.0	11.5	5	11	5	0	0	0	0	3	0	1	1	81	0	0	0	0	0	0	0	10-6	

- Overtime

2016 GAME-BY-GAME REGULAR-SEASON STATISTICS (JAGUARS)

						T/	ACKLE	S			- II	ITERC	EPTI	ONS			0. F	UMB				ST			MISC	;		
DATE	OPPONENT	P/S	TK	S	Α	SK	YDS	TFL	YDS	QBH	NO	YDS	LG	TD	PD	FF	FR	TD	YDS	TK	S	Α	FF	FR	S	Α	W/L	SCORE
09/11	Packers	P	0	0	0	0.0	0.0	0	0	0	0	0	0	0	0	0	0	0	0	0	0	0	0	0	0	0	L	23-27
09/18	at Chargers	P	2	2	0	0.0	0.0	0	0	0	0	0	0	0	0	0	0	0	0	0	0	0	0	0	0	0	L	14-38
09/25	Ravens	P	0	0	0	0.0	0.0	0	0	0	0	0	0	0	0	0	0	0	0	0	0	0	0	0	0	0	L	17-19
10/02	Colts	S	4	3	1	0.0	0.0	0	0	0	0	0	0	0	1	0	0	0	0	0	0	0	0	0	0	0	W	30-27
10/16	at Bears	S	1	1	0	0.0	0.0	0	0	0	0	0	0	0	0	0	0	0	0	1	1	0	0	0	0	0	W	17-16
10/23	Raiders	S	1	1	0	0.0	0.0	0	0	0	0	0	0	0	0	0	0	0	0	0	0	0	0	0	0	0	L	16-33
10/27	at Titans	S	0	0	0	0.0	0.0	0	0	0	0	0	0	0	0	0	0	0	0	0	0	0	0	0	0	0	L	22-36
11/06	at Chiefs	S	1	1	0	0.0	0.0	0	0	0	0	0	0	0	0	0	0	0	0	0	0	0	0	0	0	0	L	14-19
11/13	Texans	S	2	2	0	0.0	0.0	0	0	1	0	0	0	0	0	0	0	0	0	1	1	0	0	0	0	0	L	21-24
11/20	at Lions	P	3	2	1	0.0	0.0	1	1	0	0	0	0	0	0	0	0	0	0	0	0	0	0	0	0	0	L	19-26
11/27	at Bills	S	5	2	3	0.5	0.0	0	0	1	0	0	0	0	0	0	0	0	0	0	0	0	0	0	0	0	L	21-28
12/04	Broncos	S	1	1	0	0.0	0.0	0	0	0	0	0	0	0	0	0	0	0	0	0	0	0	0	0	0	0	L	10-20
12/11	Vikings	P	1	0	1	0.0	0.0	0	0	0	0	0	0	0	0	0	0	0	0	0	0	0	0	0	0	0	L	16-25
12/18	at Texans	P	1	1	0	0.0	0.0	0	0	0	0	0	0	0	0	0	0	0	0	0	0	0	0	0	0	0	L	20-21
12/24	Titans	S	0	0	0	0.0	0.0	0	0	0	0	0	0	0	0	0	0	0	0	0	0	0	0	0	0	0	W	38-17
01/01	at Colts	S	0	0	0	0.0	0.0	0	0	0	0	0	0	0	1	0	0	0	0	0	0	0	0	0	0	0	L	20-24
2016 TO	PIATE	16-10	22	16	6	0.5	0.0	- 1	1	2	0	n	n	n	2	n	n	n	0	2	2	n	n	n	Λ	n	2-12	



REGULAR SEASON COMPARISON: DEFENSIVE - MIAMI DOLPHINS

			1	ACKLES									MISC	
DATE OPP	W/L	GP/GS	TOT	SOLO	ASST	SACK	YDS.	INT	TFL	PD	QBH	TD	FF	FR
11/11/18 GB vs. MIA	Ŵ	S	6	5	1	0.0	0.0	0	0	0	0	0	0	0
TOTALS	1/0	1/1	6	5	1	0.0	0.0	0	0	0	0	0	0	0

				JOS	H JA	CKS	DN'S	NFL	REGU	LAR S	EASO	N DE	FENS	IVE S	TATI	STIC	S										
TACKLES INTERCEPTIONS O. FUMB ST																MIS	С										
															FR	S	Α										
2018 Packers 16 10 45 35 10 1 1 0.0 0.0 0 0 0 0 0 10 0 0 0 0 0 4 4 0 0 1															1	0	0										
2019	Packers	14	0	6	6	0	0	0	0.0	0.0	0	0	0	0	0	0	0	0	0	0	5	5	0	0	0	0	0
2020	Packers	12	5	24	21	3	1	1	0.0	0.0	0	0	0	0	0	2	0	0	0	0	2	0	2	0	0	0	0
2021	Packers	0	0	0	0	0	0	0	0.0		0	0	0	0	0	0	0	0	0	0	0	0	0	0	0	0	0
							We	ent fro	m Gr	een Ba	y to Ka	nsas	City.						·								
2021	Chiefs	2	0	3	1	2	0	0	0.0	0.0	0	0	0	0	0	0	0	0	0	0	1	0	1	0	0	0	0
2021	TOTAL	2	0	3	1	2	0	0	0.0	0.0	0	0	0	0	0	0	0	0	0	0	1	0	1	0	0	0	0
2022	Cardinals	0	0	0	0	0	0	0	0.0	0.0	0	0	0	0	0	0	0	0	0	0	0	0	0	0	0	0	0
NFL TO	TALS	44	15	78	63	15	2	2	0.0	0.0	0	0	0	0	0	12	0	0	0	0	12	9	3	0	1	0	0

				J	DSI	l JA	CKSO	N'S N	IFL P	OSTSI	EASON	DEF	ENSIV	E SI	ATIS	TICS											
							T	ACKLE	S				NTERC	EPT	IONS			0. F	UMB				ST			MIS	SC
DATE	TEAM	GP	GS	TK	S	Α	TFL	YDS	SK	YDS	QBH	NO	YDS	LG	TD	PD	FF	FR	TD	YDS	TK	S	Α	FF	FR	S	Α
2019	Packers	1	0	0	0	0	0	0	0.0	0.0	0	0	0	0	0	0	0	0	0	0	1	1	0	0	0	0	0
2020	Packers	0	0	0	0	0	0	0	0.0	0.0	0	0	0	0	0	0	0	0	0	0	0	0	0	0	0	0	0
2021	Chiefs	0	0	0	0	0	0	0	0.0	0.0	0	0	0	0	0	0	0	0	0	0	0	0	0	0	0	0	0
NFL TO	TALS	1	0	0	0	0	0	0	0.0	0.0	0	0	0	0	0	0	0	0	0	0	1	1	0	0	0	0	0

SINGLE-GAME HIGHS: DEFENSIVE

Total Tackles	9 at Minnesota Vikings, Nov 25, 2018	Tackles For Loss	1 at Houston Texans, Oct 25, 2020
	7 vs. Buffalo Bills, Sep 30, 2018		1 vs. Chicago Bears, Sep 09, 2018
Solo Tackles	7 at Minnesota Vikings, Nov 25, 2018	Special Teams Tackles	2 at San Francisco 49ers, Nov 24, 2019

5 at Tampa Bay Buccaneers, Oct 18, 2020 1 vs. Atlanta Falcons, Dec 09, 2018 1 vs. Pittsburgh Steelers, Dec 26, 2021 ...9 more at 1.

2 at New England Patriots, Nov 04, 2018 Special Teams Fumble Recoveries 1 at Chicago Bears, Dec 16, 2018

...2 more at 2.

Fumble Recoveries 1 at Buffalo Bills, Oct 09, 2022

SINGLE-GAME HIGHS - POSTSEASON: DEFENSIVE

Special Teams Tackles 1 at San Francisco 49ers, Jan 19, 2020

2022 GAME-BY-GAME REGULAR-SEASON STATISTICS (CARDINALS)

						T.	ACKLE	ES			ll ll	ITERC	EPTI	ONS		(0. Fl	JMB			5	T			MISC			
DATE	OPPONENT	P/S	TK	S	Α	SK	YDS	TFL	YDS	QBH	NO	YDS	LG	TD	PD	FF	FR	TD Y	YDS	TK	S	Α	FF	FR	S	Α	W/L	SCORE
09/11	Chiefs											NO.	ГОΝ	ROST	ΓER												L	21-44
09/18	at Raiders											NO.	ГОΝ	ROST	ΓER												W	29-23+
09/25	Rams											NO.	ГОΝ	ROST	ΓER												L	12-20
10/02	at Panthers											NO.	ГОΝ	ROST	ΓER												W	26-16
10/09	Eagles											NO.	ГОΝ	ROST	ΓER												L	17-20
10/16	at Seahawks											NO.	ГОΝ	ROST	ΓER												L	9-19
2022 TO	TALS		0	0	0	0.0	0.0	0	0	0	0	0	0	0	0	0	0	0	0	0	0	0	0	0	0	0	2-4	
+ - Overtin	ne																											

Passes Defensed

2021 GAME-BY-GAME REGULAR-SEASON STATISTICS (PACKERS/CHIEFS)

						T.	ACKLI	ES			- 1	NTERC	EPTI	ONS		0	. FU	IMB				ST			MIS	C		
DATE	OPPONENT	P/S	TK	S	A	SK	YDS	TFL	YDS	QBH	NO	YDS	LG	TD P	DI	FF I	R	TD Y	DS	ΤK	S	Α	FF	FR	S	Α	W/L	SCORE
09/12	at Saints													ROSTE													L	3-38
09/20	Lions											NO.	ΓON	ROSTE	R												W	35-17
09/26	at 49ers											NO.	ΓON	ROSTE	R												W	30-28
10/03	Steelers											NO.	ΓON	ROSTE	R												W	27-17
10/10	at Bengals											NO.	ΓON	ROSTE	R												W	25-22+
10/17	at Bears											NO.	ΓON	ROSTE	R												W	24-14
10/24	Football Team											NO.	ΓON	ROSTE	R												W	24-10
											We	nt from				efs.												
11/01	Giants											PRA	CTICE	SQUA	۱D												W	20-17
11/07	Packers											PRA	CTICE	SQUA	۱D												W	13-7
11/14	at Raiders											PRA	CTICE	SQUA	۱D												W	41-14
11/21	Cowboys											PRA	CTICE	E SQUA	۱D												W	19-9
12/05	Broncos											PRA	CTICE	SQUA	۱D												W	22-9
12/12	Raiders	P	1	0	1	0.0	0.0	0	0	0	0	0	0	0	0	0	0	0	0	0	0	0	0	0	0	0	W	48-9
12/16	at Chargers											PRA	CTICE	SQUA	۱D												W	34-28+
12/26	Steelers	P	2	1	1	0.0	0.0	0	0	0	0	0	0	0	0	0	0	0	0	1	0	1	0	0	0	0	W	36-10
01/02	at Bengals											PRA	CTICE	SQUA	۱Ď											- 1	L	31-34
01/08	at Broncos											PRA	CTICE	SQUA	۱D											- 1	W	28-24
2021 TO	TALS	2-0	3	1	2	0.0	0.0	0	0	0	0	0	0	0	0	0	0	0	0	1	0	1	0	0	0	0	15-2	
+ - Overtin	ne																											

2020 GAME-RY-GAME REGULAR-SEASON STATISTICS (PACKERS)

							WI III		CO LIE	IL IVL	иоы	01	.00.		0		, ,,,		,									
						TA	CKLE	S			II.	TERC	EPTI	ONS			0. F	UMB				ST			MIS	C		
DATE	OPPONENT	P/S	TK	S	Α	SK	YDS	TFL	YDS	QBH	NO	YDS	LG	TD	PD	FF	FR	TD	YDS	TK	S	Α	FF	FR	S	Α	W/L	SCORE
09/13	at Vikings	Р	0	0	0	0.0	0.0	0	0	0	0	0	0	0	0	0	0	0	0	0	0	0	0	0	0	0	W	43-34
09/20	Lions	Р	0	0	0	0.0	0.0	0	0	0	0	0	0	0	1	0	0	0	0	0	0	0	0	0	0	0	W	42-21
09/27	at Saints	Р	0	0	0	0.0	0.0	0	0	0	0	0	0	0	0	0	0	0	0	0	0	0	0	0	0	0	W	37-30
10/05	Falcons	Р	2	2	0	0.0	0.0	0	0	0	0	0	0	0	0	0	0	0	0	0	0	0	0	0	0	0	W	30-16
10/18	at Buccaneers	S	6	5	1	0.0	0.0	0	0	0	0	0	0	0	0	0	0	0	0	0	0	0	0	0	0	0	L	10-38
10/25	at Texans	S	4	4	0	0.0	0.0	1	1	0	0	0	0	0	0	0	0	0	0	0	0	0	0	0	0	0	W	35-20
11/01	Vikings	S	5	4	1	0.0	0.0	0	0	0	0	0	0	0	0	0	0	0	0	0	0	0	0	0	0	0	L	22-28
11/05	at 49ers	S	4	4	0	0.0	0.0	0	0	0	0	0	0	0	1	0	0	0	0	0	0	0	0	0	0	0	W	34-17
11/15	Jaguars	S	3	2	1	0.0	0.0	0	0	0	0	0	0	0	0	0	0	0	0	0	0	0	0	0	0	0	W	24-20
11/22	at Colts	Р	0	0	0	0.0	0.0	0	0	0	0	0	0	0	0	0	0	0	0	- 1	0	1	0	0	0	0	L	31-34+
11/29	Bears										G/	ME IN	IACT	IVE/I	NJÚ	RY											W	41-25
12/06	Eagles										G/	ME IN	IACT	IVE/I	NJU	RY											W	30-16
12/13	at Lions	Р	0	0	0	0.0	0.0	0	0	0	0	0	0	0	0	0	0	0	0	0	0	0	0	0	0	0	W	31-24
12/19	Panthers											- 1	NAC'	ΓΙΥΕ													W	24-16
12/27	Titans	Р	0	0	0	0.0	0.0	0	0	0	0	0	0	0	0	0	0	0	0	1	0	1	0	0	0	0	W	40-14
01/03	at Bears											- 1	NAC'	ΓΙΥΕ													W	35-16
2020 TO	TALS	12-5	24	21	3	0.0	0.0	1	1	0	0	0	0	0	2	0	0	0	0	2	0	2	0	0	0	0	13-3	
+ - Overtin	ne																											

																	•		•									
						T	ACKL	ES			ll.	ITERC	EPTI	ONS			0. F	UMB				ST			MIS	C		
DATE	OPPONENT	P/S	TK	S	Α	SK	YDS	TFL	YDS	QBH	NO	YDS	LG	TD	PD	FF	FR	TD	YDS	TK	S	Α	FF	FR	S	Α	W/L	SCORE
09/05	at Bears	P	0	0	0	0.0	0.0	0	0	0	0	0	0	0	0	0	0	0	0	0	0	0	0	0	0	0	W	10-3
09/15	Vikings	P	0	0	0	0.0	0.0	0	0	0	0	0	0	0	0	0	0	0	0	0	0	0	0	0	0	0	W	21-16
09/22	Broncos	P	1	1	0	0.0	0.0	0	0	0	0	0	0	0	0	0	0	0	0	0	0	0	0	0	0	0	W	27-16
09/26	Eagles	P	0	0	0	0.0	0.0	0	0	0	0	0	0	0	0	0	0	0	0	0	0	0	0	0	0	0	L	27-34
10/06	at Cowboys	P	2	2	0	0.0	0.0	0	0	0	0	0	0	0	0	0	0	0	0	0	0	0	0	0	0	0	W	34-24
10/14	Lions	P	0	0	0	0.0	0.0	0	0	0	0	0	0	0	0	0	0	0	0	0	0	0	0	0	0	0	W	23-22
10/20	Raiders	P	1	1	0	0.0	0.0	0	0	0	0	0	0	0	0	0	0	0	0	0	0	0	0	0	0	0	W	42-24
10/27	at Chiefs	P	0	0	0	0.0	0.0	0	0	0	0	0	0	0	0	0	0	0	0	0	0	0	0	0	0	0	W	31-24
11/03	at Chargers												INAC	TIVE													L	11-26
11/10	Panthers												INAC	TIVE													W	24-16
11/24	at 49ers	P	0	0	0	0.0	0.0	0	0	0	0	0	0	0	0	0	0	0	0	2	2	0	0	0	0	0	L	8-37
12/01	at Giants	P	1	1	0	0.0	0.0	0	0	0	0	0	0	0	0	0	0	0	0	1	1	0	0	0	0	0	W	31-13
12/08	Redskins	P	1	1	0	0.0	0.0	0	0	0	0	0	0	0	0	0	0	0	0	0	0	0	0	0	0	0	W	20-15
12/15	Bears	P	0	0	0	0.0	0.0	0	0	0	0	0	0	0	0	0	0	0	0	1	1	0	0	0	0	0	W	21-13
12/23	at Vikings	P	0	0	0	0.0	0.0	0	0	0	0	0	0	0	0	0	0	0	0	1	1	0	0	0	0	0	W	23-10
12/29	at Lions	P	0	0	0	0.0	0.0	0	0	0	0	0	0	0	0	0	0	0	0	0	0	0	0	0	0	0	W	23-20
2010 TO	TALC	14.0	6	6	0	0.0	0.0	0	0	0	0	0	0	0	n	0	0	0	0		_	0	0	n l	0	n	12 2	

						TA	CKLE:	S			- 11	TERC	EPTI	ONS			0. Fl	UMB				ST			MIS	C		
DATE	OPPONENT	P/S	TK	S	Α	SK	YDS	TFL	YDS	QBH	NO	YDS	LG	TD	PD	FF	FR	TD	YDS	TK	S	Α	FF	FR	S	Α	W/L/T	SCORE
09/09	Bears	S	3	3	0	0.0	0.0	1	1	0	0	0	0	0	0	0	0	0	0	0	0	0	0	0	0	0	W	24-23
09/16	Vikings	P	3	3	0	0.0	0.0	0	0	0	0	0	0	0	0	0	0	0	0	1	1	0	0	0	0	0	T	29-29
09/23	at Redskins	P	3	2	1	0.0	0.0	0	0	0	0	0	0	0	0	0	0	0	0	0	0	0	0	0	0	0	L	17-31
09/30	Bills	S	5	4	1	0.0	0.0	0	0	0	0	0	0	0	2	0	0	0	0	0	0	0	0	0	0	0	W	22-0
10/07	at Lions	S	2	2	0	0.0	0.0	0	0	0	0	0	0	0	1	0	0	0	0	0	0	0	0	0	0	0	L	23-31
10/15	49ers	P	1	1	0	0.0	0.0	0	0	0	0	0	0	0	0	0	0	0	0	1	1	0	0	0	0	0	W	33-30
10/28	at Rams	P	0	0	0	0.0	0.0	0	0	0	0	0	0	0	0	0	0	0	0	0	0	0	0	0	0	0	L	27-29
11/04	at Patriots	P	2	0	2	0.0	0.0	0	0	0	0	0	0	0	2	0	0	0	0	0	0	0	0	0	0	0	L	17-31
11/11	Dolphins	S	6	5	1	0.0	0.0	0	0	0	0	0	0	0	0	0	0	0	0	1	1	0	0	0	0	0	W	31-12
11/15	at Seahawks	S	2	2	0	0.0	0.0	0	0	0	0	0	0	0	0	0	0	0	0	0	0	0	0	0	0	0	L	24-27
11/25	at Vikings	S	8	5	3	0.0	0.0	0	0	0	0	0	0	0	0	0	0	0	0	0	0	0	0	0	0	0	L	17-24
12/02	Cardinals	S	2	2	0	0.0	0.0	0	0	0	0	0	0	0	1	0	0	0	0	0	0	0	0	0	0	0	L	17-20
12/09	Falcons	S	2	2	0	0.0	0.0	0	0	0	0	0	0	0	2	0	0	0	0	1	1	0	0	0	0	0	W	34-20
12/16	at Bears	S	5	3	2	0.0	0.0	0	0	0	0	0	0	0	0	0	0	0	0	0	0	0	0	1	0	0	L	17-24
12/23	at Jets	P	0	0	0	0.0	0.0	0	0	0	0	0	0	0	1	0	0	0	0	0	0	0	0	0	0	0	W	44-38+
12/30	Lions	S	1	1	0	0.0	0.0	0	0	0	0	0	0	0	1	0	0	0	0	0	0	0	0	0	0	0	L	0-31
2018 TO	TALS	16-10	45	35	10	0.0	0.0	1	1	0	0	0	0	0	10	0	0	0	0	4	4	0	0	1	0	0	6-9-1	

^{+ -} Overtime

2021 GAME-BY-GAME POSTSEASON STATISTICS (CHIEFS)

						T.	ACKLI	ES			I	NTERC	EPTI	IONS			0. F	UMB				ST			MIS	C		
DATE	OPPONENT	P/S	TK	S	Α	SK	YDS	TFL	YDS	QBH	NO	YDS	LG	TD	PD	FF	FR	TD	YDS	TK	S	Α	FF	FR	S	Α	W/L	SCORE
01/16	Steelers											PRA	CTIC	E SC	UAD												W	42-21
01/23	Bills											NO	T ON	ROS	TER												W	42-36+
2021 TO	PIAT		n	n	n	0.0	0.0	n	n	n	n	n	Λ	n	n	n	Λ	n	n	n	n	Λ	n	n	n	n	2-0	

2021 TOTALS + - Overtime

2020 GAME-BY-GAME POSTSEASON STATISTICS (PACKERS)

						T	ACKLI	ES			- 1	NTERC	EPT	ONS			0. F	UMB				ST			MIS	3		
DATE	OPPONENT	P/S	TK	S	Α	SK	YDS	TFL	YDS	QBH	NO	YDS	LG	TD	PD	FF	FR	TD	YDS	TK	S	Α	FF	FR	S	Α	W/L	SCORE
01/16	Rams												INAC	TIVE													W	32-18
01/24	Buccaneers												INAC	TIVE													L	26-31
2020 TC	TALS		0	0	0	0.0	0.0	0	0	0	0	0	0	0	0	0	0	0	0	0	0	0	0	0	0	0	1-1	

2019 GAME-BY-GAME POSTSEASON STATISTICS (PACKERS)

						T	ACKLE	S			ı	NTERC	EPTI	ONS			0. F	UMB				ST			MIS	C		
DATE	OPPONENT	P/S	TK	S	Α	SK	YDS	TFL	YDS	QBH	NO	YDS	LG	TD	PD	FF	FR	TD	YDS	TK	S	Α	FF	FR	S	Α	W/L	SCORE
01/12	Seahawks										(AME I	NAC'	ΓΙΥΕ	/INJ	JRY											W	28-23
01/19	at 49ers	P	0	0	0	0.0	0.0	0	0	0	0	0	0	0	0	0	0	0	0	1	1	0	0	0	0	0	L	20-37
2019 TO	PIATO	1-0	n	n	n	0.0	0.0	n	n	n	n	n	n	Λ	n	n	n	n	n	1	1	n	n	n	n	n	1-1	



TO DIONTAE JOHNSON

HEIGHT: 5-10 WEIGHT: 183 COLLEGE: Toledo BORN: July 5, 1996 BIRTHPLACE Ruskin, FL HOW ACQUIRED: 03a 19 NFL EXPERIENCE: 4th year



REGULAR SEASON COMPARISON: RECEIVING - MIAMI DOLPHINS

DATE OPP	W/L	GP/GS	REC	YDS.	AVG.	TD	LG	TGTS	YAC
10/28/19 PIT vs. MIA	W	S	5	84	16.8	1	45t	7	43
TOTALS	1/0	1/1	5	84	16.8	1	45t	7	43

		ا	DIONTAE .	JOHNSON'	S NFL REGU	LAR SEASON	I RUSHING	/RECEIVI	NG STATIST	ICS			
					REC	EIVING				RU	SHING		
DATE	TEAM	GP	GS	NO.	YDS.	AVG.	LG	TD	NO.	YDS.	AVG.	LG	TD
2019	Steelers	16	12	59	680	11.5	45t	5	4	41	10.3	17	0
2020	Steelers	15	13	88	923	10.5	47	7	3	15	5.0	9	0
2021	Steelers	16	14	107	1,161	10.9	50t	8	5	53	10.6	25	0
2022	Steelers	6	6	33	295	8.9	25	0	4	19	4.8	8	0
NFL TO	TALS	53	45	287	3,059	10.7	50T	20	16	128	8.0	25	0

			DIONT	AE JOHNS(ON'S NFL PO	STSEASON I	RUSHING/	RECEIVIN	G STATISTIC	S			
					REC	CEIVING				RU:	SHING		
DATE	TEAM	GP	GS	NO.	YDS.	AVG.	LG	TD	NO.	YDS.	AVG.	LG	TD
2020	Steelers	1	1	11	117	10.6	19	0	0	0	0.0	0	0
2021	Steelers	1	1	5	34	6.8	13t	1	0	0	0.0	0	0
NFL TO	TALS	2	2	16	151	9.4	19	1	0	0	0.0	0	0

			DIONTAE	JOHNSON'S	NFL REGU	LAR SEAS(N RETURN	STATISTICS	5			
			KICKOFF	RETURNS					PUNT RETU	RNS		
DATE	TEAM	RET.	YDS.	AVG.	LG	TD	NO.	FC	YDS.	AVG.	LG	TD
2019	Steelers	0	0	0.0	0	0	20	7	248	12.4	85t	1
2020	Steelers	1	24	24.0	24	ol	8	2	58	7.3	18	0
2021	Steelers	0	0	0.0	0	0	0	0	0	0.0	0	0
2022	Steelers	0	0	0.0	0	0	0	0	0	0.0	0	0
NFL TO	TALS	1	24	24.0	24	0	28	9	306	10.9	85T	1

			DIONTA	E JOHNSON	S NFL POS	STSEASON	RETURN STA	TISTICS				
			KICKOFF	RETURNS					PUNT RETUR	RNS		
DATE	TEAM	RET.	YDS.	AVG.	LG	TD	NO.	FC	YDS.	AVG.	LG	TD
2020	Steelers	0	0	0.0	0	0	0	0	0	0.0	0	0
2021	Steelers	0	0	0.0	0	0	0	0	0	0.0	0	0
NFL TO	TALS	0	0	0.0	0	0	0	0	0	0.0	0	0

SINGLE-GAME HIGHS: RUSHING/RECEIVING

Rush Attempts 2 vs. Tampa Bay Buccaneers, Oct 16, 2022

2 vs. New York Jets, Oct 02, 2022

...1 more at 2.

Rushing Yards 25 vs. Seattle Seahawks, Oct 17, 2021 17 vs. Cleveland Browns, Dec 01, 2019

Longest Runs 25 vs. Seattle Seahawks, Oct 17, 2021 17 vs. Cleveland Browns, Dec 01, 2019 Receptions 12 at Jacksonville Jaguars, Nov 22, 2020

9 at Cincinnati Bengals, Nov 28, 2021

...4 more at 9.

Receiving Yards 116 vs. Cincinnati Bengals, Nov 15, 2020 111 at Jacksonville Jaguars, Nov 22, 2020

Receiving Average 32.0 at Cleveland Browns, Jan 03, 2021 19.3 vs. Cincinnati Bengals, Nov 15, 2020

Longest Receptions 50 at Cleveland Browns, Oct 31, 2021

50t vs. Denver Broncos, Oct 10, 2021 Receiving TDs 2 vs. Baltimore Ravens, Dec 05, 2021

2 at Tennessee Titans, Oct 25, 2020 All-Purpose Yards 162 at Arizona Cardinals, Dec 08, 2019

 Kickoff Returns
 141 vs. Denver Broncos, Sep 20, 2020

 Kickoff Return Yards
 1 vs. Denver Broncos, Sep 20, 2020

 Kickoff Return Yards
 24 vs. Denver Broncos, Sep 20, 2020

ROOMING RECEIVING

Punt Return Yards

Longest Punt Return

Punt Returns

Longest Kickoff Return 24 vs. Denver Broncos, Sep 20, 2020 Fair Catches 3 vs. Buffalo Bills, Dec 15, 2019

2 at Cincinnati Bengals, Nov 24, 2019 86 at Arizona Cardinals, Dec 08, 2019 40 at New York Jets, Dec 22, 2019

85t at Arizona Cardinals, Dec 08, 2019 18 vs. Denver Broncos, Sep 20, 2020 4 at Cincinnati Bengals, Nov 24, 2019 3 at New York Giants, Sep 14, 2020

...2 more at 3.

Punt Return TDs 1 at Arizona Cardinals, Dec 08, 2019
Punt Return Average 13.3 at New York Jets, Dec 22, 2019
7.3 vs. Los Angeles Rams, Nov 10, 2019

Most TDs 2 vs. Baltimore Ravens, Dec 05, 2021 2 at Tennessee Titans, Oct 25, 2020

...1 more at 2.

Miscellaneous Tackles 1 at Green Bay Packers, Oct 03, 2021 1 at Cincinnati Bengals, Dec 21, 2020

...2 more at 1.

Longest Own Fumble Return 4 vs. Indianapolis Colts, Dec 27, 2020

SINGLE-GAME HIGHS - POSTSEASON: RECEIVING

Most TDs

Receptions 11 vs. Cleveland Browns, Jan 10, 2021 5 at Kansas City Chiefs, Jan 16, 2022

Receiving Yards 117 vs. Cleveland Browns, Jan 10, 2021 34 at Kansas City Chiefs, Jan 16, 2022

Receiving Average 10.6 vs. Cleveland Browns, Jan 10, 2021 6.8 at Kansas City Chiefs, Jan 16, 2022

Longest Receptions 19 vs. Cleveland Browns, Jan 10, 2021 15 vs. Cleveland Browns, Jan 10, 2021 15 vs. Cleveland Browns, Jan 10, 2021 15 vs. Cleveland Browns, Jan 10, 2021

13t at Kansas City Chiefs, Jan 16, 2022

Receiving TDs 1 at Kansas City Chiefs, Jan 16, 2022 All-Purpose Yards 117 vs. Cleveland Browns, Jan 10, 2021

> 34 at Kansas City Chiefs, Jan 16, 2022 1 at Kansas City Chiefs, Jan 16, 2022

100-YARD RECEIVING GAMES (5): REGULAR SEASON

TEAM	NO.	YDS.	AVG.	LG	TD
BENGALS	6	116	19.3	46	1
at Jaguars	12	111	9.3	23	0
RAIDERS	9	105	11.7	41	0
at Chargers	7	101	14.4	32	1
RAVENS	8	105	13.1	29t	2
	BENGALS at Jaguars RAIDERS at Chargers	BENGALS 6 at Jaguars 12 RAIDERS 9 at Chargers 7	TEAM NO. YDS. BENGALS 6 116 at Jaguars 12 111 RAIDERS 9 105 at Chargers 7 101	BENGALS 6 116 19.3 at Jaguars 12 111 9.3 RAIDERS 9 105 11.7 at Chargers 7 101 14.4	TEAM NO. YDS. AVG. LG BENGALS 6 116 19.3 46 at Jaguars 12 111 9.3 23 RAIDERS 9 105 11.7 41 at Chargers 7 101 14.4 32

100-YARD RECEIVING GAMES (1): POSTSEASON

DATE	TEAM	NO.	YDS.	AVG.	LG	TD
01/10/21	BROWNS	11	117	10.6	19	0

				REC	EIVING				RU:	SHING				
DATE	OPPONENT	P/S	NO.	YDS.	AVG.	LG	TD	NO.	YDS.	AVG.	LG	TD	W/L	SCORE
09/11	at Bengals	S	7	55	7.9	25	0	0	0	0.0	0	0	W	23-20+
09/18	Patriots	S	6	57	9.5	17	0	0	0	0.0	0	0	L	14-17
09/22	at Browns	S	8	84	10.5	16	0	0	0	0.0	0	0	L	17-29
10/02	Jets	S	2	11	5.5	6	0	2	11	5.5	8	0	L	20-24
10/09	at Bills	S	5	60	12.0	23	0	0	0	0.0	0	0	L	3-38
10/16	Buccaneers	S	5	28	5.6	9	0	2	8	4.0	5	0	W	20-18
2022 TO	TALS	6-6	33	295	8.9	25	0	4	19	4.8	8	0	2-4	

				REC	EIVING				RU	SHING				
DATE	OPPONENT	P/S	NO.	YDS.	AVG.	LG	TD	NO.	YDS.	AVG.	LG	TD	W/L/T	SCORE
09/12	at Bills	S	5	36	7.2	14	1	0	0	0.0	0	0	W	23-16
09/19	Raiders	S	9	105	11.7	41	0	0	0	0.0	0	0	L	17-26
09/26	Bengals					ON	INACTIVE	LIST					L	10-24
10/03	at Packers	S	9	92	10.2	45t	1	0	0	0.0	0	0	L	17-27
10/10	Broncos	S	2	72	36.0	50t	1	0	0	0.0	0	0	W	27-19
10/17	Seahawks	S	9	71	7.9	23	0	1	25	25.0	25	0	W	23-20+
10/31	at Browns	S	6	98	16.3	50	0	0	0	0.0	0	0	W	15-10
11/08	Bears	P	5	56	11.2	22	0	2	11	5.5	11	0	W	29-27
11/14	Lions	S	7	83	11.9	36	0	0	0	0.0	0	0	T	16-16
11/21	at Chargers	S	7	101	14.4	32	1	0	0	0.0	0	0	L	37-41
11/28	at Bengals	S	9	95	10.6	16	0	0	0	0.0	0	0	L	10-41
12/05	Ravens	S	8	105	13.1	29t	2	0	0	0.0	0	0	W	20-19
12/09	at Vikings	S	5	76	15.2	37	0	1	7	7.0	7	0	L	28-36
12/19	Titans	s	5	38	7.6	16	0	1	10	10.0	10	0	W	19-13
12/26	at Chiefs	S	6	51	8.5	18	1	0	0	0.0	0	0	L	10-36
01/03	Browns	s	8	31	3.9	10	1	0	0	0.0	0	0	W	26-14
01/09	at Ravens	Р	7	51	7.3	16	0	0	0	0.0	0	0	W	16-13+
2021 TO	TALS	16-14	107	1,161	10.9	50T	8	5	53	10.6	25	0	9-7-1	
+ - Overtin	ne													

2020 GAME-BY-GAME REGULAR-SEASON STATISTICS (STEELERS)

				REC	EIVING				RUS	SHING				
DATE	OPPONENT	P/S	NO.	YDS.	AVG.	LG	TD	NO.	YDS.	AVG.	LG	TD	W/L	SCORE
09/14	at Giants	S	6	57	9.5	18	0	0	0	0.0	0	0	W	26-16
09/20	Broncos	S	8	92	11.5	28t	1	0	0	0.0	0	0	W	26-21
09/27	Texans	S	0	0	0.0	0	0	1	9	9.0	9	0	W	28-21
10/11	Eagles	S	1	-2	-2.0	-2	0	0	0	0.0	0	0	W	38-29
10/18	Browns					40	INACTIV	/E LIST					W	38-7
10/25	at Titans	S	9	80	8.9	14	2	0	0	0.0	0	0	W	27-24
11/01	at Ravens	S	1	6	6.0	6	0	0	0	0.0	0	0	W	28-24
11/08	at Cowboys	S	6	77	12.8	42	0	1	4	4.0	4	0	W	24-19
11/15	Bengals	S	6	116	19.3	46	1	0	0	0.0	0	0	W	36-10
11/22	at Jaguars	S	12	111	9.3	23	0	0	0	0.0	0	0	W	27-3
12/02	Ravens	S	8	46	5.8	11	0	0	0	0.0	0	0	W	19-14
12/07	Football Team	Р	8	71	8.9	17	1	0	0	0.0	0	0	L	17-23
12/13	at Bills	S	4	40	10.0	17	0	0	0	0.0	0	0	L	15-26
12/21	at Bengals	S	8	59	7.4	23t	1	0	0	0.0	0	0	L	17-27
12/27	Colts	S	8	74	9.3	39t	1	1	2	2.0	2	0	W	28-24
01/03	at Browns	P	3	96	32.0	47	0	0	0	0.0	0	0	L	22-24
2020 TO	TALS	15-13	88	923	10.5	47	7	3	15	5.0	9	0	12-4	

				REC	EIVING				RU:	SHING				
DATE	OPPONENT	P/S	NO.	YDS.	AVG.	LG	TD	NO.	YDS.	AVG.	LG	TD	W/L	SCORE
09/08	at Patriots	Р	3	25	8.3	9	0	0	0	0.0	0	0	L	3-33
09/15	Seahawks	P	1	17	17.0	17	0	0	0	0.0	0	0	L	26-28
09/22	at 49ers	S	3	52	17.3	39t	1	1	6	6.0	6	0	L	20-24
09/30	Bengals	S	6	77	12.8	43t	1	0	0	0.0	0	0	W	27-3
10/06	Ravens	S	5	27	5.4	13	0	0	0	0.0	0	0	L	23-26+
10/13	at Chargers	S	2	14	7.0	7	0	0	0	0.0	0	0	W	24-17
10/28	Dolphins	S	5	84	16.8	45t	1	0	0	0.0	0	0	W	27-14
11/03	Colts	S	1	3	3.0	3	0	1	2	2.0	2	0	W	26-24
11/10	Rams	S	4	64	16.0	30	0	0	0	0.0	0	0	W	17-12
11/14	at Browns	S	2	17	8.5	13	0	0	0	0.0	0	0	L	7-21
11/24	at Bengals	P	3	29	9.7	14	0	0	0	0.0	0	0	W	16-10
12/01	Browns	S	1	14	14.0	14	0	1	17	17.0	17	0	W	20-13
12/08	at Cardinals	S	6	60	10.0	18	1	1	16	16.0	16	0	W	23-17
12/15	Bills	P	5	62	12.4	29	0	0	0	0.0	0	0	L	10-17
12/22	at Jets	S	8	81	10.1	29t	1	0	0	0.0	0	0	L	10-16
12/29	at Ravens	S	4	54	13.5	21	0	0	0	0.0	0	0	L	10-28
2019 TO	TALS	16-12	59	680	11.5	45T	5	4	41	10.3	17	0	8-8	

				KICKOFF	RETURNS					PUNT RETU	IRNS				
DATE	OPPONENT	P/S	RET	YDS	AVG	LG	TD	NO	FC	YDS	AVG	LG	TD	W/L	SCORE
09/12	at Bills	S	0	0	0.0	0	0	0	0	0	0.0	0	0	W	23-16
09/19	Raiders	S	0	0	0.0	0	0	0	0	0	0.0	0	0	L	17-26
09/26	Bengals						ON IN	ACTIVE LIST						L	10-24
10/03	at Packers	S	0	0	0.0	0	0	0	0	0	0.0	0	0	L	17-27
10/10	Broncos	S	0	0	0.0	0	0	0	0	0	0.0	0	0	W	27-19
10/17	Seahawks	S	0	0	0.0	0	0	0	0	0	0.0	0	0	W	23-20+
10/31	at Browns	S	0	0	0.0	0	0	0	0	0	0.0	0	0	W	15-10
11/08	Bears	P	0	0	0.0	0	0	0	0	0	0.0	0	0	W	29-27
11/14	Lions	S	0	0	0.0	0	0	0	0	0	0.0	0	0	T	16-16
11/21	at Chargers	S	0	0	0.0	0	0	0	0	0	0.0	0	0	L	37-41
11/28	at Bengals	S	0	0	0.0	0	0	0	0	0	0.0	0	0	L	10-41
12/05	Ravens	S	0	0	0.0	0	0	0	0	0	0.0	0	0	W	20-19
12/09	at Vikings	S	0	0	0.0	0	0	0	0	0	0.0	0	0	L	28-36
12/19	Titans	S	0	0	0.0	0	0	0	0	0	0.0	0	0	W	19-13
12/26	at Chiefs	S	0	0	0.0	0	0	0	0	0	0.0	0	0	L	10-36
01/03	Browns	S	0	0	0.0	0	0	0	0	0	0.0	0	0	W	26-14
01/09	at Ravens	P	0	0	0.0	0	0	0	0	0	0.0	0	0	W	16-13+
2021 TO	TALS	16-14	0	0	0.0	0	0	0	0	0	0.0	0	0	9-7	

+ - Overtime

2020 GAME-BY-GAME REGULAR-SEASON STATISTICS (STEELERS)

				KICKOFI	F RETURNS					PUNT RETU	JRNS				
DATE	OPPONENT	P/S	RET	YDS	AVG	LG	TD	NO	FC	YDS	AVG	LG	TD	W/L	SCORE
09/14	at Giants	S	0	0	0.0	0	0	3	1	13	4.3	12	0	W	26-16
09/20	Broncos	S	1	24	24.0	24	0	2	0	25	12.5	18	0	W	26-21
09/27	Texans	S	0	0	0.0	0	0	0	1	0	0.0	0	0	W	28-21
10/11	Eagles	S	0	0	0.0	0	0	2	0	12	6.0	6	0	W	38-29
10/18	Browns						ON INA	CTIVE LIST						W	38-7
10/25	at Titans	S	0	0	0.0	0	0	0	0	0	0.0	0	0	W	27-24
11/01	at Ravens	S	0	0	0.0	0	0	0	0	0	0.0	0	0	W	28-24
11/08	at Cowboys	S	0	0	0.0	0	0	0	0	0	0.0	0	0	W	24-19
11/15	Bengals	S	0	0	0.0	0	0	0	0	0	0.0	0	0	W	36-10
11/22	at Jaguars	S	0	0	0.0	0	0	0	0	0	0.0	0	0	W	27-3
12/02	Ravens	S	0	0	0.0	0	0	0	0	0	0.0	0	0	W	19-14
12/07	Football Team	P	0	0	0.0	0	0	0	0	0	0.0	0	0	L	17-23
12/13	at Bills	S	0	0	0.0	0	0	0	0	0	0.0	0	0	L	15-26
12/21	at Bengals	S	0	0	0.0	0	0	0	0	0	0.0	0	0	L	17-27
12/27	Colts	S	0	0	0.0	0	0	1	0	8	8.0	8	0	W	28-24
01/03	at Browns	P	0	0	0.0	0	0	0	0	0	0.0	0	0	L	22-24
2020 TO	TALS	15-13	1	24	24.0	24	0	8	2	58	7.3	18	0	12-4	

2019 GAME-BY-GAME REGULAR-SEASON STATISTICS (STEELERS)

				KICKOFF	RETURNS					PUNT RET	URNS				
DATE	OPPONENT	P/S	RET	YDS	AVG	LG	TD	NO	FC	YDS	AVG	LG	TD	W/L	SCORE
09/08	at Patriots	Р	0	0	0.0	0	0	0	0	0	0.0	0	0	L	3-33
09/15	Seahawks	P	0	0	0.0	0	0	1	0	11	11.0	11	0	L	26-28
09/22	at 49ers	S	0	0	0.0	0	0	0	0	0	0.0	0	0	L	20-24
09/30	Bengals	S	0	0	0.0	0	0	0	0	0	0.0	0	0	W	27-3
10/06	Ravens	S	0	0	0.0	0	0	0	0	0	0.0	0	0	L	23-26+
10/13	at Chargers	S	0	0	0.0	0	0	0	0	0	0.0	0	0	W	24-17
10/28	Dolphins	S	0	0	0.0	0	0	0	0	0	0.0	0	0	W	27-14
11/03	Colts	S	0	0	0.0	0	0	0	0	0	0.0	0	0	W	26-24
11/10	Rams	S	0	0	0.0	0	0	3	0	22	7.3	14	0	W	17-12
11/14	at Browns	S	0	0	0.0	0	0	1	1	10	10.0	10	0	L	7-21
11/24	at Bengals	Р	0	0	0.0	0	0	4	2	21	5.3	7	0	W	16-10
12/01	Browns	S	0	0	0.0	0	0	2	0	14	7.0	13	0	W	20-13
12/08	at Cardinals	S	0	0	0.0	0	0	2	1	86	43.0	85t	1	W	23-17
12/15	Bills	P	0	0	0.0	0	0	2	3	20	10.0	13	0	L	10-17
12/22	at Jets	S	0	0	0.0	0	0	3	0	40	13.3	17	0	L	10-16
12/29	at Ravens	S	0	0	0.0	0	0	2	0	24	12.0	13	0	L	10-28
2019 TO	OTALS	16-12	0	0	0.0	0	0	20	7	248	12.4	85T	1	8-8	

+ - Overtime



				JA	MIR	JO	NES'	NFL I	REGL	ILAR S	EASO	N DE	FENSI	VE S	TATIS	STICS	6										
							TA	CKLE	S			I	NTERC	EPTI	ONS			0. F	UMB				ST			MIS	C
DATE	TEAM	GP	GS	TK	S	Α	TFL	YDS	SK	YDS	QBH	NO	YDS	LG	TD	PD	FF	FR	TD	YDS	TK	S	Α	FF	FR	S	Α
2020	Texans	0	0	0	0	0	0	0	0.0	0.0	0	0	0	0	0	0	0	0	0	0	0	0	0	0	0	0	0
2021	Steelers	3	1	1	1	0	0	0	0.0	0.0	1	0	0	0	0	0	0	0	0	0	2	2	0	0	0	0	0
Went from Pittsburgh to L.A. Rams.																											
2021	Rams	10	0	3	1	2	0	0	0.0	0.0	1	0	0	0	0	0	0	0	0	0	2	2	0	0	0	0	0
							Ŵ	ent fr	om L	A. Rai	ns to Ĵ	acks	onville														
2021	Jaguars	2	0	2	1	1	0	0	0.0	0.0	0	0	0	0	0	0	0	0	0	0	0	0	0	0	0	0	0
2021	TOTAL	15	1	6	3	3	0	0	0.0	0.0	2	0	0	0	0	0	0	0	0	0	4	4	0	0	0	0	0
2022	Jaguars	0	0	0	0	0	0	0	0.0	0.0	0	0	0	0	0	0	0	0	0	0	0	0	0	0	0	0	0
NFL TO	TALS	15	1	6	3	3	0	0	0.0	0.0	2	0	0	0	0	0	0	0	0	0	4	4	0	0	0	0	0

SINGLE-GAME HIGHS: DEFENSIVE

Total Tackles 2 at Cleveland Browns, Sep 22, 2022

2 at New England Patriots, Jan 02, 2022

Solo Tackles 2 at Cleveland Browns, Sep 22, 2022

1 at Pittsburgh Steelers, Sep 18, 2022

...3 more at 1.

Passes Defensed 1 at Cincinnati Bengals, Sep 11, 2022 Special Teams Tackles 1 at Cincinnati Bengals, Sep 11, 2022

1 at Cincinnati Bengals, Sep 11, 2022 1 vs. Tennessee Titans, Nov 07, 2021

...3 more at 1.

2021 GAME-BY-GAME REGULAR-SEASON STATISTICS (STEELERS/RAMS/JAGUARS)


						T	ACKLE	ES			l I	NTERC	EPTI	ONS			0. FI	UMB				ST			MIS	C		
DATE	OPPONENT	P/S	TK	S	Α	SK	YDS	TFL	YDS	QBH	NO	YDS	LG	TD	PD	FF	FR	TD	YDS	TK	S	Α	FF	FR	S	Α	W/L	SCORE
09/12	at Bills	Р	0	0	0	0.0	0.0	0	0	0	0	0	0	0	0	0	0	0	0	0	0	0	0	0	0	0	W	23-16
09/19	Raiders	P	1	1	0	0.0	0.0	0	0	1	0	0	0	0	0	0	0	0	0	1	1	0	0	0	0	0	L	17-26
09/26	Bengals	S	0	0	0	0.0	0.0	0	0	0	0	0	0	0	0	0	0	0	0	1	1	0	0	0	0	0	L	10-24
											We	nt fron				lams.												
10/03	Cardinals											ONI		TIVE I													L	20-37
10/07	at Seahawks	P	0	0	0	0.0	0.0	0	0	0	0	0	0	0	0	0	0	0	0	0	0	0	0	0	0	0	W	26-17
10/17	at Giants	P	1	0	1	0.0	0.0	0	0	1	0	0	0	0	0	0	0	0	0	1	1	0	0	0	0	0	W	38-11
10/24	Lions	P	1	1	0	0.0	0.0	0	0	0	0	0	0	0	0	0	0	0	0	0	0	0	0	0	0	0	W	28-19
10/31	at Texans	P	0	0	0	0.0	0.0	0	0	0	0	0	0	0	0	0	0	0	0	0	0	0	0	0	0	0	W	38-22
11/07	Titans	P	0	0	0	0.0	0.0	0	0	0	0	0	0	0	0	0	0	0	0	1	1	0	0	0	0	0	L	16-28
11/15	at 49ers	P	0	0	0	0.0	0.0	0	0	0	0	0	0	0	0	0	0	0	0	0	0	0	0	0	0	0	L	10-31
11/28	at Packers	P	0	0	0	0.0	0.0	0	0	0	0	0	0	0	0	0	0	0	0	0	0	0	0	0	0	0	L	28-36
12/05	Jaguars	P	1	0	1	0.0	0.0	0	0	0	0	0	0	0	0	0	0	0	0	0	0	0	0	0	0	0	W	37-7
12/13	at Cardinals	P	0	0	0	0.0	0.0	0	0	0	0	0	0	0	0	0	0	0	0	0	0	0	0	0	0	0	W	30-23
12/21	Seahawks	P	0	0	0	0.0	0.0	0	0	0	0	0	0	0	0	0	0	0	0	0	0	0	0	0	0	0	W	20-10
12/26	at Vikings											DI	D NO	T PL/	۱Y												W	30-23
	-										We	nt fror	n Ran	ns to	Jag	uars.												
01/02	at Patriots	P	2	1	1	0.0	0.0	0	0	0	0	0	0	0	0	0	0	0	0	0	0	0	0	0	0	0	L	10-50
01/09	Colts	Р	0	0	0	0.0	0.0	0	0	0	0	0	0	0	0	0	0	0	0	0	0	0	0	0	0	0	W	26-11
2021 TO	TALS	15-1	6	3	3	0.0	0.0	0	0	2	0	0	0	0	0	0	0	0	0	4	4	0	0	0	0	0	10-7	





HEIGHT: 6-2 WEIGHT: 222 COLLEGE: Southern Utah BORN: May 10, 1993

BIRTHPLACE Henderson, NV HOW ACQUIRED: D4'16 NFL EXPERIENCE: 7th year



MILES KILLEBREW'S NFL REGULAR SEASON DEFENSIVE STATISTICS GS 0 FR 0 0 0 0 0 0 0 0 0 0 0 S 0 0 0 0 0 0 A 0 0 0 0 0 0 2016 0 0.0 Lions 16 20 31 0 5 0 6 0 15 25 0 5 0 5 5 6 0 0 0 0 1 0 0 0 1 0 0.0 0 1 0 0 0 0 0 1 0 0 0 0 0 0 0 0 0 0 0 0 0 0 0 0 8 7 7 15 12 7 2 58 8 7 5 13 10 4 1 0 2 2 2 3 0 0 0 0 0 0 0 1 0 0 0 0 0 1 5 0 0 0 0 0 000000 0.0 0.0 0.0 0.0 2017 Lions 16 3 0 1 0 0 4 0 0 0 0 0 0.0 35 0 0 0 0 35t 0 0 0 0 0.0 0.0 0.0 0.0 2018 Lions 16 00000 2010 15 Lione 2020 Lions 15 2021 Steelers 17 0.0 0 0.0 0.0 2022 6 Steelers NFL TOTALS 50

				MI	LES	KII	LLEBF	REW'S	NFL	POST	SEASO	N DI	FENS	IVE S	TAT	STIC	S										
							T	ACKLE	S				NTERO	EPTI	ONS			0. F	UMB				ST			MIS	C
DATE	TEAM	GP	GS	TK	S	Α	TFL	YDS	SK	YDS	QBH	NO	YDS	LG	TD	PD	FF	FR	TD	YDS	TK	S	Α	FF	FR	S	Α
2016	Lions	1	0	1	1	0	0	0	0.0	0.0	0	0	0	0	0	0	0	0	0	0	0	0	0	0	0	0	0
2021	Steelers	1	0	1	0	1	0	0	0.0	0.0	0	0	0	0	0	0	0	0	0	0	2	1	1	0	0	0	0
NFL TO	TALS	2	0	2	1	1	0	0	0.0	0.0	0	0	0	0	0	0	0	0	0	0	2	1	1	0	0	0	0

SINGLE-GAME HIGHS: DEFENSIVE

Total Tackles	8 vs. Atlanta Falcons, Sep 24, 2017	Tackles For Loss	1 at Minnesota Vikings, Dec 09, 2021
	5 vs. Jacksonville Jaguars, Nov 20, 2016		1 vs. Arizona Cardinals, Sep 10, 2017
Solo Tackles	7 vs. Atlanta Falcons, Sep 24, 2017	Interceptions	1 vs. Arizona Cardinals, Sep 10, 2017
	4 vs. Minnesota Vikings, Nov 24, 2016		1 at New Orleans Saints, Dec 04, 2016
	1 more at 4.	Interception Return Yards	35 vs. Arizona Cardinals, Sep 10, 2017
Passes Defensed	2 at Minnesota Vikings, Oct 01, 2017		7 at New Orleans Saints, Dec 04, 2016
	2 vs. Arizona Cardinals, Sep 10, 2017	Special Teams Tackles	2 at Cleveland Browns, Oct 31, 2021
Forced Fumbles	1 at New Orleans Saints, Oct 15, 2017		2 at Green Bay Packers, Oct 03, 2021
			11 more at 2.

SINGLE-GAME HIGHS - POSTSEASON: DEFENSIVE

Total Tackles 1 at Kansas City Chiefs, Jan 16, 2022 Special Teams Tackles 2 at Kansas City Chiefs, Jan 16, 2022

1 at Seattle Seahawks, Jan 07, 2017

1 at Seattle Seahawks, Jan 07, 2017 Solo Tackles

						T	ACKL	S			ll ll	ITERC	EPTI	ONS			0. F	UMB				ST			MIS	C		
DATE	OPPONENT	P/S	TK	S	Α	SK	YDS	TFL	YDS	QBH	NO	YDS	LG	TD	PD	FF	FR	TD	YDS	TK	S	Α	FF	FR	S	Α	W/L	SCORE
09/11	at Bengals	P	0	0	0	0.0	0.0	0	0	0	0	0	0	0	0	0	0	0	0	0	0	0	0	0	0	0	W	23-20+
09/18	Patriots	P	0	0	0	0.0	0.0	0	0	0	0	0	0	0	0	0	0	0	0	0	0	0	0	0	0	0	L	14-17
09/22	at Browns	P	0	0	0	0.0	0.0	0	0	0	0	0	0	0	0	0	0	0	0	1	1	0	0	0	0	0	L	17-29
10/02	Jets	P	0	0	0	0.0	0.0	0	0	0	0	0	0	0	0	0	0	0	0	0	0	0	0	0	0	0	L	20-24
10/09	at Bills	P	0	0	0	0.0	0.0	0	0	0	0	0	0	0	0	0	0	0	0	0	0	0	0	0	0	0	L	3-38
10/16	Buccaneers	P	0	0	0	0.0	0.0	0	0	0	0	0	0	0	0	0	0	0	0	1	0	1	0	0	0	0	W	20-18
2022 TO	PIATO	6-0	n	n	n	0.0	0.0	n	n	n	n	n	n	Λ	n	n	Λ	n	n	2	1	1	n	n	n	n	2-4	

						T	ACKLE	S			l)	ITERC	EPTI	DNS			0. F	JMB				ST			MISO	;		
DATE	OPPONENT	P/S	TK	S	Α	SK	YDS	TFL	YDS	QBH	NO	YDS	LG	TD	PD	FF	FR	TD	YDS	TK	S	Α	FF	FR	S	Α	W/L	SCORE
09/12	at Bills	Р	0	0	0	0.0	0.0	0	0	0	0	0	0	0	0	0	0	0	0	0	0	0	0	0	0	0	W	23-16
09/19	Raiders	P	0	0	0	0.0	0.0	0	0	0	0	0	0	0	0	0	0	0	0	0	0	0	0	0	0	0	L	17-26
09/26	Bengals	P	0	0	0	0.0	0.0	0	0	0	0	0	0	0	0	0	0	0	0	0	0	0	0	0	0	0	L	10-24
10/03	at Packers	P	0	0	0	0.0	0.0	0	0	0	0	0	0	0	0	0	0	0	0	2	1	1	0	0	0	0	L	17-27
10/10	Broncos	P	0	0	0	0.0	0.0	0	0	0	0	0	0	0	0	0	0	0	0	0	0	0	0	0	0	0	W	27-19
10/17	Seahawks	P	0	0	0	0.0	0.0	0	0	0	0	0	0	0	0	0	0	0	0	1	0	1	0	0	0	0	W	23-20+
10/31	at Browns	P	0	0	0	0.0	0.0	0	0	0	0	0	0	0	0	0	0	0	0	2	2	0	0	0	0	0	W	15-10
11/08	Bears	P	0	0	0	0.0	0.0	0	0	0	0	0	0	0	0	0	0	0	0	0	0	0	0	0	0	0	W	29-27
11/14	Lions	P	1	1	0	0.0	0.0	0	0	0	0	0	0	0	0	0	0	0	0	0	0	0	0	0	0	0	T	16-16
11/21	at Chargers	P	0	0	0	0.0	0.0	0	0	0	0	0	0	0	0	0	0	0	0	- 1	1	0	0	0	0	0	L	37-41
11/28	at Bengals	P	0	0	0	0.0	0.0	0	0	0	0	0	0	0	0	0	0	0	0	0	0	0	0	0	0	0	L	10-41
12/05	Ravens	P	0	0	0	0.0	0.0	0	0	0	0	0	0	0	0	0	0	0	0	- 1	0	1	0	0	0	0	W	20-19
12/09	at Vikings	P	2	2	0	0.0	0.0	1	0	0	0	0	0	0	0	0	0	0	0	0	0	0	0	0	0	0	L	28-36
12/19	Titans	P	1	1	0	0.0	0.0	0	0	0	0	0	0	0	0	0	0	0	0	0	0	0	0	0	0	0	W	19-13
12/26	at Chiefs	P	0	0	0	0.0	0.0	0	0	0	0	0	0	0	0	0	0	0	0	0	0	0	0	0	0	0	L	10-36
01/03	Browns	P	0	0	0	0.0	0.0	0	0	0	0	0	0	0	0	0	0	0	0	0	0	0	0	0	0	0	W	26-14
01/09	at Ravens	Р	2	1	1	0.0	0.0	0	0	0	0	0	0	0	0	0	0	0	0	0	0	0	0	0	0	0	W	16-13+
2021 TO	TALS	17-0	6	5	1	0.0	0.0	1	0	0	0	0	0	0	0	0	0	0	0	7	4	3	0	0	0	0	9-7-1	

+ - Overtime

2020 GAME-BY-GAME REGULAR-SEASON STATISTICS (LIONS)

						T.	ACKLI	ES			- II	ITERC	EPTI	ONS			0. Fl	JMB				T			MISC	;		
DATE	OPPONENT	P/S	TK	S	Α	SK	YDS	TFL	YDS	QBH	NO	YDS	LG	TD	PD	FF	FR	TD	YDS	TK	S	Α	FF	FR	S	Α	W/L	SCORE
09/13	Bears	Р	0	0	0	0.0	0.0	0	0	0	0	0	0	0	0	0	0	0	0	0	0	0	0	0	0	0	L	23-27
09/20	at Packers	Р	0	0	0	0.0	0.0	0	0	0	0	0	0	0	0	0	0	0	0	0	0	0	0	0	0	0	L	21-42
09/27	at Cardinals	Р	0	0	0	0.0	0.0	0	0	0	0	0	0	0	0	0	0	0	0	1	1	0	0	0	0	0	W	26-23
10/04	Saints	Р	0	0	0	0.0	0.0	0	0	0	0	0	0	0	0	0	0	0	0	2	2	0	0	0	0	0	L	29-35
10/18	at Jaguars	Р	0	0	0	0.0	0.0	0	0	0	0	0	0	0	0	0	0	0	0	2	0	2	0	0	0	0	W	34-16
10/25	at Falcons											ON	INAC	TIVE	LIST												W	23-22
11/01	Colts	P	0	0	0	0.0	0.0	0	0	0	0	0	0	0	0	0	0	0	0	1	1	0	0	0	0	0	L	21-41
11/08	at Vikings	P	0	0	0	0.0	0.0	0	0	0	0	0	0	0	0	0	0	0	0	1	1	0	0	0	0	0	L	20-34
11/15	Football Team	P	0	0	0	0.0	0.0	0	0	0	0	0	0	0	0	0	0	0	0	1	1	0	0	0	0	0	W	30-27
11/22	at Panthers	P	0	0	0	0.0	0.0	0	0	0	0	0	0	0	0	0	0	0	0	1	1	0	0	0	0	0	L	0-20
11/26	Texans	P	0	0	0	0.0	0.0	0	0	0	0	0	0	0	0	0	0	0	0	0	0	0	0	0	0	0	L	25-41
12/06	at Bears	P	0	0	0	0.0	0.0	0	0	0	0	0	0	0	0	0	0	0	0	1	1	0	0	0	0	0	W	34-30
12/13	Packers	P	0	0	0	0.0	0.0	0	0	0	0	0	0	0	0	0	0	0	0	0	0	0	0	0	0	0	L	24-31
12/20	at Titans	P	0	0	0	0.0	0.0	0	0	0	0	0	0	0	0	0	0	0	0	1	1	0	0	0	0	0	L	25-46
12/26	Buccaneers	P	0	0	0	0.0	0.0	0	0	0	0	0	0	0	0	0	0	0	0	1	1	0	0	0	0	0	L	7-47
01/03	Vikings	Р	0	0	0	0.0	0.0	0	0	0	0	0	0	0	0	0	0	0	0	0	0	0	0	0	0	0	L	35-37
2020 TO	TALS	15-0	0	0	0	0.0	0.0	0	0	0	0	0	0	0	0	0	0	0	0	12	10	2	0	0	0	0	5-11	

2019 GAME-BY-GAME REGULAR-SEASON STATISTICS (LIONS)

																			<u> </u>		_	_				_		
							ACKLI	ES			- 11	ITERC	EPTI	ONS			0. FL	JMB				ST			MISC			
DATE	OPPONENT	P/S	TK	S	Α	SK	YDS	TFL	YDS	QBH	NO	YDS	LG	TD	PD	FF	FR	TD	YDS	TK	S	Α	FF	FR	S	Α	W/L	SCORE
09/08	at Cardinals	Р	0	0	0	0.0	0.0	0	0	0	0	0	0	0	0	0	0	0	0	2	2	0	0	0	0	0	Т	27-27+
09/15	Chargers	P	0	0	0	0.0	0.0	0	0	0	0	0	0	0	0	0	0	0	0	0	0	0	0	0	0	0	W	13-10
09/22	at Eagles	P	0	0	0	0.0	0.0	0	0	0	0	0	0	0	0	0	0	0	0	2	2	0	0	0	0	0	W	27-24
09/29	Chiefs	P	0	0	0	0.0	0.0	0	0	0	0	0	0	0	0	0	0	0	0	0	0	0	0	0	0	0	L	30-34
10/14	at Packers	P	0	0	0	0.0	0.0	0	0	0	0	0	0	0	0	0	0	0	0	1	1	0	0	0	0	0	L	22-23
10/20	Vikings	P	0	0	0	0.0	0.0	0	0	0	0	0	0	0	0	0	0	0	0	2	2	0	0	0	0	0	L	30-42
10/27	Giants	P	2	2	0	0.0	0.0	0	0	0	0	0	0	0	0	0	0	0	0	2	1	1	0	0	0	0	W	31-26
11/03	at Raiders	P	0	0	0	0.0	0.0	0	0	0	0	0	0	0	0	0	0	0	0	1	1	0	0	0	0	0	L	24-31
11/10	at Bears												INA	CTIV	E												L	13-20
11/17	Cowboys	P	0	0	0	0.0	0.0	0	0	0	0	0	0	0	0	0	0	0	0	1	1	0	0	0	0	0	L	27-35
11/24	at Redskins	P	0	0	0	0.0	0.0	0	0	0	0	0	0	0	0	0	0	0	0	0	0	0	0	0	0	0	L	16-19
11/28	Bears	P	0	0	0	0.0	0.0	0	0	0	0	0	0	0	0	0	0	0	0	1	1	0	0	0	0	0	L	20-24
12/08	at Vikings	P	0	0	0	0.0	0.0	0	0	0	0	0	0	0	0	0	0	0	0	0	0	0	0	0	0	0	L	7-20
12/15	Buccaneers	P	0	0	0	0.0	0.0	0	0	0	0	0	0	0	0	0	0	0	0	1	1	0	0	0	0	0	L	17-38
12/22	at Broncos	P	0	0	0	0.0	0.0	0	0	0	0	0	0	0	0	0	0	0	0	1	0	1	0	0	0	0	L	17-27
12/29	Packers	S	3	3	0	0.0	0.0	0	0	0	0	0	0	0	0	0	0	0	0	1	1	0	0	0	0	0	L	20-23
2019 TO	TALS	15-1	5	5	0	0.0	0.0	0	0	0	0	0	0	0	0	0	0	0	0	15	13	2	0	0	0	0	3-12-1	

+ - Overtime

						T/	ACKLI	ES			- IN	ITERC	EPTI	ONS			0. F	UMB				ST			MIS	C		
DATE	OPPONENT	P/S	TK	S	Α	SK	YDS	TFL	YDS	QBH	NO	YDS	LG	TD	PD	FF	FR	TD	YDS	TK	S	Α	FF	FR	S	Α	W/L	SCORE
09/10	Jets	Р	0	0	0	0.0	0.0	0	0	0	0	0	0	0	0	0	0	0	0	0	0	0	0	0	0	0	L	17-48
09/16	at 49ers	P	0	0	0	0.0	0.0	0	0	0	0	0	0	0	0	0	0	0	0	0	0	0	0	0	0	0	L	27-30
09/23	Patriots	P	0	0	0	0.0	0.0	0	0	0	0	0	0	0	0	0	0	0	0	1	1	0	0	0	0	0	W	26-10
09/30	at Cowboys	P	0	0	0	0.0	0.0	0	0	0	0	0	0	0	0	0	0	0	0	0	0	0	0	0	0	0	L	24-26
10/07	Packers	P	0	0	0	0.0	0.0	0	0	0	0	0	0	0	0	0	0	0	0	0	0	0	0	0	0	0	W	31-23
10/21	at Dolphins	P	0	0	0	0.0	0.0	0	0	0	0	0	0	0	0	0	0	0	0	1	0	1	0	0	0	0	W	32-21
10/28	Seahawks	P	0	0	0	0.0	0.0	0	0	0	0	0	0	0	0	0	0	0	0	0	0	0	0	0	0	0	L	14-28
11/04	at Vikings	P	0	0	0	0.0	0.0	0	0	0	0	0	0	0	0	0	0	0	0	1	0	1	0	0	0	0	L	9-24
11/11	at Bears	P	0	0	0	0.0	0.0	0	0	0	0	0	0	0	0	0	0	0	0	0	0	0	0	0	0	0	L	22-34
11/18	Panthers	P	0	0	0	0.0	0.0	0	0	0	0	0	0	0	0	0	0	0	0	0	0	0	0	0	0	0	W	20-19
11/22	Bears	P	0	0	0	0.0	0.0	0	0	0	0	0	0	0	0	0	0	0	0	0	0	0	0	0	0	0	L	16-23
12/02	Rams	P	0	0	0	0.0	0.0	0	0	0	0	0	0	0	0	0	0	0	0	2	2	0	0	0	0	0	L	16-30
12/09	at Cardinals	P	0	0	0	0.0	0.0	0	0	0	0	0	0	0	0	0	0	0	0	0	0	0	0	0	0	0	W	17-3
12/16	at Bills	P	0	0	0	0.0	0.0	0	0	0	0	0	0	0	0	0	0	0	0	0	0	0	0	0	0	0	L	13-14
12/23	Vikings	P	0	0	0	0.0	0.0	0	0	0	0	0	0	0	0	0	0	0	0	0	0	0	0	0	0	0	L	9-27
12/30	at Packers	P	0	0	0	0.0	0.0	0	0	0	0	0	0	0	0	0	0	0	0	2	2	0	0	0	0	0	W	31-0
2018 TO	TALS	16-0	0	0	0	0.0	0.0	0	0	0	0	0	0	0	0	0	0	0	0	7	5	2	0	0	0	0	6-10	

UPDATED PLAYER BIOS

2017 GAME-BY-GAME REGULAR-SEASON STATISTICS (LIONS)

						T/	ACKLE	S			l I	NTERC	EPTI	DNS			0. F					ST			MIS	C		
DATE	OPPONENT	P/S	TK	S	Α	SK	YDS	TFL	YDS	QBH	NO	YDS	LG	TD	PD	FF	FR	TD	YDS	TK	S	Α	FF	FR	S	Α	W/L	SCORE
09/10	Cardinals	Р	2	2	0	0.0	0.0	1	4	0	1	35	35	1	2	0	0	0	0	1	1	0	0	0	0	0	W	35-23
09/18	at Giants	P	4	3	1	0.0	0.0	0	0	0	0	0	0	0	1	0	0	0	0	0	0	0	0	0	0	0	W	24-10
09/24	Falcons	S	8	7	1	0.0	0.0	0	0	0	0	0	0	0	0	0	0	0	0	1	1	0	0	0	0	0	L	26-30
10/01	at Vikings	S	3	3	0	0.0	0.0	0	0	0	0	0	0	0	2	0	0	0	0	0	0	0	0	0	0	0	W	14-7
10/08	Panthers	S	2	1	1	0.0	0.0	0	0	0	0	0	0	0	0	0	0	0	0	0	0	0	0	0	0	0	L	24-27
10/15	at Saints	P	2	1	1	0.0	0.0	0	0	0	0	0	0	0	0	1	0	0	0	0	0	0	0	0	0	0	L	38-52
10/29	Steelers	P	2	2	0	0.0	0.0	0	0	0	0	0	0	0	0	0	0	0	0	0	0	0	0	0	0	0	L	15-20
11/06	at Packers	P	1	1	0	0.0	0.0	0	0	0	0	0	0	0	0	0	0	0	0	1	1	0	0	0	0	0	W	30-17
11/12	Browns	P	1	1	0	0.0	0.0	0	0	0	0	0	0	0	0	0	0	0	0	0	0	0	0	0	0	0	W	38-24
11/19	at Bears	P	1	1	0	0.0	0.0	0	0	0	0	0	0	0	0	0	0	0	0	0	0	0	0	0	0	0	W	27-24
11/23	Vikings	Р	2	2	0	0.0	0.0	0	0	1	0	0	0	0	0	0	0	0	0	1	1	0	0	0	0	0	L	23-30
12/03	at Ravens	Р	3	1	2	0.0	0.0	0	0	0	0	0	0	0	0	0	0	0	0	0	0	0	0	0	0	0	L	20-44
12/10	at Buccaneers	P	0	0	0	0.0	0.0	0	0	0	0	0	0	0	0	0	0	0	0	1	1	0	0	0	0	0	W	24-21
12/16	Bears	P	0	0	0	0.0	0.0	0	0	0	0	0	0	0	0	0	0	0	0	0	0	0	0	0	0	0	W	20-10
12/24	at Bengals	Р	0	0	0	0.0	0.0	0	0	0	0	0	0	0	0	0	0	0	0	0	0	0	0	0	0	0	L	17-26
12/31	Packers	Р	0	0	0	0.0	0.0	0	0	0	0	0	0	0	0	0	0	0	0	2	2	0	0	0	0	0	W	35-11
2017 TC	TALS	16-3	31	25	6	0.0	0.0	1	4	1	1	35	35T	1	5	1	0	0	0	7	7	0	0	0	0	0	9-7	

																	•		•									
						T/	CKLE	S			- IN	ITERC	EPTI	ONS			0. F	UMB				ST			MIS	0		
DATE	OPPONENT	P/S	TK	S	Α	SK	YDS	TFL	YDS	QBH	NO	YDS	LG	TD	PD	FF	FR	TD	YDS	TK	S	Α	FF	FR	S	Α	W/L	SCORE
09/11	at Colts	P	0	0	0	0.0	0.0	0	0	0	0	0	0	0	0	0	0	0	0	0	0	0	0	0	0	0	W	39-35
09/18	Titans	P	0	0	0	0.0	0.0	0	0	0	0	0	0	0	0	0	0	0	0	0	0	0	0	0	0	0	L	15-16
09/25	at Packers	P	0	0	0	0.0	0.0	0	0	0	0	0	0	0	0	0	0	0	0	0	0	0	0	0	0	0	L	27-34
10/02	at Bears	P	1	1	0	0.0	0.0	0	0	0	0	0	0	0	0	0	0	0	0	0	0	0	0	0	0	0	L	14-17
10/09	Eagles	P	0	0	0	0.0	0.0	0	0	0	0	0	0	0	0	0	0	0	0	0	0	0	0	0	0	0	W	24-23
10/16	Rams	P	0	0	0	0.0	0.0	0	0	0	0	0	0	0	0	0	0	0	0	0	0	0	0	0	0	0	W	31-28
10/23	Redskins	P	1	0	1	0.0	0.0	0	0	0	0	0	0	0	0	0	0	0	0	0	0	0	0	0	0	0	W	20-17
10/30	at Texans	P	2	1	1	0.0	0.0	0	0	0	0	0	0	0	0	0	0	0	0	2	2	0	0	0	0	0	L	13-20
11/06	at Vikings	P	0	0	0	0.0	0.0	0	0	0	0	0	0	0	0	0	0	0	0	2	2	0	0	0	0	0	W	22-16+
11/20	Jaguars	P	5	4	1	0.0	0.0	0	0	0	0	0	0	0	0	0	0	0	0	0	0	0	0	0	0	0	W	26-19
11/24	Vikings	P	4	4	0	0.0	0.0	0	0	0	0	0	0	0	0	0	0	0	0	1	1	0	0	0	0	0	W	16-13
12/04	at Saints	Р	2	2	0	0.0	0.0	0	0	0	1	7	7	0	1	0	0	0	0	1	1	0	0	0	0	0	W	28-13
12/11	Bears	P	0	0	0	0.0	0.0	0	0	0	0	0	0	0	0	0	0	0	0	0	0	0	0	0	0	0	W	20-17
12/18	at Giants	P	1	0	1	0.0	0.0	0	0	0	0	0	0	0	0	0	0	0	0	1	1	0	0	0	0	0	L	6-17
12/26	at Cowboys	Р	0	0	0	0.0	0.0	0	0	0	0	0	0	0	0	0	0	0	0	1	1	0	0	0	0	0	L	21-42
01/01	Packers	Р	4	3	1	0.0	0.0	0	0	0	0	0	0	0	0	0	0	0	0	0	0	0	0	0	0	0	L	24-31
2016 TO	TALS	16-0	20	15	5	0.0	0.0	0	0	0	1	7	7	0	1	0	0	0	0	8	8	0	0	0	0	0	9-7	

⁻ Overtime



CHRISTIAN KUNTZ

HEIGHT: 6-1 WEIGHT: 228 COLLEGE: Duquesne BORN: April 13, 1994 BIRTHPLACE Pittsburgh, PA HOW ACQUIRED: FA 20 NFL EXPERIENCE: 2nd year

CHRISTIAN KUNTZ'S NFL REGULAR SEASON STATISTICS

DATE	TEAM	GP
2021	Steelers	17
2022	Steelers	6
NFL TO	TALS	23

CHRISTIAN KUNTZ'S NFL POSTSEASON STATISTICS

DATE	TEAM	GP
2021	Steelers	1
NFL TO	TALS	1

CHRISTIAN KUNTZ'S NFL REGULAR SEASON DEFENSIVE STATISTICS

							T/	ACKLE	S			I	NTERO	EPT	IONS			0. F	UMB				ST			MIS	SC
DATE	TEAM	GP	GS	TK	S	Α	TFL	YDS	SK	YDS	QBH	NO	YDS	LG	TD	PD	FF	FR	TD	YDS	TK	S	Α	FF	FR	S	Α
2021	Steelers	17	0	0	0	0	0	0	0.0	0.0	0	0	0	0	0	0	0	0	0	0	2	2	0	0	0	0	0
2022	Steelers	6	0	0	0	0	0	0	0.0	0.0	0	0	0	0	0	0	0	0	0	0	0	0	0	0	0	0	0
NFL TO	TALS	23	0	0	0	0	0	0	0.0	0.0	0	0	0	0	0	0	0	0	0	0	2	2	0	0	0	0	0

CHRISTIAN KUNTZ'S NFL POSTSEASON DEFENSIVE STATISTICS

							-	ACVIE	•				MTED	EDT	ONE			^ -	ныр				ет	_	=	MI	0.0
					_	_		AUNLE	<u> </u>				NIEK	EPI	ON2	_	_	U. I	OMP			_	<u> अ।</u>	_		WII	5 L
DATE	TEAM	GP	GS	TK	S	Α	TFL	YDS	SK	YDS	QBH	NO	YDS	LG	TD	PD	FF	FR	TD	YDS	TK	S	Α	FF	FR	S	Α
2021	Steelers	1	0	0	0	0	0	0	0.0	0.0	0	0	0	0	0	0	0	0	0	0	0	0	0	0	0	0	0
NFL TO	TALS	1	0	0	0	0	0	0	0.0	0.0	0	0	0	0	0	0	0	0	0	0	0	0	0	0	0	0	0

SINGLE-GAME HIGHS: DEFENSIVE

Special Teams Tackles

1 vs. Denver Broncos, Oct 10, 2021 1 at Green Bay Packers, Oct 03, 2021

2022 GAME-BY-GAME REGULAR-SEASON STATISTICS (STEELERS)

DATE	OPPONENT		W/L	SCORE
09/11	at Bengals	P	W	23-20+
09/18	Patriots	P	L	14-17
09/22	at Browns	P	L	17-29
10/02	Jets	P	L	20-24
10/09	at Bills	P	L	3-38
10/16	Buccaneers	P	W	20-18
2022 TC	TALS	6	2-4	

^{+ -} Overtime

							ACKL	ES				HIERC	EP II	ONS			0. F	UMB				SI			MIS			
DATE	OPPONENT	P/S	TK	S	Α	SK	YDS	TFL	YDS	QBH	NO	YDS	LG	TD	PD	FF	FR	TD	YDS	TK	S	Α	FF	FR	S	Α	W/L	SCORE
09/11	at Bengals	Р	0	0	0	0.0	0.0	0	0	0	0	0	0	0	0	0	0	0	0	0	0	0	0	0	0	0	W	23-20+
09/18	Patriots	P	0	0	0	0.0	0.0	0	0	0	0	0	0	0	0	0	0	0	0	0	0	0	0	0	0	0	L	14-17
09/22	at Browns	P	0	0	0	0.0	0.0	0	0	0	0	0	0	0	0	0	0	0	0	0	0	0	0	0	0	0	L	17-29
10/02	Jets	P	0	0	0	0.0	0.0	0	0	0	0	0	0	0	0	0	0	0	0	0	0	0	0	0	0	0	L	20-24
10/09	at Bills	P	0	0	0	0.0	0.0	0	0	0	0	0	0	0	0	0	0	0	0	0	0	0	0	0	0	0	L	3-38
10/16	Buccaneers	Р	0	0	0	0.0	0.0	0	0	0	0	0	0	0	0	0	0	0	0	0	0	0	0	0	0	0	W	20-18
2022 TO	TALS	6-0	0	0	0	0.0	0.0	0	0	0	0	0	0	0	0	0	0	0	0	0	0	0	0	0	0	0	2-4	

						T.	ACKLI	ES			ll.	ITERC	EPTI	ONS			0. F	UMB				ST			MIS	C		
DATE	OPPONENT	P/S	TK	S	Α	SK	YDS	TFL	YDS	QBH	NO	YDS	LG	TD	PD	FF	FR	TD	YDS	TK	S	Α	FF	FR	S	Α	W/L	SCORE
09/12	at Bills	P	0	0	0	0.0	0.0	0	0	0	0	0	0	0	0	0	0	0	0	0	0	0	0	0	0	0	W	23-16
09/19	Raiders	P	0	0	0	0.0	0.0	0	0	0	0	0	0	0	0	0	0	0	0	0	0	0	0	0	0	0	L	17-26
09/26	Bengals	P	0	0	0	0.0	0.0	0	0	0	0	0	0	0	0	0	0	0	0	0	0	0	0	0	0	0	L	10-24
10/03	at Packers	P	0	0	0	0.0	0.0	0	0	0	0	0	0	0	0	0	0	0	0	1	1	0	0	0	0	0	L	17-27
10/10	Broncos	P	0	0	0	0.0	0.0	0	0	0	0	0	0	0	0	0	0	0	0	1	1	0	0	0	0	0	W	27-19
10/17	Seahawks	P	0	0	0	0.0	0.0	0	0	0	0	0	0	0	0	0	0	0	0	0	0	0	0	0	0	0	W	23-20+
10/31	at Browns	P	0	0	0	0.0	0.0	0	0	0	0	0	0	0	0	0	0	0	0	0	0	0	0	0	0	0	W	15-10
11/08	Bears	P	0	0	0	0.0	0.0	0	0	0	0	0	0	0	0	0	0	0	0	0	0	0	0	0	0	0	W	29-27
11/14	Lions	P	0	0	0	0.0	0.0	0	0	0	0	0	0	0	0	0	0	0	0	0	0	0	0	0	0	0	T	16-16
11/21	at Chargers	P	0	0	0	0.0	0.0	0	0	0	0	0	0	0	0	0	0	0	0	0	0	0	0	0	0	0	L	37-41
11/28	at Bengals	P	0	0	0	0.0	0.0	0	0	0	0	0	0	0	0	0	0	0	0	0	0	0	0	0	0	0	L	10-41
12/05	Ravens	P	0	0	0	0.0	0.0	0	0	0	0	0	0	0	0	0	0	0	0	0	0	0	0	0	0	0	W	20-19
12/09	at Vikings	P	0	0	0	0.0	0.0	0	0	0	0	0	0	0	0	0	0	0	0	0	0	0	0	0	0	0	L	28-36
12/19	Titans	P	0	0	0	0.0	0.0	0	0	0	0	0	0	0	0	0	0	0	0	0	0	0	0	0	0	0	W	19-13
12/26	at Chiefs	P	0	0	0	0.0	0.0	0	0	0	0	0	0	0	0	0	0	0	0	0	0	0	0	0	0	0	L	10-36
01/03	Browns	P	0	0	0	0.0	0.0	0	0	0	0	0	0	0	0	0	0	0	0	0	0	0	0	0	0	0	W	26-14
01/09	at Ravens	P	0	0	0	0.0	0.0	0	0	0	0	0	0	0	0	0	0	0	0	0	0	0	0	0	0	0	W	16-13+
2021 TC	TALS	17-0	0	0	0	0.0	0.0	0	0	0	0	0	0	0	0	0	0	0	0	2	2	0	0	0	0	0	9-7-1	

^{+ -} Overtime

2021 GAME-BY-GAME POSTSEASON STATISTICS (STEELERS)

						T.	ACKL	ES			l II	NTERC	EPT	IONS			0. F	UMB				ST			MIS	C		
DATE	OPPONENT	P/S	TK	S	Α	SK	YDS	TFL	YDS	QBH	NO	YDS	LG	TD	PD	FF	FR	TD	YDS	TK	S	Α	FF	FR	S	Α	W/L	SCORE
01/16	at Chiefs	Р	0	0	0	0.0	0.0	0	0	0	0	0	0	0	0	0	0	0	0	0	0	0	0	0	0	0	L	21-42
2021 TO	TALS	1-0	0	n	n	0.0	0.0	0	0	0	0	0	0	n	n	U	n	0	U	n	n	U	Ω	U	0	n	0-1	



ඉඉ ISAIAHH LOUDERMILK

HEIGHT: 6-7 WEIGHT: 293 COLLEGE: Wisconsin

BORN: October 10, 1997

BIRTHPLACE Howard, KS HOW ACQUIRED: 05'21 NFL EXPERIENCE: 2nd year



							TA	CKLES				I	NTERC	EPTI	ONS			0. F	UMB				ST			MIS	SC
DATE	TEAM	GP	GS	TK	S	Α	TFL	YDS	SK	YDS	QBH	NO	YDS	LG	TD	PD	FF	FR	TD	YDS	TK	S	Α	FF	FR	S	Α
2021	Steelers	15	2	23	16	7	0	0	1.0	0.0	0	0	0	0	0	3	0	0	0	0	0	0	0	0	0	0	0
2022	Steelers	1	1	2	1	1	0	0	0.0	0.0	0	0	0	0	0	0	0	0	0	0	0	0	0	0	0	0	0
NFL TO	TALS	16	3	25	17	8	0	0	1.0	0.0	0	0	0	0	0	3	0	0	0	0	0	0	0	0	0	0	0

							T/	ACKLE	S			ı	NTERC	EPTI	ONS			0. F	UMB				ST			MI	SC
DATE	TEAM	GP	GS	TK	S	Α	TFL	YDS	SK	YDS	QBH	NO	YDS	LG	TD	PD	FF	FR	TD	YDS	TK	S	Α	FF	FR	S	Α
2021	Steelers	1	0	3	1	2	0	0	0.0	0.0	0	0	0	0	0	0	0	0	0	0	0	0	0	0	0	0	0
NFL TO	TALS	1	0	3	1	2	0	0	0.0	0.0	0	0	0	0	0	0	0	0	0	0	0	0	0	0	0	0	0

SINGLE-GAME HIGHS: DEFENSIVE

 Total Tackles
 6 at Kansas City Chiefs, Dec 26, 2021
 Sacks
 1.0 at Cleveland Browns, Oct 31, 2021

 4 vs. Tennessee Titans, Dec 19, 2021
 Passes Defensed
 1 vs. Cleveland Browns, Jan 03, 2022

 Solo Tackles
 4 vs. Tennessee Titans, Dec 19, 2021
 1 at Cincinnati Bengals, Nov 28, 2021

 3 at Kansas City Chiefs, Dec 26, 2021
 ... more at 1.

SINGLE-GAME HIGHS - POSTSEASON: DEFENSIVE

Total Tackles 3 at Kansas City Chiefs, Jan 16, 2022 Solo Tackles 1 at Kansas City Chiefs, Jan 16, 2022

2022 GAME-BY-GAME REGULAR-SEASON STATISTICS (STEELERS)

						T	ACKL	ES			II	NTERC	EPT	ONS			0. F	UMB				ST			MIS	C		
DATE	OPPONENT	P/S	TI	(8	Α	SK	YDS	TFL	YDS	QBH	NO	YDS	LG	TD	PD	FF	FR	TD	YDS	TK	S	Α	FF	FR	S	Α	W/L	SCORE
09/11	at Bengals											ONI	INAC	TIVE	LIST												W	23-20+
09/18	Patriots											ONI	NAC	TIVE	LIST												L	14-17
09/22	at Browns												INAC	TIVE													L	17-29
10/02	Jets											ONI	NAC	TIVE	LIST												L	20-24
10/09	at Bills											ONI	NAC	TIVE	LIST												L	3-38
10/16	Buccaneers	S	:	2 1	1	0.0	0.0	0	0	0	0	0	0	0	0	0	0	0	0	0	0	0	0	0	0	0	W	20-18
2022 TO	TALS	1-1	:	2 1	1	0.0	0.0	0	0	0	0	0	0	0	0	0	0	0	0	0	0	0	0	0	0	0	2-4	

						T#	CKLES				IN	TERC	EPTI	ONS			O. Fl	JMB				ST			MIS	C		
DATE	OPPONENT	P/S	TK	S	Α	SK	YDS	TFL	YDS	QBH	NO	YDS	LG	TD	PD	FF	FR	TD	YDS	TK	S	Α	FF	FR	S	Α	W/L	SCORE
09/12	at Bills											ON IN	IACT	IVE L	IST												W	23-16
09/19	Raiders	P	1	0	1	0.0	0.0	0	0	0	0	0	0	0	0	0	0	0	0	0	0	0	0	0	0	0	L	17-26
09/26	Bengals	P	1	1	0	0.0	0.0	0	0	0	0	0	0	0	0	0	0	0	0	0	0	0	0	0	0	0	L	10-24
10/03	at Packers	P	0	0	0	0.0	0.0	0	0	0	0	0	0	0	1	0	0	0	0	0	0	0	0	0	0	0	L	17-27
10/10	Broncos	P	0	0	0	0.0	0.0	0	0	0	0	0	0	0	0	0	0	0	0	0	0	0	0	0	0	0	W	27-19
10/17	Seahawks	P	1	1	0	0.0	0.0	0	0	0	0	0	0	0	0	0	0	0	0	0	0	0	0	0	0	0	W	23-20+
10/31	at Browns	Р	2	2	0	1.0	0.0	0	0	0	0	0	0	0	0	0	0	0	0	0	0	0	0	0	0	0	W	15-10
11/08	Bears	Р	0	0	0	0.0	0.0	0	0	0	0	0	0	0	0	0	0	0	0	0	0	0	0	0	0	0	W	29-27
11/14	Lions	P	2	2	0	0.0	0.0	0	0	0	0	0	0	0	0	0	0	0	0	0	0	0	0	0	0	0	T	16-16
11/21	at Chargers											ON IN	IACT	IVE L	IST												L	37-41
11/28	at Bengals	P	1	0	1	0.0	0.0	0	0	0	0	0	0	0	1	0	0	0	0	0	0	0	0	0	0	0	L	10-41
12/05	Ravens	P	1	1	0	0.0	0.0	0	0	0	0	0	0	0	0	0	0	0	0	0	0	0	0	0	0	0	W	20-19
12/09	at Vikings	P	2	1	1	0.0	0.0	0	0	0	0	0	0	0	0	0	0	0	0	0	0	0	0	0	0	0	L	28-36
12/19	Titans	P	4	4	0	0.0	0.0	0	0	0	0	0	0	0	0	0	0	0	0	0	0	0	0	0	0	0	W	19-13
12/26	at Chiefs	S	6	3	3	0.0	0.0	0	0	0	0	0	0	0	0	0	0	0	0	0	0	0	0	0	0	0	L	10-36
01/03	Browns	S	1	0	1	0.0	0.0	0	0	0	0	0	0	0	1	0	0	0	0	0	0	0	0	0	0	0	W	26-14
01/09	at Ravens	P	1	1	0	0.0	0.0	0	0	0	0	0	0	0	0	0	0	0	0	0	0	0	0	0	0	0	W	16-13+
2021 TO	TALS	15-2	23	16	7	1.0	0.0	0	0	0	0	0	0	0	3	0	0	0	0	0	0	0	0	0	0	0	9-7-1	



REGULAR SEASON COMPARISON: DEFENSIVE - MIAMI DOLPHINS

			1	ACKLES									MISC	
DATE OPP	W/L	GP/GS	TOT	SOLO	ASST	SACK	YDS.	INT	TFL	PD	QBH	TD	FF	FR
11/3/19 NYJ @ MIA	Ĺ	P	1	1	0	0.0	0.0	0	0	0	0	0	0	0
11/29/20 NYJ vs. MIA	L	S	5	4	1	0.0	0.0	0	0	1	0	0	0	0
TOTALS	0/2	2/1	6	5	1	0.0	0.0	0	0	1	0	0	0	0

			ı	ARTH	UR M	AUL	ET'S I	NFL R	EGU	LAR SI	ASON	DE	FENSI	VE S	TATIS	STICS	5										
							TAC	KLES					NTERC	EPT	IONS			O. FU	MB				ST			MIS	SC
DATE TEAM GP GS TK S A TFL YDS QBH NO YDS LG TD PD FF RT DY SI A FF FS S A FF FS S <th< th=""><th>S</th><th>Α</th></th<>															S	Α											
DATE TEAM GP GS TK S A TFL YDS SK VDS QBH NO YDS LG TD PD FF RT DVDS TK S A FF FR S 2017 Saints 6 0 <td>0</td> <td>0</td>															0	0											
DATE TEAM GP GS TK S A TFL YDS GK YDS QBH NO YDS LG TD PD FF FR TD YDS TK S 2017 Saints 6 0															0	0	0	0	0								
2019	Jets	12	6	37	25	12	5	11	0.0	0.0	0	- 1	13	13	0	2	0	0	1	0	1	1	0	0	1	0	0
2020	Jets	11	5	23	19	4	0	0	1.0	3.0	1	- 1	20	20	0	5	0	0	0	0	6	4	2	0	0	0	0
2021	Steelers	16	2	46	37	9	5	15	0.0	0.0	2	0	0	0	0	1	1	0	0	0	1	1	0	0	0	0	0
2022	Steelers	6	3	20	14	6	0	0	1.0	7.0	1	0	0	0	0	1	1	0	0	0	1	1	0	0	0	0	0
NFL TO	TALS	56	17	135	101	34	10	26	2.0	10.0	4	2	33	20	0	9	2	0	1	0	10	8	2	0	1	0	0

				AF	RTH	UR	MAU	LET'S	NFL I	POSTS	EASO	N DEI	FENSI	VE S	TATI:	STICS	5										
							T	ACKLE	S				NTERO	EPTI	ONS			0. F	UMB				ST			MIS	SC
DATE	TEAM	GP	GS	TK	S	Α	TFL	YDS	SK	YDS	QBH	NO	YDS	LG	TD	PD	FF	FR	TD	YDS	TK	S	Α	FF	FR	S	Α
2017	Saints	2	0	0	0	0	0	0	0.0	0.0	0	0	0	0	0	0	0	0	0	0	0	0	0	0	0	0	0
2021	Steelers	1	0	0	0	0	0	0	0.0	0.0	0	0	0	0	0	0	0	0	0	0	1	0	1	0	0	0	0
NFL TO	TALS	3	0	0	0	0	0	0	0.0	0.0	0	0	0	0	0	0	0	0	0	0	1	0	1	0	0	0	0

SINGLE-GAME HIGHS: DEFENSIVE

Total Tackles	8 vs. Pittsburgh Steelers, Dec 22, 2019	Tackles For Loss	3 vs. Oakland Raiders, Nov 24, 2019
	7 vs. New York Jets, Oct 02, 2022		2 at Green Bay Packers, Oct 03, 2021
	2 more at 7.		1 more at 2.
Solo Tackles	6 at Buffalo Bills, Dec 29, 2019	Interceptions	1 vs. Las Vegas Raiders, Dec 06, 2020
	5 vs. New York Jets, Oct 02, 2022		1 at Buffalo Bills, Dec 29, 2019
	3 more at 5.	Interception Return Yards	20 vs. Las Vegas Raiders, Dec 06, 2020
Sacks	1.0 at Cincinnati Bengals, Sep 11, 2022		13 at Buffalo Bills, Dec 29, 2019
Passes Defensed	3 vs. Cleveland Browns, Dec 27, 2020	Special Teams Tackles	2 at Seattle Seahawks, Dec 13, 2020
	1 vs. New York Jets, Oct 02, 2022		1 at Buffalo Bills, Oct 09, 2022
	5 more at 1.		7 more at 1.
Forced Fumbles	1 at Cincinnati Bengals, Sep 11, 2022	Special Teams Fumble Recove	ries 1 at New England Patriots, Sep 22, 2019
	1 vs. Tennessee Titans, Dec 19, 2021		

SINGLE-GAME HIGHS - POSTSEASON: DEFENSIVE

Special Teams Tackles 1 at Kansas City Chiefs, Jan 16, 2022

						T/	ACKLE	S			- 11	ITERC	EPTI	ONS			0. F	UMB				ST			MIS	;		
DATE	OPPONENT	P/S	TK	S	Α	SK	YDS	TFL	YDS	QBH	NO	YDS	LG	TD	PD	FF	FR	TD	YDS	TK	S	Α	FF	FR	S	Α	W/L	SCORE
09/11	at Bengals	P	3	3	0	1.0	7.0	0	0	1	0	0	0	0	0	1	0	0	0	0	0	0	0	0	0	0	W	23-20+
09/18	Patriots	S	2	1	1	0.0	0.0	0	0	0	0	0	0	0	0	0	0	0	0	0	0	0	0	0	0	0	L	14-17
09/22	at Browns	P	1	0	1	0.0	0.0	0	0	0	0	0	0	0	0	0	0	0	0	0	0	0	0	0	0	0	L	17-29
10/02	Jets	P	7	5	2	0.0	0.0	0	0	0	0	0	0	0	1	0	0	0	0	0	0	0	0	0	0	0	L	20-24
10/09	at Bills	S	4	3	1	0.0	0.0	0	0	0	0	0	0	0	0	0	0	0	0	1	1	0	0	0	0	0	L	3-38
10/16	Buccaneers	S	3	2	1	0.0	0.0	0	0	0	0	0	0	0	0	0	0	0	0	0	0	0	0	0	0	0	W	20-18
2022 TO	TALS	6-3	20	14	6	1.0	7.0	0	0	1	0	0	0	0	1	1	0	0	0	1	1	0	0	0	0	0	2-4	

^{+ -} Overtime

						T#	CKLE	S			- IN	TERC	EPTI	ONS			0. F	UMB				ST			MIS	C		
DATE	OPPONENT	P/S	TK	S	Α	SK	YDS	TFL	YDS	QBH	NO	YDS	LG	TD	PD	FF	FR	TD	YDS	TK	S	Α	FF	FR	S	Α	W/L	SCORE
09/12	at Bills	Р	2	1	1	0.0	0.0	0	0	0	0	0	0	0	0	0	0	0	0	1	1	0	0	0	0	0	W	23-16
09/19	Raiders	P	0	0	0	0.0	0.0	0	0	0	0	0	0	0	0	0	0	0	0	0	0	0	0	0	0	0	L	17-26
09/26	Bengals	P	2	2	0	0.0	0.0	1	2	0	0	0	0	0	0	0	0	0	0	0	0	0	0	0	0	0	L	10-24
10/03	at Packers	P	4	3	1	0.0	0.0	2	5	0	0	0	0	0	0	0	0	0	0	0	0	0	0	0	0	0	L	17-27
10/10	Broncos	S	2	1	1	0.0	0.0	0	0	0	0	0	0	0	1	0	0	0	0	0	0	0	0	0	0	0	W	27-19
10/17	Seahawks	P	3	3	0	0.0	0.0	1	3	0	0	0	0	0	0	0	0	0	0	0	0	0	0	0	0	0	W	23-20+
10/31	at Browns	Р	4	3	1	0.0	0.0	0	0	0	0	0	0	0	0	0	0	0	0	0	0	0	0	0	0	0	W	15-10
11/08	Bears	P	4	4	0	0.0	0.0	0	0	0	0	0	0	0	0	0	0	0	0	0	0	0	0	0	0	0	W	29-27
11/14	Lions	P	0	0	0	0.0	0.0	0	0	0	0	0	0	0	0	0	0	0	0	0	0	0	0	0	0	0	T	16-16
11/21	at Chargers	P	3	3	0	0.0	0.0	0	0	1	0	0	0	0	0	0	0	0	0	0	0	0	0	0	0	0	L	37-41
11/28	at Bengals	P	6	3	3	0.0	0.0	0	0	0	0	0	0	0	0	0	0	0	0	0	0	0	0	0	0	0	L	10-41
12/05	Ravens	P	2	1	1	0.0	0.0	0	0	0	0	0	0	0	0	0	0	0	0	0	0	0	0	0	0	0	W	20-19
12/09	at Vikings	P	1	1	0	0.0	0.0	0	0	0	0	0	0	0	0	0	0	0	0	0	0	0	0	0	0	0	L	28-36
12/19	Titans	P	5	5	0	0.0	0.0	0	0	0	0	0	0	0	0	1	0	0	0	0	0	0	0	0	0	0	W	19-13
12/26	at Chiefs	S	4	3	1	0.0	0.0	0	0	0	0	0	0	0	0	0	0	0	0	0	0	0	0	0	0	0	L	10-36
01/03	Browns											RESE	RVE/	COVII	D-19											- 1	W	26-14
01/09	at Ravens	Р	4	4	0	0.0	0.0	1	5	1	0	0	0	0	0	0	0	0	0	0	0	0	0	0	0	0	W	16-13+
2021 TO	TALS	16-2	46	37	9	0.0	0.0	5	15	2	0	0	0	0	1	1	0	0	0	1	1	0	0	0	0	0	9-7-1	

+ - Overtime

2020 GAME-BY-GAME REGULAR-SEASON STATISTICS (JETS)

																			,									
						T#	CKLE	S			II.	TERC	EPTI	ONS			0. F	UMB				ST			MIS			
DATE	OPPONENT	P/S	TK	S	Α	SK	YDS	TFL	YDS	QBH	NO	YDS	LG	TD	PD	FF	FR	TD	YDS	TK	S	Α	FF	FR	S	Α	W/L	SCORE
09/13	at Bills	Р	0	0	0	0.0	0.0	0	0	0	0	0	0	0	0	0	0	0	0	0	0	0	0	0	0	0	L	17-27
09/20	49ers	P	0	0	0	0.0	0.0	0	0	0	0	0	0	0	0	0	0	0	0	1	0	1	0	0	0	0	L	13-31
09/27	at Colts											INJU	RED F	RESE	RVE												L	7-36
10/01	Broncos											INJU	RED F	RESE	RVE												L	28-37
10/11	Cardinals											NOT	ONI	ROST	ER												L	10-30
10/18	at Dolphins											NOT	ONI	ROST	ER												L	0-24
10/25	Bills											NOT	ONI	ROST	ER												L	10-18
11/01	at Chiefs											INJU	RED F	RESE	RVE												L	9-35
11/09	Patriots											INJU	RED F	RESE	RVE												L	27-30
11/29	Dolphins	S	5	4	1	0.0	0.0	0	0	0	0	0	0	0	1	0	0	0	0	0	0	0	0	0	0	0	L	3-20
12/06	Raiders	S	0	0	0	0.0	0.0	0	0	0	1	20	20	0	1	0	0	0	0	1	1	0	0	0	0	0	L	28-31
12/13	at Seahawks	Р	3	3	0	0.0	0.0	0	0	0	0	0	0	0	0	0	0	0	0	2	1	1	0	0	0	0	L	3-40
12/20	at Rams	S	2	2	0	0.0	0.0	0	0	0	0	0	0	0	0	0	0	0	0	0	0	0	0	0	0	0	W	23-20
12/27	Browns	S	5	4	1	0.0	0.0	0	0	0	0	0	0	0	3	0	0	0	0	0	0	0	0	0	0	0	W	23-16
01/03	at Patriots	S	2	1	1	0.0	0.0	0	0	0	0	0	0	0	0	0	0	0	0	0	0	0	0	0	0	0	L	14-28
2020 TO	TALS	8-5	17	14	3	0.0	0.0	0	0	0	1	20	20	0	5	0	0	0	0	4	2	2	0	0	0	0	2-13	

2019 GAME-BY-GAME REGULAR-SEASON STATISTICS (JETS)

						TA	CKLE	S			- IN	ITERC	EPTI	ONS			0. F	UMB				ST			MIS	C		
DATE	OPPONENT	P/S	TK	S	Α	SK	YDS	TFL	YDS	QBH	NO	YDS	LG	TD	PD	FF	FR	TD	YDS	TK	S	Α	FF	FR	S	Α	W/L/T	SCORE
09/08	Bills	Р	0	0	0	0.0	0.0	0	0	0	0	0	0	0	0	0	0	0	0	0	0	0	0	0	0	0	L	16-17
09/16	Browns	Р	0	0	0	0.0	0.0	0	0	0	0	0	0	0	0	0	0	0	0	0	0	0	0	0	0	0	L	3-23
09/22	at Patriots	Р	1	1	0	0.0	0.0	0	0	0	0	0	0	0	0	0	0	1	0	0	0	0	0	1	0	0	L	14-30
10/06	at Eagles	P	0	0	0	0.0	0.0	0	0	0	0	0	0	0	0	0	0	0	0	1	1	0	0	0	0	0	L	6-31
10/13	Cowboys	P	0	0	0	0.0	0.0	0	0	0	0	0	0	0	0	0	0	0	0	0	0	0	0	0	0	0	W	24-22
10/21	Patriots											DID	NOT	PLA	Υ												L	0-33
10/27	at Jaguars											DID	NOT	PLA	Y .												L	15-29
11/03	at Dolphins	P	1	1	0	0.0	0.0	0	0	0	0	0	0	0	0	0	0	0	0	0	0	0	0	0	0	0	L	18-26
11/10	Giants	S	5	3	2	0.0	0.0	0	0	0	0	0	0	0	0	0	0	0	0	0	0	0	0	0	0	0	W	34-27
11/17	at Redskins	S	2	0	2	0.0	0.0	0	0	0	0	0	0	0	0	0	0	0	0	0	0	0	0	0	0	0	W	34-17
11/24	Raiders	S	7	5	2	0.0	0.0	3	5	0	0	0	0	0	0	0	0	0	0	0	0	0	0	0	0	0	W	34-3
12/01	at Bengals	S	6	5	1	0.0	0.0	0	0	0	0	0	0	0	1	0	0	0	0	0	0	0	0	0	0	0	L	6-22
12/08	Dolphins											11	NACT	IVE													W	22-21
12/12	at Ravens											11	NACT	IVE													L	21-42
12/22	Steelers	S	8	4	4	0.0	0.0	0	0	0	0	0	0	0	0	0	0	0	0	0	0	0	0	0	0	0	W	16-10
12/29	at Bills	S	7	6	1	0.0	0.0	2	6	0	1	13	13	0	1	0	0	0	0	0	0	0	0	0	0	0	W	13-6
2019 TO	TALS	12-6	37	25	12	0.0	0.0	5	11	0	1	13	13	0	2	0	0	1	0	1	1	0	0	1	0	0	7-9	

						T/	ACKLE	S			- IN	ITERCI	EPTIO	ONS			0. Fl	JMB				ST			MIS	C		
DATE	OPPONENT	P/S	TK	S	Α	SK	YDS	TFL	YDS	QBH	NO	YDS	LG	TD	PD	FF	FR	TD	YDS	TK	S	Α	FF	FR	S	Α	W/L	SCORE
09/09	Bengals											NOT	ON	ROST	ER												L	23-34
09/16	at Redskins											NOT	ON	ROST	ER												W	21-9
09/23	at Eagles											NOT	ON	ROST	ER												L	16-20
09/30	Texans	P	0	0	0	0.0	0.0	0	0	0	0	0	0	0	0	0	0	0	0	0	0	0	0	0	0	0	L	34-37+
10/04	at Patriots	S	5	2	3	0.0	0.0	0	0	0	0	0	0	0	0	0	0	0	0	0	0	0	0	0	0	0	L	24-38
10/14	at Jets											- 1	NAC'	TIVE													L	34-42
10/21	Bills											- 1	NAC'	TIVE													W	37-5
10/28	at Raiders	P	3	3	0	0.0	0.0	0	0	0	0	0	0	0	0	0	0	0	0	0	0	0	0	0	0	0	W	42-28
11/11	Jaguars	P	1	1	0	0.0	0.0	0	0	0	0	0	0	0	0	0	0	0	0	0	0	0	0	0	0	0	W	29-26
11/18	Titans	P	0	0	0	0.0	0.0	0	0	0	0	0	0	0	0	0	0	0	0	0	0	0	0	0	0	0	W	38-10
11/25	Dolphins											NOT	ON	ROST	ER												W	27-24
12/02	at Jaguars											NOT	ON	ROST	ER												L	0-6
12/09	at Texans											NOT	ON	ROST	ER												W	24-21
12/16	Cowboys											NOT	ON	ROST	ER												W	23-0
12/23	Giants											NOT	ON	ROST	ER												W	28-27
12/30	at Titans											NOT	ON	ROST	ER												W	33-17
2018 TO	TALS	5-1	9	6	3	0.0	0.0	0	0	0	0	0	0	0	0	0	0	0	0	0	0	0	0	0	0	0	10-6	

^{+ -} Overtime

						T.	ACKLE	S			II	ITERC	EPTI	ONS			0. FI	JMB				ST			MISC	;		
DATE	OPPONENT	P/S	TK	S	Α	SK	YDS	TFL	YDS	QBH	NO	YDS	LG	TD	PD	FF	FR	TD	YDS	TK	S	Α	FF	FR	S	Α	W/L	SCORE
09/24	at Panthers	Р	0	0	0	0.0	0.0	0	0	0	0	0	0	0	0	0	0	0	0	0	0	0	0	0	0	0	W	34-13
10/15	Lions											DII	ON C	T PL	٩Y												W	52-38
10/22	at Packers											DII	ON C	T PL	٩Y												W	26-17
10/29	Bears											DII	ON C	T PL	٩Y												W	20-12
11/05	Buccaneers											DII	ON C	T PL	٩Y												W	30-10
11/12	at Bills											PRA	CTIC	E SQ	UAD												W	47-10
11/19	Redskins											PRA	CTIC	E SQ	UAD												W	34-31+
11/26	at Rams											PRA	CTIC	E SQ	UAD												L	20-26
12/03	Panthers	Р	0	0	0	0.0	0.0	0	0	0	0	0	0	0	0	0	0	0	0	0	0	0	0	0	0	0	W	31-21
12/07	at Falcons	Р	0	0	0	0.0	0.0	0	0	0	0	0	0	0	0	0	0	0	0	1	1	0	0	0	0	0	L	17-20
12/17	Jets	Р	0	0	0	0.0	0.0	0	0	0	0	0	0	0	0	0	0	0	0	0	0	0	0	0	0	0	W	31-19
12/24	Falcons	Р	0	0	0	0.0	0.0	0	0	0	0	0	0	0	0	0	0	0	0	0	0	0	0	0	0	0	W	23-13
12/31	at Buccaneers	Р	0	0	0	0.0	0.0	0	0	0	0	0	0	0	0	0	0	0	0	0	0	0	0	0	0	0	L	24-31
2017 TO	TALS	6-0	0	0	0	0.0	0.0	0	0	0	0	0	0	0	0	0	0	0	0	1	1	0	0	0	0	0	10-3	

^{+ -} Overtime



RE DAN MOORE JR.

HEIGHT: 6-5

WEIGHT: 315
COLLEGE: Texas AGM
BORN: September 28, 1998

BIRTHPLACE Beaumont, TX HOW ACQUIRED: D4a 21 NFL EXPERIENCE: 2nd year



DAN MOORE JR.'S NFL REGULAR SEASON STATISTICS

DATE	TEAM	GP	GS
2021	Steelers	16	16
2022	Steelers	6	6
NFL TO	TALS	22	22

DAN MOORE JR.'S NFL POSTSEASON STATISTICS

DATE	TEAM	GP	GS
2021	Steelers	1	1
NFL TO	TALS	1	1

2022 GAME-BY-GAME REGULAR-SEASON STATISTICS (STEELERS)

						T	ACKL	S			ll ll	ITERC	EPT	ONS			0. F	UMB				ST			MIS	C		
DATE	OPPONENT	P/S	TK	S	Α	SK	YDS	TFL	YDS	QBH	NO	YDS	LG	TD	PD	FF	FR	TD	YDS	TK	S	Α	FF	FR	S	Α	W/L	SCORE
09/11	at Bengals	S	0	0	0	0.0	0.0	0	0	0	0	0	0	0	0	0	0	0	0	0	0	0	0	0	0	0	W	23-20+
09/18	Patriots	S	0	0	0	0.0	0.0	0	0	0	0	0	0	0	0	0	0	0	0	0	0	0	0	0	0	0	L	14-17
09/22	at Browns	S	0	0	0	0.0	0.0	0	0	0	0	0	0	0	0	0	0	0	0	0	0	0	0	0	0	0	L	17-29
10/02	Jets	S	0	0	0	0.0	0.0	0	0	0	0	0	0	0	0	0	0	0	0	0	0	0	0	0	0	0	L	20-24
10/09	at Bills	S	0	0	0	0.0	0.0	0	0	0	0	0	0	0	0	0	0	0	0	0	0	0	0	0	0	0	L	3-38
10/16	Buccaneers	S	0	0	0	0.0	0.0	0	0	0	0	0	0	0	0	0	0	0	0	0	0	0	0	0	0	0	W	20-18
2022 TC	TALS	6-6	0	0	0	0.0	0.0	0	0	0	0	0	0	0	0	0	0	0	0	0	0	0	0	0	0	0	2-4	

^{+ -} Overtime

	OPPONENT	P/S	W/L	SC
11	at Bengals	S	W	23
/18	Patriots	s	L	14
9/22	at Browns	s	L	17
0/02	Jets	s	L	20
0/09	at Bills	s	L	3
0/16	Buccaneers	S	W	20
2022 TO	TALS	6-6	2-4	

^{+ -} Overtime



HEIGHT: 6-0

WEIGHT: 194 COLLEGE: Oklahoma BORN: April 19, 1999

BIRTHPLACE Fort Smith, AR HOW ACQUIRED: D7a 21

L EXPERIENCE: 2nd year	X

TRE NORWOOD'S NFL REGULAR SEASON DEFENSIVE STATISTICS LG 0 0 FR 0 0 0 **FF** 0 0 9 0 0 0 4 0.0 0.0 3 0.0 0.0 7 0.0 0.0 3 35 30 5 3 16 13 3 6 51 43 8 2021 Steelers 17 0 2022 Steelers 6 0 NEL TOTALS 23

				Ī	RE	NOI	RWOO	D'S N	IFL P	OSTSI	EASON	l DEF	ENSIN	E ST	ATIS	TICS											
							T	ACKLE	S				NTERO	EPTI	IONS			0. F	UMB				ST			MIS	C
DATE	TEAM	GP	GS	TK	S	Α	TFL	YDS	SK	YDS	QBH	NO	YDS	LG	TD	PD	FF	FR	TD	YDS	TK	S	Α	FF	FR	S	Α
2021	Steelers	1	0	2	0	2	0	0	0.0	0.0	0	0	0	0	0	2	0	0	0	0	0	0	0	0	0	0	0
NFL TO	TALS	1	0	2	0	2	0	0	0.0	0.0	0	0	0	0	0	2	0	0	0	0	0	0	0	0	0	0	0

SINGLE-GAME HIGHS: DEFENSIVE

Total Tackles 7 vs. New York Jets, Oct 02, 2022

7 at Los Angeles Chargers, Nov 21, 2021 6 at Los Angeles Chargers, Nov 21, 2021 5 vs. Tampa Bay Buccaneers, Oct 16, 2022

..1 more at 5.

Solo Tackles

Passes Defensed 2 vs. Detroit Lions, Nov 14, 2021

1 vs. Cleveland Browns, Jan 03, 2022

...1 more at 1.

Tackles For Loss 2 vs. New York Jets, Oct 02, 2022

1 at Cincinnati Bengals, Nov 28, 2021

...1 more at 1.

Interceptions 1 vs. Cleveland Browns, Jan 03, 2022 Special Teams Tackles 1 at Baltimore Ravens, Jan 09, 2022

1 vs. Baltimore Ravens, Dec 05, 2021

...1 more at 1.

SINGLE-GAME HIGHS - POSTSEASON: DEFENSIVE

Total Tackles 2 at Kansas City Chiefs, Jan 16, 2022 2 at Kansas City Chiefs, Jan 16, 2022 Passes Defensed

2022 GAME-BY-GAME REGULAR-SEASON STATISTICS (STEELERS)

						T	ACKLE	S			- IN	TERC	EPTI	ONS			0. F	JMB				ST			MISC	;		
DATE	OPPONENT	P/S	TK	S	Α	SK	YDS	TFL	YDS	QBH	NO	YDS	LG	TD	PD	FF	FR	TD	YDS	TK	S	Α	FF	FR	S	Α	W/L	SCORE
09/11	at Bengals	S	1	0	1	0.0	0.0	0	0	0	0	0	0	0	0	0	0	0	0	0	0	0	0	0	0	0	W	23-20+
09/18	Patriots	P	1	1	0	0.0	0.0	0	0	0	0	0	0	0	0	0	0	0	0	0	0	0	0	0	0	0	L	14-17
09/22	at Browns	P	0	0	0	0.0	0.0	0	0	0	0	0	0	0	0	0	0	0	0	0	0	0	0	0	0	0	L	17-29
10/02	Jets	Р	7	5	2	0.0	0.0	2	3	0	0	0	0	0	0	0	0	0	0	0	0	0	0	0	0	0	L	20-24
10/09	at Bills	S	2	2	0	0.0	0.0	0	0	0	0	0	0	0	0	0	0	0	0	1	1	0	0	0	0	0	L	3-38
10/16	Buccaneers	S	5	5	0	0.0	0.0	0	0	0	0	0	0	0	0	0	0	0	0	0	0	0	0	0	0	0	W	20-18
2022 TC	TALS	6-3	16	13	3	0.0	0.0	2	3	0	0	0	0	0	0	0	0	0	0	1	1	0	0	0	0	0	2-4	

2021 GAME-BY-GAME REGULAR-SEASON STATISTICS (STEELERS)

						I A	CKLE	5			IN	HERC	EPII	UN2			U. H	NMR				51			MIS			
DATE	OPPONENT	P/S	TK	S	Α	SK	YDS	TFL	YDS	QBH	NO	YDS	LG	TD	PD	FF	FR	TD	YDS	TK	S	Α	FF	FR	S	Α	W/L	SCORE
09/12	at Bills	S	5	4	1	0.0	0.0	0	0	0	0	0	0	0	0	0	0	0	0	1	1	0	0	0	0	0	W	23-16
09/19	Raiders	Р	1	1	0	0.0	0.0	0	0	0	0	0	0	0	0	0	0	0	0	0	0	0	0	0	0	0	L	17-26
09/26	Bengals	Р	3	3	0	0.0	0.0	0	0	0	0	0	0	0	0	0	0	0	0	0	0	0	0	0	0	0	L	10-24
10/03	at Packers	Р	0	0	0	0.0	0.0	0	0	0	0	0	0	0	0	0	0	0	0	0	0	0	0	0	0	0	L	17-27
10/10	Broncos	Р	2	2	0	0.0	0.0	0	0	0	0	0	0	0	0	0	0	0	0	0	0	0	0	0	0	0	W	27-19
10/17	Seahawks	Р	3	3	0	0.0	0.0	1	4	0	0	0	0	0	1	0	0	0	0	0	0	0	0	0	0	0	W	23-20+
10/31	at Browns	Р	2	2	0	0.0	0.0	0	0	0	0	0	0	0	0	0	0	0	0	0	0	0	0	0	0	0	W	15-10
11/08	Bears	Р	1	1	0	0.0	0.0	0	0	0	0	0	0	0	0	0	0	0	0	0	0	0	0	0	0	0	W	29-27
11/14	Lions	S	1	1	0	0.0	0.0	0	0	0	0	0	0	0	2	0	0	0	0	0	0	0	0	0	0	0	T	16-16
11/21	at Chargers	S	7	6	1	0.0	0.0	0	0	0	0	0	0	0	0	0	0	0	0	0	0	0	0	0	0	0	L	37-41
11/28	at Bengals	Р	1	1	0	0.0	0.0	1	0	0	0	0	0	0	0	0	0	0	0	0	0	0	0	0	0	0	L	10-41
12/05	Ravens	Р	3	1	2	0.0	0.0	0	0	0	0	0	0	0	0	0	0	0	0	1	0	1	0	0	0	0	W	20-19
12/09	at Vikings	Р	1	1	0	0.0	0.0	0	0	0	0	0	0	0	0	0	0	0	0	0	0	0	0	0	0	0	L	28-36
12/19	Titans	Р	1	1	0	0.0	0.0	0	0	0	0	0	0	0	0	0	0	0	0	0	0	0	0	0	0	0	W	19-13
12/26	at Chiefs	Р	1	1	0	0.0	0.0	0	0	0	0	0	0	0	0	0	0	0	0	0	0	0	0	0	0	0	L	10-36
01/03	Browns	Р	3	2	1	0.0	0.0	0	0	0	1	0	0	0	1	0	0	0	0	0	0	0	0	0	0	0	W	26-14
01/09	at Ravens	Р	0	0	0	0.0	0.0	0	0	0	0	0	0	0	0	0	0	0	0	1	1	0	0	0	0	0	W	16-13+
2021 TO	TALS	17-3	35	30	5	0.0	0.0	2	4	0	1	0	0	0	4	0	0	0	0	3	2	1	0	0	0	0	9-7-1	

+ - Overtime



COMMUNITY

- ♦ NFL Waterboys Unites professional athletes and fans in support of a single shared cause: providing clean, accessible drinking water to communities in need.
- In March 2020, donated 100,00 meals to Greater Cleveland Food Bank
- 2018 and 2019 hosted Christmas shopping for youth
- Participated in Thanksgiving drives
- Lighthouse Youth Services System of care for 0-24 to guide and trace progress over time (mental health service, youth housing, emergency shelter, community juvenile justice services, residential treatment and foster care and adoption)
- Freestore Foodbank Provides meals to hungry children and families
- Hosts a youth football camp at former school Ragsdale High School
- Children's Camp in Guam in 2018 and 2020 with Zach Banner

			l	ARR	/ OGI	JNJOI	BI'S I	NFL R	EGUL	AR SEA	SON I	DEFE	NSIV	E ST	ATIS	TICS											
							TA	CKLES				ll ll	ITERC	EPT	ONS			0. F	UMB				ST			MIS	C
DATE	DATE TEAM GP GS TK S A TFL YDS SK YDS QBH NO YDS LG TD PD FF FR TD YDS TK S A FF															FF	FR	S	Α								
2017	Browns	14	1	32	17	15	4	21	1.0	7.0	3	0	0	0	0	0	0	0	0	0	0	0	0	0	0	0	0
2018	Browns	16	16	52	33	19	10	53	5.5	51.5	15	0	0	0	0	0	1	0	0	0	0	0	0	0	0	0	0
2019	Browns	15	15	50	35	15	10	55	5.5	40.0	13	0	0	0	0	1	0	0	0	0	0	0	0	0	0	0	0
2020	Browns	15	15	46	23	23	5	15	2.5	18.0	6	0	0	0	0	0	1	0	0	0	0	0	0	0	0	0	0
2021	Bengals	16	16	49	29	20	12	55	7.0	51.5	16	0	0	0	0	0	0	0	0	0	0	0	0	0	0	0	0
2022	Steelers	6	6	17	7	10	2	0	0.5	4.0	7	0	0	0	0	0	0	0	0	0	0	0	0	0	0	0	0
NFL TO	TALS	82	69	246	144	102	43	199	22.0	172.0	60	0	0	0	0	1	2	0	0	0	0	0	0	0	0	0	0

	2 2 4 1 3 0 0 0.0 0.0 0 0 0 0 0 0 0 0 0 0 0 0 0																										
							T/	ACKLE	S			I	NTERO	CEPTI	ONS			0. F	UMB				ST			MIS	C
DATE	TEAM	GP	GS	TK	S	Α	TFL	YDS	SK	YDS	QBH	NO	YDS	LG	TD	PD	FF	FR	TD	YDS	TK	S	Α	FF	FR	S	Α
2020	Browns	2	2	4	1	3	0	0	0.0	0.0	0	0	0	0	0	0	0	0	0	0	0	0	0	0	0	0	0
2021	Bengals	1	1	0	0	0	0	0	0.0	0.0	0	0	0	0	0	0	0	1	0	11	0	0	0	0	0	0	0
NFL TO	TALS	3	3	4	1	3	0	0	0.0	0.0	0	0	0	0	0	0	0	1	0	11	0	0	0	0	0	0	0

SINGLE-GAME HIGHS: DEFENSIVE

Total Tackles	9 vs. Cincinnati Bengals, Dec 08, 2019	Passes Defensed	1 at Denver Broncos, Nov 03, 2019
	8 vs. New York Jets, Sep 20, 2018	Forced Fumbles	1 at Baltimore Ravens, Sep 13, 2020
Solo Tackles	5 at Baltimore Ravens, Oct 24, 2021		1 at Baltimore Ravens, Dec 30, 2018
	5 at Cincinnati Bengals, Dec 29, 2019	Tackles For Loss	2 vs. San Francisco 49ers, Dec 12, 2021
Sacks	2.0 at New Orleans Saints, Sep 16, 2018		2 at Baltimore Ravens, Oct 24, 2021
	1.5 at Denver Propose Dec 19, 2021		7 more at 2

Broncos, Dec 19, 2021

...1 more at 1.5.

SINGLE-GAME HIGHS - POSTSEASON: DEFENSIVE

Total Tackles 3 at Pittsburgh Steelers, Jan 10, 2021 Fumble Recoveries 1 vs. Las Vegas Raiders, Jan 15, 2022 1 at Kansas City Chiefs, Jan 17, 2021 Longest Opponent's Fumble Return 11 vs. Las Vegas Raiders, Jan 15, 2022 Solo Tackles 1 at Kansas City Chiefs, Jan 17, 2021

						T/	ACKLE	S				NTERC	EPTI	ONS			0. F	UMB				ST			MIS	C		
DATE	OPPONENT	P/S	TK	S	Α	SK	YDS	TFL	YDS	QBH	NO	YDS	LG	TD	PD	FF	FR	TD	YDS	TK	S	Α	FF	FR	S	Α	W/L	SCORE
09/11	at Bengals	S	4	3	1	0.0	0.0	1	0	1	0	0	0	0	0	0	0	0	0	0	0	0	0	0	0	0	W	23-20+
09/18	Patriots	S	3	0	3	0.0	0.0	0	0	0	0	0	0	0	0	0	0	0	0	0	0	0	0	0	0	0	L	14-17
09/22	at Browns	S	2	0	2	0.5	4.0	0	0	2	0	0	0	0	0	0	0	0	0	0	0	0	0	0	0	0	L	17-29
10/02	Jets	S	3	1	2	0.0	0.0	0	0	2	0	0	0	0	0	0	0	0	0	0	0	0	0	0	0	0	L	20-24
10/09	at Bills	S	0	0	0	0.0	0.0	0	0	0	0	0	0	0	0	0	0	0	0	0	0	0	0	0	0	0	L	3-38
10/16	Buccaneers	S	5	3	2	0.0	0.0	1	0	2	0	0	0	0	0	0	0	0	0	0	0	0	0	0	0	0	W	20-18
2022 TC	OTALS	6-6	17	7	10	0.5	4.0	2	0	7	0	0	0	0	0	0	0	0	0	0	0	0	0	0	0	0	2-4	

^{+ -} Overtime

						TA	CKLES				IN	ITERC	EPTI	ONS			0. F	JMB				ST.			MIS	C		
DATE	OPPONENT	P/S	TK	S	Α	SK	YDS	TFL	YDS	QBH	NO	YDS	LG	TD	PD	FF	FR	TD	YDS	TK	S	Α	FF	FR	S	Α	W/L	SCORE
09/12	Vikings	S	6	4	2	1.0	9.0	2	12	1	0	0	0	0	0	0	0	0	0	0	0	0	0	0	0	0	W	27-24+
09/19	at Bears	S	4	1	3	0.0	0.0	1	5	0	0	0	0	0	0	0	0	0	0	0	0	0	0	0	0	0	L	17-20
09/26	at Steelers	S	3	2	1	0.0	0.0	1	0	0	0	0	0	0	0	0	0	0	0	0	0	0	0	0	0	0	W	24-10
09/30	Jaguars	S	3	2	1	0.0	0.0	0	0	0	0	0	0	0	0	0	0	0	0	0	0	0	0	0	0	0	W	24-21
10/10	Packers	S	0	0	0	0.0	0.0	0	0	0	0	0	0	0	0	0	0	0	0	0	0	0	0	0	0	0	L	22-25+
10/17	at Lions	S	3	2	1	0.0	0.0	0	0	0	0	0	0	0	0	0	0	0	0	0	0	0	0	0	0	0	W	34-11
10/24	at Ravens	S	6	5	1	1.5	5.5	2	5	2	0	0	0	0	0	0	0	0	0	0	0	0	0	0	0	0	W	41-17
10/31	at Jets	S	5	3	2	1.0	5.0	1	5	2	0	0	0	0	0	0	0	0	0	0	0	0	0	0	0	0	L	31-34
11/07	Browns	S	2	1	1	0.0	0.0	0	0	0	0	0	0	0	0	0	0	0	0	0	0	0	0	0	0	0	L	16-41
11/21	at Raiders	S	2	0	2	0.0	0.0	0	0	1	0	0	0	0	0	0	0	0	0	0	0	0	0	0	0	0	W	32-13
11/28	Steelers	S	1	1	0	0.0	0.0	0	0	1	0	0	0	0	0	0	0	0	0	0	0	0	0	0	0	0	W	41-10
12/05	Chargers	S	2	1	1	1.0	9.0	1	9	2	0	0	0	0	0	0	0	0	0	0	0	0	0	0	0	0	L	22-41
12/12	49ers	S	4	3	1	1.0	9.0	2	10	1	0	0	0	0	0	0	0	0	0	0	0	0	0	0	0	0	L	23-26+
12/19	at Broncos	S	4	1	3	1.5	14.0	1	9	3	0	0	0	0	0	0	0	0	0	0	0	0	0	0	0	0	W	15-10
12/26	Ravens	S	0	0	0	0.0	0.0	0	0	1	0	0	0	0	0	0	0	0	0	0	0	0	0	0	0	0	W	41-21
01/02	Chiefs	S	4	3	1	0.0	0.0	1	0	2	0	0	0	0	0	0	0	0	0	0	0	0	0	0	0	0	W	34-31
01/09	at Browns											DID	NOT	PLA'	Υ												L	16-21
2021 TO + - Overtin		16-16	49	29	20	7.0	51.5	12	55	16	0	0	0	0	0	0	0	0	0	0	0	0	0	0	0	0	10-7	

2020 GAME-BY-GAME REGULAR-SEASON STATISTICS (BROWNS)

																	•		•									
						TA	CKLE	S			IN	ITERC	EPTI	ONS			0. F	UMB				ST			MIS	C		
DATE	OPPONENT	P/S	TK	S	Α	SK	YDS	TFL	YDS	QBH	NO	YDS	LG	TD	PD	FF	FR	TD	YDS	TK	S	Α	FF	FR	S	Α	W/L	SCORE
09/13	at Ravens	S	3	3	0	0.0	0.0	1	2	0	0	0	0	0	0	1	0	0	0	0	0	0	0	0	0	0	L	6-38
09/17	Bengals	S	1	0	1	0.0	0.0	0	0	0	0	0	0	0	0	0	0	0	0	0	0	0	0	0	0	0	W	35-30
09/27	Football Team	S	4	2	2	0.0	0.0	1	0	0	0	0	0	0	0	0	0	0	0	0	0	0	0	0	0	0	W	34-20
10/04	at Cowboys	S	2	0	2	0.0	0.0	0	0	0	0	0	0	0	0	0	0	0	0	0	0	0	0	0	0	0	W	49-38
10/11	Colts											IN.	IACT	IVE												- 1	W	32-23
10/18	at Steelers	S	5	4	1	0.0	0.0	1	3	0	0	0	0	0	0	0	0	0	0	0	0	0	0	0	0	0	L	7-38
10/25	at Bengals	S	4	2	2	0.0	0.0	0	0	0	0	0	0	0	0	0	0	0	0	0	0	0	0	0	0	0	W	37-34
11/01	Raiders	S	4	2	2	0.0	0.0	0	0	0	0	0	0	0	0	0	0	0	0	0	0	0	0	0	0	0	L	6-16
11/15	Texans	S	2	1	1	0.5	2.5	0	0	1	0	0	0	0	0	0	0	0	0	0	0	0	0	0	0	0	W	10-7
11/22	Eagles	S	3	0	3	0.5	5.0	0	0	1	0	0	0	0	0	0	0	0	0	0	0	0	0	0	0	0	W	22-17
11/29	at Jaguars	S	3	2	1	0.0	0.0	0	0	0	0	0	0	0	0	0	0	0	0	0	0	0	0	0	0	0	W	27-25
12/06	at Titans	S	2	1	1	1.0	7.0	1	7	1	0	0	0	0	0	0	0	0	0	0	0	0	0	0	0	0	W	41-35
12/14	Ravens	S	4	2	2	0.0	0.0	0	0	0	0	0	0	0	0	0	0	0	0	0	0	0	0	0	0	0	L	42-47
12/20	at Giants	S	3	1	2	0.5	3.5	1	3	2	0	0	0	0	0	0	0	0	0	0	0	0	0	0	0	0	W	20-6
12/27	at Jets	S	4	2	2	0.0	0.0	0	0	0	0	0	0	0	0	0	0	0	0	0	0	0	0	0	0	0	L	16-23
01/03	Steelers	S	2	1	1	0.0	0.0	0	0	1	0	0	0	0	0	0	0	0	0	0	0	0	0	0	0	0	W	24-22
2020 TO	TALS	15-15	46	23	23	2.5	18.0	5	15	6	0	0	0	0	0	1	0	0	0	0	0	0	0	0	0	0	11-5	

2019 GAME-BY-GAME REGULAR-SEASON STATISTICS (BROWNS)

																	,		,									
						T/	CKLES	3			- 11	ITERC	EPT	IONS		1	0. FI	UMB				ST			MIS	C		
DATE	OPPONENT	P/S	TK	S	Α	SK	YDS	TFL	YDS	QBH	NO	YDS	LG	TD	PD	FF	FR	TD	YDS	TK	S	Α	FF	FR	S	Α	W/L	SCORE
09/08	Titans	S	4	3	1	1.0	10.0	- 1	10	1	0	0	0	0	0	0	0	0	0	0	0	0	0	0	0	0	L	13-43
09/16	at Jets	S	4	2	2	0.0	0.0	0	0	1	0	0	0	0	0	0	0	0	0	0	0	0	0	0	0	0	W	23-3
09/22	Rams	S	3	2	1	1.0	9.0	- 1	9	1	0	0	0	0	0	0	0	0	0	0	0	0	0	0	0	0	L	13-20
09/29	at Ravens	S	4	4	0	1.0	0.0	- 1	2	1	0	0	0	0	0	0	0	0	0	0	0	0	0	0	0	0	W	40-25
10/07	at 49ers	S	3	3	0	0.0	0.0	2	8	1	0	0	0	0	0	0	0	0	0	0	0	0	0	0	0	0	L	3-31
10/13	Seahawks	S	1	1	0	0.0	0.0	0	0	1	0	0	0	0	0	0	0	0	0	0	0	0	0	0	0	0	L	28-32
10/27	at Patriots	S	3	3	0	0.0	0.0	0	0	0	0	0	0	0	0	0	0	0	0	0	0	0	0	0	0	0	L	13-27
11/03	at Broncos	S	3	3	0	1.0	7.0	1	7	1	0	0	0	0	1	0	0	0	0	0	0	0	0	0	0	0	L	19-24
11/10	Bills	S	2	1	1	0.0	0.0	0	0	1	0	0	0	0	0	0	0	0	0	0	0	0	0	0	0	0	W	19-16
11/14	Steelers	S	1	1	0	1.0	10.0	1	10	2	0	0	0	0	0	0	0	0	0	0	0	0	0	0	0	0	W	21-7
11/24	Dolphins											DID	NOT	PLA'	Υ												W	41-24
12/01	at Steelers	S	3	1	2	0.0	0.0	0	0	0	0	0	0	0	0	0	0	0	0	0	0	0	0	0	0	0	L	13-20
12/08	Bengals	S	9	4	5	0.5	4.0	0	0	3	0	0	0	0	0	0	0	0	0	0	0	0	0	0	0	0	W	27-19
12/15	at Cardinals	S	4	2	2	0.0	0.0	1	3	0	0	0	0	0	0	0	0	0	0	0	0	0	0	0	0	0	L	24-38
12/22	Ravens	S	0	0	0	0.0	0.0	0	0	0	0	0	0	0	0	0	0	0	0	0	0	0	0	0	0	0	L	15-31
12/29	at Bengals	S	6	5	1	0.0	0.0	2	6	0	0	0	0	0	0	0	0	0	0	0	0	0	0	0	0	0	L	23-33
2019 TC	TALS	15-15	50	35	15	5.5	40.0	10	55	13	0	0	0	0	1	0	0	0	0	0	0	0	0	0	0	0	6-10	

2018 GAME-BY-GAME REGULAR-SEASON STATISTICS (BROWNS)

						TA	CKLES				- 11	NTERC	EPTI	ONS			O. Fl	JMB				ST			MIS	C		
DATE	OPPONENT	P/S	TK	S	Α	SK	YDS	TFL	YDS	QBH	NO	YDS	LG	TD	PD	FF	FR	TD	YDS	TK	S	Α	FF	FR	S	Α	W/L	SCORE
09/09	Steelers	S	7	3	4	1.0	10.0	1	10	1	0	0	0	0	0	0	0	0	0	0	0	0	0	0	0	0	T	21-21
09/16	at Saints	S	3	3	0	2.0	21.0	2	21	2	0	0	0	0	0	0	0	0	0	0	0	0	0	0	0	0	L	18-21
09/20	Jets	S	8	4	4	0.0	0.0	2	5	0	0	0	0	0	0	0	0	0	0	0	0	0	0	0	0	0	W	21-17
09/30	at Raiders	S	3	3	0	0.0	0.0	1	0	2	0	0	0	0	0	0	0	0	0	0	0	0	0	0	0	0	L	42-45+
10/07	Ravens	S	0	0	0	0.0	0.0	0	0	3	0	0	0	0	0	0	0	0	0	0	0	0	0	0	0	0	W	12-9+
10/14	Chargers	S	4	3	1	0.5	6.0	0	0	1	0	0	0	0	0	0	0	0	0	0	0	0	0	0	0	0	L	14-38
10/21	at Buccaneers	S	2	1	1	0.5	3.5	0	0	1	0	0	0	0	0	0	0	0	0	0	0	0	0	0	0	0	L	23-26+
10/28	at Steelers	S	2	2	0	0.0	0.0	0	0	0	0	0	0	0	0	0	0	0	0	0	0	0	0	0	0	0	L	18-33
11/04	Chiefs	S	2	2	0	0.0	0.0	- 1	1	1	0	0	0	0	0	0	0	0	0	0	0	0	0	0	0	0	L	21-37
11/11	Falcons	S	4	2	2	0.5	3.0	0	0	2	0	0	0	0	0	0	0	0	0	0	0	0	0	0	0	0	W	28-16
11/25	at Bengals	S	3	2	1	0.0	0.0	1	4	0	0	0	0	0	0	0	0	0	0	0	0	0	0	0	0	0	W	35-20
12/02	at Texans	S	0	0	0	0.0	0.0	0	0	0	0	0	0	0	0	0	0	0	0	0	0	0	0	0	0	0	L	13-29
12/09	Panthers	S	4	0	4	0.0	0.0	0	0	0	0	0	0	0	0	0	0	0	0	0	0	0	0	0	0	0	W	26-20
12/15	at Broncos	S	3	3	0	0.0	0.0	0	0	1	0	0	0	0	0	0	0	0	0	0	0	0	0	0	0	0	W	17-16
12/23	Bengals	S	4	4	0	1.0	8.0	2	12	1	0	0	0	0	0	0	0	0	0	0	0	0	0	0	0	0	W	26-18
12/30	at Ravens	S	3	1	2	0.0	0.0	0	0	0	0	0	0	0	0	1	0	0	0	0	0	0	0	0	0	0	L	24-26
2018 TO	TALS	16-16	52	33	19	5.5	51.5	10	53	15	0	0	0	0	0	1	0	0	0	0	0	0	0	0	0	0	7-8-1	

+ - Overtime

2017 GAME-BY-GAME REGULAR-SEASON STATISTICS (BROWNS)

						TA	CKLES	3			IN.	TERC	EPTI	ONS			0. F	UMB				ST			MIS	C		
DATE	OPPONENT	P/S	TK	S	Α	SK	YDS	TFL	YDS	QBH	NO	YDS	LG	TD	PD	FF	FR	TD	YDS	TK	S	Α	FF	FR	S	Α	W/L	SCORE
09/10	Steelers	P	4	2	2	0.0	0.0	0	0	0	0	0	0	0	0	0	0	0	0	0	0	0	0	0	0	0	L	18-21
09/17	at Ravens	P	0	0	0	0.0	0.0	0	0	1	0	0	0	0	0	0	0	0	0	0	0	0	0	0	0	0	L	10-24
09/24	at Colts	P	2	0	2	0.0	0.0	0	0	0	0	0	0	0	0	0	0	0	0	0	0	0	0	0	0	0	L	28-31
10/01	Bengals	P	3	1	2	0.0	0.0	1	5	0	0	0	0	0	0	0	0	0	0	0	0	0	0	0	0	0	L	7-31
10/08	Jets	P	1	1	0	0.0	0.0	0	0	1	0	0	0	0	0	0	0	0	0	0	0	0	0	0	0	0	L	14-17
10/15	at Texans	P	1	1	0	0.0	0.0	0	0	0	0	0	0	0	0	0	0	0	0	0	0	0	0	0	0	0	L	17-33
10/22	Titans	P	1	0	1	0.0	0.0	0	0	0	0	0	0	0	0	0	0	0	0	0	0	0	0	0	0	0	L	9-12+
10/29	Vikings											- IN	IACT	IVE													L	16-33
11/12	at Lions										(NI NC	ACT	VE L	ST												L	24-38
11/19	Jaguars	P	5	2	3	0.0	0.0	0	0	0	0	0	0	0	0	0	0	0	0	0	0	0	0	0	0	0	L	7-19
11/26	at Bengals	P	0	0	0	0.0	0.0	0	0	0	0	0	0	0	0	0	0	0	0	0	0	0	0	0	0	0	L	16-30
12/03	at Chargers	P	3	2	1	0.0	0.0	1	4	0	0	0	0	0	0	0	0	0	0	0	0	0	0	0	0	0	L	10-19
12/10	Packers	S	2	1	1	0.0	0.0	0	0	0	0	0	0	0	0	0	0	0	0	0	0	0	0	0	0	0	L	21-27+
12/17	Ravens	P	4	3	1	0.0	0.0	0	0	0	0	0	0	0	0	0	0	0	0	0	0	0	0	0	0	0	L	10-27
12/24	at Bears	P	4	3	1	1.0	7.0	2	12	1	0	0	0	0	0	0	0	0	0	0	0	0	0	0	0	0	L	3-20
12/31	at Steelers	Р	2	1	1	0.0	0.0	0	0	0	0	0	0	0	0	0	0	0	0	0	0	0	0	0	0	0	L	24-28
2017 TO	TALS	14-1	32	17	15	1.0	7.0	4	21	3	0	0	0	0	0	0	0	0	0	0	0	0	0	0	0	0	0-16	
+ - Overtin	ne																											





HEIGHT: 6-6 WEIGHT: 320

COLLEGE: Western Michigan BORN: August 8, 1997 BIRTHPLACE Southfield, MI HOW ACQUIRED: 03b 18 NFL EXPERIENCE: 5th year



CHUKWUMA OKORAFOR'S NFL REGULAR SEASON STATISTICS DATE TEAM 2018 Steelers 13 3 2019 Steelers 2020 Steelers 16 15 2021 Steelers 16 16 2022 Steelers 6 6 **NFL TOTALS** 41

				CHUKWUMA OKORAFOR'S NFL POSTSEASON STATISTICS
DATE	TEAM	GP	GS	
2020 2021	Steelers	1	1	
2021	Steelers	1	1	
NFL TO	TALS	2	2	

ATE	OPPONENT	P/S	W/L	SC
9/11	at Bengals	S	W	23
9/18	Patriots	S	L	14
19/22	at Browns	S	L	17
0/02	Jets	S	L	20
0/09	at Bills	S	L	3
10/16	Buccaneers	S	w	20
2022 TO	TALS	6-6	2-4	





HEIGHT: 6-0 WEIGHT: 190 COLLEGE: Bernidji State BORN: November 26, 1996 BIRTHPLACE Alvin, TX HOW ACQUIRED: UFA '22 NFL EXPERIENCE: 4th year



		G	UNNER O	LSZEWSKI	'S NFL REG	ULAR SEASO	N RUSHIN	G/RECEIV	ING STATIS	TICS			
					REC	EIVING				RU:	SHING		
DATE	TEAM	GP	GS	NO.	YDS.	AVG.	LG	TD	NO.	YDS.	AVG.	LG	TD
2019	Patriots	8	0	2	34	17.0	29	0	0	0	0.0	0	0
2020	Patriots	13	2	5	62	12.4	38t	1	5	23	4.6	12	0
2021	Patriots	16	0	2	31	15.5	22	0	1	9	9.0	9	0
2022	Steelers	5	0	0	0	0.0	0	0	2	18	9.0	18	0
NFL TO	TALS	42	2	9	127	14.1	38T	1	8	50	6.3	18	0

			GUNNEI	R OLSZEWS	KI'S NFL PO	STSEASON	RUSHING,	/RECEIVIN	IG STATISTI	CS					
	RECEIVING RUSHING														
DATE	TEAM	GP	GS	NO.	YDS.	AVG.	LG	TD	NO.	YDS.	AVG.	LG	TD		
2019	Patriots	0	0	0	0	0.0	0	0	0	0	0.0	0	0		
2021					0	0.0	0	0	0	0	0.0	0	0		
NFL TO	TALS	1	0	0	0	0.0	0	0	0	0	0.0	0	0		

			GUNNER (ILSZEWSKI'S	NFL REGI	ILAR SEAS	ON RETURN	STATISTIC	S			
			KICKOFF	RETURNS					PUNT RETU	RNS		
DATE	TEAM	RET.	YDS.	AVG.	LG	TD	NO.	FC	YDS.	AVG.	LG	TD
2019	Patriots	0	0	0.0	0	0	20	16	179	9.0	22	0
2020	Patriots	18	418	23.2	33	0	20	11	346	17.3	70t	1
2021	Patriots	18	416	23.1	37	0	26	10	309	11.9	27	0
2022	Steelers	2	19	9.5	18	0	5	2	36	7.2	20	0
NFL TO	TALS	38	853	22.4	37	0	71	39	870	12.3	70T	1

			GUNNER	OLSZEWSK	'S NFL PO	STSEASON	RETURN ST	ATISTICS				
			KICKOFF	RETURNS					PUNT RETUR	RNS		
DATE	TEAM	RET.	YDS.	AVG.	LG	TD	NO.	FC	YDS.	AVG.	LG	TD
2019	Patriots	0	0	0.0	0	0	0	0	0	0.0	0	0
2021	Patriots	5	103	20.6	26	0	0	0	0	0.0	0	0
NFL TO	TALS	5	103	20.6	26	0	0	0	0	0.0	0	0

SINGLE-GAME HIGHS: RUSHING/RECEIVING

	SINGLE-GAME HIGHS	. RUSHINU/ RECEIVINU	
Rush Attempts	3 at New York Jets, Nov 09, 2020	Longest Kickoff Return	37 vs. Tennessee Titans, Nov 28, 2021
	1 vs. Buffalo Bills, Dec 26, 2021		33 vs. San Francisco 49ers, Oct 25, 2020
	2 more at 1.	Fair Catches	5 at Washington Redskins, Oct 06, 2019
Rushing Yards	16 at New York Jets, Nov 09, 2020		4 vs. Jacksonville Jaguars, Jan 02, 2022
	9 vs. Buffalo Bills, Dec 26, 2021	Punt Return Yards	145 at Los Angeles Chargers, Dec 06, 2020
Longest Runs	18 vs. New England Patriots, Sep 18, 2022		80 at Los Angeles Chargers, Oct 31, 2021
	12 at New York Jets, Nov 09, 2020	Longest Punt Return	70t at Los Angeles Chargers, Dec 06, 2020
Receptions	2 vs. New York Jets, Jan 03, 2021		61 at Los Angeles Chargers, Dec 06, 2020
	2 vs. New York Giants, Oct 10, 2019	Punt Returns	8 vs. New York Jets, Sep 22, 2019
Receiving Yards	38 at Los Angeles Chargers, Dec 06, 2020		5 at Los Angeles Rams, Dec 10, 2020
	34 vs. New York Giants, Oct 10, 2019	Punt Return TDs	1 at Los Angeles Chargers, Dec 06, 2020
Longest Receptions	38t at Los Angeles Chargers, Dec 06, 2020	Punt Return Average	48.3 at Los Angeles Chargers, Dec 06, 2020
	29 vs. New York Giants, Oct 10, 2019		20.0 at Los Angeles Chargers, Oct 31, 2021
Receiving TDs	1 at Los Angeles Chargers, Dec 06, 2020	Kickoff Return Average	28.0 vs. Tennessee Titans, Nov 28, 2021
All-Purpose Yards	183 at Los Angeles Chargers, Dec 06, 2020		25.8 vs. San Francisco 49ers, Oct 25, 2020
	155 vs. San Francisco 49ers, Oct 25, 2020	Special Teams Tackles	3 vs. Jacksonville Jaguars, Jan 02, 2022
Kickoff Returns	6 vs. San Francisco 49ers, Oct 25, 2020		2 at Atlanta Falcons, Nov 18, 2021
	4 at New York Jets, Nov 09, 2020	Most TDs	2 at Los Angeles Chargers, Dec 06, 2020
Kickoff Return Yards	155 vs. San Francisco 49ers, Oct 25, 2020		
	100 at New York Jets, Nov 09, 2020		

SINGLE-GAME HIGHS - POSTSEASON: RUSHING/RECEIVING

 All-Purpose Yards
 103 at Buffalo Bills, Jan 15, 2022

 Kickoff Returns
 5 at Buffalo Bills, Jan 15, 2022

 Kickoff Return Yards
 103 at Buffalo Bills, Jan 15, 2022

UPDATED PLAYER BIOS

Longest Kickoff Return 26 at Buffalo Bills, Jan 15, 2022 25 at Buffalo Bills, Jan 15, 2022 21 at Buffalo Bills, Jan 15, 2022

21 at Buffalo Bills, Jan 15, 2022 16 at Buffalo Bills, Jan 15, 2022 15 at Buffalo Bills, Jan 15, 2022

Kickoff Return Average 20.6 at Buffalo Bills, Jan 15, 2022 Special Teams Tackles 1 at Buffalo Bills, Jan 15, 2022

2022 GAME-BY-GAME REGULAR-SEASON STATISTICS (STEELERS)

				REC	EIVING			RUSHING						
DATE	OPPONENT	P/S	NO.	YDS.	AVG.	LG	TD	NO.	YDS.	AVG.	LG	TD	W/L	SCORE
09/11	at Bengals	Р	0	0	0.0	0	0	0	0	0.0	0	0	W	23-20+
09/18								1	18	18.0	18	0	L	14-17
09/22	at Browns	P	0	0	0.0	0	0	0	0	0.0	0	0	L	17-29
10/02	Jets	P	0	0	0.0	0	0	1	0	0.0	0	0	L	20-24
10/09	at Bills					0	NINACT	IVE LIST					L	3-38
10/16	Buccaneers	P	0	0	0.0	0	0	0	0	0.0	0	0	W	20-18
2022 TO	TALS	5-0	0	0	0.0	0	0	2	18	9.0	18	0	2-4	

2021 GAME-BY-GAME REGULAR-SEASON STATISTICS (PATRIOTS)

				REC	EIVING			RUSHING						
DATE	OPPONENT	P/S	NO.	YDS.	AVG.	LG	TD	NO.	YDS.	AVG.	LG	TD	W/L	SCORE
09/12	Dolphins	Р	0	0	0.0	0	0	0	0	0.0	0	0	L	16-17
09/19	at Jets	P	0	0	0.0	0	0	0	0	0.0	0	0	W	25-6
09/26	Saints	P	0	0	0.0	0	0	0	0	0.0	0	0	L	13-28
10/03	Buccaneers	P	0	0	0.0	0	0	0	0	0.0	0	0	L	17-19
10/10	at Texans	P	0	0	0.0	0	0	0	0	0.0	0	0	W	25-22
10/17	Cowboys	P	0	0	0.0	0	0	0	0	0.0	0	0	L	29-35+
10/24	Jets	P	1	22	22.0	22	0	0	0	0.0	0	0	W	54-13
10/31	at Chargers	P	0	0	0.0	0	0	0	0	0.0	0	0	W	27-24
11/07	at Panthers	P	0	0	0.0	0	0	0	0	0.0	0	0	W	24-6
11/14	Browns					01	N INACTIV	CTIVE LIST						45-7
11/18	at Falcons	P	0	0	0.0	0	0	0	0	0.0	0	0	W	25-0
11/28	Titans	P	0	0	0.0	0	0	0	0	0.0	0	0	W	36-13
12/06	at Bills	P	0	0	0.0	0	0	0	0	0.0	0	0	W	14-10
12/18	at Colts	P	0	0	0.0	0	0	0	0	0.0	0	0	L	17-27
12/26	Bills	P	0	0	0.0	0	0	1	9	9.0	9	0	L	21-33
01/02	Jaguars	P	1	9	9.0	9	0	0	0	0.0	0	0	W	50-10
01/09	at Dolphins	P	0	0	0.0	0	0	0	0	0.0	0	0	L	24-33
2021 TO	TALS	16-0	2	31	15.5	22	0	1	9	9.0	9	0	10-7	

^{+ -} Overtime

+ - Overtime

2020 GAME-BY-GAME REGULAR-SEASON STATISTICS (PATRIOTS)

				REC	EIVING				RUS	HING					
DATE	OPPONENT	P/S	NO.	YDS.	AVG.	LG	TD	NO.	YDS.	AVG.	LG	TD	W/L	SCORE	
09/13	Dolphins					IN.	JURED RE	SERVE					W	21-11	
09/20	at Seahawks					IN.	JURED RE	SERVE					L	30-35	
09/27	Raiders					IN.	JURED RE	ESERVE					W	36-20	
10/05	at Chiefs					IN.	JURED RE	SERVE					L	10-26	
10/18	Broncos					IN.	JURED RE	SERVE					L	12-18	
10/25	49ers					IN.	JURED RE	ESERVE					L	6-33	
11/01	at Bills					IN.	JURED RE	SERVE					L	21-24	
11/09	at Jets			INJURED RESERVE											
11/15	Ravens			INJURED RESERVE											
11/22	at Texans	P	0	0	0.0	0	0	0	0	0.0	0	0	L	20-27	
11/29	Cardinals	Р	0	0	0.0	0	0	1	1	1.0	1	0	W	20-17	
12/06	at Chargers	P	1	38	38.0	38t	1	0	0	0.0	0	0	W	45-0	
12/10	at Rams	Р	0	0	0.0	0	0	0	0	0.0	0	0	L	3-24	
12/20	at Dolphins	Р	0	0	0.0	0	0	0	0	0.0	0	0	L	12-22	
12/28	Bills	Р	0	0	0.0	0	0	0	0	0.0	0	0	L	9-38	
01/03	Jets	Р	2	14	7.0	12	0	0	0	0.0	0	0	W	28-14	
2020 TC	TALS	7-0	3	52	17.3	38T	1	1	1	1.0	1	0	7-9		

2019 GAME-BY-GAME REGULAR-SEASON STATISTICS (PATRIOTS)

				REC	EIVING			RUSHING						
DATE	OPPONENT	P/S	NO.	YDS.	AVG.	LG	TD	NO.	YDS.	AVG.	LG	TD	W/L	SCORE
09/08	Steelers	P	0	0	0.0	0	0	0	0	0.0	0	0	W	33-3
09/15	at Dolphins	P	0	0	0.0	0	0	0	0	0.0	0	0	W	43-0
09/22	Jets	P	0	0	0.0	0	0	0	0	0.0	0	0	W	30-14
09/29	at Bills	P	0	0	0.0	0	0	0	0	0.0	0	0	W	16-10
10/06	at Redskins	P	0	0	0.0	0	0	0	0	0.0	0	0	W	33-7
10/10	Giants	P	2	34	17.0	29	0	0	0	0.0	0	0	W	35-14
10/21	at Jets	P	0	0	0.0	0	0	0	0	0.0	0	0	W	33-0
10/27	Browns	P	0	0	0.0	0	0	0	0	0.0	0	0	W	27-13
11/03	at Ravens				L	20-37								
11/17	at Eagles						INACTIV	Έ					W	17-10
11/24	Cowboys					IN	JURED RES	SERVE					W	13-9
12/01	at Texans					IN	JURED RES	SERVE					L	22-28
12/08	Chiefs					IN	JURED RES	RED RESERVE					L	16-23
12/15	at Bengals		INJURED RESERVE										W	34-13
12/21	Bills					IN	JURED RES	SERVE					W	24-17
12/29	Dolphins					IN	JURED RES	SERVE					L	24-27
2019 TO	TALS	8-0	2	34	17.0	29	0	0	0	0.0	0	0	12-4	

2021 GAME-BY-GAME REGULAR-SEASON STATISTICS (PATRIOTS)

				KICKOF	F RETURNS					PUNT RET	JRNS				
DATE	OPPONENT	P/S	RET	YDS	AVG	LG	TD	NO	FC	YDS	AVG	LG	TD	W/L	SCORE
09/12	Dolphins	Р	1	17	17.0	17	0	3	0	20	6.7	14	0	L	16-17
09/19	at Jets	Р	0	0	0.0	0	0	0	1	0	0.0	0	0	W	25-6
09/26	Saints	Р	0	0	0.0	0	0	3	1	30	10.0	18	0	L	13-28
10/03	Buccaneers	Р	0	0	0.0	0	0	2	0	17	8.5	11	0	L	17-19
10/10	at Texans	Р	3	65	21.7	26	0	1	1	13	13.0	13	0	W	25-22
10/17	Cowboys	Р	2	47	23.5	24	0	1	0	23	23.0	23	0	L	29-35+
10/24	Jets	Р	2	57	28.5	31	0	2	0	30	15.0	17	0	W	54-13
10/31	at Chargers	P	1	26	26.0	26	0	4	0	80	20.0	27	0	W	27-24
11/07	at Panthers	P	1	30	30.0	30	0	2	0	35	17.5	18	0	W	24-6
11/14	Browns						ON INA	CTIVE LIST						W	45-7
11/18	at Falcons	P	0	0	0.0	0	0	3	1	17	5.7	17	0	W	25-0
11/28	Titans	P	3	84	28.0	37	0	2	0	23	11.5	15	0	W	36-13
12/06	at Bills	P	0	0	0.0	0	0	0	1	0	0.0	0	0	W	14-10
12/18	at Colts	P	1	20	20.0	20	0	1	1	1	1.0	1	0	L	17-27
12/26	Bills	P	2	19	9.5	17	0	0	0	0	0.0	0	0	L	21-33
01/02	Jaguars	P	1	27	27.0	27	0	0	4	0	0.0	0	0	W	50-10
01/09	at Dolphins	P	1	24	24.0	24	0	2	0	20	10.0	11	0	L	24-33
2021 TO	TALS	16-0	18	416	23.1	37	0	26	10	309	11.9	27	0	10-7	

+ - Overtime

2020 GAME-BY-GAME REGULAR-SEASON STATISTICS (PATRIOTS)

				KICKOFI	F RETURNS					PUNT RET	URNS				
DATE	OPPONENT	P/S	RET	YDS	AVG	LG	TD	NO	FC	YDS	AVG	LG	TD	W/L	SCORE
09/13	Dolphins						INJURE	D RESERVE						W	21-11
09/20	at Seahawks						INJURE	D RESERVE						L	30-35
09/27	Raiders						INJURE	D RESERVE						W	36-20
10/05	at Chiefs						INJURE	D RESERVE						L	10-26
10/18	Broncos						INJURE	D RESERVE						L	12-18
10/25	49ers						INJURE	D RESERVE						L	6-33
11/01	at Bills			INJURED RESERVE INJURED RESERVE											
11/09	at Jets			INJURED RESERVE											
11/15	Ravens						INJURE	D RESERVE						W	23-17
11/22	at Texans	P	1	12	12.0	12	0	2	2	3	1.5	3	0	L	20-27
11/29	Cardinals	P	0	0	0.0	0	0	2	1	67	33.5	58	0	W	20-17
12/06	at Chargers	P	0	0	0.0	0	0	3	1	145	48.3	70t	1	W	45-0
12/10	at Rams	P	0	0	0.0	0	0	5	1	47	9.4	21	0	L	3-24
12/20	at Dolphins	P	0	0	0.0	0	0	2	0	16	8.0	13	0	L	12-22
12/28	Bills	P	0	0	0.0	0	0	1	0	5	5.0	5	0	L	9-38
01/03	Jets	P	1	21	21.0	21	0	3	0	36	12.0	17	0	W	28-14
2020 TO	PIATO	7-0	2	33	16.5	21	n	18	5	319	17 7	70T	1	7-9	

2019 GAME-BY-GAME REGULAR-SEASON STATISTICS (PATRIOTS)

				KICKOFF	RETURNS					PUNT RETI	JRNS				
DATE	OPPONENT	P/S	RET	YDS	AVG	LG	TD	NO	FC	YDS	AVG	LG	TD	W/L	SCORE
09/08	Steelers	P	0	0	0.0	0	0	2	3	35	17.5	20	0	W	33-3
09/15	at Dolphins	P	0	0	0.0	0	0	3	3	9	3.0	6	0	W	43-0
09/22	Jets	P	0	0	0.0	0	0	8	1	44	5.5	13	0	W	30-14
09/29	at Bills	P	0	0	0.0	0	0	0	1	0	0.0	0	0	W	16-10
10/06	at Redskins	P	0	0	0.0	0	0	3	5	49	16.3	19	0	W	33-7
10/10	Giants	P	0	0	0.0	0	0	1	1	10	10.0	10	0	W	35-14
10/21	at Jets	P	0	0	0.0	0	0	2	1	24	12.0	22	0	W	33-0
10/27	Browns	P	0	0	0.0	0	0	1	1	8	8.0	8	0	W	27-13
11/03	at Ravens						İN	ACTIVE						L	20-37
11/17	at Eagles						IN	ACTIVE						W	17-10
11/24	Cowboys						INJURE	D RESERVE						W	13-9
12/01	at Texans						INJURE	D RESERVE						L	22-28
12/08	Chiefs						INJURE	D RESERVE						L	16-23
12/15	at Bengals						INJURE	D RESERVE						W	34-13
12/21	Bills						INJURE	D RESERVE						W	24-17
12/29	Dolphins						INJURE	D RESERVE						L	24-27
2019 TO	TALS	8-0	0	0	0.0	0	0	20	16	179	9.0	22	0	12-4	



rge **Pickens**

HEIGHT: 6-3 WEIGHT: 200 COLLEGE: Georgia BORN: March 4, 2001 BIRTHPLACE Hoover, AL HOW ACQUIRED: D2 22 NFL EXPERIENCE: R

			GEORG	E PICKENS'	NFL REGUL	AR SEASON	RUSHING	/RECEIVIN	IG STATISTI	CS			
					REC	EIVING				RUS	SHING		
DATE	TEAM	GP	GS	NO.	YDS.	AVG.	LG	TD	NO.	YDS.	AVG.	LG	TD
2022	Steelers	6	3	20	277	13.9	36	0	1	1	1.0	1	0
NFL TO	TALS	6	3	20	277	13.9	36	0	1	1	1.0	1	0

			GEORGE	PICKENS' N	FL REGULA	IR SEASOI	N RETURN ST	ATISTICS				
			KICKOFF	RETURNS					PUNT RETUR	RNS		
DATE	TEAM	RET.	YDS.	AVG.	LG	TD	NO.	FC	YDS.	AVG.	LG	TD
2022	Steelers	0	0	0.0	0	0	0	0	0	0.0	0	0
NFL TO	TALS	0	0	0.0	0	0	0	0	0	0.0	0	0

SINGLE-GAME HIGHS: RUSHING/RECEIVING

Longest Runs 1 vs. Tampa Bay Buccaneers, Oct 16, 2022

6 at Buffalo Bills, Oct 09, 2022

6 vs. New York Jets, Oct 02, 2022 Receiving Yards 102 vs. New York Jets, Oct 02, 2022

83 at Buffalo Bills, Oct 09, 2022

Receiving Average

Longest Receptions All-Purpose Yards

13.8 at Buffalo Bills, Oct 09, 2022 36 at Cleveland Browns, Sep 22, 2022

29 at Buffalo Bills, Oct 09, 2022 102 vs. New York Jets, Oct 02, 2022 83 at Buffalo Bills, Oct 09, 2022

17.0 vs. New York Jets, Oct 02, 2022

100-YARD RECEIVING GAMES (1): REGULAR SEASON

DATE	TEAM	NO.	YDS.	AVG.	LG	TD
10/02/22	JETS	6	102	17.0	27	0

2022 GAME-BY-GAME REGULAR-SEASON STATISTICS (STEELERS)

				REC	EIVING				RUS	SHING				
DATE	OPPONENT	P/S	NO.	YDS.	AVG.	LG	TD	NO.	YDS.	AVG.	LG	TD	W/L	SCORE
09/11	at Bengals	S	1	3	3.0	3	0	0	0	0.0	0	0	W	23-20+
09/18	Patriots	P	1	23	23.0	23	0	0	0	0.0	0	0	L	14-17
09/22	at Browns	P	3	39	13.0	36	0	0	0	0.0	0	0	L	17-29
10/02	Jets	S	6	102	17.0	27	0	0	0	0.0	0	0	L	20-24
10/09	at Bills	P	6	83	13.8	29	0	0	0	0.0	0	0	L	3-38
10/16	Buccaneers	S	3	27	9.0	14	0	1	1	1.0	1	0	W	20-18
2022 TO	TALS	6-3	20	277	13.9	36	0	1	1	1.0	1	0	2-4	

Receptions



IY **Pickett**

HEIGHT: 6-3 WEIGHT: 220 COLLEGE: Pittsburgh BORN: June 6, 1998

BIRTHPLACE Oakhurst, NJ HOW ACQUIRED: D1 22 NFL EXPERIENCE: R



			ı	KENNY PIC	KETT'S NFL	REGULAR	SEASON I	PASSING S	ATISTICS	S				
DATE	TEAM	GP	GS	ATT.	CMP.	PCT.	YDS	AVG.	TD	INT.	LG	SK	LST	RATE
2022	Steelers	3	2	83	55	66.3	514	6.2	1	4	29	4	29	67.0
TOTALS	S	3	2	83	55	66.3	514	6.2	1	4	29	4	29	67.0

				KENNY PICKETT'S NFL REGULAR SEASON RUSHING S	ATISTICS	
DATE	TEAM	NO.	YDS.	AVG.	LG	TD
2022	Steelers	9	41	4.6	10	2
TOTALS	S	9	41	4.6	10	2

			KEN	NY PICK	ETT'S N	FL REGI	ILAR S	EASON I	PASSI	NG/RU	SHIN	G STA	TISTIC	S					
								PASS	ING							RU:	SHING		
DATE	TEAM	GP	GS	ATT.	CMP.	PCT.	YDS	AVG.	TD	INT.	LG	SK	LST	RATE	NO.	YDS.	AVG.	LG	TD
2022	Steelers	3	2	83	55	66.3	514	6.2	- 1	4	29	4	29	67.0	9	41	4.6	10	2
TOTALS	3	3	2	83	55	66.3	514	6.2	1	4	29	4	29	67.0	9	41	4.6	10	2

SINGLE-GAME HIGHS: QUARTERBACK

Pass Attempts 52 at Buffalo Bills, Oct 09, 2022

18 vs. Tampa Bay Buccaneers, Oct 16, 2022 Pass Completions

34 at Buffalo Bills, Oct 09, 2022

11 vs. Tampa Bay Buccaneers, Oct 16, 2022

Yards Passing 327 at Buffalo Bills, Oct 09, 2022

120 vs. New York Jets, Oct 02, 2022

TD Passes 1 vs. Tampa Bay Buccaneers, Oct 16, 2022 29 at Buffalo Bills, Oct 09, 2022 Long Passes

27 vs. New York Jets, Oct 02, 2022

Completion Percentage 65.4 at Buffalo Bills, Oct 09, 2022

61.1 vs. Tampa Bay Buccaneers, Oct 16, 2022

Passer Rating 87.0 vs. Tampa Bay Buccaneers, Oct 16, 2022

74.8 at Buffalo Bills, Oct 09, 2022

Rush Attempts 6 vs. New York Jets. Oct 02, 2022

2 vs. Tampa Bay Buccaneers, Oct 16, 2022

Rushing Yards 16 vs. Tampa Bay Buccaneers, Oct 16, 2022 15 vs. New York Jets, Oct 02, 2022

Longest Runs 10 vs. Tampa Bay Buccaneers, Oct 16, 2022

10 at Buffalo Bills, Oct 09, 2022 2 vs. New York Jets. Oct 02, 2022

Rushing TDs

300-YARD PASSING GAMES (1): REGULAR SEASON

DATE	TEAM	NO.	YDS.	AVG.	LG	TD
10/09/22	at Bills	34	327	9.6	29	0

							P/	ASSING							RUSHIN	IG			
DATE	OPPONENT	P/S	ATT	CMP	YDS	PCT	Y/A	Y/C	TD	INT	LG	SK/YD	RATE	ATT	YDS	LG	TD	W/L	SCORE
09/11	at Bengals							DID N	OT PL/	AY (NO	N-INJL	JRY)	•					W	23-20+
09/18	Patriots							DID N	OT PLA	AY (NO	N-INJL	JRY)						L	14-17
09/22	at Browns							DID N	OT PLA	AY (NO	N-INJL	JRY)						L	17-29
10/02	Jets	Р	13	10	120	76.9	9.2	12.0	0	3	27	0/0	65.1	6	15	7	2	L	20-24
10/09	at Bills	S	52	34	327	65.4	6.3	9.6	0	1	29	3/17	74.8	1	10	10	0	L	3-38
10/16	Buccaneers	S	18	11	67	61.1	3.7	6.1	1	0	14	1/12	87.0	2	16	10	0	W	20-18
2022 TC	TALS	3-2	83	55	514	66.3	6.2	9.3	1	4	29	4/29	67.0	9	41	10	2	2-4	





HEIGHT: 6-2 WEIGHT: 185 COLLEGE: Florida Atlantic BORN: September 16, 1996 BIRTHPLACE Deerfield Beach, FL HOW ACQUIRED: UDFA '20 NFL EXPERIENCE: 3rd year

JAMES PIERRE'S NFL REGULAR SEASON DEFENSIVE STATISTICS

																									_		
							T.A	CKLE	S				NTERC	EPT	IONS			0. F	UMB				ST			MIS	C
DATE	TEAM	GP	GS	TK	S	Α	TFL	YDS	SK	YDS	QBH	NO	YDS	LG	TD	PD	FF	FR	TD	YDS	TK	S	Α	FF	FR	S	Α
2020	Steelers	16	0	1	1	0	1	1	0.0	0.0	0	0	0	0	0	0	0	0	0	0	9	6	3	0	0	0	0
2021	Steelers	17	4	37	34	3	0	0	0.0	0.0	0	1	0	0	0	4	1	0	0	0	10	3	7	2	0	0	0
2022	Steelers	6	1	8	7	1	0	0	0.0	0.0	0	0	0	0	0	1	0	0	0	0	3	3	0	0	1	0	0
NFL TO	TALS	39	5	46	42	4	1	1	0.0	0.0	0	1	0	0	0	5	1	0	0	0	22	12	10	2	1	0	0

JAMES PIERRE'S NFL POSTSEASON DEFENSIVE STATISTICS

							T	ACKLE	S			Ī	NTERC	EPT	IONS			0. F	UMB				ST		Ť	MIS	C
DATE	TEAM	GP	GS	TK	S	Α	TFL	YDS	SK	YDS	QBH	NO	YDS	LG	TD	PD	FF	FR	TD	YDS	TK	S	Α	FF	FR	S	A
2020	Steelers	1	0	0	0	0	0	0	0.0	0.0	0	0	0	0	0	1	0	0	0	0	2	2	0	0	0	0	0
2021	Steelers	0	0	0	0	0	0	0	0.0	0.0	0	0	0	0	0	0	0	0	0	0	0	0	0	0	0	0	0
NFL TO	TALS	1	0	0	0	0	0	0	0.0	0.0	0	0	0	0	0	1	0	0	0	0	2	2	0	0	0	0	0

SINGLE-GAME HIGHS: DEFENSIVE

Total Tackles	6 vs. Denver Broncos, Oct 10, 2021	Tackles For Loss	1 at Jacksonville Jaguars, Nov 22, 2020
	6 vs. Las Vegas Raiders, Sep 19, 2021	Interceptions	1 vs. Denver Broncos, Oct 10, 2021
	1 more at 6.	Special Teams Tackles	2 vs. Detroit Lions, Nov 14, 2021
Solo Tackles	6 vs. Denver Broncos, Oct 10, 2021		2 at Tennessee Titans, Oct 25, 2020

Special Teams Forced Fumbles 1 vs. Tennessee Titans, Dec 19, 2021 6 vs. Las Vegas Raiders, Sep 19, 2021 ...1 more at 6. 1 vs. Chicago Bears, Nov 08, 2021

2 vs. Denver Broncos, Oct 10, 2021 Passes Defensed 1 at Buffalo Bills, Oct 09, 2022

1 vs. Seattle Seahawks, Oct 17, 2021 Forced Fumbles

SINGLE-GAME HIGHS - POSTSEASON: DEFENSIVE

Passes Defensed 1 vs. Cleveland Browns, Jan 10, 2021 Special Teams Tackles 2 vs. Cleveland Browns, Jan 10, 2021

						T	ACKL	ES			l II	NTERC	EPTI	ONS			0. F	UMB				ST			MISC			
DATE	OPPONENT	P/S	TK	S	Α	SK	YDS	TFL	YDS	QBH	NO	YDS	LG	TD	PD	FF	FR	TD	YDS	TK	S	Α	FF	FR	S	A	W/L/T	SCORE
09/11	at Bengals	Р	0	0	0	0.0	0.0	0	0	0	0	0	0	0	0	0	0	0	0	0	0	0	0	0	0	0	W	23-20+
09/18	Patriots	P	0	0	0	0.0	0.0	0	0	0	0	0	0	0	0	0	0	0	0	1	1	0	0	0	0	0	L	14-17
09/22	at Browns	P	0	0	0	0.0	0.0	0	0	0	0	0	0	0	0	0	0	0	0	2	2	0	0	0	0	0	L	17-29
10/02	Jets	P	0	0	0	0.0	0.0	0	0	0	0	0	0	0	0	0	0	0	0	0	0	0	0	1	0	0	L	20-24
10/09	at Bills	P	5	5	0	0.0	0.0	0	0	0	0	0	0	0	1	0	0	0	0	0	0	0	0	0	0	0	L	3-38
10/16	Buccaneers	S	3	2	1	0.0	0.0	0	0	0	0	0	0	0	0	0	0	0	0	0	0	0	0	0	0	0	W	20-18
2022 TC	OTALS	6-1	8	7	1	0.0	0.0	0	0	0	0	0	0	0	1	0	0	0	0	3	3	0	0	1	0	0	2-4	

						T#	CKLE	S			- IN	TERC	EPTI	ONS			0. F	UMB				ST			MIS	0		
DATE	OPPONENT	P/S	TK	S	Α	SK	YDS	TFL	YDS	QBH	NO	YDS	LG	TD	PD	FF	FR	TD	YDS	TK	S	Α	FF	FR	S	Α	W/L	SCORE
09/12	at Bills	P	6	6	0	0.0	0.0	0	0	0	0	0	0	0	1	0	0	0	0	1	0	1	0	0	0	0	W	23-16
09/19	Raiders	S	6	6	0	0.0	0.0	0	0	0	0	0	0	0	0	0	0	0	0	1	0	1	0	0	0	0	L	17-26
09/26	Bengals	P	0	0	0	0.0	0.0	0	0	0	0	0	0	0	1	0	0	0	0	1	1	0	0	0	0	0	L	10-24
10/03	at Packers	P	1	1	0	0.0	0.0	0	0	0	0	0	0	0	0	0	0	0	0	0	0	0	0	0	0	0	L	17-27
10/10	Broncos	S	6	6	0	0.0	0.0	0	0	0	1	0	0	0	2	0	0	0	0	0	0	0	0	0	0	0	W	27-19
10/17	Seahawks	P	3	2	1	0.0	0.0	0	0	0	0	0	0	0	0	1	0	0	0	1	0	1	0	0	0	0	W	23-20+
10/31	at Browns	P	0	0	0	0.0	0.0	0	0	0	0	0	0	0	0	0	0	0	0	0	0	0	0	0	0	0	W	15-10
11/08	Bears	P	1	1	0	0.0	0.0	0	0	0	0	0	0	0	0	0	0	0	0	- 1	1	0	1	0	0	0	W	29-27
11/14	Lions	P	5	4	1	0.0	0.0	0	0	0	0	0	0	0	0	0	0	0	0	2	0	2	0	0	0	0	T	16-16
11/21	at Chargers	S	5	5	0	0.0	0.0	0	0	0	0	0	0	0	0	0	0	0	0	0	0	0	0	0	0	0	L	37-41
11/28	at Bengals	S	4	3	1	0.0	0.0	0	0	0	0	0	0	0	0	0	0	0	0	0	0	0	0	0	0	0	L	10-41
12/05	Ravens	P	0	0	0	0.0	0.0	0	0	0	0	0	0	0	0	0	0	0	0	- 1	0	1	0	0	0	0	W	20-19
12/09	at Vikings	P	0	0	0	0.0	0.0	0	0	0	0	0	0	0	0	0	0	0	0	0	0	0	0	0	0	0	L	28-36
12/19	Titans	P	0	0	0	0.0	0.0	0	0	0	0	0	0	0	0	0	0	0	0	- 1	1	0	1	0	0	0	W	19-13
12/26	at Chiefs	P	0	0	0	0.0	0.0	0	0	0	0	0	0	0	0	0	0	0	0	0	0	0	0	0	0	0	L	10-36
01/03	Browns	P	0	0	0	0.0	0.0	0	0	0	0	0	0	0	0	0	0	0	0	0	0	0	0	0	0	0	W	26-14
01/09	at Ravens	P	0	0	0	0.0	0.0	0	0	0	0	0	0	0	0	0	0	0	0	1	0	1	0	0	0	0	W	16-13+
2021 TC	TALS	17-4	37	34	3	0.0	0.0	0	0	0	1	0	0	0	4	1	0	0	0	10	3	7	2	0	0	0	9-7-1	

+ - Overtime

							o a				401	02				,,,,	, 10.		-110,									
						T	ACKL	ES			l)	ITERC	EPTI	ONS			0. F	UMB				ST			MIS	C		
DATE	OPPONENT	P/S	TK	S	Α	SK	YDS	TFL	YDS	QBH	NO	YDS	LG	TD	PD	FF	FR	TD	YDS	TK	S	Α	FF	FR	S	Α	W/L	SCORE
09/14	at Giants	Р	0	0	0	0.0	0.0	0	0	0	0	0	0	0	0	0	0	0	0	0	0	0	0	0	0	0	W	26-16
09/20	Broncos	Р	0	0	0	0.0	0.0	0	0	0	0	0	0	0	0	0	0	0	0	0	0	0	0	0	0	0	W	26-21
09/27	Texans	Р	0	0	0	0.0	0.0	0	0	0	0	0	0	0	0	0	0	0	0	0	0	0	0	0	0	0	W	28-21
10/11	Eagles	Р	0	0	0	0.0	0.0	0	0	0	0	0	0	0	0	0	0	0	0	1	1	0	0	0	0	0	W	38-29
10/18	Browns	Р	0	0	0	0.0	0.0	0	0	0	0	0	0	0	0	0	0	0	0	1	1	0	0	0	0	0	W	38-7
10/25	at Titans	P	0	0	0	0.0	0.0	0	0	0	0	0	0	0	0	0	0	0	0	2	2	0	0	0	0	0	W	27-24
11/01	at Ravens	P	0	0	0	0.0	0.0	0	0	0	0	0	0	0	0	0	0	0	0	0	0	0	0	0	0	0	W	28-24
11/08	at Cowboys	P	0	0	0	0.0	0.0	0	0	0	0	0	0	0	0	0	0	0	0	1	1	0	0	0	0	0	W	24-19
11/15	Bengals	P	0	0	0	0.0	0.0	0	0	0	0	0	0	0	0	0	0	0	0	0	0	0	0	0	0	0	W	36-10
11/22	at Jaguars	P	1	1	0	0.0	0.0	1	1	0	0	0	0	0	0	0	0	0	0	1	1	0	0	0	0	0	W	27-3
12/02	Ravens	P	0	0	0	0.0	0.0	0	0	0	0	0	0	0	0	0	0	0	0	1	0	1	0	0	0	0	W	19-14
12/07	Football Team	P	0	0	0	0.0	0.0	0	0	0	0	0	0	0	0	0	0	0	0	0	0	0	0	0	0	0	L	17-23
12/13	at Bills	P	0	0	0	0.0	0.0	0	0	0	0	0	0	0	0	0	0	0	0	0	0	0	0	0	0	0	L	15-26
12/21	at Bengals	Р	0	0	0	0.0	0.0	0	0	0	0	0	0	0	0	0	0	0	0	0	0	0	0	0	0	0	L	17-27
12/27	Colts	P	0	0	0	0.0	0.0	0	0	0	0	0	0	0	0	0	0	0	0	1	0	1	0	0	0	0	W	28-24
01/03	at Browns	Р	0	0	0	0.0	0.0	0	0	0	0	0	0	0	0	0	0	0	0	1	0	1	0	0	0	0	L	22-24
2020 TO	PIATO	16-0	1	1	n	0.0	0.0	1	1	U	n	Λ	n	n	n	n	n	n	U	q	6	3	n	n	n	n	12-4	



REGULAR SEASON COMPARISON: DEFENSIVE - MIAMI DOLPHINS

			1	ACKLES									MISC	
DATE OPP	W/L	GP/GS	TOT	SOLO	ASST	SACK	YDS.	INT	TFL	PD	QBH	TD	FF	FR
11/22/20 DEN vs. MIA	W	S	6	4	2	1.5	12.5	0	2	0	3	0	0	0
TOTALS	1/0	1/1	6	4	2	1.5	12.5	0	2	0	3	0	0	0

				MA	LIK	REE	D'S N	IFL RE	GULA	R SEAS	ON D	EFEN	SIVE	STAT	ISTI	CS											
							T	ACKLE	S			II.	ITERC	EPTI	ONS			O. FL	ІМВ				ST			MIS	C
DATE	TEAM	GP	GS	TK	S	Α	TFL	YDS	SK	YDS	QBH	NO	YDS	LG	TD	PD	FF	FR	TD	YDS	TK	S	Α	FF	FR	S	Α
2019	Broncos	15	8	24	15	9	4	13	2.0	11.0	5	0	0	0	0	1	0	1	0	0	3	1	2	0	0	0	0
2020	Broncos	16	13	51	32	19	8	37	8.0	61.5	17	0	0	0	0	1	1	0	0	0	2	2	0	0	0	0	0
2021	Broncos	14	13	44	23	21	3	14	5.5	37.5	9	0	0	0	0	2	2	1	0	0	0	0	0	0	0	0	0
2022	Broncos	0	0	0	0	0	0	0	0.0	0.0	0	0	0	0	0	0	0	0	0	0	0	0	0	0	0	0	0
							1	Went f	rom D	enver to	Pittsb	urgh.															
2022	Steelers	5	2	14	6	8	0	0	0.0	0.0	2	0	0	0	0	1	0	0	0	0	0	0	0	0	0	0	0
2022	TOTAL	5	2	14	6	8	0	0	0.0	0.0	2	0	0	0	0	1	0	0	0	0	0	0	0	0	0	0	0
NFL TO	TALS	50	36	133	76	57	15	64	15.5	110.0	33	0	0	0	0	5	3	2	0	0	5	3	2	0	0	0	0

SINGLE-GAME HIGHS: DEFENSIVE

Total Tackles	9 vs. Philadelphia Eagles, Nov 14, 2021 7 at Pittsburgh Steelers, Oct 10, 2021 1 more at 7.	Forced Fumbles	1 vs. Washington Football Team, Oct 31, 2021 1 at Pittsburgh Steelers, Oct 10, 2021 1 more at 1.
Solo Tackles	5 vs. Philadelphia Eagles, Nov 14, 2021 5 vs. New Orleans Saints, Nov 29, 2020	Fumble Recoveries	1 at New York Giants, Sep 12, 2021 1 at Indianapolis Colts, Oct 27, 2019
Sacks	2.0 vs. Washington Football Team, Oct 31, 2021 2.0 vs. Kansas City Chiefs, Oct 25, 2020	Tackles For Loss	2 vs. Miami Dolphins, Nov 22, 2020 2 vs. Kansas City Chiefs, Oct 25, 2020
Passes Defensed	1 vs. Tampa Bay Buccaneers, Oct 16, 2022 1 at Los Angeles Chargers, Jan 02, 2022 3 more at 1.	Special Teams Tackles	1 at New York Jets, Oct 01, 2020 1 vs. Tennessee Titans, Sep 14, 2020 3 more at 1.

2022 GAME-BY-GAME REGULAR-SEASON STATISTICS (BRONCOS/STEELERS)

						T.	ACKLE	ES			I	NTERC	EPT	ONS			0. F	UMB				ST			MISC	;		
DATE	OPPONENT	P/S	TK	S	Α	SK	YDS	TFL	YDS	QBH	NO	YDS	LG	TD	PD	FF	FR	TD	YDS	TK	S	Α	FF	FR	S	Α	W/L	SCORE
09/12	at Seahawks											DI	D NO	T PL	٩Y												L	16-17
											Wen	from	Bron	cos t	o Ste	eeler	S.											
09/18	Patriots	P	4	2	2	0.0	0.0	0	0	1	0	0	0	0	0	0	0	0	0	0	0	0	0	0	0	0	L	14-17
09/22	at Browns	S	2	1	1	0.0	0.0	0	0	0	0	0	0	0	0	0	0	0	0	0	0	0	0	0	0	0	L	17-29
10/02	Jets	S	1	0	1	0.0	0.0	0	0	1	0	0	0	0	0	0	0	0	0	0	0	0	0	0	0	0	L	20-24
10/09	at Bills	Р	1	0	1	0.0	0.0	0	0	0	0	0	0	0	0	0	0	0	0	0	0	0	0	0	0	0	L	3-38
10/16	Buccaneers	P	5	3	2	0.0	0.0	0	0	0	0	0	0	0	1	0	0	0	0	0	0	0	0	0	0	0	W	20-18
2022 TO	TALS	5-2	13	6	7	0.0	0.0	0	0	2	0	0	0	0	1	0	0	0	0	0	0	0	0	0	0	0	1-5	

2021 GAME-BY-GAME REGULAR-SEASON STATISTICS (BRONCOS)

																	•		•									
						T#	CKLE	\$			- II	ITERC	EPT	ONS			0. F	UMB				ST			MIS	C		
DATE	OPPONENT	P/S	TK	S	Α	SK	YDS	TFL	YDS	QBH	NO	YDS	LG	TD	PD	FF	FR	TD	YDS	TK	S	Α	FF	FR	S	Α	W/L	SCORE
09/12	at Giants	S	1	0	1	0.0	0.0	0	0	0	0	0	0	0	0	0	1	0	0	0	0	0	0	0	0	0	W	27-13
09/19	at Jaguars	Р	2	0	2	0.0	0.0	0	0	0	0	0	0	0	0	0	0	0	0	0	0	0	0	0	0	0	W	23-13
09/26	Jets	S	4	2	2	1.0	6.0	1	6	2	0	0	0	0	0	0	0	0	0	0	0	0	0	0	0	0	W	26-0
10/03	Ravens	S	0	0	0	0.0	0.0	0	0	1	0	0	0	0	0	0	0	0	0	0	0	0	0	0	0	0	L	7-23
10/10	at Steelers	S	7	4	3	1.0	9.0	0	0	1	0	0	0	0	0	1	0	0	0	0	0	0	0	0	0	0	L	19-27
10/17	Raiders	S	1	1	0	0.0	0.0	0	0	0	0	0	0	0	0	0	0	0	0	0	0	0	0	0	0	0	L	24-34
10/21	at Browns	S	4	1	3	0.0	0.0	0	0	0	0	0	0	0	0	0	0	0	0	0	0	0	0	0	0	0	L	14-17
10/31	Football Team	S	3	3	0	2.0	19.0	1	6	2	0	0	0	0	1	1	0	0	0	0	0	0	0	0	0	0	W	17-10
11/07	at Cowboys											ON IN	ACT	IVE L	IST												W	30-16
11/14	Eagles	S	9	5	4	1.0	2.0	1	2	1	0	0	0	0	0	0	0	0	0	0	0	0	0	0	0	0	L	13-30
11/28	Chargers	S	2	0	2	0.5	1.5	0	0	2	0	0	0	0	0	0	0	0	0	0	0	0	0	0	0	0	W	28-13
12/05	at Chiefs	S	4	2	2	0.0	0.0	0	0	0	0	0	0	0	0	0	0	0	0	0	0	0	0	0	0	0	L	9-22
12/12	Lions											DID	NOT	PLA	Υ												W	38-10
12/19	Bengals										F	RESER	VE/C	IIVO)-19												L	10-15
12/26	at Raiders		l								F	RESER	VE/C	OVII)-19												L	13-17
01/02	at Chargers		l								F	RESER	VE/C	OVII)-19												L	13-34
01/08	Chiefs										F	RESER	VE/C	OVII)-19												L	24-28
2021 TC	TALS	11-10	37	18	19	5.5	37.5	3	14	9	0	0	0	0	1	2	1	0	0	0	0	0	0	0	0	0	7-10	

2020 GAME-BY-GAME REGULAR-SEASON STATISTICS (BRONCOS)

						T/	CKLES	S			IN	TERC	EPTI	ONS			0. F	UMB				ST			MIS	C		
DATE	OPPONENT	P/S	TK	S	Α	SK	YDS	TFL	YDS	QBH	NO	YDS	LG		PD	FF	FR		YDS	TK	S	Α	FF	FR	S	Α	W/L	SCORE
09/14	Titans	Р	2	1	1	0.0	0.0	0	0	0	0	0	0	0	0	0	0	0	0	1	1	0	0	0	0	0	L	14-16
09/20	at Steelers	Р	2	2	0	0.0	0.0	0	0	0	0	0	0	0	1	0	0	0	0	0	0	0	0	0	0	0	L	21-26
09/27	Buccaneers	Р	2	1	1	0.0	0.0	0	0	0	0	0	0	0	0	0	0	0	0	0	0	0	0	0	0	0	L	10-28
10/01	at Jets	S	4	2	2	0.0	0.0	- 1	0	0	0	0	0	0	0	0	0	0	0	1	1	0	0	0	0	0	W	37-28
10/18	at Patriots	S	5	3	2	2.0	11.0	2	11	3	0	0	0	0	0	0	0	0	0	0	0	0	0	0	0	0	W	18-12
10/25	Chiefs	S	5	4	1	2.0	12.0	2	12	2	0	0	0	0	0	0	0	0	0	0	0	0	0	0	0	0	L	16-43
11/01	Chargers	S	3	2	1	1.0	3.0	1	3	1	0	0	0	0	0	0	0	0	0	0	0	0	0	0	0	0	W	31-30
11/08	at Falcons	S	1	1	0	0.0	0.0	0	0	3	0	0	0	0	0	0	0	0	0	0	0	0	0	0	0	0	L	27-34
11/15	at Raiders	S	3	1	2	0.0	0.0	0	0	0	0	0	0	0	0	0	0	0	0	0	0	0	0	0	0	0	L	12-37
11/22	Dolphins	S	6	4	2	1.5	12.5	2	11	3	0	0	0	0	0	0	0	0	0	0	0	0	0	0	0	0	W	20-13
11/29	Saints	S	7	5	2	0.0	0.0	0	0	0	0	0	0	0	0	0	0	0	0	0	0	0	0	0	0	0	L	3-31
12/06	at Chiefs	S	2	2	0	0.0	0.0	0	0	0	0	0	0	0	0	0	0	0	0	0	0	0	0	0	0	0	L	16-22
12/13	at Panthers	S	2	0	2	0.0	0.0	0	0	0	0	0	0	0	0	0	0	0	0	0	0	0	0	0	0	0	W	32-27
12/19	Bills	S	1	1	0	0.0	0.0	0	0	1	0	0	0	0	0	0	0	0	0	0	0	0	0	0	0	0	L	19-48
12/27	at Chargers	S	5	3	2	1.0	20.0	0	0	2	0	0	0	0	0	1	0	0	0	0	0	0	0	0	0	0	L	16-19
01/03	Raiders	S	1	0	1	0.5	3.0	0	0	2	0	0	0	0	0	0	0	0	0	0	0	0	0	0	0	0	L	31-32
2020 TO	TALS	16-13	51	32	19	8.0	61.5	8	37	17	0	0	0	0	1	1	0	0	0	2	2	0	0	0	0	0	5-11	

2019 GAME-BY-GAME REGULAR-SEASON STATISTICS (BRONCOS)

																	•		•									
						T/	ACKLE	S			IN	ITERC	EPTI	ONS			0. F	UMB				ST			MIS			
DATE	OPPONENT	P/S	TK	S	Α	SK	YDS	TFL	YDS	QBH	NO	YDS	LG	TD	PD	FF	FR	TD	YDS	TK	S	Α	FF	FR	S	Α	W/L	SCORE
09/09	at Raiders	P	1	1	0	0.0	0.0	0	0	0	0	0	0	0	0	0	0	0	0	0	0	0	0	0	0	0	L	16-24
09/15	Bears	P	0	0	0	0.0	0.0	0	0	0	0	0	0	0	0	0	0	0	0	1	1	0	0	0	0	0	L	14-16
09/22	at Packers	P	0	0	0	0.0	0.0	0	0	0	0	0	0	0	0	0	0	0	0	0	0	0	0	0	0	0	L	16-27
09/29	Jaguars	P	2	2	0	1.0	7.0	1	7	1	0	0	0	0	0	0	0	0	0	0	0	0	0	0	0	0	L	24-26
10/06	at Chargers	S	2	2	0	0.0	0.0	0	0	2	0	0	0	0	0	0	0	0	0	0	0	0	0	0	0	0	W	20-13
10/13	Titans	S	2	1	1	0.0	0.0	0	0	0	0	0	0	0	0	0	0	0	0	1	0	1	0	0	0	0	W	16-0
10/17	Chiefs	S	4	3	1	0.0	0.0	1	2	0	0	0	0	0	0	0	0	0	0	0	0	0	0	0	0	0	L	6-30
10/27	at Colts	S	3	2	1	0.0	0.0	0	0	1	0	0	0	0	0	0	1	0	0	0	0	0	0	0	0	0	L	13-15
11/03	Browns	S	3	3	0	0.0	0.0	1	0	0	0	0	0	0	1	0	0	0	0	0	0	0	0	0	0	0	W	24-19
11/17	at Vikings	S	1	0	1	0.0	0.0	0	0	0	0	0	0	0	0	0	0	0	0	0	0	0	0	0	0	0	L	23-27
11/24	at Bills	S	2	0	2	0.0	0.0	0	0	0	0	0	0	0	0	0	0	0	0	0	0	0	0	0	0	0	L	3-20
12/01	Chargers	S	2	0	2	0.0	0.0	0	0	0	0	0	0	0	0	0	0	0	0	0	0	0	0	0	0	0	W	23-20
12/08	at Texans											- 1	NAC [*]	TIVE													W	38-24
12/15	at Chiefs	Р	1	0	1	0.0	0.0	0	0	0	0	0	0	0	0	0	0	0	0	0	0	0	0	0	0	0	L	3-23
12/22	Lions	Р	1	1	0	1.0	4.0	1	4	1	0	0	0	0	0	0	0	0	0	0	0	0	0	0	0	0	W	27-17
12/29	Raiders	Р	0	0	0	0.0	0.0	0	0	0	0	0	0	0	0	0	0	0	0	1	0	1	0	0	0	0	W	16-15
2019 TO	TALS	15-8	24	15	9	2.0	11.0	4	13	5	0	0	0	0	1	0	1	0	0	3	1	2	0	0	0	0	7-9	



				MAR	K R	OBI	NSO	N'S NI	FL RE	GULA	R SEA	SON	DEFE	NSIV	E ST	ATIST	ICS										
							T	ACKLE	S				NTER	CEPT	IONS			0. F	UMB				ST			MI	SC
DATE	TEAM	GP	GS	TK	S	Α	TFL	YDS	SK	YDS	QBH	NO	YDS	LG	TD	PD	FF	FR	TD	YDS	TK	S	Α	FF	FR	S	Α
2022	Steelers	1	0	0	0	0	0	0	0.0	0.0	0	0	0	0	0	0	0	0	0	0	0	0	0	0	0	0	0
NFL TO	TALS	1	0	0	0	0	0	0	0.0	0.0	0	0	0	0	0	0	0	0	0	0	0	0	0	0	0	0	0

			TACKLES									INTERCEPTIONS						O. FUMB							MIS	C		
DATE	OPPONENT	P/S	TI	(\$	Α	SK	YDS	TFL	YDS	QBH	NO	YDS	LG	TD	PD	FF	FR	TD	YDS	TK	S	Α	FF	FR	S	Α	W/L	SCORE
09/11 at Bengals												ON	INA	CTIVE	LIST	Γ											W	23-20+
09/18	Patriots											ON	INA	CTIVE	LIST	Γ											L	14-17
09/22	at Browns												INA	CTIV	E												L	17-29
10/02	Jets											ON	INA	CTIVE	LIST	Γ											L	20-24
10/09	at Bills											ON	INA	CTIVE	LIST	Г											L	3-38
10/16	Buccaneers	Р	() (0	0.0	0.0	0	0	0	0	0	0	0	0	0	0	0	0	0	0	0	0	0	0	0	W	20-18
2022 TOTALS		1-0	(0	0	0.0	0.0	0	0	0	0	0	0	0	0	0	0	0	0	0	0	0	0	0	0	0	2-4	





HEIGHT: 6-5 WEIGHT: 235 COLLEGE: Oklahoma State BORN: June 17, 1995 BIRTHPLACE Rock Hill, SC HOW ACQUIRED: D3a 18 NFL EXPERIENCE: 5th year



REGULAR SEASON COMPARISON: PASSING - MIAMI DOLPHINS

DATE OPP	W/L	GP/GS	C	ATT	YDS.	AVG.	TD	LG	INT	SK	SKYD	RTG
10/28/19 PIT vs. MIA	W	S	20	36	251	7.0	2	45	1	2	15	84.4
TOTALS	1/0	1/1	20	36	251	7.0	2	45	1	2	15	

			M	ASON RUD	OLPH'S NI	FL REGULA	R SEASON	PASSING S	STATISTIC	CS				
DATE	TEAM	GP	GS	ATT.	CMP.	PCT.	YDS	AVG.	TD	INT.	LG	SK	LST	RATE
2018	Steelers	0	0	0	0	0.0	0	0.0	0	0	0	0	0	0.0
2019	Steelers	10	8	283	176	62.2	1,765	6.2	13	9	76t	15	124	82.0
2020	Steelers	5	1	43	25	58.1	324	7.5	2	1	47	1	8	87.7
2021	Steelers	2	1	58	35	60.3	277	4.8	1	1	36	0	0	70.8
2022	Steelers	0	0	0	0	0.0	0	0.0	0	0	0	0	0	0.0
TOTALS	;	17	10	384	236	61.5	2,366	6.2	16	11	76T	16	132	80.9

				MASON R	UDOLPH'S	NFL POSTS	EASON P	ASSING ST	ATISTICS						
DATE															
2020	Steelers	0	0	0	0	0.0	0	0.0	0	0	0	0	0	0.0	
2021	Steelers	0	0	0	0	0.0	0	0.0	0	0	0	0	0	0.0	
TOTALS	S	0	0	0	0	0.0	0	0.0	0	0	0	0	0	0.0	

			MAS	ON RUDOLPH'S NFL REGULAR SEASON RUSHING	S STATISTICS	
DATE	TEAM	NO.	YDS.	AVG.	LG	TD
2018	Steelers	0	0	0.0	0	0
2019	Steelers	21	42	2.0	13	0
2020	Steelers	7	-6	-0.9	1	0
2021	Steelers	5	53	10.6	26	0
2022	Steelers	0	0	0.0	0	0
TOTALS		33	89	2.7	26	0

				MASON RUDOLPH'S NFL POSTSEASON RU	ISHING STATISTICS	
DATE	TEAM	NO.	YDS.	AVG.	LG	TD
2020	Steelers	0	0	0.0	0	0
2021	Steelers	0	0	0.0	0	0
TOTALS	S	0	0	0.0	0	0

			MASO	N RUDO)LPH'S	NFL RE	GULAR S	EASON	PASS	ING/R	USHIN	G STA	TISTIC	S					
								PASS	ING							RUS	SHING		
DATE	TEAM	GP	GS	ATT.	CMP.	PCT.	YDS	RATE	NO.	YDS.	AVG.	LG	TD						
2018	Steelers	0	0	0	0 0 0.0 0 0.0 0 0 0 0 0 0 0 0 0 0 0														
2019	Steelers	10	8	283	176	62.2	1,765	6.2	13	9	76t	15	124	82.0	21	42	2.0	13	0
2020	Steelers	5	1	43	25	58.1	324	7.5	2	1	47	1	8	87.7	7	-6	-0.9	- 1	0
2021	Steelers	2	1	58	35	60.3	277	4.8	1	1	36	0	0	70.8	5	53	10.6	26	0
2022	Steelers	0	0	0	0	0.0	0	0.0	0	0	0	0	0	0.0	0	0	0.0	0	0
TOTALS	;	17	10	384	236	61.5	2,366	6.2	16	11	76T	16	132	80.9	33	89	2.7	26	0

			MA	SON RU	DOLPH'	S NFL P	OSTSE	ASON P	ASSIN	IG/RUS	HING	STAT	ISTICS						
PASSING RUSHING DATE TEAM GP GS ATT CMP PCT YDS AVG TD INT IG SK IST RATE NO YDS AVG IG TD																			
DATE	TEAM	GP	GS	ATT.	CMP.	PCT.	YDS	AVG.	TD	INT.	LG	SK	LST	RATE	NO.	YDS.	AVG.	LG	TD
2020	Steelers	0	0	0	0	0.0	0	0.0	0	0	0	0	0	0.0	0	0	0.0	0	0
2021	Steelers	0	0	0	0	0.0	0	0.0	0	0	0	0	0	0.0	0	0	0.0	0	0
TOTALS	3	0	0	0	0	0.0	0	0.0	0	0	0	0	0	0.0	0	0	0.0	0	0

47 at Cleveland Browns, Jan 03, 2021

17 at Kansas City Chiefs, Dec 26, 2021

SINGLE-GAME HIGHS: QUARTERBACK

Pass Attempts 50 vs. Detroit Lions, Nov 14, 2021 Completion Percentage 85.7 vs. Cincinnati Bengals, Sep 30, 2019 44 at Cleveland Browns, Nov 14, 2019 74.3 vs. Indianapolis Colts, Nov 03, 2019 Passer Rating Pass Completions 30 vs. Detroit Lions, Nov 14, 2021 124.6 vs. Cincinnati Bengals, Sep 30, 2019 26 vs. Indianapolis Colts, Nov 03, 2019 104.0 at New York Jets, Dec 22, 2019 Yards Passing 315 at Cleveland Browns, Jan 03, 2021 Rush Attempts 4 vs. Detroit Lions, Nov 14, 2021 251 vs. Miami Dolphins, Oct 28, 2019 4 at Cincinnati Bengals, Nov 24, 2019 TD Passes 2 at Cleveland Browns, Jan 03, 2021 ...1 more at 4. 2 vs. Miami Dolphins, Oct 28, 2019 Rushing Yards 36 vs. Detroit Lions, Nov 14, 2021 ...3 more at 2. 17 at Kansas City Chiefs, Dec 26, 2021 76t at San Francisco 49ers, Sep 22, 2019 26 vs. Detroit Lions, Nov 14, 2021 Long Passes Longest Runs

300-YARD PASSING GAMES (1): REGULAR SEASON

DATE	TEAM	NO.	YDS.	AVG.	LG	TD
01/03/21	at Browns	22	315	14.3	47	2

2022 GAME-BY-GAME REGULAR-SEASON STATISTICS (STEELERS)

						PA	SSING							RUSHIN	IG			
OPPONENT	P/S	ATT	CMP	YDS	PCT	Y/A	Y/C	TD	INT	LG	SK/YD	RATE	ATT	YDS	LG	TD	W/L	SCORE
at Bengals								ON IN	ACTIVE	LIST							W	23-20+
Patriots			ON INACTIVE														L	14-17
at Browns			INACTIVE														L	17-29
Jets								ON IN	ACTIVE	LIST							L	20-24
at Bills								ON IN	ACTIVE	LIST							L	3-38
Buccaneers					ON IN						W	20-18						
0/16 Buccaneers ON INACTIVE LIST 022 TOTALS 0-0 0 0 0.0 0.0 0 0 0 0/0											0.0	0	0	0	0	2-4		
	at Bengals Patriots at Browns Jets at Bills Buccaneers	at Bengals Patriots at Browns Jets at Bills Buccaneers FALS 0-0	at Bengals Patriots at Browns Jets at Bills Buccaneers TALS 0-0 0	at Bengals Patriots at Browns Jets at Bills Buccaneers TALS 0-0 0 0	at Bengals Patriots at Browns Jets at Bills Buccaneers FALS 0-0 0 0 0	at Bengals Patriots at Browns Jets at Bills Buccaneers TALS 0-0 0 0 0 0 0 0 0 0 0 0	OPPONENT P/S ATT CMP YDS PCT Y/A at Bengals Patriotis 4	OPPONENT P/S ATT CMP VDS PCT Y/A Y/C at Bengals Patriots at Browns Jes at Browns Jets at Bills Buccaneers Buccaneers 0<	at Bengals ON IN/ Patriots ON IN/ 1 Browns ON IN/ 1 Jets ON IN/ 1 at Bills ON IN/ 1 Bluccaneers ON 0 0 0.0 0.0 0.0 0.0	OPPONENT P/S ATT CMP YDS PCT Y/A Y/C TD INT at Browns Browns S S S INACTIVE INACTIVE INACTIVE ON INACTI	OPPONENT P/S ATT CMP YDS PCT Y/A Y/C TD INT LG at Bengals Patriots 0N INACTIVE LIST ON INACTIVE LIST INACTIVE INACTIVE INACTIVE INACTIVE INT at Bills 0N INACTIVE LIST ON INACTIVE LIST ON INACTIVE LIST ON INACTIVE INT INACTIVE INT ON INACTIVE INT ON INACTIVE INA ON INACTIVE INA <t< td=""><td>OPPONENT P/S ATT CMP YDS PCT Y/A Y/C TD IT G SK/YD at Bengals Patriots ON INACTIVE LIST ON INACTIVE LIST ON INACTIVE LIST INACTIVE INACTIVE LIST ON INA</td><td>OPPONENT P/S ATT CMP YDS PCT Y/A Y/C TD INT LG SK/YD RATE at Bengals Patriots ON INACTIVE LIST ON INACTIVE LIST INACTIVE INACTIVE INACTIVE INACTIVE LIST ON INACTIVE LIST <t< td=""><td>OPPONENT P/S ATT CMP VDS PCT Y/A Y/C TD INT G SK/YD RATE ATT at Bengals Patriots 0N INACTIVE LIST 0N INACTIVE LIST IN</td><td>OPPONENT P/S ATT CMP YDS PCT Y/A Y/C TD INT LG SK/YD RATE ATT YDS at Bengals Patriots ON INACTIVE LIST ON INACTIVE LIST INACTIVE INACTIVE INACTIVE INACTIVE LIST ATT ATT</td><td>OPPONENT P/S ATT CMP VDS PCT Y/A V/C TD INT G SK/YD RATE ATT VDS LG at Bengals Patriotis INACTIVE LIST INACTIVE LIST INACTIVE INACTIVE INACTIVE INACTIVE LIST INACTIVE LIS</td><td>OPPONENT P/S ATT CMP VDS PCT Y/A Y/C TD IT G SK/YD RATE ATT YDS LG TD at Bengals Patriotis ON INACTIVE LIST ON INACTIVE LIST INACTIVE INACTIVE INACTIVE LIST INACTIVE LIST INACTIVE LIST ON INACTIVE LIST INACTIVE LIST ON INACTIVE LIST<td>OPPONENT P/S ATT CMP YDS PCT Y/A Y/C TD INT LG SK/YD RATE ATT YDS LG TD W/L 4 Begals 4 Begals 4 Begals 4 Begals 6 NINACTIVE LIST 5 Begals 4 Begals 6 NINACTIVE 6 Begals 6 NINACTIVE 6 Begals 7 Begals</td></td></t<></td></t<>	OPPONENT P/S ATT CMP YDS PCT Y/A Y/C TD IT G SK/YD at Bengals Patriots ON INACTIVE LIST ON INACTIVE LIST ON INACTIVE LIST INACTIVE INACTIVE LIST ON INA	OPPONENT P/S ATT CMP YDS PCT Y/A Y/C TD INT LG SK/YD RATE at Bengals Patriots ON INACTIVE LIST ON INACTIVE LIST INACTIVE INACTIVE INACTIVE INACTIVE LIST ON INACTIVE LIST <t< td=""><td>OPPONENT P/S ATT CMP VDS PCT Y/A Y/C TD INT G SK/YD RATE ATT at Bengals Patriots 0N INACTIVE LIST 0N INACTIVE LIST IN</td><td>OPPONENT P/S ATT CMP YDS PCT Y/A Y/C TD INT LG SK/YD RATE ATT YDS at Bengals Patriots ON INACTIVE LIST ON INACTIVE LIST INACTIVE INACTIVE INACTIVE INACTIVE LIST ATT ATT</td><td>OPPONENT P/S ATT CMP VDS PCT Y/A V/C TD INT G SK/YD RATE ATT VDS LG at Bengals Patriotis INACTIVE LIST INACTIVE LIST INACTIVE INACTIVE INACTIVE INACTIVE LIST INACTIVE LIS</td><td>OPPONENT P/S ATT CMP VDS PCT Y/A Y/C TD IT G SK/YD RATE ATT YDS LG TD at Bengals Patriotis ON INACTIVE LIST ON INACTIVE LIST INACTIVE INACTIVE INACTIVE LIST INACTIVE LIST INACTIVE LIST ON INACTIVE LIST INACTIVE LIST ON INACTIVE LIST<td>OPPONENT P/S ATT CMP YDS PCT Y/A Y/C TD INT LG SK/YD RATE ATT YDS LG TD W/L 4 Begals 4 Begals 4 Begals 4 Begals 6 NINACTIVE LIST 5 Begals 4 Begals 6 NINACTIVE 6 Begals 6 NINACTIVE 6 Begals 7 Begals</td></td></t<>	OPPONENT P/S ATT CMP VDS PCT Y/A Y/C TD INT G SK/YD RATE ATT at Bengals Patriots 0N INACTIVE LIST 0N INACTIVE LIST IN	OPPONENT P/S ATT CMP YDS PCT Y/A Y/C TD INT LG SK/YD RATE ATT YDS at Bengals Patriots ON INACTIVE LIST ON INACTIVE LIST INACTIVE INACTIVE INACTIVE INACTIVE LIST ATT ATT	OPPONENT P/S ATT CMP VDS PCT Y/A V/C TD INT G SK/YD RATE ATT VDS LG at Bengals Patriotis INACTIVE LIST INACTIVE LIST INACTIVE INACTIVE INACTIVE INACTIVE LIST INACTIVE LIS	OPPONENT P/S ATT CMP VDS PCT Y/A Y/C TD IT G SK/YD RATE ATT YDS LG TD at Bengals Patriotis ON INACTIVE LIST ON INACTIVE LIST INACTIVE INACTIVE INACTIVE LIST INACTIVE LIST INACTIVE LIST ON INACTIVE LIST INACTIVE LIST ON INACTIVE LIST <td>OPPONENT P/S ATT CMP YDS PCT Y/A Y/C TD INT LG SK/YD RATE ATT YDS LG TD W/L 4 Begals 4 Begals 4 Begals 4 Begals 6 NINACTIVE LIST 5 Begals 4 Begals 6 NINACTIVE 6 Begals 6 NINACTIVE 6 Begals 7 Begals</td>	OPPONENT P/S ATT CMP YDS PCT Y/A Y/C TD INT LG SK/YD RATE ATT YDS LG TD W/L 4 Begals 4 Begals 4 Begals 4 Begals 6 NINACTIVE LIST 5 Begals 4 Begals 6 NINACTIVE 6 Begals 6 NINACTIVE 6 Begals 7 Begals

2021 GAME-BY-GAME REGULAR-SEASON STATISTICS (STEELERS)

				2021	univil	-טו-עה	INIT IVE	.uuLnn-JL	13011	JIMIIJIII	ra (airi	LLINJ						
							P/	ASSING						RUSHIN	IG			
DATE	OPPONENT	P/S	ATT	CMP	YDS	PCT	Y/A	Y/C TD	INT	LG	SK/YD	RATE	ATT	YDS	LG	TD	W/L/T	SCORE
09/12	at Bills							DID NOT P	LAY (N	ION-INJUF	RY)						W	23-16
09/19	Raiders							DID NOT P	LAY (N	ION-INJUF	RY)						L	17-26
09/26	Bengals							DID NOT P	LAY (N	ION-INJUF	RY)						L	10-24
10/03	at Packers							DID NOT P	LAY (N	ION-INJUF	RY)						L	17-27
10/10	Broncos							DID NOT P	LAY (N	ION-INJUF	RY)						W	27-19
10/17	Seahawks							DID NOT P	LAY (N	ION-INJUF	RY)						W	23-20+
10/31	at Browns							DID NOT P	LAY (N	ION-INJUF	RY)						W	15-10
11/08	Bears							DID NOT P	LAY (N	ION-INJUF	RY)						W	29-27
11/14	Lions	S	50	30	242	60.0	4.8	8.1 1	1	36	0/0	70.6	4	36	26	0	T	16-16
11/21	at Chargers							DID NOT P	LAY (N	ION-INJUF	RY)						L	37-41
11/28	at Bengals							DID NOT P									L	10-41
12/05	Ravens							DID NOT P									W	20-19
12/09	at Vikings							DID NOT P									L	28-36
12/19	Titans							DID NOT P	LAY (N								W	19-13
12/26	at Chiefs	P	8	5	35	62.5	4.4	7.0 0	_		0/0	72.4	1	17	17	0	L	10-36
01/03	Browns							DID NOT P									W	26-14
01/09	at Ravens							DID NOT P	LAY (N	ION-INJUF	RY)						W	16-13+
2021 TO	TALS	2-1	58	35	277	60.3	4.8	7.9 1	1	36	0/0	70.8	5	53	26	0	9-7-1	
+ - Overtin	ne																	

							P/	ASSING							RUSHIN	G			
DATE	OPPONENT	P/S	ATT	CMP	YDS	PCT	Y/A	Y/C	TD	INT	LG	SK/YD	RATE	ATT	YDS	LG	TD	W/L	SCORE
09/14	at Giants							DID NO	T PLAY	(NON	-INJURY)						W	26-16
09/20	Broncos							DID NO	T PLAY	(NON	-INJURY)						W	26-21
09/27	Texans							DID NO	T PLAY	(NON	-INJURY)						W	28-21
10/11	Eagles							DID NO	T PLAY	(NON	-INJURY)						W	38-29
10/18	Browns	P	1	1	6	100.0	6.0	6.0	0	0	6	0/0	91.7	3	-3	-1	0	W	38-7
10/25	at Titans							DID NO	T PLAY	(NON	-INJURY)						W	27-24
11/01	at Ravens							DID NO	T PLAY	(NON	-INJURY)						W	28-24
11/08	at Cowboys	P	3	2	3	66.7	1.0	1.5	0	0	2	0/0	70.1	0	0	0	0	W	24-19
11/15	Bengals	P	0	0	0	0.0	0.0	0.0	0	0	0	0/0	0.0	0	0	0	0	W	36-10
11/22	at Jaguars	P	0	0	0	0.0	0.0	0.0	0	0	0	0/0	0.0	3	-4	-1	0	W	27-3
12/02	Ravens							DID NO	T PLAY	(NON	-INJURY)						W	19-14
12/07	Football Team							DID NO	T PLAY	(NON	-INJURY)						L	17-23
12/13	at Bills							DID NO	T PLAY	(NON	-INJURY)						L	15-26
12/21	at Bengals							DID NO	T PLAY	(NON	-INJURY)						L	17-27
12/27	Colts							DID NO	T PLAY	(NON	-INJURY)						W	28-24
01/03	at Browns	S	39	22	315	56.4	8.1	14.3	2	1	47	1/8	89.2	1	1	1	0	L	22-24
2020 TO	TALS	5-1	43	25	324	58.1	7.5	13.0	2	1	47	1/8	87.7	7	-6	1	0	12-4	

							P/	ASSING							RUSHIN	lG			
DATE	OPPONENT	P/S	ATT	CMP	YDS	PCT	Y/A	Y/C	TD	INT	LG	SK/YD	RATE	ATT	YDS	LG	TD	W/L	SCORE
09/08	at Patriots							DID N	OT PLA	Y (NO	N-INJU	RY)						L	3-33
09/15	Seahawks	P	19	12	112	63.2	5.9	9.3	2	1	45	0/0	92.4	1	7	7	0	L	26-28
09/22	at 49ers	S	27	14	174	51.9	6.4	12.4	2	1	76t	2/14	81.4	4	15	7	0	L	20-24
09/30	Bengals	S	28	24	229	85.7	8.2	9.5	2	0	43t	0/0	124.6	3	-3	-1	0	W	27-3
10/06	Ravens	S	20	13	131	65.0	6.6	10.1	1	0	35t	1/11	100.2	0	0	0	0	L	23-26+
10/13	at Chargers								INA	CTIVE								W	24-17
10/28	Dolphins	S	36	20	251	55.6	7.0	12.6	2	1	45t	2/15	84.4	0	0	0	0	W	27-14
11/03	Colts	S	35	26	191	74.3	5.5	7.3	1	1	40	1/8	84.3	3	5	7	0	W	26-24
11/10	Rams	S	38	22	242	57.9	6.4	11.0	1	0	34	3/11	85.6	2	-1	0	0	W	17-12
11/14	at Browns	S	44	23	221	52.3	5.0	9.6	1	4	22	4/43	36.3	2	15	13	0	L	7-21
11/24	at Bengals	S	16	8	85	50.0	5.3	10.6	0	1	35	1/13	39.8	4	4	2	0	W	16-10
12/01	Browns							DID N	OT PLA	Y (NO	N-INJU	RY)						W	20-13
12/08	at Cardinals							DID N	OT PLA	Y (NO	N-INJU	RY)						W	23-17
12/15	Bills							DID N	OT PLA	Y (NO	N-INJU	RY)						L	10-17
12/22	at Jets	P	20	14	129	70.0	6.5	9.2	1	0	29t	1/9	104.0	2	0	5	0	L	10-16
12/29	at Ravens								DID N	OT PL	ΑY							L	10-28
2019 TO	TALS	10-8	283	176	1,765	62.2	6.2	10.0	13	9	76T	15/124	82.0	21	42	13	0	8-8	
+ - Overtin	ne																		

											•							
							PA	SSING						RUSHIN	IG			
DATE	OPPONENT	P/S	ATT	CMP	YDS	PCT	Y/A	Y/C	TD	NT LG	SK/YD	RATE	ATT	YDS	LG	TD	W/L/T	SCORE
09/09	at Browns								INA	TIVE							T	21-21
09/16	Chiefs								INA	TIVE							L	37-42
09/24	at Buccaneers			INACTIVE									W	30-27				
09/30	Ravens			INACTIVE									L	14-26				
10/07	Falcons								INA	TIVE							W	41-17
10/14	at Bengals								INA	TIVE							W	28-21
10/28	Browns			INACTIVE									W	33-18				
11/04	at Ravens								INA	TIVE							W	23-16
11/08	Panthers								INA	TIVE							W	52-21
11/18	at Jaguars								INA	TIVE							W	20-16
11/25	at Broncos								INA	TIVE							L	17-24
12/02	Chargers								INA	TIVE							L	30-33
12/09	at Raiders								INA	TIVE							L	21-24
12/16	Patriots			INACTIVE									W	17-10				
12/23	at Saints			INACTIVE									L	28-31				
12/30	Bengals								ON INAC	TIVE LIST							W	16-13
2018 TO	2018 TOTALS		0	0	0	0.0	0.0	0.0	0	0 0	0/0	0.0	0	0	0	0	9-6-1	



TRENT SCOTT'S NFL REGULAR SEASON STATISTICS										
DATE	TEAM	GP	GS							
2018	Chargers	9	1							
2019	Chargers	16	9							
2020	Panthers	14	4							
2021	Panthers	14	5							
2022	Steelers	2	0							
NFL TO	NFL TOTALS 55 19		19							

	TRENT SCOTT'S NFL POSTSEASON STATISTICS											
DATE	TEAM	GP	GS									
2018	Chargers	2	0									
NFL TO	NFL TOTALS		0									

DATE	OPPONENT	P/S		W/L	SCORE
09/11	at Bengals	Р		W	23-20+
09/18	Patriots		DID NOT PLAY (NON-INJURY)	L	14-17
09/22	at Browns		DID NOT PLAY (NON-INJURY)	L	17-29
10/02	Jets		DID NOT PLAY (NON-INJURY)	L	20-24
10/09	at Bills		DID NOT PLAY (NON-INJURY)	L	3-38
10/16	Buccaneers	P		W	20-18
2022 TOTALS		2-0		2-4	
+ - Overti	+ - Overtime		•		

2021 GAME-BY-GAME REGULAR-SEASON STATISTICS (PANTHERS)

DATE	OPPONENT	P/S		W/L	SCORE
09/12	Jets	P		W	19-14
09/19	Saints		ON INACTIVE LIST	W	26-7
09/23	at Texans	P		W	24-9
10/03	at Cowboys	P		L	28-36
10/10	Eagles	P		L	18-21
10/17	Vikings	P		L	28-34+
10/24	at Giants	P		L	3-25
10/31	at Falcons	S		w	19-13
11/07	Patriots	S		L	6-24
11/14	at Cardinals	S		w	34-10
11/21	Football Team	P		L	21-27
11/28	at Dolphins	S		L	10-33
12/12	Falcons		RESERVE/COVID-19	L	21-29
12/19	at Bills		ON INACTIVE LIST	L	14-31
12/26	Buccaneers	P		L	6-32
01/02	at Saints	P		L	10-18
01/09	at Buccaneers	S		L	17-41
2021 TO	TALS	14-5		5-12	

DATE	OPPONENT	P/S		W/L	SCORE
09/13	Raiders		DID NOT PLAY (NON-INJURY)	L	30-34
09/20	at Buccaneers	P		L	17-31
09/27	at Chargers		INJURED RESERVE	W	21-16
10/04	Cardinals	P		W	31-21
10/11	at Falcons	P		W	23-16
10/18	Bears	P		L	16-23
10/25	at Saints	P		L	24-27
10/29	Falcons	P		L	17-25
11/08	at Chiefs	P		L	31-33
11/15	Buccaneers	S		L	23-46
11/22	Lions	S		W	20-0
11/29	at Vikings	P		L	27-28
12/13	Broncos	P		L	27-32
12/19	at Packers	S		L	16-24
12/27	at Football	S		W	20-13
	Team				
01/03	Saints	13-4	INJURED RESERVE	L	7-33
2020 TO	2020 TOTALS			5-11	

2019 GAME-BY-GAME REGULAR-SEASON STATISTICS (CHARGERS)

DATE	OPPONENT	P/S	W/L	SCO
09/08	Colts	S	W	30-
09/15	at Lions	S	L	10
09/22	Texans	S	L	20
09/29	at Dolphins	S	W	30
10/06	Broncos	S	L	13
10/13	Steelers	S	L	17
10/20	at Titans	S	L	20
10/27	at Bears	P	W	17
11/03	Packers	P	W	26
11/07	at Raiders	S	L	24
11/18	Chiefs	S	L	17-
12/01	at Broncos	Р	L	20
12/08	at Jaguars	Р	W	45
12/15	Vikings	P	L	10
12/22	Raiders	P	L	17
12/29	at Chiefs	Р	L	21
2019 TC	TALS	16-9	5-11	

^{+ -} Overtime

2018 GAME-BY-GAME REGULAR-SEASON STATISTICS (CHARGERS)

DATE	OPPONENT	P/S		W/L	SCORE
09/09	Chiefs		PRACTICE SQUAD	L	28-38
09/16	at Bills		DID NOT PLAY (NON-INJURY)	w	31-20
09/23	at Rams	P		L	23-35
09/30	49ers	P		w	29-27
10/07	Raiders	S		w	26-10
10/14	at Browns	P		w	38-14
10/21	Titans		INACTIVE	w	20-19
11/04	at Seahawks		INACTIVE	w	25-17
11/11	at Raiders		INACTIVE	W	20-6
11/18	Broncos		INACTIVE	L	22-23
11/25	Cardinals		INACTIVE	w	45-10
12/02	at Steelers	Р		w	33-30
12/09	Bengals	Р		w	26-21
12/13	at Chiefs	Р		w	29-28
12/22	Ravens	Р		L	10-22
12/30	at Broncos	Р		w	23-9
2018 TC	2018 TOTALS			12-4	

2018 GAME-BY-GAME POSTSEASON STATISTICS (CHARGERS)

Ε (OPPONENT	P/S	W/L	S
'06 a	at Ravens	P	W	2
/13 a	at Patriots	P	L	2
018 TOTA	ALS	2-0	1-1	



രുള STEVEN SIMS

HEIGHT: 5-10 WEIGHT: 176 COLLEGE: Kansas BORN: March 31, 1997 BIRTHPLACE Houston, TX HOW ACQUIRED: FA '21 NFL EXPERIENCE: 3rd year



STEVEN SIMS' NFL REGULAR SEASON RUSHING/RECEIVING STATISTICS													
RECEIVING RUSHING													
DATE	TEAM	GP	GS	NO.	YDS.	AVG.	LG	TD	NO.	YDS.	AVG.	LG	TD
2019	Redskins	16	2	34	310	9.1	65	4	9	85	9.4	65t	1
2020	Football Team	12	2	27	265	9.8	30	1	1	18	18.0	18	0
2021	Steelers	1	0	0	0	0.0	0	0	0	0	0.0	0	0
2022	Steelers	2	0	0	0	0.0	0	0	1	-5	-5.0	-5	0
NFL TO	NFL TOTALS 31			61	575	9.4	65	5	11	98	8.9	65T	1

STEVEN SIMS' NFL POSTSEASON RUSHING/RECEIVING STATISTICS													
	RECEIVING RUSHING												
DATE	TEAM	GP	GS	NO.	YDS.	AVG.	LG	TD	NO.	YDS.	AVG.	LG	TD
2020	Football Team	1	0	3	33	11.0	12	1	1	4	4.0	4	0
2021	Steelers	0	0	0	0	0.0	0	0	0	0	0.0	0	0
NFL TO	TALS	3	33	11.0	12	1	1	4	4.0	4	0		

	STEVEN SIMS' NFL REGULAR SEASON RETURN STATISTICS													
	KICKOFF RETURNS PUNT RETURNS													
DATE	TEAM	RET.	YDS.	AVG.	LG	TD	NO.	FC	YDS.	AVG.	LG	TD		
2019	Redskins	32	819	25.6	91t	1	6	4	26	4.3	11	0		
2020	Football Team	3	42	14.0	20	0	24	19	160	6.7	22	0		
2021	Steelers	0	0	0.0	0	0	0	0	0	0.0	0	0		
2022	Steelers	4	131	32.8	89	0	3	1	23	7.7	24	0		
NFL TO	TALS	39	992	25.4	91T	1	33	24	209	6.3	24	0		

			STE	/EN SIMS' N	FL POSTSE	ASON RET	URN STATIS	TICS							
	KICKOFF RETURNS TE TEAM RET. YDS. AVG. LG TD NO. FC YDS. AVG. LG TD														
DATE	TEAM	RET.	YDS.	AVG.	TD	NO.	FC	YDS.	AVG.	LG	TD				
2020	Football Team	0	0	0.0	0	0	0	1	0	0.0	0	0			
2021	Steelers	0	0	0.0	0	0	0	0	0	0.0	0	0			
NFL TO	TALS	0	0	0.0	0	0	0	1	0	0.0	0	0			

SINGLE-GAME HIGHS: RUSHING/RECEIVING

Rush Attempts	3 vs. Dallas Cowboys, Sep 15, 2019	Kickoff Return Yards	143 vs. New York Jets, Nov 17, 2019
	2 vs. New York Giants, Dec 22, 2019		124 vs. Detroit Lions, Nov 24, 2019
Rushing Yards	65 vs. New England Patriots, Oct 06, 2019	Longest Kickoff Return	91t vs. Detroit Lions, Nov 24, 2019
	18 at Philadelphia Eagles, Jan 03, 2021		89 vs. Tampa Bay Buccaneers, Oct 16, 2022
Longest Runs	65t vs. New England Patriots, Oct 06, 2019	Kickoff Return TDs	1 vs. Detroit Lions, Nov 24, 2019
	18 at Philadelphia Eagles, Jan 03, 2021	Fair Catches	5 at San Francisco 49ers, Dec 13, 2020
Rushing TDs	1 vs. New England Patriots, Oct 06, 2019		4 at Pittsburgh Steelers, Dec 07, 2020
Receptions	6 vs. New York Giants, Dec 22, 2019	Punt Return Yards	36 at San Francisco 49ers, Dec 13, 2020
	5 at Detroit Lions, Nov 15, 2020		23 vs. Tampa Bay Buccaneers, Oct 16, 2022
	2 more at 5.		1 more at 23.
Receiving Yards	81 at Dallas Cowboys, Dec 29, 2019	Longest Punt Return	24 vs. Tampa Bay Buccaneers, Oct 16, 2022
	64 vs. New York Giants, Dec 22, 2019		22 at San Francisco 49ers, Dec 13, 2020
Receiving Average	17.7 at Arizona Cardinals, Sep 20, 2020	Punt Returns	5 vs. Philadelphia Eagles, Sep 13, 2020
	16.7 vs. Philadelphia Eagles, Sep 13, 2020		3 vs. Tampa Bay Buccaneers, Oct 16, 2022
Longest Receptions	65 at Dallas Cowboys, Dec 29, 2019		2 more at 3.
	32 vs. New York Giants, Dec 22, 2019	Punt Return Average	7.7 vs. Tampa Bay Buccaneers, Oct 16, 2022
Receiving TDs	2 vs. New York Giants, Dec 22, 2019		7.7 at Cleveland Browns, Sep 27, 2020
	1 vs. Cincinnati Bengals, Nov 22, 2020	Kickoff Return Average	37.3 vs. Tampa Bay Buccaneers, Oct 16, 2022
	2 more at 1.		34.0 vs. Chicago Bears, Sep 23, 2019
All-Purpose Yards	149 vs. New York Jets, Nov 17, 2019	Most TDs	2 vs. New York Giants, Dec 22, 2019
	142 vs. Philadelphia Eagles, Dec 15, 2019		1 vs. Cincinnati Bengals, Nov 22, 2020
Kickoff Returns	6 vs. New York Jets, Nov 17, 2019		4 more at 1.
	3 vs. Tampa Bay Buccaneers, Oct 16, 2022	Miscellaneous Tackles	1 vs. Carolina Panthers, Dec 27, 2020
	6 more at 2		

SINGLE-GAME HIGHS - POSTSEASON: RUSHING/RECEIVING

Rush Attempts 1 vs. Tampa Bay Buccaneers, Jan 09, 2021 Longest Receptions 12 vs. Tampa Bay Buccaneers, Jan 09, 2021 4 vs. Tampa Bay Buccaneers, Jan 09, 2021 4 vs. Tampa Bay Buccaneers, Jan 09, 2021 Rushing Yards 11t vs. Tampa Bay Buccaneers, Jan 09, 2021 Longest Runs 10 vs. Tampa Bay Buccaneers, Jan 09, 2021 Receptions 3 vs. Tampa Bay Buccaneers, Jan 09, 2021 Receiving TDs 1 vs. Tampa Bay Buccaneers, Jan 09, 2021 Receiving Yards 33 vs. Tampa Bay Buccaneers, Jan 09, 2021 All-Purpose Yards 37 vs. Tampa Bay Buccaneers, Jan 09, 2021 Receiving Average 11.0 vs. Tampa Bay Buccaneers, Jan 09, 2021 Fair Catches 1 vs. Tampa Bay Buccaneers, Jan 09, 2021 Most TDs 1 vs. Tampa Bay Buccaneers, Jan 09, 2021

2022 GAME-BY-GAME REGULAR-SEASON STATISTICS (STEELERS)

				RECI	EIVING				RUS	SHING				
DATE	OPPONENT	P/S	NO.	YDS.	AVG.	LG	TD	NO.	YDS.	AVG.	LG	TD	W/L	SCORE
09/11	at Bengals					10	N INACT	IVE LIST					W	23-20+
09/18	Patriots			ON INACTIVE LIST L										14-17
09/22	at Browns			INACTIVE										
10/02	Jets					10	NINACT	IVE LIST					L	20-24
10/09	at Bills	Р	0	0	0.0	0	0	0	0	0.0	0	0	L	3-38
10/16	Buccaneers	Р	0	0 0 0.0 0 0 1 -5 -5.0 -5 0 W										20-18
2022 TO	TALS	2-0	0	0	0.0	0	0	1	-5	-5.0	-5	0	2-4	

^{+ -} Overtime

2021 GAME-BY-GAME REGULAR-SEASON STATISTICS (STEELERS)

				REC	EIVING				RU:	SHING					
DATE	OPPONENT	P/S	NO.	YDS.	AVG.	LG	TD	NO.	YDS.	AVG.	LG	TD	W/L/T	SCORE	
09/12	at Bills					P	RACTICE S	QUAD					W	23-16	
09/19	Raiders					P	RACTICE S	QUAD					L	17-26	
09/26	Bengals					P	RACTICE S	QUAD					L	10-24	
10/03	at Packers					F	RACTICE S	QUAD					L	17-27	
10/10	Broncos					F	RACTICE S	QUAD					W	27-19	
10/17	Seahawks					F	RACTICE S	QUAD					W	23-20+	
10/31	at Browns					P	RACTICE S	QUAD					w	15-10	
11/08	Bears			PRACTICE SQUAD											
11/14	Lions			PRACTICE SQUAD PRACTICE SQUAD											
11/21	at Chargers					P	RACTICE S	QUAD					L	37-41	
11/28	at Bengals					P	RACTICE S	QUAD					L	10-41	
12/05	Ravens					P	RACTICE S	QUAD					w	20-19	
12/09	at Vikings					F	RACTICE S	QUAD					L	28-36	
12/19	Titans					P	RACTICE S	QUAD					w	19-13	
12/26	at Chiefs					PRACT	TICE SQUA	D/COVID-19					L	10-36	
01/03	Browns					PRACT	TICE SQUA	D/COVID-19					w	26-14	
01/09	at Ravens					P	RACTICE S	QUAD					w	16-13+	
2021 TO + - Overtin		0-0	0	0	0.0	0	0	0	0	0.0	0	0	9-7-1		

2020 GAME-BY-GAME REGULAR-SEASON STATISTICS (FOOTBALL TEAM)

				REC	EIVING				RU:	SHING				
DATE	OPPONENT	P/S	NO.	YDS.	AVG.	LG	TD	NO.	YDS.	AVG.	LG	TD	W/L	SCORE
09/13	Eagles					1	IOT ON ROS	STER					W	27-17
09/20	at Cardinals	S	3	53	17.7	30	0	0	0	0.0	0	0	L	15-30
09/27	at Browns	P	0	0	0.0	0	0	0	0	0.0	0	0	L	20-34
10/04	Ravens					0	N INACTIVE	LIST					L	17-31
10/11	Rams						DID NOT PL	AY.					L	10-30
10/18	at Giants						DID NOT PL	.AY					L	19-20
10/25	Cowboys			DID NOT PLAY 4 4.0 4 0 0 0 0.0 0 0										
11/08	Giants	Р	1	1 4 4.0 4 0 0 0 0.0 0 0										20-23
11/15	at Lions	P	5	46	9.2	23	0	0	0	0.0	0	0	L	27-30
11/22	Bengals	Р	3	13	4.3	7	1	0	0	0.0	0	0	W	20-9
11/26	at Cowboys	P	1	8	8.0	8	0	0	0	0.0	0	0	W	41-16
12/07	at Steelers	P	4	17	4.3	9	0	0	0	0.0	0	0	W	23-17
12/13	at 49ers	Р	1	5	5.0	5	0	0	0	0.0	0	0	W	23-15
12/20	Seahawks	P	1	11	11.0	11	0	0	0	0.0	0	0	L	15-20
12/27	Panthers	P	4	52	13.0	23	0	0	0	0.0	0	0	L	13-20
01/03	at Eagles	P	1	6	6.0	6	0	1	18	18.0	18	0	W	20-14
2020 TO	TALS	11-1	24	215	9.0	30	1	1	18	18.0	18	0	7-9	

2019 GAME-BY-GAME REGULAR-SEASON STATISTICS (REDSKINS)

				REC	EIVING				RU	SHING				
DATE	OPPONENT	P/S	NO.	YDS.	AVG.	LG	TD	NO.	YDS.	AVG.	LG	TD	W/L	SCORE
09/08	at Eagles	Р	0	0	0.0	0	0	0	0	0.0	0	0	L	27-32
09/15	Cowboys	P	1	3	3.0	3	0	3	16	5.3	8	0	L	21-31
09/23	Bears	P	2	24	12.0	13	0	0	0	0.0	0	0	L	15-31
09/29	at Giants	P	0	0	0.0	0	0	0	0	0.0	0	0	L	3-24
10/06	Patriots	P	2	1	0.5	5	0	1	65	65.0	65t	1	L	7-33
10/13	at Dolphins	P	0	0	0.0	0	0	1	1	1.0	1	0	W	17-16
10/20	49ers	P	3	5	1.7	6	0	1	0	0.0	0	0	L	0-9
10/24	at Vikings	P	0	0	0.0	0	0	0	0	0.0	0	0	L	9-19
11/03	at Bills	P	1	12	12.0	12	0	0	0	0.0	0	0	L	9-24
11/17	Jets	P	2	6	3.0	9	0	0	0	0.0	0	0	L	17-34
11/24	Lions	P	0	0	0.0	0	0	0	0	0.0	0	0	W	19-16
12/01	at Panthers	P	3	29	9.7	14	0	0	0	0.0	0	0	W	29-21
12/08	at Packers	P	4	40	10.0	13	0	0	0	0.0	0	0	L	15-20
12/15	Eagles	S	5	45	9.0	19	1	0	0	0.0	0	0	L	27-37
12/22	Giants	P	6	64	10.7	32	2	2	9	4.5	14	0	L	35-41+
12/29	at Cowboys					1	NOT ON RO	OSTER					L	16-47
2019 TC	TALS	15-1	29	229	7.9	32	3	8	91	11.4	65T	1	3-13	

^{+ -} Overtime

2021 GAME-BY-GAME REGULAR-SEASON STATISTICS (STEELERS)

				KICKUE	RETURNS				•	PUNT RETU	IDNIC				
DATE	OPPONENT	P/S	RET	YDS	AVG	LG	TD	NO	FC	YDS	AVG	LG	TD	W/L	SCORE
09/12	at Bills	F/3	KLI	103	AVO	LU		CE SOUAD	FU	100	AVO	LU	וטו	W	23-16
09/19	Raiders							CE SOUAD						ï	17-26
09/26	Bengals							CE SOUAD						ī	10-24
10/03	at Packers							CE SOUAD						ī	17-27
10/10	Broncos							CE SOUAD						w	27-19
10/17	Seahawks							CE SOUAD						W	23-20+
10/31	at Browns						PRACTI	CE SOUAD						W	15-10
11/08	Bears						PRACTI	CE SQUAD						W	29-27
11/14	Lions						PRACTI	CE SQUAD						T	16-16
11/21	at Chargers						PRACTI	CE SQUAD						L	37-41
11/28	at Bengals						PRACTI	CE SQUAD						L	10-41
12/05	Ravens						PRACTI	CE SQUAD						W	20-19
12/09	at Vikings						PRACTI	CE SQUAD						L	28-36
12/19	Titans						PRACTI	CE SQUAD						W	19-13
12/26	at Chiefs					PI	RACTICE SO	UAD/COVII	D-19					L	10-36
01/03	Browns					PI	RACTICE SO	UAD/COVII	D-19					W	26-14
01/09	at Ravens						PRACTI	CE SQUAD						W	16-13+
2021 TC	TALS	0-0	0	0	0.0	0	0	0	0	0	0.0	0	0	9-7	
+ - Overtin	ne														

2020 GAME-BY-GAME REGULAR-SEASON STATISTICS (FOOTBALL TEAM)

				KICKOFI	F RETURNS					PUNT RETI	JRNS				
DATE	OPPONENT	P/S	RET	YDS	AVG	LG	TD	NO	FC	YDS	AVG	LG	TD	W/L	SCORE
09/13	Eagles						NOT OI	I ROSTER						W	27-17
09/20	at Cardinals	S	3	42	14.0	20	0	2	1	16	8.0	12	0	L	15-30
09/27	at Browns	P	0	0	0.0	0	0	3	1	23	7.7	19	0	L	20-34
10/04	Ravens						ON INA	TIVE LIST						L	17-31
10/11	Rams						DID N	OT PLAY						L	10-30
10/18	at Giants						DID N	OT PLAY						L	19-20
10/25	Cowboys						DID N	OT PLAY						W	25-3
11/08	Giants	Р	0	0	0.0	0	0	1	1	12	12.0	12	0	L	20-23
11/15	at Lions	P	0	0	0.0	0	0	1	3	0	0.0	0	0	L	27-30
11/22	Bengals	P	0	0	0.0	0	0	2	1	13	6.5	10	0	W	20-9
11/26	at Cowboys	P	0	0	0.0	0	0	2	0	15	7.5	10	0	W	41-16
12/07	at Steelers	P	0	0	0.0	0	0	1	4	9	9.0	9	0	W	23-17
12/13	at 49ers	P	0	0	0.0	0	0	2	5	36	18.0	22	0	W	23-15
12/20	Seahawks	P	0	0	0.0	0	0	2	0	-1	-0.5	0	0	L	15-20
12/27	Panthers	Р	0	0	0.0	0	0	1	2	0	0.0	0	0	L	13-20
01/03	at Eagles	Р	0	0	0.0	0	0	2	1	20	10.0	20	0	W	20-14
2020 TO	TALS	11-1	3	42	14.0	20	0	19	19	143	7.5	22	0	7-9	

2019 GAME-BY-GAME REGULAR-SEASON STATISTICS (REDSKINS)

				KICKOF	F RETURNS					PUNT RETL	JRNS				
DATE	OPPONENT	P/S	RET	YDS	AVG	LG	TD	NO	FC	YDS	AVG	LG	TD	W/L	SCORE
09/08	at Eagles	Р	3	46	15.3	19	0	0	0	0	0.0	0	0	L	27-32
09/15	Cowboys	Р	1	20	20.0	20	0	0	0	0	0.0	0	0	L	21-31
09/23	Bears	Р	3	102	34.0	45	0	0	0	0	0.0	0	0	L	15-31
09/29	at Giants	Р	2	37	18.5	19	0	0	0	0	0.0	0	0	L	3-24
10/06	Patriots	Р	0	0	0.0	0	0	0	0	0	0.0	0	0	L	7-33
10/13	at Dolphins	Р	1	21	21.0	21	0	0	0	0	0.0	0	0	W	17-16
10/20	49ers	P	3	63	21.0	24	0	0	0	0	0.0	0	0	L	0-9
10/24	at Vikings	P	2	54	27.0	31	0	0	0	0	0.0	0	0	L	9-19
11/03	at Bills	Р	3	56	18.7	22	0	0	0	0	0.0	0	0	L	9-24
11/17	Jets	P	6	143	23.8	30	0	0	0	0	0.0	0	0	L	17-34
11/24	Lions	P	2	124	62.0	91t	1	0	0	0	0.0	0	0	W	19-16
12/01	at Panthers	Р	0	0	0.0	0	0	3	0	12	4.0	6	0	W	29-21
12/08	at Packers	Р	1	19	19.0	19	0	1	1	6	6.0	6	0	L	15-20
12/15	Eagles	S	3	89	29.7	41	0	2	1	8	4.0	11	0	L	27-37
12/22	Giants	P	1	25	25.0	25	0	0	1	0	0.0	0	0	L	35-41+
12/29	at Cowboys						NOT 0	N ROSTER						L	16-47
2019 TO	TALS	15-1	31	799	25.8	91T	1	6	3	26	4.3	11	0	3-13	

^{+ -} Overtime



INY SNELL JR.

HEIGHT: 5-10 WEIGHT: 224 COLLEGE: Kentucky **BORN:** February 26, 1998 BIRTHPLACE Columbus, OH HOW ACQUIRED: D4'19 NFL EXPERIENCE: 4th year

COMMUNITY

- Participates in Salvation Army Project Bundle Up
 Served as a co-chair for the Salvation Army 2022 Topgolf Classic to benefit Salvation Army Project Bundle Up

			BENNY S	SNELL JR.'S	NFL REGUI	AR SEASON	RUSHING	/RECEIVI	ING STATIST	ICS			
					RU	SHING				REC	EIVING		
DATE	TEAM	GP	GS	NO.	TD	NO.	YDS.	AVG.	LG	TD			
2019	Steelers	13	2	108	426	3.9	23	2	3	23	7.7	14	0
2020	Steelers	16	3	111	368	3.3	30	4	10	61	6.1	14	0
2021	Steelers	17	0	36	98	2.7	9	0	2	13	6.5	7	0
2022	Steelers	6	0	0	0	0.0	0	0	0	0	0.0	0	0
NFL TO	TALS	52	5	255	892	3.5	30	6	15	97	6.5	14	0

			BENNY	SNELL JR.	'S NFL POS	TSEASON RI	USHING/F	RECEIVING	STATISTICS	;			
			REC	EIVING									
DATE	TEAM	GP	GS	NO.	YDS.	AVG.	LG	TD	NO.	YDS.	AVG.	LG	TD
2020	Steelers	1	0	2	13	6.5	11	0	1	4	4.0	4	0
2021	Steelers	1	0	2	15	7.5	8	0	2	16	8.0	11	0
NFL TO	TALS	2	0	4	28	7.0	11	0	3	20	6.7	11	0

			BENNY S	NELL JR.'S N	IFL REGUL	AR SEASON	I RETURN S	TATISTICS				
			KICKOFF	RETURNS					PUNT RETUR	RNS		
DATE	TEAM	RET.	YDS.	AVG.	TD	NO.	FC	YDS.	AVG.	LG	TD	
2019	Steelers	1	8	8.0	8	0	0	0	0	0.0	0	0
2020	Steelers	0	0	0.0	0	0	0	0	0	0.0	0	0
2021	Steelers	0	0	0.0	0	0	0	0	0	0.0	0	0
2022	Steelers	1	7	7.0	7	0	0	0	0	0.0	0	0
NFL TO	TALS	2	15	7.5	8	0	0	0	0	0.0	0	0

			BENNY	SNELL JR.'	S NFL POST	SEASON I	RETURN STAT	TISTICS							
	KICKOFF RETURNS DATE TEAM RET. YDS. AVG. LG TD NO. FC YDS. AVG. LG														
DATE	TEAM	RET.	YDS.	AVG.	LG	TD	NO.	FC	YDS.	AVG.	LG	TD			
2020	Steelers	0	0	0.0	0	0	0	0	0	0.0	0	0			
2021	Steelers	0	0	0.0	0	0	0	0	0	0.0	0	0			
NFL TO	TALS	0	0	0.0	0	0	0	0	0	0.0	0	0			

SINGLE-GAME HIGHS: RUSHING/RECEIVING

Rush Attempts	21 at Cincinnati Bengals, Nov 24, 2019	Longest Receptions	14 at Cincinnati Bengals, Dec 21, 2020
	19 at New York Giants, Sep 14, 2020		14 at Los Angeles Chargers, Oct 13, 2019
Rushing Yards	113 at New York Giants, Sep 14, 2020	All-Purpose Yards	113 at New York Giants, Sep 14, 2020
	98 at Cincinnati Bengals, Nov 24, 2019		107 at Cincinnati Bengals, Dec 21, 2020
Rushing Average	6.0 at New York Giants, Sep 14, 2020	Kickoff Returns	1 at Baltimore Ravens, Dec 29, 2019
	5.1 at Baltimore Ravens, Dec 29, 2019	Kickoff Return Yards	8 at Baltimore Ravens, Dec 29, 2019
Longest Runs	30 at New York Giants, Sep 14, 2020	Longest Kickoff Return	8 at Baltimore Ravens, Dec 29, 2019
	29 at Cincinnati Bengals, Dec 21, 2020		7 vs. New York Jets, Oct 02, 2022
Rushing TDs	1 at Cincinnati Bengals, Dec 21, 2020	Special Teams Tackles	2 at Cincinnati Bengals, Sep 11, 2022
	1 at Jacksonville Jaguars, Nov 22, 2020		2 vs. Cleveland Browns, Jan 03, 2022
	4 more at 1.		1 more at 2.
Receptions	3 at Cincinnati Bengals, Dec 21, 2020	Most TDs	1 at Cincinnati Bengals, Dec 21, 2020
	3 vs. Baltimore Ravens, Dec 02, 2020		1 at Jacksonville Jaguars, Nov 22, 2020
Receiving Yards	33 vs. Baltimore Ravens, Dec 02, 2020		4 more at 1.
	23 at Cincinnati Bengals, Dec 21, 2020	Miscellaneous Tackles	1 at Cleveland Browns, Jan 03, 2021
Receiving Average	11.0 vs. Baltimore Ravens, Dec 02, 2020		
	7.7 at Cincinnati Bengals, Dec 21, 2020		

1 vs. Cleveland Browns, Jan 10, 2021

SINGLE-GAME HIGHS - POSTSEASON: RUSHING/RECEIVING

Rushi Attempts 2 at Kansas City Chiefs, Jan 16, 2022 Receiving Yards 16 at Kansas City Chiefs, Jan 16, 2022 4 vs. Cleveland Browns, Jan 10, 2021 4 vs. Cleveland Browns, Jan 10, 2021 13 t Kansas City Chiefs, Jan 16, 2022 Longest Receptions 11 at Kansas City Chiefs, Jan 16, 2022 5 at Kansas City Chiefs, Jan 16, 2022

 Longest Runs
 11 vs. Cleveland Browns, Jan 10, 2021
 4 vs. Cleveland Browns, Jan 10, 2021

 8 at Kansas City Chiefs, Jan 16, 2022
 All-Purpose Yards
 31 at Kansas City Chiefs, Jan 16, 2022

 7 at Kansas City Chiefs, Jan 16, 2022
 17 vs. Cleveland Browns, Jan 10, 2021

2 vs. Cleveland Browns, Jan 10, 2021 Longest Own Fumble Return 9 at Kansas City Chiefs, Jan 16, 2022

Receptions 2 at Kansas City Chiefs, Jan 16, 2022

100-YARD RUSHING GAMES (1): REGULAR SEASON

DATE	TEAM	ATT.	YDS.	AVG.	LG	TD
09/14/20	at Giants	19	113	5.9	30	0

2022 GAME-BY-GAME REGULAR-SEASON STATISTICS (STEELERS)

				RUS	SHING				REC	EIVING				
DATE	OPPONENT	P/S	NO.	YDS.	AVG.	LG	TD	NO.	YDS.	AVG.	LG	TD	W/L	SCORE
09/11	at Bengals	P	0	0	0.0	0	0	0	0	0.0	0	0	W	23-20+
09/18	Patriots	P	0	0	0.0	0	0	0	0	0.0	0	0	L	14-17
09/22	at Browns	P	0	0	0.0	0	0	0	0	0.0	0	0	L	17-29
10/02	Jets	P	0	0	0.0	0	0	0	0	0.0	0	0	L	20-24
10/09	at Bills	P	0	0	0.0	0	0	0	0	0.0	0	0	L	3-38
10/16	Buccaneers	P	0	0	0.0	0	0	0	0	0.0	0	0	W	20-18
2022 TO	TALS	6-0	0	0	0.0	0	0	0	0	0.0	0	0	2-4	

^{+ -} Overtime

2021 GAME-BY-GAME REGULAR-SEASON STATISTICS (STEELERS)

				RUS	SHING				REC	EIVING				
DATE	OPPONENT	P/S	NO.	YDS.	AVG.	LG	TD	NO.	YDS.	AVG.	LG	TD	W/L/T	SCORE
09/12	at Bills	Р	0	0	0.0	0	0	0	0	0.0	0	0	W	23-16
09/19	Raiders	P	2	1	0.5	1	0	0	0	0.0	0	0	L	17-26
09/26	Bengals	P	0	0	0.0	0	0	0	0	0.0	0	0	L	10-24
10/03	at Packers	P	1	0	0.0	0	0	0	0	0.0	0	0	L	17-27
10/10	Broncos	P	5	20	4.0	9	0	0	0	0.0	0	0	W	27-19
10/17	Seahawks	P	0	0	0.0	0	0	0	0	0.0	0	0	w	23-20+
10/31	at Browns	P	0	0	0.0	0	0	1	7	7.0	7	0	w	15-10
11/08	Bears	P	2	6	3.0	5	0	0	0	0.0	0	0	W	29-27
11/14	Lions	P	1	4	4.0	4	0	0	0	0.0	0	0	Т	16-16
11/21	at Chargers	P	2	7	3.5	4	0	0	0	0.0	0	0	L	37-41
11/28	at Bengals	P	2	5	2.5	4	0	0	0	0.0	0	0	L	10-41
12/05	Ravens	P	2	13	6.5	8	0	0	0	0.0	0	0	w	20-19
12/09	at Vikings	P	1	-2	-2.0	-2	0	0	0	0.0	0	0	L	28-36
12/19	Titans	P	0	0	0.0	0	0	0	0	0.0	0	0	W	19-13
12/26	at Chiefs	P	5	20	4.0	8	0	1	6	6.0	6	0	L	10-36
01/03	Browns	P	1	2	2.0	2	0	0	0	0.0	0	0	w	26-14
01/09	at Ravens	P	12	22	1.8	9	0	0	0	0.0	0	0	w	16-13+
2021 TO	TALS	17-0	36	98	2.7	9	0	2	13	6.5	7	0	9-7-1	

				RU	SHING				REC	EIVING				
DATE	OPPONENT	P/S	NO.	YDS.	AVG.	LG	TD	NO.	YDS.	AVG.	LG	TD	W/L	SCORE
09/14	at Giants	Р	19	113	5.9	30	0	0	0	0.0	0	0	W	26-16
09/20	Broncos	P	3	5	1.7	3	0	1	-4	-4.0	-4	0	W	26-21
09/27	Texans	P	7	11	1.6	4	0	0	0	0.0	0	0	W	28-21
10/11	Eagles	P	7	19	2.7	8	0	0	0	0.0	0	0	W	38-29
10/18	Browns	P	6	17	2.8	5	1	1	4	4.0	4	0	W	38-7
10/25	at Titans	P	2	2	1.0	1t	1	0	0	0.0	0	0	W	27-24
11/01	at Ravens	P	0	0	0.0	0	0	0	0	0.0	0	0	W	28-24
11/08	at Cowboys	P	3	1	0.3	3	0	0	0	0.0	0	0	W	24-19
11/15	Bengals	P	3	12	4.0	8	0	0	0	0.0	0	0	W	36-10
11/22	at Jaguars	P	7	15	2.1	5	1	0	0	0.0	0	0	W	27-3
12/02	Ravens	S	16	60	3.8	13	0	3	33	11.0	13	0	W	19-14
12/07	Football Team	S	8	5	0.6	4	0	2	5	2.5	4	0	L	17-23
12/13	at Bills	P	3	14	4.7	7	0	0	0	0.0	0	0	L	15-26
12/21	at Bengals	S	18	84	4.7	29	1	3	23	7.7	14	0	L	17-27
12/27	Colts	P	6	0	0.0	2	0	0	0	0.0	0	0	W	28-24
01/03	at Browns	Р	3	10	3.3	6	0	0	0	0.0	0	0	L	22-24
2020 TO	TALS	16-3	111	368	3.3	30	4	10	61	6.1	14	0	12-4	

				RU:	SHING				REC	EIVING				
DATE	OPPONENT	P/S	NO.	YDS.	AVG.	LG	TD	NO.	YDS.	AVG.	LG	TD	W/L	SCORE
09/08	at Patriots	P	0	0	0.0	0	0	0	0	0.0	0	0	L	3-33
09/15	Seahawks	P	1	23	23.0	23	0	0	0	0.0	0	0	L	26-28
09/22	at 49ers	P	3	6	2.0	4	0	0	0	0.0	0	0	L	20-24
09/30	Bengals	P	2	1	0.5	1	0	0	0	0.0	0	0	W	27-3
10/06	Ravens	P	0	0	0.0	0	0	0	0	0.0	0	0	L	23-26+
10/13	at Chargers	P	17	75	4.4	20	0	1	14	14.0	14	0	W	24-17
10/28	Dolphins	P	5	13	2.6	5	0	0	0	0.0	0	0	W	27-14
11/03	Colts						INACTIV	E .					W	26-24
11/10	Rams						INACTIV	E .					W	17-12
11/14	at Browns						INACTIV	Έ					L	7-21
11/24	at Bengals	S	21	98	4.7	21	0	1	5	5.0	5	0	W	16-10
12/01	Browns	P	16	63	3.9	14	1	1	4	4.0	4	0	W	20-13
12/08	at Cardinals	P	16	41	2.6	9	0	0	0	0.0	0	0	W	23-17
12/15	Bills	P	2	1	0.5	2	0	0	0	0.0	0	0	L	10-17
12/22	at Jets	P	7	14	2.0	6	0	0	0	0.0	0	0	L	10-16
12/29	at Ravens	S	18	91	5.1	19	1	0	0	0.0	0	0	L	10-28
2019 TC	TALS	13-2	108	426	3.9	23	2	3	23	7.7	14	0	8-8	

^{+ -} Overtime





HEIGHT: 6-1

WEIGHT: 229 COLLEGE: Western Michigan BORN: December 14, 1995

BIRTHPLACE Oak Park, IL HOW ACQUIRED: FA'19 NFL EXPERIENCE: 4th year



			R	OBE	RT S	PILL	ANES	S NFL	REG	ULAR	SEAS	ON D	EFEN	SIVE	STAT	ISTI	CS										
							TAC	CKLES				I	NTER	CEPTIO	ONS			O. Fl	JMB				ST			MIS	C
DATE	DATE TEAM GP GS TK S A TFL VDS LK QBH NO VDS LG TD PD FF RT DVS TK S A FF FR S A 2018 Titans 2 0														Α												
DATE TEAM GP GS TK S A FL VDS SK YDS QBH NO YDS LG TD PD FF RTD YDS TK S A FF FR S A 2018 Titans 2 0															0												
2019	DATE TEAM 6P 6S TK S A TFL VOS SK VDS 08H NO VDS LG 7D PD FF FR TD VDS TK S A FF FR S 2018 Titans 2 0 0 0 0 0 0 0 0 0 0 0 0 0 0 0 0 0 0															0											
	DATE TEAM GP GS TK S A TFL VDS KV DS QBH NO VDS LG TD PD FF FR TD VDS TK S A FF FR S 2018 Titans 2 0																										
2019	Steelers	8	0	1	1	0	0	0	0.0	0.0	0	0	0	0	0	0	0	0	0	0	10	7	3	0	0	0	0
2019	TOTAL	8	0	1	1	0	0	0	0.0	0.0	0	0	0	0	0	0	0	0	0	0	10	7	3	0	0	0	0
2020	Steelers	12	7	43	37	6	4	21	2.0	15.0	3	1	33	33t	1	4	0	1	0	0	2	2	0	0	0	0	0
2021	Steelers	14	4	45	23	22	2	4	0.0	0.0	0	0	0	0	0	0	0	0	0	0	11	6	5	0	0	0	0
2022	Steelers	6	0	19	11	8	0	0	1.0		1	0	0	0	0	3	0	0	0	0	1	1	0	0	0	0	0
NFL TO	TALS	42	11	108	72	36	6	25	3.0	15.0	4	1	33	33T	1	7	0	1	0	0	24	16	8	0	0	0	0

				RO	BER	T S	PILLA	NE'S	NFLI	POSTS	EASOI	N DE	FENSI	VE S	TATI:	STICS	6										
							TA	CKLES	3				NTERC	EPT	ONS			0. F	UMB				ST			MIS	SC
DATE	TEAM	GP	GS	TK	S	Α	TFL	YDS	SK	YDS	QBH	NO	YDS	LG	TD	PD	FF	FR	TD	YDS	TK	S	Α	FF	FR	S	Α
2020	Steelers	1	1	9	6	3	0	0	0.0	0.0	0	0	0	0	0	0	0	0	0	0	0	0	0	0	0	0	0
2021	Steelers	1	1	5	5	0	0	0	0.0	0.0	0	0	0	0	0	0	0	0	0	0	0	0	0	0	0	0	0
NFL TO	TALS	2	2	14	11	3	0	0	0.0	0.0	0	0	0	0	0	0	0	0	0	0	0	0	0	0	0	0	0

SINGLE-GAME HIGHS: DEFENSIVE

Interceptions

Special Teams Tackles

Total Tackles 13 at Kansas City Chiefs, Dec 26, 2021 11 at Baltimore Rayens, Nov 01, 2020

Solo Tackles 10 at Baltimore Ravens, Nov 01, 2020 7 vs. Las Vegas Raiders, Sep 19, 2021 1.0 at Cincinnati Bengals, Sep 11, 2022 Sacks

1.0 vs. Washington Football Team, Dec 07, 2020

...1 more at 1.0.

Passes Defensed 2 at Buffalo Bills, Oct 09, 2022

2 vs. Washington Football Team, Dec 07, 2020

...1 more at 2.

Fumble Recoveries 1 at Baltimore Ravens, Nov 01, 2020

Tackles For Loss 1 vs. Cleveland Browns, Jan 03, 2022 1 vs. Las Vegas Raiders, Sep 19, 2021

...4 more at 1.

1 at Baltimore Ravens, Nov 01, 2020 Interception Return Yards 33 at Baltimore Ravens, Nov 01, 2020 4 at Cincinnati Bengals, Nov 24, 2019 2 at Los Angeles Chargers, Nov 21, 2021

...4 more at 2.

SINGLE-GAME HIGHS - POSTSEASON: DEFENSIVE

9 vs. Cleveland Browns, Jan 10, 2021 Total Tackles Solo Tackles 6 vs. Cleveland Browns, Jan 10, 2021

5 at Kansas City Chiefs, Jan 16, 2022 5 at Kansas City Chiefs, Jan 16, 2022

2022 GAME-BY-GAME REGULAR-SEASON STATISTICS (STEELERS)

						T/	ACKLE	S			- IN	TERC	EPTI	ONS			0. F	UMB				ST			MIS	C		
DATE	OPPONENT	P/S	TK	S	Α	SK	YDS	TFL	YDS	QBH	NO	YDS	LG	TD	PD	FF	FR	TD	YDS	TK	S	Α	FF	FR	S	Α	W/L	SCORE
09/11	at Bengals	P	5	3	2	1.0	0.0	0	0	1	0	0	0	0	0	0	0	0	0	0	0	0	0	0	0	0	W	23-20+
09/18	Patriots	P	6	3	3	0.0	0.0	0	0	0	0	0	0	0	0	0	0	0	0	- 1	1	0	0	0	0	0	L	14-17
09/22	at Browns	Р	2	2	0	0.0	0.0	0	0	0	0	0	0	0	0	0	0	0	0	0	0	0	0	0	0	0	L	17-29
10/02	Jets	P	1	0	1	0.0	0.0	0	0	0	0	0	0	0	0	0	0	0	0	0	0	0	0	0	0	0	L	20-24
10/09	at Bills	P	0	0	0	0.0	0.0	0	0	0	0	0	0	0	2	0	0	0	0	0	0	0	0	0	0	0	L	3-38
10/16	Buccaneers	P	5	3	2	0.0	0.0	0	0	0	0	0	0	0	1	0	0	0	0	0	0	0	0	0	0	0	W	20-18
2022 TO	TALS	6-0	19	11	8	1.0	0.0	0	0	1	0	0	0	0	3	0	0	0	0	1	1	0	0	0	0	0	2-4	

+ - Overtime

						TA	CKLE:	3			INT	ΓERCI	EPTI	ONS		- 1	0. Fl	JMB				ST			MIS	C		
DATE	OPPONENT	P/S	TK	S	Α	SK	YDS	TFL	YDS	QBH	NO	YDS	LG	TD	PD	FF	FR	TD	YDS	TK	S	Α	FF	FR	S	Α	W/L	SCORE
09/12	at Bills										(N IN	ACTI	VE L	ST												W	23-16
09/19	Raiders	S	10	7	3	0.0	0.0	1	2	0	0	0	0	0	0	0	0	0	0	2	0	2	0	0	0	0	L	17-26
09/26	Bengals	P	0	0	0	0.0	0.0	0	0	0	0	0	0	0	0	0	0	0	0	0	0	0	0	0	0	0	L	10-24
10/03	at Packers	P	0	0	0	0.0	0.0	0	0	0	0	0	0	0	0	0	0	0	0	1	1	0	0	0	0	0	L	17-27
10/10	Broncos	P	2	1	1	0.0	0.0	0	0	0	0	0	0	0	0	0	0	0	0	0	0	0	0	0	0	0	W	27-19
10/17	Seahawks	P	2	0	2	0.0	0.0	0	0	0	0	0	0	0	0	0	0	0	0	1	1	0	0	0	0	0	W	23-20+
10/31	at Browns	P	1	0	1	0.0	0.0	0	0	0	0	0	0	0	0	0	0	0	0	1	1	0	0	0	0	0	W	15-10
11/08	Bears	P	0	0	0	0.0	0.0	0	0	0	0	0	0	0	0	0	0	0	0	0	0	0	0	0	0	0	W	29-27
11/14	Lions	P	0	0	0	0.0	0.0	0	0	0	0	0	0	0	0	0	0	0	0	2	1	1	0	0	0	0	T	16-16
11/21	at Chargers	P	1	1	0	0.0	0.0	0	0	0	0	0	0	0	0	0	0	0	0	2	1	1	0	0	0	0	L	37-41
11/28	at Bengals	P	1	1	0	0.0	0.0	0	0	0	0	0	0	0	0	0	0	0	0	0	0	0	0	0	0	0	L	10-41
12/05	Ravens										R	ESER'	VE/C	OVID	19												W	20-19
12/09	at Vikings											IN	ACT	IVE													L	28-36
12/19	Titans	P	3	1	2	0.0	0.0	0	0	0	0	0	0	0	0	0	0	0	0	1	0	1	0	0	0	0	W	19-13
12/26	at Chiefs	S	13	5	8	0.0	0.0	0	0	0	0	0	0	0	0	0	0	0	0	0	0	0	0	0	0	0	L	10-36
01/03	Browns	S	8	4	4	0.0	0.0	1	2	0	0	0	0	0	0	0	0	0	0	0	0	0	0	0	0	0	W	26-14
01/09	at Ravens	S	4	3	1	0.0	0.0	0	0	0	0	0	0	0	0	0	0	0	0	1	1	0	0	0	0	0	W	16-13+
2021 TO	TALS	14-4	45	23	22	0.0	0.0	2	4	0	0	0	0	0	0	0	0	0	0	11	6	5	0	0	0	0	9-7-1	

+ - Overtime

2020 GAME-BY-GAME REGULAR-SEASON STATISTICS (STEELERS)

						_									_		•					_		_				
						- 1/	ACKLE	5				NTERC	EPII	JNS			0. F	UMB				ST			MIS	С		
DATE	OPPONENT	P/S	TK	S	Α	SK	YDS	TFL	YDS	QBH	NO	YDS	LG	TD	PD	FF	FR	TD	YDS	TK	S	Α	FF	FR	S	Α	W/L	SCORE
09/14	at Giants	P	0	0	0	0.0	0.0	0	0	0	0	0	0	0	0	0	0	0	0	1	1	0	0	0	0	0	W	26-16
09/20	Broncos	P	0	0	0	0.0	0.0	0	0	0	0	0	0	0	0	0	0	0	0	0	0	0	0	0	0	0	W	26-21
09/27	Texans	P	0	0	0	0.0	0.0	0	0	0	0	0	0	0	0	0	0	0	0	0	0	0	0	0	0	0	W	28-21
10/11	Eagles	P	0	0	0	0.0	0.0	0	0	0	0	0	0	0	0	0	0	0	0	0	0	0	0	0	0	0	W	38-29
10/18	Browns	P	5	4	1	0.0	0.0	1	6	0	0	0	0	0	0	0	0	0	0	1	1	0	0	0	0	0	W	38-7
10/25	at Titans	S	3	2	1	0.0	0.0	0	0	0	0	0	0	0	0	0	0	0	0	0	0	0	0	0	0	0	W	27-24
11/01	at Ravens	S	11	10	1	0.0	0.0	1	0	0	1	33	33	1	2	0	1	0	0	0	0	0	0	0	0	0	W	28-24
11/08	at Cowboys	S	6	6	0	0.0	0.0	0	0	0	0	0	0	0	0	0	0	0	0	0	0	0	0	0	0	0	W	24-19
11/15	Bengals	S	5	4	1	1.0	6.0	1	6	1	0	0	0	0	0	0	0	0	0	0	0	0	0	0	0	0	W	36-10
11/22	at Jaguars	S	4	3	1	0.0	0.0	0	0	0	0	0	0	0	0	0	0	0	0	0	0	0	0	0	0	0	W	27-3
12/02	Ravens	S	6	6	0	0.0	0.0	0	0	0	0	0	0	0	0	0	0	0	0	0	0	0	0	0	0	0	W	19-14
12/07	Football Team	S	3	2	1	1.0	9.0	1	9	2	0	0	0	0	2	0	0	0	0	0	0	0	0	0	0	0	L	17-23
12/13	at Bills											DID	NOT	PLA\	1												L	15-26
12/21	at Bengals											DID	NOT	PLA\	1												L	17-27
12/27	Colts											DID	NOT	PLA\	1												W	28-24
01/03	at Browns											DID	NOT	PLA	1												L	22-24
2020 TO	TALS	12-7	43	37	6	2.0	15.0	4	21	3	1	33	33T	1	4	0	1	0	0	2	2	0	0	0	0	0	12-4	

2019 GAME-BY-GAME REGULAR-SEASON STATISTICS (TITANS/STEELERS)

																,		,		,								
						T.	ACKLE	S			- 1	NTERC	EPTI	ONS		1	0. FL	JMB				ST			MIS	C		
DATE	OPPONENT	P/S	TK	S	Α	SK	YDS	TFL	YDS	QBH	NO	YDS	LG	TD	PD	FF	FR	TD	YDS	TK	S	Α	FF	FR	S	Α	W/L	SCORE
09/08	at Browns											NO	T ON	ROS'	TER												W	43-13
09/15	Colts											NO	T ON	ROS'	TER												L	17-19
09/19	at Jaguars											NO	T ON	ROS'	TER												L	7-20
09/29	at Falcons											NO	T ON	ROS'	TER												W	24-10
10/06	Bills											NO	T ON	ROS'	TER												L	7-14
10/13	at Broncos											NO	T ON	ROS'	TER												L	0-16
10/20	Chargers											NO	T ON	ROS'	TER												W	23-20
10/27	Buccaneers												T ON														W	27-23
											Wer	nt fron				elers												
11/03	Colts											PRA	CTIC	E SQ	UAD												W	26-24
11/10	Rams	P	0	0	0	0.0	0.0	0	0	0	0	0	0	0	0	0	0	0	0	2	2	0	0	0	0	0	W	17-12
11/14	at Browns	P	0	0	0	0.0	0.0	0	0	0	0	0	0	0	0	0	0	0	0	1	1	0	0	0	0	0	L	7-21
11/24	at Bengals	P	0	0	0	0.0	0.0	0	0	0	0	0	0	0	0	0	0	0	0	4	1	3	0	0	0	0	W	16-10
12/01	Browns	P	0	0	0	0.0	0.0	0	0	0	0	0	0	0	0	0	0	0	0	0	0	0	0	0	0	0	W	20-13
12/08	at Cardinals	P	0	0	0	0.0	0.0	0	0	0	0	0	0	0	0	0	0	0	0	2	2	0	0	0	0	0	W	23-17
12/15	Bills	P	0	0	0	0.0	0.0	0	0	0	0	0	0	0	0	0	0	0	0	0	0	0	0	0	0	0	L	10-17
12/22	at Jets	Р	0	0	0	0.0	0.0	0	0	0	0	0	0	0	0	0	0	0	0	0	0	0	0	0	0	0	L	10-16
12/29	at Ravens	Р	1	1	0	0.0	0.0	0	0	0	0	0	0	0	0	0	0	0	0	1	1	0	0	0	0	0	L	10-28
2019 TO	TALS	8-0	1	1	0	0.0	0.0	0	0	0	0	0	0	0	0	0	0	0	0	10	7	3	0	0	0	0	9-8	

2018 GAME-BY-GAME REGULAR-SEASON STATISTICS (TITANS)

						T.	ACKLE	S				INTERC	EPTIC	ONS	П	-	0. Fl	JMB				ST			MIS	C		
DATE	OPPONENT	P/S	TK	S	Α	SK	YDS	TFL	YDS	QBH	N	O YDS	LG	TD P	D	FF	FR	TD	YDS	TK	S	Α	FF	FR	S	Α	W/L	SCORE
09/16	Texans											PRA	CTICE	SQU	ΑD												W	20-17
09/23	at Jaguars											PRA	CTICE	SQU	ΑD												W	9-6
09/30	Eagles											PRA	CTICE	SQU	ΑD												W	26-23+
10/07	at Bills		l									PRA	CTICE	SQU	ΑD												L	12-13
10/14	Ravens	P	0	0	0	0.0	0.0	0	0	0		0 0	0	0	0	0	0	0	0	0	0	0	0	0	0	0	L	0-21
10/21	at Chargers	P	0	0	0	0.0	0.0	0	0	0		0 0	0	0	0	0	0	0	0	0	0	0	0	0	0	0	L	19-20
11/05	at Cowboys											PRA	CTICE	SQU	ΑD												W	28-14
11/11	Patriots											PRA	CTICE	SQU	ΑD												W	34-10
11/18	at Colts											NO	T ON I	ROSTE	R												L	10-38
11/26	at Texans											NO	T ON I	ROSTE	R												L	17-34
12/02	Jets											NO	T ON I	ROSTE	R												W	26-22
12/06	Jaguars											NO	T ON I	ROSTE	R												W	30-9
12/16	at Giants											NO	T ON I	ROSTE	R												W	17-0
12/22	Redskins											NO	T ON I	ROSTE	R												W	25-16
12/30	Colts											NO	T ON I	ROSTE	R												L	17-33
2018 TO	TALS	2-0	0	0	0	0.0	0.0	0	0	0		0 0	0	0	0	0	0	0	0	0	0	0	0	0	0	0	9-6	

^{+ -} Overtim



NFL TOTALS

CAMERON SUTTON

HEIGHT: 5-11 WEIGHT: 188 COLLEGE: Tennessee BORN: February 27, 1995

20

BIRTHPLACE Jonesboro, GA HOW ACQUIRED: 03a 17 NFL EXPERIENCE: 6th year



				CAI	MEI	RON	I SUT	TON'S	NFL	POST	SEASO	N DI	EFENS	IVE :	STAT	ISTIC	S										
							T/	ACKLE	S				NTERO	EPT	IONS			0. F	UMB				ST			MIS	C
DATE	TEAM	GP	GS	TK	S	Α	TFL	YDS	SK	YDS	QBH	NO	YDS	LG	TD	PD	FF	FR	TD	YDS	TK	S	Α	FF	FR	S	Α
2017	Steelers	1	0	0	0	0	0	0	0.0	0.0	0	0	0	0	0	0	0	0	0	0	0	0	0	0	0	0	0
2020	Steelers	1	1	2	2	0	0	0	0.0	0.0	0	0	0	0	0	1	0	0	0	0	0	0	0	0	0	0	0
2021	Steelers	1	1	5	5	0	1	4	0.0	0.0	0	0	0	0	0	0	0	0	0	0	0	0	0	0	0	0	0
NFL TO	TALS	3	2	7	7	0	1	4	0.0	0.0	0	0	0	0	0	1	0	0	0	0	0	0	0	0	0	0	0

SINGLE-GAME HIGHS: DEFENSIVE

Total Tackles	10 at Los Angeles Chargers, Nov 21, 2021	Tackles For Loss	2 at Buffalo Bills, Sep 12, 2021
	5 at Cleveland Browns, Sep 22, 2022		1 at Buffalo Bills, Oct 09, 2022
	3 more at 5.		5 more at 1.
Solo Tackles	7 at Los Angeles Chargers, Nov 21, 2021	Interceptions	1 vs. New York Jets, Oct 02, 2022
	5 at Cleveland Browns, Sep 22, 2022		1 at Cincinnati Bengals, Sep 11, 2022
	3 more at 5.		5 more at 1.
Sacks	1.0 vs. Cleveland Browns, Oct 18, 2020	Interception Return Yards	26 at Los Angeles Chargers, Oct 13, 2019
	1.0 vs. Cleveland Browns, Dec 01, 2019		4 at Los Angeles Chargers, Nov 21, 2021
Passes Defensed	3 at Los Angeles Chargers, Oct 13, 2019	Special Teams Tackles	1 at Dallas Cowboys, Nov 08, 2020
	2 at Cincinnati Bengals, Sep 11, 2022		1 vs. Cincinnati Bengals, Dec 30, 2018
	4 more at 2.		2 more at 1.
Forced Fumbles	1 vs. Tennessee Titans, Dec 19, 2021	Special Teams Forced Fumble	s 1 vs. Kansas City Chiefs, Sep 16, 2018
	1 vs. Cincinnati Bengals, Nov 15, 2020		
	2 more at 1		

SINGLE-GAME HIGHS - POSTSEASON: DEFENSIVE

Total Tackles	5 at Kansas City Chiefs, Jan 16, 2022	Passes Defensed	1 vs. Cleveland Browns, Jan 10, 2021
	2 vs. Cleveland Browns, Jan 10, 2021	Tackles For Loss	1 at Kansas City Chiefs, Jan 16, 2022
Solo Tackles	5 at Kansas City Chiefs, Jan 16, 2022		

2022 GAME-BY-GAME REGULAR-SEASON STATISTICS (STEELERS)

						T/	ACKLE	S			- 11	ITERC	EPTI	ONS			0. F	UMB				ST			MIS	C		
DATE	OPPONENT	P/S	TK	S	Α	SK	YDS	TFL	YDS	QBH	NO	YDS	LG	TD	PD	FF	FR	TD	YDS	TK	S	Α	FF	FR	S	Α	W/L	SCORE
09/11	at Bengals	S	3	2	1	0.0	0.0	0	0	0	1	0	0	0	2	0	0	0	0	0	0	0	0	0	0	0	W	23-20+
09/18	Patriots	S	3	3	0	0.0	0.0	0	0	0	0	0	0	0	1	0	0	0	0	0	0	0	0	0	0	0	L	14-17
09/22	at Browns	S	5	5	0	0.0	0.0	0	0	0	0	0	0	0	1	0	0	0	0	0	0	0	0	0	0	0	L	17-29
10/02	Jets	S	1	1	0	0.0	0.0	0	0	0	1	26	26	0	1	0	0	0	0	0	0	0	0	0	0	0	L	20-24
10/09	at Bills	S	4	4	0	0.0	0.0	1	1	0	0	0	0	0	0	0	0	0	0	0	0	0	0	0	0	0	L	3-38
10/16	Buccaneers											ONI	NACT	IVE L	IST												W	20-18
2022 TO	TALS	5-5	16	15	1	0.0	0.0	1	1	0	2	26	26	0	5	0	0	0	0	0	0	0	0	0	0	0	2-4	

+ - Overtime

Fumble Recoveries 1 at Buffalo Bills, Dec 13, 2020

2 vs. Cleveland Browns, Jan 10, 2021

						TA	CKLE	S			IN	TERC	EPTI	ONS		- 1	0. F	UMB				ST			MIS	C		
DATE	OPPONENT	P/S	TK	S	Α	SK	YDS	TFL	YDS	QBH	NO	YDS	LG	TD	PD	FF	FR	TD	YDS	TK	S	Α	FF	FR	S	Α	W/L	SCORE
09/12	at Bills	S	5	5	0	0.0	0.0	2	9	0	0	0	0	0	2	0	0	0	0	0	0	0	0	0	0	0	W	23-16
09/19	Raiders	S	3	2	1	0.0	0.0	0	0	0	0	0	0	0	0	0	0	0	0	0	0	0	0	0	0	0	L	17-26
09/26	Bengals	S	2	2	0	0.0	0.0	0	0	0	0	0	0	0	0	0	0	0	0	0	0	0	0	0	0	0	L	10-24
10/03	at Packers	S	1	- 1	0	0.0	0.0	0	0	0	0	0	0	0	1	0	0	0	0	0	0	0	0	0	0	0	L	17-27
10/10	Broncos											N IN	NACT	IVE L	IST												W	27-19
10/17	Seahawks	S	3	2	1	0.0	0.0	0	0	0	0	0	0	0	0	0	0	0	0	0	0	0	0	0	0	0	W	23-20+
10/31	at Browns	S	3	3	0	0.0	0.0	1	2	0	0	0	0	0	0	0	0	0	0	0	0	0	0	0	0	0	W	15-10
11/08	Bears	S	3	3	0	0.0	0.0	0	0	0	0	0	0	0	0	0	0	0	0	0	0	0	0	0	0	0	W	29-27
11/14	Lions	S	0	0	0	0.0	0.0	0	0	0	0	0	0	0	0	0	0	0	0	0	0	0	0	0	0	0	T	16-16
11/21	at Chargers	S	10	7	3	0.0	0.0	1	2	0	1	4	4	0	1	0	0	0	0	0	0	0	0	0	0	0	L	37-41
11/28	at Bengals	S	4	3	1	0.0	0.0	0	0	0	0	0	0	0	0	0	0	0	0	0	0	0	0	0	0	0	L	10-41
12/05	Ravens	S	4	4	0	0.0	0.0	0	0	0	0	0	0	0	0	0	0	0	0	0	0	0	0	0	0	0	W	20-19
12/09	at Vikings	S	4	4	0	0.0	0.0	0	0	0	0	0	0	0	1	0	0	0	0	0	0	0	0	0	0	0	L	28-36
12/19	Titans	S	3	2	1	0.0	0.0	0	0	0	0	0	0	0	0	1	0	0	0	0	0	0	0	0	0	0	W	19-13
12/26	at Chiefs	S	0	0	0	0.0	0.0	0	0	0	0	0	0	0	0	0	0	0	0	0	0	0	0	0	0	0	L	10-36
01/03	Browns	S	2	1	1	0.0	0.0	0	0	0	0	0	0	0	0	0	0	0	0	0	0	0	0	0	0	0	W	26-14
01/09	at Ravens	S	5	5	0	0.0	0.0	0	0	0	1	0	0	0	1	0	0	0	0	0	0	0	0	0	0	0	W	16-13+
2021 TO		16-16	52	44	8	0.0	0.0	4	13	0	2	4	4	0	6	1	0	0	0	0	0	0	0	0	0	0	9-7-1	

2020 GAME-BY-GAME REGULAR-SEASON STATISTICS (STEELERS)

						T/	CKLE	S			- II	ITERC	EPTI	ONS			0. F	UMB				ST			MIS	C		
DATE	OPPONENT	P/S	TK	S	Α	SK	YDS	TFL	YDS	QBH	NO	YDS	LG	TD	PD	FF	FR	TD	YDS	TK	S	Α	FF	FR	S	Α	W/L	SCORE
09/14	at Giants	P	1	0	1	0.0	0.0	0	0	0	0	0	0	0	0	0	0	0	0	0	0	0	0	0	0	0	W	26-16
09/20	Broncos	P	1	0	1	0.0	0.0	0	0	0	0	0	0	0	0	0	0	0	0	0	0	0	0	0	0	0	W	26-21
09/27	Texans	P	0	0	0	0.0	0.0	0	0	0	0	0	0	0	0	0	0	0	0	0	0	0	0	0	0	0	W	28-21
10/11	Eagles	P	0	0	0	0.0	0.0	0	0	0	0	0	0	0	0	0	0	0	0	0	0	0	0	0	0	0	W	38-29
10/18	Browns	P	2	2	0	1.0	0.0	0	0	0	1	0	0	0	1	0	0	0	0	0	0	0	0	0	0	0	W	38-7
10/25	at Titans	P	4	4	0	0.0	0.0	0	0	0	0	0	0	0	2	0	0	0	0	0	0	0	0	0	0	0	W	27-24
11/01	at Ravens	P	2	2	0	0.0	0.0	0	0	0	0	0	0	0	0	1	0	0	0	0	0	0	0	0	0	0	W	28-24
11/08	at Cowboys	S	3	3	0	0.0	0.0	0	0	0	0	0	0	0	0	1	0	0	0	1	1	0	0	0	0	0	W	24-19
11/15	Bengals	S	4	4	0	0.0	0.0	1	4	0	0	0	0	0	0	1	0	0	0	0	0	0	0	0	0	0	W	36-10
11/22	at Jaguars	P	3	2	1	0.0	0.0	0	0	0	0	0	0	0	1	0	0	0	0	0	0	0	0	0	0	0	W	27-3
12/02	Ravens	P	1	1	0	0.0	0.0	0	0	0	0	0	0	0	0	0	0	0	0	0	0	0	0	0	0	0	W	19-14
12/07	Football Team	S	3	3	0	0.0	0.0	0	0	0	0	0	0	0	1	0	0	0	0	0	0	0	0	0	0	0	L	17-23
12/13	at Bills	S	2	2	0	0.0	0.0	0	0	0	0	0	0	0	2	0	1	0	0	0	0	0	0	0	0	0	L	15-26
12/21	at Bengals	P	0	0	0	0.0	0.0	0	0	0	0	0	0	0	1	0	0	0	0	0	0	0	0	0	0	0	L	17-27
12/27	Colts	S	1	1	0	0.0	0.0	0	0	0	0	0	0	0	0	0	0	0	0	0	0	0	0	0	0	0	W	28-24
01/03	at Browns	S	2	2	0	0.0	0.0	0	0	0	0	0	0	0	0	0	0	0	0	0	0	0	0	0	0	0	L	22-24
2020 TO	TALS	16-6	29	26	3	1.0	0.0	1	4	0	1	0	0	0	8	3	1	0	0	1	1	0	0	0	0	0	12-4	

2019 GAME-BY-GAME REGULAR-SEASON STATISTICS (STEELERS)

																	•		•									
						T/	CKLE	S			IN	TERC	EPTI	ONS			0. F	UMB				ST			MIS	C		
DATE	OPPONENT	P/S	TK	S	Α	SK	YDS	TFL	YDS	QBH	NO	YDS	LG	TD	PD	FF	FR	TD	YDS	TK	S	Α	FF	FR	S	Α	W/L	SCORE
09/08	at Patriots	P	1	1	0	0.0	0.0	0	0	0	0	0	0	0	0	0	0	0	0	0	0	0	0	0	0	0	L	3-33
09/15	Seahawks	P	3	3	0	0.0	0.0	1	1	0	0	0	0	0	0	0	0	0	0	0	0	0	0	0	0	0	L	26-28
09/22	at 49ers	P	0	0	0	0.0	0.0	0	0	0	0	0	0	0	0	0	0	0	0	0	0	0	0	0	0	0	L	20-24
09/30	Bengals	P	2	1	1	0.0	0.0	0	0	0	0	0	0	0	1	0	0	0	0	0	0	0	0	0	0	0	W	27-3
10/06	Ravens	P	0	0	0	0.0	0.0	0	0	0	0	0	0	0	1	0	0	0	0	0	0	0	0	0	0	0	L	23-26+
10/13	at Chargers	P	1	1	0	0.0	0.0	0	0	0	1	26	26	0	3	0	0	0	0	0	0	0	0	0	0	0	W	24-17
10/28	Dolphins	P	0	0	0	0.0	0.0	0	0	0	0	0	0	0	0	0	0	0	0	0	0	0	0	0	0	0	W	27-14
11/03	Colts	P	1	1	0	0.0	0.0	0	0	0	0	0	0	0	0	0	0	0	0	0	0	0	0	0	0	0	W	26-24
11/10	Rams	P	2	1	1	0.0	0.0	0	0	0	0	0	0	0	0	0	0	0	0	0	0	0	0	0	0	0	W	17-12
11/14	at Browns	P	1	1	0	0.0	0.0	0	0	0	0	0	0	0	0	0	0	0	0	0	0	0	0	0	0	0	L	7-21
11/24	at Bengals	P	1	0	1	0.0	0.0	0	0	0	0	0	0	0	0	0	0	0	0	0	0	0	0	0	0	0	W	16-10
12/01	Browns	P	1	1	0	1.0	1.0	1	1	1	0	0	0	0	0	0	0	0	0	0	0	0	0	0	0	0	W	20-13
12/08	at Cardinals	P	1	1	0	0.0	0.0	0	0	0	0	0	0	0	0	0	0	0	0	0	0	0	0	0	0	0	W	23-17
12/15	Bills	P	1	1	0	0.0	0.0	0	0	0	0	0	0	0	0	0	0	0	0	0	0	0	0	0	0	0	L	10-17
12/22	at Jets	P	0	0	0	0.0	0.0	0	0	0	0	0	0	0	0	0	0	0	0	0	0	0	0	0	0	0	L	10-16
12/29	at Ravens	Р	1	1	0	0.0	0.0	0	0	0	0	0	0	0	0	0	0	0	0	0	0	0	0	0	0	0	L	10-28
2019 TO	TALS	16-0	16	13	3	1.0	1.0	2	2	1	1	26	26	0	5	0	0	0	0	0	0	0	0	0	0	0	8-8	

+ - Overtime

						TA	CKLE	S			IN	TERC	EPTI	ONS			0. F	UMB				ST			MIS	;		
DATE	OPPONENT	P/S	TK	S	Α	SK	YDS	TFL	YDS	QBH	NO	YDS	LG	TD	PD	FF	FR	TD	YDS	TK	S	Α	FF	FR	S	Α	W/L	SCORE
09/09	at Browns	P	2	2	0	0.0	0.0	0	0	0	1	0	0	0	2	0	0	0	0	0	0	0	0	0	0	0	T	21-21
09/16	Chiefs	S	2	2	0	0.0	0.0	0	0	0	0	0	0	0	0	0	0	0	0	1	1	0	1	0	0	0	L	37-42
09/24	at Buccaneers	P	0	0	0	0.0	0.0	0	0	0	0	0	0	0	0	0	0	0	0	0	0	0	0	0	0	0	W	30-27
09/30	Ravens	P	3	3	0	0.0	0.0	0	0	0	0	0	0	0	0	0	0	0	0	0	0	0	0	0	0	0	L	14-26
10/07	Falcons	P	4	4	0	0.0	0.0	0	0	0	0	0	0	0	0	0	0	0	0	1	1	0	0	0	0	0	W	41-17
10/14	at Bengals	P	5	5	0	0.0	0.0	0	0	0	0	0	0	0	1	0	0	0	0	0	0	0	0	0	0	0	W	28-21
10/28	Browns	P	0	0	0	0.0	0.0	0	0	0	0	0	0	0	0	0	0	0	0	0	0	0	0	0	0	0	W	33-18
11/04	at Ravens	P	0	0	0	0.0	0.0	0	0	0	0	0	0	0	0	0	0	0	0	0	0	0	0	0	0	0	W	23-16
11/08	Panthers	P	0	0	0	0.0	0.0	0	0	0	0	0	0	0	0	0	0	0	0	0	0	0	0	0	0	0	W	52-21
11/18	at Jaguars	P	0	0	0	0.0	0.0	0	0	0	0	0	0	0	0	0	0	0	0	0	0	0	0	0	0	0	W	20-16
11/25	at Broncos	P	0	0	0	0.0	0.0	0	0	0	0	0	0	0	0	0	0	0	0	0	0	0	0	0	0	0	L	17-24
12/02	Chargers											- 1	NAC'	TIVE													L	30-33
12/09	at Raiders	P	0	0	0	0.0	0.0	0	0	0	0	0	0	0	0	0	0	0	0	0	0	0	0	0	0	0	L	21-24
12/16	Patriots	P	2	1	1	0.0	0.0	0	0	0	0	0	0	0	0	0	0	0	0	0	0	0	0	0	0	0	W	17-10
12/23	at Saints	P	0	0	0	0.0	0.0	0	0	0	0	0	0	0	0	0	0	0	0	0	0	0	0	0	0	0	L	28-31
12/30	Bengals	P	1	1	0	0.0	0.0	0	0	2	0	0	0	0	0	0	0	0	0	1	0	1	0	0	0	0	W	16-13
2018 TO	TALS	15-1	19	18	1	0.0	0.0	0	0	2	1	0	0	0	3	0	0	0	0	3	2	1	1	0	0	0	9-6-1	

						T	ACKL	ES			ı	NTERC	EPT	ONS			0. F	UMB				ST			MIS	C		
DATE	OPPONENT	P/S	TK	S	Α	SK	YDS	TFL	YDS	QBH	NO	YDS	LG	TD	PD	FF	FR	TD	YDS	TK	S	Α	FF	FR	S	Α	W/L	SCORE
11/26	Packers										DID	NOT	PLAY	(NOI	N-IN	JURY)										W	31-28
12/04	at Bengals	P	(0	0	0.0	0.0	0	0	0	0	0	0	0	1	0	0	0	0	0	0	0	0	0	0	0	W	23-20
12/10	Ravens	P	2	2	0	0.0	0.0	0	0	0	0	0	0	0	0	0	0	0	0	0	0	0	0	0	0	0	W	39-38
12/17	Patriots	S	3	2	. 1	0.0	0.0	0	0	0	0	0	0	0	0	0	0	0	0	0	0	0	0	0	0	0	L	24-27
12/25	at Texans	P	(0	0	0.0	0.0	0	0	0	0	0	0	0	0	0	0	0	0	0	0	0	0	0	0	0	W	34-6
12/31	Browns	P	0	0	0	0.0	0.0	0	0	0	0	0	0	0	0	0	0	0	0	0	0	0	0	0	0	0	W	28-24
2017 TO	TALS	5-1	5	4	- 1	0.0	0.0	0	0	0	0	0	0	0	1	0	0	0	0	0	0	0	0	0	0	0	5-1	





HEIGHT: 6-2 WEIGHT: 220 COLLEGE: North Carolina BORN: August 20, 1994

BIRTHPLACE Mentor, OH HOW ACQUIRED: UFA 22



COMMUNITY

- Pledged \$10,000 to Allen Robinson's Within Reach Foundation
 Serves on the Pittsburgh Steelers Social Justice Committee

REGULAR SEASON COMPARISON: PASSING - MIAMI DOLPHINS

DATE OPP	W/L	GP/GS	С	ATT	YDS.	AVG.	TD	LG	INT	SK	SKYD	RTG
10/14/18 CHI @ MIA	Ĺ	S	22	31	316	10.2	3	54	1	2	13	122.5
TOTALS	0/1	1/1	22	31	316	10.2	3	54	1	2	13	

	MITCH TRUBISKY'S NFL REGULAR SEASON PASSING STATISTICS														
DATE	TEAM	GP	GS	ATT.	CMP.	PCT.	YDS	AVG.	TD	INT.	LG	SK	LST	RATE	
2017	Bears	12	12	330	196	59.4	2,193	6.6	7	7	70	31	196	77.5	
2018	Bears	14	14	434	289	66.6	3,223	7.4	24	12	70t	24	143	95.4	
2019	Bears	15	15	516	326	63.2	3,138	6.1	17	10	53	38	234	83.0	
2020	Bears	10	9	297	199	67.0	2,055	6.9	16	8	53	18	125	93.5	
2021	Bills	6	0	8	6	75.0	43	5.4	0	1	15	0	0	47.4	
2022	Steelers	5	4	128	78	60.9	797	6.2	3	2	45	9	53	80.1	
TOTALS	3	62	54	1.713	1.094	63.9	11.449	6.7	67	40	70T	120	751	86.5	

				MITCH TR	UBISKY'S I	IFL POSTS	EASON PA	SSING STA	TISTICS					
DATE	TEAM	GP	GS	ATT.	CMP.	PCT.	YDS	AVG.	TD	INT.	LG	SK	LST	RATE
2018	Bears	1	1	43	26	60.5	303	7.0	1	0	45	2	12	89.6
2020	Bears	1	1	29	19	65.5	199	6.9	1	0	28	1	8	96.8
2021	Bills	1	0	0	0	0.0	0	0.0	0	0	0	0	0	0.0
TOTALS	3	3	2	72	45	62.5	502	7.0	2	0	45	3	20	92.5

MITCH TRUBISKY'S NFL REGULAR SEASON RUSHING STATISTICS														
DATE	TEAM	NO.	YDS.	AVG.	LG	TD								
2017	Bears	41	248	6.0	46	2								
2018	Bears	68	421	6.2	39	3								
2019	Bears	48	193	4.0	23t	2								
2020	Bears	33	195	5.9	45	1								
2021	Bills	13	24	1.8	22	1								
2022	Steelers	13	29	2.2	9	1								
TOTALS	3	216	1,110	5.1	46	10								

MITCH TRUBISKY'S NFL POSTSEASON RUSHING STATISTICS														
DATE	TEAM	NO.	YDS.	AVG.	LG	TD								
2018	Bears	3	9	3.0	6	0								
2020	Bears	3	10	3.3	7	0								
2021	Bills	3	-2	-0.7	0	0								
TOTALS	S	9	17	1.9	7	0								

			MITC	H TRUBI	SKY'S N	IFL REG	IULAR SE	ASON I	PASSI	NG/Rl	JSHIN	G STAT	ISTIC	ŝ					
								PASSI	NG							RUS	SHING		
DATE	TEAM	GP	GS	ATT.	CMP.	PCT.	YDS	AVG.	TD	INT.	LG	SK	LST	RATE	NO.	YDS.	AVG.	LG	TD
2017	Bears	12	12	330	196	59.4	2,193	6.6	7	7	70	31	196	77.5	41	248	6.0	46	2
2018	Bears	14	14	434	289	66.6	3,223	7.4	24	12	70t	24	143	95.4	68	421	6.2	39	3
2019	Bears	15	15	516	326	63.2	3,138	6.1	17	10	53	38	234	83.0	48	193	4.0	23t	2
2020	Bears	10	9	297	199	67.0	2,055	6.9	16	8	53	18	125	93.5	33	195	5.9	45	1
2021	Bills	6	0	8	6	75.0	43	5.4	0	1	15	0	0	47.4	13	24	1.8	22	1
2022	Steelers	5	4	128	78	60.9	797	6.2	3	2	45	9	53	80.1	13	29	2.2	9	1
TOTALS	;	62	54	1,713	1,094	63.9	11,449	6.7	67	40	70T	120	751	86.5	216	1,110	5.1	46	10

			MI	TCH TRU	BISKY'S	NFL P	OSTSEA	SON PA	ISSIN	G/RUS	HING	STATI	STICS						
								PASS	ING							RU:	SHING		
DATE	TEAM	GP	GS	ATT.	CMP.	PCT.	YDS	AVG.	TD	INT.	LG	SK	LST	RATE	NO.	YDS.	AVG.	LG	TD
2018	Bears	1	1	43	26	60.5	303	7.0	1	0	45	2	12	89.6	3	9	3.0	6	0
2020	Bears	1	1	29	19	65.5	199	6.9	1	0	28	1	8	96.8	3	10	3.3	7	0
2021	Bills	1	0	0	0	0.0	0	0.0	0	0	0	0	0	0.0	3	-2	-0.7	0	0
TOTALS	3	3	2	72	45	62.5	502	7.0	2	0	45	3	20	92.5	9	17	1.9	7	0

SINGLE-GAME HIGHS: QUARTERBACK

		•	
Pass Attempts	54 vs. New Orleans Saints, Oct 20, 2019	Passer Rating	154.6 vs. Tampa Bay Buccaneers, Sep 30, 2018
	53 at Green Bay Packers, Dec 15, 2019		148.6 vs. Detroit Lions, Nov 11, 2018
Pass Completions	34 vs. New Orleans Saints, Oct 20, 2019	Rush Attempts	10 vs. Dallas Cowboys, Dec 05, 2019
	33 vs. Green Bay Packers, Jan 03, 2021		10 vs. Minnesota Vikings, Nov 18, 2018
Yards Passing	355 vs. Detroit Lions, Nov 11, 2018	Rushing Yards	81 vs. New England Patriots, Oct 21, 2018
	354 vs. Tampa Bay Buccaneers, Sep 30, 2018		63 vs. Dallas Cowboys, Dec 05, 2019
TD Passes	6 vs. Tampa Bay Buccaneers, Sep 30, 2018	Rushing Average	6.3 vs. Dallas Cowboys, Dec 05, 2019
	3 vs. Houston Texans, Dec 13, 2020		6.3 vs. Cleveland Browns, Dec 24, 2017
	8 more at 3.	Longest Runs	46 at New Orleans Saints, Oct 29, 2017
Long Passes	70t vs. New York Jets, Oct 28, 2018		45 at Atlanta Falcons, Sep 27, 2020
	70 vs. Carolina Panthers, Oct 22, 2017	Rushing TDs	1 vs. Houston Texans, Oct 03, 2021
Completion Percentage	86.2 at San Francisco 49ers, Dec 23, 2018		1 at Jacksonville Jaguars, Dec 27, 2020
	80.6 at Washington Redskins, Sep 23, 2019		7 more at 1.

SINGLE-GAME HIGHS - POSTSEASON: OUARTERBACK

			••
Pass Attempts	43 vs. Philadelphia Eagles, Jan 06, 2019	Completion Percentage	65.5 at New Orleans Saints, Jan 10, 2021
	29 at New Orleans Saints, Jan 10, 2021		60.5 vs. Philadelphia Eagles, Jan 06, 2019
Pass Completions	26 vs. Philadelphia Eagles, Jan 06, 2019	Passer Rating	96.8 at New Orleans Saints, Jan 10, 2021
	19 at New Orleans Saints, Jan 10, 2021		89.6 vs. Philadelphia Eagles, Jan 06, 2019
Yards Passing	303 vs. Philadelphia Eagles, Jan 06, 2019	Rush Attempts	3 vs. New England Patriots, Jan 15, 2022
	199 at New Orleans Saints, Jan 10, 2021		3 at New Orleans Saints, Jan 10, 2021
TD Passes	1 at New Orleans Saints, Jan 10, 2021		3 vs. Philadelphia Eagles, Jan 06, 2019
	1 vs. Philadelphia Eagles, Jan 06, 2019	Rushing Yards	10 at New Orleans Saints, Jan 10, 2021
Long Passes	45 vs. Philadelphia Eagles, Jan 06, 2019		9 vs. Philadelphia Eagles, Jan 06, 2019
	34 vs. Philadelphia Eagles, Jan 06, 2019	Longest Runs	7 at New Orleans Saints, Jan 10, 2021
	31 vs. Philadelphia Eagles, Jan 06, 2019		6 vs. Philadelphia Eagles, Jan 06, 2019
	28 at New Orleans Saints, Jan 10, 2021		4 vs. Philadelphia Eagles, Jan 06, 2019
	27 vs. Philadelphia Eagles, Jan 06, 2019		2 at New Orleans Saints, Jan 10, 2021
			1 at New Orleans Saints, Jan 10, 2021

300-YARD PASSING GAMES (7): REGULAR SEASON

DATE	TEAM	NO.	YDS.	AVG.	LG	TD
12/16/17	at Lions	31	314	10.1	22	1
09/30/18	BUCCANEERS	19	354	18.6	47	6
10/14/18	at Dolphins	22	316	14.4	54	3
10/21/18	PATRIOTS	26	333	12.8	54	2
11/11/18	LIONS	23	355	15.4	55	3
11/28/19	at Lions	29	338	11.7	35	3
12/15/19	at Packers	29	334	11.5	34	1

300-YARD PASSING GAMES (1): POSTSEASON

DATE	TEAM	NO.	YDS.	AVG.	LG	TD
01/06/19	EAGLES	26	303	11.7	45	1

				PASSING ATT ONE POT WAS TO THE PASSING											RUSHIN				
DATE	OPPONENT	P/S	ATT	CMP	YDS	PCT	Y/A	Y/C	TD	INT	LG	SK/YD	RATE	ATT	YDS	LG	TD	W/L	SCORE
09/11	at Bengals	S	38	21	194	55.3	5.1	9.2	1	0	32	1/2	78.2	3	9	6	0	W	23-20+
09/18	Patriots	S	33	21	168	63.6	5.1	8.0	1	1	23	3/16	73.8	1	7	7	0	L	14-17
09/22	at Browns	S	32	20	207	62.5	6.5	10.4	0	0	36	1/3	81.1	2	7	6	1	L	17-29
10/02	Jets	S	13	7	84	53.8	6.5	12.0	0	1	26	3/26	41.8	1	1	1	0	L	20-24
10/09	at Bills		DID NOT PLAY (NON-INJURY)												L	3-38			
10/16	Buccaneers	Р	12	9	144	75.0	12.0	16.0	1	0	45	1/6	142.4	6	5	9	0	W	20-18
2022 TOTALS 5-4 128 78 797 60.9 6.2 10.2 3 2 45 9/53 80.1 13 29 9 1								2-4											

							PA	SSING							RUSHIN	NG .			
DATE	OPPONENT	P/S	ATT	CMP	YDS	PCT	Y/A	Y/C	TD	INT	LG	SK/YD	RATE	ATT	YDS	LG	TD	W/L	SCORE
09/12	Steelers							DID NO	T PLA	Y (NON	-INJUR	()						L	16-23
09/19	at Dolphins	P	0	0	0	0.0	0.0	0.0	0	0	0	0/0	0.0	2	-2	-1	0	W	35-0
09/26	Football Team	P	1	1	1	100.0	1.0	1.0	0	0	1	0/0	79.2	4	19	22	0	W	43-21
10/03	Texans	P	1	1	8	100.0	8.0	8.0	0	0	8	0/0	100.0	4	10	8	1	W	40-0
10/10	at Chiefs							DID NO	T PLA	Y (NON	-INJUR	()						W	38-20
10/18	at Titans							DID NO	T PLA	Y (NON	-INJUR	()						L	31-34
10/31	Dolphins							DID NO	T PLA	Y (NON	-INJUR	()						W	26-11
11/07	at Jaguars								DID N	OT PLA	Y							L	6-9
11/14	at Jets								DID N	OT PLA	Y							W	45-17
11/21	Colts	P	5	3	19	60.0	3.8	6.3	0	1	8	0/0	28.3	0	0	0	0	L	15-41
11/25	at Saints	P	0	0	0	0.0	0.0	0.0	0	0	0	0/0	0.0	0	0	0	0	W	31-6
12/06	Patriots										-INJUR							L	10-14
12/12	at Buccaneers							DID NO	T PLA	Y (NON	-INJUR	()						L	27-33+
12/19	Panthers							DID NO	T PLA	Y (NON	-INJUR	()						W	31-14
12/26	at Patriots							DID NO	T PLA	Y (NON	-INJUR	()						W	33-21
01/02	Falcons							DID NO	T PLA	Y (NON	-INJUR	()						W	29-15
01/09	Jets	Р	1	1	15	100.0	15.0	15.0	0	0	15	0/0	118.8	3	-3	-1	0	W	27-10
2021 TOTALS 6-0 8 6 43 75.0 5.4 7.2 0 1 15 0/0 47.4 13									24	22	1	11-6							

+ - Overtille

2020 GAME-BY-GAME REGULAR-SEASON STATISTICS (BEARS)

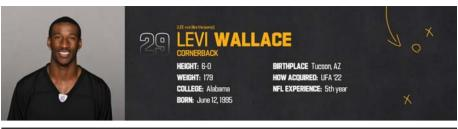
							P/	ASSING							RUSHII	1G			
DATE	OPPONENT	P/S	ATT	CMP	YDS	PCT	Y/A	Y/C	TD	INT	LG	SK/YD	RATE	ATT	YDS	LG	TD	W/L	SCORE
09/13	at Lions	S	36	20	242	55.6	6.7	12.1	3	0	27t	1/28	104.2	3	26	20	0	W	27-23
09/20	Giants	S	28	18	190	64.3	6.8	10.6	2	2	28t	4/21	78.0	4	16	12	0	W	17-13
09/27	at Falcons	S	22	13	128	59.1	5.8	9.8	1	1	19	2/9	71.8	1	45	45	0	W	30-26
10/04	Colts							DID NO	OT PLA	Y (NO	N-INJL	IRY)						L	11-19
10/08	Buccaneers							DID NO	OT PLA	Y (NO	N-INJL	IRY)						W	20-19
10/18	at Panthers							DID NO	OT PLA	Y (NO	N-INJL	IRY)						W	23-16
10/26	at Rams							DID NO	OT PLA	Y (NO	N-INJL	IRY)						L	10-24
11/01	Saints	P	0	0	0	0.0	0.0	0.0	0	0	0	0/0	0.0	1	3	3	0	L	23-26+
11/08	at Titans							(ON INA	CTIVE	LIST							L	17-24
11/16	Vikings							(ON INA	CTIVE	LIST							L	13-19
11/29	at Packers	S	46	26	242	56.5	5.3	9.3	3	2	20	3/13	74.7	3	10	11	0	L	25-41
12/06	Lions	S	34	26	267	76.5	7.9	10.3	1	0	21	2/18	108.3	3	6	3	0	L	30-34
12/13	Texans	S	33	24	267	72.7	8.1	11.1	3	0	35	3/26	126.7	4	23	9	0	W	36-7
12/20	at Vikings	S	21	15	202	71.4	9.6	13.5	1	1	35	1/4	97.7	8	34	8	0	W	33-27
12/27	at Jaguars	S	35	24	265	68.6	7.6	11.0	2	1	30	1/2	97.9	2	10	6t	1	W	41-17
01/03	Packers	S	42	33	252	78.6	6.0	7.6	0	1	53	1/4	81.7	4	22	13	0	L	16-35
2020 TC	TALS	10-9	297	199	2,055	67.0	6.9	10.3	16	8	53	18/125	93.5	33	195	45	1	8-8	
+ - Overtin	me																		

2019 GAME-BY-GAME REGULAR-SEASON STATISTICS (BEARS)

							P.A	SSING							RUSHII	NG			
DATE	OPPONENT	P/S	ATT	CMP	YDS	PCT	Y/A	Y/C	TD	INT	LG	SK/YD	RATE	ATT	YDS	LG	TD	W/L	SCORE
09/05	Packers	S	45	26	228	57.8	5.1	8.8	0	1	27	5/20	62.1	3	11	7	0	L	3-10
09/15	at Broncos	S	27	16	120	59.3	4.4	7.5	0	0	25	0/0	70.0	1	8	8	0	W	16-14
09/23	at Redskins	S	31	25	231	80.6	7.5	9.2	3	1	36t	3/23	116.5	1	2	2	0	W	31-15
09/29	Vikings	S	3	2	9	66.7	3.0	4.5	0	0	6	0/0	70.1	0	0	0	0	W	16-6
10/06	at Raiders								IN	ACTIV	E							L	21-24
10/20	Saints	S	54	34	251	63.0	4.6	7.4	2	0	28	2/16	86.3	0	0	0	0	L	25-36
10/27	Chargers	S	35	23	253	65.7	7.2	11.0	0	1	35	4/27	75.1	4	10	11	0	L	16-17
11/03	at Eagles	S	21	10	125	47.6	6.0	12.5	0	0	53	3/23	66.6	2	15	8	0	L	14-22
11/10	Lions	S	23	16	173	69.6	7.5	10.8	3	0	33	5/28	131.0	3	8	3	0	W	20-13
11/17	at Rams	S	43	24	190	55.8	4.4	7.9	1	1	19	1/2	65.1	1	4	4	0	L	7-17
11/24	Giants	S	41	25	278	61.0	6.8	11.1	1	2	49	2/8	69.0	7	18	12	1	W	19-14
11/28	at Lions	S	38	29	338	76.3	8.9	11.7	3	1	35	1/7	118.1	4	4	2	0	W	24-20
12/05	Cowboys	S	31	23	244	74.2	7.9	10.6	3	1	33	2/13	115.5	10	63	23t	1	W	31-24
12/15	at Packers	S	53	29	334	54.7	6.3	11.5	1	2	34	3/15	64.5	4	29	9	0	L	13-21
12/22	Chiefs	S	34	18	157	52.9	4.6	8.7	0	0	20	3/24	65.4	6	20	8	0	L	3-26
12/29	at Vikings	S	37	26	207	70.3	5.6	8.0	0	0	32	4/28	84.0	2	1	1	0	W	21-19
2019 TO	TALS	15-15	516	326	3,138	63.2	6.1	9.6	17	10	53	38/234	83.0	48	193	23T	2	8-8	

							P.A	SSING							Rushii	1G			
DATE	OPPONENT	P/S	ATT	CMP	YDS	PCT	Y/A	Y/C	TD	INT	LG	SK/YD	RATE	ATT	YDS	LG	TD	W/L	SCORE
09/09	at Packers	S	35	23	171	65.7	4.9	7.4	0	0	33	4/16	77.2	7	32	9	1	L	23-24
09/17	Seahawks	S	34	25	200	73.5	5.9	8.0	2	2	18	2/15	83.0	5	24	17	0	W	24-17
09/23	at Cardinals	S	35	24	220	68.6	6.3	9.2	0	1	39	3/26	73.5	2	8	7	0	W	16-14
09/30	Buccaneers	S	26	19	354	73.1	13.6	18.6	6	0	47	1/10	154.6	3	53	26	0	W	48-10
10/14	at Dolphins	S	31	22	316	71.0	10.2	14.4	3	1	54	2/13	122.5	8	47	28	0	L	28-31+
10/21	Patriots	S	50	26	333	52.0	6.7	12.8	2	2	54	2/14	69.8	6	81	39	1	L	31-38
10/28	Jets	S	29	16	220	55.2	7.6	13.8	2	0	70t	2/4	102.7	6	51	13	0	W	24-10
11/04	at Bills	S	20	12	135	60.0	6.8	11.3	1	1	26	1/9	76.0	1	6	6	0	W	41-9
11/11	Lions	S	30	23	355	76.7	11.8	15.4	3	0	55	1/7	148.6	3	18	8	1	W	34-22
11/18	Vikings	S	31	20	165	64.5	5.3	8.3	1	2	18t	1/5	61.9	10	43	13	0	W	25-20
11/22	at Lions								IN	ACTIVE								W	23-16
12/02	at Giants								IN	ACTIVE								L	27-30+
12/09	Rams	S	30	16	110	53.3	3.7	6.9	1	3	17	1/10	33.3	6	23	13	0	W	15-6
12/16	Packers	S	28	20	235	71.4	8.4	11.8	2	0	30	1/3	120.4	3	16	14	0	W	24-17
12/23	at 49ers	S	29	25	246	86.2	8.5	9.8	1	0	43	3/11	113.5	5	3	3	0	W	14-9
12/30	at Vikings	S	26	18	163	69.2	6.3	9.1	0	0	40	0/0	85.9	3	16	12	0	W	24-10
2018 TO	TALS	14-14	434	289	3,223	66.6	7.4	11.2	24	12	70T	24/143	95.4	68	421	39	3	12-4	
+ - Overtim	ne																		

							P.A	SSING							RUSHII	NG			
DATE	OPPONENT	P/S	ATT	CMP	YDS	PCT	Y/A	Y/C	TD	INT	LG	SK/YD	RATE	ATT	YDS	LG	TD	W/L	SCORE
09/10	Falcons							DID NO	T PLA	Y (NO	N-INJU	RY)						L	17-23
09/17	at Buccaneers							DID NO	T PLA	Y (NO	N-INJU	RY)						L	7-29
09/24	Steelers							DID NO	T PLA	Y (NO	N-INJU	RY)						W	23-17+
09/28	at Packers							DID NO	T PLA	Y (NO	N-INJU	RY)						L	14-35
10/09	Vikings	S	25	12	128	48.0	5.1	10.7	1	1	20t	1/7	60.1	3	22	13	0	L	17-20
10/15	at Ravens	S	16	8	113	50.0	7.1	14.1	1	0	27t	4/23	94.0	4	32	19	0	W	27-24+
10/22	Panthers	S	7	4	107	57.1	15.3	26.8	0	0	70	4/22	101.8	5	3	7	0	W	17-3
10/29	at Saints	S	32	14	164	43.8	5.1	11.7	0	- 1	45	2/14	46.9	3	53	46	0	L	12-20
11/12	Packers	S	35	21	297	60.0	8.5	14.1	1	0	46t	5/29	97.0	0	0	0	0	L	16-23
11/19	Lions	S	30	18	179	60.0	6.0	9.9	1	0	22	1/3	88.1	6	53	19	0	L	24-27
11/26	at Eagles	S	33	17	147	51.5	4.5	8.6	0	2	19	2/13	38.3	4	12	11	0	L	3-31
12/03	49ers	S	15	12	102	80.0	6.8	8.5	1	0	21	2/17	117.2	4	19	9	0	L	14-15
12/10	at Bengals	S	32	25	271	78.1	8.5	10.8	1	0	36	2/21	112.4	2	5	4t	1	W	33-7
12/16	at Lions	S	46	31	314	67.4	6.8	10.1	1	3	22	2/8	66.8	2	3	5	0	L	10-20
12/24	Browns	S	23	14	193	60.9	8.4	13.8	0	0	40	5/32	87.8	7	44	14	1	W	20-3
12/31	at Vikings	S	36	20	178	55.6	4.9	8.9	0	0	30	1/7	69.0	1	2	2	0	L	10-23
2017 TO	OTALS	12-12	330	196	2.193	59.4	6.6	11.2	7	7	70	31/196	77.5	41	248	46	2	5-11	



COMMUNITY

- Hosts a golf tournament to raise funds for his foundation
- ◆ Volunteered at Buffalo City Mission, a shelter that provides shelter, hot meals, counseling and recuperative care to the homeless by serving meals.
- Reads to children at daycares and centers
- Levi Wallace Foundation: Helping to bridge the gap in marginalized communities by providing the youth with impactful opportunities, resources, and
 programs that will not only maximize their potential, but directly highlight their growth.

REGULAR SEASON COMPARISON: DEFENSIVE - MIAMI DOLPHINS

			1	ACKLES									MISC	
DATE OPP	W/L	GP/GS	TOT	SOLO	ASST	SACK	YDS.	INT	TFL	PD	QBH	TD	FF	FR
12/2/18 BUF @ MIA	L	S	4	2	2	0.0	0.0	0	0	0	0	0	0	0
12/30/18 BUF vs. MIA	W	S	7	6	1	0.0	0.0	0	0	1	1	0	0	0
10/20/19 BUF vs. MIA	W	S	7	7	0	0.0	0.0	0	0	1	0	0	0	0
11/17/19 BUF @ MIA	W	S	4	3	1	0.0	0.0	0	0	0	0	0	0	0
9/20/20 BUF @ MIA	W	S	10	7	3	0.0	0.0	0	0	1	0	0	0	0
1/3/21 BUF vs. MIA	W	S	3	3	0	0.0	0.0	0	0	0	0	0	0	0
9/19/21 BUF @ MIA	W	S	2	2	0	0.0	0.0	1	0	2	0	0	0	0
10/31/21 BUF vs. MIA	W	S	5	5	0	0.0	0.0	0	0	1	0	0	0	0
TOTALS	7/1	8/8	42	35	7	0.0	0.0	1	0	6	1	0	0	0

				LEVI	WAL	LACI	e'S N	FL RE	GULA	IR SE	ASON	DEFE	NSIV	E ST	ATIS	TICS											
							TAC	KLES				- 11	ITERC	EPTI	ONS			0. F	UMB				ST			MIS	C
DATE	DATE TEAM GP GS TK S A TFL YDS SK YDS QBH NO YDS LG TD PD FF FR TD YDS TK S A FF FR S A															Α											
2018	2018 Bills 7 7 37 24 13 1 1 0.0 0.0 1 0 0 0 0 3 0 0 0 0 0 0 0 0 0 0 0 0 0															0											
2019	Bills	16	16	76	66	10	4	4	0.0	0.0	0	2	2	2	0	9	0	0	0	0	0	0	0	0	0	0	0
2020	Bills	12	12	48	34	14	1	2	0.0	0.0	1	2	0	0	0	8	0	0	0	0	0	0	0	ol	0	0	0
2021	Bills	17	17	58	47	11	1	4	0.0	0.0	0	2	29	15	0	10	0	1	0	0	0	0	0	0	0	0	0
2022	Steelers	5	2	13	8	5	0	0	0.0	0.0	0	1	0	0	0	4	0	0	0	0	0	0	0	0	0	0	0
NFL TO	TALS	57	54	232	179	53	7	11	0.0	0.0	2	7	31	15	0	34	0	1	0	0	0	0	0	0	0	0	0

				I	EVI.	WA	LLACI	'S NF	L PO	STSEA	SON I	DEFE	NSIVE	STA	TIST	CS											
							TA	CKLES	3				NTERC	EPTI	ONS			0. F	UMB				ST			MIS	C
DATE	TEAM	GP	GS	TK	S	Α	TFL	YDS	SK	YDS	QBH	NO	YDS	LG	TD	PD	FF	FR	TD	YDS	TK	S	Α	FF	FR	S	Α
2019	Bills	0	0	0	0	0	0	0	0.0	0.0	0	0	0	0	0	0	0	0	0	0	0	0	0	0	0	0	0
2020	Bills	3	3	12	8	4	2	11	1.0	11.0	1	0	0	0	0	0	1	0	0	0	0	0	0	0	0	0	0
2021	Bills	2	2	11	8	3	1	2	0.0	0.0	0	1	0	0	0	1	0	0	0	0	0	0	0	0	0	0	0
NFL TO	TALS	5	5	23	16	7	3	13	1.0	11.0	1	1	0	0	0	1	1	0	0	0	0	0	0	0	0	0	0

SINGLE-GAME HIGHS: DEFENSIVE

Total Tackles	10 at San Francisco 49ers, Dec 07, 2020	Tackles For Loss	1 at Jacksonville Jaguars, Nov 07, 2021
	10 at Miami Dolphins, Sep 20, 2020		1 vs. New York Jets, Sep 13, 2020
Solo Tackles	8 at New York Giants, Sep 15, 2019		5 more at 1.
	7 at San Francisco 49ers, Dec 07, 2020	Interceptions	1 at Buffalo Bills, Oct 09, 2022
	3 more at 7.		1 at New York Jets, Nov 14, 2021
Passes Defensed	3 vs. Pittsburgh Steelers, Dec 13, 2020		5 more at 1.
	2 at Buffalo Bills, Oct 09, 2022	Interception Return Yards	15 at New York Jets, Nov 14, 2021
	2 more at 2.		14 at Miami Dolphins, Sep 19, 2021
Fumble Recoveries	1 at Jacksonville Jaguars, Nov 07, 2021		

SINGLE-GAME HIGHS - POSTSEASON: DEFENSIVE

Total Tackles 6 at Kansas City Chiefs, Jan 23, 2022 Forced Fumbles 1 vs. Indianapolis Colts, Jan 09, 2021 6 vs. Baltimore Ravens, Jan 16, 2021 Tackles For Loss 1 at Kansas City Chiefs, Jan 23, 2022 5 vs. New England Patriots, Jan 15, 2022 1 vs. Baltimore Ravens, Jan 16, 2021 3 at Kansas City Chiefs, Jan 24, 2021 1 vs. Indianapolis Colts, Jan 09, 2021 3 vs. Indianapolis Colts, Jan 09, 2021 Interceptions 1 vs. New England Patriots, Jan 15, 2022 Solo Tackles 4 at Kansas City Chiefs, Jan 23, 2022 4 vs. New England Patriots, Jan 15, 2022

3 vs. Indianapolis Colts, Jan 09, 2021
2 at Kansas City Chiefs, Jan 24, 2021
Sacks
1.0 vs. Baltimore Ravens, Jan 16, 2021
Passes Defensed
1 vs. New England Patriots, Jan 15, 2022

3 vs. Baltimore Ravens, Jan 16, 2021

2022 GAME-BY-GAME REGULAR-SEASON STATISTICS (STEELERS)

						T	ACKL	S			ll.	ITERC	EPT	ONS			0. F	UMB				ST			MIS	C		
DATE	OPPONENT	P/S	TK	S	Α	SK	YDS	TFL	YDS	QBH	NO	YDS	LG	TD	PD	FF	FR	TD	YDS	TK	S	Α	FF	FR	S	Α	W/L	SCORE
09/11	at Bengals	P	3	2	1	0.0	0.0	0	0	0	0	0	0	0	1	0	0	0	0	0	0	0	0	0	0	0	W	23-20+
09/18	Patriots	P	1	1	0	0.0	0.0	0	0	0	0	0	0	0	0	0	0	0	0	0	0	0	0	0	0	0	L	14-17
09/22	at Browns	P	3	2	1	0.0	0.0	0	0	0	0	0	0	0	1	0	0	0	0	0	0	0	0	0	0	0	L	17-29
10/02	Jets	S	3	1	2	0.0	0.0	0	0	0	0	0	0	0	0	0	0	0	0	0	0	0	0	0	0	0	L	20-24
10/09	at Bills	S	3	2	1	0.0	0.0	0	0	0	1	0	0	0	2	0	0	0	0	0	0	0	0	0	0	0	L	3-38
10/16	Buccaneers											ONI	NAC	TIVE	LIST												W	20-18
2022 TO	TALS	5-2	13	8	5	0.0	0.0	0	0	0	1	0	0	0	4	0	0	0	0	0	0	0	0	0	0	0	2-4	

2021 GAME-BY-GAME REGULAR-SEASON STATISTICS (BILLS)

						TA	CKLES	3			IN	TERC	EPT	ONS			0. F	UMB				ST			MISC	: [
DATE	OPPONENT	P/S	TK	S	Α	SK	YDS	TFL	YDS	QBH	NO	YDS	LG	TD	PD	FF	FR	TD	YDS	TK	S	Α	FF	FR	S	Α	W/L	SCORE
09/12	Steelers	S	4	4	0	0.0	0.0	0	0	0	0	0	0	0	1	0	0	0	0	0	0	0	0	0	0	0	L	16-23
09/19	at Dolphins	S	2	2	0	0.0	0.0	0	0	0	1	14	14	0	2	0	0	0	0	0	0	0	0	0	0	0	W	35-0
09/26	Football Team	S	2	2	0	0.0	0.0	0	0	0	0	0	0	0	0	0	0	0	0	0	0	0	0	0	0	0	W	43-21
10/03	Texans	S	2	2	0	0.0	0.0	0	0	0	0	0	0	0	1	0	0	0	0	0	0	0	0	0	0	0	W	40-0
10/10	at Chiefs	S	6	5	1	0.0	0.0	0	0	0	0	0	0	0	0	0	0	0	0	0	0	0	0	0	0	0	W	38-20
10/18	at Titans	S	3	3	0	0.0	0.0	0	0	0	0	0	0	0	1	0	0	0	0	0	0	0	0	0	0	0	L	31-34
10/31	Dolphins	S	5	5	0	0.0	0.0	0	0	0	0	0	0	0	1	0	0	0	0	0	0	0	0	0	0	0	W	26-11
11/07	at Jaguars	S	7	6	1	0.0	0.0	1	4	0	0	0	0	0	1	0	1	0	0	0	0	0	0	0	0	0	L	6-9
11/14	at Jets	S	2	2	0	0.0	0.0	0	0	0	1	15	15	0	1	0	0	0	0	0	0	0	0	0	0	0	W	45-17
11/21	Colts	S	4	3	1	0.0	0.0	0	0	0	0	0	0	0	0	0	0	0	0	0	0	0	0	0	0	0	L	15-41
11/25	at Saints	S	3	1	2	0.0	0.0	0	0	0	0	0	0	0	0	0	0	0	0	0	0	0	0	0	0	0	W	31-6
12/06	Patriots	S	3	1	2	0.0	0.0	0	0	0	0	0	0	0	0	0	0	0	0	0	0	0	0	0	0	0	L	10-14
12/12	at Buccaneers	S	2	1	1	0.0	0.0	0	0	0	0	0	0	0	0	0	0	0	0	0	0	0	0	0	0	0	L	27-33+
12/19	Panthers	S	4	4	0	0.0	0.0	0	0	0	0	0	0	0	1	0	0	0	0	0	0	0	0	0	0	0	W	31-14
12/26	at Patriots	S	1	1	0	0.0	0.0	0	0	0	0	0	0	0	0	0	0	0	0	0	0	0	0	0	0	0	W	33-21
01/02	Falcons	S	5	3	2	0.0	0.0	0	0	0	0	0	0	0	1	0	0	0	0	0	0	0	0	0	0	0	W	29-15
01/09	Jets	S	3	2	1	0.0	0.0	0	0	0	0	0	0	0	0	0	0	0	0	0	0	0	0	0	0	0	W	27-10
2021 TO	TALS	17-17	58	47	11	0.0	0.0	1	4	0	2	29	15	0	10	0	1	0	0	0	0	0	0	0	0	0	11-6	

^{+ -} Overtime

+ - Overtime

						TA	CKLES					NTERC	EPTI	ONS			0. Fl	JMB				ST			MIS	C		
DATE	OPPONENT	P/S	TK	S	Α	SK	YDS	TFL	YDS	QBH	NO	YDS	LG	TD	PD	FF	FR	TD	YDS	TK	S	Α	FF	FR	S	Α	W/L	SCORE
09/13	Jets	S	2	2	0	0.0	0.0	1	2	0	0	0	0	0	0	0	0	0	0	0	0	0	0	0	0	0	W	27-17
09/20	at Dolphins	S	10	7	3	0.0	0.0	0	0	0	0	0	0	0	1	0	0	0	0	0	0	0	0	0	0	0	W	31-28
09/27	Rams	S	9	6	3	0.0	0.0	0	0	0	1	0	0	0	1	0	0	0	0	0	0	0	0	0	0	0	W	35-32
10/04	at Raiders	S	1	0	1	0.0	0.0	0	0	0	0	0	0	0	0	0	0	0	0	0	0	0	0	0	0	0	W	30-23
10/13	at Titans											DID	NOT	PLA	Υ												L	16-42
10/19	Chiefs											DID	NOT	PLA	Υ												L	17-26
10/25	at Jets											DID	NOT	PLA	Υ												W	18-10
11/01	Patriots	S	2	2	0	0.0	0.0	0	0	0	0	0	0	0	0	0	0	0	0	0	0	0	0	0	0	0	W	24-21
11/08	Seahawks	S	0	0	0	0.0	0.0	0	0	0	0	0	0	0	1	0	0	0	0	0	0	0	0	0	0	0	W	44-34
11/15	at Cardinals											DID	NOT	PLA	Υ												L	30-32
11/29	Chargers	S	7	3	4	0.0	0.0	0	0	0	0	0	0	0	0	0	0	0	0	0	0	0	0	0	0	0	W	27-17
12/07	at 49ers	S	10	7	3	0.0	0.0	0	0	1	0	0	0	0	0	0	0	0	0	0	0	0	0	0	0	0	W	34-24
12/13	Steelers	S	1	1	0	0.0	0.0	0	0	0	1	0	0	0	3	0	0	0	0	0	0	0	0	0	0	0	W	26-15
12/19	at Broncos	S	2	2	0	0.0	0.0	0	0	0	0	0	0	0	1	0	0	0	0	0	0	0	0	0	0	0	W	48-19
12/28	at Patriots	S	1	1	0	0.0	0.0	0	0	0	0	0	0	0	1	0	0	0	0	0	0	0	0	0	0	0	W	38-9
01/03	Dolphins	S	3	3	0	0.0	0.0	0	0	0	0	0	0	0	0	0	0	0	0	0	0	0	0	0	0	0	W	56-26
2020 TO	TALS	12-12	48	34	14	0.0	0.0	1	2	1	2	0	0	0	8	0	0	0	0	0	0	0	0	0	0	0	13-3	

						TA	CKLE	\$			IN	TERC	EPTI	ONS			0. F	UMB				ST			MIS	C		
DATE	OPPONENT	P/S	TK	S	Α	SK	YDS	TFL	YDS	QBH	NO	YDS	LG	TD	PD	FF	FR	TD	YDS	TK	S	Α	FF	FR	S	Α	W/L	SCORE
09/08	at Jets	S	5	4	1	0.0	0.0	0	0	0	0	0	0	0	2	0	0	0	0	0	0	0	0	0	0	0	W	17-16
09/15	at Giants	S	8	8	0	0.0	0.0	0	0	0	0	0	0	0	1	0	0	0	0	0	0	0	0	0	0	0	W	28-14
09/22	Bengals	S	2	2	0	0.0	0.0	0	0	0	0	0	0	0	0	0	0	0	0	0	0	0	0	0	0	0	W	21-17
09/29	Patriots	S	6	4	2	0.0	0.0	0	0	0	0	0	0	0	1	0	0	0	0	0	0	0	0	0	0	0	L	10-16
10/06	at Titans	S	3	2	1	0.0	0.0	0	0	0	0	0	0	0	0	0	0	0	0	0	0	0	0	0	0	0	W	14-7
10/20	Dolphins	S	7	7	0	0.0	0.0	0	0	0	0	0	0	0	1	0	0	0	0	0	0	0	0	0	0	0	W	31-21
10/27	Eagles	S	4	4	0	0.0	0.0	1	1	0	0	0	0	0	1	0	0	0	0	0	0	0	0	0	0	0	L	13-31
11/03	Redskins	S	4	3	1	0.0	0.0	0	0	0	0	0	0	0	0	0	0	0	0	0	0	0	0	0	0	0	W	24-9
11/10	at Browns	S	8	7	1	0.0	0.0	1	3	0	0	0	0	0	0	0	0	0	0	0	0	0	0	0	0	0	L	16-19
11/17	at Dolphins	S	4	3	1	0.0	0.0	0	0	0	0	0	0	0	0	0	0	0	0	0	0	0	0	0	0	0	W	37-20
11/24	Broncos	S	4	4	0	0.0	0.0	1	0	0	0	0	0	0	0	0	0	0	0	0	0	0	0	0	0	0	W	20-3
11/28	at Cowboys	S	6	5	1	0.0	0.0	0	0	0	0	0	0	0	1	0	0	0	0	0	0	0	0	0	0	0	W	26-15
12/08	Ravens	S	4	4	0	0.0	0.0	0	0	0	0	0	0	0	0	0	0	0	0	0	0	0	0	0	0	0	L	17-24
12/15	at Steelers	S	6	5	1	0.0	0.0	0	0	0	1	0	0	0	1	0	0	0	0	0	0	0	0	0	0	0	W	17-10
12/21	at Patriots	S	3	2	1	0.0	0.0	1	0	0	0	0	0	0	0	0	0	0	0	0	0	0	0	0	0	0	L	17-24
12/29	Jets	S	2	2	0	0.0	0.0	0	0	0	1	2	2	0	1	0	0	0	0	0	0	0	0	0	0	0	L	6-13
2019 TO	TALS	16-16	76	66	10	0.0	0.0	4	4	0	2	2	2	0	9	0	0	0	0	0	0	0	0	0	0	0	10-6	

																	-											
						TA	CKLES	S			IN.	TERCI	EPTI	ONS		- (D. FL	IMB				ST			MIS	C		
DATE	OPPONENT	P/S	TK	S	Α	SK	YDS	TFL	YDS	QBH	NO	YDS	LG	TD	PD	FF	FR	TD '	YDS	TK	S	Α	FF	FR	S	Α	W/L	SCORE
09/09	at Ravens											PRAC'	TICE	SQU	AD												L	3-47
09/16	Chargers											PRAC'	TICE	SQU	ΑD												L	20-31
09/23	at Vikings											PRAC'	TICE	SQU	ΑD												W	27-6
09/30	at Packers											PRAC'	TICE	SQU	ΑD												L	0-22
10/07	Titans											PRAC'	TICE	SQU	ΑD												W	13-12
10/14	at Texans											PRAC'	TICE	SQU	ΑD											- 1	L	13-20
10/21	at Colts											PRAC'	TICE	SQU	ΑD											- 1	L	5-37
10/29	Patriots											PRAC'	TICE	SQU	ΑD											- 1	L	6-25
11/04	Bears											PRAC'	TICE	SQU	ΑD												L	9-41
11/11	at Jets	S	1	0	1	0.0	0.0	0	0	0	0	0	0	0	1	0	0	0	0	0	0	0	0	0	0	0	W	41-10
11/25	Jaguars	S	5	4	1	0.0	0.0	0	0	0	0	0	0	0	0	0	0	0	0	0	0	0	0	0	0	0	W	24-21
12/02	at Dolphins	S	4	2	2	0.0	0.0	0	0	0	0	0	0	0	0	0	0	0	0	0	0	0	0	0	0	0	L	17-21
12/09	Jets	S	6	5	1	0.0	0.0	0	0	0	0	0	0	0	1	0	0	0	0	0	0	0	0	0	0	0	L	23-27
12/16	Lions	S	6	3	3	0.0	0.0	1	1	0	0	0	0	0	0	0	0	0	0	0	0	0	0	0	0	0	W	14-13
12/23	at Patriots	S	8	4	4	0.0	0.0	0	0	0	0	0	0	0	0	0	0	0	0	0	0	0	0	0	0	0	L	12-24
12/30	Dolphins	S	7	6	1	0.0	0.0	0	0	1	0	0	0	0	1	0	0	0	0	0	0	0	0	0	0	0	W	42-17
2018 TC	TALS	7-7	37	24	13	0.0	0.0	1	1	1	0	0	0	0	3	0	0	0	0	0	0	0	0	0	0	0	6-10	



EN WARREN

HEIGHT: 5-8 WEIGHT: 215 COLLEGE: Oklahoma State BORN: November 1, 1998

BIRTHPLACE Cottonwoods Heights, UT HOW ACQUIRED: UDFA '22 NFL EXPERIENCE: R

JAYLEN WARREN'S NFL REGULAR SEASON RUSHING/RECEIVING STATISTICS Steelers 6 21 4.6 6.6 13 NFL TOTALS 96 4.6 46 6.6 13

			JAYLEN 1	WARREN'S N	FL REGULA	IR SEASO	N RETURN ST	ATISTICS				
			KICKOFF	RETURNS					PUNT RETUR	RNS		
DATE	TEAM	RET.	YDS.	AVG.	LG	TD	NO.	FC	YDS.	AVG.	LG	TD
2022	Steelers	0	0	0.0	0	0	0	0	0	0.0	0	0
NFL TO	TALS	0	0	0.0	0	0	0	0	0	0.0	0	0

SINGLE-GAME HIGHS: RUSHING/RECEIVING

Rush Attempts 5 at Buffalo Bills, Oct 09, 2022

4 at Cleveland Browns, Sep 22, 2022

...1 more at 4.

30 at Cleveland Browns, Sep 22, 2022 Rushing Yards

24 at Buffalo Bills, Oct 09, 2022 14 vs. New York Jets, Oct 02, 2022

Longest Runs 12 at Buffalo Bills, Oct 09, 2022

Receptions 4 at Buffalo Bills, Oct 09, 2022

1 vs. New York Jets, Oct 02, 2022

...2 more at 1.

Receiving Yards 39 at Buffalo Bills, Oct 09, 2022

4 vs. New York Jets, Oct 02, 2022 Receiving Average 9.8 at Buffalo Bills, Oct 09, 2022

13 at Buffalo Bills, Oct 09, 2022 Longest Receptions

12 at Buffalo Bills, Oct 09, 2022 63 at Buffalo Bills, Oct 09, 2022

All-Purpose Yards 33 at Cleveland Browns, Sep 22, 2022

									•	•				
				RU	SHING				REC	EIVING				
DATE	OPPONENT	P/S	NO.	YDS.	AVG.	LG	TD	NO.	YDS.	AVG.	LG	TD	W/L	SCORE
09/11	at Bengals	Р	3	7	2.3	3	0	0	0	0.0	0	0	W	23-20+
09/18	Patriots	P	4	15	3.8	6	0	1	0	0.0	0	0	L	14-17
09/22	at Browns	P	4	30	7.5	10	0	1	3	3.0	3	0	L	17-29
10/02	Jets	P	3	18	6.0	14	0	1	4	4.0	4	0	L	20-24
10/09	at Bills	P	5	24	4.8	12	0	4	39	9.8	13	0	L	3-38
10/16	Buccaneers	P	2	2	1.0	1	0	0	0	0.0	0	0	W	20-18
2022 TO	TALS.	6-0	21	96	4.6	14	0	7	46	6.6	13	0	2-4	

^{+ -} Overtime





REGULAR SEASON COMPARISON: RECEIVING - MIAMI DOLPHINS

DATE OPP	W/L	GP/GS	REC	YDS.	AVG.	TD	LG	TGTS	YAC
9/29/19 LAC @ MIA	W	Р	1	21	21.0	0	21	1	21
TOTALS	1/0	1/0	1	21	21.0	0	21	1	21

			DERE	WATT'S N	FL REGULAR	SEASON R	USHING/R	ECEIVING	STATISTICS	5			
					RU:	SHING				REC	EIVING		
DATE	TEAM	GP	GS	NO.	YDS.	AVG.	LG	TD	NO.	YDS.	AVG.	LG	TD
2016	Chargers	16	2	2	4	2.0	2	0	4	83	20.8	53	0
2017	Chargers	16	4	6	24	4.0	17	0	2	35	17.5	23	0
2018	Chargers	16	5	4	11	2.8	8	0	1	2	2.0	2	0
2019	Chargers	16	2	7	10	1.4	3	1	3	32	10.7	21	0
2020	Steelers	12	0	0	0	0.0	0	0	0	0	0.0	0	0
2021	Steelers	17	4	1	1	1.0	1	0	3	15	5.0	9	0
2022	Steelers	6	1	1	2	2.0	2	0	1	1	1.0	1	0
NFL TO	TALS	99	18	21	52	2.5	17	1	14	168	12.0	53	0

			DER	EK WATT'S	NFL POSTS	EASON RUS	HING/REC	EIVING S	TATISTICS				
					RU:	SHING				REC	EIVING		
DATE	TEAM	GP	GS	NO.	YDS.	AVG.	LG	TD	NO.	YDS.	AVG.	LG	TD
2018	Chargers	2	0	0	0	0.0	0	0	1	1	1.0	1	0
2020	Steelers	1	0	2	2	1.0	2	0	0	0	0.0	0	0
2021	Steelers	1	0	0	0	0.0	0	0	0	0	0.0	0	0
NFL TO	TALS	4	0	2	2	1.0	2	0	1	1	1.0	1	0

			DEREK	WATT'S NFL	REGULAR	SEASON R	ETURN STAT	ISTICS				
			KICKOFF	RETURNS					PUNT RETU	RNS		
DATE	TEAM	RET.	YDS.	AVG.	LG	TD	NO.	FC	YDS.	AVG.	LG	TD
2016	Chargers	0	0	0.0	0	0	0	0	0	0.0	0	0
2017	Chargers	0	0	0.0	0	0	0	0	0	0.0	0	0
2018	Chargers	0	0	0.0	0	0	0	0	0	0.0	0	0
2019	Chargers	0	0	0.0	0	0	0	0	0	0.0	0	0
2020	Steelers	0	0	0.0	0	0	0	0	0	0.0	0	0
2021	Steelers	0	0	0.0	0	0	0	0	0	0.0	0	0
2022	Steelers	0	0	0.0	0	0	0	0	0	0.0	0	0
NFL TO	TALS	0	0	0.0	0	0	0	0	0	0.0	0	0

			DER	EK WATT'S N	IFL POSTSE	EASON RET	TURN STATIS	TICS				
			KICKOFF	RETURNS					PUNT RETU	RNS		
DATE	TEAM	RET.	YDS.	AVG.	LG	TD	NO.	FC	YDS.	AVG.	LG	TD
2018	Chargers	0	0	0.0	0	0	0	0	0	0.0	0	0
2020	Steelers	0	0	0.0	0	ol	0	0	0	0.0	0	0
2021	Steelers	0	0	0.0	0	0	0	0	0	0.0	0	0
NFL TO	TALS	0	0	0.0	0	0	0	0	0	0.0	0	0

SINGLE-GAME HIGHS: RUSHING/RECEIVING

Rush Attempts	2 at Jacksonville Jaguars,	Dec 08,	2019
---------------	----------------------------	---------	------

2 vs. Indianapolis Colts, Sep 08, 2019

...2 more at 2.

17 vs. Buffalo Bills, Nov 19, 2017 Rushing Yards 8 at Denver Broncos, Dec 30, 2018 17 vs. Buffalo Bills, Nov 19, 2017

8 at Denver Broncos, Dec 30, 2018 Rushing TDs 1 at Jacksonville Jaguars, Dec 08, 2019

1 vs. Detroit Lions, Nov 14, 2021 Receptions 1 vs. Chicago Bears, Nov 08, 2021

...11 more at 1.

53 at Denver Broncos, Oct 30, 2016 Receiving Yards

23 at New York Jets, Dec 24, 2017

53 at Denver Broncos, Oct 30, 2016 Longest Receptions 23 at New York Jets, Dec 24, 2017

All-Purpose Yards 53 at Denver Broncos, Oct 30, 2016

26 at New York Jets, Dec 24, 2017 Special Teams Tackles 5 at Oakland Raiders, Nov 07, 2019

3 vs. Cleveland Browns, Jan 03, 2022 Most TDs 1 at Jacksonville Jaguars, Dec 08, 2019 Miscellaneous Tackles

1 at Oakland Raiders, Oct 09, 2016

Longest Runs

SINGLE-GAME HIGHS - POSTSEASON: RUSHING/RECEIVING

Rush Attempts 2 vs. Cleveland Browns, Jan 10, 2021 Rushing Yards 2 vs. Cleveland Browns, Jan 10, 2021 Longest Runs 2 vs. Cleveland Browns, Jan 10, 2021 Receptions 1 at Baltimore Ravens, Jan 06, 2019 Receiving Yards 1 at Baltimore Ravens, Jan 06, 2019
Longest Receptions 1 at Baltimore Ravens, Jan 06, 2019
All-Purpose Yards 2 vs. Cleveland Browns, Jan 10, 2021
1 at Baltimore Ravens, Jan 06, 2019

Special Teams Tackles 2 at Kansas City Chiefs, Jan 16, 2022 1 vs. Cleveland Browns, Jan 10, 2021

2022 GAME-BY-GAME REGULAR-SEASON STATISTICS (STEELERS)

				RUS	SHING				REC	EIVING				
DATE	OPPONENT	P/S	NO.	YDS.	AVG.	LG	TD	NO.	YDS.	AVG.	LG	TD	W/L	SCORE
09/11	at Bengals	Р	0	0	0.0	0	0	0	0	0.0	0	0	W	23-20+
09/18	Patriots	P	1	2	2.0	2	0	0	0	0.0	0	0	L	14-17
09/22	at Browns	Р	0	0	0.0	0	0	0	0	0.0	0	0	L	17-29
10/02	Jets	P	0	0	0.0	0	0	0	0	0.0	0	0	L	20-24
10/09	at Bills	S	0	0	0.0	0	0	1	1	1.0	1	0	L	3-38
10/16	Buccaneers	Р	0	0	0.0	0	0	0	0	0.0	0	0	W	20-18
2022 TC	OTALS	6-1	1	2	2.0	2	0	1	1	1.0	1	0	2-4	

2021 GAME-BY-GAME REGULAR-SEASON STATISTICS (STEELERS)

				RUS	SHING				RECI	EIVING				
DATE	OPPONENT	P/S	NO.	YDS.	AVG.	LG	TD	NO.	YDS.	AVG.	LG	TD	W/L/T	SCORE
09/12	at Bills	Р	0	0	0.0	0	0	0	0	0.0	0	0	W	23-16
09/19	Raiders	Р	0	0	0.0	0	0	0	0	0.0	0	0	L	17-26
09/26	Bengals	P	0	0	0.0	0	0	1	3	3.0	3	0	L	10-24
10/03	at Packers	P	0	0	0.0	0	0	0	0	0.0	0	0	L	17-27
10/10	Broncos	P	0	0	0.0	0	0	0	0	0.0	0	0	W	27-19
10/17	Seahawks	S	0	0	0.0	0	0	0	0	0.0	0	0	W	23-20+
10/31	at Browns	P	0	0	0.0	0	0	0	0	0.0	0	0	W	15-10
11/08	Bears	S	0	0	0.0	0	0	1	3	3.0	3	0	W	29-27
11/14	Lions	P	0	0	0.0	0	0	1	9	9.0	9	0	T	16-16
11/21	at Chargers	P	0	0	0.0	0	0	0	0	0.0	0	0	L	37-41
11/28	at Bengals	P	0	0	0.0	0	0	0	0	0.0	0	0	L	10-41
12/05	Ravens	S	0	0	0.0	0	0	0	0	0.0	0	0	W	20-19
12/09	at Vikings	P	0	0	0.0	0	0	0	0	0.0	0	0	L	28-36
12/19	Titans	P	0	0	0.0	0	0	0	0	0.0	0	0	W	19-13
12/26	at Chiefs	P	0	0	0.0	0	0	0	0	0.0	0	0	L	10-36
01/03	Browns	P	1	1	1.0	1	0	0	0	0.0	0	0	W	26-14
01/09	at Ravens	S	0	0	0.0	0	0	0	0	0.0	0	0	W	16-13+
2021 TO	TALS	17-4	1	1	1.0	1	0	3	15	5.0	9	0	9-7-1	

^{+ -} Overtime

+ - Overtime

				RUS	HING				REC	EIVING				
DATE	OPPONENT	P/S	NO.	YDS.	AVG.	LG	TD	NO.	YDS.	AVG.	LG	TD	W/L	SCORE
09/14	at Giants	Р	0	0	0.0	0	0	0	0	0.0	0	0	W	26-16
09/20	Broncos	Р	0	0	0.0	0	0	0	0	0.0	0	0	W	26-21
09/27	Texans	Р	0	0	0.0	0	0	0	0	0.0	0	0	W	28-21
10/11	Eagles						INACTIV	E					W	38-29
10/18	Browns	Р	0	0	0.0	0	0	0	0	0.0	0	0	W	38-7
10/25	at Titans					0	N INACTIVE	LIST					W	27-24
11/01	at Ravens					DID NO	T PLAY (NO	N-INJURY)					W	28-24
11/08	at Cowboys					0	N INACTIVE	LIST					W	24-19
11/15	Bengals	Р	0	0	0.0	0	0	0	0	0.0	0	0	W	36-10
11/22	at Jaguars	Р	0	0	0.0	0	0	0	0	0.0	0	0	W	27-3
12/02	Ravens	Р	0	0	0.0	0	0	0	0	0.0	0	0	W	19-14
12/07	Football Team	Р	0	0	0.0	0	0	0	0	0.0	0	0	L	17-23
12/13	at Bills	Р	0	0	0.0	0	0	0	0	0.0	0	0	L	15-26
12/21	at Bengals	Р	0	0	0.0	0	0	0	0	0.0	0	0	L	17-27
12/27	Colts	Р	0	0	0.0	0	0	0	0	0.0	0	0	W	28-24
01/03	at Browns	Р	0	0	0.0	0	0	0	0	0.0	0	0	L	22-24
2020 TO	TALS	12-0	0	0	0.0	0	0	0	0	0.0	0	0	12-4	

2019 GAME-BY-GAME REGULAR-SEASON STATISTICS (CHARGERS)

				RU:	SHING				REC	EIVING				
DATE	OPPONENT	P/S	NO.	YDS.	AVG.	LG	TD	NO.	YDS.	AVG.	LG	TD	W/L	SCORE
09/08	Colts	Р	2	4	2.0	2	0	0	0	0.0	0	0	W	30-24+
09/15	at Lions	P	0	0	0.0	0	0	1	3	3.0	3	0	L	10-13
09/22	Texans	P	1	-1	-1.0	-1	0	0	0	0.0	0	0	L	20-27
09/29	at Dolphins	P	0	0	0.0	0	0	1	21	21.0	21	0	W	30-10
10/06	Broncos	P	0	0	0.0	0	0	1	8	8.0	8	0	L	13-20
10/13	Steelers	P	0	0	0.0	0	0	0	0	0.0	0	0	L	17-24
10/20	at Titans	P	0	0	0.0	0	0	0	0	0.0	0	0	L	20-23
10/27	at Bears	P	1	2	2.0	2	0	0	0	0.0	0	0	W	17-16
11/03	Packers	P	0	0	0.0	0	0	0	0	0.0	0	0	W	26-11
11/07	at Raiders	P	1	1	1.0	1	0	0	0	0.0	0	0	L	24-26
11/18	Chiefs	S	0	0	0.0	0	0	0	0	0.0	0	0	L	17-24
12/01	at Broncos	P	0	0	0.0	0	0	0	0	0.0	0	0	L	20-23
12/08	at Jaguars	P	2	4	2.0	3	1	0	0	0.0	0	0	W	45-10
12/15	Vikings	S	0	0	0.0	0	0	0	0	0.0	0	0	L	10-39
12/22	Raiders	P	0	0	0.0	0	0	0	0	0.0	0	0	L	17-24
12/29	at Chiefs	P	0	0	0.0	0	0	0	0	0.0	0	0	L	21-31
2019 TC	TALS	16-2	7	10	1.4	3	1	3	32	10.7	21	0	5-11	

^{+ -} Overtime

2018 GAME-BY-GAME REGULAR-SEASON STATISTICS (CHARGERS)

										•				
				RUS	SHING				REC	EIVING				
DATE	OPPONENT	P/S	NO.	YDS.	AVG.	LG	TD	NO.	YDS.	AVG.	LG	TD	W/L	SCORE
09/09	Chiefs	Р	1	1	1.0	1	0	0	0	0.0	0	0	L	28-38
09/16	at Bills	P	0	0	0.0	0	0	0	0	0.0	0	0	W	31-20
09/23	at Rams	Р	0	0	0.0	0	0	0	0	0.0	0	0	L	23-35
09/30	49ers	P	0	0	0.0	0	0	0	0	0.0	0	0	W	29-27
10/07	Raiders	Р	0	0	0.0	0	0	0	0	0.0	0	0	W	26-10
10/14	at Browns	P	0	0	0.0	0	0	0	0	0.0	0	0	W	38-14
10/21	Titans	P	0	0	0.0	0	0	0	0	0.0	0	0	W	20-19
11/04	at Seahawks	S	0	0	0.0	0	0	0	0	0.0	0	0	W	25-17
11/11	at Raiders	S	2	2	1.0	2	0	0	0	0.0	0	0	W	20-6
11/18	Broncos	P	0	0	0.0	0	0	0	0	0.0	0	0	L	22-23
11/25	Cardinals	S	0	0	0.0	0	0	0	0	0.0	0	0	W	45-10
12/02	at Steelers	Р	0	0	0.0	0	0	0	0	0.0	0	0	W	33-30
12/09	Bengals	P	0	0	0.0	0	0	1	2	2.0	2	0	W	26-21
12/13	at Chiefs	S	0	0	0.0	0	0	0	0	0.0	0	0	W	29-28
12/22	Ravens	S	0	0	0.0	0	0	0	0	0.0	0	0	L	10-22
12/30	at Broncos	Р	1	8	8.0	8	0	0	0	0.0	0	0	W	23-9
2018 TO	TALS	16-5	4	11	2.8	8	0	1	2	2.0	2	0	12-4	

2017 GAME-BY-GAME REGULAR-SEASON STATISTICS (CHARGERS)

				RU:	SHING				REC	EIVING				
DATE	OPPONENT	P/S	NO.	YDS.	AVG.	LG	TD	NO.	YDS.	AVG.	LG	TD	W/L	SCORE
09/11	at Broncos	S	0	0	0.0	0	0	0	0	0.0	0	0	L	21-24
09/17	Dolphins	S	1	0	0.0	0	0	0	0	0.0	0	0	L	17-19
09/24	Chiefs	P	0	0	0.0	0	0	0	0	0.0	0	0	L	10-24
10/01	Eagles	P	0	0	0.0	0	0	0	0	0.0	0	0	L	24-26
10/08	at Giants	Р	0	0	0.0	0	0	0	0	0.0	0	0	W	27-22
10/15	at Raiders	P	0	0	0.0	0	0	0	0	0.0	0	0	W	17-16
10/22	Broncos	P	0	0	0.0	0	0	0	0	0.0	0	0	W	21-0
10/29	at Patriots	S	0	0	0.0	0	0	0	0	0.0	0	0	L	13-21
11/12	at Jaguars	P	0	0	0.0	0	0	1	12	12.0	12	0	L	17-20+
11/19	Bills	P	2	17	8.5	17	0	0	0	0.0	0	0	W	54-24
11/23	at Cowboys	Р	0	0	0.0	0	0	0	0	0.0	0	0	W	28-6
12/03	Browns	P	0	0	0.0	0	0	0	0	0.0	0	0	W	19-10
12/10	Redskins	Р	1	2	2.0	2	0	0	0	0.0	0	0	W	30-13
12/16	at Chiefs	P	0	0	0.0	0	0	0	0	0.0	0	0	L	13-30
12/24	at Jets	S	1	3	3.0	3	0	1	23	23.0	23	0	W	14-7
12/31	Raiders	P	1	2	2.0	2	0	0	0	0.0	0	0	W	30-10
2017 TO	TALS	16-4	6	24	4.0	17	0	2	35	17.5	23	0	9-7	

²⁰¹⁷ TOTALS + - Overtime

2016 GAME-BY-GAME REGULAR-SEASON STATISTICS (CHARGERS)

				RUS	SHING				REC	EIVING				
DATE	OPPONENT	P/S	NO.	YDS.	AVG.	LG	TD	NO.	YDS.	AVG.	LG	TD	W/L	SCORE
09/11	at Chiefs	Р	0	0	0.0	0	0	0	0	0.0	0	0	L	27-33+
09/18	Jaguars	S	0	0	0.0	0	0	0	0	0.0	0	0	W	38-14
09/25	at Colts	P	0	0	0.0	0	0	1	6	6.0	6	0	L	22-26
10/02	Saints	P	0	0	0.0	0	0	0	0	0.0	0	0	L	34-35
10/09	at Raiders	P	1	2	2.0	2	0	0	0	0.0	0	0	L	31-34
10/13	Broncos	P	0	0	0.0	0	0	1	8	8.0	8	0	W	21-13
10/23	at Falcons	P	0	0	0.0	0	0	0	0	0.0	0	0	W	33-30+
10/30	at Broncos	P	0	0	0.0	0	0	1	53	53.0	53	0	L	19-27
11/06	Titans	P	0	0	0.0	0	0	0	0	0.0	0	0	W	43-35
11/13	Dolphins	Р	0	0	0.0	0	0	0	0	0.0	0	0	L	24-31
11/27	at Texans	S	0	0	0.0	0	0	0	0	0.0	0	0	W	21-13
12/04	Buccaneers	P	1	2	2.0	2	0	0	0	0.0	0	0	L	21-28
12/11	at Panthers	Р	0	0	0.0	0	0	0	0	0.0	0	0	L	16-28
12/18	Raiders	P	0	0	0.0	0	0	0	0	0.0	0	0	L	16-19
12/24	at Browns	Р	0	0	0.0	0	0	1	16	16.0	16	0	L	17-20
01/01	Chiefs	P	0	0	0.0	0	0	0	0	0.0	0	0	L	27-37
2016 TC	TALS	16-2	2	4	2.0	2	0	4	83	20.8	53	0	5-11	
+ - Overtir	ne													



(ELLO **WITHERSPOON**

BIRTHPLACE Sacramento, CA HOW ACQUIRED: TR'21 (SEA) NFL EXPERIENCE: 6th year

REGULAR SEASON COMPARISON: DEFENSIVE - MIAMI DOLPHINS

			1	ACKLES									MISC	
DATE OPP	W/L	GP/GS	TOT	SOLO	ASST	SACK	YDS.	INT	TFL	PD	QBH	TD	FF	FR
10/11/20 SF vs. MIA	Ĺ	P	3	2	1	0.0	0.0	0	0	0	0	0	0	0
TOTALS	0/1	1/0	3	2	1	0.0	0.0	0	0	0	0	0	0	0

			AHK	ELLO	WITH	ERS	POON	I'S N	FL RI	GUL/	IR SEA	lS0N	DEF	ENSI	VE S	IATIS	TIC	S										
					TACKILES NTERCEPTIONS ST MISE																							
DATE	TEAM	GP	GS	TK	S	Α	TFL	YDS	SK	YDS	QBH	NO	YDS	LG	TD	PD	FF	FR	TD	YDS	TK	S	Α	FF	FR	S	Α	
2017	49ers	12	9	32	28	4	0	0	0.0	0.0	0	2	42	23	0	7	1	0	0	0	0	0	0	0	0	0	0	
2018	49ers	14	12	37	30	7	0	0	0.0	0.0	0	0	0	0	0	4	0	0	0	0	0	0	0	0	1	0	0	
2019	49ers	10	8	28	24	4	1	2	0.0	0.0	0	1	25	25t	1	9	O.FUMB											
2020	49ers	11	4	19	16	3	1	1	0.0	0.0	0	1	0	0	0	4	0	0	0	0	1	1	0	0	0	0	0	
2021	Steelers	9	2	15	14	1	1	1	0.0	0.0	0	3	45	41	0	9	0	0	0	0	0	0	0	0	0	0	0	
2022	Steelers	3	3	15	12	3	0	0	0.0	0.0	0	1	0	0	0	2	0	0	0	0	0	0	0	0	0	0	0	
NFL TO	TALS	59	38	146	124	22	3	4	0.0	0.0	0	8	112	41	1	35	1	0	0	0	1	1	0	0	1	0	0	

			Al	HKEL	LLO	WII	HER!	POOP	I'S N	IFL PO	STSEA	SON	DEFE	NSIN	IE SI	ATIS	TICS										
							T/	CKLE	S			I	NTERO	EPTI	ONS			0. F	UMB				ST			MIS	C
DATE	TEAM	GP	GS	TK	S	Α	TFL	YDS	SK	YDS	QBH	NO	YDS	LG	TD	PD	FF	FR	TD	YDS	TK	S	Α	FF	FR	S	Α
2019	49ers	3	1	1	1	0	0	0	0.0	0.0	0	0	0	0	0	0	0	0	0	0	3	1	2	0	0	0	0
2021	Steelers	1	1	2	2	0	0	0	0.0	0.0	0	0	0	0	0	0	0	0	0	0	0	0	0	0	0	0	0
NFL TO	TALS	4	2	3	3	0	0	0	0.0	0.0	0	0	0	0	0	0	0	0	0	0	3	1	2	0	0	0	0

SINGLE-GAME HIGHS: DEFENSIVE

Total Tackles 8 at Cincinnati Bengals, Sep 11, 2022 7 at Arizona Cardinals, Dec 26, 2020 Solo Tackles 7 at Arizona Cardinals, Dec 26, 2020 6 at Cincinnati Bengals, Sep 11, 2022 Passes Defensed 3 vs. Cleveland Browns, Jan 03, 2022 3 at Minnesota Vikings, Dec 09, 2021 ...1 more at 3. Forced Fumbles 1 at Los Angeles Rams, Dec 31, 2017 Tackles For Loss 1 at Cincinnati Bengals, Nov 28, 2021 Interceptions 2 at Minnesota Vikings, Dec 09, 2021 1 at Cincinnati Bengals, Sep 11, 2022 ...5 more at 1.

45 at Minnesota Vikings, Dec 09, 2021 Interception Return Yards 25 at Tampa Bay Buccaneers, Sep 08, 2019 Special Teams Tackles 1 at New England Patriots, Oct 25, 2020

Special Teams Fumble Recoveries 1 at Minnesota Vikings, Sep 09, 2018

1 at Arizona Cardinals, Dec 26, 2020

...1 more at 1.

SINGLE-GAME HIGHS - POSTSEASON: DEFENSIVE

2 at Kansas City Chiefs, Jan 16, 2022 **Total Tackles** 1 vs. Minnesota Vikings, Jan 11, 2020 Solo Tackles 2 at Kansas City Chiefs, Jan 16, 2022 1 vs. Minnesota Vikings, Jan 11, 2020

2 vs. Green Bay Packers, Jan 19, 2020 Special Teams Tackles

1 at Kansas City Chiefs, Feb 02, 2020

						T/	ACKLE	S			- 11	ITERC	EPTI	ONS			0. F	UMB				ST			MIS	C		
DATE	OPPONENT	P/S	TK	S	Α	SK	YDS	TFL	YDS	QBH	NO	YDS	LG	TD	PD	FF	FR	TD	YDS	TK	S	Α	FF	FR	S	Α	W/L	SCORE
09/11	at Bengals	S	8	6	2	0.0	0.0	0	0	0	1	0	0	0	1	0	0	0	0	0	0	0	0	0	0	0	W	23-20+
09/18	Patriots	S	2	2	0	0.0	0.0	0	0	0	0	0	0	0	0	0	0	0	0	0	0	0	0	0	0	0	L	14-17
09/22	at Browns	S	5	4	1	0.0	0.0	0	0	0	0	0	0	0	1	0	0	0	0	0	0	0	0	0	0	0	L	17-29
10/02	Jets											ONIN	NACT	IVE I	IST												L	20-24
10/09	at Bills											ONIN	NACT	IVE I	IST												L	3-38
10/16	Buccaneers											ONIN	NACT	IVE I	IST												W	20-18
2022 TO	TALS	3-3	15	12	3	0.0	0.0	0	0	0	1	0	0	0	2	0	0	0	0	0	0	0	0	0	0	0	2-4	
+ - Overtin	ne																											

						TA	CKLE	S			IN	TERC	EPTI	ONS			0. Fl	JMB				ST			MIS	C		
DATE	OPPONENT	P/S	TK	S	Α	SK	YDS	TFL	YDS	QBH	NO	YDS	LG	TD	PD	FF	FR	TD	YDS	TK	S	Α	FF	FR	S	Α	W/L	SCORE
09/12	at Bills											N INO	NACT	IVE L	IST												W	23-16
09/19	Raiders	P	0	0	0	0.0	0.0	0	0	0	0	0	0	0	0	0	0	0	0	0	0	0	0	0	0	0	L	17-26
09/26	Bengals											N IN	NACT	IVE L	IST												L	10-24
10/03	at Packers											N IN	NACT	IVE L	IST												L	17-27
10/10	Broncos											N IN	NACT	IVE L	IST												W	27-19
10/17	Seahawks											N IN	NACT	IVE L	IST												W	23-20+
10/31	at Browns											ONIN	NACT	IVE L	IST												W	15-10
11/08	Bears											ONIN	NACT	IVE L	IST												W	29-27
11/14	Lions											ONIN	NACT	IVE L	IST												T	16-16
11/21	at Chargers	P	2	2	0	0.0	0.0	0	0	0	0	0	0	0	0	0	0	0	0	0	0	0	0	0	0	0	L	37-41
11/28	at Bengals	P	1	1	0	0.0	0.0	1	1	0	0	0	0	0	1	0	0	0	0	0	0	0	0	0	0	0	L	10-41
12/05	Ravens	P	5	5	0	0.0	0.0	0	0	0	0	0	0	0	1	0	0	0	0	0	0	0	0	0	0	0	W	20-19
12/09	at Vikings	P	4	4	0	0.0	0.0	0	0	0	2	45	41	0	3	0	0	0	0	0	0	0	0	0	0	0	L	28-36
12/19	Titans	S	2	2	0	0.0	0.0	0	0	0	0	0	0	0	0	0	0	0	0	0	0	0	0	0	0	0	W	19-13
12/26	at Chiefs	P	0	0	0	0.0	0.0	0	0	0	0	0	0	0	1	0	0	0	0	0	0	0	0	0	0	0	L	10-36
01/03	Browns	P	0	0	0	0.0	0.0	0	0	0	1	0	0	0	3	0	0	0	0	0	0	0	0	0	0	0	W	26-14
01/09	at Ravens	S	1	0	1	0.0	0.0	0	0	0	0	0	0	0	0	0	0	0	0	0	0	0	0	0	0	0	W	16-13+
2021 TO	TALS	9-2	15	14	1	0.0	0.0	1	1	0	3	45	41	0	9	0	0	0	0	0	0	0	0	0	0	0	9-7-1	

^{+ -} Overtime

2020 GAME-BY-GAME REGULAR-SEASON STATISTICS (49ERS)

																	٠,		.,									
						T/	ACKLE	S			II.	ITERC	EPTI	ONS			0. F	JMB				ST			MIS	C		
DATE	OPPONENT	P/S	TK	S	Α	SK	YDS	TFL	YDS	QBH	NO	YDS	LG	TD	PD	FF	FR	TD	YDS	TK	S	Α	FF	FR	S	Α	W/L	SCORE
09/13	Cardinals	P	1	1	0	0.0	0.0	0	0	0	0	0	0	0	0	0	0	0	0	0	0	0	0	0	0	0	L	20-24
09/20	at Jets	S	5	3	2	0.0	0.0	0	0	0	0	0	0	0	0	0	0	0	0	0	0	0	0	0	0	0	W	31-13
09/27	at Giants											N IN	NACT	IVE L	IST												W	36-9
10/04	Eagles											N IN	NACT	IVE L	IST												L	20-25
10/11	Dolphins	P	3	2	1	0.0	0.0	0	0	0	0	0	0	0	0	0	0	0	0	0	0	0	0	0	0	0	L	17-43
10/18	Rams	P	0	0	0	0.0	0.0	0	0	0	0	0	0	0	0	0	0	0	0	0	0	0	0	0	0	0	W	24-16
10/25	at Patriots	P	0	0	0	0.0	0.0	0	0	0	0	0	0	0	0	0	0	0	0	1	1	0	0	0	0	0	W	33-6
11/01	at Seahawks	P	0	0	0	0.0	0.0	0	0	0	0	0	0	0	0	0	0	0	0	0	0	0	0	0	0	0	L	27-37
11/05	Packers											- 1	NAC ¹	ΓΙΥΕ													L	17-34
11/15	at Saints											N IN	NACT	IVE L	IST												L	13-27
11/29	at Rams											- 1	NAC ¹	ΓΙΥΕ													W	23-20
12/07	Bills	P	0	0	0	0.0	0.0	0	0	0	0	0	0	0	0	0	0	0	0	0	0	0	0	0	0	0	L	24-34
12/13	Football Team	P	1	1	0	0.0	0.0	0	0	0	0	0	0	0	0	0	0	0	0	0	0	0	0	0	0	0	L	15-23
12/20	at Cowboys	S	1	1	0	0.0	0.0	0	0	0	0	0	0	0	2	0	0	0	0	0	0	0	0	0	0	0	L	33-41
12/26	at Cardinals	S	7	7	0	0.0	0.0	1	1	0	1	0	0	0	1	0	0	0	0	0	0	0	0	0	0	0	W	20-12
01/03	Seahawks	S	1	1	0	0.0	0.0	0	0	0	0	0	0	0	1	0	0	0	0	0	0	0	0	0	0	0	L	23-26
2020 TO	OTALS	11-4	19	16	3	0.0	0.0	1	1	0	1	0	0	0	4	0	0	0	0	1	1	0	0	0	0	0	6-10	

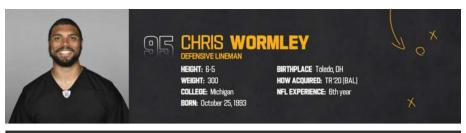
2019 GAME-BY-GAME REGULAR-SEASON STATISTICS (49ERS)

						T#	CKLE	S			I	NTERC	EPTIC	ONS		(0. FI	UMB				ST			MIS	C		
DATE	OPPONENT	P/S	TK	S	Α	SK	YDS	TFL	YDS	QBH	NO	YDS	LG	TD	PD	FF	FR	TD	YDS	TK	S	Α	FF	FR	S	Α	W/L	SCORE
09/08	at Buccaneers	S	2	2	0	0.0	0.0	0	0	0	1	25	25	1	3	0	0	0	0	0	0	0	0	0	0	0	W	31-17
09/15	at Bengals	S	5	3	2	0.0	0.0	0	0	0	0	0	0	0	2	0	0	0	0	0	0	0	0	0	0	0	W	41-17
09/22	Steelers	S	2	2	0	0.0	0.0	1	2	0	0	0	0	0	0	0	0	0	0	0	0	0	0	0	0	0	W	24-20
10/07	Browns											- 1	NACT	IVE													W	31-3
10/13	at Rams											- 1	NACT	IVE													W	20-7
10/20	at Redskins											- 1	NACT	IVE													W	9-0
10/27	Panthers											- 1	NACT	IVE													W	51-13
10/31	at Cardinals											- 1	NACT	IVE													W	28-25
11/11	Seahawks											- 1	NACT	IVE													L	24-27+
11/17	Cardinals	P	0	0	0	0.0	0.0	0	0	0	0	0	0	0	0	0	0	0	0	0	0	0	0	0	0	0	W	36-26
11/24	Packers	P	0	0	0	0.0	0.0	0	0	0	0	0	0	0	0	0	0	0	0	0	0	0	0	0	0	0	W	37-8
12/01	at Ravens	S	3	3	0	0.0	0.0	0	0	0	0	0	0	0	0	0	0	0	0	0	0	0	0	0	0	0	L	17-20
12/08	at Saints	S	5	4	1	0.0	0.0	0	0	0	0	0	0	0	1	0	0	0	0	0	0	0	0	0	0	0	W	48-46
12/15	Falcons	S	4	3	1	0.0	0.0	0	0	0	0	0	0	0	0	0	0	0	0	0	0	0	0	0	0	0	L	22-29
12/21	Rams	S	2	2	0	0.0	0.0	0	0	0	0	0	0	0	1	0	0	0	0	0	0	0	0	0	0	0	W	34-31
12/29	at Seahawks	S	5	5	0	0.0	0.0	0	0	0	0	0	0	0	2	0	0	0	0	0	0	0	0	0	0	0	W	26-21
2019 TO	TALS	10-8	28	24	4	0.0	0.0	1	2	0	1	25	25T	1	9	0	0	0	0	0	0	0	0	0	0	0	13-3	

+ - Overtime

						T/	ACKLE	S			- 10	ITERC	EPTI	ONS			0. FI	UMB				ST			MIS	C		
DATE	OPPONENT	P/S	TK	5	A	SK	YDS	TFL	YDS	QBH	NO	YDS	LG	TD	PD	FF	FR	TD	YDS	TK	S	Α	FF	FR	S	Α	W/L/T	SCORE
09/09	at Vikings	S	1	(1	0.0	0.0	0	0	0	0	0	0	0	1	0	0	0	0	0	0	0	0	1	0	0	L	16-24
09/16	Lions	S	4	3	1	0.0	0.0	0	0	0	0	0	0	0	0	0	0	0	0	0	0	0	0	0	0	0	W	30-27
09/23	at Chiefs	Р	5	5	0	0.0	0.0	0	0	0	0	0	0	0	0	0	0	0	0	0	0	0	0	0	0	0	L	27-38
09/30	at Chargers	S	4	4	0	0.0	0.0	0	0	0	0	0	0	0	0	0	0	0	0	0	0	0	0	0	0	0	L	27-29
10/07	Cardinals	S	3	3	0	0.0	0.0	0	0	0	0	0	0	0	0	0	0	0	0	0	0	0	0	0	0	0	L	18-28
10/15	at Packers	P	0	(0	0.0	0.0	0	0	0	0	0	0	0	0	0	0	0	0	0	0	0	0	0	0	0	L	30-33
10/21	Rams	S	2	2	. 0	0.0	0.0	0	0	0	0	0	0	0	1	0	0	0	0	0	0	0	0	0	0	0	L	10-39
10/28	at Cardinals	S	1	1	0	0.0	0.0	0	0	0	0	0	0	0	0	0	0	0	0	0	0	0	0	0	0	0	L	15-18
11/01	Raiders	S	1	1	0	0.0	0.0	0	0	0	0	0	0	0	0	0	0	0	0	0	0	0	0	0	0	0	W	34-3
11/12	Giants	S	3	2	! 1	0.0	0.0	0	0	0	0	0	0	0	1	0	0	0	0	0	0	0	0	0	0	0	L	23-27
11/25	at Buccaneers	S	4	4	0	0.0	0.0	0	0	0	0	0	0	0	0	0	0	0	0	0	0	0	0	0	0	0	L	9-27
12/02	at Seahawks	S	4	4	0	0.0	0.0	0	0	0	0	0	0	0	1	0	0	0	0	0	0	0	0	0	0	0	L	16-43
12/09	Broncos	S	4	1	3	0.0	0.0	0	0	0	0	0	0	0	0	0	0	0	0	0	0	0	0	0	0	0	W	20-14
12/16	Seahawks	S	1	(1	0.0	0.0	0	0	0	0	0	0	0	0	0	0	0	0	0	0	0	0	0	0	0	W	26-23+
12/23	Bears											DID	NO1	F PLA	·Υ ·												L	9-14
12/30	at Rams		ĺ									DID	NO1	F PLA	·Υ												L	32-48
2018 TO	TALS	14-12	37	30	7	0.0	0.0	0	0	0	0	0	0	0	4	0	0	0	0	0	0	0	0	1	0	0	4-12	
+ Overtin																												

						TA	CKLE	S			- IN	ITERC	EPTI	ONS			0. F	UMB				ST			MIS	C		
DATE	OPPONENT	P/S	TK	S	Α	SK	YDS	TFL	YDS	QBH	NO	YDS	LG	TD	PD	FF	FR	TD	YDS	TK	S	Α	FF	FR	S	Α	W/L	SCORE
09/10	Panthers											- 1	NAC [*]	IVE													L	3-23
09/17	at Seahawks											II NO	NACT	IVE L	IST												L	9-12
09/21	Rams											II NO	NACT	IVE L	IST												L	39-41
10/01	at Cardinals											- 1	NAC ¹	IVE													L	15-18+
10/08	at Colts	P	1	1	0	0.0	0.0	0	0	0	0	0	0	0	0	0	0	0	0	0	0	0	0	0	0	0	L	23-26+
10/15	at Redskins	Р	2	1	1	0.0	0.0	0	0	0	0	0	0	0	0	0	0	0	0	0	0	0	0	0	0	0	L	24-26
10/22	Cowboys	Р	3	3	0	0.0	0.0	0	0	0	0	0	0	0	0	0	0	0	0	0	0	0	0	0	0	0	L	10-40
10/29	at Eagles	S	3	3	0	0.0	0.0	0	0	0	1	19	19	0	1	0	0	0	0	0	0	0	0	0	0	0	L	10-33
11/05	Cardinals	S	4	3	1	0.0	0.0	0	0	0	0	0	0	0	0	0	0	0	0	0	0	0	0	0	0	0	L	10-20
11/12	Giants	S	3	3	0	0.0	0.0	0	0	0	0	0	0	0	1	0	0	0	0	0	0	0	0	0	0	0	W	31-21
11/26	Seahawks	S	1	1	0	0.0	0.0	0	0	0	0	0	0	0	1	0	0	0	0	0	0	0	0	0	0	0	L	13-24
12/03	at Bears	S	1	1	0	0.0	0.0	0	0	0	0	0	0	0	0	0	0	0	0	0	0	0	0	0	0	0	W	15-14
12/10	at Texans	S	3	2	1	0.0	0.0	0	0	0	0	0	0	0	0	0	0	0	0	0	0	0	0	0	0	0	W	26-16
12/17	Titans	S	4	4	0	0.0	0.0	0	0	0	0	0	0	0	1	0	0	0	0	0	0	0	0	0	0	0	W	25-23
12/24	Jaguars	S	3	2	1	0.0	0.0	0	0	0	1	23	23	0	2	0	0	0	0	0	0	0	0	0	0	0	W	44-33
12/31	at Rams	S	4	4	0	0.0	0.0	0	0	0	0	0	0	0	1	1	0	0	0	0	0	0	0	0	0	0	W	34-13
2017 TO	TALS	12-9	32	28	4	0.0	0.0	0	0	0	2	42	23	0	7	1	0	0	0	0	0	0	0	0	0	0	6-10	
+ - Overtin	ne																											



COMMUNITY

- ♦ Partnered with the Educational Partnership to provide school supplies to Pittsburgh Mifflin Elementary
- ◆ Promotes the importance of reading by going to schools (physically and virtually) to read to them.

REGULAR SEASON COMPARISON: DEFENSIVE - MIAMI DOLPHINS

				1	ACKLES									MISC	
DATE	OPP	W/L	GP/GS	TOT	SOLO	ASST	SACK	YDS.	INT	TFL	PD	QBH	TD	FF	FR
10/26/	17 BLT vs. MIA	W	Р	1	1	0	0.0	0.0	0	0	0	0	0	0	0
9/8/19	BLT @ MIA	W	S	0	0	0	0.0	0.0	0	0	0	1	0	0	0
TOTAL	S	2/0	2/1	1	1	0	0.0	0.0	0	0	0	1	0	0	0

			(CHRIS	S WC	ORM	LEY'S	NFL	REGU	LAR S	EASON	I DE	FENSI	VE S	TATI	STIC	S										
							TA	CKLE	S			l l	NTERC	EPT	IONS			0. F	UMB				ST			MI	SC
DATE	TEAM	GP	GS	TK	S	Α	TFL	YDS	SK	YDS	QBH	NO	YDS	LG	TD	PD	FF	FR	TD	YDS	TK	S	Α	FF	FR	S	Α
2017	Ravens	7	2	5	5	0	0	0	0.0	0.0	1	0	0	0	0	0	0	0	0	0	0	0	0	0	0	0	0
2018	Ravens	16	6	16	13	3	2	7	1.0	6.0	2	0	0	0	0	5	0	0	0	0	0	0	0	0	0	0	0
2019	Ravens	16	7	33	17	16	2	9	1.5	7.0	6	0	0	0	0	2	0	0	0	0	0	0	0	0	0	0	0
2020	Steelers	13	1	8	3	5	1	9	1.0	9.0	3	0	0	0	0	0	0	0	0	0	0	0	0	0	0	0	0
2021	Steelers	15	14	51	29	22	6	47	7.0	55.5	10	0	0	0	0	3	1	0	0	0	0	0	0	0	0	0	0
2022	Steelers	6	0	17	8	9	3	4	0.0	0.0	0	0	0	0	0	0	0	0	0	0	0	0	0	0	0	0	0
NFL TO	TALS	73	30	130	75	55	14	76	10.5	77.5	22	0	0	0	0	10	1	0	0	0	0	0	0	0	0	0	0

				CH	IRIS	W	ORMI	LEY'S	NFL I	POSTS	EASOI	N DE	FENSI	IVE S	TATI	STICS	6										
							T/	ACKLE	S				NTERO	EPTI	ONS			0. F	UMB				ST			MIS	SC
DATE	TEAM	GP	GS	TK	S	Α	TFL	YDS	SK	YDS	QBH	NO	YDS	LG	TD	PD	FF	FR	TD	YDS	TK	S	Α	FF	FR	S	Α
2018	Ravens	1	0	2	2	0	0	0	0.0	0.0	0	0	0	0	0	0	0	0	0	0	0	0	0	0	0	0	0
2019	Ravens	1	1	3	2	1	0	0	0.0	0.0	0	0	0	0	0	0	0	0	0	0	0	0	0	0	0	0	0
2020	Steelers	1	0	0	0	0	0	0	0.0	0.0	0	0	0	0	0	0	0	0	0	0	0	0	0	0	0	0	0
2021	Steelers	1	1	2	2	0	1	1	0.0	0.0	1	0	0	0	0	0	0	0	0	0	0	0	0	0	0	0	0
NFL TO	TALS	4	2	7	6	1	1	1	0.0	0.0	1	0	0	0	0	0	0	0	0	0	0	0	0	0	0	0	0

SINGLE-GAME HIGHS: DEFENSIVE

Total Tackles	7 at Baltimore Ravens, Jan 09, 2022	Passes Defensed	2 vs. Buffalo Bills, Sep 09, 2018
	5 at Cleveland Browns, Sep 22, 2022		1 at Baltimore Ravens, Jan 09, 2022
	3 more at 5.		7 more at 1.
Solo Tackles	4 vs. Tennessee Titans, Dec 19, 2021	Forced Fumbles	1 at Green Bay Packers, Oct 03, 2021
	3 at Baltimore Ravens, Jan 09, 2022	Tackles For Loss	2 vs. Baltimore Ravens, Dec 05, 2021
	7 more at 3.		2 at Cincinnati Bengals, Nov 10, 2019
Sacks	2 E ve. Paltimoro Pavone, Doc 05, 2021		

2.5 vs. Baltimore Ravens, Dec 05, 20

1.0 at Baltimore Ravens, Jan 09, 2022

...6 more at 1.0.

SINGLE-GAME HIGHS - POSTSEASON: DEFENSIVE

																	-		-									
							ACKLI	S			ll ll	ITERC	EPT	ONS			0. F	UMB				ST			MIS	C		
DATE	OPPONENT	P/S	TK	S	Α	SK	YDS	TFL	YDS	QBH	NO	YDS	LG	TD	PD	FF	FR	TD	YDS	TK	S	Α	FF	FR	S	Α	W/L	SCORE
09/11	at Bengals	Р	3	1	2	0.0	0.0	1	1	0	0	0	0	0	0	0	0	0	0	0	0	0	0	0	0	0	W	23-20+
09/18	Patriots	P	2	1	1	0.0	0.0	0	0	0	0	0	0	0	0	0	0	0	0	0	0	0	0	0	0	0	L	14-17
09/22	at Browns	P	5	2	3	0.0	0.0	0	0	0	0	0	0	0	0	0	0	0	0	0	0	0	0	0	0	0	L	17-29
10/02	Jets	P	4	2	2	0.0	0.0	1	3	0	0	0	0	0	0	0	0	0	0	0	0	0	0	0	0	0	L	20-24
10/09	at Bills	P	0	0	0	0.0	0.0	0	0	0	0	0	0	0	0	0	0	0	0	0	0	0	0	0	0	0	L	3-38
10/16	Buccaneers	P	3	2	1	0.0	0.0	1	0	0	0	0	0	0	0	0	0	0	0	0	0	0	0	0	0	0	W	20-18
2022 TO	DTALS	6-0	17	8	9	0.0	0.0	3	4	0	0	0	0	0	0	0	0	0	0	0	0	0	0	0	0	0	2-4	

						TA	CKLES	•			- II	ITERC	EPTI	ONS			0. F	JMB				ST			MIS	C		
DATE	OPPONENT	P/S	TK	S	Α	SK	YDS	TFL	YDS	QBH	NO	YDS	LG	TD	PD	FF	FR	TD	YDS	TK	S	Α	FF	FR	S	Α	W/L	SCORE
09/12	at Bills	Р	1	0	1	0.0	0.0	0	0	0	0	0	0	0	0	0	0	0	0	0	0	0	0	0	0	0	W	23-16
09/19	Raiders	S	1	1	0	0.0	0.0	0	0	0	0	0	0	0	1	0	0	0	0	0	0	0	0	0	0	0	L	17-26
09/26	Bengals	S	4	2	2	0.0	0.0	0	0	0	0	0	0	0	0	0	0	0	0	0	0	0	0	0	0	0	L	10-24
10/03	at Packers	S	4	3	1	0.0	0.0	0	0	0	0	0	0	0	0	1	0	0	0	0	0	0	0	0	0	0	L	17-27
10/10	Broncos	S	1	1	0	0.0	0.0	0	0	0	0	0	0	0	0	0	0	0	0	0	0	0	0	0	0	0	W	27-19
10/17	Seahawks	S	5	2	3	0.5	7.5	0	0	1	0	0	0	0	1	0	0	0	0	0	0	0	0	0	0	0	W	23-20+
10/31	at Browns	S	4	2	2	1.0	5.0	1	5	1	0	0	0	0	0	0	0	0	0	0	0	0	0	0	0	0	W	15-10
11/08	Bears	S	1	0	1	0.0	0.0	0	0	0	0	0	0	0	0	0	0	0	0	0	0	0	0	0	0	0	W	29-27
11/14	Lions	S	3	2	1	0.0	0.0	0	0	0	0	0	0	0	0	0	0	0	0	0	0	0	0	0	0	0	T	16-16
11/21	at Chargers	S	4	3	1	0.0	0.0	0	0	0	0	0	0	0	0	0	0	0	0	0	0	0	0	0	0	0	L	37-41
11/28	at Bengals	S	4	2	2	1.0	12.0	1	12	1	0	0	0	0	0	0	0	0	0	0	0	0	0	0	0	0	L	10-41
12/05	Ravens	S	5	3	2	2.5	19.0	2	18	3	0	0	0	0	0	0	0	0	0	0	0	0	0	0	0	0	W	20-19
12/09	at Vikings	S	2	1	1	0.0	0.0	0	0	2	0	0	0	0	0	0	0	0	0	0	0	0	0	0	0	0	L	28-36
12/19	Titans	S	5	4	1	1.0	8.0	1	8	1	0	0	0	0	0	0	0	0	0	0	0	0	0	0	0	0	W	19-13
12/26	at Chiefs										DID N	OT PL	AY (NON-	INJ	URY)											L	10-36
01/03	Browns										F	RESER	VE/C	OVID	-19												W	26-14
01/09	at Ravens	S	7	3	4	1.0	4.0	1	4	1	0	0	0	0	1	0	0	0	0	0	0	0	0	0	0	0	W	16-13+
2021 TO	TALS	15-14	51	29	22	7.0	55.5	6	47	10	0	0	0	0	3	1	0	0	0	0	0	0	0	0	0	0	9-7-1	

2020 GAME-BY-GAME REGULAR-SEASON STATISTICS (STEELERS)

																	,		,									
						T.	ACKLE	S			l)	ITERC	EPTI	ONS			0. F	UMB				ST			MIS	C		
DATE	OPPONENT	P/S	TK	S	Α	SK	YDS	TFL	YDS	QBH	NO	YDS	LG	TD	PD	FF	FR	TD	YDS	TK	S	Α	FF	FR	S	Α	W/L	SCORE
09/14	at Giants	Р	0	0	0	0.0	0.0	0	0	0	0	0	0	0	0	0	0	0	0	0	0	0	0	0	0	0	W	26-16
09/20	Broncos	P	1	1	0	0.0	0.0	0	0	0	0	0	0	0	0	0	0	0	0	0	0	0	0	0	0	0	W	26-21
09/27	Texans	P	1	0	1	0.0	0.0	0	0	0	0	0	0	0	0	0	0	0	0	0	0	0	0	0	0	0	W	28-21
10/11	Eagles	P	0	0	0	0.0	0.0	0	0	0	0	0	0	0	0	0	0	0	0	0	0	0	0	0	0	0	W	38-29
10/18	Browns	Р	1	0	1	0.0	0.0	0	0	1	0	0	0	0	0	0	0	0	0	0	0	0	0	0	0	0	W	38-7
10/25	at Titans	P	0	0	0	0.0	0.0	0	0	1	0	0	0	0	0	0	0	0	0	0	0	0	0	0	0	0	W	27-24
11/01	at Ravens											DI	D NO	T PL/	٩Y												W	28-24
11/08	at Cowboys											DI	D NO	T PL/	٩Y												W	24-19
11/15	Bengals											DI	D NO	T PL/	AY.												W	36-10
11/22	at Jaguars	P	0	0	0	0.0	0.0	0	0	0	0	0	0	0	0	0	0	0	0	0	0	0	0	0	0	0	W	27-3
12/02	Ravens	P	2	1	1	0.0	0.0	0	0	0	0	0	0	0	0	0	0	0	0	0	0	0	0	0	0	0	W	19-14
12/07	Football Team	P	1	0	1	0.0	0.0	0	0	0	0	0	0	0	0	0	0	0	0	0	0	0	0	0	0	0	L	17-23
12/13	at Bills	P	0	0	0	0.0	0.0	0	0	0	0	0	0	0	0	0	0	0	0	0	0	0	0	0	0	0	L	15-26
12/21	at Bengals	P	0	0	0	0.0	0.0	0	0	0	0	0	0	0	0	0	0	0	0	0	0	0	0	0	0	0	L	17-27
12/27	Colts	P	0	0	0	0.0	0.0	0	0	0	0	0	0	0	0	0	0	0	0	0	0	0	0	0	0	0	W	28-24
01/03	at Browns	S	2	1	1	1.0	9.0	1	9	1	0	0	0	0	0	0	0	0	0	0	0	0	0	0	0	0	L	22-24
2020 TC	TALS	13-1	8	3	5	1.0	9.0	1	9	3	0	0	0	0	0	0	0	0	0	0	0	0	0	0	0	0	12-4	

2019 GAME-BY-GAME REGULAR-SEASON STATISTICS (RAVENS)

																	•		.,									
						TA	CKLE	S			IN	TERC	EPTI	ONS		- 1	0. F	UMB				ST			MIS	C		
DATE	OPPONENT	P/S	TK	S	Α	SK	YDS	TFL	YDS	QBH	NO	YDS	LG	TD	PD	FF	FR	TD	YDS	TK	S	Α	FF	FR	S	Α	W/L	SCORE
09/08	at Dolphins	S	0	0	0	0.0	0.0	0	0	1	0	0	0	0	0	0	0	0	0	0	0	0	0	0	0	0	W	59-10
09/15	Cardinals	P	0	0	0	0.0	0.0	0	0	0	0	0	0	0	0	0	0	0	0	0	0	0	0	0	0	0	W	23-17
09/22	at Chiefs	P	0	0	0	0.0	0.0	0	0	1	0	0	0	0	0	0	0	0	0	0	0	0	0	0	0	0	L	28-33
09/29	Browns	S	1	1	0	0.0	0.0	0	0	0	0	0	0	0	1	0	0	0	0	0	0	0	0	0	0	0	L	25-40
10/06	at Steelers	P	1	0	1	0.0	0.0	0	0	0	0	0	0	0	0	0	0	0	0	0	0	0	0	0	0	0	W	26-23+
10/13	Bengals	S	2	1	1	0.0	0.0	0	0	0	0	0	0	0	0	0	0	0	0	0	0	0	0	0	0	0	W	23-17
10/20	at Seahawks	P	2	1	1	0.0	0.0	0	0	1	0	0	0	0	0	0	0	0	0	0	0	0	0	0	0	0	W	30-16
11/03	Patriots	P	2	0	2	0.0	0.0	0	0	0	0	0	0	0	0	0	0	0	0	0	0	0	0	0	0	0	W	37-20
11/10	at Bengals	S	4	3	1	1.0	7.0	2	9	2	0	0	0	0	0	0	0	0	0	0	0	0	0	0	0	0	W	49-13
11/17	Texans	P	2	1	1	0.0	0.0	0	0	0	0	0	0	0	0	0	0	0	0	0	0	0	0	0	0	0	W	41-7
11/25	at Rams	P	2	1	1	0.0	0.0	0	0	0	0	0	0	0	0	0	0	0	0	0	0	0	0	0	0	0	W	45-6
12/01	49ers	S	4	2	2	0.5	0.0	0	0	1	0	0	0	0	1	0	0	0	0	0	0	0	0	0	0	0	W	20-17
12/08	at Bills	P	2	0	2	0.0	0.0	0	0	0	0	0	0	0	0	0	0	0	0	0	0	0	0	0	0	0	W	24-17
12/12	Jets	S	3	3	0	0.0	0.0	0	0	0	0	0	0	0	0	0	0	0	0	0	0	0	0	0	0	0	W	42-21
12/22	at Browns	P	4	3	1	0.0	0.0	0	0	0	0	0	0	0	0	0	0	0	0	0	0	0	0	0	0	0	W	31-15
12/29	Steelers	S	4	1	3	0.0	0.0	0	0	0	0	0	0	0	0	0	0	0	0	0	0	0	0	0	0	0	W	28-10
2019 TO	TALS	16-7	33	17	16	1.5	7.0	2	9	6	0	0	0	0	2	0	0	0	0	0	0	0	0	0	0	0	14-2	
4 Overtin																												

^{+ -} Overtime

2018 GAME-BY-GAME REGULAR-SEASON STATISTICS (RAVENS)

						T.A	CKLE	S			IN	TERC	EPTI	ONS			O. FL	JMB				ST			MIS	C		
DATE	OPPONENT	P/S	TK	S	Α	SK	YDS	TFL	YDS	QBH	NO	YDS	LG	TD	PD	FF	FR	TD	YDS	TK	S	Α	FF	FR	S	Α	W/L	SCORE
09/09	Bills	Р	1	1	0	0.0	0.0	0	0	0	0	0	0	0	2	0	0	0	0	0	0	0	0	0	0	0	W	47-3
09/13	at Bengals	S	2	2	0	0.0	0.0	1	1	0	0	0	0	0	0	0	0	0	0	0	0	0	0	0	0	0	L	23-34
09/23	Broncos	S	1	1	0	0.0	0.0	0	0	0	0	0	0	0	0	0	0	0	0	0	0	0	0	0	0	0	W	27-14
09/30	at Steelers	P	0	0	0	0.0	0.0	0	0	0	0	0	0	0	1	0	0	0	0	0	0	0	0	0	0	0	W	26-14
10/07	at Browns	S	1	1	0	0.0	0.0	0	0	0	0	0	0	0	0	0	0	0	0	0	0	0	0	0	0	0	L	9-12+
10/14	at Titans	S	1	1	0	1.0	6.0	1	6	1	0	0	0	0	0	0	0	0	0	0	0	0	0	0	0	0	W	21-0
10/21	Saints	S	3	3	0	0.0	0.0	0	0	0	0	0	0	0	0	0	0	0	0	0	0	0	0	0	0	0	L	23-24
10/28	at Panthers	S	1	0	1	0.0	0.0	0	0	0	0	0	0	0	0	0	0	0	0	0	0	0	0	0	0	0	L	21-36
11/04	Steelers	P	1	0	1	0.0	0.0	0	0	0	0	0	0	0	1	0	0	0	0	0	0	0	0	0	0	0	L	16-23
11/18	Bengals	P	1	1	0	0.0	0.0	0	0	0	0	0	0	0	0	0	0	0	0	0	0	0	0	0	0	0	W	24-21
11/25	Raiders	P	1	1	0	0.0	0.0	0	0	0	0	0	0	0	1	0	0	0	0	0	0	0	0	0	0	0	W	34-17
12/02	at Falcons	P	0	0	0	0.0	0.0	0	0	0	0	0	0	0	0	0	0	0	0	0	0	0	0	0	0	0	W	26-16
12/09	at Chiefs	P	0	0	0	0.0	0.0	0	0	0	0	0	0	0	0	0	0	0	0	0	0	0	0	0	0	0	L	24-27+
12/16	Buccaneers	P	2	1	1	0.0	0.0	0	0	0	0	0	0	0	0	0	0	0	0	0	0	0	0	0	0	0	W	20-12
12/22	at Chargers	P	0	0	0	0.0	0.0	0	0	0	0	0	0	0	0	0	0	0	0	0	0	0	0	0	0	0	W	22-10
12/30	Browns	P	1	1	0	0.0	0.0	0	0	1	0	0	0	0	0	0	0	0	0	0	0	0	0	0	0	0	W	26-24
2018 TC	TALS	16-6	16	13	3	1.0	6.0	2	7	2	0	0	0	0	5	0	0	0	0	0	0	0	0	0	0	0	10-6	

2017 GAME-BY-GAME REGULAR-SEASON STATISTICS (RAVENS)

						T.	ACKL	ES			- II	NTERC	EPTI	ONS		-	0. FL	JMB				ST			MIS	C		
DATE	OPPONENT	P/S	TK	S	Α	SK	YDS	TFL	YDS	QBH	NO	YDS	LG	TD	PD	FF	FR	TD	YDS	TK	S	Α	FF	FR	S	Α	W/L	SCORE
09/10	at Bengals												INAC	TIVE													W	20-0
09/17	Browns												INAC	TIVE													W	24-10
09/24	at Jaguars												INAC	TIVE													L	7-44
10/01	Steelers												INAC	TIVE													L	9-26
10/08	at Raiders	P	1	1	0	0.0	0.0	0	0	0	0	0	0	0	0	0	0	0	0	0	0	0	0	0	0	0	W	30-17
10/15	Bears	S	2	2	0	0.0	0.0	0	0	1	0	0	0	0	0	0	0	0	0	0	0	0	0	0	0	0	L	24-27+
10/22	at Vikings	S	1	1	0	0.0	0.0	0	0	0	0	0	0	0	0	0	0	0	0	0	0	0	0	0	0	0	L	16-24
10/26	Dolphins	P	1	1	0	0.0	0.0	0	0	0	0	0	0	0	0	0	0	0	0	0	0	0	0	0	0	0	W	40-0
11/05	at Titans	P	0	0	0	0.0	0.0	0	0	0	0	0	0	0	0	0	0	0	0	0	0	0	0	0	0	0	L	20-23
11/19	at Packers											ONI	NAC'	TIVE I	IST												W	23-0
11/27	Texans												INAC	TIVE													W	23-16
12/03	Lions												INAC	TIVE													W	44-20
12/10	at Steelers	P	0	0	0	0.0	0.0	0	0	0	0	0	0	0	0	0	0	0	0	0	0	0	0	0	0	0	L	38-39
12/17	at Browns												INAC	TIVE													W	27-10
12/23	Colts												INAC	TIVE													W	23-16
12/31	Bengals	Р	0	0	0	0.0	0.0	0	0	0	0	0	0	0	0	0	0	0	0	0	0	0	0	0	0	0	L	27-31
2017 TC	TALS	7-2	5	5	0	0.0	0.0	0	0	1	0	0	0	0	0	0	0	0	0	0	0	0	0	0	0	0	9-7	

^{+ -} Overtime

2. LOST 4							MINE	TOMI IN	(6 GAMES)	* RUSHING	NO.	YDS	AV	G	LONG	
			_				MIKE	IOMLIN		N. Harris	83	264	3.:		16	
	W	23-20 (0	1)		t Cincinnat				65,841	J. Warren	21	96	4.0		14	
3	L	14-17			ew Englan				67,307	C. Claypool	8	55	6.9		15	
2		17-29 20-24			Cleveland	1			67,431	K. Pickett	9	41	4.0		10	
2	L				.Y. Jets				66,578	M. Trubisky	13	29	2.:		9	
	L W	3-38			Buffalo				70,764	D. Johnson	4	19	4.3		8	
5	W	20-18		13	ampa Bay				67,307	G. Olszewski	2	18	9.0		18	
		20	22 TEA	M STAT	ISTICS					D. Watt	1	2	2.0		2	
								PIT	OPP.	G. Pickens	1	1	1.0		1	
DOWNS								107	132	S. Sims	1	-5	-5.	0	-5	
	ıshina							30	39	TEAM	143	520	3.0	б	18	
	assina							70	82	OPPONENTS	176	721	4.		36	
	enalty							7	11							
		/ 4						31/81	38/87	* RECEIVING	TAR	NO.	YDS	AVG	LON	
	nird Down-M									D. Johnson	57	33	295	8.0	25	
II.	nird Down Ef	liciency						38.3%	43.7%	C. Claypool	36	23	225	9.0	26	
	ourth Down-M							2/5	7/10	G. Pickens	34	20	277	13.0	36	
	ourth Down E	fficiency						40.0%	70.0%	P. Freiermuth	32	20	235	11.0	31	
L NET YARDS								1,749	2,388	N. Harris	18	15	71	4.0	14	
	g. Per Gami	2						291.5	398.0	Z. Gentry	10	9	89	9.0	32	
	otal Plays							367	420	J. Warren	9	7	46	6.0	13	
Av	g. Per Play							4.8	5.7	C. Heyward	5	4	61	15.0	45	
ARDS RUSHI								520	721		2	1	11	11.0	45 11	
	g. Per Gam	2						86.7	120.2	M. Boykin	1	i	1	1.0	1	
	otal Rushes							143	176	D. Watt					45	
	a. Per Rush							3.6	4.1	TEAM	204	133	1,311	9.9		
ARDS PASSI								1.229	1.667	OPPONENTS	224	141	1,739	12.3	981	t
	rg. Per Gami							204.8	277.8	* INTERCEPTIONS	NO.	YDS	AV		LONG	
	rg. Fei Gailli acked/Yards							13/82	12/72	M. Fitzpatrick	NU. 3	78 78	26.	G	34	
	oss Yards	LOSI							1.739	M. Fitzpatrick C. Sutton	2	26	13.		26	
								1,311								
AI	tempts/Con	pletions							232/141	T. Watt	1	0	0.0		0	
	ct. of Comple							63.0%	60.8%	L. Wallace	1	0	0.0		0	
	ad Intercepte	ed						6	8	A. Witherspoon	1	0	0.0		0	
S/AVERAGE							30	0/44.9	24/45.9	TEAM	8	104	13.		34	
Ne	et Punting A	/erage						41.0	38.5	OPPONENTS	6	17	2.	В	13	
RETURN/AV	G.							8/7.4	13/5.9							
OFF RETURN/	AVG.						8	8/19.6	10/21.6	* FUMBLES	FUM	LST	F		REC	
RCEPTION RE	TURN/AVG.						8	8/13.0	6/2.8	N. Harris	1	1	0		0	
LTIES/YARDS							3	7/258	34/240	G. Olszewski	2	1	0		0	
LES/BALL LO							-	8/3	5/2	J. Pierre	1	1	0		1	
HDOWNS								9	17	K. Pickett	1	0	0		0	
	ıshina							4	4	M. Cole	1	0	0		0	
	assina							4	12	D. Johnson	1	0	0		1	
	eturns							1	12	M. Trubisky	0	0	0		1	
RE A POINTS/AT									12/14	J. Warren	1	0	0		1	
								8/8		TEAM	8	3	0		4	
POINT CONV								1/1	1/2	OPPONENTS	5	2	0		0	
GOALS/ATT								11/15	10/13		3	-				
TIME OF POS	SESSION							28:10	31:50	* PUNTING	NO.	YDS AV		TB	IN	LG
RE BY PERIO	ns	01		Q2	Q3	04		OT	PTS	P. Harvin III	30	1,348 44.		2	7	69
NE DI I EMIO		20		33	13	28		3	97	TEAM	30	1,348 44.	.9 41.0	2	7	69
NENTS		29		50	21	46		0	146	OPPONENTS	24	1.102 45	9 38.5	6	7	61
												,				
NG	TD	RU	PA	RT	K-PAT	FG	2PT	S	PTS	* PUNT RETURNS	RET	FC	YDS	AVG	LON	
well	0	0	0	0	8/8	11/15	0	0	41	G. Olszewski	5	2	36	7.2	20	
ris	3	1	2	0	0/0	0/0	0	0	18	S. Sims	3	1	23	7.7	24	
cett	2	2	0	0	0/0	0/0	0	0	12	TEAM	8	3	59	7.4	24	
/pool	1	0	1	0	0/0	0/0	0	0	6	OPPONENTS	13	8	77	5.9	16	
patrick	1	0	0	1	0/0	0/0	0	0	6	- MANAGER BETWEEN						
ermuth	1	0	1	0	0/0	0/0	0	0	6	* KICKOFF RETURNS	NO.	YDS	AV	G	LONG	
bisky	1	ī	ó	ō	0/0	0/0	ō	ō	6	S. Sims	4	131	32.		89	
nson	0	0	ō	0	0/0	0/0	1	ō	2	G. Olszewski	2	19	9.		18	
113011	9	4	4	1	8/8	11/15	1	0	97	B. Snell Jr.	1	7	7.0		7	
NENTS	17	4	12	- i			1	0	146	J. Pierre	1	0	0.0		0	
MEN19	17	-	12		12/14	10/13		J	146	TEAM	8	157	19.		89	
										OPPONENTS	10	216	21.	.6	37	
										* FIELD GOALS	1-19	20-29			40-49	
										C. Boswell	0/0	3/3	2/	3	1/3	
										TEAM	0/0 0/0	3/3 4/5	2/:		1/3 0/1	

C. Boswell: (20G, 48G, 55LU, 53G) (36G, 52G) (49WR, 34G) (51G, 59G) (29G, 33WL, 45WL) (55G, 25G) **OPP**: (59G, 26G, 29WL) (28G, 52WR) (34G) (38G) (49B, 35G) (30G, 27G, 54G, 24G)

2-Pt Conv: D. Johnson 1, TM 1-1, OPP 1-2

SACKS: A. Highsmith 6.5, C. Heyward 2.0, T. Watt 1.0, R. Spillane 1.0, A. Maulet 1.0, L. Ogunjobi 0.5, TM 12.0, OPP 13.0 FUM/LOST: G. Olszewski 2/1, J. Pierre 1/1, N. Harris 1/1, J. Warren 1/0, D. Johnson 1/0, M. Colo 1/1, N. Pierre 1/1, N. Harris 1/1, J. Warren 1/0, D. Johnson 1/0, M.

COIC 1/0, IC.1 ICKER 1/0, 1 m O/3, OFF 3/2													
* PASSING	ATT	CMP	YDS	CMP%	YDS/ATT	TD	TD%	INT	INT%	LONG	SACK	LOST	RATING
M. Trubisky	128	78	797	60.9	6.2	3	2.3	2	1.6	45	9	53	80.1
K. Pickett	83	55	514	66.3	6.2	1	1.2	4	4.8	29	4	29	67.0
TEAM	211	133	1,311	63.0	6.2	4	1.9	6	2.8	45	13	82	75.0
OPPONENTS	232	141	1,739	60.8	7.5	12	5.2	8	3.4	98t	12	72	86.8

		2022 RE	GULAR SE		BURGH S' UGH WEE	TEELERS DEFENS K 6)	IVE STA	rs			
POS.	PLAYER	TKL.	AST.	TOTAL	TFL	SACKS/YDS.	PR	FR	FF	INT./YDS.	PD
LB	M. Jack	34	24	58	2	0.0/0.0	1	0	0	0/0	2
LB	D. Bush	22	13	35	0	0.0/0.0	1	0	0	0/0	0
S	M. Fitzpatrick	19	14	33	0	0.0/0.0	1	0	0	3/78	4
LB	A. Highsmith	17	9	26	6	6.5/47.0	9	0	2	0/0	1
DT	C. Heyward	12	12	24	3	2.0/10.0	5	1	1	0/0	2
S	T. Edmunds	15	8	23	1	0.0/0.0	0	0	0	0/0	1
CB	A. Maulet	14	6	20	0	1.0/7.0	1	0	1	0/0	1
LB	R. Spillane	11	8	19	0	1.0/0.0	1	0	0	0/0	3
DL	C. Wormley	8	9	17	3	0.0/0.0	0	0	0	0/0	0
DT	L. Ogunjobi	7	10	17	2	0.5/4.0	7	0	0	0/0	0
CB	C. Sutton	15	1	16	1	0.0/0.0	0	0	0	2/26	5
DB	T. Norwood	13	3	16	2	0.0/0.0	0	0	0	0/0	0
CB	A. Witherspoon	12	3	15	0	0.0/0.0	0	0	0	1/0	2
OLB	M. Reed	6	8	14	0	0.0/0.0	2	0	0	0/0	1
CB	L. Wallace	8	5	13	0	0.0/0.0	0	0	0	1/0	4
DE	D. Leal	5	4	9	1	0.0/0.0	0	0	0	0/0	3
CB	J. Pierre	7	1	8	0	0.0/0.0	0	0	0	0/0	1
DE	T. Alualu	4	3	7	0	0.0/0.0	1	0	0	0/0	0
LB	T. Watt	6	0	6	3	1.0/4.0	1	0	0	1/0	2
DB	J. Jackson	5	1	6	0	0.0/0.0	0	1	0	0/0	0
DT	M. Adams Sr.	3	2	5	0	0.0/0.0	0	0	0	0/0	1
LB	J. Jones	3	1	4	0	0.0/0.0	0	0	0	0/0	1
DT	I. Loudermilk	1	1	2	0	0.0/0.0	0	0	0	0/0	0
S	E. Riley	1	0	1	0	0.0/0.0	0	0	0	0/0	0
	STEELERS TOTALS	248	146	394	24	12.0/72.0	30	2	4	8/104	34
	OPP. TOTALS	221	141	362	24	13.0/82.0	26	1	2	6/17	36

Ast.=Assist, TFL=Tackle for a Loss, PR=Pressures, Int.=Interception, FR=Fumble Recovery, FF=Forced Fumble, PD=Pass Defense

20	22 STEELERS SP	ECIA	L TEA	MS
POS.	PLAYER	TKL.	AST.	COMB.
WR	Boykin, Miles	6	0	6
CB	Pierre, James	3	0	3
LB	Jones, Jamir	2	0	2
RB	Snell Jr., Benny	2	0	2
_B	Allen, Marcus	1	1	2
S	Killebrew, Miles	1	1	2
RB	Warren, Jaylen	1	1	2
ΓE/FB	Heyward, Connor	0	2	2
CB	Maulet, Arthur	1	0	1
)B	Norwood, Tre	1	0	1
WR	Olszewski, Gunner	1	0	1
_B	Spillane, Robert	1	0	1
FB	Watt, Derek	1	0	1
	TOTALS	21	5	26

			DEFE	ENSIVE STAT	S BY R	ANK			
SACKS		INTERCEPTIO	NS	TACKLES FOR	LOSS	PASSES DEFEN	SED	PRESSURE	5
PLAYER	NO.	PLAYER	NO.	PLAYER	NO.	PLAYER	NO.	PLAYER	NO.
A. Highsmith	6.5	M. Fitzpatrick	3	A. Highsmith	6	C. Sutton	5	A. Highsmith	9
C. Heyward	2.0	C. Sutton	2	C. Heyward	3	M. Fitzpatrick	4	L. Ogunjobi	7
A. Maulet	1.0	L. Wallace	1	T. Watt	3	L. Wallace	4	C. Heyward	5
R. Spillane	1.0	T. Watt	1	C. Wormley	3	D. Leal	3	M. Reed	2
T. Watt	1.0	A. Witherspoon	1	M. Jack	2	R. Spillane	3	T. Alualu	1
L. Ogunjobi	0.5			T. Norwood	2	C. Heyward	2	D. Bush	1
				L. Ogunjobi	2	M. Jack	2	M. Fitzpatrick	1
				T. Edmunds	1	T. Watt	2	M. Jack	1
				D. Leal	1	A. Witherspoon	2	A. Maulet	1
				C. Sutton	1	M. Adams Sr.	1	R. Spillane	1
						T. Edmunds	1	T. Watt	1
						A. Highsmith	1		
						J. Jones	1		
						A. Maulet	1		
						J. Pierre	1		
						M Reed	1		

		()	AS OF OCT 18,	2022, 4:14 AM EDT)			2022 : R	EGULAR SEASON
PLAYER	TACKLES	SOLO	ASSISTS	FOR FUMBLES	FUMBLE REC	BLKD FG	BLKD PAT	BLKD PUNT
Miles Boykin	6	6	0	0	0	0	0	0
James Pierre	3	3	0	0	1	0	0	0
Marcus Allen	2	1	1	0	0	0	0	0
Connor Heyward	2	0	2	0	0	0	0	0
Jamir Jones	2	2	0	0	0	0	0	0
Miles Killebrew	2	1	1	0	0	0	0	0
Benny Snell Jr.	2	2	0	0	0	0	0	0
Jaylen Warren	2	1	1	0	0	0	0	0
Arthur Maulet	1	1	0	0	0	0	0	0
Tre Norwood	1	1	0	0	0	0	0	0
Gunner Olszewski	1	1	0	0	0	0	0	0
Robert Spillane	1	1	0	0	0	0	0	0
Derek Watt	1	1	0	0	0	0	0	0
Minkah Fitzpatrick	0	0	0	0	0	0	1	0
DeMarvin Leal	0	0	0	0	0	1	0	0
2022 TOTALS	26	21	5	0	1	1	1	0

						20	22 REGULAR SE	ASON						
	OFFENSE													
DATE	OPPONENT	WR	LT	LG	C	RG	RT	TE	RB	QB	WR	WR	TE	FB
9/11	at Cincinnati	G. Pickens	D. Moore Jr.	K. Dotson	M. Cole	J. Daniels	C. Okorafor	P. Freiermuth	N. Harris	M. Trubisky	C. Claypool	D. Johnson	-	
9/18	New England	-	D. Moore Jr.	K. Dotson	M. Cole	J. Daniels	C. Okorafor	P. Freiermuth	N. Harris	M. Trubisky	C. Claypool	D. Johnson	Z. Gentry	-
9/22	at Cleveland	-	D. Moore Jr.	K. Dotson	M. Cole	J. Daniels	C. Okorafor	P. Freiermuth	N. Harris	M. Trubisky	C. Claypool	D. Johnson	Z. Gentry	
10/2	N.Y. Jets	G. Pickens	D. Moore Jr.	K. Dotson	M. Cole	J. Daniels	C. Okorafor	P. Freiermuth	N. Harris	M. Trubisky	C. Claypool	D. Johnson		-
10/9	at Buffalo	-	D. Moore Jr.	K. Dotson	M. Cole	J. Daniels	C. Okorafor	Z. Gentry	N. Harris	K. Pickett	C. Claypool	D. Johnson		D. Watt
10/16	Tampa Bay	G. Pickens	D. Moore Jr.	K. Dotson	M. Cole	J. Daniels	C. Okorafor	Z. Gentry	N. Harris	K. Pickett	C. Claypool	D. Johnson	-	-
10/23	at Miami	-	-	-		-	-	-	-	-	-	-	-	-
10/30	at Philadelphia	-	-	-		-	-	-	-	-	-	-	-	
11/13	New Orleans	-	-	-		-	-	-	-	-	-	-	-	
11/20	Cincinnati	-	-	-	-	-	-	-	-	-	-	-	-	-
11/28	at Indianapolis	-	-	-	-	-	-	-	-	-	-	-	-	-
12/4	at Atlanta	-	-	-		-	-	-	-	-	-	-	-	
12/11	Baltimore	-	-			-	-	-	-	-	-	-		-
12/18	at Carolina	-	-	-		-	-	-	-	-	-	-	-	-
12/24	Las Vegas	-	-	-	-	-	-	-	-	-	-	-	-	-
1/1	at Baltimore	-	-	-		-	-	-	-	-	-	-	-	
1/8	Cleveland	-	-	-	-	-	-	-	-	-	-	-	-	-

	2022 REGULAR SEASON													
							DEFENSE							
DATE	OPPONENT	DT	NT	DL	LOLB	LILB	RILB	ROLB	LCB	FS	SS	RCB	NICKEL	
9/11	at Cincinnati	C. Heyward	-	L. Ogunjobi	T. Watt	D. Bush	M. Jack	A. Highsmith	A. Witherspoon	M. Fitzpatrick	T. Edmunds	C. Sutton	T. Norwood	
9/18	New England	C. Heyward	T. Alualu	L. Ogunjobi	-	D. Bush	M. Jack	A. Highsmith	A. Witherspoon	M. Fitzpatrick	T. Edmunds	C. Sutton	A. Maulet	
9/22	at Cleveland	C. Heyward	T. Alualu	L. Ogunjobi	M. Reed	D. Bush	M. Jack	A. Highsmith	A. Witherspoon	M. Fitzpatrick	T. Edmunds	C. Sutton	-	
10/2	N.Y. Jets	C. Heyward	M. Adams Sr.	L. Ogunjobi	M. Reed	D. Bush	M. Jack	A. Highsmith	L. Wallace	M. Fitzpatrick	T. Edmunds	C. Sutton	-	
10/9	at Buffalo	C. Heyward	-	L. Ogunjobi	D. Leal	D. Bush	M. Jack	A. Highsmith	L. Wallace	M. Fitzpatrick	T. Norwood	C. Sutton	A. Maulet	
10/16	Tampa Bay	C. Heyward	I. Loudermilk	L. Ogunjobi	-	D. Bush	M. Jack	A. Highsmith	J. Pierre	T. Norwood	T. Edmunds	J. Jackson	A. Maulet	
10/23	at Miami	-	-	-	-	-	-	-	-	-	-	-	-	
10/30	at Philadelphia	-	-	-	-	-	-	-	-	-	-	-	-	
11/13	New Orleans	-	-		-	-	-	-	-	-	-	-	-	
11/20	Cincinnati	-	-	-	-	-	-	-	-	-	-	-	-	
11/28	at Indianapolis	-	-	-	-	-	-	-	-	-	-	-	-	
12/4	at Atlanta	-	-	-	-	-	-	-	-	-	-	-	-	
12/11	Baltimore	-	-	-	-	-	-	-	-	-	-	-	-	
12/18	at Carolina		-		-	-		-		-	-	-	-	
12/24	Las Vegas	-	-	-	-	-	-	-	-	-	-	-	-	
1/1	at Baltimore	-	-	-	-	-	-	-	-	-	-	-	-	
1/8	Cleveland	-	-	-	-	-	-	-	-	-	-	-	-	

Rookies underlined

	@ CIN	NE	@ CLE	NYJ	@ BUF		SON PIT @ MIA			CIN		@ ATL		@ CAR	LV	@ BAL	CLE				T
DI AVEDO	@ CIN	0/10	@ CLE	10/2	@ BUF							(0 AIL		@ CAR	10/04	@ BAL	1/0	CD	00	DAID	er.
PLAYERS	9/11	9/18	9/22 P	10/2	10/9	10/16	10/23	10/30	11/13	11/20	11/28	12/4	12/11	12/18	12/24	1/1	1/8	GP	1.0	DNP	4
Montravius Adams Sr.	P	P	P	NT	P	P	-	-			-	-		-	-	-	-	6/61	1/8	0	1
Marcus Allen	P			P				-	-	-	-	-		-	-		-	6/39	0/3	0	1
Tyson Alualu	P	NT	NT	P	P	Р	-	-		-		-		-	-		-	6/180	2/113		1
Ryan Anderson	٨	PS	PS	Р	Р	Р	-	-	-	-	-	-	-	-	-	-	-	3/55	0/4	0	1
David Anenih	Α	^	SI	SI	Active	PS	-	-	-	-	-	-	-	-	-	-	-	0/0	0/0	0	12
Genard Avery	Α	٨	^	Α	^	Р	-	-	-	-	-	-		-	-	-	-	1/54	0/17	0	(
Chris Boswell	Р	Р	Р	Р	Р	Р	-	-	-	-	-	-	-		-	-		6/110	0/0	0	1
Miles Boykin	P	P	P	P	P	P	-	-	-			-						6/46	0/24	0	1
Devin Bush	LILB	LILB	LILB	LILB	LILB	LILB		-							-			6/41	6/40	0	(
Chase Claypool	WR	WR	WR	WR	WR	WR				-	-		<u> </u>	-	-	-	-	6/37	6/25	0	10
	_	_	_	_	_						_	-	<u> </u>	· ·		_	÷			-	
Mason Cole	C	С	C	С	С	С				-		-			-		-	6/66	6/45	0	4
James Daniels	RG	RG	RG	RG	RG	RG	-	-			-	-		-	-	-	-	6/60	6/54	0	1
Carlos Davis	PS	PS	PS	PS	PS	PS	-	-	-	-	-	-	-	-	-	-	-	0/11	0/0	0	1
Jesse Davis	Α	X	X	P	P	P	-	-	-	-	-	-	-	-	-	-	-	3/82	0/71	2	
Khalil Davis	٨	٨	^	Α	^	PS	-	-	-	-	-	-		-	-	-	-	0/3	0/0	0	Τ
Kevin Dotson	LG	LG	LG	LG	LG	LG	-	-	-	-	-	-	-	-	-	-	-	6/28	6/19	0	T
William Dunkle	PS	PS	PS	PS	PS	PS	-	-			-	-		-	-	-	-	0/0	0/0	0	Ť
Terrell Edmunds	SS	SS	SS	SS	SI	SS	-	-	-		-	-		-	-	-	-	5/69	5/65	0	†
Minkah Fitzpatrick	FS	FS	FS	FS	FS	SI	-		-								-	5/69	5/64	0	+
Pat Freiermuth	TE	TE	TE	TE	P	SI		H	-	-	-		H.	-	-	-	÷	5/21	4/13	0	+
	P			P			-	H.	-	-			ŀ.	<u> </u>		-	-				
Zach Gentry	P .	TE	TE ^	P .	TE	TE		<u> </u>				-	<u> </u>	-			_	6/29	4/17	0	1
Ulysees Gilbert III						PS	-	-		-	-	-	-		-		-	0/28	0/0	0	1
Mark Gilbert	٨	٨	٨	Α	۸	PS	-	-	-	-	-	-	-	-	-		-	0/8	0/0	0	
Kendrick Green	SI	SI	SI	SI	SI	SI	-	-	-	-	-	-	-	-	-		-	0/15	0/15	0	I
Najee Harris	RB	RB	RB	RB	RB	RB			-	-		-	-	-	-		-	6/23	6/23	0	Ī
Pressley Harvin III	Р	Р	Р	Р	Р	Р			-	-			-	-	-		-	6/21	0/0	0	1
J.C. Hassenauer	Р	Р	Р	Р	Р	Р	-	-	-	-	-	-	-	-	-	-		6/34	0/7	0	T
Cameron Heyward	DT	DT	DT	DT	DT	DT	-	-	-		-	-					-	6/172	6/137	0	t
Connor Heyward	P	P	P	P.	P	P	-	-	-			-					.	6/6	0/0	0	t
	ROLB	-	ROLB	ROLB	ROLB	ROLB	-	-	-	-	-	-	-	-	-	-	Ė				+
Alex Highsmith		ROLB					-	-				-			-	· ·	<u> </u>	6/38	6/27	0	
Myles Jack	RILB	RILB	RILB	RILB	RILB	RILB	-	-	-	-	-	-	-		-		-	6/95	6/89	0	1
Diontae Johnson	WR	WR	WR	WR	WR	WR	-	-	-	-	-	-	-	-	-	-	-	6/53	6/45	0	1
Karl Joseph	IR	IR	IR	IR	IR	IR	-	-	-	-	-	-	-	-	-	-	-	0/65	0/49	0	
Damontae Kazee	IR	IR	IR	IR	IR	IR	-	-	-	-	-	-	-	-	-	-	-	0/69	0/49	0	
Miles Killebrew	P	Р	P	Р	P	Р	-	-		-	-	-		-	-	-	-	6/101	0/4	0	Т
Christian Kuntz	Р	Р	Р	Р	Р	Р	-	-			-	-		-	-	-	-	6/23	0/0	0	T
DeMarvin Leal	Р	Р	Р	Р	DT	IR	-	-			-	-		-	-	-	-	5/5	1/1	0	t
John Leglue	PS	PS	PS	PS	PS	PS	-		-						-			0/6	0/5	0	Ť
saiahh Loudermilk	SI	SI	SI	SI	SI	DT		-	-	-	-	-			-		-	1/16	1/3	0	†
	P	-	P	P	-			-				-	<u> </u>			_	i.			-	
Arthur Maulet	۸	LB	Α	Α .	LB	LB	-	-	-	-	-	-	-		-	-	·	6/56	3/17	0	4
Ryan McCollum		^			^	PS	-	-	-	-	-	-	-	-	-		-	0/13	0/1	0	1
Anthony McFarland Jr.	PS	PS	PS	PS	PS	PS	-	-	-	-	-	-	-	-	-	-	-	0/13	0/0	0	1
Anthony Miller	IR	IR	IR	IR	IR	IR	-	-	-	-	-	-	-	-	-	-	-	0/49	0/17	0	
Dan Moore Jr.	LT	LT	LT	LT	LT	LT	-	-			-	-		-	-	-	-	6/22	6/22	0	Т
Tre Norwood	FS	P	P	Р	FS	FS	-	-	-	-	-	-	-	-	-	-	-	6/23	3/6	0	Т
Larry Ogunjobi	DE	DE	DE	DE	DE	DE	-	-	-	-	-	-	-		-	-		6/82	6/69	0	T
Chukwuma Okorafor	RT	RT	RT	RT	RT	RT		-	-	-		-		-	-		-	6/52	6/41	0	t
Gunner Olszewski	P	P	P	P	SI	P	١.		· .		· .				.		١.	5/42	0/41	0	ť
		P	P	<u> </u>	D D		-			-	-	-	<u> </u>	-	-	-	÷				
George Pickens	WR	X		WR	-	WR	-	-	-	-	-	-	i.	-	-	-	÷	6/6	3/3	0	4
Kenny Pickett	X		X	P	QB	QB		-		-		-	· ·	-		_		3/3	2/2	3	1
James Pierre	P	P	P	P	P	LCB		-	-	-	-	-	· ·	-	-		-	6/39	1/5	0	4
Carlins Platel	IR	IR	IR	IR	IR	IR		-	-	-	-	-		-	-		-	0/0	0/0	0	I
Hamilcar Rashed	PSI	PSI	PSI	PSI	PSI	PSI	-	-	-	-	-	-	-	-	-	-	-	0/1	0/0	0	1
Malik Reed	٨	Р	LOLB	LOLB	Р	Р		-	_	-	-	-	-	-	-		-	5/50	2/36	0	I
Elijah Riley	PS	PS	PS	PS	Х	Р		-	-	-	-				-		-	1/14	0/7	1	Ť
Mark Robinson	SI	SI	SI	SI	SI	P		-	-	-	-	-	-	-	-		-	1/1	0/0	0	Ť
Mason Rudolph	SI	SI	SI	SI	SI	SI			-					-			-	0/17	0/10	0	t
Trent Scott	P	X	X	X	X	P			-						-			2/55	0/19	4	t
Steven Sims	SI	SI	SI	SI	P	P	-		-	-	-	<u> </u>	<u> </u>	<u> </u>	-	-	1	2/33	0/19	0	+
	P	P	P	P	P	P	-	-	<u> </u>	-		-			-	-	<u> </u>	-,	-, .		+
Benny Snell Jr.							-	-	-	-	-	-	-	-	-	-		6/52	0/5	0	
Robert Spillane	P	Р	Р	Р	Р	Р		-	-	-	-	-		-	-		-	6/42	0/11	0	1
Cameron Sutton	RCB	RCB	RCB	RCB	RCB	SI	-	-	-	-	-	-	-	-	-		-	5/73	5/29	0	
Mitch Trubisky	QB	QB	QB	QB	Χ	P	-	-	-	-	-	-	-	-	-		-	5/62	4/54	1	
evi Wallace	Р	Р	Р	RCB	RCB	SI			-		-			-	-		-	5/57	2/54	0	1
Jaylen Warren	Р	Р	Р	P	Р	P			-		-	-		-	-		-	6/6	0/0	0	†
Derek Watt	P	P	P	P	FB	P								-			-	6/99	1/18	0	+
r.J. Watt	LOLB	IR	IR	IR	IR	IR		-	-	-	-	-	-	<u> </u>	-	-	Ė	1/78	1/78	0	
							-	-	-	-	-	-		-	-	-	-				Į
Cody White	PS	PS	PS	PS	PS	PS						-		-			-	0/15	0/0	0	1
Quincy Wilson	٨	^	PS	PS	PS	P		-	-	-	-	-	-	-	-		-	1/33	0/11	0	
Ahkello Witherspoon	LCB	LCB	LCB	SI	SI	SI	-	-	-	-	-	-	-	-	-	-	-	3/59	3/38	0	
Allikello Witherspooli						-	1										1	(170	0/30	0	T
Chris Wormley	P	P	P	P	P	P	-	-	-	-	-	-	-	-	-	-	-	6/73	0/30	0	- 1

INDIVIDUAL SINGLE-GAME	HIGHS		OPPONENT	DATE
RUSHING				
Rushing Yards	74	Najee Harris	vs. Jets	10/02
Rushing Attempts	18	Najee Harris	vs. Jets	10/02
Rushing Average	4.1	Najee Harris	vs. Jets	10/02
Rushing Touchdowns	2	Kenny Pickett	vs. Jets	10/02
RECEIVING				
Pass Receptions	8	Diontae Johnson	at Browns	09/22
Receiving Yards	102	George Pickens	vs. Jets	10/02
Touchdown Receptions	1	Chase Claypool	vs. Buccaneers	10/16
		Najee Harris	vs. Buccaneers	10/16
		Pat Freiermuth	vs. Patriots	09/18
D. L. COLLING		Najee Harris	at Bengals	09/11
PASSING				
Passes Attempted	52	Kenny Pickett	at Bills	10/09
Passes Completed	34	Kenny Pickett	at Bills	10/09
Completion Percentage	65.3 327	Kenny Pickett Kenny Pickett	at Bills at Bills	10/09
Passing Yards Yards Per Attempt	12.0	Mitch Trubisky	vs. Buccaneers	10/16
Fouchdown Passes	1	Kenny Pickett	vs. Buccaneers	10/16
Touchidomi Fuodeo	· · · · · · · · · · · · · · · · · · ·	Mitch Trubisky	vs. Buccaneers	10/16
		Mitch Trubisky	vs. Patriots	09/18
		Mitch Trubisky	at Bengals	09/11
nterceptions Thrown	3	Kenny Pickett	vs. Jets	10/02
PUNT RETURNS				
Punt Returns	3	Steven Sims	vs. Buccaneers	10/16
		Gunner Olszewski	vs. Jets	10/02
Punt Return Yards	23	Steven Sims	vs. Buccaneers	10/16
KICKOFF RETURNS				
Kickoff Returns	3	Steven Sime	we Russensore	10/16
Cickoff Return Yards	112	Steven Sims Steven Sims	vs. Buccaneers vs. Buccaneers	10/16
	TIZ	Steven Sims	vs. buccaneers	10/10
PUNTS				
Punts	8	Pressley Harvin III	at Bengals	09/11
Punts Inside the 20	2	Pressley Harvin III	vs. Buccaneers vs. Jets	10/16 10/02
Punting Average	51.5	Pressley Harvin III	vs. Jets vs. Patriots	09/18
	31.3	Pressley Harvin III	vs. Patriots	09/18
INTERCEPTIONS				
nterceptions Made	1	Levi Wallace	at Bills	10/09
		Minkah Fitzpatrick	vs. Jets	10/02
		Cameron Sutton	vs. Jets	10/02
		Minkah Fitzpatrick	vs. Patriots	09/18
		Minkah Fitzpatrick Cameron Sutton	at Bengals at Bengals	09/11 09/11
		T.J. Watt	at Bengals	09/11
		Ahkello Witherspoon	at Bengals	09/11
INT Return Yards	34	Minkah Fitzpatrick	vs. Jets	10/02
TACKLES				,
		AP 1 1 7%		
Tackles Sacks	14 3.0	Minkah Fitzpatrick Alex Highsmith	at Bengals at Bengals	09/11 09/11
	3.0	Alex Highsmith	at Bengais	09/11
SCORING				
Touchdowns	2	Kenny Pickett	vs. Jets	10/02
Field Goals Attempted	4	Chris Boswell	at Bengals	09/11
Field Goals Made	3	Chris Boswell	at Bengals	09/11
MISC. YARDS				
Yards From Scrimmage	104	Chase Claypool	vs. Buccaneers	10/16
Combined Net Yards	135	Steven Sims	vs. Buccaneers	10/16
LONGEST PLAYS			OPPONENT	DATE
RUSHING				
		0 01 1:	B : : :	00.44
Run From Scrimmage Touchdown Run	18 5	Gunner Olszewski	vs. Patriots	09/18 09/22
	3	Najee Harris	at Browns	09/22
RECEIVING				
Pass Reception	45	Connor Heyward	vs. Buccaneers	10/16
Touchdown Reception	8	Pat Freiermuth	vs. Patriots	09/18
PASSING				
Passing Long	45	Mitch Trubisky	vs. Buccaneers	10/16
Touchdown Pass Long	8	Mitch Trubisky	vs. Patriots	09/18
RETURNS				
Punt Return	24	Character Clara	P	
Punt Return Kickoff Return	24 89	Steven Sims	vs. Buccaneers	10/16
NICKOTT RETURN	34	Steven Sims Minkah Fitzpatrick	vs. Buccaneers vs. Jets	10/16
nterception Return .ongest INT Return for TD	34	Minkan Fitzpatrick Minkah Fitzpatrick	vs. Jets at Bengals	09/11
	31	an i izpatiick	at bengais	09/11
KICKING				
Punt	69	Pressley Harvin III	at Bills	10/09
		Pressley Harvin III	vs. Patriots	09/18
	FA			
Field Goal Field Goal Attempt	59 59	Chris Boswell Chris Boswell	vs. Jets vs. Jets	10/02

OPPONENT SINGLE-GAME HIG	HS		OPPONENT	DATE
RUSHING				
Rushing Yards	113	Nick Chubb	at Browns	09/2
Rushing Attempts	27	Joe Mixon	at Bengals	09/1
Rushing Average	5.2	Rhamondre Stevenson	vs. Patriots	09/1
Rushing Touchdowns	1	James Cook Breece Hall	at Bills vs. Jets	10/0 10/0
		Nick Chubb	at Browns	09/2
		Damien Harris	vs. Patriots	09/1
RECEIVING				
Pass Receptions	10	Ja'Marr Chase	at Bengals	09/1
Receiving Yards Fouchdown Receptions	171	Gabe Davis Gabe Davis	at Bills at Bills	10/0 10/0
DA CCINC	2	Gabe Davis	at Bills	10/0
PASSING				
Passes Attempted	53 33	Joe Burrow	at Bengals	09/1 09/1
Passes Completed Completion Percentage	67.7	Joe Burrow Jacoby Brissett	at Bengals at Browns	09/1
Passing Yards	424	Josh Allen	at Bills	10/0
ards Per Attempt	13.7	Josh Allen	at Bills	10/0
ouchdown Passes	4	Josh Allen	at Bills	10/0
nterceptions Thrown	4	Joe Burrow	at Bengals	09/1
PUNT RETURNS				
unt Returns	5	Trent Taylor	at Bengals	09/1
unt Return Yards	31	Trent Taylor	at Bengals	09/1
(ICKOFF RETURNS				
ickoff Returns	2	Rachaad White	vs. Buccaneers	10/1
NONOTE METALINA		Pierre Strong Jr.	vs. Buccaneers vs. Patriots	09/
ickoff Return Yards	54	Rachaad White	vs. Buccaneers	10/1
PUNTS				10/1
Punts		Jake Camarda	vs. Buccaneers	10/1
unts	5	Braden Mann	vs. Buccaneers vs. Jets	10/1
		Corey Bojorquez	at Browns	09/2
Punts Inside the 20	2	Braden Mann	vs. Jets	10/0
		Corey Bojorquez	at Browns	09/2
unting Average	55.0	Sam Martin	at Bills	10/0
NTERCEPTIONS				
nterceptions Made	2	Lamarcus Joyner	vs. Jets	10/0
NT Return Yards	13	Jalen Mills	vs. Patriots	09/1
TACKLES				
Tackles	13	Layonte David	vs Buccaneers	10/1
Sacks	1.0	Carl Nassib	vs. Buccaneers	10/1
duns	1.0	Antoine Winfield Jr.	vs. Buccaneers	10/1
		Tyrel Dodson	at Bills	10/0
		A.J. Epenesa	at Bills	10/0
		Von Miller	at Bills	10/0
		Jermaine Johnson	vs. Jets	10/0
		Carl Lawson	vs. Jets	10/0 10/0
		Quinnen Williams	vs. Jets at Browns	10/0
		Jacob Phillips Christian Barmore	vs. Patriots	09/2
		Matthew Judon	vs. Patriots	09/1
		Jahlani Tavai	vs. Patriots	09/1
		B.J. Hill	at Bengals	09/1
SCORING				
Touchdowns	2	Gabe Davis	at Bills	10/0
ield Goals Attempted	4	Ryan Succop	vs. Buccaneers	10/1
ield Goals Made	4	Ryan Succop	vs. Buccaneers	10/1
ielu dvais maue			vs. Buccaneers	10/1
MISC. YARDS		,,,,,,,,,,,,,,,,,,,,,,,,,,,,,,,,,,,,,,,	vs. Buccaneers	10/1
MISC. YARDS				
VISC. YARDS Yards From Scrimmage	171 171	Gabe Davis Gabe Davis	vs. Buccaneers at Bills at Bills	10/0
MISC. YARDS /ards From Scrimmage Combined Net Yards	171	Gabe Davis	at Bills at Bills	10/0 10/0
VISC. YARDS 'ards From Scrimmage combined Net Yards	171	Gabe Davis	at Bills	10/0 10/0
MISC. YARDS ards From Scrimmage combined Net Yards DPPONENTS LONGEST PLAYS	171	Gabe Davis	at Bills at Bills	10/0 10/0
MISC. YARDS ards From Scrimmage ombined Net Yards PPONENTS LONGEST PLAYS RUSHING	171 171	Gabe Davis Gabe Davis	at Bills at Bills OPPONENT	10/0 10/0 DAT (
MISC. YARDS ards From Scrimmage ophined Net Yards PPONENTS LONGEST PLAYS IUSHING un From Scrimmage	171	Gabe Davis	at Bills at Bills	10/0 10/0 DAT
MISC. YARDS ards From Scrimmage ombined Net Yards PPONENTS LONGEST PLAYS RUSHING IN From Scrimmage ouchdown Run	171 171 171	Gabe Davis Gabe Davis Nick Chubb	at Bills at Bills OPPONENT at Browns	10/0 10/0 DAT
IISC. YARDS ards From Scrimmage mobiled Net Yards IPPONENTS LONGEST PLAYS USHING USHING US From Scrimmage USCHOWN Run LECEIVING	171 171 36 24	Gabe Davis Gabe Davis Nick Chubb James Cook	at Bills at Bills OPPONENT at Browns at Bills	10/0 10/0 DAT 09/2
IISC. YARDS ards From Scrimnage mobiled like Yards PPONENTS LONGEST PLAYS USHING un From Scrimnage suchdown Run IEGEIVING ass Reception	171 171 36 24	Gabe Davis Gabe Davis Nick Chubb James Cook Gabe Davis	at Bills ar Bills OPPONENT at Browns at Bills at Bills	10/0 10/0 DAT 09/2 10/0
IISC. YARDS ards From Scrimmage ombined Net Yards PPONENTS LONGEST PLAYS BUSHING IN From Scrimmage outhdown Run IECEIVING ass Reception	171 171 36 24	Gabe Davis Gabe Davis Nick Chubb James Cook	at Bills at Bills OPPONENT at Browns at Bills	10/0 10/0 DAT 09/2 10/0
IISC. YARDS ards From Scrimmage mobined Net Yards PPPONENTS LONGEST PLAYS USHING un From Scrimmage nucleoner LEGETVING ass Reception ASSING	171 171 36 24 98 98	Gabe Davis Gabe Davis Nick Chubb James Cook Gabe Davis Gabe Davis	at Bills at Bills OPPONENT at Browns at Bills at Bills at Bills	10// 10// DAT 09/2 10// 10//
IISC. YARDS ards From Scrimmage mobiled Net Yards PPONENTS LONGEST PLAYS RUSHING IN From Scrimmage ucuchdown Run IECEFLYING ass Reception puchdown Reception ASSING assing Long	171 171 171 36 24 98 98	Gabe Davis Gabe Davis Nick Chubb James Cook Gabe Davis Gabe Davis	at Bills ar Bills OPPONENT at Browns at Bills at Bills at Bills at Bills	10// 10// DAT 09// 10// 10// 10//
IISC. YARDS ards From Scrimmage mobiled Net Yards PPONENTS LONGEST PLAYS RUSHING IN From Scrimmage ucuchdown Run IECEFLYING ass Reception puchdown Reception ASSING assing Long	171 171 36 24 98 98	Gabe Davis Gabe Davis Nick Chubb James Cook Gabe Davis Gabe Davis	at Bills at Bills OPPONENT at Browns at Bills at Bills at Bills	10// 10// DAT 09// 10// 10// 10//
IISC. YARDS ards From Scrimmage mobiled Net Yards PPONENTS LONGEST PLAYS USHING IN From Scrimmage outdown Run RECEIVING ass Reception outdown Run AASSING assing Long outdown Pass Long	171 171 171 36 24 98 98	Gabe Davis Gabe Davis Nick Chubb James Cook Gabe Davis Gabe Davis	at Bills ar Bills OPPONENT at Browns at Bills at Bills at Bills at Bills	10// 10// DAT 09// 10// 10// 10//
IISC. YARDS ards From Scrimmage mobiled likel Yards PPONENTS LONGEST PLAYS USHING un From Scrimmage suchdown Run IECEIVING ass Reception ouchdown Reception ouchdown Reception assing Long suchdown Pass Long IETURNS	171 171 171 36 24 98 98	Gabe Davis Gabe Davis Nick Chubb James Cook Gabe Davis Gabe Davis Josh Allen Josh Allen	at Bills ar Bills OPPONENT at Browns at Bills at Bills at Bills at Bills	10/7 10/7 DAT 99/2 10/7 10/7 10/7 10/7
ASSING JISC. YARDS AVAIDABLE A	171 171 171 36 24 98 98 98	Gabe Davis Gabe Davis Nick Chubb James Cook Gabe Davis Gabe Davis Gabe Davis Josh Allen Josh Allen Myles Bryant	at Bills ar Bills OPPONENT at Browns at Bills at Bills at Bills at Bills at Bills at Bills	10// 10// DAT 09// 10// 10// 10// 10// 09//
IISC. YARDS ards From Scrimmage mobiled Net Yards PPONENTS LONGEST PLAYS USHING un From Scrimmage suchdown Run IECELVING ass Reception ouchdown Reception ouchdown Reception asserting Long user Scrimmage suchdown Pass Long IETURNS unt Return ckoff Return	171 171 171 36 24 98 98 98	Gabe Davis Gabe Davis Nick Chubb James Cook Gabe Davis Gabe Davis Josh Allen Josh Allen	at Bills at Bills OPPONENT at Browns at Bills at Bills at Bills at Bills at Bills at Bills	10// 10/0 DAT 99/2 10/0 10/0 10/0 10/0 10/0 99/1 99/1
AISC. YARDS ards From Scrimmage ombined Net Yards PPONENTS LONGEST PLAYS RUSHING UN From Scrimmage ouchdown Run RECEIVING ass Reception ouchdown Reception	171 171 171 36 24 98 98 98 98	Gabe Davis Gabe Davis Nick Chubb James Cook Gabe Davis Gabe Davis Gabe Davis Josh Allen Josh Allen Myles Bryant Kyle Bugger	at Bills ar Bills OPPONENT at Browns at Bills	10/0 10/0 DATi 09/2 10/0 10/0 10/0 10/0 10/0 10/0 10/0 10
MISC. YARDS ards From Scrimmage mobiled Net Yards PPPONENTS LONGEST PLAYS RUSHING un From Scrimmage outdown Run RECEIVING ass Reception outdown Run PASSING assing Long Bushing Long Bu	171 171 171 36 24 98 98 98 98 16 37	Gabe Davis Gabe Davis Nick Chubb James Cook Gabe Davis Gabe Davis Gabe Davis Gabe Davis High Myles Bryant Kyle Dugger Jaten Mills	at Bills at Bills OPPONENT at Browns at Bills	10/0 10/0 DAT(09/2 10/0 10/0 10/0 10/0 10/0 09/1 09/1 09/1
MISC. YARDS ards From Scrimmage ombined Net Yards DPPONENTS LONGEST PLAYS RUSHING un From Scrimmage outchdown Run RECELVING ass Reception outchdown Run PASSING assing Long outchdown Run RETURNS unt Return lichtif Return lichtif Return lichtif Return lichtif Return	171 171 171 36 24 98 98 98 98	Gabe Davis Gabe Davis Nick Chubb James Cook Gabe Davis Gabe Davis Josh Allen Josh Allen Myles Bryant Kyle Punger Jaten Mills Sam Martin	at Bills ar Bills OPPONENT at Browns at Bills at Bills at Bills at Bills at Bills at Bills ys. Patriots ys. Patriots ys. Patriots at Bills at Bills	10/6 10/0 DATI 09/2 10/0 10/0 10/0 10/0 10/0 10/0 10/0 90/11 90/11 90/11
MISC. YARDS Yards From Scrimmage	171 171 171 36 24 98 98 98 98 16 37	Gabe Davis Gabe Davis Nick Chubb James Cook Gabe Davis Gabe Davis Gabe Davis Gabe Davis High Myles Bryant Kyle Dugger Jaten Mills	at Bills at Bills OPPONENT at Browns at Bills	10/0 10/0 10/0 DATE 09/2 10/0 10/0 10/0 10/0 10/0 10/0 10/0 10

		2022 REGULAR SEASON BIG	THE PROPERTY OF THE	ES			
		100-YARD PASS RE	CEIVERS				
DATE	OPPONENT	PLAYER	REC.	YDS.	AVG.	LG	TD
10/2	vs. Jets	George Pickens	6	102	17.0	27	0
		300-YARD PASS					
DATE	OPPONENT	PLAYER	ATT.	YDS.	COMP.	LG	TD
10/9	at Bills	Kenny Pickett	52	327	34	29	0
		2022 OPPONENTS BIG YA					
		100-YARD PASS RE					
DATE	OPPONENT	PLAYER	REC.	YDS.	AVG.	LG	TD
9/11	at Bengals	Ja'Marr Chase	10	129	12.9	24	1
9/18	vs. Patriots	Nelson Agholor	6	110	18.3	44T	1
9/22	at Browns	Amari Cooper	7	101	14.4	32	1
10/9	at Bills	Gabe Davis	3	171	57.0	98T	2
10/9	at Bills	Stefon Diggs	8	102	12.8	41	1
		100-YARD RUSH	HERS				
DATE	OPPONENT	PLAYER	ATT.	YDS.	AVG.	LG	TD
9/22	at Browns	Nick Chubb	23	113	4.9	36	1
		300-YARD PASS	SERS				
DATE	OPPONENT	PLAYER	ATT.	YDS.	COMP.	LG	TD
9/11	at Bengals	Joe Burrow	53	338	33	24	2
10/9	at Bills	Josh Allen	31	424	20	98T	4

			2022	REGULAR	R SEASON - B	IG PASS PLA	YS (20)+ YARDS)			
DATE	OPPONENT	QTR	STEELERS PLAYER	YDS.	DOWN	RESULT	QTR	OPP. PLAYER	YDS.	DOWN	RESULT
09/11	at Cincinnati	1	M. Trubisky -> P. Freiermuth	31	1-10-CIN 34	Field Goal	2	J. Burrow -> J. Chase	21	1-10-CIN 35	Field Goal
		2	M. Trubisky -> Z. Gentry	32	1-10-CIN 41	Touchdown	3	J. Burrow -> J. Chase	24	2-14-PIT 28	Touchdown
		5	M. Trubisky -> D. Johnson	25	1-10-PIT 20	Missed FG	4	J. Burrow -> T. Boyd	22	2-8-CIN 38	Interception
		5	M. Trubisky -> P. Freiermuth	26	3-1-PIT 29	Field Goal	5	J. Burrow -> H. Hurst	20	3-3-PIT 33	Missed FG
09/18	New England	2	M. Trubisky -> G. Pickens	23	1-10-PIT 25	End Half	2	M. Jones -> J. Meyers	24	3-26-NE 18	Punt
							2	M. Jones -> N. Agholor	44T	3-3-PIT 44	Touchdown
							3	M. Jones -> N. Agholor	25	1-10-NE 17	Punt
09/22	at Cleveland	1	M. Trubisky -> G. Pickens	36	2-3-PIT 46	Touchdown	3	J. Brissett -> A. Cooper	28	2-9-CLE 15	Field Goal
		2	M. Trubisky -> C. Claypool	20	1-10-PIT 37	End Half	4	J. Brissett -> A. Cooper	32	3-1-CLE 29	Touchdown
		4	M. Trubisky -> P. Freiermuth	26	1-10-PIT 33	Field Goal					
10/02	N.Y. Jets	2	M. Trubisky -> G. Pickens	26	2-16-PIT 19	Field Goal	1	Z. Wilson -> E. Moore	20	3-7-NYJ 33	Touchdown
		2	M. Trubisky -> P. Freiermuth	24	1-10-PIT 15	Punt	2	Z. Wilson -> E. Moore	28	2-7-PIT 44	Touchdown
		4	K. Pickett -> G. Pickens	26	3-3-PIT 43	Interception	2	Z. Wilson -> T. Conklin	26	2-10-NYJ 9	Punt
		4	K. Pickett -> G. Pickens	27	1-10-PIT 25	Interception	4	Z. Wilson -> G. Wilson	35	3-6-NYJ 23	Touchdown
							4	Z. Wilson -> C. Davis	22	4-7-PIT 39	Touchdown
10/09	at Buffalo	2	K. Pickett -> G. Pickens	29	3-5-BUF 49	Missed FG	1	J. Allen -> G. Davis	98T	3-10-BUF 2	Touchdown
		3	K. Pickett -> D. Johnson	23	1-10-PIT 25	Downs	1	J. Allen -> K. Shakir	31	2-10-BUF 35	Field Goal
		3	K. Pickett -> C. Claypool	20	3-8-PIT 42	Missed FG	2	J. Allen -> I. Hodgins	26	3-4-BUF 8	Interception
							2	J. Allen -> Q. Morris	26	3-11-BUF 33	Interception Touchdown
							2	J. Allen -> G. Davis	62T	1-10-BUF 38 2-7-BUF 26	Touchdown
							2	J. Allen -> K. Shakir J. Allen -> K. Shakir	20 24T	3-5-PIT 24	Touchdown
							4	J. Allen -> S. Diggs	41	1-10-BUF 35	Touchdown
10/16	T D	4	M. Trubisky -> C. Heyward	45	3-6-PIT 44	Touchdown	1	T. Brady -> M. Evans	20	2-10-TB 41	Field Goal
10/16	Tampa Bay	4	M. Trubisky -> C. Heyward M. Trubisky -> C. Claypool	45 26	3-0-PIT 44 3-11-PIT 36	End Game	1	T. Brady -> M. Evans T. Brady -> C. Godwin	20	2-10-1B 41 2-15-TB 41	Field Goal
		7	wi. Trubisky -> C. Glaypool	20	3-11-211 30	Liid Gaille	3	T. Brady -> C. Godwin	28	2-13-16 41 2-7-TB 42	Field Goal
10/23	at Miami							1. blady -> c. dodwiii		2-7-10 42	
10/30	at Philadelphia	-		-					-		
11/13	New Orleans	-									
11/20	Cincinnati	-				-	-	-		-	-
11/28	at Indianapolis		=			-		-			-
12/04	at Atlanta							-		-	
12/11	Baltimore		-			-		-		-	-
12/18	at Carolina	-	-			-		-		-	-
12/24	Las Vegas			-		-		-		-	-
01/01	at Baltimore			-		-		-		-	-
01/08	Cleveland					-		-		-	-
TOTALS		17 -	465 (27.4), 0 TDS				25 -	769 (30.8), 4 TDS			

			2	022 REGI	JLAR SEASON - B	IG RUN PLAYS	(10+ Y	ARDS)			
DATE	OPPONENT	QTR	STEELERS PLAYER	YDS.	DOWN	RESULT	QTR	OPP. PLAYER	YDS.	DOWN	RESULT
09/11	at Cincinnati	2	Chase Claypool	15	2-7-PIT 44	Touchdown	2	Joe Mixon	31	4-1-PIT 35	Field Goal
		4	Najee Harris	11	1-10-PIT 23	Punt	4	Joe Burrow	23	1-10-CIN 48	Downs
		5	Chase Claypool	12	1-10-PIT 45	Missed FG					
09/18	New England	3	Gunner Olszewski	18	2-10-PIT 39	Touchdown	4	Damien Harris	16	1-10-PIT 43	End Game
09/22	at Cleveland	1	Najee Harris	10	1-10-CLE 48	Missed FG	1	Nick Chubb	13	2-9-CLE 26	Punt
		2	Jaylen Warren	10	2-6-CLE 44	Touchdown	1	Nick Chubb	36	1-10-PIT 48	Touchdown
		2	Chase Claypool	11	2-9-CLE 26	Touchdown	2	Kareem Hunt	11	2-7- 50	Downs
		2	Najee Harris	10	1-10-CLE 15	Touchdown	4	Nick Chubb	16	1-10-PIT 39	Touchdown
10/02	N.Y. Jets	2	Jaylen Warren	14	2-7-PIT 48	Field Goal	2	Breece Hall	16	2-10-PIT 44	Interception
		2	Najee Harris	13	1-10-NYJ 38	Field Goal	4	Breece Hall	16	1-10-PIT 17	Touchdown
		3	Najee Harris	16	1-10-PIT 32	Touchdown					
10/09	at Buffalo	3	Kenny Pickett	10	2-10-BUF 24	Missed FG	1	Josh Allen	16	1-10-PIT 34	Field Goal
		4	Jaylen Warren	10	2-9-PIT 36	Downs	2	Devin Singletary	23	1-10-BUF 47	Touchdown
		4	Jaylen Warren	12	2-2-PIT 40	Downs	3	Josh Allen	21	3-4-BUF 45	Fumble
							4	James Cook	24T	1-10-PIT 24	Touchdown
10/16	Tampa Bay	1	Kenny Pickett	10	3-11-TB 21	Touchdown	1	Leonard Fournette	13	1-10-TB 28	Field Goal
		2	Najee Harris	14	2-4-PIT 25	Field Goal					
10/23	at Miami		-		-		-	-	-	-	-
10/30	at Philadelphia		-		-		-	-	-	-	-
11/13	New Orleans		-		-		-	-	-	-	-
11/20	Cincinnati		-		-		-	-	-	-	-
11/28	at Indianapolis		-		-		-	-	-	-	-
12/04	at Atlanta		-		-		-	-	-	-	-
12/11	Baltimore		-		-		-	-	-	-	-
12/18	at Carolina		-		-		-	-	-	-	-
12/24	Las Vegas		-		-		-	-	-	-	-
01/01	at Baltimore	-	-		-	-	-	-	-	-	-
01/08	Cleveland		-		-	-	-	-	-	-	-
01/00											

			RUSHES				RECEPTION	IS			RETURNS		
DATE	OPPONENT	GAIN	PLAYER	QTR	RESULT	GAIN	PLAYER	QTR	RESULT	GAIN	PLAYER	QTR	RESULT
09/11	at Cincinnati	15	Chase Claypool	2	TD	31	Pat Freiermuth	1	FG	31t	Minkah Fitzpatrick (INT)	1	INT
		11	Najee Harris	4	Punt	32	Zach Gentry	2	TD				
		12	Chase Claypool	5	Miss FG	25	Diontae Johnson	5	Miss FG				
						26	Pat Freiermuth	5	FG				
09/18	New England	18	Gunner Olszewski	3	TD	23	George Pickens	2	Half				
09/22	at Cleveland	10	Najee Harris	1	Miss FG	36	George Pickens	1	TD				
		10	Jaylen Warren	2'	TD	20	Chase Claypool	2	Half				
		11	Chase Claypool	2'	TD	26	Pat Freiermuth	4	FG				
		10	Najee Harris	2	TD								
10/02	N.Y. Jets	14	Jaylen Warren	2'	FG	26	George Pickens	2	FG	34	Minkah Fitzpatrick (INT)	3	INT
		13	Najee Harris	2'	FG	24	Pat Freiermuth	2	Punt		, , ,		
		16	Najee Harris	3	TD	26	George Pickens	4	INT				
			'			27	George Pickens	4	INT				
10/09	at Buffalo	10	Kenny Pickett	3	Miss FG	29	George Pickens	2	Miss FG				
		10	Jaylen Warren	4	Downs	23	Diontae Johnson	3	Downs				
		12	Jaylen Warren	4	Downs	20	Chase Claypool	3	Miss FG				
10/16	Tampa Bay	10	Kenny Pickett	1	TD	45	Connor Heyward	4	TD	89	Steven Sims (KR)	3	FG
		14	Najee Harris	2	FG	26	Chase Claypool	4	Game				
10/23	at Miami	-	-	-	-	-	-	-			-		-
10/30	at Philadelphia		-		-	-	-				-		-
11/13	New Orleans		-		-	-	-				-		
11/20	Cincinnati	-	-	-	-	-	-	-			-		-
11/28	at Indianapolis		-		-	-	-				-		-
12/04	at Atlanta		-				-				-		
12/11	Baltimore	-	-	-	-	-	-	-	-	-	-	-	
12/18	at Carolina	-	-		-	-	-		-	-	-	-	
12/24	Las Vegas	-	-		-	-	-	-		-	-	-	
01/01	at Baltimore	-	-	-	-	-	-	-		-	-	-	
01/08	Cleveland	-	-		-	-	-	-			-		-
		_		_		_		_				_	

^{&#}x27; - result within the same drive

		RUSHES				RECEPTIO	NS			RETURNS		
DATE OPPONENT	GAIN	PLAYER	QTR	RESULT	GAIN	PLAYER		RESULT	GAIN	PLAYER	QTR	RESUL
09/11 at Cincinnati	31	Joe Mixon	2	FG	21	Ja'Marr Chase	2	FG				
	23	Joe Burrow	4	Downs	24	Ja'Marr Chase	3	TD				
					22	Tyler Boyd	4	INT				
					20	Hayden Hurst	5	Miss FG				
09/18 New England	16	Damien Harris	4	Game	24	Jakobi Meyers	2	Punt	37	Kyle Dugger (KR)	2	Punt
-					44t	Nelson Agholor	2	TD				
					25	Nelson Agholor	3	Punt				
09/22 at Cleveland	13	Nick Chubb	1	Punt	28	Amari Cooper	3	FG				
	36	Nick Chubb	1	TD	32	Amari Cooper	4	TD				
	11	Kareem Hunt	2	Downs								
	16	Nick Chubb	4	TD								
10/02 N.Y. Jets	16	Breece Hall	2	INT	20	Elijah Moore	1'	TD				
	16	Breece Hall	4	TD	28	Elijah Moore	2'	TD				
					26	Tyler Conklin	2	Punt				
					35	Garrett Wilson	4'	TD				
					22	Corey Davis	4	TD				
10/09 at Buffalo	16	Josh Allen	1	FG	98t	Gabe Davis	1	TD	34	Khalil Shakir (KR)	1	FG
	23	Devin Singletary	2	TD	31	Khalil Shakir	1	FG		, ,		
	21	Josh Allen	3	Fumble	26	Isaiah Hodgins	2'	INT				
	24t	James Cook	4	TD	26	Quintin Morris	2'	INT				
					62t	Gabe Davis	2	TD				
					20	Khalil Shakir	2'	TD				
					24t	Khalil Shakir	2'	TD				
					41	Stefon Diggs	4	TD				
10/16 Tampa Bay	13	Leonard Fournette	1	FG	20	Mike Evans	1	FG				
					22	Chris Godwin	1	FG				
					28	Chris Godwin	3	FG				
10/23 at Miami		-	-	-	-	-	-	-		-	-	-
10/30 at Philadelphia	-				-	-					-	-
11/13 New Orleans					-	-					-	-
11/20 Cincinnati					-	-		-	-		-	-
11/28 at Indianapolis	-				-		-				-	-
12/04 at Atlanta					-		-	-			-	-
12/11 Baltimore					-		-	-			-	-
12/18 at Carolina	-	-	-		-	-		-		-	-	-
12/24 Las Vegas	-	-	-		-	-		-		-	-	-
01/01 at Baltimore	-	-	-		-	_		-			-	-
01/08 Cleveland		-	-		-	_		-		-	-	-

^{01/08} Cleveland -' - result within the same drive

	2022 REGULAR S	EASON	- 30+ \	ARD KICKOFF/10+ YA	ARD PUN	NT/10+ YARD E	LOCKED KIC	K RET	URNS/2	0+ YARD INTERCE	PTION/10+	YARD FUMBL	.E
DATE	OPPONENT	QTR R	ETURN	STEELERS PLAYER	YDS.	DOWN	RESULT	QTR	RETURN	OPP. PLAYER	YDS.	DOWN	RESULT
09/11	at Cincinnati	1	INT	Minkah Fitzpatrick	31T	PIT 35	Field Goal	3	Punt	Trent Taylor	10	PIT 46	Touchdown
		4	Punt	Gunner Olszewski	20	CIN 45	Field Goal						
09/18	New England			NONE				2	KO	Kyle Dugger	37	PIT 20	Punt
								2	Punt	Myles Bryant	16	NE 26	Touchdown
09/22	at Cleveland			NONE						NONE			
10/02	N.Y. Jets	2	INT	Cameron Sutton	26	PIT 30	Field Goal			NONE			
		3	INT	Minkah Fitzpatrick	34	NYJ 4	Touchdown						
		3	Punt	Gunner Olszewski	10	PIT 18	Touchdown						
10/09	at Buffalo			NONE				1	KO	Khalil Shakir	34	BUF 35	Punt
10/16	Tampa Bay	3	KO	Steven Sims	89	PIT 35	Field Goal			NONE			
		3	Punt	Steven Sims	24	PIT 48	Punt						
10/23	at Miami			-		-	-			-	-		-
10/30	at Philadelphia			-	-		-			-	-		-
11/13	New Orleans			-			-			-			-
11/20	Cincinnati			-		-	-			-	-		-
11/28	at Indianapolis			-			-			-	-		-
12/04	at Atlanta	-		-		-	-			-		-	-
12/11	Baltimore			-		-	-			-	-		-
12/18	at Carolina			-			-			-	-	-	-
12/24	Las Vegas			-			-			-	-		-
01/01	at Baltimore	-		-	-	-	-	-	-	-	-	-	-
01/08	Cleveland	-		-	-	-	-	-	-	-	-	-	-
TOTALS	3	7 - 23	34 (33.4	I), 1 TDS				4 - 9	7 (24.3)	, 0 TDS			

											2022	REGUL	.A	R SE	AS	NC									
W	IEEK 1	: ST	EELE	RS 23, BEI	NGAL	S 20																SE	PTE	MBER	11, 2022
	ॐ 5 T	EELE	RS										1	er BE	NGAL	.\$									
#	RECD	LOST	POSS		BEGAN	PLAYS	YDS	PEN	NET	1ST	ENDED	GIVEN UP		RECD	LOST	POSS	OBTAINED	BEGAN	PLAYS	YDS	PEN	NET	1ST	ENDED	GIVEN UP
1	15:00	13:31	1:29	Kickoff	PIT 25	3	9	0	9	0	PIT 34	Punt	1	13:31	12:43	0:48	Punt	CIN 22	2	-5	0	-5	0		Interception
2	07:17	05:47	1:30	Kickoff	PIT 25	3	5	0	5	0	PIT 30	Punt	2	12:43	07:17	5:26	Kickoff	CIN 25	10	34	0	34	3	PIT 41	Field Goal
3	04:22	02:25	1:57		CIN 34	5	CIN 2	Field Goal	3	05:47	04:22	1:25	Punt		3	1	-2	-1	1	CIN 43	Fumble				
4	13:08	8 08:46 4:22 Interception PIT 41 7 57 2 59 4 CIN 1 Touchdown														4:17	Kickoff	CIN 25	9	36	0	36	3	PIT 39	Interception
5		5:24 04:01 1:23 Interception PIT 8 3 6 0 6 0 PIT 14 Punt														3:22	Kickoff	CIN 25	6	32	0	32	2	PIT 43	Interception
6	00:14	00:00	0:14	Kickoff	PIT 25	1	PIT 25	End Half	6	04:01	00:14	3:47	Punt	CIN 35	9	62	-5	57	2	PIT 8	Field Goal				
7	12:57	10:25	2:32	Punt	PIT 9	6	7	0	7	1	PIT 16	Punt	7	15:00	12:57	2:03	Kickoff	CIN 25	3	8	0	8	0	CIN 33	Punt
8	04:41	00:21	4:20	Kickoff	PIT 25	6	23	-10	13	1	PIT 38	Punt	8	10:25	04:41	5:44	Punt	PIT 46	9	46	0	46	4	PIT 2	Touchdown
9	13:21	11:13	2:08	Punt	CIN 45	7	15	0	15	1	CIN 30	Field Goal	9	00:21	13:21	2:00	Punt	CIN 9	3	6	0	6	0	CIN 15	Punt
10	08:16	06:05	2:11	Interception	PIT 23	4	17	0	17	1	PIT 40	Punt	10	11:13	08:16	2:57	Kickoff	CIN 25	8	39	0	39	2	PIT 36	Interception
11	01:51	01:27	0:24	Downs	PIT 17	3	2	0	2	0	PIT 19	Punt	11	06:05	01:51	4:14	Punt	CIN 30	12	62	6	68	5	PIT 2	Downs
12	00:02	00:00	0:02	Kickoff		0	0	0	0	0		End Half	12	01:27	00:02	1:25	Punt	CIN 40	9	49	11	60	5	PIT 6	Touchdown
13	10:00	08:21	1:39	Kickoff	PIT 25	3	7	0	7	0	PIT 32	Punt	13	08:21	03:33	4:48	Punt	CIN 25	9	52	12	64	4	PIT 11	Missed FG
		03:33 02:22 1:11 Missed FG PIT 20 6 43 0 43 2 CIN 37 Missed FG													00:56		Missed FG	CIN 45	5	5	0	5	1		Punt
		0:56 00:00 0:56 Punt PIT 20 8 45 0 45 2 CIN 35 Field Goal																			-		_		
				•				_					•												

١	NEEK	EEK 2: STEELERS 14, PATRIOTS 17																				SEF	TE	MBER	18, 2022
п													-	🔫 PA											
	RECD				BEGAN	PLAYS	YDS	PEN	NET	1ST	ENDED	GIVEN UP		RECD			OBTAINED	BEGAN	PLAYS	YDS	PEN	NET	1ST	ENDED	GIVEN UP
1	15:00	13:27	1:33	Kickoff	PIT 25	3	6	0	6	0	PIT 31	Punt	1	13:27	06:42	6:45	Punt	NE 20	13	76	-5	71	4	PIT 9	Field Goal
2	06:42	01:38	5:04	Kickoff	PIT 25	9	33	0	33	3	NE 42	Interception	2	01:38	00:42	0:56	Interception	NE 39	3	5	0	5	0	NE 44	Interception
3	00:42	08:35	7:07	Interception	PIT 34	16	53	-5	48	4	NE 18	Field Goal	3	08:35	06:25	2:10	Kickoff	NE 34	3	28	-20	8	0	NE 42	Punt
4	06:25	03:08	3:17	Punt	PIT 20	6	20	-5	15	1	PIT 35	Punt	4	03:08	00:22	2:46	Punt	NE 26	8	74	0	74	3	PIT 44	Touchdown
5	00:22	00:00	0:22	Kickoff	PIT 25	4	19	0	19	1	PIT 44	End Half	5	15:00	09:17	5:43	Kickoff	NE 25	11	46	-5	41	3	PIT 34	Missed FG
6	09:17	05:44	3:33	Missed FG	PIT 42	7	25	0	25	2	NE 33	Field Goal	6	05:44	03:58	1:46	Kickoff	NE 17	4	31	-5	26	1	NE 43	Punt
7	02:47	14:58	2:49	Kickoff	PIT 25	9	75	0	75	5	NE 8	Touchdown	7	03:58	02:47	1:11	Muffed Punt	PIT 10	3	10	0	10	1	PIT 2	Touchdown
8	10:49	09:40	1:09	Punt	PIT 11	3	4	0	4	0	PIT 15	Punt	8	14:58	10:49	4:09	Kickoff	NE 28	7	42	-10	32	2	PIT 40	Punt
9	08:03	06:33	1:30	Punt	PIT 20	3	8	0	8	0	PIT 28	Punt	9	09:40	08:03	1:37	Punt		3	8	0	8	0	PIT 42	Punt
П													10	06:33	00:00	6:33	Punt	NE 30	13	56	-10	46	4	PIT 21	End Game

٧	VEEK 3	3: STI	EELEI	RS 17, BR	OWNS	29																SEF	PTE	MBER	22, 2022
														🎉 📙 🥂											
#	RECD	LOST	POSS	OBTAINED	BEGAN	PLAYS	YDS	PEN	NET	1ST	ENDED	GIVEN UP	#	RECD			OBTAINED	BEGAN	PLAYS	YDS	PEN	NET	1ST	ENDED	GIVEN UP
1	13:00	11:04	1:56	Punt	PIT 20	4	18	0	18	1	PIT 38	Punt	1		13:00		Kickoff	CLE 25	5	14	0	14	1	CLE 39	Punt
2	08:37	05:55	2:42	Punt	CLE 48	5	0	1	CLE 32	Missed FG	2	11:04	08:37	2:27	Punt	CLE 23	3	-5	5	0	0	CLE 23	Punt		
3	02:54	14:55	2:59	Kickoff	PIT 25	7	0	4	CLE 5	Touchdown	3	05:55	02:54	3:01	Missed FG	CLE 40	7	60	0	60	3	PIT 11	Touchdown		
4	08:58	03:50	5:08	Kickoff	PIT 25	10	75	0	75	6	CLE 1	Touchdown	4	14:55	08:58	5:57	Kickoff	CLE 21	12	79	0	79	6	PIT 7	Touchdown
5	00:30	00:00	0:30	Downs	PIT 32	4	20	5	25	2	CLE 43	End Half	5	03:50	00:30	3:20	Kickoff	CLE 12	9	57	0	57	3	PIT 31	Downs
6	15:00	09:33	5:27	Kickoff	PIT 16	10	43	-5	38	3	CLE 46	Punt	6	09:33	02:31	7:02	Punt	CLE 14	14	80	-10	70	4	PIT 16	Field Goal
7	02:31	01:04	1:27	Kickoff	PIT 25	3	7	0	7	0	PIT 32	Punt	7	01:04	09:29	6:35	Punt	CLE 20	11	80	0	80	4	PIT 1	Touchdown
8	09:29	08:32	0:57	Kickoff	PIT 25	3	0	-5	-5	0	PIT 20	Punt	8	08:32	05:29	3:03	Punt	CLE 39	5	9	0	9	1	CLE 48	Punt
9	05:29	04:18	1:11	Punt	PIT 6	3	4	0	4	0	PIT 10	Punt	9	04:18	03:13	1:05	Punt	CLE 49	3	-7	0	-7	0	CLE 42	Punt
10	03:13	01:48	1:25	Punt	PIT 20	7	59	4	63	3	CLE 17	Field Goal	10	01:48	00:09	1:39	Kickoff	PIT 46	3	9	0	9	0	PIT 37	Punt
11	00:09	00:00	0:09	Punt	PIT 4	1	-2	0	-2	0	PIT 4	Fumble	Г												

W	IEEK 4	EEK 4: STEELERS 20, JETS 24																					00	TOBEF	2, 2022
	ॐ 5 T	EELE	RS										•	G											
#	RECD	LOST	POSS	OBTAINED	BEGAN	PLAYS	YDS	PEN	NET	1ST	ENDED	GIVEN UP		RECD	LOST	POSS	OBTAINED	BEGAN	PLAYS	YDS	PEN	NET	1ST	ENDED	GIVEN UP
1	15:00	09:57	5:03	Kickoff	PIT 25	8	35	-5	30	2	NYJ 45	Punt	1	09:57	07:41	2:16	Punt	NYJ 9	3	9	0	9	0	NYJ 18	Punt
2	07:41	07:35	0:06	Punt	PIT 23	1	0	0	0	0	PIT 23	Interception	2	07:35	04:03	3:32	Interception	PIT 36	7	16	0	16	1	PIT 20	Field Goal
3	04:03	02:05	1:58	Kickoff	PIT 25	3	9	0	9	0	PIT 34	Punt	3	02:05	12:37	4:28	Punt	NYJ 30	9	70	0	70	4	PIT 2	Touchdown
4	12:37	08:30	4:07	Kickoff	PIT 25	10	52	-10	42	3	NYJ 33	Field Goal	4	08:30	07:33	0:57	Kickoff	NYJ 40	3	2	0	2	0	NYJ 42	Punt
5	07:33	05:22	2:11	Punt	PIT 15	4	21	-5	16	1	PIT 31	Punt	5	05:22	03:43	1:39	Punt	NYJ 9	5	22	0	22	1	NYJ 31	Punt
6	03:43	02:32	1:11	Punt	PIT 34	3	-10	-5	-15	0	PIT 19	Punt	6	02:32	00:20	2:12	Punt	NYJ 46	7	20	5	25	2	PIT 29	Interception
7	00:20	00:00	0:20	Interception	PIT 30	3	14	15	29	2	NYJ 41	Field Goal	7	15:00	13:53	1:07	Kickoff	NYJ 25	3	1	0	1	0	NYJ 26	Punt
8	13:53	10:59	2:54	Punt	PIT 22	6	14	15	29	2	NYJ 49	Interception	8	10:59	08:45	2:14	Interception	NYJ 11	4	19	0	19	1	NYJ 30	Interception
9	08:45	07:18	1:27	Interception	NYJ 4	3	4	0	4	1	NYJ 1	Touchdown	9	07:18	05:07	2:11	Kickoff	NYJ 25	6	28	-5	23	1	NYJ 48	Punt
10	05:07	13:36	6:31	Punt	PIT 18	12	87	-5	82	6	NYJ 2	Touchdown	10	13:36	07:31	6:05	Kickoff	NYJ 19	11	91	-10	81	4	PIT 5	Touchdown
11	07:31	03:34	3:57	Kickoff	PIT 25	7	39	0	39	2	NYJ 36	Interception	11	03:34	00:16	3:18	Interception	NYJ 35	10	70	-5	65	5	PIT 2	Touchdown
12	00:16	00:00	0:16	Kickoff	PIT 25	2	27	0	27	1	NYJ 48	Interception								-		-			

W	EEK !	EK 5: STEELERS 3, BILLS 38																					OC	TOBE	R 9, 2022
	ॐ 5 Ţ		RS											≁ 											
	RECD	LOST	POSS	OBTAINED	BEGAN	PLAYS	YDS	PEN	NET	1ST	ENDED	GIVEN UP		RECD	LOST	POSS	OBTAINED	BEGAN	PLAYS	YDS	PEN	NET	1ST	ENDED	GIVEN UP
1	11:56	05:38	6:18	Missed FG	PIT 39	12	50	0	50	4	BUF 11	Field Goal	1	15:00	13:56	1:04	Kickoff	BUF 2	3	98	0	98	1	BUF 2	Touchdown
2	02:41	00:34	2:07	Kickoff	PIT 25	3	14	-10	4	0	PIT 29	Punt	2	13:56	11:56	2:00	Muffed Kickoff	PIT 21	4	0	-10	-10	0	PIT 31	Missed FG
3	11:25	09:39	1:46	Interception	PIT 20	3	8	0	8	0	PIT 28	Punt	3	05:38	02:41	2:57	Kickoff	BUF 35	7	48	0	48	2	PIT 17	Field Goal
4	09:29	29 07:53 1:36 Kickoff PIT 25 3 2 0 2 0 PIT 27 Pun										Punt	4	00:34	11:25	4:09	Punt	BUF 2	9	78	-1	77	3	PIT 21	Interception
5	07:20	03:39	3:41	Kickoff	PIT 25	9	60	0	60	3	BUF 15	Missed FG	5	09:39	09:29	0:10	Punt	BUF 38	1	62	0	62	1	BUF 38	Touchdown
6	01:02	00:15	0:47	Kickoff	PIT 27	2	5	5	10	1	PIT 37	Interception	6	07:53	07:20	0:33	Punt	BUF 47	2	38	15	53	3	PIT 15	Touchdown
7	15:00	10:38	4:22	Kickoff	PIT 25	8	48	7	55	3	BUF 20	Downs	7	03:39	01:02	2:37	Missed FG	BUF 23	8	77	0	77	4	PIT 24	Touchdown
8	05:19	00:00	5:19	Fumble	PIT 20	10	73	-20	53	4	BUF 27	Missed FG	8	00:15	00:00	0:15	Interception	BUF 38	2	-1	-5	-6	0	BUF 33	End Half
9	14:03	10:16	3:47	Kickoff	PIT 25	10	45	0	45	4	BUF 30	Downs	9	10:38	05:19	5:19	Downs	BUF 20	10	75	4	79	5	PIT 1	Fumble
10	08:26	8:26 07:27 0:59 Punt PIT 20 3 0 0 0 PIT 20 Punt							Punt	10	15:00	14:03	0:57	Missed FG	BUF 35	2	65	0	65	2	PIT 24	Touchdown			
11	06:26	26 01:00 5:26 Punt PIT 20 12 59 -5 54 4 BUF 26 Downs								Downs	11	10:16	08:26	1:50	Downs	BUF 30	3	9	0	9	0	BUF 39	Punt		
												12	07:27	06:26	1:01	Punt	BUF 46	3	5	0	5	0	PIT 49	Punt	
										13	01:00	00:00	1:00	Downs	BUF 26	2	-2	0	-2	0	BUF 25	End Game			

١	WEEK (K 6: STEELERS 20, BUCCANEERS 18																				(ост	OBER	16, 2022
П														% 🕕											
1				OBTAINED	BEGAN	PLAYS	YDS	PEN	NET	1ST	ENDED	GIVEN UP	#	RECD	LOST	POSS	OBTAINED	BEGAN	PLAYS	YDS	PEN	NET	1ST	ENDED	GIVEN UP
1	14:02	07:38	6:24	Punt	PIT 34	11	56	10	66	5	TB 6	Touchdown	1	15:00	14:02	0:58	Kickoff	TB 25	3	1	0	1	0	TB 26	Punt
2	02:50	01:25	1:25	Kickoff	PIT 13		-9	0	-9	0	PIT 4	Punt	2	07:38	02:50	4:48	Kickoff	TB 28	12	55	5	60	4	PIT 12	Field Goal
3	11:01	04:07	6:54	Kickoff	PIT 19	12	54	-10	44	3	TB 37	Field Goal		01:25			Punt	TB 46	11	50	-5	45	4	PIT 9	Field Goal
4	02:42	02:02	0:40	Punt	PIT 26	3	2	0	2	0	PIT 28	Punt	4	04:07	02:42	1:25	Kickoff	TB 25	3	8	0	8	0	TB 33	Punt
	00:46	00:23	0:23	Punt	PIT 14	3	1	0	1	0	PIT 15	Punt	5	02:02	00:46	1:16	Punt	TB 25	5	9	0	9	1	TB 34	Punt
6	15:00	13:55	1:05	Kickoff	TB 12	4	5	0	5	0	TB 7	Field Goal	6	00:23	00:00	0:23	Punt	TB 49	4	15	0	15	1	PIT 36	Field Goal
7	07:24	04:14	3:10	Kickoff	PIT 25	6	26	-10	16	1	PIT 41	Punt	7	13:55	07:24	6:31	Kickoff	TB 25	14	64	5	69	5	PIT 6	Field Goal
8	02:07	00:30	1:37	Punt	PIT 48	3	5	0	5	0	TB 47	Punt	8	04:14	02:07	2:07	Punt	TB 15	3	16	-7	9	0	TB 24	Punt
9	13:38	09:55	3:43	Punt	PIT 29	8	71	0	71	3	TB 6	Touchdown	9	00:30	13:38	1:52	Punt	TB 17	3	8	0	8	0	TB 25	Punt
1	0 04:38	00:00	4:38	Kickoff	PIT 25	10	46	0	46	3	TB 27	End Game	10	09:55	04:38	5:17	Kickoff	TB 27	14	78	-5	73	5	PIT 11	Touchdown

							2022	REGULAF	R SEASO	N							
					STEE	LERS							OPPO	NENT			
			FIRS	T HALF			SECO	ND HALF			FIRS	T HALF			SECO	ND HALF	
DATE	OPPONENT	PLAYS	YDS	TIME	RESULT	PLAYS	YDS	TIME	RESULT	PLAYS	YDS	TIME	RESULT	PLAYS	YDS	TIME	RESULT
09/11	at Bengals	3	9	1:29	Punt	6	7	2:32	Punt	2	-5	0:48	INT	3	8	2:03	Punt
09/18	Patriots	3	6	1:33	Punt	7	25	3:33	FG	13	71	6:45	FG	11	41	5:43	Miss FG
09/22	at Browns	4	18	1:56	Punt	10	38	5:27	Punt	5	14	2:00	Punt	14	70	7:02	FG
10/02	Jets	8	30	5:03	Punt	6	29	2:54	INT	3	9	2:16	Punt	3	1	1:07	Punt
10/09	at Bills	12	50	6:18	FG	8	55	4:22	Downs	3	98	1:04	TD	10	79	5:19	FUM
10/16	Buccaneers	11	66	6:24	TD	4	5	1:05	FG	3	1	0:58	Punt	14	69	6:31	FG

STEEL	ERS																					
DATE	OPPONENT	STARTING	POSS	L	DAT	2-PT	M-2PT	FC	EC.A	МЕС	BK-FG	DIINT	INIT	FIIM	SAF	DWMC		CM	пте	TDº	CCODE®	PTS/POSS
	at Cincinnati	Trubisky	15	שו	2		101 2-1 1		_	WIFG	D.K. 1. C	8	0	. 0	0	0			16			1.07
				1	4	0	0	3	4	ļ	0		U	0		U	2	0		6.7	26.7	
	New England	Trubisky	9	1	\perp			2	2	U	0	4			0	U	1	0	14	11.1	33.3	1.56
9/22	at Cleveland	Trubisky	11	2	2	0	0	1	2	1	0	5	0	1	0	0	1	0	17	18.2	27.3	1.55
	N.Y. Jets	Trubisky	12	2	2	0	0	2	2	0	0	4	4	0	0	0	0	0	20	16.7	33.3	1.67
	at Buffalo	Pickett	11	0	0	0	0	1	3	2	0	4	1	1	0	3	0	0	3	0.0	9.1	0.27
	Tampa Bay	Pickett	10	2	2	0	0	2	2	0	0	5	0	0	0	0	0	1	20	20.0	40.0	2.00
	at Miami					-	-						-	-			-	-		-		
	at Philadelphia												-				-					
	New Orleans												-				-					
	Cincinnati						-						-				-					
	at Indianapolis					-							-				-					
	at Atlanta												-				-					
12/11	Baltimore					-	-						-				-			-		
	at Carolina					-	-						-	-			-					
	Las Vegas												-				-					
1/1	at Baltimore						-						-				-					
1/8	Cleveland						-						-				-					
	2022 TOTALS		68	8	9	1	1	11	15	4	0	30	6	3	0	3	4	1	90	11.8	27.9	1.32

OPPOI	NENT		(AS	OF (OCT 1	8, 2022	2, 4:	14 A	M ED	T)									2022	REGULA	R SEASON	
OPPOI	NENTS																					
DATE	OPPONENT	STARTING QB	POSS	TD	PAT	2-PT	M-2PT	FG	FGA	MFG	BK-FG	PUNT	INT	FUM	SAF	DWNS	HF	GM	PTS	TD%	SCORE%	PTS/POSS
9/11	at Cincinnati	J. Burrow	14	2	1	1	1	2	3	1	0	3	4	1	0	1	0	0	20	14.3	28.6	1.43
9/18	New England	M. Jones	10	2	2	0	0	1	2	1	0	4	1	0	0	0	0	1	17	20.0	30.0	1.70
9/22	at Cleveland	J. Brissett	10	3	2	0	0	1	1	0	0	5	0	0	0	1	0	0	23	30.0	40.0	2.30
10/2	N.Y. Jets	Z. Wilson	11	3	3	0	0	1	1	0	0	5	2	0	0	0	0	0	24	27.3	36.4	2.18
10/9	at Buffalo	J. Allen	13	5	5	0	0	1	2	1	1	2	1	1	0	0	1	1	38	38.5	46.2	2.92
10/16	Tampa Bay	T. Brady	10	1	0	1	0	4	4	0	0	5	0	0	0	0	0	0	18	10.0	50.0	1.80
10/23	at Miami	-			-												-				-	
10/30	at Philadelphia	-			-												-				-	
11/13	New Orleans	-	-		-				-				-						-		-	
11/20	Cincinnati	-	-		-				-				-			-			-	-	-	
11/28	at Indianapolis	-	-		-				-				-			-			-	-	-	
12/4	at Atlanta	-	-		-				-				-			-			-	-	-	
12/11	Baltimore	-	-		-				-				-			-			-	-	-	
12/18	at Carolina	-	-		-				-				-			-			-	-	-	
12/24	Las Vegas	-	-		-				-				-			-			-	-	-	
1/1	at Baltimore	-	-		-		-		-								-				-	-
1/8	Cleveland	-	-		-		-		-								-				-	-
	2022 TOTALS		68	16	13	2	1	10	13	3	1	24	8	2	0	2	1	2	140	23.5	38.2	2.06

				STEE	LERS 20	22 REGULAR	SEASON SO	CORING DRIVES		
			DRIVE				FIRST			
DATE	OPPONENT	ACQUIRED	START	PLAYS	YARDS	Q TIME	DOWNS	SCORING PLAY	PIT	OPP
09/11	at Cincinnati	Fumble	CIN 34	5	32	Q1 1:57	1	C. Boswell: 20-yard FG	10	3
		Interception	PIT 41	7	59	Q2 4:22	4	N. Harris: 1-yard pass from M. Trubisky	17	3
		Punt	CIN 45	7	15	Q4 2:08	1	C. Boswell: 48-yard FG	20	14
		Punt	PIT 20	8	45	OT[0:56	2	C. Boswell: 53-yard FG	23	20
09/18	New England	Interception	PIT 34	16	48	Q1 7:07	4	Q2: C. Boswell: 36-yard FG	3	3
		Missed FG	PIT 42	7	25	Q3 3:33	2	C. Boswell: 52-yard FG	6	10
		Kickoff	PIT 25	9	75	Q3 2:49	5	Q4: P. Freiermuth: 8-yard pass from M. Trubisky	14	17
09/22	at Cleveland	Kickoff	PIT 25	7	75	Q1 2:59	4	Q2: N. Harris: 5-yard run	7	7
		Kickoff	PIT 25	10	75	Q2 5:08	6	M. Trubisky: 1-yard run	14	13
		Punt	PIT 20	7	63	Q4 1:25	3	C. Boswell: 34-yard FG	17	23
10/02	N.Y. Jets	Kickoff	PIT 25	10	42	Q2 4:07	3	C. Boswell: 51-yard FG	3	10
		Interception	PIT 30	3	29	Q2 0:20	2	C. Boswell: 59-yard FG	6	10
		Interception	NYJ 4	3	4	Q3 1:27	1	K. Pickett: 1-yard run	13	10
		Punt	PIT 18	12	82	Q3 6:31	6	Q4: K. Pickett: 2-yard run	20	10
10/09	at Buffalo	Missed FG	PIT 39	12	50	Q1 6:18	4	C. Boswell: 29-yard FG	3	7
10/16	Tampa Bay	Punt	PIT 34	11	66	Q1 6:24	5	N. Harris: 6-yard pass from K. Pickett	7	0
		Kickoff	PIT 19	12	44	Q2 6:54	3	C. Boswell: 55-yard FG	10	6
		Kickoff	TB 12	4	5	Q3 1:05	0	C. Boswell: 25-yard FG	13	9
		Punt	PIT 29	8	71	Q4 3:43	3	C. Claypool: 6-yard pass from M. Trubisky	20	12
	AVG			8.3	47.6	3:38	3.1			

			(STEELERS O	PPONE	NTS 2022 REC	GULAR SEAS	SON SCORING DRIVES		
DATE	OPPONENT	ACQUIRED	DRIVE Start	PLAYS	YARDS	Q TIME	FIRST DOWNS	SCORING PLAY	PIT	OPP
09/11	at Cincinnati	Kickoff	CIN 25	10	34	Q1 5:26	3	E. McPherson: 59-yard FG	7	3
		Punt	CIN 35	9	57	Q2 3:47	2	E. McPherson: 26-yard FG	17	6
		Punt	PIT 46	9	46	Q3 5:44	4	T. Boyd: 2-yard pass from J. Burrow	17	14
		Punt	CIN 40	9	60	Q4 1:25	5	J. Chase: 6-yard pass from J. Burrow	20	20
09/18	New England	Punt	NE 20	13	71	Q1 6:45	4	N. Folk: 28-yard FG	0	3
		Punt	NE 26	8	74	Q2 2:46	3	N. Agholor: 44-yard pass from M. Jones	3	10
		Muffed Punt	PIT 10	3	10	Q3 1:11	1	D. Harris: 2-yard run	6	17
09/22	at Cleveland	Missed FG	CLE 40	7	60	Q1 3:01	3	A. Cooper: 11-yard pass from J. Brissett	0	7
		Kickoff	CLE 21	12	79	Q2 5:57	6	D. Njoku: 7-yard pass from J. Brissett	7	13
		Punt	CLE 14	14	70	Q3 7:02	4	C. York: 34-yard FG	14	16
		Punt	CLE 20	11	80	Q3 6:35	4	Q4: N. Chubb: 1-yard run	14	23
10/02	N.Y. Jets	Interception	PIT 36	7	16	Q1 3:32	1	G. Zuerlein: 38-yard FG	0	3
		Punt	NYJ 30	9	70	Q1 4:28	4	Q2: Z. Wilson: 2-yard pass from B. Berrios	0	10
		Kickoff	NYJ 19	11	81	Q4 6:05	4	C. Davis: 5-yard pass from Z. Wilson	20	17
		Interception	NYJ 35	10	65	Q4 3:18	5	B. Hall: 2-yard run	20	24
10/09	at Buffalo	Kickoff	BUF 2	3	98	Q1 1:04	1	G. Davis: 98-yard pass from J. Allen	0	7
		Kickoff	BUF 35	7	48	Q1 2:57	2	T. Bass: 35-yard FG	3	10
		Punt	BUF 38	1	62	Q2 0:10	1	G. Davis: 62-yard pass from J. Allen	3	17
		Punt	BUF 47	2	53	Q2 0:33	3	S. Diggs: 15-yard pass from J. Allen	3	24
		Missed FG	BUF 23	8	77	Q2 2:37	4	K. Shakir: 24-yard pass from J. Allen	3	31
		Missed FG	BUF 35	2	65	Q4 0:57	2	J. Cook: 24-yard run	3	38
10/16	Tampa Bay	Kickoff	TB 28	12	60	Q1 4:48	4	R. Succop: 30-yard FG	7	3
		Punt	TB 46	11	45	Q1 5:24	4	Q2: R. Succop: 27-yard FG	7	6
		Punt	TB 49	4	15	Q2 0:23	1	R. Succop: 54-yard FG	10	9
		Kickoff	TB 25	14	69	Q3 6:31	5	R. Succop: 24-yard FG	13	12
		Kickoff	TB 27	14	73	Q4 5:17	5	L. Fournette: 11-yard pass from T. Brady	20	18
	AVG			8.5	59.2	3:45	3.3			

				STEELERS O	PPONE	NTS 2022 REG	ULAR SEA	SON SCORING DRIVES		
			DRIVE				FIRST			
DATE	OPPONENT	ACQUIRED	START		YARDS		DOWNS	SCORING PLAY	PIT	OPP
09/11	at Cincinnati	Kickoff	CIN 25	10	34	Q1 5:26	3	E. McPherson: 59-yard FG	7	3
		Punt	CIN 35	9	57	Q2 3:47	2	E. McPherson: 26-yard FG	17	6
		Punt	PIT 46	9	46	Q3 5:44	4	T. Boyd: 2-yard pass from J. Burrow	17	14
		Punt	CIN 40	9	60	Q4 1:25	5	J. Chase: 6-yard pass from J. Burrow	20	20
09/18	New England	Punt	NE 20	13	71	Q1 6:45	4	N. Folk: 28-yard FG	0	3
		Punt	NE 26	8	74	Q2 2:46	3	N. Agholor: 44-yard pass from M. Jones	3	10
		Muffed Punt	PIT 10	3	10	Q3 1:11	1	D. Harris: 2-yard run	6	17
09/22	at Cleveland	Missed FG	CLE 40	7	60	Q1 3:01	3	A. Cooper: 11-yard pass from J. Brissett	0	7
		Kickoff	CLE 21	12	79	Q2 5:57	6	D. Njoku: 7-yard pass from J. Brissett	7	13
		Punt	CLE 14	14	70	Q3 7:02	4	C. York: 34-yard FG	14	16
		Punt	CLE 20	11	80	Q3 6:35	4	Q4: N. Chubb: 1-yard run	14	23
10/02	N.Y. Jets	Interception	PIT 36	7	16	Q1 3:32	1	G. Zuerlein: 38-yard FG	0	3
		Punt	NYJ 30	9	70	Q1 4:28	4	Q2: Z. Wilson: 2-yard pass from B. Berrios	0	10
		Kickoff	NYJ 19	11	81	Q4 6:05	4	C. Davis: 5-yard pass from Z. Wilson	20	17
		Interception	NYJ 35	10	65	Q4 3:18	5	B. Hall: 2-yard run	20	24
10/09	at Buffalo	Kickoff	BUF 2	3	98	Q1 1:04	1	G. Davis: 98-yard pass from J. Allen	0	7
		Kickoff	BUF 35	7	48	Q1 2:57	2	T. Bass: 35-yard FG	3	10
		Punt	BUF 38	1	62	Q2 0:10	1	G. Davis: 62-yard pass from J. Allen	3	17
		Punt	BUF 47	2	53	Q2 0:33	3	S. Diggs: 15-yard pass from J. Allen	3	24
		Missed FG	BUF 23	8	77	Q2 2:37	4	K. Shakir: 24-yard pass from J. Allen	3	31
		Missed FG	BUF 35	2	65	Q4 0:57	2	J. Cook: 24-yard run	3	38
10/16	Tampa Bay	Kickoff	TB 28	12	60	Q1 4:48	4	R. Succop: 30-yard FG	7	3
		Punt	TB 46	11	45	Q1 5:24	4	Q2: R. Succop: 27-yard FG	7	6
		Punt	TB 49	4	15	Q2 0:23	1	R. Succop: 54-yard FG	10	9
		Kickoff	TB 25	14	69	Q3 6:31	5	R. Succop: 24-yard FG	13	12
		Kickoff	TB 27	14	73	Q4 5:17	5	L. Fournette: 11-yard pass from T. Brady	20	18
10/23	at Miami		-	-	-	-	-	-	-	-
10/30	at Philadelphia	-	-	-	-	-	-	-	-	-
11/13	New Orleans	-	-	-	-	-	-	-	-	-
11/20	Cincinnati	-	-	-	-	-	-		-	-
11/28	at Indianapolis	-	-	-	-	-	-		-	-
12/04	at Atlanta		-	-	-	-	-	-	-	
12/11	Baltimore		-	-	-	-	-	-	-	
12/18	at Carolina		-	-	-	-		-	-	
12/24	Las Vegas	-	-	-	-	-	-	-	-	
01/01	at Baltimore	-	-	-		-	-	-	-	
01/08	Cleveland	-	-	-	-	-	-	-		
	AVG			8.5	59.2	3:45	3.3			
	TOTALS			220	1,538	97:43	85			

STEEL	ERS				(AS OF OCT 18, 2022, 4:14 AM EDT)		2022:	REGULAR SEASON
PLAYS	3		NET Y	ARDS		TIME		
DATE	OPPONENT	PLAYS	DATE	OPPONENT	NET YARDS	DATE	OPPONENT	TIME
9/18	New England	16 (field goal)	10/2	N.Y. Jets	82 (touchdown) [PEN: -5, GROSS: 87]	9/18	New England	7:07 (field goal)
10/9	at Buffalo			at Cleveland	75 (touchdown) [PEN: 0, GROSS: 75]	10/16	Tampa Bay	6:54 (field goal)
10/2	N.Y. Jets	12 (touchdown)	9/22	at Cleveland	75 (touchdown) [PEN: 0, GROSS: 75]	10/2	N.Y. Jets	6:31 (touchdown)
10/9	at Buffalo	12 (downs)	9/18	New England	75 (touchdown) [PEN: 0, GROSS: 75]	10/9	at Buffalo	6:18 (field goal)
10/16	Tampa Bay	12 (field goal)	10/16	Tampa Bay	71 (touchdown) [PEN: 0, GROSS: 71]	9/22	at Cleveland	5:27 (punt)
9/22	at Cleveland	10 (touchdown)	10/9	at Buffalo	60 (missed fg) [PEN: 0, GROSS: 60]	9/11	at Cincinnati	4:22 (touchdown)
9/22	at Cleveland	10 (punt)	9/11	at Cincinnati	59 (touchdown) [PEN: 2, GROSS: 57]	10/23	at Miami	-
9/11	at Cincinnati	8 (field goal)	10/23	at Miami		10/30	at Philadelphia	-
10/23	at Miami		10/30	at Philadelphia		11/13	New Orleans	-
10/30	at Philadelphia		11/13	New Orleans		11/20	Cincinnati	-
11/13	New Orleans		11/20	Cincinnati		11/28	at Indianapolis	-
11/20	Cincinnati		11/28	at Indianapolis		12/4	at Atlanta	-
11/28	at Indianapolis		12/4	at Atlanta		12/11	Baltimore	-
12/4	at Atlanta		12/11	Baltimore		12/18	at Carolina	-
12/11	Baltimore		12/18	at Carolina		12/24	Las Vegas	-
12/18	at Carolina		12/24	Las Vegas		1/1	at Baltimore	-
12/24	Las Vegas	-	1/1	at Baltimore	-	1/8	Cleveland	-
1/1	at Baltimore	-	1/8	Cleveland	-		-	-
1/8	Cleveland	-	-	-		-	-	-

OPPOI	NENT				(AS OF OCT 18, 2022, 4:14 AM EDT)		2021	REGULAR SEASON
PLAYS	3		NET Y	ARDS		TIME		
DATE	OPPONENT	PLAYS	DATE	OPPONENT	NET YARDS	DATE	OPPONENT	TIME
12/19	Tennessee	19 (field goal)	12/5	Baltimore	99 (touchdown) [PEN: 5, GROSS: 94]	12/5	Baltimore	10:27 (touchdown)
1/3	Cleveland	17 (touchdown)	11/21	at L.A. Chargers	98 (touchdown) [PEN: 0, GROSS: 98]	12/19	Tennessee	10:17 (field goal)
12/5	Baltimore	16 (touchdown)	9/12	at Buffalo	91 (touchdown) [PEN: -5, GROSS: 96]	12/26	at Kansas City	8:10 (touchdown)
12/26	at Kansas City	14 (touchdown)	11/8	Chicago	89 (field goal) [PEN: -15, GROSS: 104]	11/28	at Cincinnati	7:35 (touchdown)
11/28	at Cincinnati	14 (touchdown)	10/31	at Cleveland	86 (touchdown) [PEN: 5, GROSS: 81]	10/10	Denver	7:26 (touchdown)
10/10	Denver	14 (touchdown)	11/14	Detroit	85 (touchdown) [PEN: 0, GROSS: 85]	11/21	at L.A. Chargers	6:54 (touchdown)
10/3	at Green Bay	13 (field goal)	11/28	at Cincinnati	84 (touchdown) [PEN: 6, GROSS: 78]	10/31	at Cleveland	6:51 (field goal)
10/3	at Green Bay	13 (touchdown)	9/19	Las Vegas	82 (touchdown) [PEN: 0, GROSS: 82]	9/19	Las Vegas	6:23 (field goal)
9/19	Las Vegas	13 (field goal)	12/9	at Minnesota	78 (touchdown) [PEN: -10, GROSS: 88]	9/26	Cincinnati	6:13 (field goal)
10/31	at Cleveland	13 (field goal)	10/3	at Green Bay	76 (field goal) [PEN: 5, GROSS: 71]	10/3	at Green Bay	5:54 (punt)
9/12	at Buffalo	13 (touchdown)	1/3	Cleveland	76 (touchdown) [PEN: 26, GROSS: 50]	9/12	at Buffalo	5:39 (touchdown)
11/14	Detroit	12 (field goal)	10/10	Denver	75 (touchdown) [PEN: -10, GROSS: 85]	12/9	at Minnesota	5:19 (touchdown)
12/9	at Minnesota	12 (touchdown)	10/17	Seattle	75 (touchdown) [PEN: 3, GROSS: 72]	10/17	Seattle	5:05 (touchdown)
11/21	at L.A. Chargers	12 (touchdown)	9/26	Cincinnati	75 (touchdown) [PEN: 15, GROSS: 60]	11/8	Chicago	4:59 (field goal)
11/8	Chicago	12 (field goal)	12/26	at Kansas City	74 (touchdown) [PEN: 0, GROSS: 74]	1/3	Cleveland	4:38 (touchdown)
11/21	at L.A. Chargers	12 (touchdown)	1/9	at Baltimore	68 (touchdown) [PEN: 0, GROSS: 68]	11/14	Detroit	4:22 (punt)
10/17	Seattle	10 (touchdown)	12/19	Tennessee	65 (downs) [PEN: 0, GROSS: 65]	1/9	at Baltimore	4:13 (interception)
9/26	Cincinnati	10 (field goal)			-			
1/9	at Baltimore	8 (interception)			-			
1/9	at Baltimore	8 (field goal)			-			

DATE	OPPONENT	OFFENSE	DEFENSE
09/11	at Cincinnati	FG - 20 yards	FG - 26 yards
		TD - Pass	TD - Pass
			Downs
			TD - Pass
			Missed FG
09/18	New England	FG - 36 yards	FG - 28 yards
		TD - Pass	TD - Run
			End of Game
09/22	at Cleveland	TD - Run	TD - Pass
		TD - Run	TD - Pass
		FG - 34 yards	FG - 34 yards
			TD - Run
10/02	N.Y. Jets	TD - Run	TD - Pass
		TD - Run	TD - Pass
			TD - Run
10/09	at Buffalo	FG - 29 yards	Missed FG
		Missed FG	FG - 35 yards
		Downs	TD - Pass
		Downs	Fumble
10/16	Tampa Bay	TD - Pass	FG - 30 yards
		FG - 25 yards	FG - 27 yards
		TD - Pass	FG - 24 yards TD - Pass
10/00	at Miami		ID-Pass
10/23		-	-
10/30	at Philadelphia	-	-
11/13	New Orleans	=	-
11/20	Cincinnati	-	=
11/28	at Indianapolis	-	-
12/04	at Atlanta	-	-
12/11	Baltimore	-	-
12/18	at Carolina	-	-
12/24	Las Vegas	-	-
01/01	at Baltimore	-	-
01/08	Cleveland	-	-

	OFFENSE	DEFENSE
Inside the 20	16	23
Scores	13	18
Touchdowns	8	11
Field Goals	5	7
Total Points in 20	72	96
Fumbles	0	1
Interceptions	0	0
Missed Field Goals	1	2
Lost on Downs	2	1
End of Half/Game	0	1
TDs Outside	0	5
Red-Zone Percentage	50.0	47.8

	STEELERS 2022 REGULAR SEASON INSIDE 20 EFFICIENCY																	
								STEE	LERS									
						Miss			Blk/				D	rive End	s		Score	
Date	Opponent	Pos	TD	PAT	2-Pt.	PAT	FG	FGA	MFG	INT	Fum	Dwns	Half	Game	Pts	TD%	Pct.	Pts/Poss
09/11	at Cincinnati	2	1	1	0	0	1	1	0	0	0	0	0	0	10	50.0	100.0	5.0
09/18	New England	2	1	0	1	0	1	1	0	0	0	0	0	0	11	50.0	100.0	5.5
09/22	at Cleveland	3	2	2	0	0	1	1	0	0	0	0	0	0	17	66.7	100.0	5.7
10/02	N.Y. Jets	2	2	2	0	0	0	0	0	0	0	0	0	0	14	100.0	100.0	7.0
10/09	at Buffalo	4	0	0	0	0	1	2	1	0	0	2	0	0	3	0.0	25.0	0.8
10/16	Tampa Bay	3	2	2	0	0	1	1	0	0	0	0	0	0	17	66.7	100.0	5.7
10/23	at Miami			-	-	-			-			-	-	-				
10/30	at Philadelphia			-	-	-			-			-	-	-		-		
11/13	New Orleans		-	-	-	-	-	-	-		-	-	-	-	-	-	-	-
11/20	Cincinnati			-	-	-			-			-	-	-				
11/28	at Indianapolis		-	-	-	-	-	-	-		-	-	-	-	-	-	-	-
12/04	at Atlanta		-	-	-	-	-	-	-			-	-	-		-	-	-
12/11	Baltimore			-	-	-			-		-	-	-	-	-			
12/18	at Carolina		-	-	-	-	-	-	-		-	-	-	-	-	-	-	-
12/24	Las Vegas			-	-				-			-		-		-		
01/01	at Baltimore			-	-	-			-			-	-	-		-	-	
01/08	Cleveland			-	-				-			-		-		-		
	TOTALS	16	8	7	1	0	5	6	1	0	0	2	0	0	72	50.0	81.3	4.5

	OPPONENT 2022 REGULAR SEASON INSIDE 20 EFFICIENCY																	
							-	OPPO										
						Miss			Blk/				Dı	ive En	ds		Score	
Date	Opponent	Pos	TD	PAT	2-Pt.	PAT	FG	FGA	MFG	INT	Fum	Dwns	Half	Game	Pts	TD%	Pct.	Pts/Poss
09/11	at Cincinnati	5	2	0	1	1	1	2	1	0	0	1	0	0	17	40.0	60.0	3.4
09/18	New England	3	1	1	0	0	1	1	0	0	0	0	0	1	10	33.3	66.7	3.3
09/22	at Cleveland	4	3	2	0	1	1	1	0	0	0	0	0	0	23	75.0	100.0	5.8
10/02	N.Y. Jets	3	3	3	0	0	0	0	0	0	0	0	0	0	21	100.0	100.0	7.0
10/09	at Buffalo	4	1	1	0	0	1	2	1	0	1	0	0	0	10	25.0	50.0	2.5
10/16	Tampa Bay	4	1	0	0	0	3	3	0	0	0	0	0	0	15	25.0	100.0	3.8
10/23	at Miami			-												-		-
10/30	at Philadelphia			-												-		-
11/13	New Orleans			-												-		-
11/20	Cincinnati			-												-		-
11/28	at Indianapolis			-												-		-
12/04	at Atlanta															-		-
12/11	Baltimore															-		-
12/18	at Carolina															-		-
12/24	Las Vegas	-						-	-									-
01/01	at Baltimore	-						-	-									-
01/08	Cleveland															-		-
	TOTALS	23	11	7	1	2	7	9	2	0	1	1	0	1	96	47.8	78.3	4.2

									022 RE	GULA	R SEA	SON	YARDS	GAIN	D BY	DOWN									
							STEE	_											OPPO						
	-		ST DO		_	ID DOI		_	RD DO			TH DO			T DO			ID DO		_	RD DO			TH DO	
Date	Opponent	Att	Yds	Avg	Att	Yds	Avg	Att		Avg	Att		Avg	Att		Avg	Att	Yds	Avg	Att		Avg	Att		
09/11	at Cincinnati	26	123	4.7	20	85	4.3	15	59	3.9	0	0	0.0	43	166	3.9	32	146	4.6	16	89	5.6	3	31	10.3
09/18	New England	24	107	4.5	19	84	4.4	15	52	3.5	0	0	0.0	26	131	5.0	23	107	4.7	17	138	8.1	0	0	0.0
09/22	at Cleveland	28	177	6.3	18	116	6.4	9	15	1.7	0	0	0.0	29	174	6.0	22	119	5.4	16	70	4.4	4	13	3.3
10/02	N.Y. Jets	29	162	5.6	18	77	4.3	12	59	4.9	1	2	2.0	27	91	3.4	24	126	5.3	15	109	7.3	1	22	22.0
10/09	at Buffalo	34	201	5.9	20	84	4.2	15	79	5.3	3	0	0.0	27	243	9.0	18	111	6.2	9	198	22.0	0	0	0.0
10/16	Tampa Bay	23	69	3.0	22	64	2.9	15	136	9.1	1	1	1.0	29	115	4.0	23	143	6.2	14	37	2.6	2	9	4.5
10/23	at Miami		-			-			-			-			-			-			-			-	
10/30	at Philadelphia					-									-									-	
11/13	New Orleans														-									-	
11/20	Cincinnati																								
11/28	at Indianapolis					-									-									-	
12/04	at Atlanta														-									-	
12/11	Baltimore																								
12/18	at Carolina					-									-									-	
12/24	Las Vegas					-									-									-	
01/01	at Baltimore					-			-						-			-						-	
01/08	Cleveland														-									-	
	TOTALS	164	839	5.1	117	510	4.4	81	400	4.9	5	3	0.6	181	920	5.1	142	752	5.3	87	641	7.4	10	75	7.5

STEELERS 2022 REGULAR SEASON THIRD DOWN EFFICIENCY													
						EELERS							
Date	Opponent	3rd & 1	3rd & 2	3rd & 3	3rd & 4	3rd & 5	3rd & 6	3rd & 7	3rd & 8	3rd & 9	3rd & 10+	Total	
09/11	at Cincinnati	1/1	2/4	0/1	0/2	1/2	0/0	0/0	0/1	0/0	0 / 4	4 / 15	
09/18	New England	3/3	0/1	2/2	1/3	0/0	0/0	0/1	0/2	0/0	2/3	8 / 15	
09/22	at Cleveland	0/0	0/0	0/2	0/0	0/3	0/0	0/0	0/1	1/1	0/2	1/9	
10/02	N.Y. Jets	1/2	0/0	1/1	2/3	0 / 1	1/1	0/0	1/2	0/0	0/2	6 / 12	
10/09	at Buffalo	0/0	0/0	1/1	1/2	1/1	0/3	0/0	1/3	0/1	1/4	5 / 15	
10/16	Tampa Bay	0/0	0/0	0/0	1/1	0/3	2/2	0/1	0/1	0/0	4/7	7 / 15	
10/23	at Miami	-	-	-	-	-	-	-	-	-	-		
10/30	at Philadelphia	-	-	-	-	-	-		-	-	-		
11/13	New Orleans	-	-	-	-	-	-		-	-	-		
11/20	Cincinnati	-	-	-	-	-	-		-	-	-		
11/28	at Indianapolis	-	-	-	-	-	-		-	-	-		
12/04	at Atlanta	-	-	-	-	-	-		-	-	-		
12/11	Baltimore	-	-	-	-	-	-	-	-	-	-		
12/18	at Carolina	-	-	-	-	-	-	-	-	-	-		
12/24	Las Vegas	-	-	-	-	-	-		-	-	-		
01/01	at Baltimore	-	-	-	-	-	-	-	-	-	-		
01/08	Cleveland	-	-	-	-	-	-	-	-	-	-	-	
	TOTALS	5/6	2/5	4/7	5 / 11	2 / 10	3/6	0/2	2 / 10	1/2	7 / 22	31 / 81	
		83.3%	40.0%	57.1%	45.5%	20.0%	50.0%	0.0%	20.0%	50.0%	31.8%	38.3%	
		3RD &	1-3: 11 / 18 :	61.1%	3RD &	4-6: 10 / 27 :	37.0%	31	RD & 7-10+:	0 / 36 = 27.	8%		

			OPF	PONENT 202	2 REGULAR S	EASON THIE	D DOWN EFF	ICIENCY				
					OP	PONENT						
Date	Opponent	3rd & 1	3rd & 2	3rd & 3	3rd & 4	3rd & 5	3rd & 6	3rd & 7	3rd & 8	3rd & 9	3rd & 10+	Total
09/11	at Cincinnati	1/1	2/2	1/2	1/2	2/2	0/2	1/1	0/2	0/0	0/2	8 / 16
09/18	New England	1/1	2/3	2/2	1/1	0/2	0/0	2/2	0/1	1/2	0/3	9 / 17
09/22	at Cleveland	3 / 5	0/1	1/2	1/1	0/0	0/0	0/0	0/1	1/2	0 / 4	6 / 16
10/02	N.Y. Jets	0/0	0/0	0/0	0/0	3/3	2/3	1/2	0/1	0/1	0/5	6 / 15
10/09	at Buffalo	0/0	0/0	0/0	2/3	1/2	0/0	0/0	0/0	0/1	2/3	5/9
10/16	Tampa Bay	1/3	2/3	0/0	1/2	0/0	0/0	0 / 1	0/0	0/1	0 / 4	4 / 14
10/23	at Miami	-	-	-	-	-	-		-	-	-	
10/30	at Philadelphia	-	-	-	-	-	-	-	-	-	-	
11/13	New Orleans	-			-	-	-			-	-	
11/20	Cincinnati	-		-	-	-	-			-	-	
11/28	at Indianapolis	-	-	-	-	-	-	-	-	-	-	
12/04	at Atlanta	-			-	-	-			-	-	
12/11	Baltimore	-			-	-	-			-	-	
12/18	at Carolina	-	-	-	-	-	-	-	-	-	-	
12/24	Las Vegas	-	-		-	-	-		-	-	-	
01/01	at Baltimore	-	-	-	-	-	-	-	-	-	-	
01/08	Cleveland	-	-	-	-	-	-	-	-	-	-	
	TOTALS	6 / 10	6/9	4/6	6/9	6/9	2/5	4/6	0/5	2/7	2 / 21	38 / 87
		60.0%	66.7%	66.7%	66.7%	66.7%	40.0%	66.7%	0.0%	28.6%	9.5%	43.7%
		3RD &	1-3: 16 / 25 :	= 64.0%	3RD &	4-6: 14 / 23 :	60.9%	3	RD & 7-10+:	8 / 39 = 20.5	5%	

				2022	REGULAR S	EASON FOU	RTH DOWN	EFFICIENCY					
				STEE	LERS					OPPO	NENT		
Date	Opponent	4th & 1	4th & 2	4th & 3	4th & 4	4th & 5+	Total	4th & 1	4th & 2	4th & 3	4th & 4	4th & 5+	Total
09/11	at Cincinnati	0/0	0/0	0/0	0/0	0/0	0/0	1/1	0 / 1	0/0	0/0	0/1	1/3
09/18	New England	0/0	0/0	0/0	0/0	0/0	0/0	0/0	0/0	0/0	0/0	0/0	0/0
09/22	at Cleveland	0/0	0/0	0/0	0/0	0/0	0/0	3/3	0/1	0/0	0/0	0/0	3 / 4
10/02	N.Y. Jets	1/1	0/0	0/0	0/0	0/0	1/1	0/0	0/0	0/0	0/0	1/1	1/1
10/09	at Buffalo	0/0	0/0	0/0	0/0	0/3	0/3	0/0	0/0	0/0	0/0	0/0	0/0
10/16	Tampa Bay	1/1	0/0	0/0	0/0	0/0	1/1	2/2	0/0	0/0	0/0	0/0	2/2
10/23	at Miami	-	-	-	-	-		-	-	-		-	
10/30	at Philadelphia	-	-	-	-				-	-		-	-
11/13	New Orleans	-	-	-	-	-	-	-	-	-	-	-	-
11/20	Cincinnati	-	-	-	-	-		-	-	-	-	-	
11/28	at Indianapolis	-	-	-					-	-		-	-
12/04	at Atlanta	-	-	-	-	-	-	-	-	-	-	-	-
12/11	Baltimore	-	-	-	-	-		-	-	-	-	-	
12/18	at Carolina	-	-	-	-				-	-			-
12/24	Las Vegas	-	-	-	-		-	-	-	-	-	-	-
01/01	at Baltimore	-	-	-	-	-	-	-	-	-	-	-	-
01/08	Cleveland	-	-	-	-	-		-	-	-		-	-
	TOTALS	2/2	0/0	0/0	0/0	0/3	2/5	6/6	0/2	0/0	0/0	1/2	7 / 10
		100.0%	0.0%	0.0%	0.0%	0.0%	40.0%	100.0%	0.0%	0.0%	0.0%	50.0%	70.0%





					(AS O	F OCT 18, 2022, 4:14 AM EDT)			202	22 : F	REG	ULA	R SE	AS	NC
DATE	OPPONENT	TT	SOLO	ASST	SACKS	SACK YDS	INTS	INT YDS	PD	DTD	DS	TFL	QBH	FF	FR
9/11	at Cincinnati	87	58	29	7	39.0	4	31.0	9	1	0	9	11	2	1
9/18	New England	65	34	31	0	0.0	1	13.0	5	0	0	1	3	0	0
9/22	at Cleveland	75	48	27	2	15.0	0	0.0	4	0	0	3	4	0	0
10/2	N.Y. Jets	63	35	28	1	4.0	2	60.0	4	0	0	5	6	0	0
10/9	at Buffalo	39	27	12	0	0.0	1	0.0	8	0	0	2	1	1	1
10/16	Tampa Bay	65	46	19	2	14.0	0	0.0	4	0	0	4	5	1	0
10/23	at Miami		-			-						-			-
10/30	at Philadelphia					-						-			-
11/13	New Orleans					-						-			-
11/20	Cincinnati		-		-	-						-		-	
11/28	at Indianapolis		-		-	-						-		-	
12/4	at Atlanta		-		-	-						-		-	
12/11	Baltimore		-		-	-						-		-	
12/18	at Carolina		-		-	-						-		-	
12/24	Las Vegas		-		-	-						-		-	
1/1	at Baltimore		-		-	-	-					-		-	
1/8	Cleveland		-		-	-						-		-	-
	2022 TOTALS	394	248	146	12	72.0	8	104.0	34	1	0	24	30	4	2

	AMERICAN FOO	TBALL CONFERENCE	E			
		OFFENSE			DEFENSE	
a tri	TOTAL	RUSH	PASS	TOTAL	RUSH	PASS
Baltimore Ravens	4	2 5	6	13 *1	*1	16 *1
Buffalo Bills		5 11	5 4	^1 9	6 3	13
Cleveland Browns	10	3	15	3	5	3
Denver Broncos		7	10	4	8	4
Houston Texans		16	16	15	15	11
Indianapolis Colts	8	*1	14	8	4	10
Jacksonville Jaguars		10	12	10	12	9
Kansas City Chiefs		8	2	14	10	14
Las Vegas Raiders	5	13	3	6	9	7
Los Angeles Chargers		9	*1	11	14	6
Miami Dolphins		15	9	7	7	8
New England Patriots		6	7	2	11	2
New York Jets		12	11	16	13	15
Pittsburgh Steelers	12	14 4	8	12	16	5
Tennessee Titans	-	TBALL CONFERENCE	13	5	2	12
	NATIONAL POO	OFFENSE	-		DEFENSE	
	TOTAL	RUSH	PASS	TOTAL	RUSH	PASS
Arizona Cardinals	4	4	5	7	11	4
Atlanta Falcons	14	16	8	13	15	9
Carolina Panthers	15	12	13	*1	10	2
Chicago Bears	12	7	14	3	12	*1
Dallas Cowboys	*1	3	2	10	8	10
Detroit Lions		11	9	15	16	13
Green Bay Packers		10	4	5	7	5
Los Angeles Rams	5	14	3	9	3	12
Minnesota Vikings		9	6	16	14 2	14 7
New Orleans Saints		13	16 15	4 11	13	8
New York Giants Philadelphia Eagles		*1	12	6	6	6
San Francisco 49ers		2	7	2	4	3
Seattle Seahawks	9	5	11	14	9	16
Tampa Bay Buccaneers	2	15	*1	8	*1	11
					_	
Washington Commanders		6	10	12	5	15
Washington Commanders		OOTBALL LEAGUE	10	12		15
Washington Commanders	NATIONAL F	OOTBALL LEAGUE OFFENSE			DEFENSE	
	NATIONAL F	OOTBALL LEAGUE OFFENSE RUSH	PASS	TOTAL	DEFENSE RUSH	PASS
Arizona Cardinals	NATIONAL F	OOTBALL LEAGUE OFFENSE RUSH 10	PASS 10	TOTAL 11	DEFENSE	PASS 7
Arizona Cardinals	NATIONAL F	OOTBALL LEAGUE OFFENSE RUSH	PASS	TOTAL 11 26	DEFENSE RUSH 20	PASS
Arizona Cardinals	NATIONAL F TOTAL 8 29 6	OFFENSE RUSH 10 31	PASS 10 16	TOTAL 11	DEFENSE RUSH 20 27	PASS 7 18
Arizona Cardinals	NATIONAL F TOTAL 8 29 6 5	OOTBALL LEAGUE OFFENSE RUSH 10 31	PASS 10 16 13	TOTAL 11 26 25	DEFENSE RUSH 20 27 *1	PASS 7 18 32
Arizona Cardinals Atlanta Falcons Baltimore Ravens Buffalo Bills	NATIONAL F TOTAL 8 29 6 5 30	OFFENSE RUSH 10 31 3 6 20	PASS 10 16 13 9 29 30	TOTAL 11 26 25 *1	DEFENSE RUSH 20 27 *1 13 18 23	PASS 7 18 32 *1
Arizona Cardinals Atlanta Falcons Baltimore Ravens Buffalo Bills Carolina Panthers	NATIONAL E TOTAL 8 29 6 5 30 24 13	OTBALL LEAGUE OFFENSE RUSH 10 31 3 6 20 14 23	PASS 10 16 13 9 29 30 7	TOTAL 11 26 25 *1 2 6 18	DEFENSE RUSH 20 27 *1 13 18 23 5	PASS 7 18 32 *1 4 T 3 26
Arizona Cardinals Atlanta Falcons Baltimore Ravens Buffalo Bills Carolina Panthers Chicago Bears Cincinnati Bengals Cleveland Browns	NATIONAL B TOTAL 8 29 6 5 30 24 13 18	OFFENSE RUSH 10 31 3 6 20 14 23 4	PASS 10 16 13 9 29 30 7 27	TOTAL 11 26 25 *1 2 6 18	DEFENSE RUSH 20 27 *1 13 18 23 5	PASS 7 18 32 *1 4 T 3 26 5
Arizona Cardinals Atlanta Falcons Baltimore Ravens Buffalo Bills Carolina Panthers Chicago Bears Cincinnati Bengals Cleveland Browns Dallas Cowboys	NATIONAL B TOTAL 8 29 6 5 30 24 13 18 *1	OOTBALL LEAGUE OFFENSE RUSH 10 31 3 6 20 14 23 4	PASS 10 16 13 9 29 30 7 27 27	TOTAL 11 26 25 *1 2 6 18 5 T 19	DEFENSE RUSH 20 27 *1 13 18 23 5 12	PASS 7 18 32 *1 4 T 3 26 5 20
Arizona Cardinals Atlanta Falcons Baltimore Ravens Buffalo Bills Carolina Panthers Chicago Bears Cincinnati Bengals Cleveland Browns Dallas Cowboys Denver Broncos	NATIONAL B TOTAL 8 29 6 5 30 24 13 18 *1 19	COOTBALL LEAGUE OFFENSE RUSH 10 31 3 6 20 114 23 4 9 13	PASS 10 16 13 9 29 30 7 27 2 19	TOTAL 11 26 25 *1 2 6 18 5 T 19 8	DEFENSE RUSH 20 27 *1 13 18 23 5 12 16 15	PASS 7 18 32 *1 4 T 3 26 5 20 8
Arizona Cardinals Atlanta Falcons Baltimore Ravens Buffalo Bills Carolina Panthers Chicago Bears Chicago Bears Cleveland Browns Dallas Cowboys Denver Broncos Detroit Lions	NATIONAL F TOTAL 8 29 6 5 30 24 13 18 *1 19 22	OOTBALL LEAGUE OFFENSE RUSH 10 31 3 6 20 14 23 4 9 13 19	PASS 10 16 13 9 29 30 7 27 2 19	TOTAL 11 26 25 *1 2 6 18 5 T 19 8 29	DEFENSE RUSH 20 27 *1 13 18 23 5 12 16 15 28	PASS 7 18 32 *1 4 T 3 26 5 20 8 24
Arizona Cardinals Atlanta Falcons Baltimore Ravens Buffalo Bills Carolina Panthers Chicago Bears Cincinnati Bengals Cleveland Browns Dallas Cowboys Denver Broncos Detroit Lions Green Bay Packers	NATIONAL F TOTAL 8 29 6 5 30 24 13 18 *1 19 22 10	OOTBALL LEAGUE OFFENSE RUSH 10 31 3 6 20 14 23 4 9 13 19 18	PASS 10 16 13 9 29 30 7 27 2 19 18 8	TOTAL 11 26 25 *1 2 6 18 5 T 19 8 29 9	DEFENSE RUSH 20 27 *1 13 18 23 5 12 16 15 28	PASS 7 18 32 *1 4 T 3 26 5 20 8 24 10
Arizona Cardinals Atlanta Falcons Baltimore Ravens Buffalo Bills Carolina Panthers Chicago Bears Cincinnati Bengals Cleveland Browns Dallas Cowboys Denver Broncos Detroit Lions Green Bay Packers Houston Texans	NATIONAL F TOTAL 8 29 6 5 30 24 13 18 *1 19 22 10 32	OOTBALL LEAGUE OFFENSE RUSH 10 31 3 6 20 14 23 4 9 13 19	PASS 10 16 13 9 29 30 7 27 2 19	TOTAL 11 26 25 *1 2 6 18 5 T 19 8 29	DEFENSE RUSH 20 27 *1 13 18 23 5 12 16 15 28	PASS 7 18 32 *1 4 T 3 26 5 20 8 24
Arizona Cardinals Atlanta Falcons Baltimore Ravens Buffalo Bills Carolina Panthers Chicago Bears Cincinnati Bengals Cleveland Browns Dallas Cowboys Denver Broncos Detroit Lions Green Bay Packers Houston Texans Indianapolis Colts	NATIONAL 6 TOTAL 8 29 6 5 30 24 13 18 *1 19 22 10 32 16	OOTBALL LEAGUE OFFENSE RUSH 10 31 3 6 20 14 23 4 9 13 19 18	PASS 10 16 13 9 29 30 7 27 2 19 18 8 28	TOTAL 11 26 25 *1 2 6 18 5 T 19 8 29 9 31	DEFENSE RUSH 20 27 *1 13 18 23 5 12 16 15 28 11 31	PASS 7 18 32 *1 4 T 3 26 5 20 8 24 10 23
Arizona Cardinals Atlanta Falcons Baltimore Ravens Buffalo Bills Carolina Panthers Chicago Bears Cincinnati Bengals Cleveland Browns Dallas Cowboys Denver Broncos Detroit Lions Green Bay Packers Houston Texans	NATIONAL F TOTAL 8 29 6 5 30 24 13 18 *1 19 22 10 32 16 27	OOTBALL LEAGUE OFFENSE RUSH 10 31 3 6 20 14 23 4 9 13 19 18 32 2	PASS 10 16 13 9 29 30 7 27 2 19 18 8 28 26	TOTAL 11 26 25 *1 2 6 18 5 T 19 8 29 9 31	DEFENSE RUSH 20 27 *1 13 18 23 5 12 16 15 28 11 31	PASS 7 18 32 *1 4 T 3 26 5 20 8 24 10 23 19
Arizona Cardinals Atlanta Falcons Baltimore Ravens Butifalo Bills Carolina Panthers Chicago Bears Cincinnati Bengals Cleveland Browns Dallas Cowboys Denver Broncos Detroit Lions Green Bay Packers Houston Texans Indianapolis Colts Jacksonville Jaguars	NATIONAL F TOTAL 8 29 6 5 30 24 13 18 **1 19 22 10 32 16 27 3	COTBALL LEAGUE OFFENSE RUSH 10 31 3 6 20 14 23 4 9 13 19 18 32 2 2 22	PASS 10 16 13 9 29 30 7 27 2 19 18 8 28 28 26 22	TOTAL 11 26 25 *1 2 6 18 5 T 19 8 29 9 31 16 20	DEFENSE RUSH 20 27 *1 13 18 23 5 12 16 15 28 11 31 10 23 3	PASS 7 18 32 *1 4 T 3 26 5 20 8 24 10 23 19 T 17
Arizona Cardinals Atlanta Falcons Baltimore Ravens Buffalo Bills Carolina Panthers Chicago Bears Cincinnati Bengals Cleveland Browns Dallas Cowboys Denver Broncos Detroit Lions Green Bay Packers Houston Texans Indianapolis Colts Jacksorville Jaguars Kansas City Chiefs	NATIONAL F TOTAL 8 29 6 5 30 24 13 18 *1 19 22 10 32 16 27 3 11 4	**************************************	PASS 10 16 13 9 29 30 7 27 2 19 18 8 28 26 22 4 6 2	TOTAL 11 26 25 *1 2 6 18 5 T 19 8 29 9 31 16 20 27 14 T 23	DEFENSE 8USH 20 277 *11 13 18 23 3 5 112 116 115 28 111 11 31 110 23 3 21	PASS 7 18 32 *1 4 T 26 5 20 8 8 24 10 23 19 T 17 27 13 12
Arizona Cardinals Atlanta Falcons Baltimore Ravens Buffalo Bills Carolina Panthers Chicago Bears Cincinnati Bengals Cleveland Browns Dallas Cowboys Denver Broncos Detroit Lions Green Bay Packers Houston Texans Indianapolis Colts Jacksowille Jaguars Kansas City Chiefs Las Vegas Raiders Los Angeles Chargers Los Angeles Chargers Los Angeles Rams	NATIONAL F TOTAL 8 29 6 5 30 24 13 18 **1 19 22 10 32 16 27 3 11 4 9	OOTBALL LEAGUE OFFENSE RUSH 10 31 3 6 20 14 23 4 9 13 19 18 32 2 22 22 16 28 21 16 28	PASS 10 16 13 9 29 30 7 27 2 19 18 8 28 26 22 4 6 6 2 5	TOTAL 11 26 25 *1 2 6 18 5 T 19 8 29 9 31 16 20 27 14 T 23	DEFENSE 8USH 20 277 *11 13 18 23 3 5 12 16 15 28 111 13 1 10 23 3 21 19 3 3 6 6	PASS 7 18 32 *1 4 T 3 26 5 20 8 24 10 23 17 7 7 17 27 13 12 22
Arizona Cardinals Atlanta Falcons Baltimore Ravens Buffalo Bills Carolina Panthers Chicago Bears Cincinnati Bengals Cleveland Browns Dallas Cowboys Denver Broncos Detroit Lions Green Bay Packers Houston Texans Indianapolis Colts Jacksonville Jaguars Kanass City Chiefs Las Vegas Raiders Los Angeles Chargers Los Angeles Chargers Los Angeles Rams Miami Dolphins	NATIONAL F TOTAL 8 29 6 5 30 24 13 18 *1 19 22 10 32 16 27 3 11 4 9 25	ODTRALL LEAGUE OFFENSE RUSH 10 31 3 6 20 14 9 13 19 18 32 2 22 16 28 21 25 30	PASS 10 16 13 9 29 30 7 27 21 18 8 28 26 22 4 6 2 5 17	TOTAL 11 26 25 *1 2 6 18 5 T 19 8 29 9 31 16 20 27 14 T 23 17	DEFENSE RUSH 20 27 *1 13 18 23 3 5 12 16 16 15 28 11 10 23 21 19 30 6 6 14	PASS 7 18 32 *1 4 1 3 26 5 20 8 24 10 23 19 7 7 27 13 12 22 16
Arizona Cardinals Atlanta Falcons Baltimore Ravens Buffalo Bills Carolina Panthers Chicago Bears Chicago Bears Cleveland Browns Dallas Cowboys Denver Broncos Detroit Lions Green Bay Packers Houston Texans Indianapolis Cotts Jacksonville Jaguars Kansas City Chiefs Las Vegas Raiders Los Angeles Rams Miami Dolphins Minnesota Vikings	NATIONAL F TOTAL 8 29 6 5 30 24 13 18 *1 19 22 10 32 16 27 3 11 4 9 25 12	COTBALL LEAGUE OFFENSE RUSH 10 31 3 6 20 14 23 4 9 13 19 18 32 2 22 26 26 28 21 25 30 17	PASS 10 16 13 9 30 7 27 2 19 18 8 28 26 22 4 6 2 5 17	TOTAL 11 26 25 *1 2 6 18 5 T 19 8 29 9 31 16 20 27 14 T 23 17 15 30	DEFENSE RUSH 20 27 *11 13 18 23 5 12 16 15 28 11 31 10 23 21 19 30 6 14 44 26	PASS 7 18 32 *1 4 T 3 26 5 20 8 24 10 23 19 T 17 27 13 12 22 16 28
Arizona Cardinals Atlanta Falcons Baltimore Ravens Buffalo Bills Carolina Panthers Chicago Bears Cincinnati Bengals Cleveland Browns Dallas Cowboys Denver Broncos Detroit Lions Green Bay Packers Houston Texans Indianapolis Colts Jacksorville Jaguars Kansas City Chiefs Las Vegas Raiders Los Angeles Chargers Los Angeles Chargers Los Angeles Rams Miami Dolphins Minnesota Vikings New England Patriots	NATIONAL F TOTAL 8 29 6 5 30 24 13 18 **1 19 22 16 27 3 11 4 9 25 12 15	OTBALL LEAGUE OFFENSE RUSH 10 31 3 6 20 144 23 4 9 13 19 18 32 2 22 22 16 28 21 16 28 21 25 30 17	PASS 10 16 13 9 29 30 7 27 2 19 18 8 28 26 22 4 6 6 2 5 17 11 14	TOTAL 11 26 25 *1 2 6 18 5 T 19 8 29 9 31 16 20 27 14 T 23 17 15 30 4	DEFENSE RUSH 20 277 *11 13 18 23 55 112 16 15 28 111 31 10 23 21 19 30 6 14 26 22	PASS 7 18 32 *1 4 1 3 26 5 20 8 24 10 23 19 7 17 27 13 12 22 16 28 2 2
Arizona Cardinals Atlanta Falcons Baltimore Ravens Buffalo Bills Carolina Panthers Chicago Bears Cincinnati Bengals Cleveland Browns Dallas Cowboys Denver Broncos Detroit Lions Green Bay Packers Houston Texans Indianapolis Colts Jacksonville Jaguars Kanasa City Chiefs Las Vegas Raiders Los Angeles Chargers Los Angeles Rams Miami Dolphins Minnesota Vikings New Cnjeand Patriots New Orleans Saints	NATIONAL F TOTAL 8 29 6 5 30 24 13 18 *1 19 22 10 32 16 27 3 11 4 9 25 12 12 12 28	COTBALL LEAGUE OFFENSE RUSH 10 31 3 6 20 14 9 13 19 18 32 2 22 21 6 28 21 25 30 17 8	PASS 10 10 16 13 30 9 29 30 0 7 7 2 2 19 9 18 8 28 26 22 4 4 6 6 2 5 17 11 14 32	TOTAL 11 26 25 *1 2 6 18 5 T 19 8 29 9 31 16 20 27 14 T 23 17 15 30 4 7	DEFENSE 8USH 20 27 1 13 18 23 3 12 16 16 15 28 11 10 23 21 19 30 6 6 14 26 22 4	PASS 7 18 32 *1 4 1 3 26 5 20 8 24 10 23 19 7 7 27 13 12 22 22 16 28 2 14
Arizona Cardinals Atlanta Falcons Baltimore Ravens Buffalo Bills Carolina Panthers Chicago Bears Chicago Bears Cleveland Browns Dallas Cowboys Dehroet Broncos Detroit Lions Green Bay Packers Indianapolis Colts Jacksonville Jaguars Kansas City Chiefs Las Vegas Raiders Los Angeles Chargers Los Angeles Chargers Lios Angeles Rams Miami Dolphins Minnesota Vikings New England Patriots New Orleans Saints New Orleans Saints New York Giants	NATIONAL F TOTAL 8 29 6 5 30 24 13 18 *1 19 22 10 32 16 27 3 11 4 9 25 12 15 28	OTBALL LEAGUE OFFENSE RUSH 10 31 3 6 20 144 23 4 9 13 19 18 32 2 22 22 16 28 21 16 28 21 25 30 17	PASS 10 16 13 9 29 30 7 27 2 19 18 8 28 26 22 4 6 6 2 5 17 11 14	TOTAL 11 26 25 *1 2 6 18 5 T 19 8 29 9 31 16 20 27 14 T 23 17 15 30 4	DEFENSE RUSH 20 277 *11 13 18 23 55 112 16 15 28 111 31 10 23 21 19 30 6 14 26 22	PASS 7 18 32 *1 4 1 3 26 5 20 8 24 10 23 19 7 17 27 13 12 22 16 28 2 2
Arizona Cardinals Atlanta Falcons Baltimore Ravens Buffalo Bills Carolina Panthers Chicago Bears Cincinnati Bengals Cleveland Browns Dallas Cowboys Denver Broncos Detroit Lions Green Bay Packers Houston Texans Indianapolis Colts Jacksorville Jaguars Kansas City Chiefs Las Vegas Raiders Los Angeles Chargers Los Angeles Rams Miami Dolphins Minnesota Vikings New Orleans Saints New Orleans Saints New York Glants New York Glants New York Glants	NATIONAL F TOTAL 8 29 6 5 30 24 13 18 8 *1 19 22 16 27 3 11 4 9 25 15 28 31 26	COTBALL LEAGUE OFFENSE RUSH 10 31 3 6 20 14 23 4 9 13 19 18 32 2 22 26 6 28 21 25 30 17 8 15 24	PASS 10 10 16 13 3 9 29 30 0 7 7 27 2 1 18 8 8 286 22 2 4 4 6 6 2 2 5 17 11 14 32 31 31	TOTAL 11 26 25 *1 2 6 18 5 T 19 8 29 9 31 16 20 27 14 T 23 17 15 30 4 7	DEFENSE RUSH 20 27 **1 13 18 23 5 12 16 15 28 11 10 23 21 19 30 6 14 26 22 4 4 25	PASS 7 18 32 *1 4 1 3 26 5 20 8 24 10 23 19 1 7 17 27 13 12 22 16 28 2 14 15
Arizona Cardinals Atlanta Falcons Baltimore Ravens Buffalo Bills Carolina Panthers Chicago Bears Cincinnati Bengals Cleveland Browns Dallas Cowboys Denver Broncos Detroit Lions Green Bay Packers Houston Texans Indianapolis Colts Jacksonville Jaguars Kanass City Chiefs Las Vegas Raiders Los Angeles Chargers Los Angeles Rams Miami Dolphins Minnesota Vikings New England Patriots New Orleans Saints New York Glants New Vork Glants New York Glants	NATIONAL F TOTAL 8 29 6 5 30 24 13 18 *1 19 22 10 32 16 27 3 11 4 9 25 12 15 28 31 26 14	FORBALL LEAGUE OFFENSE RUSH 10 31 3 6 20 14 4 9 13 19 18 32 2 22 22 22 22 22 30 17 8 15 25 30 17 8	PASS 10 10 16 13 9 9 29 9 30 7 7 27 7 19 18 8 28 26 6 22 2 4 4 6 6 2 5 17 7 11 14 32 2 31 20	TOTAL 11 26 25 *1 2 6 18 5 T 19 8 29 31 16 20 27 14 T 23 17 15 30 4 7 21	DEFENSE RUSH 20 27 *11 13 18 23 5 12 16 15 28 11 11 31 10 23 31 10 23 31 6 6 14 26 24 4 25 29	PASS 7 18 32 *1 4 T 3 26 5 20 8 24 10 02 31 17 27 13 12 22 16 28 2 14 15 30
Arizona Cardinals Atlanta Falcons Baltimore Ravens Buffalo Bills Carolina Panthers Chicago Bears Cincinnati Bengals Cleveland Browns Dallas Cowboys Denver Broncos Detroit Lions Green Bay Packers Houston Texans Indianapolis Colts Jacksorville Jaguars Kansas City Chiefs Las Vegas Raiders Los Angeles Chargers Los Angeles Rams Miami Dolphins Minnesota Vikings New Orleans Saints New Orleans Saints New York Glants New York Glants New York Glants	NATIONAL F TOTAL 8 29 6 5 30 24 13 18 *1 19 22 10 32 16 27 3 11 4 9 25 12 15 28 31 26 6 14 23	ODTRALL LEAGUE OFFENSE RUSH 10 31 3 6 20 14 23 4 9 13 19 18 32 2 22 21 6 28 21 25 30 17 8 15 24 27 *1	PASS 10 10 16 6 13 9 29 9 30 0 7 7 27 2 19 9 18 8 28 26 6 22 2 4 6 6 2 2 5 17 11 14 32 31 20 25	TOTAL 11 26 25 *1 2 6 18 5 T 19 8 29 9 31 16 20 27 14 T 23 17 15 30 4 7 21 32	DEFENSE 8USH 20 27 1 13 18 23 3 5 12 16 16 15 28 11 10 23 21 19 30 6 6 14 26 22 4 4 225 29 9 9	PASS 7 18 32 *1 4 T 3 26 5 20 8 24 10 23 19 T 7 7 13 12 22 16 28 2 14 15 30 11
Arizona Cardinals Atlanta Falcons Baltimore Ravens Buffalo Bills Carolina Panthers Chicago Bears Chicago Bears Cleveland Browns Dallas Cowboys Denver Broncos Detroit Lions Green Bay Packers Houston Texans Indianapolis Colts Jacksonville Jaguars Kansas City Chiefs Las Vegas Raiders Los Angeles Chargers Los Angeles Chargers Los Angeles Chargers New England Patriots New England Patriots New Fork Giants New York Giants New Pittsburgh Steelers	NATIONAL F TOTAL 8 29 6 5 30 24 13 18 8 *1 19 22 16 27 3 11 4 9 25 15 28 31 26 14 23 7	FOOTBALL LEAGUE OFFENSE RUSH 10 31 3 6 20 14 23 4 9 13 19 18 32 2 22 26 66 28 21 25 30 17 8 15 24 27 *1	PASS 10 10 16 13 3 9 29 30 0 7 7 27 2 1 11 14 4 6 2 2 5 17 11 14 32 31 20 5 15 15 15 10 10 10 10 10 10 10 10 10 10 10 10 10	TOTAL 11 26 25 *1 2 6 18 5 T 19 8 29 9 31 16 20 27 14 T 23 17 15 30 4 7 21 32 10 24	DEFENSE RUSH 20 27 *1 13 18 23 5 12 16 15 28 11 10 23 21 19 30 6 14 26 22 4 4 25 29 9 32	PASS 7 18 32 *1 4 T 3 26 5 20 8 24 10 23 19 T 7 27 13 12 22 21 16 28 2 14 15 30 11 9
Arizona Cardinals Atlanta Falcons Baltimore Ravens Buffalo Bills Carolina Panthers Chicago Bears Cincinnati Bengals Cleveland Browns Dallas Cowboys Denver Broncos Detroit Lions Green Bay Packers Houston Texans Indianapolis Colts Jacksorville Jaguars Kansas City Chiefs Las Vegas Raiders Los Angeles Chargers Los Angeles Rams Miami Dolphins Minnesota Vikings New Orleans Saints New Orleans Saints New Orleans Saints New York Jets Philadelphia Eagles Phitsburgh Steelers San Francisco 49ers	NATIONAL F TOTAL 8 29 6 5 30 24 13 18 *1 19 22 10 32 16 27 3 11 4 9 25 12 15 28 31 26 14 23 7	COTBALL LEAGUE OFFENSE RUSH 10 31 3 6 20 14 4 9 13 19 18 32 2 22 22 16 28 21 25 30 17 8 15 24 27 11 29 7	PASS 10 10 16 6 13 3 9 29 30 0 7 7 22 7 29 18 8 8 26 6 22 4 4 6 6 22 5 5 17 11 14 32 31 1 20 0 25 15 12 2 3 3 *1	TOTAL 11 26 25 *1 2 6 18 5 T 19 8 29 9 31 16 20 27 14 T 23 17 15 30 4 7 21 32 10 24 3 28 13	DEFENSE RUSH 20 27 *1 13 18 23 3 5 12 16 15 28 11 10 23 21 19 30 6 6 14 26 22 4 4 25 29 9 32 7 7 33	PASS 7 18 32 *1 4 T 3 26 5 20 8 24 10 23 19 T 7 27 13 12 22 21 16 28 2 14 15 30 11 9 6 31 21
Arizona Cardinals Atlanta Falcons Baltimore Ravens Buffalo Bills Carolina Panthers Chicago Bears Cincinnati Bengals Cleveland Browns Dallas Cowboys Denver Broncos Detroit Lions Green Bay Packers Houston Texans Indianapolis Colts Jacksonville Jaguars Kansas City Chiefs Las Vegas Raiders Los Angeles Chargers Los Angeles Rams Miami Dolphins Minnesota Vikings New Orleans Saints New Orleans Saints New Orleans Saints New York Jets Philadelphia Eagles Phitaburgh Steelers San Francisco 49ers Seattle Seahawks Tampa Bay Buccaneers Tennessee Titans	NATIONAL F TOTAL 8 29 6 5 30 24 13 18 8 *1 19 22 16 27 3 11 4 9 25 15 28 31 26 14 23 7 20 2 17	POTBALL LEAGUE OFFENSE RUSH 10 31 36 620 144 23 4 9 13 19 18 32 2 22 26 16 28 21 16 28 21 17 25 30 17 8 15 24 27 *11 29 7 111 26 5	PASS 10 10 16 13 9 9 29 9 30 7 7 27 7 72 7 19 18 8 8 28 26 6 22 2 31 11 14 32 15 20 25 5 15 12 23 3 11 24	TOTAL 11 26 25 *1 2 6 18 5 T 19 8 29 31 16 20 27 14 T 23 17 15 30 4 7 21 32 10 24 3 28 13	DEFENSE RUSH 20 277 *11 13 18 23 35 512 16 15 28 111 31 10 23 32 11 19 30 6 14 22 4 4 22 5 29 9 32 7 17 33 3 2	PASS 7 18 32 *1 4 T 3 26 5 20 8 24 10 23 17 27 13 12 22 16 28 2 14 15 30 11 9 6 31 21 25
Arizona Cardinals Atlanta Falcons Baltimore Ravens Buffalo Bills Carolina Panthers Chicago Bears Chicago Bears Cleveland Browns Dallas Cowboys Denver Broncos Detroit Lions Green Bay Packers Houston Texans Indianapolis Colts Jacksonville Jaguars Kansas City Chiefs Las Vegas Raiders Los Angeles Chargers Los Angeles Chargers Windianapolis Colts Windianalophins Minnesota Vikings New England Patriots New Ordeans Saints New York Glänts New York Glänts New York Jesses Philadelphia Eagles Pittsburgh Steelers San Francisco 49ers Seattle Seahawks Tampa Bay Buccaneers	NATIONAL F TOTAL 8 29 6 5 30 24 13 18 *1 19 22 10 32 16 27 33 11 4 9 25 12 15 28 31 26 14 23 7 20 2 17 21	COTBALL LEAGUE OFFENSE RUSH 10 31 3 6 20 14 4 9 13 19 18 32 2 22 22 16 28 21 25 30 17 8 15 24 27 11 29 7	PASS 10 10 16 6 13 9 29 9 30 0 7 7 27 27 19 18 8 28 26 6 22 14 4 6 6 2 5 17 11 14 32 31 20 25 15 12 23 *1 24 21 24	TOTAL 11 26 25 *1 2 6 18 5 T 19 8 29 9 31 16 20 27 14 T 23 17 15 30 4 7 21 32 10 24 3 28 13	DEFENSE RUSH 20 27 *1 13 18 23 3 5 12 16 15 28 11 10 23 21 19 30 6 6 14 26 22 4 4 25 29 9 32 7 7 33	PASS 7 18 32 *1 4 T 3 26 5 20 8 24 10 23 19 T 7 27 13 12 22 21 16 28 2 14 15 30 11 9 6 31 21

	2022 REGULAR SEASON																		
		NFL										AFC							
			OFF	ENSE			DEI	FENSE					OFI	ENSE			DEI	ENSE	
DATE	OPPONENT	TOTAL	DITCH	DACC	*POINTS		DITCH	DAC	*POINTS	DATE	OPPONENT	TOTAL	DUCK	DACC	*POINTS		nueu	DACC	*POINTS
09/11	at Cincinnati	27	26	24	T-12	28	23	28	T-12	09/11	at Cincinnati	16	13	15	6	15	14	14	T-6
09/18	New England	30	26	28	T-19	T-25	22	30	T-12	09/18	New England	16	12	16	T-10	T-13	14	15	6
09/22	at Cleveland	31	23	28	19	24	28	22	18	09/22	at Cleveland	16	11	16	10	12	14	12	9
10/02	N.Y. Jets	30	23	28	T-23	24	24	21	15	10/02	N.Y. Jets	16	10	16	T-12	12	14	11	6
10/09	at Buffalo	28	29	23	30	30	23	T-30	T-25	10/09	at Buffalo	14	15	13	14	16	13	T-14	13
10/16	Tampa Bay	29	28	25	30	29	18	30	T-23	10/16	Tampa Bay	14	14	14	15	15	11	15	11
10/23	@ Miami	-	-	-	-				-	10/23	@ Miami	-	-	-	-	-	-	-	
10/30	@ Philadelphia	-	-	-	-					10/30	@ Philadelphia		-	-			-		
[bye]		-	-	-	-				-	[bye]			-	-					
11/20	Cincinnati	-	-	-	-					11/20	Cincinnati		-	-					
11/28	@ Indianapolis	-	-	-	-				-	11/28	@ Indianapolis		-	-					
12/04	@ Atlanta	-	-	-	-					12/04	@ Atlanta		-	-					
12/11	Baltimore	-	-	-	-				-	12/11	Baltimore		-	-					
12/18	@ Carolina	-	-	-	-					12/18	@ Carolina		-	-					
12/24	Las Vegas	-	-	-	-					12/24	Las Vegas		-	-					
01/01	@ Baltimore	-	-	-	-					01/01	@ Baltimore		-	-					
01/08	Cleveland	-	-	-	-				-	01/08	Cleveland		-	-					

^{*}Points per game

			202	2 DECIII /	AD CEAC	ON STEE	EDC C	AME-D	V-GAM	E OEEE	NCE							
	09/11	09/18	09/22	10/02	10/09	10/16	10/23			11/20	11/28	12/04	12/11	12/18	12/24	01/01	01/08	
	@		@		@		@	@			@	@		@		@		
	CIN	NE	CLE	NYJ	BUF	TB	MIA	PHI	NO	CIN	IND	ATL	BAL	CAR	LV	BAL	CLE	Totals
FIRST DOWNS																		
Total	13	16	20 9	20 7	23	15												107 30
Rushing	4 8	5 11	10	11	2 19	3 11												70
Passing	1	0	1	2	2	1												70
Penalty		U				- '												
THIRD DOWNS	15	15	9	12	15	15												81
Attempts	4	8	1	6	5	7												31
Converted Percentage	26.7%	53.3%	11.1%	50.0%	33.3%	46.7%												38.3%
	20.7 %	33.3 %	11.170	30.0%	33.3%	40.7%												30.3%
FOURTH DOWNS Attempts	0	0	0	1	3	1												5
Converted	0	0	0	i	0	i												2
Percentage	0	Ö	Ö	100.0%	0.0%	100.0%												40.0%
TOT. OFFENSE																		
Net Yards	267	243	308	297	364	270												1,749
Plays	61	58	55	60	72	61												367
Avg./Play	4.4	4.2	5.6	5.0	5.1	4.4												4.8
RUSHING																		-
Net Yards	75	91	104	119	54	77												520
Rush. Att.	22	22	22	31	17	29												143
Avg./Att.	3.4	4.1	4.7	3.8	3.2	2.7												3.6
PASSING																		
Net Yards	192	152	204	178	310	193												1,229
Attempts	38	33	32	26	52	30												211
Completions	21	21	20	17	34	20												133
Intercepted	0	1	0	4	1	0												6
Gross Yards	194	168	207	204	327	211												1,311
Sacked	1.0	3.0	1.0	3.0	3.0	2.0												13.0
Yards Lost	2	16	3	26	17	18												82
ADVANCES																		
Rushes	22	22	22	31	17	29												143
Completions	21	21	20	17	34	20												133
Totals	43	43	42	48	51	49												276
Total Drives	15	9	11	12	11	10												68
PENALTIES			_			_												
Number	8	3	5	8	6	7												37
Yards	59	20	25	55	54	45												258
FUMBLES																		.
Number	1	1	2	2	1	1												8
Lost	0	1	1	0	1	0												3
PUNTING																		
Yards	388	206	212	158	163	221												1,348
Punts	8 42.1	4 41.3	5 40.2	4 39.5	4 40.8	5 41.4												30 41.0
Net Avg.	48.5	51.5	40.2	39.5 39.5	40.8	44.2												41.0
Gross Avg.	40.3	31.3	42.4	39.3	40.0	44.2												44.9
SCORING	23	14	17	20	3	20												97
Points	10	0	0	0	3	7												20
Q1 Q2	7	3	14	6	0	3												33
Q2 Q3	0	3	0	7	0	3												13
Q3 Q4	3	8	3	7	0	7												28
OT .	3	Ö	Ö	Ó	Ö	Ó												3
TD Rushing	Ō	ō	2	2	Ō	Ō												4
TD Passing	1	1	0	0	0	2												4
TD KO Returns	0	0	0	0	0	0												0
TD Punt Returns	0	0	0	0	0	0												0
TD Sp. Teams	0	0	0	0	0	0												0
TD Def. Returns	1	0	0	0	0	0												1
FG Attempts	4	2	2	2	3	2												15
FG Made	3	2	1	2	1	2												11
Safety	0	0	0	0	0	0												0
2-Pt Attempts	0	1	0	0	0	0												1
2-Pt Made	0	1	0	0	0	0												1 172:41
Time of Possession	26:18	26:24	23:51	30:01	36:08	29:59												172:41

			202	2 DECLU	AD CEAC	ON CTEE	EDC O	AME D	V CARE	E DEFF	NCE							
	09/11	09/18	09/22	10/02	10/09	ON STEE! 10/16			11/13	11/20	11/28	12/04	12/11	12/18	12/24	01/01	01/08	
	@	U9/ 18	@ @	10/02	@	10/10	@	@	11/13	11/20	@	@	(2) 11	@	12/24	@	01/08	
	CIN	NE	CLE	NYJ	BUF	TB	MIA	PHI	NO	CIN	IND	ATL	BAL	CAR	LV	BAL	CLE	Totals
FIRST DOWNS																		
Total	32	18	22	19	21	20												132
Rushing	5	8	10	5	4	7												39
Passing	22	10	12	12	15	11												82
Penalty	5	0	0	2	2	2												11
THIRD DOWNS																		
Attempts	16	17	16	15	9	14												87
Converted	8	9	6	6	5	4												38
Percentage	50.0%	52.9%	37.5%	40.0%	55.6%	28.6%												43.7%
FOURTH DOWNS																		
Attempts	3	0	4	1	0	2												10
Converted	1	0	3	1	0	2												7
Percentage	33.3%	0	75.0%	100.0%	0	100.0%												70.0%
TOT. OFFENSE																		
Net Yards	432	376	376	348	552	304												2,388
Plays	94	66	71	67	54	68												420
Avg./Play	4.6	5.7	5.3	5.2	10.2	4.5												5.7
RUSHING																		
Net Yards	133	124	171	98	120	75												721
Rush. Att.	34	31	38	29	18	26												176
Avg./Att.	3.9	4.0	4.5	3.4	6.7	2.9												4.1
PASSING																		
Net Yards	299	252	205	250	432	229												1,667
Attempts	53	35	31	37	36	40												232
Completions	33	21	21	19	22	25												141
Intercepted	4	1	0	2	1	0												8
Gross Yards	338	252	220	254	432	243												1,739
Sacked	7.0 39	0.0	2.0 15	1.0 4	0.0	2.0 14												12.0 72
Yards Lost	39		10	4		14												- 12
ADVANCES	34	31	38	29	10	26												176
Rushes	33	21	21	19	18 22	26 25												141
Completions Totals	67	52	59	48	40	51												317
Total Drives	14	10	10	11	13	10												68
	1.7	10	10	- ''	10	10												- 00
PENALTIES Number	4	7	5	7	5	6												34
Number	27	55	24	64	28	42												240
Yards	- 21	- 33	24	04	20	44												240
FUMBLES	2	0	0	1	1	1												5
Number	1	0	0	0	1	0												2
Lost				- 0		- 0												
PUNTING	150	166	202	225	110	220												1 100
Yards	158	166 4	203	235 5	110	230 5												1,102
Punts Not Ava	3 39.3	31.5	5 36.6	43.8	2 35.0	5 41.4												24 38.5
Net Avg. Gross Avg.	52.7	41.5	40.6	47.0	55.0	46.0												45.9
	J2.7	41.5	40.0	47.0	55.5	40.0												70.7
SCORING Doints	20	17	29	24	38	18												146
Points Q1	3	3	7	3	10	3												29
Q2	3	7	6	7	21	6												50
Q2 Q3	8	7	3	ó	0	3												21
Q4	6	Ó	13	14	7	6												46
OT OT	Ő	Ö	0	0	Ó	Ö												0
TD Rushing	ō	1	1	1	1	Ō												4
TD Passing	2	1	2	2	4	1												12
TD KO Returns	0	0	0	0	0	0												0
TD Punt Returns	0	0	0	0	0	0												0
TD Sp. Teams	0	0	0	0	0	0												0
TD Def. Returns	0	0	1	0	0	0												1
FG Attempts	3	2	1	1	2	4												13
FG Made	2	1	1	1	1	4												10
Safety	0	0	0	0	0	0												0
2-Pt Attempts	1	0	0	0	0	1												2
2-Pt Made	1	0	0	0	0	0												1
Time of Possession	43:42	33:36	36:09	29:59	23:52	30:01												197:19

		2022 REGULAR SEASON - DEFENSIVE TAKEAWAYS				
DATE	OPPONENT	TAKEAWAY	QTR.	SCORE	YD-LINE	RESULT
09/11	at Cincinnati	M. Fitzpatrick INT (J. Burrow)	1	7-0	CIN-31	TD
		C. Heyward FR (A. Highsmith FF)	1	7-3	CIN-34	FG
		T. Watt INT (J. Burrow)	2	10-3	PIT-41	TD
		C. Sutton INT (J. Burrow)	2	17-3	PIT-15	Punt
		A. Witherspoon INT (J. Burrow)	4	20-14	PIT-23	Punt
09/18	New England	M. Fitzpatrick INT (M. Jones)	1	0-3	PIT-21	FG
09/22	at Cleveland	None				
10/02	N.Y. Jets	C. Sutton INT (Z. Wilson)	2	3-10	PIT-4	FG
		M. Fitzpatrick INT (Z. Wilson)	3	6-10	NYJ-38	TD
10/09	at Buffalo	L. Wallace INT (J. Allen: touchback)	2	3-10	PIT-(-2)	Punt
		J. Jackson FR (C. Heyward FF: touchback)	3	3-31	PIT-(-5)	Missed FG
10/16	Tampa Bay	None				
10/23	at Miami		-	-		-
10/30	at Philadelphia	-	-	-		-
11/13	New Orleans	-	-			-
11/20	Cincinnati		-	-		-
11/28	at Indianapolis		-	-		-
12/04	at Atlanta	-	-			-
12/11	Baltimore		-	-		-
12/18	at Carolina	-	-			-
12/24	Las Vegas	-	-			-
01/01	at Baltimore	-	-	-	-	-
01/08	Cleveland	-	-			-

		2022 REGULAR SEASON - OFFENSIVE GIVEAWAYS				
DATE	OPPONENT	TAKEAWAY	QTR.	SCORE	YD-LINE	RESULT
09/11	at Cincinnati	None				
09/18	New England	M. Trubisky INT (J. Mills)	1	0-3	NE-26	INT
09/22	at Cleveland	N. Harris fumble (D. Ward FR)	4	17-29	PIT-(-1)	TD
10/02	N.Y. Jets	M. Trubisky INT (L. Joyner)	1	0-0	PIT-40	FG
		K. Pickett INT (J. Whitehead)	3	6-10	NYJ-11	INT
		K. Pickett INT (M. Carter II)	4	20-17	NYJ-35	TD
		K. Pickett INT (L. Joyner)	4	20-24	End Zone	EOG
10/09	at Buffalo	K. Pickett INT (K. Elam)	2	3-31	BUF-38	End of Half
10/16	Tampa Bay	None				
10/23	at Miami	-	-		-	-
10/30	at Philadelphia		-		-	-
11/13	New Orleans		-		-	-
11/20	Cincinnati		-	-	-	-
11/28	at Indianapolis	-			-	-
12/04	at Atlanta		-		-	-
12/11	Baltimore	-			-	-
12/18	at Carolina	-			-	-
12/24	Las Vegas	-	-	-	-	-
01/01	at Baltimore	-			-	-
01/08	Cleveland	-	-	-	-	-

		2022 REGULAR SEASON - SPECIAL TEAM	IS/MISC GIVEAWAYS			
DATE	OPPONENT	TAKEAWAY	QTR.	SCORE	YD-LINE	RESULT
09/18	New England	G. Olszewski; B. Schooler FR	3	6-10	PIT-20	TD

	2022 REGULAR SEA	ISON - TURNOVERS
Offense:	7 Giveaways 16 Points (2 TD, 1 FG)	Ratio
Defense:	10 Takeaways 30 Points (3 TD, 3 FG)	+2 (10 takes, 8 gives)
Special Feams:	1 Giveaway 7 Points (1 TD, 0 FG)	Points Off Turnovers Ratio
	0 Takeaways 0 Points (0 TD, 0 FG)	+7 (30 scored, 23 allowed)

		FOR	CED TURNO	/ERS		TURN	IOVERS CON	/ERTED		OUTO	COME
DATE	OPPONENT	FUM	INTS	TOTAL	TD	FG	PTS.	PTS. PCT.	TD PCT.	NET DIFF.	RESULT
00/11	Pittsburgh	1	4	5	2	1	17	60.0	66.7	+5	W
09/11	at Cincinnati	0	0	0	0	0	0	0.0	0.0	-5	L
09/18	Pittsburgh	0	1	1	0	1	3	100.0	0.0	-1	L
09/18	New England	1	1	2	1	0	7	50.0	100.0	+1	W
00 (00	Pittsburgh	0	0	0	0	0	0	0.0	0.0	-1	L
09/22	at Cleveland	1	0	1	1	0	6	100.0	100.0	+1	W
10/00	Pittsburgh	0	2	2	1	1	10	100.0	50.0	-2	L
10/02	N.Y. Jets	0	4	4	1	1	10	50.0	50.0	+2	W
10/09	Pittsburgh	1	1	2	0	0	0	0.0	0.0	0	L
10/09	at Buffalo	1	1	2	0	0	0	0.0	0.0	0	W
10/16	Pittsburgh	0	0	0	0	0	0	0.0	0.0	0	W
10/16	Tampa Bay	0	0	0	0	0	0	0.0	0.0	0	L
10/23	at Miami	-	-	-	-	-	-	-	-	-	-
10/30	at Philadelphia	-	-	-		-		-			
11/13	New Orleans	-	-	-		-	-	-			
11/20	Cincinnati	-	-	-		-	-	-			
11/28	at Indianapolis	-	-	-		-		-			
12/04	at Atlanta	-	-	-		-	-	-			
12/11	Baltimore	-	-	-		-	-	-			
12/18	at Carolina	-	-	-		-		-			
12/24	Las Vegas	-	-	-		-	-	-			
01/01	at Baltimore		-	-	-	-	-	-			
01/08	Cleveland	-	-	-			-	-			
	STEELERS	2	8	10	3	3	30	60.0	50.0	+1	2-4
	OPPONENTS	3	6	9	3	1	23	44.4	75.0	-1	4-2

				2022 R	EGULAR SEA	ASON IND	IVIDUAL GAI	ME-BY-GA	AME STATS					
PASSIN	IG:						KE	INY PICK	ETT					
DATE	OPP.	ATT	CMP	YDS	CMP%	Y/A	Y/C	TD	TD%	INT	INT%	LG	SK/YD	RATE
09/11	at Cincinnati								N-INJURY)					
09/18	New England								N-INJURY)					
09/22	at Cleveland						DID NOT I	PLAY (NO	N-INJURY)					
10/02	N.Y. Jets	13	10	120	76.9%	9.2	12.0	0	0.0%	3	23.1%	27	0/0	65.1
10/09	at Buffalo	52	34	327	65.4%	6.3	9.6	0	0.0%	1	1.9%	29	3/17	74.8
10/16	Tampa Bay	18	11	67	61.1%	3.7	6.1	1	5.6%	0	0.0%	14	1/12	87.0
10/23	at Miami													
10/30	at Philadelphia													
11/13	New Orleans													
11/20	Cincinnati													
11/28	at Indianapolis													
12/04	at Atlanta													
12/11	Baltimore													
12/18	at Carolina													
12/24	Las Vegas													
01/01	at Baltimore													
01/08	Cleveland													
TOTALS	3	83	55	514	66.3%	6.2	9.3	1	1.2%	4	4.8%	29	4/29	67.0

PASSING:		MASON RUDOLPH												
DATE	OPP.	ATT	CMP	YDS	CMP%	Y/A	Y/C	TD	TD%	INT	INT%	LG	SK/YD	RATE
09/11	at Cincinnati	ON INACTIVE LIST												
09/18	New England	ON INACTIVE LIST												
09/22	at Cleveland	INACTIVE												
10/02 N.Y. Jets							ONI	NACTIVE	LIST					
10/09 at Buffalo							ONI	NACTIVE	LIST					
10/16 Tampa Bay							ONI	NACTIVE	LIST					
10/23	at Miami													
10/30	at Philadelphia													
11/13	New Orleans													
11/20	Cincinnati													
11/28	at Indianapolis													
12/04	at Atlanta													
12/11	Baltimore													
12/18	at Carolina													
12/24	Las Vegas													
01/01	at Baltimore													
01/08	Cleveland													
TOTALS		0	0	0	0.0%	0.0	0.0	0	0.0%	0	0.0%		0/0	0.0

PASSING:		MITCH TRUBISKY												
DATE	OPP.	ATT	CMP	YDS	CMP%	Y/A	Y/C	TD	TD%	INT	INT%	LG	SK/YD	RATE
09/11	at Cincinnati	38	21	194	55.3%	5.1	9.2	1	2.6%	0	0.0%	32	1/2	78.2
09/18	New England	33	21	168	63.6%	5.1	8.0	1	3.0%	1	3.0%	23	3/16	73.8
09/22	at Cleveland	32	20	207	62.5%	6.5	10.4	0	0.0%	0	0.0%	36	1/3	81.1
10/02	N.Y. Jets	13	7	84	53.8%	6.5	12.0	0	0.0%	1	7.7%	26	3/26	41.8
10/09	at Buffalo	DID NOT PLAY (NON-INJURY)												
10/16	Tampa Bay	12	9	144	75.0%	12.0	16.0	1	8.3%	0	0.0%	45	1/6	142.4
10/23	at Miami													
10/30	at Philadelphia													
11/13	New Orleans													
11/20	Cincinnati													
11/28	at Indianapolis													
12/04	at Atlanta													
12/11	Baltimore													
12/18	at Carolina													
12/24	Las Vegas													
01/01	at Baltimore													
01/08	Cleveland													
TOTALS		128	78	797	60.9%	6.2	10.2	3	2.3%	2	1.6%	45	9/53	80.1

			2022 I	REGULA	R SEASO	N INDIVI	DUAL GA	ME-BY-0	GAME ST	TATS					
RUSHING:		CHA:	SE CLAYE	POOL			NA	JEE HAR	RIS			DION	TAE JOHI	NSON	
DATE OPP.	NO.	YDS	AVG	LG	TD	NO.	YDS	AVG	LG	TD	NO.	YDS	AVG	LG	TD
09/11 at Cincinnati	6	36	6.0	15	0	10	23	2.3	11	0	0	0	0.0	-	0
09/18 New England	0	0	0.0		0	15	49	3.3	8	0	0	0	0.0	-	0
09/22 at Cleveland	1	11	11.0	11	0	15	56	3.7	10	1	0	0	0.0		0
10/02 N.Y. Jets	0	0	0.0		0	18	74	4.1	16	0	2	11	5.5	8	0
10/09 at Buffalo	0	0	0.0		0	11	20	1.8	6	0	0	0	0.0		0
10/16 Tampa Bay	1	8	8.0	8	0	14	42	3.0	14	0	2	8	4.0	5	0
10/23 at Miami															
10/30 at Philadelphia															
11/13 New Orleans															
11/20 Cincinnati															
11/28 at Indianapolis															
12/04 at Atlanta															
12/11 Baltimore															
12/18 at Carolina															
12/24 Las Vegas															
01/01 at Baltimore															
01/08 Cleveland															
TOTALS	8	55	6.9	15	0	83	264	3.2	16	1	4	19	4.8	8	0

RUSHING:		OLININI	FD 01 071	TWOIL			050	DOE DIO	(ENO			I/EA	INIV DIOK		
			ER OLSZI					RGE PICK					INY PICK		
DATE OPP.	NO.	YDS	AVG	LG	TD	NO.	YDS	AVG	LG	TD	NO.	YDS	AVG	LG	TD
09/11 at Cincinnati	0	0	0.0		0	0	0	0.0		0			PLAY (NON		
09/18 New England	1	18	18.0	18	0	0	0	0.0		0		DID NOT I	PLAY (NON	I-INJURY)	
09/22 at Cleveland	0	0	0.0		0	0	0	0.0		0		DID NOT I	PLAY (NON	I-INJURY)	
10/02 N.Y. Jets	1	0	0.0	-	0	0	0	0.0		0	6	15	2.5	7	2
10/09 at Buffalo		ON I	NACTIVE	LIST		0	0	0.0	-	0	1	10	10.0	10	0
10/16 Tampa Bay	0	0	0.0		0	1	1	1.0	1	0	2	16	8.0	10	0
10/23 at Miami															
10/30 at Philadelphia															
11/13 New Orleans															
11/20 Cincinnati															
11/28 at Indianapolis															
12/04 at Atlanta															
12/11 Baltimore															
12/18 at Carolina															
12/24 Las Vegas															
01/01 at Baltimore															
01/08 Cleveland															
TOTALS	2	18	9.0	18	0	1	1	1.0	1	0	9	41	4.6	10	2

RUSHING:		ST	EVEN SI	MS			MIT	CH TRUB	ISKY			JAY	LEN WAR	REN							
DATE OPP.	NO.	YDS	AVG	LG	TD	NO.	YDS	AVG	LG	TD	NO.	YDS	AVG	LG	TD						
09/11 at Cincinnati		ON I	INACTIVE	LIST		3	9	3.0	6	0	3	7	2.3	3	0						
09/18 New England		ON I	INACTIVE	LIST		1	7	7.0	7	0	4	15	3.8	6	0						
09/22 at Cleveland			INACTIVE			2	7	3.5	6	1	4	30	7.5	10	0						
10/02 N.Y. Jets		ON I	INACTIVE	LIST		1	1	1.0	1	0	3	18	6.0	14	0						
10/09 at Buffalo	0	0	0.0		0		DID NOT I	PLAY (NOI	N-INJURY,)	5	24	4.8	12	0						
10/16 Tampa Bay	1	-5	-5.0	-5	0	6	5	0.8	9	0	2	2	1.0	1	0						
10/23 at Miami																					
10/30 at Philadelphia																					
11/13 New Orleans																					
11/20 Cincinnati																					
11/28 at Indianapolis																					
12/04 at Atlanta								9 3.0 6 0 3 7 2.3 3 7 7.0 7 0 4 15 3.8 6 7 3.5 6 1 4 30 7.5 10 1 1.0 1 0 3 18 6.0 14 NOT PLAY (NON-INJURY) 5 24 4.8 12 5 0.8 9 0 2 2 1.0 1													
12/11 Baltimore																					
12/18 at Carolina																					
12/24 Las Vegas																					
01/01 at Baltimore																					
01/08 Cleveland																					
TOTALS	1	-5	-5.0	-5	0	13	29	2.2	9	1	21	96	4.6	14	0						

RUSHIP	IG:		DE	REK WA	П	
DATE	OPP.	NO.	YDS	AVG	LG	TD
09/11	at Cincinnati	0	0	0.0		0
09/18	New England	1	2	2.0	2	0
09/22	at Cleveland	0	0	0.0		0
10/02	N.Y. Jets	0	0	0.0		0
10/09	at Buffalo	0	0	0.0		0
10/16	Tampa Bay	0	0	0.0		0
10/23	at Miami					
10/30	at Philadelphia					
11/13	New Orleans					
11/20	Cincinnati					
11/28	at Indianapolis					
12/04	at Atlanta					
12/11	Baltimore					
12/18	at Carolina					
12/24	Las Vegas					
01/01	at Baltimore					
01/08	Cleveland					
TOTAL	S	1	2	2.0	2	0

			2022 I	REGULA	R SEASO	N INDIVI	DUAL GA	ME-BY-0	SAME S	TATS					
RECEIVING:		MI	LES BOY	<u>(IN</u>			CHA:	SE CLAY	200L			PAT	FREIERM	UTH	
DATE OPP.	NO.	YDS	AVG	LG	TD	NO.	YDS	AVG	LG	TD	NO.	YDS	AVG	LG	TD
09/11 at Cincinnati	0	0	0.0		0	4	18	4.5	6	0	5	75	15.0	31	0
09/18 New England	0	0	0.0		0	4	26	6.5	11	0	4	22	5.5	8t	1
09/22 at Cleveland	0	0	0.0		0	3	35	11.7	20	0	2	41	20.5	26	0
10/02 N.Y. Jets	0	0	0.0		0	0	0	0.0		0	7	85	12.1	24	0
10/09 at Buffalo	1	11	11.0	11	0	5	50	10.0	20	0	2	12	6.0	8	0
10/16 Tampa Bay	0	0	0.0		0	7	96	13.7	26	1		ON	INACTIVE I	LIST	
10/23 at Miami															
10/30 at Philadelphia															
11/13 New Orleans															
11/20 Cincinnati															
11/28 at Indianapolis															
12/04 at Atlanta															
12/11 Baltimore															
12/18 at Carolina															
12/24 Las Vegas															
01/01 at Baltimore															
01/08 Cleveland															
TOTALS	1	11	11.0	11	0	23	225	9.8	26	1	20	235	11.8	31	1

RECEIVING:		71	CH GENT	DV			NA	JEE HAR	DIC			CONF	IOR HEY	NADD	
DATE OPP.	NO.	YDS	AVG	LG	TD	NO.	YDS	AVG	LG	TD	NO.	YDS	AVG	LG	TD
09/11 at Cincinnati	2	40	20.0	32	0	2	3	1.5	2	1	0	0	0.0		0
09/18 New England	0	0	0.0		0	5	40	8.0	14	0	0	0	0.0		0
09/22 at Cleveland	0	0	0.0		0	3	5	1.7	9	0	0	0	0.0		0
10/02 N.Y. Jets	1	2	2.0	2	0	0	0	0.0	-	0	0	0	0.0	-	0
10/09 at Buffalo	5	43	8.6	11	0	3	16	5.3	9	0	2	12	6.0	7	0
10/16 Tampa Bay	1	4	4.0	4	0	2	7	3.5	6t	1	2	49	24.5	45	0
10/23 at Miami															
10/30 at Philadelphia															
11/13 New Orleans															
11/20 Cincinnati															
11/28 at Indianapolis															
12/04 at Atlanta															
12/11 Baltimore															
12/18 at Carolina															
12/24 Las Vegas															
01/01 at Baltimore															
01/08 Cleveland															
TOTALS	9	89	9.9	32	0	15	71	4.7	14	2	4	61	15.3	45	0

RECEIVING:		DION.	TAE JOH	NSON			GEO	RGE PICK	ENS			JAY	LEN WAR	REN	
DATE OPP.	NO.	YDS	AVG	LG	TD	NO.	YDS	AVG	LG	TD	NO.	YDS	AVG	LG	TD
09/11 at Cincinnati	7	55	7.9	25	0	1	3	3.0	3	0	0	0	0.0		0
09/18 New England	6	57	9.5	17	0	1	23	23.0	23	0	1	0	0.0	-	0
09/22 at Cleveland	8	84	10.5	16	0	3	39	13.0	36	0	1	3	3.0	3	0
10/02 N.Y. Jets	2	11	5.5	6	0	6	102	17.0	27	0	1	4	4.0	4	0
10/09 at Buffalo	5	60	12.0	23	0	6	83	13.8	29	0	4	39	9.8	13	0
10/16 Tampa Bay	5	28	5.6	9	0	3	27	9.0	14	0	0	0	0.0		0
10/23 at Miami															
10/30 at Philadelphia															
11/13 New Orleans															
11/20 Cincinnati															
11/28 at Indianapolis															
12/04 at Atlanta															
12/11 Baltimore															
12/18 at Carolina															
12/24 Las Vegas															
01/01 at Baltimore															
01/08 Cleveland															
TOTALS	33	295	8.9	25	0	20	277	13.9	36	0	7	46	6.6	13	0

RECEIV	<u>ING:</u>		DE	REK WA	П	
DATE	OPP.	NO.	YDS	AVG	LG	TD
09/11	at Cincinnati	0	0	0.0		0
09/18	New England	0	0	0.0		0
09/22	at Cleveland	0	0	0.0		0
10/02	N.Y. Jets	0	0	0.0		0
10/09	at Buffalo	1	1	1.0	1	0
10/16	Tampa Bay	0	0	0.0		0
10/23	at Miami					
10/30	at Philadelphia					
11/13	New Orleans					
11/20	Cincinnati					
11/28	at Indianapolis					
12/04	at Atlanta					
12/11	Baltimore					
12/18	at Carolina					
12/24	Las Vegas					
01/01	at Baltimore					
01/08	Cleveland					
TOTAL	S	1	1	1.0	1	0

						2022	REG	UL	AR S	SEA	102	I IN	DIV	IDU	AL I	DEF	ENSI	VE G	AME	-BY	-GA	ME	ST	ATS												
				MON	TRA	VIUS	AD/	AMS	SR								TYS	ON A	<u>ALUA</u>	LU									DE	VIN	BUS	H				
DATE OPP.	S		TK	TFL	TFLY	_				FF	PR	PD	S	A	TK	TFL	TFLY	_		INT		FF	PR	PD	S			TFL	TFLY		SKY	INT	FR		•	PD
09/11 at Cincinnati	1	0	1	0	0		0.0	0	0	0	0	0	0	1	1	0	0		0.0	0	0	0	0	0	2	3	5	0	0	0.0		0	0	-		0
09/18 New England	0	1	1	0	0	0.0	0.0	0	0	0	0	0	0	2	2	0	0	0.0	0.0	0	0	0	1	0	2	2	4	0	0	0.0	0.0	0	0	0	0	0
09/22 at Cleveland	0	0	0	0	0	0.0	0.0	0	0	0	0	1	3	0	3	0	0	0.0	0.0	0	0	0	0	0	6	5	11	0	0	0.0	0.0	0	0	0	0	0
10/02 N.Y. Jets	2	0	2	0	0	0.0	0.0	0	0	0	0	0	0	0	0	0	0	0.0	0.0	0	0	0	0	0	5	1	6	0	0	0.0	0.0	0	0	0	1	0
10/09 at Buffalo	0	0	0	0	0	0.0	0.0	0	0	0	0	0	0	0	0	0	0	0.0	0.0	0	0	0	0	0	3	1	4	0	0	0.0	0.0	0	0	0	0	0
10/16 Tampa Bay	0	1	1	0	0	0.0	0.0	0	0	0	0	0	1	0	1	0	0	0.0	0.0	0	0	0	0	0	4	1	5	0	0	0.0	0.0	0	0	0	0	0
10/23 at Miami																																				
10/30 at Philadelphia																																				
11/13 New Orleans																																				П
11/20 Cincinnati																																				
11/28 at Indianapolis																																				
12/04 at Atlanta																																				
12/11 Baltimore																																				
12/18 at Carolina																																				\neg
12/24 Las Vegas																																				\neg
01/01 at Baltimore																																				
01/08 Cleveland																																				
TOTALS	3	2	5	0	0	0.0	0.0	0	0	0	0	1	4	3	7	0	0	0.0	0.0	0	0	0	1	0	22	13	35	0	0	0.0	0.0	0	0	0	1	0

				Ī	ERRI	ELL	EDML	JND	S							MI	NKAI	H FIT	ZPA	TRI	CK							<u>C</u>	AME	RON	HEY	WAF	RD.		
DATE OPP.	S	Α	TK	TFL	TFLY	SK	SKY	INT	FR	FF	PR	PD	S	Α	TK	TFL	TFLY	SK :	SKY	INT	FR	FF	PR	PD	S	A	ΤK	TFL	TFLY	SK	SKY	INT	FR	FF	PR PD
09/11 at Cincinnati	5	1	6	0	0	0.0	0.0	0	0	0	0	0	10	4	14	0	0	0.0	0.0	1	0	0	0	1	2	0	2	1	5	1.0	5.0	0	1	0	3 0
09/18 New England	3	1	4	0	0	0.0	0.0	0	0	0	0	1	2	4	6	0	0	0.0	0.0	1	0	0	0	1	3	2	5	0	0	0.0	0.0	0	0	0	0 1
09/22 at Cleveland	1	1	2	0	0	0.0	0.0	0	0	0	0	0	2	2	4	0	0	0.0	0.0	0	0	0	0	0	4	3	7	1	2	0.0	0.0	0	0	0	0 0
10/02 N.Y. Jets	0	1	1	0	0	0.0	0.0	0	0	0	0	0	5	3	8	0	0	0.0	0.0	1	0	0	0	2	0	2	2	0	0	0.0	0.0	0	0	0	0 0
10/09 at Buffalo					ON I	NAC	TIVE L	IST					0	1	1	0	0	0.0	0.0	0	0	0	1	0	1	4	5	0	0	0.0	0.0	0	0	1	0 1
10/16 Tampa Bay	6	4	10	1	2	0.0	0.0	0	0	0	0	0					ON II	VACTI	IVE L	IST					2	1	3	1	5	1.0	5.0	0	0	0	2 0
10/23 at Miami																																			
10/30 at Philadelphia																																			
11/13 New Orleans																																			
11/20 Cincinnati																																			
11/28 at Indianapolis																																			
12/04 at Atlanta																																			
12/11 Baltimore																																			
12/18 at Carolina																																			
12/24 Las Vegas																																			
01/01 at Baltimore																																			
01/08 Cleveland																																			
TOTALS	15	8	23	1	2	0.0	0.0	0	0	0	0	1	19	14	33	0	0	0.0	0.0	3	0	0	1	4	12	12	24	3	12	2.0	10.0	0	1	1	5 2

					ALE)	(HIC	HSM	ITH									M'	/LES	JAC	K									DEM	IARV	IN LI	EAL				
DATE OPP.	S	A	TK	TFL	TFLY	SK	SKY	INT	FR	FF	PR	PD	S	A	TK	TFL	TFL	SK	SKY	INT	FR	FF	PR	PD	S	Α	ΤK	TFL	TFL	/ SK	SKY	INT	FR	FF	PR P	D
09/11 at Cincinnati	6	3	9	2	14	3.0	23.0	0	0	1	4	0	6	4	10	1	3	0.0	0.0	0	0	0	0	1	0	1	1	0	0	0.0	0.0	0	0	0	0 0	ĭ
09/18 New England	2	1	3	0	0	0.0	0.0	0	0	0	1	0	6	7	13	1	0	0.0	0.0	0	0	0	0	0	1	1	2	0	0	0.0	0.0	0	0	0	0 1	П
09/22 at Cleveland	6	2	8	2	12	1.5	11.0	0	0	0	2	0	7	5	12	0	0	0.0	0.0	0	0	0	0	0	1	0	1	0	0	0.0	0.0	0	0	0	0 0	וו
10/02 N.Y. Jets	1	3	4	1	4	1.0	4.0	0	0	0	1	0	5	4	9	0	0	0.0	0.0	0	0	0	1	0	2	2	4	1	0	0.0	0.0	0	0	0	0 0	ī
10/09 at Buffalo	1	0	1	1	4	0.0	0.0	0	0	0	0	0	4	2	6	0	0	0.0	0.0	0	0	0	0	0	1	0	1	0	0	0.0	0.0	0	0	0	0 2	2
10/16 Tampa Bay	1	0	1	0	0	1.0	9.0	0	0	1	1	1	6	2	8	0	0	0.0	0.0	0	0	0	0	1					INJU	IRED	RESE	RVE				٦
10/23 at Miami																																				٦
10/30 at Philadelphia																																				٦
11/13 New Orleans																																				٦
11/20 Cincinnati																																				П
11/28 at Indianapolis																																				٦
12/04 at Atlanta																																				٦
12/11 Baltimore																																				
12/18 at Carolina																																				
12/24 Las Vegas																																				٦
01/01 at Baltimore																																				
01/08 Cleveland																																				
TOTALS	17	9	26	6	34	6.5	47.0	0	0	2	9	1	34	24	58	2	3	0.0	0.0	0	0	0	1	2	5	4	9	1	0	0.0	0.0	0	0	0	0 3	1

	_																																					_
								DUDE													MAL												RWO					
DATE OPP.	S	A	T	CIT				SKY		FR	FF	PR	PD				-				SKY			FF	PR		_	A	TK	TFL	TFLY					_		
09/11 at Cincinnati					(ON II	VAC	TIVE	.IST					3	0	3	0) (0	1.0	7.0	0	0	1	1	0	0	1	1	0	0	0.0	0.0	0	0	0	0	0
09/18 New England					(ON II	VAC	TIVE	IST					1	1	2	0) (0	0.0	0.0	0	0	0	0	0	1	0	1	0	0	0.0	0.0	0	0	0	0	0
09/22 at Cleveland						- 1	NAC	TIVE						0	1	1	0) (0	0.0	0.0	0	0	0	0	0	0	0	0	0	0	0.0	0.0	0	0	0	0	0
10/02 N.Y. Jets					(ON II	VAC	TIVE	IST					5	2	7	0) (0	0.0	0.0	0	0	0	0	1	5	2	7	2	3	0.0	0.0	0	0	0	0	0
10/09 at Buffalo					(ON II	VAC	TIVE	IST					3	1	4	0) (0	0.0	0.0	0	0	0	0	0	2	0	2	0	0	0.0	0.0	0	0	0	0	0
10/16 Tampa Bay	1	1	2	. ()	0	0.0	0.0	0	0	0	0	0	2	1	3	0) (0	0.0	0.0	0	0	0	0	0	5	0	5	0	0	0.0	0.0	0	0	0	0	0
10/23 at Miami														П																								
10/30 at Philadelphia																																						
11/13 New Orleans														П																								Т
11/20 Cincinnati																																						
11/28 at Indianapolis																																						
12/04 at Atlanta														П																								
12/11 Baltimore																																						
12/18 at Carolina														П																								
12/24 Las Vegas																																						
01/01 at Baltimore														Г																								
01/08 Cleveland																																						
TOTALS	1	1	2	(0	0	0.0	0.0	0	0	0	0	0	14	6	20	0	1	0	1.0	7.0	0	0	1	1	1	13	3	16	2	3	0.0	0.0	0	0	0	0	0

					LARR	Y 00	GUNJ	ОВ											PIER												REE				
DATE OPP.	S	Α	TK	TFL	TFLY	SK	SKY	INT	FR	FF	PR	PD	S	A	TK	TFL	TFLY	SK	SKY	INT	FR	FF	PR	PD		Α	ΤK	TFL				INT	FR	FF	PR PD
09/11 at Cincinnati	3	1	4	1	0	0.0	0.0	0	0	0	1	0	0	0	0	0	0	0.0	0.0	0	0	0	0	0						Bron	cos				
09/18 New England	0	3	3	0	0	0.0	0.0	0	0	0	0	0	0	0	0	0	0	0.0	0.0	0	0	0	0	0	2	2	4	0	0	0.0	0.0	0	0	0	1 0
09/22 at Cleveland	0	2	2	0	0	0.5	4.0	0	0	0	2	0	0	0	0	0	0	0.0	0.0	0	0	0	0	0	1	1	2	0	0	0.0	0.0	0	0	0	0 0
10/02 N.Y. Jets	1	2	3	0	0	0.0	0.0	0	0	0	2	0	0	0	0	0	0	0.0	0.0	0	0	0	0	0	0	1	1	0	0	0.0	0.0	0	0	0	1 0
10/09 at Buffalo	0	0	0	0	0	0.0	0.0	0	0	0	0	0	5	0	5	0	0	0.0	0.0	0	0	0	0	1	0	1	1	0	0	0.0	0.0	0	0	0	0 0
10/16 Tampa Bay	3	2	5	1	0	0.0	0.0	0	0	0	2	0	2	1	3	0	0	0.0	0.0	0	0	0	0	0	3	2	5	0	0	0.0	0.0	0	0	0	0 1
10/23 at Miami																																			
10/30 at Philadelphia																																			
11/13 New Orleans																																			
11/20 Cincinnati																																			
11/28 at Indianapolis																																			
12/04 at Atlanta																																			
12/11 Baltimore																																			
12/18 at Carolina																																			
12/24 Las Vegas																																			
01/01 at Baltimore																																			
01/08 Cleveland																																			
TOTALS	7	10	17	2	0	0.5	4.0	0	0	0	7	0	7	1	8	0	0	0.0	0.0	0	0	0	0	1	6	7	13	0	0	0.0	0.0	0	0	0	2 1

													_												_											_
							PILL										CAME														ALLA					
DATE OPP.				TFL				_		FF	PR		S	A	TK	TFL	LTFL			INT	FR	FF	_		_	A		TFL			SKY	INT	FR	FF		PD
09/11 at Cincinnati	3	2	5	0	0	1.0	0.0	0	0	0	1	0	2	1	3	0	0	0.0	0.0	1	0	0	0	2	2	1	3	0	0	0.0	0.0	0	0	0	0	1
09/18 New England	3	3	6	0	0	0.0	0.0	0	0	0	0	0	3	0	3	0	0	0.0	0.0	0	0	0	0	1	1	0	1	0	0	0.0	0.0	0	0	0	0	0
09/22 at Cleveland	2	0	2	0	0	0.0	0.0	0	0	0	0	0	5	0	5	0	0	0.0	0.0	0	0	0	0	1	2	1	3	0	0	0.0	0.0	0	0	0	0	1
10/02 N.Y. Jets	0	1	1	0	0	0.0	0.0	0	0	0	0	0	1	0	1	0	0	0.0	0.0	1	0	0	0	1	1	2	3	0	0	0.0	0.0	0	0	0	0	0
10/09 at Buffalo	0	0	0	0	0	0.0	0.0	0	0	0	0	2	4	0	4	1	1	0.0	0.0	0	0	0	0	0	2	1	3	0	0	0.0	0.0	1	0	0	0	2
10/16 Tampa Bay	3	2	5	0	0	0.0	0.0	0	0	0	0	1					ON I	NAC	TIVE L	IST									ON I	NAC	TIVE I	IST				
10/23 at Miami																																				
10/30 at Philadelphia																																				\neg
11/13 New Orleans																																				
11/20 Cincinnati																																				
11/28 at Indianapolis																																				П
12/04 at Atlanta																																				
12/11 Baltimore																																				
12/18 at Carolina																																				
12/24 Las Vegas																																				
01/01 at Baltimore																																				\neg
01/08 Cleveland																																				\neg
TOTALS	11	8	19	0	0	1.0	0.0	0	0	0	1	3	15	1	16	1	1	0.0	0.0	2	0	0	0	5	8	5	13	0	0	0.0	0.0	1	0	0	0	4

						Ţ.	J. V	VAT	Τ									A	HKE	ELLO) WI	THI	ERS	SPO	ON								CHI	RIS	WO	RMI	LEY				
DATE OPP.	S	A	TK	TF	LTF	LY	SK	SK	Y IN	IT F	RI	F	PR	PD	S	Α	TK	Ţ	FL 1	TFLY	SK	SK	ΥI	NT	FR	FF	PR	PD	S	Α	TK	TFL	TFL	Y	SK S	KY	INT	FR	FF	PR	PD
09/11 at Cincinnati	6	0	6	3) 1		0	0	1	2	6	2	8		0	0	0.0	0.	0	1	0	0	0	1	1	2	3	1	1	(0.0	0.0	0	0	0	0	0
09/18 New England									ERV						2	0	2		0	0	0.0	0.	0	0	0	0	0	0	1	1	2	0	0	(0.0	0.0	0	0	0	0	0
09/22 at Cleveland									ERV						4	1	5		0	0		0.		0	0	0	0	1	2	3	5	0	0	(0.0	0.0	0	0	0	0	0
10/02 N.Y. Jets					IN.	JUF	RED	RES	ERV	Ε									(ON I	VAC	TIVE	LI	ST					2	2	4	1	3	1	0.0	0.0	0	0	0	0	0
10/09 at Buffalo					IN.	JUF	RED	RES	ERV	Ε									(ON I	VAC	TIVE	LI	ST					0	0	0	0	0	(0.0	0.0	0	0	0	0	0
10/16 Tampa Bay					IN.	JUF	RED	RES	ERV	Ε									(ON I	VAC	TIVE	LIS	ST					2	1	3	1	0	1	0.0	0.0	0	0	0	0	0
10/23 at Miami																																									
10/30 at Philadelphia																																		Т							
11/13 New Orleans																																									
11/20 Cincinnati																																									
11/28 at Indianapolis																																									
12/04 at Atlanta																																									П
12/11 Baltimore																																									
12/18 at Carolina																																		Т							
12/24 Las Vegas																																		Т							\neg
01/01 at Baltimore																																									\neg
01/08 Cleveland																																									\neg
TOTALS	6	0	6	3		В	1.0	4.0) 1		0	0	1	2	12	3	15	1	0	0	0.0	0.	0	1	0	0	0	2	8	9	17	3	4	1	0.0	0.0	0	0	0	0	0

	2022	REGULAR SEASON INDIVID	UAL GAME-BY-GAME S	TATS	
FUMBLE RETURNS:			CAMERON HEYWARD		
DATE OPP.	NO.	YDS	AVG	LG	TD
09/11 at Cincinnati	1	0	0.0	-	0
09/18 New England	0	0	0.0	-	0
09/22 at Cleveland	0	0	0.0	-	0
10/02 N.Y. Jets	0	0	0.0	-	0
10/09 at Buffalo	0	0	0.0	-	0
10/16 Tampa Bay	0	0	0.0	-	0
10/23 at Miami					
10/30 at Philadelphia					
11/13 New Orleans					
11/20 Cincinnati					
11/28 at Indianapolis					
12/04 at Atlanta					
12/11 Baltimore					
12/18 at Carolina					
12/24 Las Vegas					
01/01 at Baltimore					
01/08 Cleveland					
TOTALS	1	0	0.0		0

				2022 F	REGUL	AR SEA	ASONI	INDIVID	UAL G	AME-	BY-GA	ME ST	ATS							
INTERCEPTION	RETURNS:	MINKA	H FITZP	ATRIC	K		CAME	RON SU	TTON			LEVI	WALL	ACE			I.	J. WAT	I	
DATE OPP.	NO	O. YDS	AVG	LG	TD	NO.	YDS	AVG	LG	TD	NO.	YDS	AVG	LG	TD	NO.	YDS	AVG	LG	TD
09/11 at Cincir	nati 1	1 31	31.0	31t	1	1	0	0.0	-	0	0	0	0.0	-	0	1	0	0.0		0
09/18 New Eng	land 1	1 13	13.0	13	0	0	0	0.0	-	0	0	0	0.0	-	0		INJU	RED RES	ERVE	
09/22 at Cleve	and 0	0 0	0.0	-	0	0	0	0.0	-	0	0	0	0.0	-	0		INJU	RED RES	ERVE	
10/02 N.Y. Jet	1	1 34	34.0	34	0	1	26	26.0	26	0	0	0	0.0	-	0		INJU	RED RES	ERVE	
10/09 at Buffa	o 0		0.0	-	0	0	0	0.0	-	0	1	0	0.0	-	0			RED RES		
10/16 Tampa E	ay	ON I	NACTIVE	LIST			ON IN	IACTIVE	LIST			ON IN	ACTIVE	LIST			INJUI	RED RES	ERVE	
10/23 at Miam																				
10/30 at Philad	elphia																			
11/13 New Orle	ans																			
11/20 Cincinna	ti																			
11/28 at Indiar	apolis																			
12/04 at Atlant	a																			
12/11 Baltimor	e																			
12/18 at Caroli	na																			
12/24 Las Veg	is																			
01/01 at Baltin	ore																			
01/08 Clevelar	d																			
TOTALS	3	3 78	26.0	34	1	2	26	13.0	26	0	1	0	0.0		0	1	0	0.0		0

INTER(CEPTION NS:	AH	IKELLO	WITH	ERSPO	ON
DATE	OPP.	NO.	YDS	AVG	LG	TD
09/11	at Cincinnati	1	0	0.0	-	0
09/18	New England	0	0	0.0	-	0
09/22	at Cleveland	0	0	0.0	-	0
10/02	N.Y. Jets		ON IN	IACTIVE	LIST	
10/09	at Buffalo			IACTIVE		
10/16	Tampa Bay		ON IN	IACTIVE	LIST	
10/23	at Miami					
10/30	at Philadelphia					
11/13	New Orleans					
11/20	Cincinnati					
11/28	at Indianapolis					
12/04	at Atlanta					
12/11	Baltimore					
12/18	at Carolina					
12/24	Las Vegas					
01/01	at Baltimore					
01/08	Cleveland					
TOTAL	.S	1	0	0.0		0

			2022 R	EGULAR SE	ASON INDIV	IDUAL SPEC	IAL TEAMS	GAME-BY-0	SAME STAT	S			
		M	ARCUS ALL	<u>EN</u>	<u>G</u>	ENARD AVE	RY	<u>M</u>	IILES BOYK	<u>N</u>	MINK	AH FITZPA	TRICK
DATE	OPP.	TKL	AST	TOT	TKL	AST	TOT	TKL	AST	TOT	TKL	AST	TOT
09/11	at Cincinnati	0	0	0				2	0	2	0	0	0
09/18	New England	1	0	1				2	0	2	0	0	0
09/22	at Cleveland	0	0	0				1	0	1	0	0	0
10/02	N.Y. Jets	0	0	0				0	0	0	0	0	0
10/09	at Buffalo	0	0	0				0	0	0	0	0	0
10/16	Tampa Bay	0	1	1	1	0	1	1	0	1	ON	INACTIVE L	.IST
10/23	at Miami												
10/30	at Philadelphia												
11/13	New Orleans												
11/20	Cincinnati												
11/28	at Indianapolis												
12/04	at Atlanta												
12/11	Baltimore												
12/18	at Carolina												
12/24	Las Vegas												
01/01	at Baltimore												
01/08	Cleveland												
TOTAL	S	1	1	2	1	0	1	6	0	6	0	0	0

	CAM	IERON HEYV	VARD	COI	INOR HEYW	ARD	MII	LES KILLEBE	REW	AR	THUR MAU	LET
DATE OPP.	TKL	AST	TOT	TKL	AST	TOT	TKL	AST	TOT	TKL	AST	TOT
09/11 at Cincinnati	0	0	0	0	1	1	0	0	0	0	0	0
09/18 New England	0	0	0	0	1	1	0	0	0	0	0	0
09/22 at Cleveland	0	0	0	0	0	0	1	0	1	0	0	0
10/02 N.Y. Jets	0	0	0	0	0	0	0	0	0	0	0	0
10/09 at Buffalo	0	0	0	0	0	0	0	0	0	1	0	1
10/16 Tampa Bay	0	0	0	0	0	0	0	1	1	0	0	0
10/23 at Miami												
10/30 at Philadelphia												
11/13 New Orleans												
11/20 Cincinnati												
11/28 at Indianapolis												
12/04 at Atlanta												
12/11 Baltimore												
12/18 at Carolina												
12/24 Las Vegas												
01/01 at Baltimore												
01/08 Cleveland												
TOTALS	0	0	0	0	2	2	1	1	2	1	0	1

		TRE NORWO	<u> </u>	GUN	NER OLSZE	WSKI	J	AMES PIERI	RE	BE	NNY SNELL	JR.
DATE OPP.	TKL	AST	TOT	TKL	AST	TOT	TKL	AST	TOT	TKL	AST	TOT
09/11 at Cincinnati	0	0	0	0	0	0	0	0	0	2	0	2
09/18 New England	0	0	0	0	0	0	1	0	1	0	0	0
09/22 at Cleveland	0	0	0	0	0	0	2	0	2	0	0	0
10/02 N.Y. Jets	0	0	0	0	0	0	0	0	0	0	0	0
10/09 at Buffalo	1	0	1	ON	INACTIVE L	.IST	0	0	0	0	0	0
10/16 Tampa Bay	0	0	0	1	0	1	0	0	0	0	0	0
10/23 at Miami												
10/30 at Philadelphia												
11/13 New Orleans												
11/20 Cincinnati												
11/28 at Indianapolis												
12/04 at Atlanta												
12/11 Baltimore												
12/18 at Carolina												
12/24 Las Vegas												
01/01 at Baltimore												
01/08 Cleveland												
TOTALS	1	0	1	1	0	1	3	0	3	2	0	2

	RO	BERT SPILL	ANE	JA	YLEN WARE	EN		DEREK WAT	Ť
DATE OPP.	TKL	AST	TOT	TKL	AST	TOT	TKL	AST	тот
09/11 at Cincinnati	0	0	0	0	0	0	0	0	0
09/18 New England	1	0	1	0	1	1	0	0	0
09/22 at Cleveland	0	0	0	0	0	0	0	0	0
10/02 N.Y. Jets	0	0	0	0	0	0	0	0	0
10/09 at Buffalo	0	0	0	0	0	0	0	0	0
10/16 Tampa Bay	0	0	0	1	0	1	1	0	1
10/23 at Miami									
10/30 at Philadelphia									
11/13 New Orleans									
11/20 Cincinnati									
11/28 at Indianapolis									
12/04 at Atlanta									
12/11 Baltimore									
12/18 at Carolina									
12/24 Las Vegas									
01/01 at Baltimore									
01/08 Cleveland									
TOTALS	1	0	1	1	1	2	1	0	1

		2022 REGUL	AR SEASON IND	VIDUAL GAME-	BY-GAME STAT	S		
PUNTING:				PRESSLEY	HARVIN III			
DATE OPP.	NO.	YDS	AVG	ТВ	IN 20	LG	NET	BLK
09/11 at Cincinnati	8	388	48.5	1	1	60	42.1	0
09/18 New England	4	206	51.5	1	0	69	41.3	0
09/22 at Cleveland	5	212	42.4	0	1	48	40.2	0
10/02 N.Y. Jets	4	158	39.5	0	2	51	39.5	0
10/09 at Buffalo	4	163	40.8	0	1	69	40.8	0
10/16 Tampa Bay	5	221	44.2	0	2	53	41.4	0
10/23 at Miami								
10/30 at Philadelphia								
11/13 New Orleans								
11/20 Cincinnati								
11/28 at Indianapolis								
12/04 at Atlanta								
12/11 Baltimore								
12/18 at Carolina								
12/24 Las Vegas								
01/01 at Baltimore								
01/08 Cleveland								
TOTALS	30	1,348	44.9	2	7	69	41.0	0

			202	2 REGULAR SI	EASON INDIVID	UAL GAME-I	BY-GAME STAT	S			
FIELD C	OALS:					CHRIS I	BOSWELL				
DATE	OPP.	0-19	20-29	30-39	40-49	50+	TOTAL	FGM	FGA	PCT	LG
09/11	at Cincinnati	0/0	1/1	0/0	1/1	1/2	3/4	3	4	75.0%	53
09/18	New England	0/0	0/0	1/1	0/0	1/1	2/2	2	2	100.0%	52
09/22	at Cleveland	0/0	0/0	1/1	0/1	0/0	1/2	1	2	50.0%	34
10/02	N.Y. Jets	0/0	0/0	0/0	0/0	2/2	2/2	2	2	100.0%	59
10/09	at Buffalo	0/0	1/1	0/1	0/1	0/0	1/3	1	3	33.3%	29
10/16	Tampa Bay	0/0	1/1	0/0	0/0	1/1	2/2	2	2	100.0%	55
10/23	at Miami										
10/30	at Philadelphia										
11/13	New Orleans										
11/20	Cincinnati										
11/28	at Indianapolis										
12/04	at Atlanta										
12/11	Baltimore										
12/18	at Carolina										
12/24	Las Vegas										
01/01	at Baltimore										
01/08	Cleveland										
TOTAL	S	0/0	3/3	2/3	1/3	5/6	11/15	11	15	73.3%	59

					2022 R	EGULA	R SEAS	ON INDIV	IDUAL (GAME-B	Y-GAME	STATS							
KICKOF	F RETURNS:		GL	INNER O	LSZEWS	<u>KI</u>				JAMES	PIERRE					STEVE	N SIMS		
DATE	OPP.	NO.	YDS	AVG	LG	FC	TD	NO.	YDS	AVG	LG	FC	TD	NO.	YDS	AVG	LG	FC	TD
09/11	at Cincinnati	1	1	1.0	1	0	0	0	0	0.0	0	0	0		- (IN INAC	TIVE LIST		
09/18	New England	0	0	0.0	0	0	0	0	0	0.0	0	0	0		(N INAC	TIVE LIST		
09/22	at Cleveland	1	18	18.0	18	0	0	0	0	0.0	0	0	0			INAC	TIVE		
10/02	N.Y. Jets	0	0	0.0	0	0	0	0	0	0.0	0	0	0		ON INACTIVE LIST				
10/09	at Buffalo		(N INAC	TIVE LIS	T		1	0	0.0	0	0	0	1	1 19 19.0 19 0				0
10/16	Tampa Bay	0	0	0.0	0	0	0	0	0	0.0	0	0	0	3	112	37.3	89	0	0
10/23	at Miami																		
10/30	at Philadelphia																		
11/13	New Orleans																		
11/20	Cincinnati																		
11/28	at Indianapolis																		
12/04	at Atlanta																		
12/11	Baltimore																		
12/18	at Carolina																		
12/24	Las Vegas																		
01/01	at Baltimore																		
01/08	Cleveland																		
TOTAL	S	2	19	9.5	18	0	0	1	0	0.0	0	0	0	4	131	32.8	89	0	0

KICKOF	F RETURNS:		E	ENNY S	NELL JE	<u>.</u>	
DATE	OPP.	NO.	YDS	AVG	LG	FC	TD
09/11	at Cincinnati	0	0	0.0	0	0	0
09/18	New England	0	0	0.0	0	0	0
09/22	at Cleveland	0	0	0.0	0	0	0
10/02	N.Y. Jets	1	7	7.0	7	0	0
10/09	at Buffalo	0	0	0.0	0	0	0
10/16	Tampa Bay	0	0	0.0	0	0	0
10/23	at Miami						
10/30	at Philadelphia						
11/13	New Orleans						
11/20	Cincinnati						
11/28	at Indianapolis						
12/04	at Atlanta						
12/11	Baltimore						
12/18	at Carolina						
12/24	Las Vegas						
01/01	at Baltimore						
01/08	Cleveland						
TOTAL	S	1	7	7.0	7	0	0

				2022 REGI	JLAR SEASO	N INDIVIDU	JAL GAME-E	BY-GAME ST	ATS						
PUNT F	ETURNS:			GUNNER O	<u>LSZEWSKI</u>					STEVE	N SIMS				
DATE	OPP.	NO.	YDS	AVG	LG	FC	TD	NO.	YDS	AVG	LG	FC	TD		
09/11	at Cincinnati	1	20	20.0	20	1	0			ON INAC					
09/18	New England	1	0	0.0	0	0	0	0 ON INACTIVE LIST							
09/22	at Cleveland	0	0	0.0	0	0	0	INACTIVE							
10/02	N.Y. Jets	3	16	5.3	10	1	0	ON INACTIVE LIST							
10/09	at Buffalo			ON INAC	TIVE LIST			0	0	0.0	0	0	0		
10/16	Tampa Bay	0	0	0.0	0	0	0	3	23	7.7	24	1	0		
10/23	at Miami														
10/30	at Philadelphia														
11/13	New Orleans														
11/20	Cincinnati														
11/28	at Indianapolis														
12/04	at Atlanta														
12/11	Baltimore														
12/18	at Carolina														
12/24	Las Vegas														
01/01	at Baltimore														
01/08	Cleveland														
TOTAL	S	5	36	7.2	20	2	0	3	23	7.7	24	1	0		



Tampa Bay Buccaneers 18, Pittsburgh Steelers 20 67,307 ③ Acrisure Stadium ③ Oct 16, 2022



Tampa Bay Buccaneers 3 18 3 6 20 Pittsburgh Steelers 7 3 3

									SCORI	NG C	PRIVES								
TEAM	QTR	TIN	ΛE	SCOR	ING PLA	Υ												ТВ	PIT
Steelers	1	07:									swell kick) (11-66, 6:24)							0	7
Buccaneers	1	02:			cop 30													3	7
Buccaneers	2	11:			cop 27													6	7
Steelers	2	04:			well 55)							6	10
Buccaneers	2	00:		R.Suc	cop 54	yd. F	ield	Goal (4-15, C	:23)								9	10
Steelers	3	13:			well 25													9	13
Buccaneers	3	07:			cop 24													12	
Steelers	4	09:									.Boswell kick) (8-71, 3:43	3)						12	
Buccaneers	4	04:	38	L.Four	nette 1	1 yd.	pas	s from	T.Brad	dy (pa	ss failed) (14-73, 5:17)							18	20
	TAM	IPA B	AY B	UCCAN	EERS							PITTSB	URG	H STEI	LERS				
PASSING		ATT	СР	YDS	SK/YD	TD	LG	INT	RTG		PASSING	ATT	СР	YDS	SK/YD	TD	LG	INT	RTG
Tom Brady		40	25	243	2/14	1	28	0	87.8		Mitch Trubisky	12	9	144	1/6	1	45	0	142.4
TOTAL		40	25	243	2/14	1	28	0	87.8		Kenny Pickett	18	11	67	1/12	1	14	0	87.0
					,						TOTAL	30			2/18	2		0	109.2
RUSHING		Д	ΛTT	YDS	6 .	AVG		LG	TD		RUSHING		ATT	YI	os	AVG		LG	TD
Leonard Fournette			21	63	3	3.0		13	0		Najee Harris		14	4	12	3.0		14	0
Rachaad White			4	12	2	3.0		8	0		Kenny Pickett		2		16	8.0		10	0
Tom Brady			1	()	0.0		0	0		Diontae Johnson		2		8	4.0		5	0
TOTAL			26	75	5	2.9		13	0		Chase Claypool		1		8	8.0		8	0
											Mitch Trubisky		6		5	0.8		9	0
											Jaylen Warren		2		2	1.0		1	0
											George Pickens		1		1	1.0		1	0
											Steven Sims		1		-5	-5.0		-5	0
											TOTAL		29		77	2.7		14	0
RECEIVING		N	10	YDS	-	\VG		LG	TD		RECEIVING		NO	YD	S	AVG		LG	TD
Chris Godwin			6	95	1	5.8		28	0		Chase Claypool		7	9	6	13.7		26	1
Leonard Fournette			6	38		6.3		11t	1		Diontae Johnson		5	2	8	5.6		9	0
Mike Evans			4	42	1	0.5		20	0		George Pickens		3	2	7	9.0		14	0
Rachaad White			3	11		3.7		6	0		Connor Heyward		2	4	9	24.5		45	0
Cade Otton			2	23	1	1.5		17	0		Najee Harris		2		7	3.5		6t	1
Russell Gage Jr.			2	20	1	0.0		11	0		Zach Gentry		1		4	4.0		4	0
Cameron Brate			2	14		7.0		8	0		TOTAL		20	21	1	10.6		45	2
TOTAL		2	25	243		9.7		28	1										
TOP DEFENSE		TOT	г	SOL0	AST	SC	K	YDS	INT		TOP DEFENSE	TC	T	SOLO	AST	S	CK	YDS	INT
Lavonte David		13	3	7	6	0.	0	0.0	0		Terrell Edmunds	1	.0	6	4	0	.0	0.0	0
Dovin White				2		0	0	0.0	0		Mulaa laak		0	6	2	0	0	0.0	0

Devin White	8	3	5	0.0	0.0	0	Myles J
Jamel Dean	5	5	0	0.0	0.0	0	Tre Nor
FIELD GOALS	FGM/FGA PE	RCENT			RES	ULTS	FIELD G
Ryan Succop	4-4	100.0		30G, 27	G, 54G,	24G	Chris B
TOTAL	4-4	100.0					TOTAL

George Pickens	1	1		1.0	1	0
Steven Sims	1	-5	-	5.0	-5	0
TOTAL	29	77		2.7	14	0
RECEIVING	NO	YDS	- 1	AVG	LG	TD
Chase Claypool	7	96	1	3.7	26	1
Diontae Johnson	5	28		5.6	9	0
George Pickens	3	27		9.0	14	0
Connor Heyward	2	49	2	4.5	45	0
Najee Harris	2	7		3.5	6t	1
Zach Gentry	1	4		4.0	4	0
TOTAL	20	211	1	.0.6	45	2
TOP DEFENSE	TOT	SOLO	AST	SCK	YDS	INT
Terrell Edmunds	10	6	4	0.0	0.0	0
Myles Jack	8	6	2	0.0	0.0	0
Tre Norwood	5	5	0	0.0	0.0	0
FIELD GOALS	FGN	1/FGA	PER	CENT	RES	ULTS
Chris Boswell		2-2	1	0.00	55G	25G
TOTAL		2-2	1	0.00.		
Ruccaneers	Steele	re				

Team Statistics	Buccaneers	Steelers
First Downs	20	15
3rd-Down Eff. (Made/Att/Pct)	4/14/29%	7/15/47%
4th-Down Eff. (Made/Att/Pct)	2/2/100%	1/1/100%
Total Net Yards	304	270
Total Plays	68	61
Yards Per Play	4.5	4.4
Rushes/Net Yards	26/75	29/77
Net Passing	229	193
Pass Attempts/Completions	40/25	30/20
Had Intercepted	0	0
Sacked/Yards Lost	2/14	2/18
Punts/Average	5/46.0	5/44.2
Penalties/Yards	6/42	7/45
Fumbles/Lost	1/0	1/0
Possession Time	30:01	29:59



Pittsburgh Steelers 3, Buffalo Bills 38 70,764 ③ Highmark Stadium ③ Oct 9, 2022



Pittsburgh Steelers 3	0	0	0 —	3
Buffalo Bills 10	21	0	7 -	38

			SCORI	NG DRIVES			
TEAM	QTR	TIME	SCORING PLAY			PIT	BUF
Bills	1	13:56	G.Davis 98 yd. pass from J.Allen (T.Bass	kick) (3-98, 1:04)		0	7
Steelers	1	05:38	C.Boswell 29 yd. Field Goal (12-50, 6:18	3)		3	7
Bills	1	02:41	T.Bass 35 yd. Field Goal (7-48, 2:57)			3	10
Bills	2	09:29	G.Davis 62 yd. pass from J.Allen (T.Bass	kick) (1-62, 0:10)		3	17
Bills	2	07:20	S.Diggs 15 yd. pass from J.Allen (T.Bass	kick) (2-53, 0:33)		3	24
Bills	2	01:02	K.Shakir 24 yd. pass from J.Allen (T.Bas	s kick) (8-77, 2:37)		3	31
Bills	4	14:03	J.Cook 24 yd. run (T.Bass kick) (2-65, 0	57)		3	38
		PITTSBI	JRGH STEELERS		BUFFALO BILLS		

	PITTSBUR	GH STEE	LERS						BU	FFAL	O BIL	LS				
PASSING	ATT C	P YDS	SK/YD	TD	LG	INT	RTG	PASSING	ATT	CP	YDS	SK/YD	TD	LG	INT	RTO
Kenny Pickett	52 3	4 327	3/17	0	29	1	74.8	Josh Allen	31	20	424	0/0	4	98t	1	134.1
TOTAL	52 3	4 327	3/17	0	29	1	74.8	Case Keenum	5	2	8	0/0	0	5	0	47.9
								TOTAL	36	22	432	0/0	4	98T	1	128.5
RUSHING	AT	YD:	6	AVG	L	G	TD	RUSHING		ATT	YI	os	AVG		LG	TE
Jaylen Warren	5	5 2	4	4.8	1	2	0	Devin Singletary		6		12	7.0		23	C
Najee Harris	11	. 20)	1.8		6	0	Josh Allen		5		12	8.4		21	C
Kenny Pickett	1	. 10) 1	10.0	1	.0	0	James Cook		4		31	7.8		24t	1
TOTAL	17	5	4	3.2	1	2	0	Zack Moss		1		7	7.0		7	C
								Case Keenum		2		-2	-1.0		-1	C
								TOTAL		18	1:	20	6.7		24T	1
RECEIVING	NO	YDS	,	AVG	L	G	TD	RECEIVING		NO	YD	S	AVG		LG	TD
George Pickens	6	83	3 1	3.8	2	9	0	Stefon Diggs		8	10	2	12.8		41	1
Diontae Johnson	5	60) 1	2.0	2	3	0	Isaiah Hodgins		4	4	1	10.3		26	(
Chase Claypool	5	50) 1	0.0	2	0	0	Gabe Davis		3	17	1	57.0		98t	2
Zach Gentry	5	43	3	8.6	1	1	0	Khalil Shakir		3	7	5	25.0		31	1
Jaylen Warren	4	39)	9.8	1	3	0	Quintin Morris		3	3	9	13.0		26	C
Najee Harris	3	16	6	5.3		9	0	Devin Singletary		1		4	4.0		4	C
Pat Freiermuth	2	12	2	6.0		8	0	TOTAL		22	43	2	19.6		98T	4
Connor Heyward	2	12	2	6.0		7	0									
Miles Boykin	1	11	. 1	1.0	1	1	0									
Derek Watt	1	1		1.0		1	0									
TOTAL	34	327	,	9.6	2	9	0									
TOP DEFENSE	TOT	SOLO	AST	SCH	Κì	DS	INT	TOP DEFENSE	TC	TC	SOLO	AST	S	CK	YDS	IN
Myles Jack	6	4	2	0.0		0.0		Tyrel Dodson		11	7	4		.0	3.0	
James Pierre	5	5	0	0.0		0.0	0	Kaiir Elam		LO	7	3		0.0	0.0	
Cameron Heyward	5	1	4	0.0		0.0	0	Damar Hamlin		8	6	2		.0	0.0	
	-	_	-								_	_				
FIELD GOALS	FGM/FG/	A PERCEN	г			RES	ULTS	FIELD GOALS		FGM	/FGA	PE	RCEN	Т	R	ESULTS
Chris Boswell	1-3			29	G. 33			Tyler Bass		. 2111	1-2		50.			B. 35G
TOTAL	1-3				, 00	,		TOTAL			1-2		50.	-		_, 500
		- 00.											50.	-		

Team Statistics	Steelers	Bills
First Downs	23	21
3rd-Down Eff. (Made/Att/Pct)	5/15/33%	5/9/56%
4th-Down Eff. (Made/Att/Pct)	0/3/0%	0/0/0%
Total Net Yards	364	552
Total Plays	72	54
Yards Per Play	5.1	10.2
Rushes/Net Yards	17/54	18/120
Net Passing	310	432
Pass Attempts/Completions	52/34	36/22
Had Intercepted	1	1
Sacked/Yards Lost	3/17	0/0
Punts/Average	4/40.8	2/55.0
Penalties/Yards	6/54	5/28
Fumbles/Lost	1/1	1/1
Possession Time	36:08	23:52



New York Jets 24, Pittsburgh Steelers 20 66,578
 Acrisure Stadium Oct 2, 2022



New York Jets 3 24 0 14 7 Pittsburgh Steelers 0 7 20

			SCORING DRIVES			
TEAM	QTR	TIME	SCORING PLAY		NYJ	PIT
Jets	1	04:03	G.Zuerlein 38 yd. Field Goal (7-16, 3:32)		3	0
Jets	2	12:37	Z.Wilson 2 yd. pass from B.Berrios (G.Zuerlein kick) (9-70, 4:28)		10	0
Steelers	2	08:30	C.Boswell 51 yd. Field Goal (10-42, 4:07)		10	3
Steelers	2	00:00	C.Boswell 59 yd. Field Goal (3-29, 0:20)		10	6
Steelers	3	07:18	K.Pickett 1 yd. run (C.Boswell kick) (3-4, 1:27)		10	13
Steelers	4	13:36	K.Pickett 2 yd. run (C.Boswell kick) (12-82, 6:31)		10	20
Jets	4	07:31	C.Davis 5 yd. pass from Z.Wilson (G.Zuerlein kick) (11-81, 6:05)		17	20
Jets	4	00:16	Br.Hall 2 yd. run (G.Zuerlein kick) (10-65, 3:18)		24	20
		NEV	V YORK JETS	PITTSBURGH STEELERS		

Jets 4 (00:16	Br.Hall 2	yd. run	(G.Zue	rlein kic	k) (10-65	, 3:18)						24	20
	NEW Y	YORK JET	S					PITTSBI	JRGI	H STEE	LERS			
PASSING			SK/YD		LG INT	RTG	PASSING	ATT	CP		SK/YD	TD	LG INT	
Zach Wilson		.8 252	1/4		35 2	59.0	Kenny Pickett	13	10	120	0/0	0	27 3	
Braxton Berrios		1 2	0/0		2t 0		Mitch Trubisky	13	7	84	3/26	0	26 1	
TOTAL	37 1	.9 254	1/4	2	35 2	69.0	TOTAL	26	17	204	3/26	0	27 4	49.7
RUSHING	AT	T YE	S	AVG	LG	TD	RUSHING		ATT	YD	S	AVG	LG	TD
Breece Hall	1	7 6	6	3.9	16	1	Najee Harris		18	7-	4	4.1	16	0
Michael Carter	9	9 1	.5	1.7	5	0	Jaylen Warren		3	1	8	6.0	14	0
Zach Wilson		2 1	.5	7.5	9	0	Kenny Pickett		6	1	5	2.5	7	2
Elijah Moore		1	2	2.0	2	0	Diontae Johnson		2	1	1	5.5	8	0
TOTAL	29	9 9	8	3.4	16	1	Mitch Trubisky		1		1	1.0	1	0
							Gunner Olszewski		1		0	0.0	0	0
							TOTAL		31	11	9	3.8	16	2
RECEIVING	NO	YD	S	AVG	LG	TD	RECEIVING		NO	YDS	6	AVG	LG	TD
Corey Davis	5	7-	4	14.8	22	1	Pat Freiermuth		7	85	5 :	12.1	24	0
Elijah Moore	3	5	3	17.7	28	0	George Pickens		6	102	2 :	17.0	27	0
Tyler Conklin	3	5	2	17.3	26	0	Diontae Johnson		2	11	L	5.5	6	0
Garrett Wilson	2	4	1 :	20.5	35	0	Jaylen Warren		1	4	l .	4.0	4	0
Michael Carter	2	1	4	7.0	11	0	Zach Gentry		1	2		2.0	2	0
Breece Hall	2			6.0	6	0	TOTAL		17	204	L :	12.0	27	0
Braxton Berrios	1		6	6.0	6	0								
Zach Wilson	1		2	2.0	2t	1								
TOTAL	19	25	4	13.4	35	2								
TOP DEFENSE	TOT	SOLO	AST	SCI	YD9	int	TOP DEFENSE	то	Т	SOLO	AST	SC	K YDS	INT
C.J. Mosley	11	5	6	0.0			Myles Jack		9	5	4	0.		
John Franklin-Myers	7	3	4	0.0			Minkah Fitzpatrick		8	5	3	0.		
Kwon Alexander	7	2	5	0.0	0.0) 0	Arthur Maulet		7	5	2	0.	0.0	0
FIELD GOALS	FO	M/FGA	PE	RCENT	F	ESULTS	FIELD GOALS		FGM,	/FGA	PEF	CENT	R	ESULTS
Greg Zuerlein		1-1		100.0)	38G	Chris Boswell		,	2-2	:	100.0	51	G, 59G
TOTAL		1-1		100.0			TOTAL			2-2		100.0		

15	5	7.5	9	0	Kenny Pickett	6	15		2.5	7	2
2	2	2.0	2	0	Diontae Johnson	2	11		5.5	8	0
98	3	3.4	16	1	Mitch Trubisky	1	1		1.0	1	0
					Gunner Olszewski	1	0	(0.0	0	0
					TOTAL	31	119		3.8	16	2
YDS	1	AVG	LG	TD	RECEIVING	NO	YDS	Д	WG	LG	TD
74		4.8	22	1	Pat Freiermuth	7	85		2.1	24	0
53		7.7	28	0	George Pickens	6	102	1	7.0	27	0
52	1	7.3	26	0	Diontae Johnson	2	11		5.5	6	0
41	2	0.5	35	0	Jaylen Warren	1	4		4.0	4	0
14		7.0	11	0	Zach Gentry	1	2		2.0	2	0
12		6.0	6	0	TOTAL	17	204	1	2.0	27	0
6		6.0	6	0							
2		2.0	2t	1							
254	1	.3.4	35	2							
SOL0	AST	SCK	YDS	INT	TOP DEFENSE	TOT	SOL0	AST	SCK	YDS	INT
5	6	0.0	0.0	0	Myles Jack	9	5	4	0.0	0.0	0
3	4	0.0	0.0	0	Minkah Fitzpatrick	8	5	3	0.0	0.0	1
2	5	0.0	0.0	0	Arthur Maulet	7	5	2	0.0	0.0	0
/=0.4			B.E.C		EIE D 00410	E014	/E0.4	250		DE0	
/FGA		CENT	RES	ULTS	FIELD GOALS	FGIVI,	/FGA	PERG			ULTS
1-1		100.0		38G	Chris Boswell		2-2		0.00	51G,	59G
1-1		100.0			TOTAL		2-2	1	0.00		
Tea	m S	tati	stics		Jets Stee	elers					
		·cacı	36103								
First Do	wns				19	20					

Team Statistics	Jets	Steelers
First Downs	19	20
3rd-Down Eff. (Made/Att/Pct)	6/15/40%	6/12/50%
4th-Down Eff. (Made/Att/Pct)	1/1/100%	1/1/100%
Total Net Yards	348	297
Total Plays	67	60
Yards Per Play	5.2	5.0
Rushes/Net Yards	29/98	31/119
Net Passing	250	178
Pass Attempts/Completions	37/19	26/17
Had Intercepted	2	4
Sacked/Yards Lost	1/4	3/26
Punts/Average	5/47.0	4/39.5
Penalties/Yards	7/64	8/55
Fumbles/Lost	1/0	2/0
Possession Time	29:59	30:01

109.6 0 109.6

0

0 6

1

0

LG TD

36

11

36

32

11 10

YDS 1.0 3.0

0.0 0



PITTSBURGH STEELERS

WEEK 3

Pittsburgh Steelers 17, Cleveland Browns 29 67,431 ③ FirstEnergy Stadium ③ Sep 22, 2022



CLEVELAND BROWNS

Pittsburgh Steelers 0 17 14 0 3 29 3 13 Cleveland Browns 7 6

SCORING DRIVES										
TEAM	QTR	TIME	SCORING PLAY	PIT	CLE					
Browns	1	02:54	A.Cooper 11 yd. pass from J.Brissett (C.York kick) (7-60, 3:01)	0	7					
Steelers	2	14:55	N.Harris 5 yd. run (C.Boswell kick) (7-75, 2:59)	7	7					
Browns	2	08:58	D.Njoku 7 yd. pass from J.Brissett (kick failed, hru) (12-79, 5:57)	7	13					
Steelers	2	03:50	M.Trubisky 1 yd. run (C.Boswell kick) (10-75, 5:08)	14	13					
Browns	3	02:31	C.York 34 yd. Field Goal (14-70, 7:02)	14	16					
Browns	4	09:29	N.Chubb 1 yd. run (C.York kick) (11-80, 6:35)	14	23					
Steelers	4	01:48	C.Boswell 34 yd. Field Goal (7-63, 1:25)	17	23					
Browns	4	00:00	D.Ward fumble recovery in end zone	17	29					

PASSING	ATT	CP	YDS	SK/YD	TD	LG	INT	RTG	PASSING	ATT	CP	YDS	SK/YD	TD	LG
Mitch Trubisky	32	20	207	1/3	0	36	0	81.1	Jacoby Brissett	31	21	220	2/15	2	32
TOTAL	32	20	207	1/3	0	36	0	81.1	TOTAL	31	21	220	2/15	2	32
RUSHING	- 1	ATT	YD	S	AVG		LG	TD	RUSHING		ATT	Y	DS	AVG	
Najee Harris		15	5	6	3.7		10	1	Nick Chubb		23	1	13	4.9	
Jaylen Warren		4	3	0	7.5		10	0	Kareem Hunt		12		47	3.9	
Chase Claypool		1	1	.1	11.0		11	0	Jacoby Brissett		3		11	3.7	
Mitch Trubisky		2		7	3.5		6	1	TOTAL		38	1	71	4.5	
TOTAL		22	10	14	4.7		11	2							
RECEIVING	- 1	NO	YD		AVG		LG	TD	RECEIVING		NO	YE		AVG	
Diontae Johnson		8	8		10.5		16	0	David Njoku		9	8	39	9.9	
George Pickens		3	3		13.0		36	0	Amari Cooper		7	10		14.4	
Chase Claypool		3	3		11.7		20	0	Kareem Hunt		3	1	.4	4.7	
Najee Harris		3		5	1.7		9	0	Donovan Peoples-Jones		1	1	LO	10.0	
Pat Freiermuth		2	4		20.5		26	0	David Bell		1		6	6.0	
Jaylen Warren		1		3	3.0		3	0	TOTAL		21	22	20	10.5	
TOTAL		20	20	7	10.4		36	0							
TOP DEFENSE	TO	Т :	SOLO	AST	SCI	K	YDS	INT	TOP DEFENSE	TO	T	SOLO	AST	S	CK
Myles Jack	1:	2	7	5	0.0	0	0.0	0	Jacob Phillips		7	2	5	1	.0
Devin Bush	1:	1	6	5	0.0		0.0	0	Grant Delpit		6	4	2		0.0
Alex Highsmith		3	6	2	1.	5	11.0	0	Anthony Walker Jr.		6	2	4	C	0.0
FIELD GOALS	F	GM/	FGA	PER	CENT		RE	SULTS	FIELD GOALS		FGM	/FGA	P	ERCE	TV
Chris Boswell			1-2		50.0		49WF	R, 34G	Cade York			1-1		100	.0
TOTAL			1-2		50.0				TOTAL			1-1		100	.0

Team Statistics	Steelers	Browns
First Downs	20	22
3rd-Down Eff. (Made/Att/Pct)	1/9/11%	6/16/38%
4th-Down Eff. (Made/Att/Pct)	0/0/0%	3/4/75%
Total Net Yards	308	376
Total Plays	55	71
Yards Per Play	5.6	5.3
Rushes/Net Yards	22/104	38/171
Net Passing	204	205
Pass Attempts/Completions	32/20	31/21
Had Intercepted	0	0
Sacked/Yards Lost	1/3	2/15
Punts/Average	5/42.4	5/40.6
Penalties/Yards	5/25	5/24
Fumbles/Lost	2/1	0/0
Possession Time	23:51	36:09



New England Patriots 17, Pittsburgh Steelers 14 67,307 ③ Acrisure Stadium ③ Sep 18, 2022



New England Patriots	3	7	7	0 —	17
Pittsburgh Steelers	0 :	3	3	8 —	14

											3CUKI	ING	DKIVES								
TEAM	QTR	TIME	S	COR	ING PL	.AY														NE	PIT
Patriots	1	06:42	N	I.Folk	28 yc	d. Fie	ld G	oal (13-71	, 6:4	5)									3	0
Steelers	2	08:35	С	:Bos	well 3	6 yd.	Fiel	d Go	al (16	6-48,	7:07)									3	3
Patriots	2	00:22										lk ki	ck) (8-74, 2:46)							10	3
Steelers	3	05:44			well 5															10	6
Patriots	3	02:47), 1:11									17	6
Steelers	4	14:58	Р	.Frei	ermuth	1 8 yo	d. pa	iss f	rom N	1.Trub	oisky (N	И.Tr	ubisky-D.Johnson pass) (9-	-75, 2:49)					17	14
NEW ENGLAND PATRIOTS PITTSBURGH STEELERS																					
PASSING		А	TT	CP	YDS	SK/	YD	TD	LG	INT	RTG		PASSING	ATT	CP	YDS	SK/YD	TD	LG	INT	RTG
Mac Jones		;	35	21	252		/0	1	44t	1	79.7		Mitch Trubisky	33	21		3/16	1	23	1	73.8
TOTAL		:	35	21	252	0	/0	1	44T	1	79.7		TOTAL	33	21	168	3/16	1	23	1	73.8
RUSHING				ATT.	VI	os		AVG		LG	TD		RUSHING		ATT	YD	s	AVG		LG	TD
Damien Harr	is			15		71		4.7		16	1		Najee Harris		15	4	-	3.3		8	0
Rhamondre 5		on		9		47		5.2		8	0		Gunner Olszewski		1	1		18.0		18	0
Mac Jones				7		6		0.9		5	0		Jaylen Warren		4	1		3.8		6	0
TOTAL				31	1:	24		4.0		16	1		Mitch Trubisky		1		7	7.0		7	0
													Derek Watt		1		2	2.0		2	0
													TOTAL		22	9	1	4.1		18	0
RECEIVING			N	10	YD:			VG		LG	TD		RECEIVING	- 1	NO	YD:	5	AVG		LG	TD
Jakobi Meyer				9	9			0.6		24	0		Diontae Johnson		6	57		9.5		17	0
Nelson Agho				6	11	0		3.3		14t	1		Najee Harris		5	40		8.0		14	0
Kendrick Bou				2	1	-		3.0		10	0		Chase Claypool		4	26		6.5		11	0
Damien Harr				2	1	-		3.0		11	0		Pat Freiermuth		4	22		5.5		8t	1
Lil'Jordan Hu				1	1			L.0		11	0		George Pickens		1	23		23.0		23	0
Rhamondre \$	Stevens	on		1		4		1.0		4	0		Jaylen Warren		1)	0.0		0	0
TOTAL			2	21	25	2	1	2.0	4	4T	1		TOTAL		21	168	3	8.0		23	1
TOP DEFENS	E		TOT		SOL0	A	ST	SC	K	YDS	INT		TOP DEFENSE	то		S0L0	AST	SC		YDS	INT
Myles Bryant			ć		5		4	0.		0.0	0		Myles Jack	1		6	7	0.		0.0	0
Jalen Mills			6		4		2	0.		0.0	1		Robert Spillane		6	3	3	0.		0.0	0
Ja'Whaun Be	ntley		5	5	1		4	0.	.0	0.0	0		Minkah Fitzpatrick		6	2	4	0.	0	0.0	1
FIELD GOALS	;		F	GM/I	FGA	Р	ERC	ENT		RE	SULTS		FIELD GOALS		FGM/	/FGA	PEF	RCENT		RES	SULTS
Nick Folk					1-2		5	0.0		28G,	52WR		Chris Boswell		,	2-2		100.0		36G	, 52G
TOTAL					1-2		5	0.0					TOTAL			2-2		100.0)		

Team Statistics	Patriots	Steelers
First Downs	18	16
3rd-Down Eff. (Made/Att/Pct)	9/17/53%	8/15/53%
4th-Down Eff. (Made/Att/Pct)	0/0/0%	0/0/0%
Total Net Yards	376	243
Total Plays	66	58
Yards Per Play	5.7	4.2
Rushes/Net Yards	31/124	22/91
Net Passing	252	152
Pass Attempts/Completions	35/21	33/21
Had Intercepted	1	1
Sacked/Yards Lost	0/0	3/16
Punts/Average	4/41.5	4/51.5
Penalties/Yards	7/55	3/20
Fumbles/Lost	0/0	1/1
Possession Time	33:36	26:24



Pittsburgh Steelers 23, Cincinnati Bengals 20 (OT) 65,841 ③ Paycor Stadium ③ Sep 11, 2022



Pittsburgh Steelers	10	7	0	3	3 —	23
Cincinnati Bengals	3	3	8	6	0 —	20

									SCORI	NG DRIVES								
									JUUIN	NU DRITES								
TEAM	QTR	TIME		ORING P													PIT	CIN
Steelers	1	12:43 07:17								C.Boswell kick)							7	0
Bengals	1	07:17			Pherson 59 yd. Field Goal (10-34, 5:26) 7 3 swell 20 yd. Field Goal (5-32, 1:57) 10 3													
Steelers Steelers	2	02.25								oswell kick) (7-59, 4:22)							17	3
	2	00:40		larris 1) IcPherso													17	6
Bengals Bengals	3	04:41								v-Mi.Thomas pass) (9-46, 5:44)							17	14
Steelers	4	11:13		oya 2 ya oswell 4						v-wii.1nomas pass) (9-46, 5:44)							20	14
Bengals	4	00:02								ocked) (9-60, 1:25)							20	20
Steelers	OT	00:02		oswell 5						ocked) (9-60, 1.25)							23	20
Steelers	01	00.00	С.Б	osweii s	55 yu. 1	ieiu c	Juan	0-45,	0.50)								20	
		PITTSBI	JRGI	H STEEI	LERS					CI	NCIN	NAT	I BENG	ALS				
PASSING		ATT	CP	YDS	SK/YD	TD	LG	INT	RTG	PASSING	ATT	СР	YDS	SK/YD	TD	LG	INT	RTG
Mitch Trubis	kv	38	21	194	1/2	1	32	0	78.2	Joe Burrow	53	33	338	7/39	2	24	4	61.7
TOTAL	r.y	38	21		1/2	1		0	78.2	TOTAL	53	33	338	7/39	2	24	4	61.7
101/12		00		20.	-/-	_	-	0		101712	00	00	000	., 00	-		•	02
RUSHING		,	ATT	YD:	S .	AVG		LG	TD	RUSHING	A	TT	YD	S	AVG		LG	TD
Chase Clayp	ool		6	3(3	6.0		15	0	Joe Mixon		27	8	2	3.0		31	0
Najee Harris			10	23	3	2.3		11	0	Joe Burrow		6	4	7	7.8		23	0
Mitch Trubisl	ky		3		9	3.0		6	0	Samaje Perine		1		4	4.0		4	0
Jaylen Warre	n		3		7	2.3		3	0	TOTAL		34	13	3	3.9		31	0
TOTAL			22	7	5	3.4		15	0									
DE050 (1) (0)				VDO		****			T.D.	DECENTAL O			VD		*110			TO
RECEIVING			NO.	YDS		AVG		LG	TD	RECEIVING		10	YDS		AVG		LG	TD
Diontae John			7	55		7.9		25	0	Ja'Marr Chase		10	129		12.9		24	1
Pat Freiermu			5	75		5.0		31 6	0	Joe Mixon		7	63		9.0		18 20	0
Chase Clayp	001		2	18		4.5		32	0	Hayden Hurst		5	46 33		9.2		20	0
Zach Gentry Naiee Harris			2	40	_	1.5		2	1	Tyler Boyd Samaje Perine		3	33		8.3		14	0
George Picke	no.		1	3		3.0		3	0	Tee Higgins		2	27		13.5		18	0
TOTAL	ens		21	194		9.2		32	1	Mike D. Thomas		1		, . 5	5.0		5	0
TOTAL			21	194		3.2		32		Drew Sample		1)	2.0		2	0
										TOTAL		33	338		10.2		24	2
										TOTAL	•	33	330		10.2		24	2
TOP DEFENS	E	TO	Т	S0L0	AST	SCI	K	YDS	INT	TOP DEFENSE	TO	Г	SOLO	AST	SC	K	YDS	INT
Minkah Fitzp	atrick	14	4	10	4	0.0	0	0.0	1	Logan Wilson	9	9	6	3	0.	0	0.0	0
Myles Jack		10)	6	4	0.0	О	0.0	0	Germaine Pratt	8	3	4	4	0.	0	0.0	0
Alex Highsmi	th	-	9	6	3	3.0	0	23.0	ō	Mike Hilton	7	7	7	0	0.	0	0.0	0
FIELD GOALS	;	FGM/F	GA F	PERCENT	Γ			RE	SULTS	FIELD GOALS F	GM/F	GA P	ERCEN	T			RE	SULTS
Chris Boswe	I		3-4	75.0) :	20G,	48G	55LL	J, 53G	Evan McPherson		2-3	66.	7		59G,	26G,	29WL
TOTAL			3-4	75.0)					TOTAL	- 1	2-3	66.0	0				

Team Statistics	Steelers	Bengals
First Downs	13	32
3rd-Down Eff. (Made/Att/Pct)	4/15/27%	8/16/50%
4th-Down Eff. (Made/Att/Pct)	0/0/0%	1/3/33%
Total Net Yards	267	432
Total Plays	61	94
Yards Per Play	4.4	4.6
Rushes/Net Yards	22/75	34/133
Net Passing	192	299
Pass Attempts/Completions	38/21	53/33
Had Intercepted	0	4
Sacked/Yards Lost	1/2	7/39
Punts/Average	8/48.5	3/52.7
Penalties/Yards	8/59	4/27
Fumbles/Lost	1/0	2/1
Possession Time	26:18	43:42

THE LAST TIME THE STEELERS/OPPONENT

Overtime Game Won

By Steelers - Pittsburgh 23, Cincinnati 20, 9/11/22 By Opponent - Chicago 23, Pittsburgh 17, 9/24/17

Home - Pittsburgh 16, Detroit 16, 11/14/21 Away - Pittsburgh 21, at Cleveland 21, 9/9/18

By Steelers - Pittsburgh 27, St. Louis 0, 12/24/11 By Opponent - Jacksonville 9, Pittsburgh 0, 9/18/06

Kickoff Returned for a TD

By Steelers – JuJu Smith Schuster (96 yards) vs. Cleveland, 12/31/17 By Opponent – Jacoby Jones (108 yards) vs. Baltimore, 11/2/14

Punt Returned for a TD

By Steelers - Diontae Johnson (85 yards) vs. Arizona, 12/8/19 By Opponent - Desmond King II vs. L.A. Chargers, 12/12/18

Intercepted Pass Returned for a TD

By Steelers - Minkah Fitzpatrick (31 yards) at Cincinnati, 9/11/22 By Opponent – Mike Hilton (24 yards) at Cincinnati, 11/28/21

Fumble Returned for a TD

By Steelers - Minkah Fitzpatrick (43 yards) vs. L.A. Rams, 11/10/19 By Opponent - Denzel Ward (0 yards) at Cleveland, 9/22/22

By Steelers - Miles Killebrew at L.A. Chargers, 11/21/21 By Opponent - Javorius Allen at Baltimore, 11/6/16

Blocked Punt for a TD

By Steelers – Ulysees Gilbert III (8 yards) at Buffalo, 9/12/21 By Opponent – Chris Moore (14 yards) at Baltimore, 11/6/16

Blocked Field Goal

By Steelers - Cam Heyward at Buffalo, 10/09/22 By Opponent – Justin Simmons at Denver, 11/25/18

Blocked Field Goal for a TD

By Steelers — Bob O'Neill (73 yards) vs. Chicago Cardinals, 10/13/57 By Opponent - Chris Moore (14 yards) at Baltimore, 11/6/16

By Steelers - Minkah Fitzpatrick at Cincinnati, 9/11/22 By Opponent - Tyrone Crawford at Dallas, 11/8/20



Minkah Fitzpatrick Intercepted Pass for a TD 10/7/18 vs. Atlanta

Safety Scored

By Steelers - vs. Denver (Sam Martin tackled in endzone by Derek Watt), 9/20/20

By Opponent — at Baltimore Rayens (Devlin Hodges called for intentional grounding in the endzone), 12/29/19

Two 100-Yard Rushers in Same Game

By Steelers - at Carolina (Le'Veon Bell 147, LeGarrette Blount 118),

By Opponent - None

200 Yards Rushing

By Steelers - Le'Veon Bell (236 yards) at Buffalo, 12/11/16 By Opponent - Dalvin Cook (205 yards) at Minnesota, 12/9/21

By Steelers – Ben Roethlisberger (308 yards) at Minnesota, 12/9/21 By Opponent – Joe Burrow (338 yards) at Cincinnati, 9/11/22

400 Yards Passing

By Steelers – Ben Roethlisberger (402 yards) at Denver, 11/25/18 By Opponent – Josh Allen (424 yards) at Buffalo, 10/09/22

500 Yards Passing

By Steelers – Ben Roethlisberger (506 yards) vs. Baltimore, 12/10/17 By Opponent - None

200 Yards Receiving

By Steelers - Markus Wheaton [201 yards] at Seattle, 11/29/15 By Opponent – A.J. Green (224 yards) at Cincinnati, 12/7/14

Four TD Passes

By Steelers – Ben Roethlisberger vs. Cincinnati, 11/15/20 By Opponent - Josh Allen at Buffalo, 10/09/22

Five TD Passes

By Steelers – Ben Roethlisberger vs. Carolina, 11/8/18 By Opponent - Russell Wilson at Seattle, 11/29/15

By Steelers - Ben Roethlisberger vs. Baltimore, 11/2/14 By Opponent – Patrick Mahomes vs. Kansas City, 9/16/18

Three TD Receptions

By Steelers - Chase Claypool vs. Philadelphia, 10/11/20 By Opponent - Doug Baldwin at Seattle, 11/29/15

Four TD Receptions

By Steelers - Roy Jefferson vs. Atlanta, 11/3/68 By Opponent - Don Beebe at Buffalo, 9/8/91

Three TDs Rushing

By Steelers - Le'Veon Bell at Buffalo, 12/11/16 By Opponent - Arlen Harris vs. St. Louis, 10/26/03

Four Field Goals

By Steelers - Chris Boswell vs. Cleveland, 1/3/22 By Opponent - Justin Tucker vs. Baltimore, 9/30/18

Five Field Goals

By Steelers – Chris Boswell at Cincinnati, 10/22/17 By Opponent - Matt Prater at Detroit, 10/29/17

THE LAST TIME THE STEELERS/OPPONENT

Six Field Goals

By Steelers - Chris Boswell at Cincinnati, 12/18/16 By Opponent - Todd Peterson vs. Seattle, 9/26/99

Three Interceptions

By Steelers - Darren Perry at Cleveland, 9/11/94 By Opponent – Dick Anderson (4) at Miami, 12/3/73

Four Interceptions

By Steelers - Jack Butler vs. Washington, 12/13/53 By Opponent – Dick Anderson at Miami, 12/3/73

Three Sacks

By Steelers - Alex Highsmith at Cincinnati, 9/11/22 By Opponent – Terrell Suggs at Baltimore, 9/11/11

Four Sacks

By Steelers - T.J. Watt vs. Cleveland, 1/3/22

By Opponent - Alfred Williams vs. Cincinnati, 10/16/94

By Steelers - Joe Greene at Houston, 12/10/72

By Opponent - None

Gained 500 Yards of Total Offense

By Steelers - 527 (75 rush, 452 pass) at Denver, 11/25/18

By Opponent - 552 (120 rush, 432 pass) at Buffalo, 10/09/22

Limited Team to Under 100 Yards of Total Offense

By Steelers - 98 (81 rush, 17 pass), 10/29/06 at Oakland By Opponent - 53 (36 rush, 17 pass), 9/10/89 vs. Cleveland

Three Interceptions (TEAM)

By Steelers - at Arizona, 12/8/19

By Opponent – at Tennessee, 10/25/20

Four Interceptions (TEAM)

By Steelers – at Cincinnati, 9/11/22

By Opponent - vs. N.Y. Jets, 10/2/22

Five Interceptions (TEAM)

By Steelers: 12/5/93 vs. New England By Opponent: 10/8/17 vs. Jacksonville

Five Takeaways (TEAM)

By Steelers - (5) at Cincinnati (4 INT, 1 FUM), 9/11/22

By Opponent - (5) vs. Buffalo (4 INT, 1 FUM), 12/15/19

Six Takeaways (TEAM)

By Steelers - (7) at Tennessee (3 INT, 4 FUM), 9/19/10

By Opponent - (6) at Cleveland (4 INT, 2 FUM), 9/9/18

Two 100-Yard Receivers in Same Game

By Steelers – at New Orleans (Brown 185, Smith-Schuster 115),

By Opponent – at Buffalo (Davis 171, Diggs 102), 10/09/22

100 Yards Rushing

By Steelers - vs. N.Y. Jets (31-119), 10/2/22

By Opponent – at Buffalo (18-120), 10/09/22

200 Yards Rushing

By Steelers: at Buffalo (42-240), 12/11/16

By Opponent: at Baltimore (36-249), 1/9/22

100-Yard Rusher and 100-Yard Receiver

By Steelers - vs. Denver (Harris 122, Claypool 130), 11/28/19 By Opponent – at Cleveland (Chubb 113, Cooper 101), 9/22/22

100-Yard Rusher and Two 100-Yard Receivers

By Steelers – at Cincinnati (Conner 111, Smith-Schuster 111, Brown 105), 10/7/18

By Opponent – at New England (Ridley 115, Gronkowski 143, Dobson 130), 11/3/13

100-Yard Rusher, 300-Yard Passer and 100-Yard Receiver

By Steelers – at Cleveland (Conner 135, Roethlisberger 335, Smith-Schuster 119), 9/9/18

By Opponent – vs. Dallas (Elliott 114, Prescott 319, Bryant 116), 1/13/16

100-Yard Rusher, 300-Yard Passer and Two 100-Yard Receivers

By Steelers – at Cincinnati (Conner 111, Smith-Schuster 111, Brown 105, Roethlisberger 369), 10/14/18

By Opponent – at New England (Ridley 115, Brady 432, Gronkowski 143, Dobson 130), 11/3/13

100-Yard Rusher and 300-Yard Passer

By Steelers - vs. Indianapolis (D. Williams 134, Roethlisberger 364),

By Opponent – at New England (Ridley 115, Brady 432), 11/3/13

100-Yard Receiver and 300-Yard Passe

By Steelers – vs. Cincinnati (Harris 116, Roethlisberger 318), 9/26/21 By Opponent – at L.A. Chargers (Allen 112, Herbert 382), 11/21/21

Two 100-Yard Receivers and 300-Yard Passer

By Steelers - at New Orleans (Brown 185, Smith-Schuster 115, Roethlisberger 462), 12/23/18

By Opponent – at Buffalo (Davis 171, Diggs 102, Allen 424), 10/09/22

100-Yard Rusher, 100-Yard Receiver,

200-Yard Receiver and 400-Yard Passer

By Steelers: vs. Atlanta (Zereoue 123, Burress 253, Ward 139, Maddox 473), 11/10/02

By Opponent - None

100-Yard Rusher, Two 100-Yard Receivers and 400-Yard Passer

By Steelers: vs. Atlanta (Zereoue 123, Burress 253, Ward 139, Maddox 473), 11/10/02

By Opponent: at New England (Ridley 115, Gronkowski 143, Dobson 130, Brady 432), 11/3/13

Three 100-Yard Receivers and 300-Yard Passer

By Steelers: vs. Chicago Cardinals (Orr 205, McClairen 139, Tracy 106, Layne 409), 12/13/58

By Opponent – at St. Louis (D. Williams 114, Conrad 133, Smith 105, Hart 353), 11/10/68

Three Rushing Touchdowns

By Steelers – vs. Cleveland (Connor 1, Claypool 1, Snell 1), 10/18/20 By Opponent – at Cincinnati (Mixon 2, Burrow 1), 11/28/21

Four Rushing Touchdowns

By Steelers - Detroit (Bettis 3, Roethlisberger 1), 1/1/06

By Opponent – at San Diego (McGee 2, Anderson 1, Spencer 1), 12/8/85

THE LAST TIME THE STEELERS/OPPONENT.

Five Rushing Touchdowns

By Steelers – at Kansas City (Bettis 2, Stewart 2, Pegram 1), 11/3/96 By Opponent – at Cleveland (Hanulak 3, Morrison 1, Reynolds 1), 12/12/54

Three Touchdown Passes

By Steelers - at L.A. Chargers (Roethlisberger 3), 11/21/21 By Opponent – at L.A. Chargers (Herbert 3), 11/21/21

Four Touchdown Passes

By Steelers - vs. Cincinnati (Roethlisberger 4), 11/15/20 By Opponent – at Buffalo (Allen 4), 10/09/22

Five Touchdown Passes

By Steelers - vs. Carolina (Roethlisberger 5), 11/8/18 By Opponent – at Seattle (Wilson 5), 11/29/15

Six Touchdown Passes

By Steelers - vs. Baltimore (Roethlisberger 6), 11/2/14 By Opponent – vs. Kansas City (Mahomes 6), 9/16/18

By Steelers - at Jacksonville (6-40), 11/18/18 By Opponent – vs. Baltimore (6-34), 11/20/05

By Steelers - at Cincinnati (7-39), 9/11/22 By Opponent – at Cleveland (8-60), 12/20/09

Eight or more Sacks

By Steelers - vs. Cleveland (9-46), 1/3/22 By Opponent – at Cleveland (8-60), 12/20/09

Two Opponent Fumble Recoveries

By Steelers - vs. Cincinnati (Snell 1, Nelson 1), 11/15/20 By Opponent - at New Orleans (Okafor 1, Davis 1), 12/23/18

Three Opponent Fumble Recoveries

By Steelers – vs. Tennessee (Fitzpatrick 1, Watt 1, Haden 1), 12/19/21 By Opponent – at Cleveland (Schobert 2, Peppers 1), 9/9/18

Shutout on Road

By Steelers - at Cleveland (41-0), 12/24/05 By Opponent - at Baltimore (0-27), 11/26/06

Shutout at Home

By Steelers - vs. St. Louis (27-0), 12/24/11 By Opponent - vs. Baltimore (0-16), 9/3/00

Overtime Win away from Pittsburgh

By Steelers - at Cincinnati (23-20), 9/11/22 By Opponent - at Dallas (27-24), 12/16/12

Overtime Win in Pittsburgh

By Steelers - vs. Seattle (23-20), 10/17/21 By Opponent – vs. Baltimore (23-20), 10/1/15

By Steelers - vs. Atlanta (41-17), 10/17/18 By Opponent – at Cincinnati (41-10), 11/28/21

By Steelers - vs. Carolina (52-21), 11/8/18 By Opponent – at New England (55-31), 11/3/13

By Steelers - vs. New England (Trubisky - Johnson pass), 9/18/22 By Opponent – vs. Denver (Driskel-Fant pass), 9/20/20

Missed Point-After-Touchdown Attempt

By Steelers – vs. Chicago (Chris Boswell missed kick), 11/8/21 By Opponent – at Cleveland (Cade York hit right upright), 9/22/22