







Steelers vs. Saints

Sunday, Nov. 13 1 p.m. ET Pittsburgh, PA Acrisure Stadium TABLE OF CONTENTS Steelers

PITTSBURGH STEELERS COMMUNICATIONS

Burt Lauten - Senior Director of Communications Michael Bertsch - Communications Manager Angela Tegnelia - Communications Coordinator MacKaiya Cherry - Communications Assistant/Social Media Emily Mears - Communications Intern



UPMC ROONEY SPORTS COMPLEX

PITTSBURGH STEELERS

3400 South Water Street • Pittsburgh, PA 15203 412-432-7820

PIT"	TSB	URGH S	TEE.	LERS G	AME RELEA	SE WEEK 1	0		NEV	N ORLEA	INS SAINTS		
		G.A	ME	INFORM	ATION		20	22 REGU	LAR SEASON	SCHEDUL	.E (2-6)		
J-J-	Sunda	ay, Nov. 13			Acrisure Stadium		Day	Date	Opponent	TV	Time/Result		
	1 p.m	. ET			Pittsburgh, PA		Sun.	Sept. 11	at Cincinnati	0	W, 23-20 (ot)		
					Capacity 68,400 //	Natural Grass	Sun.	Sept. 18	New England	•	L, 14-17		
	FOX			N	Adam Amin (play-b		Thur.	Sept. 22	at Cleveland	0	L, 17-29		
<u> </u>	Local	y WPGH-TV			Mark Schlereth (an		Sun.	Oct. 2	N.Y. Jets	•	L, 20-24		
			1 1		Kristina Pink (sideli	_	Sun.	0ct. 9	at Buffalo*	•	L, 3-38		
		ers Radio Netv		,	Bill Hillgrove (play-		Sun.	Oct. 16	Tampa Bay*	FOX	W, 20-18		
		WDVE-FM (P /BGG-AM (Pit		J ,	Craig Wolfley (anal Missi Matthews (sid	, ,	Sun.	Oct. 23	at Miami*	1/2	L, 10-16		
	9/0 0	IDUU-AIVI (PIL	isburg	11)	Max Starks (sideling	,	Sun.	Oct. 30	at Philadelphia*	•	L, 13-35		
			TI	IP CEDII					BYE WEEK				
				ie serie			Sun.	Nov. 13	New Orleans*	FOX	1 p.m.		
All-Tim		ints lead, 9-7		_	Win, 31-28 (Dec. 23		Sun.	Nov. 20	Cincinnati*	12	8:20 p.m.		
Home	_	eries tied, 3-3		_	Win, 35-32 (Nov. 30		Mon.	Nov. 28	at Indianapolis	ESPIT	8:15 p.m.		
Away	_	ints lead, 6-4		Last: Saints	Win, 31-28 (Dec. 23	, 2018)	Sun.	Dec. 4	at Atlanta*	•	1 p.m.		
Neutra	Neutral					Sun.	Dec. 11	Baltimore*	0	1 p.m.			
			TH	E COACH	ES		Sun.	Dec. 18	at Carolina*	•	1 p.m.		
		Head Coac	h /	At Franchise	overall vs. Opp		Sat.	Dec. 24	Las Vegas	NETWONIC	8:15 p.m.		
Steele	rs	Mike Tomlir	1	156-91-2 (16)	156-91-2 (16)	0-3	Sun.	Jan. 1	at Baltimore*	•	1 p.m.		
Saints		Dennis Alle	n i	3-6 (1)	11-34 (4)	2-0	TBD	TBD	Cleveland*		TBD		
		rnmi	MIIN	IC A TION	SSTAFF		* *Times aı	nd TV networl	c may change due t	to flexible sch	eduling		
Contra	D'					0	NOTE: All tir	nes are Easterr	1				
Senior			Burt	auten	lautenb@steelers.n	TI.COM	Home games in BOLD						
Comm			14: -b -	nel Bertsch	412-432-7821	-0		2022	POSTSEASON	SCHEDUL	.E		
		IONS	MICH	iei bertsch	bertschm@steelers	.nii.com	Dav	Date	Game				
Manager			la Tognolia	412-432-7822	nfl com	SatMon.	Jan. 14-16	Wildcard Playoff G	ames				
Communications Angela Tegne		ia regneria	tegneliaa@steelers 412-432-7820	.1111.COTT1	Sun.	Jan. 22	Divisional Playoff						
		aiua Charre		ofl com	Sun.	Jan. 29	,	Conference Championships					
		ions cial Media	IMACK	aiya Cherry	cherrym@steelers.r 412-432-7893	111.COM	Sun.	Feb. 12	-	Super Bowl LVII (Glendale, AZ)			
Comm	,		Emile	Mears		fl.com	24	1.00.12	Jape. Som Lin (d	iciidaic; NE)			
Intern		10115	cmily	wears	mearse@steelers.n								
intern				412-432-7800 x601	19								

			2 132 7000 X0017									
WHAT'S INSIDE												
3	Covering The Steelers	51	Steelers Record When	194	Big Plays (GBG)	216	Weekly Team Rankings					
4	Connections	52	Alphabetical Roster	195	Opp. Big Plays (GBG)	217	Offense (GBG)					
5	Countdown To Kickoff	53	Numerical Roster	196	Big Returns/Opp. Big Returns	218	Defense (GBG)					
6-8	Series History vs. Saints	54	Roster by Position	197-98	Drive Charts	219-20	Turnover Chart					
9-10	Steelers vs. QB Drafted No. 1	55	Roster by Experience	199	Opening Drives	221-22	Ind. GBG (Passing)					
10	Steelers vs. Andy Dalton	56	How the Steelers Were Built	200	Drive Production (GBG)	223	Ind. GBG (Rushing)					
11-12	Steelers Following Bye Week	57	Depth Chart	201	Opp. Drive Production (GBG)	224	Ind. GBG (Receiving)					
12-16	Team Notes	58-59	Transactions	202	Scoring Drives	225-26	Ind. GBG (Defense)					
17-20	Rookie QB/First Time Starter	60-183	Updated Player Bios	203	Opp. Scoring Drives	227	Ind. GBG (Fumble Returns)					
20-23	Franchise Notes	184	Results/Team Statistics	204	Longest Drives	228	Ind. GBG (Int. Returns)					
23-28	Mike Tomlin Notes	185	Defensive Statistics	205	Opp. Longest Drives	229	Ind. GBG (Special Teams)					
24	Mike Tomlin's Record When	186	Special Teams Tackles	206-07	Red-Zone Efficiency	230	Ind. GBG (Punting)					
28	Team Offense Notes	187	Game-by-Game Starters	208	Yards Gained by Down	231	Ind. GBG (Field Goals)					
29-34	Individual Offense Notes	188	Participation	209	Third Down Eff./Opp.	232	Ind. GBG (Kickoff Returns)					
34-38	Team Defense Notes	189-90	Individual Game Highs	210	Fourth Down Eff./Opp.	233	Ind. GBG (Punt Returns)					
38-47	Individual Defense Notes	191	Big Yardage Games	211-13	Defensive Summaries	234-41	Game Summaries					
47-49	Special Teams Notes	192	Big Pass Plays (20+)	214	Defensive Stats (GBG)	242-44	The Last Time					
50	NFL Standings	193	Big Run Plays (10+)	215	Team Rankings							

WEEKLY MEDIA SCHEDULE

The Steelers will make head coach Mike Tomlin available for a press conference at Noon on Tuesday, Nov. 8. Tomlin will be available in the new media work room at the UPMC Rooney Sports Complex.

Tuesday, Nov. 8

- · Mike Tomlin press conference: Noon
- No player availability: day off

Wednesday, Nov. 9

- Pre-practice open locker room: 10:45 11 a.m.
- Practice: 12:15 2:15 p.m.
- Mike Tomlin available upon request after practice on the field
- Post-practice open locker room: 2:15 2:45 p.m.

Thursday, Nov. 10

- Pre-practice open locker room: 10:45 11 a.m.
- Matt Canada, Teryl Austin available after walk thru on the field: approx. 11:45 a m FT
- Practice: 12:15 2:15 p.m.
- Post-practice open locker room: 2:15 2:45 p.m.

Friday, Nov. 11

- Practice: 10:30 a.m. 12:30 p.m.
- Mike Tomlin available upon request after practice on the field
- Post-practice open locker room: 12:30 1:15 p.m.

Saturday, Nov. 12

· No media availability: day before game

Sunday, Nov. 13

Pittsburgh Steelers vs. New Orleans Saints: 1 p.m. (FOX, locally WPGH-TV)

*Schedule subject to change

PITTSBURGH STEELERS ON OMG

- · The Steelers media website is www.NFLOMG.com. Please follow the link and click on the Steelers logo to access the team's page.
- · For general access to the NFL OMG site, use the following user name (steelersmedia) and password (steelersmedia).
- · For customized access to the NFL OMG site, please email Michael Bertsch at BertschM@steelers.nfl.com, Angela Tegnelia at TegneliaA@steelers.nfl.com and/or Emily Mears at MearsE@steelers.nfl.com. An account will be setup that utilizes your email address as your username and "SteelersMedia" as your
- The Steelers interactive site will contain the complete 2022 Media Guide, all weekly game releases, player bios and rosters, Steelers staff information and bios, weekly flip cards, a game tracker, all Steelers team and individual records and statistics, Steelers historical information, daily press releases and transcripts
- · The game releases and media guide are updated weekly during the season and available in a PDF format. Team notes, player bios, team and individual records. miscellaneous stats and game summaries are updated following each game and
- On gamedays, the site will host live statistics, updated player notes, postgame quotes and more. It is an easy-to use, one-stop shop for all media needs and information regarding the Steelers.
- Starting in 2022, the Steelers Communications department will accept credential requests through https://www.nflomg.com/members/main/credentialing for all home games. The credential site will be available 24 hours a day, seven days a week. The site serves as the team's only media credentialing system. A credential must be requested by an editor through the website in order to cover Steelers' home games. Emailed requests will not be accepted.

STEELERS RADIO COVERAGE

Steelers

For the 24th consecutive year, WDVE-FM (102.5) and WBGG-AM (970) are carrving all Steelers games.

Additionally, Steelers games can be heard on a 48-station network spanning Pennsylvania, West Virginia, Ohio, Maryland, New York and South Carolina. All Steelers games will be broadcast in both English and Spanish on Steelers.com.

For the 29th straight season, Bill Hillgrove serves as the "Voice of the Steelers" and handles play-by-play duties for the broadcast, Joining Hillgrove for his 21st season is former Steelers offensive lineman Craig Wolfley, who provides analysis. In her fourth year, Missi Matthews will be on the sideline throughout the regular season. Former Steelers offensive lineman Max Starks will provide sideline analysis.

Fans in Mexico can also listen to Steelers broadcasts on Grupo Imagen and games are heard on www.steelers.com/espanol. Stations on the Steelers Radio Network include:

FLAGSHIP STATIONS

WDVE-FM (102.5), WBGG-AM (970)

AFFILIATES

PENNSYLVANIA

Altoona-WVAM (1430) Altoona-WRKY (104.9)

Beaver Falls-WBVP (1230)

Beaver Falls-WMBA (1460) Bedford-WBVE (107.5)

Butler-WISR (680)

Chambersburg-WCHA (800)

Clarendon-WKNB (104.3)

Clarion-WCCR (92.7)

Cooperstown-WUUZ (107.7) DuBois-WIFT (102.1)

DuBois-WKFT (101.3)

Erie-WRKT (104.9)

Johnstown-WNTJ (1490)

Johnstown-WRKW (99.1) Latrobe-WCNS (1480)

Milton-WVLY (100.9)

Saegertown-WUZZ (94.3)

Somerset-WNTI (990)

Starview-WONN (92.7)

State College-WQWK (1450) Uniontown-WMBS (590)

Washington-WJPA (1450)

Williamsport-WCXR (99.3)

Williamsport-WZXR (103.7)

MARYLAND

Cumberland-WR0E (106.1) Hagerstown-WHAG (1410)

OHIO

Fremont-WOHF (92.1) Marietta-WJAW (630) Youngstown-WNIO (1390)

VIRGINIA

Vienna-WDMX (100.1)

WEST VIRGINIA

Fairmont-WRLF (94.3) Fairmont-WMMN (920) New Martinsville-WXCR (92.3)

NFLCOMMUNICATIONS.COM

· Journalists worldwide have access to the dedicated media website featuring news from the NFL and its teams. Daily releases, statistics, domestic and international NFL updates and other information about the NFL are available.

OFFICIAL STEELERS WEBSITE

Media and fans can read about the latest Steelers news on the official Steelers website. The site, www.steelers.com, features breaking news statistics, player biographies and much more.

STEELERS NATION HD RADIO

- Steelers Nation Radio is a 24-hour/day HD radio station dedicated specifically to the Pittsburgh Steelers. It can be heard on www.steelers.com, the official Steelers app or the iheart app on your smartphone, and at 102.5 WDVE HD2.
- · A daily schedule of what is on Steelers Nation HD Radio is available at www. facebook.com/steelersnationradio.

@STEELERSPRDEPT

The Steelers Communications Department has created a Twitter account for media to follow for news and information. The department's Twitter account is the primary platform for how the team disseminates news and information including press releases, media advisories, practice and media availability times and more.

CONNECTIONS Steelers

FORMER STEELERS/SAINTS

- Steelers defensive line coach Karl Dunbar played for the Saints in 1993 as a defensive lineman.
- Pittsburgh CB Arthur Maulet began his NFL career with New Orleans, spending the 2017 season and parts of the 2018 season there.
- Saints TE Nick Vannett played for the Steelers in 2019.
- Pittsburgh DT Montravius Adams Sr. played for New Orleans in 2021.
- Steelers OL **John Leglue** spent time on the Saints practice squad in 2019.
- Saints DE Taco Charlton played in 11 games for the Steelers in 2021.

NFL CONNECTIONS

- Steelers LB Myles Jack was coached by Saints offensive line coach Doug Marrone from 2016-20 when he served as head coach of the Jacksonville Jaguars.
- Pittsburgh defensive coordinator Teryl Austin coached New Orleans codefensive coordinator/secondary coach Kris Richard from 2003-04 at the Seattle Seahawks. Austin served as Seattle's defensive backs/secondary coach while Richard played cornerback.
- Steelers CB William Jackson III and Saints QB Andy Dalton were teammates at the Cincinnati Bengals from 2017-19.
- Pittsburgh OL James Daniels and New Orleans QB Andy Dalton played together for the Chicago Bears in 2021.
- Pittsburgh defensive line coach Karl Dunbar coached New Orleans LB Demario Davis from 2012-14 when he held the same position at the New York Jets.
- Steelers QB Mitch Trubisky and OL James Daniels played with Saints TE J.P. Holtz for the Chicago Bears from 2019-20.
- Pittsburgh DL Chris Wormley and Saints OL James Hurts played together for the Baltimore Ravens from 2017-18.
- Pittsburgh WR Miles Boykin and Saints RB Mark Ingram II were teammates at the Baltimore Ravens in 2020.
- Steelers OL Jesse Davis and Saints WR Jarvis Landry were teammates at the Miami Dolphins in 2017.
- Pittsburgh S Karl Joseph and DT Larry Ogunjobi played with New Orleans WR Jarvis Landry for the Cleveland Browns in 2020.
 Pittsburgh DB Josh Jackson played with New Orleans S Tyrann Mathieu and S
- Daniel Sorensen for the Kansas City Chiefs in 2021.

 Steelers CB **Arthur Maulet** and Saints S Marcus Maye were teammates at the
- New York Jets from 2019-20.
- Pittsburgh CB Ahkello Witherspoon played with New Orleans DT Kentavius Street at the San Francisco 49ers from 2019-20.
 Steelers LB Malik Reed and Saints TE Nick Vannett were teammates at the
- Denver Broncos in 2020.

 Pittsburgh S Miles Killebrew and New Orleans RB Dwayne Washington played
- Pittsburgh S Miles Killebrew and New Orleans KB Dwayne Washington played together for the Detroit Lions from 2016-17.
- Steelers DE Cameron Heyward's late father, Craig, was a first-round draft pick of New Orleans in 1989 and played four seasons with the Saints.
- Pittsburgh defensive coordinator Teryl Austin coached with New Orleans senior offensive assistant Bob Bicknell at the Cincinnati Bengals in 2018.
- Steelers quarterbacks coach Mike Sullivan coached with Saints senior defensive assistant Peter Giunta at the New York Giants from 2006-11.

COLLEGE CONNECTIONS

- Steelers LB T.J. Watt and Saints LB Zach Baun and T Ryan Ramczyk were teammates at the University of Wisconsin in 2016.
- Steelers DE Isaiahh Loudermilk and Saints LB Zach Baun played together at the University of Wisconsin from 2018-19.
- Pittsburgh LB Devin Bush, OL Mason Cole and TE Zach Gentry were teammates with New Orleans OL Cesar Ruiz at the University of Michigan in 2017
- Pittsburgh OL Dan Moore Jr. and Saints OL Erik McCoy manned the offensive line together at Texas A&M from 2017-18.
- Steelers DE Tyson Alualu and Saints DE Cameron Jordan played together at the University of California from 2007-09.
- Pittsburgh LB Marcus Allen and New Orleans P Blake Gillikin were teammates at Penn State from 2016-17.
- Steelers TE Pat Freiermuth and Saints P Blake Gillikin were teammates at Penn State from 2018-19.
- Steelers TE/FB Connor Heyward played with Saints LB Andrew Dowell at Michigan State from 2017-18.
- Pittsburgh RB Benny Snell Jr. and New Orleans T Landon Young played together at the University of Kentucky from 2016-18.
- Steelers CB Cam Sutton played with Saints DT Shy Tuttle, WR Marquez Callaway and RB Alvin Kamara at the University of Tennessee in 2016.
- New Orleans run game coordinator/tight ends coach Dan Roushar coached Pittsburgh wide receivers coach Frisman Jackson at Northern Illinois University from 1997-99. Roushar served as offensive coordinator while Jackson played quarterback.
- Steelers offensive coordinator Matt Canada coached the offense at Northern Illinois University with Saints run game coordinator/tight ends coach Dan Roushar from 1998-2002.
- Saints co-defensive coordinator/defensive line coach Ryan Nielsen coached with Steelers wide receivers coach Frisman Jackson at Northern Illinois University in 2012.
- Pittsburgh offensive coordinator Matt Canada coached with Saints codefensive coordinator/defensive line coach Ryan Nielsen at Northern Illinois (2011) and N.C. State (2013-15).

AREA CONNECTIONS

- Steelers CB Arthur Maulet is from New Orleans, La.
- Saints TE J.P. Holtz is from Pittsburgh and played college football at the University of Pittsburgh from 2012-15.
- · Steelers OL Kevin Dotson is from Plaguemine, La.
- Pittsburgh OL John Leglue is from Alexandria, La.
- New Orleans TE Lucas Krull played college football at the University of Pittsburgh from 2020-21.
- Steelers general manager Omar Khan went to Rummel High School in Metairie, La., graduated from Tulane University and worked in the football operations department of the Saints in various capacities from 1996-2001.
- Steelers assistant head coach John Mitchell served on the coaching staff at LSU from 1987-1990. In 1990, Mitchell became the first African American defensive coordinator in SEC history when he served in that position for the Tigers.
- Pittsburgh CB Ahkello Witherspoon and New Orleans WR/RS Rashid Shaheed are both from San Diego, Calif.
- Steelers CB William Jackson III and WR Steven Sims and Saints DE Payton Turner are all from Houston, Texas.
- Pittsburgh DE DeMarvin Leal and New Orleans DE Marcus Davenport are from San Antonio, Texas.

	COUNTDOWN TO KICKOFF		COUNTDOWN TO KICKOFF
1002	The Steelers either lead the NFL or rank second in sacks dating back to the		New Orleans QB Andy Dalton could make his 17th career start against
1982	start of every season since 1982 (except 2021).	17	the Steelers, 16 of which took place when Dalton was the starting QB in
	RB Najee Harris opened his NFL career with 430 scrimmage touches (347	l	Cincinnati (2011-19). Only Ken Anderson (23), Joe Flacco (21) and Warren
430	rushes and 83 receptions) without a fumble, which was the seventh-most scrimmage touches (sixth among running backs) without a fumble to		Moon (21) have started more games against Pittsburgh since 1991. Pittsburgh has defeated Dalton-quarterbacked teams 13 times, which
	open a career in NFL history.	13	is the most of an opposing signal caller since the 1970 AFL-NFL merger.
	RB Najee Harris has 415 career rushes without a fumble, which is the	13	K Chris Boswell has made 13 field goals of 50+ yards since the start of
415	fifth-most rushes (fourth among running backs) without a fumble to open	13	the 2021 season, which is tied for the most in the NFL over the span.
	a career in NFL history.	12	K Chris Boswell has made 12 of 15 career field goals (80.0%) in the final
327	QB Kenny Pickett's 327 passing yards in Week 5 at Buffalo are the eighth-most by a rookie quarterback in their first career start since the		two minutes of regulation and overtime. Mike Tomlin has guided the Steelers to a 11-4 (.733) record in games
367	1970 NFL-AFL merger.	11-4	following a bye week, including a 5-1 (.833) mark at Acrisure Stadium.
	Pittsburgh has allowed 300+ passing yards in a game just five times since	10+	The Steelers have won four games when trailing at halftime by 10+ points
300+	the start of the 2019 season, which is tied for the fewest in the NFL over	10	since the start of the 2020 season, which is the most in the NFL.
	the span. With three receptions in Week 10 vs. New Orleans, WR Diontae Johnson	10	K Chris Boswell has registered 10 career game-winning field goals (last five min. of the fourth quarter or overtimes), which ranks second in
000	will reach 300 career receptions in his 56th game in the NFL, which was	10	franchise history.
300	the fewest games needed to reach 300 receptions in franchise history and		LB Alex Highsmith has recorded 9.5 sacks in his last 11 games, which
	tied for the 11th-fewest game in League history.	9.5	dates back to Week 16 of the 2021 season. His 9.5 sacks are the fourth-
	WR Diontae Johnson has played in 55 career games for the Steelers. He		most in the NFL over the span.
297	has registered 297 catches for 3,136 yards and 20 TDs. His 297 receptions are the most by a player in franchise history and the 11th-most in NFL	8	The Steelers have won eight games when trailing at the end of the third quarter since the start of 2020, which is the most in the NFL.
	history over their first 55 career games played.	8	TE Pat Freiermuth's eight TD receptions are tied for the sixth-most
197	Pittsburgh has scored 197 points in the fourth quarter since the start of the	0	among tight ends since the start of the 2021 season.
	2021 season, which is the fifth-most in the NFL.	70.	DT Cameron Heyward has registered at least 7.0 sacks in a season
97	Pittsburgh has registered 97 takeaways in the regular season since the start of the 2019 campaign, which is the second-most in the NFL in that	7.0+	six different times in his career, which is tied for the eighth-most by a defensive tackle since 1982.
31	span.		Pittsburgh has won seven games when trailing at halftime since the start
	TE Pat Freiermuth's 92 career receptions are the most by a tight end in	7	of the 2020 season, which is tied for the second-most in the NFL over the
92	franchise history and tied for the eighth-most in NFL history over their first		span.
	23 career games played. LB Myles Jack leads the Steelers and ranks 12th in the NFL with 72	6	QB Kenny Pickett became the sixth rookie signal caller to lead their team to a victory over a Tom Brady-led team (Geno Smith, 2013; Russell Wilson,
72	tackles. His 72 tackles are the second-most through eight games in	"	2012; Colt McCoy, 2010; Mark Sanchez, 2009; Ben Roethlisberger, 2004).
	franchise history.		Pittsburgh led the NFL with 55.0 sacks in 2021. The Steelers have led the
71.0	DT Cameron Heyward's 71.0 career sacks are the most by a Steelers	5	League in sacks in each of the last five seasons (2017-21). The Steelers
11.0	defensive lineman since 1982, third-most by an active defensive tackle, lifth-most in franchise history and fourth-most by a Steeler since 1982.		are the first team in NFL history to lead the NFL in sacks in four straight seasons, let alone five.
	QB Kenny Pickett's 34 completions in Week 5 at Buffalo are the most		DT Cameron Heyward was selected as a defensive captain for the eighth
34	by a rookie quarterback in their first career start since the 1970 NFL-AFL	4	consecutive year (2015-22). Only four players in franchise history have
	merger. Mike Tomlin is one of four active NFL head coaches with over 150 victo-	-	been selected captain more than Heyward Ben Roethlisberger (13),
	ries and one of six active NFL head coaches to defeat at least 30 current		Sam Davis (11), Andy Russell (10) and Mike Webster (nine). S Minkah Fitzpatrick became the fourth player in NFL history with an
31	NFL franchises. With a victory in Week 10 vs. New Orleans, Tomlin will	4TH	interception return for TD in four of his first five seasons, joining Nate
	have registered victories against 31 of the 32 NFL teams (lone exception		Clements, Pro Football Hall of Famer Ken Houston and Deion Jones.
	is Pittsburgh). Since the bye week returned to the NFL in 1990, the Steelers have played	3RD	S Minkah Fitzpatrick's five defensive TDs rank tied for third in the NFL
20.10	in 34 contests following a bye week and hold a 22-12 (.647) record. Pitts-		among active players. Since joining the Steelers in 2015, K Chris Boswell is 194-of-222 field
55-15	burgh's 22 victories following a bye week are tied for the fifth-most in the	3RD	goal attempts (87.4%). He ranks third in field goal percentage among all
	NFL.		NFL kickers with at least 200 field goal attempts since 2015.
	K Chris Boswell has made 22 of 27 field goal attempts (81.5%) in his NFL career from 50+ yards. His 22 field goals made from 50+ yards are the		LB T.J. Watt registered six tackles (all solo), three for loss, two passes defensed, one interception, one quarterback hit and 1.0 sack at Cincinnati
55	most in franchise history. He ranks second in 50-yard field goal percentage	IST	in Week 1. He is the first player since 1982 with 70.0+ sacks and five+
	among all NFL kickers in the Super Bowl era.		interceptions in his first six NFL seasons.
10	S Minkah Fitzpatrick's 19 total takeaways (14 interceptions and five	.812	The Steelers' .812 winning percentage vs. Dalton is the second-highest
19	fumble recoveries) are tied for the second-most in the NFL since the start of the 2019 season.	.510	against an opposing signal caller since the 1970 AFL-NFL merger. Pittsburgh is 66-36-4 (.642) in the regular season when facing a starting
	Pittsburgh's 17 victories in one-score games are tied for the second-most		QB who was drafted No. 1 overall. Pittsburgh ranks first in winning
17	in the NFL since the start of the 2020 season. The Steelers' .700 (17-7-1)	.642	percentage and tied for third in victories in the regular season when facing
11	winning percentage in one-score games is the third-highest in the NFL		a starting QB who was drafted No. 1 overall (since 1950).
-	(min. 18 games) since the start of the 2020 season.		LB T.J. Watt has missed 10 games in his career due to injury. The Steelers
17	Sunday's game will mark the 17th regular-season meeting between Pittsburgh and New Orleans. The 16 previous meetings with the Saints are	0	have dropped nine of those 10 games without Watt (lone victory came in Week 6 vs. Tampa Bay). Pittsburgh is 52-24-2 (.679) when Watt plays
	tied for fourth-fewest of any opponent since the 1970 AFL-NFL merger.		since entering the League in 2017.

STEELERS-SAINTS SERIES HISTORY

- Sunday's game will mark the 17th regular-season meeting between Pittsburgh and New Orleans.
- The 16 meetings with the Saints are tied for fourth-fewest of any opponent since the 1970 AFL-NFL merger. The Steelers have only faced Carolina (seven), Houston (seven) and N.Y. Giants (11) on fewest occasions.
- The Saints own a two-game advantage in the regular-season series (9-7).
- New Orleans is one of eight teams in the League to hold a winning record against Pittsburgh since the 1970 AFL-NFL merger.
- The winning team in the matchup has scored 31 or more points in five of the last six meetings.
- The Saints have captured each of the last three meetings with the Steelers (2010, 2014 and 2018), which is the longest active winning streak against Pittsburgh. The Steelers last defeated New Orleans in Week 10 of 2006 (38-31).
- · Sunday's game will be the seventh regular-season meeting between the two teams in Pittsburgh.
- The Steelers and Saints have split the six regular-season meetings in Pittsburgh.

FEWEST GAMES VS. ANY OPPONENT SINCE 1970

TEAM	GAMES
Houston Texans	7
Carolina Panthers	7
N.Y. Giants	11
New Orleans Saints	12
Washington Commanders	12
Arizona Cardinals	12
Tampa Bay Buccaneers	12
Chicago Bears	13
Detroit Lions	13
Philadelphia Eagles	14
	Houston Texans Carolina Panthers N.Y. Giants New Orleans Saints Washington Commanders Arizona Cardinals Tampa Bay Buccaneers Chicago Bears Detroit Lions

2022 STATS COMPARISON

	STEELERS	SAINTS
Total Games	8	9
Total Drives	90	102
Total Drives per Game	11.3	11.3
First downs	147	182
Rushing 1st downs	44	64
Passing 1st downs	93	106
1st downs from penalties	10	12
3rd down eff. (Made-Att-Pct)	36-107-34%	49-116-42%
4th down eff. (Made-Att-Pct)	8-11-73%	3-6-50%
Total Net Yards	2,392	3,398
Avg. Yards per Game	299.0	377.6
Total Plays	506	572
Yards per play	4.7	5.9
Net Yards Rushing	759	1178
Rush Attempts	190	239
Yards per rush	3.99	4.93
Net Yards Passing	1633	2220
Sacks-Yards lost	21-131	19-124
Gross Yards	1764	2344
Comp-Att-Pct	192-295-65%	204-314-65%
Yards per pass	5.54	7.07
Interceptions thrown	10	10
Punts (Num-Yds)	40-1779	36-1713
Punts blocked	0	0
Net Punting Avg Yds	41.3	42.9
Gross Punting Avg Yds	44.5	47.6

INSIDE THE SERIES

CATEGORY	RECORD
Series History	Started in 1967
Overall	Saints lead, 9-7
In Pittsburgh	Series tied, 3-3
At New Orleans	Saints lead, 6-4
Neutral	
Overall Regular Season	Saints lead, 9-7
In Pittsburgh	Series tied, 3-3
At New Orleans	Saints lead, 6-4
Neutral	
Streak	Saints have won the last three meetings
Last Regular-Season Game	L, 31-28 (Dec. 23, 2018 in New Orleans)
Postseason Series	

ALL-TIME SERIES RESULTS											
Saints lead, 9-7 (H: 3-3, A: 4-6)											
Date	Site	Result									
12/23/2018	A	16	L, 28-31								
11/30/2014	Н	13	L, 32-35								
10/31/2010	A	8	L, 10-20								
11/12/2006	Н	10	W, 38-31								
10/06/2002	A	5	L, 29-32								
10/17/1993	Н	7	W, 37-14								
12/16/1990	A	15	W, 9-6								
11/29/1987	Н	12	L, 16-20								
11/19/1984	A	12	L, 24-27								
10/04/1981	A	5	W, 20-6								
11/05/1978	Н	10	W, 20-14								
11/25/1974	A	11	W, 28-7								
12/21/1969	A	-	L, 24-27								
12/15/1968	A	-	L, 14-24								
10/20/1968	Н	-	L, 12-16								
10/29/1967	A	-	W, 14-10								

	OMBEL EDG	O A TATIO
	STEELERS	SAINTS
Total Return Yds (no Kickoffs)	192	110
Punt Returns (Num-Yds)	12-88	13-107
Kickoff Returns (Num-Yds)	12-239	16-338
Int. Returns (Num-Yds)	8-104	2-3
Penalties-Yards	51-358	62-526
Turnovers	14	17
Fumbles lost	4	7
Interceptions thrown	10	10
Total Net Yards	2,392	3,398
Touchdowns	11	24
Rushing	4	9
Passing	6	15
Interceptions	1	0
Kickoff Returns	0	0
Fumble Returns	0	0
Punt Returns	0	0
Defensive/Special Teams TDs	1	0
Extra Points (Made-Att)	11-11	23-24
Kicking (Made-Att)	10-10	20-20
2Pt Conversions (Made-Att)	1-1	3-4
Safeties	0	0
Kickoffs (Num-EZ-TB)	31-18-13	46-32-28
Field Goals (Made-Att)	14-18	14-19
FGs Blocked - PATs Blocked	0-0	1-0
Goal to Go (Made-Att-Pct)	8-9-89%	11-12-92%
Red Zone (Made-Att-Pct)	10-21-48%	18-30-60%

	STEELERS VS.	SAINTS SIIDE	"מ זם	TIVES							
		assing Yards	NLA I	IAFO							
	Name	Date	Site	Wk	Result						
435	Ben Roethlisberger	11/30/2014	Н	13	L, 32-35						
380	Ben Roethlisberger	12/23/2018	A	16	L, 28-31						
276	Terry Bradshaw	10/04/1981	A	5	W, 20-6						
Pass Completions											
33	Ben Roethlisberger	12/23/2018	Α	16	L, 28-31						
32	Ben Roethlisberger	11/30/2014	Н	13	L, 32-35						
22	Tommy Maddox	10/06/2002	Α	5	L, 29-32						
		ss Attempts			, , , ,						
58	Ben Roethlisberger	11/30/2014	Н	13	L, 32-35						
50	Ben Roethlisberger	12/23/2018	Α	16	L, 28-31						
38	Tommy Maddox	10/06/2002	Α	5	L, 29-32						
	Passi	ng Touchdowns									
3	Tommy Maddox	10/06/2002	Α	5	L, 29-32						
	Ben Roethlisberger	11/12/2006	Н	10	W, 38-31						
	Ben Roethlisberger	12/23/2018	Α	16	L, 28-31						
		Long Pass									
55	Dick Shiner	12/15/1968	Α	-	L, 14-24						
54	Tommy Maddox	10/06/2002	Α	5	L, 29-32						
49	Ben Roethlisberger	12/23/2018	Α	16	L, 28-31						
	Completion Per	entage (min. 14	l pass	att.)							
69.6	Terry Bradshaw	11/05/1978	Н	10	W, 20-14						
67.9	Terry Bradshaw	10/04/1981	5 W, 20-6								
66.0	Ben Roethlisberger	12/23/2018	Α	16	L, 28-31						
	1	ng (min. 14 pas	1								
127.7	Ben Roethlisberger	11/12/2006	Н	10	W, 38-31						
123.5	Terry Bradshaw	10/04/1981	Α	5	W, 20-6						
108.8	Ben Roethlisberger	12/23/2018	Α	16	L, 28-31						
		ıshing Yards	T	T.,	T						
213	Willie Parker	11/12/2006	Н	10	W, 38-31						
114	Franco Harris	11/25/1974	A	11	W, 28-7						
101	Leroy Thompson	10/17/1993	Н	7	W, 37-14						
22		hing Attempts	Lu	10	W 20 21						
22	Willie Parker Barry Foster	11/12/2006	H	7	W, 38-31						
21	Le'Veon Bell	10/17/1993	Н	13	W, 37-14 L, 32-35						
		ng Touchdowns	П	13	L, 32-33						
2	Willie Parker	11/12/2006	Н	10	W, 38-31						
1	Six times	11/12/2000	"	10	11, 30 31						
1	Last: Le'Veon Bell	11/30/2014	Н	13	L, 32-35						
		Long Rush	1	113	12,32 33						
77	Dick Hoak	10/20/1968	Н	T_	L, 12-16						
76	Willie Parker	11/12/2006	Н	10	W, 38-31						
72	Willie Parker	11/12/2006	Н	10	W, 38-31						
		Receptions	1	1	1.1,000						
14	Antonio Brown	12/23/2018	Α	16	L, 28-31						
11	JuJu Smith-Schuster	12/23/2018	Α	16	L, 28-31						
8	Antonio Brown	11/30/2014	Н	13							
	Le'Veon Bell	11/30/2014	Н	13	L, 32-35						
	Heath Miller	11/30/2014	Н	13	L, 32-35						
		ceiving Yards									
				10	1 20 21						
185	Antonio Brown	12/23/2018	Α	16	L, 28-31						
185 159	Antonio Brown Le'Veon Bell	12/23/2018	Н	13	L, 28-31						

	STEELERS VS. S	SAINTS SUPE	RLA'	TIVES	
	Receivi	ing Touchdown	s		
2	Antonio Brown	11/30/2014	Н	13	L, 32-35
	Antonio Brown	12/23/2018	Α	16	L, 28-31
	Lon	g Reception			
55	Roy Jefferson	12/15/1968	Α	-	L, 14-24
54	Amos Zereoue	11/12/2006	Н	10	W, 38-3
49	Vance McDonald	12/23/2018	Α	16	L, 28-31
	Scri	mmage Yards			
254	Le'Veon Bell	11/30/2014	Н	13	L, 32-35
225	Willie Parker	11/12/2006	Н	10	W, 38-3
185	Antonio Brown	12/23/2018	Α	16	L, 28-31
	All-F	urpose Yards			
254	Le'Veon Bell	11/30/2014	Н	13	L, 32-35
225	Willie Parker	11/12/2006	Н	10	W, 38-3
209	Louis Lipps	11/19/1984	Α	12	L, 24-27
		Tackles			
12	Lawrence Timmons	10/31/2010	Α	8	L, 10-20
11	Larry Foote	11/12/2006	Н	10	W, 38-3
	James Farrior	11/12/2006	Н	10	W, 38-3
		Sacks			
3.0	Mike Merriweather	11/19/1984	Α	12	L, 24-27
2.0	Kevin Greene	10/17/1993	Н	7	W, 37-1
	In	terceptions			
2	Mel Blount	10/04/1981	Α	5	W, 20-6
	Dwayne Woodruff	11/19/1984	Α	12	L, 24-27
	Rod Woodson	10/17/1993	Н	7	W, 37-1
	Most	Points Scored			
38	11/12/2006		Н	10	W, 38-3
37	10/17/1993		Н	7	W, 37-1
32	11/30/2014		Н	13	L, 32-35
	Fewes	t Points Scored			
9	12/16/1990		Α	15	W, 9-6
10	10/31/2010		Α	8	L, 10-20
12	10/20/1968		Н	-	L, 12-6
	Most	Points Allowed		_	,
35	11/30/2014		Н	13	L, 32-35
32	10/06/2002		Α	5	L, 29-32
31	11/12/2006		Н	10	W, 38-3
	12/23/2018		Α	16	L, 28-31
	Fewest	Points Allowed	1		
6	10/04/1981		Α	5	W, 20-6
	12/16/1990		Α	15	W, 9-6
7	11/25/1974		Α	11	W, 28-7
	Mar	gin of Victory			
23	10/17/1993		Н	7	W, 37-1
21	11/25/1974		Α	11	W, 28-7
14	10/04/1981		Α	5	W, 20-6
		gin of Defeat			, , , , ,
10	12/15/1968		Α	-	L, 14-24
	10/31/2010		A	8	L, 10-20
4	10/20/1968		Н	-	L, 12-16



2018 WEEK 16

Pittsburgh Steelers 28, New Orleans Saints 31 73,086
Mercedes-Benz Superdome Dec 23, 2018



Pittsburgh Steelers 3 11 14 10 31 New Orleans Saints 7 7

										SCORI	NG D	RIVES								
TEAM	QTR	TIME	SCO	RING	G PLAY														Р	IT NO
Steelers	1	05:32	C.B	C.Boswell 49 yd. Field Goal (9-29, 4:46)								;	3 0							
Saints	1	02:57	M.Ir	ngran	n 1 yd.	run (W	Lutz	kick)	(6-75	, 2:35)										3 7
Steelers	2	14:05	C.B	oswe	ell 30 yo	i. Field	Goal	(9-78	3, 3:5	2)										6 7
Saints	2	10:22	A.K	amar	a 8 yd.	run (W	.Lutz	kick)	(8-75	, 3:43)									(5 14
Steelers	2	00:40	J.Sa	mue	ls 3 yd	pass	from I	B.Roe	ethlist	oerger (E	.Roet	hlisberger-E.Rogers pas	s) (15-97	, 6:C)4)				1	4 14
Saints	2	00:02	W.L	utz 4	13 yd. F	ield Go	al (4-	50, 0	(38:										1	4 17
Saints	3	09:13	A.K	amar	a 1 yd.	run (W	.Lutz	kick)	(11-7	5, 5:47)								1	.4 24
Steelers	3	04:48	A.Bı	rown	3 yd. p	ass fro	m B.I	Roeth	nlisber	rger (C.E	oswe	II kick) (9-75, 4:25)							2	1 24
Steelers	3	01:02	A.B	rown	20 yd.	pass f	om B	.Roe	thlisb	erger (C.	Bosw	ell kick) (4-66, 1:36)							2	8 24
Saints	4	01:28	M.T	homa	as 2 yd	. pass	from	D.Bre	es (W	/.Lutz ki	ck) (1	0-46, 2:41)							2	8 31
		PI	TTSBI	JRG	H STEE	LERS							NEW O	RLE/	ANS SA	LINTS				
PASSING			ATT	CP	YDS	SK/VD	TD	LG	INT	RTG		PASSING	ATT	СР	VDS	SK/YD	TD	LG	INT	RTG
Ben Roeth	liobord		50	33	380	3/16		49	0	108.8		Drew Brees	39	27	326	2/13	1	42	0	103.2
TOTAL	ilispeige	31		33	380	3/16		49	0	108.8			1	0	0	0/0	0	0	1	0.0
IUIAL			50	33	300	3/10	3	49	U	100.0		Taysom Hill TOTAL	40	27	326	2/13	1	42	1	90.2
												TOTAL	40	21	320	2/13		42		90.2
RUSHING				ATT	YE	S	AVG		LG	TD		RUSHING		ATT	ΥI	os	AVG		LG	TD
Jaylen San	nuels			12	5	3	4.4		16	0		Mark Ingram II		11	3	35	3.2		8	1
Stevan Ric	iley			3		4	1.3		6	0	Alvin Kamara 7 23 3.		3.3		8t	2				
Ben Roeth	lisberge	er		2		4	2.0		5	0		Drew Brees		1		-1	-1.0		-1	0
Roosevelt	Nix			1		4	4.0		4	0		TOTAL		19	ŧ	57	3.0		8T	3
TOTAL				18	6	55	3.6		16	0										
RECEIVING	i			NO	YD	S	AVG		LG	TD		RECEIVING		NO	YD	S	AVG		LG	TD
Antonio Br	own			14	18	5	13.2		28	2		Michael Thomas		11	10	9	9.9		28	1
JuJu Smith	-Schust	ter		11	11	5	10.5		23	0		Ted Ginn Jr.		5	7	4	14.8		25	0
Ryan Switz	zer			3	1	8	6.0		13	0		Alvin Kamara		4	8	2	20.5		42	0
Jaylen San	nuels			3	1	1	3.7		7	1		Keith Kirkwood		2	3	5	17.5		23	0
Vance McI	Donald			1	4	9	49.0		49	0		Josh Hill		2		1	0.5		5	0
Eli Rogers				1		2	2.0		2	0		Tre'Quan Smith		1	1	1	11.0		11	0
TOTAL				33	38	0	11.5		49	3		Mark Ingram II		1		8	8.0		8	0
												Benjamin Watson		1		6	6.0		6	0
												TOTAL		27	32	6	12.1		42	1
TOP DEFEN	NSE		TO	Т	SOLO	AST	S	CK	YDS	INT		TOP DEFENSE	TC	T	SOLO	AST	S	CK	YDS	int
Mike Hilton	n			6	6	0	C	0.0	0.0	0		Vonn Bell	1	0	7	3	C	0.0	0.0	0
Sean Davis	s			5	5	0	C	0.0	0.0	1		Eli Apple		9	8	1	C	0.0	0.0	0
Joe Haden				5	5	0	C	0.0	0.0	0		Marshon Lattimore		6	6	0	C	0.0	0.0	0
FIELD GOA	ıs			FGM	I/FGA	D	ERCE	NT	P	ESULTS		FIELD GOALS		FGM	I/FGA	PE	RCEN	JT	Б	ESULTS
Chris Bosy				· UITI	2-2		100			49, 30)		Wil Lutz		· unvi	1-2		50			43, 50)
TOTAL					2-2		100		(-	. 5, 55)		TOTAL			1-2		50		,	. 5, 50)
· JIAL					2.2		100					L			12		00			

Steelers	Saints
26	24
6/13/46%	6/12/50%
1/2/50%	0/0/0%
429	370
71	61
6.0	6.1
18/65	19/57
364	313
50/33	40/27
0	1
3/16	2/13
2/49.0	3/47.0
6/79	9/91
3/2	1/0
31:20	28:40
	26 6/13/46% 1/2/50% 71 6.0 18/65 364 50/33 0 3/16 2/49.0 6/79 3/2

WHEN		TING QB DRAFTED N	0.1
	66-36-4 (Home:	36-18-4, Road: 30-18)	
Date	Player	Team	Result
10/28/1951	Charley Trippi	at Chicago Cardinals	W, 28-14
10/26/1952	Charley Trippi	at Chicago Cardinals	W, 34-28
12/02/1956	Billy Wade	vs. L.A. Rams	W, 30-13
11/01/1959	King Hill	at Chicago Cardinals	L, 24-45
12/13/1959	King Hill	vs. Chicago Cardinals	W, 35-20
10/09/1960	George Shaw	vs. N.Y. Giants	L, 17-19
11/24/1963	Billy Wade	vs. Chicago Bears	T, 17-17
	King Hill	vs. Philadelphia Eagles	T, 20-20
10/24/1965	King Hill Jim Plunkett	at Philadelphia Eagles vs. New England Patriots	W, 20-14 W, 33-3
12/08/1974	Jim Plunkett	at New England Patriots	W, 21-17
09/19/1977	Jim Plunkett	vs. San Francisco 49ers	W, 27-0
10/08/1978	Steve Bartkowski	vs. Atlanta Falcons	W, 31-7
10/20/1980	Jim Plunkett	vs. Oakland Raiders	L, 34-45
11/15/1981	Steve Bartkowski	at Atlanta Falcons	W, 34-20
09/04/1983	John Elway	vs. Denver Broncos	L, 10-14
10/28/1984	Steve Bartkowski	vs. Atlanta Falcons	W, 35-10
12/01/1985	John Elway	vs. Denver Broncos	L, 23-31
09/15/1986	John Elway	vs. Denver Broncos	L, 10-21
11/05/1989	John Elway	at Denver Broncos	L, 7-34
10/14/1990	John Elway	at Denver Broncos	W, 34-17
10/06/1991	Jeff George	at Indianapolis Colts	W, 21-3
11/03/1991	John Elway	at Denver Broncos	L, 13-20
10/24/1993	Vinny Testaverde	at Cleveland Browns	L, 23-28
11/21/1993	John Elway	at Denver Broncos	L, 13-37
12/05/1993	Drew Bledsoe	vs. New England Patriots	W, 17-14
01/02/1994	Vinny Testaverde	vs. Cleveland Browns	W, 16-9
09/04/1994	Troy Aikman	vs. Dallas Cowboys	L, 9-26
09/11/1994	Vinny Testaverde	at Cleveland Browns	W, 17-10
12/18/1994	Vinny Testaverde	vs. Cleveland Browns	W, 17-7
11/26/1995	Vinny Testaverde	at Cleveland Browns	W, 20-17
12/16/1995	Drew Bledsoe	vs. New England Patriots	W, 41-27
09/08/1996	Vinny Testaverde	vs. Baltimore Ravens	W, 31-17
12/01/1996	Vinny Testaverde	at Baltimore Ravens	L, 17-31
08/31/1997	Troy Aikman	vs. Dallas Cowboys	L, 7-37
10/05/1997	Vinny Testaverde	at Baltimore Ravens	W, 42-34
11/09/1997	Vinny Testaverde	vs. Baltimore Ravens	W, 37-0
12/07/1997	John Elway	vs. Denver Broncos	W, 35-24
12/13/1997	Drew Bledsoe	at New England Patriots	W, 24-21
12/06/1998	Drew Bledsoe	vs. New England Patriots	L, 9-23
11/14/1999	Tim Couch	vs. Cleveland Browns	L, 15-16
09/17/2000	Tim Couch	at Cleveland Browns	L, 20-23
10/08/2000	Vinny Testaverde	at N.Y. Jets	W, 20-3
12/16/2000	Jeff George	vs. Washington Commanders	W, 24-3
11/11/2001	Tim Couch	at Cleveland Browns	W, 15-12
12/09/2001	Vinny Testaverde	vs. N.Y. Jets	W, 18-7
01/06/2002	Tim Couch	vs. Cleveland Browns	W, 28-7
09/29/2002	Tim Couch	vs. Cleveland Browns	W, 16-13
10/21/2002	Peyton Manning	vs. Indianapolis Colts	W, 28-10
11/03/2002	Tim Couch	at Cleveland Browns	W, 23-20
11/10/2002	Mike Vick	vs. Atlanta Falcons	T, 34-34
12/08/2002	David Carr	vs. Houston Texans	L, 6-24
10/05/2003	Tim Couch	vs. Cleveland Browns	L, 13-33
10/03/2004	Carson Palmer	vs. Cincinnati Bengals	W, 28-17
10/17/2004	Vinny Testaverde	at Dallas Cowboys	W, 24-20
11/21/2004	Carson Palmer	at Cincinnati Bengals	W, 19-14

WHEN FACING STARTING QB DRAFTED NO. 1					
66-36-4 (Home: 36-18-4, Road: 30-18)					
Date	Player	Team	Result		
12/18/2004	Eli Manning	at N.Y. Giants	W, 33-30		
01/02/2005	Drew Bledsoe	at Buffalo Bills	W, 29-24		
09/18/2005	David Carr	at Houston Texans	W, 27-7		
10/23/2005	Carson Palmer	at Cincinnati Bengals	W, 27-13		
11/28/2005	Peyton Manning	at Indianapolis Colts	L, 7-26		
12/04/2005	Carson Palmer	vs. Cincinnati Bengals	L, 31-38		
09/24/2006	Carson Palmer	vs. Cincinnati Bengals	L, 20-28		
10/22/2006	Mike Vick	at Atlanta Falcons	L, 38-41		
12/31/2006	Carson Palmer	at Cincinnati Bengals	W, 23-17		
09/23/2007	Alex Smith	vs. San Francisco 49ers	W, 37-16		
10/28/2007	Carson Palmer	at Cincinnati Bengals	W, 24-13		
12/02/2007	Carson Palmer	vs. Cincinnati Bengals	W, 24-10		
10/26/2008	Eli Manning	vs. N.Y. Giants	L, 14-21		
11/09/2008	Peyton Manning	vs. Indianapolis Colts	L, 20-24		
09/27/2009	Carson Palmer	at Cincinnati Bengals	L, 20-23		
11/15/2009	Carson Palmer	vs. Cincinnati Bengals	L, 12-18		
11/08/2010	Carson Palmer	at Cincinnati Bengals	W, 27-21		
12/12/2010	Carson Palmer	vs. Cincinnati Bengals	W, 23-7		
12/19/2011	Alex Smith	at San Francisco 49ers	L, 3-20		
09/09/2012	Peyton Manning	at Denver Broncos	L, 19-31		
09/23/2012	Carson Palmer	at Oakland Raiders	L, 31-34		
10/07/2012	Mike Vick	vs. Philadelphia Eagles	W, 16-14		
11/04/2012	Eli Manning	at N.Y. Giants	W, 24-20		
11/17/2013	Matthew Stafford	vs. Detroit Lions	W, 37-27		
09/21/2014	Cam Newton	at Carolina Panthers	W, 37-19		
10/26/2014	Andrew Luck	vs. Indianapolis Colts	W, 51-34		
11/09/2014	Mike Vick	at N.Y. Jets	L, 13-20		
12/21/2014	Alex Smith	vs. Kansas City Chiefs	W, 20-12		
10/18/2015	Carson Palmer	vs. Arizona Cardinals	W, 25-13		
10/25/2015	Alex Smith	at Kansas City Chiefs	L. 13-23		
10/02/2016	Alex Smith	vs. Kansas City Chiefs	W, 43-14		
12/04/2016	Eli Manning	vs. N.Y. Giants	W, 24-14		
10/15/2017	Alex Smith	at Kansas City Chiefs	W, 19-13		
10/29/2017	Matthew Stafford	at Detroit Lions	W, 20-15		
10/28/2018	Baker Mayfield	vs. Cleveland Browns	W, 33-18		
11/08/2018	Cam Newton	vs. Carolina Panthers	W, 52-21		
11/10/2019	Jared Goff	vs. L.A. Rams	W, 17-12		
11/14/2019	Baker Mayfield	at Cleveland Browns	L, 7-21		
12/01/2019	Baker Mayfield	vs. Cleveland Browns	W, 20-13		
12/08/2019	Kyler Murray	at Arizona Cardinals	W, 23-17		
10/18/2020	Baker Mayfield	vs. Cleveland Browns	W, 38-7		
11/15/2020	Joe Burrow	vs. Cincinnati Bengals	W, 36-10		
	Alex Smith	vs. Washington Commanders			
12/07/2020 01/03/2021	Baker Mayfield	at Cleveland Browns	L, 17-23 L, 22-24		
		vs. Cleveland Browns			
01/10/2021 09/26/2021	Baker Mayfield Joe Burrow	vs. Cincinnati Bengals	L, 37-48 L, 10-24		
10/31/2021	Baker Mayfield	at Cleveland Browns			
			W, 15-10		
11/14/2021	Jared Goff	vs. Detroit Lions	T, 16-16		
11/28/2021	Joe Burrow	at Cincinnati Bengals	L, 10-41		
01/03/2022	Baker Mayfield Joe Burrow	vs. Cleveland Browns at Cincinnati Bengals	W, 26-14 W, 23-20		
09/11/2022					

WHEN FACING STARTING OB DRAFTED NO. 1 OVERALL

- Pittsburgh has played 106 games in franchise history against an opposing starting OB who was drafted No. 1 overall.
- The Steelers are 66-36-4 (.642) in the regular season when facing a starting QB who was drafted No. 1 overall.
- · Pittsburgh ranks first in winning percentage and tied for third in victories in the regular season when facing a starting QB who was drafted No. 1 overall (since
- · If New Orleans were to start Jameis Winston in Week 10, the Steelers will have played two games in 2022 against an opposing starting QB who was drafted No. ANDY DALTON CAREER STARTS VS. PITTSBURGH 1 overall (Week 1 vs. Joe Burrow).
- The Steelers played five games in 2021 against an opposing starting QB who was drafted No. 1 overall (Joe Burrow, 2; Baker Mayfield, 2; Jared Goff 1).
- · Pittsburgh also played five games in 2020 against an opposing starting QB who was drafted No. 1 overall (Baker Mayfield, 3; Alex Smith, 1; Joe Burrow, 1).
- Pittsburgh is 36-18-4 (.655) in the regular season at home when facing a starting QB who was drafted No. 1 overall.
- The Steelers are 30-18 (.625) in the regular season on the road when facing a starting OB who was drafted No. 1 overall.
- Pittsburgh is 26-14-1 (.646) in the regular season under head coach Mike **Tomlin** when facing a starting QB who was drafted No. 1 overall.

HIGHEST WIN PCT VS. STARTING OB DRAFTED NO. 1 OVERALL - SINCE 1950

RANK	TEAM	W	L	T	WIN PCT.
1.	Pittsburgh Steelers	66	36	4	.644
2.	Philadelphia Eagles	82	53	2	.606
3.	New England Patriots	60	42	0	.588
4.	Denver Broncos	53	39	0	.576
5.	Green Bay Packers	65	54	1	.546
6.	Minnesota Vikings	57	48	1	.543
7.	Buffalo Bills	60	52	0	.536
8.	Indianapolis Colts	63	55	0	.534
9.	San Francisco 49ers	71	63	1	.530
10.	Miami Dolphins	59	53	0	.527
	L.A. Rams	59	53	2	.527

MOST WINS VS. STARTING OB DRAFTED NO. 1 OVERALL - SINCE 1950

RANK	TEAM	WINS
1.	Philadelphia Eagles	82
2.	San Francisco 49ers	71
3.	Pittsburgh Steelers	66
	Seattle Seahawks	66
5.	Green Bay Packers	65
6.	Indianapolis Colts	63
7.	N.Y. Giants	63
8.	New Orleans Saints	60
	Buffalo Bills	60
	New England Patriots	60

STEELERS VERY FAMILIAR WITH ANDY DALTON

- · Since the NFL started tracking quarterback starts, 15 different signal callers have started 10 or more games against Pittsburgh.
- · New Orleans guarterback Andy Dalton could make his 17th career start against the Steelers on Sunday, 16 of which took place when Dalton was the starting quarterback in Cincinnati (2011-19).
- · Only Ken Anderson (23), Joe Flacco (21) and Warren Moon (21) have started more games against Pittsburgh since 1991.

MOST OB STARTS VS. PITTSBURGH SINCE 1991

RANK	PLAYER	QB STARTS
1.	Ken Anderson	23
2.	Joe Flacco	21
	Warren Moon	21
4.	Andy Dalton	16
	Dan Pastorini	16

DATE	TEAM	RESULT	C-A-Y	TD-INT	RTG
09/30/2019	Cincinnati	L, 3-27	21-37-171	0-1	57.4
10/14/2018	Cincinnati	L, 21-28	26-42-229	2-0	92.3
12/04/2017	Cincinnati	L, 20-23	21-36-234	2-0	96.3
10/22/2017	Cincinnati	L, 14-29	17-30-140	2-2	63.2
12/18/2016	Cincinnati	L, 20-24	16-27-157	0-1	60.3
09/18/2016	Cincinnati	L, 16-24	31-54-366	1-0	84.3
12/13/2015	Cincinnati	L, 20-33	3-5-59	0-1	61.7
11/01/2015	Cincinnati	W, 16-10	23-38-231	1-2	64.7
12/28/2014	Cincinnati	L, 17-27	27-38-244	2-2	83.7
12/07/2014	Cincinnati	L, 21-42	21-29-302	2-0	128.8
12/15/2013	Cincinnati	L, 20-30	25-44-230	2-0	86.4
09/16/2013	Cincinnati	W, 20-10	25-45-280	1-0	81.7
12/23/2012	Cincinnati	W, 13-10	24-41-278	0-2	58.8
10/21/2012	Cincinnati	L, 17-24	14-28-105	1-1	56.4
12/04/2011	Cincinnati	L, 7-35	11-24-135	1-0	77.6
11/13/2011	Cincinnati	L, 17-24	15-30-170	2-2	61.8
		3-13	20.0-34.3-208.2	19-14	77.0
indicates ga	me played a	t Acrisure Stac	dium		

· Pittsburgh has defeated Dalton-quarterbacked teams 13 times, which is the most of an opposing signal caller since the 1970 AFL-NFL merger.

MOST VICTORIES VS. OPPOSING QB SINCE 1970 AFL-NFL MERGER

RANK	OPP. QUARTERBACK	VICTORIES
1.	Andy Dalton	13
2.	Ken Anderson	12
	Brian Sipe	12
4.	Joe Flacco	11
	Warren Moon	11
	Dan Pastorini	11

· The Steelers' .812 winning percentage vs. Dalton is the second-highest against an opposing signal caller since the 1970 AFL-NFL merger.

HIGHEST STEELERS' WINNING PERCENTAGE VS. OPPOSING QB SINCE 1970 AFL-NFL MERGER

RANK	OPP. QUARTERBACK	W	L	T	WIN PCT.
1.	Vinny Testaverde	10	2	0	.833
2.	Andy Dalton	13	3	0	.812
3.	Brian Sipe	12	3	0	.800
4.	Dan Pastorini	11	5	0	.688
5.	Jeff Blake	8	4	0	.667

S'	STEELERS FOLLOWING A BYE WEEK				
	Overall: 21-12 • Home: 10-3	3 • Away: 11-9			
Date	Opponent	Week	Result		
10/31/2021	at Cleveland Browns	8	W, 15-10		
10/11/2020	Philadelphia Eagles	5	W, 38-29		
10/28/2019	Miami Dolphins	8	W, 27-14		
10/28/2018	Cleveland Browns	8	W, 33-18		
11/12/2017	at Indianapolis Colts	10	W, 20-17		
11/06/2016	at Baltimore Ravens	9	L, 14-21		
11/29/2015	at Seattle Seahawks	12	L, 30-39		
11/30/2014	New Orleans Saints	13	L, 32-35		
10/13/2013	at N.Y. Jets	6	W, 19-6		
10/07/2012	Philadelphia Eagles	5	W, 16-14		
11/27/2011	at Kansas City Chiefs	12	W, 13-9		
10/17/2010	Cleveland Browns	6	W, 28-10		
11/09/2009	at Denver Broncos	9	W, 28-10		
10/19/2008	at Cincinnati Bengals	7	W, 38-10		
10/21/2007	at Denver Broncos	7	L, 28-31		
10/08/2006	at San Diego Chargers	5	L, 13-23		
10/10/2005	at San Diego Chargers	5	W, 24-22		
10/31/2004	New England Patriots	8	W, 34-20		
10/26/2003	St. Louis Rams	8	L, 21-33		
09/29/2002	Cleveland Browns	4	W, 16-13		
09/30/2001	at Buffalo Bills	3	W, 20-3		
09/17/2000	at Cleveland Browns	3	L, 20-23		
11/07/1999	at San Francisco 49ers	9	W, 27-6		
10/11/1998	at Cincinnati Bengals	6	L, 20-25		
09/22/1997	at Jacksonville Jaguars	4	L, 21-30		
09/29/1996	Houston Oilers	5	W, 30-16		
10/19/1995	Cincinnati Bengals	8	L, 9-27		
10/16/1994	Cincinnati Bengals	7	W, 14-10		
11/07/1993	at Cincinnati Bengals	10	W, 24-16		
10/10/1993	San Diego Chargers	6	W, 16-3		
10/11/1992	at Cleveland Browns	6	L, 9-17		
10/06/1991	at Indianapolis Colts	6	W, 21-3		
11/18/1990	at Cincinnati Bengals	11	L, 3-27		
indicates home	game				

STEELERS FOLLOWING A BYE WEEK

- Since the bye week returned to the NFL in 1990, the Steelers have played in 34 contests following a bye week and hold a 22-12 (.647) record.
- Pittsburgh's 22 victories following a bye week are tied for the fifth-most in the

MOST VICTORIES FOLLOWING A BYE WEEK SINCE 1990

RANK	TEAM	VICTORIES
1.	Denver Broncos	24
	Philadelphia Eagles	24
	Dallas Cowboys	24
4.	Buffalo Bills	23
5.	Pittsburgh Steelers	22
	Indianapolis Colts	22
	Tennessee Titans	22
8.	Kansas City Chiefs	21
	Minnesota Vikings	21
10.	Green Bay Packers	20
	Atlanta Falcons	20

• The Steelers' .647 winning percentage following a bye week is tied for the sixthhighest in the NFL.

HIGHEST WINNING PERCENTAGE FOLLOWING A BYE WEEK SINCE 1990

RANK	TEAM	W	L	T	WIN PCT.
1.	Denver Broncos	24	10	0	.706
	Dallas Cowboys	24	10	0	.706
3.	Baltimore Ravens	18	8	0	.692
4.	Philadelphia Eagles	24	11	0	.686
5.	Buffalo Bills	23	12	0	.657
6.	Pittsburgh Steelers	22	12	0	.647
	Indianapolis Colts	22	12	0	.647
8.	Tennessee Titans	22	13	0	.629
9.	Kansas City Chiefs	21	14	0	.600
	Minnesota Vikings	21	14	0	.600

· Pittsburgh's .769 home winning percentage following a bye week is the secondhighest in the NFL.

HIGHEST HOME WINNING PERCENTAGE FOLLOWING A BYE WEEK **SINCE 1990**

RANK	TEAM	W	L	T	WIN PCT.
1.	Green Bay Packers	11	2	0	.846
2.	Pittsburgh Steelers	10	3	0	.769
3.	Minnesota Vikings	12	4	0	.750
4.	Denver Broncos	16	6	0	.727
	Dallas Cowboys	8	3	0	.727

• The Steelers' .833 home winning percentage following a bye week is tied for the highest in the NFL since 2007.

HIGHEST HOME WINNING PERCENTAGE FOLLOWING A BYE WEEK **SINCE 2007**

RANK	TEAM	W	L	T	WIN PCT.
1.	Pittsburgh Steelers	5	1	0	.833
	Green Bay Packers	5	1	0	.833
	Buffalo Bills	10	2	0	.833
4.	Baltimore Ravens	8	2	0	.800
	Tennessee Titans	8	2	0	.800

- Mike Tomlin has guided the Steelers to a 11-4 (.733) record in games following a bye week, including a 5-1 (.833) mark at Acrisure Stadium.
- Tomlin's .733 winning percentage and 11 victories following a bye week are each tied for the second-most in the NFL since 2007.

MOST VICTORIES FOLLOWING A BYE WEEK SINCE 2007

RANK	TEAM	VICTORIES
1.	Indianapolis Colts	12
2.	Pittsburgh Steelers	11
	Baltimore Ravens	11
	Tennessee Titans	11
	Buffalo Bills	11
	Atlanta Falcons	11
7.	New Orleans Saints	10
	Denver Broncos	10
	Dallas Cowboys	10
	New England Patriots	10
	Philadelphia Eagles	10

HIGHEST WINNING PERCENTAGE FOLLOWING A BYE WEEK SINCE 2007

RANK	TEAM	W	L	T	WIN PCT.
1.	Indianapolis Colts	12	3	0	.800
2.	Pittsburgh Steelers	11	4	0	.733
	Baltimore Ravens	11	4	0	.733
	Atlanta Falcons	11	4	0	.733
5.	Buffalo Bills	11	5	0	.688
	Tennessee Titans	11	5	0	.688
7.	New Orleans Saints	10	5	0	.667
	Denver Broncos	10	5	0	.667
	Dallas Cowboys	10	5	0	.667
	New England Patriots	10	5	0	.667

• Tomlin's .733 winning percentage following a bye week is the third-highest in **STEELERS SCHEDULE** the NFL since 2007 (min. 10 games).

HIGHEST WINNING PERCENTAGE FOLLOWING A BYE WEEK SINCE 2007 (MIN. 10 GAMES)

RANK	COACH	W	L	T	WIN PCT.
1.	Andy Reid	13	3	0	.813
2.	John Harbaugh	11	3	0	.786
3.	Mike Tomlin	11	4	0	.733
4.	Mike McCarthy	10	4	0	.714
5.	Bill Belichick	10	5	0	.667

· Tomlin's 11 victories following a bye week each are tied for the second-most in the NFL since 2007.

MOST VICTORIES FOLLOWING A BYE WEEK SINCE 2007

RANK	COACH	VICTORIES
1.	Andy Reid	13
2.	Mike Tomlin	11
	John Harbaugh	11
4.	Mike McCarthy	10
	Bill Belichick	10

• Tomlin's .733 winning percentage following a bye week is tied for the secondhighest in the NFL since 1990 (min. 15 games).

HIGHEST WINNING PERCENTAGE FOLLOWING A BYE WEEK SINCE 1990 (MIN. 15 GAMES)

RANK	COACH	W	L	T	WIN PCT.
1.	Andy Reid	21	3	0	.875
2.	Mike Tomlin	11	4	0	.733
	Mike McCarthy	11	4	0	.733
4.	Marty Schottenheimer	12	5	0	.706
5.	John Fox	10	6	0	.625

· Tomlin's 11 victories following a bye week each are tied for the fifth-most in the NFL since 1990.

MOST VICTORIES FOLLOWING A RYF WEEK SINCE 1990

RANK	COACH	VICTORIES
1.	Andy Reid	21
2.	Bill Belichick	17
3.	Tom Coughlin	12
	Marty Schottenheimer	12
5.	Mike Tomlin	11
	John Harbaugh	11
	Mike McCarthy	11
	Jeff Fisher	11
	Mike Shanahan	11
	Dennis Green	11

- Pittsburgh is 292-174-2 (.626) in regular-season games against the opponents on its 2022 schedule.
- The Steelers have a winning record against 11 of their 14 opponents.

STEELERS VS. 2022 REGILLAR-SEASON FOES

TEAM	RECORD	LAST TIME	DATE
Cincinnati Bengals	66-38	W, 23-20 (ot)	09/11/2022
New England Patriots	15-14	L, 14-17	09/18/2022
Cleveland Browns	68-30-1	L, 17-29	09/22/2022
N.Y. Jets	18-7	L, 20-24	10/02/2022
Buffalo Bills	15-11	L, 3-38	10/09/2022
Tampa Bay Buccaneers	10-2	W, 20-18	10/16/2022
Miami Dolphins	13-12	L, 10-16	10/23/2022
Philadelphia Eagles	5-9	L, 13-35	10/30/2022
New Orleans Saints	6-6	L, 28-31	12/23/2018
Indianapolis Colts	19-5	W, 28-24	12/27/2020
Atlanta Falcons	12-2-1	W, 41-17	10/07/2018
Baltimore Ravens	29-23	W, 16-13 (ot)	01/09/2022
Carolina Panthers	6-1	W, 52-21	11/08/2018
Las Vegas Raiders	10-14	L, 17-26	09/19/2021
Total	292-174-2	L, 13-35 (at Phi)	10/30/2022

AUTUMN CARRIES MORE (BLACK) GOLD IN ITS POCKET

- · Pittsburgh owns the NFL's best record in the month of November with a 134-80-2 (.625) mark since the 1970 AFL-NFL merger.
- The Steelers have been undefeated in November four times (1975, 1994, 1995 and 2020).
- Pittsburgh's 134 victories in the month of November are the most since the 1970 AFL-NFL merger.

MOST NOVEMBER VICTORIES SINCE THE 1970 AFL-NFL MERGER

RANK	TEAM	VICTORIES
1.	Pittsburgh Steelers	134
2.	Dallas Cowboys	131
3.	Miami Dolphins	127
4.	Minnesota Vikings	125
5.	Denver Broncos	123

• The Steelers' .625 winning percentage in the month of November is the highest HIGHEST NOVEMBER ROAD WINNING PERCENTAGE SINCE THE 1970 since the 1970 AFL-NFL merger.

HIGHEST NOVEMBER WINNING PERCENTAGE SINCE THE 1970 AFL-NFL MFRGFR

RANK	TEAM	W	L	T	WIN PCT.
1.	Pittsburgh Steelers	134	80	2	.625
2.	Baltimore Ravens	65	43	1	.601
3.	Denver Broncos	123	85	1	.591
4.	Minnesota Vikings	125	87	2	.589
5.	Miami Dolphins	127	90	0	.585

- · Pittsburgh is 73-27-2 (.725) in November home games since the 1970 AFL-NFL merger.
- The Steelers' 73 home victories in the month of November are the third-most since the 1970 AFL-NFL merger.

MOST NOVEMBER HOME VICTORIES SINCE THE 1970 AFI -NEI MERGER

RANK	TEAM	VICTORIES
1.	Dallas Cowboys	83
2.	Minnesota Vikings	78
3.	Pittsburgh Steelers	73
4.	Detroit Lions	68
5.	Miami Dolphins	67

 Pittsburgh's .725 home winning percentage in the month of November is the

BEST NOVEMBER WIN PERCENTAGE SINCE 2007 highest since the 1970 AFL-NFL merger.

HIGHEST NOVEMBER HOME WINNING PERCENTAGE SINCE THE 1970 AFL-NFL MERGER

RANK	TEAM	W	L	T	WIN PCT.
1.	Pittsburgh Steelers	73	27	2	.725
2.	Baltimore Ravens	39	15	1	.718
3.	Minnesota Vikings	78	32	0	.709
4.	Miami Dolphins	67	33	0	.670
5.	Dallas Cowboys	83	47	0	.638

- · Pittsburgh is 61-53 (.535) in November road games since the 1970 AFL-NFL merger.
- The Steelers' 61 road victories in the month of November are the most since the 1970 AFL-NFL merger.

MOST NOVEMBER ROAD VICTORIES SINCE THE 1970 AFL-NFL MERGER

RANK	TEAM	VICTORIES
1.	Pittsburgh Steelers	61
2.	Miami Dolphins	60
3.	Denver Broncos	59
4.	New England Patriots	56
5.	Indianapolis Colts	52
	Chicago Bears	52

• Pittsburgh's .535 road winning percentage in the month of November is the • Pittsburgh's .696 home winning percentage in the month of November since second-highest since the 1970 AFL-NFL merger.

AFI-NEI MERGER

TEAM	W	L	T	WIN PCT.
Denver Broncos	59	48	1	.551
Pittsburgh Steelers	61	53	0	.535
Miami Dolphins	60	57	0	.513
New England Patriots	56	54	0	.509
Dallas Cowboys	48	47	0	.505
	Denver Broncos Pittsburgh Steelers Miami Dolphins New England Patriots	Denver Broncos 59 Pittsburgh Steelers 61 Miami Dolphins 60 New England Patriots 56	Denver Broncos 59 48 20 20 20 20 20 20 20	Denver Broncos 59 48 1

- Pittsburgh owns a 38-21-1 (.642) record in the month of November since 2007.
- The Steelers' 38 victories in the month of November since 2007 are tied for the fifth-most in the NFL over the span.

MOST NOVEMBER VICTORIES SINCE 2007

TEAM	WINS
New England Patriots	41
New Orleans Saints	40
Dallas Cowboys	40
Baltimore Ravens	40
Pittsburgh Steelers	38
Indianapolis Colts	38
	New England Patriots New Orleans Saints Dallas Cowboys Baltimore Ravens Pittsburgh Steelers

 Pittsburgh's .642 winning percentage in the month of November since 2007 is the fourth-highest in the NFL over the span.

RANK	TEAM	W	L	T	WIN PCT.
1.	New England Patriots	41	15	0	.732
2.	Baltimore Ravens	40	21	0	.656
3.	New Orleans Saints	40	22	0	.645
4.	Pittsburgh Steelers	38	21	1	.642
5.	Indianapolis Colts	38	23	0	.623

- · Pittsburgh owns a 19-8-1 (.696) home record in the month of November since 2007.
- The Steelers' 19 home victories in the month of November since 2007 are tied for the seventh-most in the NFL over the span.

MOST NOVEMBER HOME VICTORIES SINCE 2007

RANK	TEAM	WINS
1.	Baltimore Ravens	24
2.	Indianapolis Colts	22
	New Orleans Saints	22
	Dallas Cowboys	22
	Minnesota Vikings	22
	New England Patriots	22
7.	Pittsburgh Steelers	19
	Atlanta Falcons	19
	Seattle Seahawks	19
	Miami Dolphins	19

2007 is the fourth-highest in the NFL over the span.

BEST NOVEMBER HOME WIN PERCENTAGE SINCE 2007

RANK	TEAM	W	L	T	WIN PCT.
1.	New England Patriots	22	4	0	.846
2.	Minnesota Vikings	22	6	0	.786
3.	Baltimore Ravens	24	8	0	.750
4.	Pittsburgh Steelers	19	8	1	.696
5.	New Orleans Saints	22	10	0	.633

- The Steelers own a 19-13 (.594) road record in the month of November since STARTING 2-6
- Pittsburgh's 19 road victories in the month of November since 2007 are tied for the most in the NFL over the span.

MOST NOVEMBER ROAD VICTORIES SINCE 2007

RANK	TEAM	WINS
1.	Pittsburgh Steelers	19
	New England Patriots	19
3.	New Orleans Saints	18
	Dallas Cowboys	18
5.	Denver Broncos	17

• The Steelers' .594 road winning percentage in the month of November since 2007 is the fifth-highest in the NFL over the span.

BEST NOVEMBER ROAD WIN PERCENTAGE SINCE 2007

RANK	TEAM	W	L	T	WIN PCT.
1.	Dallas Cowboys	18	10	0	.643
2.	Indianapolis Colts	16	9	0	.640
3.	New England Patriots	19	11	0	.633
4.	New Orleans Saints	18	12	0	.600
5.	Pittsburgh Steelers	19	13	0	.594

WATT WAS MISSING

· LB T.J. Watt is expected to return in Week 10 vs. New Orleans. He has missed each of the last seven games this season (and 11 games in his career due to injury). The Steelers have dropped 10 of those 11 games without Watt (lone victory came in Week 6 vs. Tampa Bay).

11 GAMES WITHOUT T.J. WATT

DATE	OPP. (SCORE)	SACKS	QBH	TFL	PA
10/30/2022	at Philadelphia (L, 13-35)	3.0	4	4	35
10/23/2022	at Miami (L, 10-16)	0.0	1	4	16
10/16/2022	vs. Tampa Bay (W, 20-18)	2.0	5	4	18
10/09/2022	at Buffalo (L, 3-38)	0.0	2	1	38
10/02/2022	vs. N.Y. Jets (L, 20-24)	1.0	6	5	24
09/22/2022	at Cleveland (L, 17-29)	2.0	4	3	29
09/18/2022	New England (L, 14-17)	0.0	3	1	17
11/21/2021	at L.A. Chargers (L, 37-41)	2.0	5	2	41
09/26/2021	vs. Cincinnati (L, 10-24)	0.0	0	2	24
01/03/2021	at Cleveland (L, 22-24)	4.0	4	6	24
09/24/2017	at Chicago (L, 17-23)	2.0	3	7	23
Steelers witho	Steelers without Watt (1-10)			3.5	26.3
Steelers with \	Watt (52-24-2)	3.5	7.1	5.9	20.4

DATE	OPP. (SCORE)	TOT. DEF.	RUSH DEF.
10/30/2022	at Philadelphia (L, 13-35)	53-401-7.6	20-111-5.6
10/23/2022	at Miami (L, 10-16)	62-372-6.0	27-111-4.1
10/16/2022	vs. Tampa Bay (W, 20-18)	68-304-4.5	26-75-2.9
10/09/2022	at Buffalo (L, 3-38)	54-552-10.2	18-120-6.7
10/02/2022	vs. N.Y. Jets (L, 20-24)	67-348-5.2	29-98-3.4
09/22/2022	at Cleveland (L, 17-29)	71-376-5.3	38-171-4.5
09/18/2022	New England (L, 14-17)	66-376-5.7	31-124-4.0
11/21/2021	at L.A. Chargers (L, 37-41)	69-533-7.7	26-159-6.1
09/26/2021	vs. Cincinnati (L, 10-24)	42-268-6.4	24-96-4.0
01/03/2021	at Cleveland (L, 22-24)	62-358-5.8	31-192-6.2
09/24/2017	09/24/2017 at Chicago (L, 17-23)		38-222-4.9
Steelers witho	ut Watt (1-10)	61.5-381.3-6.3	28.0-134.5-4.8
Steelers with \	Watt (52-24-2)	63.2-230.6-5.1	26.2-111.7-4.3

- Pittsburgh has opened six seasons with a 2-6 record since the 1970 AFL-NFL merger.
- · Pittsburgh has finished with a .500 record in each of the last two seasons in which it opened with a 2-6 record (2013 and 2006).

SIX TIMES STEELERS STARTED 2-6 SINCE 1970 AFL-NFL MERGER

YEAR	W	L	T	PCT.	PLAYOFF RESULT
2022	-	-	-	-	-
2013	8	8	0	.500	-
2006	8	8	0	.500	-
2003	6	10	0	.375	-
1988	5	11	0	.313	-
1986	6	10	0	.375	-

- · One hundred and seventy-nine NFL teams have opened the season with a 2-6 record since the 1970 AFL-NFL merger.
- · Two of those 179 teams have reached the playoffs.

TWO TIMES NFL TEAM STARTED 2-6 AND REACHED PLAYOFFS

YEAR	TEAM	REC.	PLAYOFF RESULT
2020	Washington Commanders	7-9	Lost WC
1970	Cincinnati Bengals	8-6	Lost Div

· Thirteen of those 179 teams have finished the season with a .500 record or better, including two in franchise history. The 1978 San Diego Chargers are the only team that finished with a winning record (9-7).

THIRTEEN TIMES NFL TEAM STARTED 2-6 AND FINISHED +.500

YEAR	TEAM	REC.	PLAYOFF RESULT
2013	Pittsburgh Steelers	8-8	
2011	Arizona Cardinals	8-8	
2009	Tennessee Titans	8-8	
2006	Tennessee Titans	8-8	
2006	Pittsburgh Steelers	8-8	
1999	N.Y. Jets	8-8	
1996	Cincinnati Bengals	8-8	
1995	Seattle Seahawks	8-8	
1984	Cincinnati Bengals	8-8	
1981	Green Bay Packers	8-8	
1981	Washington Commanders	8-8	
1978	San Diego Chargers	9-7	
1970	Cincinnati Bengals	8-6	Lost Div

DON'T LEAVE EARLY

- · The Steelers have already played five games decided by one score (eight points or less) this season.
- Pittsburgh edged Cincinnati, 23-20, in overtime in Week 1, lost to New England, 17-14, in Week 2, lost to N.Y. Jets, 24-20, in Week 4, beat Tampa Bay, 20-18, in Week 6 and lost at Miami, 16-10, in Week 7.
- · Pittsburgh's 16 one-score games are tied for the third-most in the NFL since the start of the 2021 season.

MOST ONE-SCORE GAMES SINCE 2021

RANK	TEAM	GAMES
1.	Minnesota Vikings	20
2.	Baltimore Ravens	18
3.	Pittsburgh Steelers	16
	Cleveland Browns	16
	Atlanta Falcons	16

- The Steelers own a 10-5-1 (.656) record in one-score games since the start of MOST ONE-SCORE GAMES SINCE 2017 the 2021 season.
- Pittsburgh's 10 victories in one-score games are tied for the second-most in the NFL since the start of the 2021 season.

MOST VICTORIES IN ONE-SCORE GAMES SINCE 2021

RANK	TEAM	WINS
1.	Minnesota Vikings	12
2.	Pittsburgh Steelers	10
	Atlanta Falcons	10
	Tennessee Titans	10
5.	N.Y. Giants	9
	Washington Commanders	9
	Baltimore Ravens	9
	L.A. Chargers	9
	Miami Dolphins	9

• The Steelers' .656 winning percentage in one-score games is the fourth-highest in the NFL since the start of the 2021 season (min. 12 games).

HIGHEST WIN PERCENTAGE IN ONE-SCORE GAMES SINCE 2021 (MIN. 12 GAMES)

RANK	TEAM	RECORD	WIN PCT.
1.	Tennessee Titans	10-4	.714
2.	N.Y. Giants	9-4	.692
	Miami Dolphins	9-4	.692
4.	Pittsburgh Steelers	10-5-1	.656
5.	Atlanta Falcons	10-6	.625

· Pittsburgh's 17 victories in one-score games are tied for the second-most in the NFI since the start of the 2020 season

MOST VICTORIES IN ONE-SCORE GAMES SINCE 2020

RANK	TEAM	WINS
1.	Minnesota Vikings	18
2.	Pittsburgh Steelers	17
	Tennessee Titans	17
4.	Kansas City Chiefs	16
5.	N.Y. Giants	14
	L.A. Chargers	14

• The Steelers' .700 winning percentage in one-score games is the third-highest in the NFL since the start of the 2020 season (min. 18 games).

HIGHEST WIN PERCENTAGE IN ONE-SCORE GAMES SINCE 2020 (MIN. 18 GAMES)

RANK	TEAM	RECORD	WIN PCT.
1.	Tennessee Titans	17-6	.739
2.	Kansas City Chiefs	16-6	.727
3.	Pittsburgh Steelers	17-7-1	.700
4.	Dallas Cowboys	11-7	.611
5.	N.Y. Giants	14-9	.609

· Pittsburgh's 58 one-score games are the most in the NFL since the start of the 2017 season

RANK	TEAM	GAMES
1.	Pittsburgh Steelers	58
2.	Seattle Seahawks	56
3.	L.A. Chargers	53
4.	Chicago Bears	51
	Atlanta Falcons	51

· Pittsburgh's 37 victories in one-score games are the most in the NFL since the start of the 2017 season

MOST VICTORIES IN ONE-SCORE GAMES SINCE 2017

RANK	TEAM	WINS
1.	Pittsburgh Steelers	37
2.	Seattle Seahawks	32
3.	Tennessee Titans	30
4.	Green Bay Packers	29
	Kansas City Chiefs	29
	Miami Dolphins	29

• The Steelers' .655 winning percentage in one-score games is the second-highest in the NFL since the start of the 2017 season (min. 45 games).

HIGHEST WIN PERCENTAGE IN ONE-SCORE GAMES SINCE 2017 (MIN. 45 GAMES)

RANK	TEAM	RECORD	WIN PCT.
1.	Tennessee Titans	30-15	.667
2.	Pittsburgh Steelers	37-19-2	.655
3.	Green Bay Packers	29-16-1	.641
4.	Kansas City Chiefs	28-19	.596
5.	Las Vegas Raiders	26-19	.578

HALFTIME GOT YOU DOWN

 Pittsburgh has won seven games when trailing at halftime since the start of the 2020 season, which is tied for the second-most in the NFL over the span.

MOST VICTORIES WHEN TRAILING AT HALFTIME SINCE 2020

RANK	TEAM	WINS
1.	Kansas City Chiefs	10
2.	Pittsburgh Steelers	7
	Tampa Bay Buccaneers	7
4.	Tennessee Titans	6
	Arizona Cardinals	6
	Indianapolis Colts	6
	Miami Dolphins	6
	L.A. Chargers	6

· Pittsburgh has won four games in which it trailed by 10 or more points at halftime since the start of the 2020 season, which is the most in the League.

MOST VICTORIES WHEN TRAILING BY 10+ POINTS AT HALFTIME SINCE 2020

RANK	TEAM	WINS
1.	Pittsburgh Steelers	4
2.	Tampa Bay Buccaneers	3
3.	Seven teams tied with	2

• Pittsburgh's .400 winning percentage in games in which it trailed by 10 or more points at halftime is the highest in the NFL since the start of the 2020 season.

BEST WIN PERCENTAGE WHEN TRAILING BY 10+ POINTS AT HALFTIME SINCE 2020

RANK	TEAM	RECORD	WIN PCT.
1.	Pittsburgh Steelers	4-6	.400
2.	Kansas City Chiefs	2-4	.333
	Tampa Bay Buccaneers	3-6	.333
	Arizona Cardinals	2-4	.333
	Miami Dolphins	2-4	.333

 Pittsburgh has won five games in which it trailed by 10 or more points in the second half since the start of the 2020 season, which is tied for the most in the League.

MOST VICTORIES WHEN TRAILING BY 10+ POINTS IN SECOND HALF SINCE 2020

RANK	TEAM	WINS
1.	Pittsburgh Steelers	5
2.	Six teams tied with	4

Pittsburgh's .294 winning percentage in games in which it trailed by 10 or more
points in the second half is the highest in the NFL since the start of the 2020
season (min. 10 games).

BEST WIN PERCENTAGE WHEN TRAILING BY 10+ POINTS IN SECOND HALF SINCE 2020 (MIN. 10 GAMES)

RANK	TEAM	RECORD	WIN PCT.
1.	Tennessee Titans	4-9	.308
2.	Pittsburgh Steelers	5-12	.294
3.	Tampa Bay Buccaneers	4-10	.286
4.	Baltimore Ravens	3-8	.273
5.	Minnesota Vikings	4-12	.250

 The Steelers have won six games in which they trailed by 10 or more points since the start of the 2020 season, which is tied for the second-most in the NFL over the span.

MOST VICTORIES WHEN TRAILING BY 10+ POINTS SINCE 2020

RANK	TEAM	WINS
1.	Kansas City Chiefs	7
2.	Pittsburgh Steelers	6
	Tampa Bay Buccaneers	6
4.	Six teams tied with	5

NEXT MAN UP

- In Week 6's 20-18 victory over Tampa Bay, Pittsburgh played without the following starters on defense: LB T.J. Watt, CB Cam Sutton, CB Ahkello Witherspoon and S Minkah Fitzpatrick. The Steelers were also without the services of CB Levi Wallace. who has started multiple games in 2022.
- LB Malik Reed, S Tre Norwood, CB Josh Jackson, CB James Pierre, S Elijah Riley and CB Arthur Maulet (in those six players absences) combined for 21 tackles and one pass defensed.
- · Reed, Jackson and Riley all opened the 2022 season on another NFL roster.
- Reed was acquired, via trade with Denver, along with the Broncos seventh-round selection in the 2023 draft in exchange for the Steelers' sixth-round selection in the 2023 draft.
- Jackson and Riley were both promoted from the Pittsburgh practice squad in the last two weeks.
- · Jackson and Pierre each made their first start of the 2022 season.
- Jackson had not started an NFL game since Nov. 15, 2020 vs. Jacksonville (as a member of Green Bay).

- Pierre, who has started just five career games, had not started an NFL game since Nov. 28, 2021 at Cincinnati.
- Pierre was one of six outside cornerbacks that played at least 25 coverage snaps in Week 6 and allowed only one reception as the nearest defender.

STEELERS 2022 TEAM CAPTAINS

- The Steelers selected five players to serve as team captains for the 2022 season determined by a vote of their teammates.
- QB Mitch Trubisky and RB Najee Harris were selected to serve as offensive captains, DT Cameron Heyward and LB T.J. Watt were picked to serve as defensive captains and S Miles Killebrew was chosen to serve as the special teams captain.
- Heyward was selected as a captain for the eighth consecutive year (2015-22).
- Only four players in franchise history have been selected captain more than Heyward -- Ben Roethlisberger (13), Sam Davis (11), Andy Russell (10) and Mike Webster (nine)
- · Watt was named captain for the second time in his career.
- · Harris, Killebrew and Trubisky were each named captain for the first time.

STEELERS CIRCLE THE WAGONS

- Prior to Pittsburgh's, 20-18, victory over Tampa Bay in Week 6, Tom Brady was 15-0 in his career against opponents that entered the game with one or fewer wins and four or more losses.
- Prior to Pittsburgh's, 20-18, victory over Tampa Bay in Week 6, the Steelers were
 0-6 in the Super Bowl era in the ensuing game after a loss by 35 or more points.
 The last time Pittsburgh rebounded from a 35 or more-point loss with a win in
 its next game was in Week 2 of 1962. The Steelers lost the season opener that
 season to Detroit. 45-7. only to knock off Dallas a week later. 30-28.
- Pittsburgh is 5-5 (.500) when entering a regular-season game with an singleseason four-game losing streak since the 1970 AFL-NFL merger.
- Pittsburgh has entered 10 regular-season games with an in-season four-game losing streak since the 1970 AFL-NFL merger, which is tied for the second-fewest in the Leaque over the span.

FEWEST REGULAR-SEASON GAMES WITH IN-SEASON FOUR-GAME LOSING STREAK SINCE 1970 AFL-NFL MERGER

RANK	TEAM	GAMES
1.	Baltimore Ravens	6
2.	Pittsburgh Steelers	10
	Miami Dolphins	10
4.	Houston Texans	12
5.	Minnesota Vikings	13
	Dallas Cowboys	13

 Pittsburgh is 3-1 (.667) in the regular season when entering a game with an in-season four-game losing streak since 2007, Mike Tomlin's first year as Pittsburgh head coach, which is the fifth-highest in the League over the span.

BEST REGULAR-SEASON WIN PERCENTAGE WITH IN-SEASON FOUR-GAME LOSING STREAK SINCE 2007

RANK	TEAM	RECORD	WIN PCT.
1.	New England Patriots	1-0	1.000
2.	Pittsburgh Steelers	3-1	.750
	Minnesota Vikings	3-1	.750
	New Orleans Saints	3-1	.750
5.	Denver Broncos	5-2	.714

	STEEL	ERS. QB ST.	ATS IN FIR	ST START	WITH TEA	M (SINCE 19	352)	
Player	Date	Opponent	Result	Comp-Att	Comp. Pct.	Yards	TD	INT
Kenny Pickett	10/09/2022	at Bills	L, 3-38	34-52	65.4	327	0	1
Mitch Trubisky	09/11/2022	at Bengals	W, 23-20 (ot)	21-38	55.3	194	1	0
Devlin Hodges	10/13/2019	at Chargers	W, 24-17	15-20	75.0	132	1	1
Mason Rudolph	09/22/2019	at 49ers	L, 20-24	14-27	51.9	174	2	1
Landry Jones	10/25/2015	at Chiefs	L, 13-23	16-29	55.2	209	1	2
Mike Vick	10/01/2015	vs. Ravens	L, 20-23	19-26	73.1	124	1	0
Byron Leftwich	11/18/2012	vs. Ravens	L, 10-13	18-39	46.2	199	0	1
Dennis Dixon	11/29/2009	at Ravens	L, 17-20	12-26	46.2	145	1	1
Charlie Batch	11/06/2005	at Packers	W, 20-10	9-16	56.3	65	0	1
Ben Roethlisberger	09/26/2004	at Dolphins	W, 13-3	12-22	54.5	163	1	1
Tommy Maddox	10/06/2002	at Saints	L, 29-32	22-38	57.9	268	3	1
Kent Graham	09/03/2000	vs. Ravens	L, 0-16	17-38	44.7	199	0	0
Kordell Stewart	08/31/1997	vs. Cowboys	L, 7-37	13-28	46.4	104	1	1
Jim Miller	09/01/1996	at Jaguars	L, 9-24	9-17	52.9	83	0	0
Mike Tomczak	09/05/1993	vs. 49ers	L, 13-24	4-11	36.4	46	0	2
Neil O'Donnell	10/20/1991	vs. Seahawks	L, 7-27	14-22	63.6	184	1	1
Todd Blackledge	10/09/1988	at Cardinals	L, 14-31	8-20	40.0	114	0	0
Steve Bono	10/04/1987	at Falcons	W, 28-12	12-23	52.2	164	1	1
Bubby Brister	10/13/1986	at Bengals	L, 22-24	12-33	36.4	191	0	0
Scott Campbell	11/24/1985	vs. Redskins	L, 23-30	15-35	42.9	224	2	3
David Woodley	09/02/1984	vs. Chiefs	L, 27-37	11-17	64.7	225	2	1
Mark Malone	12/13/1981	vs. Bengals	L, 10-17	15-30	50.0	137	1	2
Cliff Stoudt	10/26/1980	at Browns	L, 26-27	18-37	48.6	310	0	1
Mike Kruczek	10/17/1976	vs. Bengals	W, 23-6	5-12	41.7	58	0	1
Joe Gilliam	12/03/1973	at Dolphins	L, 26-30	0-7	0	0	0	3
Terry Bradshaw	09/20/1970	vs. Oilers	L, 7-19	4-16	25.0	70	0	1
Terry Hanratty	10/26/1969	vs. Redskins	L. 7-14	11-28	39.3	156	1	2
Dick Shiner	10/05/1968	at Browns	L, 24-31	11-24	45.8	141	2	1
Kent Nix	10/01/1967	at Eagles	L, 24-34	12-26	46.2	159	1	3
George Izo	10/16/1966	vs. Eagles	L, 14-31	10-28	35.7	105	1	2
Ron Smith	09/25/1966	vs. Redskins	L, 27-33	12-24	50.0	276	2	3
Tom Wade	11/21/1965	vs. Redskins	L, 3-31	1-7	14.3	15	0	2
Bill Nelsen	11/15/1964	vs. Redskins	L, 0-30	4-15	26.7	69	0	1
Ed Brown	09/16/1962	at Lions	L, 7-45	4-12	33.3	83	1	1
Rudy Bukich	10/23/1960	at Redskins	T, 27-27	14-28	50.0	265	2	0
Bobby Layne	10/12/1958	vs. Eagles	W, 24-3	10-20	50.0	81	0	1
Len Dawson	12/01/1957	at Eagles	L, 6-7	2-4	50.0	25	0	0
Earl Morrall	09/29/1957	vs. Redskins	W, 28-7	15-32	46.9	249	3	0
Jack Scarbath	12/02/1956	vs. Rams	W, 30-13	6-14	42.9	117	2	1
Ted Marchibroda	09/30/1956	vs. Redskins	W, 30-13	6-10	60.0	83	1	0
Bill Mackrides	11/29/1953	vs. Redskins	L, 9-17	23-43	53.5	238	0	3
Jim Finks	09/28/1952	vs. Eagles	L, 25-31	13-24	54.2	235	1	2

indicates Steelers victory

WHEN QB MAKING FIRST START FOR STEELERS

- Pittsburgh owns a 10-31-1 (.250) record since 1952 when its quarterback makes his Steelers starting debut, including 5-14-1 (.275) mark on the road.
- The 10 signal callers to pick up victories in their first career start with the franchise include: Mitch Trubisky (2022), Devlin Hodges (2019), Charlie Batch (2005), Ben Roethlisberger (2004), Steve Bono (1987), Mike Kruczek (1976), Bobby Layne (1958), Earl Morrall (1957), Jack Scarbath (1956) and Ted Marchibroda (1956).
- The five signal callers to pick up road victories in their first career start with the franchise include: Mitch Trubisky (2022), Devlin Hodges (2019), Charlie Batch (2005), Ben Roethlisberger (2004) and Steve Bono (1987).
- QB Kenny Pickett completed 34-of-52 passes (65.4 percent) for 327 yards, one interception and a 74.8 rating in Week 5 at Buffalo.
- Pickett set franchise records for pass completions, pass attempts and passing yards by quarterbacks in Steelers starting debut.

FRANCHISE QB RECORDS IN TEAM STARTING DEBUT

CATEGORY	NAME	STAT
Completions	Kenny Pickett	34
Attempts	Kenny Pickett	52
Completion Percentage	Devlin Hodges	75.0%
Passing Yards	Kenny Pickett	327
Passing TDs	Tommy Maddox	3
	Earl Morrall	3
Quarterback Rating	Ted Marchibroda	120.0
Passing Yards/Attempt	Ron Smith	11.50

	STEELERS WITH A FIRST-TIME STARTING QB (SINCE 1952)							
Player	Date	Opponent	Result	Comp-Att	Comp. Pct.	Yards	TD	INT
Kenny Pickett	10/09/2022	at Bills	L, 3-38	34-52	65.4	327	0	1
Devlin Hodges	10/13/2019	at Chargers	W, 24-17	15-20	75.0	132	1	1
Mason Rudolph	09/22/2019	at 49ers	L, 20-24	14-27	51.9	174	2	1
Landry Jones	10/25/2015	at Chiefs	L, 13-23	16-29	55.2	209	1	2
Dennis Dixon	11/29/2009	at Ravens	L, 17-20	12-26	46.2	145	1	1
Ben Roethlisberger	09/26/2004	at Dolphins	W, 13-3	12-22	54.5	163	1	1
Kordell Stewart	08/31/1997	vs. Cowboys	L, 7-37	13-28	46.4	104	1	1
Jim Miller	09/01/1996	at Jaguars	L, 9-24	9-17	52.9	83	0	0
Neil O'Donnell	10/20/1991	vs. Seahawks	L, 7-27	14-22	63.6	184	1	1
Steve Bono	10/04/1987	at Falcons	W, 28-12	12-23	52.2	164	1	1
Bubby Brister	10/13/1986	at Bengals	L, 22-24	12-33	36.4	191	0	0
Scott Campbell	11/24/1985	vs. Redskins	L, 23-30	15-35	42.9	224	2	3
Mark Malone	12/13/1981	vs. Bengals	L, 10-17	15-30	50.0	137	1	2
Cliff Stoudt	10/26/1980	at Browns	L, 26-27	18-37	48.6	310	0	1
Mike Kruczek	10/17/1976	vs. Bengals	W, 23-6	5-12	41.7	58	0	1
Joe Gilliam	12/03/1973	at Dolphins	L, 26-30	0-7	0	0	0	3
Terry Bradshaw	09/20/1970	vs. Oilers	L, 7-19	4-16	25.0	70	0	1
Terry Hanratty	10/26/1969	vs. Redskins	L, 7-14	11-28	39.3	156	1	2
Kent Nix	10/01/1967	at Eagles	L, 24-34	12-26	46.2	159	1	3
Ron Smith	09/25/1966	vs. Redskins	L, 27-33	12-24	50.0	276	2	3
Tom Wade	11/21/1965	vs. Redskins	L, 3-31	1-7	14.3	15	0	2
Bill Nelsen	11/15/1964	vs. Redskins	L, 0-30	4-15	26.7	69	0	1
Rudy Bukich	10/23/1960	at Redskins	T, 27-27	14-28	50.0	265	2	0
Len Dawson	12/01/1957	at Eagles	L, 6-7	2-4	50.0	25	0	0
Ted Marchibroda	09/30/1956	vs. Redskins	W, 30-13	6-10	60.0	83	1	0
Bill Mackrides	11/29/1953	vs. Redskins	L, 9-17	23-43	53.5	238	0	3
Jim Finks	09/28/1952	vs. Eagles	L, 25-31	13-24	54.2	235	1	2
indicates Steelers victory								

STEELERS WITH A FIRST-TIME STARTING OB

- Pittsburgh owns a 5-21-1 (.204) all-time record with a first-time starting quarterback. The five signal callers to register victories in their first career starts include: Devlin Hodges (2019), Ben Roethlisberger (2004), Steve Bono (1987), Mike Kruczek (1976) and Ted Marchibroda (1956).
- QB Kenny Pickett completed 34-of-52 passes (65.4 percent) for 327 yards, one interception and a 74.8 rating in Week 5 at Buffalo.
- · Pickett set franchise records for pass completions, pass attempts and passing yards in first career start.

FRANCHISE OB RECORDS IN CAREER STARTING DEBUT

CATEGORY	NAME	STAT
Completions	Kenny Pickett	34
Attempts	Kenny Pickett	52
Completion Percentage	Devlin Hodges	75.0%
Passing Yards	Kenny Pickett	327
Passing TDs	Mason Rudolph	2
	Ron Smith	2
	Rudy Bukich	2
	Scott Campbell	2
Quarterback Rating	Ted Marchibroda	120.0
Passing Yards/Attempt	Ron Smith	11.50

- · Pickett's 34 completions are the most by a rookie quarterback in their first career start since the 1970 NFL-AFL merger (previous record was 32, Sam Bradford, St. Louis Rams, vs. Arizona Cardinals in 2010).
- Pickett's 52 pass attempts are tied for the third-most by a rookie quarterback in their first career start since the 1970 NFL-AFL merger (record is 55, Sam Bradford, St. Louis Rams, vs. Arizona Cardinals in 2010).

· Pickett's 327 passing yards are the eighth-most by a rookie quarterback in their first career start since the 1970 NFL-AFL merger (record is 422, Cam Newton, Carolina Panthers, at Arizona Cardinals in 2011).

NFL ROOKIE QB RECORDS IN CAREER STARTING DEBUT

CATEGORY	NAME	STAT
Completions	Kenny Pickett, 2022	34
Attempts	Sam Bradford, 2010	55
Completion Percentage	Marcus Mariota, 2015	86.7%
Passing Yards	Cam Newton, 2011	422
Passing TDs	Marcus Mariota, 2015	4
	Todd Bouman, 2001	4
Quarterback Rating	Marcus Mariota, 2015	158.3
Passing Yards/Attempt	Dennis Shaw	15.10

KENNY PICKETT RANKS IN NFL ROOKIE QB CAREER STARTING DEBUT

CATEGORY	STAT	RANK
Completions	34	1st
Attempts	52	2nd
Passing Yards	327	8th

STEELERS WITH A STARTING ROOKIE OUARTERBACK

- Pittsburgh is 26-13 (.667) in the regular season when starting a rookie guarterback since the 1970 AFL-NFL merger.
- The Steelers' 26 regular-season victories when starting a rookie quarterback are tied for the fifth-most since the 1970 AFL-NFL merger.

MOST REGULAR-SEASON WINS WITH ROOKIE STARTING OB SINCE 1970 AFL-NFL MERGER

RANK	TEAM	WINS
1.	Indianapolis Colts	29
2.	Chicago Bears	28
	New England Patriots	28
4.	Buffalo Bills	27
5.	Pittsburgh Steelers	26
	Miami Dolphins	26
	N.Y. Jets	26
8.	Arizona Cardinals	25
9.	Tampa Bay Buccaneers	24
10.	Cleveland Browns	23
	Baltimore Ravens	23
	Tennessee Titans	23

- Pittsburgh's .667 regular-season winning percentage when starting a rookie quarterback is the second-highest since the 1970 AFL-NFL merger.
- Only four franchises have a winning record when starting a rookie guarterback since the 1970 AFL-NFL merger.

BEST REGULAR-SEASON WIN PERCENTAGE WITH ROOKIE STARTING OB SINCE 1970 AFL-NFL MERGER

RANK	TEAM	RECORD	WIN PCT.
1.	Baltimore Ravens	23-11	.676
2.	Pittsburgh Steelers	26-13	.667
3.	Seattle Seahawks	19-15	.559
4.	Miami Dolphins	26-25	.510
5.	Green Bay Packers	9-10-2	.475

- NFL starting rookie quarterbacks are 29-39-1 (.426) against New Orleans since the 1970 AFL-NFL merger, including 17-17-1 (.500) at home.
- The Saints have captured nine of their last 11 games against a rookie starting quarterback.

NFL ROOKIE QB RECORDS VS. NEW ORLEANS

CATEGORY	NAME	STAT
Completions	Mac Jones, 2021	30
Attempts	Mac Jones, 2021	51
Completion Percentage	Robert Griffin, 2012	73.1%
Passing Yards	Marcus Mariota, 2015	371
Passing TDs	Justin Herbert, 2020	4
	Marcus Mariota, 2015	4
Passer Rating	Robert Griffin, 2012	139.9
Passing Yards/Attempt	Robert Griffin, 2012	12.3

NOTABLE ROOKIE STARTING OB VS. NEW ORLEANS

PLAYER	DATE	RESULT	C-A-Y	TD-INT	RTG
Matt Ryan	12/07/2008	L, 25-29	24-33-315	1-1	99.9
Peyton Manning	09/27/1998	L, 13-19	19-32-309	1-3	63.2
Troy Aikman	09/10/1989	L, 0-28	17-35-180	0-2	40.2

• Pittsburgh is 15-3 (.833) in regular-season home games when starting a rookie quarterback since the 1970 AFL-NFL merger.

 The Steelers' .833 regular-season home winning percentage when starting a rookie guarterback is the highest since the 1970 AFL-NFL merger.

BEST REGULAR-SEASON HOME WIN PERCENTAGE WITH ROOKIE STARTING OR SINCE 1970 AFI-NEI MERGER

RANK	TEAM	RECORD	WIN PCT.
1.	Pittsburgh Steelers	15-3	.833
2.	Baltimore Ravens	14-3	.824
3.	Seattle Seahawks	13-4	.765
4.	Miami Dolphins	16-9	.640
5.	Atlanta Falcons	13-8	.619

- OB Kenny Pickett became the fourth rookie quarterback to pick up a victory in their first start at home since the 1970 AFL-NFL merger.
- Pittsburgh improved to 4-2 (.667) in franchise history when a rookie guarterback made their first start at home since the 1970 AFL-NFL merger.
- · The Steelers have started a rookie quarterback in 39 games since the 1970 AFL-NFL merger, which is the 10th-fewest in the League over the span.

FEWEST REGULAR-SEASON GAMES WITH ROOKIE STARTING QB SINCE 1970 AFL-NFL MERGER

RANK	TEAM	GAMES
1.	Kansas City Chiefs	16
2.	Green Bay Packers	21
3.	Las Vegas Raiders	25
4.	Minnesota Vikings	30
5.	Denver Broncos	32
6.	New Orleans Saints	33
7.	Seattle Seahawks	34
	Baltimore Ravens	34
9.	San Francisco 49ers	35
10.	Pittsburgh Steelers	39

• The Steelers have started a rookie quarterback in just 10 games since 2007, Mike Tomlin's first year as Pittsburgh head coach, which is tied for the fourth-fewest in the League over the span.

FEWEST REGULAR-SEASON GAMES WITH ROOKIE STARTING OB SINCE

RANK	TEAM	GAMES
1.	Kansas City Chiefs	1
	New Orleans Saints	1
3.	San Francisco 49ers	7
4.	Pittsburgh Steelers	10
	Denver Broncos	10

WHEN FACING TOM BRADY WITH A ROOKIE QB

- · Rookie quarterbacks have started 29 games vs. Tom Brady over his 23-year NFL career and own a 6-23 (.207) record.
- The six rookie signal callers to lead their teams to victories over a Tom Brady-led team include Kenny Pickett (2022), Geno Smith (2013), Russell Wilson (2012), Colt McCoy (2010), Mark Sanchez (2009) and Ben Roethlisberger (2004).
- Pickett snapped Brady's 12-game winning streak when starting against a rookie QBs. The last rookie to ever beat Brady was Geno Smith in Week 7, 2013. The first rookie to ever beat Brady was the last QB the Steelers drafted in the 1st round, Ben Roethlisberger in Week 8, 2004.
- Brady is 10-3 in his career against guarterbacks making their 1st or 2nd career start. The losses include today vs. Pittsburgh (Kenny Pickett), Week 2, 2009 at N.Y. Jets (Mark Sanchez) and Week 12, 2015 at Denver Broncos (Brock Osweiler). Ironically, all three signal callers were making their 2nd career start.

WINNING ROOKIE OB VS. TOM BRADY

PLAYER	DATE	RESULT	C-A-YDS-TD- INT
Kenny Pickett	11/16/2022	vs. TB (W, 20-18)	11-18-67-1-0
Geno Smith, NYJ	10/20/2013	vs. NE (W, 30-27)	17-33-233-1-1
Russell Wilson, SEA	10/14/2012	vs. NE (W, 24-23)	16-27-293-3-0
Colt McCoy, CLE	11/07/2010	vs. NE (W, 34-14)	14-19-174-0-0
Mark Sanchez, NYJ	09/20/2009	vs. NE (W, 16-9)	14-22-163-1-0
Ben Roethlisberger	10/31/2004	vs. NE (W, 34-20)	18-24-196-2-0

FOURTH QUARTER IS WINNING TIME

· The Steelers have won eight games when trailing at the end of the third quarter since the start of the 2020 season, which is the most in the NFL over the span.

MOST VICTORIES WHEN TRAILING AFTER 3RD QUARTER SINCE 2020

RANK	TEAM	WINS
1.	Pittsburgh Steelers	8
2.	L.A. Chargers	7
3.	Chicago Bears	6
	Kansas City Chiefs	6
5.	Six teams tied with	5

· Pittsburgh's .354 winning percentage when trailing at the end of the third guarter is the second-highest in the NFL since the start of the 2020 season (min. 10 games).

BEST WIN PERCENTAGE WHEN TRAILING AT HALFTIME SINCE 2020 (MIN. 10 GAMES)

RANK	TEAM	RECORD	WIN PCT.
1.	L.A. Chargers	7-12	.368
2.	Pittsburgh Steelers	8-15-1	.354
3.	Tennessee Titans	5-10	.333
4.	Baltimore Ravens	4-9	.308
5.	Indianapolis Colts	5-13-1	.289

FOURTH QUARTER EXPLOSION

 Pittsburgh has scored 197 points in the fourth guarter since the start of the 2021 season, which is the fifth-most in the NFL.

MOST FOURTH-QUARTER POINTS SINCE 2021

RANK	TEAM	PTS
1.	New Orleans Saints	239
2.	L.A. Chargers	216
3.	New England Patriots	208
4.	Dallas Cowboys	199
5.	Pittsburgh Steelers	197

• Pittsburgh owns a 35-point scoring margin (197-162) in the fourth quarter since the start of the 2021 season, which is the seventh-best in the NFL.

LARGEST FOURTH-QUARTER SCORING MARGIN SINCE 2021

RANK	TEAM	MARGIN
1.	New England Patriots	+93
2.	New Orleans Saints	+83
3.	Buffalo Bills	+73
4.	Dallas Cowboys	+72
5.	Tampa Bay Buccaneers	+64
6.	Cincinnati Bengals	+40
7.	Pittsburgh Steelers	+35

- The franchise record for points in any quarter is 28, accomplished five times in Steelers' history. The Steelers' 27 fourth-quarter points vs. Los Angeles in Week 11 are tied for the sixth-most in any quarter in franchise history.
- Pittsburgh's 27 fourth-quarter points vs. Los Angeles in Week 11 are the secondmost in the fourth guarter of a road game and second-most in any guarter of a road game in franchise history.

MOST POINTS IN 4TH QUARTER IN FRANCHISE HISTORY

RANK	OPP. DATE	PTS
1.	at N.Y. Jets, 12/13/1986	28
	vs. N.Y. Giants, 11/30/1952	28
3.	at L.A. Chargers, 11/21/2021	27
4.	at Cincinnati, 12/7/2014	25
5.	vs. Tennessee, 11/1/1998	24

MOST POINTS IN ANY QUARTER IN FRANCHISE HISTORY

RANK	OPP. DATE (QUARTER)	PTS
1.	vs. Indianapolis, 10/26/2014 (2nd)	28
	vs. Cincinnati, 12/4/2011 (2nd)	28
	at N.Y. Jets, 12/13/1986 (4th)	28
	vs. Chicago Cardinals, 12/13/1959 (2nd)	28
	vs. N.Y. Giants, 11/30/1952 (4th)	28
6.	at L.A. Chargers, 11/21/2021 (4th)	27
	vs. Cleveland, 10/17/1954 (2nd)	27

WALKOFF WIN

- Pittsburgh defeated Cincinnati in Week 1 after K Chris Boswell connected on a 53-yard field goal in overtime to win the game, 23-20.
- The Steelers played in three overtime games in 2021. Pittsburgh went 2-0-1 in
- The Steelers four overtime games are tied for the second-most in the NFL since the start of the 2021 season.

MOST OT GAMES SINCE 2021

RANK	TEAM	GAMES
1.	Las Vegas Raiders	5
2.	Pittsburgh Steelers	4
	Baltimore Ravens	4
	Cincinnati Bengals	4
	Indianapolis Colts	4
	Tennessee Titans	4

· Pittsburgh's .875 winning percentage in overtime games is the highest in the NFL since the start of the 2021 season (min. three games).

HIGHEST OT WIN PERCENTAGE SINCE 2021 (MIN. THREE GAMES)

RANK	TEAM	RECORD	WIN PCT.
1.	Pittsburgh Steelers	3-0-1	.875
2.	Las Vegas Raiders	4-1	.800
3.	Tennessee Titans	2-2	.500
	Baltimore Ravens	2-2	.500
5.	Indianapolis Colts	1-2-1	.375

• The Steelers are 26-21-4 (.541) in overtime games in franchise history (14-4-2, .750, at home) and to 8-4-2 (.682) at Acrisure Stadium.

OUT OF THE GATES

- The Steelers first TD of the 2022 season was a S Minkah Fitzpatrick 31-vard interception return. It was the first non-offensive TD to open the regular season since Sept. 10, 2017 at Cleveland when Anthony Chickillo recovered a blocked punt for a TD.
- It was the first defensive TD to open the regular season since Sept. 13, 1987 vs. San Francisco when Delton Hall returned a fumble 50 yards for a TD.
- The Steelers had never previously opened the regular season with an interception return for TD in franchise history.

KINGS OF THE NFC

- Pittsburgh is 119-74-2 (.615) in regular-season games against the NFC since the 1970 AFL-NFL merger.
- The Steelers' 119 regular-season victories against the NFC is the most among AFC teams since the 1970 AFL-NFL merger.

MOST REGULAR-SEASON WINS BY AFC TEAM VS. NFC SINCE 1970 AFL-NFL MERGER

RANK	TEAM	WINS
1.	Pittsburgh Steelers	119
	Miami Dolphins	119
3.	Denver Broncos	112
4.	New England Patriots	107
5.	Kansas City Chiefs	106

Pittsburgh's .615 regular-season winning percentage against the NFC is the highest among AFC teams since the 1970 AFL-NFL merger.

BEST REGULAR-SEASON WIN PERCENTAGE BY AFC TEAM VS. NFC SINCE 1970 AFL-NFL MERGER

RANK	TEAM	RECORD	WIN PCT.
1.	Pittsburgh Steelers	119-74-2	.615
2.	Miami Dolphins	119-78	.604
3.	Baltimore Ravens	62-42-1	.595
4.	Kansas City Chiefs	106-78-2	.576
5.	Denver Broncos	112-87-2	.562

- Pittsburgh is 72-25-2 (.737) in regular-season home games against the NFC since the 1970 AFL-NFL merger.
- · The Steelers' 72 regular-season home victories against the NFC is the most among AFC teams since the 1970 AFL-NFL merger.

MOST REGULAR-SEASON HOME WINS BY AFC TEAM VS. NFC SINCE 1970 AFL-NFL MERGER

RANK	TEAM	WINS
1.	Pittsburgh Steelers	72
2.	Denver Broncos	69
3.	Miami Dolphins	65
4.	Kansas City Chiefs	61
	Buffalo Bills	61
	Cincinnati Bengals	61

Pittsburgh's .737 regular-season home winning percentage against the NFC is the highest among AFC teams since the 1970 AFL-NFL merger (min. 75 games).

REST REGILIAR-SEASON HOME WIN PERCENTAGE BY AFC TEAM VS. NEC SINCE 1970 AFL-NFL MERGER (MIN. 75 GAMES)

RANK	TEAM	RECORD	WIN PCT.
1.	Pittsburgh Steelers	72-25-2	.737
2.	Denver Broncos	69-33	.676
3.	Kansas City Chiefs	61-30-1	.670
	Miami Dolphins	65-32	.670
5.	Buffalo Bills	61-35-1	.634

- Pittsburgh is 47-49 (.490) in regular-season road games against the NFC since the 1970 AFL-NFL merger.
- · The Steelers' 47 regular-season road victories against the NFC are the fourthmost among AFC teams since the 1970 AFL-NFL merger.

MOST REGULAR-SEASON ROAD WINS BY AFC TEAM VS. NFC SINCE 1970 AFL-NFL MERGER

RANK	TEAM	WINS
1.	Miami Dolphins	54
2.	Tennessee Titans	51
	New England Patriots	51
4.	Pittsburgh Steelers	47
5.	Las Vegas Raiders	46

 Pittsburgh's .490 regular-season road winning percentage against the NFC is the fourth-highest among AFC teams since the 1970 AFL-NFL merger (min. 75 games).

BEST REGULAR-SEASON ROAD WIN PERCENTAGE BY AFC TEAM VS. NFC SINCE 1970 AFL-NFL MERGER (MIN. 75 GAMES)

RANK	TEAM	RECORD	WIN PCT.
1.	Miami Dolphins	54-46	.540
2.	New England Patriots	51-45	.531
3.	Tennessee Titans	51-48	.515
4.	Pittsburgh Steelers	47-49	.490
5.	Kansas City Chiefs	45-48-1	.484

WINNING ERA OF FREE AGENCY

- Pittsburgh has the third-best regular-season record in the NFL during the free agency era (since 1993) with a 294-176-3 (.625) mark.
- . The Steelers are one of three teams (New England, 318; Green Bay, 300) with at least 275 regular-season wins since 1993.

MOST REGULAR-SEASON WINS IN THE FREE AGENCY ERA

RANK	TEAM	WINS
1.	New England Patriots	318
2.	Green Bay Packers	300
3.	Pittsburgh Steelers	294
4.	Indianapolis Colts	269
	Kansas City Chiefs	269

BEST REGULAR-SEASON WIN PERCENTAGE IN THE FREE AGENCY ERA

RANK	TEAM	RECORD	WIN PCT.
1.	New England Patriots	318-156	.671
2.	Green Bay Packers	300-172-2	.635
3.	Pittsburgh Steelers	294-176-3	.625
4.	Kansas City Chiefs	269-204	.569
	Indianapolis Colts	269-204-1	.569

· Pittsburgh's 167 regular-season home victories during the free agency era (since 1993) are the third-most in the League.

MOST REGILI AR-SEASON HOME WINS IN THE ERFE AGENCY FRA

RANK	TEAM	WINS
1.	Green Bay Packers	179
2.	New England Patriots	175
3.	Pittsburgh Steelers	167
4.	Minnesota Vikings	158
5.	Denver Broncos	155
	Kansas City Chiefs	155

agency era (since 1993) is the third-highest in the League.

BEST REGULAR-SEASON HOME RECORD IN THE FREE AGENCY ERA

RANK	TEAM	RECORD	WIN PCT.
1.	Green Bay Packers	179-55-2	.763
2.	New England Patriots	175-62	.738
3.	Pittsburgh Steelers	167-67-2	.712
4.	Baltimore Ravens	145-67-1	.683
5.	Minnesota Vikings	158-78	.669

• Pittsburgh's 127 regular-season road victories during the free agency era (since 1993) are the second-most in the League.

MOST REGULAR-SEASON ROAD WINS IN THE FREE AGENCY ERA

RANK	TEAM	WINS
1.	New England Patriots	143
2.	Pittsburgh Steelers	127
3.	Green Bay Packers	121
	Philadelphia Eagles	121
5.	New Orleans Saints	120

· Pittsburgh's .538 regular-season road winning percentage during the free agency era (since 1993) is the second-highest in the League.

BEST REGULAR-SEASON ROAD RECORD IN THE FREE AGENCY ERA

RANK	TEAM	RECORD	WIN PCT.
1.	New England Patriots	143-94	.603
2.	Pittsburgh Steelers	127-109-1	.538
3.	Philadelphia Eagles	121-114-2	.515
4.	New Orleans Saints	120-116	.508
5.	Green Bay Packers	121-117	.508

SINCE THE 1970 AFL-NFL MERGER

- Pittsburgh recorded its 497th regular-season win since the 1970 AFL-NFL merger in Week 6 vs. Tampa Bay.
- The Steelers are 497-316-4 (.611) during the regular season since 1970.
- The Steelers are the only team with at least 480 regular-season wins since the 1970 AFL-NFL merger.
- Pittsburgh's 497 victories since the 1970 AFL-NFL merger are the most in the League.

MOST REGULAR-SEASON WINS SINCE 1970 AFL-NFL MERGER

RANK	TEAM	WINS
1.	Pittsburgh Steelers	497
2.	Dallas Cowboys	477
3.	New England Patriots	471
4.	Miami Dolphins	467
5.	Denver Broncos	459

Pittsburgh's .611 winning percentage since the 1970 AFL-NFL merger is the highest in the League.

REST REGIII AR-SEASON WIN PERCENTAGE SINCE 1970 AFI-NEI MERGER

RANK	TEAM	RECORD	WIN PCT.
1.	Pittsburgh Steelers	497-316-4	.611
2.	Dallas Cowboys	477-340	.584
3.	New England Patriots	471-347	.576
4.	Miami Dolphins	467-349-2	.572
5.	Denver Broncos	459-352-6	.566

- Pittsburgh's .712 regular-season home winning percentage during the free The Steelers own the best regular-season home record in the NFL with a 292-114-2 mark (.718) since 1970.
 - The Steelers are the only team with at least 275 regular-season home wins since the 1970 AFL-NFL merger.
 - Pittsburgh's 292 regular-season home victories since the 1970 AFL-NFL merger are the most in the League.

MOST REGULAR-SEASON HOME WINS SINCE 1970 AFL-NFL MERGER

RANK	TEAM	WINS
1.	Pittsburgh Steelers	292
2.	Denver Broncos	274
3.	Minnesota Vikings	273
4.	Miami Dolphins	267
5.	Dallas Cowboys	266
	New Orleans Saints	266

 Pittsburgh's .718 regular-season home winning percentage since the 1970 AFL-NFL merger is the highest in the League.

BEST REGULAR-SEASON HOME WIN PERCENTAGE SINCE 1970 AFL-NFL MERGER

RANK	TEAM	RECORD	WIN PCT.
1.	Pittsburgh Steelers	292-114-2	.718
2.	Baltimore Ravens	145-67-1	.683
3.	Denver Broncos	274-132-4	.674
4.	Minnesota Vikings	273-135-1	.669
5.	Miami Dolphins	267-140-1	.656

- The Steelers own the second-best regular-season road record in the NFL with a 205-202-2 mark (.504) since the 1970 AFL-NFL merger.
- The Steelers are one of four teams (Dallas, 211: New England, 205: San Francisco 204 and Miami, 2000) with at least 200 regular-season road wins since the 1970 AFL-NFL merger.
- · Pittsburgh's 205 regular-season road victories since the 1970 AFL-NFL merger are the second-most in the League.

MOST REGULAR-SEASON ROAD WINS SINCE 1970 AFL-NFL MERGER

RANK	TEAM	WINS
1.	Dallas Cowboys	211
2.	Pittsburgh Steelers	205
	New England Patriots	205
4.	San Francisco 49ers	204
5.	Miami Dolphins	200

· Pittsburgh's .504 regular-season road winning percentage since the 1970 AFL-NFL merger is the second-highest in the League.

BEST REGULAR-SEASON ROAD WIN PERCENTAGE SINCE 1970 AFL-NFL MERGER

RANK	TEAM	RECORD	WIN PCT.
1.	Dallas Cowboys	211-197	.517
2.	Pittsburgh Steelers	205-202-2	.504
3.	New England Patriots	205-204	.501
4.	San Francisco 49ers	204-205-1	.499
5.	Miami Dolphins	200-209-1	.489

THE STANDARD IS THE STANDARD

 Pittsburgh has recorded 18 consecutive seasons with a .500 record or better. which is the longest active streak in the NFL and the longest streak in team history (previous record was 13, 1972-1984).

MOST ACTIVE CONSECUTIVE NON-LOSING SEASONS

RANK	TEAM	SEASONS	YEARS
1.	Pittsburgh Steelers	18	2004-21
2.	Kansas City Chiefs	9	2013-21
3.	Tennessee Titans	6	2016-21
4.	L.A. Rams	5	2017-21

MOST CONSECUTIVE NON-LOSING SEASONS SINCE 1970 AFL-NFL MERGER

RANK	TEAM	SEASONS	YEARS
1.	New England Patriots	19	2001-19
2.	Pittsburgh Steelers	18	2004-21
3.	San Francisco 49ers	16	1983-98
	Dallas Cowboys	16	1970-85
5.	Miami Dolphins	15	1989-2003
6.	Pittsburgh Steelers	13	1972-84
	Green Bay Packers	13	1992-2004

TOMLIN ON THE BRINK OF 31

- Mike Tomlin is one of four active NFL head coaches with over 150 victories and one of six active NFL head coaches to defeat at least 30 current NFL franchises.
- · With a victory in Week 10 vs. New Orleans, Tomlin will have registered victories against 31 of the 32 NFL teams (lone exception is Pittsburgh).
- · Tomlin became 14th head coach in NFL history to accomplish that feat.
- · Four of the 14 head coaches to defeat 31 of the current NFL franchises, Tomlin, Bill Cowher, Marvin Lewis and Sean Payton, only coached with one team.

MOST DIFFERENT CURRENT FRANCHISES DEFEATED				
Regular Season Only				
Coach	Teams Defeated	Teams Missing		
Bill Belichick	32			
Tony Dungy	32			
John Fox	32			
Bill Parcells	32			
Andy Reid	32			
Mike Shanahan	32			
Bruce Arians	31	Steelers		
Pete Carroll	31	Seahawks		
Bill Cowher	31	Steelers		
John Harbaugh	31	Ravens		
Mike Holmgren	31	Washington		
Marvin Lewis	31	Bengals		
Sean Payton	31	Saints		
Marty Schottenheimer	31	Ravens		
Mike Tomlin	30	Saints, Steelers		
Tom Coughlin	30	Chargers, Colts		
Jeff Fisher	30	Chargers, Titans		
Joe Gibbs	30	Ravens, Washington		
Mike McCarthy	30	Packers, Steelers		
Wade Phillips	30	Broncos, Cowboys		
Ron Rivera	30	Broncos, Chiefs		
George Seifert	30	Jaguars, Texans		
Dick Vermeil	30	Chiefs, Eagles		
indicates active coach				

TOMLIN'S RECOR	_	_	
Overall	156	91	2
Home	89	34	1
Away	67	57	1
In overtime	9	7	2
Grass	124	66	2
Turf	32	25	0
Indoors	11	6	0
Outdoors	145	85	2
AFC	116	69	1
AFC North	63	28	1
AFC East	15	19	0
AFC South	23	7	0
AFC West	15	15	0
NFC	40	22	1
NFC North	9	6	1
NFC East	10	7	0
NFC South	9	4	0
NFC West	12	5	0
	8	9	0
Playoffs Wild Card		-	-
Wild Card	2	5	0
Divisional	3	2	0
Title Game	2	1	0
Super Bowl	1	1	0
On Sunday Night Football	18	14	0
On Monday Night Football	18	3	0
On Thursday Night Football	8	9	0
On Saturday	1	0	0
On Sunday at 1 pm ET	83	38	2
On Sunday at 4:25 pm ET	26	26	1
In September	28	25	1
In October	41	19	0
In November	39	21	1
In December	41	25	0
In January	7	1	0
Coming off a loss	54	33	0
Coming off a win	92	51	1
Coming off a tie	0	2	0
Opponent Coming off a loss	68	47	1
Opponent Coming off a win	77	39	0
Opponent Coming off a tie	1	0	0
Coming off a Bye	11	4	0
Opponent coming off a Bye	9	6	1
Scoring first	95	34	2
Opponent scores first	61	57	0
Leading at any point	154	54	2
Trailing at any point	91	90	1
. , ,	_		
Leading at halftime	110	21	1
Tied at halftime	12	9	1
Trailing at halftime	33	61	0
Decided by 3 points or fewer	34	28	2
Decided by 7 points or fewer	77	56	2
Decided by 8 pts or fewer	84	57	2
*Opp. Missed Playoffs	92	51	2
*Opp. Lost Wild Card	23	14	0
*Opp. Lost Divisional Playoff	27	11	0
*Opp. Lost Title Game	8	7	0
*Opp. Lost Super Bowl	4	2	0
*Opp. Won Super Bowl	2	6	0

TOMLIN'S RECORD	WE	IEN	
Leading after three quarters	120	17	1
Tied after three quarters	10	8	0
Trailing after three quarters	26	66	1
Scoring 40+ points	11	0	0
Scoring 30-39 points	37	8	0
Scoring 20-29 points	80	28	1
Scoring 0-19 points	28	55	1
Allowing 40+ points	0	5	0
Allowing 30-39 points	5	24	0
Allowing 20-29 points	46	46	1
Allowing 0-19 Points	106	15	1
3 days rest	7	8	0
4 days rest	1	1	0
5 days rest	12	8	1
6 days rest	87	58	0
7 days rest	15	2	0
9 days rest	12	4	0
10 days rest	1	1	0
12 days rest	0	1	0
13 days rest	9	3	0
14 days rest	2	0	0
Opp. 3 days rest	7	8	0
Opp. 5 days rest	8	8	0
Opp. 6 days rest	98	55	0
Opp. 7 days rest	15	3	0
Opp. 8 days rest	1	0	0
Opp. 9 days rest	6	5	0
Opp. 10 days rest	2	1	0
Opp. 13 days rest	8	6	1
Opp. 14 days rest	1	0	0
Outrushing opponent	108	23	0
Getting outrushed	47	68	2
Rushing Yards tied	1	0	0
Passing for more yards	47	36	0
Passing for fewer yards	109	55	2
Outgaining opponent	119	40	2
Outgained by opponent	37	51	0
Clear	134	81	1
Rain	19	7	1
Snow	3	3	0
Below 32-degrees	14	6	0
Above 32-degrees	142	85	2
Winning time of possession	116	39	2
Losing time of possession	40	52	0
Scoring a defensive TD	29	2	0
Allowing a defensive TD	7	13	0
Scoring a special teams TD	11	0	0
Allowing a special teams TD	6	7	0
Fewer penalty yards	83	52	1
More penalty yards	73	39	1
Winning turnover battle	87	13	0
Losing turnover battle	26	59	2
Tied turnover battled	43	19	0
-1 Turnovers	20	25	0
-2 Turnovers	3	14	0
-3 Turnovers	3	9	1
-4 Turnovers	0	8	0
-5 Turnovers	0	1	1
-J IUIIIUVEIS	U	<u> </u>	

-7 Turnovers	TOMLIN'S RECORD	WE	IEN	
+2 Turnovers				0
+3 Turnovers 11	+1 Turnovers	39	11	0
## Turnovers	+2 Turnovers	29	1	0
+5 Turnovers	+3 Turnovers	11	1	0
#6 Turnovers	+4 Turnovers	6	0	0
100-yard rusher 53 8 2 100-yard receiver 62 41 1 200-yard passer 119 66 2 200-yard rusher 2 0 0 200-yard rusher 2 1 0 300-yard passer 38 27 1 400-yard passer 3 0 0 500-yard passer 3 0 0 500-yard passer 13 23 2 50pp. 100-yard rusher 0 2 0 50pp. 200-yard passer 91 59 0 50pp. 200-yard passer 21 20 0 50pp. 300-yard passer 21 20 0 50pp. 500-yard passer 4 1 0 50pp. 500-yard passer 3 4 0	+5 Turnovers	1	0	0
100-yard receiver 62 41 1 200-yard passer 119 66 2 200-yard rusher 2 0 0 200-yard receiver 2 1 0 300-yard passer 38 27 1 400-yard passer 4 7 0 500-yard passer 3 0 0 0pp. 100-yard rusher 13 23 2 0pp. 200-yard passer 91 59 0 0pp. 200-yard passer 2 0 0 0pp. 200-yard passer 21 20 0 0pp. 300-yard passer 21 20 0 0pp. 400-yard passer 4 1 0 0pp. 500-yard passer 4 1 0 Rookie Starting QB 3 4 0 Vs. Rookie Starting QB 3 4 0 Arizona Cardinals 3 1 0 Arizona Cardinals 3 1 0	+6 Turnovers	1	0	0
200-yard passer 119 66 2 200-yard rusher 2 0 0 200-yard receiver 2 1 0 300-yard passer 38 27 1 400-yard passer 4 7 0 500-yard passer 3 0 0 500-yard passer 42 33 1 60pp. 100-yard receiver 42 33 1 60pp. 200-yard passer 91 59 0 60pp. 200-yard passer 21 20 0 60pp. 200-yard passer 21 20 0 60pp. 300-yard passer 4 1 0 60pp. 500-yard passer 0 0 0 <td>100-yard rusher</td> <td>53</td> <td>8</td> <td>2</td>	100-yard rusher	53	8	2
200-yard rusher 2 0 0 200-yard receiver 2 1 0 300-yard passer 38 27 1 400-yard passer 4 7 0 500-yard passer 3 0 0 500-yard passer 3 0 0 0pp. 100-yard rusher 42 33 1 0pp. 200-yard passer 91 59 0 0pp. 200-yard passer 91 59 0 0pp. 200-yard passer 21 20 0 0pp. 300-yard passer 21 20 0 0pp. 500-yard passer 0 0 0	100-yard receiver	62	41	1
200-yard receiver 2 1 0 300-yard passer 38 27 1 400-yard passer 4 7 0 500-yard passer 3 0 0 500-yard passer 3 0 0 Opp. 100-yard rusher 13 23 2 Opp. 200-yard receiver 42 33 1 Opp. 200-yard reseiver 2 0 0 Opp. 200-yard passer 21 20 0 Opp. 200-yard passer 4 1 0 Opp. 200-yard passer 4 1 0 Opp. 500-yard passer 4 1 0 Opp. 500-yard passer 0 0 0 Rookie Starting QB 3 4 0 Vs. Rookie Starting QB 3 4 0 Arizona Cardinals 3 1 0 Atlanta Falcons 3 0 0 Buffalo Bills 5 3 0 <	200-yard passer	119	66	2
300-yard passer 38 27 1 400-yard passer 4 7 0 500-yard passer 3 0 0 500-yard passer 3 0 0 0pp. 100-yard receiver 42 33 1 0pp. 200-yard passer 91 59 0 0pp. 200-yard passer 0 0 0 0pp. 200-yard passer 21 20 0 0pp. 300-yard passer 4 1 0 0pp. 500-yard passer 0 0 0 0pp. 400-yard passer 0 0 0	· · · · · · · · · · · · · · · · · · ·		-	_
400-yard passer 4 7 0 500-yard passer 3 0 0 500-yard passer 3 0 0 0pp. 100-yard receiver 42 33 1 0pp. 200-yard passer 91 59 0 0pp. 200-yard passer 0 2 0 0pp. 200-yard passer 21 20 0 0pp. 300-yard passer 4 1 0 0pp. 500-yard passer 0 0 0 0pp. 400-yard passer 0 0 0 0pp. 400-yard passer 0 0 0			_	-
500-yard passer 3 0 0 Opp. 100-yard rusher 13 23 2 Opp. 100-yard receiver 42 33 1 Opp. 200-yard passer 91 59 0 Opp. 200-yard rusher 0 2 0 Opp. 200-yard receiver 2 0 0 Opp. 300-yard passer 21 20 0 Opp. 400-yard passer 0 0 0 Opp. 500-yard passer 0 0 0 Rookie Starting QB 3 4 0 Vs. Rookie Starting QB 3 4 0 Arizona Cardinals 3 1 0 Allanta Falcons 3 0 0 Baltimore Rawens 16 14 0 Buffalo Bills 5 3 0 Carolina Panthers 3 0 0 Chicago Bears 1 3 0 Cleveland Browns 24 5 1	300-yard passer	-	27	1
Opp. 100-yard rusher 13 23 2 Opp. 100-yard receiver 42 33 1 Opp. 200-yard passer 91 59 0 Opp. 200-yard receiver 2 0 0 Opp. 200-yard receiver 2 0 0 Opp. 300-yard passer 21 20 0 Opp. 400-yard passer 0 0 0 Opp. 500-yard passer 0 0 0 Rookie Starting QB 3 4 0 Vs. Rookie Starting QB 3 4 0 Arizona Cardinals 3 1 0 Arizona Cardinals 3 1 0 Atlanta Falcons 3 0 0 Bulfalo Bills 5 3 0 Carolina Panthers 3 0 0 Carolina Panthers 3 0 0 Chicago Bears 1 3 0 0 Cleveland Browns 24 5 1	· ·			
Opp. 100-yard receiver 42 33 1 Opp. 200-yard passer 91 59 0 Opp. 200-yard rusher 0 2 0 Opp. 200-yard receiver 2 0 0 Opp. 300-yard passer 21 20 0 Opp. 400-yard passer 4 1 0 Opp. 500-yard passer 0 0 0 Rookie Starting QB 3 4 0 Vs. Rookie Starting QB 3 4 0 Arizona Cardinals 3 1 0 Atlanta Falcons 3 0 0 Baltimore Ravens 16 14 0 Buffalo Bills 5 3 0 Carolina Panthers 3 0 0 Chicago Bears 1 3 0 Chicago Bears 1 3 0 Cleveland Browns 24 5 1 Dallas Cowboys 2 2 0 Denv	· ·			
Opp. 200-yard passer 91 59 0 Opp. 200-yard rusher 0 2 0 Opp. 200-yard receiver 2 0 0 Opp. 300-yard passer 21 20 0 Opp. 400-yard passer 4 1 0 Opp. 500-yard passer 0 0 0 Rookie Starting QB 3 4 0 Vs. Rookie Starting QB 23 4 0 Arizona Cardinals 3 1 0 Atlanta Falcons 3 0 0 Baltimore Ravens 16 14 0 Butfalo Bills 5 3 0 Carolina Panthers 3 0 0 Chicago Bears 1 3 0 Cincinanati Bengals 23 8 0 Cleveland Browns 24 5 1 Dallas Cowboys 2 2 0 Denver Broncos 4 3 0 Detroi				
Opp. 200-yard rusher 0 2 0 Opp. 200-yard receiver 2 0 0 Opp. 300-yard passer 21 20 0 Opp. 400-yard passer 4 1 0 Opp. 500-yard passer 0 0 0 Rookie Starting QB 3 4 0 Vs. Rookie Starting QB 23 4 0 Artizona Cardinals 3 1 0 Atlanta Falcons 3 0 0 Baltimore Ravens 16 14 0 Buffalo Bills 5 3 0 Carolina Panthers 3 0 0 Chicago Bears 1 3 0 Cincinnati Bengals 23 8 0 Cleveland Browns 24 5 1 Dallas Cowboys 2 2 0 Derver Broncos 4 3 0 4 3 0 1 Green Bay Packers			_	
Opp. 200-yard receiver 2 0 0 Opp. 300-yard passer 21 20 0 Opp. 400-yard passer 4 1 0 Opp. 500-yard passer 0 0 0 Rookie Starting QB 3 4 0 Vs. Rookie Starting QB 23 4 0 Artizona Cardinals 3 1 0 Atlanta Falcons 3 0 0 Baltimore Ravens 16 14 0 Buffalo Bills 5 3 0 0 Carolina Panthers 3 0 0 0 Chicago Bears 1 3 0 0 Chicago Bears 1 3 0 0 Cleveland Browns 24 5 1 1 Dallas Cowboys 2 2 0 0 Detroit Lions 3 0 1 0 Green Bay Packers 3 1 0 0			-	-
Opp. 300-yard passer 21 20 0 Opp. 400-yard passer 4 1 0 Opp. 500-yard passer 0 0 0 Rookie Starting QB 3 4 0 Vs. Rookie Starting QB 23 4 0 Arizona Cardinals 3 1 0 Atlanta Falcons 3 0 0 Baltimore Ravens 16 14 0 Buffalo Bills 5 3 0 Carolina Panthers 3 0 0 Carolina Panthers 3 0 0 Chicago Bears 1 3 0 Cincinnati Bengals 23 8 0 Cleveland Browns 24 5 1 Dallas Cowboys 2 2 0 Derver Broncos 4 3 0 Detroit Lions 3 0 1 Green Bay Packers 3 1 0 Houston Texans		-		_
Opp. 400-yard passer 4 1 0 Opp. 500-yard passer 0 0 0 Rookie Starting QB 3 4 0 Vs. Rookie Starting QB 23 4 0 Arizona Cardinals 3 1 0 Atlanta Falcons 3 0 0 Baltimore Ravens 16 14 0 Buffalo Bills 5 3 0 0 Chicago Bears 1 3 0 0 Cincinnati Bengals 23 8 0 0 Cincinnati Bengals 23 8 0 0 Cleveland Browns 24 5 1 1 Dallas Cowboys 2 2 0 0 Detroit Lions 3 0 1 0 Green Bay Packers 3 1 0 0 Houston Texans 4 1 0 0 Houston Texans 4 1 0			-	-
Opp. 500-yard passer 0 0 0 Rookie Starting QB 3 4 0 Vs. Rookie Starting QB 23 4 0 Arizona Cardinals 3 1 0 Atlanta Falcons 3 0 0 Baltimore Ravens 16 14 0 Buffalo Bills 5 3 0 Carolina Panthers 3 0 0 Chicago Bears 1 3 0 Cincinnati Bengals 23 8 0 Cleveland Browns 24 5 1 Dallas Cowboys 2 2 0 Denver Broncos 4 3 0 Detroit Lions 3 0 1 Green Bay Packers 3 1 0 Houston Texans 4 1 0 Houston Texans 4 1 0 Jacksonville Jaguars 5 2 0 Kansas City Chiefs <td< td=""><td></td><td></td><td>_</td><td>-</td></td<>			_	-
Rookie Starting QB 3 4 0 Vs. Rookie Starting QB 23 4 0 Arizona Cardinals 3 1 0 Atlanta Falcons 3 0 0 Baltimore Ravens 16 14 0 Buffalo Bills 5 3 0 Carolina Panthers 3 0 0 Chicago Bears 1 3 0 Cincinnati Bengals 23 8 0 Cleveland Browns 24 5 1 Dallas Cowboys 2 2 0 Denver Broncos 4 3 0 Detroit Lions 3 0 1 Green Bay Packers 3 1 0 Houston Texans 4 1 0 Houston Texans 4 1 0 Houston Texans 4 1 0 Las Vegas Raiders 2 2 0 Las Vegas Raiders 2			_	_
VS. Rookie Starting QB 23 4 0 Arizona Cardinals 3 1 0 Atlanta Falcons 3 0 0 Baltimore Ravens 16 14 0 Buffalo Bills 5 3 0 Carolina Panthers 3 0 0 Chicago Bears 1 3 0 Chicago Bears 1 3 0 Cleveland Browns 24 5 1 Dallas Cowboys 2 2 0 Denver Broncos 4 3 0 Detroit Lions 3 0 1 Green Bay Packers 3 1 0 Houston Texans 4 1 0 Indianapolis Colts 7 1 0 Jacksonville Jaguars 5 2 0 Kansas City Chiefs 5 4 0 Lax Vegas Raiders 2 5 0 L.A. Chargers 4			_	
Arizona Cardinals 3 1 0 Atlanta Falcons 3 0 0 Baltimore Ravens 16 14 0 Buffalo Bills 5 3 0 Carolina Panthers 3 0 0 Chicago Bears 1 3 0 Chicago Bears 1 3 0 Cleveland Browns 24 5 1 Dallas Cowboys 2 2 0 Denver Broncos 4 3 0 Detroit Lions 3 0 1 Green Bay Packers 3 1 0 Houston Texans 4 1 0 Indianapolis Colts 7 1 0 Jacksonville Jaguars 5 2 0 Kansas City Chiefs 5 4 0 Lax Vegas Raiders 2 5 0 L.A. Chargers 4 3 0 L.A. Rams 4 0 0 Minnesota Vikings 2 2 0 New England Patriots 3 8 0 New Orleans Saints 0 3 0 N.Y. Giants 3 1 0			i -	
Atlanta Falcons 3 0 0 Baltimore Ravens 16 14 0 Buffalo Bills 5 3 0 Carolina Panthers 3 0 0 Chicago Bears 1 3 0 Cleveland Browns 24 5 1 Dallas Cowboys 2 2 0 Denver Broncos 4 3 0 Detroit Lions 3 0 1 Green Bay Packers 3 1 0 Houston Texans 4 1 0 Indianapolis Colts 7 1 0 Jacksonville Jaguars 5 2 0 Kansas City Chiefs 5 4 0 Lax Vegas Raiders 2 5 0 L.A. Chargers 4 3 0 Minnesota Vikings 2 2 0 Mew England Patriots 3 8 0 New Orleans Saints 0 3 0 N.Y. Jets 3 5 0 Philadelphia Eagles 2 3 0 San Francisco 49ers 2 2 0 Seattle Seahawks 3 2 </td <td></td> <td>_</td> <td>-</td> <td></td>		_	-	
Baltimore Ravens 16 14 0 Buffalo Bills 5 3 0 Carolina Panthers 3 0 0 Chicago Bears 1 3 0 Clincinnati Bengals 23 8 0 Cleveland Browns 24 5 1 Dallas Cowboys 2 2 0 Denver Broncos 4 3 0 Detroit Lions 3 0 1 Green Bay Packers 3 1 0 Houston Texans 4 1 0 Indianapolis Colts 7 1 0 Jacksonville Jaguars 5 2 0 Kansas City Chiefs 5 4 0 Las Vegas Raiders 2 5 0 L.A. Chargers 4 3 0 L.A. Chargers 4 3 0 Minnesota Vikings 2 2 0 New England Patriots 3		_	_	
Buffalo Bills 5 3 0 Carolina Panthers 3 0 0 Chicago Bears 1 3 0 Cincinnati Bengals 23 8 0 Cleveland Browns 24 5 1 Dallas Cowboys 2 2 0 Denver Broncos 4 3 0 Detroit Lions 3 0 1 Green Bay Packers 3 1 0 Indianapolis Colts 7 1 0 Jacksonville Jaguars 5 2 0 Kansas City Chiefs 5 4 0 Las Vegas Raiders 2 5 0 L.A. Chargers 4 3 0 L.A. Rams 4 0 0 Miami Dolphins 4 3 0 New England Patriots 3 8 0 New Orleans Saints 0 3 0 N.Y. Jets 3 5			_	-
Carolina Panthers 3 0 0 Chicago Bears 1 3 0 Cincinnati Bengals 23 8 0 Cleveland Browns 24 5 1 Dallas Cowboys 2 2 0 Dervort Broncos 4 3 0 Detroit Lions 3 0 1 Green Bay Packers 3 1 0 Houston Texans 4 1 0 Houston Texans 4 1 0 Jacksonville Jaguars 5 2 0 Kansas City Chiefs 5 4 0 Las Vegas Raiders 2 5 0 L.A. Chargers 4 3 0 L.A. Rams 4 0 0 Minnesota Vikings 2 2 0 New England Patriots 3 8 0 New Orleans Saints 3 1 0 N.Y. Jets 3		-	_	
Chicago Bears 1 3 0 Cincinnati Bengals 23 8 0 Cleveland Browns 24 5 1 Dallas Cowboys 2 2 0 Derver Broncos 4 3 0 Detroit Lions 3 0 1 Green Bay Packers 3 1 0 Houston Texans 4 1 0 Houston Texans 4 1 0 Jacksonville Jaguars 5 2 0 Kansas City Chiefs 5 4 0 Las Vegas Raiders 2 5 0 L.A. Chargers 4 3 0 L.A. Rams 4 0 0 Miami Dolphins 4 3 0 Mimnesota Vikings 2 2 0 New Grigants 3 8 0 New Orleans Saints 0 3 0 N.Y. Giants 3 1		-	_	
Cincinnati Bengals 23 8 0 Cleveland Browns 24 5 1 Dallas Cowboys 2 2 0 Denver Broncos 4 3 0 Detroit Lions 3 0 1 Green Bay Packers 3 1 0 Houston Texans 4 1 0 Houston Texans 4 1 0 Jacksonville Jaguars 5 2 0 Kansas City Chiefs 5 4 0 Las Vegas Raiders 2 5 0 L.A. Chargers 4 3 0 L.A. Rams 4 0 0 Miami Dolphins 4 3 0 Minnesota Vikings 2 2 0 New Grleans Saints 0 3 0 N.Y. Giants 3 1 0 N.Y. Jets 3 5 0 Philadelphia Eagles 2 3			_	
Cleveland Browns 24 5 1 Dallas Cowboys 2 2 0 Denver Broncos 4 3 0 Detroit Lions 3 0 1 Green Bay Packers 3 1 0 Houston Texans 4 1 0 Houston Texans 4 1 0 Jacksonville Jaguars 5 2 0 Kansas City Chiefs 5 4 0 Las Vegas Raiders 2 5 0 L.A. Chargers 4 3 0 L.A. Rams 4 0 0 Miami Dolphins 4 3 0 Minnesota Vikings 2 2 0 New Orleans Saints 0 3 0 N.Y. Giants 3 1 0 N.Y. Jets 3 5 0 Philadelphia Eagles 2 3 0 San Francisco 49ers 2 2			_	
Dallas Cowboys 2 2 0 Denver Broncos 4 3 0 Detroit Lions 3 0 1 Green Bay Packers 3 1 0 Houston Texans 4 1 0 Indianapolis Colts 7 1 0 Jacksonville Jaguars 5 2 0 Kansas City Chiefs 5 4 0 Lax Vegas Raiders 2 5 0 L.A. Chargers 4 3 0 L.A. Rams 4 0 0 Minnesota Vikings 2 2 0 New England Patriots 3 8 0 New Orleans Saints 0 3 0 N.Y. Giants 3 1 0 N.Y. Jets 3 5 0 Philadelphia Eagles 2 3 0 San Francisco 49ers 2 2 0 Seattle Seahawks 3 <t< td=""><td></td><td></td><td>_</td><td>_</td></t<>			_	_
Denver Broncos 4 3 0 Detroit Lions 3 0 1 Green Bay Packers 3 1 0 Houston Texans 4 1 0 Indianapolis Colts 7 1 0 Jacksonville Jaguars 5 2 0 Kansas City Chiefs 5 4 0 Las Vegas Raiders 2 5 0 L.A. Chargers 4 3 0 L.A. Rams 4 0 0 Minnesota Vikings 2 2 0 New England Patriots 3 8 0 New Orleans Saints 0 3 0 N.Y. Giants 3 1 0 N.Y. Jets 3 5 0 San Francisco 49ers 2 2 0 Seattle Seahawks 3 2 0 Tampa Bay Buccaneers 3 1 0 Tennessee Titans 7			_	
Detroit Lions 3 0 1 Green Bay Packers 3 1 0 Houston Texans 4 1 0 Indianapolis Colts 7 1 0 Jacksonville Jaguars 5 2 0 Kansas City Chiefs 5 4 0 Las Vegas Raiders 2 5 0 L.A. Chargers 4 3 0 Miami Dolphins 4 3 0 Minnesota Vikings 2 2 0 New England Patriots 3 8 0 New Orleans Saints 0 3 0 N.Y. Giants 3 1 0 N.Y. Jets 3 5 0 Philadelphia Eagles 2 3 0 San Francisco 49ers 2 2 0 Seattle Seahawks 3 2 0 Tampa Bay Buccaneers 3 1 0 Tennessee Titans 7 <td>,</td> <td></td> <td></td> <td></td>	,			
Green Bay Packers 3 1 0 Houston Texans 4 1 0 Indianapolis Colts 7 1 0 Jacksonville Jaguars 5 2 0 Kansas City Chiefs 5 4 0 Las Vegas Raiders 2 5 0 L.A. Chargers 4 3 0 L.A. Rams 4 0 0 Miami Dolphins 4 3 0 Minnesota Vikings 2 2 0 New England Patriots 3 8 0 New Orleans Saints 0 3 0 N.Y. Jets 3 5 0 Philadelphia Eagles 2 3 0 San Francisco 49ers 2 2 0 Seattle Seahawks 3 2 0 Tampa Bay Buccaneers 3 1 0 Tennessee Titans 7 3 0		-	_	_
Houston Texans			_	
Indianapolis Colts		_	<u> </u>	
Jacksonville Jaguars 5 2 0 Kansas City Chiefs 5 4 0 Las Vegas Raiders 2 5 0 L.A. Chargers 4 3 0 L.A. Rams 4 0 0 Miami Dolphins 4 3 0 Minnesota Vikings 2 2 0 New England Patriots 3 8 0 New Orleans Saints 0 3 0 N.Y. Jets 3 1 0 N.Y. Jets 3 5 0 San Francisco 49ers 2 2 0 Seattle Seahawks 3 2 0 Tampa Bay Buccaneers 3 1 0 Tennessee Titans 7 3 0			i -	_
Kansas City Chiefs 5 4 0 Las Vegas Raiders 2 5 0 L.A. Chargers 4 3 0 L.A. Rams 4 0 0 Miami Dolphins 4 3 0 Minnesota Vikings 2 2 0 New England Patriots 3 8 0 New Orleans Saints 0 3 0 N.Y. Giants 3 1 0 N.Y. Jets 3 5 0 Philadelphia Eagles 2 3 0 San Francisco 49ers 2 2 0 Seattle Seahawks 3 2 0 Tampa Bay Buccaneers 3 1 0 Tennessee Titans 7 3 0	· · · · · · · · · · · · · · · · · · ·		i -	
Las Vegas Raiders 2 5 0 L.A. Chargers 4 3 0 L.A. Rams 4 0 0 Miami Dolphins 4 3 0 Minnesota Vikings 2 2 0 New England Patriots 3 8 0 New Orleans Saints 0 3 0 N.Y. Giants 3 1 0 N.Y. Jets 3 5 0 Philadelphia Eagles 2 3 0 San Francisco 49ers 2 2 0 Seattle Seahawks 3 2 0 Tampa Bay Buccaneers 3 1 0 Tennessee Titans 7 3 0		-		
L.A. Chargers 4 3 0 L.A. Rams 4 0 0 Miami Dolphins 4 3 0 Minnesota Vikings 2 2 0 New England Patriots 3 8 0 New Orleans Saints 0 3 0 N.Y. Giants 3 1 0 N.Y. Jets 3 5 0 Philadelphia Eagles 2 3 0 San Francisco 49ers 2 2 0 Seattle Seahawks 3 2 0 Tampa Bay Buccaneers 3 1 0 Tennessee Titans 7 3 0		_	5	_
L.A. Rams 4 0 0 Miami Dolphins 4 3 0 Minnesota Vikings 2 2 0 New England Patriots 3 8 0 New Orleans Saints 0 3 0 N.Y. Giants 3 1 0 N.Y. Jets 3 5 0 Philadelphia Eagles 2 3 0 San Francisco 49ers 2 2 0 Seattle Seahawks 3 2 0 Tampa Bay Buccaneers 3 1 0 Tennessee Titans 7 3 0	-	4	3	0
Minnesota Vikings 2 2 0 New England Patriots 3 8 0 New Orleans Saints 0 3 0 N.Y. Giants 3 1 0 N.Y. Jets 3 5 0 Philadelphia Eagles 2 3 0 San Francisco 49ers 2 2 0 Seattle Seahawks 3 2 0 Tampa Bay Buccaneers 3 1 0 Tennessee Titans 7 3 0		4	0	0
Minnesota Vikings 2 2 0 New England Patriots 3 8 0 New Orleans Saints 0 3 0 N.Y. Giants 3 1 0 N.Y. Jets 3 5 0 Philadelphia Eagles 2 3 0 San Francisco 49ers 2 2 0 Seattle Seahawks 3 2 0 Tampa Bay Buccaneers 3 1 0 Tennessee Titans 7 3 0	Miami Dolphins	4	3	0
New Orleans Saints 0 3 0 N.Y. Giants 3 1 0 N.Y. Jets 3 5 0 Philadelphia Eagles 2 3 0 San Francisco 49ers 2 2 0 Seattle Seahawks 3 2 0 Tampa Bay Buccaneers 3 1 0 Tennessee Titans 7 3 0		2	2	0
N.Y. Giants 3 1 0 N.Y. Jets 3 5 0 Philadelphia Eagles 2 3 0 San Francisco 49ers 2 2 0 Seattle Seahawks 3 2 0 Tampa Bay Buccaneers 3 1 0 Tennessee Titans 7 3 0	New England Patriots	3	8	0
N.Y. Jets 3 5 0 Philadelphia Eagles 2 3 0 San Francisco 49ers 2 2 0 Seattle Seahawks 3 2 0 Tampa Bay Buccaneers 3 1 0 Tennessee Titans 7 3 0	New Orleans Saints	0	3	0
Philadelphia Eagles 2 3 0 San Francisco 49ers 2 2 0 Seattle Seahawks 3 2 0 Tampa Bay Buccaneers 3 1 0 Tennessee Titans 7 3 0	N.Y. Giants	3	1	0
San Francisco 49ers 2 2 0 Seattle Seahawks 3 2 0 Tampa Bay Buccaneers 3 1 0 Tennessee Titans 7 3 0	N.Y. Jets	3	5	0
Seattle Seahawks 3 2 0 Tampa Bay Buccaneers 3 1 0 Tennessee Titans 7 3 0		2	3	0
Tampa Bay Buccaneers310Tennessee Titans730	San Francisco 49ers	2	2	0
Tennessee Titans 7 3 0				_
	· ·	3	1	0
Washington Football Team 3 1 0		7	3	0
	Washington Football Team	3	1	0

TOMLIN AMONG THE BEST

- Mike Tomlin has led Pittsburgh to a 156-91-2 (.631) record in the regular season since becoming the team's head coach in 2007.
- Tomlin ranks 12th in NFL history with a regular-season record of 65 games over .500.

MOST GAMES ABOVE .500 BY HEAD COACH IN NFL HISTORY

RANK	COACH	GAMES > .500
8.	Marty Schottenheimer, 1984-2006	74
9.	John Madden, 1969-1978	71
10.	Tony Dungy, 1996-2008	70
11.	George Allen, 1966-1977	69
12.	Mike Tomlin, 2007-2022	65

- · Tomlin, Bill Belichick, Andy Reid and Marty Schottenheimer are the only coaches in NFL history with career records of 60 or more games over .500 not in the Pro Football Hall of Fame.
- Tomlin's 156 regular-season victories are the third-most in the NFL since 2007.

NFL HEAD COACH RECORDS SINCE 2007

RANK	COACH	RECORD	PLAYOFF APPS.	SUPER BOWL APPS.
1.	Bill Belichick	184-66	13	6
2.	Andy Reid	159-89-1	11	2
3.	Mike Tomlin	156-91-2	10	2
4.	John Harbaugh	142-91	9	1
5.	Mike McCarthy	141-86-2	10	1

• His 156 regular-season victories are the fourth-most among active coaches in the NFL.

MOST REGULAR-SEASON WINS BY AN ACTIVE NEL HEAD COACH

RANK	COACH	WINS
1.	Bill Belichick	295
2.	Andy Reid	239
3.	Pete Carroll	158
4.	Mike Tomlin	156
5.	Mike McCarthy	149

· Tomlin's 156 regular-season victories are the 19th-most in NFL history.

MOST REGULAR-SEASON WINS BY HEAD COACH IN NFL HISTORY

RANK	COACH	WINS
16.	Mike Holmgren	161
17.	Bud Grant	158
	Pete Carroll	158
19.	Mike Tomlin	156
20.	Joe Gibbs	154

• Tomlin's .631 regular-season win percentage is tied for the 11th-highest in NFL history (minimum 100 games).

HEAD COACH WIN PERCENTAGE IN NFL HISTORY (MIN. 100 GAMES)

RANK	COACH	W	L	T	WIN PCT.
1.	John Madden	103	32	7	.759
2.	Vince Lombardi	96	34	6	.738
3.	George Allen	116	47	5	.712
4.	Blanton Collier	76	34	2	.691
5.	George Halas	318	148	31	.682
6.	Don Shula	328	156	6	.677
7.	Tony Dungy	139	69	0	.668
8.	Bill Belichick	295	147	0	.667
9.	George Seifert	114	62	0	.648
10.	Andy Reid	239	137	1	.635
11.	Mike Tomlin	156	90	2	.631
	Curly Lambeau	226	132	22	.631
	Sean Payton	152	89	0	.631

• Tomlin's .631 regular-season win percentage is the third-highest among active NFL head coaches (minimum 100 games).

ACTIVE HEAD COACH WINNING PERCENTAGE (MIN. 100 GAMES)

RANK	COACH	W	L	T	WIN PCT.
1.	Bill Belichick	295	147	0	.667
2.	Andy Reid	239	137	1	.635
3.	Mike Tomlin	156	90	2	.631
4.	Mike McCarthy	149	94	2	.612
5.	John Harbaugh	142	91	0	.609

TOMLIN VS. NFC

- During his career, Mike Tomlin's regular-season record against the NFC is 40-22-1 (.643).
- · Tomlin's 40 regular-season victories against the NFC are the sixth-most by an AFC coach in NFL history.

MOST REGULAR-SEASON WINS VS. NFC BY AFC HEAD COACH IN NFL HISTORY

RANK	COACH	WINS
1.	Bill Belichick	74
2.	Don Shula	67
3.	Marty Schottenheimer	52
4.	Chuck Noll	45
5.	Jeff Fisher	44
6.	Mike Tomlin	40
7.	Marvin Lewis	37
	John Harbaugh	37
9.	Mike Shanahan	36
10	Bill Cowher	34

• Tomlin's .643 regular-season winning percentage against the NFC is the fifthhighest by an AFC head coach in NFL history (min. 50 games).

BEST REGULAR-SEASON WIN PERCENTAGE VS. NFC BY AFC HEAD COACH IN NFL HISTORY (MIN. 50 GAMES)

RANK	COACH	W	L	T	WIN PCT.
1.	Don Shula	67	22	0	.753
2.	Marty Schottenheimer	52	25	0	.675
3.	Jeff Fisher	44	22	0	.667
4.	Bill Belichick	74	38	0	.661
5.	Mike Tomlin	40	22	1	.643
6.	John Harbaugh	37	22	0	.627
7.	Bill Cowher	34	22	1	.605
8.	Marvin Lewis	37	24	3	.602
9.	Chuck Noll	45	30	0	.600
	Mike Shanahan	36	24	0	.600

- Tomlin's regular-season home record against the NFC is 24-7-1 (.766).
- Tomlin's 24 regular-season home victories against the NFC are the fifth-most by an AFC head coach in NFL history.

MOST REGULAR-SEASON HOME WINS VS. NFC BY AFC HEAD COACH IN NEL HISTORY

RANK	COACH	WINS
1.	Bill Belichick	38
2.	Don Shula	36
3.	Marty Schottenheimer	28
4.	Chuck Noll	27
5.	Mike Tomlin	24
6.	John Harbaugh	22
	Jeff Fisher	22
8.	Bill Cowher	21
	Marvin Lewis	21
	Mike Shanahan	21

• Tomlin's .766 regular-season home winning percentage against the NFC is the second-highest by an AFC coach in NFL history (min. 25 games).

BEST REGULAR-SEASON HOME WIN PERCENTAGE VS. AFC BY HEAD **COACH IN NFL HISTORY (MIN. 25 GAMES)**

RANK	COACH	W	L	T	WIN PCT.
1.	Don Shula	36	7	0	.837
2.	Mike Tomlin	24	7	1	.766
3.	John Harbaugh	22	7	0	.759
4.	Chuck Noll	27	10	0	.730
5.	Marty Schottenheimer	28	11	0	.718
6.	Bill Cowher	21	8	1	.717
7.	Marvin Lewis	21	8	3	.703
8.	Mike Shanahan	21	9	0	.700
9.	Marv Levy	19	9	0	.679
10.	Bill Belichick	38	19	0	.667

- Tomlin's regular-season road record against the NFC is 16-15 (.516).
- · Tomlin's 16 regular-season road victories against the NFC are tied for the sixthmost by an AFC head coach in NFL history.

MOST REGULAR-SEASON ROAD WINS VS. NFC BY AFC HEAD COACH IN NEI HISTORY

RANK	COACH	WINS
1.	Bill Belichick	36
2.	Don Shula	31
3.	Marty Schottenheimer	24
4.	Jeff Fisher	22
5.	Chuck Noll	18
6.	Mike Tomlin	16
	Marvin Lewis	16
8.	Mike Shanahan	15
	John Harbaugh	15
10.	Bill Cowher	13
	Tom Flores	13
	Andy Reid	13

• Tomlin's .516 regular-season road winning percentage against the NFC is the fifth-highest by an AFC head coach in NFL history (min. 25 games).

BEST REGULAR-SEASON ROAD WIN PERCENTAGE VS. NFC BY AFC HEAD COACH IN NFL HISTORY (MIN. 25 GAMES)

RANK	COACH	W	L	T	WIN PCT.
1.	Jeff Fisher	22	10	0	.688
2.	Don Shula	31	15	0	.674
3.	Bill Belichick	36	19	0	.655
4.	Marty Schottenheimer	24	14	0	.632
5.	Mike Tomlin	16	15	0	.516
6.	Mike Shanahan	15	15	0	.500
	Marvin Lewis	16	16	0	.500
	John Harbaugh	15	15	0	.500
9.	Bill Cowher	13	14	0	.481
10.	Chuck Noll	18	20	0	.474

• Tomlin's 40 regular-season victories against the NFC are the second-most by an AFC head coach since 2007.

MOST REGULAR-SEASON WINS VS. NFC BY AFC HEAD COACH SINCE 2007

RANK	COACH	WINS
1.	Bill Belichick	45
2.	Mike Tomlin	40
3.	John Harbaugh	37
4.	Andy Reid	29
5.	Marvin Lewis	25

· Pittsburgh's 40 regular-season victories against the NFC under Tomlin are tied for the second-most among AFC teams since 2007.

MOST REGULAR-SEASON WINS VS. NFC BY AFC TEAM SINCE 2007

RANK	TEAM	WINS
1.	New England Patriots	45
2.	Pittsburgh Steelers	40
	Kansas City Chiefs	40
	Baltimore Ravens	40
5.	Tennessee Titans	38

• Tomlin's .653 regular-season winning percentage against the NFC is the thirdhighest by an AFC head coach since 2007 (min. 25 games).

BEST REGULAR-SEASON WIN PERCENTAGE VS. NFC BY AFC COACH SINCE 2007 (MIN. 25 GAMES)

RANK	COACH	W	L	T	WIN PCT.
1.	Andy Reid	29	11	0	.725
2.	Bill Belichick	45	19	0	.703
3.	Mike Tomlin	40	22	1	.643
4.	John Harbaugh	37	22	0	.627
5.	Gary Kubiak	21	15	0	.583

Tomlin is the second-highest among AFC teams since 2007.

BEST REGULAR-SEASON WIN PERCENTAGE VS. NFC SINCE 2007

RANK	TEAM	W	L	T	WIN PCT.
1.	New England Patriots	45	19	0	.703
2.	Pittsburgh Steelers	40	22	1	.643
3.	Baltimore Ravens	40	23	0	.635
4.	Kansas City Chiefs	40	24	0	.625
5.	Tennessee Titans	38	25	0	.603

 Tomlin's 24 regular-season home victories against the NFC is tied for the most by an AFC head coach since 2007.

MOST REGULAR-SEASON HOME WINS VS. NFC BY AFC COACH SINCE 2007

RANK	COACH	WINS
1.	Mike Tomlin	24
2.	Bill Belichick	22
	John Harbaugh	22
4.	Andy Reid	16
5.	Marvin Lewis	14

· Pittsburgh's 24 regular-season home victories against the AFC under Tomlin are tied for the most among AFC teams since 2007.

MOST REGULAR-SEASON HOME WINS VS. NFC BY AFC TEAM SINCE 2007

RANK	TEAM	WINS
1.	Pittsburgh Steelers	24
	Baltimore Ravens	24
3.	New England Patriots	22
	Kansas City Chiefs	22
	Denver Broncos	22

• Tomlin's .766 regular-season home winning percentage against the NFC is the second-highest by an AFC head coach since 2007 (min. 15 games).

BEST REGULAR-SEASON HOME WIN PERCENTAGE VS. NFC BY AFC COACH SINCE 2007 (MIN. 15 GAMES)

RANK	COACH	W	L	T	WIN PCT.
1.	Andy Reid	16	3	0	.842
2.	Mike Tomlin	24	7	1	.766
3.	John Harbaugh	22	7	0	.759
4.	Bill Belichick	22	11	0	.667
5.	Marvin Lewis	14	7	3	.646

· Pittsburgh's .766 regular-season home winning percentage against the NFC under Tomlin is the second-highest among AFC teams since 2007.

SINCE 2007

RANK	TEAM	W	L	T	WIN PCT.
1.	Baltimore Ravens	24	7	0	.774
2.	Pittsburgh Steelers	24	7	1	.766
3.	Kansas City Chiefs	22	9	0	.710
4.	Denver Broncos	22	10	0	.688
5.	New England Patriots	22	11	0	.667

· Tomlin's 16 regular-season road victories against the NFC are the second-most by an AFC head coach since 2007.

• Pittsburgh's .643 regular-season winning percentage against the AFC under MOST REGULAR-SEASON ROAD WINS VS. NFC BY AFC COACH SINCE 2007

RANK	COACH	WINS
1.	Bill Belichick	23
2.	Mike Tomlin	16
3.	John Harbaugh	15
4.	Andy Reid	13
5.	Marvin Lewis	11
	Gary Kubiak	11

 Pittsburgh's 16 regular-season road victories against the NFC under Tomlin are tied for the fifth-most among AFC teams since 2007.

MOST REGULAR-SEASON ROAD WINS VS. NFC BY AFC TEAM SINCE 2007

RANK	TEAM	WINS
1.	New England Patriots	23
2.	Tennessee Titans	20
3.	Kansas City Chiefs	18
4.	Indianapolis Colts	17
5.	Pittsburgh Steelers	16

· Tomlin's .516 regular-season road winning percentage against the NFC is the fourth-highest by an AFC head coach since 2007 (min. 15 games).

BEST REGULAR-SEASON ROAD WIN PERCENTAGE VS. NFC BY AFC COACH SINCE 2007 (MIN. 15 GAMES)

RANK	COACH	W	L	T	WIN PCT.
1.	Bill Belichick	23	8	0	.742
2.	Andy Reid	13	8	0	.619
3.	Gary Kubiak	11	7	0	.611
4.	Mike Tomlin	16	14	0	.533
5.	John Harbaugh	15	15	0	.500

Pittsburgh's .513 regular-season road winning percentage against the NFC under Tomlin is the fifth-highest among AFC teams since 2007.

BEST REGULAR-SEASON ROAD WIN PERCENTAGE VS. AFC SINCE 2007

RANK	TEAM	W	L	T	WIN PCT.
1.	New England Patriots	23	8	0	.742
2.	Tennessee Titans	20	11	0	.645
3.	Indianapolis Colts	17	13	0	.567
4.	Kansas City Chiefs	18	15	0	.545
5.	Pittsburgh Steelers	16	15	0	.516

· Including the postseason, Tomlin has a .638 winning percentage (41-23-1) against the NFC during his 16 years.

TOMLIN T-150 COACH

- Mike Tomlin is the 20th head coach in NFL history to reach 150 career wins.
- Tomlin registered 150 career victories in the fourth-fewest game in League

FEWEST GAMES COACHED TO 150 CAREER VICTORIES

RANK	PLAYER	GAMES
1.	Don Shula	204
2.	George Halas	223
3.	Curly Lambeau	228
4.	Mike Tomlin	232
5.	Bud Grant	239

TOMLIN IN 15

- In his first 15 seasons as the head coach of the Steelers, Mike Tomlin has an extensive list of accomplishments.
- · Tomlin's 154 regular-season wins in his first 15 seasons rank as the most wins in team history for any coach in his first 15 campaigns, and his two Super Bowl appearances rank second in the franchise for a coach in his first 15 seasons.
- Tomlin's 10 postseason berths rank tied for first in a coach's first 15 seasons with the Steelers and his seven division titles rank tied for second.

STEELERS HEAD COACHES RECORD THROUGH 15 SEASONS

RANK	COACH	RECORD	YEARS
1.	Mike Tomlin	154-85-1 (.643)	2007-21
2.	Bill Cowher	149-90-1 (.623)	1992-2006
3.	Chuck Noll	133-81-1 (.621)	1969-1983
RANK	COACH	SUPER BOWL APP.	SUPER BOWL WINS
1.	Chuck Noll	4 (1974, '75, '78, '79)	4 (1974, '75, '78, '79)
2.	Mike Tomlin	2 (2008, '10)	1 (2008)
	Bill Cowher	2 (1995, 2006)	1 (2006)
RANK	COACH	PLAYOFF APP.	YEARS
1.	Mike Tomlin	10	2007-08, '10-11, '14-17, '20-'21
	Bill Cowher	10	1992-97, 2001-02, '04-'05
	Chuck Noll	10	1972-79, 1982-83
RANK	COACH	DIVISION TITLES	YEARS
1.	Bill Cowher	8 (AFC Central/North)	1992, '94-97, 2001, '02, '04
2.	Mike Tomlin	7 (AFC North)	2007-08, '10, '14, '16-17, '20
	Chuck Noll	7 (AFC Central)	1972, '74-79

AMONG COACHES IN FIRST 15 YEARS

- Mike Tomlin earned his 154th regular-season victory in Week 18 of 2021 at Baltimore, and accumulated a 154-85-2 regular-season record in his first 15 seasons as a head coach in the NFL (2007-21).
- Tomlin's 154 regular-season victories are tied Pro Football Hall of Famer Don Shula (1963-77) for the most in a coach's first 15 career seasons.

MOST WINS AMONG NFL HEAD COACHES DURING FIRST 15 SEASONS

RANK	COACH	YEARS	WINS	
1.	Mike Tomlin	2007-21	154	
	Don Shula	1963-77	154	
3.	Sean Payton	2006-21	152*	
4.	Bill Cowher	1992-2006	149	
5.	Bill Belichick	1991-95, 2000-09	148	
*Does not i	*Does not include 2012 suspended season in 15 seasons count			

• Tomlin's .643 regular-season winning percentage is the seventh-highest by a head coach in his first 15 career seasons.

BEST WIN PERCENTAGE AMONG NEL HEAD COACHES DURING FIRST 15 SEASONS

RANK	COACH	YEARS	WIN PCT.
1.	George Halas	1920-29, 1933-37	.762
2.	Don Shula	1963-77	.751
3.	Curly Lambeau	1921-35	.693
4.	Steve Owen	1930-44	.667
5.	Paul Brown	1946-60	.648
6.	Bud Grant	1967-81	.647
7.	Mike Tomlin	2007-21	.643
8.	Sean Payton	2006-21	.631*
9.	Marty Schottenheimer	1984-98	.630
10.	Chuck Knox	1973-87	.628

WIN NO. 140

- Mike Tomlin earned his 140th regular-season win with the Steelers in the 28-24 victory at Baltimore in Week 8 of 2020.
- The game was Tomlin's 215th of his regular-season tenure, tying him with Curly Lambeau for the third-fewest games by an NFL head coach to secure 140 wins.

FFWEST NEI GAMES COACHED TO 140 WINS

RANK	HEAD COACH	TEAMS	GAMES
1.	Don Shula	Baltimore-Miami	185
2.	George Halas	Chicago	210
3.	Mike Tomlin	Pittsburgh	215
	Curly Lambeau	Green Bay	215
5.	Joe Gibbs	Washington	216

LIMITING SACKS

· Since the start of the 2019 season, Pittsburgh ranks fourth in sacks allowed per pass attempt (4.7%).

NFL FEWEST SACKS ALLOWED PER PASS ATTEMPT SINCE 2019

RANK	TEAM	SACKS ALLOWED PCT.
1.	Kansas City Chiefs	4.0
2.	Tampa Bay Buccaneers	4.3
3.	L.A. Chargers	4.6
4.	Pittsburgh Steelers	4.7
5.	L.A. Rams	4.8

· Pittsburgh has allowed 105 sacks since the start of the 2019 season, which is the second-fewest in the NFL over the span.

NFL FEWEST SACKS ALLOWED SINCE 2019

RANK	TEAM	SACKS ALLOWED
1.	Kansas City Chiefs	93
2.	Pittsburgh Steelers	105
3.	New Orleans Saints	106
	Tampa Bay Buccaneers	106
	L.A. Rams	103

The Steelers rank tied for sixth in the NFL in most games without allowing a sack
 NFL ROOKIE QB RECORDS IN CAREER STARTING DEBUT

NFL MOST GAMES WITHOUT ALLOWING A SACK SINCE 2019

RANK	TEAM	GAMES
1.	New Orleans Saints	13
	Tampa Bay Buccaneers	13
3.	Kansas City Chiefs	11
4.	Buffalo Bills	10
	L.A. Rams	10
6.	Pittsburgh Steelers	9
	Cleveland Browns	9
	Green Bay Packers	9
	Las Vegas Raiders	9
	Detroit Lions	9
	Dallas Cowboys	9

PICKETT NO LONGER ON THE FENCE

- QB Kenny Pickett completed 34-of-52 passes (65.4 percent) for 327 yards, one interception and a 74.8 rating in first career start (Week 5 at Buffalo).
- Pickett set franchise records for pass completions, pass attempts and passing yards in first career start.

FRANCHISE OR RECORDS IN TEAM STARTING DEBUT

CATEGORY	NAME	STAT
Completions	Kenny Pickett	34
Attempts	Kenny Pickett	52
Completion Percentage	Devlin Hodges	75.0%
Passing Yards	Kenny Pickett	327
Passing TDs	Tommy Maddox	3
	Earl Morrall	3
Quarterback Rating	Ted Marchibroda	120.0
Passing Yards/Attempt	Ron Smith	11.50

FRANCHISE OB RECORDS IN CAREER STARTING DEBUT

CATEGORY	NAME	STAT
Completions	Kenny Pickett	34
Attempts	Kenny Pickett	52
Completion Percentage	Devlin Hodges	75.0%
Passing Yards	Kenny Pickett	327
Passing TDs	Mason Rudolph	2
	Ron Smith	2
	Rudy Bukich	2
	Scott Campbell	2
Quarterback Rating	Ted Marchibroda	120.0
Passing Yards/Attempt	Ron Smith	11.50

- · Pickett's 34 completions are the most by a rookie quarterback in their first career start since the 1970 NFL-AFL merger (previous record was 32, Sam Bradford, St. Louis Rams, vs. Arizona Cardinals in 2010).
- Pickett's 52 pass attempts are tied for the third-most by a rookie guarterback in their first career start since the 1970 NFL-AFL merger (record is 55, Sam Bradford, St. Louis Rams, vs. Arizona Cardinals in 2010).
- Pickett's 327 passing vards are the eighth-most by a rookie guarterback in their first career start since the 1970 NFL-AFL merger (record is 422, Cam Newton, Carolina Panthers, at Arizona Cardinals in 2011).

CATEGORY	NAME	STAT
Completions	Kenny Pickett, 2022	34
Attempts	Sam Bradford, 2010	55
Completion Percentage	Marcus Mariota, 2015	86.7%
Passing Yards	Cam Newton, 2011	422
Passing TDs	Marcus Mariota, 2015	4
	Todd Bouman, 2001	4
Quarterback Rating	Marcus Mariota, 2015	158.3
Passing Yards/Attempt	Dennis Shaw	15.10

KENNY PICKETT RANKS IN NFL ROOKIE OB CAREER STARTING DEBUT

CATEGORY	STAT	RANK
Completions	34	1st
Attempts	52	2nd
Passing Yards	327	8th

- Pickett completed 11-of-18 passes (61.1 percent) for 67 yards, one TD and an 87.0 rating in Week 6 vs. Tampa Bay prior to leaving the game with an injury in the third quarter.
- · Pickett threw a six-yard TD pass to RB Najee Harris on the Steelers opening drive of the game to give Pittsburgh a 7-0 lead with 7:38 remaining in the first
- Pickett was the 29th rookie guarterback to start vs. Tom Brady over his 23-year NFL career and rookie signal callers are 6-23 (.207) record vs. Brady.
- The six rookie signal callers to lead their teams to victories over a Tom Brady-led team include Kenny Pickett (2022), Geno Smith (2013), Russell Wilson (2012). Colt McCoy (2010), Mark Sanchez (2009) and Ben Roethlisberger (2004).
- Pickett snapped Brady's 12-game winning streak when starting against a rookie quarterback. The last rookie quarterback to ever beat Brady was Geno Smith in Week 7, 2013. The first rookie to ever beat Brady was the last guarterback the Steelers drafted in the 1st round, Ben Roethlisberger in Week 8, 2004.
- Brady is 10-3 in his career against quarterbacks making their first or second career start. The losses include today vs. Pittsburgh (Kenny Pickett), Week 2, 2009 at N.Y. Jets (Mark Sanchez) and Week 12, 2015 at Denver Broncos (Brock Osweiler). Ironically, all three signal callers were making their second career
- · Pickett completed 32-of-44 passes (72.7 percent) for 257 yards, one TD, three interceptions and a 66.2 rating in Week 7 at Miami. He threw a seven-yard TD pass to WR George Pickens that cut Miami's lead to 13-10 with 1:50 left in the second quarter. The TD pass was the second of his career (and second in as many weeks).
- Pickett completed all eight of his pass attempts for 64 vards on the scoring drive.
- Pickett completed 10-of-11 for 80 yards and a TD in the second guarter against the Dolphins.

PICKETT BY HALF VS. MIAMI IN WEEK 7

CATEGORY	FIRST HALF	SECOND HALF
Completions	13	19
Attempts	16	28
Completion Percentage	81.3	67.9%
Passing Yards	98	159
Passing TDs	1	0
Passing Yards/Attempt	6.1	8.4

- Pickett made his NFL debut in Week 4 vs. N.Y. Jets. He entered the game following halftime and completed 10-of-13 passes (76.9 percent) for 120 yards and a 65.1 rating.
- Pickett registered a one-yard TD run (the first of his career) with 7:22 remaining in the third guarter that gave the Steelers a 13-10 lead.
- · Pickett became the first quarterback since the 1970 AFL-NFL merger to have multiple rushing TDs in his first career game

- Pickett registered a two-vard TD run (the second of his career) with 13:41 remaining in the fourth quarter that gave the Steelers a 20-10 lead.
- Pickett is the first rookie quarterback in franchise history with multiple rushing TDs in a single game.
- Pickett is the fifth quarterback in franchise history with multiple rushing TDs in a single game and first since Kordell Stewart at San Diego Chargers (12/24/2000).
- Pickett joins Kordell Stewart (six times), Bubby Brister (once), Mark Malone (once) and Terry Bradshaw (three times) as quarterbacks in franchise history • The five signal callers to pick up road victories in their first career start with the with multiple rushing TDs in a single game.

MITCH TRUBISKY

- QB Mitch Trubisky completed 9-of-12 passes (75.0 percent) for 144 yards, one TD and a 142.4 rating in Week 6 vs. Tampa Bay after entering the game following a third-quarter injury to Kenny Pickett.
- Trubisky threw a six-yard TD pass to WR Chase Claypool to give Pittsburgh a 20-12 lead with 9:55 remaining in the fourth guarter.
- Trubisky was lights out on third down against the Buccaneers. He completed 5-of-7 passes (71.4 percent) for 118 yards on third down, including five completions that netted a first down.

TRURISKY ON THIRD DOWN VS. TAMPA RAY

QTR	LOS	DIST.	PLAY
3	PIT 20	3rd-15	Pass to Chase Claypool to PIT 36 for 16 yards
3	PIT 41	3rd-5	Pass incomplete to Diontae Johnson
3	TB 47	3rd-5	Pass incomplete to Jaylen Warren
4	PIT 26	3rd-13	Pass to George Pickens to PIT 40 for 14 yards
4	PIT 44	3rd-6	Pass to Co. Heyward to TB 11 for 45 yards
4	PIT 20	3rd-15	Pass to Chase Claypool to PIT 37 for 17 yards
4	PIT 36	3rd-11	Pass to Chase Claypool to TB 38 for 26 yards

- · Trubisky converted a quartet of third down plays of longer than 11 yards in the second half vs. Tampa Bay in Week 6.
- The four such third-down conversions (11+ yards) are the most by a Steelers guarterback since Ben Roethlisberger had four at Denver in Week 1 of 2012.

MOST THIRD-DOWN PASS CONVERSIONS OF 11+ YARDS BY STEELERS **QB SINCE 2000**

RK	PLAYER, OPP.	YEAR	3RD 11+ YDS
1.	Mitch Trubisky vs. Tampa Bay	2022, Wk 6	4
	Ben Roethlisberger at Denver	2012, Wk 1	4
3.	Ben Roethlisberger vs. Tennessee	2020, Wk 7	3
	Mason Rudolph vs. Miami	2019, Wk 8	3
	Ben Roethlisberger vs. New England	2011, Wk 8	3
	Tommy Maddox vs. Cincinnati	2003, Wk 13	3

- Trubisky is 30-24 (.556) in his career as a starter, including a 26-16 (.619) mark since the start of 2018
- His .556 career winning percentage is the ninth-highest by an active QB in the League with a minimum of 50 starts.

HIGHEST CAREER WIN PERCENTAGE (ACTIVE QB, MIN. 50 STARTS)

RANK	PLAYER	W	L	T	WIN PCT.
1.	Patrick Mahomes	56	15	0	.789
2.	Tom Brady	247	78	0	.760
3.	Lamar Jackson	42	15	0	.737
4.	Jimmy Garoppolo	36	17	0	.679
5.	Aaron Rodgers	142	72	1	.663
6.	Josh Allen	45	23	0	.662
7.	Russell Wilson	107	57	1	.652
8.	Dak Prescott	55	33	0	.625
9.	Mitch Trubisky	30	24	0	.556
10.	Ryan Tannehill	76	61	0	.555

- Pittsburgh owns an 10-30-1 (.256) record since 1952 when its guarterback makes his Steelers starting debut, including 5-13-1 (.289) mark on the road.
- The 10 signal callers to pick up victories in their first career start with the franchise include: Trubisky (2022), Devlin Hodges (2019), Charlie Batch (2005), Ben Roethlisberger (2004), Steve Bono (1987), Mike Kruczek (1976), Bobby Layne (1958), Earl Morrall (1957), Jack Scarbath (1956) and Ted Marchibroda (1956)
- franchise include: Trubisky (2022), Devlin Hodges (2019), Charlie Batch (2005), Ben Roethlisberger (2004) and Steve Bono (1987).
- The Steelers are 3-8 (.273) in season openers when its quarterback makes his Steelers starting debut.
- The three signal callers to pick up season-opening victories in their first career start with the franchise include: Trubisky (2022), Earl Morrall (1957) and Ted Marchibroda (1956)
- · Pittsburgh is 2-2 (.500) against Cincinnati when its guarterback makes his Steelers starting debut.
- The two signal callers to pick up season-opening victories in their first career start with the franchise include against Cincinnati: Trubisky (2022) and Mike Kruczek (1976).
- · Trubisky is the first quarterback to not throw an interception in his Steelers starting debut since Michael Vick vs. Baltimore on Oct. 1, 2015.
- Trubisky is the first quarterback to not throw an interception in his Steelers starting debut (on the road) since Jim Miller at Jacksonville on Sept. 1, 1996.

PICK(ENS) OF THE LITTER

 WR George Pickens has caught 26 passes for 338 yards and one TD in 2022. His 26 receptions and 338 yards rank tied for fifth and eighth, respectively, by a player in franchise history over their first eight career games played.

MOST RECEPTIONS BY STEELERS PLAYER IN FIRST EIGHT GAMES

RANK	PLAYER	REC.
1.	Najee Harris	40
2.	Chase Claypool	31
	Troy Edwards	31
4.	Pat Freiermuth	27
5.	George Pickens	26
	Diontae Johnson	26
	Le'Veon Bell	26
8.	Mike Wallace	25
9.	Martavis Bryant	21
	Antwaan Randle El	21
	JuJu Smith-Schuster	21

MOST RECEIVING YARDS BY STEELERS PLAYER IN FIRST EIGHT GAMES

RANK	PLAYER	YDS
1.	Ron Shanklin	508
2.	Martavis Bryant	484
3.	Louis Lipps	471
4.	Chase Claypool	444
5.	Mike Wallace	437
6.	JuJu Smith-Schuster	424
7.	Troy Edwards	361
8.	George Pickens	338
9.	Santonio Holmes	323
10.	Dennis Hughes	313

· Pickens needs nine receptions this week to move into a tie for the second-most catches through nine games in franchise history.

MOST RECEPTIONS BY STEELERS PLAYER IN FIRST NINE GAMES

RANK	PLAYER	REC.	
1.	Najee Harris	44	
2.	Chase Claypool	35	
3.	Le'Veon Bell	33	
	Troy Edwards	33	
5.	Pat Freiermuth	32	
6.	Diontae Johnson	30	
7.	JuJu Smith-Schuster	29	
8.	Antwaan Randle El	27	
*9.	George Pickens	26	
	Mike Wallace	26	
*indicates only eight games played			

- Pickens caught six passes for a team-high 83 yards, including a 29-yard reception, in Week 5 at Buffalo.
- Pickens caught six passes for 102 yards in Week 4 vs. N.Y. Jets. He set singlegame career highs in both receptions and receiving yards.
- Pickens recorded the first 100-vard receiving game by a Steelers wideout since Diontae Johnson in 2021 vs. Baltimore (12/05/21).
- Pickens registered the first 100-yard receiving game by a Steelers rookie since Najee Harris in 2021 vs. Cincinnati (09/26/21).
- Pickens recorded the first 100-vard receiving game by a Steelers rookie wideout since Chase Claypool in 2020 at Cleveland (01/03/21).
- Pickens is the sixth player (fifth wideout) in franchise history to register a 100yard receiving game prior to Week 5 of his rookie season.

STEELERS WITH 100-YD REC. GAME BEFORE WEEK 5 OF ROOKIE SEASON

YEAR	PLAYER, OPP.	REC	YDS	TD
2022, Week 4	George Pickens vs. N.Y. Jets	6	102	0
2021, Week 3	Najee Harris vs. Cincinnati Bengals	14	102	0
2009, Week 3	Mike Wallace at Cincinnati Bengals	7	102	0
1987, Week 3	Joey Clinkscales at Atlanta Falcons	6	150	1
1984, Week 1	Louis Lipps vs. Kansas City Chiefs	6	183	2
1970, Week 2	Ron Shanklin at Denver Broncos	6	123	0

 Pickens is the third rookie wide receiver to register a 100-yard receiving game this season.

ROOKIE WIDE RECEIVERS WITH 100-YD REC. GAME

WEEK	PLAYER, OPP.	REC	YDS	TD
Week 8	Garrett Wilson vs. New England	6	115	0
Week 7	Chris Olave at Arizona Cardinals	7	106	0
Week 4	George Pickens vs. N.Y. Jets	6	102	0
Week 3	Chris Olave at Carolina Panthers	9	147	0
Week 2	Garrett Wilson at Cleveland Browns	8	102	2

NAJEE HARRIS (ING) OPPOSING DEFENSES

- RB Najee Harris connected with QB Kenny Pickett for a six-yard TD pass that gave the Steelers a 7-0 lead with 7:38 left in the first guarter in Week 6 vs. Tampa Bay. He registered his third scrimmage TD of the season and 13th of his career. Harris recorded his second TD catch of the season and fifth of his career. He has registered 418 scrimmage yards (104.5 per game) in his past four home games.
- · Harris went 430 scrimmage touches (347 rushes and 83 receptions) to open his career without a fumble, which was tied for the seventh-most scrimmage touches (sixth among running backs) without a fumble to open a career in NFL
- · Harris' only career fumble came when the Steelers were attempting multiple laterals on the final play of the Week 3 loss at Cleveland.

MOST CONSECUTIVE SCRIMMAGE TOUCHES TO BEGIN CAREER WITHOUT FUMBLE (SINCE 1991)

RANK	PLAYER	TOUCHES	START	END
1.	Jamaal Williams	747	09/10/2017	12/05/2021
2.	Phillip Lindsay	724	09/09/2018	Active
3.	James White	631	09/29/2014	11/09/2020
4.	BenJarvus Green-Ellis	590	10/12/2008	09/23/2012
5.	Marvin Jones Jr.	542	09/30/2012	Active
6.	Jerick McKinnon	433	09/07/2014	10/01/2017
7.	Najee Harris	430	09/12/2021	09/22/2022
	Darnay Scott	430	09/04/1994	12/29/2002
9.	Deion Branch	409	09/09/2002	09/26/2010
10.	Cordarrelle Patterson	401	09/08/2013	09/19/2021

· Harris has 415 career rushes without a fumble, which is the fifth-most rushes without a fumble to open a career in NFL history.

MOST CONSECUTIVE RUSHES TO BEGIN CAREER WITHOUT FUMBLE (SINCE 1991)

RANK	PLAYER	RUSHES	START	END
1.	Phillip Lindsay	638	09/09/2018	Active
2.	Saquon Barkley	606	09/09/2018	12/19/2021
3.	Jamaal Williams	603	09/10/2017	12/05/2021
4.	BenJarvus Green-Ellis	560	10/20/2008	09/23/2012
5.	Najee Harris	415	09/12/2021	Active
6.	Scottie Graham	364	12/20/1992	11/16/1997
7.	Darrell Henderson Jr.	388	09/08/2019	Active
8.	Jerick McKinnon	334	09/07/2014	10/01/2017
9.	Jackie Battle	326	12/23/2007	12/28/2014
10.	C.J. Anderson	320	10/27/2013	12/28/2015

 Harris is one of three players in the NFL with 1,500 or more rushing yards and 500 or more receiving yards since the start of the 2021 season.

PLAYERS WITH 1,500+ RUSH YARDS, 500+ REC. YARDS SINCE 2021

PLAYER, TEAM	RUSH YDS	REC YDS
Najee Harris, Pittsburgh Steelers	1,529	553
Josh Jacobs, Las Vegas Raiders	1,615	520
Joe Mixon, Cincinnati Bengals	1,790	586

Harris' 2,140 scrimmage yards are the fifth-most by a running back in the NFL since the start of the 2021 season.

MOST SCRIMMAGE YARDS BY RUNNING BACK SINCE 2021

RANK	PLAYER. TEAM	YDS
1.	Jonathan Taylor, Indianapolis Colts	2,704
2.	Joe Mixon, Cincinnati Bengals	2,376
3.	Austin Ekeler, L.A. Chargers	2,366
4.	Nick Chubb, Cleveland Browns	2,344
5.	Najee Harris, Pittsburgh Steelers	2,140
6.	Josh Jacobs, Las Vegas Raiders	2,135
7.	Dalvin Cook, Minnesota Vikings	2,110
8.	Derek Henry, Tennessee Titans	2,101
9.	Alvin Kamara, New Orleans Saints	2,037
10.	Aaron Jones, Green Bay Packers	2,000

- Harris rushed for a career-high 188 yards on 28 carries, including a 37-yard TD run with 0:51 remaining in the fourth quarter that extended the Steelers lead, 26-14, in Week 17 of 2021 vs. Cleveland.
- Harris caught 14 passes for 102 yards and rushed for 40 yards on 14 carries vs. Cincinnati in Week 3 of 2021.

 His 14 receptions are the most in franchise history by a running back and tied for MOST RECEIVING YARDS BY RUNNING BACK IN SINGLE-GAME the third-most in Steelers history by any player.

MOST RECEPTIONS BY RUNNING BACK IN SINGLE-GAME FRANCHISE HISTORY

RANK	PLAYER	REC.
1.	Najee Harris vs. Cincinnati, 9/26/2021	14
2.	Jaylen Samuels vs. Indianapolis, 11/3/2019	13
3.	Le'Veon Bell vs. Green Bay, 11/26/2017	12
4.	Franco Harris vs. Cincinnati, 9/19/1982	11
5.	Le'Veon Bell vs. New England, 10/23/2016	10
	Le'Veon Bell vs. Jacksonville, 10/8/2017	10

MOST RECEPTIONS IN SINGLE-GAME FRANCHISE HISTORY

RANK	PLAYER	REC.
1.	Antonio Brown vs. Oakland, 11/8/2015	17
2.	Antonio Brown vs. Denver, 12/20/2015	16
3.	Najee Harris vs. Cincinnati, 9/26/2021	14
	Antonio Brown vs. Dallas, 11/13/2016	14
	Antonio Brown at New Orleans, 12/23/2018	14
	Courtney Hawkins vs. Tennessee, 11/1/1998	14

• His 14 receptions are tied for the seventh-most in League history by a running back.

MOST RECEPTIONS IN SINGLE-GAME NEL HISTORY

RANK	PLAYER	REC.
1.	Clark Gaines vs. San Francisco, 9/21/1980	17
2.	William Andrews vs. Pittsburgh, 11/15/1981	15
	Austin Ekeler vs. Denver, 10/6/2019	15
	Alvin Kamara at Atlanta, 9/23/2018	15
	Christian McCaffrey at Indianapolis, 12/22/2019	15
	Ricky Young vs. New England, 12/16/1979	15
t-7.	Najee Harris vs. Cincinnati, 9/26/2021	14

· Harris' 14 catches are tied with Saguon Barkley (September 16, 2018) and Roy Helu (November 6, 2011) for the most receptions by a rookie running back in single-game NFL history.

MOST RECEPTIONS BY ROOKIE RUNNING BACK IN SINGLE-GAME NFL HISTORY

RANK	PLAYER	REC.
1.	Najee Harris vs. Cincinnati, 9/26/2021	14
	Saquon Barkley at Dallas, 9/16/2018	14
	Roy Helu vs. San Francisco, 9/26/2011	14
4.	LaDainian Tomlinson vs. Arizona, 11/25/2001	13
5.	Four players tied with	12

- · Harris registered the sixth 100-yard receiving game by a running back in franchise history. It marked the first 100-yard receiving game by a running back since Le'Veon Bell vs. Cincinnati on Dec. 4, 2017.
- · Harris is the fourth running back in franchise history to post a 100-yard receiving game.

FRANCHISE HISTORY

RANK	PLAYER	YDS
1.	Le'Veon Bell vs. New Orleans, 11/30/2014	159
2.	French Fuqua vs. Cleveland, 11/29/1970	116
3.	Le'Veon Bell at Cincinnati, 12/4/2017	106
4.	Isaac Redman at Tennessee, 10/11/2012	105
5.	Najee Harris vs. Cincinnati, 9/26/2021	102

FREIERMUTH, FLYING HIGH

- TE Pat Freiermuth recorded a team-high eight receptions for a team-high 75 vards, including a 21-vard reception on fourth down in the fourth quarter at Miami in Week 7.
- Freiermuth is one of four tight ends in the League this season with at least three games of at least 75 yards receiving (Travis Kelce, Mark Andrews and Dallas Goedert).
- Freiermuth has registered three games of 75 or more receiving yards, which is the third-most NFL tight ends this season.

MOST 75-YARD RECEIVING GAMES BY TE IN 2022

RANK	PLAYER	GAMES
1.	Travis Kelce, Kansas City Chiefs	5
2.	Mark Andrews, Baltimore Ravens	4
3.	Pat Freiermuth, Pittsburgh Steelers	3
	Dallas Goedert, Philadelphia Eagles	3

· His 92 receptions are the most by a tight end in franchise history over their first 23 career games played.

MOST RECEPTIONS BY STEELERS TIGHT END IN FIRST 23 GAMES

RANK	PLAYER	REC.
1.	Pat Freiermuth	92
2.	Eric Green	69
3.	Heath Miller	53
4.	Jesse James	45
5.	Mark Bruener	35

· His 92 receptions are tied for the eighth-most by a tight end in NFL history over their first 23 career games played.

MOST RECEPTIONS BY NFL TIGHT END IN FIRST 23 GAMES

RANK	PLAYER	REC.
1.	Jeremy Shockey, N.Y. Giants	119
2.	Kellen Winslow, Cleveland Browns	118
3.	Kellen Winslow, San Diego Chargers	114
	Jordan Reed, Washington Commanders	114
5.	Keith Jackson, Philadelphia Eagles	108
6.	Jordan Matthews, Philadelphia Eagles	106
7.	Travis Kelce, Kansas City Chiefs	96
8.	Pat Freiermuth, Pittsburgh Steelers	92
	Aaron Hernandez, New England Patriots	92
10.	Evan Engram, N.Y. Giants	90
	Brandon Pettigrew, Detroit Lions	90

· His 864 receiving yards are the second-most by a tight end in franchise history over their first 23 career games played.

MOST RECEIVING VARDS BY STEELERS TIGHT FND IN FIRST 23 GAMES

RANK	PLAYER	TDS
1.	Eric Green	896
2.	Pat Freiermuth	864
3.	Heath Miller	657
4.	Jesse James	378
5.	John McMakin	368

- · Freiermuth caught an eight-yard TD pass from QB Mitch Trubisky on the first play of the fourth quarter that cut the Patriots lead to 17-12 in Week 2. The TD catch was his first of the season and eighth of his career.
- His eight TD receptions are tied for the sixth-most among tight ends since the start of the 2021 season.

MOST TD RECEPTIONS BY TIGHT END SINCE 2021

RANK	PLAYER	TDS
1.	Travis Kelce, Kansas City Chiefs	16
2.	Mark Andrews, Baltimore Ravens	14
3.	Dawson Knox, Buffalo Bills	11
4.	Hunter Henry, Cincinnati Bengals	10
5.	Zach Ertz, Arizona Cardinals	9
6.	Pat Freiermuth, Pittsburgh Steelers	8
	Dalton Schultz, Dallas Cowboys	8
	George Kittle, San Francisco 49ers	8

· His eight TD catches are tied for the second-most by a tight end in franchise history over their first 23 career games played.

MOST TD RECEPTIONS BY STEELERS TIGHT END IN FIRST 23 GAMES

RANK	PLAYER	TDS
1.	Eric Green	12
2.	Pat Freiermuth	8
	Heath Miller	8
4.	Jesse James	4
	Adrian Cooper	4

- In Week 1 at Cincinnati, Freiermuth had five catches for a career-high 75 yards, including a career-best 31-yard grab. His 15.0 yards/catch was also a career high.
- · Freiermuth was the first Steelers tight end to average at least 15 yards/reception with five catches since Jesse James on Sept. 16, 2018 vs. Kansas City. James caught five passes for 138 yards.

JOHNSON LEADS WIDE RECEIVER CORP

- · WR Diontae Johnson recorded five or more catches in 15 straight games, which was the longest active streak in the NFL, before it ended in Week 4 vs. N.Y. Jets.
- The 15-game streak was the second-longest streak in franchise history.

LONGEST STREAK WITH 5+ RECEPTIONS IN FRANCHISE HISTORY

RANK	PLAYER	GAMES
1.	Antonio Brown, 2013-15	36
2.	Diontae Johnson, 2021-22	15
3.	Antonio Brown, 2018	13
4.	Antonio Brown, 2015-16	11
5.	Hines Ward, 2002	8

· The 15-game streak was the tied for the 14th-longest streak in NFL history.

LONGEST NEL STREAK WITH 5+ RECEPTIONS

RANK	PLAYER	GAMES
1.	Antonio Brown	36
2.	Cooper Kupp	23
	DeAndre Hopkins	23
4.	Michael Thomas	20
	Jarvis Landry	20
6.	Laveranues Coles	19
7.	Jimmy Smith	18
	Sterling Sharpe	18
9.	Davante Adams	17
	Pierre Garcon	17
	Herman Moore	17
	Jerry Rice	17
t-14.	Diontae Johnson, Pittsburgh Steelers	15

- Johnson has now played in 55 career games for the Steelers. He has registered 297 catches for 3,136 yards and 20 TDs.
- His eclipsed 3.000 career receiving vards in his 52nd game in the NFL, which was tied for the sixth-fewest games needed to reach 3,000 yards in franchise history.

FEWEST GAMES TO 3,000 RECEIVING YARDS IN FRANCHISE HISTORY

RANK	PLAYER	GP
1.	JuJu Smith-Schuster	44
2.	Mike Wallace	45
3.	Antonio Brown	48
4.	Plaxico Burris	50
5.	Santonio Holmes	51
6.	Diontae Johnson	52
	Louis Lipps	52
8.	Ron Shanklin	64
9.	Lynn Swann	65
10.	Charles Johnson	69

· Johnson's 3,136 receiving yards are the seventh-most by a player in franchise history over their first 55 career games played.

MOST RECEIVING YARDS IN FIRST 55 GAMES FRANCHISE HISTORY

RANK	PLAYER	YDS
1.	Antonio Brown	3,677
2.	Mike Wallace	3,665
3.	JuJu Smith-Schuster	3,550
4.	Santonio Holmes	3,425
5.	Plaxico Burress	3,241
6.	Louis Lipps	3,194
7.	Diontae Johnson	3,136
8.	Ron Shanklin	2,723
9.	Eric Green	2,476
10.	Lynn Swann	2,448

· Johnson's 297 receptions are the most by a player in franchise history over their first 55 career games played.

MOST RECEPTIONS IN FIRST 55 GAMES FRANCHISE HISTORY

RANK	PLAYER	REC.
1.	Diontae Johnson	297
2.	JuJu Smith-Schuster	290
3.	Antonio Brown	266
4.	Le'Veon Bell	262
5.	Santonio Holmes	212

- Johnson's 297 receptions are the 11th-most by a player in NFL history over their MOST RECEPTIONS IN SINGLE-SEASON IN FRANCHISE HISTORY first 55 career games played.

MOST RECEPTIONS IN FIRST 55 GAMES IN NFL HISTORY

RANK	PLAYER	REC.
1.	Michael Thomas	394
2.	Odell Beckham Jr.	374
3.	Christian McCaffrey	340
4.	Anquan Boldin	338
	Jarvis Landry	338
6.	Keenan Allen	331
7.	Julio Jones	327
8.	Alvin Kamara	310
9.	Stefon Diggs	302
10.	A.J. Green	301
11.	Diontae Johnson	297

· With three receptions in Week 10 vs. New Orleans, Johnson reached 300 career receptions in his 56th game in the NFL, which was the fewest games needed to reach 300 receptions in franchise history and tied for the 11th-fewest game in League history.

FEWEST GAMES TO 300 CAREER RECEPTIONS IN NFL HISTORY

RANK	PLAYER	GP
1.	Michael Thomas	45
	Odell Beckham Jr.	45
3.	Anquan Boldin	47
4.	Christian McCaffrey	48
5.	Jarvis Landry	49
6.	Keenan Allen	51
	Julio Jones	51
8.	Alvin Kamara	53
9.	Stefon Diggs	55
	A.J. Green	55
11.	Larry Fitzgerald	56
	Cooper Kupp	56
	Diontae Johnson	56

Johnson's 150 receptions are the seventh-most in the NFL since the start of the 2021 season.

MOST RECEPTIONS SINCE 2021

RANK	PLAYER	REC.
1.	Cooper Kupp	217
2.	Tyreek Hill	187
3.	Davante Adams	171
4.	Justin Jefferson	167
5.	Stefon Diggs	163
6.	Jaylen Waddle	151
7.	Diontae Johnson	150
8.	Travis Kelce	149
	Mark Andrews	149
10.	Michael Pittman	142

- In 2021 Johnson registered the ninth 100-reception season in franchise history. · Johnson was the fourth wide receiver in franchise history with 100 receptions
- in a season.
- Johnson's 107 receptions were the sixth-most in single-season franchise history.

RANK	PLAYER. YEAR	REC.
1.	Antonio Brown, 2015	136
2.	Antonio Brown, 2014	129
3.	Hines Ward, 2002	112
4.	JuJu Smith-Schuster, 2018	111
5.	Diontae Johnson, 2021	107
6.	Antonio Brown, 2013	110
7.	Antonio Brown, 2016	106
8.	Antonio Brown, 2018	104
9.	Antonio Brown, 2017	101
10.	JuJu Smith-Schuster, 2020	97

- · Johnson registered his first career 1,000-yard receiving season in 2021. He recorded the 31st 1,000-vard receiving season in franchise history. Johnson is the 13th player in franchise history to register a 1,000-yard receiving season.
- · Johnson was the fourth Steelers' wideout with multiple TD grabs in the fourth quarter of a game in franchise history and first since Antonio Brown in Week 13 of 2014 vs. New Orleans.

MOST FOURTH-QUARTER TD RECEPTIONS IN SINGLE-GAME FRANCHISE HISTORY

RANK	PLAYER	TDS
1.	Diontae Johnson vs. Baltimore, 12/5/2021	2
	Vance McDonald vs. Seattle, 9/15/2019	2
	Antonio Brown vs. New Orleans, 11/30/2014	2
	Mike Wallace vs. New England, 11/14/2010	2

SIMS SETS UP STEELERS

- In the 20-18 victory over Tampa Bay in Week 6, WR Steven Sims returned three kickoffs for 112 yards (37.3 avg.), including an 89-yard return on the opening kick of the second half
- Sims returned three punts for 23 yards (7.7 avg.), including a 24-yard return.
- Sims is the second player in franchise history and first since Antonio Brown (vs. Tennessee, Sept. 19, 2010) to have an 80+ yard kickoff return and 20+ yard punt return in the same game.

STEELERS WITH 80+YD KR, 20+YD PR IN SINGLE GAME

PLAYER
Steven Sims vs. Tampa Bay (Oct. 16, 2022)
Antonio Brown vs. Tennessee (Sept. 19, 2010)

STACKING UP SACKS

- The Steelers have registered a sack in 94 of their last 99 games, dating back to Nov. 6, 2016 at Baltimore (LB T.J. Watt did not play in four of the five games without a sack).
- · Pittsburgh has recorded a sack in 225 of Mike Tomlin's 249 career games as head coach.
- · The Steelers' 7.0 sacks vs. Cincinnati in Week 1 are tied for the most by the franchise in a season opener. The Steelers also registered 7.0 in 2018 (at Cleveland), 2017 (at Cleveland), 1990 (at Cleveland) and 1983 (vs. Denver).
- Pittsburgh has registered 25 strip sacks since the start of the 2019 season, which is the fourth-most in the NFL over the span.

MOST STRIP SACKS SINCE 2019

RANK	TEAM	STRIP SACKS
1.	Arizona Cardinals	31
2.	Tampa Bay Buccaneers	28
3.	Philadelphia Eagles	26
4.	Pittsburgh Steelers	25
5.	Dallas Cowboys	23

• Pittsburgh has registered at least 3.0 sacks in 23 games since the start of the 2020 season, which is tied for the third-most in the NFL over the span.

MOST GAMES WITH 3.0 SACKS SINCE 2020

RANK	TEAM	GAMES
1.	L.A. Rams	24
	Tampa Bay Buccaneers	24
3.	Pittsburgh Steelers	23
	New Orleans Saints	23
5.	Washington Commanders	21

2019 season, which is the second-most in the NFL over the span.

MOST GAMES WITH 3.0 SACKS SINCE 2019

RANK	TEAM	GAMES
1.	L.A. Rams	34
2.	Pittsburgh Steelers	33
3.	Tampa Bay Buccaneers	32
4.	New Orleans Saints	31
5.	Washington Commanders	29

 Pittsburgh has recorded at least 4.0 sacks in 15 games since the start of the 2020 season, which is the most in the NFL over the span.

MOST GAMES WITH 4.0 SACKS SINCE 2020

RANK	TEAM	GAMES
1.	Pittsburgh Steelers	15
2.	Tampa Bay Buccaneers	14
3.	L.A. Rams	12
	Washington Commanders	12
	Dallas Cowboys	12

 Pittsburgh has recorded at least 4.0 sacks in 24 games since the start of the 2019, which is the most in the NFL over the span.

MOST GAMES WITH 4.0 SACKS SINCE 2019

RANK	TEAM	GAMES
1.	Pittsburgh Steelers	24
2.	Tampa Bay Buccaneers	19
3.	L.A. Rams	17
	Washington Commanders	17
5.	Minnesota Vikings	16

• Pittsburgh has registered at least 5.0 sacks in eight games since the start of the 2020 season, which is the second-most in the NFL over the span.

MOST GAMES WITH 5.0 SACKS SINCE 2020

RANK	TEAM	GAMES
1.	Tampa Bay Buccaneers	9
2.	Pittsburgh Steelers	8
3.	L.A. Rams	7
	Dallas Cowboys	7
5.	Six teams tied with	6

the 2019 season, which is the second-most in the NFL over the span.

MOST GAMES WITH 5.0 SACKS SINCE 2019

RANK	TEAM	GAMES
1.	Tampa Bay Buccaneers	14
2.	Pittsburgh Steelers	13
3.	L.A. Rams	12
4.	Dallas Cowboys	9
5.	Nine teams tied with	8

- The Steelers have registered at least 3.0 sacks in 33 games since the start of the Pittsburgh's NFL record streak of 75 consecutive regular-season games with a sack came to an end in Week 3 of 2021 vs. Cincinnati.
 - The Steelers' streak started on Nov. 6, 2016 at Baltimore.
 - · Pittsburgh's previous game that did not include a defensive sack came on Oct. 23, 2016 vs. New England.

STEELERS LONGEST STREAK OF CONSECUTIVE GAMES WITH AT LEAST 1 SACK

RANK	DATES	STRK
1.	Nov. 6, 2016 - Sept. 19, 2021	75
2.	Nov. 3, 2008 - Nov. 8, 2010	33
3.	Jan. 2, 2005 - Nov. 19, 2006	27
4.	Dec. 21, 1997 - Nov. 14, 1999	26
	Sept. 13, 1992 - Nov. 28, 1993	26

• The previous NFL record for consecutive games with at least 1.0 sack was 69 games by Tampa Bay (Oct. 10, 1999 to Nov. 9, 2003). Head coach Mike Tomlin was on the Buccaneers staff during the final three seasons of the streak.

LONGEST STREAK OF CONSECUTIVE GAMES WITH AT LEAST 1 SACK IN NFL HISTORY

RANK	TEAM (YEARS)	GAMES
1.	Pittsburgh Steelers (2016-2021)	75
2.	Tampa Bay Buccaneers (1999-2003)	69
3.	New Orleans Saints (1994-98)	60
	Washington Commanders (1984-87)	60
5.	Arizona Cardinals (2015-19)	59

BLITZBURGH

- In the Week 1 victory at Cincinnati, Pittsburgh became the first team with four or more interceptions, five or more takeaways, 7.0 or more sacks and an interception return for TD in the same game since Atlanta in Week 12 of 2002.
- The Steelers had not previously accomplished this feat in franchise history and no team in the NFL has done it Week 1 since 1967 (Detroit).
- The Steelers either lead the NFL or rank second in sacks dating back to the start of every season since 1982 (except 2021).

MOST SACKS DATING RACK

YEAR	SACKS	NFL RANK	SECOND IN NFL
2020-	126	1st	Tampa Bay, 124
2019-	180	1st	Tampa Bay, 171
2018-	232	1st	New Orleans/L.A. Rams, 210
2017-	288	1st	L.A. Rams, 258
2016-	326	1st	L.A. Rams, 289
2015-	374	1st	L.A. Rams, 330
2014-	407	1st	L.A. Rams, 370
2013-	441	1st	L.A. Rams, 423
2012-	478	1st	L.A. Rams, 475
2011-	513	2nd	L.A. Rams, 514 (1st)
2010-	561	1st	L.A. Rams, 557
2009-	608	1st	L.A. Rams, 582
2008-	659	1st	Minnesota, 617
2007-	695	1st	Minnesota, 655
2006-	734	1st	Minnesota, 685
2005-	781	1st	Minnesota, 719
2004-	822	1st	Minnesota, 758
2003-	857	1st	Minnesota, 795
2002-	907	1st	Philadelphia, 844
2001-	962	1st	Philadelphia, 889
2000-	1,001	1st	Philadelphia, 939
1999-	1,040	1st	L.A. Rams, 984
1998-	1,081	1st	L.A. Rams, 1,034
1997-	1,129	1st	L.A. Rams, 1,072
1996-	1,180	1st	L.A. Rams, 1,104
1995-	1,222	1st	Philadelphia, 1,149
1994-	1,277	1st	Philadelphia, 1,191
1993-	1,319	1st	Philadelphia, 1,227
1992-	1,355	1st	Philadelphia, 1,282
1991-	1,393	1st	Philadelphia, 1,337
1990-	1,427	1st	Philadelphia, 1,382
1989-	1,458	1st	Philadelphia, 1,444
1988-	1,477	2nd	Philadelphia, 1,486 (1st)
1987-	1,503	2nd	Philadelphia, 1,543 (1st)
1986-	1,546	2nd	Philadelphia, 1,596 (1st)
1985-	1,582	2nd	Philadelphia, 1,649 (1st)
1984-	1,629	2nd	Philadelphia, 1,709 (1st)
1983-	1,679	2nd	Philadelphia, 1,745 (1st)
1982-	1,713	2nd	Philadelphia, 1,775 (1st)

- · The Steelers are the first team in the NFL to record 50 or more sacks in five consecutive seasons since Washington, Chicago and Dallas (1983-87).
- Pittsburgh is the fourth team to accomplish the feat since sacks became an PERCENTAGE SINCE 2019 official statistic in 1982.
- The five-year streak with 50 or more sacks is tied for the longest in NFL history.

NFL MOST CONSECUTIVE 50-SACK SEASONS SINCE 1982

RANK	TEAM	SEASONS
1.	Pittsburgh Steelers (2017-21)	5
	Washington (1983-87)	5
	Chicago Bears (1983-87)	5
	Dallas Cowboys (1983-87)	5
5.	N.Y. Giants (1985-88)	4
	Philadelphia Eagles (1984-87)	4
	San Francisco 49ers (1983-86)	4
	L.A. Raiders (1983-86)	4

• The Steelers have eclipsed the 50-sack plateau 11 times since sacks became an official statistic in 1982. No NFL team has registered more 50-sack seasons over that span.

NEL MOST 50-SACK SEASONS SINCE 1982

RANK	TEAM	SEASONS
1.	Pittsburgh Steelers	11
2.	Philadelphia Eagles	10
3.	New Orleans Saints	9
	L.A. Rams	9
5.	N.Y. Giants	7

- Pittsburgh led the NFL with 55.0 sacks in 2021. The Steelers have led the League in sacks in each of the previous five seasons (2017-21). The Steelers are the first team in NFL history to lead the NFL in sacks in four straight seasons, let alone
- Pittsburgh registered 9.0 sacks in Week 17 of 2021 vs. Cleveland, which is the most since Oct. 21, 2001 at Tampa Bay when the Steelers had a franchise-tying record 10 and tied for the fifth-most in franchise history.

MOST STEELERS SACKS IN SINGLE-GAME SINCE 1982

RANK	OPP DATE	SACKS
1.	at Cincinnati, 11/29/1992	10.0
	at Tampa Bay, 10/21/2001	10.0
	at Arizona, 11/30/1997	10.0
	vs. Cincinnati, 10/13/1996	10.0
5.	vs. Cleveland, 1/3/2022	9.0
	at Cincinnati, 10/13/1996	9.0

STEELERS GROUND THE PASSING GAME

· Miami QB Tua Tagovailoa completed just 60.0% of his passes (21-of-35) in Week 7. Pittsburgh has limited 21 opponents at or below a 60.0 completion percentage since the start of the 2020 season, which leads the NFL over the span.

MOST GAMES WITH 60.0 OR LESS OPPONENT COMPLETION PERCENTAGE SINCE 2020

RANK	TEAM	GAMES
1.	Pittsburgh Steelers	21
2.	New Orleans Saints	19
	Buffalo Bills	19
4.	Cincinnati Bengals	16
	New England Patriots	16

· Pittsburgh has limited 29 opponents at or below a 60.0 completion percentage since the start of the 2019 season, which leads the NFL over the span.

MOST GAMES WITH 60.0 OR LESS OPPONENT COMPLETION

RANK	TEAM	GAMES
1.	Pittsburgh Steelers	29
2.	New Orleans Saints	26
	New England Patriots	26
4.	Buffalo Bills	24
	Cincinnati Bengals	24

· Baltimore QB Tyler Huntley threw for just 141 yards in Week 18 of 2021. Pittsburgh has limited 25 opponents to 200 passing yards or less since the start of the 2019 season, which is tied for the sixth-most in the NFL over the span.

MOST GAMES OF 200 PASSING YARDS ALLOWED OR LESS SINCE 2019

RANK	TEAM	GAMES
1.	Buffalo Bills	33
	San Francisco 49ers	33
3.	New England Patriots	31
4.	Denver Broncos	28
5.	L.A. Chargers	27
6.	Pittsburgh Steelers	26
	Chicago Bears	26

• Pittsburgh has allowed 300 or more passing yards in a game just three times since the start of the 2020 season, which is tied for the second-fewest in the NFL over the span. The teams to throw for 300 yards against the Steelers over the last 41 games, include Buffalo (2022), L.A. Chargers (2021) and Las Vegas Raiders (2021).

FEWEST 300-YARD+ PASSING YARDS ALLOWED SINCE 2020

RANK	TEAM	GAMES
1.	Green Bay Packers	2
2.	Pittsburgh Steelers	3
	New Orleans Saints	3
4.	L.A. Rams	4
	L.A. Chargers	4

· Pittsburgh has allowed 300 or more passing yards in a game just five times since the start of the 2019 season, which is tied for the fewest in the NFL over the span. The teams to throw for 300 yards against the Steelers over their last 57 games, include Buffalo (2022), L.A. Chargers (2021), Las Vegas Raiders (2021), New England (2019) and L.A. Chargers (2019).

FEWEST 300-YARD+ PASSING YARDS ALLOWED SINCE 2019

RANK	TEAM	GAMES
1.	Pittsburgh Steelers	5
	Green Bay Packers	5
	New Orleans Saints	5
4.	Three teams tied with	6

STEELERS TAKEAWAYS

- · Pittsburgh forced five turnovers at Cincinnati in Week 1, which is the most turnovers forced by the Steelers since Sept. 22, 2019 at San Francisco.
- The five takeaways are tied for the most by the franchise in a season opener. The Steelers also registered five in 2007 (at Cleveland), 1992 (at Houston Oilers) and 1980 (vs. Houston Oilers).
- Pittsburgh has registered 97 takeaways since the start of the 2019 season, which is the second-most in the NFL over the span.

NFL MOST TAKEAWAYS SINCE 2019

RANK	TEAM	TAKEAWAYS
1.	New England Patriots	105
2.	Pittsburgh Steelers	97
3.	Buffalo Bills	94
4.	Tampa Bay Buccaneers	91
	Minnesota Vikings	91

• Pittsburgh has registered 299 points off turnovers since the start of the 2019 season, which is the fifth-most in the NFL over the span.

NEL MOST POINTS OFF THRNOVERS SINCE 2019

RANK	TEAM	PTS OFF TO
1.	Tampa Bay Buccaneers	361
2.	New England Patriots	342
3.	Dallas Cowboys	306
4.	Baltimore Ravens	301
5.	Pittsburgh Steelers	299

· The Steelers have forced a turnover in 44 games since the start of the 2019 season, which is tied for the ninth-most in the NFL over the span.

NFL MOST GAMES WITH AT LEAST ONE TAKEAWAY SINCE 2019

RANK	TEAM	GAMES
1.	Minnesota Vikings	49
2.	Seattle Seahawks	48
	New England Patriots	48
4.	Indianapolis Colts	47
	Tampa Bay Buccaneers	47
	Baltimore Ravens	47
7.	Buffalo Bills	46
8.	Tennessee Titans	45
9.	Pittsburgh Steelers	44
	New Orleans Saints	44
	Kansas City Chiefs	44

• The Steelers have forced multiple turnovers in 32 games since the start of the 2019 season, which leads the NFL over the span.

NFL MOST GAMES WITH MULTIPLE TAKEAWAYS SINCE 2019

RANK	TEAM	GAMES
1.	Pittsburgh Steelers	32
2.	Indianapolis Colts	29
	New England Patriots	29
4.	Tampa Bay Buccaneers	26
	Buffalo Bills	26
	Dallas Cowboys	26
	Seattle Seahawks	26
	Minnesota Vikings	26

 Pittsburgh has forced three or more turnovers in 12 different games since the start of the 2019 season, which is tied for the fourth-most in the NFL over the span.

MOST GAMES WITH THREE TAKEAWAYS SINCE 2019

RANK	TEAM	GAMES
1.	New England Patriots	16
2.	New Orleans Saints	13
	Dallas Cowboys	13
4.	Pittsburgh Steelers	12
	Tennessee Titans	12
	Arizona Cardinals	12

· Pittsburgh has forced four or more turnovers in seven different games since the start of the 2019 season, which is tied for the fourth-most in the NFL over the span.

MOST GAMES WITH FOUR TAKEAWAYS SINCE 2019

RANK	TEAM	GAMES
1.	New England Patriots	9
2.	Buffalo Bills	8
	Dallas Cowboys	8
4.	Pittsburgh Steelers	7
5.	Tampa Bay Buccaneers	6

- · Pittsburgh picked off Cincinnati QB Joe Burrow four times in Week 1. The four interceptions are tied for the second-most by the franchise in a season opener. The Steelers registered five in 1992 (at Houston Oilers) and 1980 (vs. Houston Oilers).
- Pittsburgh registered four interceptions in a game for the first time since Nov. 22, 2020 (at Jacksonville).
- S Minkah Fitzpatrick, LB T.J. Watt, CB Ahkello Witherspoon and CB Cam Sutton all registered interceptions against the Bengals.
- · The Steelers had not had four different players registered interceptions in the same game since Nov. 16, 2017, at Tennessee (Robert Golden, Mike Hilton, Sean Davis and Coty Sensabaugh).
- Pittsburgh has recorded 59 interceptions since the start of the 2019 season, which is tied for the second-most in the NFL over the span.

NFL MOST INTERCEPTIONS SINCE 2019

RANK	TEAM	INT
1.	New England Patriots	77
2.	Pittsburgh Steelers	59
	Buffalo Bills	59
4.	Minnesota Vikings	56
5.	Indianapolis Colts	53
	Tennessee Titans	53

• Pittsburgh has recovered 35 opponent fumbles since the start of the 2019 season, which is the fifth-most in the NFL over the span.

NFL MOST FUMBLE RECOVERIES SINCE 2019

RANK	TEAM	FR
1.	Tampa Bay Buccaneers	40
2.	Baltimore Ravens	36
	Arizona Cardinals	36
	Dallas Cowboys	36
5.	Pittsburgh Steelers	35

 Pittsburgh has registered 51 forced fumbles since the start of the 2019 season, which is the fifth-most in the NFL over the span.

NFL MOST FORCED FUMBLES SINCE 2019

RANK	TEAM	FF
1.	Arizona Cardinals	59
2.	San Francisco 49ers	57
3.	Tampa Bay Buccaneers	56
4.	Baltimore Ravens	54
5.	Pittsburgh Steelers	51

PITTSBURGH 311

Pittsburgh limited Tampa Bay to just 304 yards of total offense in Week 6. The Steelers have held 24 opponents to 311 total vards or less since the start of the 2019 season, which is tied for the ninth-most in the NFL over the span.

MOST GAMES OF 311 YARDS ALLOWED OR LESS SINCE 2019

RANK	TEAM	GAMES	
1.	San Francisco 49ers	36	
2.	Buffalo Bills	32	
3.	New England Patriots	27	
4.	Philadelphia Eagles	26	
5.	New Orleans Saints	25	
	Baltimore Ravens	25	
	Tampa Bay Buccaneers	25	
	Washington Commanders	25	
9.	Pittsburgh Steelers	24	
	L.A. Rams	24	

TAKE DOWN FOR WATT

- · LB T.J. Watt was placed on the Injured/Reserved List on Sept. 15 and missed seven games.
- · Watt registered six tackles (all solo), three for loss, two passes defensed, one interception, one quarterback hit and 1.0 sack at Cincinnati in Week 1 before leaving the game with an injury.
- Watt is the first player since 1982 with 70.0 or more sacks and five or more interceptions in his first six NFL seasons.
- · He joins Pro Football Hall of Famer Lawrence Taylor as the only players to accomplish the feat in their first 100 games since 1982.
- · Watt led the NFL with 22.5 sacks, tied with Pro Football Hall of Famer Michael Strahan (22.5 sacks in 2001) for the most in a season since 1982, when the individual sack became an official statistic.
- Watt became the second player since 1982 with at least 13.0 sacks in four consecutive NFL seasons (2018-21), joining Pro Football Hall of Famer Reggie White (1985-88: 1990-93).
- · Watt also joined White (1987-88) and Mark Gastineau (1983-84) as the only players to lead the NFL in sacks in back-to-back seasons.
- · Watt had nine games with at least 1.5 sacks in 2021 (most in NFL). He joined White (1987 – NFL Defensive Player of the Year) as the only players to have nine games with 1.5+ sacks in a season.
- Pittsburgh was 8-2-1 in games in which Watt had 1.0+ sack and 1-5 in games he didn't record a sack.
- · Watt had 12.5 sacks in the second half and overtime last season (most in NFL).

MOST SACKS IN SECOND HALF/OVERTIME IN 2021

RANK	PLAYER	SACKS
1.	T.J. Watt	12.5
2.	Trey Hendrickson	10.5
3.	Nick Bosa	10.0
4.	Myles Garrett	9.0
5.	Aaron Donald	8.5

· Since 2000, only four players have more sacks in the second half and overtime than Watt.

MOST SACKS IN SECOND HALF/OVERTIME SINCE 2000

RANK	PLAYER, YEAR	SACKS
1.	Aaron Donald, 2018	13.5
	J.J. Watt, 2015	13.5
	Von Miller, 2012	13.5
4.	Justin Houston, 2014	13.0
5.	T.J. Watt, 2021	12.5
	Elvis Dumervil, 2009	12.5

• Watt was the fifth player to reach 22.0 sacks in a single season since 1982, when LED THE NFL IN SACKS, TACKLES FOR LOSS AND QUARTERBACK HITS the individual sack became an official NFL statistic.

NFL SINGLE-SEASON SACK LEADERS

RANK	PLAYER, YEAR	SACKS
1.	T.J. Watt, 2021	22.5
	Michael Strahan, 2001	22.5
3.	Jared Allen, 2011	22.0
	Mark Gastineau, 1984	22.0
	Justin Houston, 2014	22.0
6.	Chris Doleman, 1989	21.0
	Reggie White, 1987	21.0
8.	Aaron Donald, 2018	20.5
	Lawrence Taylor, 1986	20.5
	J.J. Watt, 2012	20.5
	J.J. Watt, 2014	20.5

- Watt was the 12th player (13th season) to reach 20.0 sacks in a single season since 1982, when the individual sack became an official NFL statistic.
- Watt's 22.5 sacks lead the NFL in 2021, despite missing two full games and portions of four others.

NFL SACK LEADERS IN 2021

RANK	PLAYER	SACKS
1.	T.J. Watt	22.5
2.	Robert Quinn	18.5
3.	Myles Garrett	16.0
4.	Nick Bosa	15.5
5.	Trey Hendrickson	14.0

• Watt led the NFL in 2021 with 1.50 sacks per game (min. 12 games).

SACKS/GAME LEADERS IN 2021 (MIN. 12 GAMES)

RANK	PLAYER	SACKS/GM
1.	T.J. Watt	1.50
2.	Robert Quinn	1.16
3.	Myles Garrett	0.94
	Nick Bosa	0.91
5.	Trey Hendrickson	0.88

• Watt's average of 1.50 sacks per game in 2021 was the second-highest in single season NFL history (min. 12 games).

SINGLE-SEASON SACKS/GAME LEADERS NFL HISTORY (MIN. 12 GAMES)

RANK	PLAYER, YEAR	SACKS/GM
1.	Reggie White, 1987	1.75
2.	T.J. Watt, 2021	1.50
3.	Shawne Merriman, 2006	1.42
4.	Michael Strahan, 2001	1.41
5.	Justin Houston, 2014	1.38
	Mark Gastineau, 1984	1.38
	Jared Allen, 2011	1.38

- · Watt registered 22.5 sacks, 21 tackles for loss and 39 quarterback hits in 2021 -- all led the NFL.
- · Watt was the seventh player to lead the NFL in sacks, tackles for loss and quarterback hits in the same season since 2006 when quarterback hits became an officially recognized statistic.
- Five of the seven players, including Watt, captured NFL Defensive Player of the Year.

YEAR	PLAYER	SACKS	TFL	QB HITS
2021	T.J. Watt	22.5	21	39
2018	Aaron Donald	20.5	25	41
2017	Chandler Jones	17.0	28	33
2015	J.J. Watt	17.5	29	50
2014	J.J. Watt	20.5	29	51
2012	J.J. Watt	20.5	39	43
2008	DeMarcus Ware	20.0	27	30
NFL Defensive Player of the Year				

- Watt has recorded at least 1.5 sacks in 20 career games.
- Watt has registered at least 2.0 sacks in 16 career games.
- · Watt has recorded at least 3.0 sacks in five career games.
- · Watt registered five tackles, including a career-high 4.0 sacks, three tackles for loss, two passes defensed and five QB hits in Week 17 vs. Cleveland.

MOST SACKS IN SINGLE-GAME FRANCHISE HISTORY

RANK	PLAYER	SACKS
1.	Joe Greene (12/10/72 at Houston)	5.0
2.	Chad Brown (10/13/96 vs. Cincinnati)	4.5
	L.C. Greenwood (11/25/79 vs. Cleveland)	4.5
4.	T.J. Watt (1/3/22 vs. Cleveland)	4.0
	Joey Porter (10/14/01 at Tampa Bay)	4.0
	Jerrol Williams (12/22/91 vs. Cleveland)	4.0
	Edmund Nelson (9/16/84 vs. L.A. Rams)	4.0
8.	T.J. Watt (12/5/21 vs. Baltimore)	3.5
	James Harrison (11/5/07 vs. Baltimore)	3.5
	Keith Willis (10/23/83 at Seattle)	3.5

· Watt reached the 70.0 sack plateau in his 76th career game, which is the thirdfewest games to that total in NFL history.

FEWEST GAMES TO 70 SACKS IN NFL CAREER - SINCE 1982

RANK	PLAYER	GP	DATE
1.	Reggie White	57	12/18/1988 Phi at Dal
2.	J.J. Watt	75	11/29/2015 Hou vs NO
3.	T.J. Watt	76	1/3/2022 Pit vs Cle
4.	Derrick Thomas	82	9/18/1994 KC at Atl
5.	Von Miller	83	11/27/2016 Den vs KC
	Bruce Smith	83	11/26/1990 Buf at Hou
7.	DeMarcus Ware	84	10/10/2010 Dal vs Ten
8.	Richard Dent	86	11/13/1988 Chi at Was
9.	Leslie O'Neal	87	9/12/1993 SD at Den
	Andre Tippett	87	11/13/1988 NE at NYJ

• Watt eclipsed the 60.0 sack plateau in his 69th career game, which is the fourthfewest games to that total in NFL history.

FEWEST GAMES TO 60 SACKS IN NEL CAREER - SINCE 1982

RANK	PLAYER	GP	DATE
1.	Reggie White	50	10/30/1988 Phi vs Atl
2.	J.J. Watt	66	9/20/2015 Hou at Car
3.	Derrick Thomas	67	10/3/1993 KC vs Oak
4.	T.J. Watt	69	11/8/2021 Pit vs Chi
5.	Von Miller	72	1/3/2016 Den vs SD
6.	DeMarcus Ware	73	11/15/2009 Dal at GB
	Justin Houston	73	12/4/2016 KC at Atl
8.	Andre Tippett	74	11/15/1987 NE vs Dal
9.	Richard Dent	75	12/27/1987 Chi vs LAR
	Bruce Smith	75	9/24/1990 Buf at NYJ

with Bruce Smith for 11th-fastest to 50 or more sacks in the NFL since 1982.

FEWEST GAMES TO 50 SACKS IN NFL CAREER - SINCE 1982

RANK	PLAYER	GP	DATE
1.	Reggie White	40	12/20/1987 Phi at NYJ
2.	Derrick Thomas	54	10/18/1992 KC at Dal
3.	Myles Garrett	57	10/17/2021 Ari at Cle
4.	Von Miller	58	9/17/2015 Den at KC
5.	Justin Houston	61	9/17/2015 KC vs Den
	J.J. Watt	61	12/7/2014 Hou at Jax
	Dwight Freeney	61	12/18/2005 Ind vs SD
8.	Aldon Smith	62	9/27/2020 Dal at Sea
	DeMarcus Ware	62	12/14/2008 Dal vs NYG
	Tim Harris	62	9/16/1990 GB vs Chi
11.	T.J. Watt	63	9/12/2021 Pit at BUF
	Bruce Smith	63	10/22/1989 Buf vs NYJ

- · Watt has sacked QB Baker Mayfield 8.5 times in his career, more than he's sacked any other quarterback. Watt has brought down 34 different passers in his career, including 19 more than once.
- · Below is a look at his career regular-season sacks by quarterback:

SACKS	PLAYER	MOST RECENT
8.5	Baker Mayfield	vs. Cleveland, Jan. 3, 2022
5.5	Lamar Jackson	vs. Baltimore, Dec. 5, 2021
3.5	Jeff Driskel	vs. Denver, Sept. 20, 2020
3.0	Jared Goff	vs. Detroit, Nov. 14, 2021
3.0	Justin Fields	vs. Chicago, Nov. 8, 2021
3.0	Philip Rivers	vs. Indianapolis, Dec. 27, 2020
3.0	Blake Bortles	at Jacksonville, Nov. 18, 2018
3.0	Matt Ryan	vs. Atlanta, Oct. 7, 2018
3.0	Tyrod Taylor	at Cleveland, Sept. 9, 2018
3.0	DeShone Kizer	vs. Cleveland, Dec. 31, 2017
2.5	Josh Allen	at Buffalo, Sept. 12, 2022
2.5	Ryan Tannehill	vs. Tennessee. Dec. 19, 2021
2.5	Robert Griffin III	vs. Baltimore, Dec. 2, 2020
2.5	Andy Dalton	vs. Cincinnati, Sept. 30, 2019
2.0	Geno Smith	vs. Seattle, Oct. 17, 2021
2.0	Aaron Rodgers	at Green Bay, Oct. 3, 2021
2.0	Ryan Finley	at Cincinnati, Dec. 21, 2020
2.0	Joe Burrow	vs. Cincinnati, Nov. 15, 2020
2.0	Ryan Fitzpatrick	vs. Miami, Oct. 28, 2019
1.5	Brian Hoyer	vs. Indianapolis, Nov. 3, 2019
1.0	Joe Burrow	at Cincinnati, Sept. 11, 2022
1.0	Tyler Huntley	at Baltimore, Jan. 9, 2021
1.0	Derek Carr	vs. Las Vegas, Sept. 19, 2021
1.0	Alex Smith	vs. Washington, Dec. 7, 2020
1.0	Carson Wentz	vs. Philadelphia, Oct. 11, 2020
1.0	Deshaun Watson	vs. Houston, Sept. 27, 2020
1.0	Sam Darnold	at N.Y. Jets, Dec. 22, 2019
1.0	Russell Wilson	vs. Seattle, Sept. 15, 2019
1.0	Drew Brees	at New Orleans, Dec. 23, 2018
1.0	Tom Brady	vs. New England, Dec. 16, 2018
1.0	Cam Newton	at Carolina, Nov. 8, 2018
1.0	Joe Flacco	vs. Baltimore, Dec. 10, 2017
1.0	Brett Hundley	vs. Green Bay, Nov. 26, 2017
0.5	Garrett Gilbert	at Dallas, Nov. 8, 2020

· Watt is off to a record-setting pace for sacks to open his NFL career. He has averaged 0.94 sacks/game since entering the League back in 2017, which is the best in NFL history (min. 75 games played).

Watt eclipsed the 50.0 sack plateau in his 63rd career game, which ranks tied SACKS PER GAME LEADERS IN NFL HISTORY (MIN. 75 GAMES PLAYED)

RANK	PLAYER	SACKS/GM
1.	T.J. Watt	0.94
2.	Myles Garrett	0.88
3.	Reggie White	0.85
4.	Mark Gastineau	0.83
5.	Lawrence Taylor	0.79
6.	Von Miller	0.78
	DeMarcus Ware	0.78
8.	Dexter Manley	0.77
9.	Aaron Donald	0.76
10.	Derrick Thomas	0.75

· Watt's 73.0 career sacks are the second-most over a player's first 78 career regular-season games in NFL history.

MOST SACKS IN NFL HISTORY OVER FIRST 78 REGULAR-SEASON GAMES

RANK	PLAYER	SACKS
1.	Reggie White	88.0
2.	T.J. Watt	73.0
3.	J.J. Watt	70.5
4.	Von Miller	67.5
5.	Derrick Thomas	66.0
	Myles Garrett	66.0

· Watt's 73.0 career sacks are the most by a linebacker over his first 78 career regular-season games in NFL history.

MOST SACKS BY LINEBACKER IN NFL HISTORY OVER FIRST 78 REGULAR-SEASON GAMES

RANK	PLAYER	SACKS
1.	T.J. Watt	73.0
2.	Von Miller	67.5
3.	Derrick Thomas	66.0
4.	DeMarcus Ware	64.5
5.	Justin Houston	64.0
	Andre Tippett	64.0

· Watt's 23.5 sacks are tied for the third-most in the NFL since the start of the 2021 season.

NFL SACK LEADERS SINCE 2021

RANK	PLAYER	SACKS
1.	Matt Judon	24.0
	Nick Bosa	24.0
3.	T.J. Watt	23.5
	Myles Garrett	23.5
5.	Micah Parsons	21.0

Watt's 38.5 sacks lead the NFL since the start of the 2020 season.

NFL SACK LEADERS SINCE 2020

RANK	PLAYER	SACKS
1.	T.J. Watt	38.5
2.	Myles Garrett	35.5
3.	Trey Hendrickson	31.5
4.	Aaron Donald	31.0
5.	Matt Judon	30.0

Watt's 53.0 sacks lead the NFL since the start of the 2019 season.

NFL SACK LEADERS SINCE 2019

RANK	PLAYER	SACKS
1.	T.J. Watt	53.0
2.	Myles Garrett	45.5
3.	Aaron Donald	43.5
4.	Shaquill Barrett	40.5
	Cameron Jordan	40.5

Watt's 66.0 sacks lead the NFL since the start of the 2018 season.

NFL SACK LEADERS SINCE 2018

RANK	PLAYER	SACKS
1.	T.J. Watt	66.0
2.	Aaron Donald	64.0
3.	Myles Garrett	59.0
4.	Cameron Jordan	52.5
5.	Chris Jones	46.5
	Matt Judon	46.5

· Watt's 73.0 career sacks are the second-most NFL since the start of the 2017

NFL SACK LEADERS SINCE 2017

RANK	PLAYER	SACKS
1.	Aaron Donald	75.0
2.	T.J. Watt	73.0
3.	Myles Garrett	66.0
4.	Cameron Jordan	65.5
5.	Chandler Jones	61.0

· Watt ranks in the top 10 for the most sacks over any two, three, four and fiveyear span in NFL history.

YEARS	SACKS	NFL RANK (LEADER)
2020-21 (two-year)	37.5	5th (Mark Gastineau, 41.0)
2019-21 (three-year)	52.0	t-3rd (Reggie White, 57.0)
2018-21 (four-year)	65.0	5th (Reggie White, 70.0)
2017-21 (five-year)	72.0	t-8th (Reggie White, 82.0)

- · Watt is the first player in franchise history with 14.0 or more sacks in three or more seasons.
- Watt is the third player in NFL history with at least 14.5 sacks in three consecutive seasons, joining Jared Allen (2007-09) and Reggie White (1986-88).
- · Watt's 22.5 sacks in 2021, not only led the NFL but are the most in single-season franchise history (James Harrison, 16.0, 2008). His previous single-season high in sacks was 15.0 in 2020.
- · Watt's 15.0 sacks in 2020 rank tied for third in single-season franchise history. His 14.5 sacks in 2019 rank fifth and his 13.0 sacks in 2018 rank tied for 10th in a season by a Steelers' defender since the statistic became official in 1982.
- Watt is the only player in franchise history with 13.0 sacks or more in multiple seasons.

STEELERS SINGLE-SEASON SACK LEADERS

RANK	PLAYER, YEAR	SACKS
1.	T.J. Watt, 2021	22.5
2.	James Harrison, 2008	16.0
3.	T.J. Watt, 2020	15.0
	Mike Merriweather, 1984	15.0
5.	T.J. Watt, 2019	14.5
6.	Kevin Greene, 1994	14.0
	Keith Willis, 1983	14.0
8.	LaMarr Woodley, 2009	13.5
	Jason Gildon, 2000	13.5
10.	T.J. Watt, 2018	13.0
	Chad Brown, 1996	13.0

 Watt, who has registered at least 13.0 sacks in four of his five seasons in the NFL. is already tied for the fourth-most 13.0 or more sack seasons in League history.

MOST SEASONS WITH 13.0+ SACKS IN NFL HISTORY

RANK	PLAYER	SEASONS
1.	Reggie White	9
2.	Bruce Smith	7
3.	Kevin Greene	6
4.	T.J. Watt	4
	Nine players tied with	4

· Watt's 73.0 sacks are the fourth-most in franchise history.

STEELERS CAREER SACK LEADERS

RANK	PLAYER, YEARS	SACKS
1.	James Harrison, 2002, 2004-12, 2014-17	80.5
2.	Jason Gildon, 1994-2003	77.0
3.	L.C. Greenwood, 1969-81	73.5
4.	T.J. Watt, 2017-22	73.0
5.	Cameron Heyward, 2011-22	71.0
6.	Joe Greene, 1969-81	66.0
7.	Joey Porter, 1999-2006	60.0
8.	Keith Willis, 1982-91	59.0
9.	LaMarr Woodley, 2007-13	57.0
10.	Greg Lloyd, 1998-97	53.5

· Watt has collected 73.0 sacks over his first six seasons in the NFL, which is the most by a Steelers player in their first six seasons in the League.

MOST SACKS BY STEELER IN FIRST SIX NFL SEASONS

RANK	PLAYER, YEARS	SACKS
1.	T.J. Watt, 2017-22	73.0
2.	LaMarr Woodley, 2007-12	54.0
3.	Joey Porter, 1999-2004	42.5
4.	Keith Willis, 1982-87	40.5
5.	Bud Dupree, 2015-20	39.5

• Watt (72.0) is the third player since 1982 to record at least 70 sacks over his first five seasons, joining Reggie White (81) and J.J. Watt (74.5).

MOST SACKS IN FIRST FIVE SEASONS IN NFL HISTORY

RANK	PLAYER. YEARS	SACKS
1.	Reggie White, 1985-1989	81.0
2.	J.J. Watt, 2011-15	74.5
3.	T.J. Watt, 2017-21	72.0
4.	Derrick Thomas, 1989-93	66.0
5.	DeMarcus Ware, 2005-09	64.5

• Watt (73.0) is the seventh player since 1982 to record at least 73.0 sacks over MOST SACKS IN NFL HISTORY OVER FIRST 40 CAREER HOME GAMES his first six seasons.

MOST SACKS IN FIRST SIX SEASONS IN NEL HISTORY

RANK	PLAYER, YEARS	SACKS
1.	Reggie White, 1985-1990	95.0
2.	DeMarcus Ware, 2005-10	80.0
3.	Derrick Thomas, 1989-94	77.0
4.	Bruce Smith, 1985-1990	76.5
5.	J.J. Watt, 2011-15	76.0
6.	Von Miller, 2011-16	73.5
7.	T.J. Watt, 2017-22	73.0
8.	Aaron Donald, 2014-19	72.0
	Richard Dent, 1983-88	72.0
	Jared Allen, 2004-09	72.0

• Watt (four seasons) has joined Pro Football Hall of Famers Reggie White (four) as the only players to record at least 13 sacks in four of their first five seasons since 1982, when the individual sack became an official NFL statistic. Watt recorded 13 sacks in 2018, 14.5 sacks in 2019, 15.0 sacks in 2020 and 16.0 sacks in 2021.

NFL PLAYERS WITH FOUR OR MORE 13.0+ SACK SEASONS IN FIRST **FIVE YEARS**

PLAYER	YEARS
Reggie White	4 (1985-88)
T.J. Watt	4 (2018-21)

· Watt is the only active player in the NFL with at least 13.0 sacks in each of the last four seasons.

NFL PLAYERS WITH FOUR STRAIGHT 13.0+ SACK SEASONS

PLAYER	YEARS
Reggie White	4 (1990-93)
Reggie White	4 (1985-88)
T.J. Watt	4 (2018-21)

PLAYERS WITH 4 SACKS, 3 TFL AND 2 PD IN GAME SINCE 2005

PLAYER
T.J. Watt, Pittsburgh vs. Cleveland (Jan. 3, 2022)
Justin Houston, Kansas City at Philadelphia (Sept. 19, 2013)
Shaun Phillins, San Diego vs. Arizona (Oct. 3, 2010)

PLAYERS WITH 3 TFL, 3 PDS, 2.0 SACKS, 1 FF IN GAME SINCE 2005

PLAYER	
T.J. Watt, Pittsburgh vs. Seattle (Oct. 17, 2021)	
Justin Houston, Kansas City at Philadelphia (Sept. 19, 2013)	

· Watt is the fourth player in the NFL to register at least three passes defensed, 2.0 sacks and one forced fumble in the same game since 2005.

PLAYERS WITH 3 PDS, 2.0 SACKS, 1 FF IN GAME SINCE 2005

PLAYER
T.J. Watt, Pittsburgh vs. Seattle (Oct. 17, 2021)
Anthony Lanier, Washington vs. Arizona (Dec. 17, 2017)
Alex Brown, Chicago at Tampa Bay (Nov. 27, 2005)
Justin Houston, Kansas City at Philadelphia (Sept. 19, 2003)

- Watt has recorded 50.0 sacks in 40 career games at Acrisure Stadium. He has collected at least half a sack in 27 of the last 30 home games.
- · No player (Derrick Thomas had 45.5) has registered more sacks over the first 40 career home games in NFL history.

2022 PITTSBURGH STEELERS

RANK	PLAYER	SACKS
1.	T.J. Watt	50.0
2.	Derrick Thomas	45.5
3.	Reggie White	43.0
4.	J.J. Watt	39.0
5.	Dwight Freeney	36.0
	Keith Millard	36.0

T.J. (S)WATT THE QUARTERBACK

 LB T.J. Watt's has registered 151 OB hits since entering the NFL in 2017, which is the second-most in the League over the span.

NFL QUARTERBACK HIT LEADERS SINCE 2017

RANK	PLAYER	QB HITS
1.	Aaron Donald	153
2.	T.J. Watt	151
3.	Matt Judon	137
4.	Myles Garrett	127
5.	Cameron Jordan	121

Watt's 138 OB hits lead the NFL since the start of the 2018 season.

NFL QUARTERBACK HIT LEADERS SINCE 2018

RANK	PLAYER	QB HITS
1.	T.J. Watt	138
2.	Aaron Donald	126
3.	Matt Judon	118
4.	Myles Garrett	109
5.	Chris Jones	103

· Watt's 117 QB hits lead the NFL since the start of the 2019 season.

NFL QUARTERBACK HIT LEADERS SINCE 2019

RANK	PLAYER	QB HITS
1.	T.J. Watt	117
2.	Matt Judon	98
3.	Aaron Donald	85
4.	Joey Bosa	82
5.	Shaquil Barrett	81

Watt's 81 OB hits lead the NFL since the start of the 2020 season.

NFL QUARTERBACK HIT LEADERS SINCE 2020

RANK	PLAYER	QB HITS
1.	T.J. Watt	81
2.	Trey Hendrickson	66
3.	Matt Judon	65
4.	Myles Garrett	62
5	Aaron Donald	61

· Watt's 151 QB hits are the second-most over a player's first 78 career regularseason games in NFL history.

MOST OB HITS IN NFL HISTORY OVER FIRST 78 REGULAR-SEASON **GAMES**

RANK	PLAYER	QB HITS
1.	J.J. Watt	202
2.	T.J. Watt	151
3.	Aaron Donald	148
4.	Von Miller	134
5.	Joey Bosa	129

· Watt's 151 QB hits are the most by a linebacker over his first 78 career regularseason games in NFL history.

MOST OB HITS BY LINEBACKER IN NFL HISTORY OVER FIRST 78 **REGULAR-SEASON GAMES**

RANK	PLAYER	QB HITS
1.	T.J. Watt	151
2.	Von Miller	134
3.	Joey Bosa	129
4.	Cameron Wake	118
5.	Clay Matthews	115

T.J. WATT KNOWS THE TFL

which is the second-most in the League.

NFL TFL LEADERS SINCE 2017

RANK	PLAYER	TFLS
1.	Aaron Donald	101
2.	T.J. Watt	84
3.	Cameron Jordan	82
4.	Matt Judon	74
5.	Von Miller	69

• Watt's 74 tackles for loss are the second-most in NFL since the start of the 2018 season.

NFL TFL LEADERS SINCE 2018

RANK	PLAYER	TFLS
1.	Aaron Donald	86
2.	T.J. Watt	74
3.	Cameron Jordan	65
4.	Myles Garrett	58
5.	Matt Judon	57

Watt's 61 tackles for loss are tied for the NFL since the start of the 2019 season.

NFL TFL LEADERS SINCE 2019

RANK	PLAYER	TFLS
1.	T.J. Watt	61
	Aaron Donald	61
3.	Maxx Crosby	56
4.	Cameron Jordan	47
	Shaquil Barrett	47
	Matt Judon	47

Watt's 47 tackles for loss lead the NEL since the start of the 2020 season.

NFL TFL LEADERS SINCE 2020

RANK	PLAYER	TFL
1.	T.J. Watt	47
2.	Aaron Donald	41
3.	Maxx Crosby	40
4.	Myles Garrett	35
5.	Roquan Smith	34

Steelers

· Watt's 84 TFL are the fifth-most over a player's first 78 career regular-season games in NFL history.

MOST TFL IN NFL HISTORY OVER FIRST 78 REGULAR-SEASON GAMES

RANK	PLAYER	TFL
1.	J.J. Watt	129
2.	Aaron Donald	97
3.	Lavonte David	86
4.	Von Miller	85
5.	T.J. Watt	84

· Watt's 84 TFL are the third-most by a linebacker over his first 78 career regularseason games in NFL history.

• LB T.J. Watt's has registered 84 tackles for loss since entering the NFL in 2017, MOST TFL BY LINEBACKER IN NFL HISTORY OVER FIRST 78 REGULAR-**SEASON GAMES**

RANK	PLAYER	TFL
1.	Lavonte David	86
2.	Von Miller	85
3.	T.J. Watt	84
4.	Khalil Mack	80
5.	Justin Houston	78

WATT WRESTLES AWAY THE FOOTBALL

· LB T.J. Watt's has registered 22 forced fumbles since entering the NFL in 2017, which is the most in the League.

NFL FORCED FUMBLE LEADERS SINCE 2017

RANK	PLAYER	FF
1.	T.J. Watt	22
2.	Aaron Donald	20
3.	Chandler Jones	19
4.	Shaquille Leonard	17
	Khalil Mack	17

· Watt's 22 career forced fumbles are the most by a Steelers player since 1994.

STEELERS FORCED FUMBLE LEADERS SINCE 1994

RANK	PLAYER	GP	FF
1.	James Harrison	177	32
2.	T.J. Watt	78	22
3.	Joey Porter	122	18
	Jason Gildon	158	18
5.	Levon Kirkland	144	14

 Watt's 22 career forced fumbles are the fifth-most over a player's first 78 career regular-season games.

MOST FORCED FUMBLES IN NFL HISTORY OVER FIRST 78 REGULAR-**SEASON GAMES**

RANK	PLAYER	FF
1.	Dwight Freeney	27
2.	Robert Mathis	25
3.	John Abraham	23
	DeMarcus Ware	23
5.	T.J. Watt	22

• His 22 career forced fumbles are tied for the second-most by a linebacker over his first 78 career regular-season games.

MOST FORCED FUMBLES BY LINEBACKER IN NFL HISTORY OVER FIRST **78 REGULAR-SEASON GAMES**

RANK	PLAYER	FF
1.	Robert Mathis	25
2.	John Abraham	23
	DeMarcus Ware	23
4.	T.J. Watt	22
5.	Robert Quinn	18
	Tamba Hali	18

Watt's 21 forced fumbles lead the NFL since the start of the 2018 season.

NFL FORCED FUMBLE LEADERS SINCE 2018

RANK	PLAYER	FF
1.	T.J. Watt	21
2.	Chandler Jones	17
	Shaquille Leonard	17
4.	Khalil Mack	16
5.	Aaron Donald	15

· Watt's 15 forced fumbles lead the NFL since the start of the 2019 season.

NFL FORCED FUMBLE LEADERS SINCE 2019

RANK	PLAYER	FF
1.	T.J. Watt	15
2.	Chandler Jones	14
3.	Shaquille Leonard	13
4.	Shaquil Barrett	12
5.	Marlon Humphrey	11
	Haason Reddick	11
	Aaron Donald	11

· Watt's seven fumble recoveries are the second-most in the NFL since the start of the 2019 season.

NFL FUMBLE RECOVERIES LEADERS SINCE 2019

RANK	PLAYER	FR
1.	Vonn Bell	8
2.	T.J. Watt	7
3.	Devin White	6
	Justin Houston	6
	DeForest Buckner	6
	Khalil Mack	6

· Watt's 26 combined interceptions (four), forced fumbles (15) and fumble recoveries (seven) are the second-most in the NFL since the start of the 2019 season

NFL COMBINED (INT, FF, FR) LEADERS SINCE 2019

RANK	PLAYER	INT.	FF	FR	TOT.
1.	Shaquille Leonard	10	13	5	28
2.	T.J. Watt	4	15	7	26
3.	J.C. Jackson	22	1	2	25
4.	Minkah Fitzpatrick	14	4	5	23
5.	Xavien Howard	16	3	2	21

LET MY CAMERON GO

• DT Cameron Heyward's 71.0 career sacks are the most by a Steelers' defensive lineman since 1982, third-most by an active NFL defensive tackle, fifth-most in franchise history and fourth-most by a Steeler since 1982.

STEELERS DEFENSIVE LINEMAN CAREER SACK LEADERS SINCE 1982

RANK	PLAYER, YEARS	SACKS
1.	Cameron Heyward, 2011-22	71.0
2.	Keith Willis, 1982-91	59.0
3.	Aaron Smith, 1999-2011	44.0
4.	Stephon Tuitt, 2014-20	34.5
5.	Brett Keisel, 2002-14	30.0

STEELERS CAREER SACK LEADERS

RANK	PLAYER, YEARS	SACKS
1.	James Harrison, 2002, 2004-12, 2014-17	80.5
2.	Jason Gildon, 1994-2003	77.0
3.	L.C. Greenwood, 1969-81	73.5
4.	T.J. Watt, 2017-22	73.0
5.	Cameron Heyward, 2011-22	71.0
6.	Joe Greene, 1969-81	66.0
7.	Joey Porter, 1999-2006	60.0
8.	Keith Willis, 1982-91	59.0
9.	LaMarr Woodley, 2007-13	57.0
10.	Greg Lloyd, 1998-97	53.5

ACTIVE NFL SACK LEADERS BY DEFENSIVE TACKLES

RANK	PLAYER	SACKS
1.	Aaron Donald	103.0
2.	Calais Campbell	96.5
3.	Cameron Heyward	71.0
4.	Fletcher Cox	61.0
5.	Chris Jones	55.0

· Heyward's 103 tackles for loss are the third-most by an active NFL defensive tackle.

ACTIVE NFL TFL LEADERS BY DEFENSIVE TACKLES

RANK	PLAYER	TFL
1.	Calais Campbell	163
2.	Aaron Donald	158
3.	Cameron Heyward	103
4.	Fletcher Cox	80
5.	Akiem Hicks	73

Heyward's 571 tackles are the second-most by an active NFL defensive tackle.

ACTIVE NEL TACKLE LEADERS BY DEFENSIVE TACKLES

RANK	PLAYER	TACKLES
1.	Calais Campbell	785
2.	Cameron Heyward	571
3.	Aaron Donald	476
4.	Fletcher Cox	463
5.	DeForest Buckner	426

Heyward's 43 passes defended rank second among active NFL defensive tackles.

ACTIVE NFL PASSES DEFENDED LEADERS BY DEFENSIVE TACKLES

RANK	PLAYER	PDS
1.	Calais Campbell	56
2.	Cameron Heyward	43
3.	Chris Jones	32
4.	DeForest Buckner	18
	Aaron Donald	18

· Heyward's 257 tackles lead the NFL among defensive tackles since the start of the 2019 season.

NFL TACKLE LEADERS BY DEFENSIVE TACKLES SINCE 2019

RANK	PLAYER	TACKLES
1.	Cameron Heyward	257
2.	Christian Wilkins	237
3.	Jonathan Allen	227
4.	DeForest Buckner	225
5.	Grady Jarrett	212
	Aaron Donald	212

of the 2019 season.

NFL PASSES DEFENDED LEADERS BY DEFENSIVE TACKLES SINCE 2019

RANK	PLAYER	PDS
1.	Cameron Heyward	19
2.	Chris Jones	16
	Jeffrey Simmons	16
4.	Derrick Brown	14
5.	Christian Wilkins	12

· Heyward's 26.0 sacks are the fourth-most among defensive tackles in the NFL since the start of the 2019 season.

NFL SACK LEADERS BY DEFENSIVE TACKLES SINCE 2019

RANK	PLAYER	SACKS
1.	Aaron Donald	43.5
2.	Chris Jones	31.0
3.	DeForest Buckner	29.0
4.	Cameron Heyward	26.0
5.	Quinnen Williams	22.5

 Heyward's 38 tackles for loss are the second-most among defensive tackles in the NFL since the start of the 2019 season.

NEL TACKLES FOR LOSS LEADERS BY DEFENSIVE TACKLES SINCE 2019

RANK	PLAYER	TFLS
1.	Aaron Donald	61
2.	Cameron Heyward	38
3.	DeForest Buckner	34
4.	Grady Jarrett	32
5.	Jonathan Allen	31

- Heyward registered his 10th sack of the 2021 season in Week 18 at Baltimore. which secured his second career (had 12.0 in 2017) double-digit sack season.
- Heyward is the only defensive lineman in franchise history with 9.0 or more sacks in at least four seasons.

STEELERS DEFENSIVE LINEMAN SINGLE-SEASON SACK LEADERS

PLAYER, YEAR	SACKS
Keith Willis, 1983	14.0
Cameron Heyward, 2017	12.0
Keith Willis, 1986	12.0
Stephon Tuitt, 2020	11.0
Cameron Heyward, 2021	10.0
Cameron Heyward, 2019	9.0
Ray Seals, 1995	8.5
Cameron Heyward, 2018	8.0
Aaron Smith, 2004	8.0
Kimo von Oelhoffen, 2003	8.0
Aaron Smith, 2001	8.0
	Keith Willis, 1983 Cameron Heyward, 2017 Keith Willis, 1986 Stephon Tuitt, 2020 Cameron Heyward, 2021 Cameron Heyward, 2019 Ray Seals, 1995 Cameron Heyward, 2018 Aaron Smith, 2004 Kimo von Oelhoffen, 2003

· Heyward's six seasons of 7.0 or more sacks are tied for the eighth-most by a defensive tackle since 1982.

• Heyward's 19 passes defended lead all defensive tackles in the NFL since the start MOST 7.0+ SACK SEASONS BY DEFENSIVE TACKLE SINCE 1982

RANK	PLAYER, YEARS	SEASONS
1.	John Randle	12
2.	Steve McMichael	9
3.	Aaron Donald	8
4.	Calais Campbell	7
	Warren Sapp	7
	Henry Thomas	7
	Trevor Pryce	7
8.	Cameron Heyward	6
	Geno Atkins	6
	Ray Childress	6
	Justin Smith	6

FITZPATRICK DOES IT AGAIN

- S Minkah Fitzpatrick registered eight tackles (five solo), two passes defensed and one interception in Week 4 vs. N.Y. Jets. He intercepted QB Zach Wilson at the Jets' 38-yard line and returned it to the four-yard line (Steelers scored three plays later to take a 13-10 lead in the third quarter).
- Fitzpatrick registered his third interception of the season and 16th of his career.
- · Fitzpatrick posted his third season for the Steelers with at least three interceptions.

tied for the second-most in the NFL since the start of the 2019 season.

NEL TAKEAWAY (INT AND FR) LEADERS SINCE 2019

RANK	PLAYER	INT.	FR	TOT.
1.	J.C. Jackson	22	2	24
2.	Minkah Fitzpatrick	14	5	19
	Tyrann Mathieu	15	4	19
4.	Xavien Howard	16	2	18
5.	Trevon Diggs	17	0	17
	Justin Simmons	15	2	17

• Fitzpatrick's 14 interceptions are the sixth-most in the NFL since the start of the 2019 season.

NFL INTERCEPTION LEADERS SINCE 2019

RANK	PLAYER	INTS
1.	J.C. Jackson	22
2.	Trevon Diggs	17
3.	Xavien Howard	16
4.	Justin Simmons	15
	Tyrann Mathieu	15
6.	Minkah Fitzpatrick	14

· Fitzpatrick's 23 combined interceptions (14), forced fumbles (four) and fumble recoveries (five) are the fourth-most in the NFL since the start of the 2019 season.

NFL COMBINED (INT, FF, FR) LEADERS SINCE 2019

RANK	PLAYER	INT.	FF	FR	TOT.
1.	Shaquille Leonard	10	13	5	28
2.	T.J. Watt	4	15	7	26
3.	J.C. Jackson	22	1	2	25
4.	Minkah Fitzpatrick	14	4	5	23
5.	Xavien Howard	16	3	2	21

- Fitzpatrick recorded six tackles (two solo), one pass defensed and one interception in Week 2 vs. New England. He intercepted a pass from Patriots' QB Mac Jones at the Steelers' 21-yard line and returned it 13 yards.
- · Fitzpatrick was the first Steelers player with an interception in each of the first two games of the season since Troy Polamalu in 2010.
- · Fitzpatrick is the 10th player in franchise history to pick off passes in each of the Steelers first two games.

STEELERS WITH INTERCEPTIONS IN FIRST TWO GAMES OF SEASON

PLAYER. SPAN
Minkah Fitzpatrick, 09/11/2022 - 09/18/2022
Troy Polamalu, 09/12/2010 - 09/19/2010
Troy Polamalu, 09/07/2018 - 09/14/2008
Rod Woodson, 09/01/1996 - 09/08/1996
Darren Perry, 09/04/1994 - 09/11/1994
Rod Woodson, 09/05/1993 - 09/12/1993
Darren Perry, 09/06/1992 - 09/13/1992
Larry Griffin, 09/06/1992 - 09/13/1992
Dwayne Woodruff, 09/08/1985 - 09/16/1985
Donnie Shell, 09/07/1980 - 09/14/1980
Jack Lambert, 09/03/1979 - 09/09/1979
Glen Edwards, 09/16/1973 - 09/23/1973
Jack Ham, 09/17/1972 - 09/24/1972

• Fitzpatrick's 19 total takeaways (14 interceptions and five fumble recoveries) are • Fitzpatrick recorded 14 tackles (10 solo), one interception return for TD, one pass defensed and blocked the Bengals game-wining PAT to send the game into overtime in Week 1.

- Fitzpatrick intercepted a pass from Cincinnati QB Joe Burrow at the Bengals' 31yard line and returned it for a TD that gave the Steelers a 7-0 first-guarter lead.
- He became the fourth player in NFL history with an interception return for TD in four of his first five seasons, joining Nate Clements, Pro Football Hall of Famer Ken Houston and Deion Jones.
- Fitzpatrick's five defensive TDs rank tied for third in the NFL among active players.

NFL ACTIVE DEFENSIVE TOUCHDOWN LEADERS

RANK	PLAYER	TDS
1.	Marcus Peters	7
2.	Eddie Jackson	6
3.	Minkah Fitzpatrick	5
	Deion Jones	5
5.	Eight players tied with	4

Fitzpatrick's five defensive TDs lead the NFL since he entered the League in 2018.

NFL DEFENSIVE TOUCHDOWN LEADERS SINCE 2018

RANK	PLAYER	TDS
1.	Minkah Fitzpatrick	5
2.	Eddie Jackson	4
	Marcus Peters	4
	Darius Slay	4
5.	Seven players tied with	3

Fitzpatrick has two career multi-interception games (2018-22).

ALEX(ANDER) THE GREAT

- LB Alex Highsmith has recorded 9.5 sacks in his last 11 games, which dates back to Week 16 of the 2021 season.
- His 9.5 sacks are the fourth-most in the NFL over the span.

NFL SACK LEADERS SINCE WEEK 16 OF 2021

RANK	PLAYER	SACKS
1.	Cameron Jordan	11.5
2.	Matt Judon	11.5
3.	Von Miller	11.0
4.	Alex Highsmith	9.5
5.	Rashan Gary	9.0
	Denico Autry	9.0
	Nick Bosa	9.0
	Micah Parsons	9.0
	Maxx Crosby	9.0

- · Highsmith has also recorded three strip sacks in his last 11 games, which dates back to Week 16 of the 2021 season.
- His three strip sacks are tied for the most in the NFL over the span.

NFL STRIP SACK LEADERS SINCE WEEK 16 OF 2021

RANK	PLAYER	STRIP SACKS
1.	Alex Highsmith	3
	Trevis Gipson	3
	Jadeveon Clowney	3
	Hasson Reddick	3
	Darrell Taylor	3

- Highsmith recorded nine tackles (six solo), 3.0 sacks, four OB hits, two tackles for loss and one forced fumble in the Week 1 victory at Cincinnati.
- His 3.0 sacks and four OB hits were both career highs.
- Highsmith registered 2.0 sacks, tackle for loss, three QB hits and forced fumble in the first half against the Bengals, including a forced fumble that led to a DT Cam Heyward fumble recovery.
- · Highsmith recorded eight tackles (six solo), 1.5 sacks, two QB hits and two tackles for loss in the Week 3 loss at Cleveland.
- Highsmith recorded his second multi-sack game of the season and fifth of his career (last came at Cincinnati in Week 1).

NEW JACK CITY

- LB Myles Jack leads the Steelers and ranks 12th in the NFL with 72 tackles.
- His 72 tackles are the second-most through eight games in franchise history.

MOST TACKLES THROUGH EIGHT GAMES IN FRANCHISE HISTORY

RANK	PLAYER, YEAR	TACKLES
1.	Lawrence Timmons, 2010	78
2.	Myles Jack, 2022	72
3.	Lawrence Timmons, 2013	70
4.	James Farrior, 2005	69
5.	Devin Bush, 2019	66
	Lawrence Timmons, 2014	66

· Jack needs 13 stops this week to equal Lawrence Timmons' total of 85 (2010) for the most tackles through nine games in franchise history.

MOST TACKLES THROUGH NINE GAMES IN FRANCHISE HISTORY

RANK	PLAYER, YEAR	TACKLES
1.	Lawrence Timmons, 2010	85
2.	Lawrence Timmons, 2013	78
3.	Lawrence Timmons, 2014	77
4.	Earl Holmes, 2001	74
5.	James Farrior, 2003	73
	Myles Jack, 2022	72

· Jack has registered 10 or more tackles in four of the first eight games this season (Bengals, 10; Patriots, 13; Browns, 12; Dolphins 10).

MOST DOUBLE DIGIT TACKLE GAMES IN SINGLE-SEASON FRANCHISE HISTORY

RANK	PLAYER, YEAR	TACKLES
1.	Lawrence Timmons, 2014	7
2.	James Farrior, 2008	7
	James Farrior, 2003	7
4.	Lawrence Timmons, 2010	6
5.	Three players tied with	5
t-8.	Myles Jack, 2022	4

- Jack is the first player in franchise history with 10 or more tackles in the first three games of a season.
- Jack is the first Steelers player with 10 or more tackles in three consecutive games since James Farrior in 2008.
- Jack is the third player in franchise history with 10 or more tackles in three consecutive games (Earl Holmes, 2001, and James Farrior, 2006, 2008, 2008).
- Jack and Jonathan Owens (Houston) are the only players in the NFL with 10 or more tackles in each of the first three games this season.

BOZIN THE CLUTCH

 K Chris Boswell has registered 10 career game-winning field goals (last five) min. of the fourth quarter or overtimes), which ranks second in franchise history.

MOST GAME-WINNING FG IN LAST 5 MINUTES OF 4TH QUARTER OR OVERTIME (REGULAR AND POSTSEASON) IN FRANCHISE HISTORY

RANK	KICKER, YEARS	FGM
1.	Jeff Reed, 2002-10	11
2.	Chris Boswell, 2015-current	10
3.	Gary Anderson, 1982-94	9
4.	Shaun Suisham, 2010-14	7
5.	Norm Johnson, 1995-98	4

ROSWELL GAME-WINNING EG IN LAST 5 MINUTES OF 4TH OUARTER OR OVERTIME (REGULAR AND POSTSEASON)

YD	DATE	OPP	Q	TIME	PRE	POST	FINAL
18	11/8/2015	vs Oak	4	0:02	35-35	38-35	W, 38-35
35	1/9/2016	at Cin	4	0:14	15-16	18-16	W, 18-16
33	11/12/2017	at Ind	4	0:00	17-17	20-17	W, 20-17
53	11/26/2017	vs GB	4	0:00	28-28	31-28	W, 31-28
38	12/4/2017	at Cin	4	0:00	20-20	23-20	W, 23-20
46	12/10/2017	vs Bal	4	0:42	36-38	39-38	W, 39-38
35	12/30/2018	vs Cin	4	1:56	13-13	16-13	W, 16-13
37	10/17/2021	vs Sea	OT		20-20	23-20	W, 23-20 (ot)
40	11/8/2021	vs Chi	4	0:26	26-27	29-27	W, 29-27
36	12/9/2021	at Bal	OT.	1:56	13-13	16-13	W, 16-13
53	9/11/2022	at Cin	OT	0:00	20-20	23-20	W, 23-20

- · Boswell has made 12 of 15 career field goals (80.0%) in the final two minutes of regulation and overtime.
- · Boswell was one of two kickers in the NFL in 2021 with three or more field goals made in a single quarter (and both came in the fourth quarter, Week 9 vs. Chicago, and Week 15 vs. Tennessee).
- · Boswell was the first kicker in the NFL with three or more field goals made in multiple fourth guarters in the same season since Cairo Santos (Kansas City) in Week 2 and Week of 2016.

WIZARD OF BOZ

- K Chris Boswell connected on field goals of 55 and 25-yards in Week 6 vs. Tampa Bay.
- · Since joining the Steelers in 2015, Boswell is 194-of-222 field goal attempts (87.4%), including 85-of-106 (80.2%) on attempts of 40 yards or longer.
- · Boswell ranks tied for third in field goal percentage (87.4%) among all NFL kickers with at least 200 field goal attempts since the start of the 2015 season.

FG PERCENTAGE LEADERS SINCE 2015 (MIN. 200 ATTEMPTS)

RANK	KICKER	M-A	FG%
1.	Justin Tucker	245-268	91.4
2.	Graham Gano	180-204	88.2
3.	Chris Boswell	194-222	87.4
	Robbie Gould	187-214	87.4
5.	Jason Myers	179-209	85.6

- Boswell connected on field goals of 51 and 59-yards in Week 4 vs. N.Y. Jets. He registered the second game of his career with multiple field goals of 50 yards or longer (Nov. 8, 2021 vs. Chicago).
- · Boswell is one of five kickers in the NFL with multiple field goals of 50 yards or longer in a single game since the start of the 2021 season.
- · Boswell connected on three field goals (20, 48 and 53 yards) at Cincinnati in Week 1, including the 53-yarder with 0:00 remaining in overtime that gave the Steelers a 23-20 victory.
- · Boswell's 87.4 field goal percentage is the second-highest in Steelers history among kickers with at least 100 field goal attempts.

STEELERS ALL-TIME FG PERCENTAGE LEADERS (MIN. 100 ATTEMPTS)

RANK	KICKER, YEARS	FGM-FGA	FG%
1.	Shaun Suisham, 2010-14	124-141	87.9
2.	Chris Boswell, 2015-current	194-222	87.4
3.	Norm Johnson, 1995-98	105-127	82.7
4.	Jeff Reed, 2002-10	204-249	81.9
5.	Gary Anderson, 1982-94	309-395	78.2

· Boswell became the third player in team history with at least 150 field goals made in Week 2 of 2021.

STEELERS ALL-TIME FG MADE LEADERS

RANK	KICKER, YEARS	FGM
1.	Gary Anderson, 1982-94	309
2.	Jeff Reed, 2002-10	204
3.	Chris Boswell, 2015-current	194
4.	Roy Gerela, 1971-78	146
5.	Shaun Suisham, 2010-14	124

- Boswell has registered 32 career games with three or more field goals made.
- Boswell has connected on four or more field goals in a single game 12 times in his career.
- · Boswell made a franchise record 25 consecutive field goals, which was the longest active streak in the NFL when it ended in Week 11 of 2020 at Jacksonville.
- Boswell's streak of 20 consecutive field goals made was snapped in Week 14 at Minnesota. His 20 consecutive field goals made is the fourth-longest in franchise

MOST CONSECUTIVE FG IN STEELERS HISTORY

RANK	KICKER. YEARS	CONSECUTIVE FGS
1.	Chris Boswell, 2019-20	25
2.	Shaun Suisham, 2013-14	24
3.	Jeff Reed, 2004-05	22
4.	Chris Boswell, 2021	20
5.	Gary Anderson, 1994	19
	Jeff Reed, 2007-08	19
7.	Gary Anderson, 1985	18
8.	Chris Boswell, 2016-17	17
	Norm Johnson, 1997	17
10.	Chris Boswell, 2017	16
	Shaun Suisham, 2012-13	16

BOZ FROM 50-PLUS

- K Chris Boswell connected on a 55-yard field goal with 4:12 remaining in the second quarter that gave the Steelers a 10-6 lead in Week 6 vs. Tampa Bay.
- Boswell connected on field goals of 51 and 59-yards in Week 4 vs. N.Y. Jets. He registered the second game of his career with multiple field goals of 50 yards or longer (Nov. 8, 2021 vs. Chicago).
- Boswell is one of five kickers in the NFL with multiple field goals of 50 yards or longer in a single game since the start of the 2021 season.
- Boswell has connected on 20 of his last 23 field goals of 50+ yards, including 15 of his last 17.
- Boswell's recent streak of nine straight made field goals of 50+ yards was the longest such streak in franchise history.

MOST CONSECUTIVE FG MADE FROM 50+ YARDS IN STEELERS HISTORY

RANK	KICKER. SPAN	STREAK
1.	Chris Boswell, 11/03/2019 - 12/5/2021	9
2.	Chris Boswell, 11/16/2017 - 11/08/2018	5
3.	Jeff Reed, 12/01/2002 - 10/17/2004	4
4.	Kris Brown, 11/12/2000 - 10/14/2001	3

· Boswell's nine straight made field goals of 50+ yards was tied for the 10thlongest such streak in the NFL since the start of the 1983 season.

MOST CONSECUTIVE FG MADE FROM 50+ YARDS SINCE 1983

RANK	KICKER. TEAM (SPAN)	STREAK
1.	Stephen Hauschka, Sea-Buf (9/20/2015-11/19/2017)	13
2.	Robbie Gould, Chi (11/18/2010 - 10/10/2013)	12
	Blair Walsh, Min (09/09/2012 - 09/29/2013)	12
	Justin Tucker, Bal (12/27/2015 - 12/18/2016)	12
	Matt Prater, Det (01/03/2016 - 09/24/2017)	12
5.	Younghoe Koo, Atl (12/08/2019 - 10/31/2021)	11
	Tony Zendejas, Hou-LAN (11/13/1988 - 10/31/1993)	11
7.	Jason Hanson, Det (11/22/2007 - 11/08/2009)	10
	Jason Sanders, Mia (10 12/01/2019 - 11/29/2020)	10
	Ryan Longwell, Min (09/14/2008 - 10/23/2011)	10
10.	Chris Boswell, Pit (11/03/2019 - 12/5/2021)	9
	Adam Vinatieri, Ind (10/04/2015 - 10/09/2016)	9
	Justin Tucker, Bal (10/15/2017 - 11/18/2018)	9
	Matt Bryant, Atl (11/11/2010 - 11/10/2013)	9
	Matt Bryant, Atl (11/05/2017 - 11/18/2018)	9
15.	Morten Andersen, Atl (10/01/1995 - 10/20/1996)	8
	Phil Dawson, SF (11/10/2013 - 10/13/2014)	8
	Robbie Gould, Chi-SF (12/20/2015 - 11/12/2018)	8
	Harrison Butker, KC (12/01/2019 - 10/17/2021)	8
	Brandon McManus, Den (09/27/2020 - 12/06/2020)	8
	Stephen Gostkowski, NE (12/01/2013 - 11/15/2015)	8

- · Boswell has made 22-of-27 (81.5%) field goal attempts in his NFL career from 50 yards or further, including franchise-best 59-yards in Week 9 of 2020 at AT&T Stadium against Dallas and Week 4 of 2022 at Acrisure Stadium against N.Y. Jets.
- No kicker made a field goal of at least 50 yards in the first nine seasons of Acrisure Stadium (2001-09). Prior to Boswell joining the Steelers in 2015, Acrisure Stadium witnessed just four field goals of at least 50 yards.
- Boswell has 18 field goals of at least 50 yards at Acrisure Stadium in his career.
- Boswell's 22 field goals made from 50-plus yards are the most in Steelers history (Gary Anderson and Jeff Reed shared the previous franchise record with eight).

HIGHEST 50+ YARD FG PERCENTAGE FRANCHISE HISTORY (MIN. 15 50+ FGA)

RANK	PLAYER	FG-FGA	PCT.
1.	Chris Boswell	22-27	81.5
2.	Jeff Reed	8-17	47.1
3.	Gary Anderson	8-27	29.6

HIGHEST 50+ YARD FG PERCENTAGE DURING SUPER BOWL ERA (MIN. 20 50+ FGA)

RANK	PLAYER	FG-FGA	PCT.
1.	Jeff Wilkins	20-24	83.3
2.	Chris Boswell	22-27	81.5
3.	Stephen Gostkowski	32-43	74.4
4.	Matt Prater	66-89	74.2
5.	Justin Tucker	51-69	73.9

LONGEST FG IN FRANCHISE HISTORY

RANK	PLAYER (DATE, OPP.)	FG
1.	Chris Boswell (10/2/22 vs. N.Y. Jets)	59
	Chris Boswell (11/8/20 at Dallas)	59
3.	Chris Boswell (9/19/21 vs. Las Vegas)	56
4.	Chris Boswell (10/16/22 vs. Tampa Bay)	55
	Gary Anderson (11/25/84 vs. San Diego)	55
	Kris Brown (10/14/01 at Kansas City)	55
7.	Chris Boswell (11/8/21 vs. Chicago)	54
	Gary Anderson (12/8/91 at Houston)	54
9.	Chris Boswell (9/1/22 at Cincinnati)	53
	Chris Boswell (12/5/21 vs. Baltimore)	53
	Chris Boswell (11/26/17 vs. Green Bay)	53
	Gary Anderson (10/21/84 at Indianapolis)	53
	Jeff Reed (11/8/10 at Cincinnati)	53
	Jeff Reed (9/21/08 at Philadelphia)	53
	Shaun Suisham (11/9/14 at N.Y. Jets)	53

LONGEST FG IN ACRISURE STADIUM HISTORY

RANK	PLAYER, TEAM (DATE, OPP.)	FG
1.	Chris Boswell, Pittsburgh (10/2/22 vs. N.Y. Jets)	59
2.	Chris Boswell, Pittsburgh (9/19/21 vs. Las Vegas)	56
3.	Chris Boswell (10/16/22 vs. Tampa Bay)	55
4.	Chris Boswell, Pittsburgh (11/8/21 vs. Chicago)	54
5.	Chris Boswell, Pittsburgh (12/5/21 vs. Baltimore)	53
	Chris Boswell, Pittsburgh (11/26/17 vs. Green Bay)	53
	Dan Bailey, Dallas (11/13/16 at Pittsburgh)	53
8.	Chris Boswell, Pittsburgh (9/18/22 vs. New England)	52
	Chris Boswell, Pittsburgh (11/8/21 vs. Chicago)	52
	Chris Boswell, Pittsburgh (10/17/21 vs. Seattle)	52
	Chris Boswell, Pittsburgh (12/10/17 vs. Baltimore)	52
	Jeff Reed, Pittsburgh (9/12/10 vs. Atlanta)	52
	Justin Tucker, Baltimore (10/1/15 at Pittsburgh)	52

• Boswell has made five field goals of 50 yards or longer in 2022 (on six attempts), which is tied for the most in the NFL this season.

MOST 50+ YARD FIELD GOALS IN 2022

RANK	KICKER	FGM
1.	Chris Boswell	5
	Justin Tucker	5
	Daniel Carlson	5
4.	Seven players tied with	4

• Boswell has made 13 field goals of 50 yards or longer since the start of the 2021 season, which is tied for the most in the NFL over the span.

MOST 50+ YARD FIELD GOALS SINCE 2021

RANK	KICKER	FGM
1.	Chris Boswell	13
	Evan McPherson	13
3.	Graham Gano	11
	Justin Tucker	11
	Daniel Carlson	11

• Boswell made eight field goals of 50 yards or longer in 2021 — the most by a Steelers kicker in a single season and second-most in the NFL.

MOST 50+ YARD FIELD GOALS IN SINGLE-SEASON STEELERS HISTORY

RANK	KICKER. YEAR	FGM
1.	Chris Boswell, 2021	8
2.	Chris Boswell, 2022	4
	Chris Boswell, 2017	4
4.	Chris Boswell, 2015	2
	Kris Brown, 2001	2
	Jeff Reed, 2010	2
	Jeff Reed, 2004	2

· His eight 50+-yard field goals in 2021 were tied for the fifth-most in an NFL single season since 2000.

MOST 50+ YARD FIELD GOALS SINCE 2000

RANK	KICKER. YEAR	FGM
1.	Brandon McManus, 2020	10
	Justin Tucker, 2016	10
	Blaire Walsh, 2012	10
4.	Evan McPherson, 2021	9
t-5.	Chris Boswell, 2021	8

					MERICAN	FOOTBALL	CONFEREN	CF				
EAST DIVISION					ERIOARI	IOOIDALL	OOM ENEM	<u></u>				
TEAM	W	L	Т	PCT	PF	PA	NET PTS	HOME	AWAY	CONF	DIV	STREAK
Buffalo Bills	6	2	0	.750	220	118	102	3-0-0	3-2-0	4-2-0	0-2-0	Lost 1
New York Jets	6	3	0	.667	196	176	20	2-3-0	4-0-0	5-3-0	2-1-0	Won 1
Miami Dolphins	6	3	0	.667	213	224	-11	3-1-0	3-2-0	4-2-0	2-1-0	Won 3
New England Patriots	5	4	0	.556	203	166	37	2-2-0	3-2-0	4-2-0	1-1-0	Won 2
NORTH DIVISION												
TEAM	W	L	Т	PCT	PF	PA	NET PTS	HOME	AWAY	CONF	DIV	STREAK
Baltimore Ravens	6	3	0	.667	235	196	39	2-2-0	4-1-0	4-2-0	2-0-0	Won 3
Cincinnati Bengals	5	4	0	.556	228	185	43	3-1-0	2-3-0	2-3-0	0-3-0	Won 1
Cleveland Browns	3	5	0	.375	200	199	1	2-3-0	1-2-0	2-4-0	2-1-0	Won 1
Pittsburgh Steelers	2	6	0	.250	120	197	-77	1-2-0	1-4-0	1-5-0	1-1-0	Lost 2
SOUTH DIVISION												
TEAM	W	L	Т	PCT	PF	PA	NET PTS	HOME	AWAY	CONF	DIV	STREAK
Tennessee Titans	5	3	0	.625	149	158	-9	2-1-0	3-2-0	4-2-0	3-0-0	Lost 1
Indianapolis Colts	3	5	1	.389	132	183	-51	2-2-0	1-3-1	3-4-1	1-3-1	Lost 3
Jacksonville Jaguars	3	6	0	.333	199	178	21	2-3-0	1-3-0	3-3-0	1-2-0	Won 1
Houston Texans	1	6	1	.188	133	183	-50	0-3-1	1-3-0	1-4-1	1-1-1	Lost 3
WEST DIVISION												
TEAM	W	L	Т	PCT	PF	PA	NET PTS	HOME	AWAY	CONF	DIV	STREAK
Kansas City Chiefs	6	2	0	.750	243	189	54	3-1-0	3-1-0	3-2-0	2-0-0	Won 2
Los Angeles Chargers	5	3	0	.625	184	206	-22	2-2-0	3-1-0	4-2-0	2-1-0	Won 1
Denver Broncos	3	5	0	.375	121	132	-11	2-2-0	1-3-0	2-4-0	0-2-0	Won 1
Las Vegas Raiders	2	6	0	.250	183	201	-18	2-1-0	0-5-0	2-4-0	1-2-0	Lost 2
				1	NATIONAL	F00TBALL	CONFEREN	CE				
EAST DIVISION												
TEAM	W	L	Т	PCT	PF	PA	NET PTS	HOME	AWAY	CONF	DIV	STREAK
Philadelphia Eagles	8	0	0	1.000	225	135	90	4-0-0	4-0-0	5-0-0	2-0-0	Won 8
Dallas Cowboys	6	2	0	.750	183	133	50	4-1-0	2-1-0	5-2-0	2-1-0	Won 2
New York Giants	6	2	0	.750	163	157	6	3-1-0	3-1-0	3-2-0	0-1-0	Lost 1
Washington Commanders	4	5	0	.444	159	192	-33	2-3-0	2-2-0	2-4-0	0-2-0	Lost 1
NORTH DIVISION		_										
TEAM	W	L	Т	PCT	PF	PA	NET PTS	HOME	AWAY	CONF	DIV	STREAK
Minnesota Vikings	7	1	0	.875	193	161	32	4-0-0	3-1-0	6-1-0	3-0-0	Won 6
Green Bay Packers	3	6	0	.333	154	188	-34	2-2-0	1-4-0	2-4-0	1-2-0	Lost 5
Chicago Bears	3	6	0	.333	187	216	-29	2-2-0	1-4-0	1-5-0	0-2-0	Lost 2
Detroit Lions	2	6	0	.250	188	234	-46	2-3-0	0-3-0	2-4-0	1-1-0	Won 1
SOUTH DIVISION												
TEAM	W	L	T	PCT	PF	PA	NET PTS	HOME	AWAY	CONF	DIV	STREAK
Tampa Bay Buccaneers	4	5	0	.444	162	164	-2	2-3-0	2-2-0	4-2-0	2-1-0	Won 1
Atlanta Falcons	4	5	0	.444	217	225	-8	3-2-0	1-3-0	3-3-0	1-2-0	Lost 1
New Orleans Saints	3	6	0	.333	212	227	-15	2-4-0	1-2-0	2-4-0	1-2-0	Lost 1
Carolina Panthers	2	7	0	.222	179	228	-49	2-3-0	0-4-0	2-5-0	2-1-0	Lost 2
WEST DIVISION												
TEAM	W	L	T	PCT	PF	PA	NET PTS	HOME	AWAY	CONF	DIV	STREAK
Seattle Seahawks	6	3	0	.667	241	220	21	3-1-0	3-2-0	4-3-0	2-1-0	Won 4
San Francisco 49ers	4	4	0	.500	176	147	29	2-1-0	2-3-0	4-2-0	3-0-0	Won 1
Los Angeles Rams Arizona Cardinals	3	5 6	0	.375	131 203	173 241	-42 -38	2-3-0 1-4-0	1-2-0 2-2-0	3-4-0 2-5-0	1-2-0 0-3-0	Lost 2 Lost 2

STEELERS 2	022 REGULAR SEA	SON RECORD WHEN	
	2022 SEASON		2022 SEASON
CATEGORY	W-L	CATEGORY	W-L
STEELERS AT ACRISURE STADIUM	1-2	IN SEPTEMBER	1-2
STEELERS ON THE ROAD	1-4	IN OCTOBER	1-4
STEELERS ON GRASS	1-5	IN NOVEMBER	0-0
STEELERS ON ARTIFICIAL TURF	1-1	IN DECEMBER	0-0
STEELERS IN DOMES	0-0	IN JANUARY	0-0
STEELERS IN RETRACTABLE ROOF STADIUMS	0-0		
STEELERS OUTDOORS	0-0	ON SUNDAY NIGHT	0-1
STEELERS INDOORS	0-0	ON THURSDAY NIGHT	0-1
ACRISURE STADIUM ROOF OPEN	0-0	ON MONDAY NIGHT	0-0
ACRISURE STADIUM ROOF CLOSED	0-0	ON SATURDAY	0-0
STEELERS SCORE FIRST	1-0	DAY GAMES	2-4
OPPONENT SCORES FIRST	1-6	KICKOFF AT 12:00 EST	0-0
STEELERS SCORE ON FIRST POSSESSION	1-0	KICKOFF AT 3:00/3:05/3:15/3:35 EST	0-0
STEELERS SCORE 20 OR MORE POINTS	2-1	NIGHT GAMES	0-2
STEELERS SCORE 19 OR LESS POINTS	0-5		
STEELERS ALLOW 20 OR MORE	1-4	VS. AFC NORTH OVERALL	1-1
STEELERS ALLOW 19 OR LESS POINTS	1-2	VS. AFC NORTH AT HOME	0-0
		VS. AFC NORTH ON THE ROAD	1-1
STEELERS LEAD AFTER 1ST QUARTER	2-0		
STEELERS TRAIL AFTER 1ST QUARTER	0-5	VS. AFC	1-5
SCORE TIED AFTER 1ST QUARTER	0-1	VS. AFC EAST	0-4
STEELERS LEAD AT HALFTIME	2-1	VS. AFC SOUTH	0-0
STEELERS TRAIL AT HALFTIME	0-5	VS. AFC WEST	0-0
SCORE TIED AT HALFTIME	0-0		
STEELERS LEAD AFTER 3RD QUARTER	2-1	VS. NFC	1-1
STEELERS TRAIL AFTER 3RD QUARTER	0-5	VS. NFC EAST	0-1
SCORE TIED AFTER 3RD QUARTER	0-0	VS. NFC SOUTH	1-0
GAME GOES TO OVERTIME	1-0	VS. NFC NORTH	0-0
		VS. NFC WEST	0-0
STEELERS HAVE + TURNOVER RATIO	1-0		
STEELERS HAVE - TURNOVER RATIO	0-5		
TURNOVER RATIO EVEN	1-1		
STEELERS HAVE 30:00+TOP	0-4		
STEELERS HAVE LESS THAN 30:00 TOP	2-2		
STEELERS HAVE 100-YARD RUSHER	0-0		
STEELERS HAVE 300 NET PASSING YARDS	0-1		
STEELERS HAVE 1 100-YARD RECEIVER	0-1		
STEELERS HAVE 2 100-YARD RECEIVERS	0-0		
STEELERS WIN COIN TOSS	1-2		
STEELERS LOSE COIN TOSS	1-4		

57 27	NAME		HT	WT	DOB	EXP	COLLEGE	HOMETOWN	HOW ACC
	Adams Sr., Montravius	DT	6-4	304	7/24/1995	6	Auburn	Vienna, GA	FA '21
	Allen, Marcus	LB	6-2	215	8/7/1996	4	Penn State	Silver Spring, MD	D5a '18
4 4	Alualu, Tyson	DE	6-3	304	5/12/1987	13	California	Honolulu, HI	UFA '17
4	Anderson, Ryan	LB K	6-2 6-2	255 185	8/12/1994	4 8	Alabama Rice	Daphne, Ala.	FA '22 FA '15
3	Boswell, Chris Boykin, Miles	WR	6-4	220	3/16/1991 10/12/1996	4	Notre Dame	Fort Worth, TX New Lenox, IL	W '22 (BAL)
5	Bush, Devin	LB	5-11	234	7/18/1998	4	Michigan	Pembroke Pines, FL	W 22 (BAL) D1 '19
1	Cole, Mason	OL.	6-5	298	3/28/1996	5	Michigan	Tarpon Springs, FL	UFA '22
	Daniels, James	OL OL	6-4	327	9/13/1997	5	lowa	Warren, OH	UFA '22
8 7			6-6	318	9/15/1997		Idaho	Asotin, WA	TR '22 (MIN)
	Davis, Jesse	OL_				6			
9	Dotson, Kevin	0L	6-4	321	9/18/1996	3	Louisiana	Plaquemine, LA	D4b '20
4	Edmunds, Terrell	S	6-1	217	1/20/1997	5	Virginia Tech	Danville, VA	D1 '18
9	Fitzpatrick, Minkah	S	6-1	207	11/17/1996	5	Alabama	Old Bridge, NJ	TR '19 (MIA)
8	Freiermuth, Pat	TE	6-5	258	10/25/1998	2	Penn State	Merrimac, MA	D2 '21
1	Gentry, Zach	TE	6-8	265	9/10/1996	4	Michigan	Albuquerque, NM	D5 '19 D3 '21
3	Green, Kendrick	G	6-4	315	12/22/1998	2	Illinois	Peoria, IL	
2	Harris, Najee	RB	6-1	242	3/9/1998	2	Alabama	Antioch, CA	D1 '21
	Harvin III, Pressley	P	6-0	255 295	9/17/1998	2	Georgia Tech	Alcolu, SC Woodbury, MN	D7b '21 FA '19
0	Hassenauer, J.C.	C	6-2		9/15/1995		Alabama		
7	Heyward, Cameron	DT	6-5	295	5/6/1989	12	Ohio State	Pittsburgh, PA	D1 '11
3	Heyward, Connor	TE/FB	6-0	230	1/22/1999	R	Michigan State	Duluth, GA	D6 '22
5	Highsmith, Alex	LB	6-4	242	8/7/1997	3	Charlotte	Wilmington, NC	D3 '20
!	Jack, Myles	LB	6-1	255	9/3/1995	7	UCLA	Scottsdale, AZ	FA '22
5	Jackson, Josh	DB	6-0	196	4/3/1996	4	lowa	Corinth, Texas	FA '22
7	Jackson III, William	CB	6-0	196	10/27/1992	6	Houston	Houston, TX	TR '22 (WAS
В	Johnson, Diontae	WR	5-10	183	7/5/1996	4	Toledo	Ruskin, FL	D3a '19
3	Jones, Jamir	LB	6-3	255	6/14/1998	2	Notre Dame	Rochester, NY	W '22 (JAX)
3	Killebrew, Miles	S	6-2	222	5/10/1993	7	Southern Utah	Henderson, NV	D4 '16
б	Kuntz, Christian	LS	6-1	228	4/13/1994	2	Duquesne	Pittsburgh, PA	FA '20
2	Loudermilk, Isaiahh	DT	6-7	293	10/10/1997	2	Wisconsin	Howard, KS	D5 '21
5	Maulet, Arthur	CB	5-10	190	7/13/1993	6	Memphis	New Orleans, LA	FA '21
5	Moore Jr., Dan	OT	6-5	315	9/28/1998	2	Texas A&M	Beaumont, TX	D4a '21
ı	Norwood, Tre	DB	6-0	194	4/19/1999	2	Oklahoma	Fort Smith, AR	D7a '21
9	Ogunjobi, Larry	DT	6-3	305	6/3/1994	6	Charlotte	Greensboro, NC	FA '22
5	Okorafor, Chukwuma	0L	6-6	320	8/8/1997	5	Western Michigan	Southfield, MI	D3b '18
9	Olszewski, Gunner	WR	6-0	190	11/26/1996	4	Bemidji State	Alvin, TX	UFA '22
4	Pickens, George	WR	6-3	200	3/4/2001	R	Georgia	Hoover, AL	D2 '22
	Pickett, Kenny	QB	6-3	220	6/6/1998	R	Pittsburgh	Oakhurst, NJ	D1 '22
2	Pierre, James	CB	6-2	185	9/16/1996	3	Florida Atlantic	Deerfield Beach, FL	UDFA '20
0	Reed, Malik	OLB	6-2	235	8/5/1996	4	Nevada	Dothan, AL	TR '22 (DEN)
3	Robinson, Mark	LB	5-11	235	8/14/1999	R	Mississippi	Leesburg, GA	D7a '22
	Rudolph, Mason	QB	6-5	235	6/17/1995	5	Oklahoma State	Rock Hill, SC	D3a '18
2	Scott, Trent	OL	6-5	320	1/25/1994	5	Grambling State	Huntsville, AL	FA '22
2	Sims, Steven	WR	5-10	176	3/31/1997	3	Kansas	Houston, TX	FA '21
4	Snell Jr., Benny	RB	5-10	224	2/26/1998	4	Kentucky	Columbus, OH	D4 '19
1	Spillane, Robert	LB	6-1	229	12/14/1995	4	Western Michigan	Oak Park, IL	FA '19
0	Sutton, Cameron	CB	5-11	188	2/27/1995	6	Tennessee	Jonesboro, GA	D3a '17
0	Trubisky, Mitch	QB	6-2	220	8/20/1994	6	North Carolina	Mentor, OH	UFA '22
9	Wallace, Levi	CB	6-0	179	6/12/1995	5	Alabama	Tucson, AZ	UFA '22
0	Warren, Jaylen	RB	5-8	215	11/1/1998	R	Oklahoma State	Cottonwoods Heights, UT	UDFA '22
4	Watt, Derek	FB	6-2	234	11/7/1992	7	Wisconsin	Pewaukee, WI	UFA '20
5	Witherspoon, Ahkello	CB	6-2	195	3/21/1995	6	Colorado	Sacramento, CA	TR '21 (SEA)
5	Wormley, Chris	DL	6-5	300	10/25/1993	6	Michigan	Toledo, OH	TR '20 (BAL)
									,
	(4)						•		
	eserve (8)				0/04/2002			Manager TV	D.4.100
9	Austin III, Calvin	WR	5-9	162	3/24/1999	R	Memphis	Memphis, TN	D4 '22
В	Joseph, Karl	S	5-10	200	9/8/1993	7	West Virginia	Orlando, FL	FA '21
3	Kazee, Damontae	S	5-11	174	6/5/1993	6	San Diego State	San Bernardino, CA	FA '22
В	Leal, DeMarvin	DE	6-4	290	7/1/2000	R	Texas A&M	San Antonio, TX	D3 '22
	McNichols, Jeremy	RB	5-9	205	12/26/1995	2	Boise State	Santa Margarita, Calif.	FA '20
	Miller, Anthony		5-11	199	10/9/1994	5	Memphis	Memphis, TN	FA '21
7		WR			8/15/1999	R	South Carolina	Everett, MA	UDFA '22
7 0	Platel, Carlins	DB	6-1	205					
7 D				252	10/11/1994	6	Wisconsin	Pewaukee, WI	D1 '17
7 D	Platel, Carlins	DB	6-1			6	Wisconsin	Pewaukee, WI	
7 0 0	Platel, Carlins Watt, T.J.	DB	6-1			6	Wisconsin -	Pewaukee, WI	
7 0 0 ractice S	Platel, Carlins Watt, T.J. Squad (16)	DB LB	6-1 6-4	252	10/11/1994				D1 '17
7 D D ractice S	Platel, Carlins Watt, T.J. Squad (16) Anenih, David	DB LB	6-1 6-4 6-2	252 245	10/11/1994 8/15/1999	R	- Houston	Arlington, Texas	D1 '17 FA '22
7 0 0 ractice S 6 3	Platel, Carlins Watt, T.J. Squad (16) Anenih, David Davis, Carlos	DB LB LB DT	6-1 6-4 6-2 6-2	252 245 320	8/15/1999 8/22/1996	R 3	- Houston Nebraska	Arlington, Texas Blue Springs, MO	D1 '17 FA '22 D7 '20
7 0 0 ractice S 6 3 3	Platel, Carlins Watt, T.J. Squad (16) Anenih, David Davis, Carlos Dawson, Duke	LB LB DT CB	6-1 6-4 6-2 6-2 5-10	252 245 320 198	8/15/1999 8/22/1996 10/13/1995	R 3 4	- Houston Nebraska Florida	Arlington, Texas Blue Springs, MO Cross City, FL	D1 '17 FA '22 D7 '20 FA '22
7 D practice S 6 3 3	Platel, Carlins Watt, T.J. Squad (16) Anenih, David Davis, Carlos Dawson, Duke Dunkle, William	LB DT CB G	6-1 6-4 6-2 6-2 5-10 6-5	252 245 320 198 330	8/15/1999 8/22/1996 10/13/1995 12/30/1999	R 3 4 R	Houston Nebraska Florida San Diego State	Arlington, Texas Blue Springs, MO Cross City, FL Chula Vista, CA	D1 '17 FA '22 D7 '20 FA '22 FA '22
7 D ractice S 6 3 3 8 D	Platel, Carlins Watt, T.J. Squad (16) Anenih, David Davis, Carlos Dawson, Duke Dunkle, William Gilbert, Mark	LB LB DT CB G CB	6-1 6-4 6-2 6-2 5-10 6-5 6-1	252 245 320 198 330 192	8/15/1999 8/22/1996 10/13/1995 12/30/1999 6/1/1997	R 3 4 R 2	Houston Nebraska Florida San Diego State Duke	Arlington, Texas Blue Springs, MO Cross City, FL Chula Vista, CA Fayetteville, NC	D1 '17 FA '22 D7 '20 FA '22 FA '22 FA '22 FA '22
7)) ractice S 6 3 3 3 3	Platel, Carlins Watt, T.J. Squad (16) Anenih, David Davis, Carlos Dawson, Duke Dunkle, William Gilbert, Mark Huntley, Jason	LB DT CB G CB	6-1 6-2 6-2 5-10 6-5 6-1 5-9	252 245 320 198 330 192 195	8/15/1999 8/22/1996 10/13/1995 12/30/1999 6/1/1997 4/20/1998	R 3 4 R 2	Houston Nebraska Florida San Diego State Duke New Mexico State	Arlington, Texas Blue Springs, MO Cross City, FL Chula Vista, CA Fayetteville, NC Arlington, Texas	D1 '17 FA '22 D7 '20 FA '22 FA '22 FA '22 D5 '20
7)) (a) (b) (c) (d) (d) (d) (d) (d) (d) (d) (d) (d) (d	Platel, Carlins Watt, T.J. Squad (16) Anenih, David Davis, Carlos Dawson, Duke Dunkle, William Gilbert, Mark Huntley, Jason Leglue, John	LB DT CB G CB	6-1 6-2 6-2 5-10 6-5 6-1 5-9 6-7	252 245 320 198 330 192 195 310	8/15/1999 8/22/1996 10/13/1995 12/30/1999 6/1/1997 4/20/1998 4/17/1996	R 3 4 R 2 2	Houston Nebraska Florida San Diego State Duke New Mexico State Tulane	Arlington, Texas Blue Springs, MO Cross City, FL Chula Vista, CA Fayetteville, NC Arlington, Texas Alexandria, LA	D1 '17 FA '22 D7 '20 FA '22 FA '22 FA '22 D5 '20 FA '20
7)) (a) (b) (c) (d) (d) (d) (d) (d) (d) (d) (d) (d) (d	Platel, Carlins Watt, T.J. Squad (16) Anenih, David Davis, Carlos Dawson, Duke Dunkke, William Gilbert, Mark Huntley, Jason Leglue, John McCollum, Ryan	LB LB DT CB G CB RB OL C	6-1 6-2 6-2 5-10 6-5 6-1 5-9 6-7 6-5	252 245 320 198 330 192 195 310 300	8/15/1999 8/22/1996 10/13/1995 12/30/1999 6/1/1997 4/20/1998 4/17/1996 3/4/1998	R 3 4 R 2 2 2 2	Houston Nebraska Florida San Diego State Duke New Mexico State Tulane Texas A&M	Arlington, Texas Blue Springs, MO Cross City, FL Chula Vista, CA Fayetteville, NC Arlington, Texas Alexandria, LA Spring, TX	FA '22 D7 '20 FA '22 FA '22 FA '22 D5 '20 FA '20 W '22 (DET)
7 0 0 0 ractice S 6 3 3 3 8 0 0 3 4 4 2	Platel, Carlins Watt, T.J. Squad (16) Anenih, David Davis, Carlos Dawson, Duke Dunkle, William Gilbert, Mark Huntley, Jason Leglue, John McCollum, Ryan McFarland Jr., Anthony	LB LB DT CB G CB RB OL C RB	6-1 6-2 6-2 5-10 6-5 6-1 5-9 6-7 6-5 5-8	252 245 320 198 330 192 195 310 300 193	8/15/1999 8/22/1996 10/13/1995 12/30/1999 6/1/1997 4/20/1998 4/17/1996 3/4/1998 3/4/1999	R 3 4 R 2 2 2 2 2 3	- Houston Nebraska Florida San Diego State Duke New Mexico State Tulane Texas A&M Maryland	Arlington, Texas Blue Springs, MO Cross City, FL Chula Vista, CA Fayetteville, NC Arlington, Texas Alexandria, LA Spring, TX Hyattsville, MD	D1 '17 FA '22 D7 '20 FA '22 FA '22 FA '22 D5 '20 FA '20 W '22 (DET) D4a '20
7 0 0 0 7 7 7 7 7	Platel, Carlins Watt, T.J. Squad (16) Anenih, David Davis, Carlos Dawson, Duke Dunkle, William Gilbert, Mark Huntley, Jason Leglue, John McCollum, Ryan McFarland Jr., Anthony Riley, Elijah	LB LB DT CB G CB CB S	6-1 6-2 6-2 5-10 6-5 6-1 5-9 6-7 6-5 5-8 6-0	252 245 320 198 330 192 195 310 300 193 205	8/15/1999 8/22/1996 10/13/1995 12/30/1999 6/1/1997 4/20/1998 4/17/1996 3/4/1999 6/12/1998	R 3 4 R 2 2 2 2 3 3 3	- Houston Nebraska Florida San Diego State Duke New Mexico State Tulane Texas A&M Maryland Army	Arlington, Texas Blue Springs, MO Cross City, FL Chula Vista, CA Fayetteville, NC Arlington, Texas Alexandria, LA Spring, TX Hyattsville, MD Port Jefferson, NY	D1 '17 FA '22 D7 '20 FA '22 FA '22 FA '22 D5 '20 FA '20 W '22 (DET) D4a '20 W '22 (NYJ)
7 0 0 0 0 3 6 3 3 3 8 0 0 3 4 4 2 2 6 6 7	Platel, Carlins Watt, T.J. Squad (16) Anenih, David Davis, Carlos Dawson, Duke Dunkle, William Gilbert, Mark Huntley, Jason Leglue, John McCollum, Ryan McFarland Jr., Anthony Riley, Elijah Russell, Chapelle	LB LB DT CB G CB RB OL C RB S	6-1 6-4 6-2 6-2 5-10 6-5 6-1 5-9 6-7 6-5 5-8 6-0	252 245 320 198 330 192 195 310 300 193 205 230	8/15/1999 8/22/1996 10/13/1995 12/30/1999 6/1/1997 4/20/1998 3/4/1998 3/4/1998 1/20/1997	R 3 4 R 2 2 2 2 3 3 3 3 3	Houston Nebraska Florida San Diego State Duke New Mexico State Tulane Tesas A&M Maryland Army Temple	Arlington, Texas Blue Springs, MO Cross City, FL Chula Vista, CA Fayetteville, NC Arlington, Texas Alexandria, LA Spring, TX Hyattsville, MD Port Jefferson, NY Lakewood, NJ	D1 '17 FA '22 D7 '20 FA '22 FA '22 FA '22 D5 '20 FA '20 W '22 (DET) D4a '20 W '22 (NVJ) FA '22
7 0 0 0 ractice S 6 3 3 8 8 0 0 3 3 4 4 2 6 6 7	Platel, Carlins Watt, T.J. Squad (16) Anenih, David Davis, Carlos Dawson, Duke Dunkle, William Gilbert, Mark Huntley, Jason Leglue, John McCollum, Ryan McFarland Jr., Anthony Riley, Elijah Russell, Chapelle Sciba, Nick	LB LB DT CB G CB RB OL C RB S MLB K	6-1 6-2 6-2 5-10 6-5 6-1 5-9 6-7 6-5 5-8 6-0 6-1 5-9	252 245 320 198 330 192 195 310 300 193 205 230 191	8/15/1999 8/22/1996 10/13/1995 12/30/1999 6/1/1997 4/20/1998 4/17/1996 3/4/1998 3/4/1998 1/20/1997 11/2/1998	R 3 4 R 2 2 2 2 3 3 3 R	Houston Nebraska Florida San Diego State Duke New Mexico State Tulane Texas A&M Maryland Army Temple Wake Forest	Arlington, Texas Blue Springs, MO Cross City, FL Chula Vista, CA Fayetteville, NC Arlington, Texas Alexandria, LA Spring, TX Hyattsville, MD Port Jefferson, NY Lakewood, NJ Clover, SC	D1 '17 FA '22 D7 '20 FA '22 FA '22 FA '22 D5 '20 FA '20 W '22 (DET) D4a '20 W '22 (NYJ) FA '22 UDFA '22
7 0 0 0 0 0 0 0 6 6 3 3 3 8 8 0 0 0 3 3 4 4 2 2 6 6 7 7 9	Platel, Carlins Watt, T.J. Squad (16) Anenih, David Davis, Carlos Dawson, Duke Dunkle, William Gilbert, Mark Huntley, Jason Leglue, John McCollum, Ryan McFarland Jr., Anthony Riley, Elijah Russell, Chapelle Sciba, Nick White, Cody	LB LB DT CB G CB RB OL C RB S	6-1 6-2 6-2 5-10 6-5 6-1 5-9 6-7 6-5 5-8 6-0 6-1 5-9 6-3	252 245 320 198 330 192 195 310 300 193 205 230 191 215	8/15/1999 8/22/1996 10/13/1995 12/30/1999 6/1/1997 4/20/1998 4/17/1996 3/4/1999 1/20/1997 11/2/1999	R 3 4 R 2 2 2 2 3 3 3 R 2 2	Houston Nebraska Florida San Diego State Duke New Mexico State Tulane Texas A&M Maryland Army Temple Wake Forest Michigan State	Arlington, Texas Blue Springs, MO Cross Gity, FL Chula Vista, CA Fayetteville, NC Arlington, Texas Alexandria, LA Spring, TX Hyattsville, MD Lefferson, NY Lakewood, NJ Clover, SC Novi, MI	D1 '17 FA '22 D7 '20 FA '22 FA '22 FA '22 D5 '20 FA '20 W '22 (DET) D4a '20 W '22 (NFV.) FA '22 UDFA '22 UFFA '22 FA '20
7 0 0 0 rractice S 6 3 3 8 0 0 3 4 4 2 6 6 7 7	Platel, Carlins Watt, T.J. Squad (16) Anenih, David Davis, Carlos Dawson, Duke Dunkle, William Gilbert, Mark Huntley, Jason Leglue, John McCollum, Ryan McFarland Jr., Anthony Riley, Elijah Russell, Chapelle Sciba, Nick White, Cody Williams, Rodney	LB LB DT CB G CB RB OL C RB S MLB K WR	6-1 6-2 6-2 5-10 6-5 6-1 5-9 6-7 6-5 5-8 6-0 6-1 5-9 6-3 6-4	252 245 320 198 330 192 195 310 300 193 205 230 191 215 235	8/15/1999 8/22/1996 10/13/1995 12/30/1999 6/1/1997 4/20/1998 3/4/1999 6/12/1998 1/20/1997 11/22/1999 11/28/1998	R 3 4 R 2 2 2 2 3 3 3 R 2 R	Houston Nebraska Florida San Diego State Duke New Mexico State Tulane Texas A&M Maryland Army Temple Wake Forest Michigan State UT Martin	Arlington, Texas Blue Springs, MO Cross City, FL Chula Vista, CA Fayetteville, NC Arlington, Texas Alexandria, LA Spring, TX Hyattsville, MD Port Jefferson, NY Lakewood, NJ Clover, SC Novi, MI Memphis, TN	D1 '17 FA '22 D7 '20 FA '22 FA '22 FA '22 FA '20 W '22 (DET) D4a '20 W '22 (NEV) FA '22 UDFA '22 FA '20 FA '20 FA '20 FA '20 FA '20 FA '20
7 0 0 0 ractice S 6 3 3 8 0 0 3 4 4 4 7 7 9	Platel, Carlins Watt, T.J. Squad (16) Anenih, David Davis, Carlos Dawson, Duke Dunkle, William Gilbert, Mark Huntley, Jason Leglue, John McCollum, Ryan McFarland Jr., Anthony Riley, Elijah Russell, Chapelle Sciba, Nick White, Cody Williams, Rodney Wilson, Quincy	LB LB DT CB G CB RB OL C RB S MLB K WR TE CB	6-1 6-4 6-2 6-2 5-10 6-5 6-1 5-9 6-3 6-4 6-2	252 245 320 198 330 192 195 310 300 193 205 230 191 215 235 193	8/15/1999 8/22/1996 10/13/1995 12/30/1999 6/1/1997 4/20/1998 4/17/1996 3/4/1998 1/20/1997 11/28/1998 4/10/2000 8/16/1996	R 3 4 R 2 2 2 2 3 3 3 R 2 R 6	Houston Nebraska Florida San Diego State Duke New Mexico State Tulane Texas A&M Maryland Army Temple Wake Forest Michigan State UT Martin Florida	Arlington, Texas Blue Springs, MO Cross City, FL Chula Vista, CA Fayetteville, NC Arlington, Texas Alexandria, LA Spring, TX Hyattsville, MD Port Jefferson, NY Lakewood, NJ Clover, SC Novi, MI Memphis, TN Fort Lauderdale, FL	D1 '17 FA '22 D7 '20 FA '22 FA '22 FA '22 D5 '20 FA '20 W '22 (DET) D4a '20 W '22 (NYJ) FA '22 UDFA '22 FA '22 FA '20 FA '22 FA '20 FA '22 FA '22 FA '22 FA '22 FA '22 FA '22
7 0 0 0 rractice S 6 3 3 8 0 0 3 4 4 2 6 6 7 7	Platel, Carlins Watt, T.J. Squad (16) Anenih, David Davis, Carlos Dawson, Duke Dunkle, William Gilbert, Mark Huntley, Jason Leglue, John McCollum, Ryan McFarland Jr., Anthony Riley, Elijah Russell, Chapelle Sciba, Nick White, Cody Williams, Rodney	LB LB DT CB G CB RB OL C RB S MLB K WR	6-1 6-2 6-2 5-10 6-5 6-1 5-9 6-7 6-5 5-8 6-0 6-1 5-9 6-3 6-4	252 245 320 198 330 192 195 310 300 193 205 230 191 215 235	8/15/1999 8/22/1996 10/13/1995 12/30/1999 6/1/1997 4/20/1998 3/4/1999 6/12/1998 1/20/1997 11/22/1999 11/28/1998	R 3 4 R 2 2 2 2 3 3 3 R 2 R	Houston Nebraska Florida San Diego State Duke New Mexico State Tulane Texas A&M Maryland Army Temple Wake Forest Michigan State UT Martin	Arlington, Texas Blue Springs, MO Cross City, FL Chula Vista, CA Fayetteville, NC Arlington, Texas Alexandria, LA Spring, TX Hyattsville, MD Port Jefferson, NY Lakewood, NJ Clover, SC Novi, MI Memphis, TN	D1 '17 FA '22 D7 '20 FA '22 FA '22 FA '22 FA '20 W '22 (DET) D4a '20 W '22 (NEV) FA '22 UDFA '22 FA '20 FA '20 FA '20 FA '20 FA '20 FA '20
7 0 0 0 ractice S 6 3 3 8 0 0 3 4 4 4 7 7 9	Platel, Carlins Watt, T.J. Squad (16) Anenih, David Davis, Carlos Dawson, Duke Dunkle, William Gilbert, Mark Huntley, Jason Leglue, John McCollum, Ryan McFarland Jr., Anthony Riley, Elijah Russell, Chapelle Sciba, Nick White, Cody Williams, Rodney Wilson, Quincy	LB LB DT CB G CB RB OL C RB S MLB K WR TE CB	6-1 6-4 6-2 6-2 5-10 6-5 6-1 5-9 6-3 6-4 6-2	252 245 320 198 330 192 195 310 300 193 205 230 191 215 235 193	8/15/1999 8/22/1996 10/13/1995 12/30/1999 6/1/1997 4/20/1998 4/17/1996 3/4/1998 1/20/1997 11/28/1998 4/10/2000 8/16/1996	R 3 4 R 2 2 2 2 3 3 3 R 2 R 6	Houston Nebraska Florida San Diego State Duke New Mexico State Tulane Texas A&M Maryland Army Temple Wake Forest Michigan State UT Martin Florida	Arlington, Texas Blue Springs, MO Cross City, FL Chula Vista, CA Fayetteville, NC Arlington, Texas Alexandria, LA Spring, TX Hyattsville, MD Port Jefferson, NY Lakewood, NJ Clover, SC Novi, MI Memphis, TN Fort Lauderdale, FL	D1 '17 FA '22 D7 '20 FA '22 FA '22 FA '22 D5 '20 FA '20 W '22 (DET) D4a '20 W '22 (NYJ) FA '22 UDFA '22 FA '22 FA '20 FA '22 FA '20 FA '22 FA '22 FA '22 FA '22 FA '22 FA '22
7 D D D D D D D D D D D D D D D D D D D	Platel, Carlins Watt, T.J. Squad (16) Anenih, David Davis, Carlos Dawson, Duke Dunkle, William Gilbert, Mark Huntley, Jason Leglue, John McCollum, Ryan McFarland Jr., Anthony Riley, Elijah Russell, Chapelle Sciba, Nick White, Cody Williams, Rodney Wilson, Quincy	LB LB DT CB G CB RB OL C RB S MLB K WR TE CB	6-1 6-4 6-2 5-10 6-5 6-1 5-9 6-3 6-4 6-2	252 245 320 198 330 192 195 310 300 193 205 230 191 215 235 193	8/15/1999 8/22/1996 10/13/1995 12/30/1999 6/1/1997 4/20/1998 4/17/1996 3/4/1998 1/20/1997 11/28/1998 4/10/2000 8/16/1996	R 3 4 R 2 2 2 2 3 3 3 R 2 R 6	Houston Nebraska Florida San Diego State Duke New Mexico State Tulane Texas A&M Maryland Army Temple Wake Forest Michigan State UT Martin Florida	Arlington, Texas Blue Springs, MO Cross City, FL Chula Vista, CA Fayetteville, NC Arlington, Texas Alexandria, LA Spring, TX Hyattsville, MD Port Jefferson, NY Lakewood, NJ Clover, SC Novi, MI Memphis, TN Fort Lauderdale, FL	D1 '17 FA '22 D7 '20 FA '22 FA '22 FA '22 D5 '20 FA '20 W '22 (DET) D4a '20 W '22 (NYJ) FA '22 UDFA '22 FA '22 FA '20 FA '22 FA '20 FA '22 FA '22 FA '22 FA '22 FA '22 FA '22

EQUACHING 518-F
HEAD COACH: Mile Tomlin
HEAD COACH: Mile Tomlin
ASSISTANTS: John Mitchell (Asst. Head Coach); Teryl Austin (Defensive Coordinator); Matt Canada (Offensive Coordinator); Danny Smith (Special Teams Coordinator); Brian Flores (Senior Defensive Assistant);
Graph (Incomposity); Karl Dumba (Defensive Lind); Eddie Faukine (Numing Backs); Fisman Jackson (Wide Receivers); Pat Meyer (Offensive Lind); Jerry (Basvsky (Inside Lindbackers), Alfredo Roberts
Graph (Incomposity); Karl Tomsho (Quality Control); Garrett Glemont (Senior Conditioning Coordinator); Marcel Pastoor (Head Strength & Conditioning Coach); Rodain Delus (Strength & Conditioning Assistant)

NO.	NAME	POS	НТ	WT	DOB	EXP	COLLEGE	HOMETOWN	HOW ACQ
2	Rudolph, Mason	QB	6-5	235	6/17/1995	5	Oklahoma State	Rock Hill, SC	D3a '18
6	Harvin III, Pressley	P	6-0	255	9/17/1998	2	Georgia Tech	Alcolu, SC	D7b '21
8	Pickett, Kenny	QB	6-3	220	6/6/1998	R	Pittsburgh	Oakhurst, NJ	D1 '22
9	Boswell, Chris	K	6-2	185	3/16/1991	8	Rice	Fort Worth, TX	FA '15
10	Trubisky, Mitch	QB	6-2	220	8/20/1994	6	North Carolina	Mentor, OH	UFA '22
13 14	Boykin, Miles Pickens, George	WR WR	6-4 6-3	220 200	10/12/1996	4 R	Notre Dame	New Lenox, IL	W '22 (BAL) D2 '22
16	Jackson, Josh	DB	6-0	196	3/4/2001 4/3/1996	к 4	Georgia Iowa	Hoover, AL Corinth, Texas	FA '22
17	Jackson III, William	CB	6-0	196	10/27/1990	6	Houston	Houston, TX	TR '22 (WAS)
18	Johnson, Diontae	WR	5-10		7/5/1996	4	Toledo	Ruskin, FL	D3a '19
20	Sutton, Cameron	CB	5-11	188	2/27/1995	6	Tennessee	Jonesboro, GA	D3a '17
21	Norwood, Tre	DB	6-0	194	4/19/1999	2	Oklahoma	Fort Smith, AR	D7a '21
22	Harris, Najee	RB	6-1	242	3/9/1998	2	Alabama	Antioch, CA	D1 '21
24	Snell Jr., Benny	RB	5-10	224	2/26/1998	4	Kentucky	Columbus, OH	D4 '19
25	Witherspoon, Ahkello	CB	6-2	195	3/21/1995	6	Colorado	Sacramento, CA	TR '21 (SEA)
27	Allen, Marcus	LB	6-2	215	8/7/1996	4	Penn State	Silver Spring, MD	D5a '18
28	Killebrew, Miles	S	6-2	222	5/10/1993	7	Southern Utah	Henderson, NV	D4 '16
29	Wallace, Levi	CB	6-0	179	6/12/1995	5	Alabama	Tucson, AZ	UFA '22
30	Warren, Jaylen	RB	5-8	215	11/1/1998	R	Oklahoma State	Cottonwoods Heights, UT	UDFA '22
34	Edmunds, Terrell	S	6-1	217	1/20/1997	5	Virginia Tech	Danville, VA	D1 '18
35	Maulet, Arthur	CB	5-10		7/13/1993	6	Memphis	New Orleans, LA	FA '21
39	Fitzpatrick, Minkah	S	6-1	207	11/17/1996	5	Alabama	Old Bridge, NJ	TR '19 (MIA)
41 42	Spillane, Robert	LB CB	6-1 6-2	229 185	12/14/1995 9/16/1996	4	Western Michigan	Oak Park, IL Deerfield Beach, FL	FA '19 UDFA '20
44	Pierre, James Watt, Derek	FB	6-2	234	11/7/1992	7	Florida Atlantic Wisconsin	Pewaukee, WI	UFA '20
46	Kuntz, Christian	LS	6-1	228	4/13/1994	2	Duquesne	Pittsburgh, PA	FA '20
48	Jones, Jamir	LS	6-3	255	6/14/1998	2	Notre Dame	Rochester, NY	W '22 (JAX)
50	Reed, Malik	OLB	6-2	235	8/5/1996	4	Nevada	Dothan, AL	TR '22 (DEN)
51	Jack, Myles	LB	6-1	255	9/3/1995	7	UCLA	Scottsdale, AZ	FA '22
53	Green, Kendrick	G	6-4	315	12/22/1998	2	Illinois	Peoria, IL	D3 '21
54	Anderson, Ryan	LB	6-2	255	8/12/1994	4	Alabama	Daphne, Ala.	FA '22
55	Bush, Devin	LB	5-11	234	7/18/1998	4	Michigan	Pembroke Pines, FL	D1 '19
56	Highsmith, Alex	LB	6-4	242	8/7/1997	3	Charlotte	Wilmington, NC	D3 '20
57	Adams Sr., Montravius	DT	6-4	304	7/24/1995	6	Auburn	Vienna, GA	FA '21
60	Hassenauer, J.C.	C	6-2	295	9/15/1995	3	Alabama	Woodbury, MN	FA '19
61	Cole, Mason	0L	6-5	298	3/28/1996	5	Michigan	Tarpon Springs, FL	UFA '22
65	Moore Jr., Dan	OT	6-5	315	9/28/1998	2	Texas A&M	Beaumont, TX	D4a '21
69	Dotson, Kevin	0L	6-4	321	9/18/1996	3	Louisiana	Plaquemine, LA	D4b '20
72	Scott, Trent	0L	6-5	320	1/25/1994	5	Grambling State	Huntsville, AL	FA '22 D3b '18
76	Okorafor, Chukwuma	OL.	6-6	320	8/8/1997 9/15/1991	5	Western Michigan	Southfield, MI	
77 78	Davis, Jesse	OL.	6-6	318		6	Idaho	Asotin, WA	TR '22 (MIN)
81	Daniels, James Gentry, Zach	OL TE	6-4 6-8	327 265	9/13/1997 9/10/1996	5 4	lowa Michigan	Warren, OH Albuquerque, NM	UFA '22 D5 '19
82	Sims, Steven	WR	5-10		3/31/1997	3	Kansas	Houston, TX	FA '21
83	Heyward, Connor	TE/FB		230	1/22/1999	R	Michigan State	Duluth, GA	D6 '22
88	Freiermuth, Pat	TE	6-5	258	10/25/1998	2	Penn State	Merrimac, MA	D2 '21
89	Olszewski, Gunner	WR	6-0	190	11/26/1996	4	Bemidji State	Alvin, TX	UFA '22
92	Loudermilk, Isaiahh	DT	6-7	293	10/10/1997	2	Wisconsin	Howard, KS	D5 '21
93	Robinson, Mark	LB	5-11	235	8/14/1999	R	Mississippi	Leesburg, GA	D7a '22
94	Alualu, Tyson	DE	6-3	304	5/12/1987	13	California	Honolulu, HI	UFA '17
95	Wormley, Chris	DL	6-5	300	10/25/1993	6	Michigan	Toledo, OH	TR '20 (BAL)
97	Heyward, Cameron	DT	6-5	295	5/6/1989	12	Ohio State	Pittsburgh, PA	D1 '11
99	Ogunjobi, Larry	DT	6-3	305	6/3/1994	6	Charlotte	Greensboro, NC	FA '22
Injured	Reserve (8)						•		
17	Miller, Anthony	WR	5-11	199	10/9/1994	5	Memphis	Memphis, TN	FA '21
19	Austin III, Calvin	WR	5-9	162	3/24/1999	R	Memphis	Memphis, TN	D4 '22
23	Kazee, Damontae	S	5-11	174	6/5/1993	6	San Diego State	San Bernardino, CA	FA '22
30	Platel, Carlins	DB	6-1	205	8/15/1999	R	South Carolina	Everett, MA	UDFA '22
33	McNichols, Jeremy	RB	5-9	205	12/26/1995	2	Boise State	Santa Margarita, Calif.	FA '20
38	Joseph, Karl	S	5-10		9/8/1993	7	West Virginia	Orlando, FL	FA '21
90	Watt, T.J.	LB	6-4	252	10/11/1994	6	Wisconsin	Pewaukee, WI	D1 '17
98	Leal, DeMarvin	DE	6-4	290	7/1/2000	R	Texas A&M	San Antonio, TX	D3 '22
Practice	e Squad (16)						-		
4	Sciba, Nick	K	5-9	191	11/2/1999	R	Wake Forest	Clover, SC	UDFA '22
15	White, Cody	WR	6-3	215	11/28/1998	2	Michigan State	Novi, MI	FA '20
26	McFarland Jr., Anthony	RB	5-8	193	3/4/1999	3	Maryland	Hyattsville, MD	D4a '20
31	Wilson, Quincy	CB	6-2	193	8/16/1996	6	Florida	Fort Lauderdale, FL	FA '22
33	Huntley, Jason	RB	5-9	195	4/20/1998	2	New Mexico State	Arlington, Texas	D5 '20
33	Dawson, Duke	CB	5-10		10/13/1995	4	Florida	Cross City, FL	FA '22
40	Riley, Elijah Gilbort Mark	S CR	6-0	102	6/12/1998	3	Army	Port Jefferson, NY	W '22 (NYJ)
49	Gilbert, Mark Russell, Chapelle	CB MLB	6-1 6-1	192 230	6/1/1997 1/20/1997	2	Duke Temple	Fayetteville, NC Lakewood, NJ	FA '22 FA '22
62	McCollum, Ryan	C	6-5	300	3/4/1998	2	Texas A&M	Spring, TX	W '22 (DET)
68	Dunkle, William	G	6-5	330	12/30/1999	R	San Diego State	Chula Vista, CA	FA '22
73	Davis, Carlos	DT	6-2	320	8/22/1996	3	Nebraska	Blue Springs, MO	D7 '20
74	Leglue, John	OL.	6-7	310	4/17/1996	2	Tulane	Alexandria, LA	FA '20
79	Wren, Renell	DT	6-5	315	10/23/1995	3	Arizona State	St. Louis. MO	FA '22
87	Williams, Rodney	TE	6-4	235	4/10/2000	R	UT Martin	Memphis, TN	FA '22
96	Anenih, David	LB	6-2	245	8/15/1999	R	Houston	Arlington, Texas	FA '22
Dro-4	e Squad Injured (1)						-		
45	Rashed, Hamilcar	LB	6-2	251	1/2/1998	2	Oregon State	Phoenix, AZ	W '22 (NYJ)
COACH	ING STAFF								= ()
	ACH: Mike Tomlin								

EQUACHING 518-F
HEAD COACH: Mile Tomlin
HEAD COACH: Mile Tomlin
ASSISTANTS: John Mitchell (Asst. Head Coach); Teryl Austin (Defensive Coordinator); Matt Canada (Offensive Coordinator); Danny Smith (Special Teams Coordinator); Brian Flores (Senior Defensive Assistant);
Graph (Incomposity); Karl Dumba (Defensive Lind); Eddie Faukine (Numing Backs); Fisman Jackson (Wide Receivers); Pat Meyer (Offensive Lind); Jerry (Basvsky (Inside Lindbackers), Alfredo Roberts
Graph (Incomposity); Karl Tomsho (Quality Control); Garrett Glemont (Senior Conditioning Coordinator); Marcel Pastoor (Head Strength & Conditioning Coach); Rodain Delus (Strength & Conditioning Assistant)

QUARTERBACKS (3)		
2 Mason Rudolph 10 Mitch Trubisky		8 Kenny Pickett QB
RUNNING BACKS (4)		
22 Najee Harris	. RB . RB	24 Benny Snell Jr. RB 44 Derek Watt FB
WIDE RECEIVERS (5)		
13 Miles Boykin	WR	14 George Pickens WR 82 Steven Sims WR
TIGHT ENDS (3)		
81 Zach Gentry		83 Connor Heyward TE/FB
OFFENSIVE LINE (9)		
53 Kendrick Green	. OL . OL . OL	60 J.C. Hassenauer C 65 Dan Moore Jr. OT 72 Trent Scott OL 77 Jesse Davis OL
LINEBACKERS (9)		
27 Marcus Allen	. LB . LB . LB	41 Robert Spillane LB 50 Malik Reed OLB 54 Ryan Anderson LB 56 Alex Highsmith LB
DEFENSIVE BACKS (11)		
16 Josh Jackson	CB CB CB CB	17 William Jackson III CB 21 Tre Norwood DB 28 Miles Killebrew S 34 Terrell Edmunds S 39 Minkah Fitzpatrick S
DEFENSIVE LINE (6)		
57 Montravius Adams Sr. 94 Tyson Alualu 97 Cameron Heyward	. DE	92 Isaiahh Loudermilk DT 95 Chris Wormley DL 99 Larry Ogunjobi DT
SPECIALISTS (3)		
6 Pressley Harvin III		9 Chris Boswell K

			202	דום פו	TODUDOU	CTEE	LEDG	EVDEDIENCE (AC O	F NOVEMBER 13, 2022)\				
NO	NAME	POS	HT	WT			EXP	COLLEGE	HOMETOWN	HOW ACO	GP	GS	DPN	INA
		DE		1			THI	RTEENTH SEASON (1) California		1	8			
	Tyson Alualu				05/12/87		Т	WELFTH SEASON (1)	Honolulu, HI	UFA '17				
97	Cameron Heyward	DT	6-5	295	05/06/89	33	12	Ohio State	Pittsburgh, PA	D1 '11	8	8	0	0
9	Chris Boswell	K	6-2	185	03/16/91	31	8	Rice	Fort Worth, TX	FA '15	7	0	0	1
44	Derek Watt	FB	6-2	234	11/07/92	30	S	EVENTH SEASON (4) Wisconsin	Pewaukee, WI	UFA '20	8	2	0	0
38	Karl Joseph	S	5-10	200	09/08/93	29	7	West Virginia	Orlando, FL	FA '21	0	0	0	0
28	Miles Killebrew	S	6-2	222	05/10/93	29	7	Southern Utah	Henderson, NV	D4 '16	8	0	0	0
51	Myles Jack	LB	6-1	255	09/03/95	27	7	UCLA SIXTH SEASON (12)	Scottsdale, AZ	FA '22	8	8	0	0
	Ahkello Witherspoon	CB	6-2	195	03/21/95	27	6	Colorado	Sacramento, CA	TR '21 (SEA)	4	4	0	4
35	Arthur Maulet	CB	5-10	190	07/13/93	29	6	Memphis	New Orleans, LA	FA '21	8	5	0	0
95	Cameron Sutton Chris Wormley	CB	5-11 6-5	188	02/27/95	27 29	6	Tennessee Michigan	Jonesboro, GA Toledo, OH	D3a '17 TR '20 (BAL)	7 8	6	0	1 0
23	Damontae Kazee	S	5-11	174	06/05/93	29	6	San Diego State	San Bernardino, CA	FA '22	0	0	0	0
77	Jesse Davis	0L	6-6	318	09/15/91	31	6	Idaho	Asotin, WA	TR '22 (MIN)	5	0	2	0
99	Larry Ogunjobi	DT	6-3	305	06/03/94	28	6	Charlotte	Greensboro, NC	FA '22	7	7	0	1
	Mitch Trubisky	QB DT	6-2	304	08/20/94	28	6	North Carolina	Mentor, OH	UFA '22	5	4	0	0
57 31	Montravius Adams Sr. Quincy Wilson	CB	6-4	193	07/24/95 08/16/96	26	6	Auburn Florida	Vienna, GA Fort Lauderdale, FL	FA '21 FA '22	8	0	0	0
	T.J. Watt	LB	6-4	252	10/11/94	28	6	Wisconsin	Pewaukee, WI	D1 '17	1	1	0	0
17	William Jackson III	CB	6-0	196	10/27/92	30	6	Houston	Houston, TX	TR '22 (WAS)	4	4	0	4
17	Anthony Miller	WR	5-11	199	10/09/94	28	5	FIFTH SEASON (9) Memphis	Memphis, TN	FA '21	0	0	0	0
76	Chukwuma Okorafor	OL	6-6	320	08/08/97	28	5	Western Michigan	Memphis, IN Southfield, MI	D3b '18	8	8	0	0
	James Daniels	OL	6-4	327	09/13/97	25	5	lowa	Warren, OH	UFA '22	8	8	0	0
29	Levi Wallace	CB	6-0	179	06/12/95	27	5	Alabama	Tucson, AZ	UFA '22	6	3	0	2
61	Mason Cole	0L	6-5	298	03/28/96	26	5	Michigan	Tarpon Springs, FL	UFA '22	8	8	0	0
39	Mason Rudolph Minkah Fitzpatrick	QB S	6-5	235	06/17/95 11/17/96	27 25	5	Oklahoma State Alabama	Rock Hill, SC Old Bridge, NJ	D3a '18 TR '19 (MIA)	7	7	0	8
	Terrell Edmunds	S	6-1	217	01/20/97	25	5	Virginia Tech	Danville, VA	D1 '18	7	7	0	1
	Trent Scott	OL	6-5	320	01/25/94	28	5	Grambling State	Huntsville, AL	FA '22	3	0	5	0
							F	OURTH SEASON (12)						
	Benny Snell Jr. Devin Bush	RB LB	5-10 5-11	224	02/26/98	24 24	4	Kentucky Michigan	Columbus, OH Pembroke Pines, FL	D4 '19 D1 '19	8	0	0	0
	Diontae Johnson	WR	5-10	183	07/16/96	26	4	Toledo	Ruskin, FL	D3a '19	8	8	0	0
33	Duke Dawson	CB	5-10	198	10/13/95	27	4	Florida	Cross City, FL	FA '22	0	0	0	0
89	Gunner Olszewski	WR	6-0	190	11/26/96	25	4	Bemidji State	Alvin, TX	UFA '22	7	0	0	1
	Josh Jackson	DB	6-0	196	04/03/96	26	4	lowa	Corinth, Texas	FA '22	4	1	0	1
50 27	Malik Reed Marcus Allen	OLB LB	6-2	235	08/05/96 08/07/96	26 26	4	Nevada Penn State	Dothan, AL Silver Spring, MD	TR '22 (DEN) D5a '18	7 8	0	0	0
13	Miles Boykin	WR	6-4	220	10/12/96	26	4	Notre Dame	New Lenox, IL	W '22 (BAL)	8	0	0	0
41	Robert Spillane	LB	6-1	229	12/14/95	26	4	Western Michigan	Oak Park, IL	FA '19	8	0	0	0
	Ryan Anderson	LB	6-2	255	08/12/94	28	4	Alabama	Daphne, Ala.	FA '22	5	0	0	0
81	Zach Gentry	TE	6-8	265	09/10/96	26	4	Michigan FHIRD SEASON (10)	Albuquerque, NM	D5 '19	8	6	0	0
56	Alex Highsmith	LB	6-4	242	08/07/97	25	3	Charlotte	Wilmington, NC	D3 '20	8	8	0	0
26	Anthony McFarland Jr.	RB	5-8	193	03/04/99	23	3	Maryland	Hyattsville, MD	D4a '20	0	0	0	0
73	Carlos Davis	DT	6-2	320	08/22/96	26	3	Nebraska	Blue Springs, MO	D7 '20	1	0	0	0
49	Chapelle Russell Elijah Riley	MLB S	6-1	230	01/20/97 06/12/98	25 24	3	Temple Army	Lakewood, NJ Port Jefferson, NY	FA '22 W '22 (NYJ)	0	0	0	0
	J.C. Hassenauer	C	6-2	295	09/15/95	27	3	Alahama	Woodbury, MN	FA '19	8	0	0	0
42	James Pierre	CB	6-2	185	09/16/96	26	3	Florida Atlantic	Deerfield Beach, FL	UDFA '20	8	2	0	0
69	Kevin Dotson	0L	6-4	321	09/18/96	26	3	Louisiana	Plaquemine, LA	D4b '20	8	8	0	0
	Renell Wren Steven Sims	DT WR	6-5 5-10	315 176	10/23/95 03/31/97	27 25	3	Arizona State Kansas	St. Louis, MO	FA '22 FA '21	0	0	0	5
02	Steven Sins	WR	3-10	176	03/31/97	25		ECOND SEASON (16)	Houston, TX	FA ZI	3	U	U	1 3
46	Christian Kuntz	LS	6-1	228	04/13/94	28	2	Duquesne	Pittsburgh, PA	FA '20	8	0	0	0
15	Cody White	WR	6-3	215	11/28/98	23	2	Michigan State	Novi, MI	FA '20	0	0	0	0
	Dan Moore Jr.	OT LB	6-5	315 251	09/28/98	24	2	Texas A&M	Beaumont, TX	D4a '21 W '22 (NV I)	8	8	0	0
92	Hamilcar Rashed Isaiahh Loudermilk	DT	6-2	293	10/10/97	25	2	Oregon State Wisconsin	Phoenix, AZ Howard, KS	W '22 (NYJ) D5 '21	3	3	0	5
48	Jamir Jones	LB	6-3	255	06/14/98	24	2	Notre Dame	Rochester, NY	W '22 (JAX)	0	0	0	0
33	Jason Huntley	RB	5-9	195	04/20/98	24	2	New Mexico State	Arlington, Texas	D5 '20	0	0	0	0
33	Jeremy McNichols	RB	5-9	205	12/26/95	26	2	Boise State	Santa Margarita, Calif.	FA '20	0	0	0	0
74 53	John Leglue Kendrick Green	OL G	6-7 6-4	310	04/17/96 12/22/98	26 23	2	Tulane Illinois	Alexandria, LA Peoria, IL	FA '20 D3 '21	0	0	0	0
	Mark Gilbert	CB	6-1	192	06/01/97	25	2	Duke	Fayetteville, NC	FA '22	0	0	0	0
	Najee Harris	RB	6-1	242	03/09/98	24	2	Alabama	Antioch, CA	D1 '21	8	8	0	0
88	Pat Freiermuth	TE	6-5	258	10/25/98	24	2	Penn State	Merrimac, MA	D2 '21	7	4	0	1
62	Pressley Harvin III Ryan McCollum	P	6-0	255 300	09/17/98	24	2	Georgia Tech Texas A&M	Alcolu, SC Spring, TX	D7b '21 W '22 (DET)	8	0	0	0
	Tre Norwood	DB	6-0	194	03/04/98	23	2	Oklahoma	Fort Smith, AR	D7a '21	8	3	0	0
							_	ROOKIE (12)						
	Calvin Austin III	WR DB	5-9	162 205	03/24/99	23	R R	Memphis Couth Carolina	Memphis, TN	D4 '22	0	0	0	0
83	Carlins Platel Connor Heyward	TF/FB	6-1	205	08/15/99	23	R	South Carolina Michigan State	Everett, MA Duluth, GA	UDFA '22 D6 '22	0 8	0	0	0
96	David Anenih	LB	6-2	245	08/15/99	23	R	Houston	Arlington, Texas	FA '22	0	0	0	2
	DeMarvin Leal	DE	6-4	290	07/01/00	22	R	Texas A&M	San Antonio, TX	D3 '22	5	1	0	0
14	George Pickens	WR	6-3	200	03/04/01	21	R	Georgia	Hoover, AL	D2 '22	8	4	0	0
30	Jaylen Warren	RB	5-8	215	11/01/98	24	R	Oklahoma State	Cottonwoods Heights, UT	UDFA '22	8	0	0	0
~	Kenny Pickett	QB	6-3	220	06/06/98	24	R	Pittsburgh Mississippi	Oakhurst, NJ Leesburg, GA	D1 '22 D7a '22	5	4	3	7
8	Mark Pohineen	I D												
8 93 4	Mark Robinson	LB K	5-11 5-9	191	11/02/99	23		Wake Forest	Clover, SC		1	0	0	0
93 4 87	Mark Robinson Nick Sciba Rodney Williams William Dunkle					23 22 22	R R R	Wake Forest UT Martin San Diego State		UDFA '22 FA '22 FA '22				0 0

ROSTER/HOW BUILT

YEAR	DRAFTEES (24)	FREE AGENTS (18)	COLLEGE FREE AGENTS (2)	TRADES/WAIVERS (7)
2022	QB Kenny Pickett (1) WR George Pickens (2) TE/FB Connor Heyward (6) LB Mark Robinson (7a)	LB Ryan Anderson (FA '22) OL Mason Cole (UFA '22) OL James Daniels (UFA '22) LB Myles Jack (FA '22) DT Larry Ogunjobi (FA '22) WR Gunner Olszewski (UFA '22) OL Trent Scott (FA '22) QB Mitch Trubisky (UFA '22) CB Levi Wallace (UFA '22)	RB Jaylen Warren (UDFA '22)	WR Miles Boykin (W '22 BAL) CB William Jackson III (TR '22 WAS) LB Jamir Jones (W '22 JAX) OLB Malik Reed (TR '22 DEN)
2021	RB Najee Harris (1) TE Pat Freiermuth (2) G Kendrick Green (3) OT Dan Moore Jr. (4a) DT Isaiahh Loudermilk (5) DB Tre Norwood (7a) P Pressley Harvin III (7b)	DT Montravius Adams Sr. (FA '21) CB Arthur Maulet (FA '21) WR Steven Sims (FA '21)		CB Ahkello Witherspoon (TR '21 SEA)
2020	LB Alex Highsmith (3) OL Kevin Dotson (4)	LS Christian Kuntz (FA '20) FB Derek Watt (UFA '20)	CB James Pierre (UDFA '20)	DL Chris Wormley (TR '20 BAL)
2019	LB Devin Bush (1) WR Diontae Johnson (3) RB Benny Snell Jr. (4) TE Zach Gentry (5)	C J.C. Hassenauer (FA '19) LB Robert Spillane (FA '19)		S Minkah Fitzpatrick (TR '19 MIA)
2018	S Terrell Edmunds (1) OL Chukwuma Okorafor (3) QB Mason Rudolph (3) LB Marcus Allen (5)			
2017	CB Cameron Sutton (3)	DE Tyson Alualu (UFA '17)		
2016	S Miles Killebrew (4)			
2015		K Chris Boswell (FA '15)		
2011	DT Cameron Heyward (1)			

			(1)	As of November 8,	2022)		
			(/	OFFENSE	, 2022)		
WR WR LT LG C	18 65 69 61	George Pickens Diontae Johnson Dan Moore Jr. Kevin Dotson Mason Cole	82 72 53	Miles Boykin Steven Sims Trent Scott Kendrick Green J.C. Hassenauer		89 G	iunner Olszewski
RG RT TE QB RB FB	76 88 <u>8</u> 22	James Daniels Chukwuma Okorafor Pat Freiermuth Kenny Pickett Najee Harris Derek Watt	81 10	Jesse Davis Zach Gentry Mitch Trubisky <u>Jaylen Warren</u>		2 N	connor Heyward Mason Rudolph enny Snell Jr.
				DEFENSE			
DE DT NT LOLB LILB RILB ROLB LCB RCB SS FS NB	97 50 55 51 56 25 20 34 39	Larry Ogunjobi Cameron Heyward Montravius Adams Sr. Malik Reed Devin Bush Myles Jack Alex Highsmith Ahkello Witherspoon Cameron Sutton Terrell Edmunds Minkah Fitzpatrick Arthur Maulet	92 94 54 41 27 48 42 29	Chris Wormley Isaiahh Loudermi Tyson Alualu Ryan Anderson Robert Spillane Marcus Allen Jamir Jones James Pierre Levi Wallace Miles Killebrew Tre Norwood	ilk	17 W	<u>Mark Robinson</u> Villiam Jackson III osh Jackson
				SPECIALIST	S		
K H P LS PR KR	6 6 46 82	Chris Boswell Pressley Harvin III Pressley Harvin III Christian Kuntz Steven Sims Steven Sims		Gunner Olszewski Gunner Olszewski			
			P	RONUNCIATION	GUIDE		
Pat Freie Najee Ha	rmut irris	th		Friar-mooth NAH-jee	Robert Spillane Mitch Trubisky		O-sheh-ski Spuh-LANE truh-BISS-kee LEE-vye (like the jeans)

Miles Killebrew KILLA-brew Arthur Maulet mah-LETT

Chukwuma Okorafor Chuck-WOO-muh oh-KOR-uh-for

Ahkello Witherspoon uh-KELL-oh

DATE	POS.	PLAYER	TRANSACTION	POS.	PLAYER	TRANSACTION
11/1	WR	Chase Claypool	Traded for a 2023 second-round pick from the	CB	William Jackson III	Acquired along with a conditional 202
			Chicago Bears			seventh-round pick from the
						Washington Commanders for a conditional 2025 sixth-round pick
10/31	DT	Carlos Davis	Restored to Practice Squad	K	Nick Sciba	Restored to Practice Squad
10/31		Nick Sciba	Signed to Practice Squad	WR	Josh Malone	Released from Practice Squad
10/ 23	K	Nick Sciba	Elevated to Active/Inactive Roster	DT	Carlos Davis	Elevated to Active/Inactive Roster
10/18		Jason Huntley	Signed to Practice Squad	S	Scott Nelson	Released from Practice Squad
10/ 10	WR	Josh Malone	Signed to Practice Squad	J	OCOLL INCISOR	Neiceseu Holli i ractice oquau
10/16		Elijah Riley	Restored to Practice Squad	СВ	Quincy Wilson	Restored to Practice Squad
10/15		DeMarvin Leal	Placed on Reserve/Injured List	CB	Josh Jackson	Promoted to 53-man Roster
,	CB	Quincy Wilson	Elevated to Active/Inactive Roster	S	Elijah Riley	Elevated to Active/Inactive Roster
10/12		Duke Dawson Jr.	Signed to Practice Squad	RB	Jason Huntley	Released from Practice Squad
10/11		David Anenih	Signed to Practice Squad			
10/9		Josh Jackson	Restored to Practice Squad	CB	Elijah Riley	Restored to Practice Squad
10/8		Ryan Anderson	Signed to 53-man roster	CB	Josh Jackson	Elevated to Active/Inactive Roster
	S	Elijah Riley	Elevated to Active/Inactive Roster	LB	David Anenih	Released
10/5	Р	Jordan Berry	Released from Practice Squad	WR	Jaquarii Roberson	Released from Practice Squad
10/4	С	Ryan McCollum	Signed to Practice Squad	S	Scott Nelson	Signed to Practice Squad
10/2	LB	Ryan Anderson	Restored to Practice Squad	CB	Josh Jackson	Restored to Practice Squad
10/1	LB	Ryan Anderson	Elevated to Active/Inactive Roster	CB	Josh Jackson	Elevated to Active/Inactive Roster
9/30	DB	Mark Gilbert	Signed to Practice Squad	С	Ryan McCollum	Released from Practice Squad
9/27	P	Jordan Berry	Signed to Practice Squad	LB	Delontae Scott	Released from Practice Squad
9/23		Delontae Scott	Restored to Practice Squad			
9/22		Delontae Scott	Elevated to Active/Inactive Roster			
9/21		Quincy Wilson	Signed to Practice Squad			
9/20		Jaquarii Roberson	Signed to Practice Squad	CB	Mark Gilbert	Released from Practice Squad
9/18		Delontae Scott	Restored to Practice Squad			
9/17		Delontae Scott	Elevated to Active/Inactive Roster			
9/15		David Anenih	Signed to 53-man roster (off Tennessee Practice Squad)	LB	T.J. Watt	Placed on Reserve/Injured List
9/13		Ryan Anderson	Signed to Practice Squad	WR	Jaquarii Roberson	Released from Practice Squad
	TE	Justin Rigg	Released from Practice Squad			
9/7	WR	Jaquarii Roberson	Signed to Practice Squad	LB	Hamilcar Rashed	Placed on Practice Squad/Injured List
9/5	S	Andrew Adams	Signed to Practice Squad	CB	Josh Jackson	Signed to Practice Squad
	LB	Delontae Scott	Signed to Practice Squad			
9/2	RB	Jason Huntley	Signed to Practice Squad	DT	Renell Wren	Signed to Practice Squad
9/1	LB	Marcus Allen	Signed to 53-man roster	T	Trent Scott	Signed to 53-man roster
	WR	Calvin Austin	Placed on Reserve/Injured List	S	Damontae Kazee	Placed on Reserve/Injured List
	CB	Mark Gilbert	Signed to Practice Squad	LB	Chapelle Russell	Signed to Practice Squad
	TE	Justin Rigg	Signed to Practice Squad			
8/31			. Signed to Practice Squad	WR	Cody White	Signed to Practice Squad
	G	William Dunkle	Signed to Practice Squad	OL DT	John Leglue	Signed to Practice Squad
	C LB	Ryan McCollum	Signed to Practice Squad	DT	Carlos Davis	Signed to Practice Squad Signed to Practice Squad
8/30	T	Hamilcar Rashed	Signed to Practice Squad Released	S RB	Elijah Riley Anthony McFarland Jr.	
0/30	S	Trent Scott Elijah Riley	Released	CB	Chris Steele	Released
	DB	Linden Stephens	Released	DT	Carlos Davis	Released
	DT	Khalil Davis	Released	NT	Donovan Jeter	Released
	DE	Henry Mondeaux	Released	LB	Ron'Dell Carter	Released
	LB	Buddy Johnson	Released	LB	Hamilcar Rashed	Released
	LB	Delontae Scott	Released	LB	James Vaughters	Released
					Adrian Ealy	Released
	G					
	G T	William Dunkle	Released Released	T	John Leglue	Released
	T	William Dunkle Chaz Green	Released	T OL	John Leglue Max Rorghi	Released Released
	T C	William Dunkle Chaz Green Ryan McCollum	Released Released	T OL RB	Max Borghi	Released
	T C TE	William Dunkle Chaz Green Ryan McCollum Kevin Rader	Released Released Released	T OL RB TE	Max Borghi Jace Sternberger	Released Released
	T C TE WR	William Dunkle Chaz Green Ryan McCollum Kevin Rader Tyler Snead	Released Released Released Released	T OL RB TE WR	Max Borghi Jace Sternberger Tyler Vaughns	Released Released Released
	T C TE WR WR	William Dunkle Chaz Green Ryan McCollum Kevin Rader Tyler Snead Cody White	Released Released Released Released Released	T OL RB TE WR DB	Max Borghi Jace Sternberger Tyler Vaughns Carlins Platel	Released Released Released Waived/Injured
	T C TE WR	William Dunkle Chaz Green Ryan McCollum Kevin Rader Tyler Snead Cody White Jesse Davis	Released Released Released Released	T OL RB TE WR	Max Borghi Jace Sternberger Tyler Vaughns Carlins Platel Marcus Allen	Released Released Released
	T C TE WR WR T	William Dunkle Chaz Green Ryan McCollum Kevin Rader Tyler Snead Cody White	Released Released Released Released Acquired via Trade (MIN) Released	T OL RB TE WR DB LB	Max Borghi Jace Sternberger Tyler Vaughns Carlins Platel	Released Released Released Waived/Injured Released
8/23	T C TE WR WR T CB	William Dunkle Chaz Green Ryan McCollum Kevin Rader Tyler Snead Cody White Jesse Davis Justin Layne	Released Released Released Released Released Acquired via Trade (MIN)	T OL RB TE WR DB LB	Max Borghi Jace Sternberger Tyler Vaughns Carlins Platel Marcus Allen	Released Released Released Waived/Injured Released
8/23	T C TE WR WR T CB	William Dunkle Chaz Green Ryan McCollum Kevin Rader Tyler Snead Cody White Jesse Davis Justin Layne Malik Reed	Released Released Released Released Released Acquired via Trade (MIN) Released Acquired via Trade (DEN)	T OL RB TE WR DB LB T	Max Borghi Jace Sternberger Tyler Vaughns Carlins Platel Marcus Allen Joe Haeg	Released Released Released Waived/Injured Released Released
8/23	T C TE WR WR T CB LB	William Dunkle Chaz Green Ryan McCollum Kevin Rader Tyler Snead Cody White Jesse Davis Justin Layne Malik Reed Genard Avery	Released Released Released Released Released Acquired via Trade (MIN) Released Acquired via Trade (DEN) Released	T OL RB TE WR DB LB T	Max Borghi Jace Sternberger Tyler Vaughns Carlins Platel Marcus Allen Joe Haeg Christian Blake	Released Released Released Waived/Injured Released Released
	T C TE WR WR T CB LB LB RB	William Dunkle Chaz Green Ryan McCollum Kevin Rader Tyler Snead Cody White Jesse Davis Justin Layne Malik Reed Genard Avery Mataeo Durant	Released Released Released Released Released Acquired via Trade (MIN) Released Acquired via Trade (DEN) Released	T OL RB TE WR DB LB T	Max Borghi Jace Sternberger Tyler Vaughns Carlins Platel Marcus Allen Joe Haeg Christian Blake	Released Released Released Waived/Injured Released Released
8/22	T C TE WR WR T CB LB LB RB K T	William Dunkle Chaz Green Ryan McCollum Kevin Rader Tyler Snead Cody White Jesse Davis Justin Layne Malik Reed Genard Avery Mataeo Durant Nick Sciba	Released Released Released Released Released Acquired via Trade (MIN) Released Acquired via Trade (DEN) Released Released Released Released	T OL RB TE WR DB LB T WR QB	Max Borghi Jace Sternberger Tyler Vaughns Carlins Platel Marcus Allen Joe Haeg Christian Blake Chris Oladokun	Released Released Released Waiwed/Injured Released Released Released Released
8/22 8/18	T C TE WR WR T CB LB LB RB K T RB	William Dunkle Chaz Green Ryan McCollum Kevin Rader Tyler Snead Cody White Jesse Davis Justin Layne Malik Reed Genard Avery Mataeo Durant Nick Sciba Adrian Ealy	Released Released Released Released Released Acquired via Trade (MIN) Released Acquired via Trade (DEN) Released Released Released Released Released Signed to one-year contract	T OL RB TE WR DB LB T WR QB	Max Borghi Jace Sternberger Tyler Vaughns Carlins Platel Marcus Allen Joe Haeg Christian Blake Chris Oladokun Jordan Tucker	Released Released Released Waived Released Released Released Released Released Waived
8/22 8/18	T C TE WR WR T CB LB LB RB K T RB	William Dunkle Chaz Green Ryan McCollum Kevin Rader Tyler Snead Cody White Jesse Davis Justin Layne Malik Reed Genard Avery Mataeo Durant Nick Sciiba Adrian Ealy Max Borghi	Released Released Released Released Released Acquired via Trade (MIN) Released Acquired via Trade (DEN) Released Released Released Released Signed to one-year contract Signed to one-year contract	T OL RB TE WR DB LB T WR QB T RB	Max Borghi Jace Sternberger Tyler Vaughns Carlins Platel Marcus Allen Joe Haeg Christian Blake Chris Oladokun Jordan Tucker Master Teague	Released Released Released Waived/Injured Released Released Released Released Released Waived Waived/Injured
8/22 8/18	T C TE WR WR T CB LB LB RB K T RB C	William Dunkle Chaz Green Ryan McCollum Kevin Rader Tyler Snead Cody White Jesse Davis Justin Layne Malik Reed Genard Avery Mataeo Durant Nick Sciba Adrian Ealy Max Borghi Ryan McCollum	Released Released Released Released Released Acquired via Trade (MIN) Released Acquired via Trade (DEN) Released Released Signed to one-year contract Signed to one-year contract Claimed off waivers (DET)	T OL RB TE WR DB LB T WR QB T RB G S	Max Borghi Jace Stemberger Tyler Vaughns Carlins Platel Marcus Allen Joe Haeg Christian Blake Chris Oladokun Jordan Tucker Master Teague Nate Gilliam	Released Released Released Waived/Injured Released Released Released Waived
8/23 8/22 8/18 8/16	T C TE WR WR T CB LB LB RB K T RB C G WR	William Dunkle Chaz Green Ryan McCollum Kevin Rader Tyler Snead Cody White Jesse Davis Justin Layne Malik Reed Genard Avery Mataeo Durant Nick Sciba Adrian Ealy Max Borghi Ryan McCollum William Dunkle	Released Released Released Released Released Released Acquired via Trade (MIN) Released Acquired via Trade (DEN) Released Release	T OL RB TE WR DB LB T WR QB T RB G S	Max Borghi Jace Stemberger Tyler Vaughns Carlins Platel Marcus Allen Joe Haeg Christian Blake Chris Oladokun Jordan Tucker Master Teague Nate Gilliam Karl Joseph James Vaughters	Released Released Released Waived Released Released Released Released Released Released Waived Waived Waived Waived Placed on Reserve/Injured List Signed to one-year contract
8/22 8/18 8/16 8/15	T C TE WR WR T CB LB LB RB K T RB C G WR LB LB LB	William Dunkle Chaz Green Ryan McCollum Kevin Rader Tyler Snead Cody White Jesse Davis Justin Layne Malik Reed Genard Avery Mataeo Durant Nick Sciba Adrian Ealy Max Borghi Ryan McCollum William Dunkle Anthory Miller Tuzar Skipper	Released Released Released Released Released Released Acquired via Trade (MIN) Released Acquired via Trade (DEN) Released Release	T OL RB TE WR DB LB T WR QB T RB G S LB LB LB	Max Borghi Jace Sternberger Tyler Vaughns Carlins Platel Marcus Allen Joe Haeg Christian Blake Chris Oladokun Jordan Tucker Master Teague Nate Gilliam Karl Joseph James Vaughters Ulysees Gilbert III	Released Released Released Waiwed/Injured Released Released Released Released Waiwed Waiwed Waiwed Placed on Reserve/Injured List Signed to one-year contract Waiwed/Injured
8/22 8/18 8/16 8/15 8/11	T C TE WR WR T CB LB LB C G WR LB LB LB WR	William Dunkle Chaz Green Ryan McCollum Kevin Rader Tyler Snead Cody White Jesse Davis Justin Layne Malik Reed Genard Avery Mataeo Durant Nick Sciba Adrian Ealy Max Borghi Ryan McCollum William Dunkle Anthony Miller Tuzar Skipper Hamilicar Rashed Javon McKinley	Released Released Released Released Released Released Acquired via Trade (MIN) Released Acquired via Trade (DEN) Released Release	T OL RB TE WR DB LB T WR QB T RB G S LB LB LB WR	Max Borghi Jace Stemberger Tyler Vaughns Carlins Platet Marcus Allen Joe Haeg Christian Blake Chris Oladokun Jordan Tucker Master Teague Nate Gilliam Karl Joseph James Vaughters Ulysees Gilbert III Christian Blake	Released Released Released Waived/Injured Released Released Released Released Waived Waived Waived/Injured Waived Placed on Reserve/Injured List Signed to one-year contract Waived/Signed to one-year contract
8/22 8/18 8/16 8/15	T C TE WR WR T CB LB LB RB K T RB C G WR LB LB LB WR DE	William Dunkle Chaz Green Ryan McCollum Kevin Rader Tyler Snead Cody White Jesse Davis Justin Layne Malik Reed Genard Avery Mataeo Durant Nick Sciba Adrian Ealy Max Borghi Ryan McCollum William Dunkle Anthony Miller Luzar Skipper Hamilcar Rashed Javon McKinley Tyson Alualu	Released Released Released Released Released Released Acquired via Trade (MIN) Released Acquired via Trade (DEN) Released Released Released Released Released Released Released Signed to one-year contract Signed to one-year contract Claimed off waivers (DET) Signed to one-year contract Placed on Reserve/Injured List Waived/Injured Claimed off waivers (NYJ) Waived/Injured Activated from Active/PUP List	T OL RB TE WR DB LB T WR QB T RB G S LB LB LB	Max Borghi Jace Sternberger Tyler Vaughns Carlins Platel Marcus Allen Joe Haeg Christian Blake Chris Oladokun Jordan Tucker Master Teague Nate Gilliam Karl Joseph James Vaughters Ulysees Gilbert III	Released Released Released Waiwed/Injured Released Released Released Released Waiwed Waiwed Waiwed Placed on Reserve/Injured List Signed to one-year contract Waiwed/Injured
8/22 8/18 8/16 8/15 8/11 8/8	T C TE WR WR T CB LB LB RB K T RB C G WR LB	William Dunkle Chaz Green Ryan McCollum Kevin Rader Tyler Snead Cody White Jesse Davis Justin Layne Malik Reed Genard Avery Mataeo Durant Nick Sciba Adrian Ealy Max Borghi Ryan McCollum William Dunkle Anthony Miller Tuzar Skipper Hamilicar Rashed Javon McKinley Tyson Alualu Ron'Dell Carter	Released Released Released Released Released Released Acquired via Trade (MIN) Released Acquired via Trade (DEN) Released Release	T OL RB TE WR DB LB T WR QB T RB G S LB	Max Borghi Jace Stemberger Tyler Vaughns Carlins Platel Marcus Allen Joe Haeg Christian Blake Chris Oladokun Jordan Tucker Master Teague Nate Gilliam Karl Joseph James Vaughters Ulysees Gilbert III Christian Blake T.D. Moultry	Released Released Released Waived/Injured Released Released Released Released Waived Waived/Injured Waived Waived/Injured Signed to one-year contract Waived/Injured
8/22 8/18 8/16 8/15 8/11 8/8	T C TE WR WR T C CB LB LB RB K T RB C G WR LB LB LB CS S	William Dunkle Chaz Green Ryan McCollum Kevin Rader Tyler Snead Cody White Jesse Davis Justin Layne Malik Reed Genard Avery Mataeo Durant Nick Sciba Adrian Ealy Max Borghi Ryan McCollum William Dunkle Anthony Miller Tuzar Skipper Hamilicar Rashed Javon McKinley Tyson Alualu Ron'Dell Carter Minkah Fitzpatrick	Released Released Released Released Released Released Acquired via Trade (MIN) Released Acquired via Trade (DEN) Released Release	T OL RB TE WR DB LB T WR QB T RB G S LB LB WR LB WR	Max Borghi Jace Stemberger Tyler Vaughns Carlins Platel Marcus Allen Joe Haeg Christian Blake Chris Oladokun Jordan Tucker Master Teague Nate Gilliam Karl Joseph James Vaughters Ulysees Gilbert III Christian Blake T.D. Moultry Diontae Johnson	Released Released Released Released Waived/Injured Released Released Released Released Released Released Waived Waived/Injured Waived/Injured Waived/Injured Signed to one-year contract Waived/Injured Signed to one-year contract Waived/Injured Signed to three-year contract
8/22 8/18 8/16 8/15 8/11 8/8 8/4 8/4	T C TE WR WR T C CB LB LB RB K T RB C G WR LB LB LB RR B K RB K RB C G RB C G WR LB LB RB	William Dunkle Chaz Green Ryan McCollum Kevin Rader Tyler Snead Cody White Jesse Davis Justin Layne Malik Reed Genard Avery Mataeo Durant Nick Sciba Adrian Ealy Max Borghi Ryan McCollum William Dunkle Anthony Miller Tuzar Skipper Hamilicar Rashed Javon McKinley Tyson Alualu Ron'Dell Carter Minkah Fitzpatrick Master Teague	Released Released Released Released Released Released Acquired via Trade (MIN) Released Acquired via Trade (DEN) Released Release	T OL RB TE WR DB LB T WR QB T RB G S LB LB WR LB WR RB	Max Borghi Jace Stemberger Tyler Vaughns Carlins Platel Marcus Allen Joe Haeg Christian Blake Chris Oladokun Jordan Tucker Master Teague Nate Gilliam Karl Joseph James Vaughters Ulysees Gilbert III Christian Blake T.D. Moultry Diontae Johnson Jeremy McNichols	Released Released Released Waived/Injured Released Released Released Released Released Waived Waived/Injured Waived Waived Waived Placed on Reserve/Injured List Signed to one-year contract Waived/Injured Signed to three-year contract Placed on Reserve/Injured List
8/22 8/18 8/16 8/15 8/11 8/8 8/4 8/3 8/1	T C TE WR WR T CB LB LB C G WR LB LB LB LB LB LB LB KR T RB C C G WR LB LB WR DE LB WR DE LB S RB WR	William Dunkle Chaz Green Ryan McCollum Kevin Rader Tyler Snead Cody White Jesse Davis Justin Layne Malik Reed Genard Avery Mataeo Durant Nick Sciba Adrian Ealy Max Borghi Ryan McCollum William Dunkle Anthony Miller Tuzar Skipper Hamilicar Rashed Javon McKinley Tyson Alualu Ryson Dell Carter Minkah Fitzpatrick Master Teague Javon McKinley	Released Released Released Released Released Released Acquired via Trade (MIN) Released Acquired via Trade (DEN) Released Signed to one-year contract Signed to one-year contract Claimed off walvers (DET) Signed to one-year contract Placed on Reserve/Injured List Waived/Injured Claimed off walvers (NYJ) Waived/Injured Activated from Active/PUP List Signed to one-year contract Activated from Active/PUF List Signed to one-year contract Activated from Active/NF List Signed to one-year contract Signed to one-year contract	T OL RB TE WR DB LB T WR QB T RB G S LB LB LB WR LB	Max Borghi Jace Stemberger Tyler Vaughns Carlins Platet Marcus Allen Joe Haeg Christian Blake Chris Oladokun Jordan Tucker Master Teague Nate Gilliam Karl Joseph James Vaughters Ulysees Gilbert III Christian Blake T.D. Moultry Diontae Johnson Jeremy McNichols Tyree Johnson	Released Released Released Waived/Injured Released Released Released Released Released Released Waived Waived Waived Waived Waived Waived Waived Placed on Reserve/Injured List Signed to one-year contract Waived/Injured Signed to Reserve/Injured List Waived
8/22 8/18 8/16 8/15 8/11 8/8 8/4 8/3 8/1	T C TE WR WR T CB LB LB LB K T RB C C G WR LB LB LB S RB LB S RB WR DE LB S RB WR DE	William Dunkle Chaz Green Ryan McCollum Kevin Rader Tyler Snead Cody White Jesse Davis Justin Layne Malik Reed Genard Avery Mataeo Durant Nick Sciba Adrian Ealy Max Borghi Ryan McCollum William Dunkle Anthory Miller Tuzar Skipper Tuzar Skipper Tuzar Skipper Hamilicar Rashed Javon McKinley Tyson Alualu Ron 'Dell Carter Minkah Fitzpatrick Master Teague Javon McKinley Tyson McKinley Tyson Alualu Ron 'Dell Carter Minkah Fitzpatrick Master Teague Javon McKinley Tyson McKinley	Released Released Released Released Released Released Released Acquired via Trade (MIN) Released Acquired via Trade (DEN) Released Release	T OL RB TE WR DB LB T T RB G S LB LB WR LB WR LB S S	Max Borghi Jace Sternberger Tyler Vaughns Carlins Platel Marcus Allen Joe Haeg Christian Blake Chris Oladokun Jordan Tucker Jordan Tucker Master Teague Nate Gilliam Karl Joseph James Vaughters Ulysees Gilbert III Christian Blake T.D. Moultry Diontae Johnson Jeremy McNichols Tyree Johnson Jiren Johnson	Released Released Released Waived/Injured Released Released Released Released Released Released Released Waived Waived/Injured Waived Placed on Reserve/Injured List Signed to one-year contract Waived/Injured Signed to one-year contract Waived/Injured Signed to one-year contract Waived/Injured Signed to three-year contract Placed on Reserve/Injured List Waived/Placed on Active/NFI List
8/22 8/18 8/16 8/15 8/11 8/8 8/4 8/3 8/1 7/26	T C TE WR WR T C CB LB LB LB K T RB LB	William Dunkle Chaz Green Ryan McCollum Kevin Rader Tyler Snead Cody White Jesse Davis Justin Layne Malik Reed Genard Avery Mataeo Durant Nick Sciba Adrian Ealy Max Borghi Ryan McCollum William Dunkle Anthony Miller Tuzar Skipper Hamilcar Rashed Javon McKinley Tyson Alualu Ron'Dell Carter Minkah Fitzpatrick Master Teague Javon McKinley Tyson Alualu	Released Released Released Released Released Released Released Acquired via Trade (MIN) Released Acquired via Trade (DEN) Released Signed to one-year contract Signed to one-year contract Claimed off walvers (DET) Signed to one-year contract Placed on Reserve/Injured List Waived/Injured Claimed off walvers (NYJ) Waived/Injured Activated from Active/PUP List Signed to one-year contract Activated from Active/NFI List Signed to one-year contract	T OL RB TE WR DB LB T WR QB T RB G S LB LB LB WR LB	Max Borghi Jace Stemberger Tyler Vaughns Carlins Platet Marcus Allen Joe Haeg Christian Blake Chris Oladokun Jordan Tucker Master Teague Nate Gilliam Karl Joseph James Vaughters Ulysees Gilbert III Christian Blake T.D. Moultry Diontae Johnson Jeremy McNichols Tyree Johnson	Released Released Released Waived/Injured Released Released Released Released Released Released Waived Waived Waived Waived Waived Waived Waived Placed on Reserve/Injured List Signed to one-year contract Waived/Injured Signed to Reserve/Injured List Waived
8/22 8/18 8/16 8/15 8/11 8/8 8/4 8/3 8/1 7/26	T C TE WR WR T C B LB RB K T RB C G WR LB LB WR DE LB S RB WR DE RB DT	William Dunkle Chaz Green Ryan McCollum Kevin Rader Tyler Snead Cody White Jesse Davis Justin Layne Malik Reed Genard Avery Mataeo Durant Nick Sciba Adrian Ealy Max Borghi Ryan McCollum William Dunkle Anthony Miller Tuzar Skipper Hamilicar Rashed Javon McKinley Tyson Alualu Ron'Dell Carter Minkah Fitzpatrick Master Teague Javon McKinley Tyson Alualu Josophy McNichols Doug Costin	Released Released Released Released Released Released Acquired via Trade (MIN) Released Acquired via Trade (DEN) Released Release	T OL RB TE WR DB LB T T RB G S LB LB WR LB WR LB S S	Max Borghi Jace Sternberger Tyler Vaughns Carlins Platel Marcus Allen Joe Haeg Christian Blake Chris Oladokun Jordan Tucker Jordan Tucker Master Teague Nate Gilliam Karl Joseph James Vaughters Ulysees Gilbert III Christian Blake T.D. Moultry Diontae Johnson Jeremy McNichols Tyree Johnson Jiren Johnson	Released Released Released Waived/Injured Released Released Released Released Released Released Released Waived Waived/Injured Waived Placed on Reserve/Injured List Signed to one-year contract Waived/Injured Signed to one-year contract Waived/Injured Signed to one-year contract Waived/Injured Signed to three-year contract Placed on Reserve/Injured List Waived/Placed on Active/NFI List
8/22 8/18 8/16 8/15 8/11 8/8 8/4 8/3 8/1 7/26 7/19 6/23	T C TE WR WR T CB LB LB LB K T RB C G WR LB LB S RB WR DE LB S RB WR DE CB DT QB	William Dunkle Chaz Green Ryan McCollum Kevin Rader Tyler Snead Cody White Jesse Davis Justin Layne Malik Reed Genard Avery Mataeo Durant Nick Sciba Adrian Ealy Max Borghi Ryan McCollum William Dunkle Anthony Miller Tuzar Skipper Hamilicar Rashed Javon McKinley Tyson Alualu Ron'Dell Carter Minkah Fitzpatrick Master Teague Javon McKinley Tyson Alualu Jeremy McNichols Doug Costin Kenny Pickett	Released Released Released Released Released Released Acquired via Trade (MIN) Released Acquired via Trade (DEN) Released Release	T OL RB TE WR DB LB T T RB G S LB LB WR LB WR LB S S	Max Borghi Jace Sternberger Tyler Vaughns Carlins Platel Marcus Allen Joe Haeg Christian Blake Chris Oladokun Jordan Tucker Jordan Tucker Master Teague Nate Gilliam Karl Joseph James Vaughters Ulysees Gilbert III Christian Blake T.D. Moultry Diontae Johnson Jeremy McNichols Tyree Johnson Jiren Johnson	Released Waived/Injured Waived Waived Waived Waived Waived Signed to one-year contract Waived/injured Signed to bre-year contract Waived/injured Signed to bre-year contract Placed on Reserve/Injured List Waived/Injured Signed to three-year contract Placed on Reserve/Injured List Waived Waived/Injured Reserve/Injured List Waived Waived/Injured Reserve/Injured List Waived
8/22 8/18 8/16 8/15 8/11 8/8 8/4 8/3 8/1 7/26 7/19 6/23 6/21	T C TE WR WR T CB LB RB K T RB C G WR LB LB WR DE RB T DT B DT DD DT	William Dunkle Chaz Green Ryan McCollum Kevin Rader Tyler Snead Cody White Jesse Davis Justin Layne Malik Reed Genard Avery Mataeo Durant Nick Sciba Adrian Ealy Max Borghi Ryan McCollum William Dunkle Anthony Miller Tuzar Skipper Hamilicar Rashed Javon McKinley Tyson Alualu Ron'Dell Carter Minkah Fitzpatrick Master Teague Javon McKinley Tyson Alualu Tyson Alualu Tyson Alualu Fon'Dell Carter Minkah Fitzpatrick Master Teague Javon McKinley Tyson Alualu Tyson Pickett Larry Ogunjobi	Released Released Released Released Released Released Acquired via Trade (MIN) Released Acquired via Trade (DEN) Released Acquired via Trade (DEN) Released	T OL RB TE WR DB LB T T RB G S LB LB WR LB WR LB S S	Max Borghi Jace Sternberger Tyler Vaughns Carlins Platel Marcus Allen Joe Haeg Christian Blake Chris Oladokun Jordan Tucker Jordan Tucker Master Teague Nate Gilliam Karl Joseph James Vaughters Ulysees Gilbert III Christian Blake T.D. Moultry Diontae Johnson Jeremy McNichols Tyree Johnson Jiren Johnson	Released Waived/Injured Waived Waived Waived Waived Waived Signed to one-year contract Waived/injured Signed to bre-year contract Waived/injured Signed to bre-year contract Placed on Reserve/Injured List Waived/Injured Signed to three-year contract Placed on Reserve/Injured List Waived Waived/Injured Reserve/Injured List Waived Waived/Injured Reserve/Injured List Waived
8/22 8/18 8/16 8/15 8/11 8/8 8/4 8/3 8/17/26 7/19 6/23 6/21 6/15	T C TE WR WR T C CB LB LB RB K T RB C G WR LB LB LB WR DE LB DE C S RB DT QB DT S	William Dunkle Chaz Green Ryan McCollum Kevin Rader Tyler Snead Cody White Jesse Davis Justin Layne Malik Reed Genard Avery Mataeo Durant Nick Sciba Adrian Ealy Max Borghi Ryan McCollum William Dunkle Anthony Miller Tuzar Skipper Hamilicar Rashed Javon McKinley Tyson Alualu Ron'Dell Carter Minkah Fitzpatrick Master Teague Javon McKinley Tyson Alualu Jeremy McNichols Doug Costin Kenry Pickett Larry Ogunjobi Kenry Pickett Larry Ogunjobi Minkah Fitzpatrick Minkah Fitzpatrick	Released Released Released Released Released Released Released Acquired via Trade (MIN) Released Acquired via Trade (DEN) Released Release	T OL RB TE WR DB LB T T RB G S LB LB WR LB WR LB S S	Max Borghi Jace Sternberger Tyler Vaughns Carlins Platel Marcus Allen Joe Haeg Christian Blake Chris Oladokun Jordan Tucker Jordan Tucker Master Teague Nate Gilliam Karl Joseph James Vaughters Ulysees Gilbert III Christian Blake T.D. Moultry Diontae Johnson Jeremy McNichols Tyree Johnson Jiren Johnson	Released Waived/Injured Waived Waived Waived Waived Waived Signed to one-year contract Waived/injured Signed to bre-year contract Waived/injured Signed to bre-year contract Placed on Reserve/Injured List Waived/Injured Signed to three-year contract Placed on Reserve/Injured List Waived Waived/Injured Reserve/Injured List Waived Waived/Injured Reserve/Injured List Waived
8/22 8/18 8/16 8/15 8/11 8/8 8/4 8/3 8/17/26 6/23 6/23 6/21 6/15 6/6	T C TE WR WR T C LB LB LB RB K T RB C G WR LB LB LB RB C G WR LB LB S RB WR DE LB S RB WR DE C S RB WR DE C S RB WR DE C S S WR RB DT C S S WR	William Dunkle Chaz Green Ryan McCollum Kevin Rader Tyler Snead Cody White Jesse Davis Justin Layne Malik Reed Genard Avery Mataeo Durant Nick Sciba Adrian Ealy Max Borghi Ryan McCollum William Dunkle Anthony Miller Tuzar Skipper Hamilcar Rashed Javon McKinley Tyson Alualu Ron'Dell Carter Minkah Fitzpatrick Master Teague Jeremy McNichols Doug Costin Kenny Pickett Larry Ogunjobi Minkah Fitzpatrick Larry Ogunjobi Minkah Fitzpatrick Larry Ogunjobi Minkah Fitzpatrick Calvin Austin	Released Released Released Released Released Released Released Acquired via Trade (MIN) Released Acquired via Trade (DEN) Released Release	T OL RB TE WR DB LB T T RB G S LB LB WR LB WR LB S S	Max Borghi Jace Sternberger Tyler Vaughns Carlins Platel Marcus Allen Joe Haeg Christian Blake Chris Oladokun Jordan Tucker Jordan Tucker Master Teague Nate Gilliam Karl Joseph James Vaughters Ulysees Gilbert III Christian Blake T.D. Moultry Diontae Johnson Jeremy McNichols Tyree Johnson Jiren Johnson	Released Waived/Injured Waived Waived Waived Waived Waived Signed to one-year contract Waived/injured Signed to bre-year contract Waived/injured Signed to bre-year contract Placed on Reserve/Injured List Waived/Injured Signed to three-year contract Placed on Reserve/Injured List Waived Waived/Injured Reserve/Injured List Waived Waived/Injured Reserve/Injured List Waived
8/22 8/18 8/16 88/15 88/11 8/8 8/8 8/4 8/3 8/7/26 6/21 66/23 66/23 66/6 66/2	T C TE WR WR T CB LB LB RK T RB C G WR BLB WR DE RB T DT S RB T DT S WR LB LB WR LB LB WR LB LB RB T DT S WR LB LB LB LB RB RB LB RB RB LB RB	William Dunkle Chaz Green Ryan McCollum Kevin Rader Tyler Snead Cody White Jesse Davis Justin Layne Malik Reed Genard Avery Mataeo Durant Nick Sciba Adrian Ealy Max Borghi Ryan McCollum William Dunkle Anthory Miller Tuzar Skipper Hamilicar Rashed Javon McKinley Tyson Alualu Ron 'Dell Carter Minkah Fitzpatrick Master Teague Javon McKinley Tyson Alualu Jeremy McNichols Doug Costin Kenny Pickett Larry Ogunjobi Minkah Fitzpatrick Calvin Austin Larry Ogunjobi Minkah Fitzpatrick Calvin Austin	Released Released Released Released Released Released Acquired via Trade (MIN) Released Acquired via Trade (DEN) Released Release	T OL RB TE WR DB LB T T RB G S LB LB WR LB WR LB S S	Max Borghi Jace Sternberger Tyler Vaughns Carlins Platel Marcus Allen Joe Haeg Christian Blake Chris Oladokun Jordan Tucker Jordan Tucker Master Teague Nate Gilliam Karl Joseph James Vaughters Ulysees Gilbert III Christian Blake T.D. Moultry Diontae Johnson Jeremy McNichols Tyree Johnson Jiren Johnson	Released Waived/Injured Waived Waived Waived Waived Waived Signed to one-year contract Waived/injured Signed to bre-year contract Waived/injured Signed to bre-year contract Placed on Reserve/Injured List Waived/Injured Signed to three-year contract Placed on Reserve/Injured List Waived Waived/Injured Reserve/Injured List Waived Waived/Injured Reserve/Injured List Waived
8/22 88/18 88/16 88/15 88/11 88/8 8/4 88/3 88/1 77/26 6/23 6/21 6/15 66/2 66/2	T C TE WR WR T CB LB LB K T RB C G WR LB LB S RB WR DE RB DT QB DT S WR LB LB CB DT S WR LB LB S RB WR DE RB DT CB DT S WR LB LB DE DT S WR LB DE	William Dunkle Chaz Green Ryan McCollum Kevin Rader Tyler Snead Cody White Jesse Davis Justin Layne Malik Reed Genard Avery Mataeo Durant Nick Sciba Adrian Ealy Max Borghi Ryan McCollum William Dunkle Anthony Miller Tuzar Skipper Hamilicar Rashed Javon McKinley Tyson Alualu Ron'Dell Carter Minkah Fitzpatrick Master Teague Javon McKinley Tyson Alualu Jeremy McNichols Doug Costin Kenny Pickett Larry Ogunjobi Minkah Fitzpatrick Calvin Austin Tuzar Skipper	Released Released Released Released Released Released Released Acquired via Trade (MIN) Released Acquired via Trade (DEN) Released Release	T OL RB TE WR DB LB T T RB G S LB LB WR LB WR LB S S	Max Borghi Jace Sternberger Tyler Vaughns Carlins Platel Marcus Allen Joe Haeg Christian Blake Chris Oladokun Jordan Tucker Jordan Tucker Master Teague Nate Gilliam Karl Joseph James Vaughters Ulysees Gilbert III Christian Blake T.D. Moultry Diontae Johnson Jeremy McNichols Tyree Johnson Jiren Johnson	Released Released Released Waived/Injured Released Released Released Released Released Released Released Waived Waived/Injured Waived Placed on Reserve/Injured List Signed to one-year contract Waived/Injured Signed to one-year contract Waived/Injured Signed to one-year contract Waived/Injured Signed to three-year contract Placed on Reserve/Injured List Waived/Placed on Active/NFI List
8/22 88/18 88/16 88/15 88/15 88/15 88/8 88/4 88/3 88/1 7/19 66/23 66/26 66/2 66/2 66/1 5/31	T C TE WR WR T C B LB LB K T RB C G WR LB LB S RB WR DE LB C B C B C B C B C B C B C B C B C B	William Dunkle Chaz Green Ryan McCollum Kevin Rader Tyler Snead Cody White Jesse Davis Justin Layne Malik Reed Genard Avery Mataeo Durant Nick Sciba Adrian Ealy Max Borghi Ryan McCollum William Dunkle Anthony Miller Tuzar Skipper Hamilicar Rashed Javon McKinley Tyson Alualu Ryon Dell Carter Minkah Fitzpatrick Master Teague Javon McKinley Tyson Alualu Jeremy McNichols Doug Costin Kenny Pickett Larry Ogunjobi Minkah Fitzpatrick Calvin Austin Tuzar Skipper Stephon Tuitt Tuzar Skipper	Released Released Released Released Released Released Acquired via Trade (MIN) Released Acquired via Trade (DEN) Released Acquired via Trade (DEN) Released	T OL RB TE WR DB LB T T RB G S LB LB WR LB WR LB S S	Max Borghi Jace Sternberger Tyler Vaughns Carlins Platel Marcus Allen Joe Haeg Christian Blake Chris Oladokun Jordan Tucker Jordan Tucker Master Teague Nate Gilliam Karl Joseph James Vaughters Ulysees Gilbert III Christian Blake T.D. Moultry Diontae Johnson Jeremy McNichols Tyree Johnson Jiren Johnson	Released Released Released Waived/Injured Released Released Released Released Released Released Released Waived Waived/Injured Waived Placed on Reserve/Injured List Signed to one-year contract Waived/Injured Signed to one-year contract Waived/Injured Signed to one-year contract Waived/Injured Signed to three-year contract Placed on Reserve/Injured List Waived/Placed on Active/NFI List
8/22 88/18 88/16 88/15 88/11 88/8 88/4 88/3 88/1 6/23 66/2 66/6 66/2 5/31 5/20	T C TE WR WR T C B LB L	William Dunkle Chaz Green Ryan McCollum Kevin Rader Tyler Snead Cody White Jesse Davis Justin Layne Malik Reed Genard Avery Mataeo Durant Nick Sciba Adrian Ealy Max Borghi Ryan McCollum William Dunkle Anthony Miller Tuzar Skipper Hamilicar Rashed Javon McKinley Tyson Alualu Ron'Dell Carter Minkah Fitzpatrick Master Teague Javon McKinley Tyson Alualu Jeremy McNichols Doug Costin Kenny Pickett Larry Ogunjobi Minkah Fitzpatrick Calvin Austin Tuzar Skipper Stephon Tuitt Trevon Mason	Released Released Released Released Released Released Released Acquired via Trade (MIN) Released Acquired via Trade (DEN) Released Release	T OL RB TE WR DB LB T WR QB S S LB LB WR LB S RB	Max Borghi Jace Sternberger Tyler Vaughns Carlins Platel Marcus Allen Joe Haeg Christian Blake Chris Oladokun Jordan Tucker Master Teague Nate Gilliam Karl Joseph James Vaughters Ulysees Gilbert III Christian Blake T.D. Moultry Diontae Johnson Jeremy McNichols Tyree Johnson Minkah Fitzpatrick Trey Edmunds	Released Released Released Waived/Injured Released Released Released Released Released Waived Waived/Injured Waived Waived Placed on Reserve/Injured List Signed to one-year contract Waived/Injured Signed to one-year contract Waived/Injured Signed to one-year contract Waived/Injured Signed to three-year contract Waived/Injured List Waived Placed on Reserve/Injured List Waived Placed on Active/NFI List Released
8/22 88/18 88/16 88/15 88/11 88/8 88/4 88/3 88/1 6/23 66/2 66/6 66/2 5/31 5/20	T C TE WR WR T CB LB RB K T RB C G WR LB LB WR DE RB T QB T D C DT CD DT D DT D DT D DT D DT D D	William Dunkle Chaz Green Ryan McCollum Kevin Rader Tyler Snead Cody White Jesse Davis Justin Layne Malik Reed Genard Avery Mataeo Durant Nick Sciba Adrian Ealy Max Borghi Ryan McCollum William Dunkle Anthony Miller Tuzar Skipper Hamilicar Rashed Javon McKinley Tyson Alualu Ron'Dell Carter Minkah Fitzpatrick Master Teague Javon McKinley Tyson Alualu Tyson Skipper Larry Ögunjobi Minkah Fitzpatrick Cathir Austin Tuzar Skipper Stephon Tuitt Trevon Mason DeMarivin Lean Trevon Mason	Released Released Released Released Released Released Acquired via Trade (MIN) Released Acquired via Trade (DEN) Released Acquired via Trade (DEN) Released	T OL RB TE WR DB LB T WR QB T RB G S LB LB WR LB LB RB LB RB LB LB RB LB	Max Borghi Jace Stemberger Tyler Vaughns Carlins Platet Marcus Allen Joe Haeg Christian Blake Chris Oladokun Jordan Tucker Master Teague Nate Gilliam Karl Joseph James Vaughters Ulysees Gilbert III Christian Blake T.D. Moultry Diontae Johnson Minkah Fitzpatrick Trey Edmunds Carlins Platet	Released Released Released Waived/Injured Released Released Released Released Released Released Waived Waived Waived Waived Waived Waived Vaived Signed to one-year contract Waived/Injured Signed to one-year contract Waived/Injured Signed to three-year contract Placed on Reserve/Injured List Waived Placed on Active/NFI List Released
8/22 8/18 8/16 8/15 8/11 8/8 8/4 8/3 8/1	T C TE WR WR T C B LB L	William Dunkle Chaz Green Ryan McCollum Kevin Rader Tyler Snead Cody White Jesse Davis Justin Layne Malik Reed Genard Avery Mataeo Durant Nick Sciba Adrian Ealy Max Borghi Ryan McCollum William Dunkle Anthony Miller Tuzar Skipper Hamilicar Rashed Javon McKinley Tyson Alualu Ron'Dell Carter Minkah Fitzpatrick Master Teague Javon McKinley Tyson Alualu Jeremy McNichols Doug Costin Kenny Pickett Larry Ogunjobi Minkah Fitzpatrick Calvin Austin Tuzar Skipper Stephon Tuitt Trevon Mason	Released Released Released Released Released Released Released Acquired via Trade (MIN) Released Acquired via Trade (DEN) Released Release	T OL RB TE WR DB LB T WR QB S S LB LB WR LB S RB	Max Borghi Jace Sternberger Tyler Vaughns Carlins Platel Marcus Allen Joe Haeg Christian Blake Chris Oladokun Jordan Tucker Master Teague Nate Gilliam Karl Joseph James Vaughters Ulysees Gilbert III Christian Blake T.D. Moultry Diontae Johnson Jeremy McNichols Tyree Johnson Minkah Fitzpatrick Trey Edmunds	Released Released Released Waived/Injured Released Released Released Released Released Waived Waived/Injured Waived Waived Placed on Reserve/Injured List Signed to one-year contract Waived/Injured Signed to one-year contract Waived/Injured Signed to one-year contract Waived/Injured Signed to three-year contract Waived/Injured List Waived Placed on Reserve/Injured List Waived Placed on Active/NFI List Released

E /4 4	TE /EE	Conner Howward	Signed to four year contract	IB	Mark Dahinaan	Cidned to four year contract
5/14	OB	Connor Heyward Chris Oladokun	Signed to four-year contract Signed to four-year contract	LB	Mark Robinson	Signed to four-year contract
5/13		George Pickens	Signed to four-year contract	OL	Trent Scott	Signed to one-year contract
.,	G	Malcolm Pridgeon	Waived			, , , , , , , , , , , , , , , , , , , ,
5/10	LS	Rex Sunahara	Waived	LB	Tegray Scales	Waived
	CB	Isaiah Johnson	Waived/Injured			
5/3	S	Damontae Kazee	Signed to one-year contract	RB	Matana Donast	Agreed to town
5/1	OL DL	Jake Dixon Donovan Jeter	Agreed to terms Agreed to terms	LB	Mataeo Durant Tyree Johnson	Agreed to terms Agreed to terms
	LB	T.D. Moultry	Agreed to terms	C	Chris Owens	Agreed to terms
	CB	Chris Steele	Agreed to terms	OL	Jordan Tucker	Agreed to terms
	RB	Jaylen Warren	Agreed to terms	CB	Bryce Watts	Agreed to terms
4/30	WR	Calvin Austin	Drafted in 4th round of 2022 NFL Draft (138th overall)	TE/F	B Connor Heyward	Drafted in 6th round of 2022 NFL Draft (208th overall)
	LB	Mark Robinson	Drafted in 7th round of 2022 NFL Draft (225th overall)	QB	Chris Oladokun	Drafted in 7th round of 2022 NFL Draft (241st overall)
4/29		George Pickens	Drafted in 2nd round of 2022 NFL Draft (52nd overall)	DL	DeMarvin Leal	Drafted in 3rd round of 2022 NFL Draft (84th overall)
4/28		Kenny Pickett	Drafted in 1st round of 2022 NFL Draft (20th overall)			
4/25		Terrell Edmunds	Signed to one-year contract	LL/D	M: D II:	01: 1 (6 : (841)
4/19		Marcus Allen	Signed to one-year exclusive rights tender	WR	Miles Boykin	Claimed off waivers (BAL)
4/12 4/8	LB	J.C. Hassenauer Robert Spillane	Signed to one-year exclusive rights tender Signed to one-year restricted free agent tender			
3/31	LB	Genard Avery	Signed to one-year contract	S	Karl Joseph	Signed to one-year contract
3/25		Ahkello Witherspoon	Signed to two-year contract	-		
3/22		Montravius Adams	Signed to two-year contract			
3/21		Gunner Olszewski	Signed to two-year contract			
3/17		Mitchell Trubisky	Signed to two-year contract	G	James Daniels	Signed to three-year contract
	OL CB	Mason Cole Levi Wallace	Signed to three-year contract	LB	Joe Schobert	Released
3/16		Dwayne Haskins Jr.	Signed to two-year contract Signed to one-year restricted free agent tender	т	Zach Banner	Released
3/15		Miles Killebrew	Signed to two-year contract		Zacii balilici	Neieaseu
3/14		Chukwuma Okorafor	Signed to three-year contract	СВ	Arthur Maulet	Signed to two-year contract
1/27	LB	John Simon	Signed Reserve/Future Contract			· ·
1/26		Cameron Nizialek	Signed Reserve/Future Contract			
1/24		Anthony Miller	Signed Reserve/Future Contract	-	-	0:. 15 (5)
1/21 1/19		Chaz Green Christian Kuntz	Signed Reserve/Future Contract Signed to one-year contract	RB DB	Trey Edmunds Isaiah Johnson	Signed Reserve/Future Contract Signed Reserve/Future Contract
1/19	WR	Steven Sims Sr.	Signed Reserve/Future Contract	DD	isalah Johnson	Signed Reserve/Tuture Contract
1/18		Daniel Archibong	Signed Reserve/Future Contract	WR	Rico Bussey	Signed Reserve/Future Contract
,	DT	Khalil Davis	Signed Reserve/Future Contract	G	Nate Gilliam	Signed Reserve/Future Contract
	G	Malcolm Pridgeon	Signed Reserve/Future Contract	LB	Delontae Scott	Signed Reserve/Future Contract
	K	Sam Sloman	Signed Reserve/Future Contract	DB	Linden Stephens	Signed Reserve/Future Contract
	TE LS	Jace Sternberger	Signed Reserve/Future Contract	S WR	Donovan Stiner	Signed Reserve/Future Contract
1/15		Rex Sunahara JuJu Smith-Schuster	Signed Reserve/Future Contract Activated from Reserve/Injured List	P	Tyler Vaughns Corliss Waitman	Signed Reserve/Future Contract Released
1/14	K	Sam Sloman	Signed to Practice Squad	WR	Tyler Vaughns	Released from Practice Squad
Ú	CB	James Pierre	Placed on Reserve/COVID 19 List		,	
1/13		James Washington	Activated from the Reserve/COVID List	LB	Buddy Johnson	Placed on Practice Squad/COVID 19 List
1/10		Tyler Vaughns	Signed to Practice Squad	K	Sam Sloman	Released from Practice Squad
1/8	CB	Joe Haden	Activated from the Reserve/COVID List	WR	Diontae Johnson	Activated from the Reserve/COVID List
	WR DL	James Washington Isaiah Buggs	Placed on Reserve/COVID 19 List Released	G WR	Rashaad Coward	Elevated to the Active/Inactive Roster Released from Practice Squad
	K	Sam Sloman	Signed to Practice Squad	AAIV	Tyler Vaughns	Neicused IIVIII Fractice Squad
1/7	WR	Diontae Johnson	Activated from the Reserve/COVID List	G	Nate Gilliam	Signed to Practice Squad
	LB	Buddy Johnson	Placed on Reserve/Injured List	WR	Rico Bussey	Released from Practice Squad
	WR	Damion Willis	Released from Practice Squad			
1/6	DL	Daniel Archibong	Restored to Practice Squad	WR	Diontae Johnson	Placed on Reserve/COVID 19 List
1/5	C CB	Kendrick Green Joe Haden	Placed on Reserve/COVID 19 List Placed on Reserve/COVID 19 List	LB	Joe Schobert	Activated from the Reserve/COVID List
1/3	DL	Chris Wormley	Activated from the Reserve/COVID List	T	Zach Banner	Activated from the Reserve/COVID List
	LB	Devin Bush	Activated from the Reserve/COVID List	DB	Arthur Maulet	Activated from the Reserve/COVID List
	RB		Activated from the Reserve/COVID List			
1/4	WR	Anthony Miller	Restored to Practice Squad	WR	Steven Sims Sr.	Restored to Practice Squad
	WR	Tyler Vaughns	Restored to Practice Squad	P	Cameron Nizialek	Released from Practice Squad
	K	Sam Sloman	Released from Practice Squad	LB	Jacob Tuioti-Mariner	Terminated his own Practice Squad contract
1/3	G	Rashaad Coward	Elevated to the Active/Inactive Roster as a COVID-19 Replacement	RB	Trey Edmunds	Elevated to Active/Inactive Roster as COVID-19 Replacement
	K	Sam Sloman	Signed to Practice Squad	WR	Damion Willis	Placed on Practice Squad/COVID 19 List
	WR	Darrius Shepherd	Released from Practice Squad			
1/1	WR DL LB	Darrius Shepherd Isaiah Buggs Tegray Scales	Released from Practice Squad Activated from the Reserve/COVID List Signed from Cincinnati Practice Squad	S	Karl Joseph	Restored to the Practice Squad



REGULAR SEASON COMPARISON: DEFENSIVE - NEW ORLEANS SAINTS

				T	ACKLES									MISC	
DATE	OPP	W/L	GP/GS	TOT	SOLO	ASST	SACK	YDS.	INT	TFL	PD	QBH	TD	FF	FR
9/27/20	GB @ NO	W	Р	1	0	1	0.0	0.0	0	0	0	0	0	0	0
TOTALS		1/0	1/0	1	0	1	0.0	0.0	0	0	0	0	0	0	0

			MON	TRA	/IUS	ADA	MS S	R.'S	NFL	REGU	LAR SI	EASO	N DEI	FENS	IVE	STAT	ISTI	CS									
							TA	CKLES				l l	NTERC	EPTI	ONS			0. F	JMB				ST			MIS	C
DATE	TEAM	GP	GS	TK	S	Α	TFL	YDS	SK	YDS	QBH	NO	YDS	LG	TD	PD	FF	FR	TD	YDS	TK	S	Α	FF	FR	S	Α
2017	2018 Packers 16 1 20 11 9 1 2 1.5 3.5 0 0 0 0 0 0 1 0 0 0 0 0 0 0 0 0 0 0																										
2018	1018 Packers 16 1 20 11 9 1 2 1.5 3.5 0 0 0 0 0 0 0 1 0 0 0 0 0 0 0 0 0 0 0																										
2019	2017 Packers 7 0 2 1 1 0 0 0.0 0.0 1 0 0 0 0 0 0 0 0 0 0 0																										
2020	ATE TEAM GP GS TK S A TFL YDS SK YDS QBH NO YDS LG TD PD FF FR TD YDS TK S A FF FF S A																										
2021	ATE TEAM GP GS TK S A TFL YDS SK YDS Q8H NO YDS LG TD PD FF FR TD YDS TK S A FF FR S A 1017 Packers 7 0 2 1 1 0 0 0 0.0 0.0 1 0 0 0 0 0 0 0 0 0 0																										
							Wen	t from	New	Engla	nd to Ń	ew O	rleans														
2021	Saints	5	1	7	1	6	1							0	0	1	0	0	0	0	0	0	0	0	0	0	0
							We	nt fror	n Ne	w Orlea	ans to I	Pittsb	ourgh.														
2021	Steelers	5	3	8	6	2	1	3	0.0	0.0	3	0	0	0	0	1	0	0	0	0	0	0	0	0	0	0	0
2021	TOTAL	10	4	15	7	8	2	5	0.0	0.0	3	0	0	0	0	2	0	0	0	0	0	0	0	0	0	0	0
2022	Steelers	8	1	7	4	3	0	0	0.0	0.0	0	0	0	0	0	1	0	0	0	0	0	0	0	0	0	0	0
NFL TO	TALS	63	8	66	33	33	5	8	1.5	3.5	6	0	0	0	0	6	1	1	0	0	0	0	0	0	0	0	0

			M	DNTI	RAV	IUS	ADA	MS SI	R.'S I	NFL PO	OSTSE	ASON	I DEFI	ENSI	IE SI	IATIS	TICS										
							T.	ACKLE	S			- 1	NTERO	EPTI	ONS			0. F	UMB				ST			MIS	C
DATE	TEAM	GP	GS	TK	S	Α	TFL	YDS	SK	YDS	QBH	NO	YDS	LG	TD	PD	FF	FR	TD	YDS	TK	S	Α	FF	FR	S	Α
2019	Packers	2	0	0	0	0	0	0	0.0	0.0	1	0	0	0	0	0	0	0	0	0	0	0	0	0	0	0	0
2020	Packers	0	0	0	0	0	0	0	0.0	0.0	0	0	0	0	0	0	0	0	0	0	0	0	0	0	0	0	0
2021	Steelers	1	0	2	2	0	1	10	1.0	10.0	1	0	0	0	0	0	0	0	0	0	0	0	0	0	0	0	0
NFL TO	TALS	3	0	2	2	0	1	10	1.0	10.0	2	0	0	0	0	0	0	0	0	0	0	0	0	0	0	0	0

SINGLE-GAME HIGHS: DEFENSIVE

Forced Fumbles

Fumble Recoveries

Tackles For Loss

1 at Chicago Bears, Dec 16, 2018

2 at New York Jets, Dec 23, 2018

2 at Chicago Bears, Dec 16, 2018

1 vs. Carolina Panthers, Nov 10, 2019

Total Tackles 7 vs. Detroit Lions, Dec 30, 2018

5 at Los Angeles Chargers, Nov 03, 2019 Solo Tackles 5 at Los Angeles Chargers, Nov 03, 2019

4 vs. Detroit Lions, Dec 30, 2018

1.0 vs. Miami Dolphins, Nov 11, 2018

0.5 at Chicago Bears, Dec 16, 2018

Passes Defensed 1 vs. Baltimore Ravens, Dec 05, 2021

1 at Washington Football Team, Oct 10, 2021

SINGLE-GAME HIGHS - POSTSEASON: DEFENSIVE

Total Tackles 2 at Kansas City Chiefs, Jan 16, 2022 Sacks 1.0 at Kansas City Chiefs, Jan 16, 2022 Solo Tackles 2 at Kansas City Chiefs, Jan 16, 2022 Tackles For Loss 1 at Kansas City Chiefs, Jan 16, 2022

2022 GAME-BY-GAME REGULAR-SEASON STATISTICS (STEELERS)

																	•											
						T	ACKL	ES			ll.	ITERC	EPTI	ONS			0. F	UMB				ST			MIS	C		
DATE	OPPONENT	P/S	TK	S	Α	SK	YDS	TFL	YDS	QBH	NO	YDS	LG	TD	PD	FF	FR	TD	YDS	TK	S	Α	FF	FR	S	Α	W/L	SCORE
09/11	at Bengals	P	1	1	0	0.0	0.0	0	0	0	0	0	0	0	0	0	0	0	0	0	0	0	0	0	0	0	W	23-20+
09/18	Patriots	P	1	C	1	0.0	0.0	0	0	0	0	0	0	0	0	0	0	0	0	0	0	0	0	0	0	0	L	14-17
09/22	at Browns	P	(0	0	0.0	0.0	0	0	0	0	0	0	0	1	0	0	0	0	0	0	0	0	0	0	0	L	17-29
10/02	Jets	S	2	2	0	0.0	0.0	0	0	0	0	0	0	0	0	0	0	0	0	0	0	0	0	0	0	0	L	20-24
10/09	at Bills	P	0	0	0	0.0	0.0	0	0	0	0	0	0	0	0	0	0	0	0	0	0	0	0	0	0	0	L	3-38
10/16	Buccaneers	P	1	0	1	0.0	0.0	0	0	0	0	0	0	0	0	0	0	0	0	0	0	0	0	0	0	0	W	20-18
10/23	at Dolphins	P	2	1	1	0.0	0.0	0	0	0	0	0	0	0	0	0	0	0	0	0	0	0	0	0	0	0	L	10-16
10/30	at Eagles	P	0	0	0	0.0	0.0	0	0	0	0	0	0	0	0	0	0	0	0	0	0	0	0	0	0	0	L	13-35
2022 TC	30 at Eagles P 2 TOTALS 8-1		7	4	3	0.0	0.0	0	0	0	0	0	0	0	1	0	0	0	0	0	0	0	0	0	0	0	2-6	

+ - Overtime

Sacks

2021 GAME-BY-GAME REGULAR-SEASON STATISTICS (PATRIOTS/SAINTS/STEELERS)

						T.	ACKLI	ES			IN	ITERC	EPTI	ONS		-	0. FI	JMB				ST			MIS	C		
DATE	OPPONENT	P/S	TK	S	Α	SK	YDS	TFL	YDS	QBH	NO	YDS	LG	TD	PD	FF	FR	TD	YDS	TK	S	Α	FF	FR	S	Α	W/L	SCORE
09/12	Dolphins													T PLA													L	16-17
00/10											Wen	t from				ints.												7.06
09/19	at Panthers		١.							ام				LIVE I					ام					ام			L	7-26
09/26	at Patriots	Р	1	0	1	0.0	0.0	0	0	0	0	0	0	0	0	0	0	0	0	0	0	U	0	0	0	0	W	28-13
10/03	Giants													LIVE I	ISI.												L	21-27+
10/10	at Football Team	Р	3	1	2	0.0	0.0	1	2	0	0	0	0	0	1	0	0	0	0	0	0	0	0	0	0	0	W	33-22
10/25	at Seahawks	s	2	0	2	0.0	0.0	0	0	ol	0	0	0	0	0	0	0	0	0	0	0	0	0	0	0	o	W	13-10
10/31	Buccaneers	P	1	0	1	0.0	0.0	0	0	ol	0	0	0	0	0	0	0	0	o	0	0	0	0	ol	0	0	W	36-27
11/07	Falcons		l							- 1		ONI	NACT	TIVE L	IST				- 1					- 1			L	25-27
11/14	at Titans	Р	0	0	0	0.0	0.0	0	0	0	0	0	0	0	0	0	0	0	0	0	0	0	0	0	0	0	L	21-23
11/21	at Eagles									- 1		PRA	CTIC	E SOL	JAD				- 1					- 1			L	29-40
11/25	Bills		l									PRA	CTIC	E SOL	JAD											- 1	L	6-31
			l								Wen	t from	Sain	ts to	Stee	elers										- 1		
12/05	Ravens	S	2	1	1	0.0	0.0	0	0	0	0	0	0	0	1	0	0	0	0	0	0	0	0	0	0	0	W	20-19
12/09	at Vikings	Р	2	1	1	0.0	0.0	1	3	2	0	0	0	0	0	0	0	0	0	0	0	0	0	0	0	0	L	28-36
12/19	Titans											RESE	RVE/	COVI	D-19	1											W	19-13
12/26	at Chiefs	Р	2	2	0	0.0	0.0	0	0	1	0	0	0	0	0	0	0	0	0	0	0	0	0	0	0	0	L	10-36
01/03	Browns	S	0	0	0	0.0	0.0	0	0	0	0	0	0	0	0	0	0	0	0	0	0	0	0	0	0	0	W	26-14
01/09	at Ravens	S	2	2	0	0.0	0.0	0	0	0	0	0	0	0	0	0	0	0	0	0	0	0	0	0	0	0	W	16-13+
2021 TO	TALS	10-4	15	7	8	0.0	0.0	2	5	3	0	0	0	0	2	0	0	0	0	0	0	0	0	0	0	0	8-9	
+ - Overtin	ne		-																									

2020 GAME-BY-GAME REGULAR-SEASON STATISTICS (PACKERS)

						T.	ACKLE	S			IN	TERC	EPTI	DNS			0. F	UMB				ST			MIS	C		
DATE	OPPONENT	P/S	TK	S	Α	SK	YDS	TFL	YDS	QBH	NO	YDS	LG	TD	PD	FF	FR	TD	YDS	TK	S	Α	FF	FR	S	Α	W/L	SCORE
09/13	at Vikings										G/	ME II	NACT	IVE/	INJL	JRY											W	43-34
09/20	Lions	P	1	0	1	0.0	0.0	0	0	0	0	0	0	0	0	0	0	0	0	0	0	0	0	0	0	0	W	42-21
09/27	at Saints	P	1	0	1	0.0	0.0	0	0	0	0	0	0	0	0	0	0	0	0	0	0	0	0	0	0	0	W	37-30
10/05	Falcons	P	1	0	1	0.0	0.0	0	0	0	0	0	0	0	0	0	0	0	0	0	0	0	0	0	0	0	W	30-16
10/18	at Buccaneers	P	4	3	1	0.0	0.0	1	0	0	0	0	0	0	0	0	0	0	0	0	0	0	0	0	0	0	L	10-38
10/25	at Texans	P	1	0	1	0.0	0.0	0	0	0	0	0	0	0	0	0	0	0	0	0	0	0	0	0	0	0	W	35-20
11/01	Vikings	P	0	0	0	0.0	0.0	0	0	0	0	0	0	0	0	0	0	0	0	0	0	0	0	0	0	0	L	22-28
11/05	at 49ers	P	2	2	0	0.0	0.0	1	1	0	0	0	0	0	0	0	0	0	0	0	0	0	0	0	0	0	W	34-17
11/15	Jaguars	P	1	1	0	0.0	0.0	0	0	0	0	0	0	0	0	0	0	0	0	0	0	0	0	0	0	0	W	24-20
11/22	at Colts										G/	ME II	NACT	IVE/	INJĹ	IRY											L	31-34+
11/29	Bears		l									INJU	RED	RESE	RVE											- 1	W	41-25
12/06	Eagles		l									INJU	RED	RESE	RVE											- 1	W	30-16
12/13	at Lions		l									INJU	RED	RESE	RVE											- 1	W	31-24
12/19	Panthers		l									INJU	RED	RESE	RVE											- 1	W	24-16
12/27	Titans		l									INJU	RED	RESE	RVE											- 1	W	40-14
01/03	at Bears											INJU	RED	RESE	RVE											- 1	W	35-16
2020 TO	TALS	8-0	11	6	5	0.0	0.0	2	1	0	0	0	0	0	0	0	0	0	0	0	0	0	0	0	0	0	13-3	
+ - Overtin	ne																											

2019 GAME-BY-GAME REGULAR-SEASON STATISTICS (PACKERS)

						T.	ACKLE	ES			IN	TERC	EPTI	DNS			0. F	UMB				ST			MIS	C		
DATE	OPPONENT	P/S	TK	S	Α	SK	YDS	TFL	YDS	QBH	NO	YDS	LG	TD	PD	FF	FR	TD	YDS	TK	S	Α	FF	FR	S	Α	W/L	SCORE
09/05	at Bears	S	1	1	0	0.0	0.0	0	0	0	0	0	0	0	0	0	0	0	0	0	0	0	0	0	0	0	W	10-3
09/15	Vikings	S	1	0	1	0.0	0.0	0	0	0	0	0	0	0	0	0	0	0	0	0	0	0	0	0	0	0	W	21-16
09/22	Broncos										G/	AME II	VACT	IVE/	INJÜ	IRY											W	27-16
09/26	Eagles										G/	AME II	VACT	IVE/	INJU	IRY											L	27-34
10/06	at Cowboys	P	0	0	0	0.0	0.0	0	0	0	0	0	0	0	0	0	0	0	0	0	0	0	0	0	0	0	W	34-24
10/14	Lions	P	0	0	0	0.0	0.0	0	0	0	0	0	0	0	1	0	0	0	0	0	0	0	0	0	0	0	W	23-22
10/20	Raiders	P	2	1	1	0.0	0.0	0	0	0	0	0	0	0	0	0	0	0	0	0	0	0	0	0	0	0	W	42-24
10/27	at Chiefs	P	0	0	0	0.0	0.0	0	0	0	0	0	0	0	1	0	0	0	0	0	0	0	0	0	0	0	W	31-24
11/03	at Chargers	P	3	1	2	0.0	0.0	0	0	0	0	0	0	0	0	0	0	0	0	0	0	0	0	0	0	0	L	11-26
11/10	Panthers	P	2	1	1	0.0	0.0	0	0	0	0	0	0	0	1	0	1	0	0	0	0	0	0	0	0	0	W	24-16
11/24	at 49ers	P	1	0	1	0.0	0.0	0	0	0	0	0	0	0	0	0	0	0	0	0	0	0	0	0	0	0	L	8-37
12/01	at Giants	P	1	0	1	0.0	0.0	0	0	0	0	0	0	0	0	0	0	0	0	0	0	0	0	0	0	0	W	31-13
12/08	Redskins	P	0	0	0	0.0	0.0	0	0	0	0	0	0	0	0	0	0	0	0	0	0	0	0	0	0	0	W	20-15
12/15	Bears	P	0	0	0	0.0	0.0	0	0	0	0	0	0	0	0	0	0	0	0	0	0	0	0	0	0	0	W	21-13
12/23	at Vikings	P	0	0	0	0.0	0.0	0	0	0	0	0	0	0	0	0	0	0	0	0	0	0	0	0	0	0	W	23-10
12/29	at Lions	P	0	0	0	0.0	0.0	0	0	0	0	0	0	0	0	0	0	0	0	0	0	0	0	0	0	0	W	23-20
2019 TO	TALS	14-2	11	4	7	0.0	0.0	0	0	0	0	0	0	0	3	0	1	0	0	0	0	0	0	0	0	0	13-3	

2018 GAME-BY-GAME REGULAR-SEASON STATISTICS (PACKERS)

						T/	CKLE	S			IN	TERC	EPTI	ONS			0. F	UMB				ST			MIS	C		
DATE	OPPONENT	P/S	TK	S	Α	SK	YDS	TFL	YDS	QBH	NO	YDS	LG	TD	PD	FF	FR	TD	YDS	TK	S	Α	FF	FR	S	Α	W/L	SCORE
09/09	Bears	Р	1	1	0	0.0	0.0	0	0	0	0	0	0	0	0	0	0	0	0	0	0	0	0	0	0	0	W	24-23
09/16	Vikings	P	0	0	0	0.0	0.0	0	0	0	0	0	0	0	0	0	0	0	0	0	0	0	0	0	0	0	T	29-29
09/23	at Redskins	P	0	0	0	0.0	0.0	0	0	0	0	0	0	0	0	0	0	0	0	0	0	0	0	0	0	0	L	17-31
09/30	Bills	P	0	0	0	0.0	0.0	0	0	0	0	0	0	0	0	0	0	0	0	0	0	0	0	0	0	0	W	22-0
10/07	at Lions	P	0	0	0	0.0	0.0	0	0	0	0	0	0	0	0	0	0	0	0	0	0	0	0	0	0	0	L	23-31
10/15	49ers	P	0	0	0	0.0	0.0	0	0	0	0	0	0	0	0	0	0	0	0	0	0	0	0	0	0	0	W	33-30
10/28	at Rams	P	1	0	1	0.0	0.0	0	0	0	0	0	0	0	0	0	0	0	0	0	0	0	0	0	0	0	L	27-29
11/04	at Patriots	P	0	0	0	0.0	0.0	0	0	0	0	0	0	0	0	0	0	0	0	0	0	0	0	0	0	0	L	17-31
11/11	Dolphins	P	1	1	0	1.0	2.0	1	2	1	0	0	0	0	0	0	0	0	0	0	0	0	0	0	0	0	W	31-12
11/15	at Seahawks	P	0	0	0	0.0	0.0	0	0	0	0	0	0	0	0	0	0	0	0	0	0	0	0	0	0	0	L	24-27
11/25	at Vikings	P	3	2	1	0.0	0.0	0	0	0	0	0	0	0	0	0	0	0	0	0	0	0	0	0	0	0	L	17-24
12/02	Cardinals	P	1	1	0	0.0	0.0	0	0	0	0	0	0	0	0	0	0	0	0	0	0	0	0	0	0	0	L	17-20
12/09	Falcons	P	1	1	0	0.0	0.0	0	0	0	0	0	0	0	0	0	0	0	0	0	0	0	0	0	0	0	W	34-20
12/16	at Bears	P	3	2	1	0.5	1.5	0	0	1	0	0	0	0	0	1	0	0	0	0	0	0	0	0	0	0	L	17-24
12/23	at Jets	S	2	0	2	0.0	0.0	0	0	0	0	0	0	0	0	0	0	0	0	0	0	0	0	0	0	0	W	44-38+
12/30	Lions	Р	7	3	4	0.0	0.0	0	0	0	0	0	0	0	0	0	0	0	0	0	0	0	0	0	0	0	L	0-31
2018 TO	TALS	16-1	20	11	9	1.5	3.5	1	2	2	0	0	0	0	0	1	0	0	0	0	0	0	0	0	0	0	6-9-1	

⁺ Overtime

2017 GAME-BY-GAME REGULAR-SEASON STATISTICS (PACKERS)

						T	ACKLI	ES			II	ITERC	EPTI	ONS			0. F	UMB				ST			MIS	C		
DATE	OPPONENT	P/S	TK	S	Α	SK	YDS	TFL	YDS	QBH	NO	YDS	LG	TD	PD	FF	FR	TD	YDS	TK	S	Α	FF	FR	S	Α	W/L	SCORE
09/10	Seahawks												INAC	TIVE													W	17-9
09/17	at Falcons												INAC	TIVE													L	23-34
09/24	Bengals	P	0	0	0	0.0	0.0	0	0	0	0	0	0	0	0	0	0	0	0	0	0	0	0	0	0	0	W	27-24+
09/28	Bears												INAC	TIVE													W	35-14
10/08	at Cowboys												INAC	TIVE													W	35-31
10/15	at Vikings												INAC	TIVE													L	10-23
10/22	Saints												INAC	TIVE													L	17-26
11/06	Lions	Р	0	0	0	0.0	0.0	0	0	0	0	0	0	0	0	0	0	0	0	0	0	0	0	0	0	0	L	17-30
11/12	at Bears	Р	0	0	0	0.0	0.0	0	0	1	0	0	0	0	0	0	0	0	0	0	0	0	0	0	0	0	W	23-16
11/19	Ravens												INAC	TIVE													L	0-23
11/26	at Steelers	P	1	0	1	0.0	0.0	0	0	0	0	0	0	0	0	0	0	0	0	0	0	0	0	0	0	0	L	28-31
12/03	Buccaneers												INAC	TIVE													W	26-20+
12/10	at Browns	P	1	1	0	0.0	0.0	0	0	0	0	0	0	0	0	0	0	0	0	0	0	0	0	0	0	0	W	27-21+
12/17	at Panthers												INAC	TIVE												- 1	L	24-31
12/23	Vikings	P	0	0	0	0.0	0.0	0	0	0	0	0	0	0	0	0	0	0	0	0	0	0	0	0	0	0	L	0-16
12/31	at Lions	Р	0	0	0	0.0	0.0	0	0	0	0	0	0	0	0	0	0	0	0	0	0	0	0	0	0	0	L	11-35
2017 TO	TALS	7-0	2	1	1	0.0	0.0	0	0	1	0	0	0	0	0	0	0	0	0	0	0	0	0	0	0	0	7-9	

^{+ -} Overtime



97 MARCUS ALLEN

HEIGHT: 6-2 WEIGHT: 215 COLLEGE: Penn State BORN: August 7, 1996 BIRTHPLACE Silver Spring, MD HOW ACQUIRED: 05a 18 NFL EXPERIENCE: 4th year

MARCUS ALLEN'S NFL REGULAR SEASON DEFENSIVE STATISTICS

				_	_	_	TA	CKLES	:			II	NTERC	EPTI	ONS		_	0. F	UMB		_		ST.	_		MIS	C
DATE	TEAM	GP	GS	TK	S	Α	TFL	YDS	SK	YDS	QBH	NO	YDS	LG	TD	PD	FF	FR	TD	YDS	TK	S	Α	FF	FR	S	Α
2018	Steelers	2	0	2	1	1	0	0	0.0	0.0	0	0	0	0	0	0	0	0	0	0	0	0	0	0	0	0	0
2019	Steelers	1	0	0	0	0	0	0	0.0	0.0	0	0	0	0	0	0	0	0	0	0	0	0	0	0	0	0	0
2020	Steelers	14	2	24	14	10	2	3	0.0	0.0	2	0	0	0	0	0	0	0	0	0	6	5	1	0	0	0	0
2021	Steelers	16	1	7	3	4	0	0	0.0	0.0	0	0	0	0	0	0	0	0	0	0	6	3	3	0	0	0	0
2022	Steelers	8	0	0	0	0	0	0	0.0	0.0	0	0	0	0	0	0	0	0	0	0	4	3	1	0	0	0	0
NFL TO	TALS	41	3	33	18	15	2	3	0.0	0.0	2	0	0	0	0	0	0	0	0	0	16	11	5	0	0	0	0

MARCUS ALLEN'S NFL POSTSEASON DEFENSIVE STATISTICS

																_				_				_		_	_
							T/	ACKLE	S			- 1	NTERC	EPT	IONS			0. F	UMB				ST			MIS	SC
DATE	TEAM	GP	GS	TK	S	Α	TFL	YDS	SK	YDS	QBH	NO	YDS	LG	TD	PD	FF	FR	TD	YDS	TK	S	Α	FF	FR	S	Α
2020	Steelers	1	0	0	0	0	0	0	0.0	0.0	0	0	0	0	0	0	0	0	0	0	0	0	0	0	0	0	0
2021	Steelers	1	0	1	0	1	0	0	0.0	0.0	0	0	0	0	0	0	0	0	0	0	1	0	1	0	0	0	0
NFL TO	TALS	2	0	1	0	1	0	0	0.0	0.0	0	0	0	0	0	0	0	0	0	0	1	0	1	0	0	0	0

SINGLE-GAME HIGHS: DEFENSIVE

Total Tackles 8 at Buffalo Bills, Dec 13, 2020

7 at Cleveland Browns, Jan 03, 2021

Solo Tackles 6 at Cleveland Browns, Jan 03, 2021 5 at Buffalo Bills, Dec 13, 2020 Tackles For Loss

1 at Cleveland Browns, Jan 03, 2021

1 at Buffalo Bills, Dec 13, 2020

Special Teams Tackles 3 at Baltimore Ravens, Jan 09, 2022 2 at Philadelphia Eagles, Oct 30, 2022

...1 more at 2.

SINGLE-GAME HIGHS - POSTSEASON: DEFENSIVE

Total Tackles 1 at Kansas City Chiefs, Jan 16, 2022

Special Teams Tackles

1 at Kansas City Chiefs, Jan 16, 2022

2022 GAME-BY-GAME REGULAR-SEASON STATISTICS (STEELERS)

						T.	ACKLE	S			ll ll	ITERC	EPTI	ONS			0. F	UMB				ST			MIS	C		
DATE	OPPONENT	P/S	TK	S	Α	SK	YDS	TFL	YDS	QBH	NO	YDS	LG	TD	PD	FF	FR	TD	YDS	TK	S	Α	FF	FR	S	Α	W/L	SCORE
09/11	at Bengals	Р	0	0	0	0.0	0.0	0	0	0	0	0	0	0	0	0	0	0	0	0	0	0	0	0	0	0	W	23-20+
09/18	Patriots	P	0	0	0	0.0	0.0	0	0	0	0	0	0	0	0	0	0	0	0	1	1	0	0	0	0	0	L	14-17
09/22	at Browns	P	0	0	0	0.0	0.0	0	0	0	0	0	0	0	0	0	0	0	0	0	0	0	0	0	0	0	L	17-29
10/02	Jets	P	0	0	0	0.0	0.0	0	0	0	0	0	0	0	0	0	0	0	0	0	0	0	0	0	0	0	L	20-24
10/09	at Bills	P	0	0	0	0.0	0.0	0	0	0	0	0	0	0	0	0	0	0	0	0	0	0	0	0	0	0	L	3-38
10/16	Buccaneers	P	0	0	0	0.0	0.0	0	0	0	0	0	0	0	0	0	0	0	0	1	0	1	0	0	0	0	W	20-18
10/23	at Dolphins	P	0	0	0	0.0	0.0	0	0	0	0	0	0	0	0	0	0	0	0	0	0	0	0	0	0	0	L	10-16
10/30	at Eagles	P	0	0	0	0.0	0.0	0	0	0	0	0	0	0	0	0	0	0	0	2	2	0	0	0	0	0	L	13-35
2022 TO	TALS	8-0	0	0	0	0.0	0.0	0	0	0	0	0	0	0	0	0	0	0	0	4	3	1	0	0	0	0	2-6	

^{+ -} Overtime

2021 GAME-BY-GAME REGULAR-SEASON STATISTICS (STEELERS)

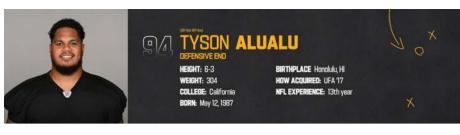
			TACKLES								ll ll	ITERC	EPTI	ONS			0. F	UMB				ST			MIS	C		
DATE	OPPONENT	P/S	TK	S	Α	SK	YDS	TFL	YDS	QBH	NO	YDS	LG	TD	PD	FF	FR	TD	YDS	TK	S	Α	FF	FR	S	Α	W/L	SCORE
09/12	at Bills	Р	0	0	0	0.0	0.0	0	0	0	0	0	0	0	0	0	0	0	0	0	0	0	0	0	0	0	W	23-16
09/19	Raiders	P	0	0	0	0.0	0.0	0	0	0	0	0	0	0	0	0	0	0	0	0	0	0	0	0	0	0	L	17-26
09/26	Bengals	P	0	0	0	0.0	0.0	0	0	0	0	0	0	0	0	0	0	0	0	0	0	0	0	0	0	0	L	10-24
10/03	at Packers	P	0	0	0	0.0	0.0	0	0	0	0	0	0	0	0	0	0	0	0	0	0	0	0	0	0	0	L	17-27
10/10	Broncos	P	0	0	0	0.0	0.0	0	0	0	0	0	0	0	0	0	0	0	0	0	0	0	0	0	0	0	W	27-19
10/17	Seahawks	P	0	0	0	0.0	0.0	0	0	0	0	0	0	0	0	0	0	0	0	0	0	0	0	0	0	0	W	23-20+
10/31	at Browns	P	0	0	0	0.0	0.0	0	0	0	0	0	0	0	0	0	0	0	0	0	0	0	0	0	0	0	W	15-10
11/08	Bears	P	0	0	0	0.0	0.0	0	0	0	0	0	0	0	0	0	0	0	0	0	0	0	0	0	0	0	W	29-27
11/14	Lions	P	0	0	0	0.0	0.0	0	0	0	0	0	0	0	0	0	0	0	0	- 1	1	0	0	0	0	0	T	16-16
11/21	at Chargers	P	0	0	0	0.0	0.0	0	0	0	0	0	0	0	0	0	0	0	0	- 1	1	0	0	0	0	0	L	37-41
11/28	at Bengals	P	0	0	0	0.0	0.0	0	0	0	0	0	0	0	0	0	0	0	0	0	0	0	0	0	0	0	L	10-41
12/05	Ravens	P	0	0	0	0.0	0.0	0	0	0	0	0	0	0	0	0	0	0	0	0	0	0	0	0	0	0	W	20-19
12/09	at Vikings	P	1	0	1	0.0	0.0	0	0	0	0	0	0	0	0	0	0	0	0	0	0	0	0	0	0	0	L	28-36
12/19	Titans	P	1	1	0	0.0	0.0	0	0	0	0	0	0	0	0	0	0	0	0	0	0	0	0	0	0	0	W	19-13
12/26	at Chiefs											RESE	RVE/	COVI	ID-19	9											L	10-36
01/03	Browns	S	4	2	2	0.0	0.0	0	0	0	0	0	0	0	0	0	0	0	0	1	0	1	0	0	0	0	W	26-14
01/09	at Ravens	Р	1	0	1	0.0	0.0	0	0	0	0	0	0	0	0	0	0	0	0	3	1	2	0	0	0	0	W	16-13+
2021 TO	TALS	16-1	7	3	4	0.0	0.0	0	0	0	0	0	0	0	0	0	0	0	0	6	3	3	0	0	0	0	9-7-1	

2021 GAME-BY-GAME POSTSEASON STATISTICS (STEELERS)

						T	ACKL	S			ll ll	NTERC	EPT	ONS			0. F	UMB				ST			MIS	C		
DATE	OPPONENT	P/S	TK	S	Α	SK	YDS	TFL	YDS	QBH	NO	YDS	LG	TD	PD	FF	FR	TD	YDS	TK	S	Α	FF	FR	S	Α	W/L	SCORE
01/16	at Chiefs	P	1	0	1	0.0	0.0	0	0	0	0	0	0	0	0	0	0	0	0	1	0	1	0	0	0	0	L	21-42
2021 TC	TALS	1-0	1	0	1	0.0	0.0	0	0	0	0	0	0	0	0	0	0	0	0	1	0	1	0	0	0	0	0-1	

2020 GAME-BY-GAME POSTSEASON STATISTICS (STEELERS)

						T.	ACKL	S			ll ll	ITERC	EPT	ONS			0. F	UMB				ST			MISC	;		
DATE	OPPONENT	P/S	TK	S	Α	SK	YDS	TFL	YDS	QBH	NO	YDS	LG	TD	PD	FF	FR	TD	YDS	TK	S	Α	FF	FR	S	Α	W/L	SCORE
01/10	Browns	P	0	0	0	0.0	0.0	0	0	0	0	0	0	0	0	0	0	0	0	0	0	0	0	0	0	0	L	37-48
2020 TC	TALS	1-0	0	0	0	0.0	0.0	0	0	0	0	0	0	0	0	0	0	0	0	0	0	0	0	0	0	0	0-1	



REGULAR SEASON COMPARISON: DEFENSIVE - NEW ORLEANS SAINTS

			Т	ACKLES									MISC	
DATE OPP	W/L	GP/GS	TOT	SOLO	ASST	SACK	YDS.	INT	TFL	PD	QBH	TD	FF	FR
10/2/11 JAX vs. NO	L	S	2	2	0	0.0	0.0	0	0	0	0	0	0	0
12/27/15 JAX @ NO	L	S	2	2	0	0.0	0.0	0	1	0	3	0	0	0
12/23/18 PIT @ NO	L	P	1	1	0	0.0	0.0	0	0	0	0	0	0	0
TOTALS	0/3	3/2	5	5	0	0.0	0.0	0	1	0	3	0	0	0

				TYSO	N AL	UALU	'S N	FL RE	GULAI	R SEAS	ON DI	FEN	SIVE	STAT	ISTI	CS										
							TA	CKLES				IN	TERC	EPTI	ONS			0. F	UMB			ST			MIS	C
DATE	TEAM	GP	GS	TK	S	Α	TFL	YDS	SK	YDS	QBH	NO	YDS	LG	TD	PD	FF	FR	TD	YDS	TK S	Α	FF	FR	S	Α
2010	Jaguars	16	16	38	29	9	7	0	3.5	24.5	9	0	0	0	0	1	0	0	0	0	0 0	0	0	0	0	0
2011	Jaguars	16	16	40	21	19	3	0	2.5	8.5	8	0	0	0	0	1	1	1	0	7	0 0	0	0	0	0	0
2012	Jaguars	16	16	45	34	11	3	0	3.5	21.5	4	0	0	0	0	1	0	1	0	0	0 0	0	0	0	0	0
2013	Jaguars	16	16	42	33	9	3	12	1.5	12.5	9	0	0	0	0	1	0	0	0	0	0 0	0	0	0	0	0
2014	Jaguars	16	0	30	13	17	2	3	2.0	3.0	5	0	0	0	0	0	0	0	0	0	0 0	0	0	0	0	0
2015	Jaguars	16	13	26	18	8	6	27	2.0	17.0	10	0	0	0	0	2	0	1	0	0	0 0	0	0	0	0	0
2016	Jaguars	14	10	36	28	8	6	31	2.5	14.0	6	0	0	0	0	0	1	0	0	0	1 1	0	0	0	0	0
2017	Steelers	16	5	39	25	14	6	27	4.0	27.0	6	0	0	0	0	1	0	0	0	0	0 0	0	0	0	0	0
2018	Steelers	15	2	22	12	10	1	1	0.0	0.0	1	0	0	0	0	0	0	0	0	0	0 0	0	0	0	0	0
2019	Steelers	16	5	41	21	20	4	15	1.0	8.0	3	0	0	0	0	2	1	0	0	0	0 0	0	0	0	0	0
2020	Steelers	15	10	38	17	21	4	16	2.0	18.0	5	0	0	0	0	5	1	0	0	0	0 0	0	0	0	0	0
2021	Steelers	2	2	5	2	3	0	0	0.0	0.0	1	0	0	0	0	0	0	0	0	0	0 0	0	0	0	0	0
2022	Steelers	8	2	8	4	4	0	0	0.0	0.0	1	0	0	0	0	0	0	0	0	0	0 0	0	0	0	0	0
NFL TO	TALS	182	113	410	257	153	45	132	24.5	154.0	68	0	0	0	0	14	4	3	0	7	1 1	0	0	0	0	0

				Ī	YSO	N	ALUAI	U'S N	IFL P	OSTSE	ASON	DEF	ENSIV	E ST	ATIS	TICS											
	TACKLES INTERCEPTIONS OFFUMB ST TACKLES INTERCEPTIONS OFFUMB ST DATE TEAM GP GS TK S A TFL YOS SK YOS OBH NO YOS LG TO PO FF FR TO YOS TK S A FF FR															MIS	SC										
DATE	TEAM	GP	GS	TK	S	Α	TFL	YDS	SK	YDS	QBH	NO	YDS	LG	TD	PD	FF	FR	TD	YDS	TK	S	Α	FF	FR	S	A
2017	Steelers	1	0	1	1	0	0	0	0.0	0.0	0	0	0	0	0	0	0	0	0	0	0	0	0	0	0	0	0
2020	Steelers	1	1	3	2	1	0	0	0.0	0.0	0	0	0	0	0	0	0	0	0	0	0	0	0	0	0	0	0
2021	Steelers	0	0	0	0	0	0	0	0.0	0.0	0	0	0	0	0	0	0	0	0	0	0	0	0	0	0	0	0
NFL TO	TALS	2	1	4	3	1	0	0	0.0	0.0	0	0	0	0	0	0	0	0	0	0	0	0	0	0	0	0	0

SINGLE-GAME HIGHS: DEFENSIVE

Total Tackles	8 vs. Cleveland Browns, Dec 31, 2017 7 at Jacksonville Jaguars, Nov 18, 2018 1 more at 7.	Fumble Recoveries	1 at Baltimore Ravens, Nov 15, 2015 1 at Miami Dolphins, Dec 16, 2012 1 more at 1.
Solo Tackles	6 vs. Cleveland Browns, Dec 31, 2017 6 vs. San Diego Chargers, Oct 20, 2013 1 more at 6.	Tackles For Loss	4 vs. Cleveland Browns, Dec 31, 2017 2 at New York Giants, Sep 14, 2020 3 more at 2.
Sacks	2.0 vs. Cleveland Browns, Dec 31, 2017 1.0 at Buffalo Bills, Dec 13, 2020 19 more at 1.0.	Special Teams Tackles Longest Opponent's Fumble Return	1 vs. Baltimore Ravens, Sep 25, 2016 7 at Indianapolis Colts, Nov 13, 2011
Passes Defensed	1 at Cleveland Browns, Jan 03, 2021 1 at Jacksonville Jaguars, Nov 22, 2020 12 more at 1.		
Forced Fumbles	1 at Buffalo Bills, Dec 13, 2020 1 vs. Buffalo Bills, Dec 15, 2019 2 more at 1.		

SINGLE-GAME HIGHS - POSTSEASON: DEFENSIVE

Total Tackles 3 vs. Cleveland Browns, Jan 10, 2021 Solo Tackles 2 vs. Cleveland Browns, Jan 10, 2021 1 vs. Jacksonville Jaguars, Jan 14, 2018 1 vs. Jacksonville Jaguars, Jan 14, 2018

Receiving Yards

SINGLE-GAME HIGHS: RUSHING/RECEIVING

Special Teams Tackles

Rush Attempts 1 vs. Buffalo Bills, Oct 25, 2015
Receptions 1 at Tennessee Titans, Dec 06, 2015

1 vs. Miami Dolphins, Sep 20, 2015 16 at Tennessee Titans, Dec 06, 2015 3 vs. Miami Dolphins, Sep 20, 2015

Longest Receptions 16 at Tennessee Titans, Dec 06, 2015 3 vs. Mlami Dolphins, Sep 20, 2015 16 at Tennessee Titans, Dec 06, 2015 12 at Baltimore Ravens, Dec 14, 2014 Kickoff Returns 1 at Baltimore Ravens, Dec 14, 2014
Kickoff Return Yards 12 at Baltimore Ravens, Dec 14, 2014
Longest Kickoff Return 12 at Baltimore Ravens, Dec 14, 2014

1 vs. Baltimore Ravens, Sep 25, 2016

2022 GAME-BY-GAME REGULAR-SEASON STATISTICS (STEELERS)

						T	ACKLE	ES			ll ll	ITERC	EPTI	ONS			0. F	UMB				ST			MIS	C		
DATE	OPPONENT	P/S	TK	S	Α	SK	YDS	TFL	YDS	QBH	NO	YDS	LG	TD	PD	FF	FR	TD	YDS	TK	S	Α	FF	FR	S	Α	W/L	SCORE
09/11	at Bengals	Р	1	0	1	0.0	0.0	0	0	0	0	0	0	0	0	0	0	0	0	0	0	0	0	0	0	0	W	23-20+
09/18	Patriots	S	2	0	2	0.0	0.0	0	0	1	0	0	0	0	0	0	0	0	0	0	0	0	0	0	0	0	L	14-17
09/22	at Browns	S	3	3	0	0.0	0.0	0	0	0	0	0	0	0	0	0	0	0	0	0	0	0	0	0	0	0	L	17-29
10/02	Jets	P	0	0	0	0.0	0.0	0	0	0	0	0	0	0	0	0	0	0	0	0	0	0	0	0	0	0	L	20-24
10/09	at Bills	P	0	0	0	0.0	0.0	0	0	0	0	0	0	0	0	0	0	0	0	0	0	0	0	0	0	0	L	3-38
10/16	Buccaneers	P	1	1	0	0.0	0.0	0	0	0	0	0	0	0	0	0	0	0	0	0	0	0	0	0	0	0	W	20-18
10/23	at Dolphins	P	1	0	1	0.0	0.0	0	0	0	0	0	0	0	0	0	0	0	0	0	0	0	0	0	0	0	L	10-16
10/30	at Eagles	Р	0	0	0	0.0	0.0	0	0	0	0	0	0	0	0	0	0	0	0	0	0	0	0	0	0	0	L	13-35
2022 TO	TALS	8-2	8	4	4	0.0	0.0	0	0	1	0	0	0	0	0	0	0	0	0	0	0	0	0	0	0	0	2-6	

2021 GAME-BY-GAME REGULAR-SEASON STATISTICS (STEELERS)

						Ţ	ACKLE	S			- 1	ITERC	EPTIO	NS		0. F	UMB				ST			MIS	C		
DATE	OPPONENT	P/S	TK	S	Α	SK	YDS	TFL	YDS	QBH	NO	YDS	LG 1	D PD	FF	FR	TD	YDS	TK	S	Α	FF	FR	S	Α	W/L	SCORE
09/12	at Bills	S	5	2	3	0.0	0.0	0	0	1	0	0	0	0 0	0	0	0	0	0	0	0	0	0	0	0	W	23-16
09/19	Raiders											INJU	IRED R	ESERVE												L	17-26
09/26	Bengals											INJU	IRED R	ESERVE												L	10-24
10/03	at Packers											INJU	IRED R	ESERVE												L	17-27
10/10	Broncos											INJU	IRED R	ESERVE												W	27-19
10/17	Seahawks											INJU	IRED R	ESERVE												W	23-20+
10/31	at Browns											INJU	IRED R	ESERVE												W	15-10
11/08	Bears											INJU	IRED R	ESERVE												W	29-27
11/14	Lions											INJU	IRED R	ESERVE												T	16-16
11/21	at Chargers											INJU	IRED R	ESERVE												L	37-41
11/28	at Bengals											INJU	IRED R	ESERVE												L	10-41
12/05	Ravens											INJU	IRED R	ESERVE												W	20-19
12/09	at Vikings											INJU	IRED R	ESERVE												L	28-36
12/19	Titans											INJU	IRED R	ESERVE												W	19-13
12/26	at Chiefs											INJU	IRED R	ESERVE												L	10-36
01/03	Browns											INJU	IRED R	ESERVE												W	26-14
01/09	at Ravens											INJU	IRED R	ESERVE											- 1	W	16-13+
2021 TO	OTALS	1-1	5	2	3	0.0	0.0	0	0	1	0	0	0	0 0	0	0	0	0	0	0	0	0	0	0	0	9-7-1	

^{+ -} Overtime

2020 GAME-BY-GAME REGULAR-SEASON STATISTICS (STEELERS)

						T/	CKLES	3			- IN	ITERC	EPTI	ONS			0. Fl	JMB				ST			MIS	C		
DATE	OPPONENT	P/S	TK	S	Α	SK	YDS	TFL	YDS	QBH	NO	YDS	LG	TD	PD	FF	FR	TD	YDS	TK	S	Α	FF	FR	S	Α	W/L	SCORE
09/14	at Giants	S	4	3	1	0.0	0.0	2	4	1	0	0	0	0	0	0	0	0	0	0	0	0	0	0	0	0	W	26-16
09/20	Broncos	P	5	3	2	1.0	10.0	1	10	2	0	0	0	0	1	0	0	0	0	0	0	0	0	0	0	0	W	26-21
09/27	Texans	Р	1	- 1	0	0.0	0.0	0	0	0	0	0	0	0	1	0	0	0	0	0	0	0	0	0	0	0	W	28-21
10/11	Eagles	S	2	0	2	0.0	0.0	0	0	0	0	0	0	0	0	0	0	0	0	0	0	0	0	0	0	0	W	38-29
10/18	Browns	S	2	1	1	0.0	0.0	0	0	0	0	0	0	0	1	0	0	0	0	0	0	0	0	0	0	0	W	38-7
10/25	at Titans	S	2	1	1	0.0	0.0	0	0	0	0	0	0	0	0	0	0	0	0	0	0	0	0	0	0	0	W	27-24
11/01	at Ravens	S	0	0	0	0.0	0.0	0	0	0	0	0	0	0	0	0	0	0	0	0	0	0	0	0	0	0	W	28-24
11/08	at Cowboys											ON IN	ACTI	IVE LI	ST												W	24-19
11/15	Bengals	Р	3	- 1	2	0.0	0.0	0	0	0	0	0	0	0	0	0	0	0	0	0	0	0	0	0	0	0	W	36-10
11/22	at Jaguars	S	0	0	0	0.0	0.0	0	0	0	0	0	0	0	1	0	0	0	0	0	0	0	0	0	0	0	W	27-3
12/02	Ravens	S	1	1	0	0.0	0.0	0	0	1	0	0	0	0	0	0	0	0	0	0	0	0	0	0	0	0	W	19-14
12/07	Football Team	Р	4	0	4	0.0	0.0	0	0	0	0	0	0	0	0	0	0	0	0	0	0	0	0	0	0	0	L	17-23
12/13	at Bills	Р	4	2	2	1.0	8.0	0	0	1	0	0	0	0	0	1	0	0	0	0	0	0	0	0	0	0	L	15-26
12/21	at Bengals	S	5	2	3	0.0	0.0	0	0	0	0	0	0	0	0	0	0	0	0	0	0	0	0	0	0	0	L	17-27
12/27	Colts	S	3	2	1	0.0	0.0	1	2	0	0	0	0	0	0	0	0	0	0	0	0	0	0	0	0	0	W	28-24
01/03	at Browns	S	2	0	2	0.0	0.0	0	0	0	0	0	0	0	1	0	0	0	0	0	0	0	0	0	0	0	L	22-24
2020 TO	TALS	15-10	38	17	21	2 0	18 0	4	16	5	Ο	0	Ω	n	5	1	n	0	0	Ω	n	n	n	0	n	n	12-4	

2019 GAME-BY-GAME REGULAR-SEASON STATISTICS (STEELERS)

						TA	CKLE	\$			IN	ITERC	EPTI	ONS			0. F	UMB				ST			MIS	C		
DATE	OPPONENT	P/S	TK	S	Α	SK	YDS	TFL	YDS	QBH	NO	YDS	LG	TD	PD	FF	FR	TD	YDS	TK	S	Α	FF	FR	S	Α	W/L	SCORE
09/08	at Patriots	Р	3	2	1	0.0	0.0	0	0	0	0	0	0	0	0	0	0	0	0	0	0	0	0	0	0	0	L	3-33
09/15	Seahawks	P	2	2	0	0.0	0.0	0	0	0	0	0	0	0	0	0	0	0	0	0	0	0	0	0	0	0	L	26-28
09/22	at 49ers	P	2	1	1	0.0	0.0	0	0	0	0	0	0	0	0	0	0	0	0	0	0	0	0	0	0	0	L	20-24
09/30	Bengals	P	1	1	0	1.0	8.0	1	8	1	0	0	0	0	0	0	0	0	0	0	0	0	0	0	0	0	W	27-3
10/06	Ravens	P	1	0	1	0.0	0.0	0	0	0	0	0	0	0	0	0	0	0	0	0	0	0	0	0	0	0	L	23-26+
10/13	at Chargers	Р	3	1	2	0.0	0.0	0	0	0	0	0	0	0	1	0	0	0	0	0	0	0	0	0	0	0	W	24-17
10/28	Dolphins	S	2	1	1	0.0	0.0	0	0	1	0	0	0	0	0	0	0	0	0	0	0	0	0	0	0	0	W	27-14
11/03	Colts	P	1	1	0	0.0	0.0	0	0	0	0	0	0	0	0	0	0	0	0	0	0	0	0	0	0	0	W	26-24
11/10	Rams	P	4	1	3	0.0	0.0	0	0	0	0	0	0	0	0	0	0	0	0	0	0	0	0	0	0	0	W	17-12
11/14	at Browns	S	4	2	2	0.0	0.0	2	4	0	0	0	0	0	0	0	0	0	0	0	0	0	0	0	0	0	L	7-21
11/24	at Bengals	P	0	0	0	0.0	0.0	0	0	0	0	0	0	0	0	0	0	0	0	0	0	0	0	0	0	0	W	16-10
12/01	Browns	S	4	2	2	0.0	0.0	0	0	0	0	0	0	0	0	0	0	0	0	0	0	0	0	0	0	0	W	20-13
12/08	at Cardinals	S	1	1	0	0.0	0.0	0	0	1	0	0	0	0	0	0	0	0	0	0	0	0	0	0	0	0	W	23-17
12/15	Bills	S	4	2	2	0.0	0.0	0	0	0	0	0	0	0	1	1	0	0	0	0	0	0	0	0	0	0	L	10-17
12/22	at Jets	P	5	1	4	0.0	0.0	1	3	0	0	0	0	0	0	0	0	0	0	0	0	0	0	0	0	0	L	10-16
12/29	at Ravens	Р	4	3	1	0.0	0.0	0	0	0	0	0	0	0	0	0	0	0	0	0	0	0	0	0	0	0	L	10-28
2019 TO	TALS	16-5	41	21	20	1.0	8.0	4	15	3	0	0	0	0	2	1	0	0	0	0	0	0	0	0	0	0	8-8	

^{+ -} Overtime

2018 GAME-BY-GAME REGULAR-SEASON STATISTICS (STEELERS)

																	•		•									
						TA	CKLE	S			- 11	ITERC	EPTI	ONS			0. F	UMB				ST			MIS	C		
DATE	OPPONENT	P/S	TK	S	Α	SK	YDS	TFL	YDS	QBH	NO	YDS	LG	TD	PD	FF	FR	TD	YDS	TK	S	Α	FF	FR	S	Α	W/L	SCORE
09/09	at Browns	Р	1	0	1	0.0	0.0	0	0	0	0	0	0	0	0	0	0	0	0	0	0	0	0	0	0	0	T	21-21
09/16	Chiefs											- 11	NAC1	IVE													L	37-42
09/24	at Buccaneers	P	2	1	1	0.0	0.0	0	0	0	0	0	0	0	0	0	0	0	0	0	0	0	0	0	0	0	W	30-27
09/30	Ravens	P	1	0	1	0.0	0.0	0	0	0	0	0	0	0	0	0	0	0	0	0	0	0	0	0	0	0	L	14-26
10/07	Falcons	Р	0	0	0	0.0	0.0	0	0	0	0	0	0	0	0	0	0	0	0	0	0	0	0	0	0	0	W	41-17
10/14	at Bengals	Р	1	0	1	0.0	0.0	0	0	0	0	0	0	0	0	0	0	0	0	0	0	0	0	0	0	0	W	28-21
10/28	Browns	Р	1	1	0	0.0	0.0	1	1	0	0	0	0	0	0	0	0	0	0	0	0	0	0	0	0	0	W	33-18
11/04	at Ravens	Р	0	0	0	0.0	0.0	0	0	0	0	0	0	0	0	0	0	0	0	0	0	0	0	0	0	0	W	23-16
11/08	Panthers	Р	1	1	0	0.0	0.0	0	0	0	0	0	0	0	0	0	0	0	0	0	0	0	0	0	0	0	W	52-21
11/18	at Jaguars	S	7	5	2	0.0	0.0	0	0	0	0	0	0	0	0	0	0	0	0	0	0	0	0	0	0	0	W	20-16
11/25	at Broncos	S	2	1	1	0.0	0.0	0	0	0	0	0	0	0	0	0	0	0	0	0	0	0	0	0	0	0	L	17-24
12/02	Chargers	Р	0	0	0	0.0	0.0	0	0	0	0	0	0	0	0	0	0	0	0	0	0	0	0	0	0	0	L	30-33
12/09	at Raiders	Р	1	1	0	0.0	0.0	0	0	1	0	0	0	0	0	0	0	0	0	0	0	0	0	0	0	0	L	21-24
12/16	Patriots	Р	2	1	1	0.0	0.0	0	0	0	0	0	0	0	0	0	0	0	0	0	0	0	0	0	0	0	W	17-10
12/23	at Saints	Р	1	1	0	0.0	0.0	0	0	0	0	0	0	0	0	0	0	0	0	0	0	0	0	0	0	0	L	28-31
12/30	Bengals	Р	2	0	2	0.0	0.0	0	0	0	0	0	0	0	0	0	0	0	0	0	0	0	0	0	0	0	W	16-13
2018 TC	TALS	15-2	22	12	10	0.0	0.0	1	1	1	0	0	0	0	0	0	0	0	0	0	0	0	0	0	0	0	9-6-1	

2017 GAME-BY-GAME REGULAR-SEASON STATISTICS (STEELERS)

						T/	CKLES	3			IN	TERC	EPTI	ONS			0. F	JMB				ST			MIS	C		
DATE	OPPONENT	P/S	TK	S	Α	SK	YDS	TFL	YDS	QBH	NO	YDS	LG	TD	PD	FF	FR	TD	YDS	TK	S	Α	FF	FR	S	Α	W/L	SCORE
09/10	at Browns	Р	5	2	3	0.0	0.0	0	0	0	0	0	0	0	0	0	0	0	0	0	0	0	0	0	0	0	W	21-18
09/17	Vikings	S	3	1	2	0.0	0.0	0	0	1	0	0	0	0	0	0	0	0	0	0	0	0	0	0	0	0	W	26-9
09/24	at Bears	S	3	2	1	0.0	0.0	0	0	0	0	0	0	0	0	0	0	0	0	0	0	0	0	0	0	0	L	17-23+
10/01	at Ravens	Р	1	- 1	0	0.0	0.0	0	0	0	0	0	0	0	0	0	0	0	0	0	0	0	0	0	0	0	W	26-9
10/08	Jaguars	Р	4	2	2	0.0	0.0	0	0	0	0	0	0	0	0	0	0	0	0	0	0	0	0	0	0	0	L	9-30
10/15	at Chiefs	Р	0	0	0	0.0	0.0	0	0	0	0	0	0	0	0	0	0	0	0	0	0	0	0	0	0	0	W	19-13
10/22	Bengals	S	4	4	0	1.0	11.0	1	11	1	0	0	0	0	0	0	0	0	0	0	0	0	0	0	0	0	W	29-14
10/29	at Lions	S	3	2	1	1.0	1.0	1	1	1	0	0	0	0	1	0	0	0	0	0	0	0	0	0	0	0	W	20-15
11/12	at Colts	P	1	0	1	0.0	0.0	0	0	0	0	0	0	0	0	0	0	0	0	0	0	0	0	0	0	0	W	20-17
11/16	Titans	Р	0	0	0	0.0	0.0	0	0	0	0	0	0	0	0	0	0	0	0	0	0	0	0	0	0	0	W	40-17
11/26	Packers	Р	1	0	1	0.0	0.0	0	0	0	0	0	0	0	0	0	0	0	0	0	0	0	0	0	0	0	W	31-28
12/04	at Bengals	Р	0	0	0	0.0	0.0	0	0	0	0	0	0	0	0	0	0	0	0	0	0	0	0	0	0	0	W	23-20
12/10	Ravens	P	2	2	0	0.0	0.0	0	0	0	0	0	0	0	0	0	0	0	0	0	0	0	0	0	0	0	W	39-38
12/17	Patriots	Р	2	2	0	0.0	0.0	0	0	1	0	0	0	0	0	0	0	0	0	0	0	0	0	0	0	0	L	24-27
12/25	at Texans	Р	2	1	1	0.0	0.0	0	0	0	0	0	0	0	0	0	0	0	0	0	0	0	0	0	0	0	W	34-6
12/31	Browns	S	8	6	2	2.0	15.0	4	15	2	0	0	0	0	0	0	0	0	0	0	0	0	0	0	0	0	W	28-24
2017 TO	DTALS	16-5	39	25	14	4.0	27.0	6	27	6	0	0	0	0	1	0	0	0	0	0	0	0	0	0	0	0	13-3	
+ - Overtin	me																											

^{+ -} Overtime

2016 GAME-BY-GAME REGULAR-SEASON STATISTICS (JAGUARS)

						TA	ACKLE	S			IN	TERC	EPTI	ONS			0. Fl	JMB				ST			MIS	0		
DATE	OPPONENT	P/S	TK	S	Α	SK	YDS	TFL	YDS	QBH	NO	YDS	LG	TD	PD	FF	FR	TD	YDS	TK	S	Α	FF	FR	S	Α	W/L	SCORE
09/11	Packers											- 11	NACT	IVE													L	23-27
09/18	at Chargers											- 11	NACT	IVE													L	14-38
09/25	Ravens	S	2	1	1	0.0	0.0	0	0	0	0	0	0	0	0	0	0	0	0	1	1	0	0	0	0	0	L	17-19
10/02	Colts	S	2	1	1	1.0	8.0	1	8	1	0	0	0	0	0	0	0	0	0	0	0	0	0	0	0	0	W	30-27
10/16	at Bears	P	2	2	0	0.0	0.0	0	0	1	0	0	0	0	0	0	0	0	0	0	0	0	0	0	0	0	W	17-16
10/23	Raiders	P	2	2	0	0.0	0.0	0	0	0	0	0	0	0	0	0	0	0	0	0	0	0	0	0	0	0	L	16-33
10/27	at Titans	S	3	1	2	0.0	0.0	1	12	0	0	0	0	0	0	0	0	0	0	0	0	0	0	0	0	0	L	22-36
11/06	at Chiefs	S	1	1	0	0.0	0.0	1	1	0	0	0	0	0	0	0	0	0	0	0	0	0	0	0	0	0	L	14-19
11/13	Texans	P	4	4	0	0.0	0.0	0	0	0	0	0	0	0	0	0	0	0	0	0	0	0	0	0	0	0	L	21-24
11/20	at Lions	P	2	1	1	1.0	6.0	1	6	1	0	0	0	0	0	0	0	0	0	0	0	0	0	0	0	0	L	19-26
11/27	at Bills	S	5	4	1	0.5	0.0	1	2	1	0	0	0	0	0	0	0	0	0	0	0	0	0	0	0	0	L	21-28
12/04	Broncos	S	3	3	0	0.0	0.0	1	2	0	0	0	0	0	0	0	0	0	0	0	0	0	0	0	0	0	L	10-20
12/11	Vikings	S	3	3	0	0.0	0.0	0	0	0	0	0	0	0	0	0	0	0	0	0	0	0	0	0	0	0	L	16-25
12/18	at Texans	S	4	3	1	0.0	0.0	0	0	1	0	0	0	0	0	1	0	0	0	0	0	0	0	0	0	0	L	20-21
12/24	Titans	S	2	1	1	0.0	0.0	0	0	0	0	0	0	0	0	0	0	0	0	0	0	0	0	0	0	0	W	38-17
01/01	at Colts	S	1	1	0	0.0	0.0	0	0	1	0	0	0	0	0	0	0	0	0	0	0	0	0	0	0	0	L	20-24
2016 TO	PIATO	14-10	36	28	2	2.5	14 0	6	31	6	n	n	n	n	n l	1	n	n	n l	1	1	n	n	n	n	nΙ	3-13	

2015 GAME-BY-GAME REGULAR-SEASON STATISTICS (JAGUARS)

						T/	CKLE	S			- II	ITERC	EPTI	ONS			0. Fl	JMB				ST			MIS	C		
DATE	OPPONENT	P/S	TK	S	Α	SK	YDS	TFL	YDS	QBH	NO	YDS	LG	TD	PD	FF	FR	TD	YDS	TK	S	Α	FF	FR	S	Α	W/L	SCORE
09/13	Panthers	S	2	2	0	0.0	0.0	0	0	0	0	0	0	0	0	0	0	0	0	0	0	0	0	0	0	0	L	9-20
09/20	Dolphins	S	1	1	0	0.0	0.0	0	0	1	0	0	0	0	0	0	0	0	0	0	0	0	0	0	0	0	W	23-20
09/27	at Patriots	S	1	0	1	0.0	0.0	0	0	0	0	0	0	0	0	0	0	0	0	0	0	0	0	0	0	0	L	17-51
10/04	at Colts	S	2	1	1	0.0	0.0	0	0	0	0	0	0	0	0	0	0	0	0	0	0	0	0	0	0	0	L	13-16+
10/11	at Buccaneers	S	4	4	0	0.0	0.0	1	0	1	0	0	0	0	0	0	0	0	0	0	0	0	0	0	0	0	L	31-38
10/18	Texans	S	1	1	0	0.0	0.0	0	0	0	0	0	0	0	0	0	0	0	0	0	0	0	0	0	0	0	L	20-31
10/25	Bills	S	1	1	0	1.0	9.0	1	9	1	0	0	0	0	0	0	0	0	0	0	0	0	0	0	0	0	W	34-31
11/08	at Jets	P	3	0	3	0.0	0.0	0	0	0	0	0	0	0	0	0	0	0	0	0	0	0	0	0	0	0	L	23-28
11/15	at Ravens	P	2	1	1	0.0	0.0	0	0	0	0	0	0	0	0	0	1	0	0	0	0	0	0	0	0	0	W	22-20
11/19	Titans	S	1	1	0	0.0	0.0	1	3	0	0	0	0	0	0	0	0	0	0	0	0	0	0	0	0	0	W	19-13
11/29	Chargers	P	0	0	0	0.0	0.0	0	0	1	0	0	0	0	0	0	0	0	0	0	0	0	0	0	0	0	L	25-31
12/06	at Titans	S	2	2	0	1.0	8.0	2	9	1	0	0	0	0	0	0	0	0	0	0	0	0	0	0	0	0	L	39-42
12/13	Colts	S	1	1	0	0.0	0.0	0	0	0	0	0	0	0	1	0	0	0	0	0	0	0	0	0	0	0	W	51-16
12/20	Falcons	S	0	0	0	0.0	0.0	0	0	2	0	0	0	0	1	0	0	0	0	0	0	0	0	0	0	0	L	17-23
12/27	at Saints	S	2	2	0	0.0	0.0	1	6	3	0	0	0	0	0	0	0	0	0	0	0	0	0	0	0	0	L	27-38
01/03	at Texans	S	3	1	2	0.0	0.0	0	0	0	0	0	0	0	0	0	0	0	0	0	0	0	0	0	0	0	L	6-30
2015 TO	TALS	16-13	26	18	8	2.0	17.0	6	27	10	0	0	0	0	2	0	1	0	0	0	0	0	0	0	0	0	5-11	

⁺ Overtime

2014 GAME-BY-GAME REGULAR-SEASON STATISTICS (JAGUARS)

																			.,									
						TA	CKLE	S			- II	ITERC	EPTI	ONS			0. F	UMB				ST			MIS	C		
DATE	OPPONENT	P/S	TK	S	Α	SK	YDS	TFL	YDS	QBH	NO	YDS	LG	TD	PD	FF	FR	TD	YDS	TK	S	Α	FF	FR	S	Α	W/L	SCORE
09/07	at Eagles	Р	1	1	0	0.0	0.0	0	0	0	0	0	0	0	0	0	0	0	0	0	0	0	0	0	0	0	L	17-34
09/14	at Redskins	P	7	3	4	0.0	0.0	0	0	0	0	0	0	0	0	0	0	0	0	0	0	0	0	0	0	0	L	10-41
09/21	Colts	P	1	1	0	0.0	0.0	0	0	0	0	0	0	0	0	0	0	0	0	0	0	0	0	0	0	0	L	17-44
09/28	at Chargers	P	0	0	0	0.0	0.0	0	0	1	0	0	0	0	0	0	0	0	0	0	0	0	0	0	0	0	L	14-33
10/05	Steelers	P	2	0	2	0.0	0.0	0	0	0	0	0	0	0	0	0	0	0	0	0	0	0	0	0	0	0	L	9-17
10/12	at Titans	Р	0	0	0	0.0	0.0	0	0	0	0	0	0	0	0	0	0	0	0	0	0	0	0	0	0	0	L	14-16
10/19	Browns	P	0	0	0	0.0	0.0	0	0	0	0	0	0	0	0	0	0	0	0	0	0	0	0	0	0	0	W	24-6
10/26	Dolphins	P	3	2	1	0.0	0.0	0	0	1	0	0	0	0	0	0	0	0	0	0	0	0	0	0	0	0	L	13-27
11/02	at Bengals	P	4	0	4	0.0	0.0	0	0	0	0	0	0	0	0	0	0	0	0	0	0	0	0	0	0	0	L	23-33
11/09	Cowboys	P	1	1	0	0.0	0.0	0	0	0	0	0	0	0	0	0	0	0	0	0	0	0	0	0	0	0	L	17-31
11/23	at Colts	P	1	1	0	0.0	0.0	0	0	0	0	0	0	0	0	0	0	0	0	0	0	0	0	0	0	0	L	3-23
11/30	Giants	P	1	1	0	1.0	1.0	1	1	2	0	0	0	0	0	0	0	0	0	0	0	0	0	0	0	0	W	25-24
12/07	Texans	P	0	0	0	0.0	0.0	0	0	0	0	0	0	0	0	0	0	0	0	0	0	0	0	0	0	0	L	13-27
12/14	at Ravens	P	4	1	3	0.0	0.0	0	0	0	0	0	0	0	0	0	0	0	0	0	0	0	0	0	0	0	L	12-20
12/18	Titans	P	1	0	1	0.0	0.0	0	0	0	0	0	0	0	0	0	0	0	0	0	0	0	0	0	0	0	W	21-13
12/28	at Texans	Р	4	2	2	1.0	2.0	1	2	1	0	0	0	0	0	0	0	0	0	0	0	0	0	0	0	0	L	17-23
2014 TC	TALS	16-0	30	13	17	2.0	3.0	2	3	5	0	0	0	0	0	0	0	0	0	0	0	0	0	0	0	0	3-13	

2013 GAME-BY-GAME REGULAR-SEASON STATISTICS (JAGUARS)

						T/	ACKLE	S			IN	ITERC	EPTI	ONS			0. Fl	JMB				ST			MIS	C		
DATE	OPPONENT	P/S	TK	S	Α	SK	YDS	TFL	YDS	QBH	NO	YDS	LG	TD	PD	FF	FR	TD	YDS	TK	S	Α	FF	FR	S	Α	W/L	SCORE
09/08	Chiefs	S	0	0	0	0.0	0.0	0	0	0	0	0	0	0	0	0	0	0	0	0	0	0	0	0	0	0	L	2-28
09/15	at Raiders	S	3	2	1	0.5	2.5	0	0	0	0	0	0	0	0	0	0	0	0	0	0	0	0	0	0	0	L	9-19
09/22	at Seahawks	S	5	2	3	0.0	0.0	0	0	0	0	0	0	0	0	0	0	0	0	0	0	0	0	0	0	0	L	17-45
09/29	Colts	S	1	1	0	1.0	10.0	1	10	2	0	0	0	0	0	0	0	0	0	0	0	0	0	0	0	0	L	3-37
10/06	at Rams	S	3	3	0	0.0	0.0	0	0	0	0	0	0	0	0	0	0	0	0	0	0	0	0	0	0	0	L	20-34
10/13	at Broncos	S	1	1	0	0.0	0.0	0	0	1	0	0	0	0	0	0	0	0	0	0	0	0	0	0	0	0	L	19-35
10/20	Chargers	S	6	6	0	0.0	0.0	0	0	0	0	0	0	0	0	0	0	0	0	0	0	0	0	0	0	0	L	6-24
10/27	49ers	S	3	3	0	0.0	0.0	0	0	0	0	0	0	0	1	0	0	0	0	0	0	0	0	0	0	0	L	10-42
11/10	at Titans	S	3	2	1	0.0	0.0	0	0	0	0	0	0	0	0	0	0	0	0	0	0	0	0	0	0	0	W	29-27
11/17	Cardinals	S	1	1	0	0.0	0.0	0	0	0	0	0	0	0	0	0	0	0	0	0	0	0	0	0	0	0	L	14-27
11/24	at Texans	S	3	3	0	0.0	0.0	0	0	1	0	0	0	0	0	0	0	0	0	0	0	0	0	0	0	0	W	13-6
12/01	at Browns	S	1	1	0	0.0	0.0	1	1	1	0	0	0	0	0	0	0	0	0	0	0	0	0	0	0	0	W	32-28
12/05	Texans	S	3	3	0	0.0	0.0	0	0	2	0	0	0	0	0	0	0	0	0	0	0	0	0	0	0	0	W	27-20
12/15	Bills	S	6	4	2	0.0	0.0	1	1	1	0	0	0	0	0	0	0	0	0	0	0	0	0	0	0	0	L	20-27
12/22	Titans	S	1	1	0	0.0	0.0	0	0	1	0	0	0	0	0	0	0	0	0	0	0	0	0	0	0	0	L	16-20
12/29	at Colts	S	2	0	2	0.0	0.0	0	0	0	0	0	0	0	0	0	0	0	0	0	0	0	0	0	0	0	L	10-30
2013 TO	TALS	16-16	42	33	9	1.5	12.5	3	12	9	0	0	0	0	1	0	0	0	0	0	0	0	0	0	0	0	4-12	

2012 GAME-BY-GAME REGULAR-SEASON STATISTICS (JAGUARS)

						TA	CKLES	•			- II	ITERC	EPTI	ONS		1	O. Fl	JMB				ST			MIS	C		
DATE	OPPONENT	P/S	TK	S	Α	SK	YDS	TFL	YDS	QBH	NO	YDS	LG	TD	PD	FF	FR	TD	YDS	TK	S	Α	FF	FR	S	Α	W/L	SCORE
09/09	at Vikings	S	4	3	1	1.0	0.0	0	0	1	0	0	0	0	0	0	0	0	0	0	0	0	0	0	0	0	L	23-26+
09/16	Texans	S	6	6	0	0.0	0.0	1	0	0	0	0	0	0	0	0	0	0	0	0	0	0	0	0	0	0	L	7-27
09/23	at Colts	S	2	1	1	0.0	0.0	0	0	0	0	0	0	0	0	0	0	0	0	0	0	0	0	0	0	0	W	22-17
09/30	Bengals	S	3	1	2	0.0	0.0	0	0	0	0	0	0	0	0	0	0	0	0	0	0	0	0	0	0	0	L	10-27
10/07	Bears	S	2	2	0	0.0	0.0	0	0	0	0	0	0	0	0	0	0	0	0	0	0	0	0	0	0	0	L	3-41
10/21	at Raiders	S	1	1	0	0.0	0.0	0	0	0	0	0	0	0	0	0	0	0	0	0	0	0	0	0	0	0	L	23-26+
10/28	at Packers	S	1	1	0	0.0	0.0	0	0	0	0	0	0	0	0	0	0	0	0	0	0	0	0	0	0	0	L	15-24
11/04	Lions	S	3	3	0	0.0	0.0	0	0	0	0	0	0	0	0	0	0	0	0	0	0	0	0	0	0	0	L	14-31
11/08	Colts	S	5	5	0	1.0	6.0	1	0	1	0	0	0	0	1	0	0	0	0	0	0	0	0	0	0	0	L	10-27
11/18	at Texans	S	2	2	0	0.0	0.0	0	0	1	0	0	0	0	0	0	0	0	0	0	0	0	0	0	0	0	L	37-43+
11/25	Titans	S	1	1	0	0.0	0.0	0	0	0	0	0	0	0	0	0	0	0	0	0	0	0	0	0	0	0	W	24-19
12/02	at Bills	S	6	1	5	0.0	0.0	0	0	0	0	0	0	0	0	0	0	0	0	0	0	0	0	0	0	0	L	18-34
12/09	Jets	S	3	3	0	0.0	0.0	0	0	0	0	0	0	0	0	0	0	0	0	0	0	0	0	0	0	0	L	10-17
12/16	at Dolphins	S	2	1	1	0.5	5.5	0	0	0	0	0	0	0	0	0	1	0	0	0	0	0	0	0	0	0	L	3-24
12/23	Patriots	S	2	2	0	1.0	10.0	1	0	1	0	0	0	0	0	0	0	0	0	0	0	0	0	0	0	0	L	16-23
12/30	at Titans	S	2	1	1	0.0	0.0	0	0	0	0	0	0	0	0	0	0	0	0	0	0	0	0	0	0	0	L	20-38
2012 TO	TALS	16-16	45	34	11	3.5	21.5	3	0	4	0	0	0	0	1	0	1	0	0	0	0	0	0	0	0	0	2-14	

2011 GAME-BY-GAME REGULAR-SEASON STATISTICS (JAGUARS)

						TA	CKLE	S			IN	TERC	EPTI	ONS			0. F	UMB				ST			MIS	C		
DATE	OPPONENT	P/S	TK	S	Α	SK	YDS	TFL	YDS	QBH	NO	YDS	LG	TD	PD	FF	FR	TD	YDS	TK	S	Α	FF	FR	S	Α	W/L	SCORE
09/11	Titans	S	2	1	1	0.0	0.0	0	0	0	0	0	0	0	1	0	0	0	0	0	0	0	0	0	0	0	W	16-14
09/18	at Jets	S	4	4	0	0.0	0.0	0	0	1	0	0	0	0	0	0	0	0	0	0	0	0	0	0	0	0	L	3-32
09/25	at Panthers	S	3	1	2	0.0	0.0	1	0	0	0	0	0	0	0	0	0	0	0	0	0	0	0	0	0	0	L	10-16
10/02	Saints	S	2	2	0	0.0	0.0	0	0	0	0	0	0	0	0	0	0	0	0	0	0	0	0	0	0	0	L	10-23
10/09	Bengals	S	4	0	4	0.0	0.0	0	0	1	0	0	0	0	0	0	0	0	0	0	0	0	0	0	0	0	L	20-30
10/16	at Steelers	S	3	3	0	1.0	3.0	1	0	1	0	0	0	0	0	0	0	0	0	0	0	0	0	0	0	0	L	13-17
10/24	Ravens	S	0	0	0	0.0	0.0	0	0	0	0	0	0	0	0	0	0	0	0	0	0	0	0	0	0	0	W	12-7
10/30	at Texans	S	4	4	0	0.0	0.0	0	0	1	0	0	0	0	0	0	0	0	0	0	0	0	0	0	0	0	L	14-24
11/13	at Colts	S	3	0	3	0.0	0.0	0	0	0	0	0	0	0	0	0	1	0	7	0	0	0	0	0	0	0	W	17-3
11/20	at Browns	S	3	1	2	0.5	3.5	0	0	1	0	0	0	0	0	0	0	0	0	0	0	0	0	0	0	0	L	10-14
11/27	Texans	S	4	1	3	0.0	0.0	0	0	0	0	0	0	0	0	0	0	0	0	0	0	0	0	0	0	0	L	13-20
12/05	Chargers	S	2	2	0	0.0	0.0	0	0	2	0	0	0	0	0	0	0	0	0	0	0	0	0	0	0	0	L	14-38
12/11	Buccaneers	S	3	2	1	1.0	2.0	1	0	1	0	0	0	0	0	1	0	0	0	0	0	0	0	0	0	0	W	41-14
12/15	at Falcons	S	2	0	2	0.0	0.0	0	0	0	0	0	0	0	0	0	0	0	0	0	0	0	0	0	0	0	L	14-41
12/24	at Titans	S	0	0	0	0.0	0.0	0	0	0	0	0	0	0	0	0	0	0	0	0	0	0	0	0	0	0	L	17-23
01/01	Colts	S	1	0	1	0.0	0.0	0	0	0	0	0	0	0	0	0	0	0	0	0	0	0	0	0	0	0	W	19-13
2011 TO	TALS	16-16	40	21	19	2.5	8.5	3	0	8	0	0	0	0	1	1	1	0	7	0	0	0	0	0	0	0	5-11	

2010 GAME-BY-GAME REGULAR-SEASON STATISTICS (JAGUARS)

																	•		•									
						T#	ACKLE	S			- IN	ITERC	EPTI	ONS			0. FI	UMB				ST			MISC			
DATE	OPPONENT	P/S	TK	S	Α	SK	YDS	TFL	YDS	QBH	NO	YDS	LG	TD	PD	FF	FR	TD	YDS	TK	S	Α	FF	FR	S	Α	W/L	SCORE
09/12	Broncos	S	3	3	0	1.0	6.0	1	0	1	0	0	0	0	0	0	0	0	0	0	0	0	0	0	0	0	W	24-17
09/19	at Chargers	S	3	2	1	0.0	0.0	0	0	0	0	0	0	0	0	0	0	0	0	0	0	0	0	0	0	0	L	13-38
09/26	Eagles	S	3	2	1	0.5	3.5	0	0	3	0	0	0	0	0	0	0	0	0	0	0	0	0	0	0	0	L	3-28
10/03	Colts	S	0	0	0	0.0	0.0	0	0	0	0	0	0	0	0	0	0	0	0	0	0	0	0	0	0	0	W	31-28
10/10	at Bills	S	3	3	0	0.0	0.0	1	0	0	0	0	0	0	0	0	0	0	0	0	0	0	0	0	0	0	W	36-26
10/18	Titans	S	5	4	1	0.0	0.0	0	0	1	0	0	0	0	0	0	0	0	0	0	0	0	0	0	0	0	L	3-30
10/24	at Chiefs	S	4	1	3	0.0	0.0	0	0	0	0	0	0	0	0	0	0	0	0	0	0	0	0	0	0	0	L	20-42
10/31	at Cowboys	S	2	2	0	1.0	8.0	2	0	1	0	0	0	0	0	0	0	0	0	0	0	0	0	0	0	0	W	35-17
11/14	Texans	S	1	1	0	0.0	0.0	0	0	0	0	0	0	0	0	0	0	0	0	0	0	0	0	0	0	0	W	31-24
11/21	Browns	S	2	2	0	1.0	7.0	1	0	1	0	0	0	0	1	0	0	0	0	0	0	0	0	0	0	0	W	24-20
11/28	at Giants	S	3	1	2	0.0	0.0	1	0	0	0	0	0	0	0	0	0	0	0	0	0	0	0	0	0	0	L	20-24
12/05	at Titans	S	1	1	0	0.0	0.0	0	0	1	0	0	0	0	0	0	0	0	0	0	0	0	0	0	0	0	W	17-6
12/12	Raiders	S	1	1	0	0.0	0.0	0	0	0	0	0	0	0	0	0	0	0	0	0	0	0	0	0	0	0	W	38-31
12/19	at Colts	S	2	2	0	0.0	0.0	0	0	1	0	0	0	0	0	0	0	0	0	0	0	0	0	0	0	0	L	24-34
12/26	Redskins	S	2	2	0	0.0	0.0	1	0	0	0	0	0	0	0	0	0	0	0	0	0	0	0	0	0	0	L	17-20+
01/02	at Texans	S	3	2	1	0.0	0.0	0	0	0	0	0	0	0	0	0	0	0	0	0	0	0	0	0	0	0	L	17-34
2010 TO	TALS	16-16	38	29	9	3.5	24.5	7	0	9	0	0	0	0	1	0	0	0	0	0	0	0	0	0	0	0	8-8	

^{+ -} Overtime



Total Tackles

6 at Carolina Panthers, Dec 01, 2019



REGULAR SEASON COMPARISON: DEFENSIVE - NEW ORLEANS SAINTS

			1	ACKLES									MISC	
DATE OPP	W/L	GP/GS	TOT	SOLO	ASST	SACK	YDS.	INT	TFL	PD	QBH	TD	FF	FR
11/19/17 WAS @ NO	Ĺ	P	1	1	0	0.0	0.0	0	0	0	0	0	0	0
10/8/18 WAS @ NO	L	P	2	1	1	0.0	0.0	0	0	0	0	0	0	0
TOTALS	0/2	2/0	3	2	1	0.0	0.0	0	0	0	0	0	0	0

			F	RYAN	I AN	DER	SON'	S NFL	REG	ULAR	SEASC)N DE	FENS	SIVE	STAT	ISTI	:S										
							TA	CKLES				II.	ITERC	EPTI	ONS			0. Fl	JMB				ST			MIS	C
DATE	TEAM	GP	GS	TK	S	Α	TFL	YDS	SK	YDS	QBH	NO	YDS	LG	TD	PD	FF	FR	TD	YDS	TK	S	Α	FF	FR	S	Α
2017	Redskins	14	0	14	11	3	1	1	0.0	0.0	2	0	0	0	0	0	0	0	0	0	1	1	0	0	0	0	0
2018	Redskins	13	0	14	5	9	1	4	2.0	4.0	4	0	0	0	0	0	0	0	0	0	4	2	2	0	0	0	0
2019	Redskins	16	4	43	29	14	4	13	4.0	22.0	9	0	0	0	0	1	4	2	0	0	1	1	0	1	0	0	0
2020	Football Team	9	0	7	4	3	1	11	0.0	0.0	0	0	0	0	0	0	0	0	0	0	2	2	0	0	0	0	0
2021	Giants	0	0	0	0	0	0	0	0.0	0.0	0	0	0	0	0	0	0	0	0	0	0	0	0	0	0	0	0
2022	Steelers	5	0	1	1	0	1	1	0.0	0.0	0	0	0	0	0	0	0	0	0	0	0	0	0	0	0	0	0
NFL TO	TALS	57	4	79	50	29	8	30	6.0	26.0	15	0	0	0	0	1	4	2	0	0	8	6	2	1	0	0	0

				RY	'AN	AN	DERS	ON'S	NFL	POSTS	SEASO	N DE	FENS	IVE S	TATI	STIC	5										
							T/	ACKLE	S				NTERO	EPTI	ONS			0. F	UMB				ST			MIS	SC
DATE	TEAM	GP	GS	TK	S	Α	TFL	YDS	SK	YDS	QBH	NO	YDS	LG	TD	PD	FF	FR	TD	YDS	TK	S	Α	FF	FR	S	Α
2020	Football Team	0	0	0	0	0	0	0	0.0	0.0	0	0	0	0	0	0	0	0	0	0	0	0	0	0	0	0	0
NFL TO	TALS	0	0	0	0	0	0	0	0.0	0.0	0	0	0	0	0	0	0	0	0	0	0	0	0	0	0	0	0

SINGLE-GAME HIGHS: DEFENSIVE

Fumble Recoveries

1 at Green Bay Packers, Dec 08, 2019

UPDATED PLAYER BIOS

	6 vs. Detroit Lions, Nov 24, 2019		1 at Minnesota Vikings, Oct 24, 2019
Solo Tackles	6 vs. Detroit Lions, Nov 24, 2019	Tackles For Loss	1 vs. Baltimore Ravens, Oct 04, 2020
	5 at Los Angeles Chargers, Dec 10, 2017		1 vs. Philadelphia Eagles, Dec 15, 2019
Sacks	2.0 vs. Philadelphia Eagles, Dec 15, 2019		5 more at 1.
	1.0 at Green Bay Packers, Dec 08, 2019	Special Teams Tackles	1 at Detroit Lions, Nov 15, 2020
	3 more at 1.0.		1 at Cleveland Browns, Sep 27, 2020
Passes Defensed	1 vs. San Francisco 49ers, Oct 20, 2019		6 more at 1.
Forced Fumbles	3 vs. Philadelphia Eagles, Dec 15, 2019	Special Teams Forced Fumbles	1 vs. New York Jets, Nov 17, 2019
	1 at Green Bay Packers, Dec 08, 2019		

2022 GAME-BY-GAME REGULAR-SEASON STATISTICS (STEELERS)

						T	ACKL	ES			I	NTERC	EPTI	ONS			0. F	UMB				ST			MISC	;		
DATE	OPPONENT	P/S	TK	S	Α	SK	YDS	TFL	YDS	QBH	NO	YDS	LG	TD	PD	FF	FR	TD	YDS	TK	S	Α	FF	FR	S	Α	W/L	SCORE
09/18	Patriots											PRA	CTIC	E SQI	UAD												L	14-17
09/22	at Browns											PRA	CTIC	E SQI	UAD												L	17-29
10/02	Jets											PRA	CTIC	E SQI	UAD												L	20-24
10/09	at Bills	P	0	0	0	0.0	0.0	0	0	0	0	0	0	0	0	0	0	0	0	0	0	0	0	0	0	0	L	3-38
10/16	Buccaneers	P	0	0	0	0.0	0.0	0	0	0	0	0	0	0	0	0	0	0	0	0	0	0	0	0	0	0	W	20-18
10/23	at Dolphins	P	1	1	0	0.0	0.0	1	1	0	0	0	0	0	0	0	0	0	0	0	0	0	0	0	0	0	L	10-16
10/30	at Eagles	Р	0	0	0	0.0	0.0	0	0	0	0	0	0	0	0	0	0	0	0	0	0	0	0	0	0	0	L	13-35
2022 TO	TALC	4-0	1	1	n	0.0	0.0	- 1	- 1	n	n	0	n	n	n	n	n	n	n	n	n	Λ	n	n	n	n	1-6	

2021 GAME-BY-GAME REGULAR-SEASON STATISTICS (GIANTS)

						T	ACKLE	ES			- 1	NTERC	EPT	IONS			0. F	UMB				ST			MIS	C		
DATE	OPPONENT	P/S	TK	S	Α	SK	YDS	TFL	YDS	QBH	NO	YDS	LG	TD	PD	FF	FR	TD	YDS	TK	S	Α	FF	FR	S	Α	W/L	SCORE
09/12	Broncos											DI	D NO	T PL	.AY												L	13-27
2021 TO	TALS		0	0	0	0.0	0.0	0	0	0	0	0	0	0	0	0	0	0	0	0	0	0	0	0	0	0	0-1	

2020 GAME-BY-GAME REGULAR-SEASON STATISTICS (FOOTBALL TEAM)

						T.	ACKL	ES			ll ll	ITERC	EPTI	ONS			0. F	UMB				ST			MIS	C		
DATE	OPPONENT	P/S	TK	S	Α	SK	YDS	TFL	YDS	QBH	NO	YDS	LG	TD	PD	FF	FR	TD	YDS	TK	S	Α	FF	FR	S	Α	W/L	SCORE
09/13	Eagles	Р	1	0	1	0.0	0.0	0	0	0	0	0	0	0	0	0	0	0	0	0	0	0	0	0	0	0	W	27-17
09/20	at Cardinals	P	0	0	0	0.0	0.0	0	0	0	0	0	0	0	0	0	0	0	0	0	0	0	0	0	0	0	L	15-30
09/27	at Browns	P	3	1	2	0.0	0.0	0	0	0	0	0	0	0	0	0	0	0	0	1	1	0	0	0	0	0	L	20-34
10/04	Ravens	P	1	1	0	0.0	0.0	1	11	0	0	0	0	0	0	0	0	0	0	0	0	0	0	0	0	0	L	17-31
10/11	Rams	P	0	0	0	0.0	0.0	0	0	0	0	0	0	0	0	0	0	0	0	0	0	0	0	0	0	0	L	10-30
10/18	at Giants	P	0	0	0	0.0	0.0	0	0	0	0	0	0	0	0	0	0	0	0	0	0	0	0	0	0	0	L	19-20
10/25	Cowboys	P	1	1	0	0.0	0.0	0	0	0	0	0	0	0	0	0	0	0	0	0	0	0	0	0	0	0	W	25-3
11/08	Giants	P	1	1	0	0.0	0.0	0	0	0	0	0	0	0	0	0	0	0	0	0	0	0	0	0	0	0	L	20-23
11/15	at Lions	P	0	0	0	0.0	0.0	0	0	0	0	0	0	0	0	0	0	0	0	1	1	0	0	0	0	0	L	27-30
11/22	Bengals											ONI	NAC'	TIVE	LIST												W	20-9
11/26	at Cowboys												INAC	TIVE													W	41-16
12/07	at Steelers											ONI	NAC'	TIVE	LIST												W	23-17
12/13	at 49ers											DI	D NO	T PL	ΑY												W	23-15
12/20	Seahawks											DI	D NO	T PL	ΑY											- 1	L	15-20
12/27	Panthers											DI	D NO	T PL	ΑY											- 1	L	13-20
01/03	at Eagles											DI	D NO	T PL	ΑY											- 1	W	20-14
2020 TO	TALS	9-0	7	4	3	0.0	0.0	1	11	0	0	0	0	0	0	0	0	0	0	2	2	0	0	0	0	0	7-9	

2019 GAME-BY-GAME REGULAR-SEASON STATISTICS (REDSKINS)

																	•											
						TA	CKLES	3			- 11	ITERC	EPTI	ONS			0. F	UMB				ST			MIS	C		
DATE	OPPONENT	P/S	TK	S	Α	SK	YDS	TFL	YDS	QBH	NO	YDS	LG	TD	PD	FF	FR	TD	YDS	TK	S	Α	FF	FR	S	Α	W/L	SCORE
09/08	at Eagles	P	0	0	0	0.0	0.0	0	0	0	0	0	0	0	0	0	0	0	0	0	0	0	0	0	0	0	L	27-32
09/15	Cowboys	P	3	2	1	0.0	0.0	0	0	0	0	0	0	0	0	0	0	0	0	0	0	0	0	0	0	0	L	21-31
09/23	Bears	P	2	2	0	0.0	0.0	0	0	0	0	0	0	0	0	0	0	0	0	0	0	0	0	0	0	0	L	15-31
09/29	at Giants	P	2	1	1	0.0	0.0	0	0	0	0	0	0	0	0	0	0	0	0	0	0	0	0	0	0	0	L	3-24
10/06	Patriots	P	1	1	0	0.0	0.0	0	0	1	0	0	0	0	0	0	0	0	0	0	0	0	0	0	0	0	L	7-33
10/13	at Dolphins	P	2	1	1	0.0	0.0	0	0	1	0	0	0	0	0	0	0	0	0	0	0	0	0	0	0	0	W	17-16
10/20	49ers	P	3	2	1	0.0	0.0	0	0	0	0	0	0	0	1	0	0	0	0	0	0	0	0	0	0	0	L	0-9
10/24	at Vikings	P	2	0	2	0.0	0.0	0	0	0	0	0	0	0	0	0	1	0	0	0	0	0	0	0	0	0	L	9-19
11/03	at Bills	P	2	1	1	0.0	0.0	- 1	8	0	0	0	0	0	0	0	0	0	0	0	0	0	0	0	0	0	L	9-24
11/17	Jets	P	2	0	2	0.0	0.0	0	0	0	0	0	0	0	0	0	0	0	0	1	1	0	1	0	0	0	L	17-34
11/24	Lions	P	6	6	0	1.0	1.0	- 1	1	1	0	0	0	0	0	0	0	0	0	0	0	0	0	0	0	0	W	19-16
12/01	at Panthers	S	6	2	4	0.0	0.0	- 1	2	1	0	0	0	0	0	0	0	0	0	0	0	0	0	0	0	0	W	29-21
12/08	at Packers	P	2	2	0	1.0	13.0	0	0	1	0	0	0	0	0	1	1	0	0	0	0	0	0	0	0	0	L	15-20
12/15	Eagles	S	5	4	1	2.0	8.0	- 1	2	2	0	0	0	0	0	3	0	0	0	0	0	0	0	0	0	0	L	27-37
12/22	Giants	S	1	1	0	0.0	0.0	0	0	1	0	0	0	0	0	0	0	0	0	0	0	0	0	0	0	0	L	35-41+
12/29	at Cowboys	S	4	4	0	0.0	0.0	0	0	1	0	0	0	0	0	0	0	0	0	0	0	0	0	0	0	0	L	16-47
2019 TO	TALS	16-4	43	29	14	4.0	22.0	4	13	9	0	0	0	0	1	4	2	0	0	1	1	0	1	0	0	0	3-13	

^{+ -} Overtime

2018 GAME-BY-GAME REGULAR-SEASON STATISTICS (REDSKINS)

																			,									
						T.	ACKLE	ES			ll ll	ITERC	EPTI	ONS			0. F	UMB				ST			MIS	C		
DATE	OPPONENT	P/S	TK	S	Α	SK	YDS	TFL	YDS	QBH	NO	YDS	LG	TD	PD	FF	FR	TD	YDS	TK	S	Α	FF	FR	S	Α	W/L	SCORE
09/09	at Cardinals	Р	- 1	1	0	1.0	4.0	1	4	1	0	0	0	0	0	0	0	0	0	0	0	0	0	0	0	0	W	24-6
09/16	Colts	Р	0	0	0	0.0	0.0	0	0	0	0	0	0	0	0	0	0	0	0	0	0	0	0	0	0	0	L	9-21
09/23	Packers	Р	1	0	1	0.0	0.0	0	0	1	0	0	0	0	0	0	0	0	0	0	0	0	0	0	0	0	W	31-17
10/08	at Saints	Р	2	1	1	0.0	0.0	0	0	0	0	0	0	0	0	0	0	0	0	- 1	0	1	0	0	0	0	L	19-43
10/14	Panthers	Р	1	0	1	0.0	0.0	0	0	0	0	0	0	0	0	0	0	0	0	0	0	0	0	0	0	0	W	23-17
10/21	Cowboys	Р	1	1	0	1.0	0.0	0	0	2	0	0	0	0	0	0	0	0	0	- 1	0	1	0	0	0	0	W	20-17
10/28	at Giants	Р	1	0	1	0.0	0.0	0	0	0	0	0	0	0	0	0	0	0	0	0	0	0	0	0	0	0	W	20-13
11/04	Falcons	Р	1	1	0	0.0	0.0	0	0	0	0	0	0	0	0	0	0	0	0	0	0	0	0	0	0	0	L	14-38
11/11	at Buccaneers	Р	0	0	0	0.0	0.0	0	0	0	0	0	0	0	0	0	0	0	0	- 1	1	0	0	0	0	0	W	16-3
11/18	Texans	Р	4	0	4	0.0	0.0	0	0	0	0	0	0	0	0	0	0	0	0	0	0	0	0	0	0	0	L	21-23
11/22	at Cowboys	Р	0	0	0	0.0	0.0	0	0	0	0	0	0	0	0	0	0	0	0	- 1	1	0	0	0	0	0	L	23-31
12/03	at Eagles	Р	1	1	0	0.0	0.0	0	0	0	0	0	0	0	0	0	0	0	0	0	0	0	0	0	0	0	L	13-28
12/09	Giants		l										INAC	TIVE												- 1	L	16-40
12/16	at Jaguars		l										INAC	TIVE												- 1	W	16-13
12/22	at Titans	P	1	0	1	0.0	0.0	0	0	0	0	0	0	0	0	0	0	0	0	0	0	0	0	0	0	0	L	16-25
12/30	Eagles											ONI	NACT	TIVE I	LIST												L	0-24
2018 TO	TALS	13-0	14	5	9	2.0	4.0	1	4	4	0	0	0	0	0	0	0	0	0	4	2	2	0	0	0	0	7-9	

2017 GAME-BY-GAME REGULAR-SEASON STATISTICS (REDSKINS)

			TACKLES								INTERCEPTIONS						O. FUMB					ST				C		
DATE	OPPONENT	P/S	TK	S	Α	SK	YDS	TFL	YDS	QBH	NO	YDS	LG	TD	PD	FF	FR	TD	YDS	TK	S	Α	FF	FR	S	Α	W/L	SCORE
09/10	Eagles	Р	0	0	0	0.0	0.0	0	0	0	0	0	0	0	0	0	0	0	0	0	0	0	0	0	0	0	L	17-30
09/17	at Rams	P	0	0	0	0.0	0.0	0	0	0	0	0	0	0	0	0	0	0	0	0	0	0	0	0	0	0	W	27-20
09/24	Raiders	Р	2	2	0	0.0	0.0	1	1	0	0	0	0	0	0	0	0	0	0	0	0	0	0	0	0	0	W	27-10
10/02	at Chiefs	Р	0	0	0	0.0	0.0	0	0	0	0	0	0	0	0	0	0	0	0	0	0	0	0	0	0	0	L	20-29
10/15	49ers	Р	0	0	0	0.0	0.0	0	0	0	0	0	0	0	0	0	0	0	0	0	0	0	0	0	0	0	W	26-24
10/23	at Eagles	Р	0	0	0	0.0	0.0	0	0	0	0	0	0	0	0	0	0	0	0	0	0	0	0	0	0	0	L	24-34
10/29	Cowboys	Р	0	0	0	0.0	0.0	0	0	0	0	0	0	0	0	0	0	0	0	0	0	0	0	0	0	0	L	19-33
11/05	at Seahawks	Р	1	0	1	0.0	0.0	0	0	1	0	0	0	0	0	0	0	0	0	0	0	0	0	0	0	0	W	17-14
11/12	Vikings	Р	1	0	1	0.0	0.0	0	0	0	0	0	0	0	0	0	0	0	0	0	0	0	0	0	0	0	L	30-38
11/19	at Saints	Р	1	1	0	0.0	0.0	0	0	0	0	0	0	0	0	0	0	0	0	0	0	0	0	0	0	0	L	31-34+
11/23	Giants	P	1	1	0	0.0	0.0	0	0	0	0	0	0	0	0	0	0	0	0	0	0	0	0	0	0	0	W	20-10
11/30	at Cowboys	P	1	0	1	0.0	0.0	0	0	0	0	0	0	0	0	0	0	0	0	1	1	0	0	0	0	0	L	14-38
12/10	at Chargers	P	5	5	0	0.0	0.0	0	0	1	0	0	0	0	0	0	0	0	0	0	0	0	0	0	0	0	L	13-30
12/17	Cardinals	P	2	2	0	0.0	0.0	0	0	0	0	0	0	0	0	0	0	0	0	0	0	0	0	0	0	0	W	20-15
12/24	Broncos										INACTIVE																W	27-11
12/31	at Giants											- 1	NAC ¹	IVE													L	10-18
2017 TO	2017 TOTALS		14	11	3	0.0	0.0	1	1	2	0	0	0	0	0	0	0	0	0	1	1	0	0	0	0	0	7-9	
+ - Overtim	ne																											

UPDATED PLAYER BIOS

2020 GAME-BY-GAME POSTSEASON STATISTICS (FOOTBALL TEAM)

			TACKLES									INTERCEPTIONS					O. FUMB					ST				C		
DATE	OPPONENT	P/S	TK	S	Α	SK	YDS	TFL	YDS	QBH	NO	YDS	LG	TD	PD	FF	FR	TD	YDS	TK	S	Α	FF	FR	S	Α	W/L	SCORE
01/09	Buccaneers			DID NOT PLAY														L	23-31									
2020 TOTALS 0 (0.0	0.0	0	0	0	0	0	0	0	0	0	0	0	0	0	0	0	0	0	0	0	0-1	





HEIGHT: 6-2 WEIGHT: 185 COLLEGE: Rice BORN: March 16, 1991 BIRTHPLACE Fort Worth, TX HOW ACQUIRED: FA 15 NFL EXPERIENCE: 8th year



REGULAR SEASON COMPARISON: KICKING - NEW ORLEANS SAINTS

DATE OPP	W/L	GP/GS	FGM	FGA	PCT	LONG	XPM	XPA	PTS	1-19	20-29	30-39	40-49	50+	KO	TB
12/23/18 PIT @ NO	L	Р	2	2	100%	49	2	2	8	0-0	0-0	0-0	1-1	0-0	6	6
TOTALS	0/1	1/0	2	2	100%	49	2	2	8	0-0	0-0	0-0	1-1	0-0	6	6

			CHRIS	BOSWELL'S I	NFL REGULAR	SEASON KI	CKING STATIS	STICS			
DATE	TEAM	GP	FGM	FGA	PCT.	LG	XP	XPA	PCT.	BLK	PTS
2015	Steelers	12	29	32	90.6	51	26	27	96.3	0	113
2016	Steelers	15	21	25	84.0	49	36	36	100.0	1	99
2017	Steelers	16	35	38	92.1	53	37	39	94.9	1	142
2018	Steelers	15	13	20	65.0	50	43	48	89.6	1	82
2019	Steelers	16	29	31	93.5	51	28	28	100.0	0	115
2020	Steelers	13	19	20	95.0	59	34	38	89.5	0	91
2021	Steelers	17	36	40	90.0	56	27	29	93.1	0	135
2022	Steelers	7	12	16	75.0	59	9	9	100.0	0	45
NFL TO	TALS	111	194	222	87.4	59	240	254	94.5	3	822

			CHR	IS BOSWELL'	S NFL POSTSE	ASON KICKI	NG STATISTI	CS			
DATE	TEAM	GP	FGM	FGA	PCT.	LG	ХP	XPA	PCT.	BLK	PTS
2015	Steelers	2	7	7	100.0	47	1	1	100.0	0	22
2016	Steelers	3	8	8	100.0	45	3	5	60.0	0	27
2017	Steelers	1	0	0	0.0	0	6	6	100.0	0	6
2020	Steelers	1	1	1	100.0	49	2	2	100.0	0	5
2021	Steelers	1	0	0	0.0	0	3	3	100.0	0	3
NFL TO	TALS	8	16	16	100.0	49	15	17	88.2	0	63

		CH	RIS BOSWEL	L'S NFL REGI	ULAR SEASOI	I FIELD-GOAI	L ACCURACY	STATISTICS			
DATE	TEAM	1-19	PCT.	20-29	PCT.	30-39	PCT.	40-49	PCT.	50÷	PCT.
2015	Steelers	1-1	100.0	9-9	100.0	8-8	100.0	9-12	75.0	2-2	100.0
2016	Steelers	0-0	0.0	2-2	100.0	8-9	88.9	11-12	91.7	0-2	0.0
2017	Steelers	0-0	0.0	10-10	100.0	12-14	85.7	9-10	90.0	4-4	100.0
2018	Steelers	0-0	0.0	3-3	100.0	4-6	66.7	5-10	50.0	1-1	100.0
2019	Steelers	1-1	100.0	11-11	100.0	7-7	100.0	9-10	90.0	1-2	50.0
2020	Steelers	0-0	0.0	5-5	100.0	6-6	100.0	7-8	87.5	1-1	100.0
2021	Steelers	0-0	0.0	9-9	100.0	8-9	88.9	11-13	84.6	8-9	88.9
2022	Steelers	0-0	0.0	3-3	100.0	2-3	66.7	2-4	50.0	5-6	83.3
NFL TO	TALS	2-2	100.0	52-52	100.0	55-62	88.7	63-79	79.7	22-27	81.5

		(HRIS BOSW	ELL'S NFL PO	STSEASON FI	ELD-GOAL AC	CURACY STA	TISTICS			
DATE	TEAM	1-19	PCT.	20-29	PCT.	30-39	PCT.	40-49	PCT.	50+	PCT.
2015	Steelers	0-0	0.0	1-1	100.0	4-4	100.0	2-2	100.0	0-0	0.0
2016	Steelers	0-0	0.0	2-2	100.0	3-3	100.0	3-3	100.0	0-0	0.0
2017	Steelers	0-0	0.0	0-0	0.0	0-0	0.0	0-0	0.0	0-0	0.0
2020	Steelers	0-0	0.0	0-0	0.0	0-0	0.0	1-1	100.0	0-0	0.0
2021	Steelers	0-0	0.0	0-0	0.0	0-0	0.0	0-0	0.0	0-0	0.0
NFL TO	TALS	0-0	0.0	3-3	100.0	7-7	100.0	6-6	100.0	0-0	0.0

SINGLE-GAME HIGHS: KICKER

Field Goals Made 6 at Cincinnati Bengals, Dec 18, 2016 Points 18 at Cincinnati Bengals, Dec 18, 2016 5 vs. Cincinnati Bengals, Oct 22, 2017 17 vs. Cincinnati Bengals, Oct 22, 2017 Field Goal Attempts 6 at Cincinnati Bengals, Dec 18, 2016 Special Teams Tackles 1 vs. Baltimore Ravens, Oct 06, 2019 5 vs. Tennessee Titans, Dec 19, 2021 1 vs. Cleveland Browns, Oct 28, 2018 ...2 more at 5. ...5 more at 1. Longest Field Goals Made 59 vs. New York Jets. Oct 02, 2022 Kickoff Average 68.0 vs. Kansas City Chiefs, Oct 02, 2016 59 at Dallas Cowhovs, Nov 08, 2020 67.4 vs. Minnesota Vikings, Sep 17, 2017 Longest Field Goals Attempt 59 vs. New York Jets, Oct 02, 2022 ...1 more at 67.4. 59 at Dallas Cowboys, Nov 08, 2020 Extra Point Attempt Percentage 100.0 vs. Cleveland Browns, Oct 18, 2020 PATs Made 7 vs. Carolina Panthers, Nov 08, 2018 100.0 vs. Philadelphia Eagles, Oct 11, 2020 5 vs. Cleveland Browns, Oct 18, 2020 ...3 more at 100.0. Field Goal Percentage 100.0 vs. Cleveland Browns, Jan 03, 2022 ...4 more at 5. 7 vs. Carolina Panthers, Nov 08, 2018 PAT Attempts 100.0 vs. Indianapolis Colts, Nov 03, 2019 6 vs. Atlanta Falcons, Oct 07, 2018 ...7 more at 100.0.

SINGLE-GAME HIGHS - POSTSEASON: KICKER Field Goals Made 6 at Kansas City Chiefs, Jan 15, 2017 PAT Attemnts 6 vs. Jacksonville Jaguars, Jan 14, 2018 4 at Cincinnati Bengals, Jan 09, 2016 4 vs. Miami Dolphins, Jan 08, 2017 3 at Denver Broncos, Jan 17, 2016 3 at Kansas City Chiefs, Jan 16, 2022 1 vs. Cleveland Browns, Jan 10, 2021 2 vs. Cleveland Browns, Jan 10, 2021 1 at New England Patriots, Jan 22, 2017 1 at New England Patriots, Jan 22, 2017 1 more at 1 1 more at 1 Field Goal Attempts 6 at Kansas City Chiefs, Jan 15, 2017 Points 18 at Kansas City Chiefs, Jan 15, 2017 4 at Cincinnati Bengals, Jan 09, 2016 12 at Cincinnati Bengals, Jan 09, 2016 3 at Denver Broncos, Jan 17. 2016 10 at Denver Broncos, Jan 17, 2016 1 vs. Cleveland Browns, Jan 10, 2021 6 vs. Jacksonville Jaguars, Jan 14, 2018 1 at New England Patriots, Jan 22, 2017 6 vs. Miami Dolphins, Jan 08, 2017 1 more at 1 Kickoff Average 66.3 at Cincinnati Bengals, Jan 09, 2016 49 vs. Cleveland Browns, Jan 10, 2021 62.0 at Kansas City Chiefs, Jan 15, 2017 Longest Field Goals Made 47 at Denver Broncos, Jan 17, 2016 60.2 vs. Miami Dolphins, Jan 08, 2017 45 at Kansas City Chiefs, Jan 15, 2017 57.2 at Denver Broncos, Jan 17, 2016 39 at Cincinnati Bengals, Jan 09, 2016 54.2 vs. Cleveland Browns, Jan 10, 2021 34 vs. Miami Dolphins, Jan 08, 2017 Extra Point Attempt Percentage 100.0 vs. Jacksonville Jaguars, Jan 14, 2018 Longest Field Goals Attempt 49 vs. Cleveland Browns, Jan 10, 2021 Field Goal Percentage 100.0 at Kansas City Chiefs, Jan 15, 2017 47 at Denver Broncos, Jan 17, 2016 100.0 at Cincinnati Bengals, Jan 09, 2016 45 at Kansas City Chiefs, Jan 15, 2017 43 at Kansas City Chiefs, Jan 15, 2017 43 at Kansas City Chiefs, Jan 15, 2017 ...1 more at 43. 6 vs. Jacksonville Jaguars, Jan 14, 2018 PATs Made 3 at Kansas City Chiefs Ian 16 2022 3 vs. Miami Dolphins, Jan 08, 2017 2 vs. Cleveland Browns, Jan 10, 2021

2022 GAME-BY-GAME REGULAR-SEASON STATISTICS (STEELERS)

1 at Denver Broncos, Jan 17, 2016

				FIELD GOA	LS			EXT	RA POINTS				
DATE	OPPONENT		FGM	FGA	PCT	LG	XP	XPA	PCT	BLK	PTS	W/L	SCORE
09/11	at Bengals	Р	3	4	75.0	53	2	2	100.0	0	11	W	23-20+
09/18	Patriots	P	2	2	100.0	52	0	0	0.0	0	6	L	14-17
09/22	at Browns	P	1	2	50.0	34	2	2	100.0	0	5	L	17-29
10/02	Jets	P	2	2	100.0	59	2	2	100.0	0	8	L	20-24
10/09	at Bills	P	1	3	33.3	29	0	0	0.0	0	3	L	3-38
10/16	Buccaneers	P	2	2	100.0	55	2	2	100.0	0	8	W	20-18
10/23	at Dolphins	P	1	1	100.0	45	1	1	100.0	0	4	L	10-16
10/30	at Eagles					ONIN	IACTIVE LIST					L	13-35
2022 TO	TALS	7	12	16	75.0	59	9	9	100.0	0	45	2-6	

+ - Overtime

				FIELD GOA	LS			EXT	RA POINTS				
DATE	OPPONENT		FGM	FGA	PCT	LG	XP	XPA	PCT	BLK	PTS	W/L/T	SCORE
09/12	at Bills	Р	3	3	100.0	45	2	2	100.0	0	11	W	23-16
09/19	Raiders	P	1	1	100.0	56	2	2	100.0	0	5	L	17-26
09/26	Bengals	P	1	2	50.0	26	1	1	100.0	0	4	L	10-24
10/03	at Packers	P	1	1	100.0	52	2	2	100.0	0	5	L	17-27
10/10	Broncos	P	2	2	100.0	48	3	3	100.0	0	9	W	27-19
10/17	Seahawks	P	3	3	100.0	52	2	2	100.0	0	11	W	23-20+
10/31	at Browns	P	1	1	100.0	31	0	0	0.0	0	3	W	15-10
11/08	Bears	Р	3	3	100.0	54	2	3	66.7	0	11	W	29-27
11/14	Lions	P	3	3	100.0	51	1	1	100.0	0	10	T	16-16
11/21	at Chargers	P	3	3	100.0	45	4	4	100.0	0	13	L	37-41
11/28	at Bengals	P	1	1	100.0	40	1	1	100.0	0	4	L	10-41
12/05	Ravens	P	2	2	100.0	53	0	1	0.0	0	6	W	20-19
12/09	at Vikings	P	0	1	0.0	0	2	2	100.0	0	2	L	28-36
12/19	Titans	P	4	5	80.0	48	1	1	100.0	0	13	W	19-13
12/26	at Chiefs	P	1	2	50.0	34	1	1	100.0	0	4	L	10-36
01/03	Browns	P	4	4	100.0	50	2	2	100.0	0	14	W	26-14
01/09	at Ravens	P	3	3	100.0	40	1	1	100.0	0	10	W	16-13+
2021 TO	TALS	17	36	40	90.0	56	27	29	93.1	0	135	9-7-1	

2020 GAME-BY-GAME REGULAR-SEASON STATISTICS (STEELERS)

				FIELD GOA	LS			EXT	RA POINTS				
DATE	OPPONENT		FGM	FGA	PCT	LG	ХР	XPA	PCT	BLK	PTS	W/L	SCORE
09/14	at Giants	Р	2	2	100.0	41	2	3	66.7	0	8	W	26-16
09/20	Broncos	P	1	1	100.0	21	3	3	100.0	0	6	W	26-21
09/27	Texans	P	2	2	100.0	33	2	2	100.0	0	8	W	28-21
10/11	Eagles	P	1	1	100.0	41	5	5	100.0	0	8	W	38-29
10/18	Browns	P	1	1	100.0	35	5	5	100.0	0	8	W	38-7
10/25	at Titans	P	2	2	100.0	38	3	3	100.0	0	9	W	27-24
11/01	at Ravens	P	0	0	0.0	0	4	4	100.0	0	4	W	28-24
11/08	at Cowboys	P	2	2	100.0	59	0	2	0.0	1	6	W	24-19
11/15	Bengals	P	3	3	100.0	45	3	3	100.0	0	12	W	36-10
11/22	at Jaguars	P	2	3	66.7	47	3	3	100.0	0	9	W	27-3
12/02	Ravens	P	2	2	100.0	27	1	2	50.0	0	7	W	19-14
12/07	Football Team					ONII	NACTIVE LIST					L	17-23
12/13	at Bills	P	0	0	0.0	0	1	1	100.0	0	1	L	15-26
12/21	at Bengals	P	1	1	100.0	25	2	2	100.0	0	5	L	17-27
12/27	Colts					ONII	NACTIVE LIST					W	28-24
01/03	at Browns					ONII	NACTIVE LIST					L	22-24
2020 TO	TALS	13	19	20	95.0	59	34	38	89.5	1	91	12-4	

2019 GAME-BY-GAME REGULAR-SEASON STATISTICS (STEELERS)

				FIELD GOA	LS			EXT	RA POINTS				
DATE	OPPONENT		FGM	FGA	PCT	LG	XP	XPA	PCT	BLK	PTS	W/L	SCORE
09/08	at Patriots	Р	1	1	100.0	19	0	0	0.0	0	3	L	3-33
09/15	Seahawks	P	2	2	100.0	41	2	2	100.0	0	8	L	26-28
09/22	at 49ers	Р	2	2	100.0	46	2	2	100.0	0	8	L	20-24
09/30	Bengals	Р	2	2	100.0	49	3	3	100.0	0	9	W	27-3
10/06	Ravens	Р	3	3	100.0	41	2	2	100.0	0	11	L	23-26+
10/13	at Chargers	Р	1	1	100.0	20	3	3	100.0	0	6	W	24-17
10/28	Dolphins	Р	2	3	66.7	42	3	3	100.0	0	9	W	27-14
11/03	Colts	Р	4	4	100.0	51	2	2	100.0	0	14	W	26-24
11/10	Rams	Р	1	1	100.0	33	2	2	100.0	0	5	W	17-12
11/14	at Browns	Р	0	1	0.0	0	1	1	100.0	0	1	L	7-21
11/24	at Bengals	Р	3	3	100.0	47	1	1	100.0	0	10	W	16-10
12/01	Browns	Р	2	2	100.0	39	2	2	100.0	0	8	W	20-13
12/08	at Cardinals	Р	3	3	100.0	37	2	2	100.0	0	11	W	23-17
12/15	Bills	Р	1	1	100.0	49	1	1	100.0	0	4	L	10-17
12/22	at Jets	Р	1	1	100.0	49	1	1	100.0	0	4	L	10-16
12/29	at Ravens	Р	1	1	100.0	26	1	1	100.0	0	4	L	10-28
2019 TO	TALS	16	29	31	93.5	51	28	28	100.0	0	115	8-8	

				FIELD GOA	LS			EXT	RA POINTS				
DATE	OPPONENT		FGM	FGA	PCT	LG	XP	XPA	PCT	BLK	PTS	W/L/T	SCORE
09/09	at Browns	Р	0	1	0.0	0	3	3	100.0	0	3	T	21-21
09/16	Chiefs	P	0	1	0.0	0	3	4	75.0	0	3	L	37-42
09/24	at Buccaneers	P	1	2	50.0	38	3	4	75.0	0	6	W	30-27
09/30	Ravens	P	2	2	100.0	39	0	0	0.0	0	6	L	14-26
10/07	Falcons	P	0	0	0.0	0	5	6	83.3	0	5	W	41-17
10/14	at Bengals	P	2	2	100.0	24	2	2	100.0	0	8	W	28-21
10/28	Browns	P	1	1	100.0	42	4	4	100.0	0	7	W	33-18
11/04	at Ravens	P	1	1	100.0	29	2	3	66.7	0	5	W	23-16
11/08	Panthers	P	1	1	100.0	50	7	7	100.0	0	10	W	52-21
11/18	at Jaguars	P	0	0	0.0	0	2	2	100.0	0	2	W	20-16
11/25	at Broncos	P	1	2	50.0	41	2	2	100.0	0	5	L	17-24
12/02	Chargers	P	1	1	100.0	48	3	4	75.0	0	6	L	30-33
12/09	at Raiders	P	0	2	0.0	0	3	3	100.0	0	3	L	21-24
12/16	Patriots	P	1	2	50.0	48	2	2	100.0	0	5	W	17-10
12/23	at Saints	P	2	2	100.0	49	2	2	100.0	0	8	L	28-31
12/30	Bengals					DID	NOT PLAY					W	16-13
2018 TO	TALS	15	13	20	65.0	50	43	48	89.6	0	82	9-6-1	

				FIELD GOA	LS			EXT	RA POINTS				
DATE	OPPONENT		FGM	FGA	PCT	LG	XP	XPA	PCT	BLK	PTS	W/L	SCORE
09/10	at Browns	P	0	0	0.0	0	3	3	100.0	0	3	W	21-18
09/17	Vikings	P	4	4	100.0	46	2	2	100.0	0	14	W	26-9
09/24	at Bears	P	1	2	50.0	32	2	2	100.0	0	5	L	17-23+
10/01	at Ravens	P	2	3	66.7	49	2	2	100.0	0	8	W	26-9
10/08	Jaguars	P	3	3	100.0	34	0	0	0.0	0	9	L	9-30
10/15	at Chiefs	P	1	1	100.0	24	2	2	100.0	0	5	W	19-13
10/22	Bengals	P	5	5	100.0	49	2	2	100.0	0	17	W	29-14
10/29	at Lions	P	2	2	100.0	38	2	2	100.0	0	8	W	20-15
11/12	at Colts	P	2	3	66.7	41	0	1	0.0	1	6	W	20-17
11/16	Titans	P	4	4	100.0	50	4	4	100.0	0	16	W	40-17
11/26	Packers	P	1	1	100.0	53	2	3	66.7	0	5	W	31-28
12/04	at Bengals	P	3	3	100.0	38	2	2	100.0	0	11	W	23-20
12/10	Ravens	P	4	4	100.0	52	3	3	100.0	0	15	W	39-38
12/17	Patriots	P	1	1	100.0	51	3	3	100.0	0	6	L	24-27
12/25	at Texans	P	2	2	100.0	36	4	4	100.0	0	10	W	34-6
12/31	Browns	P	0	0	0.0	0	4	4	100.0	0	4	W	28-24
2017 TC	TALS	16	35	38	92.1	53	37	39	94.9	1	142	13-3	

⁺ Overtime

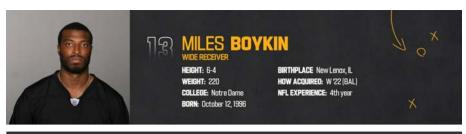
2016 GAME-BY-GAME REGULAR-SEASON STATISTICS (STEELERS)

				FIELD GOA	LS			EXT	RA POINTS				
DATE	OPPONENT		FGM	FGA	PCT	LG	XP	XPA	PCT	BLK	PTS	W/L	SCORE
09/12	at Redskins	Р	1	1	100.0	46	5	5	100.0	0	8	W	38-16
09/18	Bengals	P	1	1	100.0	49	3	3	100.0	0	6	W	24-16
09/25	at Eagles	P	1	2	50.0	40	0	0	0.0	0	3	L	3-34
10/02	Chiefs	P	0	0	0.0	0	5	5	100.0	0	5	W	43-14
10/09	Jets	P	1	1	100.0	47	4	4	100.0	0	7	W	31-13
10/16	at Dolphins	P	0	0	0.0	0	1	1	100.0	0	1	L	15-30
10/23	Patriots	P	3	5	60.0	46	1	1	100.0	0	10	L	16-27
11/06	at Ravens	P	0	0	0.0	0	2	2	100.0	0	2	L	14-21
11/13	Cowboys	P	2	3	66.7	39	0	0	0.0	0	6	L	30-35
11/20	at Browns	P	3	3	100.0	33	1	1	100.0	0	10	W	24-9
11/24	at Colts	P	0	0	0.0	0	4	4	100.0	0	4	W	28-7
12/04	Giants						INACTIVE					W	24-14
12/11	at Bills	P	2	2	100.0	39	3	3	100.0	0	9	W	27-20
12/18	at Bengals	P	6	6	100.0	49	0	0	0.0	0	18	W	24-20
12/25	Ravens	P	1	1	100.0	36	4	4	100.0	0	7	W	31-27
01/01	Browns	P	0	0	0.0	0	3	3	100.0	0	3	W	27-24+
2016 TC	TALS	15	21	25	84.0	49	36	36	100.0	0	99	11-5	

^{+ -} Overtime

				FIELD GOA	LS			EXT	RA POINTS				
DATE	OPPONENT		FGM	FGA	PCT	LG	XP	XPA	PCT	BLK	PTS	W/L	SCORE
09/10	at Patriots					NOT	ON ROSTER					L	21-28
09/20	49ers					NOT	ON ROSTER					W	43-18
09/27	at Rams					NOT	ON ROSTER					W	12-6
10/01	Ravens					NOT	ON ROSTER					L	20-23+
10/12	at Chargers	P	1	1	100.0	47	3	3	100.0	0	6	W	24-20
10/18	Cardinals	P	4	4	100.0	51	1	1	100.0	0	13	W	25-13
10/25	at Chiefs	P	2	2	100.0	36	1	1	100.0	0	7	L	13-23
11/01	Bengals	P	1	1	100.0	32	1	1	100.0	0	4	L	10-16
11/08	Raiders	P	3	4	75.0	38	3	3	100.0	0	12	W	38-35
11/15	Browns	P	3	3	100.0	34	1	2	50.0	0	10	W	30-9
11/29	at Seahawks	P	3	3	100.0	44	1	1	100.0	0	10	L	30-39
12/06	Colts	P	3	4	75.0	51	4	4	100.0	0	13	W	45-10
12/13	at Bengals	P	4	4	100.0	47	3	3	100.0	0	15	W	33-20
12/20	Broncos	P	2	2	100.0	41	4	4	100.0	0	10	W	34-27
12/27	at Ravens	P	1	1	100.0	34	2	2	100.0	0	5	L	17-20
01/03	at Browns	Р	2	3	66.7	39	2	2	100.0	0	8	W	28-12
2015 TO	TALS	12	29	32	90.6	51	26	27	96.3	0	113	10-6	

^{+ -} Overtime



COMMUNITY SERVICE

- ♦ Participated in Crucial Catch PSA to encourage fans to get early detection cancer screenings (2020)
- Joined teammates to converse and play games (virtually) during the Ravens' A Purple Evening, the team's annual event dedicated to female fans (2020)
- ♦ Hosted virtual meet & greets with fans to raise money for the United Way's COVID-19 Relief Fund (2020)
- Attended the Ravens' annual Holiday Helpers event at Target to shop for gifts with Baltimore youth in need (2019)
- Supported teammates Willie Snead IV and former teammate Seth Roberts at their Turkey Giveaway at Zion Baptist Church for Baltimore City residents during Thanksgiving (2019)
- Supported children of service members at Fort Meade by participating in the Ravens' Salute to Service Military Kids Clinic (2019)
- Alongside teammates, participated in the St. John Baptist 5K Run, Walk and Roll/Walk for Bobbi Engram Foundation, hosted by tight ends coach Bobby Engram (2019)
- Signed autographs and played games at the Ravens' A Purple Evening, the team's annual event dedicated to female fans (2019)
- Participated as a celebrity bowler in Anthony Levine Sr.'s Celebrity Bowling Night to benefit his 4every1 Foundation (2019)
- + Participated in the organization-wide day of service, Caw to Action a celebration of the NFL's Huddle for 100 initiative (2019)
- + Participated in Anthony Levine Sr.'s 10th Annual Home Run Derby & Softball Game with Ravens teammates (2019)
- Participated in the Ravens' Signature Project with M&T Bank to renovate the facility and visit with children at the Webster Kendrick Boys & Girls Club
 in Baltimore (2019)

			MILES	BOYKIN'S I	NFL REGULA	IR SEASON I	RUSHING/	RECEIVIN	G STATISTIC	:S			
					REC	EIVING				RU:	SHING		
DATE	TEAM	GP	GS	NO.	YDS.	AVG.	LG	TD	NO.	YDS.	AVG.	LG	TD
2019	Ravens	16	11	13	198	15.2	50	3	0	0	0.0	0	0
2020	Ravens	16	13	19	266	14.0	43t	4	0	0	0.0	0	0
2021	Ravens	8	0	1	6	6.0	6	0	0	0	0.0	0	0
2022	Steelers	8	0	1	11	11.0	11	0	0	0	0.0	0	0
NFL TO	TALS	48	24	34	481	14.1	50	7	0	0	0.0	0	0

			MILE	S BOYKIN'	S NFL POST	SEASON RUS	SHING/RE	CEIVING	STATISTICS				
					REC	EIVING				RU:	SHING		
DATE	TEAM	GP	GS	NO.	LG	TD	NO.	YDS.	AVG.	LG	TD		
2019	Ravens	1	0	3	26	8.7	13	0	0	0	0.0	0	0
2020	Ravens	2	2	3	20	6.7	11	0	0	0	0.0	0	0
NFL TO	TALS	3	2	6	46	7.7	13	0	0	0	0.0	0	0

	MILES BOYKIN'S NFL REGULAR SEASON RETURN STATISTICS											
			KICKOFF	RETURNS					PUNT RETUR	RNS		
DATE	TEAM	RET.	YDS.	AVG.	LG	TD	NO.	FC	YDS.	AVG.	LG	TD
2019	Ravens	0	0	0.0	0	0	0	0	0	0.0	0	0
2020	Ravens	0	0	0.0	0	0	0	0	0	0.0	0	0
2021	Ravens	0	0	0.0	0	0	0	0	0	0.0	0	0
2022	Steelers	0	0	0.0	0	0	0	0	0	0.0	0	0
NFL TO	TALS	0	0	0.0	0	0	0	0	0	0.0	0	0

			MILE	S BOYKIN'S	NFL POSTS	SEASON R	ETURN STATI	STICS				
			KICKOFF	RETURNS					PUNT RETUR	RNS		
DATE	TEAM	RET.	YDS.	AVG.	LG	TD	NO.	FC	YDS.	AVG.	LG	TD
2019	Ravens	0	0	0.0	0	0	0	0	0	0.0	0	0
2020	Ravens	0	0	0.0	0	0	0	0	0	0.0	0	0
NFL TO	TALS	0	0	0.0	0	0	0	0	0	0.0	0	0

SINGLE-GAME HIGHS: RECEIVING

Receptions 4 at Houston Texans, Sep 20, 2020

3 vs. Cleveland Browns, Sep 13, 2020

...1 more at 3.

Receiving Yards 55 at Seattle Seahawks, Oct 20, 2019 54 at Los Angeles Rams, Nov 25, 2019

Receiving Average 12.3 vs. Cleveland Browns, Sep 13, 2020 10.7 vs. Cleveland Browns, Sen 29, 2019

Longest Receptions 50 at Seattle Seahawks, Oct 20, 2019 43t at Cincinnati Bengals, Jan 03, 2021

Receiving TDs 1 at Cincinnati Bengals, Jan 03, 2021

1 vs. Jacksonville Jaguars, Dec 20, 2020

...5 more at 1.

All-Purpose Yards

Most TDs

55 at Seattle Seahawks, Oct 20, 2019

54 at Los Angeles Rams, Nov 25, 2019 Special Teams Tackles 2 vs. New England Patriots, Sep 18, 2022

2 at Cincinnati Bengals, Sep 11, 2022 1 at Cincinnati Bengals, Jan 03, 2021

1 vs. Jacksonville Jaguars, Dec 20, 2020

5 more at 1

Miscellaneous Tackles 1 at Washington Football Team, Oct 04, 2020

SINGLE-GAME HIGHS - POSTSEASON: RECEIVING

Receptions

Receiving Average

3 at Buffalo Bills, Jan 16, 2021 3 vs. Tennessee Titans, Jan 11, 2020

Receiving Yards

26 vs. Tennessee Titans, Jan 11, 2020 20 at Buffalo Bills, Jan 16, 2021 8.7 vs. Tennessee Titans, Jan 11, 2020 6.7 at Buffalo Bills, Jan 16, 2021

Longest Receptions

13 vs. Tennessee Titans, Jan 11, 2020 11 at Buffalo Bills, Jan 16, 2021 9 vs. Tennessee Titans, Jan 11, 2020

5 at Buffalo Bills, Jan 16, 2021 4 at Buffalo Bills, Jan 16, 2021 ...1 more at 4.

All-Purpose Yards

26 vs. Tennessee Titans, Jan 11, 2020 20 at Buffalo Bills, Jan 16, 2021

Miscellaneous Tackles 1 at Tennessee Titans, Jan 10, 2021 1 vs. Tennessee Titans, Jan 11, 2020

2022 GAME-BY-GAME REGULAR-SEASON STATISTICS (STEELERS)

				REC	EIVING				RUS	HING				
DATE	OPPONENT	P/S	NO.	YDS.	AVG.	LG	TD	NO.	YDS.	AVG.	LG	TD	W/L	SCORE
09/11	at Bengals	Р	0	0	0.0	0	0	0	0	0.0	0	0	W	23-20+
09/18	Patriots	P	0	0	0.0	0	0	0	0	0.0	0	0	L	14-17
09/22	at Browns	Р	0	0	0.0	0	0	0	0	0.0	0	0	L	17-29
10/02	Jets	Р	0	0	0.0	0	0	0	0	0.0	0	0	L	20-24
10/09	at Bills	Р	1	11	11.0	11	0	0	0	0.0	0	0	L	3-38
10/16	Buccaneers	Р	0	0	0.0	0	0	0	0	0.0	0	0	W	20-18
10/23	at Dolphins	Р	0	0	0.0	0	0	0	0	0.0	0	0	L	10-16
10/30	at Eagles	P	0	0	0.0	0	0	0	0	0.0	0	0	L	13-35
2022 TO	TALS	8-0	1	11	11.0	11	0	0	0	0.0	0	0	2-6	

^{+ -} Overtime

2021 GAME-BY-GAME REGULAR-SEASON STATISTICS (RAVENS)

				REC	EIVING				RUS	HING				
DATE	OPPONENT	P/S	NO.	YDS.	AVG.	LG	TD	NO.	YDS.	AVG.	LG	TD	W/L	SCORE
09/13	at Raiders					IN	JURED RES	ERVE					L	27-33+
09/19	Chiefs					IN	JURED RES	ERVE					W	36-35
09/26	at Lions					IN	JURED RES	ERVE					W	19-17
10/03	at Broncos				INJUR	ED RESER	VE - DESIGN	IATED FOR	RETURN				W	23-7
10/11	Colts	P	0	0	0.0	0	0	0	0	0.0	0	0	W	31-25+
10/17	Chargers	P	1	6	6.0	6	0	0	0	0.0	0	0	W	34-6
10/24	Bengals	P	0	0	0.0	0	0	0	0	0.0	0	0	L	17-41
11/07	Vikings	P	0	0	0.0	0	0	0	0	0.0	0	0	W	34-31+
11/11	at Dolphins	P	0	0	0.0	0	0	0	0	0.0	0	0	L	10-22
11/21	at Bears					0	N INACTIVE	LIST					W	16-13
11/28	Browns					0	N INACTIVE	LIST					W	16-10
12/05	at Steelers					0	N INACTIVE	LIST					L	19-20
12/12	at Browns					0	N INACTIVE	LIST					L	22-24
12/19	Packers	Р	0	0	0.0	0	0	0	0	0.0	0	0	L	30-31
12/26	at Bengals	P	0	0	0.0	0	0	0	0	0.0	0	0	L	21-41
01/02	Rams					0	N INACTIVE	LIST					L	19-20
01/09	Steelers	Р	0	0	0.0	0	0	0	0	0.0	0	0	L	13-16+
2021 TOTALS 8-0 1 6 6.0 6 0 0 0 0.0 0 0 8									8-9					

2020 GAME-BY-GAME REGULAR-SEASON STATISTICS (RAVENS)

				REC	EIVING				RUS	SHING				
DATE	OPPONENT	P/S	NO.	YDS.	AVG.	LG	TD	NO.	YDS.	AVG.	LG	TD	W/L	SCORE
09/13	Browns	S	3	37	12.3	25	0	0	0	0.0	0	0	W	38-6
09/20	at Texans	s	4	38	9.5	14	0	0	0	0.0	0	0	W	33-16
09/28	Chiefs	P	1	8	8.0	8	0	0	0	0.0	0	0	L	20-34
10/04	at Football Team	S	2	28	14.0	15	0	0	0	0.0	0	0	W	31-17
10/11	Bengals	P	0	0	0.0	0	0	0	0	0.0	0	0	W	27-3
10/18	at Eagles	S	1	11	11.0	11	0	0	0	0.0	0	0	W	30-28
11/01	Steelers	S	2	20	10.0	14	1	0	0	0.0	0	0	L	24-28
11/08	at Colts	s	1	11	11.0	11	0	0	0	0.0	0	0	W	24-10
11/15	at Patriots	S	0	0	0.0	0	0	0	0	0.0	0	0	L	17-23
11/22	Titans	Р	0	0	0.0	0	0	0	0	0.0	0	0	L	24-30-
12/02	at Steelers	S	0	0	0.0	0	0	0	0	0.0	0	0	L	14-19
12/08	Cowboys	S	1	38	38.0	38t	1	0	0	0.0	0	0	W	34-17
12/14	at Browns	S	1	15	15.0	15	0	0	0	0.0	0	0	W	47-42
12/20	Jaguars	s	1	4	4.0	4t	1	0	0	0.0	0	0	W	40-14
12/27	Giants	s	1	13	13.0	13	0	0	0	0.0	0	0	W	27-13
01/03	at Bengals	s	1	43	43.0	43t	1	0	0	0.0	0	0	W	38-3
2020 TO		16-13	19	266	14.0	43T	4	0	0	0.0	0	0	11-5	

2019 GAME-BY-GAME REGULAR-SEASON STATISTICS (RAVENS)

				DEO	ENUNO				DU	NUMO.				
					EIVING					HING				
DATE	OPPONENT	P/S	NO.	YDS.	AVG.	LG	TD	NO.	YDS.	AVG.	LG	TD	W/L	SCORE
09/08	at Dolphins	S	1	5	5.0	5t	1	0	0	0.0	0	0	W	59-10
09/15	Cardinals	S	1	11	11.0	11	0	0	0	0.0	0	0	W	23-17
09/22	at Chiefs	S	0	0	0.0	0	0	0	0	0.0	0	0	L	28-33
09/29	Browns	S	3	32	10.7	18	1	0	0	0.0	0	0	L	25-40
10/06	at Steelers	S	0	0	0.0	0	0	0	0	0.0	0	0	W	26-23+
10/13	Bengals	S	2	28	14.0	18	0	0	0	0.0	0	0	W	23-17
10/20	at Seahawks	Р	2	55	27.5	50	0	0	0	0.0	0	0	W	30-16
11/03	Patriots	S	0	0	0.0	0	0	0	0	0.0	0	0	W	37-20
11/10	at Bengals	Р	0	0	0.0	0	0	0	0	0.0	0	0	W	49-13
11/17	Texans	S	0	0	0.0	0	0	0	0	0.0	0	0	W	41-7
11/25	at Rams	S	2	54	27.0	39	0	0	0	0.0	0	0	W	45-6
12/01	49ers	Р	0	0	0.0	0	0	0	0	0.0	0	0	W	20-17
12/08	at Bills	S	0	0	0.0	0	0	0	0	0.0	0	0	W	24-17
12/12	Jets	Р	1	5	5.0	5t	1	0	0	0.0	0	0	W	42-21
12/22	at Browns	P	1	8	8.0	8	0	0	0	0.0	0	0	W	31-15
12/29	Steelers	S	0	0	0.0	0	0	0	0	0.0	0	0	W	28-10
2019 TO	TALS	16-11	13	198	15.2	50	3	0	0	0.0	0	0	14-2	

^{+ -} Overtime



COMMUNITY

- ♦ Serves on the Steelers Social Justice Committee
- ♦ Was honored as the Steelers recipient of the 2021 Ed Block Courage Award

1 at Buffalo Bills, Sep 12, 2021 1 at Cincinnati Bengals, Nov 24, 2019

				DEV	/IN B	USH	'S NF	L REC	GULA	R SEA	SON I)EFE	NSIVE	STA	TIST	ICS											
							TAC	KLES				l l	NTERC	EPT	IONS			0. F	UMB				ST			MIS	C
DATE	TEAM	GP	GS	TK	S	Α	TFL	YDS	SK	YDS	QBH	NO	YDS	LG	TD	PD	FF	FR	TD	YDS	TK	S	Α	FF	FR	S	Α
2019	Steelers	16	15	109	72	37	9	17	1.0	9.0	2	2	6	6	0	4	1	4	1	20	0	0	0	0	0	0	0
2020	Steelers	5	5	26	16	10	0	0	1.0	6.5	2	0	0	0	0	3	0	0	0	0	0	0	0	0	0	0	0
2021	Steelers	14	14	70	41	29	2	18	2.0	18.0	4	0	0	0	0	4	1	1	0	0	0	0	0	0	0	0	0
2022	Steelers	8	8	44	27	17	1	0	0.0	0.0	1	0	0	0	0	1	0	0	0	0	0	0	0	0	0	0	0
NFL TO	TALS	43	42	249	156	93	12	35	4.0	33.5	9	2	6	6	0	12	2	5	1	20	0	0	0	0	0	0	0

					DE۱	/IN	BUSI	ł'S NI	FL PO	STSEA	SON	DEFE	NSIVI	E STA	TIST	ICS											
							T	ACKLE	S				NTER	EPT	IONS			0. F	UMB				ST			MIS	SC
DATE	TEAM	GP	GS	TK	S	Α	TFL	YDS	SK	YDS	QBH	NO	YDS	LG	TD	PD	FF	FR	TD	YDS	TK	S	Α	FF	FR	S	Α
2020	Steelers	0	0	0	0	0	0	0	0.0	0.0	0	0	0	0	0	0	0	0	0	0	0	0	0	0	0	0	0
2021	Steelers	1	1	1	1	0	0	0	0.0	0.0	0	1	10	10	0	1	0	0	0	0	0	0	0	0	0	0	0
NFL TO	TALS	1	1	1	1	0	0	0	0.0	0.0	0	1	10	10	0	1	0	0	0	0	0	0	0	0	0	0	0

SINGLE-GAME HIGHS: DEFENSIVE

Total Tackles	12 at Baltimore Ravens, Dec 29, 2019	Fumble Recoveries	2 at San Francisco 49ers, Sep 22, 2019
	11 at Cleveland Browns, Sep 22, 2022		1 vs. Seattle Seahawks, Oct 17, 2021
	1 more at 11.		2 more at 1.
Solo Tackles	11 at Baltimore Ravens, Dec 29, 2019	Tackles For Loss	3 vs. Cincinnati Bengals, Sep 30, 2019
	7 at San Francisco 49ers, Sep 22, 2019		2 vs. Buffalo Bills, Dec 15, 2019
	1 more at 7.	Interceptions	1 at Los Angeles Chargers, Oct 13, 2019
Sacks	1.0 vs. Denver Broncos, Oct 10, 2021		1 vs. Baltimore Ravens, Oct 06, 2019
	1.0 at Green Bay Packers, Oct 03, 2021	Interception Return Yards	6 at Los Angeles Chargers, Oct 13, 2019
	1 more at 1.0.	Longest Opponent's Fumble Re	eturn 11 vs. Seattle Seahawks, Sep 15, 2019
Passes Defensed	2 at Minnesota Vikings, Dec 09, 2021		9 at Los Angeles Chargers, Oct 13, 2019
	2 vs. Denver Broncos, Sep 20, 2020		

SINGLE-GAME HIGHS - POSTSEASON: DEFENSIVE

Total Tackles 1 at Kansas City Chiefs, Jan 16, 2022 Interceptions 1 at Kansas City Chiefs, Jan 16, 2022
Solo Tackles 1 at Kansas City Chiefs, Jan 16, 2022 Interception Return Yards 10 at Kansas City Chiefs, Jan 16, 2022
Passes Defensed 1 at Kansas City Chiefs, Jan 16, 2022

2022 GAME-BY-GAME REGULAR-SEASON STATISTICS (STEELERS)

						TA	CKLE	S			- II	ITERC	EPTI	ONS			0. F	UMB				ST			MIS	C		
DATE	OPPONENT	P/S	TK	S	Α	SK	YDS	TFL	YDS	QBH	NO	YDS	LG	TD	PD	FF	FR	TD	YDS	TK	S	Α	FF	FR	S	Α	W/L	SCORE
09/11	at Bengals	S	5	2	3	0.0	0.0	0	0	0	0	0	0	0	0	0	0	0	0	0	0	0	0	0	0	0	W	23-20+
09/18	Patriots	S	4	2	2	0.0	0.0	0	0	0	0	0	0	0	0	0	0	0	0	0	0	0	0	0	0	0	L	14-17
09/22	at Browns	S	11	6	5	0.0	0.0	0	0	0	0	0	0	0	0	0	0	0	0	0	0	0	0	0	0	0	L	17-29
10/02	Jets	S	6	5	1	0.0	0.0	0	0	1	0	0	0	0	0	0	0	0	0	0	0	0	0	0	0	0	L	20-24
10/09	at Bills	S	4	3	1	0.0	0.0	0	0	0	0	0	0	0	0	0	0	0	0	0	0	0	0	0	0	0	L	3-38
10/16	Buccaneers	S	6	4	2	0.0	0.0	0	0	0	0	0	0	0	0	0	0	0	0	0	0	0	0	0	0	0	W	20-18
10/23	at Dolphins	S	6	5	1	0.0	0.0	1	0	0	0	0	0	0	1	0	0	0	0	0	0	0	0	0	0	0	L	10-16
10/30	at Eagles	S	2	0	2	0.0	0.0	0	0	0	0	0	0	0	0	0	0	0	0	0	0	0	0	0	0	0	L	13-35
2022 TO	TALS	8-8	44	27	17	0.0	0.0	1	0	1	0	0	0	0	1	0	0	0	0	0	0	0	0	0	0	0	2-6	<u> </u>

^{+ -} Overtime

Forced Fumbles

						TA	CKLES				IN'	TERC	PTI	ONS			0. Fl	JMB				ST			MIS	C		
DATE	OPPONENT	P/S	TK	S	Α	SK	YDS	TFL	YDS	QBH	NO	YDS	LG	TD	PD	FF	FR	TD	YDS	TK	S	Α	FF	FR	S	Α	W/L	SCORE
09/12	at Bills	S	10	6	4	0.0	0.0	0	0	0	0	0	0	0	0	1	0	0	0	0	0	0	0	0	0	0	W	23-16
09/19	Raiders										(N IN	ACTI	VE LI	ST												L	17-26
09/26	Bengals	S	2	0	2	0.0	0.0	0	0	0	0	0	0	0	0	0	0	0	0	0	0	0	0	0	0	0	L	10-24
10/03	at Packers	S	6	5	1	1.0	6.0	1	6	2	0	0	0	0	0	0	0	0	0	0	0	0	0	0	0	0	L	17-27
10/10	Broncos	S	1	1	0	1.0	12.0	1	12	2	0	0	0	0	0	0	0	0	0	0	0	0	0	0	0	0	W	27-19
10/17	Seahawks	S	6	3	3	0.0	0.0	0	0	0	0	0	0	0	0	0	1	0	0	0	0	0	0	0	0	0	W	23-20+
10/31	at Browns	S	5	3	2	0.0	0.0	0	0	0	0	0	0	0	0	0	0	0	0	0	0	0	0	0	0	0	W	15-10
11/08	Bears	S	3	2	1	0.0	0.0	0	0	0	0	0	0	0	1	0	0	0	0	0	0	0	0	0	0	0	W	29-27
11/14	Lions	S	9	5	4	0.0	0.0	0	0	0	0	0	0	0	0	0	0	0	0	0	0	0	0	0	0	0	T	16-16
11/21	at Chargers	S	4	4	0	0.0	0.0	0	0	0	0	0	0	0	0	0	0	0	0	0	0	0	0	0	0	0	L	37-41
11/28	at Bengals	S	5	2	3	0.0	0.0	0	0	0	0	0	0	0	0	0	0	0	0	0	0	0	0	0	0	0	L	10-41
12/05	Ravens	S	2	2	0	0.0	0.0	0	0	0	0	0	0	0	0	0	0	0	0	0	0	0	0	0	0	0	W	20-19
12/09	at Vikings	S	8	3	5	0.0	0.0	0	0	0	0	0	0	0	2	0	0	0	0	0	0	0	0	0	0	0	L	28-36
12/19	Titans	S	5	3	2	0.0	0.0	0	0	0	0	0	0	0	1	0	0	0	0	0	0	0	0	0	0	0	W	19-13
12/26	at Chiefs										R	ESER\	/E/C	OVID	-19												L	10-36
01/03	Browns										R	ESER\	/E/C	OVID	-19												W	26-14
01/09	at Ravens	S	4	2	2	0.0	0.0	0	0	0	0	0	0	0	0	0	0	0	0	0	0	0	0	0	0	0	W	16-13+
2021 TO	TALS	14-14	70	41	29	2.0	18.0	2	18	4	0	0	0	0	4	1	1	0	0	0	0	0	0	0	0	0	9-7-1	

2020 GAME-BY-GAME REGULAR-SEASON STATISTICS (STEELERS)

										_					_		•				_	_		_		_		
						IA	CKLE	5				NTERC	EPII	ONS			0. F	UMB			•	ST			MIS	C		
DATE	OPPONENT	P/S	TK	S	Α	SK	YDS	TFL	YDS	QBH	NO	YDS	LG	TD	PD	FF	FR	TD	YDS	TK	S	Α	FF	FR	S	Α	W/L	SCORE
09/14	at Giants	S	7	5	2	0.0	0.0	0	0	0	0	0	0	0	0	0	0	0	0	0	0	0	0	0	0	0	W	26-16
09/20	Broncos	S	7	6	1	0.0	0.0	0	0	0	0	0	0	0	2	0	0	0	0	0	0	0	0	0	0	0	W	26-21
09/27	Texans	S	4	2	2	0.5	3.0	0	0	1	0	0	0	0	1	0	0	0	0	0	0	0	0	0	0	0	W	28-21
10/11	Eagles	S	3	1	2	0.0	0.0	0	0	0	0	0	0	0	0	0	0	0	0	0	0	0	0	0	0	0	W	38-29
10/18	Browns	S	5	2	3	0.5	3.5	0	0	1	0	0	0	0	0	0	0	0	0	0	0	0	0	0	0	0	W	38-7
10/25	at Titans											DID	NOT	PLA'	Ϋ́												W	27-24
11/01	at Ravens											DID	NOT	PLA'	Υ												W	28-24
11/08	at Cowboys											DID	NOT	PLA'	Υ												W	24-19
11/15	Bengals											DID	NOT	PLA'	Υ												W	36-10
11/22	at Jaguars											DID	NOT	PLA'	Υ												W	27-3
12/02	Ravens											DID	NOT	PLA'	Υ												W	19-14
12/07	Football Team											DID	NOT	PLA'	Υ												L	17-23
12/13	at Bills											DID	NOT	PLA'	Υ												L	15-26
12/21	at Bengals											DID	NOT	PLA'	Υ												L	17-27
12/27	Colts											DID	NOT	PLA'	Υ												W	28-24
01/03	at Browns											DID	NOT	PLA'	Υ												L	22-24
2020 TO	TALS	5-5	26	16	10	1.0	6.5	0	0	2	0	0	0	0	3	0	0	0	0	0	0	0	0	0	0	0	12-4	

						TA	CKLES				l)	ITERC	EPTI	ONS			0. F	UMB				ST			MIS	C		
DATE	OPPONENT	P/S	TK	S	Α	SK	YDS	TFL	YDS	QBH	NO	YDS	LG	TD	PD	FF	FR	TD	YDS	TK	S	Α	FF	FR	S	Α	W/L	SCORE
09/08	at Patriots	S	11	7	4	0.0	0.0	0	0	0	0	0	0	0	0	0	0	0	0	0	0	0	0	0	0	0	L	3-33
09/15	Seahawks	P	7	3	4	0.0	0.0	0	0	0	0	0	0	0	0	0	1	0	11	0	0	0	0	0	0	0	L	26-28
09/22	at 49ers	S	10	7	3	0.0	0.0	0	0	0	0	0	0	0	0	0	2	0	0	0	0	0	0	0	0	0	L	20-24
09/30	Bengals	S	9	6	3	1.0	9.0	3	13	1	0	0	0	0	1	0	0	0	0	0	0	0	0	0	0	0	W	27-3
10/06	Ravens	S	8	5	3	0.0	0.0	0	0	0	1	0	0	0	1	0	0	0	0	0	0	0	0	0	0	0	L	23-26+
10/13	at Chargers	S	7	4	3	0.0	0.0	0	0	0	1	6	6	0	1	0	1	1	9	0	0	0	0	0	0	0	W	24-17
10/28	Dolphins	S	7	6	1	0.0	0.0	0	0	0	0	0	0	0	0	0	0	0	0	0	0	0	0	0	0	0	W	27-14
11/03	Colts	S	7	4	3	0.0	0.0	1	0	0	0	0	0	0	1	0	0	0	0	0	0	0	0	0	0	0	W	26-24
11/10	Rams	S	3	2	1	0.0	0.0	0	0	0	0	0	0	0	0	0	0	0	0	0	0	0	0	0	0	0	W	17-12
11/14	at Browns	S	6	2	4	0.0	0.0	1	1	0	0	0	0	0	0	0	0	0	0	0	0	0	0	0	0	0	L	7-21
11/24	at Bengals	S	4	3	1	0.0	0.0	0	0	1	0	0	0	0	0	1	0	0	0	0	0	0	0	0	0	0	W	16-10
12/01	Browns	S	7	5	2	0.0	0.0	1	0	0	0	0	0	0	0	0	0	0	0	0	0	0	0	0	0	0	W	20-13
12/08	at Cardinals	S	2	0	2	0.0	0.0	0	0	0	0	0	0	0	0	0	0	0	0	0	0	0	0	0	0	0	W	23-17
12/15	Bills	S	4	4	0	0.0	0.0	2	2	0	0	0	0	0	0	0	0	0	0	0	0	0	0	0	0	0	L	10-17
12/22	at Jets	S	5	3	2	0.0	0.0	1	1	0	0	0	0	0	0	0	0	0	0	0	0	0	0	0	0	0	L	10-16
12/29	at Ravens	S	12	11	1	0.0	0.0	0	0	0	0	0	0	0	0	0	0	0	0	0	0	0	0	0	0	0	L	10-28
2019 TO + - Overtin		16-15	109	72	37	1.0	9.0	9	17	2	2	6	6	0	4	1	4	1	20	0	0	0	0	0	0	0	8-8	



RT MASON COLE

HEIGHT: 6-5 WEIGHT: 298 COLLEGE: Michigan BORN: March 28, 1996 BIRTHPLACE Tarpon Springs, FL HOW ACQUIRED: UFA '22 NFL EXPERIENCE: 5th year



				MASON COLE'S NFL REGULAR SEASON STATISTICS
DATE	TEAM	GP	GS	
2018	Cardinals	16	16	
2019	Cardinals	16	2	
2020	Cardinals	14	14	
2021	Vikings	14	7	
2022	Steelers	8	8	
NFL TO	TALS	68	47	

DATE	OPPONENT	P/S	W/L	
09/11	at Bengals	S	W	
09/18	Patriots	S	L	
09/22	at Browns	S	L	
10/02	Jets	S	L	
10/09	at Bills	S	L	
10/16	Buccaneers	S	w	
10/23	at Dolphins	S	L	
10/30	at Eagles	S	L	
2022 TO	OTALS	8-8	2-6	Γ

^{+ -} Overtime



HEIGHT: 6-4

WEIGHT: 327 COLLEGE: lowa BORN: September 13, 1997

BIRTHPLACE Warren, OH HOW ACQUIRED: UFA 22

JAMES DANIELS' NFL REGULAR SEASON STATISTICS DATE TEAM 2018 Bears 16 10 2019 Bears 16 16 2020 Bears 2021 Bears 17 17 2022 Steelers 8 **NFL TOTALS** 56

				JAMES DANIELS' NFL POSTSEASON STATISTICS
DATE	TEAM	GP	GS	
2018	Bears	1	1	
2020	Bears	0	0	
NFL TO	TALS	1	1	

0	PPONENT	P/S	W/L	SCORE
at B	engals	S	W	23-20+
Patr	riots	S	L	14-17
at	t Browns	S	L	17-29
	Jets	S	L	20-24
at	Bills	S	L	3-38
Bu	ıccaneers	S	W	20-18
a	t Dolphins	S	L	10-16
á	at Eagles	S	L	13-35
т	ΔIS	8-8	2-6	

²⁰²² TOTALS + - Overtime



COMMUNITY SERVICE

- ♦ Rode the 14-mile Dolphins Ride in the 2020 Dolphins Cancer Challenge
- Annually participated in the AARP Foundation Million Meal Pack to pack more than one million meals in a single day for older adults in the South Florida community
- ♦ In 2019, packed meals with the Parkland community following the shooting at Marjory Stoneman Douglas High School
- ◆ Participated in the 2019 DCC 5K
- Participated in the 2018 Dolphins Cancer Challenge Golf Tournament
- Fished in the 2017 Fins Weekend Fishing Tournament

				JESSE DAVIS' NFL REGULAR SEASON STATISTICS
DATE	TEAM	GP	GS	
2017	Dolphins	16	10	
2018	Dolphins	16	16	
2019	Dolphins	15	15	
2020	Dolphins	15	14	
2021	Dolphins	17	16	
2022	Vikings	0	0	
	•			Went from Minnesota to Pittsburgh.
2022	Steelers	5	0	• • • • • • • • • • • • • • • • • • • •
2022	TOTAL	5	0	
NFL TO	TALS	84	71	

DATE	OPPONENT	P/S		W/L	SCORE
09/11	Packers		DID NOT PLAY	W	23-7
			Went from Vikings to Steelers.		
09/18	Patriots		DID NOT PLAY (NON-INJURY)	L	14-17
09/22	at Browns		DID NOT PLAY (NON-INJURY)	L	17-29
10/02	Jets	P		L	20-24
10/09	at Bills	P		L	3-38
10/16	Buccaneers	P		W	20-18
10/23	at Dolphins	P		L	10-16
10/30	at Eagles	P		L	13-35
2022 TO	TALS	5-0		2-6	





				KEVIN DOTSON'S NFL REGULAR SEASON STATISTICS
DATE	TEAM	GP	GS	
2020	Steelers	13	4	
2021	Steelers	9	9	
2022	Steelers	8	8	
NFL TO	TALS	30	21	

				KEVIN DOTSON'S NFL POSTSEASON STATISTICS
DATE	TEAM	GP	GS	
2020	Steelers	1	0	
2021	Steelers	0	0	
NFL TO	TALS	1	0	

DATE	OPPONENT	P/S	W/L	SCO
09/11	at Bengals	S	W	23-
09/18	Patriots	S	L	14-
09/22	at Browns	S	L	17-
10/02	Jets	S	L	20-
10/09	at Bills	S	L	3-3
10/16	Buccaneers	S	W	20-
10/23	at Dolphins	S	L	10-
10/30	at Eagles	S	L	13-
2022 TO	PIATO	8-8	2-6	



图A TERRELL EDMUNDS

HEIGHT: 6-1 WEIGHT: 217 COLLEGE: Virginia Tech BORN: January 20, 1997 BIRTHPLACE Danville, VA HOW ACQUIRED: D1 18 NFL EXPERIENCE: 5th year



COMMUNITY

Helped My Brother's Keeper Outreach Center pack a truck for Texas relief full of water and non-perishables. Co-authored a children's book with his brothers called My Brother's Keeper

REGULAR SEASON COMPARISON: DEFENSIVE - NEW ORLEANS SAINTS

			1	ACKLES									MISC	
DATE OPP	W/L	GP/GS	TOT	SOLO	ASST	SACK	YDS.	INT	TFL	PD	QBH	TD	FF	FR
12/23/18 PIT @ NO	L	S	4	4	0	0.0	0.0	0	0	0	0	0	0	0
TOTALS	0/1	1/1	4	4	0	0.0	0.0	0	0	0	0	0	0	0

			I	ERRE	LL ED	MUN	DS' I	NFL R	EGUI	LAR SI	EASON	DEI	ENSI	VE S	TATI	STIC	S										
							TAC	KLES				ı II	NTERC	EPT	IONS			0. F	UMB				ST			MIS	SC
DATE	ATE TEAM GP GS TK S A TFL YDS SK YDS QBH NO YDS LG TD PD FF FR TD YDS TK S A FF FR															FR	S	Α									
2018																0	0	0									
2019	Steelers	16	16	105	71	34	2	7	0.0	0.0	2	0	0	0	0	3	0	0	0	0	0	0	0	0	0	0	0
2020	Steelers	15	12	68	46	22	1	11	1.0	11.0	1	2	11	7	0	8	0	0	0	0	0	0	0	0	0	0	0
2021	Steelers	17	17	89	63	26	8	29	1.0	13.0	1	2	15	15	0	6	0	0	0	0	0	0	0	0	0	0	0
2022	Steelers	7	7	32	19	13	1	2	0.0	0.0	0	0	0	0	0	3	0	0	0	0	0	0	0	0	0	0	0
NFL TO	TALS	71	67	367	251	116	13	58	3.0	33.0	7	5	61	35	0	24	0	1	0	0	5	3	2	0	0	0	0

				TEF	RRE	Ш	EDML	INDS'	NFL	POST	SEASO	N DI	FENS	IVE S	TAT	ISTIC	S										
							T	ACKLE	S			- 1	NTERO	EPTI	ONS			0. F	UMB				ST			MIS	C
DATE	TEAM	GP	GS	TK	S	Α	TFL	YDS	SK	YDS	QBH	NO	YDS	LG	TD	PD	FF	FR	TD	YDS	TK	S	Α	FF	FR	S	Α
2020	Steelers	1	1	6	3	3	1	1	0.0	0.0	0	0	0	0	0	1	0	0	0	0	0	0	0	0	0	0	0
2021	Steelers	1	1	6	6	0	0	0	0.0	0.0	0	0	0	0	0	0	0	0	0	0	0	0	0	0	0	0	0
NFL TO	TALS	2	2	12	9	3	1	1	0.0	0.0	0	0	0	0	0	1	0	0	0	0	0	0	0	0	0	0	0

SINGLE-GAME HIGHS: DEFENSIVE

11 vs. Ruffalo Rills, Dec 15, 2019 Tackles For Loss Total Tackles 2 vs. Tennessee Titans, Dec 19, 2021 11 vs. Seattle Seahawks, Sep 15, 2019 2 vs. Detroit Lions, Nov 14, 2021 Solo Tackles 10 vs. Buffalo Bills, Dec 15, 2019 ...1 more at 2. 8 vs. Seattle Seahawks, Sep 15, 2019 2 at Jacksonville Jaguars, Nov 22, 2020 Interceptions ...1 more at 8. 1 at Baltimore Ravens, Jan 09, 2022 Sacks 1.0 vs. Detroit Lions, Nov 14, 2021 ...2 more at 1. 1.0 vs. Denver Broncos, Sep 20, 2020 Interception Return Yards 35 at Tampa Bay Buccaneers, Sep 24, 2018 ...1 more at 1.0. 15 vs. Cincinnati Bengals, Sep 26, 2021 3 at Baltimore Ravens, Jan 09, 2022 1 vs. Cincinnati Bengals, Dec 30, 2018 Passes Defensed Special Teams Tackles 2 at Jacksonville Jaguars, Nov 22, 2020 1 vs. Los Angeles Chargers, Dec 02, 2018 ...1 more at 2. ...3 more at 1.

SINGLE-GAME HIGHS - POSTSEASON: DEFENSIVE

Total Tackles 6 at Kansas City Chiefs, Jan 16, 2022 Passes Defensed 1 vs. Cleveland Browns, Jan 10, 2021 6 vs. Cleveland Browns, Jan 10, 2021 Tackles For Loss 1 vs. Cleveland Browns, Jan 10, 2021 Solo Tackles 6 at Kansas City Chiefs, Jan 16, 2022

2022 GAME-BY-GAME REGULAR-SEASON STATISTICS (STEELERS)

													••••	• • • • • • • • • • • • • • • • • • • •					,									
						TA	CKLE	S			- IN	ITERC	EPTI	ONS			0. F	UMB				ST			MIS	C		
DATE	OPPONENT	P/S	TK	S	Α	SK	YDS	TFL	YDS	QBH	NO	YDS	LG	TD	PD	FF	FR	TD	YDS	TK	S	Α	FF	FR	S	Α	W/L	SCORE
09/11	at Bengals	S	6	5	1	0.0	0.0	0	0	0	0	0	0	0	0	0	0	0	0	0	0	0	0	0	0	0	W	23-20+
09/18	Patriots	S	4	3	1	0.0	0.0	0	0	0	0	0	0	0	1	0	0	0	0	0	0	0	0	0	0	0	L	14-17
09/22	at Browns	S	2	1	1	0.0	0.0	0	0	0	0	0	0	0	0	0	0	0	0	0	0	0	0	0	0	0	L	17-29
10/02	Jets	S	1	0	1	0.0	0.0	0	0	0	0	0	0	0	0	0	0	0	0	0	0	0	0	0	0	0	L	20-24
10/09	at Bills											ON IN	ACT	IVE L	IST												L	3-38
10/16	Buccaneers	S	10	6	4	0.0	0.0	1	2	0	0	0	0	0	0	0	0	0	0	0	0	0	0	0	0	0	W	20-18
10/23	at Dolphins	S	5	2	3	0.0	0.0	0	0	0	0	0	0	0	2	0	0	0	0	0	0	0	0	0	0	0	L	10-16
10/30	at Eagles	S	4	2	2	0.0	0.0	0	0	0	0	0	0	0	0	0	0	0	0	0	0	0	0	0	0	0	L	13-35
2022 TC	TALS	7-7	32	19	13	0.0	0.0	1	2	0	0	0	0	0	3	0	0	0	0	0	0	0	0	0	0	0	2-6	

+ - Overtime

Fumble Recoveries 1 vs. Baltimore Ravens, Sep 30, 2018

3 vs. Cleveland Browns, Jan 10, 2021

86

						TA	CKLES	3			IN	TERC	EPTI	ONS		-	0. Fl	JMB				ST.			MIS	C		
DATE	OPPONENT	P/S	TK	S	Α	SK	YDS	TFL	YDS	QBH	NO	YDS	LG	TD	PD	FF	FR	TD	YDS	TK	S	Α	FF	FR	S	Α	W/L	SCORE
09/12	at Bills	S	5	4	1	0.0	0.0	0	0	0	0	0	0	0	0	0	0	0	0	0	0	0	0	0	0	0	W	23-16
09/19	Raiders	S	6	5	1	0.0	0.0	2	2	0	0	0	0	0	0	0	0	0	0	0	0	0	0	0	0	0	L	17-26
09/26	Bengals	S	5	2	3	0.0	0.0	1	0	0	1	15	15	0	1	0	0	0	0	0	0	0	0	0	0	0	L	10-24
10/03	at Packers	S	7	6	1	0.0	0.0	0	0	0	0	0	0	0	0	0	0	0	0	0	0	0	0	0	0	0	L	17-27
10/10	Broncos	S	7	4	3	0.0	0.0	0	0	0	0	0	0	0	0	0	0	0	0	0	0	0	0	0	0	0	W	27-19
10/17	Seahawks	S	3	2	1	0.0	0.0	0	0	0	0	0	0	0	0	0	0	0	0	0	0	0	0	0	0	0	W	23-20+
10/31	at Browns	S	5	4	1	0.0	0.0	0	0	0	0	0	0	0	0	0	0	0	0	0	0	0	0	0	0	0	W	15-10
11/08	Bears	S	4	4	0	0.0	0.0	0	0	0	0	0	0	0	0	0	0	0	0	0	0	0	0	0	0	0	W	29-27
11/14	Lions	S	5	4	1	1.0	13.0	2	16	1	0	0	0	0	1	0	0	0	0	0	0	0	0	0	0	0	T	16-16
11/21	at Chargers	S	4	3	1	0.0	0.0	0	0	0	0	0	0	0	0	0	0	0	0	0	0	0	0	0	0	0	L	37-41
11/28	at Bengals	S	6	5	1	0.0	0.0	1	4	0	0	0	0	0	0	0	0	0	0	0	0	0	0	0	0	0	L	10-41
12/05	Ravens	S	4	3	1	0.0	0.0	0	0	0	0	0	0	0	0	0	0	0	0	0	0	0	0	0	0	0	W	20-19
12/09	at Vikings	S	5	4	1	0.0	0.0	0	0	0	0	0	0	0	1	0	0	0	0	0	0	0	0	0	0	0	L	28-36
12/19	Titans	S	10	7	3	0.0	0.0	2	7	0	0	0	0	0	0	0	0	0	0	0	0	0	0	0	0	0	W	19-13
12/26	at Chiefs	S	5	2	3	0.0	0.0	0	0	0	0	0	0	0	0	0	0	0	0	0	0	0	0	0	0	0	L	10-36
01/03	Browns	S	5	1	4	0.0	0.0	0	0	0	0	0	0	0	0	0	0	0	0	0	0	0	0	0	0	0	W	26-14
01/09	at Ravens	S	3	3	0	0.0	0.0	0	0	0	1	0	0	0	3	0	0	0	0	0	0	0	0	0	0	0	W	16-13+
2021 TO		17-17	89	63	26	1.0	13.0	8	29	1	2	15	15	0	6	0	0	0	0	0	0	0	0	0	0	0	9-7-1	

2020 GAME-BY-GAME REGULAR-SEASON STATISTICS (STEELERS)

																	,		,									
						TA	CKLES	8			- IN	ITERC	EPTI	ONS			0. F	UMB				ST			MIS	C		
DATE	OPPONENT	P/S	TK	S	Α	SK	YDS	TFL	YDS	QBH	NO	YDS	LG	TD	PD	FF	FR	TD	YDS	TK	S	Α	FF	FR	S	Α	W/L	SCORE
09/14	at Giants	S	8	7	1	0.0	0.0	0	0	0	0	0	0	0	0	0	0	0	0	0	0	0	0	0	0	0	W	26-16
09/20	Broncos	S	4	2	2	1.0	11.0	1	11	1	0	0	0	0	1	0	0	0	0	0	0	0	0	0	0	0	W	26-21
09/27	Texans	S	4	4	0	0.0	0.0	0	0	0	0	0	0	0	0	0	0	0	0	0	0	0	0	0	0	0	W	28-21
10/11	Eagles	P	5	5	0	0.0	0.0	0	0	0	0	0	0	0	1	0	0	0	0	0	0	0	0	0	0	0	W	38-29
10/18	Browns	S	2	- 1	1	0.0	0.0	0	0	0	0	0	0	0	1	0	0	0	0	0	0	0	0	0	0	0	W	38-7
10/25	at Titans	S	2	2	0	0.0	0.0	0	0	0	0	0	0	0	2	0	0	0	0	0	0	0	0	0	0	0	W	27-24
11/01	at Ravens	S	2	2	0	0.0	0.0	0	0	0	0	0	0	0	0	0	0	0	0	0	0	0	0	0	0	0	W	28-24
11/08	at Cowboys	P	5	3	2	0.0	0.0	0	0	0	0	0	0	0	0	0	0	0	0	0	0	0	0	0	0	0	W	24-19
11/15	Bengals	S	8	5	3	0.0	0.0	0	0	0	0	0	0	0	0	0	0	0	0	0	0	0	0	0	0	0	W	36-10
11/22	at Jaguars	S	4	2	2	0.0	0.0	0	0	0	2	11	7	0	2	0	0	0	0	0	0	0	0	0	0	0	W	27-3
12/02	Ravens	S	4	3	1	0.0	0.0	0	0	0	0	0	0	0	0	0	0	0	0	0	0	0	0	0	0	0	W	19-14
12/07	Football Team	S	5	3	2	0.0	0.0	0	0	0	0	0	0	0	1	0	0	0	0	0	0	0	0	0	0	0	L	17-23
12/13	at Bills	S	8	3	5	0.0	0.0	0	0	0	0	0	0	0	0	0	0	0	0	0	0	0	0	0	0	0	L	15-26
12/21	at Bengals	S	3	2	1	0.0	0.0	0	0	0	0	0	0	0	0	0	0	0	0	0	0	0	0	0	0	0	L	17-27
12/27	Colts	P	4	2	2	0.0	0.0	0	0	0	0	0	0	0	0	0	0	0	0	0	0	0	0	0	0	0	W	28-24
01/03	at Browns											ON IN	ACTI	VE LI	ST												L	22-24
2020 TO	TALS	15-12	68	46	22	1.0	11.0	1	11	1	2	11	7	0	8	0	0	0	0	0	0	0	0	0	0	0	12-4	

2019 GAME-BY-GAME REGULAR-SEASON STATISTICS (STEELERS)

																	•											
						TA	CKLES	•			- 11	ITERC	EPTI	ONS			0. F	UMB			- 1	ST			MIS	С		
DATE	OPPONENT	P/S	TK	S	Α	SK	YDS	TFL	YDS	QBH	NO	YDS	LG	TD	PD	FF	FR	TD	YDS	TK	S	Α	FF	FR	S	Α	W/L	SCORE
09/08	at Patriots	S	7	5	2	0.0	0.0	0	0	0	0	0	0	0	0	0	0	0	0	0	0	0	0	0	0	0	L	3-33
09/15	Seahawks	S	11	8	3	0.0	0.0	0	0	0	0	0	0	0	1	0	0	0	0	0	0	0	0	0	0	0	L	26-28
09/22	at 49ers	S	10	7	3	0.0	0.0	0	0	2	0	0	0	0	0	0	0	0	0	0	0	0	0	0	0	0	L	20-24
09/30	Bengals	S	4	1	3	0.0	0.0	0	0	0	0	0	0	0	0	0	0	0	0	0	0	0	0	0	0	0	W	27-3
10/06	Ravens	S	5	4	1	0.0	0.0	0	0	0	0	0	0	0	0	0	0	0	0	0	0	0	0	0	0	0	L	23-26+
10/13	at Chargers	S	5	3	2	0.0	0.0	0	0	0	0	0	0	0	1	0	0	0	0	0	0	0	0	0	0	0	W	24-17
10/28	Dolphins	S	4	3	1	0.0	0.0	0	0	0	0	0	0	0	0	0	0	0	0	0	0	0	0	0	0	0	W	27-14
11/03	Colts	S	8	4	4	0.0	0.0	0	0	0	0	0	0	0	0	0	0	0	0	0	0	0	0	0	0	0	W	26-24
11/10	Rams	S	8	4	4	0.0	0.0	1	0	0	0	0	0	0	1	0	0	0	0	0	0	0	0	0	0	0	W	17-12
11/14	at Browns	S	3	3	0	0.0	0.0	0	0	0	0	0	0	0	0	0	0	0	0	0	0	0	0	0	0	0	L	7-21
11/24	at Bengals	S	5	3	2	0.0	0.0	0	0	0	0	0	0	0	0	0	0	0	0	0	0	0	0	0	0	0	W	16-10
12/01	Browns	S	6	4	2	0.0	0.0	0	0	0	0	0	0	0	0	0	0	0	0	0	0	0	0	0	0	0	W	20-13
12/08	at Cardinals	S	7	6	1	0.0	0.0	1	7	0	0	0	0	0	0	0	0	0	0	0	0	0	0	0	0	0	W	23-17
12/15	Bills	S	11	10	1	0.0	0.0	0	0	0	0	0	0	0	0	0	0	0	0	0	0	0	0	0	0	0	L	10-17
12/22	at Jets	S	4	1	3	0.0	0.0	0	0	0	0	0	0	0	0	0	0	0	0	0	0	0	0	0	0	0	L	10-16
12/29	at Ravens	S	7	5	2	0.0	0.0	0	0	0	0	0	0	0	0	0	0	0	0	0	0	0	0	0	0	0	L	10-28
2019 TO	TALS	16-16	105	71	34	0.0	0.0	2	7	2	0	0	0	0	3	0	0	0	0	0	0	0	0	0	0	0	8-8	

+ - Overtime

						I A	CKLES	S			IN	ILEKC	EPII	ONS			O. H	NMR				SI			MIS			
DATE	OPPONENT	P/S	TK	S	Α	SK	YDS	TFL	YDS	QBH	NO	YDS	LG	TD	PD	FF	FR	TD	YDS	TK	S	Α	FF	FR	S	Α	W/L	SCORE
09/09	at Browns	S	0	0	0	0.0	0.0	0	0	1	0	0	0	0	1	0	0	0	0	0	0	0	0	0	0	0	T	21-21
09/16	Chiefs	P	3	3	0	0.0	0.0	0	0	0	0	0	0	0	0	0	0	0	0	1	1	0	0	0	0	0	L	37-42
09/24	at Buccaneers	S	1	1	0	0.0	0.0	0	0	0	1	35	35	0	1	0	0	0	0	0	0	0	0	0	0	0	W	30-27
09/30	Ravens	S	7	4	3	0.0	0.0	0	0	0	0	0	0	0	0	0	1	0	0	0	0	0	0	0	0	0	L	14-26
10/07	Falcons	S	7	5	2	0.0	0.0	0	0	0	0	0	0	0	0	0	0	0	0	0	0	0	0	0	0	0	W	41-17
10/14	at Bengals	S	3	3	0	0.0	0.0	0	0	0	0	0	0	0	0	0	0	0	0	0	0	0	0	0	0	0	W	28-21
10/28	Browns	S	3	2	1	0.0	0.0	0	0	0	0	0	0	0	0	0	0	0	0	1	1	0	0	0	0	0	W	33-18
11/04	at Ravens	S	4	2	2	0.0	0.0	0	0	0	0	0	0	0	1	0	0	0	0	0	0	0	0	0	0	0	W	23-16
11/08	Panthers	S	4	3	1	0.0	0.0	0	0	0	0	0	0	0	0	0	0	0	0	0	0	0	0	0	0	0	W	52-21
11/18	at Jaguars	S	4	3	1	0.0	0.0	0	0	1	0	0	0	0	0	0	0	0	0	0	0	0	0	0	0	0	W	20-16
11/25	at Broncos	S	8	8	0	0.0	0.0	0	0	0	0	0	0	0	0	0	0	0	0	1	0	1	0	0	0	0	L	17-24
12/02	Chargers	S	7	5	2	1.0	9.0	1	9	1	0	0	0	0	1	0	0	0	0	1	0	1	0	0	0	0	L	30-33
12/09	at Raiders	S	7	4	3	0.0	0.0	0	0	0	0	0	0	0	0	0	0	0	0	0	0	0	0	0	0	0	L	21-24
12/16	Patriots	S	7	2	5	0.0	0.0	0	0	0	0	0	0	0	0	0	0	0	0	0	0	0	0	0	0	0	W	17-10
12/23	at Saints	S	4	4	0	0.0	0.0	0	0	0	0	0	0	0	0	0	0	0	0	0	0	0	0	0	0	0	L	28-31
12/30	Bengals	S	4	3	1	0.0	0.0	0	0	0	0	0	0	0	0	0	0	0	0	1	1	0	0	0	0	0	W	16-13
2018 TO	TALS	16-15	73	52	21	1.0	9.0	1	9	3	1	35	35	0	4	0	1	0	0	5	3	2	0	0	0	0	9-6-1	





COMMUNITY

- Raised \$59,000 for KidsVoice last season through his Unshackled Foundation tackle campaign
- Worked with UPMC Children's Hospital of Pittsburgh Family Connection Center to have a holiday cookie decorating party. Also partnered with Giant Eagle to provide the families who attend groceries and gift cards
- Hosted a bike giveaway, providing 35 bikes to youth serviced by KidsVoice. In addition to the bikes, the youth also received helmets and shoes.

MINKAH FITZPATRICK'S NFL REGULAR SEASON DEFENSIVE STATISTICS 79 11 0.0 0 2018 Dolphins 16 29 2 0.0 0 50t 0 0 0 2019 Dolphins 2 2 7 4 0.0 0 0 0 mi to Pittsburgh m Mia 2019 Steelers 14 0.0 130 0 0 0 0 5 2019 TOTAL 16 68 43 25 0.0 0.0 130 96t 9 79 0 0 0 0 0 0 0 2020 Steelers 16 16 79 60 19 0.0 0.0 0 0 1 77 37 11 0 -1 0 0 0 2 0 -1 0 0 0 0 2021 Steelers 16 16 124 84 40 0.0 0.0 2 18 18 0 7 6 0 0 2022 Steelers 45 28 17 0 0 0.0 0.0 3 78 3/1 0 0 0 **NFL TOTALS** 71 66 395 265 130 8 0.0 0.0 2 16 367 96T

			ا	MIN	KAŀ	l FI	IZPAI	'RICK'	S NF	L POS	TSEAS	ON I	DEFEN	ISIVE	E STA	TISTI	CS										
							T/	ACKLE	S			I	NTER	CEPT	IONS			0. F	UMB				ST			MIS	C
DATE	TEAM	GP	GS	TK	S	Α	TFL	YDS	SK	YDS	QBH	NO	YDS	LG	TD	PD	FF	FR	TD	YDS	TK	S	Α	FF	FR	S	Α
2020	Steelers	1	1	6	4	2	0	0	0.0	0.0	0	0	0	0	0	0	0	0	0	0	0	0	0	0	0	0	0
2021	Steelers	1	1	6	5	1	0	0	0.0	0.0	0	0	0	0	0	0	0	0	0	0	0	0	0	0	0	0	0
NFL TO	TALS	2	2	12	9	3	0	0	0.0	0.0	0	0	0	0	0	0	0	0	0	0	0	0	0	0	0	0	0

SINGLE-GAME HIGHS: DEFENSIVE

Total Tackles	14 at Cincinnati Bengals, Sep 11, 2022	Tackles For Loss	1 vs. Denver Broncos, Oct 10, 2021
	14 vs. Tennessee Titans, Dec 19, 2021		1 at Cincinnati Bengals, Dec 21, 2020
Solo Tackles	12 vs. Tennessee Titans, Dec 19, 2021		3 more at 1.
	10 at Cincinnati Bengals, Sep 11, 2022	Interceptions	2 at Jacksonville Jaguars, Nov 22, 2020
Passes Defensed	2 vs. New York Jets, Oct 02, 2022		2 vs. Miami Dolphins, Oct 28, 2019
	2 vs. Baltimore Ravens, Dec 02, 2020	Interception Return Yards	96 vs. Indianapolis Colts, Nov 03, 2019
	7 more at 2.		50 at Minnesota Vikings, Dec 16, 2018
Forced Fumbles	1 vs. Seattle Seahawks, Oct 17, 2021	Special Teams Tackles	1 vs. Baltimore Ravens, Sep 08, 2019
	1 at Baltimore Ravens, Nov 01, 2020		1 vs. Detroit Lions, Oct 21, 2018
	2 more at 1.	Longest Opponent's Fumble Retur	n 43 vs. Los Angeles Rams, Nov 10, 2019
Fumble Recoveries	1 vs. Tennessee Titans, Dec 19, 2021		36 at Cincinnati Bengals, Nov 24, 2019
	1 at Dallas Cowboys, Nov 08, 2020		
	3 more at 1.		

SINGLE-GAME HIGHS - POSTSEASON: DEFENSIVE

Total Tackles Solo Tackles 5 at Kansas City Chiefs, Jan 16, 2022 6 at Kansas City Chiefs, Jan 16, 2022 6 vs. Cleveland Browns, Jan 10, 2021 4 vs. Cleveland Browns, Jan 10, 2021

2022 GAME-BY-GAME REGULAR-SEASON STATISTICS (STEELERS)

						TA	CKLE	S			- IN	TERC	EPT	ONS			0. F	UMB				ST			MIS	C		
DATE	OPPONENT	P/S	TK	S	Α	SK	YDS	TFL	YDS	QBH	NO	YDS	LG	TD	PD	FF	FR	TD	YDS	TK	S	Α	FF	FR	S	Α	W/L	SCORE
09/11	at Bengals	S	14	10	4	0.0	0.0	0	0	0	1	31	31	1	1	0	0	0	0	0	0	0	0	0	0	0	W	23-20+
09/18	Patriots	S	6	2	4	0.0	0.0	0	0	0	1	13	13	0	1	0	0	0	0	0	0	0	0	0	0	0	L	14-17
09/22	at Browns	S	4	2	2	0.0	0.0	0	0	0	0	0	0	0	0	0	0	0	0	0	0	0	0	0	0	0	L	17-29
10/02	Jets	S	8	5	3	0.0	0.0	0	0	0	1	34	34	0	2	0	0	0	0	0	0	0	0	0	0	0	L	20-24
10/09	at Bills	S	1	0	1	0.0	0.0	0	0	1	0	0	0	0	0	0	0	0	0	0	0	0	0	0	0	0	L	3-38
10/16	Buccaneers											ON IN	IACT	IVE L	IST												W	20-18
10/23	at Dolphins	S	6	4	2	0.0	0.0	0	0	0	0	0	0	0	1	0	0	0	0	0	0	0	0	0	0	0	L	10-16
10/30	at Eagles	S	6	5	1	0.0	0.0	0	0	0	0	0	0	0	1	0	0	0	0	0	0	0	0	0	0	0	L	13-35
2022 TC	TALS	7-7	45	28	17	0.0	0.0	0	0	1	3	78	34	1	6	0	0	0	0	0	0	0	0	0	0	0	2-6	

88

+ - Overtime

						TA	CKLES				- IN	ITERC	EPTI	ONS		-	0. Fl	JMB				ST			MIS	C		
DATE	OPPONENT	P/S	TK	S	Α	SK	YDS	TFL	YDS	QBH	NO	YDS	LG	TD	PD	FF	FR	TD	YDS	TK	S	Α	FF	FR	S	Α	W/L	SCORE
09/12	at Bills	S	10	6	4	0.0	0.0	0	0	0	0	0	0	0	0	0	0	0	0	0	0	0	0	0	0	0	W	23-16
09/19	Raiders	S	6	4	2	0.0	0.0	0	0	0	0	0	0	0	0	0	0	0	0	0	0	0	0	0	0	0	L	17-26
09/26	Bengals	S	4	3	1	0.0	0.0	0	0	0	0	0	0	0	0	0	0	0	0	0	0	0	0	0	0	0	L	10-24
10/03	at Packers	S	8	6	2	0.0	0.0	0	0	0	0	0	0	0	0	0	0	0	0	0	0	0	0	0	0	0	L	17-27
10/10	Broncos	S	10	5	5	0.0	0.0	1	1	0	0	0	0	0	0	0	0	0	0	0	0	0	0	0	0	0	W	27-19
10/17	Seahawks	S	9	7	2	0.0	0.0	0	0	0	0	0	0	0	0	1	0	0	0	0	0	0	0	0	0	0	W	23-20+
10/31	at Browns	S	4	3	1	0.0	0.0	0	0	0	0	0	0	0	1	0	0	0	0	0	0	0	0	0	0	0	W	15-10
11/08	Bears	S	8	8	0	0.0	0.0	0	0	0	0	0	0	0	0	0	0	0	0	0	0	0	0	0	0	0	W	29-27
11/14	Lions	S	5	2	3	0.0	0.0	0	0	0	0	0	0	0	0	0	0	0	0	0	0	0	0	0	0	0	T	16-16
11/21	at Chargers										F	ESER\	/E/C	OVID-	19												L	37-41
11/28	at Bengals	S	9	5	4	0.0	0.0	0	0	0	1	18	18	0	1	0	0	0	0	0	0	0	0	0	0	0	L	10-41
12/05	Ravens	S	9	7	2	0.0	0.0	0	0	0	1	0	0	0	1	0	0	0	0	0	0	0	0	0	0	0	W	20-19
12/09	at Vikings	S	6	3	3	0.0	0.0	0	0	0	0	0	0	0	1	0	0	0	0	0	0	0	0	0	0	0	L	28-36
12/19	Titans	S	14	12	2	0.0	0.0	0	0	0	0	0	0	0	0	0	1	0	-1	0	0	0	0	0	0	0	W	19-13
12/26	at Chiefs	S	12	5	7	0.0	0.0	0	0	0	0	0	0	0	1	0	0	0	0	0	0	0	0	0	0	0	L	10-36
01/03	Browns	S	4	3	1	0.0	0.0	0	0	0	0	0	0	0	1	0	0	0	0	0	0	0	0	0	0	0	W	26-14
01/09	at Ravens	S	6	5	1	0.0	0.0	0	0	0	0	0	0	0	1	0	0	0	0	0	0	0	0	0	0	0	W	16-13+
2021 TO	TALS	16-16	124	84	40	0.0	0.0	1	1	0	2	18	18	0	7	1	1	0	-1	0	0	0	0	0	0	0	9-7-1	

^{+ -} Overtime

2020 GAME-BY-GAME REGULAR-SEASON STATISTICS (STEELERS)

														• • • • • • • • • • • • • • • • • • • •			,		,									
				S A SK YDS TFL YDS OBH						IN	TERC	EPTI	ONS			0. F	UMB				ST			MIS	C			
DATE	OPPONENT	P/S	TK	S	Α	SK	YDS	TFL	YDS	QBH	NO	YDS	LG	TD	PD	FF	FR	TD	YDS	TK	S	Α	FF	FR	S	Α	W/L	SCORE
09/14	at Giants	S	2	2	0	0.0	0.0	0	0	0	0	0	0	0	0	0	0	0	0	0	0	0	0	0	0	0	W	26-16
09/20	Broncos	S	6	4	2	0.0	0.0	0	0	0	0	0	0	0	0	0	0	0	0	0	0	0	0	0	0	0	W	26-21
09/27	Texans	S	5	5	0	0.0	0.0	0	0	0	0	0	0	0	0	0	0	0	0	0	0	0	0	0	0	0	W	28-21
10/11	Eagles	S	4	3	1	0.0	0.0	0	0	0	0	0	0	0	0	0	0	0	0	0	0	0	0	0	0	0	W	38-29
10/18	Browns	S	1	0	1	0.0	0.0	0	0	0	1	33	33	1	1	0	0	0	0	0	0	0	0	0	0	0	W	38-7
10/25	at Titans	S	5	3	2	0.0	0.0	0	0	0	0	0	0	0	0	0	0	0	0	0	0	0	0	0	0	0	W	27-24
11/01	at Ravens	S	7	4	3	0.0	0.0	0	0	0	0	0	0	0	1	1	0	0	0	0	0	0	0	0	0	0	W	28-24
11/08	at Cowboys	S	6	5	1	0.0	0.0	0	0	0	1	7	7	0	2	0	1	0	-1	0	0	0	0	0	0	0	W	24-19
11/15	Bengals	S	6	6	0	0.0	0.0	0	0	0	0	0	0	0	0	0	0	0	0	0	0	0	0	0	0	0	W	36-10
11/22	at Jaguars	S	5	3	2	0.0	0.0	0	0	0	2	37	37	0	2	0	0	0	0	0	0	0	0	0	0	0	W	27-3
12/02	Ravens	S	3	3	0	0.0	0.0	0	0	0	0	0	0	0	2	0	0	0	0	0	0	0	0	0	0	0	W	19-14
12/07	Football Team	S	3	2	1	0.0	0.0	0	0	0	0	0	0	0	1	0	0	0	0	0	0	0	0	0	0	0	L	17-23
12/13	at Bills	S	6	4	2	0.0	0.0	0	0	0	0	0	0	0	0	0	0	0	0	0	0	0	0	0	0	0	L	15-26
12/21	at Bengals	S	7	6	1	0.0	0.0	1	1	0	0	0	0	0	0	0	0	0	0	0	0	0	0	0	0	0	L	17-27
12/27	Colts	S	8	6	2	0.0	0.0	0	0	0	0	0	0	0	1	0	0	0	0	0	0	0	0	0	0	0	W	28-24
01/03	at Browns	S	5	4	1	0.0	0.0	0	0	0	0	0	0	0	1	0	0	0	0	0	0	0	0	0	0	0	L	22-24
2020 TO	TALS	16-16	79	60	19	0.0	0.0	1	1	0	4	77	37	1	11	1	1	0	-1	0	0	0	0	0	0	0	12-4	

2019 GAME-BY-GAME REGULAR-SEASON STATISTICS (DOLPHINS/STEFLERS)

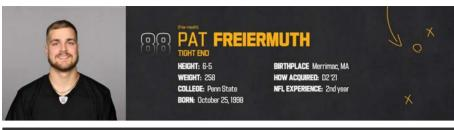
				20.		AUMIL	יוע	uniiii	. ILLU	ULAN	JLN	JUIT	JIMII	,,,,,,,,,,,,,,,,,,,,,,,,,,,,,,,,,,,,,,,	, /,	VLII		J/ JI	LLLL	·ιισ								
						TA	CKLE	S			l II	NTERC	EPTI	ONS). FL	JMB				ST			MIS			
DATE	OPPONENT	P/S	TK	S	Α	SK	YDS	TFL	YDS	QBH	NO	YDS	LG	TD	PD	FF	FR	TD	YDS	TK	S	Α	FF	FR	S	Α	W/L	SCORE
09/08	Ravens	S	5	3	2	0.0	0.0	0	0	0	0	0	0	0	0	0	0	0	0	1	1	0	0	0	0	0	L	10-59
09/15	Patriots	S	6	4	2	0.0	0.0	0	0	0	0	0	0	0	0	1	1	0	0	0	0	0	0	0	0	0	L	0-43
09/22	at Cowboys											DID	NOT	PLAY	,												L	6-31
	-									٧	Vent f	rom D	olphir	ıs to	Ste	elers.												
09/30	Bengals	S	4	2	2	0.0	0.0	0	0	0	0	0	0	0	0	0	0	0	0	0	0	0	0	0	0	0	W	27-3
10/06	Ravens	S	7	6	1	0.0	0.0	0	0	0	0	0	0	0	1	0	0	0	0	0	0	0	0	0	0	0	L	23-26+
10/13	at Chargers	S	5	5	0	0.0	0.0	0	0	0	0	0	0	0	1	0	0	0	0	0	0	0	0	0	0	0	W	24-17
10/28	Dolphins	S	2	1	1	0.0	0.0	0	0	0	2	6	6	0	2	0	0	0	0	0	0	0	0	0	0	0	W	27-14
11/03	Colts	S	7	4	3	0.0	0.0	0	0	0	1	96	96	1	1	0	0	0	0	0	0	0	0	0	0	0	W	26-24
11/10	Rams	S	4	3	1	0.0	0.0	0	0	0	1	14	14	0	2	0	1	1	43	0	0	0	0	0	0	0	W	17-12
11/14	at Browns	S	2	0	2	0.0	0.0	0	0	0	0	0	0	0	0	0	0	0	0	0	0	0	0	0	0	0	L	7-21
11/24	at Bengals	S	6	1	5	0.0	0.0	0	0	0	0	0	0	0	0	0	1	0	36	0	0	0	0	0	0	0	W	16-10
12/01	Browns	S	3	2	1	0.0	0.0	0	0	0	0	0	0	0	1	0	0	0	0	0	0	0	0	0	0	0	W	20-13
12/08	at Cardinals	S	1	1	0	0.0	0.0	1	1	0	0	0	0	0	0	0	0	0	0	0	0	0	0	0	0	0	W	23-17
12/15	Bills	S	2	2	0	0.0	0.0	0	0	0	0	0	0	0	0	0	0	0	0	0	0	0	0	0	0	0	L	10-17
12/22	at Jets	S	5	2	3	0.0	0.0	0	0	0	0	0	0	0	0	0	0	0	0	0	0	0	0	0	0	0	L	10-16
12/29	at Ravens	S	4	3	1	0.0	0.0	0	0	0	0	0	0	0	0	0	0	0	0	0	0	0	0	0	0	0	L	10-28
2019 TC	TALS	15-15	63	39	24	0.0	0.0	1	1	0	4	116	96T	1	8	1	3	1	79	1	1	0	0	0	0	0	8-8	

^{+ -} Overtime

2018 GAME-BY-GAME REGULAR-SEASON STATISTICS (DOLPHINS)

						TA	CKLES	3			- 10	NTERC	EPTIC	ONS			0. FL	JMB				ST			MIS	C		
DATE	OPPONENT	P/S	TK	S	Α	SK	YDS	TFL	YDS	QBH	NO	YDS	LG	TD	PD	FF	FR	TD	YDS	TK	S	Α	FF	FR	S	Α	W/L	SCORE
09/09	Titans	Р	6	3	3	0.0	0.0	0	0	0	0	0	0	0	1	0	0	0	0	0	0	0	0	0	0	0	W	27-20
09/16	at Jets	P	3	2	1	0.0	0.0	0	0	0	0	0	0	0	0	0	0	0	0	0	0	0	0	0	0	0	W	20-12
09/23	Raiders	S	10	2	8	0.0	0.0	0	0	0	0	0	0	0	0	0	0	0	0	0	0	0	0	0	0	0	W	28-20
09/30	at Patriots	S	10	4	6	0.0	0.0	0	0	0	1	14	14	0	2	0	0	0	0	0	0	0	0	0	0	0	L	7-38
10/07	at Bengals	P	5	4	1	0.0	0.0	1	4	0	0	0	0	0	0	0	0	0	0	0	0	0	0	0	0	0	L	17-27
10/14	Bears	S	3	2	1	0.0	0.0	0	0	0	0	0	0	0	1	0	0	0	0	0	0	0	0	0	0	0	W	31-28+
10/21	Lions	P	2	2	0	0.0	0.0	0	0	0	0	0	0	0	0	0	0	0	0	1	1	0	0	0	0	0	L	21-32
10/25	at Texans	Р	4	2	2	0.0	0.0	0	0	0	0	0	0	0	0	0	0	0	0	0	0	0	0	0	0	0	L	23-42
11/04	Jets	S	6	3	3	0.0	0.0	0	0	0	0	0	0	0	0	0	0	0	0	0	0	0	0	0	0	0	W	13-6
11/11	at Packers	S	2	1	1	0.0	0.0	0	0	0	0	0	0	0	1	0	0	0	0	0	0	0	0	0	0	0	L	12-31
11/25	at Colts	S	3	3	0	0.0	0.0	0	0	0	0	0	0	0	0	0	0	0	0	0	0	0	0	0	0	0	L	24-27
12/02	Bills	S	5	4	1	0.0	0.0	0	0	0	0	0	0	0	2	0	0	0	0	0	0	0	0	0	0	0	W	21-17
12/09	Patriots	S	7	6	1	0.0	0.0	0	0	0	0	0	0	0	0	0	0	0	0	0	0	0	0	0	0	0	W	34-33
12/16	at Vikings	S	6	6	0	0.0	0.0	0	0	0	1	50	50	1	2	0	0	0	0	0	0	0	0	0	0	0	L	17-41
12/23	Jaguars	S	5	5	0	0.0	0.0	1	1	0	0	0	0	0	0	0	0	0	0	0	0	0	0	0	0	0	L	7-17
12/30	at Bills	S	2	1	1	0.0	0.0	0	0	0	0	0	0	0	0	0	0	0	0	0	0	0	0	0	0	0	L	17-42
2018 TO		16-11	79	50	29	0.0	0.0	2	5	0	2	64	50T	1	9	0	0	0	0	1	1	0	0	0	0	0	7-9	

^{+ -} Overtime



COMMUNITY SERVICE

- Provided a holiday shopping trip for kids from the North Hills area
- As a rookie, helped with Tomlins Thanksgiving distribution, distributed backpacks for a back to school event with the Charlie Batch Foundation, and packed nonperishables for Greater Pittsburgh Community Food Bank
- ◆ Served as the keynote speaker for the Brockway Youth Sports Luncheon

PAT FREIERMUTH'S NFL REGULAR SEASON RUSHING/RECEIVING STATISTICS TEAM 2021 Steelers 60 497 8.3 24 0 0 0.0 0 0 16 2022 Steelers 32 367 11.5 31 0 0 0.0 0 0 NFL TOTALS 0.0

			PAT F	REIERMUTH	I'S NFL POS	TSEASON R	USHING/F	RECEIVING	STATISTICS				
					REC	EIVING				RU:	SHING		
DATE	TEAM	GP	GS	NO.	YDS.	AVG.	LG	TD	NO.	YDS.	AVG.	LG	TD
2021	Steelers	1	1	4	25	6.3	9	0	0	0	0.0	0	0
NFL TO	TALS	1	1	4	25	6.3	9	0	0	0	0.0	0	0

			PAT FREI	ERMUTH'S N	IFL REGUL	AR SEASO	N RETURN S	ATISTICS							
	KICKOFF RETURNS PUNT RETURNS														
DATE	TEAM	RET.	YDS.	AVG.	LG	TD	NO.	FC	YDS.	AVG.	LG	TD			
2021	Steelers	0	0	0.0	0	0	0	0	0	0.0	0	0			
2022	Steelers	0	0	0.0	0	0	0	0	0	0.0	0	0			
NFL TO	TALS	0	0	0.0	0	0	0	0	0	0.0	0	0			

			PAT FR	REIERMUTH'S	NFL POST	ISEASON	RETURN STAT	ISTICS				
			KICKOFF	RETURNS					PUNT RETU	RNS		
DATE	TEAM	RET.	YDS.	AVG.	LG	TD	NO.	FC	YDS.	AVG.	LG	TD
2021	Steelers	0	0	0.0	0	0	0	0	0	0.0	0	0
NFL TO	TALS	0	0	0.0	0	0	0	0	0	0.0	0	0

SINGLE-GAME HIGHS: RECEIVING

Receptions	8 at Miami Dolphins, Oct 23, 2022	Receiving TDs	2 vs. Chicago Bears, Nov 08, 2021
	7 vs. New York Jets, Oct 02, 2022		1 vs. New England Patriots, Sep 18, 2022
	1 more at 7.		5 more at 1.
Receiving Yards	85 vs. New York Jets, Oct 02, 2022	All-Purpose Yards	85 vs. New York Jets, Oct 02, 2022
	75 at Miami Dolphins, Oct 23, 2022		75 at Miami Dolphins, Oct 23, 2022
	1 more at 75.		1 more at 75.
Receiving Average	15.0 at Cincinnati Bengals, Sep 11, 2022	Most TDs	2 vs. Chicago Bears, Nov 08, 2021
	14.3 at Philadelphia Eagles, Oct 30, 2022		1 vs. New England Patriots, Sep 18, 2022
Longest Receptions	31 at Cincinnati Bengals, Sep 11, 2022		5 more at 1.
	26 at Cleveland Browns, Sep 22, 2022	Miscellaneous Tackles	1 vs. Cleveland Browns, Jan 03, 2022
	1 more at 26.		

SINGLE-GAME HIGHS - POSTSFASON: RECEIVING

	SINGLE-GAME HIG	iHS - POSISEASON: RECEIVII	VG
Receptions	4 at Kansas City Chiefs, Jan 16, 2022	Longest Receptions	9 at Kansas City Chiefs, Jan 16, 2022
Receiving Yards	25 at Kansas City Chiefs, Jan 16, 2022		8 at Kansas City Chiefs, Jan 16, 2022
Receiving Average	6.3 at Kansas City Chiefs, Jan 16, 2022		5 at Kansas City Chiefs, Jan 16, 2022
			3 at Kansas City Chiefs, Jan 16, 2022
		All-Purpose Yards	25 at Kansas City Chiefs, Jan 16, 2022

				REC	EIVING				RUS	SHING				
DATE	OPPONENT	P/S	NO.	YDS.	AVG.	LG	TD	NO.	YDS.	AVG.	LG	TD	W/L	SCORE
09/11	at Bengals	S	5	75	15.0	31	0	0	0	0.0	0	0	W	23-20+
09/18	Patriots	S	4	22	5.5	8t	1	0	0	0.0	0	0	L	14-17
09/22	at Browns	S	2	41	20.5	26	0	0	0	0.0	0	0	L	17-29
10/02	Jets	S	7	85	12.1	24	0	0	0	0.0	0	0	L	20-24
10/09	at Bills	P	2	12	6.0	8	0	0	0	0.0	0	0	L	3-38
10/16	Buccaneers					10	INACTIV	E LIST					W	20-18
10/23	at Dolphins	Р	8	75	9.4	21	0	0	0	0.0	0	0	L	10-16
10/30	at Eagles	P	4	57	14.3	21	0	0	0	0.0	0	0	L	13-35
2022 TO + - Overtin		7-4	32	367	11.5	31	1	0	0	0.0	0	0	2-6	

				REC	EIVING				RUS	HING				
DATE	OPPONENT	P/S	NO.	YDS.	AVG.	LG	TD	NO.	YDS.	AVG.	LG	TD	W/L/T	SCORE
09/12	at Bills	S	1	24	24.0	24	0	0	0	0.0	0	0	W	23-16
09/19	Raiders	S	4	36	9.0	14	0	0	0	0.0	0	0	L	17-26
09/26	Bengals	P	3	22	7.3	15	1	0	0	0.0	0	0	L	10-24
10/03	at Packers	S	1	11	11.0	11	0	0	0	0.0	0	0	L	17-27
10/10	Broncos	Р	2	7	3.5	4	0	0	0	0.0	0	0	W	27-19
10/17	Seahawks	P	7	58	8.3	12	0	0	0	0.0	0	0	W	23-20+
10/31	at Browns	P	4	44	11.0	22	1	0	0	0.0	0	0	W	15-10
11/08	Bears	S	5	43	8.6	13	2	0	0	0.0	0	0	W	29-27
11/14	Lions	S	5	31	6.2	10	0	0	0	0.0	0	0	T	16-16
11/21	at Chargers	S	4	11	2.8	5t	1	0	0	0.0	0	0	L	37-41
11/28	at Bengals	S	4	40	10.0	15t	1	0	0	0.0	0	0	L	10-41
12/05	Ravens	S	3	26	8.7	17	0	0	0	0.0	0	0	W	20-19
12/09	at Vikings	P	2	32	16.0	17	1	0	0	0.0	0	0	L	28-36
12/19	Titans	S	4	37	9.3	14	0	0	0	0.0	0	0	W	19-13
12/26	at Chiefs					10	INACTIV	E LIST					L	10-36
01/03	Browns	Р	5	22	4.4	12	0	0	0	0.0	0	0	W	26-14
01/09	at Ravens	Р	6	53	8.8	14	0	0	0	0.0	0	0	W	16-13+
2021 TO	TALS	16-9	60	497	8.3	24	7	0	0	0.0	0	0	9-7-1	



രൂ ZACH GENTRY

HEIGHT: 6-8 WEIGHT: 265 COLLEGE: Michigan BORN: September 10, 1996 BIRTHPLACE Albuquerque, NM HOW ACQUIRED: 05'19 NFL EXPERIENCE: 4th year



			ZACH G	ENTRY'S N	IFL REGULA	R SEASON R	USHING/	RECEIVING	G STATISTIC	S			
					REC	EIVING				RU:	SHING		
DATE	TEAM	GP	GS	NO.	YDS.	AVG.	LG	TD	NO.	YDS.	AVG.	LG	TD
2019	Steelers	4	0	1	4	4.0	4	0	0	0	0.0	0	0
2020	Steelers	2	1	0	0	0.0	0	0	0	0	0.0	0	0
2021	Steelers	17	12	19	167	8.8	25	0	0	0	0.0	0	0
2022	Steelers	8	6	12	92	7.7	32	0	0	0	0.0	0	0
NFL TO	TALS	31	19	32	263	8.2	32	0	0	0	0.0	0	0

	ZACH GENTRY'S NFL POSTSEASON RUSHING/RECEIVING STATISTICS												
					REC	EIVING				RUS	SHING		
DATE	TEAM	GP	GS	NO.	YDS.	AVG.	LG	TD	NO.	YDS.	AVG.	LG	TD
2020	Steelers	0	0	0	0	0.0	0	0	0	0	0.0	0	0
2021	Steelers	1	0	4	33	8.3	11	0	0	0	0.0	0	0
NFL TO	TALS	1	0	4	33	8.3	11	0	0	0	0.0	0	0

			ZACH G	ENTRY'S NF	L REGULAR	SEASON I	RETURN STA	TISTICS				
			KICKOFF	RETURNS					PUNT RETUR	RNS		
DATE	TEAM	RET.	YDS.	AVG.	LG	TD	NO.	FC	YDS.	AVG.	LG	TD
2019	Steelers	0	0	0.0	0	0	0	0	0	0.0	0	0
2020	Steelers	0	0	0.0	0	0	0	0	0	0.0	0	0
2021	Steelers	0	0	0.0	0	0	0	0	0	0.0	0	0
2022	Steelers	0	0	0.0	0	0	0	0	0	0.0	0	0
NFL TO	TALS	0	0	0.0	0	0	0	0	0	0.0	0	0

			ZACH	I GENTRY'S I	NFL POSTS	EASON RE	TURN STATIS	STICS				
KICKOFF RETURNS PUNT RETURNS												
DATE	TEAM	RET.	YDS.	AVG.	LG	TD	NO.	FC	YDS.	AVG.	LG	TD
2020	Steelers	0	0	0.0	0	0	0	0	0	0.0	0	0
2021	Steelers	0	0	0.0	0	0	0	0	0	0.0	0	0
NFL TO	TALS	0	0	0.0	0	0	0	0	0	0.0	0	0

SINGLE-GAME HIGHS: RECEIVING

Receptions	5 at Buffalo Bills, Oct 09, 2022	Longest Receptions	32 at Cincinnati Bengals, Sep 11, 2022
	4 at Baltimore Ravens, Jan 09, 2022		25 at Baltimore Ravens, Jan 09, 2022
	1 more at 4.	All-Purpose Yards	43 at Buffalo Bills, Oct 09, 2022
Receiving Yards	43 at Buffalo Bills, Oct 09, 2022		40 at Cincinnati Bengals, Sep 11, 2022
	40 at Cincinnati Bengals, Sep 11, 2022	Miscellaneous Tackles	1 at Kansas City Chiefs, Dec 26, 2021
Receiving Average	13.0 at Cleveland Browns, Oct 31, 2021		1 at San Francisco 49ers, Sep 22, 2019
	9.8 at Baltimore Ravens, Jan 09, 2022		

SINGLE-GAME HIGHS - POSTSEASON: RECEIVING

Receptions	4 at Kansas City Chiefs, Jan 16, 2022	Longest Receptions	11 at Kansas City Chiefs, Jan 16, 2022
Receiving Yards	33 at Kansas City Chiefs, Jan 16, 2022		10 at Kansas City Chiefs, Jan 16, 2022
Receiving Avera	age 8.3 at Kansas City Chiefs, Jan 16, 2022		7 at Kansas City Chiefs, Jan 16, 2022
			5 at Kansas City Chiefs, Jan 16, 2022
		All-Purpose Yards	33 at Kansas City Chiefs, Jan 16, 2022

				REC	EIVING			RUSHING						
DATE	OPPONENT	P/S	NO.	YDS.	AVG.	LG	TD	NO.	YDS.	AVG.	LG	TD	W/L	SCORE
09/11	at Bengals	Р	2	40	20.0	32	0	0	0	0.0	0	0	W	23-20+
09/18	Patriots	S	0	0	0.0	0	0	0	0	0.0	0	0	L	14-17
09/22	at Browns	S	0	0	0.0	0	0	0	0	0.0	0	0	L	17-29
10/02	Jets	Р	1	2	2.0	2	0	0	0	0.0	0	0	L	20-24
10/09	at Bills	S	5	43	8.6	11	0	0	0	0.0	0	0	L	3-38
10/16	Buccaneers	S	1	4	4.0	4	0	0	0	0.0	0	0	W	20-18
10/23	at Dolphins	S	2	0	0.0	4	0	0	0	0.0	0	0	L	10-16
10/30	at Eagles	S	1	3	3.0	3	0	0	0	0.0	0	0	L	13-35
2022 TOT	2022 TOTALS 8-		12	92	7.7	32	0	0	0	0.0	0	0	2-6	
+ - Overtime	2													

2021 GAME-BY-GAME REGULAR-SEASON STATISTICS (STEELERS)

				REC	EIVING			RUSHING						
DATE	OPPONENT	P/S	NO.	YDS.	AVG.	LG	TD	NO.	YDS.	AVG.	LG	TD	W/L/T	SCORE
09/12	at Bills	Р	1	-2	-2.0	-2	0	0	0	0.0	0	0	W	23-16
09/19	Raiders	P	0	0	0.0	0	0	0	0	0.0	0	0	L	17-26
09/26	Bengals	S	0	0	0.0	0	0	0	0	0.0	0	0	L	10-24
10/03	at Packers	P	1	10	10.0	10	0	0	0	0.0	0	0	L	17-27
10/10	Broncos	S	1	13	13.0	13	0	0	0	0.0	0	0	W	27-19
10/17	Seahawks	S	0	0	0.0	0	0	0	0	0.0	0	0	W	23-20+
10/31	at Browns	S	3	39	13.0	24	0	0	0	0.0	0	0	W	15-10
11/08	Bears	S	0	0	0.0	0	0	0	0	0.0	0	0	W	29-27
11/14	Lions	P	0	0	0.0	0	0	0	0	0.0	0	0	T	16-16
11/21	at Chargers	P	0	0	0.0	0	0	0	0	0.0	0	0	L	37-41
11/28	at Bengals	S	1	10	10.0	10	0	0	0	0.0	0	0	L	10-41
12/05	Ravens	S	2	10	5.0	5	0	0	0	0.0	0	0	W	20-19
12/09	at Vikings	S	0	0	0.0	0	0	0	0	0.0	0	0	L	28-36
12/19	Titans	S	1	17	17.0	17	0	0	0	0.0	0	0	W	19-13
12/26	at Chiefs	S	4	31	7.8	12	0	0	0	0.0	0	0	L	10-36
01/03	Browns	S	1	0	0.0	0	0	0	0	0.0	0	0	W	26-14
01/09	at Ravens	S	4	39	9.8	25	0	0	0	0.0	0	0	W	16-13+
2021 TO	TALS	17-12	19	167	8.8	25	0	0	0	0.0	0	0	9-7-1	

- Overtime

									•					
				REC	EIVING				RU:	SHING				
DATE	OPPONENT	P/S	NO.	YDS.	AVG.	LG	TD	NO.	YDS.	AVG.	LG	TD	W/L	SCORE
09/14	at Giants					01	N INACTIVE	LIST					W	26-16
09/20	Broncos					01	N INACTIVE	LIST					W	26-21
09/27	Texans					01	NINACTIVE	LIST					W	28-21
10/11	Eagles	l					INACTIVE						W	38-29
10/18	Browns					01	N INACTIVE	LIST					W	38-7
10/25	at Titans					01	NINACTIVE	LIST					W	27-24
11/01	at Ravens	l				01	N INACTIVE	LIST					W	28-24
11/08	at Cowboys					01	N INACTIVE	LIST					W	24-19
11/15	Bengals	P	0	0	0.0	0	0	0	0	0.0	0	0	W	36-10
11/22	at Jaguars	s	0	0	0.0	0	0	0	0	0.0	0	0	W	27-3
12/02	Ravens						DID NOT PL	AY					W	19-14
12/07	Football Team						DID NOT PL	AY					L	17-23
12/13	at Bills	l					DID NOT PL	AY					L	15-26
12/21	at Bengals						DID NOT PL	AY					L	17-27
12/27	Colts						DID NOT PL	AY					W	28-24
01/03	at Browns						DID NOT PL	AY					L	22-24
2020 TO	PIATO	2-1	n	n	0.0	0	n	n	n	0.0	n	n	12-4	

				REC	EIVING			RUSHING						
DATE	OPPONENT	P/S	NO.	YDS.	AVG.	LG	TD	NO.	YDS.	AVG.	LG	TD	W/L	SCORE
09/08	at Patriots					C	N INACTIVE	LIST					L	3-33
09/15	Seahawks						INACTIV	E					L	26-28
09/22	at 49ers	Р	0	0	0.0	0	0	0	0	0.0	0	0	L	20-24
09/30	Bengals	P	0	0	0.0	0	0	0	0	0.0	0	0	W	27-3
10/06	Ravens						INACTIV	E					L	23-26+
10/13	at Chargers	P	0	0	0.0	0	0	0	0	0.0	0	0	W	24-17
10/28	Dolphins						INACTIV	E					W	27-14
11/03	Colts						INACTIV	E					W	26-24
11/10	Rams						INACTIV	E					W	17-12
11/14	at Browns						INACTIV	E					L	7-21
11/24	at Bengals						INACTIV	E					W	16-10
12/01	Browns						INACTIV	E					W	20-13
12/08	at Cardinals						INACTIV	E					W	23-17
12/15	Bills	Р	1	4	4.0	4	0	0	0	0.0	0	0	L	10-17
12/22	at Jets						INACTIV	E					L	10-16
12/29	at Ravens					C	N INACTIVE	LIST					L	10-28
2019 TO + - Overtin		4-0	1	4	4.0	4	0	0	0	0.0	0	0	8-8	







				KENDRICK GREEN'S NFL REGULAR SEASON STATISTICS
DATE	TEAM	GP	GS	
2021	Steelers	15	15	
2022	Steelers	0	0	
NFL TO	TALS	15	15	

				KENDRICK GREEN'S NFL POSTSEASON STATISTICS
DATE	TEAM	GP	GS	
2021	Steelers	0	0	
NFL TO	TALS	0	0	

DATE	OPPONENT	P/S		W/L	SCORE
09/11	at Bengals		ON INACTIVE LIST	W	23-20+
09/18	Patriots		ON INACTIVE LIST	L	14-17
09/22	at Browns		INACTIVE	L	17-29
10/02	Jets		ON INACTIVE LIST	L	20-24
10/09	at Bills		ON INACTIVE LIST	L	3-38
10/16	Buccaneers		ON INACTIVE LIST	W	20-18
10/23	at Dolphins		ON INACTIVE LIST	L	10-16
10/30	at Eagles		ON INACTIVE LIST	L	13-35
2022 TO	TALS	0-0		2-6	



COMMUNITY

- His foundation partnered with Lowes to help renovate his childhood shelter Helped installed new appliances in the facility
- Helped pack and sort food for North Texas Food Bank
- ♦ Recorded videos to sick children staying at the Children's Hospital of Mobile, Alabama
- ◆ Da' Bigger Picture Foundation supports underserved families with areas of focus in education, homelessness, addressing hunger and utilizing sports a platform to develop life skills.

NAJEE HARRIS' NFL REGULAR SEASON RUSHING/RECEIVING STATISTICS 2021 Steelers 307 1,200 3.9 37t 6.3 25t 467 2022 Steelers 8 108 361 3.3 18 24 112 4.7 14 NFL TOTALS 25 37T 25T 415 1.561 3.8 98 579 5.9

			NAJ	EE HARRIS'	NFL POSTS	EASON RUS	HING/RE	CEIVING S	TATISTICS				
					RU:	SHING				REC	EIVING		
DATE	TEAM	GP	GS	NO.	YDS.	AVG.	LG	TD	NO.	YDS.	AVG.	LG	TD
2021	Steelers	1	1	12	29	2.4	8	0	2	-1	-0.5	0	0
NFL TO	TALS	1	1	12	29	2.4	8	0	2	-1	-0.5	0	0

			NAJEE	HARRIS' NF	L REGULAR	SEASON I	RETURN STA	TISTICS				
			KICKOFF	RETURNS					PUNT RETU	RNS		
DATE	TEAM	RET.	YDS.	AVG.	LG	TD	NO.	FC	YDS.	AVG.	LG	TD
2021	Steelers	0	0	0.0	0	0	0	0	0	0.0	0	0
2022	Steelers	0	0	0.0	0	0	0	0	0	0.0	0	0
NFL TO	TALS	0	0	0.0	0	0	0	0	0	0.0	0	0

			NAJ	EE HARRIS'	NFL POSTS	EASON	RETURN STATI	STICS				
			KICKOF	F RETURNS					PUNT RETU	RNS		
DATE	TEAM	RET.	YDS.	AVG.	LG	TD	NO.	FC	YDS.	AVG.	LG	TD
2021	Steelers	0	0	0.0	0	0	0	0	0	0.0	0	0
NFL TO	TALS	0	0	0.0	0	0	0	0	0	0.0	0	0

SINGLE-GAME HIGHS: RUSHING/RECEIVING

Rush Attempts	28 vs. Cleveland Browns, Jan 03, 2022	Receiving Average	9.7 at Cleveland Browns, Oct 31, 2021
	26 vs. Detroit Lions, Nov 14, 2021		8.6 vs. Las Vegas Raiders, Sep 19, 2021
	1 more at 26.	Longest Receptions	25t vs. Las Vegas Raiders, Sep 19, 2021
Rushing Yards	188 vs. Cleveland Browns, Jan 03, 2022		21 vs. Cincinnati Bengals, Sep 26, 2021
	122 vs. Denver Broncos, Oct 10, 2021	Receiving TDs	1 at Minnesota Vikings, Dec 09, 2021
Rushing Average	6.7 vs. Cleveland Browns, Jan 03, 2022		1 vs. Seattle Seahawks, Oct 17, 2021
	5.3 vs. Denver Broncos, Oct 10, 2021		1 more at 1.
Longest Runs	37t vs. Cleveland Browns, Jan 03, 2022	All-Purpose Yards	206 vs. Cleveland Browns, Jan 03, 2022
	30 vs. Cleveland Browns, Jan 03, 2022		142 vs. Denver Broncos, Oct 10, 2021
Rushing TDs	1 at Cleveland Browns, Sep 22, 2022		1 more at 142.
	1 vs. Cleveland Browns, Jan 03, 2022	Most TDs	2 at Minnesota Vikings, Dec 09, 2021
	6 more at 1.		1 vs. Tampa Bay Buccaneers, Oct 16, 2022
Receptions	14 vs. Cincinnati Bengals, Sep 26, 2021		10 more at 1.
	6 at Philadelphia Eagles, Oct 30, 2022	Miscellaneous Tackles	1 at Minnesota Vikings, Dec 09, 2021
	2 more at 6.		1 at Cincinnati Bengals, Nov 28, 2021
Receiving Yards	102 vs. Cincinnati Bengals, Sep 26, 2021		1 more at 1.
	46 vs. Seattle Seahawks, Oct 17, 2021		

SINGLE-GAME HIGHS - POSTSEASON: RUSHING/RECEIVING

Rush Attempts 12 at Kansas City Chiefs, Jan 16, 2022
Rushing Yards 29 at Kansas City Chiefs, Jan 16, 2022
Rushing Average 2.4 at Kansas City Chiefs, Jan 16, 2022

Longest Runs 8 at Kansas City Chiefs, Jan 16, 2022 4 at Kansas City Chiefs, Jan 16, 2022

4 at Kansas City Chiefs, Jan 16, 2022 4 at Kansas City Chiefs, Jan 16, 2022

...1 more at 4.

Receptions 2 at Kansas City Chiefs, Jan 16, 2022 All-Purpose Yards 28 at Kansas City Chiefs, Jan 16, 2022

100-YARD RECEIVING GAMES (1): REGULAR SEASON

DATE	TEAM	NO.	YDS.	AVG.	LG	TD
09/26/21	BENGALS	14	102	7.3	21	0
		100-YARD RUS	HING GAMES (3): REGUL	AR SEASON		
DATE	TEAM	ATT.	YDS.	AVG.	LG	TD
10/10/21	BRONCOS	23	122	5.3	20	1
11/14/21	LIONS	26	105	4.0	12	0
01/03/22	BROWNS	28	188	6.7	37t	1

2022 GAME-BY-GAME REGULAR-SEASON STATISTICS (STEELERS)

				RU:	SHING				REC	EIVING				
DATE	OPPONENT	P/S	NO.	YDS.	AVG.	LG	TD	NO.	YDS.	AVG.	LG	TD	W/L	SCORE
09/11	at Bengals	S	10	23	2.3	11	0	2	3	1.5	2	1	W	23-20+
09/18	Patriots	S	15	49	3.3	8	0	5	40	8.0	14	0	L	14-17
09/22	at Browns	S	15	56	3.7	10	1	3	5	1.7	9	0	L	17-29
10/02	Jets	S	18	74	4.1	16	0	0	0	0.0	0	0	L	20-24
10/09	at Bills	S	11	20	1.8	6	0	3	16	5.3	9	0	L	3-38
10/16	Buccaneers	S	14	42	3.0	14	0	2	7	3.5	6t	1	W	20-18
10/23	at Dolphins	S	17	65	3.8	16	0	3	15	5.0	12	0	L	10-16
10/30	at Eagles	S	8	32	4.0	18	0	6	26	4.3	9	0	L	13-35
2022 TO	TALS	8-8	108	361	3.3	18	1	24	112	4.7	14	2	2-6	

^{+ -} Overtime

				RU:	SHING				REC	EIVING				
DATE	OPPONENT	P/S	NO.	YDS.	AVG.	LG	TD	NO.	YDS.	AVG.	LG	TD	W/L/T	SCORE
09/12	at Bills	S	16	45	2.8	18	0	1	4	4.0	4	0	W	23-16
09/19	Raiders	S	10	38	3.8	14	0	5	43	8.6	25t	1	L	17-26
09/26	Bengals	S	14	40	2.9	20	0	14	102	7.3	21	0	L	10-24
10/03	at Packers	S	15	62	4.1	11	1	6	29	4.8	9	0	L	17-27
10/10	Broncos	S	23	122	5.3	20	1	2	20	10.0	14	0	W	27-19
10/17	Seahawks	S	24	81	3.4	10	0	6	46	7.7	12	1	W	23-20+
10/31	at Browns	S	26	91	3.5	11	1	3	29	9.7	20	0	W	15-10
11/08	Bears	S	22	62	2.8	13	1	3	16	5.3	9	0	W	29-27
11/14	Lions	S	26	105	4.0	12	0	4	28	7.0	10	0	T	16-16
11/21	at Chargers	S	12	39	3.3	12	1	5	20	4.0	7	0	L	37-41
11/28	at Bengals	S	8	23	2.9	5	0	3	14	4.7	12	0	L	10-41
12/05	Ravens	S	21	71	3.4	13	0	5	36	7.2	18	0	W	20-19
12/09	at Vikings	S	20	94	4.7	23	1	3	10	3.3	6	1	L	28-36
12/19	Titans	S	12	18	1.5	7	0	2	8	4.0	5	0	W	19-13
12/26	at Chiefs	S	19	93	4.9	21	0	5	17	3.4	6	0	L	10-36
01/03	Browns	S	28	188	6.7	37t	1	3	18	6.0	13	0	W	26-14
01/09	at Ravens	S	11	28	2.5	15	0	4	27	6.8	11	0	W	16-13+
2021 TO	TALS	17-17	307	1,200	3.9	37T	7	74	467	6.3	25T	3	9-7-1	



PRESSLEY HARVIN III

HEIGHT: 6-0

WEIGHT: 255
COLLEGE: Georgia Tech
BORN: September 17, 1998

BIRTHPLACE Alcolu, SC HOW ACQUIRED: D7b 21 NFL EXPERIENCE: 2nd year

X

PRESSLEY HARVIN III'S NFL REGULAR SEASON PUNTING STATISTICS TEAM GP ΔVG vns ΔVG ТВ ıc RET VDS RK 15 70 2,982 38.0 25 2021 Steelers 42.6 27 261 2,661 3 64 0 2022 Steelers 8 ΔN 44.5 16 86 1.653 41.3 2 10 69 0 NEL TOTALS 23 110 4.761 43.3 43 347 4.314 39.2 35 69 n

				PRESSLEY	HARVIN III'	S NFL POST	SEASON PI	JNTING STATI	STICS				
DATE	TEAM	GP	NO.	YDS.	AVG.	OPP. RET.	YDS.	NET YDS.	AVG.	ТВ	IN20	LG	ВК
2021	Steelers	1	7	348	49.7	4	62	286	40.9	0	1	56	0
NFL TO	TALS	1	7	348	49.7	4	62	286	40.9	0	1	56	0

SINGLE-GAME HIGHS: PUNTER

Punts 8 at Cincinnati Bengals, Sep 11, 2022 8 at Baltimore Ravens, Jan 09, 2022 Gross Punting Yards 388 at Cincinnati Bengals, Sep 11, 2022

335 vs. Seattle Seahawks, Oct 17, 2021 359.5 vs. Denver Broncos, Oct 10, 2021 51.5 vs. New England Patriots, Sep 18, 2022

Net Punting Yards 337 at Cincinnati Bengals, Sep 11, 2022 298 at Baltimore Ravens, Jan 09, 2022

 Net Punting Avg
 47.0 at Los Angeles Chargers, Nov 21, 2021

 46.5 vs. Denver Broncos, Oct 10, 2021

 Longest Punts
 69 at Buffalo Bills, Oct 09, 2022

69 vs. New England Patriots, Sep 18, 2022 4 vs. Seattle Seahawks, Oct 17, 2021 3 at Baltimore Ravens, Jan 09, 2022

...2 more at 3.

Special Teams Tackles 1 vs. Detroit Lions, Nov 14, 2021

SINGLE-GAME HIGHS - POSTSEASON: PUNTER

Punts Punting Yards 7 at Kansas City Chiefs, Jan 16, 2022
Gross Punting Avg 49.7 at Kansas City Chiefs, Jan 16, 2022
49.7 at Kansas City Chiefs, Jan 16, 2022
88 at Kansas City Chiefs, Jan 16, 2022

Net Punting Avg Longest Punts Inside the 20

Incide the 20

40.9 at Kansas City Chiefs, Jan 16, 2022 56 at Kansas City Chiefs, Jan 16, 2022 1 at Kansas City Chiefs, Jan 16, 2022

2022 GAME-BY-GAME REGULAR-SEASON STATISTICS (STEELERS)

DATE	OPPONENT		NO.	YDS.	AVG.	OPP. RET.	YDS.	NET YDS.	AVG	ТВ	IN20	LG	ВК	W/L	SCORE
09/11	at Bengals	Р	8	388	48.5	5	31	337	42.1	1	1	60	0	W	23-20+
09/18	Patriots	P	4	206	51.5	3	21	165	41.3	1	0	69	0	L	14-17
09/22	at Browns	P	5	212	42.4	2	11	201	40.2	0	1	48	0	L	17-29
10/02	Jets	P	4	158	39.5	0	0	158	39.5	0	2	51	0	L	20-24
10/09	at Bills	P	4	163	40.8	0	0	163	40.8	0	1	69	0	L	3-38
10/16	Buccaneers	P	5	221	44.2	3	14	207	41.4	0	2	53	0	W	20-18
10/23	at Dolphins	P	6	251	41.8	1	1	250	41.7	0	2	57	0	L	10-16
10/30	at Eagles	P	4	180	45.0	2	8	172	43.0	0	1	55	0	L	13-35
2022 TO	TALS	8	40	1,779	44.5	16	86	1,653	41.3	2	10	69	0	2-6	

Gross Punting Avg

						OPP.		NET							
DATE	OPPONENT		NO.	YDS.	AVG.	RET.	YDS.	YDS.	AVG	TB	IN20	LG	BK	W/L/T	SCORE
09/12	at Bills	P	5	207	41.4	1	1	206	41.2	0	2	51	0	W	23-16
09/19	Raiders	P	4	197	49.3	2	26	171	42.8	0	3	59	0	L	17-26
09/26	Bengals	P	4	162	40.5	2	9	153	38.3	0	1	50	0	L	10-24
10/03	at Packers	P	3	102	34.0	1	0	102	34.0	0	1	45	0	L	17-27
10/10	Broncos	P	2	119	59.5	2	26	93	46.5	0	0	63	0	W	27-19
10/17	Seahawks	P	7	335	47.9	3	20	295	42.1	1	4	58	0	W	23-20+
10/31	at Browns	P	4	176	44.0	2	1	175	43.8	0	1	56	0	W	15-10
11/08	Bears	P	5	196	39.2	0	0	176	35.2	1	2	46	0	W	29-27
11/14	Lions	P	6	280	46.7	3	71	189	31.5	1	3	61	0	Т	16-16
11/21	at Chargers	P	1	46	46.0	1	-1	47	47.0	0	0	46	0	L	37-41
11/28	at Bengals	P	5	190	38.0	2	17	173	34.6	0	2	42	0	L	10-41
12/05	Ravens	P	5	217	43.4	2	12	205	41.0	0	1	64	0	W	20-19
12/09	at Vikings	P	6	258	43.0	3	31	227	37.8	0	1	49	0	L	28-36
12/19	Titans	P	5	199	39.8	2	48	151	30.2	0	1	51	0	W	19-13
12/26	at Chiefs						ON INACT	IVE LIST						L	10-36
01/03	Browns						ON INACT	IVE LIST						W	26-14
01/09	at Ravens	P	8	298	37.3	1	0	298	37.3	0	3	49	0	W	16-13+
2021 TC	TALS	15	70	2.982	42.6	27	261	2.661	38.0	3	25	64	0	9-7-1	

^{+ -} Overtime





HEIGHT: 6-2 WEIGHT: 295 COLLEGE: Alabama

BORN: September 15, 1995

BIRTHPLACE Woodbury, MN HOW ACQUIRED: FA'19 NFL EXPERIENCE: 3rd year



J.C. HASSENAUER'S NFL REGULAR SEASON STATISTICS 0 0 4 3 DATE TEAM 2018 Falcons 0 2019 Steelers 0 2020 Steelers 15 2021 Steelers 13 2022 Steelers 8 0 7 **NFL TOTALS**

				J.C. HASSENAUER'S NFL POSTSEASON STATISTICS
DATE	TEAM	GP	GS	
2020 2021	Steelers	1	0	
2021	Steelers	1	1	
NFL TO	TALS	2	1	

ΓE	OPPONENT	P/S	W/L	S
9/11	at Bengals	Р	W	2
9/18	Patriots	P	L	
9/22	at Browns	P	L	1
0/02	Jets	P	L	2
0/09	at Bills	P	L	
0/16	Buccaneers	P	W	2
0/23	at Dolphins	P	L	1
0/30	at Eagles	P	L	
2022 TOT	ALS	8-0	2-6	

^{+ -} Overtime



COMMUNITY

- → Three-time Steelers Walter Payton Man of the Year (2015, 2018, 2021)
- ◆ Created his foundation, The Heyward House, in 2015, which supports Pittsburghers in need through a variety of programs and partnerships.
- Began the Rufus and Judy Jordan Literacy Program in 2020, and as part of the program, built Little Free Libraries where he stocks books in underserved communities.
- → Built the Heyward Performance Center field house for his high school, Peachtree Ridge, in 2020.
- Created a birthday club, Cam's Birthday Bash, where every year on his birthday, he throws a birthday party at Dave and Buster's complete with food, games and gifts, for children who often don't get the opportunity to celebrate their birthdays.
- Through Craig's Closet, a program he named after his father, high school boys in the Pittsburgh area with free dress clothes for interviews, internships, banquets, and more.
- Partners with Blessings in a Backpack to provide backpacks of food for students to take home over the weekend.
- Began Voices of Hope Scholarship to provide brain tumor patients, or the family members of those affected by a brain tumor diagnosis, the
 opportunity to pursue a post-secondary education.
- Annually treats 200 families per year to Thanksgiving dinner through his food distribution with Greater Pittsburgh Food Bank.
- → Has donated \$150,000 over the last two seasons to the Steelers Social Justice Fund.
- ♦ Serves on the Steelers Social Justice Committee and led one of the Social Justice Film Series nights.

REGULAR SEASON COMPARISON: DEFENSIVE - NEW ORLEANS SAINTS

				T	ACKLES									MISC	
DATE OPP		W/L	GP/GS	TOT	SOLO	ASST	SACK	YDS.	INT	TFL	PD	QBH	TD	FF	FR
11/30/14 PIT	vs. NO	L	S	4	3	1	0.0	0.0	0	1	1	1	0	0	0
12/23/18 PIT	@ NO	L	S	3	0	3	0.0	0.0	0	0	1	0	0	0	0
TOTALS	_	0/2	2/2	7	3	4	0.0	0.0	0	1	2	1	0	0	0

	CAMERON HEYWARD'S NFL REGULAR SEASON DEFENSIVE STATISTICS																									
							TA	CKLES				- IN	ITERC	EPTI	ONS			0. F	UMB			ST			MIS	C
DATE	TEAM	GP	GS	TK	S	Α	TFL	YDS	SK	YDS	QBH	NO	YDS	LG	TD	PD	FF	FR	TD	YDS	TK S	Α	FF	FR	S	Α
2011	Steelers	16	0	11	10	1	0	0	1.0	8.0	3	0	0	0	0	1	1	0	0	0	0 0	0	0	0	0	0
2012	Steelers	16	0	20	13	7	2	0	1.5	5.0	3	0	0	0	0	0	0	0	0	0	0 0	0	0	0	0	0
2013	Steelers	16	13	59	35	24	7	51	5.0	41.0	10	0	0	0	0	7	0	1	0	8	0 0	0	0	0	0	0
2014	Steelers	16	16	53	33	20	11	54	7.5	47.0	16	0	0	0	0	4	0	0	0	0	0 0	0	0	0	0	0
2015	Steelers	16	16	54	39	15	15	69	7.0	35.0	13	0	0	0	0	2	1	0	0	0	0 0	0	0	0	0	0
2016	Steelers	7	7	21	17	4	4	18	3.0	16.0	5	0	0	0	0	4	0	1	0	1	0 0	0	0	0	0	0
2017	Steelers	15	15	45	30	15	16	78	12.0	71.0	22	0	0	0	0	3	2	1	0	0	0 0	0	0	0	0	0
2018	Steelers	16	16	51	29	22	10	55	8.0	60.0	18	0	0	0	0	3	1	1	0	0	0 0	0	0	0	0	0
2019	Steelers	16	16	83	51	32	11	53	9.0	61.0	23	0	0	0	0	6	1	1	0	0	0 0	0	0	0	0	0
2020	Steelers	15	15	54	30	24	7	20	4.0	28.5	19	1	0	0	0	3	0	0	0	0	0 0	0	0	0	0	0
2021	Steelers	17	17	89	53	36	15	58	10.0	55.5	17	1	0	0	0	9	1	1	0	0	0 0	0	0	0	0	0
2022	Steelers	8	8	31	18	13	5	18	3.0	15.0	7	0	0	0	0	2	1	1	0	0	0 0	0	0	0	0	0
NFL TO	TALS	174	139	571	358	213	103	474	71.0	443.0	156	2	0	0	0	44	8	7	0	9	0 0	0	0	0	0	0

	CAMERON HEYWARD'S NFL POSTSEASON DEFENSIVE STATISTICS																										
							T/	CKLES	S			l l	NTERC	EPT	ONS			0. F	UMB				ST			MIS	SC
DATE	TEAM	GP	GS	TK	S	Α	TFL	YDS	SK	YDS	QBH	NO	YDS	LG	TD	PD	FF	FR	TD	YDS	TK	S	Α	FF	FR	S	Α
2011 Steelers 1 0 4 3 1 0 0 0.0 0.0 0 0 0 0 0 0 0 0 0 0 0 0 0															0	0											
2014 Steelers 1 1 2 2 0 0 0 0 0.0 0.0 2 0 0 0 0 0 0 0 0 0															0	0	0										
2015	Steelers	2	2	1	1	0	0	0	1.0	11.0	4	0	0	0	0	0	1	0	0	0	0	0	0	0	0	0	0
2017	Steelers	1	1	1	1	0	1	2	0.0	0.0	0	0	0	0	0	0	0	0	0	0	0	0	0	0	0	0	0
2020	Steelers	1	1	1	1	0	0	0	0.0	0.0	0	0	0	0	0	1	o	0	0	0	0	0	0	0	0	0	0
2021	Steelers	1	1	4	2	2	0	0	0.0	0.0	0	0	0	0	0	0	1	0	0	0	0	0	0	0	0	0	0
NFL TO	TALS	7	6	13	10	3	1	2	1.0	11.0	6	0	0	0	0	1	2	0	0	0	0	0	0	0	0	0	0

SINGLE-GAME HIGHS: DEFENSIVE

Total Tackles 10 vs. Miami Dolphins, Dec 08, 2013

9 vs. Seattle Seahawks, Oct 17, 2021

...1 more at 9.

Solo Tackles 7 vs. Kansas City Chiefs, Oct 02, 2016

7 vs. Baltimore Ravens, Oct 01, 2015

Sacks 3.0 vs. Kansas City Chiefs, Oct 02, 2016

2.5 vs. Cincinnati Bengals, Sep 30, 2019

2 vs. Cleveland Browns, Jan 03, 2022 2 vs. Denver Broncos, Oct 10, 2021

...5 more at 2.

Forced Fumbles 1 at Buffalo Bills, Oct 09, 2022

1 at Buffalo Bills, Sep 12, 2021

...6 more at 1.

Fumble Recoveries

1 at Cincinnati Bengals, Sep 11, 2022

1 at Buffalo Bills, Sep 12, 2021

...5 more at 1.

Tackles For Loss 3 vs. Kansas City Chiefs, Oct 02, 2016 2 at Baltimore Ravens, Jan 09, 2022

...19 more at 2.

Intercentions 1 vs. Chicago Bears, Nov 08, 2021 1 at New York Giants, Sep 14, 2020

Longest Opponent's Fumble Return 8 at Cleveland Browns, Nov 24, 2013

1 vs. Cincinnati Bengals, Sep 18, 2016

SINGLE-GAME HIGHS - POSTSEASON: DEFENSIVE

Total Tackles 4 at Kansas City Chiefs, Jan 16, 2022

4 at Denver Broncos, Jan 08, 2012 2 vs. Baltimore Ravens, Jan 03, 2015 1 vs. Cleveland Browns, Jan 10, 2021 1 vs. Jacksonville Jaguars, Jan 14, 2018

...1 more at 1.

Solo Tackles 3 at Denver Broncos, Jan 08, 2012

2 at Kansas City Chiefs, Jan 16, 2022 2 vs. Baltimore Ravens, Jan 03, 2015 1 vs. Cleveland Browns, Jan 10, 2021 1 vs. Jacksonville Jaguars, Jan 14, 2018

...1 more at 1.

Kickoff Returns

Sacks 1.0 at Cincinnati Rengals, Jan 09, 2016

Paccas Dafancad 1 vs. Cleveland Browns, Jan 10, 2021 1 at Kansas City Chiefs, Jan 16, 2022 Forced Fumbles

1 at Cincinnati Bengals, Jan 09, 2016 Tackles For Loss 1 vs. Jacksonville Jaguars, Jan 14, 2018

SINGLE-GAME HIGHS: RUSHING/RECEIVING

All-Purpose Yards 11 vs. Baltimore Ravens, Oct 20, 2013 8 at Cleveland Browns, Nov 24, 2013

1 vs. Baltimore Ravens, Oct 20, 2013

Kickoff Return Yards Longest Kickoff Return 11 vs. Baltimore Ravens, Oct 20, 2013

11 vs. Baltimore Ravens, Oct 20, 2013

2022 GAME-BY-GAME REGULAR-SEASON STATISTICS (STEELERS)

						T/	ACKLES	3			- IN	ITERC	EPT	ONS			0. F	UMB				ST			MIS	C		
DATE	OPPONENT	P/S	TK	S	Α	SK	YDS	TFL	YDS	QBH	NO	YDS	LG	TD	PD	FF	FR	TD	YDS	TK	S	Α	FF	FR	S	Α	W/L	SCORE
09/11	at Bengals	S	2	2	0	1.0	5.0	1	5	3	0	0	0	0	0	0	1	0	0	0	0	0	0	0	0	0	W	23-20+
09/18	Patriots	S	5	3	2	0.0	0.0	0	0	0	0	0	0	0	1	0	0	0	0	0	0	0	0	0	0	0	L	14-17
09/22	at Browns	S	7	4	3	0.0	0.0	1	2	0	0	0	0	0	0	0	0	0	0	0	0	0	0	0	0	0	L	17-29
10/02	Jets	S	2	0	2	0.0	0.0	0	0	0	0	0	0	0	0	0	0	0	0	0	0	0	0	0	0	0	L	20-24
10/09	at Bills	S	5	1	4	0.0	0.0	0	0	0	0	0	0	0	1	1	0	0	0	0	0	0	0	0	0	0	L	3-38
10/16	Buccaneers	S	3	2	1	1.0	5.0	1	5	2	0	0	0	0	0	0	0	0	0	0	0	0	0	0	0	0	W	20-18
10/23	at Dolphins	S	5	4	1	0.0	0.0	1	1	0	0	0	0	0	0	0	0	0	0	0	0	0	0	0	0	0	L	10-16
10/30	at Eagles	S	2	2	0	1.0	5.0	1	5	2	0	0	0	0	0	0	0	0	0	0	0	0	0	0	0	0	L	13-35
2022 TO	TALS	8-8	31	18	13	3.0	15.0	5	18	7	0	0	0	0	2	1	1	0	0	0	0	0	0	0	0	0	2-6	
+ - Overtin	ne																											

				TA	CKLES				- 11	ITERC	ЕРТІ	ONS			0. FI	JMB				ST			MISC	;				
DATE	OPPONENT	P/S	TK	S	Α	SK	YDS	TFL	YDS	QBH	NO	YDS	LG	TD	PD	FF	FR	TD	YDS	TK	S	Α	FF	FR	S	Α	W/L	SCORE
09/12	at Bills	S	4	2	2	1.0	6.0	1	6	1	0	0	0	0	2	1	1	0	0	0	0	0	0	0	0	0	W	23-16
09/19	Raiders	S	7	4	3	0.0	0.0	1	0	0	0	0	0	0	1	0	0	0	0	0	0	0	0	0	0	0	L	17-26
09/26	Bengals	S	5	1	4	0.0	0.0	0	0	0	0	0	0	0	0	0	0	0	0	0	0	0	0	0	0	0	L	10-24
10/03	at Packers	S	8	5	3	0.0	0.0	1	1	1	0	0	0	0	0	0	0	0	0	0	0	0	0	0	0	0	L	17-27
10/10	Broncos	S	3	2	1	0.0	0.0	0	0	0	0	0	0	0	2	0	0	0	0	0	0	0	0	0	0	0	W	27-19
10/17	Seahawks	S	9	6	3	1.0	8.0	2	12	1	0	0	0	0	0	0	0	0	0	0	0	0	0	0	0	0	W	23-20+
10/31	at Browns	S	4	3	1	0.5	2.5	0	0	2	0	0	0	0	0	0	0	0	0	0	0	0	0	0	0	0	W	15-10
11/08	Bears	S	2	2	0	0.0	0.0	0	0	3	1	0	0	0	1	0	0	0	0	0	0	0	0	0	0	0	W	29-27
11/14	Lions	S	5	3	2	2.0	18.0	2	18	2	0	0	0	0	0	0	0	0	0	0	0	0	0	0	0	0	T	16-16
11/21	at Chargers	S	2	2	0	0.0	0.0	0	0	0	0	0	0	0	1	0	0	0	0	0	0	0	0	0	0	0	L	37-41
11/28	at Bengals	S	8	3	5	1.0	6.0	- 1	6	1	0	0	0	0	0	0	0	0	0	0	0	0	0	0	0	0	L	10-41
12/05	Ravens	S	4	3	1	1.0	3.0	2	5	1	0	0	0	0	0	0	0	0	0	0	0	0	0	0	0	0	W	20-19
12/09	at Vikings	S	6	3	3	0.0	0.0	- 1	2	0	0	0	0	0	0	0	0	0	0	0	0	0	0	0	0	0	L	28-36
12/19	Titans	S	6	2	4	0.5	5.0	0	0	1	0	0	0	0	0	0	0	0	0	0	0	0	0	0	0	0	W	19-13
12/26	at Chiefs	S	6	3	3	1.0	4.0	- 1	4	1	0	0	0	0	0	0	0	0	0	0	0	0	0	0	0	0	L	10-36
01/03	Browns	S	4	4	0	1.0	1.0	1	1	2	0	0	0	0	2	0	0	0	0	0	0	0	0	0	0	0	W	26-14
01/09	at Ravens	S	6	5	1	1.0	2.0	2	3	1	0	0	0	0	0	0	0	0	0	0	0	0	0	0	0	0	W	16-13+
2021 TO	TALS	17-17	89	53	36	10.0	55.5	15	58	17	1	0	0	0	9	1	1	0	0	0	0	0	0	0	0	0	9-7-1	

^{+ -} Overtime

					T/	CKLES	\$			IN	TERC	EPTI	ONS			0. FI					ST			MIS	C			
DATE	OPPONENT	P/S	TK	S	Α	SK	YDS	TFL	YDS	QBH	NO	YDS	LG	TD	PD	FF	FR	TD	YDS	TK	S	Α	FF	FR	S	Α	W/L	SCORE
09/08	at Patriots	S	7	3	4	0.0	0.0	0	0	0	0	0	0	0	0	0	0	0	0	0	0	0	0	0	0	0	L	3-33
09/15	Seahawks	S	3	3	0	0.0	0.0	1	0	0	0	0	0	0	1	0	0	0	0	0	0	0	0	0	0	0	L	26-28
09/22	at 49ers	S	5	4	1	0.0	0.0	1	1	0	0	0	0	0	0	0	0	0	0	0	0	0	0	0	0	0	L	20-24
09/30	Bengals	S	6	4	2	2.5	23.0	1	11	3	0	0	0	0	0	1	0	0	0	0	0	0	0	0	0	0	W	27-3
10/06	Ravens	S	4	4	0	1.0	3.0	1	3	2	0	0	0	0	0	0	0	0	0	0	0	0	0	0	0	0	L	23-26+
10/13	at Chargers	S	3	2	1	0.0	0.0	0	0	0	0	0	0	0	0	0	0	0	0	0	0	0	0	0	0	0	W	24-17
10/28	Dolphins	S	6	3	3	1.0	4.0	1	4	2	0	0	0	0	1	0	0	0	0	0	0	0	0	0	0	0	W	27-14
11/03	Colts	S	6	4	2	0.0	0.0	0	0	1	0	0	0	0	0	0	0	0	0	0	0	0	0	0	0	0	W	26-24
11/10	Rams	S	3	2	1	1.0	10.0	1	10	3	0	0	0	0	2	0	0	0	0	0	0	0	0	0	0	0	W	17-12
11/14	at Browns	S	6	5	1	0.0	0.0	1	1	1	0	0	0	0	0	0	0	0	0	0	0	0	0	0	0	0	L	7-21
11/24	at Bengals	S	6	2	4	1.0	8.0	1	8	5	0	0	0	0	0	0	0	0	0	0	0	0	0	0	0	0	W	16-10
12/01	Browns	S	6	3	3	0.5	1.0	1	3	1	0	0	0	0	0	0	1	0	0	0	0	0	0	0	0	0	W	20-13
12/08	at Cardinals	S	3	2	1	1.0	5.0	1	5	1	0	0	0	0	0	0	0	0	0	0	0	0	0	0	0	0	W	23-17
12/15	Bills	S	9	5	4	0.0	0.0	0	0	1	0	0	0	0	1	0	0	0	0	0	0	0	0	0	0	0	L	10-17
12/22	at Jets	S	6	2	4	0.0	0.0	0	0	1	0	0	0	0	0	0	0	0	0	0	0	0	0	0	0	0	L	10-16
12/29	at Ravens	S	4	3	1	1.0	7.0	1	7	2	0	0	0	0	1	0	0	0	0	0	0	0	0	0	0	0	L	10-28
2019 TO	TALS	16-16	83	51	32	9.0	61.0	11	53	23	0	0	0	0	6	1	1	0	0	0	0	0	0	0	0	0	8-8	

⁺ Overtime

2018 GAME-BY-GAME REGULAR-SEASON STATISTICS (STEELERS)

																			.,									
					TA	CKLES	,			- II	ITERC	EPTI	ONS			0. FI	UMB				ST			MIS	C			
DATE	OPPONENT	P/S	TK	S	Α	SK	YDS	TFL	YDS	QBH	NO	YDS	LG	TD	PD	FF	FR	TD	YDS	TK	S	Α	FF	FR	S	Α	W/L	SCORE
09/09	at Browns	S	7	5	2	1.0	11.0	1	11	1	0	0	0	0	0	0	0	0	0	0	0	0	0	0	0	0	T	21-21
09/16	Chiefs	S	3	3	0	0.0	0.0	0	0	2	0	0	0	0	0	1	0	0	0	0	0	0	0	0	0	0	L	37-42
09/24	at Buccaneers	S	1	1	0	0.0	0.0	1	0	1	0	0	0	0	0	0	0	0	0	0	0	0	0	0	0	0	W	30-27
09/30	Ravens	S	5	2	3	0.0	0.0	0	0	0	0	0	0	0	0	0	0	0	0	0	0	0	0	0	0	0	L	14-26
10/07	Falcons	S	3	2	1	1.5	8.5	1	6	2	0	0	0	0	0	0	0	0	0	0	0	0	0	0	0	0	W	41-17
10/14	at Bengals	S	0	0	0	0.0	0.0	0	0	0	0	0	0	0	0	0	0	0	0	0	0	0	0	0	0	0	W	28-21
10/28	Browns	S	1	0	1	0.0	0.0	0	0	0	0	0	0	0	0	0	0	0	0	0	0	0	0	0	0	0	W	33-18
11/04	at Ravens	S	1	0	1	0.0	0.0	0	0	2	0	0	0	0	0	0	0	0	0	0	0	0	0	0	0	0	W	23-16
11/08	Panthers	S	3	2	1	2.0	15.0	2	15	2	0	0	0	0	0	0	0	0	0	0	0	0	0	0	0	0	W	52-21
11/18	at Jaguars	S	5	4	1	1.0	7.0	2	8	1	0	0	0	0	0	0	1	0	0	0	0	0	0	0	0	0	W	20-16
11/25	at Broncos	S	3	2	1	0.5	3.5	0	0	1	0	0	0	0	1	0	0	0	0	0	0	0	0	0	0	0	L	17-24
12/02	Chargers	S	4	1	3	0.0	0.0	1	0	2	0	0	0	0	1	0	0	0	0	0	0	0	0	0	0	0	L	30-33
12/09	at Raiders	S	6	4	2	0.0	0.0	0	0	0	0	0	0	0	0	0	0	0	0	0	0	0	0	0	0	0	L	21-24
12/16	Patriots	S	4	1	3	0.0	0.0	0	0	2	0	0	0	0	0	0	0	0	0	0	0	0	0	0	0	0	W	17-10
12/23	at Saints	S	3	0	3	0.0	0.0	0	0	0	0	0	0	0	1	0	0	0	0	0	0	0	0	0	0	0	L	28-31
12/30	Bengals	S	2	2	0	2.0	15.0	2	15	2	0	0	0	0	0	0	0	0	0	0	0	0	0	0	0	0	W	16-13
2018 TO	TALS	16-16	51	29	22	8.0	60.0	10	55	18	0	0	0	0	3	1	1	0	0	0	0	0	0	0	0	0	9-6-1	

2017 GAME-BY-GAME REGULAR-SEASON STATISTICS (STEELERS)

			_				01/1 F0			_		TEDA		ONO	_				_		_			_	Null o			
			TACKLES								- II	ITERC	EPII	UN2			U. F	UMB				ST			MIS	U		
DATE	OPPONENT	P/S	TK	S	Α	SK	YDS	TFL	YDS	QBH	NO	YDS	LG	TD	PD	FF	FR	TD	YDS	TK	S	Α	FF	FR	S	Α	W/L	SCORE
09/10	at Browns	S	3	1	2	1.0	4.0	1	4	1	0	0	0	0	0	0	0	0	0	0	0	0	0	0	0	0	W	21-18
09/17	Vikings	S	6	2	4	0.0	0.0	1	0	2	0	0	0	0	0	0	0	0	0	0	0	0	0	0	0	0	W	26-9
09/24	at Bears	S	3	3	0	0.0	0.0	0	0	0	0	0	0	0	0	0	0	0	0	0	0	0	0	0	0	0	L	17-23+
10/01	at Ravens	S	4	3	1	2.0	14.0	2	14	2	0	0	0	0	0	1	1	0	0	0	0	0	0	0	0	0	W	26-9
10/08	Jaguars	S	2	1	1	0.0	0.0	0	0	1	0	0	0	0	0	0	0	0	0	0	0	0	0	0	0	0	L	9-30
10/15	at Chiefs	S	2	2	0	0.0	0.0	0	0	1	0	0	0	0	0	0	0	0	0	0	0	0	0	0	0	0	W	19-13
10/22	Bengals	S	4	4	0	1.0	1.0	2	- 1	1	0	0	0	0	0	0	0	0	0	0	0	0	0	0	0	0	W	29-14
10/29	at Lions	S	3	3	0	1.0	11.0	2	12	2	0	0	0	0	0	0	0	0	0	0	0	0	0	0	0	0	W	20-15
11/12	at Colts	S	2	1	1	0.0	0.0	0	0	2	0	0	0	0	0	0	0	0	0	0	0	0	0	0	0	0	W	20-17
11/16	Titans	S	3	2	1	2.0	23.0	2	23	3	0	0	0	0	0	0	0	0	0	0	0	0	0	0	0	0	W	40-17
11/26	Packers	S	6	3	3	2.0	7.0	2	7	3	0	0	0	0	0	0	0	0	0	0	0	0	0	0	0	0	W	31-28
12/04	at Bengals	S	1	1	0	0.0	0.0	1	1	0	0	0	0	0	1	0	0	0	0	0	0	0	0	0	0	0	W	23-20
12/10	Ravens	S	1	0	1	0.0	0.0	0	0	0	0	0	0	0	1	0	0	0	0	0	0	0	0	0	0	0	W	39-38
12/17	Patriots	S	1	1	0	1.0	8.0	1	8	2	0	0	0	0	1	0	0	0	0	0	0	0	0	0	0	0	L	24-27
12/25	at Texans	S	4	3	1	2.0	3.0	2	8	2	0	0	0	0	0	1	0	0	0	0	0	0	0	0	0	0	W	34-6
12/31	Browns											INA	ACT	VΕ													W	28-24
2017 TO	2 IAT	15-15	45	30	15	12 0	71 0	16	78	22	n	n	n	n	3	2	1	Λ	n	n	n	n	n	n	n	n	13-3	

^{+ -} Overtime

						T	ACKLE	S			- 11	ITERC	EPT	ONS			0. F	UMB				ST			MIS	0		
DATE	OPPONENT	P/S	TK	S	Α	SK	YDS	TFL	YDS	QBH	NO	YDS	LG	TD	PD	FF	FR	TD	YDS	TK	S	Α	FF	FR	S	Α	W/L	SCORE
09/12	at Redskins	S	2	1	1	0.0	0.0	0	0	0	0	0	0	0	0	0	0	0	0	0	0	0	0	0	0	0	W	38-16
09/18	Bengals	S	2	2	0	0.0	0.0	0	0	0	0	0	0	0	2	0	1	0	1	0	0	0	0	0	0	0	W	24-16
09/25	at Eagles	S	5	4	1	0.0	0.0	0	0	0	0	0	0	0	0	0	0	0	0	0	0	0	0	0	0	0	L	3-34
10/02	Chiefs	S	7	7	0	3.0	16.0	3	16	3	0	0	0	0	2	0	0	0	0	0	0	0	0	0	0	0	W	43-14
10/09	Jets	S	1	1	0	0.0	0.0	0	0	1	0	0	0	0	0	0	0	0	0	0	0	0	0	0	0	0	W	31-13
10/16	at Dolphins											ONIN	IACT	IVE L	IST												L	15-30
10/23	Patriots											- 11	NAC'	TIVE													L	16-27
11/06	at Ravens	S	2	1	1	0.0	0.0	1	2	1	0	0	0	0	0	0	0	0	0	0	0	0	0	0	0	0	L	14-21
11/13	Cowboys	S	2	1	1	0.0	0.0	0	0	0	0	0	0	0	0	0	0	0	0	0	0	0	0	0	0	0	L	30-35
2016 TO	TALS	7-7	21	17	4	3.0	16.0	4	18	5	0	0	0	0	4	0	1	0	1	0	0	0	0	0	0	0	4-5	

						TA	CKLES				- IN	ITERC	EPTI	ONS		1	0. FL	JMB				ST			MIS	C		
DATE	OPPONENT	P/S	TK	S	Α	SK	YDS	TFL	YDS	QBH	NO	YDS	LG	TD	PD	FF	FR	TD	YDS	TK	S	Α	FF	FR	S	Α	W/L	SCORE
09/10	at Patriots	S	4	1	3	0.0	0.0	0	0	0	0	0	0	0	0	0	0	0	0	0	0	0	0	0	0	0	L	21-28
09/20	49ers	S	5	5	0	1.0	7.0	2	11	1	0	0	0	0	0	0	0	0	0	0	0	0	0	0	0	0	W	43-18
09/27	at Rams	S	1	0	1	0.0	0.0	0	0	0	0	0	0	0	0	0	0	0	0	0	0	0	0	0	0	0	W	12-6
10/01	Ravens	S	7	7	0	1.0	0.0	2	15	1	0	0	0	0	0	1	0	0	0	0	0	0	0	0	0	0	L	20-23+
10/12	at Chargers	S	1	1	0	0.0	0.0	0	0	2	0	0	0	0	0	0	0	0	0	0	0	0	0	0	0	0	W	24-20
10/18	Cardinals	S	2	2	0	0.0	0.0	2	5	2	0	0	0	0	0	0	0	0	0	0	0	0	0	0	0	0	W	25-13
10/25	at Chiefs	S	4	3	1	1.0	5.0	1	5	1	0	0	0	0	0	0	0	0	0	0	0	0	0	0	0	0	L	13-23
11/01	Bengals	S	3	1	2	0.0	0.0	1	1	0	0	0	0	0	1	0	0	0	0	0	0	0	0	0	0	0	L	10-16
11/08	Raiders	S	8	6	2	0.0	0.0	1	0	0	0	0	0	0	0	0	0	0	0	0	0	0	0	0	0	0	W	38-35
11/15	Browns	S	3	2	1	1.0	3.0	2	8	1	0	0	0	0	0	0	0	0	0	0	0	0	0	0	0	0	W	30-9
11/29	at Seahawks	S	3	1	2	1.0	8.0	1	8	2	0	0	0	0	0	0	0	0	0	0	0	0	0	0	0	0	L	30-39
12/06	Colts	S	2	1	1	0.0	0.0	0	0	0	0	0	0	0	0	0	0	0	0	0	0	0	0	0	0	0	W	45-10
12/13	at Bengals	S	2	2	0	1.0	4.0	1	4	1	0	0	0	0	1	0	0	0	0	0	0	0	0	0	0	0	W	33-20
12/20	Broncos	S	2	1	1	1.0	8.0	1	8	2	0	0	0	0	0	0	0	0	0	0	0	0	0	0	0	0	W	34-27
12/27	at Ravens	S	6	5	1	0.0	0.0	1	4	0	0	0	0	0	0	0	0	0	0	0	0	0	0	0	0	0	L	17-20
01/03	at Browns	S	1	1	0	0.0	0.0	0	0	0	0	0	0	0	0	0	0	0	0	0	0	0	0	0	0	0	W	28-12
2015 TO	TALS	16-16	54	39	15	7.0	35.0	15	69	13	0	0	0	0	2	1	0	0	0	0	0	0	0	0	0	0	10-6	

^{+ -} Overtime

2014 GAME-BY-GAME REGULAR-SEASON STATISTICS (STEELERS)

					TA	CKLES	S			IN	TERC	EPTI	ONS		-	0. FI	UMB				ST.			MIS	C			
DATE	OPPONENT	P/S	TK	S	Α	SK	YDS	TFL	YDS	QBH	NO	YDS	LG	TD	PD	FF	FR	TD	YDS	TK	S	Α	FF	FR	S	Α	W/L	SCORE
09/07	Browns	S	4	3	1	1.0	6.0	2	8	1	0	0	0	0	0	0	0	0	0	0	0	0	0	0	0	0	W	30-27
09/11	at Ravens	S	7	2	5	0.0	0.0	0	0	0	0	0	0	0	0	0	0	0	0	0	0	0	0	0	0	0	L	6-26
09/21	at Panthers	S	1	1	0	0.0	0.0	0	0	2	0	0	0	0	0	0	0	0	0	0	0	0	0	0	0	0	W	37-19
09/28	Buccaneers	S	2	2	0	1.0	15.0	2	19	1	0	0	0	0	0	0	0	0	0	0	0	0	0	0	0	0	L	24-27
10/05	at Jaguars	S	1	0	1	0.0	0.0	0	0	0	0	0	0	0	0	0	0	0	0	0	0	0	0	0	0	0	W	17-9
10/12	at Browns	S	4	2	2	1.0	7.0	1	7	1	0	0	0	0	0	0	0	0	0	0	0	0	0	0	0	0	L	10-31
10/20	Texans	S	3	3	0	0.0	0.0	0	0	0	0	0	0	0	0	0	0	0	0	0	0	0	0	0	0	0	W	30-23
10/26	Colts	S	0	0	0	0.0	0.0	0	0	0	0	0	0	0	1	0	0	0	0	0	0	0	0	0	0	0	W	51-34
11/02	Ravens	S	2	2	0	0.0	0.0	1	2	1	0	0	0	0	0	0	0	0	0	0	0	0	0	0	0	0	W	43-23
11/09	at Jets	S	6	4	2	1.0	0.0	1	0	2	0	0	0	0	0	0	0	0	0	0	0	0	0	0	0	0	L	13-20
11/17	at Titans	S	2	1	1	0.0	0.0	0	0	1	0	0	0	0	0	0	0	0	0	0	0	0	0	0	0	0	W	27-24
11/30	Saints	S	4	3	1	0.0	0.0	1	4	1	0	0	0	0	1	0	0	0	0	0	0	0	0	0	0	0	L	32-35
12/07	at Bengals	S	4	1	3	1.0	2.0	1	0	1	0	0	0	0	0	0	0	0	0	0	0	0	0	0	0	0	W	42-21
12/14	at Falcons	S	2	1	1	0.0	0.0	0	0	1	0	0	0	0	1	0	0	0	0	0	0	0	0	0	0	0	W	27-20
12/21	Chiefs	S	4	2	2	1.5	10.0	1	7	3	0	0	0	0	0	0	0	0	0	0	0	0	0	0	0	0	W	20-12
12/28	Bengals	S	7	6	1	1.0	7.0	1	7	1	0	0	0	0	1	0	0	0	0	0	0	0	0	0	0	0	W	27-17
2014 TO	TALS	16-16	53	33	20	7.5	47.0	11	54	16	0	0	0	0	4	0	0	0	0	0	0	0	0	0	0	0	11-5	

2013 GAME-BY-GAME REGULAR-SEASON STATISTICS (STEELERS)

					TA	CKLES	3			- II	ITERCI	EPTI	ONS		1	0. FL	JMB				ξŢ			MIS	C			
DATE	OPPONENT	P/S	TK	S	Α	SK	YDS	TFL	YDS	QBH	NO	YDS	LG	TD	PD	FF	FR	TD	YDS	TK	S	Α	FF	FR	S	Α	W/L	SCORE
09/08	Titans	Р	1	1	0	0.0	0.0	0	0	0	0	0	0	0	0	0	0	0	0	0	0	0	0	0	0	0	L	9-16
09/16	at Bengals	P	0	0	0	0.0	0.0	0	0	2	0	0	0	0	1	0	0	0	0	0	0	0	0	0	0	0	L	10-20
09/22	Bears	S	1	1	0	0.0	0.0	0	0	0	0	0	0	0	0	0	0	0	0	0	0	0	0	0	0	0	L	23-40
09/29	at Vikings	P	0	0	0	0.0	0.0	0	0	0	0	0	0	0	1	0	0	0	0	0	0	0	0	0	0	0	L	27-34
10/13	at Jets	S	2	1	1	0.0	0.0	0	0	1	0	0	0	0	0	0	0	0	0	0	0	0	0	0	0	0	W	19-6
10/20	Ravens	S	1	1	0	0.0	0.0	0	0	0	0	0	0	0	0	0	0	0	0	0	0	0	0	0	0	0	W	19-16
10/27	at Raiders	S	6	3	3	0.0	0.0	0	0	0	0	0	0	0	1	0	0	0	0	0	0	0	0	0	0	0	L	18-21
11/03	at Patriots	S	5	2	3	1.0	8.0	- 1	8	2	0	0	0	0	0	0	0	0	0	0	0	0	0	0	0	0	L	31-55
11/10	Bills	S	6	5	1	1.0	11.0	- 1	11	1	0	0	0	0	0	0	0	0	0	0	0	0	0	0	0	0	W	23-10
11/17	Lions	S	6	5	1	0.0	0.0	0	0	0	0	0	0	0	2	0	0	0	0	0	0	0	0	0	0	0	W	37-27
11/24	at Browns	S	2	1	1	1.0	7.0	- 1	7	1	0	0	0	0	0	0	1	0	8	0	0	0	0	0	0	0	W	27-11
11/28	at Ravens	S	7	2	5	0.0	0.0	- 1	8	0	0	0	0	0	0	0	0	0	0	0	0	0	0	0	0	0	L	20-22
12/08	Dolphins	S	10	7	3	1.0	8.0	1	8	1	0	0	0	0	1	0	0	0	0	0	0	0	0	0	0	0	L	28-34
12/15	Bengals	S	3	1	2	0.0	0.0	0	0	0	0	0	0	0	0	0	0	0	0	0	0	0	0	0	0	0	W	30-20
12/22	at Packers	S	6	3	3	0.0	0.0	0	0	0	0	0	0	0	1	0	0	0	0	0	0	0	0	0	0	0	W	38-31
12/29	Browns	S	3	2	1	1.0	7.0	2	9	2	0	0	0	0	0	0	0	0	0	0	0	0	0	0	0	0	W	20-7
2013 TO	TALS	16-13	59	35	24	5.0	41.0	7	51	10	0	0	0	0	7	0	1	0	8	0	0	0	0	0	0	0	8-8	

						T#	CKLE	S			IN	TERC	EPTI	ONS			0. F	UMB				ST			MIS	C		
DATE	OPPONENT	P/S	TK	S	Α	SK	YDS	TFL	YDS	QBH	NO	YDS	LG	TD	PD	FF	FR	TD	YDS	TK	S	Α	FF	FR	S	Α	W/L	SCORE
09/09	at Broncos	Р	3	2	1	0.0	0.0	0	0	0	0	0	0	0	0	0	0	0	0	0	0	0	0	0	0	0	L	19-31
09/16	Jets	P	1	1	0	1.0	3.0	1	0	1	0	0	0	0	0	0	0	0	0	0	0	0	0	0	0	0	W	27-10
09/23	at Raiders	P	0	0	0	0.0	0.0	0	0	0	0	0	0	0	0	0	0	0	0	0	0	0	0	0	0	0	L	31-34
10/07	Eagles	P	0	0	0	0.0	0.0	0	0	0	0	0	0	0	0	0	0	0	0	0	0	0	0	0	0	0	W	16-14
10/11	at Titans	P	1	0	1	0.0	0.0	0	0	0	0	0	0	0	0	0	0	0	0	0	0	0	0	0	0	0	L	23-26
10/21	at Bengals	P	1	1	0	0.0	0.0	0	0	0	0	0	0	0	0	0	0	0	0	0	0	0	0	0	0	0	W	24-17
10/28	Redskins	P	3	2	1	0.0	0.0	0	0	0	0	0	0	0	0	0	0	0	0	0	0	0	0	0	0	0	W	27-12
11/04	at Giants	P	0	0	0	0.0	0.0	0	0	0	0	0	0	0	0	0	0	0	0	0	0	0	0	0	0	0	W	24-20
11/12	Chiefs	P	0	0	0	0.0	0.0	0	0	0	0	0	0	0	0	0	0	0	0	0	0	0	0	0	0	0	W	16-13+
11/18	Ravens	Р	2	2	0	0.0	0.0	0	0	0	0	0	0	0	0	0	0	0	0	0	0	0	0	0	0	0	L	10-13
11/25	at Browns	Р	1	1	0	0.0	0.0	0	0	0	0	0	0	0	0	0	0	0	0	0	0	0	0	0	0	0	L	14-20
12/02	at Ravens	Р	0	0	0	0.0	0.0	0	0	0	0	0	0	0	0	0	0	0	0	0	0	0	0	0	0	0	W	23-20
12/09	Chargers	Р	1	1	0	0.0	0.0	0	0	1	0	0	0	0	0	0	0	0	0	0	0	0	0	0	0	0	L	24-34
12/16	at Cowboys	Р	1	1	0	0.0	0.0	0	0	0	0	0	0	0	0	0	0	0	0	0	0	0	0	0	0	0	L	24-27+
12/23	Bengals	Р	2	1	1	0.0	0.0	1	0	0	0	0	0	0	0	0	0	0	0	0	0	0	0	0	0	0	L	10-13
12/30	Browns	P	4	1	3	0.5	2.0	0	0	1	0	0	0	0	0	0	0	0	0	0	0	0	0	0	0	0	W	24-10
2012 TO		16-0	20	13	7	1.5	5.0	2	0	3	0	0	0	0	0	0	0	0	0	0	0	0	0	0	0	0	8-8	

			_			-	OVI E	`^				ITEDO	FDT	ANIA				HILL				0 T			MIC			,
						- 17	ACKLE					ITERC					-	UMB				ST			MIS	,		
DATE	OPPONENT	P/S	TK	S	Α	SK	YDS	TFL	YDS	QBH	NO	YDS	LG	TD	PD	FF	FR	TD	YDS	TK	S	Α	FF	FR	S	Α	W/L	SCORE
09/11	at Ravens	Р	1	1	0	0.0	0.0	0	0	0	0	0	0	0	0	0	0	0	0	0	0	0	0	0	0	0	L	7-35
09/18	Seahawks	Р	0	0	0	0.0	0.0	0	0	0	0	0	0	0	0	0	0	0	0	0	0	0	0	0	0	0	W	24-0
09/25	at Colts	Р	0	0	0	0.0	0.0	0	0	0	0	0	0	0	0	0	0	0	0	0	0	0	0	0	0	0	W	23-20
10/02	at Texans	Р	2	2	0	0.0	0.0	0	0	1	0	0	0	0	0	0	0	0	0	0	0	0	0	0	0	0	L	10-17
10/09	Titans	Р	2	2	0	1.0	8.0	0	0	1	0	0	0	0	0	1	0	0	0	0	0	0	0	0	0	0	W	38-17
10/16	Jaguars	Р	0	0	0	0.0	0.0	0	0	0	0	0	0	0	0	0	0	0	0	0	0	0	0	0	0	0	W	17-13
10/23	at Cardinals	Р	0	0	0	0.0	0.0	0	0	0	0	0	0	0	0	0	0	0	0	0	0	0	0	0	0	0	W	32-20
10/30	Patriots	Р	0	0	0	0.0	0.0	0	0	0	0	0	0	0	0	0	0	0	0	0	0	0	0	0	0	0	W	25-17
11/06	Ravens	Р	0	0	0	0.0	0.0	0	0	0	0	0	0	0	0	0	0	0	0	0	0	0	0	0	0	0	L	20-23
11/13	at Bengals	Р	0	0	0	0.0	0.0	0	0	0	0	0	0	0	0	0	0	0	0	0	0	0	0	0	0	0	W	24-17
11/27	at Chiefs	Р	2	2	0	0.0	0.0	0	0	0	0	0	0	0	0	0	0	0	0	0	0	0	0	0	0	0	W	13-9
12/04	Bengals	Р	1	0	1	0.0	0.0	0	0	0	0	0	0	0	0	0	0	0	0	0	0	0	0	0	0	0	W	35-7
12/08	Browns	Р	0	0	0	0.0	0.0	0	0	1	0	0	0	0	0	0	0	0	0	0	0	0	0	0	0	0	W	14-3
12/19	at 49ers	Р	0	0	0	0.0	0.0	0	0	0	0	0	0	0	1	0	0	0	0	0	0	0	0	0	0	0	L	3-20
12/24	Rams	Р	3	3	0	0.0	0.0	0	0	0	0	0	0	0	0	0	0	0	0	0	0	0	0	0	0	0	W	27-0
01/01	at Browns	Р	0	0	0	0.0	0.0	0	0	0	0	0	0	0	0	0	0	0	0	0	0	0	0	0	0	0	W	13-9
2011 TO	PIATO	16-0	11	10	1	1.0	9 0	n	n	2	n	n	n	n	1	1	n	n	n	n	n	n	n	n	n	n	12-4	



CONNOR HEYWARD

HEIGHT: 6-0 WEIGHT: 230 COLLEGE: Michigan State BORN: January 22, 1999

BIRTHPLACE Duluth, GA HOW ACQUIRED: 06'22 NFL EXPERIENCE: R



CONNOR HEYWARD'S NFL REGULAR SEASON RUSHING/RECEIVING STATISTICS Steelers 8 13.4 0 0 0.0 NFL TOTALS 0 67 13.4 45 0 0.0 0

			CONNOR	HEYWARD'S	NFL REGUI	LAR SEAS(ON RETURN S	STATISTICS				
			KICKOFF	RETURNS					PUNT RETUR	RNS		
DATE	TEAM	RET.	YDS.	AVG.	LG	TD	NO.	FC	YDS.	AVG.	LG	TD
2022	Steelers	0	0	0.0	0	0	0	0	0	0.0	0	0
NFL TO	TALS	0	0	0.0	0	0	0	0	0	0.0	0	0

SINGLE-GAME HIGHS: RECEIVING

Receptions

2 vs. Tampa Bay Buccaneers, Oct 16, 2022

2 at Buffalo Bills, Oct 09, 2022 Receiving Yards

49 vs. Tampa Bay Buccaneers, Oct 16, 2022 12 at Buffalo Bills, Oct 09, 2022

Longest Receptions 45 vs. Tampa Bay Buccaneers, Oct 16, 2022

7 at Buffalo Bills, Oct 09, 2022

All-Purpose Yards

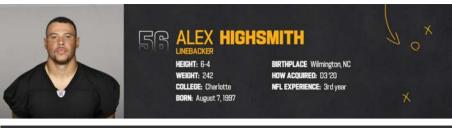
12 at Buffalo Bills, Oct 09, 2022 Special Teams Tackles 2 at Philadelphia Eagles, Oct 30, 2022 1 vs. New England Patriots, Sep 18, 2022

49 vs. Tampa Bay Buccaneers, Oct 16, 2022

...1 more at 1.

				REC	EIVING				RUS	SHING				
DATE	OPPONENT	P/S	NO.	YDS.	AVG.	LG	TD	NO.	YDS.	AVG.	LG	TD	W/L	SCORE
09/11	at Bengals	Р	0	0	0.0	0	0	0	0	0.0	0	0	W	23-20+
09/18	Patriots	P	0	0	0.0	0	0	0	0	0.0	0	0	L	14-17
09/22	at Browns	P	0	0	0.0	0	0	0	0	0.0	0	0	L	17-29
10/02	Jets	P	0	0	0.0	0	0	0	0	0.0	0	0	L	20-24
10/09	at Bills	P	2	12	6.0	7	0	0	0	0.0	0	0	L	3-38
10/16	Buccaneers	P	2	49	24.5	45	0	0	0	0.0	0	0	W	20-18
10/23	at Dolphins	P	1	6	6.0	6	0	0	0	0.0	0	0	L	10-16
10/30	at Eagles	P	0	0	0.0	0	0	0	0	0.0	0	0	L	13-35
2022 TO	TALS	8-0	5	67	13.4	45	0	0	0	0.0	0	0	2-6	

^{+ -} Overtime



COMMUNITY

Foundation supports development in physical and family involvement, athletic participation, academic support, social/emotional support, and family involvement

Has hosted youth football camps during the past two off-season's

Donated backpacks and school supplies to Clairton Elementary school last season.

Serves on the Steelers Social Justice Committee and led one of the Social Justice Film Series nights.

			ŀ	ALEX I	HIGI	HSM	ITH'S	NFL	REGU	LAR S	EASOI	N DE	FENSI	VE S	TATI	STIC	S										
	TACKLES INTERCEPTIONS O. FUMB ST MISI ATE TEAM GP GS TK S A TFL YOS SK YDS OBH NO YDS LG TD PD FF FR TD YDS TK S A FF FR S															SC											
DATE	TEAM	GP	GS	TK	S	Α	TFL	YDS	SK	YDS	QBH	NO	YDS	LG	TD	PD	FF	FR	TD	YDS	TK	S	Α	FF	FR	S	Α
2020	Steelers	16	5	42	26	16	5	22	2.0	16.0	6	- 1	2	2	0	1	0	0	0	0	6	4	2	0	0	0	0
2021	Steelers	16	16	74	46	28	15	54	6.0	35.5	15	0	0	0	0	0	1	0	0	0	0	0	0	0	0	0	0
2022	Steelers	8	8	31	19	12	7	44	6.5	47.0	9	0	0	0	0	1	2	0	0	0	0	0	0	0	0	0	0
NFL TO	TALS	40	29	147	91	56	27	120	14.5	98.5	30	1	2	2	0	2	3	0	0	0	6	4	2	0	0	0	0

				AL	EX I	HIG	HSM	ITH'S	NFL	POSTS	EASO	N DE	FENSI	VE S	TATI	STICS	5										
							T	ACKLE	S				NTER	EPTI	ONS			0. F	UMB				ST			MIS	SC
DATE	TEAM	GP	GS	TK	S	Α	TFL	YDS	SK	YDS	QBH	NO	YDS	LG	TD	PD	FF	FR	TD	YDS	TK	S	Α	FF	FR	S	Α
2020	Steelers	1	1	2	1	1	0	0	0.0	0.0	0	0	0	0	0	0	0	0	0	0	0	0	0	0	0	0	0
2021	Steelers	1	1	3	2	1	1	10	1.0	10.0	- 1	0	0	0	0	0	0	0	0	0	0	0	0	0	0	0	0
NFL TO	TALS	2	2	5	3	2	1	10	1.0	10.0	1	0	0	0	0	0	0	0	0	0	0	0	0	0	0	0	0

SINGLE-GAME HIGHS: DEFENSIVE

Total Tackles	11 vs. Detroit Lions, Nov 14, 2021 9 at Cincinnati Bengals, Sep 11, 2022 1 more at 9.	Tackles For Loss	3 vs. Cleveland Browns, Jan 03, 2022 2 at Cleveland Browns, Sep 22, 2022 5 more at 2.
Solo Tackles	8 vs. Detroit Lions, Nov 14, 2021 7 vs. Cleveland Browns, Jan 03, 2022	Interceptions Interception Return Yards	1 at Baltimore Ravens, Nov 01, 2020 2 at Baltimore Ravens, Nov 01, 2020
Sacks Passes Defensed	3.0 at Cincinnati Bengals, Sep 11, 2022 2.0 vs. Cleveland Browns, Jan 03, 2022 1 at Baltimore Ravens, Nov 01, 2020	Special Teams Tackles	3 vs. Cleveland Browns, Oct 18, 2020 1 vs. Indianapolis Colts, Dec 27, 2020 2 more at 1.
Passes Detensed	1 at Baltimore Ravens, Nov 01, 2020		2 more at 1.

Forced Fumbles 1 vs. Tampa Bay Buccaneers, Oct 16, 2022 1 at Cincinnati Bengals, Sep 11, 2022

...1 more at 1.

SINGLE-GAME HIGHS - POSTSEASON: DEFENSIVE

3 at Kansas City Chiefs, Jan 16, 2022 **Total Tackles** Sacks 1.0 at Kansas City Chiefs, Jan 16, 2022 2 vs. Cleveland Browns, Jan 10, 2021 1 at Kansas City Chiefs, Jan 16, 2022 Tackles For Loss

Solo Tackles 2 at Kansas City Chiefs, Jan 16, 2022

1 vs. Cleveland Browns, Jan 10, 2021

2022 GAME-BY-GAME REGULAR-SEASON STATISTICS (STEELERS)

						TA	CKLE	S			- II	ITERC	EPTI	ONS			0. F	UMB				ST			MIS	C		
DATE	OPPONENT	P/S	TK	S	Α	SK	YDS	TFL	YDS	QBH	NO	YDS	LG	TD	PD	FF	FR	TD	YDS	TK	S	Α	FF	FR	S	Α	W/L	SCORE
09/11	at Bengals	S	9	6	3	3.0	23.0	2	14	4	0	0	0	0	0	1	0	0	0	0	0	0	0	0	0	0	W	23-20+
09/18	Patriots	S	3	2	1	0.0	0.0	0	0	1	0	0	0	0	0	0	0	0	0	0	0	0	0	0	0	0	L	14-17
09/22	at Browns	S	8	6	2	1.5	11.0	2	12	2	0	0	0	0	0	0	0	0	0	0	0	0	0	0	0	0	L	17-29
10/02	Jets	S	4	1	3	1.0	4.0	1	4	1	0	0	0	0	0	0	0	0	0	0	0	0	0	0	0	0	L	20-24
10/09	at Bills	S	1	1	0	0.0	0.0	1	4	0	0	0	0	0	0	0	0	0	0	0	0	0	0	0	0	0	L	3-38
10/16	Buccaneers	S	1	1	0	1.0	9.0	0	0	1	0	0	0	0	1	1	0	0	0	0	0	0	0	0	0	0	W	20-18
10/23	at Dolphins	S	1	0	1	0.0	0.0	0	0	0	0	0	0	0	0	0	0	0	0	0	0	0	0	0	0	0	L	10-16
10/30	at Eagles	S	4	2	2	0.0	0.0	1	10	0	0	0	0	0	0	0	0	0	0	0	0	0	0	0	0	0	L	13-35
2022 TC	TALS	8-8	31	19	12	6.5	47.0	7	44	9	0	0	0	0	1	2	0	0	0	0	0	0	0	0	0	0	2-6	

+ - Overtime

						TA	CKLES	\$			IN	TERC	EPTI	ONS			0. Fl	JMB				ST			MIS	C		
DATE	OPPONENT	P/S	TK	S	Α	SK	YDS	TFL	YDS	QBH	NO	YDS	LG	TD	PD	FF	FR	TD	YDS	TK	S	Α	FF	FR	S	Α	W/L	SCORE
09/12	at Bills	S	4	3	1	0.0	0.0	0	0	0	0	0	0	0	0	0	0	0	0	0	0	0	0	0	0	0	W	23-16
09/19	Raiders	S	4	3	1	0.0	0.0	1	4	0	0	0	0	0	0	0	0	0	0	0	0	0	0	0	0	0	L	17-26
09/26	Bengals										(NI NC	ACTI	VE L	ST												L	10-24
10/03	at Packers	S	5	2	3	0.0	0.0	0	0	0	0	0	0	0	0	0	0	0	0	0	0	0	0	0	0	0	L	17-27
10/10	Broncos	S	1	1	0	0.0	0.0	0	0	0	0	0	0	0	0	0	0	0	0	0	0	0	0	0	0	0	W	27-19
10/17	Seahawks	S	7	2	5	1.5	15.5	2	9	4	0	0	0	0	0	0	0	0	0	0	0	0	0	0	0	0	W	23-20+
10/31	at Browns	S	4	1	3	0.0	0.0	- 1	1	0	0	0	0	0	0	0	0	0	0	0	0	0	0	0	0	0	W	15-10
11/08	Bears	S	3	0	3	0.0	0.0	0	0	2	0	0	0	0	0	0	0	0	0	0	0	0	0	0	0	0	W	29-27
11/14	Lions	S	11	8	3	0.0	0.0	2	9	1	0	0	0	0	0	0	0	0	0	0	0	0	0	0	0	0	T	16-16
11/21	at Chargers	S	6	3	3	1.5	6.0	- 1	4	3	0	0	0	0	0	0	0	0	0	0	0	0	0	0	0	0	L	37-41
11/28	at Bengals	S	5	3	2	0.0	0.0	2	8	0	0	0	0	0	0	0	0	0	0	0	0	0	0	0	0	0	L	10-41
12/05	Ravens	S	3	3	0	0.0	0.0	2	3	0	0	0	0	0	0	0	0	0	0	0	0	0	0	0	0	0	W	20-19
12/09	at Vikings	S	1	1	0	0.0	0.0	- 1	0	0	0	0	0	0	0	0	0	0	0	0	0	0	0	0	0	0	L	28-36
12/19	Titans	S	4	4	0	0.0	0.0	0	0	1	0	0	0	0	0	0	0	0	0	0	0	0	0	0	0	0	W	19-13
12/26	at Chiefs	S	5	2	3	1.0	0.0	0	0	1	0	0	0	0	0	1	0	0	0	0	0	0	0	0	0	0	L	10-36
01/03	Browns	S	7	7	0	2.0	14.0	3	16	2	0	0	0	0	0	0	0	0	0	0	0	0	0	0	0	0	W	26-14
01/09	at Ravens	S	4	3	1	0.0	0.0	0	0	1	0	0	0	0	0	0	0	0	0	0	0	0	0	0	0	0	W	16-13+
2021 TC	TALS	16-16	74	46	28	6.0	35.5	15	54	15	0	0	0	0	0	1	0	0	0	0	0	0	0	0	0	0	9-7-1	

+ - Overtime

						т,	CKLES				II.	TEDC	HOTE	ONE			0 E	UMB	_			ет		_	MIS			
						1 8	UNLE				III	TERC				_	_	_				ST			_	-		
DATE	OPPONENT	P/S	TK	S	Α	SK	YDS	TFL	YDS	QBH	NO	YDS	LG	TD	PD	FF	FR	TD	YDS	TK	S	Α	FF	FR	S	Α	W/L	SCORE
09/14	at Giants	P	1	1	0	0.0	0.0	0	0	0	0	0	0	0	0	0	0	0	0	0	0	0	0	0	0	0	W	26-16
09/20	Broncos	P	0	0	0	0.0	0.0	0	0	0	0	0	0	0	0	0	0	0	0	0	0	0	0	0	0	0	W	26-21
09/27	Texans	P	1	1	0	0.0	0.0	1	1	0	0	0	0	0	0	0	0	0	0	0	0	0	0	0	0	0	W	28-21
10/11	Eagles	P	1	1	0	0.0	0.0	0	0	0	0	0	0	0	0	0	0	0	0	0	0	0	0	0	0	0	W	38-29
10/18	Browns	P	0	0	0	0.0	0.0	0	0	0	0	0	0	0	0	0	0	0	0	3	2	1	0	0	0	0	W	38-7
10/25	at Titans	P	4	3	1	0.0	0.0	0	0	0	0	0	0	0	0	0	0	0	0	0	0	0	0	0	0	0	W	27-24
11/01	at Ravens	P	2	0	2	0.0	0.0	0	0	0	1	2	2	0	1	0	0	0	0	0	0	0	0	0	0	0	W	28-24
11/08	at Cowboys	P	2	2	0	1.0	6.0	1	6	1	0	0	0	0	0	0	0	0	0	1	1	0	0	0	0	0	W	24-19
11/15	Bengals	P	1	1	0	0.0	0.0	1	1	0	0	0	0	0	0	0	0	0	0	0	0	0	0	0	0	0	W	36-10
11/22	at Jaguars	P	2	2	0	0.0	0.0	0	0	0	0	0	0	0	0	0	0	0	0	0	0	0	0	0	0	0	W	27-3
12/02	Ravens	P	1	0	1	0.0	0.0	0	0	0	0	0	0	0	0	0	0	0	0	1	0	1	0	0	0	0	W	19-14
12/07	Football Team	S	5	2	3	0.0	0.0	0	0	0	0	0	0	0	0	0	0	0	0	0	0	0	0	0	0	0	L	17-23
12/13	at Bills	S	1	1	0	0.0	0.0	1	4	1	0	0	0	0	0	0	0	0	0	0	0	0	0	0	0	0	L	15-26
12/21	at Bengals	S	5	3	2	0.0	0.0	0	0	1	0	0	0	0	0	0	0	0	0	0	0	0	0	0	0	0	L	17-27
12/27	Colts	S	7	3	4	0.0	0.0	0	0	2	0	0	0	0	0	0	0	0	0	1	1	0	0	0	0	0	W	28-24
01/03	at Browns	S	9	6	3	1.0	10.0	1	10	1	0	0	0	0	0	0	0	0	0	0	0	0	0	0	0	0	L	22-24
2020 TO	OTALS	16-5	42	26	16	2.0	16.0	5	22	6	1	2	2	0	1	0	0	0	0	6	4	2	0	0	0	0	12-4	





REGULAR SEASON COMPARISON: DEFENSIVE - NEW ORLEANS SAINTS

			1	ACKLES									MISC	
DATE OPP	W/L	GP/GS	TOT	SOLO	ASST	SACK	YDS.	INT	TFL	PD	QBH	TD	FF	FR
10/13/19 JAX vs. NO	L	S	8	3	5	0.0	0.0	0	0	0	0	0	0	0
TOTALS	0/1	1/1	8	3	5	0.0	0.0	0	0	0	0	0	0	0

				MY	LES J	ACK'S	S NFL	. REG	ULAF	R SEAS	ON D	EFEN	ISIVE	STAT	ISTIC	CS										
							TAC	KLES				- 1	NTER	CEPTI	ONS			0. F	UMB			ST			MIS	SC
DATE	TEAM	GP	GS	TK	S	Α	TFL	YDS	SK	YDS	QBH	NO	YDS	LG	TD	PD	FF	FR	TD	YDS	TK	S A	FF	FR	S	Α
2016	Jaguars	16	10	22	16	6	1	1	0.5	0.0	2	0	0	0	0	2	0	0	0	0	2	2 0	0	0	0	0
2017	Jaguars	16	16	90	66	24	5	11	2.0	11.5	5	0	0	0	0	3	0	1	1	81	0	0	0	0	0	0
2018	Jaguars	16	16	107	75	32	1	11	2.5	15.0	4	1	32	32t	- 1	1	1	1	0	0	0	0	0	0	0	0
2019	Jaguars	11	11	66	42	24	3	13	0.5	4.0	2	1	14	14	0	4	0	0	0	0	0	0	0	0	0	0
2020	Jaguars	14	14	118	72	46	6	11	1.0	6.0	2	1	0	0	0	5	1	2	0	16	0	0 0	ıl ol	0	0	0
2021	Jaguars	16	16	108	62	46	3	5	0.0	0.0	2	0	0	0	0	0	0	0	0	0	0	0 0	ıl ol	0	0	0
2022	Steelers	8	8	72	43	29	2	3	0.0	0.0	1	0	0	0	0	2	0	0	0	0	0	0	0	0	0	0
NFL TO	TALS	97	91	583	376	207	21	55	6.5	36.5	18	3	46	32T	1	17	2	4	1	97	2	2 0	0	0	0	0

					MYL	ES	JACK	'S NFI	L POS	STSEA	SON D	EFEI	ISIVE	STAT	ISTI	CS											
							TA	CKLES	S				NTERC	EPT	ONS			0. F	UMB				ST			MI	SC
DATE	TEAM	GP	GS	TK	S	Α	TFL	YDS	SK	YDS	QBH	NO	YDS	LG	TD	PD	FF	FR	TD	YDS	TK	S	Α	FF	FR	S	Α
2017	Jaguars	3	3	19	16	3	2	8	1.0	7.0	2	1	0	0	0	3	1	1	0	0	0	0	0	0	0	0	0
NFL TO	TALS	3	3	19	16	3	2	8	1.0	7.0	2	1	0	0	0	3	1	1	0	0	0	0	0	0	0	0	0

SINGLE-GAME HIGHS: DEFENSIVE

Total Tackles	14 at Houston Texans, Sep 10, 2017	Tackles For Loss	1 vs. New England Patriots, Sep 18, 2022
	13 vs. New England Patriots, Sep 18, 2022		1 at Cincinnati Bengals, Sep 11, 2022
	1 more at 13.		19 more at 1.
Solo Tackles	8 vs. Indianapolis Colts, Sep 13, 2020	Interceptions	1 at Cincinnati Bengals, Oct 04, 2020
	8 at Tennessee Titans, Dec 06, 2018		1 at Cincinnati Bengals, Oct 20, 2019
	3 more at 8.		1 more at 1.
Sacks	1.0 vs. Indianapolis Colts, Sep 13, 2020	Interception Return Yards	32 at New York Giants, Sep 09, 2018
	1.0 at Tennessee Titans, Dec 06, 2018		14 at Cincinnati Bengals, Oct 20, 2019
	3 more at 1.0.	Special Teams Tackles	1 vs. Houston Texans, Nov 13, 2016
Passes Defensed	2 at Cincinnati Bengals, Oct 20, 2019		1 at Chicago Bears, Oct 16, 2016
	2 at Carolina Panthers, Oct 06, 2019	Longest Opponent's Fumble Return	n 81 at New York Jets, Oct 01, 2017
Forced Fumbles	1 vs. Houston Texans, Nov 08, 2020		16 at Green Bay Packers, Nov 15, 2020
	1 at Buffalo Bills, Nov 25, 2018		
Fumble Recoveries	1 at Minnesota Vikings, Dec 06, 2020		
	1 at Green Bay Packers, Nov 15, 2020		
	2 more at 1.		
	SINGLE-GAME HIGH	S - DUSTSEVEUN: DEEENSINE	

SINGLE-GAME HIGHS - POSTSEASON: DEFENSIVE

Total Tackles	7 at New England Patriots, Jan 21, 2018	Forced Fumbles	1 at New England Patriots, Jan 21, 2018
	6 at Pittsburgh Steelers, Jan 14, 2018	Fumble Recoveries	1 at New England Patriots, Jan 21, 2018
	6 vs. Buffalo Bills, Jan 07, 2018	Tackles For Loss	1 at Pittsburgh Steelers, Jan 14, 2018
Solo Tackles	6 at New England Patriots, Jan 21, 2018		1 vs. Buffalo Bills, Jan 07, 2018
	5 at Pittsburgh Steelers, Jan 14, 2018	Interceptions	1 at Pittsburgh Steelers, Jan 14, 2018
	5 vs. Buffalo Bills, Jan 07, 2018		
Sacks	1.0 vs. Buffalo Bills, Jan 07, 2018		
Passes Defensed	2 vs. Buffalo Bills, Jan 07, 2018		
	1 at Pittsburgh Steelers, Jan 14, 2018		

+ - Overtime

2022 GAME-BY-GAME REGULAR-SEASON STATISTICS (STEELERS)

						TA	CKLE	S			- 11	TERC	EPTI	ONS			0. F	UMB				ST			MISC	;		
DATE	OPPONENT	P/S	TK	S	Α	SK	YDS	TFL	YDS	QBH	NO	YDS	LG	TD	PD	FF	FR	TD	YDS	TK	S	Α	FF	FR	S	Α	W/L	SCORE
09/11	at Bengals	S	10	6	4	0.0	0.0	1	3	0	0	0	0	0	1	0	0	0	0	0	0	0	0	0	0	0	W	23-20+
09/18	Patriots	S	13	6	7	0.0	0.0	1	0	0	0	0	0	0	0	0	0	0	0	0	0	0	0	0	0	0	L	14-17
09/22	at Browns	S	12	7	5	0.0	0.0	0	0	0	0	0	0	0	0	0	0	0	0	0	0	0	0	0	0	0	L	17-29
10/02	Jets	S	9	5	4	0.0	0.0	0	0	1	0	0	0	0	0	0	0	0	0	0	0	0	0	0	0	0	L	20-24
10/09	at Bills	S	6	4	2	0.0	0.0	0	0	0	0	0	0	0	0	0	0	0	0	0	0	0	0	0	0	0	L	3-38
10/16	Buccaneers	S	8	6	2	0.0	0.0	0	0	0	0	0	0	0	1	0	0	0	0	0	0	0	0	0	0	0	W	20-18
10/23	at Dolphins	S	10	7	3	0.0	0.0	0	0	0	0	0	0	0	0	0	0	0	0	0	0	0	0	0	0	0	L	10-16
10/30	at Eagles	S	4	2	2	0.0	0.0	0	0	0	0	0	0	0	0	0	0	0	0	0	0	0	0	0	0	0	L	13-35
2022 TO	TALS	8-8	72	43	29	0.0	0.0	2	3	1	0	0	0	0	2	0	0	0	0	0	0	0	0	0	0	0	2-6	

2021 GAME-BY-GAME REGULAR-SEASON STATISTICS (JAGUARS)

						TA	CKLES	5			- II	ITERC	EPTI	ONS		- 1	0. F	UMB				ST			MIS	C		
DATE	OPPONENT	P/S	TK	S	Α	SK	YDS	TFL	YDS	QBH	NO	YDS	LG	TD	PD	FF	FR	TD	YDS	TK	S	Α	FF	FR	S	Α	W/L	SCORE
09/12	at Texans	S	9	6	3	0.0	0.0	1	4	0	0	0	0	0	0	0	0	0	0	0	0	0	0	0	0	0	L	21-37
09/19	Broncos	S	6	3	3	0.0	0.0	0	0	0	0	0	0	0	0	0	0	0	0	0	0	0	0	0	0	0	L	13-23
09/26	Cardinals	S	10	6	4	0.0	0.0	0	0	0	0	0	0	0	0	0	0	0	0	0	0	0	0	0	0	0	L	19-31
09/30	at Bengals	S	7	2	5	0.0	0.0	0	0	0	0	0	0	0	0	0	0	0	0	0	0	0	0	0	0	0	L	21-24
10/10	Titans	S	4	2	2	0.0	0.0	0	0	0	0	0	0	0	0	0	0	0	0	0	0	0	0	0	0	0	L	19-37
10/17	Dolphins											IN	ACT	IVE													W	23-20
10/31	at Seahawks	S	8	5	3	0.0	0.0	1	0	0	0	0	0	0	0	0	0	0	0	0	0	0	0	0	0	0	L	7-31
11/07	Bills	S	7	5	2	0.0	0.0	1	1	1	0	0	0	0	0	0	0	0	0	0	0	0	0	0	0	0	W	9-6
11/14	at Colts	S	4	4	0	0.0	0.0	0	0	1	0	0	0	0	0	0	0	0	0	0	0	0	0	0	0	0	L	17-23
11/21	49ers	S	12	5	7	0.0	0.0	0	0	0	0	0	0	0	0	0	0	0	0	0	0	0	0	0	0	0	L	10-30
11/28	Falcons	S	8	4	4	0.0	0.0	0	0	0	0	0	0	0	0	0	0	0	0	0	0	0	0	0	0	0	L	14-21
12/05	at Rams	S	7	3	4	0.0	0.0	0	0	0	0	0	0	0	0	0	0	0	0	0	0	0	0	0	0	0	L	7-37
12/12	at Titans	S	9	6	3	0.0	0.0	0	0	0	0	0	0	0	0	0	0	0	0	0	0	0	0	0	0	0	L	0-20
12/19	Texans	S	6	5	1	0.0	0.0	0	0	0	0	0	0	0	0	0	0	0	0	0	0	0	0	0	0	0	L	16-30
01/02	at Patriots	S	6	4	2	0.0	0.0	0	0	0	0	0	0	0	0	0	0	0	0	0	0	0	0	0	0	0	L	10-50
01/09	Colts	S	5	2	3	0.0	0.0	0	0	0	0	0	0	0	0	0	0	0	0	0	0	0	0	0	0	0	W	26-11
2021 TO	TALS	15-15	108	62	46	0.0	0.0	3	5	2	0	0	0	0	0	0	0	0	0	0	0	0	0	0	0	0	3-13	

2020 GAME-BY-GAME REGULAR-SEASON STATISTICS (JAGUARS)

						TA	CKLES				- IN	TERC	EPTI	ONS			0. F	UMB				ST			MIS	C		
DATE	OPPONENT	P/S	TK	S	Α	SK	YDS	TFL	YDS	QBH	NO	YDS	LG	TD	PD	FF	FR	TD	YDS	TK	S	Α	FF	FR	S	Α	W/L	SCORE
09/13	Colts	S	11	8	3	1.0	6.0	1	6	2	0	0	0	0	0	0	0	0	0	0	0	0	0	0	0	0	W	27-20
09/20	at Titans	S	11	5	6	0.0	0.0	0	0	0	0	0	0	0	1	0	0	0	0	0	0	0	0	0	0	0	L	30-33
09/24	Dolphins	S	11	7	4	0.0	0.0	0	0	0	0	0	0	0	0	0	0	0	0	0	0	0	0	0	0	0	L	13-31
10/04	at Bengals	S	4	3	1	0.0	0.0	0	0	0	1	0	0	0	1	0	0	0	0	0	0	0	0	0	0	0	L	25-33
10/11	at Texans											IN	ACT	IVE													L	14-30
10/18	Lions	S	4	3	1	0.0	0.0	1	1	0	0	0	0	0	0	0	0	0	0	0	0	0	0	0	0	0	L	16-34
10/25	at Chargers											IN	ACT	IVE													L	29-39
11/08	Texans	S	11	6	5	0.0	0.0	1	2	0	0	0	0	0	1	1	0	0	0	0	0	0	0	0	0	0	L	25-27
11/15	at Packers	S	8	3	5	0.0	0.0	0	0	0	0	0	0	0	0	0	1	0	16	0	0	0	0	0	0	0	L	20-24
11/22	Steelers	S	5	3	2	0.0	0.0	1	0	0	0	0	0	0	0	0	0	0	0	0	0	0	0	0	0	0	L	3-27
11/29	Browns	S	9	3	6	0.0	0.0	1	1	0	0	0	0	0	0	0	0	0	0	0	0	0	0	0	0	0	L	25-27
12/06	at Vikings	S	11	6	5	0.0	0.0	0	0	0	0	0	0	0	0	0	1	0	0	0	0	0	0	0	0	0	L	24-27+
12/13	Titans	S	10	7	3	0.0	0.0	1	1	0	0	0	0	0	0	0	0	0	0	0	0	0	0	0	0	0	L	10-31
12/20	at Ravens	S	10	7	3	0.0	0.0	0	0	0	0	0	0	0	1	0	0	0	0	0	0	0	0	0	0	ol	L	14-40
12/27	Bears	S	8	6	2	0.0	0.0	0	0	0	0	0	0	0	0	0	0	0	0	0	0	0	0	0	0	0	L	17-41
01/03	at Colts	S	5	5	0	0.0	0.0	0	0	0	0	0	0	0	1	0	0	0	0	0	0	0	0	0	0	0	L	14-28
2020 TC	TALS	14-14	118	72	46	1.0	6.0	6	11	2	1	0	0	0	5	1	2	0	16	0	0	0	0	0	0	0	1-15	
+ Overtin					70		0.0	۰		-1		۰	۰	٠	۰		-	۰	10	۰	۰	•	۰	١	,	٦,	. 10	1

2019 GAME-BY-GAME REGULAR-SEASON STATISTICS (JAGUARS)

						TA	CKLES	5			IN	TERC	EPTI	ONS			0. F	UMB				ST			MIS	C		
DATE	OPPONENT	P/S	TK	S	Α	SK	YDS	TFL	YDS	QBH	NO	YDS	LG	TD	PD	FF	FR	TD	YDS	TK	S	Α	FF	FR	S	Α	W/L	SCORE
09/08	Chiefs	S	2	2	0	0.0	0.0	0	0	0	0	0	0	0	0	0	0	0	0	0	0	0	0	0	0	0	L	26-40
09/15	at Texans	S	7	4	3	0.5	4.0	0	0	1	0	0	0	0	0	0	0	0	0	0	0	0	0	0	0	0	L	12-13
09/19	Titans	S	2	2	0	0.0	0.0	1	1	0	0	0	0	0	0	0	0	0	0	0	0	0	0	0	0	0	W	20-7
09/29	at Broncos	S	6	3	3	0.0	0.0	0	0	0	0	0	0	0	0	0	0	0	0	0	0	0	0	0	0	0	W	26-24
10/06	at Panthers	S	9	3	6	0.0	0.0	1	12	0	0	0	0	0	2	0	0	0	0	0	0	0	0	0	0	0	L	27-34
10/13	Saints	S	8	3	5	0.0	0.0	0	0	0	0	0	0	0	0	0	0	0	0	0	0	0	0	0	0	0	L	6-13
10/20	at Bengals	S	5	3	2	0.0	0.0	0	0	0	1	14	14	0	2	0	0	0	0	0	0	0	0	0	0	0	W	27-17
10/27	Jets	S	4	3	1	0.0	0.0	0	0	0	0	0	0	0	0	0	0	0	0	0	0	0	0	0	0	0	W	29-15
11/03	Texans	S	7	6	1	0.0	0.0	0	0	0	0	0	0	0	0	0	0	0	0	0	0	0	0	0	0	0	L	3-26
11/17	at Colts	S	9	7	2	0.0	0.0	0	0	1	0	0	0	0	0	0	0	0	0	0	0	0	0	0	0	0	L	13-33
11/24	at Titans	S	7	6	1	0.0	0.0	1	0	0	0	0	0	0	0	0	0	0	0	0	0	0	0	0	0	0	L	20-42
12/01	Buccaneers											- 11	NAC1	IVE													L	11-28
12/08	Chargers											DID	NOT	PLA	Υ												L	10-45
12/15	at Raiders											DID	NOT	PLA	Υ												W	20-16
12/22	at Falcons											INJUR	RED F	ESE	RVE												L	12-24
12/29	Colts											INJUR	RED F	ESE	RVE												W	38-20
2019 TO	TALS	11-11	66	42	24	0.5	4.0	3	13	2	1	14	14	0	4	0	0	0	0	0	0	0	0	0	0	0	6-10	

2018 GAME-BY-GAME REGULAR-SEASON STATISTICS (JAGUARS)

						TA	CKLES				- II	NTERO	EPTI	ONS			0. F	UMB				ST			MIS	C		
DATE	OPPONENT	P/S	TK	S	Α	SK	YDS	TFL	YDS	QBH	NO	YDS	LG	TD	PD	FF	FR	TD	YDS	TK	S	Α	FF	FR	S	Α	W/L	SCORE
09/09	at Giants	S	10	7	3	0.0	0.0	0	0	0	1	32	32	1	1	0	0	0	0	0	0	0	0	0	0	0	W	20-15
09/16	Patriots	S	8	7	1	0.0	0.0	0	0	0	0	0	0	0	0	0	0	0	0	0	0	0	0	0	0	0	W	31-20
09/23	Titans	S	3	2	1	0.0	0.0	0	0	0	0	0	0	0	0	0	0	0	0	0	0	0	0	0	0	0	L	6-9
09/30	Jets	S	5	4	1	0.0	0.0	0	0	0	0	0	0	0	0	0	0	0	0	0	0	0	0	0	0	0	W	31-12
10/07	at Chiefs	S	10	5	5	0.0	0.0	0	0	0	0	0	0	0	0	0	0	0	0	0	0	0	0	0	0	0	L	14-30
10/14	at Cowboys	S	5	3	2	0.0	0.0	0	0	0	0	0	0	0	0	0	0	0	0	0	0	0	0	0	0	0	L	7-40
10/21	Texans	S	6	5	1	0.0	0.0	0	0	0	0	0	0	0	0	0	0	0	0	0	0	0	0	0	0	0	L	7-20
10/28	Eagles	S	5	2	3	1.0	11.0	1	11	1	0	0	0	0	0	0	0	0	0	0	0	0	0	0	0	0	L	18-24
11/11	at Colts	S	3	3	0	0.0	0.0	0	0	0	0	0	0	0	0	0	0	0	0	0	0	0	0	0	0	0	L	26-29
11/18	Steelers	S	1	1	0	0.0	0.0	0	0	0	0	0	0	0	0	0	0	0	0	0	0	0	0	0	0	0	L	16-20
11/25	at Bills	S	4	3	1	0.0	0.0	0	0	1	0	0	0	0	0	1	0	0	0	0	0	0	0	0	0	0	L	21-24
12/02	Colts	S	10	7	3	0.0	0.0	0	0	0	0	0	0	0	0	0	1	0	0	0	0	0	0	0	0	0	W	6-0
12/06	at Titans	S	13	8	5	1.0	0.0	0	0	1	0	0	0	0	0	0	0	0	0	0	0	0	0	0	0	0	L	9-30
12/16	Redskins	S	6	5	1	0.0	0.0	0	0	0	0	0	0	0	0	0	0	0	0	0	0	0	0	0	0	0	L	13-16
12/23	at Dolphins	S	8	7	1	0.0	0.0	0	0	0	0	0	0	0	0	0	0	0	0	0	0	0	0	0	0	0	W	17-7
12/30	at Texans	S	10	6	4	0.5	4.0	0	0	1	0	0	0	0	0	0	0	0	0	0	0	0	0	0	0	0	L	3-20
2018 TO	TALS	16-16	107	75	32	2.5	15.0	1	11	4	1	32	32T	1	1	1	1	0	0	0	0	0	0	0	0	0	5-11	

2017 GAME-BY-GAME REGULAR-SEASON STATISTICS (JAGUARS)

																			-									
						T/	CKLES	S			IN	TERC	EPTI	ONS			0. F	UMB			- 1	ST			MISC	;		
DATE	OPPONENT	P/S	TK	S	Α	SK	YDS	TFL	YDS	QBH	NO	YDS	LG	TD	PD	FF	FR	TD	YDS	TK	S	Α	FF	FR	S	Α	W/L	SCORE
09/10	at Texans	S	14	8	6	0.0	0.0	1	1	0	0	0	0	0	0	0	0	0	0	0	0	0	0	0	0	0	W	29-7
09/17	Titans	S	6	5	1	1.0	4.0	1	4	1	0	0	0	0	0	0	0	0	0	0	0	0	0	0	0	0	L	16-37
09/24	Ravens	S	4	4	0	0.0	0.0	0	0	0	0	0	0	0	0	0	0	0	0	0	0	0	0	0	0	0	W	44-7
10/01	at Jets	S	9	8	1	0.0	0.0	1	4	1	0	0	0	0	0	0	1	1	81	0	0	0	0	0	0	0	L	20-23+
10/08	at Steelers	S	9	5	4	0.0	0.0	0	0	0	0	0	0	0	0	0	0	0	0	0	0	0	0	0	0	0	W	30-9
10/15	Rams	S	6	5	1	0.0	0.0	1	1	0	0	0	0	0	0	0	0	0	0	0	0	0	0	0	0	0	L	17-27
10/22	at Colts	S	8	4	4	1.0	7.5	0	0	2	0	0	0	0	1	0	0	0	0	0	0	0	0	0	0	0	W	27-0
11/05	Bengals	S	1	1	0	0.0	0.0	0	0	0	0	0	0	0	0	0	0	0	0	0	0	0	0	0	0	0	W	23-7
11/12	Chargers	S	9	8	1	0.0	0.0	1	1	0	0	0	0	0	0	0	0	0	0	0	0	0	0	0	0	0	W	20-17+
11/19	at Browns	S	2	1	1	0.0	0.0	0	0	0	0	0	0	0	1	0	0	0	0	0	0	0	0	0	0	0	W	19-7
11/26	at Cardinals	S	3	3	0	0.0	0.0	0	0	0	0	0	0	0	0	0	0	0	0	0	0	0	0	0	0	0	L	24-27
12/03	Colts	S	5	3	2	0.0	0.0	0	0	0	0	0	0	0	0	0	0	0	0	0	0	0	0	0	0	0	W	30-10
12/10	Seahawks	S	6	5	1	0.0	0.0	0	0	0	0	0	0	0	0	0	0	0	0	0	0	0	0	0	0	0	W	30-24
12/17	Texans	S	2	1	1	0.0	0.0	0	0	0	0	0	0	0	1	0	0	0	0	0	0	0	0	0	0	0	W	45-7
12/24	at 49ers	S	3	3	0	0.0	0.0	0	0	0	0	0	0	0	0	0	0	0	0	0	0	0	0	0	0	0	L	33-44
12/31	at Titans	S	3	2	1	0.0	0.0	0	0	1	0	0	0	0	0	0	0	0	0	0	0	0	0	0	0	0	L	10-15
2017 TO	OTALS	16-16	90	66	24	2.0	11.5	5	11	5	0	0	0	0	3	0	1	1	81	0	0	0	0	0	0	0	10-6	

²⁰¹⁷ TOTALS + - Overtime

2016 GAME-BY-GAME REGULAR-SEASON STATISTICS (JAGUARS)

						T/	ACKLE	S			- II	ITERC	EPTI	ONS			0. F	UMB				ST			MISC	;		
DATE	OPPONENT	P/S	TK	S	Α	SK	YDS	TFL	YDS	QBH	NO	YDS	LG	TD	PD	FF	FR	TD	YDS	TK	S	Α	FF	FR	S	Α	W/L	SCORE
09/11	Packers	P	0	0	0	0.0	0.0	0	0	0	0	0	0	0	0	0	0	0	0	0	0	0	0	0	0	0	L	23-27
09/18	at Chargers	P	2	2	0	0.0	0.0	0	0	0	0	0	0	0	0	0	0	0	0	0	0	0	0	0	0	0	L	14-38
09/25	Ravens	P	0	0	0	0.0	0.0	0	0	0	0	0	0	0	0	0	0	0	0	0	0	0	0	0	0	0	L	17-19
10/02	Colts	S	4	3	1	0.0	0.0	0	0	0	0	0	0	0	1	0	0	0	0	0	0	0	0	0	0	0	W	30-27
10/16	at Bears	S	1	1	0	0.0	0.0	0	0	0	0	0	0	0	0	0	0	0	0	1	1	0	0	0	0	0	W	17-16
10/23	Raiders	S	1	1	0	0.0	0.0	0	0	0	0	0	0	0	0	0	0	0	0	0	0	0	0	0	0	0	L	16-33
10/27	at Titans	S	0	0	0	0.0	0.0	0	0	0	0	0	0	0	0	0	0	0	0	0	0	0	0	0	0	0	L	22-36
11/06	at Chiefs	S	1	1	0	0.0	0.0	0	0	0	0	0	0	0	0	0	0	0	0	0	0	0	0	0	0	0	L	14-19
11/13	Texans	S	2	2	0	0.0	0.0	0	0	1	0	0	0	0	0	0	0	0	0	1	1	0	0	0	0	0	L	21-24
11/20	at Lions	P	3	2	1	0.0	0.0	1	1	0	0	0	0	0	0	0	0	0	0	0	0	0	0	0	0	0	L	19-26
11/27	at Bills	S	5	2	3	0.5	0.0	0	0	1	0	0	0	0	0	0	0	0	0	0	0	0	0	0	0	0	L	21-28
12/04	Broncos	S	1	1	0	0.0	0.0	0	0	0	0	0	0	0	0	0	0	0	0	0	0	0	0	0	0	0	L	10-20
12/11	Vikings	P	1	0	1	0.0	0.0	0	0	0	0	0	0	0	0	0	0	0	0	0	0	0	0	0	0	0	L	16-25
12/18	at Texans	P	1	1	0	0.0	0.0	0	0	0	0	0	0	0	0	0	0	0	0	0	0	0	0	0	0	0	L	20-21
12/24	Titans	S	0	0	0	0.0	0.0	0	0	0	0	0	0	0	0	0	0	0	0	0	0	0	0	0	0	0	W	38-17
01/01	at Colts	S	0	0	0	0.0	0.0	0	0	0	0	0	0	0	1	0	0	0	0	0	0	0	0	0	0	0	L	20-24
2016 TO	PIATE	16-10	22	16	6	0.5	0.0	- 1	1	2	0	n	n	n	2	n	n	n	0	2	2	Λ	n	n	Λ	n	2-12	



TR JOSH JACKSON

HEIGHT: 6-0 WEIGHT: 196 COLLEGE: lowa BORN: April 3, 1996 BIRTHPLACE Corinth, Texas HOW ACQUIRED: FA 22 NFL EXPERIENCE: 4th year

				JOS	H JA	CKS	ON'S	NFL I	REGU	LAR S	EASO	N DE	FENSI	IVE S	TATI	STIC	S										
							TA	CKLES				I	NTERC	EPTI	ONS			0. F	UMB				ST			MIS	C
DATE	TEAM	GP	GS	TK	S	Α	TFL	YDS	SK	YDS	QBH	NO	YDS	LG	TD	PD	FF	FR	TD	YDS	TK	S	Α	FF	FR	S	Α
2018	Packers	16	10	45	35	10	1	1	0.0	0.0	0	0	0	0	0	10	0	0	0	0	4	4	0	0	1	0	0
2019	Packers	14	. 0	6	6	0	0	0	0.0	0.0	0	0	0	0	0	0	0	0	0	0	5	5	0	0	0	0	0
2020	Packers	12	5	24	21	3	1	1	0.0	0.0	0	0	0	0	0	2	0	0	0	0	2	0	2	0	0	0	0
2021	Packers	0	0	0	0	0	0	0	0.0	0.0	0	0	0	0	0	0	0	0	0	0	0	0	0	0	0	0	0
							W	ent fro	m Gr	een Ba	y to Ka	ansas	City.														
2021	Chiefs	2	. 0	3	1	2	0	0	0.0	0.0	0	0	0	0	0	0	0	0	0	0	1	0	1	0	0	0	0
2021	TOTAL	2	0	3	1	2	0	0	0.0	0.0	0	0	0	0	0	0	0	0	0	0	1	0	1	0	0	0	0
2022	Steelers	4	. 1	6	5	1	0	0	0.0	0.0	0	0	0	0	0	0	0	1	0	0	0	0	0	0	0	0	0
NFL TO	TALS	48	16	84	68	16	2	2	0.0	0.0	0	0	0	0	0	12	0	1	0	0	12	9	3	0	1	0	0

				J	DSI	ł J#	CKSO	N'S N	IFL P	OSTSI	EASON	DEF	ENSIV	E ST	ATIS	TICS											
							T	ACKLE	S				NTERC	EPTI	ONS			0. F	UMB				ST			MIS	SC
DATE	TEAM	GP	GS	TK	S	Α	TFL	YDS	SK	YDS	QBH	NO	YDS	LG	TD	PD	FF	FR	TD	YDS	TK	S	Α	FF	FR	S	Α
2019	Packers	1	0	0	0	0	0	0	0.0	0.0	0	0	0	0	0	0	0	0	0	0	1	1	0	0	0	0	0
2020	Packers	0	0	0	0	0	0	0	0.0	0.0	0	0	0	0	0	0	0	0	0	0	0	0	0	0	0	0	0
2021	Chiefs	0	0	0	0	0	0	0	0.0	0.0	0	0	0	0	0	0	0	0	0	0	0	0	0	0	0	0	0
NFL TO	TALS	1	0	0	0	0	0	0	0.0	0.0	0	0	0	0	0	0	0	0	0	0	1	1	0	0	0	0	0

SINGLE-GAME HIGHS: DEFENSIVE

 Total Tackles
 9 at Minnesota Vikings, Nov 25, 2018
 Tackles For Loss
 1 at Houston Texans, Oct 25, 2020

 7 vs. Buffalo Bills, Sep 30, 2018
 1 vs. Chicago Bears, Sep 09, 2018

 Solo Tackles
 7 at Minnesota Vikings, Nov 25, 2018
 Special Teams Tackles
 2 at San Francisco 49ers, Nov 24, 2019

5 at Tampa Bay Buccaneers, Oct 18, 2020 1 vs. Pittsburgh Steelers, Dec 26, 2021
Passes Defensed 2 vs. Atlanta Falcons, Dec 09, 2018 ...9 more at 1.

2 at New England Patriots, Nov 04, 2018 Special Teams Fumble Recoveries 1 at Chicago Bears, Dec 16, 2018

...2 more at 2.

Fumble Recoveries 1 at Buffalo Bills, Oct 09, 2022

SINGLE-GAME HIGHS - POSTSEASON: DEFENSIVE

Special Teams Tackles 1 at San Francisco 49ers, Jan 19, 2020

														,														
						T	ACKL	ES			ı	NTERC	EPTI	ONS			0. F	UMB				ST			MIS	C		
DATE	OPPONENT	P/S	TK	S	A	SK	YDS	TFL	YDS	QBH	NO	YDS	LG	TD	PD	FF	FR	TD	YDS	TK	S	Α	FF	FR	S	Α	W/L	SCORE
09/11	at Bengals											PRA	CTIC	E SQ	UAD												W	23-20+
09/18	Patriots											PRA	CTIC	E SQ	UAD												L	14-17
09/22	at Browns											PRA	CTIC	E SQ	UAD												L	17-29
10/02	Jets	P	0	0	0	0.0	0.0	0	0	0	0	0	0	0	0	0	0	0	0	0	0	0	0	0	0	0	L	20-24
10/09	at Bills	P	2	1	1	0.0	0.0	0	0	0	0	0	0	0	0	0	1	0	0	0	0	0	0	0	0	0	L	3-38
10/16	Buccaneers	S	4	4	0	0.0	0.0	0	0	0	0	0	0	0	0	0	0	0	0	0	0	0	0	0	0	0	W	20-18
10/23	at Dolphins	P	0	0	0	0.0	0.0	0	0	0	0	0	0	0	0	0	0	0	0	0	0	0	0	0	0	0	L	10-16
10/30	at Eagles											ONI	NAC'	TIVE	LIST												L	13-35
2022 TO	TALS	4-1	6	5	1	0.0	0.0	0	0	0	0	0	0	0	0	0	1	0	0	0	0	0	0	0	0	0	2-6	

2021 GAME-BY-GAME REGULAR-SEASON STATISTICS (PACKERS/CHIEFS)

						T.	ACKLI	ES			- 1	NTERC	EPTI	ONS		0	. FU	IMB				ST			MIS	C		
DATE	OPPONENT	P/S	TK	S	A	SK	YDS	TFL	YDS	QBH	NO	YDS	LG	TD P	DI	FF I	R	TD Y	DS	ΤK	S	Α	FF	FR	S	Α	W/L	SCORE
09/12	at Saints													ROSTE													L	3-38
09/20	Lions											NO.	ΓON	ROSTE	R												W	35-17
09/26	at 49ers											NO.	ΓON	ROSTE	R												W	30-28
10/03	Steelers											NO.	ΓON	ROSTE	R												W	27-17
10/10	at Bengals											NO.	ΓON	ROSTE	R												W	25-22+
10/17	at Bears											NO.	ΓON	ROSTE	R												W	24-14
10/24	Football Team											NO.	ΓON	ROSTE	R												W	24-10
											We	nt from				efs.												
11/01	Giants											PRA	CTICE	SQUA	۱D												W	20-17
11/07	Packers											PRA	CTICE	SQUA	۱D												W	13-7
11/14	at Raiders											PRA	CTICE	SQUA	۱D												W	41-14
11/21	Cowboys											PRA	CTICE	E SQUA	۱D												W	19-9
12/05	Broncos											PRA	CTICE	SQUA	۱D												W	22-9
12/12	Raiders	P	1	0	1	0.0	0.0	0	0	0	0	0	0	0	0	0	0	0	0	0	0	0	0	0	0	0	W	48-9
12/16	at Chargers											PRA	CTICE	SQUA	۱D												W	34-28+
12/26	Steelers	P	2	1	1	0.0	0.0	0	0	0	0	0	0	0	0	0	0	0	0	1	0	1	0	0	0	0	W	36-10
01/02	at Bengals											PRA	CTICE	SQUA	۱Ď											- 1	L	31-34
01/08	at Broncos											PRA	CTICE	SQUA	۱D											- 1	W	28-24
2021 TO	TALS	2-0	3	1	2	0.0	0.0	0	0	0	0	0	0	0	0	0	0	0	0	1	0	1	0	0	0	0	15-2	
+ - Overtin	ne																											

2020 GAME-BY-GAME REGULAR-SEASON STATISTICS (PACKERS)

																	•		.,									
						T/	ACKLE	S			- 10	ITERC	EPTI	ONS			0. F	UMB				ST			MIS	C		
DATE	OPPONENT	P/S	TK	S	Α	SK	YDS	TFL	YDS	QBH	NO	YDS	LG	TD	PD	FF	FR	TD	YDS	TK	S	Α	FF	FR	S	Α	W/L	SCORE
09/13	at Vikings	Р	0	0	0	0.0	0.0	0	0	0	0	0	0	0	0	0	0	0	0	0	0	0	0	0	0	0	W	43-34
09/20	Lions	Р	0	0	0	0.0	0.0	0	0	0	0	0	0	0	1	0	0	0	0	0	0	0	0	0	0	0	W	42-21
09/27	at Saints	P	0	0	0	0.0	0.0	0	0	0	0	0	0	0	0	0	0	0	0	0	0	0	0	0	0	0	W	37-30
10/05	Falcons	P	2	2	0	0.0	0.0	0	0	0	0	0	0	0	0	0	0	0	0	0	0	0	0	0	0	0	W	30-16
10/18	at Buccaneers	S	6	5	1	0.0	0.0	0	0	0	0	0	0	0	0	0	0	0	0	0	0	0	0	0	0	0	L	10-38
10/25	at Texans	S	4	4	0	0.0	0.0	1	1	0	0	0	0	0	0	0	0	0	0	0	0	0	0	0	0	0	W	35-20
11/01	Vikings	S	5	4	1	0.0	0.0	0	0	0	0	0	0	0	0	0	0	0	0	0	0	0	0	0	0	0	L	22-28
11/05	at 49ers	S	4	4	0	0.0	0.0	0	0	0	0	0	0	0	1	0	0	0	0	0	0	0	0	0	0	0	W	34-17
11/15	Jaguars	S	3	2	1	0.0	0.0	0	0	0	0	0	0	0	0	0	0	0	0	0	0	0	0	0	0	0	W	24-20
11/22	at Colts	P	0	0	0	0.0	0.0	0	0	0	0	0	0	0	0	0	0	0	0	1	0	1	0	0	0	0	L	31-34+
11/29	Bears										G/	ME IN	NACT	IVE/I	NJU	RY											W	41-25
12/06	Eagles										G/	ME IN	NACT	IVE/I	NJU	RY											W	30-16
12/13	at Lions	Р	0	0	0	0.0	0.0	0	0	0	0	0	0	0	0	0	0	0	0	0	0	0	0	0	0	0	W	31-24
12/19	Panthers											- 1	NAC'	TIVE													W	24-16
12/27	Titans	P	0	0	0	0.0	0.0	0	0	0	0	0	0	0	0	0	0	0	0	1	0	1	0	0	0	0	W	40-14
01/03	at Bears											- 1	NAC'	TIVE													W	35-16
2020 TO	TALS	12-5	24	21	3	0.0	0.0	1	1	0	0	0	0	0	2	0	0	0	0	2	0	2	0	0	0	0	13-3	
+ - Overtin	ne																											

																	-											
						T.	ACKLE	ES			- II	ITERC	EPTI	ONS			0. FI	UMB				ST			MIS	C		
DATE	OPPONENT	P/S	TK	S	Α	SK	YDS	TFL	YDS	QBH	NO	YDS	LG	TD	PD	FF	FR	TD	YDS	TK	S	Α	FF	FR	S	Α	W/L	SCORE
09/05	at Bears	Р	0	0	0	0.0	0.0	0	0	0	0	0	0	0	0	0	0	0	0	0	0	0	0	0	0	0	W	10-3
09/15	Vikings	P	0	0	0	0.0	0.0	0	0	0	0	0	0	0	0	0	0	0	0	0	0	0	0	0	0	0	W	21-16
09/22	Broncos	P	1	1	0	0.0	0.0	0	0	0	0	0	0	0	0	0	0	0	0	0	0	0	0	0	0	0	W	27-16
09/26	Eagles	P	0	0	0	0.0	0.0	0	0	0	0	0	0	0	0	0	0	0	0	0	0	0	0	0	0	0	L	27-34
10/06	at Cowboys	P	2	2	0	0.0	0.0	0	0	0	0	0	0	0	0	0	0	0	0	0	0	0	0	0	0	0	W	34-24
10/14	Lions	P	0	0	0	0.0	0.0	0	0	0	0	0	0	0	0	0	0	0	0	0	0	0	0	0	0	0	W	23-22
10/20	Raiders	P	1	1	0	0.0	0.0	0	0	0	0	0	0	0	0	0	0	0	0	0	0	0	0	0	0	0	W	42-24
10/27	at Chiefs	P	0	0	0	0.0	0.0	0	0	0	0	0	0	0	0	0	0	0	0	0	0	0	0	0	0	0	W	31-24
11/03	at Chargers												INAC	TIVE													L	11-26
11/10	Panthers												INAC	TIVE													W	24-16
11/24	at 49ers	P	0	0	0	0.0	0.0	0	0	0	0	0	0	0	0	0	0	0	0	2	2	0	0	0	0	0	L	8-37
12/01	at Giants	P	1	1	0	0.0	0.0	0	0	0	0	0	0	0	0	0	0	0	0	1	1	0	0	0	0	0	W	31-13
12/08	Redskins	P	1	1	0	0.0	0.0	0	0	0	0	0	0	0	0	0	0	0	0	0	0	0	0	0	0	0	W	20-15
12/15	Bears	P	0	0	0	0.0	0.0	0	0	0	0	0	0	0	0	0	0	0	0	1	1	0	0	0	0	0	W	21-13
12/23	at Vikings	P	0	0	0	0.0	0.0	0	0	0	0	0	0	0	0	0	0	0	0	1	1	0	0	0	0	0	W	23-10
12/29	at Lions	P	0	0	0	0.0	0.0	0	0	0	0	0	0	0	0	0	0	0	0	0	0	0	0	0	0	0	W	23-20
2019 TO	TALS	14-0	6	6	0	0.0	0.0	0	0	0	0	0	0	0	0	0	0	0	0	5	5	0	0	0	0	0	13-3	

2018 GAME-BY-GAME REGULAR-SEASON STATISTICS (PACKERS)

						TA	CKLE:	S			- 11	TERC	EPTI	ONS			0. Fl	UMB				ST			MIS	C		
DATE	OPPONENT	P/S	TK	S	Α	SK	YDS	TFL	YDS	QBH	NO	YDS	LG	TD	PD	FF	FR	TD	YDS	TK	S	Α	FF	FR	S	Α	W/L/T	SCORE
09/09	Bears	S	3	3	0	0.0	0.0	1	1	0	0	0	0	0	0	0	0	0	0	0	0	0	0	0	0	0	W	24-23
09/16	Vikings	P	3	3	0	0.0	0.0	0	0	0	0	0	0	0	0	0	0	0	0	1	1	0	0	0	0	0	T	29-29
09/23	at Redskins	P	3	2	1	0.0	0.0	0	0	0	0	0	0	0	0	0	0	0	0	0	0	0	0	0	0	0	L	17-31
09/30	Bills	S	5	4	1	0.0	0.0	0	0	0	0	0	0	0	2	0	0	0	0	0	0	0	0	0	0	0	W	22-0
10/07	at Lions	S	2	2	0	0.0	0.0	0	0	0	0	0	0	0	1	0	0	0	0	0	0	0	0	0	0	0	L	23-31
10/15	49ers	P	1	1	0	0.0	0.0	0	0	0	0	0	0	0	0	0	0	0	0	1	1	0	0	0	0	0	W	33-30
10/28	at Rams	P	0	0	0	0.0	0.0	0	0	0	0	0	0	0	0	0	0	0	0	0	0	0	0	0	0	0	L	27-29
11/04	at Patriots	P	2	0	2	0.0	0.0	0	0	0	0	0	0	0	2	0	0	0	0	0	0	0	0	0	0	0	L	17-31
11/11	Dolphins	S	6	5	1	0.0	0.0	0	0	0	0	0	0	0	0	0	0	0	0	1	1	0	0	0	0	0	W	31-12
11/15	at Seahawks	S	2	2	0	0.0	0.0	0	0	0	0	0	0	0	0	0	0	0	0	0	0	0	0	0	0	0	L	24-27
11/25	at Vikings	S	8	5	3	0.0	0.0	0	0	0	0	0	0	0	0	0	0	0	0	0	0	0	0	0	0	0	L	17-24
12/02	Cardinals	S	2	2	0	0.0	0.0	0	0	0	0	0	0	0	1	0	0	0	0	0	0	0	0	0	0	0	L	17-20
12/09	Falcons	S	2	2	0	0.0	0.0	0	0	0	0	0	0	0	2	0	0	0	0	1	1	0	0	0	0	0	W	34-20
12/16	at Bears	S	5	3	2	0.0	0.0	0	0	0	0	0	0	0	0	0	0	0	0	0	0	0	0	1	0	0	L	17-24
12/23	at Jets	P	0	0	0	0.0	0.0	0	0	0	0	0	0	0	1	0	0	0	0	0	0	0	0	0	0	0	W	44-38+
12/30	Lions	S	1	1	0	0.0	0.0	0	0	0	0	0	0	0	1	0	0	0	0	0	0	0	0	0	0	0	L	0-31
2018 TO	TALS	16-10	45	35	10	0.0	0.0	1	1	0	0	0	0	0	10	0	0	0	0	4	4	0	0	1	0	0	6-9-1	

^{+ -} Overtime

2021 GAME-BY-GAME POSTSEASON STATISTICS (CHIEFS)

						T	ACKL	ES			II.	NTERC	EPT	ONS	;		0. F	UMB				ST			MIS	C		
DATE	OPPONENT	P/S	TK	S	Α	SK	YDS	TFL	YDS	QBH	NO	YDS	LG	TD	PD	FF	FR	TD	YDS	TK	S	Α	FF	FR	S	Α	W/L	SCORE
01/16	Steelers											PRA	CTIC	E SC	(UAD												W	42-21
01/23	Bills											NO	T ON	ROS	TER												W	42-36+
2021 TO	ZIAT		n	n	n	0.0	0.0	n	n	n	n	n	n	Λ	n	Λ	n	n	n	n	n	n	n	n	Λ	n	2-0	

²⁰²¹ TOTALS + - Overtime

2020 GAME-BY-GAME POSTSEASON STATISTICS (PACKERS)

						T	ACKLI	ES			- 1	NTERC	EPT	ONS			0. F	UMB				ST			MIS	3		
DATE	OPPONENT	P/S	TK	S	Α	SK	YDS	TFL	YDS	QBH	NO	YDS	LG	TD	PD	FF	FR	TD	YDS	TK	S	Α	FF	FR	S	Α	W/L	SCORE
01/16	Rams												INAC	TIVE													W	32-18
01/24	Buccaneers												INAC	TIVE													L	26-31
2020 TC	TALS		0	0	0	0.0	0.0	0	0	0	0	0	0	0	0	0	0	0	0	0	0	0	0	0	0	0	1-1	

2019 GAME-BY-GAME POSTSEASON STATISTICS (PACKERS)

						T	ACKLE	S			ı	NTERC	EPTI	ONS			0. F	UMB				ST			MIS	C		
DATE	OPPONENT	P/S	TK	S	Α	SK	YDS	TFL	YDS	QBH	NO	YDS	LG	TD	PD	FF	FR	TD	YDS	TK	S	Α	FF	FR	S	Α	W/L	SCORE
01/12	Seahawks			TK S A SK YDS TFL YDS QBH NO YDS LG TD PD FF FR TD YDS TK S A FF FR S A GAME INACTIVE/INJURY																W	28-23							
01/19	at 49ers	P	0	0	0	0.0	0.0	0	0	0	0	0	0	0	0	0	0	0	0	1	1	0	0	0	0	0	L	20-37
2019 TO	2 IATO	1-0	n	n	n	0.0	0.0	n	n	n	n	n	n	Λ	n	n	n	n	n	1	1	n	n	n	n	n	1-1	



WILLIAM JACKSON III

HEIGHT: 6-0

WEIGHT: 196 COLLEGE: Houston BORN: October 27, 1992 BIRTHPLACE Houston, TX HOW ACQUIRED: TR'22 [WAS] NFL EXPERIENCE: 6th year



REGULAR SEASON COMPARISON: DEFENSIVE - NEW ORLEANS SAINTS

				T	ACKLES									MISC	
DATE	OPP	W/L	GP/GS	TOT	SOLO	ASST	SACK	YDS.	INT	TFL	PD	QBH	TD	FF	FR
11/11/18	CIN vs. NO	L	S	4	3	1	0.0	0.0	0	0	0	0	0	0	0
10/10/21	WAS vs. NO	L	S	3	3	0	0.0	0.0	0	0	0	0	0	0	0
TOTALS		0/2	2/2	7	6	1	0.0	0.0	0	0	0	0	0	0	0

			WI	LLIAN	I JAC	KSO	N III'	S NF	L REG	ULAF	R SEAS	ON I	DEFEI	NSIVE	STA	TIST	ICS										
							TAC	KLES					NTER	CEPTI	ONS			0. F	UMB				ST			MIS	C
DATE	TEAM	GP	GS	TK	S	Α	TFL	YDS	SK	YDS	QBH	NO	YDS	LG	TD	PD	FF	FR	TD	YDS	TK	S	Α	FF	FR	S	Α
2017	Bengals	15	5	25	19	6	1	7	1.0	7.0	1	1	75	75t	1	14	0	0	0	0	2	2	0	0	0	0	0
2018	Bengals	16	16	41	34	7	2	2	0.0	0.0	0	0	0	0	0	13	0	0	0	0	0	0	0	0	0	0	0
2019	Bengals	14	13	37	26	11	1	1	0.0	0.0	0	1	19	19	0	3	0	0	0	0	0	0	0	0	0	0	0
2020	Bengals	14	14	45	38	7	1	4	0.0	0.0	0	1	30	30	0	11	0	0	0	0	0	0	0	0	0	0	0
2021	Football Team	12	12	39	36	3	0	0	0.0	0.0	0	2	0	0	0	8	0	0	0	0	0	0	0	0	0	0	0
2022	Commanders	4	4	16	15	1	1	7	0.0	0.0	0	0	0	0	0	2	0	0	0	0	0	0	0	0	0	0	0
NFL TO	TALS	75	64	203	168	35	6	21	1.0	7.0	1	5	124	75T	1	51	0	0	0	0	2	2	0	0	0	0	0

SINGLE-GAME HIGHS: DEFENSIVE

Tackles For Loss Total Tackles 10 vs. New York Jets, Dec 01, 2019 1 at Baltimore Ravens, Oct 11, 2020 7 vs. Dallas Cowboys, Dec 12, 2021 1 vs. New York Jets, Dec 01, 2019 8 vs. New York Jets, Dec 01, 2019 Solo Tackles ...3 more at 1.

7 vs. Dallas Cowboys, Dec 12, 2021 Interceptions 1 vs. Tampa Bay Buccaneers, Nov 14, 2021 1.0 at Tennessee Titans, Nov 12, 2017 1 vs. Los Angeles Chargers, Sep 12, 2021 Passes Defensed

3 at Miami Dolphins, Dec 06, 2020 ...3 more at 1.

3 vs. Detroit Lions, Dec 24, 2017 Interception Return Yards 75 at Green Bay Packers, Sep 24, 2017 30 at Cleveland Browns, Sep 17, 2020

1 at Green Bay Packers, Sep 24, 2017 Special Teams Tackles 1 vs. Houston Texans, Sep 14, 2017

2022 GAME-BY-GAME REGULAR-SEASON STATISTICS (COMMANDERS)

						T#	CKLE	S			- 11	ITERC	EPTI	ONS			0. F	UMB				ST			MIS	C		
DATE	OPPONENT	P/S	TK	S	Α	SK	YDS	TFL	YDS	QBH	NO	YDS	LG	TD	PD	FF	FR	TD	YDS	TK	S	Α	FF	FR	S	Α	W/L	SCORE
09/11	Jaguars	S	9	8	1	0.0	0.0	0	0	0	0	0	0	0	0	0	0	0	0	0	0	0	0	0	0	0	W	28-22
09/18	at Lions	S	2	2	0	0.0	0.0	0	0	0	0	0	0	0	1	0	0	0	0	0	0	0	0	0	0	0	L	27-36
09/25	Eagles											ONIN	IACT	IVE I	IST												L	8-24
10/02	at Cowboys	S	4	4	0	0.0	0.0	1	7	0	0	0	0	0	1	0	0	0	0	0	0	0	0	0	0	0	L	10-25
10/09	Titans	S	1	1	0	0.0	0.0	0	0	0	0	0	0	0	0	0	0	0	0	0	0	0	0	0	0	0	L	17-21
10/13	at Bears											- 1	NAC ¹	ΓΙΥΕ													W	12-7
10/23	Packers											ONIN	IACT	IVE I	IST												W	23-21
10/30	at Colts											ONIN	IACT	IVE I	IST												W	17-16
11/06	Vikings											- 1	NAC ¹	ΓΙΥΕ													L	17-20
2022 TO	TALS	4-4	16	15	1	0.0	0.0	1	7	0	0	0	0	0	2	0	0	0	0	0	0	0	0	0	0	0	4-5	

Sacks

2021 GAME-BY-GAME REGULAR-SEASON STATISTICS (FOOTBALL TEAM)

																				•								
						T/	ACKLE	S			- 11	ITERC	EPTI	ONS			0. F	UMB				ST			MIS	C		
DATE	OPPONENT	P/S	TK	S	Α	SK	YDS	TFL	YDS	QBH	NO	YDS	LG	TD	PD	FF	FR	TD	YDS	TK	S	Α	FF	FR	S	Α	W/L	SCORE
09/12	Chargers	S	4	4	0	0.0	0.0	0	0	0	1	0	0	0	2	0	0	0	0	0	0	0	0	0	0	0	L	16-20
09/16	Giants	S	3	3	0	0.0	0.0	0	0	0	0	0	0	0	2	0	0	0	0	0	0	0	0	0	0	0	W	30-29
09/26	at Bills	S	1	1	0	0.0	0.0	0	0	0	0	0	0	0	1	0	0	0	0	0	0	0	0	0	0	0	L	21-43
10/03	at Falcons	S	3	3	0	0.0	0.0	0	0	0	0	0	0	0	0	0	0	0	0	0	0	0	0	0	0	0	W	34-30
10/10	Saints	S	3	3	0	0.0	0.0	0	0	0	0	0	0	0	0	0	0	0	0	0	0	0	0	0	0	0	L	22-33
10/17	Chiefs	S	4	3	1	0.0	0.0	0	0	0	0	0	0	0	0	0	0	0	0	0	0	0	0	0	0	0	L	13-31
10/24	at Packers											ONIN	IACT	IVE L	_IST												L	10-24
10/31	at Broncos											ONIN	IACT	IVE L	IST												L	10-17
11/14	Buccaneers	S	3	3	0	0.0	0.0	0	0	0	1	0	0	0	1	0	0	0	0	0	0	0	0	0	0	0	W	29-19
11/21	at Panthers	S	4	3	1	0.0	0.0	0	0	0	0	0	0	0	1	0	0	0	0	0	0	0	0	0	0	0	W	27-21
11/29	Seahawks	S	3	3	0	0.0	0.0	0	0	ol	0	0	0	0	0	0	0	0	0	0	0	0	0	0	0	0	W	17-15
12/05	at Raiders	S	1	1	0	0.0	0.0	0	0	ol	0	0	0	0	1	0	0	0	0	0	0	0	0	0	0	0	W	17-15
12/12	Cowboys	S	7	7	0	0.0	0.0	0	0	0	0	0	0	0	0	0	0	0	0	0	0	0	0	0	0	0	L	20-27
12/21	at Eagles	S	3	2	1	0.0	0.0	0	0	ol	0	0	0	0	0	0	0	0	0	0	0	0	0	0	0	0	L	17-27
12/26	at Cowboys											ONIN	IACT	IVE L	_IST				,								L	14-56
01/02	Eagles											ONIN	IACT	IVE L	IST												L	16-20
01/09	at Giants											DID	NOT	PLA	lΥ												W	22-7
2021 TO	TALS	12-12	39	36	3	0.0	0.0	0	0	0	2	0	0	0	8	0	0	0	0	0	0	0	0	0	0	0	7-10	

2020 GAME-BY-GAME REGULAR-SEASON STATISTICS (BENGALS)

						T/	CKLE	S			II)	ITERC	EPTI	ONS		-	0. Fl	JMB				ST			MIS	C		
DATE	OPPONENT	P/S	TK	S	Α	SK	YDS	TFL	YDS	QBH	NO	YDS	LG	TD	PD	FF	FR	TD	YDS	TK	S	Α	FF	FR	S	Α	W/L	SCORE
09/13	Chargers	S	4	3	1	0.0	0.0	0	0	0	0	0	0	0	2	0	0	0	0	0	0	0	0	0	0	0	L	13-16
09/17	at Browns	S	5	4	1	0.0	0.0	0	0	0	1	30	30	0	1	0	0	0	0	0	0	0	0	0	0	0	L	30-35
09/27	at Eagles	S	4	4	0	0.0	0.0	0	0	0	0	0	0	0	0	0	0	0	0	0	0	0	0	0	0	0	T	23-23
10/04	Jaguars	S	5	4	1	0.0	0.0	0	0	0	0	0	0	0	0	0	0	0	0	0	0	0	0	0	0	0	W	33-25
10/11	at Ravens	S	2	2	0	0.0	0.0	1	4	0	0	0	0	0	0	0	0	0	0	0	0	0	0	0	0	0	L	3-27
10/18	at Colts	S	2	2	0	0.0	0.0	0	0	0	0	0	0	0	1	0	0	0	0	0	0	0	0	0	0	0	L	27-31
10/25	Browns											ONIN	NACT	IVE L	.IST												L	34-37
11/01	Titans	S	2	2	0	0.0	0.0	0	0	0	0	0	0	0	0	0	0	0	0	0	0	0	0	0	0	0	W	31-20
11/15	at Steelers	S	6	5	1	0.0	0.0	0	0	0	0	0	0	0	0	0	0	0	0	0	0	0	0	0	0	0	L	10-36
11/22	at Football Team	S	3	2	1	0.0	0.0	0	0	0	0	0	0	0	2	0	0	0	0	0	0	0	0	0	0	0	L	9-20
11/29	Giants	S	1	0	1	0.0	0.0	0	0	0	0	0	0	0	0	0	0	0	0	0	0	0	0	0	0	0	L	17-19
12/06	at Dolphins	S	3	3	0	0.0	0.0	0	0	0	0	0	0	0	3	0	0	0	0	0	0	0	0	0	0	0	L	7-19
12/13	Cowboys	S	3	2	1	0.0	0.0	0	0	0	0	0	0	0	0	0	0	0	0	0	0	0	0	0	0	0	L	7-30
12/21	Steelers	S	3	3	0	0.0	0.0	0	0	0	0	0	0	0	1	0	0	0	0	0	0	0	0	0	0	0	W	27-17
12/27	at Texans	S	2	2	0	0.0	0.0	0	0	0	0	0	0	0	1	0	0	0	0	0	0	0	0	0	0	0	W	37-31
01/03	Ravens											ON IN	NACT	IVE L	.IST												L	3-38
2020 TO	TALS	14-14	45	38	7	0.0	0.0	1	4	0	1	30	30	0	11	0	0	0	0	0	0	0	0	0	0	0	4-11-1	

2019 GAME-BY-GAME REGULAR-SEASON STATISTICS (BENGALS)

																	,		,									
						TA	CKLE	S			- IN	ITERC	EPTI	ONS			0. F	UMB				ST			MIS	C		
DATE	OPPONENT	P/S	TK	S	Α	SK	YDS	TFL	YDS	QBH	NO	YDS	LG	TD	PD	FF	FR	TD	YDS	TK	S	Α	FF	FR	S	Α	W/L	SCORE
09/08	at Seahawks	S	1	1	0	0.0	0.0	0	0	0	0	0	0	0	0	0	0	0	0	0	0	0	0	0	0	0	L	20-21
09/15	49ers	S	1	0	- 1	0.0	0.0	0	0	0	1	19	19	0	1	0	0	0	0	0	0	0	0	0	0	0	L	17-41
09/22	at Bills	S	3	2	1	0.0	0.0	0	0	0	0	0	0	0	1	0	0	0	0	0	0	0	0	0	0	0	L	17-21
09/30	at Steelers	S	2	0	2	0.0	0.0	0	0	0	0	0	0	0	0	0	0	0	0	0	0	0	0	0	0	0	L	3-27
10/06	Cardinals	S	2	1	1	0.0	0.0	0	0	0	0	0	0	0	0	0	0	0	0	0	0	0	0	0	0	0	L	23-26
10/13	at Ravens	S	3	2	1	0.0	0.0	0	0	0	0	0	0	0	0	0	0	0	0	0	0	0	0	0	0	0	L	17-23
10/20	Jaguars		l									11	IAC1	IVE													L	17-27
10/27	at Rams	S	0	0	0	0.0	0.0	0	0	0	0	0	0	0	1	0	0	0	0	0	0	0	0	0	0	0	L	10-24
11/10	Ravens	Р	1	1	0	0.0	0.0	0	0	0	0	0	0	0	0	0	0	0	0	0	0	0	0	0	0	0	L	13-49
11/17	at Raiders	S	4	3	1	0.0	0.0	0	0	0	0	0	0	0	0	0	0	0	0	0	0	0	0	0	0	0	L	10-17
11/24	Steelers	S	4	3	1	0.0	0.0	0	0	0	0	0	0	0	0	0	0	0	0	0	0	0	0	0	0	0	L	10-16
12/01	Jets	S	10	8	2	0.0	0.0	- 1	1	0	0	0	0	0	0	0	0	0	0	0	0	0	0	0	0	0	W	22-6
12/08	at Browns	S	2	2	0	0.0	0.0	0	0	0	0	0	0	0	0	0	0	0	0	0	0	0	0	0	0	0	L	19-27
12/15	Patriots	S	2	1	1	0.0	0.0	0	0	0	0	0	0	0	0	0	0	0	0	0	0	0	0	0	0	0	L	13-34
12/22	at Dolphins	S	2	2	0	0.0	0.0	0	0	0	0	0	0	0	0	0	0	0	0	0	0	0	0	0	0	0	L	35-38+
12/29	Browns											DID	NOT	PLA	Υ											- 1	W	33-23
2019 TO	TALS	14-13	37	26	11	0.0	0.0	1	1	0	1	19	19	0	3	0	0	0	0	0	0	0	0	0	0	0	2-14	

+ - Overtime

						TA	CKLES	3			IN	TERC	EPTI	ONS			0. FI	UMB				ST			MIS			
DATE	OPPONENT	P/S	TK	S	Α	SK	YDS	TFL	YDS	QBH	NO	YDS	LG	TD	PD	FF	FR	TD	YDS	TK	S	Α	FF	FR	S	Α	W/L	SCORE
09/09	at Colts	S	4	4	0	0.0	0.0	0	0	0	0	0	0	0	0	0	0	0	0	0	0	0	0	0	0	0	W	34-23
09/13	Ravens	S	1	1	0	0.0	0.0	0	0	0	0	0	0	0	2	0	0	0	0	0	0	0	0	0	0	0	W	34-23
09/23	at Panthers	S	1	1	0	0.0	0.0	1	1	0	0	0	0	0	0	0	0	0	0	0	0	0	0	0	0	0	L	21-31
09/30	at Falcons	S	4	3	1	0.0	0.0	0	0	0	0	0	0	0	0	0	0	0	0	0	0	0	0	0	0	0	W	37-36
10/07	Dolphins	S	1	1	0	0.0	0.0	0	0	0	0	0	0	0	2	0	0	0	0	0	0	0	0	0	0	0	W	27-17
10/14	Steelers	S	3	2	1	0.0	0.0	1	1	0	0	0	0	0	1	0	0	0	0	0	0	0	0	0	0	0	L	21-28
10/21	at Chiefs	S	2	1	1	0.0	0.0	0	0	0	0	0	0	0	2	0	0	0	0	0	0	0	0	0	0	0	L	10-45
10/28	Buccaneers	S	3	3	0	0.0	0.0	0	0	0	0	0	0	0	1	0	0	0	0	0	0	0	0	0	0	0	W	37-34
11/11	Saints	S	4	3	1	0.0	0.0	0	0	0	0	0	0	0	0	0	0	0	0	0	0	0	0	0	0	0	L	14-51
11/18	at Ravens	S	3	3	0	0.0	0.0	0	0	0	0	0	0	0	0	0	0	0	0	0	0	0	0	0	0	0	L	21-24
11/25	Browns	S	4	2	2	0.0	0.0	0	0	0	0	0	0	0	0	0	0	0	0	0	0	0	0	0	0	0	L	20-35
12/02	Broncos	S	1	1	0	0.0	0.0	0	0	0	0	0	0	0	1	0	0	0	0	0	0	0	0	0	0	0	L	10-24
12/09	at Chargers	S	3	3	0	0.0	0.0	0	0	0	0	0	0	0	2	0	0	0	0	0	0	0	0	0	0	0	L	21-26
12/16	Raiders	S	2	1	1	0.0	0.0	0	0	0	0	0	0	0	1	0	0	0	0	0	0	0	0	0	0	0	W	30-16
12/23	at Browns	S	2	2	0	0.0	0.0	0	0	0	0	0	0	0	1	0	0	0	0	0	0	0	0	0	0	0	L	18-26
12/30	at Steelers	S	3	3	0	0.0	0.0	0	0	0	0	0	0	0	0	0	0	0	0	0	0	0	0	0	0	0	L	13-16
2018 TO	TALS	16-16	41	34	7	0.0	0.0	2	2	0	0	0	0	0	13	0	0	0	0	0	0	0	0	0	0	0	6-10	ĺ

						T/	CKLE	S			ļ.	NTERC	EPTI	DNS			0. FI	UMB				ST			MIS	C		
DATE	OPPONENT	P/S	TK	S	Α	SK	YDS	TFL	YDS	QBH	NO	YDS	LG	TD	PD	FF	FR	TD	YDS	TK	S	Α	FF	FR	S	Α	W/L	SCORE
09/10	Ravens	P	2	2	0	0.0	0.0	0	0	0	0	0	0	0	1	0	0	0	0	0	0	0	0	0	0	0	L	0-20
09/14	Texans	P	0	0	0	0.0	0.0	0	0	0	0	0	0	0	0	0	0	0	0	1	1	0	0	0	0	0	L	9-13
09/24	at Packers	P	3	3	0	0.0	0.0	0	0	0	1	75	75	1	1	0	0	0	0	1	1	0	0	0	0	0	L	24-27+
10/01	at Browns	Р	1	1	0	0.0	0.0	0	0	0	0	0	0	0	2	0	0	0	0	0	0	0	0	0	0	0	W	31-7
10/08	Bills	Р	2	1	1	0.0	0.0	0	0	0	0	0	0	0	0	0	0	0	0	0	0	0	0	0	0	0	W	20-16
10/22	at Steelers	S	1	1	0	0.0	0.0	0	0	0	0	0	0	0	2	0	0	0	0	0	0	0	0	0	0	0	L	14-29
10/29	Colts	P	1	0	1	0.0	0.0	0	0	0	0	0	0	0	1	0	0	0	0	0	0	0	0	0	0	0	W	24-23
11/05	at Jaguars	P	0	0	0	0.0	0.0	0	0	0	0	0	0	0	0	0	0	0	0	0	0	0	0	0	0	0	L	7-23
11/12	at Titans	P	2	2	0	1.0	7.0	1	7	1	0	0	0	0	0	0	0	0	0	0	0	0	0	0	0	0	L	20-24
11/19	at Broncos											- 1	NACT	IVE													W	20-17
11/26	Browns	P	0	0	0	0.0	0.0	0	0	0	0	0	0	0	0	0	0	0	0	0	0	0	0	0	0	0	W	30-16
12/04	Steelers	P	3	1	2	0.0	0.0	0	0	0	0	0	0	0	2	0	0	0	0	0	0	0	0	0	0	0	L	20-23
12/10	Bears	S	3	3	0	0.0	0.0	0	0	0	0	0	0	0	1	0	0	0	0	0	0	0	0	0	0	0	L	7-33
12/17	at Vikings	S	5	4	1	0.0	0.0	0	0	0	0	0	0	0	0	0	0	0	0	0	0	0	0	0	0	0	L	7-34
12/24	Lions	S	1	1	0	0.0	0.0	0	0	0	0	0	0	0	3	0	0	0	0	0	0	0	0	0	0	0	W	26-17
12/31	at Ravens	S	1	0	1	0.0	0.0	0	0	0	0	0	0	0	1	0	0	0	0	0	0	0	0	0	0	0	W	31-27
2017 TC	TALS	15-5	25	19	6	1.0	7.0	1	7	1	1	75	75T	1	14	0	0	0	0	2	2	0	0	0	0	0	7-9	

^{+ -} Overtime



DIONTAE JOHNSON

HEIGHT: 5-10 WEIGHT: 183 COLLEGE: Toledo BORN: July 5, 1996 BIRTHPLACE Ruskin, FL HOW ACQUIRED: 03a'19 NFL EXPERIENCE: 4th year



			DIONTAE	JOHNSON'	S NFL REGU	LAR SEASON	I RUSHING	/RECEIVI	NG STATIST	ICS			
					REC	EIVING				RU:	SHING		
DATE	TEAM	GP	GS	NO.	YDS.	AVG.	LG	TD	NO.	YDS.	AVG.	LG	TD
2019	Steelers	16	12	59	680	11.5	45t	5	4	41	10.3	17	0
2020	Steelers	15	13	88	923	10.5	47	7	3	15	5.0	9	0
2021	Steelers	16	14	107	1,161	10.9	50t	8	5	53	10.6	25	0
2022	Steelers	8	8	43	372	8.7	25	0	5	22	4.4	8	0
NFL TO	TALS	55	47	297	3,136	10.6	50T	20	17	131	7.7	25	0

			DIONTA	E JOHNSO	N'S NFL PO	STSEASON F	RUSHING/	RECEIVIN	G STATISTIC	S			
					REC	EIVING				RU	SHING		
DATE	TEAM	GP	GS	NO.	YDS.	AVG.	LG	TD	NO.	YDS.	AVG.	LG	TD
2020	Steelers	1	1	11	117	10.6	19	0	0	0	0.0	0	0
2021	Steelers	1	1	5	34	6.8	13t	1	0	0	0.0	0	0
NFL TO	TALS	2	2	16	151	9.4	19	1	0	0	0.0	0	0

			DIONTAE	JOHNSON'S	NFL REGU	LAR SEASO	N RETURN	STATISTIC	5			
			KICKOFF	RETURNS					PUNT RETU	RNS		
DATE	TEAM	RET.	YDS.	AVG.	LG	TD	NO.	FC	YDS.	AVG.	LG	TD
2019	Steelers	0	0	0.0	0	0	20	7	248	12.4	85t	1
2020	Steelers	1	24	24.0	24	0	8	2	58	7.3	18	0
2021	Steelers	0	0	0.0	0	0	0	0	0	0.0	0	0
2022	Steelers	0	0	0.0	0	0	0	0	0	0.0	0	0
NFL TO	TALS	1	24	24.0	24	0	28	9	306	10.9	85T	1

			DIONTA	E JOHNSON'	S NFL POS	STSEASON	RETURN STA	TISTICS				
			KICKOFF	RETURNS					PUNT RETUR	RNS		
DATE	TEAM	RET.	YDS.	AVG.	LG	TD	NO.	FC	YDS.	AVG.	LG	TD
2020	Steelers	0	0	0.0	0	0	0	0	0	0.0	0	0
2021	Steelers	0	0	0.0	0	0	0	0	0	0.0	0	0
NFL TO	TALS	0	0	0.0	0	0	0	0	0	0.0	0	0

SINGLE-GAME HIGHS: RUSHING/RECEIVING

Rush Attempts	2 vs. Tampa Bay Buccaneers, Oct 16, 2022	Longest Kickoff Return	24 vs. Denver Broncos, Sep 20, 2020
	2 vs. New York Jets, Oct 02, 2022	Fair Catches	3 vs. Buffalo Bills, Dec 15, 2019
	1 more at 2.		2 at Cincinnati Bengals, Nov 24, 2019
Rushing Yards	25 vs. Seattle Seahawks, Oct 17, 2021	Punt Return Yards	86 at Arizona Cardinals, Dec 08, 2019
	17 vs. Cleveland Browns, Dec 01, 2019		40 at New York Jets, Dec 22, 2019
Longest Runs	25 vs. Seattle Seahawks, Oct 17, 2021	Longest Punt Return	85t at Arizona Cardinals, Dec 08, 2019
	17 vs. Cleveland Browns, Dec 01, 2019		18 vs. Denver Broncos, Sep 20, 2020
Receptions	12 at Jacksonville Jaguars, Nov 22, 2020	Punt Returns	4 at Cincinnati Bengals, Nov 24, 2019
	9 at Cincinnati Bengals, Nov 28, 2021		3 at New York Giants, Sep 14, 2020
	4 more at 9.		2 more at 3.
Receiving Yards	116 vs. Cincinnati Bengals, Nov 15, 2020	Punt Return TDs	1 at Arizona Cardinals, Dec 08, 2019
	111 at Jacksonville Jaguars, Nov 22, 2020	Punt Return Average	13.3 at New York Jets, Dec 22, 2019
Receiving Average	32.0 at Cleveland Browns, Jan 03, 2021		7.3 vs. Los Angeles Rams, Nov 10, 2019
	19.3 vs. Cincinnati Bengals, Nov 15, 2020	Most TDs	2 vs. Baltimore Ravens, Dec 05, 2021
Longest Receptions	50 at Cleveland Browns, Oct 31, 2021		2 at Tennessee Titans, Oct 25, 2020
	50t vs. Denver Broncos, Oct 10, 2021		1 more at 2.
Receiving TDs	2 vs. Baltimore Ravens, Dec 05, 2021	Miscellaneous Tackles	1 at Green Bay Packers, Oct 03, 2021
	2 at Tennessee Titans, Oct 25, 2020		1 at Cincinnati Bengals, Dec 21, 2020
All-Purpose Yards	162 at Arizona Cardinals, Dec 08, 2019		2 more at 1.
	141 vs. Denver Broncos, Sep 20, 2020	Longest Own Fumble Return	4 vs. Indianapolis Colts, Dec 27, 2020
Kickoff Returns	1 vs. Denver Broncos, Sep 20, 2020		

Kickoff Return Yards 24 vs. Denver Broncos, Sep 20, 2020

SINGLE-GAME HIGHS - POSTSEASON: RECEIVING

Receptions 11 vs. Cleveland Browns, Jan 10, 2021 5 at Kansas City Chiefs, Jan 16, 2022

Receiving Yards 117 vs. Cleveland Browns, Jan 10, 2021 34 at Kansas City Chiefs, Jan 16, 2022 Receiving Average 10.6 vs. Cleveland Browns, Jan 10, 2021

6.8 at Kansas City Chiefs, Jan 16, 2022 Longest Receptions 19 vs. Cleveland Browns, Jan 10, 2021

15 vs. Cleveland Browns, Jan 10, 2021 15 vs. Cleveland Browns, Jan 10, 2021 15 vs. Cleveland Browns, Jan 10, 2021

15 vs. Cleveland Browns, Jan 10, 2021 15 vs. Cleveland Browns, Jan 10, 2021 15 vs. Cleveland Browns, Jan 10, 2021 13t at Kansas City Chiefs, Jan 16, 2022 Receiving TDs 1 at Kansas City Chiefs, Jan 16, 2022

All-Purpose Yards 117 vs. Cleveland Browns, Jan 16, 2022 34 at Kansas City Chiefs, Jan 16, 2022

34 at Kansas City Chiefs, Jan 16, 202 Most TDs 1 at Kansas City Chiefs, Jan 16, 2022

100-YARD RECEIVING GAMES (5): REGULAR SEASON

DATE	TEAM	NO.	YDS.	AVG.	LG	TD
11/15/20	BENGALS	6	116	19.3	46	1
11/22/20	at Jaguars	12	111	9.3	23	0
09/19/21	RAIDERS	9	105	11.7	41	0
11/21/21	at Chargers	7	101	14.4	32	1
12/05/21	RAVENS	8	105	13.1	29t	2

100-YARD RECEIVING GAMES (1): POSTSEASON

DATE	TEAM	NO.	YDS.	AVG.	LG	TD
01/10/21	BROWNS	11	117	10.6	19	0

2022 GAME-BY-GAME REGULAR-SEASON STATISTICS (STEELERS)

									(/					
				REC	EIVING				RUS	SHING				
DATE	OPPONENT	P/S	NO.	YDS.	AVG.	LG	TD	NO.	YDS.	AVG.	LG	TD	W/L	SCORE
09/11	at Bengals	S	7	55	7.9	25	0	0	0	0.0	0	0	W	23-20+
09/18	Patriots	S	6	57	9.5	17	0	0	0	0.0	0	0	L	14-17
09/22	at Browns	S	8	84	10.5	16	0	0	0	0.0	0	0	L	17-29
10/02	Jets	S	2	11	5.5	6	0	2	11	5.5	8	0	L	20-24
10/09	at Bills	S	5	60	12.0	23	0	0	0	0.0	0	0	L	3-38
10/16	Buccaneers	S	5	28	5.6	9	0	2	8	4.0	5	0	W	20-18
10/23	at Dolphins	S	5	42	8.4	14	0	1	3	3.0	3	0	L	10-16
10/30	at Eagles	S	5	35	7.0	14	0	0	0	0.0	0	0	L	13-35
2022 TO	TALS	8-8	43	372	8.7	25	0	5	22	4.4	8	0	2-6	

^{+ -} Overtime

				REC	EIVING				RU	SHING				
DATE	OPPONENT	P/S	NO.	YDS.	AVG.	LG	TD	NO.	YDS.	AVG.	LG	TD	W/L/T	SCORE
09/12	at Bills	S	5	36	7.2	14	1	0	0	0.0	0	0	W	23-16
09/19	Raiders	S	9	105	11.7	41	0	0	0	0.0	0	0	L	17-26
09/26	Bengals					ON	INACTIV	E LIST					L	10-24
10/03	at Packers	S	9	92	10.2	45t	1	0	0	0.0	0	0	L	17-27
10/10	Broncos	S	2	72	36.0	50t	1	0	0	0.0	0	0	W	27-19
10/17	Seahawks	S	9	71	7.9	23	0	1	25	25.0	25	0	W	23-20+
10/31	at Browns	S	6	98	16.3	50	0	0	0	0.0	0	0	W	15-10
11/08	Bears	P	5	56	11.2	22	0	2	11	5.5	11	0	W	29-27
11/14	Lions	S	7	83	11.9	36	0	0	0	0.0	0	0	T	16-16
11/21	at Chargers	S	7	101	14.4	32	1	0	0	0.0	0	0	L	37-41
11/28	at Bengals	S	9	95	10.6	16	0	0	0	0.0	0	0	L	10-41
12/05	Ravens	S	8	105	13.1	29t	2	0	0	0.0	0	0	W	20-19
12/09	at Vikings	S	5	76	15.2	37	0	1	7	7.0	7	0	L	28-36
12/19	Titans	S	5	38	7.6	16	0	1	10	10.0	10	0	W	19-13
12/26	at Chiefs	S	6	51	8.5	18	1	0	0	0.0	0	0	L	10-36
01/03	Browns	S	8	31	3.9	10	1	0	0	0.0	0	0	W	26-14
01/09	at Ravens	P	7	51	7.3	16	0	0	0	0.0	0	0	W	16-13+
2021 TO	TALS	16-14	107	1,161	10.9	50T	8	5	53	10.6	25	0	9-7-1	
+ - Overtir	ne													

2020 GAME-BY-GAME REGULAR-SEASON STATISTICS (STEELERS)

				REC	EIVING				RUS	HING				
DATE	OPPONENT	P/S	NO.	YDS.	AVG.	LG	TD	NO.	YDS.	AVG.	LG	TD	W/L	SCORE
09/14	at Giants	S	6	57	9.5	18	0	0	0	0.0	0	0	W	26-16
09/20	Broncos	S	8	92	11.5	28t	1	0	0	0.0	0	0	W	26-21
09/27	Texans	S	0	0	0.0	0	0	1	9	9.0	9	0	W	28-21
10/11	Eagles	S	1	-2	-2.0	-2	0	0	0	0.0	0	0	W	38-29
10/18	Browns					10	INACTIV	VE LIST					W	38-7
10/25	at Titans	S	9	80	8.9	14	2	0	0	0.0	0	0	W	27-24
11/01	at Ravens	S	1	6	6.0	6	0	0	0	0.0	0	0	W	28-24
11/08	at Cowboys	S	6	77	12.8	42	0	1	4	4.0	4	0	W	24-19
11/15	Bengals	S	6	116	19.3	46	1	0	0	0.0	0	0	W	36-10
11/22	at Jaguars	S	12	111	9.3	23	0	0	0	0.0	0	0	W	27-3
12/02	Ravens	S	8	46	5.8	11	0	0	0	0.0	0	0	W	19-14
12/07	Football Team	Р	8	71	8.9	17	1	0	0	0.0	0	0	L	17-23
12/13	at Bills	S	4	40	10.0	17	0	0	0	0.0	0	0	L	15-26
12/21	at Bengals	S	8	59	7.4	23t	1	0	0	0.0	0	0	L	17-27
12/27	Colts	S	8	74	9.3	39t	1	1	2	2.0	2	0	W	28-24
01/03	at Browns	Р	3	96	32.0	47	0	0	0	0.0	0	0	L	22-24
2020 TO	TALS	15-13	88	923	10.5	47	7	3	15	5.0	9	0	12-4	

2019 GAME-BY-GAME REGULAR-SEASON STATISTICS (STEELERS)

				REC	EIVING				RU:	SHING				
DATE	OPPONENT	P/S	NO.	YDS.	AVG.	LG	TD	NO.	YDS.	AVG.	LG	TD	W/L	SCORE
09/08	at Patriots	P	3	25	8.3	9	0	0	0	0.0	0	0	L	3-33
09/15	Seahawks	Р	1	17	17.0	17	0	0	0	0.0	0	0	L	26-28
09/22	at 49ers	S	3	52	17.3	39t	1	1	6	6.0	6	0	L	20-24
09/30	Bengals	S	6	77	12.8	43t	1	0	0	0.0	0	0	W	27-3
10/06	Ravens	S	5	27	5.4	13	0	0	0	0.0	0	0	L	23-26+
10/13	at Chargers	S	2	14	7.0	7	0	0	0	0.0	0	0	W	24-17
10/28	Dolphins	S	5	84	16.8	45t	1	0	0	0.0	0	0	W	27-14
11/03	Colts	S	1	3	3.0	3	0	1	2	2.0	2	0	W	26-24
11/10	Rams	S	4	64	16.0	30	0	0	0	0.0	0	0	W	17-12
11/14	at Browns	S	2	17	8.5	13	0	0	0	0.0	0	0	L	7-21
11/24	at Bengals	Р	3	29	9.7	14	0	0	0	0.0	0	0	W	16-10
12/01	Browns	S	1	14	14.0	14	0	1	17	17.0	17	0	W	20-13
12/08	at Cardinals	S	6	60	10.0	18	1	1	16	16.0	16	0	W	23-17
12/15	Bills	Р	5	62	12.4	29	0	0	0	0.0	0	0	L	10-17
12/22	at Jets	s	8	81	10.1	29t	1	0	0	0.0	0	0	L	10-16
12/29	at Ravens	S	4	54	13.5	21	0	0	0	0.0	0	0	L	10-28
2019 TO + - Overtin		16-12	59	680	11.5	45T	5	4	41	10.3	17	0	8-8	

				KICKOFF	RETURNS					PUNT RETU	JRNS				
DATE	OPPONENT	P/S	RET	YDS	AVG	LG	TD	NO	FC	YDS	AVG	LG	TD	W/L	SCORE
09/12	at Bills	S	0	0	0.0	0	0	0	0	0	0.0	0	0	W	23-16
09/19	Raiders	S	0	0	0.0	0	0	0	0	0	0.0	0	0	L	17-26
09/26	Bengals						ON INA	CTIVE LIST						L	10-24
10/03	at Packers	S	0	0	0.0	0	0	0	0	0	0.0	0	0	L	17-27
10/10	Broncos	S	0	0	0.0	0	0	0	0	0	0.0	0	0	W	27-19
10/17	Seahawks	S	0	0	0.0	0	0	0	0	0	0.0	0	0	W	23-20+
10/31	at Browns	S	0	0	0.0	0	0	0	0	0	0.0	0	0	W	15-10
11/08	Bears	P	0	0	0.0	0	0	0	0	0	0.0	0	0	W	29-27
11/14	Lions	S	0	0	0.0	0	0	0	0	0	0.0	0	0	T	16-16
11/21	at Chargers	S	0	0	0.0	0	0	0	0	0	0.0	0	0	L	37-41
11/28	at Bengals	S	0	0	0.0	0	0	0	0	0	0.0	0	0	L	10-41
12/05	Ravens	S	0	0	0.0	0	0	0	0	0	0.0	0	0	W	20-19
12/09	at Vikings	S	0	0	0.0	0	0	0	0	0	0.0	0	0	L	28-36
12/19	Titans	S	0	0	0.0	0	0	0	0	0	0.0	0	0	W	19-13
12/26	at Chiefs	S	0	0	0.0	0	0	0	0	0	0.0	0	0	L	10-36
01/03	Browns	S	0	0	0.0	0	0	0	0	0	0.0	0	0	W	26-14
01/09	at Ravens	P	0	0	0.0	0	0	0	0	0	0.0	0	0	W	16-13+
2021 TO	OTALS	16-14	0	0	0.0	0	0	0	0	0	0.0	0	0	9-7	

2020 GAME-BY-GAME REGULAR-SEASON STATISTICS (STEELERS)

				KICKOF	F RETURNS					PUNT RETI	JRNS				
DATE	OPPONENT	P/S	RET	YDS	AVG	LG	TD	NO	FC	YDS	AVG	LG	TD	W/L	SCORE
09/14	at Giants	S	0	0	0.0	0	0	3	1	13	4.3	12	0	W	26-16
09/20	Broncos	S	1	24	24.0	24	0	2	0	25	12.5	18	0	W	26-21
09/27	Texans	S	0	0	0.0	0	0	0	1	0	0.0	0	0	W	28-21
10/11	Eagles	S	0	0	0.0	0	0	2	0	12	6.0	6	0	W	38-29
10/18	Browns						ON INA	CTIVE LIST						W	38-7
10/25	at Titans	S	0	0	0.0	0	0	0	0	0	0.0	0	0	W	27-24
11/01	at Ravens	S	0	0	0.0	0	0	0	0	0	0.0	0	0	W	28-24
11/08	at Cowboys	S	0	0	0.0	0	0	0	0	0	0.0	0	0	W	24-19
11/15	Bengals	S	0	0	0.0	0	0	0	0	0	0.0	0	0	W	36-10
11/22	at Jaguars	S	0	0	0.0	0	0	0	0	0	0.0	0	0	W	27-3
12/02	Ravens	S	0	0	0.0	0	0	0	0	0	0.0	0	0	W	19-14
12/07	Football Team	P	0	0	0.0	0	0	0	0	0	0.0	0	ol	L	17-23
12/13	at Bills	S	0	0	0.0	0	0	0	0	0	0.0	0	ol	L	15-26
12/21	at Bengals	S	0	0	0.0	0	0	0	0	0	0.0	0	ol	L	17-27
12/27	Colts	S	0	0	0.0	0	0	1	0	8	8.0	8	0	W	28-24
01/03	at Browns	Р	0	0	0.0	0	0	0	0	0	0.0	0	0	L	22-24
2020 TC	TALS	15-13	1	24	24.0	24	0	8	2	58	7.3	18	0	12-4	

				KICKOFF	RETURNS					PUNT RET	URNS				
DATE	OPPONENT	P/S	RET	YDS	AVG	LG	TD	NO	FC	YDS	AVG	LG	TD	W/L	SCORE
09/08	at Patriots	Р	0	0	0.0	0	0	0	0	0	0.0	0	0	L	3-33
09/15	Seahawks	Р	0	0	0.0	0	0	1	0	11	11.0	11	0	L	26-28
09/22	at 49ers	S	0	0	0.0	0	0	0	0	0	0.0	0	0	L	20-24
09/30	Bengals	S	0	0	0.0	0	0	0	0	0	0.0	0	0	W	27-3
10/06	Ravens	S	0	0	0.0	0	0	0	0	0	0.0	0	0	L	23-26+
10/13	at Chargers	S	0	0	0.0	0	0	0	0	0	0.0	0	0	W	24-17
10/28	Dolphins	S	0	0	0.0	0	0	0	0	0	0.0	0	0	W	27-14
11/03	Colts	S	0	0	0.0	0	0	0	0	0	0.0	0	0	W	26-24
11/10	Rams	S	0	0	0.0	0	0	3	0	22	7.3	14	0	W	17-12
11/14	at Browns	S	0	0	0.0	0	0	1	1	10	10.0	10	0	L	7-21
11/24	at Bengals	Р	0	0	0.0	0	0	4	2	21	5.3	7	0	W	16-10
12/01	Browns	S	0	0	0.0	0	0	2	0	14	7.0	13	0	W	20-13
12/08	at Cardinals	S	0	0	0.0	0	0	2	1	86	43.0	85t	1	W	23-17
12/15	Bills	Р	0	0	0.0	0	0	2	3	20	10.0	13	0	L	10-17
12/22	at Jets	S	0	0	0.0	0	0	3	0	40	13.3	17	0	L	10-16
12/29	at Ravens	S	0	0	0.0	0	0	2	0	24	12.0	13	0	L	10-28
2019 TC	TALS	16-12	0	0	0.0	0	0	20	7	248	12.4	85T	1	8-8	

^{+ -} Overtime



				JA	MIR	JO	NES'	NFL I	REGL	ILAR S	EASO	N DE	FENSI	VE S	TATIS	STICS	6										
							TA	CKLE	S			I	NTERC	EPTI	ONS			0. F	UMB				ST			MIS	C
DATE	TEAM	GP	GS	TK	S	Α	TFL	YDS	SK	YDS	QBH	NO	YDS	LG	TD	PD	FF	FR	TD	YDS	TK	S	Α	FF	FR	S	Α
2020	Texans	0	0	0	0	0	0	0	0.0	0.0	0	0	0	0	0	0	0	0	0	0	0	0	0	0	0	0	0
2021	Steelers	3	1	1	1	0	0	0	0.0	0.0	1	0	0	0	0	0	0	0	0	0	2	2	0	0	0	0	0
							,	Nent i	from	Pittsbi	rgh to	L.A.	Rams.														
2021	Rams	10	0	3	1	2	0	0	0.0	0.0	1	0	0	0	0	0	0	0	0	0	2	2	0	0	0	0	0
							Ŵ	ent fr	om L	A. Rai	ns to Ĵ	acks	onville														
2021	Jaguars	2	0	2	1	1	0	0	0.0	0.0	0	0	0	0	0	0	0	0	0	0	0	0	0	0	0	0	0
2021	TOTAL	15	1	6	3	3	0	0	0.0	0.0	2	0	0	0	0	0	0	0	0	0	4	4	0	0	0	0	0
2022	Jaguars	0	0	0	0	0	0	0	0.0	0.0	0	0	0	0	0	0	0	0	0	0	0	0	0	0	0	0	0
NFL TO	TALS	15	1	6	3	3	0	0	0.0	0.0	2	0	0	0	0	0	0	0	0	0	4	4	0	0	0	0	0

SINGLE-GAME HIGHS: DEFENSIVE

Total Tackles 2 at Cleveland Browns, Sep 22, 2022

2 at New England Patriots, Jan 02, 2022

Solo Tackles 2 at Cleveland Browns, Sep 22, 2022 1 at Pittsburgh Steelers, Sep 18, 2022

...3 more at 1.

Passes Defensed 1 at Cincinnati Bengals, Sep 11, 2022 Special Teams Tackles

1 at Cincinnati Bengals, Sep 11, 2022

1 vs. Tennessee Titans, Nov 07, 2021

...3 more at 1.

2021 GAME-BY-GAME REGULAR-SEASON STATISTICS (STEELERS/RAMS/JAGUARS)

							ACKLE	S			- 10	ITERC	EPTI	ONS			0. F	UMB				ST			MIS	C		
DATE	OPPONENT	P/S	TK	S	Α	SK	YDS	TFL	YDS	QBH	NO	YDS	LG	TD	PD	FF	FR	TD	YDS	TK	S	Α	FF	FR	S	Α	W/L	SCORE
09/12	at Bills	P	0	0	0	0.0	0.0	0	0	0	0	0	0	0	0	0	0	0	0	0	0	0	0	0	0	0	W	23-16
09/19	Raiders	P	1	1	0	0.0	0.0	0	0	1	0	0	0	0	0	0	0	0	0	1	1	0	0	0	0	0	L	17-26
09/26	Bengals	S	0	0	0	0.0	0.0	0	0	0	0	0	0	0	0	0	0	0	0	- 1	1	0	0	0	0	0	L	10-24
											Wer	nt from				lams												
10/03	Cardinals											ONI	NAC	ΓIVE	LIST												L	20-37
10/07	at Seahawks	P	0	0	0	0.0	0.0	0	0	0	0	0	0	0	0	0	0	0	0	0	0	0	0	0	0	0	W	26-17
10/17	at Giants	P	1	0	1	0.0	0.0	0	0	1	0	0	0	0	0	0	0	0	0	1	1	0	0	0	0	0	W	38-11
10/24	Lions	P	1	1	0	0.0	0.0	0	0	0	0	0	0	0	0	0	0	0	0	0	0	0	0	0	0	0	W	28-19
10/31	at Texans	P	0	0	0	0.0	0.0	0	0	0	0	0	0	0	0	0	0	0	0	0	0	0	0	0	0	0	W	38-22
11/07	Titans	P	0	0	0	0.0	0.0	0	0	0	0	0	0	0	0	0	0	0	0	1	1	0	0	0	0	0	L	16-28
11/15	at 49ers	P	0	0	0	0.0	0.0	0	0	0	0	0	0	0	0	0	0	0	0	0	0	0	0	0	0	0	L	10-31
11/28	at Packers	P	0	0	0	0.0	0.0	0	0	0	0	0	0	0	0	0	0	0	0	0	0	0	0	0	0	0	L	28-36
12/05	Jaguars	P	1	0	1	0.0	0.0	0	0	0	0	0	0	0	0	0	0	0	0	0	0	0	0	0	0	0	W	37-7
12/13	at Cardinals	P	0	0	0	0.0	0.0	0	0	0	0	0	0	0	0	0	0	0	0	0	0	0	0	0	0	0	W	30-23
12/21	Seahawks	P	0	0	0	0.0	0.0	0	0	0	0	0	0	0	0	0	0	0	0	0	0	0	0	0	0	0	W	20-10
12/26	at Vikings											DII	D NO	T PL	۱Y												W	30-23
	•										Wer	nt fron	Ran	ns to	Jag	uars												
01/02	at Patriots	P	2	1	1	0.0	0.0	0	0	0	0	0	0	0	0	0	0	0	0	0	0	0	0	0	0	0	L	10-50
01/09	Colts	P	0	0	0	0.0	0.0	0	0	0	0	0	0	0	0	0	0	0	0	0	0	0	0	0	0	0	W	26-11
2021 TO	TALS	15-1	6	3	3	0.0	0.0	0	0	2	0	0	0	0	0	0	0	0	0	4	4	0	0	0	0	0	10-7	





HEIGHT: 6-2 WEIGHT: 222

COLLEGE: Southern Utah BORN: May 10, 1993

BIRTHPLACE Henderson, NV HOW ACQUIRED: D4'16 NFL EXPERIENCE: 7th year

REGULAR SEASON COMPARISON: DEFENSIVE - NEW ORLEANS SAINTS

			1	ACKLES									MISC	
DATE OPP	W/L	GP/GS	TOT	SOLO	ASST	SACK	YDS.	INT	TFL	PD	QBH	TD	FF	FR
12/4/16 DET @ NO	Ŵ	P	2	2	0	0.0	0.0	1	0	1	0	0	0	0
10/15/17 DET @ NO	L	P	2	1	1	0.0	0.0	0	0	0	0	0	1	0
TOTALS	1/1	2/0	4	3	1	0.0	0.0	1	0	1	0	0	1	0

			N	IILE	S KI	LLEI	BREW	'S NF	L RE	GULAI	R SEA	SON	DEFE	NSIVI	STA	TIST	ICS										
							TA	CKLES					INTER	CEPTI	ONS			0. F	UMB				ST			MIS	C
DATE	TEAM	GP	GS	TK	S	Α	TFL	YDS	SK	YDS	QBH	NO	YDS	LG	TD	PD	FF	FR	TD	YDS	TK	S	Α	FF	FR	S	Α
2016	Lions	16	0	20	15	5	0	0	0.0	0.0	0	- 1	7	7	0	1	0	0	0	0	8	8	0	0	0	0	0
2017	Lions	16	3	31	25	6	1	4	0.0	0.0	1	1	35	35t	1	5	1	0	0	0	7	7	0	0	0	0	0
2018	Lions	16	0	0	0	0	0	0	0.0	0.0	0	0	0	0	0	0	0	0	0	0	7	5	2	0	0	0	0
2019	Lions	15	1	5	5	0	0	0	0.0	0.0	0	0	0	0	0	0	0	0	0	0	15	13	2	0	0	0	0
2020	Lions	15	0	0	0	0	0	0	0.0	0.0	0	0	0	0	0	0	0	0	0	0	12	10	2	0	0	0	0
2021	Steelers	17	0	6	5	1	1	0	0.0	0.0	0	0	0	0	0	0	0	0	0	0	7	4	3	0	0	0	0
2022	Steelers	8	0	0	0	0	0	0	0.0	0.0	0	0	0	0	0	0	0	0	0	0	3	1	2	0	0	0	0
NFL TO	TALS	103	4	62	50	12	2	4	0.0	0.0	1	2	42	35T	1	6	1	0	0	0	59	48	11	0	0	0	0

				MI	LES	KII	LEBR	EW'S	NFL	POST	SEASO	N DI	FENS	IVE S	TATI	STIC	S										
							T/	CKLE	S				NTERO	EPTI	ONS			0. F	UMB				ST			MIS	C
DATE	TEAM	GP	GS	TK	S	Α	TFL	YDS	SK	YDS	QBH	NO	YDS	LG	TD	PD	FF	FR	TD	YDS	TK	S	Α	FF	FR	S	Α
2016	Lions	1	0	1	1	0	0	0	0.0	0.0	0	0	0	0	0	0	0	0	0	0	0	0	0	0	0	0	0
2021	Steelers	1	0	1	0	1	0	0	0.0	0.0	0	0	0	0	0	0	0	0	0	0	2	1	1	0	0	0	0
NFL TO	TALS	2	0	2	1	1	0	0	0.0	0.0	0	0	0	0	0	0	0	0	0	0	2	1	1	0	0	0	0

SINGLE-GAME HIGHS: DEFENSIVE

Interceptions

Special Teams Tackles

8 vs. Atlanta Falcons, Sep 24, 2017 **Total Tackles** 5 vs. Jacksonville Jaguars, Nov 20, 2016 Solo Tackles 7 vs. Atlanta Falcons, Sep 24, 2017 4 vs. Minnesota Vikings, Nov 24, 2016 ...1 more at 4. Passes Defensed 2 at Minnesota Vikings, Oct 01, 2017

2 vs. Arizona Cardinals, Sep 10, 2017 Forced Fumbles

1 at New Orleans Saints, Oct 15, 2017

Tackles For Loss 1 at Minnesota Vikings, Dec 09, 2021

1 vs. Arizona Cardinals, Sep 10, 2017 1 vs. Arizona Cardinals, Sep 10, 2017 1 at New Orleans Saints, Dec 04, 2016 Interception Return Yards 35 vs. Arizona Cardinals, Sep 10, 2017 7 at New Orleans Saints, Dec 04, 2016

2 at Cleveland Browns, Oct 31, 2021 2 at Green Bay Packers, Oct 03, 2021

...11 more at 2.

SINGLE-GAME HIGHS - POSTSFASON: DEFENSIVE

Total Tackles 1 at Kansas City Chiefs, Jan 16, 2022 Special Teams Tackles 2 at Kansas City Chiefs, Jan 16, 2022

1 at Seattle Seahawks, Jan 07, 2017 Solo Tackles 1 at Seattle Seahawks, Jan 07, 2017

2022 GAME-BY-GAME REGULAR-SEASON STATISTICS (STEELERS)

						T	ACKLI	ES			- 1	ITERC	EPTI	ons			0. F	UMB				ST			MIS	9		
DATE	OPPONENT	P/S	TK	S	Α	SK	YDS	TFL	YDS	QBH	NO	YDS	LG	TD	PD	FF	FR	TD	YDS	TK	S	Α	FF	FR	S	Α	W/L	SCORE
09/11	at Bengals	Р	0	0	0	0.0	0.0	0	0	0	0	0	0	0	0	0	0	0	0	0	0	0	0	0	0	0	W	23-20+
09/18	Patriots	P	0	0	0	0.0	0.0	0	0	0	0	0	0	0	0	0	0	0	0	0	0	0	0	0	0	0	L	14-17
09/22	at Browns	P	0	0	0	0.0	0.0	0	0	0	0	0	0	0	0	0	0	0	0	1	1	0	0	0	0	0	L	17-29
10/02	Jets	P	0	0	0	0.0	0.0	0	0	0	0	0	0	0	0	0	0	0	0	0	0	0	0	0	0	0	L	20-24
10/09	at Bills	P	0	0	0	0.0	0.0	0	0	0	0	0	0	0	0	0	0	0	0	0	0	0	0	0	0	0	L	3-38
10/16	Buccaneers	P	0	0	0	0.0	0.0	0	0	0	0	0	0	0	0	0	0	0	0	1	0	1	0	0	0	0	W	20-18
10/23	at Dolphins	P	0	0	0	0.0	0.0	0	0	0	0	0	0	0	0	0	0	0	0	1	0	1	0	0	0	0	L	10-16
10/30	at Eagles	Р	0	0	0	0.0	0.0	0	0	0	0	0	0	0	0	0	0	0	0	0	0	0	0	0	0	0	L	13-35
2022 TC	OTALS	8-0	0	0	0	0.0	0.0	0	0	0	0	0	0	0	0	0	0	0	0	3	1	2	0	0	0	0	2-6	

+ - Overtime

2021 GAME-BY-GAME REGULAR-SEASON STATISTICS (STEELERS)

						T.	ACKLI	ES			l)	ITERC	EPTI	ONS			0. F	UMB				ST			MIS	C		
DATE	OPPONENT	P/S	TK	S	Α	SK	YDS	TFL	YDS	QBH	NO	YDS	LG	TD	PD	FF	FR	TD	YDS	TK	S	Α	FF	FR	S	Α	W/L	SCORE
09/12	at Bills	Р	0	0	0	0.0	0.0	0	0	0	0	0	0	0	0	0	0	0	0	0	0	0	0	0	0	0	W	23-16
09/19	Raiders	P	0	0	0	0.0	0.0	0	0	0	0	0	0	0	0	0	0	0	0	0	0	0	0	0	0	0	L	17-26
09/26	Bengals	P	0	0	0	0.0	0.0	0	0	0	0	0	0	0	0	0	0	0	0	0	0	0	0	0	0	0	L	10-24
10/03	at Packers	P	0	0	0	0.0	0.0	0	0	0	0	0	0	0	0	0	0	0	0	2	1	1	0	0	0	0	L	17-27
10/10	Broncos	P	0	0	0	0.0	0.0	0	0	0	0	0	0	0	0	0	0	0	0	0	0	0	0	0	0	0	W	27-19
10/17	Seahawks	P	0	0	0	0.0	0.0	0	0	0	0	0	0	0	0	0	0	0	0	1	0	1	0	0	0	0	W	23-20+
10/31	at Browns	P	0	0	0	0.0	0.0	0	0	0	0	0	0	0	0	0	0	0	0	2	2	0	0	0	0	0	W	15-10
11/08	Bears	P	0	0	0	0.0	0.0	0	0	0	0	0	0	0	0	0	0	0	0	0	0	0	0	0	0	0	W	29-27
11/14	Lions	P	1	1	0	0.0	0.0	0	0	0	0	0	0	0	0	0	0	0	0	0	0	0	0	0	0	0	T	16-16
11/21	at Chargers	P	0	0	0	0.0	0.0	0	0	0	0	0	0	0	0	0	0	0	0	- 1	1	0	0	0	0	0	L	37-41
11/28	at Bengals	P	0	0	0	0.0	0.0	0	0	0	0	0	0	0	0	0	0	0	0	0	0	0	0	0	0	0	L	10-41
12/05	Ravens	P	0	0	0	0.0	0.0	0	0	0	0	0	0	0	0	0	0	0	0	- 1	0	1	0	0	0	0	W	20-19
12/09	at Vikings	P	2	2	0	0.0	0.0	1	0	0	0	0	0	0	0	0	0	0	0	0	0	0	0	0	0	0	L	28-36
12/19	Titans	P	1	1	0	0.0	0.0	0	0	0	0	0	0	0	0	0	0	0	0	0	0	0	0	0	0	0	W	19-13
12/26	at Chiefs	P	0	0	0	0.0	0.0	0	0	0	0	0	0	0	0	0	0	0	0	0	0	0	0	0	0	0	L	10-36
01/03	Browns	P	0	0	0	0.0	0.0	0	0	0	0	0	0	0	0	0	0	0	0	0	0	0	0	0	0	0	W	26-14
01/09	at Ravens	Р	2	1	1	0.0	0.0	0	0	0	0	0	0	0	0	0	0	0	0	0	0	0	0	0	0	0	W	16-13+
2021 TO	TALS	17-0	6	5	1	0.0	0.0	1	0	0	0	0	0	0	0	0	0	0	0	7	4	3	0	0	0	0	9-7-1	

+ - Overtime

2020 GAME-BY-GAME REGULAR-SEASON STATISTICS (LIONS)

						T.	ACKLI	ES			- II	ITERC	EPTI	ONS			0. F	JMB				ST			MIS	C		
DATE	OPPONENT	P/S	TK	S	Α	SK	YDS	TFL	YDS	QBH	NO	YDS	LG	TD	PD	FF	FR	TD	YDS	TK	S	Α	FF	FR	S	Α	W/L	SCORE
09/13	Bears	Р	0	0	0	0.0	0.0	0	0	0	0	0	0	0	0	0	0	0	0	0	0	0	0	0	0	0	L	23-27
09/20	at Packers	Р	0	0	0	0.0	0.0	0	0	0	0	0	0	0	0	0	0	0	0	0	0	0	0	0	0	0	L	21-42
09/27	at Cardinals	Р	0	0	0	0.0	0.0	0	0	0	0	0	0	0	0	0	0	0	0	1	1	0	0	0	0	0	W	26-23
10/04	Saints	Р	0	0	0	0.0	0.0	0	0	0	0	0	0	0	0	0	0	0	0	2	2	0	0	0	0	0	L	29-35
10/18	at Jaguars	Р	0	0	0	0.0	0.0	0	0	0	0	0	0	0	0	0	0	0	0	2	0	2	0	0	0	0	W	34-16
10/25	at Falcons											ON	INAC	TIVE	LIST												W	23-22
11/01	Colts	Р	0	0	0	0.0	0.0	0	0	0	0	0	0	0	0	0	0	0	0	1	1	0	0	0	0	0	L	21-41
11/08	at Vikings	Р	0	0	0	0.0	0.0	0	0	0	0	0	0	0	0	0	0	0	0	1	1	0	0	0	0	0	L	20-34
11/15	Football Team	Р	0	0	0	0.0	0.0	0	0	0	0	0	0	0	0	0	0	0	0	1	1	0	0	0	0	0	W	30-27
11/22	at Panthers	Р	0	0	0	0.0	0.0	0	0	0	0	0	0	0	0	0	0	0	0	1	1	0	0	0	0	0	L	0-20
11/26	Texans	Р	0	0	0	0.0	0.0	0	0	0	0	0	0	0	0	0	0	0	0	0	0	0	0	0	0	0	L	25-41
12/06	at Bears	Р	0	0	0	0.0	0.0	0	0	0	0	0	0	0	0	0	0	0	0	1	1	0	0	0	0	0	W	34-30
12/13	Packers	Р	0	0	0	0.0	0.0	0	0	0	0	0	0	0	0	0	0	0	0	0	0	0	0	0	0	0	L	24-31
12/20	at Titans	Р	0	0	0	0.0	0.0	0	0	0	0	0	0	0	0	0	0	0	0	1	1	0	0	0	0	0	L	25-46
12/26	Buccaneers	Р	0	0	0	0.0	0.0	0	0	0	0	0	0	0	0	0	0	0	0	1	1	0	0	0	0	0	L	7-47
01/03	Vikings	Р	0	0	0	0.0	0.0	0	0	0	0	0	0	0	0	0	0	0	0	0	0	0	0	0	0	0	L	35-37
2020 TO	TALS	15-0	0	0	0	0.0	0.0	0	0	0	0	0	0	0	0	0	0	0	0	12	10	2	0	0	0	0	5-11	

2019 GAME-BY-GAME REGULAR-SEASON STATISTICS (LIONS)

						<u> </u>	ACKL	ES			- 11	ITERC	EPTI	<u>ons</u>			0. FL	JMB				ST			MIS	С		
DATE	OPPONENT	P/S	TK	S	Α	SK	YDS	TFL	YDS	QBH	NO	YDS	LG	TD	PD	FF	FR	TD	YDS	TK	S	Α	FF	FR	S	Α	W/L	SCORE
09/08	at Cardinals	Р	0	0	0	0.0	0.0	0	0	0	0	0	0	0	0	0	0	0	0	2	2	0	0	0	0	0	T	27-27+
09/15	Chargers	P	0	0	0	0.0	0.0	0	0	0	0	0	0	0	0	0	0	0	0	0	0	0	0	0	0	0	W	13-10
09/22	at Eagles	P	0	0	0	0.0	0.0	0	0	0	0	0	0	0	0	0	0	0	0	2	2	0	0	0	0	0	W	27-24
09/29	Chiefs	P	0	0	0	0.0	0.0	0	0	0	0	0	0	0	0	0	0	0	0	0	0	0	0	0	0	0	L	30-34
10/14	at Packers	P	0	0	0	0.0	0.0	0	0	0	0	0	0	0	0	0	0	0	0	1	1	0	0	0	0	0	L	22-23
10/20	Vikings	P	0	0	0	0.0	0.0	0	0	0	0	0	0	0	0	0	0	0	0	2	2	0	0	0	0	0	L	30-42
10/27	Giants	P	2	2	0	0.0	0.0	0	0	0	0	0	0	0	0	0	0	0	0	2	1	1	0	0	0	0	W	31-26
11/03	at Raiders	P	0	0	0	0.0	0.0	0	0	0	0	0	0	0	0	0	0	0	0	1	1	0	0	0	0	0	L	24-31
11/10	at Bears		l										INA	CTIVI													L	13-20
11/17	Cowboys	P	0	0	0	0.0	0.0	0	0	0	0	0	0	0	0	0	0	0	0	1	1	0	0	0	0	0	L	27-35
11/24	at Redskins	P	0	0	0	0.0	0.0	0	0	0	0	0	0	0	0	0	0	0	0	0	0	0	0	0	0	0	L	16-19
11/28	Bears	P	0	0	0	0.0	0.0	0	0	0	0	0	0	0	0	0	0	0	0	1	1	0	0	0	0	0	L	20-24
12/08	at Vikings	P	0	0	0	0.0	0.0	0	0	0	0	0	0	0	0	0	0	0	0	0	0	0	0	0	0	0	L	7-20
12/15	Buccaneers	P	0	0	0	0.0	0.0	0	0	0	0	0	0	0	0	0	0	0	0	1	1	0	0	0	0	0	L	17-38
12/22	at Broncos	P	0	0	0	0.0	0.0	0	0	0	0	0	0	0	0	0	0	0	0	1	0	1	0	0	0	0	L	17-27
12/29	Packers	S	3	3	0	0.0	0.0	0	0	0	0	0	0	0	0	0	0	0	0	1	1	0	0	0	0	0	L	20-23
2019 TO	TALS	15-1	5	5	0	0.0	0.0	0	0	0	0	0	0	0	0	0	0	0	0	15	13	2	0	0	0	0	3-12-1	

+ - Overtime

						T/	ACKLE	ES			- II	ITERC	EPTI	ONS			0. F	UMB				ST			MISC	;		
DATE	OPPONENT	P/S	TK	S	Α	SK	YDS	TFL	YDS	QBH	NO	YDS	LG	TD	PD	FF	FR	TD	YDS	TK	S	Α	FF	FR	S	Α	W/L	SCORE
09/10	Jets	Р	0	0	0	0.0	0.0	0	0	0	0	0	0	0	0	0	0	0	0	0	0	0	0	0	0	0	L	17-48
09/16	at 49ers	P	0	0	0	0.0	0.0	0	0	0	0	0	0	0	0	0	0	0	0	0	0	0	0	0	0	0	L	27-30
09/23	Patriots	P	0	0	0	0.0	0.0	0	0	0	0	0	0	0	0	0	0	0	0	1	1	0	0	0	0	0	W	26-10
09/30	at Cowboys	P	0	0	0	0.0	0.0	0	0	0	0	0	0	0	0	0	0	0	0	0	0	0	0	0	0	0	L	24-26
10/07	Packers	P	0	0	0	0.0	0.0	0	0	0	0	0	0	0	0	0	0	0	0	0	0	0	0	0	0	0	W	31-23
10/21	at Dolphins	P	0	0	0	0.0	0.0	0	0	0	0	0	0	0	0	0	0	0	0	1	0	1	0	0	0	0	W	32-21
10/28	Seahawks	P	0	0	0	0.0	0.0	0	0	0	0	0	0	0	0	0	0	0	0	0	0	0	0	0	0	0	L	14-28
11/04	at Vikings	P	0	0	0	0.0	0.0	0	0	0	0	0	0	0	0	0	0	0	0	1	0	1	0	0	0	0	L	9-24
11/11	at Bears	P	0	0	0	0.0	0.0	0	0	0	0	0	0	0	0	0	0	0	0	0	0	0	0	0	0	0	L	22-34
11/18	Panthers	P	0	0	0	0.0	0.0	0	0	0	0	0	0	0	0	0	0	0	0	0	0	0	0	0	0	0	W	20-19
11/22	Bears	P	0	0	0	0.0	0.0	0	0	0	0	0	0	0	0	0	0	0	0	0	0	0	0	0	0	0	L	16-23
12/02	Rams	P	0	0	0	0.0	0.0	0	0	0	0	0	0	0	0	0	0	0	0	2	2	0	0	0	0	0	L	16-30
12/09	at Cardinals	P	0	0	0	0.0	0.0	0	0	0	0	0	0	0	0	0	0	0	0	0	0	0	0	0	0	0	W	17-3
12/16	at Bills	P	0	0	0	0.0	0.0	0	0	0	0	0	0	0	0	0	0	0	0	0	0	0	0	0	0	0	L	13-14
12/23	Vikings	P	0	0	0	0.0	0.0	0	0	0	0	0	0	0	0	0	0	0	0	0	0	0	0	0	0	0	L	9-27
12/30	at Packers	P	0	0	0	0.0	0.0	0	0	0	0	0	0	0	0	0	0	0	0	2	2	0	0	0	0	0	W	31-0
2018 TO	TALS	16-0	0	0	0	0.0	0.0	0	0	0	0	0	0	0	0	0	0	0	0	7	5	2	0	0	0	0	6-10	

UPDATED PLAYER BIOS

2017 GAME-BY-GAME REGULAR-SEASON STATISTICS (LIONS)

						T/	ACKLE	S			l I	NTERC	EPTIC	DNS			0. F					ST			MIS	C		
DATE	OPPONENT	P/S	TK	S	Α	SK	YDS	TFL	YDS	QBH	NO	YDS	LG	TD	PD	FF	FR	TD	YDS	TK	S	Α	FF	FR	S	Α	W/L	SCORE
09/10	Cardinals	Р	2	2	0	0.0	0.0	1	4	0	1	35	35	1	2	0	0	0	0	1	1	0	0	0	0	0	W	35-23
09/18	at Giants	Р	4	3	1	0.0	0.0	0	0	0	0	0	0	0	1	0	0	0	0	0	0	0	0	0	0	0	W	24-10
09/24	Falcons	S	8	7	1	0.0	0.0	0	0	0	0	0	0	0	0	0	0	0	0	1	1	0	0	0	0	0	L	26-30
10/01	at Vikings	S	3	3	0	0.0	0.0	0	0	0	0	0	0	0	2	0	0	0	0	0	0	0	0	0	0	0	W	14-7
10/08	Panthers	S	2	1	1	0.0	0.0	0	0	0	0	0	0	0	0	0	0	0	0	0	0	0	0	0	0	0	L	24-27
10/15	at Saints	P	2	1	1	0.0	0.0	0	0	0	0	0	0	0	0	1	0	0	0	0	0	0	0	0	0	0	L	38-52
10/29	Steelers	P	2	2	0	0.0	0.0	0	0	0	0	0	0	0	0	0	0	0	0	0	0	0	0	0	0	0	L	15-20
11/06	at Packers	P	1	1	0	0.0	0.0	0	0	0	0	0	0	0	0	0	0	0	0	1	1	0	0	0	0	0	W	30-17
11/12	Browns	P	1	1	0	0.0	0.0	0	0	0	0	0	0	0	0	0	0	0	0	0	0	0	0	0	0	0	W	38-24
11/19	at Bears	P	1	1	0	0.0	0.0	0	0	0	0	0	0	0	0	0	0	0	0	0	0	0	0	0	0	0	W	27-24
11/23	Vikings	P	2	2	0	0.0	0.0	0	0	1	0	0	0	0	0	0	0	0	0	1	1	0	0	0	0	0	L	23-30
12/03	at Ravens	P	3	1	2	0.0	0.0	0	0	0	0	0	0	0	0	0	0	0	0	0	0	0	0	0	0	0	L	20-44
12/10	at Buccaneers	P	0	0	0	0.0	0.0	0	0	0	0	0	0	0	0	0	0	0	0	1	1	0	0	0	0	0	W	24-21
12/16	Bears	P	0	0	0	0.0	0.0	0	0	0	0	0	0	0	0	0	0	0	0	0	0	0	0	0	0	0	W	20-10
12/24	at Bengals	Р	0	0	0	0.0	0.0	0	0	0	0	0	0	0	0	0	0	0	0	0	0	0	0	0	0	0	L	17-26
12/31	Packers	Р	0	0	0	0.0	0.0	0	0	0	0	0	0	0	0	0	0	0	0	2	2	0	0	0	0	0	W	35-11
2017 TO	TALS	16-3	31	25	6	0.0	0.0	1	4	1	1	35	35T	1	5	1	0	0	0	7	7	0	0	0	0	0	9-7	

																	•		•									
						T/	CKLE	S			- IN	ITERC	EPTI	ONS			0. F	UMB				ST			MIS	0		
DATE	OPPONENT	P/S	TK	S	Α	SK	YDS	TFL	YDS	QBH	NO	YDS	LG	TD	PD	FF	FR	TD	YDS	TK	S	Α	FF	FR	S	Α	W/L	SCORE
09/11	at Colts	P	0	0	0	0.0	0.0	0	0	0	0	0	0	0	0	0	0	0	0	0	0	0	0	0	0	0	W	39-35
09/18	Titans	P	0	0	0	0.0	0.0	0	0	0	0	0	0	0	0	0	0	0	0	0	0	0	0	0	0	0	L	15-16
09/25	at Packers	P	0	0	0	0.0	0.0	0	0	0	0	0	0	0	0	0	0	0	0	0	0	0	0	0	0	0	L	27-34
10/02	at Bears	P	1	1	0	0.0	0.0	0	0	0	0	0	0	0	0	0	0	0	0	0	0	0	0	0	0	0	L	14-17
10/09	Eagles	P	0	0	0	0.0	0.0	0	0	0	0	0	0	0	0	0	0	0	0	0	0	0	0	0	0	0	W	24-23
10/16	Rams	P	0	0	0	0.0	0.0	0	0	0	0	0	0	0	0	0	0	0	0	0	0	0	0	0	0	0	W	31-28
10/23	Redskins	P	1	0	1	0.0	0.0	0	0	0	0	0	0	0	0	0	0	0	0	0	0	0	0	0	0	0	W	20-17
10/30	at Texans	P	2	1	1	0.0	0.0	0	0	0	0	0	0	0	0	0	0	0	0	2	2	0	0	0	0	0	L	13-20
11/06	at Vikings	P	0	0	0	0.0	0.0	0	0	0	0	0	0	0	0	0	0	0	0	2	2	0	0	0	0	0	W	22-16+
11/20	Jaguars	P	5	4	1	0.0	0.0	0	0	0	0	0	0	0	0	0	0	0	0	0	0	0	0	0	0	0	W	26-19
11/24	Vikings	P	4	4	0	0.0	0.0	0	0	0	0	0	0	0	0	0	0	0	0	1	1	0	0	0	0	0	W	16-13
12/04	at Saints	Р	2	2	0	0.0	0.0	0	0	0	1	7	7	0	1	0	0	0	0	1	1	0	0	0	0	0	W	28-13
12/11	Bears	P	0	0	0	0.0	0.0	0	0	0	0	0	0	0	0	0	0	0	0	0	0	0	0	0	0	0	W	20-17
12/18	at Giants	P	1	0	1	0.0	0.0	0	0	0	0	0	0	0	0	0	0	0	0	1	1	0	0	0	0	0	L	6-17
12/26	at Cowboys	Р	0	0	0	0.0	0.0	0	0	0	0	0	0	0	0	0	0	0	0	1	1	0	0	0	0	0	L	21-42
01/01	Packers	Р	4	3	1	0.0	0.0	0	0	0	0	0	0	0	0	0	0	0	0	0	0	0	0	0	0	0	L	24-31
2016 TO	TALS	16-0	20	15	5	0.0	0.0	0	0	0	1	7	7	0	1	0	0	0	0	8	8	0	0	0	0	0	9-7	

^{+ -} Overtime



			CHRISTIAN KUNTZ'S NFL REGULAR SEASON STATISTICS
DATE	TEAM	GP	
2021 2022	Steelers	17	
2022	Steelers	8	
NFL TO	TALS	25	

			CHRISTIAN KUNTZ'S NFL POSTSEASON STATISTICS
DATE	TEAM	GP	
2021	Steelers	1	
NFL TO	TALS	1	

			C	HRI	STI	AN I	KUNT	Z'S N	FL RE	GULA	R SEA	SON	DEFE	NSIV	E ST	ATIST	ICS										
							T	ACKLE	S				NTERO	EPT	IONS			0. F	UMB				ST			MIS	SC
DATE	TEAM	GP	GS	TK	S	Α	TFL	YDS	SK	YDS	QBH	NO	YDS	LG	TD	PD	FF	FR	TD	YDS	TK	S	Α	FF	FR	S	Α
2021	Steelers	17	0	0	0	0	0	0	0.0	0.0	0	0	0	0	0	0	0	0	0	0	2	2	0	0	0	0	0
2022	Steelers	8	0	0	0	0	0	0	0.0	0.0	0	0	0	0	0	0	0	0	0	0	0	0	0	0	0	0	0
NFL TO	TALS	25	0	0	0	0	0	0	0.0	0.0	0	0	0	0	0	0	0	0	0	0	2	2	0	0	0	0	0

				CH	RIS	TIA	N KU	NTZ'S	NFL	POST	SEASO	N DI	FENS	IVE S	STATI	ISTIC	S									ļ	
							T.	ACKLE	S				NTER	CEPT	IONS			0. F	UMB				ST			MI	SC
DATE	TEAM	GP	GS	TK	S	Α	TFL	YDS	SK	YDS	QBH	NO	YDS	LG	TD	PD	FF	FR	TD	YDS	TK	S	Α	FF	FR	S	Α
2021	Steelers	1	0	0	0	0	0	0	0.0	0.0	0	0	0	0	0	0	0	0	0	0	0	0	0	0	0	0	0
NFL TO	TALS	1	0	0	0	0	0	0	0.0	0.0	0	0	0	0	0	0	0	0	0	0	0	0	0	0	0	0	0

SINGLE-GAME HIGHS: DEFENSIVE

Special Teams Tackles

1 vs. Denver Broncos, Oct 10, 2021 1 at Green Bay Packers, Oct 03, 2021

2022 GAME-BY-GAME REGULAR-SEASON STATISTICS (STEELERS)

DATE	OPPONENT		W/L	
09/11	at Bengals	P	W	Ι
09/18	Patriots	P	L	
09/22	at Browns	P	L	
10/02	Jets	P	L	
10/09	at Bills	P	L	
10/16	Buccaneers	P	w	
10/23	at Dolphins	P	L	
10/30	at Eagles	P	L	
2022 TO	TALS	8	2-6	Π

^{+ -} Overtime

						T.	ACKLE	S			- 11	ITERC	EPTI	ONS			0. F	UMB				ST			MIS			
DATE	OPPONENT	P/S	TK	S	Α	SK	YDS	TFL	YDS	QBH	NO	YDS	LG	TD	PD	FF	FR	TD	YDS	TK	S	Α	FF	FR	S	Α	W/L	SCORE
09/11	at Bengals	Р	0	0	0	0.0	0.0	0	0	0	0	0	0	0	0	0	0	0	0	0	0	0	0	0	0	0	W	23-20+
09/18	Patriots	P	0	0	0	0.0	0.0	0	0	0	0	0	0	0	0	0	0	0	0	0	0	0	0	0	0	0	L	14-17
09/22	at Browns	P	0	0	0	0.0	0.0	0	0	0	0	0	0	0	0	0	0	0	0	0	0	0	0	0	0	0	L	17-29
10/02	Jets	P	0	0	0	0.0	0.0	0	0	0	0	0	0	0	0	0	0	0	0	0	0	0	0	0	0	0	L	20-24
10/09	at Bills	P	0	0	0	0.0	0.0	0	0	0	0	0	0	0	0	0	0	0	0	0	0	0	0	0	0	0	L	3-38
10/16	Buccaneers	P	0	0	0	0.0	0.0	0	0	0	0	0	0	0	0	0	0	0	0	0	0	0	0	0	0	0	W	20-18
10/23	at Dolphins	P	0	0	0	0.0	0.0	0	0	0	0	0	0	0	0	0	0	0	0	0	0	0	0	0	0	0	L	10-16
10/30	at Eagles	Р	0	0	0	0.0	0.0	0	0	0	0	0	0	0	0	0	0	0	0	0	0	0	0	0	0	0	L	13-35
2022 TO	TALS	8-0	0	0	0	0.0	0.0	0	0	0	0	0	0	0	0	0	0	0	0	0	0	0	0	0	0	0	2-6	

^{+ -} Overtime

2021 GAME-BY-GAME REGULAR-SEASON STATISTICS (STEELERS)

						T	ACKLE	ES			l)	ITERC	EPTI	ONS			0. F	UMB				ST			MISC	;		
DATE	OPPONENT	P/S	TK	S	Α	SK	YDS	TFL	YDS	QBH	NO	YDS	LG	TD	PD	FF	FR	TD	YDS	TK	S	Α	FF	FR	S	Α	W/L	SCORE
09/12	at Bills	P	0	0	0	0.0	0.0	0	0	0	0	0	0	0	0	0	0	0	0	0	0	0	0	0	0	0	W	23-16
09/19	Raiders	P	0	0	0	0.0	0.0	0	0	0	0	0	0	0	0	0	0	0	0	0	0	0	0	0	0	0	L	17-26
09/26	Bengals	P	0	0	0	0.0	0.0	0	0	0	0	0	0	0	0	0	0	0	0	0	0	0	0	0	0	0	L	10-24
10/03	at Packers	P	0	0	0	0.0	0.0	0	0	0	0	0	0	0	0	0	0	0	0	1	1	0	0	0	0	0	L	17-27
10/10	Broncos	P	0	0	0	0.0	0.0	0	0	0	0	0	0	0	0	0	0	0	0	1	1	0	0	0	0	0	W	27-19
10/17	Seahawks	P	0	0	0	0.0	0.0	0	0	0	0	0	0	0	0	0	0	0	0	0	0	0	0	0	0	0	W	23-20+
10/31	at Browns	P	0	0	0	0.0	0.0	0	0	0	0	0	0	0	0	0	0	0	0	0	0	0	0	0	0	0	W	15-10
11/08	Bears	P	0	0	0	0.0	0.0	0	0	0	0	0	0	0	0	0	0	0	0	0	0	0	0	0	0	0	W	29-27
11/14	Lions	P	0	0	0	0.0	0.0	0	0	0	0	0	0	0	0	0	0	0	0	0	0	0	0	0	0	0	T	16-16
11/21	at Chargers	P	0	0	0	0.0	0.0	0	0	0	0	0	0	0	0	0	0	0	0	0	0	0	0	0	0	0	L	37-41
11/28	at Bengals	P	0	0	0	0.0	0.0	0	0	0	0	0	0	0	0	0	0	0	0	0	0	0	0	0	0	0	L	10-41
12/05	Ravens	P	0	0	0	0.0	0.0	0	0	0	0	0	0	0	0	0	0	0	0	0	0	0	0	0	0	0	W	20-19
12/09	at Vikings	P	0	0	0	0.0	0.0	0	0	0	0	0	0	0	0	0	0	0	0	0	0	0	0	0	0	0	L	28-36
12/19	Titans	P	0	0	0	0.0	0.0	0	0	0	0	0	0	0	0	0	0	0	0	0	0	0	0	0	0	0	W	19-13
12/26	at Chiefs	Р	0	0	0	0.0	0.0	0	0	0	0	0	0	0	0	0	0	0	0	0	0	0	0	0	0	0	L	10-36
01/03	Browns	Р	0	0	0	0.0	0.0	0	0	0	0	0	0	0	0	0	0	0	0	0	0	0	0	0	0	0	W	26-14
01/09	at Ravens	Р	0	0	0	0.0	0.0	0	0	0	0	0	0	0	0	0	0	0	0	0	0	0	0	0	0	0	W	16-13+
2021 TO	OTALS	17-0	0	0	0	0.0	0.0	0	0	0	0	0	0	0	0	0	0	0	0	2	2	0	0	0	0	0	9-7-1	

^{+ -} Overtime

2021 GAME-BY-GAME POSTSEASON STATISTICS (STEELERS)

						T.	ACKL	ES			l II	NTERC	EPT	IONS			0. F	UMB				ST			MIS	C		
DATE	OPPONENT	P/S	TK	S	Α	SK	YDS	TFL	YDS	QBH	NO	YDS	LG	TD	PD	FF	FR	TD	YDS	TK	S	Α	FF	FR	S	Α	W/L	SCORE
01/16	at Chiefs	Р	0	0	0	0.0	0.0	0	0	0	0	0	0	0	0	0	0	0	0	0	0	0	0	0	0	0	L	21-42
2021 TO	TALS	1-0	0	n	n	0.0	0.0	0	0	0	0	0	0	n	n	U	n	0	n	U	n	U	n	U	0	n	0-1	



ඉඉ ISAIAHH LOUDERMILK

DEFENSIVE TACKLE

HEIGHT: 6-7 WEIGHT: 293 COLLEGE: Wisconsin BORN: October 10, 1997 BIRTHPLACE Howard, KS HOW ACQUIRED: 05 '21 NFL EXPERIENCE: 2nd year

SAIAHH LOUDERMILK'S NFL REGULAR SE	ASON DEFENSIVE STATIS	TICS	
TAOM FC	INTERCEPTIONS	O FUMB	ĺ

							TA	CKLES				ll.	NTERC	EPT	IONS			0. F	UMB				ST			MIS	SC
DATE	TEAM	GP	GS	TK	S	Α	TFL	YDS	SK	YDS	QBH	NO	YDS	LG	TD	PD	FF	FR	TD	YDS	TK	S	Α	FF	FR	S	Α
2021	Steelers	15	2	23	16	7	0	0	1.0	0.0	0	0	0	0	0	3	0	0	0	0	0	0	0	0	0	0	0
2022	Steelers	3	3	5	2	3	0	0	0.0	0.0	0	0	0	0	0	0	0	0	0	0	0	0	0	0	0	0	0
NFL TO	TALS	18	5	28	18	10	0	0	1.0	0.0	0	0	0	0	0	3	0	0	0	0	0	0	0	0	0	0	0

ISAIAHH LOUDERMILK'S NFL POSTSEASON DEFENSIVE STATISTICS

							T/	ACKLE	S				NTERC	EPTI	ONS			0. F	UMB				ST			MI	SC
DATE	TEAM	GP	GS	TK	S	Α	TFL	YDS	SK	YDS	QBH	NO	YDS	LG	TD	PD	FF	FR	TD	YDS	TK	S	Α	FF	FR	S	- /
2021	Steelers	1	0	3	1	2	0	0	0.0	0.0	0	0	0	0	0	0	0	0	0	0	0	0	0	0	0	0	-
NFL TO	TALS	1	0	3	1	2	0	0	0.0	0.0	0	0	0	0	0	0	0	0	0	0	0	0	0	0	0	0	-

SINGLE-GAME HIGHS: DEFENSIVE

 Total Tackles
 6 at Kansas City Chiefs, Dec 26, 2021
 Sacks
 1.0 at Cleveland Browns, Oct 31, 2021

 4 vs. Tennessee Titans, Dec 19, 2021
 Passes Defensed
 1 vs. Cleveland Browns, Jan 03, 2022

 Solo Tackles
 4 vs. Tennessee Titans, Dec 19, 2021
 1 at Cincinnati Bengals, Nov 28, 2021

 3 at Kansas City Chiefs, Dec 26, 2021
 ... more at 1.

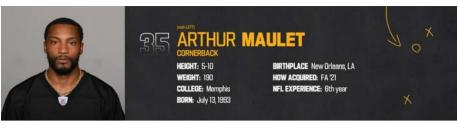
SINGLE-GAME HIGHS - POSTSEASON: DEFENSIVE

Total Tackles 3 at Kansas City Chiefs, Jan 16, 2022 Solo Tackles 1 at Kansas City Chiefs, Jan 16, 2022

2022 GAME-BY-GAME REGULAR-SEASON STATISTICS (STEELERS)

						T.	ACKLI	ES			III	ITERC	EPTI	ONS			0. F	UMB				ST			MIS	C		
DATE	OPPONENT	P/S	TK	S	Α	SK	YDS	TFL	YDS	QBH	NO	YDS	LG	TD	PD	FF	FR	TD Y	/DS	TK	S	Α	FF	FR	S	Α	W/L	SCORE
09/11	at Bengals											ONI	NACT	ΠVE	LIST												W	23-20+
09/18	Patriots											ONI	NACT	ΠVE	LIST												L	14-17
09/22	at Browns												INAC	TIVE													L	17-29
10/02	Jets											ONI	NACT	ΠVE	LIST												L	20-24
10/09	at Bills											ONI	NACT	ΠVE	LIST												L	3-38
10/16	Buccaneers	S	2	1	1	0.0	0.0	0	0	0	0	0	0	0	0	0	0	0	0	0	0	0	0	0	0	0	W	20-18
10/23	at Dolphins	S	0	0	0	0.0	0.0	0	0	0	0	0	0	0	0	0	0	0	0	0	0	0	0	0	0	0	L	10-16
10/30	at Eagles	S	3	1	2	0.0	0.0	0	0	0	0	0	0	0	0	0	0	0	0	0	0	0	0	0	0	0	L	13-35
2022 TO	TALS	3-3	5	2	3	0.0	0.0	0	0	0	0	0	0	0	0	0	0	0	0	0	0	0	0	0	0	0	2-6	
+ - Overtin	ne																											

						T.A	CKLE	S			- 10	TERC	EPTI	ONS			0. FI	UMB				ST			MISC	;		
DATE	OPPONENT	P/S	TK	S	Α	SK	YDS	TFL	YDS	QBH	NO	YDS	LG	TD	PD	FF	FR	TD	YDS	TK	S	Α	FF	FR	S	Α	W/L	SCORE
09/12	at Bills											ONIN	IACT	IVE L	IST												W	23-16
09/19	Raiders	P	1	0	1	0.0	0.0	0	0	0	0	0	0	0	0	0	0	0	0	0	0	0	0	0	0	0	L	17-26
09/26	Bengals	P	1	1	0	0.0	0.0	0	0	0	0	0	0	0	0	0	0	0	0	0	0	0	0	0	0	0	L	10-24
10/03	at Packers	P	0	0	0	0.0	0.0	0	0	0	0	0	0	0	1	0	0	0	0	0	0	0	0	0	0	0	L	17-27
10/10	Broncos	P	0	0	0	0.0	0.0	0	0	0	0	0	0	0	0	0	0	0	0	0	0	0	0	0	0	0	W	27-19
10/17	Seahawks	P	1	1	0	0.0	0.0	0	0	0	0	0	0	0	0	0	0	0	0	0	0	0	0	0	0	0	W	23-20+
10/31	at Browns	P	2	2	0	1.0	0.0	0	0	0	0	0	0	0	0	0	0	0	0	0	0	0	0	0	0	0	W	15-10
11/08	Bears	P	0	0	0	0.0	0.0	0	0	0	0	0	0	0	0	0	0	0	0	0	0	0	0	0	0	0	W	29-27
11/14	Lions	P	2	2	0	0.0	0.0	0	0	0	0	0	0	0	0	0	0	0	0	0	0	0	0	0	0	0	T	16-16
11/21	at Chargers											ONIN	IACT	IVE L	IST												L	37-41
11/28	at Bengals	P	1	0	1	0.0	0.0	0	0	0	0	0	0	0	1	0	0	0	0	0	0	0	0	0	0	0	L	10-41
12/05	Ravens	P	1	1	0	0.0	0.0	0	0	0	0	0	0	0	0	0	0	0	0	0	0	0	0	0	0	0	W	20-19
12/09	at Vikings	P	2	1	1	0.0	0.0	0	0	0	0	0	0	0	0	0	0	0	0	0	0	0	0	0	0	0	L	28-36
12/19	Titans	P	4	4	0	0.0	0.0	0	0	0	0	0	0	0	0	0	0	0	0	0	0	0	0	0	0	0	W	19-13
12/26	at Chiefs	S	6	3	3	0.0	0.0	0	0	0	0	0	0	0	0	0	0	0	0	0	0	0	0	0	0	0	L	10-36
01/03	Browns	S	1	0	1	0.0	0.0	0	0	0	0	0	0	0	1	0	0	0	0	0	0	0	0	0	0	0	W	26-14
01/09	at Ravens	Р	1	1	0	0.0	0.0	0	0	0	0	0	0	0	0	0	0	0	0	0	0	0	0	0	0	0	W	16-13+
2021 TC	TALS	15-2	23	16	7	1.0	0.0	0	0	0	0	0	0	0	3	0	0	0	0	0	0	0	0	0	0	0	9-7-1	



			I	ARTH	UR M	AUL	ET'S I	NFL R	EGU	LAR SI	EASON	DE	ENSI	VE S	TATIS	STICS	5										
							TAC	KLES					NTERC	EPT	ONS			0. FI	JMB				ST			MIS	SC
DATE	TEAM	GP	GS	TK	S	Α	TFL	YDS	SK	YDS	QBH	NO	YDS	LG	TD	PD	FF	FR	TD	YDS	TK	S	Α	FF	FR	S	Α
2017	Saints	6	0	0	0	0	0	0	0.0	0.0	0	0	0	0	0	0	0	0	0	0	1	1	0	0	0	0	0
2018	Colts	5	1	9	6	3	0	0	0.0	0.0	0	0	0	0	0	0	0	0	0	0	0	0	0	0	0	0	0
2019	Jets	12	6	37	25	12	5	11	0.0	0.0	0	- 1	13	13	0	2	0	0	1	0	1	1	0	0	1	0	0
2020	Jets	11	5	23	19	4	0	0	1.0	3.0	1	- 1	20	20	0	5	0	0	0	0	6	4	2	0	0	0	0
2021	Steelers	16	2	46	37	9	5	15	0.0	0.0	2	0	0	0	0	1	1	0	0	0	1	1	0	0	0	0	0
2022	Steelers	8	5	26	17	9	1	4	1.0	7.0	1	0	0	0	0	1	1	0	0	0	1	1	0	0	0	0	0
NFL TO	TALS	58	19	141	104	37	11	30	2.0	10.0	4	2	33	20	0	9	2	0	1	0	10	8	2	0	1	0	0

				AF	RTH	UR	MAU	LET'S	NFL I	POSTS	EASO	N DE	FENSI	VE S	TATI:	STICS	;										
							T	ACKLE	S				NTER	CEPT	IONS			0. F	UMB				ST			MIS	C
DATE	TEAM	GP	GS	TK	S	Α	TFL	YDS	SK	YDS	QBH	NO	YDS	LG	TD	PD	FF	FR	TD	YDS	TK	S	Α	FF	FR	S	Α
2017	Saints	2	0	0	0	0	0	0	0.0	0.0	0	0	0	0	0	0	0	0	0	0	0	0	0	0	0	0	0
2021	Steelers	1	0	0	0	0	0	0	0.0	0.0	0	0	0	0	0	0	0	0	0	0	1	0	1	0	0	0	0
NFL TO	TALS	3	0	0	0	0	0	0	0.0	0.0	0	0	0	0	0	0	0	0	0	0	1	0	1	0	0	0	0

SINGLE-GAME HIGHS: DEFENSIVE

Total Tackles	8 vs. Pittsburgh Steelers, Dec 22, 2019	Tackles For Loss	3 vs. Oakland Raiders, Nov 24, 2019
	7 vs. New York Jets, Oct 02, 2022		2 at Green Bay Packers, Oct 03, 2021
	2 more at 7.		1 more at 2.
Solo Tackles	6 at Buffalo Bills, Dec 29, 2019	Interceptions	1 vs. Las Vegas Raiders, Dec 06, 2020
	5 vs. New York Jets, Oct 02, 2022		1 at Buffalo Bills, Dec 29, 2019
	3 more at 5.	Interception Return Yards	20 vs. Las Vegas Raiders, Dec 06, 2020
Sacks	1.0 at Cincinnati Bengals, Sep 11, 2022		13 at Buffalo Bills, Dec 29, 2019
Passes Defensed	3 vs. Cleveland Browns, Dec 27, 2020	Special Teams Tackles	2 at Seattle Seahawks, Dec 13, 2020
	1 vs. New York Jets, Oct 02, 2022		1 at Buffalo Bills, Oct 09, 2022
	5 more at 1.		7 more at 1.
Forced Fumbles	1 at Cincinnati Bengals, Sep 11, 2022	Special Teams Fumble Recove	eries 1 at New England Patriots, Sep 22, 2019
	1 vs. Tennessee Titans, Dec 19, 2021		

SINGLE-GAME HIGHS - POSTSEASON: DEFENSIVE

Special Teams Tackles

1 at Kansas City Chiefs, Jan 16, 2022

						T/	ACKLE	S			- 11	ITERC	EPTI	ONS			0. F	UMB				ST			MIS	C		
DATE	OPPONENT	P/S	TK	S	Α	SK	YDS	TFL	YDS	QBH	NO	YDS	LG	TD	PD	FF	FR	TD	YDS	TK	S	Α	FF	FR	S	Α	W/L	SCORE
09/11	at Bengals	Р	3	3	0	1.0	7.0	0	0	1	0	0	0	0	0	1	0	0	0	0	0	0	0	0	0	0	W	23-20+
09/18	Patriots	S	2	1	1	0.0	0.0	0	0	0	0	0	0	0	0	0	0	0	0	0	0	0	0	0	0	0	L	14-17
09/22	at Browns	P	1	0	1	0.0	0.0	0	0	0	0	0	0	0	0	0	0	0	0	0	0	0	0	0	0	0	L	17-29
10/02	Jets	P	7	5	2	0.0	0.0	0	0	0	0	0	0	0	1	0	0	0	0	0	0	0	0	0	0	0	L	20-24
10/09	at Bills	S	4	3	1	0.0	0.0	0	0	0	0	0	0	0	0	0	0	0	0	1	1	0	0	0	0	0	L	3-38
10/16	Buccaneers	S	3	2	1	0.0	0.0	0	0	0	0	0	0	0	0	0	0	0	0	0	0	0	0	0	0	0	W	20-18
10/23	at Dolphins	S	4	2	2	0.0	0.0	1	4	0	0	0	0	0	0	0	0	0	0	0	0	0	0	0	0	0	L	10-16
10/30	at Eagles	S	2	1	1	0.0	0.0	0	0	0	0	0	0	0	0	0	0	0	0	0	0	0	0	0	0	0	L	13-35
2022 TO	OTALS	8-5	26	17	9	1.0	7.0	1	4	1	0	0	0	0	1	1	0	0	0	1	1	0	0	0	0	0	2-6	

2021 GAME-BY-GAME REGULAR-SEASON STATISTICS (STEELERS)

						T/	CKLE	S			- 18	ITERC	FPTI	ONS			0 F	UMB	_			ST			MISO			
DATE	OPPONENT	P/S	TK	S	Α	SK	YDS	TFL	YDS	QBH	NO	YDS	LG	TD	PD	FF	FR	TD	YDS	TK	S		FF	FR	S	Α	W/L	SCORE
09/12	at Bills	P	2	1	1	0.0	0.0	0	0	0	0	0	0	0	0	0	0	0	0	1	1	0	0	0	0	0	W	23-16
09/19	Raiders	P	0	0	0	0.0	0.0	0	0	0	0	0	0	0	0	0	0	0	0	0	0	0	0	0	0	0	L	17-26
09/26	Bengals	P	2	2	0	0.0	0.0	1	2	0	0	0	0	0	0	0	0	0	0	0	0	0	0	0	0	0	L	10-24
10/03	at Packers	P	4	3	1	0.0	0.0	2	5	0	0	0	0	0	0	0	0	0	0	0	0	0	0	0	0	0	L	17-27
10/10	Broncos	S	2	1	1	0.0	0.0	0	0	0	0	0	0	0	1	0	0	0	0	0	0	0	0	0	0	0	W	27-19
10/17	Seahawks	P	3	3	0	0.0	0.0	1	3	0	0	0	0	0	0	0	0	0	0	0	0	0	0	0	0	0	W	23-20+
10/31	at Browns	P	4	3	1	0.0	0.0	0	0	0	0	0	0	0	0	0	0	0	0	0	0	0	0	0	0	0	W	15-10
11/08	Bears	P	4	4	0	0.0	0.0	0	0	0	0	0	0	0	0	0	0	0	0	0	0	0	0	0	0	0	W	29-27
11/14	Lions	P	0	0	0	0.0	0.0	0	0	0	0	0	0	0	0	0	0	0	0	0	0	0	0	0	0	0	T	16-16
11/21	at Chargers	P	3	3	0	0.0	0.0	0	0	1	0	0	0	0	0	0	0	0	0	0	0	0	0	0	0	0	L	37-41
11/28	at Bengals	P	6	3	3	0.0	0.0	0	0	0	0	0	0	0	0	0	0	0	0	0	0	0	0	0	0	0	L	10-41
12/05	Ravens	P	2	1	1	0.0	0.0	0	0	0	0	0	0	0	0	0	0	0	0	0	0	0	0	0	0	0	W	20-19
12/09	at Vikings	P	1	1	0	0.0	0.0	0	0	0	0	0	0	0	0	0	0	0	0	0	0	0	0	0	0	0	L	28-36
12/19	Titans	P	5	5	0	0.0	0.0	0	0	0	0	0	0	0	0	1	0	0	0	0	0	0	0	0	0	0	W	19-13
12/26	at Chiefs	S	4	3	1	0.0	0.0	0	0	0	0	0	0	0	0	0	0	0	0	0	0	0	0	0	0	0	L	10-36
01/03	Browns											RESE	RVE/	COVI	D-19												W	26-14
01/09	at Ravens	P	4	4	0	0.0	0.0	1	5	1	0	0	0	0	0	0	0	0	0	0	0	0	0	0	0	0	W	16-13+
2021 TC	TALS	16-2	46	37	9	0.0	0.0	5	15	2	0	0	0	0	1	1	0	0	0	1	1	0	0	0	0	0	9-7-1	

+ - Overtime

2020 GAME-BY-GAME REGULAR-SEASON STATISTICS (JETS)

						T/	CKLE	S			- IN	TERC	EPTI	ONS			0. F	UMB				ST			MIS	C		
DATE	OPPONENT	P/S	TK	S	Α	SK	YDS	TFL	YDS	QBH	NO	YDS	LG	TD	PD	FF	FR	TD	YDS	TK	S	Α	FF	FR	S	Α	W/L	SCORE
09/13	at Bills	Р	0	0	0	0.0	0.0	0	0	0	0	0	0	0	0	0	0	0	0	0	0	0	0	0	0	0	L	17-27
09/20	49ers	Р	0	0	0	0.0	0.0	0	0	0	0	0	0	0	0	0	0	0	0	1	0	1	0	0	0	0	L	13-31
09/27	at Colts											INJU	RED F	RESE	RVE												L	7-36
10/01	Broncos											INJU	RED F	RESE	RVE												L	28-37
10/11	Cardinals											NOT	ONI	ROST	ER												L	10-30
11/22	at Chargers											INJU	RED F	RESE	RVE												L	28-34
10/25	Bills											NOT	ONI	ROST	ER												L	10-18
11/01	at Chiefs											INJU	RED F	RESE	RVE												L	9-35
11/09	Patriots											INJU	RED F	RESE	RVE												L	27-30
11/29	Dolphins	S	5	4	1	0.0	0.0	0	0	0	0	0	0	0	1	0	0	0	0	0	0	0	0	0	0	0	L	3-20
12/06	Raiders	S	0	0	0	0.0	0.0	0	0	0	1	20	20	0	1	0	0	0	0	1	1	0	0	0	0	0	L	28-31
12/13	at Seahawks	Р	3	3	0	0.0	0.0	0	0	0	0	0	0	0	0	0	0	0	0	2	1	1	0	0	0	0	L	3-40
12/20	at Rams	S	2	2	0	0.0	0.0	0	0	0	0	0	0	0	0	0	0	0	0	0	0	0	0	0	0	0	W	23-20
12/27	Browns	S	5	4	1	0.0	0.0	0	0	0	0	0	0	0	3	0	0	0	0	0	0	0	0	0	0	0	W	23-16
01/03	at Patriots	S	2	1	1	0.0	0.0	0	0	0	0	0	0	0	0	0	0	0	0	0	0	0	0	0	0	0	L	14-28
2020 TO	TALS	8-5	17	14	3	0.0	0.0	0	0	0	1	20	20	0	5	0	0	0	0	4	2	2	0	0	0	0	2-13	

2019 GAME-BY-GAME REGULAR-SEASON STATISTICS (JETS)

						TA	CKLE	S			II.	ITERC	EPTI	ONS			0. F	UMB				ST			MIS	C		
DATE	OPPONENT	P/S	TK	S	Α	SK	YDS	TFL	YDS	QBH	NO	YDS	LG	TD	PD	FF	FR	TD	YDS	TK	S	Α	FF	FR	S	Α	W/L/T	SCORE
09/08	Bills	P	0	0	0	0.0	0.0	0	0	0	0	0	0	0	0	0	0	0	0	0	0	0	0	0	0	0	L	16-17
09/16	Browns	P	0	0	0	0.0	0.0	0	0	0	0	0	0	0	0	0	0	0	0	0	0	0	0	0	0	0	L	3-23
09/22	at Patriots	P	1	1	0	0.0	0.0	0	0	0	0	0	0	0	0	0	0	1	0	0	0	0	0	1	0	0	L	14-30
10/06	at Eagles	P	0	0	0	0.0	0.0	0	0	0	0	0	0	0	0	0	0	0	0	1	1	0	0	0	0	0	L	6-31
10/13	Cowboys	P	0	0	0	0.0	0.0	0	0	0	0	0	0	0	0	0	0	0	0	0	0	0	0	0	0	0	W	24-22
10/21	Patriots											DID	NOT	PLA	Υ												L	0-33
10/27	at Jaguars											DID	NOT	PLA	Υ												L	15-29
11/03	at Dolphins	P	1	1	0	0.0	0.0	0	0	0	0	0	0	0	0	0	0	0	0	0	0	0	0	0	0	0	L	18-26
11/10	Giants	S	5	3	2	0.0	0.0	0	0	0	0	0	0	0	0	0	0	0	0	0	0	0	0	0	0	0	W	34-27
11/17	at Redskins	S	2	0	2	0.0	0.0	0	0	0	0	0	0	0	0	0	0	0	0	0	0	0	0	0	0	0	W	34-17
11/24	Raiders	S	7	5	2	0.0	0.0	3	5	0	0	0	0	0	0	0	0	0	0	0	0	0	0	0	0	0	W	34-3
12/01	at Bengals	S	6	5	1	0.0	0.0	0	0	0	0	0	0	0	1	0	0	0	0	0	0	0	0	0	0	0	L	6-22
12/08	Dolphins											11	NACT	IVE													W	22-21
12/12	at Ravens											11	NACT	IVE													L	21-42
12/22	Steelers	S	8	4	4	0.0	0.0	0	0	0	0	0	0	0	0	0	0	0	0	0	0	0	0	0	0	0	W	16-10
12/29	at Bills	S	7	6	1	0.0	0.0	2	6	0	1	13	13	0	1	0	0	0	0	0	0	0	0	0	0	0	W	13-6
2019 TO	TALS	12-6	37	25	12	0.0	0.0	5	11	0	1	13	13	0	2	0	0	1	0	1	1	0	0	1	0	0	7-9	

						T/	ACKLE	S			l II	ITERC	EPTIO	DNS			0. Fl	JMB				ST			MIS	C		
DATE	OPPONENT	P/S	TK	S	Α	SK	YDS	TFL	YDS	QBH	NO	YDS	LG	TD F	D	FF	FR	TD	YDS	TK	S	Α	FF	FR	S	Α	W/L	SCORE
09/09	Bengals											NOT	ΓON	ROSTI	ER												L	23-34
09/16	at Redskins											NOT	ΓON	ROSTI	ER												W	21-9
09/23	at Eagles											NOT	ΓON	ROSTI	ER.												L	16-20
09/30	Texans	P	0	0	0	0.0	0.0	0	0	0	0	0	0	0	0	0	0	0	0	0	0	0	0	0	0	0	L	34-37+
10/04	at Patriots	S	5	2	3	0.0	0.0	0	0	0	0	0	0	0	0	0	0	0	0	0	0	0	0	0	0	0	L	24-38
10/14	at Jets											- 1	INAC'	ΓΙΥΕ													L	34-42
10/21	Bills											- 1	INAC'	ΓΙΥΕ													W	37-5
10/28	at Raiders	P	3	3	0	0.0	0.0	0	0	0	0	0	0	0	0	0	0	0	0	0	0	0	0	0	0	0	W	42-28
11/11	Jaguars	P	1	1	0	0.0	0.0	0	0	0	0	0	0	0	0	0	0	0	0	0	0	0	0	0	0	0	W	29-26
11/18	Titans	P	0	0	0	0.0	0.0	0	0	0	0	0	0	0	0	0	0	0	0	0	0	0	0	0	0	0	W	38-10
11/25	Dolphins											NOT	ΓON	ROSTI	ER												W	27-24
12/02	at Jaguars											NOT	ΓON	ROSTI	ER												L	0-6
12/09	at Texans											NOT	ΓON	ROSTI	ER												W	24-21
12/16	Cowboys											NOT	ΓON	ROSTI	ER												W	23-0
12/23	Giants											NOT	ΓON	ROSTI	ER												W	28-27
12/30	at Titans											NOT	ΓON	ROSTI	ER												W	33-17
2018 TO	TALS	5-1	9	6	3	0.0	0.0	0	0	0	0	0	0	0	0	0	0	0	0	0	0	0	0	0	0	0	10-6	

						T.	ACKL	ES			l II	ITERC	EPTI	ONS			0. FI	UMB				ST			MIS	C		
DATE	OPPONENT	P/S	TK	S	Α	SK	YDS	TFL	YDS	QBH	NO	YDS	LG	TD	PD	FF	FR	TD	YDS	TK	S	Α	FF	FR	S	Α	W/L	SCORE
09/24	at Panthers	P	0	0	0	0.0	0.0	0	0	0	0	0	0	0	0	0	0	0	0	0	0	0	0	0	0	0	W	34-13
10/15	Lions											DII	ON C	T PL	٩Y												W	52-38
10/22	at Packers											DII	ON C	T PL	٩Y												W	26-17
10/29	Bears											DII	ON C	T PL	٩Y												W	20-12
11/05	Buccaneers											DII	ON C	T PL	٩Y												W	30-10
11/12	at Bills											PRA	CTIC	E SQ	UAD												W	47-10
11/19	Redskins											PRA	CTIC	E SQ	UAD												W	34-31+
11/26	at Rams											PRA	CTIC	E SQ	UAD												L	20-26
12/03	Panthers	P	0	0	0	0.0	0.0	0	0	0	0	0	0	0	0	0	0	0	0	0	0	0	0	0	0	0	W	31-21
12/07	at Falcons	P	0	0	0	0.0	0.0	0	0	0	0	0	0	0	0	0	0	0	0	1	1	0	0	0	0	0	L	17-20
12/17	Jets	P	0	0	0	0.0	0.0	0	0	0	0	0	0	0	0	0	0	0	0	0	0	0	0	0	0	0	W	31-19
12/24	Falcons	P	0	0	0	0.0	0.0	0	0	0	0	0	0	0	0	0	0	0	0	0	0	0	0	0	0	0	W	23-13
12/31	at Buccaneers	P	0	0	0	0.0	0.0	0	0	0	0	0	0	0	0	0	0	0	0	0	0	0	0	0	0	0	L	24-31
2017 TC	TALS	6-0	0	0	0	0.0	0.0	0	0	0	0	0	0	0	0	0	0	0	0	1	1	0	0	0	0	0	10-3	

^{+ -} Overtime



N MOORE JR.

HEIGHT: 6-5

WEIGHT: 315 COLLEGE: Texas A6M BORN: September 28, 1998

BIRTHPLACE Beaumont, TX HOW ACQUIRED: D4a 21 NFL EXPERIENCE: 2nd year



DAN MOORE JR.'S NFL REGULAR SEASON STATISTICS

DATE	TEAM	GP	GS
2021	Steelers	16	16
2022	Steelers	8	8
NFL TO	TALS	24	24

DAN MOORE JR.'S NFL POSTSEASON STATISTICS

DATE	TEAM	GP	GS
2021	Steelers	1	1
NFL TO	TALS	1	1

2022 GAME-BY-GAME REGULAR-SEASON STATISTICS (STEELERS)

						T.	ACKL	ES			l)	ITERC	EPTI	ONS			0. F	UMB				ST			MISC	1		
DATE	OPPONENT	P/S	TK	S	Α	SK	YDS	TFL	YDS	QBH	NO	YDS	LG	TD	PD	FF	FR	TD	YDS	TK	S	Α	FF	FR	S	Α	W/L	SCORE
09/11	at Bengals	S	0	0	0	0.0	0.0	0	0	0	0	0	0	0	0	0	0	0	0	0	0	0	0	0	0	0	W	23-20+
09/18	Patriots	S	0	0	0	0.0	0.0	0	0	0	0	0	0	0	0	0	0	0	0	0	0	0	0	0	0	0	L	14-17
09/22	at Browns	S	0	0	0	0.0	0.0	0	0	0	0	0	0	0	0	0	0	0	0	0	0	0	0	0	0	0	L	17-29
10/02	Jets	S	0	0	0	0.0	0.0	0	0	0	0	0	0	0	0	0	0	0	0	0	0	0	0	0	0	0	L	20-24
10/09	at Bills	S	0	0	0	0.0	0.0	0	0	0	0	0	0	0	0	0	0	0	0	0	0	0	0	0	0	0	L	3-38
10/16	Buccaneers	S	0	0	0	0.0	0.0	0	0	0	0	0	0	0	0	0	0	0	0	0	0	0	0	0	0	0	W	20-18
10/23	at Dolphins	S	0	0	0	0.0	0.0	0	0	0	0	0	0	0	0	0	0	0	0	0	0	0	0	0	0	0	L	10-16
10/30	at Eagles	S	0	0	0	0.0	0.0	0	0	0	0	0	0	0	0	0	0	0	0	0	0	0	0	0	0	0	L	13-35
2022 TO	TALS	8-8	0	0	0	0.0	0.0	0	0	0	0	0	0	0	0	0	0	0	0	0	0	0	0	0	0	0	2-6	

^{+ -} Overtime

TE	OPPONENT	P/S	W/L	L
9/11	at Bengals	S	W	ı
09/18	Patriots	S	L	ı
09/22	at Browns	S	L	ı
10/02	Jets	S	L	l
10/09	at Bills	S	L	l
10/16	Buccaneers	S	W	
10/23	at Dolphins	S	L	
10/30	at Eagles	S	L	
2022 TO	TALS	8-8	2-6	Ι



2021

2022

NFL TOTALS

Solo Tackles

Steelers

Steelers

วา TRE NORWOOD

DEFENSIVE BACK

HEIGHT: 6-0 WEIGHT: 194 COLLEGE: Oklahoma BORN: April 19, 1999 BIRTHPLACE Fort Smith, AR HOW ACQUIRED: 07a 21 NFL EXPERIENCE: 2nd year

	TRF	NOI	SM(ימחו	NFI	RFGI	II AR '	SEASO	N DI	FFFNS	IVF	STAT	ISTIC	?										
		III O		,,,,	,	ILLUI	Little	OLINO		LILING		VIII.	10110	~										
				T/	CKLES	S			I	NTERO	EPT	IONS			0. F	UMB				ST			MIS	SC
GS	TK	S	Α	TFL	YDS	SK	YDS	QBH	NO	YDS	LG	TD	PD	FF	FR	TD	YDS	TK	S	Α	FF	FR	S	Α
3	35	30	5	2	4	0.0	0.0	0	1	0	0	0	4	0	0	0	0	3	2	1	0	0	0	0
3	18	15	3	2	3	0.0	0.0	0	0	0	0	0	0	0	0	0	0	1	1	0	0	0	0	0
6	53	45	8	4	7	0.0	0.0	0	1	0	0	0	4	0	0	0	0	4	3	1	0	0	0	0

				Ī	RE	NOR	W00	D'S N	IFL P	OSTSI	EASON	DEF	ENSIV	E ST	ATIS	TICS											
							T/	ACKLE	S				NTERC	EPTI	ONS			0. F	UMB				ST			MI	SC
DATE	TEAM	GP	GS	TK	S	Α	TFL	YDS	SK	YDS	QBH	NO	YDS	LG	TD	PD	FF	FR	TD	YDS	TK	S	Α	FF	FR	S	Α
2021	Steelers	1	0	2	0	2	0	0	0.0	0.0	0	0	0	0	0	2	0	0	0	0	0	0	0	0	0	0	0
NFL TO	TALS	1	0	2	0	2	0	0	0.0	0.0	0	0	0	0	0	2	0	0	0	0	0	0	0	0	0	0	0

SINGLE-GAME HIGHS: DEFENSIVE

Total Tackles 7 vs. New York Jets, Oct 02, 2022 7 at Los Angeles Chargers, Nov 21, 2021

17

25

6 at Los Angeles Chargers, Nov 21, 2021 5 vs. Tampa Bay Buccaneers, Oct 16, 2022

...1 more at 5.

Passes Defensed 2 vs. Detroit Lions, Nov 14, 2021

1 vs. Cleveland Browns, Jan 03, 2022

...1 more at 1.

Tackles For Loss 2 vs. New York Jets, Oct 02, 2022

1 at Cincinnati Bengals, Nov 28, 2021

...1 more at 1.

Interceptions 1 vs. Cleveland Browns, Jan 03, 2022 Special Teams Tackles 1 at Baltimore Ravens, Jan 09, 2022

1 vs. Baltimore Ravens, Dec 05, 2021 ...1 more at 1.

SINGLE-GAME HIGHS - POSTSEASON: DEFENSIVE

Total Tackles 2 at Kansas City Chiefs, Jan 16, 2022 Passes Defensed 2 at Kansas City Chiefs, Jan 16, 2022

2022 GAME-BY-GAME REGULAR-SEASON STATISTICS (STEELERS)

						T.A	CKLE	S			- 10	ITERC	EPTI	ONS			0. F	UMB				ST			MIS	C		
DATE	OPPONENT	P/S	TK	S	Α	SK	YDS	TFL	YDS	QBH	NO	YDS	LG	TD	PD	FF	FR	TD	YDS	TK	S	Α	FF	FR	S	Α	W/L	SCORE
09/11	at Bengals	S	1	0	1	0.0	0.0	0	0	0	0	0	0	0	0	0	0	0	0	0	0	0	0	0	0	0	W	23-20+
09/18	Patriots	P	1	1	0	0.0	0.0	0	0	0	0	0	0	0	0	0	0	0	0	0	0	0	0	0	0	0	L	14-17
09/22	at Browns	P	0	0	0	0.0	0.0	0	0	0	0	0	0	0	0	0	0	0	0	0	0	0	0	0	0	0	L	17-29
10/02	Jets	P	7	5	2	0.0	0.0	2	3	0	0	0	0	0	0	0	0	0	0	0	0	0	0	0	0	0	L	20-24
10/09	at Bills	S	2	2	0	0.0	0.0	0	0	0	0	0	0	0	0	0	0	0	0	1	1	0	0	0	0	0	L	3-38
10/16	Buccaneers	S	5	5	0	0.0	0.0	0	0	0	0	0	0	0	0	0	0	0	0	0	0	0	0	0	0	0	W	20-18
10/23	at Dolphins	P	2	2	0	0.0	0.0	0	0	0	0	0	0	0	0	0	0	0	0	0	0	0	0	0	0	0	L	10-16
10/30	at Eagles	Р	0	0	0	0.0	0.0	0	0	0	0	0	0	0	0	0	0	0	0	0	0	0	0	0	0	0	L	13-35
2022 TO	TALS	8-3	18	15	3	0.0	0.0	2	3	0	0	0	0	0	0	0	0	0	0	1	1	0	0	0	0	0	2-6	

^{+ -} Overtime

						I A	CKLE	S			IN	HERC	EPII	ONS			U. H	NMR				51			MIS			
DATE	OPPONENT	P/S	TK	S	Α	SK	YDS	TFL	YDS	QBH	NO	YDS	LG	TD	PD	FF	FR	TD	YDS	TK	S	Α	FF	FR	S	Α	W/L	SCORE
09/12	at Bills	S	5	4	1	0.0	0.0	0	0	0	0	0	0	0	0	0	0	0	0	1	1	0	0	0	0	0	W	23-16
09/19	Raiders	P	1	1	0	0.0	0.0	0	0	0	0	0	0	0	0	0	0	0	0	0	0	0	0	0	0	0	L	17-26
09/26	Bengals	P	3	3	0	0.0	0.0	0	0	0	0	0	0	0	0	0	0	0	0	0	0	0	0	0	0	0	L	10-24
10/03	at Packers	P	0	0	0	0.0	0.0	0	0	0	0	0	0	0	0	0	0	0	0	0	0	0	0	0	0	0	L	17-27
10/10	Broncos	P	2	2	0	0.0	0.0	0	0	0	0	0	0	0	0	0	0	0	0	0	0	0	0	0	0	0	W	27-19
10/17	Seahawks	P	3	3	0	0.0	0.0	1	4	0	0	0	0	0	1	0	0	0	0	0	0	0	0	0	0	0	W	23-20+
10/31	at Browns	P	2	2	0	0.0	0.0	0	0	0	0	0	0	0	0	0	0	0	0	0	0	0	0	0	0	0	W	15-10
11/08	Bears	P	1	1	0	0.0	0.0	0	0	0	0	0	0	0	0	0	0	0	0	0	0	0	0	0	0	0	W	29-27
11/14	Lions	S	1	1	0	0.0	0.0	0	0	0	0	0	0	0	2	0	0	0	0	0	0	0	0	0	0	0	T	16-16
11/21	at Chargers	S	7	6	1	0.0	0.0	0	0	0	0	0	0	0	0	0	0	0	0	0	0	0	0	0	0	0	L	37-41
11/28	at Bengals	P	1	1	0	0.0	0.0	1	0	0	0	0	0	0	0	0	0	0	0	0	0	0	0	0	0	0	L	10-41
12/05	Ravens	Р	3	1	2	0.0	0.0	0	0	0	0	0	0	0	0	0	0	0	0	1	0	1	0	0	0	0	W	20-19
12/09	at Vikings	P	1	1	0	0.0	0.0	0	0	0	0	0	0	0	0	0	0	0	0	0	0	0	0	0	0	0	L	28-36
12/19	Titans	Р	1	1	0	0.0	0.0	0	0	0	0	0	0	0	0	0	0	0	0	0	0	0	0	0	0	0	W	19-13
12/26	at Chiefs	P	1	1	0	0.0	0.0	0	0	0	0	0	0	0	0	0	0	0	0	0	0	0	0	0	0	0	L	10-36
01/03	Browns	Р	3	2	1	0.0	0.0	0	0	0	1	0	0	0	1	0	0	0	0	0	0	0	0	0	0	0	W	26-14
01/09	at Ravens	Р	0	0	0	0.0	0.0	0	0	0	0	0	0	0	0	0	0	0	0	1	1	0	0	0	0	0	W	16-13+
2021 TO	TALS	17-3	35	30	5	0.0	0.0	2	4	0	1	0	0	0	4	0	0	0	0	3	2	1	0	0	0	0	9-7-1	



COMMUNITY

- NFL Waterboys Unites professional athletes and fans in support of a single shared cause: providing clean, accessible drinking water to communities in need.
- ♦ In March 2020, donated 100,00 meals to Greater Cleveland Food Bank
- ♦ 2018 and 2019 hosted Christmas shopping for youth
- Participated in Thanksgiving drives
- ★ Lighthouse Youth Services System of care for 0-24 to guide and trace progress over time (mental health service, youth housing, emergency shelter, community juvenile justice services, residential treatment and foster care and adoption)
- Freestore Foodbank Provides meals to hungry children and families
- Hosts a youth football camp at former school Ragsdale High School
- ♦ Children's Camp in Guam in 2018 and 2020 with Zach Banner

REGULAR SEASON COMPARISON: DEFENSIVE - NEW ORLEANS SAINTS

				1	ACKLES									MISC	
DATE	OPP	W/L	GP/GS	TOT	SOLO	ASST	SACK	YDS.	INT	TFL	PD	QBH	TD	FF	FR
9/16/1	8 CLV @ NO	L	S	3	3	0	2.0	21.0	0	2	0	2	0	0	0
TOTAL	S	0/1	1/1	3	3	0	2.0	21.0	0	2	0	2	0	0	0

			I	ARR	/ OGI	JNJO	BI'S I	NFL R	EGUL	AR SEA	SON I	DEFE	NSIVE	STA	ATISI	ICS											
																MIS	C										
DATE	DATE TEAM GP GS TK S A TFL YDS SK YDS QBH NO YDS LG TD PD FF FR TD YDS TK S A FF FF															FR	S	Α									
2017 Browns 14 1 32 17 15 4 21 1.0 7.0 3 0 0 0 0 0 0 0 0 0 0 0 0 0 0 0 0															0	0	0										
2018	Browns	16	16	52	33	19	10	53	5.5	51.5	15	0	0	0	0	0	1	0	0	0	0	0	0	0	0	0	0
2019	Browns	15	15	50	35	15	10	55	5.5	40.0	13	0	0	0	0	1	0	0	0	0	0	0	0	0	0	0	0
2020	Browns	15	15	46	23	23	5	15	2.5	18.0	6	0	0	0	0	0	1	0	0	0	0	0	0	0	0	0	0
2021	Bengals	16	16	49	29	20	12	55	7.0	51.5	16	0	0	0	0	0	0	0	0	0	0	0	0	0	0	0	0
2022	Steelers	7	7	19	9	10	2	0	0.5	4.0	7	0	0	0	0	0	0	0	0	0	0	0	0	0	0	0	0
NFL TO	TALS	83	70	248	146	102	43	199	22.0	172.0	60	0	0	0	0	1	2	0	0	0	0	0	0	0	0	0	0

				LA	RR۱	/ 00	GUNJ	OBI'S	NFL	POSTS	SEASO	N DE	FENS	IVE S	TATI	STIC	S										
							T	ACKLE	S			I	NTERO	EPTI	ONS			0. F	UMB				ST			MIS	C
DATE	TEAM	GP	GS	TK	S	Α	TFL	YDS	SK	YDS	QBH	NO	YDS	LG	TD	PD	FF	FR	TD	YDS	TK	S	Α	FF	FR	S	Α
2020	Browns	2	2	4	1	3	0	0	0.0	0.0	0	0	0	0	0	0	0	0	0	0	0	0	0	0	0	0	0
2021	Bengals	1	1	0	0	0	0	0	0.0	0.0	0	0	0	0	0	0	0	1	0	11	0	0	0	0	0	0	0
NFL TO	TALS	3	3	4	1	3	0	0	0.0	0.0	0	0	0	0	0	0	0	1	0	11	0	0	0	0	0	0	0

SINGLE-GAME HIGHS: DEFENSIVE

Total Tackles	9 vs. Cincinnati Bengals, Dec 08, 2019	Passes Defensed	1 at Denver Broncos, Nov 03, 2019
	8 vs. New York Jets, Sep 20, 2018	Forced Fumbles	1 at Baltimore Ravens, Sep 13, 2020
Solo Tackles	5 at Baltimore Ravens, Oct 24, 2021		1 at Baltimore Ravens, Dec 30, 2018
	5 at Cincinnati Bengals, Dec 29, 2019	Tackles For Loss	2 vs. San Francisco 49ers, Dec 12, 2021
Sacks	2.0 at New Orleans Saints, Sep 16, 2018		2 at Baltimore Ravens, Oct 24, 2021
	1.5 at Denver Broncos, Dec 19, 2021		7 more at 2.
	1 more at 1.5.		

SINGLE-GAME HIGHS - POSTSEASON: DEFENSIVE

Total Tackles	3 at Pittsburgh Steelers, Jan 10, 2021	Fumble Recoveries 1 vs. Las Vegas Raiders, Jan 15, 2022
	1 at Kansas City Chiefs, Jan 17, 2021	Longest Opponent's Fumble Return 11 vs. Las Vegas Raiders, Jan 15, 2022
Solo Tackles	1 at Kansas City Chiefs, Jan 17, 2021	

2022 GAME-BY-GAME REGULAR-SEASON STATISTICS (STEELERS)

						T/	CKLE	S			- 11	ITERC	EPTI	ONS			0. F	UMB				ST			MIS	0		
DATE	OPPONENT	P/S	TK	S	Α	SK	YDS	TFL	YDS	QBH	NO	YDS	LG	TD	PD	FF	FR	TD	YDS	TK	S	Α	FF	FR	S	Α	W/L	SCORE
09/11	at Bengals	S	4	3	1	0.0	0.0	1	0	1	0	0	0	0	0	0	0	0	0	0	0	0	0	0	0	0	W	23-20+
09/18	Patriots	S	3	0	3	0.0	0.0	0	0	0	0	0	0	0	0	0	0	0	0	0	0	0	0	0	0	0	L	14-17
09/22	at Browns	S	2	0	2	0.5	4.0	0	0	2	0	0	0	0	0	0	0	0	0	0	0	0	0	0	0	0	L	17-29
10/02	Jets	S	3	1	2	0.0	0.0	0	0	2	0	0	0	0	0	0	0	0	0	0	0	0	0	0	0	0	L	20-24
10/09	at Bills	S	0	0	0	0.0	0.0	0	0	0	0	0	0	0	0	0	0	0	0	0	0	0	0	0	0	0	L	3-38
10/16	Buccaneers	S	4	3	1	0.0	0.0	1	0	2	0	0	0	0	0	0	0	0	0	0	0	0	0	0	0	0	W	20-18
10/23	at Dolphins	S	3	2	1	0.0	0.0	0	0	0	0	0	0	0	0	0	0	0	0	0	0	0	0	0	0	0	L	10-16
10/30	at Eagles											ONIN	NACT	IVE I	IST												L	13-35
2022 TO	TALS	7-7	19	9	10	0.5	4.0	2	0	7	0	0	0	0	0	0	0	0	0	0	0	0	0	0	0	0	2-6	
+ - Overtin	ne																											

2021 GAME-BY-GAME REGULAR-SEASON STATISTICS (BENGALS)

						TA	CKLES				II.	ITERC	401	ONE			n E	UMB	_			ST			MIS	20		
					-										_		-									, L		
DATE	OPPONENT	P/S	TK	S	Α	SK	YDS	TFL	YDS	QBH	NO	YDS	LG	ID	PD	FF	FR	TD	YDS	TK	S		FF	FR	S	Α	W/L	SCORE
09/12	Vikings	S	6	4	2	1.0	9.0	2	12	1	0	0	0	0	0	0	0	0	0	0	0	0	0	0	0	0	W	27-24+
09/19	at Bears	S	4	1	3	0.0	0.0	1	5	0	0	0	0	0	0	0	0	0	0	0	0	0	0	0	0	0	L	17-20
09/26	at Steelers	S	3	2	1	0.0	0.0	- 1	0	0	0	0	0	0	0	0	0	0	0	0	0	0	0	0	0	0	W	24-10
09/30	Jaguars	S	3	2	1	0.0	0.0	0	0	0	0	0	0	0	0	0	0	0	0	0	0	0	0	0	0	0	W	24-21
10/10	Packers	S	0	0	0	0.0	0.0	0	0	0	0	0	0	0	0	0	0	0	0	0	0	0	0	0	0	0	L	22-25+
10/17	at Lions	S	3	2	1	0.0	0.0	0	0	0	0	0	0	0	0	0	0	0	0	0	0	0	0	0	0	0	W	34-11
10/24	at Ravens	S	6	5	1	1.5	5.5	2	5	2	0	0	0	0	0	0	0	0	0	0	0	0	0	0	0	0	W	41-17
10/31	at Jets	S	5	3	2	1.0	5.0	1	5	2	0	0	0	0	0	0	0	0	0	0	0	0	0	0	0	0	L	31-34
11/07	Browns	S	2	1	1	0.0	0.0	0	0	0	0	0	0	0	0	0	0	0	0	0	0	0	0	0	0	0	L	16-41
11/21	at Raiders	S	2	0	2	0.0	0.0	0	0	1	0	0	0	0	0	0	0	0	0	0	0	0	0	0	0	0	W	32-13
11/28	Steelers	S	1	1	0	0.0	0.0	0	0	1	0	0	0	0	0	0	0	0	0	0	0	0	0	0	0	0	W	41-10
12/05	Chargers	S	2	1	1	1.0	9.0	1	9	2	0	0	0	0	0	0	0	0	0	0	0	0	0	0	0	0	L	22-41
12/12	49ers	S	4	3	1	1.0	9.0	2	10	1	0	0	0	0	0	0	0	0	0	0	0	0	0	0	0	0	L	23-26+
12/19	at Broncos	S	4	1	3	1.5	14.0	- 1	9	3	0	0	0	0	0	0	0	0	0	0	0	0	0	0	0	0	W	15-10
12/26	Ravens	S	0	0	0	0.0	0.0	0	0	1	0	0	0	0	0	0	0	0	0	0	0	0	0	0	0	0	W	41-21
01/02	Chiefs	S	4	3	1	0.0	0.0	- 1	0	2	0	0	0	0	0	0	0	0	0	0	0	0	0	0	0	0	W	34-31
01/09	at Browns											DID	NOT	PLA	′ '				,								L	16-21
2021 TO	TALS	16-16	49	29	20	7.0	51.5	12	55	16	0	0	0	0	0	0	0	0	0	0	0	0	0	0	0	0	10-7	
+ - Overtin	ne																											

2020 GAME-BY-GAME REGULAR-SEASON STATISTICS (BROWNS)

						TA	CKLE	S			IN	ITERC	EPTI	ONS			0. F	UMB				ST			MIS	C		
DATE	OPPONENT	P/S	TK	S	Α	SK	YDS	TFL	YDS	QBH	NO	YDS	LG	TD	PD	FF	FR	TD	YDS	TK	S	Α	FF	FR	S	Α	W/L	SCORE
09/13	at Ravens	S	3	3	0	0.0	0.0	1	2	0	0	0	0	0	0	1	0	0	0	0	0	0	0	0	0	0	L	6-38
09/17	Bengals	S	1	0	1	0.0	0.0	0	0	0	0	0	0	0	0	0	0	0	0	0	0	0	0	0	0	0	W	35-30
09/27	Football Team	S	4	2	2	0.0	0.0	1	0	0	0	0	0	0	0	0	0	0	0	0	0	0	0	0	0	0	W	34-20
10/04	at Cowboys	S	2	0	2	0.0	0.0	0	0	0	0	0	0	0	0	0	0	0	0	0	0	0	0	0	0	0	W	49-38
10/11	Colts											IN	ACT	IVE													W	32-23
10/18	at Steelers	S	5	4	1	0.0	0.0	1	3	0	0	0	0	0	0	0	0	0	0	0	0	0	0	0	0	0	L	7-38
10/25	at Bengals	S	4	2	2	0.0	0.0	0	0	0	0	0	0	0	0	0	0	0	0	0	0	0	0	0	0	0	W	37-34
11/01	Raiders	S	4	2	2	0.0	0.0	0	0	0	0	0	0	0	0	0	0	0	0	0	0	0	0	0	0	0	L	6-16
11/15	Texans	S	2	1	1	0.5	2.5	0	0	1	0	0	0	0	0	0	0	0	0	0	0	0	0	0	0	0	W	10-7
11/22	Eagles	S	3	0	3	0.5	5.0	0	0	1	0	0	0	0	0	0	0	0	0	0	0	0	0	0	0	0	W	22-17
11/29	at Jaguars	S	3	2	1	0.0	0.0	0	0	0	0	0	0	0	0	0	0	0	0	0	0	0	0	0	0	0	W	27-25
12/06	at Titans	S	2	1	1	1.0	7.0	1	7	1	0	0	0	0	0	0	0	0	0	0	0	0	0	0	0	0	W	41-35
12/14	Ravens	S	4	2	2	0.0	0.0	0	0	0	0	0	0	0	0	0	0	0	0	0	0	0	0	0	0	0	L	42-47
12/20	at Giants	S	3	1	2	0.5	3.5	1	3	2	0	0	0	0	0	0	0	0	0	0	0	0	0	0	0	0	W	20-6
12/27	at Jets	S	4	2	2	0.0	0.0	0	0	0	0	0	0	0	0	0	0	0	0	0	0	0	0	0	0	0	L	16-23
01/03	Steelers	S	2	1	1	0.0	0.0	0	0	1	0	0	0	0	0	0	0	0	0	0	0	0	0	0	0	0	W	24-22
2020 TO	TALS	15-15	46	23	23	2.5	18.0	5	15	6	0	0	0	0	0	1	0	0	0	0	0	0	0	0	0	0	11-5	

2019 GAME-BY-GAME REGULAR-SEASON STATISTICS (BROWNS)

						TA	CKLES				- 15	ITERC	EPTI	ONS			O. Fl	UMB				ST			MIS	C		
DATE	OPPONENT	P/S	TK	S	Α	SK	YDS	TFL	YDS	QBH	NO	YDS	LG	TD	PD	FF	FR	TD	YDS	TK	S	Α	FF	FR	S	Α	W/L	SCORE
09/08	Titans	S	4	3	1	1.0	10.0	1	10	1	0	0	0	0	0	0	0	0	0	0	0	0	0	0	0	0	L	13-43
09/16	at Jets	S	4	2	2	0.0	0.0	0	0	1	0	0	0	0	0	0	0	0	0	0	0	0	0	0	0	0	W	23-3
09/22	Rams	S	3	2	1	1.0	9.0	1	9	1	0	0	0	0	0	0	0	0	0	0	0	0	0	0	0	0	L	13-20
09/29	at Ravens	S	4	4	0	1.0	0.0	1	2	1	0	0	0	0	0	0	0	0	0	0	0	0	0	0	0	0	W	40-25
10/07	at 49ers	S	3	3	0	0.0	0.0	2	8	1	0	0	0	0	0	0	0	0	0	0	0	0	0	0	0	0	L	3-31
10/13	Seahawks	S	1	1	0	0.0	0.0	0	0	1	0	0	0	0	0	0	0	0	0	0	0	0	0	0	0	0	L	28-32
10/27	at Patriots	S	3	3	0	0.0	0.0	0	0	0	0	0	0	0	0	0	0	0	0	0	0	0	0	0	0	0	L	13-27
11/03	at Broncos	S	3	3	0	1.0	7.0	1	7	1	0	0	0	0	1	0	0	0	0	0	0	0	0	0	0	0	L	19-24
11/10	Bills	S	2	1	1	0.0	0.0	0	0	1	0	0	0	0	0	0	0	0	0	0	0	0	0	0	0	0	W	19-16
11/14	Steelers	S	1	1	0	1.0	10.0	1	10	2	0	0	0	0	0	0	0	0	0	0	0	0	0	0	0	0	W	21-7
11/24	Dolphins											DID	NOT	PLA'	Υ												W	41-24
12/01	at Steelers	S	3	1	2	0.0	0.0	0	0	0	0	0	0	0	0	0	0	0	0	0	0	0	0	0	0	0	L	13-20
12/08	Bengals	S	9	4	5	0.5	4.0	0	0	3	0	0	0	0	0	0	0	0	0	0	0	0	0	0	0	0	W	27-19
12/15	at Cardinals	S	4	2	2	0.0	0.0	1	3	0	0	0	0	0	0	0	0	0	0	0	0	0	0	0	0	0	L	24-38
12/22	Ravens	S	0	0	0	0.0	0.0	0	0	0	0	0	0	0	0	0	0	0	0	0	0	0	0	0	0	0	L	15-31
12/29	at Bengals	S	6	5	1	0.0	0.0	2	6	0	0	0	0	0	0	0	0	0	0	0	0	0	0	0	0	0	L	23-33
2019 TO	TALS	15-15	50	35	15	5.5	40.0	10	55	13	0	0	0	0	1	0	0	0	0	0	0	0	0	0	0	0	6-10	

2018 GAME-BY-GAME REGULAR-SEASON STATISTICS (BROWNS)

						T/	CKLES	5			- IN	ITERC	EPTI	ONS			0. Fl	JMB				ST			MIS	C		
DATE	OPPONENT	P/S	TK	S	Α	SK	YDS	TFL	YDS	QBH	NO	YDS	LG	TD	PD	FF	FR	TD	YDS	TK	S	Α	FF	FR	S	Α	W/L	SCORE
09/09	Steelers	S	7	3	4	1.0	10.0	1	10	1	0	0	0	0	0	0	0	0	0	0	0	0	0	0	0	0	T	21-21
09/16	at Saints	S	3	3	0	2.0	21.0	2	21	2	0	0	0	0	0	0	0	0	0	0	0	0	0	0	0	0	L	18-21
09/20	Jets	S	8	4	4	0.0	0.0	2	5	0	0	0	0	0	0	0	0	0	0	0	0	0	0	0	0	0	W	21-17
09/30	at Raiders	S	3	3	0	0.0	0.0	1	0	2	0	0	0	0	0	0	0	0	0	0	0	0	0	0	0	0	L	42-45+
10/07	Ravens	S	0	0	0	0.0	0.0	0	0	3	0	0	0	0	0	0	0	0	0	0	0	0	0	0	0	0	W	12-9+
10/14	Chargers	S	4	3	1	0.5	6.0	0	0	1	0	0	0	0	0	0	0	0	0	0	0	0	0	0	0	0	L	14-38
10/21	at Buccaneers	S	2	1	1	0.5	3.5	0	0	1	0	0	0	0	0	0	0	0	0	0	0	0	0	0	0	0	L	23-26+
10/28	at Steelers	S	2	2	0	0.0	0.0	0	0	0	0	0	0	0	0	0	0	0	0	0	0	0	0	0	0	0	L	18-33
11/04	Chiefs	S	2	2	0	0.0	0.0	1	1	1	0	0	0	0	0	0	0	0	0	0	0	0	0	0	0	0	L	21-37
11/11	Falcons	S	4	2	2	0.5	3.0	0	0	2	0	0	0	0	0	0	0	0	0	0	0	0	0	0	0	0	W	28-16
11/25	at Bengals	S	3	2	1	0.0	0.0	1	4	0	0	0	0	0	0	0	0	0	0	0	0	0	0	0	0	0	W	35-20
12/02	at Texans	S	0	0	0	0.0	0.0	0	0	0	0	0	0	0	0	0	0	0	0	0	0	0	0	0	0	0	L	13-29
12/09	Panthers	S	4	0	4	0.0	0.0	0	0	0	0	0	0	0	0	0	0	0	0	0	0	0	0	0	0	0	W	26-20
12/15	at Broncos	S	3	3	0	0.0	0.0	0	0	1	0	0	0	0	0	0	0	0	0	0	0	0	0	0	0	0	W	17-16
12/23	Bengals	S	4	4	0	1.0	8.0	2	12	1	0	0	0	0	0	0	0	0	0	0	0	0	0	0	0	0	W	26-18
12/30	at Ravens	S	3	1	2	0.0	0.0	0	0	0	0	0	0	0	0	1	0	0	0	0	0	0	0	0	0	0	L	24-26
2018 TO	TALS	16-16	52	33	19	5.5	51.5	10	53	15	0	0	0	0	0	1	0	0	0	0	0	0	0	0	0	0	7-8-1	

+ - Overtime

2017 GAME-BY-GAME REGULAR-SEASON STATISTICS (BROWNS)

																			-									
						TA	CKLE	S			IN	TERC	EPTI	ONS			0. F	UMB				ST			MIS	C		
DATE	OPPONENT	P/S	TK	S	Α	SK	YDS	TFL	YDS	QBH	NO	YDS	LG	TD	PD	FF	FR	TD	YDS	TK	S	Α	FF	FR	S	Α	W/L	SCORE
09/10	Steelers	Р	4	2	2	0.0	0.0	0	0	0	0	0	0	0	0	0	0	0	0	0	0	0	0	0	0	0	L	18-21
09/17	at Ravens	P	0	0	0	0.0	0.0	0	0	1	0	0	0	0	0	0	0	0	0	0	0	0	0	0	0	0	L	10-24
09/24	at Colts	P	2	0	2	0.0	0.0	0	0	0	0	0	0	0	0	0	0	0	0	0	0	0	0	0	0	0	L	28-31
10/01	Bengals	P	3	1	2	0.0	0.0	1	5	0	0	0	0	0	0	0	0	0	0	0	0	0	0	0	0	0	L	7-31
10/08	Jets	P	1	1	0	0.0	0.0	0	0	1	0	0	0	0	0	0	0	0	0	0	0	0	0	0	0	0	L	14-17
10/15	at Texans	P	1	1	0	0.0	0.0	0	0	0	0	0	0	0	0	0	0	0	0	0	0	0	0	0	0	0	L	17-33
10/22	Titans	P	1	0	1	0.0	0.0	0	0	0	0	0	0	0	0	0	0	0	0	0	0	0	0	0	0	0	L	9-12+
10/29	Vikings											11	IAC1	IVE												- 1	L	16-33
11/12	at Lions											ON IN	ACT	IVE L	IST											- 1	L	24-38
11/19	Jaguars	Р	5	2	3	0.0	0.0	0	0	0	0	0	0	0	0	0	0	0	0	0	0	0	0	0	0	0	L	7-19
11/26	at Bengals	Р	0	0	0	0.0	0.0	0	0	0	0	0	0	0	0	0	0	0	0	0	0	0	0	0	0	0	L	16-30
12/03	at Chargers	P	3	2	1	0.0	0.0	1	4	0	0	0	0	0	0	0	0	0	0	0	0	0	0	0	0	0	L	10-19
12/10	Packers	S	2	1	1	0.0	0.0	0	0	0	0	0	0	0	0	0	0	0	0	0	0	0	0	0	0	0	L	21-27+
12/17	Ravens	Р	4	3	1	0.0	0.0	0	0	0	0	0	0	0	0	0	0	0	0	0	0	0	0	0	0	0	L	10-27
12/24	at Bears	Р	4	3	1	1.0	7.0	2	12	1	0	0	0	0	0	0	0	0	0	0	0	0	0	0	0	0	L	3-20
12/31	at Steelers	Р	2	1	1	0.0	0.0	0	0	0	0	0	0	0	0	0	0	0	0	0	0	0	0	0	0	0	L	24-28
2017 TO	TALS	14-1	32	17	15	1.0	7.0	4	21	3	0	0	0	0	0	0	0	0	0	0	0	0	0	0	0	0	0-16	

^{+ -} Overtime





HEIGHT: 6-6 WEIGHT: 320

COLLEGE: Western Michigan

BORN: August 8, 1997

BIRTHPLACE Southfield, MI HOW ACQUIRED: 036'18 NFL EXPERIENCE: 5th year



CHUKWUMA OKORAFOR'S NFL REGULAR SEASON STATISTICS TEAM 2018 Steelers 13 3 2019 Steelers 2020 Steelers 16 15 2021 Steelers 16 2022 Steelers 8 8 **NFL TOTALS** 43

				CHUKWUMA OKORAFOR'S NFL POSTSEASON STATISTICS
DATE	TEAM	GP	GS	
2020 2021	Steelers	1	1	
2021	Steelers	1	1	
NFL TO	TALS	2	2	

(OPPONENT	P/S	W/L	SC
1 a	at Bengals	S	W	23
18 I	Patriots	S	L	1.
22 a	at Browns	S	L	1
/02 、	Jets	S	L	2
/09 a	at Bills	S	L	3
/16 E	Buccaneers	S	W	2
)/23 a	at Dolphins	S	L	1
)/30 a	at Eagles	S	L	1
22 TOTA	ALS	8-8	2-6	

^{+ -} Overtime



INER OLSZEWSKI

HEIGHT: 6-0 WEIGHT: 190 COLLEGE: Bemidji State **BORN:** November 26, 1996 BIRTHPLACE Alvin, TX HOW ACQUIRED: UFA 22 NFL EXPERIENCE: 4th year



		6	GUNNER O	LSZEWSKI	'S NFL REG	ULAR SEASO	ON RUSHIN	G/RECEIV	ING STATIS	TICS			
					REC	CEIVING				RU:	SHING		
DATE	TEAM	GP	GS	NO.	YDS.	AVG.	LG	TD	NO.	YDS.	AVG.	LG	TD
2019	Patriots	8	0	2	34	17.0	29	0	0	0	0.0	0	0
2020	Patriots	13	2	5	62	12.4	38t	1	5	23	4.6	12	0
2021	Patriots	16	0	2	31	15.5	22	0	1	9	9.0	9	0
2022	Steelers	7	0	0	0	0.0	0	0	2	18	9.0	18	0
NFL TO	TALS	44	2	9	127	14.1	38T	1	8	50	6.3	18	0

			GUNNEI	R OLSZEWS	KI'S NFL PO	OSTSEASON	RUSHING,	RECEIVIN	G STATISTI	CS			
					REC	EIVING				RU:	SHING		
DATE	TEAM	GP	GS	NO.	YDS.	AVG.	LG	TD	NO.	YDS.	AVG.	LG	TD
2019	Patriots	0	0	0	0	0.0	0	0	0	0	0.0	0	0
2021	Patriots	1	0	0	0	0.0	0	0	0	0	0.0	0	0
NFL TO	TALS	1	0	0	0	0.0	0	0	0	0	0.0	0	0

			GUNNER (ILSZEWSKI'S	NFL REGI	ILAR SEAS	ON RETURN	STATISTIC	:S			
			KICKOFF	RETURNS					PUNT RETU	RNS		
DATE	TEAM	RET.	YDS.	AVG.	LG	TD	NO.	FC	YDS.	AVG.	LG	TD
2019	Patriots	0	0	0.0	0	0	20	16	179	9.0	22	0
2020	Patriots	18	418	23.2	33	0	20	11	346	17.3	70t	1
2021	Patriots	18	416	23.1	37	0	26	10	309	11.9	27	0
2022	Steelers	3	46	15.3	27	0	8	5	55	6.9	20	0
NFL TO	TALS	39	880	22.6	37	0	74	42	889	12.0	70T	1

			GUNNER	ROLSZEWSKI	I'S NFL PO	STSEASON	RETURN ST	ATISTICS				
			KICKOFF	RETURNS					PUNT RETUR	RNS		
DATE	TEAM	RET.	YDS.	AVG.	LG	TD	NO.	FC	YDS.	AVG.	LG	TD
2019	Patriots	0	0	0.0	0	0	0	0	0	0.0	0	0
2021	Patriots	5	103	20.6	26	0	0	0	0	0.0	0	0
NFL TO	TALS	5	103	20.6	26	0	0	0	0	0.0	0	0

SINGLE-GAME HIGHS. BIISHING/DECEIVING

	SINGLE-GAME HIGHS:	KUSHING/ KECEIVING	
Rush Attempts	3 at New York Jets, Nov 09, 2020	Longest Kickoff Return	37 vs. Tennessee Titans, Nov 28, 2021
	1 vs. Buffalo Bills, Dec 26, 2021		33 vs. San Francisco 49ers, Oct 25, 2020
	2 more at 1.	Fair Catches	5 at Washington Redskins, Oct 06, 2019
Rushing Yards	16 at New York Jets, Nov 09, 2020		4 vs. Jacksonville Jaguars, Jan 02, 2022
	9 vs. Buffalo Bills, Dec 26, 2021	Punt Return Yards	145 at Los Angeles Chargers, Dec 06, 2020
Longest Runs	18 vs. New England Patriots, Sep 18, 2022		80 at Los Angeles Chargers, Oct 31, 2021
	12 at New York Jets, Nov 09, 2020	Longest Punt Return	70t at Los Angeles Chargers, Dec 06, 2020
Receptions	2 vs. New York Jets, Jan 03, 2021		61 at Los Angeles Chargers, Dec 06, 2020
	2 vs. New York Giants, Oct 10, 2019	Punt Returns	8 vs. New York Jets, Sep 22, 2019
Receiving Yards	38 at Los Angeles Chargers, Dec 06, 2020		5 at Los Angeles Rams, Dec 10, 2020
	34 vs. New York Giants, Oct 10, 2019	Punt Return TDs	1 at Los Angeles Chargers, Dec 06, 2020
Longest Receptions	38t at Los Angeles Chargers, Dec 06, 2020	Punt Return Average	48.3 at Los Angeles Chargers, Dec 06, 2020
	29 vs. New York Giants, Oct 10, 2019		20.0 at Los Angeles Chargers, Oct 31, 2021
Receiving TDs	1 at Los Angeles Chargers, Dec 06, 2020	Kickoff Return Average	28.0 vs. Tennessee Titans, Nov 28, 2021
All-Purpose Yards	183 at Los Angeles Chargers, Dec 06, 2020		25.8 vs. San Francisco 49ers, Oct 25, 2020
	155 vs. San Francisco 49ers, Oct 25, 2020	Special Teams Tackles	3 vs. Jacksonville Jaguars, Jan 02, 2022
Kickoff Returns	6 vs. San Francisco 49ers, Oct 25, 2020		2 at Atlanta Falcons, Nov 18, 2021
	4 at New York Jets, Nov 09, 2020	Most TDs	2 at Los Angeles Chargers, Dec 06, 2020
Kickoff Return Yards	155 vs. San Francisco 49ers, Oct 25, 2020		
	100 at New York Jets, Nov 09, 2020		

SINGLE-GAME HIGHS - POSTSEASON: RUSHING/RECEIVING

All-Purpose Yards 103 at B Kickoff Returns 5 at Buff Kickoff Return Yards 103 at B

103 at Buffalo Bills, Jan 15, 2022 5 at Buffalo Bills, Jan 15, 2022 103 at Buffalo Bills, Jan 15, 2022 Longest Kickoff Return

Special Teams Tackles

26 at Buffalo Bills, Jan 15, 2022 25 at Buffalo Bills, Jan 15, 2022 21 at Buffalo Bills, Jan 15, 2022

1 at Buffalo Bills, Jan 15, 2022

16 at Buffalo Bills, Jan 15, 2022 15 at Buffalo Bills, Jan 15, 2022 Kickoff Return Average 20.6 at Buffalo Bills, Jan 15, 2022

2022 GAME-BY-GAME REGULAR-SEASON STATISTICS (STEELERS)

				REC	EIVING				RU:	SHING				
DATE	OPPONENT	P/S	NO.	YDS.	AVG.	LG	TD	NO.	YDS.	AVG.	LG	TD	W/L	SCORE
09/11	at Bengals	Р	0	0	0.0	0	0	0	0	0.0	0	0	W	23-20+
09/18	Patriots	P	0	0	0.0	0	0	1	18	18.0	18	0	L	14-17
09/22	at Browns	Р	0	0	0.0	0	0	0	0	0.0	0	0	L	17-29
10/02	Jets	Р	0	0	0.0	0	0	1	0	0.0	0	0	L	20-24
10/09	at Bills					0	N INACTIV	E LIST					L	3-38
10/16	Buccaneers	Р	0	0	0.0	0	0	0	0	0.0	0	0	W	20-18
10/23	at Dolphins	Р	0	0	0.0	0	0	0	0	0.0	0	0	L	10-16
10/30	at Eagles	Р	0	0	0.0	0	0	0	0	0.0	0	0	L	13-35
2022 TO	TALS	7-0	0	0	0.0	0	0	2	18	9.0	18	0	2-6	
+ - Overtin	ne													

2021 GAME-BY-GAME REGULAR-SEASON STATISTICS (PATRIOTS)

				REC	EIVING				RUS	HING				
DATE	OPPONENT	P/S	NO.	YDS.	AVG.	LG	TD	NO.	YDS.	AVG.	LG	TD	W/L	SCORE
09/12	Dolphins	Р	0	0	0.0	0	0	0	0	0.0	0	0	L	16-17
09/19	at Jets	Р	0	0	0.0	0	0	0	0	0.0	0	0	W	25-6
09/26	Saints	P	0	0	0.0	0	0	0	0	0.0	0	0	L	13-28
10/03	Buccaneers	P	0	0	0.0	0	0	0	0	0.0	0	0	L	17-19
10/10	at Texans	Р	0	0	0.0	0	0	0	0	0.0	0	0	W	25-22
10/17	Cowboys	P	0	0	0.0	0	0	0	0	0.0	0	0	L	29-35+
10/24	Jets	Р	1	22	22.0	22	0	0	0	0.0	0	0	W	54-13
10/31	at Chargers	Р	0	0	0.0	0	0	0	0	0.0	0	0	W	27-24
11/07	at Panthers	P	0	0	0.0	0	0	0	0	0.0	0	0	W	24-6
11/14	Browns					10	NINACTIV	'E LIST					W	45-7
11/18	at Falcons	Р	0	0	0.0	0	0	0	0	0.0	0	0	W	25-0
11/28	Titans	P	0	0	0.0	0	0	0	0	0.0	0	0	W	36-13
12/06	at Bills	Р	0	0	0.0	0	0	0	0	0.0	0	0	W	14-10
12/18	at Colts	Р	0	0	0.0	0	0	0	0	0.0	0	0	L	17-27
12/26	Bills	Р	0	0	0.0	0	0	1	9	9.0	9	0	L	21-33
01/02	Jaguars	Р	1	9	9.0	9	0	0	0	0.0	0	0	W	50-10
01/09	at Dolphins	Р	0	0	0.0	0	0	0	0	0.0	0	0	L	24-33
2021 TO	TALS	16-0	2	31	15.5	22	0	1	9	9.0	9	0	10-7	

+ - Overtime

2020 GAME-BY-GAME REGULAR-SEASON STATISTICS (PATRIOTS)

				REC	EIVING				RUS	SHING				
DATE	OPPONENT	P/S	NO.	YDS.	AVG.	LG	TD	NO.	YDS.	AVG.	LG	TD	W/L	SCORE
09/13	Dolphins					INJ	JURED R	ESERVE					W	21-11
09/20	at Seahawks					INJ	JURED R	ESERVE					L	30-35
09/27	Raiders					INJ	JURED R	ESERVE					W	36-20
10/05	at Chiefs					INJ	JURED R	ESERVE					L	10-26
10/18	Broncos					INJ	JURED R	ESERVE					L	12-18
10/25	49ers					INJ	JURED R	ESERVE					L	6-33
11/01	at Bills					INJ	JURED R	ESERVE					L	21-24
11/09	at Jets					INJ	JURED R	ESERVE					W	30-27
11/15	Ravens					INJ	JURED R	ESERVE					W	23-17
11/22	at Texans	P	0	0	0.0	0	0	0	0	0.0	0	0	L	20-27
11/29	Cardinals	P	0	0	0.0	0	0	1	1	1.0	1	0	W	20-17
12/06	at Chargers	P	1	38	38.0	38t	1	0	0	0.0	0	0	W	45-0
12/10	at Rams	P	0	0	0.0	0	0	0	0	0.0	0	0	L	3-24
12/20	at Dolphins	P	0	0	0.0	0	0	0	0	0.0	0	0	L	12-22
12/28	Bills	P	0	0	0.0	0	0	0	0	0.0	0	0	L	9-38
01/03	Jets	Р	2	14	7.0	12	0	0	0	0.0	0	0	W	28-14
2020 TO	TALS	7-0	3	52	17.3	38T	1	1	1	1.0	1	0	7-9	

2019 GAME-BY-GAME REGULAR-SEASON STATISTICS (PATRIOTS)

				REC	EIVING				RUS	SHING				
DATE	OPPONENT	P/S	NO.	YDS.	AVG.	LG	TD	NO.	YDS.	AVG.	LG	TD	W/L	SCORE
09/08	Steelers	P	0	0	0.0	0	0	0	0	0.0	0	0	W	33-3
09/15	at Dolphins	P	0	0	0.0	0	0	0	0	0.0	0	0	W	43-0
09/22	Jets	P	0	0	0.0	0	0	0	0	0.0	0	0	W	30-14
09/29	at Bills	P	0	0	0.0	0	0	0	0	0.0	0	0	W	16-10
10/06	at Redskins	P	0	0	0.0	0	0	0	0	0.0	0	0	W	33-7
10/10	Giants	P	2	34	17.0	29	0	0	0	0.0	0	0	W	35-14
10/21	at Jets	P	0	0	0.0	0	0	0	0	0.0	0	0	W	33-0
10/27	Browns	P	0	0	0.0	0	0	0	0	0.0	0	0	W	27-13
11/03	at Ravens						INACTIV	Έ					L	20-37
11/17	at Eagles						INACTIV	Έ					W	17-10
11/24	Cowboys					IN	JURED RES	SERVE					W	13-9
12/01	at Texans					IN	JURED RES	SERVE					L	22-28
12/08	Chiefs					IN	JURED RES	SERVE					L	16-23
12/15	at Bengals					IN	JURED RES	SERVE					W	34-13
12/21	Bills					IN	JURED RES	SERVE					W	24-17
12/29	Dolphins					IN	JURED RES	SERVE					L	24-27
2019 TO	TALS	8-0	2	34	17.0	29	0	0	0	0.0	0	0	12-4	

2021 GAME-BY-GAME REGULAR-SEASON STATISTICS (PATRIOTS)

				KICKOF	F RETURNS					PUNT RET	JRNS				
DATE	OPPONENT	P/S	RET	YDS	AVG	LG	TD	NO	FC	YDS	AVG	LG	TD	W/L	SCORE
09/12	Dolphins	Р	1	17	17.0	17	0	3	0	20	6.7	14	0	L	16-17
09/19	at Jets	Р	0	0	0.0	0	0	0	1	0	0.0	0	0	W	25-6
09/26	Saints	Р	0	0	0.0	0	0	3	1	30	10.0	18	0	L	13-28
10/03	Buccaneers	Р	0	0	0.0	0	0	2	0	17	8.5	11	0	L	17-19
10/10	at Texans	Р	3	65	21.7	26	0	1	1	13	13.0	13	0	W	25-22
10/17	Cowboys	Р	2	47	23.5	24	0	1	0	23	23.0	23	0	L	29-35+
10/24	Jets	Р	2	57	28.5	31	0	2	0	30	15.0	17	0	W	54-13
10/31	at Chargers	P	1	26	26.0	26	0	4	0	80	20.0	27	0	W	27-24
11/07	at Panthers	P	1	30	30.0	30	0	2	0	35	17.5	18	0	W	24-6
11/14	Browns						ON INA	CTIVE LIST						W	45-7
11/18	at Falcons	P	0	0	0.0	0	0	3	1	17	5.7	17	0	W	25-0
11/28	Titans	P	3	84	28.0	37	0	2	0	23	11.5	15	0	W	36-13
12/06	at Bills	P	0	0	0.0	0	0	0	1	0	0.0	0	0	W	14-10
12/18	at Colts	P	1	20	20.0	20	0	1	1	1	1.0	1	0	L	17-27
12/26	Bills	P	2	19	9.5	17	0	0	0	0	0.0	0	0	L	21-33
01/02	Jaguars	P	1	27	27.0	27	0	0	4	0	0.0	0	0	W	50-10
01/09	at Dolphins	P	1	24	24.0	24	0	2	0	20	10.0	11	0	L	24-33
2021 TO	TALS	16-0	18	416	23.1	37	0	26	10	309	11.9	27	0	10-7	

2020 GAME-BY-GAME REGULAR-SEASON STATISTICS (PATRIOTS)

				KICKOFI	F RETURNS					PUNT RET	URNS				
DATE	OPPONENT	P/S	RET	YDS	AVG	LG	TD	NO	FC	YDS	AVG	LG	TD	W/L	SCORE
09/13	Dolphins						INJUR	D RESERVE						W	21-11
09/20	at Seahawks						INJUR	ED RESERVE						L	30-35
09/27	Raiders						INJUR	ED RESERVE						W	36-20
10/05	at Chiefs						INJUR	ED RESERVE						L	10-26
10/18	Broncos						INJUR	ED RESERVE						L	12-18
10/25	49ers						INJUR	ED RESERVE						L	6-33
11/01	at Bills						INJUR	ED RESERVE						L	21-24
11/09	at Jets						INJUR	ED RESERVE						W	30-27
11/15	Ravens						INJUR	ED RESERVE						W	23-17
11/22	at Texans	P	1	12	12.0	12	0	2	2	3	1.5	3	0	L	20-27
11/29	Cardinals	P	0	0	0.0	0	0	2	1	67	33.5	58	0	W	20-17
12/06	at Chargers	P	0	0	0.0	0	0	3	1	145	48.3	70t	1	W	45-0
12/10	at Rams	P	0	0	0.0	0	0	5	1	47	9.4	21	0	L	3-24
12/20	at Dolphins	P	0	0	0.0	0	0	2	0	16	8.0	13	0	L	12-22
12/28	Bills	P	0	0	0.0	0	0	1	0	5	5.0	5	0	L	9-38
01/03	Jets	P	1	21	21.0	21	0	3	0	36	12.0	17	0	W	28-14
2020 TO	TALS	7-0	2	33	16.5	21	0	18	5	319	17.7	70T	1	7-9	

2019 GAME-BY-GAME REGULAR-SEASON STATISTICS (PATRIOTS)

				KICKOFF	RETURNS					PUNT RETI	JRNS				
DATE	OPPONENT	P/S	RET	YDS	AVG	LG	TD	NO	FC	YDS	AVG	LG	TD	W/L	SCORE
09/08	Steelers	P	0	0	0.0	0	0	2	3	35	17.5	20	0	W	33-3
09/15	at Dolphins	P	0	0	0.0	0	0	3	3	9	3.0	6	0	W	43-0
09/22	Jets	P	0	0	0.0	0	0	8	1	44	5.5	13	0	W	30-14
09/29	at Bills	P	0	0	0.0	0	0	0	1	0	0.0	0	0	W	16-10
10/06	at Redskins	P	0	0	0.0	0	0	3	5	49	16.3	19	0	W	33-7
10/10	Giants	P	0	0	0.0	0	0	1	1	10	10.0	10	0	W	35-14
10/21	at Jets	P	0	0	0.0	0	0	2	1	24	12.0	22	0	W	33-0
10/27	Browns	P	0	0	0.0	0	0	1	1	8	8.0	8	0	W	27-13
11/03	at Ravens			INACTIVE										L	20-37
11/17	at Eagles						IN	ACTIVE						W	17-10
11/24	Cowboys						INJURE	D RESERVE						W	13-9
12/01	at Texans						INJURE	D RESERVE						L	22-28
12/08	Chiefs						INJURE	D RESERVE						L	16-23
12/15	at Bengals		INJURED RESERVE									W	34-13		
12/21	Bills		INJURED RESERVE									W	24-17		
12/29	Dolphins						INJURE	D RESERVE						L	24-27
2019 TO	TALS	8-0	0	0	0.0	0	0	20	16	179	9.0	22	0	12-4	

0



2022 Steelers NFL TOTALS

7/1 GEORGE PICKENS

HEIGHT: 6-3 WEIGHT: 200 COLLEGE: Georgia BORN: March 4, 2001

338

BIRTHPLACE Hoover, AL HOW ACQUIRED: 02 22 NFL EXPERIENCE: R

			•								
	GEORGE	PICKENS'	NFL REGUL	AR SEASON	RUSHING	/RECEIVII	NG STATISTI	CS			
_			REC	EIVING				RUS	SHING		_
GP	GS	NO.	YDS.	AVG.	LG	TD	NO.	YDS.	AVG.	LG	TD
0	4	26	220	12.0	26	1	1	1	1.0	1	0

	GEORGE PICKENS' NFL REGULAR SEASON RETURN STATISTICS													
	KICKOFF RETURNS PUNT RETURNS													
DATE	TEAM	RET.	YDS.	AVG.	LG	TD	NO.	FC	YDS.	AVG.	LG	TD		
2022	Steelers	0	0	0.0	0	0	0	0	0	0.0	0	0		
NFL TO	TALS	0	0	0.0	0	0	0	0	0	0.0	0	0		

13.0

SINGLE-GAME HIGHS: RUSHING/RECEIVING

Longest Runs Receptions 1 vs. Tampa Bay Buccaneers, Oct 16, 2022 6 at Miami Dolphins, Oct 23, 2022

6 at Buffalo Bills, Oct 09, 2022

...1 more at 6.

Receiving Yards 102 vs. New York Jets, Oct 02, 2022

83 at Buffalo Bills, Oct 09, 2022 Receiving Average 17.0 vs. New York Jets, Oct 02, 2022

17.0 vs. New York Jets, Oct 02, 202 13.8 at Buffalo Bills, Oct 09, 2022 Longest Receptions

Receiving TDs All-Purpose Yards

1 at Miami Dolphins, Oct 23, 2022 s 102 vs. New York Jets, Oct 02, 2022 83 at Buffalo Bills, Oct 09, 2022

36 at Cleveland Browns, Sep 22, 2022

30 at Miami Dolphins, Oct 23, 2022

1.0

Most TDs 1 at Miami Dolphins, Oct 23, 2022

100-YARD RECEIVING GAMES (1): REGULAR SEASON

DATE	TEAM	NO.	YDS.	AVG.	LG	TD
10/02/22	JETS	6	102	17.0	27	0

				REC	EIVING			RU:	SHING					
DATE	OPPONENT	P/S	NO.	YDS.	AVG.	LG	TD	NO.	YDS.	AVG.	LG	TD	W/L	SCORE
09/11	at Bengals	S	1	3	3.0	3	0	0	0	0.0	0	0	W	23-20+
09/18	Patriots	Р	1	23	23.0	23	0	0	0	0.0	0	0	L	14-17
09/22	at Browns	P	3	39	13.0	36	0	0	0	0.0	0	0	L	17-29
10/02	Jets	S	6	102	17.0	27	0	0	0	0.0	0	0	L	20-24
10/09	at Bills	Р	6	83	13.8	29	0	0	0	0.0	0	0	L	3-38
10/16	Buccaneers	S	3	27	9.0	14	0	1	1	1.0	1	0	W	20-18
10/23	at Dolphins	Р	6	61	10.2	30	1	0	0	0.0	0	0	L	10-16
10/30	at Eagles	S	0	0	0.0	0	0	0	0	0.0	0	0	L	13-35
2022 TO	N_9 TOTALS 9_4		26	220	12.0	26	1	1	1	1.0	1	n	2-6	





HEIGHT: 6-3 WEIGHT: 220 COLLEGE: Pittsburgh BORN: June 6, 1998 BIRTHPLACE Oakhurst, NJ HOW ACQUIRED: 01'22 NFL EXPERIENCE: R



			ı	KENNY PIC	KETT'S NFL	REGULAR	SEASON I	PASSING ST	ATISTICS	;				
DATE	TEAM	GP	GS	ATT.	CMP.	PCT.	YDS	AVG.	TD	INT.	LG	SK	LST	RATE
2022	Steelers	5	4	165	112	67.9	962	5.8	2	8	30	12	78	66.8
TOTALS	3	5	4	165	112	67.9	962	5.8	2	8	30	12	78	66.8

	KENNY PICKETT'S NFL REGULAR SEASON RUSHING STATISTICS											
DATE	TEAM	NO.	YDS.	AVG.	LG	TD						
2022	Steelers	19	98	5.2	16	2						
TOTALS	S	19	98	5.2	16	2						

	KENNY PICKETI'S NFL REGULAR SEASON PASSING/RUSHING STATISTICS																		
	PASSING RUSHING																		
DATE	TEAM	GP	GS	ATT.	CMP.	PCT.	YDS	AVG.	TD	INT.	LG	SK	LST	RATE	NO.	YDS.	AVG.	LG	TD
2022	Steelers	5	4	165	112	67.9	962	5.8	2	8	30	12	78	66.8	19	98	5.2	16	2
TOTALS	3	5	4	165	112	67.9	962	5.8	2	8	30	12	78	66.8	19	98	5.2	16	2

SINGLE-GAME HIGHS: QUARTERBACK

Pass Attempts	52 at Buffalo Bills, Oct 09, 2022 44 at Miami Dolphins, Oct 23, 2022	Passer Rating	87.0 vs. Tampa Bay Buccaneers, Oct 16, 2022 74.8 at Buffalo Bills, Oct 09, 2022
Pass Completions	34 at Buffalo Bills, Oct 09, 2022 32 at Miami Dolphins, Oct 23, 2022	Rush Attempts	7 at Philadelphia Eagles, Oct 30, 2022 6 vs. New York Jets, Oct 02, 2022
Yards Passing	327 at Buffalo Bills, Oct 09, 2022 257 at Miami Dolphins, Oct 23, 2022	Rushing Yards	37 at Philadelphia Eagles, Oct 30, 2022 20 at Miami Dolphins, Oct 23, 2022
TD Passes	1 at Miami Dolphins, Oct 23, 2022 1 vs. Tampa Bay Buccaneers, Oct 16, 2022	Rushing Average Longest Runs	5.3 at Philadelphia Eagles, Oct 30, 2022 16 at Miami Dolphins, Oct 23, 2022
Long Passes	30 at Miami Dolphins, Oct 23, 2022 29 at Buffalo Bills, Oct 09, 2022	Rushing TDs	11 at Philadelphia Eagles, Oct 30, 2022 2 vs. New York Jets, Oct 02, 2022
Completion Percentage	72.7 at Miami Dolphins, Oct 23, 2022 65.8 at Philadelphia Eagles, Oct 30, 2022		

300-YARD PASSING GAMES (1): REGULAR SEASON

DATE	TEAM	NO.	YDS.	AVG.	LG	TD
10/09/22	at Bills	34	327	9.6	29	0

							P/	ASSING							RUSHIN	lG			
DATE	OPPONENT	P/S	ATT	CMP	YDS	PCT	Y/A	Y/C	TD	INT	LG	SK/YD	RATE	ATT	YDS	LG	TD	W/L	SCORE
09/11	at Bengals							DID NO	T PLA	AY (NO	N-INJL	JRY)						W	23-20+
09/18	Patriots							DID NO	T PLA	AY (NO	N-INJL	JRY)						L	14-17
09/22	at Browns							DID NO	T PLA	AY (NO	N-INJL	JRY)						L	17-29
10/02	Jets	P	13	10	120	76.9	9.2	12.0	0	3	27	0/0	65.1	6	15	7	2	L	20-24
10/09	at Bills	S	52	34	327	65.4	6.3	9.6	0	1	29	3/17	74.8	1	10	10	0	L	3-38
10/16	Buccaneers	S	18	11	67	61.1	3.7	6.1	1	0	14	1/12	87.0	2	16	10	0	W	20-18
10/23	at Dolphins	S	44	32	257	72.7	5.8	8.0	1	3	30	2/11	66.2	3	20	16	0	L	10-16
10/30	at Eagles	S	38	25	191	65.8	5.0	7.6	0	1	25	6/38	66.9	7	37	11	0	L	13-35
2022 TO	TALS	5-4	165	112	962	67.9	5.8	8.6	2	8	30	12/78	66.8	19	98	16	2	2-6	
+ - Overtin	ne																		





WEIGHT: 185 COLLEGE: Florida Atlantic BORN: September 16, 1996 BIRTHPLACE Deerfield Beach, FL HOW ACQUIRED: UDFA '20 NFL EXPERIENCE: 3rd year

				JAN	IES I	PIE	RRE'	S NFL	REG	ULAR	SEAS	ON D	EFEN:	SIVE	STA	IISTI	CS										
							T/	CKLE	S			I	NTERC	EPT	IONS			0. F	UMB				ST			MIS	C
DATE	TEAM	GP	GS	TK	S	Α	TFL	YDS	SK	YDS	QBH	NO	YDS	LG	TD	PD	FF	FR	TD	YDS	TK	S	Α	FF	FR	S	Α
2020	Steelers	16	0	1	1	0	1	1	0.0	0.0	0	0	0	0	0	0	0	0	0	0	9	6	3	0	0	0	0
2021	Steelers	17	4	37	34	3	0	0	0.0	0.0	0	1	0	0	0	4	1	0	0	0	10	3	7	2	0	0	0
2022	Steelers	8	2	13	12	1	0	0	0.0	0.0	0	0	0	0	0	2	0	0	0	0	3	3	0	0	1	0	0
NFL TO	TALS	41	6	51	47	4	1	1	0.0	0.0	0	1	0	0	0	6	1	0	0	0	22	12	10	2	1	0	0

				J	AM	ES I	PIERF	RE'S N	IFL P	OSTSE	ASON	DEF	ENSIV	E ST	ATIS	TICS											
							T	ACKLE	S				NTER	CEPT	IONS			0. F	UMB				ST			MI	SC
DATE	TEAM	GP	GS	TK	S	Α	TFL	YDS	SK	YDS	QBH	NO	YDS	LG	TD	PD	FF	FR	TD	YDS	TK	S	Α	FF	FR	S	Α
2020	Steelers	1	0	0	0	0	0	0	0.0	0.0	0	0	0	0	0	1	0	0	0	0	2	2	0	0	0	0	0
2021	Steelers	0	0	0	0	0	0	0	0.0	0.0	0	0	0	0	0	0	0	0	0	0	0	0	0	0	0	0	0
NFL TO	TALS	1	0	0	0	0	0	0	0.0	0.0	0	0	0	0	0	1	0	0	0	0	2	2	0	0	0	0	0

SINGLE-GAME HIGHS: DEFENSIVE

Total Tackles	6 vs. Denver Broncos, Oct 10, 2021	Tackles For Loss	1 at Jacksonville Jaguars, Nov 22, 2020
	6 vs. Las Vegas Raiders, Sep 19, 2021	Interceptions	1 vs. Denver Broncos, Oct 10, 2021
	1 more at 6.	Special Teams Tackles	2 vs. Detroit Lions, Nov 14, 2021
Solo Tackles	6 vs. Denver Broncos, Oct 10, 2021		2 at Tennessee Titans, Oct 25, 2020
	6 vs. Las Vegas Raiders, Sep 19, 2021	Special Teams Forced Fumbles	1 vs. Tennessee Titans, Dec 19, 2021
	1 more at 6.		1 vs. Chicago Bears, Nov 08, 2021
Passes Defensed	2 vs. Denver Broncos, Oct 10, 2021		
	1 at Philadelphia Eagles, Oct 30, 2022		
	3 more at 1.		
Forced Fumbles	1 vs. Seattle Seahawks, Oct 17, 2021		

SINGLE-GAME HIGHS - POSTSEASON: DEFENSIVE

Passes Defensed 1 vs. Cleveland Browns, Jan 10, 2021 Special Teams Tackles 2 vs. Cleveland Browns, Jan 10, 2021

			TACKLES						INTERCEPTIONS						O. FUMB					ST			MIS	0				
DATE	OPPONENT	P/S	TK	S	Α	SK	YDS	TFL	YDS	QBH	NO	YDS	LG	TD	PD	FF	FR	TD	YDS	TK	S	Α	FF	FR	S	Α	W/L/T	SCORE
09/11	at Bengals	P	0	0	0	0.0	0.0	0	0	0	0	0	0	0	0	0	0	0	0	0	0	0	0	0	0	0	W	23-20+
09/18	Patriots	P	0	0	0	0.0	0.0	0	0	0	0	0	0	0	0	0	0	0	0	1	1	0	0	0	0	0	L	14-17
09/22	at Browns	P	0	0	0	0.0	0.0	0	0	0	0	0	0	0	0	0	0	0	0	2	2	0	0	0	0	0	L	17-29
10/02	Jets	P	0	0	0	0.0	0.0	0	0	0	0	0	0	0	0	0	0	0	0	0	0	0	0	1	0	0	L	20-24
10/09	at Bills	P	5	5	0	0.0	0.0	0	0	0	0	0	0	0	1	0	0	0	0	0	0	0	0	0	0	0	L	3-38
10/16	Buccaneers	S	3	2	1	0.0	0.0	0	0	0	0	0	0	0	0	0	0	0	0	0	0	0	0	0	0	0	W	20-18
10/23	at Dolphins	S	3	3	0	0.0	0.0	0	0	0	0	0	0	0	0	0	0	0	0	0	0	0	0	0	0	0	L	10-16
10/30	at Eagles	P	2	2	0	0.0	0.0	0	0	0	0	0	0	0	1	0	0	0	0	0	0	0	0	0	0	0	L	13-35
2022 TO	TALS	8-2	13	12	1	0.0	0.0	0	0	0	0	0	0	0	2	0	0	0	0	3	3	0	0	1	0	0	2-6	

						T#	CKLE	S			- IN	TERC	EPTI	ONS			0. F	UMB				ST			MIS	0		
DATE	OPPONENT	P/S	TK	S	Α	SK	YDS	TFL	YDS	QBH	NO	YDS	LG	TD	PD	FF	FR	TD	YDS	TK	S	Α	FF	FR	S	Α	W/L	SCORE
09/12	at Bills	P	6	6	0	0.0	0.0	0	0	0	0	0	0	0	1	0	0	0	0	1	0	1	0	0	0	0	W	23-16
09/19	Raiders	S	6	6	0	0.0	0.0	0	0	0	0	0	0	0	0	0	0	0	0	1	0	1	0	0	0	0	L	17-26
09/26	Bengals	P	0	0	0	0.0	0.0	0	0	0	0	0	0	0	1	0	0	0	0	1	1	0	0	0	0	0	L	10-24
10/03	at Packers	P	1	1	0	0.0	0.0	0	0	0	0	0	0	0	0	0	0	0	0	0	0	0	0	0	0	0	L	17-27
10/10	Broncos	S	6	6	0	0.0	0.0	0	0	0	1	0	0	0	2	0	0	0	0	0	0	0	0	0	0	0	W	27-19
10/17	Seahawks	P	3	2	1	0.0	0.0	0	0	0	0	0	0	0	0	1	0	0	0	1	0	1	0	0	0	0	W	23-20+
10/31	at Browns	P	0	0	0	0.0	0.0	0	0	0	0	0	0	0	0	0	0	0	0	0	0	0	0	0	0	0	W	15-10
11/08	Bears	P	1	1	0	0.0	0.0	0	0	0	0	0	0	0	0	0	0	0	0	- 1	1	0	1	0	0	0	W	29-27
11/14	Lions	P	5	4	1	0.0	0.0	0	0	0	0	0	0	0	0	0	0	0	0	2	0	2	0	0	0	0	T	16-16
11/21	at Chargers	S	5	5	0	0.0	0.0	0	0	0	0	0	0	0	0	0	0	0	0	0	0	0	0	0	0	0	L	37-41
11/28	at Bengals	S	4	3	1	0.0	0.0	0	0	0	0	0	0	0	0	0	0	0	0	0	0	0	0	0	0	0	L	10-41
12/05	Ravens	P	0	0	0	0.0	0.0	0	0	0	0	0	0	0	0	0	0	0	0	- 1	0	1	0	0	0	0	W	20-19
12/09	at Vikings	P	0	0	0	0.0	0.0	0	0	0	0	0	0	0	0	0	0	0	0	0	0	0	0	0	0	0	L	28-36
12/19	Titans	P	0	0	0	0.0	0.0	0	0	0	0	0	0	0	0	0	0	0	0	- 1	1	0	1	0	0	0	W	19-13
12/26	at Chiefs	P	0	0	0	0.0	0.0	0	0	0	0	0	0	0	0	0	0	0	0	0	0	0	0	0	0	0	L	10-36
01/03	Browns	P	0	0	0	0.0	0.0	0	0	0	0	0	0	0	0	0	0	0	0	0	0	0	0	0	0	0	W	26-14
01/09	at Ravens	P	0	0	0	0.0	0.0	0	0	0	0	0	0	0	0	0	0	0	0	1	0	1	0	0	0	0	W	16-13+
2021 TC	TALS	17-4	37	34	3	0.0	0.0	0	0	0	1	0	0	0	4	1	0	0	0	10	3	7	2	0	0	0	9-7-1	

+ - Overtime

																	,		,									
						T.	ACKLE	S			ll.	ITERC	EPTI	ONS			0. F	UMB				ST			MIS			
DATE	OPPONENT	P/S	TK	S	Α	SK	YDS	TFL	YDS	QBH	NO	YDS	LG	TD	PD	FF	FR	TD	YDS	TK	S	Α	FF	FR	S	Α	W/L	SCORE
09/14	at Giants	Р	0	0	0	0.0	0.0	0	0	0	0	0	0	0	0	0	0	0	0	0	0	0	0	0	0	0	W	26-16
09/20	Broncos	P	0	0	0	0.0	0.0	0	0	0	0	0	0	0	0	0	0	0	0	0	0	0	0	0	0	0	W	26-21
09/27	Texans	Р	0	0	0	0.0	0.0	0	0	0	0	0	0	0	0	0	0	0	0	0	0	0	0	0	0	0	W	28-21
10/11	Eagles	P	0	0	0	0.0	0.0	0	0	0	0	0	0	0	0	0	0	0	0	1	1	0	0	0	0	0	W	38-29
10/18	Browns	P	0	0	0	0.0	0.0	0	0	0	0	0	0	0	0	0	0	0	0	1	1	0	0	0	0	0	W	38-7
10/25	at Titans	P	0	0	0	0.0	0.0	0	0	0	0	0	0	0	0	0	0	0	0	2	2	0	0	0	0	0	W	27-24
11/01	at Ravens	P	0	0	0	0.0	0.0	0	0	0	0	0	0	0	0	0	0	0	0	0	0	0	0	0	0	0	W	28-24
11/08	at Cowboys	P	0	0	0	0.0	0.0	0	0	0	0	0	0	0	0	0	0	0	0	1	1	0	0	0	0	0	W	24-19
11/15	Bengals	P	0	0	0	0.0	0.0	0	0	0	0	0	0	0	0	0	0	0	0	0	0	0	0	0	0	0	W	36-10
11/22	at Jaguars	P	1	1	0	0.0	0.0	1	1	0	0	0	0	0	0	0	0	0	0	1	1	0	0	0	0	0	W	27-3
12/02	Ravens	P	0	0	0	0.0	0.0	0	0	0	0	0	0	0	0	0	0	0	0	1	0	1	0	0	0	0	W	19-14
12/07	Football Team	P	0	0	0	0.0	0.0	0	0	0	0	0	0	0	0	0	0	0	0	0	0	0	0	0	0	0	L	17-23
12/13	at Bills	P	0	0	0	0.0	0.0	0	0	0	0	0	0	0	0	0	0	0	0	0	0	0	0	0	0	0	L	15-26
12/21	at Bengals	P	0	0	0	0.0	0.0	0	0	0	0	0	0	0	0	0	0	0	0	0	0	0	0	0	0	0	L	17-27
12/27	Colts	P	0	0	0	0.0	0.0	0	0	0	0	0	0	0	0	0	0	0	0	1	0	1	0	0	0	0	W	28-24
01/03	at Browns	P	0	0	0	0.0	0.0	0	0	0	0	0	0	0	0	0	0	0	0	1	0	1	0	0	0	0	L	22-24
2020 TO	TALS	16-0	1	1	0	0.0	0.0	1	1	0	0	0	0	0	0	0	0	0	0	9	6	3	0	0	0	0	12-4	



REGULAR SEASON COMPARISON: DEFENSIVE - NEW ORLEANS SAINTS

			1	ACKLES									MISC	
DATE OPP	W/L	GP/GS	TOT	SOLO	ASST	SACK	YDS.	INT	TFL	PD	QBH	TD	FF	FR
11/29/20 DEN vs. NO	L	S	7	5	2	0.0	0.0	0	0	0	0	0	0	0
TOTALS	0/1	1/1	7	5	2	0.0	0.0	0	0	0	0	0	0	0

				MA	LIK	REE	D'S N	IFL RE	GULA	R SEAS	ON D	EFEN	SIVE	STAT	ISTI	CS											
							T	ACKLE	S			II.	ITERC	EPTI	ONS			O. FL	ІМВ				ST			MIS	C
DATE	TEAM	GP	GS	TK	S	Α	TFL	YDS	SK	YDS	QBH	NO	YDS	LG	TD	PD	FF	FR	TD	YDS	TK	S	Α	FF	FR	S	Α
2019	Broncos	15	8	24	15	9	4	13	2.0	11.0	5	0	0	0	0	1	0	1	0	0	3	1	2	0	0	0	0
2020	Broncos	16	13	51	32	19	8	37	8.0	61.5	17	0	0	0	0	1	1	0	0	0	2	2	0	0	0	0	0
2021	Broncos	14	13	44	23	21	3	14	5.5	37.5	9	0	0	0	0	2	2	1	0	0	0	0	0	0	0	0	0
2022	Broncos	0	0	0	0	0	0	0	0.0	0.0	0	0	0	0	0	0	0	0	0	0	0	0	0	0	0	0	0
							1	Went f	rom D	enver to	Pittsb	urgh.															
2022	Steelers	7	2	18	7	11	1	5	1.0	5.0	4	0	0	0	0	2	0	0	0	0	0	0	0	0	0	0	0
2022	TOTAL	7	2	18	7	11	1	5	1.0	5.0	4	0	0	0	0	2	0	0	0	0	0	0	0	0	0	0	0
NFL TO	TALS	52	36	137	77	60	16	69	16.5	115.0	35	0	0	0	0	6	3	2	0	0	5	3	2	0	0	0	0

SINGLE-GAME HIGHS: DEFENSIVE

Total Tackles	9 vs. Philadelphia Eagles, Nov 14, 2021 7 at Pittsburgh Steelers, Oct 10, 2021	Forced Fumbles	1 vs. Washington Football Team, Oct 31, 2021 1 at Pittsburgh Steelers, Oct 10, 2021
	1 more at 7.		1 more at 1.
Solo Tackles	5 vs. Philadelphia Eagles, Nov 14, 2021	Fumble Recoveries	1 at New York Giants, Sep 12, 2021
	5 vs. New Orleans Saints, Nov 29, 2020		1 at Indianapolis Colts, Oct 27, 2019
Sacks	2.0 vs. Washington Football Team, Oct 31, 2021	Tackles For Loss	2 vs. Miami Dolphins, Nov 22, 2020
	2.0 vs. Kansas City Chiefs, Oct 25, 2020		2 vs. Kansas City Chiefs, Oct 25, 2020
Passes Defensed	1 at Philadelphia Eagles, Oct 30, 2022	Special Teams Tackles	1 at New York Jets, Oct 01, 2020
	1 vs. Tampa Bay Buccaneers, Oct 16, 2022		1 vs. Tennessee Titans, Sep 14, 2020
	4 more at 1.		3 more at 1.

						T/	ACKLE	S			- 11	ITERC	EPTI	ONS			0. F	UMB				ST			MIS	;		
DATE	OPPONENT	P/S	TK	S	Α	SK	YDS	TFL	YDS	QBH	NO	YDS	LG	TD	PD	FF	FR	TD	YDS	TK	S	Α	FF	FR	S	Α	W/L	SCORE
09/12	at Seahawks											DIE	NO1	PLA	·Υ												L	16-17
										1	Went	from I	Brond	os to	Ste	eler	S.											
09/18	Patriots	P	4	2	2	0.0	0.0	0	0	1	0	0	0	0	0	0	0	0	0	0	0	0	0	0	0	0	L	14-17
09/22	at Browns	S	2	1	1	0.0	0.0	0	0	0	0	0	0	0	0	0	0	0	0	0	0	0	0	0	0	0	L	17-29
10/02	Jets	S	1	0	1	0.0	0.0	0	0	1	0	0	0	0	0	0	0	0	0	0	0	0	0	0	0	0	L	20-24
10/09	at Bills	Р	1	0	1	0.0	0.0	0	0	0	0	0	0	0	0	0	0	0	0	0	0	0	0	0	0	0	L	3-38
10/16	Buccaneers	Р	5	2	3	0.0	0.0	0	0	0	0	0	0	0	1	0	0	0	0	0	0	0	0	0	0	0	W	20-18
10/23	at Dolphins	Р	0	0	0	0.0	0.0	0	0	1	0	0	0	0	0	0	0	0	0	0	0	0	0	0	0	0	L	10-16
10/30	at Eagles	Р	4	2	2	1.0	5.0	1	5	1	0	0	0	0	1	0	0	0	0	0	0	0	0	0	0	0	L	13-35
2022 T	TALC	7.0	17	7	10	1.0	F 0	- 4	-	4			0	^	0	•	•	•	0	•	0	0	•	0	^	0	17	

2021 GAME-BY-GAME REGULAR-SEASON STATISTICS (BRONCOS)

																	•		,									
						TA	CKLE	S			- II	ITERC	EPT	IONS			0. F	UMB				ST			MIS	C		
DATE	OPPONENT	P/S	TK	S	Α	SK	YDS	TFL	YDS	QBH	NO	YDS	LG	TD	PD	FF	FR	TD	YDS	TK	S	Α	FF	FR	S	Α	W/L	SCORE
09/12	at Giants	S	1	0	1	0.0	0.0	0	0	0	0	0	0	0	0	0	1	0	0	0	0	0	0	0	0	0	W	27-13
09/19	at Jaguars	P	2	0	2	0.0	0.0	0	0	0	0	0	0	0	0	0	0	0	0	0	0	0	0	0	0	0	W	23-13
09/26	Jets	S	4	2	2	1.0	6.0	1	6	2	0	0	0	0	0	0	0	0	0	0	0	0	0	0	0	0	W	26-0
10/03	Ravens	S	0	0	0	0.0	0.0	0	0	1	0	0	0	0	0	0	0	0	0	0	0	0	0	0	0	0	L	7-23
10/10	at Steelers	S	7	4	3	1.0	9.0	0	0	1	0	0	0	0	0	1	0	0	0	0	0	0	0	0	0	0	L	19-27
10/17	Raiders	S	1	1	0	0.0	0.0	0	0	0	0	0	0	0	0	0	0	0	0	0	0	0	0	0	0	0	L	24-34
10/21	at Browns	S	4	1	3	0.0	0.0	0	0	0	0	0	0	0	0	0	0	0	0	0	0	0	0	0	0	0	L	14-17
10/31	Football Team	S	3	3	0	2.0	19.0	1	6	2	0	0	0	0	1	1	0	0	0	0	0	0	0	0	0	0	W	17-10
11/07	at Cowboys											ON IN	ACT	IVE L	IST												W	30-16
11/14	Eagles	S	9	5	4	1.0	2.0	1	2	1	0	0	0	0	0	0	0	0	0	0	0	0	0	0	0	0	L	13-30
11/28	Chargers	S	2	0	2	0.5	1.5	0	0	2	0	0	0	0	0	0	0	0	0	0	0	0	0	0	0	0	W	28-13
12/05	at Chiefs	S	4	2	2	0.0	0.0	0	0	0	0	0	0	0	0	0	0	0	0	0	0	0	0	0	0	0	L	9-22
12/12	Lions											DID	NOT	PLA	Υ												W	38-10
12/19	Bengals										F	RESER	VE/C	OVIE)-19												L	10-15
12/26	at Raiders										F	RESER	VE/C	OVIE)-19												L	13-17
01/02	at Chargers										F	RESER	VE/C	OVIE)-19												L	13-34
01/08	Chiefs										F	RESER	VE/C	OVIE)-19												L	24-28
2021 TO	TALS	11-10	37	18	19	5.5	37.5	3	14	9	0	0	0	0	1	2	1	0	0	0	0	0	0	0	0	0	7-10	

2020 GAME-BY-GAME REGULAR-SEASON STATISTICS (BRONCOS)

																			-									
						T/	CKLE	S			IN	ITERC	EPTI	ONS		1	0. F	UMB				ST.			MIS	C		
DATE	OPPONENT	P/S	TK	S	Α	SK	YDS	TFL	YDS	QBH	NO	YDS	LG	TD	PD	FF	FR	TD	YDS	TK	S	Α	FF	FR	S	Α	W/L	SCORE
09/14	Titans	Р	2	1	1	0.0	0.0	0	0	0	0	0	0	0	0	0	0	0	0	1	1	0	0	0	0	0	L	14-16
09/20	at Steelers	P	2	2	0	0.0	0.0	0	0	0	0	0	0	0	1	0	0	0	0	0	0	0	0	0	0	0	L	21-26
09/27	Buccaneers	P	2	1	1	0.0	0.0	0	0	0	0	0	0	0	0	0	0	0	0	0	0	0	0	0	0	0	L	10-28
10/01	at Jets	S	4	2	2	0.0	0.0	1	0	0	0	0	0	0	0	0	0	0	0	1	1	0	0	0	0	0	W	37-28
10/18	at Patriots	S	5	3	2	2.0	11.0	2	11	3	0	0	0	0	0	0	0	0	0	0	0	0	0	0	0	0	W	18-12
10/25	Chiefs	S	5	4	1	2.0	12.0	2	12	2	0	0	0	0	0	0	0	0	0	0	0	0	0	0	0	0	L	16-43
11/01	Chargers	S	3	2	1	1.0	3.0	1	3	1	0	0	0	0	0	0	0	0	0	0	0	0	0	0	0	0	W	31-30
11/08	at Falcons	S	1	1	0	0.0	0.0	0	0	3	0	0	0	0	0	0	0	0	0	0	0	0	0	0	0	0	L	27-34
11/15	at Raiders	S	3	1	2	0.0	0.0	0	0	0	0	0	0	0	0	0	0	0	0	0	0	0	0	0	0	0	L	12-37
11/22	Dolphins	S	6	4	2	1.5	12.5	2	11	3	0	0	0	0	0	0	0	0	0	0	0	0	0	0	0	0	W	20-13
11/29	Saints	S	7	5	2	0.0	0.0	0	0	0	0	0	0	0	0	0	0	0	0	0	0	0	0	0	0	0	L	3-31
12/06	at Chiefs	S	2	2	0	0.0	0.0	0	0	0	0	0	0	0	0	0	0	0	0	0	0	0	0	0	0	0	L	16-22
12/13	at Panthers	S	2	0	2	0.0	0.0	0	0	0	0	0	0	0	0	0	0	0	0	0	0	0	0	0	0	0	W	32-27
12/19	Bills	S	1	1	0	0.0	0.0	0	0	1	0	0	0	0	0	0	0	0	0	0	0	0	0	0	0	0	L	19-48
12/27	at Chargers	S	5	3	2	1.0	20.0	0	0	2	0	0	0	0	0	1	0	0	0	0	0	0	0	0	0	0	L	16-19
01/03	Raiders	S	1	0	1	0.5	3.0	0	0	2	0	0	0	0	0	0	0	0	0	0	0	0	0	0	0	0	L	31-32
2020 TC	TALS	16-13	51	32	19	8.0	61.5	8	37	17	0	0	0	0	1	1	0	0	0	2	2	0	0	0	0	0	5-11	

2019 GAME-BY-GAME REGULAR-SEASON STATISTICS (BRONCOS)

						T/	ACKLE	S			IN	ITERC	EPTI	ONS			0. F	JMB				ST			MIS	C		
DATE	OPPONENT	P/S	TK	S	Α	SK	YDS	TFL	YDS	QBH	NO	YDS	LG	TD	PD	FF	FR	TD	YDS	TK	S	Α	FF	FR	S	Α	W/L	SCORE
09/09	at Raiders	Р	1	1	0	0.0	0.0	0	0	0	0	0	0	0	0	0	0	0	0	0	0	0	0	0	0	0	L	16-24
09/15	Bears	P	0	0	0	0.0	0.0	0	0	0	0	0	0	0	0	0	0	0	0	1	1	0	0	0	0	0	L	14-16
09/22	at Packers	P	0	0	0	0.0	0.0	0	0	0	0	0	0	0	0	0	0	0	0	0	0	0	0	0	0	0	L	16-27
09/29	Jaguars	P	2	2	0	1.0	7.0	1	7	1	0	0	0	0	0	0	0	0	0	0	0	0	0	0	0	0	L	24-26
10/06	at Chargers	S	2	2	0	0.0	0.0	0	0	2	0	0	0	0	0	0	0	0	0	0	0	0	0	0	0	0	W	20-13
10/13	Titans	S	2	1	1	0.0	0.0	0	0	0	0	0	0	0	0	0	0	0	0	1	0	1	0	0	0	0	W	16-0
10/17	Chiefs	S	4	3	1	0.0	0.0	1	2	0	0	0	0	0	0	0	0	0	0	0	0	0	0	0	0	0	L	6-30
10/27	at Colts	S	3	2	1	0.0	0.0	0	0	1	0	0	0	0	0	0	1	0	0	0	0	0	0	0	0	0	L	13-15
11/03	Browns	S	3	3	0	0.0	0.0	1	0	0	0	0	0	0	1	0	0	0	0	0	0	0	0	0	0	0	W	24-19
11/17	at Vikings	S	1	0	1	0.0	0.0	0	0	0	0	0	0	0	0	0	0	0	0	0	0	0	0	0	0	0	L	23-27
11/24	at Bills	S	2	0	2	0.0	0.0	0	0	0	0	0	0	0	0	0	0	0	0	0	0	0	0	0	0	0	L	3-20
12/01	Chargers	S	2	0	2	0.0	0.0	0	0	0	0	0	0	0	0	0	0	0	0	0	0	0	0	0	0	0	W	23-20
12/08	at Texans											- 11	NAC [*]	ΓΙΥΕ													W	38-24
12/15	at Chiefs	Р	1	0	1	0.0	0.0	0	0	0	0	0	0	0	0	0	0	0	0	0	0	0	0	0	0	0	L	3-23
12/22	Lions	Р	1	1	0	1.0	4.0	1	4	1	0	0	0	0	0	0	0	0	0	0	0	0	0	0	0	0	W	27-17
12/29	Raiders	Р	0	0	0	0.0	0.0	0	0	0	0	0	0	0	0	0	0	0	0	1	0	1	0	0	0	0	W	16-15
2010 TO	PIATO	15-9	24	15	۵	2 በ	11 0	4	12	- 5	n	n	n	n	1	n	1	Λ	n	2	1	2	n	n	n	n	7-0	



			ا	MAR	K R	OBI	NSOI	V'S NI	L RE	GULA	R SEA	SON	DEFE	ISIV	E ST	ATIST	ICS										
							T.	ACKLE	S			I	NTERO	EPTI	IONS			0. F	UMB				ST			MIS	C
DATE	TEAM	GP	GS	TK	S	Α	TFL	YDS	SK	YDS	QBH	NO	YDS	LG	TD	PD	FF	FR	TD	YDS	TK	S	Α	FF	FR	S	Α
2022	Steelers	1	0	0	0	0	0	0	0.0	0.0	0	0	0	0	0	0	0	0	0	0	0	0	0	0	0	0	0
NFL TO	TALS	1	0	0	0	0	0	0	0.0	0.0	0	0	0	0	0	0	0	0	0	0	0	0	0	0	0	0	0

						T.	ACKLI	ES			II.	ITERC	EPTI	DNS			0. F	UMB				ST			MIS	C		
DATE	OPPONENT	P/S	TK	S	Α	SK	YDS	TFL	YDS	QBH	NO	YDS	LG	TD	PD	FF	FR	TD Y	/DS	TK	S	Α	FF	FR	S	Α	W/L	SCORE
09/11	at Bengals											ONI	NACT	IVE	LIST												W	23-20+
09/18	Patriots											ONI	NACT	IVE	LIST												L	14-17
09/22	at Browns												INAC	TIVE													L	17-29
10/02	Jets											ONI	NACT	IVE	LIST												L	20-24
10/09	at Bills											ONI	NACT	IVE	LIST												L	3-38
10/16	Buccaneers	P	0	0	0	0.0	0.0	0	0	0	0	0	0	0	0	0	0	0	0	0	0	0	0	0	0	0	W	20-18
10/23	at Dolphins											ONI	NACT	IVE	LIST												L	10-16
10/30	at Eagles											ONI	NACT	IVE	LIST												L	13-35
2022 TO	TALS	1-0	0	0	0	0.0	0.0	0	0	0	0	0	0	0	0	0	0	0	0	0	0	0	0	0	0	0	2-6	

^{+ -} Overtime





HEIGHT: 6-5 WEIGHT: 235 COLLEGE: Oklahoma State BORN: June 17, 1995 BIRTHPLACE Rock Hill, SC HOW ACQUIRED: D3a'18 NFL EXPERIENCE: 5th year



			M	ASON RUD	OLPH'S NI	FL REGULA	R SEASON	PASSING S	STATISTIC	CS				
DATE	TEAM	GP	GS	ATT.	CMP.	PCT.	YDS	AVG.	TD	INT.	LG	SK	LST	RATE
2018	Steelers	0	0	0	0	0.0	0	0.0	0	0	0	0	0	0.0
2019	Steelers	10	8	283	176	62.2	1,765	6.2	13	9	76t	15	124	82.0
2020	Steelers	5	1	43	25	58.1	324	7.5	2	1	47	1	8	87.7
2021	Steelers	2	1	58	35	60.3	277	4.8	1	1	36	0	0	70.8
2022	Steelers	0	0	0	0	0.0	0	0.0	0	0	0	0	0	0.0
TOTALS	3	17	10	384	236	61.5	2,366	6.2	16	11	76T	16	132	80.9

				MASON R	UDOLPH'S	NFL POSTS	EASON PA	SSING ST	ATISTICS					
DATE	TEAM	GP	GS	ATT.	CMP.	PCT.	YDS	AVG.	TD	INT.	LG	SK	LST	RATE
2020	Steelers	0	0	0	0	0.0	0	0.0	0	0	0	0	0	0.0
2021	Steelers	0	0	0	0	0.0	0	0.0	0	0	0	0	0	0.0
TOTALS	S	0	0	0	0	0.0	0	0.0	0	0	0	0	0	0.0

			MASO	ON RUDOLPH'S NFL REGULAR SEASON RUSHING	STATISTICS	
DATE	TEAM	NO.	YDS.	AVG.	LG	TD
2018	Steelers	0	0	0.0	0	0
2019	Steelers	21	42	2.0	13	0
2020	Steelers	7	-6	-0.9	1	0
2021	Steelers	5	53	10.6	26	0
2022	Steelers	0	0	0.0	0	0
TOTALS	3	33	89	2.7	26	0

				MASON RUDOLPH'S NFL POSTSEASON	N RUSHING STATISTICS	
DATE	TEAM	NO.	YDS.	AVG.	LG	TD
2020	Steelers	0	0	0.0	0	0
2021	Steelers	0	0	0.0	0	0
TOTALS	S	0	0	0.0	0	0

			MASO	N RUD()LPH'S	NFL RE	GULAR S	EASON	PASS	ING/R	USHIN	G STA	ITISTIC	S					
								PASS	ING							RU:	SHING		
DATE	TEAM	GP	GS	ATT.	CMP.	PCT.	YDS	AVG.	TD	INT.	LG	SK	LST	RATE	NO.	YDS.	AVG.	LG	TD
2018	Steelers	0	0	0	0	0.0	0	0.0	0	0	0	0	0	0.0	0	0	0.0	0	0
2019	Steelers	10	8	283	176	62.2	1,765	6.2	13	9	76t	15	124	82.0	21	42	2.0	13	0
2020	Steelers	5	1	43	25	58.1	324	7.5	2	1	47	1	8	87.7	7	-6	-0.9	1	0
2021	Steelers	2	1	58	35	60.3	277	4.8	1	1	36	0	0	70.8	5	53	10.6	26	0
2022	Steelers	0	0	0	0	0.0	0	0.0	0	0	0	0	0	0.0	0	0	0.0	0	0
TOTALS	3	17	10	384	236	61.5	2,366	6.2	16	11	76T	16	132	80.9	33	89	2.7	26	0

			MA	SON RU	DOLPH'	S NFL P	OSTSE	ASON P	ASSIN	IG/RUS	HING	STAT	ISTICS						
								PASS	ING							RUS	SHING		
DATE	TEAM	GP	GS	ATT.	CMP.	PCT.	YDS	AVG.	TD	INT.	LG	SK	LST	RATE	NO.	YDS.	AVG.	LG	TD
2020	Steelers	0	0	0	0	0.0	0	0.0	0	0	0	0	0	0.0	0	0	0.0	0	0
2021	Steelers	0	0	0	0	0.0	0	0.0	0	0	0	0	0	0.0	0	0	0.0	0	0
TOTALS	3	0	0	0	0	0.0	0	0.0	0	0	0	0	0	0.0	0	0	0.0	0	0

47 at Cleveland Browns, Jan 03, 2021

17 at Kansas City Chiefs, Dec 26, 2021

SINGLE-GAME HIGHS: QUARTERBACK

Pass Attempts 50 vs. Detroit Lions, Nov 14, 2021 Completion Percentage 85.7 vs. Cincinnati Bengals, Sep 30, 2019 44 at Cleveland Browns, Nov 14, 2019 74.3 vs. Indianapolis Colts. Nov 03, 2019 Passer Rating Pass Completions 30 vs. Detroit Lions, Nov 14, 2021 124.6 vs. Cincinnati Bengals, Sep 30, 2019 26 vs. Indianapolis Colts, Nov 03, 2019 104.0 at New York Jets, Dec 22, 2019 Yards Passing 315 at Cleveland Browns, Jan 03, 2021 Rush Attempts 4 vs. Detroit Lions, Nov 14, 2021 251 vs. Miami Dolphins, Oct 28, 2019 4 at Cincinnati Bengals, Nov 24, 2019 TD Passes 2 at Cleveland Browns, Jan 03, 2021 ...1 more at 4. 2 vs. Miami Dolphins, Oct 28, 2019 Rushing Yards 36 vs. Detroit Lions, Nov 14, 2021 ...3 more at 2. 17 at Kansas City Chiefs, Dec 26, 2021 76t at San Francisco 49ers, Sep 22, 2019 26 vs. Detroit Lions, Nov 14, 2021 Long Passes Longest Runs

300-YARD PASSING GAMES (1): REGULAR SEASON

DATE	TEAM	NO.	YDS.	AVG.	LG	TD
01/03/21	at Browns	22	315	14.3	47	2

2022 GAME-BY-GAME REGULAR-SEASON STATISTICS (STEELERS)

							PA	SSING							RUSHIN	IG			
DATE	OPPONENT	P/S	ATT	CMP	YDS	PCT	Y/A	Y/C	TD	INT	LG	SK/YD	RATE	ATT	YDS	LG	TD	W/L	SCORE
09/11	at Bengals								ON INA	CTIVE	LIST							W	23-20+
09/18	Patriots								ON INA	CTIVE	LIST							L	14-17
09/22	at Browns								IN.	ACTIVE								L	17-29
10/02	Jets								ON INA	CTIVE	LIST							L	20-24
10/09	at Bills								ON INA	CTIVE	LIST							L	3-38
10/16	Buccaneers								ON INA	CTIVE	LIST							W	20-18
10/23	at Dolphins								ON INA	CTIVE	LIST							L	10-16
10/30	at Eagles								ON INA	CTIVE	LIST							L	13-35
2022 TC	TALS	0-0	0	0	0	0.0	0.0	0.0	0	0	0	0/0	0.0	0	0	0	0	2-6	
+ - Overtir	ne																		

2021 GAME-BY-GAME REGULAR-SEASON STATISTICS (STEELERS)

							P/	ASSING						RUSHIN	IG			
DATE	OPPONENT	P/S	ATT	CMP	YDS	PCT	Y/A	Y/C TD	- II	NT LG	SK/YD	RATE	ATT	YDS	LG	TD	W/L/T	SCORE
09/12	at Bills							DID NOT F	PLAY	(NON-INJU	RY)						W	23-16
09/19	Raiders							DID NOT F	PLAY	(NON-INJU	RY)						L	17-26
09/26	Bengals							DID NOT F	PLAY	(NON-INJU	RY)						L	10-24
10/03	at Packers							DID NOT F	PLAY	(NON-INJU	RY)						L	17-27
10/10	Broncos							DID NOT F	PLAY	(NON-INJU	RY)						W	27-19
10/17	Seahawks							DID NOT F	PLAY	(NON-INJU	RY)						W	23-20+
10/31	at Browns							DID NOT F	PLAY	(NON-INJU	RY)						W	15-10
11/08	Bears							DID NOT F	PLAY	(NON-INJU	RY)						W	29-27
11/14	Lions	S	50	30	242	60.0	4.8	8.1 1		1 36	0/0	70.6	4	36	26	0	T	16-16
11/21	at Chargers							DID NOT F	PLAY	(NON-INJU	RY)						L	37-41
11/28	at Bengals							DID NOT F	PLAY	(NON-INJU	RY)						L	10-41
12/05	Ravens							DID NOT F	PLAY	(NON-INJU	RY)						W	20-19
12/09	at Vikings							DID NOT F	PLAY	(NON-INJU	RY)						L	28-36
12/19	Titans							DID NOT F	PLAY	(NON-INJU	RY)						W	19-13
12/26	at Chiefs	P	8	5	35	62.5	4.4	7.0 0	1	0 12	0/0	72.4	1	17	17	0	L	10-36
01/03	Browns							DID NOT F	PLAY	(NON-INJU	RY)						W	26-14
01/09	at Ravens							DID NOT F	PLAY	(NON-INJU	RY)						W	16-13+
2021 TO + - Overtin		2-1	58	35	277	60.3	4.8	7.9 1		1 36	0/0	70.8	5	53	26	0	9-7-1	

							P#	SSING							RUSHIN	IG			
DATE	OPPONENT	P/S	ATT	CMP	YDS	PCT	Y/A	Y/C	TD	INT	LG S	SK/YD	RATE	ATT	YDS	LG	TD	W/L	SCORE
09/14	at Giants							DID NO	T PLAY	(NON	-INJURY)						W	26-16
09/20	Broncos							DID NO	T PLAY	(NON	-INJURY)						W	26-21
09/27	Texans							DID NO	T PLAY	(NON	-INJURY)						W	28-21
10/11	Eagles							DID NO	T PLAY	(NON	-INJURY)						W	38-29
10/18	Browns	P	1	1	6	100.0	6.0	6.0	0	0	6	0/0	91.7	3	-3	-1	0	W	38-7
10/25	at Titans							DID NO	T PLAY	(NON	-INJURY)						W	27-24
11/01	at Ravens							DID NO	T PLAY	(NON	-INJURY)						W	28-24
11/08	at Cowboys	P	3	2	3	66.7	1.0	1.5	0	0	2	0/0	70.1	0	0	0	0	W	24-19
11/15	Bengals	P	0	0	0	0.0	0.0	0.0	0	0	0	0/0	0.0	0	0	0	0	W	36-10
11/22	at Jaguars	P	0	0	0	0.0	0.0	0.0	0	0	0	0/0	0.0	3	-4	-1	0	W	27-3
12/02	Ravens							DID NO	T PLAY	(NON	-INJURY)						W	19-14
12/07	Football Team							DID NO	T PLAY	(NON	-INJURY)						L	17-23
12/13	at Bills							DID NO	T PLAY	(NON	-INJURY)						L	15-26
12/21	at Bengals							DID NO	T PLAY	(NON	-INJURY)						L	17-27
12/27	Colts							DID NO	T PLAY	(NON	-INJURY)						W	28-24
01/03	at Browns	S	39	22	315	56.4	8.1	14.3	2	1	47	1/8	89.2	1	1	1	0	L	22-24
2020 TO	TALS	5-1	43	25	324	58.1	7.5	13.0	2	1	47	1/8	87.7	7	-6	1	0	12-4	

							P/	ASSING							RUSHIN	lG			
DATE	OPPONENT	P/S	ATT	CMP	YDS	PCT	Y/A	Y/C	TD	INT	LG	SK/YD	RATE	ATT	YDS	LG	TD	W/L	SCORE
09/08	at Patriots							DID N	OT PLA	Y (NO	N-INJU	RY)						L	3-33
09/15	Seahawks	P	19	12	112	63.2	5.9	9.3	2	1	45	0/0	92.4	1	7	7	0	L	26-28
09/22	at 49ers	S	27	14	174	51.9	6.4	12.4	2	1	76t	2/14	81.4	4	15	7	0	L	20-24
09/30	Bengals	S	28	24	229	85.7	8.2	9.5	2	0	43t	0/0	124.6	3	-3	-1	0	W	27-3
10/06	Ravens	S	20	13	131	65.0	6.6	10.1	1	0	35t	1/11	100.2	0	0	0	0	L	23-26+
10/13	at Chargers								INA	CTIVE								W	24-17
10/28	Dolphins	S	36	20	251	55.6	7.0	12.6	2	1	45t	2/15	84.4	0	0	0	0	W	27-14
11/03	Colts	S	35	26	191	74.3	5.5	7.3	1	1	40	1/8	84.3	3	5	7	0	W	26-24
11/10	Rams	S	38	22	242	57.9	6.4	11.0	1	0	34	3/11	85.6	2	-1	0	0	W	17-12
11/14	at Browns	S	44	23	221	52.3	5.0	9.6	1	4	22	4/43	36.3	2	15	13	0	L	7-21
11/24	at Bengals	S	16	8	85	50.0	5.3	10.6	0	1	35	1/13	39.8	4	4	2	0	W	16-10
12/01	Browns							DID N	OT PLA	Y (NO	N-INJU	RY)						W	20-13
12/08	at Cardinals							DID N	OT PLA	Y (NO	N-INJU	RY)						W	23-17
12/15	Bills							DID N	OT PLA	Y (NO	N-INJU	RY)						L	10-17
12/22	at Jets	P	20	14	129	70.0	6.5	9.2	1	0	29t	1/9	104.0	2	0	5	0	L	10-16
12/29	at Ravens								DID N	IOT PL	ΑY							L	10-28
2019 TO	TALS	10-8	283	176	1,765	62.2	6.2	10.0	13	9	76T	15/124	82.0	21	42	13	0	8-8	
+ - Overtin	ne																		

							PA	SSING						RUSHIN	IG			
DATE	OPPONENT	P/S	ATT	CMP	YDS	PCT	Y/A	Y/C	TD	INT LG	SK/YD	RATE	ATT	YDS	LG	TD	W/L/T	SCORE
09/09	at Browns								INA	CTIVE							T	21-21
09/16	Chiefs								INA	CTIVE							L	37-42
09/24	at Buccaneers								INA	CTIVE							W	30-27
09/30	Ravens								INA	CTIVE							L	14-26
10/07	Falcons								INA	CTIVE							W	41-17
10/14	at Bengals								INA	CTIVE							W	28-21
10/28	Browns								INA	CTIVE							W	33-18
11/04	at Ravens								INA	CTIVE							W	23-16
11/08	Panthers								INA	CTIVE							W	52-21
11/18	at Jaguars								INA	CTIVE							W	20-16
11/25	at Broncos								INA	CTIVE							L	17-24
12/02	Chargers								INA	CTIVE							L	30-33
12/09	at Raiders								INA	CTIVE							L	21-24
12/16	Patriots								INA	CTIVE							W	17-10
12/23	at Saints								INA	CTIVE							L	28-31
12/30	Bengals								ON INA	CTIVE LIST							W	16-13
2018 TO	TALS	0-0	0	0	0	0.0	0.0	0.0	0	0 0	0/0	0.0	0	0	0	0	9-6-1	



				TRENT SCOTT'S NFL REGULAR SEASON STATISTICS
DATE	TEAM	GP	GS	
2018	Chargers	9	1	
2019	Chargers	16	9	
2020	Panthers	14	4	
2021	Panthers	14	5	
2022	Steelers	3	0	
NFL TO	TALS	56	19	

				TRENT SCOTT'S NFL POSTSEASON STATISTICS
DATE	TEAM	GP	GS	
2018	Chargers	2	0	
NFL TO	TALS	2	0	

DATE	OPPONENT	P/S		W/L	SCORE
09/11	at Bengals	P		W	23-20+
09/18	Patriots		DID NOT PLAY (NON-INJURY)	L	14-17
09/22	at Browns		DID NOT PLAY (NON-INJURY)	L	17-29
10/02	Jets		DID NOT PLAY (NON-INJURY)	L	20-24
10/09	at Bills		DID NOT PLAY (NON-INJURY)	L	3-38
10/16	Buccaneers	P		W	20-18
10/23	at Dolphins		DID NOT PLAY (NON-INJURY)	L	10-16
10/30	at Eagles	P		L	13-35
2022 TO	TALS	3-0		2-6	
+ - Overtin	ne		•		

DATE	OPPONENT	P/S		W/L	SCORE
09/12	Jets	Р		W	19-14
09/19	Saints		ON INACTIVE LIST	W	26-7
09/23	at Texans	Р		W	24-9
10/03	at Cowboys	Р		L	28-36
10/10	Eagles	Р		L	18-21
10/17	Vikings	P		L	28-34+
10/24	at Giants	Р		L	3-25
10/31	at Falcons	S		W	19-13
11/07	Patriots	S		L	6-24
11/14	at Cardinals	S		W	34-10
11/21	Football Team	P		L	21-27
11/28	at Dolphins	S		L	10-33
12/12	Falcons		RESERVE/COVID-19	L	21-29
12/19	at Bills		ON INACTIVE LIST	L	14-31
12/26	Buccaneers	P		L	6-32
01/02	at Saints	Р		L	10-18
01/09	at Buccaneers	S		L	17-41
2021 TO	TALS	14-5		5-12	
+ - Overtin	ne				

DATE	OPPONENT	P/S		W/L	SCORE
09/13	Raiders		DID NOT PLAY (NON-INJURY)	L	30-34
09/20	at Buccaneers	Р		L	17-31
09/27	at Chargers		INJURED RESERVE	w	21-16
10/04	Cardinals	Р		w	31-21
10/11	at Falcons	Р		w	23-16
10/18	Bears	Р		L	16-23
10/25	at Saints	Р		L	24-27
10/29	Falcons	Р		L	17-25
11/08	at Chiefs	Р		L	31-33
11/15	Buccaneers	S		L	23-46
11/22	Lions	S		w	20-0
11/29	at Vikings	Р		L	27-28
12/13	Broncos	Р		L	27-32
12/19	at Packers	S		L	16-24
12/27	at Football	S		w	20-13
	Team				
01/03	Saints		INJURED RESERVE	L	7-33
2020 TO	TALS.	13-4		5-11	

2019 GAME-BY-GAME REGULAR-SEASON STATISTICS (CHARGERS)

OPPO	NENT	P/S	W/L	SCO
Colts		S	W	30-2
at Lic	ons	S	L	10
Tex	cans	S	L	20
at	Dolphins	S	w	31
1	Broncos	S	L	- 1
	Steelers	S	L	10
	at Titans	S	L	2
	at Bears	Р	w	- 1
	Packers	Р	w	2
	at Raiders	S	L	2
	Chiefs	S	L	1
	at Broncos	P	L	2
	at Jaguars	P	w	4
	Vikings	P	L	1
	Raiders	P	L	1
	at Chiefs	P	L	2
TO	TALS	16-9	5-11	

2018 GAME-BY-GAME REGULAR-SEASON STATISTICS (CHARGERS)

DATE	OPPONENT	P/S		W/L	SCORE
09/09	Chiefs		PRACTICE SQUAD	L	28-38
09/16	at Bills		DID NOT PLAY (NON-INJURY)	W	31-20
09/23	at Rams	Р		L	23-35
09/30	49ers	Р		w	29-27
10/07	Raiders	S		w	26-10
10/14	at Browns	Р		w	38-14
10/21	Titans		INACTIVE	w	20-19
11/04	at Seahawks		INACTIVE	w	25-17
11/11	at Raiders		INACTIVE	w	20-6
11/18	Broncos		INACTIVE	L	22-23
11/25	Cardinals		INACTIVE	w	45-10
12/02	at Steelers	P		w	33-30
12/09	Bengals	P		w	26-21
12/13	at Chiefs	P		w	29-28
12/22	Ravens	P		L	10-22
12/30	at Broncos	P		w	23-9
2018 TC	TALS	9-1		12-4	

2018 GAME-BY-GAME POSTSEASON STATISTICS (CHARGERS)

DATE (OPPONENT	P/S	W/L	
01/06 a	at Ravens	P	W	
01/13 a	at Patriots	P	L	
2018 TOTA	ALS.	2-0	1-1	



RESTEVEN SIMS

HEIGHT: 5-10 WEIGHT: 176 COLLEGE: Kansas BORN: March 31, 1997 BIRTHPLACE Houston, TX HOW ACQUIRED: FA '21 NFL EXPERIENCE: 3rd year



	STEVEN SIMS' NFL REGULAR SEASON RUSHING/RECEIVING STATISTICS												
					REC	EIVING				RU	SHING		
DATE	TEAM	GP	GS	NO.	YDS.	AVG.	LG	TD	NO.	YDS.	AVG.	LG	TD
2019	Redskins	16	2	34	310	9.1	65	4	9	85	9.4	65t	1
2020	Football Team	12	2	27	265	9.8	30	1	1	18	18.0	18	0
2021	Steelers	1	0	0	0	0.0	0	0	0	0	0.0	0	0
2022	Steelers	3	0	2	-1	-0.5	2	0	3	16	5.3	11	0
NFL TO	TALS	4	63	574	9.1	65	5	13	119	9.2	65T	1	

	STEVEN SIMS' NFL POSTSEASON RUSHING/RECEIVING STATISTICS												
					REC	EIVING				RUS	SHING		
DATE	TEAM	GP	GS	NO.	YDS.	AVG.	LG	TD	NO.	YDS.	AVG.	LG	TD
2020	Football Team	1	0	3	33	11.0	12	1	1	4	4.0	4	0
2021	Steelers	0	0	0	0	0.0	0	0	0	0	0.0	0	0
NFL TO	NFL TOTALS 1 0				33	11.0	12	1	1	4	4.0	4	0

	STEVEN SIMS' NFL REGULAR SEASON RETURN STATISTICS											
			KICKOFF	RETURNS					PUNT RETU	RNS		
DATE	TEAM	RET.	YDS.	AVG.	LG	TD	NO.	FC	YDS.	AVG.	LG	TD
2019	Redskins	32	819	25.6	91t	1	6	4	26	4.3	11	0
2020	Football Team	3	42	14.0	20	0	24	19	160	6.7	22	0
2021	Steelers	0	0	0.0	0	0	0	0	0	0.0	0	0
2022	Steelers	6	178	29.7	89	0	4	2	33	8.3	24	0
NFL TO	TALS	41	1,039	25.3	91T	1	34	25	219	6.4	24	0

	STEVEN SIMS' NFL POSTSEASON RETURN STATISTICS											
			KICKOFF	RETURNS					PUNT RETUR	RNS		
DATE	TEAM	RET.	YDS.	AVG.	LG	TD	NO.	FC	YDS.	AVG.	LG	TD
2020	Football Team	0	0	0.0	0	0	0	1	0	0.0	0	0
2021	Steelers	0	0	0.0	0	0	0	0	0	0.0	0	0
NFL TOTALS 0 0 0.0 0 0 1 0 0.0							0.0	0	0			

SINGLE-GAME HIGHS: RUSHING/RECEIVING

Rush Attempts	3 vs. Dallas Cowboys, Sep 15, 2019	Kickoff Return Yards	143 vs. New York Jets, Nov 17, 2019
	2 at Philadelphia Eagles, Oct 30, 2022 1 more at 2.	Longest Kickoff Return	124 vs. Detroit Lions, Nov 24, 2019 91t vs. Detroit Lions, Nov 24, 2019
Rushing Yards	65 vs. New England Patriots. Oct 06, 2019	Longoot Monon Motam	89 vs. Tampa Bay Buccaneers, Oct 16, 2022
	21 at Philadelphia Eagles, Oct 30, 2022	Kickoff Return TDs	1 vs. Detroit Lions, Nov 24, 2019
Longest Runs	65t vs. New England Patriots, Oct 06, 2019	Fair Catches	5 at San Francisco 49ers, Dec 13, 2020
	18 at Philadelphia Eagles, Jan 03, 2021		4 at Pittsburgh Steelers, Dec 07, 2020
Rushing TDs	1 vs. New England Patriots, Oct 06, 2019	Punt Return Yards	36 at San Francisco 49ers, Dec 13, 2020
Receptions	6 vs. New York Giants, Dec 22, 2019		23 vs. Tampa Bay Buccaneers, Oct 16, 2022
	5 at Detroit Lions, Nov 15, 2020		1 more at 23.
	2 more at 5.	Longest Punt Return	24 vs. Tampa Bay Buccaneers, Oct 16, 2022
Receiving Yards	81 at Dallas Cowboys, Dec 29, 2019		22 at San Francisco 49ers, Dec 13, 2020
	64 vs. New York Giants, Dec 22, 2019	Punt Returns	5 vs. Philadelphia Eagles, Sep 13, 2020
Receiving Average	17.7 at Arizona Cardinals, Sep 20, 2020		3 vs. Tampa Bay Buccaneers, Oct 16, 2022
	16.7 vs. Philadelphia Eagles, Sep 13, 2020		2 more at 3.
Longest Receptions	65 at Dallas Cowboys, Dec 29, 2019	Punt Return Average	7.7 vs. Tampa Bay Buccaneers, Oct 16, 2022
	32 vs. New York Giants, Dec 22, 2019		7.7 at Cleveland Browns, Sep 27, 2020
Receiving TDs	2 vs. New York Giants, Dec 22, 2019	Kickoff Return Average	37.3 vs. Tampa Bay Buccaneers, Oct 16, 2022
	1 vs. Cincinnati Bengals, Nov 22, 2020		34.0 vs. Chicago Bears, Sep 23, 2019
	2 more at 1.	Most TDs	2 vs. New York Giants, Dec 22, 2019
All-Purpose Yards	149 vs. New York Jets, Nov 17, 2019		1 vs. Cincinnati Bengals, Nov 22, 2020
	142 vs. Philadelphia Eagles, Dec 15, 2019		4 more at 1.
Kickoff Returns	6 vs. New York Jets, Nov 17, 2019	Miscellaneous Tackles	1 vs. Carolina Panthers, Dec 27, 2020
	3 vs. Tampa Bay Buccaneers, Oct 16, 2022		

...6 more at 3.

SINGLE-GAME HIGHS - POSTSEASON: RUSHING/RECEIVING

Rush Attempts 1 vs. Tampa Bay Buccaneers, Jan 09, 2021 Longest Receptions 12 vs. Tampa Bay Buccaneers, Jan 09, 2021 4 vs. Tampa Bay Buccaneers, Jan 09, 2021 4 vs. Tampa Bay Buccaneers, Jan 09, 2021 Rushing Yards 11t vs. Tampa Bay Buccaneers, Jan 09, 2021 Longest Runs 10 vs. Tampa Bay Buccaneers, Jan 09, 2021 Receptions 3 vs. Tampa Bay Buccaneers, Jan 09, 2021 Receiving TDs 1 vs. Tampa Bay Buccaneers, Jan 09, 2021 37 vs. Tampa Bay Buccaneers, Jan 09, 2021 Receiving Yards 33 vs. Tampa Bay Buccaneers, Jan 09, 2021 All-Purpose Yards Receiving Average 11.0 vs. Tampa Bay Buccaneers, Jan 09, 2021 Fair Catches 1 vs. Tampa Bay Buccaneers, Jan 09, 2021 Most TDs 1 vs. Tampa Bay Buccaneers, Jan 09, 2021

2022 GAME-BY-GAME REGULAR-SEASON STATISTICS (STEELERS)

				REC	EIVING				RU:	SHING				
DATE	OPPONENT	P/S	NO.	YDS.	AVG.	LG	TD	NO.	YDS.	AVG.	LG	TD	W/L	SCORE
09/11	at Bengals					0	N INACTIV	E LIST					W	23-20+
09/18	Patriots					0	N INACTIV	E LIST					L	14-17
09/22	at Browns						INACTIV	VE					L	17-29
10/02	Jets					0	N INACTIV	E LIST					L	20-24
10/09	at Bills	P	0	0	0.0	0	0	0	0	0.0	0	0	L	3-38
10/16	Buccaneers	P	0	0	0.0	0	0	1	-5	-5.0	-5	0	W	20-18
10/23	at Dolphins					0	N INACTIV	E LIST					L	10-16
10/30	at Eagles	P	2	-1	-0.5	2	0	2	21	10.5	11	0	L	13-35
2022 TOT	ALS	3-0	2	-1	-0.5	2	0	3	16	5.3	11	0	2-6	
+ - Overtime	:													

2021 GAME-BY-GAME REGULAR-SEASON STATISTICS (STEELERS)

				REC	EIVING				RU:	SHING				
DATE	OPPONENT	P/S	NO.	YDS.	AVG.	LG	TD	NO.	YDS.	AVG.	LG	TD	W/L/T	SCORE
09/12	at Bills					PI	RACTICE SC	UAD					W	23-16
09/19	Raiders					PI	RACTICE SC	UAD					L	17-26
09/26	Bengals					PI	RACTICE SC	UAD					L	10-24
10/03	at Packers					PI	RACTICE SC	UAD					L	17-27
10/10	Broncos					PI	RACTICE SC	UAD					W	27-19
10/17	Seahawks					PI	RACTICE SC	UAD					w	23-20+
0/31	at Browns					PI	RACTICE SC	UAD					w	15-10
1/08	Bears					PI	RACTICE SC	UAD					W	29-27
1/14	Lions					PI	RACTICE SC	UAD					T	16-16
1/21	at Chargers					PI	RACTICE SC	UAD					L	37-41
1/28	at Bengals					PI	RACTICE SC	UAD					L	10-41
2/05	Ravens					PI	RACTICE SC	UAD					w	20-19
2/09	at Vikings					PI	RACTICE SC	UAD					L	28-36
2/19	Titans					PI	RACTICE SC	UAD					w	19-13
2/26	at Chiefs					PRACT	ICE SQUAD	COVID-19					L	10-36
1/03	Browns					PRACT	ICE SQUAD	COVID-19					w	26-14
1/09	at Ravens					PI	RACTICE SC	UAD					w	16-13+
2021 TO	TALS	0-0	0										9-7-1	

2020 GAME-BY-GAME REGULAR-SEASON STATISTICS (FOOTBALL TEAM)

										,				
				REC	EIVING				RU:	SHING				
DATE	OPPONENT	P/S	NO.	YDS.	AVG.	LG	TD	NO.	YDS.	AVG.	LG	TD	W/L	SCORE
09/13	Eagles					١	IOT ON ROS	STER					W	27-17
09/20	at Cardinals	S	3	53	17.7	30	0	0	0	0.0	0	0	L	15-30
09/27	at Browns	P	0	0	0.0	0	0	0	0	0.0	0	0	L	20-34
10/04	Ravens					0	N INACTIVE	LIST					L	17-31
10/11	Rams						DID NOT PL	LAY					L	10-30
10/18	at Giants						DID NOT PL	LAY					L	19-20
10/25	Cowboys						DID NOT PL	LAY					W	25-3
11/08	Giants	P	1	4	4.0	4	0	0	0	0.0	0	0	L	20-23
11/15	at Lions	P	5	46	9.2	23	0	0	0	0.0	0	0	L	27-30
11/22	Bengals	P	3	13	4.3	7	1	0	0	0.0	0	0	W	20-9
11/26	at Cowboys	P	1	8	8.0	8	0	0	0	0.0	0	0	W	41-16
12/07	at Steelers	P	4	17	4.3	9	0	0	0	0.0	0	0	W	23-17
12/13	at 49ers	P	1	5	5.0	5	0	0	0	0.0	0	0	W	23-15
12/20	Seahawks	P	1	11	11.0	11	0	0	0	0.0	0	0	L	15-20
12/27	Panthers	P	4	52	13.0	23	0	0	0	0.0	0	0	L	13-20
01/03	at Eagles	P	1	6	6.0	6	0	1	18	18.0	18	0	W	20-14
2020 TC	TALS	11-1	24	215	9.0	30	1	1	18	18.0	18	0	7-9	

2019 GAME-BY-GAME REGULAR-SEASON STATISTICS (REDSKINS)

				REC	EIVING				RU	SHING				
DATE	OPPONENT	P/S	NO.	YDS.	AVG.	LG	TD	NO.	YDS.	AVG.	LG	TD	W/L	SCORE
09/08	at Eagles	Р	0	0	0.0	0	0	0	0	0.0	0	0	L	27-32
09/15	Cowboys	P	1	3	3.0	3	0	3	16	5.3	8	0	L	21-31
09/23	Bears	P	2	24	12.0	13	0	0	0	0.0	0	0	L	15-31
09/29	at Giants	Р	0	0	0.0	0	0	0	0	0.0	0	0	L	3-24
10/06	Patriots	P	2	1	0.5	5	0	1	65	65.0	65t	1	L	7-33
10/13	at Dolphins	P	0	0	0.0	0	0	1	1	1.0	1	0	W	17-16
10/20	49ers	Р	3	5	1.7	6	0	1	0	0.0	0	0	L	0-9
10/24	at Vikings	P	0	0	0.0	0	0	0	0	0.0	0	0	L	9-19
11/03	at Bills	Р	1	12	12.0	12	0	0	0	0.0	0	0	L	9-24
11/17	Jets	Р	2	6	3.0	9	0	0	0	0.0	0	0	L	17-34
11/24	Lions	P	0	0	0.0	0	0	0	0	0.0	0	0	W	19-16
12/01	at Panthers	Р	3	29	9.7	14	0	0	0	0.0	0	0	W	29-21
12/08	at Packers	Р	4	40	10.0	13	0	0	0	0.0	0	0	L	15-20
12/15	Eagles	S	5	45	9.0	19	1	0	0	0.0	0	0	L	27-37
12/22	Giants	Р	6	64	10.7	32	2	2	9	4.5	14	0	L	35-41+
12/29	at Cowboys					1	NOT ON RO	STER					L	16-47
2019 TO + - Overtin		15-1	29	229	7.9	32	3	8	91	11.4	65T	1	3-13	

2021 GAME-BY-GAME REGULAR-SEASON STATISTICS (STEELERS)

				KICKUE	RETURNS				•	PUNT RETU	IDNIC				
DATE	OPPONENT	P/S	RET	YDS	AVG	LG	TD	NO	FC	YDS	AVG	LG	TD	W/L	SCORE
09/12	at Bills	F/3	KLI	103	AVO	LU		CE SOUAD	FU	100	AVO	LU	וטו	W	23-16
09/19	Raiders							CE SOUAD						ï	17-26
09/26	Bengals							CE SOUAD						ī	10-24
10/03	at Packers							CE SOUAD						ī	17-27
10/10	Broncos							CE SOUAD						w	27-19
10/17	Seahawks							CE SOUAD						W	23-20+
10/31	at Browns						PRACTI	CE SOUAD						W	15-10
11/08	Bears						PRACTI	CE SQUAD						W	29-27
11/14	Lions						PRACTI	CE SQUAD						T	16-16
11/21	at Chargers						PRACTI	CE SQUAD						L	37-41
11/28	at Bengals						PRACTI	CE SQUAD						L	10-41
12/05	Ravens						PRACTI	CE SQUAD						W	20-19
12/09	at Vikings						PRACTI	CE SQUAD						L	28-36
12/19	Titans						PRACTI	CE SQUAD						W	19-13
12/26	at Chiefs					PI	RACTICE SO	UAD/COVII	D-19					L	10-36
01/03	Browns					PI	RACTICE SO	UAD/COVII	D-19					W	26-14
01/09	at Ravens						PRACTI	CE SQUAD						W	16-13+
2021 TC	TALS	0-0	0	0	0.0	0	0	0	0	0	0.0	0	0	9-7	
+ - Overtin	ne														

2020 GAME-BY-GAME REGULAR-SEASON STATISTICS (FOOTBALL TEAM)

				KICKOFI	F RETURNS					PUNT RETI	JRNS				
DATE	OPPONENT	P/S	RET	YDS	AVG	LG	TD	NO	FC	YDS	AVG	LG	TD	W/L	SCORE
09/13	Eagles						NOT O	I ROSTER						W	27-17
09/20	at Cardinals	S	3	42	14.0	20	0	2	1	16	8.0	12	0	L	15-30
09/27	at Browns	P	0	0	0.0	0	0	3	1	23	7.7	19	0	L	20-34
10/04	Ravens						ON INA	TIVE LIST						L	17-31
10/11	Rams						DID N	OT PLAY						L	10-30
10/18	at Giants						DID N	OT PLAY						L	19-20
10/25	Cowboys						DID N	OT PLAY						W	25-3
11/08	Giants	Р	0	0	0.0	0	0	1	1	12	12.0	12	0	L	20-23
11/15	at Lions	Р	0	0	0.0	0	0	1	3	0	0.0	0	0	L	27-30
11/22	Bengals	Р	0	0	0.0	0	0	2	1	13	6.5	10	0	W	20-9
11/26	at Cowboys	Р	0	0	0.0	0	0	2	0	15	7.5	10	0	W	41-16
12/07	at Steelers	Р	0	0	0.0	0	0	1	4	9	9.0	9	0	W	23-17
12/13	at 49ers	Р	0	0	0.0	0	0	2	5	36	18.0	22	0	W	23-15
12/20	Seahawks	Р	0	0	0.0	0	0	2	0	-1	-0.5	0	0	L	15-20
12/27	Panthers	P	0	0	0.0	0	0	1	2	0	0.0	0	0	L	13-20
01/03	at Eagles	Р	0	0	0.0	0	0	2	1	20	10.0	20	0	W	20-14
2020 TO	TALS	11-1	3	42	14.0	20	0	19	19	143	7.5	22	0	7-9	

2019 GAME-BY-GAME REGULAR-SEASON STATISTICS (REDSKINS)

				KICKOF	F RETURNS					PUNT RETU	JRNS				
DATE	OPPONENT	P/S	RET	YDS	AVG	LG	TD	NO	FC	YDS	AVG	LG	TD	W/L	SCORE
09/08	at Eagles	Р	3	46	15.3	19	0	0	0	0	0.0	0	0	L	27-32
09/15	Cowboys	Р	1	20	20.0	20	0	0	0	0	0.0	0	0	L	21-31
09/23	Bears	Р	3	102	34.0	45	0	0	0	0	0.0	0	0	L	15-31
09/29	at Giants	Р	2	37	18.5	19	0	0	0	0	0.0	0	0	L	3-24
10/06	Patriots	Р	0	0	0.0	0	0	0	0	0	0.0	0	0	L	7-33
10/13	at Dolphins	Р	1	21	21.0	21	0	0	0	0	0.0	0	0	W	17-16
10/20	49ers	Р	3	63	21.0	24	0	0	0	0	0.0	0	0	L	0-9
10/24	at Vikings	Р	2	54	27.0	31	0	0	0	0	0.0	0	0	L	9-19
11/03	at Bills	Р	3	56	18.7	22	0	0	0	0	0.0	0	0	L	9-24
11/17	Jets	Р	6	143	23.8	30	0	0	0	0	0.0	0	0	L	17-34
11/24	Lions	Р	2	124	62.0	91t	1	0	0	0	0.0	0	0	W	19-16
12/01	at Panthers	Р	0	0	0.0	0	0	3	0	12	4.0	6	0	W	29-21
12/08	at Packers	Р	1	19	19.0	19	0	1	1	6	6.0	6	0	L	15-20
12/15	Eagles	S	3	89	29.7	41	0	2	1	8	4.0	11	0	L	27-37
12/22	Giants	P	1	25	25.0	25	0	0	1	0	0.0	0	0	L	35-41+
12/29	at Cowboys						NOT OI	N ROSTER						L	16-47
2019 TC	TALS	15-1	31	799	25.8	91T	1	6	3	26	4.3	11	0	3-13	

^{+ -} Uvertime



ENNY **SNELL JR.**

HEIGHT: 5-10 WEIGHT: 224 COLLEGE: Kentucky **BORN:** February 26, 1998 BIRTHPLACE Columbus, OH HOW ACQUIRED: D4'19 NFL EXPERIENCE: 4th year

COMMUNITY

- Participates in Salvation Army Project Bundle Up
 Served as a co-chair for the Salvation Army 2022 Topgolf Classic to benefit Salvation Army Project Bundle Up

			BENNY S	NELL JR.'S	NFL REGUL	AR SEASON	RUSHING	/RECEIVI	NG STATIST	ICS			
					RU:	SHING				REC	EIVING		
DATE	TEAM	GP	GS	NO.	YDS.	AVG.	LG	TD	NO.	YDS.	AVG.	LG	TD
2019	Steelers	13	2	108	426	3.9	23	2	3	23	7.7	14	0
2020	Steelers	16	3	111	368	3.3	30	4	10	61	6.1	14	0
2021	Steelers	17	0	36	98	2.7	9	0	2	13	6.5	7	0
2022	Steelers	8	0	0	0	0.0	0	0	0	0	0.0	0	0
NFL TO	TALS	54	5	255	892	3.5	30	6	15	97	6.5	14	0

	BENNY SNELL JR.'S NFL POSTSEASON RUSHING/RECEIVING STATISTICS RUSHING												
					RU:	SHING				REC	EIVING		
DATE	TEAM	GP	GS	NO.	YDS.	AVG.	LG	TD	NO.	YDS.	AVG.	LG	TD
2020	Steelers	1	0	2	13	6.5	11	0	1	4	4.0	4	0
2021	Steelers	1	0	2	15	7.5	8	0	2	16	8.0	11	0
NFL TO	TALS	2	0	4	28	7.0	11	0	3	20	6.7	11	0

			BENNY S	NELL JR.'S N	IFL REGUL	AR SEASOI	N RETURN S	TATISTICS				
			KICKOFF	RETURNS					PUNT RETUR	RNS		
DATE	TEAM	RET.	YDS.	AVG.	LG	TD	NO.	FC	YDS.	AVG.	LG	TD
2019	Steelers	1	8	8.0	8	0	0	0	0	0.0	0	0
2020	Steelers	0	0	0.0	0	0	0	0	0	0.0	0	0
2021	Steelers	0	0	0.0	0	0	0	0	0	0.0	0	0
2022	Steelers	2	15	7.5	8	0	0	0	0	0.0	0	0
NFL TO	TALS	3	23	7.7	8	0	0	0	0	0.0	0	0

			BENNY	SNELL JR.'	S NFL POST	SEASON I	RETURN STAT	ISTICS				
			KICKOFF	RETURNS					PUNT RETUR	RNS		
DATE	TEAM	RET.	YDS.	AVG.	LG	TD	NO.	FC	YDS.	AVG.	LG	TD
2020	Steelers	0	0	0.0	0	0	0	0	0	0.0	0	0
2021	Steelers	0	0	0.0	0	0	0	0	0	0.0	0	0
NFL TO	TALS	0	0	0.0	0	0	0	0	0	0.0	0	0

SINGLE-GAME HIGHS: RUSHING/RECEIVING

Rush Attempts	21 at Cincinnati Bengals, Nov 24, 2019	Longest Receptions	14 at Cincinnati Bengals, Dec 21, 2020
	19 at New York Giants, Sep 14, 2020		14 at Los Angeles Chargers, Oct 13, 2019
Rushing Yards	113 at New York Giants, Sep 14, 2020	All-Purpose Yards	113 at New York Giants, Sep 14, 2020
	98 at Cincinnati Bengals, Nov 24, 2019		107 at Cincinnati Bengals, Dec 21, 2020
Rushing Average	6.0 at New York Giants, Sep 14, 2020	Kickoff Returns	1 at Baltimore Ravens, Dec 29, 2019
	5.1 at Baltimore Ravens, Dec 29, 2019	Kickoff Return Yards	8 at Baltimore Ravens, Dec 29, 2019
Longest Runs	30 at New York Giants, Sep 14, 2020	Longest Kickoff Return	8 at Miami Dolphins, Oct 23, 2022
	29 at Cincinnati Bengals, Dec 21, 2020		8 at Baltimore Ravens, Dec 29, 2019
Rushing TDs	1 at Cincinnati Bengals, Dec 21, 2020	Special Teams Tackles	2 at Cincinnati Bengals, Sep 11, 2022
	1 at Jacksonville Jaguars, Nov 22, 2020		2 vs. Cleveland Browns, Jan 03, 2022
	4 more at 1.		1 more at 2.
Receptions	3 at Cincinnati Bengals, Dec 21, 2020	Most TDs	1 at Cincinnati Bengals, Dec 21, 2020
	3 vs. Baltimore Ravens, Dec 02, 2020		1 at Jacksonville Jaguars, Nov 22, 2020
Receiving Yards	33 vs. Baltimore Ravens, Dec 02, 2020		4 more at 1.
	23 at Cincinnati Bengals, Dec 21, 2020	Miscellaneous Tackles	1 at Cleveland Browns, Jan 03, 2021
Receiving Average	11.0 vs. Baltimore Ravens, Dec 02, 2020		
	7.7 at Cincinnati Bengals, Dec 21, 2020		

SINGLE-GAME HIGHS - POSTSEASON: RUSHING/RECEIVING

 Rush Attempts
 2 at Kansas City Chiefs, Jan 16, 2022
 Receiving Yards
 16 at Kansas City Chiefs, Jan 16, 2022

 2 vs. Cleveland Browns, Jan 10, 2021
 4 vs. Cleveland Browns, Jan 10, 2021
 4 vs. Cleveland Browns, Jan 10, 2021

 Rushing Yards
 15 at Kansas City Chiefs, Jan 16, 2022
 Longest Receptions
 11 at Kansas City Chiefs, Jan 16, 2022

 13 vs. Cleveland Browns, Jan 10, 2021
 5 at Kansas City Chiefs, Jan 16, 2022

 Longest Runs
 11 vs. Cleveland Browns, Jan 10, 2021
 4 vs. Cleveland Browns, Jan 10, 2021

 8 at Kansas City Chiefs, Jan 16, 2022
 All-Purpose Yards
 31 at Kansas City Chiefs, Jan 16, 2022

 7 at Kansas City Chiefs, Jan 16, 2022
 17 vs. Cleveland Browns, Jan 10, 2021

2 vs. Cleveland Browns, Jan 10, 2021 Longest Own Fumble Return 9 at Kansas City Chiefs, Jan 16, 2022

Receptions 2 at Kansas City Chiefs, Jan 16, 2022

1 vs. Cleveland Browns, Jan 10, 2021

100-YARD RUSHING GAMES (1): REGULAR SEASON

DATE	TEAM	ATT.	YDS.	AVG.	LG	TD
09/14/20	at Giants	19	113	5.9	30	0

2022 GAME-BY-GAME REGULAR-SEASON STATISTICS (STEELERS)

				RUS	SHING				RECI	IVING				
DATE	OPPONENT	P/S	NO.	YDS.	AVG.	LG	TD	NO.	YDS.	AVG.	LG	TD	W/L	SCORE
09/11	at Bengals	Р	0	0	0.0	0	0	0	0	0.0	0	0	W	23-20+
09/18	Patriots	P	0	0	0.0	0	0	0	0	0.0	0	0	L	14-17
09/22	at Browns	P	0	0	0.0	0	0	0	0	0.0	0	0	L	17-29
10/02	Jets	P	0	0	0.0	0	0	0	0	0.0	0	0	L	20-24
10/09	at Bills	P	0	0	0.0	0	0	0	0	0.0	0	0	L	3-38
10/16	Buccaneers	P	0	0	0.0	0	0	0	0	0.0	0	0	W	20-18
10/23	at Dolphins	P	0	0	0.0	0	0	0	0	0.0	0	0	L	10-16
10/30	at Eagles	P	0	0	0.0	0	0	0	0	0.0	0	0	L	13-35
2022 TO	TALS	8-0	0	0	0.0	0	0	0	0	0.0	0	0	2-6	

^{+ -} Overtime

2021 GAME-BY-GAME REGULAR-SEASON STATISTICS (STEELERS)

				RUS	SHING				REC	EIVING				
DATE	OPPONENT	P/S	NO.	YDS.	AVG.	LG	TD	NO.	YDS.	AVG.	LG	TD	W/L/T	SCORE
09/12	at Bills	Р	0	0	0.0	0	0	0	0	0.0	0	0	W	23-16
09/19	Raiders	P	2	1	0.5	1	0	0	0	0.0	0	0	L	17-26
09/26	Bengals	P	0	0	0.0	0	0	0	0	0.0	0	0	L	10-24
10/03	at Packers	P	1	0	0.0	0	0	0	0	0.0	0	0	L	17-27
10/10	Broncos	P	5	20	4.0	9	0	0	0	0.0	0	0	W	27-19
10/17	Seahawks	Р	0	0	0.0	0	0	0	0	0.0	0	0	W	23-20+
10/31	at Browns	P	0	0	0.0	0	0	1	7	7.0	7	0	W	15-10
11/08	Bears	P	2	6	3.0	5	0	0	0	0.0	0	0	W	29-27
11/14	Lions	Р	1	4	4.0	4	0	0	0	0.0	0	0	Т	16-16
11/21	at Chargers	P	2	7	3.5	4	0	0	0	0.0	0	0	L	37-41
11/28	at Bengals	Р	2	5	2.5	4	0	0	0	0.0	0	0	L	10-41
12/05	Ravens	Р	2	13	6.5	8	0	0	0	0.0	0	0	w	20-19
12/09	at Vikings	P	1	-2	-2.0	-2	0	0	0	0.0	0	0	L	28-36
12/19	Titans	Р	0	0	0.0	0	0	0	0	0.0	0	0	W	19-13
12/26	at Chiefs	Р	5	20	4.0	8	0	1	6	6.0	6	0	L	10-36
01/03	Browns	Р	1	2	2.0	2	0	0	0	0.0	0	0	W	26-14
01/09	at Ravens	Р	12	22	1.8	9	0	0	0	0.0	0	0	w	16-13+
2021 TO	TALS	17-0	36	98	2.7	9	0	2	13	6.5	7	0	9-7-1	

^{+ -} Overtime

				RU	SHING				REC	EIVING				
DATE	OPPONENT	P/S	NO.	YDS.	AVG.	LG	TD	NO.	YDS.	AVG.	LG	TD	W/L	SCORE
09/14	at Giants	Р	19	113	5.9	30	0	0	0	0.0	0	0	W	26-16
09/20	Broncos	P	3	5	1.7	3	0	1	-4	-4.0	-4	0	W	26-21
09/27	Texans	Р	7	11	1.6	4	0	0	0	0.0	0	0	W	28-21
10/11	Eagles	Р	7	19	2.7	8	0	0	0	0.0	0	0	W	38-29
10/18	Browns	P	6	17	2.8	5	1	1	4	4.0	4	0	W	38-7
10/25	at Titans	Р	2	2	1.0	1t	1	0	0	0.0	0	0	W	27-24
11/01	at Ravens	Р	0	0	0.0	0	0	0	0	0.0	0	0	W	28-24
11/08	at Cowboys	P	3	1	0.3	3	0	0	0	0.0	0	0	W	24-19
11/15	Bengals	Р	3	12	4.0	8	0	0	0	0.0	0	0	W	36-10
11/22	at Jaguars	Р	7	15	2.1	5	1	0	0	0.0	0	0	W	27-3
12/02	Ravens	S	16	60	3.8	13	0	3	33	11.0	13	0	W	19-14
12/07	Football Team	S	8	5	0.6	4	0	2	5	2.5	4	0	L	17-23
12/13	at Bills	Р	3	14	4.7	7	0	0	0	0.0	0	0	L	15-26
12/21	at Bengals	S	18	84	4.7	29	1	3	23	7.7	14	0	L	17-27
12/27	Colts	P	6	0	0.0	2	0	0	0	0.0	0	0	W	28-24
01/03	at Browns	P	3	10	3.3	6	0	0	0	0.0	0	0	L	22-24
2020 TO	TALS	16-3	111	368	3.3	30	4	10	61	6.1	14	0	12-4	

				RU:	SHING				REC	EIVING				
DATE	OPPONENT	P/S	NO.	YDS.	AVG.	LG	TD	NO.	YDS.	AVG.	LG	TD	W/L	SCORE
09/08	at Patriots	Р	0	0	0.0	0	0	0	0	0.0	0	0	L	3-33
09/15	Seahawks	P	1	23	23.0	23	0	0	0	0.0	0	0	L	26-28
09/22	at 49ers	P	3	6	2.0	4	0	0	0	0.0	0	0	L	20-24
09/30	Bengals	Р	2	1	0.5	1	0	0	0	0.0	0	0	W	27-3
10/06	Ravens	P	0	0	0.0	0	0	0	0	0.0	0	0	L	23-26+
10/13	at Chargers	Р	17	75	4.4	20	0	1	14	14.0	14	0	W	24-17
10/28	Dolphins	Р	5	13	2.6	5	0	0	0	0.0	0	0	W	27-14
11/03	Colts						INACTIV	Έ					W	26-24
11/10	Rams						INACTIV	Έ					W	17-12
11/14	at Browns						INACTIV	Έ					L	7-21
11/24	at Bengals	S	21	98	4.7	21	0	1	5	5.0	5	0	W	16-10
12/01	Browns	Р	16	63	3.9	14	1	1	4	4.0	4	0	W	20-13
12/08	at Cardinals	Р	16	41	2.6	9	0	0	0	0.0	0	0	W	23-17
12/15	Bills	P	2	1	0.5	2	0	0	0	0.0	0	0	L	10-17
12/22	at Jets	Р	7	14	2.0	6	0	0	0	0.0	0	0	L	10-16
12/29	at Ravens	S	18	91	5.1	19	1	0	0	0.0	0	0	L	10-28
2019 TO	TALS	13-2	108	426	3.9	23	2	3	23	7.7	14	0	8-8	



BERT SPILLANE

HEIGHT: 6-1 WEIGHT: 229

COLLEGE: Western Michigan BORN: December 14, 1995

BIRTHPLACE Oak Park, IL HOW ACQUIRED: FA '19 NFL EXPERIENCE: 4th year

			R	OBEF	RT S	PILL	ANES	S NFL	REG	ULAR	SEAS	ON D	EFEN	SIVE	STAT	ISTIC	:S										
							TAC	CKLES				I	NTER	CEPTIC	INS			0. FI	JMB				T			MIS	C
TACKLES INTERCEPTIONS OF UMB ST MISC															Α												
DATE TEAM GP GS TK S A TFL VDS SK VDS LG TD PD FF RT DVDS TK S A FF FR S A 2018 Titans 2 0															0												
2019	DATE TEAM GP GS TK A TFL VDS SK VDS QBH NO VDS LG TD PD FF RT DVS TK S A FF FR S A 2018 Titans 2 0															0											
DATE TEAM GP GS TK S A TFL YDS SK YDS OBH NO YDS LG TD PD FF FR TD YDS TK S A FF FR S A FF FR S A FF FR TD YDS TK TK TK TK TK TK TK T																											
DATE TEAM GP GS TK S A TFL YOS SK YOS OBH NO YOS LG TD PD FF FR TD YOS TK S A FF FR S A ZO18 Titans 2 0 0 0 0 0 0 0 0 0															0												
2019	DATE TEAM GP GS TK S A TFL YDS SK YDS QBH NO YDS LG TD PD FF RTD YDS TK S A FF FR D O <															0											
2020	DATE TEAM GP GS TK S A TFL YDS SK YDS QBH NO YDS LG TD PD FF RT VDS TK S A FF FR D O <t< td=""><td>0</td></t<>															0											
2021	Steelers	14	4	45	23	22	2	4	0.0	0.0	0	0	0	0	0	0	0	0	0	0	11	6	5	0	0	0	0
2022	Steelers	8	0	26	14	12	0	0	1.0	0.0	1	0	0	0	0	3	0	0	0	0	1	1	0	0	0	0	0
NFL TO	TALS	44	11	115	75	40	6	25	3.0	15.0	4	1	33	33T	1	7	0	1	0	0	24	16	8	0	0	0	0

				RO	BER	T S	PILLA	NE'S I	NFL I	POSTS	EASOI	N DE	FENSI	VE S	TATIS	STICS	5										
							TA	CKLES	3			- 1	NTERC	EPT	ONS			0. F	UMB				ST			MIS	SC
DATE	TEAM	GP	GS	TK	S	Α	TFL	YDS	SK	YDS	QBH	NO	YDS	LG	TD	PD	FF	FR	TD	YDS	TK	S	Α	FF	FR	S	Α
2020	Steelers	1	1	9	6	3	0	0	0.0	0.0	0	0	0	0	0	0	0	0	0	0	0	0	0	0	0	0	0
2021	Steelers	1	1	5	5	0	0	0	0.0	0.0	0	0	0	0	0	0	0	0	0	0	0	0	0	0	0	0	0
NFL TO	TALS	2	2	14	11	3	0	0	0.0	0.0	0	0	0	0	0	0	0	0	0	0	0	0	0	0	0	0	0

SINGLE-GAME HIGHS: DEFENSIVE

Interceptions

Special Teams Tackles

Total Tackles 13 at Kansas City Chiefs, Dec 26, 2021 11 at Baltimore Ravens, Nov 01, 2020

Solo Tackles 10 at Baltimore Ravens, Nov 01, 2020 7 vs. Las Vegas Raiders, Sep 19, 2021

1.0 at Cincinnati Bengals, Sep 11, 2022 Sacks 1.0 vs. Washington Football Team, Dec 07, 2020

...1 more at 1.0.

Passes Defensed 2 at Buffalo Bills, Oct 09, 2022

2 vs. Washington Football Team, Dec 07, 2020

...1 more at 2.

Fumble Recoveries 1 at Baltimore Ravens, Nov 01, 2020

Tackles For Loss 1 vs. Cleveland Browns, Jan 03, 2022 1 vs. Las Vegas Raiders, Sep 19, 2021

...4 more at 1.

1 at Baltimore Ravens, Nov 01, 2020 Interception Return Yards 33 at Baltimore Ravens, Nov 01, 2020 4 at Cincinnati Bengals, Nov 24, 2019

2 at Los Angeles Chargers, Nov 21, 2021 ...4 more at 2.

SINGLE-GAME HIGHS - POSTSEASON: DEFENSIVE

9 vs. Cleveland Browns, Jan 10, 2021 Total Tackles Solo Tackles 6 vs. Cleveland Browns, Jan 10, 2021 5 at Kansas City Chiefs, Jan 16, 2022 5 at Kansas City Chiefs, Jan 16, 2022

						TA	CKLE	S			- IN	ITERC	EPTI	ONS			0. F	UMB				ST			MISC			
DATE	OPPONENT	P/S	TK	S	Α	SK	YDS	TFL	YDS	QBH	NO	YDS	LG	TD	PD	FF	FR	TD	YDS	TK	S	Α	FF	FR	S	Α	W/L	SCORE
09/11	at Bengals	P	5	3	2	1.0	0.0	0	0	1	0	0	0	0	0	0	0	0	0	0	0	0	0	0	0	0	W	23-20+
09/18	Patriots	P	6	3	3	0.0	0.0	0	0	0	0	0	0	0	0	0	0	0	0	1	1	0	0	0	0	0	L	14-17
09/22	at Browns	Р	2	2	0	0.0	0.0	0	0	0	0	0	0	0	0	0	0	0	0	0	0	0	0	0	0	0	L	17-29
10/02	Jets	P	1	0	1	0.0	0.0	0	0	0	0	0	0	0	0	0	0	0	0	0	0	0	0	0	0	0	L	20-24
10/09	at Bills	P	0	0	0	0.0	0.0	0	0	0	0	0	0	0	2	0	0	0	0	0	0	0	0	0	0	0	L	3-38
10/16	Buccaneers	P	5	3	2	0.0	0.0	0	0	0	0	0	0	0	1	0	0	0	0	0	0	0	0	0	0	0	W	20-18
10/23	at Dolphins	P	3	0	3	0.0	0.0	0	0	0	0	0	0	0	0	0	0	0	0	0	0	0	0	0	0	0	L	10-16
10/30	at Eagles	P	4	3	1	0.0	0.0	0	0	0	0	0	0	0	0	0	0	0	0	0	0	0	0	0	0	0	L	13-35
2022 TC	TALS	8-0	26	14	12	1.0	0.0	0	0	1	0	0	0	0	3	0	0	0	0	1	1	0	0	0	0	0	2-6	

						TA	CKLES	3			IN'	TERCI	EPTI	ONS		-	0. Fl	JMB				ST			MIS	C		
DATE	OPPONENT	P/S	TK	S	Α	SK	YDS	TFL	YDS	QBH	NO	YDS	LG	TD	PD	FF	FR	TD	YDS	TK	S	Α	FF	FR	S	Α	W/L	SCORE
09/12	at Bills										(NI NO	ACTI	VE L	ST												W	23-16
09/19	Raiders	S	10	7	3	0.0	0.0	1	2	0	0	0	0	0	0	0	0	0	0	2	0	2	0	0	0	0	L	17-26
09/26	Bengals	P	0	0	0	0.0	0.0	0	0	0	0	0	0	0	0	0	0	0	0	0	0	0	0	0	0	0	L	10-24
10/03	at Packers	P	0	0	0	0.0	0.0	0	0	0	0	0	0	0	0	0	0	0	0	1	1	0	0	0	0	0	L	17-27
10/10	Broncos	P	2	1	1	0.0	0.0	0	0	0	0	0	0	0	0	0	0	0	0	0	0	0	0	0	0	0	W	27-19
10/17	Seahawks	P	2	0	2	0.0	0.0	0	0	0	0	0	0	0	0	0	0	0	0	1	1	0	0	0	0	0	W	23-20+
10/31	at Browns	Р	1	0	1	0.0	0.0	0	0	0	0	0	0	0	0	0	0	0	0	1	1	0	0	0	0	0	W	15-10
11/08	Bears	P	0	0	0	0.0	0.0	0	0	0	0	0	0	0	0	0	0	0	0	0	0	0	0	0	0	0	W	29-27
11/14	Lions	P	0	0	0	0.0	0.0	0	0	0	0	0	0	0	0	0	0	0	ol	2	1	1	0	0	0	0	T	16-16
11/21	at Chargers	P	1	1	0	0.0	0.0	0	0	0	0	0	0	0	0	0	0	0	0	2	1	1	0	0	0	0	L	37-41
11/28	at Bengals	P	1	1	0	0.0	0.0	0	0	0	0	0	0	0	0	0	0	0	0	0	0	0	0	0	0	0	L	10-41
12/05	Ravens										R	ESER'	VE/C	OVID	19												W	20-19
12/09	at Vikings											IN	ACT	IVE													L	28-36
12/19	Titans	P	3	1	2	0.0	0.0	0	0	0	0	0	0	0	0	0	0	0	0	1	0	1	0	0	0	0	W	19-13
12/26	at Chiefs	S	13	5	8	0.0	0.0	0	0	0	0	0	0	0	0	0	0	0	0	0	0	0	0	0	0	0	L	10-36
01/03	Browns	S	8	4	4	0.0	0.0	1	2	0	0	0	0	0	0	0	0	0	0	0	0	0	0	0	0	0	W	26-14
01/09	at Ravens	S	4	3	1	0.0	0.0	0	0	0	0	0	0	0	0	0	0	0	0	1	1	0	0	0	0	0	W	16-13+
2021 TO	TALS	14-4	45	23	22	0.0	0.0	2	4	0	0	0	0	0	0	0	0	0	0	11	6	5	0	0	0	0	9-7-1	

+ - Overtime

2020 GAME-BY-GAME REGULAR-SEASON STATISTICS (STEELERS)

						_									_		•					_		_				
						- 1/	ACKLE	5			- 1	NTERC	EPII	JNS			0. F	UMB				ST			MIS	С		
DATE	OPPONENT	P/S	TK	S	Α	SK	YDS	TFL	YDS	QBH	NO	YDS	LG	TD	PD	FF	FR	TD	YDS	TK	S	Α	FF	FR	S	Α	W/L	SCORE
09/14	at Giants	P	0	0	0	0.0	0.0	0	0	0	0	0	0	0	0	0	0	0	0	1	1	0	0	0	0	0	W	26-16
09/20	Broncos	P	0	0	0	0.0	0.0	0	0	0	0	0	0	0	0	0	0	0	0	0	0	0	0	0	0	0	W	26-21
09/27	Texans	P	0	0	0	0.0	0.0	0	0	0	0	0	0	0	0	0	0	0	0	0	0	0	0	0	0	0	W	28-21
10/11	Eagles	P	0	0	0	0.0	0.0	0	0	0	0	0	0	0	0	0	0	0	0	0	0	0	0	0	0	0	W	38-29
10/18	Browns	P	5	4	1	0.0	0.0	1	6	0	0	0	0	0	0	0	0	0	0	1	1	0	0	0	0	0	W	38-7
10/25	at Titans	S	3	2	1	0.0	0.0	0	0	0	0	0	0	0	0	0	0	0	0	0	0	0	0	0	0	0	W	27-24
11/01	at Ravens	S	11	10	1	0.0	0.0	1	0	0	1	33	33	1	2	0	1	0	0	0	0	0	0	0	0	0	W	28-24
11/08	at Cowboys	S	6	6	0	0.0	0.0	0	0	0	0	0	0	0	0	0	0	0	0	0	0	0	0	0	0	0	W	24-19
11/15	Bengals	S	5	4	1	1.0	6.0	1	6	1	0	0	0	0	0	0	0	0	0	0	0	0	0	0	0	0	W	36-10
11/22	at Jaguars	S	4	3	1	0.0	0.0	0	0	0	0	0	0	0	0	0	0	0	0	0	0	0	0	0	0	0	W	27-3
12/02	Ravens	S	6	6	0	0.0	0.0	0	0	0	0	0	0	0	0	0	0	0	0	0	0	0	0	0	0	0	W	19-14
12/07	Football Team	S	3	2	1	1.0	9.0	1	9	2	0	0	0	0	2	0	0	0	0	0	0	0	0	0	0	0	L	17-23
12/13	at Bills											DID	NOT	PLA\	1												L	15-26
12/21	at Bengals											DID	NOT	PLA\	1												L	17-27
12/27	Colts											DID	NOT	PLA\	1												W	28-24
01/03	at Browns											DID	NOT	PLA	1												L	22-24
2020 TO	TALS	12-7	43	37	6	2.0	15.0	4	21	3	1	33	33T	1	4	0	1	0	0	2	2	0	0	0	0	0	12-4	

2019 GAME-BY-GAME REGULAR-SEASON STATISTICS (TITANS/STEELERS)

			_		_	_					_		-			_	<u> </u>		<u> </u>						_		_		
							ACKLE					INTE	KCE	:PII	JNS			-	UMB				ST			MIS	C		
DATE	OPPONENT	P/S	TK	S	Α	SK	YDS	TFL	YDS	QBH	N	O YE	os	LG	TD	PD	FF	FR	TD	YDS	TK	S	Α	FF	FR	S	Α	W/L	SCORE
09/08	at Browns											1	TOP	ON	ROST	ER												W	43-13
09/15	Colts											1	TOP	ON	ROST	ER												L	17-19
09/19	at Jaguars											1	TOP	ON	ROST	ER												L	7-20
09/29	at Falcons											1	TOP	ON	ROST	ER												W	24-10
10/06	Bills											1	TOP	ON	ROST	ER												L	7-14
10/13	at Broncos											1	TOP	ON	ROST	ER												L	0-16
10/20	Chargers											1	TOP	ON	ROST	ER												W	23-20
10/27	Buccaneers											1	TOP	ON	ROST	ER												W	27-23
											W	ent fr	om '	Titaı	ıs to	Stee	elers												
11/03	Colts											Р	RAC	CTICE	SQL	JAD												W	26-24
11/10	Rams	P	0	0	0	0.0	0.0	0	0	0		0	0	0	0	0	0	0	0	0	2	2	0	0	0	0	0	W	17-12
11/14	at Browns	P	0	0	0	0.0	0.0	0	0	0		0	0	0	0	0	0	0	0	0	1	1	0	0	0	0	0	L	7-21
11/24	at Bengals	P	0	0	0	0.0	0.0	0	0	0		0	0	0	0	0	0	0	0	0	4	1	3	0	0	0	0	W	16-10
12/01	Browns	P	0	0	0	0.0	0.0	0	0	0		0	0	0	0	0	0	0	0	0	0	0	0	0	0	0	0	W	20-13
12/08	at Cardinals	P	0	0	0	0.0	0.0	0	0	0		0	0	0	0	0	0	0	0	0	2	2	0	0	0	0	0	W	23-17
12/15	Bills	Р	0	0	0	0.0	0.0	0	0	0		0	0	0	0	0	0	0	0	0	0	0	0	0	0	0	0	L	10-17
12/22	at Jets	P	0	0	0	0.0	0.0	0	0	0		0	0	0	0	0	0	0	0	0	0	0	0	0	0	0	0	L	10-16
12/29	at Ravens	P	1	1	0	0.0	0.0	0	0	0		0	0	0	0	0	0	0	0	0	1	1	0	0	0	0	0	L	10-28
2019 TO	TALS	8-0	1	1	0	0.0	0.0	0	0	0		0	0	0	0	0	0	0	0	0	10	7	3	0	0	0	0	9-8	

2018 GAME-BY-GAME REGULAR-SEASON STATISTICS (TITANS)

						T.	ACKLE	S				INTERC	EPTIC	ONS	П	-	0. Fl	JMB				ST			MIS	C		
DATE	OPPONENT	P/S	TK	S	Α	SK	YDS	TFL	YDS	QBH	N	O YDS	LG	TD P	D	FF	FR	TD	YDS	TK	S	Α	FF	FR	S	Α	W/L	SCORE
09/16	Texans											PRA	CTICE	SQU	ΑD												W	20-17
09/23	at Jaguars											PRA	CTICE	SQU	ΑD												W	9-6
09/30	Eagles											PRA	CTICE	SQU	ΑD												W	26-23+
10/07	at Bills		l									PRA	CTICE	SQU	ΑD												L	12-13
10/14	Ravens	P	0	0	0	0.0	0.0	0	0	0		0 0	0	0	0	0	0	0	0	0	0	0	0	0	0	0	L	0-21
10/21	at Chargers	P	0	0	0	0.0	0.0	0	0	0		0 0	0	0	0	0	0	0	0	0	0	0	0	0	0	0	L	19-20
11/05	at Cowboys											PRA	CTICE	SQU	ΑD												W	28-14
11/11	Patriots											PRA	CTICE	SQU	ΑD												W	34-10
11/18	at Colts											NO	T ON I	ROSTE	R												L	10-38
11/26	at Texans											NO	T ON I	ROSTE	R												L	17-34
12/02	Jets											NO	T ON I	ROSTE	R												W	26-22
12/06	Jaguars											NO	T ON I	ROSTE	R												W	30-9
12/16	at Giants											NO	T ON I	ROSTE	R												W	17-0
12/22	Redskins											NO	T ON I	ROSTE	R												W	25-16
12/30	Colts											NO	T ON I	ROSTE	R												L	17-33
2018 TO	TALS	2-0	0	0	0	0.0	0.0	0	0	0		0 0	0	0	0	0	0	0	0	0	0	0	0	0	0	0	9-6	

^{+ -} Overtime



20 CAMERON SUTTON

HEIGHT: 5-11 WEIGHT: 188 COLLEGE: Tennessee BORN: February 27, 1995 BIRTHPLACE Jonesboro, GA HOW ACQUIRED: 03a 17 NFL EXPERIENCE: 6th year



CAMERON SUTTON'S NFL REGULAR SEASON DEFENSIVE STATISTICS 0 0 0 0 0 A 0 0 0 0 0 0 2017 5 0.0 0 0 0 0 1 0 0 0 2 0 1 0 0 0 1 0 0 0 0 Steelers 5 19 16 29 52 21 0 2 1 4 0 2 4 13 0.0 0 1 1 1 2 2 7 0 0 26 0 4 26 0 26 0 4 26 0 0 0 3 1 0 0 0 0 0 0 0 3 0 1 0 0 0 1 0 0 0 0 0 0 0 0 0 0 2 1 0 0 0 3 000000 0.0 1.0 1.0 0.0 2018 Steelers 15 1 0 6 16 6 18 0.0 1.0 0.0 0.0 0.0 0 0 0 0 3 5 8 6 8 2010 Steelers 16 13 3 8 1 2020 Steelers 16 26 44 2021 16 Steelers 2022 0.0 Steelers NFL TOTALS 20

				CAI	MEI	801	I SUT	TON'S	NFL	POST	SEASO)N DI	EFENS	IVE	STAT	ISTIC	S									ļ	
							T/	ACKLE	S			- 1	NTERO	EPT	IONS			0. F	UMB				ST			MIS	SC
DATE	TEAM	GP	GS	TK	S	Α	TFL	YDS	SK	YDS	QBH	NO	YDS	LG	TD	PD	FF	FR	TD	YDS	TK	S	Α	FF	FR	S	Α
2017	Steelers	1	0	0	0	0	0	0	0.0	0.0	0	0	0	0	0	0	0	0	0	0	0	0	0	0	0	0	0
2020	Steelers	1	1	2	2	0	0	0	0.0	0.0	0	0	0	0	0	1	0	0	0	0	0	0	0	0	0	0	0
2021	Steelers	1	1	5	5	0	1	4	0.0	0.0	0	0	0	0	0	0	0	0	0	0	0	0	0	0	0	0	0
NFL TO	TALS	3	2	7	7	0	1	4	0.0	0.0	0	0	0	0	0	1	0	0	0	0	0	0	0	0	0	0	0

SINGLE-GAME HIGHS: DEFENSIVE

Total Tackles	10 at Los Angeles Chargers, Nov 21, 2021	Tackles For Loss	2 at Buffalo Bills, Sep 12, 2021
	5 at Cleveland Browns, Sep 22, 20223 more at 5.		1 at Buffalo Bills, Oct 09, 2022 5 more at 1.
Solo Tackles	7 at Los Angeles Chargers, Nov 21, 2021	Interceptions	1 vs. New York Jets, Oct 02, 2022
	5 at Cleveland Browns, Sep 22, 2022		1 at Cincinnati Bengals, Sep 11, 2022
	3 more at 5.		5 more at 1.
Sacks	1.0 vs. Cleveland Browns, Oct 18, 2020	Interception Return Yards	26 at Los Angeles Chargers, Oct 13, 2019
	1.0 vs. Cleveland Browns, Dec 01, 2019		4 at Los Angeles Chargers, Nov 21, 2021
Passes Defensed	3 at Los Angeles Chargers, Oct 13, 2019	Special Teams Tackles	1 at Dallas Cowboys, Nov 08, 2020
	2 at Philadelphia Eagles, Oct 30, 2022		1 vs. Cincinnati Bengals, Dec 30, 2018
	5 more at 2.		2 more at 1.
Forced Fumbles	1 vs. Tennessee Titans, Dec 19, 2021	Special Teams Forced Fumbles	1 vs. Kansas City Chiefs, Sep 16, 2018
	1 vs. Cincinnati Bengals, Nov 15, 2020		
	2 more at 1.		

SINGLE-GAME HIGHS - POSTSEASON: DEFENSIVE

Total Tackles	5 at Kansas City Chiefs, Jan 16, 2022	Passes Defensed	1 vs. Cleveland Browns, Jan 10, 2021
	2 vs. Cleveland Browns, Jan 10, 2021	Tackles For Loss	1 at Kansas City Chiefs, Jan 16, 2022
Solo Tackles	5 at Kansas City Chiefs, Jan 16, 2022		

2022 GAME-BY-GAME REGULAR-SEASON STATISTICS (STEELERS)

						T/	CKLE	S			- 11	ITERC	EPTI	ONS			0. F	UMB				ST			MISC	;		
DATE	OPPONENT	P/S	TK	S	Α	SK	YDS	TFL	YDS	QBH	NO	YDS	LG	TD	PD	FF	FR	TD	YDS	TK	S	Α	FF	FR	S	Α	W/L	SCORE
09/11	at Bengals	S	3	2	1	0.0	0.0	0	0	0	1	0	0	0	2	0	0	0	0	0	0	0	0	0	0	0	W	23-20+
09/18	Patriots	S	3	3	0	0.0	0.0	0	0	0	0	0	0	0	1	0	0	0	0	0	0	0	0	0	0	0	L	14-17
09/22	at Browns	S	5	5	0	0.0	0.0	0	0	0	0	0	0	0	1	0	0	0	0	0	0	0	0	0	0	0	L	17-29
10/02	Jets	S	1	1	0	0.0	0.0	0	0	0	1	26	26	0	1	0	0	0	0	0	0	0	0	0	0	0	L	20-24
10/09	at Bills	S	4	4	0	0.0	0.0	1	1	0	0	0	0	0	0	0	0	0	0	0	0	0	0	0	0	0	L	3-38
10/16	Buccaneers											II NO	NACT	IVE I	IST												W	20-18
10/23	at Dolphins	P	1	1	0	0.0	0.0	0	0	0	0	0	0	0	1	0	0	0	0	0	0	0	0	0	0	0	L	10-16
10/30	at Eagles	S	4	4	0	0.0	0.0	0	0	0	0	0	0	0	2	0	0	0	0	0	0	0	0	0	0	0	L	13-35
2022 TO	PIATO	7-6	21	20	1	0.0	0.0	1	1	U	2	26	26	n	8	Λ	Λ	n	n	n	n	n	Λ	n	n	n	2-6	

+ - Overtime

Fumble Recoveries 1 at Buffalo Bills, Dec 13, 2020

2 vs. Cleveland Browns, Jan 10, 2021

						T/	CKLE	S			IN	TERC	EPTI	ONS			0. Fl	JMB				ST			MIS	C		
DATE	OPPONENT	P/S	TK	S	Α	SK	YDS	TFL	YDS	QBH	NO	YDS	LG	TD	PD	FF	FR	TD	YDS	TK	S	Α	FF	FR	S	Α	W/L	SCORE
09/12	at Bills	S	5	5	0	0.0	0.0	2	9	0	0	0	0	0	2	0	0	0	0	0	0	0	0	0	0	0	W	23-16
09/19	Raiders	S	3	2	1	0.0	0.0	0	0	0	0	0	0	0	0	0	0	0	0	0	0	0	0	0	0	0	L	17-26
09/26	Bengals	S	2	2	0	0.0	0.0	0	0	0	0	0	0	0	0	0	0	0	0	0	0	0	0	0	0	0	L	10-24
10/03	at Packers	S	1	1	0	0.0	0.0	0	0	0	0	0	0	0	1	0	0	0	0	0	0	0	0	0	0	0	L	17-27
10/10	Broncos											ONIN	IACT	IVE L	IST												W	27-19
10/17	Seahawks	S	3	2	1	0.0	0.0	0	0	0	0	0	0	0	0	0	0	0	0	0	0	0	0	0	0	0	W	23-20+
10/31	at Browns	S	3	3	0	0.0	0.0	1	2	0	0	0	0	0	0	0	0	0	0	0	0	0	0	0	0	0	W	15-10
11/08	Bears	S	3	3	0	0.0	0.0	0	0	0	0	0	0	0	0	0	0	0	0	0	0	0	0	0	0	0	W	29-27
11/14	Lions	S	0	0	0	0.0	0.0	0	0	0	0	0	0	0	0	0	0	0	0	0	0	0	0	0	0	0	T	16-16
11/21	at Chargers	S	10	7	3	0.0	0.0	1	2	0	1	4	4	0	1	0	0	0	0	0	0	0	0	0	0	0	L	37-41
11/28	at Bengals	S	4	3	1	0.0	0.0	0	0	0	0	0	0	0	0	0	0	0	0	0	0	0	0	0	0	0	L	10-41
12/05	Ravens	S	4	4	0	0.0	0.0	0	0	0	0	0	0	0	0	0	0	0	0	0	0	0	0	0	0	0	W	20-19
12/09	at Vikings	S	4	4	0	0.0	0.0	0	0	0	0	0	0	0	1	0	0	0	0	0	0	0	0	0	0	0	L	28-36
12/19	Titans	S	3	2	1	0.0	0.0	0	0	0	0	0	0	0	0	1	0	0	0	0	0	0	0	0	0	0	W	19-13
12/26	at Chiefs	S	0	0	0	0.0	0.0	0	0	0	0	0	0	0	0	0	0	0	0	0	0	0	0	0	0	0	L	10-36
01/03	Browns	S	2	1	1	0.0	0.0	0	0	0	0	0	0	0	0	0	0	0	0	0	0	0	0	0	0	0	W	26-14
01/09	at Ravens	S	5	5	0	0.0	0.0	0	0	0	1	0	0	0	1	0	0	0	0	0	0	0	0	0	0	0	W	16-13+
2021 TO	TALS	16-16	52	44	8	0.0	0.0	4	13	0	2	4	4	0	6	1	0	0	0	0	0	0	0	0	0	0	9-7-1	

+ - Overtime

2020 GAME-BY-GAME REGULAR-SEASON STATISTICS (STEELERS)

	TACKLES INTERCEPTIONS															,		,										
						T/	ACKLE	S			II.	TERC	EPTI	ONS			0. F	UMB				ST			MIS	C		
DATE	OPPONENT	P/S	TK	S	Α	SK	YDS	TFL	YDS	QBH	NO	YDS	LG	TD	PD	FF	FR	TD	YDS	TK	S	Α	FF	FR	S	Α	W/L	SCORE
09/14	at Giants	Р	1	0	1	0.0	0.0	0	0	0	0	0	0	0	0	0	0	0	0	0	0	0	0	0	0	0	W	26-16
09/20	Broncos	P	1	0	1	0.0	0.0	0	0	0	0	0	0	0	0	0	0	0	0	0	0	0	0	0	0	0	W	26-21
09/27	Texans	P	0	0	0	0.0	0.0	0	0	0	0	0	0	0	0	0	0	0	0	0	0	0	0	0	0	0	W	28-21
10/11	Eagles	P	0	0	0	0.0	0.0	0	0	0	0	0	0	0	0	0	0	0	0	0	0	0	0	0	0	0	W	38-29
10/18	Browns	P	2	2	0	1.0	0.0	0	0	0	1	0	0	0	1	0	0	0	0	0	0	0	0	0	0	0	W	38-7
10/25	at Titans	P	4	4	0	0.0	0.0	0	0	0	0	0	0	0	2	0	0	0	0	0	0	0	0	0	0	0	W	27-24
11/01	at Ravens	P	2	2	0	0.0	0.0	0	0	0	0	0	0	0	0	1	0	0	0	0	0	0	0	0	0	0	W	28-24
11/08	at Cowboys	S	3	3	0	0.0	0.0	0	0	0	0	0	0	0	0	1	0	0	0	1	1	0	0	0	0	0	W	24-19
11/15	Bengals	S	4	4	0	0.0	0.0	1	4	0	0	0	0	0	0	1	0	0	0	0	0	0	0	0	0	0	W	36-10
11/22	at Jaguars	P	3	2	1	0.0	0.0	0	0	0	0	0	0	0	1	0	0	0	0	0	0	0	0	0	0	0	W	27-3
12/02	Ravens	P	1	1	0	0.0	0.0	0	0	0	0	0	0	0	0	0	0	0	0	0	0	0	0	0	0	0	W	19-14
12/07	Football Team	S	3	3	0	0.0	0.0	0	0	0	0	0	0	0	1	0	0	0	0	0	0	0	0	0	0	0	L	17-23
12/13	at Bills	S	2	2	0	0.0	0.0	0	0	0	0	0	0	0	2	0	1	0	0	0	0	0	0	0	0	0	L	15-26
12/21	at Bengals	P	0	0	0		0.0	0	0	0	0	0	0	0	1	0	0	0	0	0	0	0	0	0	0	0	L	17-27
12/27	Colts	S	1	1	0	0.0	0.0	0	0	0	0	0	0	0	0	0	0	0	0	0	0	0	0	0	0	0	W	28-24
01/03	at Browns	S	2	2	0	0.0	0.0	0	0	0	0	0	0	0	0	0	0	0	0	0	0	0	0	0	0	0	L	22-24
2020 TO	OTALS	16-6	29	26	3	1.0	0.0	1	4	0	1	0	0	0	8	3	1	0	0	1	1	0	0	0	0	0	12-4	

2019 GAME-BY-GAME REGULAR-SEASON STATISTICS (STEELERS)

																	,		,									
						TA	CKLE	S			IN	TERC	EPTI	ONS			0. FI	UMB				ST			MIS	C		
DATE	OPPONENT	P/S	TK	S	Α	SK	YDS	TFL	YDS	QBH	NO	YDS	LG	TD	PD	FF	FR	TD	YDS	TK	S	Α	FF	FR	S	Α	W/L	SCORE
09/08	at Patriots	Р	1	1	0	0.0	0.0	0	0	0	0	0	0	0	0	0	0	0	0	0	0	0	0	0	0	0	L	3-33
09/15	Seahawks	P	3	3	0	0.0	0.0	1	1	0	0	0	0	0	0	0	0	0	0	0	0	0	0	0	0	0	L	26-28
09/22	at 49ers	P	0	0	0	0.0	0.0	0	0	0	0	0	0	0	0	0	0	0	0	0	0	0	0	0	0	0	L	20-24
09/30	Bengals	P	2	1	1	0.0	0.0	0	0	0	0	0	0	0	1	0	0	0	0	0	0	0	0	0	0	0	W	27-3
10/06	Ravens	P	0	0	0	0.0	0.0	0	0	0	0	0	0	0	1	0	0	0	0	0	0	0	0	0	0	0	L	23-26+
10/13	at Chargers	P	1	1	0	0.0	0.0	0	0	0	1	26	26	0	3	0	0	0	0	0	0	0	0	0	0	0	W	24-17
10/28	Dolphins	P	0	0	0	0.0	0.0	0	0	0	0	0	0	0	0	0	0	0	0	0	0	0	0	0	0	0	W	27-14
11/03	Colts	P	1	1	0	0.0	0.0	0	0	0	0	0	0	0	0	0	0	0	0	0	0	0	0	0	0	0	W	26-24
11/10	Rams	P	2	1	1	0.0	0.0	0	0	0	0	0	0	0	0	0	0	0	0	0	0	0	0	0	0	0	W	17-12
11/14	at Browns	P	1	1	0	0.0	0.0	0	0	0	0	0	0	0	0	0	0	0	0	0	0	0	0	0	0	0	L	7-21
11/24	at Bengals	P	1	0	1	0.0	0.0	0	0	0	0	0	0	0	0	0	0	0	0	0	0	0	0	0	0	0	W	16-10
12/01	Browns	P	1	1	0	1.0	1.0	1	1	1	0	0	0	0	0	0	0	0	0	0	0	0	0	0	0	0	W	20-13
12/08	at Cardinals	P	1	1	0	0.0	0.0	0	0	0	0	0	0	0	0	0	0	0	0	0	0	0	0	0	0	0	W	23-17
12/15	Bills	P	1	1	0	0.0	0.0	0	0	0	0	0	0	0	0	0	0	0	0	0	0	0	0	0	0	0	L	10-17
12/22	at Jets	P	0	0	0	0.0	0.0	0	0	0	0	0	0	0	0	0	0	0	0	0	0	0	0	0	0	0	L	10-16
12/29	at Ravens	P	1	1	0	0.0	0.0	0	0	0	0	0	0	0	0	0	0	0	0	0	0	0	0	0	0	0	L	10-28
2019 TO	OTALS	16-0	16	13	3	1.0	1.0	2	2	1	1	26	26	0	5	0	0	0	0	0	0	0	0	0	0	0	8-8	

+ - Overtime

						T/	CKLE	S			IN	TERC	EPTI	ONS			0. Fl	UMB				ST			MIS	C		
DATE	OPPONENT	P/S	TK	S	Α	SK	YDS	TFL	YDS	QBH	NO	YDS	LG	TD	PD	FF	FR	TD	YDS	TK	S	Α	FF	FR	S	Α	W/L	SCORE
09/09	at Browns	Р	2	2	0	0.0	0.0	0	0	0	1	0	0	0	2	0	0	0	0	0	0	0	0	0	0	0	T	21-21
09/16	Chiefs	S	2	2	0	0.0	0.0	0	0	0	0	0	0	0	0	0	0	0	0	1	1	0	1	0	0	0	L	37-42
09/24	at Buccaneers	P	0	0	0	0.0	0.0	0	0	0	0	0	0	0	0	0	0	0	0	0	0	0	0	0	0	0	W	30-27
09/30	Ravens	P	3	3	0	0.0	0.0	0	0	0	0	0	0	0	0	0	0	0	0	0	0	0	0	0	0	0	L	14-26
10/07	Falcons	P	4	4	0	0.0	0.0	0	0	0	0	0	0	0	0	0	0	0	0	1	1	0	0	0	0	0	W	41-17
10/14	at Bengals	P	5	5	0	0.0	0.0	0	0	0	0	0	0	0	1	0	0	0	0	0	0	0	0	0	0	0	W	28-21
10/28	Browns	P	0	0	0	0.0	0.0	0	0	0	0	0	0	0	0	0	0	0	0	0	0	0	0	0	0	0	W	33-18
11/04	at Ravens	P	0	0	0	0.0	0.0	0	0	0	0	0	0	0	0	0	0	0	0	0	0	0	0	0	0	0	W	23-16
11/08	Panthers	P	0	0	0	0.0	0.0	0	0	0	0	0	0	0	0	0	0	0	0	0	0	0	0	0	0	0	W	52-21
11/18	at Jaguars	P	0	0	0	0.0	0.0	0	0	0	0	0	0	0	0	0	0	0	0	0	0	0	0	0	0	0	W	20-16
11/25	at Broncos	P	0	0	0	0.0	0.0	0	0	0	0	0	0	0	0	0	0	0	0	0	0	0	0	0	0	0	L	17-24
12/02	Chargers											- 1	NAC [*]	ΓΙΥΕ													L	30-33
12/09	at Raiders	P	0	0	0	0.0	0.0	0	0	0	0	0	0	0	0	0	0	0	0	0	0	0	0	0	0	0	L	21-24
12/16	Patriots	P	2	1	1	0.0	0.0	0	0	0	0	0	0	0	0	0	0	0	0	0	0	0	0	0	0	0	W	17-10
12/23	at Saints	P	0	0	0	0.0	0.0	0	0	0	0	0	0	0	0	0	0	0	0	0	0	0	0	0	0	0	L	28-31
12/30	Bengals	P	1	1	0	0.0	0.0	0	0	2	0	0	0	0	0	0	0	0	0	1	0	1	0	0	0	0	W	16-13
2018 TO	TALS	15-1	19	18	1	0.0	0.0	0	0	2	1	0	0	0	3	0	0	0	0	3	2	1	1	0	0	0	9-6-1	

						T	ACKL	S			- 1	NTERO	EPT	IONS			0. F	UMB				ST			MIS	C		
DATE	OPPONENT	P/S	TK		A	SK	YDS	TFL	YDS	QBH	NO	YDS	LG	TD	PD	FF	FR	TD	YDS	TK	S	Α	FF	FR	S	Α	W/L	SCORE
11/26	Packers										DID	NOT	PLAY	(NOI	N-IN.	JURY)										W	31-28
12/04	at Bengals	P	() (0	0.0	0.0	0	0	0	0	0	0	0	1	0	0	0	0	0	0	0	0	0	0	0	W	23-20
12/10	Ravens	P	2	2 2	0	0.0	0.0	0	0	0	0	0	0	0	0	0	0	0	0	0	0	0	0	0	0	0	W	39-38
12/17	Patriots	S	3	1 2	1	0.0	0.0	0	0	0	0	0	0	0	0	0	0	0	0	0	0	0	0	0	0	0	L	24-27
12/25	at Texans	P	() (0	0.0	0.0	0	0	0	0	0	0	0	0	0	0	0	0	0	0	0	0	0	0	0	W	34-6
12/31	Browns	P	0) (0	0.0	0.0	0	0	0	0	0	0	0	0	0	0	0	0	0	0	0	0	0	0	0	W	28-24
2017 TC	TALS	5-1	5	, 4	1	0.0	0.0	0	0	0	0	0	0	0	1	0	0	0	0	0	0	0	0	0	0	0	5-1	





HEIGHT: 6-2 WEIGHT: 220 COLLEGE: North Carolina BORN: August 20, 1994

BIRTHPLACE Mentor, OH HOW ACQUIRED: UFA '22



COMMUNITY

- Pledged \$10,000 to Allen Robinson's Within Reach Foundation
 Serves on the Pittsburgh Steelers Social Justice Committee

REGULAR SEASON COMPARISON: PASSING - NEW ORLEANS SAINTS

DATE OPP	W/L	GP/GS	С	ATT	YDS.	AVG.	TD	LG	INT	SK	SKYD	RTG
10/29/17 CHI @ NO	L	S	14	32	164	5.1	0	45	1	2	14	46.9
10/20/19 CHI vs. NO	L	S	34	54	251	4.6	2	28	0	2	16	86.3
TOTALS	0/2	2/2	48	86	415	4.8	2	45	1	4	30	

POSTSEASON COMPARISON: PASSING - NEW ORLEANS SAINTS

DATE	OPP	W/L	GP/GS	С	ATT	YDS.	AVG.	TD	LG	INT	SK	SKYD	RTG
1/10/21	CHI @ NO	L	S	19	29	199	6.9	1	28	0	1	8	96.8
TOTALS		0/1	1/1	19	29	199	6.9	1	28	0	1	8	

			N	IITCH TRUE	ISKY'S NF	L REGULA	R SEASON P	ASSING S	TATISTIC	S				
DATE	TEAM	GP	GS	ATT.	CMP.	PCT.	YDS	AVG.	TD	INT.	LG	SK	LST	RATE
2017	Bears	12	12	330	196	59.4	2,193	6.6	7	7	70	31	196	77.5
2018	Bears	14	14	434	289	66.6	3,223	7.4	24	12	70t	24	143	95.4
2019	Bears	15	15	516	326	63.2	3,138	6.1	17	10	53	38	234	83.0
2020	Bears	10	9	297	199	67.0	2,055	6.9	16	8	53	18	125	93.5
2021	Bills	6	0	8	6	75.0	43	5.4	0	1	15	0	0	47.4
2022	Steelers	5	4	128	78	60.9	797	6.2	3	2	45	9	53	80.1
TOTALS	1	62	54	1,713	1,094	63.9	11,449	6.7	67	40	70T	120	751	86.5

				MITCH TR	UBISKY'S I	NFL POSTS	EASON PA	SSING STA	TISTICS					
DATE	TEAM	GP	GS	ATT.	CMP.	PCT.	YDS	AVG.	TD	INT.	LG	SK	LST	RATE
2018	Bears	1	1	43	26	60.5	303	7.0	1	0	45	2	12	89.6
2020	Bears	1	1	29	19	65.5	199	6.9	1	0	28	1	8	96.8
2021	Bills	1	0	0	0	0.0	0	0.0	0	0	0	0	0	0.0
TOTALS	S	3	2	72	45	62.5	502	7.0	2	0	45	3	20	92.5

			M	ITCH TRUBISKY'S NFL REGULAR SEASON RUSHING	STATISTICS	
DATE	TEAM	NO.	YDS.	AVG.	LG	TD
2017	Bears	41	248	6.0	46	2
2018	Bears	68	421	6.2	39	3
2019	Bears	48	193	4.0	23t	2
2020	Bears	33	195	5.9	45	1
2021	Bills	13	24	1.8	22	1
2022	Steelers	13	29	2.2	9	1
TOTALS	3	216	1,110	5.1	46	10

				MITCH TRUBISKY'S NFL POSTSEASON RUSHING S	TATISTICS	
DATE	TEAM	NO.	YDS.	AVG.	LG	TD
2018	Bears	3	9	3.0	6	0
2020	Bears	3	10	3.3	7	0
2021	Bills	3	-2	-0.7	0	0
TOTALS	S	9	17	1.9	7	0

			MITC	H TRUBI	SKY'S N	IFL REG	ULAR SE	ASON I	PASSI	NG/Rl	JSHIN	G STAI	ISTIC	5					
								PASSI	NG							RU:	SHING		
DATE	TEAM	GP	GS	ATT.	CMP.	PCT.	YDS	AVG.	TD	INT.	LG	SK	LST	RATE	NO.	YDS.	AVG.	LG	TD
2017	Bears	12	12	330	196	59.4	2,193	6.6	7	7	70	31	196	77.5	41	248	6.0	46	2
2018	Bears	14	14	434	289	66.6	3,223	7.4	24	12	70t	24	143	95.4	68	421	6.2	39	3
2019	Bears	15	15	516	326	63.2	3,138	6.1	17	10	53	38	234	83.0	48	193	4.0	23t	2
2020	Bears	10	9	297	199	67.0	2,055	6.9	16	8	53	18	125	93.5	33	195	5.9	45	1
2021	Bills	6	0	8	6	75.0	43	5.4	0	1	15	0	0	47.4	13	24	1.8	22	1
2022	Steelers	5	4	128	78	60.9	797	6.2	3	2	45	9	53	80.1	13	29	2.2	9	1
TOTALS	3	62	54	1,713	1,094	63.9	11,449	6.7	67	40	70T	120	751	86.5	216	1,110	5.1	46	10

			MI	TCH TRU	BISKY'S	NFL P	OSTSEA	SON PA	ISSIN	G/RUS	HING	STATI	STICS						
								PASS	ING							RU:	SHING		
DATE	TEAM	GP	GS	ATT.	CMP.	PCT.	YDS	AVG.	TD	INT.	LG	SK	LST	RATE	NO.	YDS.	AVG.	LG	TD
2018	Bears	1	1	43	26	60.5	303	7.0	1	0	45	2	12	89.6	3	9	3.0	6	0
2020	Bears	1	1	29	19	65.5	199	6.9	1	0	28	1	8	96.8	3	10	3.3	7	0
2021	Bills	1	0	0	0	0.0	0	0.0	0	0	0	0	0	0.0	3	-2	-0.7	0	0
TOTALS	3	3	2	72	45	62.5	502	7.0	2	0	45	3	20	92.5	9	17	1.9	7	0

SINGLE-GAME HIGHS: QUARTERBACK

		-	
Pass Attempts	54 vs. New Orleans Saints, Oct 20, 2019	Passer Rating	154.6 vs. Tampa Bay Buccaneers, Sep 30, 2018
	53 at Green Bay Packers, Dec 15, 2019		148.6 vs. Detroit Lions, Nov 11, 2018
Pass Completions	34 vs. New Orleans Saints, Oct 20, 2019	Rush Attempts	10 vs. Dallas Cowboys, Dec 05, 2019
	33 vs. Green Bay Packers, Jan 03, 2021		10 vs. Minnesota Vikings, Nov 18, 2018
Yards Passing	355 vs. Detroit Lions, Nov 11, 2018	Rushing Yards	81 vs. New England Patriots, Oct 21, 2018
	354 vs. Tampa Bay Buccaneers, Sep 30, 2018		63 vs. Dallas Cowboys, Dec 05, 2019
TD Passes	6 vs. Tampa Bay Buccaneers, Sep 30, 2018	Rushing Average	6.3 vs. Dallas Cowboys, Dec 05, 2019
	3 vs. Houston Texans, Dec 13, 2020		6.3 vs. Cleveland Browns, Dec 24, 2017
	8 more at 3.	Longest Runs	46 at New Orleans Saints, Oct 29, 2017
Long Passes	70t vs. New York Jets, Oct 28, 2018		45 at Atlanta Falcons, Sep 27, 2020
	70 vs. Carolina Panthers, Oct 22, 2017	Rushing TDs	1 vs. Houston Texans, Oct 03, 2021
Completion Percentage	86.2 at San Francisco 49ers, Dec 23, 2018		1 at Jacksonville Jaguars, Dec 27, 2020
	80.6 at Washington Redskins, Sep 23, 2019		7 more at 1.

SINGLE-GAME HIGHS - POSTSEASON: QUARTERBACK

		•	
Pass Attempts	43 vs. Philadelphia Eagles, Jan 06, 2019	Completion Percentage	65.5 at New Orleans Saints, Jan 10, 2021
	29 at New Orleans Saints, Jan 10, 2021		60.5 vs. Philadelphia Eagles, Jan 06, 2019
Pass Completions	26 vs. Philadelphia Eagles, Jan 06, 2019	Passer Rating	96.8 at New Orleans Saints, Jan 10, 2021
	19 at New Orleans Saints, Jan 10, 2021		89.6 vs. Philadelphia Eagles, Jan 06, 2019
Yards Passing	303 vs. Philadelphia Eagles, Jan 06, 2019	Rush Attempts	3 vs. New England Patriots, Jan 15, 2022
	199 at New Orleans Saints, Jan 10, 2021		3 at New Orleans Saints, Jan 10, 2021
TD Passes	1 at New Orleans Saints, Jan 10, 2021		3 vs. Philadelphia Eagles, Jan 06, 2019
	1 vs. Philadelphia Eagles, Jan 06, 2019	Rushing Yards	10 at New Orleans Saints, Jan 10, 2021
Long Passes	45 vs. Philadelphia Eagles, Jan 06, 2019		9 vs. Philadelphia Eagles, Jan 06, 2019
	34 vs. Philadelphia Eagles, Jan 06, 2019	Longest Runs	7 at New Orleans Saints, Jan 10, 2021
	31 vs. Philadelphia Eagles, Jan 06, 2019		6 vs. Philadelphia Eagles, Jan 06, 2019
	28 at New Orleans Saints, Jan 10, 2021		4 vs. Philadelphia Eagles, Jan 06, 2019
	27 vs. Philadelphia Eagles, Jan 06, 2019		2 at New Orleans Saints, Jan 10, 2021
			1 at New Orleans Saints, Jan 10, 2021

300-YARD PASSING GAMES (7): REGULAR SEASON

DATE	TEAM	NO.	YDS.	AVG.	LG	TD
12/16/17	at Lions	31	314	10.1	22	1
09/30/18	BUCCANEERS	19	354	18.6	47	6
10/14/18	at Dolphins	22	316	14.4	54	3
10/21/18	PATRIOTS	26	333	12.8	54	2
11/11/18	LIONS	23	355	15.4	55	3
11/28/19	at Lions	29	338	11.7	35	3
12/15/19	at Packers	29	334	11.5	34	1
		3UU-AYBU D	ASSING CAMES (1). DO	NOSARSTS		

300-YARD PASSING GAMES (1): POSISEASON

DATE	TEAM	NO.	YDS.	AVG.	LG	TD
01/06/19	EAGLES	26	303	11.7	45	1

							P	PNICE							KUSHIN	G			
DATE	OPPONENT	P/S	ATT	CMP	YDS	PCT	Y/A	Y/C	TD	INT	LG	SK/YD	RATE	ATT	YDS	LG	TD	W/L	SCORE
09/11	at Bengals	S	38	21	194	55.3	5.1	9.2	1	0	32	1/2	78.2	3	9	6	0	W	23-20+
09/18	Patriots	S	33	21	168	63.6	5.1	8.0	1	1	23	3/16	73.8	1	7	7	0	L	14-17
09/22	at Browns	S	32	20	207	62.5	6.5	10.4	0	0	36	1/3	81.1	2	7	6	1	L	17-29
10/02	Jets	S	13	7	84	53.8	6.5	12.0	0	1	26	3/26	41.8	1	1	1	0	L	20-24
10/09	at Bills							DID NO	T PLA	ION) Y	N-INJU	RY)						L	3-38
10/16	Buccaneers	P	12	9	144	75.0	12.0	16.0	1	0	45	1/6	142.4	6	5	9	0	W	20-18
10/23	at Dolphins							DID NO										L	10-16
10/30	at Eagles							DID NO	OT PLA	ION) Y	N-INJU	RY)						L	13-35
2022 TO	022 TOTALS 5-4		128	78	797	60.9	6.2	10.2	3	2	45	9/53	80.1	13	29	9	1	2-6	

							P.A	SSING							RUSHIN	IG			
DATE	OPPONENT	P/S	ATT	CMP	YDS	PCT	Y/A	Y/C	TD	INT	LG	SK/YD	RATE	ATT	YDS	LG	TD	W/L	SCORE
09/12	Steelers							DID NO	T PLA	Y (NON	-INJUR	Y)						L	16-23
09/19	at Dolphins	P	0	0	0	0.0	0.0	0.0	0	0	0	0/0	0.0	2	-2	-1	0	W	35-0
09/26	Football Team	P	1	1	1	100.0	1.0	1.0	0	0	1	0/0	79.2	4	19	22	0	W	43-21
10/03	Texans	P	1	1	8	100.0	8.0	8.0	0	0	8	0/0	100.0	4	10	8	1	W	40-0
10/10	at Chiefs							DID NO	T PLA	Y (NON	-INJUR	Y)						W	38-20
10/18	at Titans							DID NO	T PLA	Y (NON	-INJUR	Y)						L	31-34
10/31	Dolphins							DID NO	T PLA	Y (NON	-INJUR	Y)						W	26-11
11/07	at Jaguars								DID N	OT PLA	Y							L	6-9
11/14	at Jets								DID N	OT PLA	Y							W	45-17
11/21	Colts	Р	5	3	19	60.0	3.8	6.3	0	1	8	0/0	28.3	0	0	0	0	L	15-41
11/25	at Saints	Р	0	0	0	0.0	0.0	0.0	0	0	0	0/0	0.0	0	0	0	0	W	31-6
12/06	Patriots							DID NO	T PLA	Y (NON	-INJUR	Y)						L	10-14
12/12	at Buccaneers							DID NO	T PLA	Y (NON	-INJUR	Y)						L	27-33+
12/19	Panthers							DID NO	T PLA	Y (NON	-INJUR	Y)						W	31-14
12/26	at Patriots							DID NO	T PLA	Y (NON	-INJUR	Y)						W	33-21
01/02	Falcons							DID NO	T PLA	Y (NON	-INJUR	Y)						W	29-15
01/09	Jets	Р	1	1	15	100.0	15.0	15.0	0	Ò	15	0/0	118.8	3	-3	-1	0	W	27-10
2021 TO	TALS	6-0	8	6	43	75.0	5.4	7.2	0	1	15	0/0	47.4	13	24	22	1	11-6	

+ - Overtime

2020 GAME-BY-GAME REGULAR-SEASON STATISTICS (BEARS)

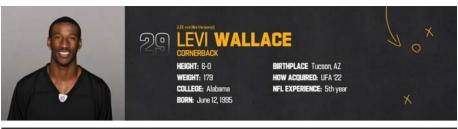
				PASSING									RUSHII	IG					
DATE	OPPONENT	P/S	ATT	CMP	YDS	PCT	Y/A	Y/C	TD	INT	LG	SK/YD	RATE	ATT	YDS	LG	TD	W/L	SCORE
09/13	at Lions	S	36	20	242	55.6	6.7	12.1	3	0	27t	1/28	104.2	3	26	20	0	W	27-23
09/20	Giants	S	28	18	190	64.3	6.8	10.6	2	2	28t	4/21	78.0	4	16	12	0	W	17-13
09/27	at Falcons	S	22	13	128	59.1	5.8	9.8	1	1	19	2/9	71.8	1	45	45	0	W	30-26
10/04	Colts							DID NO	OT PLA	AY (NO	N-INJL	IRY)						L	11-19
10/08	Buccaneers							DID NO	OT PLA	AY (NO	N-INJL	IRY)						W	20-19
10/18	at Panthers							DID NO	OT PLA	AY (NO	N-INJL	IRY)						W	23-16
10/26	at Rams							DID NO	OT PLA	AY (NO	N-INJL	IRY)						L	10-24
11/01	Saints	P	0	0	0	0.0	0.0	0.0	0	0	0	0/0	0.0	1	3	3	0	L	23-26+
11/08	at Titans							(ON INA	CTIVE	LIST							L	17-24
11/16	Vikings							(ON INA	CTIVE	LIST							L	13-19
11/29	at Packers	S	46	26	242	56.5	5.3	9.3	3	2	20	3/13	74.7	3	10	11	0	L	25-41
12/06	Lions	S	34	26	267	76.5	7.9	10.3	1	0	21	2/18	108.3	3	6	3	0	L	30-34
12/13	Texans	S	33	24	267	72.7	8.1	11.1	3	0	35	3/26	126.7	4	23	9	0	W	36-7
12/20	at Vikings	S	21	15	202	71.4	9.6	13.5	1	1	35	1/4	97.7	8	34	8	0	W	33-27
12/27	at Jaguars	S	35	24	265	68.6	7.6	11.0	2	1	30	1/2	97.9	2	10	6t	1	W	41-17
01/03	Packers	S	42	33	252	78.6	6.0	7.6	0	1	53	1/4	81.7	4	22	13	0	L	16-35
2020 TO	2020 TOTALS 10-9		297	199	2,055	67.0	6.9	10.3	16	8	53	18/125	93.5	33	195	45	1	8-8	
+ - Overtin	me																		

2019 GAME-BY-GAME REGULAR-SEASON STATISTICS (BEARS)

							P.A	SSING							RUSHII	NG			
DATE	OPPONENT	P/S	ATT	CMP	YDS	PCT	Y/A	Y/C	TD	INT	LG	SK/YD	RATE	ATT	YDS	LG	TD	W/L	SCORE
09/05	Packers	S	45	26	228	57.8	5.1	8.8	0	1	27	5/20	62.1	3	11	7	0	L	3-10
09/15	at Broncos	S	27	16	120	59.3	4.4	7.5	0	0	25	0/0	70.0	1	8	8	0	W	16-14
09/23	at Redskins	S	31	25	231	80.6	7.5	9.2	3	1	36t	3/23	116.5	1	2	2	0	W	31-15
09/29	Vikings	S	3	2	9	66.7	3.0	4.5	0	0	6	0/0	70.1	0	0	0	0	W	16-6
10/06	at Raiders								IN	ACTIV	E							L	21-24
10/20	Saints	S	54	34	251	63.0	4.6	7.4	2	0	28	2/16	86.3	0	0	0	0	L	25-36
10/27	Chargers	S	35	23	253	65.7	7.2	11.0	0	1	35	4/27	75.1	4	10	11	0	L	16-17
11/03	at Eagles	S	21	10	125	47.6	6.0	12.5	0	0	53	3/23	66.6	2	15	8	0	L	14-22
11/10	Lions	S	23	16	173	69.6	7.5	10.8	3	0	33	5/28	131.0	3	8	3	0	W	20-13
11/17	at Rams	S	43	24	190	55.8	4.4	7.9	1	1	19	1/2	65.1	1	4	4	0	L	7-17
11/24	Giants	S	41	25	278	61.0	6.8	11.1	1	2	49	2/8	69.0	7	18	12	1	W	19-14
11/28	at Lions	S	38	29	338	76.3	8.9	11.7	3	1	35	1/7	118.1	4	4	2	0	W	24-20
12/05	Cowboys	S	31	23	244	74.2	7.9	10.6	3	1	33	2/13	115.5	10	63	23t	1	W	31-24
12/15	at Packers	S	53	29	334	54.7	6.3	11.5	1	2	34	3/15	64.5	4	29	9	0	L	13-21
12/22	Chiefs	S	34	18	157	52.9	4.6	8.7	0	0	20	3/24	65.4	6	20	8	0	L	3-26
12/29	at Vikings	S	37	26	207	70.3	5.6	8.0	0	0	32	4/28	84.0	2	1	1	0	W	21-19
2019 TO	TALS	15-15	516	326	3,138	63.2	6.1	9.6	17	10	53	38/234	83.0	48	193	23T	2	8-8	

							P.A	SSING							Rushii	1G			
DATE	OPPONENT	P/S	ATT	CMP	YDS	PCT	Y/A	Y/C	TD	INT	LG	SK/YD	RATE	ATT	YDS	LG	TD	W/L	SCORE
09/09	at Packers	S	35	23	171	65.7	4.9	7.4	0	0	33	4/16	77.2	7	32	9	1	L	23-24
09/17	Seahawks	S	34	25	200	73.5	5.9	8.0	2	2	18	2/15	83.0	5	24	17	0	W	24-17
09/23	at Cardinals	S	35	24	220	68.6	6.3	9.2	0	1	39	3/26	73.5	2	8	7	0	W	16-14
09/30	Buccaneers	S	26	19	354	73.1	13.6	18.6	6	0	47	1/10	154.6	3	53	26	0	W	48-10
10/14	at Dolphins	S	31	22	316	71.0	10.2	14.4	3	1	54	2/13	122.5	8	47	28	0	L	28-31+
10/21	Patriots	S	50	26	333	52.0	6.7	12.8	2	2	54	2/14	69.8	6	81	39	1	L	31-38
10/28	Jets	S	29	16	220	55.2	7.6	13.8	2	0	70t	2/4	102.7	6	51	13	0	W	24-10
11/04	at Bills	S	20	12	135	60.0	6.8	11.3	1	1	26	1/9	76.0	1	6	6	0	W	41-9
11/11	Lions	S	30	23	355	76.7	11.8	15.4	3	0	55	1/7	148.6	3	18	8	1	W	34-22
11/18	Vikings	S	31	20	165	64.5	5.3	8.3	1	2	18t	1/5	61.9	10	43	13	0	W	25-20
11/22	at Lions								IN	ACTIVE								W	23-16
12/02	at Giants								IN	ACTIVE								L	27-30+
12/09	Rams	S	30	16	110	53.3	3.7	6.9	1	3	17	1/10	33.3	6	23	13	0	W	15-6
12/16	Packers	S	28	20	235	71.4	8.4	11.8	2	0	30	1/3	120.4	3	16	14	0	W	24-17
12/23	at 49ers	S	29	25	246	86.2	8.5	9.8	1	0	43	3/11	113.5	5	3	3	0	W	14-9
12/30	at Vikings	S	26	18	163	69.2	6.3	9.1	0	0	40	0/0	85.9	3	16	12	0	W	24-10
2018 TO	TALS	14-14	434	289	3,223	66.6	7.4	11.2	24	12	70T	24/143	95.4	68	421	39	3	12-4	
+ - Overtim	ne																		

PASSING																			
DATE	OPPONENT	P/S	ATT	CMP	YDS	PCT	Y/A						RATE	ATT	YDS	LG	TD	W/L	
09/10	Falcons							DID NO	T PLAY	(NOI	N-INJU	RY)						L	17-23
09/17	at Buccaneers							DID NO	T PLAY	(NOI	N-INJU	RY)						L	7-29
09/24	Steelers							DID NO	T PLAY	(NOI	N-INJU	RY)						W	23-17+
09/28	at Packers							DID NO	T PLAY	(NOI	N-INJU	RY)						L	14-35
10/09	Vikings	S	25	12	128	48.0	5.1	10.7	1	1	20t	1/7	60.1	3	22	13	0	L	17-20
10/15	at Ravens	S	16	8	113	50.0	7.1	14.1	1	0	27t	4/23	94.0	4	32	19	0	W	27-24+
10/22	Panthers	S	7	4	107	57.1	15.3	26.8	0	0	70	4/22	101.8	5	3	7	0	W	17-3
10/29	at Saints	S	32	14	164	43.8	5.1	11.7	0	1	45	2/14	46.9	3	53	46	0	L	12-20
11/12	Packers	S	35	21	297	60.0	8.5	14.1	1	0	46t	5/29	97.0	0	0	0	0	L	16-23
11/19	Lions	S	30	18	179	60.0	6.0	9.9	1	0	22	1/3	88.1	6	53	19	0	L	24-27
11/26	at Eagles	S	33	17	147	51.5	4.5	8.6	0	2	19	2/13	38.3	4	12	11	0	L	3-31
12/03	49ers	S	15	12	102	80.0	6.8	8.5	1	0	21	2/17	117.2	4	19	9	0	L	14-15
12/10	at Bengals	S	32	25	271	78.1	8.5	10.8	1	0	36	2/21	112.4	2	5	4t	1	W	33-7
12/16	at Lions	S	46	31	314	67.4	6.8	10.1	1	3	22	2/8	66.8	2	3	5	0	L	10-20
12/24	Browns	S	23	14	193	60.9	8.4	13.8	0	0	40	5/32	87.8	7	44	14	1	W	20-3
12/31	at Vikings	S	36	20	178	55.6	4.9	8.9	0	0	30	1/7	69.0	1	2	2	0	L	10-23
2017 TO	TALS	12-12	330	196	2,193	59.4	6.6	11.2	7	7	70	31/196	77.5	41	248	46	2	5-11	
+ - Overtin	ne																		



COMMUNITY

- Hosts a golf tournament to raise funds for his foundation
- Volunteered at Buffalo City Mission, a shelter that provides shelter, hot meals, counseling and recuperative care to the homeless by serving meals.
- ♦ Reads to children at daycares and centers
- Levi Wallace Foundation: Helping to bridge the gap in marginalized communities by providing the youth with impactful opportunities, resources, and
 programs that will not only maximize their potential, but directly highlight their growth.

REGULAR SEASON COMPARISON: DEFENSIVE - NEW ORLEANS SAINTS

			1	ACKLES									MISC	
DATE OPP	W/L	GP/GS	TOT	SOLO	ASST	SACK	YDS.	INT	TFL	PD	QBH	TD	FF	FR
11/25/21 BUF @ NO	W	S	3	1	2	0.0	0.0	0	0	0	0	0	0	0
TOTALS	1/0	1/1	3	1	2	0.0	0.0	0	0	0	0	0	0	0

				LEVI	WAL	LACI	E'S N	FL RE	GULA	IR SE	ASON	DEFE	NSIV	E ST	ATIS	TICS											
							TAC	KLES				ll ll	NTERC	EPTI	ONS			0. F	JMB				ST			MIS	SC
DATE	TEAM	GP	GS	TK	S	Α	TFL	YDS	SK	YDS	QBH	NO	YDS	LG	TD	PD	FF	FR	TD	YDS	TK	S	Α	FF	FR	S	Α
2018	Bills	7	7	37	24	13	1	1	0.0	0.0	1	0	0	0	0	3	0	0	0	0	0	0	0	0	0	0	0
2019	Bills	16	16	76	66	10	4	4	0.0	0.0	0	2	2	2	0	9	0	0	0	0	0	0	0	0	0	0	0
2020	Bills	12	12	48	34	14	1	2	0.0	0.0	1	2	0	0	0	8	0	0	0	0	0	0	0	0	0	0	0
2021	Bills	17	17	58	47	11	1	4	0.0	0.0	0	2	29	15	0	10	0	1	0	0	0	0	0	0	0	0	0
2022	Steelers	6	3	16	10	6	0	0	0.0	0.0	0	1	0	0	0	4	0	0	0	0	0	0	0	0	0	0	0
NFL TO	TALS	58	55	235	181	54	7	11	0.0	0.0	2	7	31	15	0	34	0	1	0	0	0	0	0	0	0	0	0

				١	LEVI	WA	LLACI	E'S NF	L PO	STSEA	SON I	DEFE	NSIVE	STA	TIST	ICS											
							TA	CKLES	S			I	NTERO	EPTI	ONS			0. F	UMB				ST			MI:	SC
DATE	TEAM	GP	GS	TK	S	Α	TFL	YDS	SK	YDS	QBH	NO	YDS	LG	TD	PD	FF	FR	TD	YDS	TK	S	Α	FF	FR	S	Α
2019	Bills	0	0	0	0	0	0	0	0.0	0.0	0	0	0	0	0	0	0	0	0	0	0	0	0	0	0	0	0
2020	Bills	3	3	12	8	4	2	11	1.0	11.0	1	0	0	0	0	0	1	0	0	0	0	0	0	0	0	0	0
2021	Bills	2	2	11	8	3	1	2	0.0	0.0	0	1	0	0	0	1	0	0	0	0	0	0	0	ol	0	0	0
NFL TO	TALS	5	5	23	16	7	3	13	1.0	11.0	1	1	0	0	0	1	1	0	0	0	0	0	0	0	0	0	0

SINGLE-GAME HIGHS: DEFENSIVE

Total Tackles	10 at San Francisco 49ers, Dec 07, 2020	Tackles For Loss	1 at Jacksonville Jaguars, Nov 07, 2021
	10 at Miami Dolphins, Sep 20, 2020		1 vs. New York Jets, Sep 13, 2020
Solo Tackles	8 at New York Giants, Sep 15, 2019		5 more at 1.
	7 at San Francisco 49ers, Dec 07, 2020	Interceptions	1 at Buffalo Bills, Oct 09, 2022
	3 more at 7.		1 at New York Jets, Nov 14, 2021
Passes Defensed	3 vs. Pittsburgh Steelers, Dec 13, 2020		5 more at 1.
	2 at Buffalo Bills, Oct 09, 2022	Interception Return Yards	15 at New York Jets, Nov 14, 2021
	2 more at 2.		14 at Miami Dolphins, Sep 19, 2021
Fumble Recoveries	1 at Jacksonville Jaguars, Nov 07, 2021		

SINGLE-GAME HIGHS - POSTSEASON: DEFENSIVE

6 at Kansas City Chiefs, Jan 23, 2022	Forced Fumbles	1 vs. Indianapolis Colts, Jan 09, 2021
6 vs. Baltimore Ravens, Jan 16, 2021	Tackles For Loss	1 at Kansas City Chiefs, Jan 23, 2022
5 vs. New England Patriots, Jan 15, 2022		1 vs. Baltimore Ravens, Jan 16, 2021
3 at Kansas City Chiefs, Jan 24, 2021		1 vs. Indianapolis Colts, Jan 09, 2021
3 vs. Indianapolis Colts, Jan 09, 2021	Interceptions	1 vs. New England Patriots, Jan 15, 2022
4 at Kansas City Chiefs, Jan 23, 2022		
4 vs. New England Patriots, Jan 15, 2022		
3 vs. Baltimore Ravens, Jan 16, 2021		
3 vs. Indianapolis Colts, Jan 09, 2021		
2 at Kansas City Chiefs, Jan 24, 2021		
1.0 vs. Baltimore Ravens, Jan 16, 2021		
1 vs. New England Patriots, Jan 15, 2022		
	6 vs. Baltimore Ravens, Jan 16, 2021 5 vs. New England Patriots, Jan 15, 2022 3 at Kansas City Chiefs, Jan 24, 2021 3 vs. Indianapolis Cotts, Jan 09, 2021 4 at Kansas City Chiefs, Jan 23, 2022 4 vs. New England Patriots, Jan 15, 2022 3 vs. Baltimore Ravens, Jan 16, 2021 3 vs. Indianapolis Cotts, Jan 09, 2021 2 at Kansas City Chiefs, Jan 24, 2021	6 vs. Baltimore Ravens, Jan 16, 2021 Tackles For Loss 5 vs. New England Patriots, Jan 15, 2022 3 at Kansas City Chiefs, Jan 24, 2021 3 vs. Indianapolis Colts, Jan 09, 2021 Interceptions 4 at Kansas City Chiefs, Jan 23, 2022 4 vs. New England Patriots, Jan 15, 2022 3 vs. Baltimore Ravens, Jan 16, 2021 3 vs. Indianapolis Colts, Jan 09, 2021 2 at Kansas City Chiefs, Jan 24, 2021 1.0 vs. Baltimore Ravens, Jan 16, 2021

						T#	CKLE	S			- IN	ITERC	EPTI	ONS			0. F	UMB				ST			MIS	C		
DATE	OPPONENT	P/S	TK	S	Α	SK	YDS	TFL	YDS	QBH	NO	YDS	LG	TD	PD	FF	FR	TD	YDS	TK	S	Α	FF	FR	S	Α	W/L	SCORE
09/11	at Bengals	Р	3	2	1	0.0	0.0	0	0	0	0	0	0	0	1	0	0	0	0	0	0	0	0	0	0	0	W	23-20+
09/18	Patriots	Р	1	1	0	0.0	0.0	0	0	0	0	0	0	0	0	0	0	0	0	0	0	0	0	0	0	0	L	14-17
09/22	at Browns	Р	3	2	1	0.0	0.0	0	0	0	0	0	0	0	1	0	0	0	0	0	0	0	0	0	0	0	L	17-29
10/02	Jets	S	3	1	2	0.0	0.0	0	0	0	0	0	0	0	0	0	0	0	0	0	0	0	0	0	0	0	L	20-24
10/09	at Bills	S	3	2	1	0.0	0.0	0	0	0	1	0	0	0	2	0	0	0	0	0	0	0	0	0	0	0	L	3-38
10/16	Buccaneers											ON IN	NACT	IVE I	IST												W	20-18
10/23	at Dolphins	S	3	2	1	0.0	0.0	0	0	0	0	0	0	0	0	0	0	0	0	0	0	0	0	0	0	0	L	10-16
10/30	at Eagles											N IN	NACT	IVE I	IST												L	13-35
2022 TO	TALS	6-3	16	10	6	0.0	0.0	0	0	0	1	0	0	0	4	0	0	0	0	0	0	0	0	0	0	0	2-6	
+ - Overtim	e																											

2021 GAME-BY-GAME REGULAR-SEASON STATISTICS (BILLS)

						TA	CKLE	\$			IN	TERC	EPTI	ONS			0. F	UMB				ST			MIS	C		
DATE	OPPONENT	P/S	TK	S	Α	SK	YDS	TFL	YDS	QBH	NO	YDS	LG	TD	PD	FF	FR	TD	YDS	TK	S	Α	FF	FR	S	Α	W/L	SCORE
09/12	Steelers	S	4	4	0	0.0	0.0	0	0	0	0	0	0	0	1	0	0	0	0	0	0	0	0	0	0	0	L	16-23
09/19	at Dolphins	S	2	2	0	0.0	0.0	0	0	0	1	14	14	0	2	0	0	0	0	0	0	0	0	0	0	0	W	35-0
09/26	Football Team	S	2	2	0	0.0	0.0	0	0	0	0	0	0	0	0	0	0	0	0	0	0	0	0	0	0	0	W	43-21
10/03	Texans	S	2	2	0	0.0	0.0	0	0	0	0	0	0	0	1	0	0	0	0	0	0	0	0	0	0	0	W	40-0
10/10	at Chiefs	S	6	5	1	0.0	0.0	0	0	0	0	0	0	0	0	0	0	0	0	0	0	0	0	0	0	0	W	38-20
10/18	at Titans	S	3	3	0	0.0	0.0	0	0	0	0	0	0	0	1	0	0	0	0	0	0	0	0	0	0	0	L	31-34
10/31	Dolphins	S	5	5	0	0.0	0.0	0	0	0	0	0	0	0	1	0	0	0	0	0	0	0	0	0	0	0	W	26-11
11/07	at Jaguars	S	7	6	1	0.0	0.0	1	4	0	0	0	0	0	1	0	1	0	0	0	0	0	0	0	0	0	L	6-9
11/14	at Jets	S	2	2	0	0.0	0.0	0	0	0	1	15	15	0	1	0	0	0	0	0	0	0	0	0	0	0	W	45-17
11/21	Colts	S	4	3	1	0.0	0.0	0	0	0	0	0	0	0	0	0	0	0	0	0	0	0	0	0	0	0	L	15-41
11/25	at Saints	S	3	1	2	0.0	0.0	0	0	0	0	0	0	0	0	0	0	0	0	0	0	0	0	0	0	0	W	31-6
12/06	Patriots	S	3	1	2	0.0	0.0	0	0	0	0	0	0	0	0	0	0	0	0	0	0	0	0	0	0	0	L	10-14
12/12	at Buccaneers	S	2	1	1	0.0	0.0	0	0	0	0	0	0	0	0	0	0	0	0	0	0	0	0	0	0	0	L	27-33+
12/19	Panthers	S	4	4	0	0.0	0.0	0	0	0	0	0	0	0	1	0	0	0	0	0	0	0	0	0	0	0	W	31-14
12/26	at Patriots	S	1	1	0	0.0	0.0	0	0	0	0	0	0	0	0	0	0	0	0	0	0	0	0	0	0	0	W	33-21
01/02	Falcons	S	5	3	2	0.0	0.0	0	0	0	0	0	0	0	1	0	0	0	0	0	0	0	0	0	0	0	W	29-15
01/09	Jets	S	3	2	1	0.0	0.0	0	0	0	0	0	0	0	0	0	0	0	0	0	0	0	0	0	0	0	W	27-10
2021 TO	TALS	17-17	58	47	11	0.0	0.0	1	4	0	2	29	15	0	10	0	1	0	0	0	0	0	0	0	0	0	11-6	

^{+ -} Overtime

2020 GAME-BY-GAME REGULAR-SEASON STATISTICS (BILLS)

																			,									
						TA	CKLE	S			IN	TERC	EPTI	ONS			0. F	JMB				ST			MIS	C		
DATE	OPPONENT	P/S	TK	S	Α	SK	YDS	TFL	YDS	QBH	NO	YDS	LG	TD	PD	FF	FR	TD	YDS	TK	S	Α	FF	FR	S	Α	W/L	SCORE
09/13	Jets	S	2	2	0	0.0	0.0	1	2	0	0	0	0	0	0	0	0	0	0	0	0	0	0	0	0	0	W	27-17
09/20	at Dolphins	S	10	7	3	0.0	0.0	0	0	0	0	0	0	0	1	0	0	0	0	0	0	0	0	0	0	0	W	31-28
09/27	Rams	S	9	6	3	0.0	0.0	0	0	0	1	0	0	0	1	0	0	0	0	0	0	0	0	0	0	0	W	35-32
10/04	at Raiders	S	1	0	1	0.0	0.0	0	0	0	0	0	0	0	0	0	0	0	0	0	0	0	0	0	0	0	W	30-23
10/13	at Titans											DID	NOT	PLA	Υ												L	16-42
10/19	Chiefs											DID	NOT	PLA	Υ												L	17-26
10/25	at Jets											DID	NOT	PLA	Y.												W	18-10
11/01	Patriots	S	2	2	0	0.0	0.0	0	0	0	0	0	0	0	0	0	0	0	0	0	0	0	0	0	0	0	W	24-21
11/08	Seahawks	S	0	0	0	0.0	0.0	0	0	0	0	0	0	0	1	0	0	0	0	0	0	0	0	0	0	0	W	44-34
11/15	at Cardinals											DID	NOT	PLA	Υ												L	30-32
11/29	Chargers	S	7	3	4	0.0	0.0	0	0	0	0	0	0	0	0	0	0	0	0	0	0	0	0	0	0	0	W	27-17
12/07	at 49ers	S	10	7	3	0.0	0.0	0	0	1	0	0	0	0	0	0	0	0	0	0	0	0	0	0	0	0	W	34-24
12/13	Steelers	S	1	1	0	0.0	0.0	0	0	0	1	0	0	0	3	0	0	0	0	0	0	0	0	0	0	0	W	26-15
12/19	at Broncos	S	2	2	0	0.0	0.0	0	0	0	0	0	0	0	1	0	0	0	0	0	0	0	0	0	0	0	W	48-19
12/28	at Patriots	S	1	1	0	0.0	0.0	0	0	0	0	0	0	0	1	0	0	0	0	0	0	0	0	0	0	0	W	38-9
01/03	Dolphins	S	3	3	0	0.0	0.0	0	0	0	0	0	0	0	0	0	0	0	0	0	0	0	0	0	0	0	W	56-26
2020 TO	TALS	12-12	48	34	14	0.0	0.0	1	2	1	2	0	0	0	8	0	0	0	0	0	0	0	0	0	0	0	13-3	

						TA	CKLES	3			IN	TERC	EPTI	ONS			0. F	UMB				ST			MIS	C		
DATE	OPPONENT	P/S	TK	S	Α	SK	YDS	TFL	YDS	QBH	NO	YDS	LG	TD	PD	FF	FR	TD	YDS	TK	S	Α	FF	FR	S	Α	W/L	SCORE
09/08	at Jets	S	5	4	1	0.0	0.0	0	0	0	0	0	0	0	2	0	0	0	0	0	0	0	0	0	0	0	W	17-16
09/15	at Giants	S	8	8	0	0.0	0.0	0	0	0	0	0	0	0	1	0	0	0	0	0	0	0	0	0	0	0	W	28-14
09/22	Bengals	S	2	2	0	0.0	0.0	0	0	0	0	0	0	0	0	0	0	0	0	0	0	0	0	0	0	0	W	21-17
09/29	Patriots	S	6	4	2	0.0	0.0	0	0	0	0	0	0	0	1	0	0	0	0	0	0	0	0	0	0	0	L	10-16
10/06	at Titans	S	3	2	1	0.0	0.0	0	0	0	0	0	0	0	0	0	0	0	0	0	0	0	0	0	0	0	W	14-7
10/20	Dolphins	S	7	7	0	0.0	0.0	0	0	0	0	0	0	0	1	0	0	0	0	0	0	0	0	0	0	0	W	31-21
10/27	Eagles	S	4	4	0	0.0	0.0	1	1	0	0	0	0	0	1	0	0	0	0	0	0	0	0	0	0	0	L	13-31
11/03	Redskins	S	4	3	1	0.0	0.0	0	0	0	0	0	0	0	0	0	0	0	0	0	0	0	0	0	0	0	W	24-9
11/10	at Browns	S	8	7	1	0.0	0.0	1	3	0	0	0	0	0	0	0	0	0	0	0	0	0	0	0	0	0	L	16-19
11/17	at Dolphins	S	4	3	1	0.0	0.0	0	0	0	0	0	0	0	0	0	0	0	0	0	0	0	0	0	0	0	W	37-20
11/24	Broncos	S	4	4	0	0.0	0.0	1	0	0	0	0	0	0	0	0	0	0	0	0	0	0	0	0	0	0	W	20-3
11/28	at Cowboys	S	6	5	1	0.0	0.0	0	0	0	0	0	0	0	1	0	0	0	0	0	0	0	0	0	0	0	W	26-15
12/08	Ravens	S	4	4	0	0.0	0.0	0	0	0	0	0	0	0	0	0	0	0	0	0	0	0	0	0	0	0	L	17-24
12/15	at Steelers	S	6	5	1	0.0	0.0	0	0	0	1	0	0	0	1	0	0	0	0	0	0	0	0	0	0	0	W	17-10
12/21	at Patriots	S	3	2	1	0.0	0.0	1	0	0	0	0	0	0	0	0	0	0	0	0	0	0	0	0	0	0	L	17-24
12/29	Jets	S	2	2	0	0.0	0.0	0	0	0	1	2	2	0	1	0	0	0	0	0	0	0	0	0	0	0	L	6-13
2019 TO	TALS	16-16	76	66	10	0.0	0.0	4	4	0	2	2	2	0	9	0	0	0	0	0	0	0	0	0	0	0	10-6	

						TA	CKLE	S			IN.	TERCI	EPTI	ONS		(O. FL					ST			MIS	C		
DATE	OPPONENT	P/S	TK	S	Α	SK	YDS	TFL	YDS	QBH	NO	YDS	LG	TD	PD	FF	FR	TD '	YDS	TK	S	Α	FF	FR	S	Α	W/L	SCORE
09/09	at Ravens											PRAC	TICE	SQU	٩D												L	3-47
09/16	Chargers										- 1	PRAC	TICE	SQUA	٩D												L	20-31
09/23	at Vikings										- 1	PRAC	TICE	SQUA	٩D												W	27-6
09/30	at Packers										- 1	PRAC	TICE	SQUA	٩D												L	0-22
10/07	Titans										- 1	PRAC	TICE	SQUA	٩D												W	13-12
10/14	at Texans										- 1	PRAC	TICE	SQUA	٩D												L	13-20
10/21	at Colts										- 1	PRAC	TICE	SQUA	٩D												L	5-37
10/29	Patriots										- 1	PRAC	TICE	SQUA	٩D												L	6-25
11/04	Bears										- 1	PRAC	TICE	SQUA	٩D												L	9-41
11/11	at Jets	S	1	0	1	0.0	0.0	0	0	0	0	0	0	0	1	0	0	0	0	0	0	0	0	0	0	0	W	41-10
11/25	Jaguars	S	5	4	1	0.0	0.0	0	0	0	0	0	0	0	0	0	0	0	0	0	0	0	0	0	0	0	W	24-21
12/02	at Dolphins	S	4	2	2	0.0	0.0	0	0	0	0	0	0	0	0	0	0	0	0	0	0	0	0	0	0	0	L	17-21
12/09	Jets	S	6	5	1	0.0	0.0	0	0	0	0	0	0	0	1	0	0	0	0	0	0	0	0	0	0	0	L	23-27
12/16	Lions	S	6	3	3	0.0	0.0	1	1	0	0	0	0	0	0	0	0	0	0	0	0	0	0	0	0	0	W	14-13
12/23	at Patriots	S	8	4	4	0.0	0.0	0	0	0	0	0	0	0	0	0	0	0	0	0	0	0	0	0	0	0	L	12-24
12/30	Dolphins	S	7	6	1	0.0	0.0	0	0	1	0	0	0	0	1	0	0	0	0	0	0	0	0	0	0	0	W	42-17
2018 TO	TALS	7-7	37	24	13	0.0	0.0	1	1	1	0	0	0	0	3	0	0	0	0	0	0	0	0	0	0	0	6-10	



JAYLEN WARREN

WEIGHT: 215 COLLEGE: Oklahoma State

BIRTHPLACE Cottonwoods Heights, UT HOW ACQUIRED: UDFA '22 NFL EXPERIENCE: R



JAYLEN WARREN'S NFL REGULAR SEASON RUSHING/RECEIVING STATISTICS Steelers 7.3 29 153 5.3 12 88 15 NFL TOTALS 0 29 153 5.3 19 12 88 7.3 15

			JAYLEN \	WARREN'S N	FL REGULA	IR SEASON	I RETURN ST	ATISTICS				
			KICKOFF	RETURNS					PUNT RETU	RNS		
DATE	TEAM	RET.	YDS.	AVG.	LG	TD	NO.	FC	YDS.	AVG.	LG	TD
2022	Steelers	0	0	0.0	0	0	0	0	0	0.0	0	0
NFL TO	TALS	0	0	0.0	0	0	0	0	0	0.0	0	0

SINGLE-GAME HIGHS: RUSHING/RECEIVING

Rush Attempts 6 at Philadelphia Eagles, Oct 30, 2022

5 at Buffalo Bills, Oct 09, 2022

Rushing Yards 50 at Philadelphia Eagles, Oct 30, 2022 30 at Cleveland Browns, Sep 22, 2022 Longest Runs 19 at Philadelphia Eagles, Oct 30, 2022

Receptions

14 vs. New York Jets, Oct 02, 2022 4 at Buffalo Bills, Oct 09, 2022

3 at Philadelphia Eagles, Oct 30, 2022

Receiving Yards 39 at Buffalo Bills, Oct 09, 2022 25 at Philadelphia Eagles, Oct 30, 2022

Receiving Average 9.8 at Buffalo Bills, Oct 09, 2022

8.3 at Philadelphia Eagles, Oct 30, 2022 Longest Receptions

15 at Philadelphia Eagles, Oct 30, 2022 13 at Buffalo Bills, Oct 09, 2022

All-Purpose Yards 75 at Philadelphia Eagles, Oct 30, 2022

63 at Buffalo Bills, Oct 09, 2022

				RU:	SHING				REC	EIVING				
DATE	OPPONENT	P/S	NO.	YDS.	AVG.	LG	TD	NO.	YDS.	AVG.	LG	TD	W/L	SCORE
09/11	at Bengals	Р	3	7	2.3	3	0	0	0	0.0	0	0	W	23-20+
09/18	Patriots	P	4	15	3.8	6	0	1	0	0.0	0	0	L	14-17
09/22	at Browns	Р	4	30	7.5	10	0	1	3	3.0	3	0	L	17-29
10/02	Jets	Р	3	18	6.0	14	0	1	4	4.0	4	0	L	20-24
10/09	at Bills	Р	5	24	4.8	12	0	4	39	9.8	13	0	L	3-38
10/16	Buccaneers	Р	2	2	1.0	1	0	0	0	0.0	0	0	W	20-18
10/23	at Dolphins	Р	2	7	3.5	4	0	2	17	8.5	10	0	L	10-16
10/30	at Eagles	Р	6	50	8.3	19	0	3	25	8.3	15	0	L	13-35
2022 TO + - Overtin		8-0	29	153	5.3	19	0	12	88	7.3	15	0	2-6	





HEIGHT: 6-2 WEIGHT: 234 COLLEGE: Wisconsin BORN: November 7, 1992

BIRTHPLACE Pewaukee, WI HOW ACQUIRED: UFA '20 NFL EXPERIENCE: 7th year



			DEREK	WATT'S N	FL REGULAR	SEASON R	JSHING/R	ECEIVING	STATISTICS	;				
					RU:	SHING				REC	EIVING			
DATE														
2016	Chargers	16	2	2	4	2.0	2	0	4	83	20.8	53	0	
2017	Chargers	16	4	6	24	4.0	17	0	2	35	17.5	23	0	
2018	Chargers	16	5	4	11	2.8	8	0	1	2	2.0	2	0	
2019	Chargers	16	2	7	10	1.4	3	1	3	32	10.7	21	0	
2020	Steelers	12	0	0	0	0.0	0	0	0	0	0.0	0	0	
2021	Steelers	17	4	1	1	1.0	1	0	3	15	5.0	9	0	
2022	Steelers	8	2	1	2	2.0	2	0	3	7	2.3	5	1	
NFL TO	TALS	101	19	21	52	2.5	17	1	16	174	10.9	53	1	

			DER	REK WATT'S	NFL POSTS	EASON RUS	HING/REC	EIVING S	TATISTICS				
					RU:	SHING				REC	EIVING		
DATE	TEAM	GP	GS	NO.	YDS.	AVG.	LG	TD	NO.	YDS.	AVG.	LG	TD
2018	Chargers	2	0	0	0	0.0	0	0	1	1	1.0	1	0
2020	Steelers	1	0	2	2	1.0	2	0	0	0	0.0	0	0
2021	Steelers	1	0	0	0	0.0	0	0	0	0	0.0	0	0
NFL TO	TALS	4	0	2	2	1.0	2	0	1	1	1.0	1	0

			DERE	(WATT'S NFL	REGULAR	SEASON R	RETURN STAT	TISTICS						
			KICKOFF	RETURNS					PUNT RETUR	RNS				
DATE														
2016	Chargers	0	0	0.0	0	0	0	0	0	0.0	0	0		
2017	Chargers	0	0	0.0	0	0	0	0	0	0.0	0	0		
2018	Chargers	0	0	0.0	0	0	0	0	0	0.0	0	0		
2019	Chargers	0	0	0.0	0	0	0	0	0	0.0	0	0		
2020	Steelers	0	0	0.0	0	0	0	0	0	0.0	0	0		
2021	Steelers	0	0	0.0	0	0	0	0	0	0.0	0	0		
2022	Steelers	0	0	0.0	0	0	0	0	0	0.0	0	0		
NFL TO	TALS	0	0	0.0	0	0	0	0	0	0.0	0	0		

			DER	EK WATT'S N	IFL POSTSE	ASON RET	URN STATIS	TICS				
			KICKOFF	RETURNS					PUNT RETUR	RNS		
DATE	TEAM	RET.	YDS.	AVG.	LG	TD	NO.	FC	YDS.	AVG.	LG	TD
2018	Chargers	0	0	0.0	0	0	0	0	0	0.0	0	0
2020	Steelers	0	0	0.0	0	0	0	0	0	0.0	0	0
2021	Steelers	0	0	0.0	0	0	0	0	0	0.0	0	0
NFL TO	TALS	0	0	0.0	0	0	0	0	0	0.0	0	0

SINGLE-GAME HIGHS: RUSHING/RECEIVING

Rush Attempts	2 at Jacksonville Jaguars, Dec 08, 2019
	2 vs. Indianapolis Colts, Sep 08, 2019

...2 more at 2.

17 vs. Buffalo Bills, Nov 19, 2017 Rushing Yards 8 at Denver Broncos, Dec 30, 2018 Longest Runs 17 vs. Buffalo Bills, Nov 19, 2017 8 at Denver Broncos, Dec 30, 2018 Rushing TDs 1 at Jacksonville Jaguars, Dec 08, 2019

2 at Philadelphia Eagles, Oct 30, 2022 Receptions 1 at Buffalo Bills, Oct 09, 2022

...13 more at 1.

Receiving Yards 53 at Denver Broncos, Oct 30, 2016

23 at New York Jets, Dec 24, 2017

Longest Receptions

Receiving TDs

All-Purpose Yards Special Teams Tackles

Miscellaneous Tackles

53 at Denver Broncos, Oct 30, 2016 23 at New York Jets, Dec 24, 2017

1 at Philadelphia Eagles, Oct 30, 2022 53 at Denver Broncos, Oct 30, 2016 26 at New York Jets, Dec 24, 2017

5 at Oakland Raiders, Nov 07, 2019 3 vs. Cleveland Browns, Jan 03, 2022 1 at Philadelphia Eagles, Oct 30, 2022 1 at Jacksonville Jaguars, Dec 08, 2019

1 at Oakland Raiders, Oct 09, 2016

SINGLE-GAME HIGHS - POSTSEASON: RUSHING/RECEIVING

Rush Attempts 2 vs. Cleveland Browns, Jan 10, 2021 Rushing Yards 2 vs. Cleveland Browns, Jan 10, 2021 Longest Runs 2 vs. Cleveland Browns, Jan 10, 2021 Receptions 1 at Baltimore Ravens, Jan 06, 2019 Receiving Yards 1 at Baltimore Ravens, Jan 06, 2019
Longest Receptions 1 at Baltimore Ravens, Jan 06, 2019
All-Purpose Yards 2 vs. Cleveland Browns, Jan 10, 2021

Special Teams Tackles

1 at Baltimore Ravens, Jan 06, 2019 2 at Kansas City Chiefs, Jan 16, 2022 1 vs. Cleveland Browns, Jan 10, 2021

2022 GAME-BY-GAME REGULAR-SEASON STATISTICS (STEELERS)

				RUS	SHING				REC	EIVING				
DATE	OPPONENT	P/S	NO.	YDS.	AVG.	LG	TD	NO.	YDS.	AVG.	LG	TD	W/L	SCORE
09/11	at Bengals	Р	0	0	0.0	0	0	0	0	0.0	0	0	W	23-20+
09/18	Patriots	Р	1	2	2.0	2	0	0	0	0.0	0	0	L	14-17
09/22	at Browns	Р	0	0	0.0	0	0	0	0	0.0	0	0	L	17-29
10/02	Jets	Р	0	0	0.0	0	0	0	0	0.0	0	0	L	20-24
10/09	at Bills	S	0	0	0.0	0	0	1	1	1.0	1	0	L	3-38
10/16	Buccaneers	Р	0	0	0.0	0	0	0	0	0.0	0	0	W	20-18
10/23	at Dolphins	S	0	0	0.0	0	0	0	0	0.0	0	0	L	10-16
10/30	at Eagles	Р	0	0	0.0	0	0	2	6	3.0	5	1	L	13-35
2022 TO	TALS	8-2	1	2	2.0	2	0	3	7	2.3	5	1	2-6	

^{+ -} Overtime

2021 GAME-BY-GAME REGULAR-SEASON STATISTICS (STEELERS)

				RUS	SHING				REC	EIVING				
DATE	OPPONENT	P/S	NO.	YDS.	AVG.	LG	TD	NO.	YDS.	AVG.	LG	TD	W/L/T	SCORE
09/12	at Bills	Р	0	0	0.0	0	0	0	0	0.0	0	0	W	23-16
09/19	Raiders	P	0	0	0.0	0	0	0	0	0.0	0	0	L	17-26
09/26	Bengals	Р	0	0	0.0	0	0	1	3	3.0	3	0	L	10-24
10/03	at Packers	Р	0	0	0.0	0	0	0	0	0.0	0	0	L	17-27
10/10	Broncos	P	0	0	0.0	0	0	0	0	0.0	0	0	W	27-19
10/17	Seahawks	S	0	0	0.0	0	0	0	0	0.0	0	0	W	23-20+
10/31	at Browns	Р	0	0	0.0	0	0	0	0	0.0	0	0	W	15-10
11/08	Bears	S	0	0	0.0	0	0	1	3	3.0	3	0	W	29-27
11/14	Lions	Р	0	0	0.0	0	0	1	9	9.0	9	0	T	16-16
11/21	at Chargers	Р	0	0	0.0	0	0	0	0	0.0	0	0	L	37-41
11/28	at Bengals	P	0	0	0.0	0	0	0	0	0.0	0	0	L	10-41
12/05	Ravens	S	0	0	0.0	0	0	0	0	0.0	0	0	W	20-19
12/09	at Vikings	Р	0	0	0.0	0	0	0	0	0.0	0	0	L	28-36
12/19	Titans	Р	0	0	0.0	0	0	0	0	0.0	0	0	W	19-13
12/26	at Chiefs	Р	0	0	0.0	0	0	0	0	0.0	0	0	L	10-36
01/03	Browns	Р	1	1	1.0	1	0	0	0	0.0	0	0	W	26-14
01/09	at Ravens	S	0	0	0.0	0	0	0	0	0.0	0	0	W	16-13+
2021 TO	TALS	17-4	1	1	1.0	1	0	3	15	5.0	9	0	9-7-1	

^{+ -} Overtime

				RUS	HING				REC	EIVING				
DATE	OPPONENT	P/S	NO.	YDS.	AVG.	LG	TD	NO.	YDS.	AVG.	LG	TD	W/L	SCORE
09/14	at Giants	P	0	0	0.0	0	0	0	0	0.0	0	0	W	26-16
09/20	Broncos	P	0	0	0.0	0	0	0	0	0.0	0	0	W	26-21
09/27	Texans	P	0	0	0.0	0	0	0	0	0.0	0	0	W	28-21
10/11	Eagles						INACTIV	E					W	38-29
10/18	Browns	P	0	0	0.0	0	0	0	0	0.0	0	0	W	38-7
10/25	at Titans					0	N INACTIVE	LIST					W	27-24
11/01	at Ravens					DID NO	T PLAY (NO	N-INJURY)					W	28-24
11/08	at Cowboys					0	N INACTIVE	LIST					W	24-19
11/15	Bengals	Р	0	0	0.0	0	0	0	0	0.0	0	0	W	36-10
11/22	at Jaguars	Р	0	0	0.0	0	0	0	0	0.0	0	0	W	27-3
12/02	Ravens	Р	0	0	0.0	0	0	0	0	0.0	0	0	W	19-14
12/07	Football Team	P	0	0	0.0	0	0	0	0	0.0	0	0	L	17-23
12/13	at Bills	Р	0	0	0.0	0	0	0	0	0.0	0	0	L	15-26
12/21	at Bengals	Р	0	0	0.0	0	0	0	0	0.0	0	0	L	17-27
12/27	Colts	Р	0	0	0.0	0	0	0	0	0.0	0	0	W	28-24
01/03	at Browns	Р	0	0	0.0	0	0	0	0	0.0	0	0	L	22-24
2020 TO	TALS	12-0	0	0	0.0	0	0	0	0	0.0	0	0	12-4	

2019 GAME-BY-GAME REGULAR-SEASON STATISTICS (CHARGERS)

				RUS	SHING				REC	EIVING				
DATE	OPPONENT	P/S	NO.	YDS.	AVG.	LG	TD	NO.	YDS.	AVG.	LG	TD	W/L	SCORE
09/08	Colts	Р	2	4	2.0	2	0	0	0	0.0	0	0	W	30-24+
09/15	at Lions	P	0	0	0.0	0	0	1	3	3.0	3	0	L	10-13
09/22	Texans	Р	1	-1	-1.0	-1	0	0	0	0.0	0	0	L	20-27
09/29	at Dolphins	Р	0	0	0.0	0	0	1	21	21.0	21	0	W	30-10
10/06	Broncos	P	0	0	0.0	0	0	1	8	8.0	8	0	L	13-20
10/13	Steelers	Р	0	0	0.0	0	0	0	0	0.0	0	0	L	17-24
10/20	at Titans	Р	0	0	0.0	0	0	0	0	0.0	0	0	L	20-23
10/27	at Bears	P	1	2	2.0	2	0	0	0	0.0	0	0	W	17-16
11/03	Packers	Р	0	0	0.0	0	0	0	0	0.0	0	0	W	26-11
11/07	at Raiders	Р	1	1	1.0	1	0	0	0	0.0	0	0	L	24-26
11/18	Chiefs	S	0	0	0.0	0	0	0	0	0.0	0	0	L	17-24
12/01	at Broncos	Р	0	0	0.0	0	0	0	0	0.0	0	0	L	20-23
12/08	at Jaguars	Р	2	4	2.0	3	1	0	0	0.0	0	0	W	45-10
12/15	Vikings	S	0	0	0.0	0	0	0	0	0.0	0	0	L	10-39
12/22	Raiders	Р	0	0	0.0	0	0	0	0	0.0	0	0	L	17-24
12/29	at Chiefs	Р	0	0	0.0	0	0	0	0	0.0	0	0	L	21-31
2019 TO	TALS	16-2	7	10	1.4	3	1	3	32	10.7	21	0	5-11	

^{+ -} Overtime

2018 GAME-BY-GAME REGULAR-SEASON STATISTICS (CHARGERS)

										,				
				RUS	SHING				REC	EIVING				
DATE	OPPONENT	P/S	NO.	YDS.	AVG.	LG	TD	NO.	YDS.	AVG.	LG	TD	W/L	SCORE
09/09	Chiefs	Р	1	1	1.0	1	0	0	0	0.0	0	0	L	28-38
09/16	at Bills	Р	0	0	0.0	0	0	0	0	0.0	0	0	W	31-20
09/23	at Rams	Р	0	0	0.0	0	0	0	0	0.0	0	0	L	23-35
09/30	49ers	P	0	0	0.0	0	0	0	0	0.0	0	0	W	29-27
10/07	Raiders	Р	0	0	0.0	0	0	0	0	0.0	0	0	W	26-10
10/14	at Browns	P	0	0	0.0	0	0	0	0	0.0	0	0	W	38-14
10/21	Titans	P	0	0	0.0	0	0	0	0	0.0	0	0	W	20-19
11/04	at Seahawks	S	0	0	0.0	0	0	0	0	0.0	0	0	W	25-17
11/11	at Raiders	S	2	2	1.0	2	0	0	0	0.0	0	0	W	20-6
11/18	Broncos	P	0	0	0.0	0	0	0	0	0.0	0	0	L	22-23
11/25	Cardinals	S	0	0	0.0	0	0	0	0	0.0	0	0	W	45-10
12/02	at Steelers	Р	0	0	0.0	0	0	0	0	0.0	0	0	W	33-30
12/09	Bengals	P	0	0	0.0	0	0	1	2	2.0	2	0	W	26-21
12/13	at Chiefs	S	0	0	0.0	0	0	0	0	0.0	0	0	W	29-28
12/22	Ravens	S	0	0	0.0	0	0	0	0	0.0	0	0	L	10-22
12/30	at Broncos	P	1	8	8.0	8	0	0	0	0.0	0	0	W	23-9
2018 TO	TALS	16-5	4	11	2.8	8	0	1	2	2.0	2	0	12-4	

2017 GAME-BY-GAME REGULAR-SEASON STATISTICS (CHARGERS)

				RU	SHING				REC	EIVING				
DATE	OPPONENT	P/S	NO.	YDS.	AVG.	LG	TD	NO.	YDS.	AVG.	LG	TD	W/L	SCORE
09/11	at Broncos	S	0	0	0.0	0	0	0	0	0.0	0	0	L	21-24
09/17	Dolphins	S	1	0	0.0	0	0	0	0	0.0	0	0	L	17-19
09/24	Chiefs	P	0	0	0.0	0	0	0	0	0.0	0	0	L	10-24
10/01	Eagles	P	0	0	0.0	0	0	0	0	0.0	0	0	L	24-26
10/08	at Giants	P	0	0	0.0	0	0	0	0	0.0	0	0	W	27-22
10/15	at Raiders	P	0	0	0.0	0	0	0	0	0.0	0	0	W	17-16
10/22	Broncos	P	0	0	0.0	0	0	0	0	0.0	0	0	W	21-0
10/29	at Patriots	S	0	0	0.0	0	0	0	0	0.0	0	0	L	13-21
11/12	at Jaguars	P	0	0	0.0	0	0	1	12	12.0	12	0	L	17-20+
11/19	Bills	P	2	17	8.5	17	0	0	0	0.0	0	0	W	54-24
11/23	at Cowboys	P	0	0	0.0	0	0	0	0	0.0	0	0	W	28-6
12/03	Browns	P	0	0	0.0	0	0	0	0	0.0	0	0	W	19-10
12/10	Redskins	P	1	2	2.0	2	0	0	0	0.0	0	0	W	30-13
12/16	at Chiefs	P	0	0	0.0	0	0	0	0	0.0	0	0	L	13-30
12/24	at Jets	S	1	3	3.0	3	0	1	23	23.0	23	0	W	14-7
12/31	Raiders	P	1	2	2.0	2	0	0	0	0.0	0	0	W	30-10
2017 TO	TALS	16-4	6	24	4.0	17	0	2	35	17.5	23	0	9-7	

^{+ -} Overtime

2016 GAME-BY-GAME REGULAR-SEASON STATISTICS (CHARGERS)

				RU:	SHING				REC	EIVING				
DATE	OPPONENT	P/S	NO.	YDS.	AVG.	LG	TD	NO.	YDS.	AVG.	LG	TD	W/L	SCORE
09/11	at Chiefs	P	0	0	0.0	0	0	0	0	0.0	0	0	L	27-33+
09/18	Jaguars	S	0	0	0.0	0	0	0	0	0.0	0	0	W	38-14
09/25	at Colts	P	0	0	0.0	0	0	1	6	6.0	6	0	L	22-26
10/02	Saints	P	0	0	0.0	0	0	0	0	0.0	0	0	L	34-35
10/09	at Raiders	P	1	2	2.0	2	0	0	0	0.0	0	0	L	31-34
10/13	Broncos	P	0	0	0.0	0	0	1	8	8.0	8	0	W	21-13
10/23	at Falcons	P	0	0	0.0	0	0	0	0	0.0	0	0	W	33-30+
10/30	at Broncos	P	0	0	0.0	0	0	1	53	53.0	53	0	L	19-27
11/06	Titans	P	0	0	0.0	0	0	0	0	0.0	0	0	W	43-35
11/13	Dolphins	P	0	0	0.0	0	0	0	0	0.0	0	0	L	24-31
11/27	at Texans	S	0	0	0.0	0	0	0	0	0.0	0	0	W	21-13
12/04	Buccaneers	P	1	2	2.0	2	0	0	0	0.0	0	0	L	21-28
12/11	at Panthers	P	0	0	0.0	0	0	0	0	0.0	0	0	L	16-28
12/18	Raiders	P	0	0	0.0	0	0	0	0	0.0	0	0	L	16-19
12/24	at Browns	P	0	0	0.0	0	0	1	16	16.0	16	0	L	17-20
01/01	Chiefs	P	0	0	0.0	0	0	0	0	0.0	0	0	L	27-37
2016 TC	TALS	16-2	2	4	2.0	2	0	4	83	20.8	53	0	5-11	

^{+ -} Overtime



95 AHKELLO WITHERSPOON

HEIGHT: 6-2

WEIGHT: 195
COLLEGE: Colorado
BORN: March 21, 1995

BIRTHPLACE Secremento, CA HOW ACQUIRED: TR'21 (SEA) NFL EXPERIENCE: 6th year



REGULAR SEASON COMPARISON: DEFENSIVE - NEW ORLEANS SAINTS

				T	ACKLES									MISC	
DATE	OPP	W/L	GP/GS	TOT	SOLO	ASST	SACK	YDS.	INT	TFL	PD	QBH	TD	FF	FR
12/8/19	SF @ NO	W	S	5	4	1	0.0	0.0	0	0	1	0	0	0	0
TOTALS		1/0	1/1	5	4	1	0.0	0.0	0	0	1	0	0	0	0

	17 49ers 12 9 32 28 4 0 0 0 0.0 0.0 0 2 42 23 0 7 1 0 0 0 0 0 0 0 0 0 0 0 0 0 0 0 0 0																										
							TAC	KLES				- 1	NTERO	CEPT	ONS			0. FL	MB				ST			MI	SC
DATE	TEAM	GP	GS	TK	S	Α	TFL	YDS	SK	YDS	QBH	NO	YDS	LG	TD	PD	FF	FR	TD	YDS	TK	S	Α	FF	FR	S	Α
2017	49ers	12	9	32	28	4	0	0	0.0	0.0	0	2	42	23	0	7	1	0	0	0	0	0	0	0	0	0	0
2018	49ers	14	12	37	30	7	0	0	0.0	0.0	0	0	0	0	0	4	0	0	0	0	0	0	0	0	1	0	0
2019	49ers	10	8	28	24	4	1	2	0.0	0.0	0	1	25	25t	1	9	0	0	0	0	0	0	0	0	0	0	0
2020	49ers	11	4	19	16	3	1	1	0.0	0.0	0	1	0	0	0	4	0	0	0	0	1	1	0	0	0	0	0
2021	Steelers	9	2	15	14	1	1	1	0.0	0.0	0	3	45	41	0	9	0	0	0	0	0	0	0	0	0	0	0
2022	Steelers	4	4	20	17	3	0	0	NITERCEPTIONS O.FUMB ST MISC																		
NFL TO	TALS	60	39	151	129	22	3	4	0.0	0.0	0	8	112	41	1	35	1	0	0	0	1	1	0	0	1	0	0

			Al	łKEL	LLO	WI	HER!	SPOOL	N'S N	FL PO	STSE	ISON	DEFE	NSIN	VE S	TATIS	TICS										
							T/	ACKLE	S				NTERO	EPTI	IONS			0. F	UMB				ST			MI	SC
DATE	TEAM	GP	GS	TK	S	Α	TFL	YDS	SK	YDS	QBH	NO	YDS	LG	TD	PD	FF	FR	TD	YDS	TK	S	Α	FF	FR	S	Α
2019	49ers	3	1	1	1	0	0	0	0.0	0.0	0	0	0	0	0	0	0	0	0	0	3	1	2	0	0	0	0
2021	Steelers	1	1	2	2	0	0	0	0.0	0.0	0	0	0	0	0	0	0	0	0	0	0	0	0	0	0	0	0
NFL TO	TALS	4	2	3	3	0	0	0	0.0	0.0	0	0	0	0	0	0	0	0	0	0	3	1	2	0	0	0	0

SINGLE-GAME HIGHS: DEFENSIVE

Interceptions 2 at Minnesota Vikings, Dec 09, 2021
1 at Cincinnati Bengals, Sep 11, 2022
...5 more at 1.
Interception Return Yards 45 at Minnesota Vikings, Dec 09, 2021

25 at Tampa Bay Buccaneers, Sep 08, 2019
Special Teams Tackles 1 at New England Patriots, Oct 25, 2020
Special Teams Fumble Recoveries 1 at Minnesota Vikings, Sep 09, 2018

...1 more at 1.

SINGLE-GAME HIGHS - POSTSEASON: DEFENSIVE

Total Tackles 2 at Kansas City Chiefs, Jan 16, 2022 1 vs. Minnesota Vikings, Jan 11, 2020 Solo Tackles 2 at Kansas City Chiefs, Jan 16, 2022 1 vs. Minnesota Vikings, Jan 11, 2020 Special Teams Tackles 2 vs. Green Bay Packers, Jan 19, 2020

1 at Kansas City Chiefs, Feb 02, 2020

						T/	CKLE	S			- 11	ITERC	EPTI	ONS			0. F	UMB				ST			MIS	C		
DATE	OPPONENT	P/S	TK	S	Α	SK	YDS	TFL	YDS	QBH	NO	YDS	LG	TD	PD	FF	FR	TD	YDS	TK	S	Α	FF	FR	S	Α	W/L	SCORE
09/11	at Bengals	S	8	6	2	0.0	0.0	0	0	0	1	0	0	0	1	0	0	0	0	0	0	0	0	0	0	0	W	23-20+
09/18	Patriots	S	2	2	0	0.0	0.0	0	0	0	0	0	0	0	0	0	0	0	0	0	0	0	0	0	0	0	L	14-17
09/22	at Browns	S	5	4	1	0.0	0.0	0	0	0	0	0	0	0	1	0	0	0	0	0	0	0	0	0	0	0	L	17-29
10/02	Jets											ONIN	NACT	IVE I	IST												L	20-24
10/09	at Bills											ONIN	NACT	IVE I	IST												L	3-38
10/16	Buccaneers											ONIN	NACT	IVE I	IST												W	20-18
10/23	at Dolphins											ONIN	NACT	IVE I	IST												L	10-16
10/30	at Eagles	S	5	5	0	0.0	0.0	0	0	0	0	0	0	0	0	0	0	0	0	0	0	0	0	0	0	0	L	13-35
2022 TO	TALS	4-4	20	17	3	0.0	0.0	0	0	0	1	0	0	0	2	0	0	0	0	0	0	0	0	0	0	0	2-6	
+ - Overtim	ne																											

						T#	CKLE	S			- IN	TERC	EPTI	DNS			O. Fl	UMB				ST			MIS	C		
DATE	OPPONENT	P/S	TK	S	Α	SK	YDS	TFL	YDS	QBH	NO	YDS	LG	TD	PD	FF	FR	TD	YDS	TK	S	Α	FF	FR	S	Α	W/L	SCORE
09/12	at Bills											II NO	NACT	IVE L	IST												W	23-16
09/19	Raiders	P	0	0	0	0.0	0.0	0	0	0	0	0	0	0	0	0	0	0	0	0	0	0	0	0	0	0	L	17-26
09/26	Bengals											II NO	NACT	IVE L	IST												L	10-24
10/03	at Packers											II NO	NACT	IVE L	IST												L	17-27
10/10	Broncos											II NO	NACT	IVE L	IST												W	27-19
10/17	Seahawks											II NO	NACT	IVE L	IST												W	23-20+
10/31	at Browns											II NO	NACT	IVE L	IST												W	15-10
11/08	Bears											II NO	NACT	IVE L	IST												W	29-27
11/14	Lions											II NO	NACT	IVE L	IST												T	16-16
11/21	at Chargers	Р	2	2	0	0.0	0.0	0	0	0	0	0	0	0	0	0	0	0	0	0	0	0	0	0	0	0	L	37-41
11/28	at Bengals	P	1	1	0	0.0	0.0	1	1	0	0	0	0	0	1	0	0	0	0	0	0	0	0	0	0	0	L	10-41
12/05	Ravens	P	5	5	0	0.0	0.0	0	0	0	0	0	0	0	1	0	0	0	0	0	0	0	0	0	0	0	W	20-19
12/09	at Vikings	P	4	4	0	0.0	0.0	0	0	0	2	45	41	0	3	0	0	0	0	0	0	0	0	0	0	0	L	28-36
12/19	Titans	S	2	2	0	0.0	0.0	0	0	0	0	0	0	0	0	0	0	0	0	0	0	0	0	0	0	0	W	19-13
12/26	at Chiefs	P	0	0	0	0.0	0.0	0	0	0	0	0	0	0	1	0	0	0	0	0	0	0	0	0	0	0	L	10-36
01/03	Browns	Р	0	0	0	0.0	0.0	0	0	0	1	0	0	0	3	0	0	0	0	0	0	0	0	0	0	0	W	26-14
01/09	at Ravens	S	1	0	1	0.0	0.0	0	0	0	0	0	0	0	0	0	0	0	0	0	0	0	0	0	0	0	W	16-13+
2021 TO	TALS	9-2	15	14	1	0.0	0.0	1	1	0	3	45	41	0	9	0	0	0	0	0	0	0	0	0	0	0	9-7-1	

^{+ -} Overtime

2020 GAME-BY-GAME REGULAR-SEASON STATISTICS (49ERS)

																	- (,									
						TA	CKLE	S			- IN	TERC	EPTI	ONS			0. F	UMB				ST			MIS	C		
DATE	OPPONENT	P/S	TK	S	Α	SK	YDS	TFL	YDS	QBH	NO	YDS	LG	TD	PD	FF	FR	TD	YDS	TK	S	Α	FF	FR	S	Α	W/L	SCORE
09/13	Cardinals	Р	1	1	0	0.0	0.0	0	0	0	0	0	0	0	0	0	0	0	0	0	0	0	0	0	0	0	L	20-24
09/20	at Jets	S	5	3	2	0.0	0.0	0	0	0	0	0	0	0	0	0	0	0	0	0	0	0	0	0	0	0	W	31-13
09/27	at Giants											ONIN	NACT	IVE L	IST												W	36-9
10/04	Eagles											ONIN	NACT	IVE L	IST												L	20-25
10/11	Dolphins	P	3	2	1	0.0	0.0	0	0	0	0	0	0	0	0	0	0	0	0	0	0	0	0	0	0	0	L	17-43
10/18	Rams	P	0	0	0	0.0	0.0	0	0	0	0	0	0	0	0	0	0	0	0	0	0	0	0	0	0	0	W	24-16
10/25	at Patriots	P	0	0	0	0.0	0.0	0	0	0	0	0	0	0	0	0	0	0	0	1	1	0	0	0	0	0	W	33-6
11/01	at Seahawks	P	0	0	0	0.0	0.0	0	0	0	0	0	0	0	0	0	0	0	0	0	0	0	0	0	0	0	L	27-37
11/05	Packers												NAC ¹														L	17-34
11/15	at Saints											ONIN	VACT	IVE L	IST												L	13-27
11/29	at Rams											- 1	NAC [*]	ΓΙΥΕ													W	23-20
12/07	Bills	Р	0	0	0	0.0	0.0	0	0	0	0	0	0	0	0	0	0	0	0	0	0	0	0	0	0	0	L	24-34
12/13	Football Team	Р	1	1	0	0.0	0.0	0	0	0	0	0	0	0	0	0	0	0	0	0	0	0	0	0	0	0	L	15-23
12/20	at Cowboys	S	1	1	0	0.0	0.0	0	0	0	0	0	0	0	2	0	0	0	0	0	0	0	0	0	0	0	L	33-41
12/26	at Cardinals	S	7	7	0	0.0	0.0	1	1	0	1	0	0	0	1	0	0	0	0	0	0	0	0	0	0	0	W	20-12
01/03	Seahawks	S	1	1	0	0.0	0.0	0	0	0	0	0	0	0	1	0	0	0	0	0	0	0	0	0	0	0	L	23-26
2020 TO	TALS	11-4	19	16	3	0.0	0.0	1	1	0	1	0	0	0	4	0	0	0	0	1	1	0	0	0	0	0	6-10	

2019 GAME-BY-GAME REGULAR-SEASON STATISTICS (49ERS)

																	•		•									
						T/	ACKLE	S			l I	NTERC	EPTI	ONS		ı	0. FI	UMB				ST			MIS	С		
DATE	OPPONENT	P/S	TK	S	Α	SK	YDS	TFL	YDS	QBH	NO	YDS	LG	TD	PD	FF	FR	TD	YDS	TK	S	Α	FF	FR	S	Α	W/L	SCORE
09/08	at Buccaneers	S	2	2	0	0.0	0.0	0	0	0	1	25	25	1	3	0	0	0	0	0	0	0	0	0	0	0	W	31-17
09/15	at Bengals	S	5	3	2	0.0	0.0	0	0	0	0	0	0	0	2	0	0	0	0	0	0	0	0	0	0	0	W	41-17
09/22	Steelers	S	2	2	0	0.0	0.0	1	2	0	0	0	0	0	0	0	0	0	0	0	0	0	0	0	0	0	W	24-20
10/07	Browns												NACT	IVE													W	31-3
10/13	at Rams												NACT	IVE													W	20-7
10/20	at Redskins												NACT	IVE													W	9-0
10/27	Panthers											- 1	NACT	IVE													W	51-13
10/31	at Cardinals											- 1	NACT	IVE													W	28-25
11/11	Seahawks												NACT	IVE													L	24-27+
11/17	Cardinals	Р	0	0	0	0.0	0.0	0	0	0	0	0	0	0	0	0	0	0	0	0	0	0	0	0	0	0	W	36-26
11/24	Packers	Р	0	0	0	0.0	0.0	0	0	0	0	0	0	0	0	0	0	0	0	0	0	0	0	0	0	0	W	37-8
12/01	at Ravens	S	3	3	0	0.0	0.0	0	0	0	0	0	0	0	0	0	0	0	0	0	0	0	0	0	0	0	L	17-20
12/08	at Saints	S	5	4	1	0.0	0.0	0	0	0	0	0	0	0	1	0	0	0	0	0	0	0	0	0	0	0	W	48-46
12/15	Falcons	S	4	3	1	0.0	0.0	0	0	0	0	0	0	0	0	0	0	0	0	0	0	0	0	0	0	0	L	22-29
12/21	Rams	S	2	2	0	0.0	0.0	0	0	0	0	0	0	0	1	0	0	0	0	0	0	0	0	0	0	0	W	34-31
12/29	at Seahawks	S	5	5	0	0.0	0.0	0	0	0	0	0	0	0	2	0	0	0	0	0	0	0	0	0	0	0	W	26-21
2019 TO	TALS	10-8	28	24	4	0.0	0.0	1	2	0	1	25	25T	1	9	0	0	0	0	0	0	0	0	0	0	0	13-3	

^{+ -} Overtime

						T/	ACKLE	S			- 10	ITERC	EPTI	ONS			0. FI	UMB				ST			MIS	C		
DATE	OPPONENT	P/S	TK	5	A	SK	YDS	TFL	YDS	QBH	NO	YDS	LG	TD	PD	FF	FR	TD	YDS	TK	S	Α	FF	FR	S	Α	W/L/T	SCORE
09/09	at Vikings	S	1	(1	0.0	0.0	0	0	0	0	0	0	0	1	0	0	0	0	0	0	0	0	1	0	0	L	16-24
09/16	Lions	S	4	3	1	0.0	0.0	0	0	0	0	0	0	0	0	0	0	0	0	0	0	0	0	0	0	0	W	30-27
09/23	at Chiefs	P	5	5	0	0.0	0.0	0	0	0	0	0	0	0	0	0	0	0	0	0	0	0	0	0	0	0	L	27-38
09/30	at Chargers	S	4	4	0	0.0	0.0	0	0	0	0	0	0	0	0	0	0	0	0	0	0	0	0	0	0	0	L	27-29
10/07	Cardinals	S	3	3	0	0.0	0.0	0	0	0	0	0	0	0	0	0	0	0	0	0	0	0	0	0	0	0	L	18-28
10/15	at Packers	P	0	(0	0.0	0.0	0	0	0	0	0	0	0	0	0	0	0	0	0	0	0	0	0	0	0	L	30-33
10/21	Rams	S	2	2	. 0	0.0	0.0	0	0	0	0	0	0	0	1	0	0	0	0	0	0	0	0	0	0	0	L	10-39
10/28	at Cardinals	S	1	1	0	0.0	0.0	0	0	0	0	0	0	0	0	0	0	0	0	0	0	0	0	0	0	0	L	15-18
11/01	Raiders	S	1	1	0	0.0	0.0	0	0	0	0	0	0	0	0	0	0	0	0	0	0	0	0	0	0	0	W	34-3
11/12	Giants	S	3	2	! 1	0.0	0.0	0	0	0	0	0	0	0	1	0	0	0	0	0	0	0	0	0	0	0	L	23-27
11/25	at Buccaneers	S	4	4	0	0.0	0.0	0	0	0	0	0	0	0	0	0	0	0	0	0	0	0	0	0	0	0	L	9-27
12/02	at Seahawks	S	4	4	0	0.0	0.0	0	0	0	0	0	0	0	1	0	0	0	0	0	0	0	0	0	0	0	L	16-43
12/09	Broncos	S	4	1	3	0.0	0.0	0	0	0	0	0	0	0	0	0	0	0	0	0	0	0	0	0	0	0	W	20-14
12/16	Seahawks	S	1	(1	0.0	0.0	0	0	0	0	0	0	0	0	0	0	0	0	0	0	0	0	0	0	0	W	26-23+
12/23	Bears											DID	NO1	F PLA	·Υ ·												L	9-14
12/30	at Rams		ĺ									DID	NO1	F PLA	·Υ												L	32-48
2018 TO	TALS	14-12	37	30	7	0.0	0.0	0	0	0	0	0	0	0	4	0	0	0	0	0	0	0	0	1	0	0	4-12	
+ Overtin																												

						TA	CKLE	S			IN	TERC	EPTI	ONS			0. Fl	JMB				ST			MIS	C		
DATE	OPPONENT	P/S	TK	S	Α	SK	YDS	TFL	YDS	QBH	NO	YDS	LG	TD	PD	FF	FR	TD	YDS	TK	S	Α	FF	FR	S	Α	W/L	SCORE
09/10	Panthers											- 1	NACT	IVE													L	3-23
09/17	at Seahawks											N IN	IACT	IVE L	IST												L	9-12
09/21	Rams											N IN	IACT	IVE L	IST												L	39-41
10/01	at Cardinals											- 1	NACT	IVE													L	15-18+
10/08	at Colts	P	1	1	0	0.0	0.0	0	0	0	0	0	0	0	0	0	0	0	0	0	0	0	0	0	0	0	L	23-26+
10/15	at Redskins	P	2	1	1	0.0	0.0	0	0	0	0	0	0	0	0	0	0	0	0	0	0	0	0	0	0	0	L	24-26
10/22	Cowboys	P	3	3	0	0.0	0.0	0	0	0	0	0	0	0	0	0	0	0	0	0	0	0	0	0	0	0	L	10-40
10/29	at Eagles	S	3	3	0	0.0	0.0	0	0	0	1	19	19	0	1	0	0	0	0	0	0	0	0	0	0	0	L	10-33
11/05	Cardinals	S	4	3	1	0.0	0.0	0	0	0	0	0	0	0	0	0	0	0	0	0	0	0	0	0	0	0	L	10-20
11/12	Giants	S	3	3	0	0.0	0.0	0	0	0	0	0	0	0	1	0	0	0	0	0	0	0	0	0	0	0	W	31-21
11/26	Seahawks	S	1	1	0	0.0	0.0	0	0	0	0	0	0	0	1	0	0	0	0	0	0	0	0	0	0	0	L	13-24
12/03	at Bears	S	1	1	0	0.0	0.0	0	0	0	0	0	0	0	0	0	0	0	0	0	0	0	0	0	0	0	W	15-14
12/10	at Texans	S	3	2	1	0.0	0.0	0	0	0	0	0	0	0	0	0	0	0	0	0	0	0	0	0	0	0	W	26-16
12/17	Titans	S	4	4	0	0.0	0.0	0	0	0	0	0	0	0	1	0	0	0	0	0	0	0	0	0	0	0	W	25-23
12/24	Jaguars	S	3	2	1	0.0	0.0	0	0	0	1	23	23	0	2	0	0	0	0	0	0	0	0	0	0	0	W	44-33
12/31	at Rams	S	4	4	0	0.0	0.0	0	0	0	0	0	0	0	1	1	0	0	0	0	0	0	0	0	0	0	W	34-13
2017 TO + - Overtin		12-9	32	28	4	0.0	0.0	0	0	0	2	42	23	0	7	1	0	0	0	0	0	0	0	0	0	0	6-10	



COMMUNITY

- Partnered with the Educational Partnership to provide school supplies to Pittsburgh Mifflin Elementary
- Promotes the importance of reading by going to schools (physically and virtually) to read to them.

REGULAR SEASON COMPARISON: DEFENSIVE - NEW ORLEANS SAINTS

			1	ACKLES									MISC	
DATE OPP	W/L	GP/GS	TOT	SOLO	ASST	SACK	YDS.	INT	TFL	PD	QBH	TD	FF	FR
10/21/18 BLT vs. NO	L	S	3	3	0	0.0	0.0	0	0	0	0	0	0	0
TOTALS	0/1	1/1	3	3	0	0.0	0.0	0	0	0	0	0	0	0

			(CHRIS	S WC	ORM	LEY'S	NFL	REGU	LAR S	EASOI	I DEI	FENSI	VE S	TATI	STIC	S										
							TA	CKLES	S			- 1	NTERC	EPT	IONS			0. F	UMB				ST			MIS	C
DATE	TEAM	GP	GS	TK	S	Α	TFL	YDS	SK	YDS	QBH	NO	YDS	LG	TD	PD	FF	FR	TD	YDS	TK	S	Α	FF	FR	S	Α
2017	Ravens	7	2	5	5	0	0	0	0.0	0.0	1	0	0	0	0	0	0	0	0	0	0	0	0	0	0	0	0
2018	Ravens	16	6	16	13	3	2	7	1.0	6.0	2	0	0	0	0	5	0	0	0	0	0	0	0	0	0	0	0
2019	Ravens	16	7	33	17	16	2	9	1.5	7.0	6	0	0	0	0	2	0	0	0	0	0	0	0	0	0	0	0
2020	Steelers	13	1	8	3	5	1	9	1.0	9.0	3	0	0	0	0	0	0	0	0	0	0	0	0	0	0	0	0
2021	Steelers	15	14	51	29	22	6	47	7.0	55.5	10	0	0	0	0	3	1	0	0	0	0	0	0	0	0	0	0
2022	Steelers	8	1	18	9	9	3	4	0.0	0.0	0	0	0	0	0	0	0	0	0	0	0	0	0	0	0	0	0
NFL TO	TALS	75	31	131	76	55	14	76	10.5	77.5	22	0	0	0	0	10	1	0	0	0	0	0	0	0	0	0	0

				Cŀ	IRIS	S W	ORMI	EY'S	NFL	POSTS	EASO	N DE	FENSI	VE S	TATI	STIC	5										
							T/	ACKLE	S			- 1	NTERC	EPTI	ONS			0. F	UMB				ST			MIS	SC
DATE	TEAM	GP	GS	TK	S	Α	TFL	YDS	SK	YDS	QBH	NO	YDS	LG	TD	PD	FF	FR	TD	YDS	TK	S	Α	FF	FR	S	Α
2018	Ravens	1	0	2	2	0	0	0	0.0	0.0	0	0	0	0	0	0	0	0	0	0	0	0	0	0	0	0	0
2019	Ravens	1	1	3	2	1	0	0	0.0	0.0	0	0	0	0	0	0	0	0	0	0	0	0	0	0	0	0	0
2020	Steelers	1	0	0	0	0	0	0	0.0	0.0	0	0	0	0	0	0	0	0	0	0	0	0	0	0	0	0	0
2021	Steelers	1	1	2	2	0	1	1	0.0	0.0	1	0	0	0	0	0	0	0	0	0	0	0	0	0	0	0	0
NFL TO	TALS	4	2	7	6	1	1	1	0.0	0.0	1	0	0	0	0	0	0	0	0	0	0	0	0	0	0	0	0

SINGLE-GAME HIGHS: DEFENSIVE

Passes Defensed

Forced Fumbles

Tackles For Loss

Tackles For Loss

2 vs. Buffalo Bills, Sep 09, 2018

...7 more at 1.

1 at Baltimore Ravens, Jan 09, 2022

1 at Green Bay Packers, Oct 03, 2021

2 vs. Baltimore Ravens, Dec 05, 2021

2 at Cincinnati Bengals, Nov 10, 2019

1 at Kansas City Chiefs, Jan 16, 2022

5 at Cleveland Browns, Sep 22, 2022

...3 more at 5.

Solo Tackles 4 vs. Tennessee Titans, Dec 19, 2021 3 at Baltimore Ravens, Jan 09, 2022

...7 more at 3.

Sacks

Solo Tackles

2.5 vs. Baltimore Ravens, Dec 05, 2021

1.0 at Baltimore Ravens, Jan 09, 2022

...6 more at 1.0.

SINGLE-GAME HIGHS - POSTSEASON: DEFENSIVE

Total Tackles 3 vs. Tennessee Titans, Jan 11, 2020

2 at Kansas City Chiefs, Jan 16, 2022 2 vs. Los Angeles Chargers, Jan 06, 2019

2 at Kansas City Chiefs, Jan 16, 2022

2 vs. Tennessee Titans, Jan 11, 2020

2 vs. Los Angeles Chargers, Jan 06, 2019

2022 GAME-BY-GAME REGULAR-SEASON STATISTICS (STEELERS)

						T	ACKL	ES			ll ll	ITERC	EPTI	ONS			0. F	UMB				ST			MISC			
DATE	OPPONENT	P/S	TK	S	Α	SK	YDS	TFL	YDS	QBH	NO	YDS	LG	TD	PD	FF	FR	TD	YDS	TK	S	Α	FF	FR	S	Α	W/L	SCORE
09/11	at Bengals	P	3	1	2	0.0	0.0	1	1	0	0	0	0	0	0	0	0	0	0	0	0	0	0	0	0	0	W	23-20+
09/18	Patriots	P	2	1	1	0.0	0.0	0	0	0	0	0	0	0	0	0	0	0	0	0	0	0	0	0	0	0	L	14-17
09/22	at Browns	P	5	2	3	0.0	0.0	0	0	0	0	0	0	0	0	0	0	0	0	0	0	0	0	0	0	0	L	17-29
10/02	Jets	P	4	2	2	0.0	0.0	1	3	0	0	0	0	0	0	0	0	0	0	0	0	0	0	0	0	0	L	20-24
10/09	at Bills	P	0	0	0	0.0	0.0	0	0	0	0	0	0	0	0	0	0	0	0	0	0	0	0	0	0	0	L	3-38
10/16	Buccaneers	P	3	2	1	0.0	0.0	1	0	0	0	0	0	0	0	0	0	0	0	0	0	0	0	0	0	0	W	20-18
10/23	at Dolphins	P	1	1	0	0.0	0.0	0	0	0	0	0	0	0	0	0	0	0	0	0	0	0	0	0	0	0	L	10-16
10/30	at Eagles	S	0	0	0	0.0	0.0	0	0	0	0	0	0	0	0	0	0	0	0	0	0	0	0	0	0	0	L	13-35
2022 TO	TALS	8-1	18	9	9	0.0	0.0	3	4	0	0	0	0	0	0	0	0	0	0	0	0	0	0	0	0	0	2-6	

^{+ -} Overtime

2021 GAME-BY-GAME REGULAR-SEASON STATISTICS (STEELERS)

						TA	CKLES				IN	ITERCI	EPTI	ONS			0. FI	JMB				ST			MIS	C		
DATE	OPPONENT	P/S	TK	S	Α	SK	YDS	TFL	YDS	QBH	NO	YDS	LG	TD	PD	FF	FR	TD	YDS	TK	S	Α	FF	FR	S	Α	W/L	SCORE
09/12	at Bills	Р	1	0	1	0.0	0.0	0	0	0	0	0	0	0	0	0	0	0	0	0	0	0	0	0	0	0	W	23-16
09/19	Raiders	S	1	1	0	0.0	0.0	0	0	0	0	0	0	0	1	0	0	0	0	0	0	0	0	0	0	0	L	17-26
09/26	Bengals	S	4	2	2	0.0	0.0	0	0	0	0	0	0	0	0	0	0	0	0	0	0	0	0	0	0	0	L	10-24
10/03	at Packers	S	4	3	1	0.0	0.0	0	0	0	0	0	0	0	0	1	0	0	0	0	0	0	0	0	0	0	L	17-27
10/10	Broncos	S	1	1	0	0.0	0.0	0	0	0	0	0	0	0	0	0	0	0	0	0	0	0	0	0	0	0	W	27-19
10/17	Seahawks	S	5	2	3	0.5	7.5	0	0	1	0	0	0	0	1	0	0	0	0	0	0	0	0	0	0	0	W	23-20+
10/31	at Browns	S	4	2	2	1.0	5.0	- 1	5	1	0	0	0	0	0	0	0	0	0	0	0	0	0	0	0	0	W	15-10
11/08	Bears	S	1	0	1	0.0	0.0	0	0	0	0	0	0	0	0	0	0	0	0	0	0	0	0	0	0	0	W	29-27
11/14	Lions	S	3	2	1	0.0	0.0	0	0	0	0	0	0	0	0	0	0	0	0	0	0	0	0	0	0	0	T	16-16
11/21	at Chargers	S	4	3	1	0.0	0.0	0	0	0	0	0	0	0	0	0	0	0	0	0	0	0	0	0	0	0	L	37-41
11/28	at Bengals	S	4	2	2	1.0	12.0	- 1	12	1	0	0	0	0	0	0	0	0	0	0	0	0	0	0	0	0	L	10-41
12/05	Ravens	S	5	3	2	2.5	19.0	2	18	3	0	0	0	0	0	0	0	0	0	0	0	0	0	0	0	0	W	20-19
12/09	at Vikings	S	2	1	1	0.0	0.0	0	0	2	0	0	0	0	0	0	0	0	0	0	0	0	0	0	0	0	L	28-36
12/19	Titans	S	5	4	1	1.0	8.0	1	8	1	0	0	0	0	0	0	0	0	0	0	0	0	0	0	0	0	W	19-13
12/26	at Chiefs									- 1	DID N	OT PL	AY (NON-	INJ	URY)											L	10-36
01/03	Browns										F	RESERV	VE/C	OVID	-19												W	26-14
01/09	at Ravens	S	7	3	4	1.0	4.0	1	4	1	0	0	0	0	1	0	0	0	0	0	0	0	0	0	0	0	W	16-13+
2021 TO	TALS	15-14	51	29	22	7.0	55.5	6	47	10	0	0	0	0	3	1	0	0	0	0	0	0	0	0	0	0	9-7-1	

^{+ -} Overtime

2020 GAME-BY-GAME REGULAR-SEASON STATISTICS (STEELERS)

						T.	ACKL	ES			ll ll	ITERC	EPTI	ONS		1	0. F	UMB				ST			MIS	C		
DATE	OPPONENT	P/S	TK	S	Α	SK	YDS	TFL	YDS	QBH	NO	YDS	LG	TD	PD	FF	FR	TD	YDS	TK	S	Α	FF	FR	S	Α	W/L	SCORE
09/14	at Giants	P	0	0	0	0.0	0.0	0	0	0	0	0	0	0	0	0	0	0	0	0	0	0	0	0	0	0	W	26-16
09/20	Broncos	P	1	1	0	0.0	0.0	0	0	0	0	0	0	0	0	0	0	0	0	0	0	0	0	0	0	0	W	26-21
09/27	Texans	P	1	0	1	0.0	0.0	0	0	0	0	0	0	0	0	0	0	0	0	0	0	0	0	0	0	0	W	28-21
10/11	Eagles	P	0	0	0	0.0	0.0	0	0	0	0	0	0	0	0	0	0	0	0	0	0	0	0	0	0	0	W	38-29
10/18	Browns	P	1	0	1	0.0	0.0	0	0	1	0	0	0	0	0	0	0	0	0	0	0	0	0	0	0	0	W	38-7
10/25	at Titans	P	0	0	0	0.0	0.0	0	0	1	0	0	0	0	0	0	0	0	0	0	0	0	0	0	0	0	W	27-24
11/01	at Ravens											DI	D NO	T PLA	١Y												W	28-24
11/08	at Cowboys											DI	D NO	T PLA	١Y												W	24-19
11/15	Bengals											DI	D NO	T PLA	١Y												W	36-10
11/22	at Jaguars	P	0	0	0	0.0	0.0	0	0	0	0	0	0	0	0	0	0	0	0	0	0	0	0	0	0	0	W	27-3
12/02	Ravens	P	2	1	1	0.0	0.0	0	0	0	0	0	0	0	0	0	0	0	0	0	0	0	0	0	0	0	W	19-14
12/07	Football Team	P	1	0	1	0.0	0.0	0	0	0	0	0	0	0	0	0	0	0	0	0	0	0	0	0	0	0	L	17-23
12/13	at Bills	P	0	0	0	0.0	0.0	0	0	0	0	0	0	0	0	0	0	0	0	0	0	0	0	0	0	0	L	15-26
12/21	at Bengals	P	0	0	0	0.0	0.0	0	0	0	0	0	0	0	0	0	0	0	0	0	0	0	0	0	0	0	L	17-27
12/27	Colts	P	0	0	0	0.0	0.0	0	0	0	0	0	0	0	0	0	0	0	0	0	0	0	0	0	0	0	W	28-24
01/03	at Browns	S	2	1	1	1.0	9.0	1	9	1	0	0	0	0	0	0	0	0	0	0	0	0	0	0	0	0	L	22-24
2020 TO	TALS	13-1	8	3	5	1.0	9.0	1	9	3	0	0	0	0	0	0	0	0	0	0	0	0	0	0	0	0	12-4	

2019 GAME-BY-GAME REGULAR-SEASON STATISTICS (RAVENS)

						TA	CKLES				IN	TERC	EPTI	ONS			0. FI	UMB				ST			MIS			
DATE	OPPONENT	P/S	TK	S	Α	SK	YDS	TFL	YDS	QBH	NO	YDS	LG	TD	PD	FF	FR	TD	YDS	TK	S	Α	FF	FR	S	Α	W/L	SCORE
09/08	at Dolphins	S	0	0	0	0.0	0.0	0	0	1	0	0	0	0	0	0	0	0	0	0	0	0	0	0	0	0	W	59-10
09/15	Cardinals	Р	0	0	0	0.0	0.0	0	0	0	0	0	0	0	0	0	0	0	0	0	0	0	0	0	0	0	W	23-17
09/22	at Chiefs	Р	0	0	0	0.0	0.0	0	0	1	0	0	0	0	0	0	0	0	0	0	0	0	0	0	0	0	L	28-33
09/29	Browns	S	1	1	0	0.0	0.0	0	0	0	0	0	0	0	1	0	0	0	0	0	0	0	0	0	0	0	L	25-40
10/06	at Steelers	Р	1	0	1	0.0	0.0	0	0	0	0	0	0	0	0	0	0	0	0	0	0	0	0	0	0	0	W	26-23+
10/13	Bengals	S	2	1	1	0.0	0.0	0	0	0	0	0	0	0	0	0	0	0	0	0	0	0	0	0	0	0	W	23-17
10/20	at Seahawks	Р	2	1	1	0.0	0.0	0	0	1	0	0	0	0	0	0	0	0	0	0	0	0	0	0	0	0	W	30-16
11/03	Patriots	Р	2	0	2	0.0	0.0	0	0	0	0	0	0	0	0	0	0	0	0	0	0	0	0	0	0	0	W	37-20
11/10	at Bengals	S	4	3	1	1.0	7.0	2	9	2	0	0	0	0	0	0	0	0	0	0	0	0	0	0	0	0	W	49-13
11/17	Texans	P	2	1	1	0.0	0.0	0	0	0	0	0	0	0	0	0	0	0	0	0	0	0	0	0	0	0	W	41-7
11/25	at Rams	Р	2	1	1	0.0	0.0	0	0	0	0	0	0	0	0	0	0	0	0	0	0	0	0	0	0	0	W	45-6
12/01	49ers	S	4	2	2	0.5	0.0	0	0	1	0	0	0	0	1	0	0	0	0	0	0	0	0	0	0	0	W	20-17
12/08	at Bills	Р	2	0	2	0.0	0.0	0	0	0	0	0	0	0	0	0	0	0	0	0	0	0	0	0	0	0	W	24-17
12/12	Jets	S	3	3	0	0.0	0.0	0	0	0	0	0	0	0	0	0	0	0	0	0	0	0	0	0	0	0	W	42-21
12/22	at Browns	Р	4	3	1	0.0	0.0	0	0	0	0	0	0	0	0	0	0	0	0	0	0	0	0	0	0	0	W	31-15
12/29	Steelers	S	4	1	3	0.0	0.0	0	0	0	0	0	0	0	0	0	0	0	0	0	0	0	0	0	0	0	W	28-10
2019 TO	TALS	16-7	33	17	16	1.5	7.0	2	9	6	0	0	0	0	2	0	0	0	0	0	0	0	0	0	0	0	14-2	

^{+ -} Overtime

2018 GAME-BY-GAME REGULAR-SEASON STATISTICS (RAVENS)

						TA	CKLE	S			IN	TERC	EPTI	ONS			0. F	UMB				ST			MIS	C		
DATE	OPPONENT	P/S	TK	S	Α	SK	YDS	TFL	YDS	QBH	NO	YDS	LG	TD	PD	FF	FR	TD	YDS	TK	S	Α	FF	FR	S	Α	W/L	SCORE
09/09	Bills	Р	1	1	0	0.0	0.0	0	0	0	0	0	0	0	2	0	0	0	0	0	0	0	0	0	0	0	W	47-3
09/13	at Bengals	S	2	2	0	0.0	0.0	1	1	0	0	0	0	0	0	0	0	0	0	0	0	0	0	0	0	0	L	23-34
09/23	Broncos	S	1	1	0	0.0	0.0	0	0	0	0	0	0	0	0	0	0	0	0	0	0	0	0	0	0	0	W	27-14
09/30	at Steelers	P	0	0	0	0.0	0.0	0	0	0	0	0	0	0	1	0	0	0	0	0	0	0	0	0	0	0	W	26-14
10/07	at Browns	S	1	1	0	0.0	0.0	0	0	0	0	0	0	0	0	0	0	0	0	0	0	0	0	0	0	0	L	9-12+
10/14	at Titans	S	1	1	0	1.0	6.0	1	6	1	0	0	0	0	0	0	0	0	0	0	0	0	0	0	0	0	W	21-0
10/21	Saints	S	3	3	0	0.0	0.0	0	0	0	0	0	0	0	0	0	0	0	0	0	0	0	0	0	0	0	L	23-24
10/28	at Panthers	S	1	0	1	0.0	0.0	0	0	0	0	0	0	0	0	0	0	0	0	0	0	0	0	0	0	0	L	21-36
11/04	Steelers	P	1	0	1	0.0	0.0	0	0	0	0	0	0	0	1	0	0	0	0	0	0	0	0	0	0	0	L	16-23
11/18	Bengals	P	1	1	0	0.0	0.0	0	0	0	0	0	0	0	0	0	0	0	0	0	0	0	0	0	0	0	W	24-21
11/25	Raiders	P	1	1	0	0.0	0.0	0	0	0	0	0	0	0	1	0	0	0	0	0	0	0	0	0	0	0	W	34-17
12/02	at Falcons	P	0	0	0	0.0	0.0	0	0	0	0	0	0	0	0	0	0	0	0	0	0	0	0	0	0	0	W	26-16
12/09	at Chiefs	P	0	0	0	0.0	0.0	0	0	0	0	0	0	0	0	0	0	0	0	0	0	0	0	0	0	0	L	24-27+
12/16	Buccaneers	Р	2	1	1	0.0	0.0	0	0	0	0	0	0	0	0	0	0	0	0	0	0	0	0	0	0	0	W	20-12
12/22	at Chargers	Р	0	0	0	0.0	0.0	0	0	0	0	0	0	0	0	0	0	0	0	0	0	0	0	0	0	0	W	22-10
12/30	Browns	Р	1	1	0	0.0	0.0	0	0	1	0	0	0	0	0	0	0	0	0	0	0	0	0	0	0	0	W	26-24
2018 TO	TALS	16-6	16	13	3	1.0	6.0	2	7	2	0	0	0	0	5	0	0	0	0	0	0	0	0	0	0	0	10-6	
+ - Overtin	ne																											

2017 GAME-BY-GAME REGULAR-SEASON STATISTICS (RAVENS)

																			.,									
						T	ACKL	S				NTERC	EPTI	ONS			0. Fl	JMB				ST			MIS	C		
DATE	OPPONENT	P/S	TK	S	Α	SK	YDS	TFL	YDS	QBH	NC	YDS	LG	TD	PD	FF	FR	TD	YDS	TK	S	Α	FF	FR	S	Α	W/L	SCORE
09/10	at Bengals												INAC	TIVE													W	20-0
09/17	Browns												INAC	TIVE													W	24-10
09/24	at Jaguars												INAC	TIVE													L	7-44
10/01	Steelers												INAC	TIVE													L	9-26
10/08	at Raiders	P	1	1	0	0.0	0.0	0	0	0	(0	0	0	0	0	0	0	0	0	0	0	0	0	0	0	W	30-17
10/15	Bears	S	2	2	0	0.0	0.0	0	0	1	(0	0	0	0	0	0	0	0	0	0	0	0	0	0	0	L	24-27+
10/22	at Vikings	S	1	1	0	0.0	0.0	0	0	0	(0	0	0	0	0	0	0	0	0	0	0	0	0	0	0	L	16-24
10/26	Dolphins	P	1	1	0	0.0	0.0	0	0	0	(0	0	0	0	0	0	0	0	0	0	0	0	0	0	0	W	40-0
11/05	at Titans	P	0	0	0	0.0	0.0	0	0	0	(0	0	0	0	0	0	0	0	0	0	0	0	0	0	0	L	20-23
11/19	at Packers											ONI	NAC	TIVE I	LIST											- 1	W	23-0
11/27	Texans												INAC	TIVE												- 1	W	23-16
12/03	Lions												INAC	TIVE												- 1	W	44-20
12/10	at Steelers	P	0	0	0	0.0	0.0	0	0	0	(0	0	0	0	0	0	0	0	0	0	0	0	0	0	0	L	38-39
12/17	at Browns												INAC	TIVE												- 1	W	27-10
12/23	Colts												INAC	TIVE												- 1	W	23-16
12/31	Bengals	P	0	0	0	0.0	0.0	0	0	0	(0	0	0	0	0	0	0	0	0	0	0	0	0	0	0	L	27-31
2017 TO	TALS	7-2	5	5	0	0.0	0.0	0	0	1	(0	0	0	0	0	0	0	0	0	0	0	0	0	0	0	9-7	

								DAY, JANUA	* RUSHING	NO.	YDS	AVG	LOI	NG.	TI
WON 2, LOST 6							VIKE TOMLII	I (8 GAMES)	N. Harris	108	361	3.3	18		
09/11	W	23-20 (OT)		Cincinnati			65,841	J. Warren	29	153	5.3	19		Ċ
09/18	L	14-17			w England			67,307	K. Pickett	19	98	5.2	16	5	2
09/22	L	17-29			Cleveland			67,431	C. Claypool	8	55	6.9	15		ō
10/02	L	20-24			Y. Jets			66,578	M. Trubisky	13	29	2.2	9		1
10/09	L	3-38			Buffalo			70,764	D. Johnson	5	22	4.4	8		0
10/16	W	20-18			mpa Bay			67,307	G. Olszewski	2	18	9.0	18	3	0
10/23	L	10-16			Miami			66,224	S. Sims	3	16	5.3	11		0
10/30	L	13-35		at	Philadelph	ıa		69,879	M. Allen	1	4	4.0	4		0
		20	22 TEA	AM STAT	ISTICS				D. Watt	1	2	2.0	2		0
							PIT	OPP.	G. Pickens	1	1	1.0	1		0
FIRST DOWNS							147	169	TEAM	190	759	4.0	19		4
	Rushing						44	50	OPPONENTS	223	943	4.2	36	5	5
	Passing						93	107	* RECEIVING	TAR	NO.	YDS	AVG	LONG	TD
	Penalty						10	12	D. Johnson	76	43	372	8.0	25	0
	Third Down-M						36/107	49/113	C. Claypool	50	32	311	9.0	26	1
	Third Down Ef						33.6%	43.4%	P. Freiermuth	48	32	367	11.0	31	1
	Fourth Down-I						8/11	8/12	G. Pickens	43	26	338	13.0	36	1
	Fourth Down 8	Triciency					72.7%	66.7%	N. Harris	28	24	112	4.0	14	2
TOTAL NET YARD	υς Avα. Per Gam						2,392 299.0	3,161 395.1	J. Warren	14	12	88	7.0	15	0
	Avg. Per Gam Total Plavs	е					299.0 506	535	Z. Gentry	13	12	92	7.0	32	0
	Avg. Per Play						4.7	5.9	C. Heyward	6	5	67	13.0	45	0
NET YARDS RUSH							759	943	D. Watt	3	3	7	2.0	5	1
	Avg. Per Gam						94 9	117.9	S. Sims	3	2	-1	0.0	2	0
	Total Rushes						190	223	M. Boykin	2	1	11	11.0	11	0
	Avg. Per Rush						4.0	4.2	TEAM	286	192	1,764	9.2	45	6
NET YARDS PASS							1.633	2.218	OPPONENTS	289	182	2,308	12.7	98t	17
	Avg. Per Gam	P					204.1	277.3	* INTERCEPTIONS	NO.	YDS	AVG	LOI	NG.	TD
	Sacked/Yards						21/131	15/90	M. Fitzpatrick	3	78	26.0	34		1
	Gross Yards						1,764	2,308	C. Sutton	2	26	13.0	26		ò
	Attempts/Con	npletions					295/192	297/182	L. Wallace	1	0	0.0	0		0
F	Pct. of Compl	etion					65.1%	61.3%	A. Witherspoon	1	0	0.0	0		0
H	Had Intercept	ed					10	8	T. Watt	1	0	0.0	0		0
PUNTS/AVERAGE							40/44.5	34/45.3	TEAM	8	104	13.0	34	1	1
1	Net Punting A	verage					41.3	39.2	OPPONENTS	10	75	7.5	33	3	0
PUNT RETURN/A							12/7.3	16/5.4	* FUMBLES	FUM	LST	FF	RE	•	TD
KICKOFF RETURN							12/19.9	15/20.7	K. Pickett	3 3	1	0	KE C		0
INTERCEPTION R							8/13.0	10/7.5	N. Harris	1	i	0	0		0
PENALTIES/YARD							51/358	47/330	G. Olszewski	2	i	ŏ	Ö		0
FUMBLES/BALL L	LOST						10/4	5/2	J. Pierre	ĩ	i	0	1		0
TOUCHDOWNS							11	23	M. Cole	1	0	ō	0		Ö
	Rushing						4	5 17	D. Johnson	1	0	ō	1		Ö
	Passing						6		M. Trubisky	ò	0	ō	1		Ö
EXTRA POINTS/A	Returns						1 10/10	1 18/20	J. Warren	1	0	0	1		ō
TWO POINT CON							10/10	1/2	TEAM	10	4	0	4		0
FIELD GOALS/AT							14/18	13/16	OPPONENTS	5	2	0	0	1	0
							29:34	30:26	* PUNTING						
AVC. TIME OF DO	Decession								* PUNTING P. Harvin III	NO. 40	YDS AVG 1,779 44.5	NET 41.3	TB IN 2 10	Ļ	G B
AVG. TIME OF PO				02	03	04	OT	PTS				41.3	2 10		
* SCORE BY PERI		Q1													
AVG. TIME OF PO * SCORE BY PERI TEAM		27		46	16	28			TEAM		1,779 44.5	20.2	6 11		- 0
AVG. TIME OF PO						28 53			OPPONENTS		1,779 44.5 1,541 45.3	39.2	6 12	. 6	- 0
* SCORE BY PERI TEAM		27 49	PA	46	16					34 RET	1,541 45.3	YDS	AVG	LONG	1 0
**SCORE BY PERI TEAM OPPONENTS	IODS	27 49	PA 0	46 67	16 28	53		197	OPPONENTS	34 RET 8	1,541 45.3 FC 5	YDS 55	AVG 6.9	LONG 20	1 0 TD
AVG. TIME OF PO * SCORE BY PERI TEAM OPPONENTS SCORING	IODS TD	27 49 RU		46 67 RT	16 28 K-PAT	53 FG	2PT S	197 PTS	OPPONENTS * PUNT RETURNS	34 RET	1,541 45.3 FC 5 2	YDS	AVG	LONG	1 0 TD
AVG. TIME OF PO * SCORE BY PERI TEAM OPPONENTS SCORING C. Boswell	TD 0 3 2	27 49 RU 0	0	46 67 RT 0	16 28 K-PAT 9/9	FG 12/16	2PT S 0 0	197 PTS 45	OPPONENTS * PUNT RETURNS G. Olszewski	34 RET 8	1,541 45.3 FC 5 2 7	YDS 55	AVG 6.9 8.3 7.3	LONG 20	1 0 TD
* SCORE BY PERI TEAM OPPONENTS SCORING C. Boswell N. Harris	TD 0 3	27 49 RU 0 1 2 0	0 2 0 0	46 67 RT 0 0 0	16 28 K-PAT 9/9 0/0	FG 12/16 0/0	2PT S 0 0 0 0 0 0 0 0 0 0 0	197 PTS 45 18	* PUNT RETURNS G. Olszewski S. Sims	34 RET 8 4	1,541 45.3 FC 5 2	YDS 55 33	AVG 6.9 8.3	LONG 20 24	1 0 TD 0
AVG. TIME OF PO * SCORE BY PERI TEAM OPPONENTS SCORING C. Boswell N. Harris K. Pickett	TD 0 3 2 0 1	27 49 0 1 2 0 0	0 2 0 0	46 67 RT 0 0 0 0	16 28 K-PAT 9/9 0/0 0/0	FG 12/16 0/0 0/0	2PT S 0 0 0 0 0 0 0 0 0 0 0 0 0	197 PTS 45 18 12	OPPONENTS * PUNT RETURNS G. Olszewski S. Sims TEAM OPPONENTS	34 RET 8 4 12 16	1,541 45.3 FC 5 2 7 13	YDS 55 33 88 86	AVG 6.9 8.3 7.3 5.4	20 24 24 16	TD 0
*SCORE BY PERI TEAM OPPONENTS SCORING C. Boswell N. Harris K. Pickett N. Sciba C. Claypool M. Fitzpatrick	TD 0 3 2 0 1 1 1	27 49 0 1 2 0 0	0 2 0 0 1	46 67 RT 0 0 0 0 0	16 28 K-PAT 9/9 0/0 0/0 1/1 0/0 0/0	53 FG 12/16 0/0 0/0 2/2 0/0 0/0	2PT S 0 0 0 0 0 0 0 0 0 0 0 0 0 0 0	197 PTS 45 18 12 7	OPPONENTS * PUNT RETURNS G. Olszewski S. Sims TEAM OPPONENTS * KICKOFF RETURNS	34 RET 8 4 12 16 NO.	1,541 45.3 FC 5 2 7 13	YDS 55 33 88 86	AVG 6.9 8.3 7.3 5.4	LONG 20 24 24 24 16	TD 0
AVG. TIME OF PC * SCORE BY PERI TEAM OPPONENTS SCORING C. Boswell N. Harris K. Pickett N. Sciba C. Claypool M. Fitzpatrick P. Freiermuth	TD 0 3 2 0 0 1 1 1 1 1 1	27 49 0 1 2 0 0 0	0 2 0 0 1 0	46 67 0 0 0 0 0 1	16 28 K-PAT 9/9 0/0 0/0 1/1 0/0 0/0 0/0	53 FG 12/16 0/0 0/0 2/2 0/0 0/0 0/0	2PT S 0 0 0 0 0 0 0 0 0 0 0 0 0 0 0 0 0 0	197 PTS 45 18 12 7 6	OPPONENTS * PUNT RETURNS G. Olszewski S. Sims TEAM OPPONENTS * KICKOFF RETURNS S. Sims	34 RET 8 4 12 16 NO. 6	1,541 45.3 FC 5 2 7 13 YDS 178	YDS 55 33 88 86 AVG 29.7	AVG 6.9 8.3 7.3 5.4	20 24 24 16	TD 0
AVG. TIME OF PO *SCORE BY PERI TEAM OPPONENTS SCORING C. Boswell N. Harris K. Pickett N. Sciba C. Claypool M. Fitzpatrick P. Freiermuth G. Pickens	TD 0 3 2 0 1 1 1 1 1 1 1 1	27 49 0 1 2 0 0 0 0 0	0 2 0 0 1 0 1	46 67 RT 0 0 0 0 0 0	16 28 K-PAT 9/9 0/0 0/0 1/1 0/0 0/0 0/0 0/0	53 FG 12/16 0/0 0/0 2/2 0/0 0/0 0/0 0/0	2PT S 0 0 0 0 0 0 0 0 0 0 0 0 0 0 0 0 0 0	197 PTS 45 18 12 7 6 6 6	PUNT RETURNS G. Olszewski S. Sims TEAM OPPONENTS * KICKOFF RETURNS S. Sims G. Olszewski	34 RET 8 4 12 16 NO. 6 3	1,541 45.3 FC 5 2 7 13 YDS 178 46	YDS 55 33 88 86 AVG 29.7 15.3	AVG 6.9 8.3 7.3 5.4	20 24 24 24 16	TD 0
AVG. TIME OF PO SCORE BY PERI TEAM OPPONENTS SCORING C. Boswell N. Harris K. Pickett N. Sciba C. Claypool M. Fitzpatrick P. Freiermuth G. Pickens M. Trubisky	TD 0 3 3 2 0 1 1 1 1 1 1 1 1 1 1 1 1 1 1 1 1 1 1	27 49 0 1 2 0 0 0 0 0	0 2 0 0 1 0 1 1	46 67 RT 0 0 0 0 0 0 0 0	16 28 K-PAT 9/9 0/0 0/0 1/1 0/0 0/0 0/0 0/0 0/0	53 FG 12/16 0/0 0/0 2/2 0/0 0/0 0/0 0/0 0/0	2PT S 0 0 0 0 0 0 0 0 0 0 0 0 0 0 0 0 0 0	197 PTS 45 18 12 7 6 6 6 6 6	OPPONENTS PUNT RETURNS G. Olszewski S. Sims TEAM OPPONENTS KICKOFF RETURNS S. Sims G. Olszewski B. Snell Jr.	34 RET 8 4 12 16 NO. 6 3 2	1,541 45.3 FC 5 2 7 13 YDS 178 46 15	YDS 55 33 88 86 AVG 29.7 15.3 7.5	AVG 6.9 8.3 7.3 5.4	20 24 24 24 16	TD 00 00 00 00 00 00 00 00 00 00 00 00 00
AVG. TIME OF PO SCORE BY PERI TEAM OPPONENTS SCORING C. Boswell N. Harris K. Pickett N. Sciba C. Claypool M. Fitzpatrick P. Freiermuth G. Pickens M. Trubisky D. Watt	TE 0 3 3 2 0 0 1 1 1 1 1 1 1 1 1 1 1 1 1 1 1 1 1	27 49 0 1 2 0 0 0 0 0 0 0	0 2 0 0 1 0 1 1 0	46 67 RT 0 0 0 0 0 0 0 0 0 0 0	16 28 K-PAT 9/9 0/0 0/0 1/1 0/0 0/0 0/0 0/0 0/0	FG 12/16 0/0 0/0 2/2 0/0 0/0 0/0 0/0 0/0 0/0	2PT S 0 0 0 0 0 0 0 0 0 0 0 0 0 0 0 0 0 0	197 PTS 45 18 12 7 6 6 6 6 6 6	OPPONENTS PUNT RETURNS G. Olszewski S. Sims TEAM OPPONENTS * KICKOFF RETURNS S. Sims G. Olszewski B. Snell Jr. J. Pierre	34 RET 8 4 12 16 NO. 6 3 2 1	1,541 45.3 FC 5 2 7 13 YDS 178 46 15 0	YDS 55 33 88 86 29.7 15.3 7.5 0.0	AVG 6.9 8.3 7.3 5.4 LOI 89 22 8	20 24 24 24 16	.1 0 TD 0 0 0 0 TD 0 0
AVG. TIME OF PC SCORE BY PERI TEAM OPPONENTS SCORING C. Boswell N. Harris K. Pickett N. Sciba C. Claypool M. Fitzpatrick P. Freiermuth G. Pickens M. Trubisky D. Watt D. Johnson	TE 0 0 3 2 2 0 0 1 1 1 1 1 1 1 1 1 0 0 0 0 0 0 0	27 49 0 1 2 0 0 0 0 0 0 0 0 0 0 0 0 0 0 0 0 0	0 2 0 0 1 0 1 1 0	46 67 RT 0 0 0 0 0 0 0 0 0 0 0 0 0 0 0	16 28 K-PAT 9/9 0/0 0/0 1/1 0/0 0/0 0/0 0/0 0/0 0/0	FG 12/16 0/0 0/0 2/2 0/0 0/0 0/0 0/0 0/0 0/0 0/0	2PT S 0 0 0 0 0 0 0 0 0 0 0 0 0 0 0 0 0 0	197 PTS 45 18 12 7 6 6 6 6 6 6 6 2	OPPONENTS PUNT RETURNS G. Olszewski S. Sims TEAM OPPONENTS * KICKOFF RETURNS S. Sims G. Olszewski B. Snell Jr. J. Pierre TEAM	34 RET 8 4 12 16 NO. 6 3 2 1 12	7,541 45.3 FC 5 2 7 13 YDS 178 46 15 0 239	YDS 55 33 88 86 29.7 15.3 7.5 0.0	AVG 6.9 8.3 7.3 5.4 LOI 89 27 89	20 24 24 16	TD 00 00 00 00 00 00 00 00 00 00 00 00 00
AVG. TIME OF PO SCORE BY PERI TEAM OPPONENTS SCORING C. Boswell N. Harris K. Pickett N. Sciba C. Claypool M. Fitzpatrick P. Freiermuth G. Pickens M. Trubisky D. Watt D. Johnson TEAM	TE 0 3 2 2 0 1 1 1 1 1 1 1 1 0 0 1 1 1 1 1 1 0 0 1 1 1	27 49 0 1 2 0 0 0 0 0 0 0 0 0 0 0 4	0 2 0 0 1 0 1 1 0 1 0	46 67 RT 0 0 0 0 0 0 0 0 0 0 0 0 0 0 0 0 0 0	16 28 K-PAT 9/9 0/0 0/0 1/1 0/0 0/0 0/0 0/0 0/0 0/0 10/10	53 FG 12/16 0/0 0/0 2/2 0/0 0/0 0/0 0/0 0/0 0/0 14/18	2PT S 0 0 0 0 0 0 0 0 0 0 0 0 0 0 0 0 0 0	197 PTS 45 18 12 7 6 6 6 6 6 6 2 120	OPPONENTS PUNT RETURNS C. Olszewski S. Sims TEAM OPPONENTS KICKOFF RETURNS S. Sims G. Olszewski G. Olszewski J. Pierre TEAM OPPONENTS	34 RET 8 4 12 16 NO. 6 3 2 1	1,541 45.3 FC 5 2 7 13 YDS 178 46 15 0	YDS 55 33 88 86 29.7 15.3 7.5 0.0	AVG 6.9 8.3 7.3 5.4 LOI 89 22 8	20 24 24 16	TD 00 00 00 00 00 00 00 00 00 00 00 00 00
AVG. TIME OF PO SCORE BY PERI TEAM OPPONENTS SCORING C. Boswell N. Harris K. Pickett N. Sciba C. Claypool M. Fitzpatrick P. Freiermuth G. Pickens M. Trubisky D. Watt D. Johnson TEAM	TE 0 0 3 2 2 0 0 1 1 1 1 1 1 1 1 1 0 0 0 0 0 0 0	27 49 0 1 2 0 0 0 0 0 0 0 0 0 0 0 4	0 2 0 0 1 0 1 1 0	46 67 RT 0 0 0 0 0 0 0 0 0 0 0 0 0 0 0	16 28 K-PAT 9/9 0/0 0/0 1/1 0/0 0/0 0/0 0/0 0/0 0/0	FG 12/16 0/0 0/0 2/2 0/0 0/0 0/0 0/0 0/0 0/0 0/0	2PT S 0 0 0 0 0 0 0 0 0 0 0 0 0 0 0 0 0 0	197 PTS 45 18 12 7 6 6 6 6 6 6 6 2	OPPONENTS PUNT TETURNS G. Olszewski S. Sims TEAM OPPONENTS S. Sims G. Olszewski S. Sims FICKOFF RETURNS S. Sims OPPONENTS FICKOFF RETURNS FI	34 RET 8 4 12 16 NO. 6 3 2 1 12 15	FC 5 2 7 13 YDS 178 46 15 0 239 311 20-29	YDS 55 33 88 86 29.7 15.3 7.5 0.0 19.9 20.7	AVG 6.9 8.3 7.3 5.4 LOI 86 27 8 0 0	20 24 24 16 NG	TD 00 00 00 00 00 00 00 00 00 00 00 00 00
AVG. TIME OF PO SCORE BY PERI TEAM OPPONENTS SCORING C. Boswell N. Harris K. Pickett N. Sciba C. Claypool M. Fitzpatrick P. Freiermuth G. Pickens M. Trubisky D. Ushnson	TE 0 3 2 2 0 1 1 1 1 1 1 1 1 0 0 1 1 1 1 1 1 0 0 1 1 1	27 49 0 1 2 0 0 0 0 0 0 0 0 0 0 0 4	0 2 0 0 1 0 1 1 0 1 0	46 67 RT 0 0 0 0 0 0 0 0 0 0 0 0 0 0 0 0 0 0	16 28 K-PAT 9/9 0/0 0/0 1/1 0/0 0/0 0/0 0/0 0/0 0/0 10/10	53 FG 12/16 0/0 0/0 2/2 0/0 0/0 0/0 0/0 0/0 0/0 14/18	2PT S 0 0 0 0 0 0 0 0 0 0 0 0 0 0 0 0 0 0	197 PTS 45 18 12 7 6 6 6 6 6 6 2 120	OPPONENTS PUNT RETURNS C. Olszewski S. Sims TEAM OPPONENTS KICKOOFF RETURNS S. Sims G. Olszewski G. Olszewski J. Pierre TEAM OPPONENTS FIELD GOALS C. Boswell	34 RET 8 4 12 16 NO. 6 3 2 1 12 15 1-19 0/0	1,541 45.3 FC 5 2 7 13 YDS 178 46 15 0 239 311 20-29 3/3	YDS 55 33 88 86 29.7 15.3 7.5 0.0 19.9 20.7 30-39 2/3	AVG 6.9 8.3 7.3 5.4 LOI 89 22 8 0 0 40- 2/	20 24 24 16 NG 7	TD 00 00 00 00 00 00 00 00 00 00 00 00 00
AVG. TIME OF PO SCORE BY PERI TEAM OPPONENTS SCORING C. Boswell N. Harris K. Pickett N. Sciba C. Claypool M. Fitzpatrick P. Freiermuth G. Pickens M. Trubisky D. Watt D. Johnson TEAM	TE 0 3 2 2 0 1 1 1 1 1 1 1 1 0 0 1 1 1 1 1 1 0 0 1 1 1	27 49 0 1 2 0 0 0 0 0 0 0 0 0 0 0 4	0 2 0 0 1 0 1 1 0 1 0	46 67 RT 0 0 0 0 0 0 0 0 0 0 0 0 0 0 0 0 0 0	16 28 K-PAT 9/9 0/0 0/0 1/1 0/0 0/0 0/0 0/0 0/0 0/0 10/10	53 FG 12/16 0/0 0/0 2/2 0/0 0/0 0/0 0/0 0/0 0/0 14/18	2PT S 0 0 0 0 0 0 0 0 0 0 0 0 0 0 0 0 0 0	197 PTS 45 18 12 7 6 6 6 6 6 6 2 120	OPPONENTS PUNT TETURNS G. Olszewski S. Sims TEAM OPPONENTS S. Sims G. Olszewski S. Sims FICKOFF RETURNS S. Sims OPPONENTS FICKOFF RETURNS FI	34 RET 8 4 12 16 NO. 6 3 2 1 12 15 1-19 0/0 0/0	T,541 45.3 FC 5 2 7 13 YDS 178 46 15 0 239 311 20-29 3/3 1/1	YDS 55 33 88 86 29.7 15.3 7.5 0.0 19.9 20.7 30-39 2/3 1/1	AVG 6.9 8.3 7.3 5.4 LOI 89 22: 8 0 0 89 37	LONG 20 24 24 16 NG 97	TD 00 00 00 00 00 00 00 00 00 00 00 00 00
AVG. TIME OF PO SCORE BY PERI TEAM OPPONENTS SCORING C. Boswell N. Harris K. Pickett N. Sciba C. Claypool M. Fitzpatrick P. Freiermuth G. Pickens M. Trubisky D. Watt D. Johnson TEAM	TE 0 3 2 2 0 1 1 1 1 1 1 1 1 0 0 1 1 1 1 1 1 0 0 1 1 1	27 49 0 1 2 0 0 0 0 0 0 0 0 0 0 0 4	0 2 0 0 1 0 1 1 0 1 0	46 67 RT 0 0 0 0 0 0 0 0 0 0 0 0 0 0 0 0 0 0	16 28 K-PAT 9/9 0/0 0/0 1/1 0/0 0/0 0/0 0/0 0/0 0/0 10/10	53 FG 12/16 0/0 0/0 2/2 0/0 0/0 0/0 0/0 0/0 0/0 14/18	2PT S 0 0 0 0 0 0 0 0 0 0 0 0 0 0 0 0 0 0	197 PTS 45 18 12 7 6 6 6 6 6 6 2 120	OPPONENTS PUNT RETURNS C. Olszewski S. Sims TEAM OPPONENTS KICKOOFF RETURNS S. Sims G. Olszewski G. Olszewski J. Pierre TEAM OPPONENTS FIELD GOALS C. Boswell	34 RET 8 4 12 16 NO. 6 3 2 1 12 15 1-19 0/0	1,541 45.3 FC 5 2 7 13 YDS 178 46 15 0 239 311 20-29 3/3	YDS 55 33 88 86 29.7 15.3 7.5 0.0 19.9 20.7 30-39 2/3	AVG 6.9 8.3 7.3 5.4 LOI 89 22 8 0 0 40- 2/	LONG 20 24 24 16 NG 97	TD 00 00 00 00 00 00 00 00 00 00 00 00 00

SACKS: A. Highsmith 6.5, C. Heyward 3.0, A. Maulet 1.0, T. Watt 1.0, C. Davis 1.0, M. Reed 1.0, R. Spillane 1.0, L. Ogunjobi 0.5, TM 15.0, OPP 21.0 FUM/LOST: K. Pickett 3/1, G. Olszewski 2/1, N. Harris 1/1, J. Pierre 1/1, D. Johnson 1/0, M. Cole 1/0, J. Warren 1/0, TM 10/4, OPP 5/2

, ,, = , = , , , , , , , , , , , , , ,	,	, . ,											
* PASSING	ATT	CMP	YDS	CMP%	YDS/ATT	TD	TD%	INT	INT%	LONG	SACK	LOST	RATING
K. Pickett	165	112	962	67.9	5.8	2	1.2	8	4.8	30	12	78	66.8
M. Trubisky	128	78	797	60.9	6.2	3	2.3	2	1.6	45	9	53	80.1
N. Harris	1	1	4	100.0	4.0	0	0.0	0	0.0	4	0	0	83.3
C. Claypool	1	1	1	100.0	1.0	1	100.0	0	0.0	1t	0	0	118.8
TEAM	295	192	1,764	65.1	6.0	6	2.0	10	3.4	45	21	131	73.9
OPPONENTS	297	182	2,308	61.3	7.8	17	5.7	8	2.7	98t	15	90	93.4

²⁻Pt Conv: D. Johnson 1, TM 1-1, OPP 1-2

	2022 REGULAR SEASON PITTSBURGH STEELERS DEFENSIVE STATS (THROUGH WEEK 8)													
POS.	PLAYER	TKL.	AST.	TOTAL	TFL	SACKS/YDS.	PR	FR	FF	INT./YDS.	PD			
LB	M. Jack	43	29	72	2	0.0/0.0	1	0	0	0/0	2			
S	M. Fitzpatrick	28	17	45	0	0.0/0.0	1	0	0	3/78	6			
LB	D. Bush	27	17	44	1	0.0/0.0	1	0	0	0/0	1			
S	T. Edmunds	19	13	32	1	0.0/0.0	0	0	0	0/0	3			
LB	A. Highsmith	19	12	31	7	6.5/47.0	9	0	2	0/0	1			
DT	C. Heyward	18	13	31	5	3.0/15.0	7	1	1	0/0	2			
СВ	A. Maulet	17	9	26	1	1.0/7.0	1	0	1	0/0	1			
LB	R. Spillane	14	12	26	0	1.0/0.0	1	0	0	0/0	3			
СВ	C. Sutton	20	1	21	1	0.0/0.0	0	0	0	2/26	8			
CB	A. Witherspoon	17	3	20	0	0.0/0.0	0	0	0	1/0	2			
DT	L. Ogunjobi	9	10	19	2	0.5/4.0	7	0	0	0/0	0			
DB	T. Norwood	15	3	18	2	0.0/0.0	0	0	0	0/0	0			
DL	C. Wormley	9	9	18	3	0.0/0.0	0	0	0	0/0	0			
OLB	M. Reed	7	11	18	1	1.0/5.0	4	0	0	0/0	2			
СВ	L. Wallace	10	6	16	0	0.0/0.0	0	0	0	1/0	4			
CB	J. Pierre	12	1	13	0	0.0/0.0	0	0	0	0/0	2			
DE	D. Leal	5	4	9	1	0.0/0.0	0	0	0	0/0	3			
DE	T. Alualu	4	4	8	0	0.0/0.0	1	0	0	0/0	0			
DT	M. Adams Sr.	4	3	7	0	0.0/0.0	0	0	0	0/0	1			
LB	T. Watt	6	0	6	3	1.0/4.0	1	0	0	1/0	2			
DB	J. Jackson	5	1	6	0	0.0/0.0	0	1	0	0/0	0			
DT	I. Loudermilk	2	3	5	0	0.0/0.0	0	0	0	0/0	0			
LB	J. Jones	3	1	4	0	0.0/0.0	0	0	0	0/0	1			
LB	R. Anderson	1	0	1	1	0.0/0.0	0	0	0	0/0	0			
DT	C. Davis	1	0	1	1	1.0/8.0	1	0	0	0/0	0			
S	E. Riley	1	0	1	0	0.0/0.0	0	0	0	0/0	0			
	STEELERS TOTALS	316	182	498	32	15.0/90.0	35	2	4	8/104	44			
	OPP. TOTALS	318	190	508	35	21.0/131.0	43	2	4	10/75	47			

OPP. TOTALS 318 190 508 35 21.0/131.0 43 2 4

Ast=Assist, TFL=Tackle for a Loss, PR=Pressures, Int=Interception, FR=Fumble Recovery, FF=Forced Fumble, PD=Pass Defense

20:	22 STEELERS SP	ECIA	L TE	AMS
POS.	PLAYER	TKL.	AST.	COMB.
WR	Boykin, Miles	7	0	7
LB	Allen, Marcus	3	1	4
TE/FB	Heyward, Connor	1	3	4
CB	Pierre, James	3	0	3
RB	Snell Jr., Benny	2	1	3
S	Killebrew, Miles	1	2	3
LB	Jones, Jamir	2	0	2
FB	Watt, Derek	2	0	2
WR	Olszewski, Gunner	1	1	2
RB	Warren, Jaylen	1	1	2
CB	Maulet, Arthur	1	0	1
DB	Norwood, Tre	1	0	1
LB	Spillane, Robert	1	0	1
	TOTALS	26	9	35

DEFENSIVE STATS BY RANK												
SACKS		INTERCEPTIO	NS	TACKLES FOR	LOSS	PASSES DEFENS	SED	PRESSURES	5			
PLAYER		PLAYER	NO.	PLAYER	NO.	PLAYER	NO.	PLAYER	NO.			
A. Highsmith	6.5	M. Fitzpatrick	3	A. Highsmith	7	C. Sutton	8	A. Highsmith	9			
C. Heyward	3.0	C. Sutton	2	C. Heyward	5	M. Fitzpatrick	6	C. Heyward	7			
C. Davis	1.0	L. Wallace	1	T. Watt	3	L. Wallace	4	L. Ogunjobi	7			
A. Maulet	1.0	T. Watt	1	C. Wormley	3	T. Edmunds	3	M. Reed	4			
M. Reed	1.0	A. Witherspoon	1	M. Jack	2	D. Leal	3	T. Alualu	1			
R. Spillane	1.0			T. Norwood	2	R. Spillane	3	D. Bush	1			
T. Watt	1.0			L. Ogunjobi	2	C. Heyward	2	C. Davis	1			
L. Ogunjobi	0.5			R. Anderson	1	M. Jack	2	M. Fitzpatrick	1			
				D. Bush	1	J. Pierre	2	M. Jack	1			
				C. Davis	1	M. Reed	2	A. Maulet	1			
				T. Edmunds	1	T. Watt	2	R. Spillane	1			
				D. Leal	1	A. Witherspoon	2	T. Watt	1			
				A. Maulet	1	M. Adams Sr.	1					
				M. Reed	1	D. Bush	1					
				C. Sutton	1	A. Highsmith	1					
						J. Jones	1					
						A. Maulet	1					

(AS OF NOV 8, 2022, 4:15 AM PST) 2022 : REGULAR SEASON													
PLAYER	TACKLES	SOLO	ASSISTS	FOR FUMBLES	FUMBLE REC	BLKD FG	BLKD PAT	BLKD PUNT					
Miles Boykin	7	7	0	0	0	0	0	0					
Marcus Allen	4	3	1	0	0	0	0	0					
Connor Heyward	4	1	3	0	0	0	0	0					
Miles Killebrew	3	1	2	0	0	0	0	0					
James Pierre	3	3	0	0	1	0	0	0					
Benny Snell Jr.	3	2	1	0	0	0	0	0					
Jamir Jones	2	2	0	0	0	0	0	0					
Gunner Olszewski	2	1	1	0	0	0	0	0					
Jaylen Warren	2	1	1	0	0	0	0	0					
Derek Watt	2	2	0	0	0	0	0	0					
Arthur Maulet	1	1	0	0	0	0	0	0					
Tre Norwood	1	1	0	0	0	0	0	0					
Robert Spillane	1	1	0	0	0	0	0	0					
Minkah Fitzpatrick	0	0	0	0	0	0	1	0					
DeMarvin Leal	0	0	0	0	0	1	0	0					
2022 TOTALS	35	26	9	0	1	1	1	0					

	2022 REGULAR SEASON														
	OFFENSE														
DATE															
9/11	at Cincinnati	G. Pickens	D. Moore Jr.	K. Dotson	M. Cole	J. Daniels	C. Okorafor	P. Freiermuth	N. Harris	M. Trubisky	C. Claypool	D. Johnson	-		
9/18	New England	-	D. Moore Jr.	K. Dotson	M. Cole	J. Daniels	C. Okorafor	P. Freiermuth	N. Harris	M. Trubisky	C. Claypool	D. Johnson	Z. Gentry	-	
9/22	at Cleveland	-	D. Moore Jr.	K. Dotson	M. Cole	J. Daniels	C. Okorafor	P. Freiermuth	N. Harris	M. Trubisky	C. Claypool	D. Johnson	Z. Gentry	-	
10/2	N.Y. Jets	G. Pickens	D. Moore Jr.	K. Dotson	M. Cole	J. Daniels	C. Okorafor	P. Freiermuth	N. Harris	M. Trubisky	C. Claypool	D. Johnson	-	-	
10/9	at Buffalo	-	D. Moore Jr.	K. Dotson	M. Cole	J. Daniels	C. Okorafor	Z. Gentry	N. Harris	K. Pickett	C. Claypool	D. Johnson	-	D. Watt	
10/16	Tampa Bay	G. Pickens	D. Moore Jr.	K. Dotson	M. Cole	J. Daniels	C. Okorafor	Z. Gentry	N. Harris	K. Pickett	C. Claypool	D. Johnson	-		
10/23	at Miami	-	D. Moore Jr.	K. Dotson	M. Cole	J. Daniels	C. Okorafor	Z. Gentry	N. Harris	K. Pickett	C. Claypool	D. Johnson	-	D. Watt	
10/30	at Philadelphia	G. Pickens	D. Moore Jr.	K. Dotson	M. Cole	J. Daniels	C. Okorafor	Z. Gentry	N. Harris	K. Pickett	C. Claypool	D. Johnson	-	-	
11/13	New Orleans	-	-	-	-	-	-		-	-	-	-	-	-	
11/20	Cincinnati	-	-	-		-	-	-	-	-	-	-	-		
11/28	at Indianapolis	-	-		-	-	-	-	-	-	-	-		-	
12/4	at Atlanta	-	-	-		-	-		-	-	-	-	-	-	
12/11	Baltimore		-	-		-	-		-	-	-	-			
12/18	at Carolina	-	-	-		-	-	-	-	-	-	-	-		
12/24	Las Vegas	-	-	-		-	-	-	-	-	-	-	-		
1/1	at Baltimore	-	-			-	-	-	-	-	-	-	-		
1/8	Cleveland	-	-			-	-	-	-	-	-	-			

	2022 REGULAR SEASON												
							DEFENSE						
DATE	OPPONENT				LOLB	LILB	RILB	ROLB	LCB			RCB	NICKEL
9/11	at Cincinnati	C. Heyward	-	L. Ogunjobi	T. Watt	D. Bush	M. Jack	A. Highsmith	A. Witherspoon	M. Fitzpatrick	T. Edmunds	C. Sutton	T. Norwood
9/18	New England	C. Heyward	T. Alualu	L. Ogunjobi	-	D. Bush	M. Jack	A. Highsmith	A. Witherspoon	M. Fitzpatrick	T. Edmunds	C. Sutton	A. Maulet
9/22	at Cleveland	C. Heyward	T. Alualu	L. Ogunjobi	M. Reed	D. Bush	M. Jack	A. Highsmith	A. Witherspoon	M. Fitzpatrick	T. Edmunds	C. Sutton	-
10/2	N.Y. Jets	C. Heyward	M. Adams Sr.	L. Ogunjobi	M. Reed	D. Bush	M. Jack	A. Highsmith	L. Wallace	M. Fitzpatrick	T. Edmunds	C. Sutton	-
10/9	at Buffalo	C. Heyward	-	L. Ogunjobi	D. Leal	D. Bush	M. Jack	A. Highsmith	L. Wallace	M. Fitzpatrick	T. Norwood	C. Sutton	A. Maulet
10/16	Tampa Bay	C. Heyward	I. Loudermilk	L. Ogunjobi	-	D. Bush	M. Jack	A. Highsmith	J. Pierre	T. Norwood	T. Edmunds	J. Jackson	A. Maulet
10/23	at Miami	C. Heyward	I. Loudermilk	L. Ogunjobi	-	D. Bush	M. Jack	A. Highsmith	L. Wallace	M. Fitzpatrick	T. Edmunds	J. Pierre	A. Maulet
10/30	at Philadelphia	C. Heyward	I. Loudermilk	C. Wormley	-	D. Bush	M. Jack	A. Highsmith	A. Witherspoon	M. Fitzpatrick	T. Edmunds	C. Sutton	A. Maulet
11/13	New Orleans	-	-	-	-	-	-	-	-	-	-	-	-
11/20	Cincinnati	-	-	-	-	-	-	-	-	-	-	-	-
11/28	at Indianapolis	-	-	-	-	-	-	-	-	-	-	-	-
12/4	at Atlanta	-	-	-	-	-	-	-	-	-	-	-	-
12/11	Baltimore	-	-	-	-	-	-	-	-	-	-	-	-
12/18	at Carolina	-	-	-	-	-	-	-	-	-	-	-	-
12/24	Las Vegas	-	-	-	-	-	-	-	-	-	-	-	-
1/1	at Baltimore	-	-	-	-	-	-	-	-	-	-	-	-
1/8	Cleveland	-	-	-	-	-	-	-	-	-	-	-	-

Rookies underlined

	0.000	200	0.015				SON PIT								124	0.044	01.5				÷
	@ CIN	NE	@ CLE	NYJ	@ BUF	TB	@ MIA	_	NO	CIN	_	@ ATL		@ CAR		@ BAL	_			-	
PLAYERS	9/11	9/18	9/22	10/2	10/9	10/16	10/23	10/30	11/13	11/20	11/28	12/4	12/11	12/18	12/24	1/1	1/8	GP	GS	DNP	4
Montravius Adams Sr.	P	P	P	NT	P	P	P	P			-	-		-		-	-	8/63	1/8	0	+
Marcus Allen	P	P	P	P	P	P	P	Р	-	-		-		-		-	-	8/41	0/3	0	4
Tyson Alualu	P	NT	NT	P	P	P	P	P	-	-	-	-		-	-	-	-	8/182	2/113	0	
Ryan Anderson		PS	PS	P	P	P	P	P	-	-	-	-	-	-	-	-	-	5/57	0/4	0	ı
David Anenih	Α	٨	SI	SI	Active	PS	PS	PS	-	-	-	-	-	-	-	-	-	0/0	0/0	0	Ī
Chris Boswell	Р	Р	P	P	P	Р	P	SI			-	-		-		-	-	7/111	0/0	0	1
Miles Boykin	P	P	P	P	P	P	P	P							-			8/48	0/24	0	t
	· ·	· ·	-					LILB	-	-	-	<u> </u>	<u> </u>	-	-	-	÷	_		-	-
Devin Bush	LILB	LILB	LILB	LILB	LILB	LILB	LILB				_	· ·	-			_		8/43	8/42	0	-
Chase Claypool	WR	WR	WR	WR	WR	WR	WR	WR		-		· ·	-	-	-	-	-	8/40	8/27	0	4
Mason Cole	С	С	С	C	C	С	С	С	-	-	-	-	-		-	-	-	8/68	8/47	0	4
James Daniels	RG	RG	RG	RG	RG	RG	RG	RG	-	-	-	-	-	-	-	-	-	8/62	8/56	0	
Carlos Davis	PS	PS	PS	PS	PS	PS	PS	P	-	-	-	-	-	-	-	-	-	1/12	0/0	0	
Jesse Davis	Α	Х	Х	Р	Р	Р	Р	Р	-	-	-	-	-	-	-	-	-	5/84	0/71	2	Ī
Kevin Dotson	LG	LG	LG	LG	LG	LG	LG	LG		-	-	-	-		-	-		8/30	8/21	0	-
William Dunkle	PS	PS	PS	PS	PS	PS	PS	PS							-		١.	0/0	0/0	0	-
Terrell Edmunds	SS	SS	SS	SS	SI	SS	SS	SS	-	-	-	-	-	-	_	-	Ė	7/71	7/67	0	-
										-	-	<u> </u>	-		-	<u> </u>	·				_
Minkah Fitzpatrick	FS	FS	FS	FS	FS	SI	FS	FS	-	-	-	· ·	-		-	-	-	7/71	7/66	0	
Pat Freiermuth	TE	TE	TE	TE	P	SI	P	P	-	-	-	-	-	-	-	-	-	7/23	4/13	0	
Zach Gentry	P	TE	TE	P	TE	TE	TE	TE	-	-	-	-	-	-	-	-	-	8/31	6/19	0	
Kendrick Green	SI	SI	SI	SI	SI	SI	SI	SI	-	-			-	-	-		-	0/15	0/15	0	1
Najee Harris	RB	RB	RB	RB	RB	RB	RB	RB	-	-				-	-		-	8/25	8/25	0	-
Pressley Harvin III	P	P	P	P	P	P	P	P	-			-		-	-	-	-	8/23	0/0	0	-
J.C. Hassenauer	P	P	P	P	P	P	P	P	H		· .		· .		-		١.	8/36	0/7	0	-
	DT	DT	DT	DT	DT	DT	DT	DT	ř.	L.	L-	H-	L'			Ľ	Ė	8/174			-
Cameron Heyward	_								-	-	<u> </u>	<u> </u>	<u> </u>	-	-	<u> </u>	μ-		8/139	0	_
Connor Heyward	P	Р	P	P	P	P	P	P	-	-			-		-	-	-	8/8	0/0	0	
Alex Highsmith	ROLB	ROLB	ROLB	ROLB	ROLB	ROLB	ROLB	ROLB	-	-	-	-	-	-	-	-	-	8/40	8/29	0	
Jason Huntley	Α	PS	PS	PS	PS	^	PS	PS	-	-	-	-	-	-	-	-	-	0/1	0/0	0	
Myles Jack	RILB	RILB	RILB	RILB	RILB	RILB	RILB	RILB	-	-	-	-	-	-	-	-	-	8/97	8/91	0	1
Josh Jackson	PS	PS	PS	Р	Р	DB	Р	SI			-	-		-		-	-	4/48	1/16	0	Ī
Diontae Johnson	WR	WR	WR	WR	WR	WR	WR	WR			-							8/55	8/47	0	i
Karl Joseph	IR	IR	IR	IR	IR	IR	IR	IR									.	0/65	0/49	0	+
									-:-	-	-	<u> </u>	<u> </u>	-:-		-	i.				-
Damontae Kazee	IR	IR	IR	IR	IR	IR	IR	IR		-	-		-		-	-		0/69	0/49	0	_
Miles Killebrew	P	P	P	P	P	P	P	P	-	-	-	-	-	-		-	-	8/103	0/4	0	
Christian Kuntz	P	P	P	P	P	P	P	P	-	-	-	-	-	-	-	-	-	8/25	0/0	0	
DeMarvin Leal	P	P	P	Р	DT	IR	IR	IR			-	-		-		-	-	5/5	1/1	0	
John Leglue	PS	PS	PS	PS	PS	PS	PS	PS	-	-	-	-	-	-	-	-	-	0/6	0/5	0	Ī
saiahh Loudermilk	SI	SI	SI	SI	SI	DT	DT	DT	-	-	-	-	-	-	-	-		3/18	3/5	0	
Arthur Maulet	P	LB	P	P	LB	LB	LB	LB							-			8/58	5/19	0	-
	PS	PS	PS	PS	PS	PS	PS	PS	-		-	-	-	-	-	-	1		0/0		-
Anthony McFarland Jr.		IR		, ,		IR.			-	-			-		-	-		0/13		0	_
Anthony Miller	IR	""	IR	IR	IR		IR	IR				-	-				-	0/49	0/17	0	_
Dan Moore Jr.	LT	LT	LT	LT	LT	LT	LT	LT	-		-	-	-	-		-	-	8/24	8/24	0	
Tre Norwood	FS	P	P	P	FS	FS	P	P	-	-	-	-	-	-	-	-	-	8/25	3/6	0	
Larry Ogunjobi	DE	DE	DE	DE	DE	DE	DE	SI	-	-	-	-	-	-	-	-	-	7/83	7/70	0	
Chukwuma Okorafor	RT	RT	RT	RT	RT	RT	RT	RT	-	-	-	-	-		-	-	-	8/54	8/43	0	
Gunner Olszewski	P	Р	P	Р	SI	P	Р	Р	-	-	-		-		-			7/44	0/2	0	1
George Pickens	WR	P	P	WR	P	WR	P	WR								-		8/8	4/4	0	1
	X	X	X	P	OB	QB	QB	QB		-		-	-	-		-	Ė	5/5	4/4	3	-
Kenny Pickett				<u> </u>							_					-	-				-
James Pierre	P	P	P	P	P	LCB	LCB	P	-	-		· ·	-		-	-	-	8/41	2/6	0	_
Carlins Platel	IR	IR	IR	IR	IR	IR	IR	IR	-	-		-		-	-	-	-	0/0	0/0	0	
Hamilcar Rashed	PSI	PSI	PSI	PSI	PSI	PSI	PSI	PSI	-	-		-	-	-	-	-	-	0/1	0/0	0	
Malik Reed	Α	Р	LOLB	LOLB	Р	Р	P	Р	-	-		-		-	-	-	-	7/52	2/36	0	1
Elijah Riley	PS	PS	PS	PS	Х	Р	PS	PS	-	-				-	-		-	1/14	0/7	1	
Mark Robinson	SI	SI	SI	SI	SI	P	SI	SI				-		-		-	-	1/1	0/0	0	
Mason Rudolph	SI	SI	SI	SI	SI	SI	SI	SI	-	-	-	· .			-	-	1	0/17	0/10	0	-
) N) V) N) N) N) N	۸.	P	-	-	-	<u> </u>	<u> </u>	<u> </u>	-	-	÷			0	-
Nick Sciba	P P			_		P		P	_			-	<u> </u>	-		_	<u> </u>	1/1	0/0	-	-
Trent Scott	<u> </u>	X	X	X	X		X		-	-	-		-		-	-	-	3/56	0/19	5	_
Steven Sims	SI	SI	SI	SI	P	P	SI	Р	-	-			-	-	-	-	-	3/32	0/4	0	
Benny Snell Jr.	P	P	P	P	P	P	P	P	-	-	-		-	-	-	-	-	8/54	0/5	0	_
Robert Spillane	Р	Р	Р	Р	Р	Р	Р	Р	-	-	-		-	-	-	-	-	8/44	0/11	0	
Cameron Sutton	RCB	RCB	RCB	RCB	RCB	SI	Р	RCB	-	-			-	-	-	-	-	7/75	6/30	0	-
Mitch Trubisky	OB	QB	OB	OB	X	P	X	X	-					-	-		-	5/62	4/54	3	-
_evi Wallace	P	P	P	RCB	RCB	SI	RCB	SI	-			-	١.	-	-	-	1.	6/58	3/55	0	-
	P	P	P	P	P	D P	P	P		_	_	_	L'			_	+ -			0	-
Jaylen Warren									-	-					-		-	8/8	0/0		_
Derek Watt	P	Р	P	Р	FB	P	FB	Р		-		-		-	-	-	-	8/101	2/19	0	
Γ.J. Watt	LOLB	IR	IR	IR	IR	IR	IR	IR	-	-		-	-	-	-	-	-	1/78	1/78	0	
Cody White	PS	PS	PS	PS	PS	PS	PS	PS				-		-	-	-	-	0/15	0/0	0	
Quincy Wilson	Α	٨	PS	PS	PS	Р	PS	PS	-	-		-		-	-	-	-	1/33	0/11	0	-
Ahkello Witherspoon	LCB	LCB	LCB	SI	SI	SI	SI	LCB	-			-		-	-	-	-	4/60	4/39	0	-
Chris Wormley	P	P	P	P	P	P	P	DE	-	-	-		١.	-	-	-	-	8/75	1/31	0	+
Jinia WUIIIICY	1 -																	0//3			_
Renell Wren	٨	PS	PS	PS	PS	PS	PS	PS				-			-		-	0/12	0/2	0	

LEGENU: CAPS-Starter, P=Player was a substitution, SI=On Inactive List, X=Did Not Play (Non-injury), IR=Injured Reserve, PS=Practice Squad, PSI=Practice Squad Injured, NOT=Not on Roster, *=With Other Team

NDIVIDUAL SINGLE-GAME	HIGHS		OPPONENT	DAT
RUSHING	7,	N		
ushing Yards ushing Attempts	74 18	Najee Harris Najee Harris	vs. Jets vs. Jets	10 10
ushing Average	5.3	Kenny Pickett	at Eagles	10
ushing Touchdowns	2	Kenny Pickett	vs. Jets	10
ECEIVING				
ass Receptions	8	Pat Freiermuth Diontae Johnson	at Dolphins at Browns	10 09
eceiving Yards	102	George Pickens	vs. Jets	10
ouchdown Receptions	1	Derek Watt	at Eagles	10
		George Pickens	at Dolphins	10
		Chase Claypool Naiee Harris	vs. Buccaneers vs. Buccaneers	10
		Pat Freiermuth	vs. Patriots	09
		Najee Harris	at Bengals	09
PASSING asses Attempted	52	Manage District	at Bills	10
asses Attempted asses Completed	34	Kenny Pickett Kenny Pickett	at Bills	10
ompletion Percentage	72.7	Kenny Pickett	at Dolphins	10
assing Yards	327	Kenny Pickett	at Bills	10
ards Per Attempt	12.0 1	Mitch Trubisky	vs. Buccaneers	10 10
ouchdown Passes		Chase Claypool Kenny Pickett	at Eagles at Dolphins	10
		Kenny Pickett	vs. Buccaneers	10
		Mitch Trubisky	vs. Buccaneers	10
		Mitch Trubisky	vs. Patriots	09
terceptions Thrown	3	Mitch Trubisky Kenny Pickett	at Bengals at Dolphins	09
		Kenny Pickett	vs. Jets	10
UNT RETURNS				
unt Returns	3	Gunner Olszewski	at Dolphins	10
		Steven Sims Gunner Olszewski	vs. Buccaneers	10
unt Return Yards	23	Gunner Olszewski Steven Sims	vs. Jets vs. Buccaneers	10
	23	Steven Sillis	vs. Buccaneers	10
CICKOFF RETURNS		0. 0.		10
ickoff Return Yards	3 112	Steven Sims Steven Sims	vs. Buccaneers vs. Buccaneers	10
PUNTS	112	Steven Sins	vs. buccaneers	10
unts	8	Pressley Harvin III	at Bengals	09
unts Inside the 20	2	Pressley Harvin III	at Dolphins	10
		Pressley Harvin III	vs. Buccaneers	10
		Pressley Harvin III	vs. Jets	10
unting Average	51.5	Pressley Harvin III	vs. Patriots	09,
NTERCEPTIONS Iterceptions Made	1	Levi Wallace	at Bills	10
nerceptions made	<u>'</u>	Minkah Fitzpatrick	vs. Jets	10
		Cameron Sutton	vs. Jets	10
		Minkah Fitzpatrick	vs. Patriots	09
		Minkah Fitzpatrick	at Bengals	09
		Cameron Sutton T.J. Watt	at Bengals at Bengals	09
		Ahkello Witherspoon	at Bengals	09
IT Return Yards	34	Minkah Fitzpatrick	vs. Jets	10
ACKLES				
ackles	14	Minkah Fitzpatrick	at Bengals	09
acks	3.0	Alex Highsmith	at Bengals	09
CORING				
ouchdowns	2	Kenny Pickett	vs. Jets	10
ield Goals Attempted	4	Chris Boswell	at Bengals	09
ield Goals Made	3	Chris Boswell	at Bengals	09
MISC. YARDS			<u> </u>	
ards From Scrimmage ombined Net Yards	104 135	Chase Claypool Steven Sims	vs. Buccaneers vs. Buccaneers	10 10
ombined Net Tarus	100	Steven Sims	vs. buccaneers	- 10
ONGEST PLAYS			OPPONENT	DA
RUSHING				
un From Scrimmage	19	Jaylen Warren	at Eagles	10
ouchdown Run	5	Najee Harris	at Browns	09
ECEIVING				
ss Reception	45	Connor Heyward	vs. Buccaneers	11
ouchdown Reception	8	Pat Freiermuth	vs. Patriots	09
ASSING				
assing Long	45	Mitch Trubisky	vs. Buccaneers	10
assing Long ouchdown Pass Long	8	Mitch Trubisky	vs. Patriots	09
ETURNS				
unt Return	24	Steven Sims	vs. Buccaneers	10
ckoff Return	89	Steven Sims	vs. Buccaneers	10
terception Return	34	Minkah Fitzpatrick	vs. Jets	10
	31	Minkah Fitzpatrick	at Bengals	09
ongest INT Return for TD				
CICKING				<u></u>
CICKING	69	Pressley Harvin III	at Bills	10
ongest INT Return for TD (ICKING unt	69 59	Pressley Harvin III Pressley Harvin III Chris Boswell	at Bills vs. Patriots vs. Jets	10 09 10

OPPONENT SINGLE-GAME HIGHS			OPPONENT	DATE
RUSHING			011 011201	
Rushing Yards	113	Nick Chubb	at Browns	09/22
Rushing Attempts	27	Joe Mixon	at Bengals	09/11
Rushing Average	8.7	Miles Sanders	at Eagles	10/30
Rushing Touchdowns	1	Miles Sanders	at Eagles	10/30
		James Cook	at Bills	10/09
		Breece Hall Nick Chubb	vs. Jets at Browns	10/02 09/22
		Damien Harris	vs. Patriots	09/18
RECEIVING		Damier Harry	10.1 411015	03/10
	10	I-Maria Obarra	at Daniela	00/11
Pass Receptions Receiving Yards	171	Ja'Marr Chase Gabe Davis	at Bengals at Bills	09/11 10/09
Touchdown Receptions	3	A.J. Brown	at Eagles	10/30
PASSING		7.0. 510111	ut Eugleo	10/00
Passes Attempted	53	Ioo Burrow	et Rengele	09/11
Passes Completed	33	Joe Burrow Joe Burrow	at Bengals at Bengals	09/11
Completion Percentage	67.8	Jalen Hurts	at Eagles	10/30
Passing Yards	424	Josh Allen	at Bills	10/09
Yards Per Attempt	13.7	Josh Allen	at Bills	10/09
Touchdown Passes	4	Jalen Hurts	at Eagles	10/30
Interception Therein		Josh Allen	at Bills	10/09
Interceptions Thrown	4	Joe Burrow	at Bengals	09/11
PUNT RETURNS				
Punt Returns	5	Trent Taylor	at Bengals	09/11
Punt Return Yards	31	Trent Taylor	at Bengals	09/11
KICKOFF RETURNS				
Kickoff Returns	3	Britain Covey	at Eagles	10/30
Kickoff Return Yards	67	Britain Covey	at Eagles	10/30
PUNTS				
Punts	6	Thomas Morstead	at Dolphins	10/23
Punts Inside the 20	4	Thomas Morstead	at Dolphins	10/23
Punting Average	55.0	Sam Martin	at Bills	10/09
INTERCEPTIONS				
Interceptions Made	2	Lamarcus Joyner	vs. Jets	10/02
INT Return Yards	33	Jevon Holland	at Dolphins	10/23
TACKLES				
Tackles	12	T.J. Edwards	at Eagles	10/30
		Lavonte David	vs. Buccaneers	10/16
Sacks	2.0	Javon Hargrave	at Eagles	10/30
SCORING				
Touchdowns	3	A.J. Brown	at Eagles	10/30
Field Goals Attempted	4	Ryan Succop	vs. Buccaneers	10/16
Field Goals Made	4	Ryan Succop	vs. Buccaneers	10/16
MISC. YARDS				
Yards From Scrimmage	171	Gabe Davis	at Bills	10/09
Combined Net Yards	171	Gabe Davis	at Bills	10/09
OPPONENTS I SHOPET DI AVIO			ODDONENT	D.4.T.E.
OPPONENTS LONGEST PLAYS			OPPONENT	DATE
RUSHING				
Run From Scrimmage	36	Nick Chubb	at Browns	09/22
Touchdown Run	24	James Cook	at Bills	10/09
RECEIVING				
Pass Reception	98	Gabe Davis	at Bills	10/09
Touchdown Reception	98	Gabe Davis	at Bills	10/09
PASSING				
Passing Long	98	Josh Allen	at Bills	10/09
Touchdown Pass Long	98	Josh Allen	at Bills	10/09
RETURNS				
Longest Opponent's Fumble Return	10	Avonte Maddox	at Eagles	10/30
Punt Return	16	Myles Bryant	vs. Patriots	09/18
Kickoff Return	37	Kyle Dugger	vs. Patriots	09/18
Interception Return	33	Jevon Holland	at Dolphins	10/23
KICKING				
Punt	61	Sam Martin	at Bills	10/09
		Corey Bojorquez	at Browns	09/22
Field Goal	59	Evan McPherson	at Bengals	09/11
Field Goal Attempt	59	Evan McPherson	at Bengals	09/11

		2022 REGULAR SEASON BIG 100-YARD PASS RE		ES			
DATE	OPPONENT	PLAYER		VDO	41/0		TD
			REC.	YDS. 102	AVG. 17.0	LG 27	TD 0
10/2	vs. Jets	George Pickens	-	102	17.0	21	U
DATE	OPPONENT	300-YARD PAS PLAYER		VDO	00110		
DATE	OPPONENT		ATT.	YDS.	COMP.	LG	TD
10/9	at Bills	Kenny Pickett	52	327	34	29	0
		2022 OPPONENTS BIG YA	RDAGE GAMES				
		100-YARD PASS RE					
DATE	OPPONENT	PLAYER	REC.	YDS.	AVG.	LG	TD
9/11	at Bengals	Ja'Marr Chase	10	129	12.9	24	1
9/18	vs. Patriots	Nelson Agholor	6	110	18.3	44T	1
9/22	at Browns	Amari Cooper	7	101	14.4	32	1
10/9	at Bills	Gabe Davis	3	171	57.0	98T	2
10/9	at Bills	Stefon Diggs	8	102	12.8	41	1
10/30	at Eagles	A.J. Brown	6	156	26.0	43	3
	<u> </u>	100-YARD RUS	HERS				
DATE	OPPONENT	PLAYER	ATT.	YDS.	AVG.	LG	TD
9/22	at Browns	Nick Chubb	23	113	4.9	36	1
		300-YARD PAS	SERS				
DATE	OPPONENT	PLAYER	ATT.	YDS.	COMP.	LG	TD
9/11	at Bengals	Joe Burrow	53	338	33	24	2
10/9	at Bills	Josh Allen	31	424	20	98T	4

				2 REGULAI	R SEASON - B	IG PASS PLA	YS (2	0+ YARDS)			
DATE	OPPONENT	QTR	STEELERS PLAYER	YDS.	DOWN	RESULT	QTR	OPP. PLAYER	YDS.	DOWN	RESULT
09/11	at Cincinnati	1	M. Trubisky -> P. Freiermuth	31	1-10-CIN 34	Field Goal	2	J. Burrow -> J. Chase	21	1-10-CIN 35	Field Goal
		2	M. Trubisky -> Z. Gentry	32	1-10-CIN 41	Touchdown	3	J. Burrow -> J. Chase	24	2-14-PIT 28	Touchdown
		5	M. Trubisky -> D. Johnson	25	1-10-PIT 20	Missed FG	4	J. Burrow -> T. Boyd	22	2-8-CIN 38	Interception
		5	M. Trubisky -> P. Freiermuth	26	3-1-PIT 29	Field Goal	5	J. Burrow -> H. Hurst	20	3-3-PIT 33	Missed FG
09/18	New England	2	M. Trubisky -> G. Pickens	23	1-10-PIT 25	End Half	2	M. Jones -> J. Meyers	24	3-26-NE 18	Punt
							2	M. Jones -> N. Agholor	44T	3-3-PIT 44	Touchdown
							3	M. Jones -> N. Agholor	25	1-10-NE 17	Punt
09/22	at Cleveland	1	M. Trubisky -> G. Pickens	36	2-3-PIT 46	Touchdown	3	J. Brissett -> A. Cooper	28	2-9-CLE 15	Field Goal
		2	M. Trubisky -> C. Claypool	20	1-10-PIT 37	End Half	4	J. Brissett -> A. Cooper	32	3-1-CLE 29	Touchdown
		4	M. Trubisky -> P. Freiermuth	26	1-10-PIT 33	Field Goal					
10/02	N.Y. Jets	2	M. Trubisky -> G. Pickens	26	2-16-PIT 19	Field Goal	1	Z. Wilson -> E. Moore	20	3-7-NYJ 33	Touchdown
		2	M. Trubisky -> P. Freiermuth	24	1-10-PIT 15	Punt	2	Z. Wilson -> E. Moore	28	2-7-PIT 44	Touchdown
		4	K. Pickett -> G. Pickens	26	3-3-PIT 43	Interception	2	Z. Wilson -> T. Conklin	26	2-10-NYJ 9	Punt
		4	K. Pickett -> G. Pickens	27	1-10-PIT 25	Interception	4	Z. Wilson -> G. Wilson	35	3-6-NYJ 23	Touchdown
	- 4	_				14: 150		Z. Wilson -> C. Davis	22	4-7-PIT 39	Touchdown
10/09	at Buffalo	2	K. Pickett -> G. Pickens	29	3-5-BUF 49	Missed FG	1	J. Allen -> G. Davis	98T	3-10-BUF 2	Touchdown
		3	K. Pickett -> D. Johnson	23	1-10-PIT 25	Downs Missed FC	1 2	J. Allen -> K. Shakir	31	2-10-BUF 35	Field Goal
		3	K. Pickett -> C. Claypool	20	3-8-PIT 42	Missed FG	2	J. Allen -> I. Hodgins J. Allen -> Q. Morris	26 26	3-4-BUF 8 3-11-BUF 33	Interception Interception
							2	J. Allen -> Q. Morris	62T	1-10-BUF 38	Touchdown
							2	J. Allen -> K. Shakir	20	2-7-BUF 26	Touchdown
							2	J. Allen -> K. Shakir	24T	3-5-PIT 24	Touchdown
							4	J. Allen -> S. Diggs	41	1-10-BUF 35	Touchdown
10/16	Tampa Bay	4	M. Trubisky -> C. Heyward	45	3-6-PIT 44	Touchdown	1	T. Brady -> M. Evans	20	2-10-TB 41	Field Goal
10,10	rampa bay	4	M. Trubisky -> C. Claypool	26	3-11-PIT 36	End Game	1	T. Brady -> C. Godwin	22	2-15-TB 41	Field Goal
			, , , , , , , , , , , , , , , , , , , ,				3	T. Brady -> C. Godwin	28	2-7-TB 42	Field Goal
10/23	at Miami	2	K. Pickett -> G. Pickens	30	2-14-PIT 10	Touchdown	1	T. Tagovailoa -> J. Waddle	20	2-19-MIA 20	Touchdown
		4	K. Pickett -> P. Freiermuth	21	4-6-PIT 32	Interception	1	T. Tagovailoa -> J. Waddle	25	2-5-MIA 40	Field Goal
							2	T. Tagovailoa -> T. Sherfield	32	1-10-MIA 15	Field Goal
							2	T. Tagovailoa -> T. Hill	21	3-6-PIT 49	Field Goal
							3	T. Tagovailoa -> J. Waddle	25	3-2-MIA 36	Downs
10/30	at Philadelphia		K. Pickett -> P. Freiermuth	21	2-7-PHI 39	Touchdown	1	J. Hurts -> A. Brown	39T	2-10-PIT 39	Touchdown
		3	K. Pickett -> C. Claypool	25	1-20-PIT 27	Field Goal	2	J. Hurts -> A. Brown	27T	3-8-PIT 27	Touchdown
							2	J. Hurts -> A. Brown	29T	1-10-PIT 29	Touchdown
							3	J. Hurts -> Z. Pascal J. Hurts -> A. Brown	34T 43	1-10-PIT 34 1-10-PHI 46	Touchdown Touchdown
							4	G. Minshew -> Z. Pascal	23	3-3-PHI 19	End Game
11/13	New Orleans						-	G. Willistiew -> Z. Fascal		3-3-11113	- Lilu Guille
11/20	Cincinnati										
11/28	at Indianapolis							-			
12/04	at Atlanta							_			
12/11	Baltimore		-	-		-					
12/18	at Carolina		-			-		-			
12/24	Las Vegas	-	-	-		-		-		-	-
01/01	at Baltimore	-	-	-	-	-		-		-	-
01/08	Cleveland	-	-	-	-	-		-		-	
TOTALS		21 -	562 (26.8), 0 TDS				36 -	1,087 (30.2), 8 TDS			

			2	022 REG	ULAR SEASON - E	BIG RUN PLAYS	(10+ YA	(RDS)			
DATE	OPPONENT	QTR	STEELERS PLAYER	YDS.	DOWN	RESULT	QTR	OPP. PLAYER	YDS.	DOWN	RESULT
09/11	at Cincinnati	2	Chase Claypool	15	2-7-PIT 44	Touchdown	2	Joe Mixon	31	4-1-PIT 35	Field Goal
		4	Najee Harris	11	1-10-PIT 23	Punt	4	Joe Burrow	23	1-10-CIN 48	Downs
		5	Chase Claypool	12	1-10-PIT 45	Missed FG					
09/18	New England	3	Gunner Olszewski	18	2-10-PIT 39	Touchdown	4	Damien Harris	16	1-10-PIT 43	End Game
09/22	at Cleveland	1	Najee Harris	10	1-10-CLE 48	Missed FG	1	Nick Chubb	13	2-9-CLE 26	Punt
		2	Jaylen Warren	10	2-6-CLE 44	Touchdown	1	Nick Chubb	36	1-10-PIT 48	Touchdown
		2	Chase Claypool	11	2-9-CLE 26	Touchdown	2	Kareem Hunt	11	2-7- 50	Downs
		2	Najee Harris	10	1-10-CLE 15	Touchdown	4	Nick Chubb	16	1-10-PIT 39	Touchdown
10/02	N.Y. Jets	2	Jaylen Warren	14	2-7-PIT 48	Field Goal	2	Breece Hall	16	2-10-PIT 44	Interception
		2	Najee Harris	13	1-10-NYJ 38	Field Goal	4	Breece Hall	16	1-10-PIT 17	Touchdown
		3	Najee Harris	16	1-10-PIT 32	Touchdown					
10/09	at Buffalo	3	Kenny Pickett	10	2-10-BUF 24	Missed FG	1	Josh Allen	16	1-10-PIT 34	Field Goal
		4	Jaylen Warren	10	2-9-PIT 36	Downs	2	Devin Singletary	23	1-10-BUF 47	Touchdown
		4	Jaylen Warren	12	2-2-PIT 40	Downs	3	Josh Allen	21	3-4-BUF 45	Fumble
			-				4	James Cook	24T	1-10-PIT 24	Touchdown
10/16	Tampa Bay	1	Kenny Pickett	10	3-11-TB 21	Touchdown	1	Leonard Fournette	13	1-10-TB 28	Field Goal
		2	Najee Harris	14	2-4-PIT 25	Field Goal					
10/23	at Miami	2	Kenny Pickett	16	3-12-MIA 38	Touchdown	1	Raheem Mostert	12	1-10-PIT 35	Field Goal
		2	Najee Harris	12	1-10-MIA 22	Touchdown	1	Raheem Mostert	11	1-10-PIT 23	Field Goal
		3	Najee Harris	16	1-10-PIT 18	Punt	4	Raheem Mostert	12	2-1-MIA 24	Punt
10/30	at Philadelphia	1	Jaylen Warren	12	2-13-PIT 44	Touchdown	3	Miles Sanders	21	2-10-PHI 25	Touchdown
	•	1	Kenny Pickett	11	1-10-PHI 18	Touchdown	3	Miles Sanders	10	1-10-PIT 44	Touchdown
		2	Steven Sims	10	1-20-PIT 25	Field Goal	3	Miles Sanders	14	3-24-PHI 39	Punt
		3	Jaylen Warren	10	2-5-PHI 27	Field Goal	4	Miles Sanders	11T	1-10-PIT 11	Touchdown
		3	Najee Harris	18	1-10-PIT 24	Fumble					
		4	Steven Sims	11	2-9-PHI 47	Fumble					
		4	Jaylen Warren	19	2-16-PHI 42	Interception					
11/13	New Orleans		-	-	-	-		-	-		-
11/20	Cincinnati	-		-	-	-	-	-	-		-
11/28	at Indianapolis	-		-	-	-	-	-	-	-	-
12/04	at Atlanta	-		-	-		-	-	-	-	-
12/11	Baltimore	-				-	-	-	-	-	-
12/18	at Carolina	-	-	-	-	-	-	-	-	-	-
12/24	Las Vegas	-		-	-		-	-	-	-	-
01/01	at Baltimore	-				-	-	-	-	-	-
01/08	Cleveland	-		-	-	-	-	-	-	-	-
TOTALS		26 -	331 (12.7), 0 TDS				21 - 3	66 (17.4), 2 TDS			

			RUSHES				RECEPTIO	NS			RETURNS		
DATE	OPPONENT	GAIN	PLAYER	QTR	RESULT	GAIN	PLAYER	QTR	RESULT	GAIN	PLAYER	QTR	RESULT
09/11	at Cincinnati	15	Chase Claypool	2	TD	31	Pat Freiermuth	1	FG	31t	Minkah Fitzpatrick (INT)	1	INT
		11	Najee Harris	4	Punt	32	Zach Gentry	2	TD				
		12	Chase Claypool	5	Miss FG	25	Diontae Johnson	5	Miss FG				
						26	Pat Freiermuth	5	FG				
09/18	New England	18	Gunner Olszewski	3	TD	23	George Pickens	2	Half				
09/22	at Cleveland	10	Najee Harris	1	Miss FG	36	George Pickens	1	TD				
		10	Jaylen Warren	2'	TD	20	Chase Claypool	2	Half				
		11	Chase Claypool	2'	TD	26	Pat Freiermuth	4	FG				
		10	Najee Harris	2	TD								
10/02	N.Y. Jets	14	Jaylen Warren	2'	FG	26	George Pickens	2	FG	34	Minkah Fitzpatrick (INT)	3	INT
		13	Najee Harris	2'	FG	24	Pat Freiermuth	2	Punt				
		16	Najee Harris	3	TD	26	George Pickens	4	INT				
			·			27	George Pickens	4	INT				
10/09	at Buffalo	10	Kenny Pickett	3	Miss FG	29	George Pickens	2	Miss FG				
		10	Jaylen Warren	4	Downs	23	Diontae Johnson	3	Downs				
		12	Jaylen Warren	4	Downs	20	Chase Claypool	3	Miss FG				
10/16	Tampa Bay	10	Kenny Pickett	1	TD	45	Connor Heyward	4	TD	89	Steven Sims (KR)	3	FG
		14	Najee Harris	2	FG	26	Chase Claypool	4	Game		` ′		
10/23	at Miami	16	Kenny Pickett	2'	TD	30	George Pickens	2	TD				
		12	Najee Harris	2'	TD	21	Pat Freiermuth	4	INT				
		16	Najee Harris	3	Punt								
10/30	at Philadelphia	12	Jaylen Warren	1'	TD	21	Pat Freiermuth	1	TD				
		11	Kenny Pickett	1'	TD	25	Chase Claypool	3	FG				
		10	Steven Sims	2	FG								
		10	Jaylen Warren	3	FG								
		18	Najee Harris	3'	Fumble								
		11	Steven Sims	4'	Fumble								
		19	Jaylen Warren	4	INT								
11/13	New Orleans		-	-	-		-	-	-	-		-	-
11/20	Cincinnati			-			-	-	-	-		-	-
11/28	at Indianapolis			-			-		-			-	-
12/04	at Atlanta	-		-			-	-		-	-	-	
12/11	Baltimore			-			-	-		-		-	
12/18	at Carolina			-			-	-		-		-	-
12/24	Las Vegas			-			-	-	-	-		-	
01/01	at Baltimore			-			-	-	-	-		-	
01/08	Cleveland	-		-		-	-	-	-	-	-	-	-
		_	1	_		_		_	_		1	_	

⁻ result within the same drive

		STEE	LERS OPPONENTS 20	22 REGUI	LAR SEASO	ON - BI	G PLAYS: RUSH 10+	, RECE	PTIONS 20	+, RETUR	RNS 30+		
			RUSHES	3			RECEPTIO	NS			RETURNS		
DATE	OPPONENT	GAIN	PLAYER	QTR	RESULT	GAIN	PLAYER	QTR	RESULT	GAIN	PLAYER	QTR	RESUL'
09/11	at Cincinnati	31	Joe Mixon	2	FG	21	Ja'Marr Chase	2	FG				
		23	Joe Burrow	4	Downs	24	Ja'Marr Chase	3	TD				
						22	Tyler Boyd	4	INT				
						20	Hayden Hurst	5	Miss FG			1	
09/18	New England	16	Damien Harris	4	Game	24	Jakobi Meyers	2	Punt	37	Kyle Dugger (KR)	2	Punt
	-					44t	Nelson Agholor	2	TD			1	
						25	Nelson Agholor	3	Punt			1	
09/22	at Cleveland	13	Nick Chubb	1	Punt	28	Amari Cooper	3	FG				
		36	Nick Chubb	1	TD	32	Amari Cooper	4	TD				
		11	Kareem Hunt	2	Downs								
		16	Nick Chubb	4	TD								
10/02	N.Y. Jets	16	Breece Hall	2	INT	20	Elijah Moore	1'	TD				
		16	Breece Hall	4	TD	28	Elijah Moore	2'	TD				
						26	Tyler Conklin	2	Punt				
						35	Garrett Wilson	4'	TD				
						22	Corey Davis	4	TD				
10/09	at Buffalo	16	Josh Allen	1	FG	98t	Gabe Davis	1	TD	34	Khalil Shakir (KR)	1	FG
		23	Devin Singletary	2	TD	31	Khalil Shakir	1	FG				
		21	Josh Allen	3	Fumble	26	Isaiah Hodgins	2'	INT				
		24t	James Cook	4	TD	26	Quintin Morris	2'	INT				
						62t	Gabe Davis	2	TD				
						20	Khalil Shakir	2'	TD				
						24t	Khalil Shakir	2'	TD				
						41	Stefon Diggs	4	TD				
10/16	Tampa Bay	13	Leonard Fournette	1	FG	20	Mike Evans	1	FG				
						22	Chris Godwin	1	FG				
						28	Chris Godwin	3	FG				
10/23	at Miami	12	Raheem Mostert	1'	FG	20	Jaylen Waddle	1	TD	33	Jevon Holland (INT)	4	INT
		11	Raheem Mostert	1'	FG	25	Jaylen Waddle	1	FG				
		12	Raheem Mostert	4	Punt	32	Trent Sherfield	2'	FG FG				
						21	Tyreek Hill	2'					
10100		01		01	TD	25	Jaylen Waddle		Downs				
10/30	at Philadelphia	21	Miles Sanders	3'	TD TD	39t	A.J. Brown	1 2					
		10 14	Miles Sanders	3	Punt	27t 29t	A.J. Brown	2	TD TD				
			Miles Sanders	4	TD	34t	A.J. Brown	3	TD				
		11t	Miles Sanders	4	IU	43	Zach Pascal	4	TD				
						23	A.J. Brown Zach Pascal	4	Game				
11/13	New Orleans				-		Zacii Pascai						-
11/13	Cincinnati	-	-	-		-	-	+=	-	-	-		-
11/28	at Indianapolis	-	_	-	-	-		+=	-	-		-	-
12/04	at Indianapolis at Atlanta					-	-		_		-		-
12/04	at Atlanta Baltimore		_		-	-	-	-	-				_
						-			-	-			-
12/18 12/24	at Carolina	-	-			-		-		-	-		
	Las Vegas		-		-		-	_			-		-
01/01	at Baltimore		-		-		-		-		-		-
	Cleveland		lee		1								

⁻ result within the same drive

	2022 REGULAR S	EASON	- 30+ \	ARD KICKOFF/10+ YA	ARD PU	NT/10+ YARD E	LOCKED KIC	K RET	URNS/2	0+ YARD INTERCEP	TION/10+	YARD FUMBL	E
DATE	OPPONENT	QTR R	ETURN	STEELERS PLAYER	YDS.	DOWN	RESULT	QTR	RETURN	OPP. PLAYER	YDS.	DOWN	RESULT
09/11	at Cincinnati	1	INT	Minkah Fitzpatrick	31T	PIT 35	Field Goal	3	Punt	Trent Taylor	10	PIT 46	Touchdown
		4	Punt	Gunner Olszewski	20	CIN 45	Field Goal						
09/18	New England			NONE				2	KO	Kyle Dugger	37	PIT 20	Punt
								2	Punt	Myles Bryant	16	NE 26	Touchdown
09/22	at Cleveland			NONE						NONE			
10/02	N.Y. Jets	2	INT	Cameron Sutton	26	PIT 30	Field Goal			NONE			
		3	INT	Minkah Fitzpatrick	34	NYJ 4	Touchdown						
		3	Punt	Gunner Olszewski	10	PIT 18	Touchdown						
10/09	at Buffalo			NONE				1	KO	Khalil Shakir	34	BUF 35	Punt
10/16	Tampa Bay	3	KO	Steven Sims	89	PIT 35	Field Goal			NONE			
		3	Punt	Steven Sims	24	PIT 48	Punt						
10/23	at Miami	4	Punt	Gunner Olszewski	10	PIT 23	Punt	4	INT	Jevon Holland	33	PIT 49	Punt
10/30	at Philadelphia	2	Punt	Steven Sims	10	PIT 22	Punt	4	FUM	Avonte Maddox	10	PHI 46	Touchdown
11/13	New Orleans	-		-		-	-			-		-	-
11/20	Cincinnati			-		-	-			-		-	-
11/28	at Indianapolis			-	-		-			-		-	-
12/04	at Atlanta			-		-	-			-			-
12/11	Baltimore			-		-	-			-		-	-
12/18	at Carolina			-	-		-			-		-	-
12/24	Las Vegas			-	-		-			-		-	-
01/01	at Baltimore	-		-	-	-	-		-	-	-	-	-
01/08	Cleveland			-		-	-			-		-	-
TOTALS	3	9 - 25	4 (28.2	2), 1 TDS				6 - 1	40 (23.3	3), 0 TDS			

											2022	REGUL	.A	R SE	AS	NC									
V	VEEK 1	I: ST	EELE	RS 23, BEI	NGAL	S 20																SEI	PTE	MBER	11, 2022
П	ॐ \$ ₹	EELE	RS											er BE	NGAL										
#	RECD	LOST	POSS		BEGAN	PLAYS	YDS	PEN	NET	1ST	ENDED	GIVEN UP		RECD	LOST	POSS	OBTAINED	BEGAN	PLAYS	YDS	PEN	NET	1ST	ENDED	GIVEN UP
1	15:00	13:31	1:29	Kickoff	PIT 25	3	9	0	9	0	PIT 34	Punt	1	13:31	12:43	0:48	Punt	CIN 22	2	-5	0	-5	0	CIN 17	Interception
2	07:17	05:47	1:30	Kickoff	PIT 25	3	5	0	5	0	PIT 30	Punt	2	12:43	07:17	5:26	Kickoff	CIN 25	10	34	0	34	3	PIT 41	Field Goal
3	04:22	08:46 4:22 Interception PIT 41 7 57 2 59 4 CIN 1 Touchdown 4 02															Punt	CIN 35	3	1	-2	-1	1	CIN 43	Fumble
4	13:08	08:46	4:22	Interception	PIT 41	7	4	CIN 1	Touchdown	02:25	13:08	4:17	Kickoff	CIN 25	9	36	0	36	3	PIT 39	Interception				
5	05:24	04:01	1:23			3	6	0	6	0	PIT 14	Punt	08:46	05:24	3:22	Kickoff	CIN 25	6	32	0	32	2	PIT 43	Interception	
6	00:14	00:00	0:14	Kickoff	PIT 25	1	-1	0	-1	0	PIT 25	End Half	6	04:01	00:14	3:47	Punt	CIN 35	9	62	-5	57	2	PIT 8	Field Goal
7	12:57	10:25	2:32	Punt	PIT 9	6	7	0	7	1	PIT 16	Punt	7	15:00	12:57	2:03	Kickoff	CIN 25	3	8	0	8	0	CIN 33	Punt
8	04:41	00:21	4:20	Kickoff	PIT 25	6	23	-10	13	1	PIT 38	Punt	8	10:25	04:41	5:44	Punt	PIT 46	9	46	0	46	4	PIT 2	Touchdown
9	13:21	11:13	2:08	Punt	CIN 45	7	15	0	15	1	CIN 30	Field Goal	9	00:21	13:21	2:00	Punt	CIN 9	3	6	0	6	0	CIN 15	Punt
10	08:16	06:05	2:11	Interception	PIT 23	4	17	0	17	1	PIT 40	Punt	10	11:13	08:16	2:57	Kickoff	CIN 25	8	39	0	39	2	PIT 36	Interception
11	01:51	01:27	0:24	Downs	PIT 17	3	2	0	2	0	PIT 19	Punt	11	06:05	01:51	4:14	Punt	CIN 30	12	62	6	68	5	PIT 2	Downs
12	00:02	00:00	0:02	Kickoff		0	0	0	0	0		End Half	12	01:27	00:02	1:25	Punt	CIN 40	9	49	11	60	5	PIT 6	Touchdown
13	10:00	08:21	1:39	Kickoff	PIT 25	3	7	0	7	0	PIT 32	Punt	13	08:21	03:33	4:48	Punt	CIN 25	9	52	12	64	4	PIT 11	Missed FG
14	1 03:33	02:22	1:11	Missed FG	PIT 20	6	43	0	43	2	CIN 37	Missed FG	14	02:22	00:56	1:26	Missed FG	CIN 45	5	5	0	5	1		Punt
15	00:56	00:00	0:56	Punt	PIT 20	8	45	0	45	2	CIN 35	Field Goal													
_													•												

٧	VEEK	2: ST	EELE	RS 14, P	TRIOT	TS 17																SEP	TEI	MBER	18, 2022
П														🤜 PA											
				OBTAINED		PLAYS	YDS	PEN	NET	1ST	ENDED	GIVEN UP	#				OBTAINED		PLAYS	YDS	PEN	NET	1ST	ENDED	GIVEN UP
1	15:00	13:27	1:33	Kickoff	PIT 25	3	6	0	6	0	PIT 31	Punt	1	13:27	06:42	6:45	Punt	NE 20	13	76	-5	71	4	PIT 9	Field Goal
2	06:42	01:38	5:04	Kickoff	PIT 25	9	33	0	33	3	NE 42	Interception	2	01:38	00:42	0:56	Interception	NE 39	3	5	0	5	0	NE 44	Interception
3	00:42	08:35	7:07	Interception	PIT 34	16	53	-5	48	4	NE 18	Field Goal	3	08:35	06:25	2:10	Kickoff	NE 34		28	-20	8		NE 42	
4	06:25	03:08	3:17	Punt	PIT 20	6	20	-5	15	1	PIT 35	Punt	4	03:08	00:22	2:46	Punt	NE 26	8	74	0	74	3	PIT 44	Touchdown
5	00:22	00:00	0:22	Kickoff	PIT 25	4	19	0	19	1	PIT 44	End Half	5	15:00	09:17	5:43	Kickoff	NE 25	11	46	-5	41	3	PIT 34	Missed FG
6	09:17	05:44	3:33	Missed FG	PIT 42	7	25	0	25	2	NE 33	Field Goal	6	05:44	03:58	1:46	Kickoff	NE 17	4	31	-5	26	1	NE 43	Punt
7	02:47	14:58	2:49		PIT 25		75	0	75	5	NE 8	Touchdown	7	03:58	02:47	1:11	Muffed Punt	PIT 10	3	10	0	10	1	PIT 2	Touchdown
8	10:49	09:40	1:09	Punt	PIT 11	3	4	0	4	0	PIT 15	Punt	8	14:58	10:49	4:09	Kickoff	NE 28	7	42	-10	32	2	PIT 40	Punt
9	08:03	06:33	1:30	Punt	PIT 20	3	8	0	8	0	PIT 28	Punt	9	09:40	08:03	1:37	Punt		3	8	0	8	0	PIT 42	Punt
П													10	06:33	00:00	6:33	Punt	NE 30	13	56	-10	46	4	PIT 21	End Game

٧	VEEK 3	: STI	EELEI	RS 17, BR	OWNS	29																SEF	PTE	MBER	22, 2022
														🎉 📙 🥂											
#	RECD	LOST	POSS	OBTAINED	BEGAN	PLAYS	YDS	PEN	NET	1ST	ENDED	GIVEN UP	#	RECD			OBTAINED	BEGAN	PLAYS	YDS	PEN	NET	1ST	ENDED	GIVEN UP
1	13:00	11:04	1:56	Punt	PIT 20	4	18	0	18	1	PIT 38	Punt	1		13:00		Kickoff	CLE 25	5	14	0	14	1	CLE 39	Punt
2	08:37	05:55	2:42	Punt	CLE 48	5	16	0	16	1	CLE 32	Missed FG	2	11:04	08:37	2:27	Punt	CLE 23	3	-5	5	0	0	CLE 23	Punt
3	02:54	14:55	2:59	Kickoff	PIT 25	7	75	0	75	4	CLE 5	Touchdown	3	05:55	02:54	3:01	Missed FG	CLE 40	7	60	0	60	3	PIT 11	Touchdown
4	08:58	03:50	5:08	Kickoff	PIT 25	10	75	0	75	6	CLE 1	Touchdown	4	14:55	08:58	5:57	Kickoff	CLE 21	12	79	0	79	6	PIT 7	Touchdown
5	00:30	00:00	0:30	Downs	PIT 32	4	20	5	25	2	CLE 43	End Half	5	03:50	00:30	3:20	Kickoff	CLE 12	9	57	0	57	3	PIT 31	Downs
6	15:00	09:33	5:27	Kickoff	PIT 16	10	43	-5	38	3	CLE 46	Punt	6	09:33	02:31	7:02	Punt	CLE 14	14	80	-10	70	4	PIT 16	Field Goal
7	02:31	01:04	1:27	Kickoff	PIT 25	3	7	0	7	0	PIT 32	Punt	7	01:04	09:29	6:35	Punt	CLE 20	11	80	0	80	4	PIT 1	Touchdown
8	09:29	08:32	0:57	Kickoff	PIT 25	3	0	-5	-5	0	PIT 20	Punt	8	08:32	05:29	3:03	Punt	CLE 39	5	9	0	9	1	CLE 48	Punt
9	05:29	04:18	1:11	Punt	PIT 6	3	4	0	4	0	PIT 10	Punt	9	04:18	03:13	1:05	Punt	CLE 49	3	-7	0	-7	0	CLE 42	Punt
10	03:13	01:48	1:25	Punt	PIT 20	7	59	4	63	3	CLE 17	Field Goal	10	01:48	00:09	1:39	Kickoff	PIT 46	3	9	0	9	0	PIT 37	Punt
11	00:09	00:00	0:09	Punt	PIT 4	1	-2	0	-2	0	PIT 4	Fumble	Г												

W	EEK 4	1: ST	EELE	RS 20, JE1	TS 24																		OC	TOBEF	R 2, 2022
													•	O											
#	RECD	LOST	POSS	OBTAINED	BEGAN	PLAYS	YDS	PEN	NET	1ST	ENDED	GIVEN UP		RECD	LOST	POSS	OBTAINED	BEGAN	PLAYS	YDS	PEN	NET	1ST	ENDED	GIVEN UP
1	15:00	09:57	5:03	Kickoff	PIT 25	8	35	-5	30	2	NYJ 45	Punt	1	09:57	07:41	2:16	Punt	NYJ 9	3	9	0	9	0	NYJ 18	Punt
2	07:41	07:35	0:06	Punt	PIT 23	1	0	0	0	0	PIT 23	Interception	2	07:35	04:03	3:32	Interception	PIT 36	7	16	0	16	1	PIT 20	Field Goal
3	04:03	02:05	1:58	Kickoff	PIT 25	3	9	0	9	0	PIT 34	Punt	3	02:05	12:37	4:28	Punt	NYJ 30	9	70	0	70	4	PIT 2	Touchdown
4	12:37	08:30	4:07	Kickoff	PIT 25	10	52	-10	42	3	NYJ 33	Field Goal	4	08:30	07:33	0:57	Kickoff	NYJ 40	3	2	0	2	0	NYJ 42	Punt
5	07:33	05:22	2:11	Punt	PIT 15	4	21	-5	16	1	PIT 31	Punt	5	05:22	03:43	1:39	Punt	NYJ 9	5	22	0	22	1	NYJ 31	Punt
6	03:43	02:32	1:11	Punt	PIT 34	3	-10	-5	-15	0	PIT 19	Punt	6	02:32	00:20	2:12	Punt	NYJ 46	7	20	5	25	2	PIT 29	Interception
7	00:20	00:00	0:20	Interception	PIT 30	3	14	15	29	2	NYJ 41	Field Goal	7	15:00	13:53	1:07	Kickoff	NYJ 25	3	1	0	1	0	NYJ 26	Punt
8	13:53	10:59	2:54	Punt	PIT 22	6	14	15	29	2	NYJ 49	Interception	8	10:59	08:45	2:14	Interception	NYJ 11	4	19	0	19	1	NYJ 30	Interception
9	08:45	07:18	1:27	Interception	NYJ 4	3	4	0	4	1	NYJ 1	Touchdown	9	07:18	05:07	2:11	Kickoff	NYJ 25	6	28	-5	23	1	NYJ 48	Punt
10	05:07	13:36	6:31	Punt	PIT 18	12	87	-5	82	6	NYJ 2	Touchdown	10	13:36	07:31	6:05	Kickoff	NYJ 19	11	91	-10	81	4	PIT 5	Touchdown
11	07:31	03:34	3:57	Kickoff	PIT 25	7	39	0	39	2	NYJ 36	Interception	11	03:34	00:16	3:18	Interception	NYJ 35	10	70	-5	65	5	PIT 2	Touchdown
12	00:16	00:00	0:16	Kickoff	PIT 25	2	27	0	27	1	NYJ 48	Interception													

W	EEK !	5: ST	EELE	RS 3, BILL	S 38																		OC	TOBEF	R 9, 2022
	≫ 5 T	EELE	RS											≈ 311	LS										
#	RECD	LOST	POSS	OBTAINED	BEGAN	PLAYS	YDS	PEN	NET	1ST	ENDED	GIVEN UP	#	RECD	LOST	POSS	OBTAINED	BEGAN	PLAYS	YDS	PEN	NET	1ST	ENDED	GIVEN UP
1	11:56	05:38	6:18	Missed FG	PIT 39	12	50	0	50	4	BUF 11	Field Goal	1	15:00	13:56	1:04	Kickoff	BUF 2	3	98	0	98	1	BUF 2	Touchdow
2	02:41	00:34	2:07	Kickoff	PIT 25	3	14	-10	4	0	PIT 29	Punt	2	13:56	11:56	2:00	Muffed Kickoff	PIT 21	4	0	-10	-10	0	PIT 31	Missed FG
3	11:25	09:39	1:46	Interception	PIT 20	3	8	0	8	0	PIT 28	Punt	3	05:38	02:41	2:57	Kickoff	BUF 35	7	48	0	48	2	PIT 17	Field Goal
4	09:29	07:53	1:36	Kickoff	PIT 25	3	2	0	2	0	PIT 27	Punt	4	00:34	11:25	4:09	Punt		9	78	-1	77	3	PIT 21	Interception
5	07:20	03:39	3:41	Kickoff	PIT 25	9	60	0	60	3	BUF 15	Missed FG	5	09:39	09:29	0:10	Punt	BUF 38	1	62	0	62	1	BUF 38	Touchdow
6	01:02	00:15	0:47	Kickoff	PIT 27	2	5	5	10	1	PIT 37	Interception	6	07:53	07:20	0:33	Punt	BUF 47	2	38	15	53	3	PIT 15	Touchdow
7	15:00	10:38	4:22	Kickoff	PIT 25	8	48	7	55	3	BUF 20	Downs	7	03:39	01:02	2:37	Missed FG	BUF 23	8	77	0	77	4	PIT 24	Touchdow
8	05:19	00:00	5:19	Fumble	PIT 20	10	73	-20	53	4	BUF 27	Missed FG	8	00:15	00:00	0:15	Interception	BUF 38	2	-1	-5	-6	0	BUF 33	End Half
9	14:03	10:16	3:47	Kickoff	PIT 25	10	45	0	45	4	BUF 30	Downs	9	10:38	05:19	5:19	Downs	BUF 20	10	75	4	79	5	PIT 1	Fumble
10	08:26	07:27	0:59	Punt	PIT 20	3	0	0	0	0	PIT 20	Punt	10	15:00	14:03	0:57	Missed FG	BUF 35	2	65	0	65	2	PIT 24	Touchdow
11	06:26	01:00	5:26	Punt	PIT 20	12	59	-5	54	4	BUF 26	Downs	ı.	10:16			Downs	BUF 30	3	9	0	9	0	BUF 39	Punt
														07:27			Punt	BUF 46		5	0	5	0	PIT 49	

197

٧	VEEK (5: STI	EELEI	RS 20, BU	CCAN	EERS '	18															(OCT	OBER	16, 2022
														9 BU											
#	RECD	LOST	POSS	OBTAINED	BEGAN	PLAYS	YDS	PEN	NET	1ST	ENDED	GIVEN UP	#	RECD	LOST	POSS	OBTAINED	BEGAN	PLAYS	YDS	PEN	NET	1ST	ENDED	GIVEN UP
1	14:02	07:38	6:24	Punt		11	56	10	66	5	TB 6	Touchdown	1	15:00	14:02	0:58	Kickoff	TB 25	3	1	0	1	0		Punt
2	02:50	01:25	1:25	Kickoff	PIT 13	3	-9	0	-9	0	PIT 4	Punt	2	07:38	02:50	4:48	Kickoff	TB 28	12	55	5	60	4	PIT 12	Field Goal
3	11:01	04:07	6:54	Kickoff	PIT 19	12	54	-10	44	3	TB 37	Field Goal	3	01:25	11:01	5:24	Punt	TB 46	11	50	-5	45	4	PIT 9	Field Goal
4	02:42	02:02	0:40	Punt	PIT 26	3	2	0	2	0	PIT 28	Punt	4	04:07	02:42	1:25	Kickoff	TB 25	3	8	0	8	0	TB 33	Punt
5	00:46	00:23	0:23	Punt	PIT 14	3	1	0	1	0	PIT 15	Punt	5	02:02	00:46	1:16	Punt	TB 25	5	9	0	9	1	TB 34	Punt
6	15:00	13:55	1:05	Kickoff	TB 12	4	5	0	5	0	TB 7	Field Goal	6	00:23	00:00	0:23	Punt	TB 49	4	15	0	15	1	PIT 36	Field Goal
7	07:24	04:14	3:10	Kickoff	PIT 25	6	26	-10	16	1	PIT 41	Punt	7	13:55	07:24	6:31	Kickoff	TB 25	14	64	5	69	5	PIT 6	Field Goal
8	02:07	00:30	1:37	Punt	PIT 48	3	5	0	5	0	TB 47	Punt	8	04:14	02:07	2:07	Punt	TB 15	3	16	-7	9	0	TB 24	Punt
9	13:38	09:55	3:43	Punt	PIT 29	8	71	0	71	3	TB 6	Touchdown	9	00:30	13:38	1:52	Punt	TB 17	3	8	0	8	0	TB 25	Punt
10	04:38	00:00	4:38	Kickoff	PIT 25	10	46	0	46	3	TB 27	End Game	10	09:55	04:38	5:17	Kickoff	TB 27	14	78	-5	73	5	PIT 11	Touchdown

W	EEK 7	: STI	EELEI	RS 10, DC	LPHIN	NS 16																(OCT	OBER :	23, 2022
	🥸 🚮													€ [] []											
#	RECD	LOST	POSS	OBTAINED	BEGAN	PLAYS	YDS	PEN	NET	1ST	ENDED	GIVEN UP	#	RECD	LOST	POSS	OBTAINED	BEGAN	PLAYS	YDS	PEN	NET	1ST	ENDED	GIVEN UP
1	10:45	09:31	1:14	Kickoff	PIT 25	3	7	0	7	0	PIT 32	Punt	1	15:00	10:45	4:15	Kickoff	MIA 29	9	76	-5	71	5	PIT 8	Touchdown
2	05:32	04:39	0:53	Kickoff	PIT 25	2	6	0	6	0	PIT 31	Interception	2	09:31	05:32	3:59	Punt	MIA 35	8	59	0	59	3	PIT 6	Field Goal
3	02:27	11:44	5:43	Kickoff	PIT 25	12	48	0	48	3	MIA 27	Field Goal	3	04:39	02:27	2:12	Interception	MIA 47	7	30	0	30	2	PIT 23	Field Goal
4	09:19	01:50	7:29	Punt	PIT 14	13	96	-10	86	6	MIA 7	Touchdown	4	11:44	09:19	2:25	Kickoff	MIA 25	6	15	0	15	1	MIA 40	Punt
5	00:02	00:00	0:02	Kickoff		0	0	0	0	0		End Half	5	01:50	00:02	1:48	Kickoff	MIA 15	8	66	-10	56	2	PIT 29	Field Goal
6	15:00	12:48	2:12	Kickoff	PIT 27	3	-2	0	-2	0	PIT 25	Punt	6	12:48	08:37	4:11	Punt	MIA 28	8	58	0	58	2	PIT 14	Downs
7	08:37	06:18	2:19	Downs	PIT 15	5	21	0	21	1	PIT 36	Punt	7	06:18	04:48	1:30	Punt	MIA 21	3	3	0	3	0	MIA 24	Punt
8	04:48	01:57	2:51	Punt	PIT 39	3	10	-15	-5	0	PIT 34	Punt	8	01:57	00:37	1:20	Punt	MIA 30	3	9	0	9	0	MIA 39	Punt
9	00:37	13:54	1:43	Punt	PIT 18	4	25	0	25	1	PIT 43	Punt	9	13:54	11:53	2:01	Punt	MIA 12	4	22	0	22	1	MIA 34	Punt
10	11:53	10:15	1:38	Punt	PIT 23	3	6	0	6	0	PIT 29	Punt	10	10:15	07:56	2:19	Punt	MIA 15	5	28	0	28	1	MIA 43	Punt
11	07:56	02:57	4:59	Punt	PIT 18	12	62	-10	52	5	MIA 30	Interception	11	02:57	02:31	0:26	Interception	PIT 49	3	7	0	7	0	PIT 42	Punt
12	02:31	00:18	2:13	Punt	PIT 13	10	62	0	62	3	MIA 25	Interception	12	00:18	00:00	0:18	Interception	MIA 20	1	-1	0	-1	0	MIA 20	End Game

V	VEEK :	3: STI	EELE	RS 13, EA	GLES	35																(CT	OBER:	30, 2022
п														A 🐪											
#	RECD	LOST	POSS	OBTAINED	BEGAN	PLAYS	YDS	PEN	NET	1ST	ENDED	GIVEN UP	#	RECD	LOST	POSS	OBTAINED	BEGAN	PLAYS	YDS	PEN	NET	1ST	ENDED	GIVEN UP
1	15:00	13:09	1:51	Kickoff	PIT 25	3	-7	0	-7	0	PIT 18	Punt	1		09:23		Punt	PHI 32	9	68	0	68	3	PIT 39	Touchdow
2		01:57			PIT 25		84	-9	75	6	PHI 1	Touchdown	2	01:57	12:48	4:09	Kickoff	PHI 21	11	74	5	79	4	PIT 27	Touchdow
3	12:48	10:02	2:46	Kickoff	PIT 17	3	6	-5	1	0	PIT 18	Punt	3	10:02	07:47	2:15	Punt	PHI 39	3	0	0	0	0	PHI 39	Punt
4	07:47	07:22	0:25	Punt	PIT 22	3	0	0	0	0	PIT 22	Punt	4	07:22	06:13	1:09	Punt	PHI 40	3	60	0	60	3	PIT 29	Touchdown
5	06:13	01:02	5:11	Kickoff	PIT 35	12	55	-10	45	3	PHI 20	Field Goal	5	01:02	00:25	0:37	Kickoff	PHI 35	4	-1	0	-1	1	PHI 34	Punt
6	00:25	00:00	0:25	Punt	PIT 22	2	-9	0	-9	0	PIT 24	End Half	6	15:00	12:53	2:07	Kickoff	PHI 25	5	75	0	75	4	PIT 34	Touchdown
7	12:53	05:55	6:58	Kickoff	PIT 25	15	74	-10	64	4	PHI 11	Field Goal	7	05:55	01:47	4:08	Kickoff	PHI 40	6	28	-15	13	1	PIT 47	Punt
8	01:47	13:30	3:17	Punt	PIT 1	8	49	14	63	4	PHI 36	Fumble	8	13:30	12:35	0:55	Fumble	PHI 46	2	54	0	54	2	PIT 11	Touchdown
9	12:35	09:24	3:11	Kickoff	PIT 25	7	19	5	24	2	PIT 49	Punt	9	09:24	07:06	2:18	Punt	PHI 10	3	2	-5	-3	0	PHI 7	Punt
10	07:06	04:18	2:48	Punt	PIT 49	6	31	0	31	2	PHI 20	Intercention	10	04:18	00:00	4:18	Intercention	PHI 12	7	41	0	41	2	PIT 46	Fnd Game

							2022	REGULAR	SEASO	N							
					STEE	LERS							OPPO	NENT			
			FIRS	T HALF			SECO	ND HALF			FIRS	T HALF			SECO	ND HALF	
DATE	OPPONENT	PLAYS	YDS	TIME	RESULT	PLAYS	YDS	TIME	RESULT	PLAYS	YDS	TIME	RESULT	PLAYS	YDS	TIME	RESULT
09/11	at Bengals	3	9	1:29	Punt	6	7	2:32	Punt	2	-5	0:48	INT	3	8	2:03	Punt
09/18	Patriots	3	6	1:33	Punt	7	25	3:33	FG	13	71	6:45	FG	11	41	5:43	Miss FG
09/22	at Browns	4	18	1:56	Punt	10	38	5:27	Punt	5	14	2:00	Punt	14	70	7:02	FG
10/02	Jets	8	30	5:03	Punt	6	29	2:54	INT	3	9	2:16	Punt	3	1	1:07	Punt
10/09	at Bills	12	50	6:18	FG	8	55	4:22	Downs	3	98	1:04	TD	10	79	5:19	FUM
10/16	Buccaneers	11	66	6:24	TD	4	5	1:05	FG	3	1	0:58	Punt	14	69	6:31	FG
10/23	at Dolphins	3	7	1:14	Punt	3	-2	2:12	Punt	9	71	4:15	TD	8	58	4:11	Downs
10/30	at Eagles	3	-7	1:51	Punt	15	64	6:58	FG	9	68	3:46	TD	5	75	2:07	TD

STEEL	ERS																					
DATE	ODDONENT	STARTING	D000			2.DT	M-2PT	FG	F0.4	MEG	BK-FG	DUNT			SAF	DWMO	HE		ВТО	TDO	OOODE®	DTO/DOOG
	OPPONENT	QB	PU55	ш	ra:	4-F I				MFG	DIC 10			· Oiti	UAI	Alle		-	PTS			PTS/POSS
	at Cincinnati	Trubisky	15	1	2	0	0	3	4	1	0	8	0	0	0	0	2	0	16	6.7	26.7	1.07
	New England	Trubisky	9	1	1_	1_	1	2	2	0_	0	4	1	1_	0	0	1	0	14	11.1	33.3	1.56
	at Cleveland	Trubisky	11	2	2	0	0	1	2	1	0	5	0	1	0	0	1	0	17	18.2	27.3	1.55
	N.Y. Jets	Trubisky	12	2	2	0	0	2	2	0	0	4	4	0	0	0	0	0	20	16.7	33.3	1.67
	at Buffalo	Pickett	11	0	0	0	0	1	3	2	0	4	1	1	0	3	0	0	3	0.0	9.1	0.27
	Tampa Bay	Pickett	10	2	2	0	0	2	2	0	0	5	0	0	0	0	0	1	20	20.0	40.0	2.00
	at Miami	Pickett	12	1	1	0	0	1	1	0	0	6	3	0	0	0	1	0	10	8.3	16.7	0.83
	at Philadelphia	Pickett	10	1	1	0	0	2	2	0	0	4	1	1	0	0	1	0	13	10.0	30.0	1.30
	New Orleans		-														-					
	Cincinnati		-														-					
	at Indianapolis								-								-		-			
	at Atlanta		-														-					
	Baltimore		-		-				-	-							-		-			
	at Carolina		-														-					
	Las Vegas		-						-								-					
1/1	at Baltimore		-						-								-					
1/8	Cleveland		-														-					
	2022 TOTALS		90	10	11	1	1	14	18	4	0	40	10	4	0	3	6	1	113	11.1	26.7	1.26

OPPOI	NENT			(AS	OF	NOV	B, 2022	4:1	15 AI	M PS	T)									2022	: REGULA	AR SEASON
OPPOI	NENTS																					
		STARTING																				
DATE	OPPONENT	QB	POSS	TD	PAT	2-PT	M-2PT	FG	FGA	MFG	BK-FG	PUNT	INT	FUM	SAF	DWNS	HF	GM	PTS	TD%	SCORE%	PTS/POSS
9/11	at Cincinnati	J. Burrow	14	2	1	1	1	2	3	1	0	3	4	1	0	1	0	0	20	14.3	28.6	1.43
9/18	New England	M. Jones	10	2	2	0	0	1	2	1	0	4	1	0	0	0	0	1	17	20.0	30.0	1.70
9/22	at Cleveland	J. Brissett	10	3	2	0	0	1	1	0	0	5	0	0	0	1	0	0	23	30.0	40.0	2.30
10/2	N.Y. Jets	Z. Wilson	11	3	3	0	0	1	1	0	0	5	2	0	0	0	0	0	24	27.3	36.4	2.18
10/9	at Buffalo	J. Allen	13	5	5	0	0	1	2	1	1	2	1	1	0	0	1	1	38	38.5	46.2	2.92
10/16	Tampa Bay	T. Brady	10	1	0	1	0	4	4	0	0	5	0	0	0	0	0	0	18	10.0	50.0	1.80
10/23	at Miami	T.	12	1	1	0	0	3	3	0	0	6	0	0	0	1	0	1	16	8.3	33.3	1.33
		Tagovailoa																				
10/30	at Philadelphia	J. Hurts	10	5	5	0	0	0	0	0	0	4	0	0	0	0	0	1	35	50.0	50.0	3.50
11/13	New Orleans																				-	
11/20	Cincinnati																				-	
11/28	at Indianapolis				-								-				-		-		-	
12/4	at Atlanta				-								-				-		-		-	
12/11	Baltimore	-	-		-		-		-		-		-								-	-
12/18	at Carolina	-	-		-		-		-		-		-								-	-
12/24	Las Vegas	-	-		-		-		-		-		-								-	-
1/1	at Baltimore	-	-		-		-		-		-		-								-	-
1/8	Cleveland		-		-		-		-				-				-		-		-	-
	2022 TOTALS		90	22	19	2	1	13	16	3	1	34	8	2	0	3	1	4	191	24.4	38.9	2.12

				STEE	LERS 20	22 REGULAR	SEASON SO	CORING DRIVES		
DATE	OPPONENT	ACQUIRED	DRIVE Start	PLAYS	YARDS	Q TIME	FIRST Downs	SCORING PLAY	PIT	OPP
09/11	at Cincinnati	Fumble	CIN 34	5	32	Q1 1:57	1	C. Boswell: 20-yard FG	10	3
		Interception	PIT 41	7	59	Q2 4:22	4	N. Harris: 1-yard pass from M. Trubisky	17	3
		Punt	CIN 45	7	15	Q4 2:08	1	C. Boswell: 48-yard FG	20	14
		Punt	PIT 20	8	45	OTI0:56	2	C. Boswell: 53-yard FG	23	20
09/18	New England	Interception	PIT 34	16	48	Q1 7:07	4	Q2: C. Boswell: 36-yard FG	3	3
		Missed FG	PIT 42	7	25	Q3 3:33	2	C. Boswell: 52-yard FG	6	10
		Kickoff	PIT 25	9	75	Q3 2:49	5	Q4: P. Freiermuth: 8-yard pass from M. Trubisky	14	17
09/22	at Cleveland	Kickoff	PIT 25	7	75	Q1 2:59	4	Q2: N. Harris: 5-yard run	7	7
		Kickoff	PIT 25	10	75	Q2 5:08	6	M. Trubisky: 1-yard run	14	13
		Punt	PIT 20	7	63	Q4 1:25	3	C. Boswell: 34-yard FG	17	23
10/02	N.Y. Jets	Kickoff	PIT 25	10	42	Q2 4:07	3	C. Boswell: 51-yard FG	3	10
		Interception	PIT 30	3	29	Q2 0:20	2	C. Boswell: 59-yard FG	6	10
		Interception	NYJ 4	3	4	Q3 1:27	1	K. Pickett: 1-yard run	13	10
		Punt	PIT 18	12	82	Q3 6:31	6	Q4: K. Pickett: 2-yard run	20	10
10/09	at Buffalo	Missed FG	PIT 39	12	50	Q1 6:18	4	C. Boswell: 29-yard FG	3	7
10/16	Tampa Bay	Punt	PIT 34	11	66	Q1 6:24	5	N. Harris: 6-yard pass from K. Pickett	7	0
		Kickoff	PIT 19	12	44	Q2 6:54	3	C. Boswell: 55-yard FG	10	6
		Kickoff	TB 12	4	5	Q3 1:05	0	C. Boswell: 25-yard FG	13	9
		Punt	PIT 29	8	71	Q4 3:43	3	C. Claypool: 6-yard pass from M. Trubisky	20	12
10/23	at Miami	Kickoff	PIT 25	12	48	Q1 5:43	3	Q2: C. Boswell: 45-yard FG	3	13
		Punt	PIT 14	13	86	Q2 7:29	6	G. Pickens: 7-yard pass from K. Pickett	10	13
10/30	at Philadelphia	Kickoff	PIT 25	13	75	Q1 7:26	6	D. Watt: 1-yard pass from C. Claypool	7	7
		Kickoff	PIT 35	12	45	Q2 5:11	3	N. Sciba: 38-yard FG	10	21
		Kickoff	PIT 25	15	64	Q3 6:58	4	N. Sciba: 29-yard FG	13	28
	AVG			9.3	51.0	4:15	3.4			

Rickoff				S	TEELERS (PPONE	NTS 2022 RE	GULAR SEAS	SON SCORING DRIVES		
Punt	DATE	OPPONENT	ACQUIRED		PLAYS	YARDS	Q TIME		SCORING PLAY	PIT	OPF
Punt Punt PiT 46 9	09/11	at Cincinnati	Kickoff		10		Q1 5:26			7	3
Punt CIN 40 9 60 Q4 1:25 5 J. Chase: 6-yard pass from J. Burrow					9					17	6
10/18 New England Punt NE 20 13 71 011645 4 N. Folk: 28-yard FG N. Agholor: 44-yard pass from M. Jones N. Agholor: 44-yard pass from J. Brissett N. Folk: 28-yard pass from J. Allen N. Y. J. St. St. St. St. St. St. St. St. St. St										17	14
Punt NE 26 8 74 Q2 2-46 3 N. Agholor* 44-yard pass from M. Jones			Punt	CIN 40	9	60	Q4 1:25	5	J. Chase: 6-yard pass from J. Burrow	20	20
Muffed Punt	09/18	New England	Punt		13					0	3
10/92								3		3	10
			Muffed Punt	PIT 10	3	10	Q3 1:11	1	D. Harris: 2-yard run	6	17
Punt CLE 14 14 70 03]7:02 4 C. York: 34-yard FG	09/22	at Cleveland	Missed FG	CLE 40	7	60	Q1 3:01	3	A. Cooper: 11-yard pass from J. Brissett	0	7
N.Y. Jets			Kickoff	CLE 21	12		Q2 5:57	6	D. Njoku: 7-yard pass from J. Brissett	7	13
10/02 N.Y. Jets			Punt	CLE 14	14	70	Q3 7:02	4	C. York: 34-yard FG	14	16
Punt NYJ 30 9 70 01 4/28 4 Q2: Z. Wilson: 2-yard pass from B. Berrios Kickoff NYJ 19 11 81 Q4 6:05 4 C. Davis: 5-yard pass from Z. Wilson			Punt	CLE 20	11	80	Q3 6:35	4	Q4: N. Chubb: 1-yard run	14	23
Kickoff NYJ 19	10/02	N.Y. Jets	Interception	PIT 36	7	16	Q1 3:32	1	G. Zuerlein: 38-yard FG	0	3
10/09 at Buffalo Kickoff BUF 2 3 98 01 1:04 1 0. Davis: 98-yard pass from J. Allen			Punt	NYJ 30	9	70	Q1 4:28	4	Q2: Z. Wilson: 2-yard pass from B. Berrios	0	10
10/09			Kickoff							20	17
Kickoff			Interception	NYJ 35	10	65	Q4 3:18	5	B. Hall: 2-yard run	20	24
Punt BUF 38 1 62 02 010 1 G. Davis: 62-yard pass from J. Allen	10/09	at Buffalo	Kickoff	BUF 2	3	98	Q1 1:04	1	G. Davis: 98-yard pass from J. Allen	0	7
Punt BUE 47 2 53 02 02 03 3 3 0.5 03 03 0.5 03 03 0.5 03 03 0.5 03 03 0.5 03 03 0.5 03 03 0.5 03 03 0.5 03 03 0.5 03 03 0.5 03 03 0.5 03 03 0.5 03 03 0.5 03 03 0.5 03 0.5 0			Kickoff							3	10
Missed FG										3	17
Missed FG										3	24
10/16 Tampa Bay Kickoff TB 28 12 60 01/4.48 4 R. Succop; 30-yard FG										3	31
Punt TB 46 11 45 01 5:24 4 Q2: R. Succop: 27-yard FG			Missed FG	BUF 35		65	Q4 0:57	2	J. Cook: 24-yard run	3	38
Punt Kickoff TB 49	10/16	Tampa Bay	Kickoff	TB 28	12	60	Q1 4:48	4	R. Succop: 30-yard FG	7	3
Rickoff TB 25										7	6
Nickoff TB 27										10	9
10/23 at Miami Kickoff MIA 29 9 71 014:15 5 R. Mostert: 8-yard pass from T. Tagovalion MIA 35 8 59 013:59 3 J. Sanders: 24-yard FG J. Sanders: 24-yard FG MIA 47 7 30 011:12 2 J. Sanders: 24-yard FG MIA 15 8 56 021:48 2 J. Sanders: 47-yard FG MIA 15 8 56 021:48 2 J. Sanders: 47-yard FG MIA 15 MIA 15 8 56 021:48 2 J. Sanders: 47-yard FG MIA 15 MIA 1										13	12
Punt MIA 35 8 59 01 3:59 3 J. Sanders: 24-yard FG Interception MIA 47 7 30 01 2:12 2 J. Sanders: 42-yard FG String FG MIA 15 8 56 02 1:48 2 J. Sanders: 47-yard FG MIA 15 8 56 02 1:48 2 J. Sanders: 47-yard FG MIA 15					14					20	18
Interception MIA 47 7 30 01 2:12 2 J. Sanders: 42-yard FG	10/23	at Miami								0	7
Nickoff MIA 15 8 56 Q2 1-48 2 J. Sanders: 47-yard FG			Punt							0	10
10/30 at Philadelphia Punt PHI 32 9 68 Q13:46 3 A. Brown: 39-yard pass from J. Hurts Kickoff PHI 21 11 79 Q14:09 4 Q2: A. Brown: 27-yard pass from J. Hurts Punt PHI 40 3 60 Q2!1:09 3 A. Brown: 29-yard pass from J. Hurts Kickoff PHI 25 5 75 Q312:07 4 Z. Pascal: Ayard pass from J. Hurts Fumble PHI 46 2 54 Q4 0:55 2 M. Sanders: 11-yard run										0	13
Kickoff PHI 21 11 79 Q1 4:09 4 Q2: A. Brown: 27-yard pass from J. Hurts Punt PHI 40 3 60 Q2 1:09 3 A. Brown: 29-yard pass from J. Hurts Kickoff PHI 25 5 75 Q3 2:07 4 Z. Pascal: 34-yard pass from J. Hurts Fumble PHI 46 2 54 Q4 0:55 2 M. Sanders: 1-yard run			Kickoff	MIA 15	8	56	Q2 1:48	2	J. Sanders: 47-yard FG	10	16
Punt PHI 40 3 60 Q2[1:09 3 A. Brown: 29-yard pass from J. Hurts Kickoff PHI 25 5 75 Q3[2:07 4 Z. Pascal: 34-yard pass from J. Hurts Fumble PHI 46 2 54 Q4[0:55 2 M. Sanders: 11-yard run	10/30	at Philadelphia								0	7
Kickoff PHI 25 5 75 Q3 2:07 4 Z. Pascal: 34-yard pass from J. Hurts Fumble PHI 46 2 54 Q4 0:55 2 M. Sanders: 11-yard run										7	14
Fumble PHI 46 2 54 Q4 0:55 2 M. Sanders: 11-yard run										7	21
										10	28
AVO 0.1 F0.7 2:00 2.0			Fumble	PHI 46			4 11 11		M. Sanders: 11-yard run	13	35
AVG 8.1 59.7 3:29 3.2		AVG			8.1	59.7	3:29	3.2			

				TEELERS (PPONE	NTS 2022 REG		ASON SCORING DRIVES		
DATE	OPPONENT	ACQUIRED	DRIVE START	PLAYS	YARDS	QITIME	FIRST DOWNS	SCORING PLAY	PIT	OPP
09/11	at Cincinnati	Kickoff	CIN 25	10	34	Q1 5:26	3	E. McPherson: 59-yard FG	7	3
		Punt	CIN 35	9	57	Q2 3:47	2	E. McPherson: 26-yard FG	17	6
		Punt	PIT 46	9	46	Q3 5:44	4	T. Boyd: 2-yard pass from J. Burrow	17	14
		Punt	CIN 40	9	60	Q4 1:25	5	J. Chase: 6-yard pass from J. Burrow	20	20
09/18	New England	Punt	NE 20	13	71	Q1 6:45	4	N. Folk: 28-yard FG	0	3
		Punt	NE 26	8	74	Q2 2:46	3	N. Agholor: 44-yard pass from M. Jones	3	10
		Muffed Punt	PIT 10	3	10	Q3 1:11	1	D. Harris: 2-yard run	6	17
09/22	at Cleveland	Missed FG	CLE 40	7	60	Q1 3:01	3	A. Cooper: 11-yard pass from J. Brissett	0	7
		Kickoff	CLE 21	12	79	Q2 5:57	6	D. Njoku: 7-yard pass from J. Brissett	7	13
		Punt	CLE 14	14	70	Q3 7:02	4	C. York: 34-yard FG	14	16
		Punt	CLE 20	11	80	Q3 6:35	4	Q4: N. Chubb: 1-yard run	14	23
10/02	N.Y. Jets	Interception	PIT 36	7	16	Q1 3:32	1	G. Zuerlein: 38-yard FG	0	3
		Punt	NYJ 30	9	70	Q1 4:28	4	Q2: Z. Wilson: 2-yard pass from B. Berrios	0	10
		Kickoff	NYJ 19	11	81	Q4 6:05	4	C. Davis: 5-yard pass from Z. Wilson	20	17
		Interception	NYJ 35	10	65	Q4 3:18	5	B. Hall: 2-yard run	20	24
10/09	at Buffalo	Kickoff	BUF 2	3	98	Q1 1:04	1	G. Davis: 98-yard pass from J. Allen	0	7
		Kickoff	BUF 35	7	48	Q1 2:57	2	T. Bass: 35-yard FG	3	10
		Punt	BUF 38	1	62	Q2 0:10	1	G. Davis: 62-yard pass from J. Allen	3	17
		Punt	BUF 47	2	53	Q2 0:33	3	S. Diggs: 15-yard pass from J. Allen	3	24
		Missed FG	BUF 23	8	77	Q2 2:37	4	K. Shakir: 24-yard pass from J. Allen	3	31
		Missed FG	BUF 35	2	65	Q4 0:57	2	J. Cook: 24-yard run	3	38
10/16	Tampa Bay	Kickoff	TB 28	12	60	Q1 4:48	4	R. Succop: 30-yard FG	7	3
		Punt	TB 46	11	45	Q1 5:24	4	Q2: R. Succop: 27-yard FG	7	6
		Punt Kickoff	TB 49 TB 25	4	15 69	Q2 0:23	1 5	R. Succop: 54-yard FG	10	9 12
		Kickoff	TB 27	14 14	73	Q3 6:31 Q4 5:17	5	R. Succop: 24-yard FG L. Fournette: 11-yard pass from T. Brady	13 20	18
10/00										
10/23	at Miami	Kickoff Punt	MIA 29 MIA 35	9 8	71 59	Q1 4:15	5	R. Mostert: 8-yard pass from T. Tagovailoa	0	7 10
		Interception	MIA 47	8 7	30	Q1 3:59 Q1 2:12	3 2	J. Sanders: 24-yard FG J. Sanders: 42-yard FG	0	13
		Kickoff	MIA 15	8	56	Q2 1:48	2	J. Sanders: 47-yard FG J. Sanders: 47-yard FG	10	16
10/20	at Dhiladalahia	Punt	PHI 32	9	68	01 3:46	3		0	7
10/30	at Philadelphia	Kickoff	PHI 32 PHI 21	11	79	Q1 4:09	4	A. Brown: 39-yard pass from J. Hurts Q2: A. Brown: 27-yard pass from J. Hurts	7	14
		Punt	PHI 40	3	60	Q2 1:09	3	A. Brown: 29-yard pass from J. Hurts	7	21
		Kickoff	PHI 25	5	75	Q3 2:07	4	Z. Pascal: 34-yard pass from J. Hurts	10	28
		Fumble	PHI 46	2	54	0410:55	2	M. Sanders: 11-yard run	13	35
11/13	New Orleans	-	-		-	-		-	-	
11/20	Cincinnati	-	-	-	-	-	-	-	-	
11/28	at Indianapolis	-	-	-	-	-	-	-	-	
12/04	at Atlanta	-	-	-	-	-	-	-	-	
12/11	Baltimore	-	-	-	-	-	-	-	-	
12/18	at Carolina	-	-	-	-	-	-		-	
12/24	Las Vegas	-	-	-	-	-	-	-	-	
01/01	at Baltimore	-	-	-	-	-	-		-	
01/08	Cleveland	-	-	-			-	-		
	AVG			8.1	59.7	3:29	3.2			
	TOTALS			282	2,090	122:03	113			

STEEL	ERS				(AS OF NOV 8, 2022, 4:15 AM PST)		2022 : 1	REGULAR SEASON
PLAYS	3		NET Y	ARDS		TIME		
DATE	OPPONENT	PLAYS	DATE	OPPONENT	NET YARDS	DATE	OPPONENT	TIME
	New England	16 (field goal)	10/23	at Miami	86 (touchdown) [PEN: -10, GROSS: 96]	10/23	at Miami	7:29 (touchdown)
10/30	at Philadelphia	15 (field goal)		N.Y. Jets	82 (touchdown) [PEN: -5, GROSS: 87]	10/30		7:26 (touchdown)
10/23	at Miami	13 (touchdown)	9/22	at Cleveland	75 (touchdown) [PEN: 0, GROSS: 75]	9/18	New England	7:07 (field goal)
10/9	at Buffalo	12 (field goal)	9/22	at Cleveland	75 (touchdown) [PEN: 0, GROSS: 75]	10/16	Tampa Bay	6:54 (field goal)
10/2	N.Y. Jets	12 (touchdown)	9/18	New England	75 (touchdown) [PEN: 0, GROSS: 75]	10/2	N.Y. Jets	6:31 (touchdown)
10/9	at Buffalo	12 (downs)	10/30	at Philadelphia	75 (touchdown) [PEN: -9, GROSS: 84]	10/9	at Buffalo	6:18 (field goal)
10/16	Tampa Bay	12 (field goal)	10/16	Tampa Bay	71 (touchdown) [PEN: 0, GROSS: 71]	9/22	at Cleveland	5:27 (punt)
9/22	at Cleveland	10 (touchdown)	10/9	at Buffalo	60 (missed fg) [PEN: 0, GROSS: 60]	9/11	at Cincinnati	4:22 (touchdown)
9/22	at Cleveland	10 (punt)	9/11	at Cincinnati	59 (touchdown) [PEN: 2, GROSS: 57]	11/13	New Orleans	-
9/11	at Cincinnati	8 (field goal)	11/13	New Orleans		11/20	Cincinnati	-
11/13	New Orleans	-	11/20	Cincinnati		11/28	at Indianapolis	-
11/20	Cincinnati	-	11/28	at Indianapolis		12/4	at Atlanta	-
11/28	at Indianapolis	-	12/4	at Atlanta		12/11	Baltimore	-
12/4	at Atlanta		12/11	Baltimore		12/18	at Carolina	-
12/11	Baltimore	-	12/18	at Carolina		12/24	Las Vegas	-
12/18	at Carolina		12/24	Las Vegas		1/1	at Baltimore	-
12/24	Las Vegas	-	1/1	at Baltimore	-	1/8	Cleveland	-
1/1	at Baltimore	-	1/8	Cleveland	-			-
1/8	Cleveland	-	-	-		-	-	-

OPPOI	NENT				(AS OF NOV 8, 2022, 4:15 AM PST)		2021 :	REGULAR SEASON
PLAYS	3		NET Y	ARDS		TIME		
DATE	OPPONENT	PLAYS	DATE	OPPONENT	NET YARDS	DATE	OPPONENT	TIME
12/19	Tennessee	19 (field goal)	12/5	Baltimore	99 (touchdown) [PEN: 5, GROSS: 94]	12/5	Baltimore	10:27 (touchdown)
1/3	Cleveland	17 (touchdown)	11/21	at L.A. Chargers	98 (touchdown) [PEN: 0, GROSS: 98]	12/19	Tennessee	10:17 (field goal)
12/5	Baltimore	16 (touchdown)	9/12	at Buffalo	91 (touchdown) [PEN: -5, GROSS: 96]	12/26	at Kansas City	8:10 (touchdown)
12/26	at Kansas City	14 (touchdown)	11/8	Chicago	89 (field goal) [PEN: -15, GROSS: 104]	11/28	at Cincinnati	7:35 (touchdown)
11/28	at Cincinnati	14 (touchdown)	10/31	at Cleveland	86 (touchdown) [PEN: 5, GROSS: 81]	10/10	Denver	7:26 (touchdown)
10/10	Denver	14 (touchdown)	11/14	Detroit	85 (touchdown) [PEN: 0, GROSS: 85]	11/21	at L.A. Chargers	6:54 (touchdown)
10/3	at Green Bay	13 (field goal)	11/28	at Cincinnati	84 (touchdown) [PEN: 6, GROSS: 78]	10/31	at Cleveland	6:51 (field goal)
10/3	at Green Bay	13 (touchdown)	9/19	Las Vegas	82 (touchdown) [PEN: 0, GROSS: 82]	9/19	Las Vegas	6:23 (field goal)
9/19	Las Vegas	13 (field goal)	12/9	at Minnesota	78 (touchdown) [PEN: -10, GROSS: 88]	9/26	Cincinnati	6:13 (field goal)
10/31	at Cleveland	13 (field goal)	10/3	at Green Bay	76 (field goal) [PEN: 5, GROSS: 71]	10/3	at Green Bay	5:54 (punt)
9/12	at Buffalo	13 (touchdown)	1/3	Cleveland	76 (touchdown) [PEN: 26, GROSS: 50]	9/12	at Buffalo	5:39 (touchdown)
11/14	Detroit	12 (field goal)	10/10	Denver	75 (touchdown) [PEN: -10, GROSS: 85]	12/9	at Minnesota	5:19 (touchdown)
12/9	at Minnesota	12 (touchdown)	10/17	Seattle	75 (touchdown) [PEN: 3, GROSS: 72]	10/17	Seattle	5:05 (touchdown)
11/21	at L.A. Chargers	12 (touchdown)	9/26	Cincinnati	75 (touchdown) [PEN: 15, GROSS: 60]	11/8	Chicago	4:59 (field goal)
11/8	Chicago	12 (field goal)	12/26	at Kansas City	74 (touchdown) [PEN: 0, GROSS: 74]	1/3	Cleveland	4:38 (touchdown)
11/21	at L.A. Chargers	12 (touchdown)	1/9	at Baltimore	68 (touchdown) [PEN: 0, GROSS: 68]	11/14	Detroit	4:22 (punt)
10/17	Seattle	10 (touchdown)	12/19	Tennessee	65 (downs) [PEN: 0, GROSS: 65]	1/9	at Baltimore	4:13 (interception)
9/26	Cincinnati	10 (field goal)		-	-		-	
1/9	at Baltimore	8 (interception)		-	-		-	
1/9	at Baltimore	8 (field goal)			••			

DATE	OPPONENT	OFFENSE	DEFENSE
09/11	at Cincinnati	FG - 20 yards TD - Pass	FG - 26 yards TD - Pass Downs TD - Pass
09/18	New England	FG - 36 yards TD - Pass	Missed FG FG - 28 yards TD - Run End of Game
09/22	at Cleveland	TD - Run TD - Run FG - 34 yards	TD - Pass TD - Pass FG - 34 yards TD - Run
10/02	N.Y. Jets	TD - Run TD - Run	TD - Pass TD - Pass TD - Run
10/09	at Buffalo	FG - 29 yards Missed FG Downs Downs	Missed FG FG - 35 yards TD - Pass Fumble
10/16	Tampa Bay	TD - Pass FG - 25 yards TD - Pass	FG - 30 yards FG - 27 yards FG - 24 yards TD - Pass
10/23	at Miami	TD - Pass Interception	TD - Pass FG - 24 yards Downs
10/30	at Philadelphia	TD - Pass FG - 38 yards FG - 29 yards	TD - Run
11/13	New Orleans	-	-
11/20	Cincinnati	-	-
11/28	at Indianapolis	-	-
12/04	at Atlanta	-	-
12/11	Baltimore	-	-
12/18	at Carolina	-	-
12/24	Las Vegas	-	-
01/01	at Baltimore	-	-
01/08	Cleveland	-	-

	OFFENSE	DEFENSE
Inside the 20	21	27
Scores	17	21
Touchdowns	10	13
Field Goals	7	8
Total Points in 20	92	113
Fumbles	0	1
Interceptions	1	0
Missed Field Goals	1	2
Lost on Downs	2	2
End of Half/Game	0	1
TDs Outside	0	9
Red-Zone Percentage	47.6	48.1

					STEE	LERS 20	22 REG	ULAR SI	EASON I	NSIDE 2	20 EFFI	CIENCY						
								STEE	ELERS									
						Miss			Blk/				D	rive End	ls		Score	
Date	Opponent	Pos	TD	PAT	2-Pt.	PAT	FG	FGA	MFG	INT	Fum	Dwns	Half	Game	Pts	TD%	Pct.	Pts/Poss
09/11	at Cincinnati	2	1	1	0	0	1	1	0	0	0	0	0	0	10	50.0	100.0	5.0
09/18	New England	2	1	0	1	0	1	1	0	0	0	0	0	0	11	50.0	100.0	5.5
09/22	at Cleveland	3	2	2	0	0	1	1	0	0	0	0	0	0	17	66.7	100.0	5.7
10/02	N.Y. Jets	2	2	2	0	0	0	0	0	0	0	0	0	0	14	100.0	100.0	7.0
10/09	at Buffalo	4	0	0	0	0	1	2	1	0	0	2	0	0	3	0.0	25.0	0.8
10/16	Tampa Bay	3	2	2	0	0	1	1	0	0	0	0	0	0	17	66.7	100.0	5.7
10/23	at Miami	2	1	1	0	0	0	0	0	1	0	0	0	0	7	50.0	50.0	3.5
10/30	at Philadelphia	3	1	1	0	0	2	2	0	0	0	0	0	0	13	33.3	100.0	4.3
11/13	New Orleans			-	-	-			-			-	-	-	-	-		
11/20	Cincinnati			-	-	-			-			-	-	-				
11/28	at Indianapolis		-	-	-	-	-	-	-		-	-	-	-	-	-	-	
12/04	at Atlanta			-	-	-			-			-	-	-				
12/11	Baltimore			-	-	-			-			-	-	-		-		
12/18	at Carolina		-	-	-	-	-	-	-		-	-	-	-	-	-	-	
12/24	Las Vegas			-	-	-			-			-	-	-				
01/01	at Baltimore		-	-	-	-	-	-	-		-	-	-	-	-	-	-	
01/08	Cleveland			-	-	-			-			-		-		-		
	TOTALS	21	10	9	1	0	7	8	1	1	0	2	0	0	92	47.6	81.0	4.4

			0	PPON	ENT 2	022 R	EGUL	AR SE	ASON	INSI	DE 20	EFFIC	IENC\	1				
								OPPO										
						Miss			Blk/				Dı	rive En	ds		Score	
Date	Opponent	Pos	TD	PAT	2-Pt.	PAT	FG	FGA	MFG	INT	Fum	Dwns	Half	Game	Pts	TD%	Pct.	Pts/Poss
09/11	at Cincinnati	5	2	0	1	1	1	2	1	0	0	1	0	0	17	40.0	60.0	3.4
09/18	New England	3	1	1	0	0	1	1	0	0	0	0	0	1	10	33.3	66.7	3.3
09/22	at Cleveland	4	3	2	0	1	1	1	0	0	0	0	0	0	23	75.0	100.0	5.8
10/02	N.Y. Jets	3	3	3	0	0	0	0	0	0	0	0	0	0	21	100.0	100.0	7.0
10/09	at Buffalo	4	1	1	0	0	1	2	1	0	1	0	0	0	10	25.0	50.0	2.5
10/16	Tampa Bay	4	1	0	0	0	3	3	0	0	0	0	0	0	15	25.0	100.0	3.8
10/23	at Miami	3	1	1	0	0	1	1	0	0	0	1	0	0	10	33.3	66.7	3.3
10/30	at Philadelphia	1	1	1	0	0	0	0	0	0	0	0	0	0	7	100.0	100.0	7.0
11/13	New Orleans				-		-	-							-	-	-	-
11/20	Cincinnati			-				-								-		-
11/28	at Indianapolis			-				-								-		-
12/04	at Atlanta	-				-		-	-						-	-		-
12/11	Baltimore							-								-		-
12/18	at Carolina															-		-
12/24	Las Vegas															-		-
01/01	at Baltimore															-		-
01/08	Cleveland	-				-		-	-						-	-		-
	TOTALS	27	13	9	1	2	8	10	2	0	1	2	0	1	113	48.1	77.8	4.2


Steelers

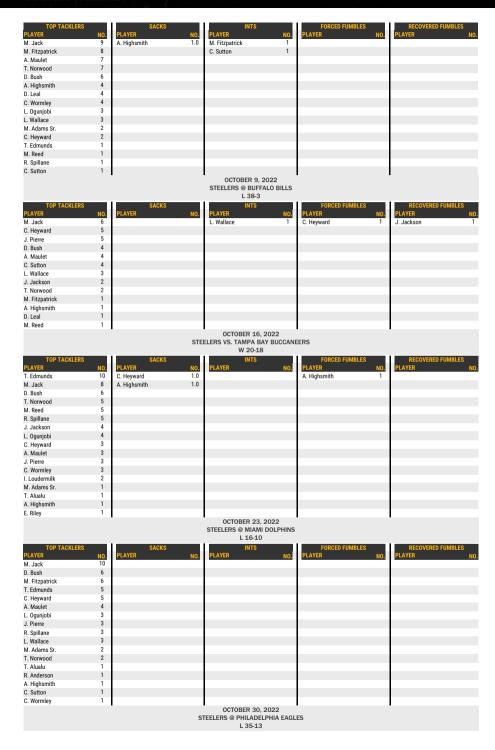
									22 RE	GULA	R SEA	SON	YARDS	GAINE	D BY D	OWN									
							STEEL	ERS											OPPO	NENT					
		1	ST DOV	M	21	ID DO	WN	3F	RD DO	WN	4	TH DO	WN	1	ST DOV	VN	21	ID DO	WN	31	RD DO	WN	4	TH DO	WN
Date	Opponent	Att	Yds	Avg	Att	Yds	Avg	Att	Yds	Avg	Att	Yds	Avg	Att	Yds	Avg	Att	Yds	Avg	Att	Yds	Avg	Att	Yds	Avg
09/11	at Cincinnati	26	123	4.7	20	85	4.3	15	59	3.9	0	0	0.0	43	166	3.9	32	146	4.6	16	89	5.6	3	31	10.3
09/18	New England	24	107	4.5	19	84	4.4	15	52	3.5	0	0	0.0	26	131	5.0	23	107	4.7	17	138	8.1	0	0	0.0
09/22	at Cleveland	28	177	6.3	18	116	6.4	9	15	1.7	0	0	0.0	29	174	6.0	22	119	5.4	16	70	4.4	4	13	3.3
10/02	N.Y. Jets	29	162	5.6	18	77	4.3	12	59	4.9	1	2	2.0	27	91	3.4	24	126	5.3	15	109	7.3	1	22	22.0
10/09	at Buffalo	34	201	5.9	20	84	4.2	15	79	5.3	3	0	0.0	27	243	9.0	18	111	6.2	9	198	22.0	0	0	0.0
10/16	Tampa Bay	23	69	3.0	22	64	2.9	15	136	9.1	1	1	1.0	29	115	4.0	23	143	6.2	14	37	2.6	2	9	4.5
10/23	at Miami	29	139	4.8	24	115	4.8	14	62	4.4	2	25	12.5	28	204	7.3	19	93	4.9	14	75	5.4	1	0	0.0
10/30	at Philadelphia	30	134	4.5	24	151	6.3	12	0	0.0	3	13	4.3	25	197	7.9	15	86	5.7	12	113	9.4	1	5	5.0
11/13	New Orleans		-						-			-												-	
11/20	Cincinnati								-			-													
11/28	at Indianapolis								-			-													
12/04	at Atlanta								-			-													
12/11	Baltimore								-			-													
12/18	at Carolina								-			-													
12/24	Las Vegas								-			-													
01/01	at Baltimore		-						-			-									-			-	
01/08	1/08 Cleveland								-			-												-	
	TOTALS	223	1,112	5.0	165	776	4.7	107	462	4.3	10	41	4.1	234	1,321	5.6	176	931	5.3	113	829	7.3	12	80	6.7

			ST	EELERS 2022	REGULAR S	EASON THIR	D DOWN EFF	ICIENCY				
					S1	EELERS						
Date	Opponent	3rd & 1	3rd & 2	3rd & 3	3rd & 4	3rd & 5	3rd & 6	3rd & 7	3rd & 8	3rd & 9	3rd & 10+	Total
09/11	at Cincinnati	1/1	2/4	0 / 1	0/2	1/2	0/0	0/0	0 / 1	0/0	0 / 4	4 / 15
09/18	New England	3/3	0 / 1	2/2	1/3	0/0	0/0	0 / 1	0/2	0/0	2/3	8 / 15
09/22	at Cleveland	0/0	0/0	0/2	0/0	0/3	0/0	0/0	0 / 1	1/1	0/2	1/9
10/02	N.Y. Jets	1/2	0/0	1/1	2/3	0/1	1/1	0/0	1/2	0/0	0/2	6 / 12
10/09	at Buffalo	0/0	0/0	1/1	1/2	1/1	0/3	0/0	1/3	0/1	1/4	5 / 15
10/16	Tampa Bay	0/0	0/0	0/0	1/1	0/3	2/2	0 / 1	0 / 1	0/0	4/7	7 / 15
10/23	at Miami	0 / 1	2/2	0/3	0/2	0/0	0/0	0/0	0/0	0/0	2/6	4 / 14
10/30	at Philadelphia	1/1	0/2	0/1	0/1	0/1	0/0	0/2	0/0	0/1	0/3	1 / 12
11/13	New Orleans	-	-	-	-	-	-	-	-	-	-	
11/20	Cincinnati	-	-	-	-	-	-	-	-	-	-	-
11/28	at Indianapolis	-	-	-	-			-	-	-	-	
12/04	at Atlanta	-	-	-	-	-	-	-	-	-	-	-
12/11	Baltimore	-	-	-	-	-		-	-	-	-	
12/18	at Carolina	-	-	-	-				-	-	-	
12/24	Las Vegas	-	-	-	-	-	-	-	-	-	-	-
01/01	at Baltimore	-	-	-	-	-	-	-	-	-	-	
01/08	Cleveland	-	-	-	-	-		-	-	-	-	
	TOTALS	6/8	4/9	4 / 11	5 / 14	2 / 11	3 / 6	0 / 4	2 / 10	1/3	9 / 31	36 / 107
		75.0%	44.4%	36.4%	35.7%	18.2%	50.0%	0.0%	20.0%	33.3%	29.0%	33.6%
		3RD &	1-3: 14 / 28 :	50.0%	3RD &	4-6: 10 / 31 :	32.3%	31	RD & 7-10+: 1	12 / 48 = 25.	0%	

			0.00	DONENT AGO	o DECILI AD A	SEASON TIME	D DOWN FF	FIGIENOV				
			UP	PUNENT 202		SEASON THII	KD DOWN EF	FICIENCY				
Date	Opponent	3rd & 1	3rd & 2	3rd & 3	3rd & 4	3rd & 5	3rd & 6	3rd & 7	3rd & 8	3rd & 9	3rd & 10+	Total
09/11	at Cincinnati	1/1	2/2	1/2	1/2	2/2	0/2	1/1	0/2	0/0	0/2	8 / 16
09/18	New England	1/1	2/3	2/2	1/1	0/2	0/0	2/2	0/1	1/2	0/3	9 / 17
09/22	at Cleveland	3 / 5	0/1	1/2	1/1	0/0	0/0	0/0	0/1	1/2	0 / 4	6 / 16
10/02	N.Y. Jets	0/0	0/0	0/0	0/0	3/3	2/3	1/2	0/1	0/1	0/5	6 / 15
10/09	at Buffalo	0/0	0/0	0/0	2/3	1/2	0/0	0/0	0/0	0 / 1	2/3	5/9
10/16	Tampa Bay	1/3	2/3	0/0	1/2	0/0	0/0	0/1	0/0	0/1	0/4	4 / 14
10/23	at Miami	0/0	1/2	2/4	0/1	0/0	1/1	0/1	0/2	0/0	0/3	4 / 14
10/30	at Philadelphia	2/2	1/1	1/1	1/1	0/0	1/1	0/0	1/1	0/1	0 / 4	7 / 12
11/13	New Orleans	-	-	-	-	-	-	-	-	-	-	
11/20	Cincinnati	-	-									
11/28	at Indianapolis	-	-	-	-		-		-	-	-	
12/04	at Atlanta	-	-									
12/11	Baltimore	-	-									
12/18	at Carolina	-	-	-	-	-	-	-	-	-	-	
12/24	Las Vegas	-	-				-			-		
01/01	at Baltimore	-	-	-	-		-			-		
01/08	Cleveland	-	-	-	-	-	-	-	-	-	-	-
	TOTALS	8 / 12	8 / 12	7 / 11	7 / 11	6/9	4/7	4/7	1/8	2/8	2 / 28	49 / 113
		66.7%	66.7%	63.6%	63.6%	66.7%	57.1%	57.1%	12.5%	25.0%	7.1%	43.4%
		3RD &	1-3: 23 / 35 :	= 65.7%	3RD &	4-6: 17 / 27 :	63.0%	3	RD & 7-10+:	9 / 51 = 17.6	5%	

				2022	REGULAR S	EASON FOU	RTH DOWN	EFFICIENCY					
				STEE	LERS					OPPO	NENT		
Date	Opponent	4th & 1	4th & 2	4th & 3	4th & 4	4th & 5+	Total	4th & 1	4th & 2	4th & 3	4th & 4	4th & 5+	Total
09/11	at Cincinnati	0/0	0/0	0/0	0/0	0/0	0/0	1/1	0/1	0/0	0/0	0/1	1/3
09/18	New England	0/0	0/0	0/0	0/0	0/0	0/0	0/0	0/0	0/0	0/0	0/0	0/0
09/22	at Cleveland	0/0	0/0	0/0	0/0	0/0	0/0	3/3	0/1	0/0	0/0	0/0	3 / 4
10/02	N.Y. Jets	1/1	0/0	0/0	0/0	0/0	1/1	0/0	0/0	0/0	0/0	1/1	1/1
10/09	at Buffalo	0/0	0/0	0/0	0/0	0/3	0/3	0/0	0/0	0/0	0/0	0/0	0/0
10/16	Tampa Bay	1/1	0/0	0/0	0/0	0/0	1/1	2/2	0/0	0/0	0/0	0/0	2/2
10/23	at Miami	1/1	0/0	0/0	0/0	1/1	2/2	0/0	0/0	0/1	0/0	0/0	0/1
10/30	at Philadelphia	2/2	1/1	1/1	0/0	0/0	4/4	0/0	1/1	0/0	0/0	0/0	1/1
11/13	New Orleans	-	-	-	-	-			-	-	-	-	
11/20	Cincinnati	-	-			-			-	-	-	-	
11/28	at Indianapolis	-	-						-	-		-	
12/04	at Atlanta	-	-	-	-	-		-	-	-	-	-	-
12/11	Baltimore	-	-	-	-	-			-	-	-	-	
12/18	at Carolina	-	-		-				-	-	-	-	
12/24	Las Vegas	-	-	-	-	-		-	-	-	-	-	-
01/01	at Baltimore	-	-	-	-	-		-	-	-	-	-	-
01/08	Cleveland	-	-		-	-		-	-	-	-	-	
	TOTALS	5/5	1/1	1/1	0/0	1 / 4	8 / 11	6/6	1/3	0 / 1	0/0	1/2	8 / 12
		100.0%	100.0%	100.0%	0.0%	25.0%	72.7%	100.0%	33.3%	0.0%	0.0%	50.0%	66.7%





TOP TACKLERS		SACKS		INTS	3	FORCED FUMBLES	ш	RECOVERED FUMBLES
PLAYER	NO.	PLAYER	NO.	PLAYER	NO.	PLAYER NO	o.	PLAYER NO.
M. Fitzpatrick	6	C. Davis	1.0					
A. Witherspoon	5	C. Heyward	1.0					
T. Edmunds	4	M. Reed	1.0					
A. Highsmith	4							
M. Jack	4							
M. Reed	4							
R. Spillane	4							
C. Sutton	4							
I. Loudermilk	3							
D. Bush	2							
C. Heyward	2							
A. Maulet	2							
J. Pierre	2							
C. Davis	1							

			(1	AS OF NO	V 8, 2022,	4:15 AM PST)					2022	: REGUL	AR SE	ASON
DATE	OPPONENT	TT	SOLO	ASST	SACKS	SACK YDS	INTS	INT YDS	PD	DTD	DS	TFL	QBH	FF	FR
9/11	at Cincinnati	87	58	29	7	39.0	4	31.0	9	1	0	9	11	2	1
9/18	New England	65	34	31	0	0.0	1	13.0	5	0	0	1	3	0	0
9/22	at Cleveland	75	48	27	2	15.0	0	0.0	4	0	0	3	4	0	0
10/2	N.Y. Jets	63	35	28	1	4.0	2	60.0	4	0	0	5	6	0	0
10/9	at Buffalo	39	27	12	0	0.0	1	0.0	8	0	0	2	1	1	1
10/16	Tampa Bay	65	45	20	2	14.0	0	0.0	4	0	0	4	5	1	0
10/23	at Miami	57	37	20	0	0.0	0	0.0	5	0	0	4	1	0	0
10/30	at Philadelphia	47	32	15	3	18.0	0	0.0	5	0	0	4	4	0	0
11/13	New Orleans		-		-	-		-			-				
11/20	Cincinnati		-		-	-		-			-				
11/28	at Indianapolis				-	-		-			-				
12/4	at Atlanta				-	-		-			-				
12/11	Baltimore				-	-		-			-				
12/18	at Carolina				-	-		-			-				
12/24	Las Vegas				-	-		-			-				
1/1	at Baltimore	-	-		-	-		-		-	-	-			
1/8	Cleveland	-	-		-	-		-		-	-	-			
	2022 TOTALS	498	316	182	15	90.0	8	104.0	44	1	0	32	35	4	2

	AMERICAN F	OOTBALL CONFERENCE	E			
		OFFENSE			DEFENSE	
	TOTAL	RUSH	PASS	TOTAL	RUSH	PASS
Baltimore Ravens	4	2	6	13	*1	16
Buffalo Bills	3	5	5	*1	6	*1
Cincinnati Bengals	6 10	11 3	4 15	9	3 5	13 3
Cleveland Browns	11	7	10	3 4	8	4
Denver Broncos		16	16	15	15	11
Indianapolis Colts	8	*1	14	8	4	10
Jacksonville Jaguars	15	10	12	10	12	9
Kansas City Chiefs		. 8	2	14	10	14
Las Vegas Raiders		13	3	6	9	7
Los Angeles Chargers	2	9	*1	11	14	6
Miami Dolphins		15	9	7	7	8
New England Patriots	7	6	7	2	11	2
New York Jets	14	12	11	16	13	15
Pittsburgh Steelers	12	14	8	12	16	5
Tennessee Titans	9	4	13	5	2	12
	NATIONAL F	OOTBALL CONFERENCE	E		DEFENCE	
	TOTAL	OFFENSE RUSH	DACC	TOTAL	DEFENSE RUSH	PASS
Arizona Cardinals	TOTAL 4	RUSH 4	PASS 5	TOTAL 7	11	PASS 4
Atlanta Falcons	14	16	8	13	15	9
Carolina Panthers	15	12	13	*1	10	2
Chicago Bears	12	7	14	3	12	*1
Dallas Cowboys	*1	3	2	10	8	10
Detroit Lions	11	11	9	15	16	13
Green Bay Packers	6	10	4	5	7	5
Los Angeles Rams	5	14	3	9	3	12
Minnesota Vikings	7	9	6	16	14	14
New Orleans Saints		8	16	4	2	7
New York Giants	16	13 *1	15	11	13 6	8
Philadelphia Eagles	8	^1 2	12 7	6 2	4	6 3
Seattle Seahawks	9	5	11	14	9	16
Tampa Bay Buccaneers	2	15	*1	8	*1	11
Washington Commanders	10	6	10	12	5	15
Washington Commanders		6 L FOOTBALL LEAGUE	10	12		15
Washington Commanders	NATIONA	•			DEFENSE	
	NATIONA TOTAL	L FOOTBALL LEAGUE OFFENSE RUSH	PASS	TOTAL	DEFENSE RUSH	PASS
Arizona Cardinals	NATIONAL TOTAL 8	L FOOTBALL LEAGUE OFFENSE RUSH 10	PASS 10	TOTAL 11	DEFENSE RUSH 20	PASS 7
Arizona Cardinals	NATIONA TOTAL	L FOOTBALL LEAGUE OFFENSE RUSH 10 31	PASS 10 16	TOTAL 11 26	DEFENSE RUSH	PASS 7 18
Arizona Cardinals	TOTAL 8 29	L FOOTBALL LEAGUE OFFENSE RUSH 10	PASS 10	TOTAL 11	DEFENSE RUSH 20 27	PASS 7
Arizona Cardinals Atlanta Falcons Baltimore Ravens Buffalo Bills	TOTAL 8 29 6	L FOOTBALL LEAGUE OFFENSE RUSH 10 31 3	PASS 10 16 13	TOTAL 11 26 25	DEFENSE RUSH 20 27 *1	PASS 7 18 32
Arizona Cardinals	NATIONAL 8 29 6 5	L FOOTBALL LEAGUE OFFENSE RUSH 10 31 3 6	PASS 10 16 13	TOTAL 11 26 25 *1	DEFENSE RUSH 20 27 *1 13	PASS 7 18 32 *1
Arizona Cardinals Atlanta Falcons Baltimore Ravens Buffalo Bills Carolina Panthers Chicago Bears Cincinnati Bengals	NATIONAL 8 29 6 5 30 24 13	L FOOTBALL LEAGUE OFFENSE RUSH 10 31 3 6 20 14 23	PASS 10 16 13 9 29 30 7	TOTAL 11 26 25 *1 2 6 18	DEFENSE RUSH 20 27 *1 13 18 23	PASS 7 18 32 *1 4 T 3 26
Arizona Cardinals Atlanta Falcons Baltimore Ravens Buffalo Bills Carolina Panthers Chicago Bears Chicago Bears Clicinanti Bengals Cleveland Browns	NATIONAL 8 29 6 5 30 24 13 18	L FOOTBALL LEAGUE OFFENSE RUSH 10 31 3 6 20 14 23	PASS 10 16 13 9 29 30 7 27	TOTAL 11 26 25 *1 2 6 18	DEFENSE RUSH 20 27 *1 13 18 23 5	PASS 7 18 32 *1 4 T 3 26 5
Arizona Cardinals Atlanta Falcons Baltimore Ravens Buffalo Bills Carolina Panthers Chicago Bears Cincinnati Bengals Cleveland Browns Dallas Cowboys	NATIONAL 8 29 6 5 30 24 13 18 *1	L FOOTBALL LEAGUE OFFENSE RUSH 10 31 3 6 6 20 14 23 4 9	PASS 10 16 13 9 29 30 7 27 2	TOTAL 11 26 25 *1 2 6 18 5 T 19	DEFENSE RUSH 20 27 *1 13 18 23 5 12	PASS 7 18 32 *1 4 T 3 26 5 20
Arizona Cardinals Atlanta Falcons Baltimore Ravens Buffalo Bills Carolina Panthers Chicago Bears Cincinnati Bengals Cleveland Browns Dallas Cowboys Denver Broncos	NATIONAL 8 29 6 5 30 24 13 18 *1 19	L FOOTBALL LEAGUE OFFENSE RUSH 10 31 3 6 20 14 23 4 9 13	PASS 10 16 13 9 29 30 7 27 2 19	TOTAL 11 26 25 *1 2 6 18 5 T 19 8	DEFENSE RUSH 20 27 *1 13 18 23 5 12 16 15	PASS 7 18 32 *1 4 T 3 26 5 20 8
Arizona Cardinals Atlanta Falcons Baltimore Ravens Buffalo Bills Carolina Panthers Chicago Bears Chicago Bears Cleveland Browns Dallas Cowboys Denver Broncos Detroit Lions	NATIONAL 8 29 6 5 30 24 13 18 *1 19 22	L FOOTBALL LEAGUE OFFENSE RUSH 10 31 3 6 20 14 23 4 9 13	PASS 10 16 13 9 29 30 7 27 2 19 18	TOTAL 11 26 25 *1 2 6 18 5 T 19 8 29	DEFENSE RUSH 20 27 *1 13 18 23 5 12 16 15 28	PASS 7 18 32 *1 4 T 3 26 5 20 8 24
Arizona Cardinals Atlanta Falcons Baltimore Ravens Buffalo Bills Carolina Panthers Chicago Bears Cincinnati Bengals Cleveland Browns Dallas Cowboys Denver Broncos Detroit Lions Green Bay Packers	NATIONAL 8 29 6 5 5 30 24 13 18 *1 19 22 10	L FOOTBALL LEAGUE OFFENSE RUSH 10 31 3 6 20 14 23 4 9 13 19 18	PASS 10 16 13 9 29 30 7 27 2 19 18	TOTAL 11 26 25 *1 2 6 18 5 T 19 8 29 9	DEFENSE RUSH 20 27 *1 13 18 23 5 12 16 15 28	PASS 7 18 32 *1 4 T 3 26 5 20 8 24 10
Arizona Cardinals Atlanta Falcons Baltimore Ravens Buffalo Bills Carolina Panthers Chicago Bears Cincinnati Bengals Cleveland Browns Dallas Cowboys Denver Broncos Detroit Lions Green Bay Packers Houston Texans	NATIONAL 8 29 6 5 30 24 13 18 *1 19 22 10 32	L FOOTBALL LEAGUE OFFENSE RUSH 10 31 3 6 20 14 23 4 9 13 19 18 32	PASS 10 16 13 9 29 30 7 27 2 19 18 8 28	TOTAL 11 26 25 *1 2 6 18 5 T 19 8 29 9 31	DEFENSE RUSH 20 27 *1 13 18 23 5 12 16 15 28 11 31	PASS 7 18 32 *1 4 T 3 26 5 20 8 24 10 23
Arizona Cardinals Atlanta Falcons Baltimore Ravens Buffalo Bills Carolina Panthers Chicago Bears Cincinnati Bengals Cleveland Browns Dallas Cowboys Denver Broncos Detroit Lions Green Bay Packers Indianapolis Cotts Indianapolis Cotts	NATIONAL 8 29 6 5 30 24 13 18 *1 19 22 10 32	L FOOTBALL LEAGUE OFFENSE RUSH 10 31 3 6 20 14 23 4 9 13 19 18	PASS 10 16 13 9 29 30 7 27 2 19 18	TOTAL 11 26 25 *1 2 6 18 5 T 19 8 29 9	DEFENSE RUSH 20 27 *1 13 18 23 5 12 16 15 28 11 31 10	PASS 7 18 32 *1 4 T 3 26 5 20 8 24 10
Arizona Cardinals Atlanta Falcons Baltimore Ravens Buffalo Bills Carolina Panthers Chicago Bears Cincinnati Bengals Cleveland Browns Dallas Cowboys Denver Broncos Detroit Lions Green Bay Packers Houston Texans Indianapolis Colts Jacksonville Jaguars	NATIONAL 8 8 29 6 5 30 24 13 18 *1 19 22 10 32 16 27	L FOOTBALL LEAGUE OFFENSE RUSH 10 31 3 6 20 14 23 4 9 13 19 18 32 2	PASS 10 16 13 9 29 30 7 27 2 19 18 8 28 26	TOTAL 11 26 25 *1 2 6 18 5 T 19 8 29 9 31	DEFENSE RUSH 20 27 *1 13 18 23 5 12 16 15 28 11 31 10	PASS 7 18 32 *1 4 T 3 26 5 20 8 24 10 23 19
Arizona Cardinals Atlanta Falcons Baltimore Ravens Buffalo Bills Carolina Panthers Chicago Bears Cincinnati Bengals Cleveland Browns Dallas Cowboys Denver Broncos Detroit Lions Green Bay Packers Houston Texans Indianapolis Colts Jacksonville Jaguars Kanasa City Chiefs	NATIONA TOTAL 8 29 6 5 30 24 13 18 *1 19 22 10 32 16 27 3	L FOOTBALL LEAGUE OFFENSE RUSH 10 31 3 6 20 14 23 4 9 13 19 18 32 2 2 22	PASS 10 16 13 9 29 30 7 27 2 19 18 8 8 28 26 22	TOTAL 11 26 25 *1 2 6 18 5 T 19 8 29 9 31 16 20	DEFENSE RUSH 20 27 *11 13 18 23 5 12 16 15 28 111 31 10 23 3	PASS 7 18 32 *1 4 T 3 26 5 20 8 24 10 23 19 T 17
Arizona Cardinals Atlanta Falcons Baltimore Ravens Buffalo Bills Carolina Panthers Chicago Bears Cincinnati Bengals Cleveland Browns Dallas Cowboys Denver Broncos Detroit Lions Green Bay Packers Houston Texans Indianapolis Colts Jacksonville Jaguars Kansas City Chiefs Las Vegas Raiders Los Angeles Chargers	NATIONA 8 29 6 5 30 24 13 18 *1 19 22 10 32 16 27 3 11 4	L FOOTBALL LEAGUE OFFENSE RUSH 10 31 3 6 20 14 23 4 9 13 19 18 32 2 22 16 28 21	PASS 10 16 13 9 29 30 7 27 2 19 18 8 28 26 22 4 6 6 2	TOTAL 11 26 25 *1 2 6 18 5 T 19 8 29 9 31 16 20 27 14 T 23	DEFENSE RUSH 20 27 *11 13 18 23 5 12 16 15 28 11 31 10 23 21 19 30	PASS 7 18 32 *1 4 T 3 26 5 20 8 24 10 23 19 T 17 27 13 12
Arizona Cardinals Atlanta Falcons Baltimore Ravens Buffalo Bills Carolina Panthers Chicago Bears Cincinnati Bengals Cleveland Browns Dallas Cowboys Denver Broncos Detroit Lions Green Bay Packers Houston Texans Indianapolis Colts Jacksorville Jaguars Kansas City Chiefs Las Vegas Raiders Los Angeles Chargers Los Angeles Chargers Los Angeles Rams	NATIONAL 8 29 6 5 30 24 13 18 *11 19 22 10 32 16 27 3 11 4 9	L FOOTBALL LEAGUE OFFENSE RUSH 10 31 3 6 20 14 23 4 9 13 19 18 32 2 2 22 22 16 28 21 16 28	PASS 10 16 13 9 29 30 7 27 21 18 8 28 26 22 4 6 6 2 5	TOTAL 11 26 25 *1 2 6 18 5 T 19 8 29 9 31 16 20 27 14 T 23	DEFENSE RUSH 20 27 11 13 18 23 5 12 16 15 28 11 31 10 23 21 19 30 6	PASS 7 18 32 *1 4 T 3 26 5 20 8 24 10 23 10 27 17 27 13 12 22
Arizona Cardinals Atlanta Falcons Baltimore Ravens Buffalo Bills Carolina Panthers Chicago Bears Cincinnati Bengals Cleveland Browns Dallas Cowboys Denver Broncos Detroit Lions Green Bay Packers Houston Texans Indianapolis Colts Jacksonville Jaguars Kanass City Chiefs Las Vegas Raiders Los Angeles Chargers Los Angeles Chargers Los Angeles Rams Miami Dolphins	NATIONAL 8 29 6 5 30 24 13 18 *1 19 22 10 32 16 27 3 3 11 4 9 9 25	L FOOTBALL LEAGUE OFFENSE RUSH 10 31 3 6 20 14 4 9 13 19 18 32 2 22 22 16 28 21 25 30	PASS 10 16 13 9 29 30 7 27 2 19 18 8 28 26 22 4 6 2 5 17	TOTAL 11 26 25 *1 2 6 18 5 T 19 8 29 9 31 16 20 27 14 T 23 17	DEFENSE RUSH 20 27 *1 13 18 23 5 12 16 15 28 11 31 10 23 21 19 30 6	PASS 7 18 322 *1 4 1 3 26 5 20 8 24 10 23 19 1 7 7 27 13 12 22 22 16
Arizona Cardinals Atlanta Falcons Baltimore Ravens Buffalo Bills Carolina Panthers Chicago Bears Cincinnati Bengals Cleveland Browns Dallas Cowboys Denver Broncos Detroit Lions Green Bay Packers Houston Texans Indianapolis Colts Jacksonville Jaguars Kansas City Chiefs Las Vegas Raiders Los Angeles Chargers Los Angeles Chargers Miami Dolphins Minnesota Vikings	NATIONA 8 29 6 5 30 24 13 18 *1 19 22 10 32 16 27 3 11 4 9 25 12	L FOOTBALL LEAGUE OFFENSE RUSH 10 31 3 6 6 20 14 4 9 13 19 18 32 2 22 26 16 28 21 25 30 17	PASS 10 16 13 9 29 30 7 27 2 19 18 8 28 26 22 4 6 2 5 17 11	TOTAL 11 26 25 *1 2 6 18 5 T 19 8 29 9 31 16 20 27 14 T 23 17 15 30	DEFENSE RUSH 20 27 *1 13 18 23 5 12 16 15 28 11 31 10 23 21 10 23 41 10 23 41 11 26	PASS 7 18 32 *1 4 1 3 26 5 20 8 8 24 10 23 19 17 17 27 13 12 22 16 28
Arizona Cardinals Atlanta Falcons Baltimore Ravens Buffalo Bills Carolina Panthers Chicago Bears Cincinnati Bengals Cleveland Browns Dallas Cowboys Denver Broncos Detroit Lions Green Bay Packers Houston Texans Indianapolis Colts Jacksorville Jaguars Kansas City Chiefs Las Vegas Raiders Los Angeles Chargers Los Angeles Rams Miami Dolphins Minnesota Vikings New England Patriots	NATIONAL 8 29 6 5 30 24 13 18 *11 19 22 10 32 16 27 3 11 4 9 25 12	L FOOTBALL LEAGUE OFFENSE RUSH 10 31 3 6 20 14 23 4 9 13 19 18 32 2 2 22 16 28 21 16 28 30 17 8	PASS 10 16 13 9 29 30 7 27 2 19 18 8 28 26 22 4 6 6 2 5 17 11 14	TOTAL 11 26 25 *1 2 6 18 5 T 19 8 29 9 31 16 20 27 14 T 23 17 15 30 4	DEFENSE RUSH 20 27 11 13 18 23 5 12 16 15 28 11 31 10 23 21 19 30 6 14 26 22	PASS 7 18 32 *1 4 T 3 26 5 20 8 24 10 0 23 19 T 17 27 13 12 22 16 28 2
Arizona Cardinals Atlanta Falcons Baltimore Ravens Buffalo Bills Carolina Panthers Chicago Bears Cincinnati Bengals Cleveland Browns Dallas Cowboys Denver Broncos Detroit Lions Green Bay Packers Houston Texans Indianapolis Colts Jacksonville Jaguars Kansas City Chiefs Las Vegas Raiders Los Angeles Chargers Los Angeles Rams Miami Dolphins Minnesota Vikings New Orleans Saints New Orleans Saints	NATIONAL 8 29 6 5 30 24 13 18 *1 19 22 10 32 16 27 3 11 4 9 25 12 15 28	L FOOTBALL LEAGUE OFFENSE RUSH 10 31 3 6 20 14 9 13 19 18 32 2 22 22 16 28 21 25 30 17 88 15	PASS 10 16 13 9 29 30 7 27 22 19 18 8 8 28 26 22 4 6 2 5 17 11 14 32	TOTAL 11 26 25 *1 2 6 18 5 T 19 8 29 9 31 16 20 27 14 T 23 17 15 30 4 7	DEFENSE RUSH 20 27 *1 13 18 23 5 12 16 15 28 11 31 10 23 21 19 30 6 14 26 22 4	PASS 7 18 322 *1 4 1 3 26 5 20 8 24 10 23 19 7 7 27 13 12 22 22 16 28 2 14
Arizona Cardinals Atlanta Falcons Baltimore Ravens Buffalo Bills Carolina Panthers Chicago Bears Cincinnati Bengals Cleveland Browns Dallas Cowboys Denver Broncos Detroit Lions Green Bay Packers Houston Texans Indianapolis Colts Jacksonville Jaguars Kansas City Chiefs Las Vegas Raiders Los Angeles Chargers Los Angeles Rams Miami Dolphins Minnesota Vikings New England Patriots New Orleans Saints New Orleans Saints New Orleans Saints New Orleans Saints	NATIONA 8 29 6 5 30 24 13 18 *1 19 22 10 32 16 27 3 11 4 9 25 12 15 28	L FOOTBALL LEAGUE OFFENSE RUSH 10 31 3 6 6 20 14 4 9 13 19 18 32 2 22 26 16 28 21 25 30 17 8 155 24	PASS 10 16 13 9 29 30 7 27 27 19 18 8 28 26 22 4 6 2 5 17 11 14 32 31	TOTAL 11 26 25 *1 2 6 18 5 T 19 8 29 9 31 16 20 27 14 T 23 17 15 30 4 7	DEFENSE RUSH 20 27 *1 13 18 23 5 12 16 15 28 11 31 10 23 21 19 30 6 14 26 22 4	PASS 7 18 32 *1 4 1 3 26 5 20 8 24 10 23 19 17 17 27 13 12 22 16 28 2 14 15
Arizona Cardinals Atlanta Falcons Baltimore Ravens Buffalo Bills Carolina Panthers Chicago Bears Cincinnati Bengals Cleveland Browns Dallas Cowboys Denver Broncos Detroit Lions Green Bay Packers Houston Texans Indianapolis Colts Jacksowille Jaguars Kansas City Chiefs Las Vegas Raiders Los Angeles Chargers Los Angeles Rams Miami Dolphins Minnesota Vikings New Ordeans Saints New Ordeans Saints New York Giants New York Giants	NATIONAL 8 29 6 5 30 24 13 18 *11 19 22 10 32 16 27 3 11 4 9 25 12 15 28 31 26	L FOOTBALL LEAGUE OFFENSE RUSH 10 31 3 6 20 14 9 13 19 18 32 2 22 22 16 28 21 25 30 17 88 15	PASS 10 16 13 9 29 30 7 27 22 19 18 8 8 28 26 22 4 6 2 5 17 11 14 32	TOTAL 11 26 25 *1 2 6 18 5 T 19 8 29 9 31 16 20 27 14 T 23 17 15 30 4 7	DEFENSE RUSH 20 27 *1 13 18 23 5 12 16 15 28 11 31 10 23 21 19 30 6 14 26 22 4	PASS 7 18 322 *1 4 1 3 26 5 20 8 24 10 23 19 7 7 27 13 12 22 22 16 28 2 14
Arizona Cardinals Atlanta Falcons Baltimore Ravens Buffalo Bills Carolina Panthers Chicago Bears Cincinnati Bengals Cleveland Browns Dallas Cowboys Denver Broncos Detroit Lions Green Bay Packers Houston Texans Indianapolis Colts Jacksonville Jaguars Kanasa City Chiefs Las Vegas Raiders Los Angeles Chargers Los Angeles Rams Miami Dolphins Minnesota Vikings New Orlans Saints New Orleans Saints New York Giants New Ork Giants New Ork Jets New Ork Giants New Ork Jets New Ork Giants New Ork Jets New Philadelphia Eagles	NATIONAL 8 29 6 5 30 24 13 18 *11 19 22 10 32 16 27 3 11 4 9 25 12 15 28 31 26	L FOOTBALL LEAGUE OFFENSE RUSH 10 31 3 6 20 14 23 4 9 13 19 18 32 2 2 22 22 16 28 21 16 28 30 17 8 15 24 27	PASS 10 16 13 9 29 30 7 27 21 19 18 8 28 26 6 22 4 6 2 5 17 11 14 32 31	TOTAL 11 26 25 *1 2 6 18 5 T 19 8 29 9 31 16 20 27 14 T 23 17 15 30 4 7 21	DEFENSE RUSH 20 27 11 13 18 23 5 12 16 15 28 11 31 10 23 21 19 30 6 14 26 22 4 25 29	PASS 7 18 32 *1 4 1 3 26 5 20 8 24 10 23 11 7 27 13 12 22 16 28 2 14 15 30
Arizona Cardinals Atlanta Falcons Baltimore Ravens Buffalo Bills Carolina Panthers Chicago Bears Cincinnati Bengals Cleveland Browns Dallas Cowboys Denver Broncos Detroit Lions Green Bay Packers Houston Texans Indianapolis Colts Jacksonville Jaguars Kansas City Chiefs Las Vegas Raiders Los Angeles Chargers Los Angeles Rams Miami Dolphins Minnesota Vikings New Greans Saints New Orleans Saints New Ork Glants New Work Jets Philadelphia Eagles Philadelphia Eagles Pittsburgh Steelers	NATIONAL 8 29 6 5 30 24 13 18 *1 19 22 10 32 16 27 3 11 4 9 25 12 15 28 31 26 14	L FOOTBALL LEAGUE OFFENSE RUSH 10 31 3 6 20 14 9 13 19 18 32 2 22 22 22 26 26 28 21 25 30 17 8 15 24 27 *1	PASS 10 16 13 9 29 30 7 27 22 19 18 8 8 26 22 4 6 22 5 17 11 14 32 31 20 25	TOTAL 11 26 25 *1 2 6 18 5 T 19 8 29 9 31 16 20 27 14 T 23 17 15 30 4 7 21 32	DEFENSE RUSH 20 27 *1 13 18 23 5 12 16 15 28 11 31 10 23 21 19 30 6 14 26 22 4 25 29	PASS 7 18 32 *1 4 1 3 26 5 20 8 24 10 23 19 7 7 27 13 12 22 22 16 28 24 10 21 11
Arizona Cardinals Atlanta Falcons Baltimore Ravens Buffalo Bills Carolina Panthers Chicago Bears Cincinnati Bengals Cleveland Browns Dallas Cowboys Denver Broncos Detroit Lions Green Bay Packers Houston Texans Indianapolis Colts Jacksonville Jaguars Kanasa City Chiefs Las Vegas Raiders Los Angeles Chargers Los Angeles Chargers Mami Dolphins Minnesota Vikings New England Patriots New Orleans Saints New Orleans Saints New Orleans Saints New Orleans Saints New Vork Glants New York Lets Philadelphia Eagles Pittsburgh Steelers San Francisco 49ers Seattle Seahawks	NATIONAL 8 29 6 5 30 24 13 18 *1 19 22 10 32 16 27 3 11 4 9 25 12 28 31 26 14 23 7 7 20	L FOOTBALL LEAGUE OFFENSE RUSH 10 31 3 6 20 14 4 9 13 19 18 32 2 22 26 26 27 27 28 21 25 30 17 8 15 24 27 11 29	PASS 10 16 13 9 29 30 7 27 21 18 8 8 26 22 4 6 22 5 17 11 14 32 31 20 25 15 12 23	TOTAL 11 26 25 *1 2 6 18 5 T 19 8 29 9 31 16 20 27 14 T 23 17 15 30 4 7 21 32 10 24	DEFENSE RUSH 20 27 *1 13 18 23 5 12 16 15 28 11 10 23 21 19 30 6 14 26 22 4 25 29 9 32	PASS 7 18 32 *1 4 T 3 26 5 20 8 24 10 23 19 T 7 17 27 13 12 22 16 28 2 14 15 30 11
Arizona Cardinals Atlanta Falcons Baltimore Ravens Buffalo Bills Carolina Panthers Chicago Bears Cincinnati Bengals Cleveland Browns Dallas Cowboys Denver Broncos Detroit Lions Green Bay Packers Houston Texans Indianapolis Colts Jacksonville Jaguars Kansas City Chiefs Las Vegas Raiders Los Angeles Chargers Los Angeles Rams Miami Dolphins Minnesota Vikings New Greans Saints New Orleans Saints New Orleans Saints New Orleans Saints New Orleans Saints New Ork Jets Philadelphia Eagles Phitaburgh Steelers San Francisco 49ers Seattle Seahawks Tampa Bay Buccaneers	NATIONAL 8 29 6 5 30 24 13 18 **1 19 22 10 22 16 27 3 11 4 9 9 25 12 15 28 31 26 14 23 7 20 2	L FOOTBALL LEAGUE OFFENSE RUSH 10 31 3 6 20 14 4 9 13 19 18 32 2 22 26 26 27 27 28 21 25 30 17 8 15 24 27 *1 29 7 111	PASS 10 16 13 9 29 30 7 27 27 2 19 18 8 28 26 22 4 6 2 5 17 11 14 32 31 20 25 15 12 23 *1	TOTAL 11 26 25 *1 2 6 18 5 T 19 8 29 9 31 16 20 27 14 T 23 17 15 30 4 7 21 32 10 24 3 28 13	DEFENSE RUSH 20 27 *1 13 18 23 5 12 16 15 28 11 10 23 21 19 30 6 14 26 22 25 29 32 7 17	PASS 7 18 322 *1 4 1 3 26 5 20 8 24 10 23 19 17 17 27 13 12 22 16 28 2 14 15 30 11 9 6 31 12 21
Arizona Cardinals Atlanta Falcons Baltimore Ravens Buffalo Bills Carolina Panthers Chicago Bears Cincinnati Bengals Cleveland Browns Dallas Cowboys Denver Broncos Detroit Lions Green Bay Packers Houston Texans Indianapolis Colts Jacksowille Jaguars Kansas City Chiefs Las Vegas Raiders Los Angeles Chargers Los Angeles Rams Miami Dolphins Minnesota Vikings New Ordeans Saints New Ordeans Saints New York Giants New York Jets Pittsburgh Steelers Seattle Seahawks Tampa Bay Buccaneers Tennessee Titans	NATIONAL 8 29 6 5 30 24 13 18 *1 19 22 10 32 16 27 3 11 4 9 25 12 15 28 31 26 14 23 7 20 2	L FOOTBALL LEAGUE OFFENSE RUSH 10 31 3 6 20 14 23 4 9 13 19 18 32 2 2 22 22 16 28 21 16 28 31 17 8 15 24 27 *1 29 7 11 26 5	PASS 10 16 13 9 29 30 7 27 19 18 8 28 26 6 22 4 6 2 5 17 11 14 32 25 15 12 23 11 24	TOTAL 11 26 25 *1 2 6 18 5 T 19 8 29 31 16 20 27 14 T 23 17 15 30 4 7 21 32 10 24 3 28 13	DEFENSE RUSH 20 27 11 13 18 23 5 12 16 15 28 11 31 10 23 21 19 30 6 14 26 22 4 25 29 9 32 7 17	PASS 7 18 32 *1 4 T 3 26 5 20 8 24 10 23 11 7 27 13 12 22 16 28 2 14 15 30 11 9 6 31 21 25
Arizona Cardinals Atlanta Falcons Baltimore Ravens Buffalo Bills Carolina Panthers Chicago Bears Cincinnati Bengals Cleveland Browns Dallas Cowboys Denver Broncos Detroit Lions Green Bay Packers Houston Texans Indianapolis Colts Jacksonville Jaguars Kansas City Chiefs Las Vegas Raiders Los Angeles Chargers Los Angeles Rams Miami Dolphins Minnesota Vikings New Greans Saints New Orleans Saints New Orleans Saints New Orleans Saints New Orleans Saints New Ork Jets Philadelphia Eagles Phitaburgh Steelers San Francisco 49ers Seattle Seahawks Tampa Bay Buccaneers	NATIONAL 8 29 6 5 30 24 13 18 19 22 10 32 16 27 3 3 11 4 9 25 12 28 31 26 14 23 7 7 20 2 17 21	L FOOTBALL LEAGUE OFFENSE RUSH 10 31 3 6 20 14 4 9 13 19 18 32 2 22 26 26 27 27 28 21 25 30 17 8 15 24 27 *1 29 7 111	PASS 10 16 13 9 29 30 7 27 29 18 8 8 26 22 4 6 22 5 17 11 14 32 31 20 25 15 12 23 *1	TOTAL 11 26 25 *1 2 6 18 5 T 19 8 29 9 31 16 20 27 14 T 23 17 15 30 4 7 21 32 10 24 3 28 13	DEFENSE RUSH 20 27 *1 13 18 23 5 12 16 15 28 11 10 23 21 19 30 6 14 26 22 25 29 32 7 17	PASS 7 18 322 *1 4 1 3 26 5 20 8 24 10 23 19 17 17 27 13 12 22 16 28 2 14 15 30 11 9 6 31 12 21

								2	022 REGU	LAR SEASON									
		NFL										AFC							
		OFFENSE					DEI	FENSE				OFFENSE					DEI	FENSE	
DATE	OPPONENT		DUGU		*POINTS		21101		*POINTS	DATE	OPPONENT	TOTAL	DUGU		*POINTS		DUGU		*POINTS
09/11	at Cincinnati	27	26	24	T-12	28	23	28	T-12	09/11	at Cincinnati	16	13	15	6	15	14	14	T-6
09/18	New England	30	26	28	T-19	T-25	22	30	T-12	09/18	New England	16	12	16	T-10	T-13	14	15	6
09/22	at Cleveland	31	23	28	19	24	28	22	18	09/10	at Cleveland	16	11	16	10	12	14	12	9
10/02	N Y .lets	30	23	28	T-23	24	24	21	15	10/02	N Y .lets	16	10	16	T-12	12	14	11	6
			-			_	_		_	10,00		-	-	13	14	_		T-14	13
10/09	at Buffalo	28	29	23	30	30	23	T-30	T-25	10/09	at Buffalo	14	15			16	13		
10/16	Tampa Bay	29	28	25	30	29	18	30	T-23	10/16	Tampa Bay	14	14	14	15	15	11	15	11
10/23	at Miami	30	27	24	31	28	18	29	22	10/23	at Miami	15	13	13	15	15	10	14	11
10/30	at Philadelphia	28	25	24	32	29	16	31	24	10/30	at Philadelphia	14	11	13	16	15	9	16	13
[bye]		28	27	23	31	29	16	31	23	[bye]		14	13	12	15	15	10	16	12
11/13	New Orleans	-	-	-	-					11/13	New Orleans		-	-	-	-	-		
11/20	Cincinnati	-	-	-	-				-	11/20	Cincinnati		-	-					
11/28	@ Indianapolis	-	-	-	-					11/28	@ Indianapolis		-	-					
12/04	@ Atlanta	-	-	-	-					12/04	@ Atlanta		-	-	-	-	-		
12/11	Baltimore	-	-	-	-				-	12/11	Baltimore		-	-					
12/18	@ Carolina	-	-	-	-					12/18	@ Carolina		-	-	-	-	-		
12/24	Las Vegas	-	-	-	-	-				12/24	Las Vegas		-	-	-	-	-		
01/01	@ Baltimore	-	-	-	-					01/01	@ Baltimore		-	-		-			
01/08	Cleveland	-	-	-	-					01/08	Cleveland		-	-			-		

^{*}Points per game

			000	A DEOLII	10.051	OON OTE	TI EDO 04	ME DV	0445	OFFEN								
	09/11	09/18	09/22	10/02	AR SEA: 10/09	10/16	10/23	10/30		11/20		12/04	12/11	12/10	12/24	01/01	01/08	
	@	09/18	@	10/02	@	10/16	@	@	11/13	11/20	@	@	12/11	@	12/24	@	01/08	
	CIN	NE	CLE	NYJ	BUF	TB	MIA	PHI	NO	CIN	IND	ATL	BAL	CAR	LV	BAL	CLE	Totals
FIRST DOWNS																		
Total	13	16	20	20	23	15	19	21										147
Rushing	4	5	9	7	2	3	4	10										44
Passing	8	11	10	11	19	11	14	9										93
Penalty	1	0	1	2	2	1	1	2										10
THIRD DOWNS																		
Attempts	15	15	9	12	15	15	14	12										107
Converted	4	8	1	6	5	7	4	1										36
Percentage	26.7%	53.3%	11.1%	50.0%	33.3%	46.7%	28.6%	8.3%										33.6%
FOURTH DOWNS	0	0	0	1	3	1	2	4										11
Attempts Converted	0	0	0	1	0	1	2	4										8
Percentage	0	0	0	100.0%	0.0%	100.0%	100.0%	100.0%										72.7%
TOT. OFFENSE				100.0.0	0.0.0	100.0%	100.0.0	100.0.0										7217.0
Net Yards	267	243	308	297	364	270	341	302										2,392
Plays	61	58	55	60	72	61	69	70										506
Avg./Play	4.4	4.2	5.6	5.0	5.1	4.4	4.9	4.3										4.7
RUSHING																		
Net Yards	75	91	104	119	54	77	95	144										759
Rush. Att.	22	22	22	31	17	29	23	24										190
Avg./Att.	3.4	4.1	4.7	3.8	3.2	2.7	4.1	6.0										4.0
PASSING																		
Net Yards	192	152	204	178	310	193	246	158										1,633
Attempts	38	33	32	26	52	30	44	40										295
Completions	21	21	20	17	34	20	32	27										192
Intercepted	0	1	0	4	1	0	3	1										10
Gross Yards Sacked	194 1.0	168 3.0	207 1.0	204 3.0	327 3.0	211 2.0	257 2.0	196 6.0										1,764 21.0
Yards Lost	2	16	3	26	17	18	11	38										131
		- 10		20	- 17	10	- ''	30										131
ADVANCES Rushes	22	22	22	31	17	29	23	24										190
Completions	21	21	20	17	34	20	32	27										192
Totals	43	43	42	48	51	49	55	51										382
Total Drives	15	9	11	12	11	10	12	10										90
PENALTIES																		
Number	8	3	5	8	6	7	5	9										51
Yards	59	20	25	55	54	45	40	60										358
FUMBLES																		
Number	1	1	2	2	1	1	0	2										10
Lost	0	1	1	0	1	0	0	1										4
PUNTING																		
Yards	388	206	212	158	163	221	251	180										1,779
Punts	8	4	5	4	4	5	6	4										40
Net Avg.	42.1 48.5	41.3 51.5	40.2 42.4	39.5 39.5	40.8 40.8	41.4 44.2	41.7 41.8	43.0 45.0										41.3 44.5
Gross Avg.	48.3	31.3	42.4	39.5	40.8	44.2	41.5	45.0										44.5
SCORING	23	14	17	20	3	20	10	13										120
Points Q1	10	0	0	0	3	7	0	7										27
Q2	7	3	14	6	0	3	10	3										46
Q3	0	3	0	7	Ö	3	0	3										16
Q4	3	8	3	7	0	7	0	0										28
от	3	0	0	0	0	0	0	0										3
TD Rushing	0	0	2	2	0	0	0	0										4
TD Passing	1	1	0	0	0	2	1	1										6
TD KO Returns	0	0	0	0	0	0	0	0										0
TD Punt Returns	0	0	0	0	0	0	0	0										0
TD Sp. Teams	0 1	0	0	0	0	0	0	0										0
TD Def. Returns FG Attempts	4	2	2	2	3	2	1	2										18
FG Made	3	2	1	2	1	2	i	2										14
Safety	0	0	Ö	0	Ö	0	Ö	0										0
2-Pt Attempts	0	1	0	Ō	0	0	0	Ō										1
2-Pt Made	0	1	0	0	0	0	0	0										1
Time of Possession	26:18	26:24	23:51	30:01	36:08	29:59	33:16	34:18										240:15

			000	O DEOU	4D 054	DOM OTE		AAAE DV	04445	DEFEN	0.5							
	09/11	09/18	202 09/22	2 REGUL 10/02	AR SEA: 10/09	10/16	10/23	AME-BY- 10/30	11/13		SE 11/28	12/04	12/11	12/18	12/24	01/01	01/08	
	@	09/18	@	10/02	@	10/10	@	@	11/13	11/20	@	@	12/11	@	12/24	@	01/08	
	CIN	NE	CLE	NYJ	BUF	TB	MIA	PHI	NO	CIN	IND	ATL	BAL	CAR	LV	BAL	CLE	Totals
FIRST DOWNS																		
Total	32	18	22	19	21	20	17	20										169
Rushing	5	8	10	5	4	7	5	6										50
Passing	22	10	12	12	15	11	12	13										107
Penalty	5	0	0	2	2	2	0	1										12
THIRD DOWNS																		
Attempts	16	17	16	15	9	14	14	12										113
Converted	8	9	6	6	5	4	4	7										49
Percentage	50.0%	52.9%	37.5%	40.0%	55.6%	28.6%	28.6%	58.3%										43.4%
FOURTH DOWNS																		
Attempts	3	0	4	1	0	2	1	1										12
Converted	1	0	3	1	0	2	0	1										8
Percentage	33.3%	0	75.0%	100.0%	0	100.0%	0.0%	100.0%										66.7%
TOT. OFFENSE																		
Net Yards	432	376	376	348	552	304	372	401										3,161
Plays	94	66	71	67	54	68	62	53										535
Avg./Play	4.6	5.7	5.3	5.2	10.2	4.5	6.0	7.6										5.9
RUSHING																		
Net Yards	133	124	171	98	120	75	111	111										943
Rush. Att.	34	31	38	29	18	26	27	20										223
Avg./Att.	3.9	4.0	4.5	3.4	6.7	2.9	4.1	5.6										4.2
PASSING																		
Net Yards	299	252	205	250	432	229	261	290										2,218
Attempts	53	35	31	37	36	40	35	30										297
Completions	33	21	21	19	22	25	21	20										182
Intercepted	4	1	0	2	1	0	0	0										8
Gross Yards	338	252	220	254	432	243	261	308										2,308
Sacked	7.0	0.0	2.0	1.0	0.0	2.0	0.0	3.0										15.0
Yards Lost	39	0	15	4	0	14	0	18										90
ADVANCES	0.4	0.1		00	10	06	07	00										
Rushes	34	31 21	38	29 19	18 22	26	27	20 20										223 182
Completions	33 67	52	21 59	48	40	25 51	21 48	40										182 405
Totals Total Drives	14	10	10	11	13	10	12	10										90
	14	10	10	- 11	10	10	12	10										70
PENALTIES	4	7	5	7	5	6	5	8										47
Number	27	55	24	64	28	42	30	60										330
Yards	21	- 33	24	04	20	42	30	00										330
FUMBLES							•	•										-
Number	2	0	0	1 0	1 1	1 0	0	0										5 2
Lost	_ '		U	U		U												
PUNTING	150		000	005	110	000	056	100										
Yards	158	166	203 5	235 5	110	230	256	183										1,541
Punts	3 39.3	4 31.5	36.6	43.8	2 35.0	5 41.4	6 39.5	4 43.3										34 39.2
Net Avg.	52.7	41.5	40.6	43.8	55.0	46.0	42.7	45.8										39.2 45.3
Gross Avg.	32.7	41.3	40.0	47.0	33.0	40.0	42.7	40.0										40.0
SCORING	20	17	29	24	38	18	16	35										197
Points	3	3	7	3	10	3	13	7										49
Q1 Q2	3	7	6	7	21	6	3	14										67
Q2 Q3	8	7	3	0	0	3	0	7										28
Q4	6	0	13	14	7	6	0	7										53
OT OT	Ö	0	0	0	ó	0	Ö	ó										0
TD Rushing	Ō	1	1	1	1	ō	Ō	1										5
TD Passing	2	1	2	2	4	1	1	4										17
TD KO Returns	0	0	0	0	0	0	0	0										0
TD Punt Returns	0	0	0	0	0	0	0	0										0
TD Sp. Teams	0	0	0	0	0	0	0	0										0
TD Def. Returns	0	0	1	0	0	0	0	0										1
FG Attempts	3	2	1	1	2	4	3	0										16
FG Made	2	1	1	1	1	4	3	0										13
Safety	0	0	0	0	0	0	0	0										0
2-Pt Attempts	1	0	0	0	0	1	0	0										2
2-Pt Made	1	0	0	0	0	0	0	0										1
Time of Possession	43:42	33:36	36:09	29:59	23:52	30:01	26:44	25:42										249:45

		2022 REGULAR SEASON - DEFENSIVE TAKEAWAYS				
DATE	OPPONENT	TAKEAWAY	QTR.	SCORE	YD-LINE	RESULT
09/11	at Cincinnati	M. Fitzpatrick INT (J. Burrow)	1	7-0	CIN-31	TD
		C. Heyward FR (A. Highsmith FF)	1	7-3	CIN-34	FG
		T. Watt INT (J. Burrow)	2	10-3	PIT-41	TD
		C. Sutton INT (J. Burrow)	2	17-3	PIT-15	Punt
		A. Witherspoon INT (J. Burrow)	4	20-14	PIT-23	Punt
09/18	New England	M. Fitzpatrick INT (M. Jones)	1	0-3	PIT-21	FG
09/22	at Cleveland	None				
10/02	N.Y. Jets	C. Sutton INT (Z. Wilson)	2	3-10	PIT-4	FG
		M. Fitzpatrick INT (Z. Wilson)	3	6-10	NYJ-38	TD
10/09	at Buffalo	L. Wallace INT (J. Allen: touchback)	2	3-10	PIT-(-2)	Punt
		J. Jackson FR (C. Heyward FF: touchback)	3	3-31	PIT-(-5)	Missed FG
10/16	Tampa Bay	None				
10/23	at Miami	None				
10/30	at Philadelphia	None				
11/13	New Orleans	-	-			-
11/20	Cincinnati	-	-	-		-
11/28	at Indianapolis	-	-	-		-
12/04	at Atlanta	-	-			-
12/11	Baltimore	-	-	-		-
12/18	at Carolina		-			-
12/24	Las Vegas	-	-			-
01/01	at Baltimore	-	-			-
01/08	Cleveland	-	-	-		-

		2022 REGULAR SEASON - OFFENSIVE GIVEAWAYS				
DATE	OPPONENT	TAKEAWAY	QTR.	SCORE	YD-LINE	RESULT
09/11	at Cincinnati	None				
09/18	New England	M. Trubisky INT (J. Mills)	1	0-3	NE-26	INT
09/22	at Cleveland	N. Harris fumble (D. Ward FR)	4	17-29	PIT-(-1)	TD
10/02	N.Y. Jets	M. Trubisky INT (L. Joyner)	1	0-0	PIT-40	FG
		K. Pickett INT (J. Whitehead)	3	6-10	NYJ-11	INT
		K. Pickett INT (M. Carter II)	4	20-17	NYJ-35	TD
		K. Pickett INT (L. Joyner)	4	20-24	End Zone	EOG
10/09	at Buffalo	K. Pickett INT (K. Elam)	2	3-31	BUF-38	End of Half
10/16	Tampa Bay	None				
10/23	at Miami	K. Pickett INT (J. Bethel)	1	0-10	MIA-36	FG
		K. Pickett INT (J. Holland)	4	10-16	MIA-18	Punt
		K. Pickett INT (N. Igbinoghene: touchback)	4	10-16	MIA-(-1)	EOG
10/30	at Philadelphia	K. Pickett fumble (J. Hargrave FF; A. Maddox FR)	4	13-28	PHI-36	TD
	·	K. Pickett INT (C. Gardner-Johnson)	4	13-35	PHI-(-2)	EOG
11/13	New Orleans	-	-	-		-
11/20	Cincinnati	-	-	-		-
11/28	at Indianapolis	-	-			-
12/04	at Atlanta		-		-	-
12/11	Baltimore	-	-	-		-
12/18	at Carolina	-	-			-
12/24	Las Vegas		-		-	-
01/01	at Baltimore	-	-		-	-
01/08	Cleveland	-	-	-	-	-

		2022 REGULAR SEASON -	SPECIAL TEAMS/MISC GIVEAWAYS			
DATE	OPPONENT	TAKEAWAY	QTR.	SCORE	YD-LINE	RESULT
09/18	New England	G. Olszewski: B. Schooler FR	3	6-10	PIT-20	TD

	2022 REGULAR SEAS	ON - TURNOVERS
Offense:	12 Giveaways 26 Points (3 TD, 2 FG)	Ratio
Defense:	26 Points (3 TD, 2 FG) se: 10 Takeaways 30 Points (3 TD, 3 FG) ial 1 Giveaway	-3 (10 takes, 13 gives)
Special Teams:	1 Giveaway 7 Points (1 TD, 0 FG)	Points Off Turnovers Ratio
	0 Takeaways	-3 (30 scored, 33 allowed)

		FOF	CED TURNO	/ERS		TURN	IOVERS CON	VERTED		OUTO	COME
DATE	OPPONENT	FUM	INTS	TOTAL	TD	FG	PTS.	PTS. PCT.	TD PCT.	NET DIFF.	RESULT
00/11	Pittsburgh	1	4	5	2	1	17	60.0	66.7	+5	W
09/11	at Cincinnati	0	0	0	0	0	0	0.0	0.0	-5	L
09/18	Pittsburgh	0	1	1	0	1	3	100.0	0.0	-1	L
09/18	New England	1	1	2	1	0	7	50.0	100.0	+1	W
09/22	Pittsburgh	0	0	0	0	0	0	0.0	0.0	-1	L
09/22	at Cleveland	1	0	1	1	0	6	100.0	100.0	+1	W
10/02	Pittsburgh	0	2	2	1	1	10	100.0	50.0	-2	L
10/02	N.Y. Jets	0	4	4	1	1	10	50.0	50.0	+2	W
10/09	Pittsburgh	1	1	2	0	0	0	0.0	0.0	0	L
10/09	at Buffalo	1	1	2	0	0	0	0.0	0.0	0	W
10/16	Pittsburgh	0	0	0	0	0	0	0.0	0.0	0	W
10/16	Tampa Bay	0	0	0	0	0	0	0.0	0.0	0	L
10/23	Pittsburgh	0	0	0	0	0	0	0.0	0.0	-3	L
10/23	at Miami	0	3	3	0	1	3	33.3	0.0	+3	W
10/30	Pittsburgh	0	0	0	0	0	0	0.0	0.0	-2	L
10/30	at Philadelphia	1	1	2	1	0	7	50.0	100.0	+2	W
11/13	New Orleans	-	-			-	-	-	-		
11/20	Cincinnati	-	-		-	-	-	-	-	-	
11/28	at Indianapolis	-	-	-	-	-	-	-	-	-	-
12/04	at Atlanta	-	-			-	-	-	-		-
12/11	Baltimore	-	-			-	-	-	-	-	-
12/18	at Carolina	-	-	-	-	-	-	-	-	-	-
12/24	Las Vegas	-	-			-	-	-	-	-	-
01/01	at Baltimore	-	-		-	-	-	-	-	-	-
01/08	Cleveland	-	-	-	-	-	-	-	-	-	-
	STEELERS	2	8	10	3	3	30	60.0	50.0	-4	2-6
	OPPONENTS	4	10	14	4	2	33	42.9	66.7	+4	6-2

			2022 F	EGULAR SE	ASON IND	IVIDUAL GA	ME-BY-GA	AME STATS					
PASSING: DATE OPP.	ATT	CMP	YDS	CMP%	Y/A	Y/C	TD	TD%	INT	INT%	LG	SK/YD	RATE
09/11 at Cincinnati	0	0	0	0.0%	0.0	0.0	0	0.0%	0	0.0%	0	0/0	0.0
09/18 New England	0	0	0	0.0%	0.0	0.0	0	0.0%	0	0.0%	0	0/0	0.0
09/22 at Cleveland	0	0	0	0.0%	0.0	0.0	0	0.0%	0	0.0%	0	0/0	0.0
10/02 N.Y. Jets	0	0	0	0.0%	0.0	0.0	0	0.0%	0	0.0%	0	0/0	0.0
10/09 at Buffalo	0	0	0	0.0%	0.0	0.0	0	0.0%	0	0.0%	0	0/0	0.0
10/16 Tampa Bay	0	0	0	0.0%	0.0	0.0	0	0.0%	0	0.0%	0	0/0	0.0
10/23 at Miami	0	0	0	0.0%	0.0	0.0	0	0.0%	0	0.0%	0	0/0	0.0
10/30 at Philadelphia	1	1	1	100.0%	1.0	1.0	1	100.0%	0	0.0%	1t	0/0	118.
11/13 New Orleans													
11/20 Cincinnati													
11/28 at Indianapolis 12/04 at Atlanta													
12/11 Baltimore													
12/18 at Carolina													
12/24 Las Vegas													
01/01 at Baltimore													
01/08 Cleveland													
TOTALS	1	1	1	100.0%	1.0	1.0	1	100.0%	0	0.0%	1T	0/0	118.
PASSING:						N/	AJEE HAR	DIC.					
DATE OPP.	ATT	CMP	YDS	CMP%	Y/A	Y/C	TD	TD%	INT	INT%	LG	SK/YD	RAT
09/11 at Cincinnati	0	0	0	0.0%	0.0	0.0	0	0.0%	0	0.0%	0	0/0	0.0
09/18 New England	0	0	0	0.0%	0.0	0.0	0	0.0%	0	0.0%	0	0/0	0.0
09/22 at Cleveland	0	0	0	0.0%	0.0	0.0	0	0.0%	0	0.0%	0	0/0	0.0
10/02 N.Y. Jets	0	0	0	0.0%	0.0	0.0	0	0.0%	0	0.0%	0	0/0	0.0
10/09 at Buffalo	0	0	0	0.0%	0.0	0.0	0	0.0%	0	0.0%	0	0/0	0.0
10/16 Tampa Bay	0	0	0	0.0%	0.0	0.0	0	0.0%	0	0.0%	0	0/0	0.0
10/23 at Miami	0	0	0	0.0%	0.0	0.0	0	0.0%	0	0.0%	0	0/0	0.0
10/30 at Philadelphia	1	1	4	100.0%	4.0	4.0	0	0.0%	0	0.0%	4	0/0	83.3
11/13 New Orleans													
11/20 Cincinnati													
11/28 at Indianapolis													
12/04 at Atlanta													
12/11 Baltimore													
12/18 at Carolina													
12/24 Las Vegas													
01/01 at Baltimore													
01/08 Cleveland													
TOTALS	1	1	4	100.0%	4.0	4.0	0	0.0%	0	0.0%	4	0/0	83.3
PASSING:							NNY PICK						
DATE OPP.	ATT	CMP	YDS	CMP%	Y/A	Y/C	TD DLAV (NO	TD% N-INJURY)	INT	INT%	LG	SK/YD	RATI
09/11 at Cincinnati							PLAY (NO						
							PLAY (NO						
09/18 New England							LAT (NO	V-IIVJUKI)					
09/18 New England 09/22 at Cleveland	12	10	100	76.00	0.0		0	0.00/	2	22.10/	27	0/0	
09/18 New England 09/22 at Cleveland 10/02 N.Y. Jets	13	10	120	76.9%	9.2	12.0	0	0.0%	3	23.1%	27	0/0	65.1
09/18 New England 09/22 at Cleveland 10/02 N.Y. Jets 10/09 at Buffalo	52	34	327	65.4%	6.3	9.6	0	0.0%	1	1.9%	29	3/17	74.8
09/18 New England 09/22 at Cleveland 10/02 N.Y. Jets 10/09 at Buffalo 10/16 Tampa Bay	52 18	34 11	327 67	65.4% 61.1%	6.3 3.7	9.6 6.1	0	0.0% 5.6%	1	1.9% 0.0%	29 14	3/17 1/12	74.8 87.0
09/18 New England 09/22 at Cleveland 10/02 N.Y. Jets 10/09 at Buffalo 10/16 Tampa Bay 10/23 at Miami	52 18 44	34 11 32	327 67 257	65.4% 61.1% 72.7%	6.3 3.7 5.8	9.6 6.1 8.0	0 1 1	0.0% 5.6% 2.3%	1 0 3	1.9% 0.0% 6.8%	29 14 30	3/17 1/12 2/11	74.8 87.0 66.2
09/18 New England 09/22 at Cleveland 10/02 N.Y. Jets 10/09 at Buffalo 10/16 Tampa Bay 10/23 at Miami 10/30 at Philadelphia	52 18	34 11	327 67	65.4% 61.1%	6.3 3.7	9.6 6.1	0	0.0% 5.6%	1	1.9% 0.0%	29 14	3/17 1/12	
09/18 New England 09/22 at Cleveland 10/02 N.Y. Jets 10/09 at Buffalo 10/16 Tampa Bay 10/23 at Miami 10/30 at Philadelphia 11/13 New Orleans	52 18 44	34 11 32	327 67 257	65.4% 61.1% 72.7%	6.3 3.7 5.8	9.6 6.1 8.0	0 1 1	0.0% 5.6% 2.3%	1 0 3	1.9% 0.0% 6.8%	29 14 30	3/17 1/12 2/11	74.8 87.0 66.2
09/18 New England 09/22 at Cleveland 10/02 N.Y. Jets 10/09 at Buffalo 10/16 Tampa Bay 10/23 at Miami 10/30 at Philadelphia 11/13 New Orleans 11/20 Cincinnati	52 18 44	34 11 32	327 67 257	65.4% 61.1% 72.7%	6.3 3.7 5.8	9.6 6.1 8.0	0 1 1	0.0% 5.6% 2.3%	1 0 3	1.9% 0.0% 6.8%	29 14 30	3/17 1/12 2/11	74.8 87.0 66.2
09/18 New England 09/22 at Cleveland 10/02 N.Y. Jets 10/09 at Buffalo 10/16 Tampa Bay 10/30 at Philadelphia 11/13 New Orleans 11/13 New Orleans 11/28 at Indianapolis	52 18 44	34 11 32	327 67 257	65.4% 61.1% 72.7%	6.3 3.7 5.8	9.6 6.1 8.0	0 1 1	0.0% 5.6% 2.3%	1 0 3	1.9% 0.0% 6.8%	29 14 30	3/17 1/12 2/11	74.8 87.0 66.2
09/18 New England 09/22 at Cleveland 10/02 N.Y. Jets 10/09 at Buffalo 10/16 Tampa Bay 10/23 at Miami 10/23 at Hilami 11/13 New Orleans 11/20 Cincinnati 11/28 at Indianapolis 12/04 at Atlanta	52 18 44	34 11 32	327 67 257	65.4% 61.1% 72.7%	6.3 3.7 5.8	9.6 6.1 8.0	0 1 1	0.0% 5.6% 2.3%	1 0 3	1.9% 0.0% 6.8%	29 14 30	3/17 1/12 2/11	74.8 87.0 66.2
99/18 New England 99/22 at Cleveland 10/02 N.Y. Jets 10/09 at Buffalo 10/16 Tampa Bay 10/23 at Miami 10/30 at Philadelphia 11/13 New Orleans 11/20 Cincinnati 11/28 at Indianapolis 12/04 at Atlanta 12/11 Baltimore	52 18 44	34 11 32	327 67 257	65.4% 61.1% 72.7%	6.3 3.7 5.8	9.6 6.1 8.0	0 1 1	0.0% 5.6% 2.3%	1 0 3	1.9% 0.0% 6.8%	29 14 30	3/17 1/12 2/11	74.8 87.0 66.2
09/18 New England 09/22 at Cleveland 10/02 N.Y. Jets 10/09 at Buffalo 10/16 Tampa Bay 10/30 at Philadelphia 11/13 New Orleans 11/28 at Indianapolis 12/04 at Atlanta 12/11 Baltimore 12/18 at Carolina	52 18 44	34 11 32	327 67 257	65.4% 61.1% 72.7%	6.3 3.7 5.8	9.6 6.1 8.0	0 1 1	0.0% 5.6% 2.3%	1 0 3	1.9% 0.0% 6.8%	29 14 30	3/17 1/12 2/11	74.8 87.0 66.2
09/18 New England 09/22 at Cleveland 10/02 N.Y. Jets 10/09 at Buffalo 10/16 Tampa Bay 10/23 at Miami 10/30 at Philadelphia 11/13 New Orleans 11/13 New Orleans 11/28 at Indianapolis 12/04 at Atlanta 12/11 Baltimore 12/18 at Carolina	52 18 44	34 11 32	327 67 257	65.4% 61.1% 72.7%	6.3 3.7 5.8	9.6 6.1 8.0	0 1 1	0.0% 5.6% 2.3%	1 0 3	1.9% 0.0% 6.8%	29 14 30	3/17 1/12 2/11	74.8 87.0 66.2
09/18 New England 09/22 at Cleveland 10/02 N.Y. Jets 10/09 at Buffalo 10/16 Tampa Bay 10/30 at Philadelphia 11/13 New Orleans 11/28 at Indianapolis 12/04 at Atlanta 12/11 Baltimore 12/18 at Carolina	52 18 44	34 11 32	327 67 257	65.4% 61.1% 72.7%	6.3 3.7 5.8	9.6 6.1 8.0	0 1 1	0.0% 5.6% 2.3%	1 0 3	1.9% 0.0% 6.8%	29 14 30	3/17 1/12 2/11	74.8 87.0 66.2
09/18 New England 09/22 at Cleveland 10/02 N.Y. Jets 10/09 at Buffalo 10/16 Tampa Bay 10/23 at Miami 10/30 at Philadelphia 11/13 New Orleans 11/720 Cincinnati 11/28 at Indianapolis 12/04 at Atlanta 12/11 Baltimore 12/18 at Carolina 12/12 Las Vegas 01/01 at Baltimore 01/08 Cleveland	52 18 44	34 11 32	327 67 257	65.4% 61.1% 72.7%	6.3 3.7 5.8	9.6 6.1 8.0	0 1 1	0.0% 5.6% 2.3%	1 0 3	1.9% 0.0% 6.8%	29 14 30	3/17 1/12 2/11	74.8 87.0 66.2
09/18 New England 09/22 at Cleveland 10/02 N.Y. Jets 10/09 at Buffalo 10/16 Tampa Bay 10/30 at Philadelphia 11/13 New Orleans 11/13 New Orleans 11/28 at Indianapolis 12/04 at Atlanta 12/11 Baltimore 12/18 at Carolina 12/24 Las Vegas 01/01 at Baltimore 01/08 Cleveland TOTALS	52 18 44 38	34 11 32 25	327 67 257 191	65.4% 61.1% 72.7% 65.8%	6.3 3.7 5.8 5.0	9.6 6.1 8.0 7.6	0 1 1 0	0.0% 5.6% 2.3% 0.0%	1 0 3 1	1.9% 0.0% 6.8% 2.6%	29 14 30 25	3/17 1/12 2/11 6/38	74.8 87.0 66.2 66.9
199718 New England	52 18 44 38	34 11 32 25	327 67 257 191	65.4% 61.1% 72.7% 65.8%	6.3 3.7 5.8 5.0	9.6 6.1 8.0 7.6	0 1 1 0	0.0% 5.5% 2.3% 0.0%	1 0 3 1	1.9% 0.0% 6.8% 2.6%	29 14 30 25	3/17 1/12 2/11 6/38	74.8 87.0 66.2 66.9
09/18 New England 09/22 at Cleveland 19/22 at Cleveland 10/02 N.Y. Jets 10/09 at Buffalo 10/16 Tampa Bay 10/23 at Miami 10/30 at Philadelphia 11/73 New Orleans 11/728 at Indianapolis 12/04 at Atlanta 12/24 Las Vegas 01/01 at Baltimore 12/18 at Carolina 12/24 Las Vegas 01/01 at Baltimore 01/08 Cleveland TOTALS PASSING: OPP. 09/911 at Cincinnati	52 18 44 38	34 11 32 25	327 67 257 191	65.4% 61.1% 72.7% 65.8%	6.3 3.7 5.8 5.0	9.6 6.1 8.0 7.6	0 1 1 0	0.0% 5.6% 2.3% 0.0%	1 0 3 1 1	1.9% 0.0% 6.8% 2.6%	29 14 30 25	3/17 1/12 2/11 6/38	74.8 87.0 66.2 66.9
199/18 New England	52 18 44 38	34 11 32 25	327 67 257 191	65.4% 61.1% 72.7% 65.8%	6.3 3.7 5.8 5.0	9.6 6.1 8.0 7.6	0 1 1 0	1.2% RUDOLPH TOWNTHELIST	1 0 3 1 1	1.9% 0.0% 6.8% 2.6%	29 14 30 25	3/17 1/12 2/11 6/38	74.8 87.0 66.2 66.9
09/18 New England 09/22 at Cleveland 10/02 N.Y. Jets 10/09 at Buffalo 10/16 Tampa Bay 10/30 at Buffalo 10/31 at Miami 10/30 at Philadelphia 11/13 New Orleans 11/20 Cincinnati 11/28 at Indianapolis 12/24 at Atlanta 12/11 Baltimore 12/12 at Carolina 12/24 Las Vegas 10/10 at Baltimore 10/108 Cleveland 10/108 Cleveland 10/108 OPP. 10/109 OPP.	52 18 44 38	34 11 32 25	327 67 257 191	65.4% 61.1% 72.7% 65.8%	6.3 3.7 5.8 5.0	9.6 6.1 8.0 7.6	2 MASON I ON INAC ON INAC ON INAC	1.2% UDOLPH D TOWNIVE LIST TIVE LIST	1 0 3 1 1	1.9% 0.0% 6.8% 2.6%	29 14 30 25	3/17 1/12 2/11 6/38	74.8 87.0 66.2 66.9
199718 New England	52 18 44 38	34 11 32 25	327 67 257 191	65.4% 61.1% 72.7% 65.8%	6.3 3.7 5.8 5.0	9.6 6.1 8.0 7.6	2 MASON I C T ON INAC	0.0% 5.5% 2.3% 0.0%	1 0 3 1 1	1.9% 0.0% 6.8% 2.6%	29 14 30 25	3/17 1/12 2/11 6/38	74.1 87.1 66.1 66.1
109/18 New England	52 18 44 38	34 11 32 25	327 67 257 191	65.4% 61.1% 72.7% 65.8%	6.3 3.7 5.8 5.0	9.6 6.1 8.0 7.6	2 MASON I CON INAC ON INAC	0.0% 5.6% 2.3% 0.0% 1.2% RUDOLPH DITIVE LIST TITVE LIST TITVE LIST TITVE LIST TITVE LIST TITVE LIST TITVE LIST	1 0 3 1 1	1.9% 0.0% 6.8% 2.6%	29 14 30 25	3/17 1/12 2/11 6/38	74.8 87.0 66.2 66.9
09/18 New England	52 18 44 38	34 11 32 25	327 67 257 191	65.4% 61.1% 72.7% 65.8%	6.3 3.7 5.8 5.0	9.6 6.1 8.0 7.6	2 MASON I ON INAC	0.0% 5.6% 2.3% 0.0% 1.2% INVELIST	1 0 3 1 1	1.9% 0.0% 6.8% 2.6%	29 14 30 25	3/17 1/12 2/11 6/38	74.8 87.0 66.2 66.9
199718 New England	52 18 44 38	34 11 32 25	327 67 257 191	65.4% 61.1% 72.7% 65.8%	6.3 3.7 5.8 5.0	9.6 6.1 8.0 7.6	2 MASON I CON INAC ON INAC	0.0% 5.6% 2.3% 0.0% 1.2% INVELIST	1 0 3 1 1	1.9% 0.0% 6.8% 2.6%	29 14 30 25	3/17 1/12 2/11 6/38	74.1 87.1 66.1 66.1
199/18 New England	52 18 44 38	34 11 32 25	327 67 257 191	65.4% 61.1% 72.7% 65.8%	6.3 3.7 5.8 5.0	9.6 6.1 8.0 7.6	2 MASON I ON INAC	0.0% 5.6% 2.3% 0.0% 1.2% INVELIST	1 0 3 1 1	1.9% 0.0% 6.8% 2.6%	29 14 30 25	3/17 1/12 2/11 6/38	74.1 87.1 66.1 66.1
09/18 New England 09/22 at Cleveland 10/02 N.Y. Jets 10/02 N.Y. Jets 10/03 at Buffalo 10/16 Tampa Bay 10/16 Tampa Bay 10/23 at Miami 10/30 at Philadelphia 11/13 New Orleans 11/28 at Indianapolis 11/28 at Indianapolis 11/20 Enicinnati 11/20 Enicinnati 11/20 Enicinnati 11/21 at Carolina 12/11 Baltimore 12/11 Baltimore 12/12 Las Vegas 10/10 at Baltimore 10/10 at Baltimore	52 18 44 38	34 11 32 25	327 67 257 191	65.4% 61.1% 72.7% 65.8%	6.3 3.7 5.8 5.0	9.6 6.1 8.0 7.6	2 MASON I ON INAC	0.0% 5.6% 2.3% 0.0% 1.2% INVELIST	1 0 3 1 1	1.9% 0.0% 6.8% 2.6%	29 14 30 25	3/17 1/12 2/11 6/38	74.8 87.0 66.2 66.9
199718 New England	52 18 44 38	34 11 32 25	327 67 257 191	65.4% 61.1% 72.7% 65.8%	6.3 3.7 5.8 5.0	9.6 6.1 8.0 7.6	2 MASON I ON INAC	0.0% 5.6% 2.3% 0.0% 1.2% INVELIST	1 0 3 1 1	1.9% 0.0% 6.8% 2.6%	29 14 30 25	3/17 1/12 2/11 6/38	74.1 87.1 66.1 66.1
199718 New England	52 18 44 38	34 11 32 25	327 67 257 191	65.4% 61.1% 72.7% 65.8%	6.3 3.7 5.8 5.0	9.6 6.1 8.0 7.6	2 MASON I ON INAC	0.0% 5.6% 2.3% 0.0% 1.2% INVELIST	1 0 3 1 1	1.9% 0.0% 6.8% 2.6%	29 14 30 25	3/17 1/12 2/11 6/38	74.1 87.1 66.1 66.1
199/18 New England	52 18 44 38	34 11 32 25	327 67 257 191	65.4% 61.1% 72.7% 65.8%	6.3 3.7 5.8 5.0	9.6 6.1 8.0 7.6	2 MASON I ON INAC	0.0% 5.6% 2.3% 0.0% 1.2% INVELIST	1 0 3 1 1	1.9% 0.0% 6.8% 2.6%	29 14 30 25	3/17 1/12 2/11 6/38	74.1 87.1 66.1 66.1
09/18 New England 09/22 at Cleveland 10/02 N.Y. Jets 10/09 at Buffalo 10/16 Tampa Bay 10/17 Alman Bay 10/18 at Miami 10/30 at Philadelphia 11/13 New Orleans 11/18 at Indianapolis 12/04 at Atlanta 12/18 at Carolina 12/18 at Carolina 12/18 at Carolina 12/18 at Carolina 12/19 Baltimore 01/08 Cleveland 10/10 at Baltimore 10/10 at Cincinnati 10/10 at Philadelphia 11/13 New Orleans 11/13 New Orleans 11/18 at Indianapolis 11/20 cincinnati 11/20 at Indianapolis 11/20 at Atlanta 12/11 Baltimore 12/11 Baltimore 12/11 Baltimore	52 18 44 38	34 11 32 25	327 67 257 191	65.4% 61.1% 72.7% 65.8%	6.3 3.7 5.8 5.0	9.6 6.1 8.0 7.6	2 MASON I ON INAC	0.0% 5.6% 2.3% 0.0% 1.2% INVELIST	1 0 3 1 1	1.9% 0.0% 6.8% 2.6%	29 14 30 25	3/17 1/12 2/11 6/38	74.1 87.1 66.1 66.1
199/18 New England	52 18 44 38	34 11 32 25	327 67 257 191	65.4% 61.1% 72.7% 65.8%	6.3 3.7 5.8 5.0	9.6 6.1 8.0 7.6	2 MASON I ON INAC	0.0% 5.6% 2.3% 0.0% 1.2% INVELIST	1 0 3 1 1	1.9% 0.0% 6.8% 2.6%	29 14 30 25	3/17 1/12 2/11 6/38	74.8 87.0 66.2 66.9

PASSING:	MITCH TRUBISKY												
DATE OPP.	ATT	CMP	YDS	CMP%	Y/A	Y/C	TD	TD%	INT	INT%	LG	SK/YD	RATE
09/11 at Cincinnati	38	21	194	55.3%	5.1	9.2	1	2.6%	0	0.0%	32	1/2	78.2
09/18 New England	33	21	168	63.6%	5.1	8.0	1	3.0%	1	3.0%	23	3/16	73.8
09/22 at Cleveland	32	20	207	62.5%	6.5	10.4	0	0.0%	0	0.0%	36	1/3	81.1
10/02 N.Y. Jets	13	7	84	53.8%	6.5	12.0	0	0.0%	1	7.7%	26	3/26	41.8
10/09 at Buffalo		DID NOT PLAY (NON-INJURY)											
10/16 Tampa Bay	12	9	144	75.0%	12.0	16.0	1	8.3%	0	0.0%	45	1/6	142.4
10/23 at Miami						DID NOT	PLAY (NOI	V-INJURY)					
10/30 at Philadelphia	DID NOT PLAY (NON-INJURY)												
11/13 New Orleans													
11/20 Cincinnati													
11/28 at Indianapolis													
12/04 at Atlanta													
12/11 Baltimore													
12/18 at Carolina													
12/24 Las Vegas													
01/01 at Baltimore													
01/08 Cleveland													
TOTALS	128	78	797	60.9%	6.2	10.2	3	2.3%	2	1.6%	45	9/53	80.1

			2022 I	REGULA	R SEASO	N INDIVI	DUAL GA	ME-BY-0	SAME S	TATS					
RUSHING:		MA	RCUS AL	<u>LEN</u>			CHAS	SE CLAY	200L			NA.	JEE HAR	RIS	
DATE OPP.	NO.	YDS	AVG	LG	TD	NO.	YDS	AVG	LG	TD	NO.	YDS	AVG	LG	TD
09/11 at Cincinnati	0	0	0.0	-	0	6	36	6.0	15	0	10	23	2.3	11	0
09/18 New England	0	0	0.0	-	0	0	0	0.0	-	0	15	49	3.3	8	0
09/22 at Cleveland	0	0	0.0		0	1	11	11.0	11	0	15	56	3.7	10	1
10/02 N.Y. Jets	0	0	0.0	-	0	0	0	0.0		0	18	74	4.1	16	0
10/09 at Buffalo	0	0	0.0		0	0	0	0.0		0	11	20	1.8	6	0
10/16 Tampa Bay	0	0	0.0	-	0	1	8	8.0	8	0	14	42	3.0	14	0
10/23 at Miami	0	0	0.0	-	0	0	0	0.0		0	17	65	3.8	16	0
10/30 at Philadelphia	1	4	4.0	4	0	0	0	0.0		0	8	32	4.0	18	0
11/13 New Orleans															
11/20 Cincinnati															
11/28 at Indianapolis															
12/04 at Atlanta															
12/11 Baltimore															
12/18 at Carolina															
12/24 Las Vegas															
01/01 at Baltimore															
01/08 Cleveland															
TOTALS	1	4	4.0	4	0	8	55	6.9	15	0	108	361	3.3	18	1

RUSHING:		DION.	TAE JOHI	NSON			GUNN	ER OLSZ	<u>EWSKI</u>			GEO!	RGE PICK	<u>ENS</u>	
DATE OPP.	NO.	YDS	AVG	LG	TD	NO.	YDS	AVG	LG	TD	NO.	YDS	AVG	LG	TD
09/11 at Cincinnati	0	0	0.0	-	0	0	0	0.0		0	0	0	0.0	-	0
09/18 New England	0	0	0.0	-	0	1	18	18.0	18	0	0	0	0.0		0
09/22 at Cleveland	0	0	0.0		0	0	0	0.0		0	0	0	0.0		0
10/02 N.Y. Jets	2	11	5.5	8	0	1	0	0.0	-	0	0	0	0.0		0
10/09 at Buffalo	0	0	0.0		0		ON I	NACTIVE	LIST		0	0	0.0		0
10/16 Tampa Bay	2	8	4.0	5	0	0	0	0.0		0	1	1	1.0	1	0
10/23 at Miami	1	3	3.0	3	0	0	0	0.0	-	0	0	0	0.0		0
10/30 at Philadelphia	0	0	0.0		0	0	0	0.0		0	0	0	0.0		0
11/13 New Orleans															
11/20 Cincinnati															
11/28 at Indianapolis															
12/04 at Atlanta															
12/11 Baltimore															
12/18 at Carolina															
12/24 Las Vegas															
01/01 at Baltimore															
01/08 Cleveland															
TOTALS	5	22	4.4	8	0	2	18	9.0	18	0	1	1	1.0	1	0

RUSHING:		KE	NNY PICK	ETT			<u>\$1</u>	EVEN SI	MS			MITO	H TRUB	<u>ISKY</u>	
DATE OPP.	NO.	YDS	AVG	LG	TD	NO.	YDS	AVG	LG	TD	NO.	YDS	AVG	LG	TD
09/11 at Cincinnati		DID NOT	PLAY (NOI	V-INJURY)	1		ON	INACTIVE	LIST		3	9	3.0	6	0
09/18 New England			PLAY (NOI				ON	INACTIVE	LIST		1	7	7.0	7	0
09/22 at Cleveland		DID NOT	PLAY (NOI	V-INJURY))			INACTIVE			2	7	3.5	6	1
10/02 N.Y. Jets	6	15	2.5	7	2		ON	INACTIVE	LIST		1	1	1.0	1	0
10/09 at Buffalo	1	10	10.0	10	0	0	0	0.0	-	0		DID NOT I	PLAY (NON	I-INJURY)	
10/16 Tampa Bay	2	16	8.0	10	0	1	-5	-5.0	-5	0	6	5	0.8	9	0
10/23 at Miami	3	20	6.7	16	0		ON	INACTIVE	LIST			DID NOT I			
10/30 at Philadelphia	7	37	5.3	11	0	2	21	10.5	11	0		DID NOT I	PLAY (NON	I-INJURY)	
11/13 New Orleans															
11/20 Cincinnati															
11/28 at Indianapolis															
12/04 at Atlanta															
12/11 Baltimore															
12/18 at Carolina															
12/24 Las Vegas															
01/01 at Baltimore															
01/08 Cleveland															
TOTALS	19	98	5.2	16	2	3	16	5.3	11	0	13	29	2.2	9	1

RUSHING:			143	LEN WAR	DEN				EDEK WAT	-	
DATE	OPP.	NO.	YDS	AVG	<u>KEN</u> LG	TD	NO.	YDS U	EREK WAT AVG	LG	TD
09/11	at Cincinnati	3	7	2.3	3	0	0	0	0.0		0
09/18	New England	4	15	3.8	6	0	1	2	2.0	2	0
09/22	at Cleveland	4	30	7.5	10	0	0	0	0.0		0
10/02	N.Y. Jets	3	18	6.0	14	0	0	0	0.0		0
10/09	at Buffalo	5	24	4.8	12	0	0	0	0.0		0
10/16	Tampa Bay	2	2	1.0	1	0	0	0	0.0		0
10/23	at Miami	2	7	3.5	4	0	0	0	0.0		0
10/30	at Philadelphia	6	50	8.3	19	0	0	0	0.0		0
11/13	New Orleans										
11/20	Cincinnati										
11/28	at Indianapolis										
12/04	at Atlanta										
12/11	Baltimore										
12/18	at Carolina										
12/24	Las Vegas										
01/01	at Baltimore										
01/08	Cleveland										
TOTALS		29	153	5.3	19	0	1	2	2.0	2	0

			2022 I	REGULA	R SEASO	N INDIVI	DUAL GA	ME-BY-0	SAME ST	TATS					
RECEIVING:		MI	LES BOY	KIN			CHA	SE CLAY	POOL			PAT	FREIERM	UTH	
DATE OPP.	NO.	YDS	AVG	LG	TD	NO.	YDS	AVG	LG	TD	NO.	YDS	AVG	LG	TD
09/11 at Cincinnati	0	0	0.0		0	4	18	4.5	6	0	5	75	15.0	31	0
09/18 New England	0	0	0.0		0	4	26	6.5	11	0	4	22	5.5	8t	1
09/22 at Cleveland	0	0	0.0		0	3	35	11.7	20	0	2	41	20.5	26	0
10/02 N.Y. Jets	0	0	0.0		0	0	0	0.0		0	7	85	12.1	24	0
10/09 at Buffalo	1	11	11.0	11	0	5	50	10.0	20	0	2	12	6.0	8	0
10/16 Tampa Bay	0	0	0.0		0	7	96	13.7	26	1		ON	NACTIVE I	LIST	
10/23 at Miami	0	0	0.0		0	5	41	8.2	12	0	8	75	9.4	21	0
10/30 at Philadelphia	0	0	0.0		0	4	45	11.3	25	0	4	57	14.3	21	0
11/13 New Orleans															
11/20 Cincinnati															
11/28 at Indianapolis															
12/04 at Atlanta															
12/11 Baltimore															
12/18 at Carolina															
12/24 Las Vegas															
01/01 at Baltimore															
01/08 Cleveland															
TOTALS	1	11	11.0	11	0	32	311	9.7	26	1	32	367	11.5	31	1

DECEM	NO:		7.	OU OFNE	'DV				IEE IIAB	DIO			00111	IOD LIEW	WARR	
RECEIVI				CH GENT					<u>JEE HAR</u>					IOR HEYN		
	OPP.	NO.	YDS	AVG	LG	TD	NO.	YDS	AVG	LG	TD	NO.	YDS	AVG	LG	TD
09/11 a	at Cincinnati	2	40	20.0	32	0	2	3	1.5	2	1	0	0	0.0		0
09/18 I	New England	0	0	0.0		0	5	40	8.0	14	0	0	0	0.0		0
09/22	at Cleveland	0	0	0.0		0	3	5	1.7	9	0	0	0	0.0		0
10/02 I	N.Y. Jets	1	2	2.0	2	0	0	0	0.0		0	0	0	0.0		0
10/09 8	at Buffalo	5	43	8.6	11	0	3	16	5.3	9	0	2	12	6.0	7	0
10/16	Tampa Bay	1	4	4.0	4	0	2	7	3.5	6t	1	2	49	24.5	45	0
10/23	at Miami	2	0	0.0	4	0	3	15	5.0	12	0	1	6	6.0	6	0
10/30	at Philadelphia	1	3	3.0	3	0	6	26	4.3	9	0	0	0	0.0		0
11/13	New Orleans															
11/20	Cincinnati															
11/28	at Indianapolis															
12/04	at Atlanta															
12/11	Baltimore															
12/18	at Carolina															
12/24 I	Las Vegas															
01/01 a	at Baltimore															
01/08	Cleveland															
TOTALS	3	12	92	7.7	32	0	24	112	4.7	14	2	5	67	13.4	45	0

RECEIVING:		DION.	TAE JOH	NSON			GEO	RGE PICK	ENS			ST	EVEN SI	MS	
DATE OPP.	NO.	YDS	AVG	LG	TD	NO.	YDS	AVG	LG	TD	NO.	YDS	AVG	LG	TD
09/11 at Cincinnati	7	55	7.9	25	0	1	3	3.0	3	0		ON I	NACTIVE	LIST	
09/18 New England	6	57	9.5	17	0	1	23	23.0	23	0		ON I	NACTIVE	LIST	
09/22 at Cleveland	8	84	10.5	16	0	3	39	13.0	36	0			INACTIVE		
10/02 N.Y. Jets	2	11	5.5	6	0	6	102	17.0	27	0		ON I	NACTIVE	LIST	
10/09 at Buffalo	5	60	12.0	23	0	6	83	13.8	29	0	0	0	0.0		0
10/16 Tampa Bay	5	28	5.6	9	0	3	27	9.0	14	0	0	0	0.0		0
10/23 at Miami	5	42	8.4	14	0	6	61	10.2	30	1		ON I	NACTIVE	LIST	
10/30 at Philadelphia	5	35	7.0	14	0	0	0	0.0	-	0	2	-1	-0.5	2	0
11/13 New Orleans															
11/20 Cincinnati															
11/28 at Indianapolis															
12/04 at Atlanta															
12/11 Baltimore															
12/18 at Carolina															
12/24 Las Vegas															
01/01 at Baltimore															
01/08 Cleveland															
TOTALS	43	372	8.7	25	0	26	338	13.0	36	1	2	-1	-0.5	2	0

DEOGNAN								_		_	
RECEIVIN				<u>'LEN WAR</u>					EREK WAT		
DATE	OPP.	NO.	YDS	AVG	LG	TD	NO.	YDS	AVG	LG	TD
09/11	at Cincinnati	0	0	0.0		0	0	0	0.0		0
09/18	New England	1	0	0.0	-	0	0	0	0.0		0
09/22	at Cleveland	1	3	3.0	3	0	0	0	0.0		0
10/02	N.Y. Jets	1	4	4.0	4	0	0	0	0.0		0
10/09	at Buffalo	4	39	9.8	13	0	1	1	1.0	1	0
10/16	Tampa Bay	0	0	0.0	-	0	0	0	0.0		0
10/23	at Miami	2	17	8.5	10	0	0	0	0.0		0
10/30	at Philadelphia	3	25	8.3	15	0	2	6	3.0	5	1
11/13	New Orleans										
11/20	Cincinnati										
11/28	at Indianapolis										
12/04	at Atlanta										
12/11	Baltimore										
12/18	at Carolina										
12/24	Las Vegas										
01/01	at Baltimore										
01/08	Cleveland										
TOTALS		12	88	7.3	15	0	3	7	2.3	5	1

						202	2 REG	BUL	AR S	SEA	102	I IN	DIV	IDU	AL I	DEFE	ENSI	VE G	AME	-BY	-GA	ME	ST	ATS												
							ADA										TYS														IDER:					
DATE OPP.			TK	TFL	TFLY			INT	FR	FF	PR	PD	S	A	TK	TFL	TFLY				FR	FF			S	A	TK	TFL	TFLY	SK	SKY	INT	FR	FF	PR	PD
09/11 at Cincinnati	1	0	1	0	0	0.0	0.0	0	0	0	0	0	0	1	1	0	0	0.0	0.0	0	0	0	0	0												
09/18 New England	0	1	1	0	0	0.0	0.0	0	0	0	0	0	0	2	2	0	0	0.0	0.0	0	0	0	1	0							E SQL					
09/22 at Cleveland	0	0	0	0	0	0.0	0.0	0	0	0	0	1	3	0	3	0	0	0.0	0.0	0	0	0	0	0					PRA	CTIC	E SQL	IAD				
10/02 N.Y. Jets	2	0	2	0	0	0.0	0.0	0	0	0	0	0	0	0	0	0	0	0.0	0.0	0	0	0	0	0					PRA	CTIC	E SQL	IAD				
10/09 at Buffalo	0	0	0	0	0	0.0	0.0	0	0	0	0	0	0	0	0	0	0	0.0	0.0	0	0	0	0	0	0	0	0	0	0	0.0	0.0	0	0	0	0	0
10/16 Tampa Bay	0	1	1	0	0	0.0	0.0	0	0	0	0	0	1	0	1	0	0	0.0	0.0	0	0	0	0	0	0	0	0	0	0	0.0	0.0	0	0	0	0	0
10/23 at Miami	1	1	2	0	0	0.0	0.0	0	0	0	0	0	0	1	1	0	0	0.0	0.0	0	0	0	0	0	1	0	1	1	1	0.0	0.0	0	0	0	0	0
10/30 at Philadelphia	0	0	0	0	0	0.0	0.0	0	0	0	0	0	0	0	0	0	0	0.0	0.0	0	0	0	0	0	0	0	0	0	0	0.0	0.0	0	0	0	0	0
11/13 New Orleans																																				\neg
11/20 Cincinnati																																				
11/28 at Indianapolis																																				
12/04 at Atlanta																																				
12/11 Baltimore																																				
12/18 at Carolina																																				
12/24 Las Vegas																																				
01/01 at Baltimore																																				\neg
01/08 Cleveland																																				П
TOTALS	4	3	7	0	0	0.0	0.0	0	0	0	0	1	4	4	8	0	0	0.0	0.0	0	0	0	1	0	1	0	1	1	1	0.0	0.0	0	0	0	0	0

					DE	VIN	BUSI	Н								I	ERRI	LLI	EDM	UND	S							MI	NKA	HE	TZP	ATR	ICK			
DATE OPP.	S	Α	TK	TFL	TFLY	SK:	SKY	INT	FR	FF	PR	PD	S	A	TK	TFL	TFLY	SK	SKY	INT	FR	FF	PR	PD	S	Α	TK	TFL	TFL	/ SI	K SK	/ IN	r fr	FF	PR	PD
09/11 at Cincinnati	2	3	5	0	0	0.0	0.0	0	0	0	0	0	5	1	6	0	0	0.0	0.0	0	0	0	0	0	10	4	14	0	0	0.	0.0	1	0	0	0	1
09/18 New England	2	2	4	0	0	0.0	0.0	0	0	0	0	0	3	1	4	0	0	0.0	0.0	0	0	0	0	1	2	4	6	0	0	0.	0.0	1	0	0	0	1
09/22 at Cleveland	6	5	11	0	0	0.0	0.0	0	0	0	0	0	1	1	2	0	0	0.0	0.0	0	0	0	0	0	2	2	4	0	0	0.	0.0	0	0	0	0	0
10/02 N.Y. Jets	5	1	6	0	0	0.0	0.0	0	0	0	1	0	0	1	1	0	0	0.0	0.0	0	0	0	0	0	5	3	8	0	0	0.	0.0	1	0	0	0	2
10/09 at Buffalo	3	1	4	0	0	0.0	0.0	0	0	0	0	0					ON I	VAC	TIVE	LIST					0	1	1	0	0	0.	0.0	0	0	0	1	0
10/16 Tampa Bay	4	2	6	0	0	0.0	0.0	0	0	0	0	0	6	4	10	1	2	0.0	0.0	0	0	0	0	0					ON I	NAC	TIVE	LIST				П
10/23 at Miami	5	1	6	1	0	0.0	0.0	0	0	0	0	1	2	3	5	0	0	0.0	0.0	0	0	0	0	2	4	2	6	0	0	0.	0.0	0	0	0	0	1
10/30 at Philadelphia	0	2	2	0	0	0.0	0.0	0	0	0	0	0	2	2	4	0	0	0.0	0.0	0	0	0	0	0	5	1	6	0	0	0.	0.0	0	0	0	0	1
11/13 New Orleans																																				
11/20 Cincinnati																																				П
11/28 at Indianapolis																																				П
12/04 at Atlanta																																				
12/11 Baltimore																																				
12/18 at Carolina																																				П
12/24 Las Vegas																																				\neg
01/01 at Baltimore																																				
01/08 Cleveland																																				
TOTALS	27	17	44	1	0	0.0	0.0	0	0	0	1	1	19	13	32	1	2	0.0	0.0	0	0	0	0	3	28	17	45	0	0	0.	0.0	3	0	0	1	6

				C	AME	RON	I HE	WA	RD								ALE)	(HI	GHSI	HTIN	1								M'	YLE:	S JA	CK				
DATE OPP.	S	Α	TK	TFL	TFL'	/ SI	K SKI	' IN	T FI	₹ FF	PR	PD	S	Α	TK	TFL	. TFLY	SK	SK	IN'	T FR	FF	PR	PD	S	Α	TK	TFL	TFL	/ Si	SKY	IN1	r FR	FF	PR	PD
09/11 at Cincinnati	2	0	2	1	5	1.	0 5.0	0	1	0	3	0	6	3	9	2	14	3.0	23.0	0 (0	1	4	0	6	4	10	1	3	0.0	0.0	0	0	0	0	1
09/18 New England	3	2	5	0	0	0.	0.0	0	0	0	0	1	2	1	3	0	0	0.0	0.0	0	0	0	1	0	6	7	13	1	0	0.1	0.0	0	0	0	0	0
09/22 at Cleveland	4	3	7	1	2	0.	0.0	0	0	0	0	0	6	2	8	2	12	1.5	5 11.0	0 (0	0	2	0	7	5	12	0	0	0.1	0.0	0	0	0	0	0
10/02 N.Y. Jets	0	2	2	0	0	0.	0.0	0	0	0	0	0	1	3	4	1	4	1.0	4.0	0	0	0	1	0	5	4	9	0	0	0.1	0.0	0	0	0	1	0
10/09 at Buffalo	1	4	5	0	0	0.	0.0	0	0	1	0	1	1	0	1	1	4	0.0	0.0	0	0	0	0	0	4	2	6	0	0	0.0	0.0	0	0	0	0	0
10/16 Tampa Bay	2	1	3	1	5	1.	0 5.0	0	0	0	2	0	1	0	1	0	0	1.0	9.0	0	0	1	1	1	6	2	8	0	0	0.0	0.0	0	0	0	0	1
10/23 at Miami	4	1	5	1	1	0.	0.0	0	0	0	0	0	0	1	1	0	0	0.0	0.0	0	0	0	0	0	7	3	10	0	0	0.0	0.0	0	0	0	0	0
10/30 at Philadelphia	2	0	2	1	5	1.	0 5.0	0	0	0	2	0	2	2	4	1	10	0.0	0.0	0	0	0	0	0	2	2	4	0	0	0.0	0.0	0	0	0	0	0
11/13 New Orleans																																				
11/20 Cincinnati																																				
11/28 at Indianapolis																																				
12/04 at Atlanta																																				
12/11 Baltimore																																				
12/18 at Carolina	П																																			
12/24 Las Vegas																																				
01/01 at Baltimore																																				
01/08 Cleveland																																				
TOTALS	18	13	31	5	18	3.	0 15.0	0 0	1	1	7	2	19	12	31	7	44	6.5	47.0	0 0	0	2	9	1	43	29	72	2	3	0.0	0.0	0	0	0	1	2

					JOS	ΗJ	ACKS	ON									DEM	ARV	IN LE	AL								ISA	HAI	HLC	DUDE	RMI	LK			
DATE OPP.	S	Α	ΤK	TFL	TFLY	r SI	(SKY	INT	FR	FF	PR	PD	S	Α	TK	TFI	TFLY	SK	SKY	INT	FR	FF	PR	PD	S	Α	ΤK	TFL	TFLY	SK	SKY	INT	FR	FF	PR I	PD
09/11 at Cincinnati	П				PRA	CTIO	CE SQL	JAD					0	1	1	0	0	0.0	0.0	0	0	0	0	0	П				ON I	VACT	TIVE L	IST				٦
09/18 New England					PRA	CTIO	CE SQL	JAD					1	1	2	0	0	0.0	0.0	0	0	0	0	1					ON I	VACT	TIVE L	IST				П
09/22 at Cleveland					PRA	CTIO	CE SQL	JAD					1	0	1	0	0	0.0	0.0	0	0	0	0	0						NAC	TIVE					٦
10/02 N.Y. Jets	0	0	0	0	0	0.	0.0	0	0	0	0	0	2	2	4	1	0	0.0	0.0	0	0	0	0	0					ON I	VACT	TIVE L	IST				\neg
10/09 at Buffalo	1	1	2	0	0	0.	0.0	0	1	0	0	0	1	0	1	0	0	0.0	0.0	0	0	0	0	2					ON I	VACT	TIVE L	IST				П
10/16 Tampa Bay	4	0	4	0	0	0.	0.0	0	0	0	0	0					INJU	RED F	RESE	RVE					1	1	2	0	0	0.0	0.0	0	0	0	0	0
10/23 at Miami	0	0	0	0	0	0.	0.0	0	0	0	0	0					INJU	RED F	RESE	RVE					0	0	0	0	0	0.0	0.0	0	0	0	0	0
10/30 at Philadelphia					ON II	NAC	TIVE	IST									INJU	RED F	RESE	RVE					1	2	3	0	0	0.0	0.0	0	0	0	0	0
11/13 New Orleans																														_		_				П
11/20 Cincinnati																																				П
11/28 at Indianapolis																																				П
12/04 at Atlanta																																				٦
12/11 Baltimore																																				٦
12/18 at Carolina																																				П
12/24 Las Vegas																																				П
01/01 at Baltimore																																				٦
01/08 Cleveland																																				
TOTALS	5	1	6	0	0	0.	0.0	0	1	0	0	0	5	4	9	1	0	0.0	0.0	0	0	0	0	3	2	3	5	0	0	0.0	0.0	0	0	0	0	0

					-	ARTI	IUR	MAU	LET									TRE	NO	RWO	OD									ARE	RY O	GUN.	JOB				
DATE OPP.		S	Α	TK	TFL	TFLY	SK	SKY	INT	FR	FF	PR	PD	S	A	TK	TFL	TFLY	SK	SKY	INT	FR	FF	PR	PD	S	Α	ΤK	TFL	TFLY	SK	SKY	INT	FR	FF	PR P	D
09/11 at Cincinn	nati	3	0	3	0	0	1.0	7.0	0	0	1	1	0	0	1	1	0	0	0.0	0.0	0	0	0	0	0	3	1	4	1	0	0.0	0.0	0	0	0	1 ()
09/18 New Engl	and	1	1	2	0	0	0.0	0.0	0	0	0	0	0	1	0	1	0	0	0.0	0.0	0	0	0	0	0	0	3	3	0	0	0.0	0.0	0	0	0	0 0	נ
09/22 at Clevela	and	0	1	1	0	0	0.0	0.0	0	0	0	0	0	0	0	0	0	0	0.0	0.0	0	0	0	0	0	0	2	2	0	0	0.5	4.0	0	0	0	2 (ົ່
10/02 N.Y. Jets		5	2	7	0	0	0.0	0.0	0	0	0	0	1	5	2	7	2	3	0.0	0.0	0	0	0	0	0	1	2	3	0	0	0.0	0.0	0	0	0	2 (ົ່
10/09 at Buffalo)	3	1	4	0	0	0.0	0.0	0	0	0	0	0	2	0	2	0	0	0.0	0.0	0	0	0	0	0	0	0	0	0	0	0.0	0.0	0	0	0	0 0	ົ່
10/16 Tampa Ba	ay	2	1	3	0	0	0.0	0.0	0	0	0	0	0	5	0	5	0	0	0.0	0.0	0	0	0	0	0	3	1	4	1	0	0.0	0.0	0	0	0	2 (ົ່
10/23 at Miami		2	2	4	1	4	0.0	0.0	0	0	0	0	0	2	0	2	0	0	0.0	0.0	0	0	0	0	0	2	1	3	0	0	0.0	0.0	0	0	0	0 0	ົ້
10/30 at Philade	elphia	1	1	2	0	0	0.0	0.0	0	0	0	0	0	0	0	0	0	0	0.0	0.0	0	0	0	0	0					ON I	NAC	IVE L	IST				٦
11/13 New Orlea	ans																																				П
11/20 Cincinnat	i																																				П
11/28 at Indiana	apolis																																				٦
12/04 at Atlanta	1																																				٦
12/11 Baltimore	2																																				
12/18 at Carolin	ıa																																				
12/24 Las Vega:	s																																				٦
01/01 at Baltimo	ore																																				٦
01/08 Cleveland	i																																				П
TOTALS		17	9	26	1	4	1.0	7.0	0	0	1	1	1	15	3	18	2	3	0.0	0.0	0	0	0	0	0	9	10	19	2	0	0.5	4.0	0	0	0	7 (5

					JAN	IES PIEF	RE									M.	ALIK	REE	D								Į.	OBE	RT	SPIL	LAN	IE .			
DATE OPP.	S	Α	TK	TFL	TFLY	SK SKY	INT	FR	FF	PR	PD	S	A	TK	TFL	TFLY	SK	SKY	INT	FR	FF	PR	PD	S	Α	TK	TFL	TFL	S	CSKY	IN	T FR	FF	PR	PD
09/11 at Cincinnati	0	0	0	0	0	0.0 0.0	0	0	0	0	0						Bron	cos						3	2	5	0	0	1.	0.0	0	0	0	1	0
09/18 New England	0	0	0	0	0	0.0 0.0	0	0	0	0	0	2	2	4	0	0	0.0	0.0	0	0	0	1	0	3	3	6	0	0	0.	0.0	0	0	0	0	0
09/22 at Cleveland	0	0	0	0	0	0.0 0.0	0	0	0	0	0	1	1	2	0	0	0.0	0.0	0	0	0	0	0	2	0	2	0	0	0.	0.0	0	0	0	0	0
10/02 N.Y. Jets	0	0	0	0	0	0.0 0.0	0	0	0	0	0	0	1	1	0	0	0.0	0.0	0	0	0	1	0	0	1	1	0	0	0.	0.0	0	0	0	0	0
10/09 at Buffalo	5	0	5	0	0	0.0 0.0	0	0	0	0	1	0	1	1	0	0	0.0	0.0	0	0	0	0	0	0	0	0	0	0	0.	0.0	0	0	0	0	2
10/16 Tampa Bay	2	1	3	0	0	0.0 0.0	0	0	0	0	0	2	3	5	0	0	0.0	0.0	0	0	0	0	1	3	2	5	0	0	0.	0.0	0	0	0	0	1
10/23 at Miami	3	0	3	0	0	0.0 0.0	0	0	0	0	0	0	0	0	0	0	0.0	0.0	0	0	0	1	0	0	3	3	0	0	0.	0.0	0	0	0	0	0
10/30 at Philadelphia	2	0	2	0	0	0.0 0.0	0	0	0	0	1	2	2	4	1	5	1.0	5.0	0	0	0	1	1	3	1	4	0	0	0.	0.0	0	0	0	0	0
11/13 New Orleans																																			П
11/20 Cincinnati																																			
11/28 at Indianapolis																																			П
12/04 at Atlanta																																			
12/11 Baltimore																																			
12/18 at Carolina																																			
12/24 Las Vegas																																			П
01/01 at Baltimore																																			
01/08 Cleveland																																			
TOTALS	12	1	13	0	0	0.0 0.0	0	0	0	0	2	7	10	17	1	5	1.0	5.0	0	0	0	4	2	14	12	26	0	0	1.	0.0	0	0	0	1	3

				C	AME	RON SU	ГТО	N								LEV	I WAI	LLA	CE									1	۲.J. ۱	NATI				
DATE OPP.	S	A	TK	TFL	TFLY	SK SKY	IN	FR.	FF	PR	PD	S	Α	TK	TFL	TFLY	SK	SKY	INT	FR		PR	PD	S	Α	TK	TFL	TFL	Y SK	SKY	INT	FR F	F PI	R PD
09/11 at Cincinnati	2	1	3	0	0	0.0 0.0	1	0	0	0	2	2	1	3	0	0	0.0	0.0	0	0	0	0	1	6	0	6	3	8		4.0		0 (0 1	2
09/18 New England	3	0	3	0	0	0.0 0.0	0	0	0	0	1	1	0	1	0	0	0.0	0.0	0	0	0	0	0					INJ	URED	RESE	RVE			
09/22 at Cleveland	5	0	5	0	0	0.0 0.0	0	0	0	0	1	2	1	3	0	0	0.0	0.0	0	0	0	0	1					INJ	URED	RESE	RVE			
10/02 N.Y. Jets	1	0	1	0	0	0.0 0.0	1	0	0	0	1	1	2	3	0	0	0.0	0.0	0	0	0	0	0					INJ	JRED	RESE	RVE			
10/09 at Buffalo	4	0	4	1	1	0.0 0.0	0	0	0	0	0	2	1	3	0	0	0.0	0.0	1	0	0	0	2					INJ	JRED	RESE	RVE			
10/16 Tampa Bay					ON IN	ACTIVE I	IST									ON II	VACTI	VE L	IST									INJ	JRED	RESE	RVE			
10/23 at Miami	1	0	1	0	0	0.0 0.0	0	0	0	0	1	2	1	3	0	0	0.0	0.0	0	0	0	0	0					INJ	URED	RESE	RVE			
10/30 at Philadelphia	4	0	4	0	0	0.0 0.0	0	0	0	0	2					ON II	VACTI	VE L	IST									INJ	JRED	RESE	RVE			
11/13 New Orleans										_																								
11/20 Cincinnati																																		
11/28 at Indianapolis																																		
12/04 at Atlanta																																		
12/11 Baltimore																																		
12/18 at Carolina																																		
12/24 Las Vegas																																		
01/01 at Baltimore																																		
01/08 Cleveland																																	_	
TOTALS	20	1	21	1	1	0.0 0.0	2	0	0	0	8	10	6	16	0	0	0.0	0.0	1	0	0	0	4	6	0	6	3	8	1.0	4.0	1	0 (0 1	1 2

					ATIL	TILO	WIT	HED	ene	ON								CLIDI	c w	ODM	LEV				
DATE	ODD	S	÷			ELLO TFLY						nn.	DD.	S	A	TV		CHRI TFLY				-n	-	DD.	DD
DATE		_							INI				עץ	•			IFL	IFLT							
09/11	at Cincinnati	6	2	8	0	0	0.0		1	0	0	0	1	1	2	3	1	1	0.0	0.0	0	0	0	0	0
09/18	New England	2	0	2	0	0	0.0	0.0	0	0	0	0	0	1	1	2	0	0	0.0	0.0	0	0	0	0	0
09/22	at Cleveland	4	1	5	0	0	0.0		0	0	0	0	1	2	3	5	0	0	0.0	0.0	0	0	0	0	0
10/02	N.Y. Jets					ON IN	IACT	IVE L	IST					2	2	4	1	3	0.0	0.0	0	0	0	0	0
10/09	at Buffalo					ON IN	IACT	IVE L	IST					0	0	0	0	0	0.0	0.0	0	0	0	0	0
10/16	Tampa Bay					ON IN	IACT	IVE L	IST					2	1	3	1	0	0.0	0.0	0	0	0	0	0
10/23	at Miami					ON IN	IACT	IVE L	IST					1	0	1	0	0	0.0	0.0	0	0	0	0	0
10/30	at Philadelphia	5	0	5	0	0	0.0	0.0	0	0	0	0	0	0	0	0	0	0	0.0	0.0	0	0	0	0	0
11/13	New Orleans																								
11/20	Cincinnati																								
11/28	at Indianapolis																								
12/04	at Atlanta																								
12/11	Baltimore																								
12/18	at Carolina																								
12/24	Las Vegas																								
01/01	at Baltimore																								
01/08	Cleveland																								
TOTAL	.S	17	3	20	0	0	0.0	0.0	1	0	0	0	2	9	9	18	3	4	0.0	0.0	0	0	0	0	0

		2022	REGULAR SEA	ASON INDIVI	DUAL GAME	BY-GAME ST	ATS			
FUMBLE RETURNS:		CAN	IERON HEYW	<u>ARD</u>			<u>J</u>	OSH JACKSO	<u>N</u>	
DATE OPP.	NO.	YDS	AVG	LG	TD	NO.	YDS	AVG	LG	TD
09/11 at Cincinnati	1	0	0.0	-	0		P	RACTICE SQUA	D	
09/18 New England	0	0	0.0	-	0			RACTICE SQUA		
09/22 at Cleveland	0	0	0.0		0		P	RACTICE SQUA	D	
10/02 N.Y. Jets	0	0	0.0	-	0	0	0	0.0	-	0
10/09 at Buffalo	0	0	0.0	-	0	1	0	0.0		0
10/16 Tampa Bay	0	0	0.0	-	0	0	0	0.0		0
10/23 at Miami	0	0	0.0		0	0	0	0.0		0
10/30 at Philadelphia	0	0	0.0	-	0		0.	N INACTIVE LIS	T	
11/13 New Orleans										
11/20 Cincinnati										
11/28 at Indianapolis										
12/04 at Atlanta										
12/11 Baltimore										
12/18 at Carolina										
12/24 Las Vegas										
01/01 at Baltimore										
01/08 Cleveland										
TOTALS	1	0	0.0		0	1	0	0.0		0

				2022	REGUL	AR SE	ASON	INDIVI	DUAL (SAME-	BY-GA	AME ST	ATS							
INTERCEPTION RETURN	<u>S:</u>	MINKAI	H FITZF	ATRIC	CK C		CAME	RON SI	JTTON			LEV	WALL	ACE			<u>I.</u>	J. WAT	П	
DATE OPP.	NO.	YDS	AVG	LG	TD	NO.	YDS	AVG	LG	TD	NO.	YDS	AVG	LG	TD	NO.	YDS	AVG	LG	TD
09/11 at Cincinnati	1	31	31.0	31t	1	1	0	0.0		0	0	0	0.0	-	0	1	0	0.0	-	0
09/18 New England	1	13	13.0	13	0	0	0	0.0	-	0	0	0	0.0	-	0			RED RES		
09/22 at Cleveland	0	0	0.0	-	0	0	0	0.0		0	0	0	0.0	-	0		INJU	RED RES	ERVE	
10/02 N.Y. Jets	1	34	34.0	34	0	1	26	26.0	26	0	0	0	0.0	-	0			RED RES		
10/09 at Buffalo	0	0	0.0	-	0	0	0	0.0		0	1	0	0.0	-	0		INJU	RED RES	ERVE	
10/16 Tampa Bay		ON II	NACTIVE	ELIST			ON II	VACTIVE	LIST			ON IN	IACTIVE	LIST			INJU	RED RES	ERVE	
10/23 at Miami	0	0	0.0	-	0	0	0	0.0		0	0	0	0.0	-	0		INJU	RED RES	ERVE	
10/30 at Philadelphia	0	0	0.0	-	0	0	0	0.0		0		ON IN	IACTIVE	LIST			INJU	RED RES	ERVE	
11/13 New Orleans																				
11/20 Cincinnati																				
11/28 at Indianapolis																				
12/04 at Atlanta																				
12/11 Baltimore																				
12/18 at Carolina																				
12/24 Las Vegas																				
01/01 at Baltimore																				
01/08 Cleveland																				
TOTALS	3	78	26.0	34	1	2	26	13.0	26	0	1	0	0.0		0	1	0	0.0		0

INTER	CEPTION					
RETUR		AH	KELLO	WITH	ERSPO	ON
DATE	OPP.	NO.	YDS	AVG	LG	TD
09/11	at Cincinnati	1	0	0.0	-	0
09/18	New England	0	0	0.0		0
09/22	at Cleveland	0	0	0.0	-	0
10/02	N.Y. Jets		ON IN	IACTIVE	LIST	
10/09	at Buffalo			IACTIVE		
10/16	Tampa Bay		ON IN	IACTIVE	LIST	
10/23	at Miami		ON IN	IACTIVE	LIST	
10/30	at Philadelphia	0	0	0.0		0
11/13	New Orleans					
11/20	Cincinnati					
11/28	at Indianapolis					
12/04	at Atlanta					
12/11	Baltimore					
12/18	at Carolina					
12/24	Las Vegas					
01/01	at Baltimore					
01/08	Cleveland					
TOTAL	S	1	0	0.0		0

			2022 R	EGULAR SE	ASON INDIV	IDUAL SPEC	IAL TEAMS	GAME-BY-	GAME STAT	S			
		M	ARCUS ALL	<u>EN</u>	GI	ENARD AVE	<u>RY</u>	<u>N</u>	IILES BOYK	<u>N</u>	MINK	AH FITZPA	TRICK
DATE	OPP.	TKL	AST	TOT	TKL	AST	TOT	TKL	AST	TOT	TKL	AST	TOT
09/11	at Cincinnati	0	0	0				2	0	2	0	0	0
09/18	New England	1	0	1				2	0	2	0	0	0
09/22	at Cleveland	0	0	0				1	0	1	0	0	0
10/02	N.Y. Jets	0	0	0				0	0	0	0	0	0
10/09	at Buffalo	0	0	0				0	0	0	0	0	0
10/16	Tampa Bay	0	1	1	1	0	1	1	0	1	ON	INACTIVE L	IST
10/23	at Miami	0	0	0				0	0	0	0	0	0
10/30	at Philadelphia	2	0	2				1	0	1	0	0	0
11/13	New Orleans												
11/20	Cincinnati												
11/28	at Indianapolis												
12/04	at Atlanta												
12/11	Baltimore												
12/18	at Carolina												
12/24	Las Vegas												
01/01	at Baltimore												
01/08	Cleveland												
TOTAL	S	3	1	4	1	0	1	7	0	7	0	0	0

		0414	EDON HEND	/ADD	001	INOD HEND	ADD		EO MILLEDE	·FW	4.5	THUR MAN	ET.
			ERON HEYV			INOR HEYW			ES KILLEBR			THUR MAU	
		TKL	AST	TOT	TKL	AST	TOT	TKL	AST	TOT	TKL	AST	TOT
09/11	at Cincinnati	0	0	0	0	1	1	0	0	0	0	0	0
09/18	New England	0	0	0	0	1	1	0	0	0	0	0	0
09/22	at Cleveland	0	0	0	0	0	0	1	0	1	0	0	0
10/02	N.Y. Jets	0	0	0	0	0	0	0	0	0	0	0	0
10/09	at Buffalo	0	0	0	0	0	0	0	0	0	1	0	1
10/16	Tampa Bay	0	0	0	0	0	0	0	1	1	0	0	0
10/23	at Miami	0	0	0	0	0	0	0	1	1	0	0	0
10/30	at Philadelphia	0	0	0	1	1	2	0	0	0	0	0	0
11/13	New Orleans												
11/20	Cincinnati												
11/28	at Indianapolis												
12/04	at Atlanta												
12/11	Baltimore												
12/18	at Carolina												
12/24	Las Vegas												
01/01	at Baltimore												
01/08	Cleveland												
TOTALS	S	0	0	0	1	3	4	1	2	3	1	0	1

	I	RE NORWOO	<u>)D</u>	GUN	NER OLSZE	WSKI	J	AMES PIERF	<u>₹</u>	BE	NNY SNELL	JR.
DATE OPP.	TKL	AST	TOT	TKL	AST	TOT	TKL	AST	TOT	TKL	AST	TOT
09/11 at Cincinnati	0	0	0	0	0	0	0	0	0	2	0	2
09/18 New England	0	0	0	0	0	0	1	0	1	0	0	0
09/22 at Cleveland	0	0	0	0	0	0	2	0	2	0	0	0
10/02 N.Y. Jets	0	0	0	0	0	0	0	0	0	0	0	0
10/09 at Buffalo	1	0	1	ON	INACTIVE L	.IST	0	0	0	0	0	0
10/16 Tampa Bay	0	0	0	1	0	1	0	0	0	0	0	0
10/23 at Miami	0	0	0	0	0	0	0	0	0	0	1	1
10/30 at Philadelphia	0	0	0	0	1	1	0	0	0	0	0	0
11/13 New Orleans												
11/20 Cincinnati												
11/28 at Indianapolis												
12/04 at Atlanta												
12/11 Baltimore												
12/18 at Carolina												
12/24 Las Vegas												
01/01 at Baltimore												
01/08 Cleveland												
TOTALS	1	0	1	1	1	2	3	0	3	2	1	3

		RO	BERT SPILL	ANE	JA	YLEN WARF	EN		DEREK WAT	T
DATE OPP.		TKL	AST	TOT	TKL	AST	TOT	TKL	AST	ТОТ
09/11 at Cin	innati	0	0	0	0	0	0	0	0	0
09/18 New E	ngland	1	0	1	0	1	1	0	0	0
09/22 at Cle	eland	0	0	0	0	0	0	0	0	0
10/02 N.Y. J	ets	0	0	0	0	0	0	0	0	0
10/09 at Buf	alo	0	0	0	0	0	0	0	0	0
10/16 Tampa	Bay	0	0	0	1	0	1	1	0	1
10/23 at Mia	mi	0	0	0	0	0	0	1	0	1
10/30 at Phil	adelphia	0	0	0	0	0	0	0	0	0
11/13 New C	rleans									
11/20 Cincin	nati									
11/28 at Indi	anapolis									
12/04 at Atla	nta									
12/11 Baltim	ore									
12/18 at Car	olina									
12/24 Las Ve	gas									
01/01 at Balt	imore									
01/08 Clevel	and									
TOTALS		1	0	1	1	1	2	2	0	2

		2022 REGUL	AR SEASON IND	IVIDUAL GAME	-BY-GAME STAT	S		
PUNTING:				PRESSLEY	HARVIN III			
DATE OPP.	NO.	YDS	AVG	ТВ	IN 20	LG	NET	BLK
09/11 at Cincinnati	8	388	48.5	1	1	60	42.1	0
09/18 New England	4	206	51.5	1	0	69	41.3	0
09/22 at Cleveland	5	212	42.4	0	1	48	40.2	0
10/02 N.Y. Jets	4	158	39.5	0	2	51	39.5	0
10/09 at Buffalo	4	163	40.8	0	1	69	40.8	0
10/16 Tampa Bay	5	221	44.2	0	2	53	41.4	0
10/23 at Miami	6	251	41.8	0	2	57	41.7	0
10/30 at Philadelphia	4	180	45.0	0	1	55	43.0	0
11/13 New Orleans								
11/20 Cincinnati								
11/28 at Indianapolis								
12/04 at Atlanta								
12/11 Baltimore								
12/18 at Carolina								
12/24 Las Vegas								
01/01 at Baltimore								
01/08 Cleveland								
TOTALS	40	1,779	44.5	2	10	69	41.3	0

			202	22 REGULAR SI	EASON INDIVID	UAL GAME-E	BY-GAME STAT	S			
FIELD G	OALS:					CHRIS E	BOSWELL				
DATE	OPP.	0-19	20-29	30-39	40-49	50+	TOTAL	FGM	FGA	PCT	LG
09/11	at Cincinnati	0/0	1/1	0/0	1/1	1/2	3/4	3	4	75.0%	53
09/18	New England	0/0	0/0	1/1	0/0	1/1	2/2	2	2	100.0%	52
09/22	at Cleveland	0/0	0/0	1/1	0/1	0/0	1/2	1	2	50.0%	34
10/02	N.Y. Jets	0/0	0/0	0/0	0/0	2/2	2/2	2	2	100.0%	59
10/09	at Buffalo	0/0	1/1	0/1	0/1	0/0	1/3	1	3	33.3%	29
10/16	Tampa Bay	0/0	1/1	0/0	0/0	1/1	2/2	2	2	100.0%	55
10/23	at Miami	0/0	0/0	0/0	1/1	0/0	1/1	1	1	100.0%	45
10/30	at Philadelphia					ON INAC	TIVE LIST				
11/13	New Orleans										
11/20	Cincinnati										
11/28	at Indianapolis										
12/04	at Atlanta										
12/11	Baltimore										
12/18	at Carolina										
12/24	Las Vegas										
01/01	at Baltimore										
01/08	Cleveland										
TOTALS	S	0/0	3/3	2/3	2/4	5/6	12/16	12	16	75.0%	59

					2022 F	REGULA	R SEAS	N INDIN	/IDUAL (GAME-B	Y-GAMI	STATS							
KICKOF	F RETURNS:		GL	JNNER O	LSZEW:	<u>SKI</u>				JAMES	<u>PIERRE</u>					STEVE	N SIMS		
DATE	OPP.	NO.	YDS	AVG	LG	FC	TD	NO.	YDS	AVG	LG	FC	TD	NO.	YDS	AVG	LG	FC	TD
09/11	at Cincinnati	1	1	1.0	1	0	0	0	0	0.0	0	0	0			ON INACT			
09/18	New England	0	0	0.0	0	0	0	0	0	0.0	0	0	0		(ON INACT			
09/22	at Cleveland	1	18	18.0	18	0	0	0	0	0.0	0	0	0			INAC	TIVE		
10/02	N.Y. Jets	0	0	0.0	0	0	0	0	0	0.0	0	0	0		(ON INACT	TIVE LIST		
10/09	at Buffalo		(ON INAC	TIVE LIS	T		1	0	0.0	0	0	0	1	19	19.0	19	0	0
10/16	Tampa Bay	0	0	0.0	0	0	0	0	0	0.0	0	0	0	3	112	37.3	89	0	0
10/23	at Miami	1	27	27.0	27	0	0	0	0	0.0	0	0	0		(ON INACT	TIVE LIST		
10/30	at Philadelphia	0	0	0.0	0	0	0	0	0	0.0	0	0	0	2	47	23.5	27	0	0
11/13	New Orleans																		
11/20	Cincinnati																		
11/28	at Indianapolis																		
12/04	at Atlanta																		
12/11	Baltimore																		
12/18	at Carolina																		
12/24	Las Vegas																		
01/01	at Baltimore																		
01/08	Cleveland																		
TOTALS	S	3	46	15.3	27	0	0	1	0	0.0	0	0	0	6	178	29.7	89	0	0

KICKOF	F RETURNS:			ENNY S	NELL JE	₹.	
DATE	OPP.	NO.	YDS	AVG	LG	FC	TD
09/11	at Cincinnati	0	0	0.0	0	0	0
09/18	New England	0	0	0.0	0	0	0
09/22	at Cleveland	0	0	0.0	0	0	0
10/02	N.Y. Jets	1	7	7.0	7	0	0
10/09	at Buffalo	0	0	0.0	0	0	0
10/16	Tampa Bay	0	0	0.0	0	0	0
10/23	at Miami	1	8	8.0	8	0	0
10/30	at Philadelphia	0	0	0.0	0	0	0
11/13	New Orleans						
11/20	Cincinnati						
11/28	at Indianapolis						
12/04	at Atlanta						
12/11	Baltimore						
12/18	at Carolina						
12/24	Las Vegas						
01/01	at Baltimore						
01/08	Cleveland						
TOTAL	S	2	15	7.5	8	0	0

				2022 REGI	JLAR SEASO	N INDIVIDU	JAL GAME-E	BY-GAME ST	ATS				
PUNT RE	TURNS:			GUNNER O	<u>LSZEWSKI</u>					STEVE	I SIMS		
DATE	OPP.	NO.	YDS	AVG	LG	FC	TD	NO.	YDS	AVG	LG	FC	TD
09/11	at Cincinnati	1	20	20.0	20	1	0			ON INACT			
09/18	New England	1	0	0.0	0	0	0			ON INACT	TIVE LIST		
09/22	at Cleveland	0	0	0.0	0	0	0			INAC	TIVE		
10/02	N.Y. Jets	3	16	5.3	10	1	0			ON INACT	TIVE LIST		
10/09	at Buffalo			ON INAC	TIVE LIST			0	0	0.0	0	0	0
10/16	Tampa Bay	0	0	0.0	0	0	0	3	23	7.7	24	1	0
10/23	at Miami	3	19	6.3	10	3	0			ON INACT	TIVE LIST		
10/30	at Philadelphia	0	0	0.0	0	0	0	1	10	10.0	10	1	0
11/13	New Orleans												
11/20	Cincinnati												
11/28	at Indianapolis												
12/04	at Atlanta												
12/11	Baltimore												
12/18	at Carolina												
12/24	Las Vegas												
01/01	at Baltimore												
01/08	Cleveland												
TOTALS		8	55	6.9	20	5	0	4	33	8.3	24	2	0



Pittsburgh Steelers 13, Philadelphia Eagles 35 69,879 ③ Lincoln Financial Field ③ Oct 30, 2022



Pittsburgh Steelers 7 0 Philadelphia Fagles

Phil	adei	lphia	Ea	agie	s	• • •	• • • •		•••••	/ 14	1		1	_	•	35		
									SCORII	IG DRIVES								
TEAM	QTR	TIME	S	CORING	PLAY												PIT	PHI
Eagles	1	09:23								tt kick) (9-68, 3:46)							0	7
Steelers	1	01:57								ba kick) (13-75, 7:26)							7	7
Eagles	2	12:48								tt kick) (11-79, 4:09)							7	14
Eagles	2	06:13								tt kick) (3-60, 1:09)							7	21
Steelers	2	01:02							5, 5:11)								10	21
Eagles	3	12:53								tt kick) (5-75, 2:07)							10	28
Steelers	3	05:55							4, 6:58)	. 0.55)							13 13	28 35
Eagles	4	12:35	IVI	.Sande	rs 11 yo	ı. run	ı (J.E	IIIOTT F	kick) (2-5-	1, 0:55)							13	35
		PITTSB	URG	H STEE	LERS						PHILAD	ELP	HIA E/	GLES				
PASSING		ATT	СР	YDS	SK/YD	TD	LG	INT	RTG	PASSING	ATT	CP	YDS	SK/YD	TD	LG	INT	RTG
Kenny Pickett		38	25	191	6/38	0	25	1	66.9	Jalen Hurts	28	19	285	3/18	4	43	0	140.6
Najee Harris		1	1	4	0/0	0	4	0	83.3	Gardner Minshew	2	1	23	0/0	0	23	0	91.7
Chase Claypo	ol	1	1	1	0/0	1	1t	0	118.8	TOTAL	30	20	308	3/18	4	43	0	140.0
TOTAL		40	27	196	6/38	1	25	1	76.7									
RUSHING			ATT	YD		AVG		10	TD	RUSHING		ATT	V)S	41/0		LG	TD
Jaylen Warren			6	5	-	8.3		LG 19	0	Miles Sanders		9		78	AVG 8.7		21	10
Kenny Pickett			7	3		5.3		11	0	Boston Scott		7		21	3.0		8	0
Najee Harris			8		2	4.0		18	0	Jalen Hurts		2		LO	5.0		8	0
Steven Sims			2	2		10.5		11	0	Kenneth Gainwell		1		3	3.0		3	0
Marcus Allen			1		4	4.0		4	0	Gardner Minshew		1		-1	-1.0		-1	0
TOTAL			24	14		6.0		19	0	TOTAL		20	1:		5.6		21	1
RECEIVING			NO	YD	S	AVG		LG	TD	RECEIVING		NO	YD	-	AVG		LG	TD
Najee Harris			6	2		4.3		9	0	A.J. Brown		6	15		26.0		43	3
Diontae Johns	on		5	3		7.0		14	0	Dallas Goedert		6	6	4	10.7		17	0
Pat Freiermuth			4	5		14.3		21	0	DeVonta Smith		5	2		4.6		14	0
Chase Claypo			4	4		11.3		25	0	Zach Pascal		2	5		28.5		34t	1
Jaylen Warren			3	2		8.3		15	0	Kenneth Gainwell		1		8	8.0		8	0
Derek Watt			2		6	3.0		5	1	TOTAL		20	30	8	15.4		43	4
Steven Sims			2	-		-0.5		2	0									
Zach Gentry			1		3	3.0		3	0									
TOTAL			27	19	6	7.3		25	1									
TOP DEFENSE		TO	T	SOLO	AST	S	CK	YDS	INT	TOP DEFENSE	TO	T	SOLO	AST	SC	K	YDS	INT
Minkah Fitzpa	trick		6	5	1	0	.0	0.0	0	T.J. Edwards	1	2	8	4	0.	.0	0.0	0
Ahkello Wither			5	5	0	0	.0	0.0	0	Kyzir White	1	1	5	6	0.	.0	0.0	
Cameron Sutte	on		4	4	0	O	.0	0.0	0	Chauncey Gardner- Johnson		8	7	1	1.	.0	11.0	1

ream Statistics	Steelers	Lagics
First Downs	21	20
3rd-Down Eff. (Made/Att/Pct)	1/12/8%	7/12/58%
4th-Down Eff. (Made/Att/Pct)	4/4/100%	1/1/100%
Total Net Yards	302	401
Total Plays	70	53
Yards Per Play	4.3	7.6
Rushes/Net Yards	24/144	20/111
Net Passing	158	290
Pass Attempts/Completions	40/27	30/20
Had Intercepted	1	0
Sacked/Yards Lost	6/38	3/18
Punts/Average	4/45.0	4/45.8
Penalties/Yards	9/60	8/60
Fumbles/Lost	2/1	0/0

FIELD GOALS

Staplars

34:18

FGM/FGA

No Field Goals

Fagles

25:42

PERCENT

RESULTS

RESULTS

38G, 29G

FIELD GOALS

Nick Sciba

TOTAL

FGM/FGA

2-2

PERCENT

100.0

Team Statistics

Possession Time



Pittsburgh Steelers 10, Miami Dolphins 16 66,224 ③ Hard Rock Stadium ③ Oct 23, 2022



10 Pittsburgh Steelers 0 10 0 0 16 Miami Dolphins 13 3 0

									SCORII	NG D	RIVES								
TEAM	QTR	TIME		CORING														PIT	MIA
Dolphins	1	10:45									nders kick) (9-71, 4:15)							0	7
Dolphins	1	05:32			s 24 yd.													0	10
Dolphins	1	02:27			s 42 yd.													0	13
Steelers	2	11:44			II 45 yd.													3	13
Steelers	2	01:50									ell kick) (13-86, 7:29)							10	13
Dolphins	2	00:02	J.	Sander	s 47 yd.	Field	l Goa	I (8-5	6, 1:48	3)								10	16
		PITTSBI	URGI	H STEE	LERS							MIAI	MI D	OLPHIN	IS				
PASSING		ATT	CP	YDS	SK/YD	TD	LG	INT	RTG		PASSING	ATT	CP	YDS	SK/YD	TD	LG	INT	RTG
Kenny Pickett		44	32	257	2/11	1	30	3	66.2		Tua Tagovailoa	35	21	261	0/0	1	32	0	92.7
TOTAL		44	32	257	2/11	1	30	3	66.2		TOTAL	35	21	261	0/0	1	32	0	92.7
RUSHING		,	ATT	YD	s .	AVG		LG	TD		RUSHING		ATT	YD	S	AVG		LG	TC
Najee Harris			17	6	5	3.8		16	0		Raheem Mostert		16	7	9	4.9		12	(
Kenny Pickett			3	2	0	6.7		16	0		Chase Edmonds		7	1	7	2.4		9	(
Jaylen Warren			2		7	3.5		4	0		Tua Tagovailoa		4	1	5	3.8		7	(
Diontae Johnson	า		1		3	3.0		3	0		TOTAL		27	11	1	4.1		12	(
TOTAL			23	9	5	4.1		16	0										
RECEIVING		- 1	NO	YDS		AVG		LG	TD		RECEIVING		NO	YDS		AVG		LG	TD
Pat Freiermuth			8	75		9.4		21	0		Tyreek Hill		7	72		10.3		21	(
George Pickens			6	6:		0.2		30	1		Jaylen Waddle		4	88		22.0		25	(
Diontae Johnson	ı		5	42		8.4		14	0		Raheem Mostert		4	30)	7.5		18	1
Chase Claypool			5	4:		8.2		12	0		Trent Sherfield		3	44		14.7		32	C
Najee Harris			3	15		5.0		12	0		Mike Gesicki		3	27		9.0		18	(
Jaylen Warren			2	17		8.5		10	0		TOTAL		21	261	. :	12.4		32	1
Zach Gentry			2	()	0.0		4	0										
Connor Heyward	l		1	- 6		6.0		6	0										
TOTAL			32	25	7	8.0		30	1										
TOP DEFENSE		TO		SOL0	AST	SC		YDS	INT		TOP DEFENSE	TO	Т	SOL0	AST	SCI	K	YDS	INT
Myles Jack		1	0	7	3	0.	0	0.0	0		Andrew Van Ginkel		8	5	3	0.0		0.0	C
Devin Bush		(6	5	1	0.	0	0.0	0		Jaelan Phillips		8	4	4	1.	5	11.0	(
Minkah Fitzpatri	ck	-	6	4	2	0.	0	0.0	0		Justin Bethel		7	6	1	0.0	0	0.0	1

Team Statistics	Steelers	Dolphins
First Downs	19	17
3rd-Down Eff. (Made/Att/Pct)	4/14/29%	4/14/29%
4th-Down Eff. (Made/Att/Pct)	2/2/100%	0/1/0%
Total Net Yards	341	372
Total Plays	69	62
Yards Per Play	4.9	6.0
Rushes/Net Yards	23/95	27/111
Net Passing	246	261
Pass Attempts/Completions	44/32	35/21
Had Intercepted	3	0
Sacked/Yards Lost	2/11	0/0
Punts/Average	6/41.8	6/42.7
Penalties/Yards	5/40	5/30
Fumbles/Lost	0/0	0/0
Possession Time	33:16	26:44

FIELD GOALS

Jason Sanders

TOTAL

FGM/FGA

3-3

PERCENT

100.0

100.0

RESULTS

24G, 42G, 47G

RESULTS

45G

FIELD GOALS

Chris Boswell

TOTAL

FGM/FGA

1-1

PERCENT

100.0 100.0



Tampa Bay Buccaneers 18, Pittsburgh Steelers 20 67,307 (Acrisure Stadium (Oct 16, 2022



Tampa Bay Buccaneers 3 18 6 3 6 20 Pittsburgh Steelers 7 3 3

									SCORI	NG C	PRIVES								
TEAM	QTR	TIM		SCOR	ING PL	AY												TB	
Steelers	1	07:									swell kick) (11-66, 6:24)							0	7
Buccaneers	1	02:							12-60,									3	
Buccaneers	2	11:							11-45,									6	7
Steelers	2	04:							(12-44,)							6	10
Buccaneers	2	00:							4-15, 0									9	10
Steelers	3	13:							(4-5, 1:									9	13
Buccaneers	3	07:							14-69,									12	
Steelers	4	09:									.Boswell kick) (8-71, 3:43)							12	
Buccaneers	4	04:	:38	L.Fou	rnette	11 yd	l. pas	s fron	n T.Brad	dy (pa	ss failed) (14-73, 5:17)							18	3 20
	TAN	MPA B	AY B	UCCAI	VEERS						PI	ITSBI	URG	H STE	ELERS				
PASSING		ATT	СР	YDS	SK/YD	TD	LG	INT	RTG		PASSING	ATT	CP	YDS	SK/YD	TD	LG	INT	RTG
Tom Brady		40	25	243	2/14			0	87.8		Mitch Trubisky	12	9	144	1/6	1	45	0	142.4
TOTAL		40	25	243	2/14	1	28	0	87.8		Kenny Pickett	18	11	67	1/12	1	14	0	87.0
											TOTAL	30	20	211	2/18	2	45	0	109.2
RUSHING		-	ATT	YD	S	AVG		LG	TD		RUSHING		ATT	Υ	DS	AVG	i	LG	TD
Leonard Fournette			21	6	3	3.0		13	0		Najee Harris		14		42	3.0	1	14	0
Rachaad White			4	1	2	3.0		8	0		Kenny Pickett		2		16	8.0	1	10	0
Tom Brady			1		0	0.0		0	0		Diontae Johnson		2		8	4.0	1	5	C
TOTAL			26	7	5	2.9		13	0		Chase Claypool		1		8	8.0	1	8	C
											Mitch Trubisky		6		5	0.8		9	C
											Jaylen Warren		2		2	1.0	1	1	C
											George Pickens		1		1	1.0		1	C
											Steven Sims		1		-5	-5.0	1	-5	C
											TOTAL		29		77	2.7		14	C
RECEIVING		1	OV	YDS		AVG		LG	TD		RECEIVING		NO	YE		AVG		LG	TD
Chris Godwin			6	95		15.8		28	0		Chase Claypool		7			13.7		26	1
Leonard Fournette			6	38		6.3		11t	1		Diontae Johnson		5		28	5.6		9	0
Mike Evans			4	42		10.5		20	0		George Pickens		3		27	9.0		14	0
Rachaad White			3	11		3.7		6	0		Connor Heyward		2	4		24.5		45	C
Cade Otton			2	23		11.5		17	0		Najee Harris		2		7	3.5		6t	1
Russell Gage Jr.			2	20		10.0		11	0		Zach Gentry		1	_	4	4.0		4	0
Cameron Brate TOTAL		:	2 25	14 243		7.0 9.7		8 28	0 1		TOTAL		20	21	11	10.6	i	45	2
TOD DEFENCE		T-01		01.0	407		214	VDC	INT		TOD DEFENCE	т^	т.	001.0	40-	_	01/	VPO	11:00
TOP DEFENSE		TO		SOLO 7	AST 5		CK	YDS	INT		TOP DEFENSE	TO		SOLO 6	AST 4		CK 0.0	YDS	
Lavonte David		12					.0	0.0	0		Terrell Edmunds	1						0.0	
Devin White			8	4	4		.0	0.0	0		Myles Jack		8	6	2		0.0	0.0	
Jamel Dean			5	5	0	0	.0	0.0	0		Devin Bush		6	4	2	(0.0	0.0	0
FIELD GOALS	I	. ,	GA P	ERCEN					SULTS		FIELD GOALS		FGM	/FGA		RCEN			ESULTS

Team Statistics	Buccaneers	Steelers
First Downs	20	15
3rd-Down Eff. (Made/Att/Pct)	4/14/29%	7/15/47%
4th-Down Eff. (Made/Att/Pct)	2/2/100%	1/1/100%
Total Net Yards	304	270
Total Plays	68	61
Yards Per Play	4.5	4.4
Rushes/Net Yards	26/75	29/77
Net Passing	229	193
Pass Attempts/Completions	40/25	30/20
Had Intercepted	0	0
Sacked/Yards Lost	2/14	2/18
Punts/Average	5/46.0	5/44.2
Penalties/Yards	6/42	7/45
Fumbles/Lost	1/0	1/0
Possession Time	30:01	29:59

Chris Boswell

TOTAL

30G, 27G, 54G, 24G

Ryan Succop TOTAL

4-4 100.0 4-4 100.0

2-2

100.0 100.0

55G, 25G



Pittsburgh Steelers 3, Buffalo Bills 38 70,764 ③ Highmark Stadium ③ Oct 9, 2022



Pittsburgh Steelers 3 3 0 0 38 Buffalo Bills 10 21 0

			SCORING DRIVES		
TEAM	QTR	TIME	SCORING PLAY	PIT	BUF
Bills	1	13:56	G.Davis 98 yd. pass from J.Allen (T.Bass kick) (3-98, 1:04)	0	7
Steelers	1	05:38	C.Boswell 29 yd. Field Goal (12-50, 6:18)	3	7
Bills	1	02:41	T.Bass 35 yd. Field Goal (7-48, 2:57)	3	10
Bills	2	09:29	G.Davis 62 yd. pass from J.Allen (T.Bass kick) (1-62, 0:10)	3	17
Bills	2	07:20	S.Diggs 15 yd. pass from J.Allen (T.Bass kick) (2-53, 0:33)	3	24
Bills	2	01:02	K.Shakir 24 yd. pass from J.Allen (T.Bass kick) (8-77, 2:37)	3	31
Bills	4	14:03	J.Cook 24 yd. run (T.Bass kick) (2-65, 0:57)	3	38

50		J.00011 Z 1	ya. ran	(1.00	00 111011)	(2 00, 0	,								-	
	PITTSBUR	IGH STEE	LERS						BU	FFAI	LO BILI	S				
PASSING	ATT (CP YDS	SK/YD	TD	LG IN	T RTG		PASSING	ATT	CP	YDS	SK/YD	TD	LG	INT	RTG
Kenny Pickett	52 3	34 327	3/17	0	29	1 74.8		Josh Allen	31	20	424	0/0	4	98t	1	134.1
TOTAL	52 3	34 327	3/17	0	29	1 74.8		Case Keenum	5	2	8	0/0	0	5	0	47.9
								TOTAL	36	22	432	0/0	4	98T	1	128.5
RUSHING	AT	T YD:	S	AVG	LG	TD		RUSHING		ATT	YI	S	AVG		LG	TD
Jaylen Warren		5 2	4	4.8	12	0		Devin Singletary		6	4	12	7.0		23	0
Najee Harris	1:	1 2	0	1.8	6	0		Josh Allen		5	4	12	8.4		21	0
Kenny Pickett		1 1	0 1	10.0	10	0		James Cook		4	3	31	7.8		24t	1
TOTAL	1	7 5	4	3.2	12	0		Zack Moss		1		7	7.0		7	0
								Case Keenum		2		-2	-1.0		-1	0
								TOTAL		18	12	20	6.7		24T	1
RECEIVING	NC	YD9	6 /	AVG	LG	TD		RECEIVING		NO	YD	S	AVG		LG	TD
George Pickens	6	83	3 1	3.8	29	0		Stefon Diggs		8	10	2	12.8		41	1
Diontae Johnson	5	60) 1	2.0	23	0		Isaiah Hodgins		4	4	1	10.3		26	0
Chase Claypool	5	5 50) 1	0.0	20	0		Gabe Davis		3	17	1	57.0		98t	2
Zach Gentry	5	43	3	8.6	11	0		Khalil Shakir		3	7	5	25.0		31	1
Jaylen Warren	4	39	9	9.8	13	0		Quintin Morris		3	3	9	13.0		26	0
Najee Harris	3	3 16	3	5.3	9	0		Devin Singletary		1		4	4.0		4	0
Pat Freiermuth	2	2 12	2	6.0	8	0		TOTAL		22	43	2	19.6		98T	4
Connor Heyward	2	2 12	2	6.0	7	0										
Miles Boykin	1	. 11	L 1	1.0	11	0										
Derek Watt	1			1.0	1	0										
TOTAL	34	327	7	9.6	29	0										
TOP DEFENSE	TOT	SOLO	AST	SCH	(YD	S INT		TOP DEFENSE	TO	TC	SOLO	AST	S	CK	YDS	INT
Myles Jack	6	4	2	0.0	0.	0 0		Tyrel Dodson	1	1	7	4	- :	L.O	3.0	0
James Pierre	5	5	0	0.0	0.	0		Kaiir Elam	1	LO	7	3	(0.0	0.0	
Cameron Heyward	5	1	4	0.0	0.	0		Damar Hamlin		8	6	2	(0.0	0.0	0
FIELD GOALS		A PERCEN				RESULTS		FIELD GOALS		FGN	I/FGA	PE	RCEN			ESULTS
Chris Boswell	1-			29	G, 33W	L, 45WL		Tyler Bass			1-2		50		49	B, 35G
TOTAL	1-	3 33.0)					TOTAL			1-2		50	.0		

Team Statistics	Steelers	Bills
First Downs	23	21
3rd-Down Eff. (Made/Att/Pct)	5/15/33%	5/9/56%
4th-Down Eff. (Made/Att/Pct)	0/3/0%	0/0/0%
Total Net Yards	364	552
Total Plays	72	54
Yards Per Play	5.1	10.2
Rushes/Net Yards	17/54	18/120
Net Passing	310	432
Pass Attempts/Completions	52/34	36/22
Had Intercepted	1	1
Sacked/Yards Lost	3/17	0/0
Punts/Average	4/40.8	2/55.0
Penalties/Yards	6/54	5/28
Fumbles/Lost	1/1	1/1
Possession Time	36:08	23:52



New York Jets 24, Pittsburgh Steelers 20 66,578
 Acrisure Stadium Oct 2, 2022



New York Jets 3 0 14 20 Pittsburgh Steelers 0 7 7

			SCORING	DRIVES		
TEAM	QTR	TIME	SCORING PLAY		NY.	J PIT
Jets	1	04:03	G.Zuerlein 38 yd. Field Goal (7-16, 3:32)		3	0
Jets	2	12:37	Z.Wilson 2 yd. pass from B.Berrios (G.Zuerle	in kick) (9-70, 4:28)	10	0
Steelers	2	08:30	C.Boswell 51 yd. Field Goal (10-42, 4:07)		10	3
Steelers	2	00:00	C.Boswell 59 yd. Field Goal (3-29, 0:20)		10	6
Steelers	3	07:18	K.Pickett 1 yd. run (C.Boswell kick) (3-4, 1:2	7)	10	13
Steelers	4	13:36	K.Pickett 2 yd. run (C.Boswell kick) (12-82, 6	5:31)	10	20
Jets	4	07:31	C.Davis 5 yd. pass from Z.Wilson (G.Zuerlein	kick) (11-81, 6:05)	17	20
Jets	4	00:16	Br.Hall 2 yd. run (G.Zuerlein kick) (10-65, 3:	18)	24	20
		NEV	V YORK JETS	PIΠ	SBURGH STEELERS	

Jets 4	00:16	Br	.Hall 2 y	d. run	(G.Zu	ierlei	n kick	() (10-65	5, 3:18)
	NEV	V YO	RK JETS						
PASSING	ATT	СР	YDS S	K/YD	TD	LG	INT	RTG	PASSING
Zach Wilson	36	18	252	1/4	1	35	2	59.0	Kenny Pickett
Braxton Berrios	1	1	2	0/0	1	2t	0	118.8	Mitch Trubisky
TOTAL	37	19	254	1/4	2	35	2	69.0	TOTAL
RUSHING		ATT	YDS	;	AVG		LG	TD	RUSHING
Breece Hall		17	66	6	3.9		16	1	Najee Harris
Michael Carter		9	15	;	1.7		5	0	Jaylen Warren
Zach Wilson		2	15	5	7.5		9	0	Kenny Pickett
Elijah Moore		1	2		2.0		2	0	
TOTAL		29	98	3	3.4		16	1	
									Gunner Olszewski
									TOTAL
RECEIVING		NO	YDS		AVG		LG	TD	RECEIVING
Corey Davis		5	74		14.8		22	1	Pat Freiermuth
Elijah Moore		3	53		17.7		28	0	
Tyler Conklin		3	52		17.3		26	0	
Garrett Wilson		2	41		20.5		35	0	Jaylen Warren
Michael Carter		2	14		7.0		11	0	
Breece Hall		2	12		6.0		6	0	TOTAL
Braxton Berrios		1	6		6.0		6	0	
Zach Wilson		1	2		2.0		2t	1	
TOTAL		19	254		13.4		35	2	
TOP DEFENSE	TO		SOLO	AST	S		YDS		TOP DEFENSE
C.J. Mosley	1		5	6		.0	0.0		Myles Jack
John Franklin-Myer		7	3	4		.0	0.0		
Kwon Alexander		7	2	5	0	.0	0.0	0	Arthur Maulet
FIELD GOALS		FGM	/FGA	PE	RCEN		R	ESULTS	
Greg Zuerlein			1-1		100.	.0		38G	Chris Boswell
TOTAL			1-1		100.	.0			TOTAL

	PITTSBU	JRGI	H STEE	LERS				
PASSING	ATT	CP	YDS	SK/YD	TD	LG	INT	RTG
Kenny Pickett	13	10	120	0/0	0	27	3	65.1
Mitch Trubisky	13	7	84	3/26	0	26	1	41.8
TOTAL	26	17	204	3/26	0	27	4	49.7
RUSHING		ATT	YE	os	AVG		LG	TC
Najee Harris		18	7	74	4.1		16	(
Jaylen Warren		3	1	L8	6.0		14	(
Kenny Pickett		6	1	L5	2.5		7	2
Diontae Johnson		2	1	L1	5.5		8	(
Mitch Trubisky		1		1	1.0		1	(
Gunner Olszewski		1		0	0.0		0	(
TOTAL		31	11	L9	3.8		16	2
RECEIVING		NO	YD	S	AVG		LG	TE
Pat Freiermuth		7	8	5	12.1		24	(
George Pickens		6	10	2	17.0		27	(
Diontae Johnson		2		1	5.5		6	(
Jaylen Warren		1		4	4.0		4	(
Zach Gentry		1		2	2.0		2	(
TOTAL		17	20	4	12.0		27	(
TOP DEFENSE	TO	Т	SOLO	AST	SC	K	YDS	IN
Myles Jack		9	5	4	0.	0	0.0	(
Minkah Fitzpatrick		8	5	3	0.	0	0.0	1
Arthur Maulet		7	5	2	0.	0	0.0	(
FIELD GOALS		FGM,	/FGA		RCENT			SULTS
Chris Boswell			2-2		100.0		510	a, 590
TOTAL			2-2		100.0)		

Team Statistics	Jets	Steelers
First Downs	19	20
3rd-Down Eff. (Made/Att/Pct)	6/15/40%	6/12/50%
4th-Down Eff. (Made/Att/Pct)	1/1/100%	1/1/100%
Total Net Yards	348	297
Total Plays	67	60
Yards Per Play	5.2	5.0
Rushes/Net Yards	29/98	31/119
Net Passing	250	178
Pass Attempts/Completions	37/19	26/17
Had Intercepted	2	4
Sacked/Yards Lost	1/4	3/26
Punts/Average	5/47.0	4/39.5
Penalties/Yards	7/64	8/55
Fumbles/Lost	1/0	2/0
Possession Time	29:59	30:01

109.6 0 109.6

0

0 6 36

1

0

LG TD

36

11

19 32

11 10

> 0.0 0

SCK YDS 1.0 3.0



PITTSBURGH STEELERS

WEEK 3

Pittsburgh Steelers 17, Cleveland Browns 29 67,431 ③ FirstEnergy Stadium ③ Sep 22, 2022



CLEVELAND BROWNS

Pittsburgh Steelers 0 17 14 0 3 29 3 Cleveland Browns 7 6 13

SCORING DRIVES									
TEAM	QTR	TIME	SCORING PLAY	PIT	CLE				
Browns	1	02:54	A.Cooper 11 yd. pass from J.Brissett (C.York kick) (7-60, 3:01)	0	7				
Steelers	2	14:55	N.Harris 5 yd. run (C.Boswell kick) (7-75, 2:59)	7	7				
Browns	2	08:58	D.Njoku 7 yd. pass from J.Brissett (kick failed, hru) (12-79, 5:57)	7	13				
Steelers	2	03:50	M.Trubisky 1 yd. run (C.Boswell kick) (10-75, 5:08)	14	13				
Browns	3	02:31	C.York 34 yd. Field Goal (14-70, 7:02)	14	16				
Browns	4	09:29	N.Chubb 1 yd. run (C.York kick) (11-80, 6:35)	14	23				
Steelers	4	01:48	C.Boswell 34 yd. Field Goal (7-63, 1:25)	17	23				
Browns	4	00:00	D.Ward fumble recovery in end zone	17	29				

PASSING	ATT	CP	YDS	SK/YD	TD	LG	INT	RTG	PASSING	ATT	CP	YDS	SK/YI) TD	LG
Mitch Trubisky	32	20	207	1/3	0	36	0	81.1	Jacoby Brissett	31	21	220	2/15	5 2	32
TOTAL	32	20	207	1/3	0	36	0	81.1	TOTAL	31	21	220	2/1	5 2	32
RUSHING	A7	IΤ	YD	S	AVG		LG	TD	RUSHING		ATT	Y	DS	AVG	
Najee Harris	1	.5	5	6	3.7		10	1	Nick Chubb		23	1	13	4.9	
Jaylen Warren		4	3	0	7.5		10	0	Kareem Hunt		12		47	3.9	
Chase Claypool		1	1	1 1	1.0		11	0	Jacoby Brissett		3		11	3.7	
Mitch Trubisky		2		7	3.5		6	1	TOTAL		38	1	71	4.5	
TOTAL	2	22	10	4	4.7		11	2							
RECEIVING	N		YD:		AVG		LG	TD	RECEIVING		NO	YE		AVG	
Diontae Johnson		8	8	4 1	.0.5		16	0	David Njoku		9	٤	39	9.9	
George Pickens		3	3		3.0		36	0	Amari Cooper		7	10		14.4	
Chase Claypool		3	3		1.7		20	0	Kareem Hunt		3	1	4	4.7	
Najee Harris		3			1.7		9	0	Donovan Peoples-Jones		1	1	LO	10.0	
Pat Freiermuth		2	4:		0.5		26	0	David Bell		1		6	6.0	
Jaylen Warren		1			3.0		3	0	TOTAL		21	22	20	10.5	
TOTAL	2	0	20	7 1	10.4		36	0							
TOP DEFENSE	TOT	S	0L0	AST	SCF		YDS	INT	TOP DEFENSE	T0		SOLO	AS1	_	CK
Myles Jack	12		7	5	0.0		0.0	0	Jacob Phillips		7	2	5		0
Devin Bush	11		6	5	0.0		0.0	0	Grant Delpit		6	4	2		0.0
Alex Highsmith	8		6	2	1.5	5	11.0	0	Anthony Walker Jr.		6	2	2		0.0
FIELD GOALS	FG	SM/F		PERC				SULTS	FIELD GOALS		FGM	/FGA	P	ERCE	
Chris Boswell			L-2		0.0		49WF	R, 34G	Cade York			1-1		100	
TOTAL		1	L-2	ŧ	50.0				TOTAL			1-1		100	.0

1-2	50.0	TOTAL	
Tea	m Statistics	Steelers	Browns
First Do	iwns	20	22
	vn Eff. (Made/Att/Pct)	1/9/11%	6/16/38%
	vn Eff. (Made/Att/Pct)	0/0/0%	3/4/75%
	et Yards	308	376
Total Pla		55	71
Yards P	•	5.6	5.3
	/Net Yards	22/104	38/171
Net Pas	,	204	205
Pass At	tempts/Completions	32/20	31/21
Had Inte	ercepted	0	0
Sacked	/Yards Lost	1/3	2/15
Punts/A	Average	5/42.4	5/40.6
Penaltie	es/Yards	5/25	5/24
Fumbles	s/Lost	2/1	0/0
Posses:	sion Time	23:51	36:09



New England Patriots 17, Pittsburgh Steelers 14 67,307 ③ Acrisure Stadium ③ Sep 18, 2022



New England Patriots	3	7	7	0 —	17
Pittsburgh Steelers	0	3	3	8 —	14

										SCORI	NG DR	IVES								
TEAM	QTR	TIME	S	CORI	ING PLA	Y													NE	PIT
Patriots	1	06:42	N.	.Folk	28 yd.	Field 0	aoal (13-71	L, 6:4	5)									3	0
Steelers	2	08:35			well 36														3	3
Patriots	2	00:22									k kick) (8-74, 2:46)							10	3
Steelers	3	05:44			well 52														10	6
Patriots	3	02:47			ris 2 yd.														17	6
Steelers	4	14:58	Ρ.	Freie	ermuth 8	3 yd. p	ass 1	from N	∕I.Trul	oisky (N	1.Trubis	ky-D.Johnson pass) (9-75, 2:49	9)					17	14
		NEW	ENG	LAN	ID PATR	RIOTS							PITTSBI	JRGI	H STEE	LERS				
PASSING		А	тт	CP	YDS S	K/YD	TD	LG	INT	RTG	F	PASSING	ATT	CP	YDS	SK/YD	TD	LG	INT	RTG
Mac Jones			35	21	252	0/0	1	44t	1	79.7	N	Mitch Trubisky	33	21	168	3/16	1	23	1	73.8
TOTAL		:	35	21	252	0/0	1	44T	1	79.7	T	OTAL	33	21	168	3/16	1	23	1	73.8
RUSHING			A.	TT	YDS		AVG		LG	TD	F	RUSHING		ATT	YD:	S	AVG		LG	TD
Damien Harr	ris		1	L5	71		4.7		16	1	N	lajee Harris		15	4	9	3.3		8	(
Rhamondre \$	Stevens	on		9	47		5.2		8	0	0	Gunner Olszewski		1	18	3	18.0		18	(
Mac Jones				7	6		0.9		5	0	J	aylen Warren		4	1	5	3.8		6	C
TOTAL			3	31	124		4.0		16	1	N	Mitch Trubisky		1		7	7.0		7	(
												Derek Watt		1		2	2.0		2	C
											Т	OTAL		22	9:	1	4.1		18	0
RECEIVING			N	0	YDS		AVG		LG	TD	F	RECEIVING		NO	YDS	6	AVG		LG	TD
Jakobi Meyer	rs			9	95		0.6		24	0		Diontae Johnson		6	57		9.5		17	C
Nelson Agho				6	110		.8.3		44t	1		lajee Harris		5	40)	8.0		14	C
Kendrick Bou				2	16		8.0		10	0		Chase Claypool		4	26		6.5		11	C
Damien Harr				2	16		8.0		11	0		at Freiermuth		4	22		5.5		8t	1
Lil'Jordan Hu				1	11		1.0		11	0		George Pickens		1	23		23.0		23	0
Rhamondre \$	Stevens	on		1	4		4.0		4	0		aylen Warren		1	(0.0		0	C
TOTAL			2	1	252	1	L2.0	4	14T	1	Т	OTAL		21	168	3	8.0		23	1
TOP DEFENS			TOT		SOL0	AST	S		YDS	INT		OP DEFENSE	TO		SOLO	AST	SC		YDS	INT
Myles Bryant	t		9		5	4		.0	0.0	0		Nyles Jack	1		6	7	0.		0.0	C
Jalen Mills			6		4	2		.0	0.0	1		Robert Spillane		6	3	3	0.		0.0	C
Ja'Whaun Be	entley		5		1	4	0	.0	0.0	0	N	Minkah Fitzpatrick		6	2	4	0.	0	0.0	1
FIELD GOALS	6		FC	GM/F		PER				SULTS		TELD GOALS		FGM/			RCENT			SULTS
Nick Folk					1-2		50.0		28G,	52WR		Chris Boswell			2-2		100.0		36G	i, 52G
TOTAL					1-2		50.0				Т	OTAL			2-2		100.0			

Team Statistics	Patriots	Steelers
First Downs	18	16
3rd-Down Eff. (Made/Att/Pct)	9/17/53%	8/15/53%
4th-Down Eff. (Made/Att/Pct)	0/0/0%	0/0/0%
Total Net Yards	376	243
Total Plays	66	58
Yards Per Play	5.7	4.2
Rushes/Net Yards	31/124	22/91
Net Passing	252	152
Pass Attempts/Completions	35/21	33/21
Had Intercepted	1	1
Sacked/Yards Lost	0/0	3/16
Punts/Average	4/41.5	4/51.5
Penalties/Yards	7/55	3/20
Fumbles/Lost	0/0	1/1
Possession Time	33:36	26:24



Pittsburgh Steelers 23, Cincinnati Bengals 20 (OT) 65,841 ③ Paycor Stadium ③ Sep 11, 2022



Pittsburgh Steelers	10	7	0	3	3 —	23
Cincinnati Bengals	3	3	8	6	0 —	20

									SCORI	NG DRIVES								
TEAM	QTR	TIME	SCC	ORING P	LAY												PIT	CIN
Steelers	1	12:43				l. inte	rcen	tion re	eturn (C	.Boswell kick)							7	0
Bengals	1	07:17														3		
Steelers	1	02:25		oswell 2						,							10	3
Steelers	2	08:46								oswell kick) (7-59, 4:22)							17	3
Bengals	2	00:14		lcPherso													17	6
Bengals	3	04:41								v-Mi.Thomas pass) (9-46, 5:44)							17	14
Steelers	4	11:13	C.B	oswell 4	8 yd. F	ield (ioal (7-15,	2:08)	. ,, . ,							20	14
Bengals	4	00:02	J.Cl	hase 6 y	d. pass	fron	ı J.Bi	urrow	(kick b	ocked) (9-60, 1:25)							20	20
Steelers	OT	00:00	C.B	oswell 5	3 yd. F	ield (ioal (8-45,	0:56)								23	20
		PITTSB	JRG	H STEEI	ERS .					CI	NCIN	NAT	I BENG	ALS				
PASSING		ATT	CP	YDS	SK/YD	TD	LG	INT	RTG	PASSING	ATT	СР	YDS :	SK/YD	TD	LG	INT	RTG
Mitch Trubisl	kv	38	21	194	1/2	1	32	0	78.2	Joe Burrow	53	33	338	7/39	2	24	4	61.7
TOTAL	,	38			1/2	1		0	78.2	TOTAL			338	7/39	2	24	4	61.7
					,									,				
RUSHING			ATT	YD:	5	AVG		LG	TD	RUSHING	Δ.	TT	YDS	;	AVG		LG	TD
Chase Claypo	ool		6	3(6.0		15	0	Joe Mixon		27	82		3.0		31	0
Najee Harris			10	2		2.3		11	0	Joe Burrow		6	47		7.8		23	0
Mitch Trubisk	۲V		3		9	3.0		6	0	Samaje Perine		1	4	ŀ	4.0		4	0
Jaylen Warrei			3		7	2.3		3	0	TOTAL		34	133	3	3.9		31	0
TOTAL			22	7	5	3.4		15	0									
RECEIVING			NO	YDS		AVG		LG	TD	RECEIVING	N	NO	YDS		AVG		LG	TD
Diontae John	son		7	55		7.9		25	0	Ja'Marr Chase	1	10	129		12.9		24	1
Pat Freiermut	th		5	75	1	5.0		31	0	Joe Mixon		7	63		9.0		18	0
Chase Claypo	ool		4	18		4.5		6	0	Hayden Hurst		5	46		9.2		20	0
Zach Gentry			2	40	2	0.0		32	0	Tyler Boyd		4	33		8.3		22	1
Najee Harris			2	3		1.5		2	1	Samaje Perine		3	33		11.0		14	0
George Picke	ns		1	3		3.0		3	0	Tee Higgins		2	27	:	13.5		18	0
TOTAL			21	194		9.2		32	1	Mike D. Thomas		1	5		5.0		5	0
										Drew Sample		1	2		2.0		2	0
										TOTAL	3	33	338		10.2		24	2
TOP DEFENSI	E	то	Т	SOL0	AST	SCI	(YDS	INT	TOP DEFENSE	TOT		SOL0	AST	SC		YDS	INT
Minkah Fitzpa	atrick	1	4	10	4	0.0)	0.0	1	Logan Wilson		9	6	3	0.	0	0.0	0
Myles Jack		1		6	4	0.0		0.0	0	Germaine Pratt	8		4	4	0.		0.0	0
Alex Highsmi	th		9	6	3	3.0)	23.0	0	Mike Hilton	7	7	7	0	0.	0	0.0	0
FIELD GOALS		EGM/I	FGΛ	PERCENT				PE	SULTS	FIELD GOALS F	GM/E	GA B	ERCENT				PE	SULTS
Chris Boswel		r GHI/ I	3-4	75.0		206	18G		J, 53G	Evan McPherson		ин г 2-3	66.7			506		29WL
TOTAL			3-4	75.0		_Ju,	.ou,	, 5520	, JJ4	TOTAL		2-3	66.0			oou,	_00,	_J***L

Team Statistics	Steelers	Bengals
First Downs	13	32
3rd-Down Eff. (Made/Att/Pct)	4/15/27%	8/16/50%
4th-Down Eff. (Made/Att/Pct)	0/0/0%	1/3/33%
Total Net Yards	267	432
Total Plays	61	94
Yards Per Play	4.4	4.6
Rushes/Net Yards	22/75	34/133
Net Passing	192	299
Pass Attempts/Completions	38/21	53/33
Had Intercepted	0	4
Sacked/Yards Lost	1/2	7/39
Punts/Average	8/48.5	3/52.7
Penalties/Yards	8/59	4/27
Fumbles/Lost	1/0	2/1
Possession Time	26:18	43:42

THE LAST TIME THE STEELERS/OPPONENT

Overtime Game Won

By Steelers - Pittsburgh 23, Cincinnati 20, 9/11/22 By Opponent - Chicago 23, Pittsburgh 17, 9/24/17

Home - Pittsburgh 16, Detroit 16, 11/14/21 Away - Pittsburgh 21, at Cleveland 21, 9/9/18

By Steelers - Pittsburgh 27, St. Louis 0, 12/24/11 By Opponent - Jacksonville 9, Pittsburgh 0, 9/18/06

Kickoff Returned for a TD

By Steelers – JuJu Smith Schuster (96 yards) vs. Cleveland, 12/31/17 By Opponent – Jacoby Jones (108 yards) vs. Baltimore, 11/2/14

Punt Returned for a TD

By Steelers - Diontae Johnson (85 yards) vs. Arizona, 12/8/19 By Opponent - Desmond King II vs. L.A. Chargers, 12/12/18

Intercepted Pass Returned for a TD

By Steelers - Minkah Fitzpatrick (31 yards) at Cincinnati, 9/11/22 By Opponent – Mike Hilton (24 yards) at Cincinnati, 11/28/21

Fumble Returned for a TD

By Steelers - Minkah Fitzpatrick (43 yards) vs. L.A. Rams, 11/10/19 By Opponent - Denzel Ward (0 yards) at Cleveland, 9/22/22

By Steelers - Miles Killebrew at L.A. Chargers, 11/21/21 By Opponent - Javorius Allen at Baltimore, 11/6/16

Blocked Punt for a TD

By Steelers – Ulysees Gilbert III (8 yards) at Buffalo, 9/12/21 By Opponent – Chris Moore (14 yards) at Baltimore, 11/6/16

Blocked Field Goal

By Steelers - Cam Heyward at Buffalo, 10/09/22 By Opponent – Justin Simmons at Denver, 11/25/18

Blocked Field Goal for a TD

By Steelers — Bob O'Neill (73 yards) vs. Chicago Cardinals, 10/13/57 By Opponent - Chris Moore (14 yards) at Baltimore, 11/6/16

By Steelers - Minkah Fitzpatrick at Cincinnati, 9/11/22 By Opponent - Tyrone Crawford at Dallas, 11/8/20



Minkah Fitzpatrick Intercepted Pass for a TD 10/7/18 vs. Atlanta

Safety Scored

By Steelers - vs. Denver (Sam Martin tackled in endzone by Derek Watt), 9/20/20

By Opponent — at Baltimore Rayens (Devlin Hodges called for intentional grounding in the endzone), 12/29/19

Two 100-Yard Rushers in Same Game

By Steelers - at Carolina (Le'Veon Bell 147, LeGarrette Blount 118),

By Opponent - None

200 Yards Rushing

By Steelers - Le'Veon Bell (236 yards) at Buffalo, 12/11/16 By Opponent - Dalvin Cook (205 yards) at Minnesota, 12/9/21

By Steelers – Ben Roethlisberger (308 yards) at Minnesota, 12/9/21 By Opponent – Joe Burrow (338 yards) at Cincinnati, 9/11/22

400 Yards Passing

By Steelers – Ben Roethlisberger (402 yards) at Denver, 11/25/18 By Opponent – Josh Allen (424 yards) at Buffalo, 10/09/22

500 Yards Passing

By Steelers – Ben Roethlisberger (506 yards) vs. Baltimore, 12/10/17 By Opponent - None

200 Yards Receiving

By Steelers - Markus Wheaton [201 yards] at Seattle, 11/29/15 By Opponent – A.J. Green (224 yards) at Cincinnati, 12/7/14

Four TD Passes

By Steelers – Ben Roethlisberger vs. Cincinnati, 11/15/20 By Opponent - Jalen Hurts at Philadelphia, 10/30/22

Five TD Passes

By Steelers – Ben Roethlisberger vs. Carolina, 11/8/18 By Opponent - Russell Wilson at Seattle, 11/29/15

By Steelers - Ben Roethlisberger vs. Baltimore, 11/2/14 By Opponent - Patrick Mahomes vs. Kansas City, 9/16/18

Three TD Receptions

By Steelers - Chase Claypool vs. Philadelphia, 10/11/20 By Opponent – A.J. Brown at Philadelphia, 10/30/22

Four TD Receptions

By Steelers - Roy Jefferson vs. Atlanta, 11/3/68 By Opponent - Don Beebe at Buffalo, 9/8/91

Three TDs Rushing

By Steelers - Le'Veon Bell at Buffalo, 12/11/16 By Opponent - Arlen Harris vs. St. Louis, 10/26/03

Four Field Goals

By Steelers – Chris Boswell vs. Cleveland, 1/3/22 By Opponent - Justin Tucker vs. Baltimore, 9/30/18

Five Field Goals

By Steelers – Chris Boswell at Cincinnati, 10/22/17 By Opponent - Matt Prater at Detroit, 10/29/17

THE LAST TIME THE STEELERS/OPPONENT

Six Field Goals

By Steelers - Chris Boswell at Cincinnati, 12/18/16 By Opponent - Todd Peterson vs. Seattle, 9/26/99

Three Interceptions

By Steelers - Darren Perry at Cleveland, 9/11/94 By Opponent – Dick Anderson (4) at Miami, 12/3/73

Four Interceptions

By Steelers - Jack Butler vs. Washington, 12/13/53 By Opponent – Dick Anderson at Miami, 12/3/73

Three Sacks

By Steelers - Alex Highsmith at Cincinnati, 9/11/22 By Opponent – Terrell Suggs at Baltimore, 9/11/11

Four Sacks

By Steelers - T.J. Watt vs. Cleveland, 1/3/22

By Opponent - Alfred Williams vs. Cincinnati, 10/16/94

By Steelers - Joe Greene at Houston, 12/10/72

By Opponent - None

Gained 500 Yards of Total Offense

By Steelers - 527 (75 rush, 452 pass) at Denver, 11/25/18

By Opponent - 552 (120 rush, 432 pass) at Buffalo, 10/09/22

Limited Team to Under 100 Yards of Total Offense

By Steelers - 98 (81 rush, 17 pass), 10/29/06 at Oakland By Opponent - 53 (36 rush, 17 pass), 9/10/89 vs. Cleveland

Three Interceptions (TEAM)

By Steelers - at Arizona, 12/8/19

By Opponent – at Tennessee, 10/25/20

Four Interceptions (TEAM)

By Steelers – at Cincinnati, 9/11/22

By Opponent - vs. N.Y. Jets, 10/2/22

Five Interceptions (TEAM)

By Steelers: 12/5/93 vs. New England By Opponent: 10/8/17 vs. Jacksonville

Five Takeaways (TEAM)

By Steelers - (5) at Cincinnati (4 INT, 1 FUM), 9/11/22

By Opponent - (5) vs. Buffalo (4 INT, 1 FUM), 12/15/19

Six Takeaways (TEAM)

By Steelers - (7) at Tennessee (3 INT, 4 FUM), 9/19/10

By Opponent - (6) at Cleveland (4 INT, 2 FUM), 9/9/18

Two 100-Yard Receivers in Same Game

By Steelers – at New Orleans (Brown 185, Smith-Schuster 115),

By Opponent – at Buffalo (Davis 171, Diggs 102), 10/09/22

100 Yards Rushing

By Steelers - at Philadelphia (24-144), 10/30/22

By Opponent - at Philadelphia (20-111), 10/30/22

200 Yards Rushing

By Steelers: at Buffalo (42-240), 12/11/16

By Opponent: at Baltimore (36-249), 1/9/22

100-Yard Rusher and 100-Yard Receiver

By Steelers - vs. Denver (Harris 122, Claypool 130), 11/28/19 By Opponent – at Cleveland (Chubb 113, Cooper 101), 9/22/22

100-Yard Rusher and Two 100-Yard Receivers

By Steelers – at Cincinnati (Conner 111, Smith-Schuster 111, Brown 105), 10/7/18

By Opponent – at New England (Ridley 115, Gronkowski 143, Dobson 130), 11/3/13

100-Yard Rusher, 300-Yard Passer and 100-Yard Receiver

By Steelers – at Cleveland (Conner 135, Roethlisberger 335, Smith-Schuster 119), 9/9/18

By Opponent – vs. Dallas (Elliott 114, Prescott 319, Bryant 116), 1/13/16

100-Yard Rusher, 300-Yard Passer and Two 100-Yard Receivers

By Steelers – at Cincinnati (Conner 111, Smith-Schuster 111, Brown 105, Roethlisberger 369), 10/14/18

By Opponent – at New England (Ridley 115, Brady 432, Gronkowski 143, Dobson 130), 11/3/13

100-Yard Rusher and 300-Yard Passer

By Steelers - vs. Indianapolis (D. Williams 134, Roethlisberger 364),

By Opponent – at New England (Ridley 115, Brady 432), 11/3/13

100-Yard Receiver and 300-Yard Passe

By Steelers – vs. Cincinnati (Harris 116, Roethlisberger 318), 9/26/21 By Opponent – at L.A. Chargers (Allen 112, Herbert 382), 11/21/21

Two 100-Yard Receivers and 300-Yard Passer

By Steelers - at New Orleans (Brown 185, Smith-Schuster 115, Roethlisberger 462), 12/23/18

By Opponent – at Buffalo (Davis 171, Diggs 102, Allen 424), 10/09/22

100-Yard Rusher, 100-Yard Receiver,

200-Yard Receiver and 400-Yard Passer

By Steelers: vs. Atlanta (Zereoue 123, Burress 253, Ward 139, Maddox 473), 11/10/02

By Opponent - None

100-Yard Rusher, Two 100-Yard Receivers and 400-Yard Passer

By Steelers: vs. Atlanta (Zereoue 123, Burress 253, Ward 139, Maddox 473), 11/10/02

By Opponent: at New England (Ridley 115, Gronkowski 143, Dobson 130, Brady 432), 11/3/13

Three 100-Yard Receivers and 300-Yard Passer

By Steelers: vs. Chicago Cardinals (Orr 205, McClairen 139, Tracy 106, Layne 409), 12/13/58

By Opponent – at St. Louis (D. Williams 114, Conrad 133, Smith 105, Hart 353), 11/10/68

Three Rushing Touchdowns

By Steelers – vs. Cleveland (Connor 1, Claypool 1, Snell 1), 10/18/20 By Opponent – at Cincinnati (Mixon 2, Burrow 1), 11/28/21

Four Rushing Touchdowns

By Steelers - Detroit (Bettis 3, Roethlisberger 1), 1/1/06

By Opponent – at San Diego (McGee 2, Anderson 1, Spencer 1), 12/8/85

THE LAST TIME THE STEELERS/OPPONENT.

Five Rushing Touchdowns

By Steelers – at Kansas City (Bettis 2, Stewart 2, Pegram 1), 11/3/96 By Opponent – at Cleveland (Hanulak 3, Morrison 1, Reynolds 1), 12/12/54

Three Touchdown Passes

By Steelers - at L.A. Chargers (Roethlisberger 3), 11/21/21 By Opponent – at L.A. Chargers (Herbert 3), 11/21/21

Four Touchdown Passes

By Steelers - vs. Cincinnati (Roethlisberger 4), 11/15/20 By Opponent – at Philadelphia (Hurts 4), 10/30/22

Five Touchdown Passes

By Steelers - vs. Carolina (Roethlisberger 5), 11/8/18 By Opponent – at Seattle (Wilson 5), 11/29/15

Six Touchdown Passes

By Steelers - vs. Baltimore (Roethlisberger 6), 11/2/14 By Opponent – vs. Kansas City (Mahomes 6), 9/16/18

By Steelers - at Jacksonville (6-40), 11/18/18 By Opponent – at Philadelphia (6-38), 10/30/22

By Steelers - at Cincinnati (7-39), 9/11/22 By Opponent – at Cleveland (8-60), 12/20/09

Eight or more Sacks

By Steelers - vs. Cleveland (9-46), 1/3/22 By Opponent - at Cleveland (8-60), 12/20/09

Two Opponent Fumble Recoveries

By Steelers - vs. Cincinnati (Snell 1, Nelson 1), 11/15/20 By Opponent - at New Orleans (Okafor 1, Davis 1), 12/23/18

Three Opponent Fumble Recoveries

By Steelers – vs. Tennessee (Fitzpatrick 1, Watt 1, Haden 1), 12/19/21 By Opponent – at Cleveland (Schobert 2, Peppers 1), 9/9/18

Shutout on Road

By Steelers - at Cleveland (41-0), 12/24/05 By Opponent - at Baltimore (0-27), 11/26/06

Shutout at Home

By Steelers - vs. St. Louis (27-0), 12/24/11 By Opponent - vs. Baltimore (0-16), 9/3/00

Overtime Win away from Pittsburgh

By Steelers - at Cincinnati (23-20), 9/11/22 By Opponent - at Dallas (27-24), 12/16/12

Overtime Win in Pittsburgh

By Steelers - vs. Seattle (23-20), 10/17/21 By Opponent – vs. Baltimore (23-20), 10/1/15

By Steelers - vs. Atlanta (41-17), 10/17/18 By Opponent – at Cincinnati (41-10), 11/28/21

By Steelers - vs. Carolina (52-21), 11/8/18 By Opponent – at New England (55-31), 11/3/13

By Steelers - vs. New England (Trubisky - Johnson pass), 9/18/22 By Opponent – vs. Denver (Driskel-Fant pass), 9/20/20

Missed Point-After-Touchdown Attempt

By Steelers – vs. Chicago (Chris Boswell missed kick), 11/8/21 By Opponent – at Cleveland (Cade York hit right upright), 9/22/22