

# MEDIA GUIDE



Q



## **TABLE OF CONTENTS**

2022 NFL Schedule	3
2022 Steelers Schedule	4
2021 NFL Standings & Results	5
Ownership Group	6
Staff Directory	7
2021 Community Impact Report	8
Acrisure Stadium	48
Steelers Stadiums	49
Staff	51-82
Players	. 84-307
Roster/Alphabetical	308
Roster/Numerical	309
Roster/Positional	310
Roster/How Built	311
2021 Season in Review	312
Steelers History	366
Records	512

### **Communications Team**



Burt Lauten
Senior Director Of Communications



Michael Bertsch Communications Manager

Angela Tegnelia
Communications Coordinator



Mackaiya Cherry
Communications Assistant/Social Media

Emily Mears
Communications Intern

		I A Observers at Observers	04.00			Minnesote at Datumit	04.00
WEEK 1		L.A. Chargers at Cleveland Miami at N.Y. Jets	01:00pm 01:00pm	THURSDAY, NOVEMBER 10		Minnesota at Detroit N.Y. Jets at Buffalo	01:00pm 01:00pm
THURSDAY, SEPTEMBER 8		Seattle at New Orleans	01:00pm	(Byes: Baltimore, Cincinnati, Ne N.Y. Jets)	w England,	Philadelphia at N.Y. Giants	01:00pm
Buffalo at L.A. Rams	08:20pm	Tennessee at Washington	01:00pm	Atlanta at Carolina	08:15pm	Miami at L.A. Chargers	04:05pm
SUNDAY, SEPTEMBER 11		San Francisco at Carolina	04:05pm	SUNDAY, NOVEMBER 13	00.13hiii	Carolina at Seattle	04:25pm
Pittsburgh at Cincinnati Baltimore at N.Y. Jets	01:00pm 01:00pm	Dallas at L.A. Rams Philadelphia at Arizona	04:25pm 04:25pm	Seattle at Tampa Bay	09:30am	Tampa Bay at San Francisco	04:25pm
Cleveland at Carolina	01:00pm	Cincinnati at Baltimore*	04:25pm 08:20pm	New Orleans at Pittsburgh	01:00pm	Kansas City at Denver* MONDAY, DECEMBER 12	08:20pm
Indianapolis at Houston	01:00pm	MONDAY, OCTOBER 10	00.20piii	Cleveland at Miami	01:00pm	New England at Arizona	08:15pm
Jacksonville at Washington	01:00pm	Las Vegas at Kansas City	08:15pm	Denver at Tennessee	01:00pm	WEEK 15	08:Tabii
New England at Miami	01:00pm	WEEK 6		Detroit at Chicago	01:00pm	THURSDAY, DECEMBER 15	
New Orleans at Atlanta	01:00pm	THURSDAY, OCTOBER 13		Houston at N.Y. Giants	01:00pm	San Francisco at Seattle	08:15pm
Philadelphia at Detroit	01:00pm	(Byes: Detroit, Houston, Las Ve	ndo.o	Jacksonville at Kansas City Minnesota at Buffalo	01:00pm 01:00pm	SUNDAY, DECEMBER 18	00.10011
San Francisco at Chicago	01:00pm	Tennessee)	egas,	Indianapolis at Las Vegas	01:00pm 04:05pm	Pittsburgh at Carolina	01:00pm
Green Bay at Minnesota Kansas City at Arizona	04:25pm 04:25pm	Washington at Chicago	08:15pm	Arizona at L.A. Rams	04:25pm	Dallas at Jacksonville	01:00pm
Las Vegas at L.A. Chargers	04:25pm	SUNDAY, OCTOBER 16	00.10piii	Dallas at Green Bay	04:25pm	Detroit at N.Y. Jets	01:00pm
N.Y. Giants at Tennessee	04:25pm	Tampa Bay at Pittsburgh	01:00pm	L.A. Chargers at San Francisco		Kansas City at Houston	01:00pm
Tampa Bay at Dallas	08:20pm	Baltimore at N.Y. Giants	01:00pm	MONDAY, NOVEMBER 14		Philadelphia at Chicago	01:00pm
MONDAY, SEPTEMBER 12		Cincinnati at New Orleans	01:00pm	Washington at Philadelphia	08:15pm	Atlanta at New Orleans	04:00pm
Denver at Seattle	08:15pm	Jacksonville at Indianapolis	01:00pm	WEEK 11		Baltimore at Cleveland	04:00pm
WEEK 2		Minnesota at Miami	01:00pm	THURSDAY, NOVEMBER 17		Indianapolis at Minnesota Miami at Buffalo	04:00pm 04:00pm
THURSDAY, SEPTEMBER 15		N.Y. Jets at Green Bay	01:00pm	(Byes: Miami, Jacksonville, Sea	ttle,	N.Y. Giants at Washington	04:00pm
L.A. Chargers at Kansas City	08:15pm	New England at Cleveland	01:00pm	Tampa Bay)		Arizona at Denver	04:05pm
SUNDAY, SEPTEMBER 18		San Francisco at Atlanta Arizona at Seattle	01:00pm 04:05pm	Tennessee at Green Bay	08:15pm	Cincinnati at Tampa Bay	04:25pm
New England at Pittsburgh	01:00pm	Carolina at L.A. Rams	04:05pm	SUNDAY, NOVEMBER 20		Tennessee at L.A. Chargers	04:25pm
Carolina at N.Y. Giants	01:00pm	Buffalo at Kansas City	04:25pm	Carolina at Baltimore	01:00pm	New England at Las Vegas*	08:20pm
Indianapolis at Jacksonville	01:00pm	Dallas at Philadelphia*	08:20pm	Chicago at Atlanta	01:00pm	MONDAY, DECEMBER 19	
Miami at Baltimore	01:00pm	MONDAY, OCTOBER 17		Cleveland at Buffalo	01:00pm	L.A. Rams at Green Bay	08:15pm
N.Y. Jets at Cleveland	01:00pm	Denver at L.A. Chargers	08:15pm	Detroit at N.Y. Giants	01:00pm	WEEK 16	
Tampa Bay at New Orleans	01:00pm	WEEK 7		L.A. Rams at New Orleans	01:00pm	THURSDAY, DECEMBER 22	
Washington at Detroit Atlanta at L.A. Rams	01:00pm	THURSDAY, OCTOBER 20		N.Y. Jets at New England	01:00pm	Jacksonville at N.Y. Jets	08:15pm
	04:05pm 04:05pm		adalahia	Philadelphia at Indianapolis	01:00pm	SATURDAY, DECEMBER 24	
Seattle at San Francisco Arizona at Las Vegas	04:05pm	(Byes: Buffalo, Minnesota, Phil L.A. Rams)	осограна,	Washington at Houston Las Vegas at Denver	01:00pm 04:05pm	Atlanta at Baltimore	01:00pm
Cincinnati at Dallas	04:25pm	New Orleans at Arizona	08:15pm	Dallas at Minnesota	04:05pm	Buffalo at Chicago	01:00pm
Houston at Denver	04:25pm	SUNDAY, OCTOBER 23	00.13piii	Kansas City at L.A. Chargers	04:25pm	Cincinnati at New England	01:00pm
Chicago at Green Bay	08:20pm	Atlanta at Cincinnati	01:00pm	Cincinnati at Pittsburgh*	08:20pm	Detroit at Carolina	01:00pm
MONDAY, SEPTEMBER 19		Cleveland at Baltimore	01:00pm	MONDAY, NOVEMBER 21	•	Houston at Tennessee	01:00pm
Tennessee at Buffalo	07:15pm	Detroit at Dallas	01:00pm	San Francisco at Arizona	08:15pm	N.Y. Giants at Minnesota	01:00pm
Minnesota at Philadelphia	08:30pm	Green Bay at Washington	01:00pm	WEEK 12		New Orleans at Cleveland	01:00pm
WEEK 3		Indianapolis at Tennessee	01:00pm	THURSDAY, NOVEMBER 24		Seattle at Kansas City	01:00pm
THURSDAY, SEPTEMBER 22		N.Y. Giants at Jacksonville	01:00pm	Buffalo at Detroit	12:30pm	Washington at San Francisco Philadelphia at Dallas	04:05pm 04:25pm
Pittsburgh at Cleveland	08:15pm	Tampa Bay at Carolina	01:00pm	N.Y. Giants at Dallas	04:30pm	Las Vegas at Pittsburgh	04:25pm
SUNDAY, SEPTEMBER 25		Houston at Las Vegas	04:05pm	New England at Minnesota	08:20pm	SUNDAY, DECEMBER 25	оо.20р
Baltimore at New England	01:00pm	N.Y. Jets at Denver	04:05pm	SUNDAY, NOVEMBER 27		Green Bay at Miami	01:00pm
Buffalo at Miami	01:00pm	Kansas City at San Francisco	04:25pm	Atlanta at Washington	01:00pm	Denver at L.A. Rams	04:30pm
Cincinnati at N.Y. Jets	01:00pm	Seattle at L.A. Chargers Pittsburgh at Miami*	04:25pm 08:20pm	Baltimore at Jacksonville	01:00pm	Tampa Bay at Arizona*	08:20pm
Detroit at Minnesota	01:00pm	MONDAY, OCTOBER 24	08.20pm	Chicago at N.Y. Jets	01:00pm	MONDAY, DECEMBER 26	
Houston at Chicago	01:00pm		00:15pm	Cincinnati at Tennessee	01:00pm	L.A. Chargers at Indianapolis	08:15pm
Kansas City at Indianapolis	01:00pm	Chicago at New England	08:15pm	Denver at Carolina	01:00pm	WEEK 17	
Las Vegas at Tennessee	01:00pm	WEEK 8		Houston at Miami	01:00pm	THURSDAY, DECEMBER 29	
New Orleans at Carolina Philadelphia at Washington	01:00pm 01:00pm	THURSDAY, OCTOBER 27		Tampa Bay at Cleveland	01:00pm	Dallas at Tennessee	08:15pm
Jacksonville at L.A. Chargers	04:05pm	(Byes: Kansas City, L.A. Charge		L.A. Chargers at Arizona Las Vegas at Seattle	04:05pm 04:05pm	SUNDAY, JANUARY 1	
Atlanta at Seattle	04:25pm	Baltimore at Tampa Bay	08:15pm	L.A. Rams at Kansas City	04:25pm	Pittsburgh at Baltimore	01:00pm
Green Bay at Tampa Bay	04:25pm	SUNDAY, OCTOBER 30		New Orleans at San Francisco	04:25pm	Arizona at Atlanta	01:00pm
L.A. Rams at Arizona	04:25pm	Denver at Jacksonville	09:30am	Green Bay at Philadelphia*	08:20pm	Carolina at Tampa Bay	01:00pm
San Francisco at Denver	08:20pm	Pittsburgh at Philadelphia Arizona at Minnesota	01:00pm 01:00pm	MONDAY, NOVEMBER 28		Chicago at Detroit	01:00pm
MONDAY, SEPTEMBER 26		Carolina at Atlanta	01:00pm	Pittsburgh at Indianapolis	08:15pm	Cleveland at Washington	01:00pm
Dallas at N.Y. Giants	08:15pm	Chicago at Dallas	01:00pm	WEEK 13		Denver at Kansas City	01:00pm
WEEK 4		Las Vegas at New Orleans	01:00pm	THURSDAY, DECEMBER 1		Indianapolis at N.Y. Giants	01:00pm
THURSDAY, SEPTEMBER 29		Miami at Detroit	01:00pm	(Byes: Arizona, Carolina)		Jacksonville at Houston	01:00pm
Miami at Cincinnati	08:15pm	New England at N.Y. Jets	01:00pm	Buffalo at New England	08:15pm	Miami at New England New Orleans at Philadelphia	01:00pm 01:00pm
SUNDAY, OCTOBER 2		Tennessee at Houston	04:05pm	SUNDAY, DECEMBER 4	opin	N.Y. lets at Seattle	04:05pm
Minnesota at New Orleans	09:30am	N.Y. Giants at Seattle	04:25pm	Pittsburgh at Atlanta	01:00pm	San Francisco at Las Vegas	04:05pm
N.Y. Jets at Pittsburgh	01:00pm	San Francisco at L.A. Rams	04:25pm	Cleveland at Houston	01:00pm	Minnesota at Green Bay	04:25pm
Buffalo at Baltimore	01:00pm	Washington at Indianapolis Green Bay at Buffalo*	04:25pm	Denver at Baltimore	01:00pm	L.A. Rams at L.A. Chargers*	08:20pm
Chicago at N.Y. Giants	01:00pm	MONDAY, OCTOBER 31	08:20pm	Green Bay at Chicago	01:00pm	MONDAY, JANUARY 2	
Cleveland at Atlanta	01:00pm		00:45	Jacksonville at Detroit	01:00pm	Buffalo at Cincinnati	08:15pm
Jacksonville at Philadelphia L.A. Chargers at Houston	01:00pm 01:00pm	Cincinnati at Cleveland WEEK 9	08:15pm	N.Y. Jets at Minnesota	01:00pm	WEEK 18	
Seattle at Detroit	01:00pm			Tennessee at Philadelphia	01:00pm	SUNDAY, JANUARY 8	
Tennessee at Indianapolis	01:00pm	THURSDAY, NOVEMBER 3		Washington at N.Y. Giants	01:00pm	Cleveland at Pittsburgh	04:00pm
Washington at Dallas	01:00pm	(Byes: Cleveland, Dallas, Denv		Miami at San Francisco	04:05pm	Arizona at San Francisco	04:00pm
Arizona at Carolina	04:05pm	Giants, Pittsburgh, San Francis		Seattle at L.A. Rams Kansas City at Cincinnati	04:05pm 04:25pm	Baltimore at Cincinnati	04:00pm
Denver at Las Vegas	04:25pm	Philadelphia at Houston	08:15pm	L.A. Chargers at Las Vegas	04:25pm	Carolina at New Orleans	04:00pm
New England at Green Bay	04:25pm	SUNDAY, NOVEMBER 6		Indianapolis at Dallas*	08:20pm	Dallas at Washington	04:00pm
Kansas City at Tampa Bay	08:20pm	Buffalo at N.Y. Jets	01:00pm	MONDAY, DECEMBER 5		Detroit at Green Bay	04:00pm
MONDAY, OCTOBER 3		Carolina at Cincinnati	01:00pm	New Orleans at Tampa Bay	08:15pm	Houston at Indianapolis	04:00pm
L.A. Rams at San Francisco	08:15pm	Green Bay at Detroit Indianapolis at New England	01:00pm	WEEK 14		Kansas City at Las Vegas	04:00pm
WEEK 5		L.A. Chargers at Atlanta	01:00pm 01:00pm	THURSDAY, DECEMBER 8		L.A. Chargers at Denver L.A. Rams at Seattle	04:00pm 04:00pm
THURSDAY, OCTOBER 6		Las Vegas at Jacksonville	01:00pm		Day	Minnesota at Chicago	04:00pm
Indianapolis at Denver	08:15pm	Miami at Chicago	01:00pm	(Byes: Atlanta, Chicago, Green I		N.Y. Giants at Philadelphia	04:00pm
SUNDAY, OCTOBER 9		Minnesota at Washington	01:00pm	Indianapolis, New Orleans, Was		N.Y. Jets at Miami	04:00pm
N.Y. Giants at Green Bay	09:30am	Seattle at Arizona	04:05pm	Las Vegas at L.A. Rams	08:15pm	New England at Buffalo	04:00pm
Pittsburgh at Buffalo	01:00pm	L.A. Rams at Tampa Bay	04:25pm	SUNDAY, DECEMBER 11	04.00	Tampa Bay at Atlanta	04:00pm
Atlanta at Tampa Bay	01:00pm	Tennessee at Kansas City*	08:20pm	Baltimore at Pittsburgh Cleveland at Cincinnati	01:00pm	Tennessee at Jacksonville	04:00pm
					01:00pm		
Chicago at Minnesota	01:00pm	MONDAY, NOVEMBER 7					
	01:00pm 01:00pm 01:00pm	MONDAY, NOVEMBER 7 Baltimore at New Orleans	08:15pm	Houston at Dallas Jacksonville at Tennessee	01:00pm 01:00pm	* Sunday night games in Weeks to change	5-16 subject





7:00 P.M. (CBS/KDKA-TV)

SEAHAWKS



Saturday, Aug. 20 7:00 P.M. (CBS/KDKA-TV)



Jacksonville **JAGUARS** 



Detroit LIONS Cincinnati **BENGALS** 

New York **JETS** 



Miami DOLPHINS

> Philadelphia **EAGLES**

New Orleans

SAINTS

BENGALS











**PANTHERS** 



Sunday, Jan. 1.

1:00 P.M. (CBS/KDKA-TV)





Sat./Sun., Jan. 7-8. TBD (TBD)

Cleveland BROWNS

• Times and TV network may change due to 'Mexible scheduling'. All times are Eastern. 
• Simulcast will be available on local, over-the-air stations.

	AMERICAN FOOTBALL CONFERENCE													
EAST DIVISION														
TEAM	W	L	Т	PCT	PF	PA	NET PTS	HOME	AWAY	CONF	DIV	STREAK		
Buffalo Bills	11	6	0	.647	483	289	194	6-3-0	5-3-0	7-5-0	5-1-0	Won 4		
New England Patriots	10	7	0	.588	462	303	159	4-5-0	6-2-0	8-4-0	3-3-0	Lost 1		
Miami Dolphins	9	8	0	.529	341	373	-32	6-3-0	3-5-0	6-6-0	4-2-0	Won 1		
New York Jets	4	13	0	.235	310	504	-194	3-6-0	1-7-0	4-8-0	0-6-0	Lost 2		

NORTH DIVISION	ORTH DIVISION													
TEAM	W	L	Т	PCT	PF	PA	NET PTS	HOME	AWAY	CONF	DIV	STREAK		
Cincinnati Bengals	10	7	0	.588	460	376	84	5-4-0	5-3-0	8-4-0	4-2-0	Lost 1		
Pittsburgh Steelers	9	7	1	.559	343	398	-55	6-2-1	3-5-0	7-5-0	4-2-0	Won 2		
Cleveland Browns	8	9	0	.471	349	371	-22	6-3-0	2-6-0	5-7-0	3-3-0	Won 1		
Baltimore Ravens	8	9	0	.471	387	392	-5	5-4-0	3-5-0	5-7-0	1-5-0	Lost 6		

SOUTH DIVISION													
TEAM	W	L	Т	PCT	PF	PA	NET PTS	HOME	AWAY	CONF	DIV	STREAK	
Tennessee Titans	12	5	0	.706	419	354	65	7-2-0	5-3-0	8-4-0	5-1-0	Won 3	
Indianapolis Colts	9	8	0	.529	451	365	86	4-5-0	5-3-0	7-5-0	3-3-0	Lost 2	
Houston Texans	4	13	0	.235	280	452	-172	2-7-0	2-6-0	4-8-0	3-3-0	Lost 2	
Jacksonville Jaguars	3	14	0	.176	253	457	-204	3-6-0	0-8-0	3-9-0	1-5-0	Won 1	

WEST DIVISION	WEST DIVISION													
TEAM	W	L	Т	PCT	PF	PA	NET PTS	HOME	AWAY	CONF	DIV	STREAK		
Kansas City Chiefs	12	5	0	.706	480	364	116	7-2-0	5-3-0	7-5-0	5-1-0	Won 1		
Las Vegas Raiders	10	7	0	.588	374	439	-65	5-4-0	5-3-0	8-4-0	3-3-0	Won 4		
Los Angeles Chargers	9	8	0	.529	474	459	15	5-4-0	4-4-0	6-6-0	3-3-0	Lost 1		
Denver Broncos	7	10	0	.412	335	322	13	4-5-0	3-5-0	3-9-0	1-5-0	Lost 4		

					NATIONAL	FOOTBALL C	ONFERENCE						
EAST DIVISION													
TEAM	W	L	Т	PCT	PF	PA	NET PTS	HOME	AWAY	CONF	DIV	STREAK	
Dallas Cowboys	12	5	0	.706	530	358	172	5-3-0	7-2-0	10-2-0	6-0-0	Won 1	
Philadelphia Eagles	9	8	0	.529	444	385	59	3-5-0	6-3-0	7-5-0	3-3-0	Lost 1	
Washington Commanders	7	10	0	.412	335	434	-99	3-5-0	4-5-0	6-6-0	2-4-0	Won 1	
New York Giants	4	13	0	.235	258	416	-158	3-5-0	1-8-0	3-9-0	1-5-0	Lost 6	

NORTH DIVISION													
TEAM	W	L	Т	PCT	PF	PA	NET PTS	HOME	AWAY	CONF	DIV	STREAK	
Green Bay Packers	13	4	0	.765	450	371	79	8-0-0	5-4-0	9-3-0	4-2-0	Lost 1	
Minnesota Vikings	8	9	0	.471	425	426	-1	5-3-0	3-6-0	6-6-0	4-2-0	Won 1	
Chicago Bears	6	11	0	.353	311	407	-96	3-5-0	3-6-0	4-8-0	2-4-0	Lost 1	
Detroit Lions	3	13	1	.206	325	467	-142	3-5-0	0-8-1	3-9-0	2-4-0	Won 1	

SOUTH DIVISION	OUTH DIVISION													
TEAM	W	L	Т	PCT	PF	PA	NET PTS	HOME	AWAY	CONF	DIV	STREAK		
Tampa Bay Buccaneers	13	4	0	.765	511	353	158	7-1-0	6-3-0	8-4-0	4-2-0	Won 3		
New Orleans Saints	9	8	0	.529	364	335	29	3-5-0	6-3-0	7-5-0	4-2-0	Won 2		
Atlanta Falcons	7	10	0	.412	313	459	-146	2-6-0	5-4-0	4-8-0	2-4-0	Lost 2		
Carolina Panthers	5	12	0	.294	304	404	-100	2-6-0	3-6-0	3-9-0	2-4-0	Lost 7		

WEST DIVISION	WEST DIVISION													
TEAM	W	L	Т	PCT	PF	PA	NET PTS	HOME	AWAY	CONF	DIV	STREAK		
Los Angeles Rams	12	5	0	.706	460	372	88	5-3-0	7-2-0	8-4-0	3-3-0	Lost 1		
Arizona Cardinals	11	6	0	.647	449	366	83	3-5-0	8-1-0	7-5-0	4-2-0	Lost 1		
San Francisco 49ers	10	7	0	.588	427	365	62	4-4-0	6-3-0	7-5-0	2-4-0	Won 2		
Seattle Seahawks	7	10	0	.412	395	366	29	3-5-0	4-5-0	4-8-0	3-3-0	Won 2		



Art Rooney II



**David Blitzer** 



**Rob Citrone** 



**Paul Evanson** 



Josh Harris



Doug Lebda



**Jack McGinley** 



**Larry Paul** 



Stephen Paul



**Bruce Rauner** 



Art Rooney, Jr.



Brian Rooney



Dan Rooney Jr.



John Rooney



**Paul Sams** 



John Stallworth



Benjamin Statler



**Scott Swank** 



Thomas Tull



Peter Varischetti



Mike Wilkins

**NC Revocable Trust** Not Pictured

#### **UPMC Rooney Sports Complex**

3400 South Water Street Pittshurgh, PA 15203 MAIN SWITCHBOARD: 412-432-7800



Acrisure Stadium

Pittshurgh, PA 15212 MAIN SWITCHBOARD: 412-697-7700



One North Shore Place

358 North Shore Drive Suite 200, Pittsburgh, PA 15212 PHONE: 412-697-7777

#### **ADMINISTRATION**

Arthur J. Rooney II, President Arthur J. Rooney Jr., Vice President Diane Lowe, Administrative Assistant Connie Zelinsky. Administrative Assistant

#### COACHING

Mike Tomlin, Head Coach John Mitchell, Assistant Head Coach Matt Canada, Offensive Coordinato Tervi Austin, Defensive Coordinator anny Smith, Special Teams Coordin Rrian Flores Senior Defensive

Grady Brown, Secondary Coach Mike Sullivan, Quarterbacks Coa Alfredo Roberts, Tight Ends Coach Karl Dunbar, Defensive Line Coach Eddle Faulkner, Running Backs Coach man Jackson, Wide Receivers Coach Pat Meyer, Offensive Line Coach Jerry Olsavsky, Inside Linebackers Co David Corley, Assistant Quarterbacks Coach Isaac Williams, Assistant Offensive Line Coach Denzel Martin, Assistant Outside Linebackers Coach

Blaine Stewart. Assistant Wide Receivers Coach Matt Tomsho, Quality Control Coach arcel Pastoor, Head Strength &

Conditioning Coach Garrett Glemont, Senior Conditioning Coordinator Rodain Delus, Strength & Conditioning Assistant Darrel Young, Director of Player Development Chrissy Bulger, Administrative Assistant udet, Administrative Assistant

#### FOOTBALL OPERATIONS

Omar Khan, General Manager Dan Rooney Jr., Vice President of Player Personnel Andy Weldl. Assistant General Manager on White, Director of Pro Scouting Dave Petett, Assistant Director of Pro Scouting Mark Sadowski, Director of Player Scouting Dan Colbert, Director of College Scouting Phil Kreidler, Senior Scouting Assistant Kelvin Fisher, Senior Scouting Assistant Mark Bruener, College Scout Mike Butler, College Scout Mark Gorscak, College Scout Chidi Iwuoma, College Scout Chris Watts, College Scout nnis MacInnis, Pro/College Scout

Cole Marcoux. Director of Football Administration Fawwaz Izzuddin, Blesto Scout Casey Weidl, Scouting Coordinato

Aidan Hennessey-Niland. Team Operations Tosin Kazeem Football Analyst Will Britt, Football Analyst

Maureen Mannion, Administrative Assistant Braunson Williams, Scouting Intern

Burt Lauten, Senior Director of Communications Michael Bertsch, Communications Manage Angela Tegnella, Communications Coordinator cKalya Cherry, Communications Assistant/Social Modia

Emily Mears, Communications Intern

#### FOOTBALL EQUIPMENT

Adam Regan, Equipment Manager Patrick Noone, Field Manager/Assistant Fouinment Manager rek Rinehart, Equipm Lou Rolde Equipment Assistant Lucas Brinling, Equipment Intern Kyle Powers, Equipment Intern

#### VIDEO AND FACILITIES

Bob McCartney, Director of Facilities Andy Lizanich. Video Coordinator Todd Lewis, Video Assistant Kory Hartbauer, Video Assistant Luke Norwig. Video Intern

#### ATHI FTIC TRAINING

John Norwig. Head Athletic Trainer Jon Andino, Assistant Athletic Trainer/ Physical Thoranist Sonia Ruef, Assistant Athletic Trainer Daveon Lee, Assistant Athletic Trainer Abby Weiland, Seasonal Intern Jessica Galey, Physical Therapy Resident Anton Abrams, Seasonal Intern Jake Bickel, Seasonal Intern

James P. Bradley, M.D., Orthopedic Surgery Craig Mauro, M.D., Orthopedic Surgery David Okonkwo, M.D., Neurosurgery Aaron V. Mares, M.D., Internal Medicine Jeanne Doperak, M.D., Internal Medicine

#### BUSINESS OFFICE

Doug Stuver, Vice President of Finance Jodie Spagnolli, Controller Kelly Serafin, Payroll/Benefits Coordinator Jody Luhawski, Stadium Accounting Manager para Snyder, Stadium Payroll Coordinator Mary Beth Gilbert, Senior Accountant vin Boyd, Senior Accountant/Analyst Colleen Kimmel, Accounts Pavable Specialist Jenny Shaeffer, Director of Human Resource Shaw Sunder, Recentionist Joyce Sansky, Receptionist Jerry Langan, Stationary Engineer
Patrick MacIntyre, Security Supervisor

#### INFORMATION TECHNOLOGY

Scott Phelps, Vice President of Technology Jon Pugliano, Senior Manager of Technology Systems

Craig Pelat, Senior Manager of Network and Security Operations
Scott Graham, Front End Solutions Coordinator

Richard Hilinski, Systems Enginee Andrew Searight, Network Support Technician Milo Davis, Jr. Software Develop

#### COMMUNITY RELATIONS

Blayre Holmes, Director of Community Relations Myah Olson, Community Relations Assistant Stacle Lawrence, Administrative Assistant

#### SALES AND MARKETING

Ryan Huzjak, Vice President of Sales and Marketing Dan Rooney, Director of Business Development & Strategy

erris Director of Rusiness Analytics Brandon Wu. Business Analytics Intern Nick Clifford, Digital Analyst

Jared Kramer, Digital Analyst les and Marketing Coordinator

#### CORPORATE PARTNERSHIPS AND ACTIVATION

A.J. Poole, Director of Corporate Partnerships &

Chris Hart, Corporate Partnerships Manager Kurt Gingrich, Corporate Partnerships Manager Tim Post, Corporate Partnerships Manager Chelsea Zahn, Corporate Partnerships Manager Amy Sighenkittel Senior Manager of

Partnership Activation Rachel Cohen, Partnership Activation Manager Casey Slabe, Partnership Activation Manager Marie Zeitler, Partnership Activation Manager Jonah Wheeler, Partnership Activation Coordinato Amy Regan, Partnership Administrator

#### Jack Leibow, Partnership Activation Intern TICKET SALES AND DREMIUM SEATING SALES

Kristen Lewandowski Director of Ticket Sales & Retention

Brandon Wrobel, Manager of Premium Seating Sales

Stephanie Sior, Ticket Sales & Retention Manager Caltivo Cossu. Ticket Sales and Retention Account Executive

Alexa Sorch, Ticket Sales & Retention Account

Ben Lentz. Director of Ticket Operations Mark Davidson, Ticket Operations Manager Michael Karczewski, Ticket Operations Manager Max Jacinto, Ticket Operation

#### MARKETING AND EVENTS

Justin Mitchell, Director of Marketing Lynne Molyneaux, Alumni Relation Mike Marchinsky, Youth Football and Player Relations Manage

Brandon Artman, Event Marketing Joe Lofton, Youth Football Coordinator

#### EAN ENGAGEMENT

Brittany Zeman, Email Marketing Manager Amber luni. Fan Engagement

Payton Comunale. Fan Engagement Intern DIGITAL, BROADCAST AND GAMEDAY CONTENT

#### Reagan Berube, Director of Content Jeff Brown, Digital Media Manager

Chris Burns, Executive Producer, Live Stadium Events

Stephen Finerty, Video Production Manag Jason Pischke, Producer Video & Motion Graphics

Emile Khoury, Creative Content Manager Gerard Schaefer, Studio Programming Manager lenciaga, Video Producer

Tevin Dandridge, Video Production Intern Karl Roser, Manager of Photography Abigail Dean, Photography Intern Kyle Kron, Senior Manager, Digital & Social Content

Jourdan Gottlieb, Social Media Manage James Dotter, Social Media Coordinato Creg Milko, Social Media Creative Content

Taylen King, Social Media Intern
Maria Rodriguez, International Content Coordinato Bob Labriola, Team Historian/Editor, Steelers Digest

Teresa Varley, Assistant Editor Steelers Digest/Contributor Steelers.con

Michael Murphy, Senior Manager of Creative Se Madison Gratteri, Digital Media/App Development

#### STADIUM OPERATIONS

Jim Sacco, Vice President of Stadium Operations & Manager

Rob Thompson, Director of Stadium Event Operations Bob Jones, Director of Team and Stadium Security Joe Simon, Director of Facility Operations
John Fleck, Assistant Director Facility Operations Will Herring, Director of Suite Sales & Retention

Travis Baker, Director of Guest Experience Monica Agbalog, Luxury Suites Manager Greg Hoyer, Stadium Event Operations Manager Tom Goyne, Sports Turf Operations Manage Justin Hunt, Audio/Video Manager Matt Mittelman, Audio/Video Mana

Cavce Little Pastoor, Director of Club Aaron Getman, Logistics and Shipping Manager Mandy Golec, Club Events Manage Julie Zeravica, Hall of Honor Museum Manager Sophia Rizzo, Club Events Manager Erika Siegel, Guest Services Manage Steve Boekenhauer, Playing Surface Staff John Fox Playing Surface Staff Cooper Gulley, Playing Surface Staff Rvan Welker, Playing Surface Staff rew Zilkofski, Playing Surface Staff John Wodarek, Event Operations Zach Fernandez, Stadium Operations Intern

Mason Perela, Facilities Operations Intern Heidi Edwards, Project Coordinator Matt Scott, Project Assistant Intern Jessi Sabatini. Administrative Assistant

#### MERCHANDISING AND ECOMMERCE

Digital Commorco Robb Gedrys, Division Manager

Store Operations & Special Projects Megan Stepnoski, Merchandise Manager of Annarel & Footwear Brian Rogiero, Merchandise Manager of

nhilin & Hardliner Janice O'Toole, Assistant Merchandise Manager of Hardlines

Dean Dellamalva, Memorabilia Associ Stephanie Beck, Assistant Director Digital

Quintin Lovicks, Lead Web Develo Lexie Rains, Assistant Annarel Buyer Mark Cancilla, Visual Designer, Digital Commerce
Mackenzie Allshouse (Yoho), Digital Commerce

Josh Mizikar, Graphic Design Intern

Jim Moon, Warehouse, Jersey and Head Merchandise Manager Steve Klacik, Warehouse Manage

George Beck, Assistant Warehouse Manager Stephen Francica, Assistant Warehouse Manag Renae McNabb, Administration Assistant for Merchandise Operations

#### STORES

Corey Flannagan, Store Manager Dustin Obuchowski, Assistant Store Manager Lauren Fisher, Assistant Store Manager Linda Rogiero, Inventory Wareh

GROVE CITY PREMIUM OUTLETS Susan Kalafut, Store Mana TANGER OUTLETS Courtney Duzyk, Store Manager Lee Bongiorni, Assistant Store Manage

Coordinator





The Pittsburgh Steelers are proud to be a part of the Western Pennsylvania community.

The organization's strong commitment to this area dates back to 1933 when Arthur J. Rooney, Sr. founded the team. Current President Art Rooney II is known as one of the most active NFL owners and one of Pittsburgh's most involved executives in civic affairs, as was his father, the late Steelers Chairman Dan Rooney. Steelers players, coaches and front office staff are involved in appearances, charitable donations and outreach programs with nonprofit and community groups. It's our way of giving back to the community that has given us so much!



#### **Continuing To Provide COVID Relief**

The Pittsburgh Steelers were proud to partner with Giant Eagle to host a COVID-19 vaccine clinic at Acrisure Stadium from March to May, Through this partnership, over 55,000 vaccines were administered to make our community a safer and healthier place.

#### **Heroes at Acrisure Stadium**

The men and women who've served in the United States Military are the true heroes in this country, something that doesn't get lost to those in the Steelers' organization.

That's why, in honor of the 20th anniversary of 9/11, the Pittsburgh Steelers hosted the 13th annual Heroes at Acrisure Stadium, an event to honor the men and women who truly embody what being a hero is all about. The Steelers worked with four local organizations, Veterans Leadership Program, The Mission Continues, Veterans Breakfast Club and Veterans Place of Washington Boulevard, to bring veterans to Acrisure Stadium for an evening of fun and football. Veterans were able to enjoy on field activities with Pittsburgh Steelers, Mason Rudolph, JC Hasseneaur, Christian Kuntz, Zach Gentry, Cody White and Carlos Davis. After the on field activities, they were able to enjoy dinner in the Great Hall.





#### 19th Annual Pittsburgh Public **School Back to School Event**

**During the Pittsburgh Public Schools Back** to School event in August, 1,500 stuffed backpacks were given away to students.

Pittsburgh Steelers Zach Banner, Alex Highsmith, Kevin Dotson, Trey Edmunds and Dwayne Haskins were onsite to pass out backpacks included a variety of items such as hygiene kits donated by the Steelers, as well as books, water bottles, hand sanitizer, cloth masks, and more provided by an array of community agencies.











#### 412 Food Rescue

In 2019, T.J. Watt forged a partnership with 412 Food Rescue providing aid and support to their food distribution programs throughout Western PA.

This year, Watt was able to tour one of the local farms, and make produce deliveries to families on the Southside for the Home Delivery Program.

412 Food Rescue was founded as a direct response to the disconnect between food waste, hunger, and environmental sustainability. We waste up to 40% of our food globally (translating to over 1.3 billion tons annually). This shouldn't happen while one in seven people go hungry every day. According to the United Nations, if we recover all the food that is lost or wasted, we will have enough to feed all those who are hungry, four times over.

#### MAKING AN IMPACT

With one in seven people going hungry every day, Watt does his part to support the community through food distribution programs.

#### **Salvation Army**

nce again, the Steelers teamed up with the Salvation Army for Project Bundle Up to go shopping with kids and provide them with winter gear for the upcoming months.

The Salvation Army's Project Bundle-Up is a program started by the late Patricia Rooney, the wife of late Steelers Chairman Dan Rooney, and Joe DeNardo, the former WTAE-TV weatherman, more than 30 years ago. The Steelers have been participating in the shopping day for years, pairing the players with the kids, getting to know each other, and working together to pick out coats, gloves and other cold weather gear.







#### **Art Rooney Memorial Scholarship**

The Art Rooney Scholarship Fund was established in memory of the late founder of the Steelers, who died in August of 1988 after living most of his life on the North Side.

The scholarship annually provides a grant to a North Catholic High School student and funds the Pittsburgh Promise scholarships for two students graduating from Pittsburgh high schools who are residents of the North Side. Since its beginning, the scholarship has awarded grants to more than 90 local students.

#### Steelers Run and Walk

The annual Steelers Run and Walk, presented by Gatorade. serves as the major fundraiser for the Scholarship Fund, as well as providing a donation to the Chuck Noll Foundation for Brain Injury Research.

The in-person race is highlighted by finishing at the 50-yard line inside Acrisure Stadium and includes a Kids' Kickoff Fun Run across the field. Steelers Nation members who can't get to Pittsburgh for the event can participate virtually.





#### **Greater Pittsburgh Community Food Bank**

In September, the 2021 Steelers rookies visited the Greater Pittsburgh Community Food Bank to help package food for families across Southwestern Pennsylvania. The rookies helped to prepare hundreds of food boxes for children, families, and seniors.

In November, Coach Tomlin and Cameron Heyward hosted their annual turkey distributions on the Northside and in Wilkinsburg. During the events, over 400 turkeys and trimmings were distributed to families.





#### **Continuing to Give Hope**

Since 2019, the Steelers have teamed up with Convoy of Hope to provide much needed resources to local community members. This year, our 3rd Annual Huddle for the Holidays event provided necessities to local kids and families that are in need during the holiday season. Convoy of Hope is a faith-based organization that's main passion is to feed the world through 'children's feeding initiatives, community outreach and disaster response. Players helped make deliveries to local community organizations, who distributed the items to local families. Items such as shoes, socks, beanies, toys, blankets, healthcare resources and groceries are among the items that were delivered. Huddle for the Holidays was started by Steelers Alumni Vance McDonald and the Steelers have continued to host this event ever since.

Today this event has served over 3,000 families in the Western Pennsylvania community.



#### **Cooking for a Cause**

In recognition of breast cancer awareness month, Pittsburgh Steelers Naiee Harris and Minkah Fitzpatrick, joined by Pittsburgh Steelers Chef Kevin, hosted a virtual cooking class for breast cancer patients at the UPMC Magee Women's Hospital. The class has become a tradition in October for the Steelers, and it's an opportunity to give back and show their support for those in the community battling the disease. The players demonstrated how patients can cook healthy meals at home and answered a few fun questions from the patients.

## Steelers 😜 STEM

Driven by the support of corporate partners, "Steelers STEM" provides local schools with an engaging digital curriculum to help teach students the basics of Science, Technology, Engineering and Math, and make sure they have fun while doing it.

The online curriculum introduces real world applications of STEM based skills to students while Steelers players and coaches encourage them throughout the online portal, such as Quarterback Joshua Dobbs, who has a degree in Aerospace Engineering.

Top performing students have the opportunity to attend an end-ofyear STEM Day at Acrisure Stadium, featuring activities on the field and a meet and greet with a Steelers player.

During the 2021 school year, the Steelers STEM program had 27 area schools participate with over 1,360 6th-8th grade students using the program.

DURING 2021. THE STEELERS STEM PROGRAM IMPACTED

1,360 6th-8th grade students





#### **Powering Pittsburgh Competition**

Shell Polymers partnered together with the Steelers to host our annual "Powering Pittsburgh" STEM competition in the local community.

The top two teams from the Middle and High School levels were recognized at our game in December as these schools received a donation of \$1,500 to their STEM programs from Shell Polymers and the Pittsburgh Steelers.

#### Presented by







#### "Sacks For Kids" Initiative

As part of the "Sacks for Kids" program with the Pittsburgh Steelers, the law firm of Bordas & Bordas donated a total of \$33,500 to the Ronald McDonald House Charities of Pittsburgh.

The firm donated \$500 to Ronald McDonald House for every sack made by the Steelers defense this season, including pre-season, regular season and post-season action. The Steelers ended the season with a total of 67 sacks, Bordas & Bordas has teamed up with the Steelers in support of the Sacks for Kids program for seven years.

The Ronald McDonald House is a charity designed to help families with children being treated in a medical center. The organization has local chapters in more than 64 countries and regions. It often provides housing and meals at little or no cost so families can focus on care and togetherness rather than worry about the rising costs of hotels and travel.

www.steelers.com/community/sacks-for-kids

#### T.J. Watt Children's Hospital Initiative

New Era Cap Co., Inc. and T.J. Watt, teamed up with UPMC Children's Hospital of Pittsburgh to create a limited-edition knit hat.

This limited-edition knit hat was given to patients at UPMC Children's Hospital, and a portion of the sales went towards the hospital's Free Care Fund. The Free Care Fund helps to cover the cost of free and uncompensated care for every child who needs the expert and compassionate care of UPMC Children's, but whose family cannot afford it.

Designed by T.J. Watt, this knit hat is a symbol of hope for patients, caregivers and those in the Pittsburgh community who seek care at UPMC Children's Hospital.

3,000 SOLD BEANIES RAISED \$15,00

for the Free Care Fund







#### Children's Hospital of Pittsburgh

T.J. Watt and his fiancé Dani Rhodes, surprised children staying at Children's Hospital of Pittsburgh during the holidays withs books and blankets. Watt has been partnering with Children's Hospital since his first season with the Steelers. He also supported their Free Care Fund Telethon in December and designed a beanie with New Era to benefit the Children's Hospital Foundation.





#### Pittsburgh Police Officers

For many years, Pittsburgh Steelers alumni Maurkice Pouncey hosted Pittsburgh Police Officers and local youth groups to home games during the season.

The mission of the program was to build trust between the police and the community. This year, Stephon Tuitt continued the program by hosting 25 youth and 25 police officers during each game this season. Since its inception the initiative has resulted in positive relationships for the entire community.

"I was amazed at how the officers and youth were able to connect in just a few short hours. Some of our youth initially expressed reservations about attending the game with police officers. On the ride to the Acrisure Stadium, officers Bradford and Maggio engaged our youth and staff, and the mood quickly changed into laughing, joking, and talking sports. We all cheered together as the Steelers battled the Seattle Seahawks."

- Raymond Robinson Director of Partnerships & Community Engagement Homewood Children's Village



Will Allen, James Farrior, Stephon Tuitt, and Zach Bann

#### **Ensuring the Next Generation Has** Financial Freedom

In celebration of Black History Month Pittsburgh Steelers Zach Banner, Stephon Tuitt and alumni James Farrior and Will Allen partnered with GoalSetter to open savings accounts and financial literacy curriculum to provide local black and brown youth in the Pittsburgh area. The GoalSetter app is designed to help families begin to save for the future starting with the youngest members, to put them on the path to financial freedom.

#### Juneteenth Celebrations

The Steelers took part in Pittsburgh's Juneteenth celebrations and sponsored the Juneteenth Open Invitation Flag Football Tournament in Mellon Park, a free event for kids 5-15 throughout Pittsburgh and surrounding states. The team provided giveaways and awards for the 200 participants during the football camp. Pittsburgh Steelers JuJu Smith-Schuster gave the opening remarks to kids and their families and Zach Banner, Tegray Scales and Kendrick Green participated in the Juneteenth parade in Downtown Pittsburgh.

In addition to this, Alex Highsmith and Kevin Dotson took part in 'I am My Ancestors' Wildest Dreams: Conversations to Encourage, Unlift and Inspire' with students, grades 3-12, from Propel Schools, The players took questions from the kids, some football related, some related to their journey and made sure to let them know they can do whatever they set their mind to as well.

#### TEAM EFFORT

Members of the Steelers teamed up during Pittsburgh's Juneteenth celebrations to encourage young people throughout the community.





INSPIRING CHANGE



#### "Space is for Everyone"

his year, Pittsburgh Steelers Josh Dobbs hosted a virtual discussion with members of the NASA astronaut crew from Expedition 64.

During the discussion, middle school, high school and STEM programs tuned in to hear about the crew's latest mission on the International Space Station (ISS) and discussed how each of them work to ensure inclusivity in the NASA space program. This event was organized by the Pittsburgh Steelers, NASA, EverFi Character Playbook and the Carnegie Science Center.





"Whatever your background is. what country you live in, where vou're from, vou can have an impact on the industry...."

- Josh Dobbs



#### **Voices Against Violence**

The Steelers Social Justice Committee hosted the Voices Against Violence (VAV) Town Hall in the beginning of November. The VAV is a community-focused organization that has developed and implemented a wide variety of programming to serve youth including anti-violence and restorative justice programs, street violence intervention, conflict mediation and resolution, and many more. Pittsburgh Steelers Josh Dobbs, Cam Sutton, and Ulysees Gilbert III were in attendance offering their support and ideas for decreasing gun violence in the community and how we all can work together to bring about positive change.

In addition to this, players from the Social Justice Committee participated in a PSA to raise awareness on the increased amount of gun violence in the Pittsburgh community and highlighted community based organizations in the Pittsburgh area who are working to decreased gun violence. To learn more about these organizations, go to:

www.steelers.com/endgunviolence





#### Meeting at the 50-Yard Line

In partnership with the Neighborhood Resilience Project, the Pittsburgh Steelers recently launched a new program called Meeting at the 50-Yard Line. This new initiative is to help students resolve conflicts in healthy ways and to encourage them to pursue educational excellence. The meeting took place at Woodland Hills High School with Pittsburgh Steeler Trey Edmunds. Edmunds spoke to the students and gave his own personal experience with violence in the community and encouraged students to stay on a positive path.



#### Social Justice Film Series

Once a month during the season, members of the Social Justice Committee hosted youth from different communities and invited them to watch a film at the Carnegie Science Center. Each film screening started off with a panel discussion with our players and youth members. The panel discussion ranged from facing adversity and inequality, teamwork, and leadership.

#### GET YOUR POPCORN

The following films were screened during the season; 42, Remember the Titans, Red Tails, and Black Panther.



#### **Digital Divide Support**

In partnership with the NFL, the Pittsburgh Steelers were proud to award \$30,000 to 5 local Pittsburgh organizations: Latino **Community Center, World Affairs Council, Education Law Center. Education Partnerships** and A+ Schools to support the Digital Divide.

This grant supported the students with bilingual technical assistance, laptops, WIFI, school supplies, and local learning hubs in the community.

#### **Social Justice Fund Grants**

This year, 41 players participated in this seasons Social Justice Fund program. The Steelers matched players contributions to provide \$451,500 to 25 different community organizations this year. The National Football League announced in 2018 that each NFL team would match player contributions up to \$250,000 annually, for the purposes of establishing a fund to support community improvement, social justice, and law enforcement relationships.

Steelers players contributions, along with matching donations from Steelers Charities, have benefited more than 57 charitable organizations throughout the region with over a million invested back into the community.








his year instead of the annual Art Rooney Awards Dinner honoring local business leaders, they honored frontline workers.

Workers who got us through a difficult year, workers who cared for so many who were in the hospital with COVID-19, police officers and firefighters who continued to show up and protect our community. Teachers who had to revert to remote learning for their kids but continue to provide the best education possible. The night was in celebration of their excellence and Pittsburgh pride.

#### A REASON TO CELEBRATE

Fifty awards were given out to the frontline workers and Daniel Rooney was on hand to congratulate them and take photos with each of the awardees.













Rock Steelers Style, the team's annual fashion show was presented by Neighborhood Ford Store, PNC Bank, UPMC and UPMC Health Plan, and was once again an event fans could enjoy virtually from the comfort of their own home.

Even though the show was virtual, there was tons of action and fashion from current and former players. Co-captains, linebacker T.J. Watt and offensive tackle Zach Banner, had some help with their style from rookie punter Pressley Harvin III.

Kida The Great joined in to teach linebacker Marcus Allen and defensive backs Tre Norwood and Terrell Edmunds some dance moves and to close the program, Joe Haden was awarded the "Swag Award" from Watt and Banner.





his year, Devin Bush's teammates selected him as the Steelers recipient of the 2021 Ed Block Courage Award.

The award is voted on by the players and given to a player who has shown courage either coming back from an injury or a life-altering situation. The award was presented to him at the Courage House Luncheon at Acrisure Stadium.

#### DISPLAYING TOUGHNESS

Bush battled back from a season-ending knee injury to return to his place in the middle of one of the League's toughest defenses.







#### **Playing for Bigger Cause**

This season, Minkah Fitzpatrick's Unshackled Foundation kicked off a campaign to benefit KidsVoice, a local nonprofit organization that advocates in court and in the community to ensure a safe and permanent home for abused, neglected and at-risk children. Through the campaign Minkah asked fans to pledge any dollar amount for every tackle and for every forced turnover the Steelers make. Thanks to Minkah and his teammates, the campaign raised over \$59,000 for the children of KidsVoice.

FITZPATRICK'S FOUNDATION RAISED OVER

to benefit KidsVoice

#### ZACH BANNER

#### **Mother's Day Dinner**

While Mother's Day can be a joyous occasion for many people. It can be difficult for many women who have lost their children to gun violence. This year, Zach Banner hosted a dinner with MOMs Inc. of Clairton, a community organization dedicated to providing supportive services for women who have lost their children to gun violence. During the dinner, Banner sat down and listened to their stories, and took the time to celebrate them and the important work they are doing for all mothers in the Pittsburgh community.



#### CAMERON HEYWARD

#### **Heyward House Gala**

Cameron Heyward's annual fundraising gala took guests back to the 80s. As the main fundraiser for The Heyward House, it also serves as an opportunity for Heyward to say thank you to those who give back to him, and support his many causes. Heyward started The Heyward House in 2015 and it has allowed him to reach out to others in need. From installing Little Free Libraries beginning in 2020 to helping young men receive professional clothing, turkey distributions, and supporting frontline workers with food and PPE equipment during the pandemic.



JOE HADEN

#### **Special Olympic Athletes**

ittsburgh Steeler and Global Special Olympics Ambassador Joe Haden joined the Pennsylvania delegation to share exciting news to eight Special Olympic athletes.

The athletes were surprised with a zoom call by Haden giving the news that they would be representing Pennsylvania in bowling at the 2022 USA Games in Orlando, FL in June. Each athlete was overjoyed to hear the news and to meet with Haden via zoom.



▲ Global Special Olympics Ambassador Joe Haden met with athletes via zoom

JUJU SMITH-SCHUSTER

#### The 2nd Annual JuJu Foundation Luau

JuJu hosted his second annual JuJu Foundation Luau, Donned in full Aloha formal attire, guests were able to enjoy Polynesian culture, food, and entertainment. Smith-Schuster is dedicated to helping more kids and organizations in the future. Founded in 2019, the JuJu Foundation supports youth initiatives and assisting those in need. He presented the Boys and Girls Club of Western PA and Reading is FUNdamental with grants for \$25,000 each and gave grants to ten other Pittsburgh charities.



#### ALEX HIGHSMITH

#### **Alex Highsmith Family Foundation**

Alex Highsmith recently launched the Alex Highsmith Family Foundation which focuses on the well-being of youth through five pillars: physical fitness and nutrition, athletic participation, academic support, social/ emotional support, and family involvement. Joined by his father, Sam, Highsmith handed out 75 backpacks and school supplies donated to Clairton Elementary School at the beginning of the school year.







JUJU SMITH-SCHUSTER

#### **Boys and Girls Club**

A group of kids from the Boys & Girls Club of Western Pennsylvania had an unforgettable night thanks to JuJu Smith-Schuster. The children in attendance, from the McKeesport and Duquesne area, were treated to a back-toschool shopping spree provided through The JuJu Foundation with a matching donation from Macy's. JuJu shared some fashion tips as he helped them pick out clothing, shoes and other essentials for the start of their school year.



#### **Grow Pittsburgh**

James Washington teamed up with Grow Pittsburgh to tour their farm in Braddock and learn about their Youth Market Program. Braddock is a food desert and the food grown at Grow Pittsburgh's Braddock Farms is then sold at their farm stand for local residents in the area. In addition to this, the farm works with The Braddock Youth Project to get youth involved with gardening and food literacy programs. Grow Pittsburgh's mission is to advocate to make food growing a regional priority and accessible to all.







HENRY MONDEAUX

#### **Juvenile Diabetes Research** Foundation (JDRF)

More than 30 million Americans live with diabetes and many youths 18 years old and under are among those who live with the disease. Defensive end Henry Mondeaux is proof that diabetes doesn't have to control your life. In honor of Juvenile Diabetes Month, Mondeaux hosted a meet and greet with kids from the JDRF to share his story and tour Acrisure Stadium. He also cohosted an Instagram Live Chat with the Juvenile Diabetes Association to talk more about his story and living with diabetes.

#### CHRIS WORMLEY

#### **Educational Partnership**

In partnership with the Educational Partnership Adopt-A-School program, Chris Wormley purchased supply kits and books for all grade levels at Pittsburgh Mifflin. Wormley visited the school to pass out the supply kits to each grade level and answer a few questions from the students. The Educational Partnership provides school supplies for students and their teachers in low-income schools in Southwestern PA.





Gatorade Junior Training Camps

**200** campers

Players from local youth football programs





## High School Football Impact

(11-On, WPIAL Sportsmanship Summit, tickets to games and weekly visits to games)

**1,290** impacted

### **Coaching Support**

(Coach of the Week, Rise Seminar, USA Football Coaching Certification and True Impact Football programs)

**335**+ coaches



## WPIAL High School Football Championships

**550**+ players





#### **Steelers Youth Football Camps**

The Pittsburgh Steelers were able to host two Youth Football Camps in June and July.

The Camps were two days long and offered instructions from past Coach of the Week winners. We were at 90% capacity with 360 campers, and welcomed kids from 24 states, including California and Washington. Current Steelers Tyson Alualu, and Kevin Rader were joined by Legends Charlie Batch, Arthur Moats, and Craig Wolfley,







#### **Gatorade Junior Training Camp**

On Labor Day 2021, the Steelers were able to welcome back the Gatorade Junior Training Camp for 200 kids in grades 1-8 at Acrisure Stadium.

The kids were put through various football drills before being able to head outside and enjoy the annual Rib & Music Kickoff Festival.

#### **Steelers Youth Football Co-Captains**

The Steelers honored 20 area youth and NFL Flag football players by selecting two Youth Football Co-Captains for each Steelers home game.

Local youth football programs selected two players to receive the honor. Players were hosted at a game and posted on the Steelers youth football social channels.

#### **Youth Football Teams at Training Camp**

For the second consecutive year due to COVID-19 protocols, Steelers Training Camp was held at Acrisure Stadium.

But in 2021, fans were permitted to come and watch afternoon practices. Each open practice day, youth football teams were invited to come and participate in a fun scavenger hunt around Acrisure Stadium and watch practice in reserved lower-level seats. Teams were featured on the video board during practice and had a visit from Steely McBeam! More than 300 players from youth football teams were able to create a lasting memory!



## FLAG FOOTBALL

#### Pittsburgh Public Schools' Middle **School Flag Program**

Pittsburgh Public Schools are currently unable to offer tackle football in their middle schools, so for the last several years, the Steelers have provided \$5,000 in funding to help with a Flag Football program at those schools. The schools would typically play against each other, but in 2021, they all played in-house only, and realized a growth in the participation numbers, with 345 players from 14 middle schools.







#### Steelers Girls Flag Football Jamboree

On Sunday, November 21, the Steelers hosted their first Girls Flag Football Jamboree. Girls in grades 7-12 headed into the bubble at the North Park Sports Complex and participated in drills and Flag Football games. Steelers Legends Charlie Batch and Jordan Dangerfield were on hand to help with drills and coach teams for the games. Additional events will take place early in 2022. training more than 50 local girls.



#### NFL Flag Football at Halftime

On Sunday, December 5th, the Steelers hosted 10 female NFL Flag Football players from the Pittsburgh Flag Football League to play a shortened game at halftime. Several of the girls that played are part of the team that qualified for the NFL Flag Championships in Las Vegas at Pro Bowl 2022.

#### **NFL Flag Football's Spring Season**

Although not back to the numbers prior to COVID-19, the Steelers continued to provide FREE NFL Flag Football to tackle football organizations in the spring. The spring season allowed kids to play flag but not at the expense of playing tackle, while also building relationships with the tackle football staff. This approach has shown an increase in tackle participation in these organizations' fall tackle seasons. In 2021, we provided the program to 261 players from Deer Lakes (117) and Moon Crescent Athletic Association (144).

## HIGH SCHOOL

#### **Steelers High School Coach of the Week**

The Steelers continued to honor high school coaches in the area that make a positive impact on their team and their communities. The Steelers name an award winner and posted the winner on Steelers com and @SteelersYouthFB social channels. The coaches were also welcomed to a Steelers home game to be honored at the two minute warning of the first half on the in-stadium video boards.





#### Steelers Showcase Game of the Week

To celebrate what high school football means to Western Pennsylvania, we continued to cover a Showcase Game of the Week. On Mondays, we provided three game options for a vote, and we went to the winning vote-getting game to help provide some extra excitement and show the passion of football in the area. Steelers Legends John Banaszak, Jordan Dangerfield, Chris Hoke, John Malecki, Arthur Moats and current Steeler Terrell Edmunds all had fun serving as honorary co-captains at games throughout the season.



On Monday, August 9th, the Steelers hosted the Freeport Yellow Jackets to surprise quarterback Garrett King and his teammates with new uniforms for 2021. Garrett was diagnosed with cancer in 2020 and received an opportunity to receive a Wish. His Wish was an unselfish one - to outfit his football team with new uniforms. Along with Nike and Ben Roethlisberger, we hosted the team at Stage AE to present the uniforms before they watched a training camp practice at Acrisure Stadium. They were also invited back to our preseason game against the Detroit Lions on August 21.

Steelers Unveil a Make-A-Wish



#### **WPIAL Partnership**

The Steelers have a longtime partnership with the Western Pennsylvania Interscholastic Athletic League, District #7 of the PIAA. We continued to host several high school football championship games at Acrisure Stadium and welcomed the champions from all six classifications to Steelers games on December 5th and 19th.

## **EDUCATION**

#### **RISE Leadership Series (Coaching Program)**

In April 2021, the Pittsburgh Steelers partnered with local high school football coaches and RISE, a national nonprofit committed to education and empowering the sports community to eliminate racial discrimination, champion social justice and improve race relations. The four-session virtual conference brought high school coaches together from various socioeconomic, school sizes, and public vs. private school districts to learn and share best practices. Participating coaches were invited back to the Steelers vs. Titans game on Sunday, December 19th as part of the Inspire Change game and participated in our Terrible Towel Twirl prior to kickoff.





#### Steelers Assist with Coaching Education

In a partnership with True Impact Football, the Steelers donated \$5,000 to underwrite the cost of 25 area football programs to take advantage of coaching education tools, such as in-person clinics, online support, and player leadership academies. The program impacts high school programs, as well as their associated middle school and youth programs. The NFL Foundation supported 10 local schools, so in the Pittsburgh area, 35 football programs were invited to participate — impacting at least 175 coaches.

BY THE NUMBERS

\$5,000

donation to local football programs for coaching education tools.

local schools in the Pittsburgh area supported by the NFL Foundation.

coaches in the Pittsburgh area were impacted by the educational program.





#### Steelers Legends Community

The NFL created the "Legends Community" to embrace and celebrate all who have played in the NFL. Its mission is to bring opportunities and information to the former players and help them stay connected.

More than 1,400 players have worn the Black and Gold dating back to the team's founding in 1933. Many of these Steelers legends remain active in business and the community, and quite a few have made Pittsburgh their home.

Steelers legends continue make a difference in Pittsburgh and their hometown communities.



#### Alumni Weekend

Each year a group of former players reunites for Alumni Weekend. The festivities include a fundraising dinner on Saturday night to benefit the UPMC Sports Medicine Concussion Program, highlighted by the alumni sharing stories of their playing days and a silent auction. On game day the players are introduced to the fans at halftime.

In 2021, the team celebrated its five newest members of the Pro Football Hall of Fame. Teammates returned to honor Bill Cowher, Troy Polamalu, Donnie Shell, Alan Faneca and Bill Nunn achieving the highest honor in professional sports - induction into the Pro Football Hall of Fame. The living members received their Hall of Fame rings at halftime of the Steelers-Seahawks game.



WILL ALLEN

#### Will Allen Foundation

The Will Allen Foundation (WAF) provides programs and resources to instill hope, remove barriers, promote education, advocate civic responsibility, and change lives in the community. Programs include Quest for Real Life Success, a four-year program to prepare high school students for future success through career development, college readiness and life skills.

A grant from Richard King Mellon Foundation enabled the Foundation to add a fourth school to the Quest program. Quest is now in Clairton, Perry and North Hills High Schools and The Neighborhood Academy. WAF added curriculum in financial literacy, social justice, and Al.

In summer 2021, 11 WAF students from Clairton and five from North Hills received micro-certifications in robotics. In partnership with the Readiness Institute at Penn State, three WAF students from Clairton participated in an Al Camp and 10 completed the Boys & Girls Club of Western Pa. (BGCWPA) AI Summer Camp.

The Holiday Giving Program supports families that are paying 50% or more of their incomes on housing. Each year community and corporate volunteers and students and alumni from the Quest Program take a group of children shopping for their own families and every child goes home with a special surprise for themselves. In 2021, 60 children from Clairton School District and BGCWPA were served by the Holiday Giving Program.

www.willallenfoundation.com

#### CHARLIE BATCH

#### Best of the Batch Foundation

Best of the Batch was founded in 1999 by former Steelers OB Charlie Batch to give back to his hometown of Homestead, Pa. It works to unlock potential in communities to build the best future for kids and families, annually serving more than 3,800 school-age children in Western Pennsylvania.

A state-of-the-art STEAM Lab encourages engagement in math and science, reaching academic goals, and discovering career opportunities. In 2021, the Foundation collaborated with Carnegie Science Center and Leadership Pittsburgh to host a makerspace intensive workshop for middle school youth.

In 2021, Camp Batch youth participated in comprehensive summertime enrichment, including themed educational projects and field trips, daily physical activity, healthy eating, and social and emotional skill building, to help combat summer learning loss.

BatchPacks annually distributes backpacks to 2,500 area kids, with supplies needed for a successful school year. The Foundation also provides bags to teachers with basic items for their classroom. In Fall 2021, the Steelers Rookie Class helped distribute BatchPacks and teacher bags at Duquesne Elementary School.

Batch-A-Toys is a holiday assistance program where the Foundation "adopts" Southwestern Pa. families, providing toys, household items, and a holiday meal basket. The presents are hand-delivered on Christmas Eve. In 2021, the Foundation reached more than 160 families, and more than 650 children.

Most daily Foundation programming occurs in the Clubhouse. Having outgrown its current capacity, it is undergoing a 33,000-square-foot expansion into a state-of-the-art educational facility with numerous options for children and the community.

www.batchfoundation.org





#### JEROME BETTIS

#### Jerome Bettis Bus Stops Here Foundation

The Jerome Bettis Bus Stops Here Foundation was created in 1997 by Pro Football Hall of Fame running back Jerome Bettis to provide inner-city youth with opportunities and resources to succeed and become healthy, confident, and productive individuals in today's society.

Check-Inn is a virtual program designed to engage the impoverished middle school students through exciting and stimulating activities based on innovation and technology, entrepreneurship, film, video, art, science and more. Participants virtually check-in to enjoy and experience enrichment, educational and other activities that keep them engaged after school and during summer breaks.

Innovation Huddle is designed to give all children exposure and access to STEM and computer science programs. They are provided with coding classes, tech and innovation coaching along with summer innovation and technology camp.

Recognizing that the digital division is leading to an educational crisis among students. Connected Kids is meant to connect as many underprivileged children and youth as possible with educational resources and technology. The foundation requests generous donations of technology devices like used computers and laptops from individuals and companies and donates them to the less fortunate students so that they continue with their learning and develop their skills in this digital era.

The annual Holiday Toy Drive provides gifts for underprivileged children.

www.thebusstopsherefoundation.org

#### ROCKY BLEIER

#### A Heart for Veterans

Steelers and US Army veteran Rocky Bleier, who overcame a debilitating war injury to become a four-time Super Bowl champion. has a heart for helping fellow veterans. Not only does he support numerous veterans-related causes, he is one of the owners and managing members of RBVetCo., a service-disabled, veteran-owned company. It specializes in the construction of commercial buildings. additions and renovations including planning, design, scheduling, value engineering and sub-contracting.

A Purple Heart recipient, Rocky is serving as the spokesperson of Project Purple Heart, which is encouraging the establishment of a database of Purple Heart recipients in conjunction with 2022 anniversaries of the medal. He annually participates in the Steelers' Salute to Service game and activities, and in 2021 surprised fellow Vietnam Veteran Nelson Lowes with the news that he had been chosen as Steelers Fan of the Year. The two participated in the Terrible Towel twirl at the Steelers-Bears Salute to Service game and enjoyed the game from club seats.







#### MEL BLOUNT

#### **Mel Blount Youth Leadership Initiative**

Hall of Famer Mel Blount runs the Mel Blount Youth Leadership Initiative (MBYLI), which works to provide youth with programs where they will have a healthy environment to learn, work, play and to develop principles of respect, responsibility, and leadership through nurturing, moral and character development and guidance.

In 2020 MBYLI launched the Building Champions program to focus on the well-rounded development of student athletes and all youth. Mel shares with student athletes the values that helped him be successful on and off the field. The first annual Building Champions Camp in July 2021 included Pittsburgh-area high school football teams assisting in field skills, exposing students to the outdoors and horses, and team building on the ropes course. Guest speakers stressed the value of education and what is required to ascend to higher education. The Steelers and Tickets for Kids provided tickets to the Steelers preseason game to young scholars from the program.

The MBYLI Golf Tournament, presented by Evoqua in August 2021, supported scholarships and the Building Champions program.

MBYLI partnered with Central Baptist Church to host their annual back-toschool drive. In August the two organizations provided hundreds of backpacks, school supplies, and other resources to students across the city of Pittsburgh.

The Pittsburgh Steelers and individual players supported MBYLI through the Pittsburgh Steelers Social Justice Fund.

MBYLI and Central Baptist Church supplied hundreds of kids with toys for Christmas as a part of the annual MBYLI toy drive.

www.melblount.org

#### ROBERT GOLDEN

#### **Golden Charter Academy**

In August 2021, Golden Charter Academy (GCA) opened its doors to over 200 students in grades TK-3 in Fresno, Calif. Robert Golden. former Pittsburgh Steeler, is the founder & CEO of the Golden Charter Academy (GCA), the nation's first TK-8 Environmental Stewardship Zoo School. The Fresno Chaffee Zoo is the school's founding partner and serves as an extension of their classroom Monday through Friday.

Golden Charter Academy is providing students with hands-on learning experiences that will help engage their curiosity and development to becoming environmental stewards. All students at GCA have narticinated in community action - planting trees, building sea turtle habitats, and planting more than 100 milkweed plants to restore the monarch butterflies to the central valley. GCA's educational approach has given students the opportunity to provide protection to the natural environment and make the planet more sustainable.

The GCA was featured on the front page of Forbes magazine, LA Times, and other media outlets for the development of our young conservationists. The school currently serves grade levels TK-3 and is expanding a grade level every year until it becomes TK-8.

Robert Golden wants all students to succeed academically and in life. Robert's last name could not have been more fitting for his new position in life. Students are required to follow the GOLDEN Rule which stands for:

Give Respect

Obligation

Love Learning

Dedication

Elevate

**Never Ouit** 









Karen and Stacey White, Du wife and daughter, accepted Dwight's trophy football from Art Rooney II.

The Pittsburgh Steelers Hall of Honor, established with its inaugural class of 27 members in 2017, is comprised of former players, coaches, and front office personnel who were integral in creating and sustaining the franchise's success dating back to when the team was founded in 1933. The new members are officially inducted at a fundraising dinner to benefit the Chuck Noll Foundation for Brain Injury Research then recognized at halftime of the next day's game.

Due to COVID-19, the 2020 class joined those from 2021 in the annual celebration:

#### CLASS OF 2020

LINEBACKER JAMES FARRIOR

LINEBACKER

**GREG LLOYD** 

TROY POLAMALU

#### **CLASS OF 2021**

OFFENSIVE TACKLE/BROADCASTER TUNCH ILKIN

OFFENSIVE TACKLE

JON KOLB

DECENSIVE DACK **CARNELL LAKE** 

MIKE WAGNER

**DWIGHT WHITE** 

DEFENSIVE LINEMAN

WIDE RECEIVER

**LOUIS LIPPS** 



SANTONIO HOLMES

#### III (Third) & Long Foundation

Founded by Santonio Holmes in the fall of 2011, the mission of the III & Long Foundation is to raise awareness to help fight Sickle Cell Disease (SCD) and provide financial support and treatment options for families affected by the disease. The foundation is named in honor of Holmes' son, Santonio (TI) Holmes III, who has SCD

While the annual bowling fundraiser, Strikes Against Sickle Cell, was on hiatus in 2021, a local pizza company hosted a year-long campaign with \$1 per MVP pizza going to the foundation.

In addition, III & Long Foundation connects regularly with UPMC Children's Hospital to produce special programs and educational services that unite and support the SCD community, including tutoring services for children during hospital treatment, educational seminars for parents, social media awareness campaign #GreaterThanSickleCell, and Thanksgiving and Christmas holiday community events.

www.thirdandlongfoundation.org

#### FRANCO HARRIS

#### Franco Harris

Hall of Fame running back Franco Harris lends his help to numerous area charities. During the pandemic, he sent videos encouraging and thanking front line workers and has continued to encourage and promote vaccinations.



#### TUNCH ILKIN & CRAIG WOLFLEY

#### Tunch & Wolf's Walk for the Homeless

For many years, former Steelers offensive linemen, team broadcasters and best friends Tunch Ilkin and Craig Wolfley held an annual walk to benefit the poor and homeless of Pittsburgh. The proceeds went to Light of Life Rescue Mission to provide life-changing resources for Pittsburgh's homeless, hungry, abused, and needy, along with addiction and homeless awareness initiatives. The final event was held in June of 2021 with the celebration focused on thanking the duo for the many years and funds they raised for the mission. Sadly, Tunch passed away on September 4 after a valiant battle with ALS, but his impact will live on in Pittsburgh and Steelers Nation.



JON KOLB

#### Adventures in Training with a Purpose

Former Steelers offensive lineman and coach Jon Kolb founded Adventures in Training with a Purpose (ATP) to confront health and movementrelated issues in vulnerable populations with chronic pain and disease. These individuals are largely underserved due to the lack of insurance coverage for long-term care. ATP seeks to restore quality of life and reduce painful movement through Functional Mobility Wellness Training which incorporates strength and aerobic training to improve balance and stability while incorporating sensory integration and motor skill development activities.

Many of those training with ATP are veterans. active military, or first responders. ATP is dedicated to improving their lives through purposeful physical training, empowering them with freedom to move and perform tasks of daily living without the need of assistance. ATP also believes that adventure empowers the soul. In addition to training with ATP clients can go on adventures such as rock climbing, hiking, and more.

In 2021, ATP served more than 100 individuals suffering from ALS, Parkinson's, MS, spinal cord injury and cognitive development disorders. In addition to physical and neurological conditions, ATP also works with those dealing with anxiety. depression, and PTS. Adventures were expanded across the globe, including a team of 15 individuals climbing to the summit of Mount Kilimanjaro. A new program, Boxing with Faith, is led by boxing champion Faith Wolfley and her husband, Steelers legend Craig Wolfley.

www.adventurestraining.org



VANCE MCDONALD

#### The VM Foundation

Through their VM Foundation, former Steelers tight end Vance McDonald and his wife Kendi are building Hidden Meadow Farm and Retreat in Ligonier, Pa. for faith-based leaders, non-profit teams, and other to find respite, refreshment and renewal so that they are empowered, encouraged and equipped to stay the course and fulfill the calling on their lives and ministries. The McDonalds also support a number of other community initiatives including Convoy of Hope, which helps people live with freedom from poverty, disease and hunger,

www.theymfoundation.com



CHUCK NOLL

#### Chuck Noll Foundation

The Steelers launched the Chuck Noll Foundation for Brain Injury Research in 2016 to support continued research and education regarding brain injuries and treatment of sports-related concussions. The Foundation funds research that it believes is the most promising in the area of sports-related concussions and related conditions. To help best evaluate which research programs to fund, some of the most renowned neurosurgeons in the country serve on a national medical advisory panel. Steelers legends Merril Hoge and Jerome Bettis serve on the board of directors. Proceeds from the annual Steelers Hall of Honor dinner at Acrisure Stadium support the mission of the foundation. In 2021, the foundation continued as one of the beneficiaries of the annual Steelers Run and Walk, presented by Gatorade.

www.chucknollfoundation.org



WILLIE PARKER

#### 39 Legends Foundation

Former Steelers running back Willie Parker established the 39 Legends Foundation to provide assistance, tools and inspiration to underprivileged children. The foundation has three core pillars - Wellness, with programming including youth football camps and mental health awareness; Education, with a focus on reading, financial literacy, self-confidence and career resources; Leadership & Lifestyle, with programming and resources to learn leadership and healthy living.

www.39legendsfoundation.com



JOEY & CHRISTY PORTER

w Steelers legends, Coach Tomlin, Jim Roone and Steelers staff helped the Porters celebrate the grand opening.

#### Jasmine Nyree (Porter) Homes, Inc.

Former Steelers linebacker and coach Joey Porter and his wife Christy's daughter Jasmine was born with severe autism. After struggling to find resources to help them care for her, they established the Jasmine Nyree Day Center in their hometown of Bakersfield, Calif. in 2003. The center served special needs children ages 5 to 12 until 2008 when they expanded to include young adults up to 21.

In June 2021, the Porters opened the Jasmine Nyree Campus (JNC) in Pittsburgh's Sheraden neighborhood after renovating long-vacant buildings in the community. The center provides resources for the community as well as for adults 21 and over with developmental issues. JNC also partners with the City of Pittsburgh on economic development plans for the area.

In 2021, JNC launched Calling All Girls, a social empowerment program for young women ages 12 to 15. A learning center will house educational, recreational and health-oriented activities for the neighborhood. A Giant Eagle Mobile Market stops by the campus every Friday morning to help address the food desert for the community, many of whom don't have transportation to go grocery shopping.

www.jasminenyreecampus.com

RYAN SHAZIER

#### **Rvan Shazier Fund for Spinal Rehabilitation**

When former Steelers linebacker Rvan Shazier suffered his life-altering spinal cord injury (SCI), his eyes were opened to the challenges and barriers SCI patients face in their road to recovery. This led him to start the Ryan Shazier Fund for Spinal Rehabilitation with the mission of giving those with SCI and their caregivers the support, resources and funding they need to live independent and meaningful lives. The Fund is raising awareness through Shalieve Stories, which showcase the inspirational journeys of those facing their spinal cord injury challenges with courage and determination as Ryan did. Ryan shares his story in the book "Walking Miracle," released in November 2021.

www.rvanshazierfund.org





#### DONNIE SHELL

#### **Donnie Shell Scholarship Foundation**

The Donnie Shell Scholarship Foundation was created by Donnie and Paulette Shell to fill in the financial gap for students attending his alma mater, South Carolina State University. Many of the students who attend SCSU come from rural areas of the state of South Carolina and don't have the financial means to afford their college tuition.

www.donnieshell.com/pages/scholarship

JOHN STALLWORTH

#### John Stallworth Foundation

The John Stallworth Foundation (JSF) was created in 1980 by Hall of Fame WR John Stallworth and his wife Flo to provide merit-based scholarships to deserving students attending their alma mater, Alabama A&M University. The Foundation's mission was expanded in 2013 to add scholarships for students attending other universities in the state of Alabama. The JSF assists academically gifted, deserving students from diverse economic circumstances. Many of these students do not have the financial means to attend college and are often denied the opportunity to develop their full potential. Since its inception, the Foundation has awarded more than \$550,000 in scholarship awards.

www.johnstallworth.com/home/about-the-foundation



**Steelers** 



#### **Frontline Essential Worker Recognition**

During every home game this season, individuals were recognized for their contributions during the ongoing pandemic. Honorees were invited to the game and honored on the big screen where an in-game announcement celebrating their hard work and commitment to keeping the Pittsburgh community safe.



#### Salute to Service

Throughout the month of November, the team honored and celebrated those who have served in the military as part of the Salute to Service initiative. Pittsburgh Steeler Fric Ehron surprised ten local veterans with hero banners that honored their service and sacrifice to our country. The banners hung along Art Rooney Avenue for the game against the Chicago Bears.

On gameday retired US Army Sergeant First Class Nelson E. Lowes was selected as Steelers Fan of the Year and was recognized and surprised by Steelers alumni Rocky Bleier and American Singer and Songwriter Bret Michaels.









#### **Hispanic Heritage Month**

In celebration of Hispanic Heritage Month. members of the rookie class spent an afternoon with the Latino Community Group SOY (Supporting Our Youth) Pittsburgh Elementary after-school program.

The mission of the program is to help Latino youth with their academics and learn more about their heritage. The students offered some insight into their lives by bringing in items that represent the country they are from and setting up a mini museum for the players to view the items. There was also a salsa lesson from one of the teachers, giving the players a chance to have some fun while learning one of the most popular dances in their culture.

In addition to this, during Hispanic Heritage Month the Steelers awarded the Hispanic Heritage Leadership Award and Hispanic Heritage Foundation Youth Award to Melanie Marie Boyer and Edgar Morales.

The Hispanic Heritage Leadership Award was presented to Melanie Marie Boyer, Executive Director of the Pittsburgh Metropolitan Area Hispanic Chamber of Commerce. She implemented a plan to ensure the sustainability and long-term effectiveness of the Pittsburgh Hispanic Chamber and provided a platform to apply for the Paycheck Protection Program with live support in multiple languages.

The Hispanic Heritage Foundation Youth Award was presented to Edgar Morales, Student Success Specialist, Latino Community Center. Morales helps Latinx students, often first generation, achieve their future goals. He provides personalized support to students as they prepare for a successful future.





The NFL has partnered with the American Cancer Society for the 13th consecutive season for 'Crucial Catch: Intercept Cancer.' The initiative supports the fight against cancer and is highlighted by NFL teams during the month of October. For multiple years, the Pittsburgh Steelers have chosen to highlight Breast Cancer during the Crucial Catch game and this year Steelers alumni, Ryan Shazier joined local breast cancer survivors for the Terrible Towel Twirl. During the game fans were given pink Terrible Towels and we presented a \$10,000 donation to Susan G. Komen to continue their breast cancer research. At halftime, five UPMC cancer doctors competed in an on-field catching competition for the honor to present UPMC Hillman with a \$10,000 donation.

\$10,000 for Breast Cancer Research



The My Cause My Cleats NFL Initiative gives players an opportunity to showcase charitable organizations by wearing specially designed cleats.

This year, 22 players from the Steelers took part in the initiative to show support for community organizations they are passionate about. Please see below for a couple of highlights:

Eric Ebron selected the Michael J. Fox Foundation, a non-profit that supports individuals with Parkinson's Disease. Eric's grandfather, Oling Jackson, passed away during his battle with the disease in 2003.

Ulysees Gilbert III has supported Breast Cancer Awareness consistently since he was drafted by the Steelers. His mother and aunt are both breast

Najee Harris founded and chose to support Da' Bigger Picture Foundation. His foundation is focused on assisting underserved families in reaching their potential and goals. Harris has a personal connection with homelessness.



The Steelers presented 'Inspire Change' Awards to two community leaders, the late Alma Speed Fox and Jerrel Gilliam during the teams 'Inspire Change' game that promoted access to opportunities for all to create progress in police-community relations, criminal justice reform, and education and economic advancement.

Alma Speed Fox was a civil rights pioneer and community advocate and one of the area's first African American feminist leaders. A champion of human rights and an advocate for women, Fox was a founding member and the President Emeritus of Freedom Unlimited, Inc. She held a seat on the Pittsburgh Commission on Human Relations for three decades and served as a member of the board of directors for the National Organization for Women. Gwen's Girls, and the Women and Girls Foundation. Fox passed away in January of 2022 but her legacy will continued to be celebrated throughout the Pittsburgh community.

Jerrel Gilliam is the Executive Director of the Light of Life Rescue Mission, an organization he began with as a volunteer in 2014. Gilliam's social work began when he worked as a paramedic in the Hill District in the 1980s and he realized he wanted to address underlying problems that can ripple through the community before they started.





### WAITER PAYTON

MAN OF THE YEAR

In 2021, Cameron Heyward was nominated for the Walter Payton Man of the Year Award.

For several years, Cameron Heyward has made meaningful contributions to the Pittsburgh community through his nonprofit the Heyward House. Through his nonprofit he has been able to establish key programs like Craig's Closet, the Literacy Project, and Cam's Birthday Bash. His commitment to the community continues to reach all ages and impact everyone around him. Heyward was honored in December during week 14.



## STADIUM DIAGRAM


















#### Forbes Field 1933-1963

June 30, 1909

DEMOLISHED

July 28, 1971

25,000 (1909) 35,000 (1938)

FIRST STEELERS GAME (Sept. 20, 1933) New York Giants 23, Pittsburgh 2

FINAL STEELERS GAME (Dec. 1, 1963) Pittsburgh 20, Philadelphia 20

#### Pitt Stadium 1958-1969

Sept. 1, 1925

DEMOLISHED

December 1999

CAPACITY 56.150

FIRST STEELERS GAME (Oct. 5, 1958) Cleveland 45, Pittsburgh 12

FINAL STEELERS GAME (Dec. 14, 1969) New York Giants 21, Pittsburgh 17

#### Three Rivers Stadium 1970-2000

July 16, 1970

DEMOLISHED

Feb. 11, 2001

CAPACITY

59,000 (football), 47,972 (baseball)

FIRST STEELERS GAME (Sept. 20, 1970) Houston 19, Pittsburgh 7

FINAL STEELERS GAME (Dec. 16, 2000) Pittsburgh 24, Washington 3

#### Acrisure Stadium 2022

August 25, 2001

CAPACITY

68,400

FIRST STEELERS GAME (Oct. 7, 2001)

Pittsburgh 16, Cincinnati 7

#### DID YOU KNOW?



For the 1943 season, the Steelers merged with the Philadelphia Eagles because of depleted rosters during WWII and formed the Phil-Pitt "Steagles." The team split its home games between Pittsburgh's Forbes Field and Philadelphia's Shibe Park.



#### SHIBE PARK

The Steelers merged with the Chicago Cardinals in 1944, again due to depleted rosters during WWII. The teams were known as Card-Pitt and their home games were played at Pittsburgh's Forbes Field and Chicago's Comiskey Park.



**COMISKEY PARK** 



# 2022 STAFE

MEDIA GUIDE



Mike Tomlin was named the 16th head coach in Pittsburgh Steelers history on January 22, 2007. Hired at the age of 34, Tomlin became only the third head coach hired by the Steelers since 1969.

In his 15 seasons as head coach for the Pittsburgh Steelers, Tomlin has accomplished many things that have never been done in the team's storied history. A franchise known for stability at the head coaching position, Tomlin ranks among the League's longest-tenured active head coaches entering the

Tomlin became the youngest head coach in NFL history to both coach in and win a Super Bowl when he led the Steelers to a 27-23 victory over the Arizona Cardinals in Super Bowl XLIII (36 years, 323 days). By winning the Super Bowl in only his second season as a head coach, he also became the fastest to win a Super Bowl title in Steelers history.

Over his head coaching tenure in Pittsburgh, Tomlin has led the Steelers to seven AFC North titles, most recently in 2020, and has guided the Steelers to the playoffs 10 times, including two trips to the Super Bowl (XLIII and XLV). Tomlin has won at least five home games in each of his first 15 years, including six in 2021. In his 15 seasons, he has never had a losing record.

Tomlin has sent a total of 70 selections to the NFL's annual Pro Bowl, including the four players who received Pro Bowl honors for the 2021 season. Additionally, Tomlin was appointed by Commissioner Roger Goodell to the NFL's Competition Committee in March 2013.

Tomlin is one of only eight coaches in League history to win a Super Bowl within his first two seasons as an NFL head coach. He is the only head coach in Steelers history to lead the team to two Super Bowls in his first four seasons at the helm, including an appearance against the Green Bay Packers in Super Bowl XLV. He is one of only two Steelers head coaches to win three division titles in his first four seasons.

Tomlin has led Pittsburgh to a 154-85-2 record in the regular season since becoming the team's head coach in 2007 - the second-best record in the NFL during that time span. His 154-85-2 regular-season record (.643) is the best start in franchise history. Tomlin's 154 regular-season victories are the second-most in the NFL since 2007. His 154 regular-season victories are the third-most among active coaches in the NFL and tied for 18th-most in League history. Tomlin's .643 regular-season win percentage is the 10th-highest in NFL history (minimum 100 games).

Tomlin is the 20th head coach in League history to reach 150 career wins. He registered 150 career victories in the fourth-fewest games in NFLhistory (232).

In 2021, Tomlin led the Steelers to a 9-7-1 record and captured a playoff berth for the 10th time in his Steelers career. For the fifth-straight season, the Steelers led the NFL in sacks (55). The Pittsburgh defense sat atop the League in red zone defense allowing touchdowns on just 50.14% of red zone trips, Offensively, rookies Pat Freiermuth and Naiee Harris set several rookie franchise records and were two of five rookies starting in Week 1 of the season.

In 2020, Tomlin became one of just two head coaches in NFL history to begin a head coaching tenure with at least 14 consecutive non-losing seasons - joining Marty Schottenheimer (14, 1984-97). The Steelers began the season with an 11-0 win-streak, which culminated in a 12-4 regular-season record and Tomlin's ninth AFC North title. The 11-game winning streak (9/14/20-12/2/20) tied the longest regular season winning streak in franchise history. Over the past six seasons (2013-20), Tomlin has led the team to a 26-13 record in the month of December/January.

The Steelers offense dramatically improved in 2020, scoring at least 24 points in 11 regular season games after hitting the mark just five times in 2019. However, it was Pittsburgh's defense that once again showed its teeth, either topping or sharing the league lead in 20 different defensive categories including tackles for loss (103), sacks (56.0), interceptions (18), passes defensed (84), quarterback pressures (198), defensive completion percentage (56.7%) and opposing QB rating (76.7). The unit also finished second in takeaways (27) and third in scoring defense (19.5).

Finishing the regular season as the AFC's No. 3 seed, Pittsburgh produced five Pro Bowlers - offensive linemen Maurkice Pouncey and David DeCastro and defenders Minkah Fitzpatrick, Cameron Heyward and T.J. Watt - marking the fourth consecutive season in which at least five Steelers were named to the Pro Bowl.

Pittsburgh was beset with injuries in 2019. The Steelers lost quarterback Ben Roethlisberger with a season-ending elbow injury in Week 2. Running back James Conner missed six games, wide receiver JuJu Smith-Schuster missed four games, and was sidelined for the majority of two others, and defensive end Stephon Tuitt missed the final 10 games of the season. Even backups - quarterback Mason Rudolph and running back Jaylen Samuels missed multiple games. Starting center Maurkice Pouncey missed three games. Starting left guard Ramon Foster and starting tight end Vance McDonald were both sidelined two games for concussions. Undrafted rookie free-agent Devlin Hodges was forced to play in eight games (six starts), and, despite an 0-3 start, Tomlin still led Pittsburgh to a record of 8-8.

Despite injuries, Pittsburgh's defense led or tied for the League-lead in sacks (54.0), quarterback hits (117), takeaways (36), fumble recoveries (17) and rush TDs allowed (7). The Steelers also ranked among the NFL's top-five in interceptions (2nd, 20), interception rate (2nd, 3.89%), passing defense (3rd, 194.6), yards per play allowed (3rd, 4.74), passes defensed (3rd, 83), yards per rush allowed (3rd, 3.79), forced fumbles (t.3rd, 19), tackles for loss (t-3rd, 90), opposing passer rating (4th, 80.7), pass yards per attempt allowed (4th, 6.06), total defense (5th, 304.1), scoring defense (t-5th, 18.9) and offensive TDs allowed (5th, 30).

During the 2019 season, Tomlin reached 125 career wins in the fewest games (192) in team history, tying him with Bud Grant for the fifth-fewest games by an NFL head coach to secure 125 regular season wins. He was the third head coach in NFL history with 133 or more regular season wins in their first 13 seasons as a head coach, joining Tony Dungy: 139 and Shula: 138.

Tomlin led the Steelers to a record of 9-6-1 in 2018. With a Week 5 win against Atlanta, he and quarterback Ben Roethlisberger broke a tie with Chuck Noll and Terry Bradshaw for the most wins by a head coach-quarterback tandem in franchise history. The duo's 127 regular-season wins (2007-20) are now third-most by a head coach-quarterback pairing in NFL history, trailing only the tandems of Sean Payton/Drew Brees and Bill Belichick/Tom Brady.

Roethlisberger set single-season franchise records for touchdown passes (34), pass completions (452) and passing yards (5,129) in 2018, while leading all NFL players in pass completions and passing yardage. Wide receiver Antonio Brown led the NFL with a single-season franchise record 15 TD catches. Brown and second-year wide receiver JuJu Smith-Schuster also made history, becoming the sixth wide receiver duo in NFL history and first in Steelers history to record 100 receptions and 1,000 yards apiece in a single season. Smith-Schuster was voted Team MVP for his breakout year

With Tomlin at the helm, six Steelers were named to the Pro Bowl for their 2018 performances — the third consecutive season with at least five selections. Brown, running back James Conner, defensive tackle Cameron Heyward and offensive linemen DeCastro, Maurkice Pouncey and Villanueva all received Pro Bowl accolades.

In 2017, Tomlin led the Steelers to a 13-3 record, including a 6-0 record against the AFC North, securing his sixth division title and a No. 2 seed in the AFC for the postseason. The team's 13 wins marked the most wins in a single season in the Tomlin era.

Under Tomlin's guidance, Roethlisberger became the eighth quarterback in NFL history to reach 50,000 passing yards, finishing the 2017 season with a career total of 51,065. Brown was voted team MVP for his outstanding performance and became the first Steeler to earn the honor four times (2011, '13, '15 and '17). Brown led the league with 1,533 receiving yards and set an NFL record for the most receptions (582) and receiving yards (7,848) by a player in any five-year span in League history. For the second straight season, running back Le'Veon Bell led the AFC in scrimmage yards per game (129.7) and sur- passed his own Steelers single-season record for receptions by a running back with 85. Defensively, the team led the NFL and set a Steelers single-season record with 56 sacks in 2017.

For their efforts, Roethlisberger, Brown and Bell were named to the Pro Bowl along with kicker Chris Boswell, linebacker Ryan Shazier, and offensive linemen DeCastro, Maurkice Pouncey and Villanueva. Brown, Bell and DeCastro were also named AP All-Pro, along with Heyward. Heyward and fullback Roosevelt Nix were also added to the Pro Bowl roster prior to the game.

The Steelers finished with an 11-5 record in 2016, and won each of the team's final seven regular- season games, to secure the AFC North title and No. 3 seed in the AFC for the postseason. It marked the fifth time Tomlin led the Steelers to at least 11 wins in the regular season. Pittsburgh won its first two postseason games, vs. Miami in an AFC Wild Card Game and at Kansas City in an AFC Divisional Playoff, before falling to the New England Patriots in the AFC Championship Game.

Bell was voted the Steelers' MVP for his 2016 efforts. He led the NFL in scrimmage yards per game (157.0), and he became the fastest player in NFL history to reach 3,000 rushing yards and 1,500 receiving yards in his career (38 games). In the Steelers' Week 14 victory at Buffalo in 2016, Bell set the single-game team record with 236 rushing yards and tied the single-game team mark with three rushing TDs.

Roethlisberger and Brown continued to etch their names in NFL history. Roethlisberger finished the season with the ninth-most passing TDs in NFL history (301) and the 10th-most passing yards in NFL history (46,814). Brown set numerous NFL records, including one for the most receptions in a player's first 100 career regular-season games (622) and one for the most receptions in NFL history by a player in any four-year span (481).

Tomlin also reached his 100th career win in 2016 and did so in the fewest games (157) in team history. He became the eighth head coach in NFL history to reach 100 regular-season wins in their first 10 seasons

Despite significant injuries to multiple starters during the 2015 season, the Steelers finished with a 10-6 record (2nd in the AFC North) and advanced to the Divisional Round of the playoffs. The Steelers finished third in the NFL in total offense (1st in the AFC), while the defense posted 48 sacks under first- year defensive coordinator Keith Butler. The 48 sacks were the third most in the NFL in 2015.

In 2014, Tomlin orchestrated one of the top offensive outputs in team history. The Steelers broke numerous offensive records, including points scored (436), total yards (6,577), passing yards per game (301.6) and total first downs (379). On an individual basis in 2014, Tomlin guided Roethlisberger, Brown and Bell — who all made the Pro Bowl — to record-setting years.

Arguably one of his best coaching performances may have come in the second half of the 2013 season. Despite an 0-4 and 2-6 start to the season, the Steelers finished the regular season surging to a 6-2 second-half record, falling just short of the playoffs.

In 2012, Tomlin led the Steelers to a 27-10 victory over the New York Jets in the home opener, becoming the first coach in team history to win his first six home openers. The Steelers finished the season with the top-ranked overall defense (275.8 yards/game) and finished first in passing defense (185.2 vards/game).

In 2011, Tomlin led the Steelers to a 12-4 record, marking the second straight season the team posted 12 wins, which was only the second time in team history it had been achieved. The Steelers finished the season with the top-ranked total defense (271.8 ypg) and scoring defense (14.2 ppg). Pittsburgh posted a 7-1 record at home in 2011, for the second time in Tomlin's career (2007). He also had five players (Roethlisberger, Mike Wallace, Pouncey, Troy Polamalu and Brown) selected to the Pro Bowl following the season.

Tomlin's seven road wins during the 2010 regular season tied a Steelers record previously set in 1978 and 2004. The Steelers finished second in total defense under Tomlin's guidance in 2010, allowing only 276.8 yards per game. Pittsburgh led the NFL and set a team record in rushing defense, yielding only 62.8 yards per game (1,004 yards), the third-best total in NFL history dating back to 1970. The Steelers also established an NFL record in 2010 by not allowing an opponent to rush for more than 75 yards in any of their first eight games during the regular season.

In all, the Steelers' defense led the NFL in 2010 in rushing yards allowed (62.8 yds./game), points allowed (232), touchdowns allowed (22), quarterback sacks (48), rushing average (3.0), yards per play (4.5) and yards allowed on first down (4.08). It finished second in the league in passing average (6.31), turnover advantage (+14) and red-zone efficiency (40.0, tied).

Under Tomlin, the Steelers broke new ground on offense in 2009. Pittsburgh's offense ranked seventh in the NFL (ninth passing, 19th rushing) but became the first unit in team history to boast a 4,000-yard passer (Roethlisberger), two 1,000-yard receivers (Hines Ward, Santonio Holmes) and a 1,000-yard receiver yard rusher (Rashard Mendenhall) in the same season. Pittsburgh's defense ranked fifth in the NFL (third vs. run, 16th vs. pass) while leading the AFC and finishing one shy of the NFL lead with 47 quarterback sacks.

The Steelers continued to be dominant at home under Tomlin in 2009. Pittsburgh finished with a 6-2 home record after finishing 7-1 (2007) and 6-2 (2008) at home during Tomlin's first two seasons.

Tomlin finished the 2008 season with a 12-4 record and his second consecutive AFC North Division title, becoming the only Steelers head coach to win division crowns in each of his first two seasons. He also set a record with 22 regular-season wins in his first two years at the helm and is the only Steelers head coach to win at least 10 games in each of his first two seasons. Tomlin's .688 winning percentage (22-10) after two years is the best in Steelers history

The Steelers' defense was dominant under Tomlin's guidance in 2008, leading the NFL in total defense (237.2), pass defense (156.9), points per game (13.9), total yards per play (3.9), rushing yards per attempt (3.3), passing yards per attempt (4.7) and third-down efficiency (31.4), while finishing second in rush defense (80.3).

Tomlin led the Steelers to a 10-6 record in 2007 and became just the second coach in team history to post a winning record, win a division title and earn a playoff berth in his inaugural season. Tomlin began his head coaching career by becoming only the second Steelers head coach to win his first three games. During 2007, the Steelers became just the fifth team in NFL history to win their first four home games by at least 20 points.

Tomlin guided the Steelers to the NFL's top-ranked defense in 2007, yielding only 266.4 yards per game. The Steelers' defense ranked third in the NFL against both the run (89.9 avg.) and the pass (176.5 avg.), and finished third in the league in total yards allowed per play (4.6). Pittsburgh's defense led the NFL in passing yards per play (5.7) and first downs allowed per game (15.6), and finished second in the league in points allowed per game (16.8).

The Steelers' offense finished third in the NFL in rushing (135.5 avg.) during Tomlin's first season, sparked by Willie Parker, who led the league in rushing before injuring his leg in Week 16. Roethlisberger enjoyed a record-setting season during Tomlin's first year, establishing new team records for TD passes (32) and passer rating (104.1) while earning his first career Pro Bowl appearance.

Tomlin was the NFL's second-youngest head coach in 2007, and he became only the second Steelers coach in team history to win at least 10 games during his first year at the helm. The Steelers posted a 7-1 record at home in 2007 and were 5-1 in the AFC North (3-0 at home).

Tomlin spent the 2006 season as the Minnesota Vikings' defensive coordinator. That season, the Vikings ranked eighth in the NFL in total defense and first against the run while not allowing a 100-yard rusher the entire season.

Tomlin was the defensive backs coach with the Tampa Bay Buccaneers from 2001-05. In 2002, Tomlin guided one of the most productive defensive backfields in the NFL, culminating with its performance in Super Bowl XXXVII. The secondary recorded four of the team's five interceptions, returning two for touchdowns, to help Tampa Bay capture the franchise's first Super Bowl title.

Before joining Tampa Bay's staff, Tomlin served two seasons as the defensive backs coach at the University of Cincinnati (1999-00), He took over a secondary that ranked 111th in the nation in pass defense in 1998 and helped them improve to 61st overall in his first season. Under Tomlin's direction in 2000, the Bearcats ranked eighth in the nation in interceptions as well as fourth nationally in total turnovers.

Prior to joining the Cincinnati staff, Tomlin had a short stint on the coaching staff at Tennessee-Martin and then spent two seasons at Arkansas State, coaching wide receivers in 1997 before switching to defensive backs in 1998.

Tomlin spent the 1996 season as a graduate assistant at the University of Memphis, where he worked with the Tiger defensive backs and special teams units. He began his coaching career in 1995 as wide receivers coach at Virginia Military Institute.

Tomlin was a three-year starter at wide receiver at William & Mary (1990-94) and finished his career with 101 receptions for 2,054 yards and 20 TD catches. A first-team All-Yankee Conference selection in 1994, he established a school record with a 20.2 yards-per-catch average.

Tomlin is very active in the community and was recognized, along with his wife Kiya, in February 2013, by the Chuck Cooper Foundation with the Career Achievement in Leadership Diversity and Community Service Award. Tomlin also participates in the annual ManUp Pittsburgh conference which encourages local men to be better fathers and role models.

	TOMLIN'S FOOTBALL CAREER
2007-2022	Pittsburgh Steelers Head Coach
2006	Minnesota Vikings
2001-2005	Tampa Bay Buccaneers
1999-2000	University of Cincinnati Defensive Backs
1998	Arkansas State University
1997	Wide Receivers
1996	University of Memphis
1995	Virginia Military Institute



John Mitchell, the longest-tenured member of the Steelers' coaching staff, will enter his 29th season in 2022 having served as the team's defensive line coach from 1994-2006, before being named assistant head coach/defensive line (2007-17). He was promoted to assistant head coach in 2018

As assistant head coach, Mitchell oversees staff development among the coaching staff, works with current and former players in career development, and assists Head Coach Mike Tomlin in community-related events.

Mitchell joined the Steelers' coaching staff on January 31, 1994, and holds 50 seasons of coaching, including 15 years at the college level and two in the United States Football League.

Over Mitchell's 24-year tenure as Pittsburgh's defensive line coach, the Steelers' defensive front helped the team lead the NFL in rush defense five times and finish in the top-10 in the League a total of 18 times. The team only allowed one 100-yard rusher for a stretch of 50 straight regular-season games from 2007-10, and in 2010, the defense allowed only 62.8 rushing yards per game. That figure is a team record and is the third-lowest average in a single season out of any NFL team since the 1970 NFL merger.

In 2017, defensive team captain and defensive end Cameron Heyward led the Steelers' defense and tied for third among AFC defensive linemen with a single-season career-best 12.0 sacks and was named AFC Defensive Player of the Week twice. Heyward was named to the 2018 Pro Bowl and received Associated Press All-Pro First-Team honors.

The defensive line—Heyward, Tyson Alualu, Javon Hargrave, Stephon Tuitt and L.T. Walton—combined for 23.0 of the Steelers' single-season franchise record and NFI-leading 56.0 sacks in 2017.

During the 2016 season, Mitchell's defensive line suffered a huge loss when Heyward suffered a pectoral injury Week 10 vs. Dallas and was lost for the remainder of the season. Heyward had led the team or tied for the team lead in sacks the previous two seasons (2014-15).

In Heyward's absence, Tuitt and rookie Hargrave stepped up in a big way. Tuitt recorded 4.0 sacks in the team's final six regular-season games. Including the post-season, Hargrave totaled 3.0 sacks and one fumble recovery, which he recovered in the end zone for a touchdown Week 11 at Cleveland.

In 2015, the Steelers finished fifth in the League in rush defense, allowing 92.1 yards per game to opponents. Pittsburgh also tied for the secondfewest rushing first downs allowed (71) in the NFL and yielded six rushing TDs, the second fewest in the NFL on the season.

Heyward led the team in sacks for the second consecutive season, marking the first time since 2003-04 that a defensive lineman led the team or tied for the team lead in sacks two-straight seasons. Tuitt finished second on the team with a career-high 6.5 sacks in 2015.

Heyward and Tuitt finishing first and second on the team in sacks marked the first time in team history since 1990 that two Steelers' defensive linemen finished first and second on the team in sacks.

Heyward set a career-high with 7.5 sacks in 2014, tying for the team lead, as he became the first defensive lineman since 2004 (Aaron Smith) to lead or tie for the team lead in sacks in a single season. He also led the team with 21 quarterback pressures.

The Steelers' defensive line guided the group to tops in the NFL in total defense and second in rush defense, giving up 90.6 rushing yards per game in 2012. Defensive end Brett Keisel led the team with a career-high 40 quarterback pressures. He also led the line with 58 tackles and had the secondmost sacks (4.5) in a single season in his career.

In 2011, the Steelers defense continued to dominate opposing offenses, only giving up 4.5 yards per play, 271.8 yards per game and 14.2 points per game, ranking first in the NFL in all three categories. Pittsburgh put on a defensive showcase in 2010 by leading the NFL in at least eight categories, including total sacks (48) and fewest points allowed (232). They became the first team in NFL history to hold their opponents to 75 or fewer rushing yards in each of their first eight games.

In 2009, Pittsburgh's defense ranked fifth in the NFL while leading the AFC and finishing one shy of the NFL lead with 47.0 sacks. Mitchell was instrumental in the development of five-time Pro Bowler Casey Hampton, who became the first Steelers defensive lineman to be named Steelers MVP or Co-MVP since Hall of Famer Joe Greene in 1970. Strong play by Mitchell's line was a huge reason why the Steelers finished the 2008 regular season second overall in the NFL against the run.

Mitchell was hired to the Pittsburgh Steelers coaching staff following three seasons as the defensive line coach for the Cleveland Browns. Mitchell joined the NFL ranks in 1991 with the Browns, where he tutored two Pro Bowl defensive tackles, Michael Dean Perry and Rob Burnett.

In 1983, Mitchell made his first move to the professional level. From 1983-85 he served as the defensive line coach for the USFL's Birmingham Stallions. He returned to the college ranks in 1986 as the defensive ends coach at Temple University. Mitchell was then hired by Louisiana State University in 1987. He spent four years at LSU, coaching linebackers (1987-90). In 1990, Mitchell also served as LSU's defensive coordinator, becoming the first African-American defensive coordinator in SEC history. He spent four years at LSU, coaching linebackers (1987-90).

Mitchell's early years in coaching were spent studying under two of college football's greatest coaches, as he was the defensive line coach under Paul "Bear" Bryant at Alabama (1973-76) and Lou Holtz at Arkansas (1977-82).

A starter at defensive end for Alabama, Mitchell was the first African-American to play for the University of Alabama along with teammate Wilbur Jackson. He started all 24 games in his two seasons at Alabama, during which time the team compiled a 21-3 record, won two Southeastern Conference championships, and earned All-SEC honors twice and All-American honors in his final season. Mitchell earned a bachelor's degree in social work in 1972, and in 2009 he was elected into the Alabama Sports Hall of Fame.

Mitchell transferred to the University of Alabama from Eastern Arizona Junior College where he played on both the offensive and defensive lines from 1969-1970 and was twice-named a Junior College All-American.

Born in Mobile, Ala., Mitchell and his wife, Joyce, live in Pittsburgh.

	MITCHELL'S FOOTBALL CAREER	
2018-2022	Pittsburgh Steelers	
2007-2017		Assistant Head Coach/Defensive Line
1994-2006		Defensive Line
1991-1993	Cleveland Browns	
1990	Louisiana State University	
1987-1989		Linebackers
1986	Temple	
1983-1985	Birmingham Stallions (USFL)	
1977-1982	University of Arkansas	
1973-1976	University of Alabama	Defensive Line



Teryl Austin is in his first season as the Steelers' defensive coordinator. He was promoted after three seasons as the Steelers' senior defensive assistant/secondary on February 6, 2022. This marks his 19th year in the National Football League coaching ranks.

In 2021, six different Steelers' defensive backs were responsible for interceptions, while five forced at least one fumble. Pro Bowl safety Minkah Fitznatrick led the team with 124 tackles on the season

Austin coached a group of defensive backs that helped Pittsburgh's defense rank as one of the NFL's best in 2020. The Steelers limited 11 opponents below a 60.0 completion percentage, which led all teams for the season. Pittsburgh's opponents averaged a 56.7 completion percentage and a 76.7 average quarterback ranking. Both marks not only led the NFI, but were the lowest by a Pittsburgh defense since 2011. The Steelers also finished near the top of the League in interceptions (t-1st, 18), takeaways (2nd, 27), games with multiple takeaways (1st, 11) and passes defensed (1st, 84),

Fitzpatrick was named both a Pro-Bowler and AP All-Pro for the second season in a row. Fitzpatrick had five takeaways (four interceptions and one fumble recovery), which ranked sixth in the NFL.

In 2019, Pittsburgh limited 11 opponents below 200 yards passing, which led the League. The Steelers ranked top-five in the NFL in interceptions (2nd, 20), interception rate (2nd, 3.89%), pass defense (3rd, 194.6), yards per play allowed (3rd, 4.72), passes defensed (3rd, 99), opposing passer rating (4th, 79.7), pass yards per attempt allowed (4th, 6.06), total defense (5th, 304.1) and scoring defense (5th, 18.9).

Fitzpatrick, who was named All-Pro, had five interceptions, two forced fumble and three fumble recoveries in 2019. His eight total takeaways (interceptions and fumble recoveries) led the NFL. He recorded defensive TDs in back-to-back games, including a 96-yard interception return for a TD against the Colts (Nov. 3) and a 43-yard fumble return for TD against the Rams (Nov. 10).

Cornerback Joe Haden recorded 65 tackles, 17 passes defensed, five interceptions, three tackles for loss, one forced fumble and one fumble recovery in 2019. Haden ranked tied for fourth in the NFL in passes defensed, interceptions and total takeaways (five interceptions, one fumble recovery).

Prior to his time in Pittsburgh, Austin served as defensive coordinator for the Detroit Lions (2014-17), before a one-year stint in the same role with the Cincinnati Bengals (2018).

As defensive coordinator for the Lions (2014-17), Austin's defensive units ranked in the Top-10 among all NFL teams in total yards per game allowed (340.3/10th), rushing yards per game allowed (100.3/8th) and the number of games in which opponents were held to 20 points or less (34/tied for 6th).

In 2017, the Lions finished third in the NFL with 32 takeaways, tied for second in fumble recoveries (13) and tied for fifth with a +10 turnover differential. In 2016, Austin's defensive squad helped the team advance to the playoffs as the unit tied for second in the NFL by holding opposing offenses to 21 points or less in 10 games. During the 2015 season, the Lions' defense registered 43 sacks to finish seventh in the NFL. In 2014, his first season as an NFL defensive coordinator, Austin coordinated one of the League's most dominant defenses, finishing second in total defense (300.9 yards per game) and third in scoring defense (17.6 points per game). The defense also finished first in the NFL in rush defense with an average of 69.3 yards - the ninth-best opponent per-game rushing tally in NFL history.

Prior to his time with Detroit, Austin served as a defensive backs coach for a combined 10 years with three NFL teams: Seattle Seahawks (2003-06), Arizona Cardinals (2007-09) and Baltimore Rayens (2011-13). In each of his three stops as a position coach, Austin helped lead his team to Super Bowl appearances (Seattle in 2005 and Arizona in 2008), while securing a 2012 Championship with Baltimore.

From 2011-13, Austin served as the secondary coach of the Ravens, developing the secondary into an integral part of one of the NFL's most consistent defenses in recent years. In 2012, Austin's secondary helped advance the Ravens to its Super Bowl XLVII Championship run. In his first season with Baltimore, in 2011, the Ravens yielded a league-low 11 passing TDs and surrendered the third-fewest points per game (16.6), tying an NFL record by ranking in the top three in points allowed for the fourth consecutive campaign.

In 2010, Austin served at the helm of the University of Florida's defense, which recorded 22 interceptions — the fourth-most in the nation returning four for TDs. The Gators' 538 interception return yards were the most in the nation. Austin's unit led the SEC in conference games, allowing just 310.8 yards per game, including 175.5 passing.

Three of Austin's defensive backs with the Arizona Cardinals earned Pro Bowl honors in 2009; CB Dominique Rodgers-Cromartie, S Antrel Rolle and S Adrian Wilson. Austin helped guide Rodgers-Cromartie, the team's first-round pick in 2008, to a team-best 4 interceptions in the regular season and 2 during the playoffs. In 2007, the Cardinals led the League with 6 interceptions returned for TDs and 551 interception return yards.

Austin played a key role in the development of the Seahawks' young secondary during his 2003-06 tenure in Seattle. Seattle's defense produced 67 interceptions over Austin's four-year span, tying for the 10th-most in the NFL from 2003-07.

Austin's college coaching career began as a graduate assistant at Penn State (1991-92). He held stints as the defensive backs coach at Wake Forest (1993-95), Syracuse (1996-98) and Michigan (1999-2002). Austin was a three year starter and four-year letterman at safety for the University of Pittsburgh from 1983-87. He earned a bachelor's degree in communications from Pittsburgh in 1988. Austin played for the Montreal Machine of the World League of American Football in 1991, after attending training camps with the Washington Football Team and the Hamilton Tiger-Cats (CFL).

Austin, a native of Sharon, Pa., attended Sharon (Pa.) High School, He and his wife, April, have five children, including sons Tyler, Trey and Torin, and daughters Alexa and Alivia.

	AUSTIN'S FOOTBALL	CAREER
2022	Pittsburgh Steelers	
2019-2021		Senior Defensive Assistant/Secondary
2018	Cincinnati Bengals	
2014-2017	Detroit Lions	
2011-2013	Baltimore Ravens	
2010	University of Florida	Defensive Coordinator/Cornerbacks
2007-2009	Arizona Cardinals	
2003-2006		
1999-2002	University of Michigan	
1996-1998	Syracuse	
1993-1995		
1991-1992	Penn State	



Matt Canada is in his second season as the Steelers' offensive coordinator after being promoted to the position on January 25, 2021. He was hired by the Steelers as the quarterbacks coach on January 15, 2020 and spent one year in the role

The offense saw an overhaul in personnel during Canada's first season at the helm, as nearly half of the players to start in Week 1 of 2021 weren't on the team the year prior. Rookies Najee Harris and Pat Freiermuth were especially influencial additions, as Harris set records for most rushes (307), rushing yards (1,200), receptions (74) and receiving yards (467) by a rookie running back in franchise history and led the NFL in touches (381). Freiermuth finished his debut season setting a franchise record for receptions by a rookie tight end (60) and receiving yards by a rookie tight end (497).

In 2020, under Canada's guidance, Ben Roethlisberger completed 65.6 percent of his passes (399 of 608) for 3,803 yards and 33 TD passes in 15 games. Roethlisberger ranked third in the NFL in both attempts and completions and ranked tied for seventh in the League in TDs. His 33 TD passes were the second-most he's completed in a single season in his 17-year career.

Prior to his arrival in Pittsburgh, Canada owned nearly two decades of experience as both a highly successful quarterbacks' coach and offensive coordinator. Prior to his time with the Steelers, Canada's units set offensive school records at Indiana, Northern Illinois, Wisconsin, and Pittsburgh, and as the interim head coach at the University of Maryland in 2018.

Canada served as the offensive coordinator and quarterbacks' coach at LSU in 2017. Tigers' quarterback Danny Etling threw 16 TDs and only 2 interceptions, while LSU finished the season No. 1 nationally in fewest turnovers. The Tigers won six of seven SEC games down the stretch and earned a trip to the Citrus Bowl.

Among the quarterbacks developed by Canada are former NC State quarterback, New England Patriots third-round NFL Draft pick and current Cleveland Browns signal caller Jacoby Brissett, who threw for 43 TDs and just 11 interceptions over a two-year period under Canada. Canada also mentored first-team All-MAC quarterback Chandler Harnish (Northern Illinois), two-time honorable mention All-Big Ten quarterback Ben Chappell (Indiana), second-team All-Big Ten quarterback Kellen Lewis (Indiana) and fifth-round NFL Draft pick Nathan Peterman (Pitt), who threw for 27 TDs and 7 interceptions in a season when the Panthers broke a number of school records on offense.

In Canada's one season with the Panthers (2016), Pitt averaged a school-record 42 points per game, which ranked No. 10 in the nation. The Panthers led the nation in red-zone TD percentage (82%) and scored at least 28 points in all 12 regular-season games, including a 43-42 victory at eventual national champion Clemson. Pitt allowed just 9 sacks in the regular season, which was the fewest of any Power 5 program. Running back James Conner rushed for over 1,000 yards, scored 16 TDs, and earned first-team All-ACC honors. The Panthers finished the regular season 8-4 and earned a trip to the Pinstrine Bowl.

At NC State (2013-15), under Canada, the Wolfpack finished third in the ACC in scoring offense in 2015 and scored the most points (41) in the regular season against College Football Playoff finalist Clemson

Canada served a critical role in leading Wisconsin to a Big Ten Championship and Rose Bowl berth in 2012. The Badgers routed Nebraska, 70-31, in the conference title game. Wisconsin finished No. 12 nationally in rushing offense and Montee Ball won the Doak Walker Award as the nation's top running back. Ball also earned first-team AP All-American honors.

Prior to joining the Wisconsin staff, Canada led offenses at both Northern Illinois (2003, 2011) and Indiana (2007-10). In 2011, the Huskies won the MAC championship and finished in the top 12 nationally in scoring offense, total offense and rushing offense. Canada guided an Indiana offense that scored a school-record 412 points in 2007

	CANADA	'S FOOTBALL CAREER
2021-2022	Pittsburgh Steelers	Offensive Coordinator
2020		Quarterbacks
2018		
2017	Louisiana State University	
2016	University of Pittsburgh	
2013-2015	North Carolina State	
2012	Wisconsin	
2011	Northern Illinois	
2007-2010	Indiana	Offensive Coordinator/Quarterbacks
2005-2006		Passing Game Coordinator/Quarterbacks
2004		Quarterbacks
2003	Northern Illinois	Offensive Coordinator/Quarterbacks
2001-2002		Quarterbacks
1998-2000		Running Backs
1997	Butler	
1996		Quarterbacks/Wide Receivers
1994-1995	Indiana	



Danny Smith is in his tenth season with the Steelers as the special teams coordinator. Smith was hired on January 31, 2013.

Since joining the Steelers in 2015, kicker Chris Boswell is 182-of-206 overall on field goal attempts (88.3%), including 61-of-75 (81.3%) between 40-49 yards. He ranks third in field goal percentage (88.3%) among all NFL kickers with at least 150 field goal attempts in league history. Boswell's 88.3 field goal percent ranks first in Steelers history among kickers with at least 30 field goal attempts, surpassing Shaun Suisham (2010-14: 124-141 for 87.7 0%).

In 2021, Boswell broke his own franchise record for most field goals made in a season in Steelers history (36). He also converted 8-of-9 attempts from 50+ yards, doubling his previous record of four makes from 50+ yards in a single season (2017).

Smith also oversaw the development of rookie punter Pressley Harvin in 2021. Harvin finished 10th in the League, landing 25 punts inside the 20-vard line as a rookie.

Under the guidance of Smith, Boswell made 19 field goals on 20 attempts (95.0%) in 2020, the best field goal percentage of his career in a single season. From 2019-2020, Boswell connected on 25-straight field goal attempts, which was the longest streak in the NFL when it ended in Week 11 of 2020 at lacksonville.

Boswell made 29 of his 31 field goal attempts (93.5%) in 2019, including 29 of 30 from inside 54 yards and 10 of 12 from 40+ yards. He ranked tied for third in the NFL in field goals made, tied for fourth in field goals attempted and fourth in points (115). Among NFL kickers with at least 30 field goal attempts, Boswell ranked second in field goal percentage.

Boswell was the only kicker in 2019 that did not miss an extra-point attempt (28 of 28) and connected on at least 90% of his field goal attempts. He was the first NFL kicker to accomplish the feat since 2017 and fifth to do so since 2015, when the extra-point attempt was moved to the 15-yard line.

Wide receiver and punt returner Diontae Johnson excelled under Smith's tutelage in 2019. The rookie led the NFL in punt-return average (12.4), Johnson was the fifth player in franchise history to lead the League and first since the 1970 AFL-NFL merger. He returned a punt 85 yards for a TD at Arizona in Week 14, which was the longest punt return for a TD in franchise history. It was the first punt-return TD for the Steelers since December 6, 2015 (Antonio Brown vs. Indianapolis). Johnson was the first Pittsburgh rookie with a punt return for a TD since December 17, 2006 (Santonio Holmes vs. Carrolina)

Boswell landed 13 successful field goals in 2018, following a 2017 season where he earned his first Pro Bowl selection after a record-setting campaign. Boswell established single-season franchise records for the most field goals made (35) and total points (142) during the 2017 season, in addition to setting a team record for the most field goals made from 50 yards or further in a season with four. His 35 field goals made and 142 points surpassed the previous milestones of Norm Johnson set in 1995 (34 and 141). Boswell converted four game-winning field goal attempts — kicks within one minute of regulation — during the 2017 regular season.

In 2016, Boswell tied the franchise's regular-season record for the most field goals made in a single game with 6 (12/18 at Cincinnati). Also in that contest, he set the franchise record for most field goals made from 40 yards or longer in a single game (5). Since 1960, his 5 made field goals from 40 yards or longer are tied for the most in a single game in NFL history (Mason Crosby, 11/22/15).

Boswell also set the NFL and Steelers record for most field goals made in a single postseason game (6) at Kansas City in the AFC Divisional Playoff. At the end of the 2016 postseason, Boswell was a perfect 15-of-15 in his playoff career. He became the first player in NFL postseason history to covert each of his first 15 field goal attempts.

Though Boswell had never kicked in an NFL game prior to his 2015 Steelers debut, he made 29 field goals and 26 PATs for a total of 113 points in just 12 games. He set rookie/first-year single-season team records in field goals made (29), points (113) and field goal percentage (90.6). Boswell's 29 made field goals tied for fifth on the team's single-season field goals made chart.

Prior to the 2015 regular season, the Steelers lost kicker Shaun Suisham for the season in the team's first preseason contest due to a knee injury. Pittsburgh then went through two other kickers (Garrett Hartley and Josh Scobee) before signing Boswell prior to the team's Week 5 game.

Through his first five years in the NFL and with the Steelers, punter Jordan Berry owns the team's single-season regular season record for highest net punting average (40.9, 2019). He ranks third in franchise history with a 44.2 punting average (min. 100 punts) and second in team annals with 131 punts inside the opponent 20-vard line.

Berry, who recorded a franchise record 40.9 net punting average, averaged a career-best 45.5 yards per punt in 2019.

In 2018, Berry tallied a 38.8 net punting average coming off a 2017 season in which he posted the second-best mark in team history with a 39.8 average.

In 2016, Berry set the team's single regular-season record for highest net punting average (40.2) and became the seventh Steeler in team history to land 50 punts inside the opponent's 20-yard line in their career.

During the 2015 season, Berry established a Steelers' single-season record (since 1976) for the highest percentage of punts downed inside the 20-yard line (47.5). That percentage also placed him third in the NFL.

In 2014, Smith got solid efforts from Suisham and punter Brad Wing. Suisham made 29-of-32 field goal attempts and all 45 of his PATs for a total of 132 points, good for fourth in the AFC. Wing averaged 43.7 yards per punt in his debut NFL season in 2014. His gross punting average was the fifth-highest total in team history for a rookie or first-year player in a single season.

In the Steelers' Week 17 showdown with the Cincinnati Bengals, the AFC North Championship was on the line. Smith's punt return units cleared the way for Antonio Brown to return a punt 71 yards for a TD. It marked the second straight season Brown returned a punt for a TD against Cincinnati.

In Smith's first season as the Steelers' special teams coordinator in 2013, Suisham had a career year, connecting on 30-of-32 field goals, which are a career high and are tied for the third-most field goals made in a single season in Steelers history. His 93.8 field goal percentage (minimum 15 attempts) also set a new single-season team record.

In addition to being selected to the Pro Bowl as a wide receiver in 2013, Brown was also selected as a return specialist. He recorded a 67-yard punt return for a TD in Week 15 versus Cincinnati, which was one of his five returns of 40 or more yards on the season.

Prior to joining Pittsburgh, Smith served as the Washington Football Team's special teams coordinator from 2004-2012. He helped establish Washington's special teams as one of the top coverage and return units in the NFL.

Prior to joining the Washington Football Team, Smith was the special teams coordinator for the Buffalo Bills (2001-03), coached tight ends for the Detroit Lions (1999-2000), and he split duties as the defensive backs and special teams coach for the Philadelphia Eagles (1995-98).

Smith spent eight years (1987-94) as an assistant coach for Georgia Tech, where he coached running backs, wide receivers and defensive backs. He was on the staff for the Yellow Jackets' 1990 team that was named co-NCAA National Champions.

Smith played defensive back for Edinboro State College from 1972-1976, and he was elected to the Edinboro University Athletics Hall of Fame in 2007.

His first collegiate coaching position came as a graduate assistant at his alma mater in 1976. Smith also was a defensive graduate assistant coach at Clemson University (1979), The College of William & Mary (1980-83) and The Citadel, the Military College of South Carolina (1984-86).

Born and raised in Pittsburgh, Smith attended Pittsburgh Central Catholic High School. He coached at Central Catholic (1977-78), helping tutor future Pro Football Hall of Fame quarterback Dan Marino. Smith is married to Elaine, of Ambridge, Pa. They have three children, Erin, Courtney and Jason.

	SMITH'S FOOTBA	LL CAREER
2013-2022	Pittsburgh Steelers	
2004-2012	Washington Redskins	
2001-2003	Buffalo Bills	
1999-2000		Tight Ends
1995-1998	Philadelphia Eagles	
1987-1994	Georgia Tech	
1984-1986		Graduate Assistant
1980-1983	William & Mary	
1979	Clemson University	Graduate Assistant
1977-1978	Pittsburgh Central Catholic High School	
1976	Edinboro State	



Brian Flores is in his first season as senior defensive assistant coach for the Steelers. He was named to the position on February 19, 2022.

Flores has a wealth of leadership and experience, having coached all three phases of the game — offense, defense and special teams — and beginning his professional career as a scout. During his 18 years in the NFL, Flores has won four Super Bowls — XXXIX, XLIX, LI and LIII - and seven AFC championships.

Prior to his time in Pittsburgh, Flores spent three seasons as head coach of the Miami Dolphins. Flores led the Dolphins to a winning record in each of his final two seasons in Miami.

After dropping seven of their first eight games, Flores' 2021 Dolphins captured wins in eight of their last nine contests to finish 9-8 on the season, barely missing a postseason berth.

In his second season with Miami in 2020, Flores directed the Dolphins to a 10-win season by winning nine of the team's final 12 games. The five-win improvement was tied for the best in the NFL that season and tied for the third-best in Dolphins history.

Flores joined the Dolphins in 2019 after spending 15 seasons with the New England Patriots organization, where he served in a variety of different roles.

He started out in player personnel, joining the Patriots as a scouting assistant in 2004. He was promoted to pro scout in 2006.

Flores began his coaching career as a special teams assistant for New England from 2008-09.

In 2010, Flores served as an offensive assistant and also worked with special teams.

He spent his final eight seasons (2011-18) in New England coaching defense, first as a defensive assistant (2011), then as safeties coach (2012-2015), linebackers coach (2016-2017) and finally as the team's defensive play-caller and linebackers coach in 2018.

A two-year starter at linebacker for Boston College, Flores was part of four bowl-winning teams. He was named to the Big East All-Academic Team in 2003.

Flores is a native of Brooklyn, N.Y. and attended Poly Prep, where he played running back and linebacker. He graduated from Boston College with his bachelor's degree in English and a master's degree in administrative studies.

Flores and his wife, Jennifer, were married in 2009. They have two sons, Miles and Maxwell, and a daughter, Liliana.

	FLORES' FOOTBALL CAREER	
2022	Pittsburgh Steelers	ckers
2019-2021	Miami Dolphins	Coach
2016-2018	New EnglandLinebar	ckers
2012-2015	Saf	feties
2011	Defensive Assi	istant
2010	Offensive Assistant & Special Teams C	Coach
2008-2009	Special Teams Assi	istant
2006-2007	Pro S	Scout
2004-2005	Scouting Assi	istant

STAFF



Grady Brown is in his second season as the team's secondary coach. He was hired on Feb. 16, 2021.

In his first season with the Steelers, Brown's defensive backs combined for 11 interceptions, led by cornerback Ahkello Witherspoon who snagged three picks in just nine games. Under Brown's guidence All-Pro safety Minkah Fitzpatrick tallied a career-high 124 tackles on the season - his first NFL season with 100+ tackles.

Brown previously served as either defensive coordinator or coached in the secondary at the University of Houston (2021), McNeese State (2020), Old Dominion (2019), Louisville (2018), Alabama State (2017), Birmingham Southern (2016), South Carolina (2012-15), Southern Miss (2010-11) and Alabama State (2002-07). He started his collegiate coaching career as the outside linebackers coach at Alabama A&M (2001).

Brown also held two National Football League minority coaching internships, first with Seattle in 2004 and then with Kansas City in 2007.

During his tenure at South Carolina, Brown helped guide units that finished in the top 25 nationally in both scoring and total defense. The Gamecocks surrendered just 315.5 yards/game, which ranked 11th in the country in total defense in 2012. South Carolina also ranked 13th in the nation in scoring defense that season when it allowed only 18.2 points/game. The Gamecocks improved in 2013 and ranked 12th nationally in scoring defense (20.3 points/game).

Brown's secondary ranked third in the Southeastern Conference and 12th in the nation in pass defense in 2013, allowing 196.2 passing yards/game. South Carolina finished second in the SEC and 13th in the nation in interceptions with 18.

Brown also tutored safety D.J. Swearinger, who was a second round NFL Draft pick in 2013 out of South Carolina and just completed his eighth season in the NFL.

Brown helped lead Southern Miss to a Conference USA Championship in 2011. His secondary ranked fourth nationally in interceptions, seventh in pass efficiency defense, 10th in passing yards allowed/attempt and set an NCAA single-season record with eight interceptions returned for touchdowns.

A native of Birmingham, Ala., Brown played defensive back at Alabama A&M and graduated with a degree in mathematics in 1998.

BROWN'S FOOTBALL CAREER		
2021-22	Pittsburgh Steelers	Secondary
2020	McNeese State	
2019	Old Dominion	
2018	Louisville	
2017	Alabama State	
2016	Birmingham Southern	
2012-2015	South Carolina	
2010-2011	Southern Miss	
2009	Louisiana State	
2008	Texas Southern	
2002-2007		Secondary
2001	Alabama A&M	Outside Linebackers
2000		Graduate Assistant



Karl Dunbar is entering his fifth season as the Steelers' defensive line coach and his 16th year as a defensive line coach in the National Football League. He was hired by the Steelers on February 8, 2018.

With the guidence of Dunbar, who works with the edge rushers, outside linebacker T.J. Watt became the seventh Steeler (eighth time) in franchise history to be named NFL Defensive Player of the Year, finishing the season with a league-leading 22.5 sacks and 21 TFL (tied with Nick Bosa). Veteran defensive tackle Cameron Heyward joined Watt for the pair's fifth consecutive Pro Bowl trip under Dunbar's tutelage.

In 2020, Dunbar's defensive line led the League in sacks (56.0), quarterback hits (136) and quarterback pressures (198). The Steelers tied a franchise record with at least 5.0 sacks in three straight games (Weeks 2-6) and continued their NFL record of 73 consecutive regular-season games with at least one sack, Pittsburgh's defense ranked in the top five in the NFL in six run-defense categories, including tackles for loss (103).

Watt worked with Dunbar on his pass rush during the season and finished 2020 with 15.0 sacks, 23 tackles for loss, and 41 quarterback hits. His 41 quarterback hits led the League in 2020 and tied for fifth since the NFL started recognizing the statistic in 2006.

Meanwhile, Dunbar continued to work closely with defensive tackle Cameron Heyward, who, along with T. I. Watt, was selected to the 2020 Pro Bowl. Heyward added 4.0 sacks to his resume in 2020, putting him at 58.0 in his career.

In 2019, Dunbar mentored Heyward, who was named All-Pro for the second time in his career (2017). Heyward finished the season with 9.0 sacks, 22 quarterback hits, 11 tackles for a loss and six passes defensed. Heyward not only led all NFL defensive tackles in stops with 83, but he also led the League in tackles by a defensive lineman. In fact, his 83 tackles were the most by a Steelers defensive lineman since Donald Evans had 84 in 1993.

ong NFL defensive tackles in '19, Heyward ranked second in quarterback hits, second in sacks and fourth in tackles for

Another Dunbar protege, nose tackle Javon Hargrave, recorded 60 tackles, seven tackles for loss, six quarterback hits, 4.0 sacks and one forced fumble in 2019. Hargrave's 60 tackles were the most among all nose tackles in the NFL and ninth-most among defensive tackles. Among all NFL nose tackles in '19. Hargrave ranked tied for second in sacks, quarterback hits and tackles for loss.

Three members of Dunbar's positional group recorded at least 5.0 sacks each, led by defensive captain and first-year Pro Bowl selection Heyward. Heyward's 8.0 quarterback takedowns in 2018 led the defensive line, followed by Javon Hargrave (6.5), Stephon Tuitt (5.5) and Daniel McCullers (1.0). Pittsburgh's defense finished sixth among all NFL teams in rushing yards allowed and total yards allowed per game in 2018 (96.1 / 327.2), with just two running backs eclipsing 100 rushing yards against the Steelers on the season.

Dunbar re-entered the NFL coaching ranks after spending the two years as the defensive line coach at Alabama. He tutored a defensive line that helped the school capture the College Football Playoff National Championship following the 2017 campaign, and advanced to the title game after the 2016 season. The Crimson Tide led the nation in total defense and rush defense in 2017. In his first season, Alabama led the nation in rush defense and ranked fourth in sacks while recording a school-record 54.0 sacks.

Dunbar coached defensive line for the Buffalo Bills in 2015, where he reunited with defensive tackle Kyle Williams whom he coached at LSU.

Dunbar oversaw a defensive line with the N.Y. Jets for three seasons (2012-14) that featured the 2013 Associated Press Defensive Rookie of the Year — Sheldon Richardson — who also earned Pro Bowl honors in 2014. Muhammad Wilkerson, a Jets defensive lineman, also benefited greatly under Dunbar's guidance, posting a team-leading and career-high 10.5 sacks in 2013 — the most by a Jets defensive player since 2005. Wilkerson was named second-team All-Pro by the Associated Press and a first alternate for the Pro Bowl.

Before joining the Jets, Dunbar served as the defensive line coach of the Minnesota Vikings from 2006-11. Minnesota's defense allowed the fewest rushing yards in the NFL (84.8 yards per game) and recorded the sixth-most sacks in the League (242.0) during Dunbar's six-year tenure. The Vikings' rush defense was the best in the NFL in three consecutive years from 2006-08, marking the first time since the 1970 AFL-NFL merger that a team had the number one rushing defense in three consecutive seasons.

Three Minnesota defensive linemen were selected to multiple Pro Rowls while Dunbar was the unit's position coach; defensive tackle Kevin Williams (5), defensive end Jared Allen (4) and defensive tackle Pat Williams (3). The trio earned the honor of being the first Viking triplet of defensive linemen to earn the Pro Bowl in the same season since 1969 in 2008 — a season in which they led the League in rushing defense for the third straight year.

In 2011, the Vikings' defense finish tied for the most sacks in the NFL with 50.0, an effort led by Allen's NFL-leading 22.0 sacks — just a half-sack shy of the League's single-season record.

The Vikings defense allowed just 985 rushing yards in Dunbar's second season with the franchise — setting a franchise record and ranking second in the NFL since the 1970 AFL-NFL merger behind the Ravens' 970 yards allowed in 2000.

In 2005, Dunbar coached the defensive line at Louisiana State University, which featured Buffalo Bills defensive tackle Kyle Williams

Dunbar's first coaching stint in the NFL was with the Chicago Bears in 2004. He guided a young defensive line that included rookies Tommie Harris and Tank Johnson. Dunbar was the defensive line coach at Oklahoma State from 2002-03, where he mentored future Viking Kevin Williams and helped him become the program's first defensive lineman to be a first-round selection (ninth in 2003) since Leslie O'Neal (eighth in 1986).

He began his coaching career at Opelousas (La.) High School in 1986 before advancing to Beau Chene (La.) High School in 1997.

Dunbar, an eighth-round draft selection of the Steelers in 1990, played defensive line for two teams in his NFL career: New Orleans Saints (1992-93) and Arizona Cardinals (1994-95). He also played one season in NFL Europe (Rhein Fire, 1995).

Dunbar was a member of a LSU defense as a player while current Steelers Assistant Head Coach John Mitchell was on staff.

Dunbar and his wife, Pamela, have three children; Karmichael Mackenzie II. Mickel Angelle and Nickolette Alvse, A native of Opelousas, La., Dunbar graduated from LSU with a bachelor's degree in criminal justice.

	DUNBAR'S FOOTBALL CAREER
2018-2022	Pittsburgh Steelers Defensive Line
2016-2017	University of Alabama Defensive Line
2015	Buffalo Bills
2012-2014	New York Jets
2006-2011	Minnesota Vikings Defensive Line
2005	Louisiana State
2004	Chicago Bears
2002-2003	Oklahoma State



Eddie Faulkner is in his fourth season as the running backs coach for the Steelers, after being hired on January 17, 2019.

Faulkner oversaw the development of first-round draft pick Naiee Harris in 2021 who led the NFL in touches (377), led all NFL running backs in catches (74) and finished the season with the most rushes (307), rushing yards (1,200), catches and recieving yards (467) by a rookie running back in franchise history, culminating in a trip to the Pro Bowl.

In 2020, Faulkner's running backs included James Conner, who ran for 721 yards on 169 carries and six touchdowns. Conner registered a TD run in four consecutive games; he is the first Steeler to do so since Le'Veon Bell had a five-game TD streak over the 2013-14 seasons. He also recorded three 100+ yard games, including two consecutively, putting him at seventh all-time in Steelers' history for most 100-yard rushing games.

Prior to joining the Steelers, Faulkner spent six years, 2013-18, at North Carolina State University as the school's tight ends/fullbacks/special teams coordinator. In 2017, Faulkner was selected to participate in the NCAA Champion Forum as one of eight minority coaches in the nation chosen to participate in the professional development opportunity.

While at NC State, Faulkner coached the program's all-time receptions leader and current Steeler, running back Jaylen Samuels, who finished his career with 202 catches while earning first-team All-Atlantic Coast Conference honors in 2015 and in 2017. In 2017, Samuels finished third in the conference with 16 TDs — the third-most in a season by a N.C. State footballer. Wolfpack running back Reggie Gallaspy II tied for fifth in the nation with 19 total TDs in 2018, scoring 18 on the ground.

Faulkner spent the 2012 season at the University of Wisconsin coaching the Badgers' tight ends. Under Faulkner's guidance, then junior Jacob Pederson won All-Big Ten honors and the League's Kwalick-Clark Tight End of the Year award, finishing as the school's second leading receiver.

In 2011, Faulkner held the running backs/special teams coordinator title at Northern Illinois University, where he mentored All-Mid-American Conference tailback Jasmin Hopkins. Hopkins produced 956 rushing yards and 15 TDs in 187 carries as the school's 234.1 rushing yards per game average ranked 12th in the nation.

Following a 2002 season as the running backs coach at Anderson University, Faulkner spent the 2003-10 campaigns at Ball State University, serving as a graduate assistant (2003-04), running backs/special teams (2005-08) and the offensive coordinator/running backs (2009-10), including a stint as the school's interim head coach at the end of the 2010 season.

While he was at Ball State, the Cardinals secured two MAC West Division championships and advanced to back-to-back bowl games for the first time in program history. In 2008, Ball State produced an undefeated regular-season record as tailback MiQuale Lewis tallied a school-record 1,736 rushing yards. Faulkner coached a duo to become the first in a single game in NCAA history to tally 500 rushing yards on Oct. 24, 2009 vs. Eastern Michigan (MiQuale Lewis: 301 and Cory Sykes: 203).

Faulkner, a member of two Big Ten championship teams as Wisconsin's running back, rushed for 1,064 yards and 7 TDs in his collegiate career from 1996-2000. During his Badgers' career, the team advanced to five consecutive bowl games, including back-to-back Rose Bowl appearances in 1999 and 2000. He spent the 2001 training camp with the Steelers as an undrafted free agent and the 2002 preseason with the Edmonton Eskimos of the Canadian Football League.

	FAULKNER'S FOOTBALL CAREER	
2019-2022	Pittsburgh Steelers	Running Backs
2013-2018	North Carolina State	Tight Ends/Fullbacks/Special Teams Coordinator
2012	Wisconsin University	Tight Ends
2009-2010	Ball State	Offensive Coordinator/Running Backs
2005-2008		Running Backs/Special Teams
2003-2004		Graduate Assistant
2002	Anderson University	Running Backs



Jerry Olsavsky is in his eighth season as the team's inside linebackers coach. Olsavsky was promoted to his current position on February 6, 2015.

2019 first-round draft pick Devin Bush returned from an ACL tear and played alongside veteran free agent signing Joe Schobert to headline the 2021 inside linebackers room. Under Olsavsky's tutelage, Bush capped off his comeback campaign by picking off Kansas City quarterback Patrick Mahomes in the Steelers' only playoff appearance of the season.

Olsavsky's inside linebackers room developed a next-man-up mentality in 2020 with a season-ending injury to 2019 first-round pick Devin Bush in Week 6, followed by a Week 13 injury to his replacement, Robert Spillane, which held Spillane out through the end of the regular season.

Despite the personnel changes, the inside linebacking corps continued to play at a high level, as the defense finished top-five in the League in 46 defensive categories

Olsavsky oversaw the development of rookie Devin Bush in 2019. He set a franchise rookie record with 109 tackles, which is the most by a Steeler in a season since Lawrence Timmons had 114 in 2016. Bush was the only NFL rookie with a fumble recovery (4), interception (2), forced fumble (1) and 100 or more tackles (109).

Bush was the first NFL rookie with at least 100 tackles, 4 fumble recoveries, 2 interceptions, 1 forced fumble and 1.0 sack in the same season since Bennie Blades of the Detroit Lions in 1988. He also was the first NFL rookie since the 1970 NFL-AFL merger with at least 85 tackles, 4 fumble recoveries, 2 interceptions and 1 TD fumble return in a season.

Two veteran inside linebackers and one a new face to the Steelers' defensive unit led Olsavsky's room in 2018. Vince Williams led all linebackers with 76 total tackles (50 solo) starting all of his 14 games played, adding 4.5 sacks and 10 quarterback hits. Jon Bostic made 73 tackles (46 solo) in his first year with the Steelers, along with 2.5 sacks.

The inside linebacker unit was faced with adversity three quarters of the way through the 2017 season. Ryan Shazier, who earned his first Pro Bowl selection, was tied for the most interceptions among AFC linebackers (3), tied for second among all AFC defensive players in solo tackles (68) and leading all NFL linebackers with 11 passes defensed before he suffered a season-ending injury in Week 13. Despite losing Shazier, the inside linebacking corps continued to play at a high level.

Williams finished second on the Steelers with a career-high 8.0 sacks and registered a single-season best 88 tackles to finish third on the team's defense while starting all 16 regular-season games

Tyler Matakevich scored the team's first points of the 2017 season by recovering a blocked punt in the end zone in Week 1. He led the special teams unit in tackles for the second consecutive season with 14.

In 2016, the inside linebacker unit was led by Shazier and Timmons. Including the postseason, Shazier totaled 105 tackles, 3.5 sacks, 5 interceptions, 3 forced fumbles and 1 fumble recovery. He was named a Pro Bowl alternate for his efforts.

Counting the postseason, Timmons totaled 143 tackles, 4.5 sacks, 2 interceptions and 1 forced fumble. The 2016 season marked the fifth straight year Timmons recorded at least 100 tackles, and it marked the fourth straight season that he led the team in tackles.

Olsavsky also guided Matakevich, a rookie inside linebacker, who led the Steelers with 12 special teams tackles during the 2016 regular season.

In 2015, Shazier finished second on the team in tackles, while adding 3.5 sacks and 2 forced fumbles, despite missing four games due to various injuries. In Week 2 vs. San Francisco, Shazier had a breakout game, recording 15 tackles, 1.0 sack, 1 forced fumble and 1 fumble recovery. Shazier also led the team in tackles (20) and forced fumbles (2) during the postseason.

Another member of Olsavsky's group, Williams, led the team with 11 tackles on special teams during the 2015 regular season.

Prior to his promotion, Olsavsky was a defensive assistant for five seasons. He assisted all areas of the defensive staff in their daily operations. In Olsavsky's five years as a defensive assistant, the Steelers' defense ranked top-two in the league in total defense three times, including back-to-back years (2011-12) as the number-one ranked defense.

A 10-year NFL veteran, Olsavsky spent seven seasons coaching linebackers for Youngstown State University. Prior to coaching at Youngstown State, Olsavsky spent one year as an assistant strength coach at the University of North Carolina. He also coached at his alma mater, Chaney High School in Youngstown and at Duquesne University.

Olsavsky was selected by the Steelers in the 10th round (258th overall) of the 1989 NFL Draft, and played linebacker from 1989-97. He saw action in 108 games for the Steelers, making 227 tackles, while also excelling on special teams. Olsavsky battled back from a career threatening knee injury in 1993 and helped lead the Steelers to a berth in Super Bowl XXX. In 1995, he was the recipient of the Steelers' Ed Block Courage Award, given annually to the Steeler that overcomes many obstacles to achieve great success on the field. Olsavsky finished his playing career in 1998 with the Baltimore Ravens.

Playing collegiately at the University of Pittsburgh, Olsavsky was a first-team Kodak All-American as a senior in 1988, when he made 129 tackles. He became the Panthers' first defensive player since 1976 to record more than 100 tackles in three consecutive seasons. He earned his degree in information science in 1990.

Olsavsky was born in Youngstown, Ohio, and he resides in Pittsburgh with his three children, Joseph, Emma and Dominic.

	OLSAYSKY'S FOOTBALL CAREER
2015-2022	Pittsburgh Steelers
2010-2014	Steelers Defensive Assista
2003-2009	Youngstown State Linebacker
2002	University of North Carolina
2001	Duquesne University
2000	Chaney High School (Youngstown, Ohio)
1999	Thomas Jefferson High School (Jefferson Hills, Pa.)



Alfredo Roberts is in his second year as the team's tight ends coach. He was hired on Jan. 25, 2021.

Roberts, who is in his 24th year of coaching overall, led a tight ends room headlined by rising rookie Pat Freiermuth, who finished his debut season setting a franchise record for receptions by a rookie tight end (60) and receiving yards by a rookie tight end (497). His seven TDs accounted for almost as many as his entire tight end draft class combined (8). In addition, third-year tight end Zach Gentry saw his production increase greatly with 167 receiving yards on 19 receptions.

Roberts spent the previous four seasons with the L.A. Chargers as their running backs coach (2017-19) and tight ends coach (2020). He also has made stops in Indianapolis (2012-15), Tampa Bay (2009-11), Cleveland (2007-08) and Jacksonville (2003-06).

Over his 16 seasons coaching in the NFL, Roberts has mentored multiple Pro Bowl players at tight end and running back, as well as All-Rookie honors for tight end Dwayne Allen in 2012.

Roberts coached running back Melvin Gordon III in 2018 to his second Pro Bowl. Gordon III registered 1,375 scrimmage yards. He surpassed 1,300 yards from scrimmage for the third consecutive season. Fullback Derek Watt was also named a third alternate for the Pro Bow

As tight ends coach in Indianapolis for four seasons, he tutored both Allen and Coby Fleener, who became the first pair of tight ends in NFL history to each have eight or more TD receptions in a season (2014). Roberts also coached current Colts starting tight end, Jack Doyle.

In 2003, Roberts accepted his first NFL position as the tight ends coach for the Jacksonville Jaguars, guiding Marcedes Lewis as a rookie.

Roberts began his coaching career in 1998 at Florida Atlantic University. He spent the first two years recruiting prior to the program's inaugural season in 2000. Roberts coached tight ends for two seasons (2000-01) before coaching the Owls' wide receivers in 2002.

Roberts was an eighth-round pick by Kansas City in the 1988 NFL Draft. He spent three seasons with the Chiefs before joining Dallas in 1991. Roberts was part of two Super Bowl championship teams in Dallas (1992 and '93). He played in every game for five consecutive seasons. Roberts finished his career with 50 catches for 476 yards and two TDs in 82 career games.

A native of Fort Lauderdale, Fla., Roberts graduated from the University of Miami, where he was a member of two national championship teams as a tight end. Roberts played on five bowl teams for the Hurricanes, including two Orange Bowls, two Fiesta Bowls and one Sugar Bowl.

	ROBERTS' FOOTBALL CAREER
2021-2022	Pittsburgh Steelers
2020	Los Angeles Chargers Tight Ends
2017-2019	Running Backs
2016	Carmel High School (Ind.)
2012-2015	Indianapolis ColtsTight Ends
2009-2011	Tampa Bay BuccaneersTight Ends
2007-2008	Cleveland BrownsTight Ends
2003-2006	Jacksonville JaguarsTight Ends
2001-2002	Florida Atlantic Wide Receivers
1999-2000	Running Backs



Mike Sullivan is in his second year as the team's quarterbacks coach. He was hired on Feb. 8, 2021. He is in his 18th season as an NFL coach in 2022

During his first season in Pittsburgh, Sullivan worked with veteran quarterback Ben Roethlisberger, capping off the final chapter of his 18-year resume in Pittsburgh with a postseason berth - the 12th of his career.

Sullivan has coached quarterbacks or coordinated offenses in Denver (2018), New York Giants (2010-11, 2015-17) and Tampa Bay (2012-13) prior to arriving in Pittsburgh. Sullivan also coached wide receivers in the League with the New York Giants (2004-09). He tutored five players that reached the Pro Bowl, including Odell Beckham Jr. (2016), Vincent Jackson (2012), Eli Manning (2011, '15), Doug Martin (2012) and Steve Smith (2009) over that time. He started coaching in the NFL with Jacksonville as a defensive quality control (2002) and offensive assistant (2003).

Sullivan, who was the Director of Recruiting for Army West Point in 2020, served as offensive coordinator for two years with the Giants under head coach Ben McAdoo. In 2017, Sullivan took over offensive play-calling for the team in Week 6 and continued that responsibility through the remainder of the vear.

In his first season as offensive coordinator for the Giants in 2016, New York finished 11-5. Quarterback Eli Manning recorded his fifth 4,000-yard season under Sullivan and wide receiver Odell Beckham Jr. ranked third in the NFL with 1,367 receiving yards.

Before his second stint with the Giants, Sullivan spent two seasons as offensive coordinator for the Buccaneers, Tampa Bay's 2012 squad featured a 4,000-yard passer (Josh Freeman - 4,065 yards), a 1,000-yard rusher (Doug Martin - 1,454 yards) and a 1,000-yard receiver (Vincent Jackson - 1,384 yards). The Bucs finished that season ranked ninth in total offense, setting a franchise record by averaging 363.8 yards/game.

Sullivan won two Super Bowls-XLII (2007) and XLVI (2011)-during his first eight seasons with the Giants. He coached wide receivers for six seasons before being elevated to quarterbacks coach.

In the Giants' 2011 Super Rowl season—Manning's second year working with Sullivan—the quarterback set career highs in passing yards (4 933) and yards/attempt (8.4). In New York's four playoff games, Manning averaged more than 300 yards/game and finished the postseason with nine TDs against just one interception.

As wide receivers coach for the Giants, Sullivan worked with a pair of 1,000-yard receivers in Plaxico Burress (2005, '07) and Steve Smith (2009).

Sullivan coached for eight seasons in the collegiate ranks, beginning with a graduate assistant post at Humboldt State University in 1993. He coached linebackers at his alma mater, Army, from 1995-96 before moving on to coach defensive backs at Youngstown State University from 1997-98.

Sullivan returned to Army to coach defensive backs from 1999-2000 and then worked for one season as defensive backs coach at Ohio University before making a move to the NFL.

A former defensive back at Army, Sullivan is a graduate of the U.S. Army Airborne, Ranger and Air Assault schools.

	SULLIVAN'S FOOTBALL CAREER
2021-2022	Pittsburgh Steelers
2018	Denver Broncos
2016-2017	New York Giants
2015	Quarterbacks
2012-2013	Tampa Bay Buccaneers
2010-2011	New York Giants
2004-2009	Wide Receivers
2003	Jacksonville Jaguars Offensive Assistant
2002	Defensive Quality Control
2001	Ohio University
1999-2000	Army
1997-1998	Youngstown State Defensive Backs
1996	Army
1995	Assistant Linebackers
1993	Humboldt State Graduate Assistant



Frisman Jackson is in his first season as the Steelers' wide receivers coach in 2022. He was hired by Pittsburgh on February 8, 2022.

Jackson, who brings 14 years of college or NFL coaching experience to Pittsburgh, spent the previous two seasons with the Carolina Panthers (2020-21). He was their offensive passing game coordinator in '21 after he was promoted from wide receivers coach in '20. He previously coached wide receivers in the NFL with the Tennessee Titans (2017).

Under Jackson's mentorship, wide receiver DJ Moore caught 159 passes for 2,350 receiving yards and eight TDs combined in the last two seasons. His 2,350 yards receiving, and 14.8 yards/reception, are the seventh and 10th-most in the NFL over the span. Moore ranked 11th and 12th, respectively, in the NFL in receiving vards (1.157) and receptions (93) in 2021.

Jackson spearheaded a record-breaking campaign for Carolina's pass-catchers in 2020. Moore (1,193) and Robby Anderson (1,096) were one of two WR pairs in the NFL and just the fourth duo in Panthers' history to each top 1,000 yards in the same season. Moore, who also ranked third among qualified players (32+ receptions) with 18.1 yards per catch, tied for the League-lead with six receptions of at least 40 yards.

Wide receiver Curtis Samuel had a career-high 851 receiving yards and a Carolina wide receiver-record 200 rushing yards in 2020, which helped the Panthers become the first team since Arizona in 2008 to have three wide receivers surpass 1,000 scrimmage yards in the same season.

Jackson came to Carolina in 2020 after spending the previous two seasons at Baylor, where he served as the Bears' wide receivers coach in 2018, before adding the title of passing game coordinator in 2019. Baylor wide receiver Denzel Mims finished the '19 season ranked 12th in the nation in receiving TDs (12) and earned first-team All-Big 12 recognition. In '18, Jackson assisted in transfer running back Jalen Hurd's transition to wide receiver and developed him into the team's leading wideout and the Big 12 Newcomer of the Year. Hurd was drafted in the third round of the 2019 NFL Draft by the 49ers.

Jackson spent the 2017 season as the wide receivers coach for the Titans, where he helped lead Tennessee to the AFC Divisional Round. He coached Titans wide receivers Eric Decker and Rishard Matthews as they each recorded over 50 receptions on the year.

Prior to Jackson's first year in the NFL, he spent two seasons as the wide receivers coach and passing game coordinator at Temple (2015-16). Jackson helped the Owls achieve back-to-back bowl appearances, as well as the 2016 AAC Championship.

Jackson has also coached wide receivers at N.C. State (2013-14), Northern Illinois (2012), Akron (2010-11) and Western Illinois (2008-09),

As a player, Jackson spent four years in the NFL as a wide receiver for the Cleveland Browns (2002-05). Over that stretch, he appeared in 34 games, caught 40 passes for 490 yards and one TD. Jackson played three seasons at Northern Illinois as a quarterback (1997-99), before finishing his college career as a wide receiver at Western Illinois (2001).

JACKSON'S FOOTBALL CAREER		
2022	Pittsburgh Steelers	
2021	Carolina Panthers	
2020		Wide Receivers Coach
2019	Baylor University	
2018		Wide Receivers Coach
2017	Tennessee Titans	
2015-2016	Temple University	
2013-2014	N.C. State	
2012	Northern Illinois	
2010-2011	Akron	
2008-2009	Western Illinois	



Pat Meyer is in his first season as the Steelers' offensive line coach in 2022. He was hired by Pittsburgh on February 15, 2022.

Meyer, who brings 20 years of coaching experience, including nine in the NFL, spent the previous two seasons with the Carolina Panthers as their offensive line coach (2020-21). He also coached offensive line in the NFL with the L.A. Chargers (2017-19) and Chicago Bears (2013-14).

In 2020 and 2021, Meyer's offensive line unit battled considerable injuries and the absence of Pro Bowl running back Christian McCaffrey. Carolina was forced to use 14 different offensive line combinations of starters in '21. In '20, the group still helped running back Mike Davis have a breakout season, eclipsing 1,000 scrimmage vards for the first time in his career.

Right tackle Taylor Moton, the only Panther offensive lineman to start all 17 contests in 2021, started 16 games at right tackle and one at left tackle in 2020. He also played every snap during the '20 season and, according to PFF, posted the third pass-blocking efficiency rating among qualified NFL tackles and ranked sixth in fewest pressures allowed (20) among qualified tackles.

Prior to Carolina, Meyer served as the offensive line coach for the Chargers for three years. During the 2018 season, Meyer helped lead the offense to its highest rushing total since 2013 (1,873 yards). Chargers quarterback Philip Rivers tied his career-best single-season passer rating of 105.5. In 2017, Meyer's unit allowed a league-low 17 sacks, the franchise's fewest sacks since the 1982 season. That year, Rivers also finished second in the NFL in passing yards (4,515), and the offensive line paved the way for the team's first 1,000-yard rusher since 2013 (Melvin Gordon). Over his three years with the Chargers, Meyer helped coach center Mike Pouncey to a 2018 Pro Bowl appearance and tackle Russell Okung to back-to-back Pro Bowl honors in 2017

Mever spent two seasons with the Buffalo Bills (2015-16), first serving as a football operations consultant before transitioning to a role as an offensive assistant.

Meyer got his start in the NFL with the Chicago Bears, first as an assistant offensive line coach in 2013 before taking over the primary coaching duties in 2014. Under his watch, Bears' guard Kyle Long earned back-to-back Pro Bowl bids. In 2013, Meyer's offensive line allowed just 30 sacks, finishing the year tied for the fourth-fewest in the League

Meyer spent one season in the Canadian Football League in 2012, where he served as offensive line coach and offensive coordinator for the Montreal Alouettes and helped the team become one of the league's most explosive offenses. The Alouettes finished the year first in the CFL in touchdowns, second in passing and third in overall scoring.


Prior to his stint in the CFL, Meyer spent over a decade in a variety of collegiate coaching positions. Meyer got his start in coaching as a graduate assistant at Memphis in 1997, where he served multiple roles, including offensive assistant, assistant strength coach and director of strength and conditioning

Meyer led the strength and conditioning program at NC State for six years (2000-05) before taking over the Wolfpacks' offensive line coaching duties in 2006

In 2007, Meyer headed the strength and conditioning staff at Florida State. He returned to his alma mater, Colorado State, where he served as the offensive coordinator and offensive line coach for the Rams for three seasons (2008-11).

Meyer played offensive line at Colorado State from 1991-94, where he was a three-time All-Western Athletic Conference selection. In 1995, Meyer went undrafted and spent a year with the Arizona Cardinals before later playing in the Arena Football League.

MEYER'S FOOTBALL CAREER		
2022	Pittsburgh Steelers	Offensive Line Coach
2020-2021		Offensive Line Coach
2017-2019	Los Angeles Chargers	Offensive Line Coach
2015-2016	Buffalo Bills	
2014	Chicago Bears	
2013	Chicago Bears	
2012	Canadian Football League	Offensive Line Coach / Offensive Coordinator
2008-2011	Colorado State	Offensive Coordinator/Offensive Line Coach
2007	Florida State	
2006	NC State	
2000-2005	NC State	
1997	Memphis	



David Corley is in his first season as the Steelers' assistant quarterbacks coach in 2022. He was hired by Pittsburgh on April 19, 2022.

Corley, a veteran college coach and former standout quarterback at William & Mary, spent the previous season at the University of Richmond (2021) as their running backs coach.

Prior to Richmond, Corley spent the 2020 season working in the Mid-Eastern Atlantic Conference (MEAC) as a running backs coach at South Carolina State. The Bulldogs finished the COVID-shortened season with a 3-1 record. South Carolina State led the MEAC in yards per rush (4.8) and rushing TDs (3).

Corley has also coached wide receivers at Penn State (2018), where he led KJ Hamler to a Penn State freshman record of 1,417 all-purpose yards. In 2017, as the wide receivers coach at Army, he helped the Black Knights win the Commander-in-Chief's Trophy and post a school-record 10 wins.

Corley spent three seasons at Connecticut (2014-16), working with the running backs for two years and wide receivers for one season. He also was the team's Director of Player Engagement during his tenure and served as Special Teams Coordinator for two years.

Corley's college coaching resume began at his alma mater William & Mary where he spent six seasons (2008-13). During his time with the Tribe, he mentored running backs, wide receivers, quarterbacks and spent time as the assistant offensive coordinator (2011-12) and passing game coordinator (2013). Under Corley's mentorship, Jonathon Grimes earned Colonial Athletic Association Rookie of the Year honors in 2008 and First Team All-Conference in 2009. Corley was also on staff for two NCAA FCS Playoff berths and a quarterfinal appearance in 2010.

His NFL experience comes from serving as the Bill Walsh Diversity Coaching Fellow multiple times throughout his career. He worked with the Carolina Panthers (2021), Houston Texans (2019), Panthers (2013) and Steelers (2010).

As a player, Corley saw action in the Canadian Football League (CFL) and Arena Football League. He was the starting quarterback at William & Mary four seasons (1999-2002). He finished his career with 27 program records. Corley was inducted into the William & Mary Hall of Fame in 2014.

Corley graduated from William & Mary with a Bachelor of Arts degree in history in 2002. He and his wife Brianne have two children - a daughter named Charlie and a son named Bishop.

CORLEY'S FOOTBALL CAREER		
2022		
2021	Richmond	
2020	South Carolina State	Running Backs
2019	Houston Texans	
2018	Penn State	
2017		
2016	Connecticut	
2015		Wide Receivers/Special Teams
2014		Running Backs
2013	William & Mary	
2010-2012		Quarterbacks
2008-2009		Running Backs
2004-2005	C. A. Johnson Preparatory Academy	



Denzel Martin is in his third season as Pittsburgh's assistant outside linebackers coach, after previously serving two seasons as a coaching assistant (2018-19) and two more as the Steelers' scouting assistant (2016-17). His responsibilities include game preparation, video analysis and scouting of opponents.

With Martin's assistance, OLB T.J. Watt became the NFL's 2021 Defensive Player of the Year, tallying a career-high 22.5 sacks, 21 tackles for loss and five forced fumbles, while second-year OLB Alex Highsmith tripled his production from 2020 with 6.0.

In 2020, Martin assisted with one of the top pass-rushing units in the NFL, which included the tandem of T.J. Watt and Bud Dupree, who combined for 23.0 sacks, 56 quarterback bits and 31 tackles for loss.

As a coaching assistant, Martin handled the daily operations for defense and worked with the team's defensive line and outside linebackers in 2019, after assisting with the unit's middle linebackers in 2018.

Prior to joining the Steelers in 2016, Martin spent a year as a recruiting graduate assistant at the University of Missouri in 2015, where he played linebacker from 2010-14. Martin, a native of St. Louis, Mo., received a degree in multidisciplinary studies in 2014 and a master's in education with an emphasis in positive coaching from Missouri in 2015.

MARTIN'S FOOTBALL CAREER		
2020-2022 2018-2019	Pittsburgh Steelers	Assistant Outside Linebackers  Defensive Coaching Assistant
2016-2017		Scouting Assistant
2015	University of Missouri	Recruiting Graduate Assistant



Blaine Stewart is in his third season as Pittsburgh's assistant wide receivers coach, after previously serving two seasons as a coaching assistant.

In 2021, Stewart assisted wide receivers' coach like Hilliard with a group led by young veterans Diontae Johnson and JuJu Smith-Schuster. After an early-season injury to Smith-Schuster, Johnson produced his first season with 100+ catches (107) and 1,000+ recieving yards (1,161). Johnson secured his first career Pro Bowl invitation as a result.

In 2020, Stewart assisted a wide receivers room that included the rookie wide receiver Chase Claypool, who led all rookies in touchdown catches (9) and finished second among all rookies in total touchdowns (11). His responsibilities include game preparation, video analysis and scouting of opponents.

As a coaching assistant (2018-19), Stewart handled the daily operations for the offense and special teams units.

A native of Morgantown, W.Va., Stewart played wide receiver at the University of Charleston (W.Va.) in 2016 and 2017, after beginning his collegiate career at James Madison University (2013-15). He received a bachelor's in sport and recreation management from James Madison in 2016, before completing a master's in business administration from Charleston in 2017.

He is the son of late West Virginia head coach, Bill Stewart.

	STEWART'S FOOTBALL CAREER
2020-2022	Pittsburgh Steelers
2018-2019	Offensive Coaching Assistant



Isaac Williams is in his first season as the Steelers' assistant offensive line coach in 2022. He was hired by Pittsburgh on March 15, 2022.

Williams came to Pittsburgh after collegiate stints at North Carolina Central University (2021), Morgan State (2018-20) and Northern Colorado (2016-17), where at each stop, he worked with the offensive line.

In 2021, Williams guided an offensive line that helped the NCCU register its first three-game win streak and first winning season since 2017. The Eagles finished second in the Mid-Eastern Atlantic Conference (MEAC) with a 4-1 league record. Williams also tutored a pair of all-conference selections.

Prior to North Carolina Central, Williams spent three seasons (2018-20) working in the MEAC as an and offensive line coach/run game coordinator at

While the Bears did not compete in 2020 due to COVID, Williams developed All-MEAC tackle Joshua Miles in 2019, who participated in the East-West Shrine game and participated in the NFL Scouting Combine. Miles, who was selected by the Arizona Cardinals in the seventh round of the 2019 NFL Draft, was the first Morgan State Jaker drafted Shinecope in 2003 (N.Y. Giants).

Williams was a four-year starting offensive lineman and three-time captain at Alcorn State (2008-11). He earned all-conference honors as a junior and senior, and graduated with honors. Williams played one season with the Laredo Rattlesnakes of the Arena Football League in 2013. A defensive end and center, Williams helped the Rattlesnakes to the League's best record.

Williams earned his bachelor's degree in nutrition and dietetics from Alcorn State University in 2012, and then earned his master's degree in education leadership from the University of Northern Colorado in 2017.

Williams has also coached at Millsaps College, Clinton High School (Mississippi) and Sumner Hill Jr. High School (Mississippi).

WILLIAMS' FOOTBALL CAREER			
2022	Pittsburgh Steelers	Assistant Offensive Line	
2021	North Carolina Central	Offensive Line	
2018-2020	Morgan State	Run Game Coordinator/Offensive Line	
2017	Northern Colorado		
2016		Defensive Graduate Assistant	



Matt Tomsho is in his second season as the team's quality control coach. Tomsho assists in the daily operations for the offense. His responsibilities include game preparation, video analysis and scouting of opponents.

Tomsho joins the Steelers staff after a two-year (one season) stint at Wisconsin-Eau Clair. He served as the Bluegolds wide receivers coach and strength and conditioning coordinator. Tomsho was also an offensive graduate assistant at Maryland (2018), offensive analyst at LSU (2017) and offensive assistant at Ptit (2016).

TOMSHO'S FOOTBALL CAREER		
2021-2022	Pittsburgh Steelers	
2019-2020	Wisconsin-Eau Claire	
2018	University of Maryland	
2017	Louisiana State	
2016	University of Pittsburgh	



Garrett Glemont is in his second season as senior conditioning coordinator for the Steelers after being hired on January 31, 2007. 2022 marks Glemont's 50th season in the NFL.

He previously spent 14 seasons as the Steelers' conditioning coordinator before being promoted in 2021.

Giemont was honored with the NFL's 2015 Strength and Conditioning Coach of the Year award by Samson Equipment, which was presented by American Football Monthly at the end of the 2014 season.

Giemont was also named the 2008 Strength and Conditioning Coach of the Year/Super Bowl Achievement Award from the Professional Football Strength and Conditioning Coaches Society.

Giemont has 30+ years of experience in the NFL, and served as the Tampa Bay Buccaneers' strength and conditioning coordinator (2003-05) prior to joining the Steelers.

Giemont was named Coach of the Year by The Professional Football Strength and Conditioning Coaches Society after the 2002 season while working for the Oakland Raiders under head coach Bill Callahan. Giemont spent eight seasons as a member of the Raiders' staff, including the first seven as strength and conditioning coach and the final season as strength and conditioning coordinator.

Prior to joining the Raiders, Giemont spent three seasons in Major League Baseball as the Director of Physical Development for the Chicago Cubs (1992-94). He originally entered the NFL with the Los Angeles Rams in 1970 as a part-time training assistant and served as the Rams' assistant trainer from 1978-82. From 1983-89, Giemont was the Rams' strength and conditioning trainer and worked as the team's strength and conditioning coach from 1990-91.

Giemont and his wife, Sonya, have two sons, Jackson and Jett.

GIEMONT'S FOOTBALL CAREER		
2021-2022	Pittsburgh Steelers	Senior Conditioning Coordinator
2007-2020		Conditioning Coordinator
2003-2006	Tampa Bay Buccaneers	Strength & Conditioning Coach
2002	Oakland Raiders	Strength & Conditioning Coordinator
1995-2001		Strength & Conditioning Coach
1990-1991	L.A. Rams	Strength & Conditioning Coach
1983-1989		Strength & Conditioning Trainer
1978-1982		Assistant Trainer
1970-1977		Training Assistant



Marcel Pastoor is in his second season as the Steelers' Head Strength & Conditioning Coach and his 22nd overall season with the team.

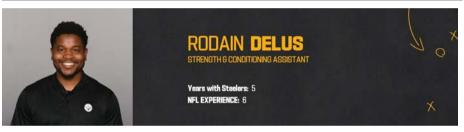
He spent 17 seasons as the team's strength and conditioning assistant coach prior to his promotion in 2021.

Pastoor received his undergraduate degree from Virginia Tech in exercise physiology and kinesiology in 2000. He completed his master's from the University of Pittsburgh in exercise physiology, graduating with honors in 2003.

Prior to joining the Steelers, Pastoor interned with the Washington Commanders in 1998 and was the volunteer assistant strength coach for Radford University from 1999-2001.

Pastoor and his wife Cayce have a daughter, Catelyn Ann, and a son, Carter Matthew.

	PASTOOR'S FOOTBALL CAREER	
2021-2022	Pittsburgh Steelers	Head Strength & Conditioning Coach
2004-2020		Strength & Conditioning Assistant Coach
2001-2003		Strength & Conditioning Intern
1999-2000	Washington Commanders	



Rodain Delus is in his second season as the Steelers' assistant strength and conditioning coach, after previously serving three seasons as the team's strength and conditioning intern. Delus assists in the daily operations for the strength and conditioning program.

Delus joins the Steelers staff after two seasons as a graduate assistant athletic trainer at the University of South Carolina. Prior to that, he spent a year as the head athletic trainer at Grey Collegiate Academy (Columbia, S.C.). In 2017, Delus began his NFL career with the Detroit Lions where he served as an intern athletic trainer.

	DELUS' FOOTBALL CAREER	
2021-2022	Pittsburgh Steelers	Strength & Conditioning Assistant
2018-2020		Strength & Conditioning Intern
2017	Detroit Lions	Athletic Training Intern



Omar Khan, in his 26th season in the NFL and 22nd season with the Pittsburgh Steelers, was named General Manager on May 25, 2022. He previously served as the team's Vice President of Football and Business Administration.

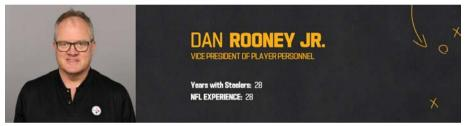
In his most recent role, Khan worked alongside Rooney II, previous General Manager Kevin Colbert and Head Coach Mike Tomlin in the overall management of the Football Operations Department. He oversaw many different areas and functions of the organization, primarily managing the team's salary cap as well as negotiating player and coaches' contracts.

Prior to joining the Steelers, Khan worked with the New Orleans Saints for four years. In 2000, he served as Football Operations/Coaching Assistant, where he supervised the overall operation of the football program and assisted the offensive coordinator in the day-to-day operations of the offense. From 1998-99, Khan served as New Orleans' Player Personnel Assistant. His duties included assisting in pro scouting, negotiating player contracts, government affairs and football administration, as well as serving as interim Player Programs Director during the 1998 season. In 1997, Khan was a Player Personnel Intern, primarily working with scouting and research.

Khan joined the Saints after spending the 1996 season as an undergraduate assistant with the Tulane University football program.

Khan is involved in many activities and organizations throughout the Pittsburgh region, including serving on the executive board of Visit Pittsburgh, the executive board of the Pittsburgh Film Office and on the advisory board of FNB Community Bank. In 2005, Khan was selected to attend the NFL Manager Program at Stanford University Executive Education Graduate School of Business. In 2013, he was selected to attend the NFL Career Development Symposium for front office personnel at the University of Pennsylvania.

Khan, a graduate of Tulane, was born in New Orleans, La. He and his wife, Kristen, reside in Mt. Lebanon, Pa. The couple has two daughters, Sophia and Hannah.



Dan Rooney Jr. is in his first season as Vice President of Player Personnel after spending 11 seasons as player personnel coordinator and 17 seasons as a college scout for the Steelers. Rooney's duties include scouting college players, primarily in the Southeast, while also being involved in pro scouting and salary cap management.

He is the grandson of Steelers' founder, "The Chief" Art Rooney, Sr., the son of late Steelers' Chairman, ambassador Dan Rooney and brother of Steelers' President, Art Rooney II.

Rooney graduated from Washington & Jefferson College in 1986 with a degree in business administration. He played football for legendary Head Coach John Luckhardt, and was named an all-conference safety as a sophomore. After graduation, Rooney worked under Coach Luckhardt as an assistant coach from 1986 to 1990.

In 1991, Rooney spent a season with the NFL Europe League office, which at the time was located in Dallas, Texas. His primary responsibilities were to Team Dallas, a spare parts team that supplied the league with replacements for injured players.

In 1993, Rooney moved to Durham, N.C., where he taught and coached at the high school level. He coached for Gary Merrill at Northern Durham High, one of the state's top high school programs. From 1995-97, Rooney coached at Leesville Road High School in Raleigh, N.C.

Rooney and his wife. Dr. Allison Evanoff, live in Gastonia. N.C. They have two sons. John Patrick and Brendan Charles.



A veteran with 25 years of NFL scouting experience, **Andy Weidl** is in his first season with the Steelers as the Assistant General Manager. He joined the Pittsburgh front office following seven years with the Philadelphia Eagles (2016-22), including the last four seasons as the team's Vice President of Player Personnel.

He played an integral role in helping construct rosters for the Eagles that produced playoff appearances in four of the last five seasons, including two NFC East championships (2017 and 2019) and a 41-33 victory over the New England Patriots in Super Bowl LII.

Weidl originally joined Philadelphia's scouting department as the Assistant Director of Player Personnel (2016-17). During the 2018 offseason, he was promoted to Director of Player Personnel.

Before he arrived in Philadelphia, Weidl spent 11 years with the Baltimore Ravens (2005-15). He scouted for Ravens General Manager and Pro Football Hall of Famer Ozzie Newsome's staff and helped the organization capture Super Bowl XLVII during the 2012 season. Weidl began his tenure in Baltimore as a West area scout in 2005 and served in that capacity for four seasons before becoming a Northeast scout in 2009. After working in that role for four years, he finished his Ravens career as an East regional scout from 2013-16.

Prior to Baltimore, Weidl was a Northeast area scout (2003-04) and a national combine scout (2000-02) for the New Orleans Saints.

Weidl began his NFL career with the Steelers evaluating college and professional players as a player personnel assistant (1998-99).

Celebrated as the Thomas J. Burke Award recipient for his "consistent performance and dedication" as an offensive lineman at Villanova, Weidl earned his undergraduate degree in communications (1996) and a master's degree in human resource development (1997).

A native of Pittsburgh, Pa., Weidl and his wife, Aimee, have a daughter, Payten, and two sons, Luke and Christian.



A veteran with 25 years of NFL scouting experience, Mark Sadowski is in his first season with the Steelers as the Director of Player Scouting. He joined the Pittsburgh front office following 16 years with the Chicago Bears (2005-21), including six seasons as the team's Director of College Scouting. He joined the Bears in 2005 and served as Southeast area scout until 2012 before being promoted to senior national scout in 2016.

As a member of the Bears, he helped acquire the NFL's all-time TD return leader Devin Hester (2006 second round), Pro Bowl tight end Greg Olsen (2007 first round pick), and Pro Bowl receiver Alshon Jeffery (2012 second round). Additionally, four of the eight Bears selected to the 2019 Pro Bowl were drafted by the Bears during Sadowski's tenure as director of college scouting [Tarik Cohen, Eddie Jackson, Mitch Trubisky, Cody Whitehair).

Prior to joining the Bears Sadowski spent eight years with the New Orleans Saints (1998-2005) working as a pro scout (1998-99), NFS combine scout (2000) and Southeast area scout (2001-05). With the Saints he was instrumental in drafting the Saints all-time leading rusher Deuce McAllister (2001 first round), receiver Danté Stallworth (2002 first round), defensive end Charles Grant (2002 first round pick) and 2009 Pro Bowl offensive tackle Jon Stinchcomb (2003 second round).

Before he arrived in New Orleans, he served as defensive and special teams assistant at his alma mater, Tulane University, under former Green Wave hield Buddy Teevens and Tommy Bowden. Sadowski played safety for the Green Wave while earning his Bachelor of Science degree in engineering from Tulane while being honored as a member of the athletic department's "3.0.0 (Lib") and Dean's List.

The Chicago native attended St. Rita High School where he played football, baseball, basketball and ran track while also excelling as an honor student and three-time student council president. In football he was a three-year varsity letterman that earned first team all-area, all-region, and all-Catholic League honors as a senior.

Sadowski and his wife, Holly, have a daughter, Raffaella Rose.



A veteran with over 20 years of NFL scouting and pro-personnel experience, Sheldon White is in his first season with the Steelers as the Director of Pro Scouting. He joined the Pittsburgh front office following stints with the Detroit Lions (1997-2015) and Washington Commanders (2021).

White, who spent the 2021 season as a scout for the Commanders, worked 19 years in the Lions' front office, including his final seven years as Vice President of Pro Personnel. He was involved in all player personnel matters and led a team of scouts that were responsible for evaluating all the players in the NFL, including the current roster, and was also in charge of tryouts and visits for potential additional signings. White ran the free-agent meetings and was an integral part of the draft process. He provided detailed reports on pro and college prospects and negotiated contracts with high-round draft choices and selected free agents.

During his first three years in the Lions' personnel department. White served in several roles, including Detroit's BLESTO area scout (1997), area scout (1998) and both the college and pro scouting areas (1999), before becoming Director of Pro Personnel in 2000,

White held the position of Executive Director of Player Personnel and Recruiting for Michigan State University (2016-19). He led recruiting efforts and developed and implemented strategic planning. White also coordinated evaluations of current players for the coaching staff.

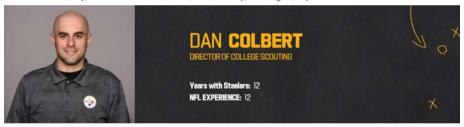
In 2004, White completed the NFL's career development program at Stanford's Graduate School of Business.

White coached wide receivers at his alma mater, Miami (Ohio) University, for three years (1994-96). That post followed a six-year NFL playing career in which White saw action for N.Y. Giants (1988-89), Detroit (1990-92) and Cincinnati Bengals (1993).

A native of Dayton, Ohio, White was a four-year starter at Miami (1984-87) and graduated with a Bachelor of Science degree in Business, majoring in finance. He was selected by the Giants in the third round (62nd overall) of the 1988 NFL Draft. He was named to the All-NFL Rookie First Team and was selected as the team's Rookie of the Year.

White has served as a member of the Business Advisory Council for the Richard T. Farmer School of Business at Miami since 2004. He is also on the Advisory Council for the Nunn-Wooten Scouting Fellowship which is designed for former players interested in becoming professional scouts.

He and his wife, Amy, have four children: sons Sheldon II, Jordan, and Cody, and a daughter, Lacy.



Dan Colbert is in his 12th season with the Steelers and first as the Director of College Scouting. He originally joined the Pittsburgh scouting department in the summer of 2011 as a player personnel intern and served the franchise as a college and pro scout for 10 years (2012-21).

In his prior role, Colbert primarily scouted colleges in the Midwest, and, on the pro side, assisted with opponent advance scouting and free agent evaluations

Colbert graduated from Miami (Ohio) University in 2011 with a degree in health and sports studies. While at Miami, Colbert served as a student assistant for the football program from 2007-2011, working in the team's video department.

A Pittsburgh native, Colbert is a 2007 graduate of Mars Area High School, where he lettered in basketball. He is the son of former Steelers' General Manager Kevin Colbert



David Petett is in his 19th season with the Steelers, where he has served in a number of roles during his tenure.

He is entering his first season as Assistant Director of Scouting in 2022 after nine seasons as a pro/college scout, which focuses primarily on evaluating pro personnel for the advanced scouting report, "short list" upkeep and pro free agency, while also handling college scouting responsibilities.

Prior to his current role, Petett served three years as a Northeast/Mid-Atlantic scout and six years as the team's West Coast BLESTO scout, where he oversaw his own area of the country as part of evaluating college talent in preparation for the NFL draft. Petett initially joined the Steelers in 2004 as the plaver personnel intern.

Prior to joining the Steelers, Petett spent the 2003 season as a student assistant at the University of Wisconsin, where he worked closely with the coaching staff, assisting with the defensive line and special teams units.

Petett, a Pittsburgh native, graduated from Shady Side Academy where he lettered in football and baseball. He graduated from Lehigh University with a degree in political science, while being a four-year starter on the defensive line. He earned honorable mention All-America honors after his senior season in 2000.

Petett currently resides in Wexford with his wife, Jaime, along with their two children, Lawson and Taelin-Irene.



Casey WeldI is in his 11th season in the NFL and first as Scouting Coordinator for the Steelers in 2022. He spent the previous six years with Philadelphia.

Weidl served as the Eagles' Director of Scouting Operations for three seasons (2019-21). He previously worked as Philadelphia's Pro Personnel Coordinator in 2018. He originally joined the front office as a college scouting coordinator in 2016 and served in that role for two seasons.

Prior to coming to Philadelphia, Weidl spent four seasons with Buffalo (2012-15). After entering the NFL as a video intern in 2012, Weidl earned a full-time position as a video assistant in 2013 and then transitioned to the personnel department in 2015, when he was named the Bills' Manager of Football Operations.

A native of Pittsburgh, Weidl earned his bachelor's degree from Indiana University. He and his wife, Beth, have a daughter, Bridget.



Phil Kreidler is in his 32nd season with the Steelers personnel department and his first Senior Scouting Assistant. Kreidler spent his first eight years with the team scouting college players, and was given additional responsibilities of scouting pro teams in 2000.

From 1988-90, Kreidler served as a graduate assistant coach at the University of Cincinnati, where he helped coach the wide receivers and quarterbacks.

Kreidler attended Furman University, where he played free safety. He was a member of the 1985 1-AA national finalist and Southern Conference champion Paladin squad. He graduated in 1988 with a degree in history.

Kreidler and his wife, Kim, have one son, Jeff, and live in Pittsburgh.



**Kelvin Fisher** is in his 22nd year in the National Football League and his second stint with the Steelers, re-joining the organization in 2018, as a scout. He spent his first 13 seasons in the NFL with Pittsburgh as a college scout from 2000-12.

Prior to returning to the Steelers, Fisher spent four years with the Buffalo Bills where he served as Director of College Scouting from 2013-15, before being named Player Personnel Advisor in 2016.

Fisher spent one year as the coordinator of academic accountability at his alma mater of Arizona State University before joining the Steelers in 2000. In his role, he was a liaison between the Sun Devils' student-athletes, coaches, professors and academic counselors. From 1993-96, Fisher worked as a juvenile probation officer in Maricopa County, Az., and with the State Office for Service to Children and Family in Portland, Ore., from 1996-99.

A native of Ambridge, Pa., Fisher was a four-year starting fullback at Arizona State (1988-91) where he earned a degree in social work in 1992, and joined the New York Jets as a free agent in 1992.

In April of 2016, Fisher was inducted into the Beaver County Sports Hall of Fame for his accomplishments on the playing field in high school, college and his professional career in the NFL.

Fisher and his wife, Angela, have two children, Kelvin Jr. and Kailie. Kelvin Jr. is a graduate of the University of Arkansas and completed his college football career at the University of Texas El Paso in the fall of 2015. Kailie is a graduate of Arizona State University.



Mark Bruener is in his tenth season as a college scout for the Steelers, after previously serving three seasons as Pittsburgh's BLESTO scout.

Bruener played tight end in the NFL for 14 seasons, the first nine as a member of the Steelers (1995-2003) and the final five with the Houston rexans (2004-08). He was drafted by the Steelers in the first round (27th overall) of the 1995 NFL Draft, and he played in 126 games, making 108 starts. His 137 receptions and 16 receiving touchdowns each rank fourth all-time in team history for a tight end. Bruener was also known for his excellent blocking skills. In his nine seasons with the Steelers, the team averaged 2,142 rushing yards per year. In 1998, Bruener was voted Steelers' Sprint Man of the Year for his dedication to community service.

He graduated from the University of Washington with a degree in economics. Bruener started his final three seasons at tight end, and finished his career with 90 receptions, which were the most by a tight end in team history at the time. During his freshman season, in which he saw action in all 12 games, the Huskies went undefeated and were named co-NCAA National Champions.

Bruener formerly served on the NFL Players Association Executive Committee. Prior to joining the Steelers' scouting staff full-time, Bruener spent the summer of 2010 interning in the Steelers' scouting department during training camp.

A native of Aberdeen, Wash., Bruener currently lives in Woodinville, Wash., with his wife, Traci, two daughters, Allie and Chloie, and three sons, Carson, Braydon and Hudson.



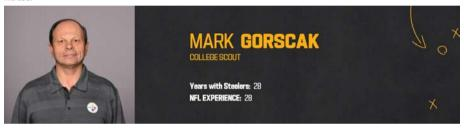
Mike Butler is in his tenth season of his second stint with the Steelers' scouting department and his 35th season as a scout in the NFL. Butler previously spent four seasons with the team's personnel department from 1983-86.

Butler's last NFL assignment was as a regional scout for the Detroit Lions during the 2007 and 2008 seasons. Before joining the Lions, Butler spent 19 seasons (1987-2005) in the Indianapolis Cotts' scouting department, serving as the team's Director of College Scouting for his final six seasons. Prior to being promoted to that position in 2000, Butler served one season as regional scouting director and the 12 seasons before that as an area scout.

Butler got his start in scouting as an intern in the Steelers' player personnel department in 1983 and remained with the team through the 1986 season

He is the son of Pro Football Hall of Famer and former Steelers defensive back Jack Butler. Jack was an All-Pro for the Steelers from 1951-59 and then served as the director of the BLESTO Scouting Combine for 44 years (1963-2007).

Butler earned his master's degree in sports leadership from Duquesne University in 2011. He received his bachelor's degree in fine arts from Indiana University of Pennsylvania in 1983. Butler currently resides in Pittsburgh with his wife Shari, son John David, and twin daughters, Mackenzie and Michaela.



Mark Gorscak is in his 28th season with the Steelers. This season marks Gorscak's 25th year as an area scout after spending his first three years as the Steelers' BLESTO scout.

Gorscak previously coached at the high school and college levels for 16 years. His first coaching experience was at Perkiomen (Pa.) Prep School. He followed that with coaching assignments at Western Manyland College, Dickinson College (his alma mater), Gulliver Prep (Fla.) High School and two tenures at Weber State University.

In 1987, between stints at Weber State, he became the first general manager of the Pittsburgh Gladiators in its inaugural season in the Arena Football League.

Additionally, Gorscak has been an athletic administrator at Dickinson and Weber State. He graduated with a degree in psychology from Dickinson and received a master's degree in sports administration from St. Thomas University in Miami, Fla.

Gorscak is a native of Donora, Pa., and currently resides in Pittsburgh. He was inducted into the Mid Mon Valley All Sports Hall of Fame in 2010.



Chidi lwuoma is in his third season as a college scout for the Steelers, after serving eight seasons as Pittsburgh's BLESTO scout (2012-19).

Prior to joining the Steelers, Iwuoma served as the University of California's Assistant Director of Student-Athlete Development from 2010-12. In that role, he was responsible for assisting in the academic performance of the football team. Prior to that, Iwuoma worked in Cal's Athletic Study Center from 2009-10, assisting student athletes with academics.

Iwuoma, a former Steelers' defensive back, played in the NFL from 2001-07 and was a member of Pittsburgh's Super Bowl XL team. He also spent time with the Detroit Lions, New England Patriots, Tennessee Titans and St. Louis Rams.

After his playing days, Iwuoma earned a master's degree in education from the University of California in 2009. A Los Angeles native, Iwuoma played collegiately at the University of California and graduated with a degree in social welfare in 2001.

Iwuoma and wife. Tenisha, have three sons. Chidi II. Capri and Chori.



Christopher Watts is entering his first season as a college scout for the Steelers. He spent 16 years with the N.Y. Giants as an area scout (2016-20) and scout in the BLESTO scouting combine (2007-15).

Most recently, Watts worked in the USFL with the Pittsburgh Maulers.

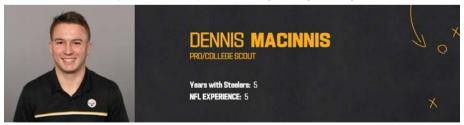
Watts joined the Giants in 2005 as a training camp intern and moved into a college scouting intern role in 2006.

Before joining the Giants, Watts spent two seasons as a graduate assistant coaching the offensive line at Langston University in Oklahoma. From 1998-2004, Watts worked in the corporate world. He earned a bachelor's degree in business administration-management in 1998 and a master's degree in education in 2006, both from Langston.

Watts attended Langston on a football scholarship and earned four letters as an offensive lineman. He was named a first-team NAIA All-American and a first-team Oklahoma Intercollegiate Conference (OIC) tackle in 1996. Watts, who also threw the shot put, lettered once on the track team. He is a member of Kappa Alpha Ps is Traternity, Inc.

Watts is a graduate of M.B. Smiley High School in Houston, where he lettered four times in football, twice in track and once in baseball.

Watts is married to the former Myeshia Jones of Pauls Valley, Okla. He has two daughters, Carrington and Maleigha, and a son, Chris, Jr.



Dennis MacInnis is in his fourth season with the Steelers and first as a pro/college scout.

Prior to his promotion, MacInnis spent two seasons as the Steelers scouting intern (2019-20), where he assisted the scouting department with various projects, and one season as the Blesto Scout (2021).

MacInnis, a graduate of the University of Oregon, held various roles in the Duck's personnel department from 2017-19, starting out as an undergraduate student coach before elevating to Assistant Director of Player Personnel/Special Assistant to the Head Coach.

MacInnis began his NFL career in the summer of 2017 as a football operation intern with the Buffalo Bills.

He graduated with a bachelor's degree political science.



Fawwaz Izzuddin is in his first season as Pittsburgh's BLESTO scout, after serving two seasons as a scouting intern (2020-21) and two seasons as a football video intern (2018-19)

In his current role, Izzuddin will help the organization with an emphasis on scouting colleges in the Midwest on all collegiate levels. In his previous role as a scouting intern, he was involved in many of the personnel department's day-to-day operation, assisting with everything from the free agency process to film-tape production.

Prior to joining the Steelers, Izzuddin served as an assistant video coordinator/defensive intern at James Madison, where he also earned his undergraduate degree in Sports and Recreation Management in 2018. He also earned an associate's degree in Business Administration and Management in 2015.



Cole Marcoux is entering his ninth season in the NFL, third with the Steelers and first as Pittsburgh's Director of Football Administration. Marcoux assists primarily with the management of the salary cap, player contract negotiations, team logistics and scouting,

Most recently, Marcoux spent four years in varying roles with the NFL's Management Council (NFLMC). He served as NFLMC's main contact for NFL Club executives regarding contract proposals, CBA interpretations and transactional scenarios. Marcoux managed the NFLMC's drafting of CBA language for labor negotiations with NFL Player's Association. He supported the NFLMC research team with data analysis of key issues for CBA negotiations.

Marcoux, who ultimately was promoted to Senior Manager of Labor Operations, analyzed NFL player contracts for compliance with the League CBA and Salary Cap. He produced an annual NFL Labor Seminar slide book and presented on CBA and system issues at the yearly Labor Seminar. Marcoux led bi-monthly staff meetings for the entire Labor Operations department to discuss recent CBA interpretations. He also assisted with reconciliation and analysis of Clubs' deferred and guaranteed contract funding requirements and non-football player agreements.

Since 2017, he also served as an NFL Game Monitor in the Art McNally Game Day Central for the NFL Officiating department and worked as an onsite NEL Game Operations Representative for NEL Football Operations Department.

In 2014, Marcoux was selected to participate in the NFL's two-year rotational program. He focused on club business development, media strategy and business development, club and labor finance/corporate development and market research and consumer insights

Marcoux graduated Summa Cum Laude with degrees in both sociology and economics from Dartmouth College in 2014. He played quarterback and tight end for the Big Green. Marcoux was a two-time Academic All-Ivy League selection. He was named to the National Football Foundation (NFF) Hampshire Honor Society, Marcoux was named a Rufus Choate Scholar, which recognizes admittance to the highest honors group at Dartmouth College. He was also honored with the William S. Churchill Award, class of 1927, which is awarded to the outstanding first-year man who demonstrates qualities of fairness, respect for duty, and citizenship



Tosin Kazeem is in his fourth season as a Football Analyst for the Pittsburgh Steelers.

He previously worked for the Tennessee Titans from 2017-2019 working as a Scouting Assistant from 2017-2018 and Scouting Coordinator from 2018-2019. He interned for the New York Jets as a Player Personnel/Football Administration Intern from 2015-2017.

Tosin graduated from Union College with a Bachelor's of Science in Mechanical Engineering in 2014 and was a member of the football team for four seasons as a Wide Receiver and competed in Indoor/Outdoor track as a sprinter for three seasons, and captained the Indoor/Outdoor Teams during his last two seasons.

After his senior year in 2014. Tosin won the William B, Jaffe Award for the Standout Male Athlete of the Year awarded for the character, excellence and motivation of the athlete.



William Britt is in his second season as a Football Analyst for the Pittsburgh Steelers.

William graduated from Centre College (KY) with a Bachelor of Science in Data Science and minors in both Computer Science and Mathematics. He was a member of the football team for four seasons as a quarterback and wide receiver. Britt was also played point guard for the basketball team for two seasons.

Britt, a native of Louisville, Ky., attended duPont Manual High School where he lettered in football, basketball and baseball,



Darrel Young is in his second season as Pittsburgh's Director of Player Development.

Young works with players to adjust to life during and after their NFL careers. He focuses on developing rookies as they navigate through the Steelers University life skills program, which promotes best practices for success on and off the field. He also provides career support for those seeking to advance their interests off the field and transition to life after football.

Prior to joining the Steelers, Young served as the Manager of Player Engagement and Relations for the National Football League (2018-21), where he worked with multiple departments to drive league activations supporting the development of players throughout the year.

A former fullback, Young enjoyed a nine-year NFL career, playing for the Carolina Panthers, the Chicago Bears and the Washington Football Team. He originally signed by Washington in 2009 as an undrafted rookie free agent linebacker out of Villanova. He moved to fullback in 2010, and in 2014, was awarded the team's Walter Payton Man of the Year awardor for his excellence in community service.

Young, who was born and raised in Amityville, N.Y., graduated with a bachelor's degree in communications from Villanova and later obtained a master's degree in sports management from Georgetown.



Bob McCartney has had many responsibilities in his 49 years with the Steelers. He was named film director in 1973, until the advent of video in 1986 when the NFL went from film to videotape format.

McCartney has been a member of the organization for all six Super Bowl titles.

Prior to taking over the filming operation, McCartney worked in the Steelers' ticket office. He also currently serves as the Steelers' facility coordinator for their headquarters at the UPMC Rooney Sports Complex.

McCartney, a Pittsburgh native, attended South Hills Catholic High School. He graduated from Wheeling Jesuit University (Wheeling, W. Va.) in 1972 with a bachelor's degree in English.

Born in Pittsburgh, McCartney and his wife Gail have two children, daughter Kathleen and son Robert, who is a pro personnel director for the Tampa Bay Buccaneers. The couple also has four grandchildren, twin boys Jack and Braden, and granddaughters, Madison and Abigail.



John Norwig is in his 32nd season as the Steelers' head athletic trainer and his 43rd year in athletic training

Norwig was honored twice in 2015 for his efforts and contributions throughout his career. In June, he was inducted to the Pennsylvania Athletic Trainers' Hall of Fame. In February, Norwig was honored with the Fain-Cain Memorial Award at the NFL Physicians Society Scientific Meeting and Symposium. The award is given annually to the Professional Football Athletic Trainers Society member who best reflects the virtues of a certified athletic trainer and displays the highest level of professionalism.

From February 2008 until February 2014, Norwig served as President of the Professional Football Athletic Trainers' Society. He also was chosen as a 2008 recipient of the Most Distinguished Athletic Trainer Award from the National Athletic Trainers' Association. The Steelers' athletic training staff was named 2008 Professional Football Athletic Training Staff of the Year by the Professional Football Athletic Training Society (PFATS).

Norwig's career began in 1979 as the athletic trainer at Bellefonte High School (Bellefonte, Pa.). Norwig then served six years as assistant athletic trainer and health education instructor at Penn State (1980-85). During that time he assisted the San Francisco 49ers at their 1984 training camp. He then became head athletic trainer at Vanderbilt (1986-91) before joining the Steelers.

Norwig earned a bachelor's degree in health and physical education from Penn State in 1979 and a master's in health education in 1984. He is a member of the American College of Sports Medicine, American Orthopedic Society for Sports Medicine, the Pennsylvania Athletic Trainer's Society and the National Athletic Trainers Association. In October of 2011, Norwig was named a Penn State Alumni Fellow, the highest award given by the Penn State Alumni Association recognizing those for their outstanding professional accomplishments.

Born in Hanover, Pa., Norwig and his wife Emily have three children, daughter Erin, and sons Nicholas and Luke. The Norwigs live in the North Hills of Pittsburgh.



Adam Regan is in his fourth year as the team's equipment manager and his ninth overall season with the team. He assists in field preparation for practices and games, setting up the locker rooms, and with any uniform and equipment needs for players.

Regan started as a ballboy in 2003. Since that time he has assisted the Steelers' equipment staff in a variety of ways, including serving as an equipment intern

A native of Pittsburgh, Regan attended Duquesne University, graduating with a degree in professional communications and organizational leadership in 2008. Regan also attended local Central Catholic High School.

Adam is married to Ashley. The couple has two sons, Major and Beckham.



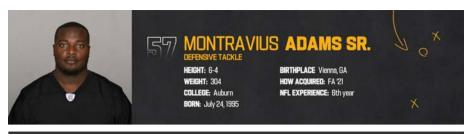
0

×

0

×

MEDIA GUIDE



### PRO CAREER

- Amassed 59 tackles (29 solo), 1.5 sacks, one forced fumble, six QB hits, five passes defensed, and one fumble recovery in five years (2017-2021, Packers; 2021, Patriots/Saints/Steelers)
- Has played in 55 career games (seven starts)

#### 2021 (PATRIOTS/SAINTS/STEELERS)

- Spent time with the Patriots and the Saints before landing in Pittsburgh
- Started in four of 5 games played with the Steelers where he amassed 8 tackles (6 solo) and three QB hits.

#### 2020 (PACKERS)

♦ Saw action in eight games, accumulating 11 tackles, 2 for loss

♦ Started in two of 14 games and collected 11 tackles

#### 2018 (PACKERS)

- Played in all 16 games with one start
- Made NFL starting debut in Week 16 (at N.Y. Jets)
- Finished the season with a career-high 20 tackles (11 solo) and added 1.5 sacks

#### 2017 (PACKERS)

- Made NFL debut in Week 3 (vs. Cincinnati)
- Saw action in seven games as a rookie

### TRANSACTIONS

- Signed by the Steelers on Nov. 30, 2021
- Waived by the Saints on Nov. 16, 2021
- Signed by the Saints on Sept. 14, 2021
- Released by New Orleans on Sept. 11, 2021
- Signed by the New Orleans Saints on Sept. 6, 2021
- Released from Patriots on Aug. 31, 2021
- Signed by New England on March 19, 2021
- Placed on IR on Nov. 25, 2020
- Drafted by the Green Bay Packers in the third round (93rd overall) of the 2017 NFL Draft

### PERSONAL

- Attended Dooly County High School in Vienna, Ga., where he was named All-State twice and selected as a participant in the 2013 Under Armour All-America Game
- 247Sports All-American
- FSPN Top 150
- Rated the No. 2 defensive lineman and No. 14 overall player by PrepStar
- Rated a five-star recruit and the third-best defensive lineman in his class by Rivals.com
- Full name: Montravius Adams, Sr.

#### COLLEGE

- Played in 52 games at Auburn University from 2013-16, amassing 151 tackles (79 solo), 21 tackles for loss, 11.0 sacks, two interceptions, five passes defensed, three forced fumbles, and three fumble recoveries.
- All-America Second Team in 2016
- All-SEC First Team (AP) in 2016
- Rotary Lombardi Award semifinalist (2016)
- SEC Academic Honor Roll (2016)
- Named a team captain his senior year

			MON	TRA	VIUS	ADA	MS :	SR.'S	NFL	REGU	LAR S	EASO	N DEI	FENS	IVE :	STAT	ISTI	CS									
							TA	CKLES				I	NTERC	EPTI	ONS			0. Fl	JMB				ST			MIS	C
DATE	TEAM	GP	GS	TK	S	Α	TFL	YDS	SK	YDS	QBH	NO	YDS	LG	TD	PD	FF	FR	TD	YDS	TK	S	Α	FF	FR	S	Α
2017	Packers	7	0	2	1	1	0	0	0.0	0.0	1	0	0	0	0	0	0	0	0	0	0	0	0	0	0	0	0
2018	Packers	16	1	20	11	9	1	2	1.5	3.5	0	0	0	0	0	0	1	0	0	0	0	0	0	0	0	0	0
2019	2019 Packers 14 2 11 4 7 0 0 0 0.0 0.0 2 0 0 0 0 3 0 1 0 0 0 0 0 0 0															0	0	0	0	0							
2020	2020 Packers 8 0 11 6 5 2 1 0.0 0.0 0 0 0 0 0 0 0 0 0 0															0	0	0	0	0	0	0	0				
2021	Patriots	0	0	0	0	0	0	0	0.0		0	0	0	0	0	0	0	0	0	0	0	0	0	0	0	0	0
							Wer	nt from	New	Engla	nd to N	lew O	rleans	. '													
2021	Saints	5	1	7	1	6	1	2	0.0		0	0	0	0	0	1	0	0	0	0	0	0	0	0	0	0	0
							We	ent from	n Ne	w Orlea	ans to	Pittsb	ourgh.														
2021	Steelers	5	3	8	6	2	1	3	0.0	0.0	3	0	0	0	0	1	0	0	0	0	0	0	0	0	0	0	0
2021	TOTAL	10	4	15	7	8	2	5	0.0	0.0	3	0	0	0	0	2	0	0	0	0	0	0	0	0	0	0	0
NFL TO	TALS	55	7	59	29	30	5	8	1.5	3.5	6	0	0	0	0	5	1	1	0	0	0	0	0	0	0	0	0

			M	ONTI	RAV	IUS	ADA	MS SI	R.'S I	NFL PC	STSE	ASON	l DEFE	ENSI	VE S	TATIS	STICS	;									
	TACKLES INTERCE																	0. F	UMB				ST			MIS	SC
DATE	TEAM	GP	GS	TK	S	Α	TFL	YDS	SK	YDS	QBH	NO	YDS	LG	TD	PD	FF	FR	TD	YDS	TK	S	Α	FF	FR	S	Α
2019	Packers	2	0	0	0	0	0	0	0.0	0.0	1	0	0	0	0	0	0	0	0	0	0	0	0	0	0	0	0
2020	Packers	0	0	0	0	0	0	0	0.0	0.0	0	0	0	0	0	0	0	0	0	0	0	0	0	0	0	0	0
2021	Steelers	1	0	2	2	0	1	10	1.0	10.0	1	0	0	0	0	0	0	0	0	0	0	0	0	0	0	0	0
NFL TO	NFL TOTALS 3 0						1	10	1.0	10.0	2	0	0	0	0	0	0	0	0	0	0	0	0	0	0	0	0

### SINGLE-GAME HIGHS: DEFENSIVE

Forced Fumbles

Fumble Recoveries

Tackles For Loss

1 at Chicago Bears, Dec 16, 2018

2 at New York Jets, Dec 23, 2018

2 at Chicago Bears, Dec 16, 2018

1 vs. Carolina Panthers, Nov 10, 2019

**Total Tackles** 7 vs. Detroit Lions, Dec 30, 2018

5 at Los Angeles Chargers, Nov 03, 2019

Solo Tackles 5 at Los Angeles Chargers, Nov 03, 2019 4 vs. Detroit Lions, Dec 30, 2018

Sacks 1.0 vs. Miami Dolphins, Nov 11, 2018

0.5 at Chicago Bears, Dec 16, 2018 Passes Defensed 1 vs. Baltimore Ravens, Dec 05, 2021

1 at Washington Football Team, Oct 10, 2021

...3 more at 1.

### SINGLE-GAME HIGHS - POSTSEASON: DEFENSIVE

2 at Kansas City Chiefs, Jan 16, 2022 Total Tackles Sacks 1.0 at Kansas City Chiefs, Jan 16, 2022 2 at Kansas City Chiefs, Jan 16, 2022 Solo Tackles Tackles For Loss 1 at Kansas City Chiefs, Jan 16, 2022

### 2021 GAME-BY-GAME REGULAR-SEASON STATISTICS (PATRIOTS/SAINTS/STEELERS)

																	-, -		,			,						
						T.	ACKLI	ES			- 1	NTERC	EPTI	ONS			0. FI	UMB				ST			MIS	C		
DATE	OPPONENT	P/S	TK	S	Α	SK	YDS	TFL	YDS	QBH	NO	YDS	LG	TD	PD	FF	FR	TD	YDS	TK	S	Α	FF	FR	S	Α	W/L	SCORE
09/12	Dolphins													T PL/													L	16-17
											We	nt fron				aints												
09/19	at Panthers												INAC	TIVE													L	7-26
09/26	at Patriots	P	1	0	1	0.0	0.0	0	0	0	0	0	0	0	0	0	0	0	0	0	0	0	0	0	0	0	W	28-13
10/03	Giants											ON	NAC'	TIVE	LIST												L	21-27+
10/10	at Football Team	Р	3	1	2	0.0	0.0	1	2	0	0	0	0	0	1	0	0	0	0	0	0	0	0	0	0	0	W	33-22
10/25	at Seahawks	S	2	0	2	0.0	0.0	0	0	0	0	0	0	0	0	0	0	0	0	0	0	0	0	0	0	0	W	13-10
10/31	Buccaneers	P	1	0	1	0.0	0.0	0	0	ol	0	0	0	0	0	0	0	0	0	0	0	0	0	0	0	0	W	36-27
11/07	Falcons		1									ON	NAC'	TIVE	LIST											- 1	L	25-27
11/14	at Titans	P	0	0	0	0.0	0.0	0	0	0	0	0	0	0	0	0	0	0	0	0	0	0	0	0	0	0	L	21-23
11/21	at Eagles		1									PRA	CTIC	E SQI	JAD											- 1	L	29-40
11/25	Bills											PRA	CTIC	E SOI	JAD											- 1	L	6-31
											We	nt fron	Sair	ıts to	Ste	elers										- 1		
12/05	Ravens	S	2	1	1	0.0	0.0	0	0	0	0	0	0	0	1	0	0	0	0	0	0	0	0	0	0	0	W	20-19
12/09	at Vikings	P	2	1	1	0.0	0.0	1	3	2	0	0	0	0	0	0	0	0	0	0	0	0	0	ol	0	0	L	28-36
12/19	Titans		l									RESE	RVE	COVI	D-19	)										- 1	W	19-13
12/26	at Chiefs	P	2	2	0	0.0	0.0	0	0	1	0	0	0	0	0	0	0	0	0	0	0	0	0	0	0	0	L	10-36
01/03	Browns	S	0	0	0	0.0	0.0	0	0	0	0	0	0	0	0	0	0	0	0	0	0	0	0	0	0	0	W	26-14
01/09	at Ravens	S	2	2	0	0.0	0.0	0	0	0	0	0	0	0	0	0	0	0	0	0	0	0	0	0	0	0	W	16-13+
2021 TO	TALS	10-4	15	7	8	0.0	0.0	2	5	3	0	0	0	0	2	0	0	0	0	0	0	0	0	0	0	0	8-9	

+ - Overtime

## 2020 GAME-BY-GAME REGULAR-SEASON STATISTICS (PACKERS)

						T	ACKL	ES			- IN	ITERC	EPTI	ONS			0. F	UMB				ST			MIS	C		
DATE	OPPONENT	P/S	TK	S	Α	SK	YDS	TFL	YDS	QBH	NO	YDS	LG	TD	PD	FF	FR	TD	YDS	TK	S	Α	FF	FR	S	Α	W/L	SCORE
09/13	at Vikings										G.	AME I	NACT	ΓIVE/	INJL	JRY											W	43-34
09/20	Lions	P	1	0	1	0.0	0.0	0	0	0	0	0	0	0	0	0	0	0	0	0	0	0	0	0	0	0	W	42-21
09/27	at Saints	P	1	0	1	0.0	0.0	0	0	0	0	0	0	0	0	0	0	0	0	0	0	0	0	0	0	0	W	37-30
10/05	Falcons	P	1	0	1	0.0	0.0	0	0	0	0	0	0	0	0	0	0	0	0	0	0	0	0	0	0	0	W	30-16
10/18	at Buccaneers	P	4	3	1	0.0	0.0	1	0	0	0	0	0	0	0	0	0	0	0	0	0	0	0	0	0	0	L	10-38
10/25	at Texans	P	1	0	1	0.0	0.0	0	0	0	0	0	0	0	0	0	0	0	0	0	0	0	0	0	0	0	W	35-20
11/01	Vikings	P	0	0	0	0.0	0.0	0	0	0	0	0	0	0	0	0	0	0	0	0	0	0	0	0	0	0	L	22-28
11/05	at 49ers	P	2	2	0	0.0	0.0	1	1	0	0	0	0	0	0	0	0	0	0	0	0	0	0	0	0	0	W	34-17
11/15	Jaguars	P	1	1	0	0.0	0.0	0	0	0	0	0	0	0	0	0	0	0	0	0	0	0	0	0	0	0	W	24-20
11/22	at Colts										G	AME I	NACT	TIVE/	INJL	JRY											L	31-34+
11/29	Bears											INJU	JRED	RESE	RVE												W	41-25
12/06	Eagles											INJU	JRED	RESE	RVE												W	30-16
12/13	at Lions											INJU	JRED	RESE	RVE												W	31-24
12/19	Panthers											INJU	JRED	RESE	RVE												W	24-16
12/27	Titans		l									INJU	JRED	RESE	RVE												W	40-14
01/03	at Bears											INJU	JRED	RESE	RVE												W	35-16
2020 TO	TALC	0.0	11	6	_	0.0	0.0	2	- 1	n l	0	0	0	0	n	0	0	0	0	0	0	0	0	n	0	0	12 2	

<sup>+ -</sup> Overtime

## 2019 GAME-BY-GAME REGULAR-SEASON STATISTICS (PACKERS)

						T.	ACKLE	S			IN	TERC	EPTI	ONS			0. F	UMB				ST			MIS	C		
DATE	OPPONENT	P/S	TK	S	Α	SK	YDS	TFL	YDS	QBH	NO	YDS	LG	TD	PD	FF	FR	TD	YDS	TK	S	Α	FF	FR	S	Α	W/L	SCORE
09/05	at Bears	S	1	1	0	0.0	0.0	0	0	0	0	0	0	0	0	0	0	0	0	0	0	0	0	0	0	0	W	10-3
09/15	Vikings	S	1	0	1	0.0	0.0	0	0	0	0	0	0	0	0	0	0	0	0	0	0	0	0	0	0	0	W	21-16
09/22	Broncos										G/	AME II	NACT	IVE/	INJŪ	IRY											W	27-16
09/26	Eagles										G/	AME II	NACT	IVE/	INJU	IRY											L	27-34
10/06	at Cowboys	P	0	0	0	0.0	0.0	0	0	0	0	0	0	0	0	0	0	0	0	0	0	0	0	0	0	0	W	34-24
10/14	Lions	P	0	0	0	0.0	0.0	0	0	0	0	0	0	0	1	0	0	0	0	0	0	0	0	0	0	0	W	23-22
10/20	Raiders	P	2	1	1	0.0	0.0	0	0	0	0	0	0	0	0	0	0	0	0	0	0	0	0	0	0	0	W	42-24
10/27	at Chiefs	P	0	0	0	0.0	0.0	0	0	0	0	0	0	0	1	0	0	0	0	0	0	0	0	0	0	0	W	31-24
11/03	at Chargers	P	3	1	2	0.0	0.0	0	0	0	0	0	0	0	0	0	0	0	0	0	0	0	0	0	0	0	L	11-26
11/10	Panthers	P	2	1	1	0.0	0.0	0	0	0	0	0	0	0	1	0	1	0	0	0	0	0	0	0	0	0	W	24-16
11/24	at 49ers	P	1	0	1	0.0	0.0	0	0	0	0	0	0	0	0	0	0	0	0	0	0	0	0	0	0	0	L	8-37
12/01	at Giants	P	1	0	1	0.0	0.0	0	0	0	0	0	0	0	0	0	0	0	0	0	0	0	0	0	0	0	W	31-13
12/08	Redskins	P	0	0	0	0.0	0.0	0	0	0	0	0	0	0	0	0	0	0	0	0	0	0	0	0	0	0	W	20-15
12/15	Bears	P	0	0	0	0.0	0.0	0	0	0	0	0	0	0	0	0	0	0	0	0	0	0	0	0	0	0	W	21-13
12/23	at Vikings	Р	0	0	0	0.0	0.0	0	0	0	0	0	0	0	0	0	0	0	0	0	0	0	0	0	0	0	W	23-10
12/29	at Lions	Р	0	0	0	0.0	0.0	0	0	0	0	0	0	0	0	0	0	0	0	0	0	0	0	0	0	0	W	23-20
2019 TC	TALS	14-2	11	4	7	0.0	0.0	0	0	0	0	0	0	0	3	0	1	0	0	0	0	0	0	0	0	0	13-3	

## 2018 GAME-BY-GAME REGULAR-SEASON STATISTICS (PACKERS)

					-010	- CITTIE		an in	IL IVE	uo = 1	01					, ,,,		,										
						T#	CKLE	S			IN	TERC	EPTI	ONS			0. F	UMB				ST			MIS	C		
DATE	OPPONENT	P/S	TK	S	Α	SK	YDS	TFL	YDS	QBH	NO	YDS	LG	TD	PD	FF	FR	TD	YDS	TK	S	Α	FF	FR	S	Α	W/L	SCORE
09/09	Bears	Р	1	1	0	0.0	0.0	0	0	0	0	0	0	0	0	0	0	0	0	0	0	0	0	0	0	0	W	24-23
09/16	Vikings	P	0	0	0	0.0	0.0	0	0	0	0	0	0	0	0	0	0	0	0	0	0	0	0	0	0	0	T	29-29
09/23	at Redskins	P	0	0	0	0.0	0.0	0	0	0	0	0	0	0	0	0	0	0	0	0	0	0	0	0	0	0	L	17-31
09/30	Bills	P	0	0	0	0.0	0.0	0	0	0	0	0	0	0	0	0	0	0	0	0	0	0	0	0	0	0	W	22-0
10/07	at Lions	P	0	0	0	0.0	0.0	0	0	0	0	0	0	0	0	0	0	0	0	0	0	0	0	0	0	0	L	23-31
10/15	49ers	P	0	0	0	0.0	0.0	0	0	0	0	0	0	0	0	0	0	0	0	0	0	0	0	0	0	0	W	33-30
10/28	at Rams	P	1	0	1	0.0	0.0	0	0	0	0	0	0	0	0	0	0	0	0	0	0	0	0	0	0	0	L	27-29
11/04	at Patriots	P	0	0	0	0.0	0.0	0	0	0	0	0	0	0	0	0	0	0	0	0	0	0	0	0	0	0	L	17-31
11/11	Dolphins	P	1	1	0	1.0	2.0	1	2	1	0	0	0	0	0	0	0	0	0	0	0	0	0	0	0	0	W	31-12
11/15	at Seahawks	P	0	0	0	0.0	0.0	0	0	0	0	0	0	0	0	0	0	0	0	0	0	0	0	0	0	0	L	24-27
11/25	at Vikings	P	3	2	1	0.0	0.0	0	0	0	0	0	0	0	0	0	0	0	0	0	0	0	0	0	0	0	L	17-24
12/02	Cardinals	P	1	1	0	0.0	0.0	0	0	0	0	0	0	0	0	0	0	0	0	0	0	0	0	0	0	0	L	17-20
12/09	Falcons	P	1	1	0	0.0	0.0	0	0	0	0	0	0	0	0	0	0	0	0	0	0	0	0	0	0	0	W	34-20
12/16	at Bears	P	3	2	1	0.5	1.5	0	0	1	0	0	0	0	0	1	0	0	0	0	0	0	0	0	0	0	L	17-24
12/23	at Jets	S	2	0	2	0.0	0.0	0	0	0	0	0	0	0	0	0	0	0	0	0	0	0	0	0	0	0	W	44-38+
12/30	Lions	P	7	3	4	0.0	0.0	0	0	0	0	0	0	0	0	0	0	0	0	0	0	0	0	0	0	0	L	0-31
2018 TO	TALS	16-1	20	11	9	1.5	3.5	1	2	2	0	0	0	0	0	1	0	0	0	0	0	0	0	0	0	0	6-9-1	

<sup>+ -</sup> Overtime

## 2017 GAME-BY-GAME REGULAR-SEASON STATISTICS (PACKERS)

																			,									
						T	ACKLE	S			ll.	NTERC	EPTI	DNS		- 1	0. FL	JMB				ST			MIS	C		
DATE	OPPONENT	P/S	TK	S	Α	SK	YDS	TFL	YDS	QBH	NO	YDS	LG	TD	PD	FF	FR	TD	YDS	TK	S	Α	FF	FR	S	Α	W/L	SCORE
09/10	Seahawks												INAC	TIVE													W	17-9
09/17	at Falcons												INAC	TIVE													L	23-34
09/24	Bengals	P	0	0	0	0.0	0.0	0	0	0	0	0	0	0	0	0	0	0	0	0	0	0	0	0	0	0	W	27-24+
09/28	Bears												INAC	TIVE													W	35-14
10/08	at Cowboys												INAC	TIVE													W	35-31
10/15	at Vikings												INAC	TIVE													L	10-23
10/22	Saints												INAC	TIVE													L	17-26
11/06	Lions	P	0	0	0	0.0	0.0	0	0	0	0	0	0	0	0	0	0	0	0	0	0	0	0	0	0	0	L	17-30
11/12	at Bears	P	0	0	0	0.0	0.0	0	0	1	0	0	0	0	0	0	0	0	0	0	0	0	0	0	0	0	W	23-16
11/19	Ravens												INAC	TIVE													L	0-23
11/26	at Steelers	Р	1	0	1	0.0	0.0	0	0	0	0	0		0	0	0	0	0	0	0	0	0	0	0	0	0	L	28-31
12/03	Buccaneers												INAC	TIVE													W	26-20+
12/10	at Browns	P	1	1	0	0.0	0.0	0	0	0	0	0	0	0	0	0	0	0	0	0	0	0	0	0	0	0	W	27-21+
12/17	at Panthers		l										INAC	TIVE												- 1	L	24-31
12/23	Vikings	P	0	0	0	0.0	0.0	0	0	0	0	0	0	0	0	0	0	0	0	0	0	0	0	0	0	0	L	0-16
12/31	at Lions	P	0	0	0	0.0	0.0	0	0	0	0	0	0	0	0	0	0	0	0	0	0	0	0	0	0	0	L	11-35
2017 TO	TALS	7-0	2	1	1	0.0	0.0	0	0	1	0	0	0	0	0	0	0	0	0	0	0	0	0	0	0	0	7-9	

# 2021 GAME-BY-GAME POSTSEASON STATISTICS (STEELERS)

						T.	ACKLE	S			ll ll	ITERC	EPTI	ONS			0. FI	JMB				ST			MIS	C		
DATE	OPPONENT	P/S	TK	S	Α	SK	YDS	TFL	YDS	QBH	NO	YDS	LG	TD	PD	FF	FR	TD	YDS	TK	S	Α	FF	FR	S	Α	W/L	SCORE
01/16	at Chiefs	P	2	2	0	1.0	10.0	1	10	1	0	0	0	0	0	0	0	0	0	0	0	0	0	0	0	0	L	21-42
2021 TC	TALS	1-0	2	2	0	1.0	10.0	1	10	1	0	0	0	0	0	0	0	0	0	0	0	0	0	0	0	0	0-1	

# 2020 GAME-BY-GAME POSTSEASON STATISTICS (PACKERS)

						T	ACKL	ES			l l	NTERC	EPT	ONS			0. F	UMB				ST			MIS	C		
DATE	OPPONENT	P/S	TK	S	Α	SK	YDS	TFL	YDS	QBH	NO	YDS	LG	TD	PD	FF	FR	TD	YDS	TK	S	Α	FF	FR	S	Α	W/L	SCORE
01/16	Rams											INJU	JRED	RES	RVE												W	32-18
01/24	Buccaneers											INJU	JRED	RES	ERVE											- 1	L	26-31
2020 TC	TALS		0	0	0	0.0	0.0	0	0	0	0	0	0	0	0	0	0	0	0	0	0	0	0	0	0	0	1-1	

# 2019 GAME-BY-GAME POSTSEASON STATISTICS (PACKERS)

						T	ACKL	S			l II	NTERC	EPTI	ONS			0. F	UMB				ST			MIS	C		
DATE	OPPONENT	P/S	TK	S	Α	SK	YDS	TFL	YDS	QBH	NO	YDS	LG	TD	PD	FF	FR	TD	YDS	TK	S	Α	FF	FR	S	Α	W/L	SCORE
01/12	Seahawks	Р	0	0	0	0.0	0.0	0	0	1	0	0	0	0	0	0	0	0	0	0	0	0	0	0	0	0	W	28-23
01/19	at 49ers	P	0	0	0	0.0	0.0	0	0	0	0	0	0	0	0	0	0	0	0	0	0	0	0	0	0	0	L	20-37
2019 TO	TALS	2-0	0	0	0	0.0	0.0	0	0	1	0	0	0	0	0	0	0	0	0	0	0	0	0	0	0	0	1-1	



97 MARCUS ALLEN

HEIGHT: 6-2 WEIGHT: 215 COLLEGE: Penn State BORN: August 7, 1996 BIRTHPLACE Silver Spring, MD HOW ACQUIRED: D5a 18 NFL EXPERIENCE: 4th year



## PRO CAREER

- → Has played in 33 games (three starts) over his five-year NFL career (all with the Steelers)
- + Has registered 33 tackles (18 solo), two tackles for loss and two quarterback hits
- Has registered 12 special teams tackles (4 solo)
- Made NFL debut in Week 13 of 2018 (vs. L.A. Chargers)
- Made NFL starting debut in Week 14 of 2020 (at Buffalo)

#### 2021 (STEELERS)

- ♦ Played in 16 regular-season games (one start)
- Recorded 7 tackles (3 solo) on defense and 6 special teams tackles (3 solo).

#### 2020 (STEELERS)

- ◆ Played in 14 regular-season games (two starts)
- \* Recorded 24 tackles (14 solo), two tackles for loss and two quarterback hits
- ★ Registered six special teams' tackles (five solo)
- ★ Recorded 21 of his 24 tackles over the last four games of the season (inactive in Week 16)
- ◆ Made eight tackles (five solo) and one tackle for loss in first career start (Week 14 at Buffalo)
- ♦ Registered six tackles and a quarterback hit in Week 15 at Cincinnati
- ♦ Recorded seven tackles (six solo) with a tackle for loss in Week 17 at Cleveland

#### 2019 (STEELERS)

- \* Spent the first 14 weeks of the season on the Steelers' practice squad before being promoted to the active roster
- ★ Saw action in one game (Week 17 at Baltimore)

#### 2018 (STEELERS)

- ♦ Saw action in two games during the regular season
- ♦ Made his NFL debut in Week 13 vs. San Diego

#### TRANSACTIONS

- ♦ Signed a one-year contract with Pittsburgh on Mar. 9, 2021
- Promoted to the Steelers active roster from the practice squad on Dec. 20, 2019
- Added to the Pittsburgh practice squad on Sept. 1, 2019
- Waived by the Steelers on Aug. 31, 2019
- ◆ Drafted by Pittsburgh with the first of its two fifth-round selections (148th overall) in the 2018 NFL Draft

#### COLLEGE

- Totaled 321 tackles at Penn State, ranking fifth in school history in career tackles and becoming the sixth player in program history to record at least 300 stops in a career
- Earned First-Team All-Big Ten accolades from the coaches and second-team honors from the media in 2017 after starting all 13 games and recording 72 tackles (46 solo) with one interception and forcing two fumbles
- Selected as a team captain in 2017
- Tabbed Third-Team All-Big Ten by the coaches and honorable mention by the media panel in 2016
- ♦ Named Big Ten Co-Defensive Player of the Week after a 22-tackle game vs. Minnesota in 2016
- Started all 14 games, notching 10 tackles or more in three games, en route to recording a career-best 110 tackles in 2016 to become the first safety to lead Penn State in tackles since 2002
- ♦ Honorable mention All-Big Ten by the coaches and media in 2015, finishing second on the defense with 81 tackles
- Started seven of 13 games played in 2014, tying for third on the squad with 58 tackles
- Graduated with a degree in broadcast journalism

## PERSONAL

- Attended Dr. Henry Wise High School (Upper Marlboro, Md.)
- Posted 15 tackles and two fumble recoveries in three games as a senior before suffering an ankle injury
- Helped the Pumas advance to a perfect 14-0 record and the Maryland 4A State Championship as a junior, producing 70 tackles, three interceptions and 10 pass breakups
- ♦ Invited to participate in the Big 33 Classic and Maryland Crab Bowl following his senior year
- Son of Shawn and Latonya Allen
- Godson of Pro Football Hall of Fame running back Curtis Martin
- → Full Name: Marcus Allen

Solo Tackles

				MA	RCUS	S AL	LEN'S	NFL	REGL	ILAR S	SEASO	N DE	FENS	IVE :	STATI	ISTIC	S										
							TA	CKLES				I	NTERC	EPT	IONS			0. F	JMB				ST			MIS	C
DATE	TEAM	GP	GS	TK	S	Α	TFL	YDS	SK	YDS	QBH	NO	YDS	LG	TD	PD	FF	FR	TD	YDS	TK	S	Α	FF	FR	S	Α
2018	Steelers	2	0	2	1	1	0	0	0.0	0.0	0	0	0	0	0	0	0	0	0	0	0	0	0	0	0	0	0
2019	Steelers	1	0	0	0	0	0	0	0.0	0.0	0	0	0	0	0	0	0	0	0	0	0	0	0	0	0	0	0
2020	Steelers	14	2	24	14	10	2	3	0.0	0.0	2	0	0	0	0	0	0	0	0	0	6	5	1	0	0	0	0
2021	Steelers	16	1	7	3	4	0	0	0.0	0.0	0	0	0	0	0	0	0	0	0	0	6	3	3	0	0	0	0
NFL TO	TALS	33	3	33	18	15	2	3	0.0	0.0	2	0	0	0	0	0	0	0	0	0	12	8	4	0	0	0	0

				M	AR	cus	ALLE	N'S N	IFL P	OSTS	EASON	DEF	ENSI	/E ST	ATIS	TICS											
							T/	ACKLE	S				NTERO	EPTI	ONS			0. F	UMB				ST			MIS	C
DATE	TEAM	GP	GS	TK	S	Α	TFL	YDS	SK	YDS	QBH	NO	YDS	LG	TD	PD	FF	FR	TD	YDS	TK	S	Α	FF	FR	S	Α
2020	Steelers	1	0	0	0	0	0	0	0.0	0.0	0	0	0	0	0	0	0	0	0	0	0	0	0	0	0	0	0
2021	Steelers	1	0	- 1	0	1	0	0	0.0	0.0	0	0	0	0	0	0	0	0	0	0	1	0	1	0	0	0	0
NFL TO	TALS	0	1	0	1	0	0	0.0	0.0	0	0	0	0	0	0	0	0	0	0	1	0	1	0	0	0	0	

#### SINGLE-GAME HIGHS: DEFENSIVE

**Total Tackles** 8 at Buffalo Bills, Dec 13, 2020 Tackles For Loss 1 at Cleveland Browns, Jan 03, 2021

7 at Cleveland Browns, Jan 03, 2021 1 at Buffalo Bills, Dec 13, 2020 3 at Baltimore Ravens, Jan 09, 2022 6 at Cleveland Browns, Jan 03, 2021 Special Teams Tackles

5 at Buffalo Bills, Dec 13, 2020 2 vs. Houston Texans, Sep 27, 2020

#### SINGLE-GAME HIGHS - POSTSEASON: DEFENSIVE

1 at Kansas City Chiefs, Jan 16, 2022 Special Teams Tackles 1 at Kansas City Chiefs, Jan 16, 2022 **Total Tackles** 

## 2021 GAME-BY-GAME REGULAR-SEASON STATISTICS (STEELERS)

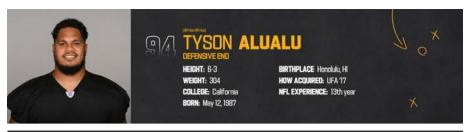
09/12 at 09/19 Ra 09/26 Be 10/03 at 10/10 Bro 10/17 Se	PPONENT t Bills aiders engals t Packers roncos	P/S P P P	TK 0 0 0	\$ 0 0	<b>A</b> 0 0 0	SK 0.0 0.0	YDS 0.0 0.0	TFL 0	YDS 0	QBH 0	NO 0	YDS	LG		PD		FR T	IMB TD Y	'DS	TK	S	A A	FF	FR	MISO	A	W/L	SCORE
09/12 at 09/19 Ra 09/26 Be 10/03 at 10/10 Bro 10/17 Se	t Bills aiders engals t Packers roncos	P P P	0 0 0	-	0			0			NO O			TD	PD	FF	FR '	TD Y	DS	TK	S	Α	FF	FR	S	Α	W/L	SCORE
09/19 Ra 09/26 Be 10/03 at 10/10 Bro 10/17 Se	aiders engals t Packers roncos	P P P	0	0	0			-	0	0	Λ																	
09/26 Be 10/03 at 10/10 Bro 10/17 Se	engals t Packers roncos	P P	0	0	-	0.0	0.0				U	0	0	0	0	0	0	0	0	0	0	0	0	0	0	0	W	23-16
10/03 at 10/10 Bro 10/17 Se	t Packers roncos	P	0	0	0		0.0	0	0	0	0	0	0	0	0	0	0	0	0	0	0	0	0	0	0	0	L	17-26
10/10 Bro 10/17 Se	roncos		0		U	0.0	0.0	0	0	0	0	0	0	0	0	0	0	0	0	0	0	0	0	0	0	0	L	10-24
10/17 Se		P		0	0	0.0	0.0	0	0	0	0	0	0	0	0	0	0	0	0	0	0	0	0	0	0	0	L	17-27
			0	0	0	0.0	0.0	0	0	0	0	0	0	0	0	0	0	0	0	0	0	0	0	0	0	0	W	27-19
	eahawks	P	0	0	0	0.0	0.0	0	0	0	0	0	0	0	0	0	0	0	0	0	0	0	0	0	0	0	W	23-20+
10/31 at	t Browns	P	0	0	0	0.0	0.0	0	0	0	0	0	0	0	0	0	0	0	0	0	0	0	0	0	0	0	W	15-10
11/08 Be	ears	P	0	0	0	0.0	0.0	0	0	0	0	0	0	0	0	0	0	0	0	0	0	0	0	0	0	0	W	29-27
11/14 Lic	ions	P	0	0	0	0.0	0.0	0	0	0	0	0	0	0	0	0	0	0	0	1	1	0	0	0	0	0	T	16-16
11/21 at	t Chargers	P	0	0	0	0.0	0.0	0	0	0	0	0	0	0	0	0	0	0	0	1	1	0	0	0	0	0	L	37-41
11/28 at	t Bengals	P	0	0	0	0.0	0.0	0	0	0	0	0	0	0	0	0	0	0	0	0	0	0	0	0	0	0	L	10-41
12/05 Ra	avens	P	0	0	0	0.0	0.0	0	0	0	0	0	0	0	0	0	0	0	0	0	0	0	0	0	0	0	W	20-19
12/09 at	t Vikings	P	1	0	1	0.0	0.0	0	0	0	0	0	0	0	0	0	0	0	0	0	0	0	0	0	0	0	L	28-36
12/19 Tit	itans	P	1	1	0	0.0	0.0	0	0	0	0	0	0	0	0	0	0	0	0	0	0	0	0	0	0	0	W	19-13
12/26 at	t Chiefs											RESE	RVE/	COVII	D-19												L	10-36
01/03 Bro	rowns	S	4	2	2	0.0	0.0	0	0	0	0	0	0	0	0	0	0	0	0	1	0	1	0	0	0	0	W	26-14
01/09 at	t Ravens	P	1	0	1	0.0	0.0	0	0	0	0	0	0	0	0	0	0	0	0	3	1	2	0	0	0	0	W	16-13+
2021 TOTAL: + - Overtime	LS	16-1	7	3	4	0.0	0.0	0	0	0	0	0	0	0	0	0	0	0	0	6	3	3	0	0	0	0	9-7-1	

### 2021 GAME-BY-GAME POSTSEASON STATISTICS (STEELERS)

						T.	ACKLE	ES			- 1	ITERC	EPTI	ONS			0. F	UMB				ST			MIS	C		
DATE	OPPONENT	P/S	TK	S	Α	SK	YDS	TFL	YDS	QBH	NO	YDS	LG	TD	PD	FF	FR	TD	YDS	TK	S	Α	FF	FR	S	Α	W/L	SCORE
01/16	at Chiefs	Р	1	0	1	0.0	0.0	0	0	0	0	0	0	0	0	0	0	0	0	1	0	1	0	0	0	0	L	21-42
2021 TC	TALS	1-0	1	0	1	0.0	0.0	0	0	0	0	0	0	0	0	0	0	0	0	1	0	1	0	0	0	0	0-1	

# 2020 GAME-BY-GAME POSTSEASON STATISTICS (STEELERS)

						T.	ACKLE	S			l)	ITERC	EPT	IONS			0. F	UMB				ST			MIS	C		
DATE	OPPONENT	P/S	TK	S	Α	SK	YDS	TFL	YDS	QBH	NO	YDS	LG	TD	PD	FF	FR	TD	YDS	TK	S	Α	FF	FR	S	Α	W/L	SCORE
01/10	Browns	Р	0	0	0	0.0	0.0	0	0	0	0	0	0	0	0	0	0	0	0	0	0	0	0	0	0	0	L	37-48
2020 TC	TALS	1-0	0	0	0	0.0	0.0	0	0	0	0	0	0	0	0	0	0	0	0	0	0	0	0	0	0	0	0-1	



### PRO CAREER

- ♦ Has played in 174 games (112 starts) over his 12-year NFL career (Jaguars 2010-16; Steelers 2017-21)
- + His 173 games played ranks fourth among active NFL defensive lineman (Domata Peko, 214; Calais Campbell, 199; Ndamukong Suh, 175)
- Only Suh has played in more games among players selected in the 2010 NFL Draft
- Registered 402 tackles, 253 solo stops, 67 quarterback hits, 45 tackles for loss, 24.5 sacks, 14 passes defensed, four forced fumbles and three fumble recoveries
- ♦ Made NFL debut in Week 1 of 2010 (vs. Denver)
- ◆ Made NFL starting debut in Week 1 of 2010 (vs. Denver)

#### 2021 (STEELERS)

♦ Sustained an injured the Week 2 game vs. Las Vegas and was placed on the Reserve/Injured list

### 2020 (STEELERS)

- ♦ Played in 15 regular-season games (10 starts)
- + Registered 38 tackles, five quarterback hits, five passes defensed, four tackles for loss, 2.0 sacks and one forced fumble
- Registered four tackles (three solo), two tackles for loss and one quarterback hit in Week 1 at N.Y. Giants
- ◆ Led the defensive line in tackles (five, three solo), took down QB Jeff Driskel for a 10-yard sack and added two quarterback hits, one pass defensed and one tackle for loss
- Inactive in Week 9 at Dallas due to a knee injury
- ◆ Recorded four tackles (two solo) and strip-sacked OB Josh Allen in the second quarter in Week 14 at Buffalo

#### 2019 (STEELERS)

- ♦ Saw action in 16 regular-season games (five starts)
- ♦ Registered 41 tackles (21 solo), 1.0 sack, two passes defensed and one forced fumble
- His 41 tackles are the most he's recorded in a single season since joining the Steelers in 2017
- Sacked Cincinnati's Andy Dalton (-8 yards) with 1:56 left in the fourth quarter to end the game in Week 4
- \* Registered four tackles, two for loss, at Cleveland in Week 11
- Recorded four tackles (two solo), a forced fumble and a pass breakup in Week 15 vs. Buffalo

### 2018 (STEELERS)

- Saw action in 15 regular-season games (two starts)
- + Recorded 22 tackles (12 solo)
- ♦ Inactive due to a shoulder injury in Week 2 vs. Kansas City
- Made his first start of the season and fifth with the Steelers at defensive end; recorded seven tackles (five solo) in Week 11 at Jacksonville

#### 2017 (STEELERS)

- ♦ Saw action in all 16 regular-season games (five starts) and made his first career postseason appearance
- ♦ Set a single-season career high of 4.0 sacks
- Added 39 total tackles (25 solo) and one pass defensed
- Recorded his first sack as a Steeler in Week 7 vs. Cincinnati, bringing down Andy Dalton for an 11-yard loss
- → Tallied single-game career highs in tackles (eight) and sacks (2.0) in Week 17; first multi-sack game of his NFL career

#### 2016 (JAGUARS)

- Played in 14 regular-season games (10 starts)
- ♦ Inactive in both Week 1 vs. Green Bay and Week 2 at San Diego
- Registered 36 tackles, six tackles for loss, 2.5 sacks and one forced fumble

#### 2015 (JAGUARS)

- Played in all 16 regular-season games for the sixth consecutive season (13 starts)
- ♦ Notched 26 tackles, 2.0 sacks, a single-season career-high two pass breakups and recovered the third fumble of his career
- Recorded a three-yard reception, the first of his career, for a first down in Week 2 at Miami
- Registered his second sack of the season and caught his second career pass, a 16-yard reception in Week 12 at Tennessee
- Blocked a fourth-quarter field goal attempt, his first career block, in Week 16 at New Orleans

#### 2014 (JAGUARS)

- ♦ Played in all 16 regular-season games
- Totaled 30 tackles and 2.0 sacks
- Registered a season-high seven tackles in Week 2 at Washington

#### 2013 (JAGUARS)

- ♦ Started all 16 regular-season games for the fourth consecutive season
- Recorded 44 tackles, 1.5 sacks, eight QB pressures and one pass breakup
- Registered a season-high six tackles on two occasions (Week 7 vs. San Diego and Week 15 vs. Buffalo)
- Sacked Andrew Luck for a 10-yard loss, his first full sack of the season, in Week 4 vs. Indianapolis

#### 2012 (IAGUARS)

- ◆ Started all regular-season games
- Recorded a single-season career-high 45 tackles
- ◆ Matched single-season career-highs in sacks (3.5) and fumble recoveries (one)

#### 2011 (JAGUARS)

- ♦ Started all 16 regular-season games
- ◆ Tallied 40 tackles, 2.5 sacks, one pass breakup, one forced fumble and one fumble recovery
- Recorded a season-high four tackles on four separate occasions (Week 2 at N.Y. Jets, Week 5 vs. Cincinnati, Week 8 at Houston, Week 12 vs.
- Sacked Ben Roethlisberger for a 3-yard loss in Week 6 vs. Pittsburgh

#### 2010 (JAGUARS)

- Started all 16 regular-season games in his rookie season
- ♦ Second rookie defensive lineman in franchise history to start every game in his first season
- ♦ Set a single-season career-high with 3.5 sacks, which were also the second-most on the team
  - Started in his NFL debut vs. Denver and registered his first career sack, taking down Kyle Orton

#### TRANSACTIONS

- ♦ Signed a two-year contract with Pittsburgh as an unrestricted free agent on March 27, 2021
- Signed a two-year contract extension with the Steelers as an unrestricted free agent on Feb. 22, 2019
- Signed a two-year contract with Pittsburgh as an unrestricted free agent on March 21, 2017
- Signed a two-year contract extension with Jacksonville on March 7, 2015
- Signed a five-year contract with the Jaguars on Aug. 2, 2010
- Drafted by Jacksonville in the first round (10th overall) of the 2010 NFL Draft

#### COLLEGE

- ♦ Was a four-year letterman at California (2006-09)
- Played in 52 games (40 starts)
- Never missed a game and started 39 consecutive games to complete his career
- Career totals included 195 tackles, 26.0 tackles for loss, 16.0 sacks, seven pass breakups, four forced fumbles and four fumble recoveries
- ♣ Three-time winner of the Brick Muller Award as team's most valuable defensive lineman (2007-09)
- ◆ Named All-Pac-10 First-Team by the coaches and media in back-to-back years (2008-09)
- Graduated with a degree in ethnic studies

#### PERSONAL

- Attended St. Louis High School (Honolulu, Hawaii)
- ◆ Two-time all-state selection by the Honolulu Star Bulletin
- As a senior, he was named the Interscholastic Hawaiian League Defensive Player of the Year and earned a spot on Prep Star's All-Far West Region team
- ♦ Son of Ta'avao and Levaa'i Alualu
- One of nine children
- He and his wife Desire have four sons, Tyree, Tydes, Tyten and Tyson-Jaxx and two daughters, Dereon and Deonne Skye
- Full name: Tyson Asi Alualu (AH-loo AH-loo)

				TYSO	ON AL	.UALU	I'S N	FL RE	GULAI	R SEAS	ON DI	EFEN	SIVE	STAT	ISTI	CS										
								CKLES				- 11	ITERC	EPTI	ONS			0. F				S	ſ		MIS	C
DATE	TEAM	GP	GS	TK	S	Α	TFL	YDS	SK	YDS	QBH	NO	YDS	LG	TD	PD	FF	FR	TD	YDS	TK	SA	FF	FR	S	Α
2010	Jaguars	16	16	38	29	9	7	0	3.5	24.5	9	0	0	0	0	1	0	0	0	0	0	0 0	0	0	0	0
2011	Jaguars	16	16	40	21	19	3	0	2.5	8.5	8	0	0	0	0	1	1	1	0	7	0	o  0	0	0	0	0
2012	Jaguars	16	16	45	34	11	3	0	3.5	21.5	4	0	0	0	0	1	0	1	0	0	0	o  0	0	0	0	0
2013	Jaguars	16	16	42	33	9	3	12	1.5	12.5	9	0	0	0	0	1	0	0	0	0	0	o  0	0	0	0	0
2014	Jaguars	16	0	30	13	17	2	3	2.0	3.0	5	0	0	0	0	0	0	0	0	0	0	o  0	0	0	0	0
2015	Jaguars	16	13	26	18	8	6	27	2.0	17.0	10	0	0	0	0	2	0	1	0	0	0	o  0	0	0	0	0
2016	Jaguars	14	10	36	28	8	6	31	2.5	14.0	6	0	0	0	0	0	1	0	0	0	1	1 0	0	0	0	0
2017	Steelers	16	5	39	25	14	6	27	4.0	27.0	6	0	0	0	0	1	0	0	0	0	0	o  0	0	0	0	0
2018	Steelers	15	2	22	12	10	1	1	0.0	0.0	1	0	0	0	0	0	0	0	0	0	0	o  0	0	0	0	0
2019	Steelers	16	5	41	21	20	4	15	1.0	8.0	3	0	0	0	0	2	1	0	0	0	0	o  0	0	0	0	0
2020	Steelers	15	10	38	17	21	4	16	2.0	18.0	5	0	0	0	0	5	1	0	0	0	0	o  0	0	0	0	0
2021	Steelers	2	2	5	2	3	0	0	0.0	0.0	1	0	0	0	0	0	0	0	0	0	0	0 0	0	0	0	0
NFL TO	TALS	174	111	402	253	149	45	132	24.5	154.0	67	0	0	0	0	14	4	3	0	7	1	1 0	0	0	0	0

				Ī	YSO	)N	ALUAL	U'S N	FL P	OSTSE	ASON	DEF	ENSIV	E ST	ATIS	TICS											
							T/	ACKLES	S			I	NTERC	EPTI	ONS			0. F	UMB				ST			MIS	SC
DATE	TEAM	GP	GS	TK	S	Α	TFL	YDS	SK	YDS	QBH	NO	YDS	LG	TD	PD	FF	FR	TD	YDS	TK	S	Α	FF	FR	S	Α
2017	Steelers	1	0	1	1	0	0	0	0.0	0.0	0	0	0	0	0	0	0	0	0	0	0	0	0	0	0	0	0
2020	Steelers	1	1	3	2	1	0	0	0.0	0.0	0	0	0	0	0	0	0	0	0	0	0	0	0	0	0	0	0
2021	Steelers	0	0	0	0	0	0	0	0.0	0.0	0	0	0	0	0	0	0	0	0	0	0	0	0	0	0	0	0
NFL TO	TALS	2	1	4	3	1	0	0	0.0	0.0	0	0	0	0	0	0	0	0	0	0	0	0	0	0	0	0	0

Solo Tackles

Sacks

1 at Baltimore Ravens, Nov 15, 2015

4 vs. Cleveland Browns, Dec 31, 2017

2 at New York Giants, Sep 14, 2020

1 vs. Baltimore Ravens, Sep 25, 2016

1 at Miami Dolphins, Dec 16, 2012

...1 more at 1.

Longest Opponent's Fumble Return 7 at Indianapolis Colts, Nov 13, 2011

2 vs. Cleveland Browns, Jan 10, 2021

1 at Baltimore Ravens, Dec 14, 2014

12 at Baltimore Ravens, Dec 14, 2014

12 at Baltimore Ravens, Dec 14, 2014

1 vs. Baltimore Ravens, Sep 25, 2016

#### SINGLE-GAME HIGHS: DEFENSIVE

Fumble Recoveries

Tackles For Loss

Special Teams Tackles

Total Tackles 8 vs. Cleveland Browns, Dec 31, 2017

7 at Jacksonville Jaguars, Nov 18, 2018

...1 more at 7. 6 vs. Cleveland Browns, Dec 31, 2017

6 vs. San Diego Chargers, Oct 20, 2013

...1 more at 6.

2.0 vs. Cleveland Browns, Dec 31, 2017

1.0 at Buffalo Bills, Dec 13, 2020

1.0 at Burraio Bills, Dec 13, 2020

...19 more at 1.0.

Passes Defensed 1 at Cleveland Browns, Jan 03, 2021 1 at Jacksonville Jaguars, Nov 22, 2020

...12 more at 1.

Forced Fumbles 1 at Buffalo Bills, Dec 13, 2020

1 vs. Buffalo Bills, Dec 15, 2019

...2 more at 1.

# SINGLE-GAME HIGHS - POSTSEASON: DEFENSIVE

Total Tackles 3 vs. Cleveland Browns, Jan 10, 2021

1 vs. Jacksonville Jaguars, Jan 14, 2018 1 vs. Jacksonville Jaguars, Jan 14, 2018

Solo Tackles

Kickoff Return Yards

Longest Kickoff Return

Special Teams Tackles

### SINGLE-GAME HIGHS: RUSHING/RECEIVING

 Rush Attempts
 1 vs. Buffalo Bills, Oct 25, 2015

 Receptions
 1 at Tennessee Titans, Dec 06, 2015

 1 vs. Miami Dolphins, Sep 20, 2015

 1 6 at Tennessee Titans, Dec 06, 2015

 3 vs. Miami Dolphins, Sep 20, 2015

Longest Receptions 16 at Tennessee Titans, Dec 06, 2015 3 vs. Miami Dolphins, Sep 20, 2015 All-Purpose Yards 16 at Tennessee Titans, Dec 06, 2015

12 at Baltimore Ravens, Dec 14, 2014

### 2021 GAME-BY-GAME REGULAR-SEASON STATISTICS (STEELERS)

						T.	ACKLE				- 1	NTERC	EPTION	IS		0. F	UMB				T			MIS			
DATE	OPPONENT	P/S	TK	S	Α	SK	YDS	TFL	YDS	QBH	NO	YDS	LG T	D PD	FF	FR	TD	YDS	TK	S	Α	FF	FR	S	Α	W/L	SCORE
09/12	at Bills	S	5	2	3	0.0	0.0	0	0	1	0	0	0	0 0	0	0	0	0	0	0	0	0	0	0	0	W	23-16
09/19	Raiders											INJU	JRED RE	SERVE	È											L	17-26
09/26	Bengals											INJU	JRED RE	SERVE	Ε											L	10-24
10/03	at Packers											INJU	JRED RE	SERVE	Ε											L	17-27
10/10	Broncos											INJU	JRED RE	SERVE	Ε											W	27-19
10/17	Seahawks											INJU	JRED RE	SERVE	Ε											W	23-20+
10/31	at Browns											INJU	JRED RE	SERVE	E											W	15-10
11/08	Bears											INJU	JRED RE	SERVE	E											W	29-27
11/14	Lions											INJU	JRED RE	SERVE	E											T	16-16
11/21	at Chargers											INJU	JRED RE	SERVE	E											L	37-41
11/28	at Bengals											INJU	JRED RE	SERVE	E											L	10-41
12/05	Ravens											INJU	JRED RE	SERVE	E											W	20-19
12/09	at Vikings											INJU	JRED RE	SERVE	E											L	28-36
12/19	Titans											INJU	JRED RE	SERVE	E											W	19-13
12/26	at Chiefs											INJU	JRED RE	SERVE	E											L	10-36
01/03	Browns											INJU	JRED RE	SERVE	E										- 1	W	26-14
01/09	at Ravens											INJU	JRED RE	SERVE	E										- 1	W	16-13+
2021 TO	TALS	1-1	5	2	3	0.0	0.0	0	0	1	0	0	0	0 0	0	0	0	0	0	0	0	0	0	0	0	9-7-1	

#### 2021 GAME-BY-GAME POSTSEASON STATISTICS (STEELERS)

						T.	ACKLE	S			- 1	NTERC	EPTI	ONS			0. F	UMB				ST			MIS	C		
DATE	OPPONENT	P/S	TK	S	Α	SK	YDS	TFL	YDS	QBH	NO	YDS	LG	TD	PD	FF	FR	TD	YDS	TK	S	Α	FF	FR	S	Α	W/L	SCORE
01/16	at Chiefs											INJL	JRED	RESI	RVE												L	21-42
2021 TO	OTALS		0	0	0	0.0	0.0	0	0	0	0	0	0	0	0	0	0	0	0	0	0	0	0	0	0	0	0-1	

### 2020 GAME-BY-GAME POSTSEASON STATISTICS (STEELERS)

							ACKL	:5				NIERC	EP II	ONS			0. F	OMR				SI			MIS	C		
DATE	OPPONENT	P/S	TK	S	Α	SK	YDS	TFL	YDS	QBH	NO	YDS	LG	TD	PD	FF	FR	TD	YDS	TK	S	Α	FF	FR	S	Α	W/L	SCORE
01/10	Browns	S	3	2	1	0.0	0.0	0	0	0	0	0	0	0	0	0	0	0	0	0	0	0	0	0	0	0	L	37-48
2020 TC	TALS	1-1	3	2	1	0.0	0.0	0	0	0	0	0	0	0	0	0	0	0	0	0	0	0	0	0	0	0	0-1	

### 2017 GAME-BY-GAME POSTSEASON STATISTICS (STEELERS)

						T.	ACKL	ES			l II	ITERC	EPT	IONS			0. F	UMB				ST			MIS	С,		
DATE	OPPONENT	P/S	TK	S	Α	SK	YDS	TFL	YDS	QBH	NO	YDS	LG	TD	PD	FF	FR	TD	YDS	TK	S	Α	FF	FR	S	Α	W/L	SCORE
01/14	Jaguars	Р	1	1	0	0.0	0.0	0	0	0	0	0	0	0	0	0	0	0	0	0	0	0	0	0	0	0	L	42-45
2017 TC	TALS	1-0	1	1	0	0.0	0.0	0	0	0	0	0	0	0	0	0	0	0	0	0	0	0	0	0	0	0	0-1	

+ - Overtime





HEIGHT: 5-9 WEIGHT: 162 COLLEGE: Memphis BORN: March 24, 1999 BIRTHPLACE Memphis, TN HOW ACQUIRED: D4 22 NFL EXPERIENCE: R



### PRO CAREER

Has yet to make NFL debut

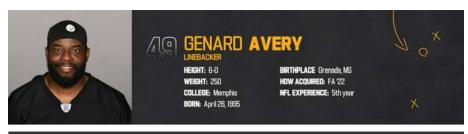
### TRANSACTIONS

Drafted by Pittsburgh in the fourth round (138th overall) of the 2022 NFL Draft

### COLLEGE

- Played in 49 career games at Memphis (2018-21).
- Caught 156 passes for 2,541 yards (16.3 yards/reception) and 22 TDs
- Returned 29 punts for 323 yards (11.1 yards/return), including a 94-yard TD
- Finished his career ranked second all-time in program history in receiving TDs, fourth in receiving yards and fifth in receptions
- Named first-team All-AAC in both 2020 and 2021
- Led the Tigers with 74 catches for 1,149 yards and eight TDs in '21
- His 1,149 receiving yards rank fifth on the program's single-season list, while his eight TDs tied for 11th.
- In track and field, named 2019 U.S. Track and Field/Cross Country Coaches Association (USTFCCCA) All-America second team (4x100m relay), 2019 All-American Athletic Conference (4x100m relay), 2018 USTFCCCA All-America honorable mention (4x400m relay), 2018 All-American Athletic Conference four times (Indoor 200m, 4x400m relay; Outdoor 4x100m relay, 4x400m relay) and ran a school-record 39.19 seconds in winning silver at the 2019 American Athletic Conference Championships.

- Three-year member of the varsity squad at Harding Academy in Memphis
- Helped lead the Lions to three-straight Tennessee Secondary School Athletic Association (TSSAA) Division II Class A state playoffs appearances, including a spot in the semifinals in 2015
- Harding had a combined 26-9 record those three seasons
- For his career, pulled in 74 catches for 1,513 yards and 24 receiving TDs, also rushed for 558 yards and eight more scores, totaled 49 career TD (24 receive/8 rush/6 punt return/5 kick return/4 interception return/2 fumble return), logged 758 kick return yards and 541 punt return yards, finished with 3,492 all-purpose yards and 2,071 total yards over his career
- Named 2016 Tennessee Titans Mr. Football semifinalist (D2A back), 2016 Tennessee Sports Writers Association (TSWA) D2A All-State first team and 2016 Donovan Stewart D2A All-State
- Two-time D2A West 1 All-District (2015, 2016)
- Two-time D2A West 1 Special Teams Player of the Year (2015, 2016)
- 2016 Toyota East-West All-Star Classic
- Three time Commercial Appeal Best of Preps pick (2014-16)
- Also a track and field standout at Harding Academy becoming a nine-time state champion in sprints/relays, seven-time TSWA All-State honoree and setting five school records
- 2015-16, 2016-17 Commercial Appeal Best of Preps Boys Track and Field Athlete of the Year
- Helped lead the Lions to a TSSAA D2A state championships runner-up finish in 2017
- Son of Calvin and Mimi Austin



#### PRO CARFFR

- Has played in 53 games (17 starts) over his four-year NFL career with Cleveland and Philadelphia
- Has registered 101 tackles (60 solo), 11 tackles for loss, 7.5 sacks, 24 quarterback hits, five passes defensed, one forced fumble and one fumble recovery
- Made his NFL debut on 9/9/18 vs Pittsburgh and recorded a sack of QB Ben Roethlisberger in his first game
- Made his NFL starting debut 10/21/18 at Tampa Bay

#### 2021 (EAGLES)

- Played in 16 games (12 starts)
- Recorded 43 tackles (21 solo), four tackles for loss and two quarterback hits during the regular season
- Registered a career-high eight tackles at Carolina (10/10)
- Made his NFL postseason debut on 1/16 vs Tampa Bay where he recorded one tackle (assisted)

#### 2020 (EAGLES)

- Saw action in 11 games, playing on both defense (eight games) and special teams (10 games)
- Spent weeks 9-11 on injured reserve for an elbow injury
- Finished the season with 12 tackles (6 solo), two tackles for loss, 1.5 sacks, seven QB hits and one pass defensed

#### 2019 (BROWNS/EAGLES)

- Spent the first seven weeks of the season with the Browns before being traded to the Eagles in exchange for a 2021 fourth-round pick
- Saw action in two games as a Brown and eight games as an Eagle
- Finished the season combining for six tackles, one QB hit and a half-sack

#### 2018 (BROWNS)

- As a rookie for Cleveland, saw action in all 16 games with five starts
- Finished his first season with 40 sacks, (30 solo), five tackles for loss, 4.5 sacks, 14 QB hits, four passes defensed, one forced fumble and one fumble recovery

#### TRANSACTIONS

- Signed a one-year contract with Pittsburgh on Mar. 28, 2022
- Traded by the Browns to Philadelphia on Oct. 28, 2019
- Drafted by Cleveland in the 5th round (150th overall) of the 2018 NFL Draft

### COLLEGE

- Played in 50 career games with 34 starts, including every game of his final two seasons
- Holds single season record at Memphis with 22.0 tackles for loss in 2017
- Two-time, first-team all-conference linebacker in the American Athletic Conference
- Memphis qualified for bowl games in four consecutive seasons for the first time in school history, coinciding with Avery's time on the Tiger roster.
- His 45.5 career tackles for loss ranks second in the Memphis record book behind Tim Harris (49
- His 21.5 sacks ranks third in program history behind Martin Ifedi (22.5) and Tramont Lawless (22)
- His 22.0 tackles for loss as a senior is a new Memphis single season record Has 232 career tackles, which is fifth all-time at Memphis
- Also added four forced fumbles, one fumble recovery and had seven passes defended
- Also had two interceptions, both returned for touchdowns in 2016
- Graduated from the University of Memphis in December of 2017, completing his degree in Organizational Leadership in 3 1/2 years.

### PERSONAL

- Attended Grenada High School where he played for head coach Ashley Kuhn
- Named to the Clarion-Ledger 2013 All-State Team
- Most Valuable Player of Mississippi 6A Region 1
- Played in the Mississippi-Alabama All-Star Game
- Linebacker was moved to defensive end for the all-star game
- Member of The Clarion-Ledger's Targeted 22
- Tallied 75 total tackles, 3.5 sacks and two forced fumbles as a senior
- Also saw playing time on offense, accounting for 72 rushing yards on 18 carries and scored five offensive TDs
- During senior year, recorded a season-high 10 tackles (9 solo stops) in a 51-14 win over DeSoto Central
- Registered 111 tackles and six sacks and forced five fumbles as a junior to earn Class 6A All-State honors
- Closed out junior year with three double-digit tackle games, including a career-high 18 stops against Columbus
- A Class 6A state champion powerlifter
- Four-year track and field letterwinner.
- Born in Grenada, Mississippi to mother Tiffany Avery

				GEN	ARD	AVI	RY'S	NFL	REGL	ILAR S	EASO	N DE	FENS	VE S	TATI	STIC	S										
							TA	CKLES				I	NTERC	EPTI	ONS			0. Fl	JMB				ST			MIS	C
DATE	TEAM	GP	GS	TK	S	Α	TFL	YDS	SK	YDS	QBH	NO	YDS	LG	TD	PD	FF	FR	TD	YDS	TK	S	Α	FF	FR	S	Α
2018	Browns	16	5	39	29	10	5	29	4.5	26.5	14	0	0	0	0	4	1	1	0	5	1	1	0	0	0	0	0
2019	Browns	2	0	1	1	0	0	0	0.0		0	0	0	0	0	0	0	0	0	0	0	0	0	0	0	0	0
							We	ent fro	m Cle	eveland	to Phi	iladel	phia.														
2019	Eagles	8	0	2	1	1	0	0	0.5	5.5	1	0	0	0	0	0	0	0	0	0	3	1	2	0	0	0	0
2019	TOTAL	10	0	3	2	1	0	0	0.5	5.5	1	0	0	0	0	0	0	0	0	0	3	1	2	0	0	0	0
2020	Eagles	11	0	11	5	6	2	7	1.5	7.0	7	0	0	0	0	1	0	0	0	0	1	1	0	0	0	0	0
2021	Eagles	16	12	43	21	22	4	16	1.0	13.0	2	0	0	0	0	0	0	0	0	0	0	0	0	0	0	0	0
NFL TO	TALS	53	17	96	57	39	11	52	7.5	52.0	24	0	0	0	0	5	1	1	0	5	5	3	2	0	0	0	0

				G	EN/	IRD	AVE	RY'S I	NFL P	OSTS	EASON	l DEF	ENSI	VE SI	ATIS	TICS											
							T	ACKLE	S				NTER	CEPT	IONS			0. F	UMB				ST			MIS	SC
DATE	TEAM	GP	GS	TK	S	Α	TFL	YDS	SK	YDS	QBH	NO	YDS	LG	TD	PD	FF	FR	TD	YDS	TK	S	Α	FF	FR	S	Α
2019	Eagles	0	0	0	0	0	0	0	0.0	0.0	0	0	0	0	0	0	0	0	0	0	0	0	0	0	0	0	0
2021	Eagles	1	0	1	0	1	0	0	0.0	0.0	0	0	0	0	0	0	0	0	0	0	0	0	0	0	0	0	0
NFL TO	TALS	1	0	1	0	1	0	0	0.0	0.0	0	0	0	0	0	0	0	0	0	0	0	0	0	0	0	0	0

### SINGLE-GAME HIGHS: DEFENSIVE

Total Tackles 8 at Carolina Panthers, Oct 10, 2021
7 vs. San Francisco 49ers, Sep 19, 2021
Solo Tackles 4 at Carolina Panthers. Oct 10, 2021

4 at Denver Broncos, Dec 15, 2018

Sacks 1.0 at Washington Football Team, Jan 02, 2022 1.0 at San Francisco 49ers, Oct 04, 2020

...4 more at 1.0.

Passes Defensed 1 vs. Baltimore Ravens, Oct 18, 2020 1 vs. Cincinnati Bengals, Dec 23, 2018

...3 more at 1.

Forced Fumbles 1 vs. Pittsburgh Steelers, Sep 09, 2018

Fumble Recoveries 1 at Tampa Bay Buccaneers, Oct 21, 2018
Tackles For Loss 2 vs. Cincinnati Bengals, Dec 23, 2018

1 at Washington Football Team, Jan 02, 2022

...8 more at 1.

Special Teams Tackles 2 at New York Giants, Dec 29, 2019

1 at Pittsburgh Steelers, Oct 11, 2020 ...2 more at 1.

Longest Opponent's Fumble Return 5 at Tampa Bay Buccaneers, Oct 21, 2018

SINGLE-GAME HIGHS - POSTSEASON: DEFENSIVE

Total Tackles 1 at Tampa Bay Buccaneers, Jan 16, 2022

### 2021 GAME-BY-GAME REGULAR-SEASON STATISTICS (EAGLES)

						TA	CKLES				II.	ITERC	EPTI	ONS			0. F	JMB				ST			MIS	C		
DATE	OPPONENT	P/S	TK	S	Α	SK	YDS	TFL	YDS	QBH	NO	YDS	LG	TD	PD	FF	FR	TD	YDS	TK	S	Α	FF	FR	S	Α	W/L	SCORE
09/12	at Falcons	S	2	0	2	0.0	0.0	0	0	1	0	0	0	0	0	0	0	0	0	0	0	0	0	0	0	0	W	32-6
09/19	49ers	S	7	3	4	0.0	0.0	0	0	0	0	0	0	0	0	0	0	0	0	0	0	0	0	0	0	0	L	11-17
09/27	at Cowboys	P	4	2	2	0.0	0.0	1	1	0	0	0	0	0	0	0	0	0	0	0	0	0	0	0	0	0	L	21-41
10/03	Chiefs	P	1	0	1	0.0	0.0	0	0	0	0	0	0	0	0	0	0	0	0	0	0	0	0	0	0	0	L	30-42
10/10	at Panthers	S	8	4	4	0.0	0.0	1	0	0	0	0	0	0	0	0	0	0	0	0	0	0	0	0	0	0	W	21-18
10/14	Buccaneers	S	4	2	2	0.0	0.0	0	0	0	0	0	0	0	0	0	0	0	0	0	0	0	0	0	0	0	L	22-28
10/24	at Raiders	S	1	1	0	0.0	0.0	0	0	0	0	0	0	0	0	0	0	0	0	0	0	0	0	0	0	0	L	22-33
10/31	at Lions	S	2	1	1	0.0	0.0	0	0	0	0	0	0	0	0	0	0	0	0	0	0	0	0	0	0	0	W	44-6
11/07	Chargers	S	3	2	1	0.0	0.0	0	0	0	0	0	0	0	0	0	0	0	0	0	0	0	0	0	0	0	L	24-27
11/14	at Broncos	S	0	0	0	0.0	0.0	0	0	0	0	0	0	0	0	0	0	0	0	0	0	0	0	0	0	0	W	30-13
11/21	Saints	P	1	1	0	0.0	0.0	1	2	0	0	0	0	0	0	0	0	0	0	0	0	0	0	0	0	0	W	40-29
11/28	at Giants	S	2	1	1	0.0	0.0	0	0	0	0	0	0	0	0	0	0	0	0	0	0	0	0	0	0	0	L	7-13
12/05	at Jets	S	3	1	2	0.0	0.0	0	0	0	0	0	0	0	0	0	0	0	0	0	0	0	0	0	0	0	W	33-18
12/21	Football Team	S	1	1	0	0.0	0.0	0	0	0	0	0	0	0	0	0	0	0	0	0	0	0	0	0	0	0	W	27-17
12/26	Giants	S	1	1	0	0.0	0.0	0	0	0	0	0	0	0	0	0	0	0	0	0	0	0	0	0	0	0	W	34-10
01/02	at Football	P	3	1	2	1.0	13.0	1	13	1	0	0	0	0	0	0	0	0	0	0	0	0	0	0	0	0	W	20-16
	Team																											
01/08	Cowboys													PLA'													L	26-51
2021 TO	TALS	16-12	43	21	22	1.0	13.0	4	16	2	0	0	0	0	0	0	0	0	0	0	0	0	0	0	0	0	9-8	

# 2020 GAME-BY-GAME REGULAR-SEASON STATISTICS (EAGLES)

							ACKLE	S			- II	ITERC	EPTI	ONS			0. FI	JMB				ST			MIS			
DATE	OPPONENT	P/S	TK	S	Α	SK	YDS	TFL	YDS	QBH	NO	YDS	LG	TD	PD	FF	FR	TD	YDS	TK	S	Α	FF	FR	S	Α	W/L	SCORE
09/13	at Football Team	Р	1	0	1	0.5	0.0	0	0	1	0	0	0	0	0	0	0	0	0	0	0	0	0	0	0	0	L	17-27
09/20	Rams											ONI	NAC'	TIVE L	IST												L	19-37
09/27	Bengals	P	1	1	0	0.0	0.0	0	0	0	0	0	0	0	0	0	0	0	0	0	0	0	0	0	0	0	T	23-23
10/04	at 49ers	P	1	1	0	1.0	7.0	1	7	5	0	0	0	0	0	0	0	0	0	0	0	0	0	0	0	0	W	25-20
10/11	at Steelers	P	1	1	0	0.0	0.0	0	0	0	0	0	0	0	0	0	0	0	0	1	1	0	0	0	0	0	L	29-38
10/18	Ravens	P	0	0	0	0.0	0.0	0	0	0	0	0	0	0	1	0	0	0	0	0	0	0	0	0	0	0	L	28-30
10/22	Giants	P	0	0	0	0.0	0.0	0	0	0	0	0	0	0	0	0	0	0	0	0	0	0	0	0	0	0	W	22-21
11/01	Cowboys											DII	D NO	T PLA	١Y												W	23-9
11/30	Seahawks	P	0	0	0	0.0	0.0	0	0	0	0	0	0	0	0	0	0	0	0	0	0	0	0	0	0	0	L	17-23
12/06	at Packers												INAC	TIVE													L	16-30
12/13	Saints	P	0	0	0	0.0	0.0	0	0	0	0	0	0	0	0	0	0	0	0	0	0	0	0	0	0	0	W	24-21
12/20	at Cardinals	P	2	1	1	0.0	0.0	1	0	0	0	0	0	0	0	0	0	0	0	0	0	0	0	0	0	0	L	26-33
12/27	at Cowboys	P	4	1	3	0.0	0.0	0	0	0	0	0	0	0	0	0	0	0	0	0	0	0	0	0	0	0	L	17-37
01/03	Football Team	P	1	0	1	0.0	0.0	0	0	1	0	0	0	0	0	0	0	0	0	0	0	0	0	0	0	0	L	14-20
2020 TO	TALS	11-0	11	5	6	1.5	7.0	2	7	7	0	0	0	0	1	0	0	0	0	1	1	0	0	0	0	0	4-9-1	

## 2019 GAME-BY-GAME REGULAR-SEASON STATISTICS (BROWNS/EAGLES)

						T.	ACKLE	ES			ll.	ITERC	EPTI	ONS		-	0. FI	UMB				ST			MIS	C		
DATE	OPPONENT	P/S	TK	S	Α	SK	YDS	TFL	YDS	QBH	NO	YDS	LG	TD	PD	FF	FR	TD	YDS	TK	S	Α	FF	FR	S	Α	W/L	SCORE
09/08	Titans												INAC	TIVE													L	13-43
09/16	at Jets												INAC	TIVE													W	23-3
09/22	Rams	P	1	1	0	0.0	0.0	0	0	0	0	0	0	0	0	0	0	0	0	0	0	0	0	0	0	0	L	13-20
09/29	at Ravens												INAC	TIVE													W	40-25
10/07	at 49ers												INAC														L	3-31
10/13	Seahawks												INAC	TIVE													L	28-32
10/27	at Patriots	P	0	0	0	0.0	0.0	0	0	0		0	0	0	0	0	0	0	0	0	0	0	0	0	0	0	L	13-27
											Wer	nt fron	Bro	wns t	o <b>E</b> ạ	gles.												
11/03	Bears	P	2	1	1	0.5	5.5	0	0	1	0	0	0	0	0	0	0	0	0	1	0	1	0	0	0	0	W	22-14
11/17	Patriots	P	0	0	0	0.0	0.0	0	0	0	0	0	0	0	0	0	0	0	0	0	0	0	0	0	0	0	L	10-17
11/24	Seahawks	P	0	0	0	0.0	0.0	0	0	0	0	0	0	0	0	0	0	0	0	0	0	0	0	0	0	0	L	9-17
12/01	at Dolphins	P	0	0	0	0.0	0.0	0	0	0	0	0	0	0	0	0	0	0	0	0	0	0	0	0	0	0	L	31-37
12/09	Giants	P	0	0	0	0.0	0.0	0	0	0	0	0	0	0	0	0	0	0	0	0	0	0	0	0	0	0	W	23-17+
12/15	at Redskins	Р	0	0	0	0.0	0.0	0	0	0	0	0	0	0	0	0	0	0	0	0	0	0	0	0	0	0	W	37-27
12/22	Cowboys	Р	0	0	0	0.0	0.0	0	0	0	0	0	0	0	0	0	0	0	0	0	0	0	0	0	0	0	W	17-9
12/29	at Giants	Р	0	0	0	0.0	0.0	0	0	0	0	0	0	0	0	0	0	0	0	2	1	1	0	0	0	0	W	34-17
2019 TO	TALS	10-0	3	2	1	0.5	5.5	0	0	1	0	0	0	0	0	0	0	0	0	3	1	2	0	0	0	0	7-8	

<sup>+ -</sup> Overtime

## 2018 GAME-BY-GAME REGULAR-SEASON STATISTICS (BROWNS)

						TA	CKLES	S			IN	TERC	EPTI	ONS			0. F	UMB				ST			MIS	С		
DATE	OPPONENT	P/S	TK	S	Α	SK	YDS	TFL	YDS	QBH	NO	YDS	LG	TD	PD	FF	FR	TD	YDS	TK	S	Α	FF	FR	S	Α	W/L	SCORE
09/09	Steelers	Р	4	3	1	1.0	0.0	0	0	2	0	0	0	0	0	1	0	0	0	0	0	0	0	0	0	0	T	21-21
09/16	at Saints	Р	1	1	0	0.0	0.0	0	0	1	0	0	0	0	0	0	0	0	0	0	0	0	0	0	0	0	L	18-21
09/20	Jets	Р	1	1	0	0.0	0.0	1	1	1	0	0	0	0	1	0	0	0	0	0	0	0	0	0	0	0	W	21-17
09/30	at Raiders	P	3	2	1	0.5	1.5	0	0	4	0	0	0	0	0	0	0	0	0	0	0	0	0	0	0	0	L	42-45+
10/07	Ravens	Р	1	1	0	0.0	0.0	0	0	0	0	0	0	0	1	0	0	0	0	1	1	0	0	0	0	0	W	12-9+
10/14	Chargers	Р	0	0	0	0.0	0.0	0	0	0	0	0	0	0	0	0	0	0	0	0	0	0	0	0	0	0	L	14-38
10/21	at Buccaneers	S	2	2	0	0.0	0.0	0	0	1	0	0	0	0	0	0	1	0	5	0	0	0	0	0	0	0	L	23-26+
10/28	at Steelers	S	1	1	0	0.0	0.0	0	0	0	0	0	0	0	0	0	0	0	0	0	0	0	0	0	0	0	L	18-33
11/04	Chiefs	S	3	3	0	1.0	2.0	- 1	2	1	0	0	0	0	0	0	0	0	0	0	0	0	0	0	0	0	L	21-37
11/11	Falcons	P	3	1	2	0.0	0.0	0	0	0	0	0	0	0	0	0	0	0	0	0	0	0	0	0	0	0	W	28-16
11/25	at Bengals	S	4	3	1	0.0	0.0	0	0	0	0	0	0	0	0	0	0	0	0	0	0	0	0	0	0	0	W	35-20
12/02	at Texans	P	3	1	2	1.0	13.0	1	13	1	0	0	0	0	0	0	0	0	0	0	0	0	0	0	0	0	L	13-29
12/09	Panthers	S	4	2	2	0.0	0.0	0	0	0	0	0	0	0	1	0	0	0	0	0	0	0	0	0	0	0	W	26-20
12/15	at Broncos	P	4	4	0	0.0	0.0	0	0	2	0	0	0	0	0	0	0	0	0	0	0	0	0	0	0	0	W	17-16
12/23	Bengals	P	4	3	1	1.0	10.0	2	13	1	0	0	0	0	1	0	0	0	0	0	0	0	0	0	0	0	W	26-18
12/30	at Ravens	P	1	1	0	0.0	0.0	0	0	0	0	0	0	0	0	0	0	0	0	0	0	0	0	0	0	0	L	24-26
2018 TO	TALS	16-5	39	29	10	4.5	26.5	5	29	14	0	0	0	0	4	1	1	0	5	1	1	0	0	0	0	0	7-8-1	

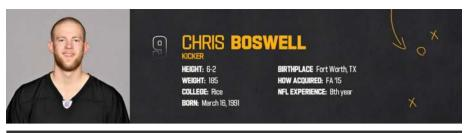
<sup>+ -</sup> Overtime

## 2021 GAME-BY-GAME POSTSEASON STATISTICS (EAGLES)

						T.	ACKLE	S			- 1	ITERC	EPT	IONS			0. F	UMB				ST			MIS	C		
DATE	OPPONENT	P/S	TK	S	Α	SK	YDS	TFL	YDS	QBH	NO	YDS	LG	TD	PD	FF	FR	TD	YDS	TK	S	Α	FF	FR	S	Α	W/L	SCORE
01/16	at Buccaneers	Р	1	0	1	0.0	0.0	0	0	0	0	0	0	0	0	0	0	0	0	0	0	0	0	0	0	0	L	15-31
2021 TO	TALS	1-0	1	0	1	0.0	0.0	0	0	0	0	0	0	0	0	0	0	0	0	0	0	0	0	0	0	0	0-1	

## 2019 GAME-BY-GAME POSTSEASON STATISTICS (EAGLES)

						ACKL	ES			ll ll	NTERC	EPT	ONS			0. F	UMB				ST			MIS			
DATE	OPPONENT	P/S	TK	S	SK	YDS	TFL	YDS	QBH	NO	YDS	LG	TD	PD	FF	FR	TD	YDS	TK	S	Α	FF	FR	S	Α	W/L	SCORE
01/05	Seahawks											INAC	CTIVE													L	9-17
2019 TO	2 IAT		n	0 1	0.0	0.0	n	n	n	n	n	n	n	n	n	Λ	n	n	n	n	n	n	n	n	n	0-1	



### PRO CAREER

- Farned a Pro Bowl selection in 2017
- Has played in 104 games over his seven-year NFL career (all with the Steelers)
- Totaled 777 career points on 182 field goals and 231 extra-points made
- Twice Named AFC Special Teams Player of the Month (December 2015, January 2015)
- Twice Named AFC Special Teams Player of the Week (Week 6, 2015 and Week 13, 2017)
- Made NFL debut in Week 5 of 2015 (at San Diego)

#### CAREER HIGHLIGHTS (REGULAR SEASON)

- Ranks third in franchise history with 777 career points (Jeff Reed, 919)
- Ranks third in franchise history with 182 career field goals made (Jeff Reed, 204)
- Owns the franchise record in career field goal percentage (182-206, .88.3)
- Owns the franchise record in single-season field goal percentage (2020, 19-20, .950)
- Owns the franchise record with 25 consecutive field goals made (2019-20, 25)
- Ranks fourth in franchise history with 231 career extra-points made (Roy Gerela, 293)
- Has recorded 17 field goals of 50-yards or more in his NFL career
- His 88.3 field goal percentage ranks second among all NFL kickers with at least 160 field goal attempts since 2015 Sixth player in team history with at least 100 field goals made
- Made at least 20 field goals in six of his seven seasons in the NFL
- Has converted three or more field goals in a game 28 times
- Has converted four or more field goals in a game 10 times Has recorded six game-winning field goals in his regular-season career (field goals within one minute of regulation or overtime)
- Owns the longest FG made in Acrisure Stadium with a 56-yarder vs Las Vegas in Week 2 of 2021
- Has completed two seasons (2016: 36-36 / 2019: 28-28) without missing an extra point
- Set a single-season franchise record for field goals made in 2021 (36) Set a single-season franchise record for points in 2017 (142)
- One of four players to convert all field goal attempts of 50+ yards in 2017
- First player to kick three field goals to win three consecutive games (2017), with the clock reading 0:00 at the end of the play since 2004 (Ryan Longwell)
- Tied franchise regular-season single game record for most field goals made (6, Week 16 of 2016 at Cincinnati)
- Set franchise regular-season record in 2015 for most field goals made by a rookie/first-year player with 29
- Set franchise regular-season record in 2015 for most points (113) by a rookie/first-year player
- His 90.6 single-season field goal percentage in 2015 ranked first among rookie/first-year players in franchise history (min. 10 attempts)

### CAREER HIGHLIGHTS (POSTSEASON)

- Has played in eight postseason games over his seven-year NFL career (all with the Steelers)
- Totaled 63 career points on 16 field goals and 15 extra-points made
- Registered a touchback on 20 of his 45 career postseason kickoffs (44.4%)
- Has covered 16 of 16 postseason field goal attempts in his career (100.0%)
- Has made 16 postseason field goals, which ranks tied for first in franchise history (Jeff Reed, 16) Became the first player in NFL postseason history to convert each of his first 15 field goal attempts during the 2016 postseason
- Extended his NFL playoff record for consecutive field goals made to begin a postseason career to 16 with a 49-yard field goal vs. Cleveland in the
- Wild Card round of 2020 playoffs
- Scored 63 career postseason points, which ranks sixth in franchise history
- Set the NFL and Steelers' record for most field goals made in a single postseason game (6, AFC Divisional Playoff 1/15 at Kansas City) during the 2016 postseason
- Set the team record for most field goals made (eight) in a single postseason in team history during the 2016 postseason

#### 2021 (STEELERS)

- ◆ Converted 36 of 40 field goals and 27 of 29 extra points
- Converted three or more field goals in a single game eight times
- Broke his own record for the longest field goal made at Acrisure Stadium, converting a 56-yarder in the Steelers home open vs Las Vegas in Week 2
- Broke his own single-season franchise record for field goals made with 36
- First player in NFL history to make two 50+ yard field goals, make a game-winning field goal and recover an opponent's fumble all in the same game (Week 9 vs. Chicago)
- Notched his 100th career game in Week 14 (at Minnesota)

#### 2020 (STEELERS)

- Saw action in all 16 games during the regular season and the AFC Divisional Playoff game vs. Cleveland
- Converted 19 of 20 field goals for a career-high 95.0 field goal percentage the highest single season field goal percentage in franchise history
- Made a franchise record 25 consecutive field goals, which was the longest active streak in the NFL when it ended in Week 11 of 2020 at lacksonville

#### 2019 (STEELERS)

- Saw action in 16 games
- Converted 29 of 31 field goals for a career-high 93.5 field goal percentage the second-highest single season field goal percentage in franchise history
- Sixth player in team history with at least 100 field goals made

#### 2018 (STEELERS)

- ♦ Saw action in 15 games
- Converted 13 of 20 field goals and added a career-high 43 extra points, which marked the eighth-most in a season in team history
- Converted seven extra points tied for the second-most in a single game in team history.

#### 2017 (STEELERS)

- ♦ Saw action in all 16 games during the regular season and the AFC Divisional Playoff game vs. Jacksonville
- ♦ Set single-season franchise records for field goals made (35) and points (142)
- Finished tied for fourth in the NFL in points and tied for fifth in field goals made
- ◆ Converted all field goal attempts of 50+ yards
- Recorded four game-winning field goals (field goals within one minute of regulation or overtime)
- ★ Kicked three field goals to win games with the clock reading 0:00 at the end of the play, tying the most in single-season history since the merger in 1970
- Broke a tie with Mike Clark (1964-67: 57) for the sole possession of the eighth-most field goals made in franchise history on his 29-yard field goal
  in the first quarter vs. Jacksonville in Week 5
- ◆ Surpassed Lou Michaels (62) for the seventh-most field goals made in franchise history vs. Cincinnati in Week 7
- Converted five field goal attempts, (22, 24, 41, 49- and 25-yards), tying as the fourth-most in a single-game in franchise history and the second-most in his NFL career (6, Dec. 18, 2016 at Cincinnati) vs. Cincinnati in Week 7
- Named AFC Special Teams Player of the Week in Week 13 at Cincinnati when he converted each of his three field goal attempts, 30-, 37- and 38yards
- + His 38-yard game-winning field goal was the fourth game-winning kick in his regular-season career (within one minute of regulation or overtime)

#### 2016 (STEELERS)

- ◆ Played in 15 games during the regular season (inactive due to an abdominal injury 12/4 vs. N.Y. Giants) and in all three postseason contests
- ◆ Connected on a single-season career-high 11 made field goals from 40-49 yards during the regular season
- ◆ Perfect 36-of-36 on PATs during the regular season
- ◆ Totaled a single-season career-high 49 touchbacks in the regular season
- Connected on eight-of-eight on FGs during the postseason, setting a franchise record for most field goals made in a single postseason in franchise history
- Set the franchise record for most field goals made from 40 yards or longer in a single game (five) in Week 15 at Cincinnati
- ♦ His five made field goals from 40 yards or longer are tied for the most in a single game in NFL history (Mason Crosby, 11/22/15) since 1960
- Set the NFL and Steelers' record for most field goals made in a single postseason game (six) at Kansas City in the AFC Divisional Playoff
- + First Steeler to record multiple games with at least four made field goals during the postseason

#### 2015 (STEELERS)

- Saw action in 12 games during the regular season and in both postseason contests after being signed on October 3
- + His 29 made field goals during the regular season are tied for the sixth-most field goals made in a single regular season in team history
- + His 90.6% field goal accuracy is tied for sixth on the team's all-time single regular season field goal percentage list
- Seventh kicker in team history to record 110 points in a single season
- Second player in team history (Gary Anderson, 1989) to record multiple games with at least three made field goals in a single postseason
- Made all four of his field goal attempts (47, 48, 51 and 28) vs. Arizona in Week 6 and was named AFC Special Teams Player of the Week
- Connected on a game-winning 18-yarder first of his career with two seconds remaining in the game vs. Oakland in Week 9
- Totaled at least 10 points in six straight games, tying a franchise record held by Gary Anderson (1985)

  Kipland a game winning 35 variety with 14 people remaining in the AFC Wild Card Came at Cincinnation
- Kicked a game-winning 35-yarder with 14 seconds remaining in the AFC Wild Card Game at Cincinnati and set the record for the most field goals made by a rookie/first-year player in a playoff game
- Ninth rookie/first-year kicker in NFL history to reach 20 points in a single postseason
- + His seven field goals made in a single postseason were the second-most in NFL history by a rookie/first-year player

#### 2014 (TEXANS)

Spent one week (Week 3) on the Texans' practice squad

### **TRANSACTIONS**

- ♦ Signed with the Steelers on October 3, 2015
- Released by the N.Y. Giants on September 5, 2015
- Signed by the Giants on September 2, 2015
- Released by the Giants on August 16, 2015
- Signed by the Giants on January 7, 2015
- Released from the Houston Texans' practice squad on September 30, 2014
- Added to the Texans' practice squad on September 24, 2014
- Released by the Texans on August 30, 2014
- Originally signed with the Texans as an undrafted rookie agent on May 16, 2014

### COLLEGE

- ◆ Saw action in 51 games for Rice (2010-13), both as a kicker and punter
- Finished his career 65-of-88 on field goals and 164-172 on PATs for a total of 359 points
- ♦ His 65 field goals and 164 PATs were both school records when his career ended
- + His 65 career field goals were also the third-most in Conference USA history when his career ended
- Added 16 punts for 647 yards (40.4 avg.)
- Selected to play in the Senior Bowl following the 2013 season
- Named Conference USA Special Teams Player of the Week three times
  ► Set then school single-season records for field goals (23) and points (114) in 2012
- Named First-Team All-Conference USA by Rivals.com, second team by Phil Steele and was an honorable mention selection by Conference USA coaches in 2011
- Earned All-Freshman honors from league coaches in 2010
- Majored in kinesiology

# PERSONAL

- → Attended Fossil Ridge High School (Forth Worth, Texas)
- ◆ Four-time, All-District 5-5A selection
- FOUR-TIME, ANELSIZITIC 2-OA SEPECURI
   Converted on 39-0f-43 field goals in his career and was perfect on 172 career PAT attempts
   Named AP All-State first team and to the Texas Sportswriters Association Class 5A All-State second team as a senior
   Selected to play in the 2009 US Army All-American Bowl in San Antonio
   Also played baseball and soccer

- Son of Rick and Dawn Boswell
  Full name: Christopher Lynn Boswell

			CHRIS	BOSWELL'S	NFL REGULAR	SEASON K	ICKING STATIS	STICS			
DATE	TEAM	GP	FGM	FGA	PCT.	LG	ХР	XPA	PCT.	BLK	PTS
2015	Steelers	12	29	32	90.6	51	26	27	96.3	0	113
2016	Steelers	15	21	25	84.0	49	36	36	100.0	1	99
2017	Steelers	16	35	38	92.1	53	37	39	94.9	1	142
2018	Steelers	15	13	20	65.0	50	43	48	89.6	1	82
2019	Steelers	16	29	31	93.5	51	28	28	100.0	0	115
2020	Steelers	13	19	20	95.0	59	34	38	89.5	0	91
2021	Steelers	17	36	40	90.0	56	27	29	93.1	0	135
NFL TO	TALS	104	182	206	88.3	59	231	245	94.3	3	777

			CH	IRIS BOSWE	LL'S NFL POST	SEASON KI	ICKING STAT	ISTICS			
DATE	TEAM	GP	FGM	FGA	PCT.	LG	ХР	XPA	PCT.	BLK	PTS
2015	Steelers	2	7	7	100.0	47	1	1	100.0	0	22
2016	Steelers	3	8	8	100.0	45	3	5	60.0	0	27
2017	Steelers	1	0	0	0.0	0	6	6	100.0	0	6
2020	Steelers	1	1	1	100.0	49	2	2	100.0	0	5
2021	Steelers	1	0	0	0.0	0	3	3	100.0	0	3
NFL TO	TALS	8	16	16	100.0	49	15	17	88.2	0	63

		Cl	IRIS BOSWEL	L'S NFL REGI	ULAR SEASOI	N FIELD-GOA	L ACCURACY	STATISTICS			
DATE	TEAM	1-19	PCT.	20-29	PCT.	30-39	PCT.	40-49	PCT.	50+	PCT.
2015	Steelers	1-1	100.0	9-9	100.0	8-8	100.0	9-12	75.0	2-2	100.0
2016	Steelers	0-0	0.0	2-2	100.0	8-9	88.9	11-12	91.7	0-2	0.0
2017	Steelers	0-0	0.0	10-10	100.0	12-14	85.7	9-10	90.0	4-4	100.0
2018	Steelers	0-0	0.0	3-3	100.0	4-6	66.7	5-10	50.0	1-1	100.0
2019	Steelers	1-1	100.0	11-11	100.0	7-7	100.0	9-10	90.0	1-2	50.0
2020	Steelers	0-0	0.0	5-5	100.0	6-6	100.0	7-8	87.5	1-1	100.0
2021	Steelers	0-0	0.0	9-9	100.0	8-9	88.9	11-13	84.6	8-9	88.9
NFL TO	TALS	2-2	100.0	49-49	100.0	53-59	89.8	61-75	81.3	17-21	81.0

		C	HRIS BOSW	ELL'S NFL PO	STSEASON F	ELD-GOAL AC	CCURACY STA	TISTICS			
DATE	TEAM	1-19	PCT.	20-29	PCT.	30-39	PCT.	40-49	PCT.	50+	PCT.
2015	Steelers	0-0	0.0	1-1	100.0	4-4	100.0	2-2	100.0	0-0	0.0
2016	Steelers	0-0	0.0	2-2	100.0	3-3	100.0	3-3	100.0	0-0	0.0
2017	Steelers	0-0	0.0	0-0	0.0	0-0	0.0	0-0	0.0	0-0	0.0
2020	Steelers	0-0	0.0	0-0	0.0	0-0	0.0	1-1	100.0	0-0	0.0
2021	Steelers	0-0	0.0	0-0	0.0	0-0	0.0	0-0	0.0	0-0	0.0
NFL TO	TALS	0-0	0.0	3-3	100.0	7-7	100.0	6-6	100.0	0-0	0.0

## SINGLE-GAME HIGHS: KICKER

Field Goals Made	6 at Cincinnati Bengals, Dec 18, 2016	Points	18 at Cincinnati Bengals, Dec 18, 2016
	5 vs. Cincinnati Bengals, Oct 22, 2017		17 vs. Cincinnati Bengals, Oct 22, 2017
Field Goal Attempts	6 at Cincinnati Bengals, Dec 18, 2016	Special Teams Tackles	1 vs. Baltimore Ravens, Oct 06, 2019
	5 vs. Tennessee Titans, Dec 19, 2021		1 vs. Cleveland Browns, Oct 28, 2018
	2 more at 5.		5 more at 1.
Longest Field Goals Made	59 at Dallas Cowboys, Nov 08, 2020	Kickoff Average	68.0 vs. Kansas City Chiefs, Oct 02, 2016
	56 vs. Las Vegas Raiders, Sep 19, 2021		67.4 vs. Minnesota Vikings, Sep 17, 2017
Longest Field Goals Attempt	56 vs. Tennessee Titans, Dec 19, 2021		1 more at 67.4.
	55 vs. Dallas Cowboys, Nov 13, 2016	Extra Point Attempt Percentag	e 100.0 vs. Cleveland Browns, Oct 18, 2020
PATs Made	7 vs. Carolina Panthers, Nov 08, 2018		100.0 vs. Philadelphia Eagles, Oct 11, 2020
	5 vs. Cleveland Browns, Oct 18, 2020		3 more at 100.0.
	4 more at 5.	Field Goal Percentage	100.0 vs. Cleveland Browns, Jan 03, 2022
PAT Attempts	7 vs. Carolina Panthers, Nov 08, 2018		100.0 vs. Indianapolis Colts, Nov 03, 2019
	6 vs. Atlanta Falcons, Oct 07, 2018		7 more at 100.0.

PAT Attempts

+ - Overtime

#### SINGLE-GAME HIGHS - POSTSFASON: KICKER

Field Goals Made 6 at Kansas City Chiefs, Jan 15, 2017 4 at Cincinnati Bengals, Jan 09, 2016

3 at Denver Broncos, Jan 17, 2016 1 vs. Cleveland Browns, Jan 10, 2021 1 at New England Patriots, Jan 22, 2017 ...1 more at 1.

6 at Kansas City Chiefs, Jan 15, 2017

Field Goal Attempts 4 at Cincinnati Bengals, Jan 09, 2016

3 at Denver Broncos, Jan 17, 2016 1 vs. Cleveland Browns, Jan 10, 2021 1 at New England Patriots, Jan 22, 2017

...1 more at 1.

Longest Field Goals Made 49 vs. Cleveland Browns, Jan 10, 2021 47 at Denver Broncos, Jan 17, 2016

45 at Kansas City Chiefs, Jan 15, 2017 39 at Cincinnati Bengals, Jan 09, 2016. 34 vs. Miami Dolphins, Jan 08, 2017

PATs Made 6 vs. Jacksonville Jaguars, Jan 14, 2018 3 at Kansas City Chiefs, Jan 16, 2022

3 vs. Miami Dolphins, Jan 08, 2017 2 vs. Cleveland Browns, Jan 10, 2021 1 at Denver Broncos, Jan 17, 2016 6 vs. Jacksonville Jaguars, Jan 14, 2018

1 at New England Patriots, Jan 22, 2017

4 vs. Miami Dolphins. Jan 08, 2017 3 at Kansas City Chiefs, Jan 16, 2022 2 vs. Cleveland Browns, Jan 10, 2021

1 more at 1

Points 18 at Kansas City Chiefs, Jan 15, 2017 12 at Cincinnati Bengals, Jan 09, 2016

> 10 at Denver Broncos, Jan 17, 2016 6 vs. Jacksonville Jaguars, Jan 14, 2018 6 vs. Miami Dolphins, Jan 08, 2017 66.3 at Cincinnati Bengals, Jan 09, 2016

Kickoff Average 62.0 at Kansas City Chiefs, Jan 15, 2017 60.2 vs. Miami Dolphins, Jan 08, 2017 57.2 at Denver Broncos, Jan 17, 2016 54.2 vs. Cleveland Browns, Jan 10, 2021

Extra Point Attempt Percentage 100.0 vs. Jacksonville Jaguars, Jan 14, 2018 Field Goal Percentage 100.0 at Kansas City Chiefs, Jan 15, 2017 100.0 at Cincinnati Bengals, Jan 09, 2016

#### 2021 CAME-RY-GAME REGILIAR-SEASON STATISTICS (STEELERS)

			202	T UVINIT-DI	-uniii kuu	ILUIV-DEU	JUN JINIIJ	IIIO (SILLI	LLNJ				
				FIELD GOA	LS			EXT	RA POINTS				
DATE	OPPONENT		FGM	FGA	PCT	LG	XP	XPA	PCT	BLK	PTS	W/L/T	SCORE
09/12	at Bills	Р	3	3	100.0	45	2	2	100.0	0	11	W	23-16
09/19	Raiders	Р	1	1	100.0	56	2	2	100.0	0	5	L	17-26
09/26	Bengals	Р	1	2	50.0	26	1	1	100.0	0	4	L	10-24
10/03	at Packers	Р	1	1	100.0	52	2	2	100.0	0	5	L	17-27
10/10	Broncos	Р	2	2	100.0	48	3	3	100.0	0	9	W	27-19
10/17	Seahawks	Р	3	3	100.0	52	2	2	100.0	0	11	W	23-20+
10/31	at Browns	P	1	1	100.0	31	0	0	0.0	0	3	W	15-10
11/08	Bears	P	3	3	100.0	54	2	3	66.7	0	11	W	29-27
11/14	Lions	P	3	3	100.0	51	1	1	100.0	0	10	T	16-16
11/21	at Chargers	P	3	3	100.0	45	4	4	100.0	0	13	L	37-41
11/28	at Bengals	P	1	1	100.0	40	1	1	100.0	0	4	L	10-41
12/05	Ravens	Р	2	2	100.0	53	0	1	0.0	0	6	W	20-19
12/09	at Vikings	Р	0	1	0.0	0	2	2	100.0	0	2	L	28-36
12/19	Titans	Р	4	5	80.0	48	1	1	100.0	0	13	W	19-13
12/26	at Chiefs	Р	1	2	50.0	34	1	1	100.0	0	4	L	10-36
01/03	Browns	Р	4	4	100.0	50	2	2	100.0	0	14	W	26-14
01/09	at Ravens	Р	3	3	100.0	40	1	1	100.0	0	10	W	16-13+
2021 TO	TALS	17	36	40	90.0	56	27	29	93.1	0	135	9-7-1	

### 2021 GAME-BY-GAME POSTSEASON STATISTICS (STEELERS)

				FIELD GOAL	LS			EXT	RA POINTS				
DATE	OPPONENT		FGM	FGA	PCT	LG	XР	XPA	PCT	BLK	PTS	W/L	SCORE
01/16	at Chiefs	P	0	0	0.0	0	3	3	100.0	0	3	L	21-42
2021 TO	PIATO	1	n	n	0.0	n	3	3	100.0	n	3	0-1	

#### 2020 GAME-BY-GAME POSTSEASON STATISTICS (STEELERS)

				FIELD GOA	LS			EXT	RA POINTS				
DATE	OPPONENT		FGM	FGA	PCT	LG	XР	XPA	PCT	BLK	PTS	W/L	SCORE
01/10	Browns	P	1	1	100.0	49	2	2	100.0	0	5	L	37-48
2020 TC	TALS	1	1	1	100.0	49	2	2	100.0	0	5	0-1	

### 2017 GAME-BY-GAME POSTSEASON STATISTICS (STEELERS)

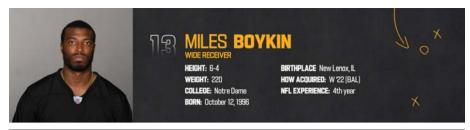
			FIELD GOAL	LS			EXT	RA POINTS				
DATE OPPONENT		FGM	FGA	PCT	LG	XP	XPA	PCT	BLK	PTS	W/L	SCORE
01/14 Jaguars	P	0	0	0.0	0	6	6	100.0	0	6	L	42-45
2017 TOTALS	1	n	n	0.0	0	6	6	100.0	n	6	0-1	

### 2016 GAME-BY-GAME POSTSEASON STATISTICS (STEELERS)

				FIELD GOA	LS			EXT	RA POINTS				
DATE	OPPONENT		FGM	FGA	PCT	LG	XP	XPA	PCT	BLK	PTS	W/L	SCORE
01/08	Dolphins	Р	1	1	100.0	34	3	4	75.0	0	6	W	30-12
01/15	at Chiefs	Р	6	6	100.0	45	0	0	0.0	0	18	W	18-16
01/22	at Patriots	Р	1	1	100.0	23	0	1	0.0	0	3	L	17-36
2016 TO	TALS	3	8	8	100.0	45	3	5	60.0	0	27	2-1	

# 2015 GAME-BY-GAME POSTSEASON STATISTICS (STEELERS)

				FIELD GOA	LS			EXT	RA POINTS				
DATE	OPPONENT		FGM	FGA	PCT	LG	XP	XPA	PCT	BLK	PTS	W/L	SCORE
01/09	at Bengals	Р	4	4	100.0	39	0	0	0.0	0	12	W	18-16
01/17	at Broncos	P	3	3	100.0	47	1	1	100.0	0	10	L	16-23
2015 TO	OTALS	2	7	7	100.0	47	1	1	100.0	0	22	1-1	



### PRO CAREER

- ◆ Played in 40 career games (24 starts) with Baltimore (2019-21)
- + Has caught 33 passes for 470 yards and seven TDs
- ♦ In his NFL debut, posted a five-yard TD on his first-career-reception in the 59-10, season-opening victory at Mia. (9/8/19)
- ♦ Helped the Ravens set single-game franchise records in yards (643) and points (59)
- → Made NFL debut in Week 1 of 2019 (at Miami)
- ♦ Made NFL starting debut in Week 1 of 2019 (at Miami)

#### 2021 (RAVENS)

- Played primarily on special teams in eight games played
- \* Recorded a career-high 144 snaps on special teams, while adding a six-yard reception on offense
- Helped special teams unit rank No. 1 in Football Outsiders' DVOA rating

#### 2020 (RAVENS)

- Played in all 16 regular-season games (13 starts), registering a career-high 19 receptions for 266 receiving yards and four TDs for the NFL's seventh-best scoring offense (29.3 ppg) and fourth-best third-down offense (48.8%)
- Contributed as an integral blocker in the Ravens' top-ranked rushing attack (191.9 ypg), which produced the third-most yards (3,071) ever in a 16-game NFL season
- ♦ Made his first-career postseason start in the 2013 Wild Card Playoff win at Tennessee (1/10/21)
- Helped block for an offense that totaled a postseason franchise-record 236 rushing yards and a 6.7 yards-per-carry mark
- ◆ Made a 43-yard TD reception for his career-high fourth scoring grab of the season in the 38-3 win at Cincinnati (1/3/21)
- Helped the Ravens convert on 11-of-17 (65%) third downs and register their fifth-consecutive victory to earn the franchise's third-straight playoff berth
- Made a leaping four-yard TD catch to put the Ravens up by nine in the 40-14 win vs. Jacksonville (12/20) marked his third TD of the season, matching his career high set as a rookie in 2019
- Secured a career-long 38-yard TD reception on Baltimore's first play following an ILB Patrick Queen interception vs. Dallas (12/8) marked the fifth
  receiving TD of his career and his second score this season
- Capped off a nine-play 75-yard drive with a six-yard TD reception in the back corner of the end zone to give Baltimore its first points vs. Pittsburgh
   (11/1)
- Caught two passes for 20 yards and one TD against the Steelers; also helped block for a Baltimore rushing attack that produced 265 rushing yards
   Caught a 15-yard throw from P Sam Koch on a fake punt in the 31-17 win at Washington (10/4); the fourth-down conversion eventually led to a Ravens TD
- Collected a career-high four catches for 38 yards in the 33-16 win at Houston (9/20); also made key blocks in the run game, helping the rushing attack produce 230 yards

#### 2019 (RAVENS)

- ◆ Finished with 13 catches for 198 yards and three TDs, helping the Ravens produce the NFL's No. 1 scoring offense (33.2 ppg)
- + Helped the Ravens set new single-season franchise records for total TDs (64), points (531), rushing yards (3,296) and total net yards (6,521)
- ♦ Caught a five-yard TD pass from QB Lamar Jackson, marking his third TD of the season, in the 42-21 win vs. N.Y. Jets (12/12)
- Caught two passes and led the Ravens in receiving yards (54) as part of the team's 480 yards of offense in the 45-6 win at L.A. Rams (11/25)
- Hauled in two receptions, including a 50-yarder that set up a K Justin Tucker FG, for a career-high 55 yards in the 30-16 win at Seattle (10/20)
   Posted a career-high three receptions for 32 yards, including a nine-yard TD, vs. Cleveland (9/29)
- ♦ In his NFL debut, posted a five-yard TD on his first-career-reception in the 59-10 win at Miami (9/8); Ravens set single-game franchise records in yards (6/43) and points (59)

### TRANSACTIONS

- ♦ Claimed off waivers by Pittsburgh on Apr. 19, 2022
- ♦ Waived by Baltimore on Apr. 18, 2022
- Signed a four-year contract with the Ravens on July 17, 2019
- ◆ Drafted by Baltimore in the third round (93rd overall) of the 2019 NFL Draft

#### COLLEGE

- ◆ Played in 37 games in three years at Notre Dame (2015-18)
- Registered 77 receptions for 1,206 yards (15.7 avg.) and 11 TDs
- ♦ Named Notre Dame Offensive Player of the Year after leading the team with 872 receiving yards and eight TDs on 59 catches as a senior in 2018
- Recorded at least one TD catch in six-straight games in 2018, the longest streak by an Irish WR since Will Fuller in 2014
- Named the 2018 Citrus Bowl MVP after snagging a game-winning 55-yard TD catch with one hand to help Notre Dame secure a 21:17, come-frombehind victory vs. LSU; secured first victory in a New Year's Day bowl since the 1994 Cotton Bowl against Texas A&M

#### PERSONAL

- Prepped at Providence Catholic (New Lenox, IL), where he caught 65 passes for 1,035 yards (15.9 avg.) and 19 TDs as a senior, en route to the Illinois Class 7A state title
- Caught 51 passes as junior in 2013 for 730 yards and 13 TDs
- Named Illinois Player of the Year by Champaign News-Gazette and awarded first-team honors on Chicago Tribune and Champaign News-Gazette All-State teams and Chicago Sun-Times All-Area team (2014)
- Also played basketball, leading the Celtics to a Catholic League Championship and a regional title as a senior
- Graduated from the Mendoza College of Business with a degree in marketing
- Wore No. 81 in college in honor of Calvin Johnson, one of his favorite receivers, and his brother and teammate, George, who gave him the number in high school after an injury halted his football career

#### COMMUNITY SERVICE

- ◆ Participated in Crucial Catch PSA to encourage fans to get early detection cancer screenings (2020)
- Joined teammates to converse and play games (virtually) during the Ravens' A Purple Evening, the team's annual event dedicated to female fans (2020)
- Hosted virtual meet & greets with fans to raise money for the United Way's COVID-19 Relief Fund (2020)
- ◆ Attended the Ravens' annual Holiday Helpers event at Target to shop for gifts with Baltimore youth in need (2019)
- Supported teammates Willie Snead IV and former teammate Seth Roberts at their Turkey Giveaway at Zion Baptist Church for Baltimore City residents during Thanksgiving (2019)
- Supported children of service members at Fort Meade by participating in the Ravens' Salute to Service Military Kids Clinic (2019)
   Alegorical teammates, participated in the St. John Particip St. Phys. Malk and Poll/Walk for Policy Engrand Foundation, hosted by the
- Alongside teammates, participated in the St. John Baptist 5K Run, Walk and Roll/Walk for Bobbi Engram Foundation, hosted by tight ends coach Bobby Engram (2019)
- ♦ Signed autographs and played games at the Ravens' A Purple Evening, the team's annual event dedicated to female fans (2019)
- Participated as a celebrity bowler in Anthony Levine Sr.'s Celebrity Bowling Night to benefit his 4every1 Foundation (2019)
- Participated in the organization-wide day of service, Caw to Action a celebration of the NFL's Huddle for 100 initiative (2019)
- ◆ Participated in Anthony Levine Sr.'s 10th Annual Home Run Derby & Softball Game with Ravens teammates (2019)
- Participated in the Ravens' Signature Project with M&T Bank to renovate the facility and visit with children at the Webster Kendrick Boys & Girls Club
  in Baltimore (2019)

			MILES	BOYKIN'S N	NFL REGULA	IR SEASON I	RUSHING/	RECEIVIN	G STATISTIC	:S			
					REC	EIVING				RUS	SHING		
DATE	TEAM	GP	GS	NO.	YDS.	AVG.	LG	TD	NO.	YDS.	AVG.	LG	TD
2019	Ravens	16	11	13	198	15.2	50	3	0	0	0.0	0	0
2020	Ravens	16	13	19	266	14.0	43t	4	0	0	0.0	0	0
2021	Ravens	8	0	1	6	6.0	6	0	0	0	0.0	0	0
NFL TO	TALS	40	24	33	470	14.2	50	7	0	0	0.0	0	0

			MILE	ES BOYKIN'	S NFL POST	SEASON RU	SHING/RE	CEIVING	STATISTICS				
					REC	EIVING				RUS	SHING		
DATE	TEAM	GP	GS	NO.	YDS.	AVG.	LG	TD	NO.	YDS.	AVG.	LG	TD
2019	Ravens	1	0	3	26	8.7	13	0	0	0	0.0	0	0
2020	Ravens	2	2	3	20	6.7	11	0	0	0	0.0	0	0
NFL TO	TALS	3	2	6	46	7.7	13	0	0	0	0.0	0	0

			MILES	BOYKIN'S NE	L REGULAI	R SEASON	RETURN STA	ATISTICS					
	KICKOFF RETURNS PUNT RETURNS												
DATE	TEAM	RET.	YDS.	AVG.	LG	TD	NO.	FC	YDS.	AVG.	LG	TD	
2019	Ravens	0	0	0.0	0	0	0	0	0	0.0	0	0	
2020	Ravens	0	0	0.0	0	0	0	0	0	0.0	0	0	
2021	Ravens	0	0	0.0	0	0	0	0	0	0.0	0	0	
NFL TO	TALS	0	0	0.0	0	0	0	0	0	0.0	0	0	

			MILE	S BOYKIN'S	NFL POSTS	EASON R	ETURN STATI:	STICS				
			KICKOFF	RETURNS					PUNT RETUR	RNS		
DATE	TEAM	RET.	YDS.	AVG.	LG	TD	NO.	FC	YDS.	AVG.	LG	TD
2019	Ravens	0	0	0.0	0	0	0	0	0	0.0	0	0
2020	Ravens	0	0	0.0	0	0	0	0	0	0.0	0	0
NFL TO	TALS	0	0	0.0	0	0	0	0	0	0.0	0	0

### SINGLE-GAME HIGHS: RECEIVING

Receptions	4 at Houston Texans, Sep 20, 2020	All-Purpose Yards	55 at Seattle Seahawks, Oct 20, 2019
	3 vs. Cleveland Browns, Sep 13, 2020		54 at Los Angeles Rams, Nov 25, 2019
	1 more at 3.	Special Teams Tackles	1 at Cleveland Browns, Dec 14, 2020
Receiving Yards	55 at Seattle Seahawks, Oct 20, 2019		1 at Pittsburgh Steelers, Dec 02, 2020
	54 at Los Angeles Rams, Nov 25, 2019	Most TDs	1 at Cincinnati Bengals, Jan 03, 2021
Receiving Average	12.3 vs. Cleveland Browns, Sep 13, 2020		1 vs. Jacksonville Jaguars, Dec 20, 2020
	10.7 vs. Cleveland Browns, Sep 29, 2019		5 more at 1.
Longest Receptions	50 at Seattle Seahawks, Oct 20, 2019	Miscellaneous Tackles	1 at Washington Football Team, Oct 04, 2020
	43t at Cincinnati Bengals, Jan 03, 2021		_

2022 PITTSBURGH STEELERS

1 at Cincinnati Bengals, Jan 03, 2021 1 vs. Jacksonville Jaguars, Dec 20, 2020

Receiving TDs

Receiving Yards

### SINGLE-GAME HIGHS - POSTSEASON: RECEIVING

Receptions 3 at Buffalo Bills, Jan 16, 2021

3 vs. Tennessee Titans, Jan 11, 2020 26 vs. Tennessee Titans, Jan 11, 2020 20 at Buffalo Bills, Jan 16, 2021

Receiving Average 8.7 vs. Tennessee Titans, Jan 11, 2020

6.7 at Buffalo Bills, Jan 16, 2021

Longest Receptions 13 vs. Tennessee Titans, Jan 11, 2020

11 at Buffalo Bills, Jan 16, 2021 9 vs. Tennessee Titans, Jan 11, 2020 5 at Buffalo Bills, Jan 16, 2021

4 at Buffalo Bills, Jan 16, 2021

...1 more at 4.

All-Purpose Yards 26 vs. Tennessee Titans, Jan 11, 2020 20 at Buffalo Bills, Jan 16, 2021

Miscellaneous Tackles 1 at Tennessee Titans, Jan 10, 2021 1 vs. Tennessee Titans, Jan 11, 2020

### 2021 GAME-BY-GAME REGULAR-SEASON STATISTICS (RAVENS)

				REC	EIVING				RUS	HING				
DATE	OPPONENT	P/S	NO.	YDS.	AVG.	LG	TD	NO.	YDS.	AVG.	LG	TD	W/L	SCORE
09/13	at Raiders					II.	JURED RES	ERVE					L	27-33+
09/19	Chiefs					II.	JURED RES	ERVE					W	36-35
09/26	at Lions					IN	JURED RES	ERVE					W	19-17
10/03	at Broncos				INJUR	ED RESER	VE - DESIGN	NATED FOR	RETURN				W	23-7
10/11	Colts	P	0	0	0.0	0	0	0	0	0.0	0	0	W	31-25+
10/17	Chargers	P	1	6	6.0	6	0	0	0	0.0	0	0	W	34-6
10/24	Bengals	P	0	0	0.0	0	0	0	0	0.0	0	0	L	17-41
11/07	Vikings	P	0	0	0.0	0	0	0	0	0.0	0	0	W	34-31+
11/11	at Dolphins	P	0	0	0.0	0	0	0	0	0.0	0	0	L	10-22
11/21	at Bears					0	N INACTIVE	LIST					W	16-13
11/28	Browns					0	N INACTIVE	LIST					W	16-10
12/05	at Steelers					0	N INACTIVE	LIST					L	19-20
12/12	at Browns					0	N INACTIVE	LIST					L	22-24
12/19	Packers	P	0	0	0.0	0	0	0	0	0.0	0	0	L	30-31
12/26	at Bengals	P	0	0	0.0	0	0	0	0	0.0	0	0	L	21-41
01/02	Rams			ON INACTIVE LIST									L	19-20
01/09	Steelers	P	0	0	0.0	0	0	0	0	0.0	0	0	L	13-16+
2021 TO	TALS	8-0	1	6	6.0	6	0	0	0	0.0	0	0	8-9	
+ - Overtin														

## 2020 GAME-BY-GAME REGULAR-SEASON STATISTICS (RAVENS)

				REC	EIVING				RUS	SHING				
DATE	OPPONENT	P/S	NO.	YDS.	AVG.	LG	TD	NO.	YDS.	AVG.	LG	TD	W/L	SCORE
09/13	Browns	S	3	37	12.3	25	0	0	0	0.0	0	0	W	38-6
09/20	at Texans	S	4	38	9.5	14	0	0	0	0.0	0	0	W	33-16
09/28	Chiefs	P	1	8	8.0	8	0	0	0	0.0	0	0	L	20-34
10/04	at Football Team	S	2	28	14.0	15	0	0	0	0.0	0	0	W	31-17
10/11	Bengals	Р	0	0	0.0	0	0	0	0	0.0	0	0	W	27-3
10/18	at Eagles	S	1	11	11.0	11	0	0	0	0.0	0	0	W	30-28
11/01	Steelers	S	2	20	10.0	14	1	0	0	0.0	0	0	L	24-28
11/08	at Colts	S	1	11	11.0	11	0	0	0	0.0	0	0	W	24-10
11/15	at Patriots	S	0	0	0.0	0	0	0	0	0.0	0	0	L	17-23
11/22	Titans	P	0	0	0.0	0	0	0	0	0.0	0	0	L	24-30+
12/02	at Steelers	S	0	0	0.0	0	0	0	0	0.0	0	0	L	14-19
12/08	Cowboys	S	1	38	38.0	38t	1	0	0	0.0	0	0	W	34-17
12/14	at Browns	S	1	15	15.0	15	0	0	0	0.0	0	0	W	47-42
12/20	Jaguars	S	1	4	4.0	4t	1	0	0	0.0	0	0	W	40-14
12/27	Giants	S	1	13	13.0	13	0	0	0	0.0	0	0	W	27-13
01/03	at Bengals	S	1	43	43.0	43t	1	0	0	0.0	0	0	W	38-3
2020 TC	TALS	16-13	19	266	14.0	43T	4	0	0	0.0	0	0	11-5	

# 2019 GAME-BY-GAME REGULAR-SEASON STATISTICS (RAVENS)

				REC	EIVING				RU:	SHING				
DATE	OPPONENT	P/S	NO.	YDS.	AVG.	LG	TD	NO.	YDS.	AVG.	LG	TD	W/L	SCORE
09/08	at Dolphins	S	1	5	5.0	5t	1	0	0	0.0	0	0	W	59-10
09/15	Cardinals	S	1	11	11.0	11	0	0	0	0.0	0	0	W	23-17
09/22	at Chiefs	S	0	0	0.0	0	0	0	0	0.0	0	0	L	28-33
09/29	Browns	S	3	32	10.7	18	1	0	0	0.0	0	0	L	25-40
10/06	at Steelers	S	0	0	0.0	0	0	0	0	0.0	0	0	W	26-23+
10/13	Bengals	S	2	28	14.0	18	0	0	0	0.0	0	0	W	23-17
10/20	at Seahawks	Р	2	55	27.5	50	0	0	0	0.0	0	0	W	30-16
11/03	Patriots	S	0	0	0.0	0	0	0	0	0.0	0	0	W	37-20
11/10	at Bengals	P	0	0	0.0	0	0	0	0	0.0	0	0	W	49-13
11/17	Texans	S	0	0	0.0	0	0	0	0	0.0	0	0	W	41-7
11/25	at Rams	S	2	54	27.0	39	0	0	0	0.0	0	0	W	45-6
12/01	49ers	P	0	0	0.0	0	0	0	0	0.0	0	0	W	20-17
12/08	at Bills	S	0	0	0.0	0	0	0	0	0.0	0	0	W	24-17
12/12	Jets	P	1	5	5.0	5t	1	0	0	0.0	0	0	W	42-21
12/22	at Browns	Р	1	8	8.0	8	0	0	0	0.0	0	0	W	31-15
12/29	Steelers	S	0	0	0.0	0	0	0	0	0.0	0	0	W	28-10
2019 TC	TALS	16-11	13	198	15.2	50	3	0	0	0.0	0	0	14-2	

<sup>+ -</sup> Overtime

## 2020 GAME-BY-GAME POSTSEASON STATISTICS (RAVENS)

				REC	EIVING				RU	SHING				
DATE	OPPONENT	P/S	NO.	YDS.	AVG.	LG	TD	NO.	YDS.	AVG.	LG	TD	W/L	SCORE
01/10	at Titans	S	0	0	0.0	0	0	0	0	0.0	0	0	W	20-13
01/16	at Bills	S	3	20	6.7	11	0	0	0	0.0	0	0	L	3-17
2020 TO	TALS	2-2	3	20	6.7	11	0	0	0	0.0	0	0	1-1	

# 2019 GAME-BY-GAME POSTSEASON STATISTICS (RAVENS)

				REC	EIVING				RU:	SHING				
DATE	OPPONENT	P/S	NO.	YDS.	AVG.	LG	TD	NO.	YDS.	AVG.	LG	TD	W/L	SCORE
01/11	Titans	Р	3	26	8.7	13	0	0	0	0.0	0	0	L	12-28
2019 TC	19 TOTALS 1-1		3	26	8.7	13	0	0	0	0.0	0	0	0-1	



### PRO CAREER

- + Has played in 35 games (34 starts) in his three-year NFL career
- Has registered 205 tackles (129 solo), 11 tackles for loss, 11 passes defensed, five fumble recoveries, eight QB hits, 4.0 sacks, two interceptions, two forced fumbles and one fumble return for TD
- ◆ In 2019, led the team and all NFL rookies in tackles (109), solo tackles (72) and ranked fourth in both categories in TFLs (nine)
- Only Steelers rookie ever to eclipse 100 tackles
- First NFL rookie with a fumble return for a TD and an interception in the same game since safety Eddie Jackson of the Chicago Bears vs. Carolina on Oct. 22, 2017 and the 11th since the 1970s AFL-NFL merger
- First Steelers rookie, and just the second NFL rookie since the 1970 NFL-AFL merger, with a fumble return for a TD and an interception in the same game (Delton Hall accomplished the feat vs. San Francisco on Sept. 13, 1987)
  - Made NFL debut in Week 1 of 2019 (at New England)
- → Made NFL starting debut in Week 1 of 2019 (at New England)
- Made his playoff debut during Wild Card Weekend of 2022 (at Kansas City) where he intercepted QB Patrick Mahomes

#### 2021 (STEELERS)

- Finished the season with 70 tackles (41 solo), 2 tackles for loss, four QB hits, 2.0 sacks, four passes defensed, one fumble recovery and one forced fumble
- Registered 10 tackles in Week 1 at Buffalo, marking his fourth career game with double-digit tackles
- ♦ Registered two QB hits and sacked Aaron Rodgers in Week 4 at Green Bay
- Recovered a Geno Smith fumble forced by T.J. Watt in overtime to secure the Steelers' Week 6 win over Seattle
- ♦ Intercepted a pass from Patrick Mahomes and returned it for 10 yards in Pittsburgh's Wild Card Playoff game at Kansas City (1/16/22)

#### 2020 (STEELERS)

- ♦ Saw action in five regular-season games (five starts) before suffering a season-ending knee injury in Week 5 vs. Cleveland
- ♦ Recorded 26 tackles (16 solo), three passes defensed, two quarterback hits and 1.0 sack

#### 2019 (STEELERS)

- Saw action in all 16 regular-season games (15 starts)
- Led the team in total tackles (109) and solo tackles (72), tied for the team-lead in fumble recoveries (four), tied for third on the team in interceptions (two) and ranked fourth on the team in TFLs (nine)
- Led all NFL rookies in total tackles and solo tackles, tied for second in fumble recoveries, ranked fourth in TFLs and tied for third in interceptions
- His four fumble recoveries tied for second most in the NFL
- Involved in seven of the Steelers' league-leading 38 forced turnovers (four fumble recoveries, two interceptions and one forced fumble)
   His six total takeaways (interceptions and fumble recoveries) led all NFI rookies and rank tied for fourth in the NFI
- ★ First NFL rookie with at least 95 tackles, four fumble recoveries, two interceptions and one forced fumble in a season since Minnesota's Chad
- First NYE (bodies with a familia cross so tackies, four fulfilline recoveries, two interceptions and one forced fulfilline in a season since will intestic a School Greenway in 2007.

  Fifth Chapter with a familia cross far a TD and as interception in the same dama (Dalton Hall accomplished the fact up. San Francisco on Sent
- Fifth Steeler with a fumble return for a TD and an interception in the same game (Delton Hall accomplished the feat vs. San Francisco on Sept. 13, 1987)
- First Steelers rookie with a fumble return for TD since Javon Hargrave at Cleveland on Nov. 20, 2016
- ◆ Made his NFL debut starting at inside linebacker and led the team with 11 tackles (seven solo) in Week 1 at New England
- Recorded seven tackles (three solo) and recovered a Seattle fumble in the fourth quarter, setting the Steelers up for a TD on the following play, in Week 2 vs. Seattle
- ◆ Led the team with 11 tackles (nine solo) and recovered two San Francisco fumbles on back-to-back drives in Week 3 at San Francisco
- Finished with eight tackles (five solo) and registered his first career interception (QB Lamar Jackson in the red zone) in Week 5 vs. Baltimore
  Led the team with seven tackles (four solo) and collected a nine-vard fumble return for a TD and intercepted Phillip Rivers in Week 6 at L.A. Chargers
- Lea the team with seven tackies (rour solo) and collected a line-yard fumble return for a ID and intercepted Phillip Rivers in week 6 at L.A. Charger.
- Registered a career-high 12 tackles (11 solo) in Week 17 at Baltimore

# TRANSACTIONS

- Signed a four-year contract with Pittsburgh on May 12, 2019
- Drafted by Steelers in the first round (10th overall) of the 2019 NFL Draft after the team moved up 10 spots

#### COLLEGE

- Played in 39 games (32 starts) at Michigan as a three-year letterman (2016-18)
- Two-time Academic All-Big Ten Conference (2017-18)
- Registered 194 tackles, 20.0 tackles for losses, 10.0 sacks, one interception and 17 passes defensed in his Wolverines career
- ♦ NCAA Consensus All-American and All-Big Ten First-Team honors in 2018
- Nagurski-Woodson Big Ten Defensive Player of the Year and a Butkus-Fitzgerald Big Ten Linebacker of the Year recipient in 2018
- Led the defense with 102 tackles, including 9.5 stops for losses, 5.0 sacks, one interception and nine pass breakups in 13 games (13 starts) in 2017
- Registered 12 tackles and an assisted tackle for a loss in 13 games in 2016

## PERSONAL

- Attended Charles W. Flanagan High School (Pembroke Pines, Fla.) and was coached by his father, Devin Bush, Sr.
- Won the Class 8A state championship in 2015
- Earned Class 8A first-team all-state honors as a junior and senior
- Father, Devin Bush, Sr. played in the NFL and won Super Bowl XXXIV with the St. Louis Rams
- → Full name: Devin Bush Jr.

#### COMMUNIT

- Serves on the Steelers Social Justice Committee
- ♦ Was honored as the Steelers recipient of the 2021 Ed Block Courage Award

1 at Cincinnati Bengals, Nov 24, 2019

				DE	/IN B	USH	'S NF	L RE(	GULA	R SEA	SON [	)EFE	NSIVE	STA	TIST	ICS											
							TAC	KLES				- 1	NTERC	<b>EPT</b>	IONS			0. F	JMB				ST			MIS	C
DATE	TEAM	GP	GS	TK	S	Α	TFL	YDS	SK	YDS	QBH	NO	YDS	LG	TD	PD	FF	FR	TD	YDS	TK	S	Α	FF	FR	S	Α
2019	Steelers	16	15	109	72	37	9	17	1.0	9.0	2	2	6	6	0	4	1	4	1	20	0	0	0	0	0	0	0
2020	Steelers	5	5	26	16	10	0	0	1.0	6.5	2	0	0	0	0	3	0	0	0	0	0	0	0	0	0	0	0
2021	Steelers	14	14	70	41	29	2	18	2.0	18.0	4	0	0	0	0	4	1	1	0	0	0	0	0	0	0	0	0
NFL TO	TALS	35	34	205	129	76	11	35	4.0	33.5	8	2	6	6	0	11	2	5	1	20	0	0	0	0	0	0	0

					DE\	/IN	BUSI	ł'S NI	FL PO	STSE	ASON	DEFE	NSIVI	E STA	ITIST	ICS											
							T	ACKLE	S				NTER	EPT	IONS			0. F	UMB				ST			MIS	C
DATE	TEAM	GP	GS	TK	S	Α	TFL	YDS	SK	YDS	QBH	NO	YDS	LG	TD	PD	FF	FR	TD	YDS	TK	S	Α	FF	FR	S	Α
2020	Steelers	0	0	0	0	0	0	0	0.0	0.0	0	0	0	0	0	0	0	0	0	0	0	0	0	0	0	0	0
2021	Steelers	1	1	1	1	0	0	0	0.0	0.0	0	1	10	10	0	1	0	0	0	0	0	0	0	0	0	0	0
NFL TO	TALS	1	1	1	1	0	0	0	0.0	0.0	0	1	10	10	0	1	0	0	0	0	0	0	0	0	0	0	0

### SINGLE-GAME HIGHS: DEFENSIVE

Total Tackles	12 at Baltimore Ravens, Dec 29, 2019	Fumble Recoveries	2 at San Francisco 49ers, Sep 22, 2019
	11 at New England Patriots, Sep 08, 2019		1 vs. Seattle Seahawks, Oct 17, 2021
Solo Tackles	11 at Baltimore Ravens, Dec 29, 2019		2 more at 1.
	7 at San Francisco 49ers, Sep 22, 2019	Tackles For Loss	3 vs. Cincinnati Bengals, Sep 30, 2019
	1 more at 7.		2 vs. Buffalo Bills, Dec 15, 2019
Sacks	1.0 vs. Denver Broncos, Oct 10, 2021	Interceptions	1 at Los Angeles Chargers, Oct 13, 2019
	1.0 at Green Bay Packers, Oct 03, 2021		1 vs. Baltimore Ravens, Oct 06, 2019
	1 more at 1.0.	Interception Return Yards	6 at Los Angeles Chargers, Oct 13, 2019
Passes Defensed	2 at Minnesota Vikings, Dec 09, 2021	Longest Opponent's Fumble Retu	rn 11 vs. Seattle Seahawks, Sep 15, 2019
	2 vs. Denver Broncos, Sep 20, 2020		9 at Los Angeles Chargers, Oct 13, 2019
Forced Fumbles	1 at Buffalo Bills, Sep 12, 2021		

#### SINGLE-GAME HIGHS - POSTSEASON: DEFENSIVE

Total Tackles	1 at Kansas City Chiefs, Jan 16, 2022	Interceptions	1 at Kansas City Chiefs, Jan 16, 2022
Solo Tackles	1 at Kansas City Chiefs, Jan 16, 2022	Interception Return Yards	10 at Kansas City Chiefs, Jan 16, 2022
Passes Defensed	1 at Kansas City Chiefs, Jan 16, 2022		

## 2021 GAME-BY-GAME REGULAR-SEASON STATISTICS (STEELERS)

						TA	CKLES	3			IN	TERC	EPTI	ONS		1	0. F	UMB				ST			MIS	C		
DATE	OPPONENT	P/S	TK	S	Α	SK	YDS	TFL	YDS	QBH	NO	YDS	LG	TD	PD	FF	FR	TD	YDS	TK	S	Α	FF	FR	S	Α	W/L	SCORE
09/12	at Bills	S	10	6	4	0.0	0.0	0	0	0	0	0	0	0	0	1	0	0	0	0	0	0	0	0	0	0	W	23-16
09/19	Raiders										(	NI NC	ACTI	VE LI	ST												L	17-26
09/26	Bengals	S	2	0	2	0.0	0.0	0	0	0	0	0	0	0	0	0	0	0	0	0	0	0	0	0	0	0	L	10-24
10/03	at Packers	S	6	5	1	1.0	6.0	1	6	2	0	0	0	0	0	0	0	0	0	0	0	0	0	0	0	0	L	17-27
10/10	Broncos	S	1	1	0	1.0	12.0	1	12	2	0	0	0	0	0	0	0	0	0	0	0	0	0	0	0	0	W	27-19
10/17	Seahawks	S	6	3	3	0.0	0.0	0	0	0	0	0	0	0	0	0	1	0	0	0	0	0	0	0	0	0	W	23-20+
10/31	at Browns	S	5	3	2	0.0	0.0	0	0	0	0	0	0	0	0	0	0	0	0	0	0	0	0	0	0	0	W	15-10
11/08	Bears	S	3	2	1	0.0	0.0	0	0	0	0	0	0	0	1	0	0	0	0	0	0	0	0	0	0	0	W	29-27
11/14	Lions	S	9	5	4	0.0	0.0	0	0	0	0	0	0	0	0	0	0	0	0	0	0	0	0	0	0	0	T	16-16
11/21	at Chargers	S	4	4	0	0.0	0.0	0	0	0	0	0	0	0	0	0	0	0	0	0	0	0	0	0	0	0	L	37-41
11/28	at Bengals	S	5	2	3	0.0	0.0	0	0	0	0	0	0	0	0	0	0	0	0	0	0	0	0	0	0	0	L	10-41
12/05	Ravens	S	2	2	0	0.0	0.0	0	0	0	0	0	0	0	0	0	0	0	0	0	0	0	0	0	0	0	W	20-19
12/09	at Vikings	S	8	3	5	0.0	0.0	0	0	0	0	0	0	0	2	0	0	0	0	0	0	0	0	0	0	0	L	28-36
12/19	Titans	S	5	3	2	0.0	0.0	0	0	0	0	0	0	0	1	0	0	0	0	0	0	0	0	0	0	0	W	19-13
12/26	at Chiefs										R	ESER'	VE/C	OVID	-19												L	10-36
01/03	Browns										R	ESER'	VE/C	OVID	-19												W	26-14
01/09	at Ravens	S	4	2	2	0.0	0.0	0	0	0	0	0	0	0	0	0	0	0	0	0	0	0	0	0	0	0	W	16-13+
2021 TO	021 TOTALS 14-			41	29	2.0	18.0	2	18	4	0	0	0	0	4	1	1	0	0	0	0	0	0	0	0	0	9-7-1	

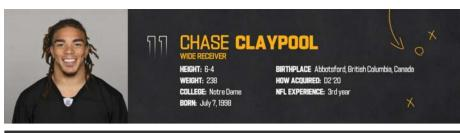
#### + - Uvertime

### 2021 GAME-BY-GAME POSTSEASON STATISTICS (STEELERS)

							AUKLI	-8				NIEKU	EPII	ONS			U. F	UMB				91			MII2	L			1
DATE	OPPONENT	P/S	TK	S	Α	SK	YDS	TFL	YDS	QBH	NO	YDS	LG	TD	PD	FF	FR	TD	YDS	TK	S	Α	FF	FR	S	Α	W/L	SCORE	ı
01/16	at Chiefs	S	1	1	0	0.0	0.0	0	0	0	1	10	10	0	1	0	0	0	0	0	0	0	0	0	0	0	L	21-42	
2021 TC	TALS	1-1	1	1	0	0.0	0.0	0	0	0	1	10	10	0	1	0	0	0	0	0	0	0	0	0	0	0	0-1		

# 2020 GAME-BY-GAME POSTSEASON STATISTICS (STEELERS)

						T.	ACKLI	ES			I	NTERC	EPT	IONS			0. F	UMB				ST			MIS	C		
DATE	OPPONENT	P/S	TK	S	Α	SK	YDS	TFL	YDS	QBH	NO	YDS	LG	TD	PD	FF	FR	TD	YDS	TK	S	Α	FF	FR	S	Α	W/L	SCORE
01/10	Browns											DI	D NO	T PL	ΑY												L	37-48
2020 TO	TALS		0	0	0	0.0	0.0	0	0	0	0	0	0	0	0	0	0	0	0	0	0	0	0	0	0	0	0-1	



- Played in 31 career games (19 starts)
- Has caught 121 passes for 1,733 yards and 11 TDs
- Has rushed 24 times for 112 yards and two TDs
- Has totaled eight receptions for 84 yards and two touchdowns in the postseason (2 games)
- Made NFL debut in Week 1 of 2020 (at N.Y. Giants)
- Made NFL starting debut in Week 5 of 2020 (vs. Philadelphia)

#### 2021 (STEELERS)

- Topped 1,000 career receiving yards in Week 3 vs Cincinnati
- Was inactive in Week 4 at Green Bay due to a hamstring injury
- Recorded his third career 100-yard+ receiving game in Week 5 versus the Broncos (five receptions for 130 yards)
- Was inactive in Week 10 vs Detroit due to a toe injury
- Recorded his 100th career reception in Week 13 vs Baltimore

#### 2020 (STEELERS)

- Led the Steelers in receiving TDs (tied w/ nine), yards/catch (14.1) and total TDs (11)
- Ranked second on the Steelers in receiving yards (873)
- His nine receiving TDs in 2020 led all rookies
- His 11 total TDs in 2020 led all rookie wideouts and ranked tied for second regardless of position (Washington RB Antonio Gibson)
- His 11 TDs in 2020 ranked tied for sixth by a rookie wideout since the 1970 AFL-NFL merger
- His nine receiving TDs in 2020 ranked tied for ninth by a rookie since the 1970 AFL-NFL merger
- Registered seven receptions for 110 yards and three TDs, and added a rushing TD, in the Steelers' 38-29 win over Philadelphia in Week 5
- Third rookie wide receiver to record four TDs in a single game in NFL history, joining Jerry Butler (Sept. 23, 1979) and Harlon Hill (Oct. 31, 1954)
- Fourth rookie with at least two receiving TDs and one rushing TD in a single game since 1970, joining Lynn Cain (Oct. 14, 1979), Joey Galloway (Nov. 12, 1995) and Kareem Hunt (Sept. 7, 2017)
- Fourth player since 1990 to register at least three receiving TDs and one rushing TD in a game
- First Steelers rookie with three TDs in a game since TE Eric Green in 1990
- First Steelers rookie with four TDs in a game and first Steelers player since Roy Jefferson on November 3, 1968
- Fourth Steelers rookie in franchise history with at least three TDs, joining Green, RB Franco Harris and E Jimmy Orr
- First Steelers rookie with a rush TD and reception TD in the same game since Franco Harris at Buffalo (Oct. 29, 1972) First Steelers wideout with a Rush TD and Rec TD in the same game since Hines Ward in Week 9, 2004, against the Eagles
- Sixth rookie in NFL history to record two Rec TD and a Rush TD in a game, joining Kareem Hunt (2017), Joey Galloway (1995), Lynn Cain (1979), Gale Sayers (1965) and Abner Hayes (1960).
- Ranked among the rookie leaders in franchise history in TD grabs (nine, tied first), receptions (62, first) and receiving yards (873, third).
- First rookie wide receiver with multiple TD receptions in a single game since Corey Davis had two at New England on Jan. 13, 2018
- Ninth rookie and seventh rookie wide receiver to catch multiple TD passes in a single postseason game since the 1970 AFL-NFL merger
- First wide receiver in the Super Bowl era and the fourth in league history with at least 10 TDs in his first 10 career games, joining Billy Howton (11 TDs in 1952), Bill Groman (10 in 1960) and Harlon Hill (10 in 1954)
- Caught two TD passes in the Wild Card loss to Cleveland, which tied the NFL rookie postseason record for TD receptions in a game

# **TRANSACTIONS**

- Signed a four-year contract with Pittsburgh on July 24, 2020
- Drafted by the Steelers in the second round (49th overall) of the 2020 NFL Draft

# COLLEGE

- Played in 50 games with 33 starts over his four-year career (2016-19) for Notre Dame
- Caught 150 passes for 2,159 yards and 19 TDs over his career
- One of seven wideouts in Notre Dame history with at least 150 career receptions
- Ended collegiate career with the 11th-most receiving yards in school history
- 19 career TD receptions ranked tied for seventh in school history
- Registered five career 100-yard receiving games, which ranked tied for 10th in school history
- Led Notre Dame with 66 catches for 1,037 yards and 13 TDs while starting all 13 games as a senior in 2019
- His 13 TD receptions ranked sixth in single-season school history
- Tied the school record with four TD receptions against Navy on Nov. 16, 2019
- Named 2019 Camping World Bowl MVP after catching seven passes for 146 yards and a TD in a route of Iowa State
- Played in all 13 games, starting 12 of those contests, as a junior in 2018
- Finished the season second on the Irish with 639 receiving yards on 50 receptions and four TDs
- Saw action in 12 games and started eight contests as a sophomore in 2017
- Ranked second on the Irish in both receptions (29) and receiving yards (402)
- Caught nine passes for a career-best 180 yards and a TD vs. Wake Forest (Nov. 4, 2017)
- Eighth player from Canada to appear in varsity action for Notre Dame
- Graduated with a degree in management consulting

# PERSONAL

- Attended Abbotsford Senior Secondary School (Abbotsford, British Columbia)
- One of the top players ever to come out of British Columbia
- Helped Abbotsford reach the 2015 British Columbia High School Football AA Championship game (first such berth since 1984)
- In 2015, versatile athlete caught 58 passes for 1,473 yards and 18 TDs; rushed for 567 yards and eight TDs on 47 carries; completed six of eight passes for 103 yards and three TDs; added 74 tackles, including two sacks, two fumble recoveries and five interceptions; returned four punts for 195 yards (two TDs) and seven kickoffs for 176 yards (one TD)
- Held the following school records: career and single-season TDs, career and single-season receiving yards, career and single-season receptions, single-season tackles, career and single-season interceptions and longest receiving TD
- One of three finalists for the Sports BC 50th annual Athlete of the Year
- No. 280-ranked player nationally and No. 12-ranked tight end on Scout.com 300 list
- No. 159-ranked player in the nation and No. 12-ranked wide receiver on ESPN 300 list No. 170-ranked player in the nation and No. 32-ranked wide receiver on 2475ports.com Top 247 No. 109-ranked player in the nation and No. 32-ranked wide receiver on Rivals.com Top 247 No. 109-ranked player in the nation and No. 32-ranked wide receiver on Rivals.com 250 list

- No. 262-ranked player on the Tom Lemming Prep Football Report
- Full name: Chase Claypool

	CHASE CLAYPOOL'S NFL REGULAR SEASON RUSHING/RECEIVING STATISTICS												
					REC	EIVING				RU:	SHING		
DATE	TEAM	GP	GS	NO.	YDS.	AVG.	LG	TD	NO.	YDS.	AVG.	LG	TD
2020	Steelers	16	6	62	873	14.1	84t	9	10	16	1.6	8	2
2021	Steelers	15	13	59	860	14.6	59	2	14	96	6.9	25	0
NFL TOTALS 31 19 121 1,733 14.3 84T 11 24 112 4.7											25	2	

	CHASE CLAYPOOL'S NFL POSTSEASON RUSHING/RECEIVING STATISTICS												
					REC	CEIVING				RU:	SHING		
DATE	TEAM	GP	GS	NO.	YDS.	AVG.	LG	TD	NO.	YDS.	AVG.	LG	TD
2020	Steelers	1	1	5	59	11.8	29t	2	0	0	0.0	0	0
2021	Steelers	1	1	3	25	8.3	16	0	0	0	0.0	0	0
NFL TO	TALS	2	2	8	84	10.5	29T	2	0	0	0.0	0	0

	CHASE CLAYPOOL'S NFL REGULAR SEASON RETURN STATISTICS											
			KICKOFF	RETURNS					PUNT RETUR	RNS		
DATE	TEAM	RET.	YDS.	AVG.	LG	TD	NO.	FC	YDS.	AVG.	LG	TD
2020	Steelers	0	0	0.0	0	0	0	0	0	0.0	0	0
2021	Steelers	0	0	0.0	0	0	0	0	0	0.0	0	0
NFL TO	TALS	0	0	0.0	0	0	0	0	0	0.0	0	0

	CHASE CLAYPOOL'S NFL POSTSEASON RETURN STATISTICS											
			KICKOFF	RETURNS					PUNT RETUR	RNS		
DATE	TEAM	RET.	YDS.	AVG.	LG	TD	NO.	FC	YDS.	AVG.	LG	TD
2020	Steelers	0	0	0.0	0	0	0	0	0	0.0	0	0
2021	Steelers	0	0	0.0	0	0	0	0	0.0	0	0	
NFL TO	TALS	0	0	0.0	0	0	0	0	0	0.0	0	0

# SINGLE-GAME HIGHS: RUSHING/RECEIVING

Rush Attempts	3 at Baltimore Ravens, Jan 09, 2022	Receiving Average	29.3 vs. Denver Broncos, Sep 20, 2020
	3 vs. Philadelphia Eagles, Oct 11, 2020		27.3 at Cincinnati Bengals, Nov 28, 2021
Rushing Yards	33 at Baltimore Ravens, Jan 09, 2022	Longest Receptions	84t vs. Denver Broncos, Sep 20, 2020
	25 at Buffalo Bills, Sep 12, 2021		59 vs. Denver Broncos, Oct 10, 2021
Longest Runs	25 at Buffalo Bills, Sep 12, 2021	Receiving TDs	3 vs. Philadelphia Eagles, Oct 11, 2020
	17 at Baltimore Ravens, Jan 09, 2022		2 vs. Cincinnati Bengals, Nov 15, 2020
Rushing TDs	1 vs. Cleveland Browns, Oct 18, 2020	All-Purpose Yards	130 vs. Denver Broncos, Oct 10, 2021
	1 vs. Philadelphia Eagles, Oct 11, 2020		116 vs. Philadelphia Eagles, Oct 11, 2020
Receptions	9 vs. Cincinnati Bengals, Sep 26, 2021	Special Teams Tackles	3 vs. Denver Broncos, Sep 20, 2020
	8 at Minnesota Vikings, Dec 09, 2021		1 at Cleveland Browns, Jan 03, 2021
	1 more at 8.		2 more at 1.
Receiving Yards	130 vs. Denver Broncos, Oct 10, 2021	Most TDs	4 vs. Philadelphia Eagles, Oct 11, 2020
	110 vs. Philadelphia Eagles, Oct 11, 2020		2 vs. Cincinnati Bengals, Nov 15, 2020

	SINGLE-GAME HIG	iHS - POSISEASON: RECEIV	/ING
Receptions	5 vs. Cleveland Browns, Jan 10, 2021	Receiving TDs	2 vs. Cleveland Browns, Jan 10, 2021
	3 at Kansas City Chiefs, Jan 16, 2022	All-Purpose Yards	59 vs. Cleveland Browns, Jan 10, 2021
Receiving Yards	59 vs. Cleveland Browns, Jan 10, 2021		25 at Kansas City Chiefs, Jan 16, 2022
	25 at Kansas City Chiefs, Jan 16, 2022	Most TDs	2 vs. Cleveland Browns, Jan 10, 2021
Receiving Average	11.8 vs. Cleveland Browns, Jan 10, 2021		
	8.3 at Kansas City Chiefs, Jan 16, 2022		
Longest Receptions	29t vs. Cleveland Browns, Jan 10, 2021		
	16 at Kansas City Chiefs, Jan 16, 2022		
	15 vs. Cleveland Browns, Jan 10, 2021		
	7t vs. Cleveland Browns, Jan 10, 2021		
	7 vs. Cleveland Browns, Jan 10, 2021		

# 100-YARD RECEIVING GAMES (3): REGULAR SEASON

DATE	TEAM	NO.	YDS.	AVG.	LG	TD
10/11/20	EAGLES	7	110	15.7	35t	3
01/03/21	at Browns	5	101	20.2	41	1
10/10/21	BRONCOS	5	130	26.0	59	1

# 2021 GAME-BY-GAME REGULAR-SEASON STATISTICS (STEELERS)

			RECEIVING					RUSHING						
DATE	OPPONENT	P/S	NO.	YDS.	AVG.	LG	TD	NO.	YDS.	AVG.	LG	TD	W/L/T	SCORE
09/12	at Bills	Р	3	45	15.0	22	0	1	25	25.0	25	0	W	23-16
09/19	Raiders	S	3	70	23.3	52	0	1	-3	-3.0	-3	0	L	17-26
09/26	Bengals	S	9	96	10.7	29	0	0	0	0.0	0	0	L	10-24
10/03	at Packers					01	NINACTIVE	E LIST					L	17-27
10/10	Broncos	S	5	130	26.0	59	1	0	0	0.0	0	0	W	27-19
10/17	Seahawks	S	2	17	8.5	12	0	0	0	0.0	0	0	W	23-20+
10/31	at Browns	S	4	45	11.3	16	0	2	16	8.0	16	0	W	15-10
11/08	Bears	S	3	30	10.0	26	0	2	13	6.5	11	0	W	29-27
11/14	Lions					01	NINACTIVI	E LIST					T	16-16
11/21	at Chargers	S	5	93	18.6	37	0	2	1	0.5	3	0	L	37-41
11/28	at Bengals	S	3	82	27.3	41	0	0	0	0.0	0	0	L	10-41
12/05	Ravens	P	2	52	26.0	40	0	1	2	2.0	2	0	W	20-19
12/09	at Vikings	S	8	93	11.6	38	0	1	2	2.0	2	0	L	28-36
12/19	Titans	S	0	12	0.0	12	0	1	7	7.0	7	0	W	19-13
12/26	at Chiefs	S	4	41	10.3	24	0	0	0	0.0	0	0	L	10-36
01/03	Browns	S	3	17	5.7	8	0	0	0	0.0	0	0	w	26-14
01/09	at Ravens	S	5	37	7.4	10	1	3	33	11.0	17	0	w	16-13+
2021 TO	2021 TOTALS 15-13			860	14.6	59	2	14	96	6.9	25	0	9-7-1	

# 2021 GAME-BY-GAME POSTSEASON STATISTICS (STEELERS)

				REC	EIVING	RUSHING								
DATE	OPPONENT	P/S	NO.	YDS.	AVG.	LG	TD	NO.	YDS.	AVG.	LG	TD	W/L	SCORE
01/16	at Chiefs	S	3	25	8.3	16	0	0	0	0.0	0	0	L	21-42
2021 TO	TALS	3	25	8.3	16	0	0	0	0.0	0	0	0-1		

				EIVING	RUSHING									
DATE	OPPONENT	P/S	NO.	YDS.	AVG.	LG	TD	NO.	YDS.	AVG.	LG	TD	W/L	SCORE
01/10	Browns	S	5	59	11.8	29t	2	0	0	0.0	0	0	L	37-48
2020 TO	TALS	5	59	11.8	29T	2	0	0	0.0	0	0	0-1		



- ♦ Played in 60 games (39 starts) over his four-year NFL career (Minnesota 2021, Arizona 2018-20)
- ♦ Started 32 of 46 career games with Cardinals
- ◆ Played in 30 games (16 starts) over the 2019-20 seasons, including two starts at left guard in '19 and 14 starts at center in '20
- One of just six rookie offensive lineman to start all 16 games in 2018, joining Will Hernandez (N.Y. Giants), Mike McGlinchey (San Francisco), Kolton Miller (Oakland), Quenton Nelson (Indianapolis) and Frank Ragnow (Detroit)
- Became just the fourth rookie in franchise history to start all 16 games along the offensive line, joining Bobbie Massie (2012), Alex Stepanovich (2004) and Leonard Davis (2001)
- ♦ Made NFL debut in Week 1 of 2018 (vs. Washington)
- Made NFL starting debut in Week 1 of 2018 (vs. Washington)

#### 2021 (VIKINGS)

- ♦ Played in 14 regular-season games (seven starts), including starts at center (four) and right guard (three)
- ♦ Started at right guard at Detroit (Week 13), vs. Pittsburgh (Week 14) and at Chicago (Week 15)
- ◆ Started at center at Baltimore (Week 9), at L.A. Chargers (Week 10), vs. Green Bay (Week 11) and at San Francisco (Week 12)
- ◆ Blocked for Pro Bowl RB Dalvin Cook
- Cook was selected to his third consecutive Pro Bowl and led the NFC in rushing yards with 1,159
- Cook set the franchise record for rushing yards in the first half with 153, breaking Adrian Peterson's record of 143 set at Seattle on Nov. 4, 2012, in Week 14 vs. Pittsburgh
- ◆ Cook ultimately ran for 205 yards against the Steelers (only 200-yard rusher in the NFL in 2021)

#### 2020 (CARDINALS)

- Played in 14 regular-season games (all starts) at center for the NFL's sixth-ranked offense and seventh-ranked rushing attack, helping Arizona gain the third-most total net yards (6,153) and score the fifth-most points (410) in franchise history
- Part of an offensive line that protected Kyler Murray, who completed 27-of-37 passes for 380 yards, and led three different Cardinals into the end zone on the ground (Kenyan Drake, Chase Edmonds and Murray) at N.Y. Jets on Oct. 11
- Played every offensive snap for a unit that scored a season-high 38 points and gained 438 total yards, including a season-high 261 on the ground on Monday Night Football at Dallas (10/19)
- Protected for Murray who completed 27 passes for a career-high 406 yards and three TDs while taking just one sack on 36 dropbacks vs.
   Philadelphia on Dec. 20 (also helped the Cardinals gain a season-high 526 total net yards)

#### 2019 (CARDINALS)

- Played in all 16 regular-season games (two starts at left guard) for the NFL's 10th-ranked rushing offense (1,990 yards) that averaged a single-season franchise-record 5.03 yards per carry (second in the NFL)
- Started for a unit that gained 153 rushing yards (the second most allowed by the 49ers) on 23 carries (6.7-yard avg.) vs. San Francisco on Oct. 31
- Started and protected Murray, who threw for 324 yards and three TDs on 27-of-44 passing at Tampa Bay on Nov. 10
- Part of an offense that gained 412 total net yards and 253 rushing yards at Seattle on Dec. 22, marking the first time since 1982 the Cardinals rushed for 200+ yards in consecutive games

#### 2018 (CARDINALS)

- ◆ Started all 16 regular-season games at center, becoming the fourth rookie in franchise history, and the first since Bobby Massie in 2012, to start every game on the offensive line
- Only the fourth rookie lineman to start every game for the Cardinals in team history
- Mainstay of an offensive line that featured 10 different starting combinations
- Only Cardinal to play every offensive snap throughout the season and joined Korey Cunningham and Colby Gossett as the first rookie trio since 1978
  to start at left tackle, left guard and center (excluding the 1987 strike season)

# TRANSACTIONS

- Signed a three-year contract with Pittsburgh on March 14, 2022
- Traded to Minnesota from Arizona for a 2021 sixth round pick (#223 Tay Gowan)
- ◆ Signed a four-year contract with the Cardinals on May 31, 2018
- Drafted by Arizona in the third round (97th overall) of the 2018 NFL Draft

#### COLLEGE

- In four seasons at Michigan (2014-17), started all 51 games setting a school record for an offensive lineman and tying the overall record for a Wolverine player
- Started 25 consecutive games at left tackle for the Wolverines before switching to center in 2016
- Started all 13 games at center in 2016 before switching back to left tackle for his senior season
- ◆ Earned All-Big Ten honors at both left tackle and center and was also on the Outland Trophy watch list at both positions
- As a senior in 2017, started all 13 games at left tackle, running his streak of consecutive starts to 51 in a row
- ◆ All-Big Ten honoree (second team, coaches and media) and All-Big Ten selection by the Associated Press (second team offense)
- ◆ Tied Jon Jansen for most consecutive starts for a Michigan offensive lineman against Ohio State as a senior (50 consecutive) and broke that record the following game in the Outback Bowl against South Carolina (1/1/18)
- \* As a junior in 2016, switched to center and started all 13 games after starting at left tackle in each of his first two seasons with the Wolverines
- ♦ Named All-Big Ten second team by the conference coaches and media
- Started all 13 games at left tackle as a sophomore in 2015, earning his second letter
- Helped the offense rank in the top 25 in five offensive categories, including seventh in red zone scoring efficiency (92.9 percent scoring rate)
- As a true freshman in 2014, started all 12 games at left tackle
- Made his collegiate debut against Appalachian State and started at left tackle, becoming the first true freshman in Michigan history to start a season opener on the offensive line

#### **PFRSONAL**

- ♦ Started 53 consecutive games in four years at East Lake (Tarpon Springs, FL) High School
- ◆ Played in the 2014 U.S. Army All-American Bowl
- ♦ Named to the USA TODAY Sports Preseason High School All-America Team as a senior in 2013
- ◆ One of the nation's top lineman recruits, received 22 scholarship offers which included Alabama, Clemson, Florida, Ohio State and USC
- Named first-team all-state and all-area as a junior in 2012
- Graduated with a degree from the College of Literature, Science and the Arts at Michigan
- Married his wife, Madison, in Florida during the 2020 offseason

				MASON COLE'S NFL REGULAR SEASON STATISTICS
DATE	TEAM	GP	GS	
2018	Cardinals	16	16	
2019	Cardinals	16	2	
2020	Cardinals	14	14	
2021	Vikings	14	7	
NFL TO	TALS	60	39	

# 2021 GAME-BY-GAME REGULAR-SEASON STATISTICS (VIKINGS)

DATE	OPPONENT	P/S		W/L	SCORE
09/12	at Bengals	Р		L	24-27+
09/19	at Cardinals	P		L	33-34
09/26	Seahawks	P		w	30-17
10/03	Browns	P		L	7-14
10/10	Lions	P		w	19-17
10/17	at Panthers	Р		W	34-28+
10/31	Cowboys	P		L	16-20
11/07	at Ravens	S		L	31-34+
11/14	at Chargers	S		w	27-20
11/21	Packers	S		w	34-31
11/28	at 49ers	S		L	26-34
12/05	at Lions	S		L	27-29
12/09	Steelers	S		w	36-28
12/20	at Bears	S		w	17-9
12/26	Rams		DID NOT PLAY	L	23-30
01/02	at Packers		INJURED RESERVE	L	10-37
01/09	Bears		INJURED RESERVE	W	31-17
2021 TO	TALS	14-7		8-9	

<sup>+ -</sup> Overtime

# 2020 GAME-BY-GAME REGULAR-SEASON STATISTICS (CARDINALS)

DATE	OPPONENT	F/S		WY/L	SCURE
09/13	at 49ers	S		W	24-20
09/20	Football Team		[LEGACY] INJURED/DID NOT PLAY	W	30-15
09/27	Lions		[LEGACY] INJURED/DID NOT PLAY	L	23-26
10/04	at Panthers	S		L	21-31
10/11	at Jets	S		W	30-10
10/19	at Cowboys	S		W	38-10
10/25	Seahawks	S		W	37-34+
11/08	Dolphins	S		L	31-34
11/15	Bills	S		W	32-30
11/19	at Seahawks	S		L	21-28
11/29	at Patriots	S		L	17-20
12/06	Rams	S		L	28-38
12/13	at Giants	S		W	26-7
12/20	Eagles	S		W	33-26
12/26	49ers	S		L	12-20
01/03	at Rams	S		L	7-18
2020 TC	TALS	14-14		8-8	
	me				

# 2019 GAME-BY-GAME REGULAR-SEASON STATISTICS (CARDINALS)

	P/S	W/L/T	SCOR
	Р	T	27-27
s	Р	L	17-2
ers	Р	L	20-3
hawks	Р	L	10-2
Bengals	Р	W	26-
alcons	Р	W	34-
t Giants	Р	W	27-
at Saints	Р	L	9-3
49ers	S	L	25-
at Buccaneers	S	L	27-
at 49ers	Р	L	26-
Rams	Р	L	7-3
Steelers	Р	L	17-
Browns	Р	W	38-
at Seahawks	Р	W	27-
at Rams	Р	L	24-
TALS	16-2	5-10-1	

#### + - Overtime

# 2018 GAME-BY-GAME REGULAR-SEASON STATISTICS (CARDINALS)

TE OPPON	IENT P/S	W/L	
09 Redski	ns S	L	Г
16 at Ram	s S	L	
23 Bears	S	L	
30 Seahav	vks S	L	
07 at 49er		W	
/14 at Vikir	ngs S	L	
/18 Bronco		L	
/28 49ers	S	W	
/11 at Chie		L	
/18 Raider:		L	
/25 at Char	rgers S	L	
/02 at Pacl	kers S	W	
/09 Lions	S	L	
/16 at Falc	ons S	L	
/23 Rams	S	L	
/30 at Seal	nawks S	L	
18 TOTALS	16-16	3-13	



- ◆ Played in 13 games (nine starts) over his two-year NFL career (Jacksonville 2020-21)
- → Made NFL debut in Week 4 of 2020 (at Cincinnati)
- → Made NFL starting debut in Week 7 of 2020 (at L.A. Chargers)

#### 2021 (JAGUARS/BENGALS)

- ♦ Elevated via practice squad/COVID-19 replacement in Week 17 at New England
- ◆ Saw action on the defensive line and recorded one tackle
- ◆ Signed to the Bengals practice squad in the postseason

#### 2020 (JAGUARS)

- ♦ Saw action in 12 games (nine starts) during his rookie season
- Registered 32 tackles (12 solo) and added three tackles for loss, two passes defensed and one fumble recovery
- Recorded four tackles (three solo), including one tackle for loss vs. Chicago in Week 16
- ♦ Recorded four tackles (two solo) and his first-career fumble recovery vs. Tennessee in Week 14

### TRANSACTIONS

- ♦ Signed a one-year contract with Pittsburgh on July 19, 2022
- Signed to the Cincinnati practice squad on Jan. 19, 2022
- Signed to the Jacksonville practice squad on Sept. 2, 2021
- ♦ Waived by Jacksonville on Aug. 31, 2021
- Signed as an undrafted free agent by Jacksonville on Apr. 28, 2020

#### COLLEGE

- Played in 50 career games and posted 178 tackles, 32.5 tackles for loss, 16.5 sacks and 12 passes defensed in four-year career (2016-19) at Miami (Ohio)
- ♦ Named First-Team All-MAC and tallied 58 tackles, 12 tackles for loss and 4.0 sacks and received team's Defensive MVP award as a senior in 2019
- Started all 12 games in 2018 and finished the season with 52 tackles, 10.5 tackles for loss, 6.0 sacks and two forced fumbles
   Started all 12 games as a sophomore in 2017 and finished the year with 48 tackles, 5.0 sacks and six passes defensed
- Recorded 19 tackles as a freshman in 2016

#### **PFRSONAL**

- ♦ Graduated from Bishop Shanahan (Downington, Pa.) High School and earned first-team all-state as a senior
- Son of Douglas, who played college football at West Virginia, and Tina Costin

				DO	UG (	COST	IN'S	NFL R	EGU	LAR S	EASON	i DE	FENSI	VE S	TATI	STIC	;										
							TA	CKLES				I	NTERC	CEPTI	ONS			0. F	UMB				ST			MIS	C
DATE	TEAM	GP	GS	TK	S	Α	TFL	YDS	SK	YDS	QBH	NO	YDS	LG	TD	PD	FF	FR	TD	YDS	TK	S	Α	FF	FR	S	Α
2020	Jaguars	12	9	32	12	20	3	5	0.0	0.0	1	0	0	0	0	2	0	1	0	0	0	0	0	0	0	0	0
2021	Jaguars	1	0	1	1	0	0	0	0.0	0.0	0	0	0	0	0	0	0	0	0	0	0	0	0	0	0	0	0
NFL TO	TALS	13	9	33	13	20	3	5	0.0	0.0	1	0	0	0	0	2	0	1	0	0	0	0	0	0	0	0	0

				I	DOL	JG (	COSTI	N'S N	FL P	OSTSE	ASON	DEFI	ENSIV	E ST	ATIS	TICS											
							T	ACKLE	S				NTERO	EPT	IONS			0. F	UMB				ST			MIS	SC
DATE	TEAM	GP	GS	TK	S	Α	TFL	YDS	SK	YDS	QBH	NO	YDS	LG	TD	PD	FF	FR	TD	YDS	TK	S	Α	FF	FR	S	Α
2021	Bengals	0	0	0	0	0	0	0	0.0	0.0	0	0	0	0	0	0	0	0	0	0	0	0	0	0	0	0	0
NFL TO	TALS	0	0	0	0	0	0	0	0.0	0.0	0	0	0	0	0	0	0	0	0	0	0	0	0	0	0	0	0

### SINGLE-GAME HIGHS: DEFENSIVE

Total Tackles 5 at Minnesota Vikings, Dec 06, 2020 4 vs. Chicago Bears, Dec 27, 2020 ...2 more at 4.

3 vs. Chicago Bears, Dec 27, 2020

2 vs. Tennessee Titans, Dec 13, 2020

...2 more at 2.

Solo Tackles

Passes Defensed 1 at Minnesota Vikings, Dec 06, 2020 1 vs. Pittsburgh Steelers, Nov 22, 2020 Fumble Recoveries 1 vs. Tennessee Titans, Dec 13, 2020
Tackles For Loss 1 at Indianapolis Colts, Ian 03, 2021

1 vs. Chicago Bears, Dec 27, 2020

...1 more at 1.

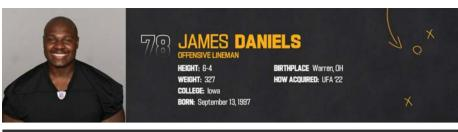
# 2021 GAME-BY-GAME REGULAR-SEASON STATISTICS (JAGUARS)

						TACKL	ES				INTERC	EPTIO	NS		0. Fl	JMB			5	T		1	MISC		
DATE	OPPONENT	P/S	TK	S	A 5	K YDS	TFL	YDS	QBH	NC	) YDS	LG '	TD PD	FF	FR	TD	YDS	TK	S	A I	FF F	R	S A	W/L	SCORE
09/12	at Texans										PRA	CTICE	SQUAD	)										L	21-37
09/19	Broncos										PRA	CTICE	SQUAD	)										L	13-23
09/26	Cardinals										PRA	CTICE	SQUAD	)										L	19-31
09/30	at Bengals										PRA	CTICE	SQUAD	)										L	21-24
10/10	Titans										PRA	CTICE	SQUAD	)										L	19-37
10/17	Dolphins										PRA	CTICE	SQUAD	)										W	23-20
10/31	at Seahawks										PRA	CTICE	SQUAD	)										L	7-31
11/07	Bills										PRA	CTICE	SQUAD	)										W	9-6
11/14	at Colts										PRA	CTICE	SQUAD	)										L	17-23
11/21	49ers										PRA	CTICE	SQUAD	)										L	10-30
11/28	Falcons										PRA	CTICE	SQUAD	)										L	14-21
12/05	at Rams										PRA	CTICE	SQUAD	)										L	7-37
12/12	at Titans										PRA	CTICE	SQUAD	)										L	0-20
12/19	Texans										PRA	CTICE	SQUAD	)										L	16-30
12/26	at Jets										PRA	CTICE	SQUAD	)										L	21-26
01/02	at Patriots										PRA	CTICE	SQUAD	)										L	10-50
01/09	Colts										PRA	CTICE	SQUAD	)										W	26-11
2021 TO	TALS		0	0	0 0	.0 0.0	0	0	0	(	0 0	0	0 0	0	0	0	0	0	0	0	0	0	0 0	3-14	

# 2020 GAME-BY-GAME REGULAR-SEASON STATISTICS (JAGUARS)

						TA	CKLE	S			IN	TERC	EPTI	ONS			0. Fl	JMB				ST			MIS	C		
DATE	OPPONENT	P/S	TK	S	Α	SK	YDS	TFL	YDS	QBH	NO	YDS	LG	TD	PD	FF	FR	TD	YDS	TK	S	Α	FF	FR	S	Α	W/L	SCORE
09/13	Colts											NI NO	ACTI	VE L	IST												W	27-20
09/20	at Titans											ON IN	ACTI	VE L	IST												L	30-33
09/24	Dolphins											IN.	IACT	IVE													L	13-31
10/04	at Bengals	P	2	2	0	0.0	0.0	1	3	0	0	0	0	0	0	0	0	0	0	0	0	0	0	0	0	0	L	25-33
10/11	at Texans	P	1	0	1	0.0	0.0	0	0	0	0	0	0	0	0	0	0	0	0	0	0	0	0	0	0	0	L	14-30
10/18	Lions	P	4	2	2	0.0	0.0	0	0	0	0	0	0	0	0	0	0	0	0	0	0	0	0	0	0	0	L	16-34
10/25	at Chargers	S	3	0	3	0.0	0.0	0	0	0	0	0	0	0	0	0	0	0	0	0	0	0	0	0	0	0	L	29-39
11/08	Texans	S	2	0	2	0.0	0.0	0	0	0	0	0	0	0	0	0	0	0	0	0	0	0	0	0	0	0	L	25-27
11/15	at Packers											ON IN	ACTI	VE L	IST												L	20-24
11/22	Steelers	S	2	0	2	0.0	0.0	0	0	0	0	0	0	0	1	0	0	0	0	0	0	0	0	0	0	0	L	3-27
11/29	Browns	S	2	1	1	0.0	0.0	0	0	0	0	0	0	0	0	0	0	0	0	0	0	0	0	0	0	0	L	25-27
12/06	at Vikings	S	5	1	4	0.0	0.0	0	0	0	0	0	0	0	1	0	0	0	0	0	0	0	0	0	0	0	L	24-27+
12/13	Titans	S	4	2	2	0.0	0.0	0	0	1	0	0	0	0	0	0	1	0	0	0	0	0	0	0	0	0	L	10-31
12/20	at Ravens	S	2	0	2	0.0	0.0	0	0	0	0	0	0	0	0	0	0	0	0	0	0	0	0	0	0	0	L	14-40
12/27	Bears	S	4	3	1	0.0	0.0	1	2	0	0	0	0	0	0	0	0	0	0	0	0	0	0	0	0	0	L	17-41
01/03	at Colts	S	1	1	0	0.0	0.0	1	0	0	0	0	0	0	0	0	0	0	0	0	0	0	0	0	0	0	L	14-28
2020 TO	OTALS	12-9	32	12	20	0.0	0.0	3	5	1	0	0	0	0	2	0	1	0	0	0	0	0	0	0	0	0	1-15	

<sup>+ -</sup> Overtime



- Played in 54 games (48 starts) over his four-year NFL career (Chicago 2018-21)
- Registered 23 starts at left guard, 17 at right guard and eight at center
- Named to the 2018 ESPN.com All-Rookie team
- Made NFL debut in Week 1 of 2018 (at Green Bay)
- Made NFL starting debut in Week 8 of 2018 (vs. N.Y. Jets)

#### 2021 (BEARS)

- ♦ Started at right guard in all 17 regular-season games
- Helped pave the way for Chicago to rush for 188 yards and three rushing TDs in the Week 4 win over the Lions
- Blocked for a Bears' running game that amassed 176 yards on the ground in Week 8 vs. San Francisco

#### 2020 (BEARS)

- Started the first five games of the season at left guard; suffered a season-ending pectoral injury in Week 5 vs. Tampa Bay
- Helped the Bears rush for 149 yards in the Week 1 win at Detroit

#### 2019 (BEARS)

- Started all 16 regular-season games (eight at center, eight at left guard)
- Switched from center to left guard in Week 10 vs. Detroit

#### 2018 (BEARS)

- Appeared in all 16 regular-season games (10 starts at left guard)
- Made his first career start at left guard in Week 8 in a win over the N.Y. Jets
- Part of an offensive line that allowed just 33 sacks, tied for the third fewest in the NFC
- Started the Wild Card playoff game vs. Philadelphia (1/6/19)

### TRANSACTIONS

- Signed a three-year contract with Pittsburgh on March 15, 2022
- Signed a four-year contract with Chicago on May 10, 2018
- Drafted by the Bears in the second round (39th overall) of the 2018 NFL Draft

### COLLEGE

- Played in 37 games over three seasons at Iowa
- 2017 Academic All-Big Ten and Honorable Mention All-Big Ten by league coaches and media

- Played football at Warren G. Harding High School in Warren, Ohio
- Earned all-state honorable mention honors as a junior and senior
- First-team All-Northeast Ohio as a junior and senior, along with first team all-conference and all-county
- Three-year football letterman as offensive and defensive lineman
- Also lettered in track, tossing shot put and discus
- Father, LeShun Sr., played at Ohio State and for the Minnesota Vikings in 1997
- Older brother, LeShun Jr., spent time with three NFL teams

				JAMES DANIELS' NFL REGULAR SEASON STATISTICS
DATE	TEAM	GP	GS	
2018	Bears	16	10	
2019	Bears	16	16	
2020	Bears	5	5	
2019 2020 2021	Bears	17	17	
NFL TO	TALS	54	48	

				JAMES DANIELS' NFL POSTSEASON STATISTICS
DATE	TEAM	GP	GS	
2018 2020	Bears	1	1	
2020	Bears	0	0	
NFL TO	TALS	1	1	

# 2021 GAME-BY-GAME REGULAR-SEASON STATISTICS (BEARS)

ONENT	P/S	W/L	SCO
		W/L	
at Rams	S	L	14-
Bengals	S	W	20-
at Browns	S	L	6-2
Lions	S	W	24-
at Raiders	S	W	20
Packers	S	L	14-
at Buccaneers	S	L	3-3
49ers	S	L	22-
3 at Steelers	S	L	27-
1 Ravens	S	L	13-
5 at Lions	S	W	16-
5 Cardinals	S	L	22-
2 at Packers	S	L	30-
) Vikings	S	L	9-1
at Seahawks	S	W	25-
2 Giants	S	W	29
at Vikings	S	L	17-
TOTALS	17-17	6-11	

# 2020 GAME-BY-GAME REGULAR-SEASON STATISTICS (BEARS)

DATE	OPPONENT	P/S		W/L	SCORE
09/13	at Lions	S		W	27-23
09/20	Giants	S		W	17-13
09/27	at Falcons	S		W	30-26
10/04	Colts	S		L	11-19
10/08	Buccaneers	S		w	20-19
10/18	at Panthers		INJURED RESERVE	w	23-16
10/26	at Rams		INJURED RESERVE	L	10-24
11/01	Saints		INJURED RESERVE	L	23-26+
11/08	at Titans		INJURED RESERVE	L	17-24
11/16	Vikings		INJURED RESERVE	L	13-19
11/29	at Packers		INJURED RESERVE	L	25-41
12/06	Lions		INJURED RESERVE	L	30-34
12/13	Texans		INJURED RESERVE	W	36-7
12/20	at Vikings		INJURED RESERVE	W	33-27
12/27	at Jaguars		INJURED RESERVE	w	41-17
01/03	Packers		INJURED RESERVE	L	16-35
2020 TC	TALS	5-5		8-8	

### + - Overtime

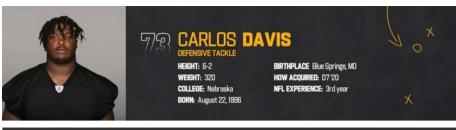
# 2019 GAME-BY-GAME REGULAR-SEASON STATISTICS (BEARS)

DATE	OPPONENT	P/S	W/L	SC
09/05	Packers	S	L	- ;
09/15	at Broncos	S	W	1
09/23	at Redskins	S	W	3
09/29	Vikings	S	W	
10/06	at Raiders	S	L	2
10/20	Saints	S	L	2
10/27	Chargers	S	L	1
11/03	at Eagles	S	L	1
11/10	Lions	S	W	2
11/17	at Rams	S	L	
11/24	Giants	S	W	1
11/28	at Lions	S	W	2
12/05	Cowboys	S	W	3
12/15	at Packers	S	L	1
12/22	Chiefs	S	L	3
12/29	at Vikings	S	W	2
2019 TC	TALS	16-16	8-8	

# 2018 GAME-BY-GAME REGULAR-SEASON STATISTICS (BEARS)

OPP	ONENT	P/S	W/L	SCO
at Packer	s	Р	L	23-2
Seahawk	s	P	w	24-
at Car	dinals	P	w	16
Bu	ccaneers	P	w	48
at	Dolphins	P	L	28
F	atriots	P	L	31
	Jets	S	W	24
	at Bills	S	W	4
	Lions	S	W	34
	Vikings	S	W	25
	at Lions	S	W	23
	at Giants	S	L	27
	Rams	S	w	1
	Packers	S	w	24
	at 49ers	S	w	1
	at Vikings	S	W	24
TO	TALS	16-10	12-4	

DATE	OPPONENT	P/S		W/L	SCORE
01/10	at Saints		INJURED RESERVE	L	9-21
2020 TO	TALS	0-0		0-1	
			2018 GAME-BY-GAME POSTSEASON STATISTICS (BEARS)		
DATE	OPPONENT	P/S		W/L	SCORE
01/06	Eagles	S		L	15-16
2018 TO	TALS	1-1		0-1	



- ♦ Played in 11 career games (no starts)
- ◆ Made NFL debut in Week 9 of 2020 at Dallas

#### 2021 (STEELERS)

- ♦ Played in four regular-season game (no starts)
- Recorded five tackles (three solo)

#### 2020 (STEELERS)

- ♦ Played in seven regular-season game (no starts)
- ♦ Made NFL debut in Week 9 at Dallas and registered two tackles, two solo, and one tackle for loss
- \* Recorded two tackles, one solo, in Week 16 vs. Indianapolis

# TRANSACTIONS

- ♦ Signed four-year contract with Pittsburgh on July 25, 2020
- ◆ Drafted by the Steelers in the seventh round (232nd overall) of the 2020 NFL Draft

### COLLEGE

- → Four-vear letterwinner at Nebraska (2015-19)
- ✦ Honorable-Mention All-Big Ten (2018)
- Honorable-Mention BTN All-Freshman Team (2016)
- Nebraska Most Improved Player (2016)
- Two-Time Nebraska Scholar-Athlete Honor Roll
   Brook Berringer Citizenship Team (2016, 2017, 2018)
- ★ Tom Osborne Citizenship Team (2016, 2017, 2018)
- NCAA Track & Field Second-Team All-American (2019, Discus)
- NCAA Track & Field Honorable-Mention All-American (2018, Discus)
- Started 11 of 12 games at defensive end as a senior in 2019, missing the Wisconsin game due to injury
   Totaled 32 tackles, which ranked second among Nebraska's defensive linemen, behind his twin brother Khalil
- Ranked second on the team behind his twin brother with 4.0 sacks
- Against Northern Illinois, tied his career high with 6 tackles and 2.0 TFLs, while setting a career high with 1.5 sacks as Nebraska kept the Huskies
  out of the end zone
- ◆ Added four tackles each against Ohio State, Northwestern and Minnesota, while forcing the first fumble of his career against the Gophers
- Eight-time letterwinner at Nebraska (four in both football and track)
- Along with twin brother, Khalil, first Huskers in more than 50 years to be eight-time letterwinners and just the ninth and 10th eight-time letterwinners in the history of Nebraska Athletics
- ◆ Graduated with a degree in child, youth and family studies

# PERSONAL

- Attended Blue Springs HS (Blue Springs, Mo.)
- Ranked among the top five players in Missouri and the top 25 defensive tackles in the country by Rivals.com, 247 Sports and Scout
- Rated as the No. 201 overall prospect in the country by Scout
- Recorded 64 tackles, including an impressive 33 TFLs, 18 sacks and 21 QB pressures as a senior
- Helped the Wildcats to an 8-4 record and a trip to the third round of the Class 6 state playoffs
- Missouri Coaches Association Class 6 Defensive Player of the Year in 2014
- Earned the prestigious Buck Buchanan Award at the Simone ceremony
- Class 6 all-state pick for the second straight year and earned All-Metro honors from the Kansas City Star
- Helped lead Blue Springs to a Class 5 Missouri State Championship Track & Field title in 2015, capturing first-place finishes in shot put and discus
  in the process
- Had a throw of 214-4 in the discus as a senior, the best prep mark in the nation in 2015
- Son of Carl and Tracy Davis
- Older of the Davis twins by five minutes
- ◆ Volunteered his time with the Nebraska Football Road Race, a Mother/Son Event, Husker Heroes, the FCA and local school and hospital visits

#### COMMUNITY

 Joined virtual meet ups for Foster Love Project's Teen Connections Group to talk with foster and adopted youth about similar feelings and challenges.

				CA	RLO	S D	AVIS	' NFL	REGI	JLAR :	SEASO	N DI	EFENS	IVE :	STATI	STIC	S										
							T/	ACKLE	S			I	NTER	CEPT	ONS			0. F	JMB				ST			MIS	C
DATE	TEAM	GP	GS	TK	S	Α	TFL	YDS	SK	YDS	QBH	NO	YDS	LG	TD	PD	FF	FR	TD	YDS	TK	S	Α	FF	FR	S	Α
2020	Steelers	7	0	6	4	2	1	4	0.0	0.0	0	0	0	0	0	0	0	0	0	0	0	0	0	0	0	0	0
2021	Steelers	4	0	5	3	2	1	0	0.0	0.0	0	0	0	0	0	0	0	0	0	0	0	0	0	0	0	0	0
NFL TO	TALS	11	0	11	7	4	2	4	0.0	0.0	0	0	0	0	0	0	0	0	0	0	0	0	0	0	0	0	0

				(	CAR	LOS	S DAV	IS' N	FL PC	STSE	ASON	DEFE	NSIV	E STA	ISIT	ICS											
							T/	ACKLE	S				NTER	CEPTI	ONS			0. F	UMB				ST			MIS	C
DATE	TEAM	GP	GS	TK	S	Α	TFL	YDS	SK	YDS	QBH	NO	YDS	LG	TD	PD	FF	FR	TD	YDS	TK	S	Α	FF	FR	S	Α
2020	Steelers	1	0	0	0	0	0	0	0.0	0.0	0	0	0	0	0	0	0	0	0	0	0	0	0	0	0	0	0
2021	Steelers	0	0	0	0	0	0	0	0.0	0.0	0	0	0	0	0	0	0	0	0	0	0	0	0	0	0	0	0
NFL TO	TALS	1	0	0	0	0	0	0	0.0	0.0	0	0	0	0	0	0	0	0	0	0	0	0	0	0	0	0	0

# SINGLE-GAME HIGHS: DEFENSIVE

Total Tackles 3 at Kansas City Chiefs, Dec 26, 2021 Tackles For Loss 1 at Kansas City Chiefs, Dec 26, 2021 1 at Dallas Cowboys, Nov 08, 2020

2 vs. Indianapolis Colts, Dec 27, 2020 ...1 more at 2.

Solo Tackles 2 at Dallas Cowboys, Nov 08, 2020 1 at Kansas City Chiefs, Dec 26, 2021

...4 more at 1.

# 2021 GAME-BY-GAME REGULAR-SEASON STATISTICS (STEELERS)

_			_				AOVI			_		ITEDO	HO-TI	OMO	_			шив				СТ		_	MIC			
							ACKL					ITERC					-	UMB				ST		_	MIS			
DATE	OPPONENT	P/S	TK	S	Α	SK	YDS	TFL	YDS	QBH	NO	YDS	LG	TD	PD	FF	FR	TD	YDS	TK	S	Α	FF	FR	S	Α	W/L	SCORE
09/12	at Bills	P	1	1	0	0.0	0.0	0	0	0	0	0	0	0	0	0	0	0	0	0	0	0	0	0	0	0	W	23-16
09/19	Raiders											ONI	NACT	IVE	LIST												L	17-26
09/26	Bengals											ONI	NACT	IVE	LIST												L	10-24
10/03	at Packers											ONI	NACT	IVE	LIST												L	17-27
10/10	Broncos											ONI	NACT	IVE	LIST												W	27-19
10/17	Seahawks											ONI	NACT	IVE	LIST												W	23-20+
10/31	at Browns											INJU	RED	RESE	RVE												W	15-10
11/08	Bears											INJU	RED	RESE	RVE												W	29-27
11/14	Lions											INJU	RED	RESE	RVE												Т	16-16
11/21	at Chargers											INJU	RED	RESE	RVE												L	37-41
11/28	at Bengals											INJU	RED	RESE	RVE												L	10-41
12/05	Ravens											ONI	NACT	IVE	LIST												W	20-19
12/09	at Vikings												INAC	TIVE													L	28-36
12/19	Titans	Р	1	1	0	0.0	0.0	0	0	0	0	0	0	0	0	0	0	0	0	0	0	0	0	0	0	0	W	19-13
12/26	at Chiefs	Р	3	1	2	0.0	0.0	1	0	0	0	0	0	0	0	0	0	0	0	0	0	0	0	o	0	0	L	10-36
01/03	Browns	Р	0	0	0	0.0	0.0	0	0	0	0	0	0	0	0	0	0	0	0	0	0	0	0	0	0	0	W	26-14
01/09	at Ravens											ONI	NACT	IVE	LIST												W	16-13+
2021 TO	TALS	4-0	5	3	2	0.0	0.0	- 1	0	0	0	0	0	0	0	0	0	0	0	0	0	0	0	0	0	0	9-7-1	
+ - Overtin	ne																										'	

# 2021 GAME-BY-GAME POSTSEASON STATISTICS (STEELERS)

						T	ACKLE	S			l II	NTERC	EPTI	ONS			0. F	UMB				ST			MIS	C		
DATE	OPPONENT	P/S	TK	S	Α	SK	YDS	TFL	YDS	QBH	NO	YDS	LG	TD	PD	FF	FR	TD	YDS	TK	S	Α	FF	FR	S	Α	W/L	SCORE
01/16	at Chiefs												INAC	TIVE													L	21-42
2021 TO	TALS		0	0	0	0.0	0.0	0	0	0	0	0	0	0	0	0	0	0	0	0	0	0	0	0	0	0	0-1	

						T.	ACKLE	S			ll ll	ITERC	EPT	ONS			0. F	UMB				ST			MIS	C		
DATE	OPPONENT	P/S	TK	S	Α	SK	YDS	TFL	YDS	QBH	NO	YDS	LG	TD	PD	FF	FR	TD	YDS	TK	S	Α	FF	FR	S	Α	W/L	SCORE
01/10	Browns	P	0	0	0	0.0	0.0	0	0	0	0	0	0	0	0	0	0	0	0	0	0	0	0	0	0	0	L	37-48
2020 TC	TALS	1-0	0	0	0	0.0	0.0	0	0	0	0	0	0	0	0	0	0	0	0	0	0	0	0	0	0	0	0-1	



- Played in three career games (no starts)
- Made NFL debut in Week 12 of 2020 vs Kansas City

#### 2021 (BUCCANEERS/COLTS/STEELERS)

- Spent time on the roster in Tampa Bay, Indianapolis and Pittsburgh
- Saw action in one game for the Colts

#### 2020 (BUCCANEERS)

Saw action in two regular-season games

### TRANSACTIONS

- Signed by Pittsburgh to a future contract on Jan. 18, 2022
- Signed to the Pittsburgh Steelers' practice squad on Nov. 11, 2021
- Waived by Indianapolis on Oct. 30, 2021
- Acquired by the Indianapolis Colts via waivers from Tampa Bay on Oct. 4, 2021
- Waived by Tampa Bay on Oct. 2. 2021
- Drafted by the Tampa Bay Buccaneers in the 6th round (194th overall) of the 2020 NFL Draft

#### COLLEGE

- Saw action in 47 games at Nebraska, missing only one game in his career due to a Big Ten suspension
- Third-Team All-Big Ten (2019, Coaches)
- Honorable-Mention All-Big Ten (2019, Media; 2018, Media)
- Nebraska Defensive Lineman of the Year (2018, 2019)
- NCAA Track & Field Honorable-Mention All-American (2019, Discus)
- Nebraska Scholar-Athlete Honor Roll (Spring 2017)
- Brook Berringer Citizenship Team (2016, 2017, 2018)
- Tom Osborne Citizenship Team (2016, 2017, 2018)
- Over his four-year career, registered 106 tackles (62 solo) 23 tackles for loss, 13.0 sacks, two passes defensed, two forced fumbles and one fumble recovery
- His 8.0 sacks as a senior in 2019 led all Huskers
- Recorded a career-high 2.5 sacks at Maryland on Nov. 23, 2019
- Eight-time letterwinner at Nebraska (four in both football and track)
- Along with twin brother, Carlos, first Huskers in more than 50 years to be eight-time letterwinners and just the ninth and 10th eight-time letterwinners in the history of Nebraska Athletics

#### PFRSONAL

- Attended Blue Springs HS (Blue Springs, Mo.)
- Tallied 60 tackles, including 26 for loss, and had 9.5 sacks as a senior, while doubling as an offensive lineman for the second half of the season
- Was a first-team Class 6 all-state selection by the Missouri High School Coaches Association and earned All-Metro honors from the Kansas City Star (2014)
- Helped the Wildcats to an 8-4 record and a trip to the third round of the Class 6 state playoffs
- Recorded 62 tackles, including 26 tackles for loss, 4.0 sacks, a forced fumble, two fumble recoveries and a pass breakup as a junior
- Recorded 64 tackles, including an impressive 33 TFLs, 18 sacks and 21 QB pressures as a senior
- Helped lead Blue Springs to a Class 5 Missouri State Championship Track & Field title in 2015, capturing second-place finishes in shot put and discus in the process, losing to only his twin brother
- Son of Carl and Tracy Davis
- Younger of the Davis twins by five minutes
- Volunteered his time with the Nebraska Football Road Race, a Mother/Son Event, Husker Heroes, the FCA and local school and hospital visits

Joined virtual meet ups for Foster Love Project's Teen Connections Group to talk with foster and adopted youth about similar feelings and challenges.

				KH	ALII	. DA	VIS'	NFL	REGU	ILAR S	EASO	N DE	FENSI	IVE S	TATI:	STICS	S										
							TA	CKLE	S				NTERC	EPTI	ONS			0. F	UMB				ST			MIS	C
DATE	DATE TEAM GP GS TK S A TFL YDS SK YDS QBH NO YDS LG TD PD FF FR TD YDS TK S A FF FR S															S	Α										
2020	2020 Buccaneers 2 0 2 1 1 0 0 0.0 0.0 2 0 0 0 0 0 0 0 0 0 0 0 0 0															0											
2021	Buccaneers	0	0	0	0	0	0	0	0.0	0.0	0	0	0	0	0	ol	0	0	0	0	0	0	0	0	0	0	0
							Ŵ	ent fr	om T	ampa B	lav to i	Indian	apolis	. '													
2021	Colts	1	0	0	0	0	0	0	0.0		0		. 0	0	0	0	0	0	0	0	0	0	0	0	0	0	0
							W	ent fr	om Ir	dianar	olis to	Pitts	burah	. '													
2021	Steelers	0	0	0	0	0	0	0	0.0	0.0	0	0	0	0	0	0	0	0	0	0	0	0	0	0	0	0	0
2021	TOTAL	1	0	0	0	0	0	0	0.0	0.0	0	0	0	0	0	0	0	0	0	0	0	0	0	0	0	0	0
NFL TO	TALS	3	0	2	1	1	0	0	0.0	0.0	2	0	0	0	0	0	0	0	0	0	0	0	0	0	0	0	0

					KHA	\LIL	. DAV	IS' NE	L PO	STSEA	ISON	DEFE	NSIVE	STA	TIST	ICS											
							T/	CKLE	S			I	NTERO	EPTI	IONS			0. F	UMB				ST			MIS	C
DATE	TEAM	GP	GS	TK	S	Α	TFL	YDS	SK	YDS	QBH	NO	YDS	LG	TD	PD	FF	FR	TD	YDS	TK	S	Α	FF	FR	S	Α
2020	Buccaneers	2	0	0	0	0	0	0	0.0	0.0	0	0	0	0	0	0	0	0	0	0	0	0	0	0	0	0	0
2021	Steelers	0	0	0	0	0	0	0	0.0	0.0	0	0	0	0	0	0	0	0	0	0	0	0	0	0	0	0	0
NFL TO	TALS	2	0	0	0	0	0	0	0.0	0.0	0	0	0	0	0	0	0	0	0	0	0	0	0	0	0	0	0

### SINGLE-GAME HIGHS: DEFENSIVE

Total Tackles 1 vs. Atlanta Falcons, Jan 03, 2021

Solo Tackles

1 vs. Kansas City Chiefs, Nov 29, 2020

1 vs. Kansas City Chiefs, Nov 29, 2020

# 2021 GAME-BY-GAME REGULAR-SEASON STATISTICS (BUCCANEERS/COLTS/STEELERS)

						T/	ACKL	ES				INTER	CEPTI	ONS		0. F	UMB				ST			MIS	C		
DATE	OPPONENT	P/S	TK	S	Α	SK	YDS	TFL	YDS	QBH	NO			TD PE		F FR	TD	YDS	TK	S	Α	FF	FR	S	Α	W/L	SCORE
09/09	Cowboys											ON	INACT	TIVE LIS	T											W	31-29
09/19	Falcons													TIVE LIS												W	48-25
09/26	at Rams											ON	INACT	TIVE LIS	T											L	24-34
10/03	at Patriots											ON	INACT	TIVE LIS	T											W	19-17
											Wer			aneers t		olts.											
10/11	at Ravens											ON		TIVE LIS												L	25-31+
10/17	Texans	Р	0	0	0	0.0	0.0	0	0	0		0 0		0 (		0 0	0	0	0	0	0	0	0	0	0	W	31-3
10/24	at 49ers										DII			(NON-II)		RY)										W	30-18
10/31	Titans											NC	T ON	ROSTER												L	31-34+
11/04	Jets											NC	T ON	ROSTER												W	45-30
11/14	Jaguars											NC	T ON	ROSTER												W	23-17
11/21	at Bills		l									NC	T ON	ROSTER												W	41-15
11/28	Buccaneers		l									NC	T ON	ROSTER												L	31-38
12/05	at Texans		l											ROSTER												W	31-0
											W	ent fro	m Col	ts to Ste	ele	rs.											
12/09	at Vikings													E SQUA												L	28-36
											W			elers to		lts.											
12/18	Patriots													ROSTER												W	27-17
12/25	at Cardinals													ROSTER												W	22-16
01/02	Raiders													ROSTER												L	20-23
01/09	at Jaguars											NC	T ON	ROSTER												L	11-26
2021 TO	TALS	1-0	0	0	0	0.0	0.0	0	0	0	(	0 0	0	0 (		0 0	0	0	0	0	0	0	0	0	0	11-7	
+ - Overtim	ie																										

# 2020 GAME-BY-GAME REGULAR-SEASON STATISTICS (BUCCANEERS)

																	•												
						T	ACKLE	S				INTE	RCEF	PTIO	NS		(	). FL	JMB				ST			MIS	C		
DATE	OPPONENT	P/S	TK	S	Α	SK	YDS	TFL	YDS	QBH	N	O YE	S L	.G 1	TD P	D	FF	FR	TD	YDS	TK	S	Α	FF	FR	S	Α	W/L	SCORE
09/13	at Saints											0	N INA	ACTI	VE LIS	SŤ												L	23-34
09/20	Panthers											0	N INA	ACTI	VE LIS	ST												W	31-17
09/27	at Broncos											0	N INA	ACTI	VE LIS	ST												W	28-10
10/04	Chargers											0	N INA	ACTI	VE LIS	ST												W	38-31
10/08	at Bears												IN	ACT	IVE													L	19-20
10/18	Packers											0	N INA	ACTI	VE LIS	ST												W	38-10
10/25	at Raiders											0	N INA	ACTI	VE LIS	ST												W	45-20
11/02	at Giants											0	N INA	ACTI	VE LIS	ST												W	25-23
11/08	Saints											0	N INA	ACTI	VE LIS	ST												L	3-38
11/15	at Panthers											0	N INA	ACTI	VE LIS	ST												W	46-23
11/23	Rams											0	N INA	ACTI	VE LIS	T												L	24-27
11/29	Chiefs	P	1	1	0	0.0	0.0	0	0	1		0	0	0	0	0	0	0	0	0	0	0	0	0	0	0	0	L	24-27
12/13	Vikings											0	N INA	ACTI	VE LIS	SΤ												W	26-14
12/20	at Falcons											0	N INA	ACTI	VE LIS	T												W	31-27
12/26	at Lions												IN	ACT	IVE													W	47-7
01/03	Falcons	Р	1	0	1	0.0	0.0	0	0	1		0	0	0	0	0	0	0	0	0	0	0	0	0	0	0	0	W	44-27
2020 TO	TALS	2-0	2	1	1	0.0	0.0	0	0	2		0	0	0	0	0	0	0	0	0	0	0	0	0	0	0	0	11-5	

						T.	ACKLE	ES			- 1	NTERC	EPTI	ONS			0. F	UMB				ST			MIS	C		
DATE	OPPONENT	P/S	TK	S	Α	SK	YDS	TFL	YDS	QBH	NO	YDS	LG	TD	PD	FF	FR	TD	YDS	TK	S	Α	FF	FR	S	Α	W/L	SCORE
01/16	at Chiefs											PRA	CTIC	E SQ	UAD												L	21-42
2021 TO	TALS		0	0	0	0.0	0.0	0	0	0	0	0	0	0	0	0	0	0	0	0	0	0	0	0	0	0	0-1	

# 2020 GAME-BY-GAME POSTSEASON STATISTICS (BUCCANEERS)

						T	ACKL	ES			l II	ITERC	EPTI	ONS			0. F	UMB				ST			MIS	C		
DATE	OPPONENT	P/S	TK	S	Α	SK	YDS	TFL	YDS	QBH	NO	YDS	LG	TD	PD	FF	FR	TD	YDS	TK	S	Α	FF	FR	S	Α	W/L	SCORE
01/09	at Football Team	Р	0	0	0	0.0	0.0	0	0	0	0	0	0	0	0	0	0	0	0	0	0	0	0	0	0	0	W	31-23
01/17	at Saints	P	0	0	0	0.0	0.0	0	0	0	0	0	0	0	0	0	0	0	0	0	0	0	0	0	0	0	W	30-20
01/24	at Packers												INAC	TIVE												- 1	W	31-26
02/07	Chiefs												INAC	TIVE												- 1	W	31-9
2020 TO	TALS	2-0	0	0	0	0.0	0.0	0	0	0	0	0	0	0	0	0	0	0	0	0	0	0	0	0	0	0	4-0	



♦ Has yet to make NFL debut

### TRANSACTIONS

◆ Signed by the Steelers as an undrafted rookie free agent on May 1, 2022

### COLLEGE

- + Played in 50 games at Duquesne
- STATS FCS Doris Robinson Scholar-Athlete Award Finalist (2021)
- William V Campbell Trophy Semifinalist (2021)
- ◆ AFCA Coaches' Second Team All-American (2020)
- → ALL-NEC First Team (2020, 2021)
- ♦ NEC Commissioners Honor Roll (2017, 2018, 2019, 2020, 2021)
- ♦ NEC Academic Honor Roll (2017, 2018, 2019, 2020, 2021)

# **PERSONAL**

- Attended Lewis University (near Chicago) where he was part of a Division I volleyball recruiting class ranked No. 2 nationally
  - Was recruited by Stanford and Penn State in volleyball
- Earned 11 varsity letters at Bethel Park, including four in volleyball, four in basketball and three in football
- ♦ Had 43 receptions for 800 yards and 12 touchdowns as a three-year starter at tight end
- Farned a spot on the Pittsburgh Post-Gazette South Fabulous 22 in football
- ♦ Was a first team all-state volleyball player and high honor roll student
- Was one of 22 players in the country chosen to attend training camp for the Junior Olympic Volleyball Team in July of 2016
- Received FCS football interest from Duquesne, Davidson and Bucknell before initially committing to play volleyball
- + His mother, Julie Blanc, played volleyball at Duquesne.
- Is the cousin of former Dukes QB/WR Connor Dixon (2008-11)





- Played in 22 career games (13 starts)
- Made NFL debut in Week 1 of 2020 (at N.Y. Giants)
- Made NFL starting debut in Week 2 of 2020 (vs. Denver)

#### 2021 (STEELERS)

- Left the Week 3 game at Green Bay with a hip injury and did not return
- Blocked for 100-yard rusher (Najee Harris, 122) and 100-yard receiver (Chase Claypool, 130) in Week 5 vs Denver
- Left the Week 10 game vs Detroit with a leg injury and did not return. Placed on IR the following week.

#### 2020 (STEELERS)

- Played in 13 regular-season games (four starts)
- Made NFL debut in Week 1 of 2020 at N.Y. Giants
- Made NFL starting debut in Week 2 of 2020 vs. Denver (at right guard after injuries to both G David DeCastro and G Stefen Wisniewski)
- Part of an offensive line that surrendered just 14 sacks, which was the lowest total in the NFL
- The 14 sacks allowed by the Steelers were the fewest allowed by the team and tied for the ninth fewest allowed in the League since 1982 when sacks became an official statistic
- Steelers allowed 1.0 sack or less in 12 games this season, including six games without a sack
- Pittsburgh did not allow a sack over a five-game stretch (Nov. 8-Dec. 7)
- The five-game streak without surrendering a sack is the franchise's longest streak since 1982 when sacks became an official statistic
- The five-game streak without allowing a sack is tied for the third longest in the NFL since 1982 when sacks became an official statistic
- Inactive both Week 10 (vs. Cincinnati) and Week 11 (at Jacksonville) on Reserve/COVID-19 List
- Inactive in Week 15 (at Cincinnati) due to a shoulder injury

- Signed a four-year contract with Pittsburgh on July 25, 2020
- Drafted by the Steelers in the fourth round (135th overall) of the 2020 NEL Draft

### COLLEGE

- Four-year letterwinner at Louisiana (2015-19)
- 2019 Associated Press First Team All-American
- 2019 USA Today First Team All-American
- 2019 Sports Illustrated First Team All-American
- 2019 Pro Football Focus First Team All-American
- 2019 Sporting News Second Team All-American
- 2019 First Team All-Sun Belt Conference 2019 All-Louisiana First Team
- 2018 First Team All-Sun Belt Conference 2017 Second Team All-Sun Belt Conference
- 2017 Second Team All-Louisiana
- 2016 Sun Belt Conference All-Newcomer Team
- One of the highest-graded offensive linemen in the nation as a redshirt senior in 2019
- Started all 14 of Louisiana's games
- Second player in school history to earn AP All-America honors after Orlando Thomas garnered third-team honors in 1993 and second-team honors in 1994
- First player in program history to be named a First-Team All American by the other publications
- Named First-Team All-Sun Belt and First-Team All-Louisiana
- Made his 52nd career start against Miami (Ohio) in the LendingTree Bowl, the second most by any offensive lineman in 2019
- Helped pave the way for a Louisiana ground attack that finished the year ranked third nationally in yards per rush (6.28), fourth nationally in rushing TDs (42), sixth nationally in rushing yards per game (257.4) and seventh nationally in total rushing yards (3,604)
- Part of an offensive line that ranked fifth nationally and first in the Sun Belt in sacks allowed (1.07)
- Participated in the East-West Shrine Bowl
- Graduated with a degree in mass communication

# PERSONAL

- Attended Plaquemine High School (Plaquemine, La.)
- ♦ Rated as the No. 4 guard in the state of Louisiana by Rivals.com
- ◆ Three-time all-district selection
- Helped lead the Green Devils to a 13-2 record and a berth in the Class 4A state semifinals
- ♦ Named to the Class 4A All-State team
- ♦ Named to the NOLA.com/The Times Picayune All-Baton Rouge Area Football Team
- ♦ Played in the Louisiana High School Coaches Association All-Star Game
- ◆ Son of Kelcy and Denise Dotson
- Father played football at Louisiana from 1995-96
- Mother ran track at McNeese State
- One brother, Kenny, and one sister, Payton
- Uncles, Alvin and Dennis McKinley, played in the NFL for the Cleveland Browns and Arizona Cardinals, respectively

				KEVIN DOTSON'S NFL REGULAR SEASON STATISTICS
DATE	TEAM	GP	GS	
2020 2021	Steelers	13	4	
2021	Steelers	9	9	
NFL TO	TALS	22	13	

				KEVIN DOTSON'S NFL POSTSEASON STATISTICS
DATE	TEAM	GP	GS	
2020	Steelers	1	0	
2021	Steelers	0	0	
NFL TO	TALS	1	0	

# 2021 GAME-BY-GAME REGULAR-SEASON STATISTICS (STEELERS)

DATE	OPPONENT	P/S		W/L/T	SCORE
09/12	at Bills	S		W	23-16
09/19	Raiders	S		L	17-26
09/26	Bengals	S		L	10-24
10/03	at Packers	S		L	17-27
10/10	Broncos	S		W	27-19
10/17	Seahawks	S		W	23-20+
10/31	at Browns	s		W	15-10
11/08	Bears	s		W	29-27
11/14	Lions	s		T	16-16
11/21	at Chargers		DID NOT PLAY	L	37-41
11/28	at Bengals		INJURED RESERVE	L	10-41
12/05	Ravens		INJURED RESERVE	W	20-19
12/09	at Vikings		INJURED RESERVE	L	28-36
12/19	Titans		INJURED RESERVE	W	19-13
12/26	at Chiefs		INJURED RESERVE - DESIGNATED FOR RETURN	L	10-36
01/03	Browns		INJURED RESERVE - DESIGNATED FOR RETURN	W	26-14
01/09	at Ravens		INJURED RESERVE - DESIGNATED FOR RETURN	W	16-13+
2021 TO	TALS	9-9		9-7-1	

# 2021 GAME-BY-GAME POSTSEASON STATISTICS (STEELERS)

			• • •		
DATE	OPPONENT	P/S		W/L	SCORE
01/16	at Chiefs		INJURED RESERVE	L	21-42
2021 TO	TALS	0-0		0-1	
			ACCO CAME BY CAME DOCTORIOUS STATISTICS (STEEL FRO)		

# 2020 GAME-BY-GAME POSTSEASON STATISTICS (STEELERS)

DATE	OPPONENT	P/S	W/L	
01/10	Browns	P	L	Ĺ
2020 TO	TALS	1-0	0-1	Г

+ - Overtime



Has yet to make NFL debut

#### TRANSACTIONS

Signed by the Pittsburgh Steelers as an undrafted rookie free agent on May 10, 2022

#### MILEGE

- Missed only four games during tenure at Duke (44 career games with 12 starts)
- Rushed 489 times for 2,562 yards (5.24) with 18 TDs and caught 55 passes for 488 yards (8.87) with four TDs
- Became the ninth player to surpass the 2,000-rushing yard mark during their career
- Amassed 3,050 career all-purpose yards
- Scored 132 career points (22 TDs)
- Rushed for 50+ yards in 21 career games
- Topped the 100-yard plateau on the ground 10 times, including a career-best 255 yards against Charlotte in 2021
- + Had 19 rushing attempts of 20+ yards, including a career-long 64-yard TD jaunt versus Florida State in 2020
- Rushed for 1,241 yards in 2021 to set a new single-season program record
- ♦ Set a single-game program record against Georgia Tech in 2021 with 43 rushing attempts
- Joined teammate Deon Jackson in 2020 to become the fourth pair of running backs to eclipse the 600-yard mark on the ground during the same season
- Recorded back-to-back seasons with 800+ plus yards to become the second Blue Devil all-time to rush for 800+ yards in consecutive seasons, joining Steve Jones (1970-854, 1971-861, 1972-1,236)
- ♦ Posted 17 games with 2+ pass receptions, including a career-high five catches against Virginia in 2021
- ♦ Had 10 games with 25+ receiving yards, including a career-best 62 yards against Kansas in 2021
- Held eight career TDs of 20+ yards (seven rushing, one receiving)
- Graduated third in Duke history with 10 100-yard rushing games, fourth in rushing yards, sixth in highest average per rushing attempt, eighth in
  rushing attempts, and tied for 13th in rushing TDs
- Also finished tied for sixth in program history with four career TD receptions by a running back
- Played 1,570 career snaps.
- Graduated from Duke in December, 2021 with a psychology degree

### PERSONAL

- ◆ Lettered four seasons at McCormick High School under coach Paul Pratt
- Three-star prospect according to ESPN.com, Rivals.com and 247Sports.com
- Charted as the No. 49 running back in the country by Rivals.com and the No. 66 running back in the nation by ESPN.com
- Selected to play in the Shrine Bowl of the Carolinas
- 2017 South Carolina Football Coaches Association Upper State Running Back of the Year choice
- Class A-Region 1 Player of the Year selection as a junior and senior
- During his senior year, helped McCormick to a 6-5 record and state playoff berth by rushing for 1,551 yards and 19 TDs on 159 carries
- Helped McCormick to consecutive Region 1-A titles in 2016 and 2017
- As a junior, rushed for 1,375 yards and 17 TDs in six games
- ♦ During his sophomore campaign, rushed for 1,349 yards and 16 TDs on 144 carries
- During his freshman year, totaled 1,979 yards on 177 carries with 26 TDs
- Also played basketball and earned South Carolina Basketball Coaches Association all-state accolades as a junior
- Member of the track and field program as a sprinter and earned regional championships in the 100 meters, 200 meters and 4x100-meter relay
- In 2017, earned a third place finish at the state meet in both the 100 and 200 meters
- ♦ In 2018, placed second in the 200 meters (22.81 seconds) and third in the 100 meters (11.03 seconds) at the state meet
- Following senior year, named one of the five national finalists for the Franklin D. Watkins Memorial Award, an honor presented to the nation's top African-American high school scholar-athlete, joining former Duke lettermen Zavier Carmichael, Rakavius Chambers, Matt Daniels, Brandon Hill, Vince Oghobase, and Deion Williams, along with current team members Jaylen Coleman, Jordan Moore and Michael Reese as finalists for the award.
- Son of Nakisha and George Durant
- Cousin, Davon Durant, played football at Marshall University (2013-17).



# 图A TERRELL EDMUNDS

HEIGHT: 6-1 WEIGHT: 217 COLLEGE: Virginia Tech BORN: January 20, 1997 BIRTHPLACE Danville, VA HOW ACQUIRED: 01 '18 NFL EXPERIENCE: 5th year



# PRO CAREER

- Has played in 64 games (60 starts) over his four-year NFL career (all with Steelers)
- Has registered 335 tackles (232 solo), 21 passes defensed, seven quarterback hits, 12 tackles for loss, five interceptions, 3.0 sacks and one fumble recovery
- ♦ Recipient of the 2021 Week 10 NFL Way to Play Award for his performance vs Detroit
- Made NFL debut in Week 1 of 2018 (at Cleveland)
- ♦ Made NFL starting debut in Week 1 of 2018 (at Cleveland)

#### 2021 (STEELERS)

- Registered the Steelers' first interception of 2021, picking off Bengals QB Joe Burrow on a pass tipped by S Minkah Fitzpatrick in Week 3 vs Cincinnati
- ◆ Made a career-high two tackles for loss in Week 2 vs Las Vegas and tied that total again in Week 10 vs Detroit
- \* Tallied a career-high three passes defensed in Week 17 at Baltimore, while also collecting his second career interception

#### 2020 (STEELERS)

- Started 12 of the 15 regular-season games he played
- Recorded 68 tackles (46 solo), eight passes defensed, two interceptions, one tackle for loss, one quarterback hit and 1.0 sack
- ◆ Inactive in Week 17 at Cleveland

#### 2019 (STEELERS)

- Started all 16 games for the first time in his career
- ◆ Notched 105 tackles (71 solo) marking his first 100+ tackle season and finished second on the team in tackles
- ♦ Added three passes defensed, two quarterback hits and two tackles for loss
- Led the team with a career-high 11 tackles (eight solo) and added one pass defensed in Week 2 vs. Seattle
- ◆ Led the Steelers' secondary with 10 tackles (seven solo) and added two quarterback hits in Week 3 at San Francisco
- Led the team with a career-high 11 tackles (10 solo) in Week 15 vs. Buffalo

### 2018 (STEELERS)

- ♦ Started 15 of 16 regular-season games played as a rookie
- ◆ Played 92.5% of the defensive snaps in 2018, second-most on the defense
- Finished tied for third on the team in tackles (78 / 55 solo) and added 1.0 sack, one interception, four passes defensed and three quarterback hits
- Recorded the first interception of his NFL career (QB Ryan Fitzpatrick) in Week 3 at Tampa Bay
- ♣ Registered the first defensive fumble recovery of his NFL career (forced by S Sean Davis) in Week 4 vs. Baltimore
- Tallied eight tackles (five solo) and the first sack of his NFL career (a nine-yard takedown of QB Philip Rivers) in Week 13 vs. L.A. Chargers

### TRANSACTIONS

- Pittsburgh declined a fifth-year option for 2022
- Signed a four-year contract with the Steelers on July 24, 2018
- ◆ Drafted by Pittsburgh in the first round (28th overall) of the 2018 NFL Draft

### COLLEGE

- ◆ Played in 37 games with 31 starts over a three-year span (2015-17) at Virginia Tech
- ◆ Totaled 196 tackles, 14 passes defensed, 6.5 tackles for loss and six interceptions in his career
- Named Third-Team All-Atlantic Conference Coast selection in 2017, recording 59 tackles, 2.5 tackles for loss, two interceptions, three pass breakups and 1.5 sacks in 10 games played and started
- Played in all 14 games (13 starts) in 2016, earning honorable mention All-ACC accolades by tallying 89 tackles, four interceptions and 2.5 tackles for loss
- → Tabbed ACC Defensive Back Player of the Week (Oct. 24)
- Posted 12 tackles and caught a reception for 20 yards in the ACC Championship Game vs. Clemson
- Made five stops and hauled in an interception in the Belk Bowl vs. Arkansas
  Saw action in 12 games (eight starts) in 2015, amassing 34 tackles
- Redshirted in 2014
- Majored in multimedia journalism

# PERSONAL

- Attended Dan River High School (Ringgold, Va.)
- Class 2A West All-Region first-team selection as a running back and Offensive Back of the Year in the Courthouse Conference 37
- All-Conference 37 first-team selection after his senior year logging 1,753 rushing yards on 171 carries with 25 TDs, adding nine receptions for 111 vards and a TD
- Registered 53 tackles, two interceptions on defense
- ◆ Scored a combined 29 TDs in his senior year
- ◆ Son of Ferrell Jr. and Felicia Edmunds
- ◆ Father was an NFL Pro Bowl tight end
- Younger brother, Tremaine, was selected in the first round of the 2018 NFL Draft by the Buffalo Bills.
- ◆ Older brother, Trey, is a teammate on the Steelers

#### COMMUNITY

Helped My Brother's Keeper Outreach Center pack a truck for Texas relief full of water and non-perishables. Co-authored a children's book with his brothers called My Brother's Keeper

			Ī	ERRE	LL EC	MUN	IDS' N	IFL R	EGU	LAR SI	EASON	l DEI	ENSI	VE S	TATI	STIC	S										
							TAC	(LES					NTERC	EPT	ONS			0. F	UMB				ST			MI	SC
DATE	TEAM	GP	GS	TK	S	Α	TFL	YDS	SK	YDS	QBH	NO	YDS	LG	TD	PD	FF	FR	TD	YDS	TK	S	Α	FF	FR	S	Α
2018	Steelers	16	15	73	52	21	1	9	1.0	9.0	3	1	35	35	0	4	0	1	0	0	5	3	2	0	0	0	0
2019	Steelers	16	16	105	71	34	2	7	0.0	0.0	2	0	0	0	0	3	0	0	0	0	0	0	0	0	0	0	0
2020	Steelers	15	12	68	46	22	1	11	1.0	11.0	1	2	11	7	0	8	0	0	0	0	0	0	0	0	0	0	0
2021	Steelers	17	17	89	63	26	8	29	1.0	13.0	1	2	15	15	0	6	0	0	0	0	0	0	0	0	0	0	0
NFL TO	TALS	64	60	335	232	103	12	56	3.0	33.0	7	5	61	35	0	21	0	1	0	0	5	3	2	0	0	0	0

				TER	RRE	LL E	DMU	INDS'	NFL	POST:	SEASO	N DI	FENS	IVE S	TATI	STIC	S										
							T/	ACKLE	S				NTERO	EPTI	ONS			0. F	UMB				ST			MIS	C
DATE	TEAM	GP	GS	TK	S	Α	TFL	YDS	SK	YDS	QBH	NO	YDS	LG	TD	PD	FF	FR	TD	YDS	TK	S	Α	FF	FR	S	Α
2020	Steelers	1	1	6	3	3	1	1	0.0	0.0	0	0	0	0	0	1	0	0	0	0	0	0	0	0	0	0	0
2021	Steelers	1	1	6	6	0	0	0	0.0	0.0	0	0	0	0	0	0	0	0	0	0	0	0	0	0	0	0	0
NFL TO	TALS	2	2	12	9	3	1	1	0.0	0.0	0	0	0	0	0	1	0	0	0	0	0	0	0	0	0	0	0

# SINGLE-GAME HIGHS: DEFENSIVE

Total Tackles	11 vs. Buffalo Bills, Dec 15, 2019	Tackles For Loss	2 vs. Tennessee Titans, Dec 19, 2021
	11 vs. Seattle Seahawks, Sep 15, 2019		2 vs. Detroit Lions, Nov 14, 2021
Solo Tackles	10 vs. Buffalo Bills, Dec 15, 2019		1 more at 2.
	8 vs. Seattle Seahawks, Sep 15, 2019	Interceptions	2 at Jacksonville Jaguars, Nov 22, 2020
	1 more at 8.		1 at Baltimore Ravens, Jan 09, 2022
Sacks	1.0 vs. Detroit Lions, Nov 14, 2021		2 more at 1.
	1.0 vs. Denver Broncos, Sep 20, 2020	Interception Return Yards	35 at Tampa Bay Buccaneers, Sep 24, 2018
	1 more at 1.0.		15 vs. Cincinnati Bengals, Sep 26, 2021
Passes Defensed	3 at Baltimore Ravens, Jan 09, 2022	Special Teams Tackles	1 vs. Cincinnati Bengals, Dec 30, 2018
	2 at Jacksonville Jaguars, Nov 22, 2020		1 vs. Los Angeles Chargers, Dec 02, 2018
	1 more at 2.		3 more at 1.

### SINGLE-GAME HIGHS - POSTSEASON: DEFENSIVE

Total Tackles	6 at Kansas City Chiefs, Jan 16, 2022	Passes Defensed	1 vs. Cleveland Browns, Jan 10, 2021
	6 vs. Cleveland Browns, Jan 10, 2021	Tackles For Loss	1 vs. Cleveland Browns, Jan 10, 2021
Solo Tackles	6 at Kansas City Chiefs, Jan 16, 2022		
	3 vs. Cleveland Browns, Jan 10, 2021		

1 vs. Baltimore Ravens, Sep 30, 2018

# 2021 GAME-BY-GAME REGULAR-SEASON STATISTICS (STEELERS)

						T/	ACKLES	6			IN	TERC	EPTI	ONS			0. Fl	JMB				ST			MIS	C		
DATE	OPPONENT	P/S	TK	S	Α	SK	YDS	TFL	YDS	QBH	NO	YDS	LG	TD	PD	FF	FR	TD	YDS	TK	S	Α	FF	FR	S	Α	W/L	SCORE
09/12	at Bills	S	5	4	1	0.0	0.0	0	0	0	0	0	0	0	0	0	0	0	0	0	0	0	0	0	0	0	W	23-16
09/19	Raiders	S	6	5	1	0.0	0.0	2	2	0	0	0	0	0	0	0	0	0	0	0	0	0	0	0	0	0	L	17-26
09/26	Bengals	S	5	2	3	0.0	0.0	1	0	0	1	15	15	0	1	0	0	0	0	0	0	0	0	0	0	0	L	10-24
10/03	at Packers	S	7	6	1	0.0	0.0	0	0	0	0	0	0	0	0	0	0	0	0	0	0	0	0	0	0	0	L	17-27
10/10	Broncos	S	7	4	3	0.0	0.0	0	0	0	0	0	0	0	0	0	0	0	0	0	0	0	0	0	0	0	W	27-19
10/17	Seahawks	S	3	2	1	0.0	0.0	0	0	0	0	0	0	0	0	0	0	0	0	0	0	0	0	0	0	0	W	23-20+
10/31	at Browns	S	5	4	1	0.0	0.0	0	0	0	0	0	0	0	0	0	0	0	0	0	0	0	0	0	0	0	W	15-10
11/08	Bears	S	4	4	0	0.0	0.0	0	0	0	0	0	0	0	0	0	0	0	0	0	0	0	0	0	0	0	W	29-27
11/14	Lions	S	5	4	1	1.0	13.0	2	16	1	0	0	0	0	1	0	0	0	0	0	0	0	0	0	0	0	T	16-16
11/21	at Chargers	S	4	3	1	0.0	0.0	0	0	0	0	0	0	0	0	0	0	0	0	0	0	0	0	0	0	0	L	37-41
11/28	at Bengals	S	6	5	1	0.0	0.0	- 1	4	0	0	0	0	0	0	0	0	0	0	0	0	0	0	0	0	0	L	10-41
12/05	Ravens	S	4	3	1	0.0	0.0	0	0	0	0	0	0	0	0	0	0	0	0	0	0	0	0	0	0	0	W	20-19
12/09	at Vikings	S	5	4	1	0.0	0.0	0	0	0	0	0	0	0	1	0	0	0	0	0	0	0	0	0	0	0	L	28-36
12/19	Titans	S	10	7	3	0.0	0.0	2	7	0	0	0	0	0	0	0	0	0	0	0	0	0	0	0	0	0	W	19-13
12/26	at Chiefs	S	5	2	3	0.0	0.0	0	0	0	0	0	0	0	0	0	0	0	0	0	0	0	0	0	0	0	L	10-36
01/03	Browns	S	5	1	4	0.0	0.0	0	0	0	0	0	0	0	0	0	0	0	0	0	0	0	0	0	0	0	W	26-14
01/09	at Ravens	S	3	3	0	0.0	0.0	0	0	0	1	0	0	0	3	0	0	0	0	0	0	0	0	0	0	0	W	16-13+
2021 TC	TALS	17-17	89	63	26	1.0	13.0	8	29	1	2	15	15	0	6	0	0	0	0	0	0	0	0	0	0	0	9-7-1	

Fumble Recoveries

# 2021 GAME-BY-GAME POSTSEASON STATISTICS (STEELERS)

						T.	ACKLE	S			ll ll	ITERC	EPTI	ONS			0. F	UMB				ST			MIS	C		
DATE	OPPONENT	P/S	TK	S	Α	SK	YDS	TFL	YDS	QBH	NO	YDS	LG	TD	PD	FF	FR	TD	YDS	TK	S	Α	FF	FR	S	Α	W/L	SCORE
01/16	at Chiefs	S	6	6	0	0.0	0.0	0	0	0	0	0	0	0	0	0	0	0	0	0	0	0	0	0	0	0	L	21-42
2021 TC	TALS	1-1	6	6	0	0.0	0.0	0	0	0	0	0	0	0	0	0	0	0	0	0	0	0	0	0	0	0	0-1	

						T	ACKLE	ES			- 1	ITERC	EPT	IONS			0. F	UMB				ST			MIS	C		
DATE	OPPONENT	P/S	TK	S	Α	SK	YDS	TFL	YDS	QBH	NO	YDS	LG	TD	PD	FF	FR	TD	YDS	TK	S	Α	FF	FR	S	Α	W/L	SCORE
01/10	Browns	S	6	3	3	0.0	0.0	1	1	0	0	0	0	0	1	0	0	0	0	0	0	0	0	0	0	0	L	37-48
2020 TC	TALS	1-1	6	3	3	0.0	0.0	1	1	0	0	0	0	0	1	0	0	0	0	0	0	0	0	0	0	0	0-1	





- ♦ Two-time Pro Bowler (2019, 2020)
- → Two-time Associated Press First Team All-Pro (2019, 2020)
- ♦ Has played in 64 games (59 starts) over his four-year NFL career (Dolphins 2018-19; Steelers 2018-21)
- Has registered 352 tackles (239 solo), 33 passes defensed, 13 interceptions, five tackles for loss, five fumble recoveries, four forced fumbles, three interception returns for TDs, one quarterback hit and one fumble recovery for TD
- His four defensive TDs are tied with Marcus Peters and Eddie Jackson for the most in the NFL since he entered the League in 2018 and are tied for sixth in the NFL among active players
- ♦ His 13 interceptions rank tied for eighth in the NFL since he entered the League in 2018
- + Has registered at least two passes defensed in a game eight times in his career
- + Has registered at least two interceptions in a game twice in his career
- → Made NFL debut in Week 1 of 2018 (vs. Tennessee)
- Made NFL starting debut in Week 3 of 2018 (vs. Oakland)

#### 2021 (STEELERS)

- ★ Recorded double digit tackles in Weeks 1 (10), 5 (10), 14 (14) and 15 (12) during the 2021 season
- Led the team in solo tackles (84) and combined tackles (124)
- + Tipped a pass from Bengals QB Joe Burrow that was intercepted by S Terrell Edmunds for a Steelers turnover in Week 3 vs Cincinnati
- ◆ Forced a Geno Smith fumble in the fourth quarter vs Seattle in Week 6
- Recorded his first interception of the season at Cincinnati in Week 12, picking off Joe Burrow for an 18-yard return
- Intercepted Lamar Jackson in Week 13 for his second interception in as many weeks

#### 2020 (STEELERS)

- ♦ Started all 16 regular-season games
- Registered 79 tackles (60 solo), 11 passes defensed, four interceptions, one forced fumble, one fumble recovery, one tackle for loss and one interception return for TD
- One of two players in the NFL in 2020 with at least four interceptions, one forced fumble and one fumble recovery (Marcus Peters, Baltimore)
- Ranked tied for sixth in the NFL with five takeaways (four interceptions, one fumble recovery) in 2020
- Ranked tied for seventh in the NFL with four interceptions in 2020
- Three of his six combined interceptions (four), forced fumbles (one) and fumble recoveries (one) in 2020 came inside the Steelers' red zone
- Intercepted a pass from Browns QB Baker Mayfield at the Browns' 33-yard line and returned it for a TD that gave the Steelers a 10-0 first-quarter lead in Week 6 of 2020
- Picked off two passes in Week 10 at Jacksonville
- Registered an interception and fumble recovery in the 24-19 victory at Dallas in Week 9

### 2019 (STEELERS)

- ♦ Started all 16 regular-season games (14 for the Steelers and two for the Dolphins)
- Registered 57 tackles (36 solo) and added nine passes defensed, five interceptions, two forced fumbles, one fumble recovery, one QB hit and one tackle for loss
- ♦ Involved in eight of the Steelers' 37 takeaways (five interceptions, one forced fumble and two fumble recoveries)
- His seven total takeaways (interceptions and fumble recoveries) ranked tied for most in the NFL
- His eight combined interceptions, forced fumbles and fumble recoveries ranked tied for third in the NFL
- Registered at least one interception in three consecutive games (Weeks 8-10) tied for the fourth-longest streak in franchise history
- Ranked tied for fourth in the NFL with five interceptions in 2019
- His five interceptions in 2019 were the most by a Steeler in a single season since Troy Polamalu had seven picks in 2010
- Fitzpatrick, Marcus Peters (Baltimore), Marlon Humphrey (Baltimore), Jamal Adams (New York Jets), Jadeveon Clowney (Seattle Seahawks) and Erik Harris (Oakland) were the only players in the NFL with multiple defensive TDs in 2019
- First player in franchise history to have five or more interceptions and two or more fumble recoveries in his first or second NFL season
- First Steeler with multiple interceptions in a game since CB Brice McCain had two against Cincinnati on Dec. 28, 2014
- First NFL player to pick off a quarterback with the same last name twice in a game since Detroit Lions' CB Levi Johnson intercepted Denver Broncos QB Charley Johnson twice in Week 12 of 1974
- First player in the Super Bowl era to intercept two or more passes against a team he played for earlier that season
- Recorded a 96-yard interception return for TD (11/3/19), which was the second-longest interception return in Steelers regular season history (Martin Kotter: 99 yards, 9/27/33)
- First Steeler with defensive TDs in back-to-back weeks since Sam Washington in Week 3 and 4 of the 1984 season
- First Steeler to have a fumble return TD and a pick-six in the same season since 1996 (Carnell Lake and Ron Woodson)
- First Steeler with five interceptions in the first nine weeks of the season since S Darren Perry in 1994, and Fitzpatrick did it in just seven games

  Projectored as interception in three consequition games for the first time in his career (Meaks 8.11 in 2019), which is find for the fauth languet.
- Registered an interception in three consecutive games for the first time in his career (Weeks 9-11 in 2019), which is tied for the fourth-longest streak in franchise history
- First Steeler with an interception in three consecutive games since Troy Polamalu accomplished the feat in Weeks 11-14 of 2008
- 🕈 In his first game as a Steeler, recorded five tackles (four solo), an interception, a forced fumble and a pass defensed in Week 3 at San Francisco
- First Steeler to have an interception and forced fumble in the same game since William Gay vs. Indianapolis on Nov. 24, 2016
- Registered two interceptions in a single game for the first time in his career in Week 8 vs. Miami (his old team)
- First player in the Super Bowl era to intercept two or more passes against a team he played for earlier that season
   First Steeler with multiple interceptions in a game since CB Brice McCain had two against Cincinnati on Dec. 28, 2014 (W, 27-17)

#### 2018 (DOLPHINS)

- + Played in 16 regular-season games (11 starts)
- ◆ Recorded 79 tackles (50 solo), two interceptions and nine passes defensed; one interception return for a TD
- → His 79 tackles were 10th among NFL rookies
- Registered 10 tackles (four solo), one interception and two passes defensed in Week 4 at New England
- ◆ Picked off QB Tom Brady and returned it 14 yards in the 4th quarter for his first career interception
- Recorded seven tackles (six solo) and started at CB vs. New England in Week 14
- Registered six solo tackles, one interception and two passes defensed in Week 15 at Minnesota
- ♦ Intercepted QB Kirk Cousins and returned it 50 yards for a TD in the 2nd quarter vs. Vikings

#### TRANSACTION

- Pittsburgh exercised a fifth-year option for 2022
- ◆ Drafted by the Miami Dolphins in the first round (11th overall) of the 2018 NFL Draft
- Acquired, via trade with Dolphins, along with Miami's fourth-round selection in the 2020 draft and seventh-round selection in the 2021 draft in exchange for the Steelers' first- and fifth-round selections in the 2020 draft and the team's sixth-round pick in the 2021 draft

#### COLLEGE

- ◆ Played in 42 games (38 starts) as three year-starter at Alabama (2015-17)
- Registered 171 tackles (109 solo), 4.5 sacks, nine interceptions, 35 passes defensed and two forced fumbles over his collegiate career, while
  recording one blocked field goal and one blocked punt on special teams
- Won the Chuck Bednarik Award given to the nation's top defensive player, won the Jim Thorpe Award given to the nation's top defensive back and became just the third player in NCAA history to win both awards joining CB Charles Woodson and CB Patrick Peterson as a junior in 2017
- Unanimous first-team All-American, a first-team SEC selection, and a finalist for the Jason Witten Collegiate Man of the Year (player who demonstrates a record of leadership by exhibiting exceptional courage, integrity and sportsmanship on and off the field), the Lombardi Award (based on performance, leadership, character and resiliency), the Bronko Nagurski Trophy (best defensive player) and the Lott IMPACT Trophy (best defensive player in character and performance) in 2017
- ♦ Helped Alabama to a victory in the College Football Playoff National Championship in 2017
- First-team All-American and first-team SEC selection as well as a semi-finalist for the Jim Thorpe Award as a sophomore in 2016
- Named a Freshman All-American selection in 2015

#### PFRSONAI

- Attended St. Peter's Prep (Jersev City, N.J..)
- Played wide receiver and defensive back
   Listed as the No. 4 cornerback in the nation coming out of high school
- Named to the 2015 Parade All-America team
- ♦ Selected to participate in the 2015 Under Armour All-America Game and Nike's 2014 "The Opening"
- ◆ 2014 second team All-USA selection by USA Today
- ◆ Earned first-team MaxPreps.com Junior All-American accolades in 2013
- Had 60 tackles and three interceptions as a senior in 2014
- Accounted for 62 tackles with four picks and 21 pass breakups as a junior in 2013 while earning first-team All-State honors (non-public) and first-team All-Hudson County honors
- Two interceptions and 12 pass breakups as a sophomore
- Ran track, placing first at the Hudson County Championships with times of 10.86 seconds and 21.66 seconds in the 100 and 200 meters, respectively

#### COMMINITY

- Raised \$59,000 for KidsVoice last season through his Unshackled Foundation tackle campaign
- Worked with UPMC Children's Hospital of Pittsburgh Family Connection Center to have a holiday cookie decorating party. Also partnered with Giant Eagle to provide the families who attend groceries and gift cards
- ★ Hosted a bike giveaway, providing 35 bikes to youth serviced by KidsVoice. In addition to the bikes, the youth also received helmets and shoes.

			MI	NKA	ł FITZ	PATR	ICK'S	NFL	REG	ULAR	SEAS	ON D	EFEN	SIVE	STA	ISTI	CS										
							TAC	KLES				ı	NTER	EPTI	ONS			0. FU	IMB				ST			MIS	C
DATE	TEAM	GP	GS	TK	S	Α	TFL	YDS	SK	YDS	QBH	NO	YDS	LG	TD	PD	FF	FR	TD	YDS	TK	S	Α	FF	FR	S	Α
2018	Dolphins	16	11	79	50	29	2	5	0.0	0.0	0	2	64	50t	1	9	0	0	0	0	1	1	0	0	0	0	0
2019	Dolphins	2	2	11	7	4	0	0	0.0	0.0	0	0	0	0	0	0	1	1	0	0	1	1	0	0	0	0	0
							We	ent fro	m Mi	ami to	Pitts	urgh	i. '														
2019	Steelers	14	14	57	36	21	1	1	0.0	0.0	1	5	130	96t	1	9	1	2	1	79	0	0	0	0	0	0	0
2019	TOTAL	16	16	68	43	25	1	1	0.0	0.0	1	5	130	96t	1	9	2	3	1	79	1	1	0	0	0	0	0
2020	Steelers	16	16	79	60	19	1	1	0.0	0.0	0	4	77	37	1	11	1	1	0	-1	0	0	0	0	0	0	0
2021	Steelers	16	16	124	84	40	1	1	0.0	0.0	0	2	18	18	0	7	1	1	0	-1	0	0	0	0	0	0	0
NFL TO	TALS	64	59	350	237	113	5	8	0.0	0.0	1	13	289	96T	3	36	4	5	1	77	2	2	0	0	0	0	0

				MIN	KAł	l Fl	TZPA	RICK	S NF	L POS	TSEAS	ON I	DEFEN	ISIVE	STA	TIST	CS										
	TACKLES INTERCEPTIONS OF FUMB ST MISC																										
DATE	TEAM	GP	GS	TK	S	Α	TFL	YDS	SK	YDS	QBH	NO	YDS	LG	TD	PD	FF	FR	TD	YDS	TK	S	Α	FF	FR	S	Α
2020	Steelers	1	1	6	4	2	0	0	0.0	0.0	0	0	0	0	0	0	0	0	0	0	0	0	0	0	0	0	0
2021	Steelers	1	1	6	5	1	0	0	0.0	0.0	0	0	0	0	0	0	0	0	0	0	0	0	0	0	0	0	0
NFL TO	TALS	2	2	12	9	3	0	0	0.0	0.0	0	0	0	0	0	0	0	0	0	0	0	0	0	0	0	0	0

# SINGLE-GAME HIGHS: DEFENSIVE

8 vs. Chicago Bears, Nov 08, 2021

Passes Defensed 2 vs. Baltimore Ravens, Dec 02, 2020 2 at Jacksonville Jaguars, Nov 22, 2020 ...6 more at 2.

Forced Fumbles 1 vs. Seattle Seahawks, Oct 17, 2021 1 at Baltimore Ravens, Nov 01, 2020

...2 more at 1.

Fumble Recoveries 1 vs. Tennessee Titans, Dec 19, 2021 1 at Dallas Cowboys, Nov 08, 2020

...3 more at 1.

Tackles For Loss

1 vs. Denver Broncos, Oct 10, 2021 1 at Cincinnati Bengals, Dec 21, 2020

...3 more at 1.

Interceptions 2 at Jacksonville Jaguars, Nov 22, 2020 2 vs. Miami Dolphins, Oct 28, 2019

Interception Return Yards 96 vs. Indianapolis Colts, Nov 03, 2019 50 at Minnesota Vikings, Dec 16, 2018

Special Teams Tackles 1 vs. Baltimore Ravens, Sep 08, 2019 1 vs. Detroit Lions, Oct 21, 2018

Longest Opponent's Fumble Return 43 vs. Los Angeles Rams, Nov 10, 2019

36 at Cincinnati Bengals, Nov 24, 2019

# SINGLE-GAME HIGHS - POSTSEASON: DEFENSIVE

Total Tackles 6 at Kansas City Chiefs, Jan 16, 2022 Solo Tackles 5 at Kansas City Chiefs, Jan 16, 2022 4 vs. Cleveland Browns, Jan 10, 2021 4 vs. Cleveland Browns, Jan 10, 2021

# 2021 GAME-BY-GAME REGULAR-SEASON STATISTICS (STEELERS)

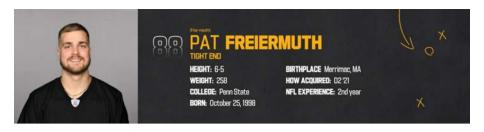
																			,									
						TA	CKLES				- 11	NTERC	EPTI	ONS			0. F	UMB				ST			MIS	C		
DATE	OPPONENT	P/S	TK	S	Α	SK	YDS	TFL	YDS	QBH	NO	YDS	LG	TD	PD	FF	FR	TD	YDS	TK	S	Α	FF	FR	S	Α	W/L	SCORE
09/12	at Bills	S	10	6	4	0.0	0.0	0	0	0	0	0	0	0	0	0	0	0	0	0	0	0	0	0	0	0	W	23-16
09/19	Raiders	S	6	4	2	0.0	0.0	0	0	0	0	0	0	0	0	0	0	0	0	0	0	0	0	0	0	0	L	17-26
09/26	Bengals	S	4	3	1	0.0	0.0	0	0	0	0	0	0	0	0	0	0	0	0	0	0	0	0	0	0	0	L	10-24
10/03	at Packers	S	8	6	2	0.0	0.0	0	0	0	0	0	0	0	0	0	0	0	0	0	0	0	0	0	0	0	L	17-27
10/10	Broncos	S	10	5	5	0.0	0.0	1	1	0	0	0	0	0	0	0	0	0	0	0	0	0	0	0	0	0	W	27-19
10/17	Seahawks	S	9	7	2	0.0	0.0	0	0	0	0	0	0	0	0	1	0	0	0	0	0	0	0	0	0	0	W	23-20+
10/31	at Browns	S	4	3	1	0.0	0.0	0	0	0	0	0	0	0	1	0	0	0	0	0	0	0	0	0	0	0	W	15-10
11/08	Bears	S	8	8	0	0.0	0.0	0	0	0	0	0	0	0	0	0	0	0	0	0	0	0	0	0	0	0	W	29-27
11/14	Lions	S	5	2	3	0.0	0.0	0	0	0	0	0	0	0	0	0	0	0	0	0	0	0	0	0	0	0	T	16-16
11/21	at Chargers										F	RESER	VE/C	OVID	-19												L	37-41
11/28	at Bengals	S	9	5	4	0.0	0.0	0	0	0	1	18	18	0	1	0	0	0	0	0	0	0	0	0	0	0	L	10-41
12/05	Ravens	S	9	7	2	0.0	0.0	0	0	0	1	0	0	0	1	0	0	0	0	0	0	0	0	0	0	0	W	20-19
12/09	at Vikings	S	6	3	3	0.0	0.0	0	0	0	0	0	0	0	1	0	0	0	0	0	0	0	0	0	0	0	L	28-36
12/19	Titans	S	14	12	2	0.0	0.0	0	0	0	0	0	0	0	0	0	1	0	-1	0	0	0	0	0	0	0	W	19-13
12/26	at Chiefs	S	12	5	7	0.0	0.0	0	0	0	0	0	0	0	1	0	0	0	0	0	0	0	0	0	0	0	L	10-36
01/03	Browns	S	4	3	1	0.0	0.0	0	0	0	0	0	0	0	1	0	0	0	0	0	0	0	0	0	0	0	W	26-14
01/09	at Ravens	S	6	5	1	0.0	0.0	0	0	0	0	0	0	0	1	0	0	0	0	0	0	0	0	0	0	0	W	16-13+
2021 TO	TALS	16-16	124	84	40	0.0	0.0	1	1	0	2	18	18	0	7	1	1	0	-1	0	0	0	0	0	0	0	9-7-1	

<sup>+ -</sup> Overtime

# 2021 GAME-BY-GAME POSTSEASON STATISTICS (STEELERS)

						T/	ACKLE	S			- 1	ITERC	EPT	ONS			0. F	UMB				ST			MIS	C		
DATE	OPPONENT	P/S	TK	S	Α	SK	YDS	TFL	YDS	QBH	NO	YDS	LG	TD	PD	FF	FR	TD	YDS	TK	S	Α	FF	FR	S	Α	W/L	SCORE
01/16	at Chiefs	S	6	5	1	0.0	0.0	0	0	0	0	0	0	0	0	0	0	0	0	0	0	0	0	0	0	0	L	21-42
2021 TO	TALS.	1-1	6	5	1	0.0	0.0	0	0	0	0	0	n	0	U	n	0	Λ	0	0	n	U	n	n	n	0	0-1	

						T.	ACKLI	ES			ll ll	ITERC	EPT	ONS			0. F	UMB				ST			MIS	SC		
DATE	OPPONENT	P/S	TK	S	Α	SK	YDS	TFL	YDS	QBH	NO	YDS	LG	TD	PD	FF	FR	TD	YDS	TK	S	Α	FF	FR	S	Α	W/L	SCORE
01/10	Browns	S	6	4	2	0.0	0.0	0	0	0	0	0	0	0	0	0	0	0	0	0	0	0	0	0	0	0	L	37-48
2020 TO	PIAT	1-1	6	Λ	2	0.0	0.0	n	n	n	n	Λ	n	n	n	n	n	n	n	n	n	n	n	n	n	Λ	0-1	



- Made NFL debut in Week 1 of 2021 (at Buffalo)
- Made NFL starting debut in Week 1 of 2021 (at Buffalo)

#### 2021 (STEELERS)

- Played in 16 of 17 games as a rookie with nine starts
- Led NFL rookie tight ends in TD receptions (seven), and ranked second in targets (79), receptions (60), receiving yards (497), yards after the catch (247) and first downs gained (34).
- His 60 receptions in 2021 are the most by a rookie tight end in franchise history and fifth-most by a rookie tight end in NFL history
- Became the fifth rookie tight end in NFL history with 60 or more receptions in a season.
- Caught seven TD passes in 2021 nearly equal the rest of the entire rookie TE class (nine) and are tied for the most by a rookie tight end in franchise history.
- His seven TD receptions are tied for the fourth-most by a rookie tight end in NFL history.

- Signed a four-year contract with Pittsburgh on May 25, 2021
- Drafted by the Steelers in the second round (55th overall) in the 2021 NFL Draft

#### COLLEGE

- Played in 30 games (26 starts) at Penn State (2018-20)
- Owns the Penn State record for career TD receptions by a tight end with 16, passing Mike Gesicki (15; 2014-17)
- Finished career tied for eighth all-time at Penn State with 16 career TD receptions with O.J. McDuffie (1988-92)
- Tallied 1,185 career receiving yards to rank 26th overall and third among tight ends in program history
- Recorded 92 career receptions, tied for 20th all-time at Penn State
- Finished career catching a pass in 29 straight games, dating back to the Pitt game (9/8/18), a school-record among tight ends
- Became the 34th Nittany Lion and seventh Penn State tight end to accumulate 1,000 career receiving yards
- Nineteen career receptions of 20 or more yards
- Ranked tied for 14th in a season at Penn State and third among tight ends in TD receptions with seven Ranked second among Penn State tight ends and tied for 10th overall in season receiving TDs with eight in 2018
- Set the mark for most receiving touchdowns by a freshman tight end
- + Named the 2020 Kwalick-Clark Big Ten Tight End of the Year, the first-ever Penn State tight end to win the award
- Earned first-team All-Big Ten by the coaches and second-team All-Big Ten by the media
- + Started four games in 2020 before missing the rest of the season due to injury
- Team captain was third on the team in receptions (23) and yards (310)
- Two-time Coaching Staff Player of the Week (Indiana and Nebraska)
- Finished the season leading all Big Ten tight ends in receiving yards (310) + Named AFCA second-team All-America in 2019
- Selected second-team All-America by The Athletic in 2019
- Fourth-team Phil Steele All-America in 2019
- Second-team All-Big Ten by the coaches and media in 2019
- + Pro Football Focus first-team All-Big Ten in 2019
- Tabbed second-team All-Big Ten by the Associated Press in 2019
- Phil Steele first-team All-Big Ten in 2019 Named the team's Most Valuable Offensive Player at the team's awards banquet in 2019
- Named John Mackey Award Tight End of the Week following the Michigan State game (10/26) in 2019 Selected John Mackey Award Tight End of the Week following the Buffalo game (9/7)
- Team captain made 13 starts and caught 43 passes for 507 yards (both good for second on the team) Ranked seventh in the Big Ten with seven TD receptions, which ranked fourth among FBS tight ends

#### PERSONAL

- ◆ Five-year letterman at the Brooks School
- Team captain as a senior in 2017
- Helped the Bishops to the New England Preparatory School Athletic Council (NEPSAC) Class C Championship as a senior with a 7-2 record
- Claimed a first-team spot on USA Today's All-USA Massachusetts Football Team as a senior
- Named all state in 2016 as a linebacker
- Earned All-New England Class B as a junior and senior
- Chosen as NEPSAC Class C Player of the Year and ISL co-MVP
- Selected All-New England and All-ISL three times each
- Named to Boston Globe's All-Scholastics team as a senior
- ♦ Named to the Massachusetts High School Football Coaches Association All-State Super 26 Team as a linebacker in 2016
  - Collected four Eagle Tribune All-Star honors in 2014, 2015, 2016, 2017
- Three-time Boston Herald All-Star (2015, 2016, 2017)
- Team MVP as a senior and caught 26 passes for 613 yards and seven TDs
- ◆ Tabbed a four-star recruit by all three major recruiting outlets 247Sports, ESPN and Rivals
- ♦ Ranked as the No. 2 player in Massachusetts, No. 13 tight end and No. 323 overall prospect by 247Sports
- ♦ Ranked as the No. 289 overall prospect, No. 8 tight end, No. 1 in Massachusetts and No. 31 in the region by ESPN
- Ranked the 148 overall prospect in the country, No. 6 tight end and No. 1 player in Massachusetts by Rivals
- Full name is Patrick John Freiermuth
- Son of Dianne and John Freiermuth
- Has one brother, Tim, and one sister, Megan
- Father, John, played basketball at St. Anselm
- ♦ Brother, Tim, was an offensive lineman on the Springfield College football team
- ◆ Born Oct. 25, 1998 in Newburyport, Massachusetts

#### COLLEGE

Provided a holiday shopping trip for kids from the North Hills area

As a rookie, helped with Tomilins Thanksgiving distribution, distributed backpacks for a back to school event with the Charlie Batch Foundation, and packed nonperishables for Greater Pittsburgh Community Food Bank Served as the keynote speaker for the Brockway Youth Sports Luncheon

			PAT FRE	IERMUTH'S	NFL REGUL	AR SEASON	RUSHING	i/RECEIVI	NG STATISTI	ICS			
					REC	EIVING				RUS	SHING		
DATE	TEAM	GP	GS	NO.	YDS.	AVG.	LG	TD	NO.	YDS.	AVG.	LG	TD
2021	Steelers	16	9	60	497	8.3	24	7	0	0	0.0	0	0
NFL TO	TALS	16	9	60	497	8.3	24	7	0	0	0.0	0	0

			PAT FI	REIERMUTH	I'S NFL POS	TSEASON R	USHING/R	ECEIVING	G STATISTICS				
					REC	EIVING				RUS	SHING		
DATE	TEAM	GP	GS	NO.	YDS.	AVG.	LG	TD	NO.	YDS.	AVG.	LG	TD
2021	Steelers	1	1	4	25	6.3	9	0	0	0	0.0	0	0
NFL TO	TALS	1	1	4	25	6.3	9	0	0	0	0.0	0	0

			PAT FREI	ERMUTH'S N	IFL REGUL	AR SEAS	ON RETURN S	TATISTICS				
			KICKOFF	RETURNS					PUNT RETU	RNS		
DATE	TEAM	RET.	YDS.	AVG.	LG	TD	NO.	FC	YDS.	AVG.	LG	TD
2021	Steelers	0	0	0.0	0	0	0	0	0	0.0	0	0
NFL TO	TALS	0	0	0.0	0	0	0	0	0	0.0	0	0

			PAT FR	REIERMUTH'S	NFL POST	SEASON I	RETURN STAT	ISTICS				
			KICKOFF	RETURNS					PUNT RETU	RNS		
DATE	TEAM	RET.	YDS.	AVG.	LG	TD	NO.	FC	YDS.	AVG.	LG	TD
2021	Steelers	0	0	0.0	0	0	0	0	0	0.0	0	0
NFL TO	TALS	0	0	0.0	0	0	0	0	0	0.0	0	0

# SINGLE-GAME HIGHS: RECEIVING

Receptions	7 vs. Seattle Seahawks, Oct 17, 2021	Receiving TDs	2 vs. Chicago Bears, Nov 08, 2021
	6 at Baltimore Ravens, Jan 09, 2022		1 at Minnesota Vikings, Dec 09, 2021
Receiving Yards	58 vs. Seattle Seahawks, Oct 17, 2021		4 more at 1.
	53 at Baltimore Ravens, Jan 09, 2022	All-Purpose Yards	58 vs. Seattle Seahawks, Oct 17, 2021
Receiving Average	11.0 at Cleveland Browns, Oct 31, 2021		53 at Baltimore Ravens, Jan 09, 2022
	10.0 at Cincinnati Bengals, Nov 28, 2021	Most TDs	2 vs. Chicago Bears, Nov 08, 2021
Longest Receptions	24 at Buffalo Bills, Sep 12, 2021		1 at Minnesota Vikings, Dec 09, 2021
	22 at Cleveland Browns, Oct 31, 2021		4 more at 1.
		Miscellaneous Tackles	1 vs. Cleveland Browns, Jan 03, 2022

### SINGLE-GAME HIGHS - POSTSEASON: RECEIVING

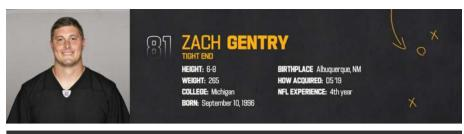
Receptions	4 at Kansas City Chiefs, Jan 16, 2022	Longest Receptions	9 at Kansas City Chiefs, Jan 16, 2022
Receiving Yards	25 at Kansas City Chiefs, Jan 16, 2022		8 at Kansas City Chiefs, Jan 16, 2022
Receiving Average	6.3 at Kansas City Chiefs, Jan 16, 2022		5 at Kansas City Chiefs, Jan 16, 2022
			3 at Kansas City Chiefs, Jan 16, 2022

All-Purpose Yards 25 at Kansas City Chiefs, Jan 16, 2022

# 2021 GAME-BY-GAME REGULAR-SEASON STATISTICS (STEELERS)

				REC	EIVING				RUS	SHING				
DATE	OPPONENT	P/S	NO.	YDS.	AVG.	LG	TD	NO.	YDS.	AVG.	LG	TD	W/L/T	SCORE
09/12	at Bills	S	1	24	24.0	24	0	0	0	0.0	0	0	W	23-16
09/19	Raiders	S	4	36	9.0	14	0	0	0	0.0	0	0	L	17-26
09/26	Bengals	P	3	22	7.3	15	1	0	0	0.0	0	0	L	10-24
10/03	at Packers	S	1	11	11.0	11	0	0	0	0.0	0	0	L	17-27
10/10	Broncos	P	2	7	3.5	4	0	0	0	0.0	0	0	W	27-19
10/17	Seahawks	Р	7	58	8.3	12	0	0	0	0.0	0	0	W	23-20+
10/31	at Browns	Р	4	44	11.0	22	1	0	0	0.0	0	0	W	15-10
11/08	Bears	S	5	43	8.6	13	2	0	0	0.0	0	0	W	29-27
11/14	Lions	S	5	31	6.2	10	0	0	0	0.0	0	0	Т	16-16
11/21	at Chargers	S	4	11	2.8	5t	1	0	0	0.0	0	0	L	37-41
11/28	at Bengals	S	4	40	10.0	15t	1	0	0	0.0	0	0	L	10-41
12/05	Ravens	S	3	26	8.7	17	0	0	0	0.0	0	0	W	20-19
12/09	at Vikings	P	2	32	16.0	17	1	0	0	0.0	0	0	L	28-36
12/19	Titans	S	4	37	9.3	14	0	0	0	0.0	0	0	W	19-13
12/26	at Chiefs					10	INACTIV	/E LIST					L	10-36
01/03	Browns	P	5	22	4.4	12	0	0	0	0.0	0	0	W	26-14
01/09	at Ravens	Р	6	53	8.8	14	0	0	0	0.0	0	0	W	16-13+
2021 TO + - Overtin		16-9	60	497	8.3	24	7	0	0	0.0	0	0	9-7-1	

				REC	EIVING				RU:	SHING				
DATE	OPPONENT	P/S	NO.	YDS.	AVG.	LG	TD	NO.	YDS.	AVG.	LG	TD	W/L	SCORE
01/16	at Chiefs	S	4	25	6.3	9	0	0	0	0.0	0	0	L	21-42
2021 TO	TALS	1-1	4	25	6.3	9	0	0	0	0.0	0	0	0-1	



- Has played in 23 games (13 starts) over his three-year NFL career (Steelers 2019-21)
- Has caught 19 passes for 167 yards
- Made NFL debut in Week 3 of 2019 (at San Francisco)
- Made NFL starting debut in Week 11 of 2020 (at Jacksonville)

#### 2021 (STEELERS)

- Saw action in every game for the first time in his career
- After starting just one game over his first two seasons, made 12 starts including 11 in the last 13 weeks of the season
- Made his first start of the season (second of his career) in Week 3 vs Cincinnati
- Caught a career-high three receptions for 39 yards in Week 8 at Cleveland

#### 2020 (STEELERS)

- Played in two regular-season games (one start)
- Played in Week 10 (vs. Cincinnati) and Week 11 (at Jacksonville)
- Made his NFL starting debut in Week 11 at Jacksonville
- Suffered a season-ending injury in Week 11 at Jacksonville

#### 2019 (STEELERS)

- Saw action in four regular-season games (no starts)
- Caught one pass for four yards
- Made his NFL debut in Week 3 at San Francisco
- Caught his first NFL pass, a four-yard catch on third-and-3 to give Pittsburgh a first down on the Buffalo 27-yard line, leading to the Steelers' touchdown drive in Week 15 vs. Buffalo

# TRANSACTIONS

- Signed a four-year contract with Pittsburgh on May 9, 2019
- Drafted by the Steelers in the fifth round (141st overall) in the 2019 NFL Draft

#### COLLEGE

- Three-year letter winner at Michigan (2015-18), playing in 33 games (24 starts) at tight end
- Recorded 49 catches for 817 yards and four TDs in his career
- Earned U-M Athletic Academic Achievement
- Switched to tight end from quarterback prior to sophomore season in 2016
- Started all 13 games his senior year in 2018, catching 32 passes for 514 yards and two TDs
- Twenty-three of his 32 grabs resulted in first downs or touchdowns Tied for the team lead with 10 receptions of 20 or more yards
- Awarded Most Improved Player on offensive by the Michigan coaching staff after his junior year in 2017
- Started 11-of-13 games played at tight end
- Finished second on the team in receiving yards (303) and fourth in receptions (17)
- Saw action in seven games his sophomore year in 2016
- Graduated with a degree in English

# PERSONAL

- Played at Eldorado High School (Albuquerque, N.M.)
- Three-year starter at quarterback, helping team advance to two state semifinal appearances
- Completed 316-of-582 career passes for 3,732 yards and 27 TDs, rushing for 1,013 yards (242 carries) and 26 TDs
- Full name: Zach Gentry

			ZACH (	ENTRY'S N	IFL REGULAI	R SEASON R	USHING/	RECEIVING	G STATISTIC	S			
					REC	EIVING				RUS	SHING		
DATE	TEAM	GP	GS	NO.	YDS.	AVG.	LG	TD					
2019	Steelers	4	0	1	4	4.0	4	0	0	0	0.0	0	0
2020	Steelers	2	1	0	0	0.0	0	0	0	0	0.0	0	0
2021	Steelers	17	12	19	167	8.8	25	0	0	0	0.0	0	0
NFL TO	TALS	23	13	20	171	8.6	25	0	0	0	0.0	0	0

			ZAC	H GENTRY'S	S NFL POSTS	EASON RUS	HING/RE	CEIVING S	TATISTICS						
	RECEIVING RUSHING  DATE TEAM GP GS NO. YDS. AVG. LG TD NO. YDS. AVG. LG														
DATE	TEAM	GP	GS	TD	NO.	YDS.	AVG.	LG	TD						
2020	Steelers	0	0	0	0	0.0	0	0	0	0	0.0	0	0		
2021	Steelers	1	0	4	33	8.3	11	0	0	0	0.0	0	0		
NFL TO	TALS	1	0	4	33	8.3	11	0	0	0	0.0	0	0		

			ZACH G	ENTRY'S NF	L REGULAR	SEASON	RETURN STA	TISTICS							
	KICKOFF RETURNS  PUNT RETURNS  PAGE 15 AVG 16 TD NO 56 AVG 16 TD														
DATE	TEAM	RET.	YDS.	AVG.	LG	TD	NO.	FC	YDS.	AVG.	LG	TD			
2019	Steelers	0	0	0.0	0	0	0	0	0	0.0	0	0			
2020	Steelers	0	0	0.0	0	0	0	0	0	0.0	0	0			
2021	Steelers	0	0	0.0	0	0	0	0	0	0.0	0	0			
NEL TO	TALS	0	0	0.0	0	0	0	0	0	0.0	0	0			

			ZACI	I GENTRY'S I	NFL POSTS	EASON RE	TURN STATIS	TICS							
	KICKOFF RETURNS  DATE TEAM RET. YDS. AVG. LG TD NO. FC YDS. AVG. LG TI														
DATE	TEAM	RET.	YDS.	AVG.	TD	NO.	FC	YDS.	AVG.	LG	TD				
2020	Steelers	0	0	0.0	0	0	0	0	0	0.0	0	0			
2021	Steelers	0	0	0.0	0	0	0	0	0	0.0	0	0			
NFL TO	TALS	0	0	0.0	0	0	0	0	0	0.0	0	0			

# SINGLE-GAME HIGHS: RECEIVING

Receptions	4 at Baltimore Ravens, Jan 09, 2022	Longest Receptions	25 at Baltimore Ravens, Jan 09, 2022
	4 at Kansas City Chiefs, Dec 26, 2021		24 at Cleveland Browns, Oct 31, 2021
Receiving Yards	39 at Baltimore Ravens, Jan 09, 2022	All-Purpose Yards	39 at Baltimore Ravens, Jan 09, 2022
	39 at Cleveland Browns, Oct 31, 2021		39 at Cleveland Browns, Oct 31, 2021
Receiving Average	13.0 at Cleveland Browns, Oct 31, 2021	Miscellaneous Tackles	1 at Kansas City Chiefs, Dec 26, 2021
	9.8 at Baltimore Ravens, Jan 09, 2022		1 at San Francisco 49ers, Sep 22, 2019

# SINGLE-GAME HIGHS - POSTSEASON: RECEIVING

Receptions	4 at Kansas City Chiefs, Jan 16, 2022	Longest Receptions	11 at Kansas City Chiefs, Jan 16, 2022
Receiving Yards	33 at Kansas City Chiefs, Jan 16, 2022		10 at Kansas City Chiefs, Jan 16, 2022
Receiving Average	8.3 at Kansas City Chiefs, Jan 16, 2022		7 at Kansas City Chiefs, Jan 16, 2022
			5 at Kansas City Chiefs, Jan 16, 2022
		All-Purpose Yards	33 at Kansas City Chiefs, Jan 16, 2022

# 2021 GAME-BY-GAME REGULAR-SEASON STATISTICS (STEELERS)

				REC	EIVING				RUS	SHING				
DATE	OPPONENT	P/S	NO.	YDS.	AVG.	LG	TD	NO.	YDS.	AVG.	LG	TD	W/L/T	SCORE
09/12	at Bills	Р	1	-2	-2.0	-2	0	0	0	0.0	0	0	W	23-16
09/19	Raiders	Р	0	0	0.0	0	0	0	0	0.0	0	0	L	17-26
09/26	Bengals	S	0	0	0.0	0	0	0	0	0.0	0	0	L	10-24
10/03	at Packers	Р	1	10	10.0	10	0	0	0	0.0	0	0	L	17-27
10/10	Broncos	S	1	13	13.0	13	0	0	0	0.0	0	0	W	27-19
10/17	Seahawks	S	0	0	0.0	0	0	0	0	0.0	0	0	W	23-20+
10/31	at Browns	S	3	39	13.0	24	0	0	0	0.0	0	0	W	15-10
11/08	Bears	S	0	0	0.0	0	0	0	0	0.0	0	0	W	29-27
11/14	Lions	Р	0	0	0.0	0	0	0	0	0.0	0	0	T	16-16
11/21	at Chargers	Р	0	0	0.0	0	0	0	0	0.0	0	0	L	37-41
11/28	at Bengals	S	1	10	10.0	10	0	0	0	0.0	0	0	L	10-41
12/05	Ravens	S	2	10	5.0	5	0	0	0	0.0	0	0	W	20-19
12/09	at Vikings	S	0	0	0.0	0	0	0	0	0.0	0	0	L	28-36
12/19	Titans	S	1	17	17.0	17	0	0	0	0.0	0	0	W	19-13
12/26	at Chiefs	S	4	31	7.8	12	0	0	0	0.0	0	0	L	10-36
01/03	Browns	S	1	0	0.0	0	0	0	0	0.0	0	0	W	26-14
01/09	at Ravens	S	4	39	9.8	25	0	0	0	0.0	0	0	W	16-13+
2021 TO	TALS	17-12	19	167	8.8	25	0	0	0	0.0	0	0	9-7-1	

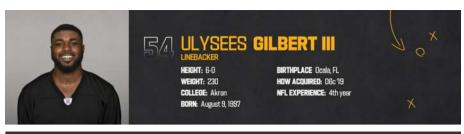
<sup>+ -</sup> Overtime

# 2021 GAME-BY-GAME POSTSEASON STATISTICS (STEELERS)

				REC	EIVING				RU	SHING				
DATE	OPPONENT	P/S	NO.	YDS.	AVG.	LG	TD	NO.	YDS.	AVG.	LG	TD	W/L	SCORE
01/16	at Chiefs	Р	4	33	8.3	11	0	0	0	0.0	0	0	L	21-42
2021 TOT	ΓALS	1-0	4	33	8.3	11	0	0	0	0.0	0	0	0-1	

				REC	EIVING				RUS	SHING				
DATE			NO.	YDS.	AVG.	LG	TD	NO.	YDS.	AVG.	LG	TD	W/L	SCORE
01/10	Browns						DID NOT P	LAY					L	37-48
2020 TC	TALS	0-0	0	0	0.0	0	0	0	0	0.0	0	0	0-1	

Steelers



# PRO CAREER

- → Has played in 28 games (no starts) over his three-year NFL career (Steelers 2019-21)
- Has registered four solo tackles on defense
- + Has recorded 25 tackles (17 solo) on special teams
- Made NFL debut in Week 1 of 2019 (at New England)

#### 2021 (STEELERS)

- Recovered a punt blocked by LB Miles Killebrew and returned it for a for his first career touchdown the first such play for Pittsburgh since Sept. 10, 2017 at Cleveland (Tyler Matakevich)
- Recorded a career-high 15 special teams tackles
- Saw action in every game (17) for the first time in his career

#### 2020 (STEELERS)

- ♦ Saw action in seven games, primarily on special teams
- Registered three tackles, one solo, on special teams

#### 2019 (STEELERS)

- ◆ Saw action in seven games, primarily on special teams
- \* Registered five tackles, three solo, on special teams
- ◆ Placed on the Reserved/Injured list in Week 10

### **TRANSACTIONS**

- Placed on the Pittsburgh Reserved/Injured list on Nov. 5, 2019
- → Signed a four-year contract with the Steelers on May 9, 2019
- Drafted by Pittsburgh with the third of its three sixth-round picks (207th overall) in the 2019 NFL Draft

#### COLLEGE

- ♦ Tied an Akron football record for most games played in his collegiate career, playing in each of his 51 possible collegiate games (38 starts)
- ♦ Amassed 359 total tackles (184 solo), 9.5 sacks, 28.5 tackles for loss and four pass breakups
- Finished second on the defense with 85 tackles, 7.5 tackles for loss, two fumble recoveries, two defensive TDs and one pass breakup his senior year in 2018
- Earned his second First-Team All-MAC selection as a junior in 2017
- ◆ Named Defensive MVP and two-time MAC Defensive Player of the Week
- Started all 14 games and led the Zips in tackles with 141 total stops, 9.5 tackles for loss, a team-best 5.0 sacks, five quarterback hurries, four
  passes defensed, three interceptions and one fumble recovery
- Named first-team All-MAC his sophomore year and Akron's Defensive MVP in 2016
- Started all 12 games and led the defense with 122 tackles (ninth in the nation) and 11.5 tackles for loss, and added 4.0 sacks, eight quarterback hurries, three passes defensed and two forced fumbles
- Saw action in all 13 games his freshman season in 2015
- Graduated with a degree in sports management

### PERSONAL

- ♦ Played at Trinity Catholic High School (Ocala, Fla.)
- ◆ Recorded 128 tackles, 17 tackles for loss, 1.0 sack, three interceptions and one pass breakup in senior year
- ◆ Parents are Beverly Gilbert and Ulysees Gilbert II
- ◆ Full name: Ulysees Lovett Gilbert III

			U	LYSE	ES	GIL	BERT	III'S	NFL F	REGUI	LAR SE	ASO	N DEF	ENS	IVE S	STATI	STIC	S									
TACKLES INTERCEPTIONS 0. FUMB. ST MISC															SC												
DATE	TEAM	GP	GS	TK	S	Α	TFL	YDS	SK	YDS	QBH	NO	YDS	LG	TD	PD	FF	FR	TD	YDS	TK	S	Α	FF	FR	S	Α
2019	Steelers	7	0	0	0	0	0	0	0.0	0.0	0	0	0	0	0	0	0	0	0	0	5	3	2	0	0	0	0
2020	Steelers	4	0	2	2	0	0	0	0.0	0.0	0	0	0	0	0	0	0	0	0	0	3	1	2	0	0	0	0
2021	Steelers	17	0	2	2	0	0	0	0.0	0.0	0	0	0	0	0	0	0	0	0	0	13	9	4	0	0	0	0
NFL TO	TALS	28	0	4	4	0	0	0	0.0	0.0	0	0	0	0	0	0	0	0	0	0	21	13	8	0	0	0	0

				ULY	SEE	S (	ALLBE	RT III'	S NF	L POS	TSEAS	ON E	DEFEN	SIVE	STA	TISTI	CS										
							T	ACKLE	S				NTER	CEPT	IONS			0. F	UMB				ST			MIS	SC
DATE	TEAM	GP	GS	TK	S	Α	TFL	YDS	SK	YDS	QBH	NO	YDS	LG	TD	PD	FF	FR	TD	YDS	TK	S	Α	FF	FR	S	Α
2020	Steelers	0	0	0	0	0	0	0	0.0	0.0	0	0	0	0	0	0	0	0	0	0	0	0	0	0	0	0	0
2021	Steelers	1	0	0	0	0	0	0	0.0	0.0	0	0	0	0	0	0	0	0	0	0	0	0	0	0	0	0	0
NFL TO	TALS	1	0	0	0	0	0	0	0.0	0.0	0	0	0	0	0	0	0	0	0	0	0	0	0	0	0	0	0

# SINGLE-GAME HIGHS: DEFENSIVE

Total Tackles 2 at Buffalo Bills, Dec 13, 2020

1 vs. Cleveland Browns, Jan 03, 2022

...1 more at 1.

Solo Tackles 2 at Buffalo Bills, Dec 13, 2020

1 vs. Cleveland Browns, Jan 03, 2022

...1 more at 1.

Special Teams Tackles 3 vs. Cleveland Browns, Jan 03, 2022

2 at Baltimore Ravens, Jan 09, 2022

...3 more at 2.

# 2021 GAME-BY-GAME REGULAR-SEASON STATISTICS (STEELERS)

						T.	ACKLE	S			- IN	ITERC	EPTI	ONS			0. F	UMB				ST			MIS	C		
DATE	OPPONENT	P/S	TK	S	Α	SK	YDS	TFL	YDS	QBH	NO	YDS	LG	TD	PD	FF	FR	TD	YDS	TK	S	Α	FF	FR	S	Α	W/L	SCORE
09/12	at Bills	P	0	0	0	0.0	0.0	0	0	0	0	0	0	0	0	0	0	0	0	1	1	0	0	0	0	0	W	23-16
09/19	Raiders	P	0	0	0	0.0	0.0	0	0	0	0	0	0	0	0	0	0	0	0	0	0	0	0	0	0	0	L	17-26
09/26	Bengals	P	0	0	0	0.0	0.0	0	0	0	0	0	0	0	0	0	0	0	0	0	0	0	0	0	0	0	L	10-24
10/03	at Packers	P	0	0	0	0.0	0.0	0	0	0	0	0	0	0	0	0	0	0	0	0	0	0	0	0	0	0	L	17-27
10/10	Broncos	P	0	0	0	0.0	0.0	0	0	0	0	0	0	0	0	0	0	0	0	- 1	0	1	0	0	0	0	W	27-19
10/17	Seahawks	P	0	0	0	0.0	0.0	0	0	0	0	0	0	0	0	0	0	0	0	- 1	0	1	0	0	0	0	W	23-20+
10/31	at Browns	P	0	0	0	0.0	0.0	0	0	0	0	0	0	0	0	0	0	0	0	0	0	0	0	0	0	0	W	15-10
11/08	Bears	P	0	0	0	0.0	0.0	0	0	0	0	0	0	0	0	0	0	0	0	1	1	0	0	0	0	0	W	29-27
11/14	Lions	P	0	0	0	0.0	0.0	0	0	0	0	0	0	0	0	0	0	0	0	1	0	1	0	0	0	0	T	16-16
11/21	at Chargers	P	0	0	0	0.0	0.0	0	0	0	0	0	0	0	0	0	0	0	0	0	0	0	0	0	0	0	L	37-41
11/28	at Bengals	P	0	0	0	0.0	0.0	0	0	0	0	0	0	0	0	0	0	0	0	0	0	0	0	0	0	0	L	10-41
12/05	Ravens	P	0	0	0	0.0	0.0	0	0	0	0	0	0	0	0	0	0	0	0	0	0	0	0	0	0	0	W	20-19
12/09	at Vikings	P	0	0	0	0.0	0.0	0	0	0	0	0	0	0	0	0	0	0	0	1	1	0	0	0	0	0	L	28-36
12/19	Titans	P	0	0	0	0.0	0.0	0	0	0	0	0	0	0	0	0	0	0	0	1	1	0	0	0	0	0	W	19-13
12/26	at Chiefs	P	1	1	0	0.0	0.0	0	0	0	0	0	0	0	0	0	0	0	0	1	1	0	0	0	0	0	L	10-36
01/03	Browns	Р	1	1	0	0.0	0.0	0	0	0	0	0	0	0	0	0	0	0	0	3	3	0	0	0	0	0	W	26-14
01/09	at Ravens	P	0	0	0	0.0	0.0	0	0	0	0	0	0	0	0	0	0	0	0	2	1	1	0	0	0	0	W	16-13+
2021 TO	TALS	17-0	2	2	0	0.0	0.0	0	0	0	0	0	0	0	0	0	0	0	0	13	9	4	0	0	0	0	9-7-1	

<sup>+ -</sup> Overtime

# 2021 GAME-BY-GAME POSTSEASON STATISTICS (STEELERS)

						T.	ACKLE	S			ll ll	ITERC	EPT	ONS			0. F	UMB				ST			MIS	C		
DATE	OPPONENT	P/S	TK	S	Α	SK	YDS	TFL	YDS	QBH	NO	YDS	LG	TD	PD	FF	FR	TD	YDS	TK	S	Α	FF	FR	S	Α	W/L	SCORE
01/16	at Chiefs	Р	0	0	0	0.0	0.0	0	0	0	0	0	0	0	0	0	0	0	0	0	0	0	0	0	0	0	L	21-42
2021 TC	2021 TOTALS 1-0		0	0	0	0.0	0.0	0	0	0	0	0	0	0	0	0	0	0	0	0	0	0	0	0	0	0	0-1	

						T	ACKLE	S			- 1	NTERC	EPT	IONS			0. F	UMB				ST			MIS	C		
DATE	OPPONENT	P/S	TK	S	Α	SK	YDS	TFL	YDS	QBH	NO	YDS	LG	TD	PD	FF	FR	TD	YDS	TK	S	Α	FF	FR	S	Α	W/L	SCORE
01/10	Browns											DI	D NC	T PL	AY.												L	37-48
2020 TO	2020 TOTALS			n	n	0 0	0.0	0	0	0	0	0	0	n	n	n	n	0	0	0	n	n	n	n	0	n	0-1	



- ◆ Attended training camp in 2020 with the Los Angeles Chargers before spending time on the practice squads of both the Chargers and the Steelers
- → Has yet to make NFL debut

#### 2021 (STEELERS/CHARGERS)

- + Has yet to make Steelers debut
- Spent the first half of the season on the Chargers' practice squad before being released and signed to the Steelers' practice squad

#### 2020 (CHARGERS)

◆ Spent the entire season on the Chargers' practice squad

### TRANSACTIONS

- Signed by the Steelers to a future contract on Jan. 18, 2022
- Signed to the Steelers' practice squad on Jan. 7, 2022
- Released from the Steelers' practice squad on Dec. 28, 2021
- ◆ Signed to the Pittsburgh Steelers' practice squad on Dec. 21, 2021.
- Released from the Chargers' practice squad on Oct. 26, 2021
- Released from the Chargers' practice squad on Oct. 26, 26
   Signed to the Chargers' practice squad on Sept. 1, 2021
- Waived by the Chargers on August 31, 2021
- Signed by the Chargers to a future contract on Jan. 4, 2020
- Added to the Chargers' practice squad on Sept. 6, 2020
- Waived by the Chargers on Sept. 5, 2020
- ♦ Signed by the Los Angeles Chargers as an undrafted rookie free agent on Apr. 30, 2020

### COLLEGE

- ◆ Saw action in 47 games at Wake Forest over his career
- As a senior, started 12 games and was on the field for 828 snaps
- Named third team All-ACC offensive guard in 2019
- ★ As a junior, started all 13 games in 2018 and led the team in total offensive snaps with 1,121
- Also tied for third on the team in knockdown blocks In 2018

# PERSONAL

- ♦ Attended Farragot High School
- → Team captain as a senior
- ♦ Rated as a three-star recruit by 247, ESPN, Rivals and Scout
- Named First Team all-state in Class 6A in 2014 by the Tennessee Sports Writers Association
- Named All-District 4AAA and the district's lineman of the year
- All-Knoxville Interscholastic League honoree
- First Team All-PrepXtra
- ◆ Played in the Toyota East-West All-Star game following his senior season
- ◆ Son of David and Michelle Gilliam
- Brother, Jacob, was a starting offensive lineman at Tennessee in 2014

				NATE GILLIAM'S NFL REGULAR SEASON STATISTICS
DATE	TEAM	GP	GS	
2020 2021	Chargers	0	0	
2021	Chargers	0	0	
NFL TO	TALS	0	0	

				NATE GILLIAM'S NFL POSTSEASON STATISTICS
DATE	TEAM	GP	GS	
2021	Steelers	0	0	
NFL TO	TALS	0	0	

# 2021 GAME-BY-GAME REGULAR-SEASON STATISTICS (CHARGERS)

DATE	OPPONENT	P/S		W/L	SCORE
09/12	at Football		DID NOT PLAY	W	20-16
	Team				
09/19	Cowboys		PRACTICE SQUAD	L	17-20
09/26	at Chiefs		PRACTICE SQUAD	W	30-24
10/04	Raiders		PRACTICE SQUAD	w	28-14
10/10	Browns		PRACTICE SQUAD	w	47-42
10/17	at Ravens		PRACTICE SQUAD	L	6-34
10/31	Patriots		PRACTICE SOUAD	l L	24-27
11/07	at Eagles		PRACTICE SOUAD	l w	27-24
11/14	Vikings		PRACTICE SOUAD	1 1	20-27
11/21	Steelers		PRACTICE SOUAD	l w	41-37
11/28	at Broncos		PRACTICE SOUAD	ï	13-28
12/05	at Bengals		PRACTICE SOUAD	w	41-22
12/12	Giants		PRACTICE SOUAD	w	37-21
12/16	Chiefs		PRACTICE SOUAD	l ï	28-34+
12/26	at Texans		NOT ON ROSTER	l ī	29-41
01/02	Broncos		NOT ON ROSTER	w	34-13
01/02	at Raiders		NOT ON ROSTER	"	32-35+
			NOT ON RUSTER	L .	32-33+
2021 TO		0-0		9-8	
+ - Overtin	ne				

# 2020 GAME-BY-GAME REGULAR-SEASON STATISTICS (CHARGERS)

DATE	OPPONENT	P/S		W/L	SCORE
09/13	at Bengals		DID NOT PLAY	W	16-13
2020 TO	PALS	0-0		1-0	

DATE OPPOI	IENT P/S		W/L	SCORE
01/16 at Chie	fs	PRACTICE SQUAD	L	21-42
2021 TOTALS	0-0		0-1	



- Has competed in 39 games (eight starts) with the Colts, Cowboys, Raiders and Steelers
- Made NFL debut in Week 1 of 2016 (vs. N.Y. Giants)
- Made NFL starting debut in Week 3 of 2016 (vs. Chicago)

#### 2021 (STEELERS)

◆ Saw action in two games (Week 4 and Week 12) on special teams

#### 2020 (COLTS)

- Saw action in 15 games (one start)
- Made first start of the season in Week 16 at Pittsburgh
- Saw action at Buffalo in the Wild Card game

#### 2019 (BRONCOS)

◆ Spent offseason with the Broncos before being released on Aug. 31

#### 2018 (COWBOYS/SAINTS/RAIDERS)

- Appeared in four games (one start) with the Oakland Raiders
- Spent time on the New Orleans Saints but saw no action
- Spent training camp with the Dallas Cowboys before being released on Sept. 1

### 2017 (COWBOYS)

- Competed in a career-high 14 games (four starts)
- Had three starts at left guard and one at left tackle

### 2016 (COWBOYS)

- Appeared in four games (two starts)
- Started his first NFL game in a Week 3 win against Chicago
- Spent 12 weeks on the Physically Unable to Perform list after having surgery for a herniated disc

#### 2015 (COWBOYS)

- Activated on Dec. 3 from Physically Unable to Perform list
- Missed training camp and beginning of the season after having surgery on his hip in June

### TRANSACTIONS

- Signed to a one-year contract with the Pittsburgh Steelers on July 20, 2021
- Signed to the Colts' active roster on Sept. 6, 2020
- Released by the Colts on Sept. 6, 2020
- Signed to a reserve/future contract by the Indianapolis Colts on Dec. 30, 2019
- Released by the Denver Broncos on Aug. 31, 2019 Signed by Denver as a free agent on June 3, 2019
- Released by the Oakland Raiders on May 28, 2019
- Signed by the Raiders as a free agent on Nov. 27, 2018
- Waived by the New Orleans Saints on Nov. 21, 2018
- Signed by New Orleans as a free agent on Oct. 24, 2018
- Waived by the Cowboys on Sept. 1, 2018
- Originally drafted by the Dallas Cowboys in the third round (91st overall) of the 2015 NFL Draft

### COLLEGE

- Started 29 games at Florida from 2011-14 and was named a team captain his senior year
- In 2014, he started 11 games at both right tackle (nine starts) and left tackle (two starts)
- Earned the Chris Patrick Courage Award after returning from a season-ending injury the previous year Missed the entire 2013 season after suffering an injury in offseason workouts
- As a redshirt sophomore, he played in 11 games (10 starts)
- As a redshirt freshman, he was named a Freshman All-America choice and was named to the SEC All-Freshman team after he started nine games
- Redshirted the 2010 season

# PERSONAL

- Attended Tampa (Fla.) Catholic High School
- Rated a four-star prospect and the No. 6 offensive lineman in the nation out of high school according to Rivals.com

- Named to the Top 150 Dream Team by PrepStar Magazine
  Helped the team rush for over 3,000 yards in 2009
  Was named a Second Team FSWA 2A All-State selection as a junior and led his team to the state championship
- Participated in the 2010 Under Armour All-America Game
- Married to his wife, Aisha
- A native of Tampa, Fla. Full name is Chaz Green

				CH	AZ I	GRE	EN'S	NFL	REGL	ILAR S	EASO	N DE	FENS	IVE S	TATIS	TIC	5										
							T/	CKLE	S			- 1	NTERC	EPTI	ONS			O. FU	МВ				ST			MIS	C
DATE	TEAM	GP	GS	TK	S	Α	TFL	YDS	SK	YDS	QBH	NO	YDS	LG	TD	PD	FF	FR	TD	YDS	TK	S	Α	FF	FR	S	Α
2015	Cowboys	0	0	0	0	0	0	0	0.0	0.0	0	0	0	0	0	0	0	0	0	0	0	0	0	0	0	0	0
2016	Cowboys	4	2	0	0	0	0	0	0.0	0.0	0	0	0	0	0	0	0	0	0	0	0	0	0	0	0	0	0
2017	Cowboys	14	4	0	0	0	0	0	0.0	0.0	0	0	0	0	0	0	0	0	0	0	0	0	0	0	0	1	0
2018	Cowboys	0	0	0	0	0	0	0	0.0	0.0	0	0		0	0	0	0	0	0	0	0	0	0	0	0	0	0
								Went	from	Dallas	to Nev	w Orl	eans.														
2018	Saints	0	0	0	0	0	0	0	0.0		0			0	0	0	0	0	0	0	0	0	0	0	0	0	0
								Went f	rom I	New O	leans	to Oa	kland.														
2018	Raiders	4	1	0	0	0	0	0	0.0	0.0	0	0	0	0	0	0	0	0	0	0	0	0	0	0	0	0	0
2018	TOTAL	4	1	0	0	0	0	0	0.0	0.0	0	0	0	0	0	0	0	0	0	0	0	0	0	0	0	0	0
2019	Broncos	0	0	0	0	0	0	0	0.0	0.0	0	0	0	0	0	0	0	0	0	0	0	0	0	0	0	0	0
2020	Colts	15	1	0	0	0	0	0	0.0	0.0	0	0	0	0	0	0	0	0	0	0	0	0	0	0	0	0	0
2021	Steelers	2	0	0	0	0	0	0	0.0	0.0	0	0	0	0	0	0	0	0	0	0	0	0	0	0	0	0	0
NFL TO	TALS	39	8	0	0	0	0	0	0.0	0.0	0	0	0	0	0	0	0	0	0	0	0	0	0	0	0	1	0

					CH/	NZ G	REE	V'S NI	FL PO	STSE	ISON	DEFE	NSIVI	E STA	TIST	ICS											
							T	ACKLE	S				NTERO	CEPTI	ONS			0. F	UMB				ST			MIS	SC
DATE	TEAM	GP	GS	TK	S	Α	TFL	YDS	SK	YDS	QBH	NO	YDS	LG	TD	PD	FF	FR	TD	YDS	TK	S	Α	FF	FR	S	Α
2020	Colts	1	0	0	0	0	0	0	0.0	0.0	0	0	0	0	0	0	0	0	0	0	0	0	0	0	0	0	0
2021	Steelers	0	0	0	0	0	0	0	0.0	0.0	0	0	0	0	0	0	0	0	0	0	0	0	0	0	0	0	0
NFL TO	TALS	1	0	0	0	0	0	0	0.0	0.0	0	0	0	0	0	0	0	0	0	0	0	0	0	0	0	0	0

				CHAZ GREEN'S NFL REGULAR SEASON STATISTICS
DATE	TEAM	GP	GS	
2015	Cowboys	0	0	
2016	Cowboys	4	2	
2017	Cowboys	14	4	
2018	Cowboys	0	0	
	•			Went from Dallas to New Orleans.
2018	Saints	0	0	
				Went from New Orleans to Oakland.
2018	Raiders	4	1	
2018	TOTAL	4	1	
2019	Broncos	0	0	
2020	Colts	15	1	
2021	Steelers	2	0	
NFL TO	TALS	39	8	

				CHAZ GREEN'S NFL POSTSEASON STATISTICS
DATE	TEAM	GP	GS	
2020 2021	Colts	1	0	
2021	Steelers	0	0	
NFL TO	TALS	1	0	

# 2021 GAME-BY-GAME REGULAR-SEASON STATISTICS (STEELERS)

						TACKL	ES			INII	KUL	:PIIU	NS		U. FUI	MR				51			MIS	U		
DATE	OPPONENT	P/S	TK	S	A S	K YDS	TFL	YDS	QBH	NO Y	DS	LG '	TD PD	FF	FR 1	D Y	DS	TK	S	A I	FF F	R	S	Α	W/L	SCORE
09/12	at Bills									F	RAC	CTICE	SQUAD												W	23-16
09/19	Raiders									F	RAC	CTICE	SQUAD												L	17-26
09/26	Bengals									F	RAC	CTICE	SQUAD												L	10-24
10/03	at Packers									F	RAC	CTICE	SQUAD												L	17-27
10/10	Broncos									F	RAC	CTICE	SQUAD												W	27-19
10/17	Seahawks									F	RAC	CTICE	SQUAD												W	23-20+
10/31	at Browns									F	RAC	CTICE	SQUAD												W	15-10
11/08	Bears									F	RAC	CTICE	SQUAD												W	29-27
11/14	Lions									F	RAC	CTICE	SQUAD												T	16-16
11/21	at Chargers									F	RAC	CTICE	SQUAD												L	37-41
11/28	at Bengals									F	RAC	CTICE	SQUAD												L	10-41
12/05	Ravens									F	RAC	CTICE	SQUAD												W	20-19
12/09	at Vikings									DID NO	T PI	LAY (	NON-IN	JURY	)										L	28-36
12/19	Titans									F	RAC	CTICE	SQUAD												W	19-13
12/26	at Chiefs									F	RAC	CTICE	SQUAD												L	10-36
01/03	Browns									F	RAC	CTICE	SQUAD												W	26-14
01/09	at Ravens									F	RAC	CTICE	SQUAD												W	16-13+
2021 TO	TALS		0	0	0 0.	0.0	0	0	0	0	0	0	0 0	0	0	0	0	0	0	0	0	0	0	0	9-7-1	

# 2020 GAME-BY-GAME REGULAR-SEASON STATISTICS (COLTS)

						T	ACKL	ES			ll ll	ITERC	EPTI	ONS			0. FI	UMB				ST			MIS	C		
DATE	OPPONENT	P/S	TK	S	Α	SK	YDS	TFL	YDS	QBH	NO	YDS	LG	TD	PD	FF	FR	TD	YDS	TK	S	Α	FF	FR	S	Α	W/L	SCORE
09/13	at Jaguars	P	0	0	0	0.0	0.0	0	0	0	0	0	0	0	0	0	0	0	0	0	0	0	0	0	0	0	L	20-27
09/20	Vikings	P	0	0	0	0.0	0.0	0	0	0	0	0	0	0	0	0	0	0	0	0	0	0	0	0	0	0	W	28-11
09/27	Jets	P	0	0	0	0.0	0.0	0	0	0	0	0	0	0	0	0	0	0	0	0	0	0	0	0	0	0	W	36-7
10/04	at Bears	P	0	0	0	0.0	0.0	0	0	0	0	0	0	0	0	0	0	0	0	0	0	0	0	0	0	0	W	19-11
10/11	at Browns	P	0	0	0	0.0	0.0	0	0	0	0	0	0	0	0	0	0	0	0	0	0	0	0	0	0	0	L	23-32
10/18	Bengals											ONI	NACT	ΠVE	LIST												W	31-27
11/01	at Lions	P	0	0	0	0.0	0.0	0	0	0	0	0	0	0	0	0	0	0	0	0	0	0	0	0	0	0	W	41-21
11/08	Ravens	P	0	0	0	0.0	0.0	0	0	0	0	0	0	0	0	0	0	0	0	0	0	0	0	0	0	0	L	10-24
11/12	at Titans	P	0	0	0	0.0	0.0	0	0	0	0	0	0	0	0	0	0	0	0	0	0	0	0	0	0	0	W	34-17
11/22	Packers	P	0	0	0	0.0	0.0	0	0	0	0	0	0	0	0	0	0	0	0	0	0	0	0	0	0	0	W	34-31+
11/29	Titans	P	0	0	0	0.0	0.0	0	0	0	0	0	0	0	0	0	0	0	0	0	0	0	0	0	0	0	L	26-45
12/06	at Texans	P	0	0	0	0.0	0.0	0	0	0	0	0	0	0	0	0	0	0	0	0	0	0	0	0	0	0	W	26-20
12/13	at Raiders	P	0	0	0	0.0	0.0	0	0	0	0	0	0	0	0	0	0	0	0	0	0	0	0	0	0	0	W	44-27
12/20	Texans	P	0	0	0	0.0	0.0	0	0	0	0	0	0	0	0	0	0	0	0	0	0	0	0	0	0	0	W	27-20
12/27	at Steelers	S	0	0	0	0.0	0.0	0	0	0	0	0	0	0	0	0	0	0	0	0	0	0	0	0	0	0	L	24-28
01/03	Jaguars	P	0	0	0	0.0	0.0	0	0	0	0	0	0	0	0	0	0	0	0	0	0	0	0	0	0	0	W	28-14
2020 TC	OTALS	15-1	0	0	0	0.0	0.0	0	0	0	0	0	0	0	0	0	0	0	0	0	0	0	0	0	0	0	11-5	

<sup>+ -</sup> Overtime

# 2019 GAME-BY-GAME REGULAR-SEASON STATISTICS (BRONCOS)

						TACKL	ES				NTERC	EPTIC	INS		O. FU	МВ			S	Т			MIS	C		
DATE	OPPONENT	P/S	TK	S	A 5	K YDS	TFL	YDS	QBH	NO	YDS	LG	TD PD	FF	FR '	TD Y	DS	TK	S	Α	FF	FR	S	Α	W/L	SCORE
09/09	at Raiders										DII	D NOT	PLAY												L	16-24
09/15	Bears										DII	D NOT	PLAY												L	14-16
09/22	at Packers										DII	D NOT	PLAY												L	16-27
09/29	Jaguars										DII	D NOT	PLAY												L	24-26
10/06	at Chargers										DII	D NOT	PLAY												W	20-13
10/13	Titans										DII	D NOT	PLAY												W	16-0
10/17	Chiefs										DII	D NOT	PLAY												L	6-30
10/27	at Colts										NO <sup>1</sup>	ΓON F	ROSTER												L	13-15
11/03	Browns										NO <sup>1</sup>	ΓON F	ROSTER												W	24-19
11/17	at Vikings										NO <sup>1</sup>	ΓON F	ROSTER												L	23-27
11/24	at Bills										NO <sup>1</sup>	ΓON F	ROSTER												L	3-20
12/01	Chargers										NO <sup>1</sup>	ΓON F	ROSTER												W	23-20
12/08	at Texans										NO <sup>1</sup>	ΓON F	ROSTER												W	38-24
12/15	at Chiefs										NO <sup>1</sup>	ΓON F	ROSTER												L	3-23
12/22	Lions										NO <sup>3</sup>	ΓON F	ROSTER												W	27-17
12/29	Raiders										NO <sup>-</sup>	ΓON F	ROSTER												W	16-15
2019 TO	TALS		0	0	0 0	.0 0.0	0	0	0	0	0	0	0 0	0	0	0	0	0	0	0	0	0	0	0	7-9	

# 2018 GAME-BY-GAME REGULAR-SEASON STATISTICS (COWBOYS/SAINTS/RAIDERS)

						T	ACKLE	S			IN.	TERC	PTIC	าพร			). FU	MR				ST			MIS	C.		
DATE	OPPONENT	P/S	TK	S	Α		YDS		YDS	QBH					D	FF			YDS	TK			FF	FR		Α	W/L	SCORE
09/09	at Panthers	.,.		_						4-11				PLA						•	-						1	8-16
09/16	Giants													PLA													w	20-13
09/23	at Seahawks													PLA													ï	13-24
09/30	Lions													ROST													w	26-24
10/07	at Texans													ROST													ï	16-19+
10/14	Jaquars													ROST													w	40-7
																											VV	
10/21	at Redskins										14/			ROST													L	17-20
10/28	at Vikings										Went		NAC <sup>1</sup>		0 32	iints											W	30-20
11/04	Rams												NAC.														W	45-35
11/11	at Carles										Went			S to U ROST		ooys											W	27-20
11/11	at Eagles																											
11/18	at Falcons													ROST													W	22-19
11/22	Redskins													ROST													W	31-23
										1	Went 1				Ra	iders												
12/02	Chiefs											- 1	NAC <sup>*</sup>	ΓΙΥΕ													L	33-40
12/09	Steelers	P	0	0	0	0.0	0.0	0	0	0	0	0	0	0	0	0	0	0	0	0	0	0	0	0	0	0	W	24-21
12/16	at Bengals	S	0	0	0	0.0	0.0	0	0	0	0	0	0	0	0	0	0	0	0	0	0	0	0	ol	0	0	L	16-30
12/24	Broncos	P	Ιo	0	0	0.0	0.0	0	0	ol	0	0	0	0	ol	0	0	0	ol	0	0	0	0	ol	0	ol	W	27-14
12/30	at Chiefs	P	ا ا	0	0	0.0	0.0	ō	0	ōl	0	0	0	0	0	0	0	0	ō	0	ō	ō	0	ō	0	0	Ĺ	3-35
2018 TO		4-1	0	0	0	0.0	0.0	0	0	0	0	0	0	0	0	0	0	0	0	0	0	0	0	0	0	0	10-7	- 00

# 2017 GAME-BY-GAME REGULAR-SEASON STATISTICS (COWBOYS)

						T	ACKL	ES			- 1	ITERC	EPTI	ONS			D. F	UMB				ST			MIS	C		
DATE	OPPONENT	P/S	TK	S	Α	SK	YDS	TFL	YDS	QBH	NO	YDS	LG	TD	PD	FF	FR	TD	YDS	TK	S	Α	FF	FR	S	Α	W/L	SCORE
09/10	Giants	S	0	0	0	0.0	0.0	0	0	0	0	0	0	0	0	0	0	0	0	0	0	0	0	0	0	0	W	19-3
09/17	at Broncos	S	0	0	0	0.0	0.0	0	0	0	0	0	0	0	0	0	0	0	0	0	0	0	0	0	1	0	L	17-42
09/25	at Cardinals	S	0	0	0	0.0	0.0	0	0	0	0	0	0	0	0	0	0	0	0	0	0	0	0	0	0	0	W	28-17
10/01	Rams										DID	NOT F	PLAY	(NON)	I-IN.	JURY)											L	30-35
10/08	Packers	P	0	0	0	0.0	0.0	0	0	0	0	0	0	0	0	0	0	0	0	0	0	0	0	0	0	0	L	31-35
10/22	at 49ers	P	0	0	0	0.0	0.0	0	0	0	0	0	0	0	0	0	0	0	0	0	0	0	0	0	0	0	W	40-10
10/29	at Redskins	P	0	0	0	0.0	0.0	0	0	0	0	0	0	0	0	0	0	0	0	0	0	0	0	0	0	0	W	33-19
11/05	Chiefs	P	0	0	0	0.0	0.0	0	0	0	0	0	0	0	0	0	0	0	0	0	0	0	0	0	0	0	W	28-17
11/12	at Falcons	S	0	0	0	0.0	0.0	0	0	0	0	0	0	0	0	0	0	0	0	0	0	0	0	0	0	0	L	7-27
11/19	Eagles	P	0	0	0	0.0	0.0	0	0	0	0	0	0	0	0	0	0	0	0	0	0	0	0	0	0	0	L	9-37
11/23	Chargers										DID	NOT F	PLAY	(NON)	I-IN.	JURY)											L	6-28
11/30	Redskins	P	0	0	0	0.0	0.0	0	0	0	0	0	0	0	0	0	0	0	0	0	0	0	0	0	0	0	W	38-14
12/10	at Giants	P	0	0	0	0.0	0.0	0	0	0	0	0	0	0	0	0	0	0	0	0	0	0	0	0	0	0	W	30-10
12/17	at Raiders	P	0	0	0	0.0	0.0	0	0	0	0	0	0	0	0	0	0	0	0	0	0	0	0	0	0	0	W	20-17
12/24	Seahawks	P	0	0	0	0.0	0.0	0	0	0	0	0	0	0	0	0	0	0	0	0	0	0	0	0	0	0	L	12-21
12/31	at Eagles	Р	0	0	0	0.0	0.0	0	0	0	0	0	0	0	0	0	0	0	0	0	0	0	0	0	0	0	W	6-0
2017 TC	TALS	14-4	0	0	0	0.0	0.0	0	0	0	0	0	0	0	0	0	0	0	0	0	0	0	0	0	1	0	9-7	

# 2016 GAME-BY-GAME REGULAR-SEASON STATISTICS (COWBOYS)

						T.	ACKLI	ES			l II	ITERC	EPTI	DNS			0. FI	UMB				ST			MIS	C		
DATE	OPPONENT	P/S	TK	S	Α	SK	YDS	TFL	YDS	QBH	NO	YDS	LG	TD	PD	FF	FR	TD	YDS	TK	S	Α	FF	FR	S	Α	W/L	SCORE
09/11	Giants	Р	0	0	0	0.0	0.0	0	0	0	0	0	0	0	0	0	0	0	0	0	0	0	0	0	0	0	L	19-20
09/18	at Redskins	P	0	0	0	0.0	0.0	0	0	0	0	0	0	0	0	0	0	0	0	0	0	0	0	0	0	0	W	27-23
09/25	Bears	S	0	0	0	0.0	0.0	0	0	0	0	0	0	0	0	0	0	0	0	0	0	0	0	0	0	0	W	31-17
10/02	at 49ers	S	0	0	0	0.0	0.0	0	0	0	0	0	0	0	0	0	0	0	0	0	0	0	0	0	0	0	W	24-17
10/09	Bengals												INAC	TIVE													W	28-14
10/16	at Packers		l										INAC	TIVE												- 1	W	30-16
10/30	Eagles												INAC	TIVE													W	29-23+
11/06	at Browns												INAC	TIVE													W	35-10
11/13	at Steelers												INAC	TIVE													W	35-30
11/20	Ravens												INAC	TIVE													W	27-17
11/24	Redskins												INAC	TIVE													W	31-26
12/01	at Vikings												INAC	TIVE													W	17-15
12/11	at Giants												INAC	TIVE													L	7-10
2016 TO	TALS	4-2	0	0	0	0.0	0.0	0	0	0	0	0	0	0	0	0	0	0	0	0	0	0	0	0	0	0	11-2	

# 2015 GAME-BY-GAME REGULAR-SEASON STATISTICS (COWBOYS)

																			.,									
						T/	CKLE	S			ı	NTERC	EPTIC	INS			0. FU	MB				ST			MIS	C		
DATE	OPPONENT	P/S	TK	S	Α	SK	YDS	TFL	YDS	QBH	NO	YDS	LG	TD P	D	FF	FR	TD	YDS	TK	S	Α	FF	FR	S	Α	W/L	SCORE
09/13	Giants											NO	T ON F	ROSTE	ER												W	27-26
09/20	at Eagles											NO	T ON F	ROSTE	ER												W	20-10
09/27	Falcons											NO	T ON F	ROSTE	ER												L	28-39
10/04	at Saints											NO	T ON F	ROSTE	ER												L	20-26+
10/11	Patriots											NO	T ON F	ROSTE	ER												L	6-30
10/25	at Giants											NO	T ON F	ROSTE	ER												L	20-27
11/01	Seahawks											NO	T ON F	ROSTE	ER												L	12-13
11/08	Eagles											NO	T ON F	ROSTE	ER												L	27-33+
11/15	at Buccaneers											NO	T ON F	ROSTE	ER												L	6-10
11/22	at Dolphins											NO	T ON F	ROSTE	ER												W	24-14
11/26	Panthers											NO	T ON F	ROSTE	ER												L	14-33
12/07	at Redskins											ONI	NACT	IVE LI	ST												W	19-16
12/13	at Packers												INACT	IVE													L	7-28
12/19	Jets												INACT	IVE													L	16-19
12/27	at Bills											ONI	NACT	IVE LI	ST												L	6-16
01/03	Redskins												INACT	IVE													L	23-34
2015 TO	TALS		0	0	0	0.0	0.0	0	0	0	0	0	0	0	0	0	0	0	0	0	0	0	0	0	0	0	4-12	

# 2021 GAME-BY-GAME POSTSEASON STATISTICS (STEELERS)

						TAC	KLE	S				NTERO	EPT	IONS			0. F	UMB				ST			MIS	C		
DATE	OPPONENT	P/S	TK	S	Α :	K Y	DS	TFL	YDS	QBH	NO	YDS	LG	TD	PD	FF	FR	TD	YDS	TK	S	Α	FF	FR	S	Α	W/L	SCORE
01/16	at Chiefs											PR/	CTIC	CE SC	UAD												L	21-42
2021 TC	TALS		0	0	0 0	.0	0.0	0	0	0	0	0	0	0	0	0	0	0	0	0	0	0	0	0	0	0	0-1	

# 2020 GAME-BY-GAME POSTSEASON STATISTICS (COLTS)

						T.	ACKLI	S			ll ll	ITERC	EPTI	ONS			0. F	UMB				ST			MIS	C		
DATE	OPPONENT	P/S	TK	S	Α	SK	YDS	TFL	YDS	QBH	NO	YDS	LG	TD	PD	FF	FR	TD	YDS	TK	S	Α	FF	FR	S	Α	W/L	SCORE
01/09	at Bills	Р	0	0	0	0.0	0.0	0	0	0	0	0	0	0	0	0	0	0	0	0	0	0	0	0	0	0	L	24-27
2020 TC	TALS	1-0	0	0	0	0.0	0.0	0	0	0	0	0	0	0	0	0	0	0	0	0	0	0	0	0	0	0	0-1	

# 2021 GAME-BY-GAME REGULAR-SEASON STATISTICS (STEELERS)

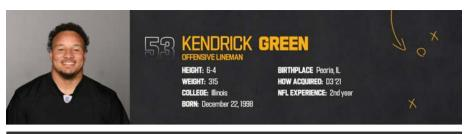
DATE	OPPONENT	P/S		W/L/T	SCORE
09/12	at Bills		PRACTICE SQUAD	W	23-16
09/19	Raiders		PRACTICE SQUAD	L	17-26
09/26	Bengals		PRACTICE SQUAD	L	10-24
10/03	at Packers		PRACTICE SQUAD	L	17-27
10/10	Broncos		PRACTICE SQUAD	w	27-19
10/17	Seahawks		PRACTICE SQUAD	W	23-20+
10/31	at Browns		PRACTICE SQUAD	w	15-10
11/08	Bears		PRACTICE SQUAD	w	29-27
11/14	Lions		PRACTICE SQUAD	T	16-16
11/21	at Chargers		PRACTICE SQUAD	L	37-41
11/28	at Bengals		PRACTICE SQUAD	L	10-41
12/05	Ravens		PRACTICE SQUAD	w	20-19
12/09	at Vikings		DID NOT PLAY (NON-INJURY)	L	28-36
12/19	Titans		PRACTICE SQUAD	W	19-13
12/26	at Chiefs		PRACTICE SQUAD	L	10-36
01/03	Browns		PRACTICE SQUAD	W	26-14
01/09	at Ravens		PRACTICE SQUAD	W	16-13+
2021 TO	TALS	0-0		9-7-1	
+ - Overtim	ne				

# 2021 GAME-BY-GAME POSTSEASON STATISTICS (STEELERS)

DATE	OPPONENT	P/S		W/L	SCOR
01/16	at Chiefs		PRACTICE SQUAD	L	21-42
2021 TO	TALS.	0-0		0-1	

# 2020 GAME-BY-GAME POSTSEASON STATISTICS (COLTS)

			* *		
DATE	OPPONENT	P/S		W/L	ı
01/09	at Bills	Р		L	
020 TO	OTALS	1-0		0-1	Ī



- First rookie center to start for the Steelers since Maurkice Pouncey in 2010
- Only rookie center in the NFL to start in a season opener in 2021
- Made NFL debut in Week 1 of 2021 (at Buffalo)
- Made NFL starting debut in Week 1 of 2021 (at Buffalo)

#### 2021 (STEELERS)

- Played and started in 15 games as a rookie
- Was one of five rookie starters, marking the first time the Steelers started at least five rookies in a season opener since 1991
- Blocked for 100-yard rusher twice in 2022 (Week 5: Najee Harris 122 yds, Week 9: Najee Harris 105 yds)

#### TRANSACTIONS

Drafted by the Steelers in the third round (87th overall) in the 2021 NFL Draft

## COLLEGE

- Started 33 career games at Illinois (2017-20), including four at center and 29 at left guard
- Finished his collegiate career with a streak of 33 consecutive starts
- 2020 USA TODAY second-team All-America
- 2020 Associated Press first-team All-Big Ten
- Illinois' first offensive player to earn All-America honors since FB Jay Prosch in 2011
- Illinois' first offensive lineman to earn All-America honors since Jon Asamoah in 2009
- Consensus first-team All-Big Ten
- Illinois' first offensive player to earn first-team All-Big Ten since WR A.J. Jenkins in 2011
- Illinois' first offensive lineman to earn first-team All-Big Ten since Martin O'Donnell in 2007 Started all eight games in 2020 and moved to center for three games while starting center Doug Kramer was sidelined
- Ranked as the third-highest rated guard in the country by PFF and No. 17 (min. 475 snaps) offensive lineman in the nation during the regular season
- Started 12 games at left guard and one game at center in 2019
- 2019 Pro Football Focus All-America honorable mention
- 2019 All-Big Ten honorable mention (media)
- Moved to offensive line prior to the 2018 season after practicing at defensive tackle during his freshman season in 2017

## PERSONAL

- Four-star recruit by Scout
- Three-star recruit by 247Sports, Rivals and ESPN
- Ranked as a top 500 recruit in the nation by 247Sports
- Ranked No. 22 defensive tackle in the nation by Scout, No. 30 by Rivals, No. 31 by 247Sports and No. 50 by ESPN
- Ranked No. 5 recruit in Illinois by Scout, No. 8 by 247Sports, No. 9 by ESPN and No. 14 by Rivals
- Played at Peoria High School for head coach Tim Thornton
- USA Football U-19 team member for IFAF World Championships in Harbin, China
- Blue-Grey All-American
- Led Peoria to 2016 IHSA 5A state championship; registered 111 tackles, 33.0 tackles for loss and 15.0 sacks as a senior
- 2016 Illinois High School Football Coaches Association all-state first team
- 2016 Preps Plus All-State first team 2016 ALL-USA Illinois Football Team
- 2016 Big 12 all-conference
- Born Dec. 22, 1998
- Graduated with a degree in sociology
- Organized Black Lives Matter march for Illinois student-athletes on Aug. 31, 2020

				KENDRICK GREEN'S NFL REGULAR SEASON STATISTICS
DATE	TEAM	GP	GS	
2021	Steelers	15	15	
NFL TO	TALS	15	15	

				KENDRICK GREEN'S NFL PUSISEASON STATISTICS
DATE	TEAM	GP	GS	
2021	Steelers	0	0	
NFL TO	TALS	0	0	

# 2021 GAME-BY-GAME REGULAR-SEASON STATISTICS (STEELERS)

DATE	OPPONENT	P/S		W/L/T	SCORE
09/12	at Bills	S		W	23-16
09/19	Raiders	S		L	17-26
09/26	Bengals	S		L	10-24
10/03	at Packers	S		L	17-27
10/10	Broncos	S		W	27-19
10/17	Seahawks	S		W	23-20+
10/31	at Browns	S		W	15-10
11/08	Bears	S		W	29-27
11/14	Lions	S		T	16-16
11/21	at Chargers	S		L	37-41
11/28	at Bengals	S		L	10-41
12/05	Ravens	S		W	20-19
12/09	at Vikings	S		L	28-36
12/19	Titans	S		W	19-13
12/26	at Chiefs	S		L	10-36
01/03	Browns		DID NOT PLAY (NON-INJURY)	W	26-14
01/09	at Ravens		DID NOT PLAY (NON-INJURY)	W	16-13+
2021 TO		15-15		9-7-1	

DATE	OPPONENT	P/S		W/L	SCORE
01/16	at Chiefs		DID NOT PLAY (NON-INJURY)	L	21-42
2021 TC	TALS	0-0		0-1	



- ♦ Has played in 79 games (40 starts) over his six-year NFL career (Colts 2016-19, Buccaneers 2020; Steelers 2021)
- + Has played in seven postseason games (no starts) in 2018 (Colts, two), 2020 (Buccaneers, four) and 2021 (Steelers, one)
- Made NFL debut in Week 2 of 2016 (at Denver)
- → Made NFL starting debut in Week 3 of 2016 (vs. San Diego Chargers)
- ◆ Super Bowl LV Champion with Tampa Bay

#### 2021 (STEELERS)

- ♦ Made his first start as a Steeler in Week 4 at Green Bay
- ♦ Saw action in 12 games with two starts

#### 2020 (BUCCANEERS)

- ♦ Played in 12 regular-season games (three starts) along with appearing in all four postseason contests
- ◆ Captured Super Bowl LV with Tampa Bay
- → Started at tackle in Week 7 (at Las Vegas) and Week 8 (at N.Y. Giants)
- ◆ Started at guard in Week 9 (vs. New Orleans)

#### 2019 (COLTS)

♦ Played in 16 regular-season games (no starts)

#### 2018 (COLTS)

♦ Played in eight regular-season games (six starts) along with appearing in both postseason contests

#### 2017 (COLTS

♦ Played in 16 regular-season games (15 starts)

#### 2016 (COLTS)

- ♦ Played in 15 regular-season games (14 starts)
- Started games at three difference positions, blocking for a Colts offense that tied for fifth in the NFL in passing yards per game, seventh in points scored and 10th in yards per game

## **TRANSACTIONS**

- Signed a two-year contract with Pittsburgh on Mar. 20, 2021
- ◆ Signed a one-year contract with Tampa Bay on Mar. 20, 2020
- ◆ Signed a four-year contract with Indianapolis on May 5, 2016
- ◆ Drafted by the Colts in the fifth round (155th overall) of the 2016 NFL Draft

#### COLLEGE

- A four-year letterman at North Dakota State, starting 60 games
- Part of a program that won the NCAA Division I FCS National Championship all five years he was a member of the program
- Earned first-team FCS All-American honors in both 2014 and 2015, while also being named to the 2015 Walter Camp FCS All-America Team, a 2015 STATS first-team All-American and earning an invite to the 2016 Senior Bowl
- ♦ Redshirted in 2011

## **PERSONAL**

 Attended Brainerd High School (Brainerd, Minnesota), where he was a three-time letterwinner and earned all-state, all-section and all-conference honors as a senior

				J	DE I	IAE	G'S I	VFL R	EGUL	AR SE	ASON	DEF	ENSIN	/E ST	ATIS	TICS											
							T/	CKLE	S				NTERO	CEPT	IONS			0. F	UMB				ST			MIS	SC
DATE	TEAM	GP	GS	TK	S	Α	TFL	YDS	SK	YDS	QBH	NO	YDS	LG	TD	PD	FF	FR	TD	YDS	TK	S	Α	FF	FR	S	Α
2016	Colts	15	14	0	0	0	0	0	0.0	0.0	0	0	0	0	0	0	0	0	0	0	0	0	0	0	0	0	0
2017	Colts	16	15	0	0	0	0	0	0.0	0.0	0	0	0	0	0	0	0	0	0	0	0	0	0	0	0	1	0
2018	Colts	8	6	0	0	0	0	0	0.0	0.0	0	0	0	0	0	0	0	0	0	0	0	0	0	0	0	0	0
2019	Colts	16	0	0	0	0	0	0	0.0	0.0	0	0	0	0	0	0	0	0	0	0	0	0	0	0	0	0	0
2020	Buccaneers	12	3	0	0	0	0	0	0.0	0.0	0	0	0	0	0	0	0	0	0	0	0	0	0	0	0	0	0
2021	Steelers	12	2	0	0	0	0	0	0.0	0.0	0	0	0	0	0	0	0	0	0	0	0	0	0	0	0	1	0
NFL TO	TALS	79	40	0	0	0	0	0	0.0	0.0	0	0	0	0	0	0	0	0	0	0	0	0	0	0	0	2	0

					JO	E H	AEG'	S NFL	. POS	TSEAS	ON D	EFEN	SIVE	STAT	ISTIC	S											
							T/	ACKLE	S				NTERO	EPT	IONS			0. F	UMB				ST			MIS	C
DATE	TEAM	GP	GS	TK	S	Α	TFL	YDS	SK	YDS	QBH	NO	YDS	LG	TD	PD	FF	FR	TD	YDS	TK	S	Α	FF	FR	S	Α
2018	Colts	2	0	0	0	0	0	0	0.0	0.0	0	0	0	0	0	0	0	0	0	0	0	0	0	0	0	0	0
2020	Buccaneers	4	0	0	0	0	0	0	0.0	0.0	0	0	0	0	0	0	0	0	0	0	0	0	0	0	0	0	0
2021	Steelers	1	0	0	0	0	0	0	0.0	0.0	0	0	0	0	0	0	0	0	0	0	0	0	0	0	0	0	0
NFL TO	TALS	7	0	0	0	0	0	0	0.0	0.0	0	0	0	0	0	0	0	0	0	0	0	0	0	0	0	0	0

				JOE HAEG'S NFL REGULAR SEASON STATISTICS
DATE	TEAM	GP	GS	
2016	Colts	15	14	
2017	Colts	16	15	
2018	Colts	8	6	
2019	Colts	16	0	
2020	Buccaneers	12	3	
2021	Steelers	12	2	
NFL TO	TALS	79	40	

				JOE HAEG'S NFL POSTSEASON STATISTICS
DATE	TEAM	GP	GS	
2018 2020	Colts	2	0	
2020	Buccaneers	4	0	
2021	Steelers	1	0	
NFL TO	TALS	7	0	

# 2021 GAME-BY-GAME REGULAR-SEASON STATISTICS (STEELERS)

						202	L WILL	IL D	uni	HE IVE	uoL	III OL	11001	1 01	1110	1100	101	LLLL	.itoj									
						T.	ACKLE	S			ll ll	ITERC	EPTI	ONS		(	D. Fl	JMB				ST			MIS	C		
DATE	OPPONENT	P/S	TK	S	Α	SK	YDS	TFL	YDS	QBH	NO	YDS	LG	TD	PD	FF	FR	TD	YDS	TK	S	Α	FF	FR	S	Α	W/L	SCORE
09/12	at Bills	Р	0	0	0	0.0	0.0	0	0	0	0	0	0	0	0	0	0	0	0	0	0	0	0	0	0	0	W	23-16
09/19	Raiders	P	0	0	0	0.0	0.0	0	0	0	0	0	0	0	0	0	0	0	0	0	0	0	0	0	0	0	L	17-26
09/26	Bengals	P	0	0	0	0.0	0.0	0	0	0	0	0	0	0	0	0	0	0	0	0	0	0	0	0	0	0	L	10-24
10/03	at Packers	S	0	0	0	0.0	0.0	0	0	0	0	0	0	0	0	0	0	0	0	0	0	0	0	0	0	0	L	17-27
10/10	Broncos	P	0	0	0	0.0	0.0	0	0	0	0	0	0	0	0	0	0	0	0	0	0	0	0	0	0	0	W	27-19
10/17	Seahawks	P	0	0	0	0.0	0.0	0	0	0	0	0	0	0	0	0	0	0	0	0	0	0	0	0	0	0	W	23-20+
10/31	at Browns										DID	NOT F	PLAY	10N)	N-IN.	JURY)											W	15-10
11/08	Bears										DID	NOT F	PLAY	(NOI	N-IN.	JURY)											W	29-27
11/14	Lions	P	0	0	0	0.0	0.0	0	0	0	0	0	0	0	0	0	0	0	0	0	0	0	0	0	1	0	T	16-16
11/21	at Chargers	P	0	0	0	0.0	0.0	0	0	0	0	0	0	0	0	0	0	0	0	0	0	0	0	0	0	0	L	37-41
11/28	at Bengals										DID	NOT F	PLAY	10N)	N-IN.	JURY)											L	10-41
12/05	Ravens											RESE	RVE/	COV	ID-19	9											W	20-19
12/09	at Vikings											RESE	RVE/	COV	ID-19	9											L	28-36
12/19	Titans	P	0	0	0	0.0	0.0	0	0	0	0	0	0	0	0	0	0	0	0	0	0	0	0	0	0	0	W	19-13
12/26	at Chiefs	P	0	0	0	0.0	0.0	0	0	0	0	0	0	0	0	0	0	0	0	0	0	0	0	0	0	0	L	10-36
01/03	Browns	P	0	0	0	0.0	0.0	0	0	0	0	0	0	0	0	0	0	0	0	0	0	0	0	0	0	0	W	26-14
01/09	at Ravens	S	0	0	0	0.0	0.0	0	0	0	0	0	0	0	0	0	0	0	0	0	0	0	0	0	0	0	W	16-13+
2021 TO	TALS	12-2	0	0	0	0.0	0.0	0	0	0	0	0	0	0	0	0	0	0	0	0	0	0	0	0	1	0	9-7-1	

<sup>+ -</sup> Overtime

# 2020 GAME-BY-GAME REGULAR-SEASON STATISTICS (BUCCANEERS)

						T/	ACKL	ES			IN	TERC	EPTI	ONS			0. Fl	JMB				ST			MIS	C		
DATE	OPPONENT	P/S	TK	S	Α	SK	YDS	TFL	YDS	QBH	NO	YDS	LG	TD	PD	FF	FR	TD	YDS	TK	S	Α	FF	FR	S	Α	W/L	SCORE
09/13	at Saints										DID I	NOT P	LAY	(NON)	I-IN.	JURY	)										L	23-34
09/20	Panthers										DID I	NOT P	LAY	(NON)	I-IN.	JURY	)										W	31-17
09/27	at Broncos										DID I	NOT P	LAY	(NON)	I-IN.	JURY	)										W	28-10
10/04	Chargers										DID I	NOT P	LAY	(NON)	I-IN.	JURY	)									- 1	W	38-31
10/08	at Bears	P	0	0	0	0.0	0.0	0	0	0	0	0	0	0	0	0	0	0	0	0	0	0	0	0	0	0	L	19-20
10/18	Packers	P	0	0	0	0.0	0.0	0	0	0	0	0	0	0	0	0	0	0	0	0	0	0	0	0	0	0	W	38-10
10/25	at Raiders	S	0	0	0	0.0	0.0	0	0	0	0	0	0	0	0	0	0	0	0	0	0	0	0	0	0	0	W	45-20
11/02	at Giants	S	0	0	0	0.0	0.0	0	0	0	0	0	0	0	0	0	0	0	0	0	0	0	0	0	0	0	W	25-23
11/08	Saints	S	0	0	0	0.0	0.0	0	0	0	0	0	0	0	0	0	0	0	0	0	0	0	0	0	0	0	L	3-38
11/15	at Panthers	P	0	0	0	0.0	0.0	0	0	0	0	0	0	0	0	0	0	0	0	0	0	0	0	0	0	0	W	46-23
11/23	Rams	P	0	0	0	0.0	0.0	0	0	0	0	0	0	0	0	0	0	0	0	0	0	0	0	0	0	0	L	24-27
11/29	Chiefs	P	0	0	0	0.0	0.0	0	0	0	0	0	0	0	0	0	0	0	0	0	0	0	0	0	0	0	L	24-27
12/13	Vikings	P	0	0	0	0.0	0.0	0	0	0	0	0	0	0	0	0	0	0	0	0	0	0	0	0	0	0	W	26-14
12/20	at Falcons	P	0	0	0	0.0	0.0	0	0	0	0	0	0	0	0	0	0	0	0	0	0	0	0	0	0	0	W	31-27
12/26	at Lions	P	0	0	0	0.0	0.0	0	0	0	0	0	0	0	0	0	0	0	0	0	0	0	0	0	0	0	W	47-7
01/03	Falcons	P	0	0	0	0.0	0.0	0	0	0	0	0	0	0	0	0	0	0	0	0	0	0	0	0	0	0	W	44-27
2020 TO	TALS	12-3	0	0	0	0.0	0.0	0	0	0	0	0	0	0	0	0	0	0	0	0	0	0	0	0	0	0	11-5	

# 2019 GAME-BY-GAME REGULAR-SEASON STATISTICS (COLTS)

						T.	ACKLI	ES			- 1	ITERC	EPTI	ONS			0. F	UMB				ST			MIS	C		
DATE	OPPONENT	P/S	TK	S	Α	SK	YDS	TFL	YDS	QBH	NO	YDS	LG	TD	PD	FF	FR	TD	YDS	TK	S	Α	FF	FR	S	Α	W/L	SCORE
09/08	at Chargers	Р	0	0	0	0.0	0.0	0	0	0	0	0	0	0	0	0	0	0	0	0	0	0	0	0	0	0	L	24-30+
09/15	at Titans	P	0	0	0	0.0	0.0	0	0	0	0	0	0	0	0	0	0	0	0	0	0	0	0	0	0	0	W	19-17
09/22	Falcons	P	0	0	0	0.0	0.0	0	0	0	0	0	0	0	0	0	0	0	0	0	0	0	0	0	0	0	W	27-24
09/29	Raiders	P	0	0	0	0.0	0.0	0	0	0	0	0	0	0	0	0	0	0	0	0	0	0	0	0	0	0	L	24-31
10/06	at Chiefs	P	0	0	0	0.0	0.0	0	0	0	0	0	0	0	0	0	0	0	0	0	0	0	0	0	0	0	W	19-13
10/20	Texans	P	0	0	0	0.0	0.0	0	0	0	0	0	0	0	0	0	0	0	0	0	0	0	0	0	0	0	W	30-23
10/27	Broncos	Р	0	0	0	0.0	0.0	0	0	0	0	0	0	0	0	0	0	0	0	0	0	0	0	0	0	0	W	15-13
11/03	at Steelers	Р	0	0	0	0.0	0.0	0	0	0	0	0	0	0	0	0	0	0	0	0	0	0	0	0	0	0	L	24-26
11/10	Dolphins	Р	0	0	0	0.0	0.0	0	0	0	0	0	0	0	0	0	0	0	0	0	0	0	0	0	0	0	L	12-16
11/17	Jaguars	Р	0	0	0	0.0	0.0	0	0	0	0	0	0	0	0	0	0	0	0	0	0	0	0	0	0	0	W	33-13
11/21	at Texans	Р	0	0	0	0.0	0.0	0	0	0	0	0	0	0	0	0	0	0	0	0	0	0	0	0	0	0	L	17-20
12/01	Titans	Р	0	0	0	0.0	0.0	0	0	0	0	0	0	0	0	0	0	0	0	0	0	0	0	0	0	0	L	17-31
12/08	at Buccaneers	Р	0	0	0	0.0	0.0	0	0	0	0	0	0	0	0	0	0	0	0	0	0	0	0	0	0	0	L	35-38
12/16	at Saints	Р	0	0	0	0.0	0.0	0	0	0	0	0	0	0	0	0	0	0	0	0	0	0	0	0	0	0	L	7-34
12/22	Panthers	Р	0	0	0	0.0	0.0	0	0	0	0	0	0	0	0	0	0	0	0	0	0	0	0	0	0	0	W	38-6
12/29	at Jaguars	Р	0	0	0	0.0	0.0	0	0	0	0	0	0	0	0	0	0	0	0	0	0	0	0	0	0	0	L	20-38
2019 TO	TALS	16-0	0	0	0	0.0	0.0	0	0	0	0	0	0	0	0	0	0	0	0	0	0	0	0	0	0	0	7-9	

<sup>+</sup> Overtime

# 2018 GAME-BY-GAME REGULAR-SEASON STATISTICS (COLTS)

						T	ACKLE	S			III	NTERC	EPTI	ONS			0. FI	UMB				ST			MIS	C		
DATE	OPPONENT	P/S	TK	S	Α	SK	YDS	TFL	YDS	QBH	NO	YDS	LG	TD	PD	FF	FR	TD	YDS	TK	S	Α	FF	FR	S	Α	W/L	SCORE
09/09	Bengals	S	0	0	0	0.0	0.0	0	0	0	0	0	0	0	0	0	0	0	0	0	0	0	0	0	0	0	L	23-34
09/16	at Redskins	S	0	0	0	0.0	0.0	0	0	0	0	0	0	0	0	0	0	0	0	0	0	0	0	0	0	0	W	21-9
09/23	at Eagles	S	0	0	0	0.0	0.0	0	0	0	0	0	0	0	0	0	0	0	0	0	0	0	0	0	0	0	L	16-20
09/30	Texans											INJL	IRED	RESE	RVE												L	34-37+
10/04	at Patriots											INJL	IRED	RESE	RVE												L	24-38
10/14	at Jets											INJL	IRED	RESE	RVE												L	34-42
10/21	Bills											INJL	IRED	RESE	RVE												W	37-5
10/28	at Raiders											INJL	IRED	RESE	RVE												W	42-28
11/11	Jaguars											INJL	IRED	RESE	RVE												W	29-26
11/18	Titans											INJL	IRED	RESE	RVE												W	38-10
11/25	Dolphins											INJL	IRED	RESE	RVE												W	27-24
12/02	at Jaguars	S	0	0	0	0.0	0.0	0	0	0	0	0	0	0	0	0	0	0	0	0	0	0	0	0	0	0	L	0-6
12/09	at Texans	P	0	0	0	0.0	0.0	0	0	0	0	0	0	0	0	0	0	0	0	0	0	0	0	0	0	0	W	24-21
12/16	Cowboys	S	0	0	0	0.0	0.0	0	0	0	0	0	0	0	0	0	0	0	0	0	0	0	0	0	0	0	W	23-0
12/23	Giants	S	0	0	0	0.0	0.0	0	0	0	0	0	0	0	0	0	0	0	0	0	0	0	0	0	0	0	W	28-27
12/30	at Titans	P	0	0	0	0.0	0.0	0	0	0	0	0	0	0	0	0	0	0	0	0	0	0	0	0	0	0	W	33-17
2018 TO	TALS	8-6	0	0	0	0.0	0.0	0	0	0	0	0	0	0	0	0	0	0	0	0	0	0	0	0	0	0	10-6	

<sup>+ -</sup> Overtime

# 2017 GAME-BY-GAME REGULAR-SEASON STATISTICS (COLTS)

						T	ACKL	ES			ll ll	ITERC	EPTI	ONS			0. FI	UMB				ST			MISC	;		
DATE	OPPONENT	P/S	TK	S	Α	SK	YDS	TFL	YDS	QBH	NO	YDS	LG	TD	PD	FF	FR	TD	YDS	TK	S	Α	FF	FR	S	Α	W/L	SCORE
09/10	at Rams	P	0	0	0	0.0	0.0	0	0	0	0	0	0	0	0	0	0	0	0	0	0	0	0	0	0	0	L	9-46
09/17	Cardinals	S	0	0	0	0.0	0.0	0	0	0	0	0	0	0	0	0	0	0	0	0	0	0	0	0	0	0	L	13-16+
09/24	Browns	S	0	0	0	0.0	0.0	0	0	0	0	0	0	0	0	0	0	0	0	0	0	0	0	0	0	0	W	31-28
10/01	at Seahawks	S	0	0	0	0.0	0.0	0	0	0	0	0	0	0	0	0	0	0	0	0	0	0	0	0	0	0	L	18-46
10/08	49ers	S	0	0	0	0.0	0.0	0	0	0	0	0	0	0	0	0	0	0	0	0	0	0	0	0	0	0	W	26-23+
10/16	at Titans	S	0	0	0	0.0	0.0	0	0	0	0	0	0	0	0	0	0	0	0	0	0	0	0	0	0	0	L	22-36
10/22	Jaguars	S	0	0	0	0.0	0.0	0	0	0	0	0	0	0	0	0	0	0	0	0	0	0	0	0	0	0	L	0-27
10/29	at Bengals	S	0	0	0	0.0	0.0	0	0	0	0	0	0	0	0	0	0	0	0	0	0	0	0	0	0	0	L	23-24
11/05	at Texans	S	0	0	0	0.0	0.0	0	0	0	0	0	0	0	0	0	0	0	0	0	0	0	0	0	0	0	W	20-14
11/12	Steelers	S	0	0	0	0.0	0.0	0	0	0	0	0	0	0	0	0	0	0	0	0	0	0	0	0	0	0	L	17-20
11/26	Titans	S	0	0	0	0.0	0.0	0	0	0	0	0	0	0	0	0	0	0	0	0	0	0	0	0	0	0	L	16-20
12/03	at Jaguars	S	0	0	0	0.0	0.0	0	0	0	0	0	0	0	0	0	0	0	0	0	0	0	0	0	1	0	L	10-30
12/10	at Bills	S	0	0	0	0.0	0.0	0	0	0	0	0	0	0	0	0	0	0	0	0	0	0	0	0	0	0	L	7-13+
12/14	Broncos	S	0	0	0	0.0	0.0	0	0	0	0	0	0	0	0	0	0	0	0	0	0	0	0	0	0	0	L	13-25
12/23	at Ravens	S	0	0	0	0.0	0.0	0	0	0	0	0	0	0	0	0	0	0	0	0	0	0	0	0	0	0	L	16-23
12/31	Texans	S	0	0	0	0.0	0.0	0	0	0	0	0	0	0	0	0	0	0	0	0	0	0	0	0	0	0	W	22-13
2017 TO	TALS	16-15	0	n	n	0.0	0.0	0	0	0	0	0	Λ	0	n	n	n	n	0	0	n	n	n	U	1	n	4-12	

<sup>∠</sup>UI/ IUI/ ⊥. Overtime

## 2016 GAME-BY-GAME REGULAR-SEASON STATISTICS (COLTS)

						T	ACKLE	S			III	ITERC	EPTI	ONS			0. F	JMB				ST			MIS	C		
DATE	OPPONENT	P/S	TK	S	Α	SK	YDS	TFL	YDS	QBH	NO		LG		PD	FF	FR	TD	YDS	TK	S	Α	FF	FR	S	Α	W/L	SCORE
09/11	Lions												INAC	TIVE													L	35-39
09/18	at Broncos	P	0	0	0	0.0	0.0	0	0	0	0	0	0	0	0	0	0	0	0	0	0	0	0	0	0	0	L	20-34
09/25	Chargers	S	0	0	0	0.0	0.0	0	0	0	0	0	0	0	0	0	0	0	0	0	0	0	0	0	0	0	W	26-22
10/02	at Jaguars	S	0	0	0	0.0	0.0	0	0	0	0	0	0	0	0	0	0	0	0	0	0	0	0	0	0	0	L	27-30
10/09	Bears	S	0	0	0	0.0	0.0	0	0	0	0	0	0	0	0	0	0	0	0	0	0	0	0	0	0	0	W	29-23
10/16	at Texans	S	0	0	0	0.0	0.0	0	0	0	0	0	0	0	0	0	0	0	0	0	0	0	0	0	0	0	L	23-26+
10/23	at Titans	S	0	0	0	0.0	0.0	0	0	0	0	0	0	0	0	0	0	0	0	0	0	0	0	0	0	0	W	34-26
10/30	Chiefs	S	0	0	0	0.0	0.0	0	0	0	0	0	0	0	0	0	0	0	0	0	0	0	0	0	0	0	L	14-30
11/06	at Packers	S	0	0	0	0.0	0.0	0	0	0	0	0	0	0	0	0	0	0	0	0	0	0	0	0	0	0	W	31-26
11/20	Titans	S	0	0	0	0.0	0.0	0	0	0	0	0	0	0	0	0	0	0	0	0	0	0	0	0	0	0	W	24-17
11/24	Steelers	S	0	0	0	0.0	0.0	0	0	0	0	0	0	0	0	0	0	0	0	0	0	0	0	0	0	0	L	7-28
12/05	at Jets	S	0	0	0	0.0	0.0	0	0	0	0	0	0	0	0	0	0	0	0	0	0	0	0	0	0	0	W	41-10
12/11	Texans	S	0	0	0	0.0	0.0	0	0	0	0	0	0	0	0	0	0	0	0	0	0	0	0	0	0	0	L	17-22
12/18	at Vikings	S	0	0	0	0.0	0.0	0	0	0	0	0	0	0	0	0	0	0	0	0	0	0	0	0	0	0	W	34-6
12/24	at Raiders	S	0	0	0	0.0	0.0	0	0	0	0	0	0	0	0	0	0	0	0	0	0	0	0	0	0	0	L	25-33
01/01	Jaguars	S	0	0	0	0.0	0.0	0	0	0	0	0	0	0	0	0	0	0	0	0	0	0	0	0	0	0	W	24-20
2016 TO	TALS	15-14	0	0	0	0.0	0.0	0	0	0	0	0	0	0	0	0	0	0	0	0	0	0	0	0	0	0	8-8	

<sup>+</sup> Overtime

# 2021 GAME-BY-GAME POSTSEASON STATISTICS (STEELERS)

						T.	ACKLI	ES			ll ll	ITERC	EPT	IONS			0. F	UMB				ST			MIS	C		
DATE	OPPONENT	P/S	TK	S	Α	SK	YDS	TFL	YDS	QBH	NO	YDS	LG	TD	PD	FF	FR	TD	YDS	TK	S	Α	FF	FR	S	Α	W/L	SCORE
01/16	at Chiefs	Р	0	0	0	0.0	0.0	0	0	0	0	0	0	0	0	0	0	0	0	0	0	0	0	0	0	0	L	21-42
2021 TO	PIATO	1-0	l n	n	n	0.0	0.0	n	n	U	n	Λ	n	n	n	n	n	n	U	n	n	n	n	U	n	n	0-1	

## 2020 GAME-BY-GAME POSTSEASON STATISTICS (BUCCANEERS)

						T.	ACKLI	ES			II.	ITERC	EPTI	IONS			0. F	UMB				ST			MIS	C		
DATE	OPPONENT	P/S	TK	S	Α	SK	YDS	TFL	YDS	QBH	NO	YDS	LG	TD	PD	FF	FR	TD	YDS	TK	S	Α	FF	FR	S	Α	W/L	SCORE
01/09	at Football Team	Р	0	0	0	0.0	0.0	0	0	0	0	0	0	0	0	0	0	0	0	0	0	0	0	0	0	0	W	31-23
01/17	at Saints	P	0	0	0	0.0	0.0	0	0	0	0	0	0	0	0	0	0	0	0	0	0	0	0	0	0	0	W	30-20
01/24	at Packers	P	0	0	0	0.0	0.0	0	0	0	0	0	0	0	0	0	0	0	0	0	0	0	0	0	0	0	W	31-26
02/07	Chiefs	P	0	0	0	0.0	0.0	0	0	0	0	0	0	0	0	0	0	0	0	0	0	0	0	0	0	0	W	31-9
2020 TO	PIATO	4-0	n	n	n	0.0	0.0	n	0	0	n	0	n	n	n	n	Λ	n	n	n	n	Λ	Λ	n	n	n	4-0	

# 2018 GAME-BY-GAME POSTSEASON STATISTICS (COLTS)

						T	ACKL	S			ll ll	ITERC	EPT	ONS	3		0. F	UMB				ST			MISC	;		
DATE	OPPONENT	P/S	TK	S	Α	SK	YDS	TFL	YDS	QBH	NO	YDS	LG	TD	PD	FF	FR	TD	YDS	TK	S	Α	FF	FR	S	Α	W/L	SCORE
01/05	at Texans	Р	0	0	0	0.0	0.0	0	0	0	0	0	0	0	0	0	0	0	0	0	0	0	0	0	0	0	W	21-7
01/12	at Chiefs	Р	0	0	0	0.0	0.0	0	0	0	0	0	0	0	0	0	0	0	0	0	0	0	0	0	0	0	L	13-31
2018 TO	PIAT	2-0	l n	n	n	በበ	0.0	n	n	n	Λ	n	n	Λ	n	n	n	Λ	n	Λ	n	n	n	n	n	n	1-1	

## 2021 GAME-BY-GAME REGULAR-SEASON STATISTICS (STEELERS)

DATE	OPPONENT	P/S		W/L/T	SCORE
09/12	at Bills	Р		W	23-16
09/19	Raiders	Р		L	17-26
09/26	Bengals	P		L	10-24
10/03	at Packers	S		L	17-27
10/10	Broncos	Р		w	27-19
10/17	Seahawks	P		w	23-20+
10/31	at Browns		DID NOT PLAY (NON-INJURY)	w	15-10
11/08	Bears		DID NOT PLAY (NON-INJURY)	w	29-27
11/14	Lions	Р	, , ,	T	16-16
11/21	at Chargers	Р		L	37-41
11/28	at Bengals		DID NOT PLAY (NON-INJURY)	L	10-41
12/05	Ravens		RESERVE/COVID-19	w	20-19
12/09	at Vikings		RESERVE/COVID-19	L	28-36
12/19	Titans	P		w	19-13
12/26	at Chiefs	P		L	10-36
01/03	Browns	Р		w	26-14
01/09	at Ravens	S		w	16-13+
2021 TC	TALS	12-2		9-7-1	
+ - Overtin	ne		•		

# 2021 GAME-BY-GAME POSTSEASON STATISTICS (STEELERS)

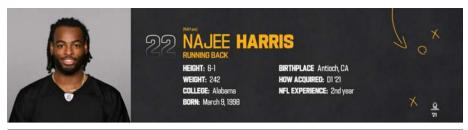
DATE	OPPONENT	P/S	W/L	SCORE
01/16	at Chiefs	P	L	21-42
2021 TO	TALS	1-0	0-1	

# 2020 GAME-BY-GAME POSTSEASON STATISTICS (BUCCANEERS)

DATE	OPPONENT	P/S	W/L	SCORE
01/09	at Football	P	W	31-23
	Team			
01/17	at Saints	P	W	30-20
01/24	at Packers	P	W	31-26
02/07	Chiefs	P	W	31-9
2020 TC	TALS	4-0	4-0	

# 2018 GAME-BY-GAME POSTSEASON STATISTICS (COLTS)

DATE	OPPONENT	P/S	W/L	S
01/05	at Texans	Р	W	
01/12	at Chiefs	P	L	1
2018 TO	TALS	2-0	1-1	



- Recorded 1,200 rushing yards and seven rushing touchdowns on 307 attempts and added 74 catches for 397 receiving yards and three recieving touchdowns as a rookie
- Selected to the Pro Bowl as a rookie in 2021
- Made NFL debut in Week 1 of 2021 (at Buffalo)
- Made NFL starting debut in Week 1 of 2021 (at Buffalo)

#### 2021 (STEELERS)

- Started in all 17 games as a rookie
- Was one of five rookie starters, marking the first time the Steelers started at least five rookies in a season opener since 1991
- His 307 carries, 1,200 rushing yards, 74 catches and 467 receiving yards are all ranked the most by a rookie running back in franchise history
- His 381 touches without a fumble is the sixth-most by a rookie running back in NFL history
- Led all NFL running backs in receptions (74) and finished third among running backs in recieving yards (467) behind only Austin Ekeler (647) and Cordarrelle Patterson (548)
- Scored his first NFL touchdown a 25-yard TD catch from QB Ben Roethlisberger in the Steelers home opener (Week 2) vs Las Vegas
- Leds the Steelers with 10 total touchdowns (seven rushing, three receiving)
- Caught 14 passes for 102 yards in Week 3 vs Cincinnati his 14 receptions were the most in franchise history by a running back and tied for the third-most in Steelers history by any player, tied for the seventh-most in League history by a running back
- In Week 3, became the fourth running back in franchise history to post a 100-yard receving game and the first since Le'Veon Bell (vs Cincinnati 12/4/17)
- Registered his first 100-yard rushing game in Week 5 vs Denver and repeated the feat in Week 10 vs Detroit
- Recorded the first multi-TD game of his career in Week 14 vs Minnesota (one pass TD, one rush TD)
- Led the NFL in touches (377) and finished second in yards after contact (609) behind only Jonathan Taylor

#### TRANSACTIONS

- Signed a four-year contract with Pittsburgh on May 25, 2021
- Drafted by the Steelers in the first round (24th overall) of the 2021 NFL Draft

### COLLEGE

- One of the nation's top running back prospects who passed up on the NFL Draft to return for his senior season at Alabama
- Crimson Tide's all-time leader for total TDs in a career with 57 (46 rushing, 11 receiving)
- Alabama's career leader for rushing scores with 46, surpassing the previous record of 42 by Mark Ingram and Derrick Henry
- Totaled 3,843 career rushing yards to rank atop the Crimson Tide all-time list
- Amassed 4,624 all-purpose yards for his career, a total that is second all-time at Alabama
- Averaged 6.0 yards per carry for his career to rank third in Crimson Tide history (minimum 400 carries)
- Contributed 342 career points to finish fourth in Alabama annals
- Recorded 13 games of 100-plus rushing yards in his career, including six as a junior and six in his final season (206 at Ole Miss; 152 vs. Georgia; 119 vs. Mississippi State; 145 at LSU; 178 vs. Florida; 125 vs. Notre Dame)
- 2020 Doak Walker Award winner, presented annually to the nation's top running back
- Unanimous first-team All-American (AFCA, Associated Press, FWAA, The Sporting News, Walter Camp) in 2020
- 2020 first-team All-America honors from CBS Sports and ESPN.com
- 2020 second-team All-America selection by Pro Football Focus and USA Today Selected as a semifinalist for the 2020 Maxwell Award
- 2020 first-team All-SEC honoree by both the AP and the league coaches
- Named to the SEC Community Service Team
- Finalist for the 2020 Jason Witten Man of the Year
- Led the nation in total TDs (30) and rushing TDs (26) in addition to scoring (180) in 2020
- Finished second for single-season rushing scores by an Alabama running back with 26 as a senior in 2020
- Totaled two or more rushing TDs in nine of 13 contests with at least one score in 11 games
- Led the SEC and finished third in Division I for rushing yards at 1,466
- Added 43 receptions for 425 yards and four TDs to his senior totals
- Totaled 1,891 all-purpose yards in 2020, good for sixth in Crimson Tide records for a single season
- Maxwell Player of the Week honoree following Ole Miss
- Picked up offensive player of the week accolades from the SEC and Walter Camp following the matchup with the Rebels
- 2020 SFC Championship Game MVP
- Earned offensive player of the week recognition from the Alabama coaches for his play at Ole Miss, Auburn, at LSU and Florida in Atlanta

- A January 2017 early enrollee who was tabbed as the No. 1 overall prospect in the country by Rivals, Scout and PrepStar
- Unanimous five-star recruit by every major recruiting outlet
- Consensus top-rated player in the state of California
- Third-best prospect overall and No. 2 running back according to 247Composite
- Ranked ninth in the Top247
- 11 in ESPN 300 and the second-best running back nationally
- Played in the 2017 Army All-American Bowl
- Invited to participate in Nike's "The Opening" in 2015 and 2016
- Named MVP of the 2016 Rivals 100 Five-Star Challenge
- 2017 first-team Parade All-American
- 2016 Bobby Dodd National High School Running Back of the Year
- 2015 and 2016 first-team All-USA selection by USA Today
- Finished his career with 7,948 career rushing yards, the fourth-most in California high school football history
- Rushed for 2,776 yards and 36 TDs during his senior season
- Ran for 2,744 yards and 36 TDs as a junior in 2015
- Rushed for 2,263 yards and 23 TDs in his sophomore campaign
- 2015 Cal-Hi Sports Mr. Football State Player of the Year
- Named the All-Metro Player of the Year by The San Francisco Chronicle in both 2015 and 2016
- Played for head coach John Lucido at Antioch
- Graduated with a degree in interdisciplinary studies

## COMMUNITY

- His foundation partnered with Lowes to help renovate his childhood shelter
- Helped installed new appliances in the facility
- Helped pack and sort food for North Texas Food Bank
- Recorded videos to sick children staying at the Children's Hospital of Mobile, Alabama
- Da' Bigger Picture Foundation supports underserved families with areas of focus in education, homelessness, addressing hunger and utilizing sports a platform to develop life skills.

NAJEE HARRIS' NFL REGULAR SEASON RUSHING/RECEIVING STATISTICS														
RUSHING RECEIVING														
DATE	TEAM	GP	GS	NO.	YDS.	AVG.	LG	TD	NO.	YDS.	AVG.	LG	TD	
2021	Steelers	17	17	307	1,200	3.9	37t	7	74	467	6.3	25t	3	
NFL TO	NFL TOTALS 17 17 307 1,200 3.9 37T 7 74 467 6.3 25T												3	

	NAJEE HARRIS' NFL POSTSEASON RUSHING/RECEIVING STATISTICS														
	RUSHING RECEIVING														
DATE	TEAM	GP	GS	NO.	YDS.	AVG.	LG	TD	NO.	YDS.	AVG.	LG	TD		
2021	Steelers	1	1	12	29	2.4	8	0	2	-1	-0.5	0	0		
NFL TO	TALS	1	1	12	29	2.4	8	0	2	-1	-0.5	0	0		

NAJEE HARRIS' NFL REGULAR SEASON RETURN STATISTICS															
	KICKOFF RETURNS PUNT RETURNS														
DATE	TEAM	RET.	YDS.	AVG.	LG	TD	NO.	FC	YDS.	AVG.	LG	TD			
2021	Steelers	0	0	0.0	0	0	0	0	0	0.0	0	0			
NFL TO	TALS	0	0	0.0	0	0	0	0	0	0.0	0	0			

	NAJEE HARRIS' NFL POSTSEASON RETURN STATISTICS													
	KICKOFF RETURNS PUNT RETURNS													
DATE	TEAM	RET.	YDS.	AVG.	LG	TD	NO.	FC	YDS.	AVG.	LG	TD		
2021	Steelers	0	0	0.0	0	0	0	0	0	0.0	0	0		
NFL TO	TALS	0	0	0.0	0	0	0	0	0	0.0	0	0		

## SINGLE-GAME HIGHS: RUSHING/RECEIVING

Rush Attempts	28 vs. Cleveland Browns, Jan 03, 2022 26 vs. Detroit Lions, Nov 14, 2021	Receiving Average	9.7 at Cleveland Browns, Oct 31, 2021 8.6 vs. Las Vegas Raiders, Sep 19, 2021
	1 more at 26.	Longest Receptions	25t vs. Las Vegas Raiders, Sep 19, 2021
Rushing Yards	188 vs. Cleveland Browns, Jan 03, 2022		21 vs. Cincinnati Bengals, Sep 26, 2021
	122 vs. Denver Broncos, Oct 10, 2021	Receiving TDs	1 at Minnesota Vikings, Dec 09, 2021
Rushing Average	6.7 vs. Cleveland Browns, Jan 03, 2022		1 vs. Seattle Seahawks, Oct 17, 2021
	5.3 vs. Denver Broncos, Oct 10, 2021		1 more at 1.
Longest Runs	37t vs. Cleveland Browns, Jan 03, 2022	All-Purpose Yards	206 vs. Cleveland Browns, Jan 03, 2022
	30 vs. Cleveland Browns, Jan 03, 2022		142 vs. Denver Broncos, Oct 10, 2021
Rushing TDs	1 vs. Cleveland Browns, Jan 03, 2022		1 more at 142.
	1 at Minnesota Vikings, Dec 09, 2021	Most TDs	2 at Minnesota Vikings, Dec 09, 2021
	5 more at 1.		1 vs. Cleveland Browns, Jan 03, 2022
Receptions	14 vs. Cincinnati Bengals, Sep 26, 2021		7 more at 1.
	6 vs. Seattle Seahawks, Oct 17, 2021	Miscellaneous Tackles	1 at Minnesota Vikings, Dec 09, 2021
	1 more at 6.		1 at Cincinnati Bengals, Nov 28, 2021
Receiving Yards	102 vs. Cincinnati Bengals, Sep 26, 2021		1 more at 1.
	46 vs. Seattle Seahawks, Oct 17, 2021		

# SINGLE-GAME HIGHS - POSTSEASON: RUSHING/RECEIVING

Rush Attempts 12 at Kansas City Chiefs, Jan 16, 2022 Rushing Yards 29 at Kansas City Chiefs, Jan 16, 2022 Rushing Average

2.4 at Kansas City Chiefs, Jan 16, 2022

Longest Runs 8 at Kansas City Chiefs, Jan 16, 2022 4 at Kansas City Chiefs, Jan 16, 2022

4 at Kansas City Chiefs, Jan 16, 2022 4 at Kansas City Chiefs, Jan 16, 2022

...1 more at 4.

Receptions 2 at Kansas City Chiefs, Jan 16, 2022 All-Purpose Yards 28 at Kansas City Chiefs, Jan 16, 2022

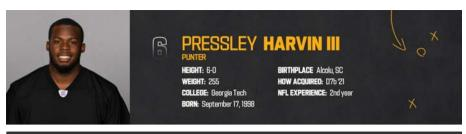
## 100-YARD RECEIVING GAMES (1): REGULAR SEASON

DATE	TEAM	NO.	YDS.	AVG.	LG	TD
09/26/21	BENGALS	14	102	7.3	21	0
		100-YARD RUSH	IING GAMES (3): REGUL	AR SEASON		
DATE	TEAM	ATT.	YDS.	AVG.	LG	TD
10/10/21	BRONCOS	23	122	5.3	20	1
11/14/21	LIONS	26	105	4.0	12	0
01/03/22	BROWNS	28	188	6.7	37t	1

# 2021 GAME-BY-GAME REGULAR-SEASON STATISTICS (STEELERS)

				RU:	SHING			RECEIVING						
DATE	OPPONENT	P/S	NO.	YDS.	AVG.	LG	TD	NO.	YDS.	AVG.	LG	TD	W/L/T	SCORE
09/12	at Bills	S	16	45	2.8	18	0	1	4	4.0	4	0	W	23-16
09/19	Raiders	S	10	38	3.8	14	0	5	43	8.6	25t	1	L	17-26
09/26	Bengals	S	14	40	2.9	20	0	14	102	7.3	21	0	L	10-24
10/03	at Packers	S	15	62	4.1	11	1	6	29	4.8	9	0	L	17-27
10/10	Broncos	S	23	122	5.3	20	1	2	20	10.0	14	0	W	27-19
10/17	Seahawks	S	24	81	3.4	10	0	6	46	7.7	12	1	W	23-20+
10/31	at Browns	s	26	91	3.5	11	1	3	29	9.7	20	0	W	15-10
11/08	Bears	S	22	62	2.8	13	1	3	16	5.3	9	0	W	29-27
11/14	Lions	S	26	105	4.0	12	0	4	28	7.0	10	0	T	16-16
11/21	at Chargers	S	12	39	3.3	12	1	5	20	4.0	7	0	L	37-41
11/28	at Bengals	S	8	23	2.9	5	0	3	14	4.7	12	0	L	10-41
12/05	Ravens	S	21	71	3.4	13	0	5	36	7.2	18	0	W	20-19
12/09	at Vikings	S	20	94	4.7	23	1	3	10	3.3	6	1	L	28-36
12/19	Titans	S	12	18	1.5	7	0	2	8	4.0	5	0	W	19-13
12/26	at Chiefs	s	19	93	4.9	21	0	5	17	3.4	6	0	L	10-36
01/03	Browns	s	28	188	6.7	37t	1	3	18	6.0	13	0	W	26-14
01/09	at Ravens	S	11	28	2.5	15	0	4	27	6.8	11	0	W	16-13+
2021 TO	TALS	17-17	307	1,200	3.9	37T	7	74	467	6.3	25T	3	9-7-1	

			RUSHING RECEIVING											
DATE	OPPONENT	P/S	NO.	YDS.	AVG.	LG	TD	NO.	YDS.	AVG.	LG	TD	W/L	SCORE
01/16	at Chiefs	S	12	29	2.4	8	0	2	-1	-0.5	0	0	L	21-42
2021 TO	2021 TOTALS 1-1		12	29	2.4	8	n	2	-1	-0.5	n	n	0-1	



→ Made NFL debut in Week 1 of 2021 (at Buffalo)

#### 2021 (STEELERS)

- ♦ Saw action in 15 games (two games missed were for personal reasons)
- + Landed 25 punts inside the 20-yard line as a rookie
- Averaged 42.6 yards per punt on 70 punts

## TRANSACTIONS

- ◆ Signed a four-year contract with Pittsurgh on May 15, 2021
- Drafted by the Steelers in the seventh round (#254 overall) of the 2021 NFL Draft

### COLLEGE

- ◆ Owns school records for punts in a game (13), punt yards in a game (587) and punt average in a season (48.0)
- ◆ Played in 44 career games
- ◆ Punted 210 times for 9,396 yards (44.7-yard average)
- ◆ Put together one of the most decorated individual seasons in Georgia Tech football history in 2020
- Won the 2020 Ray Guy Award as the nation's top punter
- ◆ Second Yellow Jacket to win the Ray Guy Award (joining Durant Brooks, 2007)
- First African American to win the Ray Guy Award in its 21-year history
- Unanimous first-team All-American in 2020, becoming only the third Georgia Tech player to ever earn unanimous All-America honors (joining Ken Swilling, 1990; Calvin Johnson, 2006)
- ◆ Led the nation and set Georgia Tech and Atlantic Coast Conference records with a 48.0-yard punting average in 2020
- ◆ 49% of his punts (22 of 45) traveled 50 or more yards, 47% (21 of 45) were fair caught, 40% (18 of 45) were downed inside the opponent's 20-yard line and only 17% (8 of 45) were returned
- Averaged at least 51 yards per punt three times in nine games (51.2 vs. UCF on Sept. 19, 51.0 at Boston College on Oct. 24 and 51.0 vs. Pitt on Dec. 10)
- Finished with a 44.7-yard career punting average, which ranks second in Georgia Tech history behind only Brooks (45.3)

#### PERSONAL

- Graduated from Georgia Tech in May 2021 with a B.S. in business administration
- ♦ Oldest of two siblings
- Began playing football at age seven
- Accomplished musician that plays multiple instruments and participated in region band two times, holding down first chair on both occasions
- → Member of ACC Academic Honor Roll
- Nation's No. 4-ranked punter according to ESPN and 247Sports
- ◆ Two-time all-state honoree
- Averaged 42.5 yards per punt with a long of 72 as a senior
- Led the state in punting average as a junior and senior
   Helped lead Sumter to four straight district championships (2013-16), back-to-back regional championships (2015-16) and a state runner-up finish (2014)
- Also earned four letters in track and field and helped lead Sumter to three straight regional championships as a thrower
- Four-time academic letterwinner
- Graduated with a 3.8 grade point average

	PRESSLEY HARVIN III'S NFL REGULAR SEASON PUNTING STATISTICS														
DATE	DATE TEAM GP NO. YDS. AVG. RET. YDS. YDS. AVG. TB IN20 LG BK														
2021	Steelers	15	70	2,982	42.6	27	261	2,661	38.0	3	25	64	0		
NFL TO	TALS	15	70	2,982	42.6	27	261	2,661	38.0	3	25	64	0		

	PRESSLEY HARVIN III'S NFL POSTSEASON PUNTING STATISTICS													
DATE	TEAM	GP	NO.	YDS.	AVG.	OPP. RET.	YDS.	NET YDS.	AVG.	ТВ	IN20	LG	ВК	
2021	Steelers	1	7	348	49.7	4	62	286	40.9	0	1	56	0	
NFL TOTALS 1 7 348 49.7 4 62 286 40.9 0 1 56											0			

## SINGLE-GAME HIGHS: PUNTER

 Punts
 8 at Baltimore Ravens, Jan 09, 2022
 Net Punting Avg
 43.8 at Cleveland Browns, Oct 31, 2021

 7 vs. Seattle Seahawks, Oct 17, 2021
 42.8 vs. Las Vegas Raiders, Sep 19, 2021

 Gross Punting Yards
 335 vs. Seattle Seahawks, Oct 17, 2021
 Longest Punts
 64 vs. Baltimore Ravens, Dec 05, 2021

298 at Baltimore Ravens, Jan 09, 2022 63 vs. Denver Broncos, Oct 10, 2021
Gross Punting Avg 49.3 vs. Las Vegas Raiders, Sep 19, 2021 Inside the 20 4 vs. Seattle Seahawks, Oct 17, 2021

47.9 vs. Seattle Seahawks, Oct 17, 2021 3 at Baltimore Ravens, Jan 09, 2022

Net Punting Yards 298 at Baltimore Ravens, Jan 09, 2022 ...2 more at 3.

295 vs. Seattle Seahawks, Oct 17, 2021

# SINGLE-GAME HIGHS - POSTSEASON: PUNTER

Special Teams Tackles 1 vs. Detroit Lions, Nov 14, 2021

Punts 7 at Kansas City Chiefs, Jan 16, 2022 Net Puntling Avg
Gross Puntling Avg
40.9 at Kansas City Chiefs, Jan 16, 2022
Longest Punts
56 at Kansas City Chiefs, Jan 16, 2022
Net Puntling Avg
49.7 at Kansas City Chiefs, Jan 16, 2022
Inside the 20
1 at Kansas City Chiefs, Jan 16, 2022
Net Puntling Avg
49.7 at Kansas City Chiefs, Jan 16, 2022

## 2021 GAME-BY-GAME REGULAR-SEASON STATISTICS (STEELERS)

						OPP.		NET							
DATE	OPPONENT		NO.	YDS.	AVG.	RET.	YDS.	YDS.	AVG	TB	IN20	LG	BK		SCORE
09/12	at Bills	P	5	207	41.4	1	1	206	41.2	0	2	51	0	W	23-16
09/19	Raiders	P	4	197	49.3	2	26	171	42.8	0	3	59	0	L	17-26
09/26	Bengals	P	4	162	40.5	2	9	153	38.3	0	1	50	0	L	10-24
10/03	at Packers	P	3	102	34.0	1	0	102	34.0	0	1	45	0	L	17-27
10/10	Broncos	P	2	119	59.5	2	26	93	46.5	0	0	63	0	W	27-19
10/17	Seahawks	P	7	335	47.9	3	20	295	42.1	1	4	58	0	W	23-20+
10/31	at Browns	P	4	176	44.0	2	1	175	43.8	0	1	56	0	W	15-10
11/08	Bears	P	5	196	39.2	0	0	176	35.2	1	2	46	0	W	29-27
11/14	Lions	P	6	280	46.7	3	71	189	31.5	1	3	61	0	Т	16-16
11/21	at Chargers	P	1	46	46.0	1	-1	47	47.0	0	0	46	0	L	37-41
11/28	at Bengals	P	5	190	38.0	2	17	173	34.6	0	2	42	0	L	10-41
12/05	Ravens	P	5	217	43.4	2	12	205	41.0	0	1	64	0	W	20-19
12/09	at Vikings	P	6	258	43.0	3	31	227	37.8	0	1	49	0	L	28-36
12/19	Titans	P	5	199	39.8	2	48	151	30.2	0	1	51	0	W	19-13
12/26	at Chiefs						ON INACT	IVE LIST						L	10-36
01/03	Browns						ON INACT	IVE LIST						W	26-14
01/09	at Ravens	P	8	298	37.3	1	0	298	37.3	0	3	49	0	W	16-13+
2021 TO	TALS	15	70	2,982	42.6	27	261	2,661	38.0	3	25	64	0	9-7-1	
+ - Overtin	ne												-		

						OPP.		NET							
DATE	OPPONENT		NO.	YDS.	AVG.	RET.	YDS.	YDS.	AVG	TB	IN20	LG	BK	W/L	SCORE
01/16	at Chiefs	P	7	348	49.7	4	62	286	40.9	0	1	56	0	L	21-42
2021 TO	OTALS	1	7	348	49.7	4	62	286	40.9	0	1	56	0	0-1	





HEIGHT: 6-2 WEIGHT: 295 COLLEGE: Alabama

BORN: September 15, 1995

BIRTHPLACE Woodbury, MN HOW ACQUIRED: FA '19 NFL EXPERIENCE: 3rd year



## PRO CAREER

- → Has played in 28 games (seven starts) in his career (Falcons 2018; Steelers 2019-21)
- ◆ Made NFL debut in Week 1 of 2020 (at N.Y. Giants)
- → Made NFL starting debut in Week 12 of 2020 (vs. Baltimore)

#### 2021 (STEELERS)

◆ Played in 13 regular-season games (three starts)

#### 2020 (STEELERS)

- ♦ Played in 15 regular-season games (four starts)
- Made NFL debut in Week 1 of 2020 at N.Y. Giants
- → Made NFL starting debut in Week 12 vs. Baltimore

#### 2019 (STEELERS)

- ♦ Spent training camp with Pittsburgh and had a stint on the Steelers practice squad
- ◆ Promoted to the Pittsburgh active roster for Week 17 at Baltimore

#### 2018 (FALCONS)

◆ Spent training camp with Atlanta and had a stint on the Falcons practice squad

### **TRANSACTIONS**

- Signed a one-year contract with Pittsburgh on Apr. 12, 2022
- ◆ Signed a one-year contract with Pittsburgh on Mar. 4, 2021
- Promoted to the Steelers active roster from the practice squad on Dec. 24, 2019
- Signed to the Pittsburgh practice squad on Nov. 21, 2019
- Waived by the Steelers on Aug. 31, 2019
- Signed a one-year contract with Pittsburgh on Apr. 5, 2019
- Signed to the Atlanta practice squad on Sept. 2, 2018
- → Waived by the Falcons on Sept. 1, 2018
- Signed as an undrafted free agent by Atlanta after the 2018 NFL Draft

## COLLEGE

- ◆ A top reserve on Alabama's offensive line for four seasons (2013-17)
- + Played in 24 career games (three starts) for the Crimson Tide, including vs. Georgia in the 2017 CFP National Championship Game
- Served as Alabama's backup center in 2016 and appeared in nine games

## **PERSONAL**

- ◆ Attended East Ridge High School (Woodbury, Minn.)
- Rated as one of the top center prospects coming out of high school by 247Sports, ESPN and Rivals.com
- Consensus No. 2 player in the state of Minnesota as a senior
- Full name: J.C. Hassenauer

#### J.C. HASSENAUER'S NFL REGULAR SEASON STATISTICS TEAM GP GS 2018 Falcons 0 0 0 Steelers 0 2020 Steelers 15 2021 Steelers **NFL TOTALS** 28

				J.C. HASSENAUER'S NFL POSTSEASON STATISTICS
DATE	TEAM	GP	GS	
2020 2021	Steelers	1	0	
2021	Steelers	1	1	
NFL TO	TALS	2	1	

# 2021 GAME-BY-GAME REGULAR-SEASON STATISTICS (STEELERS)

DATE	OPPONENT	P/S		W/L/T	SCORE
09/12	at Bills	Р		W	23-16
09/19	Raiders	P		L	17-26
09/26	Bengals	P		L	10-24
10/03	at Packers	P		L	17-27
10/10	Broncos	P		W	27-19
10/17	Seahawks	P		W	23-20+
10/31	at Browns	P		W	15-10
11/08	Bears	P		W	29-27
11/14	Lions	P		T	16-16
11/21	at Chargers	S		L	37-41
11/28	at Bengals		INJURED RESERVE	L	10-41
12/05	Ravens		INJURED RESERVE	W	20-19
12/09	at Vikings		INJURED RESERVE	L	28-36
12/19	Titans		INJURED RESERVE	W	19-13
12/26	at Chiefs	P		L	10-36
01/03	Browns	S		W	26-14
01/09	at Ravens	S		W	16-13+
2021 TO	TALS	13-3		9-7-1	
+ - Overtin	ne				

# 2021 GAME-BY-GAME POSTSEASON STATISTICS (STEELERS)

OPPONE	TI	P/S	W/L	SCORE
	at Chiefs	S	L	21-42
TC	TALS	1-1	0-1	

0	PPONENT	P/S	W/L	SC
В	rowns	P	L	37
TOTAL	LS	1-0	0-1	

PLAYERS



## PRO CAREER

- ♦ Seven-time team captain (2015, 2016, 2017, 2018, 2019, 2020, 2021)
- → Five-time Pro Bowler (2018, 2019, 2020, 2021, 2022)
- → Three-time Associated Press First Team All-Pro (2017, 2019, 2021)
- Three-time Steelers Walter Payton Man of the Year (2015, 2018, 2021)
- Three-time recipient of the Pro Football Writers' "The Chief Award" (2014, 2019 and 2021), which was established in honor of the Steelers' founder, Arthur J. Rooney, Sr., and is presented annually to the Steeler that best exemplifies the spirit of cooperation with the media
- Joined Joe Greene (four times) as the only interior defensive linemen (DT-NT) in franchise history to be voted Associated Press first-team All-Promore than once
- ◆ Only defensive lineman in franchise history with 9.0 or more sacks in at least four seasons (2017, 2018, 2019, 2021)
- ♦ Played in 166 games (131 starts) over his 11-year NFL career
- Registered 540 tackles (340 solo), 149 quarterback hits, 98 tackles for loss, 68.0 sacks, 42 passes defensed, seven forced fumbles, six fumble
  recoveries and two interceptions
- ◆ Has the most sacks (68.0) in team history among defensive linemen and ranks fifth-most among all Steelers since the stat became official in 1982
- + Has registered 12 multi-sack games in his NFL regular-season career, which ranks seventh in franchise history
- + His 68.0 career sacks are the third-most among active defensive tackles in the League
- Named the Steelers' 2021 Walter Payton Man of the Year, an award that recognizes a player's off-the-field community service as well as his playing
  excellence
- Made NFL debut in Week 1 of 2011 (at Baltimore)
- Made NFL starting debut in Week 3 of 2013 (vs. Chicago)

#### 2021 (STEELERS)

- Named a defensive captain for the seventh consecutive time
- ◆ Surpassed Joey Porter for the fifth-most sacks in team history (60.5) in Week 8 at Cleveland
- ◆ Leads the team with seven passes defensed in 2021
- Recorded his second career interception in Week 9 vs Chicago when he picked off Justin Fields
- Recorded the 11th multi-sack game of his career in Week 10 vs Detroit
- Recorded his 10th sack of the season in Week 18 at Baltimore, securing his second career (had 12.0 in 2017) double-digit sack season
- ♦ One of just 13 players in league history to have at least 10 sacks and nine passes defended in a season

#### 2020 (STEELERS)

- ♦ Named a defensive captain for the seventh consecutive time
- Started all 15 games he played in during the regular season and one playoff game
- Recorded 54 tackles, 4.0 sacks, 19 quarterback hits, seven tackles for a loss and three passes defended
- Registered the first interception of his career in Week 1 at New York Giants (game 135 and start 100)
- His interception halted a Giants' drive that opened at its own 9-yard line and marched 87 yards on 19 plays, taking New York down to the Steelers' 4-yard line

#### 2019 (STEELERS)

- Named a defensive captain for the fifth time (fifth consecutive)
- Started all 16 games
- Recorded 83 tackles, 9.0 sacks, 22 quarterback hits, 11 tackles for a loss and six passes defended
- \* Ranked second on the team in quarterback hits, third in sacks and third in TFLs
- Led all NFL defensive linemen in tackles
- His 83 tackles were the most by a Steelers defensive lineman since Donald Evans had 84 in 1993
- Registered seven or more tackles in three different games
- His 22 quarterback hits were the second-most among all defensive tackles in the NFL
- Recorded three or more quarterback hits in three separate games
- ♦ Joined Aaron Donald as the only defensive tackles in the League with at least three QB hits in three or more games
- His 9.0 sacks were the second-most among all defensive tackles in the NFL
- → His 11 TFLs were the fourth-most among all defensive tackles in the NFL

#### 2018 (STEELERS)

- Named a defensive team captain for the fourth straight season
- ◆ Started all 16 regular season games for the third time in his career
- Finished the season with 51 tackles (29 solo), 8.0 sacks (second on the team), 18 quarterback hits (second on the team), three pass breakups, one forced fumble and one fumble recovery
- Surpassed Aaron Smith for the second-most sacks by a Steelers defensive lineman and seventh-most sacks by a Steeler since sacks became an
  official statistic in 1982

#### 2017 (STEELERS)

- Named a defensive team captain for the third straight season.
- \* Started all 15 of the regular-season games he played in
- Finished the season with a career-high 12.0 sacks, 45 tackles (30 solo), 22 quarterback hits, 16 tackles for loss, two forced fumbles and one fumble recovery
- Recorded four multi-sack performances, tying for most in the league
- + His 12.0 sacks tied for third-most among AFC defensive linemen and tied for sixth among all NFL defensive linemen in sacks
- Named AFC Defensive Player of the Week for his Week 4 performance at Baltimore (10/1)
- Registered the third multi-sack game in his regular-season career and credited with a forced fumble and fumble recovery
- ♦ Named AFC Defensive Player of the Week for his Week 12 performance vs. Green Bay (11/26)
- Registered the fifth game of his regular-season career with multiple sacks
- Added six tackles (three solo), two tackles for losses and three quarterback hits
- Surpassed Clark Haggans (32.0) for the 10th-most sacks by a Steeler since sacks became an official statistic in 1982
- Established a single-game high for sacks in the first half of a game with 2.0 at Houston in Week 16
- First Steelers defensive lineman to record at least 2.0 sacks in the first half of a game since Nov. 9, 2009 (Brett Keisel at Denver)
- ◆ Surpassed Lawrence Timmons and Kevin Greene (35.5) for the eighth-most sacks by a Steeler since sacks became an official statistic in 1982

#### 2016 (STEELERS)

- + Named a defensive team captain for the second straight season
- Started seven games during the regular season
- Inactive for two games due to a left hamstring injury (10/16 at Miami and 10/23 vs. New England)
- Placed on the team's Reserve/Injured List due to a pectoral injury on November 19, and missed the remainder of the regular season and postseason
- ◆ Recorded a single-game career-high 3.0 sacks
- Fourth defensive end in franchise history to record at least 3.0 sacks in a single game and the first since Ray Seals in 1994 (11/6 at Houston) since sacks became an official statistic in 1982

#### 2015 (STEELERS)

- Named a defensive team captain for the first time in his career
- ♦ Started all 16 regular-season games for the second consecutive season
- ★ Led the team with 7.0 sacks during the regular season
- Has recorded at least 5.0 sacks in three straight seasons, becoming the second defensive end (Keith Willis) to record 5.0 sacks in three or more
  consecutive seasons since sacks became an official statistic in 1982
- ◆ Started both postseason contests
- Recorded a strip sack in the second quarter of the Wild Card victory Cincinnati, the first sack and forced fumble of his career in the postseason

#### 2014 (STEELERS)

- Started all 16 games during the regular season for the first time in his career
- Set a then career-high with 7.5 sacks on the season
- First defensive lineman to lead or tie for the team lead in sacks since Aaron Smith (2004)
- Recorded 1.5 sacks, the first multi-sack game of his career and the first Steelers' defensive end to record a multi-sack game since Brett Keisel (12/23/12 vs. Cincinnati)
- ♦ Started the lone postseason contest

#### 2013 (STEELERS)

- ♦ Played in all 16 games, making a then career-best 13 starts
- Started his first career game 9/22 vs. Chicago
- Recorded 5.0 sacks on the season, his first season with at least five quarterback takedowns
- ♦ Recorded a career-high 12 tackles, and one sack, in Week 14 vs. Miami

# 2012 (STEELERS)

♦ Saw action on the defensive line and on special teams in all 16 contests

#### 2011 (STEELERS)

- Saw action in all 16 regular-season games and the lone postseason contest in his rookie season
- Totaled one sack, two pass breakups and one forced fumble in the regular season
- ♦ Registered his first career sack and forced fumble in the fourth quarter in Week 5 vs. Tennessee

## **TRANSACTIONS**

- Signed four-year contract extension with Pittsburgh on Sept. 6, 2020
- Signed six-year contract with the Steelers on July 16, 2015
- Pittsburgh exercised fifth-year option on April 22, 2014
- Signed four-year contract with the Steelers on July 29, 2011
- ♦ Drafted by Pittsburgh in the first round (31st overall) of the 2011 NFL Draft

## COLLEGE

- Started 46-of-52 games at Ohio State (2007-10)
- Recorded 163 tackles, 37.5 tackles for loss, 15.0 sacks and six quarterback pressures
- ◆ Recovered two fumbles, including one in the end zone for a touchdown
- Had one interception, and he returned it 80 yards, which, at the time, ranked as the seventh longest return by a Buckeye in school history and the longest interception return by a defensive lineman
- Forced two fumbles
- Earned first-team All-Big Ten Conference honors and the Bill Willis Award, given by the OSU coaches to the team's Outstanding Defensive Player in 2010
- Earned second-team All-Big Ten Conference honors and was the recipient of the Jack Stephenson Award, given by the coaching staff to the team's outstanding defensive lineman in 2009
- Garnered Freshman All-American honors from Rivals.com, Scout.com and The Sporting News in 2007
- Graduated with a degree in human development

### PERSONAL

- Attended Peachtree Ridge High School (Suwanee, Ga.)
- Named 2006 Georgia Class 5A Defensive Player of the Year, helping Peachtree Ridge capture the state championship as a senior
- Totaled 88 tackles and 11.0 sacks during his senior campaign
- Son of former NFL and University of Pittsburgh running back Craig "Ironhead" Heyward and Charlotte Heyward Blackwell
- Cameron's stepfather, Cory Blackwell, played football at Wisconsin
- ◆ Married to Allie
- Couple has one son, Callen Grey, and two daughters, Chloe and Caia
- Started his foundation, "The Heyward House" in May 2015
- Full name: Cameron Phillips Heyward

#### COMMUNITY

- ◆ Three-time Steelers Walter Payton Man of the Year (2015, 2018, 2021)
- Created his foundation, The Heyward House, in 2015, which supports Pittsburghers in need through a variety of programs and partnerships.
- Began the Rufus and Judy Jordan Literacy Program in 2020, and as part of the program, built Little Free Libraries where he stocks books in underserved communities.
- ♦ Built the Heyward Performance Center field house for his high school, Peachtree Ridge, in 2020.
- Created a birthday club, Cam's Birthday Bash, where every year on his birthday, he throws a birthday party at Dave and Buster's complete with food, games and gifts, for children who often don't get the opportunity to celebrate their birthdays.
- Through Craig's Closet, a program he named after his father, high school boys in the Pittsburgh area with free dress clothes for interviews, internships, banquets, and more.
- Partners with Blessings in a Backpack to provide backpacks of food for students to take home over the weekend.
- Began Voices of Hope Scholarship to provide brain tumor patients, or the family members of those affected by a brain tumor diagnosis, the
  opportunity to pursue a post-secondary education.
- Annually treats 200 families per year to Thanksgiving dinner through his food distribution with Greater Pittsburgh Food Bank.
- → Has donated \$150,000 over the last two seasons to the Steelers Social Justice Fund.

1 vs. Cincinnati Bengals, Sep 30, 2019

Serves on the Steelers Social Justice Committee and led one of the Social Justice Film Series nights.

			CA	MER	ON H	EYWA	RD'S	NFL	REGU	LAR SE	ASON	DEF	ENSI	VE S	TATI	STIC	S									
							TA	CKLES				- IN	ITERC	EPTI	ONS			0. F	UMB			ST			MIS	C
DATE	TEAM	GP	GS	TK	S	Α	TFL	YDS	SK	YDS	QBH	NO	YDS	LG	TD	PD	FF	FR	TD	YDS	TK S	Α	FF	FR	S	Α
2011	Steelers	16	0	11	10	1	0	0	1.0	8.0	3	0	0	0	0	1	1	0	0	0	0 0	0	0	0	0	0
2012	Steelers	16	0	20	13	7	2	0	1.5	5.0	3	0	0	0	0	0	0	0	0	0	0 0	0	0	0	0	0
2013	Steelers	16	13	59	35	24	7	51	5.0	41.0	10	0	0	0	0	7	0	1	0	8	0 0	0	0	0	0	0
2014	Steelers	16	16	53	33	20	11	54	7.5	47.0	16	0	0	0	0	4	0	0	0	0	0 0	0	0	0	0	0
2015	Steelers	16	16	54	39	15	15	69	7.0	35.0	13	0	0	0	0	2	1	0	0	0	0 0	0	0	0	0	0
2016	Steelers	7	7	21	17	4	4	18	3.0	16.0	5	0	0	0	0	4	0	1	0	1	0 0	0	0	0	0	0
2017	Steelers	15	15	45	30	15	16	78	12.0	71.0	22	0	0	0	0	3	2	1	0	0	0 0	0	0	0	0	0
2018	Steelers	16	16	51	29	22	10	55	8.0	60.0	18	0	0	0	0	3	1	1	0	0	0 0	0	0	0	0	0
2019	Steelers	16	16	83	51	32	11	53	9.0	61.0	23	0	0	0	0	6	1	1	0	0	0 0	0	0	0	0	0
2020	Steelers	15	15	54	30	24	7	20	4.0	28.5	19	1	0	0	0	3	0	0	0	0	0 0	0	0	0	0	0
2021	Steelers	17	17	89	53	36	15	58	10.0	55.5	17	1	0	0	0	9	1	1	0	0	0 0	0	0	0	0	0
NFL TO	TALS	166	131	540	340	200	98	456	68.0	428.0	149	2	0	0	0	42	7	6	0	9	0 0	0	0	0	0	0

				CAM	ERO	N F	łEYW.	ARD'S	NFL	POST	SEASO	N DI	EFENS	IVE	STAT	ISTIC	S										
							T/	ACKLES	3			I	NTERC	EPT	IONS			0. F	UMB				ST			MIS	C
DATE	TEAM	GP	GS	TK	S	Α	TFL	YDS	SK	YDS	QBH	NO	YDS	LG	TD	PD	FF	FR	TD	YDS	TK	S	Α	FF	FR	S	Α
2011	Steelers	1	0	4	3	1	0	0	0.0	0.0	0	0	0	0	0	0	0	0	0	0	0	0	0	0	0	0	0
2014	Steelers	1	1	2	2	0	0	0	0.0	0.0	2	0	0	0	0	0	0	0	0	0	0	0	0	0	0	0	0
2015	Steelers	2	2	1	1	0	0	0	1.0	11.0	4	0	0	0	0	0	1	0	0	0	0	0	0	0	0	0	0
2017	Steelers	1	1	1	1	0	1	2	0.0	0.0	0	0	0	0	0	0	0	0	0	0	0	0	0	0	0	0	0
2020	Steelers	1	1	1	1	0	0	0	0.0	0.0	0	0	0	0	0	1	0	0	0	0	0	0	0	0	0	0	0
2021	Steelers	1	1	4	2	2	0	0	0.0	0.0	0	0	0	0	0	0	1	0	0	0	0	0	0	0	0	0	0
NFL TO	ΓALS	7	6	13	10	3	1	2	1.0	11.0	6	0	0	0	0	1	2	0	0	0	0	0	0	0	0	0	0

## SINGLE-GAME HIGHS: DEFENSIVE

Total Tackles	10 vs. Miami Dolphins, Dec 08, 2013	Fumble Recoveries	1 at Buffalo Bills, Sep 12, 2021
	9 vs. Seattle Seahawks, Oct 17, 2021		1 vs. Cleveland Browns, Dec 01, 2019
	1 more at 9.		4 more at 1.
Solo Tackles	7 vs. Kansas City Chiefs, Oct 02, 2016	Tackles For Loss	3 vs. Kansas City Chiefs, Oct 02, 2016
	7 vs. Baltimore Ravens, Oct 01, 2015		2 at Baltimore Ravens, Jan 09, 2022
	1 more at 7.		19 more at 2.
Sacks	3.0 vs. Kansas City Chiefs, Oct 02, 2016	Interceptions	1 vs. Chicago Bears, Nov 08, 2021
	2.5 vs. Cincinnati Bengals, Sep 30, 2019		1 at New York Giants, Sep 14, 2020
Passes Defensed	2 vs. Cleveland Browns, Jan 03, 2022	Longest Opponent's Fumble Return	8 at Cleveland Browns, Nov 24, 2013
	2 vs. Denver Broncos, Oct 10, 2021		1 vs. Cincinnati Bengals, Sep 18, 2016
	5 more at 2.		
Forced Fumbles	1 at Buffalo Bills, Sen 12, 2021		

### SINGLE-GAME HIGHS - POSTSFASON: DEFENSIVE

Total Tackles 4 at Kansas City Chiefs, Jan 16, 2022 4 at Denver Broncos, Jan 08, 2012

2 vs. Baltimore Ravens, Jan 03, 2015 1 vs. Cleveland Browns, Jan 10, 2021

1 vs. Jacksonville Jaguars, Jan 14, 2018

...1 more at 1.

Solo Tackles 3 at Denver Broncos, Jan 08, 2012

2 at Kansas City Chiefs, Jan 16, 2022 2 vs. Baltimore Ravens, Jan 03, 2015

1 vs. Cleveland Browns, Jan 10, 2021

1 vs. Jacksonville Jaguars, Jan 14, 2018

...1 more at 1.

Sacks 1.0 at Cincinnati Bengals, Jan 09, 2016 Passes Defensed

Forced Fumbles

Tackles For Loss

1 vs. Cleveland Browns, Jan 10, 2021 1 at Kansas City Chiefs, Jan 16, 2022

1 at Cincinnati Bengals, Jan 09, 2016

1 vs. Jacksonville Jaguars, Jan 14, 2018

# SINGLE-GAME HIGHS: RUSHING/RECEIVING

All-Purpose Yards 11 vs. Baltimore Rayens, Oct 20, 2013 8 at Cleveland Browns, Nov 24, 2013 Kickoff Returns 1 vs. Baltimore Ravens, Oct 20, 2013

Kickoff Return Yards 11 vs. Baltimore Rayens, Oct 20, 2013 Longest Kickoff Return 11 vs. Baltimore Ravens, Oct 20, 2013

## 2021 GAME-BY-GAME REGULAR-SEASON STATISTICS (STEELERS)

						TA	CKLES				IN	TERCE	PTI	ONS			0. Fl	JMB				ST			MISO	;		
DATE	OPPONENT	P/S	TK	S	Α	SK	YDS	TFL	YDS	QBH	NO	YDS	LG	TD	PD	FF	FR	TD	YDS	TK	S	Α	FF	FR	S	Α	W/L	SCORE
09/12	at Bills	S	4	2	2	1.0	6.0	1	6	1	0	0	0	0	2	1	1	0	0	0	0	0	0	0	0	0	W	23-16
09/19	Raiders	S	7	4	3	0.0	0.0	1	0	0	0	0	0	0	1	0	0	0	0	0	0	0	0	0	0	0	L	17-26
09/26	Bengals	S	5	1	4	0.0	0.0	0	0	0	0	0	0	0	0	0	0	0	0	0	0	0	0	0	0	0	L	10-24
10/03	at Packers	S	8	5	3	0.0	0.0	1	1	1	0	0	0	0	0	0	0	0	0	0	0	0	0	0	0	0	L	17-27
10/10	Broncos	S	3	2	1	0.0	0.0	0	0	0	0	0	0	0	2	0	0	0	0	0	0	0	0	0	0	0	W	27-19
10/17	Seahawks	S	9	6	3	1.0	8.0	2	12	1	0	0	0	0	0	0	0	0	0	0	0	0	0	0	0	0	W	23-20+
10/31	at Browns	S	4	3	1	0.5	2.5	0	0	2	0	0	0	0	0	0	0	0	0	0	0	0	0	0	0	0	W	15-10
11/08	Bears	S	2	2	0	0.0	0.0	0	0	3	- 1	0	0	0	1	0	0	0	0	0	0	0	0	0	0	0	W	29-27
11/14	Lions	S	5	3	2	2.0	18.0	2	18	2	0	0	0	0	0	0	0	0	0	0	0	0	0	0	0	0	T	16-16
11/21	at Chargers	S	2	2	0	0.0	0.0	0	0	0	0	0	0	0	1	0	0	0	0	0	0	0	0	0	0	0	L	37-41
11/28	at Bengals	S	8	3	5	1.0	6.0	- 1	6	1	0	0	0	0	0	0	0	0	0	0	0	0	0	0	0	0	L	10-41
12/05	Ravens	S	4	3	1	1.0	3.0	2	5	1	0	0	0	0	0	0	0	0	0	0	0	0	0	0	0	0	W	20-19
12/09	at Vikings	S	6	3	3	0.0	0.0	- 1	2	0	0	0	0	0	0	0	0	0	0	0	0	0	0	0	0	0	L	28-36
12/19	Titans	S	6	2	4	0.5	5.0	0	0	1	0	0	0	0	0	0	0	0	0	0	0	0	0	0	0	0	W	19-13
12/26	at Chiefs	S	6	3	3	1.0	4.0	1	4	1	0	0	0	0	0	0	0	0	0	0	0	0	0	0	0	0	L	10-36
01/03	Browns	S	4	4	0	1.0	1.0	- 1	- 1	2	0	0	0	0	2	0	0	0	0	0	0	0	0	0	0	0	W	26-14
01/09	at Ravens	S	6	5	1	1.0	2.0	2	3	1	0	0	0	0	0	0	0	0	0	0	0	0	0	0	0	0	W	16-13+
2021 TO	TALS	17-17	89	53	36	10.0	55.5	15	58	17	1	0	0	0	9	1	1	0	0	0	0	0	0	0	0	0	9-7-1	

## + - Overtime

### 2021 GAME-BY-GAME POSTSEASON STATISTICS (STEELERS)

						T.	ACKLI	ES			- 1	ITERC	EPTI	ONS			0. F	UMB				ST			MIS	C		
DATE	OPPONENT	P/S	TK	S	Α	SK	YDS	TFL	YDS	QBH	NO	YDS	LG	TD	PD	FF	FR	TD	YDS	TK	S	Α	FF	FR	S	Α	W/L	SCORE
01/16	at Chiefs	S	4	2	2	0.0	0.0	0	0	0	0	0	0	0	0	1	0	0	0	0	0	0	0	0	0	0	L	21-42
2021 TC	TALS	1-1	4	2	2	0.0	0.0	0	0	0	0	0	0	0	0	1	0	0	0	0	0	0	0	0	0	0	0-1	

## 2020 GAME-BY-GAME POSTSEASON STATISTICS (STEELERS)

						T.	ACKLE	S			l II	NTERC	EPT	IONS			0. F	UMB				ST			MIS	C		
DATE	OPPONENT	P/S	TK	S	Α	SK	YDS	TFL	YDS	QBH	NO	YDS	LG	TD	PD	FF	FR	TD	YDS	TK	S	Α	FF	FR	S	Α	W/L	SCORE
01/10	Browns	S	1	1	0	0.0	0.0	0	0	0	0	0	0	0	1	0	0	0	0	0	0	0	0	0	0	0	L	37-48
2020 TO	OTALS	1-1	1	1	0	0.0	0.0	0	0	0	0	0	0	0	1	0	0	0	0	0	0	0	0	0	0	0	0-1	

## 2017 GAME-BY-GAME POSTSEASON STATISTICS (STEELERS)

						T	ACKLI	ES			- 11	NTERC	EPT	ONS			0. F	UMB				ST			MIS	C		
DATE	OPPONENT	P/S	TK	S	Α	SK	YDS	TFL	YDS	QBH	NO	YDS	LG	TD	PD	FF	FR	TD	YDS	TK	S	Α	FF	FR	S	Α	W/L	SCORE
01/14	Jaguars	S	1	1	0	0.0	0.0	1	2	0	0	0	0	0	0	0	0	0	0	0	0	0	0	0	0	0	L	42-45
2017 TC	TALS	1-1	1	1	0	0.0	0.0	1	2	0	0	0	0	0	0	0	0	0	0	0	0	0	0	0	0	0	0-1	

### 2015 GAME-BY-GAME POSTSEASON STATISTICS (STEELERS)

							AUNLE					TIERL	EF II	CNO			О. Г	UIVID				o i			MIIO			
DATE	OPPONENT	P/S	TK	S	Α	SK	YDS	TFL	YDS	QBH	NO	YDS	LG	TD	PD	FF	FR	TD	YDS	TK	S	Α	FF	FR	S	Α	W/L	SCORE
01/09	at Bengals	S	1	1	0	1.0	11.0	0	0	4	0	0	0	0	0	1	0	0	0	0	0	0	0	0	0	0	W	18-16
01/17	at Broncos	S	0	0	0	0.0	0.0	0	0	0	0	0	0	0	0	0	0	0	0	0	0	0	0	0	0	0	L	16-23
2015 TO	TALS	2-2	1	1	0	1.0	11.0	0	0	4	0	0	0	0	0	1	0	0	0	0	0	0	0	0	0	0	1-1	

							ACKL	ES				NIERC	EP II	IONS			0. F	OMR				SI			MIS	C		
DATE	OPPONENT	P/S	TK	S	Α	SK	YDS	TFL	YDS	QBH	NO	YDS	LG	TD	PD	FF	FR	TD	YDS	TK	S	Α	FF	FR	S	Α	W/L	SCORE
01/03	Ravens	S	2	2	0	0.0	0.0	0	0	2	0	0	0	0	0	0	0	0	0	0	0	0	0	0	0	0	L	17-30
2014 TO	TALS	1-1	2	2	0	0.0	0.0	0	0	2	0	0	0	0	0	0	0	0	0	0	0	0	0	0	0	0	0-1	

						T	ACKL	ES			I	NTERC	EPT	IONS			0. F	UMB				ST			MIS	;		
DATE	OPPONENT	P/S	TK	S	Α	SK	YDS	TFL	YDS	QBH	NO	YDS	LG	TD	PD	FF	FR	TD	YDS	TK	S	Α	FF	FR	S	Α	W/L	SCORE
01/08	at Broncos	Р	4	3	1	0.0	0.0	0	0	0	0	0	0	0	0	0	0	0	0	0	0	0	0	0	0	0	L	23-29+
2011 TO	TALS	1-0	4	3	1	0.0	0.0	0	0	0	0	0	0	0	0	0	0	0	0	0	0	0	0	0	0	0	0-1	

<sup>+ -</sup> Overtime



Has yet to make NFL debut

## TRANSACTIONS

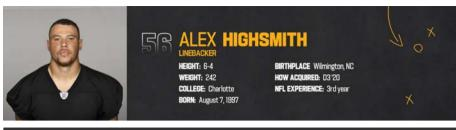
- Signed a four-year contract with Pittsburgh on May 13, 2022
- ♦ Drafted in the sixth round (208th overall) of the 2022 NFL Draft by the Pittsburgh Steelers

#### COLLEGE

- Four-year letterwinner played in 49 career games with the Spartans from 2017-21, including 28 starts (eight in 2018, one in 2019, six in 2020, 13 in 2021; 15 at running back from 2018-20, 13 at tight end in 2021)
- Accepted a Senior Bowl invitation
- Made the position switch from running back to tight end during preseason camp in 2021
- Finished his career with 2,265 all-purpose yards (825 rushing, 723 kick return, 711 receiving, 6 punt return)
- Scored 11 career TDs (six receiving, five rushing)
- Finished his career with 825 rushing yards on 211 carries with five TDs
- Recorded 96 career receptions for 711 yards and six TDs
- Returned 33 kickoffs in his career for 723 yards, ranking No. 16 on MSU career kick return yards list and tied for No. 18 on career kick return list (33)
- A finalist for the Paul Hornung Award as a sophomore in 2018
- ◆ Graduated in May 2021 with a bachelor's degree in communication.

#### PFRSONA

- Versatile athlete played five different positions (quarterback, receiver, running back, safety, punter) and was a three-year starter on varsity for Coach Mark Fleetwood at Peachtree Ridge High School
- Ranked among the top players in Georgia by ESPN.com (No. 58) and 247Sports (No. 96)
- ★ Listed one of the top all-purpose athletes in the nation by 247Sports (No. 64), Scout.com (No. 67) and ESPN.com (No. 91)
- Rated one of the top all-purpose athletes in Georgia (No. 11) and the South (No. 30) by Scout.com ... named first-team All-Gwinnett County and was an honorable mention all-state choice
- Selected for the 2016 Gwinnett All-Star Game
- Team captain his senior year
- Recorded 47 receptions for 580 yards, including six TD catches, as a senior in 2016
- Ran for 250 yards on 57 carries and accounted for 10 rushing TDs
- On defense, started every game at safety and totaled 71 tackles, seven pass break-ups and three interceptions
- ★ Recorded a 37.0-yard punting average
- Ended his varsity career with more than 125 receptions and 35 total TDs
- Four-year starter on the basketball team
- Son of Charlotte and the late Craig Heyward
- Born Jan. 22, 1999
- His late father, Craig, played college football at Pittsburgh before spending 11 years in the NFL with New Orleans (1988-1991), Chicago (1992), Atlanta (1994-95), St. Louis (1997) and Indianapolis (1998); he rushed for 4,301 career yards and was a Pro Bowl selection in 1995 with the Falcons
- His oldest brother, Cameron, was a 2011 NFL first-round draft choice (No. 31 overall) out of Ohio State and is in his 10th season with the Steelers as a defensive end; he has earned Pro Bowl honors four straight years (2017-20) and All-Pro accolades twice (2017, 2019)
- ♦ Also has an older brother. Corev. who played basketball at Georgia Tech (2013-17)
- ◆ Graduated in May 2021 with a bachelor's degree in communication.



- Played in 32 games (21 starts) in his NFL career (Steelers 2020-21)
- Has registered 116 tackles (72 solo), 20 tackles for loss, 8.0 sacks, 21 quarterback hits, one interception and one pass defensed
- Recorded six tackles (four solo) on special teams
- Made NFL debut in Week 1 of 2020 (at N.Y. Giants)
- Made NFL starting debut in Week 13 of 2020 (vs. Washington)

#### 2021 (STEELERS)

- Inactive due to a groin injury in Week 3 vs Cincinnati
- Registered the first multi-sack game of his career with 1.5 takedowns of Geno Smith in Week 6 vs Seattle and repeated the feat in Week 11 at the Los Angeles Chargers
- Recorded the first game of his career with double-digit tackles (11) in Week 10 vs Detroit
- Left the Week 14 game at Minnesota with a hamstring injury and did not return
- Recorded a career high 2.0 sacks in Week 17 vs Cleveland

#### 2020 (STEELERS)

- Registered 42 tackles, 26 solo stops, five tackles for loss, 2.0 sacks, six quarterback hits, one interception and one pass defensed
- Recorded six tackles, four solo, on special teams
- Entered the starting lineup in Week 13 vs. Washington
- Intercepted his first career pass in Week 8 at Baltimore

## TRANSACTIONS

- Signed a four-year contract with Pittsburgh on July 21. 2020
- Drafted by the Steelers in the third round (102nd overall) of the 2020 NFL Draft

### COLLEGE

- Four-year letterwinner at Charlotte (2015-19)
- Owns school records for sacks in a game (4.5), season (14.0) and career (20.0) and tackles for loss in a game (5.0) and season (21.5)
- Ranks second in school history with 46.0 tackles for loss and fifth with 185 career tackles
- 2020 NFL Combine participant
- Named to the 2020 NFL All-Combine Team as an edge rusher
- 2020 East-West Shrine Bowl
- 2019 Third Team All-America by both AP and Pro Football Focus
- First 49er to earn all-America honors
- 2020 Fast-West Shrine Bowl
- 2018 and 2019 First Team All-Conference USA (coaches)
- + First 49er to be named first-team All-C-USA twice
- 2019 First Team All-C-USA by PFF and Phil Steele
- Ranked fourth in the nation in sacks (14.0) and fifth in tackles for loss (21.5) in 2019
- Named to PFF's 2019 All-Draft Stock Team for those players whose draft stock rose the most this season
- Starting DE in 49ers' first-ever bowl game (2019 Bahamas Bowl)
- 2019 Team Captain
- 2019 Chuck Bednarik Award (Defensive Player of the Year) Watch List 2019 Burlsworth Trophy Semifinalist
- 2018 first-team all-C-USA by PFF and second team by Phil Steele Joined the 49ers for the 2015 season as a walk-on
- Earned scholarship during the summer of 2017
- Graduated with a degree in exercise science

# PERSONAL

- Attended Eugene Ashley High School (Wilmington, North Carolina)
- Parents are Sam and Pam Highsmith
- Has a sister, Lauryn
- A/B Honor Roll throughout high school
- National Honor Society
- Also played basketball and baseball

Foundation supports development in physical and family involvement, athletic participation, academic support, social/emotional support, and family

Has hosted youth football camps during the past two off-season's

Donated backpacks and school supplies to Clairton Elementary school last season.

Serves on the Steelers Social Justice Committee and led one of the Social Justice Film Series nights.

				ALEX	HIGI	1SM	ITH'S	NFL	REGI	JLAR S	EASO	N DE	FENS	IVE	STAT	ISTIC	CS										
							TA	CKLES				l II	NTERC	EPT	IONS			0. F	UMB				ST			MIS	C
DATE	TEAM	GP	GS	TK	S	Α	TFL	YDS	SK	YDS	QBH	NO	YDS	LG	TD	PD	FF	FR	TD	YDS	TK	S	Α	FF	FR	S	Α
2020	Steelers	16	5	42	26	16	5	22	2.0	16.0	6	1	2	2	0	1	0	0	0	0	6	4	2	0	0	0	0
2021	Steelers	16	16	74	46	28	15	54	6.0	35.5	15	0	0	0	0	0	1	0	0	0	0	0	0	0	0	0	0
NFL TO	TALS	32	21	116	72	44	20	76	8.0	51.5	21	1	2	2	0	1	1	0	0	0	6	4	2	0	0	0	0

				AL	EΧΙ	HIG	HSMI	TH'S	NFL	POSTS	EASO	N DEI	ENSI	VE S	TATI	STICS	;										
							T/	ACKLE	S				NTERO	EPTI	ONS			0. F	UMB				ST			MIS	C
DATE	TEAM	GP	GS	TK	S	Α	TFL	YDS	SK	YDS	QBH	NO	YDS	LG	TD	PD	FF	FR	TD	YDS	TK	S	Α	FF	FR	S	Α
2020	Steelers	1	1	2	1	1	0	0	0.0	0.0	0	0	0	0	0	0	0	0	0	0	0	0	0	0	0	0	0
2021	Steelers	1	1	3	2	1	1	10	1.0	10.0	1	0	0	0	0	0	0	0	0	0	0	0	0	0	0	0	0
NFL TO	TALS	2	2	5	3	2	1	10	1.0	10.0	1	0	0	0	0	0	0	0	0	0	0	0	0	0	0	0	0

## SINGLE-GAME HIGHS: DEFENSIVE

Total Tackles 11 vs. Detroit Lions, Nov 14, 2021 Tackles For Loss 3 vs. Cleveland Browns, Jan 03, 2022 9 at Cleveland Browns, Jan 03, 2021 2 vs. Baltimore Ravens, Dec 05, 2021 Solo Tackles 8 vs. Detroit Lions, Nov 14, 2021 ...3 more at 2. 7 vs. Cleveland Browns, Jan 03, 2022 Interceptions 1 at Baltimore Ravens, Nov 01, 2020 2.0 vs. Cleveland Browns, Jan 03, 2022 Interception Return Yards 2 at Baltimore Ravens, Nov 01, 2020 Sacks 1.5 at Los Angeles Chargers, Nov 21, 2021 Special Teams Tackles 3 vs. Cleveland Browns, Oct 18, 2020 1 more at 1.5 1 vs. Indianapolis Colts, Dec 27, 2020 Passes Defensed 1 at Baltimore Ravens, Nov 01, 2020 ...2 more at 1.

Forced Fumbles 1 at Kansas City Chiefs, Dec 26, 2021

SINGLE-GAME HIGHS - POSTSFASON: DEFENSIVE

3 at Kansas City Chiefs, Jan 16, 2022 1.0 at Kansas City Chiefs, Jan 16, 2022 **Total Tackles** Sacks 2 vs. Cleveland Browns, Jan 10, 2021 Tackles For Loss 1 at Kansas City Chiefs, Jan 16, 2022 Solo Tackles 2 at Kansas City Chiefs, Jan 16, 2022

1 vs. Cleveland Browns, Jan 10, 2021

# 2021 GAME-BY-GAME REGULAR-SEASON STATISTICS (STEELERS)

						T/	CKLE	S			IN	TERC	EPTI	ONS			0. FI	UMB				ST			MIS	C		
DATE	OPPONENT	P/S	TK	S	Α	SK	YDS	TFL	YDS	QBH	NO	YDS	LG	TD	PD	FF	FR	TD	YDS	TK	S	Α	FF	FR	S	Α	W/L	SCORE
09/12	at Bills	S	4	3	1	0.0	0.0	0	0	0	0	0	0	0	0	0	0	0	0	0	0	0	0	0	0	0	W	23-16
09/19	Raiders	S	4	3	1	0.0	0.0	1	4	0	0	0	0	0	0	0	0	0	0	0	0	0	0	0	0	0	L	17-26
09/26	Bengals											ON IN	ACTI	VE L	IST												L	10-24
10/03	at Packers	S	5	2	3	0.0	0.0	0	0	0	0	0	0	0	0	0	0	0	0	0	0	0	0	0	0	0	L	17-27
10/10	Broncos	S	1	1	0	0.0	0.0	0	0	0	0	0	0	0	0	0	0	0	0	0	0	0	0	0	0	0	W	27-19
10/17	Seahawks	S	7	2	5	1.5	15.5	2	9	4	0	0	0	0	0	0	0	0	0	0	0	0	0	0	0	0	W	23-20+
10/31	at Browns	S	4	1	3	0.0	0.0	1	1	0	0	0	0	0	0	0	0	0	0	0	0	0	0	0	0	0	W	15-10
11/08	Bears	S	3	0	3	0.0	0.0	0	0	2	0	0	0	0	0	0	0	0	0	0	0	0	0	0	0	0	W	29-27
11/14	Lions	S	11	8	3	0.0	0.0	2	9	1	0	0	0	0	0	0	0	0	0	0	0	0	0	0	0	0	T	16-16
11/21	at Chargers	S	6	3	3	1.5	6.0	1	4	3	0	0	0	0	0	0	0	0	0	0	0	0	0	0	0	0	L	37-41
11/28	at Bengals	S	5	3	2	0.0	0.0	2	8	0	0	0	0	0	0	0	0	0	0	0	0	0	0	0	0	0	L	10-41
12/05	Ravens	S	3	3	0	0.0	0.0	2	3	0	0	0	0	0	0	0	0	0	0	0	0	0	0	0	0	0	W	20-19
12/09	at Vikings	S	1	- 1	0	0.0	0.0	1	0	0	0	0	0	0	0	0	0	0	0	0	0	0	0	0	0	0	L	28-36
12/19	Titans	S	4	4	0	0.0	0.0	0	0	1	0	0	0	0	0	0	0	0	0	0	0	0	0	0	0	0	W	19-13
12/26	at Chiefs	S	5	2	3	1.0	0.0	0	0	1	0	0	0	0	0	1	0	0	0	0	0	0	0	0	0	0	L	10-36
01/03	Browns	S	7	7	0	2.0	14.0	3	16	2	0	0	0	0	0	0	0	0	0	0	0	0	0	0	0	0	W	26-14
01/09	at Ravens	S	4	3	1	0.0	0.0	0	0	1	0	0	0	0	0	0	0	0	0	0	0	0	0	0	0	0	W	16-13+
2021 TO	TALS	16-16	74	46	28	6.0	35.5	15	54	15	0	0	0	0	0	1	0	0	0	0	0	0	0	0	0	0	9-7-1	

<sup>+ -</sup> Overtime

# 2021 GAME-BY-GAME POSTSEASON STATISTICS (STEELERS)

							ACKLE				- 11	NTERC	EPTI	ONS			0. F	UMB				ST			MIS	C		
DATE	OPPONENT	P/S	TK	S	Α	SK	YDS	TFL	YDS	QBH	NO	YDS	LG	TD	PD	FF	FR	TD	YDS	TK	S	Α	FF	FR	S	Α	W/L	SCORE
01/16	at Chiefs	S	3	2	1	1.0	10.0	1	10	1	0	0	0	0	0	0	0	0	0	0	0	0	0	0	0	0	L	21-42
2021 TC	TALS	1-1	3	2	1	1.0	10.0	1	10	1	0	0	0	0	0	0	0	0	0	0	0	0	0	0	0	0	0-1	

						T.	ACKLI	ES			ll.	ITERC	EPT	ONS			0. F	UMB				ST			MIS	C		
DATE	OPPONENT	P/S	TK	S	Α	SK	YDS	TFL	YDS	QBH	NO	YDS	LG	TD	PD	FF	FR	TD	YDS	TK	S	Α	FF	FR	S	Α	W/L	SCORE
01/10	Browns	S	2	1	1	0.0	0.0	0	0	0	0	0	0	0	0	0	0	0	0	0	0	0	0	0	0	0	L	37-48
2020 TC	TALS	1-1	2	1	1	0.0	0.0	0	0	0	0	0	0	0	0	0	0	0	0	0	0	0	0	0	0	0	0-1	



- + Has played in 89 games (83 starts) over his six-year NFL career
- Registered 511 tackles (333 solo), 17 quarterback hits, 19 tackles for loss, 6.5 sacks, 15 passes defensed, four fumble recoveries, two forced fumbles and three interceptions, including one returned for a TD
- His 511 tackles are the sixth-most in Jacksonville history
- Made NFL debut in Week 1 of 2016 (vs. Green Bay)
- Made NFL starting debut in Week 4 of 2016 (vs. Indianapolis)
- ♦ Named All-Pro Second Team in 2020 (Pro Football Focus)
- ★ Registered 100 or more tackles in three of the last four seasons (2018, 2020 and 2021)

#### 2021 (JAGUARS)

- ♦ Named team captain as voted on by his teammates
- ◆ Named the Jaguars' 2021 Walter Payton Man of the Year nominee
- Started in all 16 games in which he appeared
- \* Recorded 118 tackles (72 solo), six tackles for loss, five passes defensed, 1.0 sack, two quarterback hits and one interception
- Registered at least 10 tackles in two games (15 times over his career)
- Became the ninth player in franchise history to record at least 500 career tackles (Dec. 19, 2021 vs. Houston)
- Registered a team-high 12 tackles (five solo) vs. San Francisco (Nov. 11, 2021)
- ★ Recorded seven tackles (five solo), one for loss and one quarterback hit vs. Buffalo (Nov. 7)
- Led the team with nine tackles (four solo) and one for loss at Seattle (Oct. 31)
- Registered a team-high 10 tackles (six solo) vs. Arizona (Sept. 26)

#### 2020 (JAGUARS)

- ♦ Named team captain as voted on by his teammates
- + Started in all 14 games in which he appeared
- Posted a career-best 118 tackles (72 solo), six tackles for loss, five passes defensed, two quarterback hits, two fumble recoveries, one forced fumble, 1.0 sack and one INT
- ♦ One of five linebackers in the NFL with at least 115 tackles, two fumble recoveries and one interception
- Registered 11 tackles, including a sack that stalled a drive at the Jacksonville two-yard line (Sept. 13 vs. Indianapolis)
- ◆ Tallied four tackles and one interception at Cincinnati on Oct. 4
- Led the team with 11 tackles, including one tackle for loss, and also added one forced fumble and one pass defensed vs. Houston on Nov. 8

#### 2019 (JAGUARS)

- Started 11 games before being placed on the reserve/injured list on Dec. 5 with a knee injury
- Finished the season with 66 tackles (42 solo), four passes defensed, three tackles for loss, one interception and 0.5 sack
- Registered a team-best nine tackles (three solo), two passes defensed and one tackle for loss at Carolina on Oct. 6
- ♦ Recorded five tackles, two passes defensed and his second career interception at Cincinnati on Oct. 20

#### 2018 (JAGUARS)

- ♦ Started all 16 games for the second consecutive season and recorded his first career 100-plus tackle season
- Played every snap on defense (1,020 snaps) and was one of three players in the NFL to play 100 percent of his team's defensive snaps (Justin Simmons, Denver; Malcolm Jenkins, Philadelphia)
- Led the team with 10 tackles (seven solo) and added an interception, which he returned 32 yards for a TD at N.Y. Giants on Sept. 9
- Registered a season-high 13 tackles (eight solo), including 1.0 sack at Tennessee on Dec. 6

#### 2017 (JAGUARS)

- Reguarly started at strongside linebacker and played all three linebacker positions throughout the course of the year
- ◆ Led the team with 14 tackles (eight solo), including one tackle for loss, at Houston on Sept. 10
- Recorded seven tackles (six solo) and one forced fumble, which he also recovered, in the AFC Championship game at New England

## 2016 (JAGUARS)

- Played in all 16 games making 10 starts during his rookie year
- ★ Recorded 22 tackles (16 solo)
- Played 12 snaps on special teams in NFL and team debut vs. Green Bay on Sept. 11
- ↑ Made four tackles (three solo) and one pass defensed in first career start vs. Indianapolis on Oct. 2

### TRANSACTIONS

- Signed with Pittsburgh on March 17, 2022
- ♦ Released by Jacksonville on March 16, 2022
- Signed a four-year contract extension with the Jaguars on Sept. 2, 2019
- Signed a four-year contract with Jacksonville on May 13, 2016
- Originally drafted by the Jaguars in the second round (36th overall) of the 2016 draft utilizing a pick obtained from Baltimore for Jacksonville's second (38th overall) and fifth (146th overall) round choices

#### COLLEGE

- Saw action on both sides of the ball in 29 career games and totaled 178 tackles (116 solo), 23 passes defensed, 15 tackles for a loss and two
  fumble recoveries defensively, while rushing 68 times for 387 yards and 11 TDs
- Started all 13 games at linebacker in 2014 and was second on the team with 88 tackles, eight for loss and seven passes defended, while rushing 28 times for 113 yards and three TDs
- → Named Second-Team All-Pac 12 in 2014
- Named both Offensive and Defensive Freshman of the Year in the Pac-12 by the coaches after posting 75 tackles, 11 passes defensed and two INTs, while rushing for 267 yards and seven TDs on 38 attempts
- Finalist for the Paul Hornung Award as the nation's most versatile player in 2013

## PERSONAL

- ♦ A four-star recruit from Bellevue (Wash.) High School, according to both Scout.com and Rivals.com
- ◆ Ranked as the nation's No. 4 outside linebacker and No. 1 in the west
- ◆ Also played running back in high school for an offense that averaged more than 46 points per game his senior season
- Selected to play in the U.S. Army All-American game, where he posted five tackles
- Earned letters in track (three) and basketball (one)
- ♦ In 2019, paid the electric bills for elderly residents in 31 homes around the Jacksonville community through a one-time donation to the Jacksonville Electric Authority

				MY	LES J	ACK'	S NFL	REG	ULAF	R SEAS	SON D	EFEN	ISIVE	STAT	ISTI	z											
							TAC	(LES					NTER	CEPTI	ONS			0. F	JMB				ST			MIS	C
DATE	TEAM	GP	GS	TK	S	Α	TFL	YDS	SK	YDS	QBH	NO	YDS	LG	TD	PD	FF	FR	TD	YDS	TK	S	Α	FF	FR	S	Α
2016	Jaguars	16	10	22	16	6	1	1	0.5	0.0	2	0	0	0	0	2	0	0	0	0	2	2	0	0	0	0	0
2017	Jaguars	16	16	90	66	24	5	11	2.0	11.5	5	0	0	0	0	3	0	1	1	81	0	0	0	0	0	0	0
2018	Jaguars	16	16	107	75	32	1	11	2.5	15.0	4	1	32	32t	- 1	1	1	1	0	0	0	0	0	0	0	0	0
2019	Jaguars	11	11	66	42	24	3	13	0.5	4.0	2	1	14	14	0	4	0	0	0	0	0	0	0	0	0	0	0
2020	Jaguars	14	14	118	72	46	6	11	1.0	6.0	2	1	0	0	0	5	1	2	0	16	0	0	0	0	0	0	0
2021	Jaguars	16	16	108	62	46	3	5	0.0	0.0	2	0	0	0	0	0	0	0	0	0	0	0	0	0	0	0	0
NFL TO	TALS	89	83	511	333	178	19	52	6.5	36.5	17	3	46	32T	1	15	2	4	1	97	2	2	0	0	0	0	0

					MYL	ES.	JACK'	'S NFI	L POS	STSEAS	SON D	EFEI	ISIVE	STAT	ISTI	CS											
							TA	CKLES	}				NTERC	EPTI	ONS			0. F	UMB				ST			MIS	C
DATE	TEAM	GF	GS	TK	S	Α	TFL	YDS	SK	YDS	QBH	NO	YDS	LG	TD	PD	FF	FR	TD	YDS	TK	S	Α	FF	FR	S	Α
2017	Jaguars	:	3	19	16	3	2	8	1.0	7.0	2	1	0	0	0	3	1	1	0	0	0	0	0	0	0	0	0
NFL TO	TALS	;		19	16	3	2	8	1.0	7.0	2	1	0	0	0	3	1	1	0	0	0	0	0	0	0	0	0

### SINGLE-GAME HIGHS: DEFENSIVE

Total Tackles	14 at Houston Texans, Sep 10, 2017	Tackles For Loss	1 vs. Buffalo Bills, Nov 07, 2021
	13 at Tennessee Titans, Dec 06, 2018		1 at Seattle Seahawks, Oct 31, 2021
Solo Tackles	8 vs. Indianapolis Colts, Sep 13, 2020		17 more at 1.
	8 at Tennessee Titans, Dec 06, 2018	Interceptions	1 at Cincinnati Bengals, Oct 04, 2020
	3 more at 8.		1 at Cincinnati Bengals, Oct 20, 2019
Sacks	1.0 vs. Indianapolis Colts, Sep 13, 2020		1 more at 1.
	1.0 at Tennessee Titans, Dec 06, 2018	Interception Return Yards	32 at New York Giants, Sep 09, 2018
	3 more at 1.0.		14 at Cincinnati Bengals, Oct 20, 2019
Passes Defensed	2 at Cincinnati Bengals, Oct 20, 2019	Special Teams Tackles	1 vs. Houston Texans, Nov 13, 2016
	2 at Carolina Panthers, Oct 06, 2019		1 at Chicago Bears, Oct 16, 2016
Forced Fumbles	1 vs. Houston Texans, Nov 08, 2020	Longest Opponent's Fumble Return	81 at New York Jets, Oct 01, 2017
	1 at Buffalo Bills, Nov 25, 2018		16 at Green Bay Packers, Nov 15, 2020
Fumble Recoveries	1 at Minnesota Vikings, Dec 06, 2020		

1 at Green Bay Packers, Nov 15, 2020 ... 2 more at 1.

1 at Pittsburgh Steelers, Jan 14, 2018

## SINGLE-GAME HIGHS - POSTSEASON: DEFENSIVE

Total Tackles	7 at New England Patriots, Jan 21, 2018 6 at Pittsburgh Steelers, Jan 14, 2018	Forced Fumbles Fumble Recoveries	1 at New England Patriots, Jan 21, 2018 1 at New England Patriots, Jan 21, 2018
	6 vs. Buffalo Bills, Jan 07, 2018	Tackles For Loss	1 at Pittsburgh Steelers, Jan 14, 2018
Solo Tackles	6 at New England Patriots, Jan 21, 2018		1 vs. Buffalo Bills, Jan 07, 2018
	5 at Pittsburgh Steelers, Jan 14, 2018	Interceptions	1 at Pittsburgh Steelers, Jan 14, 2018
	5 vs. Buffalo Bills, Jan 07, 2018		
Sacks	1.0 vs. Buffalo Bills, Jan 07, 2018		
Passes Defensed	2 vs. Buffalo Bills, Jan 07, 2018		

# 2021 GAME-BY-GAME REGULAR-SEASON STATISTICS (JAGUARS)

						TA	CKLES	•			ll.	ITERC	EPTI	ONS			0. F	JMB				ST			MIS	C		
DATE	OPPONENT	P/S	TK	S	Α	SK	YDS	TFL	YDS	QBH	NO	YDS	LG	TD	PD	FF	FR	TD	YDS	TK	S	Α	FF	FR	S	Α	W/L	SCORE
09/12	at Texans	S	9	6	3	0.0	0.0	1	4	0	0	0	0	0	0	0	0	0	0	0	0	0	0	0	0	0	L	21-37
09/19	Broncos	S	6	3	3	0.0	0.0	0	0	0	0	0	0	0	0	0	0	0	0	0	0	0	0	0	0	0	L	13-23
09/26	Cardinals	S	10	6	4	0.0	0.0	0	0	0	0	0	0	0	0	0	0	0	0	0	0	0	0	0	0	0	L	19-31
09/30	at Bengals	S	7	2	5	0.0	0.0	0	0	0	0	0	0	0	0	0	0	0	0	0	0	0	0	0	0	0	L	21-24
10/10	Titans	S	4	2	2	0.0	0.0	0	0	0	0	0	0	0	0	0	0	0	0	0	0	0	0	0	0	0	L	19-37
10/17	Dolphins											IN	ACT	IVE													W	23-20
10/31	at Seahawks	S	8	5	3	0.0	0.0	1	0	0	0	0	0	0	0	0	0	0	0	0	0	0	0	0	0	0	L	7-31
11/07	Bills	S	7	5	2	0.0	0.0	1	1	1	0	0	0	0	0	0	0	0	0	0	0	0	0	0	0	0	W	9-6
11/14	at Colts	S	4	4	0	0.0	0.0	0	0	1	0	0	0	0	0	0	0	0	0	0	0	0	0	0	0	0	L	17-23
11/21	49ers	S	12	5	7	0.0	0.0	0	0	0	0	0	0	0	0	0	0	0	0	0	0	0	0	0	0	0	L	10-30
11/28	Falcons	S	8	4	4	0.0	0.0	0	0	0	0	0	0	0	0	0	0	0	0	0	0	0	0	0	0	0	L	14-21
12/05	at Rams	S	7	3	4	0.0	0.0	0	0	0	0	0	0	0	0	0	0	0	0	0	0	0	0	0	0	0	L	7-37
12/12	at Titans	S	9	6	3	0.0	0.0	0	0	0	0	0	0	0	0	0	0	0	0	0	0	0	0	0	0	0	L	0-20
12/19	Texans	S	6	5	1	0.0	0.0	0	0	0	0	0	0	0	0	0	0	0	0	0	0	0	0	0	0	0	L	16-30
01/02	at Patriots	S	6	4	2	0.0	0.0	0	0	0	0	0	0	0	0	0	0	0	0	0	0	0	0	0	0	0	L	10-50
01/09	Colts	S	5	2	3	0.0	0.0	0	0	0	0	0	0	0	0	0	0	0	0	0	0	0	0	0	0	0	W	26-11
2021 TO	TALS	15-15	108	62	46	0.0	0.0	3	5	2	0	0	0	0	0	0	0	0	0	0	0	0	0	0	0	0	3-13	

# 2020 GAME-BY-GAME REGULAR-SEASON STATISTICS (JAGUARS)

																	•		•									
						TA	CKLES				- IN	ITERC	EPT	IONS			0. F	UMB				ST			MIS	C		
DATE	OPPONENT	P/S	TK	S	Α	SK	YDS	TFL	YDS	QBH	NO	YDS	LG	TD	PD	FF	FR	TD	YDS	TK	S	Α	FF	FR	S	Α	W/L	SCORE
09/13	Colts	S	11	8	3	1.0	6.0	1	6	2	0	0	0	0	0	0	0	0	0	0	0	0	0	0	0	0	W	27-20
09/20	at Titans	S	11	5	6	0.0	0.0	0	0	0	0	0	0	0	1	0	0	0	0	0	0	0	0	0	0	0	L	30-33
09/24	Dolphins	S	11	7	4	0.0	0.0	0	0	0	0	0	0	0	0	0	0	0	0	0	0	0	0	0	0	0	L	13-31
10/04	at Bengals	S	4	3	1	0.0	0.0	0	0	0	1	0	0	0	1	0	0	0	0	0	0	0	0	0	0	0	L	25-33
10/11	at Texans											IN	ACT	IVE													L	14-30
10/18	Lions	S	4	3	1	0.0	0.0	1	1	0	0	0	0	0	0	0	0	0	0	0	0	0	0	0	0	0	L	16-34
10/25	at Chargers											IN	ACT	IVE													L	29-39
11/08	Texans	S	11	6	5	0.0	0.0	1	2	0	0	0	0	0	1	1	0	0	0	0	0	0	0	0	0	0	L	25-27
11/15	at Packers	S	8	3	5	0.0	0.0	0	0	0	0	0	0	0	0	0	1	0	16	0	0	0	0	0	0	0	L	20-24
11/22	Steelers	S	5	3	2	0.0	0.0	1	0	0	0	0	0	0	0	0	0	0	0	0	0	0	0	0	0	0	L	3-27
11/29	Browns	S	9	3	6	0.0	0.0	1	1	0	0	0	0	0	0	0	0	0	0	0	0	0	0	0	0	0	L	25-27
12/06	at Vikings	S	11	6	5	0.0	0.0	0	0	0	0	0	0	0	0	0	1	0	0	0	0	0	0	0	0	0	L	24-27+
12/13	Titans	S	10	7	3	0.0	0.0	1	1	0	0	0	0	0	0	0	0	0	0	0	0	0	0	0	0	0	L	10-31
12/20	at Ravens	S	10	7	3	0.0	0.0	0	0	0	0	0	0	0	1	0	0	0	0	0	0	0	0	0	0	0	L	14-40
12/27	Bears	S	8	6	2	0.0	0.0	0	0	0	0	0	0	0	0	0	0	0	0	0	0	0	0	0	0	0	L	17-41
01/03	at Colts	S	5	5	0	0.0	0.0	0	0	0	0	0	0	0	1	0	0	0	0	0	0	0	0	0	0	0	L	14-28
2020 TC	TALS	14-14	118	72	46	1.0	6.0	6	11	2	1	0	0	0	5	1	2	0	16	0	0	0	0	0	0	0	1-15	

<sup>+ -</sup> Overtime

# 2019 GAME-BY-GAME REGULAR-SEASON STATISTICS (JAGUARS)

					_														,									
						TA	CKLES	S			- II	ITERC	EPTI	ONS			0. F	UMB				ST			MIS	C		
DATE	OPPONENT	P/S	TK	S	Α	SK	YDS	TFL	YDS	QBH	NO	YDS	LG	TD	PD	FF	FR	TD	YDS	TK	S	Α	FF	FR	S	Α	W/L	SCORE
09/08	Chiefs	S	2	2	0	0.0	0.0	0	0	0	0	0	0	0	0	0	0	0	0	0	0	0	0	0	0	0	L	26-40
09/15	at Texans	S	7	4	3	0.5	4.0	0	0	1	0	0	0	0	0	0	0	0	0	0	0	0	0	0	0	0	L	12-13
09/19	Titans	S	2	2	0	0.0	0.0	1	1	0	0	0	0	0	0	0	0	0	0	0	0	0	0	0	0	0	W	20-7
09/29	at Broncos	S	6	3	3	0.0	0.0	0	0	0	0	0	0	0	0	0	0	0	0	0	0	0	0	0	0	0	W	26-24
10/06	at Panthers	S	9	3	6	0.0	0.0	1	12	0	0	0	0	0	2	0	0	0	0	0	0	0	0	0	0	0	L	27-34
10/13	Saints	S	8	3	5	0.0	0.0	0	0	0	0	0	0	0	0	0	0	0	0	0	0	0	0	0	0	0	L	6-13
10/20	at Bengals	S	5	3	2	0.0	0.0	0	0	0	1	14	14	0	2	0	0	0	0	0	0	0	0	0	0	0	W	27-17
10/27	Jets	S	4	3	1	0.0	0.0	0	0	0	0	0	0	0	0	0	0	0	0	0	0	0	0	0	0	0	W	29-15
11/03	Texans	S	7	6	1	0.0	0.0	0	0	0	0	0	0	0	0	0	0	0	0	0	0	0	0	0	0	0	L	3-26
11/17	at Colts	S	9	7	2	0.0	0.0	0	0	1	0	0	0	0	0	0	0	0	0	0	0	0	0	0	0	0	L	13-33
11/24	at Titans	S	7	6	1	0.0	0.0	1	0	0	0	0	0	0	0	0	0	0	0	0	0	0	0	0	0	0	L	20-42
12/01	Buccaneers											- 11	NAC1	IVE													L	11-28
12/08	Chargers											DID	NOT	PLA	Υ												L	10-45
12/15	at Raiders											DID	NOT	PLA	Υ												W	20-16
12/22	at Falcons		l									INJUR	RED F	RESER	RVE												L	12-24
12/29	Colts											INJUR	RED F	RESER	RVE												W	38-20
2019 TO	TALS	11-11	66	42	24	0.5	4.0	3	13	2	1	14	14	0	4	0	0	0	0	0	0	0	0	0	0	0	6-10	

# 2018 GAME-BY-GAME REGULAR-SEASON STATISTICS (JAGUARS)

						TA	CKLES				ll.	NTERC	EPTIC	ONS			0. F	UMB				T			MIS	C		
DATE	OPPONENT	P/S	TK	S	Α	SK	YDS	TFL	YDS	QBH	NO	YDS	LG	TD	PD	FF	FR	TD	YDS	TK	S	Α	FF	FR	S	Α	W/L	SCORE
09/09	at Giants	S	10	7	3	0.0	0.0	0	0	0	1	32	32	1	1	0	0	0	0	0	0	0	0	0	0	0	W	20-15
09/16	Patriots	S	8	7	1	0.0	0.0	0	0	0	0	0	0	0	0	0	0	0	0	0	0	0	0	0	0	0	W	31-20
09/23	Titans	S	3	2	1	0.0	0.0	0	0	0	0	0	0	0	0	0	0	0	0	0	0	0	0	0	0	0	L	6-9
09/30	Jets	S	5	4	1	0.0	0.0	0	0	0	0	0	0	0	0	0	0	0	0	0	0	0	0	0	0	0	W	31-12
10/07	at Chiefs	S	10	5	5	0.0	0.0	0	0	0	0	0	0	0	0	0	0	0	0	0	0	0	0	0	0	0	L	14-30
10/14	at Cowboys	S	5	3	2	0.0	0.0	0	0	0	0	0	0	0	0	0	0	0	0	0	0	0	0	0	0	0	L	7-40
10/21	Texans	S	6	5	1	0.0	0.0	0	0	0	0	0	0	0	0	0	0	0	0	0	0	0	0	0	0	0	L	7-20
10/28	Eagles	S	5	2	3	1.0	11.0	1	11	1	0	0	0	0	0	0	0	0	0	0	0	0	0	0	0	0	L	18-24
11/11	at Colts	S	3	3	0	0.0	0.0	0	0	0	0	0	0	0	0	0	0	0	0	0	0	0	0	0	0	0	L	26-29
11/18	Steelers	S	1	1	0	0.0	0.0	0	0	0	0	0	0	0	0	0	0	0	0	0	0	0	0	0	0	0	L	16-20
11/25	at Bills	S	4	3	1	0.0	0.0	0	0	1	0	0	0	0	0	1	0	0	0	0	0	0	0	0	0	0	L	21-24
12/02	Colts	S	10	7	3	0.0	0.0	0	0	0	0	0	0	0	0	0	1	0	0	0	0	0	0	0	0	0	W	6-0
12/06	at Titans	S	13	8	5	1.0	0.0	0	0	1	0	0	0	0	0	0	0	0	0	0	0	0	0	0	0	0	L	9-30
12/16	Redskins	S	6	5	1	0.0	0.0	0	0	0	0	0	0	0	0	0	0	0	0	0	0	0	0	0	0	0	L	13-16
12/23	at Dolphins	S	8	7	1	0.0	0.0	0	0	0	0	0	0	0	0	0	0	0	0	0	0	0	0	0	0	0	W	17-7
12/30	at Texans	S	10	6	4	0.5	4.0	0	0	1	0	0	0	0	0	0	0	0	0	0	0	0	0	0	0	0	L	3-20
2018 TO	TALS	16-16	107	75	32	2.5	15.0	1	11	4	1	32	32T	1	1	1	1	0	0	0	0	0	0	0	0	0	5-11	

# 2017 GAME-BY-GAME REGULAR-SEASON STATISTICS (JAGUARS)

						TA	CKLES	3			IN	TERC	EPTI	ONS			0. Fl	JMB				ST			MIS	C		
DATE	OPPONENT	P/S	TK	S	Α	SK	YDS	TFL	YDS	QBH	NO	YDS	LG	TD	PD	FF	FR	TD	YDS	TK	S	Α	FF	FR	S	Α	W/L	SCORE
09/10	at Texans	S	14	8	6	0.0	0.0	1	1	0	0	0	0	0	0	0	0	0	0	0	0	0	0	0	0	0	W	29-7
09/17	Titans	S	6	5	1	1.0	4.0	1	4	1	0	0	0	0	0	0	0	0	0	0	0	0	0	0	0	0	L	16-37
09/24	Ravens	S	4	4	0	0.0	0.0	0	0	0	0	0	0	0	0	0	0	0	0	0	0	0	0	0	0	0	W	44-7
10/01	at Jets	S	9	8	1	0.0	0.0	1	4	1	0	0	0	0	0	0	1	1	81	0	0	0	0	0	0	0	L	20-23+
10/08	at Steelers	S	9	5	4	0.0	0.0	0	0	0	0	0	0	0	0	0	0	0	0	0	0	0	0	0	0	0	W	30-9
10/15	Rams	S	6	5	1	0.0	0.0	- 1	1	0	0	0	0	0	0	0	0	0	0	0	0	0	0	0	0	0	L	17-27
10/22	at Colts	S	8	4	4	1.0	7.5	0	0	2	0	0	0	0	1	0	0	0	0	0	0	0	0	0	0	0	W	27-0
11/05	Bengals	S	1	1	0	0.0	0.0	0	0	0	0	0	0	0	0	0	0	0	0	0	0	0	0	0	0	0	W	23-7
11/12	Chargers	S	9	8	1	0.0	0.0	1	1	0	0	0	0	0	0	0	0	0	0	0	0	0	0	0	0	0	W	20-17+
11/19	at Browns	S	2	1	1	0.0	0.0	0	0	0	0	0	0	0	1	0	0	0	0	0	0	0	0	0	0	0	W	19-7
11/26	at Cardinals	S	3	3	0	0.0	0.0	0	0	0	0	0	0	0	0	0	0	0	0	0	0	0	0	0	0	0	L	24-27
12/03	Colts	S	5	3	2	0.0	0.0	0	0	0	0	0	0	0	0	0	0	0	0	0	0	0	0	0	0	0	W	30-10
12/10	Seahawks	S	6	5	1	0.0	0.0	0	0	0	0	0	0	0	0	0	0	0	0	0	0	0	0	0	0	0	W	30-24
12/17	Texans	S	2	1	1	0.0	0.0	0	0	0	0	0	0	0	1	0	0	0	0	0	0	0	0	0	0	0	W	45-7
12/24	at 49ers	S	3	3	0	0.0	0.0	0	0	0	0	0	0	0	0	0	0	0	0	0	0	0	0	0	0	0	L	33-44
12/31	at Titans	S	3	2	1	0.0	0.0	0	0	1	0	0	0	0	0	0	0	0	0	0	0	0	0	0	0	0	L	10-15
2017 TO	TALS	16-16	90	66	24	2.0	11.5	5	11	5	0	0	0	0	3	0	1	1	81	0	0	0	0	0	0	0	10-6	

<sup>+ -</sup> Overtime

# 2016 GAME-BY-GAME REGULAR-SEASON STATISTICS (JAGUARS)

						TA	CKLE	S			IN	TERC	EPTI	ONS			O. Fl	JMB				ST			MIS	C		
DATE	OPPONENT	P/S	TK	S	Α	SK	YDS	TFL	YDS	QBH	NO	YDS	LG	TD	PD	FF	FR	TD	YDS	TK	S	Α	FF	FR	S	Α	W/L	SCORE
09/11	Packers	P	0	0	0	0.0	0.0	0	0	0	0	0	0	0	0	0	0	0	0	0	0	0	0	0	0	0	L	23-27
09/18	at Chargers	P	2	2	0	0.0	0.0	0	0	0	0	0	0	0	0	0	0	0	0	0	0	0	0	0	0	0	L	14-38
09/25	Ravens	P	0	0	0	0.0	0.0	0	0	0	0	0	0	0	0	0	0	0	0	0	0	0	0	0	0	0	L	17-19
10/02	Colts	S	4	3	1	0.0	0.0	0	0	0	0	0	0	0	1	0	0	0	0	0	0	0	0	0	0	0	W	30-27
10/16	at Bears	S	1	1	0	0.0	0.0	0	0	0	0	0	0	0	0	0	0	0	0	1	1	0	0	0	0	0	W	17-16
10/23	Raiders	S	1	1	0	0.0	0.0	0	0	0	0	0	0	0	0	0	0	0	0	0	0	0	0	0	0	0	L	16-33
10/27	at Titans	S	0	0	0	0.0	0.0	0	0	0	0	0	0	0	0	0	0	0	0	0	0	0	0	0	0	0	L	22-36
11/06	at Chiefs	S	1	1	0	0.0	0.0	0	0	0	0	0	0	0	0	0	0	0	0	0	0	0	0	0	0	0	L	14-19
11/13	Texans	S	2	2	0	0.0	0.0	0	0	1	0	0	0	0	0	0	0	0	0	1	1	0	0	0	0	0	L	21-24
11/20	at Lions	P	3	2	1	0.0	0.0	1	1	0	0	0	0	0	0	0	0	0	0	0	0	0	0	0	0	0	L	19-26
11/27	at Bills	S	5	2	3	0.5	0.0	0	0	1	0	0	0	0	0	0	0	0	0	0	0	0	0	0	0	0	L	21-28
12/04	Broncos	S	1	1	0	0.0	0.0	0	0	0	0	0	0	0	0	0	0	0	0	0	0	0	0	0	0	0	L	10-20
12/11	Vikings	P	1	0	1	0.0	0.0	0	0	0	0	0	0	0	0	0	0	0	0	0	0	0	0	0	0	0	L	16-25
12/18	at Texans	P	1	1	0	0.0	0.0	0	0	0	0	0	0	0	0	0	0	0	0	0	0	0	0	0	0	0	L	20-21
12/24	Titans	S	0	0	0	0.0	0.0	0	0	0	0	0	0	0	0	0	0	0	0	0	0	0	0	0	0	0	W	38-17
01/01	at Colts	S	0	0	0	0.0	0.0	0	0	0	0	0	0	0	1	0	0	0	0	0	0	0	0	0	0	0	L	20-24
2016 TO	TALS	16-10	22	16	6	0.5	0.0	1	1	2	0	0	0	0	2	0	0	0	0	2	2	0	0	0	0	0	3-13	

# 2017 GAME-BY-GAME POSTSEASON STATISTICS (JAGUARS)

						T/	ACKLE	S			- 11	ITERC	EPTI	ONS			0. F	UMB				ST			MIS	0		
DATE	OPPONENT	P/S	TK	S	Α	SK	YDS	TFL	YDS	QBH	NO	YDS	LG	TD	PD	FF	FR	TD	YDS	TK	S	Α	FF	FR	S	Α	W/L	SCORE
01/07	Bills	S	6	5	1	1.0	7.0	1	7	1	0	0	0	0	2	0	0	0	0	0	0	0	0	0	0	0	W	10-3
01/14	at Steelers	S	6	5	1	0.0	0.0	1	1	0	1	0	0	0	1	0	0	0	0	0	0	0	0	0	0	0	W	45-42
01/21	at Patriots	S	7	6	1	0.0	0.0	0	0	1	0	0	0	0	0	1	1	0	0	0	0	0	0	0	0	0	L	20-24
2017 TO	TALS	3-3	19	16	3	1.0	7.0	2	8	2	1	0	n	0	3	1	1	0	0	0	n	n	n	n	0	U	2-1	



Has yet to make NFL debut

#### TRANSACTIONS

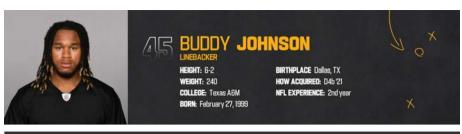
◆ Signed to the Pittsburgh Steelers as an undrafted free agent on May 2, 2022

## COLLEGE

- Four-year letterman (2018-21)
- Appeared in 37 career games (four starts) at defensive tackle for the Wolverines
- Recorded 38 tackles (19 solo), three passes defensed, one fumble recovery and two tackles for loss
- Recorded a season-high five tackles at Penn State (Nov. 13, 2021)
- Blocked a field goal and was credited with one solo tackle playing along the defensive line against Western Michigan (Sept. 4, 2021)
- Scored a touchdown after catching a stripped football mid-air and running it back 15 yards for the score at Minnesota (Oct. 24), also made an assisted tackle and broke up a pass (2020)
- Recored a career-high five tackles at Rutgers (Nov. 21, 2020)

## PERSONAL

- Attended Beaver Falls High School (2017) coached by Ryan Mastook
- Led Beaver Falls to the Pennsylvania Class 3A State title and a 12-1 record in 2016
- Also an accomplished basketball player (third team All-State) at Beaver Falls, playing in the Class AAA Championship and averaging 16.8 points and 10 rebounds per game
- Recorded 76 tackles, 15 TFLs, 10 sacks, three pass breakups and one fumble recovery as a senior
- Registered 67 tackles and 12 sacks as a junior
- Recorded 87 tackles along with eight sacks as a sophomore
- 247.com four-star prospect, rated No. 290 overall and No. 8 in Pennsylvania
- Rivals four-star recruit, rated the No. 13 defensive end and the No. 7 player in Pennsylvania
- ESPN four-star prospect, ranked the No. 28 defensive end and the No. 9 player in Pennsylvania
- PrepStar three-star recruit and named to the publication's All-East Region squad
- Named 2016 All-USA Pennsylvania first team by USA Today
- Class 3A All-State performer as named by the Pennsylvania Football Writers Listed as the 2016 Class 3A Defensive Player of the Year by PAFootballNews.com
- Named the 2016 Mr. Pennsylvania Football Lineman of the Year for small schools (Classes 1-3A)
- First-ever recipient of the Mr. Pennsylvania Football Lineman of the Year Award (Classes 1-3A)
- Member of the Pittsburgh-Post Gazette Fab 22 football team as a junior and senior
- Pennsylvania Sports Writers' All-State honoree as a junior (Class AA) and senior (Class AAA)
- Born December 7, 1998
- Enrolled in the College of Literature, Science and the Arts, studying general studies



- ♦ Made NFL debut in Week 1 of 2021 (at Buffalo)
- → Has played in four career games (no starts)

#### 2021 (STEELERS)

\* Recorded the first tackle of his career on special teams in Week 13 vs Baltimore

#### TRANSACTIONS

- Signed a four-year contract with Pittsburgh on May 18, 2021.
- ◆ Drafted by the Steelers in the fourth round (140th overall) in the 2021 NFL Draft

#### COLLEGE

- ◆ Played in 47 games at Texas A&M (2017-20)
- Registered 210 tackles, 24.5 tackles for loss, 6.5 sacks, five pass breakups, three forced fumbles, two fumble recoveries and one interception
  - 2020 Butkus Award semifinalist
- Started all 10 games as a senior
- Served as a veteran leader on the SEC's top defense, finishing the season ranked ninth nationally
- ◆ Led the team in tackles (86), tackles for loss (8.5) and forced fumbles (two), while his 4.0 sacks on the year was good for second among Aggies
- Led the team in tackles in seven games, reaching double figures in the category on six occasions
- Forced a fumble with under four minutes remaining in the game that set up Texas A&M's game-winning drive to top No. 4 Florida
- Led an A&M defense that tallied 6.0 sacks and limited Mississippi State to negative rushing yards with 12 tackles, two breakups and another forced fumble
- Matched his career high of 12 tackles, including two tackles-for-loss and one sack in the win over Arkansas
- Picked off his first career interception and returned it 15 yards for his second career defensive TD in the victory over LSU; also added a sack against
  the Tigers
- Led the defense with 10 tackles, 2.5 for loss, including a sack, in the Orange Bowl victory over North Carolina
- Led the defense with 10 tackles and recovered a fumble, returning it 62 yards for a TD to help the Aggies take down Ole Miss in 2019 (was named SEC Defensive Player of the Week for his play against the Rebels)

## PERSONAL

- Played at Dallas Kimball High School
- ♦ Kimball's leading rusher and receiver in 2016 with 472 rushing yards and 446 receiving yards, in addition to 268 passing yards
- Earned first-team all-district honors at linebacker as a senior in 2016 after earning second-team recognition at quarterback as a junior
- Rated a three-star recruit by PrepStar
- Named to the PrepStar All-Midlands Region Team
- → Four-star recruit by Scout
- Rated the No. 289 recruit nationally
- ◆ Rated the nation's No. 19 outside linebacker
- Ranked No. 4 OLB in Texas and the Midland Region
- Four-star prospect by Rivals
   Rated the No. 28 outside linebacker in the nation
- Rated the No. 28 outside inhebacker in the n
- No. 46 recruit in the state of Texas
- Three-star by ESPN
- Rated the No. 45 athlete in the nation
   No. 81 in the state of Teyes and No. 99 in
- No. 81 in the state of Texas and No. 99 in the Midlands Region
- Three-star by 247Sports
- \* Rated the No. 19 outside linebacker in the nation
- No. 49 player in the state of Texas

#### 

				Bl	IDD	ΥJ	OHNS	SON'S	NFL	POSTS	SEASO	N DE	FENS	IVE S	STATI	STIC	S										
							I	ACKLE	S				NTER	EPT	IONS			0. F	UMB				ST			MIS	SC
DATE	TEAM	GP	GS	TK	S	Α	TFL	YDS	SK	YDS	QBH	NO	YDS	LG	TD	PD	FF	FR	TD	YDS	TK	S	Α	FF	FR	S	Α
2021	Steelers	0	0	0	0	0	0	0	0.0	0.0	0	0	0	0	0	0	0	0	0	0	0	0	0	0	0	0	0
NFL TO	TALS	0	0	0	0	0	0	0	0.0	0.0	0	0	0	0	0	0	0	0	0	0	0	0	0	0	0	0	0

+ - Overtime

# SINGLE-GAME HIGHS: DEFENSIVE

Special Teams Tackles 1 at Minnesota Vikings, Dec 09, 2021

1 vs. Baltimore Ravens, Dec 05, 2021

# 2021 GAME-BY-GAME REGULAR-SEASON STATISTICS (STEELERS)

						T	ACKLE	S			I	NTERC	EPTI	DNS		0	). Fl	JMB				ST			MIS	C		
DATE	OPPONENT	P/S	TK	S	Α	SK	YDS	TFL	YDS	QBH	NO	YDS	LG	TD	PD	FF I	FR	TD	YDS	TK	S	Α	FF	FR	S	Α	W/L	SCORE
09/12	at Bills	P	0	0	0	0.0	0.0	0	0	0	0	0	0	0	0	0	0	0	0	0	0	0	0	0	0	0	W	23-16
09/19	Raiders	P	0	0	0	0.0	0.0	0	0	0	0	0	0	0	0	0	0	0	0	0	0	0	0	0	0	0	L	17-26
09/26	Bengals										DID	NOT F	LAY	(NON	I-INJ	JURY)											L	10-24
10/03	at Packers											ONI	NACT	IVE I	IST												L	17-27
10/10	Broncos											ONI	NACT	IVE I	IST												W	27-19
10/17	Seahawks											ONI	NACT	IVE I	IST												W	23-20+
10/31	at Browns		l									ONI	NACT	IVE I	IST												W	15-10
11/08	Bears		l									ONI	NACT	IVE I	IST												W	29-27
11/14	Lions		l									ONI	NACT	IVE I	IST												Т	16-16
11/21	at Chargers		l									ONI	NACT	IVE I	IST												L	37-41
11/28	at Bengals		l									ONI	NACT	IVE I	IST												L	10-41
12/05	Ravens	P	0	0	0	0.0	0.0	0	0	0	0	0	0	0	0	0	0	0	0	1	1	0	0	0	0	0	W	20-19
12/09	at Vikings	P	0	0	0	0.0	0.0	0	0	0	0	0	0	0	0	0	0	0	0	1	1	0	0	0	0	0	L	28-36
12/19	Titans											ONI	NACT	IVE I	IST												W	19-13
12/26	at Chiefs		ĺ									ONI	NACT	IVE I	IST												L	10-36
01/03	Browns		ĺ									ONI	NACT	IVE I	IST												W	26-14
01/09	at Ravens		ĺ									INJU	RED	RESE	RVE												W	16-13+
2021 TC	TALS	4-0	0	0	0	0.0	0.0	0	0	0	0	0	0	0	0	0	0	0	0	2	2	0	0	0	0	0	9-7-1	

						T.	ACKLI	ES			l II	ITERC	EPT	ONS			0. F	UMB				ST			MIS	C		
DATE	OPPONENT	P/S	TK	S	Α	SK	YDS	TFL	YDS	QBH	NO	YDS	LG	TD	PD	FF	FR	TD	YDS	TK	S	Α	FF	FR	S	Α	W/L	SCORE
01/16	at Chiefs											RESE	RVE.	/COV	ID-19	9											L	21-42
2021 TO	TALS		0	n	U	0.0	0.0	0	0	0	0	0	U	0	U	0	U	0	0	0	n	U	U	U	0	n	0-1	



- ♦ Named to the 2022 Pro Bowl
- ♦ Has played in 47 games (39 starts) over his three-year NFL career (all with Steelers)
- → Has caught 254 passes for 2,764 yards and 20 TDs and rushed 12 times for 109 yards
- Recorded five or more catches in 12 straight games, which is the second-longest active streak in the NFL and third-longest streak in franchise history
- Led the NFL in punt-return average (12.4) in 2019, making him the fifth Steeler in franchise history to lead the League and first since the 1970 AFL-NFL merger
- Ranked among the rookie leaders in 2019 in receptions (59, 1st), receiving yards (680, 6th) and TD grabs (5, t-7th)
- Third Steelers rookie in franchise history with 50 or more receptions in a season (Troy Edwards, 61, 1999; JuJu Smith-Schuster, 58, 2017)
- First rookie in franchise history with a punt return for a TD since Santonio Holmes (vs. Carolina on 12/17/06)
- Fourth player in franchise history with a punt return for a TD and TD reception in the same game (Antonio Brown-3; Louis Lipps-2; Roy Jefferson), and first to do so since Antonio Brown (vs. Indianapolis 12/6/15)
- Second rookie in franchise history with a punt return for a TD and TD reception in the same game and first to do so since Louis Lipps (at New Orleans 11/19/84)
- Made NFL debut in Week 1 of 2019 (at New England)
- → Made NFL starting debut in Week 3 of 2019 (at San Francisco)

#### 2021 (STEELERS)

- ★ Registered his first career 1,000 yard receiving season
- Led the Steelers in targets (169), receptions (107), receiving yards (1,161), yards after the catch (527), TD receptions (eight) and first downs by reception (59)
- Ranked among the top-10 wideouts in the NFL in targets (t-second), receptions (t-fifth), receiving yards (10th) and yards after catch (eighth)
- Inactive with a knee injury in Week 3 vs Cincinnati
- Recorded three 100-yard receiving games vs Las Vegas, at L.A. Chargers, and vs Baltimore
- ♦ Recorded the second multi-TD game of his career and his first of the season in Week 13 (vs Baltimore)

## 2020 (STEELERS)

- Saw action in 15 regular-season games with 13 starts
- ◆ Finished season with 88 receptions for 923 yards and seven TD catches and three rushes for 15 yards
- Caught six passes for 116 yards and one TD and registered first career 100-yard receiving game vs. Cincinnati in Week 10
- Registered a career-high 12 receptions for 111 yards (second most in his career) at Jacksonville in Week 11
- His 12 receptions were the most by a Steelers player since Jaylen Samuels had 13 vs. Indianapolis on Nov. 3, 2019
   First Steelers wideout with back-to-back 100-yard receiving games since JuJu Smith-Schuster in Weeks 11 and 12 of 2018
- Caught six or more passes in five straight games (Week 9-13) for the Steelers
- Fifth Steelers player in the Super Bowl era to record such a streak, joining WR Hines Ward, WR Santonio Holmes, WR Antonio Brown and RB Le'Veon

#### 2019 (STEELERS)

- ◆ Saw action in all 16 regular-season games with 12 starts
- Finished his rookie campaign with 59 receptions for 680 yards and five TD catches, four rushes for 41 yards and returned 20 punts on special teams for 248 yards, including an 85-yard TD return
- His 59 catches ranked second in franchise history among rookies and led all rookies in 2019
- His 85-yard punt return for a TD was Pittsburgh's first since Dec. 6, 2015 (Antonio Brown vs IND), and the longest punt return for a TD in franchise history
- Led the NFL in punt-return average (12.4) in 2019

#### TRANSACTIONS

- Signed a four-year contract with Pittsburgh on May 8, 2019
- Drafted by the Steelers in the third round (66th overall) of the 2019 NFL Draft

#### COLLEGE

- → Totaled 137 receptions for 2,276 yards and 24 TDs in 38 games played at Toledo
- Ranks fifth in school history in TD receptions
- Returned 79 kickoffs (1,849 yards) for a 23.4 return average and two TDs and 17 punt returns (243 yards) with two return scores
- Garnered MAC Special Teams Player of the Year honors in his last year at Toledo
- First-Team All-MAC selection as a wide receiver and punt returner and Second-Team as a kickoff returner
- Led offense in receptions (43) and receiving yards (663) with seven TD catches, along with a punt return and kickoff return for a TD
- ◆ In his junior year, tabbed First-Team All-MAC as a wide receiver and punt returner and second-team as a kickoff returner
- Hauled in 74 catches for a school-record 1,278 yards and 13 TDs, adding 683 kickoff return yards
   Averaged 148.0 all-purpose yards per game, most in the MAC and seventh in the nation
- Redshirted due to injury in his sophomore season
- ♦ Saw action as a freshman in 11 games, making 14 receptions for 237 yards and three TDs
- Graduated with a degree in interdisciplinary studies

- Played wide receiver and quarterback at Lennard High School (Ruskin, Fla.)
- Caught 35 passes for 1,017 yards and nine TDs as a senior at wide receiver, scoring TDs by kickoff returns (three), punt returns (two) and interception-return (one)
- Threw for 988 yards and seven TDs in his junior campaign Threw for 430 yards and three TDs as a sophomore
- Son of Leo Johnson and Felicia Boyer
- → Full name: Diontae Lamarcus Johnson

		ı	DIONTAE .	JOHNSON'	S NFL REGU	LAR SEASON	I RUSHING	/RECEIVI	ING STATIST	ICS			
					REC	EIVING				RU:	SHING		
DATE	TEAM	GP	GS	NO.	YDS.	AVG.	LG	TD	NO.	YDS.	AVG.	LG	TD
2019	Steelers	16	12	59	680	11.5	45t	5	4	41	10.3	17	0
2020	Steelers	15	13	88	923	10.5	47	7	3	15	5.0	9	0
2021	Steelers	16	14	107	1,161	10.9	50t	8	5	53	10.6	25	0
NFL TO	TALS	47	39	254	2,764	10.9	50T	20	12	109	9.1	25	0

			DIONTA	E JOHNSO	N'S NFL PO	STSEASON F	RUSHING/	RECEIVIN	G STATISTIC	S			
					REC	EIVING				RU:	SHING		
DATE	TEAM	GP	GS	NO.	YDS.	AVG.	LG	TD	NO.	YDS.	AVG.	LG	TD
2020	Steelers	1	1	11	117	10.6	19	0	0	0	0.0	0	0
2021	Steelers	1	1	5	34	6.8	13t	1	0	0	0.0	0	0
NFL TO	TALS	2	2	16	151	9.4	19	1	0	0	0.0	0	0

	DIONTAE JOHNSON'S NFL REGULAR SEASON RETURN STATISTICS													
KICKOFF RETURNS								PUNT RETURNS						
DATE	TEAM	RET.	YDS.	AVG.	LG	TD	NO.	FC	YDS.	AVG.	LG	TD		
2019	Steelers	0	0	0.0	0	0	20	7	248	12.4	85t	1		
2020	Steelers	1	24	24.0	24	0	8	2	58	7.3	18	0		
2021	Steelers	0	0	0.0	0	0	0	0	0	0.0	0	0		
NFL TO	TALS	24.0	24	0	28	9	306	10.9	85T	1				

	DIONTAE JOHNSON'S NFL POSTSEASON RETURN STATISTICS													
			KICKOFF		PUNT RETURNS									
DATE	TEAM	RET.	YDS.	AVG.	LG	TD	NO.	FC	YDS.	AVG.	LG	TD		
2020	Steelers	0	0	0.0	0	0	0	0	0	0.0	0	0		
2021	Steelers	0	0	0.0	0	0	0	0	0	0.0	0	0		
NFL TO	TALS	0	0.0	0	0	0	0	0	0.0	0	0			

# SINGLE-GAME HIGHS: RUSHING/RECEIVING

Rush Attempts	2 vs. Chicago Bears, Nov 08, 2021	Longest Kickoff Return	24 vs. Denver Broncos, Sep 20, 2020
	1 vs. Tennessee Titans, Dec 19, 2021	Fair Catches	3 vs. Buffalo Bills, Dec 15, 2019
	9 more at 1.		2 at Cincinnati Bengals, Nov 24, 2019
Rushing Yards	25 vs. Seattle Seahawks, Oct 17, 2021	Punt Return Yards	86 at Arizona Cardinals, Dec 08, 2019
	17 vs. Cleveland Browns, Dec 01, 2019		40 at New York Jets, Dec 22, 2019
Longest Runs	25 vs. Seattle Seahawks, Oct 17, 2021	Longest Punt Return	85t at Arizona Cardinals, Dec 08, 2019
	17 vs. Cleveland Browns, Dec 01, 2019		18 vs. Denver Broncos, Sep 20, 2020
Receptions	12 at Jacksonville Jaguars, Nov 22, 2020	Punt Returns	4 at Cincinnati Bengals, Nov 24, 2019
	9 at Cincinnati Bengals, Nov 28, 2021		3 at New York Giants, Sep 14, 2020
	4 more at 9.		2 more at 3.
Receiving Yards	116 vs. Cincinnati Bengals, Nov 15, 2020	Punt Return TDs	1 at Arizona Cardinals, Dec 08, 2019
	111 at Jacksonville Jaguars, Nov 22, 2020	Punt Return Average	13.3 at New York Jets, Dec 22, 2019
Receiving Average	32.0 at Cleveland Browns, Jan 03, 2021		7.3 vs. Los Angeles Rams, Nov 10, 2019
	19.3 vs. Cincinnati Bengals, Nov 15, 2020	Most TDs	2 vs. Baltimore Ravens, Dec 05, 2021
Longest Receptions	50 at Cleveland Browns, Oct 31, 2021		2 at Tennessee Titans, Oct 25, 2020
	50t vs. Denver Broncos, Oct 10, 2021		1 more at 2.
Receiving TDs	2 vs. Baltimore Ravens, Dec 05, 2021	Miscellaneous Tackles	1 at Green Bay Packers, Oct 03, 2021
	2 at Tennessee Titans, Oct 25, 2020		1 at Cincinnati Bengals, Dec 21, 2020
All-Purpose Yards	162 at Arizona Cardinals, Dec 08, 2019		2 more at 1.
	141 vs. Denver Broncos, Sep 20, 2020	Longest Own Fumble Return	4 vs. Indianapolis Colts, Dec 27, 2020
Kickoff Returns	1 vs. Denver Broncos, Sep 20, 2020		

Kickoff Return Yards 24 vs. Denver Broncos, Sep 20, 2020

## SINGLE-GAME HIGHS - POSTSEASON: RECEIVING

Receptions 11 vs. Cleveland Browns, Jan 10, 2021 5 at Kansas City Chiefs, Jan 16, 2022

Receiving Yards 117 vs. Cleveland Browns, Jan 10, 2021 34 at Kansas City Chiefs, Jan 16, 2022

Receiving Average 10.6 vs. Cleveland Browns, Jan 10, 2021 6.8 at Kansas City Chiefs, Jan 16, 2022

Longest Receptions 19 vs. Cleveland Browns, Jan 10, 2021 15 vs. Cleveland Browns, Jan 10, 2021

15 vs. Cleveland Browns, Jan 10, 2021 15 vs. Cleveland Browns, Jan 10, 2021 15 vs. Cleveland Browns, Jan 10, 2021 13t at Kansas City Chiefs, Jan 16, 2022 Receiving TDs 1 at

All-Purpose Yards

1 at Kansas City Chiefs, Jan 16, 2022 117 vs. Cleveland Browns, Jan 10, 2021 34 at Kansas City Chiefs, Jan 16, 2022

Most TDs 1 at Kansas City Chiefs, Jan 16, 2022

## 100-YARD RECEIVING GAMES (5): REGULAR SEASON

DATE	TEAM	NO.	YDS.	AVG.	LG	TD
11/15/20	BENGALS	6	116	19.3	46	1
11/22/20	at Jaguars	12	111	9.3	23	0
09/19/21	RAIDERS	9	105	11.7	41	0
11/21/21	at Chargers	7	101	14.4	32	1
12/05/21	RAVENS	8	105	13.1	29t	2

## 100-YARD RECEIVING GAMES (1): POSTSEASON

DATE	TEAM	NO.	YDS.	AVG.	LG	TD
01/10/21	BROWNS	11	117	10.6	19	0

### 2021 GAME-BY-GAME REGULAR-SEASON STATISTICS (STEELERS)

				REC	EIVING				RU	SHING				
DATE	OPPONENT	P/S	NO.	YDS.	AVG.	LG	TD	NO.	YDS.	AVG.	LG	TD	W/L/T	SCORE
09/12	at Bills	S	5	36	7.2	14	1	0	0	0.0	0	0	W	23-16
09/19	Raiders	S	9	105	11.7	41	0	0	0	0.0	0	0	L	17-26
09/26	Bengals					ON	INACTIVI	TIVE LIST						10-24
10/03	at Packers	S	9	92	10.2	45t	1	0	0	0.0	0	0	L	17-27
10/10	Broncos	S	2	72	36.0	50t	1	0	0	0.0	0	0	W	27-19
10/17	Seahawks	S	9	71	7.9	23	0	1	25	25.0	25	0	W	23-20+
10/31	at Browns	S	6	98	16.3	50	0	0	0	0.0	0	0	W	15-10
11/08	Bears	Р	5	56	11.2	22	0	2	11	5.5	11	0	W	29-27
11/14	Lions	S	7	83	11.9	36	0	0	0	0.0	0	0	T	16-16
11/21	at Chargers	S	7	101	14.4	32	1	0	0	0.0	0	0	L	37-41
11/28	at Bengals	S	9	95	10.6	16	0	0	0	0.0	0	0	L	10-41
12/05	Ravens	S	8	105	13.1	29t	2	0	0	0.0	0	0	W	20-19
12/09	at Vikings	S	5	76	15.2	37	0	1	7	7.0	7	0	L	28-36
12/19	Titans	S	5	38	7.6	16	0	1	10	10.0	10	0	W	19-13
12/26	at Chiefs	S	6	51	8.5	18	1	0	0	0.0	0	0	L	10-36
01/03	Browns	s	8	31	3.9	10	1	0	0	0.0	0	0	W	26-14
01/09	at Ravens	P	7	51	7.3	16	0	0	0	0.0	0	0	W	16-13+
2021 TO		16-14	107	1,161	10.9	50T	8	5	53	10.6	25	0	9-7-1	

<sup>+ -</sup> Overtime

## 2021 GAME-BY-GAME POSTSEASON STATISTICS (STEELERS)

			RECEIVING					RUSHING						
DATE	OPPONENT	P/S	NO.	YDS.	AVG.	LG	TD	NO.	YDS.	AVG.	LG	TD	W/L	SCORE
01/16	at Chiefs	S	5	34	6.8	13t	1	0	0	0.0	0	0	L	21-42
2021 TOTALS 1-1		5	34	6.8	13T	1	0	0	0.0	0	0	0-1		

			RECEIVING					RUSHING						
DATE	OPPONENT	P/S	NO.	YDS.	AVG.	LG	TD	NO.	YDS.	AVG.	LG	TD	W/L	SCORE
01/10	Browns	S	11	117	10.6	19	0	0	0	0.0	0	0	L	37-48
2020 TOTALS 1-1		11	117	10.6	19	0	0	0	0.0	0	0	0-1		



- ♦ Played in 65 games (49 starts) over his six-year NFL career (Pittsburgh 2021, Cleveland 2020, Oakland 2016-19)
- Registered 296 tackles (214 solo), 3.0 sacks, 11 tackles for loss, five interceptions, 20 passes defensed, one forced fumble and five fumble recoveries
- Made NFL debut in Week 1 of 2016 (at New Orleans)
- → Made NFL starting debut in Week 3 of 2016 (at Tennessee)
- Finished fifth amongst all NFL safeties in 2018 with two sacks, adding 44 tackles, one interception and two passes defensed.
- Started a career-high 15 games at safety in 2017 and posted a personal-best 78 tackles.
- Only safety in the NFL in 2017 to record at least 75 tackles, one interception, one sack, one forced fumble and one fumble recovery.
- As a rookie, was named to the Pro Football Writers of America's All-Rookie Team after finishing with 76 tackles, one interception, six passes defensed and one forced fumble.
- ♦ Became the first Raiders rookie to record two takeaways in a contest since 1999 (10/9/16 vs. SD)

#### 2021 (STEELERS)

- ◆ Saw action in two games during the regular season
- ◆ Spent time on Pittsburgh's practice squad

#### 2020 (BROWNS)

- ◆ Played in 14 games (eight starts)
- ♦ Recorded 60 tackles (44 solo), one interception, four passes defensed and two fumble recoveries
- + Added three stops on special teams
- Started at Baltimore on Sept. 13 and registered five tackles
- Registered six tackles, one interception and one pass defensed vs. Washington on Sept. 27; returned the interception for a career-long 49 yards
- Recovered a fumble and made two tackles vs. Philadelphia on Nov. 22
- Recovered a fumble and recorded three tackles at Tennessee on Dec. 6
- Registered a season-high 10 tackles and recorded two passes defensed at N.Y. Giants on Dec. 20

#### 2019 (RAIDERS)

- + Played in and started nine contests at safety, missing the final seven games due to a foot injury
- ★ Registered 48 tackles (37 solo), one interception, three passes defensed and one fumble recovery
- Started in the season opener and finished with a team-leading seven tackles (four solo) vs. Denver on Sept. 9
- Finished with a team-high eight tackles (seven solo) at Minnesota on Sept. 22
- Tallied four tackles, one fumble recovery and one pass defensed at Indianapolis on Sept. 29
   Registered seven tackles (six solo) at Houston on Oct. 27
- Totaled six tackles (five solo) and one pass defensed, batted down QB Matthew Stafford's final pass attempt of the game in the end zone to seal the victory, vs. Detroit on Nov. 3
- Recorded six tackles (four solo), one interception and one pass defensed vs. L.A. Chargers on Nov. 7
- His interception of QB Phillip Rivers' pass attempt with :23 seconds remaining in the fourth quarter sealed the win for the Raiders, marking consecutive weeks he recorded the game-winning play on defense

#### 2018 (RAIDERS)

- Played in 13 games (eight starts) and missed three games due to a hamstring injury
- Registered 44 tackles (31 solo), 2.0 sacks, two passes defensed and one interception
- ♦ Recorded five stops (three solo), one interception and one pass defensed at Arizona on Nov. 18
- His interception of QB Josh Rosen was returned five yards and led to a game-tying TD late in the first half
- Registered a season-high eight tackles (seven solo) at Baltimore on Nov. 25
- Recorded seven stops (team-leading) in the contest at Cincinatti on Dec. 16, collecting his first sack of the season when he took down QB Jeff Driskel for a loss of seven yards
- Recorded a sack in consecutive weeks for the first time in his career vs. Denver on Dec. 24, ended the day with six tackles (five) and added one
  special teams tackle
- ◆ Tallied three tackles on defense in the contest on Dec. 30 at Kansas City, contributed one tackle on special teams

#### 2017 (RAIDERS)

- Started a career-high 15 games in his second season, tallying a career-high 78 tackles (57 solo)
- Added one sack, one interception, four passes defensed, one forced fumble and one fumble recovery
- Registered a team-best nine tackles (six solo) and one pass defensed at Tennessee on Sept. 10
- Recorded five tackles on Sept. 17 vs the New York Giants, including his first career sack, added a forced fumble and fumble recovery on the same play to set up a Raiders touchdown
- Matched a season high with nine stops at Washington on Sept. 24
- Contributed nine tackles, leading the secondary vs. Baltimore on Oct. 8
- Recorded his first INT of the season, intercepting QB Alex Smith, Dec. 10 at Kansas City

#### 2016 (RAIDERS)

- ♦ Started a career-high 15 games in his second season, tallying a career-high 78 tackles (57 solo)
- + Played 12 games with nine starts during his rookie campaign, missing the final four games of the regular season due to a toe injury
- ★ Ended the year with 60 tackles (44 solo), most by a Raiders rookie, while adding one INT, six passes defensed and one fumble recovery en route to being named to the All-Rookie Team by the Pro Football Writers of America
- ♦ Made his NFL debut, saw action on special team, Sept. 11 at New Orleans
- → Made his first career start at strong safety at Tennessee on Sept. 25
- Finished an impressive debut by leading the Raiders' defense in tackles with 13 (eight)
- ♣ Registered 13 tackles (eight) and added two passes defended on Oct. 2nd at Baltimore
- In his third start vs San Diego on Oct. 9, he the Raiders' defense force their third turnover of the opening half when he hauled in a QB Philip Rivers' pass, leading to a field-goal. The interception was the first of his career
- Recorded his second takeaway of game vs. San Diego on Oct. 9 after recovering a forced fumble by DT Stacy McGee, becoming the first Raiders
  rookie with two takeaways in game since 1999
- ★ Tied for the team lead in tackles with eight (six), and added one pass defensed, one fumble recovery and one INT to end his day vs. San Diego on Oct 9
- Finished as the team's leading tackler as he racked up 11 stops (seven) vs. Kansas City on October 16
- ◆ Made his fifth start at safety for the defense...Recorded four tackles and tied a season high with two passes defended at Jacksonville on Oct. 23
- ◆ Finished with seven tackles (four), which tied for the team lead at Tampa Bay on Oct. 30
- ◆ Recorded a game-high 12 tackles (nine) in the victory, 12 stops marked the fourth game recording double digit tackles vs. Houston on Nov. 21

### TRANSACTIONS

- Signed a one-year contract with Pittsburgh on March 31, 2022
- Signed to the Steelers practice squad on Sept. 2, 2021
- ♦ Released by Las Vegas on Aug. 31, 2021
- ◆ Signed a one-year contract with the Raiders on April 10, 2021
- ♦ Signed a one-year contract with Cleveland on March 18, 2020
- Signed a four-year contract with Oakland on May 10, 2016
- Selected by the Raiders in the first round (14th overall) of the 2016 NFL Draft

#### COLLEGE

- ♦ Played four seasons at West Virginia, starting all 42 games
- ◆ Totaled 284 tackles (209 solo), nine INTs, 12 passes defensed, two sacks, eight forced fumbles and six fumble recoveries
- Named a team captain his junior and senior seasons
- Set school record with eight career forced fumbles
- Started four games as a senior before an injury ended his season
- Posted 20 tackles (15), five INTs, one pass defensed, one sack and one forced fumble
- Despite playing in only four games, was named to CBSSports.com's All-American Second Team and earned an honorable mention from the conference coaches and Sl.com
- Recorded five INTs in four games, leading the nation with 1.3 INTs per game at the time of his injury
- ♦ Started all 13 games as a junior, totaling 92 tackles (20), one INT, one pass defensed and three forced fumbles
- Named to conference coaches and ESPN.com All-Big 12 First Teams
- Also named to Associated Press and Phil Steele All-Big 12 Second Teams
- His 92 tackles ranked second on the team
- Started all 12 games as a sophomore, totaling 68 tackles (56), one INT, four passes defensed, two forced fumbles and four fumble recoveries
- Earned an All-Big 12 honorable mention from the conference coaches
- ◆ Led the team and conference with four fumble recoveries
- Finished with five-or-more tackles in seven games
   Started all 13 games as a freshman
- ◆ Totaled a career-high 104 tackles (76), two INTs, six passes defensed, one sack, three forced fumbles, one fumble recovery
- Led the team in tackles and tied for the team lead in forced fumbles and INTs
- ◆ Named WVU Defensive Player of the Year and earned an All-Big 12 Honorable Mention from the Associated Press
- ♦ Also named to Phil Steele's Freshman All-American Team
- Majored in business administration

#### PERSONAL

- → Attended Edgewater High School in Orlando, Fla.
- Was a two-time Orlando Sentinel Defensive Player of the Year
- Finished his senior year with 126 tackles (97 solo), three sacks, four forced fumbles, three fumble recoveries, four blocked punts and two blocked FGs..
- ◆ Born in Haiti
- ◆ Totaled 284 tackles (209 solo), nine INTs, 12 passes defensed, two sacks, eight forced fumbles and six fumble recoveries

			ı	(ARL	LJOS	EPH	I'S NI	FL RE	GULA	R SEA	SON I	DEFE	NSIV	E ST	ATISI	ICS											
							TAC	KLES				III	NTERC	EPT	IONS			0. F	UMB				ST			MIS	C
DATE	TEAM	GP	GS	TK	S	Α	TFL	YDS	SK	YDS	QBH	NO	YDS	LG	TD	PD	FF	FR	TD	YDS	TK	S	Α	FF	FR	S	Α
2016	Raiders	12	9	60	44	16	1	1	0.0	0.0	0	1	21	21	0	6	0	1	0	0	0	0	0	0	0	0	0
2017	Raiders	15	15	78	57	21	2	4	1.0	7.0	1	- 1	-1	0	0	4	1	1	0	0	1	1	0	0	0	0	0
2018	Raiders	13	8	44	31	13	2	9	2.0	9.0	2	- 1	5	5	0	2	0	0	0	0	4	3	1	0	0	0	0
2019	Raiders	9	9	48	37	11	4	6	0.0	0.0	2	- 1	0	0	0	3	0	1	0	0	1	1	0	0	0	0	0
2020	Browns	14	8	64	44	20	2	1	0.0	0.0	0	1	49	49	0	4	0	2	0	0	3	2	1	0	0	0	0
2021	Steelers	2	0	2	1	1	0	0	0.0	0.0	0	0	0	0	0	1	0	0	0	0	0	0	0	0	0	0	0
NFL TO	TALS	65	49 2	96	214	82	11	21	3.0	16.0	5	5	74	49	0	20	1	5	0	0	9	7	2	0	0	0	0

					(AR	IJ	OSEP	H'S N	FL PC	OSTSE	ASON	DEFI	ENSIV	E ST/	ATISI	ICS											
							T/	ACKLE	S			I	NTERO	EPT	IONS			0. F	UMB				ST			MIS	C
DATE	TEAM	GP	GS	TK	S	Α	TFL	YDS	SK	YDS	QBH	NO	YDS	LG	TD	PD	FF	FR	TD	YDS	TK	S	Α	FF	FR	S	Α
2016	Raiders	1	1	4	4	0	0	0	0.0	0.0	0	0	0	0	0	0	0	0	0	0	0	0	0	0	0	0	0
2020	Browns	2	2	5	5	0	0	0	0.0	0.0	1	1	0	0	0	1	0	1	1	0	0	0	0	0	0	0	0
2021	Steelers	0	0	0	0	0	0	0	0.0	0.0	0	0	0	0	0	0	0	0	0	0	0	0	0	0	0	0	0
NFL TO	TALS	3	3	9	9	0	0	0	0.0	0.0	1	1	0	0	0	1	0	1	1	0	0	0	0	0	0	0	0

Solo Tackles

Forced Fumbles

### SINGLE-GAME HIGHS: DEFENSIVE

Tackles For Loss

Total Tackles 10 at New York Giants, Dec 20, 2020 Fumble Recoveries 1 at Tennessee Titans, Dec 06, 2020 1 vs. Philadelphia Eagles, Nov 22, 2020

10 ve Houston Tayans Nov 21 2016

...1 more at 10. ...3 more at 1. 9 vs. Houston Texans, Nov 21, 2016 1 at New York Giants, Dec 20, 2020

8 at New York Giants, Dec 20, 2020 1 vs. Cincinnati Bengals, Sep 17, 2020

...1 more at 8. ...9 more at 1. Sacks 1.0 vs. Denver Broncos, Dec 24, 2018 1 vs. Washington Football Team, Sep 27, 2020 Interceptions

1.0 at Cincinnati Bengals, Dec 16, 2018 1 vs. Los Angeles Chargers, Nov 07, 2019

...1 more at 1.0.

Passes Defensed 2 at New York Giants, Dec 20, 2020 Interception Return Yards 49 vs. Washington Football Team, Sep 27, 2020 2 at Tampa Bay Buccaneers, Oct 30, 2016 21 vs. San Diego Chargers, Oct 09, 2016

Special Teams Tackles 1 vs. Pittsburgh Steelers, Jan 03, 2021

> 1 vs. Philadelphia Eagles, Nov 22, 2020 ...7 more at 1.

### SINGLE-GAME HIGHS - POSTSEASON: DEFENSIVE

4 at Kansas City Chiefs, Jan 17, 2021 Total Tackles Fumble Recoveries 1 at Pittsburgh Steelers, Jan 10, 2021 4 at Houston Texans, Jan 07, 2017 Interceptions 1 at Kansas City Chiefs, Jan 17, 2021

1 at Pittsburgh Steelers, Jan 10, 2021 Solo Tackles 4 at Kansas City Chiefs, Jan 17, 2021

4 at Houston Texans, Jan 07, 2017 1 at Pittsburgh Steelers, Jan 10, 2021

1 vs. New York Jets, Sep 17, 2017

Passes Defensed 1 at Kansas City Chiefs, Jan 17, 2021

# 2021 GAME-BY-GAME REGULAR-SEASON STATISTICS (STEELERS)

						TACKL	ES			- I	NTERC	EPTIO	NS		O. FL	JMB			S	T		MIS	C		
DATE	OPPONENT	P/S	TK	S	A S	K YDS	TFL	YDS	QBH	NO	YDS	LG T	D PD	FF	FR	TD	YDS	TK	S	A FI	F FR	S	Α	W/L	SCORE
09/12	at Bills										PRA	CTICE	SQUAD										Į	W	23-16
09/19	Raiders										PRA	CTICE	SQUAD										Į	L	17-26
09/26	Bengals										PRA	CTICE	SQUAD										Į	L	10-24
10/03	at Packers										PRA	CTICE	SQUAD										Į	L	17-27
10/10	Broncos										PRA	CTICE	SQUAD										Į	W	27-19
10/17	Seahawks										PRA	CTICE	SQUAD										Į	W	23-20+
10/31	at Browns										PRA	CTICE	SQUAD										ı	W	15-10
11/08	Bears										PRA	CTICE	SQUAD										ı	W	29-27
11/14	Lions										PRA	CTICE	SQUAD										ı	T	16-16
11/21	at Chargers										PRA	CTICE	SQUAD										ı	L	37-41
11/28	at Bengals										PRA	CTICE	SQUAD										ı	L	10-41
12/05	Ravens										PRA	CTICE	SQUAD										ı	W	20-19
12/09	at Vikings										PRA	CTICE	SQUAD										ı	L	28-36
12/19	Titans										PRA	CTICE	SQUAD										ı	W	19-13
12/26	at Chiefs										PRA	CTICE	SQUAD											L	10-36
01/03	Browns										PRA	CTICE	SQUAD										ı	W	26-14
01/09	at Ravens										PRA	CTICE	SQUAD										- 1	W	16-13+
2021 TO	TALS		0	0	0 0.	0.0	0	0	0	0	0	0	0 0	0	0	0	0	0	0 (	) (	0 0	0	0	9-7-1	

<sup>+ -</sup> Overtime

# 2021 GAME-BY-GAME POSTSEASON STATISTICS (STEELERS)

						T	ACKLE	S			ll ll	ITERC	EPT	ONS			0. F	UMB				ξŢ			MIS	C		
DATE	OPPONENT	P/S	TK	S	Α	SK	YDS	TFL	YDS	QBH	NO	YDS	LG	TD	PD	FF	FR	TD	YDS	TK	S	A I	FF	R	S	Α	W/L	SCORE
01/16	at Chiefs											PRA	CTIC	E SQ	UAD												L	21-42
2021 TO	TALS		0	0	0	0.0	0.0	0	0	0	0	0	0	0	0	0	0	0	0	0	0	0	0	0	0	0	0-1	

# 2020 GAME-BY-GAME POSTSEASON STATISTICS (BROWNS)

						T.	ACKLE	S			ll ll	ITERC	EPTI	ONS			0. F	UMB				ST			MIS	C		
DATE	OPPONENT	P/S	TK	S	Α	SK	YDS	TFL	YDS	QBH	NO	YDS	LG	TD	PD	FF	FR	TD	YDS	TK	S	Α	FF	FR	S	Α	W/L	SCORE
01/10	at Steelers	S	1	1	0	0.0	0.0	0	0	1	0	0	0	0	0	0	1	1	0	0	0	0	0	0	0	0	W	48-37
01/17	at Chiefs	S	4	4	0	0.0	0.0	0	0	0	1	0	0	0	1	0	0	0	0	0	0	0	0	0	0	0	L	17-22
2020 TC	TALS	2-2	5	5	0	0.0	0.0	0	0	1	1	0	0	0	1	0	1	1	0	0	0	0	0	0	0	0	1-1	

#### 2016 GAME-BY-GAME POSTSEASON STATISTICS (RAIDERS)

					T	ACKL	ES				NTERC	EPT	ONS			0. F	UMB				ST			MIS	3		
DATE OPPONENT	P/S	TK	S	A	SK	YDS	TFL	YDS	QBH	NO	YDS	LG	TD	PD	FF	FR	TD	YDS	TK	S	Α	FF	FR	S	Α	W/L	SCORE
01/07 at Texans	S	4	. 4	0	0.0	0.0	0	0	0	0	0	0	0	0	0	0	0	0	0	0	0	0	0	0	0	L	14-27
2016 TOTALS	1-1	4	. 4	0	0.0	0.0	0	0	0	0	0	0	0	0	0	0	0	0	0	0	0	0	0	0	0	0-1	



### PRO CARFFR

- Has played in 69 games (49 starts) in his five-year NFL career (Atlanta 2017-20; Dallas 2021)
- Has registered 238 tackles (161 solo), three tackles for loss, 17 passes defensed, 12 interceptions and seven forced fumbles
- As a rookie in 2017, played in all 16 games before earning the starting role in his second season (2018), where he started the final 15 games
- Finished with career-highs in tackles (80), interceptions (seven) and passes defensed (10) in '18
- His seven interceptions in 2018 were tied for the most in the NFL
- Made NFL debut in Week 1 of 2017 (at Chicago)
- Made NFL starting debut in Week 4 of 2017 (vs. Buffalo)

#### 2020 (FALCONS)

- Started the first four games of the season, recording 20 tackles and a forced fumble before an Achilles injury forced him on Reserve/Injured for the remainder of the season
- Registered a season-best eight tackles at Dallas (9/20) and forced a fumble against Chicago (9/27)
- Recorded seven tackles in two quarters at Green Bay (10/5) before suffering the Achilles injury

#### 2019 (FALCONS)

- Played in all 16 regular-season games for the third straight season (14 starts)
- Registered 69 tackles, two tackles for loss, three interceptions and three breakups with five tackles and a forced fumble on special teams
- Recorded an interception at Carolina (11/17), then tied his career-best with nine tackles against Tampa Bay (11/24)
- Notched his first career multi-interception game, picking off two while also forcing a fumble on special teams against Carolina (12/8).

#### 2018 (FALCONS)

- Played in all 16 regular-season games (15 starts) and registered career-highs in tackles (80), interceptions (seven tied for the NFL lead) and pass breakups (10) along with a forced fumble on defense while adding two tackles on special teams
- Tied his career-high with nine tackles in a game against New Orleans (9/23) before starting a string of three consecutive games with an interception the first of his career coming against Cincinnati (9/30), followed by one each at Pittsburgh (10/7) and against Tampa Bay (10/14)
- Had a pick in back-to-back games at Washington (11/4) and at Cleveland (11/11) then had one more at New Orleans (11/22)
- Ended the season at Tampa Bay (12/30) with five tackles and his seventh interception

### 2017 (FALCONS)

- Played in all 16 regular-season games (one start), and tallied 18 tackles and a forced fumble while tallying five stops and a forced fumble on special teams
- Added three special teams stops and a forced fumble in three postseason games played
- Made his NFL debut in the opener at Chicago (9/10) and had a tackle, a stop and forced fumble on special teams
- Made his first career start in the game against Buffalo (10/1) and led the team with a career-best nine tackles along with a forced fumble
- Notched a five-tackle game against Tampa Bay (11/26)
- Appeared in his first postseason contest, finishing the Wild Card Game at the LA Rams (1/6/18) with three tackles and a forced fumble on special teams

# **TRANSACTIONS**

- Signed a one-year contract with Pittsburgh on May 1, 2022
- Signed a one-year contract with Dallas on Mar. 26, 2021
- Signed a four-year contract with Atlanta on May 9, 2017
- Drafted by the Falcons in the fifth round (149th overall) of the 2017 NFL Draft

#### COLLEGE

- Played in 53 games (41 starts)
- Started the final 41 games he played at cornerback for San Diego State and left as the school's all-time interceptions leader (17), while ranking sixth with 30 breakups, tied for sixth with six forced fumbles and seventh with 214 interception yards
- Became the first player in program history with six-or-more picks in consecutive seasons and was a two-time Mountain West Defensive Player of the Year as a junior and senior (2015-16)
- Became the first cornerback in Mountain West Conference history to win the defensive player of the year award twice and the fifth player overall, joining Tank Carder (2010-11 at TCU), Jerry Hughes (2008-09 at TCU), Eric Weddle (2005-06 at Utah) and Kirk Morrison (2003-04 at San Diego State)
- Ended his senior campaign with 65 tackles, three for loss, seven interceptions (one returned for a touchdown), eight breakups and a hurry
- Picked off a team-high eight passes to go along with 75 tackles, 5.5 for loss, seven breakups and two forced fumbles in 14 starts in 2015
- As a sophomore, earned All-Conference second-team honors, starting all 13 games and posting 58 tackles while leading the team with 13 breakups to go with an interception, a fumble recovery, four stops for losses and two hurries
- Notched 41 tackles, four forced fumbles, two breakups, an interception, a sack and a blocked kick as a redshirt freshman
- Redshirted as a true freshman in 2012

2 vs. Carolina Panthers, Dec 08, 2019 1 at New Orleans Saints, Dec 02, 2021

43 vs. Carolina Panthers. Dec 08, 2019

33 at Cleveland Browns, Nov 11, 2018 2 at Philadelphia Eagles, Jan 08, 2022

2 vs. Philadelphia Eagles, Sep 15, 2019

1 at Chicago Bears, Sep 10, 2017

...9 more at 1.

...1 more at 2.

Special Teams Forced Fumbles 1 vs. Carolina Panthers, Dec 08, 2019

#### DERSONAI

- Three-time all-CIF athlete who played both sides of the ball at Cajon High in San Bernardino, Calif.
- → Helped the Cowboys to a 9-2 overall record in 2011, including a 6-1 mark in league play
- Recorded 27 tackles, two interceptions and a forced fumble on defense during his senior year
- ◆ Scouts, Inc. rated him as a three-star recruit and gave him a grade of 75
- ♦ In high school, he lettered in football, basketball and track
- ◆ Full name is Damontae T. Kazee

Solo Tackles

- ♦ Born June 5, 1993, in San Bernardino, Calif.
- Son of La-trease and Walter Kazee
- Has three brothers and two sisters
- ◆ Brother, Walter, was a four-year running back for the Aztecs from 2009-12
- Graduated with a degree in criminal justice

			[	AMO	NTAE	KAZ	EE'S	NFL I	REGU	LAR S	SEASO	N DI	EFENS	IVE	STAT	ISTI	CS										
							TAC	KLES				II.	NTERC	EPT	IONS			0. F	UMB				ST			MI	SC
DATE	TEAM	GP	GS	TK	S	Α	TFL	YDS	SK	YDS	QBH	NO	YDS	LG	TD	PD	FF	FR	TD	YDS	TK	S	Α	FF	FR	S	Α
2017	Falcons	16	1	18	10	8	0	0	0.0	0.0	0	0	0	0	0	0	1	0	0	0	5	4	1	1	0	0	0
2018	Falcons	16	15	80	58	22	1	1	0.0	0.0	0	7	54	33	0	10	1	0	0	0	2	2	0	0	0	0	0
2019	Falcons	16	14	69	42	27	2	1	0.0	0.0	0	3	53	22	0	3	0	0	0	0	5	4	1	1	0	0	0
2020	Falcons	4	4	20	17	3	0	0	0.0	0.0	0	0	0	0	0	0	1	0	0	0	0	0	0	0	0	0	0
2021	Cowboys	17	15	51	34	17	0	0	0.0	0.0	0	2	8	8	0	4	2	0	0	0	1	1	0	0	0	0	0
NFL TO	TALS	69	49	238	161	77	3	2	0.0	0.0	0	12	115	33	0	17	5	0	0	0	13	11	2	2	0	0	0

				DA	MO	NTA	E KA	ZEE'S	NFL	POSTS	SEASO	N DE	FENS	IVE S	STATI	STIC	S										
							T/	CKLE	S				NTERO	EPT	IONS			0. F	UMB				ST			MIS	C
DATE	TEAM	GP	GS	TK	S	Α	TFL	YDS	SK	YDS	QBH	NO	YDS	LG	TD	PD	FF	FR	TD	YDS	TK	S	Α	FF	FR	S	Α
2017	Falcons	2	0	0	0	0	0	0	0.0	0.0	0	0	0	0	0	0	0	0	0	0	3	3	0	1	0	0	0
2021	Cowboys	1	1	8	3	5	0	0	0.0	0.0	0	0	0	0	0	0	0	0	0	0	0	0	0	0	0	0	0
NFL TO	TALS	3	1	8	3	5	0	0	0.0	0.0	0	0	0	0	0	0	0	0	0	0	3	3	0	1	0	0	0

### SINGLE-GAME HIGHS: DEFENSIVE

Interceptions

Intercention Return Yards

Special Teams Tackles

Total Tackles	9 vs. Tampa Bay Buccaneers, Nov 24, 2019
	9 vs. New Orleans Saints, Sep 23, 2018
	1 mars at 0

7 at Dallas Cowboys, Sep 20, 2020

7 vs. Cincinnati Bengals, Sep 30, 2018

Passes Defensed 2 vs. Carolina Panthers, Dec 08, 2019

1 at New Orleans Saints, Dec 02, 2021

Forced Fumbles 1 vs. Washington Football Team, Dec 26, 2021 1 at Tampa Bay Buccaneers, Sep 09, 2021

...3 more at 1.
Tackles For Loss 2 vs. Los Angeles Rams, Oct 20, 2019

1 vs. New York Giants, Oct 20, 201

# SINGLE-GAME HIGHS - POSTSEASON: DEFENSIVE

Total Tackles 9 vs. San Francisco 49ers, Jan 16, 2022 Special Teams Tackles 3 at Los Angeles Rams, Jan 06, 2018 Solo Tackles 5 vs. San Francisco 49ers, Jan 16, 2022 Special Teams Forced Fumbles 1 at Los Angeles Rams, Jan 06, 2018

### 2021 GAME-BY-GAME REGULAR-SEASON STATISTICS (COWBOYS)

						TA	CKLE	S			IN	TERC	EPTI	ONS			0. F	UMB				ST			MIS	;		
DATE	OPPONENT	P/S	TK	S	Α	SK	YDS	TFL	YDS	QBH	NO	YDS	LG	TD	PD	FF	FR	TD	YDS	TK	S	Α	FF	FR	S	Α	W/L	SCORE
09/09	at Buccaneers	S	2	2	0	0.0	0.0	0	0	0	0	0	0	0	1	1	0	0	0	0	0	0	0	0	0	0	L	29-31
09/19	at Chargers	S	2	1	1	0.0	0.0	0	0	0	1	0	0	0	1	0	0	0	0	0	0	0	0	0	0	0	W	20-17
09/27	Eagles	S	3	1	2	0.0	0.0	0	0	0	0	0	0	0	1	0	0	0	0	0	0	0	0	0	0	0	W	41-21
10/03	Panthers	S	4	3	1	0.0	0.0	0	0	0	0	0	0	0	0	0	0	0	0	0	0	0	0	0	0	0	W	36-28
10/10	Giants	S	3	3	0	0.0	0.0	0	0	0	0	0	0	0	0	0	0	0	0	0	0	0	0	0	0	0	W	44-20
10/17	at Patriots	S	3	3	0	0.0	0.0	0	0	0	0	0	0	0	0	0	0	0	0	0	0	0	0	0	0	0	W	35-29+
10/31	at Vikings	S	2	2	0	0.0	0.0	0	0	0	0	0	0	0	0	0	0	0	0	0	0	0	0	0	0	0	W	20-16
11/07	Broncos	S	1	0	- 1	0.0	0.0	0	0	0	0	0	0	0	0	0	0	0	0	0	0	0	0	0	0	0	L	16-30
11/14	Falcons	P	2	2	0	0.0	0.0	0	0	0	0	0	0	0	0	0	0	0	0	0	0	0	0	0	0	0	W	43-3
11/21	at Chiefs	P	1	1	0	0.0	0.0	0	0	0	0	0	0	0	0	0	0	0	0	0	0	0	0	0	0	0	L	9-19
11/25	Raiders	S	4	3	1	0.0	0.0	0	0	0	0	0	0	0	0	0	0	0	0	0	0	0	0	0	0	0	L	33-36+
12/02	at Saints	S	2	1	1	0.0	0.0	0	0	0	1	8	8	0	1	0	0	0	0	0	0	0	0	0	0	0	W	27-17
12/12	at Football Team	S	3	2	1	0.0	0.0	0	0	0	0	0	0	0	0	0	0	0	0	0	0	0	0	0	0	0	W	27-20
12/19	at Giants	S	7	3	4	0.0	0.0	0	0	0	0	0	0	0	0	0	0	0	0	0	0	0	0	0	0	0	W	21-6
12/26	Football Team	S	5	3	2	0.0	0.0	0	0	0	0	0	0	0	0	1	0	0	0	0	0	0	0	0	0	0	W	56-14
01/02	Cardinals	S	1	0	1	0.0	0.0	0	0	0	0	0	0	0	0	0	0	0	0	0	0	0	0	0	0	0	L	22-25
01/08	at Eagles	S	6	4	2	0.0	0.0	0	0	0	0	0	0	0	0	0	0	0	0	1	1	0	0	0	0	0	W	51-26
2021 TO	PIATO	17-15	51	34	17	0.0	0.0	n	n	0	2	8	8	n	Δ	2	n	n	n	- 1	1	n	Λ	n	n	n	12-5	

+ - Overtime

# 2020 GAME-BY-GAME REGULAR-SEASON STATISTICS (FALCONS)

						T/	CKLE	S			- IN	ITERC	EPTI	ONS			0. F	UMB				ST			MIS	C		
DATE	OPPONENT	P/S	TK	S	Α	SK	YDS	TFL	YDS	QBH	NO	YDS	LG	TD	PD	FF	FR	TD	YDS	TK	S	Α	FF	FR	S	Α	W/L	SCORE
09/13	Seahawks	S	4	4	0	0.0	0.0	0	0	0	0	0	0	0	0	0	0	0	0	0	0	0	0	0	0	0	L	25-38
09/20	at Cowboys	S	8	7	1	0.0	0.0	0	0	0	0	0	0	0	0	0	0	0	0	0	0	0	0	0	0	0	L	39-40
09/27	Bears	S	3	3	0	0.0	0.0	0	0	0	0	0	0	0	0	1	0	0	0	0	0	0	0	0	0	0	L	26-30
10/05	at Packers	S	5	3	2	0.0	0.0	0	0	0	0	0	0	0	0	0	0	0	0	0	0	0	0	0	0	0	L	16-30
10/11	Panthers											INJU	RED I	RESE	RVE												L	16-23
10/18	at Vikings											INJU	RED I	RESE	RVE												W	40-23
10/25	Lions											INJU	RED I	RESE	RVE												L	22-23
10/29	at Panthers											INJU	RED I	RESE	RVE												W	25-17
11/08	Broncos											INJU	RED I	RESE	RVE												W	34-27
11/22	at Saints											INJU	RED I	RESE	RVE												L	9-24
11/29	Raiders											INJU	RED I	RESE	RVE												W	43-6
12/06	Saints											INJU	RED I	RESE	RVE												L	16-21
12/13	at Chargers											INJU	RED I	RESE	RVE												L	17-20
12/20	Buccaneers		l									INJU	RED	RESE	RVE												L	27-31
12/27	at Chiefs		l									INJU	RED	RESE	RVE												L	14-17
01/03	at Buccaneers		l									INJU	RED	RESE	RVE												L	27-44
2020 TC	TALS	4-4	20	17	3	0.0	0.0	0	0	0	0	0	0	0	0	1	0	0	0	0	0	0	0	0	0	0	4-12	

# 2019 GAME-BY-GAME REGULAR-SEASON STATISTICS (FALCONS)

																			-									
						TA	CKLE	S			IN	TERC	EPTI	ONS			0. F	UMB				ST			MIS	C		
DATE	OPPONENT	P/S	TK	S	Α	SK	YDS	TFL	YDS	QBH	NO	YDS	LG	TD	PD	FF	FR	TD	YDS	TK	S	Α	FF	FR	S	Α	W/L	SCORE
09/08	at Vikings	Р	1	1	0	0.0	0.0	0	0	0	0	0	0	0	0	0	0	0	0	0	0	0	0	0	0	0	L	12-28
09/15	Eagles	S	6	3	3	0.0	0.0	0	0	0	0	0	0	0	0	0	0	0	0	2	1	1	0	0	0	0	W	24-20
09/22	at Colts	S	6	4	2	0.0	0.0	0	0	0	0	0	0	0	0	0	0	0	0	0	0	0	0	0	0	0	L	24-27
09/29	Titans	S	1	1	0	0.0	0.0	0	0	0	0	0	0	0	0	0	0	0	0	0	0	0	0	0	0	0	L	10-24
10/06	at Texans	S	2	0	2	0.0	0.0	0	0	0	0	0	0	0	0	0	0	0	0	0	0	0	0	0	0	0	L	32-53
10/13	at Cardinals	S	4	2	2	0.0	0.0	0	0	0	0	0	0	0	0	0	0	0	0	0	0	0	0	0	0	0	L	33-34
10/20	Rams	S	8	6	2	0.0	0.0	2	1	0	0	0	0	0	0	0	0	0	0	0	0	0	0	0	0	0	L	10-37
10/27	Seahawks	S	5	5	0	0.0	0.0	0	0	0	0	0	0	0	0	0	0	0	0	1	1	0	0	0	0	0	L	20-27
11/10	at Saints	P	5	2	3	0.0	0.0	0	0	0	0	0	0	0	0	0	0	0	0	1	1	0	0	0	0	0	W	26-9
11/17	at Panthers	S	3	3	0	0.0	0.0	0	0	0	1	10	10	0	1	0	0	0	0	0	0	0	0	0	0	0	W	29-3
11/24	Buccaneers	S	9	2	7	0.0	0.0	0	0	0	0	0	0	0	0	0	0	0	0	0	0	0	0	0	0	0	L	22-35
11/28	Saints	S	4	3	1	0.0	0.0	0	0	0	0	0	0	0	0	0	0	0	0	0	0	0	0	0	0	0	L	18-26
12/08	Panthers	S	2	1	1	0.0	0.0	0	0	0	2	43	22	0	2	0	0	0	0	1	1	0	1	0	0	0	W	40-20
12/15	at 49ers	S	7	4	3	0.0	0.0	0	0	0	0	0	0	0	0	0	0	0	0	0	0	0	0	0	0	0	W	29-22
12/22	Jaguars	S	1	1	0	0.0	0.0	0	0	0	0	0	0	0	0	0	0	0	0	0	0	0	0	0	0	0	W	24-12
12/29	at Buccaneers	S	5	4	1	0.0	0.0	0	0	0	0	0	0	0	0	0	0	0	0	0	0	0	0	0	0	0	W	28-22+
2019 TC	TALS	16-14	69	42	27	0.0	0.0	2	1	0	3	53	22	0	3	0	0	0	0	5	4	1	1	0	0	0	7-9	

<sup>+ -</sup> Overtime

# 2018 GAME-BY-GAME REGULAR-SEASON STATISTICS (FALCONS)

						TA	CKLES	3			IN	TERC	EPTI	ONS			0. Fl	JMB				ST			MISC	;		
DATE	OPPONENT	P/S	TK	S	Α	SK	YDS	TFL	YDS	QBH	NO	YDS	LG	TD	PD	FF	FR	TD	YDS	TK	S	Α	FF	FR	S	Α	W/L	SCORE
09/06	at Eagles	P	2	2	0	0.0	0.0	0	0	0	0	0	0	0	1	0	0	0	0	- 1	1	0	0	0	0	0	L	12-18
09/16	Panthers	S	3	3	0	0.0	0.0	0	0	0	0	0	0	0	0	0	0	0	0	0	0	0	0	0	0	0	W	31-24
09/23	Saints	S	9	7	2	0.0	0.0	0	0	0	0	0	0	0	0	0	0	0	0	1	1	0	0	0	0	0	L	37-43+
09/30	Bengals	S	7	7	0	0.0	0.0	0	0	0	1	23	23	0	1	0	0	0	0	0	0	0	0	0	0	0	L	36-37
10/07	at Steelers	S	6	5	1	0.0	0.0	0	0	0	1	0	0	0	1	1	0	0	0	0	0	0	0	0	0	0	L	17-41
10/14	Buccaneers	S	4	3	1	0.0	0.0	0	0	0	1	-4	-4	0	1	0	0	0	0	0	0	0	0	0	0	0	W	34-29
10/22	Giants	S	5	3	2	0.0	0.0	1	1	0	0	0	0	0	1	0	0	0	0	0	0	0	0	0	0	0	W	23-20
11/04	at Redskins	S	5	3	2	0.0	0.0	0	0	0	1	0	0	0	1	0	0	0	0	0	0	0	0	0	0	0	W	38-14
11/11	at Browns	S	3	1	2	0.0	0.0	0	0	0	1	33	33	0	1	0	0	0	0	0	0	0	0	0	0	0	L	16-28
11/18	Cowboys	S	5	2	3	0.0	0.0	0	0	0	0	0	0	0	0	0	0	0	0	0	0	0	0	0	0	0	L	19-22
11/22	at Saints	S	5	4	1	0.0	0.0	0	0	0	1	0	0	0	1	0	0	0	0	0	0	0	0	0	0	0	L	17-31
12/02	Ravens	S	6	3	3	0.0	0.0	0	0	0	0	0	0	0	0	0	0	0	0	0	0	0	0	0	0	0	L	16-26
12/09	at Packers	S	5	4	1	0.0	0.0	0	0	0	0	0	0	0	0	0	0	0	0	0	0	0	0	0	0	0	L	20-34
12/16	Cardinals	S	6	4	2	0.0	0.0	0	0	0	0	0	0	0	0	0	0	0	0	0	0	0	0	0	0	0	W	40-14
12/23	at Panthers	S	4	3	1	0.0	0.0	0	0	0	0	0	0	0	1	0	0	0	0	0	0	0	0	0	0	0	W	24-10
12/30	at Buccaneers	S	5	4	1	0.0	0.0	0	0	0	1	2	2	0	1	0	0	0	0	0	0	0	0	0	0	0	W	34-32
2018 TO	TALS	16-15	80	58	22	0.0	0.0	1	1	0	7	54	33	0	10	1	0	0	0	2	2	0	0	0	0	0	7-9	

<sup>+ -</sup> Overtime

# 2017 GAME-BY-GAME REGULAR-SEASON STATISTICS (FALCONS)

																	•											
						T.A	ACKLE	S			- IN	ITERC	EPTI	<u>ons</u>			0. F	UMB				ST			MIS	С		
DATE	OPPONENT	P/S	TK	S	Α	SK	YDS	TFL	YDS	QBH	NO	YDS	LG	TD	PD	FF	FR	TD	YDS	TK	S	Α	FF	FR	S	Α	W/L	SCORE
09/10	at Bears	Р	1	1	0	0.0	0.0	0	0	0	0	0	0	0	0	0	0	0	0	1	1	0	1	0	0	0	W	23-17
09/17	Packers	P	0	0	0	0.0	0.0	0	0	0	0	0	0	0	0	0	0	0	0	0	0	0	0	0	0	0	W	34-23
09/24	at Lions	P	0	0	0	0.0	0.0	0	0	0	0	0	0	0	0	0	0	0	0	0	0	0	0	0	0	0	W	30-26
10/01	Bills	S	9	4	5	0.0	0.0	0	0	0	0	0	0	0	0	1	0	0	0	0	0	0	0	0	0	0	L	17-23
10/15	Dolphins	P	0	0	0	0.0	0.0	0	0	0	0	0	0	0	0	0	0	0	0	0	0	0	0	0	0	0	L	17-20
10/22	at Patriots	P	0	0	0	0.0	0.0	0	0	0	0	0	0	0	0	0	0	0	0	0	0	0	0	0	0	0	L	7-23
10/29	at Jets	P	0	0	0	0.0	0.0	0	0	0	0	0	0	0	0	0	0	0	0	0	0	0	0	0	0	0	W	25-20
11/05	at Panthers	P	0	0	0	0.0	0.0	0	0	0	0	0	0	0	0	0	0	0	0	0	0	0	0	0	0	0	L	17-20
11/12	Cowboys	P	0	0	0	0.0	0.0	0	0	0	0	0	0	0	0	0	0	0	0	0	0	0	0	0	0	0	W	27-7
11/20	at Seahawks	P	1	1	0	0.0	0.0	0	0	0	0	0	0	0	0	0	0	0	0	1	1	0	0	0	0	0	W	34-31
11/26	Buccaneers	P	5	3	2	0.0	0.0	0	0	0	0	0	0	0	0	0	0	0	0	0	0	0	0	0	0	0	W	34-20
12/03	Vikings	P	2	1	1	0.0	0.0	0	0	0	0	0	0	0	0	0	0	0	0	0	0	0	0	0	0	0	L	9-14
12/07	Saints	P	0	0	0	0.0	0.0	0	0	0	0	0	0	0	0	0	0	0	0	2	1	1	0	0	0	0	W	20-17
12/18	at Buccaneers	P	0	0	0	0.0	0.0	0	0	0	0	0	0	0	0	0	0	0	0	1	1	0	0	0	0	0	W	24-21
12/24	at Saints	P	0	0	0	0.0	0.0	0	0	0	0	0	0	0	0	0	0	0	0	0	0	0	0	0	0	0	L	13-23
12/31	Panthers	P	0	0	0	0.0	0.0	0	0	0	0	0	0	0	0	0	0	0	0	0	0	0	0	0	0	0	W	22-10
2017 TO	TALS	16-1	18	10	8	0.0	0.0	0	0	0	0	0	0	0	0	1	0	0	0	5	4	1	1	0	0	0	10-6	

# 2021 GAME-BY-GAME POSTSEASON STATISTICS (COWBOYS)

						T.	ACKLE	S			ll ll	ITERC	EPT	ONS			0. F	UMB				ST			MIS	C		
DATE	OPPONENT	P/S	TK	S	Α	SK	YDS	TFL	YDS	QBH	NO	YDS	LG	TD	PD	FF	FR	TD	YDS	TK	S	Α	FF	FR	S	Α	W/L	SCORE
01/16	49ers	S	8	3	5	0.0	0.0	0	0	0	0	0	0	0	0	0	0	0	0	0	0	0	0	0	0	0	L	17-23
2021 TC	TALS	1-1	8	3	5	0.0	0.0	0	0	0	0	0	0	0	0	0	0	0	0	0	0	0	0	0	0	0	0-1	

# 2017 GAME-BY-GAME POSTSEASON STATISTICS (FALCONS)

						Ţ	ACKL	ES			l)	ITERC	EPT	ONS			0. F	UMB				ST			MIS	C		
DATE	OPPONENT	P/S	TK	S	Α	SK	YDS	TFL	YDS	QBH	NO	YDS	LG	TD	PD	FF	FR	TD	YDS	TK	S	Α	FF	FR	S	Α	W/L	SCORE
01/06	at Rams	Р	0	0	0	0.0	0.0	0	0	0	0	0	0	0	0	0	0	0	0	3	3	0	1	0	0	0	W	26-13
01/13	at Eagles	P	0	0	0	0.0	0.0	0	0	0	0	0	0	0	0	0	0	0	0	0	0	0	0	0	0	0	L	10-15
2017 TC	TALS	2-0	0	0	0	0.0	0.0	0	0	0	0	0	0	0	0	0	0	0	0	3	3	0	1	0	0	0	1-1	





HEIGHT: 6-2 WEIGHT: 222 COLLEGE: Southern Utah BORN: May 10, 1993 BIRTHPLACE Henderson, NV HOW ACQUIRED: 04'16 NFL EXPERIENCE: 7th year



# PRO CAREER

- Has played in 95 games (four starts) over his six-year NFL career (with Lions, 2016-20, Steelers 2021)
- Has registered 62 tackles (50 solo), six passes defensed, two interceptions, two tackles for loss, one quarterback hit, one forced fumble and one
  interception return for TD
- ◆ Since entering the NFL in 2016, Killebrew has 47 solo special teams' tackles, the third-most in the League in that span
- \* Ranked tied for second in the NFL with 13 solo special teams' tackles in 2019, while his 15 total special teams' tackles ranked fourth
- His 15 special teams' tackles in 2019 were a career-high and the most by a Lion since DB Don Carey had 16 in 2015
- Recorded his first-career interception for a touchdown and notched three tackles in Week 1 of 2017 vs. Arizona
- Appeared in all 16 games his rookie season in 2016 and recorded his first career interception against Saints QB Drew Brees in Week 13 at New Orleans
- Highest draft pick in Southern Utah history
- ♦ Made NFL debut in Week 1 of 2016 (at Indianapolis)
- Made NFL starting debut in Week 3 of 2017 (vs. Atlanta)

#### 2021 (STEELERS)

- Recorded the second blocked punt of his career in Week 1 at Buffalo the punt was recovered and returned by LB Ulysees Gilbert for a Steelers touchdown
- Recorded the third blocked punt of his career in Week 11 at L.A. Chargers, which led to a Steelers touchdown
- ♦ The first player in Steelers to block multiple punts in the same season since 1960

#### 2020 (LIONS)

- ♣ Appeared in 15 games and recorded 12 tackles on special teams
- \* Recorded two special teams' tackles in Week 4 at New Orleans
- Was a gameday inactive in Week 7 at Atlanta
- ♦ Blocked a punt for the first time in his career, which lead to a Detroit TD, in Week 8 vs. Indianapolis

#### 2019 (LIONS)

- Appeared in 15 games and accumulated a career-high 15 total special teams' tackles, marking the most by a Lions player since 2015 (DB Don Carey, 16)
- Saw action on special teams, recording two special teams tackles in Week 1 at Arizona
- Saw action on defense for an injured S Tavon Wilson, recording two solo tackles in Week 8 vs. the N.Y. Giants
- Played his most defensive snaps of the season (57) and recorded a season-best three solo tackles in Week 17 vs. Green Bay

# 2018 (LIONS)

- ★ Recorded one special teams' tackle against the New England Patriots in Week 3
- lacktriangle Posted two special teams' tackles, tying a career-best, against the Rams in Week 13

#### 2017 (LIONS)

- ◆ Recorded three tackles and first career interception for a TD in Week 1 against Arizona
- ♣ Appeared in Week 2 at N.Y. Giants and registered three tackles and a pass defensed
- Recorded first career start in Week 3 against Atlanta and tied for a game-high eight tackles
- Totaled three tackles and tied a career-high with two passes defensed in Week 4 at Minnesota
- Totaled two tackles and a forced fumble in Week 6 at New Orleans
- ◆ Totaled two tackles in Week 8 against Pittsburgh
- Recorded a tackle on defense and special teams in Week 9 at Green Bay
- Recorded two tackles, one quarterback hit, and one tackle on special teams in Week 12 against Minnesota
- Totaled three tackles in Week 13 at Baltimore

### 2016 (LIONS)

- Made his NFL debut by contributing on special teams in Week 1 at Indianapolis
- Played 17 snaps on special teams in Week 3 at Green Bay
- Recorded his first NFL tackle in Week 4 at Chicago
- Played 19 snaps on special teams and six on defense in Week 6 vs. Los Angeles
- ♦ Contributed on both defense and special teams, recording one tackle in Week 7 vs. Washington
- Continued to make his presence known on special teams in Week 9 at Minnesota, tallying two tackles against the Vikings return men
- Totaled a career-high five tackles (four solo) in Week 11 vs. Jacksonville
- All over the field in Week 12 vs. Minnesota, contributing four solo tackles on defense and one on special teams
- Two of his four solo tackles came on crucial third-down stops in the second half of Detroit's 16-13 win over the visiting Vikings
- Picked off Saints QB Drew Brees late in the fourth quarter of Week 13 at New Orleans for his first career interception that secured Detroit's eighth victory of 2016
- Added two solo tackles on defense and one on special teams
- Registered four total tackles (three solo) in Week 17 vs. Green Bay

# TRANSACTIONS

- Signed a two-year contract with Pittsburgh on Mar. 11, 2022
- Signed a one-year contract with Pittsburgh on Mar. 20, 2021
- Signed a one-year contract with Detroit on Mar. 20, 2020
- ♦ Signed a four-year contract with the Lions on May 6, 2016
- ◆ Drafted by Detroit in the fourth round (111th overall) of the 2016 NFL Draft

### COLLEGE

- Finished his Southern Utah career with 356 tackles (210 solo), 6.5 tackles for loss, four forced fumbles, three fumble recoveries, three interceptions, seven pass defenses and two defensive touchdowns
- ◆ Named All-Big Sky Honorable Mention twice (2012, 2013), All-Big Sky Second Team once (2014) and All-Big Sky First Team once (2015)
- Named team captain as a senior in 2015 and led the team with 132 tackles (74 solo)
- Played in all 12 games in 2014 and finished second on the team with 101 tackles (62 solo) and recorded two tackles for loss, four forced fumbles and three interceptions
- Notched a season-high 15 tackles and returned an interception 105 yards for a TD against Nevada
- ♦ In 2013 totaled 54 tackles (32 solo), 4.5 tackles for loss, two pass defenses and two fumble recoveries, including an 89-yard return for a TD the second longest fumble return in school history

#### PFRSONAI

- ♦ Played running back and wide receiver at Foothill H.S. (Henderson, N.V.)
- Carried the ball 86 times for 392 yards and five TDs
- → Had three receiving TDs
- Tallied 77 tackles with three sacks and six interceptions while playing as a defensive back
- Earned all-state and all-city honors and won defensive MVP
- ◆ Two-time first-team all-league and academic all-state honoree
- Nevada African-American student union Top-One Percenter
- ◆ In the 2018 offseason, Killebrew went back to Utah to light the torch at the opening ceremony of the Utah Summer Games
- Serves on the advisory board for Playworks Michigan
- ✦ He and wife, Kaila, welcomed their first child in 2020, a girl named Stormi

			ı	MILE	S KII	LLEB	REW	'S NFI	L RE(	GULAF	R SEAS	SON	DEFE	NSIVE	STA	TIST	CS										
							TA	<b>CKLES</b>					INTER	CEPTI	ONS			0. F	UMB				ST			MIS	C
DATE	TEAM	GP	GS	TK	S	Α	TFL	YDS	SK	YDS	QBH	NO	YDS	LG	TD	PD	FF	FR	TD	YDS	TK	S	Α	FF	FR	S	Α
2016	Lions	16	0	20	15	5	0	0	0.0	0.0	0	1	7	7	0	1	0	0	0	0	8	8	0	0	0	0	0
2017	Lions	16	3	31	25	6	1	4	0.0	0.0	1	1	35	35t	1	5	1	0	0	0	7	7	0	0	0	0	0
2018	Lions	16	0	0	0	0	0	0	0.0	0.0	0	0	0	0	0	0	0	0	0	0	7	5	2	0	0	0	0
2019	Lions	15	1	5	5	0	0	0	0.0	0.0	0	0	0	0	0	0	0	0	0	0	15	13	2	0	0	0	0
2020	Lions	15	0	0	0	0	0	0	0.0	0.0	0	0	0	0	0	0	0	0	0	0	12	10	2	0	0	0	0
2021	Steelers	17	0	6	5	1	1	0	0.0	0.0	0	0	0	0	0	0	0	0	0	0	7	4	3	0	0	0	0
NFL TO	TALS	95	4	62	50	12	2	4	0.0	0.0	1	2	42	35T	1	6	1	0	0	0	56	47	9	0	0	0	0

				MI	LES	KI	LLEBF	REW'S	NFL	POST	SEASO	IN DI	FENS	IVE S	STAT	ISTIC	S										
							T	ACKLE	S				NTERO	EPT	IONS			0. F	UMB				ST			MIS	SC
DATE	TEAM	GP	GS	TK	S	Α	TFL	YDS	SK	YDS	QBH	NO	YDS	LG	TD	PD	FF	FR	TD	YDS	TK	S	Α	FF	FR	S	Α
2016	Lions	1	0	1	1	0	0	0	0.0	0.0	0	0	0	0	0	0	0	0	0	0	0	0	0	0	0	0	0
2021	Steelers	1	0	- 1	0	1	0	0	0.0	0.0	0	0	0	0	0	0	0	0	0	0	2	1	1	0	0	0	0
NFL TO	TALS	2	0	2	1	1	0	0	0.0	0.0	0	0	0	0	0	0	0	0	0	0	2	1	1	0	0	0	0

# SINGLE-GAME HIGHS: DEFENSIVE

Total Tackles 8 vs. Atlanta Falcons, Sep 24, 2017 Tackles For Loss 1 at Minne	esota Vikings, Dec 09, 2021
5 vs. Jacksonville Jaguars, Nov 20, 2016 1 vs. Arizoi	na Cardinals, Sep 10, 2017
Solo Tackles 7 vs. Atlanta Falcons, Sep 24, 2017 Interceptions 1 vs. Arizon	na Cardinals, Sep 10, 2017
4 vs. Minnesota Vikings, Nov 24, 2016 1 at New C	Orleans Saints, Dec 04, 2016
1 more at 4. Interception Return Yards 35 vs. Ariz	ona Cardinals, Sep 10, 2017
Passes Defensed 2 at Minnesota Vikings, Oct 01, 2017 7 at New 0	Orleans Saints, Dec 04, 2016
2 vs. Arizona Cardinals, Sep 10, 2017 Special Teams Tackles 2 at Clevel	land Browns, Oct 31, 2021
Forced Fumbles 1 at New Orleans Saints, Oct 15, 2017 2 at Green	Bay Packers, Oct 03, 2021
11 more	at 2.

### SINGLE-GAME HIGHS - POSTSEASON: DEFENSIVE

Total Tackles	1 at Kansas City Chiefs, Jan 16, 2022	Special Teams Tackles	2 at Kansas City Chiefs, Jan 16, 2022
	1 at Seattle Seahawks, Jan 07, 2017		
Solo Tackles	1 at Seattle Seahawks, Jan 07, 2017		

# 2021 GAME-BY-GAME REGULAR-SEASON STATISTICS (STEELERS)

						T.	ACKLI	ES			ll ll	ITERC	EPTI	ONS			0. F	UMB				ST			MIS	C		
DATE	OPPONENT	P/S	TK	S	Α	SK	YDS	TFL	YDS	QBH	NO	YDS	LG	TD	PD	FF	FR	TD	YDS	TK	S	Α	FF	FR	S	Α	W/L	SCORE
09/12	at Bills	Р	0	0	0	0.0	0.0	0	0	0	0	0	0	0	0	0	0	0	0	0	0	0	0	0	0	0	W	23-16
09/19	Raiders	P	0	0	0	0.0	0.0	0	0	0	0	0	0	0	0	0	0	0	0	0	0	0	0	0	0	0	L	17-26
09/26	Bengals	P	0	0	0	0.0	0.0	0	0	0	0	0	0	0	0	0	0	0	0	0	0	0	0	0	0	0	L	10-24
10/03	at Packers	P	0	0	0	0.0	0.0	0	0	0	0	0	0	0	0	0	0	0	0	2	1	1	0	0	0	0	L	17-27
10/10	Broncos	P	0	0	0	0.0	0.0	0	0	0	0	0	0	0	0	0	0	0	0	0	0	0	0	0	0	0	W	27-19
10/17	Seahawks	P	0	0	0	0.0	0.0	0	0	0	0	0	0	0	0	0	0	0	0	1	0	1	0	0	0	0	W	23-20+
10/31	at Browns	P	0	0	0	0.0	0.0	0	0	0	0	0	0	0	0	0	0	0	0	2	2	0	0	0	0	0	W	15-10
11/08	Bears	P	0	0	0	0.0	0.0	0	0	0	0	0	0	0	0	0	0	0	0	0	0	0	0	0	0	0	W	29-27
11/14	Lions	P	1	1	0	0.0	0.0	0	0	0	0	0	0	0	0	0	0	0	0	0	0	0	0	0	0	0	T	16-16
11/21	at Chargers	P	0	0	0	0.0	0.0	0	0	0	0	0	0	0	0	0	0	0	0	1	1	0	0	0	0	0	L	37-41
11/28	at Bengals	P	0	0	0	0.0	0.0	0	0	0	0	0	0	0	0	0	0	0	0	0	0	0	0	0	0	0	L	10-41
12/05	Ravens	P	0	0	0	0.0	0.0	0	0	0	0	0	0	0	0	0	0	0	0	1	0	1	0	0	0	0	W	20-19
12/09	at Vikings	P	2	2	0	0.0	0.0	1	0	0	0	0	0	0	0	0	0	0	0	0	0	0	0	0	0	0	L	28-36
12/19	Titans	P	1	1	0	0.0	0.0	0	0	0	0	0	0	0	0	0	0	0	0	0	0	0	0	0	0	0	W	19-13
12/26	at Chiefs	P	0	0	0	0.0	0.0	0	0	0	0	0	0	0	0	0	0	0	0	0	0	0	0	0	0	0	L	10-36
01/03	Browns	P	0	0	0	0.0	0.0	0	0	0	0	0	0	0	0	0	0	0	0	0	0	0	0	0	0	0	W	26-14
01/09	at Ravens	P	2	1	1	0.0	0.0	0	0	0	0	0	0	0	0	0	0	0	0	0	0	0	0	0	0	0	W	16-13+
2021 TO	TALS	17-0	6	5	1	0.0	0.0	1	0	0	0	0	0	0	0	0	0	0	0	7	4	3	0	0	0	0	9-7-1	

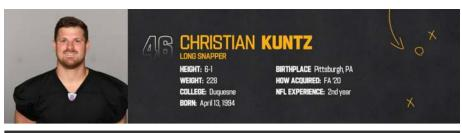
<sup>+ -</sup> Overtime

# 2021 GAME-BY-GAME POSTSEASON STATISTICS (STEELERS)

						T/	ACKLE	S			l II	NTERC	EPT	IONS			0. F	UMB				ST			MIS	C		
DATE	OPPONENT	P/S	TK	S	Α	SK	YDS	TFL	YDS	QBH	NO	YDS	LG	TD	PD	FF	FR	TD	YDS	TK	S	Α	FF	FR	S	Α	W/L	SCORE
01/16	at Chiefs	Р	1	0	1	0.0	0.0	0	0	0	0	0	0	0	0	0	0	0	0	2	1	1	0	0	0	0	L	21-42
2021 TO	TALS	1-0	1	n	1	0.0	0.0	0	0	0	0	0	n	0	n	n	n	0	0	2	1	1	n	n	0	n	0-1	

# 2016 GAME-BY-GAME POSTSEASON STATISTICS (LIONS)

						T	ACKL	S			l II	NTERC	EPT	ONS			0. F	UMB				ST			MIS	;		
DATE	OPPONENT	P/S	TK	S	Α	SK	YDS	TFL	YDS	QBH	NO	YDS	LG	TD	PD	FF	FR	TD	YDS	TK	S	Α	FF	FR	S	Α	W/L	SCORE
01/07	at Seahawks	Р	1	1	0	0.0	0.0	0	0	0	0	0	0	0	0	0	0	0	0	0	0	0	0	0	0	0	L	6-26
2016 TO	OTALS	1-0	1	1	0	0.0	0.0	0	0	0	0	0	0	0	0	0	0	0	0	0	0	0	0	0	0	0	0-1	



- Made his NFL debut in Week 1 of 2021 (at Buffalo)
- Has played in 17 career games

# TRANSACTIONS

- Signed a reserve/future contract with Pittsburgh on Jan. 19, 2022
- Signed a reserve/future contract with Pittsburgh on Jan. 14, 2021
- Signed to the Steelers practice squad on Dec. 29, 2020
- Waived by the Steelers on Dec. 23, 2020
- Signed to the Pittsburgh practice squad on Nov. 24, 2020
- Waived by the Steelers on Aug. 2, 2020
- Signed with Pittsburgh as a free agent on March 30, 2020
- Played for the XFL's Dallas Renegades in the spring of 2020 Waived by the Steelers on Aug. 31, 2019
- Signed by Pittsburgh on Aug. 15, 2019
- Waived by Jacksonville on June 13, 2019
- Signed to the Jaguars practice squad on Dec. 17, 2018
- Waived by Denver on June 14, 2018
- Signed by the Broncos on March 21, 2018
- Released by New England on Aug. 29, 2017
- Signed with the Patriots as an undrafted free agent on Aug. 28, 2017

### COLLEGE

- Northeast Conference career sacks leader with 30.5
- His 71.5 career TFLs rank fourth on the NCAA all-time FCS list
- Two-time NEC Defensive Player of the Year
- First Duquesne player to earn All-American honors three times (STATS FCS third team as a sophomore and first team as a junior & senior)
- Named second team Associated Press All-America in 2015 and 2016
- Team captain in 2016
- Started all 11 games at outside linebacker as a redshirt senior
- Led the NEC in sacks (11.5) and tackles for loss (24.0) in helping the Dukes to a share of the conference title
- Suffered an injury that led to redshirting his junior year

### **PERSONAL**

- Played football and basketball at Chartiers Valley High School
- Graduated with a degree from Duquesne in supply chain management
- Full name: Christian Kuntz

#### CHRISTIAN KUNTZ'S NFL REGULAR SEASON STATISTICS TEAM DATE GP Steelers 17 2021 NFL TOTALS

			CHRISTIAN KUNTZ'S NFL POSTSEASON STATISTICS
DATE	TEAM	GP	
2021	Steelers	1	
NFL TO	TALS	1	

				CHR	ISTI	AN	KUNI	Z'S N	FL RE	EGULA	R SEA	SON	DEFE	NSIV	E ST	ATIS	TICS										
							T	ACKLE	S				NTER	CEPT	IONS			0. F	UMB				ST			MIS	SC
DATE	TEAM	GF	GS GS	TK	S	Α	TFL	YDS	SK	YDS	QBH	NO	YDS	LG	TD	PD	FF	FR	TD	YDS	TK	S	Α	FF	FR	S	Α
2021	Steelers	17	7 (	0	0	0	0	0	0.0	0.0	0	0	0	0	0	0	0	0	0	0	2	2	0	0	0	0	0
NFL TO	TALS	17	7 (	0	0	0	0	0	0.0	0.0	0	0	0	0	0	0	0	0	0	0	2	2	0	0	0	0	0

				CH	RIS	TIA	N KU	NTZ'S	NFL	POST	SEASO	N DE	FENS	IVE S	STATI	STIC	S										
							T.	ACKLE	S				NTER	CEPT	IONS			0. F	UMB				ST			MIS	C
DATE	TEAM	GP	GS	TK	S	Α	TFL	YDS	SK	YDS	QBH	NO	YDS	LG	TD	PD	FF	FR	TD	YDS	TK	S	Α	FF	FR	S	Α
2021	Steelers	1	0	0	0	0	0	0	0.0	0.0	0	0	0	0	0	0	0	0	0	0	0	0	0	0	0	0	0
NFL TO	TALS	1	0	0	0	0	0	0	0.0	0.0	0	0	0	0	0	0	0	0	0	0	0	0	0	0	0	0	0

# SINGLE-GAME HIGHS: DEFENSIVE

Special Teams Tackles

1 vs. Denver Broncos, Oct 10, 2021 1 at Green Bay Packers, Oct 03, 2021

# 2021 GAME-BY-GAME REGULAR-SEASON STATISTICS (STEELERS)

DATE	OPPONENT		W/L/T	S
09/12	at Bills	Р	W	- 2
09/19	Raiders	Р	L	
09/26	Bengals	Р	L	
10/03	at Packers	Р	L	
10/10	Broncos	Р	W	
10/17	Seahawks	Р	W	1
10/31	at Browns	P	w	
11/08	Bears	P	w	
11/14	Lions	P	Т	
11/21	at Chargers	P	L	
11/28	at Bengals	Р	L	
12/05	Ravens	Р	W	
12/09	at Vikings	Р	L	
12/19	Titans	P	w	
12/26	at Chiefs	P	L	
01/03	Browns	P	w	
01/09	at Ravens	P	w	1
2021 TO	TALS	17	9-7-1	

# 2021 GAME-BY-GAME POSTSEASON STATISTICS (STEELERS)

DATE OPPONENT		W/L	S
01/16 at Chiefs	P	L	2
2021 TOTALS	1	0-1	

# 2021 GAME-BY-GAME REGULAR-SEASON STATISTICS (STEELERS)

																	•											
						T	ACKL	ES			ll.	NTERC	EPTI	IONS			0. F	JMB				ST			MISC	;		
DATE	OPPONENT	P/S	TK	S	Α	SK	YDS	TFL	YDS	QBH	NO	YDS	LG	TD	PD	FF	FR	TD	YDS	TK	S	Α	FF	FR	S	Α	W/L	SCORE
09/12	at Bills	P	0	0	0	0.0	0.0	0	0	0	0	0	0	0	0	0	0	0	0	0	0	0	0	0	0	0	W	23-16
09/19	Raiders	Р	0	0	0	0.0	0.0	0	0	0	0	0	0	0	0	0	0	0	0	0	0	0	0	0	0	0	L	17-26
09/26	Bengals	P	0	0	0	0.0	0.0	0	0	0	0	0	0	0	0	0	0	0	0	0	0	0	0	0	0	0	L	10-24
10/03	at Packers	P	0	0	0	0.0	0.0	0	0	0	0	0	0	0	0	0	0	0	0	1	1	0	0	0	0	0	L	17-27
10/10	Broncos	P	0	0	0	0.0	0.0	0	0	0	0	0	0	0	0	0	0	0	0	1	1	0	0	0	0	0	W	27-19
10/17	Seahawks	P	0	0	0	0.0	0.0	0	0	0	0	0	0	0	0	0	0	0	0	0	0	0	0	0	0	0	W	23-20+
10/31	at Browns	P	0	0	0	0.0	0.0	0	0	0	0	0	0	0	0	0	0	0	0	0	0	0	0	0	0	0	W	15-10
11/08	Bears	Р	0	0	0	0.0	0.0	0	0	0	0	0	0	0	0	0	0	0	0	0	0	0	0	0	0	0	W	29-27
11/14	Lions	P	0	0	0	0.0	0.0	0	0	0	0	0	0	0	0	0	0	0	0	0	0	0	0	0	0	0	T	16-16
11/21	at Chargers	P	0	0	0	0.0	0.0	0	0	0	0	0	0	0	0	0	0	0	0	0	0	0	0	0	0	0	L	37-41
11/28	at Bengals	P	0	0	0	0.0	0.0	0	0	0	0	0	0	0	0	0	0	0	0	0	0	0	0	0	0	0	L	10-41
12/05	Ravens	P	0	0	0	0.0	0.0	0	0	0	0	0	0	0	0	0	0	0	0	0	0	0	0	0	0	0	W	20-19
12/09	at Vikings	P	0	0	0	0.0	0.0	0	0	0	0	0	0	0	0	0	0	0	0	0	0	0	0	0	0	0	L	28-36
12/19	Titans	P	0	0	0	0.0	0.0	0	0	0	0	0	0	0	0	0	0	0	0	0	0	0	0	0	0	0	W	19-13
12/26	at Chiefs	P	0	0	0	0.0	0.0	0	0	0	0	0	0	0	0	0	0	0	0	0	0	0	0	0	0	0	L	10-36
01/03	Browns	P	0	0	0	0.0	0.0	0	0	0	0	0	0	0	0	0	0	0	0	0	0	0	0	0	0	0	W	26-14
01/09	at Ravens	P	0	0	0	0.0	0.0	0	0	0	0	0	0	0	0	0	0	0	0	0	0	0	0	0	0	0	W	16-13+
2021 TO	OTALS	17-0	0	0	0	0.0	0.0	0	0	0	0	0	0	0	0	0	0	0	0	2	2	0	0	0	0	0	9-7-1	

<sup>+ -</sup> Overtime

# 2021 GAME-BY-GAME POSTSEASON STATISTICS (STEELERS)

																-			-									
						T	ACKL	ES			ll ll	ITERC	EPT	ONS			0. F	UMB				ST			MIS	SC		
DATE	OPPONENT	P/S	TK	S	Α	SK	YDS	TFL	YDS	QBH	NO	YDS	LG	TD	PD	FF	FR	TD	YDS	TK	S	Α	FF	FR	S	Α	W/L	SCORE
01/16	at Chiefs	P	0	0	0	0.0	0.0	0	0	0	0	0	0	0	0	0	0	0	0	0	0	0	0	0	0	0	L	21-42
2021 TO	PIATO	1-0	n	n	n	0.0	0.0	n	n	n	n	n	n	Λ	n	n	Λ	n	n	n	n	n	n	n	n	n	0-1	



- Has played in 43 games (no starts) over his three-year NFL career (all with Steelers)
- Has registered 14 tackles (10 solo) and added 27 special teams' tackles

Made NFL debut in Week 3 of 2018 (at San Francisco)

#### 2021 (STEELERS)

- Saw action in 17 regular-season games
- Registered four tackles, three solo stops
- Recorded 12 special teams' tackles, including nine solo stops

#### 2020 (STEELERS)

- Saw action in 16 regular-season games
- Registered 10 tackles, seven solo stops
- Recorded 12 special teams' tackles, including six solo stops
- Registered career-high five tackles in Week 13 vs. Washington

#### 2019 (STEELERS)

- Saw action in 10 regular-season games, contributing mostly on special teams
- Recorded three special teams' tackles

### TRANSACTIONS

- Signed a four-year contract with Pittsburgh on May 30, 2019
- Drafted by the Steelers with the team's first of its two picks in the third round (66th overall) in the 2019 NFL Draft

#### COLLEGE

- Three-year letterwinner, playing in 34 games (26 starts) at cornerback for Michigan State
- Recorded 130 career tackles, including 4.5 tackles for loss and a half-sack
- Added 24 career passes defensed and three interceptions
- Began his Spartans' career as a wide receiver before transitioning to cornerback midway through 2016 season
- During his junior year, was recognized as Second-Team All-Big Ten selection
- Recipient of Spartans' most outstanding underclass back award on defense
- Recorded a career-high 15 pass breakups, tied as the eighth-most in a single-season in school history
- Earned honorable mention All-Big Ten accolades after his sophomore season
- Recorded 40 tackles in 13 games with nine starts
- Ranked second on the defense with eight passes defensed
- Saw action in nine games as a freshman, one at wide receiver and eight at cornerback, starting five of the last seven contests
- Totaled 18 tackles, 1.5 tackles for loss and an interception

# PERSONAL

- A three-year starter at Benedictine (Cleveland, Ohio) High School
- Logged a career-high 46 catches for 790 yards (17.2 average) and 11 TDs in 2015, adding three punt returns for TDs
- Set a school single-game record with 12 catches for 187 yards and two TDs in a regional final Caught 36 passes for 866 yards and 12 TDs as a senior
- Hauled in seven interceptions in 2014
- Four-year letterman in basketball, and track and field
- Son of Deondre Layne and Vanessa Easterling
- Full name: Justin Layne

				JU:	STIN	LA	YNE'S	NFL	REGI	JLAR S	SEASO	N D	EFENS	IVE :	STAT	ISTIC	:S										
							TA	CKLES	3				NTERC	EPTI	ONS			0. F	UMB				ST			MIS	SC
DATE	TEAM	GP	GS	TK	S	Α	TFL	YDS	SK	YDS	QBH	NO	YDS	LG	TD	PD	FF	FR	TD	YDS	TK	S	Α	FF	FR	S	Α
2019	Steelers	10	0	0	0	0	0	0	0.0	0.0	0	0	0	0	0	0	0	0	0	0	3	3	0	0	0	0	0
2020	Steelers	16	0	10	7	3	0	0	0.0	0.0	0	0	0	0	0	0	0	0	0	0	12	6	6	0	0	0	0
2021	Steelers	17	0	4	3	1	0	0	0.0	0.0	0	0	0	0	0	0	0	0	0	0	12	9	3	0	1	0	0
NFL TO	TALS	43	0	14	10	4	0	0	0.0	0.0	0	0	0	0	0	0	0	0	0	0	27	18	9	0	1	0	0

				J	US	IN I	LAYN	E'S N	FL P(	OSTSE	ASON	DEFI	ENSIV	E ST/	ATIST	ICS											
							T/	ACKLE	S				NTERO	EPTI	ONS			0. F	UMB				ST			MIS	C
DATE	TEAM	GP	GS	TK	S	Α	TFL	YDS	SK	YDS	QBH	NO	YDS	LG	TD	PD	FF	FR	TD	YDS	TK	S	Α	FF	FR	S	Α
2020	Steelers	1	0	0	0	0	0	0	0.0	0.0	0	0	0	0	0	0	0	0	0	0	0	0	0	0	0	0	0
2021	Steelers	1	0	0	0	0	0	0	0.0	0.0	0	0	0	0	0	0	0	0	0	0	1	1	0	0	0	0	0
NFL TO	TALS	2	0	0	0	0	0	0	0.0	0.0	0	0	0	0	0	0	0	0	0	0	1	1	0	0	0	0	0

# SINGLE-GAME HIGHS: DEFENSIVE

Total Tackles 5 vs. Washington Football Team, Dec 07, 2020 Special Teams Tackles

2 vs. Baltimore Ravens, Dec 05, 2021

2 vs. Cleveland Browns, Jan 03, 2022 ...3 more at 2.

...1 more at 2.

Solo Tackles 4 vs. Washington Football Team, Dec 07, 2020

Special Teams Fumble Recoveries 1 at Cleveland Browns, Oct 31, 2021

4 at Cleveland Browns, Jan 03, 2021

2 vs. Baltimore Ravens, Dec 05, 2021

...1 more at 2.

# SINGLE-GAME HIGHS - POSTSEASON: DEFENSIVE

Special Teams Tackles

1 at Kansas City Chiefs, Jan 16, 2022

# 2021 GAME-BY-GAME REGULAR-SEASON STATISTICS (STEELERS)

						T.	ACKLE	S			ll ll	ITERC	EPTI	ONS			0. F	UMB				ST			MIS	;		
DATE	OPPONENT	P/S	TK	S	Α	SK	YDS	TFL	YDS	QBH	NO	YDS	LG	TD	PD	FF	FR	TD	YDS	TK	S	Α	FF	FR	S	Α	W/L/T	SCORE
09/12	at Bills	P	0	0	0	0.0	0.0	0	0	0	0	0	0	0	0	0	0	0	0	1	0	1	0	0	0	0	W	23-16
09/19	Raiders	P	1	1	0	0.0	0.0	0	0	0	0	0	0	0	0	0	0	0	0	1	0	1	0	0	0	0	L	17-26
09/26	Bengals	P	0	0	0	0.0	0.0	0	0	0	0	0	0	0	0	0	0	0	0	1	1	0	0	0	0	0	L	10-24
10/03	at Packers	P	0	0	0	0.0	0.0	0	0	0	0	0	0	0	0	0	0	0	0	0	0	0	0	0	0	0	L	17-27
10/10	Broncos	P	0	0	0	0.0	0.0	0	0	0	0	0	0	0	0	0	0	0	0	1	1	0	0	0	0	0	W	27-19
10/17	Seahawks	P	0	0	0	0.0	0.0	0	0	0	0	0	0	0	0	0	0	0	0	1	1	0	0	0	0	0	W	23-20+
10/31	at Browns	P	0	0	0	0.0	0.0	0	0	0	0	0	0	0	0	0	0	0	0	0	0	0	0	1	0	0	W	15-10
11/08	Bears	P	0	0	0	0.0	0.0	0	0	0	0	0	0	0	0	0	0	0	0	2	2	0	0	0	0	0	W	29-27
11/14	Lions	P	0	0	0	0.0	0.0	0	0	0	0	0	0	0	0	0	0	0	0	1	1	0	0	0	0	0	T	16-16
11/21	at Chargers	P	0	0	0	0.0	0.0	0	0	0	0	0	0	0	0	0	0	0	0	0	0	0	0	0	0	0	L	37-41
11/28	at Bengals	P	0	0	0	0.0	0.0	0	0	0	0	0	0	0	0	0	0	0	0	1	1	0	0	0	0	0	L	10-41
12/05	Ravens	P	2	2	0	0.0	0.0	0	0	0	0	0	0	0	0	0	0	0	0	0	0	0	0	0	0	0	W	20-19
12/09	at Vikings	P	1	0	1	0.0	0.0	0	0	0	0	0	0	0	0	0	0	0	0	0	0	0	0	0	0	0	L	28-36
12/19	Titans	P	0	0	0	0.0	0.0	0	0	0	0	0	0	0	0	0	0	0	0	1	1	0	0	0	0	0	W	19-13
12/26	at Chiefs	P	0	0	0	0.0	0.0	0	0	0	0	0	0	0	0	0	0	0	0	0	0	0	0	0	0	0	L	10-36
01/03	Browns	P	0	0	0	0.0	0.0	0	0	0	0	0	0	0	0	0	0	0	0	2	1	1	0	0	0	0	W	26-14
01/09	at Ravens	P	0	0	0	0.0	0.0	0	0	0	0	0	0	0	0	0	0	0	0	0	0	0	0	0	0	0	W	16-13+
2021 TO	TALS	17-0	4	3	1	0.0	0.0	0	0	0	0	0	0	0	0	0	0	0	0	12	9	3	0	1	0	0	9-7-1	

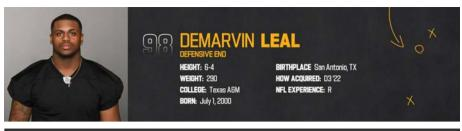
<sup>+ -</sup> Overtime

# 2021 GAME-BY-GAME POSTSEASON STATISTICS (STEELERS)

						T.	ACKLE	S			ll.	ITERC	EPT	ONS			0. F	UMB				ST			MIS			
DATE	OPPONENT	P/S	TK	S	Α	SK	YDS	TFL	YDS	QBH	NO	YDS	LG	TD	PD	FF	FR	TD	YDS	TK	S	Α	FF	FR	S	Α	W/L	SCORE
01/16	at Chiefs	Р	0	0	0	0.0	0.0	0	0	0	0	0	0	0	0	0	0	0	0	1	1	0	0	0	0	0	L	21-42
2021 TO	TALS	1-0	0	0	0	0.0	0.0	0	0	0	0	0	0	0	0	0	0	0	0	1	1	0	0	0	0	0	0-1	

# 2020 GAME-BY-GAME POSTSEASON STATISTICS (STEELERS)

																-			-									
						T.	ACKLE	ES			- 1	ITERC	EPT	ONS			0. F	UMB				ST			MISC			
DATE	OPPONENT	P/S	TK	S	Α	SK	YDS	TFL	YDS	QBH	NO	YDS	LG	TD	PD	FF	FR	TD	YDS	TK	S	Α	FF	FR	S	Α	W/L	SCORE
01/10	Browns	P	0	0	0	0.0	0.0	0	0	0	0	0	0	0	0	0	0	0	0	0	0	0	0	0	0	0	L	37-48
2020 TC	TALS	1-0	0	0	0	0.0	0.0	0	0	0	0	0	0	0	0	0	0	0	0	0	0	0	0	0	0	0	0-1	



♦ Has yet to make NFL debut

### **TRANSACTIONS**

- Signed a four-year contract with Pittsburgh on May 20, 2022
- Drafted by the Steelers in the third round (84th overall) of the 2022 NFL Draft

# COLLEGE

- Played in 35 games at Texas A&M
- Tallied 133 tackles (59 solo), 25.0 tackles for loss, 13.0 sacks, one interception, six passes defensed, two forced fumbles and one fumble
- Recorded a season-high seven tackles at Ole Miss
- Recorded a season-high two sacks vs Mississippi St.
- Started 12 games (2021)
- + Finished the season tied for fifth in the SEC with 8.5 sacks and tied for ninth with 12.5 tackles for loss, leading the Aggies in both categories
- Started all 10 games (2020)
- + Led the defense in hurries with eight and ranked fifth in tackles with 37
- Played in all 13 games, making seven starts (2019)
- Was second on the team with five QB hurries
- 2021 Ted Hendricks Award Finalist
- 2021 AP All-America First Team
- 2021 Sporting News All-America First Team
- 2021 AP and Coaches' All-SEC First Team
- 2021 FWAA All-America Second Team
- 2021 Walter Camp All-America Second Team 2021 The Athletic All-America Second Team

# PERSONAL

- Was coached by Sean McAuliffe at Judson High School
- Was an Army All-American
- Named to Dave Campbell's Texas Football Tops in Texas First Team
- As a junior, was named to AP All-State Second Team
- Tallied 83 tackles, 16 tackles for loss, 13 quarterback hits, six sacks, six pass breakups, four forced fumbles, two fumble recoveries and a blocked punt in 2018
- Hometown: San Antonio, Texas



- Has played in six career games (five starts)
- → Made NFL debut in Week 13 of 2021 (vs. Baltimore)
- ♦ Made NFL starting debut in Week 14 of 2021 (at Minnesota)

#### 2021 (STEELERS)

- ♦ Spent the beginning of the season on the Steelers practice squad
- ★ Elevated to the active roster Week 13 of 2021 vs. Baltimore
- ◆ Started the last five games of the regular season

#### 2020 (STEELERS/PACKERS)

♦ Spent training camp with Green Bay and had a stint on the Steelers practice squad

#### 2019 (BRONCOS/SAINTS/PACKERS)

- Spent training camp with Denver and had a stint on the Saints practice squad
- ♦ Signed to the Green Bay active roster from the New Orleans practice squad on Dec. 22, 2019
- ♦ Inactive for both Week 16 (at Minnesota) and Week 17 (at Detroit) as well as both postseason games

#### TRANSACTIONS

- Signed a Reserve/Futures contract with Pittsburgh on Jan. 14, 2021
- Signed to the Steelers practice squad on Dec. 29, 2020
- Waived by Green Bay on Sept. 5, 2020
- Signed to the Packers active roster from the New Orleans practice squad on Dec. 22, 2019
- ◆ Signed to the Saints practice squad on Sept. 1, 2019
- Waived by Denver on Aug. 31, 2019
- Signed by the Broncos as an undrafted free agent on Apr. 30, 2019

### COLLEGE

- ◆ Played in 49 games (38 starts) in four seasons at Tulane (2014-18)
- Opened games at four different positions on the offensive line throughout his career (15 starts at right tackle, 13 at right guard, nine at center, one
  at left tackle)
- Started all 13 games at right guard as a senior in 2018, blocking for a Tulane offense that ranked No. 5 in the American Athletic Conference in rushing (218.2 ypg)
- Started his only career bowl game vs. Louisiana in the AutoNation Cure Bowl (Dec. 15)
- Started 11 games at right tackle and one game at left tackle as a junior in 2017
- Part of a Green Wave offense that averaged 231.5 rushing yards per game, good for No. 4 in the AAC
- Started all 12 games as a sophomore in 2016, opening the first three games at right tackle before moving to center for the final nine games
- Part of a line that allowed the fewest sacks in the AAC (21) and ranked No. 4 in the conference in rushing (228.1 ypg)
- Played in all 12 games (one start) as a redshirt freshman in 2015, also seeing action as the team's long snapper on special teams
- Earned an undergraduate degree in finance in three years and earned an MBA

# PERSONAL

- Earned first-team all-district honors three times at Holy Savior Menard Central High (Alexandria, La.), contributing to an Eagles team that posted a 32-13 record during his tenure, including a District 3-2A title as a freshman
- Earned All-Central Louisiana honors as a junior and senior
- ♦ Three-year letterman in baseball, earning all-district and All-Central Louisiana honors
- Three-year letterman in basketball
- Full name: John Wagner Leglue
- ♦ Born in Alexandria, La.

				JOHN LEGLUE'S NFL REGULAR SEASON STATISTICS
DATE	TEAM	GP	GS	
2019	Saints	0	0	
				Went from New Orleans to Green Bay.
2019	Packers	0	0	
2019	TOTAL	0	0	
2021	Steelers	6	5	
NFL TO	TALS	6	5	

				JOHN LEGLUE'S NFL POSTSEASON STATISTICS
DATE	TEAM	GP	GS	
2019	Packers	0	0	
2021	Steelers	1	1	
NFL TO	TALS	1	1	

# 2021 GAME-BY-GAME REGULAR-SEASON STATISTICS (STEELERS)

DATE	OPPONENT	P/S		W/L/T	SCORE
09/12	at Bills		PRACTICE SQUAD	W	23-16
09/19	Raiders		PRACTICE SQUAD	L	17-26
09/26	Bengals		PRACTICE SQUAD	L	10-24
10/03	at Packers		PRACTICE SQUAD	L	17-27
10/10	Broncos		PRACTICE SQUAD	W	27-19
10/17	Seahawks		PRACTICE SQUAD	W	23-20+
10/31	at Browns		PRACTICE SQUAD	W	15-10
11/08	Bears		PRACTICE SQUAD	W	29-27
11/14	Lions		PRACTICE SQUAD	T	16-16
11/21	at Chargers		PRACTICE SQUAD	L	37-41
11/28	at Bengals		DID NOT PLAY (NON-INJURY)	L	10-41
12/05	Ravens	P		W	20-19
12/09	at Vikings	S		L	28-36
12/19	Titans	S		W	19-13
12/26	at Chiefs	S		L	10-36
01/03	Browns	s		W	26-14
01/09	at Ravens	S		W	16-13+
2021 TO	TALS	6-5		9-7-1	

#### + - Overtime

# 2021 GAME-BY-GAME POSTSEASON STATISTICS (STEELERS)

OPPONENT		P/S	W/L	SCORE
6	at Chiefs	S	L	21-42
1 T0	TALS	1-1	0-1	

# 2019 GAME-BY-GAME POSTSEASON STATISTICS (PACKERS)

DATE	OPPONENT	P/S		W/L	SCORE
01/12	Seahawks		INACTIVE	W	28-23
01/19	at 49ers		INACTIVE	L	20-37
2019 TO	PIATO	0-0		1-1	





HEIGHT: 6-7

WEIGHT: 293 COLLEGE: Wisconsin **BORN:** October 10, 1997 BIRTHPLACE Howard, KS HOW ACQUIRED: 05'21 NFL EXPERIENCE: 2nd year



# PRO CAREER

- Has played in 15 career games (two starts)
- Registered 23 tackles (16 solo), 1.0 sack and three passes defensed
- Made NFL debut in Week 2 of 2021 (vs. Las Vegas)
- Made NFL starting debut in Week 16 of 2021 (at Kansas City)

#### 2021 (STEELERS)

- Registered his first NFL sack, taking down Baker Mayfield in Week 8 at Cleveland
- Registered a career-high six tackles at Kansas City in Week 15

### TRANSACTIONS

- Signed a four-year contract with Pittsburgh on May 15. 2021
- Drafted by the Steelers in the fifth round (156th overall) in the 2021 NEL Draft

# COLLEGE

- Played in 40 games (26 starts) at defensive end for Wisconsin (2016-20)
- Recorded 63 tackles, 11.5 tackles for loss, 7.5 sacks, two forced fumbles and nine pass breakups
- Graduated in December 2019 with bachelor's degree in personal finance
- Named All-Big Ten third team (media) and All-Big Ten honorable mention (coaches) in 2020
- Selected to participate in the 2021 East-West Shrine Bowl
- Played in all six games (six starts) at defensive end in 2020; recorded 13 tackles, nine solo stops, 2.5 tackles for loss and 2.0 sacks
- Started 14 games at defensive end in 2019; recorded 24 tackles, including 5.0 tackles for loss and 3.0 sacks, forced two fumbles and batted down five passes
- Set a career high with five tackles vs. Ohio State in 2019 Big Ten Football Championship Game, also recording 1.0 sack and forcing a fumble

# PERSONAL

- Three-star prospect by 247 Sports, ESPN and Rivals
- First-team all-state in 8-man football by Kansas Football Coaches Association and Wichita Eagle as a senior; recorded 97 tackles, 2.0 sacks and two interceptions along with five TD receptions
- Helped 10-1 West Elk earn its first-ever playoff win as a senior
- First-team All-South Central Border League as a sophomore, junior and senior
- Three-time all-district and all-area selection
- Finished career with 267 tackles, 22.0 sacks and three interceptions on defense and registered eight TD receptions on offense
- Two-year team MVP
- First-team all-state in basketball by Kansas Basketball Coaches Association as a junior, averaging 19.2 points, 14.7 rebounds and 5.5 blocks per
- Three-time All-SCBL in basketball
- Also competed in baseball and track and field, winning conference title in shot put as a junior
- Parents are Stacy Howell and Carteze Loudermilk
- Father played basketball at Independence Community College and Creighton.

			IS	AIAH	H LO	UD	ERMI	LK'S I	NFL I	REGUL	AR SE	ASO	N DEF	ENS	IVE S	STATI	STIC	S									
							T/	CKLE	S				NTERO	EPT	IONS			0. F	UMB				ST			MIS	SC
DATE	TEAM	GP	GS	TK	S	Α	TFL	YDS	SK	YDS	QBH	NO	YDS	LG	TD	PD	FF	FR	TD	YDS	TK	S	Α	FF	FR	S	Α
2021	Steelers	15	2	23	16	7	0	0	1.0	0.0	0	0	0	0	0	3	0	0	0	0	0	0	0	0	0	0	0
NFL TO	TALS	15	2	23	16	7	0	0	1.0	0.0	0	0	0	0	0	3	0	0	0	0	0	0	0	0	0	0	0

			ا	ISAIA	۱HH	I LO	UDEF	RMILK	'S N	FL PO	STSEA:	SON	DEFEI	ISIV	E ST	ATIST	ICS										
							T	ACKLE	S				NTERO	EPT	IONS			0. F	UMB				ST			MIS	SC
DATE	TEAM	GP	GS	TK	S	Α	TFL	YDS	SK	YDS	QBH	NO	YDS	LG	TD	PD	FF	FR	TD	YDS	TK	S	Α	FF	FR	S	Α
2021	Steelers	1	0	3	1	2	0	0	0.0	0.0	0	0	0	0	0	0	0	0	0	0	0	0	0	0	0	0	0
NFL TO	TALS	1	0	3	1	2	0	0	0.0	0.0	0	0	0	0	0	0	0	0	0	0	0	0	0	0	0	0	0

# SINGLE-GAME HIGHS: DEFENSIVE

Total Tackles 6 at Kansas City Chiefs, Dec 26, 2021 1.0 at Cleveland Browns, Oct 31, 2021 4 vs. Tennessee Titans, Dec 19, 2021 Passes Defensed 1 vs. Cleveland Browns, Jan 03, 2022 Solo Tackles 4 vs. Tennessee Titans, Dec 19, 2021 1 at Cincinnati Bengals, Nov 28, 2021 3 at Kansas City Chiefs, Dec 26, 2021 ...1 more at 1.

# SINGLE-GAME HIGHS - POSTSEASON: DEFENSIVE

Total Tackles 3 at Kansas City Chiefs, Jan 16, 2022

Solo Tackles

1 at Kansas City Chiefs, Jan 16, 2022

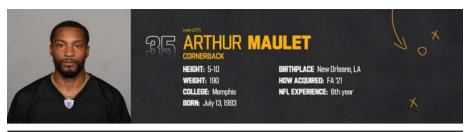
# 2021 GAME-BY-GAME REGULAR-SEASON STATISTICS (STEELERS)

						TA	CKLE	S			IN	TERC	EPTI	ONS			0. Fl	JMB				ST			MIS	C		
DATE	OPPONENT	P/S	TK	S	Α	SK	YDS	TFL	YDS	QBH	NO	YDS	LG	TD	PD	FF	FR	TD	YDS	TK	S	Α	FF	FR	S	Α	W/L	SCORE
09/12	at Bills											ONIN	IACT	IVE L	IST												W	23-16
09/19	Raiders	P	1	0	1	0.0	0.0	0	0	0	0	0	0	0	0	0	0	0	0	0	0	0	0	0	0	0	L	17-26
09/26	Bengals	P	1	1	0	0.0	0.0	0	0	0	0	0	0	0	0	0	0	0	0	0	0	0	0	0	0	0	L	10-24
10/03	at Packers	P	0	0	0	0.0	0.0	0	0	0	0	0	0	0	1	0	0	0	0	0	0	0	0	0	0	0	L	17-27
10/10	Broncos	P	0	0	0	0.0	0.0	0	0	0	0	0	0	0	0	0	0	0	0	0	0	0	0	0	0	0	W	27-19
10/17	Seahawks	P	1	1	0	0.0	0.0	0	0	0	0	0	0	0	0	0	0	0	0	0	0	0	0	0	0	0	W	23-20+
10/31	at Browns	P	2	2	0	1.0	0.0	0	0	0	0	0	0	0	0	0	0	0	0	0	0	0	0	0	0	0	W	15-10
11/08	Bears	P	0	0	0	0.0	0.0	0	0	0	0	0	0	0	0	0	0	0	0	0	0	0	0	0	0	0	W	29-27
11/14	Lions	P	2	2	0	0.0	0.0	0	0	0	0	0	0	0	0	0	0	0	0	0	0	0	0	0	0	0	T	16-16
11/21	at Chargers											ONIN	IACT	IVE L	IST												L	37-41
11/28	at Bengals	P	1	0	1	0.0	0.0	0	0	0	0	0	0	0	1	0	0	0	0	0	0	0	0	0	0	0	L	10-41
12/05	Ravens	P	1	1	0	0.0	0.0	0	0	0	0	0	0	0	0	0	0	0	0	0	0	0	0	0	0	0	W	20-19
12/09	at Vikings	P	2	1	1	0.0	0.0	0	0	0	0	0	0	0	0	0	0	0	0	0	0	0	0	0	0	0	L	28-36
12/19	Titans	P	4	4	0	0.0	0.0	0	0	0	0	0	0	0	0	0	0	0	0	0	0	0	0	0	0	0	W	19-13
12/26	at Chiefs	S	6	3	3	0.0	0.0	0	0	0	0	0	0	0	0	0	0	0	0	0	0	0	0	0	0	0	L	10-36
01/03	Browns	S	1	0	1	0.0	0.0	0	0	0	0	0	0	0	1	0	0	0	0	0	0	0	0	0	0	0	W	26-14
01/09	at Ravens	Р	1	1	0	0.0	0.0	0	0	0	0	0	0	0	0	0	0	0	0	0	0	0	0	0	0	0	W	16-13+
2021 TO	TALS	15-2	23	16	7	1.0	0.0	0	0	0	0	0	0	0	3	0	0	0	0	0	0	0	0	0	0	0	9-7-1	

+ - Overtime

# 2021 GAME-BY-GAME POSTSEASON STATISTICS (STEELERS)

																-			-									
						T	ACKL	ES			- 1	ITERC	EPT	ONS			0. F	UMB				ST			MIS	C		
DATE	OPPONENT	P/S	TK	S	Α	SK	YDS	TFL	YDS	QBH	NO	YDS	LG	TD	PD	FF	FR	TD	YDS	TK	S	Α	FF	FR	S	Α	W/L	SCORE
01/16	at Chiefs	P	3	1	2	0.0	0.0	0	0	0	0	0	0	0	0	0	0	0	0	0	0	0	0	0	0	0	L	21-42
2021 TO	TALC	1.0	2	1	2	0.0	0.0	0	0	0	0	n	0	0	0	0	0	0	n	0	0	0	0	n l	0	n	0.1	



- ◆ Has played in 50 games (14 starts) over his five-year NFL career (Saints, 2017-18; Colts 2018; Jets, 2019-20; Steelers 2021)
- + Has registered 115 tackles (87 solo), eight passes defensed, 10 tackles for loss, two interceptions, three quarterback hits, and 1.0 sack
- ♦ Has recorded nine tackles (seven solo) and one fumble recovery on special teams
- Appeared in two postseason games with New Orleans on special teams and spent time on the practice squad for two more
- ♦ Made NFL debut in Week 3 of 2017 (at Carolina)
- ♦ Made NFL starting debut in Week 5 of 2018 (at New England)

#### 2021 (STEELERS)

- Played in 16 games (two starts)
- ◆ Registered 46 tackles, 37 solo stops, one pass defended, two quarterback hits and one forced fumble
- ♦ Recorded his first defensive forced fumble Week 1 vs. Tennessee

#### 2020 (JETS)

- Played in 11 games (five starts)
- Registered 23 tackles, 19 solo stops, five passes defensed, 1.0 sack, one quarterback hit and one interception
- \* Recorded six tackles, four solo stops, on special teams

#### 2019 (JETS)

- ♦ Appeared in a single-season high 12 games (six starts)
- ◆ Each of his six starts came over the final eight weeks of the season
- Spent two weeks on the practice squad
- Registered a single-season best 41 tackles, while also recording the first interception and two passes defensed of his career
- Registered 28 tackles over the final six weeks of the season, which ranked tied for the ninth most among all corners despite playing only four of those games
- Added a single-season best four special teams tackles and contributed to a franchise record 43 non-offensive points scored with a fumble recovery
  in the endzone on special teams

# 2018 (SAINTS)

- Appeared in six games (one start) for New Orleans and Indianapolis after opening the season with the Saints and later joined the Colts active roster
- Returned to New Orleans in Week 13 and spent the final five weeks and both postseason contests on the practice squad
- + Registered nine tackles on defense

#### 2017 (SAINTS)

- A member of the practice squad for 11 of the first 12 weeks of the season, joining the active roster for the final five regular season contests and both playoff games
- ◆ Saw action on special teams, recording one tackle

### TRANSACTIONS

- Signed a two-year contract extension with Pittsburgh on March 12, 2022
- Signed a one-year contract with Pittsburgh on May 7, 2021
   Signed a one-year contract with N.Y. Jets on Mar. 20, 2020
- Promoted to the Jets active roster on Oct. 30, 2019
- Fromoted to the sets active roster on Oct. 30, 2019
   Signed to the N.Y. Jets practice squad on Oct. 18, 2019
- ◆ Waived by the Jets on Oct. 15, 2019
- Signed a reserve/future contract with the N.Y. Jets on Jan. 29, 2019
- Signed to the New Orleans practice squad on Nov. 26, 2018
- Waived by Indianapolis on Nov. 20, 2018
- Claimed off waivers by Indianapolis on Sept. 24, 2018
- Waived by the Saints on Sept. 21, 2018
- Promoted to the New Orleans active roster on Dec. 3, 2017
- Signed to the Saints practice squad on Sept. 26, 2017
- Waived by New Orleans on Sept. 2, 2017
- Signed with the Saints as an undrafted free agent on Apr. 30, 2017

- Played two seasons for Memphis (2015-16) after transferring from Copiah-Lincoln Community College
- Played in all 26 games of his Tigers' career (21 starts)
- Recorded 111 tackles (92 solo), 22 pass breakups, 7.5 tackles for loss, 4.5 sacks, four interceptions, one fumble recovery and two forced fumbles
- Member of consecutive bowl teams at Memphis (2015 Birmingham Bowl, 2016 Boca Raton Bowl) Helped program achieve its highest AP Ranking (15th) in his first year with the school in 2015
- Named the Tigers' DeAngelo Williams Most Valuable Player as a senior in 2016
- Started all 13 games in the defensive backfield in 2016
- Fifth-leading tackler on the Tigers with 73 tackles (57 solo), including 7.5 tackles for loss and 4.5 sacks
- Recorded a team-high 13 pass breakups to go along with two interceptions (tied for team-high honors) and two forced fumbles
- Posted five or more tackles in final eight games of career, including two double-figure performances vs. Cincinnati (10) and Western Kentucky (11)
- The 11 total tackles and eight solo stops vs. Western Kentucky in the Boca Raton Bowl were career highs (also collected career bests with 3.5 tackles for loss and 3.0 sacks vs. the Hilltoppers)
- Registered a career-high four pass breakups and six tackles in the upset win over No. 18/21 Houston
- Played two seasons at Copiah-Lincoln Community College (2013-14)
- 2014 Mississippi Association of Community and Junior Colleges (MACJC) All-State second team selection
- Led the National Junior College Athletic Association (NJCAA) with 20 pass breakups in 2014

#### PERSONAL

- Played at Bonnabel High School
- Earned New Orleans Times-Picayune Metro All-District 8-5A honors his junior and senior seasons (2010, 2011)
- Named to the 2010 all-district squad at defensive back and the 2011 all-district team at punter
- Also played soccer and basketball for the Bruins
- Earned all-state honors in soccer
- Son of Donald Cox
- Born in New Orleans
- Has four younger siblings: Juan, Kawanda, Henry and Bri

			A	\RTH(	UR I	MAU	LET'S	NFLI	REGU	LAR S	EASO	N DE	FENS	IVE S	STATI	STIC	S										
							TAC	KLES				II.	NTERC	EPTI	ONS			0. F	UMB				ST			MIS	SC
DATE	TEAM	GP	GS	TK	S	Α	TFL	YDS	SK	YDS	QBH	NO	YDS	LG	TD	PD	FF	FR	TD	YDS	TK	S	Α	FF	FR	S	Α
2017	Saints	6	0	0	0	0	0	0	0.0	0.0	0	0	0	0	0	0	0	0	0	0	1	1	0	0	0	0	0
2018	Colts	5	1	9	6	3	0	0	0.0	0.0	0	0	0	0	0	0	0	0	0	0	0	0	0	0	0	0	0
2019	Jets	12	6	37	25	12	5	11	0.0	0.0	0	1	13	13	0	2	0	0	1	0	1	1	0	0	1	0	0
2020	Jets	11	5	23	19	4	0	0	1.0	3.0	1	1	20	20	0	5	0	0	0	0	6	4	2	0	0	0	0
2021	Steelers	16	2	46	37	9	5	15	0.0	0.0	2	0	0	0	0	1	1	0	0	0	1	1	0	0	0	0	0
NFL TO	TALS	50	14	115	87	28	10	26	1.0	3.0	3	2	33	20	0	8	1	0	1	0	9	7	2	0	1	0	0

				AF	RTH	UR	MAUI	LET'S	NFL	POSTS	EASO	N DE	FENSI	VE S	TATI	STICS	6										
	TACKLES INTERCEPTIONS O. FUMB ST															MIS	SC										
DATE	TEAM	GP	GS	TK	S	Α	TFL	YDS	SK	YDS	QBH	NO	YDS	LG	TD	PD	FF	FR	TD	YDS	TK	S	Α	FF	FR	S	Α
2017	Saints	2	0	0	0	0	0	0	0.0	0.0	0	0	0	0	0	0	0	0	0	0	0	0	0	0	0	0	0
2021	Steelers	1	0	0	0	0	0	0	0.0	0.0	0	0	0	0	0	0	0	0	0	0	1	0	1	0	0	0	0
NFL TO	TALS	3	0	0	0	0	0	0	0.0	0.0	0	0	0	0	0	0	0	0	0	0	1	0	1	0	0	0	0

### SINGLE-GAME HIGHS: DEFENSIVE

Total Tackles	8 vs. Pittsburgh Steelers, Dec 22, 2019	Interceptions	1 vs. Las Vegas Raiders, Dec 06, 2020
	7 at Buffalo Bills, Dec 29, 2019		1 at Buffalo Bills, Dec 29, 2019
	1 more at 7.	Interception Return Yards	20 vs. Las Vegas Raiders, Dec 06, 2020
Solo Tackles	6 at Buffalo Bills, Dec 29, 2019		13 at Buffalo Bills, Dec 29, 2019
	5 vs. Tennessee Titans, Dec 19, 2021	Special Teams Tackles	2 at Seattle Seahawks, Dec 13, 2020
	2 more at 5.		1 at Buffalo Bills, Sep 12, 2021
Passes Defensed	3 vs. Cleveland Browns, Dec 27, 2020		6 more at 1.
	1 vs. Denver Broncos, Oct 10, 2021	Special Teams Fumble Recoverie	es 1 at New England Patriots, Sep 22, 2019
	4 more at 1.		

2 at Green Bay Packers, Oct 03, 2021 ...1 more at 2.

1 vs. Tennessee Titans, Dec 19, 2021

3 vs. Oakland Raiders, Nov 24, 2019

### SINGLE-GAME HIGHS - POSTSEASON: DEFENSIVE

Special Teams Tackles

Forced Fumbles

Tackles For Loss

1 at Kansas City Chiefs, Jan 16, 2022

# 2021 GAME-BY-GAME REGULAR-SEASON STATISTICS (STEELERS)

						T#	CKLE	S			IN	TERC	EPTI	ONS			0. F	UMB				ST			MIS	C		
DATE	OPPONENT	P/S	TK	S	Α	SK	YDS	TFL	YDS	QBH	NO	YDS	LG	TD	PD	FF	FR	TD	YDS	TK	S	Α	FF	FR	S	Α	W/L	SCORE
09/12	at Bills	P	2	1	1	0.0	0.0	0	0	0	0	0	0	0	0	0	0	0	0	1	1	0	0	0	0	0	W	23-16
09/19	Raiders	P	0	0	0	0.0	0.0	0	0	0	0	0	0	0	0	0	0	0	0	0	0	0	0	0	0	0	L	17-26
09/26	Bengals	P	2	2	0	0.0	0.0	1	2	0	0	0	0	0	0	0	0	0	0	0	0	0	0	0	0	0	L	10-24
10/03	at Packers	P	4	3	1	0.0	0.0	2	5	0	0	0	0	0	0	0	0	0	0	0	0	0	0	0	0	0	L	17-27
10/10	Broncos	S	2	1	1	0.0	0.0	0	0	0	0	0	0	0	1	0	0	0	0	0	0	0	0	0	0	0	W	27-19
10/17	Seahawks	P	3	3	0	0.0	0.0	1	3	0	0	0	0	0	0	0	0	0	0	0	0	0	0	0	0	0	W	23-20+
10/31	at Browns	P	4	3	1	0.0	0.0	0	0	0	0	0	0	0	0	0	0	0	0	0	0	0	0	0	0	0	W	15-10
11/08	Bears	P	4	4	0	0.0	0.0	0	0	0	0	0	0	0	0	0	0	0	0	0	0	0	0	0	0	0	W	29-27
11/14	Lions	P	0	0	0	0.0	0.0	0	0	0	0	0	0	0	0	0	0	0	0	0	0	0	0	0	0	0	T	16-16
11/21	at Chargers	P	3	3	0	0.0	0.0	0	0	1	0	0	0	0	0	0	0	0	0	0	0	0	0	0	0	0	L	37-41
11/28	at Bengals	P	6	3	3	0.0	0.0	0	0	0	0	0	0	0	0	0	0	0	0	0	0	0	0	0	0	0	L	10-41
12/05	Ravens	P	2	1	1	0.0	0.0	0	0	0	0	0	0	0	0	0	0	0	0	0	0	0	0	0	0	0	W	20-19
12/09	at Vikings	P	1	1	0	0.0	0.0	0	0	0	0	0	0	0	0	0	0	0	0	0	0	0	0	0	0	0	L	28-36
12/19	Titans	P	5	5	0	0.0	0.0	0	0	0	0	0	0	0	0	1	0	0	0	0	0	0	0	0	0	0	W	19-13
12/26	at Chiefs	S	4	3	1	0.0	0.0	0	0	0	0	0	0	0	0	0	0	0	0	0	0	0	0	0	0	0	L	10-36
01/03	Browns											RESE	RVE/0	COVII	D-19												W	26-14
01/09	at Ravens	P	4	4	0	0.0	0.0	1	5	1	0	0	0	0	0	0	0	0	0	0	0	0	0	0	0	0	W	16-13+
2021 TC	TALS	16-2	46	37	9	0.0	0.0	5	15	2	0	0	0	0	1	1	0	0	0	1	1	0	0	0	0	0	9-7-1	

<sup>+ -</sup> Overtime

# 2021 GAME-BY-GAME POSTSEASON STATISTICS (STEELERS)

						T.	ACKLI	S			l II	ITERC	EPT	IONS			0. F	UMB				ST			MIS	C		
DATE	OPPONENT	P/S	TK	S	Α	SK	YDS	TFL	YDS	QBH	NO	YDS	LG	TD	PD	FF	FR	TD	YDS	TK	S	Α	FF	FR	S	Α	W/L	SCORE
01/16	at Chiefs	Р	0	0	0	0.0	0.0	0	0	0	0	0	0	0	0	0	0	0	0	1	0	1	0	0	0	0	L	21-42
2021 TO	TALS	1-0	0	n	U	0.0	0.0	0	0	0	0	0	n	0	U	n	Ω	0	0	1	n	1	n	n	n	n	0-1	

# 2017 GAME-BY-GAME POSTSEASON STATISTICS (SAINTS)

						T	ACKLE	S			ll ll	NTERC	EPT	ONS			0. F	UMB				ST			MIS	C		
DATE	OPPONENT	P/S	TK	S	Α	SK	YDS	TFL	YDS	QBH	NO	YDS	LG	TD	PD	FF	FR	TD	YDS	TK	S	Α	FF	FR	S	Α	W/L	SCORE
01/07	Panthers	P	0	0	0	0.0	0.0	0	0	0	0	0	0	0	0	0	0	0	0	0	0	0	0	0	0	0	W	31-26
01/14	at Vikings	P	0	0	0	0.0	0.0	0	0	0	0	0	0	0	0	0	0	0	0	0	0	0	0	0	0	0	L	24-29
2017 TO	PIATO	2-0	n	n	n	0.0	0.0	n	0	n	n	n	n	Λ	n	n	n	n	n	n	n	n	n	n	n	n	1-1	





HEIGHT: 5-8 WEIGHT: 193 COLLEGE: Maryland BORN: March 4, 1999 BIRTHPLACE Hyattsville, MD HOW ACQUIRED: 04a 20 NFL EXPERIENCE: 3rd year



# PRO CAREER

- Played in 13 games (no starts) in his career
- Has rushed for 116 yards on 36 carries (3.2 yards per rush)
- Has caught seven passes for 65 yards
- Made NFL debut in Week 3 of 2020 (vs. Houston)

#### 2021 (STEELERS)

- Played his first game of 2021 after returning from the Reserve/Injured list in Week 8 and rushed once
- Saw action Week 12, rushed twice for two yards and added one reception for 11 yards

#### 2020 (STEELERS)

- Played in 11 regular-season games (no starts)
- Rushed for 113 yards on 33 carries (3.4 yards per carry) and added six receptions for 54 yards
- Ran for a career-best 42 yards on six carries in Week 3 vs. Houston

### TRANSACTIONS

- Signed a four-year contract with Pittsburgh on July 25, 2020
- Drafted by the Steelers in the fourth round (124th overall) of the 2020 NFL Draft

#### COLLEGE

- Two-year letterwinner at Maryland (2018-19)
- Finished his Maryland career third in school history with 6.7 yards per rush
- Ninth in Maryland history with six 100-yard rushing games
- 21st in Maryland history with 1,648 career rushing yards
- 2019 Maxwell Award Watch List
- 2019 Doak Walker Award Candidate
- 2019 Phil Steele Preseason All-Big Ten Second Team
- 2018 FWAA Freshman All-American
- 2018 All-Big Ten Second Team (Media)
- 2018 All-Big Ten Third Team (Coaches) 2018 Associated Press All-Big Ten Second Team
- 2018 Phil Steele All-Big Ten Second Team
- Big Ten Freshman of the Week (9/24/18, 11/19/18)
- Set the Maryland record for single-season rushing yards by a freshman (1,034)

# PERSONAL

- Attended DeMatha Catholic HS (Hyattsville, Md.)
- Consensus 4-star recruit according to all major recruiting databases
- Rated the third-best running back nationally and second-best player in the state of Maryland by 247 Sports and Rivals
- 2016 Under Armour All-American
- Missed senior season due to injury
- 2015 Second Team Washington Post All-Metro
- Ran for 527 yards and eight TDs (8.5 yards/carry) as a junior, while also catching 25 passes for 386 yards and four TDs
- 2014 Honorable Mention Washington Post All-Metro
- Rushed for 1,124 yards (10.1 yards/carry) as a sophomore, in addition to catching 15 passes for 312 yards and 12 TDs

		ANT	HONY MC	FARLAND J	IR.'S NFL RI	EGULAR SEA	ISON RUS	HING/REO	CEIVING STA	ITISTICS			
					RUS	SHING				REC	EIVING		
DATE	TEAM	GP	GS	NO.	YDS.	AVG.	LG	TD	NO.	YDS.	AVG.	LG	TD
2020	Steelers	11	0	33	113	3.4	20	0	6	54	9.0	17	0
2021	Steelers	2	0	3	3	1.0	3	0	1	11	11.0	11	0
NFL TO	TALS	13	0	36	116	3.2	20	0	7	65	9.3	17	0

		I	NTHONY	MCFARLANI	D JR.'S NFL	POSTSEASO	N RUSHII	NG/RECEI	VING STATIS	STICS			
					RU:	SHING				REC	EIVING		
DATE	TEAM	GP	GS	NO.	YDS.	AVG.	LG	TD	NO.	YDS.	AVG.	LG	TD
2020	Steelers	0	0	0	0	0.0	0	0	0	0	0.0	0	0
2021	Steelers	0	0	0	0	0.0	0	0	0	0	0.0	0	0
NFL TO	TALS	0	0	0	0	0.0	0	0	0	0	0.0	0	0

Receiving Yards

		A	NTHONY MC	FARLAND JR	.'S NFL RE	GULAR SI	EASON RETU	RN STATIST	ICS			
			KICKOFF	RETURNS					PUNT RETUR	RNS		
DATE	TEAM	RET.	YDS.	AVG.	LG	TD	NO.	FC	YDS.	AVG.	LG	TD
2020	Steelers	0	0	0.0	0	0	0	0	0	0.0	0	0
2021	Steelers	3	73	24.3	25	0	0	0	0	0.0	0	0
NFL TO	TALS	3	73	24.3	25	0	0	0	0	0.0	0	0

			ANTHONY I	MCFARLAND	JR.'S NFL	POSTSEA:	SON RETURN	STATISTIC	S			
			KICKOFF	RETURNS					PUNT RETUR	RNS		
DATE	TEAM	RET.	YDS.	AVG.	LG	TD	NO.	FC	YDS.	AVG.	LG	TD
2020	Steelers	0	0	0.0	0	0	0	0	0	0.0	0	0
2021	Steelers	0	0	0.0	0	0	0	0	0	0.0	0	0
NFL TO	TALS	0	0	0.0	0	0	0	0	0	0.0	0	0

# SINGLE-GAME HIGHS: RUSHING/RECEIVING

Kickoff Returns

Kickoff Return Yards

Longest Kickoff Return

Rush Attempts 6 vs. Houston Texans, Sep 27, 2020 5 at Cleveland Browns, Jan 03, 2021

Rushing Yards 42 vs. Houston Texans, Sep 27, 2020 17 at Cleveland Browns, Jan 03, 2021 Longest Runs 20 vs. Houston Texans, Sep 27, 2020 11 vs. Houston Texans, Sep 27, 2020

Receptions 2 at Dallas Cowboys, Nov 08, 2020 1 at Cincinnati Bengals, Nov 28, 2021 ...4 more at 1. 17 vs. Baltimore Ravens, Dec 02, 2020

15 at Dallas Cowboys, Nov 08, 2020 17 vs. Baltimore Ravens, Dec 02, 2020 Longest Receptions 11 at Cincinnati Bengals, Nov 28, 2021 All-Purpose Yards 86 at Cincinnati Bengals, Nov 28, 2021

49 vs. Houston Texans, Sep 27, 2020 3 at Cincinnati Bengals, Nov 28, 2021 73 at Cincinnati Bengals, Nov 28, 2021 25 at Cincinnati Bengals, Nov 28, 2021 24 at Cincinnati Bengals, Nov 28, 2021

...1 more at 24.

Kickoff Return Average 24.3 at Cincinnati Bengals, Nov 28, 2021

# 2021 GAME-RY-GAME REGILIAR-SEASON STATISTICS (STEELERS)

			20	ZI UAWL-	DI-UAWIL N	LUULAN-3	ILMOUN 3	INIIJIIG	(SILLLING	)				
				RU:	SHING				REC	EIVING				
DATE	OPPONENT	P/S	NO.	YDS.	AVG.	LG	TD	NO.	YDS.	AVG.	LG	TD	W/L/T	SCORE
09/12	at Bills					IN.	JURED RES	ERVE					W	23-16
09/19	Raiders					IN.	JURED RES	ERVE					L	17-26
09/26	Bengals					IN.	JURED RES	ERVE					L	10-24
10/03	at Packers					IN.	JURED RES	ERVE					L	17-27
10/10	Broncos					IN.	JURED RES	ERVE					w	27-19
10/17	Seahawks				INJUR	ED RESERV	E - DESIGN	NATED FOR	RETURN				w	23-20+
10/31	at Browns	P	1	1	1.0	1	0	0	0	0.0	0	0	w	15-10
11/08	Bears					40	INACTIVE	LIST					w	29-27
11/14	Lions					40	INACTIVE	LIST					Т	16-16
11/21	at Chargers					40	INACTIVE	LIST					L	37-41
11/28	at Bengals	P	2	2	1.0	3	0	1	11	11.0	11	0	L	10-41
12/05	Ravens					40	INACTIVE	LIST					W	20-19
12/09	at Vikings						INACTIVI	E					L	28-36
12/19	Titans					40	INACTIVE	LIST					w	19-13
12/26	at Chiefs					RES	SERVE/COV	/ID-19					L	10-36
01/03	Browns					RES	SERVE/COV	/ID-19					w	26-14
01/09	at Ravens					40	INACTIVE	LIST					w	16-13+
2021 TC	TALS	2-0	3	3	1.0	3	0	1	11	11.0	11	0	9-7-1	
+ - Overtir	ne													

# 2021 GAME-BY-GAME POSTSEASON STATISTICS (STEELERS)

				RUS	SHING				REC	EIVING				
DATE	OPPONENT	P/S	NO.	YDS.	AVG.	LG	TD	NO.	YDS.	AVG.	LG	TD	W/L	SCORE
01/16	at Chiefs						INACTIV	/E					L	21-42
2021 TO	TALS	0-0	0	0	0.0	0	0	0	0	0.0	0	0	0-1	

# 2020 GAME-BY-GAME POSTSEASON STATISTICS (STEELERS)

				RUS	SHING				REC	EIVING				
DATE	OPPONENT	P/S	NO.	YDS.	AVG.	LG	TD	NO.	YDS.	AVG.	LG	TD	W/L	SCORE
01/10	Browns					01	N INACTIV	E LIST					L	37-48
2020 TC	TALS	0-0	0	0	0.0	0	0	0	0	0.0	0	0	0-1	





BIRTHPLACE Corona, Calif. HOW ACQUIRED: FA '22 NFL EXPERIENCE: 1st year



# PRO CAREER

WEIGHT: 216 COLLEGE: Notre Dame

BORN: April 10, 1998

- ♦ Spent the majority of the 2021 season on the Detroit practice squad
- ◆ Dressed for his first-career game in Week 17 at Seattle, but did not appear

# **TRANSACTIONS**

- Signed by Pittsburgh on Aug. 1, 2022
- → Waived by Detroit on May 12, 2022
- ◆ Promoted to the Lions active roster on Jan. 1, 2021
- Signed to the Detroit practice squad on Sept. 1, 2021
- → Waived by the Lions on Aug. 31, 2021
- Signed by Detroit as an undrafted free agent on May 2, 2021

# COLLEGE

- → Played five seasons at Notre Dame (2016-20)
- Caught 53 passes for 985 yards (18.6 avg.) and seven TDs
- Recorded 42 receptions for a team-leading 717 yards (17.1 avg.) and three TDs as a fifth-year senior in 2020
- ♦ Earned Honorable Mention All-ACC in 2020 and ranked fifth in the League with a 17.1 receiving average
- Caught 11 passes for 268 yards (24.4 avg.) and four TDs in 2019

#### PFRSONA

- Played at Centennial High School in Compton, Calif.
- Selected to participate in the 2015 U.S. Army All-American Bowl in San Antonio, Texas and the 2015 Nike "The Opening" in Beaverton, Ore.
- Named to the Los Angeles Times' All-Area High School Football First Team in 2015
- ♦ Selected as the Los Angeles Times All-Area Back of the Year and Riverside Press Enterprise All-Area Offensive Player of the Year in 2014
- ♦ Graduated with a degree in marketing with a minor in Chinese from Notre Dame

			JAVON I	MCKINLEY'	S NFL REGU	ILAR SEASO	N RUSHI	NG/RECE	IVING STATI	STICS			
					RE	CEIVING					RUSHING		
DATE	TEAM	GP	GS	NO.	YDS.	AVG.	LG	TD	NO.	YDS.	AVG.	LG	TD
2021	Lions	0	0	0	0	0.0	0	0	0	0	0.0	0	0
NFL TO	TALS	0	0	0	0	0.0	0	0	0	0	0.0	0	0

			JAVON N	ICKINLEY'S N	IFL REGUL	AR SEAS	ON RETURN S	TATISTICS				
			KICKOFF	RETURNS					PUNT RETU	RNS		
DATE	TEAM	RET.	YDS.	AVG.	LG	TD	NO.	FC	YDS.	AVG.	LG	TD
2021	Lions	0	0	0.0	0	0	0	0	0	0.0	0	0
NFL TO	TALS	0	0	0.0	0	0	0	0	0	0.0	0	0

# 2021 GAME-BY-GAME REGULAR-SEASON STATISTICS (LIONS)

				REC	EIVING				RUS	SHING				
DATE	OPPONENT	P/S	NO.	YDS.	AVG.	LG	TD	NO.	YDS.	AVG.	LG	TD	W/L/T	SCORE
09/12	49ers					PI	RACTICE SQ	UAD					L	33-41
09/20	at Packers					PI	RACTICE SQ	UAD					L	17-35
09/26	Ravens					PI	RACTICE SQ	UAD					L	17-19
10/03	at Bears					PI	RACTICE SQ	UAD					L	14-24
10/17	Bengals					PI	RACTICE SQ	UAD					L	11-34
10/24	at Rams					PI	RACTICE SQ	UAD					L	19-28
10/31	Eagles					PI	RACTICE SQ	UAD					L	6-44
11/14	at Steelers					PRACT	ICE SQUAD	INJURED					T	16-16
11/21	at Browns					PRACT	ICE SQUAD	INJURED					L	10-13
11/25	Bears					PRACT	ICE SQUAD	INJURED					L	14-16
12/05	Vikings					PRACT	ICE SQUAD	INJURED					W	29-27
12/12	at Broncos					PRACT	ICE SQUAD	INJURED					L	10-38
12/19	Cardinals					PI	RACTICE SQ	UAD					W	30-12
12/26	at Falcons					PI	RACTICE SQ	UAD					L	16-20
01/02	at Seahawks					DID NO	T PLAY (NO	N-INJURY)					L	29-51
01/09	Packers					PI	RACTICE SQ	UAD					W	37-30
2021 TO	TALS	0-0	0	0	0.0	0	0	0	0	0.0	0	0	3-12-1	





HEIGHT: 5-9

WEIGHT: 205 COLLEGE: Boise State BORN: December 26, 1995 BIRTHPLACE Santa Margarita, Calif. HOW ACQUIRED: FA '20 NFL EXPERIENCE: 2nd year



# REGULAR SEASON COMPARISON: RECEIVING - SEATTLE SEAHAWKS

DATE OPP	W/L	GP/GS	REC	YDS.	AVG.	TD	LG	TGTS	YAC
9/19/21 TEN @	SEA W	Р	3	26	8.7	0	12	3	17
TOTALS	1/0	1/0	3	26	8.7	0	12	3	17

			JEREMY N	ACNICHOLS	' NFL REGU	LAR SEASOI	N RUSHIN	G/RECEIV	ING STATIS	TICS					
					RU:	SHING				REC	EIVING				
DATE	017 49ers 2 0 0 0 0.0 0 0 0 0 0 0 0 0														
2017	49ers	2	0	0	0	0.0	0	0	0	0	0.0	0	0		
2018	Colts	1	0	2	4	2.0	7	0	0	0	0.0	0	0		
					Went from	Indianapolis	to Tenness	ee. '							
2018	Titans	0	0	0	0	0.0	0	0	0	0	0.0	0	0		
2018	TOTAL	1	0	2	4	2.0	7	0	0	0	0.0	0	0		
2020	Titans	16	0	47	204	4.3	20	1	12	55	4.6	9	0		
2021	Titans	14	0	41	156	3.8	14	0	28	240	8.6	27	1		
NFL TO	TALS	33	0	90	364	4.0	20	1	40	295	7.4	27	1		

			JEREMY	Y MCNICHO	ls' NFL PO	STSEASON F	RUSHING/	RECEIVIN	IG STATISTIC	S			
					RU:	SHING				REC	EIVING		
DATE	TEAM	GP	GS	NO.	YDS.	AVG.	LG	TD	NO.	YDS.	AVG.	LG	TD
2019	Titans	0	0	0	0	0.0	0	0	0	0	0.0	0	0
2020	Titans	1	0	1	4	4.0	4	0	0	0	0.0	0	0
2021	Titans	0	0	0	0	0.0	0	0	0	0	0.0	0	0
NFL TO	TALS	1	0	1	4	4.0	4	0	0	0	0.0	0	0

			JEREMY N	ICNICHOLS'	NFL REGUI	LAR SEASO	N RETURN S	STATISTICS							
			KICKOFF	RETURNS					PUNT RETUR	RNS					
DATE	DATE         TEAM         RET.         YDS.         AVG.         LG         TD         NO.         FC         YDS.         AVG.         LG         TD           2017         49ers         0														
2017	49ers	0	0	0.0	0	0	0	0	0	0.0	0	0			
2018	Colts	0	0		0	0	0	0	0	0.0	0	0			
				Went fro	om Indianap	olis to Ten	nessee.								
2018	Titans	0	0	0.0	0	0	0	0	0	0.0	0	0			
2018	TOTAL	0	0	0.0	0	0	0	0	0	0.0	0	0			
2020	Titans	0	0	0.0	0	0	0	0	0	0.0	0	0			
2021	Titans	2	31	15.5	16	0	0	0	0	0.0	0	0			
NFL TO	TALS	2	31	15.5	16	0	0	0	0	0.0	0	0			

			JEREMY	MCNICHOL	S' NFL POS	STSEASON	I RETURN STA	TISTICS				
			KICKOFF	RETURNS					PUNT RETUR	RNS		
DATE	TEAM	RET.	YDS.	AVG.	LG	TD	NO.	FC	YDS.	AVG.	LG	TD
2019	Titans	0	0	0.0	0	0	0	0	0	0.0	0	0
2020	Titans	0	0	0.0	0	0	0	0	0	0.0	0	0
2021	Titans	0	0	0.0	0	0	0	0	0	0.0	0	0
NFL TO	TALS	0	0	0.0	0	0	0	0	0	0.0	0	0

# SINGLE-GAME HIGHS: RUSHING/RECEIVING

Rush Attempts 11 at Jacksonville Jaguars, Dec 13, 2020 9 vs. Buffalo Bills, Oct 13, 2020 Rushing Yards 51 vs. Houston Texans, Oct 18, 2020

49 at Cincinnati Bengals, Nov 01, 2020
Rushing Average 4.4 vs. San Francisco 49ers, Dec 23, 2021

3.4 at Los Angeles Rams, Nov 07, 2021

Longest Runs 20 vs. Houston Texans, Oct 18, 2020

17 at Cincinnati Bengals, Nov 01, 2020

...1 more at 17.

Rushing TDs 1 vs. Cleveland Browns, Dec 06, 2020
Receptions 8 at New York Jets, Oct 03, 2021
3 at Pittsburgh Steelers, Dec 19, 2021

...5 more at 3.

Receiving Yards 74 at New York Jets, Oct 03, 2021

33 at Indianapolis Colts, Oct 31, 2021

Receiving Average 11.0 at Indianapolis Colts, Oct 31, 2021 9.3 at New York Jets, Oct 03, 2021 Longest Receptions

Receiving TDs All-Purpose Yards

Kickoff Returns Kickoff Return Yards Longest Kickoff Return

Special Teams Tackles Most TDs 27 at New York Jets, Oct 03, 2021

25 at Jacksonville Jaguars, Oct 10, 2021 1 vs. Indianapolis Colts, Sep 26, 2021 85 at New York Jets, Oct 03, 2021 62 vs. Houston Texans, Oct 18, 2020 2 vs. Indianapolis Colts, Sep 26, 2021 31 vs. Indianapolis Colts, Sep 26, 2021 16 vs. Indianapolis Colts, Sep 26, 2021 15 vs. Indianapolis Colts, Sep 26, 2021

1 vs. Jacksonville Jaguars, Dec 24, 2017 1 vs. Indianapolis Colts, Sep 26, 2021

 ${\bf 1}$  vs. Cleveland Browns, Dec 06, 2020

### SINGLE-GAME HIGHS - POSTSEASON: RUSHING/RECEIVING

Rush Attempts 1 vs. Baltimore Ravens, Jan 10, 2021 Longest Runs 4 vs. Baltimore Ravens, Jan 10, 2021
Rushing Yards 4 vs. Baltimore Ravens, Jan 10, 2021 All-Purpose Yards 4 vs. Baltimore Ravens, Jan 10, 2021

# 2021 GAME-BY-GAME REGULAR-SEASON STATISTICS (TITANS)

				RU	SHING				REC	EIVING				1
DATE	OPPONENT	P/S	NO.	YDS.	AVG.	LG	TD	NO.	YDS.	AVG.	LG	TD	W/L	SCORE
09/12	Cardinals	Р	2	9	4.5	8	0	3	24	8.0	9	0	L	13-38
09/19	at Seahawks	P	1	3	3.0	3	0	3	26	8.7	12	0	W	33-30+
09/26	Colts	P	2	6	3.0	5	0	1	10	10.0	10t	1	W	25-16
10/03	at Jets	P	1	11	11.0	11	0	8	74	9.3	27	0	L	24-27+
10/10	at Jaguars	P	1	9	9.0	9	0	2	26	13.0	25	0	W	37-19
10/18	Bills	P	0	0	0.0	0	0	0	0	0.0	0	0	W	34-31
10/24	Chiefs	P	0	0	0.0	0	0	1	10	10.0	10	0	W	27-3
10/31	at Colts	P	0	0	0.0	0	0	3	33	11.0	13	0	W	34-31+
11/07	at Rams	P	7	24	3.4	14	0	3	11	3.7	9	0	W	28-16
11/14	Saints	P	4	7	1.8	4	0	1	1	1.0	1	0	W	23-21
11/21	Texans					0	N INACTIVI	LIST					L	13-22
11/28	at Patriots					0	N INACTIVE	LIST					L	13-36
12/12	Jaguars	P	8	16	2.0	12	0	0	0	0.0	0	0	W	20-0
12/19	at Steelers	P	6	26	4.3	9	0	3	25	8.3	11	0	L	13-19
12/23	49ers	P	7	31	4.4	10	0	0	0	0.0	0	0	W	20-17
01/02	Dolphins	P	2	14	7.0	12	0	0	0	0.0	0	0	W	34-3
01/09	at Texans						DID NOT P	LAY					W	28-25
2021 TO	TALS	14-0	41	156	3.8	14	0	28	240	8.6	27	1	12-5	
+ - Overtin	ne													

# 2020 GAME-BY-GAME REGULAR-SEASON STATISTICS (TITANS)

				RU:	SHING				RECI	EIVING				
DATE	OPPONENT	P/S	NO.	YDS.	AVG.	LG	TD	NO.	YDS.	AVG.	LG	TD	W/L	SCORE
09/14	at Broncos					N	OT ON ROS	STER					W	16-14
09/20	Jaguars					N	OT ON ROS	STER					W	33-30
09/27	at Vikings					N	OT ON ROS	STER					W	31-30
10/13	Bills					N	OT ON ROS	STER					W	42-16
10/18	Texans					N	OT ON ROS	STER					W	42-36+
10/25	Steelers					N	OT ON ROS	STER					L	24-27
11/01	at Bengals					N	OT ON ROS	STER					L	20-31
11/08	Bears					N	OT ON ROS	STER					W	24-17
11/12	Colts	P	3	26	8.7	16	0	1	8	8.0	8	0	L	17-34
11/22	at Ravens	P	0	0	0.0	0	0	1	2	2.0	2	0	W	30-24+
11/29	at Colts	P	8	20	2.5	6	0	0	0	0.0	0	0	W	45-26
12/06	Browns	P	2	2	1.0	1t	1	3	15	5.0	8	0	L	35-41
12/13	at Jaguars	P	11	9	0.8	6	0	1	0	0.0	0	0	W	31-10
12/20	Lions	P	0	0	0.0	0	0	1	5	5.0	5	0	W	46-25
12/27	at Packers	P	0	0	0.0	0	0	1	6	6.0	6	0	L	14-40
01/03	at Texans	Р	0	0	0.0	0	0	0	0	0.0	0	0	W	41-38
2020 TO	OTALS	8-0	24	57	2.4	16	1	8	36	4.5	8	0	11-5	

# 2019 GAME-BY-GAME REGULAR-SEASON STATISTICS (TITANS)

				RU:	SHING				RECI	EIVING				
DATE	OPPONENT	P/S	NO.	YDS.	AVG.	LG	TD	NO.	YDS.	AVG.	LG	TD	W/L	SCORE
09/08	at Browns					١	IOT ON RO	STER					W	43-13
09/15	Colts					1	IOT ON RO	STER					L	17-19
09/19	at Jaguars					1	IOT ON RO	STER					L	7-20
09/29	at Falcons					1	IOT ON RO	STER					W	24-10
10/06	Bills					N	IOT ON RO	STER					L	7-14
10/13	at Broncos					1	IOT ON RO	STER					L	0-16
10/20	Chargers					1	IOT ON RO	STER					W	23-20
10/27	Buccaneers					N	IOT ON RO	STER					W	27-23
11/03	at Panthers					1	IOT ON RO	STER					L	20-30
11/10	Chiefs					1	IOT ON RO	STER					W	35-32
11/24	Jaguars					N	IOT ON RO	STER					W	42-20
12/01	at Colts					N	IOT ON RO	STER					W	31-17
12/08	at Raiders					1	IOT ON RO	STER					W	42-21
12/15	Texans					N	IOT ON RO	STER					L	21-24
12/22	Saints					N	IOT ON RO	STER					L	28-38
12/29	at Texans		NOT ON ROSTER										W	35-14
2019 TC	TALS	0-0	0	0	0.0	0	0	0	0	0.0	0	0	9-7	

# 2018 GAME-BY-GAME REGULAR-SEASON STATISTICS (COLTS/TITANS)

				RU:	SHING				REC	EIVING						
DATE	OPPONENT	P/S	NO.	YDS.	AVG.	LG	TD	NO.	YDS.	AVG.	LG	TD	W/L	SCORE		
09/09	Bengals					PI	RACTICE SO	QUAD					L	23-34		
09/23	at Eagles					PI	RACTICE SO	QUAD					L	16-20		
09/30	Texans	Р	2	4 2.0 7 0 0 0 0.0 0 0 L  Went from <b>Colts</b> to <b>Titans</b> .								L	34-37+			
						Went f	rom Colts	to Titans.								
12/06	Jaguars						INACTIV	E					W	30-9		
12/16	at Giants						INACTIV	E					W	17-0		
12/22	Redskins					DID NO	FPLAY (NO	N-INJURY)					W	25-16		
12/30	Colts					01	NINACTIVE	LIST					L	17-33		
2018 TO	TALS	1-0	2	4	2.0	7	0	0	0	0.0	0	0 0 L W W W W L				
+ - Overtin	me															

# 2017 GAME-BY-GAME REGULAR-SEASON STATISTICS (49ERS)

				RUS	SHING				REC	EIVING				
DATE	OPPONENT	P/S	NO.	YDS.	AVG.	LG	TD	NO.	YDS.	AVG.	LG	TD	W/L	SCORE
12/03	at Bears						INACTIV	Έ					W	15-14
12/10	at Texans			INACTIVE										26-16
12/17	Titans	P	0									W	25-23	
12/24	Jaguars	P	0	0	0.0	0	0	0	0	0.0	0	0	W	44-33
12/31	at Rams						INACTIV	Έ					W	34-13
2017 TO	TALS	2-0	0	0	0.0	0	0	0	0	0.0	0	0	5-0	

# 2021 GAME-BY-GAME POSTSEASON STATISTICS (TITANS)

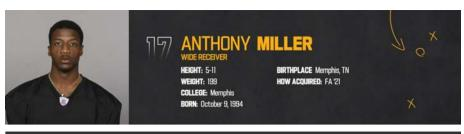
				RUS	SHING				REC	EIVING				
DATE	OPPONENT	P/S	NO.	YDS.	AVG.	LG	TD	NO.	YDS.	AVG.	LG	TD	W/L	SCORE
01/22								L	16-19					
2021 TO	PIATO	0-0	0	n	0.0	n	n	n	n	0.0	n	n	0-1	

# 2020 GAME-BY-GAME POSTSEASON STATISTICS (TITANS)

				RU:	SHING				REC	EIVING				
DATE	OPPONENT	P/S	NO.	YDS.	AVG.	LG	TD	NO.	YDS.	AVG.	LG	TD	W/L	SCORE
01/10	Ravens	Р	1	4	4.0	4	0	0	0	0.0	0	0	L	13-20
2020 TC	TALS	1-0	1	4	4.0	4	0	0	0	0.0	0	0	0-1	

# 2019 GAME-BY-GAME POSTSEASON STATISTICS (TITANS)

				RUS	HING			RECEIVING						
DATE								NO.	YDS.	AVG.	LG	TD	W/L	SCORE
01/04	at Patriots			NOT ON ROSTER										20-13
01/11	at Ravens					N	IOT ON RO	STER					W	28-12
01/19 at Chiefs NOT ON R							IOT ON RO	STER					L	24-35
2019 TC	TALS	0-0	0	0	0.0	0	0	0	0	0.0	0	0	2-1	



#### 2021 (TEXANS/STEELERS)

- Made his first appearance in Week 3 against Carolina (9/23), hauling in four catches for 20 yards and his first receiving score as a Texan
- Spent time on the Steelers practice squad

#### 2020 (RFARS)

- Appeared in all 16 games (six starts) and notched 49 receptions for 485 receiving yards (9.9 avg.) and two touchdowns
- Recorded a season-high eight recentions for 73 yards in a Week 8 vs. New Orleans (11/1)
- Caught four passes for 76 yards in Week 1 at Detroit (9/13), including a 27-yard touchdown
- Notched a game-winning 28-vard touchdown catch at Atlanta (9/27)
- Posted a season-long 34-yard catch in Week 9 at Tennessee (11/8) and totaled five catches for 59 yards

#### 2019 (BEARS)

- Played in all 16 games with seven starts, including the final five games of the season, and finished second on the team with 656 yards on 52 catches and two touchdowns
- Led the team with 12.6 yards per catch (min. 2 per game)
- From Weeks 11-15, notched 33 receptions for 431 yards (13.1 avg.) and two scores, with two 100-yard receiving games
- Set career highs with nine catches and 140 yards receiving at Detroit on Thanksgiving
- Caught another nine passes for 118 yards and a touchdown in Week 15 at Green Bay (12/15)

#### 2018 (BEARS)

- Appeared in 15 games (four starts) and caught 33 passes for 423 yards (12.8 avg.) and seven touchdowns
- His seven touchdowns were most by a Bears rookie wide receiver since 1996 and ranked second among rookies in the NFL in 2018
- Logged a season-high 122 receiving yards on five catches in Week 10 vs. Detroit (11/11), including a 45-yard touchdown in the second quarter; also caught a career-long 55-yarder from QB Mitchell Trubisky in the third quarter
- Caught three passes for 34 yards in the Wild Card playoff game vs. Philadelphia (1/6/19)

# TRANSACTIONS

- Signed a reserve/future contract with Pittsburgh on January 24, 2022
- Signed to the Pittsburgh Steelers' practice squad on October 12, 2021.
- Released by Houston on October 6, 2021
- Traded to the Houston Texans on July 26, 2021.
- Signed a four-year contract with the Bears on May 11, 2018.
- Drafted by the Chicago Bears in the second round (51st overall) of the 2018 NFL Draft

### COLLEGE

- Started 30-of-38 career contests at Memphis (2013-16), where he amassed 238 catches for 3,590 yards (15.1 avg.) and 37 touchdowns; also added 31 carries for 148 yards (4.8 avg.) and three rushing touchdowns
- 2017 Consensus All-American, the first non-specialist to win that honor at Memphis
- Graduated from Memphis with career, single season and single game records for catches, receiving yards and touchdown catches
- One-of-two receivers in school history to record a 1,000-yard season (Isaac Bruce)
- Caught a pass in every game he played

# PERSONAL

+ Attended Boyd Anderson High School in Lauderdale Lakes, Fla. and played football under Head Coach Wayne Blair.

			ANTHON	/ MILLER'S	NFL REGUL	AR SEASON	RUSHING	/RECEIVI	7 6 26 4.3 9 2 1 -1 -1.0 -1 2 2 12 6.0 9 0 0 0.0 0				
					RECI	IVING				RUS	SHING		
DATE	TEAM	GP	GS	NO.	YDS.	AVG.	LG	TD	NO.	YDS.	AVG.	LG	TD
2018	Bears	15	4	33	423	12.8	55	7	6	26	4.3	9	0
2019	Bears	16	7	52	656	12.6	35	2	1	-1	-1.0	-1	0
2020	Bears	16	6	49	485	9.9	34	2	2	12	6.0	9	0
2021	Texans	2	0	5	23	4.6	10	1	0	0	0.0	0	0
					Went fron	Houston to	Pittsburgh.						
2021	Steelers	0	0	1	2	2.0	2	0	0	0	0.0	0	0
2021	TOTAL	2	0	6	25	4.2	10	1	0	0	0.0	0	0
NFL TO	TALS	49	17	140	1,589	11.4	55	12	9	37	4.1	9	0

			ANTHO	ONY MILLEF	R'S NFL POS	STSEASON R	USHING/R	ECEIVING	STATISTICS	;			
					REC	EIVING				RUS	HING		
DATE	TEAM	GP	GS	NO.	YDS.	AVG.	LG	TD	NO.	YDS.	AVG.	LG	TD
2018	Bears	1	0	3	34	11.3	23	0	0	0	0.0	0	0
2020	Bears	1	1	2	22	11.0	11	0	1	2	2.0	2	0
2021	Steelers	0	0	0	0	0.0	0	0	0	0	0.0	0	0
NFL TO	TALS	2	1	5	56	11.2	23	0	1	2	2.0	2	0

			ANTHONY	MILLER'S N	FL REGUL	AR SEASOI	N RETURN S	TATISTICS				
			KICKOFF	RETURNS					PUNT RETUR	RNS		
DATE	TEAM	RET.	YDS.	AVG.	TD	NO.	FC	YDS.	AVG.	LG	TD	
2018	Bears	6	139	23.2	31	0	0	0	0	0.0	0	0
2019	Bears	1	28	28.0	28	0	0	0	0	0.0	0	0
2020	Bears	1	16	16.0	16	0	5	3	55	11.0	32	0
2021	Texans	0	0	0.0	0	0	0	0	0	0.0	0	0
				Went	from Houst	on to Pittsb	urgh.					
2021	Steelers	0	0	0.0	0	0	0	0	0	0.0	0	0
2021	TOTAL	0	0	0.0	0	0	0	0	0	0.0	0	0
NFL TO	TALS	8	183	22.9	31	0	5	3	55	11.0	32	0

			ANTHO	NY MILLER'S	S NFL POS	TSEASON I	RETURN STA	FC YDS. AVG. LG 0 0 0.0 0 0 0 0.0 0 0 0 0.0 0 0 0 0.0 0 0 0 0.0 0				
			KICKOFF	RETURNS					PUNT RETUR	RNS		
DATE	TEAM	RET.	YDS.	AVG.	LG	TD	NO.	FC	YDS.	AVG.	LG	TD
2018	Bears	0	0	0.0	0	0	0	0	0	0.0	0	0
2020	Bears	0	0	0.0	0	0	0	0	0	0.0	0	0
2021	Steelers	0	0	0.0	0	0	0	0	0	0.0	0	0
NFL TO	TALS	0	0	0.0	0	0	0	0	0	0.0	0	0

# SINGLE-GAME HIGHS: RUSHING/RECEIVING

Rush Attempts	2 at Minnesota Vikings, Dec 30, 2018	Kickoff Return Yards	75 vs. Green Bay Packers, Dec 16, 2018
	1 vs. Detroit Lions, Dec 06, 2020		30 at San Francisco 49ers, Dec 23, 2018
	6 more at 1.	Longest Kickoff Return	31 vs. Green Bay Packers, Dec 16, 2018
Rushing Yards	9 at Atlanta Falcons, Sep 27, 2020		30 at San Francisco 49ers, Dec 23, 2018
	9 at Buffalo Bills, Nov 04, 2018	Fair Catches	2 vs. Houston Texans, Dec 13, 2020
Longest Runs	9 at Atlanta Falcons, Sep 27, 2020		1 at Atlanta Falcons, Sep 27, 2020
	9 at Buffalo Bills, Nov 04, 2018	Punt Return Yards	44 vs. Minnesota Vikings, Nov 16, 2020
Receptions	9 at Green Bay Packers, Dec 15, 2019		6 at Atlanta Falcons, Sep 27, 2020
	9 at Detroit Lions, Nov 28, 2019	Longest Punt Return	32 vs. Minnesota Vikings, Nov 16, 2020
Receiving Yards	140 at Detroit Lions, Nov 28, 2019		12 vs. Minnesota Vikings, Nov 16, 2020
	122 vs. Detroit Lions, Nov 11, 2018	Punt Returns	2 vs. Minnesota Vikings, Nov 16, 2020
Receiving Average	24.4 vs. Detroit Lions, Nov 11, 2018		1 at Minnesota Vikings, Dec 20, 2020
	22.3 vs. Los Angeles Chargers, Oct 27, 2019		2 more at 1.
Longest Receptions	55 vs. Detroit Lions, Nov 11, 2018	Kickoff Return Average	25.0 vs. Green Bay Packers, Dec 16, 2018
	45t vs. Detroit Lions, Nov 11, 2018	Special Teams Tackles	1 vs. Detroit Lions, Nov 10, 2019
Receiving TDs	1 vs. Carolina Panthers, Sep 23, 2021		1 at Philadelphia Eagles, Nov 03, 2019
	1 at Atlanta Falcons, Sep 27, 2020		1 more at 1.
	10 more at 1.	Most TDs	1 vs. Carolina Panthers, Sep 23, 2021
All-Purpose Yards	140 at Detroit Lions, Nov 28, 2019		1 at Atlanta Falcons, Sep 27, 2020
	122 vs. Detroit Lions, Nov 11, 2018		10 more at 1.
Kickoff Returns	3 vs. Green Bay Packers, Dec 16, 2018	Miscellaneous Tackles	1 vs. Green Bay Packers, Jan 03, 2021
	1 vs. Houston Texans, Dec 13, 2020		1 at Green Bay Packers, Nov 29, 2020
	4 more at 1.		6 more at 1.

# SINGLE-GAME HIGHS - POSTSEASON: RUSHING/RECEIVING

Rush Attempts	1 at New Orleans Saints, Jan 10, 2021	Receiving Yards	34 vs. Philadelphia Eagles, Jan 06, 2019
Rushing Yards	2 at New Orleans Saints, Jan 10, 2021		22 at New Orleans Saints, Jan 10, 2021
Longest Runs	2 at New Orleans Saints, Jan 10, 2021	Receiving Average	11.3 vs. Philadelphia Eagles, Jan 06, 2019
Receptions	3 vs. Philadelphia Eagles, Jan 06, 2019	Longest Receptions	23 vs. Philadelphia Eagles, Jan 06, 2019
	2 at New Orleans Saints, Jan 10, 2021		11 at New Orleans Saints, Jan 10, 2021
			11 at New Orleans Saints, Jan 10, 2021
			9 vs. Philadelphia Eagles, Jan 06, 2019
			2 vs. Philadelphia Eagles, Jan 06, 2019
		All-Purpose Yards	34 vs. Philadelphia Eagles, Jan 06, 2019
			04 -t N Od C-i-t- I 40, 0004

# 100-YARD RECEIVING GAMES (3): REGULAR SEASON

DATE	TEAM	NO.	YDS.	AVG.	LG	TD
11/11/18	LIONS	5	122	24.4	55	1
11/28/19	at Lions	9	140	15.6	35	0
12/15/19	at Packers	9	118	13.1	33	1

# 2021 GAME-BY-GAME REGULAR-SEASON STATISTICS (TEXANS/STEELERS)

				REC	EIVING				RU:	SHING				
DATE	OPPONENT	P/S	NO.	YDS.	AVG.	LG	TD	NO.	YDS.	AVG.	LG	TD	W/L/T	SCORE
09/12	Jaguars					10	INACTIV	E LIST					W	37-21
09/19	at Browns					10	INACTIV	E LIST					L	21-31
09/23	Panthers	Р	4	20	5.0	10	1	0	0	0.0	0	0	L	9-24
10/03	at Bills	Р	1	3	3.0	3	0	0	0	0.0	0	0	L	0-40
10/10	Patriots					N	OT ON RO	STER					L	22-25
10/17	at Colts					N	OT ON RO	STER					L	3-31
10/24	at Cardinals					N	OT ON RO	STER					L	5-31
10/31	Rams					N	OT ON RO	STER					L	22-38
11/07	at Dolphins					N	OT ON RO	STER					L	9-17
								to Steelers.						
11/14	Lions						RACTICE S						T	16-16
	_							s to Texans.						
11/21	at Titans	- 1					OT ON RO						W	22-13
11/28	Jets	- 1				N	OT ON RO	STER					L	14-21
12/05	Colts					N	OT ON RO	STER					L	0-31
12/12	Seahawks					N	OT ON RO	STER					L	13-33
12/19	at Jaguars					N	OT ON RO	STER					W	30-16
12/26	Chargers					N	OT ON RO	STER					w	41-29
01/02	at 49ers	I				N	OT ON RO	STER					L	7-23
01/09	Titans					N	OT ON RO	STER					L	25-28
2021 TO	TALS	2-0	5	23	4.6	10	1	0	0	0.0	0	0	4-13-1	

# 2020 GAME-BY-GAME REGULAR-SEASON STATISTICS (BEARS)

			-	LUZU UMIL	. DI WINIL	KLUULIK	OLITOOIT	O IA II O II O	(DEITHO)					
				REC	EIVING				RUS	SHING				
DATE	OPPONENT	P/S	NO.	YDS.	AVG.	LG	TD	NO.	YDS.	AVG.	LG	TD	W/L	SCORE
09/13	at Lions	Р	4	76	19.0	27t	1	0	0	0.0	0	0	W	27-23
09/20	Giants	Р	0	0	0.0	0	0	0	0	0.0	0	0	W	17-13
09/27	at Falcons	Р	2	41	20.5	28t	1	1	9	9.0	9	0	W	30-26
10/04	Colts	Р	3	16	5.3	12	0	0	0	0.0	0	0	L	11-19
10/08	Buccaneers	Р	4	28	7.0	10	0	0	0	0.0	0	0	W	20-19
10/18	at Panthers	S	3	8	2.7	4	0	0	0	0.0	0	0	W	23-16
10/26	at Rams	Р	3	20	6.7	8	0	0	0	0.0	0	0	L	10-24
11/01	Saints	S	8	73	9.1	16	0	0	0	0.0	0	0	L	23-26+
11/08	at Titans	Р	5	59	11.8	34	0	0	0	0.0	0	0	L	17-24
11/16	Vikings	S	2	28	14.0	21	0	0	0	0.0	0	0	L	13-19
11/29	at Packers	Р	3	28	9.3	12	0	0	0	0.0	0	0	L	25-41
12/06	Lions	S	5	56	11.2	19	0	1	3	3.0	3	0	L	30-34
12/13	Texans	S	2	16	8.0	10	0	0	0	0.0	0	0	W	36-7
12/20	at Vikings	Р	1	13	13.0	13	0	0	0	0.0	0	0	W	33-27
12/27	at Jaguars	S	2	10	5.0	8	0	0	0	0.0	0	0	W	41-17
01/03	Packers	Р	2	13	6.5	7	0	0	0	0.0	0	0	L	16-35
2020 TC	TALS	16-6	49	485	9.9	34	2	2	12	6.0	9	0	8-8	
+ Overtin	no.													

# 2019 GAME-BY-GAME REGULAR-SEASON STATISTICS (BEARS)

			RECEIVING RUSHING P/S NO. YDS. AVG. LG TD NO. YDS. AVG. LG TD W/											
DATE	OPPONENT	P/S	NO.	YDS.	AVG.	LG	TD	NO.	YDS.	AVG.	LG	TD	W/L	SCORE
09/05	Packers	Р	0	0	0.0	0	0	0	0	0.0	0	0	L	3-10
09/15	at Broncos	P	1	2	2.0	2	0	0	0	0.0	0	0	W	16-14
09/23	at Redskins	Р	1	15	15.0	15	0	0	0	0.0	0	0	W	31-15
09/29	Vikings	P	2	11	5.5	6	0	0	0	0.0	0	0	W	16-6
10/06	at Raiders	P	4	52	13.0	32	0	0	0	0.0	0	0	L	21-24
10/20	Saints	S	5	64	12.8	28	0	1	-1	-1.0	-1	0	L	25-36
10/27	Chargers	P	3	67	22.3	35	0	0	0	0.0	0	0	L	16-17
11/03	at Eagles	P	0	0	0.0	0	0	0	0	0.0	0	0	L	14-22
11/10	Lions	P	1	7	7.0	7	0	0	0	0.0	0	0	W	20-13
11/17	at Rams	S	6	54	9.0	16	0	0	0	0.0	0	0	L	7-17
11/24	Giants	P	6	77	12.8	22	0	0	0	0.0	0	0	W	19-14
11/28	at Lions	S	9	140	15.6	35	0	0	0	0.0	0	0	W	24-20
12/05	Cowboys	S	3	42	14.0	21	1	0	0	0.0	0	0	W	31-24
12/15	at Packers	S	9	118	13.1	33	1	0	0	0.0	0	0	L	13-21
12/22	Chiefs	S	1	2	2.0	2	0	0	0	0.0	0	0	L	3-26
12/29	at Vikings	S	1	5	5.0	5	0	0	0	0.0	0	0	W	21-19
2019 TO	OTALS.	16-7	52	656	12 6	35	2	1	-1	-1.0	-1	0	8-8	

# 2018 GAME-BY-GAME REGULAR-SEASON STATISTICS (BEARS)

				REC	EIVING			RUSHING						
DATE	OPPONENT	P/S	NO.	YDS.	AVG.	LG	TD	NO.	YDS.	AVG.	LG	TD	W/L	SCORE
09/09	at Packers	Р	2	14	7.0	11	0	0	0	0.0	0	0	L	23-24
09/17	Seahawks	P	2	11	5.5	10t	1	0	0	0.0	0	0	W	24-17
09/23	at Cardinals	S	4	35	8.8	15	0	0	0	0.0	0	0	W	16-14
09/30	Buccaneers						INACTI	VE					W	48-10
10/14	at Dolphins	P	1	29	29.0	29t	1	0	0	0.0	0	0	L	28-31+
10/21	Patriots	P	2	35	17.5	21	0	0	0	0.0	0	0	L	31-38
10/28	Jets	Р	3	37	12.3	23	1	1	7	7.0	7	0	W	24-10
11/04	at Bills	S	5	49	9.8	19	0	1	9	9.0	9	0	W	41-9
11/11	Lions	P	5	122	24.4	55	1	0	0	0.0	0	0	W	34-22
11/18	Vikings	Р	2	25	12.5	18t	1	1	-1	-1.0	-1	0	W	25-20
11/22	at Lions	S	3	41	13.7	26	0	0	0	0.0	0	0	W	23-16
12/02	at Giants	S	1	1	1.0	1t	1	0	0	0.0	0	0	L	27-30+
12/09	Rams	Р	0	0	0.0	0	0	0	0	0.0	0	0	W	15-6
12/16	Packers	P	0	0	0.0	0	0	0	0	0.0	0	0	W	24-17
12/23	at 49ers	Р	3	24	8.0	12	1	1	4	4.0	4	0	W	14-9
12/30	at Vikings	Р	0	0	0.0	0	0	2	7	3.5	8	0	W	24-10
2018 TC	TALS	15-4	33	423	12.8	55	7	6	26	4.3	9	0	12-4	

<sup>+ -</sup> Overtime

# 2021 GAME-BY-GAME POSTSEASON STATISTICS (STEELERS)

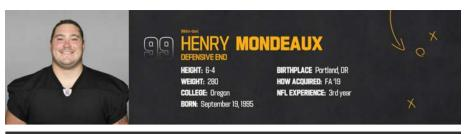
				REC	EIVING				RUS	SHING				
DATE	OPPONENT	P/S	NO.	YDS.	AVG.	LG	TD	NO.	YDS.	AVG.	LG	TD	W/L	SCORE
01/16	at Chiefs					P	RACTICE	SQUAD					L	21-42
2021 TO	TALS	0-0	0	0	0.0	0	0	0	0	0.0	0	0	0-1	

# 2020 GAME-BY-GAME POSTSEASON STATISTICS (BEARS)

				REC	EIVING				RU:	SHING				
DATE	OPPONENT	P/S	NO.	YDS.	AVG.	LG	TD	NO.	YDS.	AVG.	LG	TD	W/L	SCORE
01/10	at Saints	S	2	22	11.0	11	0	1	2	2.0	2	0	L	9-21
2020 TO	OTALS	1-1	2	22	11.0	11	0	1	2	2.0	2	0	0-1	

# 2018 GAME-BY-GAME POSTSEASON STATISTICS (BEARS)

				REC	EIVING				RU:	SHING				
DATE	OPPONENT	P/S	NO.	YDS.	AVG.	LG	TD	NO.	YDS.	AVG.	LG	TD	W/L	SCORE
01/06	Eagles	Р	3	34	11.3	23	0	0	0	0.0	0	0	L	15-16
2018 TO	TALS	1-0	3	34	11.3	23	0	0	0	0.0	0	0	0-1	



- Has played in 26 games (two starts) in two-year NFL career
- Has registered 20 tackles (eight solo), three tackles for loss, two sacks and four quarterback hits
- Made NFL debut in Week 7 of 2020 (at Tennessee)
- Made NFL starting debut in Week 12 of 2021 (at Cincinnati)

#### 2021 (STEELERS)

- Played in 15 games (2 starts)
- Tallied 16 tackles (six solo), 2.0 sacks, two tackles for loss, two quarterback hits, and one fumble recovery
- Saw his first action of 2021 in Week 3 vs Cincinnati
- Registered his first career sack in Week 5 vs Denver, taking down Teddy Bridgewater for an eight-yard loss
- Logged his first career start in Week 12 at Cincinnati
- Registered his second sack of the season Week 17 vs Cleveland
- Recovered the first fumble of his career Week 18 at Baltimore

#### 2020 (STEELERS)

Made his NFL debut playing 17 snaps on special teams, six snaps on defense and one snap on offense where he made a key block taking out two Titans defenders as a fullback, setting up a one-yard TD run for RB Benny Snell

#### TRANSACTIONS

- Signed to the active roster by Pittsburgh on Sept. 20, 2021
- Signed to the practice squad by Pittsburgh on Sept. 7, 2021
- Waived by Pittsburgh on Sept. 3, 2021
- Promoted to the active roster by Pittsburgh on Oct. 23, 2020
- Signed to the Steelers practice squad on Sept. 7, 2020 Waived by Pittsburgh on Sept. 5, 2020
- Signed to reserve/future deal with the Steelers on Jan. 2, 2020
- Signed to the Pittsburgh practice squad on Sept. 1, 2019
- Waived by the Steelers on Aug. 31, 2019
- Signed a one-year contract with the Steelers on May 13, 2019
- Waived by Kansas City on May 3, 2019
- Signed to reserve/future deal with the Chiefs on Jan. 24, 2019 Released by New Orleans on Jan. 21, 2019
- Signed to the Saints practice squad on Jan. 1, 2019
- Released by New Orleans on Aug. 31, 2018
- Signed with the Saints as an undrafted free agent on May 7, 2018

# COLLEGE

- Started all 13 games at defensive end as a senior at Oregon in 2017
- Finished the season with 45 tackles including six tackles for loss and 5.0 sacks
- Oregon's Most Outstanding Defensive Lineman recipient (Joe Schaffeld Trophy) in 2017 Started all 12 games at defensive end in program's revamped 4-3 defense in his junior season in 2016
- Ranked second among the Ducks' down linemen in snaps (802) and recorded 35 tackles
- Registered 22 tackles and finished third on Oregon in sacks (4.0) and fifth in tackles for loss (6.5) as a sophomore in 2015
- Made an impact along the defensive line as a true freshman; made appearances in all 15 games
- Graduated with a degree in Psychology

# PERSONAL

- Played at Jesuit High School (Portland, Ore.)
- Played tight end, fullback, defensive end and linebacker throughout his prep tenure
- Three-year starter on both sides of the line of scrimmage
- Full name: Henry Mondeaux

#### HENRY MONDEAUX'S NFL REGULAR SEASON DEFENSIVE STATISTICS TEAM 2019 0 0 4 0.0 0.0 0 0 0 1 0 1 0 0 0 0 2 6 0 2 10 0 2 2 0.0 0 2020 Steelers 11 0 1 0.0 0 0 0 Steelers 2 16 9.0 2021 15 2.0 0 NEL TOTALS 26

				HEI	VRY	M	ONDE	AUX'S	NFL	POST	SEASO	)N D	EFENS	SIVE	STAT	ISTI(	S										
							T/	ACKLE	S				NTERC	EPTI	ONS			0. F	UMB	;			ST			MIS	C
DATE	TEAM	GP	GS	TK	S	Α	TFL	YDS	SK	YDS	QBH	NO	YDS	LG	TD	PD	FF	FR	TD	YDS	TK	S	Α	FF	FR	S	Α
2018	Saints	0	0	0	0	0	0	0	0.0	0.0	0	0	0	0	0	0	0	0	0	0	0	0	0	0	0	0	0
2020	Steelers	1	0	0	0	0	0	0	0.0	0.0	0	0	0	0	0	0	0	0	0	0	0	0	0	0	0	0	0
2021	Steelers	1	0	1	0	1	0	0	0.0	0.0	0	0	0	0	0	0	0	0	0	0	0	0	0	0	0	0	0
NFL TO	TALS	2	0	1	0	1	0	0	0.0	0.0	0	0	0	0	0	0	0	0	0	0	0	0	0	0	0	0	0

# SINGLE-GAME HIGHS: DEFENSIVE

 Total Tackles
 2 vs. Cleveland Browns, Jan 03, 2022
 Fumble Recoveries
 1 at Baltimore Ravens, Jan 09, 2022

 2 vs. Tennessee Titans, Dec 19, 2021
 Tackles For Loss
 1 vs. Cleveland Browns, Jan 03, 2022

 ...4 more at 2.
 1 vs. Denver Broncos, Oct 10, 2021

 Solo Tackles
 2 vs. Cleveland Browns, Jan 03, 2022

 1 at Minnesota Vikings, Dec 09, 2021
 Special Teams Tackles
 1 vs. Indianapolis Colts, Dec 27, 2020

...5 more at 1.
Sacks 1.0 vs. Cleveland Browns, Jan 03, 2022
1.0 vs. Denver Broncos, Oct 10, 2021

SINGLE-GAME HIGHS - POSTSEASON: DEFENSIVE

Total Tackles 1 at Kansas City Chiefs, Jan 16, 2022

# 2021 GAME-BY-GAME REGULAR-SEASON STATISTICS (STEELERS)

															_		<u>.                                    </u>		,			_		_		_		
							CKLE					TERC					0. F	_				ST			MIS	;		
DATE	OPPONENT	P/S	TK	S	Α	SK	YDS	TFL	YDS	QBH	NO	YDS	LG	TD	PD	FF	FR	TD	YDS	TK	S	Α	FF	FR	S	Α	W/L	SCORE
09/12	at Bills											PRAC	CTICE	SQU	AD												W	23-16
09/19	Raiders											DID	NOT	PLA	Υ												L	17-26
09/26	Bengals	P	0	0	0	0.0	0.0	0	0	0	0	0	0	0	0	0	0	0	0	0	0	0	0	0	0	0	L	10-24
10/03	at Packers	P	1	0	1	0.0	0.0	0	0	0	0	0	0	0	0	0	0	0	0	0	0	0	0	0	0	0	L	17-27
10/10	Broncos	P	1	1	0	1.0	8.0	1	8	1	0	0	0	0	0	0	0	0	0	0	0	0	0	0	0	0	W	27-19
10/17	Seahawks	P	0	0	0	0.0	0.0	0	0	0	0	0	0	0	0	0	0	0	0	0	0	0	0	0	0	0	W	23-20+
10/31	at Browns	P	1	0	1	0.0	0.0	0	0	0	0	0	0	0	0	0	0	0	0	0	0	0	0	0	0	0	W	15-10
11/08	Bears	P	2	1	1	0.0	0.0	0	0	0	0	0	0	0	0	0	0	0	0	0	0	0	0	0	0	0	W	29-27
11/14	Lions	P	0	0	0	0.0	0.0	0	0	0	0	0	0	0	0	0	0	0	0	0	0	0	0	0	0	0	T	16-16
11/21	at Chargers	P	0	0	0	0.0	0.0	0	0	0	0	0	0	0	0	0	0	0	0	0	0	0	0	0	0	0	L	37-41
11/28	at Bengals	S	2	0	2	0.0	0.0	0	0	0	0	0	0	0	0	0	0	0	0	0	0	0	0	0	0	0	L	10-41
12/05	Ravens	P	2	1	1	0.0	0.0	0	0	0	0	0	0	0	0	0	0	0	0	0	0	0	0	0	0	0	W	20-19
12/09	at Vikings	P	1	1	0	0.0	0.0	0	0	0	0	0	0	0	0	0	0	0	0	0	0	0	0	0	0	0	L	28-36
12/19	Titans	S	2	0	2	0.0	0.0	0	0	0	0	0	0	0	0	0	0	0	0	0	0	0	0	0	0	0	W	19-13
12/26	at Chiefs	P	1	0	1	0.0	0.0	0	0	0	0	0	0	0	0	0	0	0	0	0	0	0	0	0	0	0	L	10-36
01/03	Browns	P	2	2	0	1.0	1.0	1	1	1	0	0	0	0	0	0	0	0	0	0	0	0	0	0	0	0	W	26-14
01/09	at Ravens	P	1	0	1	0.0	0.0	0	0	0	0	0	0	0	0	0	1	0	0	0	0	0	0	0	0	0	W	16-13+
2021 TC	TALS	15-2	16	6	10	2.0	9.0	2	9	2	0	0	0	0	0	0	1	0	0	0	0	0	0	0	0	0	9-7-1	
+ - Overtin	ne																											

# 2021 GAME-BY-GAME POSTSEASON STATISTICS (STEELERS)

						T.	ACKLE	S			ll ll	ITERC	EPTI	ONS			0. F	UMB			1	ST			MIS	C		
DATE	OPPONENT	P/S	TK	S	Α	SK	YDS	TFL	YDS	QBH	NO	YDS	LG	TD	PD	FF	FR	TD	YDS	TK	S	Α	FF	FR	S	Α	W/L	SCORE
01/16	at Chiefs	Р	1	0	1	0.0	0.0	0	0	0	0	0	0	0	0	0	0	0	0	0	0	0	0	0	0	0	L	21-42
2021 TC	TALS	1-0	1	0	1	0.0	0.0	0	0	0	0	0	0	0	0	0	0	0	0	0	0	0	0	0	0	0	0-1	

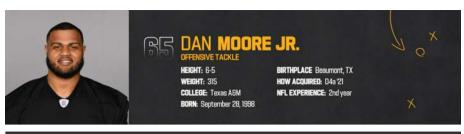
### 2020 GAME-BY-GAME POSTSEASON STATISTICS (STEELERS)

						T.	ACKLE	S			ll ll	ITERC	EPTI	ONS			0. F	UMB				ST			MIS	C		
DATE	OPPONENT	P/S	TK	S	Α	SK	YDS	TFL	YDS	QBH	NO	YDS	LG	TD	PD	FF	FR	TD	YDS	TK	S	Α	FF	FR	S	Α	W/L	SCORE
01/10	Browns	Р	0	0	0	0.0	0.0	0	0	0	0	0	0	0	0	0	0	0	0	0	0	0	0	0	0	0	L	37-48
2020 TO	TALC	1.0	0	0	0	0.0	0.0	0	0	0	0	0	0	0	n	0	0	0	n	0	0	0	0	0	0	0	0.1	

# 2018 GAME-BY-GAME POSTSEASON STATISTICS (SAINTS)

						T	ACKL	ES			- 1	NTERC	EPT	IONS			0. F	UMB				ST			MIS	C		
DATE	OPPONENT	P/S	TK	S	Α	SK	YDS	TFL	YDS	QBH	NO	YDS	LG	TD	PD	FF	FR	TD	YDS	TK	S	Α	FF	FR	S	Α	W/L	SCORE
01/13	Eagles											PRA	CTIC	CE SC	QUAD	1											W	20-14
01/20	Rams											PRA	CTIC	CE SC	QUAD	1											L	23-26+
2018 TO	TALS		n	n	n	0.0	0.0	0	0	0	0	0	0	n	0	0	n	0	0	n	n	n	n	0	0	0	1-1	

+ - Overtime



- → Has started at left tackle in 16 NFL games
- ♦ Became the first Steelers rookie to start at left tackle since the 1970 AFL-NFL merger
- Made NFL debut in Week 1 of 2021 (at Buffalo)
- Made NFL starting debut in Week 1 of 2021 (at Buffalo)

#### 2021 (STEELERS)

- ◆ Was one of five rookie starters, marking the first time the Steelers started at least five rookies in a season opener since 1991
- Has blocked for a 100-yard rusher twice

### **TRANSACTIONS**

- Signed a four-year contract with Pittsburgh on May 18, 2021
- ◆ Drafted by the Steelers in the fourth round (128th overall) in the 2021 NFL Draft

#### COLLEGE

- Played in 44 games (37 starts) at Texas A&M (2017-20)
- ◆ Started the final 36 games of his collegiate career
- ♦ Named Second-Team All-SEC as a senior in 2020
- Started all 10 games and logged 691 snaps at left tackle
- Helped the Aggies rack up 543 yards of offense in the win over Florida, including 205 on the ground
- Protected QB Kellen Mond and did not allow a sack for the third straight game while also only giving up one tackle for loss on the final play of the game at Mississippi State
- Helped the Aggles tally 530 yards of total offense in the dominating 48-3 win at South Carolina, including 264 on the ground
- Earned SEC Offensive Lineman of the Week honors for his performance against the Gamecocks
- ♦ Rolled over the Tigers defense for a season-high 313 yards rushing in the victory at Auburn
- Texas A&M offensive line was named a finalist for the Joe Moore Award

### **PERSONAL**

- ◆ Coached by Kevin Flanigan at Beaumont West Brook Senior High School
- Rated a three-star recruit by PrepStar
- Named to the PrepStar All-Midlands Region Team
- ★ Three-star recruit by Scout
- Rated the nation's No. 47 offensive guard
- Rated the No. 8 OG in the state of Texas and No. 9 in the Midland Region
- Three-star prospect by Rivals
- ♦ Three-star by ESPN
- Rated the No. 73 offensive guard in the nation
- No. 150 in the state of Texas and No. 194 in the Midlands Region
- Three-star by 247Sports
- Rated the No. 39 offensive guard in the nation and No. 104 player in the state of Texas

				DAN MOORE JR.'S NFL REGULAR SEASON STATISTICS
DATE	TEAM	GP	GS	
2021	Steelers	16	16	
NFL TO	TALS	16	16	

				DAN MOORE JR.'S NFL POSTSEASON STATISTICS
DATE	TEAM	GP	GS	
2021	Steelers	1	1	
NFL TO	TALS	1	1	

# 2021 GAME-BY-GAME POSTSEASON STATISTICS (STEELERS)

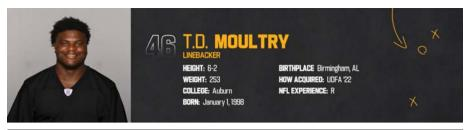
							ACKL	:5			- 11	HERC	EP II	ONS			0. F	OMR				SI			MIS	C		
DATE	OPPONENT	P/S	TK	S	Α	SK	YDS	TFL	YDS	QBH	NO	YDS	LG	TD	PD	FF	FR	TD	YDS	TK	S	Α	FF	FR	S	Α	W/L	SCORE
01/16	at Chiefs	S	0	0	0	0.0	0.0	0	0	0	0	0	0	0	0	0	0	0	0	0	0	0	0	0	0	0	L	21-42
2021 TO	TALS	1-1	0	0	0	0.0	0.0	0	0	0	0	0	0	0	0	0	0	0	0	0	0	0	0	0	0	0	0-1	

# 2021 GAME-BY-GAME REGULAR-SEASON STATISTICS (STEELERS)

DATE	OPPONENT	P/S		W/L/T	SCORE
09/12	at Bills	S		W	23-16
09/19	Raiders	S		L	17-26
09/26	Bengals	S		L	10-24
10/03	at Packers	S		L	17-27
10/10	Broncos	S		W	27-19
10/17	Seahawks	S		W	23-20+
10/31	at Browns	S		W	15-10
11/08	Bears	S		W	29-27
11/14	Lions	S		T	16-16
11/21	at Chargers	S		L	37-41
11/28	at Bengals	S		L	10-41
12/05	Ravens	S		W	20-19
12/09	at Vikings	S		L	28-36
12/19	Titans	S		W	19-13
12/26	at Chiefs	S		L	10-36
01/03	Browns	S		W	26-14
01/09	at Ravens		ON INACTIVE LIST	W	16-13+
2021 TO + - Overtin		16-16		9-7-1	

# 2021 GAME-BY-GAME POSTSEASON STATISTICS (STEELERS)

OPPONENT		P/S	W/L	SCORE
6	at Chiefs	S	L	21-42
21 TO	TALS	1-1	0-1	



♦ Has yet to make NFL debut

### TRANSACTIONS

♦ Signed a three-year contract with Pittsburgh on May 2, 2022

## COLLEGE

- ♦ Played in 59 games while at Auburn setting a school record
- Tallied 57 tackles, 7.0 sacks and one forced fumble
- + First career start in the 2021 season against Akron, where he had a team-best seven tackles, three tackles for loss and 1.5 sacks
- Recorded a career-best 9 tackles, two tackles for loss and 1.0 sack against Georgia State
- ♦ Named defensive lineman of the week (Akron)
- Named game captain (Alabama State)
- Received a Collegiate Bowl invitation

- Coached by Tim Vakakes at Jackson-Olin High School
- MaxPreps first-team All-American
- All-USA Today Alabama first team
- ASWA Class 6A all-state first team
- U.S. Army All-American Bowl

  GRAN As 200 line headen
- ESPN top 20 linebacker
- Scout and Rivals top 10 linebacker
- 247 Sports third-best linebacker in the country
  Son of Lakisha Moultry and Michael Grant
- Has five siblings: Jacoby, Juan, Deshaun, Lala and Nikki
- Studied Liberal Arts while attending Auburn
- Full name: Tadarian Moultry





HEIGHT: 6-2 WEIGHT: 200 COLLEGE: Georgia BORN: March 10, 1995

BIRTHPLACE Chantilly, VA HOW ACQUIRED: FA '21 NFL EXPERIENCE: 2nd year



### PRO CAREER

- Saw action in four games over his two-year NFL career (Falcons 2021-21)
- Averages 45.4 yards per punt and landed six punts within the 20-yard line
- Longest punt was 62 yards vs. Philadelphia (Sept. 12, 2021)

### 2021 (STEELERS/FALCONS)

- Has yet to make Steelers debut
- Saw action in the first four games of the season (Falcons)
- Landed six punts inside the 20-yard line

#### 2020 (FALCONS)

◆ Spent time on the practice squad

## **TRANSACTIONS**

- Signed a reserve/future contract with Pittsburgh on Jan. 26, 2022
- Waived by Atlanta on Nov. 9, 2021
- Waived by Jacksonville on Mar. 17, 2021
- Signed a reserve/future contract with Jacksonville on Jan. 4, 2021
- Signed to the practice squad by Jacksonville on Dec. 21, 2020
- Signed to the practice squad by Atlanta on Sept. 6, 2020
- Waived by Baltimore on Aug. 31, 2019
- Signed a contract with Baltimore on Aug. 17, 2019

#### COLLEGE

- Won Georgia's starting job at punter in pre-season camp as a graduate transfer in 2017
- Averaged 45.0 yards over 61 punts, UGA's best average
- Landed a 61-yard punt vs. Oklahoma in the Rose Bowl
- Ranked 9th nationally in punting average
- One of three winners of the Special Teams Newcomer of the Year Award at the team's post-season awards gala
- The Bulldogs ranked 8th nationally in net punting (41.65)
- 26 of his 61 punts were downed inside the 20-yard line
- Saw action in 30 career games as Columbia's punter and kick specialist (2014-16)
- In his three-year career at Columbia, he averaged 41.3 yards per punt (149 punts, 6,510 yards) with a long of 65 yards and landed 30 inside the 20-yard line
- Converted 9-of-16 career field goals with a long of 40 yards
- Second-Team All-Ivy League selection (2016)
- Hampshire Honor Society member (2016)
- Led Ivy League in punting with a 44.8 yards per punt average (34 punts for 1,524 yards) in 2016
- All-Ivy League Honorable Mention (2015)
- Ranked second in the conference and 15th nationally with a 42.9 yard punting average (2015)
- Led the Lions in total points scored with 43 (2015)
- Earned both STATS FCS National Special Teams Player of the Week (2015) and lvy League Player of the Week after taking a fake field goal into the end zone, and connecting on a season long 40-yard field goal at Yale (2015)

- Attended Freedom High School, coached by Michael Mullins
- 2011 and 2012 All-District kicker and punter
- 2012 All-Region Kicker and Punter
- 2012 Honorable Mention All-MET
- Letterman in soccer and basketball
- Earned a bachelor's degree in Economics from Columbia Earned his Master's degree in Kinesiology from UGA
- Full name: Cameron Joseph Nizialek

			C	AMERON N	IZIALEK'S N	FL REGULAF	R SEASON	PUNTING STA	TISTICS				
DATE	TEAM	GP	NO.	YDS.	AVG.	OPP. RET.	YDS.	NET YDS.	AVG.	ТВ	IN20	LG	ВК
2020	Falcons	0	0	0	0.0	0	0	0	0.0	0		0	0
2021	Falcons	4	18	817	45.4	7	61	716	39.8	2	6	62	0
NFL TO	TALS	4	18	817	45.4	7	61	716	39.8	2	6	62	0

### SINGLE-GAME HIGHS: PUNTER

Punts 6 at New York Giants, Sep 26, 2021

6 vs. Philadelphia Eagles, Sep 12, 2021 Gross Punting Yards 284 at New York Giants, Sep 26, 2021

279 vs. Philadelphia Eagles, Sep 12, 2021 47.3 at New York Giants, Sep 26, 2021 Gross Punting Avg

46.5 vs. Philadelphia Eagles, Sep 12, 2021

Net Punting Yards 260 vs. Philadelphia Eagles, Sep 12, 2021 228 at New York Giants, Sep 26, 2021

Longest Punts

Inside the 20

Net Punting Avg 43.3 vs. Philadelphia Eagles, Sep 12, 2021 38.0 at New York Giants, Sep 26, 2021 62 vs. Philadelphia Eagles, Sep 12, 2021 58 at New York Giants, Sep 26, 2021

3 at New York Giants, Sep 26, 2021

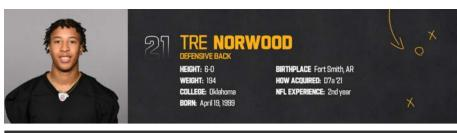
2 vs. Philadelphia Eagles, Sep 12, 2021

## 2021 GAME-BY-GAME REGULAR-SEASON STATISTICS (FALCONS)

						OPP.		NET							
DATE	OPPONENT		NO.	YDS.	AVG.	RET.	YDS.	YDS.	AVG	TB	IN20	LG	BK	W/L	SCORE
09/12	Eagles	P	6	279	46.5	4	19	260	43.3	0	2	62	0	L	6-32
09/19	at Buccaneers	P	4	157	39.3	0	0	137	34.3	1	1	54	0	L	25-48
09/26	at Giants	P	6	284	47.3	2	36	228	38.0	1	3	58	0	W	17-14
10/03	Football Team	P	2	97	48.5	1	6	91	45.5	0	0	51	0	L	30-34
10/10	Jets						INJURED	RESERVE						W	27-20
10/24	at Dolphins						INJURED	RESERVE						W	30-28
10/31	Panthers						INJURED	RESERVE						L	13-19
11/07	at Saints						INJURED	RESERVE						W	27-25
11/14	at Cowboys						NOT ON	ROSTER						L	3-43
11/18	Patriots						NOT ON	ROSTER						L	0-25
11/28	at Jaguars						NOT ON	ROSTER						W	21-14
12/05	Buccaneers						NOT ON	ROSTER						L	17-30
12/12	at Panthers						NOT ON	ROSTER						W	29-21
12/19	at 49ers						NOT ON	ROSTER						L	13-31
12/26	Lions						NOT ON	ROSTER						W	20-16
01/02	at Bills						NOT ON	ROSTER						L	15-29
01/09	Saints						NOT ON	ROSTER						L	20-30
2021 TO	TALS	4	18	817	45.4	7	61	716	39.8	2	6	62	0	7-10	

## 2020 GAME-BY-GAME REGULAR-SEASON STATISTICS (FALCONS)

						OPP.		NET							
DATE	OPPONENT		NO.	YDS.	AVG.	RET.	YDS.	YDS.	AVG	TB	IN20	LG	BK	W/L	SCORE
09/13	Seahawks						PRACTICE	SQUAD						L	25-38
09/20	at Cowboys						PRACTICE	SQUAD						L	39-40
09/27	Bears						PRACTICE	SQUAD						L	26-30
10/05	at Packers						NOT ON	ROSTER						L	16-30
10/11	Panthers						NOT ON	ROSTER						L	16-23
10/18	at Vikings						NOT ON	ROSTER						W	40-23
10/25	Lions						NOT ON	ROSTER						L	22-23
10/29	at Panthers						NOT ON	ROSTER						W	25-17
11/08	Broncos						NOT ON	ROSTER						W	34-27
11/22	at Saints						NOT ON	ROSTER						L	9-24
11/29	Raiders						NOT ON	ROSTER						W	43-6
12/06	Saints						NOT ON	ROSTER						L	16-21
12/13	at Chargers						NOT ON	ROSTER						L	17-20
12/20	Buccaneers						NOT ON	ROSTER						L	27-31
12/27	at Chiefs						NOT ON	ROSTER						L	14-17
01/03	at Buccaneers						NOT ON	ROSTER						L	27-44
2020 TO	TALS	0	0	0	0.0	0	0	0	0.0	0	0	0	0	4-12	



- + Has appeared in 17 NFL games (three starts) in his career
- + Has recorded 35 tackles (30 solo), two tackles for loss, four passes defensed and one interception
- Made NFL debut in Week 1 of 2021 (at Buffalo)
- Made NFL starting debut in Week 1 of 2021 (at Buffalo)

#### 2021 (STEELERS)

- ◆ Was one of five rookie starters, marking the first time the Steelers started at least five rookies in a season opener since 1991
- ★ Registered a career-high two passes defensed in Week 10 vs Detroit
- ♦ Registered a career-high seven tackles in Week 11 at L.A. Chargers
- Recorded his first career interception vs. Cleveland in Week 17
- ♦ Recorded two passes defended in the postseason at Kansas City

### **TRANSACTIONS**

- ◆ Signed a four-year deal with the Steelers on May 15, 2021
- ◆ Drafted by the Steelers with the first of two seventh-round selections (245th overall) of the 2021 NFL Draft

### COLLEGE

- Played in 39 career games for Oklahoma (2017-20)
- ★ Registered 111 tackles and 21 passes defensed
- ◆ Played in all 11 games and made five starts in 2020
- Big 12 co-leader and tied for third nationally with five interceptions (all came in season's final six games) in 2020
- Named Outstanding Defensive Player of the 2020 Goodyear Cotton Bowl Classic after returning an interception 45 yards for a touchdown and adding two tackles in win over No. 10 Florida
- Registered a season-high six tackles (four solo) and an interception in the end zone in Big 12 Championship win vs. No. 8 Iowa State
- Returned an interception 34 yards and tallied three stops (one solo) vs. Baylor
  Notched two interceptions (both in first quarter) in first start of season at Texas Tech
- Missed the 2019 season due to an injury suffered in training camp
- ◆ Started all 14 games and tied for fifth on the team with 58 tackles in 2018
- ♦ Made five tackles against No. 1 Alabama in CFP Semifinal at the Orange Bowl
- Recorded an interception in final minute of Big 12 Championship win against No. 9 Texas
- Played in all 14 games with starts in each of the last five games in 2017
- Ranked second on team with eight pass breakups and finished with 30 tackles

- ♦ A three-star recruit according to 247Sports, ESPN, Rivals and Scout
- Rated as the No. 53 cornerback in the country by 247Sports, No. 93 by ESPN and No. 105 by Scout
- ◆ Tabbed as the No. 4 player in the state of Arkansas by 247Sports and No. 9 player by ESPN
- ♦ Named to the 2016 All-Northwest Arkansas Democrat-Gazette Division I First Team
- ◆ Graduated in December 2020 from Oklahoma with a communication degree

				TRE	NO	RW	DOD':	S NFL	REG	ULAR	SEASO	N D	EFENS	IVE	STAT	ISTIC	S										
							T/	CKLE	S				NTERO	EPT	IONS			0. F	UMB				ST			MIS	C
DATE	TEAM	GI	) GS	TK	S	Α	TFL	YDS	SK	YDS	QBH	NO	YDS	LG	TD	PD	FF	FR	TD	YDS	TK	S	Α	FF	FR	S	Α
2021	Steelers	1	7 3	35	30	5	2	4	0.0	0.0	0	1	0	0	0	4	0	0	0	0	3	2	1	0	0	0	0
NFL TO	TALS	1	7 3	35	30	5	2	4	0.0	0.0	0	1	0	0	0	4	0	0	0	0	3	2	1	0	0	0	0

				I	RE I	NOI	RWOO	D'S N	IFL P	OSTSI	EASON	l DEF	ENSIV	/E ST	ATIS	TICS											
							T	ACKLE	S				NTERO	EPTI	ONS			0. F	UMB				ST			MIS	SC
DATE	TEAM	GP	GS	TK	S	Α	TFL	YDS	SK	YDS	QBH	NO	YDS	LG	TD	PD	FF	FR	TD	YDS	TK	S	Α	FF	FR	S	Α
2021	Steelers	1	0	2	0	2	0	0	0.0	0.0	0	0	0	0	0	2	0	0	0	0	0	0	0	0	0	0	0
NFL TO	TALS	1	0	2	0	2	0	0	0.0	0.0	0	0	0	0	0	2	0	0	0	0	0	0	0	0	0	0	0

### SINGLE-GAME HIGHS: DEFENSIVE

 Total Tackles
 7 at Los Angeles Chargers, Nov 21, 2021
 Tackles For Loss
 1 at Cincinnati Bengals, Nov 28, 2021

 5 ol Tackles
 5 at Buffalo Bills, Sep 12, 2021
 1 vs. Seattle Seahawks, Oct 17, 2021

 Solo Tackles
 6 at Los Angeles Chargers, Nov 21, 2021
 Interceptions
 1 vs. Cleveland Browns, Jan 03, 2022

 4 at Buffalo Bills, Sep 12, 2021
 Special Teams Tackles
 1 at Baltimore Ravens, Jan 09, 2022

Passes Defensed 2 vs. Detroit Lions, Nov 14, 2021 1 vs. Baltimore Ravens, Dec 05, 2021 1 vs. Cleveland Browns, Jan 03, 2022 ...1 more at 1.

...1 more at 1.

SINGLE-GAME HIGHS - POSTSEASON: DEFENSIVE

Total Tackles 2 at Kansas City Chiefs, Jan 16, 2022 Passes Defensed 2 at Kansas City Chiefs, Jan 16, 2022

### 2021 GAME-BY-GAME REGULAR-SEASON STATISTICS (STEELERS)

						T#	CKLE	S			IN	TERC	EPTI	ONS			0. F	UMB				ST			MIS	C		
DATE	OPPONENT	P/S	TK	S	Α	SK	YDS	TFL	YDS	QBH	NO	YDS	LG	TD	PD	FF	FR	TD	YDS	TK	S	Α	FF	FR	S	Α	W/L	SCORE
09/12	at Bills	S	5	4	1	0.0	0.0	0	0	0	0	0	0	0	0	0	0	0	0	1	1	0	0	0	0	0	W	23-16
09/19	Raiders	P	1	1	0	0.0	0.0	0	0	0	0	0	0	0	0	0	0	0	0	0	0	0	0	0	0	0	L	17-26
09/26	Bengals	P	3	3	0	0.0	0.0	0	0	0	0	0	0	0	0	0	0	0	0	0	0	0	0	0	0	0	L	10-24
10/03	at Packers	P	0	0	0	0.0	0.0	0	0	0	0	0	0	0	0	0	0	0	0	0	0	0	0	0	0	0	L	17-27
10/10	Broncos	P	2	2	0	0.0	0.0	0	0	0	0	0	0	0	0	0	0	0	0	0	0	0	0	0	0	0	W	27-19
10/17	Seahawks	P	3	3	0	0.0	0.0	1	4	0	0	0	0	0	1	0	0	0	0	0	0	0	0	0	0	0	W	23-20+
10/31	at Browns	P	2	2	0	0.0	0.0	0	0	0	0	0	0	0	0	0	0	0	0	0	0	0	0	0	0	0	W	15-10
11/08	Bears	P	1	1	0	0.0	0.0	0	0	0	0	0	0	0	0	0	0	0	0	0	0	0	0	0	0	0	W	29-27
11/14	Lions	S	1	1	0	0.0	0.0	0	0	0	0	0	0	0	2	0	0	0	0	0	0	0	0	0	0	0	T	16-16
11/21	at Chargers	S	7	6	1	0.0	0.0	0	0	0	0	0	0	0	0	0	0	0	0	0	0	0	0	0	0	0	L	37-41
11/28	at Bengals	P	1	1	0	0.0	0.0	1	0	0	0	0	0	0	0	0	0	0	0	0	0	0	0	0	0	0	L	10-41
12/05	Ravens	P	3	1	2	0.0	0.0	0	0	0	0	0	0	0	0	0	0	0	0	1	0	1	0	0	0	0	W	20-19
12/09	at Vikings	P	1	1	0	0.0	0.0	0	0	0	0	0	0	0	0	0	0	0	0	0	0	0	0	0	0	0	L	28-36
12/19	Titans	P	1	1	0	0.0	0.0	0	0	0	0	0	0	0	0	0	0	0	0	0	0	0	0	0	0	0	W	19-13
12/26	at Chiefs	P	1	1	0	0.0	0.0	0	0	0	0	0	0	0	0	0	0	0	0	0	0	0	0	0	0	0	L	10-36
01/03	Browns	Р	3	2	1	0.0	0.0	0	0	0	1	0	0	0	1	0	0	0	0	0	0	0	0	0	0	0	W	26-14
01/09	at Ravens	P	0	0	0	0.0	0.0	0	0	0	0	0	0	0	0	0	0	0	0	1	1	0	0	0	0	0	W	16-13+
2021 TO	TALS	17-3	35	30	5	0.0	0.0	2	4	0	1	0	0	0	4	0	0	0	0	3	2	1	0	0	0	0	9-7-1	

<sup>+ -</sup> Overtime

## 2021 GAME-BY-GAME POSTSEASON STATISTICS (STEELERS)

						T.	ACKLE	S			ll ll	ITERC	EPT	ONS			0. F	UMB				ST			MIS	C		
DATE	OPPONENT	P/S	TK	S	Α	SK	YDS	TFL	YDS	QBH	NO	YDS	LG	TD	PD	FF	FR	TD	YDS	TK	S	Α	FF	FR	S	Α	W/L	SCORE
01/16	at Chiefs	P	2	0	2	0.0	0.0	0	0	0	0	0	0	0	2	0	0	0	0	0	0	0	0	0	0	0	L	21-42
2021 TC	TALS	1-0	2	0	2	0.0	0.0	0	0	0	0	0	0	0	2	0	0	0	0	0	0	0	0	0	0	0	0-1	



- + Has played in 76 games (63 starts) over his six-year NFL career
- + Registered 229 tackles, 53 quarterback hits, 41 tackles for loss, 21.5 sacks, one pass defensed and two forced fumbles
- Made NFL debut in Week 1 of 2017 (vs. Pittsburgh)
- ♦ Made NFL starting debut in Week 14 of 2017 (vs. Green Bay)
- A familiar face after spending his first five NFL seasons with the Browns (2017-20) and Bengals (2021), Ogunjobi joined Pittsburgh in June as a free agent

#### 2021 (BENGALS)

- ♦ Played and started 16 regular-season games for Cincinnati, and totaled 49 tackles, 12 tackles for loss, 7.0 sacks and 16 quarterback hits
- ◆ Registered sacks against Minnesota (Week 1), N.Y. Jets (Week 8), L.A. Chargers (Week 13) and San Francisco (Week 14)
- ★ Recorded multi-sack games (1.5) against Baltimore (Week 7) and Denver (Week 15)
- ♦ Started one of Cincinnati's playoff games (Wild Card)
- Had a fumble recovery after Trey Hendrickson's strip-sack of Raiders quarterback Derek Carr to set up a field goal during the Bengals' playoff win against Las Vegas
- Missed the remainder of the playoffs with a foot injury

### 2020 (BROWNS)

- Played and started 15 regular-season games for Cleveland, and totaled 46 tackles, 2.5 sacks and a forced fumble
- \* Recorded only full sack of the season on Dec. 6 at Tennessee, with a seven-yard takedown of Ryan Tannehill in the third quarter
- \* Started both of Cleveland's playoff games, and totaled four tackles

#### 2019 (BROWNS)

- ◆ Played and started 15 regular-season games for Cleveland
- → Missed one game while on Reserve/Suspended by Commissioner list
- Registered 50 tackles, 5.5 sacks and one pass defensed

### 2018 (BROWNS)

- ◆ Started all 16 regular-season games for Cleveland
- ◆ Posted 5.5 sacks and a forced fumble
- Recorded first-career multi-sack game on Sept. 18 at New Orleans, with two third-down takedowns of Drew Brees

#### 2017 (BROWNS)

- → Played in 14 regular-season games (one start) as a rookie for Cleveland
- Inactive for two games (groin)
- + Registered 32 tackles and 1.0 sack
- → Made NFL debut in season-opener vs. Pittsburgh, and recorded four tackles
- Notched first career sack on Dec. 24 at Chicago, taking down Mitch Trubisky for a seven-yard loss

### TRANSACTIONS

- Signed a one-year contract with Pittsburgh on June 21, 2022
- Signed a one-year contract with Cincinnati on March 19, 2021
- ◆ Signed a four-year contract with Cleveland on May 18, 2017
- ◆ Drafted by the Browns in the third round (65th overall) of the 2017 NFL Draft

### COLLEGE

- Spent five seasons (2012-16) at the University of North Carolina Charlotte, with a redshirt year in '12
- Was part of Charlotte's first-ever recruiting class; the 49ers did not have a football season during his redshirt year in 2012, as the program's inaugural football season was in '13
- + First player ever drafted into the NFL from Charlotte's football program
- ★ Finished college career with 217 tackles, including 49 for loss, and 13.0 sacks

- Hometown is Greensboro, N.C.
- Attended Ragsdale H.S. in Jamestown, N.C.
- Has gained notoriety for how he got into football he says he started playing as a 350-pound sophomore in high school because his mother took away his X-box, and then went on to lose roughly 100 pounds before his junior season and eventually earned multiple scholarship offers
- His parents, Larry and Mercy Ogunjobi, immigrated to the United States from Nigeria
- Taught himself to play the piano
- ♦ Double-major at Charlotte computer science and biology
- ★ Last name is pronounced "0-gunn-J0-bee

#### COMMINITY

- NFL Waterboys Unites professional athletes and fans in support of a single shared cause: providing clean, accessible drinking water to communities in need.
- In March 2020, donated 100,00 meals to Greater Cleveland Food Bank
- ◆ 2018 and 2019 hosted Christmas shopping for youth
- ♦ Participated in Thanksgiving drives
- Lighthouse Youth Services System of care for 0-24 to guide and trace progress over time (mental health service, youth housing, emergency shelter, community juvenile justice services, residential treatment and foster care and adoption)
- Freestore Foodbank Provides meals to hungry children and families
- → Hosts a youth football camp at former school Ragsdale High School
- ♦ Children's Camp in Guam in 2018 and 2020 with Zach Banner

			I	ARRY	' OGL	INJO	BI'S	NFL	REGUI	AR SE	ASON	DEF	ENSIV	E ST	ATIS	TICS											
							TA	CKLE	S				NTERC	EPT	ONS			0. F	JMB				ST			MIS	C
DATE	TEAM	GP	GS	TK	S	Α	TFL	YDS	SK	YDS	QBH	NO	YDS	LG	TD	PD	FF	FR	TD	YDS	TK	S	Α	FF	FR	S	Α
2017	Browns	14	1	32	17	15	4	21	1.0	7.0	3	0	0	0	0	0	0	0	0	0	0	0	0	0	0	0	0
2018	Browns	16	16	52	33	19	10	53	5.5	51.5	15	0	0	0	0	0	1	0	0	0	0	0	0	0	0	0	0
2019	Browns	15	15	50	35	15	10	55	5.5	40.0	13	0	0	0	0	1	0	0	0	0	0	0	0	0	0	0	0
2020	Browns	15	15	46	23	23	5	15	2.5	18.0	6	0	0	0	0	0	1	0	0	0	0	0	0	0	0	0	0
2021	Bengals	16	16	49	29	20	12	55	7.0	51.5	16	0	0	0	0	0	0	0	0	0	0	0	0	0	0	0	0
NFL TO	TALS	76	63	229	137	92	41	199	21.5	168.0	53	0	0	0	0	1	2	0	0	0	0	0	0	0	0	0	0

				LA	RR	Y O	GUNJ	OBI'S	NFL	POSTS	SEASO	N DE	FENS	IVE S	STATI	STIC	S										
							T.	ACKLE	S				NTERC	EPTI	IONS			0. F	UMB				ST			MIS	SC
DATE	TEAM	GP	GS	TK	S	Α	TFL	YDS	SK	YDS	QBH	NO	YDS	LG	TD	PD	FF	FR	TD	YDS	TK	S	Α	FF	FR	S	Α
2020	Browns	2	2	4	1	3	0	0	0.0	0.0	0	0	0	0	0	0	0	0	0	0	0	0	0	0	0	0	0
2021	Bengals	1	1	0	0	0	0	0	0.0	0.0	0	0	0	0	0	0	0	1	0	11	0	0	0	0	0	0	0
NFL TO	TALS	3	3	4	1	3	0	0	0.0	0.0	0	0	0	0	0	0	0	1	0	11	0	0	0	0	0	0	0

### SINGLE-GAME HIGHS: DEFENSIVE

Total Tackles	9 vs. Cincinnati Bengals, Dec 08, 2019	Passes Defensed	1 at Denver Broncos, Nov 03, 2019
	8 vs. New York Jets, Sep 20, 2018	Forced Fumbles	1 at Baltimore Ravens, Sep 13, 2020
Solo Tackles	5 at Baltimore Ravens, Oct 24, 2021		1 at Baltimore Ravens, Dec 30, 2018
	5 at Cincinnati Bengals, Dec 29, 2019	Tackles For Loss	2 vs. San Francisco 49ers, Dec 12, 2021
Sacks	2.0 at New Orleans Saints, Sep 16, 2018		2 at Baltimore Ravens, Oct 24, 2021
	1.5 at Denver Broncos, Dec 19, 2021		7 more at 2.

...1 more at 1.5.

### SINGLE-GAME HIGHS - POSTSEASON: DEFENSIVE

Total Tackles	3 at Pittsburgh Steelers, Jan 10, 2021	Fumble Recoveries 1 vs. Las Vegas Raiders, Jan 15, 2022
	1 at Kansas City Chiefs, Jan 17, 2021	Longest Opponent's Fumble Return 11 vs. Las Vegas Raiders, Jan 15, 2022
Solo Tackles	1 at Kansas City Chiefs, Jan 17, 2021	

## 2021 GAME-BY-GAME REGULAR-SEASON STATISTICS (BENGALS)

						I A	CKLES				IN	IERC	EPII	ONS			0. F	NMR				SI			MIS	C		
DATE	OPPONENT	P/S	TK	S	Α	SK	YDS	TFL	YDS	QBH	NO	YDS	LG	TD	PD	FF	FR	TD	YDS	TK	S	Α	FF	FR	S	Α	W/L	SCORE
09/12	Vikings	S	6	4	2	1.0	9.0	2	12	1	0	0	0	0	0	0	0	0	0	0	0	0	0	0	0	0	W	27-24+
09/19	at Bears	S	4	1	3	0.0	0.0	1	5	0	0	0	0	0	0	0	0	0	0	0	0	0	0	0	0	0	L	17-20
09/26	at Steelers	S	3	2	1	0.0	0.0	1	0	0	0	0	0	0	0	0	0	0	0	0	0	0	0	0	0	0	W	24-10
09/30	Jaguars	S	3	2	1	0.0	0.0	0	0	0	0	0	0	0	0	0	0	0	0	0	0	0	0	0	0	0	W	24-21
10/10	Packers	S	0	0	0	0.0	0.0	0	0	0	0	0	0	0	0	0	0	0	0	0	0	0	0	0	0	0	L	22-25+
10/17	at Lions	S	3	2	1	0.0	0.0	0	0	0	0	0	0	0	0	0	0	0	0	0	0	0	0	0	0	0	W	34-11
10/24	at Ravens	S	6	5	1	1.5	5.5	2	5	2	0	0	0	0	0	0	0	0	0	0	0	0	0	0	0	0	W	41-17
10/31	at Jets	S	5	3	2	1.0	5.0	1	5	2	0	0	0	0	0	0	0	0	0	0	0	0	0	0	0	0	L	31-34
11/07	Browns	S	2	1	1	0.0	0.0	0	0	0	0	0	0	0	0	0	0	0	0	0	0	0	0	0	0	0	L	16-41
11/21	at Raiders	S	2	0	2	0.0	0.0	0	0	1	0	0	0	0	0	0	0	0	0	0	0	0	0	0	0	0	W	32-13
11/28	Steelers	S	1	1	0	0.0	0.0	0	0	1	0	0	0	0	0	0	0	0	0	0	0	0	0	0	0	0	W	41-10
12/05	Chargers	S	2	1	1	1.0	9.0	1	9	2	0	0	0	0	0	0	0	0	0	0	0	0	0	0	0	0	L	22-41
12/12	49ers	S	4	3	1	1.0	9.0	2	10	1	0	0	0	0	0	0	0	0	0	0	0	0	0	0	0	0	L	23-26+
12/19	at Broncos	S	4	1	3	1.5	14.0	1	9	3	0	0	0	0	0	0	0	0	0	0	0	0	0	0	0	0	W	15-10
12/26	Ravens	S	0	0	0	0.0	0.0	0	0	1	0	0	0	0	0	0	0	0	0	0	0	0	0	0	0	0	W	41-21
01/02	Chiefs	S	4	3	1	0.0	0.0	1	0	2	0	0	0	0	0	0	0	0	0	0	0	0	0	0	0	0	W	34-31
01/09	at Browns											DID	NOT	PLA	Υ												L	16-21
2021 TO	TALS	16-16	49	29	20	7.0	51.5	12	55	16	0	0	0	0	0	0	0	0	0	0	0	0	0	0	0	0	10-7	

## 2020 GAME-BY-GAME REGULAR-SEASON STATISTICS (BROWNS)

						T#	CKLES	3			IN	TERC	EPTI	ONS			O. Fl	JMB				ST			MIS	C		
DATE	OPPONENT	P/S	TK	S	Α	SK	YDS	TFL	YDS	QBH	NO	YDS	LG	TD	PD	FF	FR	TD	YDS	TK	S	Α	FF	FR	S	Α	W/L	SCORE
09/13	at Ravens	S	3	3	0	0.0	0.0	1	2	0	0	0	0	0	0	1	0	0	0	0	0	0	0	0	0	0	L	6-38
09/17	Bengals	S	1	0	1	0.0	0.0	0	0	0	0	0	0	0	0	0	0	0	0	0	0	0	0	0	0	0	W	35-30
09/27	Football Team	S	4	2	2	0.0	0.0	1	0	0	0	0	0	0	0	0	0	0	0	0	0	0	0	0	0	0	W	34-20
10/04	at Cowboys	S	2	0	2	0.0	0.0	0	0	0	0	0	0	0	0	0	0	0	0	0	0	0	0	0	0	0	W	49-38
10/11	Colts											IN.	ACT	IVE													W	32-23
10/18	at Steelers	S	5	4	1	0.0	0.0	1	3	0	0	0	0	0	0	0	0	0	0	0	0	0	0	0	0	0	L	7-38
10/25	at Bengals	S	4	2	2	0.0	0.0	0	0	0	0	0	0	0	0	0	0	0	0	0	0	0	0	0	0	0	W	37-34
11/01	Raiders	S	4	2	2	0.0	0.0	0	0	0	0	0	0	0	0	0	0	0	0	0	0	0	0	0	0	0	L	6-16
11/15	Texans	S	2	1	1	0.5	2.5	0	0	1	0	0	0	0	0	0	0	0	0	0	0	0	0	0	0	0	W	10-7
11/22	Eagles	S	3	0	3	0.5	5.0	0	0	1	0	0	0	0	0	0	0	0	0	0	0	0	0	0	0	0	W	22-17
11/29	at Jaguars	S	3	2	1	0.0	0.0	0	0	0	0	0	0	0	0	0	0	0	0	0	0	0	0	0	0	0	W	27-25
12/06	at Titans	S	2	1	1	1.0	7.0	1	7	1	0	0	0	0	0	0	0	0	0	0	0	0	0	0	0	0	W	41-35
12/14	Ravens	S	4	2	2	0.0	0.0	0	0	0	0	0	0	0	0	0	0	0	0	0	0	0	0	0	0	0	L	42-47
12/20	at Giants	S	3	1	2	0.5	3.5	1	3	2	0	0	0	0	0	0	0	0	0	0	0	0	0	0	0	0	W	20-6
12/27	at Jets	S	4	2	2	0.0	0.0	0	0	0	0	0	0	0	0	0	0	0	0	0	0	0	0	0	0	0	L	16-23
01/03	Steelers	S	2	1	1	0.0	0.0	0	0	1	0	0	0	0	0	0	0	0	0	0	0	0	0	0	0	0	W	24-22
2020 TO	TALS	15-15	46	23	23	2.5	18.0	5	15	6	0	0	0	0	0	1	0	0	0	0	0	0	0	0	0	0	11-5	

## 2019 GAME-BY-GAME REGULAR-SEASON STATISTICS (BROWNS)

																	•		•									
						TA	CKLES	3			- II	ITERC	EPT	ONS			0. F	UMB				ST			MIS	C		
DATE	OPPONENT	P/S	TK	S	Α	SK	YDS	TFL	YDS	QBH	NO	YDS	LG	TD	PD	FF	FR	TD	YDS	TK	S	Α	FF	FR	S	Α	W/L	SCORE
09/08	Titans	S	4	3	1	1.0	10.0	1	10	1	0	0	0	0	0	0	0	0	0	0	0	0	0	0	0	0	L	13-43
09/16	at Jets	S	4	2	2	0.0	0.0	0	0	1	0	0	0	0	0	0	0	0	0	0	0	0	0	0	0	0	W	23-3
09/22	Rams	S	3	2	1	1.0	9.0	1	9	1	0	0	0	0	0	0	0	0	0	0	0	0	0	0	0	0	L	13-20
09/29	at Ravens	S	4	4	0	1.0	0.0	1	2	1	0	0	0	0	0	0	0	0	0	0	0	0	0	0	0	0	W	40-25
10/07	at 49ers	S	3	3	0	0.0	0.0	2	8	1	0	0	0	0	0	0	0	0	0	0	0	0	0	0	0	0	L	3-31
10/13	Seahawks	S	1	- 1	0	0.0	0.0	0	0	1	0	0	0	0	0	0	0	0	0	0	0	0	0	0	0	0	L	28-32
10/27	at Patriots	S	3	3	0	0.0	0.0	0	0	0	0	0	0	0	0	0	0	0	0	0	0	0	0	0	0	0	L	13-27
11/03	at Broncos	S	3	3	0	1.0	7.0	1	7	1	0	0	0	0	1	0	0	0	0	0	0	0	0	0	0	0	L	19-24
11/10	Bills	S	2	1	1	0.0	0.0	0	0	1	0	0	0	0	0	0	0	0	0	0	0	0	0	0	0	0	W	19-16
11/14	Steelers	S	1	1	0	1.0	10.0	1	10	2	0	0	0	0	0	0	0	0	0	0	0	0	0	0	0	0	W	21-7
11/24	Dolphins											DID	NOT	PLA'	Y												W	41-24
12/01	at Steelers	S	3	1	2	0.0	0.0	0	0	0	0	0	0	0	0	0	0	0	0	0	0	0	0	0	0	0	L	13-20
12/08	Bengals	S	9	4	5	0.5	4.0	0	0	3	0	0	0	0	0	0	0	0	0	0	0	0	0	0	0	0	W	27-19
12/15	at Cardinals	S	4	2	2	0.0	0.0	1	3	0	0	0	0	0	0	0	0	0	0	0	0	0	0	0	0	0	L	24-38
12/22	Ravens	S	0	0	0	0.0	0.0	0	0	0	0	0	0	0	0	0	0	0	0	0	0	0	0	0	0	0	L	15-31
12/29	at Bengals	S	6	5	1	0.0	0.0	2	6	0	0	0	0	0	0	0	0	0	0	0	0	0	0	0	0	0	L	23-33
2019 TO	TALS	15-15	50	35	15	5.5	40.0	10	55	13	0	0	0	0	1	0	0	0	0	0	0	0	0	0	0	0	6-10	

## 2018 GAME-BY-GAME REGULAR-SEASON STATISTICS (BROWNS)

						T/	CKLES	•			IN	ITERC	EPTI	ONS			0. Fl	JMB				ST			MIS	C		
DATE	OPPONENT	P/S	TK	S	Α	SK	YDS	TFL	YDS	QBH	NO	YDS	LG	TD	PD	FF	FR	TD	YDS	TK	S	Α	FF	FR	S	Α	W/L	SCORE
09/09	Steelers	S	7	3	4	1.0	10.0	1	10	1	0	0	0	0	0	0	0	0	0	0	0	0	0	0	0	0	T	21-21
09/16	at Saints	S	3	3	0	2.0	21.0	2	21	2	0	0	0	0	0	0	0	0	0	0	0	0	0	0	0	0	L	18-21
09/20	Jets	S	8	4	4	0.0	0.0	2	5	0	0	0	0	0	0	0	0	0	0	0	0	0	0	0	0	0	W	21-17
09/30	at Raiders	S	3	3	0	0.0	0.0	1	0	2	0	0	0	0	0	0	0	0	0	0	0	0	0	0	0	0	L	42-45+
10/07	Ravens	S	0	0	0	0.0	0.0	0	0	3	0	0	0	0	0	0	0	0	0	0	0	0	0	0	0	0	W	12-9+
10/14	Chargers	S	4	3	1	0.5	6.0	0	0	1	0	0	0	0	0	0	0	0	0	0	0	0	0	0	0	0	L	14-38
10/21	at Buccaneers	S	2	1	1	0.5	3.5	0	0	1	0	0	0	0	0	0	0	0	0	0	0	0	0	0	0	0	L	23-26+
10/28	at Steelers	S	2	2	0	0.0	0.0	0	0	0	0	0	0	0	0	0	0	0	0	0	0	0	0	0	0	0	L	18-33
11/04	Chiefs	S	2	2	0	0.0	0.0	1	1	1	0	0	0	0	0	0	0	0	0	0	0	0	0	0	0	0	L	21-37
11/11	Falcons	S	4	2	2	0.5	3.0	0	0	2	0	0	0	0	0	0	0	0	0	0	0	0	0	0	0	0	W	28-16
11/25	at Bengals	S	3	2	1	0.0	0.0	1	4	0	0	0	0	0	0	0	0	0	0	0	0	0	0	0	0	0	W	35-20
12/02	at Texans	S	0	0	0	0.0	0.0	0	0	0	0	0	0	0	0	0	0	0	0	0	0	0	0	0	0	0	L	13-29
12/09	Panthers	S	4	0	4	0.0	0.0	0	0	0	0	0	0	0	0	0	0	0	0	0	0	0	0	0	0	0	W	26-20
12/15	at Broncos	S	3	3	0	0.0	0.0	0	0	1	0	0	0	0	0	0	0	0	0	0	0	0	0	0	0	0	W	17-16
12/23	Bengals	S	4	4	0	1.0	8.0	2	12	1	0	0	0	0	0	0	0	0	0	0	0	0	0	0	0	0	W	26-18
12/30	at Ravens	S	3	1	2	0.0	0.0	0	0	0	0	0	0	0	0	1	0	0	0	0	0	0	0	0	0	0	L	24-26
2018 TC	TALS	16-16	52	33	19	5.5	51.5	10	53	15	0	0	0	0	0	1	0	0	0	0	0	0	0	0	0	0	7-8-1	
+ - Overtin	ne																											

## 2017 GAME-BY-GAME REGULAR-SEASON STATISTICS (BROWNS)

						TA	CKLES				- 10	ITERCI	EPTI	ONS			O. Fl	JMB				ST			MIS	C		
DATE	OPPONENT	P/S	TK	S	Α	SK	YDS	TFL	YDS	QBH	NO	YDS	LG	TD	PD	FF	FR	TD	YDS	TK	S	Α	FF	FR	S	Α	W/L	SCORE
09/10	Steelers	Р	4	2	2	0.0	0.0	0	0	0	0	0	0	0	0	0	0	0	0	0	0	0	0	0	0	0	L	18-21
09/17	at Ravens	P	0	0	0	0.0	0.0	0	0	1	0	0	0	0	0	0	0	0	0	0	0	0	0	0	0	0	L	10-24
09/24	at Colts	P	2	0	2	0.0	0.0	0	0	0	0	0	0	0	0	0	0	0	0	0	0	0	0	0	0	0	L	28-31
10/01	Bengals	P	3	1	2	0.0	0.0	1	5	0	0	0	0	0	0	0	0	0	0	0	0	0	0	0	0	0	L	7-31
10/08	Jets	P	1	1	0	0.0	0.0	0	0	1	0	0	0	0	0	0	0	0	0	0	0	0	0	0	0	0	L	14-17
10/15	at Texans	P	1	1	0	0.0	0.0	0	0	0	0	0	0	0	0	0	0	0	0	0	0	0	0	0	0	0	L	17-33
10/22	Titans	P	1	0	1	0.0	0.0	0	0	0	0	0	0	0	0	0	0	0	0	0	0	0	0	0	0	0	L	9-12+
10/29	Vikings											IN	IACT	IVE												- 1	L	16-33
11/12	at Lions											ON IN	ACT	IVE LI	IST											- 1	L	24-38
11/19	Jaguars	P	5	2	3	0.0	0.0	0	0	0	0	0	0	0	0	0	0	0	0	0	0	0	0	0	0	0	L	7-19
11/26	at Bengals	P	0	0	0	0.0	0.0	0	0	0	0	0	0	0	0	0	0	0	0	0	0	0	0	0	0	0	L	16-30
12/03	at Chargers	P	3	2	1	0.0	0.0	1	4	0	0	0	0	0	0	0	0	0	0	0	0	0	0	0	0	0	L	10-19
12/10	Packers	S	2	1	1	0.0	0.0	0	0	0	0	0	0	0	0	0	0	0	0	0	0	0	0	0	0	0	L	21-27+
12/17	Ravens	P	4	3	1	0.0	0.0	0	0	0	0	0	0	0	0	0	0	0	ol	0	0	0	0	0	0	0	L	10-27
12/24	at Bears	P	4	3	1	1.0	7.0	2	12	1	0	0	0	0	0	0	0	0	0	0	0	0	0	0	0	0	L	3-20
12/31	at Steelers	P	2	1	1	0.0	0.0	0	0	0	0	0	0	0	0	0	0	0	0	0	0	0	0	0	0	0	L	24-28
2017 TO	TALS	14-1	32	17	15	1.0	7.0	4	21	3	0	0	0	0	0	0	0	0	0	0	0	0	0	0	0	0	0-16	


# 2021 GAME-BY-GAME POSTSEASON STATISTICS (BENGALS)

						T	ACKL	ES			l II	NTERC	EPTI	ONS			0. F	UMB				ST			MIS	C		í
DATE	OPPONENT	P/S	TK	S	Α	SK	YDS	TFL	YDS	QBH	NO	YDS	LG	TD	PD	FF	FR	TD	YDS	TK	S	Α	FF	FR	S	Α	W/L	SCORE
01/15	Raiders	S	0	0	0	0.0	0.0	0	0	0	0	0	0	0	0	0	1	0	11	0	0	0	0	0	0	0	W	26-19
01/22	at Titans											DI	D NO	T PL	AY												W	19-16
01/30	at Chiefs											INJL	JRED	RES	RVE												W	27-24+
02/13	Rams											INJU	JRED	RES	ERVE												L	20-23
2021 TC	TALS	1-1	0	0	0	0.0	0.0	0	0	0	0	0	0	0	0	0	1	0	11	0	0	0	0	0	0	0	3-1	

<sup>+ -</sup> Overtime

# 2020 GAME-BY-GAME POSTSEASON STATISTICS (BROWNS)

						T	ACKL	ES			ll.	NTERC	EPT	ONS			0. F	UMB				ST			MIS	C		
DATE	OPPONENT	P/S	TK	S	Α	SK	YDS	TFL	YDS	QBH	NO	YDS	LG	TD	PD	FF	FR	TD	YDS	TK	S	Α	FF	FR	S	Α	W/L	SCORE
01/10	at Steelers	S	3	0	3	0.0	0.0	0	0	0	0	0	0	0	0	0	0	0	0	0	0	0	0	0	0	0	W	48-37
01/17	at Chiefs	S	1	1	0	0.0	0.0	0	0	0	0	0	0	0	0	0	0	0	0	0	0	0	0	0	0	0	L	17-22
2020 TO	TALS	2-2	4	1	3	0.0	0.0	0	0	0	0	0	0	0	0	0	0	0	0	0	0	0	0	0	0	0	1-1	



- ◆ Has played in 46 games (35 starts) over his four-year NFL career (Steelers 2018-21)
- → Made NFL debut in Week 1 of 2018 (at Cleveland)
- → Made NFL starting debut in Week 1 of 2018 (at Cleveland)

#### 2021 (STEELERS)

- ◆ Left the Week 3 game vs Cincinnati with a possible concussion and did not return
- ◆ Inactive in Week 4 at Green Bay due to a concussion

#### 2020 (STEELERS)

- ♦ Played in 16 regular-season games (15 starts)
- Part of an offensive line that surrendered just 14 sacks, which was the lowest total in the NFL
- The 14 sacks allowed by the Steelers were the fewest allowed by the team and tied for the ninth fewest allowed in the League since 1982 when sacks became an official statistic
- ♦ Steelers allowed 1.0 sack or less in 12 games this season, including six games without a sack
- Pittsburgh did not allow a sack over a five-game stretch (Nov. 8-Dec. 7)
- The five-game streak without surrendering a sack is the franchise's longest streak since 1982 when sacks became an official statistic
- The five-game streak without allowing a sack is tied for the third longest in the NFL since 1982 when sacks became an official statistic

### 2019 (STEELERS)

→ Started at right tackle in his only appearance of the season in Week 10 vs. L.A. Rams

#### 2018 (STEELERS)

- Played in 13 regular-season games (three starts)
- ♦ Started in Week 1 at Cleveland, Week 8 vs. Cleveland and Week 12 at Denver

### TRANSACTIONS

- Signed a three-year extension with Pittsburgh on March 14, 2022
- ◆ Signed a four-year contract with Pittsburgh on May 22, 2018
- ◆ Drafted by the Steelers with the second of their two third-round selections (92nd overall) of the 2018 NFL Draft

### COLLEGE

- Started 39 consecutive games of his last three years at Western Michigan (2015-17)
- ◆ Tabbed a first-team All-American selection by FWAA and Phil Steele in 2017, adding second-team All-American honors by Sports Illustrated
- One of six semifinalists for the Outland Trophy in 2017
- Started all 12 games at left tackle in 2017, helping pave the way for seven different players to record 26 total rushing TDs
- Made 14 starts at left tackle in 2016, earning first team All-Mid-American Conference honors
- ♦ Part of an offensive line that yielded just 16 sacks in 2016, the 13th-fewest in the country
- started all 13 games at right tackle in 2015, helping block for MAC Freshman of the Year Jamauri Bogan, who finished with 1,051 rushing yards and 16 TD runs
- Played in 12 games in 2014 freshman year

- Attended Southfield High School (Southfield, Mich.)
- Ranked as the 11th best recruit in the state of Michigan
- ♦ Named an All-American in 2013
- Full name: Chukwuma Okorafor

				CHUKWUMA OKORAFOR'S NFL REGULAR SEASON STATISTICS
DATE	TEAM	GP	GS	
2018	Steelers	13	3	
2019	Steelers	1	1	
2020	Steelers	16	15	
2021	Steelers	16	16	
NFL TO	TALS	46	35	

				CHUKWUMA OKORAFOR'S NFL POSTSEASON STATISTICS
DATE	TEAM	GP	GS	
2020	Steelers	1	1	
2020 2021	Steelers	1	1	
NFL TO	TALS	2	2	

## 2021 GAME-BY-GAME REGULAR-SEASON STATISTICS (STEELERS)

DATE	OPPONENT	P/S		W/L/T	SCORE
09/12	at Bills	S		W	23-16
09/19	Raiders	S		L	17-26
09/26	Bengals	S		L	10-24
10/03	at Packers		ON INACTIVE LIST	L	17-27
10/10	Broncos	S		W	27-19
10/17	Seahawks	S		W	23-20+
10/31	at Browns	s		W	15-10
11/08	Bears	s		W	29-27
11/14	Lions	s		T	16-16
11/21	at Chargers	s		L	37-41
11/28	at Bengals	s		L	10-41
12/05	Ravens	s		W	20-19
12/09	at Vikings	s		L	28-36
12/19	Titans	S		W	19-13
12/26	at Chiefs	S		L	10-36
01/03	Browns	S		W	26-14
01/09	at Ravens	S		W	16-13+
2021 TO	TALS	16-16		9-7-1	

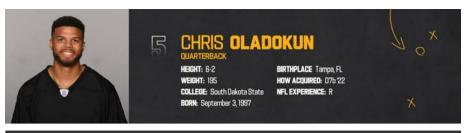
#### + - Overtime

## 2021 GAME-BY-GAME POSTSEASON STATISTICS (STEELERS)

OPPONENT		P/S	W/L	SCORE
,	at Chiefs	S	L	21-42
0	TALS	1-1	0-1	

## 2020 GAME-BY-GAME POSTSEASON STATISTICS (STEELERS)

DATE	OPPONENT	P/S	W/L	SCORE
01/10	Browns	S	L	37-48
2020 TO	TALS	1-1	0-1	



♦ Has yet to make NFL debut

### TRANSACTIONS

- Signed a four-year contract with Pittsburgh on May 13, 2022
- Drafted by the Steelers in the seventh round (241st overall) of the 2022 NFL Draft

### COLLEGE

- ◆ Played in 15 games (15 starts) for South Dakota State
- Completed 62.3-percent of his passes (238-of-382) for 3,164 yards and 25 TDs
- Registered QB efficiency rating of 149.8
- Guided the Jackrabbits to the FCS national semifinals
- Played in seven games (one start) at Samford in the 2020 season
- Completed 66.1-percent of his passes (37-of-56) for 221 yards and one TD (Samford, 2020)
- ★ Registered QB efficiency rating of 98.0 (Samford, 2020)
- Saw action in all 12 games, including eight starts at quarterback at Samford in 2019
- Completed 169-of-272 passes for 2,064 yards and 18 TDs (Samford, 2019)
- Rushed 127 times for 493 yards and eight TDs (Samford, 2019)
- Named the SoCon Offensive Player of the Month for September, and the Offensive Player of the Week three times (Samford, 2019)
- Threw for 428 yards and six TDs, and rushed for another TD, tying the school record for both TD passes and TDs responsible for in a game at Tennessee Tech (Samford, 2019)
- ◆ Passed for 250 yards and three TDs, and rushed for 95 yards and a score against Alabama A&M (Samford, 2019)
- Threw for 294 yards and three TDs at VMI ... passed for 270 yards and a TD at Mercer (Samford, 2019)
- ♣ Appeared in six games, including two starts while attending University of South Florida (USF, 2018)
- ◆ Completed 22-of-44 passes for 285 yards and three touchdowns (USF, 2018)

- Prepped at Sickles High School in Tampa, where he threw for 1,390 yards and 15 touchdowns with only three interceptions in nine games as a senior
- → Totaled 57 touchdown passes and 11 interceptions in his prep career
- Transferred to Sickles before his senior year after throwing for 3,646 yards and 32 touchdowns in two seasons at Alonso High School
- ◆ Selected to play in the Blue-Grey Football All-American Bowl as a senior
- Dual-threat quarterback rated as a three-star recruit by Scout, 247Sports and Rivals



- Has played in 36 games (two starts) over his three-year NFL career (Patriots 2019-21)
- Has averaged 23.2 yards per kickoff return (36 returns for 834 yards) and 12.6 yards per punt return (834 yards on 66 returns) over his career
- His 12.6 yards/punt return would rank tied for third in NFL history, but the League uses 75 punt returns to qualify for the NFL record (which is 12.8 yards/punt return by George McAfee, Chicago, 1940-41, 45-50)
- Led the NFL with a 17.3-yard punt return average (20 returns for 346 yards and one TD) in 2020, which was the highest return average in New England history and the second-highest in the NFL since 1970
- Earned several accolades in 202, including Associated Press First Team All-Pro, Pro Football Weekly All-NFL Team, PFWA All-AFC Team and Sporting News All-Pro
- Named AFC Special Teams Player of the Week for his performance in Week 13 of 2020 at L.A. Chargers when he scored on a 70-yard punt return and had a 61-yard return
- First player in New England history with two punt returns of at least 60 yards in a single game
- Also registered a 38-yard TD reception at L.A. Chargers, which made him the fourth player in Patriots history with a punt return TD and TD catch in the same game
- Has caught nine passes for 127 yards and one TD and rushed six times for 32 yards
- Made NFL debut in Week 1 of 2019 (vs. Pittsburgh)
- Made NFL starting debut in Week 8 of 2020 (at Buffalo)

#### 2021 (PATRIOTS)

- Played in 16 regular-season games
- Primarily used as a punt returner and on kickoffs with occasional snaps at wide receiver
- Caught two passes for 31 yards; rushed for nine yards on one carry
- Returned 18 kickoffs for 416 yards (23.1 yards/return)
- Returned 26 punts for 309 yards (11.9 yards/return)
- His 11.9 vards/punt return finished tied for second in the NFL
- Returned two punts for 30 yards vs. N.J. Jets on Oct. 24; his 17-yard return set the Patriots up at midfield for what turned into a TD drive
- Had three 20-yard punt returns at L.A. Chargers on Oct. 31; last NFL player with three punt reurns of 20 or more yards in a single game was Nyheim Hines (Indianapolis) on Dec. 22, 2019 vs. Tennessee
- First New England player to do so since Troy Brown on Sept. 11, 2000 at N.Y. Jets
- Registered a career-long 37-yard kickoff return vs. Tennessee on Nov. 28

### 2020 (PATRIOTS)

- Saw action in 13 regular-season games with two starts
- Primarily used as a punt returner and on kickoffs with occasional starts at wide receiver
- Caught five passes for 62 yards and one TD; rushed for 23 yards on five carries
- Returned 18 kickoffs for 418 yards (23.2 yards/return)
- Returned 20 punts for 346 vards (17.3 vards/return)
- His 17.3 yards/punt return not only led the NFL, but it was the highest return average in New England history and the second-highest in the NFL since 1970 Fourth player in franchise history to lead the League in punt return average
- Earned several accolades, including Associated Press First Team All-Pro, Pro Football Weekly All-NFL Team, PFWA All-AFC Team and Sporting News All-Pro
- Named AFC Special Teams Player of the Week for his performance in Week 13 at L.A. Chargers
- Returned three punts for 145 vards
- His 145 punt return vards were the second-most every in franchise history
- Scored on a 70-yard punt return TD and had a 61-yard return
- Became the first player in New England history with two punt returns of at least 60 yards in a single game
- Registered a 38-yard TD reception, which made him the fourth player in Patriots history with a punt return TD and TD catch in the same game Suffered an injury during training camp and was placed on Injured Reserve parior to the start of the regular season (missed the first three games of the campaign)
- Made his first NEL start at wide receiver at Buffalo on Nov. 1.
- Returned two punts for a total of 67 yards in the win vs. Arizona on Nov. 29, including a then career-long 58 yards in the second half

### 2019 (PATRIOTS)

- Made the 53-man roster as a rookie free agent
- Saw action in eight regular-season games before being placed on Injured Reserve on Nov. 19
- Primarily used as a punt returner and on kickoffs with occasional snaps at wide receiver
- Caught two passes for 34 yards
- Returned 20 punts for 179 yards (9.0 yards/return)
- Made his NFL debut on Sept. 8 vs. Pittsburgh (returned two punts for 35 yards)

### TRANSACTIONS

- Signed a two-year contract with Pittsburgh on March 22, 2022
- Signed with New England as an undrafted free agent on May 23, 2019

## COLLEGE

- ◆ Played in 42 games at Bemidji State (2015-18)
- Played defensive back throughout college career before making the switch to wide receiver in pursuit of an NFL career
- Registered 310 tackles (183 solo), 40 passes defensed, 13 interceptions, nine tackles for loss, three forced fumbles, one fumble recovery and 1.0 sack
- Averaged 29.7 yards per kickoff return (11 returns for 327 yards) and 13.4 yards per punt return (923 yards on 69 returns) over his career
- ♦ Named 2018 NSIC Defensive Player of the Year
- ◆ Named 2018 AFCA DII All-America First Team
- → Three-time NSIC North Division All-Conference First Team
- ♦ Voted Bemidji State's Defensive and Special Teams MVP
- ♦ Played baseball at Bemidji State before an injury sidelined him during his junior season and focus shifted to football
- Played in 91 games (91 starts) and batted .316 with 18 doubles, four triples, eight home runs, 53 RBI, 60 runs scored and 30 stolen bases (in 37 attempts)

- Attended Alvin High School (Alvin, Texas)
- Two-sport athlete, earning two varsity letters in both football and baseball
- Two-time First-Team all-district safety and holds the school record in tackles in a season (150) as well as career tackles (270) and career interceptions (seven)
- ◆ Forced six fumbles and returned three punts for TDs as a senior
- ♦ Son of Eric and Collette Olszewski
- Father, Eric, was a minor league baseball pitcher for the Atlanta Braves organization
- → Full name: Kaleb Gunner Olszewski

			GUNNER	OLSZEWSKI	'S NFL REG	ULAR SEASO	ON RUSHIN	G/RECEIV	ING STATIS	TICS			
							RU:	SHING					
DATE	TEAM	GP	GS	NO.	YDS.	AVG.	LG	TD	NO.	YDS.	AVG.	LG	TD
2019	Patriots	8	0	2	34	17.0	29	0	0	0	0.0	0	0
2020	Patriots	13	2	5	62	12.4	38t	1	5	23	4.6	12	0
2021	Patriots	16	0	2	31	15.5	22	0	1	9	9.0	9	0
NFL TO	TALS	37	2	9	127	14.1	38T	1	6	32	5.3	12	0

			GUNN	ER OLSZEW	SKI'S NFL P	OSTSEASON	RUSHING	/RECEI\	ING STATISTI	CS			
							RU	SHING					
DATE	TEAM	GP	GS	NO.	YDS.	AVG.	LG	TD	NO.	YDS.	AVG.	LG	TD
2019	Patriots	0	0	0	0	0.0	0	0	0	0	0.0	0	0
2021	Patriots	1	0	0	0	0.0	0	0	0	0	0.0	0	0
NFL TO	TALS	1	0	0	0	0.0	0	0	0	0	0.0	0	0

			GUNNER (	OLSZEWSKI'S	NFL REGI	JLAR SEAS	ON RETURN	STATISTIC	S						
	KICKOFF RETURNS PUNT RETURNS  ATE TEAM PET VIS AVG. 10 TD NO. 50 V														
DATE	TEAM	RET.	YDS.	AVG.	LG	TD	NO.	FC	YDS.	AVG.	LG	TD			
2019	Patriots	0	0	0.0	0	0	20	16	179	9.0	22	0			
2020	Patriots	18	418	23.2	33	0	20	11	346	17.3	70t	1			
2021	Patriots	18	416	23.1	37	0	26	10	309	11.9	27	0			
NFL TO	TALS	36	834	23.2	37	0	66	37	834	12.6	70T	1			

			GUNNEI	R OLSZEWSK	I'S NFL PO	STSEASOI	N RETURN ST	ATISTICS				
			KICKOFF	RETURNS					PUNT RETUR	RNS		
DATE	TEAM	RET.	YDS.	AVG.	LG	TD	NO.	FC	YDS.	AVG.	LG	TD
2019	Patriots	0	0	0.0	0	0	0	0	0	0.0	0	0
2021	Patriots	5	103	20.6	26	0	0	0	0	0.0	0	0
NFL TO	TALS	5	103	20.6	26	0	0	0	0	0.0	0	0

### SINGLE-GAME HIGHS: RUSHING/RECEIVING

Fair Catches

Rush Attempts 3 at New York Jets, Nov 09, 2020 1 vs. Buffalo Bills, Dec 26, 2021

...2 more at 1.

Rushing Yards 16 at New York Jets, Nov 09, 2020 9 vs. Buffalo Bills, Dec 26, 2021

Longest Runs 12 at New York Jets, Nov 09, 2020 9 vs. Buffalo Bills, Dec 26, 2021

Receptions 2 vs. New York Jets, Jan 03, 2021 2 vs. New York Giants, Oct 10, 2019

Receiving Yards 38 at Los Angeles Chargers, Dec 06, 2020
34 vs. New York Giants, Oct 10, 2019
Longest Receptions 38t at Los Angeles Chargers, Dec 06, 2020

29 vs. New York Giants, Oct 10, 2019
Receiving TDs 1 at Los Angeles Chargers, Dec 06, 2020

All-Purpose Yards 183 at Los Angeles Chargers, Dec 06, 2020

155 vs. San Francisco 49ers, Oct 25, 2020
Kickoff Returns 6 vs. San Francisco 49ers, Oct 25, 2020
4 at New York Jets. Nov 09, 2020

Kickoff Return Yards 155 vs. San Francisco 49ers, Oct 25, 2020

omma, neoemma

Longest Kickoff Return 37 vs. Tennessee Titans, Nov 28, 2021 33 vs. San Francisco 49ers, Oct 25, 2020

5 at Washington Redskins, Oct 06, 2019 4 vs. Jacksonville Jaguars, Jan 02, 2022 145 at Los Angeles Chargers, Dec 06, 2020

26 at Buffalo Bills, Jan 15, 2022

25 at Buffalo Bills, Jan 15, 2022

Punt Return Yards 145 at Los Angeles Chargers, Dec 06, 2020 80 at Los Angeles Chargers, Oct 31, 2021 Longest Punt Return 70t at Los Angeles Chargers, Dec 06, 2020

Punt Return Average 48.3 at Los Angeles Chargers, Dec 06, 2020
20.0 at Los Angeles Chargers, Oct 31, 2021
Kickoff Return Average 28.0 vs. Tennessee Titans, Nov 28, 2021

25.8 vs. San Francisco 49ers, Oct 25, 2020 Special Teams Tackles 3 vs. Jacksonville Jaguars, Jan 02, 2022

2 at Atlanta Falcons, Nov 18, 2021

Most TDs 2 at Los Angeles Chargers, Dec 06, 2020

### SINGLE-GAME HIGHS - POSTSEASON: RUSHING/RECEIVING

 All-Purpose Yards
 103 at Buffalo Bills, Jan 15, 2022

 Kickoff Returns
 5 at Buffalo Bills, Jan 15, 2022

 Kickoff Return Yards
 103 at Buffalo Bills, Jan 15, 2022

falo Bills, Jan 15, 2022 Longest Kickoff Return o Bills, Jan 15, 2022

> 21 at Buffalo Bills, Jan 15, 2022 16 at Buffalo Bills, Jan 15, 2022 15 at Buffalo Bills, Jan 15, 2022 Kickoff Return Average 20.6 at Buffalo Bills, Jan 15, 2022 Special Teams Tackles 1 at Buffalo Bills, Jan 15, 2022

### 2021 GAME-BY-GAME REGULAR-SEASON STATISTICS (PATRIOTS)

				REC	EIVING				RUS	SHING				
DATE	OPPONENT	P/S	NO.	YDS.	AVG.	LG	TD	NO.	YDS.	AVG.	LG	TD	W/L	SCORE
09/12	Dolphins	Р	0	0	0.0	0	0	0	0	0.0	0	0	L	16-17
09/19	at Jets	P	0	0	0.0	0	0	0	0	0.0	0	0	W	25-6
09/26	Saints	Р	0	0	0.0	0	0	0	0	0.0	0	0	L	13-28
10/03	Buccaneers	Р	0	0	0.0	0	0	0	0	0.0	0	0	L	17-19
10/10	at Texans	Р	0	0	0.0	0	0	0	0	0.0	0	0	W	25-22
10/17	Cowboys	Р	0	0	0.0	0	0	0	0	0.0	0	0	L	29-35+
10/24	Jets	P	1	22	22.0	22	0	0	0	0.0	0	0	W	54-13
10/31	at Chargers	P	0	0	0.0	0	0	0	0	0.0	0	0	W	27-24
11/07	at Panthers	Р	0	0	0.0	0	0	0	0	0.0	0	0	W	24-6
11/14	Browns					01	NINACTIV	E LIST					W	45-7
11/18	at Falcons	P	0	0	0.0	0	0	0	0	0.0	0	0	W	25-0
11/28	Titans	Р	0	0	0.0	0	0	0	0	0.0	0	0	W	36-13
12/06	at Bills	Р	0	0	0.0	0	0	0	0	0.0	0	0	W	14-10
12/18	at Colts	P	0	0	0.0	0	0	0	0	0.0	0	0	L	17-27
12/26	Bills	Р	0	0	0.0	0	0	1	9	9.0	9	0	L	21-33
01/02	Jaguars	Р	1	9	9.0	9	0	0	0	0.0	0	0	W	50-10
01/09	at Dolphins	P	0	0	0.0	0	0	0	0	0.0	0	0	L	24-33
2021 TC	TALS	16-0	2	31	15.5	22	0	1	9	9.0	9	0	10-7	
+ - Overtin	me													

# 2020 GAME-BY-GAME REGULAR-SEASON STATISTICS (PATRIOTS)

				REC	CEIVING				RUS	HING				
DATE	OPPONENT	P/S	NO.	YDS.	AVG.	LG	TD	NO.	YDS.	AVG.	LG	TD	W/L	SCORE
09/13	Dolphins					INJ	URED RESI	RVE					W	21-11
09/20	at Seahawks					INJ	URED RESI	RVE					L	30-35
09/27	Raiders					INJ	URED RESI	RVE					W	36-20
10/05	at Chiefs					INJ	URED RESI	RVE					L	10-26
10/18	Broncos					INJ	URED RESI	RVE					L	12-18
10/25	49ers					INJ	URED RESI	ERVE					L	6-33
11/01	at Bills					INJ	URED RESI	RVE					L	21-24
11/09	at Jets					INJ	URED RESI	RVE					W	30-27
11/15	Ravens					INJ	URED RESI	ERVE					W	23-17
11/22	at Texans	P	0	0	0.0	0	0	0	0	0.0	0	0	L	20-27
11/29	Cardinals	P	0	0	0.0	0	0	1	1	1.0	1	0	W	20-17
12/06	at Chargers	P	1	38	38.0	38t	1	0	0	0.0	0	0	W	45-0
12/10	at Rams	P	0	0	0.0	0	0	0	0	0.0	0	0	L	3-24
12/20	at Dolphins	P	0	0	0.0	0	0	0	0	0.0	0	0	L	12-22
12/28	Bills	P	0	0	0.0	0	0	0	0	0.0	0	0	L	9-38
01/03	Jets	P	2	14	7.0	12	0	0	0	0.0	0	0	W	28-14
2020 TO	TALS	7-0	3	52	17.3	38T	1	1	1	1.0	1	0	7-9	

## 2019 GAME-BY-GAME REGULAR-SEASON STATISTICS (PATRIOTS)

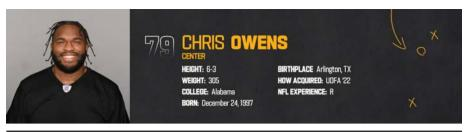
				REC	EIVING				RU:	SHING				
DATE	OPPONENT	P/S	NO.	YDS.	AVG.	LG	TD	NO.	YDS.	AVG.	LG	TD	W/L	SCORE
09/08	Steelers	Р	0	0	0.0	0	0	0	0	0.0	0	0	W	33-3
09/15	at Dolphins	P	0	0	0.0	0	0	0	0	0.0	0	0	W	43-0
09/22	Jets	P	0	0	0.0	0	0	0	0	0.0	0	0	W	30-14
09/29	at Bills	Р	0	0	0.0	0	0	0	0	0.0	0	0	W	16-10
10/06	at Redskins	P	0	0	0.0	0	0	0	0	0.0	0	0	W	33-7
10/10	Giants	Р	2	34	17.0	29	0	0	0	0.0	0	0	W	35-14
10/21	at Jets	Р	0	0	0.0	0	0	0	0	0.0	0	0	W	33-0
10/27	Browns	P	0	0	0.0	0	0	0	0	0.0	0	0	W	27-13
11/03	at Ravens						INACTIV	Έ					L	20-37
11/17	at Eagles						INACTIV	Έ					W	17-10
11/24	Cowboys					IN	JURED RES	SERVE					W	13-9
12/01	at Texans					IN	JURED RES	SERVE					L	22-28
12/08	Chiefs					IN	JURED RES	SERVE					L	16-23
12/15	at Bengals					IN	JURED RES	SERVE					W	34-13
12/21	Bills					IN	JURED RES	SERVE					W	24-17
12/29	Dolphins					IN	JURED RES	SERVE					L	24-27
2019 TC	TALS	8-0	2	34	17.0	29	0	0	0	0.0	0	0	12-4	

## 2021 GAME-BY-GAME POSTSEASON STATISTICS (PATRIOTS)

				REC	EIVING				RU:	SHING				
DATE	OPPONENT	P/S	NO.	YDS.	AVG.	LG	TD	NO.	YDS.	AVG.	LG	TD	W/L	SCORE
01/15	at Bills	Р	0	0	0.0	0	0	0	0	0.0	0	0	L	17-47
2021 TC	TALS	1-0	0	0	0.0	0	0	0	0	0.0	0	0	0-1	

# 2019 GAME-BY-GAME POSTSEASON STATISTICS (PATRIOTS)

				REC	EIVING				RUS	SHING				
DATE	OPPONENT	P/S	NO.	YDS.	AVG.	LG	TD	NO.	YDS.	AVG.	LG	TD	W/L	SCORE
01/04	Titans					IN	JURED RE	SERVE					L	13-20
2019 TC	TALS	0-0	0	0	0.0	0	0	0	0	0.0	0	0	0-1	



Has yet to make NFL debut

#### TRANSACTIONS

♦ Signed by the Pittsburgh Steelers as an undrafted free agent on May 2, 2022

#### COLLEGE

- ♦ Veteran lineman who played multiple positions across the Alabama offensive line during his career
- Started 20 career games, including 12 games at right tackle and one at center in 2021
- Helped an Alabama offensive front that opened holes and provided time for the No. 6 scoring offense (39.9 ppg), No. 7 passing offense (338.2 ypg) and pass efficiency offense (166.5), the No. 3 unit in third-down conversion percentage (52.0) and the No. 5 red zone offense (.926)
- ★ Accounted for 19 knockdown blocks
- Earned 1,003 snaps over 15 games
- Part of an Alabama front that earned player of the week honors from the UA coaching staff following the win over Ole Miss while the entire offensive line earned garnered the honor after the SEC Championship Game against Georgia

- Coached by Laban DeLay at Arlington Lamar High School
- ◆ Participated in the Under Armour All-American Game
- Consensus four-star guard
- Rated as the No. 10 guard nationally and No. 26 player in the state of Texas by 247Composite ratings
- The ninth-rated guard and No. 35 player from Texas by 247Sports.com
- Slotted at third-ranked offensive guard and No. 76 overall player in the ESPN300 rankings
- No. 170 in the Scout300 and the services' No. 11 guard
- The No. 2 guard in the Midlands by Scout.com and the No. 2 guard in Texas
- ♦ The No. 145 overall player and sixth-rated offensive guard on the PrepStar Top150 Dream Team
- The No. 145 overall player and sixth-rated offensive guard on the PrepStar Top15
   Second team 6A All-State selection by the Texas Associated Press Sports Editors



Has yet to make NFL debut

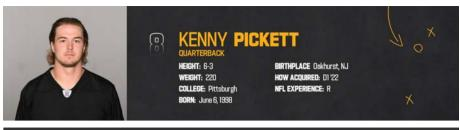
### TRANSACTIONS

- Signed a four-year contract with the Steelers on May 13, 2022
- Drafted by the Pittsburgh Steelers in the 2nd round (52nd overall) in the 2022 NFL Draft

### COLLEGE

- Played in 26 games in his three-year Georgia career (missed much of the 2021 season after suffering a knee injury in late March)
- Registered 90 receptions for 1,347 yards with 14 touchdowns
- Pre-season All-American 2nd team pick by Walter Camp (2021)
- Second-team pre-season All-SEC as voted by the league's 14 head coach (2021)
- Started in all eight games in which he played (2020)
- Tied with K. Jackson for team receiving honors with 36 catches for 513 yards and a team-high six TDs (2020)
- Caught seven passes for 135 yards, including a then-career-long 51-yarder, in Chick-fil-A Peach Bowl win over Cincinnati (2020)
- Season-high eight receptions for 87 yards and a TD vs. Mississippi State (2020)
- Caught a pair of TD passes in win at Missouri, including a key score with :37 left before halftime (2020)
- Team-high five receptions for 53 yards vs. Alabama (2020)
- Caught four passes for 47 yards and the team's first TD of 2020, a 19-yarder, in Georgia's win at Arkansas
- Named to the pre-season watch list for the Fred Biletnikoff Award (nation's top WR) (2020)
- Named Pre-Season All-SEC Second Team, as selected by the media covering the league (2020)
- Coaches' Freshman All-SEC Team (2019)
- Co-winner of Offensive Newcomer of the Year award, given at team's post-season awards gala (2019)
- Played in all 14 games, earning his first start vs. Kentucky (2019)
- Started in Sugar Bowl win over Baylor (2019)
- Finished season with 49 catches for 727 yards, both team highs (2019) Led the Bulldogs in TD catches with eight (2019)
- Had 12 catches for 175 yards and a TD in the Sugar Bowl, earning MVP honors (2019) His 12 grabs tied a UGA bowl record and were the most by a Bulldog receiver in 17 seasons (2019)
- Two of his five catches vs. Missouri went for scores (25 & 18 yards) (2019)
- First TD catch was a second-quarter score, from 15 yards out, vs. Murray State (2019)
- Season highs of seven catches and 98 yards both came vs. South Carolina (2019)
- Team-high four catches for 35 yards vs. Kentucky (2019)

- Hoover HS, coached by Josh Niblett
- Selected to play for Team Flash at the 2019 Under Armour All-American Game, snagging four receptions for 55 yards
- 247sports.com five-star prospect, #24 prospect nationally, #4 wide receiver nationally, #1 prospect in Alabama
- ESPN.com four-star prospect, #6 WR nationally, #54 prospect nationally, #5 prospect in Alabama
- Rivals.com five-star prospect, #7 prospect nationally, #2 WR nationally, #1 prospect in Alabama
- Listed at No. 14 on the USA Today Chosen 25 for the nation's top overall prospects Honored as a finalist for the 2018 Alabama Sports Writers Association Class 7A Player of the Year Award
- Named to the 2018 All-USA Alabama First Team offense by the USA Today
- Helped the Buccaneers to a 9-4 record, the Region 3-7A title and the semifinals of the 2018 AHSAA Class 7A playoffs Finished his senior season with 69 catches for 1,368 yards and 16 TDs to go along with a KO return TD
- Named to AL.com's 2018 Super All-State Team and the All-Birmingham First Team offense Competed in the 2018 Alabama-Mississippi All-Star Game, earning Alabama MVP honors after catching nine passes for 155 yards and two TDs
- Named to the 2018 MaxPreps All-American Second Team offense Tabbed at No. 6 on AL.com's 2018 Preseason A-List
- Part of the Buccaneers' teams that won back-to-back AHSAA Class 7A State titles in 2017 (11-3) and 2016 (12-2)
- As a junior in 2017, he caught 46 passes for 735 yards and five TDs, while adding two punt returns for scores
- Named to AL.com's 2017 All-Birmingham Team as an athlete, as well as Class 7A First Team All-State offense by the ASWA, All-USA Alabama First Team offense by the USA Today and AL.com All-State Team Honorable Mention
- Competed at the Nike's The Opening Regional camp in Atlanta in July 2017
- Recipient of the A.J. Green Family Football Scholarship
- Younger brother Chris Humes played collegiately at Arkansas State and professionally for the CFL's Winnipeg Bombers.



♦ Has yet to make NFL debut

### TRANSACTIONS

◆ Drafted by Pittsburgh in the first round (20th overall) of the 2022 NFL Draft

### COLLEGE

- Finished his career as Pitt's all-time leader in passing yards (12,303), pass completions (1,045), total offense (13,112), TD responsibility (102) and passing TDs (81)
- Registered the most 300-yard passing games (16) and 400-yard passing games (five) in Pitt history
- Recorded 20 career rushing TDs, a new standard for a Pitt quarterback
- Finished as the winningest starting quarterback in Pitt history with 32 victories
- Fashioned a 32-17 record as a starting quarterback QB in school history
- Completed 67% of his passes (334 of 497) for 4,319 yards with 42 TDs and only seven interceptions in 2021; added five rushing scores (totaled 47 TDs)
- His 4,319 passing yards, 42 passing TDs, 47 total TDs and 334 completions set school single-season marks
- Set an ACC single-season record for TD passes
- ♦ Directed the Panthers to an 11-2 record and the program's first ACC championship
- The 11 victories marked Pitt's most since the Dan Marino-led 1981 team went 11-1
- Named a first team All-American by the Walter Camp Football Foundation and American Football Coaches Association (AFCA)
- Last Pitt quarterback to be named a first team All-American was Marino in 1981
- 2021 Heisman Trophy finalist—Pitt's first since receiver Larry Fitzgerald in 2003—and finished third in the balloting
- Boasted national top-10 statistical rankings in eight categories: TD passes (ACC-record 42, fourth), points responsible for (282, fourth), points responsible for per game (21.7 avg., lifth), total offense (350.8 avg., lifth), passing yards (4,319, sixth), passing yards per game (332.2 avg., sixth), completions per game (25.69 avg., seventh) and pass efficiency (ACC-high 165.3 rating, ninth)
- 2021 additional honors include: Johnny Unitas Golden Arm Award Winner (nation's top senior/fourth-year junior quarterback), Senior CLASS Award Winner (community, classroom, character and competition), Maxwell Award Finalist (nation's outstanding player), Dalvey O'ferien National Quarterback Award Finalist (nation's best college quarterback), Manning Award Finalist (college football's outstanding player), Davey O'ferien National Quarterback Award Finalist (nation's best college quarterback), Manning Award Finalist (college football's outstanding quarterback), AFCA All-America Team (first team), Walter Camp All-America Team (first team), Associated Press All-America Team (second team), Football Wirters Association of America All-America Team (second team), Soptting News All-America Team (second team), ACC Player of the Year (ward (Maxwell Football Club)

### **PFRSONAL**

- Full name is Kenneth Shane Pickett
- → Born June 6, 1998
- ♦ Son of Ken and Kasey Pickett
- + Father was an All-America linebacker at Shippensburg University and is a member of the school's Athletic Hall of Fame
- ♦ Mother played soccer at Kutztown University
- Sister, Alex, played soccer at East Stroudsburg University
- Earned his bachelor's degree in marketing and is enrolled in Pitt's Katz Graduate School of Business



BIRTHPLACE Deerfield Beach, FL HOW ACQUIRED: UDFA 20 NFL EXPERIENCE: 3rd year



### PRO CAREER

- ♦ Played in 29 regular-season games (four starts) in his two-year career (all with the Steelers; 2020-21)
- + Has registered 38 tackles, (35 solo), four passes defensed, one interception, one forced fumble and one tackle for loss
- Has recorded 17 tackles (eight solo) on special teams
- → Made NFL debut in Week 1 of 2020 (at N.Y. Giants)
- Made NFL starting debut in Week 2 of 2021 (vs. Las Vegas)

#### 2021 (STEELERS)

- ◆ Made his first career start at left cornerback in place of an injured Joe Haden (Week 2 vs Cincinnati)
- ♦ Recorded his first career interception in Week 5 vs Denver, picking off Teddy Bridgewater
- Recorded his first career forced fumble in Week 6 vs Seattle

#### 2020 (STEELERS)

- ♦ Played in all 16 regular-season games, primarily on special teams
- + Has recorded nine tackles on special teams, including six solo stops
- His nine tackles on special teams were tied for the team lead
- His six solo stops on special teams led the team
- Recorded his only tackle and tackle for loss in Week 10 at Jacksonville

#### TRANSACTIONS

Signed with the Steelers as an undrafted free agent on April 28, 2020

#### COLLEGE

- ◆ Three-year letterwinner and two-year starter at Florida Atlantic (2017-19)
- Appeared in 39 games in his career (22 starts)
- ◆ Recorded 120 career tackles, 8.5 tackles for loss, three interceptions, 18 passes defended and two forced fumbles
- ♦ Named 2019 C-USA honorable mention

- \* Attended Deerfield Beach HS (Deerfield Beach, Fla.)
- Three-star rated and No. 48 safety in the Class of 2016 by 247Sports.com
- + Full name: James Pierre

				JAN	AES I	PIE	RRE'S	S NFL	REG	ULAR	SEASO	ON D	EFEN:	SIVE	STA	ISTI	CS										
							T/	CKLE	S				NTER	EPT	IONS			0. F	UMB				ST			MIS	SC
DATE	TEAM	GP	GS	TK	S	Α	TFL	YDS	SK	YDS	QBH	NO	YDS	LG	TD	PD	FF	FR	TD	YDS	TK	S	Α	FF	FR	S	Α
2020	Steelers	16	0	1	1	0	1	1	0.0	0.0	0	0	0	0	0	0	0	0	0	0	9	6	3	0	0	0	0
2021	Steelers	17	4	37	34	3	0	0	0.0	0.0	0	1	0	0	0	4	1	0	0	0	10	3	7	2	0	0	0
NFL TO	TALS	33	4	38	35	3	1	1	0.0	0.0	0	1	0	0	0	4	1	0	0	0	19	9	10	2	0	0	0

				J	AMI	ES I	PIERF	RE'S N	FL P	OSTSE	ASON	DEF	ENSIV	E ST	ATIS	TICS											
							T	ACKLE	S			I	NTER	CEPT	IONS			0. F	UMB				ST			MIS	SC
DATE	TEAM	GP	GS	TK	S	Α	TFL	YDS	SK	YDS	QBH	NO	YDS	LG	TD	PD	FF	FR	TD	YDS	TK	S	Α	FF	FR	S	Α
2020	Steelers	1	0	0	0	0	0	0	0.0	0.0	0	0	0	0	0	1	0	0	0	0	2	2	0	0	0	0	0
2021	Steelers	0	0	0	0	0	0	0	0.0	0.0	0	0	0	0	0	0	0	0	0	0	0	0	0	0	0	0	0
NFL TO				0	0	0	0	0	0.0	0.0	0	0	0	0	0	1	0	0	0	0	2	2	0	0	0	0	0

### SINGLE-GAME HIGHS: DEFENSIVE

Total Tackles 6 vs. Denver Broncos, Oct 10, 2021

6 vs. Las Vegas Raiders, Sep 19, 2021

..1 more at 6.

Solo Tackles 6 vs. Denver Broncos, Oct 10, 2021

6 vs. Las Vegas Raiders, Sep 19, 2021

Passes Defensed 2 vs. Denver Broncos, Oct 10, 2021 1 vs. Cincinnati Bengals, Sep 26, 2021

1 vs. Seattle Seahawks, Oct 17, 2021 Forced Fumbles

Tackles For Loss 1 at Jacksonville Jaguars, Nov 22, 2020 Intercentions 1 vs. Denver Broncos, Oct 10, 2021

Special Teams Tackles 2 vs. Detroit Lions, Nov 14, 2021 2 at Tennessee Titans, Oct 25, 2020 Special Teams Forced Fumbles 1 vs. Tennessee Titans, Dec 19, 2021

1 vs. Chicago Bears, Nov 08, 2021

### SINGLE-GAME HIGHS - POSTSEASON: DEFENSIVE

Passes Defensed 1 vs. Cleveland Browns, Jan 10, 2021 Special Teams Tackles 2 vs. Cleveland Browns, Jan 10, 2021

### 2021 GAME-BY-GAME REGULAR-SEASON STATISTICS (STEELERS)

						T/	CKLE	S			IN	TERC	EPTI	ONS		- 1	0. Fl	JMB				ST			MIS	C		
DATE	OPPONENT	P/S	TK	S	Α	SK	YDS	TFL	YDS	QBH	NO	YDS	LG	TD	PD	FF	FR	TD	YDS	TK	S	Α	FF	FR	S	Α	W/L	SCORE
09/12	at Bills	P	6	6	0	0.0	0.0	0	0	0	0	0	0	0	1	0	0	0	0	1	0	1	0	0	0	0	W	23-16
09/19	Raiders	S	6	6	0	0.0	0.0	0	0	0	0	0	0	0	0	0	0	0	0	1	0	1	0	0	0	0	L	17-26
09/26	Bengals	P	0	0	0	0.0	0.0	0	0	0	0	0	0	0	1	0	0	0	0	1	1	0	0	0	0	0	L	10-24
10/03	at Packers	P	1	1	0	0.0	0.0	0	0	0	0	0	0	0	0	0	0	0	0	0	0	0	0	0	0	0	L	17-27
10/10	Broncos	S	6	6	0	0.0	0.0	0	0	0	1	0	0	0	2	0	0	0	0	0	0	0	0	0	0	0	W	27-19
10/17	Seahawks	P	3	2	1	0.0	0.0	0	0	0	0	0	0	0	0	1	0	0	0	1	0	1	0	0	0	0	W	23-20+
10/31	at Browns	P	0	0	0	0.0	0.0	0	0	0	0	0	0	0	0	0	0	0	0	0	0	0	0	0	0	0	W	15-10
11/08	Bears	P	1	1	0	0.0	0.0	0	0	0	0	0	0	0	0	0	0	0	0	1	1	0	1	0	0	0	W	29-27
11/14	Lions	P	5	4	1	0.0	0.0	0	0	0	0	0	0	0	0	0	0	0	0	2	0	2	0	0	0	0	T	16-16
11/21	at Chargers	S	5	5	0	0.0	0.0	0	0	0	0	0	0	0	0	0	0	0	0	0	0	0	0	0	0	0	L	37-41
11/28	at Bengals	S	4	3	1	0.0	0.0	0	0	0	0	0	0	0	0	0	0	0	0	0	0	0	0	0	0	0	L	10-41
12/05	Ravens	P	0	0	0	0.0	0.0	0	0	0	0	0	0	0	0	0	0	0	0	1	0	1	0	0	0	0	W	20-19
12/09	at Vikings	P	0	0	0	0.0	0.0	0	0	0	0	0	0	0	0	0	0	0	0	0	0	0	0	0	0	0	L	28-36
12/19	Titans	P	0	0	0	0.0	0.0	0	0	0	0	0	0	0	0	0	0	0	0	1	1	0	1	0	0	0	W	19-13
12/26	at Chiefs	P	0	0	0	0.0	0.0	0	0	0	0	0	0	0	0	0	0	0	0	0	0	0	0	0	0	0	L	10-36
01/03	Browns	P	0	0	0	0.0	0.0	0	0	0	0	0	0	0	0	0	0	0	0	0	0	0	0	0	0	0	W	26-14
01/09	at Ravens	P	0	0	0	0.0	0.0	0	0	0	0	0	0	0	0	0	0	0	0	1	0	1	0	0	0	0	W	16-13+
2021 TO	TALS	17-4	37	34	3	0.0	0.0	0	0	0	1	0	0	0	4	1	0	0	0	10	3	7	2	0	0	0	9-7-1	

<sup>+ -</sup> Overtime

### 2021 GAME-BY-GAME POSTSEASON STATISTICS (STEELERS)

						T.	ACKLI	ES			- 1	ITERC	EPT	IONS			0. F	UMB				ST			MIS	C		
DATE	OPPONENT	P/S	TK	S	Α	SK	YDS	TFL	YDS	QBH	NO	YDS	LG	TD	PD	FF	FR	TD	YDS	TK	S	Α	FF	FR	S	Α	W/L	SCORE
01/16	at Chiefs											RESE	RVE.	/COV	ID-1	9											L	21-42
2021 TO	PIATO		0	n	Λ	0.0	0.0	0	n	n	n	0	n	n	n	n	n	n	n	0	Λ	Λ	n	n	n	n	0-1	

### 2020 GAME-BY-GAME POSTSEASON STATISTICS (STEELERS)

						T.	ACKL	S			ll ll	ITERC	EPT	ONS			0. F	UMB				ST			MIS	C		
DATE	OPPONENT	P/S	TK	S	Α	SK	YDS	TFL	YDS	QBH	NO	YDS	LG	TD	PD	FF	FR	TD	YDS	TK	S	Α	FF	FR	S	Α	W/L	SCORE
01/10	Browns	P	0	0	0	0.0	0.0	0	0	0	0	0	0	0	1	0	0	0	0	2	2	0	0	0	0	0	L	37-48
2020 TO	TALS	1-0	0	0	0	0.0	0.0	0	0	0	0	0	0	0	1	0	0	0	0	2	2	0	0	0	0	0	0-1	



♦ Has yet to make NFL debut

### **TRANSACTIONS**

♦ Signed as an undrafted free agent with Pittsburgh on May 16, 2022

#### MILEGE

- ♦ Graduate transfer who played in 12 games making seven starts at the nickel position for South Carolina in 2021
- Selected by the Carolina coaches as one of four Overcoming Adversity Award winners
- Credited with 21 tackles, including 2.5 tackles for loss and a sack against Tennessee
- ♦ Made a season-high four stops on two occasions versus Kentucky and at Texas A&M
- ♦ Registered a pair of pass breakups, both against Auburn
- Forced a pair of fumbles, both coming against Kentucky
- Sat out the 2020 season as Assumption College (Mass.) did not compete due to COVID-19
- At Assumption (2017-19), played in 33 games and recorded 88 tackles with seven interceptions, six pass breakups, one sack, one forced fumble and one fumble recovery

- ◆ Played football and ran track at Everett (Mass.) High School, graduating in 2017
- Played in the MIAA Division 1 Championship against Xaverian
- Named first-team all-state in 2016
- Led the team in interceptions with six.
- Has five siblings, Marcken, Yrv, Webb, Bernard, and Darslyn



- → Has played in four games (one start) over his three-year NFL career (Packers 2018-19; Steelers 2019-2020)
- ◆ Made NFL debut in Week 17 of 2020 (at Cleveland)
- → Made NFL starting debut in Week 17 of 2020 (at Cleveland)

#### 2021 (STEELERS)

- ◆ Played in six games and started one contest (Week 18 at Baltimore)
- ◆ Caught one pass for seven yards in Week 16 at Kansas City
- \* Registered three special teams tackles

### 2020 (STEELERS)

- ♦ Spent training camp with Pittsburgh and had three stints on the Steelers practice squad
- Twice promoted to the Pittsburgh active roster (Weeks 12-14 and Week 17-Wild Card)
- ◆ Made NFL debut in Week 17 at Cleveland
- ♦ Made NFL starting debut in Week 17 at Cleveland
- Registered three special teams tackles in Week 17 at Cleveland

#### 2019 (STEELERS)

♦ Spent training camp with Pittsburgh and had three stints on the Steelers practice squad

#### 2018 (PACKERS)

Spent training camp with Green Bay

### **TRANSACTIONS**

- ◆ Signed Reserve/Future contract with Pittsburgh on Jan. 14, 2021
- ◆ Promoted to the Steelers active roster from the practice squad on Jan. 2, 2020
- Signed to the Pittsburgh practice squad on Jan. 2, 2020
- Signed to the Steelers practice squad on Dec. 23, 2020
- Waived by Pittsburgh on Dec. 21, 2020
- ◆ Promoted to the Steelers active roster from the practice squad on Nov. 24, 2020
- Signed to the Pittsburgh practice squad on Sept. 7, 2020
- Waived by the Steelers on Sept. 5, 2020
- Signed Reserve/Future contract with Pittsburgh on Dec. 30, 2019
- Signed to the Steelers practice squad on Nov. 22, 2019
- Waived by Pittsburgh on Nov. 20, 2019
- Signed to the Steelers practice squad on Nov. 5, 2019
   Waived by Pittsburgh on Oct. 30, 2019
- waived by Pittsburgh on Oct. 30, 2019
- Signed to the Steelers practice squad on Sept. 1, 2019
- Waived by Pittsburgh on Aug. 31, 2019
- Signed Reserve/Future contract with the Steelers on Jan. 9, 2019
- Waived by Green Bay on Sept. 1, 2018
- ♦ Signed as an undrafted rookie free agent with the Packers on May 3, 2018

#### COLLEGE

- ◆ Played in 42 games at Youngstown State (2013-17)
- Started all 11 games at tight end and caught a career-high 22 passes for 272 yards and two TDs as a senior in 2017
- Played in all 16 games (13 starts) as a junior in 2017, catching 17 passes for 285 yards and two TDs (16.8 yards per catch)
- Hauled in a one-handed, behind the back grab in the end zone with :01 remaining in the game to help the Penguins defeat Eastern Washington in the FCS semifinals
- As a sophomore in 2015, played in all 11 games (two starts against Indiana State and Illinois State) and caught two passes for 44 yards
- Played in five games as a redshirt freshman as a reserve on the defensive line
- Redshirted as a freshman

- ◆ Played tight end and defensive end at Pine-Richland High School (Gibsonia, Pa.)
- All-conference selection as a defensive end
- ♦ Son of Janet and Eric Rader

			KEVIN	RADER'S N	IFL REGULA	R SEASON R	USHING/I	RECEIVING	STATISTIC	S			
					REC	EIVING				RU:	SHING		
DATE	TEAM	GP	GS	NO.	YDS.	AVG.	LG	TD	NO.	YDS.	AVG.	LG	TD
2018	Packers	0	0	0	0	0.0	0	0	0	0	0.0	0	0
2019	Packers	0	0	0	0	0.0	0	0	0	0	0.0	0	0
					Went from	Green Bay to	o Pittsburg	h.					
2019	Steelers	0	0	0	0	0.0	0	0	0	0	0.0	0	0
2019	TOTAL	0	0	0	0	0.0	0	0	0	0	0.0	0	0
2020	Steelers	1	1	0	0	0.0	0	0	0	0	0.0	0	0
					Went from	n Pittsburgh t	o Green Ba	y. '					
2020	Packers	0	0	0	0	0.0	0	0	0	0	0.0	0	0
2020	TOTAL	1	1	0	0	0.0	0	0	0	0	0.0	0	0
2021	Steelers	6	1	2	8	4.0	7	0	0	0	0.0	0	0
NFL TO	TALS	7	2	2	8	4.0	7	0	0	0	0.0	0	0

			KEVI	N RADER'S	NFL POSTS	EASON RUS	SHING/RE	CEIVING S	STATISTICS				
						RUS	SHING						
DATE	TEAM	GP	GS	NO.	YDS.	AVG.	LG	TD	NO.	YDS.	AVG.	LG	TD
2019	Packers	0	0	0	0	0.0	0	0	0	0	0.0	0	0
2020	Steelers	1	0	0	0	0.0	0	0	0	0	0.0	0	0
2021	Steelers	1	0	0	0	0.0	0	0	0	0	0.0	0	0
NFL TO	TALS	2	0	0	0	0.0	0	0	0	0	0.0	0	0

			KEVIN	RADER'S NFI	REGULAR	SEASON F	RETURN STA	TISTICS				
			KICKOFF	RETURNS					PUNT RETUR	RNS		
DATE	TEAM	RET.	YDS.	AVG.	LG	TD	NO.	FC	YDS.	AVG.	LG	TD
2018	Packers	0	0	0.0	0	0	0	0	0	0.0	0	0
2019	Packers	0	0	0.0	0	0	0	0	0	0.0	0	0
				Went f	rom Green E	Bay to Pittsh	urgh.					
2019	Steelers	0	0	0.0	0	0	0	0	0	0.0	0	0
2019	TOTAL	0	0	0.0	0	0	0	0	0	0.0	0	0
2020	Steelers	0	0	0.0	0	0	0	0	0	0.0	0	0
				Went f	rom Pittsbu	rgh to Greer	n Bay.					
2020	Packers	0	0	0.0	0	0	0	0	0	0.0	0	0
2020	TOTAL	0	0	0.0	0	0	0	0	0	0.0	0	0
2021	Steelers	0	0	0.0	0	0	0	0	0	0.0	0	0
NFL TO	TALS	0	0	0.0	0	0	0	0	0	0.0	0	0

			KEVI	N RADER'S I	NFL POSTS	EASON REI	TURN STATIS	STICS				
			KICKOFF	RETURNS				PUNT RETUR	RNS			
DATE	TEAM	RET.	YDS.	AVG.	LG	TD	NO.	FC	YDS.	AVG.	LG	TD
2019	Packers	0	0	0.0	0	0	0	0	0	0.0	0	0
2020	Steelers	0	0	0.0	0	0	0	0	0	0.0	0	0
2021	Steelers	0	0	0.0	0	0	0	0	0	0.0	0	0
NFL TO	TALS	0	0	0.0	0	0	0	0	0	0.0	0	0

## SINGLE-GAME HIGHS: RECEIVING

Receptions	1 at Kansas City Chiefs	, Dec 26, 2021

1 vs. Chicago Bears, Nov 08, 2021

Receiving Yards 7 at Kansas City Chiefs, Dec 26, 2021 1 vs. Chicago Bears, Nov 08, 2021

Longest Receptions 7 at Kansas City Chiefs, Dec 26, 2021

1 vs. Chicago Bears, Nov 08, 2021

All-Purpose Yards 7 at Kansas City Chiefs, Dec 26, 2021

1 vs. Chicago Bears, Nov 08, 2021 Special Teams Tackles

3 vs. Cleveland Browns, Jan 03, 2022

3 at Cleveland Browns, Jan 03, 2021

## 2021 GAME-BY-GAME REGULAR-SEASON STATISTICS (STEELERS)

				RECI	EIVING				RUS	HING				
DATE	OPPONENT	P/S	NO.	YDS.	AVG.	LG	TD	NO.	YDS.	AVG.	LG	TD	W/L/T	SCORE
09/12	at Bills					P	RACTICE S	QUAD					W	23-16
09/19	Raiders					P	RACTICE S	QUAD					L	17-26
09/26	Bengals					P	RACTICE S	QUAD					L	10-24
10/03	at Packers					P	RACTICE S	QUAD					L	17-27
10/10	Broncos					P	RACTICE S	QUAD					W	27-19
10/17	Seahawks					P	RACTICE S	QUAD					W	23-20+
10/31	at Browns					P	RACTICE S	QUAD					W	15-10
11/08	Bears					P	RACTICE S	QUAD					W	29-27
11/14	Lions					P	RACTICE S	QUAD					T	16-16
11/21	at Chargers					P	RACTICE S	QUAD					L	37-41
11/28	at Bengals					0	N INACTIV	E LIST					L	10-41
12/05	Ravens	Р	0	0	0.0	0	0	0	0	0.0	0	0	W	20-19
12/09	at Vikings	P	0	0	0.0	0	0	0	0	0.0	0	0	L	28-36
12/19	Titans					0	N INACTIV	E LIST					W	19-13
12/26	at Chiefs	P	1	7	7.0	7	0	0	0	0.0	0	0	L	10-36
01/03	Browns	P	0	0	0.0	0	0	0	0	0.0	0	0	w	26-14
01/09	at Ravens	S	0	0	0.0	0	0	0	0	0.0	0	0	W	16-13+
2021 TO	TALS	5-1	1	7	7.0	7	0	0	0	0.0	0	0	9-7-1	
+ - Overtin	ne													

## 2021 GAME-BY-GAME POSTSEASON STATISTICS (STEELERS)

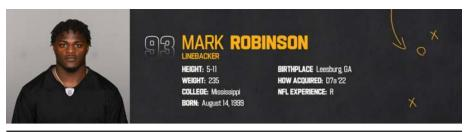
				REC	EIVING				RU:	SHING				
DATE	OPPONENT	P/S	NO.	YDS.	AVG.	LG	TD	NO.	YDS.	AVG.	LG	TD	W/L	SCORE
01/16	at Chiefs	Р	0	0	0.0	0	0	0	0	0.0	0	0	L	21-42
2021 TO	TALS	1-0	0	0	0.0	0	0	0	0	0.0	0	0	0-1	

## 2020 GAME-BY-GAME POSTSEASON STATISTICS (STEELERS)

				REC	EIVING				RUS	SHING				
DATE	OPPONENT	P/S	NO.	YDS.	AVG.	LG	TD	NO.	YDS.	AVG.	LG	TD	W/L	SCORE
01/10	Browns	Р	0	0	0.0	0	0	0	0	0.0	0	0	L	37-48
2020 TO	)TALS	1-0	0	0	0.0	0	0	0	0	0.0	0	0	0-1	

# 2019 GAME-BY-GAME POSTSEASON STATISTICS (PACKERS)

				REC	EIVING				RUS	SHING				
DATE	OPPONENT	P/S	NO.	YDS.	AVG.	LG	TD	NO.	YDS.	AVG.	LG	TD	W/L	SCORE
01/12	Seahawks					١	OT ON RO	STER					W	28-23
01/19	at 49ers					N	NOT ON RO	STER					L	20-37
2019 TO	TALS	0-0	0	0	0.0	0	0	0	0	0.0	0	0	1-1	



♦ Has yet to make NFL debut

### **TRANSACTIONS**

- Signed a four-year contract with Pittsburgh on May 13, 2022
- ▶ Drafted by the Steelers in the seventh round (241st overall) of the 2022 NFL Draft

### COLLEGE

- ◆ Played in 13 games (nine starts) in his only season at Ole Miss (2021)
- Registered 92 tackles (42 solo), 8.5 tackles for loss, 3.0 sacks and three QB hits
- \* Ranked second on the Rebels in tackles and third in TFLs
- ◆ Played two seasons as a running back at Southeast Missouri (2018-19)
- Saw action in 25 games and rushed for 909 yards and 11 TDs
- → Played one season as a running back at Presbyterian College (2017)
- Saw action in all 11 games and made two starts as a freshman
   Gained 332 yards and led the team with five rushing TDs on 75 carries
- Named Big South Freshman of the Week after rushing for 86 yards and two TDs against Campbell

- ◆ First-Team all-region selection at Lee County High School
- Son of Sykie Bradwell
- ◆ Full name is Mark Isaiah Robinson
- ▶ Born August 14, 1999





HEIGHT: 6-5 WEIGHT: 235 COLLEGE: Oklahoma State BORN: June 17, 1995 BIRTHPLACE Rock Hill, SC HOW ACQUIRED: 03a 18 NFL EXPERIENCE: 5th year



### PRO CAREER

- ◆ Career Regular-Season Record as a Starter: 5-4-1 (.550): 5-3 (.625) in '19, 0-1 (.000) in '20 and 0-0-1 (.500) in '21
- ◆ Played in 17 games (10 starts) over his four-year NFL career
- Completed 236-of-384 passes (61.5 percent) for 2,366 yards and 16 TDs in his career
- Set franchise records for a QB in first career home start (9/30/19 vs Cincinnati) in completions (24), completion percentage (85.7), and QB rating (124.6)
- ♦ Set single-game career high in passing yards (315) at Cleveland in Week 17 of 2020 (1/3/21)
- ◆ Set single-game career high in pass attempts (44) at Cleveland in Week 11 of 2019 (11/14/19)
- Set single-game career high in completions (26) vs. Indianapolis in Week 9 of 2019 (11/3/19)
- ♦ Registered five multi-TD passing games
- First quarterback in NFL history to register his first two career wins on Monday Night Football
- Third quarterback since the 1970 NFL-AFL merger to record a passer rating of at least 81.4 and throw a TD in each of his first seven career starts
- Fifth quarterback since the 1970 NFL-AFL merger to throw a TD in each of his first eight career games (Jay Cutler, Mike Glennon, Oliver Luck and Mark Rypien)
- → Made NFL debut in Week 2 of 2019 (vs. Seattle)
- → Made NFL starting debut in Week 3 of 2019 (at San Francisco)

#### 2021 (STEELERS)

- ◆ Played in two games and started one contest (Week 10 vs. Detroit)
- Completed 30-of-50 passes for 242 yards and one TD with one interception; also rushed for 36 yards, including a career-long run of 26 yards
- Completed 5-of-8 passes for 35 yards in Week 16 at Kansas City; also recorded a 17-yard run

#### 2020 (STEELERS)

- Played in five games (one start)
- ♦ Finished the season with 25 completions for 324 yards and two TDs with one interception
- Completed 22-of-39 passes for 315 yards and two TDs with one interception in only start of the season (Week 17 at Cleveland)
- ◆ First career 300-yard passing game

### 2019 (STEELERS)

- ♦ Played in 10 games (eight starts)
- Finished the season with 176 completions for 1,765 yards and 13 TDs with 9 interceptions
- ◆ Had a season long-pass in Week 3 at San Francisco when he connected with JuJu Smith-Schuster for a 76-yard TD
- Recorded a season-high 26 completions and a TD in a win vs. Indianapolis in Week 9
- Started twice on Monday Night Football and had a career-high 124.6 passer rating vs. Miami in Week 9
- Made his NFL debut, entering the game in the second half for an injured Ben Roethlisberger and completed 12-of-19 passes for 112 yards, two TDs, one interception and a passer rating of 92.4 in Week 2
- Completed 14-of-27 passes for 174 yards and 2 TDs in first career start (Week 3)
- ★ Tied franchise record for TD passes in first career start (tied with Ron Smith, 1966; Rudy Bukich, 1960; Scott Campbell, 1985) with scoring throws from 76 and 39 yards
- Completed 24-of-28 passes for 229 yards, two TDs and no interceptions for a passer rating of 124.6 in his first start at Acrisure Stadium (vs. Cincinnati in Week 4)
- Set franchise records for a QB in first career home start in completions (24), completion percentage (85.7), and QB rating (124.6)
- + His 85.7 completion percentage is tied with QB Ben Roethlisberger (85.7 vs. Miami, Nov. 26, 2007) for the third-highest in franchise history
- ◆ Completed 17-of-18 passes for 133 yards and one TD in the first half vs. Miami

### 2018 (STEELERS)

♦ Was inactive for all 16 regular-season games

### TRANSACTIONS

- ◆ Signed a one-year contract extension with Pittsburgh on Apr. 29, 2021
- Signed a four-year contract with the Steelers on May 23, 2018
- ◆ Drafted by Pittsburgh in the third round (76th overall) of the 2018 NFL Draft

#### COLLEGE

- ★ Led the Cowboys to a 32-9 record as a starting quarterback becoming the winningest QB in school history
- ♦ Notched 10 wins in games in which Oklahoma State trailed during the second half
- Finished his career holding no fewer than 54 school records, including single-season and career marks for passing yards, passing TDs and pass
  efficiency
- Ranked fourth in Big-12 history with 13,618 career passing yards and third with a 324.2 passing yards per game average
- Recipient of the 2017 Johnny Unitas Golden Arm Award, the Fellowship of Christian Athletes' Bobby Bowden Award and the Sammy Baugh Award
- ◆ Led the FBS with 4,904 passing yards, earning second-team All-Big 12 honors by the coaches in 2017
- ♦ Broke Barry Sanders' school record for TDs responsible for with 47
- Teamed with receivers James Washington and Marcell Ateman and running back Justice Hall to make Oklahoma State the first Big 12 school in conference history with a 4,000-yard passer, two 1,000-yard receivers and a 1,000-yard running back in the same year (2017)
- Tabbed the school's 2016 Offensive MVP by the coaching staff
- Only player in the country to throw for at least 4,000 passing yards while throwing less than five interceptions
- His 4,091 passing yards ranked eighth in the nation and third-most in school history for a single-season
- ◆ Second-team Academic All-Big 12 honoree in 2015, throwing for 3,770 yards on 264 completions and 21 TDs
- Entered the starting lineup in Week 11 of 2014 freshman year
- Threw for 299 yards, along with two TDs, in the Cactus Bowl vs. Washington the most passing yards by a Cowboy freshman in a bowl game
- Graduated with a degree in marketing

- ★ Attended Northwestern High School (Rock Hill, S.C)
- ◆ Led school to a 62-35 win over Stratford in the South Carolina Class 4A Division II Championship, completing 40-of-57 passes for 488 yards with eight TD passes
- Racked up 4,377 passing yards on 350 completions with 64 TDs as a senior, while rushing for 543 yards (129 carries) and 16 TDs
- ◆ "Mr. Football" award finalist in South Carolina and MVP of the Shrine Bowl of the Carolinas
- Son of Brett and Jamie Rudolph
- ♦ Mother ran track at Liberty University and dad played football at the University of North Carolina
- Full name: Mason Rudolph

			N	AASON RU	DOLPH'S N	IFL REGUL	AR SEASON	I PASSING	STATISTI	ICS				
DATE	TEAM	GP	GS	ATT.	CMP.	PCT.	YDS	AVG.	TD	INT.	LG	SK	LST	RATE
2018	Steelers	0	0	0	0	0.0	0	0.0	0	0	0	0	0	0.0
2019	Steelers	10	8	283	176	62.2	1,765	6.2	13	9	76t	15	124	82.0
2020	Steelers	5	1	43	25	58.1	324	7.5	2	1	47	1	8	87.7
2021	Steelers	2	1	58	35	60.3	277	4.8	1	1	36	0	0	70.8
TOTALS	3	17	10	384	236	61.5	2,366	6.2	16	11	76T	16	132	80.9

				MASON R	UDOLPH'S	NFL POSTS	EASON P	ASSING ST	ATISTICS					
DATE	TEAM	GP	GS	ATT.	CMP.	PCT.	YDS	AVG.	TD	INT.	LG	SK	LST	RATE
2020	Steelers	0	0	0	0	0.0	0	0.0	0	0	0	0	0	0.0
2021	Steelers	0	0	0	0	0.0	0	0.0	0	0	0	0	0	0.0
TOTALS	S	0	0	0	0	0.0	0	0.0	0	0	0	0	0	0.0

			M	IASON RUDOLPH'S NFL REGULAR SEASON	RUSHING STATISTICS	
DATE	TEAM	NO.	YDS.	AVG.	LG	TD
2018	Steelers	0	0	0.0	0	0
2019	Steelers	21	42	2.0	13	0
2020	Steelers	7	-6	-0.9	1	0
2021	Steelers	5	53	10.6	26	0
TOTALS	3	33	89	2.7	26	0

				MASON RUDOLPH'S NFL POSTSEASON RUSHING ST	ATISTICS	
DATE	TEAM	NO.	YDS.	AVG.	LG	TD
2020	Steelers	0	0	0.0	0	0
2021	Steelers	0	0	0.0	0	0
TOTALS	3	0	0	0.0	0	0

			MASC	ON RUDO	OLPH'S	NFL RE	GULAR S	EASON	PASS	ING/R	USHIN	G STA	TISTIC	S					
								PASS	ING							RUS	SHING		
DATE	TEAM	GP	GS	ATT.	CMP.	PCT.	YDS	AVG.	TD	INT.	LG	SK	LST	RATE	NO.	YDS.	AVG.	LG	TD
2018	Steelers	0	0	0	0	0.0	0	0.0	0	0	0	0	0	0.0	0	0	0.0	0	0
2019	Steelers	10	8	283	176	62.2	1,765	6.2	13	9	76t	15	124	82.0	21	42	2.0	13	0
2020	Steelers	5	1	43	25	58.1	324	7.5	2	1	47	- 1	8	87.7	7	-6	-0.9	1	0
2021	Steelers	2	1	58	35	60.3	277	4.8	1	1	36	0	0	70.8	5	53	10.6	26	0
TOTALS	3	10	384	236	61.5	2,366	6.2	16	11	76T	16	132	80.9	33	89	2.7	26	0	

			MASC	ON RU	DOLPH'	S NFL P	OSTSE	ASON P	ASSIN	IG/RUS	HING	STAT	ISTICS						
	TEAM GP GS ATT. CMP. PCT. YDS AVG. TD INT. LG SK LS															RUS	SHING		
DATE	TEAM	GP (	S	ATT.	CMP.	PCT.	YDS	AVG.	TD	INT.	LG	SK	LST	RATE	NO.	YDS.	AVG.	LG	TD
2020	Steelers	0	0	0	0	0.0	0	0.0	0	0	0	0	0	0.0	0	0	0.0	0	0
2021	Steelers	0	0	0	0	0.0	0	0.0	0	0	0	0	0	0.0	0	0	0.0	0	0
TOTALS	;	0	0	0	0	0.0	0	0.0	0	0	0	0	0	0.0	0	0	0.0	0	0

17 at Kansas City Chiefs, Dec 26, 2021

## SINGLE-GAME HIGHS: QUARTERBACK

Pass Attempts 50 vs. Detroit Lions, Nov 14, 2021 Completion Percentage 85.7 vs. Cincinnati Bengals, Sep 30, 2019 44 at Cleveland Browns, Nov 14, 2019 74.3 vs. Indianapolis Colts. Nov 03, 2019 Passer Rating Pass Completions 30 vs. Detroit Lions, Nov 14, 2021 124.6 vs. Cincinnati Bengals, Sep 30, 2019 26 vs. Indianapolis Colts, Nov 03, 2019 104.0 at New York Jets, Dec 22, 2019 Yards Passing 315 at Cleveland Browns, Jan 03, 2021 Rush Attempts 4 vs. Detroit Lions, Nov 14, 2021 251 vs. Miami Dolphins, Oct 28, 2019 4 at Cincinnati Bengals, Nov 24, 2019 TD Passes 2 at Cleveland Browns, Jan 03, 2021 ...1 more at 4. 2 vs. Miami Dolphins, Oct 28, 2019 Rushing Yards 36 vs. Detroit Lions, Nov 14, 2021 ...3 more at 2. 17 at Kansas City Chiefs, Dec 26, 2021 76t at San Francisco 49ers, Sep 22, 2019 26 vs. Detroit Lions, Nov 14, 2021 Long Passes Longest Runs

47 at Cleveland Browns, Jan 03, 2021

### 300-YARD PASSING GAMES (1): REGULAR SEASON

DATE	TEAM	NO.	YDS.	AVG.	LG	TD
01/03/21	at Browns	22	315	14.3	47	2

## 2021 GAME-BY-GAME REGULAR-SEASON STATISTICS (STEELERS)

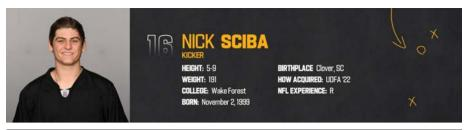
							P/	ASSING			RUSHIN	IG			
DATE	OPPONENT	P/S	ATT	CMP	YDS	PCT	Y/A	Y/C TD INT LG SK/YD	RATE	ATT	YDS	LG	TD	W/L/T	SCORE
09/12	at Bills							DID NOT PLAY (NON-INJURY)						W	23-16
09/19	Raiders							DID NOT PLAY (NON-INJURY)						L	17-26
09/26	Bengals							DID NOT PLAY (NON-INJURY)						L	10-24
10/03	at Packers							DID NOT PLAY (NON-INJURY)						L	17-27
10/10	Broncos							DID NOT PLAY (NON-INJURY)						W	27-19
10/17	Seahawks							DID NOT PLAY (NON-INJURY)						W	23-20+
10/31	at Browns							DID NOT PLAY (NON-INJURY)						W	15-10
11/08	Bears							DID NOT PLAY (NON-INJURY)						W	29-27
11/14	Lions	S	50	30	242	60.0	4.8	8.1 1 1 36 0/0	70.6	4	36	26	0	T	16-16
11/21	at Chargers							DID NOT PLAY (NON-INJURY)						L	37-41
11/28	at Bengals							DID NOT PLAY (NON-INJURY)						L	10-41
12/05	Ravens							DID NOT PLAY (NON-INJURY)						W	20-19
12/09	at Vikings							DID NOT PLAY (NON-INJURY)						L	28-36
12/19	Titans							DID NOT PLAY (NON-INJURY)						W	19-13
12/26	at Chiefs	P	8	5	35	62.5	4.4	7.0 0 0 12 0/0	72.4	1	17	17	0	L	10-36
01/03	Browns							DID NOT PLAY (NON-INJURY)						W	26-14
01/09	at Ravens							DID NOT PLAY (NON-INJURY)						W	16-13+
2021 TO		2-1	58	35	277	60.3	4.8	7.9 1 1 36 0/0	70.8	5	53	26	0	9-7-1	
+ - Overtir	ne														

## 2021 GAME-BY-GAME POSTSEASON STATISTICS (STEELERS)

							P.A	SSING							RUSHIN	IG			
DATE	OPPONENT	P/S	ATT	CMP	YDS	PCT	Y/A	Y/C	TD	INT	LG	SK/YD	RATE	ATT	YDS	LG	TD	W/L	SCORE
01/16	6 at Chiefs DID NOT PLAY (NON-INJURY) L												L	21-42					
2021 TO	TALS	0-0	0	0	0	0.0	0.0	0.0	0	0	0	0/0	0.0	0	0	0	0	0-1	

#### 2020 GAME-BY-GAME POSTSEASON STATISTICS (STEELERS)

												•	•						
							P/	ASSING							RUSHIN	G			
DATE	OPPONENT	P/S	ATT	CMP	YDS	PCT	Y/A	Y/C	TD	INT	LG	SK/YD	RATE	ATT	YDS	LG	TD	W/L	SCORE
01/10	Browns							DID N	OT PL	AY (NO	N-INJl	JRY)						L	37-48
2020 TC	TALC	0.0		0	0	0.0	0.0	0.0		0	0	0/0	0.0		0	0	0	0.1	



♦ Has yet to make NFL debut

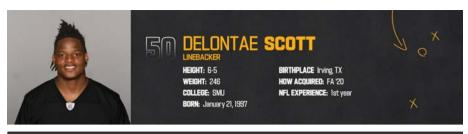
### TRANSACTIONS

♦ Signed as an undrafted free agent with Pittsburgh on May 16, 2022

#### MILEGE

- ♦ NCAA record for career field goal percentage, ending his career with 89.9 percent to break the 11-year old record
- Finished his career 80-of-89 on field goal attempts while averaging 1.67 field goals made per game over the course of his Demon Deacon career
- ▶ Ended his career with 433 points, a school record and ranks third all-time in ACC history
- + Holds the school record for field goals made with 80 and is tied for 10th in NCAA history
- Quickest player in NCAA history to make it to the top 10 in field goal makes with just 89 attempts, which was 10 less than the previous player to rank in the top 10
- ◆ 2021 Lou Groza Award Semifinalist, 2021 All-ACC First Team selection by the league, coaches and press
- ♦ 2020 Lou Groza Award Semifinalist, 2020 All-ACC Third Team selection by the league and coaches
- 2019 First Team All-American by ESPN, 2019 Second Team All-American by FWAA, Sports Illustrated and Phil Steele, 2019 Third Team All-American by Associated Press and Athlon, 2019 Lou Groza Award Semifinalist

- Son of Nikki and Brian Sciba
- Born Oct. 2, 1999
- Maintained a 3.8 GPA while taking all honors-level courses
- ♦ Graduated with a degree in Health and Exercise Science with a Minor in Communications
- Rated a three-star player by 247Sports and Rivals
- Ranked the No. 7 kicker in the nation by 247Sports



- → Has played in one game over his three-year NFL career (Packers 2020; Steelers 2021-22)
- ◆ Made NFL debut in Week 11 of 2021 (at L.A. Chargers)

#### 2021 (STEELERS)

+ Played in one game (Week 11 at L.A. Chargers)

#### 2020 (PACKERS)

+ Spent the first 15 weeks of the season on the Packers' practice squad before being placed on injured reserve-practice squad on Dec. 15

### TRANSACTIONS

- → Signed a reserve/future contract with Pittsburgh on Jan. 18, 2022
- Signed to the Steelers practice squad on Sept. 7, 2021
- ♦ Waived by Green Bay on Aug. 31, 2021
- Signed a reserve/future contract with the Packers on Jan. 26, 2021
- Signed to the Green Bay practice squad on Sept. 7, 2020
- Waived by the Packers on Sept. 5, 2020
- Waived by the Packers on Sept. 5, 2020
   Signed as an undrafted free agent with Green Bay on Apr. 30, 2020

### COLLEGE

- Played in 40 games (28 starts) for SMU (2016-19)
- Registered 97 tackles (68 solo), 36 tackles for loss, 18.0 sacks, five forced fumbles, eight QB hurries, two passes defensed and a blocked kick
- Started all 13 contests as a senior and posted career highs in every category, recording 39 tackles (29 solo), 18 tackles for loss, 10.0 sacks, a
  team-high three forced fumbles, four QB hurries, a pass defensed and a blocked FG
- Earned second-team All-American Athletic Conference honors
- Led the team in tackles for loss and ranked second in sacks
- ◆ Part of a defense that was tied for second in the country with 51.0 sacks
- ◆ Teamed with Patrick Nelson (12.0 sacks) as one of only two teammate tandems in the FBS to both record 10-plus sacks in 2019
- Started all 11 games he played in as a junior in 2018 and posted 32 tackles (20 solo), 10.5 tackles for loss, 4.5 sacks, two QB hurries, a forced fumble and a pass defensed
- Second on the team in sacks and third in tackles for loss
- Appeared in 10 games with four starts as a sophomore in 2017, recording 19 tackles (14 solo), six tackles for loss, 2.5 sacks, a QB hurry and a
  forced fumble
- Earned his degree in applied physiology and sports management

- ◆ Earned first-team All-District 9-6A honors as a senior at Chester W. Nimitz High School (Irving, Texas)
- Posted 49 tackles, 11.5 tackles for loss and 7.0 sacks as a senior in 2014
- Also lettered all four years in basketball and track
- Interned at Driven Elite in Grapevine, Texas, in the spring of 2019, which is owned by former Packers WR Donald Driver
- His twin brother, Michael, played linebacker at SMU and Oklahoma State
- His cousin, Chris Harris Jr., played basketball at Oklahoma State
- → Full name: Delontae Lance Scott
- Born in Dallas, Texas

				DELO	NT	AE :	SCOT	r'S NF	L RE	GULAI	R SEAS	SON	DEFEN	ISIVI	E ST/	TIST	ICS										
							L	ACKLE	S				NTER	EPT	IONS			0. F	UMB				ST			MIS	C
DATE	TEAM	GP	GS	TK	S	Α	TFL	YDS	SK	YDS	QBH	NO	YDS	LG	TD	PD	FF	FR	TD	YDS	TK	S	Α	FF	FR	S	Α
2020	Packers	0	0	0	0	0	0	0	0.0	0.0	0	0	0	0	0	0	0	0	0	0	0	0	0	0	0	0	0
2021					0	0	0	0	0.0	0.0	0	0	0	0	0	0	0	0	0	0	0	0	0	0	0	0	0
NFL TO	TALS	0	0	0	0	0	0	0.0	0.0	0	0	0	0	0	0	0	0	0	0	0	0	0	0	0	0	0	

				DI	ELOI	ATA	E SC	OTT'S	NFL I	POSTS	EASOI	N DE	FENSI	VE S	TATI	STIC	6										
							T	ACKLE	S			- 1	NTER	EPT	IONS			0. F	UMB				ST			MI	SC
DATE	TEAM	GP	GS	TK	S	Α	TFL	YDS	SK	YDS	QBH	NO	YDS	LG	TD	PD	FF	FR	TD	YDS	TK	S	Α	FF	FR	S	Α
2020	Packers	0	0	0	0	0	0	0	0.0	0.0	0	0	0	0	0	0	0	0	0	0	0	0	0	0	0	0	0
2021	Steelers	0	0	0	0	0	0	0	0.0	0.0	0	0	0	0	0	0	0	0	0	0	0	0	0	0	0	0	0
NFL TO	TALS	0	0	0	0	0	0	0	0.0	0.0	0	0	0	0	0	0	0	0	0	0	0	0	0	0	0	0	0

## 2021 GAME-BY-GAME REGULAR-SEASON STATISTICS (STEELERS)

						TACKL	ES			I	NTERC	PTIO	NS .	(	D. FUN	ИΒ			ST			MISC	Т		
DATE	OPPONENT	P/S	TK	S	A S	( YDS	TFL	YDS	QBH	NO	YDS	LG T	D PD	FF	FR T	D YD	S 1	K S	Α	FF	FR	S	Α	W/L	SCORE
09/12	at Bills										PRA	CTICE	SQUAD											W	23-16
09/19	Raiders										PRA	CTICE	SQUAD											L	17-26
09/26	Bengals										PRA	CTICE	SQUAD											L	10-24
10/03	at Packers										PRA	CTICE	SQUAD											L	17-27
10/10	Broncos										PRA	CTICE	SQUAD											W	27-19
10/17	Seahawks										PRA	CTICE	SQUAD											W	23-20+
10/31	at Browns										PRA	CTICE	SQUAD											W	15-10
11/08	Bears										PRA	CTICE	SQUAD											W	29-27
11/14	Lions										PRA	CTICE	SQUAD											T	16-16
11/21	at Chargers										PRA	CTICE	SQUAD											L	37-41
11/28	at Bengals										PRA	CTICE	SQUAD											L	10-41
12/05	Ravens										PRA	CTICE	SQUAD											W	20-19
12/09	at Vikings										PRA	CTICE	SQUAD											L	28-36
12/19	Titans										PRA	CTICE	SQUAD											W	19-13
12/26	at Chiefs										PRA	CTICE	SQUAD											L	10-36
01/03	Browns										PRA	CTICE	SQUAD											W	26-14
01/09	at Ravens										PRA	CTICE	SQUAD											W	16-13+
2021 TO	TALS		0	0	0 0.	0.0	0	0	0	0	0	0	0 0	0	0	0	0	0 0	0	0	0	0	0 9	9-7-1	

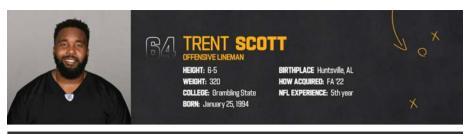
## + - Overtime

### 2021 GAME-BY-GAME POSTSEASON STATISTICS (STEELERS)

						T	ACKLE	S			ll ll	NTERC	EPTI	ONS			0. F	UMB				ST			MIS	C		
DATE	OPPONENT	P/S	TK	S	Α	SK	YDS	TFL	YDS	QBH	NO	YDS	LG	TD	PD	FF	FR	TD	YDS	TK	S	Α	FF	FR	S	Α	W/L	SCORE
01/16	at Chiefs											PRA	CTIC	E SQ	UAD												L	21-42
2021 TO	TALS		0	0	0	0.0	0.0	0	0	0	0	0	0	0	0	0	0	0	0	0	0	0	0	0	0	0	0-1	

# 2020 GAME-BY-GAME POSTSEASON STATISTICS (PACKERS)

						T	ACKLE	ES			- 1	NTERC	EPT	IONS			0. F	UMB				ST			MIS	SC		
DATE	OPPONENT	P/S	TK	S	Α	SK	YDS	TFL	YDS	QBH	NO	YDS	LG	TD	PD	FF	FR	TD	YDS	TK	S	Α	FF	FR	S	Α	W/L	SCORE
01/16	Rams									PF	RACT	ICE SQ	UAD,	/INJl	JRED	RES	ERV	Ε									W	32-18
01/24	Buccaneers									PF	RACT	ICE SQ	UAD,	/INJl	JRED	RES	ERV	E									L	26-31
2020 TO	PIATO		n	n	n	0.0	0.0	n	n	n	n	0	n	n	n	n	n	n	n	n	n	Λ	n	n	n	n	1.1	



- + Has played in 53 games (19 starts) over his four-year NFL career (L.A. Chargers 2018-19, Carolina Panthers 2020-21)
- + Has started at three different spots on the offensive line, including right guard (three), right tackle (eight) and left tackle (eight)
- Made NFL debut in Week 3 of 2018 (at L.A. Rams)
- Made NFL starting debut in Week 5 of 2018 (vs. Oakland)

#### 2021 (PANTHERS)

+ Played in 14 regular-season games (five starts) at right guard

#### 2020 (PANTHERS)

- + Played in 14 regular-season games (four starts) at left tackle
- ★ Finished season on reserve/injured list

#### 2019 (CHARGERS)

+ Played in all 16 regular-season games (nine starts)

#### 2018 (CHARGERS)

◆ Played in nine regular-season games (one start)

## TRANSACTIONS

- Signed a one-year contract with Pittsburgh on May 14, 2022
- Signed a one-year contract with Carolina on Feb. 23, 2021
- Claimed off waivers by the Panthers on Sept. 6, 2020
- Waived by the L.A. Chargers on Sept. 5, 2020
- Promoted to the Chargers active roster on Sept. 15, 2018
- Signed to the L.A. Chargers practice squad on Sept. 2, 2018
- ♦ Waived by the Chargers on Sept. 1, 2018
- Signed as an undrafted free agent with the L.A. Chargers on April 30, 2018

### COLLEGE

- ♦ Played four seasons (2013, 2015-17) at Grambling State after redshirting in 2014
- ◆ Allowed just three sacks in his collegiate career
- As a senior in 2017, posted 39 pancake blocks and no sacks en route to earning first-team All-Southwestern Athletic Conference recognition

### PERSONAL

♦ Went to Lee High School in Huntsville, Ala.

				TRENT SCOTT'S NFL REGULAR SEASON STATISTICS
DATE	TEAM	GP	GS	
2018	Chargers	9	1	
2019	Chargers	16	9	
2020	Panthers	14	4	
2021	Panthers	14	5	
NFL TO	TALS	53	19	

				TRENT SCOTT'S NFL POSTSEASON STATISTICS
DATE	TEAM	GP	GS	
2018	Chargers	2	0	
NFL TO	TALS	2	0	

## 2021 GAME-BY-GAME REGULAR-SEASON STATISTICS (PANTHERS)

DATE	OPPONENT	P/S		W/L	SCOR
09/12	Jets	Р		W	19-14
09/19	Saints		ON INACTIVE LIST	w	26-7
09/23	at Texans	P		W	24-9
10/03	at Cowboys	P		L	28-36
10/10	Eagles	P		L	18-21
10/17	Vikings	P		L	28-34+
10/24	at Giants	Р		L	3-25
10/31	at Falcons	S		w	19-13
11/07	Patriots	S		L	6-24
11/14	at Cardinals	S		W	34-10
11/21	Football Team	P		L	21-27
11/28	at Dolphins	S		L	10-33
12/12	Falcons		RESERVE/COVID-19	L	21-29
12/19	at Bills		ON INACTIVE LIST	L	14-31
12/26	Buccaneers	P		L	6-32
01/02	at Saints	P		L	10-18
01/09	at Buccaneers	S		L	17-41
2021 TO	TALS	14-5		5-12	

### + - Overtime

# 2020 GAME-BY-GAME REGULAR-SEASON STATISTICS (PANTHERS)

DATE	OPPONENT	P/S		W/L	SCORE
09/13	Raiders		DID NOT PLAY (NON-INJURY)	L	30-34
09/20	at Buccaneers	Р		L	17-31
09/27	at Chargers		INJURED RESERVE	w	21-16
10/04	Cardinals	Р		w	31-21
10/11	at Falcons	Р		w	23-16
10/18	Bears	Р		L	16-23
10/25	at Saints	Р		L	24-27
10/29	Falcons	Р		L	17-25
11/08	at Chiefs	Р		L	31-33
11/15	Buccaneers	S		L	23-46
11/22	Lions	S		w	20-0
11/29	at Vikings	Р		L	27-28
12/13	Broncos	Р		L	27-32
12/19	at Packers	S		L	16-24
12/27	at Football	S		w	20-13
	Team				
01/03	Saints		INJURED RESERVE	L	7-33
2020 TO	TALS	13-4		5-11	

# 2019 GAME-BY-GAME REGULAR-SEASON STATISTICS (CHARGERS)

DATE	OPPONENT	P/S	W/L	SCOF
09/08	Colts	S	W	30-24
09/15	at Lions	S	L	10-1
09/22	Texans	S	L	20-2
09/29	at Dolphins	S	W	30-1
10/06	Broncos	S	L	13-2
10/13	Steelers	S	L	17-2
10/20	at Titans	S	L	20-2
10/27	at Bears	P	W	17-1
11/03	Packers	P	W	26-1
11/07	at Raiders	S	L	24-2
11/18	Chiefs	S	L	17-2
12/01	at Broncos	P	L	20-2
12/08	at Jaguars	P	W	45-1
12/15	Vikings	P	L	10-3
12/22	Raiders	P	L	17-2
12/29	at Chiefs	P	L	21-3
2019 TC	TALS	16-9	5-11	

#### + - Overtime

# 2018 GAME-BY-GAME REGULAR-SEASON STATISTICS (CHARGERS)

DAIL	OPPONENT	P/S		W/L	SCORE
09/09	Chiefs		PRACTICE SQUAD	L	28-38
09/16	at Bills		DID NOT PLAY (NON-INJURY)	W	31-20
09/23	at Rams	P		L	23-35
09/30	49ers	P		W	29-27
10/07	Raiders	S		W	26-10
10/14	at Browns	P		W	38-14
10/21	Titans		INACTIVE	W	20-19
11/04	at Seahawks		INACTIVE	W	25-17
11/11	at Raiders		INACTIVE	W	20-6
11/18	Broncos		INACTIVE	L	22-23
11/25	Cardinals		INACTIVE	W	45-10
12/02	at Steelers	P		W	33-30
12/09	Bengals	P		W	26-21
12/13	at Chiefs	P		W	29-28
12/22	Ravens	P		L	10-22
12/30	at Broncos	Р		W	23-9
2018 TO	TALS	9-1		12-4	

# 2018 GAME-BY-GAME POSTSEASON STATISTICS (CHARGERS)

E	OPPONENT	P/S	W/L	ı
6	at Ravens	Р	W	Г
13	at Patriots	P	l L I	
018 TO	TALS	2-0	1-1	Г



- Has played in 29 games (four starts) over his four-year NFL career (Washington 2019-20, Pittsburgh 2021-22)
- Made NFL debut in Week 1 of 2019 (at Philadelphia)
- Made NFL starting debut in Week 17 of 2019 (at Dallas)
- Notched his first career TD on a 65-yard run, second-longest TD run by a Washington rookie, vs. New England in 2019
- Ninth undrafted Washington player to catch a TD in the postseason when he did so again Tampa Bay in 2020
- Returned a 91-yard kick of a TD for Washington against the Lions in 2019, which was the sixth-longest in the NFL that season

#### 2021 (STEELERS)

Played in one regular-season game

#### 2020 (COMMANDERS)

- Played in 12 regular-season games (two starts)
- Caught 27 passes for 265 yards and one TD
- Recorded an 18-yard rush
  - Returned three kickoffs for 42 yards (14.0 per return) and 24 punts for 160 yards (6.7 per return)

#### 2019 (COMMANDERS)

- Played in all 16 regular-season games (two starts)
- Caught 34 passes for 310 yards and four TDs
- Rushed nine times for 85 yards and one TD
- Returned 32 kickoffs for 819 yards (25.6 per return) and six punts for 26 yards (4.3 per return)

### TRANSACTIONS

- Signed a reserve/future contract with Pittsburgh on Jan. 19, 2022
- Signed to the Steelers practice squad on Sept. 2, 2021
- Waived by Buffalo on Aug. 31, 2021 Signed with the Bills on Aug. 25, 2021
- Waived by Washington on Aug. 23, 2021
- Signed with Washington as a free agent on March 17, 2021
- Waived by Washington on Sept. 5, 2020
- Promoted to the active roster by Washington on Nov. 16, 2019
- Signed to the Washington practice squad on Oct. 21, 2019 Waived by Washington on Oct. 19, 2019
- Promoted to the active roster by Washington on Oct. 2, 2019
- Signed to the Washington practice squad on Sept. 1, 2019
- Waived by Washington on Aug. 31, 2019
- Signed as an undrafted free agent with Washington on Apr. 28, 2019

### COLLEGE

- Played four seasons (2015-18) at Kansas
- Played in 47 games and totaled 2,582 yards on 214 receptions and 19 TDs
- Finished his career ranked third on the school's all-time receiving list

- Attended Travis High School in Houston, Texas
- Earned first-team all-district honors as a senior
- Son of Nytasha and Steven Sims Sr.

			STEVE	N SIMS' N	FL REGULAF	R SEASON R	USHING/I	RECEIVING	STATISTIC	S					
					REC	EIVING				RU	SHING				
DATE															
2019	Redskins	16	2	34	310	9.1	65	4	9	85	9.4	65t	1		
2020	Football Team	12	2	27	265	9.8	30	1	1	18	18.0	18	0		
2021	Steelers	1	0	0	0	0.0	0	0	0	0	0.0	0	0		
NFL TO	TALS	29	4	61	575	9.4	65	5	10	103	10.3	65T	1		

			STE	VEN SIMS'	NFL POSTS	EASON RUS	HING/REC	EIVING S	TATISTICS						
	RECEIVING RUSHING														
DATE	TE TEAM GP GS NO. YDS. AVG. LG TD NO. YDS. AVG. LG TD														
2020	Football Team	1	0	3	33	11.0	12	1	1	4	4.0	4	0		
2021	Steelers	0	0	0	0	0.0	0	0	0	0	0.0	0	0		
NFL TO	TALS	1	0	3	33	11.0	12	1	1	4	4.0	4	0		

			STEVE	N SIMS' NFL	. REGULAR :	SEASON R	ETURN STAT	ISTICS							
	KICKOFF RETURNS  ATE TEAM RET. YDS. AVG. LG TD NO. FC YDS. AVG. LG														
DATE	TEAM	RET.	YDS.	AVG.	TD	NO.	FC	YDS.	AVG.	LG	TD				
2019	Redskins	32	819	25.6	91t	1	6	4	26	4.3	11	0			
2020	Football Team	3	42	14.0	20	0	24	19	160	6.7	22	0			
2021	Steelers	0	0	0.0	0	0	0	0	0	0.0	0	0			
NFL TO	TALS	35	861	24.6	91T	1	30	23	186	6.2	22	0			

			STE	VEN SIMS' N	IFL POSTSE	ASON RET	URN STATIS	TICS							
	KICKOFF RETURNS  PUNT RETURNS  ATE TEAM RET. YDS. AVG. LG TD NO. FC YDS. AVG. LG TD														
DATE	ATE TEAM RET. YDS. AVG. LG TD NO. FC YDS. AVG. LG														
2020	Football Team	0	0	0.0	0	0	0	1	0	0.0	0	0			
2021	Steelers	0	0	0.0	0	0	0	0	0	0.0	0	0			
NFL TO	TALS	0	0	0.0	0	0	0	1	0	0.0	0	0			

### SINGLE-GAME HIGHS: RUSHING/RECEIVING

Rush Attempts	3 vs. Dallas Cowboys, Sep 15, 2019	Kickoff Return Yards	143 vs. New York Jets, Nov 17, 2019
	2 vs. New York Giants, Dec 22, 2019		124 vs. Detroit Lions, Nov 24, 2019
Rushing Yards	65 vs. New England Patriots, Oct 06, 2019	Longest Kickoff Return	91t vs. Detroit Lions, Nov 24, 2019
	18 at Philadelphia Eagles, Jan 03, 2021		45 vs. Chicago Bears, Sep 23, 2019
Longest Runs	65t vs. New England Patriots, Oct 06, 2019	Kickoff Return TDs	1 vs. Detroit Lions, Nov 24, 2019
	18 at Philadelphia Eagles, Jan 03, 2021	Fair Catches	5 at San Francisco 49ers, Dec 13, 2020
Rushing TDs	1 vs. New England Patriots, Oct 06, 2019		4 at Pittsburgh Steelers, Dec 07, 2020
Receptions	6 vs. New York Giants, Dec 22, 2019	Punt Return Yards	36 at San Francisco 49ers, Dec 13, 2020
	5 at Detroit Lions, Nov 15, 2020		23 at Cleveland Browns, Sep 27, 2020
	2 more at 5.	Longest Punt Return	22 at San Francisco 49ers, Dec 13, 2020
Receiving Yards	81 at Dallas Cowboys, Dec 29, 2019		20 at Philadelphia Eagles, Jan 03, 2021
	64 vs. New York Giants, Dec 22, 2019	Punt Returns	5 vs. Philadelphia Eagles, Sep 13, 2020
Receiving Average	17.7 at Arizona Cardinals, Sep 20, 2020		3 at Cleveland Browns, Sep 27, 2020
	16.7 vs. Philadelphia Eagles, Sep 13, 2020		1 more at 3.
Longest Receptions	65 at Dallas Cowboys, Dec 29, 2019	Punt Return Average	7.7 at Cleveland Browns, Sep 27, 2020
	32 vs. New York Giants, Dec 22, 2019		4.0 at Carolina Panthers, Dec 01, 2019
Receiving TDs	2 vs. New York Giants, Dec 22, 2019	Kickoff Return Average	34.0 vs. Chicago Bears, Sep 23, 2019
	1 vs. Cincinnati Bengals, Nov 22, 2020		29.7 vs. Philadelphia Eagles, Dec 15, 2019
	2 more at 1.	Most TDs	2 vs. New York Giants, Dec 22, 2019
All-Purpose Yards	149 vs. New York Jets, Nov 17, 2019		1 vs. Cincinnati Bengals, Nov 22, 2020
	142 vs. Philadelphia Eagles, Dec 15, 2019		4 more at 1.
Kickoff Returns	6 vs. New York Jets, Nov 17, 2019	Miscellaneous Tackles	1 vs. Carolina Panthers, Dec 27, 2020
	3 at Arizona Cardinals, Sep 20, 2020		
	5 more at 3.		

### SINGLE-GAME HIGHS - POSTSEASON: RUSHING/RECEIVING

Rush Attempts	1 vs. Tampa Bay Buccaneers, Jan 09, 2021	Longest Receptions	12 vs. Tampa Bay Buccaneers, Jan 09, 2021
Rushing Yards	4 vs. Tampa Bay Buccaneers, Jan 09, 2021		11t vs. Tampa Bay Buccaneers, Jan 09, 2021
Longest Runs	4 vs. Tampa Bay Buccaneers, Jan 09, 2021		10 vs. Tampa Bay Buccaneers, Jan 09, 2021
Receptions	3 vs. Tampa Bay Buccaneers, Jan 09, 2021	Receiving TDs	1 vs. Tampa Bay Buccaneers, Jan 09, 2021
Receiving Yards	33 vs. Tampa Bay Buccaneers, Jan 09, 2021	All-Purpose Yards	37 vs. Tampa Bay Buccaneers, Jan 09, 2021
Receiving Average	11.0 vs. Tampa Bay Buccaneers, Jan 09, 2021	Fair Catches	1 vs. Tampa Bay Buccaneers, Jan 09, 2021
		Most TDs	1 vs. Tampa Bay Buccaneers, Jan 09, 2021

### 2021 GAME-BY-GAME REGULAR-SEASON STATISTICS (STEELERS)

				REC	EIVING				RU:	SHING				
DATE	OPPONENT	P/S	NO.	YDS.	AVG.	LG	TD	NO.	YDS.	AVG.	LG	TD	W/L/T	SCORE
09/12	at Bills					F	PRACTICE S	QUAD					W	23-16
09/19	Raiders					F	PRACTICE S	QUAD					L	17-26
09/26	Bengals					F	PRACTICE S	QUAD					L	10-24
10/03	at Packers					F	PRACTICE S	QUAD					L	17-27
10/10	Broncos					F	PRACTICE S	QUAD					w	27-19
10/17	Seahawks					F	PRACTICE S	QUAD					W	23-20+
10/31	at Browns					F	PRACTICE S	QUAD					w	15-10
11/08	Bears			PRACTICE SQUAD										
11/14	Lions					F	PRACTICE S	QUAD					Т	16-16
11/21	at Chargers					F	PRACTICE S	QUAD					L	37-41
11/28	at Bengals					F	PRACTICE S	QUAD					L	10-41
12/05	Ravens					F	PRACTICE S	QUAD					W	20-19
12/09	at Vikings					F	PRACTICE S	QUAD					L	28-36
12/19	Titans					F	PRACTICE S	QUAD					w	19-13
12/26	at Chiefs					PRAC*	TICE SQUAI	O/COVID-19					L	10-36
01/03	11/03 Browns PRACTICE SQUAD/COVID-19											w	26-14	
01/09	at Ravens					F	PRACTICE S	QUAD					w	16-13+
2021 TO + - Overtin		0-0	0	0	0.0	0	0	0	0	0.0	0	0	9-7-1	

### 2021 GAME-BY-GAME POSTSEASON STATISTICS (STEELERS)

				REC	EIVING				RUS	SHING				
DATE	OPPONENT	P/S	NO.	YDS.	AVG.	LG	TD	NO.	YDS.	AVG.	LG	TD	W/L	SCORE
01/16	at Chiefs					PI	RACTICE S	SQUAD					L	21-42
2021 TO	TALS	0-0	0	0	0.0	0	0	0	0	0.0	0	0	0-1	

### 2020 GAME-BY-GAME POSTSEASON STATISTICS (FOOTBALL TEAM)

				REC	EIVING				RU:	SHING				
DATE	OPPONENT	P/S	NO.	YDS.	AVG.	LG	TD	NO.	YDS.	AVG.	LG	TD	W/L	SCORE
01/09	Buccaneers	Р	3	33	11.0	12	1	1	4	4.0	4	0	L	23-31
2020 TO	TALS	1-0	3	33	11.0	12	1	1	4	4.0	4	0	0-1	



- Has played in 10 games (two starts) over his four-year NFL career (Pittsburgh 2019, N.Y. Giants 2019, Tennessee 2020, Atlanta 2021, Pittsburgh 2022)
- Has registered seven tackles, (four solo), 0.5 sack, one quarterback hit, one forced fumble and one special teams tackle
- Tallied five total tackles (four solo) in four games (two starts) with Tennessee in 2020
- Finished with two tackles, one fumble recovery and one special teams tackle in six games for the N.Y. Giants in 2019
- Made NFL debut with N.Y. Giants in Week 2 of 2019 (vs. Buffalo)
- Made NFL starting debut with Tennessee in Week 13 of 2020 (vs. Cleveland)

#### 2021 (FALCONS/TITANS)

- Participated in training camp with the Falcons but was cut prior to the start of the regular season
- Finished the season on the Titans practice squad

#### 2020 (TITANS)

- Played in four regular-season games (two starts)
- Tallied five total tackles (four solo)

#### 2019 (STEELERS/GIANTS)

- Played in six regular-season games for the N.Y. Giants
- Finished with two tackles, one fumble recovery and one special teams tackle
- Recorded half a sack in Week 4 vs. Washington
- Inactive for the Steelers in the final six weeks of the regular season

#### TRANSACTIONS

- Signed with Pittsburgh on June 1, 2022
- Waived by Tennessee on May 2 2022
- Signed a reserve/future contract with the Titans on Jan. 24, 2022
- Signed to the Tennessee practice squad on Dec. 6, 2021
- Waived by Atlanta on Aug. 30, 2021
- Signed with the Falcons on July 31, 2021
- Waived by the Titans on July 25, 2021
- Signed a reserve / future contract with Tennessee on Ian 11 2021
- Signed to the Titans practice squad on Dec. 13, 2020 Signed to the Tennessee active roster on Dec. 12, 2020
- Signed to the Titans practice squad on Dec. 7, 2020 Signed to the Tennessee active roster on Dec. 5, 2020
- Signed to the Titans practice squad on Nov. 30, 2020
- Signed to the Tennessee active roster on Nov. 28, 2020
- Signed to the Titans practice squad on Nov. 23, 2020
- Signed to the Tennessee active roster on Nov. 21, 2020
- Signed to the Titans practice squad on Sept. 15, 2020
- Waived by the Steelers on Sept. 5, 2020
- Signed a two-year deal with Pittsburgh on Dec. 30, 2019
- Signed to the Steelers active roster on Nov. 19, 2019 Signed to the N.Y. Giants practice squad on Oct. 24, 2019
- Waived by N.Y. Giants on Oct. 22, 2019
- Claimed off waivers by N.Y. Giants on Sept. 9, 2019
- Waived by Pittsburgh on Sept. 7, 2019
- Signed as an undrafted free agent with the Steelers on May 13, 2019

#### COLLEGE

- Played three seasons (2016-18) at the University of Toledo after transferring from Monroe College (2014-15) where he made second-team allconference both seasons
- Tallied 90 tackles, 13.5 tackles for loss, 9.5 sacks, three forced fumbles, two fumble recoveries and one blocked kick for the Rockets
- As a senior in 2018, registered 60 tackles, 11 tackles for loss, a team-high 8.5 sacks, two forced fumbles and two fumble recoveries, earning thirdteam All-MAC honors

- Attended Norwich (Conn.) Free Academy where he was a two-time all-area selection
- Made the Connecticut High School Coaches' Association Class LL all-state team twice
- Son of Lamont Williams and Shonte Skipper
- Has three brothers, Patrick, Antonio, and Nathaniel, and one sister, Clarice Sr.

				TUZ	AR :	SKII	PPER'	S NFI	L REC	ULAR	SEAS	ON E	EFEN	SIVE	STAT	ISTI	CS										
							T.A	CKLE	S			I	NTERO	EPTI	ONS			0. F	UMB				ST			MIS	C
DATE	TEAM	GP	GS	TK	S	Α	TFL	YDS	SK	YDS	QBH	NO	YDS	LG	TD	PD	FF	FR	TD	YDS	TK	S	Α	FF	FR	S	Α
2019	Steelers	0	0	0	0	0	0	0	0.0	0.0	0	0	0	0	0	0	0	0	0	0	0	0	0	0	0	0	0
							Ì	Vent f	rom F	ittsbu	r <b>gh</b> to	N.Y.	Giants	. '													
2019	Giants	6	0	2	0	2	0	0	0.5	5.5	1	0	0	0	0	0	0	1	0	0	1	1	0	0	0	0	0
2019	TOTAL	6	0	2	0	2	0	0	0.5	5.5	1	0	0	0	0	0	0	1	0	0	1	1	0	0	0	0	0
2020	Titans	4	2	5	4	1	0	0	0.0	0.0	0	0	0	0	0	0	0	0	0	0	0	0	0	0	0	0	0
2021	Falcons	0	0	0	0	0	0	0	0.0	0.0	0	0	0	0	0	0	0	0	0	0	0	0	0	0	0	0	0
NFL TO	TALS	10	2	7	4	3	0	0	0.5	5.5	1	0	0	0	0	0	0	1	0	0	1	1	0	0	0	0	0

				Τl	JZA	R SI	KIPP	ER'S I	IFL P	OSTSI	EASON	l DEF	ENSI	VE ST	ATIS	TICS											
	TACKLES INTERCEPTIONS O. FUMB ST MISC DATE TEAM GP GS TK S A TFL YDS SK YDS OBH NO YDS LG TD PD FF FR TD YDS TK S A FF FR S A															SC											
DATE	TEAM	QBH	NO	YDS	LG	TD	PD	FF	FR	TD	YDS	TK	S	Α	FF	FR	S	A									
2020	Titans	0	0	0	0	0	0	0	0.0	0.0	0	0	0	0	0	0	0	0	0	0	0	0	0	0	0	0	0
2021	Titans	0	0	0	0	0	0	0	0.0	0.0	0	0	0	0	0	0	0	0	0	0	0	0	0	0	0	0	0
NFL TO	TALS	0	0	0	0	0	0	0	0.0	0.0	0	0	0	0	0	0	0	0	0	0	0	0	0	0	0	0	0

### SINGLE-GAME HIGHS: DEFENSIVE

Total Tackles 4 vs. Cleveland Browns, Dec 06, 2020 Fumble Recoverles 1 vs. Minnesota Vikings, Oct 06, 2019 1 at Jacksonville Jaguars, Dec 13, 2020 Special Teams Tackles 1 vs. Arizona Cardinals, Oct 20, 2019

...2 more at 1.

Solo Tackles 4 vs. Cleveland Browns, Dec 06, 2020 Sacks 0.5 vs. Washington Redskins, Sep 29, 2019

### 2021 GAME-BY-GAME REGULAR-SEASON STATISTICS (FALCONS)

			_																	-						
						TACKL	ES				NTERC	EPTI	ONS		0. F	UMB				ST			MIS	С		
DATE	OPPONENT	P/S	TK	S	A S	K YDS	TFL	YDS	QBH	NO	YDS	LG	TD PD	FF	FR	TD	YDS	TK	S	Α	FF	FR	S	Α	W/L	SCORE
09/12	Eagles										NO	T ON	ROSTER												L	6-32
09/19	at Buccaneers										NO	T ON	ROSTER												L	25-48
09/26	at Giants										NO	T ON	ROSTER												W	17-14
10/03	Football Team										NO	T ON	ROSTER												L	30-34
10/10	Jets										NO	T ON	ROSTER												W	27-20
10/24	at Dolphins										NO	T ON	ROSTER												W	30-28
10/31	Panthers										NO	T ON	ROSTER												L	13-19
11/07	at Saints										NO	T ON	ROSTER												W	27-25
11/14	at Cowboys										NO	T ON	ROSTER												L	3-43
11/18	Patriots										NO	T ON	ROSTER												L	0-25
11/28	at Jaguars										NO	T ON	ROSTER												W	21-14
12/05	Buccaneers										NO	T ON	ROSTER												L	17-30
12/12	at Panthers										NO	T ON	ROSTER												W	29-21
12/19	at 49ers										NO	T ON	ROSTER												L	13-31
12/26	Lions										NO	T ON	ROSTER												W	20-16
01/02	at Bills										NO	T ON	ROSTER												L	15-29
01/09	Saints										NO	T ON	ROSTER												L	20-30
2021 TO	TALS	0	0	0 0	.0 0.0	0	0	0	0	0	0	0 0	0	0	0	0	0	0	0	0	0	0	0	7-10		

### 2020 GAME-BY-GAME REGULAR-SEASON STATISTICS (TITANS)

						T	ACKLE	S			l II	NTERC	EPTI	ONS			0. Fl	JMB				ST			MIS	C		
DATE	OPPONENT	P/S	TK	S	Α	SK	YDS	TFL	YDS	QBH	NO	YDS	LG	TD	PD	FF	FR	TD	YDS	TK	S	Α	FF	FR	S	Α	W/L	SCORE
09/27	at Vikings											DI	D NO	T PLA	·Υ												W	31-30
10/13	Bills											DI	D NO	T PLA	·Υ												W	42-16
10/18	Texans											DI	D NO	T PLA	·Υ												W	42-36+
10/25	Steelers											DI	D NO	T PLA	·Υ												L	24-27
11/01	at Bengals											DI	D NO	T PLA	·Υ												L	20-31
11/08	Bears											DI	D NO	T PLA	·Υ												W	24-17
11/12	Colts											DI	D NO	T PLA	·Υ												L	17-34
11/22	at Ravens											PRA	CTIC	E SQL	JAD												W	30-24+
11/29	at Colts	P	0	0	0	0.0	0.0	0	0	0	0	0	0	0	0	0	0	0	0	0	0	0	0	0	0	0	W	45-26
12/06	Browns	S	4	4	0	0.0	0.0	0	0	0	0	0	0	0	0	0	0	0	0	0	0	0	0	0	0	0	L	35-41
12/13	at Jaguars											PRA	CTIC	E SQL	JAD												W	31-10
12/20	Lions											PRA	CTIC	E SQL	JAD												W	46-25
12/27	at Packers									PR	ACTI	CE SQ	UAD/	INJUI	RED	RESE	RVE										L	14-40
01/03	at Texans									PR	ACTI	CE SQ	UAD/	INJUI	RED	RESE	RVE										W	41-38
2020 TO	TALS	2-1	4	4	0	0.0	0.0	0	0	0	0	0	0	0	0	0	0	0	0	0	0	0	0	0	0	0	9-5	
+ - Overtim	ne																											

### 2019 GAME-BY-GAME REGULAR-SEASON STATISTICS (STEELERS/GIANTS)

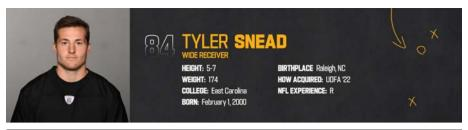
																				.,								
						T	ACKL	ES			- II	ITERC	EPTI	ONS			0. F	UMB				ST			MIS	C		
DATE	OPPONENT	P/S	TK	S	Α	SK	YDS	TFL	YDS	QBH	NO	YDS	LG	TD	PD	FF	FR	TD	YDS	TK	S	Α	FF	FR	S	Α	W/L	SCORE
09/08	at Patriots													T PLA													L	3-33
											Wer	t from	Stee	lers	to Gi	iants	<b>S</b> .											
09/15	Bills	P	0	0	0	0.0	0.0	0	0	0	0	0	0	0	0	0	0	0	0	0	0	0	0	0	0	0	L	14-28
09/22	at Buccaneers	P	1	0	1	0.0	0.0	0	0	0	0	0	0	0	0	0	0	0	0	0	0	0	0	0	0	0	W	32-31
09/29	Redskins	P	1	0	1	0.5	5.5	0	0	1	0	0	0	0	0	0	0	0	0	0	0	0	0	0	0	0	W	24-3
10/06	Vikings	P	0	0	0	0.0	0.0	0	0	0	0	0	0	0	0	0	1	0	0	0	0	0	0	0	0	0	L	10-28
10/10	at Patriots	P	0	0	0	0.0	0.0	0	0	0	0	0	0	0	0	0	0	0	0	0	0	0	0	0	0	0	L	14-35
10/20	Cardinals	P	0	0	0	0.0	0.0	0	0	0	0	0	0	0	0	0	0	0	0	1	1	0	0	0	0	0	L	21-27
10/27	at Lions											DI	D NO	T PLA	١Y												L	26-31
11/04	Cowboys											DI	D NO	T PLA	١Y												L	18-37
11/10	at Jets													T PLA													L	27-34
											Wer	t from	Gian	ts to	Stee	elers	S.											
11/24	at Bengals												INAC	TIVE													W	16-10
12/01	Browns												INAC	TIVE													W	20-13
12/08	at Cardinals												INAC	TIVE													W	23-17
12/15	Bills												INAC	TIVE													L	10-17
12/22	at Jets												INAC	TIVE													L	10-16
12/29	at Ravens											ONI	NACT	TIVE I	IST												L	10-28
2010 TO	TALC	6.0	2	0	2	0 5	E E	0	0	- 1	0	0	0	0	n	0	- 1	0	0	1	1	Λ	0	n	0	n	E 11	

### 2021 GAME-BY-GAME POSTSEASON STATISTICS (TITANS)

																		-										
						T.	ACKLI	ES			l II	ITERC	EPT	ONS			0. F	UMB				ST			MIS	C		
DATE	OPPONENT	P/S	TK	S	Α	SK	YDS	TFL	YDS	QBH	NO	YDS	LG	TD	PD	FF	FR	TD	YDS	TK	S	Α	FF	FR	S	Α	W/L	SCORE
01/22	Bengals											PRA	CTIC	E SQ	UAD												L	16-19
2021 TO	PIATO		n	n	Λ	0.0	0.0	n	n	n	n	Λ	n	n	n	n	n	n	U	n	n	U	n	n	n	n	0-1	

### 2020 GAME-BY-GAME POSTSEASON STATISTICS (TITANS)

																		,,,,,,,,,,,,,,,,,,,,,,,,,,,,,,,,,,,,,,,										
						T	ACKL	ES				NTERO	CEPT	IONS			0. F	UMB				ST			MIS	C		
DATE	OPPONENT	P/S	TK	S	Α	SK	YDS	TFL	YDS	QBH	NO	YDS	LG	TD	PD	FF	FR	TD	YDS	TK	S	Α	FF	FR	S	Α	W/L	SCORE
01/10	Ravens									PF	RACTI	CE SQ	UAD	/INJl	JRED	RES	ERV	E									L	13-20
2020 TO	TALS		0	0	0	0.0	0.0	0	0	0	0	0	0	0	0	0	0	0	0	0	0	0	0	0	0	0	0-1	



Has yet to make NFL debut

#### TRANSACTIONS

◆ Signed as an undrafted free agent with Pittsburgh on May 16, 2022

### COLLEGE

- ◆ Played in 37 games (30 starts) at East Carolina (2018-21)
- Two-time Second-Team All-AAC receiver by league head coaches (2020-21) and second-teamer as kickoff return/punt return specialist (2020)
- Two-time Paul Hornung Award Watch List (2020-21)
- Three-time Burlsworth Trophy nominee (2019-21)
- His 240 yards receiving against SMU on Nov. 9, 2019 ranks third in single-game school history
- Ranks among ECU's all-time leaders in receptions (fourth/201), receptions yards (fifth/2,374) and receiving TDs (sixth/18)
- Registered a 100-yard kickoff return for TD vs. USF on Oct. 26, 2019 (tied for the longest in school history)
- ★ Recorded a 95-yard kickoff return for TD vs. Temple on Nov. 21, 2020 (10th-longest in school history)
- Ended his collegiate career with with a reception in 33-straight games
- Hauled in at least one reception in 35 of 37 career contests (multiple 33 times)
- Registered eight 100-plus yard receiving contests
- Reached the end zone 21 times in his career (18 receiving, one rushing and two kickoff return)
  Racked up 100 or more all-purpose yards in a game 18 times in his career and 200-plus on three occasions
- Attempted six career passes completing four (three for TDs)
- ♦ 94 of 201 receptions went for 10 or more yards (41 for 20-plus)

- ◆ Son of Scott and Michelle Snead
- Earned membership into the prestigious Honors College at ECU immediately upon enrolling (2018) and followed up with inclusion on the school's Honor Roll for the fall and spring semesters of 2019, 2020 and 2021, respectively
- Completed requirements for graduation (bachelor's degree in communication) during the summer of 2021
- Father played collegiate baseball at N.C. State before being selected by the Cincinnati Reds in 29th round of the 1991 MLB June Amateur Draft
- ♦ Mother was a cheerleader (NCSU)
- → Has three sisters Sydney (All-America, All-SEC gymnast at Georgia from 2016-19), Kaylee and Laney



PAR BENNY SNELL JR.

HEIGHT: 5-10 WEIGHT: 224 COLLEGE: Kentucky BORN: February 26, 1998 BIRTHPLACE Columbus, OH HOW ACQUIRED: D4'19 NFL EXPERIENCE: 4th year



### PRO CAREER

- → Has played in 42 games (five starts) over his three-year NFL career (all with Steelers)
- + Has rushed for 848 yards and six TDs on 237 carries (3.6 yards per rush)
- Has caught 14 passes for 91 yards
- → Made NFL debut in Week 1 of 2019 (at New England)
- → Made NFL starting debut in Week 12 of 2019 (at Cincinnati)

#### 2021 (STEELERS)

- ◆ Played in 17 regular-season games (no starts)
- ◆ Rushed for 98 yards on 36 carries and added two receptions for 13 yards
- \* Rushed a season-high five times for 20 yards in Week 5 vs Denver
- ♦ Registered seven (three solo) special teams tackles

#### 2020 (STEELERS)

- ♦ Played in 16 regular-season games (three starts)
- ◆ Rushed for 368 yards and four TDs on 111 carries (3.3 yards per carry) and added 10 receptions for 61 yards
- ◆ Ran for a career-best 113 yards on 19 carries in Week 1 at N.Y. Giants
- Ran for a team-best 84 yards on 18 carries and a TD in Week 15 at Cincinnati

#### 2019 (STEELERS)

- Played in 13 regular-season games (two starts)
- ♦ Inactive for three straight weeks (Weeks 9-11) following a knee injury suffered vs. Miami (Nov. 28)
- Rushed for 426 yards and two TDs on 108 carries (3.9 yards per carry) and added three receptions for 23 yards
- ◆ Rush for a team-high 75 yards on 17 attempts, added one reception for 14 yards, in Week 6 at L.A. Chargers
- Returned to action and made his first career start vs. Cincinnati in Week 12, rushing 21 times for 98 yards and added one catch for five yards and one special teams tackle
- ♦ Led the team with 63 rushing yards on 16 attempts and the first TD of his career a 1-yard rush in the third quarter in Week 13 vs. Cleveland
- ♦ Led the team with 18 carries for 91 yards, including a four-yard go-ahead TD run in Week 17 at Baltimore

#### TRANSACTION:

- → Signed a four-year contract with Pittsburgh on May 8, 2019
- ◆ Drafted by the Steelers in the fourth round (122nd overall) in the 2019 NFL Draft

#### COLLEGE

- ◆ Played in 39 games (27 starts) at Kentucky
- ◆ Broke or tied 14 school records, including career rushing yards (3,873), total touchdowns (48), rushing touchdowns (48) and 100-yard games (19)
- Ranks second on program rushing attempts (737) and third on all-time scoring (290) charts
- Scored his 40th touchdown in just 31 games, the second fastest in SEC history to do so
- ◆ Became first Wildcat to amass 1,000-yards in a season three times
- Second-team All-America and first-team All-SEC selection as a junior
- Rushed for 1,449 yards second-most in a single-season in school history and for 16 touchdowns
- Earned Associated Press All-SEC first-team and second-team All-SEC selection after his sophomore season
- Started all 13 games and led the team in rushing attempts (262), rushing yards (1,333), rushing touchdowns (19) and rushing yards per game (102.5)
- Freshman All-SEC selection
- ◆ Two-time SEC Freshman of the Week
- Led all SEC freshmen in scoring with 78 points, setting a Kentucky freshman record for most rushing touchdowns in a game (four), most rushing yards (1,091), most rushing touchdowns (13), most 100-yard rushing games (five) and most rushing yards in a single-game (192)
- → Graduated with a degree in pre-media art studies

- Helped lead Westerville Central (Westerville, Ohio) High School to two Ohio Capital Conference titles, three straight Division I playoff appearances and a 35-6 overall record
- Totaled 1,826 rushing yards, 264 receiving yards and 29 touchdowns as a senior
- Son of April and Benjamin Snell
- Father, Benjamin, was a running back at Ohio Northern and was drafted by the Baltimore Ravens in 1998
- Great uncle, Matt Snell, was a running back for the New York Jets, helping the Jets win the 1969 Super Bowl after rushing for 121 on 30 carries in the 16-7 upset of the Baltimore Colts
- → Full name: Benny Snell, Jr.

#### COMMUNITY

- ◆ Participates in Salvation Army Project Bundle Up
- Served as a co-chair for the Salvation Army 2022 Topgolf Classic to benefit Salvation Army Project Bundle Up

			BENNY S	NELL JR.'S	NFL REGUL	AR SEASON	RUSHING	/RECEIVI	NG STATIST	ICS			
					RUS	SHING				REC	EIVING		
DATE	TEAM	GP	GS	NO.	YDS.	AVG.	LG	TD	NO.	YDS.	AVG.	LG	TD
2019	Steelers	13	2	108	426	3.9	23	2	3	23	7.7	14	0
2020	Steelers	16	3	111	368	3.3	30	4	10	61	6.1	14	0
2021	Steelers	17	0	36	98	2.7	9	0	2	13	6.5	7	0
NFL TO	TALS	46	5	255	892	3.5	30	6	15	97	6.5	14	0

			BENNY	/ SNELL JR	'S NFL POS	TSEASON R	USHING/F	RECEIVING	STATISTICS	;			
					RU:	SHING				REC	EIVING		
DATE	TEAM	GP	GS	NO.	YDS.	AVG.	LG	TD	NO.	YDS.	AVG.	LG	TD
2020	Steelers	1	0	2	13	6.5	11	0	1	4	4.0	4	0
2021	Steelers	1	0	2	15	7.5	8	0	2	16	8.0	11	0
NFL TO	TALS	2	0	4	28	7.0	11	0	3	20	6.7	11	0

			BENNY S	NELL JR.'S N	NFL REGUL	AR SEASO	N RETURN S	TATISTICS				
			KICKOFF	RETURNS					PUNT RETUR	RNS		
DATE	TEAM	RET.	YDS.	AVG.	LG	TD	NO.	FC	YDS.	AVG.	LG	TD
2019	Steelers	1	8	8.0	8	0	0	0	0	0.0	0	0
2020	Steelers	0	0	0.0	0	0	0	0	0	0.0	0	0
2021	Steelers	0	0	0.0	0	0	0	0	0	0.0	0	0
NFL TO	TALS	1	8	8.0	8	0	0	0	0	0.0	0	0

			BENNY	SNELL JR.'	S NFL POS	TSEASON	RETURN STAT	TISTICS				
			KICKOFF	RETURNS					PUNT RETUR	RNS		
DATE	TEAM	RET.	YDS.	AVG.	LG	TD	NO.	FC	YDS.	AVG.	LG	TD
2020	Steelers	0	0	0.0	0	0	0	0	0	0.0	0	0
2021	Steelers	0	0	0.0	0	0	0	0	0	0.0	0	0
NFL TO	TALS	0	0	0.0	0	0	0	0	0	0.0	0	0

### SINGLE-GAME HIGHS: RUSHING/RECEIVING

Rush Attempts	21 at Cincinnati Bengals, Nov 24, 2019	Longest Receptions	14 at Cincinnati Bengals, Dec 21, 2020
	19 at New York Giants, Sep 14, 2020		14 at Los Angeles Chargers, Oct 13, 2019
Rushing Yards	113 at New York Giants, Sep 14, 2020	All-Purpose Yards	113 at New York Giants, Sep 14, 2020
	98 at Cincinnati Bengals, Nov 24, 2019		107 at Cincinnati Bengals, Dec 21, 2020
Rushing Average	6.0 at New York Giants, Sep 14, 2020	Kickoff Returns	1 at Baltimore Ravens, Dec 29, 2019
	5.1 at Baltimore Ravens, Dec 29, 2019	Kickoff Return Yards	8 at Baltimore Ravens, Dec 29, 2019
Longest Runs	30 at New York Giants, Sep 14, 2020	Longest Kickoff Return	8 at Baltimore Ravens, Dec 29, 2019
	29 at Cincinnati Bengals, Dec 21, 2020	Special Teams Tackles	2 vs. Cleveland Browns, Jan 03, 2022
Rushing TDs	1 at Cincinnati Bengals, Dec 21, 2020		2 at Buffalo Bills, Dec 13, 2020
	1 at Jacksonville Jaguars, Nov 22, 2020	Most TDs	1 at Cincinnati Bengals, Dec 21, 2020
	4 more at 1.		1 at Jacksonville Jaguars, Nov 22, 2020
Receptions	3 at Cincinnati Bengals, Dec 21, 2020		4 more at 1.
	3 vs. Baltimore Ravens, Dec 02, 2020	Miscellaneous Tackles	1 at Cleveland Browns, Jan 03, 2021
Receiving Yards	33 vs. Baltimore Ravens, Dec 02, 2020		
	23 at Cincinnati Bengals, Dec 21, 2020		
Receiving Average	11.0 vs. Baltimore Ravens, Dec 02, 2020		

### SINGLE-GAME HIGHS - POSTSEASON: RUSHING/RECEIVING

Rush Attempts	2 at Kansas City Chiefs, Jan 16, 2022	Receiving Yards	16 at Kansas City Chiefs, Jan 16, 2022
	2 vs. Cleveland Browns, Jan 10, 2021		4 vs. Cleveland Browns, Jan 10, 2021
Rushing Yards	15 at Kansas City Chiefs, Jan 16, 2022	Longest Receptions	11 at Kansas City Chiefs, Jan 16, 2022
	13 vs. Cleveland Browns, Jan 10, 2021		5 at Kansas City Chiefs, Jan 16, 2022
Longest Runs	11 vs. Cleveland Browns, Jan 10, 2021		4 vs. Cleveland Browns, Jan 10, 2021
	8 at Kansas City Chiefs, Jan 16, 2022	All-Purpose Yards	31 at Kansas City Chiefs, Jan 16, 2022
	7 at Kansas City Chiefs, Jan 16, 2022		17 vs. Cleveland Browns, Jan 10, 2021
	2 vs. Cleveland Browns, Jan 10, 2021	Longest Own Fumble Return	9 at Kansas City Chiefs, Jan 16, 2022
Receptions	2 at Kansas City Chiefs, Jan 16, 2022		
	1 vs. Cleveland Browns, Jan 10, 2021		

### 100-YARD RUSHING GAMES (1): REGULAR SEASON

7.7 at Cincinnati Bengals, Dec 21, 2020

DATE	TEAM	ATT.	YDS.	AVG.	LG	TD
09/14/20	at Giants	19	113	5.9	30	0

### 2021 GAME-BY-GAME REGULAR-SEASON STATISTICS (STEELERS)

				RUS	SHING				RECI	IVING				
DATE	OPPONENT	P/S	NO.	YDS.	AVG.	LG	TD	NO.	YDS.	AVG.	LG	TD	W/L/T	SCORE
09/12	at Bills	Р	0	0	0.0	0	0	0	0	0.0	0	0	W	23-16
09/19	Raiders	P	2	1	0.5	1	0	0	0	0.0	0	0	L	17-26
09/26	Bengals	Р	0	0	0.0	0	0	0	0	0.0	0	0	L	10-24
10/03	at Packers	Р	1	0	0.0	0	0	0	0	0.0	0	0	L	17-27
10/10	Broncos	P	5	20	4.0	9	0	0	0	0.0	0	0	W	27-19
10/17	Seahawks	Р	0	0	0.0	0	0	0	0	0.0	0	0	W	23-20+
10/31	at Browns	Р	0	0	0.0	0	0	1	7	7.0	7	0	W	15-10
11/08	Bears	Р	2	6	3.0	5	0	0	0	0.0	0	0	W	29-27
11/14	Lions	Р	1	4	4.0	4	0	0	0	0.0	0	0	T	16-16
11/21	at Chargers	Р	2	7	3.5	4	0	0	0	0.0	0	0	L	37-41
11/28	at Bengals	Р	2	5	2.5	4	0	0	0	0.0	0	0	L	10-41
12/05	Ravens	Р	2	13	6.5	8	0	0	0	0.0	0	0	W	20-19
12/09	at Vikings	Р	1	-2	-2.0	-2	0	0	0	0.0	0	0	L	28-36
12/19	Titans	Р	0	0	0.0	0	0	0	0	0.0	0	0	W	19-13
12/26	at Chiefs	Р	5	20	4.0	8	0	1	6	6.0	6	0	L	10-36
01/03	Browns	Р	1	2	2.0	2	0	0	0	0.0	0	0	w	26-14
01/09	at Ravens	Р	12	22	1.8	9	0	0	0	0.0	0	0	W	16-13+
2021 TO	TALS	17-0	36	98	2.7	9	0	2	13	6.5	7	0	9-7-1	

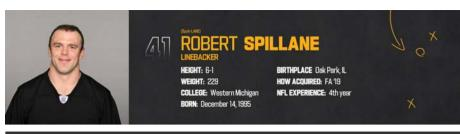
#### + - Overtime

### 2021 GAME-BY-GAME POSTSEASON STATISTICS (STEELERS)

				RU:	SHING				REC	EIVING				
DATE	OPPONENT	P/S	NO.	YDS.	AVG.	LG	TD	NO.	YDS.	AVG.	LG	TD	W/L	SCORE
01/16	at Chiefs	Р	2	15	7.5	8	0	2	16	8.0	11	0	L	21-42
2021 TO	TALS	1-0	2	15	7.5	8	0	2	16	8.0	11	0	0-1	

### 2020 GAME-BY-GAME POSTSEASON STATISTICS (STEELERS)

				RU:	SHING				REC	EIVING				
DATE	OPPONENT	P/S	NO.	YDS.	AVG.	LG	TD	NO.	YDS.	AVG.	LG	TD	W/L	SCORE
01/10	Browns	Р	2	13	6.5	11	0	1	4	4.0	4	0	L	37-48
2020 TC	TALS	1-0	2	13	6.5	11	0	1	4	4.0	4	0	0-1	



- Has played in 32 games (eight starts) over his four-year NFL career (Titans, 2018-19; Steelers, 2019-21)
- Has registered 61 tackles (48 solo), five tackles for loss, four passes defensed, three quarterback hits, 2.0 sacks, one interception, one interception return for TD and one fumble recovery
- Made NFL debut in Week 6 of 2018 (vs. Baltimore)
- Made NFL starting debut in Week 7 of 2020 (at Tennessee)

#### 2021 (STEELERS)

- Played in 14 regular-season games (four starts)
- Registered 45 tackles (23 solo), two tackles for loss, and 11 special teams tackles (six solo)
- Sustained an injury during pregame of the season opener at Buffalo and was designated inactive
- Recorded the second double-digit tackles game of his career in Week 2 vs. Las Vegas (10 tackles, 7 solo)
- Was inactive in Week 13 after being placed on the Reserve/COVID-19 list

#### 2020 (STEELERS)

- Played in 12 regular-season games (seven starts)
- Registered 43 tackles, 37 solo stops, four tackles for loss, four passes defensed, three quarterback hits, 2.0 sacks, one interception, one interception return for TD and one fumble recovery
- Saw increased snaps after an injury to LB Devin Bush in Week 6 vs. Cleveland; recorded six tackles (five solo), including one tackle for loss
- Made his first NFL start at inside linebacker with LB Devin Bush moved to IR and recorded three tackles (two solo) in Week 7 at Tennessee
- Registered his first career interception, picking off QB Lamar Jackson at the Steelers' 33-yard line and returning it for a TD on the third play of the game in Week 8 at Baltimore; also led the team with a career-high 11 tackles (10 solo), forced a fumble and added two pass breakups
- Registered five tackles (four solo), and his first career sack a six-yard take-down of QB Joe Burrow in Week 10 vs. Cincinnati
- Recorded three tackles (two solo), one for loss, two passes defensed, two quarterback hits and a nine-yard sack of QB Alex Smith before exiting the game with a knee injury in Week 13 vs. Washington
- Knee injury sidelined him for four weeks (Weeks 14-17)
- Finished with a team-high nine tackles (six solo) in the Wild Card playoff game vs. Cleveland

#### 2019 (STEELERS)

- Spent portions of the season on the Steelers' practice squad before being promoted to the 53-man roster
- Saw action in eight games, primarily on special teams during the second half of the season

#### 2018 (TITANS)

- Played vs. the Ravens (Week 6) and at L.A. Chargers (Week 7)
- Spent the first four games on the Tennessee practice squad

#### TRANSACTIONS

- Signed a one-year contract with Pittsburgh on Mar. 13, 2021
- Promoted to the Steelers active roster on Nov. 6, 2019
- Signed to the Pittsburgh practice squad on Oct. 8, 2019
- Waived by the Steelers on Sept. 24, 2019 Signed to the Pittsburgh practice squad on Sept. 1, 2019
- Waived by the Steelers on Aug. 31, 2019
- Signed to a reserve/future contract by Pittsburgh on Feb. 9, 2019
- Waived by Tennessee on October 29, 2018
- Promoted to the Titans active roster on Oct. 9, 2018
- Signed to the Tennessee practice squad on Sept. 2, 2018
- Waived by the Titans on Sept. 1, 2018
- Originally entered the League as an undrafted free agent with Tennessee after the 2018 NFL Draft

#### COLLEGE

- Finished his college career at Western Michigan with 312 tackles, 32.5 tackles for loss, 10.0 sacks, four interceptions, five pass breakups, two fumble recoveries and three forced fumbles
- All Mid-American Conference Second Team in both his junior and senior seasons
- Recorded 88 tackles, 11 tackles for loss and 1.5 sacks as a senior in 2017
- Registered 10 or more tackles in four different games in 2017
- Returned a 35-yard interception for TD against Kent State for only TD of career in 2017

#### DERSONAL

- Played at Fenwick High School (Oak Park, III.)
- Registered 13 total TDs as a junior for a total of 1,162 all-purpose yards
- Son of Michael and Gretchen Carepenter
- Grandfather, John Lattner, won the 1953 Heisman Trophy at Notre Dame

			ı	ROBI	RT S	PIL	LANE'	'S NF	L RE(	GULAR	SEAS	ON I	DEFEN	ISIVE	STA	IISTI	CS										
							TA	CKLES	-				NTER	CEPTION	ONS			O. FI	υмв				ST			MIS	C
DATE	TEAM	GP	GS	TK	S	Α	TFL	YDS	SK	YDS	QBH	NO	YDS	LG	TD	PD	FF	FR	TD	YDS	TK	S	Α	FF	FR	S	Α
2018	Titans	2	0	0	0	0	0	0	0.0	0.0	0	0	0	0	0	0	0	0	0	0	0	0	0	0	0	0	0
2019	Titans	0	0	0	0	0	0	0	0.0	0.0	0		0	0	0	0	0	0	0	0	0	0	0	0	0	0	0
						- 1	W	ent fr	om T	enness	ee to i	Pittsb	urgh.	· ·										i.			
2019	Steelers	8	0	1	1	0	0	0	0.0	0.0	0	0	0	0	0	0	0	0	0	0	10	7	3	0	0	0	0
2019	TOTAL	8	0	1	1	0	0	0	0.0	0.0	0	0	0	0	0	0	0	0	0	0	10	7	3	0	0	0	0
2020	Steelers	12	7	43	37	6	4	21	2.0	15.0	3	1	33	33t	1	4	0	1	0	0	2	2	0	0	0	0	0
2021	Steelers	14	4	45	23	22	2	4	0.0	0.0	0	0	0	0	0	0	0	0	0	0	11	6	5	0	0	0	0
NFL TO	TALS	36	11	89	61	28	6	25	2.0	15.0	3	1	33	33T	1	4	0	1	0	0	23	15	8	0	0	0	0

				RO	BER	T SI	PILLA	NE'S	NFL F	POSTS	EASOI	N DE	FENSI	VE S	TATI:	STICS	S										
							TA	CKLES	3				NTERC	EPT	ONS			0. F	UMB				ST			MIS	SC
DATE	TEAM	GP	GS	TK	S	Α	TFL	YDS	SK	YDS	QBH	NO	YDS	LG	TD	PD	FF	FR	TD	YDS	TK	S	Α	FF	FR	S	A
2020	Steelers	1	1	9	6	3	0	0	0.0	0.0	0	0	0	0	0	0	0	0	0	0	0	0	0	0	0	0	0
2021	Steelers	1	1	5	5	0	0	0	0.0	0.0	0	0	0	0	0	0	0	0	0	0	0	0	0	0	0	0	0
NFL TO	TALS	2	2	14	11	3	0	0	0.0	0.0	0	0	0	0	0	0	0	0	0	0	0	0	0	0	0	0	0

#### SINGLE-GAME HIGHS: DEFENSIVE

Total Tackles	13 at Kansas City Chiefs, Dec 26, 2021	Tackles For Loss	1 vs. Cleveland Browns, Jan 03, 2022
	11 at Baltimore Ravens, Nov 01, 2020		1 vs. Las Vegas Raiders, Sep 19, 2021
Solo Tackles	10 at Baltimore Ravens, Nov 01, 2020		4 more at 1.
	7 vs. Las Vegas Raiders, Sep 19, 2021	Interceptions	1 at Baltimore Ravens, Nov 01, 2020
Sacks	1.0 vs. Washington Football Team, Dec 07, 2020	Interception Return Yards	33 at Baltimore Ravens, Nov 01, 2020
	1.0 vs. Cincinnati Bengals, Nov 15, 2020	Special Teams Tackles	4 at Cincinnati Bengals, Nov 24, 2019
Passes Defensed	2 vs. Washington Football Team, Dec 07, 2020		2 at Los Angeles Chargers, Nov 21, 2021
	2 at Baltimore Rayens, Nov 01, 2020		A more at 2

Fumble Recoveries 1 at Baltimore Ravens, Nov 01, 2020

### SINGLE-GAME HIGHS - POSTSEASON: DEFENSIVE

Total Tackles 9 vs. Cleveland Browns, Jan 10, 2021 Solo Tackles 6 vs. Cleveland Browns, Jan 10, 2021 5 at Kansas City Chiefs, Jan 16, 2022 5 at Kansas City Chiefs, Jan 16, 2022

### 2021 GAME-BY-GAME REGULAR-SEASON STATISTICS (STEELERS)

						TA	CKLES	S			IN.	TERC	EPTI	ONS			0. Fl	JMB				ST			MIS	C		
DATE	OPPONENT	P/S	TK	S	Α	SK	YDS	TFL	YDS	QBH	NO	YDS	LG	TD	PD	FF	FR	TD	YDS	TK	S	Α	FF	FR	S	Α	W/L	SCORE
09/12	at Bills										(	NI NC	ACTI	VE L	IST												W	23-16
09/19	Raiders	S	10	7	3	0.0	0.0	1	2	0	0	0	0	0	0	0	0	0	0	2	0	2	0	0	0	0	L	17-26
09/26	Bengals	P	0	0	0	0.0	0.0	0	0	0	0	0	0	0	0	0	0	0	0	0	0	0	0	0	0	0	L	10-24
10/03	at Packers	P	0	0	0	0.0	0.0	0	0	0	0	0	0	0	0	0	0	0	0	1	1	0	0	0	0	0	L	17-27
10/10	Broncos	P	2	1	1	0.0	0.0	0	0	0	0	0	0	0	0	0	0	0	0	0	0	0	0	0	0	0	W	27-19
10/17	Seahawks	P	2	0	2	0.0	0.0	0	0	0	0	0	0	0	0	0	0	0	0	1	1	0	0	0	0	0	W	23-20+
10/31	at Browns	P	1	0	1	0.0	0.0	0	0	0	0	0	0	0	0	0	0	0	0	1	1	0	0	0	0	0	W	15-10
11/08	Bears	P	0	0	0	0.0	0.0	0	0	0	0	0	0	0	0	0	0	0	0	0	0	0	0	0	0	0	W	29-27
11/14	Lions	P	0	0	0	0.0	0.0	0	0	0	0	0	0	0	0	0	0	0	0	2	1	1	0	0	0	0	T	16-16
11/21	at Chargers	P	1	1	0	0.0	0.0	0	0	0	0	0	0	0	0	0	0	0	0	2	1	1	0	0	0	0	L	37-41
11/28	at Bengals	P	1	1	0	0.0	0.0	0	0	0	0	0	0	0	0	0	0	0	0	0	0	0	0	0	0	0	L	10-41
12/05	Ravens		l								R	ESER	VE/C	OVIE	)-19												W	20-19
12/09	at Vikings		l									IN.	IACT	IVE													L	28-36
12/19	Titans	P	3	1	2	0.0	0.0	0	0	0	0	0	0	0	0	0	0	0	0	1	0	1	0	0	0	0	W	19-13
12/26	at Chiefs	S	13	5	8	0.0	0.0	0	0	0	0	0	0	0	0	0	0	0	0	0	0	0	0	0	0	0	L	10-36
01/03	Browns	S	8	4	4	0.0	0.0	1	2	0	0	0	0	0	0	0	0	0	0	0	0	0	0	0	0	0	W	26-14
01/09	at Ravens	S	4	3	1	0.0	0.0	0	0	0	0	0	0	0	0	0	0	0	0	1	1	0	0	0	0	0	W	16-13+
2021 TO	TALS	14-4	45	23	22	0.0	0.0	2	4	0	0	0	0	0	0	0	0	0	0	11	6	5	0	0	0	0	9-7-1	

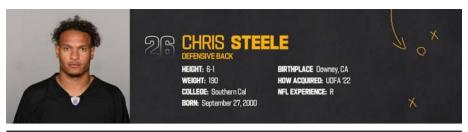
#### + - Overtime

### 2021 GAME-BY-GAME POSTSEASON STATISTICS (STEELERS)

						T	ACKL	S			l II	NTERC	EPT	IONS			0. F	UMB				ST			MIS	C		
DATE	OPPONENT	P/S	TK	S	Α	SK	YDS	TFL	YDS	QBH	NO	YDS	LG	TD	PD	FF	FR	TD	YDS	TK	S	Α	FF	FR	S	Α	W/L	SCORE
01/16	at Chiefs	S	5	5	0	0.0	0.0	0	0	0	0	0	0	0	0	0	0	0	0	0	0	0	0	0	0	0	L	21-42
2021 TO	TALS	1-1	5	5	0	0.0	0.0	0	0	0	0	0	0	0	0	0	0	0	0	0	0	0	0	0	0	0	0-1	

### 2020 GAME-BY-GAME POSTSEASON STATISTICS (STEELERS)

						T	ACKL	ES			ll ll	NTERC	EPT	IONS			0. F	UMB				ST			MIS	C		
DATE	OPPONENT	P/S	TK	S	Α	SK	YDS	TFL	YDS	QBH	NO	YDS	LG	TD	PD	FF	FR	TD	YDS	TK	S	Α	FF	FR	S	Α	W/L	SCORE
01/10	Browns	S	9	6	3	0.0	0.0	0	0	0	0	0	0	0	0	0	0	0	0	0	0	0	0	0	0	0	L	37-48
2020 TO	DTALS	1-1	9	6	3	0.0	0.0	0	0	0	0	0	0	0	0	0	0	0	0	0	0	0	0	0	0	0	0-1	



♦ Has yet to make NFL debut

#### **TRANSACTIONS**

◆ Signed as an undrafted free agent with Pittsburgh on May 2, 2022

### COLLEGE

- ◆ Played in 29 games (23 starts) at USC (2019-21)
- Registered 95 tackles, three for loss, 1.0 sack, 12 pass breakups, one fumble recovery, one forced fumble and three interceptions
- Started 11 games as a junior in 2021
- Registered 34 tackles, two tackles for loss, 1.0 sack, three pass breakups, two interceptions and one forced fumble
- Named 2021 All-Pac-12 honorable mention and Phil Steele All- Pac-12 second team
- Started six games as a sophomore in 2020
- \* Recorded 26 tackles, four pass breakups and one interception
- ◆ Named 2020 All-Pac-12 second team and Phil Steele All-Pac-12 second team

- Made 2018 USA Today All-USA first team, PrepStar Dream Team, Max Preps All-American first team, Tacoma News Tribune Western 100, USA Today All-California first team, Cal-Hi Sports All-State first team, Orange County Register Fab 15, All-CIF Division 1 and Long Beach Press-Telegram Dream Team first team as a senior comerback at St. John Bosco High in Bellflower (Calif.)
- Registered 32 tackles, 11 pass breakups, two blocked field goals and one interception in 2018
- ◆ Communication major at USC and remains fluent in Spanish



- Has played in 16 career games (no starts) in his four-year NFL career (Denver 2019; Miami 2019; Seattle 2019-20; Baltimore 2021; Pittsburgh 2021)
- Has registered four tackles
- Made his NFL debut in Week 15 of 2019 (at N.Y. Giants)

#### 2021 (RAVENS/STEELERS)

♦ Spent the entire season split between the Ravens and Steelers practice squads

#### 2020 (SEAHAWKS)

- Played in 13 regular-season games (no starts)
- Registered one tackle and two special teams tackles

#### 2019 (BRONCOS/SEAHAWKS/DOLPHINS)

- Spent portions of the season on the Broncos, Seahawks and Dolphins practice squads before being promoted to the Dolphins 53-man roster
- Played in three regular-season games, primarily on special teams, and registered three tackles

### TRANSACTIONS

- Signed a reserve/future contract with Pittsburgh on Jan. 18, 2022
- Signed to the Steelers practice squad on Dec. 11, 2021
- Signed to the Pittsburgh practice squad on Oct. 13, 2021
- Signed to the Baltimore practice squad on Sept. 21, 2021
- Waived by Washington on Aug. 30, 2021
- Signed by the Football Team May 6, 2021
- Promoted to the Seattle active roster on Sept. 23, 2020
- Signed to the Seahawks practice squad on Sept. 8, 2020 Waived by Seattle on Sept. 6, 2020
- Claimed off waivers by the Seahawks on Apr. 21, 2020
- Waived by Miami on April 18, 2020
- Signed with the Dolphins on Dec. 7, 2019
- Waived by Seattle on Dec. 6, 2019
- Signed to the Seahawks practice squad on Sept. 26, 2019
- Waived by Denver on Aug. 31, 2019
- Promoted to the Broncos active roster on Dec. 31, 2018
- Signed to the Denver practice squad on Nov. 21, 2018 Waived by the L.A. Rams on Oct. 16, 2018
- Signed to the L.A. Rams practice squad on Oct. 3, 2018
- Waived by New Orleans on Aug. 31, 2018
- Signed as an undrafted free agent by the Saints on May 3, 2018

#### COLLEGE

- Earned a bachelor's degree in substance abuse counseling at Cincinnati
- Joined Cincinnati after a year at Fork Union Military Academy
- Recorded 51 tackles in his senior year, including 31 solo stops, a team-high eight pass break ups and an interception
- In 50 career games, hauled in six interceptions, defended 26 passes, made 140 tackles and forced a fumble
- Played in the East-West Shrine Game

#### PFRSONAL

- Father, Mac, played two seasons in the NFL as a linebacker for the New York Jets and Minnesota Vikings (1990-91)
- Was an honorable mention 2012 Associated Press Ohio Northeastern Lakes All-District selection as a senior at Euclid HS
- Finished with 43 tackles and five interceptions as a junior
- Played in the 2013 OHSFCA North-South Classic and 2013 Cuyahoga County All-Star Football Game

			L	IND	EN	STE	PHEN	IS' NI	L RE	GULA	R SEA	SON	DEFEN	ISIVI	E ST/	ATIST	ICS										
							T/	CKLE	S			I	NTERC	EPTI	ONS			0. F	UMB				ST			MIS	C
DATE	TEAM	GP	GS	TK	S	Α	TFL	YDS	SK	YDS	QBH	NO	YDS	LG	TD	PD	FF	FR	TD	YDS	TK	S	Α	FF	FR	S	Α
2019	Broncos	0	0	0	0	0	0	0	0.0	0.0	0	0	0	0	0	0	0	0	0	0	0	0	0	0	0	0	0
								We	nt fro	om <b>Der</b>	iver to	Seatt	le.														
2019	Seahawks	0	0	0	0	0	0	0						0	0	0	0	0	0	0	0	0	0	0	0	0	0
								W	ent fr	om Se	attle to	Mian	ni.														
2019	Dolphins	3	0	3	3	0	0	0	0.0	0.0	0	0	0	0	0	0	0	0	0	0	0	0	0	0	0	0	0
2019	TOTAL	3	0	3	3	0	0	0	0.0	0.0	0	0	0	0	0	0	0	0	0	0	0	0	0	0	0	0	0
2020	Seahawks	13	0	1	1	0	0	0	0.0	0.0	0	0	0	0	0	0	0	0	0	0	2	2	0	0	0	0	0
2021	Ravens	0	0	0	0	0	0	0	0.0				0	0	0	0	0	0	0	0	0	0	0	0	0	0	0
								Went	from	Baltim	ore to	Pitts	burgh.														
2021	Steelers	0	0	0	0	0	0	0	0.0	0.0	0	0	0	0	0	0	0	0	0	0	0	0	0	0	0	0	0
2021	TOTAL	0	0	0	0	0	0	0	0.0	0.0	0	0	0	0	0	0	0	0	0	0	0	0	0	0	0	0	0
NFL TO	TALS	16	0	4	4	0	0	0	0.0	0.0	0	0	0	0	0	0	0	0	0	0	2	2	0	0	0	0	0

				LII	NDE	N S	STEPH	IENS'	NFL	POSTS	EASO	N DE	FENS	IVE S	TATI	STIC	S						ļ				
							T.	ACKLE	S				NTERO	CEPT	IONS			0. F	UMB				ST			MIS	SC
DATE	TEAM	GP	GS	TK	S	Α	TFL	YDS	SK	YDS	QBH	NO	YDS	LG	TD	PD	FF	FR	TD	YDS	TK	S	Α	FF	FR	S	Α
2020	Seahawks	0	0	0	0	0	0	0	0.0	0.0	0	0	0	0	0	0	0	0	0	0	0	0	0	0	0	0	0
2021	Steelers	0	0	0	0	0	0	0	0.0	0.0	0	0	0	0	0	0	0	0	0	0	0	0	0	0	0	0	0
NFL TO	TALS	0	0	0	0	0	0	0	0.0	0.0	0	0	0	0	0	0	0	0	0	0	0	0	0	0	0	0	0

#### SINGLE-GAME HIGHS: DEFENSIVE

Special Teams Tackles 1 at Washington Football Team, Dec 20, 2020

1 vs. Minnesota Vikings, Oct 11, 2020

Total Tackles 2 at New York Giants, Dec 15, 2019

1 at Buffalo Bills, Nov 08, 2020

...1 more at 1.

Solo Tackles 2 at New York Giants, Dec 15, 2019

1 at Buffalo Bills, Nov 08, 2020

...1 more at 1.

#### 2021 GAME-BY-GAME REGULAR-SEASON STATISTICS (RAVENS/STEFLERS)

														,		-,		,							
					<b>TACKL</b>	ES			l l	NTERC	CEPTI	ONS			o. Fl	IMB			S	T		M	IISC		
OPPONENT	P/S	TK	S	A SK	YDS	TFL	YDS	QBH	NO	YDS	LG	TD	PD	FF	FR	TD Y	DS	TK	S	A F	F FF	: :	S A	W/L	SCORE
at Raiders										NO	T ON	ROST	ER											L	27-33+
Chiefs										NO	T ON	ROST	ER											w	36-35
at Lions										PRA	ACTIC	E SQL	IAD											w	19-17
at Broncos																								W	23-7
									Wen					elers											
at Browns																								l W	15-10
									Wen					vens										١.	
at Steelers										PRA	ACTIC	E SQL	IΑU											L	19-20
Steelers										PRA	ACTIC	E SQL	IAD											L	13-16+
TALS		0	0	0.0	0.0	0	0	0	0	0	0	0	0	0	0	0	0	0	0	0	0 (		0 0	4-3	
	at Raiders Chiefs at Lions at Broncos at Browns at Steelers Steelers	at Raiders Chiefs at Lions at Broncos at Browns at Steelers Steelers	at Raiders Chiefs at Lions at Broncos at Browns at Steelers Steelers	at Raiders Chiefs at Lions at Browns at Browns at Steelers Steelers	opponent P/S TK S A SK at Raiders Chiefs at Lions at Browns at Browns at Steelers Steelers	OPPONENT P/S TK S A SK YOS at Raiders Chiefs at Lions at Browns at Steelers Steelers	OPPONENT P/S TK S A SK YDS TFL at Raiders Chiefs at Lions at Browns at Steelers Steelers	at Raiders Chiefs at Lions at Browns at Steelers Steelers	OPPONENT P/S TK S A SK YDS TFL YDS QBH at Raiders Chiefs at Lions at Browns at Steelers Steelers	OPPONENT P/S TK S A SK YDS TFL YDS QBH NO at Raiders Chiefs at Lions at Browns at Steelers Steelers	TACKLES   INTERC	TACKLES   INTERCEPTION	TACKLES   INTERCEPTIONS	TACKLES	OPPONENT P/S TK S A SK YDS TFL YDS QBH NO YDS LG TD PD FF AR Raiders Chiefs at Lions at Broncos  At Browns  At Browns  At Steelers  At Steelers  At Sk YDS TFL YDS QBH NO YDS LG TD PD FF NOT ON ROSTER PRACTICE SQUAD Went from Ravens to Steelers PRACTICE SQUAD Went from Steelers to Ravens PRACTICE SQUAD PRACTICE SQUAD PRACTICE SQUAD PRACTICE SQUAD PRACTICE SQUAD	OPPONENT P/S TK S A SK YDS TFL YDS QBH NO YDS LG TD PD FF FR  at Raiders Chiefs at Lions at Broncos  at Broncos  at Browns  at Steelers Steelers  TK S A SK YDS TFL YDS QBH NO YDS LG TD PD FF FR NOT ON ROSTER PRACTICE SQUAD Went from Ravens to Steelers. PRACTICE SQUAD Went from Steelers to Ravens. PRACTICE SQUAD PRACTICE SQUAD PRACTICE SQUAD	OPPONENT P/S TK S A SK YDS TFL YDS QBH NO YDS LG TD PDI FF RT D Y  at Raiders Chiefs at Lions at Broncos  at Broncos  at Browns  at Steelers Steelers  TAGKLES  INTERCEPTIONS O. FUMB NOT ON ROSTER PRACTICE SQUAD Went from Ravens to Steelers. PRACTICE SQUAD Went from Steelers to Ravens. PRACTICE SQUAD PRACTICE SQUAD PRACTICE SQUAD	OPPONENT P/S TK S A SK YDS TFL YDS QBH NO YDS LG TD PD FF RT DYDS  at Raiders Chiefs at Lions at Broncos  at Browns  at Browns  at Steelers Steelers  TAGKLES  INTERCEPTIONS OF FR TD YDS NOT ON ROSTER PRACTICE SQUAD Went from Ravens to Steelers. PRACTICE SQUAD Went from Steelers to Ravens. PRACTICE SQUAD PRACTICE SQUAD PRACTICE SQUAD  Went from Steelers to Ravens. PRACTICE SQUAD PRACTICE SQUAD PRACTICE SQUAD	OPPONENT P/S TK S A SK YDS TFL YDS QBH NO YDS LG TD PD FF FR TD YDS TK AR Raiders Chiefs at Lions at Broncos At Browns  At Browns  At Steelers  The control of the control	OPPONENT P/S TK S A SK YDS TFL YDS QBH NO YDS LG TD PD FF FR TD YDS TK S A SK YDS TFL YDS QBH NO YDS LG TD PD FF FR TD YDS TK S AT Raiders Chiefs NOT ON ROSTER HOT ON ROS	OPPONENT P/S TK S A SK YDS TFL YDS QBH NO YDS LE TO PD FF RT TD YDS TK S A F A SK YDS TFL YDS QBH NO YDS LE TO PD FF RT TD YDS TK S A F A SK YDS TFL YDS QBH NO YDS LE TO PD FF RT TD YDS TK S A F NOT ON ROSTER NOT ON ROSTER PRACTICE SQUAD PRACTICE SQUAD PRACTICE SQUAD Went from Ravens to Steelers.  1 Browns Went from Steelers O Ravens.  2 TS Steelers PRACTICE SQUAD PRACTICE SQUAD  2 TS Steelers PRACTICE SQUAD  3 TS STEELERS PRACTICE SQUAD  4 TS STEELERS PRACTICE SQUAD  5 TS STEELERS PRACTICE SQUAD  5 TS STEELERS PRACTICE SQUAD	OPPONENT P/S TK S A SK YDS TFL YDS QBH NO YDS LE TO PDI FF RT D YDS TK S A FF FF AT A SK YDS TFL YDS QBH NO YDS LE TO PDI FF RT D YDS TK S A FF FF AT A SK YDS TFL YDS QBH NO YDS LE TO PDI FF RT D YDS TK S A FF FF AT A SK YDS TFL YDS QBH NO YDS LE TO YDS TK S A FF FF AT A SK YDS TFL YDS QBH NO YDS LE TO YDS TK S A FF FF AT A SK YDS TFL YDS QBH NO YDS LE TO YDS TK S A FF FF AT A SK YDS TFL YDS QBH NO YDS LE TO YDS TK S A FF FF AT A SK YDS TFL YDS QBH NO YDS LE TO YDS TK S A FF FF AT A SK YDS TFL YDS QBH NO YDS LE TO YDS TK S A FF FF AT A SK YDS TFL YDS QBH NO YDS LE TO YDS TK S A FF FF AT A SK YDS TFL YDS QBH NO YDS LE TO YDS TK S A FF FF AT A SK YDS TFL YDS TK S A FF FF AT A SK YDS TFL YDS TK S A FF FF AT A SK YDS TFL YDS TK S A FF FF AT A SK YDS TFL YDS TK S A FF FF AT A SK YDS TFL YDS TK S A FF FF AT A SK YDS TK S A SK YDS TK S A FF FF AT A SK YDS TK S A FF FF AT A SK YDS TK S A FF FF AT A SK YDS TK S A SK YDS TK	OPPONENT P/S TK S A SK YDS TFL YDS QBH NO YDS LG TD PD FF RT DYDS TK S A FF FR A RAIdlers Chiefs at Lions at Broncos  At Browns  at Browns  TK S A SK YDS TFL YDS QBH NO YDS LG TD PD FF RT DYDS TK S A FF FR A NOT ON ROSTER PRACTICE SQUAD PRACTICE SQUAD Went from Ravens to Steelers. PRACTICE SQUAD Went from Steelers to Ravens. PRACTICE SQUAD Steelers PRACTICE SQUAD PRACTICE SQUAD PRACTICE SQUAD PRACTICE SQUAD	OPPONENT P/S TK S A SK YDS TFL YDS QBH NO YDS LG TD PD FF RT TD YDS TK S A FF FR S A A RAiders Chiefs at Lions at Broncos PRACTICE SQUAD Went from Ravens to Steelers.  At Browns Ts Steelers Steelers PRACTICE SQUAD PRACTICE PRACT	TACKLES

<sup>+ -</sup> Overtime

### 2020 GAME-BY-GAME REGULAR-SEASON STATISTICS (SEAHAWKS)

						T.	ACKL	ES			- IN	ITERC	EPTI	ONS		-	0. Fl	JMB				ST			MIS	C		
DATE	OPPONENT	P/S	TK	S	Α	SK	YDS	TFL	YDS	QBH	NO	YDS	LG	TD	PD	FF	FR	TD	YDS	TK	S	Α	FF	FR	S	Α	W/L	SCORE
09/13	at Falcons											PRA	CTIC	E SQL	JAD												W	38-25
09/20	Patriots											PRA	CTIC	E SQL	JAD												W	35-30
09/27	Cowboys	P	0	0	0	0.0	0.0	0	0	0	0	0	0	0	0	0	0	0	0	0	0	0	0	0	0	0	W	38-31
10/04	at Dolphins	P	0	0	0	0.0	0.0	0	0	0	0	0	0	0	0	0	0	0	0	0	0	0	0	0	0	0	W	31-23
10/11	Vikings	P	0	0	0	0.0	0.0	0	0	0	0	0	0	0	0	0	0	0	0	1	1	0	0	0	0	0	W	27-26
10/25	at Cardinals	P	0	0	0	0.0	0.0	0	0	0	0	0	0	0	0	0	0	0	0	0	0	0	0	0	0	0	L	34-37+
11/01	49ers	P	0	0	0	0.0	0.0	0	0	0	0	0	0	0	0	0	0	0	0	0	0	0	0	0	0	0	W	37-27
11/08	at Bills	P	1	1	0	0.0	0.0	0	0	0	0	0	0	0	0	0	0	0	0	0	0	0	0	0	0	0	L	34-44
11/15	at Rams	P	0	0	0	0.0	0.0	0	0	0	0	0	0	0	0	0	0	0	0	0	0	0	0	0	0	0	L	16-23
11/19	Cardinals	P	0	0	0	0.0	0.0	0	0	0	0	0	0	0	0	0	0	0	0	0	0	0	0	0	0	0	W	28-21
11/30	at Eagles		l										INAC	TIVE													W	23-17
12/06	Giants	P	0	0	0	0.0	0.0	0	0	0	0	0	0	0	0	0	0	0	0	0	0	0	0	0	0	0	L	12-17
12/13	Jets	P	0	0	0	0.0	0.0	0	0	0	0	0	0	0	0	0	0	0	0	0	0	0	0	0	0	0	W	40-3
12/20	at Football Team	Р	0	0	0	0.0	0.0	0	0	0	0	0	0	0	0	0	0	0	0	1	1	0	0	0	0	0	W	20-15
12/27	Rams	Р	0	0	0	0.0	0.0	0	0	0	0	0	0	0	0	0	0	0	0	0	0	0	0	0	0	0	W	20-9
01/03	at 49ers	Р	0	0	0	0.0	0.0	0	0	0	0	0	0	0	0	0	0	0	0	0	0	0	0	0	0	0	W	26-23
2020 TO	TALS	13-0	1	1	0	0.0	0.0	0	0	0	0	0	0	0	0	0	0	0	0	2	2	0	0	0	0	0	12-4	

# 2019 GAME-BY-GAME REGULAR-SEASON STATISTICS (BRONCOS/SEAHAWKS/DOLPHINS)

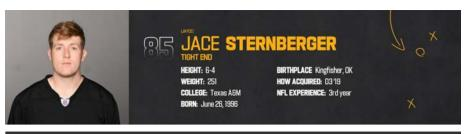
						T.	ACKLI	ES				INTE	RCE	PTIO	NS			0. Fl	JMB				ST			MIS	C		
DATE	OPPONENT	P/S	TI	S	Α	SK	YDS	TFL	YDS	QBH	NO	O YD	S	LG 1	TD F	PD	FF	FR	TD	YDS	TK	S	Α	FF	FR	S	Α	W/L	SCORE
09/09	at Raiders												DID	NOT	PLA	Υ												L	16-24
09/15	Bears												DID	NOT	PLA	Υ												L	14-16
09/22	at Packers													NOT														L	16-27
											Wen	t fron					hawl	CS.											
09/29	at Cardinals													CTICE														W	27-10
10/03	Rams													CTICE														W	30-29
10/13	at Browns											PI	RAC	CTICE	SQU	ΑD												W	32-28
10/20	Ravens											PI	RAC	CTICE	SQU	ΑD												L	16-30
10/27	at Falcons											PI	RAC	CTICE	SQU	ΑD												W	27-20
11/03	Buccaneers											PI	RAC	TICE	SQU	ΑD												W	40-34+
11/11	at 49ers											PF	RAC	TICE	SQU	AD												W	27-24+
11/24	at Eagles											PF	RAC	TICE	SQU	AD											- 1	W	17-9
12/02	Vikings											PF	RAC	TICE	SQU	AD											- 1	W	37-30
12/08	at Rams											PF	RAC	TICE	SOU	AD											- 1	L	12-28
											Wen	t from	Se	ahaw	ks to	Dc	lphi	ns.									- 1		
12/15	at Giants	P	2	2 2	0	0.0	0.0	0	0	0	1 1	0	0	0	0	0	0	0	0	0	0	0	0	0	0	0	0	L	20-36
12/22	Bengals	P	1	1	0	0.0	0.0	0	0	0	1	0	0	0	0	0	0	0	0	0	0	0	0	0	0	0	0	W	38-35+
12/29	at Patriots	Р	(	0 (	0	0.0	0.0	0	0	0	1	0	0	0	0	0	0	0	0	0	0	0	0	0	0	0	0	W	27-24
2019 TO	TALS	3-0	3	3	0	0.0	0.0	0	0	0	1	0	0	0	0	0	0	0	0	0	0	0	0	0	0	0	0	10-6	
+ - Overtin	ne																												

### 2021 GAME-BY-GAME POSTSEASON STATISTICS (STEELERS)

						T	ACKLE	S			ı	NTERC	EPT	IONS			0. F	UMB				ST			MIS	C		
DATE	OPPONENT	P/S	TK	S	Α	SK	YDS	TFL	YDS	QBH	NO	YDS	LG	TD	PD	FF	FR	TD	YDS	TK	S	Α	FF	FR	S	Α	W/L	SCORE
01/16	at Chiefs											PRA	CTIC	E SQ	UAD												L	21-42
2021 TO	TALS		0	0	0	0.0	0.0	0	0	0	0	0	0	0	0	0	0	0	0	0	0	0	0	0	0	0	0-1	

### 2020 GAME-BY-GAME POSTSEASON STATISTICS (SEAHAWKS)

						T.	ACKLI	S			l II	ITERC	EPT	ONS			0. F	UMB				ST			MIS	C		
DATE	OPPONENT	P/S	TK	S	Α	SK	YDS	TFL	YDS	QBH	NO	YDS	LG	TD	PD	FF	FR	TD	YDS	TK	S	Α	FF	FR	S	Α	W/L	SCORE
01/09	Rams												INAC	CTIVE													L	20-30
2020 TO	PIATO		n	n	n	0.0	0.0	n	n	n	n	n	n	n	n	n	n	n	n	n	n	n	n	n	n	n	0-1	



- → Has played in 18 games (one start) over his three-year NFL career (Green Bay 2019-20; Steelers 2021)
- + Has caught 12 passes for 114 yards and one TD
- Made NFL debut in Week 9 of 2019 (at L.A. Chargers)
- Made NFL starting debut in Week 14 of 2019 (vs. Washington)
- Selected by Green Bay in the third round (No. 75 overall), becoming the highest-drafted tight end by the Packers since Bubba Franks in 2000 (No. 14 overall)
- Highest-drafted TE out of Texas A&M since Martellus Bennett was selected in the second round (No. 61 overall) in 2008 by the Dallas Cowboys

#### 2021 (STEELERS)

- ◆ Did not play in a regular season game
- Spent time on the active roster or practice squads of Green Bay, Seattle, Washington and Pittsburgh

#### 2020 (PACKERS)

- Played in 12 regular-season games (no starts), seeing action on offense and special teams
- Registered 12 receptions for 114 yards (9.5 avg.) and a TD
- ★ Sidelined for the final four regular-season games (concussion)
- ◆ Inactive for both postseason contests
- Recorded the first catches of his career in the regular season, hauling in a career-high three passes for 36 yards (12.0 avg.) in Week 3 at New Orleans
- Played 20 snaps on offense and posted his first career regular-season TD catch, coming across the field to make a left-handed grab for a 3-yard score early in the second quarter in Week 7 vs. Houston
- Posted a career-high 46 receiving yards on three catches (15.3 avg.), including a career-long 27-yarder down to the Minnesota seven-yard line with
  just under three minutes remaining in the game that set up a TD on the next play in Week 8 vs. Minnesota

#### 2019 (PACKERS)

- ◆ Played in six regular-season games (one start), seeing action on offense and special teams
- ♦ Was inactive (healthy scratch) for two contests
- Played in both playoff games with one start and had three receptions for 15 yards (5.0 avg.) and a TD while adding a tackle on special teams
- ♦ Was on injured reserve (ankle) for the first eight games of the season before being activated on Nov. 2
- Started as the Packers opened up with two tight ends, appearing on 11 plays and posting two receptions for 13 yards (6.5 avg.) and a TD, in the NFC Championship game at San Francisco
- ◆ Caught a nine-yard TD from QB Aaron Rodgers in the NFC title game
- ♦ Just the second rookie tight end in franchise history (Richard Rodgers, 2014 NFC Divisional vs. Dallas) to catch a TD pass in a playoff game

#### TRANSACTIONS

- ◆ Signed a reserve/future contract with Pittsburgh on Jan. 18, 2022
- Signed to the Steelers practice squad on Nov. 21, 2021
- Released by Washington on Nov. 2, 2021
- Signed to the Washington active roster on Oct. 7, 2021
- Signed to the Seattle practice squad on Sept. 22, 2021
- Released by Green Bay on Sept. 21, 2021
- Signed a four-year contract with the Packers on June 10, 2019
- Selected by Green Bay in the third round (75th overall) of the 2019 NFL Draft

#### COLLEGE

- ★ Attended three different schools, playing one season each at Texas A&M (2018), Northeast Oklahoma A&M (2017) and Kansas (2016)
- Played in 35 collegiate games (22 starts) and posted 70 receptions for 1,173 yards (16.8 avg.) and 16 TDs
- Played in 13 games (12 starts) for the Aggies in 2018 and set career highs in all categories, registering 48 receptions and an average of 17.3 yards per catch
- Set single-season school records for TEs with 832 receiving yards and 10 TDs
- Named a consensus All-American after earning first-team honors from The Associated Press, CBS Sports, Football Writers Association of America, Sports Illustrated, Sporting News and Walter Camp and second-team recognition from USA Today
- ◆ Earned first-team All-SEC honors from the coaches and AP
- Finished No. 1 in the country among tight ends in receiving TDs and ranked No. 2 in receiving yards and yards per catch
- + Given the Offensive Top Newcomer Award, Offensive MVP Award and Strength and Conditioning Offensive Aggie Award at the annual team banquet

- Given name is Jace Evan Sternberger
- Born in Enid, Oklahoma
- Mother, Jackie, was a two-time All-American basketball player at Southwest Oklahoma State University
- Played both sides of the ball at Kingfisher (Okla.) High School, catching 42 passes for 390 yards (9.3 avg.) and eight TDs at tight end as a senior in 2014
- Also played defensive end and posted 53 tackles, 23 tackles for a loss, 21.0 sacks, three forced fumbles and six pass breakups
- Helped his team to a state championship in 2013 after recording nine catches for 191 yards (21.2 avg.) and four TDs on offense, while also securing 39 tackles, 6.5 sacks, five pass breakups and four forced fumbles on defense
- Earned nine letters during his time at Kingfisher, participating in basketball (three), football (three) and track (three)

		J	ACE STER	NBERGER'	S NFL REGU	ILAR SEASO	N RUSHIN	G/RECEIV	ING STATIS	TICS			
					REC	EIVING				RUS	HING		
DATE	TEAM	GP	GS	NO.	YDS.	AVG.	LG	TD	NO.	YDS.	AVG.	LG	TD
2019	Packers	6	1	0	0	0.0	0	0	0	0	0.0	0	0
2020	Packers	12	0	12	114	9.5	27	1	0	0	0.0	0	0
2021	Packers	0	0	0	0	0.0	0	0	0	0	0.0	0	0
					Went fro	m Green Bay	to Seattle.						
2021	Seahawks	0	0	0	0	0.0	0	0	0	0	0.0	0	0
					Went from	m Seattle to V	<b>Washington</b>						
2021	Football Team	0	0	0	0	0.0	0	0	0	0	0.0	0	0
2021	TOTAL	0	0	0	0	0.0	0	0	0	0	0.0	0	0
NFL TO	TALS	18	1	12	114	9.5	27	1	0	0	0.0	0	0

			JACE ST	ERNBERGE	R'S NFL PO	STSEASON I	RUSHING/	RECEIVIN	IG STATISTIC	S			
					REC	EIVING				RU:	SHING		
DATE	TEAM	GP	GS	NO.	YDS.	AVG.	LG	TD	NO.	YDS.	AVG.	LG	TD
2019	Packers	2	1	3	15	5.0	8t	1	0	0	0.0	0	0
2020	Packers	0	0	0	0	0.0	0	0	0	0	0.0	0	0
2021	Steelers	0	0	0	0	0.0	0	0	0	0	0.0	0	0
NFL TO	TALS	2	1	3	15	5.0	8T	1	0	0	0.0	0	0

			JACE STER	NBERGER'S	NFL REGU	LAR SEASC	N RETURN	STATISTICS				
			KICKOFF	RETURNS					PUNT RETU	RNS		
DATE	TEAM	RET.	YDS.	AVG.	LG	TD	NO.	FC	YDS.	AVG.	LG	TD
2019	Packers	0	0	0.0	0	0	0	0	0	0.0	0	0
2020	Packers	1	8	8.0	8	0	0	0	0	0.0	0	0
2021	Packers	0	0	0.0	0	0	0	0	0	0.0	0	0
				Went	from Green	n Bay to Sea	ittle.					
2021	Seahawks	0	0	0.0	0	0	0	0	0	0.0	0	0
				Went	from Seattle	e to Washin	gton.					
2021	Football Team	0	0	0.0	0	0	0	0	0	0.0	0	0
2021	TOTAL	0	0	0.0	0	0	0	0	0	0.0	0	0
NFL TO	TALS	1	8	8.0	8	0	0	0	0	0.0	0	0

			JACE ST	ERNBERGER	'S NFL POS	STSEASON	RETURN STA	ATISTICS				
			KICKOFF	RETURNS					PUNT RETUR	RNS		
DATE	TEAM	RET.	YDS.	AVG.	LG	TD	NO.	FC	YDS.	AVG.	LG	TD
2019	Packers	0	0	0.0	0	0	0	0	0	0.0	0	0
2020	Packers	0	0	0.0	0	0	0	0	0	0.0	0	0
2021	Steelers	0	0	0.0	0	0	0	0	0	0.0	0	0
NFL TO	TALS	0	0	0.0	0	0	0	0	0	0.0	0	0

### SINGLE-GAME HIGHS: RUSHING/RECEIVING

Most TDs

Receptions	3 at Indianapolis Colts, Nov 22, 2020
	3 vs. Minnesota Vikings, Nov 01, 2020
	1 more at 3.

Receiving Yards 46 vs. Minnesota Vikings, Nov 01, 2020 36 at New Orleans Saints, Sep 27, 2020

Receiving Average 15.3 vs. Minnesota Vikings, Nov 01, 2020 12.0 at New Orleans Saints, Sep 27, 2020 Longest Receptions 27 vs. Minnesota Vikings, Nov 01, 2020 23 at New Orleans Saints, Sep 27, 2020 1 at Houston Texans, Oct 25, 2020 Receiving TDs All-Purpose Yards

46 vs. Minnesota Vikings, Nov 01, 2020 36 at New Orleans Saints, Sep 27, 2020 Kickoff Returns 1 vs. Chicago Bears, Nov 29, 2020 Kickoff Return Yards Longest Kickoff Return Special Teams Tackles

8 vs. Chicago Bears, Nov 29, 2020 8 vs. Chicago Bears, Nov 29, 2020 1 vs. Carolina Panthers, Nov 10, 2019 1 at Houston Texans, Oct 25, 2020

### SINGLE-GAME HIGHS - POSTSEASON: RECEIVING

 Receptions
 2 at San Francisco 49ers, Jan 19, 2020

 1 vs. Seattle Seahawks, Jan 12, 2020

 Receiving Yards
 13 at San Francisco 49ers, Jan 19, 2020

Receiving Yards 13 at San Francisco 49ers, Jan 19, 2020 2 vs. Seattle Seahawks, Jan 12, 2020 Longest Receptions 8t at San Francisco 49ers, Jan 19, 2020

5 at San Francisco 49ers, Jan 19, 2020 2 vs. Seattle Seahawks, Jan 12, 2020 Receiving TDs 1 at San Francisco 49ers, Jan 19, 2020 All-Purpose Yards 13 at San Francisco 49ers, Jan 19, 2020

2 vs. Seattle Seahawks, Jan 12, 2020

Special Teams Tackles 1 vs. Seattle Seahawks, Jan 12, 2020

Most TDs 1 at San Francisco 49ers, Jan 19, 2020

### 2021 GAME-BY-GAME REGULAR-SEASON STATISTICS (PACKERS/SEAHAWKS/FOOTBALL TEAM)

				REC	EIVING				Rl	JSHING				
DATE	OPPONENT	P/S	NO.	YDS.	AVG.	LG	TD	NO.	YDS.	AVG.	LG	TD	W/L	SCORE
09/12	at Saints					RESE	RVE/LE	AGUE SUSF	).				L	3-38
09/20	Lions					RESE	RVE/LE	AGUE SUSF	).				W	35-17
						Went from	n Packe	rs to Seaha	ıwks.					
09/26	at Vikings					P	RACTIC	SQUAD					L	17-30
10/03	at 49ers							SQUAD					W	28-21
					W			s to Footba	II Team.					
10/10	Saints							IVE LIST					L	22-33
10/17	Chiefs							IVE LIST					L	13-31
10/24	at Packers					0	N INACT	IVE LIST					L	10-24
10/31	at Broncos					0	N INACT	IVE LIST					L	10-17
11/14	Buccaneers						DID NO.	T PLAY					W	29-19
11/21	at Panthers						DID NO.	T PLAY					W	27-21
11/29	Seahawks						DID NO	T PLAY					W	17-15
12/05	at Raiders						DID NO	PLAY					W	17-15
12/12	Cowboys						DID NO	T PLAY					L	20-27
12/21	at Eagles						DID NO	Γ PLAY					L	17-27
12/26	at Cowboys						DID NO	Γ PLAY					L	14-56
01/02	Eagles						DID NO	PLAY					L	16-20
01/09	at Giants						DID NO	PLAY					W	22-7
2021 TO	TALS	0-0	0	0	0.0	0	0	0	0	0.0	0	0	7-10	

### 2020 GAME-BY-GAME REGULAR-SEASON STATISTICS (PACKERS)

				REC	EIVING				RU:	SHING				
DATE	OPPONENT	P/S	NO.	YDS.	AVG.	LG	TD	NO.	YDS.	AVG.	LG	TD	W/L	SCORE
09/13	at Vikings	Р	0	0	0.0	0	0	0	0	0.0	0	0	W	43-34
09/20	Lions	P	0	0	0.0	0	0	0	0	0.0	0	0	W	42-21
09/27	at Saints	Р	3	36	12.0	23	0	0	0	0.0	0	0	W	37-30
10/05	Falcons	P	0	0	0.0	0	0	0	0	0.0	0	0	W	30-16
10/18	at Buccaneers	P	0	0	0.0	0	0	0	0	0.0	0	0	L	10-38
10/25	at Texans	P	1	3	3.0	3t	1	0	0	0.0	0	0	W	35-20
11/01	Vikings	P	3	46	15.3	27	0	0	0	0.0	0	0	L	22-28
11/05	at 49ers	P	1	1	1.0	1	0	0	0	0.0	0	0	W	34-17
11/15	Jaguars	Р	0	0	0.0	0	0	0	0	0.0	0	0	W	24-20
11/22	at Colts	P	3	23	7.7	12	0	0	0	0.0	0	0	L	31-34+
11/29	Bears	P	1	5	5.0	5	0	0	0	0.0	0	0	W	41-25
12/06	Eagles	Р	0	0	0.0	0	0	0	0	0.0	0	0	W	30-16
12/13	at Lions					GAME	EINACTIVE	/INJURY					W	31-24
12/19	Panthers					GAME	INACTIVE	/INJURY					W	24-16
12/27	Titans					GAME	INACTIVE	/INJURY					W	40-14
01/03	at Bears					GAME	INACTIVE	/INJURY					W	35-16
2020 TC	TALS	12-0	12	114	9.5	27	1	0	0	0.0	0	0	13-3	

+ - Overtime

### 2019 GAME-BY-GAME REGULAR-SEASON STATISTICS (PACKERS)

				REC	EIVING				RUS	HING				
DATE	OPPONENT	P/S	NO.	YDS.	AVG.	LG	TD	NO.	YDS.	AVG.	LG	TD	W/L	SCORE
09/05	at Bears					11	JURED RES	ERVE					W	10-3
09/15	Vikings					II.	JURED RES	ERVE					W	21-16
09/22	Broncos					11	JURED RES	ERVE					W	27-16
09/26	Eagles					11	JURED RES	ERVE					L	27-34
10/06	at Cowboys					II.	JURED RES	ERVE					W	34-24
10/14	Lions					11	JURED RES	ERVE					W	23-22
10/20	Raiders					11	JURED RES	ERVE					W	42-24
10/27	at Chiefs					II.	JURED RES	ERVE					W	31-24
11/03	at Chargers	P	0	0	0.0	0	0	0	0	0.0	0	0	L	11-26
11/10	Panthers	P	0	0	0.0	0	0	0	0	0.0	0	0	W	24-16
11/24	at 49ers						INACTIVE						L	8-37
12/01	at Giants	P	0	0	0.0	0	0	0	0	0.0	0	0	W	31-13
12/08	Redskins	S	0	0	0.0	0	0	0	0	0.0	0	0	W	20-15
12/15	Bears	P	0	0	0.0	0	0	0	0	0.0	0	0	W	21-13
12/23	at Vikings						INACTIVE						W	23-10
12/29	at Lions	P	0	0	0.0	0	0	0	0	0.0	0	0	W	23-20
2019 TO	TALS	6-1	0	0	0.0	0	0	0	0	0.0	0	0	13-3	

### 2021 GAME-BY-GAME POSTSEASON STATISTICS (STEELERS)

				REC	EIVING				RUS	SHING				
DATE	OPPONENT	P/S	NO.	YDS.	AVG.	LG	TD	NO.	YDS.	AVG.	LG	TD	W/L	SCORE
01/16	at Chiefs					PI	RACTICE S	SQUAD					L	21-42
2021 TO	TALS	0-0	0	0	0.0	0	0	0	0	0.0	0	0	0-1	

### 2020 GAME-BY-GAME POSTSEASON STATISTICS (PACKERS)

									-					
				REC	EIVING				RUS	HING				
DATE	OPPONENT	P/S	NO.	YDS.	AVG.	LG	TD	NO.	YDS.	AVG.	LG	TD	W/L	SCORE
01/16	Rams						INACTIV	Έ					W	32-18
01/24	Buccaneers						INACTIV	Έ					L	26-31
2020 TO	OTALS	0-0	0	0	0.0	0	0	0	0	0.0	0	0	1-1	

# 2019 GAME-BY-GAME POSTSEASON STATISTICS (PACKERS)

				REC	EIVING				RU:	SHING				
DATE	OPPONENT	P/S	NO.	YDS.	AVG.	LG	TD	NO.	YDS.	AVG.	LG	TD	W/L	SCORE
01/12	Seahawks	Р	1	2	2.0	2	0	0	0	0.0	0	0	W	28-23
01/19	at 49ers	S	2	13	6.5	8t	1	0	0	0.0	0	0	L	20-37
2019 TO	TALS	2-1	3	15	5.0	8T	1	0	0	0.0	0	0	1-1	



♦ Has yet to make NFL debut

#### TRANSACTIONS

- Signed a reserve/future contract with Pittsburgh on Jan. 18, 2022
- Signed to the Steelers practice squad on Sept. 2, 2021
- ♦ Waived by Pittsburgh on Aug. 31, 2021
- Signed as an undrafted free agent with the Steelers on May 2, 2021

#### COLLEGE

- Finished his career with 48 games played, recording 150 tackles and six interceptions at Florida (2017-20)
- ♦ Three-time SEC Academic Honor Roll nominee
- ♦ Appeared in 11 games throughout the season, including 10 starts at safety, as a senior in 2020
- Collected 62 tackles, two tackles for loss and one pass breakup
- Made a season-high nine tackles in Florida's 51-35 season-opening victory at Ole Miss
- Played in all 13 games and started in six at safety in 2019
- Recorded 30 total tackles (16 solo), 1.0 tackle for loss, four interceptions (33 yds.) and one pass break up
- His four interceptions led UF's defensive squad and was tied for second in the SEC
- Two of his four interceptions came against Vanderbilt, setting a new career-high
- Played in all 13 games and started 12 at safety in 2012
- ◆ Totaled 49 tackles, two interceptions, one pass breakup, one tackle-for-loss and one sack
- ✦ Had a career-high five tackles and an interception in the Gators win over No. 5-ranked LSU
- Played in all 11 games as a reserve defensive back and a key member of Florida's special teams in 2017

#### **PERSONAL**

- ◆ Compiled 156 total tackles (80 solo, 5.2 tackles per game), three sacks, two interceptions and two forced fumbles at Bellaire High School
- Recorded 56 tackles (three for loss), one sack, two interceptions, three fumble recoveries, two defensive touchdowns and two pass breakups as a senior
- Registered 60 tackles (four for loss), one sack, one forced fumble, one fumble recovery, one punt block, three pass breakups and five QB hurries as
  a junior
- ♦ Named to the Texas High School Coaches Association 2015-16 Academic All-State Team
- ♦ Named 2016 District 18-6A All-District First Team Defense

#### DONOVAN STINER'S NFL REGULAR SEASON DEFENSIVE STATISTICS TEAM TK S A 0 0 0 0 0 0 0 0.0 0.0 0 2021 Steelers 0 0 0 0 0 0 0 0 0 0 0 0 0 NFL TOTALS

				DO	NO)	VAN	I STII	NER'S	NFL	POST	SEASO	N DI	EFENS	IVE S	STATI	STIC	S										
							T.	ACKLE	S				NTER	CEPT	IONS			0. F	UMB				ST			MI	SC
DATE	TEAM	GP	GS	TK	S	Α	TFL	YDS	SK	YDS	QBH	NO	YDS	LG	TD	PD	FF	FR	TD	YDS	TK	S	Α	FF	FR	S	Α
2021	Steelers	0	0	0	0	0	0	0	0.0	0.0	0	0	0	0	0	0	0	0	0	0	0	0	0	0	0	0	0
NFL TO	TALS	0	0	0	0	0	0	0	0.0	0.0	0	0	0	0	0	0	0	0	0	0	0	0	0	0	0	0	0

### 2021 GAME-BY-GAME REGULAR-SEASON STATISTICS (STEELERS)

						TAC	KLES				INTERC	<b>EPTIO</b>	NS		o. FUI	ΜВ			ST			MIS	C		
DATE	OPPONENT	P/S	TK	S	Α	SK Y	OS TF	L YDS	QBH	l N	O YDS	LG 1	D PD	FF	FR T	D YE	S	TK	S A	FF	FR	S	Α	W/L	SCORE
09/12	at Bills										PRA	CTICE	SQUAD											W	23-16
09/19	Raiders										PRA	CTICE	SQUAD											L	17-26
09/26	Bengals										PRA	CTICE	SQUAD											L	10-24
10/03	at Packers										PRA	CTICE	SQUAD											L	17-27
10/10	Broncos										PRA	CTICE	SQUAD											W	27-19
10/17	Seahawks										PRA	CTICE	SQUAD											W	23-20+
10/31	at Browns										PRA	CTICE	SQUAD											W	15-10
11/08	Bears										PRA	CTICE	SQUAD											W	29-27
11/14	Lions										PRA	CTICE	SQUAD											T	16-16
11/21	at Chargers										PRA	CTICE	SQUAD											L	37-41
11/28	at Bengals										PRA	CTICE	SQUAD											L	10-41
12/05	Ravens										PRA	CTICE	SQUAD											W	20-19
12/09	at Vikings										PRA	CTICE	SQUAD											L	28-36
12/19	Titans										PRA	CTICE	SQUAD											W	19-13
12/26	at Chiefs										PRA	CTICE	SQUAD											L	10-36
01/03	Browns										PRA	CTICE	SQUAD											W	26-14
01/09	at Ravens										PRA	CTICE	SQUAD											W	16-13+
2021 TO	TALS		0	0	0 (	0.0	.0	0 (	) (	ol	0 0	0	0 0	0	0	0	0	0	0 0	0	0	0	0	9-7-1	

<sup>+ -</sup> Overtime

### 2021 GAME-BY-GAME POSTSEASON STATISTICS (STEELERS)

						T	ACKL	ES			l II	NTERC	EPT	IONS			0. F	UMB				ST			MIS	C		
DATE	OPPONENT	P/S	TK	S	Α	SK	YDS	TFL	YDS	QBH	NO	YDS	LG	TD	PD	FF	FR	TD	YDS	TK	S	Α	FF	FR	S	Α	W/L	SCORE
01/16	at Chiefs											PRA	CTIC	E SQ	UAD												L	21-42
2021 TO	TALS		0	0	0	0.0	0.0	0	0	0	0	0	0	0	0	0	0	0	0	0	0	0	0	0	0	0	0-1	





HEIGHT: 5-11 WEIGHT: 188 COLLEGE: Tennessee BORN: February 27, 1995 BIRTHPLACE Janesboro, GA HOW ACQUIRED: D3a 17 NFL EXPERIENCE: 6th year



### PRO CAREER

- Has played in 68 games (24 starts) over his five-year NFL career (all with Steelers)
- Has registered 121 tackles, (105 solo), 23 passes defensed, five forced fumbles, five interceptions, seven tackles for loss, three quarterback hits,
   2.0 sacks and one fumble recovery
- → Made NFL debut in Week 13 of 2017 (at Cincinnati)
- Made NFL starting debut in Week 15 of 2017 (vs. New England)

#### 2021 (STEELERS)

- ♦ Saw action in 16 regular-season games (16 starts)
- Registered 52 tackles (44 solo), two interceptions, six passes defensed, four tackles for loss and one forced fumble
- ♦ His 52 tackles, two interceptions and four tackles for loss are all career highs
- ♦ Was inactive in Week 5 vs. Denver due to a groin injury
- Recorded the first double-digit tackle game of his career in Week 11 at L.A. Chargers
- Recorded career highs in tackles (10) and solo tackles (seven) in Week 11 at L.A. Chargers
- ◆ Notched his first interception of the season in Week 11 at L.A. Chargers, which led to a Steelers touchdown
- ★ Reached the 100 career tackles milestone in Week 12 at Cincinnati

#### 2020 (STEELERS)

- ◆ Saw action in all 16 regular-season games and started six
- Registered 29 tackles, eight passes defensed, three forced fumbles, one fumble recovery, one tackle for loss and 1.0 sack
- ◆ Recorded a forced fumble in three straight games (Week 8 at BAL, Week 9 at DAL and Week 10 vs. CIN)
- His three-game streak with a forced fumble was tied for the ninth longest streak in the NFL since 2000
- Intercepted a pass from Cleveland QB Baker Mayfield in the second quarter, setting up a scoring drive for Pittsburgh, and added two solo tackles and a sack in Week 6
- ◆ Forced a Dallas fumble that was recovered by S Minkah Fitzpatrick in the second quarter and added four solo tackles in Week 9
- Forced a Cincinnati fumble that was recovered at the Pittsburgh 45-yard line and added four solo tackles and one tackle for loss in Week 10
  Recovered his first career fumble that led to a Steelers TD two plays later and recorded two solo tackles and three passes defensed in Week 14 at

# Buffalo 2019 (STEELERS)

- ♦ Saw action in all 16 regular-season games
- Registered 16 tackles on defense (13 solo), five passes defensed, two tackles for loss, one interception and registered his first career sack
- Picked off Phillip Rivers with just over a minute left in the fourth quarter to end the game at L.A. Chargers in Week 6 and credited with three passes defensed – a single game career high
- ◆ Registered the first sack of his career, taking down Baker Mayfield, on Cleveland's first drive of the fourth quarter in Week 13

#### 2018 (STEELERS)

- Saw action in 15 of 16 regular-season games, playing primarily on special teams
- + Finished the season with 22 tackles on defense (20 solo), three passes defensed and one interception
- Added three special teams tackles
- ◆ Picked off Cleveland QB Tyrod Taylor in Week 1 to mark the first interception of his NFL career

#### 2017 (STEELERS)

- Spent the first 12 weeks of the season on injured reserve (DFR) due to a hamstring injury
- ◆ Saw action in five regular-season games and one playoff game with one start in Week 15 vs. New England
- Finished the season with five tackles and one pass defensed
- ♦ Made first start of his NFL career vs. New England in Week 15 and tallied three tackles (two solo)

#### TRANSACTIONS

- Signed a two-year deal with Pittsburgh on Mar. 15, 2021
- Activated from the Steelers Reserve/Injured list on Nov. 21, 2017
- Placed on Pittsburgh Reserve/Injured list on Sept. 4, 2017
- Signed a four-year deal with the Steelers on June 13, 2017
- Drafted by Pittsburgh with the first of two third-round selections (94th overall) of the 2017 NFL Draft

### COLLEGE

- ◆ Started all 45 games played at Tennessee (2013-16)
- ◆ Totaled 127 tackles, 13 tackles for loss, seven interceptions, 30 pass breakups, three forced fumbles and three fumble recoveries
- His 30 pass breakups were a school record
- Added 657 punt return yards with three TD punt returns
- As a junior, led the nation in punt return average (18.7), and returned two punts for TDs, as he earned Sporting News First-Team All-America honors
- As a sophomore, named All-SEC Third Team by Phil Steele
- Earned Freshman All-SEC honors and was named Freshman All-American by Athlon Sports
   Graduated in 2016 with a degree in communication studies

### PERSONAL

- ◆ Attended Jonesboro High School (Jonesboro, Ga.)
- Played cornerback, wide receiver and served as the return specialist

2 vs. Cleveland Browns, Jan 10, 2021

- + As a senior, totaled 1,396 all-purpose yards with 19 total TDs, as he was named All-State by the Atlanta Journal-Constitution in Class 4A
- ★ Added first-team all-county and all-area honors as a sophomore, junior and senior
- ★ Also played baseball and basketball for three years
- Son of Dalton and Nedra Sutton
   Full name: Cameron Amir Sutton

			C	AMEI	RON S	SUTT	ON'S	NFL I	REGU	LAR S	SEASO	N DI	FENS	IVE	STAT	ISTIC	CS										
							TAC	KLES				I	NTERC	EPT	IONS			0. F	UMB				ST			MIS	SC
DATE	TEAM	GP	GS	TK	S	Α	TFL	YDS	SK	YDS	QBH	NO	YDS	LG	TD	PD	FF	FR	TD	YDS	TK	S	Α	FF	FR	S	Α
2017	Steelers	5	1	5	4	1	0	0	0.0	0.0	0	0	0	0	0	1	0	0	0	0	0	0	0	0	0	0	0
2018	Steelers	15	1	19	18	1	0	0	0.0	0.0	2	1	0	0	0	3	0	0	0	0	3	2	1	1	0	0	0
2019	Steelers	16	0	16	13	3	2	2	1.0	1.0	1	1	26	26	0	5	0	0	0	0	0	0	0	0	0	0	0
2020	Steelers	16	6	29	26	3	1	4	1.0	0.0	0	1	0	0	0	8	3	1	0	0	1	1	0	0	0	0	0
2021	Steelers	16	16	52	44	8	4	13	0.0	0.0	0	2	4	4	0	6	1	0	0	0	0	0	0	0	0	0	0
NFL TO	TALS	68	24	121	105	16	7	19	2.0	1.0	3	5	30	26	0	23	4	1	0	0	4	3	1	1	0	0	0

				CAI	MEI	RON	SUT	TON'S	NFL	POST:	SEASO	N DI	EFENS	IVE S	TAT	ISTIC	S										
							T/	ACKLES	S				NTERC	EPTI	DNS			0. F	UMB				ST			MIS	SC
DATE	TEAM	GP	GS	TK	S	Α	TFL	YDS	SK	YDS	QBH	NO	YDS	LG	TD	PD	FF	FR	TD	YDS	TK	S	Α	FF	FR	S	Α
2017	Steelers	1	0	0	0	0	0	0	0.0	0.0	0	0	0	0	0	0	0	0	0	0	0	0	0	0	0	0	0
2020	Steelers	1	1	2	2	0	0	0	0.0	0.0	0	0	0	ol	0	1	0	0	0	0	0	0	0	0	0	0	0
2021	Steelers	1	1	5	5	0	1	4	0.0	0.0	0	0	0	0	0	0	0	0	0	0	0	0	0	0	0	0	0
NFL TO	TALS	3	2	7	7	0	1	4	0.0	0.0	0	0	0	0	0	1	0	0	0	0	0	0	0	0	0	0	0

### SINGLE-GAME HIGHS: DEFENSIVE

Total Tackles	10 at Los Angeles Chargers, Nov 21, 2021	Tackles For Loss	2 at Buffalo Bills, Sep 12, 2021
	5 at Baltimore Ravens, Jan 09, 2022		1 at Los Angeles Chargers, Nov 21, 2021
	2 more at 5.		4 more at 1.
Solo Tackles	7 at Los Angeles Chargers, Nov 21, 2021	Interceptions	1 at Baltimore Ravens, Jan 09, 2022
	5 at Baltimore Ravens, Jan 09, 2022		1 at Los Angeles Chargers, Nov 21, 2021
	2 more at 5.		3 more at 1.
Sacks	1.0 vs. Cleveland Browns, Oct 18, 2020	Interception Return Yards	26 at Los Angeles Chargers, Oct 13, 2019
	1.0 vs. Cleveland Browns, Dec 01, 2019		4 at Los Angeles Chargers, Nov 21, 2021
Passes Defensed	3 at Los Angeles Chargers, Oct 13, 2019	Special Teams Tackles	1 at Dallas Cowboys, Nov 08, 2020
	2 at Buffalo Bills, Sep 12, 2021		1 vs. Cincinnati Bengals, Dec 30, 2018
	3 more at 2.		2 more at 1.
Forced Fumbles	1 vs. Tennessee Titans, Dec 19, 2021	Special Teams Forced Fumbles	1 vs. Kansas City Chiefs, Sep 16, 2018
	1 vs. Cincinnati Bengals, Nov 15, 2020		
	2 more at 1.		
Fumble Recoveries	1 at Buffalo Bills, Dec 13, 2020		
	OINOIE OAME IIIOUO	DOCTOFACON DEFENCINE	

#### SINGLE-GAME HIGHS - POSTSEASON: DEFENSIVE

Total Tackles	5 at Kansas City Chiefs, Jan 16, 2022	Passes Defensed	1 vs. Cleveland Browns, Jan 10, 2021
	2 vs. Cleveland Browns, Jan 10, 2021	Tackles For Loss	1 at Kansas City Chiefs, Jan 16, 2022
Solo Tackles	5 at Kansas City Chiefs, Jan 16, 2022		

### 2021 GAME-BY-GAME REGULAR-SEASON STATISTICS (STEELERS)

						T#	CKLE	S			IN	TERC	EPTI	ONS			0. F	UMB				ST			MIS	C		
DATE	OPPONENT	P/S	TK	S	Α	SK	YDS	TFL	YDS	QBH	NO	YDS	LG	TD	PD	FF	FR	TD	YDS	TK	S	Α	FF	FR	S	Α	W/L	SCORE
09/12	at Bills	S	5	5	0	0.0	0.0	2	9	0	0	0	0	0	2	0	0	0	0	0	0	0	0	0	0	0	W	23-16
09/19	Raiders	S	3	2	1	0.0	0.0	0	0	0	0	0	0	0	0	0	0	0	0	0	0	0	0	0	0	0	L	17-26
09/26	Bengals	S	2	2	0	0.0	0.0	0	0	0	0	0	0	0	0	0	0	0	0	0	0	0	0	0	0	0	L	10-24
10/03	at Packers	S	1	1	0	0.0	0.0	0	0	0	0	0	0	0	1	0	0	0	0	0	0	0	0	0	0	0	L	17-27
10/10	Broncos											ONIN	NACT	IVE L	IST												W	27-19
10/17	Seahawks	S	3	2	1	0.0	0.0	0	0	0	0	0	0	0	0	0	0	0	0	0	0	0	0	0	0	0	W	23-20+
10/31	at Browns	S	3	3	0	0.0	0.0	1	2	0	0	0	0	0	0	0	0	0	0	0	0	0	0	0	0	0	W	15-10
11/08	Bears	S	3	3	0	0.0	0.0	0	0	0	0	0	0	0	0	0	0	0	0	0	0	0	0	0	0	0	W	29-27
11/14	Lions	S	0	0	0	0.0	0.0	0	0	0	0	0	0	0	0	0	0	0	0	0	0	0	0	0	0	0	T	16-16
11/21	at Chargers	S	10	7	3	0.0	0.0	1	2	0	1	4	4	0	1	0	0	0	0	0	0	0	0	0	0	0	L	37-41
11/28	at Bengals	S	4	3	1	0.0	0.0	0	0	0	0	0	0	0	0	0	0	0	0	0	0	0	0	0	0	0	L	10-41
12/05	Ravens	S	4	4	0	0.0	0.0	0	0	0	0	0	0	0	0	0	0	0	0	0	0	0	0	0	0	0	W	20-19
12/09	at Vikings	S	4	4	0	0.0	0.0	0	0	0	0	0	0	0	1	0	0	0	0	0	0	0	0	0	0	0	L	28-36
12/19	Titans	S	3	2	1	0.0	0.0	0	0	0	0	0	0	0	0	1	0	0	0	0	0	0	0	0	0	0	W	19-13
12/26	at Chiefs	S	0	0	0	0.0	0.0	0	0	0	0	0	0	0	0	0	0	0	0	0	0	0	0	0	0	0	L	10-36
01/03	Browns	S	2	1	1	0.0	0.0	0	0	0	0	0	0	0	0	0	0	0	0	0	0	0	0	0	0	0	W	26-14
01/09	at Ravens	S	5	5	0	0.0	0.0	0	0	0	1	0	0	0	1	0	0	0	0	0	0	0	0	0	0	0	W	16-13+
2021 TO	OTALS	16-16	52	44	8	0.0	0.0	4	13	0	2	4	4	0	6	1	0	0	0	0	0	0	0	0	0	0	9-7-1	

### 2021 GAME-BY-GAME POSTSEASON STATISTICS (STEELERS)

						T.	ACKLE	S			ll ll	ITERC	EPTI	ONS			0. F	UMB			1	ST			MI	SC		
DATE	OPPONENT	P/S	TK	S	Α	SK	YDS	TFL	YDS	QBH	NO	YDS	LG	TD	PD	FF	FR	TD	YDS	TK	S	Α	FF	FR	S	Α	W/L	SCORE
01/16	at Chiefs	S	5	5	0	0.0	0.0	1	4	0	0	0	0	0	0	0	0	0	0	0	0	0	0	0	0	0	L	21-42
2021 TO	TALS	1-1	5	5	0	0.0	0.0	1	4	0	0	0	0	0	0	0	0	0	0	0	0	0	0	0	0	0	0-1	

### 2020 GAME-BY-GAME POSTSEASON STATISTICS (STEELERS)

						T.	ACKLI	ES			- 1	ITERC	EPTI	ons			0. F	UMB				ST			MIS	C		
DATE	OPPONENT	P/S	TK	S	Α	SK	YDS	TFL	YDS	QBH	NO	YDS	LG	TD	PD	FF	FR	TD	YDS	TK	S	Α	FF	FR	S	Α	W/L	SCORE
01/10	Browns	S	2	2	0	0.0	0.0	0	0	0	0	0	0	0	1	0	0	0	0	0	0	0	0	0	0	0	L	37-48
2020 TC	OTALS	1-1	2	2	0	0.0	0.0	0	0	0	0	0	0	0	1	0	0	0	0	0	0	0	0	0	0	0	0-1	1

### 2017 GAME-BY-GAME POSTSEASON STATISTICS (STEELERS)

						T.	ACKLE	S			ı I	NTERC	EPT	ONS			0. F	UMB				ST			MIS			
DATE	OPPONENT	P/S	TK	S	Α	SK	YDS	TFL	YDS	QBH	NO	YDS	LG	TD	PD	FF	FR	TD	YDS	TK	S	Α	FF	FR	S	Α	W/L	SCORE
01/14	Jaguars	P	0	0	0	0.0	0.0	0	0	0	0	0	0	0	0	0	0	0	0	0	0	0	0	0	0	0	L	42-45
2017 TO	TALS	1-0	0	0	0	0.0	0.0	0	0	0	0	0	0	0	0	0	0	0	0	0	0	0	0	0	0	0	0-1	





HEIGHT: 5-11 WEIGHT: 225 COLLEGE: Ohio State BORN: May 19, 2000

BIRTHPLACE Murfreesboro, TN HOW ACQUIRED: FA '22 NFL EXPERIENCE: R



### PRO CAREER

♦ Has yet to make NFL debut

#### TRANSACTIONS

- Signed with Pittsburgh on Aug. 3, 2022
- Waived by Chicago on May 9. 2022
- Signed as an undrafted free agent with the Bears on May 5. 2022

#### COLLEGE

- Played in 31 games for Ohio State (2018-21) and started six times, all during the 2020 season
- Elected to forego his senior season of competition in order to make himself available for the 2022 NFL Draft
- Graduated in August 2021 with his degree in communications and was enrolled in an architecture master's program for the 2021-22 academic
- Part of three consecutive Big Ten championship teams and two Ohio State teams that advanced to the College Football Playoffs, including the title game in 2021
- Rushed for 1,764 career yards with 17 TDs and a 5.5 yards per carry average
- Caught 11 passes for 118 yards
- Rushed for 363 yards and four TDs in 2021 after starting six of the seven games that he played in during the Covid-wrecked 2020 campaign and was second on the team with 514 yards on 104 carries
- His eight rushing TDs in 2020 were the most on the team and third-most in the Big Ten with two TDs vs. Nebraska, Indiana and in the CFP national championship game vs. Alabama
- Rushed for a career-high 169 yards and 26 carries in a 42-35 win over No. 9 Indiana in 2020
- Finished as the Big Ten's seventh-leading rusher as a redshirt freshman in 2019 while playing behind All-American J.K. Dobbins
- Carried the ball 135 times over 13 games in 2019 for 789 yards and four TDs on his way to earning third team All-Big Ten honors
- Had two 100-yard games in 2019 vs. Indiana (10-106-1 TD) and Maryland (18-111)
- His 73-yard TD run at Northwestern was Ohio State's longest run from scrimmage in 2019 Three of his four TD runs were of 40 yards or more
- Averaged 5.8 yards per carry, fifth highest in the Big Ten Had two TDs at Nebraska in 2019
- Carried the ball 17 times in four games as a true freshmen in 2018 before earning a redshirt

- Was a four-star prospect by 247Sports and Rivals and also listed on the Rivals 250
- Rated as high as No. 8 at running back by Rivals and No. 11 by 247Sports
- Carried the ball 242 times for 2,031 yards and 25 touchdowns as a junior for head coach David Watson
- Had his senior season cut short due to an ankle injury
- Prior to that, rushed for 186 yards on 18 carries while adding two receptions for 58 yards and a 97-yard kickoff return TD in the season opener
- Led Blackman to the Class 6A quarterfinals as a junior
  - Parents are Emily and Corey Teague



- ♦ 2018 Pro Bowl selection
- ♦ NFC Offensive Player of the Week (Week 10 of 2018)
- 2020 PFWA Media Good Guy award
- Career Regular-Season Record as a Starter: 29-21 (.580): 6-3 (.667) in '20; 8-7 (.533) in '19; 11-3 (.786) in '18; 4-8 (.333) in '17
- ◆ His .580 career winning percentage is the sixth-highest by an active QB in the League with a minimum of 50 starts
- Played in 57 games (51 starts) over his five-year NFL career
- Completed 1,016-of-1,585 passes (64.1 percent) for 10,652 yards and 64 TDs in his career
- Rushed for 1,081 yards on 203 carries (5.3 yds/rush) and nine TDs
- Completed 1,010-of-1,577 passes (64.0%) for 10,609 yards and 64 TDs for the Bears
- Registered a 87.2 QB rating and also rushed for 1,057 yards and eight TDs on 190 carries
- Completed 45-of-72 pass attempts for 502 yards, two touchdowns and a passer rating of 92.5 in two career postseason games
- Completed 289-of-434 passes (66.6%) for 3,223 yards and 24 TDs in 2018 when he became the first Bears quarterback selected to the Pro Bowl since Jim McMahon in 1986
- ◆ Threw for a career-best six TD passes vs. Tampa Bay on Sept. 30, 2018 (completed 19-of-26 passes for 354 yards and a 154.6 passer rating)
- ◆ Fastest Chicago quarterback to eclipse 10,000 career passing yards
- Set Bears rookie records for completions (196) and yards (2,193) in 2017
- → Made NFL debut in Week 5 of 2017 (vs. Minnesota)
- Made NFL starting debut in Week 5 of 2017 (vs. Minnesota)

#### 2021 (BILLS)

- Played in six games (no starts)
- Completed six-of-eight passes for 43 yards
- Rushed for 24 yards on 13 carries, including a 22-yard rush vs. Washington in Week 3

#### 2020 (BEARS)

- ◆ Played in 10 games with nine starts, going 6-3; threw for 2,055 yards, 16 TDs and 8 INTs; also had 33 rushes for 195 yards and a score
- + Completed 67.0 percent of his passes during the regular season, tying a Bears single-season record (Brian Hoyer, 2016)
- ◆ Completed 20-of-36 passes for 242 yards and three TDs in the Week 1 win at Detroit; threw all three TDs in the fourth quarter with a 143.3 rating in the final quarter; also rushed three times for 26 yards, including a long run of 20 yards
- Trubisky's three TD passes in the fourth quarter marked the first time since Jay Cutler in 2014 in which a Bears player tossed for three scores in a fourth quarter, and marked only the third time in the past 30 years by a Bears QB; also became just the second QB in the past 25 years to throw three TD passes in the fourth quarter of Week 1 (Aaron Rodgers)
- Totaled 290 yards of offense in the Week 14 win over Houston; completed 24-of-33 passes for 267 yards and three TDs and zero interceptions for a 126.7 passer rating; also rushed four times for 23 yards
- Passed for 242 yards, three TDs and two INTs in Week 12 at Green Bay
- Completed 33 passes, the second-most of his career, on 42 attempts for 252 yards in Week 17 vs. the Packers; completed a season-long 53-yard pass to Darnell Mooney
- Accounted for three TDs in the 41-17 win over Jacksonville in Week 16; threw for 265 yards and two TDs on 24-of-35 passing (also rushed for a TD)

#### 2019 (BEARS)

- ♦ Started 15 games, going 8-7; missed the game vs. Oakland in London due to a shoulder injury
- ◆ Finished the season with 3,138 passing yards, marking back-to-back 3,000-yard seasons and becoming just the second Bear to accomplish the feat (Jay Cutler, 2x, 2009-10 and 2014-15)
- Had his best game in the Week 14 win vs. the Cowboys, completing 23-of-31 passes for 244 yards with three passing TDs and one more on the ground to become the first QB in NRL history to complete 70.0+ percent of his passes on 30+ attempts, throw 3+TD passes, rush for 50+ yards and have a rushing TD in the same game
- Finished the Cowboys game with a 115.5 passer rating (Bears are 9.1 since the start of last season and 11.2 in his career when he posts a passer rating of 100.0 or higher)
- Accounted for 13 TDs from Weeks 10-14, 11 passing and two rushing
- On Thanksgiving in Detroit, completed 29-of-38 passes for a season-high 338 yards with three TDs; marched the offense on a season-long 90-yard scoring drive late in the fourth quarter and connected with David Montgomery on a three-yard TD pass to give the Bears a 24-20 lead
- ◆ Completed 16-of-23 passes for 173 yards and three TDs in the Week 10 win over the Lions with a passer rating of 131.0
- Finished 25 of 31 passing for 231 yards, 3 TDs and 1 INT in the MNF win at Washington in Week 3; completed 20 passes in the first half at Washington as the Bears raced out to a 28-3 halftime lead
- Completed a career-high 34 passes in Week 7 vs. New Orleans, tied for the second most in franchise history; also posted a career-high 54 attempts
  in that game, which tied for third most all time

#### 2018 (BEARS)

- Named to the Pro Bowl, the first Bears quarterback to play in the Pro Bowl since Jim McMahon after the 1985 season
- ◆ Started 14 games (11-3 record as starter), completing 289-of-434 (66.6 pct.) passes for 3,223 yards, 24 TDs and 12 INTs
- Added 421 rushing yards on 68 attempts (6.1 avg) and three TDs; also converted five two-point conversions (one rushing, four passing)
- Rushed for 81 yards on six attempts in Week 7 vs. New England, the eighth-highest by a Bears QB since 1960
- Recorded four 300-yard passing games in 14 regular season contests, tied for the most by a Bears QB in a single season
- Threw for 354 yards and set a career-high in passing TDs (6) and total offense (407) vs. Tampa Bay in Week 4; his six passing TDs ranks second all-time in Bears history and is one off the NFI record
- Threw five TDs to five different receivers in the first half vs. TB, becoming just the second player in league history to do so
- Threw for 13 TDs during Weeks 4-8, the most over a four-game span by a Bears QB since Sid Luckman in 1947
- ◆ Threw for a career-high 355 yards in a Week 10 win vs. Detroit; completed 23-of-30 passes with three TDs and a 148.6 rating
- ◆ Recorded a 120.4 passer rating at home vs. Green Bay, the highest QBR by a Bear against the Packers since 2000
- Completed 94.1 percent (16-of-17) of his passes in the second half at San Francisco, the highest second-half completion percentage in the NFL in 2018; also marked the second highest by a Bears quarterback dating back to 1960
- Completed 26-of-43 passes for 303 yards and one touchdown in Wild Card playoff game vs. Philadelphia (1/6/19); 303 yards and 26 completions
  are both the most in Bears postseason history

#### 2017 (BEARS)

- \* Active, but did not play in first four games
- ♦ Made first career start on MNF (10/9) vs. Minnesota, becoming the first Bears rookie to start at QB since Kyle Orton in 2005
- ♦ Completed 196-of-330 passes for 2,193 yards, seven touchdowns and seven interceptions
- Carried the ball 41 times for 248 yards (6.0 avg) and 2 touchdowns
- Became the first Bears rookie QB to win their first road start since Craig Krenzel in 2004 (vs. BAL 10/15); also became the second rookie quarterback to win a game in Baltimore since the franchise moved from Cleveland to Baltimore in 1996
- ◆ Completed 31 of 46 passes for 314 yards in Week 15 at Detroit all Bears rookie records
- ◆ Became the first Bears rookie QB to pass for 300+ yards in a game since Cade McNown threw for 301 yards in 1999 vs. Detroit
- Set Bears franchise rookie records for completions (196) and passing yards (2,193), finished second in attempts (330) and tied for third in fouchdown passes (7)

#### TRANSACTIONS

- Signed a two-year contract with Pittsburgh on March 14, 2022
- Signed a two-year contract with Buffalo on March 18, 2021
- ♦ Chicago declined a fifth-year option for 2021
- ◆ Signed a four-year contract with the Bears on July 19, 2017
- ◆ Drafted by Chicago in the first round (second overall) of the 2017 NFL Draft

#### COLLEGE

- Played in 34 games (13 starts) for North Carolina, completing 386-of-572 passes (67.5 pct.) for 4,762 yards, 41 TDs and 10 interceptions in three seasons of action; added 439 rushing yards and eight TDs
- Finished his UNC career fifth in passing TDs (41), sixth in passing yards (4,762) and seventh in total offense (5,201)
- As a junior in 2016 he started all 13 games in his first season as a starter for the Tar Heels
- ◆ Set UNC single-season records for passing yards (3,748), passing TDs (30) and total offense (4,056) while completing 304-of-477 (68.0) passes on the year
- Set the multi-game school record with 30 consecutive completions over two games (last 18 vs. JMU; first 12 vs. Pitt); also set the school record for
  most passing yards in consecutive games with 885 (432 vs. JMU; 453 vs. Pitt)
- Had seven games with 3+ passing TDs in 2016 and added 308 rushing yards on 93 attempts (3.3 avg) and five touchdowns
- Set career highs with 453 yards and five TDs with zero interceptions on 35-of-46 passing vs. Pitt
- Completed 31-of-38 passes for 405 yards and three TDs in the 37-35 win at No. 12 Florida State
- Completed 33-of-46 passes for 299 yards and two TDs in the win at No. 16 Miami (Fla.)
   Threw for 280 yards and two TDs on 23-of-39 passing vs. Stanford in the Sun Bowl

#### PERSONAL

- + Attended Mentor High School (Mentor, Ohio)
- Named 2016 Mr. Football in the state of Ohio by the Associated Press and honorable-mention Parade All-America
- Most prolific passer in the Greater Cleveland area, becoming the first to pass for more than 9,000 career yards and more than 4,000 yards as a senior
- Rated the No. 1 dual-threat quarterback by 247sports.com and the No. 3 player in Ohio
- Passed for 4,063 yards and 42 TDs as a senior, including 1,593 in four playoff games; ranked among the top 10 passers in Ohio High School history with 9,126 yards and 92 TDs
- Rushed for 1,559 career yards and 33 TDs, averaging 4.1 per carry
- ★ Also served as Mentor's punter in 2012, posted a 40.8 average
- → Full name: Mitchell David Trubisky

#### COMMUNITY

- ◆ Pledged \$10,000 to Allen Robinson's Within Reach Foundation
- ♦ Serves on the Pittsburgh Steelers Social Justice Committee

			N	IITCH TRUE	BISKY'S NF	L REGULA	R SEASON P	ASSING S	TATISTIC	S				
DATE	TEAM	GP	GS	ATT.	CMP.	PCT.	YDS	AVG.	TD	INT.	LG	SK	LST	RATE
2017	Bears	12	12	330	196	59.4	2,193	6.6	7	7	70	31	196	77.5
2018	Bears	14	14	434	289	66.6	3,223	7.4	24	12	70t	24	143	95.4
2019	Bears	15	15	516	326	63.2	3,138	6.1	17	10	53	38	234	83.0
2020	Bears	10	9	297	199	67.0	2,055	6.9	16	8	53	18	125	93.5
2021	Bills	6	0	8	6	75.0	43	5.4	0	1	15	0	0	47.4
TOTALS	3	57	50	1,585	1,016	64.1	10,652	6.7	64	38	70T	111	698	87.0

				MITCH T	RUBISKY'S	NFL POSTS	SEASON PA	ASSING STA	ITISTICS					
DATE	TEAM	GP	GS	ATT.	CMP.	PCT.	YDS	AVG.	TD	INT.	LG	SK	LST	RATE
2018	Bears	1	1	43	26	60.5	303	7.0	1	0	45	2	12	89.6
2020	Bears	1	1	29	19	65.5	199	6.9	1	0	28	1	8	96.8
2021	Bills	1	0	0	0	0.0	0	0.0	0	0	0	0	0	0.0
TOTALS	3	3	2	72	45	62.5	502	7.0	2	0	45	3	20	92.5

			١	NITCH TRUBISKY'S NFL REGULAR SEASON	RUSHING STATISTICS	
DATE	TEAM	NO.	YDS.	AVG.	LG	TD
2017	Bears	41	248	6.0	46	2
2018	Bears	68	421	6.2	39	3
2019	Bears	48	193	4.0	23t	2
2020	Bears	33	195	5.9	45	1
2021	Bills	13	24	1.8	22	1
TOTALS	3	203	1,081	5.3	46	9

				MITCH TRUBISKY'S NFL POSTSEASON RUSHING	STATISTICS	
DATE	TEAM	NO.	YDS.	AVG.	LG	TD
2018	Bears	3	9	3.0	6	0
2020	Bears	3	10	3.3	7	0
2021	Bills	3	-2	-0.7	0	0
TOTALS	3	9	17	1.9	7	0

			MITC	H TRUBI	ISKY'S N	IFL REG	IULAR SE	ASON I	PASSI	NG/RI	JSHIN	G STA	ISTIC	5					
								PASSI	NG							RU:	SHING		
DATE	TEAM	GP	GS	ATT.	CMP.	PCT.	YDS	AVG.	TD	INT.	LG	SK	LST	RATE	NO.	YDS.	AVG.	LG	TD
2017	Bears	12	12	330	196	59.4	2,193	6.6	7	7	70	31	196	77.5	41	248	6.0	46	2
2018	Bears	14	14	434	289	66.6	3,223	7.4	24	12	70t	24	143	95.4	68	421	6.2	39	3
2019	Bears	15	15	516	326	63.2	3,138	6.1	17	10	53	38	234	83.0	48	193	4.0	23t	2
2020	Bears	10	9	297	199	67.0	2,055	6.9	16	8	53	18	125	93.5	33	195	5.9	45	1
2021	Bills	6	0	8	6	75.0	43	5.4	0	1	15	0	0	47.4	13	24	1.8	22	1
TOTALS	3	57	50	1,585	1,016	64.1	10,652	6.7	64	38	70T	111	698	87.0	203	1,081	5.3	46	9

			ا	MITCH	TRUBISH	Y'S NFL	POSTSE	ASON P	ASSIN	G/RUS	HING	STATI	STICS						
								PASS	ING							RU:	SHING		
DATE	TEAM	G	P G	S AT	T. CM	. PCT.	YDS	AVG.	TD	INT.	LG	SK	LST	RATE	NO.	YDS.	AVG.	LG	TD
2018	Bears		1	1 .	13 2	6 60.5	303	7.0	1	0	45	2	12	89.6	3	9	3.0	6	0
2020	Bears		1	1 :	29 -	9 65.5	199	6.9	1	0	28	1	8	96.8	3	10	3.3	7	0
2021	Bills		1	0	0	0.0	0	0.0	0	0	0	0	0	0.0	3	-2	-0.7	0	0
TOTALS	3		3	2	2 4	5 62.5	502	7.0	2	0	45	3	20	92.5	9	17	1.9	7	0

### SINGLE-GAME HIGHS: QUARTERBACK

Pass Attempts	54 vs. New Orleans Saints, Oct 20, 2019	Passer Rating	154.6 vs. Tampa Bay Buccaneers, Sep 30, 2018
	53 at Green Bay Packers, Dec 15, 2019		148.6 vs. Detroit Lions, Nov 11, 2018
Pass Completions	34 vs. New Orleans Saints, Oct 20, 2019	Rush Attempts	10 vs. Dallas Cowboys, Dec 05, 2019
	33 vs. Green Bay Packers, Jan 03, 2021		10 vs. Minnesota Vikings, Nov 18, 2018
Yards Passing	355 vs. Detroit Lions, Nov 11, 2018	Rushing Yards	81 vs. New England Patriots, Oct 21, 2018
	354 vs. Tampa Bay Buccaneers, Sep 30, 2018		63 vs. Dallas Cowboys, Dec 05, 2019
TD Passes	6 vs. Tampa Bay Buccaneers, Sep 30, 2018	Rushing Average	6.3 vs. Dallas Cowboys, Dec 05, 2019
	3 vs. Houston Texans, Dec 13, 2020		6.3 vs. Cleveland Browns, Dec 24, 2017
	8 more at 3.	Longest Runs	46 at New Orleans Saints, Oct 29, 2017
Long Passes	70t vs. New York Jets, Oct 28, 2018		45 at Atlanta Falcons, Sep 27, 2020
	70 vs. Carolina Panthers, Oct 22, 2017	Rushing TDs	1 vs. Houston Texans, Oct 03, 2021
Completion Percentage	86.2 at San Francisco 49ers, Dec 23, 2018		1 at Jacksonville Jaguars, Dec 27, 2020
	80.6 at Washington Redskins, Sep 23, 2019		7 more at 1.

### SINGLE-GAME HIGHS - POSTSEASON: QUARTERBACK

		•	
Pass Attempts	43 vs. Philadelphia Eagles, Jan 06, 2019	Completion Percentage	65.5 at New Orleans Saints, Jan 10, 2021
	29 at New Orleans Saints, Jan 10, 2021		60.5 vs. Philadelphia Eagles, Jan 06, 2019
Pass Completions	26 vs. Philadelphia Eagles, Jan 06, 2019	Passer Rating	96.8 at New Orleans Saints, Jan 10, 2021
	19 at New Orleans Saints, Jan 10, 2021		89.6 vs. Philadelphia Eagles, Jan 06, 2019
Yards Passing	303 vs. Philadelphia Eagles, Jan 06, 2019	Rush Attempts	3 vs. New England Patriots, Jan 15, 2022
	199 at New Orleans Saints, Jan 10, 2021		3 at New Orleans Saints, Jan 10, 2021
TD Passes	1 at New Orleans Saints, Jan 10, 2021		3 vs. Philadelphia Eagles, Jan 06, 2019
	1 vs. Philadelphia Eagles, Jan 06, 2019	Rushing Yards	10 at New Orleans Saints, Jan 10, 2021
Long Passes	45 vs. Philadelphia Eagles, Jan 06, 2019		9 vs. Philadelphia Eagles, Jan 06, 2019
	34 vs. Philadelphia Eagles, Jan 06, 2019	Longest Runs	7 at New Orleans Saints, Jan 10, 2021
	31 vs. Philadelphia Eagles, Jan 06, 2019		6 vs. Philadelphia Eagles, Jan 06, 2019
	28 at New Orleans Saints, Jan 10, 2021		4 vs. Philadelphia Eagles, Jan 06, 2019
	27 vs. Philadelphia Eagles, Jan 06, 2019		2 at New Orleans Saints, Jan 10, 2021
			1 at New Orleans Saints, Jan 10, 2021

### 300-YARD PASSING GAMES (7): REGULAR SEASON

DATE	TEAM	NO.	YDS.	AVG.	LG	TD
12/16/17	at Lions	31	314	10.1	22	1
09/30/18	BUCCANEERS	19	354	18.6	47	6
10/14/18	at Dolphins	22	316	14.4	54	3
10/21/18	PATRIOTS	26	333	12.8	54	2
11/11/18	LIONS	23	355	15.4	55	3
11/28/19	at Lions	29	338	11.7	35	3
12/15/19	at Packers	29	334	11.5	34	1
		300-YARD F	PASSING GAMES (1): POS	STSEASON		

#### VDC

DATE	TEAM	NO.	YDS.	AVG.	LG	TD
01/06/19	EAGLES	26	303	11.7	45	1

### 2021 GAME-BY-GAME REGULAR-SEASON STATISTICS (BILLS)

							PA	SSING							RUSHII	1G			
DATE	OPPONENT	P/S	ATT	CMP	YDS	PCT	Y/A	Y/C	TD	INT	LG	SK/YD	RATE	ATT	YDS	LG	TD	W/L	SCORE
09/12	Steelers							DID NO	T PLA	Y (NON	I-INJU	RY)						L	16-23
09/19	at Dolphins	P	0	0	0	0.0	0.0	0.0	0	0	0	0/0	0.0	2	-2	-1	0	W	35-0
09/26	Football Team	P	1	1	1	100.0	1.0	1.0	0	0	1	0/0	79.2	4	19	22	0	W	43-21
10/03	Texans	P	1	1	8	100.0	8.0	8.0	0	0	8	0/0	100.0	4	10	8	1	W	40-0
10/10	at Chiefs							DID NO	T PLA	Y (NON	I-INJU	RY)						W	38-20
10/18	at Titans							DID NO	T PLA	Y (NON	I-INJU	RY)						L	31-34
10/31	Dolphins							DID NO	T PLA	Y (NON	1-INJU	RY)						W	26-11
11/07	at Jaguars								DID N	OT PL	λY							L	6-9
11/14	at Jets								DID N	IOT PLA	ΑY							W	45-17
11/21	Colts	Р	5	3	19	60.0	3.8	6.3	0	1	8	0/0	28.3	0	0	0	0	L	15-41
11/25	at Saints	P	0	0	0	0.0	0.0	0.0	0	0	0	0/0	0.0	0	0	0	0	W	31-6
12/06	Patriots							DID NO	T PLA	10N) Y	1-INJU	RY)						L	10-14
12/12	at Buccaneers							DID NO	T PLA	10N) Y	1-INJU	RY)						L	27-33+
12/19	Panthers							DID NO	T PLA	10N) Y	1-INJU	RY)						W	31-14
12/26	at Patriots							DID NO										W	33-21
01/02	Falcons							DID NO	T PLA	10N) Y	1-INJU	RY)						W	29-15
01/09	Jets	Р	1	1	15	100.0	15.0	15.0	0	0	15	0/0	118.8	3	-3	-1	0	W	27-10
2021 TO	TALS	6-0	8	6	43	75.0	5.4	7.2	0	1	15	0/0	47.4	13	24	22	1	11-6	

#### + - Overtime

### 2020 GAME-BY-GAME REGULAR-SEASON STATISTICS (BEARS)

							P/	ASSING							RUSHII	1G			
DATE	OPPONENT	P/S	ATT	CMP	YDS	PCT	Y/A	Y/C	TD	INT	LG	SK/YD	RATE	ATT	YDS	LG	TD	W/L	SCORE
09/13	at Lions	S	36	20	242	55.6	6.7	12.1	3	0	27t	1/28	104.2	3	26	20	0	W	27-23
09/20	Giants	S	28	18	190	64.3	6.8	10.6	2	2	28t	4/21	78.0	4	16	12	0	W	17-13
09/27	at Falcons	S	22	13	128	59.1	5.8	9.8	1	1	19	2/9	71.8	1	45	45	0	W	30-26
10/04	Colts							DID NO	T PLA	Y (NO	N-INJU	RY)						L	11-19
10/08	Buccaneers							DID NO	T PLA	Y (NO	N-INJU	RY)						W	20-19
10/18	at Panthers							DID NO	T PLA	Y (NO	N-INJU	RY)						W	23-16
10/26	at Rams							DID NO	T PLA	Y (NO	N-INJU	RY)						L	10-24
11/01	Saints	P	0	0	0	0.0	0.0	0.0	0	0	0	0/0	0.0	1	3	3	0	L	23-26+
11/08	at Titans							(	N INA	CTIVE	LIST							L	17-24
11/16	Vikings							(	N INA	CTIVE	LIST							L	13-19
11/29	at Packers	S	46	26	242	56.5	5.3	9.3	3	2	20	3/13	74.7	3	10	11	0	L	25-41
12/06	Lions	S	34	26	267	76.5	7.9	10.3	1	0	21	2/18	108.3	3	6	3	0	L	30-34
12/13	Texans	S	33	24	267	72.7	8.1	11.1	3	0	35	3/26	126.7	4	23	9	0	W	36-7
12/20	at Vikings	S	21	15	202	71.4	9.6	13.5	1	1	35	1/4	97.7	8	34	8	0	W	33-27
12/27	at Jaguars	S	35	24	265	68.6	7.6	11.0	2	1	30	1/2	97.9	2	10	6t	1	W	41-17
01/03	Packers	S	42	33	252	78.6	6.0	7.6	0	1	53	1/4	81.7	4	22	13	0	L	16-35
2020 TC	TALS	10-9	297	199	2,055	67.0	6.9	10.3	16	8	53	18/125	93.5	33	195	45	1	8-8	
	me																		

# 2019 GAME-BY-GAME REGULAR-SEASON STATISTICS (BEARS)

							P/	ASSING							RUSHII	NG			
DATE	OPPONENT	P/S	ATT	CMP	YDS	PCT	Y/A	Y/C	TD	INT	LG	SK/YD	RATE	ATT	YDS	LG	TD	W/L	SCORE
09/05	Packers	S	45	26	228	57.8	5.1	8.8	0	1	27	5/20	62.1	3	11	7	0	L	3-10
09/15	at Broncos	S	27	16	120	59.3	4.4	7.5	0	0	25	0/0	70.0	1	8	8	0	W	16-14
09/23	at Redskins	S	31	25	231	80.6	7.5	9.2	3	1	36t	3/23	116.5	1	2	2	0	W	31-15
09/29	Vikings	S	3	2	9	66.7	3.0	4.5	0	0	6	0/0	70.1	0	0	0	0	W	16-6
10/06	at Raiders								IN	ACTIV	E							L	21-24
10/20	Saints	S	54	34	251	63.0	4.6	7.4	2	0	28	2/16	86.3	0	0	0	0	L	25-36
10/27	Chargers	S	35	23	253	65.7	7.2	11.0	0	1	35	4/27	75.1	4	10	11	0	L	16-17
11/03	at Eagles	S	21	10	125	47.6	6.0	12.5	0	0	53	3/23	66.6	2	15	8	0	L	14-22
11/10	Lions	S	23	16	173	69.6	7.5	10.8	3	0	33	5/28	131.0	3	8	3	0	W	20-13
11/17	at Rams	S	43	24	190	55.8	4.4	7.9	1	1	19	1/2	65.1	1	4	4	0	L	7-17
11/24	Giants	S	41	25	278	61.0	6.8	11.1	1	2	49	2/8	69.0	7	18	12	1	W	19-14
11/28	at Lions	S	38	29	338	76.3	8.9	11.7	3	1	35	1/7	118.1	4	4	2	0	W	24-20
12/05	Cowboys	S	31	23	244	74.2	7.9	10.6	3	1	33	2/13	115.5	10	63	23t	1	W	31-24
12/15	at Packers	S	53	29	334	54.7	6.3	11.5	1	2	34	3/15	64.5	4	29	9	0	L	13-21
12/22	Chiefs	S	34	18	157	52.9	4.6	8.7	0	0	20	3/24	65.4	6	20	8	0	L	3-26
12/29	at Vikings	S	37	26	207	70.3	5.6	8.0	0	0	32	4/28	84.0	2	1	1	0	W	21-19
2010 TO	TALC	15-15	516	226	2 120	62.2	6.1	0.6	17	10	52	29/22/	63 0	49	102	22T	2	0_0	

### 2018 GAME-BY-GAME REGULAR-SEASON STATISTICS (BEARS)

							P#	ASSING							RUSHII	1G			
DATE	OPPONENT	P/S	ATT	CMP	YDS	PCT	Y/A	Y/C	TD	INT	LG	SK/YD	RATE	ATT	YDS	LG	TD	W/L	SCORE
09/09	at Packers	S	35	23	171	65.7	4.9	7.4	0	0	33	4/16	77.2	7	32	9	1	L	23-24
09/17	Seahawks	S	34	25	200	73.5	5.9	8.0	2	2	18	2/15	83.0	5	24	17	0	W	24-17
09/23	at Cardinals	S	35	24	220	68.6	6.3	9.2	0	1	39	3/26	73.5	2	8	7	0	W	16-14
09/30	Buccaneers	S	26	19	354	73.1	13.6	18.6	6	0	47	1/10	154.6	3	53	26	0	W	48-10
10/14	at Dolphins	S	31	22	316	71.0	10.2	14.4	3	1	54	2/13	122.5	8	47	28	0	L	28-31+
10/21	Patriots	S	50	26	333	52.0	6.7	12.8	2	2	54	2/14	69.8	6	81	39	1	L	31-38
10/28	Jets	S	29	16	220	55.2	7.6	13.8	2	0	70t	2/4	102.7	6	51	13	0	W	24-10
11/04	at Bills	S	20	12	135	60.0	6.8	11.3	1	1	26	1/9	76.0	1	6	6	0	W	41-9
11/11	Lions	S	30	23	355	76.7	11.8	15.4	3	0	55	1/7	148.6	3	18	8	1	W	34-22
11/18	Vikings	S	31	20	165	64.5	5.3	8.3	1	2	18t	1/5	61.9	10	43	13	0	W	25-20
11/22	at Lions									ACTIVE								W	23-16
12/02	at Giants								IN	ACTIVE								L	27-30+
12/09	Rams	S	30	16	110	53.3	3.7	6.9	1	3	17	1/10	33.3	6	23	13	0	W	15-6
12/16	Packers	S	28	20	235	71.4	8.4	11.8	2	0	30	1/3	120.4	3	16	14	0	W	24-17
12/23	at 49ers	S	29	25	246	86.2	8.5	9.8	1	0	43	3/11	113.5	5	3	3	0	W	14-9
12/30	at Vikings	S	26	18	163	69.2	6.3	9.1	0	0	40	0/0	85.9	3	16	12	0	W	24-10
2018 TC	TALS	14-14	434	289	3.223	66.6	7.4	11.2	24	12	70T	24/143	95.4	68	421	39	3	12-4	

<sup>+ -</sup> Overtime

### 2017 GAME-BY-GAME REGULAR-SEASON STATISTICS (BEARS)

							P.A	ASSING							RUSHII	1G			
DATE	OPPONENT	P/S	ATT	CMP	YDS	PCT	Y/A	Y/C	TD	INT	LG	SK/YD	RATE	ATT	YDS	LG	TD	W/L	SCORE
09/10	Falcons							DID NO	T PLA	Y (NOI	N-INJU	IRY)						L	17-23
09/17	at Buccaneers							DID NO	T PLA	Y (NOI	N-INJU	IRY)						L	7-29
09/24	Steelers							DID NO	T PLA	Y (NOI	N-INJU	IRY)						W	23-17+
09/28	at Packers							DID NO	T PLA	Y (NOI	N-INJU	IRY)						L	14-35
10/09	Vikings	S	25	12	128	48.0	5.1	10.7	1	1	20t	1/7	60.1	3	22	13	0	L	17-20
10/15	at Ravens	S	16	8	113	50.0	7.1	14.1	1	0	27t	4/23	94.0	4	32	19	0	W	27-24+
10/22	Panthers	S	7	4	107	57.1	15.3	26.8	0	0	70	4/22	101.8	5	3	7	0	W	17-3
10/29	at Saints	S	32	14	164	43.8	5.1	11.7	0	1	45	2/14	46.9	3	53	46	0	L	12-20
11/12	Packers	S	35	21	297	60.0	8.5	14.1	1	0	46t	5/29	97.0	0	0	0	0	L	16-23
11/19	Lions	S	30	18	179	60.0	6.0	9.9	1	0	22	1/3	88.1	6	53	19	0	L	24-27
11/26	at Eagles	S	33	17	147	51.5	4.5	8.6	0	2	19	2/13	38.3	4	12	11	0	L	3-31
12/03	49ers	S	15	12	102	80.0	6.8	8.5	1	0	21	2/17	117.2	4	19	9	0	L	14-15
12/10	at Bengals	S	32	25	271	78.1	8.5	10.8	1	0	36	2/21	112.4	2	5	4t	1	W	33-7
12/16	at Lions	S	46	31	314	67.4	6.8	10.1	1	3	22	2/8	66.8	2	3	5	0	L	10-20
12/24	Browns	S	23	14	193	60.9	8.4	13.8	0	0	40	5/32	87.8	7	44	14	1	W	20-3
12/31	at Vikings	S	36	20	178	55.6	4.9	8.9	0	0	30	1/7	69.0	1	2	2	0	L	10-23
2017 TO	TALS	12-12	330	196	2,193	59.4	6.6	11.2	7	7	70	31/196	77.5	41	248	46	2	5-11	

<sup>+ -</sup> Overtime

### 2021 GAME-BY-GAME POSTSEASON STATISTICS (BILLS)

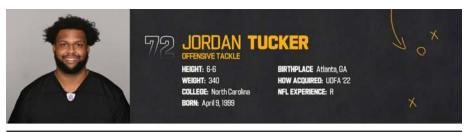
							PA	SSING							RUSHIN	IG			i
DATE	OPPONENT	P/S	ATT	CMP	YDS	PCT	Y/A	Y/C	TD	INT	LG	SK/YD	RATE	ATT	YDS	LG	TD	W/L	SCORE
01/15	Patriots	Р	0	0	0	0.0	0.0	0.0	0	0	0	0/0	0.0	3	-2	0	0	W	47-17
01/23	at Chiefs			DID NOT PLAY (NON-INJURY)														L	36-42+
2021 TO	TALS	1-0	0	0	0	0.0	0.0	0.0	0	0	0	0/0	0.0	3	-2	0	0	1-1	
+ - Overtin	ne																		

### 2020 GAME-BY-GAME POSTSEASON STATISTICS (BEARS)

							P/	ASSING							RUSHIN	G			
DATE	OPPONENT	P/S	ATT	CMP	YDS	PCT	Y/A	Y/C	TD	INT	LG	SK/YD	RATE	ATT	YDS	LG	TD	W/L	SCORE
01/10	at Saints	S	29	19	199	65.5	6.9	10.5	1	0	28	1/8	96.8	3	10	7	0	L	9-21
2020 TC	TALS	1-1	29	19	199	65.5	6.9	10.5	1	0	28	1/8	96.8	3	10	7	0	0-1	

### 2018 GAME-BY-GAME POSTSEASON STATISTICS (BEARS)

							P	ASSING							RUSHIN	IG			
DATE	OPPONENT	P/S	ATT	CMP	YDS	PCT	Y/A	Y/C	TD	INT	LG	SK/YD	RATE	ATT	YDS	LG	TD	W/L	SCORE
01/06	Eagles	S	43	26	303	60.5	7.0	11.7	1	0	45	2/12	89.6	3	9	6	0	L	15-16
2018 TO	TALS.	1-1	43	26	303	60.5	7.0	11 7	1	0	45	2/12	89 6	3	9	6	0	0-1	



♦ Has yet to make NFL debut

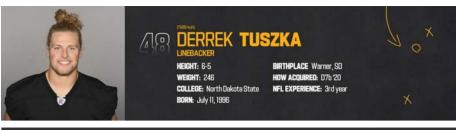
### **TRANSACTIONS**

◆ Signed as an undrafted free agent with Pittsburgh on May 2, 2022

### COLLEGE

- ♦ Played in 45 games (36 starts) at North Carolina (2018-21)
- Started all 13 games on the offensive line in 2021
- Blocked for an offense that averaged 35.2 points per game (19th NCAA/3rd ACC), 468.2 total yards per game (10th NCAA/4th ACC), including 255.7 passing yards per game (42nd NCAA/6th ACC) and 212.5 rushing yards per game (18th NCAA/2nd ACC)
- ◆ Played 709 snaps, including a season-high 80 against Wake Forest
- ♦ Graded out at 84 percent against Wake Forest, 83 percent at NC State and 81 percent against Miami

- ♦ Son of Lisa Tucker
- ♦ Considered the No. 55 offensive tackle in the country by ESPN.com
- Listed as the No. 6 offensive tackle in Georgia, No. 30 in the South and No. 99 nationally by Scout.com
- Ranked 75th nationally among offensive tackles and the No. 75 player in Georgia by 247sports.com
- ◆ Listed the No. 82 offensive tackle in the country and the No. 77 player in Georgia by Rivals.com
- Named to the Atlanta Journal Constitution All-Metro team and was honorable mention all-state as a senior



- ♦ Has played in 24 games (no starts) over his two seasons in the NFL (Broncos 2020; Steelers 2021)
- + Has recorded 18 career tackles (eight solo) and added six more (five solo) on special teams
- → Made NFL debut in Week 1 of 2020 (vs. Tennessee)

#### 2021 (STEELERS)

- Played in 15 regular-season games (no starts)
- \* Registered 16 tackles (seven solo), 2.0 sacks, two quarterback hits, one tackle for loss and one forced fumble
- ◆ Recorded a pair of special teams tackles
- Registered a career-best three tackles, 1.0 sack and once forced fumble in Week 15 vs. Tennessee
- ◆ Recorded two tackles, 1.0 sack, one quarterback hit and one tackle for loss in Week 17 vs. Cleveland
- ♦ Made his Steelers debut in Week 3 vs. Cincinnati and recorded his first defensive tackle
- ★ Recorded the first QB hit of his career in Week 12 at Cincinnati

### TRANSACTIONS

- Promoted to the Pittsburgh active roster on Sept. 28, 2021
- Signed to the Steelers practice squad on Sept. 2, 2021
- Waived by Denver on Aug. 31, 2021
- Promoted to the Broncos active roster on Sept. 30, 2020
- Returned to the Denver practice squad on Sept. 20, 2020.
- ◆ Promoted to the Broncos active roster on Sept. 19, 2020
- Returned to the Denver practice squad on Sept. 15, 2020
- Promoted to the Broncos active roster on Sept. 14, 2020
- Signed to the Denver practice squad on Sept. 6, 2020
- Waived by the Broncos on Sept. 5, 2020
- Signed a four-year contract with Denver on July 22, 2020
- Drafted by the Broncos in the seventh round (254th overall) of the 2020 NFL Draft

### COLLEGE

- Three-year starter at defensive end at North Dakota State (2015-19)
- First team All-American, Missouri Valley Football Conference Defensive Player of the Year, and finalist for the Buck Buchanan Award as a senior in 2019 to cap a productive career as one of the top linemen in the nation
- Finished fifth in NDSU history with 29.5 career sacks
- Departed NDSU ranked tied for sixth with 42.0 career tackles for loss
- Played in 53 games (34 starts) and helped the Bison win five conference championships and four FCS national championships
- NDSU went 70-5 in his career including his redshirt season in 2015
- ▶ Played in 14 NCAA playoff games totaling 35 tackles with 12.0 tackles for loss and 10.5 sacks

### PERSONAL

- ◆ Earned a bachelor's degree in crop and weed sciences from NDSU in 2019
- Owns and operates his own airplane
- Plans to fly in Alaska after his football career
- Son of Mark and Stacy Tuszka of Warner, S.D.
- Older brother, Jarrod Tuszka, played defensive end at NDSU from 2013-17
- Four-year starter who played linebacker, safety, running back, wide receiver, tight end, long snapper, punter and kicker during his career at Warner High School
- Finished his scholastic career with 342 tackles, 45 tackles for loss, 12 sacks, six forced fumbles, and rushed 138 times for 1,460 yards, caught 14 passes for 247 yards and scored 23 TDs
- Five-year starter in basketball and five-year state track and field qualifier competing in the 100 meters, 200 meters, 4x200 relay and shot put

#### DERREK TUSZKA'S NFL REGULAR SEASON DEFENSIVE STATISTICS 15 5 2 16 0 0 0 0 0 0 3 2 0 2020 Broncos 0 0.0 0.0 0 0 0 1 0 2 0 0 ol 2.0 13.0 2021 Steelers 15 NEL TOTALS 2 0 13 0

				D	ERI	REK	IUSZ	KA'S I	NHLI	POSIS	EASOI	N DEI	FENSI	VE S	IAII	SHCS											
							T.	ACKLE	S			- 1	NTER	CEPT				0. F	UMB				ST			MIS	SC
DATE	TEAM	GP	GS	TK	S	Α	TFL	YDS	SK	YDS	QBH	NO	YDS	LG	TD	PD	FF	FR	TD	YDS	TK	S	Α	FF	FR	S	Α
2021	Steelers	1	0	1	1	0	1	4	0.0	0.0	0	0	0	0	0	0	0	0	0	0	1	0	1	0	0	0	0
NFL TO	TALS	1	0	1	1	0	1	4	0.0	0.0	0	0	0	0	0	0	0	0	0	0	1	0	1	0	0	0	0

#### SINGLE-GAME HIGHS: DEFENSIVE

Total Tackles 3 vs. Tennessee Titans, Dec 19, 2021 2 vs. Cleveland Browns, Jan 03, 2022

2 vs. Cleveland Browns, Jan 03, 20 ...4 more at 2.

Tackles 2 vs. Cleveland Browns, Jan 03, 2022

1 vs. Tennessee Titans, Dec 19, 2021

...4 more at 1.

Sacks 1.0 vs. Cleveland Browns, Jan 03, 2022

1.0 vs. Cleveland Browns, Jan 03, 2022 1.0 vs. Tennessee Titans, Dec 19, 2021 Forced Fumbles 1 vs. Tennessee Titans, Dec 19, 2021
Tackles For Loss 1 vs. Cleveland Browns, Jan 03, 2022
Special Teams Tackles 1 at Kansas City Chiefs, Dec 26, 2021

1 vs. Denver Broncos, Oct 10, 2021

...4 more at 1.

### SINGLE-GAME HIGHS - POSTSEASON: DEFENSIVE

Total Tackles 1 at Kansas City Chiefs, Jan 16, 2022 Tackles For Loss 1 at Kansas City Chiefs, Jan 16, 2022
Solo Tackles 1 at Kansas City Chiefs, Jan 16, 2022 Special Teams Tackles 1 at Kansas City Chiefs, Jan 16, 2022

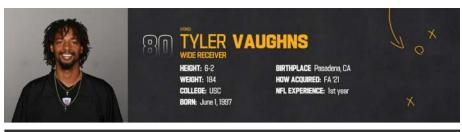
### 2021 GAME-BY-GAME REGULAR-SEASON STATISTICS (STEELERS)

						T.	ACKLE	S			IN	TERC	EPTI	ONS			0. FU	JMB				ST			MIS	C		
DATE	OPPONENT	P/S	TK	S	Α	SK	YDS	TFL	YDS	QBH	NO	YDS	LG	TD	PD	FF	FR	TD	YDS	TK	S	Α	FF	FR	S	Α	W/L	SCORE
09/12	at Bills											PRAC	CTICE	SQL	JAD												W	23-16
09/19	Raiders											PRAC	CTICE	SQL	JAD												L	17-26
09/26	Bengals											PRAC	CTICE	SQL	JAD												L	10-24
10/03	at Packers	P	0	0	0	0.0	0.0	0	0	0	0	0	0	0	0	0	0	0	0	0	0	0	0	0	0	0	L	17-27
10/10	Broncos	P	0	0	0	0.0	0.0	0	0	0	0	0	0	0	0	0	0	0	0	1	1	0	0	0	0	0	W	27-19
10/17	Seahawks	P	0	0	0	0.0	0.0	0	0	0	0	0	0	0	0	0	0	0	0	0	0	0	0	0	0	0	W	23-20+
10/31	at Browns	Р	1	1	0	0.0	0.0	0	0	0	0	0	0	0	0	0	0	0	0	0	0	0	0	0	0	0	W	15-10
11/08	Bears	Р	0	0	0	0.0	0.0	0	0	0	0	0	0	0	0	0	0	0	0	0	0	0	0	0	0	0	W	29-27
11/14	Lions	Р	0	0	0	0.0	0.0	0	0	0	0	0	0	0	0	0	0	0	0	0	0	0	0	0	0	0	T	16-16
11/21	at Chargers	Р	1	1	0	0.0	0.0	0	0	0	0	0	0	0	0	0	0	0	0	0	0	0	0	0	0	0	L	37-41
11/28	at Bengals	P	2	0	2	0.0	0.0	0	0	1	0	0	0	0	0	0	0	0	0	0	0	0	0	0	0	0	L	10-41
12/05	Ravens	P	2	1	1	0.0	0.0	0	0	0	0	0	0	0	0	0	0	0	0	0	0	0	0	0	0	0	W	20-19
12/09	at Vikings	P	2	0	2	0.0	0.0	0	0	0	0	0	0	0	0	0	0	0	0	0	0	0	0	0	0	0	L	28-36
12/19	Titans	P	3	1	2	1.0	8.0	0	0	0	0	0	0	0	0	1	0	0	0	0	0	0	0	0	0	0	W	19-13
12/26	at Chiefs	P	1	0	1	0.0	0.0	0	0	0	0	0	0	0	0	0	0	0	0	1	1	0	0	0	0	0	L	10-36
01/03	Browns	P	2	2	0	1.0	5.0	1	5	1	0	0	0	0	0	0	0	0	0	0	0	0	0	0	0	0	W	26-14
01/09	at Ravens	P	0	0	0	0.0	0.0	0	0	0	0	0	0	0	0	0	0	0	0	0	0	0	0	0	0	0	W	16-13+
2021 TO	TALS	14-0	14	6	8	2.0	13.0	1	5	2	0	0	0	0	0	1	0	0	0	2	2	0	0	0	0	0	9-7-1	

<sup>+ -</sup> Overtime

### 2021 GAME-BY-GAME POSTSEASON STATISTICS (STEELERS)

						T	ACKLI	ES			- 1	ITERC	EPTI	ONS			0. F	UMB				ST			MIS	C		
DATE	OPPONENT	P/S	TK	S	Α	SK	YDS	TFL	YDS	QBH	NO	YDS	LG	TD	PD	FF	FR	TD	YDS	TK	S	Α	FF	FR	S	Α	W/L	SCORE
01/16	at Chiefs	Р	1	1	0	0.0	0.0	1	4	0	0	0	0	0	0	0	0	0	0	1	0	1	0	0	0	0	L	21-42
2021 TO	DTALS	1-0	1	1	0	0.0	0.0	1	4	0	0	0	0	0	0	0	0	0	0	1	0	1	0	0	0	0	0-1	



Has yet to make NFL debut

#### TRANSACTIONS

- ♦ Signed a reserve/future contract with Pittsburgh on Jan. 19, 2022
- ♦ Released from the Steelers practice squad on Jan. 14, 2022
- → Signed to the Pittsburgh practice squad on Jan. 10, 2022
- → Released from the Steelers practice squad on Jan. 8, 2022
- Signed to the Pittsburgh practice squad on Jan. 4, 2022
- Released from the Steelers practice squad on Dec. 29, 2021
- Signed to the Pittsburgh practice squad on Dec. 10, 2021
   Released from the Steelers practice squad on Dec. 8, 2021
- ◆ Signed to the Pittsburgh practice squad on Sept. 7, 2021
- Waived by Indianapolis on Sept. 9, 2021
  Signed to the Colts practice squad on Sept. 2, 2021
- → Waived by Indianapolis on Aug. 31, 2021
- Signed as an undrafted free agent with the Colts on May 2, 2021

### COLLEGE

- Played in 45 games (38 starts) in his five-year USC career (2016-21)
- Registered 222 receptions for 2,801 yards (12.6 avg) with 20 TDs in his USC career, along with 30 punt returns for 267 yards (8.9 avg) with one TD, one kickoff return for 10 yards (10.0 avg), five tackles and 1-of-1 passing for 36 yards and a TD
- Finished his career third on USC's career pass receptions list (222), which was also tied for 15th on the Pac-12 career chart
- Recorded eight 100-yard receiving games in his career

- Received his bachelor's degree in communication at USC in the spring of 2020
- His brother, Aaren, played wide receiver at Mt. San Antonio JC and Utah State (2017-18), while brother, Geoffrey, played defensive back at Mt. SAC and his brother, Jonathan, plays defensive back at UCLA
- Named 2015 Prep Star All-American Dream Team, Orange County Register Fab 15 First Team, Tacoma News Tribune Western 100, USA Today All-California First Team, Cal-Hi Sports All-State First Team, All-CIF Pac 5 Division, Fox Sports West/Prime Ticket All-CIF, Los Angeles Times All-Area First Team, San Gabriel Valley Tribune All-Area First Team and All-Mission League Co-Player of the Year as a senior wide receiver and defensive back at Bishop Amat High in La Puente (Calif.)
- Registered 84 receptions for 1,319 yards (15.7 avg) with 13 TDs in 2015, plus 10 carries for 70 yards (7.0 avg) with two TDs, 20 punt returns for 188 yards (9.4 avg), eight kickoff returns for 289 yards (36.1 avg) and two interceptions.

			TYLE	R VAUGHNS	' NFL REGU	LAR SEASON	N RUSHIN	G/RECEIV	VING STATIST	ICS					
	RECEIVING RUSHING														
DATE	TEAM	GP	GS	NO.	YDS.	AVG.	LG	TD	NO.	YDS.	AVG.	LG	TD		
2021	Steelers	0	0	0	0	0.0	0	0	0	0	0.0	0	0		
NFL TO	TALS	0	0	0	0	0.0	0	0	0	0	0.0	0	0		

			IYL	ER VAUGHN	IS' NFL POS	ISEASON RU	JSHING/R	ECFINING	i SIAIISIICS				
					REC	CEIVING				RU:	SHING		
DATE	TEAM	GP	GS	NO.	YDS.	AVG.	LG	TD	NO.	YDS.	AVG.	LG	TD
2021	Steelers	0	0	0	0	0.0	0	0	0	0	0.0	0	0
NFL TO	TALS	0	0	0	0	0.0	0	0	0	0	0.0	0	0

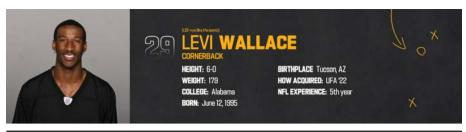
TYLER VAUGHNS' NFL REGULAR SEASON RETURN STATISTICS													
			KICKOF	KICKOFF RETURNS PUNT RETURNS						RNS			
DATE	TEAM	RET.	YDS.	AVG.	LG	TD	NO.	FC	YDS.	AVG.	LG	TD	
2021	Steelers	0	0	0.0	0	0	0	0	0	0.0	0	0	
NFL TOTALS		0	0	0.0	0	0	0	0	0	0.0	0	0	

TYLER VAUGHNS' NFL POSTSEASON RETURN STATISTICS														
			KICKOF	F RETURNS			PUNT RETURNS							
DATE	TEAM	RET.	YDS.	AVG.	LG	TD	NO.	FC	YDS.	AVG.	LG	TD		
2021	Steelers	0	0	0.0	0	0	0	0	0	0.0	0	0		
NFL TOTALS		0	0	0.0	0	0	0	0	0	0.0	0	0		

### 2021 GAME-BY-GAME REGULAR-SEASON STATISTICS (STEELERS)

			RECEIVING					RUSHING						
DATE	OPPONENT	P/S	NO.	YDS.	AVG.	LG	TD	NO.	YDS.	AVG.	LG	TD	W/L/T	SCORE
09/12	at Bills								W	23-16				
09/19	Raiders			PRACTICE SQUAD								L	17-26	
09/26	Bengals			PRACTICE SQUAD									L	10-24
10/03	at Packers			PRACTICE SQUAD								L	17-27	
10/10	Broncos					PR	ACTICE S	QUAD					W	27-19
10/17	Seahawks					PR	ACTICE S	QUAD					W	23-20+
10/31	at Browns			PRACTICE SQUAD								W	15-10	
11/08	Bears			PRACTICE SQUAD							W	29-27		
11/14	Lions			PRACTICE SQUAD							T	16-16		
11/21	at Chargers			PRACTICE SQUAD							L	37-41		
11/28	at Bengals PRACTICE SQUAD						L	10-41						
12/05	Ravens			PRACTICE SQUAD						W	20-19			
12/09	at Vikings			PRACTICE SQUAD							L	28-36		
12/19	Titans		PRACTICE SQUAD								W	19-13		
12/26	at Chiefs		PRACTICE SQUAD							L	10-36			
01/03	Browns		PRACTICE SQUAD/COVID-19								W	26-14		
2021 TOTALS		0-0	0	0	0.0	0	0	0	0	0.0	0	0	8-7-1	

<sup>+ -</sup> Overtime



- ♦ Has played in 52 games (52 starts) over his four-year NFL career (Buffalo 2018-21)
- → His 52 starts are the most by an undrafted free agent defensive back since 2011
- David Andrews, New England (57, 2015-18), Byron Bell, Carolina (56, 2011-14) and Andrew Norwell, Carolina (54, 2014-17) are the only undrafted players with more starts over their first four years in the League since 2011
- \* Registered 219 tackles, 171 solo, seven TFL, two QB hits, six interceptions, 30 passes defensed and one fumble recovery with the Bills
- → Made NFL debut in Week 1 of 2018 (at N.Y. Jets)
- → Made NFL starting debut in Week 1 of 2018 (at N.Y. Jets)

#### 2021 (BILLS)

- ◆ Played in and started all 17 regular-season games
- ◆ Led Buffalo with 10 passes defensed and ranked third on the Bills with two interceptions
- Registered a career-best three takeaways (added a fumble recovery)
- ★ Recorded 58 tackles, 47 solo, and one TFL
- Registered his first career postseason interception (vs. New England, Jan. 15, 2022)

#### 2020 (BILLS)

- ◆ Played in and started 12 regular-season games
- ♦ Recorded 48 tackles, 34 solo, one TFL, one quarterback hit, two interceptions and eight passes defensed
- ◆ Posted first career sack (Lamar Jackson) in playoff game vs. Baltimore (Jan. 16, 2021)
- ♦ Sealed victory at Pittsburgh (Dec. 13, 2020) with a fourth quarter interception
- ★ Registered a career-high 10 tackles at San Francisco (Dec. 7)
- Collected a career-best three passes defensed vs. Pittsburgh (Dec. 13)

#### 2019 (BILLS)

- Played in and started all 16 regular-season games
- + Recorded a career-best 76 tackles, 66 solo, career-high four TFL, two interceptions and nine passes defensed
- ♦ Registered first career interception in the final seconds of a 17-10 victory at Pittsburgh (Dec. 15, 2019)

#### 2018 (BILLS)

- Played in and started seven regular-season games
- ★ Recorded a 37 tackles, 24 solo, one TFL, one quarterback hit and three passes defensed
- ♦ Registered first career interception in the final seconds of a 17-10 victory at Pittsburgh (Dec. 15, 2019)

## **TRANSACTIONS**

- ♦ Signed a two-year contract with Pittsburgh on Mar. 15, 2022
- Signed a one-year contract with Buffalo on Mar. 17, 2021
- Signed a one-year contract with the Bills on Mar. 10, 2020
- Promoted to the Buffalo active roster on Nov. 6, 2018
- Signed to the Bills practice squad on Sept. 3, 2018
  Waived by Buffalo on Sept. 1, 2018
- Signed with the Bills as an undrafted free agent on May 1, 2018

# COLLEGE

- A former walk-on at Alabama, Wallace not only earned a scholarship with the Crimson Tide but also a starting role on their National Championship squad in 2017 (alongside current Steelers' safety Minkah Fitzpatrick)
- Played in 25 games for Alabama and registered 59 tackles, 38 solo, 4.5 TFL, 2.0 sacks, three interceptions and 20 passes defensed
- Registered 48 tackles, including 4.5 tackles for loss (-22 yards) and two sacks (-18 yards) as a senior in 2017
- ◆ Paced the Tide in pass breakups with 15 and led the SEC in passes defensed with 18 in 2017
- Finished 21st nationally in passes defended and was selected as a semifinalist for the Jim Thorpe Award, joining teammate Minkah Fitzpatrick on the list
- ◆ Tied for second on the team in interceptions with three, one of which he returned for a touchdown, in 2017
- ↑ Tabbed a Second Team All-SEC honoree by the Associated Press in 2017
- Earned his degree in business with a sales certification

#### PERSONAL

- Attended Tucson High School (Tucson, Ariz.)
- Son of Wendy and the late Walter Wallace, he has a younger brother, Lawrence
- In 2020 offseason, teamed up with the American Cancer Society to raise money and aware during a live stream event of him playing Fortnite with former Bills and Alabama teammates
- Lost an aunt to breast cancer and grandfather to prostate cancer

# COMMUNITY

- Hosts a golf tournament to raise funds for his foundation
- Volunteered at Buffalo City Mission, a shelter that provides shelter, hot meals, counseling and recuperative care to the homeless by serving meals.
- Reads to children at daycares and centers

  Levi Wallace Foundation: Helping to bridge the gap in marginalized communities by providing the youth with impactful opportunities, resources, and programs that will not only maximize their potential, but directly highlight their growth.

			L	EVI WA	LLAC	E'S N	FL RE	GULA	IR SE	ASON	DEFI	ENSIV	E ST	ATIS	TICS											
						TAC	KLES					NTERC	EPT	IONS			0. FI	JMB				ST			MIS	C
DATE	TEAM	GP	GS	TK :	A	TFL	YDS	SK	YDS	QBH	NO	YDS	LG	TD	PD	FF	FR	TD	YDS	TK	S	Α	FF	FR	S	Α
2018	Bills	7	7	37 2	13	1	1	0.0	0.0	- 1	0	0	0	0	3	0	0	0	0	0	0	0	0	0	0	0
2019	Bills	16	16	76 6	10	4	4	0.0	0.0	0	2	2	2	0	9	0	0	ol	0	0	0	0	0	ol	0	0
2020	Bills	12	12	18 3	14	1	2	0.0	0.0	1	2	0	0	0	8	0	0	0	0	0	0	0	0	o	0	0
2021	Bills	17	17	58 4	11	1	4	0.0	0.0	0	2	29	15	0	10	0	1	0	0	0	0	0	0	0	0	0
NFL TO	TALS	52	52 2	19 17	48	7	11	0.0	0.0	2	6	31	15	0	30	0	1	0	0	0	0	0	0	0	0	0

				l	LEVI	WA	LLACE	E'S NF	L PO	STSEA	SON I	)EFE	NSIVE	STA	TIST	ICS											
							TA	CKLES	3				NTERC	EPTI	ONS			0. F	UMB				ST			MIS	SC
DATE	TEAM	GP	GS	TK	S	Α	TFL	YDS	SK	YDS	QBH	NO	YDS	LG	TD	PD	FF	FR	TD	YDS	TK	S	Α	FF	FR	S	Α
2019	Bills	0	0	0	0	0	0	0	0.0	0.0	0	0	0	0	0	0	0	0	0	0	0	0	0	0	0	0	0
2020	Bills	3	3	12	8	4	2	11	1.0	11.0	1	0	0	0	0	0	1	0	0	0	0	0	0	0	0	0	0
2021	Bills	2	2	11	8	3	1	2	0.0	0.0	0	1	0	0	0	1	0	0	0	0	0	0	0	0	0	0	0
NFL TO	TALS	5	5	23	16	7	3	13	1.0	11.0	1	1	0	0	0	1	1	0	0	0	0	0	0	0	0	0	0

# SINGLE-GAME HIGHS: DEFENSIVE

Total Tackles	10 at San Francisco 49ers, Dec 07, 2020	Tackles For Loss	1 at Jacksonville Jaguars, Nov 07, 2021
	10 at Miami Dolphins, Sep 20, 2020		1 vs. New York Jets, Sep 13, 2020
Solo Tackles	8 at New York Giants, Sep 15, 2019		5 more at 1.
	7 at San Francisco 49ers, Dec 07, 2020	Interceptions	1 at New York Jets, Nov 14, 2021
	3 more at 7.		1 at Miami Dolphins, Sep 19, 2021
Passes Defensed	3 vs. Pittsburgh Steelers, Dec 13, 2020		4 more at 1.
	2 at Miami Dolphins, Sep 19, 2021	Interception Return Yards	15 at New York Jets, Nov 14, 2021
	1 more at 2.		14 at Miami Dolphins, Sep 19, 2021
Fumble Recoveries	1 at Jacksonville Jaguars, Nov 07, 2021		
	CINCIL CAME INCHE	DOCTOFACON DEFENCIVE	

#### SINGLE-GAME HIGHS - POSTSEASON: DEFENSIVE

Total Tackles	6 at Kansas City Chiefs, Jan 23, 2022	Forced Fumbles	1 vs. Indianapolis Colts, Jan 09, 2021
	6 vs. Baltimore Ravens, Jan 16, 2021	Tackles For Loss	1 at Kansas City Chiefs, Jan 23, 2022
	5 vs. New England Patriots, Jan 15, 2022		1 vs. Baltimore Ravens, Jan 16, 2021
	3 at Kansas City Chiefs, Jan 24, 2021		1 vs. Indianapolis Colts, Jan 09, 2021
	3 vs. Indianapolis Colts, Jan 09, 2021	Interceptions	1 vs. New England Patriots, Jan 15, 2022
Solo Tackles	4 at Kansas City Chiefs, Jan 23, 2022		
	4 vs. New England Patriots, Jan 15, 2022		
	3 vs. Baltimore Ravens, Jan 16, 2021		
	3 vs. Indianapolis Colts, Jan 09, 2021		
	2 at Kansas City Chiefs, Jan 24, 2021		
Sacks	1.0 vs. Baltimore Ravens, Jan 16, 2021		
Passes Defensed	1 vs. New England Patriots, Jan 15, 2022		

# 2021 GAME-BY-GAME REGULAR-SEASON STATISTICS (BILLS)

						TA	CKLES				IN	ITERC	EPTI	ons			O. Fl	JMB				ST			MIS	C		
DATE	OPPONENT	P/S	TK	S	Α	SK	YDS	TFL	YDS	QBH	NO	YDS	LG	TD	PD	FF	FR	TD	YDS	TK	S	Α	FF	FR	S	Α	W/L	SCORE
09/12	Steelers	S	4	4	0	0.0	0.0	0	0	0	0	0	0	0	1	0	0	0	0	0	0	0	0	0	0	0	L	16-23
09/19	at Dolphins	S	2	2	0	0.0	0.0	0	0	0	1	14	14	0	2	0	0	0	0	0	0	0	0	0	0	0	W	35-0
09/26	Football Team	S	2	2	0	0.0	0.0	0	0	0	0	0	0	0	0	0	0	0	0	0	0	0	0	0	0	0	W	43-21
10/03	Texans	S	2	2	0	0.0	0.0	0	0	0	0	0	0	0	1	0	0	0	0	0	0	0	0	0	0	0	W	40-0
10/10	at Chiefs	S	6	5	1	0.0	0.0	0	0	0	0	0	0	0	0	0	0	0	0	0	0	0	0	0	0	0	W	38-20
10/18	at Titans	S	3	3	0	0.0	0.0	0	0	0	0	0	0	0	1	0	0	0	0	0	0	0	0	0	0	0	L	31-34
10/31	Dolphins	S	5	5	0	0.0	0.0	0	0	0	0	0	0	0	1	0	0	0	0	0	0	0	0	0	0	0	W	26-11
11/07	at Jaguars	S	7	6	1	0.0	0.0	1	4	0	0	0	0	0	1	0	1	0	0	0	0	0	0	0	0	0	L	6-9
11/14	at Jets	S	2	2	0	0.0	0.0	0	0	0	1	15	15	0	1	0	0	0	0	0	0	0	0	0	0	0	W	45-17
11/21	Colts	S	4	3	1	0.0	0.0	0	0	0	0	0	0	0	0	0	0	0	0	0	0	0	0	0	0	0	L	15-41
11/25	at Saints	S	3	1	2	0.0	0.0	0	0	0	0	0	0	0	0	0	0	0	0	0	0	0	0	0	0	0	W	31-6
12/06	Patriots	S	3	1	2	0.0	0.0	0	0	0	0	0	0	0	0	0	0	0	0	0	0	0	0	0	0	0	L	10-14
12/12	at Buccaneers	S	2	1	1	0.0	0.0	0	0	0	0	0	0	0	0	0	0	0	0	0	0	0	0	0	0	0	L	27-33+
12/19	Panthers	S	4	4	0	0.0	0.0	0	0	0	0	0	0	0	1	0	0	0	0	0	0	0	0	0	0	0	W	31-14
12/26	at Patriots	S	1	1	0	0.0	0.0	0	0	0	0	0	0	0	0	0	0	0	0	0	0	0	0	0	0	0	W	33-21
01/02	Falcons	S	5	3	2	0.0	0.0	0	0	0	0	0	0	0	1	0	0	0	0	0	0	0	0	0	0	0	W	29-15
01/09	Jets	S	3	2	1	0.0	0.0	0	0	0	0	0	0	0	0	0	0	0	0	0	0	0	0	0	0	0	W	27-10
2021 TO	TALS	17-17	58	47	11	0.0	0.0	1	4	0	2	29	15	0	10	0	1	0	0	0	0	0	0	0	0	0	11-6	

# 2020 GAME-BY-GAME REGULAR-SEASON STATISTICS (BILLS)

																			-									
						TA	CKLE	S			- 11	ITERC	EPTI	ONS			0. F	UMB				ST			MIS	C		
DATE	OPPONENT	P/S	TK	S	Α	SK	YDS	TFL	YDS	QBH	NO	YDS	LG	TD	PD	FF	FR	TD	YDS	TK	S	Α	FF	FR	S	Α	W/L	SCORE
09/13	Jets	S	2	2	0	0.0	0.0	1	2	0	0	0	0	0	0	0	0	0	0	0	0	0	0	0	0	0	W	27-17
09/20	at Dolphins	S	10	7	3	0.0	0.0	0	0	0	0	0	0	0	1	0	0	0	0	0	0	0	0	0	0	0	W	31-28
09/27	Rams	S	9	6	3	0.0	0.0	0	0	0	1	0	0	0	1	0	0	0	0	0	0	0	0	0	0	0	W	35-32
10/04	at Raiders	S	1	0	1	0.0	0.0	0	0	0	0	0	0	0	0	0	0	0	0	0	0	0	0	0	0	0	W	30-23
10/13	at Titans											DID	NOT	PLA	١Y												L	16-42
10/19	Chiefs											DID	NOT	PLA	·Υ												L	17-26
10/25	at Jets											DID	NOT	PLA	·Υ												W	18-10
11/01	Patriots	S	2	2	0	0.0	0.0	0	0	0	0	0	0	0	0	0	0	0	0	0	0	0	0	0	0	0	W	24-21
11/08	Seahawks	S	0	0	0	0.0	0.0	0	0	0	0	0	0	0	1	0	0	0	0	0	0	0	0	0	0	0	W	44-34
11/15	at Cardinals		l									DID	NOT	PLA	·Υ												L	30-32
11/29	Chargers	S	7	3	4	0.0	0.0	0	0	0	0	0	0	0	0	0	0	0	0	0	0	0	0	0	0	0	W	27-17
12/07	at 49ers	S	10	7	3	0.0	0.0	0	0	1	0	0	0	0	0	0	0	0	0	0	0	0	0	0	0	0	W	34-24
12/13	Steelers	S	1	1	0	0.0	0.0	0	0	0	1	0	0	0	3	0	0	0	0	0	0	0	0	0	0	0	W	26-15
12/19	at Broncos	S	2	2	0	0.0	0.0	0	0	0	0	0	0	0	1	0	0	0	0	0	0	0	0	0	0	0	W	48-19
12/28	at Patriots	S	1	1	0	0.0	0.0	0	0	0	0	0	0	0	1	0	0	0	0	0	0	0	0	0	0	0	W	38-9
01/03	Dolphins	S	3	3	0	0.0	0.0	0	0	0	0	0	0	0	0	0	0	0	0	0	0	0	0	0	0	0	W	56-26
2020 TO	PIATO	12-12	48	34	14	0.0	0.0	1	2	1	2	n	Λ	Λ	8	n	Λ	n	n	Λ	n	n	Λ	n	n	n	13-3	

# 2019 GAME-BY-GAME REGULAR-SEASON STATISTICS (BILLS)

																			-									
						TA	CKLE	\$			IN	TERC	EPTI	ONS			0. F	UMB				ST			MIS	C		
DATE	OPPONENT	P/S	TK	S	Α	SK	YDS	TFL	YDS	QBH	NO	YDS	LG	TD	PD	FF	FR	TD	YDS	TK	S	Α	FF	FR	S	Α	W/L	SCORE
09/08	at Jets	S	5	4	1	0.0	0.0	0	0	0	0	0	0	0	2	0	0	0	0	0	0	0	0	0	0	0	W	17-16
09/15	at Giants	S	8	8	0	0.0	0.0	0	0	0	0	0	0	0	1	0	0	0	0	0	0	0	0	0	0	0	W	28-14
09/22	Bengals	S	2	2	0	0.0	0.0	0	0	0	0	0	0	0	0	0	0	0	0	0	0	0	0	0	0	0	W	21-17
09/29	Patriots	S	6	4	2	0.0	0.0	0	0	0	0	0	0	0	1	0	0	0	0	0	0	0	0	0	0	0	L	10-16
10/06	at Titans	S	3	2	1	0.0	0.0	0	0	0	0	0	0	0	0	0	0	0	0	0	0	0	0	0	0	0	W	14-7
10/20	Dolphins	S	7	7	0	0.0	0.0	0	0	0	0	0	0	0	1	0	0	0	0	0	0	0	0	0	0	0	W	31-21
10/27	Eagles	S	4	4	0	0.0	0.0	1	1	0	0	0	0	0	1	0	0	0	0	0	0	0	0	0	0	0	L	13-31
11/03	Redskins	S	4	3	1	0.0	0.0	0	0	0	0	0	0	0	0	0	0	0	0	0	0	0	0	0	0	0	W	24-9
11/10	at Browns	S	8	7	1	0.0	0.0	1	3	0	0	0	0	0	0	0	0	0	0	0	0	0	0	0	0	0	L	16-19
11/17	at Dolphins	S	4	3	1	0.0	0.0	0	0	0	0	0	0	0	0	0	0	0	0	0	0	0	0	0	0	0	W	37-20
11/24	Broncos	S	4	4	0	0.0	0.0	1	0	0	0	0	0	0	0	0	0	0	0	0	0	0	0	0	0	0	W	20-3
11/28	at Cowboys	S	6	5	1	0.0	0.0	0	0	0	0	0	0	0	1	0	0	0	0	0	0	0	0	0	0	0	W	26-15
12/08	Ravens	S	4	4	0	0.0	0.0	0	0	0	0	0	0	0	0	0	0	0	0	0	0	0	0	0	0	0	L	17-24
12/15	at Steelers	S	6	5	1	0.0	0.0	0	0	0	1	0	0	0	1	0	0	0	0	0	0	0	0	0	0	0	W	17-10
12/21	at Patriots	S	3	2	1	0.0	0.0	1	0	0	0	0	0	0	0	0	0	0	0	0	0	0	0	0	0	0	L	17-24
12/29	Jets	S	2	2	0	0.0	0.0	0	0	0	1	2	2	0	1	0	0	0	0	0	0	0	0	0	0	0	L	6-13
2019 TO	TALS	16-16	76	66	10	0.0	0.0	4	4	0	2	2	2	0	9	0	0	0	0	0	0	0	0	0	0	0	10-6	

# 2018 GAME-BY-GAME REGULAR-SEASON STATISTICS (BILLS)

						TA	CKLES				IN	TERC	EPTI	DNS		(	). FU	MB				ST			MIS	C		
DATE	OPPONENT	P/S	TK	S	Α	SK	YDS	TFL	YDS	QBH	NO	YDS	LG	TD I	PD	FF	FR	TD	YDS	TK	S	Α	FF	FR	S	Α	W/L	SCORE
09/09	at Ravens											PRAC	TICE	SQUA	٩D												L	3-47
09/16	Chargers											PRAC	TICE	SQUA	٩D												L	20-31
09/23	at Vikings											PRAC	TICE	SQUA	٩D												W	27-6
09/30	at Packers											PRAC	TICE	SQUA	٩D												L	0-22
10/07	Titans											PRAC	TICE	SQUA	٩D												W	13-12
10/14	at Texans											PRAC	TICE	SQUA	٩D												L	13-20
10/21	at Colts											PRAC	TICE	SQUA	٩D												L	5-37
10/29	Patriots											PRAC	TICE	SQUA	٩D												L	6-25
11/04	Bears											PRAC	TICE	SQUA	٩D												L	9-41
11/11	at Jets	S	1	0	1	0.0	0.0	0	0	0	0	0	0	0	1	0	0	0	0	0	0	0	0	0	0	0	W	41-10
11/25	Jaguars	S	5	4	1	0.0	0.0	0	0	0	0	0	0	0	0	0	0	0	0	0	0	0	0	0	0	0	W	24-21
12/02	at Dolphins	S	4	2	2	0.0	0.0	0	0	0	0	0	0	0	0	0	0	0	0	0	0	0	0	0	0	0	L	17-21
12/09	Jets	S	6	5	1	0.0	0.0	0	0	0	0	0	0	0	1	0	0	0	0	0	0	0	0	0	0	0	L	23-27
12/16	Lions	S	6	3	3	0.0	0.0	- 1	1	0	0	0	0	0	0	0	0	0	0	0	0	0	0	0	0	0	W	14-13
12/23	at Patriots	S	8	4	4	0.0	0.0	0	0	0	0	0	0	0	0	0	0	0	0	0	0	0	0	0	0	0	L	12-24
12/30	Dolphins	S	7	6	1	0.0	0.0	0	0	1	0	0	0	0	1	0	0	0	0	0	0	0	0	0	0	0	W	42-17
2018 TO	TALS	7-7	37	24	13	0.0	0.0	1	1	1	0	0	0	0	3	0	0	0	0	0	0	0	0	0	0	0	6-10	

# 2021 GAME-BY-GAME POSTSEASON STATISTICS (BILLS)

						т.	ACKLI	ES				NTERC	EPT	IONS			0. F	UMB				ST			MIS	C .		
DATE	OPPONENT	P/S	TK	S	Α	SK	YDS	TFL	YDS	QBH	NO	YDS	LG	TD	PD	FF	FR	TD	YDS	TK	S	Α	FF	FR	S	Α	W/L	SCORE
01/15	Patriots	S	5	4	1	0.0	0.0	0	0	0	1	0	0	0	1	0	0	0	0	0	0	0	0	0	0	0	W	47-17
01/23	at Chiefs	S	6	4	2	0.0	0.0	1	2	0	0	0	0	0	0	0	0	0	0	0	0	0	0	0	0	0	L	36-42+
2021 TO	TALS	2-2	11	8	3	0.0	0.0	1	2	0	1	0	0	0	1	0	0	0	0	0	0	0	0	0	0	0	1-1	

<sup>+ -</sup> Overtime

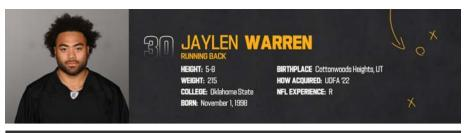
# 2020 GAME-BY-GAME POSTSEASON STATISTICS (BILLS)

						T	ACKLE	S			ll II	NTERC	EPT	IONS			0. F	UMB				ST			MIS	C		
DATE	OPPONENT	P/S	TK	S	Α	SK	YDS	TFL	YDS	QBH	NO	YDS	LG	TD	PD	FF	FR	TD	YDS	TK	S	Α	FF	FR	S	Α	W/L	SCORE
01/09	Colts	S	3	3	0	0.0	0.0	1	0	0	0	0	0	0	0	1	0	0	0	0	0	0	0	0	0	0	W	27-24
01/16	Ravens	S	6	3	3	1.0	11.0	1	11	1	0	0	0	0	0	0	0	0	0	0	0	0	0	0	0	0	W	17-3
01/24	at Chiefs	S	3	2	1	0.0	0.0	0	0	0	0	0	0	0	0	0	0	0	0	0	0	0	0	0	0	0	L	24-38
2020 TO	TALS	3-3	12	8	4	1.0	11 0	2	11	1	0	0	U	0	U	1	U	0	0	0	n	U	U	0	0	U	2-1	

# 2019 GAME-BY-GAME POSTSEASON STATISTICS (BILLS)

						T.	ACKLI	ES			l I	NTERC	EPT	ONS			0. F	UMB				ST			MIS	C		
DATE	OPPONENT	P/S	TK	S	Α	SK	YDS	TFL	YDS	QBH	NO	YDS	LG	TD	PD	FF	FR	TD	YDS	TK	S	Α	FF	FR	S	Α	W/L	SCORE
01/04	at Texans												INA	TIVE													L	19-22+
2019 TC	TALS		0	0	0	0.0	0.0	0	0	0	0	0	0	0	0	0	0	0	0	0	0	0	0	0	0	0	0-1	

<sup>+ -</sup> Overtime



Has yet to make NFL debut

## TRANSACTIONS

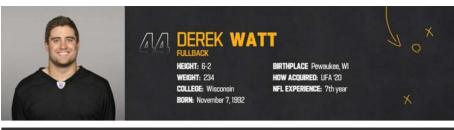
Signed as an undrafted free agent with Pittsburgh on May 2, 2022

#### MILEGE

- A JUCO product (Snow College, 2018) who played two years at Utah State (2019-20) before transferring to Oklahoma State for his final collegiate season (2021)
- Rushed for 2,126 yards and 19TDs on 407 carrries (5.0 yards/rush) in 29 career college games
- Named the 2021 Big 12 Offensive Newcomer of the Year by the league's head coaches
- ♦ Voted as a captain by his teammates at the end of his lone season in Stillwater
- One of seven finalists for the 2021 Polynesian College Football Player of the Year Award
- Finished 2021 ranked in top 25 among all FBS players with 1,216 rushing yards and 11 carries of at least 20 yards
- ★ Ranked 28th in the FBS with 1,441 yards from scrimmage in 2021
  - His '21 season rushing total tied for 19th-most in a single season in school history
- ★ Started the final 12 games of the year and played in all 14, although he was available for just the first two snaps with no carries due to an injury in the Big 12 Championship game
- ♦ His 256 carries led the team and his 25 catches were the third-most on the team
- ♦ Scored 11 rushing TDs on the year
- Finished with five 100-yard rushing performances, including 218 vs. Boise State, 193 vs. Texas, 125 vs. Baylor, 123 vs. Kansas State and 113 vs. TCU
- + Had OSU's longest rush (75-yard TD run at Boise State) and reception (52-yard catch vs. K-State) of the year
- + Had two of the top six single-game rushing yardage totals in the Big 12, including No. 2 (218 at Boise State) and No. 6 (193 at Texas)
- Received five Big 12 weekly honors, which marked two more than any other player in the conference

#### **PERSONAL**

- ▶ Derrell Jaylen Warren was born Nov. 1, 1998, in Clinton, North Carolina
- Son of Derrick and Salaneta Warren
- Graduated with a degree in sociology
- Named the 2016 Deseret News' Mr. Football and the Salt Lake Tribune Player of the Year after leading East to an undefeated 14-0 season and second consecutive Class 4A state championship
- Helped the Leopards lead the nation in rushing with 6,797 yards (485.5 ypg)
- Totaled 3,099 yards rushing during his senior season to shatter the 37-year-old single-season state rushing record, while becoming the first player in the history of Utah high school football to ever reach the 3,000-yard mark
- Tied a single-season state record with 38 rushing touchdowns as a senior in 2016



- ♦ Has played in 93 games (17 starts) over his six-year NFL career (Chargers 2016-19; Steelers 2020-21)
- + Has rushed for 50 yards and one TD on 20 carries (2.5 yards per rush)
- Has caught 13 passes for 167 yards
- Registered the first rushing TD of his career, and his first since high school, in the win at Jacksonville in 2019
- + Has recorded 55 special teams tackles (39 solo) are the eighth-most in the NFL since entering the League in 2016
  - His 51 special teams tackles (36 solo) are tied for the fourth-most in the NFL since 2017
  - His 37 special teams tackles (27 solo) are the third-most in the NFL since 2019
- Registered 14 special teams tackles in 2021, which was tied for fifth in the NFL
- Recorded 16 special teams tackles in 2019, which tied for the NFL lead
- ♦ Only NFL player in 2019 with a rushing TD and at least 12 special teams tackles
- ♦ Named first alternate and second alternate, respectively, for special teams and fullback for 2020 Pro Bowl
- As a rookie with the Chargers in 2016, blocked for his two-year Wisconsin teammate (2013-14), Pro Bowl RB Melvin Gordon, to post 997 rushing yards and 10 TDs
- → Made NFL debut in Week 1 of 2016 (at Kansas City)
- ◆ Made NFL starting debut in Week 2 of 2016 (vs. Jacksonville)

#### 2021 (STEELERS)

- ♦ Played in all 17 regular-season games (four starts)
- Rushed for one yard on one carry
- ◆ Caught three passes for 15 yards
- \* Registered 14 special teams tackles (10 solo), which led the Steelers and was tied for fifth in the NFL
- His 10 solo special teams tackles led the team and were tied for the fourth-most in the League
- Caught his first pass of the season, a three-yard reception from QB Ben Roethlisberger, in Week 3 vs. Cincinnati

#### 2020 (STEELERS)

- Saw action in 12 regular-season games (no starts), primarily on special teams
- \* Recorded seven tackles on special teams

#### 2019 (CHARGERS)

- ◆ Saw action in all 16 regular-season games (two starts) at fullback
- Rushed for 10 yards and one TD on seven carries (1.2 yards per rush)
- → Caught three passes for 32 yards
- \* Recorded 17 tackles on special teams
- Selected as a first alternate on special teams and a second alternate at fullback for the Pro Bowl
- ♣ Pro Football Journal First-Team All-AFC (fullback)
- Posted his first career rushing score, finishing with the TD and four yards on two carries (2.0 avg) in Week 14 at Jacksonville

#### 2018 (CHARGERS)

- ◆ Played in all 16 regular-season games (five starts) at fullback
- Rushed for 11 yards on four carries (2.8 yards per rush)
- ◆ Caught one pass for two yards
- Recorded 6 tackles on special teams
- Played in both postseason games, registering a one-yard catch that nearly went for a TD
- Selected as a third alternate for the Pro Bowl
- Saw limited action with a thumb injury, appearing on eight offensive snaps, but pulled to the left to block LB Ramik Wilson on a 20-yard scoring run by Melvin Gordon in Week 3 vs. L.A. Rams
- Made his first start of the season at fullback, seeing time on 11 offensive plays and 14 on special teams, in Week 9 at Seattle; blocked CB Shaquill Griffin to help Melvin Gordon reach the end zone in the second quarter on a 34-yard carry
- Appeared on 10 offensive plays and 20 on special teams in the AFC Wild Card game at Baltimore the first postseason action of his career;
   blocked CB Jimmy Smith to help spring CB Desmond King II free for a 72-yard kickoff return

#### 2017 (CHARGERS)

- ◆ Appeared in all 16 regular-season games (four starts) at fullback, including the first back-to-back starts of his career
- Rushed for 24 yards on six carries (4.0 yards per rush)
- Caught two passes for 35 yards
- Registered 11 tackles on special teams
- Led the team with 335 snaps on special teams
- Posted a pair of special teams tackles on kickoff coverage, including one that forced the Giants to begin the drive inside their own 20 in Week 5 at N.Y. Giants
- Totaled two carries for 17 yards (8.5 avg.), including a career-long 17-yard carry and added a special teams tackle on kickoff coverage in Week 11 vs. Buffalo
- Extended his streak of games with a special teams tackle to seven in Week 16 ay N.Y. Jets, pinning the Jets inside their 20-yard line on punt
  coverage; started at fullback and played six snaps on offense and a team-high 27 on special teams

#### 2016 (CHARGERS)

- ◆ Appeared in all 16 regular-season games (two starts)
- → Rushed for four yards on two carries (2.0 yards per rush)
- ◆ Caught four passes for 83 yards
- Helped his two-year Wisconsin teammate (2013-14), RB Melvin Gordon, rush for 997 yards and 10 TDs with Pro Bowl honors
- ♣ Pro Football Journal Second-Team All-Rookie (FB)
- ♦ Made the first start of his career, helping the offense post 150 rushing yards, in Week 2 vs. Jacksonville
- ♦ Posted a 53-yard reception to the Denver nine-yard line to set up an opening drive TD in Week 8 at Denver

# TRANSACTIONS

- Signed a three-year contract with Pittsburgh as a free agent on Mar. 17, 2020.
- Signed a four-year contract with San Diego on May 9, 2016
- ◆ Drafted in the sixth round (198th overall) by the San Diego Chargers in the 2016 NFL Draft

# COLLEGE

- Played four seasons (2012-15) at Wisconsin after redshirting in 2011
- Blocked for a rushing attack that featured RB Melvin Gordon that posted the two highest single-season rushing averages in school history: 283.8 yards-per-game in 2013 and 320.1 yards-per-game in 2014
- Four-time Academic All-Big Ten (2012-15) and NFF Hampshire Honor Society in 2015
- → Member of the school's Leadership Club

#### PFRSANAI

- Played high school football at Pewaukee High School (Pewaukee, Wis.)
- Named All-America by USA Today and The Associated Press Wisconsin Player of the Year as a senior
- Also earned first-team All-State, All-Conference and All-County honors as a senior
- ◆ Posted 2,685 rushing yards and 44 TDs for his prep career
- Lettered in football, baseball and track & field
- ♦ Was a member of National Honor Society and earned Academic All-Conference recognition
- Younger brother is Steelers' teammate and All-Pro LB T.J. Watt, and older brother is Arizona DE J.J. Watt, a three-time NFL Defensive Player of the Year
- ◆ All three brothers attended Wisconsin
- Married his wife, Gabriella, in February 2018
- The couple welcomed their first son, Logan, on their first wedding anniversary in February 2019 and second son, Brayden, in December 2020
- ◆ Earned a degree in marketing from Wisconsin
- → Full name: Derek John Watt

			DERE	K WATT'S N	IFL REGULAF	R SEASON R	USHING/F	RECEIVING	STATISTICS	5						
					RU	SHING				REC	EIVING					
DATE	TEAM	nargers 16 2 2 4 2.0 2 0 4 83 20.8														
2016	Chargers	16	2	2	4	2.0	2	0	4	83	20.8	53	0			
2017	Chargers	16	4	6	24	4.0	17	0	2	35	17.5	23	0			
2018	Chargers	16	5	4	11	2.8	8	0	1	2	2.0	2	0			
2019	Chargers	16	2	7	10	1.4	3	1	3	32	10.7	21	0			
2020	Steelers	12	0	0	0	0.0	0	0	0	0	0.0	0	0			
2021	Steelers	17	4	1	1	1.0	1	0	3	15	5.0	9	0			
NFL TO	TALS	93	17	20	50	2.5	17	1	13	167	12.8	53	0			

			DER	REK WATT'S	NFL POSTS	EASON RUS	HING/REC	EIVING S	STATISTICS				
					RU:	SHING				REC	EIVING		
DATE	TEAM	GP	GS	NO.	YDS.	AVG.	LG	TD	NO.	YDS.	AVG.	LG	TD
2018	Chargers	2	0	0	0	0.0	0	0	1	1	1.0	1	0
2020	Steelers	1	0	2	2	1.0	2	0	0	0	0.0	0	0
2021	Steelers	1	0	0	0	0.0	0	0	0	0	0.0	0	0
NFL TO	TALS	4	0	2	2	1.0	2	0	1	1	1.0	1	0

			DEREK	WATT'S NFL	REGULAR	SEASON R	ETURN STAT	ISTICS				
			KICKOFF	RETURNS					PUNT RETUR	RNS		
DATE	TEAM	RET.	YDS.	AVG.	LG	TD	NO.	FC	YDS.	AVG.	LG	TD
2016	Chargers	0	0	0.0	0	0	0	0	0	0.0	0	0
2017	Chargers	0	0	0.0	0	0	0	0	0	0.0	0	0
2018	Chargers	0	0	0.0	0	0	0	0	0	0.0	0	0
2019	Chargers	0	0	0.0	0	0	0	0	0	0.0	0	0
2020	Steelers	0	0	0.0	0	0	0	0	0	0.0	0	0
2021	Steelers	0	0	0.0	0	0	0	0	0	0.0	0	0
NFL TO	TALS	0	0	0.0	0	0	0	0	0	0.0	0	0

			DER	EK WATT'S N	IFL POSTSE	ASON RET	TURN STATIS	TICS				
			KICKOFF	RETURNS					PUNT RETU	RNS		
DATE	TEAM	RET.	YDS.	AVG.	LG	TD	NO.	FC	YDS.	AVG.	LG	TD
2018	Chargers	0	0	0.0	0	0	0	0	0	0.0	0	0
2020	Steelers	0	0	0.0	0	0	0	0	0	0.0	0	0
2021	Steelers	0	0	0.0	0	0	0	0	0	0.0	0	0
NFL TO	TALS	0	0	0.0	0	0	0	0	0	0.0	0	0

# SINGLE-GAME HIGHS: RUSHING/RECEIVING

Rush Attempts 2 at Jacksonville Jaguars, Dec 08, 2019

2 vs. Indianapolis Colts, Sep 08, 2019

...2 more at 2.

Rushing Yards 17 vs. Buffalo Bills, Nov 19, 2017 8 at Denver Broncos, Dec 30, 2018

Longest Runs 17 vs. Buffalo Bills, Nov 19, 2017 8 at Denver Broncos, Dec 30, 2018

Rushing TDs 1 at Jacksonville Jaguars, Dec 08, 2019

Receptions 1 vs. Detroit Lions, Nov 14, 2021

1 vs. Chicago Bears, Nov 08, 2021

...11 more at 1.

Receiving Yards 53 at Denver Broncos, Oct 30, 2016

23 at New York Jets, Dec 24, 2017

Rush Attempts 2 vs. Cleveland Browns, Jan 10, 2021

Rushing Yards 2 vs. Cleveland Browns, Jan 10, 2021 Longest Runs 2 vs. Cleveland Browns, Jan 10, 2021 Receptions

1 at Baltimore Ravens, Jan 06, 2019

SINGLE-GAME HIGHS - POSTSEASON: RUSHING/RECEIVING

Longest Receptions

All-Purpose Yards

Most TDs

Special Teams Tackles

Miscellaneous Tackles

Receiving Yards Longest Receptions

All-Purpose Yards Special Teams Tackles

1 at Baltimore Ravens, Jan 06, 2019 2 vs. Cleveland Browns, Jan 10, 2021 1 at Baltimore Ravens, Jan 06, 2019

> 2 at Kansas City Chiefs, Jan 16, 2022 1 vs. Cleveland Browns, Jan 10, 2021

1 at Baltimore Ravens, Jan 06, 2019

53 at Denver Broncos, Oct 30, 2016

53 at Denver Broncos, Oct 30, 2016

26 at New York Jets, Dec 24, 2017

5 at Oakland Raiders, Nov 07, 2019

1 at Oakland Raiders, Oct 09, 2016

3 vs. Cleveland Browns, Jan 03, 2022

1 at Jacksonville Jaguars, Dec 08, 2019

23 at New York Jets, Dec 24 2017

# 2021 GAME-BY-GAME REGULAR-SEASON STATISTICS (STEELERS)

				RUS	SHING				REC	EIVING				
DATE	OPPONENT	P/S	NO.	YDS.	AVG.	LG	TD	NO.	YDS.	AVG.	LG	TD	W/L/T	SCORE
09/12	at Bills	Р	0	0	0.0	0	0	0	0	0.0	0	0	W	23-16
09/19	Raiders	P	0	0	0.0	0	0	0	0	0.0	0	0	L	17-26
09/26	Bengals	P	0	0	0.0	0	0	1	3	3.0	3	0	L	10-24
10/03	at Packers	P	0	0	0.0	0	0	0	0	0.0	0	0	L	17-27
10/10	Broncos	P	0	0	0.0	0	0	0	0	0.0	0	0	W	27-19
10/17	Seahawks	S	0	0	0.0	0	0	0	0	0.0	0	0	W	23-20+
10/31	at Browns	Р	0	0	0.0	0	0	0	0	0.0	0	0	W	15-10
11/08	Bears	S	0	0	0.0	0	0	1	3	3.0	3	0	W	29-27
11/14	Lions	Р	0	0	0.0	0	0	1	9	9.0	9	0	Т	16-16
11/21	at Chargers	Р	0	0	0.0	0	0	0	0	0.0	0	0	L	37-41
11/28	at Bengals	P	0	0	0.0	0	0	0	0	0.0	0	0	L	10-41
12/05	Ravens	S	0	0	0.0	0	0	0	0	0.0	0	0	W	20-19
12/09	at Vikings	Р	0	0	0.0	0	0	0	0	0.0	0	0	L	28-36
12/19	Titans	P	0	0	0.0	0	0	0	0	0.0	0	0	W	19-13
12/26	at Chiefs	Р	0	0	0.0	0	0	0	0	0.0	0	0	L	10-36
01/03	Browns	P	1	1	1.0	1	0	0	0	0.0	0	0	W	26-14
01/09	at Ravens	S	0	0	0.0	0	0	0	0	0.0	0	0	W	16-13+
2021 TO	TALS	17-4	1	1	1.0	1	0	3	15	5.0	9	0	9-7-1	

### + - Overtime

# 2021 GAME-BY-GAME POSTSEASON STATISTICS (STEELERS)

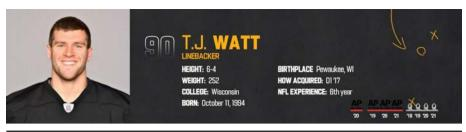
				RU:	SHING				REC	EIVING				
DATE	OPPONENT	P/S	NO.	YDS.	AVG.	LG	TD	NO.	YDS.	AVG.	LG	TD	W/L	SCORE
01/16	at Chiefs	Р	0	0	0.0	0	0	0	0	0.0	0	0	L	21-42
2021 TO	TALS	1-0	0	0	0.0	0	0	0	0	0.0	0	0	0-1	

# 2020 GAME-BY-GAME POSTSEASON STATISTICS (STEELERS)

				RU	SHING				REC	EIVING				
DATE	OPPONENT	P/S	NO.	YDS.	AVG.	LG	TD	NO.	YDS.	AVG.	LG	TD	W/L	SCORE
01/10	Browns	Р	2	2	1.0	2	0	0	0	0.0	0	0	L	37-48
2020 TC	TALS	1-0	2	2	1.0	2	0	0	0	0.0	0	0	0-1	

#### 2018 GAME-BY-GAME POSTSEASON STATISTICS (CHARGERS)

				RUS	SHING				REC	EIVING				
DATE	OPPONENT	P/S	NO.	YDS.	AVG.	LG	TD	NO.	YDS.	AVG.	LG	TD	W/L	SCORE
01/06	at Ravens	Р	0	0	0.0	0	0	1	1	1.0	1	0	W	23-17
01/13	at Patriots	Р	0	0	0.0	0	0	0	0	0.0	0	0	L	28-41
2018 TC	TALS	2-0	0	0	0.0	0	0	1	1	1.0	1	0	1-1	



- 2021 Associated Press Defensive Player of the Year
- Four-time Pro Bowler (2019, 2020, 2021, 2022)
- Three-time Associated Press First Team All-Pro (2019, 2020, 2021)
- Two-time Pro Football Writers of America (PFWA) First Team All-NFL (2020, 2021)
- 2021 PFWA Defensive Player of the Year
- 2021 Sporting News Defensive Player of the Year
- Led the NFL with 22.5 sacks (despite missing two full games and portions of four others), tied with Pro Football Hall of Famer Michael Strahan (22.5 sacks in 2001) for the most in a season since 1982, when the individual sack became an official statistic
- Fifth player to reach 22.0 sacks in a single season since 1982
- Twelfth player (13th season) to reach 20.0 sacks in a single season since 1982
- Second Pittsburgh player overall and the first since James Harrison in 2008 to receive the award, annually given to the League's top defensive
- First linebacker to win the award since Baltimore's Terrell Suggs in 2011 and the ninth overall linebacker presented the PFWA Defensive Player of the Year honor
- Three-time Pittsburgh Steelers MVP (2019, 2020, 2021)
- First player in franchise history to earn Steelers' Most Valuable Player in three consecutive seasons
- Two-time Deacon Jones Award winner (2020, 2021)
- Two-time The Committee of 101 AFC Defensive Player of the Year (2020, 2021)
- Joined Hall of Famer Joe Greene as the only two Steelers to win the award more than once (Greene won the award in 1972 and 1974)
- Joined Reggie White (1987-88) and Mark Gastineau (1983-84) as the only players to lead the NFL in sacks in back-to-back seasons
- Second player since 1982, when the individual sack became an official statistic, to record at least 13 in four consecutive seasons, joining Pro Football Hall of Famer Reggie White, who did it twice (1985-88 and 1990-93)
- Third player in NFL history with at least 14.5 sacks in three consecutive seasons, joining Jared Allen (2007-09) and Reggie White (1986-88).
- Joined Reggie White (four) as the only players to record at least 13 sacks in four of their first five seasons since 1982, when the individual sack became an official NFL statistic (he recorded 13 sacks in 2018, 14.5 sacks in 2019, 15.0 sacks in 2020 and 22.5 sacks in 2021)
- Third player since 1982 to record at least 70 sacks over his first five seasons, joining Reggie White (81) and J.J. Watt (74.5)
- His 72.0 career sacks are the fourth-most in franchise history, behind L.C. Greenwood (73.5), Jason Gildon (77.0) and James Harrison (80.5)
- Has registered at least 13.0 sacks in four of his five seasons in the NFL, which is already tied for the fourth-most 13.0 or more sack seasons in League history
- Only active player in the NFL with at least 13.0 sacks in each of the last four seasons
- First player in franchise history with 14.0 or more sacks in multiple seasons
- Has played in 77 games (77 starts) over his five-year NFL career (all with the Steelers)
- Registered 292 tackles, (215 solo), 150 quarterback hits, 80 tackles for loss, 72.0 sacks, 32 passes defensed, 22 forced fumbles, four interceptions and seven fumble recoveries
- Has averaged 0.94 sacks/game since entering the League back in 2017, which is the best in NFL history (min. 70 games started)
- His 72.0 sacks since entering the NFL in 2017 are the most in the League over the span
- His 150 QB hits since entering the NFL in 2017 are the most in the League over the span
- His 80 tackles for loss since entering the NFL in 2017 are the second-most in the League over the span Leads the NFL in forced fumbles (22) since entering the NFL in 2017
- Reached 70+ sacks in his 76th career game, which is the third-fewest games to that total since 1982
- Reached 60+ sacks in his 69th career game, which is the fourth-fewest games to that total since 1982
- Reached 50+ sacks in his 63rd career game, which is the 10th-fewest games to that total since 1982
- Ninth linebacker with at least 20.0 sacks in a player's first two seasons (since sacks became official in 1982)
- Associated Press Second Team All-Pro (2020)
- AFC Defensive Player of the Month (November 2019)
- Sporting News All-Pro, PFWA All-NFL Team and PFWA All-AFC Team (2019)
- AFC Defensive Player of the Week (Weeks 1 and 5 of 2018; Week 2 of 2020; Weeks 6, 13 and 17 of 2021)
- Recorded at least 1.5 sacks in 20 career games
- Registered at least 2.0 sacks in 16 career games
- Registered at least 3.0 sacks in five career games
- Has sacked 33 different quarterbacks in his career, including 19 more than once
- Has recorded 50.0 sacks in 40 career games at Acrisure Stadium, including at least half a sack in 27 of the last 30 home games, and no player (Derrick Thomas had 46.5) has registered more sacks over the first 40 career home games in NFL history
- Made NFL debut in Week 1 of 2017 (at Cleveland)
- Made NFL starting debut in Week 1 of 2017 (at Cleveland)

#### 2021 (STEELERS)

- ♦ Played in 15 regular-season games (15 starts)
- Led the NFL with 22.5 sacks (despite missing two full games and portions of four others), tied with Pro Football Hall of Famer Michael Strahan (22.5 sacks in 2001) for the most in a season since 1982, when the individual sack became an official statistic
- In addition to his 22.5 sacks, he also led the NFL in tackles for loss (21), quarterback hits (39) and fumble recoveries (3)
- ★ Registered 64 tackles (48 solo), seven passes defensed and five forced fumbles
- ★ Led the NFL in 2021 with 1.50 sacks per game (min. 12 games)
- His average of 1.50 sacks per game in 2021 is the second-highest in single season NFL history (min. 12 games)
- Registered 22.5 sacks, 21 tackles for loss and 39 quarterback hits in 2021 all of which lead the NFL
- Seventh player to lead the NFL in sacks, tackles for loss and quarterback hits in the same season since 2006 when quarterback hits became an
  officially recognized statistic
- Fifth player to reach 22.0 sacks in a single season since 1982
- ♦ Twelfth player (13th season) to reach 20.0 sacks in a single season since 1982
- ◆ Joined Reggie White (1987-88) and Mark Gastineau (1983-84) as the only players to lead the NFL in sacks in back-to-back seasons
- ★ Registered at least 1.5 sacks in nine games (most in NFL)
- Joined Reggie White (1987 NFL Defensive Player of the Year) as the only players to have nine games with 1.5+ sacks in a season
- Pittsburgh was 8-2-1 in games in which he had 1.0+ sack and 1-5 in games he didn't record a sack
- Recorded 12.5 sacks in the second half and overtime (most in NFL)
- Only four players had more sacks in the second half and overtime (12.5) than him since 2000
- Registered five tackles, including a career-high 4.0 sacks, three tackles for loss, two passes defensed and five QB hits in Week 17 vs. Cleveland
- ♦ Recorded 3.5 sacks in Week 13 vs. Baltimore

#### 2020 (STEELERS)

- ♦ Named a defensive captain for the first time
- ♦ Started all 15 games he played in during the regular season and one playoff game
- Recorded 15.0 sacks, 23 tackles for loss and 41 quarterback hits third player since at least 2006 to record at least 15.0 sacks, 23 tackles for loss and 40 quarterback hits in a season (J.J. Watt; 2012, 2014, 2015 and Aaron Donald; 2018)
- In addition to his 15.0 sacks, 23 tackles for loss and 41 quarterback hits, which all led the NFL, had seven passes defended, two forced fumbles
  and one interception
- ◆ Seventh player to lead the NFL in sacks, tackles for loss and quarterback hits in the same season since 2006
- His 15.0 sacks, which are a single-season high for him, led the NFL
- ★ His 15.0 sacks ranked tied for second in single-season franchise history
- Eleventh player to register at least 15.0 sacks and 23 tackles for loss in a single season since 1999
- ♦ His 41 quarterback hits ranked tied for fifth since the NFL started recognizing the statistic in 2006

#### 2019 (STEELERS)

- ♦ Started all 16 games
- Ranked first or second on the Steelers in sacks (14.5, 1st), tackles for loss (14, 2nd), quarterback hits (36, 1st), forced fumbles (8, 1st) and fumble recoveries (4, t-1st)
- Ranked in the top-five in the NFL in sacks (t-4th), quarterback hits (3rd), forced fumbles (t-1st) and fumble recoveries (t-2nd)
- ♦ His 14.5 sacks ranked third in single-season franchise history
- First Steelers player with at least a half sack in nine consecutive games since LaMarr Woodley had a streak of 10 such games (franchise record) that spanned the 2009 and 2010 seasons
- His streak of nine straight games with at least a half sack, which was the longest active streak in the League at the time, came to an end in the 2019 Week 14 victory at Arizona
- His nine-game streak was tied for the fifth-longest in NFL single season history
- First Steelers player with back-to-back seasons of at least 10 sacks since James Harrison and LaMarr Woodley (2008-10)
- Nearly became the first player in the NFL to rank in the top-five in sacks, tackles for loss, quarterback hits, forced fumbles and fumble recoveries in a season since Houston Texans' J.J. Watt in 2014
- Only NFL player since 2008 to have at least 14 sacks, 14 tackles for loss, 36 quarterback hits, 8 forced fumbles and 4 fumble recoveries in a season
- ♣ His 14 combined interceptions (2), forced fumbles (8) and fumble recoveries (4) are the most by an NFL player since Chicago Bears' Charles Tillman in 2012 (15)
- His 14 combined interceptions (2), forced fumbles (8) and fumble recoveries (4) were tied for the second-most by an NFL player since 2000
- His 6 total takeaways (interceptions and fumble recoveries) ranked tied for fourth in the NFL
- Only NFL player since 1990 to register at least 2 interceptions, 4 fumble recoveries and 8 forced fumbles in a single season

#### 2018 (STEELERS)

- ♦ Started all 16 games
- + His 13.0 sacks ranked tied for the seventh-most by a Steeler in a single-season since the stat became official in 1982 (Chad Brown, 1996)
- Set a single-season career-high with 13.0 sacks becoming the first Steelers' linebacker with 10 or more sacks in a season since 2010 (James Harrison and LaMarr Woodley) and tied for the ninth-most by a Steeler in a single-season since the stat became official in 1982
- ♦ First Steelers linebacker since 2013-14 (Jason Worilds) to record back-to-back seasons with at least 7.0 sacks
- ★ Tallied 6.0 sacks through the first five weeks of the season, becoming the first Steeler with at least 6.0 sacks through the first five games of a season since 2009 (James Harrison, 6.0)
- ♦ His six defensive forced fumbles tied as the second-most by a Steeler in a single season since 1994 (James Harrison, 2008: 7)
- Named AFC Defensive Player of the Week for his Week 1 performance at Cleveland
- ◆ Totaled single-game career highs in tackles (10 total / 7 solo) and sacks (3.0)
- His 3.0 quarterback takedowns vs. Browns marked the second multi-sack game of his NFL career, both occurring on Kickoff Weekends (Sept. 10, 2017 at Cleveland and Sept. 9, 2018 at Cleveland)
- ◆ Blocked what could have been a game-winning field goal by Cleveland in OT
- Named AFC Defensive Player of the Week for his Week 5 performance vs. Atlanta
- ◆ Led all defenders with game highs in tackles (8 / 6 solo) and sacks (3.0)
- His 3.0 sacks marked the third multi-sack game of his NFL career and second of 2018 matching a single-game career high (3.0, Sept. 9, 2018 at Cleveland)
- Forced a fumble on his third sack of QB Matt Ryan, in the fourth quarter, which was recovered by LB L.J. Fort in the Falcons' end zone for a
  touchdown
- Recorded a 12-yard strip-sack of Carolina QB Cam Newton in the second quarter (11/8), which increased his career sack total to 15.0 tying Keith Willis (1982-83) for the second-most by a Steeler in their first two seasons in the NFL with the team since sacks became an official statistic in 1982
- Recorded 2.0 sacks, his third multi-sack game of his 2018 season, and the fourth of his NFL career vs. Jacksonville (11/18)
- Surpassed LaMarr Woodley for the most by a Steeler in their first two seasons in the NFL with the team since sacks became an official statistic in 1982

#### 2017 (STEELERS)

- ♦ Started all 15 games he played in during the regular season and one playoff game
- ♦ His 7.0 sacks were the second-most by a rookie in Steelers history
- ♦ His 7.0 sacks led all NFL rookie linebackers and tied for the second-most among all League rookies
- ♦ Only NFL linebacker to finish the regular season with at least 50 tackles (52), 5.0 sacks (7.0), five passes defensed (8) and one interception (1)
- Third player in NFL history and first on Kickoff Weekend to record 2.0 sacks and an interception in an NFL debut, joining Charles Glaze (Oct. 4, 1987) and Tommy Haynes (Oct. 4, 1987)
- First Steeler with at least 2.0 sacks in their NFL debut since sacks became an official statistic in 1982 (previous mark, 1.5, Kenny Davidson, Sept. 9, 1990 at Cleveland)
- ◆ First Steeler with at least 2.0 sacks and an interception in the same game since 2010 (LaMarr Woodley, Dec. 12 vs. Cincinnati)

## **TRANSACTIONS**

- Signed a four-year contract extension with Pittsburgh on Sept. 9, 2021
- ★ The Steelers exercised their fifth-year option on Apr. 28, 2020
- Signed a four-year contract with Pittsburgh on June 14, 2017
- ◆ Drafted by the Steelers in the first round (30th overall) of the 2017 NFL Draft

#### COLLEGE

- Played in 27 games with 14 starts over a two-year span (2015-16) for Wisconsin
- Totaled 70 tackles, 17.0 TFLs and 11.5 sacks in his career
- ♦ Named Academic All-Big Ten for two straight years (2015-16)
- Named first-team All-American by ESPN.com and Sports Illustrated, and a second-team All-American by the AP, CBS Sports and Fox Sports as a redshirt junior in 2016
- Named first-team All-Big Ten in 2016
- ♦ Recorded 11.5 sacks in 2016, the fifth-most in a single season in school history
- Moved to defense during the spring of 2015, and was part of a defense that ranked No. 1 in the nation in scoring defense, holding opponents to 13.7 points per game
- Missed the entire 2014 season due to injury
- Redshirted in 2013
- ★ Recruited to Wisconsin as a tight end
- Graduated with a degree in retailing and consumer behavior

# PERSONAL

- Attended the Pewaukee High School (Pewaukee, Wisc.)
- First-team all-conference quarterback, linebacker and punter
- ◆ Named honorable mention all-area at linebacker by the Milwaukee Journal-Sentinel
- Threw for 527 yards with seven TDs, adding 554 rushing yards and nine rushing TDs as a senior, to go along with 42 tackles and 5.0 sacks on defense
- ◆ Lettered in track and field
- ◆ Son of Connie and John Watt
- His two brothers, J.J. and Derek, both play in the NFL
- Derek is a teammate with the Steelers
- J.J. is with Arizona Cardinals
   Full name: Trent Jordan Watt

# COMMUNITY

- ◆ Participates in Salvation Army Project Bundle Up
- ◆ Continuously works with 412 Food Rescue to help deliver food to members of the community.
- ◆ Partners with UPMC Children's Hospital to raise money from a designed beanie.
- Donated blankets and books during the holidays to children staying at Children's Hospital

			Ī	.J. W	ATT'S	S NFL	. REGI	ULAR :	SEASOI	N DEF	ENSI	VE ST	ATIS	TICS	;											
						TA	CKLE	S				NTERC	EPTI	ONS			0. F	UMB				ST			MIS	C
DATE	TEAM	GP G	S TK	S	Α	TFL	YDS	SK	YDS	QBH	NO	YDS	LG	TD	PD	FF	FR	TD	YDS	TK	S	Α	FF	FR	S	Α
2017	Steelers	15 1	5 52	39	13	10	42	7.0	36.0	13	1	17	17	0	7	1	0	0	0	2	1	1	0	0	0	0
2018	Steelers	16 1	6 68	50	18	12	63	13.0	87.0	21	0	0	0	0	3	6	0	0	0	0	0	0	0	0	0	0
2019	Steelers	16 1	6 55	35	20	14	56	14.5	104.0	36	2	7	7	0	8	8	4	0	0	0	0	0	0	0	0	0
2020	Steelers	15 1	5 53	43	10	23	119	15.0	112.5	41	1	0	0	0	7	2	0	0	0	0	0	0	0	0	0	0
2021	Steelers	15 1	5 64	48	16	21	100	22.5	111.5	39	0	0	0	0	7	5	3	0	0	0	0	0	0	0	0	0
NFL TO	TALS	77 7	7 292	215	77	80	380	72.0	451.0	150	4	24	17	0	32	22	7	0	0	2	1	1	0	0	0	0

					Ī.	J. I	NATT'	S NFL	POS	TSEAS	ON DE	FEN	SIVE S	TATI	STIC	S											
							T.	ACKLE	S			- 1	NTERC	EPTI	ONS			0. F	UMB				ST			MIS	C
DATE	TEAM	GP	GS	TK	S	Α	TFL	YDS	SK	YDS	QBH	NO	YDS	LG	TD	PD	FF	FR	TD	YDS	TK	S	Α	FF	FR	S	Α
2017	Steelers	1	1	2	1	1	0	0	0.0	0.0	2	0	0	0	0	1	0	0	0	0	0	0	0	0	0	0	0
2020	Steelers	1	1	3	2	1	1	1	0.0	0.0	0	0	0	0	0	1	0	0	0	0	0	0	0	0	0	0	0
2021	Steelers	1	1	3	3	0	2	16	1.0	14.0	3	0	0	0	0	1	0	1	1	26	0	0	0	0	0	0	0
NFL TO	TALS	3	3	8	6	2	3	17	1.0	14.0	5	0	0	0	0	3	0	1	1	26	0	0	0	0	0	0	0

#### SINGLE-GAME HIGHS: DEFENSIVE

Tackles For Loss

Total Tackles 10 at Cleveland Browns, Sep 09, 2018 Fumble Recoveries 1 vs. Tennessee Titans, Dec 19, 2021 8 vs. Atlanta Falcons, Oct 07, 2018

...1 more at 8.

Solo Tackles 7 at Cleveland Browns, Sep 09, 2018 6 vs. Seattle Seahawks, Oct 17, 2021

Sacks 4.0 vs. Cleveland Browns, Jan 03, 2022 3.5 vs. Baltimore Ravens, Dec 05, 2021

Passes Defensed 3 vs. Seattle Seahawks, Oct 17, 2021 3 at Dallas Cowboys, Nov 08, 2020

Forced Fumbles 2 vs. Miami Dolphins, Oct 28, 2019

2 vs. Cincinnati Bengals, Dec 30, 2018

1 more at 2

1 at Cleveland Browns, Oct 31, 2021

...5 more at 1. 4 at Cleveland Browns, Sep 09, 2018

3 vs. Cleveland Browns, Jan 03, 2022

Intercentions 1 at New York Giants, Sep 14, 2020 1 at Arizona Cardinals, Dec 08, 2019

...2 more at 1.

Interception Return Yards 17 at Cleveland Browns, Sen 10, 2017

7 at San Francisco 49ers, Sep 22, 2019 Special Teams Tackles 1 vs. Tennessee Titans, Nov 16, 2017 1 at Cleveland Browns, Sep 10, 2017

# SINGLE-GAME HIGHS - POSTSEASON: DEFENSIVE

3 at Kansas City Chiefs, Jan 16, 2022 Total Tackles Fumble Recoveries 1 at Kansas City Chiefs, Jan 16, 2022 3 vs. Cleveland Browns, Jan 10, 2021 Tackles For Loss 2 at Kansas City Chiefs, Jan 16, 2022 2 vs. Jacksonville Jaguars, Jan 14, 2018 1 vs. Cleveland Browns, Jan 10, 2021 3 at Kansas City Chiefs, Jan 16, 2022 Solo Tackles Longest Opponent's Fumble Return 26 at Kansas City Chiefs, Jan 16, 2022

2 vs. Cleveland Browns, Jan 10, 2021 1 vs. Jacksonville Jaguars, Jan 14, 2018 Sacks 1.0 at Kansas City Chiefs, Jan 16, 2022

Passes Defensed 1 at Kansas City Chiefs, Jan 16, 2022 1 vs. Cleveland Browns, Jan 10, 2021 1 vs. Jacksonville Jaguars, Jan 14, 2018

# 2021 GAME-BY-GAME REGULAR-SEASON STATISTICS (STEELERS)

						T#	ACKLES				IN	TERC	EPTI	ONS			0. Fl	JMB				ST			MIS	C		
DATE	OPPONENT	P/S	TK	S	Α	SK	YDS	TFL	YDS	QBH	NO	YDS	LG	TD I	PD	FF	FR	TD	YDS	TK	S	Α	FF	FR	S	Α	W/L	SCORE
09/12	at Bills	S	3	3	0	2.0	10.0	1	5	5	0	0	0	0	0	1	0	0	0	0	0	0	0	0	0	0	W	23-16
09/19	Raiders	S	4	3	1	1.0	1.0	0	0	1	0	0	0	0	0	1	0	0	0	0	0	0	0	0	0	0	L	17-26
09/26	Bengals										0	N INA	CTIV	E LIS	Т												L	10-24
10/03	at Packers	S	4	3	1	2.0	6.0	2	6	2	0	0	0	0	0	0	1	0	0	0	0	0	0	0	0	0	L	17-27
10/10	Broncos	S	3	3	0	0.0	0.0	1	4	2	0	0	0	0	0	0	0	0	0	0	0	0	0	0	0	0	W	27-19
10/17	Seahawks	S	7	6	1	2.0	13.0	3	14	2	0	0	0	0	3	1	0	0	0	0	0	0	0	0	0	0	W	23-20+
10/31	at Browns	S	6	4	2	1.5	7.5	- 1	5	3	0	0	0	0	0	0	1	0	0	0	0	0	0	0	0	0	W	15-10
11/08	Bears	S	7	4	3	3.0	13.0	3	13	3	0	0	0	0	1	0	0	0	0	0	0	0	0	0	0	0	W	29-27
11/14	Lions	S	5	3	2	1.0	6.0	2	7	2	0	0	0	0	0	0	0	0	0	0	0	0	0	0	0	0	T	16-16
11/21	at Chargers										0	N INA	CTIV	E LIS	Т												L	37-41
11/28	at Bengals	S	2	1	1	0.0	0.0	0	0	0	0	0	0	0	0	0	0	0	0	0	0	0	0	0	0	0	L	10-41
12/05	Ravens	S	6	5	1	3.5	12.0	3	8	6	0	0	0	0	0	1	0	0	0	0	0	0	0	0	0	0	W	20-19
12/09	at Vikings	S	1	0	1	0.0	0.0	0	0	1	0	0	0	0	0	0	0	0	0	0	0	0	0	0	0	0	L	28-36
12/19	Titans	S	5	4	1	1.5	15.0	1	10	4	0	0	0	0	0	0	1	0	0	0	0	0	0	0	0	0	W	19-13
12/26	at Chiefs	S	1	1	0	0.0	0.0	0	0	0	0	0	0	0	0	0	0	0	0	0	0	0	0	0	0	0	L	10-36
01/03	Browns	S	5	5	0	4.0	25.0	3	25	5	0	0	0	0	2	0	0	0	0	0	0	0	0	0	0	0	W	26-14
01/09	at Ravens	S	5	3	2	1.0	3.0	1	3	3	0	0	0	0	1	1	0	0	0	0	0	0	0	0	0	0	W	16-13+
2021 TC	TALS	15-15	64	48	16	22.5	111.5	21	100	39	0	0	0	0	7	5	3	0	0	0	0	0	0	0	0	0	9-7-1	

<sup>+ -</sup> Overtime

# 2021 GAME-BY-GAME POSTSEASON STATISTICS (STEELERS)

						Ţ	ACKLE	S			- 11	NTERC	EPT	ONS			0. F	UMB				ST			MI:	SC		
DATE	OPPONENT	P/S	TK	S	Α	SK	YDS	TFL	YDS	QBH	NO	YDS	LG	TD	PD	FF	FR	TD	YDS	TK	S	Α	FF	FR	S	Α	W/L	SCORE
01/16	at Chiefs	S	3	3	0	1.0	14.0	2	16	3	0	0	0	0	1	0	1	1	26	0	0	0	0	0	0	0	L	21-42
2021 TO	TALS	1-1	3	3	0	1.0	14.0	2	16	3	0	0	0	0	1	0	1	1	26	0	0	0	0	0	0	0	0-1	

#### 2020 GAME-BY-GAME POSTSEASON STATISTICS (STEELERS)

						T.	ACKLI	ES			- 1	ITERC	EPTI	ONS			0. F	UMB				ST			MIS	C		
DATE	OPPONENT	P/S	TK	S	Α	SK	YDS	TFL	YDS	QBH	NO	YDS	LG	TD	PD	FF	FR	TD	YDS	TK	S	Α	FF	FR	S	Α	W/L	SCORE
01/10	Browns	S	3	2	1	0.0	0.0	1	1	0	0	0	0	0	1	0	0	0	0	0	0	0	0	0	0	0	L	37-48
2020 TO	TALS	1-1	3	2	1	0.0	0.0	1	1	0	0	0	0	0	1	0	0	0	0	0	0	0	0	0	0	0	0-1	

#### 2017 GAME-BY-GAME POSTSEASON STATISTICS (STEELERS)

						T.	ACKL	ES			ll.	ITERC	EPT	ONS			0. F	UMB				ST			MIS			
DATE	OPPONENT	P/S	TK	S	Α	SK	YDS	TFL	YDS	QBH	NO	YDS	LG	TD	PD	FF	FR	TD	YDS	TK	S	Α	FF	FR	S	Α	W/L	SCORE
01/14	Jaguars	S	2	1	1	0.0	0.0	0	0	2	0	0	0	0	1	0	0	0	0	0	0	0	0	0	0	0	L	42-45
2017 TO	TALS	1-1	2	1	1	0.0	0.0	0	0	2	0	0	0	0	1	0	0	0	0	0	0	0	0	0	0	0	0-1	



- Has played in 15 career regular-season games
- Has caught five passes for 33 yards
- Registered two tackles on special teams
- Made NFL debut in Week 3 of 2021 (vs. Cincinnati)

#### 2021 (STEELERS)

- Played in 15 regular-season games
- Registered his first career reception vs. Cincinnatiin Week 3
- Caught five passes for 33 yards
- Recorded two receptions for 17 yards vs. Cincinnati in Week 3
- Caught three passes for 16 yards at Kansas City in Week 16

#### TRANSACTIONS

- Signed to a Reserve/Future contract with Pittsburgh on Jan. 14, 2021
- Signed to the Steelers practice squad on Sept. 24, 2020
- Waived by the N.Y. Giants on Aug. 16, 2020
- Signed with the N.Y. Giants on Aug. 11, 2020
- Waived by Kansas City on July 26, 2020
- Signed with the Chiefs as an undrafted free agent on Apr. 26, 2020

#### COLLEGE

- Three-year letterwinner played in 35 career games, including 26 starts at Michigan State
- Finished his career ranked seventh in MSU history with 143 receptions, 12th with 1,967 receiving yards and tied for 16th with 12 TD catches
- His 4.1 receptions per game rank seventh in MSU history
- Compiled 2,115 all-purpose yards (1,967 receiving; 85 punt return; 63 rushing)
- Had five career 100-yard receiving outings
- As a junior in 2019, earned honorable mention All-Big Ten by both coaches and media, led the Spartans and ranked fourth in the Big Ten with 66 catches (5.1 per game)
- His 66 catches tied for the seventh most in an MSU single-season history
- Ranked first on the team and sixth in the Big Ten in receiving (922 yards; 70.9 ypg)
- His 922 receiving yards ranked 13th most in a Spartan single-season
- Had a career-high six TD catches
- Ranked second on the team with a career-high 984 all-purpose yards (922 receiving; 40 punt return; 22 rushing)
- Earned team awards for most improved player on offense (Tommy Love Award) and outstanding Detroit-area player (Danziger Award)

# PERSONAL

- Winner of the Michigan Mr. Football Award
- Played a multitude of positions for Coach Mike Zdebski at Walled Lake Western, including wide receiver, quarterback, running back, safety, cornerback, punter, placekicker and return specialist
- Selected to the Detroit Free Press and Detroit News All-State Dream Teams
- Son of Sheldon and Amy White
- Born Nov. 28, 1998
- His father, Sheldon, is the executive director of player personnel and recruiting for the Spartans and previously worked 19 seasons in the front office with the Detroit Lions; he played defensive back in the NFL for six seasons (1988-93)

			CODY	WHITE'S N	FL REGULAF	R SEASON R	USHING/F	RECEIVING	STATISTICS				
					REC	EIVING				RU:	SHING		
DATE	TEAM	GP	GS	NO.	YDS.	AVG.	LG	TD	NO.	YDS.	AVG.	LG	TD
2021	Steelers	15	0	5	33	6.6	11	0	0	0	0.0	0	0
NFL TO	TALS	15	0	5	33	6.6	11	0	0	0	0.0	0	0

			COD	Y WHITE'S	NFL POSTS	EASON RUS	HING/REC	EIVING S	TATISTICS				
					REC	EIVING				RU:	SHING		
DATE	TEAM	GP	GS	NO.	YDS.	AVG.	LG	TD	NO.	YDS.	AVG.	LG	TD
2020	Steelers	0	0	0	0	0.0	0	0	0	0	0.0	0	0
2021	Steelers	0	0	0	0	0.0	0	0	0	0	0.0	0	0
NFL TO	TALS	0	0	0	0	0.0	0	0	0	0	0.0	0	0

			CODY	WHITE'S NFL	. REGULAR	SEASON	I RETURN STAT	ISTICS				
			KICKOFF	RETURNS					PUNT RETUR	RNS		
DATE	TEAM	RET.	YDS.	AVG.	LG	TD	NO.	FC	YDS.	AVG.	LG	TD
2021	Steelers	0	0	0.0	0	0	0	0	0	0.0	0	0
NFL TO	TALS	0	0	0.0	0	0	0	0	0	0.0	0	0

			COD	Y WHITE'S N	IFL POSTSE	EASON RET	URN STATIS	TICS							
		lers 0 0 0.0 0 0 0 0 0 0 0.0 0 0 0 0 0 0 0													
DATE	TEAM	RET.	YDS.	AVG.	LG	TD	NO.	FC	YDS.	AVG.	LG	TD			
2020	Steelers	0	0	0.0	0	0	0	0	0	0.0	0	0			
2021	Steelers	0	0	0.0	0	0	0	0	0	0.0	0	0			
NFL TO	TALS	0	0	0.0	0	0	0	0	0	0.0	0	0			

# SINGLE-GAME HIGHS: RECEIVING

Receptions 3 at Kansas City Chiefs, Dec 26, 2021 2 vs. Cincinnati Bengals, Sep 26, 2021

Receiving Yards 17 vs. Cincinnati Bengals, Sep 26, 2021 16 at Kansas City Chiefs, Dec 26, 2021

Receiving Average 5.3 at Kansas City Chiefs, Dec 26, 2021

Longest Receptions 11 vs. Cincinnati Bengals, Sep 26, 2021

6 at Kansas City Chiefs, Dec 26, 2021

...2 more at 6.

All-Purpose Yards 17 vs. Cincinnati

urpose Yards 17 vs. Cincinnati Bengals, Sep 26, 2021 16 at Kansas City Chiefs, Dec 26, 2021

Special Teams Tackles 2 vs. Chicago Bears, Nov 08, 2021 1 vs. Baltimore Ravens, Dec 05, 2021

...1 more at 1.

#### 2021 GAME-RY-GAME REGULAR-SEASON STATISTICS (STEFLERS)

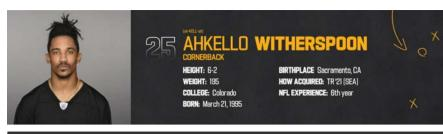
			20	ZI UNIVIL	DI-UANIL N	LUULNIN-	ILUOUII O	INIIJIIG	(SILLLING)					
				REC	EIVING				RU:	SHING				
DATE	OPPONENT	P/S	NO.	YDS.	AVG.	LG	TD	NO.	YDS.	AVG.	LG	TD	W/L/T	SCORE
09/12	at Bills					PI	RACTICE SO	QUAD					W	23-16
09/19	Raiders					PI	RACTICE SO	QUAD					L	17-26
09/26	Bengals	P	2	17	8.5	11	0	0	0	0.0	0	0	L	10-24
10/03	at Packers	P	0	0	0.0	0	0	0	0	0.0	0	0	L	17-27
10/10	Broncos	P	0	0	0.0	0	0	0	0	0.0	0	0	W	27-19
10/17	Seahawks	P	0	0	0.0	0	0	0	0	0.0	0	0	W	23-20+
10/31	at Browns	P	0	0	0.0	0	0	0	0	0.0	0	0	W	15-10
11/08	Bears	P	0	0	0.0	0	0	0	0	0.0	0	0	W	29-27
11/14	Lions	P	0	0	0.0	0	0	0	0	0.0	0	0	T	16-16
11/21	at Chargers	P	0	0	0.0	0	0	0	0	0.0	0	0	L	37-41
11/28	at Bengals	P	0	0	0.0	0	0	0	0	0.0	0	0	L	10-41
12/05	Ravens	P	0	0	0.0	0	0	0	0	0.0	0	0	W	20-19
12/09	at Vikings	P	0	0	0.0	0	0	0	0	0.0	0	0	L	28-36
12/19	Titans	P	0	0	0.0	0	0	0	0	0.0	0	0	W	19-13
12/26	at Chiefs	P	3	16	5.3	6	0	0	0	0.0	0	0	L	10-36
01/03	Browns	P	0	0	0.0	0	0	0	0	0.0	0	0	W	26-14
01/09	at Ravens	P	0	0	0.0	0	0	0	0	0.0	0	0	W	16-13+
<b>2021 TC</b> + - Overtir		15-0	5	33	6.6	11	0	0	0	0.0	0	0	9-7-1	

# 2021 GAME-BY-GAME POSTSEASON STATISTICS (STEELERS)

				REC	EIVING				RU:	SHING				
DATE	OPPONENT	P/S	NO.	YDS.	AVG.	LG	TD	NO.	YDS.	AVG.	LG	TD	W/L	SCORE
01/16	at Chiefs						INACTI	VE					L	21-42
2021 TO	TALS	0-0	0	0	0.0	0	0	0	0	0.0	0	0	0-1	

# 2020 GAME-BY-GAME POSTSEASON STATISTICS (STEELERS)

				REC	EIVING				RUS	HING				
DATE	OPPONENT	P/S	NO.	YDS.	AVG.	LG	TD	NO.	YDS.	AVG.	LG	TD	W/L	SCORE
01/10	Browns						DID NOT P	PLAY					L	37-48
2020 TO	TALS.	0-0	0	0	0.0	0	0	0	0	0.0	0	0	0-1	



- ♦ Has played in 56 games (36 starts) over his five seasons (49ers 2017-20; Steelers 2021)
- Has recorded 131 tackles (112 solo), seven interceptions, three tackles for loss, one interception return for a touchdown, 33 passes defensed, one forced fumble and one fumble recovery
- → Made NFL debut in Week 5 of 2017 (at Indianapolis)
- → Made NFL starting debut in Week 8 of 2017 (at Philadelphia)

#### 2021 (STEELERS)

- ♦ Played in nine regular-season games (three starts) in his first year with the Steelers
- Registered 15 tackles (14 solo), three interceptions, nine passes defensed and one tackle for loss
- ♦ His three interceptions and nine passes defensed were both career highs
- → Made his Steelers debut in Week 2 vs. Las Vegas
- + Recorded the first multi-interception game of his career in Week 14 at Minnesota, twice picking off Kirk Cousins
- Recorded three passes defensed against both Minnesota (Week 14) and Cleveland (Week 17)

#### 2020 (49ERS)

- ♦ Played in 11 regular-season games (four starts)
- ♦ Recorded 19 tackles (16 solo), four passes defensed, one tackle for loss and one interception
- ♦ Registered a career-high seven tackles and picked off a pass in Week 16 at Arizona

#### 2019 (49ERS)

- Played in 10 regular-season games (eight starts)
- Recorded 28 tackles (24 solo), one tackle for loss, one interception (returned it 25 yards for a TD) and nine passes defensed
- ◆ Registered a career-high three passes defensed, including a 25-yard interception return for TD, in Week 1 at Tampa Bay

### 2018 (49ERS)

- Played in 14 regular-season games (12 starts)
- ♦ Recorded 37 tackles (30 solo), one fumble recovery and four passes defensed

#### 2017 (49ERS)

- ◆ Played in 12 regular-season games (nine starts)
- Recorded 32 tackles (28 solo), two interceptions, one forced fumble and seven passes defensed

#### TRANSACTIONS

- → Signed a two-year contract with Pittsburgh on March 17, 2022
- Traded to the Steelers from Seattle for a fifth-round pick in the 2023 NFL Draft
- Signed a one-year contract with the Seahawks on March 19, 2021
- ◆ Placed on the Reserve/Injured List by San Francisco on December 19, 2018
- ◆ Drafted by the 49ers in the third round (66th overall) of the 2017 NFL Draft

#### COLLEGE

- Played in 37 games (21 starts) for Colorado (2014-16)
- Played in all 14 games (12 starts) as a senior at right cornerback, earning second-team All-Pac-12 honors from both the Associated Press and the league coaches
- ◆ Led the nation in pass breakups with 23 on the year, the most in Colorado single-season history
- In three seasons, totaled 76 tackles (65 solo), three interceptions and 30 passes defensed
- Spent one season at Sacramento City College (2013) before transferring to Colorado
- Registered a 40.5" vertical jump at the 2017 NFL Combine, the highest registered among all cornerbacks and third-highest among all defensive backs

#### **PERSONAL**

- ♦ Began playing football as a high school senior at Christian Brothers High in 2012
- frew up playing basketball with NFL lineman Arik Armstead and trained with his father, Guss
- Has a passion for medicine and wants to attend medical school after his career in the NFL
- Got his musical talents playing the drums and singing from his grandfather, Jimmy Witherspoon, who was a renowned blues/jazz musician and singer whose hits, including "Ain't Nobody's Business" which reached number one on the U.S. R&B charts in 1949
- Father, Lucky, was a running back at the University of Nevada and was invited to a tryout with the Dallas Cowboys
- Multi-sport athlete growing up, excelled in soccer as a midfielder and as an outfielder and pitcher in baseball
- ◆ Picked up soccer at the age of five in order to be more like his older sister, Alexis
- ♦ Credits soccer for teaching him footwork and body awareness skills that have translated to the football field

2 at Minnesota Vikings, Dec 09, 2021

1 vs. Cleveland Browns, Jan 03, 2022

45 at Minnesota Vikings, Dec 09, 2021

25 at Tampa Bay Buccaneers, Sep 08, 2019 1 at New England Patriots, Oct 25, 2020

...4 more at 1.

Special Teams Fumble Recoveries 1 at Minnesota Vikings, Sep 09, 2018

			AHK	ELLO	WITH	ERS	POON	I'S N	FL RI	GULA	IR SEA	KSON	DEFI	ENSI	VE S	TATIS	STIC	S									
							TAC	KLES					NTERO	CEPT	IONS			0. F	UMB				ST			MIS	C
DATE	TEAM	GP	GS	TK	S	Α	TFL	YDS	SK	YDS	QBH	NO	YDS	LG	TD	PD	FF	FR	TD	YDS	TK	S	Α	FF	FR	S	Α
2017	49ers	12	9	32	28	4	0	0	0.0	0.0	0	2	42	23	0	7	1	0	0	0	0	0	0	0	0	0	0
2018	49ers	14	12	37	30	7	0	0	0.0	0.0	0	0	0	0	0	4	0	0	0	0	0	0	0	0	- 1	0	0
2019	49ers	10	8	28	24	4	1	2	0.0	0.0	0	1	25	25t	1	9	0	0	0	0	0	0	0	0	0	0	0
2020	49ers	11	4	19	16	3	1	1	0.0	0.0	0	1	0	0	0	4	0	0	0	0	1	1	0	0	0	0	0
2021	Steelers	9	2	15	14	1	1	1	0.0	0.0	0	3	45	41	0	9	0	0	0	0	0	0	0	0	0	0	0
NFL TO	TALS	56	35	131	112	19	3	4	0.0	0.0	0	7	112	41	1	33	1	0	0	0	1	1	0	0	1	0	0

			Al	HKEL	LO	WII	HERS	SPOOI	V'S N	IFL PC	STSE	SON	DEF	NSI	VE SI	ATIS	TICS										
							T/	ACKLE	S				NTER	EPT	IONS			0. F	UMB				ST			MIS	SC
DATE	TEAM	GP	GS	TK	S	Α	TFL	YDS	SK	YDS	QBH	NO	YDS	LG	TD	PD	FF	FR	TD	YDS	TK	S	Α	FF	FR	S	Α
2019	49ers	3	1	1	1	0	0	0	0.0	0.0	0	0	0	0	0	0	0	0	0	0	3	1	2	0	0	0	0
2021	Steelers	1	1	2	2	0	0	0	0.0	0.0	0	0	0	0	0	0	0	0	0	0	0	0	0	0	0	0	0
NFL TO	TALS	4	2	3	3	0	0	0	0.0	0.0	0	0	0	0	0	0	0	0	0	0	3	1	2	0	0	0	0

#### SINGLE-GAME HIGHS: DEFENSIVE

Intercentions

Interception Return Yards

Special Teams Tackles

Total Tackles 7 at Arizona Cardinals, Dec 26, 2020 5 vs. Baltimore Ravens, Dec 05, 2021

...5 more at 5.

Solo Tackles 7 at Arizona Cardinals, Dec 26, 2020 5 vs. Baltimore Ravens, Dec 05, 2021

...2 more at 5.

Passes Defensed 3 vs. Cleveland Browns, Jan 03, 2022

Passes Defensed 3 vs. Cleveland Browns, Jan 03, 2022 3 at Minnesota Vikings, Dec 09, 2021

...1 more at 3.

Forced Fumbles 1 at Los Angeles Rams, Dec 31, 2017
Tackles For Loss 1 at Cincinnati Bengals, Nov 28, 2021
1 at Arizona Cardinals, Dec 26, 2020

...1 more at 1.

# SINGLE-GAME HIGHS - POSTSEASON: DEFENSIVE

Total Tackles 2 at Kansas City Chiefs, Jan 16, 2022 Special Teams Tackles 2 vs. Green Bay Packers, Jan 19, 2020 1 vs. Minnesota Vikings, Jan 11, 2020 1 at Kansas City Chiefs, Feb 02, 2020

Solo Tackles 2 at Kansas City Chiefs, Jan 16, 2022

1 vs. Minnesota Vikings, Jan 11, 2020

# 2021 GAME-BY-GAME REGULAR-SEASON STATISTICS (STEELERS)

																	,											
						T/	CKLE	S			- IN	ITERC	EPTI	ONS			0. F	UMB				ST			MIS	C		
DATE	OPPONENT	P/S	TK	S	Α	SK	YDS	TFL	YDS	QBH	NO	YDS	LG	TD	PD	FF	FR	TD	YDS	TK	S	Α	FF	FR	S	Α	W/L	SCORE
09/12	at Bills											II NO	NACT	IVE L	IST												W	23-16
09/19	Raiders	P	0	0	0	0.0	0.0	0	0	0	0	0	0	0	0	0	0	0	0	0	0	0	0	0	0	0	L	17-26
09/26	Bengals											II NO	NACT	IVE L	IST												L	10-24
10/03	at Packers											II NO	NACT	IVE L	IST												L	17-27
10/10	Broncos											II NO	NACT	IVE L	IST												W	27-19
10/17	Seahawks											II NO	NACT	IVE L	IST												W	23-20+
10/31	at Browns											II NO	NACT	IVE L	IST												W	15-10
11/08	Bears											II NO	NACT	IVE L	IST												W	29-27
11/14	Lions											II NO	NACT	IVE L	IST												T	16-16
11/21	at Chargers	P	2	2	0	0.0	0.0	0	0	0	0	0	0	0	0	0	0	0	0	0	0	0	0	0	0	0	L	37-41
11/28	at Bengals	P	1	1	0	0.0	0.0	1	1	0	0	0	0	0	1	0	0	0	0	0	0	0	0	0	0	0	L	10-41
12/05	Ravens	P	5	5	0	0.0	0.0	0	0	0	0	0	0	0	1	0	0	0	0	0	0	0	0	0	0	0	W	20-19
12/09	at Vikings	P	4	4	0	0.0	0.0	0	0	0	2	45	41	0	3	0	0	0	0	0	0	0	0	0	0	0	L	28-36
12/19	Titans	S	2	2	0	0.0	0.0	0	0	0	0	0	0	0	0	0	0	0	0	0	0	0	0	0	0	0	W	19-13
12/26	at Chiefs	Р	0	0	0	0.0	0.0	0	0	0	0	0	0	0	1	0	0	0	0	0	0	0	0	0	0	0	L	10-36
01/03	Browns	Р	0	0	0	0.0	0.0	0	0	0	1	0	0	0	3	0	0	0	0	0	0	0	0	0	0	0	W	26-14
01/09	at Ravens	S	1	0	1	0.0	0.0	0	0	0	0	0	0	0	0	0	0	0	0	0	0	0	0	0	0	0	W	16-13+
2021 TO	TALS	9-2	15	14	1	0.0	0.0	1	1	0	3	45	41	0	9	0	0	0	0	0	0	0	0	0	0	0	9-7-1	

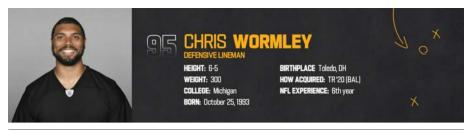
<sup>+ -</sup> Overtime

# 2021 GAME-BY-GAME POSTSEASON STATISTICS (STEELERS)

						T	ACKL	ES			I	NTERC	EPT	IONS			0. F	UMB			1	ST			MIS	C		
DATE	OPPONENT	P/S	TK	S	Α	SK	YDS	TFL	YDS	QBH	NO	YDS	LG	TD	PD	FF	FR	TD	YDS	TK	S	Α	FF	FR	S	Α	W/L	SCORE
01/16	at Chiefs	S	2	2	0	0.0	0.0	0	0	0	0	0	0	0	0	0	0	0	0	0	0	0	0	0	0	0	L	21-42
2021 TO	TALS	1-1	2	2	0	0.0	0.0	0	0	0	0	0	0	0	0	0	0	0	0	0	0	0	0	0	0	0	0-1	

# 2019 GAME-BY-GAME POSTSEASON STATISTICS (49ERS)

			TACKLES  TK S A SK YDS TFL YDS QB								- 1	NTERC	EPTI	ONS			0. F	UMB				ST			MIS	9		
DATE	OPPONENT	P/S	TK	S	Α	SK	YDS	TFL	YDS	QBH	NO	YDS	LG	TD	PD	FF	FR	TD	YDS	TK	S	Α	FF	FR	S	Α	W/L	SCORE
01/11	Vikings	S	1	1	0	0.0	0.0	0	0	0	0	0	0	0	0	0	0	0	0	0	0	0	0	0	0	0	W	27-10
01/19	Packers	P	0	0	0	0.0	0.0	0	0	0	0	0	0	0	0	0	0	0	0	2	1	1	0	0	0	0	W	37-20
02/02	at Chiefs	P	0	0	0	0.0	0.0	0	0	0	0	0	0	0	0	0	0	0	0	1	0	1	0	0	0	0	L	20-31
2019 TO	TALS	3-1	1	1	0	0.0	0.0	0	0	0	0	0	0	0	0	0	0	0	0	3	1	2	0	0	0	0	2-1	



- ♦ Has played in 67 games (30 starts) over his five-year NFL career (Ravens 2017-19; Steelers 2020-21)
- + Has registered 1.13 tackles (67 solo), 22 quarterback hits, 11 tackles for loss, 10.5 sacks, one forced fumble and 10 passes defensed
- ◆ Recorded career highs in tackles (51), solo stops (29), sacks (7.0), tackles for loss (six) and quarterback hits (10) in 2021
- Made NFL debut in Week 5 of 2017 (at Oakland)
- Made NFL starting debut in Week 6 of 2017 (vs. Chicago)

#### 2021 (STEELERS)

- ♦ Played in 15 regular-season games (14 starts) and logged a career-best 701 defensive plays
- Recorded career highs in tackles (51), solo stops (29), sacks (7.0), tackles for loss (six) and quarterback hits (10) in 2021
- Set a single-game career high with seven tackles (three solo) against his former team in Week 18 at Baltimore (added a sack, quarterback hit, tackle for loss and pass defensed)
- Registered a career-high 2.5 sacks and three quarterback hits in Week 13 vs. Baltimore
- Recorded 12 tackles (six solo), 3.5 sacks, four quarterback hits, three tackles for loss and one pass defensed in two games against Baltimore
- Sacked Browns QB Baker Mayfield for a five-yard loss in Week 8 at Cleveland
- Registered at least a half sack against Baltimore (Weeks 13 and 18), Cleveland (Week 8), Cincinnati (Week 12), Tennessee (Week 15) and Seattle (Week 6)

#### 2020 (STEELERS)

- ◆ Played in 13 regular-season games (one start)
- Recorded eight tackles (three solo), 1.0 sack, one tackle for loss and three quarterback hits

#### 2019 (RAVENS)

- ◆ Played in 16 regular-season games (seven starts)
- Recorded 33 tackles, 1.5 sacks, six quarterback hits, two tackles for a loss and two passes defensed
- Registered four tackles (three solo), two tackles for loss, two quarterback hits and 1.0 sack in Week 10 at Cincinnati
- Recorded four tackles (two solo), one quarterback hit, one pass defensed and 0.5 sack in Week 13 vs. San Francisco

#### 2018 (RAVENS)

- ♦ Played in 16 regular-season games (six starts)
- Recorded 16 tackles, 1.0 sacks, two quarterback hits, two tackles for a loss and five passes defensed for the league's No. 1 overall (292.9 ypg) and No. 2 scoring (17.9 ppg) defense
- → Registered two tackles (two solo) and one tackle for loss in Week 2 at Cincinnati
- ★ Recorded three tackles (three solo) in Week 7 vs. New Orleans
- Recorded his first-career sack for a defense that posted franchise records in sacks (11) in the 21-0 victory in Week 6 at Tennessee

#### 2017 (RAVENS)

- Played in seven regular-season games (two starts)
- Registered five tackles (five solo) for a unit that led the League in both takeaways (34), interceptions (22) and finished ranked 12th overall (325.1 ypg)
- → Made NFL debut in Week 5 at Oakland
- Made NFL starting debut in Week 6 vs. Chicago

### TRANSACTIONS

- Signed a two-year contract with Pittsburgh on March 18, 2021
- ◆ Traded to the Steelers from Baltimore with 2021 seventh round pick (#254 Pressley Harvin III) for 2021 fifth round pick (#168 traded) on March 20, 2020
- ♦ Signed a four-year contract with the Ravens on May 5, 2017
- Drafted by Baltimore in the third round (74th overall) of the 2017 NFL Draft

# COLLEGE

- Played in 51 games (30 starts) over a four-year span (2013-16) for Michigan
- Registered 123 tackles (61 solo), 18.0 sacks and 33 tackles for loss
- Started all 13 games for the nation's top-ranked Wolverines' defense (261.8 yards/game) in 2016
- Michigan finished No. 1 in the FBS in pass defense (142.5 yards/game) and fourth in sacks/game (3.54)
- Selected first-team All-Big Ten by coaches, second-team All-Big Ten by media, and earned second-team Sporting News All-America honors as a senior in 2016
- Recorded a career-high 43 tackles and 6.5 sacks in 2015
- Michigan finished No. 4 in total defense (280.7 yards/game) and No. 3 against the pass (158.5 yards/game)
- ◆ Graduated with a degree in sports management

# PERSONAL

- Attended the Whitmer High School (Toledo, Ohio)
- Recorded 66 tackles, 19 tackles for loss, 11 sacks and one pass defensed as a senior, earning AP Division I All-Ohio first-team honors and co-Defensive Player of the Year
- Named first-team Division I All-District as a sophomore after tallying 60 tackles and 12 sacks
- Also lettered in basketball and track and field

...6 more at 1.0.

Full name: Chris Wormley

# COMMUNITY

- Partnered with the Educational Partnership to provide school supplies to Pittsburgh Mifflin Elementary
  Promotes the importance of reading by delete to celebrate (physically and with the body and a state of the provided by the provided by
- Promotes the importance of reading by going to schools (physically and virtually) to read to them.

				CHRI	s wo	ORM	LEY'S	NFL	REGU	LAR S	EASON	I DE	FENSI	VE S	STATI	STIC	S										
							TA	CKLES	S			l l	NTERC	EPT	IONS			0. F	UMB				ST			MIS	C
DATE	TEAM	G	P GS	TK	S	Α	TFL	YDS	SK	YDS	QBH	NO	YDS	LG	TD	PD	FF	FR	TD	YDS	TK	S	Α	FF	FR	S	Α
2017	Ravens		7 2	5	5	0	0	0	0.0	0.0	1	0	0	0	0	0	0	0	0	0	0	0	0	0	0	0	0
2018	Ravens	1	6 6	16	13	3	2	7	1.0	6.0	2	0	0	0	0	5	0	0	0	0	0	0	0	0	0	0	0
2019	Ravens	1	6 7	33	17	16	2	9	1.5	7.0	6	0	0	0	0	2	0	0	0	0	0	0	0	0	0	0	0
2020	Steelers	1	3 1	8	3	5	1	9	1.0	9.0	3	0	0	0	0	0	0	0	0	0	0	0	0	0	0	0	0
2021	Steelers	1	5 14	51	29	22	6	47	7.0	55.5	10	0	0	0	0	3	1	0	0	0	0	0	0	0	0	0	0
NFL TO	TALS	6	7 30	113	67	46	11	72	10.5	77.5	22	0	0	0	0	10	1	0	0	0	0	0	0	0	0	0	0

				CH	IRIS	S W	ORMI	EY'S	NFL I	POSTS	EASO	N DE	FENSI	VE S	TATI:	STIC	S										
							T/	ACKLE	S				NTERO	EPTI	DNS			0. F	UMB				ST			MI	SC
DATE	TEAM	GP	GS	TK	S	Α	TFL	YDS	SK	YDS	QBH	NO	YDS	LG	TD	PD	FF	FR	TD	YDS	TK	S	Α	FF	FR	S	Α
2018	Ravens	1	0	2	2	0	0	0	0.0	0.0	0	0	0	0	0	0	0	0	0	0	0	0	0	0	0	0	0
2019	Ravens	1	1	3	2	1	0	0	0.0	0.0	0	0	0	0	0	0	0	0	0	0	0	0	0	0	0	0	0
2020	Steelers	1	0	0	0	0	0	0	0.0	0.0	0	0	0	0	0	0	0	0	0	0	0	0	0	0	0	0	0
2021	Steelers	1	1	2	2	0	1	1	0.0	0.0	1	0	0	0	0	0	0	0	0	0	0	0	0	0	0	0	0
NFL TO	TALS	4	2	7	6	1	1	1	0.0	0.0	1	0	0	0	0	0	0	0	0	0	0	0	0	0	0	0	0

# SINGLE-GAME HIGHS: DEFENSIVE

Total Tackles	7 at Baltimore Ravens, Jan 09, 2022 5 vs. Tennessee Titans, Dec 19, 2021 2 more at 5.	Passes Defensed	2 vs. Buffalo Bills, Sep 09, 2018 1 at Baltimore Ravens, Jan 09, 2022 7 more at 1.
Solo Tackles	4 vs. Tennessee Titans, Dec 19, 2021	Forced Fumbles	1 at Green Bay Packers, Oct 03, 2021
	3 at Baltimore Ravens, Jan 09, 2022	Tackles For Loss	2 vs. Baltimore Ravens, Dec 05, 2021
	7 more at 3.		2 at Cincinnati Bengals, Nov 10, 2019
Sacks	2.5 vs. Baltimore Ravens, Dec 05, 2021		
	1.0 at Baltimore Ravens, Jan 09, 2022		

SINGLE-GAME H	IIGHS - POSTSEASON: DEFENS	SIVE
3 vs. Tennessee Titans, Jan 11, 2020	Tackles For Loss	1 at Kansas City Chiefs, Jan 16, 2022
2 at Kansas City Chiefs, Jan 16, 2022		
2 vs. Los Angeles Chargers, Jan 06, 2019		
2 at Kansas City Chiefs, Jan 16, 2022		
2 vs. Tennessee Titans, Jan 11, 2020		
2 vs. Los Angeles Chargers, Jan 06, 2019		
	3 vs. Tennessee Titans, Jan 11, 2020 2 at Kansas City Chiefs, Jan 16, 2022 2 vs. Los Angeles Chargers, Jan 06, 2019 2 at Kansas City Chiefs, Jan 16, 2022 2 vs. Tennessee Titans, Jan 11, 2020	2 at Kansas City Chiefs, Jan 16, 2022 2 vs. Los Angeles Chargers, Jan 06, 2019 2 at Kansas City Chiefs, Jan 16, 2022 2 vs. Tennessee Titans, Jan 11, 2020

# 2021 GAME-BY-GAME REGULAR-SEASON STATISTICS (STEELERS)

						T.	ACKLES	5			IN	TERC	EPTI	ONS			0. F	UMB				ST			MIS	C		
DATE	OPPONENT	P/S	TK	S	Α	SK	YDS	TFL	YDS	QBH	NO	YDS	LG	TD	PD	FF	FR	TD	YDS	TK	S	Α	FF	FR	S	Α	W/L	SCORE
09/12	at Bills	P	1	0	1	0.0	0.0	0	0	0	0	0	0	0	0	0	0	0	0	0	0	0	0	0	0	0	W	23-16
09/19	Raiders	S	1	1	0	0.0	0.0	0	0	0	0	0	0	0	1	0	0	0	0	0	0	0	0	0	0	0	L	17-26
09/26	Bengals	S	4	2	2	0.0	0.0	0	0	0	0	0	0	0	0	0	0	0	0	0	0	0	0	0	0	0	L	10-24
10/03	at Packers	S	4	3	1	0.0	0.0	0	0	0	0	0	0	0	0	1	0	0	0	0	0	0	0	0	0	0	L	17-27
10/10	Broncos	S	1	1	0	0.0	0.0	0	0	0	0	0	0	0	0	0	0	0	0	0	0	0	0	0	0	0	W	27-19
10/17	Seahawks	S	5	2	3	0.5	7.5	0	0	1	0	0	0	0	1	0	0	0	0	0	0	0	0	0	0	0	W	23-20+
10/31	at Browns	S	4	2	2	1.0	5.0	1	5	1	0	0	0	0	0	0	0	0	0	0	0	0	0	0	0	0	W	15-10
11/08	Bears	S	1	0	1	0.0	0.0	0	0	0	0	0	0	0	0	0	0	0	0	0	0	0	0	0	0	0	W	29-27
11/14	Lions	S	3	2	1	0.0	0.0	0	0	0	0	0	0	0	0	0	0	0	0	0	0	0	0	0	0	0	T	16-16
11/21	at Chargers	S	4	3	1	0.0	0.0	0	0	0	0	0	0	0	0	0	0	0	0	0	0	0	0	0	0	0	L	37-41
11/28	at Bengals	S	4	2	2	1.0	12.0	1	12	1	0	0	0	0	0	0	0	0	0	0	0	0	0	0	0	0	L	10-41
12/05	Ravens	S	5	3	2	2.5	19.0	2	18	3	0	0	0	0	0	0	0	0	0	0	0	0	0	0	0	0	W	20-19
12/09	at Vikings	S	2	1	1	0.0	0.0	0	0	2	0	0	0	0	0	0	0	0	0	0	0	0	0	0	0	0	L	28-36
12/19	Titans	S	5	4	1	1.0	8.0	1	8	1	0	0	0	0	0	0	0	0	0	0	0	0	0	0	0	0	W	19-13
12/26	at Chiefs											OT PL															L	10-36
01/03	Browns										F	ESER	VE/C	IIVO	D-19												W	26-14
01/09	at Ravens	S	7	3	4	1.0	4.0	1	4	1	0	0	0	0	1	0	0	0	0	0	0	0	0	0	0	0	W	16-13+
2021 TO	TALS	15-14	51	29	22	7.0	55.5	6	47	10	0	0	0	0	3	1	0	0	0	0	0	0	0	0	0	0	9-7-1	

**Steelers** 

# 2021 GAME-BY-GAME POSTSEASON STATISTICS (STEELERS)

																•			•									
						T	ACKLE	S			l II	ITERC	EPTI	ONS			0. F	UMB				ST			MIS	C		
DATE	OPPONENT	P/S	TK	S	Α	SK	YDS	TFL	YDS	QBH	NO	YDS	LG	TD	PD	FF	FR	TD	YDS	TK	S	Α	FF	FR	S	Α	W/L	SCORE
01/16	at Chiefs	S	2	2	0	0.0	0.0	1	1	1	0	0	0	0	0	0	0	0	0	0	0	0	0	0	0	0	L	21-42
2021 TO	TALS	1-1	2	2	n	0.0	0.0	1	1	1	0	0	n	0	U	n	n	n	0	n	n	n	n	U	n	n	0-1	

# 2020 GAME-BY-GAME POSTSEASON STATISTICS (STEELERS)

						T	ACKL	ES			l II	NTERC	EPTI	IONS			0. F	UMB				ST			MIS	C.		
DATE	OPPONENT	P/S	TK	S	Α	SK	YDS	TFL	YDS	QBH	NO	YDS	LG	TD	PD	FF	FR	TD	YDS	TK	S	Α	FF	FR	S	Α	W/L	SCORE
01/10	Browns	P	0	0	0	0.0	0.0	0	0	0	0	0	0	0	0	0	0	0	0	0	0	0	0	0	0	0	L	37-48
2020 TO	TALS	1-0	0	0	0	0.0	0.0	0	0	0	0	0	0	0	0	0	0	0	0	0	0	0	0	0	0	0	0-1	

# 2019 GAME-BY-GAME POSTSEASON STATISTICS (RAVENS)

						T/	ACKLE	ES			- 1	ITERC	EPT	IONS			0. F	UMB				ST			MIS	C		
DATE	OPPONENT	P/S	TK	S	Α	SK	YDS	TFL	YDS	QBH	NO	YDS	LG	TD	PD	FF	FR	TD	YDS	TK	S	Α	FF	FR	S	Α	W/L	SCORE
01/11	Titans	S	3	2	1	0.0	0.0	0	0	0	0	0	0	0	0	0	0	0	0	0	0	0	0	0	0	0	L	12-28
2010 TO	PIATO	1.1	2	2	1	0.0	0.0	n	n	n	0	Λ	n	n	n	n	n	n	n	n	n	Λ	n	n	n	n	0-1	

# 2018 GAME-BY-GAME POSTSEASON STATISTICS (RAVENS)

						T	ACKL	ES			- 1	NTERC	EPT	IONS			0. F	UMB				ST			MIS	C		
DATE	OPPONENT	P/S	TK	S	Α	SK	YDS	TFL	YDS	QBH	NO	YDS	LG	TD	PD	FF	FR	TD	YDS	TK	S	Α	FF	FR	S	Α	W/L	SCORE
01/06	Chargers	Р	2	2	0	0.0	0.0	0	0	0	0	0	0	0	0	0	0	0	0	0	0	0	0	0	0	0	L	17-23
2018 TO	OTALS	1-0	2	2	0	0.0	0.0	0	0	0	0	0	0	0	0	0	0	0	0	0	0	0	0	0	0	0	0-1	1

NO.	NAME	DOS	HT WT	DOB	EXP	COLLEGE	HOMETOWN	HOW ACQ
57	Adams Sr., Montravius	DT	6-4 304		6	Auburn	Vienna, GA	FA '21
27	Allen, Marcus	LB	6-2 215	8/7/1996	4	Penn State	Silver Spring, MD	D5a '18
94 19	Alualu, Tyson Austin III, Calvin	DE WR	6-3 304 5-9 162	5/12/1987 3/24/1999	13 R	California Memphis	Honolulu, HĪ Memphis, TN	UFA '17 D4 '22
49	Avery, Genard	LB	6-0 250	4/26/1995	5	Memphis	Grenada, MS	FA '22
9	Boswell, Chris	K	6-2 185	3/16/1991	8	Rice	Fort Worth, TX	FA '15
13 55	Boykin, Miles Bush, Devin	WR LB	6-4 220 5-11 234	10/12/1996 7/18/1998	4	Notre Dame Michigan	New Lenox, IL Pembroke Pines, FL	W '22 (BAL) D1 '19
11	Claypool, Chase	WR	6-4 238	7/7/1998	3	Notre Dame	Abbotsford, British Columbia, Canada	D2 '20
61	Cole, Mason	OL		3/28/1996	5	Michigan	Tarpon Springs, FL	UFA '22
64 78	Costin, Doug Daniels, James	DT OL		10/5/1997 9/13/1997	3 5	Miami (Ohio) Iowa	West Chester, Pa. Warren, OH	FA '20 UFA '22
73	Davis, Carlos	DT	6-2 320	8/22/1996	3	Nebraska	Blue Springs, MO	D7 '20
68	Davis, Khalil	DT		8/22/1996	3 R	Nebraska	Blue Springs, MO	W '21 (TB)
67 69	Dixon, Jake Dotson, Kevin	OT OL	6-6 290 6-4 321	10/18/1997 9/18/1996	3	Duquesne Louisiana	Pittsburgh, PA Plaquemine, LA	UDFA '22 D4b '20
40	Durant, Mataeo	RB	6-1 195	12/4/1999	R	Duke	Palm Beach, SC	UDFA '22
34 39	Edmunds, Terrell Fitzpatrick, Minkah	S S	6-1 217	1/20/1997 11/17/1996	5 5	Virginia Tech Alabama	Danville, VA Old Bridge, NJ	D1 '18 TR '19 (MIA)
88	Freiermuth, Pat	TE	6-5 258	10/25/1998	2	Penn State	Merrimac, MA	D2 '21
81	Gentry, Zach	TE	6-8 265		4	Michigan	Albuquerque, NM	D5 '19
54 62	Gilbert III, Ulysees Gilliam, Nate	LB G	6-0 230 6-4 310	8/9/1997 7/6/1997	4 1	Akron Wake Forest	Ocala, FL Knoxville, TN	D6c '19 FA '20
74	Green, Chaz	OT	6-5 318	4/8/1992	6	Florida	Tampa, FL	UFA '21
53	Green, Kendrick	0L	6-4 315	12/22/1998	2	Illinois	Peoria, IL	D3 '21
71 22	Haeg, Joe Harris, Najee	OT RB	6-6 298	3/11/1993 3/9/1998	7 2	North Dakota State Alabama	Lake Shore, MN Antioch, CA	UFA '21 D1 '21
6	Harvin III, Pressley	P	6-0 255	9/17/1998	2	Georgia Tech	Alcolu, SC	D7b '21
60	Hassenauer, J.C.	C	6-2 295	9/15/1995	3	Alabama	Woodbury, MN	FA '19
97 83	Heyward, Cameron Heyward, Connor	DT TE/FE	6-5 295 6-0 230	5/6/1989 1/22/1999	12 R	Ohio State Michigan State	Pittsburgh, PA Duluth, GA	D1 '11 D6 '22
56	Highsmith, Alex	LB	6-4 242	8/7/1997	3	Charlotte	Wilmington, NC	D3 '20
51	Jack, Myles	LB	6-1 255	9/3/1995	7	UCLA	Scottsdale, AZ	FA '22
66 45	Jeter, Donovan Johnson, Buddy	NT LB	6-2 240	12/7/1998 2/27/1999	R 2	Michigan Texas A&M	Beaver Falls, PA Dallas, TX	UDFA '22 D4b '21
18	Johnson, Diontae	WR	5-10 183	7/5/1996	4	Toledo	Ruskin, FL	D3a '19
38D	Joseph, Karl	S	5-10 200		7	West Virginia	Orlando, FL	FA '21
24D 28	Kazee, Damontae Killebrew, Miles	S S	5-11 174 6-2 222		6 7	San Diego State Southern Utah	San Bernardino, CA Henderson, NV	FA '22 D4 '16
46	Kuntz, Christian	LS	6-1 228		2	Duquesne	Pittsburgh, PA	FA '20
31	Layne, Justin	CB	6-2 192	1/12/1998	4	Michigan State	Cleveland, OH	D3b '19
98 77	Leal, DeMarvin Leglue, John	DE OL	6-7 310	7/1/2000 4/17/1996	R 2	Texas A&M Tulane	San Antonio, TX Alexandria, LA	D3 '22 FA '20
92	Loudermilk, Isaiahh	DE	6-7 293	10/10/1997	2	Wisconsin	Howard, KS	D5 '21
35	Maulet, Arthur	CB	5-10 190		6	Memphis	New Orleans, LA	FA '21
26 210	McFarland Jr., Anthony McKinley, Javon	RB WR	5-8 193 6-2 216	3/4/1999 4/10/1998	3 1	Maryland Notre Dame	Hyattsville, MD Corona, Calif.	D4a '20 FA '22
17	Miller, Anthony	WR	5-11 199	10/9/1994	5	Memphis	Memphis, TN	FA '21
99 65	Mondeaux, Henry	DE OT	6-4 280	9/19/1995	3	Oregon	Portland, OR	FA '19
46	Moore Jr., Dan Moultry, T.D.	LB	6-2 253	9/28/1998 1/1/1998	R	Texas A&M Auburn	Beaumont, TX Birmingham, AL	D4a '21 UDFA '22
4	Nizialek, Cameron	Р	6-2 200	3/10/1995	2	Georgia	Chantilly, VA	FA '21
21	Norwood, Tre	DB DT	6-0 194		2	Oklahoma	Fort Smith, AR	D7a '21 FA '22
65D 76	Ogunjobi, Larry Okorafor, Chukwuma	OL.	6-3 305 6-6 320	6/3/1994 8/8/1997	6 5	Charlotte Western Michigan	Greensboro, NC Southfield, MI	D3b '18
5	Oladokun, Chris	QB	6-2 195	9/3/1997	R	South Dakota Štate	Tampa, FL	D7b '22
89 79	Olszewski, Gunner	WR C	6-0 190	11/26/1996	4 R	Bemidji State	Alvin, TX	UFA '22 UDFA '22
14	Owens, Chris Pickens, George	WR	6-3 200	12/24/1997 3/4/2001	R	Alabama Georgia	Arlington, TX Hoover, AL	D2 '22
8	Pickett, Kenny	QB	6-3 220	6/6/1998	R	Pittsburgh	Oakhurst, NJ	D1 '22
42	Pierre, James	CB	6-2 185	9/16/1996	3 R	Florida Atlantic	Deerfield Beach, FL	UDFA '20
30D 87	Platel, Carlins Rader, Kevin	DB TE	6-1 205 6-4 250	8/15/1999 4/26/1995	к 2	South Carolina Youngstown State	Everett, MA Pittsburgh, PA	UDFA '22 FA '19
93	Robinson, Mark	LB	5-11 235	8/14/1999	R	Mississippi	Leesburg, GA	D7a '22
2 16	Rudolph, Mason Sciba, Nick	QB K	6-5 235	6/17/1995 11/2/1999	5 R	Oklahoma State Wake Forest	Rock Hill, SC	D3a '18 UDFA '22
50	Scott, Delontae	LB	6-5 246		к 1	SMU	Clover, SC Irving, TX	FA '20
64	Scott, Trent	OL	6-5 320	1/25/1994	5	Grambling State	Huntsville, AL	FA '22
82 53D	Sims, Steven Skipper, Tuzar	WR LB	5-10 176 6-3 246		3	Kansas Toledo	Houston, TX Norwich, CT	FA '21 FA '22
84	Snead, Tyler	WR	5-7 174	2/1/2000	R	East Carolina	Raleigh, NC	UDFA '22
24	Snell Jr., Benny	RB	5-10 224	2/26/1998	4	Kentucky	Columbus, OH	D4 '19
41 26	Spillane, Robert Steele, Chris	LB DB	6-1 229 6-1 100	12/14/1995 9/27/2000	4 R	Western Michigan Southern Cal	Oak Park, IL Downey, CA	FA '19 UDFA '22
40	Stephens, Linden	DB	6-0 193	3/21/1995	3	Cincinnati	Euclid, OH	FA '21
85	Sternberger, Jace	TE	6-4 251	6/26/1996	3	Texas A&M	Kingfisher, OK	D3 '19
37 20	Stiner, Donovan Sutton, Cameron	S CB		2/11/1999	1	Florida Tennessee	Houston, TX Jonesboro, GA	UDFA '21 D3a '17
33	Teague III, Master	RB	5-11 225	5/19/2000	Ř	Ohio State	Murfreesboro, TN	FA '22
10	Trubisky, Mitch	QB	6-2 220	8/20/1994	6	North Carolina	Mentor, OH	UFA '22
72 48	Tucker, Jordan Tuszka, Derrek	OT LB		4/9/1999 7/11/1996	R 3	North Carolina North Dakota State	Atlanta, GA Warner, SD	UDFA '22 D7b '20
80	Vaughns, Tyler	WR	6-2 184	6/1/1997	1	USC	Pasadena, CA	FA '21
29	Wallace, Levi	CB	6-0 179	6/12/1995	5	Alabama Oklahoma Stata	Tucson, AZ	UFA '22
30 44	Warren, Jaylen Watt, Derek	RB FB		11/1/1998 11/7/1992	R 7	Oklahoma State Wisconsin	Cottonwoods Heights, UT Pewaukee, WI	UDFA '22 UFA '20
90	Watt, T.J.	LB	6-4 252	10/11/1994	6	Wisconsin	Pewaukee, WI	D1 '17
15	White, Cody	WR CB	6-3 215	11/28/1998	2	Michigan State	Novi, MI	FA '20 TD '21 (SEA)
25 95	Witherspoon, Ahkello Wormley, Chris	DF	6-5 300	3/21/1995 10/25/1993	6 6	Colorado Michigan	Sacramento, CA Toledo, OH	TR '21 (SEA) TR '20 (BAL)
			000	-,, , , 0	-		,	0 (2.12)
Injured	Reserve (1)					•		
33	McNichols, Jeremy	RB	5-9 205	12/26/1995	2	Boise State	Santa Margarita, Calif.	FA '20

NO.	NAME	POS	нт	WT	DOB	EXP	COLLEGE	HOMETOWN	HOW ACQ
2	Rudolph, Mason	OB	6-5	235	6/17/1995		Oklahoma State	Rock Hill, SC	
4	Nizialek, Cameron	P	6-2	200	3/10/1995	5	Georgia	Chantilly, VA	D3a '18 FA '21
5 6	Oladokun, Chris Harvin III, Pressley	QB P		195 255	9/3/1997 9/17/1998	R 2	South Dakota State Georgia Tech	Tampa, FL Alcolu, SC	D7b '22 D7b '21
8	Pickett, Kenny	QВ	6-3	220	6/6/1998	Ŕ	Pittsburgh	Oakhurst, NJ	D1 '22
9	Boswell, Chris	K	6-2	185	3/16/1991	8	Rice	Fort Worth, TX	FA '15
10	Trubisky, Mitch	QB	6-2	220	8/20/1994	6	North Carolina	Mentor, OH	UFA '22
11 13	Claypool, Chase Boykin, Miles	WR WR	6-4	238	7/7/1998 10/12/1996	3 4	Notre Dame Notre Dame	Abbotsford, British Columbia, Canada New Lenox, IL	D2 '20 W '22 (BAL)
14	Pickens, George	WR	6-3	200	3/4/2001	Ř	Georgia	Hoover, AL	D2 '22
15	White, Cody	WR	6-3	215	11/28/1998	2	Michigan State	Novi, MI	FA '20
16	Sciba, Nick	K	5-9 5-11	191	11/2/1999	R	Wake Forest	Clover, SC	UDFA '22
17 18	Miller, Anthony Johnson, Diontae	WR WR	5-10		10/9/1994 7/5/1996	5 4	Memphis Toledo	Memphis, TN Ruskin, FL	FA '21 D3a '19
19	Austin III, Calvin	WR	5-9	162	3/24/1999	Ř	Memphis	Memphis, TN	D4 '22
20	Sutton, Cameron	CB			2/27/1995	6	Tennessee	Jonesboro, GA	D3a '17
21 210	Norwood, Tre McKinley, Javon	DB WR	6-0	194	4/19/1999 4/10/1998	2 1	Oklahoma Notre Dame	Fort Smith, AR Corona, Calif.	D7a '21 FA '22
22	Harris, Najee	RB	6-1	242	3/9/1998	2	Alabama	Antioch, CA	D1 '21
24	Snell Jr., Benny	RB	5-10	224	2/26/1998	4	Kentucky	Columbus, OH	D4 '19
24D	Kazee, Damontae	S		174	6/5/1993	6	San Diego State	San Bernardino, CA	FA '22
25 26	Witherspoon, Ahkello McFarland Jr., Anthony	CB RB		195 193	3/21/1995 3/4/1999	6 3	Colorado Maryland	Sacramento, CA Hyattsville, MD	TR '21 (SEA) D4a '20
26	Steele, Chris	DB	6-1	190	9/27/2000	Ř	Southern Cal	Downey, CA	UDFA '22
27	Allen, Marcus	LB	6-2	215	8/7/1996	4	Penn State	Silver Spring, MD	D5a '18
28 29	Killebrew, Miles Wallace, Levi	S CB	6-2	222 179	5/10/1993 6/12/1995	7 5	Southern Utah Alabama	Henderson, NV Tucson, AZ	D4 '16 UFA '22
30	Warren, Jaylen	RB	5-8		11/1/1998	R	Oklahoma State	Cottonwoods Heights, UT	UDFA '22
30D	Platel, Carlins	DB	6-1	205	8/15/1999	R	South Carolina	Everett, MA	UDFA '22
31	Layne, Justin	CB	6-2	192	1/12/1998	4	Michigan State	Cleveland, OH	D3b '19
33 34	Teague III, Master Edmunds, Terrell	RB S	5-11 6-1	225 217	5/19/2000 1/20/1997	R 5	Ohio State Virginia Tech	Murfreesboro, TN Danville, VA	FA '22 D1 '18
35	Maulet, Arthur	CB	5-10	190	7/13/1993	6	Memphis	New Orleans, LA	FA '21
37	Stiner, Donovan	S	6-2	210	2/11/1999	1	Florida	Houston, TX	UDFA '21
38D 39	Joseph, Karl	S		200	9/8/1993	7 5	West Virginia	Orlando, FL	FA '21
40	Fitzpatrick, Minkah Stephens, Linden	DB	6-0	193	11/17/1996 3/21/1995	3	Alabama Cincinnati	Old Bridge, NJ Euclid, OH	TR '19 (MIA) FA '21
40	Durant, Mataeo	RB	6-1	195	12/4/1999	Ř	Duke	Palm Beach, SC	UDFA '22
41	Spillane, Robert	LB	6-1	229	12/14/1995	4	Western Michigan	Oak Park, IL	FA '19
42 44	Pierre, James Watt, Derek	CB FB			9/16/1996 11/7/1992	3 7	Florida Atlantic Wisconsin	Deerfield Beach, FL Pewaukee, WI	UDFA '20 UFA '20
45	Johnson, Buddy	LB	6-2	240	2/27/1999	2	Texas A&M	Dallas, TX	D4b '21
46	Kuntz, Christian	LS	6-1	228	4/13/1994	2	Duquesne	Pittsburgh, PA	FA '20
46	Moultry, T.D.	LB		253	1/1/1998	R	Auburn	Birmingham, AL	UDFA '22
48 49	Tuszka, Derrek Avery, Genard	LB LB	6-5 6-0	246	7/11/1996 4/26/1995	3 5	North Dakota State Memphis	Warner, SD Grenada, MS	D7b '20 FA '22
50	Scott, Delontae	LB	6-5	246	1/21/1997	ĭ	SMU	Irving, TX	FA '20
51	Jack, Myles	LB	6-1	255	9/3/1995	7	UCLA	Scottsdale, AZ	FA '22
53D 53	Skipper, Tuzar	LB OL	6-3	246	6/5/1995 12/22/1998	2	Toledo Illinois	Norwich, CT	FA '22 D3 '21
54	Green, Kendrick Gilbert III, Ulysees	LB	6-0	230	8/9/1997	4	Akron	Peoria, IL Ocala, FL	D6c '19
55	Bush, Devin	LB	5-11	234	7/18/1998	4	Michigan	Pembroke Pines, FL	D1 '19
56	Highsmith, Alex	LB	6-4	242	8/7/1997	3	Charlotte	Wilmington, NC	D3 '20
57 60	Adams Sr., Montravius Hassenauer, J.C.	DT C	6-2	295	7/24/1995 9/15/1995	6 3	Auburn Alabama	Vienna, GA Woodbury, MN	FA '21 FA '19
61	Cole, Mason	ΟĹ	6-5	298	3/28/1996	5	Michigan	Tarpon Springs, FL	UFA '22
62	Gilliam, Nate	G	6-4	310	7/6/1997	1	Wake Forest	Knoxville, TN	FA '20
64 64	Scott, Trent	OL DT	6-5	320 320	1/25/1994 10/5/1997	5 3	Grambling State Miami (Ohio)	Huntsville, AL West Chester, Pa.	FA '22 FA '20
65	Costin, Doug Moore Jr., Dan	OT	6-5	315	9/28/1998	2	Texas A&M	Beaumont, TX	D4a '21
65D	Ogunjobi, Larry	DT	6-3	305	6/3/1994	6	Charlotte	Greensboro, NC	FA '22
66	Jeter, Donovan	NT	6-3	325	12/7/1998	R	Michigan	Beaver Falls, PA	UDFA '22
67 68	Dixon, Jake Davis, Khalil	OT DT	6-6 6-1	290 308	10/18/1997 8/22/1996	R 3	Duquesne Nebraska	Pittsburgh, PA Blue Springs, MO	UDFA '22 W '21 (TB)
69	Dotson, Kevin	OL	6-4	321	9/18/1996	3	Louisiana	Plaquemine, LA	D4b '20
71	Haeg, Joe	OT	6-6	298	3/11/1993	7	North Dakota State	Lake Shore, MN	UFA '21
72 73	Tucker, Jordan Davis, Carlos	OT DT		340	4/9/1999 8/22/1996	R 3	North Carolina Nebraska	Atlanta, GA Blue Springs, MO	UDFA '22 D7 '20
74	Green, Chaz	OT	6-5	318	4/8/1992	6	Florida	Tampa, FL	UFA '21
76	Okorafor, Chukwuma	0L	6-6	320	8/8/1997	5	Western Michigan	Southfield, MI	D3b '18
77 70	Leglue, John	OL			4/17/1996	2 5	Tulane	Alexandria, LA	FA '20
78 79	Daniels, James Owens, Chris	OL C	6-3	305	9/13/1997 12/24/1997	R R	lowa Alabama	Warren, OH Arlington, TX	UFA '22 UDFA '22
80	Vaughns, Tyler	WR	6-2	184	6/1/1997	1	USC	Pasadena, CA	FA '21
81	Gentry, Zach	TE			9/10/1996	4	Michigan	Albuquerque, NM	D5 '19
82 83	Sims, Steven Heyward, Connor	WR TE/ER	5-10 1 6-0	1/6	3/31/1997 1/22/1999	3 R	Kansas Michigan State	Houston, TX Duluth, GA	FA '21 D6 '22
84	Snead, Tyler		5-7	174	2/1/2000	R	East Carolina	Raleigh, NC	UDFA '22
85 87	Sternberger, Jace	TE	6-4	251	6/26/1996 4/26/1995	3 2	Texas A&M	Kingfisher, OK	D3 '19
87 88	Rader, Kevin	TE TE	6-4	250	4/26/1995	2	Youngstown State	Pittsburgh, PA	FA '19 D2 '21
88 89	Freiermuth, Pat Olszewski, Gunner	WR			10/25/1998 11/26/1996		Penn State Bemidji State	Merrimac, MA Alvin, TX	UFA '22
90	Watt, T.J.	LB	6-4	252	10/11/1994	6	Wisconsin	Pewaukee, WI	D1 '17
92	Loudermilk, Isaiahh	DE	6-7	293	10/10/1997	2	Wisconsin	Howard, KS	D5 '21
93 94	Robinson, Mark Alualu, Tyson	LB DE	5-11	235	8/14/1999 5/12/1987	R 13	Mississippi California	Leesburg, GA Honolulu. HI	D7a '22 UFA '17
95	Wormley, Chris	DL	6-5	300	10/25/1993		Michigan	Toledo, OH	TR '20 (BAL)
97	Wormley, Chris Heyward, Cameron	DT	6-5	295	5/6/1989	12	Ohio State	Pittsburgh, PA	TR '20 (BAL) D1 '11
98 99	Leal, DeMarvin	DE DE			7/1/2000 9/19/1995	R 3	Texas A&M	San Antonio, TX Portland, OR	D3 '22 FA '19
39	Mondeaux, Henry	DΕ	0-4	200	7/ 19/ 1995	3	Oregon	Futuand, UK	FA 19
Injusod	Reserve (1)						•		
33	McNichols, Jeremy	RB	5-9	205	12/26/1995	2	Boise State	Santa Margarita, Calif.	FA '20
		-			,,				-

QUARTERBACKS (5)			
2 Rudolph, Mason 7 Roethlisberger, Ben (RET) 10 Trubisky, Mitch	QB	5 Oladokun, Chris 8 Pickett, Kenny	
RUNNING BACKS (8)			
22 Harris, Najee 26 McFarland Jr., Anthony 33 McNichols, Jeremy (IR) 40 Durant, Mataeo	RB RB	24 Snell Jr., Benny	RE
WIDE RECEIVERS (12)			
11 Claypool, Chase 14 Pickens, George 17 Miller, Anthony 19 Austin III, Calvin 80 Vaughns, Tyler 84 Snead, Tyler	WR WR WR WR	13 Boykin, Miles 15 White, Cody 18 Johnson, Diontae 21 McKinley, Javon 82 Sims, Steven 89 Olszewski, Gunner	WF
TIGHT ENDS (5)			
81 Gentry, Zach 85 Sternberger, Jace 88 Freiermuth, Pat	TE	83 Heyward, Connor 87 Rader, Kevin	TE/FE
OFFENSIVE LINE (15)			
53 Green, Kendrick 61 Cole, Mason	OL OL OT OT OL	60 Hassenauer, J.C. 62 Gilliam, Nate 65 Moore Jr., Dan 69 Dotson, Kevin 72 Tucker, Jordan 76 Okorafor, Chukwuma 78 Daniels, James	)
LINEBACKERS (14)			
27 Allen, Marcus 45 Johnson, Buddy 48 Tuszka, Derrek 50 Scott, Delontae 53 Skipper, Tuzar 55 Bush, Devin 90 Watt, T.J.	LB LB LB LB LB	41 Spillane, Robert 46 Moultry, T.D. 49 Avery, Genard 51 Jack, Myles 54 Gilkbert III, Ulysees 56 Highsmith, Alex 93 Robinson, Mark	LE
DEFENSIVE BACKS (16)			
20 Sutton, Cameron 24 Kazee, Damontae 25 Steele, Chris 29 Wallace, Levi 31 Layne, Justin 33 Maulet, Arthur 38 Joseph, Karl 40 Stephens, Linden	S DB CB CB CB	21 Norwood, Tre 25 Witherspoon, Ahkello 28 Killebrew, Miles 30 Platel, Carlins 34 Edmunds, Terrell 37 Stiner, Donovan 39 Fitzpatrick, Minkah 42 Pierre, James	
DEFENSIVE LINE (14)			
57 Adams Sr., Montravius 65 Ogunjobi, Larry 68 Davis, Khalil 91 Tuitt, Stephon (RET) 94 Alualu, Tyson 96 Archibong, Daniel (RET) 98 Leal, DeMarvin	DT DT DE DE DL	64 Costin, Doug 66 Jeter, Donovan 73 Davis, Carlos 92 Loudermilk, Isaiahh 95 Wormley, Chris 97 Heyward, Cameron 99 Mondeaux, Henry	ת רם 10 10
SPECIALISTS (5)			
4 Nizialek, Cameron	K	6 Harvin III, Pressley 16 Sciba, Nick	F

# ROSTER/HOW BUILT

YEAR	DRAFTEES (35)	FREE AGENTS (35)	COLLEGE FREE AGENTS (15)	TRADES/WAIVERS (5)
2011	DT Cameron Heyward (1)			
2015		K Chris Boswell (FA '15)		
2016	S Miles Killebrew (4)			
2017	LB T.J. Watt (1) CB Cameron Sutton (3)	DE Tyson Alualu (UFA '17)		
2018	S Terrell Edmunds (1) OL Chukwuma Okorafor (3) QB Mason Rudolph (3) LB Marcus Allen (5)			
2019	LB Devin Bush (1) WR Diontae Johnson (3) GB Justin Layne (3) TE Jace Sternberger (3) RB Benny Snell Jr. (4) TE Zach Gentry (5) LB Ulysees Gilbert III (6)	C. J.C. Hassenauer (FA '19) DE Henry Mondeaux (FA '19) TE Kevin Rader (FA '19) LB Robert Spillane (FA '19)		S Minkah Fitzpatrick (TR '19 MIA)
2020	WR Chase Claypool (2) LB Alex Highsmith (3) OL Kevin Dotson (4) RB Anthony McFarland Jr. (4) DT Carlos Davis (7)	G Nate Gilliam (FA '20) LS Christian Kuntz (FA '20) OL John Leglue (FA '20) FB Derek Watt (UFA '20) WR Cody White (FA '20)	DT Doug Costin (FA '20) CB James Pierre (UDFA '20) LB Delontae Scott (FA '20)	DL Chris Wormley (TR '20 BAL)
2021	RB Najee Harris (1) TE Pat Freiermuth (2) OL Kendrick Green (3) OT Dan Moore Jr. (4a) LB Buddy Johnson (4b) DE Isaiahh Loudernill (5) DB Tre Norwood (7a) P Pressley Harvin III (7b)	DT Montravius Adams Sr. (FA '21) OT Chaz Green (UFA '21) OT Joe Haeg (UFA '21) S Karl Joseph (FA '21) CB Arthur Maulet (FA '21) WR Anthony Miller (FA '21) WR Carthorn Nizialek (FA '21) WR Steven Sims (FA '21) DB Linden Stephens (FA '21) LB Derrek Tuszka (D7b '20) WR Tyler Vaughns (FA '21)	S Donovan Stiner (UDFA '21)	DT Khalil Davis (W '21 TB) CB Ahkello Witherspoon (TR '21 SEA)
2022	QB Kenny Pickett (1) WR George Pickens (2) DE DeMarvin Leal (3) WR Calvin Austin III (4) TE/FB Connor Heyward (6) LB Mark Robinson (7a) QB Chris Oladokun (7b)	LB Genard Avery (FA '22) OL Mason Cole (UFA '22) OL James Daniels (UFA '22) LB Myles Jack (FA '22) S Damontae Kazee (FA '22) WR Javon McKinley (FA '22) DT Larry Ogunjobi (FA '22) WR Gunner Olszewski (UFA '22) UL Trent Scott (FA '22) LB Tuzar Skipper (FA '22) RB Master Teague III (FA '22) QB Mitch Trubisky (UFA '22) CB Lewi Wallace (UFA '22)	OT Jake Dixon (UDFA '22) RB Mataeo Durant (UDFA '22) NT Donovan Jeter (UDFA '22) LB T.D. Moultry (UDFA '22) C Chris Owens (UDFA '22) C Chris Owens (UDFA '22) B Carlins Platel (UDFA '22) K Nick Scibla (UDFA '22) WR Tyler Snead (UDFA '22) DB Chris Steele (UDFA '22) OT Jordan Tucker (UDFA '22) RB Jaylen Warren (UDFA '22)	WR Miles Boykin (W '22 BAL)



X



MEDIA GUIDE

WON 9, LOST 7, TIED 1

WON 9, LOST 7							MIKE T	OMLI	N (17 G	
09/12	W	23-1				uffalo				9,787
09/19	L L	17-2				Vegas				3,707
09/26 10/03	Ĺ	10-2 17-2				innati reen Bay			79	3,076 3,281
0/10	w	27-1			Den					9,841
0/17	W	23-2	0 (OT)		Seat	ttle			60	),821
0/31	W	15-1	0			leveland			67	7,431
1/08	W	29-2			Chic				60	0,788
1/14 1/21	Ĺ	16-1 37-4	6 (OT)		Detr		1050		58	3,716 3,240
1/28	ī	10-4				.A. Charg incinnati				3,238
2/05	w	20-1				imore			50	9,303
2/09	L	28-3				linnesota	3		66	5,718
2/19	W	19-1				nessee				9,521
2/26	L	10-3				ansas Ci	ty			3,371
1/03	W	26-1	4 3 (OT)			eland altimore				3,624 3,453
1/09	**	10-1	. ,	TEAN		TISTICS			/(	1,433
			2021	IEAN	151A	1151165	PI			OPP.
IRST DOWNS	obina						32			354
	ıshing Issina						8 20			144 186
	enalty						3	4		24
			ade/At				93/23			/232
			ficienc				38.9			7.1%
Fo	ourth L	I-NWU	Made// fficier	ALT			10/2 47.6			3/24 4.2%
OTAL NET YA	RDS	OWILE	incier	icy			5,36			4.2%
	rg. Per	Gam	е				315.			61.1
To	tal Pla	ays					1,11		1	,116
	g. Per						4.		_	5.5
IET YARDS RU							1,58			46.1
	rg. Per Ital Ru		-				93. 41			46.1 498
	rg. Pei						3.			5.0
IET YARDS PA	SSING	i					3,77	8		,656
	rg. Per						222.			15.1
	cked/ oss Y		Lost				38/23 4,01			/321 3,977
			npletio	ns			664/42		563	/355
	t. of (						64.0			3.1%
Ha	ad Inte						1	1		13
PUNTS/AVERA	GE						77/43.		76/	45.7
Ne	et Pun	ting A	verage				38.		_	38.5
PUNT RETURN/ KICKOFF RETUR		G					40/9. 38/22.			2/9.6 23.9
NTERCEPTION			/G.				13/8.			12.1
PENALTIES/YA	RDS						106/83		123/	
FUMBLES/BALL		ī					19/	9		23/9
FOUCHDOWNS	shing						<b>3</b>			<b>43</b> 17
Pa	issing						2			24
Re	turns	MART						1	_	2
EXTRA POINTS Two point co							27/2 2/		3	8/41 0/2
FIELD GOALS/A	TTEM	PTS					36/4	0		4/38
AVG. TIME OF F	USSE	35101	V				29:1	3	3	0:47
PERIODS			Q1		2	Q3	Q4		OT	PTS
TEAM Opponents			37 66	12	77 23	54 100	169 109		6 0	343 398
CORING		TD	RU	PA	RT	K-PAT	FG	2PT	S	PTS
C. Boswell		0	0	0	0	27/29	36/40	0	0	135
I. Harris		10	7	3	0	0/0	0/0	0	0	60
). Johnson P. Freiermuth		8 7	0	8 7	0	0/0 0/0	0/0 0/0	1	0	50 44
. Freiermuth C. Claypool		2	0	2	0	0/0	0/0	Ó	0	12
. Ebron		2	1	1	Ô	0/0	0/0	Ö	0	12
I. Washington		2	0	2	0	0/0	0/0	0	0	12
J. Gilbert III		1	0	0	1	0/0	0/0	0	0	(
3. Roethlisberge		1	1	0	0	0/0	0/0	0	0	-
. Smith-Schust	er	1	1	0	0	0/0	0/0	0	0	6
LAM		34								
ГЕАМ		34	10	23	1	27/29	36/40	2	0	343
PPONENTS		43	17	24	2	38/41	34/38	0	0	398

MIKE TOMLIN (17 GAMES)

+ 5110111110		W. a.					TD
* RUSHING N. Harris	NO. 307	YDS 1,200	AVG 3.9		LONG 37t		<b>TD</b> 7
B. Snell Jr.	36	98	2.7		9		ó
C. Claypool	14	96	6.9		25		Ō
M. Rudolph	5	53	10.6		26		0
D. Johnson	5	53	10.6		25		0
K. Ballage	12 2	36 15	3.0 7.5		13 10		0
R. McCloud J. Washington	2	13	6.5		12		0
J. Smith-Schuster	3	9	3.0		3t		1
B. Roethlisberger	20	5	0.3		8		i
A. McFarland Jr.	3	3	1.0		3		0
D. Watt	1	1	1.0		1		0
E. Ebron	1	1	1.0		1t		1
TEAM OPPONENTS	411 498	1,583 2,483	3.9 5.0		37t 49		10 17
* RECEIVING	TAR	NO.	YDS	AVIC		10	TD
D. Johnson	169	107	1.161	AVG 10.9	LON 50	lt .	8
C. Claypool	105	59	860	14.6	59	i	2
N. Harris	94	74	467	6.3	25		3 7
P. Freiermuth	79	60	497	8.3	24		7
R. McCloud	66	39	277	7.1	24		0
J. Washington	44 28	24 15	285 129	11.9 8.6	42 24		2
J. Smith-Schuster Z. Gentry	25	19	167	8.8	25		0
E. Ebron	18	12	84	7.0	19		1
K. Ballage	7	2	8	4.0	6		0
C. White	6	5	33	6.6	11		0
B. Snell Jr.	4	2	13	6.5	7		0
D. Watt	3	3	15	5.0	9		0
K. Rader	3	2	8	4.0	7		0
A. McFarland Jr. A. Miller	1 1	1 1	11 2	11.0 2.0	11 2		0
TEAM	653	425	4 017	9.5	59		23
OPPONENTS	550	355	4,017 3,977	11.2	62		24
* INTERCEPTIONS	NO.	YDS			LONG		TD
A. Witherspoon	3	45	AVG 15.0		41		0
M. Fitzpatrick	2	18	9.0		18		0
T. Edmunds	2	15	7.5		15		0
							· ·
C. Sutton	2	4	2.0		4		0
C. Sutton J. Schobert	1	23	2.0 23.0		23		0 0
C. Sutton J. Schobert C. Heyward	1 1	23 0	2.0 23.0 0.0		23 0		0 0 0
C. Sutton J. Schobert C. Heyward T. Norwood	1	23 0 0	2.0 23.0 0.0 0.0		23 0 0		0 0 0 0
C. Sutton J. Schobert C. Heyward	1 1 1 1	23 0 0 0 1 <b>05</b>	2.0 23.0 0.0 0.0 0.0 8.1		23 0 0 0 41		0 0 0
C. Sutton J. Schobert C. Heyward T. Norwood J. Pierre	1 1 1 1	23 0 0 0	2.0 23.0 0.0 0.0 0.0		23 0 0 0		0 0 0 0
C. Sutton J. Schobert C. Heyward T. Norwood J. Pierre TEAM OPPONENTS * FUMBLES	1 1 1 1 13 12	23 0 0 0 105 133	2.0 23.0 0.0 0.0 0.0 8.1 11.1		23 0 0 0 41 50		0 0 0 0 0
C. Sutton J. Schobert C. Heyward T. Norwood J. Pierre TEAM OPPONENTS * FUMBLES B. Roethlisberger	1 1 1 13 12 FUM 11	23 0 0 0 105 133 LST	2.0 23.0 0.0 0.0 0.0 8.1 11.1		23 0 0 0 41 50 REC		0 0 0 0 0 0 1 TD
C. Sutton J. Schobert C. Heyward T. Norwood J. Pierre TEAM OPPONENTS *FUMBLES B. Roethlisberger D. Johnson	1 1 1 13 12 FUM 11 2	23 0 0 0 105 133 LST 5 2	2.0 23.0 0.0 0.0 0.0 8.1 11.1 <b>FF</b> 0		23 0 0 0 41 50 REC 5		0 0 0 0 0 0 1 <b>TD</b> 0
C. Sutton J. Schobert C. Heyward T. Norwood J. Pierre TEAM OPPONENTS * FUMBLES B. Roethlisberger D. Johnson P. Freiermuth	1 1 1 13 12 FUM 11 2 1	23 0 0 0 105 133 LST 5 2	2.0 23.0 0.0 0.0 0.0 8.1 11.1 <b>FF</b> 0 0		23 0 0 0 41 50 REC 5 0		0 0 0 0 0 0 1 <b>TD</b> 0 0
C. Sutton J. Schobert C. Heyward T. Norwood J. Pierre TEAM OPPONENTS FUMBLES B. Roethlisberger D. Johnson P. Freiermuth M. McCloud	1 1 1 13 12 FUM 11 2 1 4	23 0 0 0 105 133 LST 5 2 1	2.0 23.0 0.0 0.0 0.0 8.1 11.1 FF 0 0 0		23 0 0 0 41 50 REC 5 0 0		0 0 0 0 0 1 <b>TD</b> 0 0
C. Sutton J. Schobert C. Heyward T. Norwood J. Pierre TEAM OPPONENTS *FUMBLES B. Roethlisberger D. Johnson P. Freiermuth R. McCloud K. Green	1 1 1 1 13 12 FUM 11 2 1 4 1	23 0 0 0 105 133 LST 5 2 1 1	2.0 23.0 0.0 0.0 0.0 8.1 11.1 FF 0 0 0		23 0 0 0 41 50 REC 5 0 0 2		0 0 0 0 0 1 <b>TD</b> 0 0 0
C. Sutton J. Schobert C. Heyward T. Norwood J. Pierre TEAM OPPONENTS FUMBLES B. Roethlisberger D. Johnson P. Freiermuth R. McCloud K. Green J. Layne	1 1 1 13 12 FUM 11 2 1 4	23 0 0 0 105 133 LST 5 2 1	2.0 23.0 0.0 0.0 0.0 8.1 11.1 FF 0 0 0		23 0 0 0 41 50 REC 5 0 0		0 0 0 0 0 1 <b>TD</b> 0 0
C. Sutton J. Schobert C. Heyward T. Norwood J. Pierre TEAM OPPONENTS FUNBLES B. Roethlisberger D. Johnson P. Freiermuth K. McCloud K. Green J. Layne N. Harris C. Okorafor	1 1 1 13 12 FUM 11 2 1 4 1 0 0	23 0 0 0 105 133 LST 5 2 1 1 0 0	2.0 23.0 0.0 0.0 0.0 8.1 11.1 FF 0 0 0 0		23 0 0 0 41 50 REC 5 0 0 2 0 1 1		0 0 0 0 0 1 1 TD 0 0 0 0 0
C. Sutton J. Schobert C. Heyward T. Norwood J. Pierre TEAM OPPONENTS FUMBLES B. Roethlisberger D. Johnson P. Freiermuth K. McCloud K. Green J. Layne N. Harris C. Okorafor TEAM	1 1 1 13 12 FUM 11 2 1 4 1 0 0 0	23 0 0 0 105 133 LST 5 2 1 1 0 0 0	2.0 23.0 0.0 0.0 0.0 8.1 11.1 FF 0 0 0 0		23 0 0 0 41 50 REC 5 0 0 2 0 1 1 1		0 0 0 0 0 0 1 1 TD 0 0 0 0 0 0 0 0 0 0 0 0 0 0 0 0 0 0
C. Sutton J. Schobert C. Heyward T. Norwood J. Pierre TEAM OPPONENTS FUNBLES B. Roethlisberger D. Johnson P. Freiermuth K. McCloud K. Green J. Layne N. Harris C. Okorafor	1 1 1 13 12 FUM 11 2 1 4 1 0 0	23 0 0 105 133 LST 5 2 1 1 0 0 0 0 9	2.0 23.0 0.0 0.0 0.0 8.1 11.1 FF 0 0 0 0		23 0 0 0 41 50 REC 5 0 0 2 0 1 1 1 1 10 7		0 0 0 0 0 1 1 TD 0 0 0 0 0
C. Sutton J. Schobert C. Heyward T. Horwood J. Pierre TEAM OPPONENTS FUMBLES B. Roethlisberger D. Johnson P. Freiermuth K. McCloud K. Green J. Layne N. Harris C. Okorafor TEAM OPPONENTS FUNTING	1 1 1 13 12 FUM 11 2 1 4 1 0 0 0 0	23 0 0 105 133 LST 5 2 1 1 0 0 0 0 9	2.0 23.0 0.0 0.0 0.0 8.1 11.1 FF 0 0 0 0 0 0 0	TB	23 0 0 0 41 50 REC 5 0 0 2 0 1 1 1 1 10 7	ĻĢ	0 0 0 0 0 1 TD 0 0 0 0 0 0 0 0
C. Sutton J. Schobert C. Heyward T. Norwood J. Pierre TEAM OPPONENTS FUMBLES B. Roethlisberger D. Johnson P. Freiermuth R. McCloud K. Green J. Layne N. Harris C. Okorafor TEAM OPPONENTS PUNITING P. Harvin III	1 1 1 1 13 12 FUM 11 2 1 4 1 0 0 0 0 19 23	23 0 0 0 105 133 LST 5 5 2 1 1 0 0 0 0 9 9	2.0 23.0 0.0 0.0 0.0 8.1 11.1 FF 0 0 0 0 0 0 0	<b>TB</b> 3	23 0 0 0 41 50 REC 5 0 0 2 0 1 1 1 1 10 7	LG 64	0 0 0 0 0 0 1 1 TD 0 0 0 0 0 0 0 0 0 0 0 0 0 0 0 0 0 0
C. Sutton J. Schobert C. Heyward T. Horwood J. Pierre TEAM OPPONENTS * FUNBLES B. Roethlisberger D. Johnson P. Freiermuth K. McCloud K. Green J. Layne N. Harris C. Okorafor TEAM OPPONENTS * PUNTING P. Harvin Ill C. Waitman	1 1 1 13 12 FUM 11 2 1 4 1 0 0 0 19 23 NO. 70	23 0 0 0 0 105 133 LST 5 2 1 1 1 0 0 0 0 0 9 9 YDS AVG 2,982 42.6	2.0 23.0 0.0 0.0 0.0 0.0 8.1 11.1 FF 0 0 0 0 0 0 0 0 0 0 0 0 0 0 0 0 0 0	1	23 0 0 0 41 50 REC 5 0 0 2 0 1 1 1 1 10 7	63	0 0 0 0 0 0 1 1 TD 0 0 0 0 0 0 0 0 0 0 0 0 0 0 0 0 0 0
C. Sutton J. Schobert C. Heyward T. Norwood J. Pierre TEAM OPPONENTS FUMBLES B. Roethlisberger D. Johnson P. Freiermuth K. McCloud K. Green J. Layne N. Harris C. Okorafor TEAM OPPONENTS P. Harvin III C. Waitman TEAM	1 1 1 1 13 12 FUM 11 2 1 4 4 0 0 0 0 19 23 NO. 7	23 0 0 0 0 105 133 LST 1 1 0 0 0 0 9 9 9 9 9 9 9 42.6 365 52.1 3,347 43.5	2.0 23.0 0.0 0.0 0.0 0.0 0 0 0 0 0 0 0 0 0 0	1	23 0 0 0 41 50 REC 5 0 0 2 0 1 1 1 1 10 7	63 64	0 0 0 0 0 0 0 0 0 0 0 0 0 0 0 0 0 0 0
C. Sutton J. Schobert C. Heyward T. Norwood J. Pierre TEAM OPPONENTS FUMBLES B. Roethlisberger D. Johnson P. Freiermuth R. McCloud K. Green J. Layne N. Harris C. Okorafor TEAM OPPONENTS PUNTING P. Harvin III C. Waitman TEAM OPPONENTS	1 1 1 1 13 12 FUM 11 2 1 4 1 0 0 0 19 23 NO. 7 77 76	23 0 0 0 0 0 105 133	2.0 23.0 0.0 0.0 0.0 0.0 8.1 11.1 FF 0 0 0 0 0 0 0 0 0 0 0 0 0 0 0 0 0 0	1 4 7	23 0 0 0 41 50 REC 5 0 0 2 0 1 1 1 10 7 IN 25 1 26 25	63 64 65	0 0 0 0 0 0 0 0 0 0 0 0 0 0 0 0 0 0 0
C. Sutton J. Schobert C. Heyward T. Horwood J. Pierre TEAM OPPONENTS FUNBLES B. Roethlisberger D. Johnson P. Freiermuth K. McCloud K. Green J. Layne N. Harris C. Okorafor TEAM OPPONENTS PUNTING P. Harvin III C. Waitman TEAM TEAM OPPONENTS PUNTING P. Harvin III C. Waitman TEAM TEAM TEAM TEAM TEAM TEAM TEAM TEAM	1 1 1 1 13 12 FUM 11 2 1 4 4 1 0 0 0 0 19 23 NO. 7 7 77 76	23 0 0 0 0 0 0 105 133	2.0 23.0 0.0 0.0 0.0 0.0 8.1 11.1 FF 0 0 0 0 0 0 0 0 0 0 0 0 0 0 0 0 0 0	1 4 7	23 0 0 0 41 50 REC 5 0 0 2 0 1 1 1 10 7 IN 25 1 26 25	63 64 65	0 0 0 0 0 0 1 1 TD 0 0 0 0 0 0 0 0 0 0 0 0 0 0 0 0 0 0
C. Sutton J. Schobert C. Heyward T. Norwood J. Pierre TEAM OPPONENTS FUMBLES B. Roethlisberger D. Johnson P. Freiermuth R. McCloud K. Green J. Layne N. Harris C. Okorafor TEAM OPPONENTS PUNTING P. Harvin III C. Waitman TEAM OPPONENTS	1 1 1 1 13 12 FUM 11 2 1 4 1 0 0 0 19 23 NO. 7 77 76	23 0 0 0 0 105 133 LST 1 1 0 0 0 0 9 9 9 9 9 9 9 42.6 365 52.1 3,347 43.5	2.0 23.0 0.0 0.0 0.0 0.0 0 0 0 0 0 0 0 0 0 0	1	23 0 0 0 41 50 REC 5 0 0 2 0 1 1 1 1 10 7	63 64 65	0 0 0 0 0 0 0 0 0 0 0 0 0 0 0 0 0 0 0
C. Sutton J. Schobert C. Heyward T. Norwood J. Pierre TEAM OPPONENTS FUMBLES B. Roethlisberger D. Johnson P. Freiermuth R. McCloud K. Green J. Layne N. Harris C. Okorafor TEAM OPPONENTS PUNTING P. Harvin III C. Waitman TEAM OPPONENTS PUNT RETURNS R. McCloud	1 1 1 1 1 1 1 3 1 2 1 1 4 4 1 0 0 0 0 7 7 7 7 7 7 7 6 RET 3 8 8 8 8 8 8 8 8 8 8 7 7 7 7 7 7 7 7 7	23 0 0 105 133 ST 5 2 1 1 0 0 0 9 YDS 42,6 62,982 42,6 3,473 45,7 FC 12 0 12	2.0 23.0 0.0 0.0 0.0 0.0 8.1 11.1 11.1 9.0 0 0 0 0 0 0 0 0 0 0 0 0 0 0 0 0 0 0	1 7 <b>AVG</b> 9.7 1.5 9.3	23 0 0 0 41 50 0 0 2 0 0 1 1 1 1 1 7 7 1 1 1 2 2 5 1 1 1 2 1 2 1 1 1 1 1 1 1 1	63 64 65 IG	0 0 0 0 0 0 1 1 TD 0 0 0 0 0 0 0 0 0 0 0 0 0 0 0 0 0 0
C. Sutton J. Schobert C. Heyward T. Horwood J. Pierre TEAM OPPONENTS FUMBLES B. Roethlisberger D. Johnson P. Freiermuth R. McCloud K. Green J. Layne N. Harris C. Okorafor TEAM OPPONENTS PUNTING P. Harvin III C. Waitman TEAM OPPONENTS PUNT RETURNS R. McCloud C. Sutton TEAM C. Deponents	1 1 1 1 1 1 1 1 2 1 1 4 1 0 0 0 0 7 7 7 7 7 76 Region (a) 1 1 1 1 1 1 1 1 1 1 1 1 1 1 1 1 1 1 1	23 0 0 0 105 133 LST 5 2 1 1 0 0 0 0 0 9 9 9 9 9 9 9 42.6 42.6 3.4343 43.5 3.473 45.7	2.0 23.0 0.0 0.0 0.0 0.0 0.0 0 0 0 0 0 0 0 0	1 4 7 AVG 9.7 1.5	23 0 0 0 41 50 0 0 0 2 0 0 1 1 1 10 7 1 10 25 1 25 1 25 1 25 1 25 1 25 1 25 1	63 64 65 IG	0 0 0 0 0 0 1 1 TD 0 0 0 0 0 0 0 0 0 0 0 0 0 0 0 0 0 0
C. Sutton J. Schobert C. Heyward T. Horwood J. Pierre TEAM OPPONENTS FUMBLES B. Roethlisberger D. Johnson P. Freiermuth R. McCloud K. Green J. Layne N. Harris C. Okorafor TEAM OPPONENTS PUNTING P. Harvin III C. Waitman TEAM OPPONENTS PUNT RETURNS R. McCloud C. Sutton TEAM C. Deponents	1 1 1 1 1 1 1 1 2 1 1 2 1 1 4 4 1 0 0 0 0 7 7 7 7 7 7 7 7 7 8 8 8 8 8 9 8 9 9 9 9	23 0 0 0 0 105 133 15T 5 2 1 1 1 0 0 0 0 0 9 9 9 10 105 12.982 42.6 3,347 43.5 52.1 3,347 45.7 FC 12 12 19	2.0 23.0 0.0 0.0 0.0 0.0 8.1 11.1. FF 0 0 0 0 0 0 0 0 0 0 0 0 0 0 0 0 0 0	1 7 <b>AVG</b> 9.7 1.5 9.3	23 0 0 0 41 50 REC 5 0 0 2 0 1 1 1 1 1 25 1 25 1 25 1 25 1	63 64 65 IG	0 0 0 0 0 0 0 0 0 0 0 0 0 0 0 0 0 0 0
C. Sutton J. Schobert C. Heyward T. Norwood J. Pierre TEAM OPPONENTS FUNBLES B. Roethlisberger D. Johnson P. Freiermuth R. McCloud K. Green J. Layne J. Layne N. Harris TEAM OPPONENTS PUNTING P. Harvin III C. Waitman TEAM OPPONENTS PUNT RETURNS R. McCloud C. Sutton TEAM OPPONENTS PUNT RETURNS R. McCloud C. Sutton TEAM OPPONENTS PUNT RETURNS R. McCloud C. Sutton TEAM	1 1 1 1 1 1 1 3 1 2 5 5 7 7 7 7 7 7 7 7 7 7 7 7 7 7 7 7 7	23 0 0 0 0 105 133 LST 5 2 1 1 0 0 0 0 0 9 9 9 VDS AUG 2,982 42,6 3,645 52,1 3,447 43,5 3,447 43,5 3,447 43,5 10 0 11 0 12 19 19 19 19 19 19 19 19 19 19 19 19 19	2.0 23.0 0.0 0.0 0.0 0.0 8.1 11.1. FF 0 0 0 0 0 0 0 0 0 0 0 0 0 0 0 0 0 0	1 7 <b>AVG</b> 9.7 1.5 9.3	23 0 0 0 41 50 8 5 5 0 0 2 0 0 1 1 1 1 1 26 25 1 26 25 1 1 26 25 1 26 26 27 27 27 27 27 27 27 27 27 27 27 27 27	63 64 65 IG	0 0 0 0 0 0 0 0 0 0 0 0 0 0 0 0 0 0 0
C. Sutton J. Schobert C. Heyward C. Heyward T. Norwood J. Pierre TEAM OPPONENTS FUNBLES B. Roethlisberger D. Johnson P. Freiermuth R. McCloud K. Green J. Layne N. Harris C. Okorafor TEAM OPPONENTS PUNTING P. Harvin III C. Waitman TEAM TEAM OPPONENTS PUNT RETURNS R. McCloud C. Sutton TEAM OPPONENTS FUNDLES R. McCloud C. Sutton TEAM OPPONENTS FUNDLES R. McCloud TEAM OPPONENTS FUNDLES KICKOFF RETURNS R. McCloud	1 1 1 1 1 1 1 1 2 1 1 4 4 1 1 0 0 0 0 7 7 7 7 7 6 8 2 4 4 0 0 0 0 0 0 0 0 0 0 0 0 0 0 0 0 0	23 0 0 0 0 105 133 151 1 1 0 0 0 0 0 0 9 9 9 1 2 42.6 365 52.1 3,347 43.5 52.1 3,447 45.7 12 0 12 19 19 10 12 19 10 12 19 10 12 19 10 10 10 10 10 10 10 10 10 10 10 10 10	2.0 23.0 0.0 0.0 0.0 0.0 8.1 11.1. FF 0 0 0 0 0 0 0 0 0 0 0 0 0 0 0 0 0 0	1 7 <b>AVG</b> 9.7 1.5 9.3	23 0 0 0 41 50 REC 5 0 0 2 0 1 1 1 1 10 7 1 1 26 25 1 25 1 25 1 25 1 25 1 25 1 25	63 64 65 IG	0 0 0 0 0 0 0 0 0 0 0 0 0 0 0 0 0 0 0
C. Sutton J. Schobert C. Heyward T. Norwood J. Pierre TEAM OPPONENTS FUNBLES B. Roethlisberger D. Johnson P. Freiermuth R. McCloud K. Green J. Layne N. Harris C. Okorafor TEAM OPPONENTS PUNTING P. Harvin III C. Waitman TEAM OPPONENTS PUNT RETURN R. McCloud C. Sutton TEAM OPPONENTS PUNT RETURN R. McCloud C. Sutton TEAM OPPONENTS KICKOFF RETURNS R. McCloud R. McClarland Jr.	1 1 1 1 1 1 1 3 1 1 2 1 1 1 1 2 1 1 1 0 0 0 0 0 1 9 1 9 1 9 1 9 1 9 1 9	23 0 0 0 0 105 133 LST 5 2 1 1 0 0 0 0 0 9 9 9 VDS AUG 2,982 42,6 3,645 52,1 3,447 43,5 3,447 43,5 3,447 43,5 10 0 11 0 12 19 19 19 19 19 19 19 19 19 19 19 19 19	2.0 23.0 0.0 0.0 0.0 0.0 0.0 0.0 0.0 0.0 0.0	1 7 <b>AVG</b> 9.7 1.5 9.3	23 0 0 0 0 41 50 REC 5 0 0 2 2 0 1 1 1 1 10 7 7 1 25 1 26 25 23 3 23 55 55 LONG 40 25	63 64 65 IG	0 0 0 0 0 0 0 0 0 0 0 0 0 0 0 0 0 0 0
C. Sutton J. Schobert C. Heyward C. Heyward T. Norwood J. Pierre TEAM OPPONENTS FUNBLES B. Roethlisberger D. Johnson P. Freiermuth R. McCloud K. Green J. Layne N. Harris C. Okorafor TEAM OPPONENTS PUNTING P. Harvin III C. Waitman TEAM TEAM OPPONENTS PUNT RETURNS R. McCloud C. Sutton TEAM OPPONENTS FUNDLES R. McCloud C. Sutton TEAM OPPONENTS FUNDLES R. McCloud TEAM OPPONENTS FUNDLES KICKOFF RETURNS R. McCloud	1 1 1 1 1 1 1 1 2 1 1 4 4 1 1 0 0 0 0 7 7 7 7 7 6 8 2 4 4 0 0 0 0 0 0 0 0 0 0 0 0 0 0 0 0 0	23 0 0 0 0 105 133 5 2 1 1 0 0 0 0 0 9 YDS AVG 2,982 42,6 365 52.1 3,347 43,5 3,477 345,7 70 12 19 19 19	2.0 23.0 0.0 0.0 0.0 0.0 8.1 11.1. FF 0 0 0 0 0 0 0 0 0 0 0 0 0 0 0 0 0 0	1 7 <b>AVG</b> 9.7 1.5 9.3	23 0 0 0 41 50 REC 5 0 0 2 0 1 1 1 1 10 7 1 1 26 25 1 25 1 25 1 25 1 25 1 25 1 25	63 64 65 IG	0 0 0 0 0 0 0 0 0 0 0 0 0 0 0 0 0 0 0
C. Sutton J. Schobert C. Heyward C. Heyward T. Horwood J. Pierre TEAM OPPONENTS FUNBLES B. Roethlisberger D. Johnson P. Freiermuth R. McCloud K. Green J. Layne N. Harris C. Okorafor TEAM OPPONENTS FUNTING P. Harvin III C. Waitman TEAM OPPONENTS FUNT RETURNS R. McCloud C. Sutton TEAM OPPONENTS FUNT RETURNS R. McCloud C. Sutton TEAM OPPONENTS	1 1 1 1 1 1 1 3 12 FUM 11 1 2 1 1 0 0 0 0 0 7 7 7 7 7 7 7 7 7 7 7 8 2 4 4 0 3 2 3 2 4 0 3 2 3 3 3 3 2 4 4 0 3 3 3 3 3 3 3 3 3 3 3 3 3 3 3 3 3	23 0 0 0 0 0 105 133 151 1 1 0 0 0 0 0 0 9 9 9 1 2 42.6 365 52.1 3,47 43.5 72 1 2 1 1 1 1 1 1 1 1 1 1 1 1 1 1 1 1	2.0 23.0 0.0 0.0 0.0 0.0 0.0 8.1 11.1. FF 0 0 0 0 0 0 0 0 0 0 0 0 0 0 0 0 0 0	1 4 7 AVG 9.7 1.5 9.3 9.6	23 0 0 0 0 0 0 1 50 EEC 5 0 0 0 2 2 0 1 1 1 10 7 7 IN 25 1 26 25 55 LONG 40 40 75	63 64 65 IG	0 0 0 0 0 0 0 0 0 0 0 0 0 0 0 0 0 0 0
C. Sutton J. Schobert C. Heyward C. Heyward T. Norwood J. Pierre TEAM OPPONENTS FUNBLES B. Roethlisberger D. Johnson P. Freiermuth R. McCloud K. Green J. Layne N. Harris TEAM OPPONENTS PUNTING P. Harvin III C. Waitman TEAM OPPONENTS PUNT RETURNS R. McCloud C. Sutton TEAM C. Sutton TEAM OPPONENTS KICKOFF RETURNS R. McCloud A. McFarland Jr. TEAM OPPONENTS R. McCloud C. Sutton TEAM OPPONENTS KICKOFF RETURNS R. McCloud A. McFarland Jr. TEAM OPPONENTS FIELD REGIONAL TEAM OPPONENTS FIELD REGIONAL TEAM FIELD REGIONAL TEAM TEAM TEAM TEAM TEAM TEAM TEAM TEAM	1 1 1 1 1 1 1 1 1 1 1 1 1 1 1 1 1 1 1	23 0 0 0 0 105 133 15 15 1 1 1 0 0 0 0 9 9 1 1 1 1 1 1 1 1 1 1 1	2.0 23.0 0.0 0.0 0.0 0.0 0.0 0 0 0 0 0 0 0 0	1 4 7 AVG 9.7 1.5 9.3 9.6	23 0 0 0 0 41 50 REC 5 0 0 0 2 2 0 1 1 1 10 7 7 IN 25 1 26 25 25 LONG 40 40 75	63 64 65 IG	0 0 0 0 0 0 0 0 0 0 0 0 0 0 0 0 0 0 0
C. Sutton J. Schobert C. Heyward C. Heyward T. Horwood J. Pierre TEAM OPPONENTS FUNBLES B. Roethlisberger D. Johnson P. Freiermuth R. McCloud K. Green J. Layne N. Harris C. Okorafor TEAM OPPONENTS FUNTING P. Harvin III C. Waitman TEAM OPPONENTS FUNT RETURNS R. McCloud C. Sutton TEAM OPPONENTS FUNT RETURNS R. McCloud C. Sutton TEAM OPPONENTS	1 1 1 1 1 1 1 1 1 1 1 1 1 1 1 1 1 1 1	23 0 0 105 133 LST 5 2 1 1 0 0 0 0 0 0 9 9 9 VDS A426 2,982 426 365 52.1 3,347 43.5 7 1 1 1 1 1 1 1 1 1 1 1 1 1 1 1 1 1 1	2.0 23.0 0.0 0.0 0.0 0.0 0.0 8.1 11.1. FF 0 0 0 0 0 0 0 0 0 0 0 0 0 0 0 0 0 0	1 4 7 AVG 9.7 1.5 9.3 9.6	23 0 0 0 41 50 REC 5 0 0 2 2 0 1 1 1 1 1 26 25 1 25 1 25 1 25 1 25 1 2	63 64 65 IG	0 0 0 0 0 0 0 0 0 0 0 0 0 0 0 0 0 0 0

C. Boswell: (246, 206, 456) (566) (42WL, 266) (526) (486, 436) (276, 526, 376) (316) (546, 526, 406) (206, 236, 516) (366, 366, 456) (406) (536, 436) (49WL) (366, 568) (436) (466, 126, 466, 486) (486WL) (466, 236, 346) (496) (264, 406, 486) (496, 406, 486) (265, 406, 486) (486, 336, 416, 456) (436) (266, 296) (396, 296) (496, 436) (496, 436) (266, 486) (326, 486) (396, 48

2-Pt Conv: D. Johnson 1, P. Freiermuth 1, TM 2-5, OPP 0-2

SACKS: T. Watt 22.5, C. Heyward 10.0, C. Wormley 7.0, A. Highsmith 6.0, D. Tuszka 2.0, D. Bush 2.0, H. Mondeaux 2.0, T. Edmunds 1.0, I. Loudermilk 1.0, M. Ingram III 1.0, T. Chariton 0.5, TM 55.0, OPP 37.0 FUM/LOST: B. Roethlisberger 11/5, R. McCloud 4/1, D. Johnson 2/2, P. Freiermuth 1/1, K. Green 1/0, TM 19/9, OPP 23/9

* PASSING	ATT	CMP	YDS	CMP%	YDS/ATT	TD	TD%	INT	INT%	LONG	SACK	LOST	RATING
B. Roethlisberger	605	390	3,740	64.5	6.2	22	3.6	10	1.7	59	38	239	86.8
M. Rudolph	58	35	277	60.3	4.8	1	1.7	1	1.7	36	0	0	70.8
C. Boswell	1	0	0	0.0	0.0	0	0.0	0	0.0	0	0	0	39.6
TEAM	664	425	4,017	64.0	6.0	23	3.5	11	1.7	59	38	239	85.3
OPPONENTS	563	355	3,977	63.1	7.1	24	4.3	13	2.3	62t	55	321	88.7

2021 REGULAR SEASON PITTSBURGH STEELERS DEFENSIVE STATS (THROUGH WEEK 18)													
PLAYER	TKL.	AST.	TOTAL	TFL	SACKS/YDS.	PR	FR	FF	INT./YDS.	PD			
Minkah Fitzpatrick	84	40	124	1	0.0/0.0	0	1	1	2/18	7			
Joe Schobert	70	42	112	2	0.0/0.0	1	0	1	1/23	6			
Terrell Edmunds	63	26	89	8	1.0/13.0	1	0	0	2/15	6			
Cameron Heyward	53	36	89	15	10.0/55.5	17	1	1	1/0	9			
Alex Highsmith	46	28	74	15	6.0/35.5	15	0	1	0/0	0			
Devin Bush	41	29	70	2	2.0/18.0	4	1	1	0/0	4			
T.J. Watt	48	16	64	21	22.5/111.5	39	3	5	0/0	7			
Cameron Sutton	44	8	52	4	0.0/0.0	0	0	1	2/4	6			
Chris Wormley	29	22	51	6	7.0/55.5	10	0	1	0/0	3			
Arthur Maulet	37	9	46	5	0.0/0.0	2	0	1	0/0	1			
Robert Spillane	23	22	45	2	0.0/0.0	0	0	0	0/0	0			
Joe Haden	26	12	38	0	0.0/0.0	0	1	1	0/0	6			
James Pierre	34	3	37	0	0.0/0.0	0	0	1	1/0	4			
Tre Norwood	30	5	35	2	0.0/0.0	0	0	0	1/0	4			
Isaiahh Loudermilk	16	7	23	0	1.0/0.0	0	0	0	0/0	3			
Taco Charlton	7	11	18	0	0.5/2.0	2	0	0	0/0	1			
Isaiah Buggs	5	12	17	2	0.0/0.0	0	0	0	0/0	1			
Derrek Tuszka	7	9	16	1	2.0/13.0	2	0	1	0/0	0			
Henry Mondeaux	6	10	16	2	2.0/9.0	2	1	0	0/0	0			
Ahkello Witherspoon	14	1	15	1	0.0/0.0	0	0	0	3/45	9			
Melvin Ingram III	5	5	10	2	1.0/8.0	6	0	0	0/0	1			
Montravius Adams Sr.	6	2	8	1	0.0/0.0	3	0	0	0/0	1			
Marcus Allen	3	4	7	0	0.0/0.0	0	0	0	0/0	0			
Miles Killebrew	5	1	6	1	0.0/0.0	0	0	0	0/0	0			
Carlos Davis	3	2	5	1	0.0/0.0	0	0	0	0/0	0			
Tyson Alualu	2	3	5	0	0.0/0.0	1	0	0	0/0	0			
Justin Layne	3	1	4	0	0.0/0.0	0	0	0	0/0	0			
Ulysees Gilbert III	2	0	2	0	0.0/0.0	0	0	0	0/0	0			
Karl Joseph	1	1	2	0	0.0/0.0	0	0	0	0/0	1			
Daniel Archibong	0	2	2	0	0.0/0.0	0	0	0	0/0	0			
Jamir Jones	1	0	1	0	0.0/0.0	1	0	0	0/0	0			
STEELERS TOTALS	714	369	1,083	94	55.0/321.0	106	8	16	13/105	80			
OPP. TOTALS	690	389	1,079	71	37.0/236.0	74	8	11	11/133	82			

OPP. TOTALS 690 389 1,079 /1 37.0/236

Ast.-Assist, TFL=Tackle for a Loss, PR=Pressures, Int.=Interception, FR=Fumble Recovery, FF=Forced Fumble, PD=Pass Defense

2021 STEE	LERS SPE	CIAL T	AMS	DEFENSIVE STATS BY RANK									
PLAYER	TKL.	AST.	COMB.	SACKS		INTERCEPTIONS		TACKLES FOR LOSS		PASSES DEFENSED		PRESSURES	
Derek Watt	10	4	14	PLAYER	NO.	PLAYER	NO.	PLAYER	NO.	PLAYER	NO.	PLAYER	NO.
Ulysees Gilbert III	9	4	13	T.J. Watt	22.5	Ahkello Witherspoon	3	T.J. Watt	21	Cameron Heyward	9	T.J. Watt	39
Justin Layne	9	3	12	Cameron Heyward	10.0	Terrell Edmunds	2	Cameron Heyward	15	Ahkello Witherspoon	9	Cameron Heyward	17
Robert Spillane	6	5	11	Chris Wormley	7.0	Minkah Fitzpatrick	2	Alex Highsmith	15	Minkah Fitzpatrick	7	Alex Highsmith	15
James Pierre	3	7	10	Alex Highsmith	6.0	Cameron Sutton	2	Terrell Edmunds	8	T.J. Watt	7	Chris Wormley	10
Miles Killebrew	4	3	7	Devin Bush	2.0	Cameron Heyward	1	Chris Wormley	6	Terrell Edmunds	6	Melvin Ingram III	6
Benny Snell Jr.	3	4	7	Henry Mondeaux	2.0	Tre Norwood	1	Arthur Maulet	5	Joe Haden	6	Devin Bush	4
Marcus Allen	3	3	6	Derrek Tuszka	2.0	James Pierre	1	Cameron Sutton	4	Joe Schobert	6	Montravius Adams Sr.	. 3
Cody White	2	2	4	Terrell Edmunds	1.0	Joe Schobert	1	Isaiah Buggs	2	Cameron Sutton	6	Taco Charlton	2
Tre Norwood	2	1	3	Melvin Ingram III	1.0			Devin Bush	2	Devin Bush	4	Arthur Maulet	2
Kevin Rader	2	1	3	Isaiahh Loudermilk	1.0			Melvin Ingram III	2	Tre Norwood	4	Henry Mondeaux	2
Buddy Johnson	2	0	2	Taco Charlton	0.5			Henry Mondeaux	2	James Pierre	4	Derrek Tuszka	2
Jamir Jones	2	0	2					Tre Norwood	2	Isaiahh Loudermilk	3	Tyson Alualu	1
Christian Kuntz	2	0	2					Joe Schobert	2	Chris Wormley	3	Terrell Edmunds	1
Derrek Tuszka	2	0	2					Robert Spillane	2	Montravius Adams Sr.	1	Jamir Jones	1
Pressley Harvin III	1	0	1					Montravius Adams Sr.	1	Isaiah Buggs	1	Joe Schobert	1
Arthur Maulet	1	0	1					Carlos Davis	1	Taco Charlton	1		
TOTALS	63	37	100					Minkah Fitzpatrick	1	Melvin Ingram III	1		
								Miles Killebrew	1	Karl Joseph	1		
								Derrek Tuszka	1	Arthur Maulet	1		
								Ahkello Witherspoon	1				



# WEEK 1

Pittsburgh Steelers 23, Buffalo Bills 16 69,787 ③ Highmark Stadium ③ Sep 12, 2021



Pittsburgh Steelers ..... 0 23 6 17 0 16 7 6

	SCORING DRIVES											
TEAM	QTR	TIME	SCORING PLAY	PIT	BUF							
Bills	1	13:30	T.Bass 37 yd. Field Goal (4-5, 1:30)	0	3							
Bills	2	00:22	G.Davis 3 yd. pass from J.Allen (T.Bass kick) (13-91, 5:39)	0	10							
Steelers	3	10:23	C.Boswell 24 yd. Field Goal (10-69, 4:37)	3	10							
Steelers	3	01:47	C.Boswell 20 yd. Field Goal (11-62, 4:01)	6	10							
Steelers	4	11:19	D.Johnson 5 yd. pass from B.Roethlisberger (C.Boswell kick) (4-52, 2:23)	13	10							
Steelers	4	09:45	U.Gilbert 9 yd. return of blocked punt (C.Boswell kick)	20	10							
Bills	4	05:23	T.Bass 25 yd. Field Goal (9-67, 4:22)	20	13							
Steelers	4	02:42	C.Boswell 45 yd. Field Goal (9-48, 2:41)	23	13							
Bills	4	00:46	T.Bass 42 yd. Field Goal (10-40, 1:56)	23	16							

			,	u. 1 1010		. ,20	, -										-
	PITTSBU	IRGH	I STEE	LERS						BUI	FFAL	O BILL	S				
PASSING	ATT	СР	YDS	SK/YD	TD	LG	INT	RTG	PASSING	ATT	CP	YDS	SK/YD	TD	LG	INT	RTG
Ben Roethlisberger	32	18	188	2/11	1	24	0	83.9	Josh Allen	51	30	270	3/16	1	37	0	79.7
TOTAL	32	18	188	2/11	1	24	0	83.9	TOTAL	51	30	270	3/16	1	37	0	79.7
RUSHING	A	TT	YD	6	AVG		LG	TD	RUSHING		ATT	YE	S	AVG		LG	TD
Najee Harris		16	4	5	2.8		18	0	Devin Singletary		11	7	2	6.5		25	0
Chase Claypool		1	2	5 2	25.0		25	0	Josh Allen		9	4	4	4.9		11	C
Ben Roethlisberger		4		5	1.3		8	0	Matt Breida		4		4	1.0		7	0
TOTAL		21	7	5	3.6		25	0	Isaiah McKenzie		1		-3	-3.0		-3	0
									TOTAL		25	11	.7	4.7		25	0
RECEIVING	1	10	YDS	5	AVG		LG	TD	RECEIVING		NO	YD	S	AVG		LG	TD
Diontae Johnson		5	36	6	7.2		14	1	Stefon Diggs		9	6	9	7.7		13	C
JuJu Smith-Schuster		4	52	2 1	L3.0		24	0	Cole Beasley		8	6	0	7.5		12	0
Chase Claypool		3	45	5 1	L5.0		22	0	Emmanuel Sanders		4	5	2 :	L3.0		16	0
James Washington		2	10	)	5.0		9	0	Dawson Knox		4	4	1 :	L0.3		13	C
Pat Freiermuth		1	24	1 2	24.0		24	0	Devin Singletary		3		В	2.7		5	C
Eric Ebron		1	19	9 1	L9.0		19	0	Gabe Davis		2	4	0 2	20.0		37	1
Najee Harris		1	4	ļ	4.0		4	0	TOTAL		30	27	0	9.0		37	1
Zach Gentry		1	-2		-2.0		-2	0									
TOTAL	:	18	188	3 1	10.4		24	1									
TOP DEFENSE	TO <sup>*</sup>	г	SOLO	AST	SC	K	YDS	INT	TOP DEFENSE	TO	т	SOL0	AST	SCI	<	YDS	INT
Devin Bush	10	)	6	4	0.	.0	0.0	0	Taron Johnson		7	7	0	0.0	)	0.0	C
Minkah Fitzpatrick	10	)	6	4	0.	.0	0.0	0	Micah Hyde		6	5	1	0.0	)	0.0	0
James Pierre	(	3	6	0	0.	.0	0.0	0	Jordan Poyer		6	5	1	1.0	)	10.0	0
FIELD GOALS	FG	M/F	GA	PERCEN	١T		RE	SULTS	FIELD GOALS	F	GM/F	GA	PERCE	١T		RE	SULTS
Chris Boswell		,	3-3	100.	.0	240	i, 200	a, 45G	Tyler Bass			3-3	100	.0	370	. 250	, 42G
TOTAL		3	3-3	100.	.0				TOTAL		3	3-3	100	.0			

Team Statistics	Steelers	Bills
First Downs	16	22
3rd-Down Eff. (Made/Att/Pct)	4/12/33%	8/18/44%
4th-Down Eff. (Made/Att/Pct)	0/0/0%	1/3/33%
Total Net Yards	252	371
Total Plays	55	79
Yards Per Play	4.6	4.7
Rushes/Net Yards	21/75	25/117
Net Passing	177	254
Pass Attempts/Completions	32/18	51/30
Had Intercepted	0	0
Sacked/Yards Lost	2/11	3/16
Punts/Average	5/41.4	4/34.3
Penalties/Yards	5/32	8/81
Fumbles/Lost	1/0	4/1
Possession Time	26:43	33:17



# WEEK 2 Las Vegas Raiders 26, Pittsburgh Steelers 17 63,707 ③ Heinz Field ③ Sep 19, 2021



Las Vegas Raiders ...... 3 7 10 10 17 7 Pittsburgh Steelers ..... 0 0

	Jour	g., o.		,,,,,				••••			. 0	Ü	•			_	•		
									SCORI	NG I	DRIVES								
TEAM	QTR	TIME	SC	ORING P	LAY													LV	PIT
Raiders	1	03:10	D.(	Carlson 4	46 yd.	Field	Goal	(5-12	2, 2:34)									3	0
Raiders	2	09:34		Carlson 3														6	0
Steelers	2	06:25	J.S	mith-Sch	nuster	3 yd.	run (	(C.Bos	swell kid	ck) (7-	75, 3:09)							6	7
Raiders	2	00:02	D.	Carlson 4	41 yd.	Field	Goal	(13-5	3, 6:23	3)								9	7
Raiders	3	05:02	F.N	∕loreau 9	yd. p	ass fr	om D	Carr	(D.Carls	son k	ick) (7-82, 4:09)							16	7
Steelers	4	11:15	N.I	Harris 25	5 yd. p	ass fi	om E	3.Roet	thlisberg	ger (C	.Boswell kick) (5-80, 1:41	.)						16	14
Raiders	4	09:35	H.I	Ruggs 6:	1 yd. p	ass f	rom [	D.Carr	(D.Carl	son k	tick) (5-75, 1:40)							23	14
Steelers	4	03:42	C.I	Boswell 5	56 yd.	Field	Goal	(8-30	), 2:09)									23	17
Raiders	4	00:20	D.	Carlson 4	45 yd.	Field	Goal	(7-46	3; 3:22)									26	17
		LAS V	EGA	S RAIDI	ERS							PITTSB	URGI	H STEE	LERS				
PASSING		ATT	СР	YDS S	K/YD	TD	LG	INT	RTG		PASSING	ATT	CP	YDS	SK/YD	TD	LG	INT	RTG
Derek Carr		37	28	382	2/9	2	61t		126.2		Ben Roethlisberger	40	27	295	2/3	1	52	1	87.0
TOTAL		37		382	2/9		61T	0	126.2		TOTAL	40	27	295	2/3	1	52	1	87.0
101/12		0.		002	2,0	-	01.		ILU.L		101712			200	2,0	_	-	_	01.0
RUSHING			ATT	YD	S	AVG		LG	TD		RUSHING		ATT	YD	S	AVG		LG	TD
Peyton Barber			13	33	2	2.5		13	0		Najee Harris		10	3	8	3.8		14	0
Kenyan Drake			7	9	9	1.3		5	0		JuJu Smith-Schuster		1		3	3.0		3t	1
Derek Carr			4		9	2.3		5	0		Benny Snell Jr.		2		1	0.5		1	0
Henry Ruggs I	II		1	:	2	2.0		2	0		Chase Claypool		1	-	3	-3.0		-3	0
TOTAL			25	5:	2	2.1		13	0		TOTAL		14	3	9	2.8		14	1
RECEIVING		1	NO	YDS		AVG		LG	TD		RECEIVING		NO	YDS	6 .	AVG		LG	TD
Henry Ruggs I	II		5	113		22.6		61t	1		Diontae Johnson		9	105	5 1	1.7		41	0
Darren Waller			5	65		13.0		25	0		JuJu Smith-Schuster		6	41	L	6.8		17	0
Hunter Renfro	w		5	57		11.4		23	0		Najee Harris		5	43	3	8.6		25t	1
Kenyan Drake			5	46		9.2		13	0		Pat Freiermuth		4	36	3	9.0		14	0
Bryan Edward:	S		3	40		13.3		18	0		Chase Claypool		3	70	) 2	3.3		52	0
Foster Moreau	ı		2	34		17.0		25	1		TOTAL		27	295	5 1	.0.9		52	1
Derek Carrier			2	13		6.5		9	0										
Willie Snead I	V		1	14		14.0		14	0										
TOTAL			28	382		13.6		61T	2										
TOP DEFENSE		TO	T	SOLO	AST	S	CK	YDS	INT		TOP DEFENSE	TO	T	SOLO	AST	SC	K	YDS	INT
Denzel Perrym	nan		2	6	6	C	.0	0.0			Robert Spillane	1	0	7	3	0.	0	0.0	0
Trayvon Mulle	n Jr.		7	6	1	0	.0	0.0	1		Joe Schobert	1	0	6	4	0.	0	0.0	0
Johnathan Abi	ram		7	5	2	0	.0	0.0	0		Cameron Heyward		7	4	3	0.	0	0.0	0
FIELD GOALS		FGM/	FGA	PERCENT	Г			R	ESULTS		FIELD GOALS		FGM	/FGA	PEI	RCEN	Т	RE	SULTS

Team Statistics	Raiders	Steelers
First Downs	22	17
3rd-Down Eff. (Made/Att/Pct)	5/13/38%	5/12/42%
4th-Down Eff. (Made/Att/Pct)	1/1/100%	0/1/0%
Total Net Yards	425	331
Total Plays	64	56
Yards Per Play	6.6	5.9
Rushes/Net Yards	25/52	14/39
Net Passing	373	292
Pass Attempts/Completions	37/28	40/27
Had Intercepted	0	1
Sacked/Yards Lost	2/9	2/3
Punts/Average	4/47.5	4/49.3
Penalties/Yards	5/40	5/43
Fumbles/Lost	2/0	1/0
Possession Time	34:22	25:38

Chris Boswell

TOTAL

1-1

1-1

100.0

100.0

56G

46G, 33G, 41G, 45G

Daniel Carlson

TOTAL

4-4 100.0

4-4 100.0



# WEEK 3

Cincinnati Bengals 24, Pittsburgh Steelers 10 58,076 ③ Heinz Field ③ Sep 26, 2021



Cincinnati Bengals ...... 7 24 10 0 10 Pittsburgh Steelers ..... 0 7 0

SCORING DRIVES																			
TEAM	QTR	TIME	SCOF	RING P	LAY													CIN	PIT
Bengals	1	02:54	T.Boyd 17 yd. pass from J.Burrow (E.McPherson kick) (6-42, 3:51)											7	0				
Steelers 2 01:04 P.Freiermuth 4 yd. pass from B.Roethlisberger (C.Boswell kick) (15-86, 8:32)										7	7								
Bengals 2 00:37 J.Chase 34 yd. pass from J.Burrow (E.McPherson kick) (3-75, 0:27)												14	7						
Bengals 3 08:47 E.McPherson 43 yd. Field Goal (10-55, 6:13)												17	7						
Bengals	3	06:18	J.Cha	se 9	yd. pass	from	J.Bui	rrow (	E.McPhe	erson	kick) (3-19, 1:33)							24	7
Steelers	4	08:09	C.Bo	swell 2	26 yd. Fi	eld G	ioal (1	18-88	, 9:03)									24	10
CINCINNATI BENGALS PITTSBURG											URGI	H STEI	LERS						
PASSING		AT	г ср	YDS	SK/YD	TD	LG	INT	RTG		PASSING	ATT	CP	YDS	SK/YD	TD	LG	INT	RTG
Joe Burrow		18	3 14	172	0/0	3	34t	1	122.9		Ben Roethlisberger	58	38	318	4/21	1	29	2	70.9
TOTAL		18	3 14	172	0/0	3	34T	1	122.9		TOTAL	58	38	318	4/21	1	29	2	70.9

RUSHING	ATT	YDS	AV	'G L	.G T	RUSHING
Joe Mixon	18	18 90		.0 2	27	<ol> <li>Najee Harris</li> </ol>
Joe Burrow	5	7	1.	.4	8	0 Ben Roethlish
Samaje Perine	1	-1	-1.	.0	-1	0 TOTAL
TOTAL	24	96	4	.0 2	27	0
RECEIVING	NO	YDS	AV	G I	LG T	D RECEIVING
Ja'Marr Chase	4	65	16.	3 3	4t :	2 Najee Harris
Tyler Boyd	4	36	9.	0 1	7t	1 Chase Claypo
Chris Evans	2	26	13.	0 1	L4	0 Ray-Ray McCl
Mike D. Thomas	1	19	19.	0 1	19	0 JuJu Smith-So
Auden Tate	1	14	14.	0 1	L4	0 Pat Freiermut
Samaje Perine	1	8	8.	0	8	0 James Washi
Joe Mixon	1	4	4.	0	4	O Cody White
TOTAL	14	172	12.	3 3	4T	3 Derek Watt
						TOTAL
TOP DEFENSE	TOT	SOLO	AST	SCK Y	YDS IN	T TOP DEFENSE
Logan Wilson	14	6	8	0.0	0.0	2 Joe Schobert
Jessie Bates III	9	6	3	0.0	0.0	0 Terrell Edmun
Eli Apple	8	4	4	0.0	0.0	O Cameron Hey
FIELD GOALS	FGM	I/FGA	PERC	ENT	RESULT	S FIELD GOALS
Evan McPherson		1-1	10	0.0	43	G Chris Boswell

100.0

	PITISBU	RGI	ł STEE	LERS				
PASSING	ATT	СР	YDS	SK/YD	TD	LG	INT	RTG
Ben Roethlisberger	58	38	318	4/21	. 1	29	2	70.9
TOTAL	58	38	318	4/21	. 1	29	2	70.9
RUSHING	А	TT	YE	S	AVG		LG	TI
Najee Harris		14	4	10	2.9		20	(
Ben Roethlisberger		1		5	5.0		5	(
TOTAL		15	4	15	3.0		20	•
RECEIVING	N	10	YD	S	AVG		LG	TI
Najee Harris	1	4	10	2	7.3		21	(
Chase Claypool		9	9	6	10.7		29	(
Ray-Ray McCloud		3	3	3	11.0		24	
JuJu Smith-Schuster		3	2	5	8.3		16	(
Pat Freiermuth		3	2	2	7.3		15	
James Washington		3	2	0	6.7		8	(
Cody White		2	1	7	8.5		11	(
Derek Watt		1		3	3.0		3	(
TOTAL	3	88	31	8	8.4		29	
TOP DEFENSE	TOT		SOLO	AST	SC	K	YDS	IN
Joe Schobert	5	5	4	1	0.	.0	0.0	(
Terrell Edmunds	5	5	2	3	0.	.0	0.0	
Cameron Heyward	5	5	1	4	0.	.0	0.0	

FGM/FGA

1-2

PERCENT

50.0

50.0

RESULTS

42WL, 26G

Team Statistics	Bengals	Steelers
First Downs	12	21
3rd-Down Eff. (Made/Att/Pct)	3/9/33%	9/19/47%
4th-Down Eff. (Made/Att/Pct)	0/0/0%	0/2/0%
Total Net Yards	268	342
Total Plays	42	77
Yards Per Play	6.4	4.4
Rushes/Net Yards	24/96	15/45
Net Passing	172	297
Pass Attempts/Completions	18/14	58/38
Had Intercepted	1	2
Sacked/Yards Lost	0/0	4/21
Punts/Average	5/48.2	4/40.5
Penalties/Yards	10/89	10/73
Fumbles/Lost	0/0	1/0
Possession Time	24:38	35:22

TOTAL

TOTAL



# WEEK 4

Pittsburgh Steelers 17, Green Bay Packers 27 78,281 ③ Lambeau Field ③ Oct 3, 2021



	SCORING DRIVES										
TEAM	QTR	TIME	SCORING PLAY	PIT	GB						
Steelers	1	10:04	D.Johnson 45 yd. pass from B.Roethlisberger (C.Boswell kick) (8-75, 4:56)	7	0						
Packers	2	13:22	Aa.Rodgers 4 yd. run (M.Crosby kick) (13-64, 4:51)	7	7						
Packers	2	10:55	R.Cobb 23 yd. pass from Aa.Rodgers (M.Crosby kick) (4-23, 1:33)	7	14						
Steelers	2	05:41	C.Boswell 52 yd. Field Goal (10-41, 5:14)	10	14						
Packers	2	00:05	M.Crosby 26 yd. Field Goal (13-76, 5:36)	10	17						
Packers	3	09:31	M.Crosby 29 yd. Field Goal (12-64, 5:29)	10	20						
Packers	3	04:46	R.Cobb 1 yd. pass from Aa.Rodgers (M.Crosby kick) (4-40, 2:15)	10	27						
Steelers	4	04:04	N.Harris 1 yd. run (C.Boswell kick) (8-65, 2:53)	17	27						

	PITTSBI	URG	H STE	ELERS					
PASSING	ATT	СР	YDS	SK/YD	TD	LG	INT	RTG	
Ben Roethlisberger	40	26	232	2/12	1	45t	1	78.3	
TOTAL	40	26	232	2/12	1	45T	1	78.3	
RUSHING		ATT	Y	DS	AVG		LG	TD	
Najee Harris		15		62	4.1		11	1	
Benny Snell Jr.		1		0	0.0		0	0	
TOTAL	16 62						11	1	
RECEIVING	- 1	OV	YD	S	AVG		LG	TD	
Diontae Johnson		9	9	2	10.2		45t	1	
Najee Harris		2	9	4.8		9	0		
James Washington		4	6	9	17.3		30	0	
JuJu Smith-Schuster		2	1	1	5.5		9	0	
Eric Ebron		2		8	4.0		4	0	
Pat Freiermuth		1	1	1	11.0		11	0	
Zach Gentry		1	1	0	10.0		0		
Ray-Ray McCloud		1		2	2.0		2		
TOTAL		26	23	2	8.9	4	15T	1	
TOP DEFENSE	TO	Т	SOLO	AST	S	CK	YDS	INT	
Minkah Fitzpatrick		8	6	2	0	.0	0.0	0	
Cameron Heyward		8	5	3	0	.0	0.0	0	
Joe Schobert		8	5	3	0	.0	0.0	0	
FIELD GOALS		FGM	/FGA	PI	ERCEN	IT	RE	SULTS	
Chris Boswell			1-1		100.	0		52G	
TOTAL			1-1		100.	.0			

	UNLLI	וועם	I NO	ILIIJ				
PASSING	ATT	СР	YDS	SK/YD	TD	LG	INT	RTG
Aaron Rodgers	36	20	248	3/12	2	28	0	95.6
TOTAL	36	20	248	3/12	2	28	0	95.6
RUSHING	A	ATT	YE	os	AVG		LG	TD
AJ Dillon		15	8	31	5.4		25	0
Aaron Jones		15	4	18	3.2		15	0
Aaron Rodgers		3		2	0.7		4t	1
TOTAL		33	13	31	4.0		25	1
RECEIVING	1	NO	YD	S	AVG		LG	TD
Davante Adams		6	6	4	10.7		21	0
Randall Cobb		5	6	9	13.8		25	2
Aaron Jones		3	5	1	17.0		26	0
Allen Lazard		2	3	3	16.5		28	0
Robert Tonyan		2		8	4.0		6	0
AJ Dillon		1	1	6	16.0		16	0
Marcedes Lewis		1		7	7.0		7	0
TOTAL	:	20	24	8	12.4		28	2
TOP DEFENSE	TO'		SOLO	AST	SC		YDS	INT
De'Vondre Campbell		9	5	4	0.	-	0.0	0
Eric Stokes		3	8	0	0.		0.0	1
Rashan Gary	(	3	4	2	1.	0	6.0	0
FIELD GOALS	- 1	FGM/	FGA	PE	RCENT		RE	SULTS
Mason Crosby			2-2		100.0		260	G, 29G
TOTAL			2-2		100.0			

GREEN BAY PACKERS

Team Statistics	Steelers	<b>Packers</b>
First Downs	17	23
3rd-Down Eff. (Made/Att/Pct)	4/11/36%	9/15/60%
4th-Down Eff. (Made/Att/Pct)	0/2/0%	0/1/0%
Total Net Yards	282	367
Total Plays	58	72
Yards Per Play	4.9	5.1
Rushes/Net Yards	16/62	33/131
Net Passing	220	236
Pass Attempts/Completions	40/26	36/20
Had Intercepted	1	0
Sacked/Yards Lost	2/12	3/12
Punts/Average	3/34.0	3/46.0
Penalties/Yards	5/34	3/25
Fumbles/Lost	1/1	1/1
Possession Time	25:19	34:41



# WEEK 5 Denver Broncos 19, Pittsburgh Steelers 27 59,841 ③ Heinz Field ③ Oct 10, 2021



Denver Broncos ...... 3 0 13 27 Pittsburgh Steelers ...... 7 10 7 3

									SCORI	NG I	PRIVES								
TEAM	QTR	TIME	SCOF	RING PL	AY													DEN	I PIT
Steelers	1	12:02	D.Jol	nnson 5	O yd. pa	ass fr	om B.	.Roet	hlisber	ger (C	.Boswell kick) (6-85, 2:58	3)						0	7
Broncos	1	01:43	B.Mc	Manus	39 yd.	Field	Goal (	4-8,	2:14)									3	7
Steelers	2	12:42	C.Bo	swell 48	3 yd. Fie	eld Go	oal (9-	45, 4	1:01)									3	10
Broncos	2	05:47	B.Mc	Manus	anus 29 yd. Field Goal (7-49, 4:17)											6	10		
Steelers	2	02:12	N.Ha	rris 1 yo	d. run (C	C.Bos	well ki	ick) (	6-75, 3	:35)								6	17
Steelers	3	02:41	C.Cla	aypool 1	ypool 18 yd. pass from B.Roethlisberger (C.Boswell kick) (14-86, 7:16)											6	24		
Broncos	4	10:15	K.Hir	nton 2 yd. pass from T.Bridgewater (B.McManus kick) (14-75, 7:26)											13	24			
Broncos	4	05:46	C.Su	tton 39	yd. pas	s fror	m T.Br	ridge	water (	oass 1	failed) (5-72, 1:54)							19	24
Steelers	4	02:29	C.Bo	swell 43	3 yd. Fie	eld Go	oal (7-	49, 3	3:17)		,, , ,							19	27
		DEN	VER	BRONC	OS							PITTSB	URG	H STEE	LERS				
PASSING		ATT	CP	YDS	SK/YD	TD	LG	INT	RTG		PASSING	ATT	CP	YDS	SK/YD	TD	LG	INT	RTG
Teddy Bridg	ewater	38		288	2/20	2	39t	1			Ben Roethlisberger	25	15	253	1/9	2	59	0	120.9
TOTAL		38	24		2/20	2		1	92.9		TOTAL	25		253	1/9	2	59	0	120.9
					-,	_		_							-, -	_		-	
RUSHING			ATT	YD	S	AVG		LG	TD		RUSHING		ATT	YE	S	AVG		LG	TD
Javonte Will	iams		8	6	1	7.6		49	0		Najee Harris		23	12	22	5.3		20	1
Melvin Gord	on III		9	3	4	3.8		8	0		Benny Snell Jr.		5	2	20	4.0		9	0
Teddy Bridge	ewater		1	1	1	11.0		11	0		JuJu Smith-Schuster		2		6	3.0		3	0
TOTAL			18	10	6	5.9		49	0		Kalen Ballage		4		0	0.0		3	0
											Ben Roethlisberger		1		-1	-1.0		-1	0
											TOTAL		35	14	17	4.2		20	1
RECEIVING			NO	YDS		AVG		LG	TD		RECEIVING		NO	YD:	S	AVG		LG	TD
Courtland S	utton		7	120	) 1	.7.1	3	39t	1		Chase Claypool		5	13	) 2	26.0		59	1
Tim Patrick			7	89	) 1	2.7		23	0		Diontae Johnson		2	7:	2 3	36.0		50t	1
Javonte Will	iams		3	25	5	8.3		10	0		Najee Harris		2	2	) :	10.0		14	0
Noah Fant			3	20	)	6.7		9	0		Eric Ebron		2	1	)	5.0		5	0
Kendall Hint	on		2	25	5 1	2.5		23	1		Pat Freiermuth		2		7	3.5		4	0
Melvin Gord	on III		2	9	)	4.5		6	0		Zach Gentry		1	1	3 :	13.0		13	0
TOTAL			24	288	3 1	L2.0	3	9T	2		Ray-Ray McCloud		1		1	1.0		1	0
											TOTAL		15	25	3 :	16.9		59	2
TOP DEFENS	SE	T	OT	SOLO	AST	SC	K	YDS	INT		TOP DEFENSE	TC	T	SOLO	AST	S	CK	YDS	INT
Alexander Jo	hnson		8	5	3	0.	.0	0.0	0		Minkah Fitzpatrick	1	.0	5	5	C	0.0	0.0	0
Justin Simm	ions		8	5	3	0.	.0	0.0	0		Terrell Edmunds		7	4	3	C	0.0	0.0	0
Kareem Jac	kson		7	6	1	0.	.0	0.0	0		James Pierre		6	6	0	C	0.0	0.0	1

Team Statistics	Broncos	Steelers
First Downs	17	19
3rd-Down Eff. (Made/Att/Pct)	2/12/17%	7/12/58%
4th-Down Eff. (Made/Att/Pct)	3/4/75%	0/0/0%
Total Net Yards	374	391
Total Plays	58	61
Yards Per Play	6.4	6.4
Rushes/Net Yards	18/106	35/147
Net Passing	268	244
Pass Attempts/Completions	38/24	25/15
Had Intercepted	1	0
Sacked/Yards Lost	2/20	1/9
Punts/Average	4/44.0	2/59.5
Penalties/Yards	7/67	8/59
Fumbles/Lost	0/0	1/1
Possession Time	26:58	33:02

FIELD GOALS

Chris Boswell

TOTAL

FGM/FGA

2-2

2-2

PERCENT

100.0

100.0

RESULTS

48G, 43G

RESULTS

39G, 29G

FIELD GOALS

TOTAL

Brandon McManus

FGM/FGA

2-2

2-2

PERCENT

100.0

100.0



# WEEK 6 Seattle Seahawks 20, Pittsburgh Steelers 23 (OT) 60,821 → Heinz Field → Oct 17, 2021



 Seattle Seahawks
 0
 0
 14
 6
 0
 —
 20

 Pittsburgh Steelers
 0
 14
 3
 3
 3
 —
 23

i ittsbuig	511 0	, ccc		<i></i>		• • • •		••••		U	17 0		•		•			20	
									SCORII	IG I	DRIVES								
TEAM	QTR	TIME	: 5	SCORIN	G PLAY													SEA	PIT
Steelers	2	10:0:	1 1	N.Harris	5 yd. p	ass f	rom I	B.Roe	thlisber	ger (	C.Boswell kick) (8-54, 4:	10)						0	7
Steelers	2	01:04	4 E	E.Ebron	1 yd. ru	n (C.	Bosv	vell ki	ck) (14-8	34, 6	3:59)							0	14
Seahawks	3	09:5													7	14			
Steelers	3	05:40		C.Boswe	ell 27 yd	l. Fiel	ld Go	al (9-	66, 4:09	9)								7	17
Seahawks	3	03:02		W.Dissl	y 1 yd. p	ass t	from	G.Sm	ith (J.My	ers	kick) (6-60, 2:44)							14	17
Seahawks	4	12:59			40 yd. F													17	17
Steelers	4	01:30							40, 3:49	9)								17	20
Seahawks	4	00:00			43 yd. F													20	20
Steelers	ОТ	02:50	0 (	C.Bosw	ell 37 yd	l. Fiel	ld Go	al (3-	3, 1:26	)								20	23
		SEATI	ILE S	EAHAV	VKS							PITTSB	URGI	H STEE	LERS				
PASSING		ATT	СР	YDS	SK/YD	TD	LG	INT	RTG		PASSING	ATT	CP	YDS	SK/YD	TD	LG	INT	RTG
Geno Smith		32	23	209	5/44	1	41	0	99.6		Ben Roethlisberger	40	29	229	1/3	1	23	0	94.7
TOTAL		32	23	209	5/44	1	41	0	99.6		TOTAL	40	29	229	1/3	1	23	0	94.7
RUSHING			ATT	YD	S	AVG		LG	TD		RUSHING		ATT	YD	s	AVG		LG	TE
Alex Collins			20	10		5.1		21	1		Najee Harris		24	8		3.4		10	(
Travis Homer			2	2	7 1	13.5		26	0		Diontae Johnson		1	2	5 :	25.0		25	
DeeJay Dallas			4	1	7	4.3		10	0		Kalen Ballage		2	1	5	7.5		11	C
Geno Smith			1	-	1	-1.0		-1	0		Eric Ebron		1		1	1.0		1t	1
TOTAL			27	14	4	5.3		26	1		Ben Roethlisberger		2	-	3	-1.5		0	C
											TOTAL		30	11	9	4.0		25	1
RECEIVING			NO	YDS	s i	AVG		LG	TD		RECEIVING		NO	YD	S	AVG		LG	TE
DK Metcalf			6	58	8	9.7		14	0		Diontae Johnson		9	7:	1	7.9		23	C
DeeJay Dallas			5	33	3	6.6		10	0		Pat Freiermuth		7	5	3	8.3		12	(
Gerald Everett			2	40	0 2	0.0		41	0		Najee Harris		6	4	3	7.7		12	1
Tyler Lockett			2	35	5 1	7.5		21	0		Ray-Ray McCloud		2	1	3	9.0		15	C
Will Dissly			2			4.0		7	1		Chase Claypool		2	1		8.5		12	C
Freddie Swain			2	-4		2.0		0	0		Eric Ebron		2	1		5.0		6	C
Travis Homer			1	2		7.0		27	0		James Washington		1		9	9.0		9	C
Penny Hart			1	12		2.0		12	0		TOTAL		29	22	9	7.9		23	1
Phillip Dorsett II			1		3	3.0		3	0										
Alex Collins			1	-3		3.0		-3	0										
TOTAL			23	209	9	9.1		41	1										
TOP DEFENSE		TO		SOL0	AST	SC		YDS	INT		TOP DEFENSE	TO		SOLO	AST	SCI		YDS	IN
Bobby Wagner			4	8	6	0.		0.0	0		Minkah Fitzpatrick		9	7	2	0.0		0.0	(
Jordyn Brooks		1		7	7	0.		0.0	0		Cameron Heyward		9	6	3	1.0		8.0	C
D.J. Reed			9	7	2	0.	.0	0.0	0		T.J. Watt		7	6	1	2.0	0	13.0	C
FIELD GOALS			FGM,	/FGA	PER	CENT	Γ	RE	SULTS		FIELD GOALS	F	GM/F	GA	PERCE	١T		RE	SULTS
Jason Myers				2-2	1	.00.0	)	400	G, 43G		Chris Boswell		:	3-3	100	.0	270	G, 520	G, 37G
TOTAL				2-2	1	100.0	)				TOTAL		;	3-3	100	.0			

Seahawks	Steelers
18	22
3/12/25%	5/14/36%
0/0/0%	0/0/0%
309	345
64	71
4.8	4.9
27/144	30/119
165	226
32/23	40/29
0	0
5/44	1/3
8/45.5	7/47.9
6/45	5/38
3/1	1/1
29:37	37:33
	3/12/25% 0/0/0% 309 64 4.88 27/144 165 32/23 0 5/44 8/45.5 6/45 3/1



QTR

TIME

08:09

SCORING PLAY

TEAM

Browns

# WEEK 8 Pittsburgh Steelers 15, Cleveland Browns 10

**SCORING DRIVES** 

15 10

> PIT CLE

3

67,431 ③ FirstEnergy Stadium ③ Oct 31, 2021

15				
Pittsburgh Steelers	0	3	6	6
Cleveland Browns	3	0	7	0

C.McLaughlin 30 yd. Field Goal (13-63, 6:51)

Steelers 2	09:18	C.B	oswell 3	31 yd. F	ield G	Goal (	10-47	7, 5:36	)								3	3
Browns 3	09:36	D.Jo	ohnson:	10 yd. r	run (C	.McL	augh	lin kick	(8-8	6, 4:19)							3	10
Steelers 3	03:39	N.H	arris 8 y	d. run (	(pass	faile	d) (12	2-78, 5	:57)								9	10
Steelers 4	11:04	P.Fr	reiermut	h 2 yd.	pass	from	B.Rc	ethlisb	erger	(pass failed) (13-83, 5:38	<b>;</b> )						15	10
	PITTSBI	URGI	H STEEI	LERS							CLEVE	LANI	) BROV	VNS				
PASSING	ATT	СР	YDS	SK/YD	TD	LG	INT	RTG		PASSING	ATT	СР	YDS	SK/YD	TD	LG	INT	RTG
Ben Roethlisberger	34	22	266	2/11	1	50	0	98.4		Baker Mayfield	31	20	225	4/15	0	24	0	86.1
Chris Boswell	1	0	0	0/0	0	0	0	39.6		TOTAL	31	20	225	4/15	0	24	0	86.1
TOTAL	35	22	266	2/11	1	50	0	95.7										
RUSHING		ATT	YDS	5	AVG		LG	TD		RUSHING		ATT	YD	s .	AVG	ı	.G	TD
Najee Harris		26	91	L	3.5		11	1		Nick Chubb		16	6	1	3.8	2	21	0
Chase Claypool		2	16	3	8.0		16	0		D'Ernest Johnson		4	2	2	5.5	1	L1	1
Ray-Ray McCloud		1	10	) 1	LO.0		10	0		Jarvis Landry		1		5	5.0		5	0
Anthony McFarland Jr	r.	1	1	L	1.0		1	0		Baker Mayfield		1		5	5.0		5	0
Ben Roethlisberger		1	C	)	0.0		0	0		Demetric Felton		1		3	3.0		3	0
Kalen Ballage		1	-3	3	-3.0		-3	0		TOTAL		23	9	6	4.2	2	21	1
TOTAL		32	115	5	3.6		16	1										
RECEIVING		NO	YDS	;	AVG		LG	TD		RECEIVING		NO	YDS	6	AVG	ı	.G	TD
Diontae Johnson		6	98	1	16.3		50	0		Jarvis Landry		5	65	5 1	3.0	1	L9	0
Chase Claypool		4	45		1.3		16	0		Austin Hooper		4	26		6.5		8	0
Pat Freiermuth		4	44	_	1.0		22	1		David Njoku		3	39		3.0		24	0
Zach Gentry		3	39		13.0		24	0		Harrison Bryant		2	33		6.5		21	0
Najee Harris		3	29		9.7		20	0		Rashard Higgins		2	2		3.5		L6	0
Benny Snell Jr.		1	7		7.0		7	0		Demetric Felton		1	14		4.0	1	L4	0
James Washington		1	4		4.0		4	0		Nick Chubb		1	8		8.0		8	0
TOTAL		22	266	1	L2.1		50	1		D'Ernest Johnson		1			7.0		7	0
										Odell Beckham Jr.		1	•	-	6.0		6	0
										TOTAL		20	22	5 1	1.3	2	24	0
TOP DEFENSE	то	Т	SOLO	AST	SC	K	YDS	INT		TOP DEFENSE	TO	T	SOLO	AST	SCI	Κ'n	YDS	INT

Team Statistics	Steelers	Browns
First Downs	21	19
3rd-Down Eff. (Made/Att/Pct)	4/13/31%	3/10/30%
4th-Down Eff. (Made/Att/Pct)	2/4/50%	0/2/0%
Total Net Yards	370	306
Total Plays	69	58
Yards Per Play	5.4	5.3
Rushes/Net Yards	32/115	23/96
Net Passing	255	210
Pass Attempts/Completions	35/22	31/20
Had Intercepted	0	0
Sacked/Yards Lost	2/11	4/15
Punts/Average	4/44.0	4/49.3
Penalties/Yards	8/65	5/30
Fumbles/Lost	1/0	1/1
Possession Time	31:45	28:15

Malcolm Smith

Anthony Walker Jr.

Chase McLaughlin

Mack Wilson Sr.

FIELD GOALS

TOTAL

10

8

7

9

2 6 0.0 0.0 0

5 2 0.0 0.0 0

1-1

FGM/FGA

0.0 0.0 0

RESULTS

30G

PERCENT

100.0

100.0

Joe Schobert

FIELD GOALS

Chris Boswell

TOTAL

Terrell Edmunds

T.J. Watt

9

6

5

3 0.0 0.0 0

PERCENT

100.0

100.0

RESULTS

31G

4 2 1.5 7.5 0

4 1 0.0 0.0 0

1-1

1-1

FGM/FGA



# WEEK 9

Chicago Bears 27, Pittsburgh Steelers 29 60,788 ③ Heinz Field ③ Nov 8, 2021



Chicago Bears ...... 0 27 3 21 7 29 Pittsburgh Steelers ...... 7 9

	SCORING DRIVES									
TEAM	QTR	TIME	SCORING PLAY	CHI	PIT					
Steelers	1	09:42	N.Harris 10 yd. run (C.Boswell kick) (6-59, 3:20)	0	7					
Steelers	2	13:22	P.Freiermuth 4 yd. pass from B.Roethlisberger (C.Boswell kick) (9-36, 3:41)	0	14					
Bears	2	00:15	C.Santos 30 yd. Field Goal (12-52, 4:32)	3	14					
Bears	3	07:43	C.Santos 22 yd. Field Goal (10-89, 4:59)	6	14					
Steelers	3	02:08	P.Freiermuth 10 yd. pass from B.Roethlisberger (kick failed, wl) (9-75, 5:35)	6	20					
Bears	4	14:17	D.Mooney 15 yd. run (C.Santos kick) (6-82, 2:51)	13	20					
Steelers	4	11:54	C.Boswell 54 yd. Field Goal (4-39, 2:23)	13	23					
Bears	4	06:31	D.Houston-Carson 25 yd. fumble return (C.Santos kick)	20	23					
Steelers	4	02:52	C.Boswell 52 yd. Field Goal (11-41, 3:39)	20	26					
Bears	4	01:46	D.Mooney 16 yd. pass from J.Fields (C.Santos kick) (7-75, 1:06)	26	26					
Steelers	4	00:26	C.Boswell 40 yd. Field Goal (7-52, 1:20)	27	29					

	4	01:46				6 yd. p: 0 yd. Fi					ntos	kick) (7-75, 1:06)							26 27	26 29
			CHIC	AGO	BEAF	RS		·					PITTSB	URG	H STEE	LERS				
PASSING			ATT	СР	YDS	SK/YD	) TD	LG	INT	RTG		PASSING	ATT	СР	YDS	SK/YD	TD	LG	INT	RTG
Justin Fields			29		291	3/13		50	1			Ben Roethlisberger	30	21	205	4/30	2	42	0	111.1
TOTAL			29		291	3/13			1			TOTAL	30	21		4/30	2		0	111.1
RUSHING			A <sup>-</sup>	тт	YD	s	AVG		LG	TD		RUSHING		ATT	YE	ıs	AVG		LG	TD
David Montgome	on/			 L3	6:	-	4.8		21	.0		Naiee Harris		22		2	2.8		13	1
Justin Fields	Ciy			8	4		5.6		8	0		Chase Claypool		2		.3	6.5		11	0
Darnell Mooney				1	1		15.0		15t	1		James Washington		2		.3	6.5		12	0
Khalil Herbert				4	1:		3.3		8	0		Diontae Johnson		2		1	5.5		11	0
TOTAL			2	26	13	6	5.2		21	1		Benny Snell Jr.		2	_	6	3.0		5	0
												Ben Roethlisberger		2		0	0.0		1	0
												TOTAL		32	10	15	3.3		13	1
RECEIVING			N	0	YD	S	AVG		LG	TD		RECEIVING		NO	YD	S	AVG		LG	TD
Cole Kmet				6	8	7	14.5		25	0		Diontae Johnson		5	5	6	11.2		22	0
Allen Robinson I	II			4	6		17.0		39	0		Pat Freiermuth		5	4		8.6		13	2
Darnell Mooney				3	4:	1	13.7		20	1		Chase Claypool		3	3	O	10.0		26	0
David Montgome	ery			2	1	7	8.5		11	0		Najee Harris		3	1	6	5.3		9	0
Marquise Goody	vin			1	50	0	50.0		50	0		James Washington		1	4	2	42.0		42	0
Jimmy Graham				1	2	8	28.0		28	0		Ray-Ray McCloud		1	1	2	12.0		12	0
TOTAL			1	.7	29:	1	17.1		50	1		Derek Watt		1		3	3.0		3	0
												Kalen Ballage		1		2	2.0		2	0
												Kevin Rader		1		1	1.0		1	0
												TOTAL		21	20	5	9.8		42	2
TOP DEFENSE			TOT	S	0L0	AST	S	CK	YDS	INT		TOP DEFENSE	TC	T	SOLO	AST	SC	K	YDS	INT
Roquan Smith			12		6	6	1	.0	9.0	0		Minkah Fitzpatrick		8	8	0	0.	0	0.0	0
Danny Trevathar	n		7		3	4	0	.0	0.0	0		T.J. Watt		7	4	3	3.	0	13.0	0
Duke Shelley			5		5	0	0	.0	0.0	0		Joe Schobert		5	2	3	0.	0	0.0	0
FIELD GOALS			FGN	M/FG/	A F	PERCEN	ΝT		RE	SULTS		FIELD GOALS	F	GM/F	GA	PERCE	NT		R	ESULTS
Cairo Santos				2-3	3	66.	.7	30G,	22G,	65SH		Chris Boswell		,	3-3	100	0.0	54	G, 52	G, 40G
TOTAL				2-3	3	66	.0					TOTAL			3-3	100	0.0			

Team Statistics	Bears	Steelers
First Downs	20	20
3rd-Down Eff. (Made/Att/Pct)	4/12/33%	6/17/35%
4th-Down Eff. (Made/Att/Pct)	0/0/0%	2/2/100%
Total Net Yards	414	280
Total Plays	58	66
Yards Per Play	7.1	4.2
Rushes/Net Yards	26/136	32/105
Net Passing	278	175
Pass Attempts/Completions	29/17	30/21
Had Intercepted	1	0
Sacked/Yards Lost	3/13	4/30
Punts/Average	5/46.8	5/39.2
Penalties/Yards	12/115	5/30
Fumbles/Lost	1/1	1/1
Possession Time	25:55	34:05



# WEEK 10 Detroit Lions 16, Pittsburgh Steelers 16 (OT) 58,716 Heinz Field Nov 14, 2021



Detroit Lions ...... 0 10 6 0 0 16 3 3 Pittsburgh Steelers ...... 7 3 16

			SCORING DRIVES		
TEAM	QTR	TIME	SCORING PLAY	DET	PIT
Steelers	1	09:40	J.Washington 9 yd. pass from M.Rudolph (C.Boswell kick) (10-83, 5:20)	0	7
Lions	2	12:43	J.Jefferson 28 yd. run (R.Santoso kick) (3-39, 1:28)	7	7
Steelers	2	04:22	C.Boswell 20 yd. Field Goal (13-73, 8:21)	7	10
Lions	2	00:00	R.Santoso 20 yd. Field Goal (12-67, 4:22)	10	10
Lions	3	12:09	G.lgwebuike 42 yd. run (kick failed, wr) (6-85, 2:51)	16	10
Steelers	3	08:26	C.Boswell 23 yd. Field Goal (13-69, 3:43)	16	13
Steelers	4	11:31	C.Boswell 51 yd. Field Goal (6-17, 3:21)	16	16
		DE	TROIT LIONS PITTSBURGH STEELERS		
PASSING		ATT	CP YDS SK/YD TD LG INT RTG PASSING ATT CP YDS SK/YD TD LO	G INT	RTG

	DEI	ROI	LIONS	5						PITTSB	URGI	H STEE	LERS				
PASSING	ATT	СР	YDS	SK/YD	TD	LG	INT	RTG	PASSING	ATT	CP	YDS	SK/YD	TD	LG	INT	i
Jared Goff	25	14	114	4/37	0	30	0	67.8	Mason Rudolph	50	30	242	0/0	1	36	1	
TOTAL	25	14	114	4/37	0	30	0	67.8	TOTAL	50	30	242	0/0	1	36	1	
RUSHING	A	TT	YDS	. ,	AVG		LG	TD	RUSHING		ATT	YE	S	AVG		.G	
D'Andre Swift		33	130	)	3.9		21	0	Najee Harris		26	10	5	4.0	- 1	12	
Godwin Igwebuike		2	56	, 2	8.0		42t	1	Mason Rudolph		4	3	16	9.0	2	26	
Jermar Jefferson		3	41	. 1	3.7		28t	1	Benny Snell Jr.		1		4	4.0		4	
Jason Cabinda		1	2		2.0		2	0	TOTAL		31	14	5	4.7	- :	26	
TOTAL		39	229		5.9		42T	2									
RECEIVING		NO	YDS		AVG		LG	TD	RECEIVING		NO	YD	S	AVG		.G	
Amon-Ra St. Brown		4	61	. 1	5.3		30	0	Ray-Ray McCloud		9	6	3	7.0	1	L7	
Kalif Raymond		4	29	)	7.3		12	0	Diontae Johnson		7	8	3 1	1.9	3	36	
D'Andre Swift		3	5		1.7		5	0	Pat Freiermuth		5	3	1	6.2	1	LO	
Trinity Benson		2	17		8.5		8	0	Najee Harris		4	2	8	7.0	1	LO	
Brock Wright		1	2		2.0		2	0	James Washington		2	1		7.5		9t	
TOTAL		14	114		8.1		30	0	Eric Ebron		2	1	3	6.5		9	
									Derek Watt		1		9	9.0		9	
									TOTAL		30	24	2	8.1	3	36	
TOP DEFENSE	TO	Т	SOL0	AST	SC	K	YDS	INT	TOP DEFENSE	TO	T	SOLO	AST	SC	к '	YDS	
Alex Anzalone		9	6	3	0.	0	0.0	0	Joe Schobert	1	3	8	5	0.	0	0.0	
Tracy Walker		7	7	0	0.	0	0.0	0	Alex Highsmith	1	1	8	3	0.	0	0.0	
Amani Oruwariye		7	5	2	0.	0	0.0	0	Devin Bush		9	5	4	0.	0	0.0	
FIELD GOALS	F	GM/	FGA	PERC	ENT		RE	SULTS	FIELD GOALS	F	GM/F	GA	PERCEN	IT		RE	Ξ
Ryan Santoso			1-2		50.0		20G,	48SH	Chris Boswell			3-3	100	.0	20G	230	(
TOTAL			1-2		50.0				TOTAL		;	3-3	100	.0			

Team Statistics	Lions	Steelers
First Downs	17	22
3rd-Down Eff. (Made/Att/Pct)	4/18/22%	7/17/41%
4th-Down Eff. (Made/Att/Pct)	2/2/100%	0/0/0%
Total Net Yards	306	387
Total Plays	68	81
Yards Per Play	4.5	4.8
Rushes/Net Yards	39/229	31/145
Net Passing	77	242
Pass Attempts/Completions	25/14	50/30
Had Intercepted	0	1
Sacked/Yards Lost	4/37	0/0
Punts/Average	10/46.4	6/46.7
Penalties/Yards	8/84	7/59
Fumbles/Lost	0/0	3/2
Possession Time	33-12	36.48



# WEEK 11

Pittsburgh Steelers 37, Los Angeles Chargers 41 70,240 ③ SoFi Stadium ③ Nov 21, 2021



Pittsburgh Steelers ...... 3 0 Los Angeles Chargers ...... 7 10 10 14 41

			SCORING DRIVES		
TEAM	QTR	TIME	SCORING PLAY	PIT	LAC
Steelers	1	08:29	C.Boswell 36 yd. Field Goal (13-57, 6:31)	3	0
Chargers	1	02:09	A.Ekeler 6 yd. run (D.Hopkins kick) (12-73, 6:20)	3	7
Chargers	2	03:42	A.Ekeler 10 yd. pass from J.Herbert (D.Hopkins kick) (12-98, 6:54)	3	14
Steelers	2	01:09	D.Johnson 10 yd. pass from B.Roethlisberger (C.Boswell kick) (7-64, 2:33)	10	14
Chargers	2	00:02	D.Hopkins 30 yd. Field Goal (8-63, 1:07)	10	17
Chargers	3	11:50	A.Ekeler 17 yd. pass from J.Herbert (D.Hopkins kick) (6-70, 3:10)	10	24
Chargers	3	03:40	D.Hopkins 41 yd. Field Goal (11-51, 6:28)	10	27
Steelers	4	14:10	C.Boswell 36 yd. Field Goal (10-57, 4:30)	13	27
Steelers	4	11:35	N.Harris 1 yd. run (C.Boswell kick) (4-3, 0:58)	20	27
Chargers	4	08:48	A.Ekeler 5 yd. run (D.Hopkins kick) (7-75, 2:47)	20	34
Steelers	4	04:49	E.Ebron 5 yd. pass from B.Roethlisberger (C.Boswell kick) (9-75, 3:59)	27	34
Steelers	4	04:23	P.Freiermuth 5 yd. pass from B.Roethlisberger (C.Boswell kick) (2-11, 0:13)	34	34
Steelers	4	03:24	C.Boswell 45 yd. Field Goal (4-7, 0:19)	37	34
Chargers	4	02:09	M.Williams 53 yd. pass from J.Herbert (D.Hopkins kick) (3-75, 1:15)	37	41
		PITTS	BURGH STEELERS LOS ANGELES CHARGERS		

Chargers 4	02:09	M.Willi	iams	53 yd.	pass	from	J.He	rbert (D.	.Hopkins kick) (3-75, 1:15)							37	41
	PITTSBU	RGH	STEE	LERS						LOS AN	GELE	S CHA	RGERS				
PASSING	ATT	CP Y	YDS	SK/YD	TD	LG	INT	RTG	PASSING	ATT	СР	YDS	SK/YD	TD	LG	INT	RTG
Ben Roethlisberger	44	28 2	273	3/28	3	37	0	103.7	Justin Herbert	41	30	382	2/8	3	53t	1	116.1
TOTAL	44	28 2	273	3/28	3	37	0	103.7	TOTAL	41	30	382	2/8	3	53T	1	116.1
RUSHING	Д	\TT	YE	)S	AVG		LG	TD	RUSHING		ATT	Y	DS	AVO	ì	LG	TD
Najee Harris		12		19	3.3		12	1			9		90	10.0		36	0
Benny Snell Jr.		2		7	3.5		4	0			11		50	4.5		12	2
Ray-Ray McCloud		1		5	5.0		5	0			1		6	6.0	)	6	0
Kalen Ballage		1		3	3.0		3	0	Larry Rountree III		2		5	2.5	5	5	0
Chase Claypool		2		1	0.5		3	0	Andre Roberts		1		4	4.0		4	0
TOTAL		18	5	55	3.1		12	1	Jalen Guyton		1		2	2.0	)	2	0
									Justin Jackson		1		2	2.0	)	2	0
									TOTAL		26	1	59	6.:	L	36	2
RECEIVING	N	10	YD	S	AVG		LG	TD	RECEIVING		NO	YE	S	AVG		LG	TD
Diontae Johnson		7	10	1	14.4		32	1	Keenan Allen		9	11	2	12.4		30	0
Chase Claypool		5	9	3	18.6		37	0	Austin Ekeler		6	6	5	10.8		17t	2
Najee Harris		5	2	0	4.0		7	0	Mike Williams		5	9	7	19.4		53t	1
Pat Freiermuth		4	1	1	2.8		5t	1	Donald Parham Jr.		4	3	8	9.5		12	0
Eric Ebron		3	2	4	8.0		18	1	Jared Cook		3	2	8	9.3		13	0
Ray-Ray McCloud		2	1	2	6.0		8	0	Jalen Guyton		1	1	.8	18.0		18	0
James Washington		2	1	2	6.0		7	0	Joshua Palmer		1	1	.7	17.0		17	0
TOTAL	2	28	27	3	9.8		37	3	Tre' McKitty		1		7	7.0		7	0
									TOTAL		30	38	12	12.7		53T	3
TOP DEFENSE	TOT	Γ S	OLO	AST	S	CK	YDS	int	TOP DEFENSE	TO	TC	SOLO	AST	S	CK	YDS	INT
Cameron Sutton	10	)	7	3	0	0.0	0.0	) 1	Kyzir White		9	6	3		0.0	0.0	0
Tre Norwood	7	7	6	1	0	0.0	0.0	0 (	Asante Samuel Jr.		7	5	2	(	0.0	0.0	0
Alex Highsmith	6	6	3	3	1	5	6.0	0	Derwin James Jr.		6	2	4	(	0.0	0.0	0
FIELD GOALS	FG	M/FG/	A	PERCE	NT		R	ESULTS	FIELD GOALS		FGIV	I/FGA	PE	RCE	١T	R	ESULTS
Chris Boswell		3-3		100		36	G, 36	G, 45G	Dustin Hopkins			2-2		100		30	G, 41G
TOTAL		3-3	3	100	0.0				TOTAL			2-2		100	.0		

Team Statistics	Steelers	Chargers
First Downs	22	33
3rd-Down Eff. (Made/Att/Pct)	8/15/53%	7/12/58%
4th-Down Eff. (Made/Att/Pct)	0/2/0%	0/1/0%
Total Net Yards	300	533
Total Plays	65	69
Yards Per Play	4.6	7.7
Rushes/Net Yards	18/55	26/159
Net Passing	245	374
Pass Attempts/Completions	44/28	41/30
Had Intercepted	0	1
Sacked/Yards Lost	3/28	2/8
Punts/Average	1/46.0	1/0.0
Penalties/Yards	8/38	12/75
Fumbles/Lost	1/0	0/0
Possession Time	28:14	31:46



Pittsburgh Steelers 10, Cincinnati Bengals 41 63,238 ③ Paul Brown Stadium ③ Nov 28, 2021



Pittsburgh Steelers ...... 3 0 0 3 41 Cincinnati Bengals ...... 10 21

			SCORING DRIVES		
TEAM	QTR	TIME	SCORING PLAY	PIT	CIN
Bengals	1	09:29	J.Burrow 8 yd. run (E.McPherson kick) (10-75, 5:31)	0	7
Bengals	1	06:01	E.McPherson 31 yd. Field Goal (4-8, 1:55)	0	10
Steelers	1	02:17	C.Boswell 40 yd. Field Goal (8-53, 3:44)	3	10
Bengals	2	14:15	T.Higgins 32 yd. pass from J.Burrow (E.McPherson kick) (6-75, 3:02)	3	17
Bengals	2	02:43	J.Mixon 1 yd. run (E.McPherson kick) (14-84, 7:35)	3	24
Bengals	2	00:30	M.Hilton 24 yd. interception return (E.McPherson kick)	3	31
Bengals	3	02:35	E.McPherson 51 yd. Field Goal (8-12, 3:48)	3	34
Bengals	4	13:10	J.Mixon 1 yd. run (E.McPherson kick) (5-65, 2:57)	3	41
Steelers	4	02:59	P.Freiermuth 15 yd. pass from B.Roethlisberger (C.Boswell kick) (9-69, 3:12)	10	41

	PITTSBU	RGH	I STEE	LERS						CINCI	IANN	I BEN	GALS				
PASSING	ATT	СР	YDS	SK/YD	TD	LG	INT	RTG	PASSING	ATT	CP	YDS	SK/YD	TD	LG	INT	RT
Ben Roethlisberger	41	24	263	3/13	1	41	2	65.4	Joe Burrow	24	20	190	2/18	1	32t	1	96.
TOTAL	41	24	263	3/13	1	41	2	65.4	Brandon Allen	1	0	0	0/0	0	0	0	39.
									TOTAL	25	20	190	2/18	1	32T	1	95.0
RUSHING	А	TT	YE	S	AVG		LG	TD	RUSHING		ATT	YE	S	AVG		LG	TI
Najee Harris		8	2	23	2.9		5	0	Joe Mixon		28	16	35	5.9		32	:
Kalen Ballage		3	2	21	7.0		13	0	Chris Evans		5	2	23	4.6		13	-
Benny Snell Jr.		2		5	2.5		4	0	Joe Burrow		1		8	8.0		8t	- :
Anthony McFarland Jr.		2		2	1.0		3	0	Samaje Perine		3		3	1.0		4	(
TOTAL		15	5	51	3.4		13	0	Brandon Allen		1		-1	-1.0		-1	-
									TOTAL		38	19	98	5.2		32	:
RECEIVING	N	0	YD:	5 /	AVG		LG	TD	RECEIVING		NO	YD:	5	AVG		LG	TI
Diontae Johnson		9	9	5 1	0.6		16	0	Tee Higgins		6			19.0		32t	
Pat Freiermuth		4	40	) 1	0.0		15t	1	Joe Mixon		4	-:	2	-0.5		5	(
Chase Claypool		3	82	2 2	7.3		41	0	Ja'Marr Chase		3	3	9 :	13.0		16	(
Najee Harris		3	14	4	4.7		12	0	C.J. Uzomah		3	9	9	3.0		7	(
Anthony McFarland Jr.		1	1:	1 1	1.0		11	0	Tyler Boyd		2	13	3	6.5		9	(
Zach Gentry		1	10	) 1	0.0		10	0	Samaje Perine		1	1	2 :	12.0		12	(
Kalen Ballage		1	(	3	6.0		6	0	Chris Evans		1		5	5.0		5	(
James Washington		1	;	3	3.0		3	0	TOTAL		20	19	)	9.5	3	32T	1
Anthony Miller		1	- 2	2	2.0		2	0									
TOTAL	2	4	263	3 1	1.0		41	1									
TOP DEFENSE	T01	ī :	SOLO	AST	SC	K	YDS	INT	TOP DEFENSE	TO	T	SOLO	AST	SC	K	YDS	IN
Joe Schobert	10	)	8	2	0.	0	0.0	0	Logan Wilson		6	6	0	0	.0	0.0	(
Minkah Fitzpatrick	g	)	5	4	0.	0	0.0	1	Markus Bailey		5	3	2	0	.0	0.0	(
Cameron Heyward	8	3	3	5	1.	0	6.0	0	B.J. Hill		4	3	1	1	.0	9.0	(
FIELD GOALS		FGM/	/FGA	PEI	RCEN	Т	RE	SULTS	FIELD GOALS		FGM	/FGA	PE	RCEN'	CENT R		SULT
Chris Boswell			1-1		100.0			40G	Evan McPherson			2-2 100.0				i, 510	
TOTAL			1-1		100.0			.00	TOTAL			2-2		100.0		220	., 510
101/12									101712					200.0			

Team Statistics	Steelers	<b>Bengals</b>
First Downs	16	25
3rd-Down Eff. (Made/Att/Pct)	7/13/54%	5/11/45%
4th-Down Eff. (Made/Att/Pct)	0/0/0%	1/1/100%
Total Net Yards	301	370
Total Plays	59	65
Yards Per Play	5.1	5.7
Rushes/Net Yards	15/51	38/198
Net Passing	250	172
Pass Attempts/Completions	41/24	25/20
Had Intercepted	2	1
Sacked/Yards Lost	3/13	2/18
Punts/Average	5/38.0	3/46.3
Penalties/Yards	4/30	3/18
Fumbles/Lost	2/1	0/0
Possession Time	24:40	35:20



#### WEEK 13 Baltimore Ravens 19, Pittsburgh Steelers 20 59,303 ③ Heinz Field ③ Dec 5, 2021



Baltimore Ravens ..... 0 3 9 20 3 0 Pittsburgh Steelers ..... 0 17

												-	-							
										SCORI	NG DR	RIVES								
TEAM	OTR	TIME	SCOF	RING	ΡΙΔΥ														BA	AL PIT
Ravens	2	08:37				run (J.T	ucke	r kicl	() (16-	99.10:	27)								7	
Steelers	2	00:27				. Field G					,								7	3
Ravens	3	07:24				ield Go			,										10	0 3
Steelers	4	14:01									kick fai	led, wl) (4-78, 1:38)							10	0 9
Ravens	4	11:51				ield Go						.,,,,,,,,,,,,,,,,,,,,,,,,,,,,,,,,,,,,,,							13	3 9
Steelers	4	07:18				. Field G				3)									13	3 12
Steelers	4	01:48									.Roethl	isberger-P.Freiermuth	pass) (11	-69,	4:33)				13	3 20
Ravens	4	00:12	S.Wa	tkins	6 yd.	pass fro	m L	Jacks	son (pa	ass fail	ed) (8-6	60, 1:36)							19	9 20
		ļ	BALTII	MOR	E RAV	ENS							PITTSB	URG	H STEE	LERS				
PASSING			ATT	CP	YDS	SK/YD	TD	LG	INT	RTG	F	PASSING	ATT	CP	YDS	SK/YD	TD	LG	INT	RTG
Lamar Jac	kson		37	23	253	7/34	1	29	1	80.1	E	Ben Roethlisberger	31	21	236	1/0	2	40	0	111.8
TOTAL			37	23	253	7/34	1	29	1	80.1	1	TOTAL	31	21	236	1/0	2	40	0	111.8
DUGUNA					2/20		****										****			
RUSHING			,	ATT	YD		AVG		LG	TD		RUSHING		ATT	YE		AVG		LG	TD
Lamar Jac				8		55 52	6.9 3.7		13 18	0		Najee Harris		21		'1 .3	3.4 6.5		13	0
Devonta Fi				2		1	0.5		3	0		Benny Snell Jr.		1		2	2.0		2	0
Latavius N				1			-1.0		-1	0		Chase Claypool		1		-1	-1.0		-1	
Nate McCr TOTAL	ary			25	10		4.3		18	1		Ben Roethlisberger FOTAL		25		-1 35	3.4		13	0
TOTAL				20	10	,,	4.3		10			IOIAL		25			3.4		13	U
RECEIVING	i		1	NO	YD	S	AVG		LG	TD	F	RECEIVING		NO	YDS	S	AVG		LG	TD
Marquise I	Brown			5	5	5 1	L1.0		22	0	[	Diontae Johnson		8	10	5 :	13.1		29t	2
Devonta Fi	reeman			5	4	5	9.0		15	0	1	Najee Harris		5	36	3	7.2		18	0
Mark Andr	ews			4	50	0 1	L2.5		29	0	F	Pat Freiermuth		3	20	3	8.7		17	0
Sammy Wa	atkins			4	3	9	9.8		15	1	(	Chase Claypool		2	53	2 :	26.0		40	0
Latavius N	lurray			2	34	4 1	L7.0		18	0	2	Zach Gentry		2	10	)	5.0		5	0
Devin Duve	ernay			2	2:	1 1	L0.5		18	0	F	Ray-Ray McCloud		1		7	7.0		7	0
Patrick Ric	ard			1		9	9.0		9	0	1	TOTAL		21	230	6	11.2		40	2
TOTAL			:	23	25	3 :	11.0		29	1										
TOP DEFEN	UCE		TO	т	SOLO	AST	SC	17	YDS	INT		TOP DEFENSE	TC	т.	SOLO	AST	SC	17	YDS	INIT
Brandon W			10		6	A51 5	0.		0.0	0		Minkah Fitzpatrick		9	7	A51 2	0.		0.0	
Brandon S				7	5	2	0.		0.0	0		loe Schobert		9 7	6	1	0.		0.0	
		5		7	3	4	0.		0.0	0		r.J. Watt		6	5	1	3.		12.0	
Josh Byne	5			'	3	4	0.	·U	0.0	U		I.J. Wall		U	5	1	3.	.:	12.0	. 0
FIELD GOA	LS			FGM/	/FGA	PER	CENT	Г	RE	SULTS	F	FIELD GOALS		FGM	/FGA	PEI	RCEN	Т	R	ESULTS

Team Statistics	Ravens	Steelers
First Downs	22	17
3rd-Down Eff. (Made/Att/Pct)	8/16/50%	5/12/42%
4th-Down Eff. (Made/Att/Pct)	0/0/0%	0/0/0%
Total Net Yards	326	321
Total Plays	69	57
Yards Per Play	4.7	5.6
Rushes/Net Yards	25/107	25/85
Net Passing	219	236
Pass Attempts/Completions	37/23	31/21
Had Intercepted	1	0
Sacked/Yards Lost	7/34	1/0
Punts/Average	4/50.8	5/43.4
Penalties/Yards	10/55	5/81
Fumbles/Lost	1/0	0/0
Possession Time	36:30	23:30

Chris Boswell

TOTAL

2-2

2-2

100.0

100.0

53G, 43G

Justin Tucker

TOTAL

2-2

2-2

100.0

100.0

35G, 28G



Pittsburgh Steelers 28, Minnesota Vikings 36 66,718 ③ U.S. Bank Stadium ③ Dec 9, 2021



Pittsburgh Steelers ..... 0 28 0 21 Minnesota Vikings ..... 6 17 6 7 36

			SCORING DRIVES		
TEAM	QTR	TIME	SCORING PLAY	PIT	MIN
Vikings	1	03:31	J.Jefferson 14 yd. pass from K.Cousins (kick failed, wr) (5-61, 2:01)	0	6
Vikings	2	14:43	G.Joseph 38 yd. Field Goal (7-37, 2:02)	0	9
Vikings	2	09:55	D.Cook 29 yd. run (G.Joseph kick) (5-78, 3:06)	0	16
Vikings	2	02:20	D.Cook 7 yd. run (G.Joseph kick) (12-60, 5:19)	0	23
Vikings	3	09:36	G.Joseph 42 yd. Field Goal (7-10, 2:49)	0	26
Vikings	3	06:15	G.Joseph 25 yd. Field Goal (6-23, 2:07)	0	29
Steelers	3	02:11	N.Harris 3 yd. pass from B.Roethlisberger (C.Boswell kick) (10-75, 4:04)	7	29
Steelers	4	14:49	N.Harris 1 yd. run (C.Boswell kick) (7-42, 2:14)	14	29
Steelers	4	12:11	J.Washington 30 yd. pass from B.Roethlisberger (pass failed) (3-69, 1:06)	20	29
Vikings	4	10:51	K.Osborn 62 yd. pass from K.Cousins (G.Joseph kick) (3-75, 1:20)	20	36
Steelers	4	04:14	P.Freiermuth 15 yd. pass from B.Roethlisberger (B.Roethlisberger-D.Johnson pass) (2-21, 0:44)	28	36

PITTSBURGH STEELERS												
PASSING	ATT	СР	YDS	SK/YD	TD	LG	INT	RTG				
Ben Roethlisberger	40	28	308	5/39	3	38	1	107.1				
TOTAL	40	28	308	5/39	3	38	1	107.1				
RUSHING		ATT	Y	DS	AVG		LG	TD				
Najee Harris		20		94	4.7		23	1				
Diontae Johnson		1		7	7.0		7	0				
Ben Roethlisberger		1		5	5.0		5	0				
Chase Claypool		1		2	2.0		2	0				
Benny Snell Jr.		1		-2	-2.0		-2	0				
TOTAL		24	1	06	4.4		23	1				
RECEIVING	ı	OV	YD	S	AVG		LG	TD				
Chase Claypool		8	9	3	11.6		38	0				
Ray-Ray McCloud		6	3	2	5.3		10	0				
Diontae Johnson		5	7	6	15.2		37	0				
James Washington		4	6	5	16.3		30t	1				
Najee Harris		3	1	0	3.3			1				
Pat Freiermuth		2	3	2	16.0		17	1				
TOTAL	:	28	30	8	11.0		38	3				
TOP DEFENSE	TO	Т	SOLO	AST	S	CK	YDS	INT				
Devin Bush		8	3	5	0	.0	0.0	0				
Joe Schobert		7	4	3	0	.0	0.0	0				
Minkah Fitzpatrick		6	3	3	0	.0	0.0	0				
FIELD GOALS		FGM	/FGA	P	ERCEN	ΙT	R	ESULTS				
Chris Boswell			0-1		0.	.0		49WL				
TOTAL			0-1		0	.0						

	MINNE	SOT	A VIKI	ING	S					
PASSING	ATT	СР	YDS	SK,	/YD	TD	LG	INT	RTG	
Kirk Cousins	31	14	216	-	0/0	2	62t	2	63.4	
TOTAL	31	14	216		0/0	2	62T	2	63.4	
RUSHING	A	ATT	YI	DS		AVG		LG	TD	
Dalvin Cook		27	20	05		7.6		30	2	
Alexander Mattison		6	- :	27		4.5		14	0	
Kirk Cousins		2	:	14		7.0		11	0	
Justin Jefferson		1		-4		-4.0		-4	0	
TOTAL		36	24	42		6.7		30	2	
RECEIVING	N	10	YD	-		AVG		LG	TD	
Justin Jefferson		7	7	9		1.3		22	1	
K.J. Osborn		3	8	-	2	7.7	(	52t	1	
Tyler Conklin		2	2	-		0.0		19	0	
Dalvin Cook		1	1	7		7.0		17	0	
Chris Herndon		1	1	7	1	7.0		17	0	
TOTAL	1	L4	21	6	1	5.4	6	52T	2	
TOP DEFENSE	TO <sup>*</sup>	Г	SOLO	-	AST	SC	K	YDS	INT	
Eric Kendricks	1:	L	5		6	1.	0	9.0	0	
Anthony Barr	ç	9	4		5	0.	0	0.0	0	
Bashaud Breeland	8	3	7		1	0.	0	0.0	1	
FIELD GOALS	FGM/F	GA F	PERCEN	T				RE	SULTS	
Greg Joseph		3-4	75	.0	5	53WL, 38G, 42G, 25				

75.0

Team Statistics	Steelers	Vikings
First Downs	22	22
3rd-Down Eff. (Made/Att/Pct)	4/13/31%	5/14/36%
4th-Down Eff. (Made/Att/Pct)	2/2/100%	1/1/100%
Total Net Yards	375	458
Total Plays	69	67
Yards Per Play	5.4	6.8
Rushes/Net Yards	24/106	36/242
Net Passing	269	216
Pass Attempts/Completions	40/28	31/14
Had Intercepted	1	2
Sacked/Yards Lost	5/39	0/0
Punts/Average	6/43.0	3/48.7
Penalties/Yards	10/85	11/102
Fumbles/Lost	1/0	0/0
Possession Time	29:32	30:28

TOTAL



#### WEEK 15 Tennessee Titans 13, Pittsburgh Steelers 19 59,521 ③ Heinz Field ③ Dec 19, 2021



Tennessee Titans ...... 10 3 13 0 0 7 19 Pittsburgh Steelers ..... 0 3

			SCORING DRIVES		
TEAM	QTR	TIME	SCORING PLAY	TEN	PIT
Titans	1	07:41	R.Tannehill 1 yd. run (R.Bullock kick) (6-25, 2:29)	7	0
Titans	1	01:13	R.Bullock 26 yd. Field Goal (11-45, 4:54)	10	0
Steelers	2	10:35	C.Boswell 36 yd. Field Goal (5-18, 2:11)	10	3
Titans	2	00:18	R.Bullock 32 yd. Field Goal (19-64,10:17)	13	3
Steelers	3	03:08	B.Roethlisberger 1 yd. run (C.Boswell kick) (8-63, 3:59)	13	10
Steelers	4	13:24	C.Boswell 28 yd. Field Goal (7-31, 2:26)	13	13
Steelers	4	07:20	C.Boswell 46 yd. Field Goal (4-4, 1:56)	13	16
Steelers	4	04:29	C.Boswell 48 yd. Field Goal (4-5, 2:07)	13	19

					-			
	TENN	ESSI	EE TIT <i>i</i>	INS				
PASSING	ATT	СР	YDS	SK/Y	D TD	LG	INT	RTG
Ryan Tannehill	32	23	153	4/3	6 0	18	1	68.9
TOTAL	32	23	153	4/3	6 0	18	1	68.9
RUSHING		TΤ	YE	-	AVG		LG	TD
D'Onta Foreman		22	10	-	4.9		20	0
Dontrell Hilliard		9		19	5.4		15	0
Jeremy McNichols		6		26	4.3		9	0
Ryan Tannehill		5		.8	3.6		11	1
TOTAL		42	20	)1	4.8		20	1
RECEIVING	1	10	YD	S	AVG		LG	TD
Nick Westbrook-Ikhine		4	3	2	8.0		12	0
Chester Rogers		4	3	0	7.5		13	0
Dontrell Hilliard		4	1	0	2.5		5	0
Jeremy McNichols		3	2	5	8.3		11	0
D'Onta Foreman		2	2	7	13.5		18	0
Anthony Firkser		2	1	9	9.5		11	0
Cody Hollister		1		5	5.0		5	0
Geoff Swaim		1		5	5.0		5	0
MyCole Pruitt		1		1	1.0		1	0
Racey McMath		1	-	1	-1.0		-1	0
TOTAL	:	23	15	3	6.7		18	0
TOP DEFENSE	TO'	Γ	SOLO	AST	so	CK	YDS	INT
Zach Cunningham	6	6	4	2	0	.0	0.0	0
Rashaan Evans	5	5	3	2	0	.0	0.0	0
Elijah Molden	4	ı	4	0	0	.0	0.0	0
FIELD GOALS	- 1	GM,	/FGA	PE	RCEN	Т	RE	SULTS
Randy Bullock			2-2		100.0	)	260	a, 32G
TOTAL			2-2		100.0	)		

	PITTSBU	JRGI	I STEI	LERS				
PASSING	ATT	СР	YDS	SK/YD	TD	LG	INT	RTG
Ben Roethlisberger	25	16	148	3/15	0	19	0	80.1
TOTAL	25	16	148	3/15	0	19	0	80.1
RUSHING	,	ATT	YE	S	AVG		LG	TD
Najee Harris		12	1	.8	1.5		7	0
Diontae Johnson		1	1	LO :	10.0		10	0
Chase Claypool		1		7	7.0		7	0
Ben Roethlisberger		3		0	0.0		1t	1
TOTAL		17	3	35	2.1		10	1
RECEIVING	1	NO	YD	S	AVG		LG	TD
Diontae Johnson		5	3	8	7.6		16	0
Pat Freiermuth		4	3	7	9.3		14	0
James Washington		3	3	6 :	12.0		19	0
Najee Harris		2		8	4.0		5	0
Zach Gentry		1	1	7 :	17.0		17	0
Ray-Ray McCloud		1		0	0.0		0	0
TOTAL		16	14	8	9.3		19	0

TOP DEFENSE	TOT	SOLO	AST	SCK	YDS	INT
Minkah Fitzpatrick	14	12	2	0.0	0.0	0
Terrell Edmunds	10	7	3	0.0	0.0	0
Joe Schobert	7	4	3	0.0	0.0	1
FIELD GOALS	FGM/FGA	PERCENT	Г		RES	SULTS
Chris Boswell	4-5	80.0	) 3	6G, 56S	H, 28G,	46G, 48G

80.0 4-5

Team Statistics	Titans	Steelers
First Downs	22	12
3rd-Down Eff. (Made/Att/Pct)	8/18/44%	2/11/18%
4th-Down Eff. (Made/Att/Pct)	1/2/50%	0/0/0%
Total Net Yards	318	168
Total Plays	78	45
Yards Per Play	4.1	3.7
Rushes/Net Yards	42/201	17/35
Net Passing	117	133
Pass Attempts/Completions	32/23	25/16
Had Intercepted	1	0
Sacked/Yards Lost	4/36	3/15
Punts/Average	3/47.7	5/39.8
Penalties/Yards	7/68	5/30
Fumbles/Lost	5/3	0/0
Possession Time	39:08	20:52

TOTAL



Pittsburgh Steelers 10, Kansas City Chiefs 36 73,371 ③ Arrowhead Stadium ③ Dec 26, 2021



Dittehurgh Steelers

Fillsburgii Steeleis	U	3	, –	TO
Kansas City Chiefs 14	9	7	6 —	36

			SCORING DRIVES		
TEAM	QTR	TIME	SCORING PLAY	PIT	КС
Chiefs	1	04:07	C.Edwards-Helaire 1 yd. run (E.Fry kick) (14-73, 8:10)	0	7
Chiefs	1	01:05	B.Pringle 5 yd. pass from P.Mahomes (E.Fry kick) (6-49, 2:54)	0	14
Chiefs	2	08:45	E.Fry 44 yd. Field Goal (10-54, 5:01)	0	17
Chiefs	2	02:13	M.Hardman 8 yd. pass from P.Mahomes (kick failed, wl) (6-74, 2:50)	0	23
Chiefs	3	08:53	B.Pringle 16 yd. pass from P.Mahomes (E.Fry kick) (7-51, 3:51)	0	30
Steelers	3	03:34	C.Boswell 34 yd. Field Goal (15-54, 5:19)	3	30
Chiefs	4	11:57	E.Fry 34 yd. Field Goal (12-59, 6:37)	3	33
Chiefs	4	09:41	E.Fry 30 yd. Field Goal (4-5, 2:02)	3	36
Steelers	4	02:54	D.Johnson 15 yd. pass from B.Roethlisberger (C.Boswell kick) (17-85, 6:47)	10	36

									_									
	PITTSB	JRGI	H STEE	LERS							KANS	AS C	ITY CH	IEFS				
PASSING	ATT	CP	YDS	SK/YD	TD	LG	INT	RTG		PASSING	ATT	CP	YDS	SK/YD	TD	LG	INT	RTG
Ben Roethlisberger	35	23	159	2/21	1	24	1	73.4		Patrick Mahomes	30	23	258	2/4	3	50	0	135.1
Mason Rudolph	8	5	35	0/0	0	12	0	72.4		TOTAL	30	23	258	2/4	3	50	0	135.1
TOTAL	43	28	194	2/21	1	24	1	73.2										
RUSHING		ATT	YD	S	AVG		LG	TD		RUSHING		ATT	YI	DS	AVG		LG	TD
Najee Harris		19	9	3	4.9		21	0		Darrel Williams		11		55	5.0		12	0
Benny Snell Jr.		5	2	0	4.0		8	0		Derrick Gore		12		43	3.6		10	0
Mason Rudolph		1	1	7	17.0		17	0		Clyde Edwards-Helaire		9	:	27	3.0		7	1
TOTAL		25	13	0	5.2		21	0		Michael Burton		1		2	2.0		2	0
										Chad Henne		2		0	0.0		0	0
										TOTAL		35	1:	27	3.6		12	1
RECEIVING	1	NO	YD:	5	AVG		LG	TD		RECEIVING		NO	YD	S	AVG		LG	TD
Diontae Johnson		6	5:	1	8.5		18	1		Byron Pringle		6	7	5	12.5		22	2
Najee Harris		5	1	7	3.4		6	0		Derrick Gore		3	_		20.3		50	0
Chase Claypool		4	4:	1 :	10.3		24	0		Mecole Hardman		3	3	1	10.3		14	1
Zach Gentry		4	3:	1	7.8		12	0		Darrel Williams		3	3	0	10.0		18	0
Ray-Ray McCloud		4	2		6.3		17	0		Tyreek Hill		2		.9	9.5		10	0
Cody White		3	10	3	5.3		6	0		Demarcus Robinson		2	1	.5	7.5		9	0
Kevin Rader		1		7	7.0		7	0		Noah Gray		2	1	.2	6.0		7	0
Benny Snell Jr.		1	(	3	6.0		6	0		Blake Bell		1	1	.1	11.0		11	0
TOTAL		28	19	1	6.9		24	1		Clyde Edwards-Helaire		1		4	4.0		4	0
										TOTAL		23	25	8	11.2		50	3
TOP DEFENSE	TO	•	SOL0	AST	SC	K	YDS	INT		TOP DEFENSE	TO		SOLO	AST	SC		YDS	INT
Robert Spillane	1		5	8	0.	.0	0.0	0		Ben Niemann		7	6	1	0	.0	0.0	0
Minkah Fitzpatrick	1	2	5	7	0.	.0	0.0	0		Dicaprio Bootle		7	5	2	-	.0	0.0	_
Joe Schobert	1	0	4	6	0.	.0	0.0	0		Juan Thornhill		7	4	3	0	.0	0.0	0
FIELD GOALS		GM/	FGA	PER	CENT		RE	SULTS		FIELD GOALS	FGM/	FGA I	PERCE	NT			R	ESULTS
Chris Boswell		,	1-2		50.0		36WI	., 34G		Elliott Fry	,	3-4	75	.0	44G.	39W	/L, 34	G, 30G
TOTAL			1-2		50.0			,		TOTAL		3-4	75		,		, -	.,
					0													

Team Statistics	Steelers	Chiefs
First Downs	20	25
3rd-Down Eff. (Made/Att/Pct)	5/13/38%	4/11/36%
4th-Down Eff. (Made/Att/Pct)	2/3/67%	1/1/100%
Total Net Yards	303	381
Total Plays	70	67
Yards Per Play	4.3	5.7
Rushes/Net Yards	25/130	35/127
Net Passing	173	254
Pass Attempts/Completions	43/28	30/23
Had Intercepted	1	0
Sacked/Yards Lost	2/21	2/4
Punts/Average	2/60.5	2/45.5
Penalties/Yards	5/40	5/41
Fumbles/Lost	2/2	3/0
Possession Time	25:18	34:42



## WEEK 17 Cleveland Browns 14, Pittsburgh Steelers 26

63,624 ③ Heinz Field ③ Jan 3, 2022



Cleveland Browns ...... 0 0 3 26 Pittsburgh Steelers ..... 0 10

			SCORIN	G DRIVES		
TEAM	QTR	TIME	SCORING PLAY		CLE	PIT
Steelers	2	10:39	D.Johnson 5 yd. pass from B.Roethlisberger	(C.Boswell kick) (10-66, 4:14)	0	7
Steelers	2	03:02	C.Boswell 22 yd. Field Goal (11-39, 4:01)		0	10
Steelers	3	08:20	C.Boswell 30 yd. Field Goal (11-66, 4:16)		0	13
Browns	3	00:56	D.Njoku 3 yd. pass from B.Mayfield (C.McLa	ughlin kick) (4-48, 2:02)	7	13
Steelers	4	09:45	C.Boswell 50 yd. Field Goal (8-25, 3:50)		7	16
Steelers	4	05:48	C.Boswell 48 yd. Field Goal (4-7, 1:35)		7	19
Browns	4	01:10	H.Bryant 1 yd. pass from B.Mayfield (C.McL	aughlin kick) (17-76, 4:38)	14	19
Steelers	4	00:51	N.Harris 37 yd. run (C.Boswell kick) (3-45, C	:19)	14	26
		CLEV	FLAND RROWNS	PITTSBURGH STEELERS		

C	LEVE	LANI	D BRO	WNS					
PASSING	ATT	CP	YDS	SK/YI	D TD	LG	INT	RTG	
Baker Mayfield	38	16	185	9/4	3 2	39	2	53.1	
TOTAL	38	16	185	9/40	6 2	39	2	53.1	
RUSHING	-	ATT	YE	S	AVG		LG	TD	
Nick Chubb		12	5	8	4.8		32	0	
Baker Mayfield		2	1	.6	8.0		14	0	
D'Ernest Johnson		5	1	.3	2.6		4	0	
Jarvis Landry		1		6	6.0		6	0	
TOTAL		20	9	3	4.7		32	0	
RECEIVING	1	O	YD	S	AVG		LG	TD	
Jarvis Landry		4	4	3	10.8		20	0	
David Njoku		4	2	8	7.0			1	
Donovan Peoples-Jones		3	7	6	25.3		39	0	
Austin Hooper		2	2	8	14.0		21	0	
Rashard Higgins		1		8	8.0		8	0	
Harrison Bryant		1		1	1.0		1t	1	
D'Ernest Johnson		1		1	1.0		1	0	
TOTAL	:	16	18	5	11.6		39	2	
TOP DEFENSE	TO	Т	SOLO	AST	SC	K	YDS	INT	
Grant Delpit	1:	1	7	4	0.	0	0.0	0	
Anthony Walker Jr.	9	9	3	6	0.	0	0.0	0	
Greg Newsome II	8	3	7	1	0.	0	0.0	0	
FIELD GOALS			I/FGA d Goals		PERCENT RESULTS				

	FIIIJUL	ınuı	I JILL	LLIJ				
PASSING	ATT	СР	YDS	SK/YD	TD	LG	INT	RTG
Ben Roethlisberger	46	24	123	2/14	1	13	1	56.2
TOTAL	46	24	123	2/14	1	13	1	56.3
RUSHING	A	ATT	YD	S	AVG		LG	TD
Najee Harris		28	18	8	6.7	3	37t	1
Benny Snell Jr.		1		2	2.0		2	0
Derek Watt		1		1	1.0		1	0
Ben Roethlisberger		1	3	1	-1.0		-1	0
TOTAL		31	19	0	6.1	3	37T	1
RECEIVING	-	NO	YD	S	AVG		LG	TD
Diontae Johnson		8	3		3.9		10	1
Pat Freiermuth		5	2:	2	4.4		12	0
Ray-Ray McCloud		4	3	5	8.8		12	0
Najee Harris		3	1	-	6.0		13	0
Chase Claypool		3	1	7	5.7		8	0
Zach Gentry		1		0	0.0		0	0
TOTAL	:	24	12	3	5.1		13	1
TOP DEFENSE	TO <sup>*</sup>	Т	SOLO	AST	SCF	(	YDS	INT
Robert Spillane	8	3	4	4	0.0	)	0.0	0
Alex Highsmith	7	7	7	0	2.0	) :	14.0	0
T.J. Watt		5	5	0	4.0	) :	25.0	0
FIELD GOALS	FGM/F	GA P	PERCEN	Т			RE	SULTS

4-4 100.0

4-4 100.0

Team Statistics	Browns	Steelers
First Downs	15	20
3rd-Down Eff. (Made/Att/Pct)	5/17/29%	5/18/28%
4th-Down Eff. (Made/Att/Pct)	1/3/33%	1/2/50%
Total Net Yards	232	299
Total Plays	67	79
Yards Per Play	3.5	3.8
Rushes/Net Yards	20/93	31/190
Net Passing	139	109
Pass Attempts/Completions	38/16	46/24
Had Intercepted	2	1
Sacked/Yards Lost	9/46	2/14
Punts/Average	8/42.8	5/48.8
Penalties/Yards	10/77	5/51
Fumbles/Lost	0/0	2/0
Possession Time	25:05	34:55

Chris Boswell

TOTAL

22G, 30G, 50G, 48G



Pittsburgh Steelers 16, Baltimore Ravens 13 (OT) 70,453 → M®T Bank Stadium → Jan 9, 2022



Pittsburgh Steelers ...... 3 0 3 16 7 13 3 Baltimore Ravens ...... 0

			SCORING DRIVES		
TEAM	QTR	TIME	SCORING PLAY	PIT	BAL
Steelers	1	06:06	C.Boswell 28 yd. Field Goal (7-29, 3:51)	3	0
Ravens	2	00:11	J.Tucker 24 yd. Field Goal (8-34, 1:35)	3	3
Ravens	3	12:32	L.Murray 46 yd. run (J.Tucker kick) (5-68, 2:28)	3	10
Steelers	3	07:41	C.Boswell 40 yd. Field Goal (8-50, 4:51)	6	10
Steelers	4	02:54	C.Claypool 6 yd. pass from B.Roethlisberger (C.Boswell kick) (10-50, 5:13)	13	10
Ravens	4	01:13	J.Tucker 46 yd. Field Goal (7-40, 1:41)	13	13
Steelers	OT	01:56	C.Boswell 36 yd. Field Goal (15-65, 4:28)	16	13

Ravens 4 Steelers OT	01:13 01:56		ucker 4 loswell					L:41) 5, 4:28)								13	13
	PITTSBU	JRGI	H STEE	LERS						BALTI	MOR	E RAV	ENS				
PASSING	ATT	CP	YDS	SK/YD	TD	LG	INT	RTG	PASSING	ATT	CP	YDS	SK/YD	TD	LG	INT	RTG
Ben Roethlisberger	44	30	244	1/9	1	25	1	80.1	Tyler Huntley	31	16	141	3/9	0	28	2	37.2
TOTAL	44	30	244	1/9	1	25	1	80.1	Sam Koch	1	0	0	0/0	0	0	0	39.6
									TOTAL	32	16	141	3/9	0	28	2	36.1
RUSHING	A	ATT	YD	s	AVG		LG	TD	RUSHING	,	ATT	YD	s A	WG		LG	TD
Chase Claypool		3	3	3	11.0		17	0	Latavius Murray		16	15	0	9.4	4	46t	1
Najee Harris		11	2	8	2.5		15	0	Tyler Huntley		12	7	2	6.0		21	C
Benny Snell Jr.		12	2	2	1.8		9	0	Devonta Freeman		5	2	1	4.2		22	C
Kalen Ballage		1		0	0.0		0	0	Ty'Son Williams		1		4	4.0		4	C
Ben Roethlisberger		3	-	4	-1.3		-1	0	Devin Duvernay		1		2	2.0		2	C
TOTAL		30	7	9	2.6		17	0	Mark Andrews		1		0	0.0		0	C
									TOTAL		36	24	9	6.9	4	16T	1
RECEIVING	1	NO	YD	S	AVG		LG	TD	RECEIVING		NO	YD	S .	AVG		LG	TD
Diontae Johnson		7	5	1	7.3		16	0	Mark Andrews		8	8	5 1	0.6		28	C
Pat Freiermuth		6	5	3	8.8		14	0	Marquise Brown		3	2	7	9.0		11	C
Chase Claypool		5	3	7	7.4		10	1	Rashod Bateman		2	2:	2 1	1.0		19	C
Zach Gentry		4	3	9	9.8		25	0	Devonta Freeman		2		6	3.0		5	C
Ray-Ray McCloud		4	3		9.3		20	0	Josh Oliver		1		1	1.0		1	C
Najee Harris		4	2	7	6.8		11	0	TOTAL		16	14:	1	8.8		28	0
TOTAL		30	24	4	8.1		25	1									
TOP DEFENSE	TO	Т	SOL0	AST	SC	K	YDS	INT	TOP DEFENSE	TO	т	SOLO	AST	SCH	(	YDS	INT
Chris Wormley		7	3	4	1.	.0	4.0	0	Josh Bynes		8	6	2	0.0	)	0.0	C
Minkah Fitzpatrick	(	6	5	1	0.	.0	0.0	0	Chuck Clark		8	3	5	0.0	)	0.0	C
Cameron Heyward	(	6	5	1	1.	.0	2.0	0	Tyus Bowser		6	5	1	0.0	)	0.0	C
FIELD GOALS	FG	M/F	GA	PERCE	NT		RE	SULTS	FIELD GOALS		FGM,	/FGA	PER	CENT		RE	SULTS
Chris Boswell		3	3-3	100	0.0	280	a, 400	, 36G	Justin Tucker			2-2	1	0.00		240	, 46G
TOTAL		3	3-3	100	0.0				TOTAL			2-2	1	0.00			

Team Statistics	Steelers	Ravens
First Downs	19	20
3rd-Down Eff. (Made/Att/Pct)	6/17/35%	3/14/21%
4th-Down Eff. (Made/Att/Pct)	1/1/100%	1/2/50%
Total Net Yards	314	381
Total Plays	75	71
Yards Per Play	4.2	5.4
Rushes/Net Yards	30/79	36/249
Net Passing	235	132
Pass Attempts/Completions	44/30	32/16
Had Intercepted	1	2
Sacked/Yards Lost	1/9	3/9
Punts/Average	8/37.3	7/38.3
Penalties/Yards	6/43	1/5
Fumbles/Lost	0/0	2/1
Possession Time	26:49	21.16

				2021 R	EGULAR SEA	SON INDI	VIDUAL GA	ME-BY-GA	AME STATS					
<b>PASSIN</b>	IG:						<u>CH</u>	<u>ris Bosw</u>	<u>ELL</u>					
DATE	OPP.	ATT	CMP	YDS	CMP%	Y/A	Y/C	TD	TD%	INT	INT%	LG	SK/YD	RATE
09/12	at Buffalo	0	0	0	0.0%	0.0	0.0	0	0.0%	0	0.0%	0	0/0	0.0
09/19	Las Vegas	0	0	0	0.0%	0.0	0.0	0	0.0%	0	0.0%	0	0/0	0.0
09/26	Cincinnati	0	0	0	0.0%	0.0	0.0	0	0.0%	0	0.0%	0	0/0	0.0
10/03	at Green Bay	0	0	0	0.0%	0.0	0.0	0	0.0%	0	0.0%	0	0/0	0.0
10/10	Denver	0	0	0	0.0%	0.0	0.0	0	0.0%	0	0.0%	0	0/0	0.0
10/17	Seattle	0	0	0	0.0%	0.0	0.0	0	0.0%	0	0.0%	0	0/0	0.0
10/31	at Cleveland	1	0	0	0.0%	0.0	0.0	0	0.0%	0	0.0%	0	0/0	39.6
11/08	Chicago	0	0	0	0.0%	0.0	0.0	0	0.0%	0	0.0%	0	0/0	0.0
11/14	Detroit	0	0	0	0.0%	0.0	0.0	0	0.0%	0	0.0%	0	0/0	0.0
11/21	at L.A. Chargers	0	0	0	0.0%	0.0	0.0	0	0.0%	0	0.0%	0	0/0	0.0
11/28	at Cincinnati	0	0	0	0.0%	0.0	0.0	0	0.0%	0	0.0%	0	0/0	0.0
12/05	Baltimore	0	0	0	0.0%	0.0	0.0	0	0.0%	0	0.0%	0	0/0	0.0
12/09	at Minnesota	0	0	0	0.0%	0.0	0.0	0	0.0%	0	0.0%	0	0/0	0.0
12/19	Tennessee	0	0	0	0.0%	0.0	0.0	0	0.0%	0	0.0%	0	0/0	0.0
12/26	at Kansas City	0	0	0	0.0%	0.0	0.0	0	0.0%	0	0.0%	0	0/0	0.0
01/03	Cleveland	0	0	0	0.0%	0.0	0.0	0	0.0%	0	0.0%	0	0/0	0.0
01/09	at Baltimore	0	0	0	0.0%	0.0	0.0	0	0.0%	0	0.0%	0	0/0	0.0
TOTAL	S	1	0	0	0.0%	0.0	0.0	0	0.0%	0	0.0%	0	0/0	39.6

PASSIN	IG:						JO:	SHUA DOI	BBS					
DATE	OPP.	ATT	CMP	YDS	CMP%	Y/A	Y/C	TD	TD%	INT	INT%	LG	SK/YD	RATE
09/12	at Buffalo						INJL	IRED RESI	RVE					
09/19	Las Vegas						INJL	IRED RESI	RVE					
09/26	Cincinnati						INJL	IRED RESI	RVE					
10/03	at Green Bay						INJL	IRED RESI	RVE					
10/10	Denver						INJU	IRED RESI	RVE					
10/17	Seattle						INJU	IRED RESI	RVE					
10/31	at Cleveland		INJURED RESERVE											
11/08	Chicago						INJU	IRED RESI	RVE					
11/14	Detroit						INJU	IRED RESI	RVE					
11/21	at L.A. Chargers						INJU	IRED RESI	RVE					
11/28	at Cincinnati						INJU	IRED RESI	RVE					
12/05	Baltimore						INJU	IRED RESI	RVE					
12/09	at Minnesota						INJU	IRED RESI	RVE					
12/19	Tennessee						INJU	IRED RESI	RVE					
12/26	at Kansas City						INJU	IRED RESI	RVE					
01/03	Cleveland		INJURED RESERVE											
01/09	at Baltimore						INJU	IRED RESI	RVE					
TOTALS	S	0	0	0	0.0%	0.0	0.0	0	0.0%	0	0.0%		0/0	0.0

PASSIN	<u>IG:</u>						DWA	YNE HAS	KINS					
DATE	OPP.	ATT	CMP	YDS	CMP%	Y/A	Y/C	TD	TD%	INT	INT%	LG	SK/YD	RATE
09/12	at Buffalo						ON I	NACTIVE	LIST					
09/19	Las Vegas						ON I	NACTIVE	LIST					
09/26	Cincinnati						ON I	NACTIVE	LIST					
10/03	at Green Bay						ON I	NACTIVE	LIST					
10/10	Denver						ON I	NACTIVE	LIST					
10/17	Seattle						ON I	NACTIVE	LIST					
10/31	at Cleveland		ON INACTIVE LIST											
11/08	Chicago		ON INACTIVE LIST											
11/14	Detroit						DID NOT F	PLAY (NOI	V-INJURY)					
11/21	at L.A. Chargers						ON I	NACTIVE	LIST					
11/28	at Cincinnati						ON I	NACTIVE	LIST					
12/05	Baltimore						ON I	NACTIVE	LIST					
12/09	at Minnesota							INACTIVE						
12/19	Tennessee						ON I	NACTIVE	LIST					
12/26	at Kansas City						ON I	NACTIVE	LIST					
01/03	Cleveland						ON I	NACTIVE	LIST					
01/09	at Baltimore						ON I	NACTIVE	LIST					
TOTAL	S	0	0	0	0.0%	0.0	0.0	0	0.0%	0	0.0%		0/0	0.0

PASSIN	IG:						<u>JA</u>	MES MORG	<u>AN</u>					
DATE	OPP.	ATT	CMP	YDS	CMP%	Y/A	Y/C	TD	TD%	INT	INT%	LG	SK/YD	RATE
09/12	at Buffalo							Panthers						
09/19	Las Vegas							Panthers						
09/26	Cincinnati							Panthers						
10/03	at Green Bay							Panthers						
10/10	Denver							Panthers						
10/17	Seattle							Panthers						
10/31	at Cleveland							Panthers						
11/08	Chicago		Panthers Panthers											
11/14	Detroit						N	OT ON ROST	ER					
11/21	at L.A. Chargers						PR	ACTICE SQL	IAD					
11/28	at Cincinnati							Jets						
12/05	Baltimore							Jets						
12/09	at Minnesota							Colts						
12/19	Tennessee							Colts						
12/26	at Kansas City							Colts						
01/03	Cleveland							Colts						
01/09	at Baltimore							Colts						
TOTAL	s	0	0	0	0.0%	0.0	0.0	0	0.0%	0	0.0%		0/0	0.0

PASSING	ì						BEN R	DETHLISB	ERGER					
DATE	OPP.	ATT	CMP	YDS	CMP%	Y/A	Y/C	TD	TD%	INT	INT%	LG	SK/YD	RATE
09/12	at Buffalo	32	18	188	56.3%	5.9	10.4	1	3.1%	0	0.0%	24	2/11	83.9
09/19 I	Las Vegas	40	27	295	67.5%	7.4	10.9	1	2.5%	1	2.5%	52	2/3	87.0
09/26	Cincinnati	58	38	318	65.5%	5.5	8.4	1	1.7%	2	3.4%	29	4/21	70.9
10/03	at Green Bay	40	26	232	65.0%	5.8	8.9	1	2.5%	1	2.5%	45t	2/12	78.3
10/10	Denver	25	15	253	60.0%	10.1	16.9	2	8.0%	0	0.0%	59	1/9	120.9
10/17	Seattle	40	29	229	72.5%	5.7	7.9	1	2.5%	0	0.0%	23	1/3	94.7
10/31	at Cleveland	34	22	266	64.7%	7.8	12.1	1	2.9%	0	0.0%	50	2/11	98.4
11/08	Chicago	30	21	205	70.0%	6.8	9.8	2	6.7%	0	0.0%	42	4/30	111.1
11/14	Detroit						RESE	RVE/COVI	ID-19					
11/21	at L.A. Chargers	44	28	273	63.6%	6.2	9.8	3	6.8%	0	0.0%	37	3/28	103.7
11/28	at Cincinnati	41	24	263	58.5%	6.4	11.0	1	2.4%	2	4.9%	41	3/13	65.4
12/05 I	Baltimore	31	21	236	67.7%	7.6	11.2	2	6.5%	0	0.0%	40	1/0	111.8
12/09	at Minnesota	40	28	308	70.0%	7.7	11.0	3	7.5%	1	2.5%	38	5/39	107.1
12/19	Tennessee	25	16	148	64.0%	5.9	9.3	0	0.0%	0	0.0%	19	3/15	80.1
12/26	at Kansas City	35	23	159	65.7%	4.5	6.9	1	2.9%	1	2.9%	24	2/21	73.4
01/03	Cleveland	46	24	123	52.2%	2.7	5.1	1	2.2%	1	2.2%	13	2/14	56.2
01/09	at Baltimore	44	30	244	68.2%	5.5	8.1	1	2.3%	1	2.3%	25	1/9	80.1
TOTALS		605	390	3,740	64.5%	6.2	9.6	22	3.6%	10	1.7%	59	38/239	86.8

PASSIN	<u>lG:</u>						MAS	SON RUDO	<u>LPH</u>					
DATE	OPP.	ATT	CMP	YDS	CMP%	Y/A	Y/C	TD	TD%	INT	INT%	LG	SK/YD	RATE
09/12	at Buffalo						DID NOT	PLAY (NO	N-INJURY)					
09/19	Las Vegas						DID NOT	PLAY (NO	N-INJURY)					
09/26	Cincinnati						DID NOT	PLAY (NO	N-INJURY)					
10/03	at Green Bay						DID NOT	PLAY (NO	N-INJURY)					
10/10	Denver						DID NOT	PLAY (NO	N-INJURY)					
10/17	Seattle						DID NOT	PLAY (NO	N-INJURY)					
10/31	at Cleveland						DID NOT	PLAY (NO	N-INJURY)					
11/08	Chicago						DID NOT	PLAY (NO	N-INJURY)					
11/14	Detroit	50	30	242	60.0%	4.8	8.1	1	2.0%	1	2.0%	36	0/0	70.6
11/21	at L.A. Chargers						DID NOT	PLAY (NO	N-INJURY)					
11/28	at Cincinnati						DID NOT	PLAY (NO	N-INJURY)					
12/05	Baltimore						DID NOT	PLAY (NO	N-INJURY)					
12/09	at Minnesota						DID NOT	PLAY (NO	N-INJURY)					
12/19	Tennessee						DID NOT	PLAY (NO	N-INJURY)					
12/26	at Kansas City	8	5	35	62.5%	4.4	7.0	0	0.0%	0	0.0%	12	0/0	72.4
01/03	Cleveland						DID NOT	PLAY (NO	N-INJURY)					
01/09	at Baltimore						DID NOT	PLAY (NO	N-INJURY)					
TOTALS	S	58	35	277	60.3%	4.8	7.9	1	1.7%	1	1.7%	36	0/0	70.8

				2021	REGULA	R SEASO	N INDIVI	DUAL GA	ME-BY-0	GAME S	TATS					
RUSHING:			KAL	EN BALL	.AGE			CHA	SE CLAY	POOL			EF	RIC EBRO	N	
DATE OPP.		NO.	YDS	AVG	LG	TD	NO.	YDS	AVG	LG	TD	NO.	YDS	AVG	LG	TD
09/12 at Buffalo		0	0	0.0		0	1	25	25.0	25	0	0	0	0.0	-	0
09/19 Las Vegas	3	0	0	0.0		0	1	-3	-3.0	-3	0	0	0	0.0		0
09/26 Cincinnat		0	0	0.0		0	0	0	0.0		0	0	0	0.0		0
10/03 at Green I	Bay	0	0	0.0		0		ON	NACTIVE	LIST		0	0	0.0		0
10/10 Denver		4	0	0.0	3	0	0	0	0.0		0	0	0	0.0	-	0
10/17 Seattle		2	15	7.5	11	0	0	0	0.0		0	1	1	1.0	1t	1
10/31 at Clevela	nd	1	-3	-3.0	-3	0	2	16	8.0	16	0		ON I	NACTIVE	LIST	
11/08 Chicago		0	0	0.0		0	2	13	6.5	11	0		ON I	NACTIVE	LIST	
11/14 Detroit		0	0	0.0	-	0		ON	NACTIVE	LIST		0	0	0.0		0
11/21 at L.A. Ch	argers	1	3	3.0	3	0	2	1	0.5	3	0	0	0	0.0		0
11/28 at Cincinn	ati	3	21	7.0	13	0	0	0	0.0		0		INJL	IRED RESE	RVE	
12/05 Baltimore		0	0	0.0		0	1	2	2.0	2	0		INJL	IRED RESE	RVE	
12/09 at Minnes	ota	0	0	0.0	-	0	1	2	2.0	2	0		INJL	IRED RESE	RVE	
12/19 Tennesse	e	0	0	0.0	-	0	1	7	7.0	7	0		INJL	IRED RESE	RVE	
12/26 at Kansas	City	0	0	0.0		0	0	0	0.0		0		INJL	IRED RESE	RVE	
01/03 Cleveland		0	0	0.0		0	0	0	0.0		0		INJL	IRED RESE	RVE	
01/09 at Baltimo	re	1	0	0.0		0	3	33	11.0	17	0		INJL	IRED RESE	RVE	
TOTALS		12	36	3.0	13	0	14	96	6.9	25	0	1	1	1.0	1T	1

RUSHING:		NA.	JEE HAR	RIS			DION'	TAE JOH	NSON			RAY-I	RAY MCC	LOUD	
DATE OPP.	NO.	YDS	AVG	LG	TD	NO.	YDS	AVG	LG	TD	NO.	YDS	AVG	LG	TD
09/12 at Buffalo	16	45	2.8	18	0	0	0	0.0		0	0	0	0.0	-	0
09/19 Las Vegas	10	38	3.8	14	0	0	0	0.0		0	0	0	0.0	-	0
09/26 Cincinnati	14	40	2.9	20	0		ON	NACTIVE	LIST		0	0	0.0		0
10/03 at Green Bay	15	62	4.1	11	1	0	0	0.0		0	0	0	0.0		0
10/10 Denver	23	122	5.3	20	1	0	0	0.0		0	0	0	0.0	-	0
10/17 Seattle	24	81	3.4	10	0	1	25	25.0	25	0	0	0	0.0	-	0
10/31 at Cleveland	26	91	3.5	11	1	0	0	0.0	-	0	1	10	10.0	10	0
11/08 Chicago	22	62	2.8	13	1	2	11	5.5	11	0	0	0	0.0	-	0
11/14 Detroit	26	105	4.0	12	0	0	0	0.0		0	0	0	0.0		0
11/21 at L.A. Chargers	12	39	3.3	12	1	0	0	0.0		0	1	5	5.0	5	0
11/28 at Cincinnati	8	23	2.9	5	0	0	0	0.0		0		RESE	RVE/COV	D-19	
12/05 Baltimore	21	71	3.4	13	0	0	0	0.0		0	0	0	0.0		0
12/09 at Minnesota	20	94	4.7	23	1	1	7	7.0	7	0	0	0	0.0	-	0
12/19 Tennessee	12	18	1.5	7	0	1	10	10.0	10	0	0	0	0.0		0
12/26 at Kansas City	19	93	4.9	21	0	0	0	0.0		0	0	0	0.0		0
01/03 Cleveland	28	188	6.7	37t	1	0	0	0.0		0	0	0	0.0		0
01/09 at Baltimore	11	28	2.5	15	0	0	0	0.0		0	0	0	0.0		0
TOTALS	307	1,200	3.9	37T	7	5	53	10.6	25	0	2	15	7.5	10	0

RUSHING	<u>G:</u>	A	NTHON	Y MCFA	RLANI	D JR.		BEN RO	ETHLISE	BERGER			MAS	ON RUE	OLPH	
DATE (	OPP.	NO.	YDS	AVG	LO	G TD	NO.	YDS	AVG	LG		NO.	YDS	AVG	LG	TD
09/12 a	at Buffalo		INJ	URED RES	ERVE		4	5	1.3	8	0		DID NOT I	PLAY (NO	ON-INJURY)	
09/19 L	Las Vegas		INJ	URED RES	ERVE		0	0	0.0		0		DID NOT I	PLAY (NO	ON-INJURY)	
09/26 0	Cincinnati		INJ	URED RES	ERVE		1	5	5.0	5	0		DID NOT	PLAY (NO	ON-INJURY)	
10/03 a	at Green Bay		INJ	URED RES	ERVE		0	0	0.0	-	0				ON-INJURY)	
10/10 E	Denver		INJ	URED RES	ERVE		1	-1	-1.0	-1	0		DID NOT	PLAY (NO	ON-INJURY)	
10/17 5	Seattle	INJURED	RESERVE	- DESIGI	IATED	FOR RETURN	2	-3	-1.5		0		DID NOT I	PLAY (NO	ON-INJURY)	
10/31 a	at Cleveland	1	1	1.0	1	0	1	0	0.0		0		DID NOT I	PLAY (NO	ON-INJURY)	
11/08 0	Chicago		ON	INACTIVE	LIST		2	0	0.0	1	0		DID NOT	PLAY (NO	ON-INJURY)	
11/14	Detroit		ON	INACTIVE	LIST			RESE	RVE/COV	ID-19		4	36	9.0	26	0
11/21 a	at L.A. Chargers		ON	INACTIVE	LIST		0	0	0.0		0		DID NOT I	PLAY (NO	ON-INJURY)	
11/28 a	at Cincinnati	2	2	1.0	3	0	0	0	0.0		0		DID NOT I	PLAY (NO	ON-INJURY)	
12/05 E	Baltimore		ON	INACTIVE	LIST		1	-1	-1.0	-1	0		DID NOT	PLAY (NO	ON-INJURY)	
12/09 a	at Minnesota			INACTIV	E		1	5	5.0	5	0		DID NOT	PLAY (NO	ON-INJURY)	
12/19 1	Tennessee		ON	INACTIVE	LIST		3	0	0.0	1t	1		DID NOT	PLAY (NO	ON-INJURY)	
12/26 a	at Kansas City		RES	ERVE/CO	/ID-19		0	0	0.0		0	1	17	17.0	17	0
01/03 (	Cleveland		RES	ERVE/CO	/ID-19		1	-1	-1.0	-1	0		DID NOT	PLAY (NO	ON-INJURY)	
01/09 a	at Baltimore		ON	INACTIVE	LIST		3	-4	-1.3	-1	0		DID NOT I	PLAY (NO	ON-INJURY)	
TOTALS	}	3	3	1.0	3	0	20	5	0.3	8	1	5	53	10.6	26	0

_																
RUSH	ING:		<u>Juju si</u>	<u> MITH-SC</u>	<u>HUSTER</u>			BENI	NY SNEL	L JR.			JAMES	<b>WASHII</b>	NGTON	
DATE	OPP.	NO.	YDS	AVG	LG	TD	NO.	YDS	AVG	LG	TD	NO.	YDS	AVG	LG	TD
09/12	at Buffalo	0	0	0.0		0	0	0	0.0		0	0	0	0.0		0
09/19	Las Vegas	1	3	3.0	3t	1	2	1	0.5	1	0	0	0	0.0		0
09/26	Cincinnati	0	0	0.0		0	0	0	0.0		0	0	0	0.0		0
10/03	at Green Bay	0	0	0.0		0	1	0	0.0		0	0	0	0.0		0
10/10	Denver	2	6	3.0	3	0	5	20	4.0	9	0		ONI	NACTIVE	LIST	
10/17	Seattle			JRED RESE			0	0	0.0		0	0	0	0.0		0
10/31	at Cleveland		INJL	JRED RESE	RVE		0	0	0.0		0	0	0	0.0		0
11/08	Chicago		INJL	JRED RESE	RVE		2	6	3.0	5	0	2	13	6.5	12	0
11/14	Detroit		INJL	JRED RESE	RVE		1	4	4.0	4	0	0	0	0.0		0
11/21	at L.A. Chargers		INJL	JRED RESE	RVE		2	7	3.5	4	0	0	0	0.0	-	0
11/28	at Cincinnati		INJL	JRED RESE	RVE		2	5	2.5	4	0	0	0	0.0		0
12/05	Baltimore		INJU	JRED RESE	RVE		2	13	6.5	8	0	0	0	0.0	-	0
12/09	at Minnesota		INJL	JRED RESE	RVE		1	-2	-2.0	-2	0	0	0	0.0		0
12/19	Tennessee		INJL	JRED RESE	RVE		0	0	0.0		0	0	0	0.0	-	0
12/26	at Kansas City		INJU	JRED RESE	RVE		5	20	4.0	8	0	0	0	0.0		0
01/03	Cleveland		INJL	JRED RESE	RVE		1	2	2.0	2	0	0	0	0.0	-	0
01/09	at Baltimore		INJU	JRED RESE	RVE		12	22	1.8	9	0		RESE	RVE/COV	ID-19	
TOTA	LS	3	9	3.0	3T	1	36	98	2.7	9	0	2	13	6.5	12	0

RUSHIN	<u>IG:</u>		DE	REK WA	П	
DATE	OPP.	NO.	YDS	AVG	LG	TD
09/12	at Buffalo	0	0	0.0	-	0
09/19	Las Vegas	0	0	0.0	-	0
09/26	Cincinnati	0	0	0.0	-	0
10/03	at Green Bay	0	0	0.0	-	0
10/10	Denver	0	0	0.0	-	0
10/17	Seattle	0	0	0.0	-	0
10/31	at Cleveland	0	0	0.0	-	0
11/08	Chicago	0	0	0.0	-	0
11/14	Detroit	0	0	0.0	-	0
11/21	at L.A. Chargers	0	0	0.0	-	0
11/28	at Cincinnati	0	0	0.0	-	0
12/05	Baltimore	0	0	0.0	-	0
12/09	at Minnesota	0	0	0.0	-	0
12/19	Tennessee	0	0	0.0	-	0
12/26	at Kansas City	0	0	0.0	-	0
01/03	Cleveland	1	1	1.0	1	0
01/09	at Baltimore	0	0	0.0	-	0
TOTAL	S	1	1	1.0	1	0

				2021	REGULA	R SEASO	N INDIVI	DUAL GA	ME-BY-0	SAME S	TATS					
RECEIVING:			KAL	EN BALL	AGE			CHAS	SE CLAY	200L			El	RIC EBRO	N	
DATE OPP.		NO.	YDS	AVG	LG	TD	NO.	YDS	AVG	LG	TD	NO.	YDS	AVG	LG	TD
09/12 at Buffalo		0	0	0.0		0	3	45	15.0	22	0	1	19	19.0	19	0
09/19 Las Vegas		0	0	0.0		0	3	70	23.3	52	0	0	0	0.0	-	0
09/26 Cincinnati		0	0	0.0		0	9	96	10.7	29	0	0	0	0.0		0
10/03 at Green Bay		0	0	0.0		0		ON I	NACTIVE	LIST		2	8	4.0	4	0
10/10 Denver		0	0	0.0		0	5	130	26.0	59	1	2	10	5.0	5	0
10/17 Seattle		0	0	0.0		0	2	17	8.5	12	0	2	10	5.0	6	0
10/31 at Cleveland		0	0	0.0		0	4	45	11.3	16	0	ON INACTIVE LIST				
11/08 Chicago		1	2	2.0	2	0	3	30	10.0	26	0	ON INACTIVE LIST				
11/14 Detroit		0	0	0.0		0		ON I	NACTIVE	LIST		2	13	6.5	9	0
11/21 at L.A. Charger	rs	0	0	0.0	-	0	5	93	18.6	37	0	3	24	8.0	18	1
11/28 at Cincinnati		1	6	6.0	6	0	3	82	27.3	41	0		INJL	IRED RESE	RVE	
12/05 Baltimore		0	0	0.0		0	2	52	26.0	40	0		INJL	IRED RESE	RVE	
12/09 at Minnesota		0	0	0.0		0	8	93	11.6	38	0		INJL	IRED RESE	RVE	
12/19 Tennessee		0	0	0.0	-	0	0	12	0.0	12	0		INJL	IRED RESE	RVE	
12/26 at Kansas City		0	0	0.0		0	4	41	10.3	24	0		INJL	IRED RESE	RVE	
01/03 Cleveland		0	0	0.0		0	3	17	5.7	8	0		INJL	IRED RESE	RVE	
01/09 at Baltimore		0	0	0.0		0	5	37	7.4	10	1		INJL	IRED RESE	RVE	
TOTALS		2	8	4.0	6	0	59	860	14.6	59	2	12	84	7.0	19	1

RECEIVING:		PAT	FREIERM	<u>UTH</u>			ZA	CH GENT	'RY			NA.	JEE HAR	RIS	
DATE OPP.	NO.	YDS	AVG	LG	TD	NO.	YDS	AVG	LG	TD	NO.	YDS	AVG	LG	TD
09/12 at Buffalo	1	24	24.0	24	0	1	-2	-2.0	-2	0	1	4	4.0	4	0
09/19 Las Vegas	4	36	9.0	14	0	0	0	0.0		0	5	43	8.6	25t	1
09/26 Cincinnati	3	22	7.3	15	1	0	0	0.0		0	14	102	7.3	21	0
10/03 at Green Bay	1	11	11.0	11	0	1	10	10.0	10	0	6	29	4.8	9	0
10/10 Denver	2	7	3.5	4	0	1	13	13.0	13	0	2	20	10.0	14	0
10/17 Seattle	7	58	8.3	12	0	0	0	0.0		0	6	46	7.7	12	1
10/31 at Cleveland	4	44	11.0	22	1	3	39	13.0	24	0	3	29	9.7	20	0
11/08 Chicago	5	43	8.6	13	2	0	0	0.0		0	3	16	5.3	9	0
11/14 Detroit	5	31	6.2	10	0	0	0	0.0		0	4	28	7.0	10	0
11/21 at L.A. Chargers	4	11	2.8	5t	1	0	0	0.0		0	5	20	4.0	7	0
11/28 at Cincinnati	4	40	10.0	15t	1	1	10	10.0	10	0	3	14	4.7	12	0
12/05 Baltimore	3	26	8.7	17	0	2	10	5.0	5	0	5	36	7.2	18	0
12/09 at Minnesota	2	32	16.0	17	1	0	0	0.0		0	3	10	3.3	6	1
12/19 Tennessee	4	37	9.3	14	0	1	17	17.0	17	0	2	8	4.0	5	0
12/26 at Kansas City		ON	NACTIVE	LIST		4	31	7.8	12	0	5	17	3.4	6	0
01/03 Cleveland	5	22	4.4	12	0	1	0	0.0		0	3	18	6.0	13	0
01/09 at Baltimore	6	53	8.8	14	0	4	39	9.8	25	0	4	27	6.8	11	0
TOTALS	60	497	8.3	24	7	19	167	8.8	25	0	74	467	6.3	25T	3

RECEIVING:		DION.	TAE JOH	NSON			RAY-I	RAY MCC	LOUD		<u> </u>	ANTHON	Y MCFAR	LAND JR	<u>l.</u>
DATE OPP.	NO.	YDS	AVG	LG	TD	NO.	YDS	AVG	LG	TD	NO.	YDS	AVG	LG	TD
09/12 at Buffalo	5	36	7.2	14	1	0	0	0.0		0		INJ	URED RESI	RVE	
09/19 Las Vegas	9	105	11.7	41	0	0	0	0.0	-	0		INJ	URED RESI	RVE	
09/26 Cincinnati		ON I	NACTIVE	LIST		3	33	11.0	24	0		INJ	URED RESI	RVE	
10/03 at Green Bay	9	92	10.2	45t	1	1	2	2.0	2	0			URED RESI		
10/10 Denver	2	72	36.0	50t	1	1	1	1.0	1	0		INJ	URED RESI	RVE	
10/17 Seattle	9	71	7.9	23	0	2	18	9.0	15	0	INJURED	RESERV	- DESIGN	ATED FOR	RETURN
10/31 at Cleveland	6	98	16.3	50	0	0	0	0.0		0	0	0	0.0		0
11/08 Chicago	5	56	11.2	22	0	1	12	12.0	12	0		ON	INACTIVE	LIST	
11/14 Detroit	7	83	11.9	36	0	9	63	7.0	17	0		ON	INACTIVE	LIST	
11/21 at L.A. Chargers	7	101	14.4	32	1	2	12	6.0	8	0		ON	INACTIVE	LIST	
11/28 at Cincinnati	9	95	10.6	16	0		RESE	RVE/COV	ID-19		1	11	11.0	11	0
12/05 Baltimore	8	105	13.1	29t	2	1	7	7.0	7	0		ON	INACTIVE	LIST	
12/09 at Minnesota	5	76	15.2	37	0	6	32	5.3	10	0			INACTIVE		
12/19 Tennessee	5	38	7.6	16	0	1	0	0.0		0		ON	INACTIVE	LIST	
12/26 at Kansas City	6	51	8.5	18	1	4	25	6.3	17	0		RES	ERVE/COV	ID-19	
01/03 Cleveland	8	31	3.9	10	1	4	35	8.8	12	0		RES	ERVE/COV	ID-19	
01/09 at Baltimore	7	51	7.3	16	0	4	37	9.3	20	0		ON	INACTIVE	LIST	
TOTALS	107	1,161	10.9	50T	8	39	277	7.1	24	0	1	11	11.0	11	0

RECE	<u>VING:</u>		KE	EVIN RAD	<u>ER</u>			JUJU SI	MITH-SC	<b>HUSTER</b>			BEN	NY SNELI	L JR.	
DATE	OPP.	NO.	YDS	AVG	LG		NO.	YDS	AVG			NO.	YDS	AVG		
09/12	at Buffalo		PRA	ACTICE SQ	UAD		4	52	13.0	24	0	0	0	0.0		0
09/19	Las Vegas		PR/	ACTICE SQ	UAD		6	41	6.8	17	0	0	0	0.0		0
09/26	Cincinnati		PR/	ACTICE SQ	UAD		3	25	8.3	16	0	0	0	0.0		0
10/03	at Green Bay		PR/	ACTICE SQ	UAD		2	11	5.5	9	0	0	0	0.0	-	0
10/10	Denver		PR/	ACTICE SQ	UAD		0	0	0.0		0	0	0	0.0		0
10/17	Seattle		PR/	ACTICE SQ	UAD			INJL	RED RESE	RVE		0	0	0.0		0
10/31	at Cleveland		PR/	ACTICE SQ	UAD			INJL	RED RESE	RVE		1	7	7.0	7	0
11/08	Chicago		PR/	ACTICE SQ	UAD			INJL	IRED RESE	RVE		0	0	0.0	-	0
11/14	Detroit		PR/	ACTICE SQ	UAD			INJL	RED RESE	RVE		0	0	0.0		0
11/21	at L.A. Chargers		PRA	ACTICE SQ	UAD			INJL	RED RESE	RVE		0	0	0.0	-	0
11/28	at Cincinnati		ON	INACTIVE	LIST			INJL	RED RESE	RVE		0	0	0.0		0
12/05	Baltimore	0	0	0.0		0		INJU	RED RESE	RVE		0	0	0.0	-	0
12/09	at Minnesota	0	0	0.0		0		INJL	RED RESE	RVE		0	0	0.0		0
12/19	Tennessee		ON	INACTIVE	LIST			INJL	RED RESE	RVE		0	0	0.0		0
12/26	at Kansas City	1	7	7.0	7	0		INJL	RED RESE	RVE		1	6	6.0	6	0
01/03	Cleveland	0	0	0.0		0		INJL	RED RESE	RVE		0	0	0.0		0
01/09	at Baltimore	0	0	0.0		0		INJU	RED RESE	RVE		0	0	0.0	-	0
TOTA	LS	1	7	7.0	7	0	15	129	8.6	24	0	2	13	6.5	7	0

RECEIVING:		JAMES	<b>WASHIP</b>	<b>IGTON</b>			DE	REK WA	Ш			CC	DY WHI	ſΕ	
DATE OPP.	NO.	YDS	AVG	LG	TD	NO.	YDS	AVG	LG	TD	NO.	YDS	AVG	LG	TD
09/12 at Buffalo	2	10	5.0	9	0	0	0	0.0	-	0		PRA	CTICE SQ	UAD	
09/19 Las Vegas	0	0	0.0	-	0	0	0	0.0	-	0		PRA	CTICE SQ	UAD	
09/26 Cincinnati	3	20	6.7	8	0	1	3	3.0	3	0	2	17	8.5	11	0
10/03 at Green Bay	4	69	17.3	30	0	0	0	0.0	-	0	0	0	0.0		0
10/10 Denver		ON	NACTIVE	LIST		0	0	0.0		0	0	0	0.0		0
10/17 Seattle	1	9	9.0	9	0	0	0	0.0	-	0	0	0	0.0		0
10/31 at Cleveland	1	4	4.0	4	0	0	0	0.0	-	0	0	0	0.0		0
11/08 Chicago	1	42	42.0	42	0	1	3	3.0	3	0	0	0	0.0		0
11/14 Detroit	2	15	7.5	9t	1	1	9	9.0	9	0	0	0	0.0		0
11/21 at L.A. Chargers	2	12	6.0	7	0	0	0	0.0	-	0	0	0	0.0	-	0
11/28 at Cincinnati	1	3	3.0	3	0	0	0	0.0	-	0	0	0	0.0		0
12/05 Baltimore	0	0	0.0	-	0	0	0	0.0		0	0	0	0.0		0
12/09 at Minnesota	4	65	16.3	30t	1	0	0	0.0		0	0	0	0.0		0
12/19 Tennessee	3	36	12.0	19	0	0	0	0.0	-	0	0	0	0.0		0
12/26 at Kansas City	0	0	0.0	-	0	0	0	0.0	-	0	3	16	5.3	6	0
01/03 Cleveland	0	0	0.0	-	0	0	0	0.0		0	0	0	0.0		0
01/09 at Baltimore		RESE	RVE/COV	ID-19		0	0	0.0		0	0	0	0.0		0
TOTALS	24	285	11.9	42	2	3	15	5.0	9	0	5	11	0		

		2021 REGUL	AR SEASON IND	IVIDUAL GAME-	BY-GAME STAT	S		
PASSING:				PRESSLEY	HARVIN III			
DATE OPP.	NO.	YDS	AVG	ТВ	IN 20	LG	NET	BLK
09/12 at Buffalo	5	207	41.4	0	2	51	41.2	0
09/19 Las Vegas	4	197	49.3	0	3	59	42.8	0
09/26 Cincinnati	4	162	40.5	0	1	50	38.3	0
10/03 at Green Bay	3	102	34.0	0	1	45	34.0	0
10/10 Denver	2	119	59.5	0	0	63	46.5	0
10/17 Seattle	7	335	47.9	1	4	58	42.1	0
10/31 at Cleveland	4	176	44.0	0	1	56	43.8	0
11/08 Chicago	5	196	39.2	1	2	46	35.2	0
11/14 Detroit	6	280	46.7	1	3	61	31.5	0
11/21 at L.A. Chargers	1	46	46.0	0	0	46	47.0	0
11/28 at Cincinnati	5	190	38.0	0	2	42	34.6	0
12/05 Baltimore	5	217	43.4	0	1	64	41.0	0
12/09 at Minnesota	6	258	43.0	0	1	49	37.8	0
12/19 Tennessee	5	199	39.8	0	1	51	30.2	0
12/26 at Kansas City					TIVE LIST			
01/03 Cleveland				ON INAC	TIVE LIST			
01/09 at Baltimore	8	298	37.3	0	3	49	37.3	0
TOTALS	70	2,982	42.6	3	25	64	38.0	0

			2021 REGI	JLAR SEASO	ON INDIVIDU	AL GAME-E	Y-GAME ST	ATS				
PUNT RETURNS:			RAY-RAY	MCCLOUD					CAMERON	SUTTON		
DATE OPP.	NO.	YDS	AVG	LG	FC	TD	NO.	YDS	AVG	LG	FC	TD
09/12 at Buffalo	1	5	5.0	5	0	0	0	0	0.0	0	0	0
09/19 Las Vegas	2	21	10.5	15	1	0	0	0	0.0	0	0	0
09/26 Cincinnati	1	14	14.0	14	2	0	0	0	0.0	0	0	0
10/03 at Green Bay	1	14	14.0	14	1	0	0	0	0.0	0	0	0
10/10 Denver	1	0	0.0	0	3	0			ON INACT	TIVE LIST		
10/17 Seattle	4	29	7.3	14	0	0	0	0	0.0	0	0	0
10/31 at Cleveland	2	29	14.5	19	0	0	0	0	0.0	0	0	0
11/08 Chicago	4	28	7.0	14	1	0	0	0	0.0	0	0	0
11/14 Detroit	6	54	9.0	13	1	0	0	0	0.0	0	0	0
11/21 at L.A. Chargers	0	0	0.0	0	0	0	0	0	0.0	0	0	0
11/28 at Cincinnati			RESERVE/	COVID-19			2	3	1.5	3	0	0
12/05 Baltimore	4	33	8.3	14	0	0	0	0	0.0	0	0	0
12/09 at Minnesota	1	8	8.0	8	1	0	0	0	0.0	0	0	0
12/19 Tennessee	3	39	13.0	17	0	0	0	0	0.0	0	0	0
12/26 at Kansas City	1	20	20.0	20	0	0	0	0	0.0	0	0	0
01/03 Cleveland	5	44	8.8	15	0	0	0	0	0.0	0	0	0
01/09 at Baltimore	2	29	14.5	23	2	0	0	0	0.0	0	0	0
TOTALS	38	367	9.7	23	12	0	2	3	1.5	3	0	0

			2021 REGI	JLAR SEAS	ON INDIVIDI	JAL GAME-I	BY-GAME S	TATS				
KICKOFF RETURNS:			RAY-RAY	MCCLOUD				<u>A</u>	NTHONY MC	FARLAND JE	<u> </u>	
DATE OPP.	NO.	YDS	AVG	LG	FC	TD	NO.	YDS	AVG	LG	FC	TD
09/12 at Buffalo	0	0	0.0	0	0	0			INJURED	RESERVE		
09/19 Las Vegas	4	92	23.0	28	0	0			INJURED	RESERVE		
09/26 Cincinnati	1	22	22.0	22	0	0			INJURED	RESERVE		
10/03 at Green Bay	3	99	33.0	40	0	0			INJURED	RESERVE		
10/10 Denver	2	35	17.5	20	0	0			INJURED	RESERVE		
10/17 Seattle	3	73	24.3	37	0	0		INJURED R	ESERVE - DES	SIGNATED FO	R RETURN	
10/31 at Cleveland	2	44	22.0	25	0	0	0	0	0.0	0	0	0
11/08 Chicago	2	40	20.0	21	0	0			ON INACT	TIVE LIST		
11/14 Detroit	2	35	17.5	21	0	0			ON INACT	TIVE LIST		
11/21 at L.A. Chargers	2	63	31.5	33	0	0			ON INACT	TIVE LIST		
11/28 at Cincinnati			RESERVE,	COVID-19			3	73	24.3	25	0	0
12/05 Baltimore	3	46	15.3	19	0	0			ON INACT	TIVE LIST		
12/09 at Minnesota	3	62	20.7	23	0	0			INAC	TIVE		
12/19 Tennessee	2	38	19.0	20	0	0			ON INACT	TIVE LIST		
12/26 at Kansas City	3	61	20.3	29	0	0			RESERVE/	COVID-19		
01/03 Cleveland	0	0	0.0	0	0	0			RESERVE/	COVID-19		
01/09 at Baltimore	3 66 22.0 32 0 0 ON INACTIVE LIST											
TOTALS	35	776	22.2	40	0	0	3	73	24.3	25	0	0

					2021 I	REGUL	AR SE	ASON	INDIVI	DUAL (	SAME-	BY-GA	ME ST	ATS							
INTERCEPTIO	<u>on returns:</u>		TERRE	LL EDN	<u>IUNDS</u>		N	<u>IINKAH</u>	I FITZP	ATRIC	<u>K</u>	C	AMER	ON HE	YWAR	<u>D</u>		TRE	NORW	DOD	
DATE OPP.		NO.	YDS	AVG	LG	TD	NO.	YDS	AVG	LG	TD	NO.	YDS	AVG	LG	TD	NO.	YDS	AVG	LG	TD
09/12 at But	ffalo	0	0	0.0	-	0	0	0	0.0	-	0	0	0	0.0	-	0	0	0	0.0		0
09/19 Las V	egas	0	0	0.0	-	0	0	0	0.0	-	0	0	0	0.0	-	0	0	0	0.0	-	0
09/26 Cincir	nnati	1	15	15.0	15	0	0	0	0.0	-	0	0	0	0.0	-	0	0	0	0.0		0
10/03 at Gre	een Bay	0	0	0.0		0	0	0	0.0		0	0	0	0.0	-	0	0	0	0.0		0
10/10 Denve	er	0	0	0.0	-	0	0	0	0.0	-	0	0	0	0.0	-	0	0	0	0.0		0
10/17 Seattl	le	0	0	0.0	-	0	0	0	0.0	-	0	0	0	0.0	-	0	0	0	0.0		0
10/31 at Cle	eveland	0	0	0.0	-	0	0	0	0.0	-	0	0	0	0.0	-	0	0	0	0.0	-	0
11/08 Chica	go	0	0	0.0	-	0	0	0	0.0		0	1	0	0.0	-	0	0	0	0.0		0
11/14 Detro	it	0	0	0.0	-	0	0	0	0.0		0	0	0	0.0	-	0	0	0	0.0		0
11/21 at L.A	. Chargers	0	0	0.0	-	0		RESE	RVE/COV	/ID-19		0	0	0.0	-	0	0	0	0.0		0
11/28 at Cin	cinnati	0	0	0.0	-	0	1	18	18.0	18	0	0	0	0.0	-	0	0	0	0.0	-	0
12/05 Baltin	nore	0	0	0.0		0	1	0	0.0		0	0	0	0.0	-	0	0	0	0.0		0
12/09 at Mir	nnesota	0	0	0.0	-	0	0	0	0.0		0	0	0	0.0	-	0	0	0	0.0		0
12/19 Tenne	essee	0	0	0.0	-	0	0	0	0.0	-	0	0	0	0.0	-	0	0	0	0.0		0
12/26 at Kai	nsas City	0	0	0.0	-	0	0	0	0.0	-	0	0	0	0.0	-	0	0	0	0.0		0
01/03 Cleve	land	0	0	0.0	-	0	0	0	0.0	-	0	0	0	0.0	-	0	1	0	0.0		0
01/09 at Bal	ltimore	1	0	0.0		0	0	0	0.0		0	0	0	0.0	-	0	0	0	0.0		0
TOTALS		2	15	7.5	15	0	2	18	9.0	18	0	1	0	0.0		0	1	0	0.0		0

<b>INTERCEPTION RETURNS:</b>		JAM	IES PIE	RRE			JOE	SCHOE	ERT			CAME	RON SI	JTTON		AH	KELLC	WITHE	RSPO	<u>on</u>
DATE OPP.	NO.	YDS	AVG	LG	TD	NO.	YDS	AVG	LG	TD	NO.	YDS	AVG	LG	TD	NO.	YDS	AVG	LG	TD
09/12 at Buffalo	0	0	0.0	-	0	0	0	0.0	-	0	0	0	0.0	-	0		ON II	VACTIVE	LIST	
09/19 Las Vegas	0	0	0.0	-	0	0	0	0.0	-	0	0	0	0.0	-	0	0	0	0.0	-	0
09/26 Cincinnati	0	0	0.0	-	0	0	0	0.0		0	0	0	0.0	-	0		ON II	VACTIVE	LIST	
10/03 at Green Bay	0	0	0.0	-	0	0	0	0.0		0	0	0	0.0	-	0		ON II	VACTIVE	LIST	
10/10 Denver	1	0	0.0	-	0	0	0	0.0		0		ON IN	IACTIVE	LIST			ON II	VACTIVE	LIST	
10/17 Seattle	0	0	0.0	-	0	0	0	0.0		0	0	0	0.0	-	0		ON II	VACTIVE	LIST	
10/31 at Cleveland	0	0	0.0		0	0	0	0.0		0	0	0	0.0	-	0		ON II	VACTIVE	LIST	
11/08 Chicago	0	0	0.0	-	0	0	0	0.0	-	0	0	0	0.0	-	0		ON II	VACTIVE	LIST	
11/14 Detroit	0	0	0.0	-	0	0	0	0.0		0	0	0	0.0	-	0		ON II	VACTIVE	LIST	$\neg$
11/21 at L.A. Chargers	0	0	0.0	-	0	0	0	0.0	-	0	1	4	4.0	4	0	0	0	0.0	-	0
11/28 at Cincinnati	0	0	0.0	-	0	0	0	0.0		0	0	0	0.0	-	0	0	0	0.0		0
12/05 Baltimore	0	0	0.0	-	0	0	0	0.0	-	0	0	0	0.0	-	0	0	0	0.0	-	0
12/09 at Minnesota	0	0	0.0	-	0	0	0	0.0		0	0	0	0.0	-	0	2	45	22.5	41	0
12/19 Tennessee	0	0	0.0	-	0	1	23	23.0	23	0	0	0	0.0	-	0	0	0	0.0	-	0
12/26 at Kansas City	0	0	0.0	-	0	0	0	0.0		0	0	0	0.0	-	0	0	0	0.0	-	0
01/03 Cleveland	0	0	0.0	-	0		RESER	RVE/COV	/ID-19		0	0	0.0	-	0	1	0	0.0	-	0
01/09 at Baltimore	0	0	0.0	-	0	0	0	0.0	-	0	1	0	0.0	-	0	0	0	0.0	-	0
TOTALS	1	0	0.0		0	1	23	23.0	23	0	2	4	2.0	4	0	3	45	15.0	41	0

					2021	REGUL	AR SE	ASON	INDIVII	DUAL (	GAME-	BY-GA	AME ST	ATS							
<b>FUMBLE RET</b>	<u>URNS:</u>		<b>CHRI</b>	S BOS	WELL			DE	VIN BU	SH		M	IINKAH	FITZE	ATRIC	<u>K</u>		<u>J0</u>	E HADI	N	
DATE OPP.		NO.	YDS	AVG	LG	TD	NO.	YDS	AVG	LG	TD	NO.	YDS	AVG	LG	TD	NO.	YDS	AVG	LG	TD
09/12 at Bu	ffalo	0	0	0.0	-	0	0	0	0.0	-	0	0	0	0.0	-	0	0	0	0.0	-	0
09/19 Las V	/egas	0	0	0.0	-	0		ON IN	IACTIVE	LIST		0	0	0.0		0		ON IN	IACTIVE	LIST	
09/26 Cinci	nnati	0	0	0.0	-	0	0	0	0.0	-	0	0	0	0.0		0	0	0	0.0	-	0
10/03 at Gre	een Bay	0	0	0.0	-	0	0	0	0.0	-	0	0	0	0.0		0	0	0	0.0	-	0
10/10 Denv	er	0	0	0.0	-	0	0	0	0.0	-	0	0	0	0.0		0	0	0	0.0	-	0
10/17 Seatt	le	0	0	0.0		0	1	0	0.0	-	0	0	0	0.0	-	0	0	0	0.0	-	0
10/31 at Cle	eveland	0	0	0.0	-	0	0	0	0.0	-	0	0	0	0.0	-	0	0	0	0.0	-	0
11/08 Chica	ago	1	0	0.0		0	0	0	0.0	-	0	0	0	0.0		0	0	0	0.0	-	0
11/14 Detro	oit	0	0	0.0	-	0	0	0	0.0	-	0	0	0	0.0		0	0	0	0.0	-	0
11/21 at L.A	A. Chargers	0	0	0.0	-	0	0	0	0.0	-	0		RESER	VE/CO	/ID-19			ON IN	IACTIVE	LIST	
11/28 at Cir	ncinnati	0	0	0.0		0	0	0	0.0	-	0	0	0	0.0		0		ON IN	IACTIVE	LIST	
12/05 Baltir	more	0	0	0.0	-	0	0	0	0.0	-	0	0	0	0.0		0		ON IN	IACTIVE	LIST	
12/09 at Mi	nnesota	0	0	0.0		0	0	0	0.0	-	0	0	0	0.0		0		- II	VACTIV		
12/19 Tenn	essee	0	0	0.0	-	0	0	0	0.0	-	0	1	-1	-1.0	-1	0	1	0	0.0	-	0
12/26 at Ka	nsas City	0	0	0.0	-	0		RESER	VE/COV	/ID-19		0	0	0.0	-	0	0	0	0.0	-	0
01/03 Cleve	eland	0	0	0.0		0		RESER	VE/COV	/ID-19		0	0	0.0		0	0	0	0.0	-	0
01/09 at Ba	ltimore	0	0	0.0	-	0	0	0	0.0	-	0	0	0	0.0	-	0	0	0	0.0	-	0
TOTALS		1	0	0.0		0	1	0	0.0		0	1	-1	-1.0	-1	0	1	0	0.0		0

FUMBLE RETURNS:	<u>C</u>	AMER	ON HE	<u>YWAR</u>	<u>D</u>		HENR'	<u>Y MONI</u>	DEAUX			<u>I.</u>	J. WAT	T	
DATE OPP.	NO.	YDS	AVG	LG	TD	NO.	YDS	AVG	LG	TD	NO.	YDS	AVG	LG	TD
09/12 at Buffalo	1	0	0.0	-	0		PRAC	CTICE SC	QUAD		0	0	0.0		0
09/19 Las Vegas	0	0	0.0	-	0		DID	NOT PL	LΑΥ		0	0	0.0		0
09/26 Cincinnati	0	0	0.0		0	0	0	0.0		0		ON IN	IACTIVE	LIST	
10/03 at Green Bay	0	0	0.0	-	0	0	0	0.0		0	1	0	0.0		0
10/10 Denver	0	0	0.0	-	0	0	0	0.0		0	0	0	0.0		0
10/17 Seattle	0	0	0.0	-	0	0	0	0.0		0	0	0	0.0		0
10/31 at Cleveland	0	0	0.0		0	0	0	0.0		0	1	0	0.0		0
11/08 Chicago	0	0	0.0	-	0	0	0	0.0		0	0	0	0.0		0
11/14 Detroit	0	0	0.0	-	0	0	0	0.0	-	0	0	0	0.0		0
11/21 at L.A. Chargers	0	0	0.0	-	0	0	0	0.0		0		ON IN	IACTIVE	LIST	
11/28 at Cincinnati	0	0	0.0	-	0	0	0	0.0		0	0	0	0.0		0
12/05 Baltimore	0	0	0.0	-	0	0	0	0.0		0	0	0	0.0		0
12/09 at Minnesota	0	0	0.0	-	0	0	0	0.0	-	0	0	0	0.0		0
12/19 Tennessee	0	0	0.0	-	0	0	0	0.0		0	1	0	0.0		0
12/26 at Kansas City	0	0	0.0	-	0	0	0	0.0		0	0	0	0.0		0
01/03 Cleveland	0	0	0.0	-	0	0	0	0.0	-	0	0	0	0.0	-	0
01/09 at Baltimore	0	0	0.0	-	0	1	0	0.0	-	0	0	0	0.0		0
TOTALS	1	0	0.0		0	1	0	0.0		0	3	0	0.0		0

			202	1 REGULAR S	EASON INDIVID	UAL GAME-	BY-GAME STAT	S			
FIELD G	OALS:					CHRIS I	BOSWELL				
DATE	OPP.	0-19	20-29	30-39	40-49	50+	TOTAL	FGM	FGA	PCT	LG
09/12	at Buffalo	0/0	2/2	0/0	1/1	0/0	3/3	3	3	100.0%	45
09/19	Las Vegas	0/0	0/0	0/0	0/0	1/1	1/1	1	1	100.0%	56
09/26	Cincinnati	0/0	1/1	0/0	0/1	0/0	1/2	1	2	50.0%	26
10/03	at Green Bay	0/0	0/0	0/0	0/0	1/1	1/1	1	1	100.0%	52
10/10	Denver	0/0	0/0	0/0	2/2	0/0	2/2	2	2	100.0%	48
10/17	Seattle	0/0	1/1	1/1	0/0	1/1	3/3	3	3	100.0%	52
10/31	at Cleveland	0/0	0/0	1/1	0/0	0/0	1/1	1	1	100.0%	31
11/08	Chicago	0/0	0/0	0/0	1/1	2/2	3/3	3	3	100.0%	54
11/14	Detroit	0/0	2/2	0/0	0/0	1/1	3/3	3	3	100.0%	51
11/21	at L.A. Chargers	0/0	0/0	2/2	1/1	0/0	3/3	3	3	100.0%	45
11/28	at Cincinnati	0/0	0/0	0/0	1/1	0/0	1/1	1	1	100.0%	40
12/05	Baltimore	0/0	0/0	0/0	1/1	1/1	2/2	2	2	100.0%	53
12/09	at Minnesota	0/0	0/0	0/0	0/1	0/0	0/1	0	1	0.0%	0
12/19	Tennessee	0/0	1/1	1/1	2/2	0/1	4/5	4	5	80.0%	48
12/26	at Kansas City	0/0	0/0	1/2	0/0	0/0	1/2	1	2	50.0%	34
01/03	Cleveland	0/0	1/1	1/1	1/1	1/1	4/4	4	4	100.0%	50
01/09	at Baltimore	0/0	1/1	1/1	1/1	0/0	3/3	3	3	100.0%	40
TOTALS	S	0/0	9/9	8/9	11/13	8/9	36/40	36	40	90.0%	56

		202	21 R	EGUL	AR S		INDIVIDUA		FENS	IVE	GAM	E-B	BY-GAME			
		MONTRAVIUS ADAMS SR.				MA	RCUS ALL	EN						TYSON ALUALU		DANIEL ARCHIBONG
		TFL/Y												TFL/Y	1	FL/Y
DATE	OPP.	S A TK D SK/YD INT FR FF PR P					SK/YD						S A TK		S A TK	D SK/YD INT FR FF PR PD
09/12	at Buffalo	Patriots		0 0	0	0/0	0.0/0.0	0	0 1	0 1	0	2	2 3 5	0/0 0.0/0. 0 0 0 1 0 0		PRACTICE SQUAD
09/19	Las Vegas	Saints	П	0 0	0	0/0	0.0/0.0		0 1	0 1	0 (	Т		INJURED RESERVE		PRACTICE SQUAD
09/26	Cincinnati	Saints	Т	0 0	0	0/0	0.0/0.0	0	0 1	0 1	0 (	Т		INJURED RESERVE		PRACTICE SQUAD
10/03	at Green Bay	Saints	T	0 0	0	0/0	0.0/0.0	0	0 1	0 1	0 0	Т		INJURED RESERVE		PRACTICE SQUAD
10/10	Denver	Saints	$\neg$	0 0	0	0/0	0.0/0.0	0	0 1	0 1	0 (	Т		INJURED RESERVE		PRACTICE SQUAD
10/17	Seattle	Saints	$\neg$	0 0	0	0/0	0.0/0.0	0	0 1	0 1	0 (	Т		INJURED RESERVE		PRACTICE SQUAD
10/31	at Cleveland	Saints	$\neg$	0 0	0	0/0	0.0/0.0	0	0 1	0 1	0 (	Т		INJURED RESERVE		PRACTICE SQUAD
11/08	Chicago	Saints	$\neg$	0 0	0	0/0	0.0/0.0	0	0	0 1	0 (	Т		INJURED RESERVE		PRACTICE SQUAD
11/14	Detroit	Saints	$\neg$	0 0	0	0/0	0.0/0.0	0	0 1	0 1	0 0	Т		INJURED RESERVE		PRACTICE SQUAD
11/21	at L.A. Chargers	Saints	T	0 0	0	0/0	0.0/0.0	0	0	0	0			INJURED RESERVE	0 2 2	0/0 0.0/0. 0 0 0 0 0
11/28	at Cincinnati	Saints	T	0 0	0	0/0	0.0/0.0	0	0	0	0	Γ		INJURED RESERVE	0 0 0	0/0 0.0/0. 0 0 0 0 0
12/05	Baltimore	1 1 2 0/0 0.0/0.0 0 0 0 1	1	0 0	0	0/0	0.0/0.0	0	0 1	0 1	0 (	П		INJURED RESERVE		PRACTICE SQUAD
12/09	at Minnesota	1 1 2 1/3 0.0/0.0 0 0 0 2 0	0	0 1	1	0/0	0.0/0.0	0	0 1	0 1	0 (	Т		INJURED RESERVE		PRACTICE SQUAD
12/19	Tennessee	RESERVE/COVID-19	T	1 0	1	0/0	0.0/0.0	0	0 1	0 1	0 0	Т		INJURED RESERVE		PRACTICE SQUAD
12/26	at Kansas City	2 0 2 0/0 0.0/0.0 0 0 0 1 0	0		_	RESE	RVE/COVI	D-19				Т		INJURED RESERVE		PRACTICE SQUAD
01/03	Cleveland	0 0 0 0/0 0.0/0.0 0 0 0 0	0	2 2	4	0/0	0.0/0.0	0	0 1	0 1	0 (	Т		INJURED RESERVE	PRA	CTICE SQUAD/COVID-19
01/09	at Baltimore	2 0 2 0/0 0.0/0.0 0 0 0 0	0	0 1	1	0/0	0.0/0.0	0	0 1	0 1	0 (	Т		INJURED RESERVE		PRACTICE SQUAD
TOTAL	S	6 2 8 1/3 0.0/0. 0 0 0 3 1	1	3 4	7	0/0	0.0/0.0	0	0	0	0	2	2 3 5	0/0 0.0/0. 0 0 0 1 0	0 2 2	0/0 0.0/0. 0 0 0 0 0

						SAI	IAH E	SIIC	GS.									DEVIN	RIISI	-							TΔ	co	CHAF	el Tr	IN							C	ΔRI	08 [	ΔVI	s			
					TFL/				_								TFL/Y										TFL/				_							TFL/							
DATE	OPP.						SK/Y		INT	FR	FF	PR F	D	S	A T	K		SK/		INT	FR F	FF	R PD					8	K/YD			₹ FF	PR	PD						K/YE	INT	FR		PR F	PD
09/12	at Buffalo	0	1	1	0/0	)	0.0/0	1.0	0	0	0	0	0	6	4 1	0	0/0	0.0/		-	0	1	0 0	Γ					ON RO						1	0	1	0/0	-	.0/0. 0	0	-	0	0	0
09/19	Las Vegas	0	0	0	0/0	) (	0.0/0	1.0	0	0	0	0	0				ON	INACT	VE L	IST				П					ON RO											CTI					П
09/26	Cincinnati	1	2	3	0/0	)	0.0/0	1.0	0	0	0	0	0	0	2 2	2	0/0	0.0/	0.0	0	0 1	)	0 0	П			PR	ACI	TICE S	QUA	D							ON	INA	CTI	Œ LI	ST			П
10/03	at Green Bay	1	1	2	1/1		0.0/0	1.0	0	0	0	0	0	5	1 (	5	1/6	1.0/	0.0	0	0 1	0	2 0				PR	ACI	TICE S	QUA	D							ON	INA	CTI	Œ LΙ	ST			$\neg$
10/10	Denver	0	1	1	0/0	) 1	0.0/0	1.0	0	0	0	0	0	1	0 .	Г	1/12	1.0/1	2.0	0	0 1	)	2 0	Т			PR	ACI	TICE S	QUA	D							ON	INA	CTI	Œ LI	ŠΤ	_	_	$\neg$
10/17	Seattle	1	0	1	1/1		0.0/0	1.0	0	0	0	0	0	3	3 (	5	0/0	0.0/	0.0	0	1 (	0	0 0				PR	ACI	TICE S	QUA	D							ON	INA	CTI	Œ LΙ	ST			$\neg$
10/31	at Cleveland	0	1	1	0/0	)	0.0/0	1.0	0	0	0	0	0	3	2 :	5	0/0	0.0/	0.0	0	0 (	0	0 0				PR	ACI	TICE S	QUA	D							INJ	URE	D RE	SER	VE			П
11/08	Chicago	0	2	2	0/0	) (	0.0/0	1.0	0	0	0	0	0	2	1 :	3	0/0	0.0/	1.0	0	0 1	)	0 1	2	1	3	0/0	0	.0/0.0	0 (	0	0	0	0				INJ	URE	D RE	SER	VE	_	_	$\neg$
11/14	Detroit	2	3	5	0/0	)	0.0/0	1.0	0	0	0	0	0	5	4 9	9	0/0	0.0/	0.0	0	0 (	0	0 0	1	2	3	0/0	0	.0/0.0	0	0	0	0	0				INJ	URE	D RE	SER	VE			П
11/21	at L.A. Chargers	0	1	1	0/0	) 1	0.0/0	1.0	0	0	0	0	1	4	0 4	1	0/0	0.0/	0.0	0	0 (	0	0 0	1	1	2	0/0	0	5/2.0	0	0	0	1	0				INJ	URE	D RE	SER	VE	_		$\neg$
11/28	at Cincinnati	1	_	_	01	N IN	IACT	IVE	LIST	_			$\neg$	2	3 :	5	0/0	0.0/	1.0	0	0 1	0	0 0	1	1	2	0/0	0	.0/0.0	0	0	0	0	0				INJ	URE	D RE	SER	VE	_	_	$\neg$
12/05	Baltimore				01	N IN	IACT	IVE	LIST	_			$\neg$	2	0 1	2	0/0	0.0/	0.0	0	0 (	0	0 0	0	1	1	0/0	0	0/0.0	0	0	0	0	0				ON	INA	CTI	E LI	ST	_		$\neg$
12/09	at Minnesota					- 11	NACI	IVE					$\neg$	3	5 1	3	0/0	0.0/	1.0	0	0 (	0	0 2	2	2	4	0/0	0	.0/0.0	0	0	0	1	0					IN	ACTI	VE	_	_	_	$\neg$
12/19	Tennessee				01	N IN	IACT	IVE	LIST					3	2 !	5	0/0	0.0/	0.0	0	0 (	)	0 1	0	2	2	0/0	0	0/0.0	0	0	0	0	1	1	0	1	0/0	0.	.0/0.	0	0	0	0	0
12/26	at Kansas City				RE	SEF	RVE/C	cov	ID-1	9							RES	ERVE/	OVI	D-19				0	1	1	0/0	0	.0/0.0	0	0	0	0	0	1	2	3	1/0	0.	.0/0.	0	0	0	0	0
01/03	Cleveland						IACT										RES	ERVE/	OVII	D-19				0	0	0	0/0	0	.0/0.0	0	0	0	0	0	0	0	0	0/0		.0/0. 0	0	0	0	0	0
01/09	at Baltimore	Г			N	ЮТ	ON F	ROS	TER				T	2	2 4	1	0/0	0.0/	0.0	0	0 (	)	0 0	0	0	0	0/0	0	.0/0.0	0 (	0	0	0	0				ON	INA	CTI	ŒΠ	ST			
TOTAL	S	5	12	17	2/2	! (	0.0/0	0.0	0	0	0	0	1	41 2	29 7	0	2/18	2.0/1	8.0	0	1	1	4 4	7	11	18	0/0	0	.5/2.0	0	0	0	2	1	3	2	5	1/0	0.	.0/0.	0	0	0	0	0

				TER	RELL EDI	MUN	DS					М	IINK	AH FITZP.	ATRI	CK					ULY:	SEES GILB	ERT	Ш						JOE HAD	DEN		
				TFL/	1		_					Ŧ	FL/Y								TFL/								TFL/	<del></del>			
DATE	OPP.	S	A TK		SK/YD	INT	r FR	FF PI	R PD	S	A T	K		SK/YD	INT	FR F	F PR	PD		A TK		SK/YD	INT	FR I	F PR	PD	S	A TK		SK/YD	INT	FR F	F PR PD
09/12	at Buffalo	4	1 5	0/0	0.0/0.0	0	0	0 0	0	6	4 1	0	0/0	0.0/0.0	0	0 0	0	0	0	0 0	0/0	0.0/0.0	0	0	0 0	0	3	2 5	0/0	0.0/0.0		0 1	100
09/19	Las Vegas	5	1 6	2/2	0.0/0.0	0	0	0 0	0	4	2 6		0/0	0.0/0.0	0	0 0	0	0	0	0 0	0/0	0.0/0.0	0	0	0 0	0			ON	INACTIV	Æ LIS	T	
09/26	Cincinnati	2	3 5	1/0	0.0/0.0	- 1	0	0 0	1	3	1 4		0/0	0.0/0.0	0	0 0	0	0	0	0 0	0/0	0.0/0.0	0	0	0 0	0	1	1 2	0/0	0.0/0.0	) 0	0 (	0 0
10/03	at Green Bay	6	1 7	0/0	0.0/0.0	0	0	0 0	0	6	2 8		0/0	0.0/0.0	0	0 0	0	0	0	0 0	0/0	0.0/0.0	0	0	0 0	0	2	3 5	0/0	0.0/0.0	0 (	0 (	0 0 1
10/10	Denver	4	3 7	0/0	0.0/0.0	0	0	0 0	0	5	5 1	0	1/1	0.0/0.0	0	0 0	0	0	0	0 0	0/0	0.0/0.0	0	0	0 0	0	3	2 5	0/0	0.0/0.0	) 0	0 (	0 1
10/17	Seattle	2	1 3	0/0	0.0/0.0	0	0	0 0	0	7	2 9		0/0	0.0/0.0	0	0 1	0	0	0	0 0	0/0	0.0/0.0	0	0	0 0	0	2	1 3	0/0	0.0/0.0	0 (	0 (	0 0
10/31	at Cleveland	4	1 5	0/0	0.0/0.0	0	0	0 0	0	3	1 4		0/0	0.0/0.0	0	0 0	0	1	0	0 0	0/0	0.0/0.0	0	0	0 0	0	2	0 2	0/0	0.0/0.0	0 (	0 (	0 1
11/08	Chicago	4	0 4	0/0	0.0/0.0	0	0	0 0	0	8	0 8		0/0	0.0/0.0	0	0 0	0	0	0	0 0	0/0	0.0/0.0	0	0	0 0	0	1	0 1	0/0	0.0/0.0	0 (	0 (	0 0 1
11/14	Detroit	4	1 5	2/16	1.0/13.0	0 0	0	0 1	1	2	3 5		0/0	0.0/0.0	0	0 0	0	0	0	0 0	0/0	0.0/0.0	0	0	0 0	0	1	0 1	0/0	0.0/0.0		0 (	0 1
11/21	at L.A. Chargers	3	1 4	0/0	0.0/0.0		0	0 0	0				RESI	RVE/COV	/ID-1	9			0	0 0	0/0	0.0/0.0	0	0	0 0	0				INACTIV			
11/28	at Cincinnati	5	1 6	1/4	0.0/0.0	0	0	0 0	0	5	4 9		0/0	0.0/0.0	1	0 0	0	1	0	0 0	0/0	0.0/0.0	0	0	0 0	0				INACTIV			
12/05	Baltimore	3	1 4	0/0	0.0/0.0	0	0	0 0	0	7	2 9		0/0	0.0/0.0	1	0 0	0	1	0	0 0	0/0	0.0/0.0	0	0	0 0	0			ON	INACTIV		T	
12/09	at Minnesota	4	1 5	0/0	0.0/0.0	0	0	0 0	1	3	3 6		0/0	0.0/0.0	0	0 0	0	1	0	0 0	0/0	0.0/0.0	0	0	0 0	0				INACTI			
12/19	Tennessee	7	3 10	2/7	0.0/0.0	0	0	0 0	0	12	2 1	4	0/0	0.0/0.0	0	1 (	0	0	0	0 0	0/0	0.0/0.0	0	0	0 0	0	2	0 2	0/0	0.0/0.0	0 0	1 (	0 0
12/26	at Kansas City	2	3 5	0/0	0.0/0.0	0	0	0 0	0	5	7 1:		0/0	0.0/0.0	0	0 0	0	1	1	0 1	0/0	0.0/0.0	0	0	0 0	0	3	1 4	0/0	0.0/0.0	0 (	0 (	0 0 0
01/03	Cleveland	1 -	4 5	0/0	0.0/0.0	0	0	0 0	0	3	1 4		0/0	0.0/0.0	0	0 0	0	1	1	0 1	0/0	0.0/0.0	0	0	0 0	0	3	1 4	0/0	0.0/0.0	) 0	0 (	0 1
01/09	at Baltimore	3	0 3	0/0	0.0/0.0	1	0	0 0	3	5	1 6		0/0	0.0/0.0	0	0 0	0	1	0	0 0	0/0	0.0/0.0	0	0	0 0	0	3	1 4	0/0	0.0/0.0	) 0	0 (	0 0 0
TOTAL	S	63 2	26 89	8/29	1.0/13.	0 2	0	0 1	6	84	40 12	4	1/1	0.0/0.0	2	1 1	0	7	2	0 2	0/0	0.0/0.0	0	0	0 0	0	26	12 38	0/0	0.0/0.0	0 0	1 1	1 0 6

	CAMERON HEYWARD	ALEX HIGHSMITH	MELVIN INGRAM III	JAMIR JONES
DATE OPP.	S A TK TFL/YD SK/YD INT FR FF PR PD S A	A TK TFL/YD SK/YD INT FR FF PR PD	S A TK TFL/YD SK/YD INT FR FF PR PD :	S A TK TFL/YD SK/YD INT FR FF PR PD
09/12 at Buffalo	2 2 4 1/6 1.0/6.0 0 1 1 1 2 3 1	1 4 0/0 0.0/0.0 0 0 0 0 0	1 0 1 1/3 0.0/0.0 0 0 0 1 1	0 0 0 0/0 0.0/0.0 0 0 0 0 0
09/19 Las Vegas	4 3 7 1/0 0.0/0.0 0 0 0 0 1 3 1	1 4 1/4 0.0/0.0 0 0 0 0 0	1 3 4 1/8 1.0/8.0 0 0 0 3 0	1 0 1 0/0 0.0/0.0 0 0 0 1 0
09/26 Cincinnati	1 4 5 0/0 0.0/0.0 0 0 0 0 0	ON INACTIVE LIST	2 1 3 0/0 0.0/0.0 0 0 0 0 0	0 0 0 0/0 0.0/0.0 0 0 0 0 0
10/03 at Green Bay	5 3 8 1/1 0.0/0.0 0 0 0 1 0 2 3	3 5 0/0 0.0/0.0 0 0 0 0 0	1 0 1 0/0 0.0/0.0 0 0 0 2 0	Rams
10/10 Denver	2 1 3 0/0 0.0/0.0 0 0 0 0 2 1 0	0 1 0/0 0.0/0.0 0 0 0 0 0	0 1 1 0/0 0.0/0.0 0 0 0 0 0	Rams
10/17 Seattle	6 3 9 2/12 1.0/8.0 0 0 0 1 0 2 5	5 7 2/9 1.5/15.5 0 0 0 4 0	0 0 0 0/0 0.0/0.0 0 0 0 0 0	Rams
10/31 at Cleveland	3 1 4 0/0 0.5/2.5 0 0 0 2 0 1 3	3 4 1/1 0.0/0.0 0 0 0 0 0	ON INACTIVE LIST	Rams
11/08 Chicago	2 0 2 0/0 0.0/0.0 1 0 0 3 1 0 3	3 3 0/0 0.0/0.0 0 0 0 2 0	Chiefs	Rams
11/14 Detroit	3 2 5 2/18 2.0/18.0 0 0 0 2 0 8 3	3 11 2/9 0.0/0.0 0 0 0 1 0	Chiefs	Rams
11/21 at L.A. Chargers	2 0 2 0/0 0.0/0.0 0 0 0 0 1 3 3	8 6 1/4 1.5/6.0 0 0 0 3 0	Chiefs	Rams
11/28 at Cincinnati	3 5 8 1/6 1.0/6.0 0 0 0 1 0 3 2	2 5 2/8 0.0/0.0 0 0 0 0 0	Chiefs	Rams
12/05 Baltimore	3 1 4 2/5 1.0/3.0 0 0 0 1 0 3 0	0 3 2/3 0.0/0.0 0 0 0 0 0	Chiefs	Rams
12/09 at Minnesota	3 3 6 1/2 0.0/0.0 0 0 0 0 0 1 0	1 1/0 0.0/0.0 0 0 0 0 0	Chiefs	Rams
12/19 Tennessee	2 4 6 0/0 0.5/5.0 0 0 0 1 0 4 0	0 4 0/0 0.0/0.0 0 0 0 1 0	Chiefs	Rams
12/26 at Kansas City	3 3 6 1/4 1.0/4.0 0 0 0 1 0 2 3	3 5 0/0 1.0/0.0 0 0 1 1 0	Chiefs	Rams
01/03 Cleveland	4 0 4 1/1 1.0/1.0 0 0 0 2 2 7 0	7 3/16 2.0/14.0 0 0 0 2 0	Chiefs	Jaguars
01/09 at Baltimore	5 1 6 2/3 1.0/2.0 0 0 0 1 0 3 1	1 4 0/0 0.0/0.0 0 0 0 1 0	Chiefs	Jaguars
TOTALS	53 36 89 15/58 10.0/55.5 1 1 1 17 9 46 2	8 74 15/54 6.0/35.5 0 0 1 15 0	5 5 10 2/11 1.0/8.0 0 0 0 6 1	1 0 1 0/0 0.0/0.0 0 0 1 0

					MILE	S KI	LLEB	REV	1						JU	ISTIN L	AYNE							ISAIA	HH LOL	DERI	ИILK						ART	HUR M	AULE	Т		
DATE OF	PP.	<b>S</b> .	A 1	TK T	FL/YD	SK	/YD	ΝT	FR F	F PI	PD	S	A 1	ΚT	FL/YI	D SK/Y	D INT	ΓFR	FF I	PR F	D :	S #	l TK	TFL/Y	SK/Y	D IN	「FR	FF P	R PE	S	A 1	K TF	L/YD	SK/Y	INT	FR I	FF PR	PD
09/12 at	t Buffalo	0	0	0	0/0	0.0	/0.0	0	0	0 0	0	0	0	0	0/0	0.0/0	0 0	0	0	0	0			ON	INACTI	VE LI:	ST			1	1	2 1	0/0	0.0/0.	0 0	0	0 0	0
09/19 La	as Vegas	0	0	0	0/0	0.0	/0.0	0	0	0 0	0	1	0	1	0/0	0.0/0	0 0	0	0	0	0 (	) 1	- 1	0/0	0.0/0	.0 0	0	0	0 0	0	0	0 (	0/0	0.0/0.	0 0	0	0 0	0
09/26 Cii	incinnati	0	0	0	0/0	0.0	/0.0	0	0	0 0	0	0	0	0	0/0	0.0/0	0 0	0	0	0	0 .	1 0	1	0/0	0.0/0	.0 0	0	0	0 0	2	0	2	1/2	0.0/0.	0 0	0	0 0	0
10/03 at	t Green Bay	0	0	0	0/0	0.0	/0.0	0	0	0 0	0	0	0	0	0/0	0.0/0	0 0	0	0	0	0 (	0 0	0	0/0	0.0/0	.0 0	0	0	1	3	1	4 :	2/5	0.0/0.	0 0	0	0 0	0
10/10 De	enver	0	0	0	0/0	0.0	/0.0	0	0	0 0	0	0	0	0	0/0	0.0/0	0 0	0	0	0	0 (	0 0	0 (	0/0	0.0/0	.0 0	0	0	0 0	1	1	2 1	0/0	0.0/0.	0 0	0	0 0	1
10/17 Se	eattle	0	0	0	0/0	0.0	/0.0	0	0	0 0	0	0	0	0	0/0	0.0/0	0 0	0	0	0	0 .	1 0	1	0/0	0.0/0	.0 0	0	0	0 0	3	0	3	1/3	0.0/0.	0 0	0	0 0	0
10/31 at	t Cleveland	0	0	0	0/0	0.0	/0.0	0	0	0 0	0	0	0	0	0/0	0.0/0	0 0	0	0	0	0 :	2 (	1 2	0/0	1.0/0	.0 0	0	0	0 (	3	1	4 (	0/0	0.0/0.	0 0	0	0 0	0
	hicago	0	0	0	0/0	0.0	/0.0	0	0	0 0	0	0	0	0	0/0	0.0/0	0 0	0	0	0	0 (	0 0	0	0/0	0.0/0	.0 0	0	0	0 0	4	0	4 (	0/0	0.0/0.	0 0	0	0 0	0
11/14 De	etroit	1	0	1	0/0	0.0	/0.0	0	0	0 0	0	0	0	0	0/0	0.0/0	0 0	0	0	0	0 :	2 (	1 2	0/0	0.0/0		0	0	0 0	0	0	0 (	0/0	0.0/0.	0 0	0	0 0	0
11/21 at	t L.A. Chargers	0	0	0	0/0	0.0	/0.0	0	0	0 0	0	0	0	0	0/0	0.0/0	0 0	0	0	0	0			ON	INACTI	VE LI:	ST			3	0	3 (	0/0	0.0/0.	0 0	0	0 1	0
	t Cincinnati	0	0	0	0/0	0.0	/0.0	0	0	0 0	0	0	0	0	0/0	0.0/0	0 0	0	0	0	0 (	) 1	- 1	0/0	0.0/0	.0 0	0	0	1	3	3	6 1	0/0	0.0/0.	0 0	0	0 0	0
12/05 Ba	altimore	0	0	0	0/0	0.0	/0.0	0	0	0 0	0	2	0 :	2	0/0	0.0/0	0 0	0	0	0	0 .	1 0	1	0/0	0.0/0	.0 0	0	0	0 (	1	1	2 1	0/0	0.0/0.	0 0	0	0 0	0
	t Minnesota	2	0	2	1/0	0.0	/0.0	0	0	0 0	0	0	1	1	0/0	0.0/0		0	0	0	0 .	1 1	2	0/0	0.0/0	.0 0	0	0	0 0	1	0		0/0	0.0/0.	0 0	0	0 0	0
12/19 Te	ennessee	1	0	1	0/0	0.0	/0.0	0	0	0 0	0	0	0	0	0/0	0.0/0	0 0	0	0	0	0 4	4 0	4	0/0	0.0/0	.0 0	0	0	0 0	5	0	5 (	0/0	0.0/0.	0 0	0	1 0	0
12/26 at	t Kansas City	0	0	0	0/0	0.0	/0.0	0	0	0 0	0	0	0	0	0/0	0.0/0	0 0	0	0	0	0 :	3 3	6	0/0	0.0/0	.0 0	0	0	0 0	3	1		0/0	0.0/0.			0 0	0
01/03 Cl	leveland	0	0	0	0/0	0.0	/0.0	0	0	0 0	0	0	0	0	0/0	0.0/0	0 0	0	0	0	0 1	) 1	- 1	0/0	0.0/0	.0 0	0	0	) 1			-	RESE	RVE/C	)VID-1	9		
01/09 at	t Baltimore	1	1	2	0/0	0.0	/0.0	0	0	0 0	0	0	0	0	0/0	0.0/0	0 0	0	0	0	0 .	1 0	1	0/0	0.0/0	.0 0	0	0	0 0	4	0	4	1/5	0.0/0.	0 0	0	0 1	0
TOTALS		5	1	6	1/0	0.0	/0.0	0	0	0 0	0	3	1 -	4	0/0	0.0/0	0 0	0	0	0	0 1	6 7	23	0/0	1.0/0	.0 0	0	0	3	37	9 4	16 5	/15	0.0/0.	0 0	0	1 2	1

		HENRY MONDEAUX	TRE NORWOOD	JAMES PIERRE	JOE SCHOBERT
DATE	OPP.		PD S A TK TFL/YD SK/YD INT FR FF PR PD S	S A TK TFL/YD SK/YD INT FR FF PR PD	S A TK TFL/YD SK/YD INT FR FF PR PD
09/12	at Buffalo	PRACTICE SQUAD	4 1 5 0/0 0.0/0.0 0 0 0 0 0 6	5 0 6 0/0 0.0/0.0 0 0 0 0 1	2 4 6 0/0 0.0/0.0 0 0 0 0 0
09/19	Las Vegas	DID NOT PLAY	1 0 1 0/0 0.0/0.0 0 0 0 0 0 6	5 0 6 0/0 0.0/0.0 0 0 0 0 0	6 4 10 0/0 0.0/0.0 0 0 0 0 2
09/26	Cincinnati	0 0 0 0/0 0.0/0.0 0 0 0 0	0 3 0 3 0/0 0.0/0.0 0 0 0 0 0	0 0 0/0 0.0/0.0 0 0 0 1	4 1 5 0/0 0.0/0.0 0 0 0 0 0
10/03	at Green Bay	0 1 1 0/0 0.0/0.0 0 0 0 0	0 0 0 0 0/0 0.0/0.0 0 0 0 0 1	0 1 0/0 0.0/0.0 0 0 0 0 0	5 3 8 0/0 0.0/0.0 0 0 0 1
10/10	Denver	1 0 1 1/8 1.0/8.0 0 0 0 1 0	0 2 0 2 0/0 0.0/0.0 0 0 0 0 0 6	5 0 6 0/0 0.0/0.0 1 0 0 0 2	3 2 5 0/0 0.0/0.0 0 0 0 0 1
10/17	Seattle	0 0 0 0/0 0.0/0.0 0 0 0 0	0 3 0 3 1/4 0.0/0.0 0 0 0 0 1 2	2 1 3 0/0 0.0/0.0 0 0 1 0 0	1 1 2 0/0 0.0/0.0 0 0 0 0 0
10/31	at Cleveland	0 1 1 0/0 0.0/0.0 0 0 0 0 0	0 2 0 2 0/0 0.0/0.0 0 0 0 0 0	0 0 0/0 0.0/0.0 0 0 0 0 0	6 3 9 0/0 0.0/0.0 0 0 1 0 0
11/08	Chicago	1 1 2 0/0 0.0/0.0 0 0 0 0 0	0 1 0 1 0/0 0.0/0.0 0 0 0 0 0 1	0 1 0/0 0.0/0.0 0 0 0 0 0	2 3 5 0/0 0.0/0.0 0 0 0 0 0
11/14	Detroit	0 0 0 0/0 0.0/0.0 0 0 0 0	0 1 0 1 0/0 0.0/0.0 0 0 0 0 2 4	1 1 5 0/0 0.0/0.0 0 0 0 0 0	8 5 13 1/0 0.0/0.0 0 0 0 0 0
11/21	at L.A. Chargers	0 0 0 0/0 0.0/0.0 0 0 0 0	0 6 1 7 0/0 0.0/0.0 0 0 0 0 0 5	5 0 5 0/0 0.0/0.0 0 0 0 0 0	3 1 4 0/0 0.0/0.0 0 0 0 0 0
11/28	at Cincinnati	0 2 2 0/0 0.0/0.0 0 0 0 0 0	0 1 0 1 1/0 0.0/0.0 0 0 0 0 0 3	3 1 4 0/0 0.0/0.0 0 0 0 0 0	8 2 10 0/0 0.0/0.0 0 0 0 0 0
12/05	Baltimore	1 1 2 0/0 0.0/0.0 0 0 0 0 0	0 1 2 3 0/0 0.0/0.0 0 0 0 0 0	0 0 0/0 0.0/0.0 0 0 0 0 0	6 1 7 0/0 0.0/0.0 0 0 0 0 1
12/09	at Minnesota	1 0 1 0/0 0.0/0.0 0 0 0 0 0	0 1 0 1 0/0 0.0/0.0 0 0 0 0 0	0 0 0/0 0.0/0.0 0 0 0 0	4 3 7 0/0 0.0/0.0 0 0 0 0 0
12/19	Tennessee	0 2 2 0/0 0.0/0.0 0 0 0 0 0	0 1 0 1 0/0 0.0/0.0 0 0 0 0 0	0 0 0/0 0.0/0.0 0 0 0 0 0	4 3 7 0/0 0.0/0.0 1 0 0 1 1
12/26	at Kansas City	0 1 1 0/0 0.0/0.0 0 0 0 0 0	0 1 0 1 0/0 0.0/0.0 0 0 0 0 0	0 0 0/0 0.0/0.0 0 0 0 0	4 6 10 1/1 0.0/0.0 0 0 0 0 0
01/03	Cleveland	2 0 2 1/1 1.0/1.0 0 0 0 1 0	0 2 1 3 0/0 0.0/0.0 1 0 0 0 1 0	0 0 0/0 0.0/0.0 0 0 0 0	RESERVE/COVID-19
01/09	at Baltimore	0 1 1 0/0 0.0/0.0 0 1 0 0 0	0 0 0 0 0/0 0.0/0.0 0 0 0 0 0	0 0 0 0/0 0.0/0.0 0 0 0 0 0	4 0 4 0/0 0.0/0.0 0 0 0 0 0
TOTAL	S	6 10 16 2/9 2.0/9.0 0 1 0 2 0	0 30 5 35 2/4 0.0/0.0 1 0 0 0 4 3	4 3 37 0/0 0.0/0.0 1 0 1 0 4	70 42 112 2/1 0.0/0.0 1 0 1 1 6

	ROBERT SPILLANE	CAMERON SUTTON	DERREK TUSZKA	T.J. WATT
	TFL/Y	TFL/Y	TFL/Y	TFL/Y
DATE OPP.	S A TK D SK/YD INT FR FF PR PD	S A TK D SK/YD INT FR FF PR PD	S A TK D SK/YD INT FR FF PR PD	S A TK D SK/YD INT FR FF PR PD
09/12 at Buffalo	ON INACTIVE LIST	5 0 5 2/9 0.0/0.0 0 0 0 0 2	PRACTICE SQUAD	3 0 3 1/5 2.0/10.0 0 0 1 5 0
09/19 Las Vegas	7 3 10 1/2 0.0/0.0 0 0 0 0 0	2 1 3 0/0 0.0/0.0 0 0 0 0 0	PRACTICE SQUAD	3 1 4 0/0 1.0/1.0 0 0 1 1 0
09/26 Cincinnati	0 0 0 0/0 0.0/0.0 0 0 0 0 0	2 0 2 0/0 0.0/0.0 0 0 0 0 0	PRACTICE SQUAD	ON INACTIVE LIST
10/03 at Green Bay	0 0 0 0/0 0.0/0.0 0 0 0 0 0	1 0 1 0/0 0.0/0.0 0 0 0 0 1	0 0 0 0/0 0.0/0.0 0 0 0 0	3 1 4 2/6 2.0/6.0 0 1 0 2 0
10/10 Denver	1 1 2 0/0 0.0/0.0 0 0 0 0 0	ON INACTIVE LIST	0 0 0 0/0 0.0/0.0 0 0 0 0	3 0 3 1/4 0.0/0.0 0 0 0 2 0
10/17 Seattle	0 2 2 0/0 0.0/0.0 0 0 0 0 0	2 1 3 0/0 0.0/0.0 0 0 0 0 0	0 0 0 0/0 0.0/0.0 0 0 0 0	6 1 7 3/14 2.0/13.0 0 0 1 2 3
10/31 at Cleveland	0 1 1 0/0 0.0/0.0 0 0 0 0 0	3 0 3 1/2 0.0/0.0 0 0 0 0 0	1 0 1 0/0 0.0/0.0 0 0 0 0 0	4 2 6 1/5 1.5/7.5 0 1 0 3 0
11/08 Chicago	0 0 0 0/0 0.0/0.0 0 0 0 0	3 0 3 0/0 0.0/0.0 0 0 0 0 0	0 0 0 0/0 0.0/0.0 0 0 0 0	4 3 7 3/13 3.0/13.0 0 0 0 3 1
11/14 Detroit	0 0 0 0/0 0.0/0.0 0 0 0 0	0 0 0 0/0 0.0/0.0 0 0 0 0 0	0 0 0 0/0 0.0/0.0 0 0 0 0	3 2 5 2/7 1.0/6.0 0 0 0 2 0
11/21 at L.A. Char	ers 1 0 1 0/0 0.0/0.0 0 0 0 0 0	7 3 10 1/2 0.0/0.0 1 0 0 0 1	1 0 1 0/0 0.0/0.0 0 0 0 0 0	ON INACTIVE LIST
11/28 at Cincinnat	1 0 1 0/0 0.0/0.0 0 0 0 0 0	3 1 4 0/0 0.0/0.0 0 0 0 0 0	0 2 2 0/0 0.0/0.0 0 0 0 1 0	1 1 2 0/0 0.0/0.0 0 0 0 0 0
12/05 Baltimore	RESERVE/COVID-19	4 0 4 0/0 0.0/0.0 0 0 0 0 0	1 1 2 0/0 0.0/0.0 0 0 0 0 0	5 1 6 3/8 3.5/12.0 0 0 1 6 0
12/09 at Minnesot	INACTIVE	4 0 4 0/0 0.0/0.0 0 0 0 0 1	0 2 2 0/0 0.0/0.0 0 0 0 0 0	0 1 1 0/0 0.0/0.0 0 0 0 1 0
12/19 Tennessee	1 2 3 0/0 0.0/0.0 0 0 0 0 0	2 1 3 0/0 0.0/0.0 0 0 1 0 0	1 2 3 0/0 1.0/8.0 0 0 1 0 0	4 1 5 1/10 1.5/15.0 0 1 0 4 0
12/26 at Kansas C	5 8 13 0/0 0.0/0.0 0 0 0 0 0	0 0 0 0/0 0.0/0.0 0 0 0 0 0	0 1 1 0/0 0.0/0.0 0 0 0 0 0	1 0 1 0/0 0.0/0.0 0 0 0 0 0
01/03 Cleveland	4 4 8 1/2 0.0/0.0 0 0 0 0 0	1 1 2 0/0 0.0/0.0 0 0 0 0 0	2 0 2 1/5 1.0/5.0 0 0 0 1 0	5 0 5 3/25 4.0/25.0 0 0 0 5 2
01/09 at Baltimore	3 1 4 0/0 0.0/0.0 0 0 0 0 0	5 0 5 0/0 0.0/0.0 1 0 0 0 1	0 0 0 0/0 0.0/0.0 0 0 0 0	3 2 5 1/3 1.0/3.0 0 0 1 3 1
TOTALS	23 22 45 2/4 0.0/0.0 0 0 0 0 0	44 8 52 4/13 0.0/0.0 2 0 1 0 6	6 8 14 1/5 2.0/13.0 0 0 1 2 0	48 16 64 21/10 22.5/111 0 3 5 39 7 0 .5

				-																	
						O WITHE										IS WORM					
DATE	OPP.	S	Α	TK		D SK/YD			FF	PR	PD	S	Α	TK	TFL/YD	SK/YD	INT	FR	FF	PR	PD
09/12	at Buffalo				ON .	INACTIVE	LIS	T				0	1	1	0/0	0.0/0.0	0	0	0	0	0
09/19	Las Vegas	0	0	0	0/0	0.0/0.0		0	0	0	0	1	0	1	0/0	0.0/0.0	0	0	0	0	1
09/26	Cincinnati	П				INACTIVE						2	2	4	0/0	0.0/0.0	0	0	0	0	0
10/03	at Green Bay	П				INACTIVE						3	1	4	0/0	0.0/0.0	0	0	1	0	0
10/10	Denver	П			ON.	INACTIVE	LIS	Τ				1	0	1	0/0	0.0/0.0	0	0	0	0	0
10/17	Seattle				ON	INACTIVE	LIS	T				2	3	5	0/0	0.5/7.5	0	0	0	1	1
10/31	at Cleveland	П				INACTIVE						2	2	4	1/5	1.0/5.0	0	0	0	1	0
11/08	Chicago	П			ON.	INACTIVE	LIS	Τ				0	1	1	0/0	0.0/0.0	0	0	0	0	0
11/14	Detroit	П			ON.	INACTIVE	LIS	Τ				2	1	3	0/0	0.0/0.0	0	0	0	0	0
11/21	at L.A. Chargers	2	0	2	0/0	0.0/0.0	0	0	0	0	0	3	1	4	0/0	0.0/0.0	0	0	0	0	0
11/28	at Cincinnati	1	0	1	1/1	0.0/0.0	0	0	0	0	1	2	2	4	1/12	1.0/12.0	0	0	0	1	0
12/05	Baltimore	5	0	5	0/0	0.0/0.0	0	0	0	0	1	3	2	5	2/18	2.5/19.0	0	0	0	3	0
12/09	at Minnesota	4	0	4	0/0	0.0/0.0	2	0	0	0	3	1	1	2	0/0	0.0/0.0	0	0	0	2	0
12/19	Tennessee	2	0	2	0/0	0.0/0.0	0	0	0	0	0	4	1	5	1/8	1.0/8.0	0	0	0	1	0
12/26	at Kansas City	0	0	0	0/0	0.0/0.0	0	0	0	0	1			DI		PLAY (NON			Y)		
01/03	Cleveland	0	0	0	0/0	0.0/0.0	1	0	0	0	3				RESE	RVE/COVI	D-1	9			
01/09	at Baltimore	0	1	1	0/0	0.0/0.0	0	0	0	0	0	3	4	7	1/4	1.0/4.0	0	0	0	1	1
ΤΟΤΑΙ	S	14	1	15	1/1	0.0/0.0	3	n	n	n	9	29	22	51	6/47	7 0/55 5	n	n	1	10	3

		2021 R	EGULAR SEA	ASON INDIV	IDUAL SPEC	IAL TEAMS	GAME-BY-	GAME STAT	S			
	<u> </u>	MARCUS ALL	<u>EN</u>	<u>Cl</u>	IRIS BOSWE	<u>LL</u>	ULY:	SEES GILBEI	RT III	PRES	SLEY HARV	<u>/IN III</u>
DATE OPP.	TKL	AST	TOT	TKL	AST	TOT	TKL	AST	TOT	TKL	AST	TOT
09/12 at Buffalo	0	0	0	0	0	0	1	0	1	0	0	0
09/19 Las Vegas	0	0	0	0	0	0	0	0	0	0	0	0
09/26 Cincinnati	0	0	0	0	0	0	0	0	0	0	0	0
10/03 at Green Bay	0	0	0	0	0	0	0	0	0	0	0	0
10/10 Denver	0	0	0	0	0	0	0	1	1	0	0	0
10/17 Seattle	0	0	0	0	0	0	0	1	1	0	0	0
10/31 at Cleveland	0	0	0	0	0	0	0	0	0	0	0	0
11/08 Chicago	0	0	0	0	0	0	1	0	1	0	0	0
11/14 Detroit	1	0	1	0	0	0	0	1	1	1	0	1
11/21 at L.A. Chargers	1	0	1	0	0	0	0	0	0	0	0	0
11/28 at Cincinnati	0	0	0	0	0	0	0	0	0	0	0	0
12/05 Baltimore	0	0	0	0	0	0	0	0	0	0	0	0
12/09 at Minnesota	0	0	0	0	0	0	1	0	1	0	0	0
12/19 Tennessee	0	0	0	0	0	0	1	0	1	0	0	0
12/26 at Kansas City	RE	SERVE/COVI	D-19	0	0	0	1	0	1	ON	INACTIVE L	IST
01/03 Cleveland	0	1	1	0	0	0	3	0	3	ON	INACTIVE L	IST
01/09 at Baltimore	1	2	3	0	0	0	1	1	2	0	0	0
TOTALS	3	3	6	0	0	0	9	4	13	1	0	1

	RH	DDY JOHNS	:ON		JAMIR JONES	:	MII	ES KILLEBR	FW	CHI	RISTIAN KU	NT7
DATE OPP.	TKL	AST	TOT	TKL	AST	TOT	TKL	AST	TOT	TKL	AST	TOT
09/12 at Buffalo	0	0	0	0	0	0	0	0	0	0	0	0
09/19 Las Vegas	0	0	0	1	0	1	0	0	0	0	0	0
09/26 Cincinnati	DID NOT	PLAY (NON	-INJURY)	1	0	1	0	0	0	0	0	0
10/03 at Green Bay	ON	I INACTIVE L	IST		Rams		1	1	2	1	0	1
10/10 Denver	ON	I INACTIVE L	IST		Rams		0	0	0	1	0	1
10/17 Seattle	ON	I INACTIVE L	IST		Rams		0	1	1	0	0	0
10/31 at Cleveland	ON	I INACTIVE L	IST		Rams		2	0	2	0	0	0
11/08 Chicago	ON	I INACTIVE L	IST		Rams		0	0	0	0	0	0
11/14 Detroit	ON	I INACTIVE L	IST		Rams		0	0	0	0	0	0
11/21 at L.A. Chargers	ON	I INACTIVE L	IST		Rams		1	0	1	0	0	0
11/28 at Cincinnati	ON	I INACTIVE L	IST		Rams		0	0	0	0	0	0
12/05 Baltimore	1	0	1		Rams		0	1	1	0	0	0
12/09 at Minnesota	1	0	1		Rams		0	0	0	0	0	0
12/19 Tennessee	ON	INACTIVE L	IST		Rams		0	0	0	0	0	0
12/26 at Kansas City	ON	I INACTIVE L	IST		Rams		0	0	0	0	0	0
01/03 Cleveland	ON	I INACTIVE L	IST		Jaguars		0	0	0	0	0	0
01/09 at Baltimore	INJ	JURED RESE	RVE		Jaguars		0	0	0	0	0	0
TOTALS	2	0	2	2	0	2	4	3	7	2	0	2

	J	USTIN LAYN	<u>IE</u>	AR	THUR MAUL	<u>.ET</u>	RAY	-RAY MCCL	.OUD	I	RE NORWOO	<u>)D</u>
DATE OPP.	TKL	AST	TOT	TKL	AST	TOT	TKL	AST	TOT	TKL	AST	TOT
09/12 at Buffalo	0	1	1	1	0	1	0	0	0	1	0	1
09/19 Las Vegas	0	1	1	0	0	0	0	0	0	0	0	0
09/26 Cincinnati	1	0	1	0	0	0	0	0	0	0	0	0
10/03 at Green Bay	0	0	0	0	0	0	0	0	0	0	0	0
10/10 Denver	1	0	1	0	0	0	0	0	0	0	0	0
10/17 Seattle	1	0	1	0	0	0	0	0	0	0	0	0
10/31 at Cleveland	0	0	0	0	0	0	0	0	0	0	0	0
11/08 Chicago	2	0	2	0	0	0	0	0	0	0	0	0
11/14 Detroit	1	0	1	0	0	0	0	0	0	0	0	0
11/21 at L.A. Chargers	0	0	0	0	0	0	0	0	0	0	0	0
11/28 at Cincinnati	1	0	1	0	0	0	RES	ERVE/COVI	D-19	0	0	0
12/05 Baltimore	0	0	0	0	0	0	0	0	0	0	1	1
12/09 at Minnesota	0	0	0	0	0	0	0	0	0	0	0	0
12/19 Tennessee	1	0	1	0	0	0	0	0	0	0	0	0
12/26 at Kansas City	0	0	0	0	0	0	0	0	0	0	0	0
01/03 Cleveland	1	1	2	RES	ERVE/COVIL	)-19	0	0	0	0	0	0
01/09 at Baltimore	0	0	0	0	0	0	0	0	0	1	0	1
TOTALS	9	3	12	1	0	1	0	0	0	2	1	3

		J	AMES PIERI	RE	1	KEVIN RADE		BE	NNY SNELL	JR.	RO	BERT SPILL	ANE
DATE	OPP.	TKL	AST	TOT	TKL	AST	TOT	TKL	AST	TOT	TKL	AST	TOT
09/12	at Buffalo	0	1	1	PR	ACTICE SQL	JAD	0	1	1	01	INACTIVE L	IST
09/19	Las Vegas	0	1	1	PR	ACTICE SQL	JAD	0	0	0	0	2	2
09/26	Cincinnati	1	0	1	PR	ACTICE SQL	JAD	0	0	0	0	0	0
10/03	at Green Bay	0	0	0		ACTICE SQL		0	0	0	1	0	1
10/10	Denver	0	0	0	PR	ACTICE SQL	JAD	0	0	0	0	0	0
10/17	Seattle	0	1	1	PR	ACTICE SQL	JAD	1	0	1	1	0	1
10/31	at Cleveland	0	0	0	PR	ACTICE SQL	JAD	0	0	0	1	0	1
11/08	Chicago	1	0	1	PR	ACTICE SQL	JAD	0	0	0	0	0	0
11/14	Detroit	0	2	2	PR	ACTICE SQL	JAD	0	1	1	1	1	2
11/21	at L.A. Chargers	0	0	0	PR	ACTICE SQL	JAD	0	0	0	1	1	2
11/28	at Cincinnati	0	0	0	ON	I INACTIVE I	JST	1	0	1	0	0	0
12/05	Baltimore	0	1	1	0	0	0	0	0	0	RES	SERVE/COVII	)-19
12/09	at Minnesota	0	0	0	0	0	0	0	0	0		INACTIVE	
12/19	Tennessee	1	0	1	ON	INACTIVE I	JST	0	1	1	0	1	1
12/26	at Kansas City	0	0	0	0	0	0	0	0	0	0	0	0
01/03	Cleveland	0	0	0	2	1	3	1	1	2	0	0	0
01/09	at Baltimore	0	1	1	0	0	0	0	0	0	1	0	1
TOTAL	S	3	7	10	2	1	3	3	4	7	6	5	11

		DE	RREK TUSZ	<u>KA</u>	<u>[</u>	EREK WAT	Ţ	g	ODY WHITE	
DATE	OPP.	TKL	AST	TOT	TKL	AST	TOT	TKL	AST	TOT
09/12	at Buffalo	PR	ACTICE SQU	AD	1	0	1	PR.	ACTICE SQU	AD
09/19	Las Vegas	PRA	ACTICE SQU	AD	0	0	0	PR.	ACTICE SQU	AD
09/26	Cincinnati	PRA	ACTICE SQU	AD	1	0	1	0	0	0
10/03	at Green Bay	0	0	0	1	0	1	0	0	0
10/10	Denver	1	0	1	0	1	1	0	0	0
10/17	Seattle	0	0	0	2	0	2	0	0	0
10/31	at Cleveland	0	0	0	0	0	0	0	0	0
11/08	Chicago	0	0	0	1	0	1	1	1	2
11/14	Detroit	0	0	0	1	0	1	0	1	1
11/21	at L.A. Chargers	0	0	0	0	0	0	0	0	0
11/28	at Cincinnati	0	0	0	1	0	1	0	0	0
12/05	Baltimore	0	0	0	0	1	1	1	0	1
12/09	at Minnesota	0	0	0	1	0	1	0	0	0
12/19	Tennessee	0	0	0	0	0	0	0	0	0
12/26	at Kansas City	1	0	1	0	0	0	0	0	0
01/03	Cleveland	0	0	0	1	2	3	0	0	0
01/09	at Baltimore	0	0	0	0	0	0	0	0	0
TOTAL	S	2	0	2	10	4	14	2	2	4

			RUSHES				RECEPTION	S			RETURNS		
DATE	OPPONENT	GAIN	PLAYER	QTR	RESULT	GAIN	PLAYER	QTR	RESULT	GAIN	DI AVED	QT R	RESULT
09/12	at Buffalo	25	Chase Claypool	3	FG	22	Chase Claypool	3	FG	GAIN	PLATER	N.	RESUL
J 5/ 12	at burraio	18	Najee Harris	4	TD	24	Pat Freiermuth	3	FG				
		"	ivajee riairis	7	10	24	JuJu Smith-Schuster	4	FG				
09/19	Las Vegas	14	Najee Harris	1	INT	41	Diontae Johnson	2	TD			_	
03/13	Lus vegus	14	Najee Harris	2	TD	52	Chase Claypool	4'	TD				
		1	ivajee riairis	-		25t	Najee Harris	4	TD				
09/26	Cincinnati	20	Najee Harris	2	TD	21	Najee Harris	3	Miss FG				
03/20	Omenman		Najec Harris	_		24	Ray-Ray McCloud	4	FG				
						29	Chase Claypool	4	Downs				
10/03	at Green Bay	10	Najee Harris	1	TD	45t	Diontae Johnson	1	TD	38	Ray-Ray McCloud (KR)	2	Half
10,00	at orcen bay	11	Najee Harris	3	Downs	30	James Washington	4	TD	40	Ray-Ray McCloud (KR)	3	Downs
10/10	Denver	20	Najee Harris	2	FG	23	Chase Claypool	1'	TD		itay itay incoloaa (itit)	Ť	5011110
10/10	Deliver	13	Najee Harris	2	Half	50t	Diontae Johnson	1'	TD				
		18	Najee Harris	3	TD	59	Chase Claypool	2	TD				
			ivajee riairis	"		22	Diontae Johnson	4	FG				
10/17	Seattle	25	Diontae Johnson	2	TD	23	Diontae Johnson	3	FG	37	Ray-Ray McCloud (KR)	1	Punt
10/17	Seattle	10	Najee Harris	4'	Fumble	20	Diolitae Joillison		''	٥,	Ray-Ray Wicciouu (RR)	١.	l unit
		11	Kalen Ballage	4'	Fumble								
		10	Najee Harris	4	FG								
10/31	-+ 0111	10		2	FG	22	Dat Fasianessth	3	TD				
10/31	at Cleveland	11	Ray-Ray McCloud	2'	Downs	20	Pat Freiermuth	3'	TD				
		16	Najee Harris	2	Downs	24	Najee Harris	4'	TD				
		10	Chase Claypool	4	Downs	50	Zach Gentry	4	Downs				
		10		1'	TD		Diontae Johnson	1	TD				
11/08	Chicago	12	James Washington		TD	26	Chase Claypool						
		10t	Najee Harris	1'	TD	42	James Washington	3	TD FG				
		11	Diontae Johnson	3'	TD TD	22	Diontae Johnson	4	FG				
		11	Chase Claypool										
	B	13	Najee Harris	4	FG	- 00		_					
11/14	Detroit	11	Najee Harris	1	TD	20	Diontae Johnson	2	FG				
		12	Najee Harris	2	FG	36	Diontae Johnson	5	Fumble				
		26	Mason Rudolph	3'	FG								
		11	Mason Rudolph	3	FG								-
11/21	at L.A. Chargers	12	Najee Harris	2	TD	37	Chase Claypool	2	Downs	30	Ray-Ray McCloud (KR)	2	TD
						22	Diontae Johnson	2	TD	33	Ray-Ray McCloud (KR)	2	Half
						28	Chase Claypool	3	FG				
						32	Diontae Johnson	4	TD				
11/28	at Cincinnati	13	Kalen Ballage	4	Game	41	Chase Claypool	1	FG				
						30	Chase Claypool	4	Punt				
12/05	Baltimore	13	Najee Harris	4	TD	40	Chase Claypool	4'	TD				
						29t	Diontae Johnson	4'	TD				
						25	Diontae Johnson	4	FG				
12/09	at Minnesota	23	Najee Harris	3	INT	29	James Washington	3	TD	41	Ahkello Witherspoon (INT)	4	INT
		11	Najee Harris	3	TD	37	Diontae Johnson	4'	TD				
		13	Najee Harris	3	TD	30t	James Washington	4'	TD				
						38	Chase Claypool	4	Game				
12/19	Tennessee	10	Diontae Johnson	1	Punt								
12/26	at Kansas City	21	Najee Harris	2	Miss FG	24	Chase Claypool	2	Miss FG				
		11	Najee Harris	4	TD								
		17	Mason Rudolph	4	Game								
01/03	Cleveland	14	Najee Harris	2	FG								
		30	Najee Harris	3	FG								
		10	Najee Harris	4	FG								
		37t	Najee Harris	4	TD								
01/09	at Baltimore	14	Chase Claypool	3	FG	25	Zach Gentry	2	Punt	32	Ray-Ray McCloud (KR)	1	Punt
		17	Chase Claypool	4	Punt	20	Ray-Ray McCloud	4	TD		1 ' ' '		
		17	Chase Claypool	5	1 unt	20	Ray-Ray Micciouu	_	10				

<sup>&#</sup>x27; - result within the same drive

		2021	REGU	JLAR		SON 10		SER RATI	NG						
					PAS		AMES								
DATE	OPPONENT	PLAYER	AT T	CM P	YD S	CMP %	YDS/AT T	YDS/CM P	T D	TD %	IN T	INT %	LON G	SACK/LOS T	RATIN G
10/10	vs. Denver	Ben Roethlisberger	25	15	25 3	60.0 %	10.1	16.9	2	8.0	0	0.0	59	1/9	120.9
11/08	vs. Chicago	Ben Roethlisberger	30	21	20 5	70.0 %	6.8	9.8	2	6.7	0	0.0	42	4/30	111.1
11/21	at L.A. Chargers	Ben Roethlisberger	44	28	27 3	63.6 %	6.2	9.8	3	6.8	0	0.0	37	3/28	103.7
12/05	vs. Baltimore	Ben Roethlisberger	31	21	23 6	67.7 %	7.6	11.2	2	6.5	0	0.0	40	1/0	111.8
12/09	at Minnesota	Ben Roethlisberger	40	28	30 8	70.0 %	7.7	11.0	3	7.5 %	1	2.5 %	38	5/39	107.1

		202	21 OI					ER RATING	3						
DATE	OPPONENT	PLAYER	AT T				SAMES YDS/AT T	YDS/CM P	T	TD%	IN T	INT %	LON G	SACK/LOS	RATIN G
09/19	vs. Las Vegas	Derek Carr	37	28	38 2	75.7 %	10.3	13.6	2	5.4%	0	0.0	61t	2/9	126.2
11/21	at L.A. Chargers	Justin Herbert	41	30	38 2	73.2 %	9.3	12.7	3	7.3%	1	2.4	53t	2/8	116.1
12/26	at Kansas City	Patrick Mahomes	30	23	25 8	76.7 %	8.6	11.2	3	10.0	0	0.0 %	50	2/4	135.1

<sup>\*</sup>Need minimum of 20 attempts to qualify

1997   2   18   18   18   19   19   19   19   19		2021 REGULAR	SEASO	N - 30+	YARD KICKOFF/10+ YA	ARD PUN	NT/10+ YARD	BLOCKED KICI	( RE1	TURNS/2	0+ YARD INTERCEPT	ON/10+	YARD FUMBL	E
	DATE	OPPONENT	QTR	RETURN	N STEELERS PLAYER	YDS.	DOWN	RESULT	QTR	RETUR	OPP. PLAYER	YDS.	DOWN	RESULT
1	09/12	at Buffalo			NONE				1	KO	Isaiah McKenzie	75	BUF 35	Punt
1	09/19	Las Vegas	4	Punt	Ray-Ray McCloud	15	PIT 32	Field Goal	3	Punt	Hunter Renfrow	10	LV 18	Touchdown
10/10		•							4	Punt	Hunter Renfrow	16	LV 24	Punt
10/10   at Green Bay   1   KO   Ray-Ray McCloud   38   SO   Field Goal   Fumble	09/26	Cincinnati	1	Punt	Ray-Ray McCloud	14	PIT 20	Punt	1	Punt	Darius Phillips	16	CIN 42	Punt
10/10									4	KO	Brandon Wilson	30	PIT 15	Downs
10/10   Denver   Ray-Ray McCloud   14   PIT 29   Interception   15   Denver   Ray-Ray McCloud   14   PIT 29   Interception   15   Puth   Alexander Johnson   10   PIT 29   Field Goal   10/17   Seattle   1   KO   Ray-Ray McCloud   37   SEA 10   Punt   1   Punt   Freddie Swain   14   SEA 21   Punt   10/17   Punt   1   Punt   Freddie Swain   14   SEA 21   Punt   10/17   Punt   1   Punt   Preddie Swain   14   SEA 21   Punt   10/17   Punt   10/17   Punt   P	10/03	at Green Bay	1		Ray-Ray McCloud	38	50	Field Goal			NONE			
NONE		•			Ray-Ray McCloud	40		Fumble						
10/17   Seattle			4	Punt	Ray-Ray McCloud	14	PIT 29	Interception						
10/17   Seattle	10/10	Denver			NONE					FUM	Alexander Johnson	10	PIT 29	Field Goal
10/17   Seattle										Punt	Diontae Spencer	13	DEN 40	Field Goal
10/31   at Cleveland   2   Punt   Ray-Ray McCloud   14   PIT 26   Field Goal   2   KO   DecJay Dallas   34   PIT 16   Touchdown   3   End Half   Punt   Ray-Ray McCloud   19   PIT 37   Downs   End Half   Punt   Ray-Ray McCloud   19   PIT 37   End Half   Punt   Ray-Ray McCloud   19   PIT 37   End Half   Punt   Ray-Ray McCloud   13   PIT 40   Punt   Ray-Ray McCloud   13   PIT 29   Punt   Ray-Ray McCloud   14   PIT 27   Punt									4	Punt	Diontae Spencer	13	DEN 28	Touchdown
10/31   at Cleveland   2   Punt   Ray-Ray McCloud   10   PIT 37   Downs   End Half	10/17	Seattle			Ray-Ray McCloud	37		Punt		Punt	Freddie Swain	14		
10/31   at Cleveland   2   Punt   Ray-Ray McCloud   10   PIT 37   Downs   Find Half   Filed Goal   Filed Go			4	Punt	Ray-Ray McCloud	14	PIT 26	Field Goal			DeeJay Dallas	34		Touchdown
11/08									3	KO	DeeJay Dallas	38	SEA 35	Punt
11/108	10/31	at Cleveland			Ray-Ray McCloud	10					NONE			
11/14   Detroit			2	Punt	Ray-Ray McCloud	19	PIT 35	End Half						
11/14   Detroit   1	11/08	Chicago	1	Punt	Ray-Ray McCloud	14	PIT 41	Touchdown	4		Jakeem Grant Sr.	32	CHI 42	Punt
11/14   Detroit									4	FUM	DeAndre Houston-	25T	CHI 35	Field Goal
1											Carson			
11/28   A   Punt   Ray-Ray McCloud   13   PIT 29   Punt   Ray-Ray McCloud   10   PIT 22   End Half     11/21   At L.A. Chargers   2   KO   Ray-Ray McCloud   30   PIT 35   Field Goal   Touchdown     11/28   At Cincinnati   Punt   Ray-Ray McCloud   33   50   Touchdown     11/28   At Cincinnati   Punt   Ray-Ray McCloud   14   PIT 27   Punt   2   Punt   Punt	11/14	Detroit				13				Punt	Kalif Raymond	48		Touchdown
11/21									5	Punt	Kalif Raymond	18	DET 45	Punt
11/21   at L.A. Chargers   2   KO   Ray-Ray McCloud   30   PIT 35   Field Goal   Touchdown   1   NONE     1   NT   Eli Apple   24T   Cl N 55   End Half   Cl N 30   Punt   Darius Phillips   17   Cl N 35   End Half   Cl N 30   Punt   Darius Phillips   17   Cl N 35   End Half   Cl N 30   Punt   Darius Phillips   17   Cl N 35   End Half   Cl N 30   Punt   Darius Phillips   17   Cl N 35   End Half   Cl N 30   Punt   Darius Phillips   17   Cl N 35   End Half   Cl N 30   Punt   Darius Phillips   17   Cl N 35   End Half   Cl N 30   Punt   Darius Phillips   17   Cl N 35   End Half   Punt   Darius Phillips   17   Cl N 35   End Half   Punt   Darius Phillips   17   Cl N 35   Punt														
1 KO Ray-Ray McCloud   33 SO   Touchdown   Eli Apple   50 PIT 5   Field Goal					Ray-Ray McCloud	10								
11/28   d Cincinnati   NONE	11/21	at L.A. Chargers				30					NONE			
2			1	KO	Ray-Ray McCloud	33	50	Touchdown						
12/05   Baltimore   1	11/28	at Cincinnati			NONE						Eli Apple	50	PIT 5	Field Goal
12/05   Baltimore   1											Mike Hilton			
12/09   at Minnesota   4   INT   Ahkello Witherspoon   41   MIN 21   Touchdown   1   Punt   Dede Westbrook   15   MIN 43   Field Goal   12/19   Tennessee   1   Punt   Ray-Ray McCloud   17   PIT 35   Punt   1   Punt   Ray-Ray McCloud   11   PIT 23   Punt   Ray-Ray McCloud   11   PIT 37   Touchdown   1   Punt   Ray-Ray McCloud   12/26   at Kansas City   Punt   Ray-Ray McCloud   20   PIT 39   End Game   1   Punt   Mecole Hardman   18   KC 27   Touchdown   1   PIT 37   Punt   Ray-Ray McCloud   10   PIT 19   Interception   1   Ray-Ray McCloud   1   PIT 37   Punt   Punt   Punt   Punt   Ray-Ray McCloud   1   PIT 37   Punt										Punt	Darius Phillips	17	CIN 33	Punt
12/19   Tennessee	12/05	Baltimore	1	Punt	Ray-Ray McCloud	14	PIT 27	Punt			Devin Duvernay			
12/19   Tennessee											Devin Duvernay	35		
12/19   Tennessee	12/09	at Minnesota	4	INT	Ahkello Witherspoor	41	MIN 21	Touchdown			Dede Westbrook	16		
3									3	Punt	Dede Westbrook	15	PIT 34	Field Goal
2	12/19	Tennessee		Punt	Ray-Ray McCloud	17	PIT 35	Punt	1	Punt	Chester Rogers	55	PIT 25	Touchdown
12/26   at Kansas City   4   NT   Joe Schobert   23   TEN 31   Field Goal     1   Punt   Mecole Hardman   18   KC 27   Touchdown   10/27   Field Goal   1   Punt   Mecole Hardman   18   KC 27   Touchdown   10/27   Field Goal   1   Punt   Mecole Hardman   18   KC 27   Touchdown   10/27   Field Goal   1   Punt   Mecole Hardman   18   KC 27   Touchdown   10/27   Field Goal   1   Punt   Mecole Hardman   18   KC 27   Touchdown   10/27   Field Goal   1   Punt   Mecole Hardman   18   KC 27   Touchdown   10/27   Field Goal   1   Punt   Mecole Hardman   18   KC 27   Touchdown   10/27   Field Goal   1   Punt   Mecole Hardman   18   KC 27   Touchdown   18   Punt   Punt   Ray-Ray McCloud   15   PiT 37   Punt   Interception   Interception   Punt   Punt			3	Punt	Ray-Ray McCloud	11	PIT 23	Punt			-			
12/26         at Kansas City         4         Punt Pay-Ray McCloud         20         PIT 39 PIT 39         End Game Learning Figure 1 Punt Applications of the punt Applications of the punt Pay-Ray McCloud PIT 39         Punt Ray-Ray McCloud PIT 39         Punt PIT 37 Punt Interception PIT 19 Interception Figure 30/10/9 at Baltimore         NONE         NONE           01/09         at Baltimore         1         KO         Ray-Ray McCloud PIT 19 Interception PIT 19 Interception PIT 19 P			3		Ray-Ray McCloud	11								
10   10   10   10   10   10   10   10			4	INT	Joe Schobert	23	TEN 31	Field Goal						
D1/03   Cleveland   2   Punt   Ray-Ray McCloud   15   PIT 37   Punt   NONE	12/26	at Kansas City	4	Punt	Ray-Ray McCloud	20	PIT 39	End Game			Mecole Hardman	18		Touchdown
2 Punt Ray-Ray McCloud 10 PIT 19 Interception 4 Punt Ray-Ray McCloud 14 CLE 37 Field Goal  1/09 at Baltimore 1 KO Ray-Ray McCloud 32 BAL 20 Fumble NONE 4 Punt Ray-Ray McCloud 23 SO Touchdown									4	FUM	Jarran Reed	10	PIT 7	Field Goal
2   Punt   Ray-Ray McCloud   10   PIT 19   Interception	01/03	Cleveland			Ray-Ray McCloud	15		Punt			NONE			
4         Punt         Ray-Ray McCloud         14         CLE 37         Field Goal           01/09 at Baltimore         1         KO         Ray-Ray McCloud         32         BAL 20         Fumble         NONE           4         Punt         Ray-Ray McCloud         23         50         Touchdown			2	Punt		10	PIT 19	Interception						
01/09 at Baltimore 1 KO Ray-Ray McCloud 32 BAL 20 Fumble NONE 4 Punt Ray-Ray McCloud 23 50 Touchdown			4	Punt			CLE 37	Field Goal						
4 Punt Ray-Ray McCloud 23 50 Touchdown	01/09	at Baltimore	1	KO		32	BAL 20	Fumble			NONE			
	'''		4	Punt			50	Touchdown						
	TOTAL	S	28 -	558 (19	9.9), 0 TDS				25 -	644 (25	i.8), 2 TDS			

			2021	REGULAR	SEASON				
DATE	OPPONENT	QUARTERBACK	LOSS	0-9	10-19	20-29	30-39	40-49	50+
09/12	at Buffalo	Roethlisberger	1	9 (1)	5	3			
09/19	Las Vegas	Roethlisberger	1	16	6	2 (1)		1	1
09/26	Cincinnati	Roethlisberger	1	27 (1)	7	2	1		
10/03	at Green Bay	Roethlisberger	1	16	7	-	1	1 (1)	-
10/10	Denver	Roethlisberger		6	5 (1)	2			2 (1)
10/17	Seattle	Roethlisberger	-	20 (1)	8	1			-
10/31	at Cleveland	Roethlisberger		11 (1)	7	3			1
11/08	Chicago	Roethlisberger		12 (1)	6 (1)	2		1	-
11/14	Detroit	Rudolph	3	18 (1)	7	1	1		-
11/21	at L.A. Chargers	Roethlisberger		20 (2)	4 (1)	2	2		-
11/28	at Cincinnati	Roethlisberger		11	11 (1)		1	1	-
12/05	Baltimore	Roethlisberger		14 (1)	4	2 (1)		1	-
12/09	at Minnesota	Roethlisberger	2	14 (1)	8 (1)	1	3 (1)		-
12/19	Tennessee	Roethlisberger		8	7	1			-
12/26	at Kansas City	Roethlisberger	2	15	5 (1)	1			-
12/20	at Kansas City	Rudolph		4	1	-		-	
01/03	Cleveland	Roethlisberger	2	15 (1)	6	1			
01/09	at Baltimore	Roethlisberger	1	16 (1)	11	2			-
	PLAYER TOTALS	Roethlisberger	11	230 (11)	107 (6)	25 (2)	8 (1)	5 (1)	4 (1)
	LAILN IUIALS	Rudolph	3	22 (1)	8	1	1		
		TEAM TOTALS	14	252 (12)	115 (6)	26 (2)	9 (1)	5 (1)	4 (1)

						2021	REGULA	AR S	EASC	ON GX	G DRIV	ES										
DATE	OPPONENT	STARTING QB	POSS	TD	PAT	2-PT	M-2PT	FG	FGA	MFG	BK-FG	PUNT	INT	FUM	SAF	DWNS	HF	GM	PTS	TD%	SCORE%	PTS/POSS
9/12	at Buffalo	B. Roethlisberger	11	1	2	0	0	3	3	0	0	5	0	0	0	0	1	1	16	9.1	36.4	1.45
9/19	Las Vegas	B. Roethlisberger	11	2	2	0	0	1	1	0	0	4	1	0	0	1	1	1	17	18.2	27.3	1.55
9/26	Cincinnati	B. Roethlisberger	11	1	1	0	0	1	2	1	0	4	2	0	0	2	0	0	10	9.1	18.2	0.91
10/3	at Green Bay	B. Roethlisberger	11	2	2	0	0	1	1	0	0	3	1	1	0	2	1	0	17	18.2	27.3	1.55
10/10	Denver	B. Roethlisberger	10	3	3	0	0	2	2	0	0	2	0	1	0	0	1	1	27	30.0	50.0	2.70
10/17	Seattle	B. Roethlisberger	13	2	2	0	0	3	3	0	0	7	0	1	0	0	0	0	23	15.4	38.5	1.77
10/31	at Cleveland	B. Roethlisberger	10	2	0	2	0	1	1	0	0	4	0	0	0	2	1	0	15	20.0	30.0	1.50
11/8	Chicago	B. Roethlisberger	12	3	2	0	0	3	3	0	0	5	0	1	0	0	1	0	29	25.0	50.0	2.42
11/14	Detroit	M. Rudolph	14	1	1	0	0	3	3	0	0	6	1	2	0	0	1	0	16	7.1	28.6	1.14
11/21	at L.A. Chargers	B. Roethlisberger	11	4	4	0	0	3	3	0	0	1	0	0	0	2	1	0	37	36.4	63.6	3.36
11/28	at Cincinnati	B. Roethlisberger	12	1	1	0	0	1	1	0	0	5	2	1	0	0	1	1	10	8.3	16.7	0.83
12/5	Baltimore	B. Roethlisberger	10	2	1	1	1	2	2	0	0	5	0	0	0	0	0	1	20	20.0	40.0	2.00
12/9	at Minnesota	B. Roethlisberger	14	4	3	2	1	0	1	1	0	6	1	0	0	0	1	1	28	28.6	28.6	2.00
12/19	Tennessee	B. Roethlisberger	12	1	1	0	0	4	5	1	0	5	0	0	0	0	0	1	19	8.3	41.7	1.58
12/26	at Kansas City	B. Roethlisberger	11	1	1	0	0	1	2	1	0	2	1	2	0	1	1	1	10	9.1	18.2	0.91
1/3	Cleveland	B. Roethlisberger	14	2	2	0	0	4	4	0	0	5	1	0	0	1	0	1	26	14.3	42.9	1.86
1/9	at Baltimore	B. Roethlisberger	15	1	1	0	0	3	3	0	0	8	1	0	0	0	2	0	16	6.7	26.7	1.07
	B. ROETHLISBERGER TOTALS:		188	32	28	5	2	33	37	4	0	71	10	7	0	11	12	9	320	17.0	34.6	1.70
	M. RUDOLPH Totals:		14	1	1	0	0	3	3	0	0	6	1	2	0	0	1	0	16	7.1	28.6	1.14
	2021 TOTALS		202	33	29	5	2	36	40	4	0	77	11	9	0	11	13	9	336	16.3	34.2	1.66

Report only includes Starting QB stats.

							OPP	ONE	NTS	GXG D	RIVES											
DATE	OPPONENT	STARTING QB	POSS	TD	PAT	2-PT	M-2PT	FG	FGA	MFG	BK-FG	PUNT	INT	FUM	SAF	DWNS	HF	GM	PTS	TD%	SCORE%	PTS/POSS
9/12	at Buffalo	J. Allen	11	1	1	0	0	3	3	0	0	4	0	1	0	2	0	0	16	9.1	36.4	1.45
9/19	Las Vegas	D. Carr	10	2	2	0	0	4	4	0	0	4	0	0	0	0	0	0	26	20.0	60.0	2.60
9/26	Cincinnati	J. Burrow	12	3	3	0	0	1	1	0	0	5	1	0	0	0	1	1	24	25.0	33.3	2.00
10/3	at Green Bay	A. Rodgers	11	3	3	0	0	2	2	0	0	3	0	1	0	1	0	1	27	27.3	45.5	2.45
10/10	Denver	T. Bridgewater	9	2	1	1	0	2	2	0	0	4	1	0	0	0	0	0	19	22.2	44.4	2.11
10/17	Seattle	G. Smith	14	2	2	0	0	2	2	0	0	8	0	1	0	0	1	0	20	14.3	28.6	1.43
10/31	at Cleveland	B. Mayfield	9	1	1	0	0	1	1	0	0	4	0	1	0	2	0	0	10	11.1	22.2	1.11
11/8	Chicago	J. Fields	12	2	3	0	0	2	3	1	0	5	1	1	0	0	0	0	20	16.7	33.3	1.67
11/14	Detroit	J. Goff	15	2	1	0	0	1	2	1	0	10	0	0	0	0	0	1	16	13.3	20.0	1.07
11/21	at L.A. Chargers	J. Herbert	11	5	5	0	0	2	2	0	0	1	1	0	0	1	0	1	41	45.5	63.6	3.73
11/28	at Cincinnati	J. Burrow	10	4	5	0	0	2	2	0	0	3	1	0	0	0	0	0	34	40.0	60.0	3.40
12/5	Baltimore	L. Jackson	10	2	1	1	0	2	2	0	0	4	1	0	0	0	1	0	19	20.0	40.0	1.90
12/9	at Minnesota	K. Cousins	13	4	3	0	0	3	4	1	0	3	2	0	0	0	0	0	36	30.8	53.8	2.77
12/19	Tennessee	R. Tannehill	11	1	1	0	0	2	2	0	0	3	1	3	0	1	0	0	13	9.1	27.3	1.18
12/26	at Kansas City	P. Mahomes	10	4	3	0	0	3	4	1	0	2	0	0	0	0	0	0	36	40.0	70.0	3.60
1/3	Cleveland	B. Mayfield	13	2	2	0	0	0	0	0	0	8	2	0	0	1	0	0	14	15.4	15.4	1.08
1/9	at Baltimore	T. Huntley	14	1	1	0	0	2	2	0	0	7	2	1	0	1	0	0	13	7.1	21.4	0.93
	2021 TOTALS		195	41	38	2	0	34	38	4	0	78	13	9	0	9	3	4	384	21.0	38.5	1.97

Report only includes Starting QB stats.

							2021	REGULAR	SEASO	N							
					STEE	LERS							OPPO	NENT			
			FIRS	T HALF			SECO	ND HALF			FIRS	ST HALF			SECO	ND HALF	
DATE	OPPONENT	PLAYS	YDS	TIME	RESULT	PLAYS	YDS	TIME	RESULT	PLAYS	YDS	TIME	RESULT	PLAYS	YDS	TIME	RESULT
09/12	at Bills	5	22	2:55	Punt	10	69	4:37	FG	4	5	1:30	FG	12	40	4:35	Downs
09/19	Raiders	6	14	3:33	Punt	6	20	3:04	Punt	6	19	3:12	Punt	6	22	2:45	Punt
09/26	Bengals	3	4	2:00	Punt	3	6	0:56	INT	3	4	2:12	Punt	10	55	6:13	FG
10/03	at Packers	8	75	4:56	TD	5	12	2:30	Punt	8	38	5:54	Punt	12	64	5:29	FG
10/10	Broncos	6	85	2:58	TD	14	86	7:16	TD	3	6	2:07	Punt	8	38	5:03	Punt
10/17	Seahawks	3	8	2:41	Punt	9	66	4:09	FG	3	8	2:05	Punt	10	75	5:05	TD
10/31	at Browns	7	22	3:50	Punt	3	5	1:05	Punt	13	63	6:51	FG	8	86	4:19	TD
11/08	Bears	6	59	3:20	TD	3	22	2:18	Punt	3	8	1:58	Punt	10	89	4:59	FG
11/14	Lions	10	83	5:20	TD	13	69	3:43	FG	3	5	1:39	Punt	6	85	2:51	TD
11/21	at Chargers	13	57	6:31	FG	3	2	1:42	Punt	12	73	6:20	TD	6	70	3:10	TD
11/28	at Bengals	3	14	1:33	INT	6	17	2:49	Punt	10	75	5:31	TD	5	8	3:44	Punt
12/05	Ravens	3	9	1:35	Punt	6	1	2:16	Punt	11	65	6:30	INT	10	41	5:20	FG
12/09	at Vikings	11	26	6:11	Miss FG	3	-4	2:35	Punt	7	40	3:17	Miss FG	7	10	2:49	FG
12/19	Titans	4	18	1:37	Punt	3	1	1:16	Punt	3	2	2:07	Punt	5	24	3:34	Punt
12/26	at Chiefs	5	8	2:43	Punt	2	10	0:42	FUM	14	73	8:10	TD	3	4	1:34	Punt
01/03	Browns	5	14	2:46	Punt	11	66	4:16	FG	5	18	1:31	Punt	3	6	2:24	Punt
01/09	at Ravens	3	6	2:17	Punt	8	50	4:51	FG	5	19	2:46	FUM	5	68	2:28	TD



٧	VEEK 2	: STEE	LER	5 17, RA	IDERS	26																SE	PTI	EMBER	19, 2021
П	<b>ॐ 5</b> ∏												7	7 RAII											
#	RECD	LOST	POSS	OBTAINED	BEGAN	PLAYS	YDS	PEN	NET	1ST	ENDED	GIVEN UP		RECD	LOST	POSS	OBTAINED	BEGAN	PLAYS	YDS	PEN	NET	1ST	ENDED	GIVEN UP
1	15:00	11:27	3:33	Kickoff	PIT 32	6	14	0	14	1	PIT 46	Punt	1	11:27	08:15	3:12	Punt	LV 16	6	19	0	19	1	LV 35	Punt
2	08:15	05:44	2:31	Punt	PIT 8	5	14	0	14	1	PIT 22	Interception	2	05:44	03:10	2:34	Interception	PIT 39	5	17	-5	12	1	PIT 27	Field Goal
3	03:10	13:32	4:38	Kickoff	PIT 22	10	50	-10	40	2	LV 38	Downs	3	13:32	09:34	3:58	Downs	LV 38	8	27	20	47	2	PIT 15	Field Goal
4	09:34	06:25	3:09	Kickoff	PIT 25	7	75	0	75	4	LV 3	Touchdown	4	06:25	00:02	6:23	Kickoff	LV 25	13	73	-20	53	5	PIT 22	Field Goal
5	00:02	00:00	0:02	Kickoff		0	0	0	0	0		End Half	5	15:00	12:15	2:45	Kickoff	LV 25	6	22	0	22	1	LV 47	Punt
6	12:15	09:11	3:04	Punt	PIT 13	6	20	0	20	1	PIT 33	Punt	6	09:11	05:02	4:09	Punt	LV 18	7	82	0	82	4	PIT 9	Touchdown
7	05:02	01:43	3:19	Kickoff	PIT 17	6	28	10	38	3	LV 45	Punt	7	01:43	12:56	3:47	Punt	LV 3	7	47	0	47	3	PIT 46	Punt
8	12:56	11:15	1:41	Punt	PIT 20	5	80	0	80	2	LV 25	Touchdown	8	11:15	09:35	1:40	Kickoff	LV 25	5	75	0	75	2	LV 39	Touchdown
9	09:35	08:23	1:12	Kickoff	PIT 25	3	9	0	9	0	PIT 34	Punt	9	08:23	05:51	2:32	Punt	LV 24	4	14	0	14	1	LV 38	Punt
1	05:51	03:42	2:09	Punt	PIT 32	8	30	0	30	2	LV 38	Field Goal	10	03:42	00:20	3:22	Kickoff	LV 27	7	46	0	46	2	PIT 27	Field Goal
1	1 00:20	00:00	0:20	Kickoff	PIT 25	1	11	0	11	1	PIT 25	End Game													

_				S 10, BENG			_	_	_	_			_							_	_				26, 2021
B		ELER	_				_						_1	8 1	GALS										
	RECD	LOST	POSS	OBTAINED	BEGAN	PLAYS	YDS	PEN	NET	1ST	ENDED	GIVEN UP					OBTAINED	BEGAN	PLAYS	YDS	PEN	NET	1ST	ENDED	GIVEN UP
1	15:00	13:00	2:00	Kickoff	PIT 25	3	9	-5	4	0	PIT 29	Punt	1	13:00	10:48	2:12	Punt	CIN 42	3	14	-10	4	0	CIN 46	Punt
2	10:48	08:31	2:17	Punt	PIT 20	3	3	-16	-13	0	PIT 7	Punt	2	08:31	07:37	0:54	Punt	CIN 36	2	6	0	6	0	CIN 42	Interceptio
3	07:37	06:45	0:52	Interception	PIT 44	3	2	-5	-3	0	PIT 41	Interception	3	06:45	02:54	3:51	Interception	PIT 42	6	47	-5	42	2	PIT 17	Touchdow
1	02:54	12:24	5:30	Kickoff	PIT 25	8	11	18	29	2	CIN 46	Punt	4	12:24	09:36	2:48	Punt	CIN 19	4	30	0	30	1	CIN 49	Punt
5	09:36	01:04	8:32	Punt	PIT 14	15	96	-10	86	7	CIN 4	Touchdown	5	01:04	00:37	0:27	Kickoff	CIN 25	3	60	15	75	3	PIT 34	Touchdow
5	00:37	00:15	0:22	Kickoff	PIT 25	3	2	0	2	0	PIT 27	Punt	6	00:15	00:00	0:15	Punt	CIN 33	1	-2	-10	-12	0	CIN 23	End Half
7	08:47	07:51	0:56	Kickoff	PIT 25	3	6	0	6	0	PIT 31	Interception	7	15:00	08:47	6:13	Kickoff	CIN 20	10	70	-15	55	4	PIT 25	Field Goal
3	06:18	04:22	1:56	Kickoff	PIT 24	7	37	15	52	3	CIN 24	Missed FG	8	07:51	06:18	1:33	Interception	PIT 19	3	19	0	19	2	PIT 9	Touchdow
)	02:12	08:09	9:03	Punt	PIT 4	18	95	-7	88	5	CIN 8	Field Goal	9	04:22	02:12	2:10	Missed FG	CIN 32	3	6	0	6	0	CIN 38	Punt
10	06:25	03:02	3:23	Punt	PIT 15	12	73	0	73	4	CIN 11	Downs	10	08:09	06:25	1:44	Kickoff	CIN 29	3	12	-5	7	0	CIN 36	Punt
11	01:54	01:23	0:31	Punt	PIT 27	4	8	0	8	0	PIT 35	Downs	11	03:02	01:54	1:08	Downs	CIN 12	3	8	0	8	0	CIN 20	Punt
_										_			12	01:23	00:00	1:23	Downs	PIT 35	2	-2	0	-2	0	PIT 36	End Game

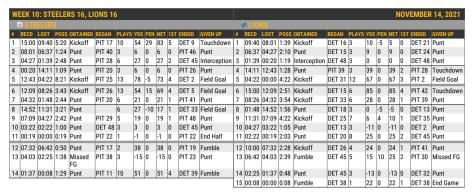
W	EEK 4:	STE	ELER:	S 17, PA	CKERS	27																	0	CTOBE	R 3, 2021
	<b>≫STE</b>												•	⇒ PAC											
	RECD	LOST	POSS	OBTAINED	BEGAN	PLAYS	YDS	PEN	NET	1ST	ENDED	GIVEN UP		RECD	LOST	POSS	OBTAINED	BEGAN	PLAYS	YDS	PEN	NET	1ST	ENDED	GIVEN UP
1	15:00	10:04	4:56	Kickoff	PIT 25	8	75	0	75	3	GB 45	Touchdown	1	10:04	04:10	5:54	Kickoff	GB 22	8	38	0	38	2	PIT 40	Punt
2	04:10	03:13	0:57	Punt	PIT 4	3	5	0	5	0	PIT 9	Punt	2	03:13	13:22	4:51	Punt	GB 36	13	64	0	64	5	PIT 4	Touchdow
3	13:22	12:28	0:54	Kickoff	PIT 25	3	-2	0	-2	0	PIT 29	Fumble	3	12:28	10:55	1:33	Fumble	PIT 23	4	33	-10	23	1	PIT 23	Touchdow
4	10:55	05:41	5:14	Kickoff	PIT 25	10	51	-10	41	3	GB 34	Field Goal	4	05:41	00:05	5:36	Kickoff	GB 16	13	71	5	76	5	PIT 8	Field Goal
5	00:05	00:00	0:05	Kickoff		0	0	0	0	0		End Half	5	15:00	09:31	5:29	Kickoff	GB 25	12	58	6	64	4	PIT 11	Field Goal
6	09:31	07:01	2:30	Kickoff	PIT 8	5	12	0	12	1	PIT 20	Punt	6	07:01	04:46	2:15	Punt	PIT 40	4	40	0	40	3	PIT 1	Touchdow
7	04:46	02:33	2:13	Kickoff	PIT 36	7	31	0	31	2	GB 32	Downs	7	02:33	01:41	0:52	Downs	GB 33	2	29	0	29	1	PIT 39	Fumble
8	01:41	14:14	2:27	Fumble	PIT 35	6	28	-5	23	2	GB 42	Punt	8	14:14	12:35	1:39	Punt	GB 5	3	1	0	1	0	GB 6	Punt
9	12:35	10:05	2:30	Punt	PIT 37	7	18	0	18	1	GB 47	Downs	9	10:05	06:57	3:08	Downs	GB 45	7	20	0	20	1	PIT 35	Downs
10	06:57	04:04	2:53	Downs	PIT 35	8	60	5	65	5	GB 1	Touchdown	10	04:04	01:51	2:13	Kickoff	GB 25	6	15	0	15	1	GB 40	Punt
11	01:51	01:11	0:40	Punt	PIT 29	2	4	0	4	0	PIT 33	Interception	11	01:11	00:00	1:11	Interception	GB 42	2	-2	0	-2	0	GB 41	End Game



W	EEK 6:	STEE	LER	S 23, SE	AHAW	(S 20																	OC	TOBER	17, 2021
	<b>⇒ 57</b> E												-	SEA	HAWI										
#	RECD	LOST	POSS	OBTAINED	BEGAN	PLAYS	YDS	PEN	NET	1ST	ENDED	GIVEN UP		RECD	LOST	POSS	OBTAINED	BEGAN	PLAYS	YDS	PEN	NET	1ST	ENDED	GIVEN UP
1	15:00	12:19	2:41	Kickoff	PIT 37	3	13	-5	8	0	PIT 45	Punt	1	12:19	10:14	2:05	Punt	SEA 10	3	8	0	8	0	SEA 18	Punt
2	10:14	08:04	2:10	Punt	PIT 31	5	18	0	18	1	PIT 49	Punt	2	08:04	04:55	3:09	Punt	SEA 16	7	51	-10	41	2	PIT 43	Punt
3	04:55	00:35	4:20	Punt	PIT 20	6	25	-10	15	1	PIT 35	Punt	3	00:35	14:11	1:24	Punt	SEA 21	3	9	0	9	0	SEA 30	Punt
4	14:11	10:01	4:10	Punt	PIT 46	8	54	0	54	4	SEA 5	Touchdown	4	10:01	08:03	1:58	Kickoff	SEA 31	4	6	0	6	1	SEA 37	Punt
5	08:03	01:04	6:59	Punt	PIT 16	14	64	20	84	7	SEA 1	Touchdown	5	01:04	00:36	0:28	Kickoff	SEA 25	3	-8	0	-8	0	SEA 17	Punt
6	00:36	00:11	0:25	Punt	PIT 41	3	3	0	3	0	PIT 44	Punt	6	00:11	00:00	0:11	Punt	SEA 20	1	-1	0	-1	0	SEA 20	End Half
7	09:55	05:46	4:09	Kickoff	PIT 25	9	76	-10	66	3	SEA 9	Field Goal	7	15:00	09:55	5:05	Kickoff	SEA 25	10	72	3	75	6	PIT 2	Touchdown
8	03:02	01:25	1:37	Kickoff	PIT 23	3	3	0	3	0	PIT 26	Punt	8	05:46	03:02	2:44	Kickoff	SEA 40	6	60	0	60	3	PIT 1	Touchdown
9	12:59	11:32	1:27	Kickoff	PIT 17	3	18	0	18	2	PIT 38	Fumble	9	01:25	12:59	3:26	Punt	SEA 42	8	36	0	36	2	PIT 22	Field Goal
10	09:45	07:29	2:16	Punt	PIT 20	5	15	0	15	1	PIT 35	Punt	10	11:32	09:45	1:47	Fumble	PIT 35	3	6	-10	-4	0	PIT 39	Punt
11	05:19	01:30	3:49	Punt	PIT 26	9	50	-10	40	3	SEA 34	Field Goal	11	07:29	05:19	2:10	Punt	SEA 18	3	5	0	5	0	SEA 23	Punt
12	06:31	04:27	2:04	Punt	PIT 20	3	9	0	9	0	PIT 29	Punt	12	01:30	00:00	1:30	Kickoff	SEA 25	9	50	0	50	3	PIT 25	Field Goal
13	04:16	02:50	1:26	Fumble	SEA 16	3	-3	0	-3	0	SEA 19	Field Goal	13	10:00	06:31	3:29	Kickoff	SEA 27	5	15	0	15	1	SEA 42	Punt
													14	04:27	04:16	0:11	Punt	SEA 15	1	0	0	0	0	SEA 15	Fumble

W	EK 8:	STEE	LER	S 15, BR	OWNS	10																	00	TOBER	31, 2021
	> STE													<b>₩</b> :BR											
	RECD	LOST	POSS	OBTAINED	BEGAN	PLAYS	YDS	PEN	NET	1ST	ENDED	GIVEN UP		RECD	LOST	POSS	OBTAINED	BEGAN	PLAYS	YDS	PEN	NET	1ST	ENDED	GIVEN UP
1	08:09	04:19	3:50	Kickoff	PIT 25	7	27	-5	22	2	PIT 47	Punt	1	15:00	08:09	6:51	Kickoff	CLE 25	13	63	0	63	4	PIT 12	Field Goal
2	14:54	09:18	5:36	Downs	PIT 40	10	57	-10	47	2	CLE 13	Field Goal	2	04:19	14:54	4:25	Punt	CLE 15	8	50	-5	45	2	PIT 39	Downs
3	08:30	07:16	1:14	Punt	PIT 23	3	0	0	0	0	PIT 23	Punt	3	09:18	08:30	0:48	Kickoff	CLE 25	3	0	0	0	0	CLE 25	Punt
4	06:07	01:38	4:29	Punt	PIT 37	12	53	0	53	4	CLE 10	Downs	4	07:16	06:07	1:09	Punt	CLE 22	3	-5	0	-5	0	CLE 17	Punt
5	00:21	00:00	0:21	Punt	PIT 35	1	0	0	0	0	PIT 35	End Half	5	01:38	00:21	1:17	Downs	CLE 10	5	24	0	24	1	CLE 34	Punt
6	15:00	13:55	1:05	Kickoff	PIT 27	3	5	0	5	0	PIT 32	Punt	6	13:55	09:36	4:19	Punt	CLE 14	8	81	5	86	6	PIT 10	Touchdown
7	09:36	03:39	5:57	Kickoff	PIT 22	12	78	0	78	5	CLE 8	Touchdown	7	03:39	01:42	1:57	Kickoff	CLE 40	3	9	-5	4	0	CLE 44	Punt
8	01:42	11:04	5:38	Punt	PIT 17	13	88	-5	83	7	CLE 2	Touchdown	8	11:04	06:04	5:00	Kickoff	CLE 20	8	59	0	59	3	PIT 32	Fumble
9	06:04	04:22	1:42	Fumble	PIT 20	3	8	-5	3	0	PIT 23	Punt	9	04:22	01:53	2:29	Punt	CLE 39	8	25	10	35	3	PIT 26	Downs
10	01:53	00:00	1:53	Downs	PIT 26	6	54	-5	49	1	CLE 25	Downs													

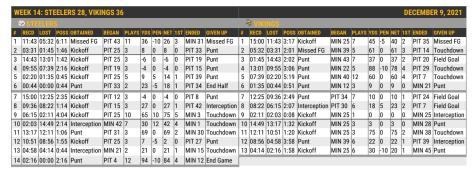
W	EEK 9:	STEE	LER	S 29, BEAR	S 27																		NO	VEMBE	R 8, 2021
-	<b>&gt; 5⊤E</b>	ELER											(	o BEA											
	RECD	LOST	POSS	OBTAINED	BEGAN	PLAYS	YDS	PEN	NET	1ST	ENDED	GIVEN UP		RECD	LOST	POSS	OBTAINED	BEGAN	PLAYS	YDS	PEN	NET	1ST	ENDED	GIVEN UP
1	13:02	09:42	3:20	Punt	PIT 41	6	54	5	59	4	CHI 10	Touchdown	1	15:00	13:02	1:58	Kickoff	CHI 22	3	8	0	8	0	CHI 30	Punt
2	07:40	04:29	3:11	Punt	PIT 42	6	8	0	8	1	PIT 48	Punt	2	09:42	07:40	2:02	Kickoff	CHI 11	3	14	-10	4	0	CHI 15	Punt
3	02:03	13:22	3:41	Interception	CHI 36	9	31	5	36	3	CHI 4	Touchdown	3	04:29	02:03	2:26	Punt	CHI 12	5	30	0	30	2	CHI 42	Interception
4	11:49	09:12	2:37	Punt	PIT 17	4	12	-9	3	0	PIT 20	Punt	4	13:22	11:49	1:33	Kickoff	CHI 25	3	7	0	7	0	CHI 32	Punt
5	06:44	04:47	1:57	Punt	PIT 9	3	9	0	9	0	PIT 18	Punt	5	09:12	06:44	2:28	Punt	CHI 48	4	17	-5	12	1	PIT 40	Punt
6	00:15	00:00	0:15	Kickoff	PIT 25	1	-1	0	-1	0	PIT 25	End Half	6	04:47	00:15	4:32	Punt	CHI 36	12	51	1	52	3	PIT 12	Field Goal
7	15:00	12:42	2:18	Kickoff	PIT 30	3	7	15	22	1	CHI 48	Punt	7	12:42	07:43	4:59	Punt	CHI 7	10	104	-15	89	4	PIT 4	Field Goal
8	07:43	02:08	5:35	Kickoff	PIT 25	9	75	0	75	4	CHI 10	Touchdown	8	02:08	14:17	2:51	Kickoff	CHI 18	6	82	0	82	4	PIT 15	Touchdown
9	14:17	11:54	2:23	Kickoff	PIT 25	4	9	30	39	1	CHI 36	Field Goal	9	11:54	11:47	0:07	Kickoff		0	0	0	0	0		Fumble
10	11:47	07:58	3:49	Fumble	CHI 42	6	-2	5	3	1	CHI 39	Punt	10	07:58	06:31	1:27	Punt	CHI 20	3	3	0	3	0	CHI 23	Punt
11	06:31	02:52	3:39	Kickoff	PIT 25	11	26	15	41	3	CHI 34	Field Goal	11	02:52	01:46	1:06	Kickoff	CHI 25	7	75	0	75	3	PIT 16	Touchdown
12	01:46	00:26	1:20	Kickoff	PIT 25	7	52	0	52	2	CHI 23	Field Goal	12	00:26	00:00	0:26	Kickoff	CHI 25	5	23	5	28	3	PIT 47	Missed FG



V	/EEK 1	1: STI	ELEI	RS 37, CHA	RGERS	41																	NOV	/EMBE	R 21, 2021
Ш																									
#	RECD	LOST	POSS	OBTAINED	BEGAN	PLAYS	YDS	PEN	NET	1ST	ENDED	GIVEN UP		RECD	LOST	POSS	OBTAINED	BEGAN	PLAYS	YDS	PEN	NET	1ST	ENDED	GIVEN UP
1	15:00	08:29	6:31	Kickoff	PIT 25	13	42	15	57	4	LAC 18	Field Goal	1	08:29	02:09	6:20	Kickoff	LAC 27	12	85	-12	73	6	PIT 6	Touchdown
2	02:09	10:36	6:33	Kickoff	PIT 25	12	68	5	73	4	LAC 2	Downs	2	10:36	03:42	6:54	Downs	LAC 2	12	98	0	98	7	PIT 10	Touchdown
3	03:42	01:09	2:33	Kickoff	PIT 36	7	64	0	64	4	LAC 10	Touchdown	3	01:09	00:02	1:07	Kickoff	LAC 25	8	57	6	63	5	PIT 12	Field Goal
4	00:02	00:00	0:02	Kickoff		0	0	0	0	0		End Half	4	15:00	11:50	3:10	Kickoff	LAC 30	6	75	-5	70	4	PIT 17	Touchdown
5	11:50	10:08	1:42	Kickoff	PIT 25	3	2	0	2	0	PIT 27	Punt	5	10:08	03:40	6:28	Punt	LAC 26	11	61	-10	51	4	PIT 23	Field Goal
6	03:40	14:10	4:30	Kickoff	PIT 25	10	57	0	57	2	LAC 18	Field Goal	6	14:10	12:33	1:37	Kickoff	LAC 25	3	7	0	7	0	LAC 32	Blocked Punt
7	12:33	11:35	0:58	Blocked Punt	LAC 3	4	-1	4	3	2	LAC 1	Touchdown	7	11:35	08:48	2:47	Kickoff	LAC 25	7	69	6	75	5	PIT 5	Touchdown
8	08:48	04:49	3:59	Kickoff	PIT 25	9	75	0	75	4	LAC 5	Touchdown	8	04:49	04:36	0:13	Kickoff	LAC 25	2	0	0	0	0	LAC 25	Interception
9	04:36	04:23	0:13	Interception	LAC 11	2	5	6	11	2	LAC 5	Touchdown	9	04:23	03:43	0:40	Kickoff	LAC 25	4	9	0	9	0	LAC 34	Downs
1	0 03:43	03:24	0:19	Downs	LAC 34	4	7	0	7	0	LAC 27	Field Goal	10	03:24	02:09	1:15	Kickoff	LAC 25	3	75	0	75	2	LAC 47	Touchdown
1	1 02:09	01:15	0:54	Kickoff	PIT 25	4	-19	-3	-22	0	PIT 3	Downs	11	01:15	00:00	1:15	Downs	PIT 3	3	-3	0	-3	0	PIT 5	End Game

W	EEK 1	2: STE	ELE	RS 10, BEN	GALS 4	11																ı	VOV	EMBER	R 28, 2021
•	<b>≫ STE</b>	ELERS											1	es BEN	GALS										
#	RECD	LOST	POSS	OBTAINED	BEGAN	PLAYS	YDS	PEN	NET	1ST	ENDED	GIVEN UP		RECD	LOST	POSS	OBTAINED	BEGAN	PLAYS	YDS	PEN	NET	1ST	ENDED	GIVEN UP
1	09:29	07:56	1:33	Kickoff	PIT 23	3	14	0	14	1	PIT 37	Interception	1	15:00	09:29	5:31	Kickoff	CIN 25	10	71	4	75	5	PIT 8	Touchdown
2	06:01	02:17	3:44	Kickoff	PIT 25	8	53	0	53	2	CIN 22	Field Goal	2	07:56	06:01	1:55	Interception	PIT 5	4	-8	0	-8	0	PIT 13	Field Goal
3	14:15	10:18	3:57	Kickoff	PIT 25	7	28	0	28	2	CIN 47	Punt	3	02:17	14:15	3:02	Kickoff	CIN 25	6	75	0	75	4	PIT 32	Touchdown
4	02:43	01:48	0:55	Kickoff	PIT 25	3	9	0	9	0	PIT 34	Punt	4	10:18	02:43	7:35	Punt	CIN 16	14	78	6	84	6	PIT 1	Touchdown
5	00:37	00:30	0:07	Interception	PIT 21	1	0	0	0	0	PIT 21	Interception	5	01:48	00:37	1:11	Punt	CIN 29	6	45	-10	35	3	PIT 36	Interception
6	00:30	00:00	0:30	Kickoff	PIT 30	2	-9	0	-9	0	PIT 30	End Half	6	12:11	08:27	3:44	Punt	CIN 33	5	8	0	8	1	CIN 41	Punt
7	15:00	12:11	2:49	Kickoff	PIT 25	6	17	0	17	1	PIT 42	Punt	7	06:23	02:35	3:48	Fumble	PIT 45	8	12	0	12	1	PIT 33	Field Goal
8	08:27	06:23	2:04	Punt	PIT 18	5	27	0	27	2	PIT 45	Fumble	8	01:07	13:10	2:57	Punt	CIN 35	5	65	0	65	4	PIT 1	Touchdown
9	02:35	01:07	1:28	Kickoff	PIT 25	3	2	0	2	0	PIT 27	Punt	9	10:36	06:11	4:25	Punt	CIN 7	6	23	-3	20	1	CIN 27	Punt
10	13:10	10:36	2:34	Kickoff	PIT 23	6	43	-15	28	1	CIN 49	Punt	10	02:59	01:47	1:12	Kickoff	CIN 10	3	1	0	1	0	CIN 11	Punt
11	06:11	02:59	3:12	Punt	PIT 31	9	69	0	69	4	CIN 15	Touchdown	г												
12	01:47	00:00	1:47	Punt	PIT 36	7	48	0	48	3	CIN 27	End Game													

W	EEK 1	3: STE	ELEF	RS 20, RAV	ENS 19																		DE	СЕМВЕ	R 5, 2021
	<b>≫ STE</b>												4	» RAV											
#	RECD	LOST	POSS	OBTAINED	BEGAN	PLAYS	YDS	PEN	NET	1ST	ENDED	GIVEN UP		RECD	LOST	POSS	OBTAINED	BEGAN	PLAYS	YDS	PEN	NET	1ST	ENDED	GIVEN UP
1	08:30	06:55	1:35	Interception	PIT 20	3	9	0	9	0	PIT 29	Punt	1	15:00	08:30	6:30	Kickoff	BAL 25	11	75	-10	65	4	PIT 10	Interception
2	05:17	04:04	1:13	Punt	PIT 27	3	8	0	8	0	PIT 35	Punt	2	06:55	05:17	1:38	Punt	BAL 33	3	-1	0	-1	0	BAL 32	Punt
3	08:37	06:16	2:21	Kickoff	PIT 18	4	24	0	24	1	PIT 42	Punt	3	04:04	08:37	10:27	Punt	BAL 1	16	94	5	99	7	PIT 3	Touchdown
4	01:48	00:27	1:21	Punt	PIT 13	9	52	0	52	3	BAL 35	Field Goal	4	06:16	01:48	4:28	Punt	BAL 27	6	15	5	20	2	BAL 47	Punt
5	15:00	12:44	2:16	Kickoff	PIT 10	6	11	-10	1	1	PIT 11	Punt	5	00:27	00:00	0:27	Kickoff	BAL 25	3	8	-10	-2	0	BAL 23	End Half
6	07:24	03:36	3:48	Kickoff	PIT 20	8	31	0	31	2	BAL 49	Punt	6	12:44	07:24	5:20	Punt	BAL 42	10	46	-5	41	3	PIT 17	Field Goal
7	00:39	14:01	1:38	Punt	PIT 22	4	78	0	78	2	BAL 29	Touchdown	7	03:36	00:39	2:57	Punt	BAL 24	6	19	-5	14	1	BAL 38	Punt
8	11:51	07:18	4:33	Kickoff	PIT 25	10	50	0	50	3	BAL 25	Field Goal	8	14:01	11:51	2:10	Kickoff	BAL 38	5	10	41	51	1	PIT 11	Field Goal
9	06:21	01:48	4:33	Punt	PIT 31	11	59	10	69	5	BAL 5	Touchdown	9	07:18	06:21	0:57	Kickoff	BAL 25	3	-5	0	-5	0	BAL 20	Punt
10	00:12	00:00	0:12	Kickoff	BAL 45	1	-1	0	-1	0	BAL 45	End Game	10	01:48	00:12	1:36	Kickoff	BAL 40	8	65	-5	60	4	PIT 6	Touchdown



W	EEK 1	5: STE	ELEF	RS 19, TITA	NS 13																		DEC	EMBER	R 19, 2021
	<b>♦ 57 6</b>	ELER											-	6 TT											
#	RECD	LOST	POSS	OBTAINED	BEGAN	PLAYS	YDS	PEN	NET	1ST	ENDED	GIVEN UP	#	RECD	LOST	POSS	OBTAINED	BEGAN	PLAYS	YDS	PEN	NET	1ST	ENDED	GIVEN UP
1	15:00	13:23	1:37	Kickoff	PIT 25	4	18	0	18	1	PIT 43	Punt	1	13:23	11:16	2:07	Punt	TEN 30	3	2	0	2	0	TEN 32	Punt
2	11:16	10:10	1:06	Punt	PIT 35	3	4	0	4	0	PIT 39	Punt	2	10:10	07:41	2:29	Punt	PIT 25	6	25	0	25	3	PIT 1	Touchdown
3	07:41	06:07	1:34	Kickoff	PIT 25	3	-4	0	-4	0	PIT 21	Punt	3	06:07	01:13	4:54	Punt	TEN 47	11	40	5	45	3	PIT 8	Field Goal
4	01:13	14:18	1:55	Kickoff	PIT 28	4	22	-5	17	1	PIT 45	Punt	4	14:18	12:46	1:32	Punt	TEN 15	3	13	0	13	0	TEN 20	Fumble
5	12:46	10:35	2:11	Fumble	TEN 36	5	23	-5	18	1	TEN 18	Field Goal	5	10:35	00:18	10:17	Kickoff	TEN 22	19	79	-15	64	6	PIT 14	Field Goal
6	00:18	00:00	0:18	Kickoff	PIT 22	4	40	0	40	2	<b>TEN 38</b>	Missed FG	6	15:00	11:26	3:34	Kickoff	TEN 25	5	24	0	24	1	TEN 49	Punt
7	11:26	10:10	1:16	Punt	PIT 23	3	-4	5	1	0	PIT 24	Punt	7	10:10	07:07	3:03	Punt	TEN 20	5	0	0	0	1	TEN 20	Punt
8	07:07	03:08	3:59	Punt	PIT 37	8	39	24	63	5	TEN 1	Touchdown	8	03:08	00:50	2:18	Kickoff	TEN 25	6	16	0	16	1	TEN 42	Fumble
9	00:50	13:24	2:26	Fumble	TEN 41	7	22	9	31	2	TEN 10	Field Goal	9	13:24	09:16	4:08	Kickoff	TEN 25	7	43	-10	33	2	PIT 42	Interception
10	09:16	07:20	1:56	Interception	TEN 31	4	4	0	4	0	TEN 27	Field Goal	10	07:20	06:36	0:44	Kickoff	TEN 25	2	10	0	10	1	TEN 36	Fumble
11	06:36	04:29	2:07	Fumble	TEN 35	4	5	0	5	0	TEN 30	Field Goal	11	04:29	00:27	4:02	Kickoff	TEN 25	13	65	0	65	4	PIT 16	Downs
12	00:27	00:00	0:27	Downs	PIT 10	1	-1	0	-1	0	PIT 10	End Game													

V	EEK 1	6: STE	ELEF	RS 10, C	HIEFS:	36																D	ECI	EMBER	26, 2021
	<b>ॐ 571</b>													CHII											
#				OBTAINED	BEGAN	PLAYS	YDS	PEN	NET	1ST	ENDED	GIVEN UP		RECD	LOST	POSS	OBTAINED	BEGAN	PLAYS	YDS	PEN	NET	1ST	ENDED	GIVEN UP
1	15:00	12:17	2:43	Kickoff	PIT 25	5	8	0	8	1	PIT 33	Punt	1	12:17	04:07	8:10	Punt	KC 27	14	68	5	73	7	PIT 1	Touchdown
2	04:07	03:59	0:08	Kickoff	PIT 25	1	0	0	0	0	PIT 25	Interception	2	03:59	01:05	2:54	Interception	PIT 49	6	44	5	49	3	PIT 5	Touchdown
3	01:05	13:46	2:19	Kickoff	PIT 20	5	17	0	17	1	PIT 37	Punt	3	13:46	08:45	5:01	Punt	KC 20	10	54	0	54	3	PIT 26	Field Goal
4	08:45	05:03	3:42	Kickoff	PIT 25	9	57	0	57	3	KC 18	Missed FG	4	05:03	02:13	2:50	Missed FG	KC 26	6	74	0	74	3	PIT 8	Touchdown
5	02:13	01:23	0:50	Kickoff	PIT 25	4	6	0	6	0	PIT 34	Downs	5	01:23	00:18	1:05	Downs	PIT 31	6	15	-5	10	1	PIT 21	Missed FG
6	00:18	00:00	0:18	Missed FG	PIT 29	3	21	0	21	1	PIT 44	End Half	6	15:00	13:26	1:34	Kickoff	KC 25	3	9	-5	4	0	KC 29	Punt
7	13:26	12:44	0:42	Punt	PIT 30	2	10	0	10	0	PIT 38	Fumble	7	12:44	08:53	3:51	Fumble	KC 49	7	51	0	51	4	PIT 16	Touchdown
8	08:53	03:34	5:19	Kickoff	PIT 30	15	58	-4	54	4	KC 16	Field Goal	8	03:34	11:57	6:37	Kickoff	KC 25	12	59	0	59	4	PIT 16	Field Goal
9	11:57	11:43	0:14	Kickoff	PIT 30	1	-13	0	-13	0	PIT 30	Fumble	9	11:43	09:41	2:02	Fumble	PIT 7	4	-5	0	-5	0	PIT 12	Field Goal
10	09:41	02:54	6:47	Kickoff	PIT 15	17	85	0	85	6	KC 15	Touchdown	10	02:54	02:16	0:38	Kickoff	KC 25	3	6	0	6	0	KC 31	Punt
1	02:16	00:00	2:16	Punt	PIT 39	10	54	0	54	4	KC 19	End Game													

W	EEK 1	7: STE	ELEF	RS 26, BRO	WNS 1	4																	J	ANUAF	RY 3, 2022
ľ	> STE												1	e Bro											
#	RECD	LOST	POSS	OBTAINED	BEGAN	PLAYS	YDS	PEN	NET	1ST	ENDED	GIVEN UP	#	RECD	LOST	POSS	OBTAINED	BEGAN	PLAYS	YDS	PEN	NET	1ST	ENDED	GIVEN UP
1	15:00	12:14	2:46	Kickoff	PIT 25	5	14	0	14	1	PIT 39	Punt	1	12:14	10:43	1:31	Punt	CLE 27	5	18	0	18	1	CLE 45	Punt
2	10:43	07:57	2:46	Punt	PIT 20	5	15	-5	10	1	PIT 30	Punt	2	07:57	05:28	2:29	Punt	CLE 27	5	40	-5	35	1	PIT 38	Downs
3	05:28	00:43	4:45	Downs	PIT 38	10	26	0	26	2	CLE 36	Downs	3	00:43	14:53	0:50	Downs	CLE 36	3	-6	0	-6	0	CLE 30	Punt
4	14:53	10:39	4:14	Punt	PIT 34	10	46	20	66	5	CLE 5	Touchdown	4	10:39	09:46	0:53	Kickoff	CLE 24	3	1	0	1	0	CLE 25	Punt
5	09:46	07:09	2:37	Punt	PIT 37	3	7	0	7	0	PIT 44	Punt	5	07:09	07:03	0:06	Punt	CLE 26	1	0	0	0	0	CLE 26	Interception
6	07:03	03:02	4:01	Interception	CLE 43	11	39	0	39	3	CLE 4	Field Goal	6	03:02	00:34	2:28	Kickoff	CLE 21	9	38	-5	33	2	PIT 46	Punt
7	00:34	00:00	0:34	Punt	PIT 19	6	15	15	30	2	PIT 49	Interception	7	15:00	12:36	2:24	Kickoff	CLE 35	3	6	0	6	0	CLE 41	Punt
8	12:36	08:20	4:16	Punt	PIT 22	11	61	5	66	3	CLE 12	Field Goal	8	08:20	05:06	3:14	Kickoff	CLE 26	5	17	0	17	1	CLE 43	Punt
9	05:06	02:58	2:08	Punt	PIT 5	3	-1	0	-1	0	PIT 4	Punt	9	02:58	00:56	2:02	Punt	PIT 48	4	48	0	48	2	PIT 3	Touchdow
10	00:56	00:02	0:54	Kickoff	PIT 25	3	1	0	1	0	PIT 26	Punt	10	00:02	13:36	1:26	Punt	CLE 30	5	16	-10	6	1	CLE 36	Punt
11	13:36	09:46	3:50	Punt	PIT 43	8	25	0	25	2	CLE 32	Field Goal	11	09:46	07:23	2:23	Kickoff	CLE 25	3	-3	-17	-20	0	CLE 5	Punt
12	07:23	05:48	1:35	Punt	CLE 37	4	7	0	7	0	CLE 30	Field Goal	12	05:48	01:10	4:38	Kickoff	CLE 24	17	50	26	76	7	PIT 1	Touchdow
13	01:10	00:51	0:19	Kickoff	CLE 45	3	45	0	45	1	CLE 37	Touchdown	13	00:51	00:10	0:41	Kickoff	CLE 20	4	7	0	7	0	CLE 27	Interception
14	00:10	00:00	0:10	Interception	CLF 37	1	-1	0	-1	0	CLF 37	End Game	$\overline{}$												

W	EEK 1	B: STE	ELEI	RS 16, RAV	ENS 13																		J	ANUAF	RY 9, 2022
K	> STE												4	e RAN											
	RECD	LOST	POSS	OBTAINED	BEGAN	PLAYS	YDS	PEN	NET	1ST	ENDED	GIVEN UP		RECD	LOST	POSS	OBTAINED	BEGAN	PLAYS	YDS	PEN	NET	1ST	ENDED	GIVEN UP
1	15:00	12:43	2:17	Kickoff	PIT 38	3	6	0	6	0	PIT 44	Punt	1	12:43	09:57	2:46	Punt	BAL 20	5	19	0	19	1	BAL 46	Fumble
2	09:57	06:06	3:51	Fumble	BAL 39	7	34	-5	29	2	BAL 10	Field Goal	2	06:06	03:56	2:10	Kickoff	BAL 31	4	15	-5	10	1	BAL 41	Interception
3	03:56	01:34	2:22	Interception	PIT 34	4	11	0	11	1	PIT 45	Interception	3	01:34	14:14	2:20	Interception	BAL 25	5	30	0	30	1	PIT 45	Downs
4	14:14	12:21	1:53	Downs	PIT 45	3	1	0	1	0	PIT 46	Punt	4	12:21	11:26	0:55	Punt	BAL 20	3	3	0	3	0	BAL 23	Punt
5	11:26	08:46	2:40	Punt	PIT 29	5	29	0	29	1	BAL 42	Punt	5	08:46	05:34	3:12	Punt	BAL 16	7	25	0	25	2	BAL 41	Punt
6	05:34	04:29	1:05	Punt	PIT 19	3	2	0	2	0	PIT 21	Punt	6	04:29	02:35	1:54	Punt	BAL 30	4	27	0	27	1	PIT 43	Punt
7	02:35	01:46	0:49	Punt	PIT 7	3	0	0	0	0	PIT 7	Punt	7	01:46	00:11	1:35	Punt	PIT 40	8	31	3	34	3	PIT 6	Field Goal
8	00:11	00:00	0:11	Kickoff	PIT 26	1	-1	0	-1	0	PIT 26	End Half	8	15:00	12:32	2:28	Kickoff	BAL 32	5	68	0	68	3	PIT 46	Touchdown
9	12:32	07:41	4:51	Kickoff	PIT 28	8	50	0	50	3	BAL 22	Field Goal	9	07:41	05:34	2:07	Kickoff	BAL 34	3	8	0	8	0	BAL 42	Punt
10	05:34	04:06	1:28	Punt	PIT 35	3	-6	0	-6	0	PIT 29	Punt	10	04:06	14:53	4:13	Punt	BAL 25	8	64	0	64	3	PIT 11	Interception
11	14:53	09:55	4:58	Interception	PIT 20	8	45	-15	30	2	PIT 43	Punt	11	09:55	08:07	1:48	Punt	BAL 14	3	9	0	9	0	BAL 23	Punt
12	08:07	02:54	5:13	Punt		10	60	-10	50	4	BAL 6	Touchdown	12	02:54	01:13	1:41	Kickoff	BAL 32	7	40	0	40	2	PIT 28	Field Goal
13	01:13	00:38	0:35	Kickoff	PIT 25	4	19	0	19	1	PIT 44	Punt	13	00:38	00:07	0:31	Punt	BAL 18	4	12	0	12	1	BAL 30	Punt
14	00:07	00:00	0:07	Punt	PIT 31	1	-1	0	-1	0	PIT 31	End Half	14	10:00	06:24	3:36	Kickoff	BAL 24	7	23	0	23	2	BAL 47	Punt
15	06:24	01:56	4:28	Punt	PIT 17	15	65	0	65	5	BAI 18	Field Goal													

			S.	TEELERS 202	1 REGULAR	SEASON THI	RD DOWN EF	FICIENCY				
					S	TEELERS						
Date	Opponent	3rd & 1	3rd & 2	3rd & 3	3rd & 4	3rd & 5	3rd & 6	3rd & 7	3rd & 8	3rd & 9	3rd & 10+	Total
09/12	at Buffalo	1/1	1/1	0/0	1 / 4	0/1	0/1	0/0	1/1	0/0	0/3	4 / 12
09/19	Las Vegas	0/0	1/1	0/0	0 / 1	1/1	0/1	0/0	2/2	0 / 1	1/5	5 / 12
09/26	Cincinnati	0/0	3 / 4	0/0	2/3	2/2	0/2	0/0	0/0	0/0	2/8	9 / 19
10/03	at Green Bay	1/1	1/1	1/1	1/3	0/2	0/1	0/0	0 / 1	0/0	0/1	4 / 11
10/10	Denver	1/1	2/3	2/2	0/0	0/1	0/0	1/2	0/0	0/0	1/3	7 / 12
10/17	Seattle	1/1	1/1	1/1	1/2	0/0	0/1	0 / 1	0/1	0/2	1 / 4	5 / 14
10/31	at Cleveland	0/0	1 / 2	0/0	0/0	2/3	0/0	0/0	0/2	1/1	0/5	4 / 13
11/08	Chicago	2/5	0 / 2	0 / 1	1/1	0/0	0/0	2/2	1/2	0/0	0 / 4	6 / 17
11/14	Detroit	1/1	0/0	1 / 2	1/3	0/2	1/1	0 / 1	2/3	1/1	0/3	7 / 17
11/21	at L.A. Chargers	0/0	3 / 4	2/3	0 / 1	2/4	1/1	0/0	0 / 1	0/0	0/1	8 / 15
11/28	at Cincinnati	0 / 1	2/2	0/0	0/0	0/0	1/2	2/3	0/0	1/1	1 / 4	7 / 13
12/05	Baltimore	2/3	2/3	0/0	0/0	1/1	0/0	0/0	0/2	0/0	0/3	5 / 12
12/09	at Minnesota	1/3	2/2	0/0	1/2	0/0	0/1	0 / 1	0/0	0/0	0 / 4	4 / 13
12/19	Tennessee	2/2	0/0	0/0	0 / 1	0/1	0/1	0 / 1	0 / 1	0 / 1	0/3	2 / 11
12/26	at Kansas City	1/1	0/0	0/0	2/6	0/0	1/1	0 / 1	1/1	0/0	0/3	5 / 13
01/03	Cleveland	0/0	2/3	1/3	0/1	0/0	0/1	2/2	0/1	0/2	0/5	5 / 18
01/09	at Baltimore	1/2	0/0	0/0	0 / 1	0/0	2/2	1/3	0/3	2/2	0 / 4	6 / 17
	TOTALS	14 / 22	21 / 29	8 / 13	10 / 29	8 / 18	6 / 16	8 / 17	7 / 21	5 / 11	6 / 63	93 / 239
		63.6%	72.4%	61.5%	34.5%	44.4%	37.5%	47.1%	33.3%	45.5%	9.5%	38.9%
		3RD &	1-3: 43 / 64 =	67.2%	3RD &	4-6: 24 / 63 :	38.1%	3R	D & 7-10+: 2	6 / 112 = 23.	.2%	

2021 REGULAR SEASON - DEFENSIVE TAKEAWAYS						
DATE	OPPONENT	TAKEAWAY	QTR.	SCORE	YD-LINE	RESULT
09/12	at Buffalo	C. Heyward FR (T. Watt FF)	2	0-3	PIT-45	Punt
09/19	Las Vegas	None				
09/26	Cincinnati	T. Edmunds INT (J. Burrow)	1	0-0	PIT-29	INT
10/03	at Green Bay	T. Watt FR (C. Wormley FF)	3	10-27	PIT-35	Punt
10/10	Denver	J. Pierre INT (T. Bridgewater: touchback)	4	27-19	PIT-(-8)	EOG
10/17	Seattle	D. Bush FR (T. Watt FF)	5	20-20	SEA-16	FG
10/31	at Cleveland	T. Watt FR (J. Schobert FF)	4	15-10	PIT-20	Punt
11/08	Chicago	C. Heyward INT (J. Fields)	1	7-0	CHI-36	TD
11/14	Detroit	None				
11/21	at L.A. Chargers	C. Sutton INT (J. Herbert)	4	27-34	LAC-15	TD
11/28	at Cincinnati	M. Fitzpatrick INT (J. Burrow)	2	3-24	PIT-3	INT
12/05	Baltimore	M. Fitzpatrick INT (L. Jackson: touchback)	1	0-0	PIT-(-5)	Punt
12/09	at Minnesota	A. Witherspoon INT (K. Cousins)	3	7-29	MIN-46	TD
		A. Witherspoon INT (K. Cousins)	4	20-36	PIT-38	TD
12/19	Tennessee	M. Fitzpatrick FR (A. Maulet FF)	2	0-10	TEN-35	FG
		J. Haden FR (C. Sutton FF)	3	10-13	TEN-41	FG
		J. Schobert INT (R. Tannehill)	4	13-13	PIT-46	FG
		T. Watt FR (R. Tannehill fumble)	4	16-13	TEN-35	FG
12/26	at Kansas City	None				
01/03	Cleveland	A. Witherspoon INT (B. Mayfield)	2	7-0	CLV-43	FG
		T. Norwood INT (B. Mayfield)	4	26-14	CLV-37	EOG
01/09	at Baltimore	H. Mondeaux FR (T. Watt FF)	1	0-0	BLT-39	FG
		T. Edmunds INT (T. Huntley)	1	3-0	PIT-34	INT
		C. Sutton INT (T. Huntley: touchback)	4	6-10	PIT-(-6)	Punt

		2021 REGULAR SEASON - OFFENSIVE GIVEAWAYS				
DATE	OPPONENT	TAKEAWAY	QTR.	SCORE	YD-LINE	RESULT
09/12	at Buffalo	None				
09/19	Las Vegas	B. Roethlisberger INT (T. Mullen Jr.)	1	0-0	LV-43	FG
09/26	Cincinnati	B. Roethlisberger INT (L. Wilson)	1	0-0	PIT-42	TD
		B. Roethlisberger INT (L. Wilson)	3	7-17	PIT-32	TD
10/03	at Green Bay	B. Roethlisberger fumble (K. Keke FF; K. Clark FR)	2	7-7	PIT-23	TD
		B. Roethlisberger INT (E. Stokes)	4	17-27	GB-42	EOG
10/10	Denver	B. Roethlisberger fumble (M. Reed FF; A. Johnson FR)	1	7-0	PIT-39	FG
10/17	Seattle	B. Roethlisberger fumble (K. Hyder Jr. FR)	4	17-17	PIT-35	Punt
10/31	at Cleveland	None				
11/08	Chicago	None				
11/14	Detroit	M. Rudolph INT (J. Okwara)	1	7-0	DET-39	Punt
		D. Johnson fumble (M. Gilbert FF; A. Oruwariye FR)	5	16-16	DET-45	Missed FG
		P. Freiermuth fumble (W. Harris FF; T. Flowers FR)	5	16-16	DET-38	EOG
11/21	at L.A. Chargers	None				
11/28	at Cincinnati	B. Roethlisberger INT (E. Apple)	1	0-7	CIN-45	FG
		B. Roethlisberger INT (M. Hilton)	2	3-31	PIT-24	TD
		B. Roethlisberger fumble (T. Hendrickson FF; S. Hubbard FR)	3	3-31	PIT-45	FG
12/05	Baltimore	None				
12/09	at Minnesota	B. Roethlisberger INT (B. Breeland)	3	0-26	PIT-48	FG
12/19	Tennessee	None				
12/26	at Kansas City	B. Roethlisberger INT (C. Ward)	1	0-7	PIT-49	TD
		D. Johnson fumble (T. Mathieu FR)	3	0-23	KC-49	TD
		B. Roethlisberger fumble (T. Wharton FF; J. Reed FR)	4	3-33	PIT-17	FG
01/03	Cleveland	B. Roethlisberger INT (A. Green)	3	10-0	CLV-42	Punt
01/09	at Baltimore	B. Roethlisberger INT (G. Stone)	1	3-0	BLT-25	Downs

	2021 REGULAR SEASON - SPECIAL TEAMS/MISC TAKEAWAYS						
DATE	OPPONENT	TAKEAWAY	QTR.	SCORE	YD-LINE	RESULT	
11/08	Chicago	C. Boswell FR (J. Pierre FF)	4	23-13	CHI-42	Punt	
	2021 REGULAR SEASON - SPECIAL TEAMS/MISC GIVEAWAYS						
DATE	OPPONENT	TAKEAWAY	QTR.	SCORE	YD-LINE	RESULT	
11/08	Chicago	R. McCloud fumble (J. lyiegbuniwe FF; D. Houston-Carson FR)	4	23-20	PIT-25	TD	

2021 REGULAR SEASON - TURNOVERS				
Offense:	19 Giveaways 60 Points (6 TD, 6 FG)	Ratio		
Defense:	21 Takeaways 50 Points (4 TD, 7 FG)	+2 (22 takes, 20 gives)		
Special Teams:	1 Giveaway 7 Points (1 TD, 0 FG)	Points Off Turnovers Ratio		
	1 Takeaway 0 Points (0 TD, 0 FG)	-17 (50 scored, 67 allowed)		

		FOR	CED TURNOV	/ERS		TURN	IOVERS CON	/ERTED		OUT	COME
DATE	OPPONENT	FUM	INTS	TOTAL	TD	FG	PTS.	PTS. PCT.	TD PCT.	NET DIFF.	RESULT
09/12	Pittsburgh	1	0	1	0	0	0	0.0	0.0	+1	W
09/12	at Buffalo	0	0	0	0	0	0	0.0	0.0	-1	L
09/19	Pittsburgh	0	0	0	0	0	0	0.0	0.0	-1	L
09/19	Las Vegas	0	1	1	0	1	3	100.0	0.0	+1	W
09/26	Pittsburgh	0	1	1	0	0	0	0.0	0.0	-1	L
09/20	Cincinnati	0	2	2	2	0	14	100.0	100.0	+1	W
10/03	Pittsburgh	1	0	1	0	0	0	0.0	0.0	-1	L
10/03	at Green Bay	1	1	2	1	0	7	50.0	100.0	+1	W
10/10	Pittsburgh	0	1	1	0	0	0	0.0	0.0	0	W
10/10	Denver	1	0	1	0	1	3	100.0	0.0	0	L
10/17	Pittsburgh	1	0	1	0	1	3	100.0	0.0	0	W
10/17	Seattle	1	0	1	0	0	0	0.0	0.0	0	L
	Pittsburgh	1	0	1	0	0	0	0.0	0.0	+1	W
10/31	at Cleveland	0	0	0	0	0	0	0.0	0.0	-1	L
	Pittsburgh	1	1	2	1	0	7	50.0	100.0	+1	W
11/08	Chicago	1	0	1	1	0	7	100.0	100.0	-1	L
	Pittsburgh	0	0	0	0	0	0	0.0	0.0	-3	T-16
11/14	Detroit	2	1	3	0	0	0	0.0	0.0	+3	T
11/01	Pittsburgh	0	1	1	1	0	7	100.0	100.0	+1	L
11/21	at L.A. Chargers	0	0	0	0	0	0	0.0	0.0	-1	W
11/00	Pittsburgh	0	1	1	0	0	0	0.0	0.0	-2	L
11/28	at Cincinnati	1	2	3	1	2	13	100.0	33.3	+2	W
	Pittsburgh	0	1	1	0	0	0	0.0	0.0	+1	W
12/05	Baltimore	0	0	0	0	0	0	0.0	0.0	-1	L
10/00	Pittsburgh	0	2	2	2	0	15	100.0	100.0	+1	L
12/09	at Minnesota	0	1	1	0	1	3	100.0	0.0	-1	W
	Pittsburgh	3	1	4	0	4	12	100.0	0.0	+4	W
12/19	Tennessee	0	0	0	0	0	0	0.0	0.0	-4	L
	Pittsburgh	0	0	0	0	0	0	0.0	0.0	-3	L
12/26	at Kansas City	2	1	3	2	1	17	100.0	66.7	+3	W
	Pittsburgh	0	2	2	0	1	3	50.0	0.0	+1	W
01/03	Cleveland	0	1	1	0	0	0	0.0	0.0	-1	L
	Pittsburgh	1	2	3	0	1	3	33.3	0.0	+2	W
01/09	at Baltimore	0	1	1	0	0	0	0.0	0.0	-2	L
	STEELERS	9	13	22	4	7	50	50.0	36.4	+2	9-7
	OPPONENTS	9	11	20	7	6	67	65.0	53.8	-2	7-9

	2021 REGULAR SEASON									
			QU	ARTERBACK SACKS						
DATE	OPPONENT	SACKS	YARDS	PLAYERS						
09/12	at Buffalo	3.0	16	T.J. Watt 2.0-10.0, Cameron Heyward 1.0-6.0						
09/19	Las Vegas	2.0	9	Melvin Ingram III 1.0-8.0, T.J. Watt 1.0-1.0						
09/26	Cincinnati	0.0	0							
10/03	at Green Bay	3.0	12	T.J. Watt 2.0-6.0, Devin Bush 1.0-6.0						
10/10	Denver	2.0	20	Devin Bush 1.0-12.0, Henry Mondeaux 1.0-8.0						
10/17	Seattle	5.0	44	T.J. Watt 2.0-13.0, Alex Highsmith 1.5-15.5, Cameron Heyward 1.0-8.0, Chris Wormley 0.5-7.5						
10/31	at Cleveland	4.0	15	T.J. Watt 1.5-7.5, Isaiahh Loudermilk 1.0-0.0, Chris Wormley 1.0-5.0, Cameron Heyward 0.5-2.5						
11/08	Chicago	3.0	13	T.J. Watt 3.0-13.0						
11/14	Detroit	4.0	37	Cameron Heyward 2.0-18.0, Terrell Edmunds 1.0-13.0, T.J. Watt 1.0-6.0						
11/21	at L.A. Chargers	2.0	8	Alex Highsmith 1.5-6.0, Taco Charlton 0.5-2.0						
11/28	at Cincinnati	2.0	18	Cameron Heyward 1.0-6.0, Chris Wormley 1.0-12.0						
12/05	Baltimore	7.0	34	T.J. Watt 3.5-12.0, Chris Wormley 2.5-19.0, Cameron Heyward 1.0-3.0						
12/09	at Minnesota	0.0	0							
12/19	Tennessee	4.0	36	T.J. Watt 1.5-15.0, Derrek Tuszka 1.0-8.0, Chris Wormley 1.0-8.0, Cameron Heyward 0.5-5.0						
12/26	at Kansas City	2.0	4	Cameron Heyward 1.0-4.0, Alex Highsmith 1.0-0.0						
01/03	Cleveland	9.0	46	T.J. Watt 4.0-25.0, Alex Highsmith 2.0-14.0, Cameron Heyward 1.0-1.0, Henry Mondeaux 1.0-1.0, Derrek Tuszka 1.0-5.0						
01/09	at Baltimore	3.0	9	Cameron Heyward 1.0-2.0, T.J. Watt 1.0-3.0, Chris Wormley 1.0-4.0						
TOTALS	TOTALS		321	T.J. WATT 22.5-111.5, CAMERON HEYWARD 10.0-55.5, CHRIS WORMLEY 7.0-55.5, ALEX HIGHSMITH 6.0-35.5, HENRY MONDEAUX 2.0-9.0, DERREK TUSZKA 2.0-13.0, DEVIN BUSH 2.0-18.0, ISAIAHH LOUDERMILK 1.0-0.0, MELVIN INGRAM III 1.0-8.0, TERRELL EDMUNDS 1.0-13.0, TACO CHARLTON 0.5-2.0						

			QUARTERBACK HITS
DATE	OPPONENT	QBH	PLAYERS
09/12	at Buffalo	8	T.J. Watt 5, Tyson Alualu 1, Cameron Heyward 1, Melvin Ingram III 1
09/19	Las Vegas	5	Melvin Ingram III 3, Jamir Jones 1, T.J. Watt 1
09/26	Cincinnati	0	
10/03	at Green Bay	7	Devin Bush 2, Melvin Ingram III 2, T.J. Watt 2, Cameron Heyward 1
10/10	Denver	5	Devin Bush 2, T.J. Watt 2, Henry Mondeaux 1
10/17	Seattle	8	Alex Highsmith 4, T.J. Watt 2, Cameron Heyward 1, Chris Wormley 1
10/31	at Cleveland	6	T.J. Watt 3, Cameron Heyward 2, Chris Wormley 1
11/08	Chicago	8	Cameron Heyward 3, T.J. Watt 3, Alex Highsmith 2
11/14	Detroit	6	Cameron Heyward 2, T.J. Watt 2, Terrell Edmunds 1, Alex Highsmith 1
11/21	at L.A. Chargers	5	Alex Highsmith 3, Taco Charlton 1, Arthur Maulet 1
11/28	at Cincinnati	3	Cameron Heyward 1, Derrek Tuszka 1, Chris Wormley 1
12/05	Baltimore	10	T.J. Watt 6, Chris Wormley 3, Cameron Heyward 1
12/09	at Minnesota	6	Montravius Adams Sr. 2, Chris Wormley 2, Taco Charlton 1, T.J. Watt 1
12/19	Tennessee	8	T.J. Watt 4, Cameron Heyward 1, Alex Highsmith 1, Joe Schobert 1, Chris Wormley 1
12/26	at Kansas City	3	Montravius Adams Sr. 1, Cameron Heyward 1, Alex Highsmith 1
01/03	Cleveland	11	T.J. Watt 5, Cameron Heyward 2, Alex Highsmith 2, Henry Mondeaux 1, Derrek Tuszka 1
01/09	at Baltimore	7	T.J. Watt 3, Cameron Heyward 1, Alex Highsmith 1, Arthur Maulet 1, Chris Wormley 1
TOTALS	S	106	T.J. WATT 39, CAMERON HEYWARD 17, ALEX HIGHSMITH 15, CHRIS WORMLEY 10, MELVIN INGRAM III 6, DEVIN BUSH 4, MONTRAVIUS ADAMS SR. 3, HENRY MONDEAUX 2, ARTHUR MAULET 2, DERREK TUSZKA 2, TACO CHARLTON 2, TYSON ALUALU 1, TERRELL EDMUNDS 1, JAMIR JONES 1, JOE SCHOBERT 1

			PASSES DEFENSED
DATE	OPPONENT	PD	PLAYERS
09/12	at Buffalo	6	Cameron Heyward 2, Cameron Sutton 2, Melvin Ingram III 1, James Pierre 1
09/19	Las Vegas	4	Joe Schobert 2, Cameron Heyward 1, Chris Wormley 1
09/26	Cincinnati	2	Terrell Edmunds 1, James Pierre 1
10/03	at Green Bay	4	Joe Haden 1, Isaiahh Loudermilk 1, Joe Schobert 1, Cameron Sutton 1
10/10	Denver	7	Cameron Heyward 2, James Pierre 2, Joe Haden 1, Arthur Maulet 1, Joe Schobert 1
10/17	Seattle	5	T.J. Watt 3, Tre Norwood 1, Chris Wormley 1
10/31	at Cleveland	2	Minkah Fitzpatrick 1, Joe Haden 1
11/08	Chicago	4	Devin Bush 1, Joe Haden 1, Cameron Heyward 1, T.J. Watt 1
11/14	Detroit	4	Tre Norwood 2, Terrell Edmunds 1, Joe Haden 1
11/21	at L.A. Chargers	4	Isaiah Buggs 1, Cameron Heyward 1, Karl Joseph 1, Cameron Sutton 1
11/28	at Cincinnati	3	Minkah Fitzpatrick 1, Isaiahh Loudermilk 1, Ahkello Witherspoon 1
12/05	Baltimore	4	Montravius Adams Sr. 1, Minkah Fitzpatrick 1, Joe Schobert 1, Ahkello Witherspoon 1
12/09	at Minnesota	8	Ahkello Witherspoon 3, Devin Bush 2, Terrell Edmunds 1, Minkah Fitzpatrick 1, Cameron Sutton 1
12/19	Tennessee	3	Devin Bush 1, Taco Charlton 1, Joe Schobert 1
12/26	at Kansas City	2	Minkah Fitzpatrick 1, Ahkello Witherspoon 1
01/03	Cleveland	11	Ahkello Witherspoon 3, Cameron Heyward 2, T.J. Watt 2, Minkah Fitzpatrick 1, Joe Haden 1, Isaiahh Loudermilk 1, Tre Norwood 1
01/09	at Baltimore	7	Terrell Edmunds 3, Minkah Fitzpatrick 1, Cameron Sutton 1, T.J. Watt 1, Chris Wormley 1
TOTALS	S	80	CAMERON HEYWARD 9, AHKELLO WITHERSPOON 9, T.J. WATT 7, MINKAH FITZPATRICK 7, CAMERON SUTTON 6, JOE HADEN 6, TERRELL EDMUNDS 6, JOE SCHOBERT 6, DEVIN BUSH 4, JAMES PIERRE 4, TRE NORWOOD 4, CHRIS WORMLEY 3, ISAIAHH LOUDERMILK 3, ISAIAH BUGGS 1, ARTHUR MAULET 1, MELVIN INGRAM III 1, KARL JOSEPH 1, TACO CHARLTON 1, MONTRAVIUS ADAMS SR. 1

					2021 R	FGIII AR	SEASON	N PITTS	RURGH	STEELER	S PI AVE	R PART	TICIPATI	ON							
	@ BUF	LV	CIN	@ GB	DEN	SEA			DET		@ CIN		@ MIN	TEN	@ KC	CLE	@ BAL				
PLAYERS	9/12	9/19	9/26	10/3	10/10	10/17	10/31	11/8	11/14	11/21	11/28	12/5	12/9	12/19	12/26	1/3	1/9	GP	GS	DNP	I
DeMarkus Acy	IR A	Α	Α .	Λ	Α .	A .	Α .	Λ Λ	Λ	Α .	Λ	۸	۸ .	A D.(010	A P	۸	۸	0/0	0/0	0	0
Montravius Adams Sr. Marcus Allen	P	P	P	P	P	P	P	P	P	P	P	<b>DE</b>	P	R/C19	R/C19	DE LILB	<b>DE</b>	5/55 16/33	3/7 1/3	0	0
Tyson Alualu	NT	NT	IR	IR	IR	IR	IR	IR	IR	IR	IR	IR	IR	IR	IR	IR	IR	2/174	2/111	0	0
Daniel Archibong	PS	PS	PS	PS	PS	PS	PS	PS	PS	Р	P	PS	PS	PS	PS	PS/C19	PS	2/2	0/0	0	0
Kalen Ballage	P	P	P	P	P	P	P	P	P	P	P	P	P	P	P	P	P	17/51	0/8	0	0
Zach Banner Jordan Berry	IR NOT	IR NOT	IR NOT	IR NOT	IR NOT	SI NOT	SI NOT	SI	NOT	P NOT	P NOT	P NOT	P	P NOT	R/C19 NOT	R/C19 NOT	NOT	7/30 1/92	0/2	0	0
Chris Boswell	P	P	P	P	P	P	P	P	P	P	P	P	P	P	P	P	P	17/104	0/0	0	0
Isaiah Buggs	P	P	NT	NT	P	NT	NT	NT	P	NT	SI	SI	SI	SI	R/C19	SI	NOT	10/29	6/7	0	5
Devin Bush	LILB	SI	LILB	LILB	LILB	LILB	LILB	LILB	LILB	LILB	LILB	LILB	LILB	LILB	R/C19	R/C19	LILB	14/35	14/34	0	1
Rico Bussey	PSI	PSI	PSI PS	PSI PS	PSI PS	PSI PS	PSI P	PSI P	PSI P	PSI LOLB	PSI LOLB	PSI P	PSI P	PSI P	PSI P	PS P	P	0/0 11/55	0/0 2/14	0	0
Taco Charlton  Demarcus Christmas	IR	IR	IR.	IR	IR	IR	IR	IR	IR	IR	IR	IR	IR	IR	IR	IR	IR	0/0	0/0	0	0
Chase Claypool	P	WR	WR	SI	WR	WR	WR	WR	SI	WR	WR	P	WR	WR	WR	WR	WR	15/31	13/19	0	2
Carlos Davis	P	SI	SI	SI	SI	SI	IR	IR	IR	IR	IR	SI	SI	Р	P	P	SI	4/11	0/0	0	8
Khalil Davis Joshua Dobbs	IR	ıR	IR.	IR	IR	IR	IR	IR	IR	IR	IR	IR	PS IR	IR	IR	IR	IR	0/3	0/0	0	0
Kevin Dotson	LG	LG	LG	LG	LG	LG	LG	LG	LG	Active	IR IR	IR IR	IR IR	IR IR	IRD	IRD	IRD	9/22	9/13	0	0
Eric Ebron	TE	P	P	TE	P	P	SI	SI	P	TE	IR	IR	IR	IR	IR	IR	IR	8/106	3/59	0	2
Terrell Edmunds	SS	SS	SS	SS	SS	SS	SS	SS	SS	SS	SS	SS	SS	SS	SS	SS	SS	17/64	17/60	0	0
Trey Edmunds	PS	PS	PS	PS	PS	PS	PS	PS	PS	PS	PS	PS	PS	PS	P	P	PS	2/37	0/0	0	0
B.J. Finney Minksh Eitzpatrick	X	P FS	P FS	P FS	X	P	X	X	SI FS	P R/C19	RG	LG	SI	IR EC	IR FS	IR FS	IR FS	7/72	2/15 16/59	0	0
Minkah Fitzpatrick Pat Freiermuth	FS TE	TE	P	TE	FS P	FS P	FS P	FS TE	TE	TE	FS TE	FS TE	FS P	FS TE	SI	P P	P	16/64 16/16	9/9	0	1
Zach Gentry	P	P	TE	P	TE	TE	TE	TE	P	P	TE	TE	TE	TE	TE	TE	TE	17/23	12/13	0	0
Ulysees Gilbert III	Р	P	P	P	Р	Р	P	P	P	P	P	Р	P	P	Р	P	P	17/28	0/0	0	0
Mark Gilbert	PS	PS	PS	PS	PS	٨	۸ .	۸	۸	۸	۸	٨	۸.	۸	٨	۸	٨	0/8	0/0	0	0
Chaz Green	PS	PS	PS	P	PS	PS	PS	PS	PS	PS	PS	P	X	PS	PS	PS	PS	2/39	0/8	1	0
Kendrick Green Joe Haden	LCB	SI	LCB	LCB	C LCB	C LCB	C LCB	LCB	C LCB	C SI	C SI	SI	C SI	C LCB	C LCB	LCB	X P	15/15 12/158	15/15	0	5
Joe Haeg	P	P	P	LT	P	P	Х	Х	P	P	X	R/C19	R/C19	P	P	P	LT	12/79	2/40	3	0
Najee Harris	RB	RB	RB	RB	RB	RB	RB	RB	RB	RB	RB	RB	RB	RB	RB	RB	RB	17/17	17/17	0	0
Pressley Harvin III	P	P	P	P	P	P	P	P	P	P	P	P	P	P	SI	SI	P	15/15	0/0	0	2
Dwayne Haskins	SI	SI	SI	SI	SI	SI	SI	SI	X	SI	SI	SI	SI	SI	SI	SI	SI	0/16	0/13	1	1
J.C. Hassenauer	P	P	P	P	P	P DT	P DT	P	P	C	IR DT	IR	IR DT	IR DT	P	LG	LG	13/28	3/7	0	0
Cameron Heyward Alex Highsmith	ROLB	DT ROLB	SI	DT ROLB	DT ROLB	ROLB	ROLB	DT ROLB	DT ROLB	DT ROLB	DT ROLB	DT ROLB	DT ROLB	ROLB	DT ROLB	ROLB	DT ROLB	17/166 16/32	17/131 16/21	0	1
Melvin Ingram III	P	P	LOLB	P	P	P	SI	A	A A	A	A A	A A	^	A A	A A	^	A A	6/128	1/102	0	1
Buddy Johnson	Р	Р	X	SI	SI	SI	SI	SI	SI	SI	SI	Р	P	SI	SI	SI	IR	4/4	0/0	1	1
Diontae Johnson	WR	WR	SI	WR	WR	WR	WR	P	WR	WR	WR	WR	WR	WR	WR	WR	P	16/47	14/39	0	1
Jamir Jones	P	P	LOLB	۸	^ P	^	PS	PS PS	PS	^ P	۸ .	^	^	PS	PS	PS	PS PS	3/15	1/1	0	0
Karl Joseph Miles Killebrew	PS P	PS P	PS P	PS P	P	PS P	PS	PS	PS	P	PS P	PS P	PS P	PS	P	P	PS	2/65 17/95	0/49	0	0
Christian Kuntz	P	P	P	P	P	P	P	P	P	P	P	P	P	P	P	P	P	17/17	0/0	0	0
Justin Layne	Р	Р	Р	Р	Р	Р	P	Р	Р	Р	Р	Р	Р	Р	Р	P	P	17/43	0/0	0	0
John Leglue	PS	PS	PS	PS	PS	PS	PS	PS	PS	PS	Χ	P	LG	LG	LG	LG	LG	6/6	5/5	1	0
Isaiahh Loudermilk	SI	P	P	P	P	P	P	P	P PS	SI	P .	P	P .	P	DT	DT ^	P	15/15	2/2	0	2
Isaiah Mack Arthur Maulet	P	P	P	P	RCB	PS P	PS P	PS P	PS	P	P	P	P	P	RCB	R/C19	P	0/23 16/50	0/1 2/14	0	0
Ray-Ray McCloud	P	P	P	P	P	P	WR	P	WR	P	R/C19	P	WR	P	WR	WR	P	16/48	5/8	0	0
Anthony McFarland Jr.	IR	IR	IR	IR	IR	IRD	P	SI	SI	SI	P	SI	SI	SI	R/C19	R/C19	SI	2/13	0/0	0	7
Anthony Miller	Α	٨	Α	۸	٨	Α	Α	Α	PS	Α	Α	Α		٨				2/13			
Henry Mondeaux	+		_			_						_			^	۸	Α	0/49	0/17	0	0
	PS	Active	Р	P	P	P	P	P	Р	P	NT	P	P	NT	P	Р	A P	0/49 15/26	2/2	0	0
Dan Moore Jr.	PS LT		P LT	P LT	P LT	P LT				P LT	NT LT	P LT			P LT		Α	0/49 15/26 16/16	2/2 16/16	0	1
Dan Moore Jr. James Morgan	LT ^	Active LT	LT	LT	LT	LT	P LT	P LT	P LT	P LT PS	LT	LT	P LT	NT LT	LT	P LT	P SI	0/49 15/26 16/16 0/0	2/2 16/16 0/0	0	1
Dan Moore Jr. James Morgan Tre Norwood	LT ^ FS RT	Active LT ^ P RT	LT ^ P RT	LT ^ P SI	LT ^ P RT	LT ^ P RT	P LT ^ P RT	P LT ^ P RT	P LT ^ FS RT	P LT PS FS RT	LT ^ P RT	LT ^ P RT	P LT	NT LT ^ P RT	LT ^ P RT	P LT ^ P RT	P SI A P RT	0/49 15/26 16/16 0/0 17/17 16/46	2/2 16/16 0/0 3/3 16/35	0 0 0 0	0 0 0
Dan Moore Jr. James Morgan Tre Norwood Chukwuma Okorafor James Pierre	FS RT P	Active LT ^ P RT RCB	P RT P	P SI P	P RT RCB	P RT	P LT ^ P RT P	P LT ^ P RT	P LT ^ FS RT P	P LT PS FS RT RCB	P RT RCB	P RT P	P LT ^ P RT P	NT LT ^ P RT P	P RT P	P LT ^ P RT P	P SI A P RT P	0/49 15/26 16/16 0/0 17/17 16/46 17/33	2/2 16/16 0/0 3/3 16/35 4/4	0 0 0 0 0	0 0 0
Dan Moore Jr. James Morgan Tre Norwood Chukwuma Okorafor James Pierre Malcolm Pridgeon	FS RT P	Active LT ^ P RT RCB PS	P RT P	P SI P PS	P RT RCB	P RT P	P LT ^ P RT P	P LT ^ P RT P	P LT ^ FS RT P	P LT PS FS RT RCB	P RT RCB	P RT P PS	P LT ^ P RT P	NT LT ^ P RT P	LT	P LT ^ P RT P	P SI A P P RT P PS	0/49 15/26 16/16 0/0 17/17 16/46 17/33 0/0	2/2 16/16 0/0 3/3 16/35 4/4 0/0	0 0 0 0 0 0	0 0 0 1
Dan Moore Jr. James Morgan Tre Norwood Chukwuma Okorafor James Pierre Malcolm Pridgeon Kevin Rader	FS RT P PS PS	Active LT  P RT RCB PS PS	P PS PS	P SI P PS PS	P RT RCB PS	P RT P PS PS	P LT ^ P RT P PS PS	P LT ^ P RT P PS PS	P LT ^ FS RT P PS PS	P LT PS FS RT RCB PS	P RT RCB	P RT P PS P	P LT ^ P RT P PS P	NT LT ^ P RT P PS SI	P RT P PS/C19	P LT ^ P RT P PS P	P SI A P RT P PS TE	0/49 15/26 16/16 0/0 17/17 16/46 17/33 0/0 6/7	2/2 16/16 0/0 3/3 16/35 4/4 0/0 1/2	0 0 0 0 0 0	0 0 0 1 0 0
Dan Moore Jr. James Morgan Tre Norwood Chukwuma Okorafor James Pierre Malcolm Pridgeon Kevin Rader Ben Roethlisberger	FS RT P	Active LT ^ P RT RCB PS	P RT P	P SI P PS	P RT RCB	P RT P	P LT ^ P RT P	P LT ^ P RT P	P LT ^ FS RT P	P LT PS FS RT RCB	P RT RCB	P RT P PS	P LT ^ P RT P	NT LT ^ P RT P	LT	P LT ^ P RT P	P SI A P P RT P PS	0/49 15/26 16/16 0/0 17/17 16/46 17/33 0/0	2/2 16/16 0/0 3/3 16/35 4/4 0/0	0 0 0 0 0 0	0 1 0 0 1 0 0 0
Dan Moore Jr.  James Morgan Tre Norwood Chukwuma Okorafor James Pierre Malcolm Pridgeon Kevin Rader Ben Roethlisberger Mason Rudolph Jaylen Samuels	FS RT P PS PS QB X PS	Active LT APP RT RCB PS PS QB X PS	P RT P PS PS QB X PS	P PS PS QB X PS	P RT RCB PS PS QB X PS	P PS PS QB X PS	P LT A P RT P PS PS QB X A	P LT A P RT P OB V A	P LT ^ FS RT P PS PS R/C19 QB	P LT PS FS RT RCB PS QB X	P RT RCB PS SI QB X	P RT P PS P QB X	P LT ^ P RT P PS P QB	NT LT ^ P RT P PS SI QB	LT	P LT A P RT P PS P QB X A	P P SI A P P PS TE QB X A	0/49 15/26 16/16 0/0 17/17 16/46 17/33 0/0 6/7 16/249 2/17 0/45	2/2 16/16 0/0 3/3 16/35 4/4 0/0 1/2 16/247 1/10 0/8	0 0 0 0 0 0 0 0 0 0	0 1 0 0 1 1 0 0 0 0 0 0 0 0 0 0 0 0 0 0
Dan Moore Jr. James Morgan Tre Norwood Chukwuma Okorafor James Pierre Malcolm Pridgeon Kevin Rader Ben Roethlisberger Mason Rudolph Jaylen Samuels Tegray Scales	FS RT P PS PS QB X PS NOTT	Active LT A P RT RCB PS PS QB X PS NOTT	P RT P PS PS QB X PS NOTT	P PS PS QB X PS NOTT	PRT RCB PS QB X PS NOTT	P PS PS QB X PS NOTT	P LT A P RT P PS PS QB X A NOT	P LT A P RT P PS P QB X A NOTT	P LT  FS RT P PS PS R/C19 QB  NOTT	P LT PS FS RT RCB PS PS QB X A NOTT	P RT RCB PS SI QB X A NOTT	P RT P PS P QB X A NOTT	P LT  P RT P PS P QB X  NOTT	NT LT A P RT P SI QB X A NOTT	P P PS/C19 P QB P A NOTT	P LT A P RT P PS P QB X A P	P P SI A P P PS TE QB X A SI	0/49 15/26 16/16 0/0 17/17 16/46 17/33 0/0 6/7 16/249 2/17 0/45 1/5	2/2 16/16 0/0 3/3 16/35 4/4 0/0 1/2 16/247 1/10 0/8 0/0	0 0 0 0 0 0 0 0 0 0	0 11 0 0 0 1 0 0 0 0 0 0 0 0 0 0 0 0 0
Dan Moore Jr. James Morgan Tre Norwood Chukwuma Okorafor James Pierre Malcolm Pridgeon Kevin Rader Ben Roethlisberger Mason Rudolph Jaylen Samuels Tegray Scales Joe Schobert	FS RT PS PS QB X PS NOTT RILB	Active LT AP P RT RCB PS PS QB X PS NOTT RILB	P RT P PS PS QB X PS NOTT RILB	P SI P PS PS QB X PS NOTT RILB	PRT RCB PS PS QB X PS NOTT RILB	LT A P RT P PS PS QB X PS NOTT RILB	P LT A P RT P PS PS QB X A NOT RILB	P LT A P RT P PS P QB X A NOTT RILB	P LT	P LT PS FS RT RCB PS QB X A NOTT RILB	PRT RCB PS SI QB X NOTT RILB	P PS P QB X A NOTT RILB	P LT A P RT P PS P QB X A NOTT RILB	NT LT  P RT P SI QB X  NOTT RILB	LT A P RT P PS/C19 P QB P A NOTT RILB	P LT A P RT P PS P QB X A P R/C19	P P SI A P P PS TE QB X A SI RILB	0/49 15/26 16/16 0/0 17/17 16/46 17/33 0/0 6/7 16/249 2/17 0/45 1/5 16/93	2/2 16/16 0/0 3/3 16/35 4/4 0/0 1/2 16/247 1/10 0/8 0/0 16/81	0 0 0 0 0 0 0 0 0 0 0 0 0	0 11 0 0 0 0 0 0 0 0 0 0 0 0 0 0 0 0 0
Dan Moore Jr. James Morgan Tre Norwood Chukwuma Okorafor James Pierre Malcolm Pridigeon Kevin Rader Ben Roethilsberger Mason Rudolph Jaylen Samuels Tegray Scales Joe Schobert Delontae Scott	FS RT P PS QB X PS NOTT RILB	Active LT AP P RT RCB PS PS QB X PS NOTT RILB PS	P PS PS QB X PS NOTT RILB	P PS PS QB X PS NOTT	PRT RCB PS QB X PS NOTT	LT A P RT P PS PS QB X PS NOTT RILB PS	P LT A P RT P PS PS QB X A NOT RILB	P LT A P RT P PS P QB X A NOTT RILB PS	P LT	P LT PS FS RT RCB PS QB X A NOTT RILB	P RT RCB PS SI QB X A NOTT	P PS P QB X A NOTT RILB	P LT  P RT P PS P QB X  NOTT	NT LT A P RT P SI QB X A NOTT RILB PS	LT A P RT P PS/C19 P QB P A NOTT RILB PS	P LT	P P SI A P P PS TE QB X A SI RILB PS	0/49 15/26 16/16 0/0 17/17 16/46 17/33 0/0 6/7 16/249 2/17 0/45 1/5 16/93	2/2 16/16 0/0 3/3 16/35 4/4 0/0 1/2 16/247 1/10 0/8 0/0 16/81 0/0	0 0 0 0 0 0 0 0 0 0 0 0 0 0 0	0 11 0 0 0 0 0 0 0 0 0 0 0 0 0 0 0 0 0
Dan Moore Jr. James Morgan Tre Norwood Chukwuma Okorafor James Pierre Malcolm Pridgeon Kevin Rader Ben Roethlisberger Mason Rudolph Jaylen Samuels Tegray Scales Joe Schobert Delontae Scott John Simon	FS RT PS PS QB X PS NOTT RILB	Active LT AP P RT RCB PS PS QB X PS NOTT RILB	P RT P PS PS QB X PS NOTT RILB	P SI P PS PS QB X PS NOTT RILB	PRT RCB PS QB X PS NOTT RILB PS	LT A P RT P PS PS QB X PS NOTT RILB	P LT A P RT P PS PS QB X A NOT RILB	P LT A P RT P PS P QB X A NOTT RILB	P LT	P LT PS FS RT RCB PS QB X A NOTT RILB	PRT RCB PS SI QB X A NOTT RILB	P PS P QB X A NOTT RILB	P LT A P RT P PS P QB X A NOTT RILB PS	NT LT A P RT P SI QB X A NOTT RILB PS Active	LT A P RT P PS/C19 P QB P A NOTT RILB	P LT A P RT P PS P QB X A P R/C19 PS Active	P P SI P P P S T E QB X A SI RILB PS Active	0/49 15/26 16/16 0/0 17/17 16/46 17/33 0/0 6/7 16/249 2/17 0/45 1/5 16/93 1/1	2/2 16/16 0/0 3/3 16/35 4/4 0/0 1/2 16/247 1/10 0/8 0/0 16/81 0/0 0/0	0 0 0 0 0 0 0 0 0 0 0 0 0 0 0 0 0 0 0	0 11 0 0 0 0 0 0 0 0 0 0 0 0 0 0 0 0 0
James Morgan Tre Norwood Chukwuma Okorafor James Pierre Malcolm Pridgeon Kevin Rader Ben Roethilsberger Mason Rudolph Jaylen Samuels Tegrey Scales Joe Schobert Delontae Scott John Simon John Simon John Simon	FS RT P PS QB X PS NOTT RILB	Active  LT  P  RT  RCB  PS  PS  QB  X  PS  NOTT  RILB  PS  A	P PS PS QB X PS NOTT RILB	PS PS QB X PS NOTT RILB	PRT RCB PS PS QB X PS NOTT RILB	LT A P RT P PS PS QB X PS NOTT RILB PS A	P LT A P RT P PS PS QB X A NOT RILB PS A A PS	P LT A P RT P PS P QB X A NOTT RILB PS A	P LT A FS RT P PS PS R/C19 QB A NOTT RILB PS A	P LT PS FS RT RCB PS QB X A NOTT RILB	PRT RCB PS SI QB X A NOTT RILB PS	P PS P QB X A NOTT RILB	P LT A P RT P PS P QB X A NOTT RILB PS A	NT LT A P RT P SI QB X A NOTT RILB PS	P P P P P P P P P P P P P P P P P P P	P LT	P P SI A P P PS TE QB X A SI RILB PS	0/49 15/26 16/16 0/0 17/17 16/46 17/33 0/0 6/7 16/249 2/17 0/45 1/5 16/93	2/2 16/16 0/0 3/3 16/35 4/4 0/0 1/2 16/247 1/10 0/8 0/0 16/81 0/0	0 0 0 0 0 0 0 0 0 0 0 0 0 0 0	0 11 0 0 0 0 0 0 0 0 0 0 0 0 0 0 0 0 0
Dan Moore Jr. James Morgan Tre Norwood Chukwuma Okorafor James Pierre Malcolm Pridgeon Kevin Rader Ben Roethlisberger Mason Rudolph Jaylen Samuels Tegray Scales Jobn Simon John Simon John Simon Steven Sims Chris Slayton	LT  A FS RT P PS QB X PS NOTT RILB PS A	Active  LT  P  RT  RCB  PS  QB  X  PS  NOTT  RILB  PS  A	PS PS NOTT RILB PS	PS PS PS NOTT RILB PS A	LT A P RT RCB PS PS QB X PS NOTT RILB PS A A	LT A P RT P PS PS QB X PS NOTT RILB PS A	P LT A P RT P PS QB X A NOT RILB PS A PS PS	P LT A P RT P PS P QB X A NOTT RILB PS A A PS NOT	P LT	P LT PS FS RT RCB PS QB X A NOTT RILB P A PS A	LT  A  P  RT  RCB  PS  SI  QB  X  NOTT  RILB  PS  A  A	LT A P RT P PS P QB X A NOTT RILB PS A A	P LT  A P RT P PS P QB X A NOTT RILB PS A	NT LT A P RT P SI QB X A NOTT RILB PS Active PS A	LT A P RT P PS/C19 P QB P A NOTT RILB PS Active P PS/C19	P LT A P RT P PS PS QB X A P R/C19 PS Active PS PS/C19 A	P P SI P P P P SI SI P P P SI P SI P P P SI P SI P SI P SI P SI RILB P SI P S	0/49 15/26 16/16 0/0 17/17 16/46 17/33 0/0 6/7 16/249 2/17 0/45 1/5 16/93 1/1 0/16 0/16 1/100	2/2 16/16 0/0 3/3 16/35 4/4 0/0 1/2 16/247 1/10 0/8 0/0 16/81 0/0 0/0 0/52 0/4 0/0	0 0 0 0 0 0 0 0 0 0 0 0 0 0 0 0 0 0 0	00 00 00 00 00 00 00 00 00 00 00 00 00
Dan Moore Jr. James Morgan Tre Norwood Chukwuma Okorafor James Pierre Malcolm Pridgeo Malcolm Pridgeo Men Rotellisberger Ben Roethlisberger Ben Roethlisberger Jaylen Samuels Jergary Scales Joe Schobert Delonitae Scott John Simon John Simon Steven Sims Chris Slayton Sam Sloman	LT  A FS RT P PS PS QB X NOTT RILB PS A NOT	Active LT A P RT RCB PS PS QB X PS NOTT RILB PS A NOT	PS PS NOTT RILB PS A NOT	LT  A  P  SI  P  PS  QB  X  PS  NOTT  RILB  PS  A  NOT	LT A P RT RCB PS QB X PS NOTT RILB PS A NOT	LT A P RT P PS PS QB X PS NOTT RILB PS A NOT	P LT A P RT P PS A NOT RILB PS A PS NOT	P LT A P RT P PS P QB X A NOTT RILB PS A A PS NOT NOT	P LT	P LT PS FS RT RCB PS QB X A NOTT RILB P A NOT	LT  A  P  RT  RCB  PS  SI  QB  X  A  NOTT  RILB  PS  A  PS  A	LT A P RT P PS P QB X A NOTT RILB PS A A PS	P LT A P RT P PS P QB X A NOTT RILB PS A PS A PS	NT LT A P RT P SI QB X A NOTT RILB PS Active PS A	LT A P RT P PS/C19 P QB P A NOTT RILB PS Active P PS/C19 A	P LT	P P SI P P P P	0/49 15/26 16/16 0/0 17/17 16/46 17/33 0/0 6/7 16/249 2/17 0/45 1/5 16/93 1/1 0/16 1/100 0/7	2/2 16/16 0/0 3/3 16/35 4/4 0/0 1/2 16/247 1/10 0/8 0/0 16/81 0/0 0/0 0/52 0/4	0 0 0 0 0 0 0 0 0 0 0 0 0 0 0 0 0 0 0	00 00 00 00 00 00 00 00 00 00 00 00 00
Dan Moore Jr. James Morgan Tre Norwood Chukwuma Okorafor James Pierre Malcolm Pridgeon Kevin Rader Ben Roethlisberger Mason Rudolph Jaylen Samuels Tegray Scales John Simon John	LT  A FS RT P PS PS QB X PS NOTT RILB PS A NOT WR	Active LT A P RT RCB PS PS QB X PS NOTT RILB PS A NOT WR	PS PS PS NOTT RILB PS A NOT WR	LT  A  P  SI  P  PS  QB  X  PS  NOTT  RILB  PS  A  NOT  WR	LT A P RT RCB PS QB X PS NOTT RILB PS A NOT WR	LT  A  P  RT  P  PS  PS  QB  X  PS  NOTT  RILB  A  A  NOT  IR	P LT A P RT P PS PS QB X A NOT RILB PS A A PS PS NOT IR	P LT A P RT P PS P QB X A NOTT RILB PS A A NOT NOT IR	P LT A FS RT P PS PS R/C19 QB A NOTT RILB PS A A P NOT NOT IR	P LT PS FS RT RCB PS QB X A NOTT RILB P A A PS A NOT IR	LT  A  P  RT  RCB  PS  SI  QB  X  A  NOTT  RILB  PS  A  PS  A  PS  IR	LT A P RT P PS P QB X A NOTT RILB PS A A PS IR	P LT A P RT P PS P QB X A NOTT RILB PS A A PS IR	NT LT A P RT P SI QB X A NOTT RILB PS Active PS A A IR	LT A P RT P PS/C19 P QB P NOTT RILB PS Active P PS/C19 A A IR	P LT A P RT P PS P QB X A A P R/C19 PS Active PS PS/C19 A A IR	P P SI A P P P SI TE QB X A SI RILB PS Active PS PS IR	0/49 15/26 16/16 0/0 17/17 16/46 17/33 0/0 6/7 16/249 2/17 0/45 1/5 16/93 1/1 0/16 1/100 1/29 0/0 5/63	2/2 16/16 0/0 3/3 16/35 4/4 0/0 1/2 16/247 1/10 0/8 0/0 16/81 0/0 0/0 0/52 0/4 0/0 5/51	0 0 0 0 0 0 0 0 0 0 0 0 0 0 0 0 0 0 0	00 00 00 00 00 00 00 00 00 00 00 00 00
Dan Moore Jr. James Morgan Tre Norwood Chukwuma Okorafor James Pierre Malcolm Pridgeon Mason Rudolph Jaylen Samuels Tegray Scales Joe Schobert Delontae Scott John Simon Steven Simo Steven Simo Steven Simo Sam Sloman Julu Smith-Schuster Benny Snell Jr.	LT  A FS RT P PS PS QB X PS NOTT RILB PS A NOT WR	Active  LT  A  P  RT  RCB  PS  QB  X  PS  NOTT  RILB  A  A  PS  A  NOT  WR  P	LT	LT  A  P  SI  P  PS  QB  X  PS  NOTT  RILB  PS  A  NOT	LT A P RT RCB PS QB X PS NOTT RILB PS A NOT	LT  A  P  RT  P  PS  PS  QB  X  PS  NOTT  RILB  PS  A  NOT  IR  P	P LT A P RT P PS A NOT RILB PS A PS NOT	P LT A P RT P PS P QB X A NOTT RILB PS A A PS NOT NOT	P LT	P LT PS FS RT RCB PS QB X A NOTT RILB P A NOT	LT  A  P  RT  RCB  PS  SI  QB  X  A  NOTT  RILB  PS  A  PS  A	LT A P RT P S P PS P QB X A NOTT RILB PS A PS A PS IR P	P LT A P RT P PS P QB X A NOTT RILB PS A A PS A PS IR	NT LT A P RT P SI QB X A NOTT RILB PS Active PS A IR P	LT A P RT P PS/C19 P QB P NOTT RILB PS Active P PS/C19 A A P	P LT A P RT P PS P QB X A P R/C19 PS Active PS PS/C19 A A IR P	P P SI P P SI P P SI P SI P SI P SI P S	0/49 15/26 16/16 0/0 17/17 16/46 17/33 0/0 6/7 16/249 2/17 0/45 1/5 16/93 1/1 0/16 1/100 1/29 0/0 0/7 5/63	2/2 16/16 0/0 3/3 16/35 4/4 0/0 1/2 16/247 1/10 0/8 0/0 16/81 0/0 0/0 0/52 0/4 0/0 5/51 0/5	0 0 0 0 0 0 0 0 0 0 0 0 0 0 0 0 0 0 0	00 00 00 00 00 00 00 00 00 00 00 00 00
Dan Moore Jr. James Morgan Tre Norwood Chukwuma Okorafor James Pierre Malcolm Pridgeon Kevin Rader Ben Roethlisberger Mason Rudolph Jaylen Samuels Tegray Scales Joe Schobert Delontae Scott John Simon John Simon Steven Sims Chris Slayton Sam Sloman July Smith-Schuster Benny Snell Jr. Robert Spillane	LT  A FS RT P PS PS QB X PS NOTT RILB PS A NOT WR	Active LT A P RT RCB PS PS QB X PS NOTT RILB PS A NOT WR	PS PS PS NOTT RILB PS A NOT WR	LT  A  P  SI  P  PS  QB  X  PS  NOTT  RILB  PS  A  NOT  WR	LT A P RT RCB PS PS QB X PS NOTT RILB PS A A NOT WR P	LT  A  P  RT  P  PS  PS  QB  X  PS  NOTT  RILB  A  A  NOT  IR	P LT A P RT P PS PS QB X A NOT RILB PS A A PS PS NOT IR	P LT A P RT P PS A NOTT RILB PS A NOT NOT NOT IR	P LT A FS RT P PS PS R/C19 QB A NOTT RILB PS A A P NOT NOT IR P	P LT PS FS RT RCB PS QB X A NOTT RILB P A A PS A NOT IR P	LT  A  P  RT  RCB  PS  SI  QB  X  A  NOTT  RILB  PS  A  PS  A  PS  IR	LT A P RT P PS P QB X A NOTT RILB PS A A PS IR	P LT A P RT P PS P QB X A NOTT RILB PS A A PS IR	NT LT A P RT P SI QB X A NOTT RILB PS Active PS A A IR	LT A P RT P PS/C19 P QB P NOTT RILB PS Active P PS/C19 A A IR	P LT A P RT P PS P QB X A A P R/C19 PS Active PS PS/C19 A A IR	P P SI A P P P SI TE QB X A SI RILB PS Active PS PS IR	0/49 15/26 16/16 0/0 17/17 16/46 17/33 0/0 6/7 16/249 2/17 0/45 1/5 16/93 1/1 0/16 1/100 1/29 0/0 5/63	2/2 16/16 0/0 3/3 16/35 4/4 0/0 1/2 16/247 1/10 0/8 0/0 16/81 0/0 0/0 0/52 0/4 0/0 5/51	0 0 0 0 0 0 0 0 0 0 0 0 0 0 0 0 0 0 0	00 00 00 00 00 00 00 00 00 00 00 00 00
Dan Moore Jr. James Morgan Tre Norwood Chukwuma Okorafor James Pierre Malcolm Pridgeo Menin Rader Meson Rudolph Jaylen Samuels Jes Sales Joe Schobert Delontae Scott John Simon Steven Sims Shris Sloman Julu Smith-Schuster Benny Snell Jr. Robert Spillare. Junden Spillare.	LT  A FS RT P PS PS QB X X NOTT RILB PS A NOT WR PS SI	Active LT A P RT RCB PS PS QB X PS NOTT RILB A NOT WR P RILB	LT	LT  A P SI P PS PS QB X PS NOTT RILB A A PS A NOT WR P P	LT A P RT RCB PS PS QB X Y PS NOTT RILB PS A NOT WR P P	LT  A P RT P PS PS QB X Y PS NOTT RILB PS A NOT IR PP P	P LT A P RT P PS PS QB X A NOT RILB PS A PS PS NOT IR	P LT A P RT P PS P QB X A NOTT RILB PS NOT NOT IR P P	P LT A FS RT P PS PS R/C19 QB A NOTT RILB PS A A P NOT NOT IR P P	P LT PS FS RT RCB PS PS QB X A NOTT RILB P A NOTT IR P P P	LT A P RT RCB PS SI QB X A NOTT RILB PS A A PS A PS IR P	LT A P RT P PS P QB X A NOTT RILB PS A PS A PS A PS R/C19	P LT A P RT P PS P QB X A NOTT RILB PS A PS A PS IR P SI	NT LT A P RT P PS SI QB X A NOTT RILB PS Active PS A A A R IR P P	LT A P RT P PS/C19 P QB P NOTT RILB PS Active P PS/C19 A A P	P LT A P RT P PS P QB X A P R/C19 PS Active PS PS/C19 A RIEB	P P SI P P SI P P SI P SI P SI P SI P S	0/49 15/26 16/16 0/0 17/17 16/46 17/33 0/0 6/7 16/249 2/17 0/45 1/5 16/93 1/1 0/16 1/100 1/29 0/0 0/7 5/64 17/46	2/2 16/16 0/0 3/3 16/35 4/4 0/0 1/2 16/247 1/10 0/0 16/81 0/0 0/52 0/4 0/0 0/55 1 0/5 1 0/5 1 0/5	0 0 0 0 0 0 0 0 0 0 0 0 0 0 0 0 0 0 0	00 00 00 00 00 00 00 00 00 00 00 00 00
Dan Moore Jr. James Morgan Tre Norwood Chukwuma Okorafor James Pierre Malcolm Pridgeon Malcolm Pridgeon Mason Rudolph Jaylen Samuels Legray Scales Joe Schobert Delontae Scott John Simon Steven Simo Steven Simo Steven Simon Sam Stoman	LT  A FS RT P PS PS PS V PS NOTT RILB A NOT WR P S SI A	Active LT A P RT RCB PS QB X PS NOTT RILB A NOT RILB A	LT	LT	LT  A P RTR RCB PS PS QB X PS NOTT RILB A A A NOT WR P P P S SI	LT  A P RT P PS PS QB X S NOTT RILB PS A NOT IR P P A	P LT A P RT P PS PS S S S S S S S S S S S S S S S	P LT A P RT P PS P QB X A NOTT RILB PS NOT IR P PS NOT IR P P R R P R R R R R R R R R R R R R	P LT	P LT PS FS RT RCB PS QB X A NOTT RILB P A A NOT IR P P P RCB PS A RCB RCB RCB	LT  A  P  RT  RCB  PS  SI  QB  NOTT  RILB  PS  A  A  PS  IR  P  PS  RCB  RCB	LT	P LT A P RT P RT P S QB X A NOTT RILB PS A A PS B S S S S R C B C C C C C C C C C C C C C C C C C	NT LT A P RT P SI QB X A NOTT RILB PS A Active PS PS A RCB RCB	LT  A P RT P PS/C19 P QB P A NOTT RILB PS Active P PS/C19 A A RILB A REB A REB A RCB	P LT A P RT P RT P PS QB X A A A Ctive P PS PS PS/C19 A A RI R P RILB A R PS RCB	P SI A P P RT P PS TE QB X A SI SI A SI IN PS Active PS IR P RILB A RCB	0/49 15/26 0/0 17/17 16/46 0/0 17/17 16/46 0/0 6/7 0/45 1/5 0/16 1/10 0/16 1/10 0/7 1/29 0/0 0/7 1/45 1/33 1/1 0/16 1/249 0/0 0/0 0/0 1/1 1/29 0/0 0/0 0/0 0/0 0/0 0/0 0/0 0/0 0/0 0/	2/2 16/16 0/0 3/3 16/35 4/4 0/0 16/247 1/10 0/8 0/0 0/0 0/0 0/0 0/0 0/52 0/4 0/0 0/5 0/5 4/11 0/0 0/0 0/0 0/0 0/0 0/0 0/0 0/0 0/0	0 0 0 0 0 0 0 0 0 0 0 0 0 0 0 0 0 0 0	00 00 00 00 00 00 00 00 00 00 00 00 00
Dan Moore Jr. James Morgan Tre Norwood Chukvuma Okorafor James Pierre Malcolm Pridgeon Kevin Rader Been Roethlisberger Been Roethlisberger Ben Schobert Delontae Scott John Simon Joh	LT  A FS RT P PS QB X PS NOTT RILB PS A NOT WR P PS RCB A	Active LT  A P RT RCB PS PS QB NOTT RILB A PS A P	LT	LT	LT A P RT RCB PS PS QB X PS NOTT NOT WR P PS A A A A A B A A A A A A A A A A A A A	PS P	P LT	P LT A P RT P RT P S G B NOTT RILB PS A A PS NOT IR P P A P RCB A	P LT	P LT PS PS RT RCB PS PS QB X A NOTT RILB PS A NOT IR P PS A PS A NOT PS PS A NOT PS PS A NOT PS	LT A P RT RCB PS SI A NOTT RILB PS A A PS A PS PS PS PS PR P P P P P RCB PS	LT  A P RT P PS P QB X A NOTT RILB A PS A A PS A RC19 A RC19 A RCB PS	P LT	NT LT A P RT P PS SI QB X A NOTT RILB PS A A Ctive PS A A P P P A P P P R R R P P P R R P P R R P P R R R P P R R P P R R R P P R R R P P P R R R P P P R R R P P P R R R P P P R R R P P P R R P P P R R R P P P R R R P P P R R R P P P R R R R P P P P R R R R P P P P P R R R R R P	LT A P P RT P PS/C19 P A NOTT RILB A A RILB A P RILB A P RCB P S RCB P RCB P RCB P RT	P LT	P P RT P P PS TE B PS Active PS IR P PS IR P PS RCIB A	0/49 15/26 0/0 17/17 16/46 17/33 0/0 6/7 16/249 2/17 0/45 1/5 16/93 1/1 0/16 1/100 0/7 5/63 0/16 0/16 0/16 0/16 0/16 0/16 0/16 0/16	2/2 16/16 0/0 3/3 16/35 4/4 1/10 16/247 1/10 0/0 0/0 0/0 0/0 0/0 0/0 0/0 0/0 0/	0 0 0 0 0 0 0 0 0 0 0 0 0 0 0 0 0 0 0	00 00 00 00 00 00 00 00 00 00 00 00 00
Dan Moore Jr. James Morgan Tre Norwood Chukwuma Okorafor James Pierre Malcolm Pridgeon Kevin Rader Ben Roethlisberger Mason Rudolph Jaylen Samuels Tegray Scales John Simon John	LT  A FS RT P PS PS QB X X NOTT RILB PS A NOTT RILB PS A R R R PS A R R R R R R R R R R R R R R R R R R	Active  LT  A  P  RT  RCB  PS  QB  X  PS  NOTT  WR  PS  NOT  WR  PS  RCB  A  A  IR	LT	LT  A P P SI P PS QB X PS NOTT RILB PS A A A NOT WR P P S RCB A IR	LT  A P RT RCB PS QB X PS NOTT RILB A A A PS SI SI IR	PS RCB A IR	P LT	P LT A P RT P P RT P PS QB X A NOTT RILB PS NOT NOT IR P P R R R R R R R IR	P LT A A A A A A A A A A A A A A A A A A	P LT PS FS RT RCB PS QB X A NOTT RILB A A A NOT IR P P R R R R R R R R R R R R R R R R	LT A P RT RCB PS SI QB X A A NOTT RILB PS A A A PS RCB PS IR P PS IR R R R R R R R R R R R R R R R R R R	LT   A   P   RT   P   PS   P   QB   X   A   A   A   A   PS   A   A   PS   A   PS   RC1   PS   A   RC2   RC3   RC4   RC5   IR   RC5   IR   RC6   PS   IR   IR   RC6   PS   IR   RC7   IR   RC7   RC7   IR   RC7   RC7   IR   RC7   RC7   RC7   RC7   IR   RC7   RC7	P LT A P RT P PS P QB X A NOTT RILB A A A PS IR P PS IR P PS IR RCB	NT LT A P RT P SI QB X A NOTT RILB PS A A IR P P RT PS RCB RCB IT RILB RCB RCB RCB RCB RCB RCB RCB RCB RCB RC	LT A P RT P PS/C19 QB P A NOTT RILB PS A Ctive P PS/C19 A IR P RILB A P R RCB R RCB R R R R R R R R R R R R R R	P LT A P RT P RT P S P QB X A P R/C19 A Active PS PS/C19 A A IR P RILB A PS RCB	P P RT P P P S IR RCB A IR RCB A IR	0/49 15/26 0/0 17/17 16/46 0/0 17/17 16/46 6/7 1/7/33 0/0 6/7 1/5 1/5 1/5 1/6/93 1/1 0/16 1/10 0/0 1/29 0/0 1/3 1/4 0/0 0/0 1/4 0/0 0/0 0/0 0/0 0/0 0/0 0/0 0/0 0/0 0	2/2 16/16 0/0 3/3 16/35 4/4 0/0 1/2 16/247 16/247 0/0 0/8 0/0 0/0 0/0 0/0 0/0 0/0 0/0 0/0	0 0 0 0 0 0 0 0 0 0 0 0 0 0 0 0 0 0 0	00 00 00 00 00 00 00 00 00 00 00 00 00
Dan Moore Jr. James Morgan Tre Norwood Chukwuma Okorafor James Pierre Malcolm Pridgeon Macolm Pridgeon Men Robert Men Mason Rudolph Jaylen Samuels Lore Scales Joe Schobert Delointae Scott John Simon Steven Sims Chris Slayton Sam Sloman Julu Smith-Schuster Benny Snell Jr. Robert Spillane Linden Stephens Donovan Stiner Zameron Sutton Jacob Tuioth-Mariner Stephon Tuitt Trai Turmer	LT  A  FS  RT  P  PS  PS  QB  X  NOTT  RILB  PS  A  A  A  NOT  WR  PS  A  A  RCB  A  RCB  RG  RG	Active  LT  A  P  RT  RCB  PS  QB  X  PS  NOTT  RILB  A  A  NOT  WR  P  RILB  A  PS  RCB  RCB  RCB  RCB  RG  RG  RG	PS PS NOTT RILB PS A NOT WR P PS A NOT RILB R R R R R R R R R R R R R R R R R R R	LT	LT  A P RT RCB PS QB X PS NOTT RILB PS A NOT PS A A PS SI A RG RG	PFS A NOT IR PP PS A PS RCB A RG	P LT A P P RT P PS QB X A NOT RILB PS NOT IR P PS PS RCB A RG RG	P LT A P RT P PS QB X A NOTT RILB PS A A PS NOT IR P P RT RILB RCB A RG RG	P LT A FS RT P PS PS R/C19 QB A NOTT RILB PS A A A P ROT NOT RR P P R R R R R R R R R R R R R R R R	P LT PS PS RCB PS RCB PS RCB RRG RG RG RCG	LT A P RT RCB PS SI QB X A NOTT RILB PS A A PS A PS RCB PS RCB RG	LT	P LT A P RT P RT P RT P OB A A NOTT RILB A A A P S S I R P S S I R R R R R R R R R R R R R R R R R	NT LT A P RT P RT P SI QB X A NOTT RILB PS Active PS A A R R R R R R R R R R R R R R R R R	LT A P RT P PS/C19 P QB P A NOTT RILB A A IR P RILB A RCB PS RCB RG	P LT A P RT P RT P RS P QB X A A P R/C19 PS Active PS RCS R R R R R R R R R R R R R R R R R	P P RT P P P S SI RILB A P P S RCB A RG R R R R R R R R R R R R R R R R R	0/49 15/26 16/16 0/0 17/17 16/26 17/33 0/0 2/17 16/249 2/17 0/45 1/10 0/16 1/10 0/16 1/10 0/0 0/16 1/4/36 0/16 0/16 0/16 0/16 1/4/36 0/16 0/16 0/16 0/16 0/16 0/16 0/16 0/1	2/2 16/16 0/0 3/3 16/35 4/4 0/0 0/0 1/2 16/247 0/0 0/0 0/0 0/0 0/0 0/0 0/0 0/0 0/0 0/	0 0 0 0 0 0 0 0 0 0 0 0 0 0 0 0 0 0 0	00 00 00 00 00 00 00 00 00 00 00 00 00
Dan Moore Jr. James Morgan Tre Norwood Chukwuma Okorafor James Pierre Malcolm Pridgeon Kevin Rader Ben Roethlisberger Ben Roethlisberger Ben Roethlisberger Scales Jobe Schobert Delontae Scott John Simon John S	LT	Active  LT  A P RT RCB PS QB X PS A NOTT RILB A PS A RCB A RG RCB PS A RCB A RG PS	LT	LT	LT A P RT RCB PS QB X NOTT RILB A A NOT WR P P A A RI R R R R R G P	P P P P P P P P P P P P P P P P P P P	P LT A P P RT P P S A A P P S P S P S P S P S P S P S	P LT A P RT P RT P PS A A A A PS NOT IR IR P P A RG RG P	P LT A FS RT P PS PS R/C119 QB A NOTT RILB P NOT NOT IR P P F RCB PS IR RCB P	P LT PS FS RT RCB PS PS QB X A A NOTT RILB P A A PS A NOTT IR P P S A A PS A A ROBERT PS B PS	LT A P RT RCB PS UB A NOTT RILB A A A PS A A PS A A PS B A A PS B A A RCB PS B RCB PS RCB P RCB P RCB P	LT	P LT A P P RT P P QB X A A A A A A A A A A A A A A A A A A	NT LT A P RT P PS SI SI SI NOTT RILB PS A Active IR P P A A R R R R R R R R P P R R R R P P R R R R P P P R R R R P P P R R R P P P R R R R P P P P R R R P P P P R R R P P P P R R R P P P P R R R P P P P R R R P P P P R R R P P P P R R R P P P P R R R P P P P R R R P P P P R R R P P P P R R R P P P P P R R R P P P P R R P P P P R R P P P P R R P P P P R R P P P P R R P P P P R R P P P P R P	LT  A P RT P PS/C19 P QB P A NOTT RILB PS A Active P RILB A PS RCB PS RCB PS RCB PS RG RG P	P LT A P P RT P P QB X X A CTUE P P P S P P P S P P P S P P P P P P P	P P RT P P P S IR RCB A IR RCB A IR	0/49 15/26 16/16 0/0 17/17 16/46 17/33 0/0 6/7 16/249 2/17 0/45 16/93 1/1 17/00 0/7 5/63 17/46 16/68 0/16 0/16 0/30 0/91 15/24 16/68	2/2 16/16 0/0 3/3 16/35 16/35 0/0 4/4 0/0 1/2 1/10 0/8 0/0 16/81 0/0 0/0 0/52 0/4 0/0 0/0 5/51 0/5 0/0 0/0 0/0 0/0 0/0 0/0 0/0 0/0 0/0	0 0 0 0 0 0 0 0 0 0 0 0 0 0 0 0 0 0 0	00 00 00 00 00 00 00 00 00 00 00 00 00
Dan Moore Jr. James Morgan Tre Norwood Chukwuma Okorafor James Pierre Melcolm Pridgeo Melcolm Pridgeo Meson Rudolph Jaylen Samuels Jergay Scales Joe Schobert Delontae Scott John Simon Joh	LT  A  FS  RT  P  PS  PS  QB  X  NOTT  RILB  PS  A  A  A  NOT  WR  PS  A  A  RCB  A  RCB  RG  RG	Active  LT  A  P  RT  RCB  PS  QB  X  PS  NOTT  RILB  A  A  NOT  WR  P  RILB  A  PS  RCB  RCB  RCB  RCB  RG  RG  RG	PS PS NOTT RILB PS A NOT WR P PS A NOT RILB R R R R R R R R R R R R R R R R R R R	LT	LT  A P RT RCB PS QB X PS NOTT RILB PS A NOT PS A A PS SI A RG RG	PFS A NOT IR PP PS A PS RCB A RG	P LT A P P RT P PS QB X A NOT RILB PS NOT IR P PS PS RCB A RG RG	P LT A P RT P PS QB X A NOTT RILB PS A A PS NOT IR P P RT RILB RCB A RG RG	P LT A FS RT P PS PS R/C19 QB A NOTT RILB PS A A A P ROT NOT RR P P R R R R R R R R R R R R R R R R	P LT PS PS RCB PS RCB PS RCB RRG RG RG RCG	LT A P RT RCB PS SI QB X A NOTT RILB PS A A PS A PS RCB PS RCB RG	LT	P LT A P RT P RT P RT P OB A A NOTT RILB A A A P S S I R P S S I R R R R R R R R R R R R R R R R R	NT LT A P RT P RT P SI QB X A NOTT RILB PS Active PS A A R R R R R R R R R R R R R R R R R	LT A P RT P PS/C19 P QB P A NOTT RILB A A IR P RILB A REB A RCB RG	P LT A P RT P RT P RS P QB X A A P R/C19 PS Active PS RCS R R R R R R R R R R R R R R R R R	PPS RILB PS RILB PS Active PS RILB PS Active PS ACTIVE RILB RRB RCB RCB RCB RCB RCB RCB RCB RCB RC	0/49 15/26 16/16 0/0 17/17 16/26 17/33 0/0 2/17 16/249 2/17 0/45 1/10 0/16 1/10 0/16 1/10 0/0 0/16 1/4/36 0/16 0/16 0/16 0/16 1/4/36 0/16 0/16 0/16 0/16 0/16 0/16 0/16 0/1	2/2 16/16 0/0 3/3 16/35 4/4 0/0 0/0 1/2 16/247 0/0 0/0 0/0 0/0 0/0 0/0 0/0 0/0 0/0 0/	0 0 0 0 0 0 0 0 0 0 0 0 0 0 0 0 0 0 0	00 00 00 00 00 00 00 00 00 00 00 00 00
Dan Moore Jr. James Morgan Tre Norwood Chukwuma Okorafor James Pierre Malcolm Pridgeo Malcolm Pridgeo Mason Rudolph Jaylen Samuels Tergay Scales Joe Schobert Delontae Scott John Simon John Simon John Simon John Simon Steven Sims Chris Slayton Sam Sloman Julu Smith-Schuster Benny Snell Jr. Robert Spillane Linden Stephens Donovan Stiere Cameron Sutton Jacob Tuioti-Mariner Stephon Tuitt Trai Tumer Derrek Tuszka Tyler Vaughns James Washington	LT	Active  LT  A  P  RT  RCB  PS  PS  PS  OB  A  A  A  NOTT  WR  PS  A  A  IR  IR  RCB  PS  RCB  A  PS  RCB  PS  RCB  PS  PS  RCB  PS  PS  PS  RCB  PS  PS  PS  PS  PS  RCB  PS  PS  PS  PS  PS  PS  PS  PS  PS  P	LT	LT	LT A P RT RCB PS S PS QB X PS NOTT A A A PS A A A B C B C C C C C C C C C C C C C C	LT A P RT P PS PS QB A X PS A NOTT IIR P P RILB P P R R R R R R P P P F P F F F F F F F	P LT	P LT A P P PS PS PS NOT NOT IR P PS RCB A IR RG P PS FB FB	P LT	P LT PS PS RCB PS	LT A P RT RCB PS SI QB X A A NOTT A A PS A A A A	LT   A   P   RT   P   PS   P   QB   X   A   A   A   A   PS   A   A   PS   A   A   PS   RC19   PS   RC20   RC20   RC30   RC30   RC30   PS   RC40   PS   RC50   PS   RC60   PS   RC60   PS   RC70   PS	P LT	NT LT A P RT F P PS SI SI NOTT RILB PS A A A Ctive PS A A RC B P P RC RC RC RC RC RC RC P P P P P P P	LT A P RT P PS/C19 P QB P A NOTT RILB A Active P PS/C19 A IR P RILB A R R R R R R R R P P P P P P P P P P P	P LT	P P P P P P P P P P P P P P P P P P P	0/49 15/26 16/16 0/0 17/17 17/17 16/24 2/17 16/249 2/17 1/5 16/93 1/1 0/16 1/100 0/16 1/100 0/16 14/36 0/16 14/36 0/16 14/36 0/16 14/36 0/16 14/36 0/16 17/10 16/68	2/2 16/16 0/0 3/3 16/35 16/35 16/35 16/35 16/35 16/35 16/35 16/36 16/36 16/36 16/31 16/24 1/10 0/8 0/0 0/0 0/0 0/0 0/0 0/0 0/0 0/0 0/	0 0 0 0 0 0 0 0 0 0 0 0 0 0 0 0 0 0 0	00 00 00 00 00 00 00 00 00 00 00 00 00
Dan Moore Jr. James Morgan Tre Norwood Chukwuma Okorafor James Pierre Malcolm Pridgeon Kevin Rader Ben Roethlisberger Ben Roethlisberger Ben Roethlisberger James Pierre Ben Roethlisberger James Pierre James Washington Derek Watt J. Watt	FS RT P PS PS NOTT RILB PS NOT WR PS	Active  LT  A P RT RCB PS PS QB X PS NOTT RILB A A A P RT RCB A A RCB A RCB RCB PS PS PS PS PS PS RCB PS	PS NOTT RILB PS A A NOT WR P PS RCB A IR RC PS WR PS SI	LT  A P P SI P PS QB X NOTT RILB PS A A NOT WR P P A RCB A IR RG P PS PS PS LOLB	LT A P RTB RCB PS PS PS PS NOTT RILB PS A A NOT WR P PS SI A RG P PS SI FS SI FS SI FS SI FS SI R RG P PS SI R RG RG P PS SI R RG P PS SI R RG RG RG P PS SI R RG RG RG P PS SI R RG RG P PS SI R RG RG P PS SI R RG R	PS P	P LT	P LT	P LT	P LT PS	LT A P RT RCB PS SI QB A A NOTT RILB PS A A PS A PS A PS A PS A PS RCB RCB RCB RCP P P P LOLB	LT  A P RT P PS P QB X A NOTT RILB A A PS IR P R/C19 A PS IR RCB PS IR RCB P PS PS IR RCB P PS PS PS IR RCB P PS PS PS RCB P PS P	P LT A P P RT A A A A A P S A A P S S I R RCB P S I R RG P P S P P P LOLB	NT LT A P RT P PS SI SI A A A A A Ctive PS A A A RR P P P RR RR RR RG P P P LOLB	LT A P RT P PS/C19 P QB P A NOTT RILB PS A Ctive P RILB A R R R R R R R R R R R P P R R R R R R	P LT A P RT P PS P QB X A A R/C19 PS A A RIR P RILB A PS RCB RG R R P PS/C19 P R R R R R P R R R R P R R R R R P R R R R R P R	PPS RILB A PPS RCB A R/C19 FB R/C19 FB LOUB	0/49 15/26 16/16 0/0 17/17 16/46 17/33 0/0 6/7 16/249 1/5 1/5 1/5 1/5 1/5 0/0 0/16 1/100 1/29 0/0 1/29 0/0 1/29 0/0 1/3 1/3 1/3 1/3 1/3 1/3 1/3 1/3 1/3 1/3	2/2 16/16 0/0 3/3 3/3 16/35 4/4 0/0 16/35 1/2 16/247 17/10 0/0 16/81 0/0 0/0 0/0 0/0 0/0 5/51 0/5 0/7 17/106 0/0 0/7 17/106 0/0 0/0 0/0 0/0 0/0 0/0 16/24 0/1 17/106 0/0 16/24 0/1 17/106 0/0 17/106 0/0 17/106 0/0 17/106 0/0 17/106 0/0 17/106 0/0 17/106 0/0 17/106 1/1 1/106 1/1 1/106 1/1 1/106 1/1 1/106 1/1 1/106 1/1 1/106 1/1 1/106 1/1 1/106 1/1 1/106 1/1 1/106 1/1 1/106 1/1 1/106 1/1 1/106 1/1 1/106 1/1 1/106 1/1 1/106 1/1 1/106 1/1 1/106 1/106 1/106 1/1 1/106 1/106	0 0 0 0 0 0 0 0 0 0 0 0 0 0 0 0 0 0 0	00 00 00 00 00 00 00 00 00 00 00 00 00
Dan Moore Jr. James Morgan Tre Norwood Chukwuma Okorafor James Pierre Malcolm Pridgeor Malcolm Pridgeor Mason Rudolph Jaylen Samuels Tergay Scales Joe Schobert Delontae Scott John Simon John Simon John Simon Steven Sims Chris Slayton Sam Sloman JuJu Smith-Schuster Benny Snell Jr. Robert Spillane Linden Stephens Donovan Stiner Cameron Sutton Jacob Tuioti-Mariner Stephon Tuitt Trai Tumer Derrek Tuszka Tyler Vaughns James Washington Derek Watt T. J. Watt Cody White	LT	Active  LT  A P RT RCB PS PS A PS NOTT RILB A A PS RCB A RG PS RCB A LR RG PS PS PS RCB A LR RG PS PS PS PS PS RCB A LR RG PS PS PS PS RCB A LR RG PS PS PS PD PD LOLB	LT	LT	LT A P RT RCB PS PS PS PS PS PS PS A A NOTT WR P PS A A PS A B PS A A PS B B B B B B B B B B B B B B B B B B	PS A A PS A NOTT IR P PS A A A PS A A PS A A PS A A PS A B B B B B B B B B B B B B B B B B B	P LT P P P P P P P P P P P P P P P P P P	P LT A P RT A P RT P PS P QB X A NOTT RILB PS A A PS ROT NOT NOT IR P P F B RG P P F B LOLB P	P LT	P LT PS	LT A P RT RCB SI QB X A A NOTT RILB PS A A PS IR P PS IR P P A A PS RCB P P P LOLB P	LT   A   P   RT   P   PS   P   QB   X   A   A   A   A   A   A   PS   A   A   A   PS   A   A   PS   A   A   PS   B   RCB   PS   RCB   RCB   RCB   PS   RCB   RCB   PS   RCB   RCB   PS   RCB   RCB   RCB   PS   RCB	P LT A A P P RT RILB P S IA A A P S IR RCB P S IR RCB P S IR RCB P P S LOLB P P LOLB P P LOLB P P LOLB P P S LOLB P S LOLB P P S LOLB P P S LOLB P P S LOLB P	NT LT A P RT P PS SI B W NOTT RILB A A NOTT RILB P S A Ctive PS A A IR P P R P P R R P P P C R R P P C R R R P P C R R R P P C R R R P P C D D D D D D D D D D D D D D D D D	LT A P RT P PS/C19 A NOTT RILB PS Active P PS/C19 A A RILB A RCB PS PS RCB PS PS RCB PS	P LT A P RT P PS QB X A P PS Active PS Active PS IR P RILB A PS IR RCG P PS/CT9 P PS/CT9 IR P PS IR RCB P PS/CT9 IR P PS IR RCB P PS/CT9 P P P LOLB P	PPS RILB PS RCB RCG PA Active PS RCG P R RILB PS RCB R R R R R R R R R R R R R R R R R R	0/49 15/26 16/16 0/0 17/17 16/46 17/33 0/0 6/7 16/49 16/24 16/24 16/24 16/3 17/3 17/10 0/16 17/3 17/10 0/16 17/3 17/10 0/16 16/2 17/3 17/10 0/16 17/3 17/10 0/16 17/3 17/10 17/3 17/10 17/3 17/10 17/3 17/10 17/3 17/10 17/3 17/10 17/3 17/10 17/3 17/10 17/3 17/10 17/3 17/10 17/3 17/10 17/3 17/10 17/3 17/10 17/3 17/10 17/3 17/10 17/3 17/10 17/3 17/3 17/3 17/3 17/3 17/3 17/3 17/3	2/2 16/16 0/0 3/3 16/35 16/35 16/35 16/35 1/2 16/247 1/10 0/0 0/0 0/0 0/0 0/0 0/0 0/0 0/0 0/	0 0 0 0 0 0 0 0 0 0 0 0 0 0 0 0 0 0 0	
Dan Moore Jr. James Morgan Tre Norwood Chewwan Gkorafor James Pierre Malcolm Pridgeon Kewin Rader Ben Roethlisberger Ben Roethlisberger Ben Roethlisberger Jegs Sales Joe Schobert Delontae Scott John Simon Tegray Scales Joe Schobert Delontae Scott John Simon John Simon John Simon John Simon John Simon Tream John Simon	FS RT P PS PS NOTT RILB PS NOT WR PS	Active  LT  A P RT RCB PS PS QB X PS NOTT RILB A A A P RT RCB A A RCB A RCB RCB PS PS PS PS PS PS RCB PS	PS NOTT RILB PS A A NOT WR P PS RCB A IR RC PS WR PS SI	LT  A P P SI P PS QB X NOTT RILB PS A A NOT WR P P A RCB A IR RG P PS PS PS LOLB	LT A P RTB RCB PS PS PS PS NOTT RILB PS A A NOT WR P PS SI A RG P PS SI FS SI FS SI FS SI FS SI R RG P PS SI R RG RG P PS SI R RG P PS SI R RG RG RG P PS SI R RG RG RG P PS SI R RG RG P PS SI R RG RG P PS SI R RG R	PS P	P LT	P LT	P LT	P LT PS	LT A P RT RCB PS SI QB A A NOTT RILB PS A A PS A PS A PS A PS A PS RCB RCB RCB RCP P P P LOLB	LT  A P RT P PS P QB X A NOTT RILB A A PS IR P R/C19 A PS IR RCB PS IR RCB P PS PS IR RCB P PS PS PS IR RCB P PS PS PS RCB P PS P	P LT A P P RT A A A A A P S A A P S S I R RCB P S I R RG P P S P P P LOLB	NT LT A P RT P PS SI SI A A A A A Ctive PS A A A RR P P P RR RR RR RG P P P LOLB	LT A P RT P PS/C19 P QB P A NOTT RILB PS A Ctive P RILB A R R R R R R R R R R R P P R R R R R R	P LT A A P P RT P P P S A A CT P P P P RILB A P P S RCB P P S RCB P P P P P P P P P P P P P P P P P P P	PPS RILB A PPS RCB A R/C19 FB R/C19 FB LOUB	0/49 15/26 16/16 0/0 17/17 16/24 0/0 6/7 16/249 0/0 6/7 16/249 0/0 17/17 0/45 1/5 1/5 1/7 0/16 1/100 0/7 5/63 0/16 14/36 0/16 17/30 0/91 17/110 15/24 0/0 15/60 15/77 15/15 15/17	2/2 16/16 0/0 3/3 16/16 0/0 3/3 16/44 0/0 16/23 16/247 1/10 0/0 0/0 0/0 0/0 0/0 0/0 16/24 0/1 0/0 0/0 0/0 0/0 0/0 0/0 0/0 0/0 0/0	0 0 0 0 0 0 0 0 0 0 0 0 0 0 0 0 0 0 0	
Dan Moore Jr. James Morgan Tre Norwood Chukwuma Okorafor James Pierre Malcolm Pridgeo Malcolm Pridgeo Mason Rudolph Jaylen Samuels Legray Scales Joe Schobert Delontae Scott John Simon John Simon John Simon Steven Sims Chris Slayton Sam Sloman Julu Smith-Subster Benny Snell Jr. Robert Spillane Linden Stephens Donovan Stiner Cameron Sutton Jacob Tuloti-Mariner Stephon Tuitt Trai Tumer Derrek Tuszka Tyler Vaughns James Washington Derek Watt J. Watt J. Williams Damion Willis	LT	Active LT A P RT RCB PS PS PS PS NOTIT A A PS A A PS A BRILB PS A RCB PS PS A	LT	LT  A P SI P PS QB X PS NOTT  RILB PS A A PS A NOT WR P P A RCB RCB P PS PS PS PS PS PS RCB P P P LOLB P RET	PP PS SI IR RG PP PS SI PS SI PP PS SI PP PS	LT A P RT P PS PS QB X PS NOTT RILB PS A A A A A PS A A RG RG RG RG P PS PS PS RCB PS PS RCB A RR RG P PS PS RCB P RCB	P LT P P P P P P P P P P P P P P P P P P	P LT	P LT	P LT PS RCB PS A A NOTT IR P P A A PS A RCB RCB RCB RCB RCB RCC RCC RCC RCC RCC	LT A P RT RCB SI QB X A A NOTT RILB PS A A PS IR P PS IR P P A A PS RCB P P P LOLB P	LT   A   P   RT   P   PS   P   QB   X   A   A   A   PS   A   A   PS   A   A   PS   A   A   PS   B   RC19   A   PS   C   C   C   C   C   C   C   C   C	P LT A A P P RT RILB P S IA A A P S IR RCB P S IR RCB P S IR RCB P P S LOLB P P LOLB P P LOLB P P LOLB P P S LOLB P S LOLB P P S LOLB P P S LOLB P P S LOLB P	NT LT A P RT P PS SI B W NOTT RILB A A NOTT RILB P S A Ctive PS A A IR P P R P P R R P P P C R R P P C R R R P P C R R R P P C R R R P P C D D D D D D D D D D D D D D D D D	LT A P RT P PS/C19 P QB P A MOTT RILB PS A A A IR P RILB PS RCB IR RCB RCB P PS P	P LT A P RT P PS QB X A P PS Active PS Active PS IR P RILB A PS IR RCG P PS/CT9 P PS/CT9 IR P PS IR RCB P PS/CT9 IR P PS IR RCB P PS/CT9 P P P LOLB P	PPS RTE QB X A SI RILB PPS RRILB PS Active PS	0/49 15/26 16/16 0/0 16/16 17/33 10/0 6/7 16/46 17/33 0/0 6/7 16/24 16/24 16/24 16/24 16/24 17/33 17/1 16/93 17/1 16/93 17/1 17/90 1	2/2 16/16 0/0 3/3 0/0 3/3 0/0 3/3 0/0 3/3 0/0 1/2 16/247 0/0 0/0 0/0 0/0 0/0 0/0 0/0 0/0 0/0 0/	0 0 0 0 0 0 0 0 0 0 0 0 0 0 0 0 0 0 0	00000000000000000000000000000000000000
Dan Moore Jr. James Morgan Tre Norwood Chukwuma Okorafor James Pierre Malcolm Pridgeor Malcolm Pridgeor Mason Rudolph Jaylen Samuels Tergay Scales Joe Schobert Delontae Scott John Simon John Simon John Simon Steven Sims Chris Slayton Sam Sloman JuJu Smith-Schuster Benny Snell Jr. Robert Spillane Linden Stephens Donovan Stiner Cameron Sutton Jacob Tuioti-Mariner Stephon Tuitt Trai Tumer Derrek Tuszka Tyler Vaughns James Washington Derek Watt T. J. Watt Cody White	LT  FS RT P PS QB X X PS NOTT RILB A A A NOT WR NOT WR R P PS A A PS R R R P PS R R R R R R R R R R R R R	Active  LT  A P RTB PS PS QB A PS A A PS A NOTT WR P RILB A PS A RG RG RG RG PS PS RCB RG RG PS RCB RG	LT	LT	LT A P RT RCB PS PS QB X PS NOTT RILB A A A A NOT B PS A A A B PS A A B B B B B B B B B B B B B B B B B	PS P	P LT A P RT P PS QB X A NOT RILB PS PS NOT IR P PS PS NOT IR P P PS PS RCB A IR RG P P P RET A	P LT A P RT P PS P QB X A A A A A PS NOTT RILB PS RCB A RG P PS RCB A RG P PS RCB A RG P RE RG RG P RE RG RG P RE RG	P LT  ^ FS. RT P PS R/C19 QB A NOTT RILB A P NOT IR P P A P RCB P S RCB P RCB P RCB P RCB P RCB RCB P RCB RCB P RCB RCB RCB P RCB	PLTT PS FS RT RCB PS PS QB X A NOTT RILB P A A A A A A A A A A A A A A A A A A	LT  A P RTB PS SI QB X A NOTT RILB PS A A A A A A A A A A A A A A A A A A	LT   A   P   RT   P   PS   P   QB   A   A   NOTT   RILB   PS   A   A   PS   A   PS   A   PS   A   PS   BRC19   A   PS   RC6   RC7   PS   RC7   PS   RC8   RC9   PS   RC9   R	P LT A P P RT P PS QB X X A NOTT RILB PS A P PS IR P PS IR P PS IR RCB RCB P PS IR RCB P PS RCB P PS RCB P P P P P P P P P P P P P P P P P P P	NT LT A P P RT P P S SI A A P P S A A Ctive P S IR RCB P P S RCB P P P P L CL B P P P P P P P P P P P P P P P P P P	LT A P RT P PS/C19 P GB P A NOTT RILB P S Active P PS/C19 A A IR P RILB A A P RCB PS IR RCB PS IR RCB PS IR RCB PS RCB P P P RLB P P RED P RED P RET A	P LT A P P RT P PS QB X A P P RC/019 PS Active PS PS/C19 A A P PS RILB A P PS RCB P PS/C19 PS RCB P PS/C19 PS RCB P PS/C19 PS RCB P PS/C19 P P P P P P P P P P P P P P P P P P P	P P P P P P P P P P P P P P P P P P P	0/49 15/26 16/16 0/0 17/17 16/24 0/0 6/7 16/249 0/0 6/7 16/249 0/0 17/17 0/45 1/5 1/5 1/7 0/16 1/100 0/7 5/63 0/16 14/36 0/16 17/30 0/91 17/110 15/24 0/0 15/60 15/77 15/15 15/17	2/2 16/16 0/0 3/3 16/16 0/0 3/3 16/44 0/0 16/23 16/247 1/10 0/0 0/0 0/0 0/0 0/0 0/0 16/24 0/1 0/0 0/0 0/0 0/0 0/0 0/0 0/0 0/0 0/0	0 0 0 0 0 0 0 0 0 0 0 0 0 0 0 0 0 0 0	

LEGEBID:

ACRPS-Starter, P-Player was a substitution, X-Did Not Play (Non-injury), SI=On Inactive List, IR=Injured Reserve, PSI=Practice Squad Injured, PSI=Practice Squad, NOT=Not on Roster, R/C19=Reserve/COVID-19, IRD—Injured Reserve - Designated For Return, NOTT=Not on any Team, RET=Reserve/Retired, PSI/C19=Practice Squad/COVID-19, "-With Other Team

							GULAR SEASON							
						0	FFENSE							
DATE	OPPONENT	WR				RG			RB	QB	WR	WR		FB
9/12	at Buffalo	JuJu Smith-	Dan Moore J	Kevin Dotson	Kendrick Green	Trai Turn	Chukwuma Okoraf	Pat Freiermut	Naiee Harri	Ben Roethlisberg	Diontae Johnso	-	Eric Ebron	
		Schuster	L			er	or	h	· <u>s</u>	er	n			
9/19	Las Vegas	JuJu Smith-	Dan Moore J	Kevin Dotson	Kendrick Green	Trai Turn	Chukwuma Okoraf	Pat Freiermut	Najee Harri	Ben Roethlisberg	Diontae Johnso	Chase Claypool	-	-
		Schuster	L			er	10	h	<u>s</u>	er	n			
9/26	Cincinnati	JuJu Smith-	Dan Moore J	Kevin Dotson	Kendrick Green	Trai Turn	Chukwuma Okoraf	Zach Gentry	Najee Harri	Ben Roethlisberg	Chase Claypool	James Washingto	-	
		Schuster	L			er	10		8	er		n		
10/3	at Green Bay	JuJu Smith-	Dan Moore J	Kevin Dotson	Kendrick Green		Joe Haeg	Pat Freiermut	Najee Harri	Ben Roethlisberg		-	Eric Ebron	-
		Schuster	<u>L</u>			er		<u>h</u>	<u>s</u>	er	n			
10/10	Denver	JuJu Smith-	Dan Moore J	Kevin Dotson	Kendrick Green		Chukwuma Okoraf	Zach Gentry	Najee Harri			Chase Claypool	-	-
		Schuster	<u>L</u>			er	or		<u>s</u>	er	n			
10/17	Seattle	-	Dan Moore J	Kevin Dotson	Kendrick Green		Chukwuma Okoraf	Zach Gentry	Najee Harri			Chase Claypool	-	Derek Wat
			<u>L</u>			er	or		<u>s</u>	er	n			t
10/31	at Cleveland	Ray-Ray McCloud	Dan Moore J	Kevin Dotson	Kendrick Green		Chukwuma Okoraf	Zach Gentry	Najee Harri			Chase Claypool	-	
			L			er	10		<u>s</u>	er	n			
11/8	Chicago	-	Dan Moore J	Kevin Dotson	Kendrick Green	Trai Turn	Chukwuma Okoraf	Pat Freiermut	Najee Harri		-	Chase Claypool	Zach Gentr	Derek Wat
			<u>_</u>					<u> </u>	<u> 8</u>	er			у	t
11/14	Detroit	Ray-Ray McCloud	Dan Moore J	Kevin Dotson	Kendrick Green	Irai Ium	Chukwuma Okoraf	Pat Freiermut	Najee Harri	Mason Rudolph	Diontae Johnso	James Washingto	-	-
11/21	at L.A. Chargers		Dan Moore J	J.C. Hassenau	11.1.0		Chukwuma Okoraf	D 15 1	<u> </u>	0 0 451		Chase Claypool	Fric Fhron	-
11/21	at L.A. Unargers	-	Dan Moore J	J.C. Hassenau er	Kendrick Green	I rai i um	or Or	Pat Freiermut	Najee Harri	Ben Koetniisberg	Diontae Johnso n	Chase Claypool	FLIC FOLOU	-
11/28	at Cincinnati		Dan Moore J	B.J. Finney	Kendrick Green		Chukwuma Okoraf	Det Coninsont	Maine Henri			Chase Claypool	Zach Gentr	
11/20	at Ciricinnati	_	r r	b.J. rilliey	Kendrick Green	Pr Pr	Or OF	Pat Freiennut	Najee Halli	er Roeumsberg	n n	Criase Craypoor	Zacii Genu	
12/5	Baltimore	Diontae Johnson	Dan Moore J	B.J. Finney	Kendrick Green		Chukwuma Okoraf	Det Coninsses	Maine Head				Zach Gentr	Danel Wes
12/3	baitimore	Diontae Johnson	Dall Modie 3	b.J. rilliey	Kendrick Green	Pr Pr	Or OF	Pat Freiennut	Najee Halli	er Roeumsberg	-	-	Zacii Genu	Derek wat
12/9	at Minnesota	Ray-Ray McCloud	Dan Moore J	John Lealue	Kondrick Croon		Chukwuma Okoraf	Zooh Contru	Maion Harri		Diontae Johnso	Chase Claypool	,	-
12/9	at millilesota	nay-nay micciouu	r r	Joini Legide	Reliation dieen	Pr	Of October	Zacii deiitiy	S S	Pr Pr	n	Citase Ciaypool		
12/19	Tennessee	Diontae Johnson	Dan Moore J	John Leglue	Kondrick Groon	Trai Turn	Chukwuma Okoraf	Pat Freiermut	Naige Harri	Ron Roothlishern		Chase Claypool	Zach Gentr	
12/15	Termessee	Diomac domison	r r	Doini Legiae	INCHIGINGIS CITCULE	Pr	Or O	h	S	Pr		Gilase Giajpooi	V V	
12/26	at Kansas City	Ray-Ray McCloud	Dan Moore J	John Leglue	Kendrick Green	Trai Turn	Chukwuma Okoraf	Zoch Gentry	Naige Harri	Ben Roethlisberg	Diontae Johnso	Chase Claypool	-	
12/20	at nansas ony	naj naj medidaa	Γ.	Domin Ecgioc	INCHISITES OF CALL	er	10	Lucii deiniy	S	er	n	Onuse Onlypoon		
1/3	Cleveland	Ray-Ray McCloud	Dan Moore J	John Leglue	J.C. Hassenau	Trai Turn	Chukwuma Okoraf	Zach Gentry	Naiee Harri	Ben Roethlisbera	Diontae Johnso	Chase Claypool	-	
	I	,,	E.	compage	er	er	10		S	er	n	amaza siaypooi		
1/9	at Baltimore	Chase Claypool	Joe Haeg	John Leglue	J.C. Hassenau	Trai Turn	Chukwuma Okoraf	Kevin Rader	Naiee Harri	Ben Roethlisbera	-	-	Zach Gentr	Derek Wat
., .	I	aaaa diaypooi	nacy	Legioc	er	er	10		S	er			v	t

						OOO4 DECIM	10.0510011						
	201 REQUIAN SEASON DEFENSE												
DATE	OPPONENT	DT	NT	DL	LOLB	LILB	RILB	ROLB	LCB	FS	SS	RCB	NICKEL
9/12	at Buffalo	Cameron Heyward		UL.	T.J. Watt	Devin Bush	Joe Schobert	Alex Highsmith	Joe Haden	Minkah Fitzpatrick			
9/19	Las Vegas	Cameron Heyward		Chris Wormley	T.J. Watt	Robert Spillane	Joe Schobert	Alex Highsmith	James Pierre	Minkan Fitzpatrick			
9/26	Cincinnati	Cameron Heyward		Chris Wormley	Jamir Jones	Devin Bush		Melvin Ingram III		Minkah Fitzpatrick			
10/3	at Green Bay	Cameron Heyward		Chris Wormley	T.J. Watt	Devin Bush	Joe Schobert	Alex Highsmith	Joe Haden	Minkah Fitzpatrick			
10/10	Denver	Cameron Heyward		Chris Wormley	T.J. Watt	Devin Bush	Joe Schobert	Alex Highsmith	Joe Haden	Minkan Fitzpatrick			Arthur Maule
10/17	Seattle	Cameron Heyward		Chris Wormley	T.J. Watt	Devin Bush	Joe Schobert	Alex Highsmith	Joe Haden	Minkah Fitzpatrick			
10/31	at Cleveland	Cameron Heyward		Chris Wormley	T.J. Watt	Devin Bush	Joe Schobert	Alex Highsmith	Joe Haden	Minkah Fitzpatrick			
11/8	Chicago	Cameron Heyward		Chris Wormley	T.J. Watt	Devin Bush	Joe Schobert	Alex Highsmith	Joe Haden	Minkah Fitzpatrick			
11/14	Detroit	Cameron Heyward		Chris Wormley	T.J. Watt	Devin Bush	Joe Schobert	Alex Highsmith	Joe Haden	Minkah Fitzpatrick			
	at L.A. Chargers	Cameron Heyward		Chris Wormley	Taco Charlton	Devin Bush	Joe Schobert	Alex Highsmith	James Pierre	Tre Norwood		Cameron Sutton	
	at Cincinnati	Cameron Heyward		Chris Wormley	T.J. Watt	Devin Bush	Joe Schobert	Alex Highsmith	James Pierre	Minkah Fitzpatrick			
12/5	Baltimore		Montravius Adams Sr.	Chris Wormley	T.J. Watt	Devin Bush	Joe Schobert			Minkah Fitzpatrick			
12/9	at Minnesota		Montravius Adams Sr.	Chris Wormley	T.J. Watt	Devin Bush	Joe Schobert			Minkah Fitzpatrick			
12/19	Tennessee	Cameron Heyward		Chris Wormley	T.J. Watt	Devin Bush	Joe Schobert	Alex Highsmith	Joe Haden	Minkah Fitzpatrick			
12/26	at Kansas City	Cameron Heyward		-	T.J. Watt	Robert Spillane		Alex Highsmith	Joe Haden	Minkah Fitzpatrick			
1/3	Cleveland		Montravius Adams Sr.	Isaiahh I oudermilk	T.J. Watt	Robert Spillane		Alex Highsmith	Joe Haden	Minkah Fitzpatrick			
1/9	at Baltimore		Montravius Adams Sr.	Chris Wormley	T.J. Watt					Minkah Fitzpatrick			

Rookies underlined.



# IRY



X

0

MEDIA GUIDE

The fifth-oldest franchise in the NFL, the Steelers were founded on July 8, 1933, by Arthur Joseph Rooney. Originally named the Pittsburgh Pirates, they were a member of the Eastern Division of the 10-team NFL. The other four current NFL teams in existence at that time were the Chicago (Arizona) Cardinals, Green Bay Packers, Chicago Bears and New York Giants.

One of the great pioneers of the sports world, Art Rooney passed away on August 25, 1988, following a stroke at the age of 87. "The Chief", as he was affectionately known, is enshrined in the Pro Football Hall of Fame and is remembered as one of Pittsburgh's great people.

Born on January 27, 1901, in Coulterville, Pa., Art Rooney was the oldest of Daniel and Margaret Rooney's nine children. He grew up in Old Allegheny, now known as Pittsburgh's North Side, and until his death he lived on the North Side, just a short distance from where Three Rivers Stadium stood.

Rooney attended St. Peter's Parochial School and Duquesne University Prep School. He studied collegiately at Indiana (Pa.) Normal, which is now Indiana University of Pennsylvania, as well as at Georgetown and Duquesne.

An exceptional all-around athlete, Rooney held middleweight and welterweight titles from the AAU Boxing Championships and was named to the U.S. Olympic Boxing Team in 1920, although he did not participate in the Olympic Games. He played minor league baseball from 1920-25 before a promising career was cut short by an arm injury. Rooney continued playing football for several semi-pro teams in the Pittsburgh area. He was married on June 11, 1931, to Kathleen McNulty, and the couple had five sons — Daniel, Art Jr., Tim, John and Pat. In 1964, Rooney was inducted into the Pro Football Hall of Fame for his contributions to the growth of the NFL and the Pittsburgh Steelers.

By the mid-1960s, Rooney had begun to turn over much of the operation of the Steelers to his oldest son, Dan. After having worked in every area of the organization since 1955, Daniel M. Rooney was named president of the Steelers in 1975. In 2000, Dan Rooney was inducted into the Pro Football Hall of Fame. He joined his father Art to form only the second father-son tandem to be inducted into the Hall of Fame. The late New York Giants owners Wellington Mara and his father Tim were the first.

Late Steelers' Chairman, Ambassador Dan Rooney spent 54 consecutive years with the organization before being named U.S. Ambassador to Ireland in 2009 by President Barack Obama. Rooney was required to move to Ireland in 2009 to fulfill his duties as ambassador.

As an NFL owner, Dan Rooney was widely recognized as one of the league's most influential executives and one of Pittsburgh's leading contributors to civic affairs. Among his community activities, Dan Rooney was the co-founder of the

American Ireland Fund, and he was a board member of the United Way of America, the American Diabetes Association, the Pittsburgh History and Landmarks Foundation, the Extra Mile Foundation and the University of Pittsburgh Medical Center.

Dan Rooney was a member of several NFL committees over 30-plus years. He served on the board of directors for the NFL Trust Fund, NFL Films and the Scheduling Committee. He was appointed chairman of the Expansion Committee in 1973, which considered new franchise locations and directed the addition of Seattle and Tampa Bay as expansion teams in 1976.

In 1976, Rooney was also named chairman of the Negotiating Committee, and in 1982 he contributed to the negotiations for the Collective Bargaining Agreement for the NFL and the Players' Association. He again played a key role in the labor agreement reached between NFL owners and players in 1993. Rooney was also largely responsible for developing the realignment plan and scheduling format that the NFL adopted prior to the 2002 season. In October 2002, he was also chairman of the NFL's Diversity in the Workplace Committee. Rooney was also Chairman of the Hall of Fame Committee. In February 1999, he was named the recipient of the Philadeliphia Maxwell Football Club's Francis J. "Reds" Bagnell Award for outstanding contributions to the game of football.

Daniel M. Rooney was born on Pittsburgh's North Side on July 20, 1932. He was also a 1950 graduate of North Catholic High School, where he played quarterback on the varsity football team. Rooney passed away on April 13, 2017 at the age of 84, survived by his wife of 66 years, Patricia, and seven of their nine children, 20 grandchildren and five great-grandchildren.

Dan Rooney was named Steelers' Chairman Emeritus in July 2009 after he was named United States Ambassador to Ireland.

In 2003, Dan Rooney officially turned over the title of Steelers' team president to his oldest son, Arthur J. Rooney II, who had previously served as the team's president and general counsel. A 1978 graduate of the University of Pittsburgh where he majored in political science, Art II received his law degree from Duquesne University School of Law in 1982. He currently serves as Chairman of the NFL's Stadium Workplace Diversity Committee as well as the Chair of the NFL Compensation Committee. He also serves on additional NFL committees including the Legislative Committee, the Management Council Executive Committee, the International Committee, Health & Safety Advisory Committee, and the NFL Foundation.

Art Rooney II is also very active in the Pittsburgh community, devoting a substantial amount of his time to various organizations. He currently serves on the boards of the Pittsburgh Public Theater, Saint Vincent College, Senator John Heinz Western PA History Center, and the United Way of Southwestern Pennsylvania.



1901

January 27 – Arthur J. Rooney Sr. is born in Coultersville, Pa. He would eventually be affectionately known as "The Chief."




July 8 – The Pittsburgh Pirates are founded by The Chief.





1932


July 20 – Daniel Milton Rooney is born on Pittsburgh's North Side.



1930s After founding the Pirates in 1933, Art Rooney watched his club struggle through its first seven seasons with just 22 wins and five different head coaches. While home games were played at Forbes Field, Rooney often took his team to such cities as Johnstown, Latrobe, Youngstown, New Orleans and Louisville in the 1930s due to competition with baseball and college football.

In 1938, Rooney signed Colorado All-America Byron "Whizzer" White to a \$15,800 contract, making White the first "big money" player in the NFL. White led the League in rushing that year and became one of the NFL's most illustrious alumni. He served 31 years as a Justice of the United States Supreme Court before retiring in 1993.

1940s In 1940, Rooney changed the team name to the Pittsburgh Steelers, representing the heritage of Pittsburgh. The first winning record in the organization's history came in 1942 when head coach Walt Kiesling led the Steelers to a 7-4 finish with the league-leading rushing of rookie Bill Dudley. But the next year, Dudley joined the Armed Forces along with many other NFL players as the nation went to war. With rosters depleted, Rooney merged the Steelers with the Philadelphia Eagles in 1943 (Phil-Pitt "Steagles") and with the Chicago Cardinals (Card-Pitt) in 1944.



Rooney hired legendary Pitt coach Jock Sutherland in 1946, and Dudley returned from the war to earn NFL MVP honors, leading the League in rushing, interceptions and punt returns. Today, Dudley is a member of the Pro Football Hall of Fame.

Sutherland led the 1947 Steelers to an 8-4 record and a share of the Eastern division title, but they lost their first-ever postseason game 21-0 to Philadelphia. Sutherland died suddenly the following spring while on a scouting trip.

1950s Succeeding Sutherland, John Michelosen was head coach for the 1948-51 seasons, compiling a 20-26-2 record. In 1952, Joe Bach returned for his second stint with the Steelers, having coached the team previously in 1935-36. The Steelers became the last team to abandon the single wing for the T-formation in 1952.

Bach resigned for health reasons following the 1954 season and was replaced by assistant coach Walt Kiesling, who had been the Steelers' head coach twice previously. Kiesling's three stints covered the 1939-40, 1941-44 and the 1954-56 campaigns.



1957

Lowell Perry becomes the NFL's first African-American assistant coach.



**1938** Byron\_\_

'Whizzer" White was paid an unheard-of \$15,800 to play one season for the Steelers.



L940

The Pittsburgh Pirates are officially renamed the Pittsburgh Steelers.



1943

The Pittsburgh Steelers merge with the Philadelphia Eagles to form the "Steagles" as many rosters were depleted due to World War II. 1947

December 21 – The Steelers play their first postseason game, a 21-0 setback to the Philadelphia Eagles in the Eastern Division Playoffs.

1942

November 22 – The Steelers defeat the Chicago Cards 19-3 to clinch their first winning season in team history.

1944

The Pittsburgh Steelers merge with the Chicago Cardinals (Card-Pitt) as many rosters were still depleted due to World War II.

1960s Buddy Parker was named head coach in 1957 and over the next eight years he led the Steelers to five non-losing seasons. Hall of Fame quarterback Bobby Layne led the team through three of those campaigns, leading the Steelers to a 9-5 mark and a playoff game versus Detroit in 1962, which the Steelers lost 17-10. Parker completed his tenure with a 51-48-6 record and ranks fourth among all-time Steelers coaches for career wins.

On October 25, 1964, the Steelers made team history when they retired jersey No. 70 in honor of former defensive tackle Ernie Stautner. Stautner, who was inducted into the Pro Football Hall of Fame in 1969, became the first Steelers player to have his jersey retired.

Brief head coaching stints by Mike Nixon in 1965 and Bill Austin from 1966-68 preceded the hiring of 37-year-old Chuck Noll on January 27, 1969. Noll began to rebuild the Steelers through the draft, starting with the defense when he selected defensive tackle Joe Greene with his first choice in 1969. Today, Greene is a member of the Pro Football Hall of Fame, and joined Stautner as the only two players to have their jerseys retired by the team. Greene's No. 75 was officially retired on November 2, 2014.

1964
October 25 – The
Steelers retire
Ernie Stautner's
No. 70, becoming
the first jersey
number to be
retired in team
history.

1970s A 1-13 record in 1969 gave the Steelers the first overall choice in the 1970 draft, with which Noll addressed the offense by selecting quarterback Terry Bradshaw, another Hall of Famer, after the Steelers won the first selection by winning a coin toss with the Chicago Bears. Cornerback Mel Blount was added in the third round that year, followed by linebacker Jack Ham in 1971 and running back Franco Harris in 1972. In all, Noll drafted 10 players who are now enshrined in the Hall of Fame including three in his first 20 picks and four of his first 38.



Two significant changes took place in 1970. The Steelers moved from the NFL Century Division to the AFC Central with the merger of the American Football League and the NFL. The Steelers also moved into a new home as Three Rivers Stadium opened. Previously, the Steelers had played home games at Forbes Field from 1933-57 and at both Forbes Field and Pitt Stadium from 1958-63. From 1964-69, the Steelers played at Pitt Stadium until Three Rivers opened in 1970.

Gradual improvement in the early 1970s resulted in the team's first division title in 1972 with an 11-3 record. In the first playoff game at Three Rivers, the Steelers defeated the Oakland Raiders 13-7 with Franco Harris' "Immaculate Reception" in the final minute. Despite a 21-17 loss the following week to the undefeated Miami Dolphins, the Steelers had reached a new plateau.

#### **1970**

August 28 –
Pittsburgh
defeats the New
York Giants,
21-6, in the first
preseason game
at Three Rivers
Stadium.





January 27 – Chuck Noll is named head coach of the Steelers.

1969

# 1969 January 28 – "Mean" Joe Greene is selected

January 28 – "Mean"
Joe Greene is selected
by the Steelers in the
first round of the NFL
Draft.



# \* ÷ \*\*

#### 1970

The Pittsburgh Steelers move from the NFL Century Division to the AFC Central with the merger of the American Football League and the NFL.

### 1970

September 20 – The Steelers fall to the Houston Oilers 19-7 in their first regular-season game at Three Rivers Stadium.



#### 1972

December 23 – The Steelers win their first playoff game in dramatic fashion with a 13-7 victory over the Oakland Raiders on Franco Harris' "Immaculate Reception."

PITTSBURGH STEELERS HISTORY



Super Bowl X, Steelers 21, Cowboys 17

It took 40 years for the Steelers to finally win their first division title, but over the next decade they achieved a level of success unprecedented in professional football.

In 1973, the Steelers won a wild card playoff berth with a 10-4 record. Oakland avenged their loss from the previous year, however, with a 33-14 defeat of the Steelers in the playoffs.

The Steelers won their first of six consecutive AFC Central titles in 1974 and marched past Buffalo (32-14) and Oakland (24-13) en route to their first Super Bowl appearance in Super Bowl IX. The fierce Pittsburgh defense led the way to a 16-6 victory over the Minnesota Vikings, and Art Rooney was presented the Vince Lombardi Trophy for the first time.

In 1975, the Steelers won 11 straight games to finish 12-2 and claimed their second-consecutive division crown. After defeating Baltimore (28-10) and Oakland (16-10) in the playoffs, the Steelers became the third team in NFL history. joining Green Bay and Miami, to win back-to-back Super Bowls with a 21-17 defeat of the Dallas Cowboys in Super Bowl X.

#### 1974

January 29, 1974 - The Steelers select future Hall of Famers Lynn Swann (first round), Jack Lambert (second), John Stallworth (fourth) and Mike Webster (fifth) in the NFL Draft. Many consider it the best draft in NFL history. Following the draft, the Steelers also signed free agent Donnie Shell, who was inducted into the Hall of Fame in 2020.







John Stallworth



The 1976 Steelers struggled to a 1-4 start before reeling off nine straight victories, including five shutouts, to win the division with a 10-4 mark. They defeated Baltimore 40-14 in the playoffs, but lost to Oakland 24-7 after both starting running backs, Franco Harris and Rocky Bleier, were injured. The following year the Steelers dropped a 34-21 decision to Denver in the first round of the playoffs after posting a 9-5 regular-season record.

In 1978, the Steelers made history after a league-best 14-2 regular season and playoff wins versus Denver (33-10) and Houston (34-5). Their 35-31 Super Bowl XIII win versus Dallas made the Steelers the first team to win three Super Bowls.

Yet another standard was set the following year when the 1979 Steelers defeated the Los Angeles Rams 31-19 in Super Bowl XIV to make them the first team in history to win four Super Bowls and the only team to win back-toback Super Bowls twice. The Super Bowl victory followed a 12-4 regular season and playoff wins versus Miami (34-14) and Houston (27-13). With six consecutive AFC Central crowns, eight straight years of playoff appearances and four Super Bowl championships, the Steelers were tagged the "Team of the Decade" for the 1970s.

The 1970's Steelers were tagged

# "Team of the Decade."









1975

January 12 -

the Minnesota

to capture the team's first Super Bowl victory in

Super Bowl IX in New Orleans'

Tulane Stadium.

Vikings 16-6

Pittsburgh defeats

1975

Dan Rooney is named President of the Pittsburgh Steelers.

#### 1979

January 21 – Pittsburgh defeats the Dallas Cowboys 35-31 in Super Bowl XIII in Miami, Fla., becoming the first team to win three Super Bowls.

#### 1976

January 18 - The Steelers win their second consecutive league championship with a 21-17 victory over the Dallas Cowboys in Super Bowl X in Miami, Fla.





As the 1980s opened, the Steelers stumbled, failing to make the playoffs in 1980 and 1981 with records of 9-7 and 8-8.

In 1982, the Steelers celebrated the team's 50th anniversary by qualifying for the playoffs with a 6-3 finish in a strike-interrupted season. During the season an anniversary banquet was held to commemorate the team's first 50 seasons and to honor the Steelers' alltime team as selected by fan voting. Thousands of fans were attracted to Pittsburgh for a week of activities and exhibits before the anniversary season was ended by San Diego's 31-28 win in the playoffs. This would be the last playoff game at Three Rivers Stadium until the 1992 season, a span of 10 years.

The 1983 Steelers won their eighth division title with a 10-6 record, but fell in the postseason, 38-10, to the Los Angeles Raiders. The following year the Steelers won their ninth division crown and the team advanced to the AFC Championship game with a 24-17 playoff win at Denver. A 45-28 loss to Miami in the AFC Championship game prevented the Steelers from a fifth Super Bowl appearance.

The Steelers' streak of 13 consecutive non-losing seasons came to an end in 1985 with a 7-9 finish, followed by a 6-10 record in 1986. Playoff hopes remained alive in 1987 until the Steelers lost their last two games to finish 8-7 during the strike-shortened season.

In 1988, the team suffered through its worst campaign in 19 years with a 5-11 record. The next season got off to a similar start with losses of 51-0 and 41-10 in the first two games. But the young team fought back to finish 9-7 and earn a wild card playoff berth on the season's final weekend. An exciting 26-23 overtime playoff win in Houston was followed by a heartbreaking 24-23 divisional playoff loss at Denver in which the Steelers led until the final minutes

**STEELERS** 

**RAMS** 

VS.

1990S A 9-7 finish in 1990 left the Steelers in but they were eliminated from playoff contention by a 2-4 division record. The 1991 team finished second in the division despite a 7-9 record, winning the last two games under Noll at home against the Cincinnati Bengals and Cleveland Browns

On December 26, 1991, Noll announced his retirement from football after 39 consecutive seasons, the last 23 as the Steelers' head coach, which made him one of only four men to coach the same team for 23 consecutive years. He left as the fifth-winningest coach in NFL history with an overall record of 209-156-1, and as the only coach to win four Super Bowls. Noll was rewarded in 1993 with his election to the Pro Football Hall of Fame in his first year of eligibility.

A new era began in 1992 with the retirement of Noll and the arrival of 34-year-old Bill Cowher, the National Football League's youngest head coach at the time he assumed control. In the first season of the new era, the Steelers won the AFC Central division crown for the first time since 1984 with an 11-5 record. While the team enioved new-found success. Cowher was recognized by the Associated Press as the NFL's Coach of the Year and six Steelers were selected to the Pro Bowl, the most in more than a decade

Under Cowher the Steelers became the first AFC team since the 1970 merger to claim its 10th division title. Their 11-5 record equaled the best in the conference and gave the Steelers home field advantage throughout the playoffs. However, in the first postseason game at Three Rivers Stadium in exactly 10 years, the Steelers were defeated by eventual AFC Champion Buffalo, 24-3.



#### 1980

January 6 - The Steelers weather the Pittsburgh elements as they defeat the **Houston Oilers** at a rain-soaked **Three Rivers** Stadium to advance to Super Bowl XIV.



#### 1980


Steelers win their fourth Super Bowl championship by defeating the Los Angeles Rams 31-19 in Super Bowl XIV in Pasadena, Calif. They would be named the "Team of the Decade" of the 1970s.

#### 1984

Tony Dungy is named defensive coordinator for the Steelers, becoming the NFL's first African-American coordinator.

#### 1987

August 8 - "Mean" Joe Greene becomes the first player of the 1970s Steelers' teams to be inducted into the Pro Football Hall of Fame.



#### STEELERS HISTORY

In 1992, 34-year-old Bill Cowher became the National Football League's youngest head coach at the time. In his first season, the Steelers won the AFC Central division crown for the first time since 1984.

In 1993, the Steelers earned a wild card playoff berth, marking their first consecutive playoff appearances since the 1983-84 seasons. A 9-7 record was good for second place in the division, but the season ended in a 27-24 overtime loss at Kansas City in the AFC Wild Card game.

The 1994 Steelers won seven of their final eight regularseason games for their strongest finish since 1978. They captured their second division title in three years with an AFC-best 12-4 record. After a 29-9 victory over the Cleveland Browns in the first round of the playoffs, Pittsburgh hosted its first AFC Championship game since 1979. The game went down to the wire and the Steelers lost to the San Diego Chargers 17-13.



1995 AFC Championship, Steelers 20, Colts 16

At 38, Bill Cowher became the youngest head coach to lead his team to a Super Bowl appearance in 1995. Along the way, Cowher's team captured their third AFC Central division title in four years, made their fourth straight playoff appearance and won the Steelers' first AFC title since 1979. After a first-round bye, they defeated the Buffalo Bills (40-21) and the Indianapolis Colts (20-16), before losing to the Dallas Cowboys 27-17 in Super Bowl XXX in Tempe, Ariz.


In 1996, the Steelers finished 10-6 and earned their fifth consecutive trip to the playoffs. Cowher ended the season with 57 career victories, ranking him as the second winningest coach in team history, behind his predecessor Noll.

The Steelers captured their fourth consecutive AFC Central title in 1997 while posting an 11-5 record. They were one play away from earning their sixth Super Bowl appearance but lost to Denver 24-21 in the AFC Championship game.

In 1998, the Steelers finished a disappointing 7-9, losing their last five regular-season games and missing the playoffs for the first time under Cowher.

The Steelers suffered their second consecutive losing season in 1999, when their record fell to 6-10.





# **1991**December 26 – Chuck Noll announces his retirement.



1992

January 21 – Bill

Cowher is named head coach of the Pittsburgh Steelers.

#### 1996

January 28 –
The Steelers
fall to the Dallas
Cowboys 27-17
in Super Bowl
XXX in Phoenix,
Ariz.

Pictured: Yancey Thigpen

After starting the 2000 season with a 0-3 record, the Steelers rebounded to finish the year at 9-7 and barely missed the playoffs.


However, 2000 will be remembered most for being the final season for the Steelers at Three Rivers Stadium. The Steelers were 4-4 during their final season at Three Rivers Stadium, including victories in four of their final six home games. The Steelers won their final game at Three Rivers 24-3 against the Washington Football Team on Dec. 16.

The Steelers finished 31 seasons at Three Rivers Stadium (1970-2000) with a 182-72 home record, including the postseason. The Steelers recorded their largest regularseason home attendance figures (440,428) since 1998 in the final season, including a season-high 58,183 fans during the final game in stadium history.

The Steelers began a new era in team history in 2001 with the opening of their new stadium, Heinz Field. The Steelers posted an AFC-best 13-3 regular-season record, including a 7-1 mark at home, and advanced to the AFC Championship Game.

The inaugural game at Heinz Field was originally scheduled to be a nationally televised Sunday Night game on Sept. 16. However, the September 11 terrorist attacks on America forced the NFL to postpone all games that weekend — which were eventually rescheduled for the end of the season. As a result, the Steelers opened the new stadium on Sunday, Oct. 7 with a 16-7 win against the Cincinnati Bengals.





The Steelers defeated the defending Super Bowl Champion Baltimore Ravens 27-10 in the AFC Divisional Playoffs, in the first-ever postseason game played at the new stadium. However, they suffered a disappointing 24-17 loss at home in the AFC Championship Game to the eventual Super Bowl Champion New England Patriots.

After an 0-2 start in 2002, the Steelers rallied to make the playoffs for the second consecutive season. However, the team's Super Bowl hopes ended when they lost. 34-31, in overtime to the Tennessee Titans on the road.

**Home Win Percentage** At Acrisure



July 29 - Dan Rooney is inducted into the Pro Football Hall of Fame.

#### 2000

December 16 -The Steelers defeat the Washington Football Team 24-3 in the final game at Three Rivers Stadium.



#### 2001

August 25 - Pittsburgh defeats the Detroit Lions 20-7 in its first preseason game at the new stadium.

October 26 - The Steelers play host the St. Louis Rams, marking the 1,000th game in team history.

The Steelers began the 2003 season with a 34-15 victory against AFC North rival Baltimore Ravens. However, the team never regained that magic and finished the year with a 6-10 record and missed the playoffs for the first time in three seasons

The Steelers set a team record in 2004 by becoming the first AFC team to win 15 games (15-1) in the regular season. They ultimately advanced to the AFC Championship Game where they lost to the New England Patriots, 41-27. Nine Steelers were selected to play in the AFC-NFC Pro Bowl, the team's most since the 1979 season.

Pittsburgh found itself sitting at 7-5 after 12 games in 2005, but rallied to win its final four regular-season games to earn the AFC's sixth seed in the playoffs. The Steelers then won an unprecedented three straight road playoff games to gain a berth in Super Bowl XL in Detroit versus the Seattle Seahawks.



## 2006

February 5 - The Pittsburgh Steelers win their fifth Super Bowl title with a 21-10 victory over the Seattle Seahawks in Super Bowl XL in Detroit.





Mike Tomlin was hired on January 22, 2007.

The Steelers captured their fifth Super Bowl title with a 21-10 victory over the Seahawks as wide receiver Hines Ward was named MVP, finishing with five receptions for 123 yards. Ward also hauled in a game-clinching 43-yard TD pass from Antwaan Randle El on a gadget play midway through the fourth quarter.

The 2006 season saw the Bill Cowher era come to an end with the Steelers finishing the season winning six of their final eight games to post an 8-8 record on the year.

On January 5, 2006, Bill Cowher resigned as Steelers head coach with a 161-99-1 overall record, second-best in team history.

The Steelers hired 34-year old Mike Tomlin as the team's head coach on January, 22, 2007, becoming the NFL's youngest head coach at the time.



#### STEELERS HISTORY

James Harrison's 100-yard interception return for a touchdown is the longest interception return in Super Bowl history and helped the Steelers earn their sixth title.

#### 2007

January 5 -Bill Cowher steps down as head coach of the Pittsburgh Steelers.

January 22 -Mike Tomlin is named head coach of the Pittsburgh



February 1 – The Steelers establish an NFL record by winning their sixth Super Bowl title with a 27-23 victory over the Arizona Cardinals in Super Bowl XLIII in Tampa, Fla.



#### 2011

January 23 - The Steelers play host to the N.Y. Jets in the AFC Championship Game.

Steelers.



Tomlin became the second first-year coach in team history to make the playoffs in 2007. The Steelers finished with a 10-6 overall record and won the AFC North division title.

Tomlin became the first coach in franchise history to win a division title in each of his first two seasons when the Steelers captured their second consecutive AFC North division title with a 12-4 record in 2008. They went on to defeat the San Diego Chargers and Baltimore Ravens to gain a berth in Super Bowl XLIII in Tampa, Fla,. versus the Arizona Cardinals.

The Steelers became the first NFL franchise to capture six Super Bowl titles when they defeated the Cardinals 27-23. With the victory, Tomlin became the youngest coach to win a Super Bowl in NFL history (36 years, 323 days). Wide receiver Santonio Holmes was named MVP after hauling in the game-winning six-yard touchdown pass from Ben Roethlisberger with 35 seconds remaining in regulation.

2012
The Steelers celebrate their 80th season in



The Steelers added to their legacy, making it all the way to Super Bowl XLV after a 12-4 record during the 2010 season. The Steelers could not overcome an early 18-point deficit and fell to the Green Bay Packers 31-25. Despite the loss, the Steelers are still tied for the NFL record for most Super Bowl victories with six (New England Patriots).

The team donned a CHN commemorative patch in honor of the late Chuck Noll during the 2014 season. The team also retired Joe Greene's No. 75, all during its year of celebrating the team's 40th anniversary of its first championship with a uniform patch in 2014.

On April 13, 2017, the Steelers lost their Hall of Fame owner and Chairman, Ambassador Dan Rooney. The team donned a commemorative patch in honor of the late Mr. Rooney throughout the 2017 season.





the NFL.

#### 2011

February 6 – The Steelers fall short in their quest for their seventh Super Bowl, losing 31-25 to the Green Bay Packers in Super Bowl XLV.

#### 2014

The Steelers celebrate the 40th Anniversary of the team's first champioship and honor late head coach Chuck Noll.





#### 2014

The Steelers retire Joe Greene's #75, only the second number in franchise history to be retired











#### 12. 1975 Tulane Stadium (80.997)



NEW ORLEANS — The Steelers made their first appearance in the Super Bowl and captured their first NFL Championship with a 16-6 victory over Minnesota.

The veteran Vikings, meanwhile, had been to the Super Bowl twice before. The Vikings had a savvy leader in OB Fran Tarkenton. The Steelers had a strong defense but their quarterback, Terry Bradshaw, was unproven.

The first half was dominated by defense. Pittsburgh concentrated on the middle of the Minnesota offensive line. One defensive tackle, Ernie Holmes, played over Vikings' Mick Tingelhoff, while the other tackle, Joe Greene, lined up at an angle pointed directly at Tingelhoff. Holmes sometimes took on the Vikings' center directly, allowing Greene to knife through and pursue Tarkenton. At other times, Greene would smash into Tingelhoff while Holmes looped behind him.

The only score in the first half was a safety registered by the Steelers. Fran Tarkenton fumbled a handoff to Dave Osborn, scrambled to recover the ball in the end zone, and was downed by Pittsburgh's Dwight White.

Leading 2-0, Pittsburgh kicked to Minnesota to open the second half and Vikings running back Bill Brown fumbled and Mary Kellum recovered for Pittsburgh at the Minnesota 30. The Steelers took four plays to go the distance, with Franco Harris taking the ball in from the 9-vard line.

Harris was named game MVP. He ran for 158 yards on 34 tries, while Rocky Bleier added 65 yards on 17 carries. Minnesota, meanwhile, managed only 17 yards rushing.

Denied on the ground, the Vikings weren't much better in the air. Tarkenton, under constant pressure from Greene, Holmes, White and L.C. Greenwood, completed only 11-of-26 attempts for 102 yards-an average of fewer than four yards per pass.

Despite their dominance, Pittsburgh's 9-0 lead was far from safe, and it narrowed to 9-6 in the final quarter when Matt Blair blocked Bobby Walden's punt, and Terry Brown recovered it in the end zone.

After that touchdown, Pittsburgh put the game on ice with a drive that began on its 34. The big play of the drive was a 30-yard toss from Bradshaw to Larry Brown, who later scored the final touchdown.

Soon after the ensuing kickoff, Pittsburgh's Mike Wagner intercepted a Tarkenton pass, and the Steelers held possession until the game was nearly over.

GAME	SUM	MARY						
		1	2	3	4	F		
STEEL	ERS	0	2	7	7	16		
Viking	5	0	0	0	6	6		
TEAM	Q	TIME	PLAY				DRIVE	SCORE
PIT	2	7:51	Safety (V	hite down	ed Tarkent	ton in end	one) —;—	2-0
PIT	3	13:25	Harris 9	yd. run (Ge	rela kick)		4-30; 1:24	9-0
MIN	4	10:33	Brown re	covered blo	ocked pun	t (Kick fail	d) —;—	9-6
PIT	4	3:31	Brown 4	yd. pass fr	om Brads	haw (Gere	kick) 11-66; 6:47	16-6

INDIVIDUAL STATISTICS

TEAM STATISTICS		
	Steelers	Vikings
1st Downs	17 (11-5-1)	9 (2-5-2)
3rd Downs	7-18 (39%)	5-12 (42%)
4th Downs	0-2 (0%)	0-0 (0%)
Total Net Yards	333	119
Plays-Avg.	73-4.6	47-2.5
Rushing Yards	249	17
Rush AttAvg.	57-4.4	21-0.8
Net Passing	84	102
AttCompInt.	14-9-0	26-11-3
Sacks By	0-0	2-12
Punts-Avg.	7-34.7	6-37.2
Penalties	8-122	4-18
Fumbles-Lost	4-2	3-2
Time of Poss.	38:47	21:13

RUSHING	Pit. – Harris 34-158, 1 TD; Bleier 17-65; Bradshaw 5-33; Swann 1-(-7). Min. – Foreman 12-18; Tarkenton 1-0; Osborn 8-(-1).
PASSING	<b>Pit.</b> – Bradshaw 14-9-0, 96, 1 TD. <b>Min.</b> – Tarkenton 26-11-3, 102.
RECEIVING	Pit. – Brown 3-49, 1 TD; Stallworth 3-24; Bleier 2-11; Lewis 1-12. Min. – Foreman 5-50; Voigt 2-31; Osborn 2-7; Gilliam 1-16; Reed 1-(-2).







#### JANUARY 18, 1976 Miami Orange Bowl (80,197)



MIAMI — What were, at the time, the two most popular teams in the NFL met in Super Bowl X, and the contrast between their styles was as great as the hue of their ierseys.

The glitzy, white-clad Dallas Cowboys-"America's Team"combined a high-tech offense and a state-of-the-art flex defense to put on a dazzling show each Sunday. They were easy to like, and for once, they even had something of an underdog aura, having reached the Super Bowl as a Wild Card team. The black-clad Pittsburgh Steelers, out to defend their Super Bowl victory of the year before, lived by a Steel-hard defense occasionally spelled by a grind-it-out running attack that would have been at home in the NFL of the 1930s.

The Cowboys struck first when Roger Staubach zeroed in on Drew Pearson for a 29-yard touchdown pass.

Before the end of the first quarter, Pittsburgh evened the score on a seven-yard pass from Terry Bradshaw to Randy Grossman. Setting up the score was a 32-yard pass to Lynn Swann, whose health was questionable because of a concussion he had suffered in the AFC Championship Game, Swann outleaped a Dallas defender, then magically kept both feet inside the sideline to make the catch.

Dallas reclaimed the lead at 10-7 only 15 seconds into the second quarter when Toni Fritsch booted a 36-yard field goal.

Later, Pittsburgh's Roy Gerela, playing at less than 100 percent because of a cracked rib he suffered making a tackle on the opening kickoff, shanked a field-goal try and Dallas went to the locker room with a 10-7 lead.

Defense continued to dominate in the scoreless third quarter. Pittsburgh sacked Staubach seven times during the game and forced him to scramble on numerous occasions. Moreover, they pressured him into an uncharacteristic three interceptions.

One of the interceptions set up another field-goal try by Gerela, but he pulled it left from 33 yards. Dallas' Cliff Harris mockingly patted him on the helmet, only to be unceremoniously dumped on his hip pads by irate Steeler Jack Lambert. The inspired Steelers dominated after that.

In the fourth quarter, Steelers' reserve Reggie Harrison blocked Mitch Hoopes's punt. The ball rolled through the end zone for a safety to cut the Cowboys' lead to 10-9. Gerela, who'd donned a corset to protect his ribs, regained his kicking touch with field goals of 36 and 18 yards to put the Steelers in front 15-10.

With 3:02 left in the game, Bradshaw lofted a long pass to game MVP Swann, who caught the ball at the five and took it over the goal line to complete a 64-yard lightning strike. Swann finished the day with 161 yards on four catches, a 40.3 average-per-catch. Gerela missed the extra point.

It took Staubach only 1:14 to get the touchdown back, completing a drive with a 34-yard bulls-eye to Percy Howard—the only pass Howard caught during his entire career.

Terry Hanratty replaced Bradshaw, still woozy from the hit suffered after his touchdown pass to Swann, but the Steelers were stalled on a fourth-and-nine at the Dallas 41 with almost a minute and a half to go. Coach Noll feared a blocked kick and called for a Rocky Bleier run that gained only two yards. Noll was gambling that his defense could stop the Cowboys.

Trailing only 21-17. Staubach had the ball back with more time than he usually needed to negotiate 61 yards. The Cowboys reached Pittsburgh's 38. With five seconds left, Staubach launched his final pass into the end zone. Pittsburgh's Mike Wagner batted the ball, which was intercepted by Glen Edwards and the Steelers had their second consecutive Super Bowl victory.

GAME	SUM	MARY							
		1	2	3	4	F			
Cowbo	ys	7	3	0	7	17			
STEEL	ERS	7	0	0	14	21			
TEAM	Q	TIME	PLAY					DRIVE	SCORE
DAL	1	10:24	D. Pearso	on 29 yd.	pass from	Staubac	ch (Fritsch kick)	1-24; 0:08	0-7
PIT	1	5:57	Grossma	n 7 yd. pa	ss from B	radshaw	(Gerela kick)	8-67; 4:16	7-7
DAL	2	14:45	Fritsch 3	6 yd. FG				11-46; 6:01	7-10
PIT	4	11:28	Safety (H	larrison bl	ocks kick)			—;—	9-10
PIT	4	8:41	Gerela 30	6 yd. FG				7-25; 2:36	12-10
PIT	4	6:37	Gerela 18	8 yd. FG				4-6; 1:45	15-10
PIT	4	3:06	Swann 6	4 yd. pass	from Brad	dshaw (k	(ick failed)	3-70; 1:23	21-10
DAL	4	1:48	Howard 3	34 yd. pas	s from Sta	aubach (l	Fritsch kick)	5-80; 1:06	21-17

INDIVIDUAL STATISTICS

TEAM STATISTICS		
	Cowboys	Steelers
1st Downs	14 (6-8-0)	13 (7-6-0)
3rd Downs	4-15 (28%)	8-21 (38%)
4th Downs	1-1 (100%)	0-3 (0%)
Total Net Yards	270	339
Plays-Avg.	62-4.4	67-5.1
Rushing Yards	108	149
Rush AttAvg.	31-3.5	46-3.2
Net Passing	162	190
AttCompInt.	24-15-3	19-9-0
Sacks By	2-19	7-42
Punts-Avg.	7-35.0	4-39.8
Penalties	2-20	0-0
Fumbles-Lost	4-0	4-0
Time of Poss.	30:30	29:30

RUSHING	<b>Dal.</b> – Newhouse 16-56; Staubach 5-22; Dennison 5-16; Pearson 5-14. <b>Pit.</b> – Harris 27-82; Bleier 15-51; Bradshaw 4-16.
PASSING	<b>Dal.</b> – Staubach 24-15-3, 204, 2 TDs. <b>Pit.</b> – Bradshaw 19-9-0, 209, 2 TDs.
RECEIVING	<b>Dal.</b> – P. Pearson 5-53; Young 3-31, 1 TD; D. Pearson 2-59, 1 TD; Newhouse 2-12; Howard 1-34, 1 TD; Fugett 1-9; Dennison 1-6. <b>Pit.</b> – Swann 4-161, 1 TD; Stallworth 2-8; Harris 1-26; Grossman 1-7, 1 TD; Brown 1-7.





Pittsburgh 35 🚱 Dallas 31



#### JANUARY 21, 1979 Miami Orange Bowl (78,656)



MIAMI — This was more than just the first rematch in Super Bowl history: It re-staged what many still consider the most enjoyable and dramatic Super Bowl battle to that point. Opportunity—recognizing it and capitalizing on it—was the theme. Failure to embrace it would play a hand, too. It was the Steelers, though, who managed a 35-31 victory.

Dallas had its chances. The Cowboys took a 14-7 lead in the second quarter when linebacker Mike Hegman simply took the ball away from Steelers OB Terry Bradshaw and ran 37 yards to score. But Bradshaw countered immediately with a 75-yard touchdown strike to John Stallworth.

In the third quarter, trailing 21-14, Dallas marched from its 42 to the Steelers' 10. On third-and-three, Cowboys OB Roger Staubach saw TE Jackie Smith alone in the end zone. Smith slipped and fell reaching for Staubach's pass and Dallas settled for a 27-yard field goal.

Pittsburgh scored two touchdowns early in the fourth quarter-a 22-yard run by Franco Harris and an 18-yard pass from Bradshaw to Swann. Harris' score followed a pass-interference call against Dallas CB Benny Barnes, who was covering Swann. The mistake cost the Cowbovs 33 yards. Dallas did score touchdowns with 2:27 and 22 seconds to play, on passes from Staubach to TE Billy Joe Dupree and Butch Johnson, but Pittsburgh held on to win, 35-31. The two teams set a Super Bowl record for points scored.

With the victory, the Steelers became the first team to win three Super Bowls.

		1	2	3	4	F			
STEEL	ERS	7	14	0	14	35			
Cowbo	ys	7	7	3	14	31			
TEAM	Q	TIME	PLAY					DRIVE	SCORE
PIT	1	9:47	Stallwort	h 28 yd. p	ass from E	3radshaw	(Gerela kick)	7-35; 3:12	7-0
DAL	1	0:00	Hill 39 yo	d. pass fro	m Staubao	ch (Septie	en kick)	3-41; 1:00	7-7
DAL	2	12:08	Hegman	37 yd. fun	nble recove	ery return	(Septian kick)	—;—	7-14
PIT	2	10:25	Stallwort	h 75 yd. p	ass from E	3radshaw	(Gerela kick)	3-75; 1:43	14-14
PIT	2	0:26	Bleier 7 y	/d. pass fr	om Bradsl	naw (Gere	la kick)	5-56; 1:15	21-14
DAL	3	2:56	Septien 2	27 yd. FG				10-32; 4:52	21-17
PIT	4	7:10	Harris 22	yd. run (	Gerela kick		8-88; 4:58	28-17	
PIT	4	6:51	Swann 18 yd. pass from Bradshaw (Gerela kick)					1-18; 0:07	35-17
DAL	4	2:23	DuPree 7 yd. pass from Staubach (Septien kick)					8-89; 4:24	35-24
DAL	4	0:22	Johnson	4 vd. pass	from Star	ubach (Se	eptien kick)	9-52: 2:05	35-31

TEAM STATISTICS		
	Steelers	Cowboys
1st Downs	19 (2-15-2)	20 (6-13-1)
3rd Downs	9-15 (60%)	9-16 (56%)
4th Downs	0-0 (0%)	1-1 (100%)
Total Net Yards	357	317
Plays-Avg.	58-6.2	67-4.7
Rushing Yards	66	141
Rush AttAvg.	24-2.8	32-4.4
Net Passing	291	176
AttCompInt.	30-17-1	30-17-1
Sacks By	5-52	4-27
Punts-Avg.	3-43.0	5-39.6
Penalties	5-35	9-89
Fumbles-Lost	2-2	3-2
Time of Poss.	26:05	33:55

INDIVIDUAL STATISTICS								
RUSHING	Pit. – Harris 20-68, 1 TD; Bleier 2-3; Bradshaw 2-(-5). Dal. – Dorsett 15-96; Newhouse 8-3; Pearson 1-(-13); Staubach 4-37; Pearson 1-6; Laidlaw 3-12.							
PASSING	<b>Pit.</b> – Bradshaw 30-17-1, 318, 4 TDs. <b>Dal.</b> – Staubach 30-17-1, 228, 3 TDs.							
RECEIVING	Pit. – Swann 7-154, 1 TD; Stallworth 3-115, 2 TDs; Grossman 3-29; Harris 1-22; Bleier 1-7, 1 TD; Bell 2-21.  Dal. – Dorsett 5-44; Pearson 4-73; Hill 2-49, 1 TD; Johnson 2-30, 1 TD; Dupree 2-17, 1 TD; P Pearson 2-15.							







#### JANUARY 20, 1980 Rose Bowl Stadium (103,985)



PASADENA. Calif. - There was a moment of heroism and self-sacrifice when an old warrior, Los Angeles Rams' Jack Youngblood, announced his intention to play in his team's first Super Bowl despite a fractured leg.

There was a rush of "What if?" euphoria as the underdog Rams took a 19-17 lead into the fourth quarter.

And there was cold reality: Pittsburgh, a team with as much patience as talent, struck quickly and surely for two touchdowns in the fourth quarter and it was over. The 31-19 victory was the Steelers' fourth in the Super Bowl in only six seasons.

The signature image of Super Bowl XIV is of Steelers' John Stallworth at the Rams' 32, looking back over his head for a lofty Terry Bradshaw pass, catching it in stride just over the outstretched arms of Rams' Rod Perry, and continuing into the end zone for a 73-yard touchdown.

The Steelers had taken the lead and then surrendered it in the third quarter. Bradshaw hit Lynn Swann over the middle for a 47-yard score. The Rams came back with a 24-vard halfback pass from Lawrence McCutcheon to Ron Smith that made it 19-17 before Bradshaw-to-Stallworth put Pittsburgh ahead for good.

Los Angeles intercepted Bradshaw three times, but it was the Steelers' lone interception-by Jack Lambertthat punctuated the ending. With the score 24-19 and the Rams driving, Lambert intercepted a pass from QB Vince Ferragamo at the Pittsburgh 14.

For the second year in a row, Bradshaw was named the game's most valuable player after passing for 309 yards and two touchdowns.

GAME	GAME SUMMARY								
		1	2	3	4	F			
Rams		7	6	6	0	19			
STEEL	ERS	3	7	7	14	31			
TEAM	Q	TIME	PLAY					DRIVE	SCORE
PIT	1	7:31	Bahr 41	yd. FG				11-55; 5:05	3-0
LA	1	2:44	Bryant 1	yd. run (C	orral kick)			8-59; 4:41	3-7
PIT	2	12:52	Harris 1	yd. run (B	ahr kick)			9-53; 4:40	10-7
LA	2	7:21	Corral 31	L yd. FG				11-67; 5:23	10-10
LA	2	0:14	Corral 45	5 yd. FG				9-12; 2:51	10-13
PIT	3	12:12	Swann 4	Swann 47 yd. pass from Bradshaw (Bahr kick) 5-61; 2:48 17-1					
LA	3	10:15	Smith 24	1 yd. pass	from McCı	utcheon	(Kick failed)	4-77; 1:49	17-19
PIT	4	12:04	Stallwort	h 73 yd.pa	ass from B	radshav	(Bahr kick)	3-75; 0:55	24-19
PIT	4	1:49	Harris 1	yd. run (B	ahr kick)			7-70; 3:35	31-19

TEAM STATISTICS		
	Rams	Steelers
1st Downs	16 (6-9-1)	19 (8-10-1)
3rd Downs	6-16 (38%)	9-14 (64%)
4th Downs	1-2 (50%)	0-0 (0%)
Total Net Yards	301	393
Plays-Avg.	59-5.1	58-6.8
Rushing Yards	107	84
Rush AttAvg.	29-3.7	37-2.3
Net Passing	194	309
AttCompInt.	26-16-1	21-14-3
Sacks By	0-0	4-42
Punts-Avg.	5-44.0	2-42.5
Penalties	2-26	6-65
Fumbles-Lost	0-0	0-0
Time of Poss.	29:30	30:30

INDIVIDUAL STATISTICS								
RUSHING	L.A. – Tyler 17-60; Bryant 6-30, 1 TD; McCutcheon 5-10; Ferragamo 1-7. Pit. – Harris 20-46, 2 TDs; Bleier 10-25; Bradshaw 3-9; Thornton 4-4.							
PASSING	L.A. – Ferragamo 25-15-1, 212; McCutcheon 1-1-0, 24, 1 TD. Pit. – Bradshaw 21-14-3, 309, 2 TDs.							
RECEIVING	L.A. – Waddy 3-75; Bryant 3-21; Tyler 3-20; Dennard 2-32; Nelson 2-20; Hill 1-28; Smith 1-24, 1 TD; McCutcheon 1-16. Pit. – Swann 5-79, 1 TD; Stallworth 3-121, 1 TD; Harris 3-66; Cunningham 2-21; Thornton 1-22.							









## JANUARY 28, 1996 Sun Devil Stadium (76,347)



TEMPE, Ariz. — After producing 10 lopsided outcomes in its last 12 editions, the Super Bowl was due for some drama. Pittsburgh was up to the task and made a game of it, but the game turned on two interceptions by the game's Most Valuable Player, Dallas' Larry Brown as the Steelers fell to the Cowboys, 27-17.

The first of Brown's interceptions came midway through the third quarter. No Steelers receiver was within 10 yards when Brown accepted Neil O'Donnell's misfired pass at the Cowbovs' 38 and returned it 44 yards to the Steelers' 18. Troy Aikman's pass to Michael Irvin took Dallas to the one, and Emmitt Smith scored to give the Cowboys a 20-7 lead.

The Steelers made it 20-10 with Norm Johnson's 46-yard field goal, and then recovered an onside kick. They reduced the gap to 20-17 when Bam Morris scored from the one with 6:36 to play. With 4:15 left, Pittsburgh had the ball again at its 32 after forcing Dallas to punt.

Two plays later, Brown intercepted O'Donnell at the Steelers' 39 and returned it to the six. Smith scored from the 4-yard line two plays later, and the Cowboys had locked up their record-tying fifth Super Bowl. The Steelers never led, and Dallas scored on its first three possessions— a three-yard pass from Aikman to tight end Jay Novacek and two field goals by Chris Boniol-for a 13-0 lead. Shortly before halftime, the Steelers made it 13-7 when O'Donnell threw a six-yard touchdown pass to Yancey Thigpen.

The statistical irony of the day was that O'Donnell entered the game as the NFL's career leader in fewest interceptions per pass attempt. On the game's final play, he was intercepted for the third time.

GAME	GAME SUMMARY								
		1	2	3	4	F			
Cowbo	ys	10	3	7	7	27			
STEEL	ERS	0	7	0	10	17			
TEAM	Q	TIME	PLAY					DRIVE	SCORE
DAL	1	12:05	Boniol 42	2 yd. FG				7-47; 2:55	0-3
DAL	1	5:03	Novacek	3 yd. pas	s from Aik	man (Bo	niol kick)	8-75; 4:35	0-10
DAL	2	6:03	Boniol 3	5 yd. FG				14-62; 8:44	0-13
PIT	2	0:13	Thigpen (	6 yd. pass	from O'D	onnell		13-54; 3:39	7-13
DAL	3	6:42	Smith 1	yd. run (B	oniol kick)		2-18; 0:36	7-20	
PIT	4	11:20	Johnson	46 yd. FG				11-52; 4:13	10-20
PIT	4	6:36	Morris 1	yd. run (J	ohnson kid	k)		9-52; 4:44	17-20
DAL	4	5:43	Smith 4	yd. run (B	oniol kick)			2-6; 0:18	17-27

TEAM STATISTICS		
	Cowboys	Steelers
1st Downs	15 (5-10-0)	25 (9-15-1)
3rd Downs	2-10 (20%)	9-19 (47%)
4th Downs	1-1 (100%)	2-4 (50%)
Total Net Yards	254	310
Plays-Avg.	50-5.1	84-3.7
Rushing Yards	56	103
Rush AttAvg.	25-2.2	31-3.3
Net Passing	198	207
AttCompInt.	23-15-0	49-28-3
Sacks By	4-32	2-11
Punts-Avg.	5-38.2	4-44.8
Penalties	5-25	2-15
Fumbles-Lost	0-0	2-0
Time of Poss.	26:11	33:49

INDIVIDUAL STATISTICS							
RUSHING	Dal. – Smith 18-49, 2 TDs; Johnston 2-8; Williams 1-2; Aikman 4-(3). Pit. – Morris 19-73, 1 TD; Pegram 6-15; Stewart 4-15; O'Donnell 1-0; Williams 1-0.						
PASSING	<b>Dal.</b> – Aikman 23-15-0, 209, 1 TD. <b>Pit.</b> – O'Donnell 49-28-3, 239, 1 TD.						
RECEIVING	<b>Dal.</b> – Irvin 5-76; Novacek 5-50-1 TD; Williams 2-29; Sanders 1-47; Johnston 1-4; Smith 1-3. <b>Pit.</b> – Hastings 10-98; Mills 8-78; Thigpen 3-19, 1 TD; Morris 3-18; Holliday 2-19; Williams 2-7.						







#### FEBRUARY 5, 2006 Ford Field (68, 206)



DETROIT. Mich. — Pittsburgh won its fifth Super Bowl title as it captured a 21-10 victory over the Seattle Seahawks at Ford Field. The Steelers' fifth title matched the most in NFL history (S.F. 49ers and Dallas Cowboys).

Backed by a predominantly Pittsburgh crowd, the Steelers were led by Super Bowl MVP Hines Ward, who finished with a game-high 123 receiving vards on five catches (24.6 avg.) with one touchdown.

Pittsburgh struggled offensively in the first quarter as it failed to gain a first down, but found itself down only 3-0 after Seattle's Josh Brown booted a 47-vard field goal with 22 seconds remaining in the opening period.

The Steelers' offense came to life briefly on their first drive of the second quarter, but it was stalled as Ben Roethlisberger was picked off by the Seahawks' Michael Boulware.

Pittsburgh's defense continued to buckle down and halt any Seattle chances of extending its lead throughout the second quarter.

The Steelers finally got on the board late in the half as Roethlisberger dove into the end zone for a one-yard touchdown run, giving Pittsburgh a 7-3 halftime lead. It was his second postseason rushing touchdown and the first-ever by a Steelers' quarterback in a Super Bowl.

Pittsburgh stretched its lead to 14-3 on the second play of the second half as Willie Parker darted 75 yards for a score. The 75-yard run was the longest in Super Bowl history, surpassing L.A. Raider Marcus Allen's 74-vard run against Washington in Super Bowl XVIII.

After a missed field goal by Brown on Seattle's first drive of the second half, the Steelers appeared on the verge of breaking the game open by driving to the Seahawks' 7-yard line on the ensuing drive. However, Roethlisberger threw an interception at the 4-yard line to Kelly Herndon, which he returned 76 yards to the Pittsburgh 20. Three plays later Seattle scored on a 16-yard pass from Matt Hasselbeck to Jerramy Stevens to cut the lead to 14-10.

The Seahawks had an opportunity to take the lead early in the fourth quarter before Hasselbeck was picked off by Ike Taylor at the Steelers' 5-yard line. Taylor finished with a team-best seven tackles.

Pittsburgh all but sealed the game on a gadget play. Antwaan Randle El took a reverse handoff and threw a 43-yard strike to Ward, pushing the Pittsburgh lead to 21-10 with 8:56 left in the game. Randle El's touchdown pass was the first by a wide receiver in Super Bowl history.

The Steelers' defense clamped down on the final two Seattle possessions to post the victory. Pittsburgh's defense racked up three sacks.

Roethlisberger became the youngest starting quarterback to win a Super Bowl and finished 9-of-21 for 123 vards. Parker finished with a team-high 93 vards on 10 carries, while Jerome Bettis added 43 yards on 14 rushes.

GAME	GAME SUMMARY								
		1	2	3	4	F			
Seaha	wks	3	0	7	0	10			
STEEL	ERS	0	7	7	7	21			
TEAM	Q	TIME	PLAY					DRIVE	SCORE
SEA	1	0:22	Brown 47	7 yd. FG				7-22; 3:39	0-3
PIT	2	1:55	Roethlish	erger 1 yd	. run (Ree	d kick)		11-59; 6:20	7-3
PIT	3	14:38	Parker 75	5 yd. run (F	Reed kick)			2-75; 0:22	14-3
SEA	3	6:45	Stevens	16 yd. pas	s from Ha	sselbeck (Brown	kick)	3-20; 0:53	14-10
PIT	4	8:56	Ward 43	yd. pass fi	om Randl	e El (Reed kick)		4-56; 1:50	21-10

INDIVIDUAL STATISTICS

TEAM STATISTICS		
	Seahawks	Steelers
First Downs	20 (5-15-0)	14 (6-8-0)
Third Downs	5-17 (29%)	8-15 (53%)
Fourth Downs	1-2 (50%)	0-0 (0%)
Total Net Yards	396	339
Plays-Avg.	77-5.1	56-6.1
Rushing Yards	137	181
Rush AttAvg.	25-5.5	33-5.5
Net Passing	259	158
Sacks	1-8	3-14
AttCompInt.	49-26-1	22-10-2
Punts-Avg.	6-50.2	6-48.7
Penalties	7-70	3-20
Fumbles-Lost	0-0	0-0
Time of Poss.	33:02	26:58

INDIVIDUAL STATISTICS							
RUSHING	Sea. – Alexander 20-95; Hasselbeck 3-35; Strong 2-7. Pit. – Parker 10-93, 1 TD; Bettis 14-43; Roethlisberger 7-25, 1 TD; Ward 1-18; Haynes 1-2.						
PASSING	Sea. – Hasselbeck 49-26-1, 273, 1 TD. Pit. – Roethlisberger 21-9-2, 123; Randle El 1-1-0, 43, 1 TD.						
RECEIVING	Sea. – Engram 6-70; Jurevicius 5-93; Jackson 5-50; Stevens 3-25, 1 TD; Strong 2-15; Hannam 2-12; Alexander 2-2; Morris 1-6. Pit. – Ward 5-123, 1 TD; Randle El 3-22; Wilson 1-20; Parker 1-1.						







#### FEBRUARY 1, 2009 Raymond James Stadium (70,774)



TAMPA, Fla. — Trailing by three points with only 2:30 left in the fourth quarter, Ben Roethlisberger led the Steelers on an eight-play, 78-yard scoring drive, punctuated by a six-yard touchdown pass to Santonio Holmes to clinch their NFL-record sixth Lombardi Trophy with a 27-23 victory over the Arizona Cardinals in Super Bowl XLIII.

Pittsburgh, which led most of the evening, struck first after Arizona deferred the opening kick. Jeff Reed booted an 18-yard field goal on the opening drive to make it 3-0.

Gary Russell increased that lead to 10-0 when he plunged in from one-yard out early in the second guarter. Arizona answered that score as Kurt Warner hit Ben Patrick in the back of the end zone on a one-yard scoring strike to cut the Pittsburgh lead to 10-7.

Arizona appeared as if they were going to take their first lead late in the first half, but James Harrison intercepted Warner at the goal-line, raced 100 yards and dove into the end zone with two Cardinals on his back for the longest interception return in Super Bowl history, and a 17-7 advantage at the half.

A 21-yard field goal by Reed in the third quarter upped the lead to 20-7.

Arizona got back onto the scoreboard midway through the fourth quarter as Warner tossed another one-vard score. this time to Larry Fitzgerald, cutting the Steelers' lead to 20-14. A costly holding penalty in the end zone against Steelers' Justin Hartwig gave the Cardinals a safety. further decreasing the Steelers' advantage to 20-16.

On the second play following the ensuing free kick, Warner found Fitzgerald on a 64-yard scoring strike through the middle of the Steelers' defense to give Arizona its first lead of the night, 23-20.

The Steelers were backed up to their own 12-yard line on the next drive, but Roethlisberger promptly completed four-of-six passes, three to Holmes, including a 40-varder that moved the ball to the Arizona six. On second-and-goal, Roethlisberger threaded a perfect pass through three defenders and Holmes kept his toes in bounds for a six-yard touchdown reception and a 27-23 Steelers' lead with 35 seconds left.

Arizona had one more chance, but LaMarr Woodley sacked Warner, forcing a fumble to essentially end the game.

Holmes was named the game's MVP after catching nine passes for 131 yards (14.6 avg.) with one touchdown. Roethlisberger finished 21-of-30 for 256 yards with one touchdown and one interception.

Defensively, Woodley recorded both Steelers' sacks. giving him two sacks in each of his four postseason games, an NFL record.

GAME	GAME SUMMARY											
		1	2	3	4	F						
STEEL	ERS	3	14	3	7	27						
Cardin	als	0	7	0	16	23						
TEAM	Q	TIME	PLAY					DRIVE	SCORE			
PIT	1	9:45	Reed 18	yd. FG				9-71; 5:15	3-0			
PIT	2	14:01	Russell 1	yd. run (	Reed kick)			11-69; 7:12	10-0			
ARI	2	8:34	Patrick 1	yd. pass	from Warn	er (Racke	ers kick)	9-83; 5:27	10-7			
PIT	2	0:00	Harrison	100 yd. ir	nterception	—;—	17-7					
PIT	3	2:11	Reed 21	yd. FG				16-79; 8:39	20-7			
ARI	4	7:33	Fitzgerald	d 1 yd. pa	ss from Wa	arner (Ra	ckers kick)	8-87; 3:57	20-14			
ARI	4	2:58	Safety (H	Safety (Hartwig holding in endzone) —;—								
ARI	4	2:37	Fitzgerald	Fitzgerald 64 yd. pass from Warner (Rackers kick) 2-6-								
PIT	4	0:35	Holmes 6	3 yd. pass	from Roet	thlisberg	er (Reed kick)	8-78; 2:02	27-23			

TEAM STATISTICS		
	Steelers	Cardinals
First Downs	20 (4-12-4)	23 (2-20-1)
Third Downs	4-10 (40%)	3-8 (38%)
Fourth Downs	0-0 (0%)	0-0 (0%)
Total Net Yards	292	407
Plays-Avg.	58-5.0	57-7.1
Rushing Yards	58	33
Rush AttAvg.	26-2.2	12-2.8
Net Passing	234	374
Sacks	2-3	2-22
AttCompInt.	30-21-1	43-31-1
Punts-Avg.	3-46.3	5-36.0
Penalties	7-56	11-106
Fumbles-Lost	0-0	2-1
Time of Poss.	33:01	26:59

INDIVIDUAL STATISTICS							
RUSHING	Pit. – Parker 19-53; Moore 1-6; Roethlisberger 4-2; Russell 2-(-3), 1 TD. Ari. – James 9-33; Warner 1-0; Hightower 1-0; Arrington 1-0.						
PASSING	<b>Pit.</b> – Roethlisberger 30-21-1, 256, 1 TD. <b>Ari.</b> – Warner 43-31-1, 377, 3 TDs.						
RECEIVING	Pit. – Holmes 9-131, 1 TD; Miller 5-57; Ward 2-43; Washington 1-11; Davis 1-6; Spaeth 1-6; Moore 1-4; Parker 1-(-2).  Ari. – Boldin 8-84; Fitzgerald 7-127, 2 TDs; Breaston 6-71; James 4-28; Arrington 2-35; Hightower 2-13; Urban 1-18; Patrick 1-1, 1 TD.						







#### FEBRUARY 6, 2011 Cowboys Stadium (103,219)



ARLINGTON, Texas - The Steelers could not overcome an early 18-point deficit and fell short in their quest for their seventh Super Bowl victory, losing to the Green Bay Packers 31-25 in Super Bowl XLV.

The Packers struck first when Aaron Rodgers found Jordy Nelson for a 29-yard touchdown pass late in the first quarter to give Green Bay a 7-0 lead. Only 24 seconds later, Steelers QB Ben Roethlisberger was picked off by Nick Collins, who returned it 37 yards for a touchdown to give the Packers a 14-0 lead at the end of the first quarter.

The Steelers scored early in the second quarter when Shaun Suisham connected from 33 yards to cut the Packers' lead to 14-3. On the Steelers' next possession, Roethlisberger was picked off again, and on the Packers' ensuing drive, Rodgers found Greg Jennings for a 21-yard touchdown to put Green Bay ahead 21-3.

The Steelers would cut the lead to 21-10 when Hines Ward caught an eight-yard touchdown pass from Roethlisberger late in the first half. Ward finished the game with seven catches for 78 yards and one touchdown.

Pittsburgh cut the lead to 21-17 in the third quarter when Rashard Mendenhall scored from eight yards out. Mendenhall finished with a game-high 63 vards rushing and one touchdown

The Steelers' defense forced the Packers to punt on every third-quarter possession, and the offense looked to take the lead. However, on the first play of the fourth quarter, Mendenhall fumbled and Green Bay recovered. The Packers marched down the field and Rodgers found Jennings again, this time for an eightyard score, increasing their lead to 28-17. Rodgers finished the game with 304 yards passing with three touchdowns and no interceptions.

With 7:34 left in the fourth quarter, Roethlisberger found Mike Wallace for a 25-yard touchdown pass, and with a two-point conversion, the Steelers were only down 28-25.

On the Packers' next drive, Mason Crosby connected from 23 yards out to give Green Bay a six-point lead. The Steelers still had time, taking over with two minutes left in the game, but they failed to convert a fourth-and-five from their own 33-yard line, allowing Green Bay to win their fourth Super Bowl.

GAME	GAME SUMMARY										
		1	2	3	4	F					
STEEL	ERS	0	10	7	8	25					
Packe	rs	14	7	0	10	31					
TEAM	Q	TIME	PLAY					DRIVE	SCORE		
GB	1	3:44	Nelson 2	9 yd. pas	s from Roo	dgers (Cr	osby kick)	9-80; 4:33	0-7		
GB	1	3:20	Collins 3	Collins 37 yd. interception return (Crosby kick)							
PIT	2	11:08	Suisham	33 yd. F0	ì	13-49; 7:12	3-14				
GB	2	2:24	Jennings	21 yd. pa	ss from R	4-53; 2:04	3-21				
PIT	2	0:39	Ward 8 y	d. pass fr	om Roethli	isberger	(Suisham kick)	7-77; 1:45	10-21		
PIT	3	10:19	Mendenh	nall 8 yd. r	un (Suisha	am kick)		5-50; 2:20	17-21		
GB	4	11:57	Jennings	Jennings 8 yd. pass from Rodgers (Crosby kick) 8-55; 2:53							
PIT	4	7:34	Wallace :	Wallace 25 yd. pass from Roethlisberger (Randle El rush) 7-66; 4:23							
GB	4	2:07	Crosby 2	3 yd. FG				10-70; 5:27	25-31		

INDIVIDUAL STATISTICS

TEAM STATISTICS		
	Steelers	Packers
First Downs	15 (4-11-0)	19 (8-11-0)
Third Downs	6-13 (46%)	7-13 (54%)
Fourth Downs	0-0 (0%)	0-1 (0%)
Total Net Yards	338	387
Plays-Avg.	55-6.1	64-6.0
Rushing Yards	50	126
Rush AttAvg.	13-3.8	23-5.5
Net Passing	288	261
AttCompInt.	39-24-0	40-25-2
Sacks By	1-2	3-16
Punts-Avg.	6-40.5	3-51.0
Penalties	7-67	6-55
Fumbles-Lost	1-0	1-1
Time of Poss.	26:35	33:25

RUSHING	<b>Pit.</b> – Mendenhall 14-63, 1 TD; Roethlisberger 4-31; Redman 2-19; Moore 3-13. <b>G.B.</b> – Starks 11-52; Rodgers 2-(-1).
PASSING	<b>Pit.</b> – Roethlisberger 40-25-2, 263, 2 TDs. <b>G.B.</b> – Rodgers 39-24-0, 304, 3 TDs.
RECEIVING	Pit. – Wallace 9-89, 1 TD; Ward 7-78, 1 TD; Randle El 2-50; Sanders 2-17; Miller 2-12; Spaeth 1-9; Mendenhall 1-7; Brown 1-1. G.B. – Nelson 9-140, 1 TD; Jones 5-50; Jennings 4-64, 2 TDs; Driver 2-28; Jackson 1-14; Quarless 1-5; Hall 1-2; Crabtree 1-1.



#### ARTHUR J. ROONEY SR.

Founder, President, Chairman of the Board (1933-88) ELECTED: 1964

Born on January 27, 1901, in Coulterville, Pa., Art Rooney was one of the most influential personalities in the sport of football. Mr. Rooney, who was affectionately referred to as "The Chief", founded the Steelers organization on July 8, 1933, with a \$2,500 purchase. Mr. Rooney helped orchestrate the NFL-AFL merger and kept the Steelers franchise afloat during the depression, World War II, many losing seasons and financial problems. Mr. Rooney won his first of four Super Bowl championships in 1974.



#### DANIEL M. ROONEY

President and Chairman (1955-2017) ELECTED: 2000

Born on July 20, 1932, in Pittsburgh's North Side, Daniel M. Rooney was one of NFL's most influential owners. Mr. Rooney contributed to the labor negotiations between the League and Players Association in 1982 and 1993 and was largely responsible for the NFL's current realignment and scheduling format. Mr. Rooney was named the Steelers' president in 1975, a title he held until passing it to his oldest son Art Rooney II in 2003.



#### BERT BELL

Co-owner (1940-45) ELECTED: 1963

Bert Bell was an owner of the Philadelphia Eagles (1933-'40) and co-owner of the Pittsburgh Steelers (1940-'45). Bell was named the NFL commissioner (1946-'59) and helped set up the league's television and antigambling policies. He also oversaw the merger of the NFL and All-American Football League in 1949. Bell died on October 11, 1959, while watching a football game between his two former teams: Pittsburgh and Philadelphia.



#### JOHN 'BLOOD' MCNALLY

Player (1934, 1937-38), Coach (1937-38) ELECTED: 1963

John "Blood" McNally played 14 seasons in the NFL with five different teams, including two stints with the Pittsburgh Pirates. He served as both a player and coach from 1937-38 for the Pirates and was considered possibly the best receiver in the NFL during his playing days.



#### BILL DUDLEY

Halfback (1942, 1945-46) ELECTED: 1966

Bill Dudley, nicknamed "Bullet Bill", was a first-round draft pick of the Steelers in 1942 and finished his rookie season as the league's leading rusher with 696 yards, earning him All-NFL honors. In 1946, he became the NFL's first player to lead the league in four distinctly different statistical categories, including rushing, punt returns, interceptions and lateral passes attempted. That same year he was named the NFL's Most Valuable Player, Dudley was a two-time All-NFL selection during his nine-year career.



#### WALT KIESLING

Player (1937-38), Coach (1939-44, 1954-56) ELECTED: 1966

Walt Kiesling spent 34 years in the NFL as a player, assistant coach and head coach. In 1939, Kiesling got his first head coaching job with Pittsburgh. He led the Steelers to their first winning season in franchise history in 1942. Kiesling left coaching in 1944, but returned in 1954 with the Steelers. His teams earned a reputation for playing rugged, hard-hitting football.



#### **BOBBY LAYNE**

Ouarterback (1958-62) ELECTED: 1967

Bobby Layne played five of his 15 NFL seasons with the Pittsburgh Steelers. He helped provide the Steelers with some of their finest seasons up to that point. Prior to Pittsburgh, Layne was a two-time All-NFL selection and was the league's scoring champion in 1956. His last-second touchdown pass won the 1953 NFL title game for the Detroit Lions



#### ERNIE STAUTNER

Defensive Tackle (1950-63) ELECTED: 1969

Ernie Stautner, considered one of the toughest players in league history by his teammates and opponents, was a nine-time Pro Bowl selection as he anchored Pittsburgh's defense for 14 seasons. He captured the NFL's Best Lineman Award in 1957 and was named all-league four times. Showing his gritty and hard-working attitude, Stautner missed just six games during his 14year career despite having numerous broken ribs, shoulders, hands and a nose. The Steelers honored him by retiring his No. 70 jersey in 1964 following his retirement, and he became the first Steeler to have received that honor.



#### Joe Greene

Defensive Tackle (1969-81) ELECTED: 1987

The leader of the "Steel Curtain" defense during the 1970s, Joe Greene dominated the NFL during that decade and helped the Steelers to four Super Bowl victories. The team's No. 1 draft pick in 1969, Greene quickly became a presence in the league as he was named the NFI's Rookie of the Year and received the first of his 10 Pro Bowl invitations. He earned All-NFL honors five times and all-conference 11 straight years to begin his career. Greene was twice the league's Defensive Player of the Year and played a critical role in the Steelers' Super Bowl IX victory over the Minnesota Vikings with a pass interception and a fumble recovery. The Steelers retired Greene's No. 75 jersey during a halftime ceremony of the team's Nov. 2, 2014, game vs. Baltimore.



#### JOHN HENRY JOHNSON

Fullback (1960-65) ELECTED: 1987

Originally drafted by the Pittsburgh Steelers in 1953, John Henry Johnson spent his first eight years in the NFL outside of the Steel City. However, Johnson enjoyed his finest seasons with the Steelers. In both 1962 and 1964. Johnson became the first Steeler to eclipse the 1,000-yard rushing barrier. After retiring in 1966 from the Houston Oilers, Johnson's 6,803 career rushing yards ranked him fourth at the time among the NFL's all-time top ground gainers behind only Jim Brown, Jim Taylor and Joe Perry.



#### JACK HAM

Linebacker (1971-82) **ELECTED**: 1988

Playing all 12 seasons of his NFL career with the Pittsburgh Steelers, Jack Ham earned All-Pro or All-AFC honors in seven consecutive seasons (1973-79). He also was selected to play in eight straight Pro Bowls and was named the Football News Defensive Player of the Year in 1975. Ham won the starting linebacker job as a rookie and never looked back, playing in five AFC Championship games and three Super Bowls (sat out Super Bowl XIV due to injuries). His interception return against Oakland in the 1974 AFC Championship game that set up the Steelers' go-ahead touchdown, giving the team its first ever championship victory and a berth in Super Bowl IX.



#### MEL BLOUNT

Cornerback (1970-83) ELECTED: 1989

Melvin Cornell Blount, the Steelers' third-round pick in 1970, had superior size, speed, strength and intelligence. His physical style of play is widely credited for changing NFL pass defense rules. Blount played 14 seasons and 200 regular-season games in Pittsburgh and his 57 interceptions remain a Steelers record. Blount played in five Pro Bowls and was named an All-Pro four times and the NFL defensive MVP in 1975.



#### TERRY BRADSHAW

Quarterback (1970-83) ELECTED: 1989

Terry Paxton Bradshaw was the top-overall pick in the 1970 NFL Draft. Bradshaw led the Steelers to eight AFC Central division and four Super Bowl titles while calling his own plays. Bradshaw was named MVP in Super Bowls XIII and XIV and NFL MVP in 1978. Bradshaw finished his career with 27,989 yards passing and 212 touchdowns.



#### FRANCO HARRIS

Running Back (1972-83) **ELECTED:** 1990

Franco Harris is the Steelers' all-time leading rusher with 11,950 yards and all-time leader in rushing touchdowns (91). Harris, the Steelers' first-round pick in 1972, was a big power back who was on the receiving end of the "Immaculate Reception", which is widely recognized as the greatest play in NFL history. Harris was named Super Bowl IX MVP, after rushing for a then-record 158 yards and a touchdown



#### JACK LAMBERT

Linebacker (1974-84) ELECTED: 1990

John Harold Lambert was a two-time NFL Defensive Player of the Year, eighttime All-Pro and nine-time Pro-Rowler He led the team in tackles in every season except his last, when he missed extensive action due to a severe toe injury that forced him to retire. Lambert, the Steelers' second-round draft pick in 1974, was noted for his vicious tackling and is recognized as the premier linebacker of his era



#### CHUCK NOLL

Coach (1969-91) ELECTED: 1993

Charles Henry Noll was the first NFL head coach to win four Super Bowls. Noll won a team record 209 games in 23 seasons with the Steelers. He led the Steelers to their first ever postseason victories and was responsible for drafting 11 Pro Football Hall of Fame players.



#### MIKE WEBSTER

Center (1974-88) ELECTED: 1997

Michael Lewis Webster spent his first 15 NFL seasons in a Steelers uniform. Webster was the leader of one of the most dominant offensive lines of his era. He was very durable, missing only six games in his first 16 seasons while playing in 150 consecutive games. Webster was a seven-time All-Pro and played in nine Pro Rowls



#### LYNN SWANN

Wide Receiver (1974-82) ELECTED: 2001

Lynn Curtis Swann was the Steelers' first-round draft pick in 1974. Swann filled the highlight reels with his graceful moves and leaping ability. Swann was at his best in the team's biggest games, and earned MVP honors for his performance in Super Bowl X when he caught four passes for 161 yards and a touchdown. Swann finished his career with 336 receptions for 5,462 yards and 51 touchdowns.



#### JOHN STALLWORTH

Wide Receiver (1974-87) ELECTED: 2002


Johnny Lee Stallworth was the Steelers' fourth-round draft pick in 1974. He had 12 postseason touchdown catches and 17-consecutive postseason games with a reception. Stallworth set Super Bowl records for career average-per-catch (24.4 vards) and for single-game average (40.3), set in Super Bowl XIV. A two-time team MVP, Stallworth retired as the Steelers' all-time leader in receptions (537) yards (8,723) 100-yards receiving games (25) and receiving touchdowns (63).



#### ROD WOODSON

Cornerback (1987-96) ELECTED: 2009

Roderick Kevin Woodson was the Steelers' first-round draft pick in 1987. He was the 1993 NFL Defensive Player of the Year and a member of the NFL's 75th anniversary team. A three-time team MVP, Woodson ranks fourth in team history with 38 interceptions. Woodson was selected to seven Pro Bowls, six AP All-Pro teams and was named to the 1990s All-Decade team. He returned five interceptions, two punts and two kickoffs for scores.



#### JACK BUTLER

Cornerback (1951-59) ELECTED: 2012

John Bradshaw Butler played in 103 games as a cornerback for the Pittsburgh Steelers and was selected to the NFI 's All-Decade Team of the 1950s. When he retired. Butler ranked as the NFL's second all-time leader with 52 career interceptions. The Pittsburgh native registered 827 return yards on interceptions, returning four for touchdowns. Butler also returned one fumble for a touchdown. Despite recording 25 interceptions in his first four seasons, Butler was not selected to his first of four career Pro Bowls until 1955. A season later he was named secondteam All-NFL and would go on to earn first-team All-NFL honors in each of the following three seasons.



#### DERMONTTI DAWSON

Center (1988-2000) ELECTED: 2012

Dermontti Fara Dawson was a secondround draft pick by the Steelers in 1988 and played guard as a rookie before replacing Hall of Famer Mike Webster at center in 1989. Dawson started for the majority of a 13-year career that saw him play in 184 games during the regular season, including 170 consecutive, the third longest streak in franchise history. He was named to seven consecutive Pro Bowls (1993-99), was a first team All-Pro for six straight years (1993-98) and was named to the NFL's All-Decade Team of the 1990s. During Dawson's 13-year career, which ties for the third-most seasons played in franchise history, he helped the Steelers win five division titles, appear in three AFC Championships and one Super Bowl, and record a winning record nine times.



#### JEROME BETTIS

Running Back (1996-2005) ELECTED: 2015

Jerome Abram Bettis, Sr., "The Bus" was traded to the Steelers from the St. Louis Rams prior to the start of the 1996 season. He played in 192 regular-season games in his 13-year career, registering the sixth-most rushing vards (13.662) in NFL history. He eclipsed the 100-vard mark 61 times in the regular season and three times in the postseason. Bettis scored 78 rushing touchdowns as a Steeler, the second-most in franchise history. His career accolades include six Pro Bowls, first-team All-Pro twice, second-team All-Pro once and he was named the NFL's Comeback Player of the Year in 1996. He ended his career with a victory in his hometown of Detroit, Mich., as the Steelers captured their fifth Lombardi trophy in Super Bowl XL.



#### KEVIN GREENE

Linebacker (1993-95) ELECTED: 2016

Prior to the start of the 1993 season, the Steelers signed free agent Kevin Greene, who would play three seasons for Pittsburgh, As a Steeler, Greene recorded 35.5 sacks from 1993-95, which are the second-most sacks in any three-year span in team history. In his 15-year NFL career, Greene totaled 160 sacks, 26 fumble recoveries, five intercentions, and recorded three safeties. His 160 sacks still rank third all-time in NFL history. Greene was a three-time first-team All-Pro (1989, 1994 and 1996) and a five-time Pro Bowler (1989, 1994-96 and 1998). He was also named to the NFL's All-Decade Team of the 1990s.



#### BILL COWHER

Head Coach (1992-2006) ELECTED: 2020

William Laird Cowher served as the head coach for the Pittsburgh Steelers for 15 seasons. He led the team to 10 playoff appearances including eight division championships and two Super Bowls - capturing one Lombardi Trophy when the Steelers defeated the Seattle Seahawks 21-10 in Super Bowl XL. Cowher had an overall career record of 161-99-1 with a remarkable winning percentage of .619.



#### TROY POLAMALU

Safety (2003-14) ELECTED: 2020

Troy Polamalu played his entire 12-year NFL career (2003-14) with Pittsburgh. He was selected by the Steelers with the 16th overall pick of the 2003 NFL Draft. A two-time Super Bowl champion (XL and XLIII), Polamalu also was a four-time first team All-Pro selection, a two-time second team All-Pro selection, the 2010 NFL Defensive Player of the Year, an eight-time Pro Bowler and a member of both the NFL 2000s All-Decade Team and Steelers All-Time Team. Polamalu, the 16th safety inducted into the Pro Football Hall of Fame, redefined the way the position was played. His career totals include 12.0 sacks, 32 interceptions, 13 forced fumbles and seven fumble recoveries during the regular season, and his postseason numbers include one half-sack and three interceptions, one of which he returned for a touchdown.



#### DONNIE SHELL

Safety (1974-87) ELECTED: 2020

Donnie Shell intercepted at least one pass in each of his 14 seasons with the Steelers. His 51 interceptions made him the first strong safety in the history of the National Football League to surpass the 50-interception mark. Shell was named to the first of his five consecutive Pro Bowl teams following the 1978 season. He was also named first- or second-team All-Pro five times ('78-'82). In '80, Shell led all Steelers defenders with a career-high seven interceptions and was named the team's MVP In '84. he duplicated his team- and career-best seven-interception effort. Shell led or shared the lead in interceptions five out of seven years. Shell led the team in tackles in both 1982 and '84, and was the leading tackler in the Steelers secondary for six straight years (1981-86). His 51 career interceptions rank him third in Steelers history, behind Hall of Famers Mel Blount (57) and Jack Butler (52), and his 19 opponent fumble recoveries are just behind Hall of Famer Jack Ham (21) as a second-best performance by a Steeler.

Notes: Other Hall of Famers who spent part of their careers with the Steelers include: Tony Dungy (Player 1977-78, Coach 1981-88, elected 2016), Cal Hubbard (Player 1936, elected 1963), Marion Motley (Player 1955, elected 1968), Earle (Greasy) Neale (Coach 1943, elected 1969), Bill Hewitt (Player 1943, elected 1971), Len Dawson (Player 1957-1959, elected 1987) and Dick LeBeau (Coached from 1992-1996, 2004-14, elected 2010).

#### RILL NIINN

Contributor (1968-2014) ELECTED: 2021

From their inception in 1933 through the 1971 season, the Pittsburgh Steelers made exactly one postseason appearance, losing a divisional playoff game in 1947.

The organization's fortunes would change dramatically in the 1970s, and a key figure in the transformation from perennial losers to four-time Super Bowl champions in a six-season span was Bill Nunn, a scout and later the assistant director of player personnel for the team from 1968 to 2013.

A look at the team photo of the 1974 Steelers, winners of Super Bowl IX, illustrates Nunn's influence. In the picture are 11 players from Historically Black Colleges and Universities, including three future members of the Pro Football Hall of Fame: Mel Blount, Donnie Shell and John Stallworth, Nunn was integral in the Steelers finding talented players from HBCUs, giving the team an advantage over others in the NFL at that time.

In addition to players from HBCUs, Nunn also found diamonds in the rough of smaller programs across the country. One success story was Jack Lambert (Kent State), who went onto a Hall of Fame career.



#### ALAN FANECA

Guard (1992-2006) ELECTED: 2021

Alan Faneca, a 6'4", 322-pound guard out of LSU, was drafted in the first round of the 1998 NFL Draft by the Pittsburgh Steelers. He was inserted into the starting lineup in Week 6 of his rookie year against the Cincinnati Bengals and helped the Steelers offense compile 257 yards on the ground that day. Faneca missed only two starts for the remainder of his 206-game career.

Faneca, who earned All-Rookie acclaim in 1998, helped the Steelers post 10-plus wins five times including regular-season records of 13-3 (2001) and 15-1 (2004).

In all, Faneca won four division titles and earned one Wild Card berth with the Steelers and added a sixth career playoff appearance with the New York Jets in 2009

Faneca started 14 playoff games including four AFC championship games and a Steelers victory in Super Bowl XL.

He earned his first Pro Bowl honor following the '01 season which began a string of nine straight Pro Bowl nominations (2002-2010). Faneca was named first- or second-team All-Pro eight straight times and was named All-AFC seven times (2001-07).

Faneca was a mauler in the run game and he helped his team secure 11 top 10 rankings in run offense during his 13 seasons in the NFL. He blocked for nine 1,000yard rushers, five 3,000-yard passers and is a member of the NFL's All-Decade Team of the 2000s.

#### Steelers Hall of Honor






# HALL OF HONOR

The Pittsburgh Steelers Hall of Honor, established with its inaugural class of 27 members in 2017, is comprised of former players, coaches, and front office personnel who were integral in creating and sustaining the franchise's success dating back to when the team was founded in 1933.

In 2021, the Steelers added their fifth class, inducting Tunch Ilkin, Jon Kolb, Carnell Lake and Louis Lipps.

Each Hall of Honor inductee receives a replica of a solid steel football, which replicates the original that was given to Steelers' founder Art Rooney Sr. by the United States Steel Corporation and United Steel Workers in 1982 on the occasion of the team's 50th Season. They will be part of a display to be located inside the FedEx Great Hall at Acrisure Stadium.



#### Steelers Hall of Honor

HALL OF HONOR INDUCTEES			
Jerome Bettis	2017	Carnell Lake	2021
Rocky Bleier	2018	Bobby Layne	2017
Mel Blount	2017	Louis Lipps	2021
Terry Bradshaw	2017	Greg Lloyd	2020
Larry Brown	2019	John McNally	2017
Jack Butler	2017	Elbie Nickel	2019
Bill Cowher	2019	Bill Nunn	2017
Buddy Dial	2018	Chuck Noll	2017
Dermontti Dawson	2017	Troy Polamalu	2020
Bill Dudley	2017	Art Rooney, Jr.	2018
Alan Faneca	2018	Arthur J. Rooney, Sr.	2017
James Farrior	2020	Daniel M. Rooney	2017
Joe Greene	2017	Andy Russell	2017
Kevin Greene	2017	Donnie Shell	2017
L.C. Greenwood	2017	John Stallworth	2017
Jack Ham	2017	Ernie Stautner	2017
Franco Harris	2017	Lynn Swann	2017
Dick Hoak	2017	Mike Wagner	2020
Tunch Ilkin	2021	Hines Ward	2017
John Henry Johnson	2017	Mike Webster	2017
Walt Kiesling	2017	Dwight White	2020
Jon Kolb	2021	Rod Woodson	2017
Jack Lambert	2017		

The following are the guidelines for eligibility to be considered for the Steelers' Hall of Honor:

#### **Former Players:**

- · Retired for at least three seasons
- Must have played for the Steelers for a minimum of three seasons
- Should possess noteworthy career highlights, records, and achievements

#### **Former Coaches and Contributors:**

· Significant contributions to the team and community

## Steelers All-Time Uniforms



## Steelers All-Time Uniforms



#### **Steelers** Postseason Experience

STEELER	RS WIT	H POSTSEASON EXPERIENCE AS STEELERS (40)
8 games	(1)	K Chris Boswell
7 games	(1)	DT Cameron Heyward
3 games	(2)	CB Cameron Sutton, LB T.J. Watt
2 games	(16)	DE Tyson Alualu, FB Derek Watt, DL Chris Wormley, C J.C. Hassenauer, TE Kevin Rader, DL Henry Mondeaux,
		LB Marcus Allen, LB Robert Spillane, T Chukwuma Okorafor, S Minkah Fitzpatrick, S Terrell Edmunds,
		WR Diontae Johnson, RB Benny Snell Jr., CB Justin Layne, WR Chase Claypool, LB Alex Highsmith
1 game	(20)	T Dan Moore Jr., G John Leglue, TE Pat Freiermuth, RB Najee Harris, G Kevin Dotson, LB Devin Bush,
		CB Ahkello Witherspoon, P Pressley Harvin III, DB Tre Norwood, S Miles Killebrew, DB Arthur Maulet,
		LS Christian Kuntz, LB Derek Tuska, LB Ulysees Gilbert III, DT Montravious Adams Sr., T Joe Haeg,
		TE Zach Gentry, DL Isaiahh Loudermilk, CB James Pierre, DT Carlos Davis

STEELERS WITH POSTSEASON EXPERIENCE	ON OTHER NFL TEAMS (20)

6 games	(1)	T Joe Haeg (Indianapolis, Tampa Bay)
5 games	(1)	CB Levi Wallace (Buffalo)
3 games	(7)	WR Miles Boykin (Baltimore), LB Myles Jack (Jacksonville), S Karl Joseph (Las Vegas, Cleveland),
		S Damontae Kazee (Atlanta, Dallas), QB Mitch Trubisky (Chicago, Buffalo), CB Ahkello Witherspoon (San Francisco),
		DE Chris Wormley (Baltimore)
2 games	(6)	DT Montravious Adams Sr. (Green Bay), CB Arthur Maulet (New Orleans), WR Anthony Miller (Chicago),
		OL Trent Scott (Carolina), TE Jace Sternberger (Green Bay), FB Derek Watt (L.A. Chargers)
1 games	(5)	LB Genard Avery (Philadelphia), OL James Daniels (Chicago), S Miles Killebrew (Detroit),
		WR Gunner Olszewski (New England), Stephen Sims (Washington)

#### STEELERS WITH SUPER BOWL EXPERIENCE (1)

1 game (2) OL Joe Haeg (Tampa Bay Buccaneers)



Notes: LB Buddy Johnson (foot), G Kevin Dotson (ankle) and DL Tyson Alualu (ankle) were on the team's Reserve/Injured List for the 2021 postseason ... LB Devin Bush (knee) was on the team's Reserve/Injured List for the 2020 postseason ... DT Cameron Heyward (pectoral) was on the team's Reserve/Injured List for the 2016 postseason.

# Steelers in the Postseason (36-28)



YEAR	Record	Game	Date	Opponent	Attendance	Steelers	Opp.	Result
1947	8-4	Eastern Division Playoff	12/21/47	Philadelphia	35,729	0	21	L
1962	9-5	Playoff Bowl	1/6/63	Detroit	36,284	10	17	L
1972	11-3	AFC Divisional Playoff	12/23/72	Oakland	50,327	13	7	W
		AFC Championship	12/31/72	Miami	50,845	17	21	L
1973	10-4	AFC Divisional Playoff	12/22/73	at Oakland	52,646	14	33	L
1974	10-3-1	AFC Divisional Playoff	12/22/74	Buffalo	49,841	32	14	W
		AFC Championship	12/29/74	at Oakland	53,800	24	13	W
		Super Bowl IX	1/12/75	Minnesota	80,997	16	6	W
1975	12-2	AFC Divisional Playoff	12/27/75	Baltimore	49,557	28	10	W
		AFC Championship	1/4/76	Oakland	50,609	16	10	W
		Super Bowl X	1/18/76	Dallas	80,187	21	17	W
1976	10-4	AFC Divisional Playoff	12/19/76	at Baltimore	59,296	40	14	W
		AFC Championship	12/26/76	at Oakland	53,821	7	24	L
1977	9-5	AFC Divisional Playoff	12/24/77	at Denver	75,059	21	34	L
1978	14-2	AFC Divisional Playoff	12/30/78	Denver	50,230	33	10	W
		AFC Championship	1/7/79	Houston	50,725	34	5	W
		Super Bowl XIII	1/21/79	Dallas	79,484	35	31	W
1979	12-4	AFC Divisional Playoff	12/30/79	Miami	50,214	34	14	W
		AFC Championship	1/6/80	Houston	50,475	27	13	W
		Super Bowl XIV	1/20/80	L.A. Rams	103,985	31	19	W
1982	6-3	AFC Tournament	1/9/83	San Diego	53,546	28	31	L
1983	10-6	AFC Divisional Playoff	1/1/84	at L.A. Raiders	90,380	10	38	L
1984	9-7	AFC Divisional Playoff	12/30/84	at Denver	74,981	24	17	W
		AFC Championship	1/6/85	at Miami	76,029	28	45	L
1989	9-7	AFC Wild Card Game	12/31/89	at Houston	58,306	26	23	W (OT)
		AFC Divisional Playoff	1/7/90	at Denver	75,868	23	24	L
1992	11-5	AFC Divisional Playoff	1/9/93	Buffalo	60,407	3	24	L
1993	9-7	AFC Wild Card Game	1/8/94	at Kansas City	75,868	24	27	L (OT)
1994	12-4	AFC Divisional Playoff	1/7/95	Cleveland	58,185	29	9	W
		AFC Championship	1/15/95	San Diego	61,545	13	17	L

<sup>•</sup> AFC Central Champion • AFC Champion

# Steelers in the Postseason (36-28)

YEAR	Record	Game	Date	Opponent	Attendance	Steelers	Opp.	Result
1995	11-5	AFC Divisional Playoff	1/6/96	Buffalo	50,072	40	21	W
		AFC Championship	1/14/96	Indianapolis	61,062	20	16	W
		Super Bowl XXX	1/28/96	Dallas	76,347	17	27	L
1996	10-6	AFC Wild Card Game	12/29/96	Indianapolis	58,078	42	14	W
		AFC Divisional Playoff	1/5/97	at New England	60,188	3	28	L
1997	11-5	AFC Divisional Playoff	1/3/98	New England	61,228	7	6	W
		AFC Championship	1/11/98	Denver	61,382	21	24	L
2001	13-3	AFC Divisional Playoff	1/20/02	Baltimore	63,976	27	10	W
		AFC Championship	1/27/02	New England	64,704	17	24	L
2002	10-5-1	AFC Wild Card Game	1/5/03	Cleveland	62,595	36	33	W
		AFC Divisional Playoff	1/11/03	at Tennessee	68,809	31	34	L (OT)
2004	15-1	AFC Divisional Playoff	1/15/05	N.Y. Jets	64,915	20	17	W (OT)
		AFC Championship	1/23/05	New England	65,242	27	41	L
2005	11-5	AFC Wild Card Game	1/8/06	at Cincinnati	65,870	31	17	W
		AFC Divisional Playoff	1/15/06	at Indianapolis	57,449	21	18	W
		AFC Championship	1/22/06	at Denver	76,174	34	17	W
		Super Bowl XL	2/5/06	Seattle	68,206	21	10	W
2007	10-6	AFC Wild Card Game	1/5/08	Jacksonville	63,629	29	31	L
2008	12-4	AFC Divisional Game	1/11/09	San Diego	63,899	35	24	W
		AFC Championship Game	1/18/09	Baltimore	65,350	23	14	W
		Super Bowl XLIII	2/1/09	Arizona	70,774	27	23	W
2010	12-4	AFC Divisional Playoff	1/15/11	Baltimore	64,879	31	24	W
		AFC Championship Game	1/23/11	N.Y. Jets	66,662	24	19	W
		Super Bowl XLV	2/6/11	Green Bay	103,219	25	31	L
2011	12-4	AFC Wild Card Game	1/8/12	at Denver	75,970	23	29	L (OT)
2014	11-5	AFC Wild Card Game	1/3/15	Baltimore	62,780	17	30	L
2015	10-6	AFC Wild Card Game	1/9/16	at Cincinnati	63,257	18	16	W
		AFC Divisional Playoff	1/17/16	at Denver	76,956	16	23	L
2016	11-5	AFC Wild Card	1/8/17	Miami	62,726	30	12	W
		AFC Divisional Playoff	1/15/17	at Kansas City	75,678	18	16	W
		AFC Championship	1/22/17	at New England	66,829	17	36	L
2017	13-3	AFC Divisional Playoff	1/14/18	Jacksonville	64,524	42	45	L
2020	12-4	AFC Super Wild Card	1/10/21	Cleveland	_	37	48	L
2021	9-7-1	AFC Super Wild Card	1/16/22	Kansas City	73,253	21	42	L

<sup>•</sup> AFC Central Champion • AFC Champion • AFC North Champion

## **Steelers** Longest Plays

## LONGEST RUNS FROM SCRIMMAGE

- 97t Bobby Gage (12/4/49 at Chicago Bears)
- 87t John Henry Johnson (12/11/60 vs. Philadelphia)
- 85t John Fugua (12/20/70 at Philadelphia) 81 Le'Veon Bell (9/21/14 at Carolina)
- Willie Parker (12/24/05 at Cleveland)
- Kordell Stewart (12/22/96 at Carolina) 80t
- 77t Dick Hoak (10/20/68 vs. New Orleans)
- 76 Jonathan Dwyer (10/9/11 vs. Tennessee)
- 76 Willie Parker (11/12/06 vs. New Orleans)
- 75t\* Willie Parker (2/5/06 vs. Seattle) 75t Franco Harris (11/19/72 at Cleveland)
- 75
- Sidney Thornton (9/23/79 vs. Baltimore)
- 75 Buist Warren (11/11/45 vs. Chicago Cardinals)

## LONGEST PASS PLAYS

- 97t Ben Roethlisberger-JuJu Smith-Schuster (11/25/18 at Denver)
- 97t Ben Roethlisberger-JuJu Smith-Schuster (10/29/17 at Detroit)
- 95t Ben Roethlisberger-Mike Wallace (10/23/11 at Arizona)
- 94t Ben Roethlisberger-Martavis Bryant (12/7/14 at Cincinnati) 90t Kordell Stewart-Bobby Shaw (12/16/01 at Baltimore)
- 90 Bubby Brister-Dwight Stone (10/14/90 at Denver)
- 90t Terry Bradshaw-Mark Malone (11/8/81 at Seattle)
- 89t Neil O'Donnell-Dwight Stone (9/1/91 vs. San Diego)
- 89t Bubby Brister-Louis Lipps (11/13/88 vs. Philadelphia)
- 88t Landry Jones-Martavis Bryant (10/18/15 vs. Arizona)
- 881 Rudy Bukich-Buddy Dial (10/22/61 vs. Cleveland) 87t Charlie Batch-Heath Miller (9/7/06 vs. Miami)
- Terry Bradshaw-Dave Smith (12/6/70 vs. Green Bay)
- Bill Nelsen-Gary Ballman (11/28/65 vs. Cleveland) 87t
- Ben Roethlisberger-Hines Ward (9/25/05 vs. New England) 85t
- 84t Ben Roethlisberger-Chase Claypool (9/20/20 vs. Denver)
- 9./It Mike Tomczak-Charles Johnson (12/24/94 at San Diego)
- 84t Ron Smith-Roy Jefferson (9/18/66 vs. Detroit)
- 83 Ben Roethlisberger-Santonio Holmes (12/20/07 at St. Louis)
- 82t Ben Roethlisberger-Mike Wallace (10/11/12 at Tennessee) Ben Roethlisberger-Mike Wallace (9/25/11 at Indianapolis) 81t
- Josh Miller-Chris Hope (12/28/03 at Baltimore) 81t
- 81t Terry Bradshaw-Ron Shanklin (11/29/70 vs. Cleveland)
- 80t Ben Roethlisberger-Martavis Bryant (11/9/14 at N.Y. Jets)
- 80t Bubby Brister-Louis Lipps (12/4/88 at Houston)
- 80t Bubby Brister-Louis Lipps (9/11/88 at Washington)
- David Woodley-Louis Lipps (9/2/84 vs. Kansas City)
- 80t Merlyn Condit-Bill Dudley (10/27/46 at Boston)

## LONGEST PUNTS

- Joe Geri (11/20/49 at Green Bay) 82
- 79 Jordan Berry (10/18/15 vs. Arizona)
- 70 Drew Butler (12/9/12 vs. San Diego)
- 75 Bobby Joe Green (1960)
- Josh Miller (12/2/99 at Jacksonville)
- Brad Wing (12/7/14 at Cincinnati) Craig Colquitt (12/7/81 at Oakland) Bob Cifers (1947)
- 73 Josh Miller (9/20/98 at Miami)
- 72 Josh Miller (11/30/03 vs. Cincinnati) Josh Miller (10/26/97 vs. Jacksonville)

## LONGEST PUNT RETURNS

- Brady Keys (9/20/64 vs. N.Y. Giants) 90
- 85t Diontae Johnson (12/8/19 at Arizona)
- Antwaan Randle El (10/26/03 vs. St. Louis) 84t
- 82 Brady Keys (9/22/63 vs. N.Y. Giants)
- 81t Antwaan Randle El (1/1/06 vs. Detroit)
- 80t Rod Woodson (10/25/92 at Kansas City)
- 80t Roy Jefferson (11/10/68 at St. Louis) 76t Louis Lipps (11/19/84 at New Orleans)
- Antwaan Randle El (12/18/05 at Minnesota)
- Antwaan Randle El (10/16/05 vs. Jacksonville) 72t
- Andre Hastings (9/10/95 at Houston) 72t

## LONGEST KICKOFF RETURNS

- Don McCall (11/23/69 at Minnesota)
- 99t Antwaan Randle El (10/13/02 at Cincinnati) 98t Allen Rossum (9/23/07 vs. San Francisco)
- 98t Will Blackwell (12/24/00 at San Diego)
- Will Blackwell (10/5/97 at Baltimore)
- 96t JuJu Smith-Schuster (12/31/17 vs. Cleveland)
- Billy Wells (10/13/57 vs. Chicago Cardinals) 96t
- 95t Larry Anderson (10/15/78 at Cleveland) Q/It
- Mike Collier (10/26/75 at Green Bay) 93t Jim Butler (10/30/66 at Dallas)
- 93+ Lynn Chandnois (10/3/53 vs. N.Y. Giants)
- Lynn Chandnois (10/12/52 at Philadelphia) 93t

## LONGEST INTERCEPTION RETURNS

- James Harrison (2/1/09 vs. Arizona)
- Martin Kottler (9/27/33 vs. Chicago Cardinals) Minkah Fitzpatrick (11/3/19 vs. Indianapolis) 961
- 91 Jack Hinkle (10/9/43 vs. N.Y. Giants)
- 89 Lawrence Timmons (11/30/08 at New England) 86t
- Glen Edwards (9/30/73 at Houston) Joey Porter (9/15/02 vs. Oakland)
- 82t Kevaron Fox (10/25/09 vs. Minnesota)
- Jim Bradshaw (10/24/65 at Philadelphia)
- Tony Compagno (11/7/48 vs. Green Bay) 82t
- 81t Russ Craft (10/17/54 vs. Cleveland)
- 80t Bill Dudley (11/3/46 vs. Washington)

## LONGEST FIELD GOALS

- 59 Chris Roswell (11/8/20 at Dallas)
- 56 Chris Boswell (9/19/21 vs. Las Vegas) Kris Brown (10/14/01 at Kansas City)
- Gary Anderson (11/25/84 vs. San Diego)
- 54 Chris Boswell (11/8/21 vs. Chicago) 54 Gary Anderson (12/8/91 at Houston)
- Chris Boswell (12/5/21 vs. Baltimore)
- 53 Chris Boswell (11/26/17 vs. Green Bay)
  - Shaun Suisham (11/9/14 at N.Y. Jets)
  - Jeff Reed (11/8/10 at Cincinnati)
  - Jeff Reed (9/21/08 at Philadelphia)
- Gary Anderson (10/21/84 at Indianapolis) 52 Chris Boswell (11/8/21 vs. Chicago)
- 52 Chris Boswell (10/17/21 vs. Seattle)
- 52 Chris Boswell (10/3/21 at Green Bav)
- Chris Boswell (12/10/17 vs. Baltimore) 52
  - Shaun Suisham (10/11/12 at Tennessee)
  - Jeff Reed (9/12/10 vs. Atlanta) Kris Brown (9/30/01 at Buffalo)

  - Kris Brown (12/11/00 vs. Philadelphia) Norm Johnson (11/9/97 vs. Baltimore)
  - Gary Anderson (11/13/88 vs. Philadelphia)
  - Gary Anderson (11/22/87 at Cincinnati)
  - Gary Anderson (11/17/85 at Houston)

## LONGEST FUMBLE RETURNS

Travis Davis (12/26/99 vs. Carolina) Greg Best (10/16/83 vs. Cleveland)

## LONGEST BLOCKED KICK RETURNS

Dale Dodrill (12/14/52 at L.A. Rams)

\* Playoff Game

## Steelers Opponent Longest Plays

## LONGEST RUNS FROM SCRIMMAGE

- 941 0 L Simpson (10/29/72 at Buffalo)
- 93t Terrelle Pryor (10/27/13 at Oakland)
- Lenoard Fournette (10/8/17 vs. Jacksonville)
- 88t O.J. Simpson (9/28/75 vs. Buffalo)
- Parker Hall (10/29/39 vs. Cleveland Rams)
- Derrick Alexander (12/18/99 vs. Kansas City) 82t
- Ollie Matson (11/25/56 vs. Chicago Cardinals)
- 78t Kevan Barlow (11/17/03 at San Francisco)
- 78t\* Curtis Martin (1/5/97 at New England) 77t Greg Bell (12/15/85 vs. Buffalo)
- 7/lt Miles Sanders (10/11/20 vs. Philadelphia)
- 72t Javon Walker (11/5/06 vs. Denver)
- 67 Isaiah Crowell (1/1/17 vs Cleveland)
- James Brooks (10/8/89 vs. Cincinnati) 65t 65
  - Joe Morris (12/21/85 at N.Y. Giants)

## LONGEST PASS PLAYS

- Frank Filchock-Andy Farkas (10/15/39 vs. Washington)
- 98t Earl Morrall-Homer Jones (9/11/66 vs. N.Y. Giants)
- 96t Frank Rvan-Ollie Matson (10/1/61 vs. Cleveland Rams)
- 95t Joe Flacco-Mike Wallace (11/6/16 at Baltimore)
- Steve Reuerlein-Patrick Jeffers (12/26/99 vs. Carolina) 88t
- 88t
- Dave Ryan-John Greene (11/10/46 at Detroit) Norm Snead-Timmy Brown (10/4/64 at Philadelphia) 87t
- 86t Drew Bledsoe-Terry Glenn (12/6/98 vs. New England)
- Boomer Esiason-Eddie Brown (11/6/88 at Cincinnati)
- 86t Bob Griese-Paul Warfield (11/14/71 at Miami)
- Greg Landry-Ron Jessie (9/16/73 vs. Detroit)
- 83\* Kelly Holcomb-Kevin Johnson (1/5/03 vs. Cleveland)
- Dak Prescott-Ezekiel Elliott (11/13/16 vs. Dallas) 83t
- 83t Aaron Rodgers-Greg Lewis (12/30/09 vs. Green Bay)
- 82t Len Dawson-Otis Taylor (10/18/71 at Kansas City) 81t
- Andy Dalton-A.J. Green (12/7/14 at Cincinnati) 81t Jack Trudeau-Jessie Hester (11/22/92 vs. Indianapolis)
- Tom Brady-Aaron Dobson (11/3/13 at New England)
- Russell Wilson-Doug Baldwin (11/29/15 at Seattle) 8∩t
- Zach Mettenberger-Nate Washington (11/17/14 at Tennessee) 80t
- Tim Tebow-Demaryius Thomas (1/8/12 at Denver)
- 80t Peyton Manning-Marvin Harrison (11/28/05 at Indianapolis)
- Todd Bouman-Michael Bennett (12/2/01 vs. Minnesota)

## LONGEST PUNTS

- 84 Harry Newsome (12/20/92 vs. Minnesota)
- 78 Craig Hentrich (1/2/00 vs. Tennessee)
- Todd Sauerbrun (9/13/98 vs. Chicago) 71
- Ryan Quigley (11/9/14 at N.Y. Jets) 69 Greg Coleman (9/21/86 at Minnesota)
- 68 Dan Pastorini (11/9/75 vs. Houston)
- 67 Logan Cooke (11/22/20 at Jacksonville) Ryan Allen (9/10/15 at New England)
  - Kevin Huber (12/12/10 vs. Cincinnati) Kyle Larson (9/24/06 vs. Cincinnati)
- 66 Brandon Fields (10/24/10 at Miami) Andy Lee (9/23/07 vs. San Francisco)
- Darren Bennett (10/1/95 vs. San Diego)
- Michael Dickson (10/17/21 vs. Seattle)
- Brad Nortman (9/21/14 at Carolina)

  - Bryan Barker (10/1/00 at Jacksonville)
  - Louie Aguiar (9/13/92 vs. N.Y. Jets)
  - Lee Johnson (11/17/85 at Houston) Jerrel Wilson (11/12/72 vs. Kansas City)

## LONGEST PUNT RETURNS

- Bill Dudley (12/3/50 vs. Washington)
- Charlie Rogers (9/26/99 vs. Seattle) 94t
- 91t Eric Metcalf (10/24/93 at Cleveland) 90t Bob Hayes (12/8/68 at Dallas)
- Dennis Northcutt (11/2/02 at Cleveland) 87t
- Tommy Vigorito (9/10/81 at Miami) 87t
- Rick Upchurch (11/6/77 at Denver)
- 81t Robbie Martin (11/24/83 at Detroit) Santana Moss (1/15/05 vs. N.Y. Jets)

- LONGEST KICKOFF RETURNS Jacoby Jones (11/12/14 vs. Baltimore)
- 103t Gayle Sayers (9/17/67 vs. Chicago) Joshua Cribbs (11/11/07 vs. Cleveland)
- 100t Dante Hall (9/14/03 at Kansas City)
- Gerald McNeil (10/5/86 vs. Cleveland)
- 100t Larry Krause (12/6/70 vs. Green Bay)
- Gaston Green (10/29/90 vs. L.A. Rams) 99t
- Joshua Cribbs (10/18/09 vs. Cleveland) 98t QQ+ Ned Mathews (11/21/43 vs. Detroit)
- 97t Brad Smith (12/19/10 vs. N.Y. Jets)
- 97t
- Jamaal Charles (11/22/09 at Kansas City)
- 97t Brian Mitchell (9/7/97 vs. Washington)
- 97t Tony Smith (9/27/93 at Atlanta) 97t
- Boyce Green (12/21/86 at Kansas City) 97t
- Jo Jo Townsell (12/13/86 at N.Y. Jets)
- 97t Bobby Humphrey (9/6/84 at N.Y. Jets)
- Carl Roaches (9/18/83 at Houston)

## LONGEST INTERCEPTION RETURNS

- 100t Chris Carr (10/29/06 at Oakland)
- 97t Darryl Williams (11/7/93 at Cincinnati)
- 95t Don Doll (10/8/49 vs. Detroit)
- 94t Irv Cross (1/25/64 at Philadelphia)
- 94 Andy Studebaker (11/22/09 at Kansas City)
- 92t Leo Sanford (9/26/55 vs. Chicago Cardinals)
- 91t Hal van Every (11/23/41 vs. Green Bay)
- ant Bob "Tulsa" Smith (11/9/52 vs. Detroit)
- Joe Blahak (12/9/73 vs. Houston) 83t Michael Griffin (12/21/08 at Tennessee
- Don Perkins (10/8/44 vs. Green Bay) 83t
- 77t Mike Brim (9/13/92 vs. N.Y. Jets)
- 77t Woodrow Lowe (11/25/79 at San Diego)
- 77t Paul Krause (11/23/69 at Minnesota) 75t Davion McCutcheon (10/5/03 vs. Cleveland)
- 75t Brian Washington (10/2/88 vs. Cleveland)
- 75t Vernon Perry (1/6/80 vs. Houston)
- George Sauer (11/24/35 vs. Green Bay)

### LONGEST FIELD GOALS

- Sam Ficken (12/22/19 at N.Y. Jets) 54
- 54 Josh Lambo (10/12/15 at San Diego)
  - Blair Walsh (9/29/13 vs. Minnesota [London])
- Tony Zendeias (9/12/93 at L.A. Rams)
- Dan Bailey (11/13/16 vs Dallas)
- Mike Hollis (10/8/95 at Jacksonville)
- Sam Baker (12/18/63 at Dallas)
- Justin Tucker (10/1/15 vs. Baltimore) Jeff Wilkins (12/20/07 at St. Louis)
  - Richie Cunningham (8/31/97 vs. Dallas)
  - Mike Hollis (9/1/96 at Jacksonville)
  - Steve Christie (11/14/94 vs. Buffalo)
  - Eddie Murray (10/25/92 at Kansas City)
  - Pat Leahy (9/6/84 at N.Y. Jets)
  - Grant Guthrie (10/11/70 vs. Buffalo)
  - Dan Bailey (11/13/16 vs. Dallas)

## LONGEST FUMBLE RETURNS

- Don Paul (11/10/57 at Cleveland)
- 88t Keith McKenzie (11/9/98 vs. Green Bay)
- Quentin Coryatt (9/18/94 vs. Indianapolis)
- 72t Wendell Harris (9/11/66 vs. N.Y.Giants) 70t
- Al Smith (12/8/91 at Houston)
- 70t Barney Bussey (11/18/90 at Cincinnati) 65t Thomas Howard (9/6/81 vs. Kansas City)

## LONGEST BLOCKED KICK RETURNS

Lloyd Burruss (12/21/86 vs. Kansas City)

Chris Hudson (9/22/97 at Jacksonville)

Playoff Game

## Steelers History (Coldest/Warmest Games, Records at Acrisure Stadium)

STEELERS COLDEST	GAMES			
Date	Team	W-L	Score	Temp.
Sun., Dec. 10, 1977	at Cincinnati	L	17-10	2°
Sun., Dec. 17, 1989	New England	W	28-10	5°
Sun., Dec. 31, 2017	Cleveland	W	28-24	11°
Sun., Jan. 23, 2005*	New England	L	41-27	11°
Thurs., Dec. 10, 2009	at Cleveland	L	13-6	15°
Sun., Jan. 4, 1976*	Oakland	W	16-10	16°
Sun., Jan. 8, 2017	Miami	W	30-12	17°
Sun., Jan. 23, 2011*	N.Y. Jets	W	24-19	17°
Sun., Jan. 14, 2018*	Jacksonville	L	45-42	18°
Sun., Nov. 24, 2013	at Cleveland	W	27-11	20°
Thurs., Dec. 7, 2006	Cleveland	W	27-7	20°
Sun., Dec. 30, 2001	at Cincinnati	L	26-23 (OT)	20°
Sun., Dec. 18, 1983	at Cleveland	L	30-17	20°
Sun., Jan. 20, 2002*	Baltimore	W	27-10	21°
Sun., Dec. 7, 2008	Dallas	W	20-13	22°
Sun., Dec. 15, 1985	Buffalo	W	30-24	22°
Sun., Dec. 12, 1982	at Buffalo	L	13-0	22°
Sun., Jan. 6, 1980*	Houston	W	27-13	22°
* Playoff game				

STEELERS WARMES	T GAMES			
Date	Team	W-L	Score	Temp.
Sun., Oct. 9, 1988	at Phoenix	L	31-14	94°
Mon., Oct. 12, 2015	at San Diego	W	24-20	93°
Sun., Sept. 20, 1992	at San Diego	W	23-6	92°
Sun., Sept. 6, 1998	at Baltimore	W	20-13	91°
Sun., Sept. 18, 1995	at Miami	L	23-10	91°
Sun., Sept. 18, 2005	at Houston	W	27-7	90°
Sun., Sept. 26, 2010	at Tampa Bay	W	38-13	90°

# STEELERS RECORDS AT ACRISURE STADIUM

### Overall Record

130-51-1 (Regular season: 122-45-2; Postseason: 8-6)

## Steelers Biggest Wins-Worst Losses

Biggest Win: 38 points (45-7) (10/15/06 vs. Kansas City) Worst Loss: 24 points (7-31) (12/24/06 vs. Baltimore)

## Largest Regular-Season Crowd

Attendance: 68,574 O (12/17/17 vs. New England)

## **Largest Postseason Crowd**

Attendance: 66,662 O (1/23/11 vs. N. Y. Jets)

## **Most Yards Passing**

522 Ben Roethlisberger (10/26/14 vs. Indianapolis)

### **Most Touchdown Passes**

6 Ben Roethlisberger (11/2/14 vs. Baltimore; 10/26/14 vs. Indianapolis)

## **Most Passes Completed**

47 O Ben Roethlisberger (1/10/21 vs. Cleveland)

### **Most Passing Attempts**

68 O Ben Roethlisberger (1/10/21 vs. Cleveland)

# **Longest Pass Play**

88 Landry Jones to Martavis Bryant (10/18/15 vs. Arizona)

### Most Receptions

17 Antonio Brown (11/18/15 vs. Oakland)

### **Most Yards Receiving**

284 Antonio Brown (11/18/15 vs. Oakland)

## **Most Yards Receiving By An Opponent**

196 John Brown (10/18/15 vs. Arizona)

### **Most Yards Rushing**

223 Willie Parker (12/7/06 vs. Cleveland)

## Most Yards Rushing By An Opponent

181 Leonard Fournette (10/8/17 vs. Jacksonville)

### **Most Rushing Attempts**

37 Amos Zereoue (11/10/02 vs. Atlanta)

### **Longest Rushing Play**

76 Jonathan Dwyer (10/9/11 vs. Tennessee) Willie Parker (11/12/06 vs. New Orleans)

### Most Quarterback Sacks (INDIVIDUAL)

4.0 T.J. Watt (1/3/22 vs. Cleveland)

## Most Quarterback Sacks (TEAM)

9.0 vs. Cleveland (1/3/22)

## **Longest Fumble Return**

77t LaMarr Woodley (10/25/09 vs. Minnesota)

## **Longest Interception Return**

Minkah Fitzpatrick (11/3/19 vs. Indianapolis)

### **Longest Kickoff Return**

98t Allen Rossum (9/23/07 vs. San Francisco)

## Longest Kickoff Return for a TD

98t Allen Rossum (9/23/07 vs. San Francisco)

### **Longest Punt Return**

84t Antwaan Randle El (10/26/03 vs. St. Louis)

### **Longest Punt Return for a TD**

84t Antwaan Randle El (10/26/03 vs. St. Louis)

### **Longest Punt**

Jordan Berry (10/18/15 vs. Arizona) Drew Butler (12/9/12 vs. San Diego)

### **Longest Field Goal**

Chris Boswell (9/19/21 vs. Las Vegas) 56

### **Coldest Game**

11° (12/31/17 vs. Cleveland)

11° (1/23/05 vs. New England)

17° (1/8/17 vs. Miami)

17° (1/23/11 vs. N.Y. Jets)

 Overtime Postseason O Acrisure Stadium Attendance Record

## Steelers History (Attendance, Records at Three Rivers Stadium)

STEELERS ATTENDANCE AT THREE RIVERS STADIUM								
Year	Total	Average	Year	Total	Average			
1970	318,698	(45,528)	1986	414,937	(51,867)			
1971	323,812	(46,259)	1987	353,402	(50,486)			
1972	340,549	(48,650)	1988	396,044	(49,506)			
1973	377,640	(47,205)	1989	383,494	(47,937)			
1974	325,457	(46,494)	1990	434,769	(54,346)			
1975	341,205	(46,744)	1991	406,935	(50,867)			
1976	330,620	(47,231)	1992	427,282	(53,410)			
1977	337,156	(48,165)	1993	440,927	(55,116)			
1978	380,258	(47,532)	1994	461,272	(57,659)			
1979	391,931	(48,991)	1995	455,913	(56,989)			
1980	424,106	(53,013)	1996	466,944	(58,368)			
1981	420,964	(52,621)	1997	462,532	(57,817)			
1982	208,890	(52,223)	1998	464,619	(58,077)			
1983	462,587	(57,823)	1999	416,618	(52,077)			
1984	447,288	(55,911)	2000	440,428	(55,053)			
1985	436,069	(54,509)						



## STEELERS RECORDS AT THREE RIVERS STADIUM

### **Overall Record**

182-73 (Includes Regular & Postseason Games)

### Steelers Biggest Wins-Worst Losses

Biggest Win: 42 points (45-3) (9/8/85 vs. Indianapolis) Worst Loss: 51 points (0-51) (9/10/89 vs. Cleveland)

## **Largest Postseason Crowd**

Attendance 61,545 (1/15/94 vs. San Diego)

### **Largest Regular Season Crowd**

Attendance 60,808 (12/18/94 vs. Cleveland)

## **Most Yards Passing**

374 Mark Malone (9/30/85 vs. Cincinnati)

# **Most Touchdown Passes**

Mark Malone (9/8/85 vs. Indianapolis)

### **Most Passes Completed**

30 Terry Bradshaw (11/25/79 vs. Cleveland) Neil O'Donnell (10/19/95 vs. Cincinnati)

### **Most Passing Attempts**

52 Neil O'Donnell (10/19/95 vs. Cincinnati)

## **Longest Pass Play**

89t Neil O'Donnell to Dwight Stone (9/1/91 vs. San Diego)

## **Most Receptions**

14 Courtney Hawkins (11/1/98 vs. Tennessee)

## **Most Yards Receiving**

196 Yancey Thigpen (10/26/97 vs. Jacksonville)

### Most Yards Receiving by an Opponent

258 Qadry Ismail (12/12/99 vs. Baltimore)

### **Most Yards Rushing**

190 Barry Foster (9/13/92 vs. N.Y. Jets)

### Most Yards Rushing by an Opponent

234 Fred Taylor (11/19/00 vs. Jacksonville)

### **Most Rushing Attempts**

41 Franco Harris (10/17/76 vs. Cincinnati)

### **Longest Rushing Play**

Sidney Thornton (9/23/79 vs. Baltimore)

## **Most Quarterback Sacks**

4.5 Chad Brown (10/13/96 vs. Cincinnati) L.C. Greenwood (11/25/79 vs. Cleveland)

## Most Quarterback Sacks (Team)

10 (10/13/96 vs. Cincinnati)

### **Longest Fumble Return**

102t Travis Davis (12/26/99 vs. Carolina)

### **Longest Kick Return**

95t Larry Anderson (11/25/79 vs. Cleveland)

## **Longest Punt Return**

John Stagger (9/26/71 vs. Cincinnati)

## **Longest Punt Return for a TD**

Hank Poteat (12/16/00 vs. Washington)

### **Longest Punt**

72 Josh Miller (10/26/97 vs. Jacksonville)

## **Longest Field Goal**

55 Gary Anderson (11/25/84 vs. San Diego)

5° (12/17/89 vs. New England)

# Steelers History (Monday, Thursday, Saturday, Sunday Night)

STEELERS	ON MONDAY NIGHT (	Overall: 51-25, Home	: 29-5, Awa	ay 22-20)			
11/2/70	Cincinnati	21-10	[W]	9/22/97	at Jacksonville	30-21	[L]
10/18/71	at Kansas City	38-16	[L]	11/3/97	at Kansas City	13-10	[L]
11/5/73	Washington	21-16	[W]	10/26/98	at Kansas City	20-13	[W]
12/3/73	at Miami	30-26	[L]	11/9/98	Green Bay	27-20	[W]
10/28/74	Atlanta	24-17	[W]	12/28/98	at Jacksonville	21-3	[L]
11/25/74	at New Orleans	28-7	[W]	10/25/99	Atlanta	13-9	[W]
11/24/75	at Houston	32-9	[W]	10/29/01	Tennessee	34-7	[W]
10/4/76	at Minnesota	17-6	[L]	9/9/02	at New England	34-14	[L]
9/19/77	San Francisco	27-0	[W]	10/21/02	Indianapolis	28-10	[W]
10/17/77	Cincinnati	20-14	[W]	12/23/02	at Tampa Bay	17-7	[W]
10/23/78	Houston	24-17	[L]	11/17/03	at San Francisco	30-14	[L]
11/27/78	at San Francisco	24-7	[W]	10/10/05	at San Diego	24-22	[W]
9/3/79	at New England	16-13	ot[W]	10/31/05	Baltimore	20-19	[W]
10/22/79	Denver	42-7	[W]	11/28/05	at Indianapolis	26-7	[L]
12/10/79	at Houston	20-17	[L]	9/18/06	at Jacksonville	9-0	[L]
10/20/80	Oakland	45-34	[L]	11/5/07	Baltimore	38-7	[W]
12/22/80	at San Diego	26-17	[L]	11/26/07	Miami	3-0	[W]
10/26/81	Houston	26-13	[W]	9/29/08	Baltimore	23-20	ot[W]
12/7/81	at Oakland	30-27	[L]	11/3/08	at Washington	23-6	[W]
9/13/82	at Dallas	36-28	[W]	11/9/09	at Denver	28-10	[W]
10/10/83	at Cincinnati	24-14	[W]	11/8/10	at Cincinnati	27-21	[W]
10/1/84	Cincinnati	38-17	[W]	12/19/11	at San Francisco	20-3	[L]
11/19/84	at New Orleans	27-24	[L]	11/12/12	Kansas City	16-13	ot[W]
9/16/85	at Cleveland	17-7	[L]	9/16/13	at Cincinnati	20-10	[L]
9/30/85	Cincinnati	37-24	[L]	10/20/14	Houston	30-23	[W]
9/15/86	Denver	21-10	[L]	11/17/14	at Tennessee	27-24	[W]
10/13/86	at Cincinnati	24-22	[L]	10/12/15	at San Diego	24-20	[W]
10/29/90	L.A. Rams	41-10	[W]	9/12/16	at Washington	38-16	[W]
10/14/91	N.Y. Giants	23-20	[L]	12/4/17	at Cincinnati	23-20	[W]
10/19/92	Cincinnati	20-0	[W]	9/24/18	at Tampa Bay	30-27	[W]
9/27/93	at Atlanta	45-17	[W]	9/30/19	Cincinnati	27-3	[W]
11/15/93	Buffalo	23-0	[W]	10/28/19	Miami	27-14	[W]
12/13/93	at Miami	21-20	[W]	09/14/20	at N.Y. Giants	26-16	[W]
10/3/94	Houston	30-14	[W]	*12/07/20	Washington	23-17	[L]
11/14/94	Buffalo	23-10	[W]	12/21/20	at Cincinnati	27-17	[L]
9/18/95	at Miami	23-10	[L]	11/8/21	Chicago	29-27	[W]
11/13/95	Cleveland	20-3	[W]	1/3/22	Cleveland	26-14	[W]
9/16/96	Buffalo	24-6	[W]				
10/7/96	at Kansas City	17-7	[W]	* Not in record;	game was originally so	cheduled for Sunday i	but

<sup>11/25/96</sup> at Miami 24-17 [W] changed to Monday due to COVID-19 protocols.



# Steelers History (Monday, Thursday, Saturday, Sunday Night)

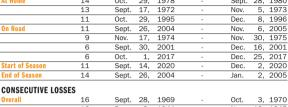
SUNDAY NIC	GHT [Overall: 29-26, Hon	ne: 14-10, Away 1	5-16]	CHRISTMAS	DAY [Overall: 2-0, Home:	1-0, Away 1-0)	
11/12/78	at L.A. Rams	10-7	[L]	12/25/16	Baltimore	31-27	
12/8/85	at San Diego	54-44	[L]	12/25/17	at Houston	34-6	
12/4/88	at Houston	37-34	[W]		WA DAY		
9/16/90	Houston	20-9	[W]	THANKSGIV	/ING DAY [Overall: 2-6, Hor	ne: 0-0, Away 2	2-
11/18/90	at Cincinnati	27-3	[L]	11/23/39	at Philadelphia	17-14	
12/30/90	at Houston	34-14	[L]	11/28/40	at Philadelphia	7-0	
10/6/91	at Indianapolis	21-3	[W]	11/23/50	at Chicago Cardinals	28-17	
11/3/91	at Denver	20-13	[L]	11/24/83	at Detroit	45-3	
10/25/92	at Kansas City	27-3	[W]	11/28/91	at Dallas	20-10	
11/28/93	at Houston	23-3	[L]	11/26/98	at Detroit	19-16	
10/30/94	at Arizona	20-17	ot[L]	11/28/13	at Baltimore	22-20	
10/12/97	Indianapolis	24-22	[W]	11/24/16	at Indianapolis	28 - 7	
1/9/97	Baltimore	37-0	[W]	11/24/10	at indianapons	20 - 1	
9/12/99	at Cleveland	43-0	[W]	THURSDAY	NIGHT [Overall: 11-12, Hor	ne: 8-2, Away	3-:
L1/19/00	Jacksonville	34-24	[L]	12/4/80	at Houston	6-0	
	at Baltimore	26-21					
.2/16/01	Oakland		[W]	9/10/81	at Miami	30-10	
0/5/02	Cleveland	30-17	[L]	9/6/84	at N.Y. Jets	23-17	
.0/5/03	at Baltimore	33-13	[L]	10/19/95	Cincinnati	27-9	
2/28/03		13-10	ot[L]	12/2/99	at Jacksonville	20-6	
0/26/04*	at Miami	13-3	[W]	9/7/06	Miami	28-17	
L2/5/04	at Jacksonville	17-16	[W]	12/7/06	Cleveland	27-7	
1/13/05	Cleveland	34-21	[W]	12/20/07	at St. Louis	41-24	
.0/8/06	at San Diego	23-13	[L]	11/20/08	Cincinnati	27-10	
.0/21/07	at Denver	31-28	[L]	9/10/09	Tennessee	13-10	
2/2/07	Cincinnati	24-10	[W]	12/10/09	at Cleveland	13-6	
9/14/08	at Cleveland	10-6	[W]	12/23/10	Carolina	27-3	
.0/5/08	at Jacksonville	26-21	[W]	12/8/11	Cleveland	14-3	
.0/4/09	San Diego	38-28	[W]	10/11/12	at Tennessee	26-23	
1/29/09	at Baltimore	20-17	ot[L]	11/28/13	at Baltimore	22-20	
.0/31/10	at New Orleans	20-10	[L]	9/11/14	at Baltimore	26-6	
1/14/10	New England	39-26	[L]	9/10/15	at New England	28-21	
2/5/10	at Baltimore	13-10	[W]	10/1/15	Baltimore	23-20	
9/25/11	at Indianoplis	23-20	[W]	11/24/16	at Indianapolis	28-7	
L1/6/11	Baltimore	23-20	[L]	11/16/17	Tennessee	40-17	
1/27/11	at Kansas City	13-9	[W]	11/8/18	Carolina	52-21	
9/9/12	at Denver	31-19	[L]	11/14/19	at Cleveland	21-7	
10/21/12	at Cincinnati	24-17	[W]	12/9/21	at Minnesota	36-28	
11/18/12	Baltimore	13-10	[L]	CATUDDAY			
9/22/13	Chicago	40-23	[L]	SATURDAY	[Overall: 10-4, Home: 4-1,	Away 6-3]	
2/15/13	Cincinnati	30-20	[W]	12/20/75	at L.A. Rams	10-3	
)/21/14	at Carolina	37-19	[W]	12/9/78	Baltimore	35-13	
1/2/14	Baltimore	43-23	[W]	12/16/78	at Denver	21-17	
12/28/14	Cincinnati	27-17	[W]	12/10/83	at N.Y. Jets	34-7	
12/6/15	Indianapolis	45-10	[W]	12/21/85	at N.Y. Giants	28-10	
10/12/16	Kansas City	43-14	[W]	12/13/86	at N.Y. Jets	45-24	
0/29/17	at Detroit	20-15	[W]	12/26/87	Cleveland	19-13	
1/26/17	Green Bay	31-28	[W]	12/16/95	New England	41-27	
.2/10/17	Baltimore	39-38	[W]	12/13/97	at New England	24-21	
/30/18	Baltimore	26-14	[L]	12/18/99	at Kansas City	35-19	
2/2/18	L.A. Chargers	33-30	[L]	12/16/00	Washington	24-3	
9/8/19	at New England	33-3	[L]	12/18/04	at N.Y. Giants	33-30	
0/13/19	at L.A. Chargers	24-17	[W]	12/18/04	at Cleveland	41-0	
10/15/19	Buffalo	17-10	[VV]			27-0	
L2/13/19 L2/13/20	at Buffalo	26-15	[L]	12/24/11	St. Louis	21-0	
			[W]				
10/17/21	Seattle	23-20					

<sup>\*</sup> Not in record; game was originally scheduled as a 1 p.m. kickoff but changed to 8:30 p.m. due to weather.

## Steelers Miscellaneous Records

STEELERS REGULAR-SEASON STREAKS

### CONSECUTIVE VICTORIES **Overall** Sept. 26, 2004 Sept. 18, 2005 14, 11 Sept. 2020 Dec. 2, 2020 Oct. 1975 Dec. 13, 1975 10 19, 1977 Oct. 17, Sept. 1976 a Nov. 19, 1978 Sept. 23, 1979 9 Nov. 20. 2016 Sept. 17, 2017 At Home 14 Oct. 29. 1978 Sept. 1980 Sept. 17, 1972 Nov. 5, 1973 11 Oct. 29 1995 Dec. 8, 1996 On Road Sept. 2004 Nov. 6, 2005 11





The Steelers longest regular-season winning streak began vs. the Miami Dolphins (9/26/04) and went all the way through the Houston Texans (9/18/05).



Overall	16	Sept.	28,	1969	-	Oct.	3, 1970
	13	Dec.	3,	1944	-	Nov.	18, 1945
At Home	11	Dec.	15,	1943	-	Nov.	4, 1945
	8	Sept.	16,	1934	-	Oct.	9, 1935
On Road	11	Dec.	8,	1968	-	Oct.	3, 1970
	8	Nov.	23,	1947	-	Dec.	12, 1948
Start of Season	10	Sept.	24,	1944	-	Dec.	3, 1944
End of Season	13	Sept.	28,	1969	-	Dec.	21, 1969

Year	200-Yd. Games	Reg. Season W-L	Postseason W-L	Ye
1970	1	0-1	_	19
1971	2	1-1	_	19
4070	7	C 1	0.0	4.0

WHEN THE STEELERS RUSH FOR 200 YARDS (Since 1970 merger)

1311	_	T-T	
1972	7	6-1	0-0
1973	2	2-0	0-0
1974	7	4-0	3-0
1975	7	6-0	1-0
1976	10	9-0	1-0
1977	3	3-0	0-0
1978	2	2-0	0-0
1979	4	4-0	0-0
1980	0	0-0	_
1981	3	3-0	_
1982	2	2-0	0-0
1983	5	4-1	0-0
1984	1	1-0	0-0
1985	2	2-0	_
1986	3	3-0	- - - 0-0
1987	3	3-0	_
1988	3	3-0	_
1989	1	1-0	0-0
1990	1	1-0	_
1991	0	0-0	
1992	2	2-0	0-0
1993	3	3-0	0-0
1994	3	2-0	1-0
1995	0	0-0	0-0
1000	4	2.0	4.0

200-Yd. Games	Reg. Season W-L	Postseason W-L
2	2-0	0-0
2	0-2	_
2	2-0	_
1	2-0	_
7	7-0	0-0
2	2-0	0-0
0	0-0	_
2	2-0	0-0
3	3-0	0-0
4	4-0	_
2	2-0	0-0
0	0-0	0-0
1	1-0	_
2	2-0	0-0
0	0-0	0-0
0		_
0	0-0	- - - - - -
2	2-0	_
0		_
1	1-0	_
-	0-0	_
0	0-0	_
0	0-0	_
0	0-0	_
0	0-0	_
115	102-6	7-0
	Games 2 2 2 1 7 2 0 2 3 4 2 0 1 1 2 0 0 0 0 0 0 0 0 0 0	Games W-L 2 2-0 2 0-2 2 2-0 1 2-0 7 7-0 2 2-0 0 0-0 2 2-0 3 3-3 4 4-0 2 2-0 0 0-0 1 1-0 2 2-0 0 0-0 1 1-0 2 2-0 0 0-0

Record in 1970s: 42-3 Record in 1980s: 22-1 Record in 1990s: 17-2 \*All records include postseason Record in 2000s: 23-0 Record in 2010s: 5-0 Record in 2020s: 0-0

# Steelers History (Overtime, Year-by-Year Home/Away Records)



STEELERS	IN OVERTIME (Overall: 26-2:	l-4, Home: 14-4	-2, Away:	12-17-2)			
9/22/74	at Denver	35-35	[T]	1/11/03	at Tennessee*	34-31	[L]
9/24/78	Cleveland	15-9	[W]	12/28/03	at Baltimore	13-10	[L]
9/3/79	at New England	16-13	[W]	1/15/05	N.Y. Jets*	20-17	[W]
11/25/79	Cleveland	33-30	[W]	10/16/05	Jacksonville	23-17	[L]
9/27/81	New England	27-21	[W]	11/20/05	at Baltimore	16-13	[L]
9/19/82	Cincinnati	26-20	[W]	10/22/06	at Atlanta	41-38	[L]
12/2/84	at Houston	23-20	[L]	12/31/06	at Cincinnati	23-17	[W]
9/28/86	at Houston	22-16	[W]	11/18/07	at N.Y. Jets	19-16	[L]
11/23/86	at Cleveland	37-31	[L]	9/29/08	Baltimore	23-20	[W]
11/30/86	at Chicago	13-10	[L]	9/10/09	Tennessee	13-10	[W]
12/31/89	at Houston*	26-23	[W]	11/22/09	at Kansas City	27-24	[L]
11/10/91	at Cincinnati	33-27	[W]	11/29/09	at Baltimore	20-17	[L]
1/8/94	at Kansas City*	27-24	[L]	9/12/10	Atlanta	15-9	[W]
10/30/94	at Arizona	20-17	[L]	11/28/10	at Buffalo	19-16	[W]
11/6/94	at Houston	12-9	[W]	1/8/12	at Denver*	29-23	[L]
11/20/94	Miami	16-13	[W]	11/12/12	Kansas City	16-13	[W]
11/5/95	at Chicago	37-34	[W]	12/16/12	at Dallas	27-24	[L]
10/26/97	Jacksonville	23-17	[W]	10/1/15	Baltimore	23-20	[L]
11/30/97	at Arizona	26-20	[W]	1/1/17	Cleveland	27-24	[W]
12/13/97	at New England	24-21	[W]	9/24/17	at Chicago	23-17	[L]
11/26/98	at Detroit	19-16	[L]	9/9/18	at Cleveland	21-21	[T]
11/12/00	Philadelphia	26-23	[L]	10/6/19	Baltimore	26-23	[L]
11/11/01	at Cleveland	15-12	[W]	10/17/21	Seattle	23-20	[W]
12/30/01	at Cincinnati	26-23	[L]	11/14/21	Detroit	16-16	[T]
9/29/02	Cleveland	16-13	[W]	1/9/22	at Baltimore	16-13	[W]
11/10/02	Atlanta	34-34	[T]	* Postseason			

# Steelers History (Overtime, Year-by-Year Home/Away Records)

STEELE	RS YEAR-BY	-YEAR RECORD	AT HOME (Si	ince 1970)					
Year	Pre- Season	Regular Season	Post- Season	Overall	Year	Pre- Season	Regular Season	Post- Season	Overall
1970	1-0	4-3	_	5-3	1997	2-0	7-1	1-1	10-2
1971	1-1	5-2	_	6-3	1998	2-0	5-3	_	7-3
1972	1-0-1	7-0	1-1	9-1-1	1999	1-1	2-6	_	3-7
1973	2-0	7-1	0-0	9-1	2000	2-0	4-4	_	6-4
1974	2-0	5-2	1-0	8-2	2001	2-0	7-1	1-1	10-2
1975	1-1	6-1	2-0	9-2	2002	1-1	5-2-1	1-0	7-3-1
1976	1-1	6-1	0-0	7-2	2003	1-1	4-4	_	5-5
1977	2-0	6-1	0-0	8-1	2004	1-1	8-0	1-1	10-2
1978	1-0	7-1	2-0	10-1	2005	2-0	5-3	0-0	7-3
1979	1-0	8-0	2-0	11-0	2006	0-2	5-3	_	5-5
1980	0-1	6-2	_	6-3	2007	1-1	7-1	0-1	8-3
1981	1-0	5-3	_	6-3	2008	2-0	6-2	2-0	10-2
1982	2-0	4-0	0-1	6-1	2009	2-0	6-2	_	8-2
1983	0-1	4-4	0-0	4-5	2010	2-0	5-3	2-0	9-3
1984	1-0	6-2	0-0	7-2	2011	2-0	7-1	0-0	9-1
1985	0-1	5-3	_	5-4	2012	2-0	5-3	_	7-3
1986	0-1	4-4	_	4-5	2013	0-2	5-3	_	5-5
1987	0-1	4-3	_	4-4	2014	1-1	6-2	0-1	7-4
1988	1-0	4-4	_	5-4	2015	1-1	6-2	_	7-3
1989	0-1	4-4	0-0	4-5	2016	0-2	6-2	1-0	7-4
1990	1-0	6-2	_	7-2	2017	1-1	6-2	0-1	7-4
1991	1-0	5-3	_	6-3	2018	2-0	5-3	_	7-3
1992	1-1	7-1	0-1	8-3	2019	2-0	5-3	_	7-3
1993	1-1	6-2	0-0	7-3	2020	_	7-1	0-1	7-2
1994	1-1	7-1	1-1	9-3	2021	1-0	6-2-1	0-0	7-2-1
1995 1996	0-2 2-0	6-2 7-1	2-0 1-0	8-4 10-1	TOTALS	58-28-1 (.672)	291-112-2 (.721)	21-11 (.656)	370-151-3 (.709)

STEELE	STEELERS YEAR-BY-YEAR RECORD ON THE ROAD (Since 1970)									
Year	Pre- Season	Regular Season	Post- Season	Overall	Year	Pre- Season	Regular Season	Post- Season	Overall	
1970	2-1	1-6	_	3-7	1997	2-0	4-4	0-0	6-4	
1971	2-1	1-6	_	3-7	1998	0-1	2-6	_	2-7	
1972	1-0	4-3	0-0	5-3	1999	0-2	4-4	_	4-6	
1973	1-2	3-3	0-1	4-6	2000	1-1	5-3	_	6-4	
1974	4-0	5-1-1	1-0	10-1-1	2001	1-1	6-2	0-0	7-3	
1975	1-3	6-1	0-0	7-4	2002	1-1	5-3	0-1	6-5	
1976	3-1	4-3	1-1	8-5	2003	0-2	2-6	_	2-8	
1977	1-3	3-4	0-1	4-8	2004	1-1	7-1	0-0	8-2	
1978	1-2	7-1	0-0	8-3	2005	1-1	6-2	3-0	10-3	
1979	2-1	4-4	0-0	6-5	2006	0-2	3-5	_	3-7	
1980	3-0	3-5	_	6-5	2007	3-0	3-5	0-0	6-5	
1981	1-2	3-5	_	4-7	2008	1-1	6-2	0-0	7-3	
1982	1-0	2-3	0-0	3-3	2009	1-1	3-5	_	4-6	
1983	2-0	6-2	0-1	8-3	2010	1-1	7-1	0-0	8-2	
1984	2-1	3-5	1-1	6-7	2011	1-1	5-3	0-1	6-5	
1985	1-2	2-6	_	3-8	2012	1-1	3-5	_	4-6	
1986	1-2	2-6	_	3-8	2013•	0-2	3-5	_	3-7	
1987	0-3	4-4	_	4-7	2014	0-2	5-3	_	5-5	
1988	2-1	1-7	_	3-8	2015	0-3	4-4	1-1	5-8	
1989	2-1	5-3	1-1	8-5	2016	1-1	5-3	1-1	7-5	
1990	0-2	3-5	_	3-7	2017	2-0	7-1	_	9-1	
1991	1-2	2-6	_	3-8	2018	1-1	4-3-1	_	5-4-1	
1992	1-1	4-4	0-0	5-5	2019	1-1	3-5	_	4-6	
1992	1-1	4-4	0-0	5-5	2020	_	5-3	_	5-3	
1993	1-1	3-5	0-1	4-7	2021	1-1	3-5	0-1	4-7	
1994	0-2	5-3	0-0	5-5	TOTALS	58-65	204-198-2	9-13	271-276-2	
1995	1-1	5-3	0-0	6-4		(.472)	(.507)	(.409)	(.495)	
1996	0-2	3-5	0-1	3-8						

<sup>•</sup> Includes one game at Wembley Stadium (London)

# Steelers History (Biggest Wins, Losses, Scoring Highs, Tie Games)



9/21/75 Steelers 37, Chargers 0

STEELER	RS BIGGEST	WINS - WORST LOSSE	S				
		BIGGEST WINS				WORST LOSSES	
56 pts	(63-7)	N.Y. Giants	11/30/52	51 pts	(0-51)	Cleveland	9/10/89
45 pts	(45-0)	at Kansas City	11/7/76	47 pts	(7-54)	Green Bay	11/23/41
43 pts	(43-0)	at Cleveland	9/12/99	47 pts	(0-47)	Green Bay	10/15/33
42 pts	(45-3)	Indianapolis	9/8/85	42 pts	(3-45)	at Detroit	11/24/83
42 pts	(42-0)	Tampa Bay	12/5/76	42 pts	(7-49)	at Chicago	11/23/47
41 pts	(41-0)	at Cleveland	12/24/05	42 pts	(3-45)	Philadelphia	11/4/45
38 pts	(45-7)	Kansas City	10/15/06	42 pts	(7-49)	Chicago	12/3/44
37 pts	(37-0)	Baltimore	11/9/97				
37 pts	(37-0)	at San Diego	9/21/75				
36 pts	(42-6)	St. Louis	11/3/96				
36 pts	(42-6)	at Cleveland	10/5/75				

STEELE	STEELERS BIGGEST WINS - WORST LOSSES (At Home Since 1970)							
		BIGGEST WINS				WORST LOSSES		
42 pts	(45-3)	Indianapolis	9/8/85	51 pts	(51-0)	Cleveland	9/10/89	
42 pts	(42-0)	Tampa Bay	12/5/76	34 pts	(34-0)	New England	10/19/86	
38 pts	(45-7)	Kansas City	10/15/06	30 pts	(37-7)	Dallas	8/31/97	
37 pts	(37-0)	Baltimore	11/9/97	27 pts	(41-14)	Washington	11/17/91	
36 pts	(42-6)	St. Louis	11/3/96	24 pts	(31-7)	Baltimore	12/24/06	
35 pts	(45-10)	Indianapolis	12/6/15	24 pts	(31-7)	Miami	10/7/84	
35 pts	(35-0)	Cleveland	12/23/90	22 pts	(28-6)	Miami	9/30/90	
35 pts	(38-3)	Chicago	9/28/80					
35 pts	(42-7)	Denver	10/22/79					
33 pts	(47-14)	Detroit	12/23/01					

## STEELERS BIGGEST COMEBACK WINS

The Steelers trailed Baltimore 21-0 (10/5/97) in the second quarter and came back to win, 42-34. The Steelers trailed Buffalo 21-0 (12/15/85) in the second quarter and came back to win, 30-24.

STEEL	ERS & OPPONENT	S SCORING HIGHS					
	MOST P	DINTS BY STEELERS			MOST POI	NTS BY OPPONENTS	
63	11/30/52	N.Y. Giants	(63-7)	55	11/3/13	at New England	(55-31)
57	12/18/66	at Atlanta	(57-33)	54	11/23/41	Green Bay	(54-7)
55	10/17/54	Cleveland	(55-27)	52	9/8/91	at Buffalo	(52-34)
52	11/8/18	Carolina	(52-21)	52	11/23/69	at Minnesota	(52-14)
	11/25/84	San Diego	(52-24)	52	10/30/66	at Dallas	(52-21)
52	10/26/14	Indianapolis	(51-34)	51	9/10/89	at Cleveland	(51-0)
	10/7/79	at Cleveland	(51-35)	49	11/23/47	at Chicago	(49-7)
51	11/19/95	at Cincinnati	(49-31)	49	12/3/44	Chicago	(49-7)
48	11/26/00	at Cincinnati	(48-28)	*48	01/10/21	Cleveland	(48-37)
47	12/23/01	Detroit	(47-14)				

STEELERS IN	TIE GAMES (22)				
10/22/33	at Cincinnati	(0-0)	10/23/60	at Washington	(27-27)
11/5/33	at Brooklyn	(3-3)	9/15/63	at Philadelphia	(21-21)
10/29/39	at Cleveland	(14-14)	11/24/63	Chicago	(17-17)
9/8/40	Chicago Cardinals	(7-7)	12/1/63	Philadelphia	(20-20)
9/15/40	N.Y. Giants	(10-10)	9/11/66	N.Y. Giants	(34-34)
11/9/41	at Philadelphia	(7-7)	11/12/67	at St. Louis	(14-14)
11/7/43	Washington	(14-14)	11/10/68	at St. Louis	(28-28)
9/29/46	at Washington	(14-14)	9/22/74	at Denver	(35-35)
11/13/49	L.A. Rams	(7-7)	11/10/02	Atlanta	(34-34)
10/1/51	N.Y. Giants	(13-13)	9/9/18	at Cleveland	(21-21)
12/7/58	at Washington	(14-14)	11/14/21	Detroit	(16-16)
11/8/59	Detroit	(10-10)			
* Postseason			*Sudden death over	time system for regular-season	

games was instituted in 1974.

## Regular Season Last Time

# THE LAST TIME THE STEELERS/OPPONENT..

### Overtime Game Won

By Steelers - Pittsburgh 16, Baltimore 13, 1/9/22 By Opponent - Chicago 23, Pittsburgh 17, 9/24/17

Home - Pittsburgh 16, Detroit 16, 11/14/21 Away - Pittsburgh 21, at Cleveland 21, 9/9/18

By Steelers - Pittsburgh 27, St. Louis 0, 12/24/11 By Opponent - Jacksonville 9, Pittsburgh 0, 9/18/06

## **Kickoff Returned for a TD**

By Steelers - JuJu Smith Schuster (96 yards) vs. Cleveland, 12/31/17

By Opponent - Jacoby Jones (108 vards) vs. Baltimore, 11/2/14

By Steelers - Diontae Johnson (85 yards) vs. Arizona, 12/8/19 By Opponent - Desmond King II vs. LA Chargers, 12/12/18

### ntercepted Pass Returned for a TD

By Steelers - Joe Haden (14 yards) vs. Baltimore, 12/2/20 By Opponent - Mike Hilton (24 yards) at Cincinnati, 11/28/21

By Steelers - Minkah Fitzpatrick (43 yards) vs. L.A. Rams,

By Opponent - DeAndre Houston-Carson (25 yards) vs. Chicago. 11/8/21

### **Blocked Punt**

By Steelers - Miles Killebrew at L.A. Chargers, 11/21/21 By Opponent - Javorius Allen at Baltimore, 11/6/16

## **Blocked Punt for a TD**

By Steelers - Ulysees Gilbert III (8 yards) at Buffalo,

By Opponent - Chris Moore (14 yards) at Baltimore, 11/6/16

## **Blocked Field Goal**

By Steelers - J.J. Fort at New Orleans, 12/23/18 By Opponent - Justin Simmons at Denver, 11/25/18

### Blocked Field Goal for a TD

By Steelers - Bob O'Neill (73 yards) vs. Chicago Cards, 10/13/57

By Opponent - Chris Moore (14 yards) at Baltimore, 11/6/16

By Steelers - Cameron Heyward vs. Indianapolis, 11/3/19 By Opponent - Tyrone Crawford at Dallas, 11/8/20

By Steelers - vs. Denver (Sam Martin tackled in endzone by Derek Watt), 9/20/20

By Opponent - at Baltimore Ravens (Devlin Hodges called for intentional grounding in the endzone), 12/29/19



Minkah Fitzpatrick Intercepted Pass for a TD 10/7/18 vs. Atlanta

### Two 100-Yard Rushers in Same Game

By Steelers - at Carolina (Le'Veon Bell 147, LeGarrette Blount 118), 9/21/14

By Opponent - None

### 200 Yards Rushing

By Steelers - Le'Veon Bell (236 vards) at Buffalo, 12/11/16 By Opponent - Dalvin Cook (205 yards) at Minnesota, 12/9/21

### O Yards Passing

By Steelers - Ben Roethlisberger (308 yards) at Minnesota,

By Opponent – Justin Herbert (382 yards) at L.A. Chargers, 11/21/21

## 00 Yards Passing

By Steelers - Ben Roethlisberger (402 yards) at Denver, 11/25/18

By Opponent - Ryan Fitzpatrick (411 yards) at Tampa Bay,

## 00 Yards Passing

By Steelers - Ben Roethlisberger (506 yards) vs. Baltimore, 12/10/17

By Opponent - None

### 00 Yards Rece

By Steelers - Markus Wheaton [201 yards] at Seattle, 11/29/15

By Opponent - A.J. Green (224 yards) at Cincinnati, 12/7/14

By Steelers - Ben Roethlisberger vs. Cincinnati, 11/15/20 By Opponent - Derek Carr vs. Oakland, 11/8/15

By Steelers - Ben Roethlisberger vs. Carolina, 11/8/18 By Opponent - Russell Wilson at Seattle, 11/29/15

By Steelers - Ben Roethlisberger vs. Baltimore, 11/2/14 By Opponent - Patrick Mahomes vs. Kansas City, 9/16/18

By Steelers - Chase Claypool vs. Philadelphia, 10/11/20 By Opponent - Doug Baldwin at Seattle, 11/29/15

By Steelers - Roy Jefferson vs. Atlanta, 11/3/68 By Opponent - Don Beebe at Buffalo, 9/8/91

By Steelers - Le'Veon Bell at Buffalo, 12/11/16 By Opponent - Arlen Harris vs. St. Louis, 10/26/03

By Steelers - Chris Boswell vs. Cleveland, 1/3/22 By Opponent - Justin Tucker vs. Baltimore, 9/30/18

By Steelers - Chris Boswell at Cincinnati, 10/22/17 By Opponent - Matt Prater at Detroit, 10/29/17

By Steelers - Chris Boswell at Cincinnati, 12/18/16 By Opponent - Todd Peterson vs. Seattle, 9/26/99

By Steelers - Darren Perry at Cleveland, 9/11/94 By Opponent - Dick Anderson (4) at Miami, 12/3/73

By Steelers - Jack Butler vs. Washington, 12/13/53

By Opponent - Dick Anderson at Miami, 12/3/73

## Regular Season Last Time

# THE LAST TIME THE STEELERS/OPPONENT...

By Steelers - T.J. Watt vs. Chicago, 11/8/21

By Opponent - Terrell Suggs at Baltimore, 9/11/11

By Steelers - T.J. Watt vs. Cleveland, 1/3/22

By Opponent - Alfred Williams vs. Cincinnati, 10/16/94

By Steelers - Joe Greene at Houston, 12/10/72

By Opponent - None

## **Gained 500 Yards of Total Offense**

By Steelers - 527 (75 rushing, 452 passing)

at Denver, 11/25/18

By Opponent - 533 (159 rush, 374 pass) at L.A. Chargers,

11/21/21

### **Limited Team to Under 100 Yards of Total Offense**

By Steelers - 98 (81 rushing, 17 passing), 10/29/06

at Oakland

By Opponent - 53 (36 rushing, 17 passing), 9/10/89

vs. Cleveland

### Three Interceptions (TEAM)

By Steelers - at Arizona, 12/8/19

By Opponent - at Tennessee, 10/25/20

### Four Interceptions (TEAM)

By Steelers - at Jacksonville, 11/22/20

By Opponent - vs. Buffalo, 12/15/19

## Five Interceptions (TEAM)

By Steelers: 12/5/93 vs. New England

By Opponent: 10/8/17 vs. Jacksonville

### Five Takeaways (TEAM)

By Steelers - (5) at San Francisco (2 INT, 3 FUM), 9/22/19

By Opponent - (5) vs. Buffalo (4 INT, 1 FUM), 12/15/19

### Six Takeaways (TEAM)

By Steelers - (7) at Tennessee (3 INT, 4 FUM), 9/19/10

By Opponent - (6) at Cleveland (4 INT, 2 FUM), 9/9/18

## Two 100-Yard Receivers in Same Game

By Steelers - at New Orleans (Brown 185, Smith-Schuster 115) 12/23/18

By Opponent - vs. Kansas City (Kelce 109, Watkins 100), 9/16/18

## 100 Yards Rushin

By Steelers - vs. Cleveland (31-190), 1/3/22

By Opponent - at Kansas City (35-127), 12/26/21

## 200 Yards Rushir

By Steelers: at Buffalo (42-240), 12/11/16

By Opponent: at Baltimore (36-249), 1/9/22

## 100-Yard Rusher and 100-Yard Receiver

By Steelers - vs. Miami (Conner 145, Smith-Schuster 103), 11/28/19

By Opponent - at Cincinnati (Mixon 165, Higgins 114), 11/28/21

## 100-Yard Rusher and Two 100-Yard Receivers

By Steelers - at Cincinnati (Conner 111, Smith-Schuster 111, Brown 105), 10/7/18

By Opponent - at New England (Ridley 115, Gronkowski 143, Dobson 130), 11/3/13

### 100-Yard Rusher, 300-Yard Passer and 100-Yard Receiver

By Steelers - at Cleveland (Conner 135, Roethlisberger 335, Smith-Schuster 119), 9/9/18

By Opponent - vs. Dallas (Elliott 114, Prescott 319, Bryant 116), 11/13/16

### 100-Yard Rusher, 300-Yard Passer and Two 100-Yard Receivers

By Steelers - at Cincinnati (Conner 111, Smith-Schuster 111, Brown 105, Roethlisberger 369), 10/14/18

By Opponent - at New England (Ridley 115, Brady 432, Gronkowski 143, Dobson 130), 11/3/13

### 100-Yard Rusher and 300-Yard Passe

By Steelers - vs. Indianapolis (D. Williams 134,

Roethlisberger 364), 12/6/15

By Opponent - at New England (Ridley 115, Brady 432), 11/3/13

## 100-Yard Receiver and 300-Yard Passer

By Steelers – vs. Cincinnati (Harris 116, Roethlisberger 318), 9/26/21

By Opponent - at L.A. Chargers (Allen 112, Herbert 382), 11/21/21

### Two 100-Yard Receivers and 300-Yard Passe

By Steelers - at New Orleans (Brown 185, Smith-Schuster 115, Roethlisberger 462), 12/23/18

By Opponent - vs. Kansas City (Kelce 109, Watkins 100, Mahomes 326), 9/16/18

## 100-Yard Rusher, 100-Yard Receiver,

## 200-Yard Receiver and 400-Yard Passer

By Steelers: vs. Atlanta (Zereoue 123, Burress 253, Ward 139, Maddox 473), 11/10/02

By Opponent - None

# 0-Yard Rusher, Two 100-Yard Receivers and 400-Yard Passer

By Steelers: vs. Atlanta (Zereoue 123, Burress 253, Ward 139, Maddox 473), 11/10/02

By Opponent: at New England (Ridley 115, Gronkowski 143, Dobson 130, Brady 432), 11/3/13

### Three 100-Yard Receivers and 300-Yard Passer

By Steelers: vs. Chicago Cardinals (Orr 205, McClairen 139, Tracy 106, Layne 409), 12/13/58

By Opponent - at St. Louis (D. Williams 114, Conrad 133, Smith 105, Hart 353), 11/10/68

## Three Rushing Touchdowns

By Steelers - vs. Cleveland (Connor 1, Claypool 1, Snell 1), 10/18/20

By Opponent - at Cincinnati (Mixon 2, Burrow 1), 11/28/21

## Four Rushing Touchdowns

By Steelers - Detroit (Bettis 3, Roethlisberger 1), 1/1/06

By Opponent - at San Diego (McGee 2, Anderson 1, Spencer 1), 12/8/85

## Five Rushing Touchdowns

By Steelers - at Kansas City (Bettis 2, Stewart 2, Pegram 1), 11/3/96

By Opponent - at Cleveland (Hanulak 3, Morrison 1, Reynolds 1), 12/12/54

### Three Touchdown Passe

By Steelers - at L.A. Chargers (Roethlisberger 3), 11/21/21 By Opponent - at L.A. Chargers (Herbert 3), 11/21/21

By Steelers – vs. Cincinnati (Roethlisberger 4), 11/15/20 By Opponent - at Oakland (Carr 4), 11/18/15

By Steelers - vs. Carolina (Roethlisberger 5), 11/8/18

By Opponent - at Seattle (Wilson 5), 11/29/15

By Steelers - vs. Baltimore (Roethlisberger 6), 11/2/14

By Opponent - vs. Kansas City (Mahomes 6), 9/16/18

## Regular Season Last Time

# THE LAST TIME THE STEELERS/OPPONENT..

By Steelers - at Jacksonville (6-40), 11/18/18 By Opponent - vs. Baltimore (6-34), 11/20/05

## Seven or more Sacks

By Steelers - vs. Cleveland (9-46), 1/3/22 By Opponent - at Cleveland (8-60), 12/20/09

## Two Opponent Fumble Recoveries

By Steelers - vs. Cincinnati (B. Snell 1, S. Nelson 1), 11/15/20 By Opponent - at New Orleans (Okafor 1, Davis 1), 12/23/18

## Three Opponent Fumble Rec

By Steelers - vs. Tennessee (Fitzpatrick 1, Watt 1, Haden 1), 12/19/21

By Opponent - at Cleveland (Schobert 2, Peppers 1), 9/9/18

By Steelers - at Cleveland (41-0), 12/24/05 By Opponent - at Baltimore (0-27), 11/26/06

By Steelers - vs. St. Louis (27-0), 12/24/11 By Opponent - vs. Baltimore (0-16), 9/3/00

## Overtime Win away from Pittsburgh

By Steelers - at Buffalo (19-16), 11/28/10 By Opponent - at Dallas (27-24), 12/16/12

### rtime Win in Pittsburg

By Steelers - vs. Seattle (23-20), 10/17/21 By Opponent - vs. Baltimore (23-20), 10/1/15

By Steelers - vs. Atlanta (41-17), 10/17/18 By Opponent - at Cincinnati (41-10), 11/28/21

By Steelers - vs. Carolina (52-21), 11/8/18 By Opponent - at New England (55-31), 11/3/13

By Steelers - at Minnesota (Roethlisberger - Johnson pass), 12/9/21 By Opponent - vs. Denver (Driskel-Fant pass), 9/20/20

## Missed Point-After-Touchdown Attempt

By Steelers - vs. Chicago (Chris Boswell missed kick), 11/8/21 By Opponent - at Buffalo (Tyler Bass missed wide right), 12/13/20

## Postseason Last Time

## THE LAST TIME THE STEELERS/OPPONENT..

## Overtime Game Won

By Steelers - Pittsburgh 20, N.Y. Jets 17, AFC Divisional Playoff. 1/15/05

By Opponent - Denver 29, Pittsburgh 23, AFC Wild Card Game. 1/8/12

## Shutou

By Steelers - None

By Opponent - Philadelphia 21, Pittsburgh 0, Eastern Division Playoff, 12/21/1947

## **Kickoff Return for TD**

By Steelers - None

By Opponent - None

By Steelers - Santonio Holmes (67 yards) vs. San Diego, AFC Divisional Playoff, 1/11/09

By Opponent - Santana Moss (75 yards) vs. N.Y. Jets, AFC Divisional Playoff, 1/15/05

### iterception Return for TD

By Steelers - James Harrison (100 yards) vs. Arizona, Super Bowl XLIII, 2/1/09

By Opponent - Nick Collins (37 yards) vs. Green Bay, Super Bowl XLV, 2/6/11

By Steelers - William Gay (19 yards) vs. N.Y. Jets, AFC Championship Game, 1/23/11

By Opponent - Telvin Smith (50 yards) vs. Jacksonville, AFC Divisional Playoff, 1/14/18

### **Blocked Punt**

By Steelers - Ben Roethlisberger (469) vs. Jacksonville. AFC Divisonal Playoff, 1/14/18

By Opponent - Keith Cash, at Kansas City, AFC Wild Card Game, 1/8/94

## Blocked Punt for TD

By Steelers - None

By Opponent - Terry Brown, vs. Minnesota, Super Bowl IX, 1/12/75

### **Blocked Field Goal**

By Steelers - None

By Opponent - Brian Mitchell, vs. New England, AFC Championship Game, 1/27/02

### Blocked Field Goal for TD

By Steelers - None

By Opponent - Antwan Harris (49 yards), vs. New England, AFC Championship Game, 1/27/02

By Steelers - vs. Baltimore, AFC Wild Card Game, (Punt blocked by Shamarko Thomas out of bounds in end zone), 1/3/15

By Opponent - vs. N.Y. Jets, AFC Championship Game, (Ben Roethlisberger tackled by Mike Devito), 1/23/11

By Steelers - Le'Veon Bell (170) at Kansas City.

AFC Divisional Playoff, 1/15/17

By Opponent -Leonard Fournette (109 yards) vs. Jacksonville, AFC Divisional Playoff, 1/14/18

### Two 100-yard Rushers in Same Game

By Steelers - None

By Opponent - None

### 00 Yards Rushin

By Steelers - None

By Opponent - None

By Steelers - Ben Roethlisberger (469) vs. Jacksonville, AFC Divisional Playoff, 1/14/15

By Opponent – Tom Brady (384) at New England, AFC Championship Game, 1/22/17

### Postseason Last Time

# THE LAST TIME THE STEELERS/OPPONENT..

By Steelers - None

By Opponent - Patrick Mahomes (404) at Kansas City, AFC Wild Card 1/16/22

By Steelers - Roethlisberger (501) vs. Cleveland, AFC Wild Card Playoff, 1/10/21

By Opponent - None

By Steelers - None

By Opponent - Demaryius Thomas (204 yards) at Denver, AFC Wild Card Game, 1/8/12

### Four TD Passes

By Steelers - Roethlisberger (4) vs. Cleveland, AFC Wild Card Plavoff, 1/10/21

By Opponent - Dan Marino, vs. Miami, AFC Championship Game, 1/6/85

By Steelers - Ben Roethlisberger, vs. Jacksonville,

AFC Divisional Playoff, 1/14/18

By Opponent - Patrick Mahomes (5) at Kansas City, AFC Wild Card, 1/16/22

By Steelers - None

By Opponent - None

### Three TD Recep

By Steelers - None

## By Opponent - None

**Four TD Receptions** By Steelers - None

By Opponent - None

By Steelers - Franco Harris, vs. Buffalo, AFC Divisional Playoff, 12/22/74

By Opponent - Leonard Fournette, vs. Jacksonville, AFC Divisional Playoff, 1/14/18

By Steelers - Chris Boswell, at Kansas City, AFC Divisional Playoff, 1/15/17 (6)

By Opponent - Brandon McManus, at Denver, AFC Divisional Playoff, 1/17/16

### **Five Field Goals**

By Steelers - Chris Boswell, at Kansas City, AFC Divisional Playoff, 1/15/17 (6)

By Opponent - Brandon McManus, at Denver, AFC Divisional Playoff, 1/17/16

### Six Field Goals

By Steelers - Chris Boswell, at Kansas City, AFC Divisional Playoff, 1/15/17

By Opponent - None

### Three Interceptions

By Steelers - None

By Opponent- None

### Four Interceptions

By Steelers - None

By Opponent - None

By Steelers - James Harrison, vs. Baltimore, AFC Divisional Playoff, 1/15/11

By Opponent - Terrell Suggs, vs. Baltimore, AFC Divisional Playoff, 1/15/11

By Steelers - None

By Opponent - None

By Steelers - None By Opponent - None

### **00 Yards of Total Offense**

By Steelers - 553 (52 rushing, 501 passing) vs. Cleveland, AFC Wild Card Playoff, 1/10/21

By Opponent - 569 (134 rushing, 435 passing) vs. Miami, AFC Championship Game, 1/6/85

### Limited Team to Under 100 Yards of Total Offense

By Steelers - None

By Opponent - None

## Three Interceptions (TEAM)

By Steelers - vs. Baltimore, AFC Championship Game. 1/18/09

By Opponent - vs. Jacksonville, AFC Wild Card Game, 1/5/08

### Four Interceptions (TEAM)

By Steelers - None

By Opponent - vs. Cleveland, AFC Wild Card, 1/10/21

### Five Interceptions (TEAM)

By Steelers - vs. Houston, AFC Championship Game, 1/7/79

By Opponent - None

### Five Takeaways (TEAM)

By Steelers - vs. Houston (9), AFC Championship Game (5 INT, 4 FUM), 1/7/79

By Opponent - vs. Cleveland, AFC Wild Card (4 INT, 1 FUM, 1/10/21

### Six Takeaways (TEAM)

By Steelers - vs. Houston (9), AFC Championship Game (5 INT, 4 FUM), 1/7/79

By Opponent - vs. Oakland (8), AFC Championship Game (3 INT, 5 FUM), 1/4/76

By Steelers - vs. Cleveland (Smith-Schuster 13-157, Johnson 11-117), AFC Wild Card, 1/10/21

By Opponent -at New England (Hogan 9 - 180, Edelman 8 -118), AFC Championship Game, 1/22/17

## 100 Yards Rushing (TEAM)

By Steelers - at Kansas City, AFC Divisional Playoff (34-171), 1/15/17

By Opponent - at Kansas City, AFC Wild Card (22-106), 1/16/22

### 200 Yards Rushing (TEAM)

By Steelers - vs. Indianapolis, AFC Wild Card Game (51-231), 12/29/96

By Opponent - at Oakland, AFC Divisional Playoff (55-232), 12/22/73

## 100-Yard Rusher and 100-Yard Receive

By Steelers - at Kansas City, AFC Divisional Playoff (Bell 170, A. Brown 108), 1/15/17

By Opponent - vs. San Diego, AFC Wild Card Game (Muncie 126, Chandler 124, Winslow 102), 1/9/83

## 100-Yard Rusher and Two 100-Yard Receivers

By Steelers - None

By Opponent - 1/9/83 vs. San Diego, AFC Wild Card Game (Muncie 126, Chandler 124, Winslow 102)

## Postseason Last Time

# THE LAST TIME THE STEELERS/OPPONENT...

## 100-Yard Rusher, 300-Yard Passer and 100-Yard Receiver

### By Steelers - None

By Opponent - 1/9/83 vs. San Diego, AFC Wild Card Game (Muncie 126, Fouts 333, Chandler 124, Winslow 102)

## 100-Yard Rusher, 300-Yard Passer and Two 100-Yard Receiv

By Steelers - None

By Opponent- 1/9/83 vs. San Diego, AFC Wild Card Game (Muncie 126, Fouts 333, Chandler 124, Winslow 102)

By Steelers - None

By Opponent - 1/9/83 vs. San Diego, AFC Wild Card Game (Muncie 126, Fouts 333)

### Two 100-Yard Receivers and 300-Yard Passe

By Steelers - 1/10/21 vs. Cleveland, AFC Wild Card Playoff (Smith-Schuster 13-157, Johnson 11-117, Roethlisberger 501)

By Opponent - 1/22/17 at New England, AFC Championship Game (Brady 384, Hogan 180, Edelman 118)

### 100-Yard Rusher, 100-Yard Receiver,

200-Yard Receiver and 400-Yard Passer

By Steelers - None

By Opponent - None

### 100-Yard Rusher, Two 100-Yard Receivers and 400-Yard Passer

By Steelers - None

By Opponent - None

## Three 100-Yard Receivers and 300-Yard Passer

By Steelers - None

By Opponent - None

## **Three Rushing Touchdowns**

By Steelers - 1/11/09 vs. San Diego, AFC Divisional Playoff, (Parker 2, Russell 1)

By Opponent - 1/4/18 vs. Jacksonville, AFC Divisional Playoff (Fournette 3, Yeldon 1)

## **Four Rushing Touchdo**

By Steelers - 12/29/96, vs. Indianapolis, AFC Wild Card Game (Bettis 2, Stewart 2, Witman 1)

By Opponent - 1/14/18 vs. Jacksonville, AFC Divisional Playoff (Fournette 3, Yeldon 1)

## **Five Rushing Touchdowns**

By Steelers - 12/29/96, vs. Indianapolis, AFC Wild Card Game (Bettis 2, Stewart 2, Witman 1)

By Opponent - None

### Three Touchdown Passes

By Steelers - 1/14/18 vs. Jacksonville, AFC Divisional Playoff (Roethlisberger 5)

By Opponent - 1/22/17 at New England, AFC Championship Game (Brady 3)

## **Four Touchdown Passes**

By Steelers - 1/14/18 vs. Jacksonville, AFC Divisional Playoff (Roethlisberger 5)

By Opponent - 1/6/85 vs. Miami, AFC Championship Game (Marino 4)

## **Five Touchdown Passes**

By Steelers - 1/14/18 vs. Jacksonville,

AFC Divisional Playoff (Roethlisberger 5)

By Opponent - None

### Six Touchdown Passes

By Steelers - None

By Opponent - None

By Steelers - None

By Opponent - 1/15/11 vs. Baltimore, AFC Divisional Playoff (6-34)

## Seven or More Sacks

By Steelers - None

By Opponent - 1/9/93 vs. Buffalo, AFC Divisional Playoff (7-52)

### Two Opponent Fumble Recoveries

By Steelers -1/8/17 vs. Miami, AFC Wild Card Game (Tuitt, Walton)

By Opponent - 1/15/11 vs. Baltimore, AFC Divisional Playoff (Redding, Reed)

### Shutout on Ro

By Steelers - None

By Opponent - None

## Shutout at Home

By Steelers - None

By Opponent - 12/21/47 vs. Philadelphia (21-0), Eastern Division Playoff

## OT Win Away from Pittsbur

By Steelers - 1/31/89 at Houston,

AFC Wild Card Game (23-20)

By Opponent - 1/8/12 at Denver, AFC Wild Card Game (29-23)

## OT Win in Pittsburgh

By Steelers - 1/15/05 vs. N.Y. Jets, AFC Divisional Playoff (20-17)

By Opponent - None

By Steelers - 1/14/18 vs. Jacksonville, AFC Divisional Playoff (42-45)

By Opponent - 1/16/22 at Kansas City, AFC Wild Card (42 - 21)

By Steelers - None

By Opponent - None

By Steelers -1/22/17 at New England, AFC Championship Game (Roethlisberger pass to D. Williams)

By Opponent - 1/17/16 at Denver, AFC Divisional Playoff [Peyton Manning pass to Demaryius Thomas]

By Steelers – 1/22/17 at New England, AFC Championship Game (Chris Boswell kick failed)

By Opponent -1/22/17 at New England, AFC Championship Game (Stephen Gostkowski kick failed)

198	0 Central	Division		
Wk	CIN	CLE	HOU•	PIT
1	0-1	0-1	0-1	1-0
2	0-2	0-2	1-1	2-0
3	1-2	1-2	2-1	2-1
4	1-3	2-2	3-1	3-1
5	1-4	2-3	3-2	4-1
6	2-4	3-3	3-3	4-2
7	3-4	4-3	4-3	4-3
8	3-5	5-3	5-3	4-4
9	3-6	6-3	6-3	5-4
10	3-7	7-3	7-3	6-4
11	3-8	7-4	8-4	7-4
12	3-9	8-4	8-4	7-5
13	4-9	9-4	8-5	8-5
14	5-9	10-4	9-5	8-6
15	6-9	10-5	10-5	9-6
16	6-10	11-5	11-5	9-7

198	3 Central	Division		
Wk	CIN	CLE	HOU	PIT•
1	0-1	0-1	0-1	0-1
2	0-2	1-1	0-2	1-1
3	0-3	2-1	0-3	2-1
4	1-3	3-1	0-4	2-2
5	1-4	3-2	0-5	3-2
6	1-5	4-2	0-6	4-2
7	1-6	4-3	0-7	5-2
8	2-6	4-4	0-8	6-2
9	3-6	5-4	0-9	7-2
10	4-6	5-5	0-10	8-2
11	4-7	6-5	1-10	9-2
12	5-7	7-5	1-11	9-3
13	5-8	8-5	1-12	9-4
14	6-8	8-6	1-13	9-5
15	7-8	8-7	2-13	10-5
16	7-9	9-7	2-14	10-6

TODD SPENCER 11/10/85 at Kansas City	

198	1 Central	Division		
Wk	CIN	CLE	HOU	PIT
1	1-0	0-1	1-0	0-1
2	2-0	0-2	2-0	0-2
3	2-1	1-2	2-1	1-2
4	3-1	2-2	2-2	2-2
5	3-2	2-3	3-2	3-2
6	4-2	2-4	4-2	4-2
7	5-2	3-4	4-3	4-3
8	5-3	4-4	4-4	5-3
9	6-3	4-5	4-5	5-4
10	7-3	4-6	5-5	5-5
11	8-3	5-6	5-6	6-5
12	9-3	5-7	5-7	7-5
13	10-3	5-8	5-8	8-5
14	10-4	5-6	6-8	8-6
15	11-4	5-10	6-9	8-7
16	12-4	5-11	7-9	8-8

198	4 Central	Division		
Wk	CIN	CLE	HOU	PIT •
1	0-1	0-1	0-1	0-1
2	0-2	0-2	0-2	1-1
3	0-3	0-3	0-3	2-1
4	0-4	1-3	0-4	2-2
5	0-5	1-4	0-5	3-2
6	1-5	1-5	0-6	3-3
7	1-6	1-6	0-7	4-3
8	2-6	1-7	0-8	4-4
9	3-6	1-8	0-9	5-4
10	3-7	2-8	0-10	6-4
11	4-7	2-9	1-10	6-5
12	4-8	3-9	2-10	6-6
13	5-8	4-9	2-11	7-6
14	6-8	4-10	3-11	7-7
15	7-8	4-11	3-12	8-7
16	8-8	5-11	3-13	9-7

198	1986 Central Division							
Wk	CIN	CLE	HOU	PIT				
1	0-1	0-1	1-0	0-1				
2	1-1	1-1	1-1	0-2				
3	2-1	1-2	1-2	0-3				
4	2-2	2-2	1-3	1-3				
5	3-2	3-2	1-4	1-4				
6	4-2	4-2	1-5	1-5				
7	5-2	4-3	1-6	1-6				
8	5-3	5-3	1-7	2-6				
9	6-3	6-3	1-8	3-6				
10	6-4	7-3	2-4	3-7				
11	7-4	7-4	2-9	4-7				
12	8-4	8-4	3-9	4-8				
13	8-5	9-4	3-10	4-9				
14	9-5	10-4	3-11	5-9				
15	9-5	11-4	4-11	6-9				
16	10-6	12-4	5-11	6-10				

1982	2 Centra	I Division		
Wk	CIN	CLE	HOU	PIT
1	1-0	1-0	0-1	1-0
2	1-1	1-1	1-1	2-0
3	Games	Canceled	(NFL Player	Strike)
4	Games	Canceled	(NFL Player	Strike)
5	Games	Canceled	(NFL Player	Strike)
6	Games	Canceled	(NFL Player	Strike)
7	Games	Canceled	(NFL Player	Strike)
8	Games	Canceled	(NFL Player	Strike)
9	Games	Canceled	(NFL Player	Strike)
10	2-1	2-1	1-2	3-0
11	3-1	2-2	1-3	3-1
12	4-1	2-3	1-4	4-1
13	5-1	2-4	1-5	4-2
14	5-2	3-4	1-6	4-3
15	6-2	4-4	1-7	5-3
16	7-2	4-5	1-8	6-3

198	5 Central	Division		
Wk	CIN	CLE	HOU	PIT
1	0-1	0-1	1-0	1-0
2	0-2	1-1	1-1	1-1
3	0-3	1-2	1-2	2-1
4	1-3	2-2	1-3	2-2
5	1-4	3-2	1-4	2-3
6	2-4	4-2	1-5	2-4
7	2-5	4-3	2-5	3-4
8	3-5	4-4	3-5	3-5
9	4-5	4-5	4-5	4-5
10	5-5	4-6	4-6	5-5
11	5-6	5-6	4-7	6-5
12	5-7	6-6	5-7	6-6
13	6-7	7-6	5-8	6-7
14	7-7	7-7	5-9	6-8
15	7-8	8-7	5-10	7-8
16	7-9	8-8	5-11	7-9

16	10-6	12-4	5-11	6-10
19	87 Central	Division		
Wk	CIN	CLE	HOU•	PIT
1	1-0	0-1	1-0	1-0
2	1-1	1-1	1-1	1-1
3	Game Ca	nceled (N	FL Player	Strike)
4	1-2	2-1	2-1	2-1
5	2-2	2-2	3-1	2-2
6	2-3	3-2	3-2	3-2
7	2-4	4-2	4-2	4-2
8	2-5	4-3	5-2	4-3
9	2-6	5-3	5-3	5-3
10	3-6	6-3	6-3	5-4
11	3-7	7-3	6-4	6-4
12	3-8	7-4	6-5	6-5
13	4-8	7-5	7-5	7-5
14	4-9	8-5	7-6	8-5
15	4-10	9-5	8-6	8-6
16	4-11	10-5	9-6	8-7

198	8 Central	Division				199	0 Central	Division	
Wk	CIN	CLE	HOU•	PIT	- 1	Wk	CIN	CLE	HOU•
1	1-0	1-0	1-0	1-0		1	1-0	1-0	0-1
2	2-0	1-1	2-0	1-1		2	2-0	1-1	0-2
3	3-0	2-1	2-1	1-2		3	3-0	1-2	1-2
4	4-0	2-2	3-1	1-3		4	3-1	1-3	2-2
5	5-0	3-2	3-2	1-4		5	4-1	2-3	2-3
6	6-0	3-3	4-2	1-5		6	4-2	2-4	3-3
7	6-1	4-3	5-2	1-6		7	5-2	2-5	4-3
8	7-1	5-3	5-3	2-6		8	5-3	2-6	4-4
9	7-2	6-3	6-3	2-7		9	5-4	2-7	4-5
10	8-2	6-4	7-3	2-8		10	6-4	2-8	5-5
11	8-3	6-5	7-4	2-9		11	6-5	2-9	6-5
12	9-3	7-5	8-4	2-10		12	7-5	2-10	6-6
13	10-3	8-5	9-4	3-10		13	7-6	2-11	7-6
14	11-3	9-5	9-5	4-10		14	7-7	3-11	8-6
15	11-4	9-6	10-5	4-11		15	8-7	3-12	8-7
16	12-4	10-6	10-6	5-11		16	9-7	3-13	9-7
198	9 Central	Division				199	1 Central	Division	

199	2 Centra	Division		
Wk	CIN	CLE	HOU•	PIT•
1	1-0	0-1	0-1	1-0
2	2-0	0-2	1-1	2-0
3	2-1	1-2	2-1	3-0
4	2-2	1-3	3-1	3-1
5	2-3	2-3	4-1	3-2
6	2-4	3-3	4-2	4-2
7	2-5	4-3	5-2	5-2
8	3-5	4-4	5-3	6-2
9	4-5	5-4	5-4	6-3
10	4-6	5-5	6-4	7-3
11	4-7	5-6	6-5	8-3
12	4-8	6-6	7-5	9-3
13	4-9	7-6	8-5	10-3
14	4-10	7-7	8-6	10-4
15	5-10	7-8	9-6	10-5
16	5-11	7-9	10-6	11-5

HOU● PIT

0-2 1-1

2-2 1-3 2-3 2-3 3-3 3-3 4-3 3-4 4-4 4-4 4-5 5-4 5-5 6-5 6-5 6-6 6-6

9-7 9-7

0-1


1-2

7-6 8-6 8-6 8-7

9-6

198	1989 Central Division					Central	Division		
Wk	CIN	CLE	HOU•	PIT	Wk	CIN	CLE	HOU•	PIT
1	0-1	1-0	0-1	0-1	1	0-1	0-1	1-0	1-0
2	1-1	2-0	1-1	0-2	2	0-2	1-1	2-0	1-1
3	2-1	2-1	1-1	0-2	3	0-3	2-1	3-0	2-1
4	3-1	3-1	2-2	2-2	4	0-4	2-2	3-1	2-2
5	4-1	3-2	2-3	2-3	5	0-5	2-3	4-1	3-2
6	4-2	3-3	3-3	3-3	6	0-6	2-4	5-1	3-3
7	4-3	4-3	4-3	3-4	7	0-7	3-4	6-1	3-4
8	5-3	5-3	4-4	4-4	8	0-8	4-4	7-1	3-5
9	5-4	6-3	5-4	4-5	9	1-8	4-5	7-2	3-6
10	5-5	7-3	6-4	4-6	10	1-9	4-6	8-2	4-6
11	6-5	7-3-1	7-4	5-6	11	1-10	4-7	9-2	4-7
12	6-6	7-4-1	7-5	6-6	12	1-11	5-7	9-3	5-7
13	7-6	7-5-1	8-5	6-7	13	2-11	6-7	9-4	5-8
14	7-7	7-6-1	9-5	7-7	14	2-12	6-8	10-4	5-9
15	8-7	8-6-1	9-6	8-7	15	2-13	6-9	11-4	6-9
16	8-8	9-6-1	9-7	9-7	16	3-13	6-10	11-5	7-9


16	5-11	7-9	10-6	11-5
199	3 Central	Division		
Wk	CIN	CLE	HOU •	PIT •
1	0-1	1-0	0-1	0-1
2	0-2	2-0	1-1	0-2
3	0-3	3-0	1-2	1-2
4	0-4	3-1	1-3	2-2
5	0-5	3-2	1-4	3-2
6	0-6	4-2	2-4	4-2
7	0-7	5-2	3-4	4-3
8	0-8	5-3	4-4	5-3
9	0-9	5-4	5-4	6-3
10	0-10	5-5	6-4	6-4
11	1-10	5-6	7-4	6-5
12	1-11	6-6	8-4	7-5
13	1-12	6-7	9-4	8-5
14	2-12	6-8	10-4	8-6
15	3-12	7-8	11-4	8-7
16	3-13	7-9	12-4	9-7



199	4 Centra	Division		
Wk	CIN	CLE	HOU	PIT•
1	0-1	1-0	0-1	0-1
2	0-2	1-1	0-2	1-1
3	0-3	2-1	0-3	2-1
4	0-4	3-1	1-3	2-2
5	0-5	4-1	1-4	3-2
6	0-6	5-1	1-5	4-2
7	0-7	6-1	1-6	5-2
8	0-8	6-2	1-7	5-3
9	1-8	7-2	1-8	6-3
10	2-8	8-2	1-9	7-3
11	2-9	8-3	1-10	8-3
12	2-10	9-3	1-11	9-3
13	2-11	9-4	1-12	10-3
14	2-12	10-4	1-13	11-3
15	2-13	10-5	1-14	12-3
16	3-13	11-5	2-14	12-4

Division Champion
 Wild Card Team

199	15 Cent	ral Divis	ion		
Wk	CIN	CLE I	-UOH	JAX	PIT•
1	1-0	0-1	1-0	0-1	1-0
2	2-0	1-1	1-1	0-2	2-0
3	2-1	1-2	1-2	0-3	2-1
4	2-2	2-2	2-2	0-4	2-2
5	2-3	2-3	2-3	1-4	3-2
6	2-4	2-4	2-4	2-4	3-3
7	3-4	2-5	2-5	2-5	3-4
8	3-5	3-5	3-5	3-5	4-4
9	3-6	4-5	4-5	3-6	5-4
10	4-6	4-6	4-6	3-7	6-4
11	4-7	4-7	4-7	3-8	7-4
12	5-7	5-7	5-7	3-9	8-4
13	5-8	5-8	5-8	3-10	9-4
14	6-8	5-9	5-9	3-11	10-4
15	6-9	6-9	6-9	3-12	11-4
16	7-9	7-9	7-9	4-12	11-5



19	96 <mark>Cent</mark> i	ral Divis	ion		
Wk	CIN	BAL	HOU	JAX•	PIT•
1	0-1	1-0	0-1	1-0	0-1
2	0-2	1-1	1-1	1-1	1-1
3	1-2	1-2	2-1	1-2	2-1
4	1-3	2-2	2-2	1-3	3-1
5	1-4	2-3	3-2	2-3	4-1
6	1-5	2-4	4-2	2-4	5-1
7	1-6	2-5	5-2	3-4	5-2
8	2-6	3-5	5-3	3-5	6-2
9	3-6	3-6	5-4	3-6	7-2
10	4-6	3-7	6-4	4-6	7-3
11	4-7	3-8	6-5	4-7	8-3
12	5-7	3-9	6-6	5-7	9-3
13	5-8	4-9	7-6	6-7	9-4
14	6-8	4-10	7-7	7-7	10-4
15	7-8	4-11	7-8	8-7	10-5
16	8-8	4-12	8-8	9-7	10-6

199	1998 Central Division							
Wk	CIN	BAL	JAX•	TEN	PIT			
1	0-1	0-1	1-0	1-0	1-0			
2	1-1	1-1	2-0	1-1	2-0			
3	1-2	1-2	3-0	1-2	2-1			
4	1-3	2-2	4-0	1-3	3-1			
5	2-3	2-3	5-0	2-3	3-2			
6	2-4	2-4	5-1	3-3	4-2			
7	2-5	2-5	5-2	3-4	5-2			
8	2-6	2-6	6-2	4-4	5-3			
9	2-7	3-6	7-2	5-4	6-3			
10	2-8	3-7	8-2	6-4	6-4			
11	2-9	4-7	8-3	6-5	7-4			
12	2-10	5-7	9-3	6-6	7-5			
13	2-11	5-8	10-3	7-6	7-6			
14	2-12	5-9	10-4	8-6	7-7			
15	3-12	5-10	10-5	8-7	7-8			
16	3-13	6-10	11-5	8-8	7-9			

20	)00 <mark>c</mark> e	entral	Divisio	1		
Wk	CIN	CLE	BAL•	JAX	ΓEN•	PIT
1	Bye	0-1	1-0	1-0	0-1	0-1
2	0-1	1-1	2-0	1-1	1-1	Bye
3	0-2	2-1	2-1	2-1	Bye	0-2
4	0-3	2-2	3-1	2-2	2-1	0-3
5	0-4	2-3	4-1	2-3	3-1	1-3
6	0-5	2-4	5-1	2-4	4-1	2-3
7	0-6	2-5	5-2	2-5	5-1	3-3
8	1-6	2-6	5-3	2-6	6-1	4-3
9	2-6	2-7	5-4	3-6	7-1	5-3
10	2-7	2-8	6-4	Bye	8-1	5-4
11	2-8	3-8	7-4	3-7	8-2	5-5
12	2-9	3-9	8-4	4-7	9-2	5-6
13	2-10	3-10	9-4	5-7	9-3	6-6
14	3-10	3-11	Bye	6-7	10-3	7-6
15	3-11	3-12	10-4	7-7	11-3	7-7
16	4-11	3-13	11-4	7-8	12-3	8-7
17	4-12	Bye	12-4	7-9	13-3	9-7

199	7 Cent	ral Divi	sion		
Wk	CIN	BAL	JAX•	TEN	PIT•
1	1-0	0-1	1-0	1-0	0-1
2	1-1	1-1	2-0	1-1	1-1
3	1-2	2-1	3-0	1-2	1-2
4	1-3	3-1	3-1	1-3	2-2
5	1-4	3-2	4-1	1-4	3-2
6	1-5	3-3	5-1	2-4	4-2
7	1-6	3-4	5-2	3-4	5-2
8	1-7	4-4	5-3	4-4	6-2
9	2-7	4-5	6-3	4-5	6-3
10	3-7	4-6	7-3	5-5	7-3
11	3-8	4-6-1	8-3	5-6	8-3
12	4-8	4-7-1	8-4	6-6	8-4
13	4-9	4-8-1	9-4	7-6	9-4
14	5-9	5-8-1	9-5	7-7	10-4
15	6-9	6-8-1	10-5	7-8	11-4
16	7-9	6-9-1	11-5	8-8	11-5

19	199 <b>C</b> e	ntral E	Division	1		
Wk	CIN	CLE	BAL.	JAX • .	TEN	PIT
1	0-1	0-1	0-1	1-0	1-0	1-0
2	0-2	0-2	0-2	2-0	2-0	2-0
3	0-3	0-3	1-2	2-1	3-0	2-1
4	1-3	0-4	2-2	3-1	3-1	2-2
5	1-4	0-5	2-3	4-1	4-1	2-3
6	1-5	0-6	Bye	5-1	Bye	3-3
7	1-6	0-7	2-4	Bye	5-1	4-3
8	1-7	1-7	2-5	6-1	6-1	Bye
9	1-8	1-8	3-5	7-1	6-2	5-3
10	1-9	2-8	3-6	8-1	7-2	5-4
11	1-10	2-9	4-6	9-1	8-2	5-5
12	2-10	2-10	4-7	10-1	9-2	5-6
13	3-10	2-11	5-7	11-1	9-3	5-7
14	4-10	2-12	6-7	12-1	10-3	5-8
15	Bye	2-13	7-7	13-1	11-3	5-9
16	4-11	2-14	8-7	13-2	12-3	6-9
17	4-12	Bye	8-8	14-2	13-3	6-10

20	2001 Central Division							
Wk	CIN	CLEE	BAL•	JAX	TEN	PIT•		
1	1-0	0-1	1-0	1-0	0-1	0-1		
2	2-0	1-1	1-1	2-0	0-2	Bye		
3	2-1	2-1	2-1	2-1	Bye	1-1		
4	2-2	3-1	3-1	2-2	0-3	2-1		
5	3-2	3-2	3-2	Bye	1-3	3-1		
6	3-3	4-2	3-3	2-3	2-3	4-1		
7	4-3	Bye	4-3	2-4	2-4	5-1		
8	Bye	4-3	5-3	2-5	3-4	5-2		
9	4-4	4-4	6-3	3-5	3-5	6-2		
10	4-5	5-4	6-4	3-6	4-5	7-2		
11	4-6	6-4	7-4	3-7	4-6	8-2		
12	4-7	6-5	8-4	3-8	5-6	9-2		
13	4-8	6-6	Bye	4-8	5-7	10-2		
14	4-9	6-7	8-5	5-8	6-7	11-2		
15	4-10	6-8	9-5	6-8	7-7	12-2		
16	5-10	7-8	9-6	6-9	7-8	12-3		
17	6-10	7-9	10-6	6-10	7-9	13-3		

Division Champion
 Wild Card Team

PIT

1-0

3-0

4-1

4-2

6-2

7-3

9-3

9-5

9-4

5-2

7-2

2-0

3-1

CLE

0-1

1-1

1-2

2-2

3-3 Bye

Bye

4-3

5-3

6-4

7-4 8-3

7-5

8-5

9-5

9-6 10-5

2-3

2002 North Division				200	)5 North	Division			200	7 North	Division	
Wk	BAL	CIN	CLE	PIT•	Wk	BAL	CIN	CLE	PIT•	Wk	BAL	CIN
1	0-1	0-1	0-1	0-1	1	0-1	1-0	0-1	1-0	1	0-1	1-0
2	0-2	0-2	1-1	0-2	2	0-2	2-0	1-1	2-0	2	1-1	1-1
3	Bye	0-3	2-1	Bye	3	Bye	3-0	1-2	2-1	3	2-1	1-2
4	1-2	0-4	2-2	1-2	4	1-2	4-0	Bye	Bye	4	2-2	1-3
5	2-2	0-5	2-3	1-3	5	1-3	4-1	2-2	3-1	5	3-2	Bye
6	2-3	0-6	2-4	2-3	6	2-3	5-1	2-3	3-2	6	4-2	1-4
7	3-3	Bye	3-4	3-3	7	2-4	5-2	2-4	4-2	7	4-3	2-4
8	3-4	0-7	4-4	4-3	8	2-5	6-2	2-5	5-2	8	Bye	2-5
9	3-5	1-7	4-5	5-3	9	2-6	7-2	3-5	6-2	9	4-4	2-6
10	4-5	1-8	Bye	5-3-1	10	2-7	Bye	3-6	7-2	10	4-5	3-6
11	4-6	1-9	5-5	5-4-1	11	3-7	7-3	4-6	7-3	11	4-6	3-7
12	5-6	1-10	6-5	6-4-1	12	3-8	8-3	4-7	7-4	12	4-7	4-7
13	6-6	1-11	6-6	7-4-1	13	4-8	9-3	4-8	7-5	13	4-8	4-8
14	6-7	1-12	7-6	7-5-1	14	4-9	10-3	4-9	8-5	14	4-9	5-8
15	7-7	1-13	7-7	8-5-1	15	5-9	11-3	5-9	9-5	15	4-10	5-9
16	7-8	2-13	8-7	9-5-1	16	6-9	11-4	5-10	10-5	16	4-11	6-9
17	7-9	2-14	9-7	10-5-1	17	6-10	11-5	6-10	11-5	17	5-11	7-9

_				
200	)3 North D	ivision		
Wk	BAL•	CIN	CLE	PIT
1	0-1	0-1	0-1	1-0
2	1-1	0-2	0-2	1-1
3	2-1	0-3	1-2	2-1
4	2-2	1-3	1-3	2-2
5	Bye	1-4	2-3	2-3
6	3-2	Bye	3-3	2-4
7	3-3	2-4	3-4	Bye
8	4-3	3-4	3-5	2-5
9	5-3	3-5	Bye	2-6
10	5-4	4-5	3-6	3-6
11	5-5	5-5	4-6	3-7
12	6-5	6-5	4-7	4-7
13	7-5	7-5	4-8	4-8
14	8-5	7-6	4-9	5-8
15	8-6	8-6	4-10	5-9
16	9-6	8-7	4-11	6-9
17	10-6	8-8	5-11	6-10

200	4 North L	Division		
Wk	BAL	CIN	CLE	PIT•
1	0-1	0-1	1-0	1-0
2	1-1	1-1	1-1	1-1
3	2-1	1-2	1-2	2-1
4	2-2	1-3	2-2	3-1
5	3-2	Bye	2-3	4-1
6	Bye	1-4	3-3	5-1
7	4-2	2-4	3-4	Bye
8	4-3	2-5	Bye	6-1
9	5-3	3-5	3-5	7-1
10	6-3	4-5	3-6	8-1
11	7-3	4-6	3-7	9-1
12	7-4	5-6	3-8	10-1
13	7-5	6-6	3-9	11-1
14	8-5	6-7	3-10	12-1
15	8-6	6-8	3-11	13-1
16	8-7	7-8	3-12	14-1
17	9-7	8-8	4-12	15-1

17	6-10	11-5	6-10	11-5	17	5-11	7-9	10-6	10-6
200	)6 North D	Division			200	)8 North	Division		
Wk	BAL•	CIN	CLE	PIT	Wk	BAL•	CIN	CLE	PIT•
1	1-0	1-0	0-1	1-0	1	1-0	0-1	0-1	1-0
2	2-0	2-0	0-2	1-1	2	Bye	0-2	0-2	2-0
3	3-0	3-0	0-3	1-2	3	2-0	0-3	0-3	2-1
4	4-0	3-1	1-3	Bye	4	2-1	0-4	1-3	3-1
5	4-1	Bye	1-4	1-3	5	2-2	0-5	Bye	4-1
6	4-2	3-2	Bye	2-3	6	2-3	0-6	2-3	Bye
7	Bye	4-2	1-5	2-4	7	3-3	0-7	2-4	5-1
8	5-2	4-3	2-5	2-5	8	4-3	0-8	3-4	5-2
9	6-2	4-4	2-6	2-6	9	5-3	1-8	3-5	6-2
10	7-2	4-5	3-6	3-6	10	6-3	Bye	3-6	6-3
11	8-2	5-5	3-7	4-6	11	6-4	1-8-1	4-6	7-3
12	9-2	6-5	3-8	4-7	12	7-4	1-9-1	4-7	8-3
13	9-3	7-5	4-8	5-7	13	8-4	1-10-1	4-8	9-3
14	10-3	8-5	4-9	6-7	14	9-4	1-11-1	4-9	10-3
15	11-3	8-6	4-10	7-7	15	9-5	2-11-1	4-10	11-3
16	12-3	8-7	4-11	7-8	16	10-5	3-11-1	4-11	11-4
17	13-3	8-8	4-12	8-8	17	11-5	4-11-1	4-12	12-4



Division Champion
 Wild Card Team

200	2009 North Division							
Wk	BAL•	CIN	CLE	PIT	Wk			
1	1-0	0-1	0-1	1-0	1			
2	2-0	1-1	0-2	1-1	2			
3	3-0	2-1	0-3	1-2	3			
4	3-1	3-1	0-4	2-2	4			
5	3-2	4-1	1-4	3-2	5			
6	3-3	4-2	1-5	4-2	6			
7	Bye	5-2	1-6	5-2	7			
8	4-3	Bye	1-7	Bye	8			
9	4-4	6-2	Bye	6-2	9			
10	5-4	7-2	1-8	6-3	10			
11	5-5	7-3	1-9	6-4	11			
12	6-5	8-3	1-10	6-5	12			
13	6-6	9-3	1-11	6-6	13			
14	7-6	9-4	2-11	6-7	14			
15	8-6	9-5	3-11	7-7	15			
16	8-7	10-5	4-11	8-7	16			
17	9-7	10-6	5-11	9-7	17			

201	2 North D	ivision		
Wk	BAL•	CIN	CLE	PIT
1	1-0	0-1	0-1	0-1
2	1-1	1-1	0-2	1-1
3	2-1	2-1	0-3	1-2
4	3-1	3-1	0-4	Bye
5	4-1	3-2	0-5	2-2
6	5-1	3-3	1-5	2-3
7	5-2	3-4	1-6	3-3
8	Bye	Bye	2-6	4-3
9	6-2	3-5	2-7	5-3
10	7-2	4-5	Bye	6-3
11	8-2	5-5	2-8	6-4
12	9-2	6-5	3-8	6-5
13	9-3	7-5	4-8	7-5
14	9-4	7-6	5-8	7-6
15	9-5	8-6	5-9	7-7
16	10-5	9-6	5-10	7-8
17	10-6	10-6	5-11	8-8

201	4 North	Division		
Wk	BAL•	CIN	CLE	PIT •
1	0-1	1-0	0-1	1-0
2	1-1	2-0	1-1	1-1
3	2-1	3-0	1-2	2-1
4	3-1	Bye	Bye	2-2
5	3-2	3-1	2-2	3-2
6	4-2	3-1-1	3-2	3-3
7	5-2	3-2-1	3-3	4-3
8	5-3	4-2-1	4-3	5-3
9	5-4	5-2-1	5-3	6-3
10	6-4	5-3-1	6-3	6-4
11	Bye	6-3-1	6-4	7-4
12	7-4	7-3-1	7-4	Bye
13	7-5	8-3-1	7-5	7-5
14	8-5	8-4-1	7-6	8-5
15	9-5	9-4-1	7-7	9-5
16	9-6	10-4-1	7-8	10-5
17	10-6	10-5-1	7-9	11-5

201	O North D	ivision		
Wk	BAL •	CIN	CLE	PIT•
1	1-0	0-1	0-1	1-0
2	1-1	1-1	0-2	2-0
3	2-1	2-1	0-3	3-0
4	3-1	2-2	1-3	3-1
5	4-1	2-3	1-4	Bye
6	4-2	Bye	1-5	4-1
7	5-2	2-4	2-5	5-1
8	Bye	2-5	Bye	5-2
9	6-2	2-6	3-5	6-2
10	6-3	2-7	3-6	6-3
11	7-3	2-8	3-7	7-3
12	8-3	2-9	4-7	8-3
13	8-4	2-10	5-7	9-3
14	9-4	2-11	5-8	10-3
15	10-4	3-11	5-9	10-4
16	11-4	4-11	5-10	11-4
17	12-4	4-12	5-11	12-4

201	3 North E	Oivision		
Wk	BAL	CIN	CLE	PIT
1	0-1	0-1	0-1	0-1
2	1-1	1-1	0-2	0-2
3	2-1	2-1	1-2	0-3
4	2-2	2-2	2-2	0-4
5	3-2	3-2	3-2	Bye
6	3-3	4-2	3-3	1-4
7	3-4	5-2	3-4	2-4
8	Bye	6-2	3-5	2-5
9	3-5	6-3	4-5	2-6
10	4-5	6-4	Bye	3-6
11	4-6	7-4	4-6	4-6
12	5-6	Bye	4-7	5-6
13	6-6	8-4	4-8	5-7
14	7-6	9-4	4-9	5-8
15	8-6	9-5	4-10	6-8
16	8-7	10-5	4-11	7-8
17	8-8	11-5	4-12	8-8

17	10-6	10-5-1	7-9	11-5
20	15 North	Division		
Wk	BAL	CIN	CLE	PIT•
1	0-1	1-0	0-1	0-1
2	0-2	2-0	1-1	1-1
3	0-3	3-0	1-2	2-1
4	1-3	4-0	1-3	2-2
5	1-4	5-0	2-3	3-2
6	1-5	6-0	2-4	4-2
7	1-6	Bye	2-5	4-3
8	2-6	7-0	2-6	4-4
9	Bye	8-0	2-7	5-4
10	2-7	8-1	2-8	6-4
11	3-7	8-2	Bye	Bye
12	4-7	9-2	2-9	6-5
13	4-8	10-2	2-10	7-5
14	4-9	10-3	3-10	8-5
15	4-10	11-3	3-11	9-5
16	5-10	11-4	3-12	9-6
17	5-11	12-4	3-13	10-6

201	1 North Di	vision		
Wk	BAL•	CIN	CLE	PIT•
1	1-0	0-1	0-1	0-1
2	1-1	1-1	1-1	1-1
3	2-1	1-2	2-1	2-1
4	3-1	2-2	2-2	2-2
5	Bye	3-2	Bye	3-2
6	4-1	4-2	2-3	4-2
7	4-2	Bye	3-3	5-2
8	5-2	5-2	3-4	6-2
9	6-2	6-2	3-5	6-3
10	6-3	6-3	3-6	7-3
11	7-3	6-4	4-6	Bye
12	8-3	7-4	4-7	8-3
13	9-3	7-5	4-8	9-3
14	10-3	7-6	4-9	10-3
15	10-4	8-6	4-10	10-4
16	11-4	9-6	4-11	11-4
17	12-4	9-7	4-12	12-4



Division Champion
 Wild Card Team

201	16 North	Division			201	18 North D	ivision		
Wk	BAL	CIN	CLE	PIT•	Wk	BAL•	CIN	CLE	PIT
1	1-0	1-0	0-1	1-0	1	1-0	1-0	0-0-1	0-0-1
2	2-0	1-1	0-2	2-0	2	1-1	2-0	0-1-1	0-1-1
3	3-0	1-2	0-3	2-1	3	2-1	2-1	1-1-1	1-1-1
4	3-1	2-2	0-4	3-1	4	3-1	3-1	1-2-1	1-2-1
5	3-2	2-3	0-5	4-1	5	3-2	4-1	2-2-1	2-2-1
6	3-3	2-4	0-6	4-2	6	3-3	4-2	2-3-1	3-2-1
7	3-4	3-4	0-7	4-3	7	4-3	4-3	2-4-1	Bye
8	Bye	3-4-1	0-8	Bye	8	4-4	5-3	2-5-1	4-2-1
9	4-4	Bye	0-9	4-4	9	4-5	Bye	2-6-1	5-2-1
10	5-4	3-5-1	0-10	4-5	10	Bye	5-4	3-6-1	6-2-1
11	5-5	3-6-1	0-11	5-5	11	5-5	5-5	Bye	7-2-1
12	6-5	3-7-1	0-12	6-5	12	6-5	5-6	4-6-1	7-3-1
13	7-5	4-7-1	Bye	7-5	13	7-5	5-7	4-7-1	7-4-1
14	7-6	5-7-1	0-13	8-5	14	7-6	5-8	5-7-1	7-5-1
15	8-6	5-8-1	0-14	9-5	15	8-6	6-8	6-7-1	8-5-1
16	8-7	5-9-1	1-14	10-5	16	9-6	6-9	7-7-1	8-6-1
17	8-8	6-9-1	1-15	11-5	17	10-6	6-10	7-8-1	9-6-1

202	20 North	Division		
Wk	BAL•	CIN	CLE	PIT
1	1-0	0-1	0-1	1-0
2	2-0	0-2	1-1	2-0
3	2-1	0-2-1	2-1	3-0
4	3-1	1-2-1	3-1	Bye
5	4-1	1-3-1	4-1	4-0
6	5-1	1-4-1	4-2	5-0
7	Bye	1-5-1	5-2	6-0
8	5-2	2-5-1	5-3	7-0
9	6-2	Bye	Bye	8-0
10	6-3	2-6-1	6-3	9-0
11	6-4	2-7-1	7-3	10-0
12	6-5	2-8-1	8-3	11-0
13	7-5	2-9-1	9-3	11-1
14	8-5	2-10-1	9-4	11-2
15	9-5	3-10-1	10-4	11-3
16	10-5	4-10-1	10-5	12-3
17	11-5	4-11-1	11-5	12-4

201	17 North	Division		
Wk	BAL	CIN	CLE	PIT•
1	1-0	0-1	0-1	1-0
2	2-0	0-2	0-2	2-0
3	2-1	0-3	0-3	2-1
4	2-2	1-3	0-4	3-1
5	3-2	2-3	0-5	3-2
6	3-3	Bye	0-6	4-2
7	3-4	2-4	0-7	5-2
8	4-4	3-4	0-8	6-2
9	4-5	3-5	Bye	Bye
10	Bye	3-6	0-9	7-2
11	5-5	4-6	0-10	8-2
12	6-5	5-6	0-11	9-2
13	7-5	5-7	0-12	10-2
14	7-6	5-8	0-13	11-2
15	8-6	5-9	0-14	11-3
16	9-6	6-9	0-15	12-3
17	9-7	7-9	0-16	13-3

20°	19 North D	ivision		
Wk	BAL•	CIN	CLE	PIT
1	1-0	0-1	0-1	0-1
2	2-0	0-2	0-2	0-2
3	2-1	0-3	1-2	0-3
4	2-2	0-4	2-2	1-3
5	3-2	0-5	2-3	1-4
6	4-2	0-6	2-4	2-4
7	5-2	0-7	Bye	Bye
8	Bye	0-8	2-5	3-4
9	6-2	Bye	2-6	4-4
10	7-2	0-9	3-6	5-4
11	8-2	0-10	4-6	5-5
12	9-2	0-11	5-6	6-5
13	10-2	1-11	5-7	7-5
14	11-2	1-12	6-7	8-5
15	12-2	1-13	6-8	8-6
16	13-2	1-14	6-9	8-7
17	14-2	2-14	6-10	8-8


17	11-5	4-11-1	11-5	12-4
202	21 North	Division		
Wk	BAL	CIN	CLE	PIT •
1	0-1	1-0	0-1	1-0
2	1-1	1-1	1-1	1-1
3	2-1	2-1	2-1	1-2
4	3-1	3-1	3-1	1-3
5	4-1	3-2	3-2	2-3
6	5-1	4-2	3-3	3-3
7	5-2	5-2	4-3	Bye
8	Bye	5-3	4-4	4-3
9	6-2	5-4	5-4	5-3
10	6-3	Bye	5-5	5-3-1
11	7-3	6-4	6-5	5-4-1
12	8-3	7-4	6-6	5-5-1
13	8-4	7-5	Bye	6-5-1
14	8-5	7-6	7-6	6-6-1
15	8-6	8-6	7-7	7-6-1
16	8-7	9-6	7-8	7-7-1
17	8-8	10-6	7-9	8-7-1
18	8-9	10-7	8-9	9-7-1



Division Champion
 Wild Card Team

## Steelers Quarterback Records

QUART	ERBACK STARTING RE	CORDS			
Year	Player	Record	Year	Player	Record
1969	Terry Hanratty	0-5	1996	Mike Tomczak	10-5
1970	Terry Bradshaw	3-5		Jim Miller	0-1
	Terry Hanratty	2-4	1997	Kordell Stewart	11-5
1971	Terry Bradshaw	5-8	1998	Kordell Stewart	7-9
	Terry Hanratty	1-0	1999	Kordell Stewart	5-6
1972	Terry Bradshaw	11-3		Mike Tomczak	1-4
1973	Terry Bradshaw	8-1	2000	Kordell Stewart	7-4
	Terry Hanratty	2-2		Kent Graham	2-3
	Joe Gilliam	0-1	2001	Kordell Stewart	13-3
1974	Terry Bradshaw	5-2	2002	Tommy Maddox	8-3-1
	Terry Hanratty	1-0		Kordell Stewart	2-2
	Joe Gilliam	4-1-1	2003	Tommy Maddox	6-10
1975	Terry Bradshaw	12-2	2004	Ben Roethlisberger	13-0
1976	Mike Kruczek	6-0		Tommy Maddox	2-1
	Terry Bradshaw	4-4	2005	Ben Roethlisberger	9-3
1977	Terry Bradshaw	9-5		Charlie Batch	2-0
1978	Terry Bradshaw	14-2		Tommy Maddox	0-2
1979	Terry Bradshaw	12-4	2006	Ben Roethlisberger	7-8
1980	Terry Bradshaw	9-6		Charlie Batch	1-0
	Cliff Stoudt	0-1	2007	Ben Roethlisberger	10-5
1981	Terry Bradshaw	8-6		Charlie Batch	0-1
	Mark Malone	0-2	2008	Ben Roethlisberger	12-4
1982	Terry Bradshaw	6-3	2009	Ben Roethlisberger	9-6
1983	Cliff Stoudt	9-6		Dennis Dixon	0-1
	Terry Bradshaw	1-0	2010	Ben Roethlisberger	9-3
1984	Mark Malone	6-3		Dennis Dixon	2-0
	David Woodley	3-4		Charlie Batch	1-1
1985	David Woodley	4-2	2011	Ben Roethlisberger	11-4
	Mark Malone	3-5		Charlie Batch	1-0
	Scott Campbell	0-2	2012	Ben Roethlisberger	7-6
1986	Mark Malone	6-8		Charlie Batch	1-1
	Bubby Brister	0-2		Byron Leftwich	0-1
1987	Mark Malone	6-6	2013	Ben Roethlisberger	8-8
	Steve Bono	2-1	2014	Ben Roethlisberger	11-5
1988	Bubby Brister	4-9	2015	Ben Roethlisberger	7-4
	Todd Blackledge	1-2		Mike Vick	2-1
1989	Bubby Brister	8-6		Landry Jones	1-1
	Todd Blackledge	1-1	2016	Ben Roethlisberger	10-4
1990	Bubby Brister	9-7		Landry Jones	1-1
1991	Bubby Brister	5-3	2017	Ben Roethlisberger	12-3
	Neil O'Donnell	2-6		Landry Jones	1-0
1992	Neil O'Donnell	9-3	2018	Ben Roethlisberger	9-6-1
	Bubby Brister	2-2	2019	Ben Roethlisberger	0-2
1993	Neil O'Donnell	9-6		Mason Rudolph	5-3
	Mike Tomczak	0-1		Devlin Hodges	3-3
1994	Neil O'Donnell	10-4	2020	Ben Roethlisberger	12-3
	Mike Tomczak	2-0		Mason Rudolph	0-1
1995	Neil O'Donnell	9-3	2021	Ben Roethlisberger	9-7
	Mike Tomczak	2-2		Mason Rudolph	0-0-1



### Ben Roethlisberger (2004-21) 165-81-1 Terry Bradshaw (1970-83) 107-51 Kordell Stewart (1995-02) 45-29 Neil O'Donnell (1990-95) 39-22 Bubby Brister (1986-92) 28-29 Mark Malone (1981-87) 21-24 Tommy Maddox (2002-05) 16-16-1 Mike Tomczak (1993-99) 15-12 Cliff Stoudt (1977-83) 9-7 David Woodley (1984-85) 7-6 Mike Kruczek (1976-79) 6-0 Charlie Batch (2002-12) 6-3 Terry Hanratty (1969-75) 6-11 Mason Rudolph (2019-21) 5-4-1 Joe Gilliam (1972-75) 4-2-1 Landry Jones (2013-17) 3-2 Devlin Hodges (2019) 3-3 Mike Vick (2015) 2-1 Dennis Dixon (2008-11) 2-1 Steve Bono (1987-88) 2-1 Kent Graham (2000) 2-3 Todd Blackledge (1988-89) 2-3 Byron Leftwich (2008, 2010-2012) 0-1 Jim Miller (1995-96) 0-1

Scott Campbell (1984-86)

# Steelers Attendance

STEELE	ERS YEARLY	ATTENDANCE F	IGURES/AVERAGE	(Regular Season)			
Year	Games	Home Total	Home Avg.	Away Total	Away Avg.	Yearly Total	Yearly Avg.
1933	11•	57,000	11,400	42,500	8,500	99,500	9,500
1934	12	85,834	14,306	63,200	10,533	149,034	12,419
1935	12	87,421	12,489	55,000	11,000	142,421	11,868
1936	12	90,464	18,093	78,747	11,250	169,211	14,101
1937	10	79,629	13,272	68,282	17,071	147,911	14,791
1938	11•	63,999	12,800	91,441	18,288	155,440	15,544
1939	11	37,378	7,476	105,328	17,555	142,706	12,973
1940	11	101,988	20,398	103,683	17,281	205,671	18,697
1941	11	81,129	16,226	134,233	22,372	215,362	19,579
1942	11	86,017	17,203	96,353	16,059	182,369	16,579
1943	10	129,347	21,558	107,865	26,966	237,212	23,721
1944	10•	69,670	13,934	135,988	27,198	205,658	20,566
1945	10	95,765	19,153	149,887	29,977	245,652	24,565
1946	11	176,827	35,365	158,916	26,486	335,743	30,522
1947	13	243,271	34,753	198,628	33,105	441,899	33,992
1948	12	174,726	29,121	118,892	19,815	293,618	24,468
1949	12	152,767	25,461	123,672	20,612	276,439	23,037
1950	12	158,134	26,356	143,298	23,883	301,432	25,119
1951	12	134,126	22,354	106,925	17,821	241,051	20,088
1952	12	134,669	22,445	187,898	31,316	322,567	26,881
1953	12	157,830	26,305	155,466	25,911	313,296	26,108
1954	12	182,648	30,441	141,070	23,512	323,718	26,977
1955	12	176,496	29,416	201,711	33,619	378,207	31,517
1956	12	170,267	28,378	211,563	35,261	381,830	31,819
1957	12	168,957	28,160	197,898	32,983	366,855	30,571
1958	12	140,592	23,432	209,337	34,890	349,929	29,161
1959	12	159,870	26,645	255,573	42,596	415,443	34,620
1960	12	173,099	28,850	265,469	44,245	438,568	36,547
1961	14	155,903	22,272	287,625	41,089	443,528	31,681
1962	14	174,741	24,963	297,791	42,542	472,532	33,753
1963	14	257,985	36,855	349,492	49,927	607,477	43,391
1964	14	251,990	35,999	355,453	50,779	607,443	43,389
1965	14	228,954	32,708	366,596	52,371	595,550	42,539
1966	14	249,331	35,619	407,761	58,252	657,092	46,935
1967	14	271,522	38,789	420,655	60,094	692,177	49,441
1968	14	234,241	33,463	396,530	56,647	630,771	45,055
1969	14	273,058	39,008	416,758	59,537	689,816	49,273
1970	14	323,387	46,198	400,966	57,281	724,353	51,740
1971	14	323,812	46,259	412,446	58,921	736,258	52,590
1972	14	340,549	48,650	387,406	55,344	727,955	51,997
1973	14	377,351	53,907	332,111	47,444	709,462	50,676
1974	14	325,457	46,494	405,919	57,988	731,376	52,241
1975	14	341,205	48,744	391,700	55,957	732,905	52,350
1976	14	330,620	47,231	416,875	59,554	747,495	53,393
1977	14	337,156	48,165	399,251	57,036	736,407	52,601
1978	16	380,258	47,532	490,878	61,360	871,136	54,446
1979	16	391,931	48,991	492,722	61,590	884,653	55,291
1980	16	424,106	53,013	491,122	61,390	915,228	57,202
1981	16	421,234	52,654	483,184	60,398	904,143	56,509
1982	9	208,890	52,223	286,852	57,370	549,288	54,929
1983	16	462,587	57,823	481,357	60,170	943,944	58,997
1984	16	447,288	55,911	508,396	63,550	955,644	59,728
1985	16	436,069	54,509	481,201	60,150	917,270	57,329
1986	16	414,937	51,867	482,461	60,308	897,398	56,087
	-	, . = .	. ,		, = = =	,	,

<sup>•</sup> One game of attendance unavailable • Games played in Pittsburgh and Philadelphia • Games played in Pittsburgh and Chicago

# Steelers Attendance

Year	Games	Home Total	Home Avg.	Away Total	Away Avg.	Yearly Total	Yearly Av
1987	15	353,402	50,486	364,454	45,557	717,856	47,85
1988	16	396,044	49,506	466,099	58,262	862,143	53,88
1989	16	383,494	47,937	441,022	55,128	824,516	51,53
1990	16	434,769	54,346	510,899	63,862	945,668	59,10
1991	16	406,935	50,867	526,678	65,835	933,613	58,35
1992	16	427,282	53,410	510,270	63,784	937,552	58,59
1993	16	440,927	55,116	503,509	62,939	944,436	59,02
1994	16	461,272	57,659	494,849	61,606	954,121	59,63
1995	16	455,913	56,989	486,946	60,868	942,859	58,92
1996	16	466,944	58,368	513,289	64,161	980,233	61,26
1997	16	462,532	57,817	519,955	64,994	982,487	61,40
1998	16	464,619	58,077	540,926	67,616	1,005,545	62,84
1999	16	416,618	52,077	555,589	69,448	972,207	60,76
2000	16	440,428	55,053	546,611	68,326	987,039	61,69
2001	16	499,191	62,399	556,337	69,542	1,055,528	65,9
2002	16	490,274	61,284	533,174	66,647	1,023,448	63,96
2003	16	477,584	59,698	574,929	71,866	1,052,513	65,78
2004	16	507,385	63,423	574,856	71,857	1,082,241	67,6
2005	16	507,434	63,429	541,305	67,663	1,048,739	65,5
2006	16	499,461	62,433	552,626	69,078	1,052,087	65,7
2007	16	496,675	62,084	564,632	70,579	1,061,307	66,3
2008	16	503,125	62,890	573,573	71,866	1,076,698	67,2
2009	16	507,882	63,458	543,504	67,938	1,051,386	65,7
2010	16	504,669	63,084	545,046	68,131	1,049,715	65,60
2011	16	504,279	63,035	545,236	68,155	1,049,515	65,5
2012	16	489,135	61,141	589,439	73,680	1,078,574	67,41
2013	16	458,489	57,311	567,283	70,910	1,025,772	64,1
2014	16	497,811	62,226	562,731	70,341	1,060,542	66,2
2015	16	517,854	64,731	535,858	66,982	1,053,712	65,8
2016	16	514,503	64,313	551,124	68,890	1,065,627	66,6
2017	16	499,768	62,471	535,723	66,965	1,035,491	64,73
2018	16	507,651	63,456	532,858	66,607	1,040,509	65,0
2019	16	497,896	62,237	488,694	61,087	986,590	61,6
2020	16	15,877	5,292	85,882	14,314	101,759	11,3
						1,103,916	

Team Record
 Inaugural Season at Acrisure Stadium/Heinz Field
 COVID-19 protocols permitted fans to only nine (3 home, 6 away) games in 2020

## Steelers Home Attendance Since 1970

## ATTENDANCE AT ACRISURE STADIUM

The Steelers drew 544,397 fans to their nine home games during the 2021 season, averaging 60,489 per home game. Since Acrisure Stadium opened in 2001, the Steelers have averaged at least 62,000 fans per game 16 times.

Pittsburgh had a 2021 season-high 63,707 fans in Week 2 versus Las Vegas.

The Steelers have sold out 384 straight regularseason games at home, dating back to Nov. 5, 1972 versus Cincinnati

Below are the Steelers' all-time home attendance figures since 1970 (totals do not include 2020):

## ALL-TIME ATTENDANCE

Regular S	eason		
Year	Games	Total Attendance	Avg.
1970	7	318,698	45,528
1971	7	323,812	46,259
1972	7	340,549	48,650
1973	8	377,351	47,169
1974	7	325,457	46,494
1975	7	341,205	48,744
1976	7	330,620	47,231
1977	7	337,156	48,165
1978	8	380,258	47,532
1979	8	391,931	48,991
1980	8	424,106	53,013
1981	8	420,964	52,621
1982	4	208,890	52,021
	8		
1983		462,587	57,823
1984	8	447,288	55,911
1985	8	436,069	54,509
1986	8	414,937	51,867
1987	7	353,402	50,586
1988	8	396,044	49,506
1989	8	383,494	47,937
1990	8	434,769	54,346
1991	8	406,935	50,867
1992	8	427,782	53,410
1993	8	440,927	55,116
1994	8	461,272	57,659
1995	8	455,913	56,989
1996	8	466,944	58,368
1997	8	462,532	57,817
1998	8	464,619	58,077
1999	8	416,618	52,077
2000	8	440,428	55,053
2001	8	499,191	62,399
2002	8	490,274	61,284
2003	8	477,584	59,698
2004	8	507,385	63,423
2005	8	507,434	63,429
2006	8	499,461	62,433
2007	8	496,675	62,084
2008	8	503,125	62,890
2009	8	507,882	63,458
2010	8	504,669	63,084
2011	8	504,279	63,035
2012	8	489,135	61,141
	8		
2013		458,489	57,311
2014	8	497,811	62,226
2015	8	517,854	64,731
2016	8	514,503	64,313
2017	8	499,768	62,471
2018	8	507,651	63,456
2019	8	497,896	62,237
2020	8	15,877	5,292

- 9 Played four home games due to players' strike.
- Plaved seven home games due to plavers' strike.
- Inaugural season at Inaugural Season at Acrisure Stadium/Heinz Field. Team Record

544,397

COVID-19 protocols permitted fans to three home games

## BREAKDOWN OF 2021 ATTENDANCE

The Steelers drew an average of 60,489 fans to each home game in 2021. It marked the 27th time in the last 28 seasons and the 21st consecutive season that the Steelers have averaged more than 55,000 fans at each home game (excludes 2020).

The Steelers continued to be one of the most popular road teams in 2021. Pittsburgh drew 559,519 fans on the road, an average of 69,940 fans per game.

## 2021 REGULAR-SEASON ATTENDANCE NUMBERS

Home		Road	
1. Las Vegas	63,707	Buffalo	69,787
2. Cincinnati	58,076	Green Bay	78,281
3. Denver	59,841	Cleveland	67,431
4. Seattle	60,821	L.A. Chargers	70,240
5. Chicago	60,788	Cincinnati	63,238
6. Detroit	58,716	Minnesota	66,718
7. Baltimore	59,303	Kansas City	73,371
8. Tennessee	59,521	Baltimore	70,453
9. Cleveland	63,624		

## TOP 10 HOME CROWDS IN STEELERS HISTORY

The Steelers set the single-game home attendance record (68,574) against the England Patriots in Week 15 of 2017.

The Steelers' overall attendance record at Three Rivers Stadium was 61,545 during the 1994 AFC Championship Game (Jan. 15, 1995) versus the San Diego Chargers. Pittsburgh's top regular-season attendance figure at Three Rivers was 60,808 on Dec. 18, 1994, versus the Cleveland Browns.

	Date	Opponent	Attendance
1.	Dec. 17, 2017	New England	68,574
2.	Nov. 13, 2016	Dallas	67,737
3.	Dec. 20, 2015	Denver	67,234
4.	Jan. 23, 2011	N.Y. Jets*	66,662
5.	Sept. 20, 2015	San Francisco	66,472
6.	Oct. 9, 2016	N.Y. Jets	66,385
7.	Dec. 25, 2016	Baltimore	66,276
8.	Oct. 8, 2017	Jacksonville	66,237
9.	Oct. 23, 2016	New England	66,009
10.	Dec. 16, 2018	New England	65,280

<sup>\*</sup> Playoff Game

60,489

2021 Mike Tomli	n			2019 Mike Tomlin				2016 Mike Tomlin			
W- 9, L- 7, T- 1	Steelers	Орр		W- 8, L- 8 St	eelers	Орр.		W- 11, L- 5 Ste	elers	Opp.	
9/12 at Buffalo	23	16	[W]	9/8 at New England	3	33	[L]	9/12 at Washington	38	16	[W]
9/19 Las Vegas	17	26	[L]	9/15 Seattle	26	28	[L]	9/18 Cincinnati	24	16	[W]
9/26 Cincinnati	10	24	[L]	9/22 at San Francisco	20	24	[L]	9/25 at Philadelphia	3	34	[L]
10/3 at Green Bay	17	27	[L]	9/30 Cincinnati	27	3	[W]	10/2 Kansas City	43	14	[W]
10/10 Denver	27	19	[W]	10/6 Baltimore (OT)	23	26	[L]	10/9 N.Y. Jets	31	13	[W]
10/17 Seattle (OT)	23	20	[W]	10/13 at L.A. Chargers	24	17	[W]	10/16 at Miami	15	30	[L]
10/24 Bye Week				10/20 Bye Week				10/23 New England	16	27	[L]
10/31 at Cleveland	15	10	[W]	10/28 Miami	27	14	[W]	10/30 Bye Week			
11/8 Chicago	29	27	[W]	11/3 Indianapolis	26	24	[W]	11/6 at Baltimore	14	21	[L]
11/14 Detroit (OT)	16	16	[T]	11/10 L.A. Rams	17	12	[W]	11/13 Dallas	30	35	[L]
11/21 at L.A. Charge		41	[L]	11/14 at Cleveland	7	21	[L]	11/20 at Cleveland	24	9	[W]
11/28 at Cincinnati	10	41	[L]	11/24 at Cincinnati	16	10	[W]	11/24 at Indianapolis	28	7	[W]
12/5 Baltimore	20	19	[W]	12/1 Cleveland	20	13	[W]	12/4 N.Y. Giants	24	14	[W]
12/9 at Minnesota	28	36	[L]	12/8 at Arizona	23	17	[W]	12/11 at Buffalo***	27	20	[W]
12/19 Tennessee	19	13	[W]	12/15 Buffalo	10	17	[L]	12/18 at Cincinnati	24	20	[W]
12/26 at Kansas City		36	[L]	12/22 at N.Y. Jets	10	16	[L]	12/25 Baltimore	31	27	[W]
1/3 Cleveland	26	14	[W]	12/29 at Baltimore	10	28	[L]	1/1 Cleveland (OT)	27 <b>399</b>	24 <b>327</b>	[W]
1/9 at Baltimore (0		13	[W]	(H 5-3, A 3-5)	289	303		(H 6-2, A 5-3)	399	321	
(H 6-2-1, A 3-5)	343	398		2018 Mike Tomlin				***Tomlin's 100th win			
AFC Playoff Game (Wild 1/16 at Kansas City		42	EL 1	W- 9, L- 6, T- 1 St	eelers	Орр.		AFC Playoff Game (Wild Ca			
		42	[L]	9/9 at Cleveland (OT	) 21	21	[T]	1/8 Miami	30	12	[W]
2020 Mike Tomli	п			9/16 Kansas City	37	42	[L]	AFC Playoff Game (Division		4.0	DAD.
W- 12, L- 4	Steelers	Орр		9/24 at Tampa Bay	30	27	[W]	1/15 at Kansas City	18	16	[W]
9/14 at N.Y. Giants	26	16	[W]	9/30 Baltimore	14	26	[L]	AFC Championship Game	47	20	ft 1
9/20 Denver	26	21	[W]	10/7 Atlanta	41	17	[W]	1/22 at New England	17	36	[L]
9/27 Houston	28	21	[W]	10/14 at Cincinnati	28	21	[W]	2015 Mike Tomlin			
10/4 Bye Week				10/28 Cleveland	33	18	[W]	W- 10, L- 6 Ste	elers	Opp.	
10/11 Philadelphia	38	29	[W]	10/21 Bye Week				9/10 at New England	21	28	[L]
10/18 Cleveland	38	7	[W]	11/4 at Baltimore	23	16	[W]	9/20 San Francisco	43	18	[W]
10/25 at Tennessee	27	24	[W]	11/8 Carolina	52	21	[W]	9/27 at St. Louis	12	6	[W]
11/1 at Baltimore	28	24	[W]	11/18 at Jacksonville	20	16	[W]	10/1 Baltimore (OT) 10/12 at San Diego	20	23	[L] [W]
11/8 at Dallas	24	19	[W]	11/25 at Denver	17	24	[L]	10/12 at San Diego	25	13	[W]
11/15 Cincinnati	36	10	[W]	12/2 Los Angeles	30	33	[L]	10/25 at Kansas City	13	23	[L]
11/22 at Jacksonville	27	3	[W]	12/9 at Oakland	21	24	[L]	11/1 Cincinnati	10	16	[L]
12/2 Baltimore	- 21	3		IL/ o at camana						35	DA/3
	19	14	[W]	12/16 New England	17	10	[W]	11/8 Oakland	38	30	[W]
12/7 Washington			[W] [L]	,	28	10 31	[W]	11/15 Cleveland	38 30	9	[W]
12/7 Washington 12/13 at Buffalo	19 17 15	14 23 26	[L]	12/16 New England 12/23 at New Orleans 12/30 Cincinnati	28 16	31 13	. ,	11/15 Cleveland 11/22 Bye Week	30	9	[W]
12/7 Washington	19 17 15 17	14 23	[L]	12/16 New England 12/23 at New Orleans	28	31	[L]	11/15 Cleveland 11/22 Bye Week 11/29 at Seattle	30	9	[W]
12/7 Washington 12/13 at Buffalo 12/21 at Cincinnati 12/27 Indianapolis	19 17 15 17 28	14 23 26 27 24	[L]	12/16 New England 12/23 at New Orleans 12/30 Cincinnati	28 16	31 13	[L]	11/15 Cleveland 11/22 Bye Week 11/29 at Seattle 12/6 Indianapolis	30 30 45	9 39 10	[W]
12/7 Washington 12/13 at Buffalo 12/21 at Cincinnati 12/27 Indianapolis 1/3 at Cleveland	19 17 15 17 28 22	14 23 26 27 24 24	[L] [L]	12/16 New England 12/23 at New Orleans 12/30 Cincinnati (H 5-3, A 4-3-1)  2017 Mike Tomlin	28 16 <b>428</b>	31 13 <b>360</b>	[L] [W]	11/15 Cleveland 11/22 Bye Week 11/29 at Seattle 12/6 Indianapolis 12/13 at Cincinnati	30 30 45 33	9 39 10 20	[W] [L] [W] [W]
12/7 Washington 12/13 at Buffalo 12/21 at Cincinnati 12/27 Indianapolis 1/3 at Cleveland (H 7-1, A 5-3)	19 17 15 17 28 22 416	14 23 26 27 24	[L] [L] [L]	12/16 New England 12/23 at New Orleans 12/30 Cincinnati (H 5-3, A 4-3-1) 2017 Mike Tomlin W-13, L-3 St	28 16 <b>428</b> eelers	31 13 360 Opp.	[L] [W]	11/15 Cleveland 11/22 Bye Week 11/29 at Seattle 12/6 Indianapolis	30 30 45	9 39 10	[W]
12/7 Washington 12/13 at Buffalo 12/21 at Cincinnati 12/27 Indianapolis 1/3 at Cleveland (H7-1,A5-3) AFC Playoff Game (Wild	19 17 15 17 28 22 416 Card)	14 23 26 27 24 24 312	[L] [L] [L] [W]	12/16 New England 12/23 at New Orleans 12/30 Cincinnati (H 5-3, A 4-3-1) 2017 Mike Tomlin W-13, L-3 St 9/10 at Cleveland	28 16 <b>428</b> eelers 21	31 13 360 Opp.	[L] [W]	11/15 Cleveland 11/22 Bye Week 11/29 at Seattle 12/6 Indianapolis 12/13 at Cincinnati 12/20 Denver	30 30 45 33 34	9 39 10 20 27	[W] [L] [W] [W] [W] [L]
12/7 Washington 12/13 at Buffalo 12/21 at Cincinnati 12/27 Indianapolis 1/3 at Cleveland (H 7-1, A 5-3)	19 17 15 17 28 22 416	14 23 26 27 24 24	[L] [L] [L]	12/16 New England 12/23 at New Orleans 12/30 Cincinnati (H 5-3, A 4-3-1)  2017 Mike Tomlin W-13, L-3 St 9/10 at Cleveland 9/17 Minnesota	28 16 <b>428</b> eelers 21 26	31 13 360 Opp. 18	[L] [W] [W]	11/15 Cleveland 11/22 Bye Week 11/29 at Seattle 12/6 Indianapolis 12/13 at Cincinnati 12/20 Denver 12/27 at Baltimore	30 45 33 34 17	9 39 10 20 27 20	[W] [L] [W] [W] [W] [L]
12/7 Washington 12/13 at Buffalo 12/21 at Cincinnati 12/27 Indianapolis 1/3 at Cleveland (H7-1,A5-3) AFC Playoff Game (Wild	19 17 15 17 28 22 416 Card)	14 23 26 27 24 24 312	[L] [L] [L] [W]	12/16 New England 12/23 at New Orleans 12/30 Cincinnati (H 5-3,A 4-3-1) 2017 Mike Tomlin W-13,L-3 St 9/10 at Cleveland 9/17 Minnesota 9/24 at Chicago (OT)	28 16 <b>428</b> eelers 21 26 17	31 13 360 Opp. 18 9 23	[L] [W] [W] [W] [W]	11/15 Cleveland 11/22 Bye Week 11/29 at Seattle 12/6 Indianapolis 12/13 at Cincinnati 12/20 Denver 12/27 at Baltimore 1/3 at Cleveland (H 6-2, A 4-4) AFC Playoff Game (Wild Ca	30 45 33 34 17 28 423	9 10 20 27 20 12 319	[W] [L] [W] [W] [W] [W]
12/7 Washington 12/13 at Buffalo 12/21 at Cincinnati 12/27 Indianapolis 1/3 at Cleveland (H7-1,A5-3) AFC Playoff Game (Wild	19 17 15 17 28 22 416 Card)	14 23 26 27 24 24 312	[L] [L] [L] [W]	12/16 New England 12/23 at New Orleans 12/30 Cincinnati (H 5-3, A 4-3-1) 2017 Mike Tomlin W-13, L-3 St 9/10 at Cleveland 9/17 Minnesota 9/24 at Chicago (OT) 10/1 at Baltimore	28 16 428 eelers 21 26 17 26	31 360 0pp. 18 9 23 9	[L] [W] [W] [W] [W] [L] [W]	11/15 Cleveland 11/22 Bye Week 11/29 at Seattle 12/6 Indianapolis 12/13 at Cincinnati 12/20 Denver 12/27 at Baltimore 1/3 at Cleveland (H 6-2, A 4-4) AFC Playoff Game (Wild Ca 1/9 at Cincinnati	30 45 33 34 17 28 <b>423</b> rd) 18	9 39 10 20 27 20 12	[W] [L] [W] [W] [W] [L]
12/7 Washington 12/13 at Buffalo 12/21 at Cincinnati 12/27 Indianapolis 1/3 at Cleveland (H7-1,A5-3) AFC Playoff Game (Wild	19 17 15 17 28 22 416 Card)	14 23 26 27 24 24 312	[L] [L] [L] [W]	12/16 New England 12/23 at New Orleans 12/30 Cincinnati (H5-3,A 4-3-1) 2017 Mike Tomlin W-13, L-3 St 9/10 at Cleveland 9/17 Minnesota 9/24 at Chicago (OT) 10/1 at Baltimore 10/8 Jacksonville	28 16 428 eelers 21 26 17 26 9	31 360 Opp. 18 9 23 9 30	[L] [W] [W] [W] [L] [W]	11/15 Cleveland 11/22 Bye Week 11/29 at Seattle 12/6 Indianapolis 12/13 at Cincinnati 12/20 Denver 12/27 at Baltimore 1/3 at Cleveland (H 6-2, A 4-4) AFC Playoff Game (Wild Ca 1/9 at Cincinnati AFC Playoff Game (Division	30 45 33 34 17 28 423 rd) 18	9 10 20 27 20 12 319	[W]  [L]  [W]  [W]  [W]  [L]  [W]
12/7 Washington 12/13 at Buffalo 12/21 at Cincinnati 12/27 Indianapolis 1/3 at Cleveland (H 7-1, A 5-3) AFC Playoff Game (Wild	19 17 15 17 28 22 416 Card)	14 23 26 27 24 24 312	[L] [L] [L] [W]	12/16 New England 12/23 at New Orleans 12/30 Cincinnati (H 5-3, A 4-3-1)  2017 Mike Tomlin  W-13, L-3 St 9/10 at Cleveland 9/17 Minnesota 9/24 at Chicago (OT) 10/1 at Baltimore 10/8 Jacksonville 10/15 at Kansas City	28 16 428 eelers 21 26 17 26 9	31 360 0pp. 18 9 23 9 30 13	[L] [W] [W] [W] [L] [W] [L]	11/15 Cleveland 11/22 Bye Week 11/29 at Seattle 12/6 Indianapolis 12/13 at Cincinnati 12/20 Denver 12/27 at Baltimore 1/3 at Cleveland (H 6-2, A 4-4) AFC Playoff Game (Wild Ca 1/9 at Cincinnati	30 45 33 34 17 28 <b>423</b> rd) 18	9 10 20 27 20 12 319	[W] [L] [W] [W] [W] [W]
12/7 Washington 12/13 at Buffalo 12/21 at Cincinnati 12/27 Indianapolis 1/3 at Cleveland (H 7-1, A 5-3) AFC Playoff Game (Wild	19 17 15 17 28 22 416 Card)	14 23 26 27 24 24 312	[L] [L] [L] [W]	12/16 New England 12/23 at New Orleans 12/30 Cincinnati (H 5-3, A 4-3-1)  2017 Mike Tomlin W-13, L-3 St 9/10 at Cleveland 9/17 Minnesota 9/24 at Chicago (OT) 10/1 at Baltimore 10/8 Jacksonville 10/15 at Kansas City 10/22 Cincinnati	28 16 428 eelers 21 26 17 26 9 19	31 360 0pp. 18 9 23 9 30 13	[L] [W] [W] [W] [L] [W] [L] [W] [L]	11/15 Cleveland 11/22 Bye Week 11/29 at Seattle 12/6 Indianapolis 12/13 at Cincinnati 12/20 Denver 12/27 at Baltimore 1/3 at Cleveland (H 6-2, A 4-4) AFC Playoff Game (Wild Ca 1/9 at Cincinnati AFC Playoff Game (Division	30 45 33 34 17 28 423 rd) 18	9 10 20 27 20 12 319	[W]  [L]  [W]  [W]  [W]  [L]  [W]
12/7 Washington 12/13 at Buffalo 12/21 at Cincinnati 12/27 Indianapolis 1/3 at Cleveland (H 7-1, A 5-3) AFC Playoff Game (Wild	19 17 15 17 28 22 416 Card)	14 23 26 27 24 24 312	[L] [L] [L] [W]	12/16 New England 12/23 at New Orleans 12/30 Cincinnati (H 5-3,A 4-3-1) 2017 Mike Tomlin W-13,L-3 St 9/10 at Cleveland 9/17 Minnesota 9/24 at Chicago (OT) 10/1 at Baltimore 10/8 Jacksonville 10/15 at Kansas City 10/22 Cincinnati 10/29 at Detroit	28 16 428 eelers 21 26 17 26 9	31 360 0pp. 18 9 23 9 30 13	[L] [W] [W] [W] [L] [W] [L]	11/15 Cleveland 11/22 Bye Week 11/29 at Seattle 12/6 Indianapolis 12/13 at Cincinnati 12/20 Denver 12/27 at Baltimore 1/3 at Cleveland (H 6-2, A 4-4) AFC Playoff Game (Wild Ca 1/9 at Cincinnati AFC Playoff Game (Division	30 45 33 34 17 28 423 rd) 18	9 10 20 27 20 12 319	[W]  [L]  [W]  [W]  [W]  [L]  [W]
12/7 Washington 12/13 at Buffalo 12/21 at Cincinnati 12/27 Indianapolis 1/3 at Cleveland (H 7-1, A 5-3) AFC Playoff Game (Wild	19 17 15 17 28 22 416 Card)	14 23 26 27 24 24 312	[L] [L] [L] [W]	12/16 New England 12/23 at New Orleans 12/30 Cincinnati (H 5-3, A 4-3-1)  2017 Mike Tomlin W-13, L-3 St 9/10 at Cleveland 9/17 Minnesota 9/24 at Chicago (OT) 10/1 at Baltimore 10/8 Jacksonville 10/15 at Kansas City 10/22 Cincinnati 10/29 at Detroit 11/5 Bye Week	28 16 428 eelers 21 26 17 26 9 19 29 20	31 13 360 0pp. 18 9 23 9 30 13 14 15	[L] [W] [W] [W] [L] [W] [L] [W] [W] [W]	11/15 Cleveland 11/22 Bye Week 11/29 at Seattle 12/6 Indianapolis 12/13 at Cincinnati 12/20 Denver 12/27 at Baltimore 1/3 at Cleveland (H 6-2, A 4-4) AFC Playoff Game (Wild Ca 1/9 at Cincinnati AFC Playoff Game (Division	30 45 33 34 17 28 423 rd) 18	9 10 20 27 20 12 319	[W]  [L]  [W]  [W]  [W]  [L]  [W]
12/7 Washington 12/13 at Buffalo 12/21 at Cincinnati 12/27 Indianapolis 1/3 at Cleveland (H 7-1, A 5-3) AFC Playoff Game (Wild	19 17 15 17 28 22 416 Card)	14 23 26 27 24 24 312	[L] [L] [L] [W]	12/16 New England 12/23 at New Orleans 12/30 Cincinnati (It 5-3, A 4-3-1)  2017 Mike Tomlin  W-13, L-3 St 9/10 at Cleveland 9/17 Minnesota 9/24 at Chicago (OT) 10/1 at Baltimore 10/8 Jacksonville 10/15 at Kansas City 10/22 Cincinnati 10/29 at Detroit 11/5 Bye Week 11/12 at Indianapolis	28 16 428 eelers 21 26 17 26 9 19	31 13 360 0pp. 18 9 23 9 30 13 14 15	[L] [W] [W] [W] [L] [W] [L] [W] [W] [W] [W]	11/15 Cleveland 11/22 Bye Week 11/29 at Seattle 12/6 Indianapolis 12/13 at Cincinnati 12/20 Denver 12/27 at Baltimore 1/3 at Cleveland (H 6-2, A 4-4) AFC Playoff Game (Wild Ca 1/9 at Cincinnati AFC Playoff Game (Division	30 45 33 34 17 28 423 rd) 18	9 10 20 27 20 12 319	[W]  [L]  [W]  [W]  [W]  [L]  [W]
12/7 Washington 12/13 at Buffalo 12/21 at Cincinnati 12/27 Indianapolis 1/3 at Cleveland (H 7-1, A 5-3) AFC Playoff Game (Wild	19 17 15 17 28 22 416 Card)	14 23 26 27 24 24 312	[L] [L] [L] [W]	12/16 New England 12/23 at New Orleans 12/30 Cincinnati (H 5-3, A 4-3-1)  2017 Mike Tomlin  W-13, L-3 St 9/10 at Cleveland 9/17 Minnesota 9/24 at Chicago (OT) 10/1 at Baltimore 10/8 Jacksonville 10/15 at Kansas City 10/22 Cincinnati 10/29 at Detroit 11/15 Bye Week 11/12 at Indianapolis 11/16 Tennessee	28 16 428 21 26 17 26 9 19 29 20 20	31 13 360 0pp. 18 9 23 9 30 13 14 15	[L] [W] [W] [W] [L] [W] [U] [W] [W] [W]	11/15 Cleveland 11/22 Bye Week 11/29 at Seattle 12/6 Indianapolis 12/13 at Cincinnati 12/20 Denver 12/27 at Baltimore 1/3 at Cleveland (H 6-2, A 4-4) AFC Playoff Game (Wild Ca 1/9 at Cincinnati AFC Playoff Game (Division	30 45 33 34 17 28 423 rd) 18	9 10 20 27 20 12 319	[W]  [L]  [W]  [W]  [W]  [L]  [W]
12/7 Washington 12/13 at Buffalo 12/21 at Cincinnati 12/27 Indianapolis 1/3 at Cleveland (H 7-1, A 5-3) AFC Playoff Game (Wild	19 17 15 17 28 22 416 Card)	14 23 26 27 24 24 312	[L] [L] [L] [W]	12/16 New England 12/23 at New Orleans 12/30 Cincinnati (H 5-3,A 4-3-1)  2017 Mike Tomlin W-13,L-3 St 9/10 at Cleveland 9/17 Minnesota 9/24 at Chicago (0T) 10/1 at Baltimore 10/8 Jacksonville 10/15 at Kansas City 10/22 Cincinnati 10/29 at Detroit 11/15 Bye Week 11/12 at Indianapolis 11/16 Tennessee 11/26 Green Bay	28 16 428 21 26 17 26 9 19 20 20 40 31	31 13 360 Opp. 18 9 23 9 30 13 14 15 17 17 28	[L] [W] [W] [W] [W] [W] [W] [W] [W] [W] [W	11/15 Cleveland 11/22 Bye Week 11/29 at Seattle 12/6 Indianapolis 12/13 at Cincinnati 12/20 Denver 12/27 at Baltimore 1/3 at Cleveland (H 6-2, A 4-4) AFC Playoff Game (Wild Ca 1/9 at Cincinnati AFC Playoff Game (Division	30 45 33 34 17 28 423 rd) 18	9 10 20 27 20 12 319	[W]  [L]  [W]  [W]  [W]  [L]  [W]
12/7 Washington 12/13 at Buffalo 12/21 at Cincinnati 12/27 Indianapolis 1/3 at Cleveland (H 7-1, A 5-3) AFC Playoff Game (Wild	19 17 15 17 28 22 416 Card)	14 23 26 27 24 24 312	[L] [L] [L] [W]	12/16 New England 12/23 at New Orleans 12/30 Cincinnati (H 5-3,A 4-3-1)  2017 Mike Tomlin W-13,L-3 St 9/10 at Cleveland 9/17 Minnesota 9/24 at Chicago (OT) 10/1 at Baltimore 10/8 Jacksonville 10/15 at Kansas City 10/22 Cincinnati 10/29 at Detroit 11/5 Bye Week 11/12 at Indianapolis 11/16 Tennessee 11/26 Green Bay 12/4 at Cincinnati	28 16 428 21 26 17 26 9 19 29 20 20 40 31 23	31 13 360 Opp. 18 9 23 9 30 13 14 15 17 28 20	[W] [W] [W] [W] [L] [W] [W] [W] [W] [W] [W] [W]	11/15 Cleveland 11/22 Bye Week 11/29 at Seattle 12/6 Indianapolis 12/13 at Cincinnati 12/20 Denver 12/27 at Baltimore 1/3 at Cleveland (H 6-2, A 4-4) AFC Playoff Game (Wild Ca 1/9 at Cincinnati AFC Playoff Game (Division	30 45 33 34 17 28 423 rd) 18	9 10 20 27 20 12 319	[W]  [L]  [W]  [W]  [W]  [L]  [W]
12/7 Washington 12/13 at Buffalo 12/21 at Cincinnati 12/27 Indianapolis 1/3 at Cleveland (H 7-1, A 5-3) AFC Playoff Game (Wild	19 17 15 17 28 22 416 Card)	14 23 26 27 24 24 312	[L] [L] [L] [W]	12/16 New England 12/23 at New Orleans 12/30 Cincinnati (It 5-3, A 4-3-1)  2017 Mike Tomlin  W-13, L-3 St 9/10 at Cleveland 9/17 Minnesota 9/24 at Chicago (OT) 10/1 at Baltimore 10/8 Jacksonville 10/15 at Kansas City 10/22 Cincinnati 10/29 at Detroit 11/15 Bye Week 11/12 at Indianapolis 11/16 Tennessee 11/26 Green Bay 12/4 at Cincinnati 12/10 Baltimore	28 16 428 21 26 17 26 9 19 29 20 20 40 31 23 39	31 13 360 0pp. 18 9 23 9 30 13 14 15 17 28 20 38	[W] [W] [W] [W] [L] [W] [W] [W] [W] [W] [W] [W] [W]	11/15 Cleveland 11/22 Bye Week 11/29 at Seattle 12/6 Indianapolis 12/13 at Cincinnati 12/20 Denver 12/27 at Baltimore 1/3 at Cleveland (H 6-2, A 4-4) AFC Playoff Game (Wild Ca 1/9 at Cincinnati AFC Playoff Game (Division	30 45 33 34 17 28 423 rd) 18	9 10 20 27 20 12 319	[W]  [L]  [W]  [W]  [W]  [L]  [W]
12/7 Washington 12/13 at Buffalo 12/21 at Cincinnati 12/27 Indianapolis 1/3 at Cleveland (H 7-1, A 5-3) AFC Playoff Game (Wild	19 17 15 17 28 22 416 Card)	14 23 26 27 24 24 312	[L] [L] [L] [W]	12/16 New England 12/23 at New Orleans 12/30 Cincinnati (It 5-3, A 4-3-1)  2017 Mike Tomlin  W-13, L-3 St 9/10 at Cleveland 9/17 Minnesota 9/24 at Chicago (OT) 10/1 at Baltimore 10/8 Jacksonville 10/15 at Kansas City 10/22 Cincinnati 10/29 at Detroit 11/15 Bye Week 11/12 at Indianapolis 11/16 Tennessee 11/26 Green Bay 12/4 at Cincinnati 12/10 Baltimore 12/17 New England	28 16 428 21 26 17 26 9 19 29 20 20 40 31 23	31 13 360 0pp. 18 9 23 9 30 13 14 15 17 17 28 20 38 27	[L] [W] [W] [W] [W] [W] [W] [W] [W] [W] [W	11/15 Cleveland 11/22 Bye Week 11/29 at Seattle 12/6 Indianapolis 12/13 at Cincinnati 12/20 Denver 12/27 at Baltimore 1/3 at Cleveland (H 6-2, A 4-4) AFC Playoff Game (Wild Ca 1/9 at Cincinnati AFC Playoff Game (Division	30 45 33 34 17 28 423 rd) 18	9 10 20 27 20 12 319	[W]  [L]  [W]  [W]  [W]  [L]  [W]
12/7 Washington 12/13 at Buffalo 12/21 at Cincinnati 12/27 Indianapolis 1/3 at Cleveland (H7-1,A5-3) AFC Playoff Game (Wild	19 17 15 17 28 22 416 Card)	14 23 26 27 24 24 312	[L] [L] [L] [W]	12/16 New England 12/23 at New Orleans 12/30 Cincinnati (It 5-3, A 4-3-1)  2017 Mike Tomlin  W-13, L-3 St 9/10 at Cleveland 9/17 Minnesota 9/24 at Chicago (OT) 10/1 at Baltimore 10/8 Jacksonville 10/15 at Kansas City 10/22 Cincinnati 10/29 at Detroit 11/15 Bye Week 11/12 at Indianapolis 11/16 Tennessee 11/26 Green Bay 12/4 at Cincinnati 12/10 Baltimore	28 16 428 21 26 17 26 9 19 29 20 40 31 23 39 24	31 13 360 0pp. 18 9 23 9 30 13 14 15 17 28 20 38 27 6	[W] [W] [W] [W] [L] [W] [W] [W] [W] [W] [W] [W] [W]	11/15 Cleveland 11/22 Bye Week 11/29 at Seattle 12/6 Indianapolis 12/13 at Cincinnati 12/20 Denver 12/27 at Baltimore 1/3 at Cleveland (H 6-2, A 4-4) AFC Playoff Game (Wild Ca 1/9 at Cincinnati AFC Playoff Game (Division	30 45 33 34 17 28 423 rd) 18	9 10 20 27 20 12 319	[W]  [L]  [W]  [W]  [W]  [L]  [W]

399 327

42 45 [W]

(H 6-2, A 7-1)

AFC Playoff Game (Divisional)
1/14 Jacksonville 42

2014	Mike Tomli	n			2011 Mike Tomlin	
W- 11, L		Steelers	Opp.		W- 12, L- 4 Steelers	(
,	Cleveland	30	27 26	[W]		
	at Baltimore at Carolina	37	19	[L] [W]	9/18 Seattle 24 9/25 at Indianapolis 23	
	Tampa Bay	24	27	[L]	10/2 at Houston 10	
	at Jacksonville		9	[W]	10/9 Tennessee 38	
,	at Cleveland	10	31	[L]	10/16 Jacksonville 17	
	Houston	30	23	[W]	10/23 at Arizona 32	
	Indianapolis	51	34	[W]	10/30 New England 25	
11/2	Baltimore	43	23	[W]	11/6 Baltimore 20	
	at N.Y. Jets	13	20	[L]	11/13 at Cincinnati 24	
	at Tennessee	27	24	[W]		
	Bye Week				11/27 at Kansas City 13	
	New Orleans	32	35	[L]		
	at Cincinnati	42	21	[W]	12/8 Cleveland 14	
	at Atlanta Kansas City	27 20	20 12	[W]	12/19 at San Francisco 3 12/24 St. Louis 27	
,	Cincinnati	27	17	[W]	,	
H 5-3, A		436	368	[W]	(H 7-1, A 5-3) 325	
	voff Game (Wild		300		AFC Playoff Game (Wild Card)	٠
	Baltimore	17	30	[L]		
2013				. ,	2010 Mike Tomlin	
V- 8, L-	8	Steelers	Орр.		W- 12, L- 4 Steelers	
	Tennessee	9	16	[L]		
	at Cincinnati	10	20	[L]	9/19 at Tennessee 19	
	Chicago	23	40	[L]		
9/29	at Minnesota (Lo	ndon)27	34	[L]	10/3 Baltimore 14	
10/6	Bye Week				10/10 Bye Week	
	at N.Y. Jets	19	6	[W]	10/17 Cleveland 28	
	Baltimore	19	16	[W]	10/24 at Miami 23	
	at Oakland	18	21	[L]	10/31 at New Orleans 10	
	at New Englan		55	[L]		
	Buffalo	23	10	[W]	11/14 New England 26	
	Detroit	37 27	27 11	[W]		
	at Cleveland at Baltimore	20	22	[W]		
	Miami	28	34	[L]	12/12 Cincinnati 23	
	Cincinnati	30	20	[W]		
	at Green Bay	38	31	[W]	12/23 Carolina 27	
	Cleveland	20	7	[W]		
H 5-3, A	3-5)	379	370		(H 5-3, A 7-1) 375	2
2012	Mike Tomli	n			AFC Playoff Game (Divisional)	
V- 8, L-	8	Steelers	Орр.		1/15 Baltimore 31  AFC Championship Game	
	at Denver	19	31	[L]		
	N.Y. Jets	27	10	[W]	Super Bowl XLV (North Texas)	
	at Oakland	31	34	[L]		
9/30	Bye Week			. ,		
10/7	Philadelphia	16	14	[W]	2009 Mike Tomlin	
10/11	at Tennessee	23	26	[L]	W- 9, L- 7 Steelers	
	at Cincinnati	24	17	[W]	9/10 Tennessee (OT) 13	
	Washington	27	12	[W]	9/20 at Chicago 14	
	at N.Y. Giants	24	20	[W]		
	Kansas City (C		13	[W]	10/4 San Diego 38	
	Baltimore	10	13	[L]		
	at Cleveland	14	20	[L]	10/18 Cleveland 27	
,	at Baltimore	23	20 34	[W]		
12/9	San Diego			[L]	11/1 Bye Week 11/9 at Denver 28	
	at Dallas (OT) Cincinnati	24 10	27 13	[L]	11/9 at Denver 28 11/15 Cincinnati 12	
	Cleveland	24	10	[W]		
H 5-3, A		336	314	[vv]	11/29 at Railsas City (01)24 11/29 at Baltimore (0T) 17	
0 0, 7	,	550	314		12/6 Oakland 24	
					12/10 at Cleveland 6	
					12/20 Green Bay 37	
					12/27 Baltimore 23	
					1/3 at Miami 30	
					(11.0.0.4.0.5)	

2011 Mike Tomlir	1			2008 Mike Tomlin			
						0	
W- 12, L- 4 S 9/11 at Baltimore	teelers 7	<b>Opp.</b> 35	[L]	9/7 Houston	eelers 38	<b>Opp.</b> 17	[W]
9/11 at Baltimore 9/18 Seattle	24	0	[W]	9/14 at Cleveland	10	6	[W]
9/25 at Indianapolis	23	20	[W]	9/21 at Philadelphia	6	15	[L]
10/2 at Houston	10	17	[L]	9/29 Baltimore (OT)	23	20	[W]
10/9 Tennessee	38	17	[W]	10/5 at Jacksonville	26	21	[W]
10/16 Jacksonville	17	13	[W]	10/12 Bye Week 10/19 at Cincinnati	38	10	[W]
10/23 at Arizona 10/30 New England	32 25	20 17	[W]	10/26 N.Y. Giants	14	21	[L]
11/6 Baltimore	20	23	[L]	11/3 at Washington	23	6	[W]
11/13 at Cincinnati	24	17	[W]	11/9 Indianapolis	20	24	[L]
11/20 Bye Week			. ,	11/16 San Diego	11	10	[W]
11/27 at Kansas City	13	9	[W]	11/20 Cincinnati	27	10	[W]
12/4 Cincinnati	35	7	[W]	11/30 at New England	33 20	10 13	[W]
12/8 Cleveland	14	3	[W]	12/7 Dallas 12/14 at Baltimore	13	9	[W]
12/19 at San Francisc 12/24 St. Louis	27	20	[L]	12/21 at Tennessee	14	31	[L]
1/1 at Cleveland	13	9	[W]	12/28 Cleveland	31	0	[W]
(H 7-1, A 5-3)	325	227	[]	(H 6-2, A 6-2)	347	223	
AFC Playoff Game (Wild I	Card)			AFC Playoff Game (Divisio			
1/8 at Denver (OT)	23	29	[L]	1/11 San Diego	35	24	[W]
2010 Mike Tomlin	1			AFC Championship Game 1/18 Baltimore	23	14	[W]
W- 12, L- 4	teelers	Орр.		Super Bowl XLIII (Tampa		14	[**]
9/12 Atlanta (OT)	15		[W]	2/1 Arizona	27	23	[W]
9/19 at Tennessee	19	11	[W]	2007 Mike Tomlin			
9/26 at Tampa Bay	38	13	[W]				
10/3 Baltimore	14	17	[L]		eelers	Opp.	
10/10 Bye Week				9/9 at Cleveland	34	7	[W]
10/17 Cleveland	28	10	[W]	9/16 Buffalo 9/23 San Francisco	26 37	3 16	[W]
10/24 at Miami 10/31 at New Orleans	23	22	[W]	9/30 at Arizona	14	21	[L]
11/8 at Cincinnati	27	21	[L] [W]	10/7 Seattle	21	0	[W]
11/14 New England	26	39	[L]	10/14 Bye Week			
11/21 Oakland	35	3	[W]	10/21 at Denver	28	31	[L]
11/28 at Buffalo (OT)	19	16	[W]	10/28 at Cincinnati	24	13	[W]
12/5 at Baltimore	13	10	[W]	11/5 Baltimore	38	7	[W]
12/12 Cincinnati	23	7	[W]	11/11 Cleveland 11/18 at N.Y. Jets (OT)	31 16	28 19	[W]
12/19 N.Y. Jets	17	22	[L]	11/26 Miami	3	0	[L] [W]
12/23 Carolina 1/2 at Cleveland	27 41	9	[W]	12/2 Cincinnati	24	10	[W]
(H 5-3, A 7-1)	375	232	[**]	12/9 at New England	13	34	[L]
AFC Playoff Game (Divisi				12/16 Jacksonville	22	29	[L]
1/15 Baltimore	31	24	[W]	12/20 at St. Louis	41	24	[W]
AFC Championship Game				12/30 at Baltimore	21	27	[L]
1/23 N.Y. Jets	24	19	[W]	(H 7-1, A 3-5)  AFC Playoff Game (Wild Co	393	269	
Super Bowl XLV (North Te 2/6 Green Bay	25	31	[L]	1/5 Jacksonville	29	31	[L]
		31	[L]				. ,
2009 Mike Tomlin	ı						
,	teelers	Opp.			eelers	Opp.	F\ A / 7
9/10 Tennessee (OT)		10	[W]	9/7 Miami 9/18 at Jacksonville	28	17 9	[W]
9/20 at Chicago	14	17	[L]	9/24 Cincinnati	20	28	[L]
9/27 at Cincinnati 10/4 San Diego	20 38	23 28	[L] [W]	10/1 Bye Week			[-]
10/4 San Diego 10/11 at Detroit	28	20	[W]	10/8 at San Diego	13	23	[L]
10/18 Cleveland	27	14	[W]	10/15 Kansas City	45	7	[W]
10/25 Minnesota	27	17	[W]	10/22 at Atlanta (OT)	38	41	[L]
11/1 Bye Week				10/29 at Oakland 11/5 Denver	13	20 31	[L]
11/9 at Denver	28	10	[W]	11/12 New Orleans	38	31	[W]
11/15 Cincinnati	12	18	[L]	11/19 at Cleveland	24	20	[W]
11/22 at Kansas City 11/29 at Baltimore (0		27 20	[L]	11/26 at Baltimore	0	27	[L]
12/6 Oakland	24	27	[L]	12/3 Tampa Bay	20	3	[W]
12/10 at Cleveland	6	13	[L]	12/7 Cleveland 12/17 at Carolina	27 37	7	[W]
12/20 Green Bay	37	36	[W]	12/17 at Carolina 12/24 Baltimore	7	31	[W]
12/27 Baltimore	23	20	[W]	12/31 at Cincinnati (OT		17	[W]
1/3 at Miami	30	24	[W]	(H 5-3, A 3-5)	353	315	
(H 6-2, A 3-5)	368	324					

2005 Bill Cowher				2002	Bill Cowher				1999	Bill Cowher			
	elers	Орр.		W- 10, L		elers	Opp.		W- 6, L-		elers	Орр.	
9/11 Tennessee	34	7			at New England	14	30	[L]	,	at Cleveland	43	0	[W]
9/18 at Houston	27	7	[W]	9/15	Oakland	17	30	[L]		at Baltimore	23	20	[W]
9/25 New England	20	23	[L]		Bye Week				9/26	Seattle	10	29	[L]
10/2 Bye Week					Cleveland (OT) ***		13	[W]	10/3	Jacksonville	3	17	[L]
10/10 at San Diego	24	22	[W]		at New Orleans	29	32	[L]	10/10	at Buffalo	21	24	[L]
10/16 Jacksonville (OT)		23	[L]		at Cincinnati	34	7	[W]		at Cincinnati	17	3	[W]
10/23 at Cincinnati	27	13	[W]		Indianapolis at Baltimore	28 31	10 18	[W]	,	Atlanta	13	9	[W]
10/31 Baltimore 11/6 at Green Bay	20	19 10	[W]		at Cleveland	23	20	[W]		Bye Week			0.10
11/13 Cleveland	34	21	[W]		Atlanta (OT)	34	34	[T]		at San Francisco	27	6	[W]
11/20 at Baltimore (OT)	13	16	[L]		at Tennessee	23	31	[L]		Cleveland	15	16	[L]
11/28 at Indianapolis	7	26	[L]		Cincinnati	29	21			at Tennessee Cincinnati	10 20	16 27	[L]
12/4 Cincinnati	31	38	[L]	12/1	at Jacksonville	25	23	[W]		at Jacksonville	6	20	[L]
12/11 Chicago	21	9	[W]		Houston	6	24	[L]		Baltimore	24	31	[L]
12/18 at Minnesota	18	3	[W]		Carolina	30	14	[W]		at Kansas City	19	35	[L]
12/24 at Cleveland	41	0	[W]		at Tampa Bay	17	7	[W]		Carolina	30	20	[W]
1/1 Detroit (H 5-3, A 6-2)	35 <b>389</b>	21 <b>258</b>	[W]	12/29 (H 5-2-1	Baltimore	34 <b>390</b>	31 <b>345</b>	[W]	1/2	Tennessee	36	47	[L]
AFC Playoff Game (Wild Car		256		•	voff Game (Wild Car		343		(H 2-6,	A 4-4)	317	320	
1/8 at Cincinnati	31	17	[W]		Cleveland	36	33	[W]	1998	Bill Cowher			
AFC Playoff Game (Division			[]		yoff Game (Division		-	[]					
1/15 at Indianapolis	21	18	[W]		at Tennessee (OT		34	[L]	W- 7, L-		elers	Opp.	
AFC Championship Game					her's 100th win				,	at Baltimore	20	13	[W]
1/22 at Denver	34	17	[W]							Chicago	17	12	[W]
Super Bowl XL (Detroit)				2001	Bill Cowher					at Miami	13	21 10	[L]
2/5 Seattle	21	10	[W]	W- 13, L		elers	Opp.			Seattle Bye Week	13	10	[W]
2004 Bill Cowher					at Jacksonville	3	21	[L]		at Cincinnati	20	25	[L]
W- 15. L- 1 Ste	elers	Орр.			Bye Week	00	0	DAG		Baltimore	16	6	[W]
9/12 Oakland	24	21			at Buffalo	20	3	[W]		at Kansas City	20	13	[W]
9/19 at Baltimore	13	30	[L]		Cincinnati at Kansas City	16 20	7 17	[W]	11/1	Tennessee	31	41	[L]
9/26 at Miami	13	3	[W]		at Tampa Bay	17	10	[W]	11/9	Green Bay	27	20	[W]
10/3 Cincinnati	28	17	[W]		Tennessee	34	7	[W]	11/15	at Tennessee	14	23	[L]
10/10 Cleveland	34	23	[W]		Baltimore	10	13	[L]	11/22	Jacksonville	30	15	[W]
10/17 at Dallas	24	20	[W]	11/11	at Cleveland (OT)	15	12	[W]		at Detroit (OT)	16	19	[L]
10/24 Bye Week	24	20	DA/I	11/18	Jacksonville	20	7	[W]		New England	9	23	[L]
10/31 New England 11/7 Philadelphia	34 27	20	[W]		at Tennessee	34	24	[W]		at Tampa Bay	3	16	[L]
11/14 at Cleveland	24	10	[W]		Minnesota	21	16	[W]	, .	Cincinnati	24	25	[L]
11/21 at Cincinnati	19	14			N.Y. Jets	18	7	[W]		at Jacksonville	3 <b>263</b>	21 <b>303</b>	[L]
11/28 Washington	16	7	[W]		at Baltimore Detroit	26 47	21	[W]	(H 5-3,	A 2-0)	203	303	
12/5 at Jacksonville	17	16	[W]	,	at Cincinnati (OT)		14 26	[W]	1997	Bill Cowher			
12/12 N.Y. Jets	17	6	[W]		Cleveland	28	7	[W]	W- 11, L	- 5 Ste	elers	Opp.	
12/18 at N.Y. Giants	33	30	[W]	(H 7-1,		352	212	[]		Dallas	7	37	[L]
,			[W]	AFC Pla	yoff Game (Division	al)			9/7	Washington		13	[W]
12/26 Baltimore	20	7								1500	14		
12/26 Baltimore 1/2 at Buffalo	29	24	[W]		Baltimore	27	10	[W]		AFC Central Bye \			
12/26 Baltimore 1/2 at Buffalo (H 8-0, A 7-1)	29 <b>372</b>		[W]	1/20	Baltimore Impionship Game	27	10	[W]	9/14	at Jacksonville		30	[L]
12/26 Baltimore 1/2 at Buffalo (H 8-0, A 7-1) AFC Playoff Game (Division	29 <b>372</b> al)	24 <b>251</b>		1/20 AFC Cho		27 17	10 24	[W]	9/14 9/22		Week 21 37		[L] [W]
12/26 Baltimore 1/2 at Buffalo (H 8-0,A 7-1) AFC Playoff Game (Division 1/15 N.Y. Jets (OT)	29 <b>372</b>	24	[W]	1/20 AFC Cha 1/27	ampionship Game			-	9/14 9/22 9/28 10/5	at Jacksonville Tennessee at Baltimore	Week 21 37 42	30 24 34	[W]
12/26 Baltimore 1/2 at Buffalo (H 8-0, A 7-1) AFC Playoff Game (Division	29 <b>372</b> al)	24 <b>251</b>	[W]	1/20 AFC Cha 1/27 • Origin	New England nally Scheduled 9/16			-	9/14 9/22 9/28 10/5 10/12	at Jacksonville Tennessee at Baltimore Indianapolis	Week 21 37 42 24	30 24 34 22	[W] [W]
12/26 Baltimore 1/2 at Buffalo (H 8-0,A 7-1) AFC Playoff Game (Division 1/15 N.Y. Jets (OT) AFC Championship Game 1/23 New England	29 372 al) 20	24 <b>251</b> 17		1/20 AFC Cho 1/27 • Origin	New England nally Scheduled 9/16 Bill Cowher	17	24	-	9/14 9/22 9/28 10/5 10/12 10/19	at Jacksonville Tennessee at Baltimore Indianapolis at Cincinnati	Week 21 37 42 24 26	30 24 34 22 10	[W] [W] [W]
12/26 Baltimore 1/2 at Buffalo (H 8-0, A 7-1) AFC Playoff Game (Division 1/15 N.Y. Jets (OT) AFC Championship Game	29 372 al) 20	24 <b>251</b> 17	[W]	1/20 AFC Cha 1/27 • Origin 2000 W- 9, L-	Impionship Game New England Inally Scheduled 9/16 Bill Cowher 7 Stee	17	24 Орр.	[L]	9/14 9/22 9/28 10/5 10/12 10/19 10/26	at Jacksonville Tennessee at Baltimore Indianapolis at Cincinnati Jacksonville (OT)	Week 21 37 42 24 26 23	30 24 34 22 10 17	[W] [W] [W] [W]
12/26 Baltimore 1/2 at Buffalo (H 8-0, A 7-1) AFC Playoff Game (Division 1/15 N.Y. Jets (OT) AFC Championship Game 1/23 New England 2003 Bill Cowher W- 6, L- 10 Ste	29 372 (al) 20 27	24 251 17 41 Opp.	[W]	1/20 AFC Cha 1/27 • Origin 2000 W- 9, L- 9/3	nmpionship Game New England nally Scheduled 9/16 Bill Cowher Stee Baltimore	17	24	-	9/14 9/22 9/28 10/5 10/12 10/19 10/26 11/3	at Jacksonville Tennessee at Baltimore Indianapolis at Cincinnati Jacksonville (OT) at Kansas City	Veek 21 37 42 24 26 23 10	30 24 34 22 10 17 13	[W] [W] [W] [W] [W]
12/26 Baltimore 1/2 at Buffalo (IR 3-0, A 7-1) AFC Playoff Game (Division 1/15 N.Y. Jets (OT) AFC Championship Game 1/23 New England 2003 Bill Cowher W- 6, L- 10 Ste 9/7 Baltimore	29 372 (al) 20 27 elers 34	24 251 17 41 <b>Opp.</b>	[W] [L]	1/20 AFC Cha 1/27 • Origin 2000 W- 9, L- 9/3 9/10	napionship Game New England nally Scheduled 9/16 Bill Cowher Stee Baltimore Bye Week	elers 0	24 <b>Opp.</b> 16	[L]	9/14 9/22 9/28 10/5 10/12 10/19 10/26 11/3 11/9	at Jacksonville Tennessee at Baltimore Indianapolis at Cincinnati Jacksonville (OT) at Kansas City Baltimore	Week 21 37 42 24 26 23	30 24 34 22 10 17	[W] [W] [W] [W] [L] [W]
12/26 Baltimore 1/2 at Buffalo (H 8-0,A 7-1) AFC Playoff Game (Division 1/15 N.Y. Jets (OT) AFC Championship Game 1/23 New England 2003 Bill Cowher W-6, L-10 Ste 9/7 Baltimore 9/14 at Kansas City	29 372 (al) 20 27 elers 34 20	24 251 17 41 <b>Opp.</b> 15 41	[W] [L] [W] [L]	1/20 AFC Cha 1/27 • Origin 2000 W- 9, L- 9/3 9/10 9/17	nmpionship Game New England nally Scheduled 9/16 Bill Cowher Stee Baltimore	17 elers 0 20	24 <b>Opp.</b> 16 23		9/14 9/22 9/28 10/5 10/12 10/19 10/26 11/3 11/9	at Jacksonville Tennessee at Baltimore Indianapolis at Cincinnati Jacksonville (OT) at Kansas City	Week 21 37 42 24 26 23 10 37	30 24 34 22 10 17 13	[W] [W] [W] [W] [W]
12/26 Baltimore 1/2 at Buffalo (H8-0, A7-1) AFC Playoff Game (Division 1/15 N.Y. Jets (OT) AFC Championship Game 1/23 New England 2003 Bill Cowher W- 6, L- 10 Ste 9/7 Baltimore 9/14 at Kansas City 9/21 at Cincinnati	29 372 (al) 20 27 elers 34 20 17	24 251 17 41 0pp. 15 41 10	[W] [L] [W] [W]	1/20  AFC Cha 1/27  • Origin  2000  W- 9, L-  9/3  9/10  9/17  9/24	mpionship Game New England nally Scheduled 9/16 Bill Cowher Stee Baltimore Bye Week at Cleveland Tennessee	elers 0	24 <b>Opp.</b> 16		9/14 9/22 9/28 10/5 10/12 10/19 10/26 11/3 11/9 11/16 11/23	at Jacksonville Tennessee at Baltimore Indianapolis at Cincinnati Jacksonville (OT) at Kansas City Baltimore Cincinnati	Week 21 37 42 24 26 23 10 37 20	30 24 34 22 10 17 13 0 3	[W] [W] [W] [W] [W] [L] [W]
12/26 Baltimore 1/2 at Buffalo (H 8-0, A7-1) AFC Playoff Game (Division 1/15 N.Y. Jets (OT) AFC Championship Game 1/23 New England 2003 Bill Cowher W- 6, L- 10 Ste 9/7 Baltimore 9/14 at Kansas City 9/21 at Cincinnati 9/28 Tennessee	29 372 (al) 20 27 elers 34 20 17 13	24 251 17 41 0pp. 15 41 10 30	[W] [L] [W] [L] [W] [L]	1/20  AFC Cha 1/27  • Origin  2000  W- 9, L- 9/3 9/10 9/17 9/24 10/1	napionship Game New England nally Scheduled 9/16 Bill Cowher Stee Baltimore Bye Week at Cleveland	17 elers 0 20 20	0pp. 16 23 23		9/14 9/22 9/28 10/5 10/12 10/19 10/26 11/3 11/9 11/16 11/23 11/30	at Jacksonville Tennessee at Baltimore Indianapolis at Cincinnati Jacksonville (OT) at Kansas City Baltimore Cincinnati at Philadelphia	Week 21 37 42 24 26 23 10 37 20	30 24 34 22 10 17 13 0 3	[W] [W] [W] [W] [W] [L] [W] [W]
12/26 Baltimore 1/2 at Buffalo (H8-0,A 7-1) AFC Playoff Game (Division 1/15 N.Y. Jets (OT) AFC Championship Game 1/23 New England 2003 Bill Cowher W- 6, L-10 Ste 9/7 Baltimore 9/14 at Kansas City 9/21 at Cincinnati 9/28 Tennessee 10/5 Cleveland	29 372 (al.) 20 27 elers 34 20 17 13 13	24 251 17 41 0pp. 15 41 10 30 33	[W] [L] [W] [L] [W] [L] [L]	1/20 AFC Che 1/27 • Origin 2000 W- 9, L- 9/3 9/10 9/17 9/24 10/1 10/8	mpionship Game New England nally Scheduled 9/16  Bill Cowher 7 Ster Baltimore Bye Week at Cleveland Tennessee at Jacksonville	17 elers 0 20 20 24	0pp. 16 23 23 13	[L] [L] [L] [L] [W]	9/14 9/22 9/28 10/5 10/12 10/19 10/26 11/3 11/9 11/16 11/23 11/30 12/7 12/13	at Jacksonville Tennessee at Baltimore Indianapolis at Cincinnati Jacksonville (OT) at Kansas City Baltimore Cincinnati at Philadelphia at Arizona (OT) Denver at New England (	Week 21 37 42 24 26 23 10 37 20 26 35	30 24 34 22 10 17 13 0 3 23 20 24	[W] [W] [W] [W] [L] [W] [W] [L] [W]
12/26 Baltimore 1/2 at Buffalo (H8-0, A7-1) AFC Playoff Game (Division 1/15 N.Y. Jets (OT) AFC Championship Game 1/23 New England 2003 Bill Cowher W- 6, L- 10 Ste 9/7 Baltimore 9/14 at Kansas City 9/21 at Cincinnati 9/28 Tennessee 10/5 Cleveland 10/12 at Denver	29 372 (al) 20 27 elers 34 20 17 13	24 251 17 41 0pp. 15 41 10 30	[W] [L] [W] [L] [W] [L]	1/20 AFC Che 1/27 • Origin 2000 W- 9, L- 9/3 9/10 9/17 9/24 10/1 10/8 10/15	mpionship Game New England nally Scheduled 9/16  Bill Cowher  T Stee Baltimore Bye Week at Cleveland Tennessee at Jacksonville at N.Y. Jets	17 elers 0 20 20 24 20	0pp. 16 23 23 13 3	[L]  [L]  [L]  [L]  [W]  [W]	9/14 9/22 9/28 10/5 10/12 10/19 10/26 11/3 11/16 11/23 11/30 12/7 12/13 12/21	at Jacksonville Tennessee at Baltimore Indianapolis at Cincinnati Jacksonville (OT) at Kansas City Baltimore Cincinnati at Philadelphia at Arizona (OT) Denver at New England ( at Tennessee	Week 21 37 42 24 26 23 10 37 20 26 35 OT)24 6	30 24 34 22 10 17 13 0 3 23 20 24 21 16	[W] [W] [W] [W] [L] [W] [W] [L] [W]
12/26 Baltimore 1/2 at Buffalo (H8-0,A 7-1) AFC Playoff Game (Division 1/15 N.Y. Jets (OT) AFC Championship Game 1/23 New England 2003 Bill Cowher W- 6, L-10 Ste 9/7 Baltimore 9/14 at Kansas City 9/21 at Cincinnati 9/28 Tennessee 10/5 Cleveland	29 372 (al.) 20 27 elers 34 20 17 13 13	24 251 17 41 0pp. 15 41 10 30 33	[W] [L] [W] [L] [W] [L] [L]	1/20  AFC Che 1/27  • Origin  2000  W- 9, L-  9/3  9/10  9/17  9/24  10/1  10/8  10/15  10/22  10/29	mpionship Game New England nally Scheduled 9/16  Bill Cowher 7 Stee Baltimore Bye Week at Cleveland Tennessee at Jacksonville at N.Y. Jets Cincinnati Cleveland at Baltimore	17 elers 0 20 20 24 20 15 22 9	0pp. 16 23 23 13 3 0 0 6	[L]  [L]  [L]  [K]  [W]  [W]  [W]  [W]	9/14 9/22 9/28 10/5 10/12 10/19 10/26 11/3 11/16 11/23 11/30 12/7 12/13 12/21 (H7-1,	at Jacksonville Tennessee at Baltimore Indianapolis at Cincinnati Jacksonville (OT) at Kansas City Baltimore Cincinnati at Philadelphia at Arizona (OT) Denver at New England ( at Tennessee A 4-4)	Week 21 37 42 24 26 23 10 37 20 26 35 OT)24 6 372	30 24 34 22 10 17 13 0 3 23 20 24 21 16	[W] [W] [W] [W] [L] [W] [W] [L] [W] [W]
12/26 Baltimore 1/2 at Buffalo (H8-0, A7-1) AFC Playoff Game (Division 1/15 N.Y. Jets (OT) AFC Championship Game 1/23 New England 2003 Bill Cowher W- 6, L- 10 Ste 9/7 Baltimore 9/14 at Kansas City 9/21 at Cincinnati 9/28 Tennessee 10/5 Cleveland 10/12 at Denver 10/19 Bye Week 10/26 St. Louis *** 11/2 at Seattle	29 372 101 20 27 27 20 17 13 13 14 21 16	24 251 17 41 0pp. 15 41 10 30 33 17 33 23	[W] [L] [W] [L] [W] [L] [L] [L]	1/20 AFC Cha 1/27 Origin 2000 W- 9, L- 9/3 9/10 9/17 9/24 10/1 10/8 10/15 10/22 10/29 11/5	mpionship Game New England nally Scheduled 9/16  Bill Cowher  7 Stee Baltimore Bye Week at Cleveland Tennessee at Jacksonville at N.Y. Jets Cincinnati Cleveland at Baltimore at Tennessee	17 elers 0 20 20 24 20 15 22 9 7	24 Opp. 16 23 23 13 3 0 0 6 9	[L]  [L]  [L]  [W]  [W]  [W]  [W]  [W]	9/14 9/22 9/28 10/5 10/12 10/19 10/26 11/3 11/9 11/16 11/23 11/30 12/7 12/13 12/21 (H 7-1,	at Jacksonville Tennessee at Baltimore Indianapolis at Cincinnati Jacksonville (OT) at Kansas City Baltimore Cincinnati at Philadelphia at Arizona (OT) Denver at New England ( at Tennessee A 4-4) yoff Game (Division	Week 21 37 42 24 26 23 10 37 20 26 35 OT)24 6 372 adl	30 24 34 22 10 17 13 0 3 23 20 24 121 16 307	[W] [W] [W] [W] [L] [W] [L] [W] [L] [W] [W]
12/26 Baltimore 1/2 at Buffalo (H8-0, A7-1) AFC Playoff Game (Division 1/15 N.Y. Jets (OT) AFC Championship Game 1/23 New England 2003 Bill Cowher W-6, L-10 Ste 9/7 Baltimore 9/14 at Kansas City 9/21 at Cincinnati 9/28 Tennessee 10/5 Cleveland 10/12 at Denver 10/19 Bye Week 10/26 St. Louis*** 11/2 at Seattle 11/9 Arizona	29 372 20 27 elers 34 20 17 13 14 21 16 28	24 251 17 41 0pp. 15 41 10 30 33 17 33 23 15	[W] [L] [W] [L] [U] [L] [L] [L] [L] [U]	1/20 AFC Che 1/27 Origin 2000 W- 9, L- 9/3 9/10 9/17 9/24 10/1 10/8 10/15 10/22 10/29 11/5 11/12	mpionship Game New England nally Scheduled 9/16  Bill Cowher 7 Ster Baltimore Bye Week at Cleveland Tennessee at Jacksonville at N.Y. Jets Cincinnati Cleveland at Baltimore at Tennessee Philadelphia (OT)	17 elers 0 20 20 24 20 15 22 9 7 23	24 Opp. 16 23 23 13 3 0 0 6 9 26	[L]  [L]  [L]  [W]  [W]  [W]  [W]  [W]	9/14 9/22 9/28 10/5 10/12 10/19 10/26 11/3 11/9 11/16 11/23 11/30 12/7 12/13 12/21 (H 7-1, AFC Pla	at Jacksonville Tennessee at Baltimore Indianapolis at Cincinnati Jacksonville (OT) at Kansas City Baltimore Cincinnati at Philadelphia at Arizona (OT) Denver at New England ( at Tennessee A 4-4) yoff Game (Division New England	Week 21 37 42 24 26 23 10 37 20 26 35 OT)24 6 372	30 24 34 22 10 17 13 0 3 23 20 24 121 16 307	[W] [W] [W] [W] [L] [W] [W] [L] [W] [W]
12/26 Baltimore 1/2 at Buffalo (H8-0,A.7-1) AFC Playoff Game (Division 1/15 N.Y. Jets (OT) AFC Championship Game 1/23 New England 2003 Bill Cowher W- 6, L- 10 Ste 9/7 Baltimore 9/14 at Kansas City 9/21 at Cincinnati 9/28 Tennessee 10/5 Cleveland 10/12 at Denver 10/19 Bye Week 10/26 St. Louis *** 11/2 at Seattle 11/9 Arizona 11/17 at San Francisco	29 372 20 27 elers 34 20 17 13 14 21 16 28 14	24 251 17 41 0ppp. 15 41 10 30 33 17 33 23 15 30	[W] [L] [W] [U] [U] [U] [U] [U] [U] [U] [U] [U] [U	1/20 AFC Chd 1/27 • Origin 2000 W- 9, L- 9/3 9/10 9/17 9/24 10/1 10/8 10/15 10/22 10/29 11/5 11/12 11/19	mpionship Game New England nally Scheduled 9/16  Bill Cowher  7 Ster Baltimore Bye Week at Cleveland Tennessee at Jacksonville at N.Y. Jets Cincinnati Cleveland at Baltimore at Tennessee at Tennessee at Tennessee at Tennessee Tennessee At Baltimore at Tennessee	17 elers 0 20 20 24 20 15 22 9 7 23 24	24 Opp. 16 23 23 13 3 0 0 6 9 26 34		9/14 9/22 9/28 10/5 10/12 10/19 10/26 11/3 11/9 11/16 11/23 11/30 12/17 12/13 12/21 (H 7-1, AFC Pla	at Jacksonville Tennessee at Baltimore Indianapolis at Cincinnati Jacksonville (OT) at Kansas City Baltimore Cincinnati at Philadelphia at Arizona (OT) Denver at New England ( at Tennessee A 4-4) yoff Game [Division New England Impionship Game Invision In	Neek 21 37 42 24 26 23 10 37 20 26 35 OT)24 6 372 aul) 7	30 24 34 22 10 17 13 0 3 23 20 24 121 16 307	[W] [W] [W] [W] [W] [U] [W] [U] [W] [U] [W] [W] [W] [W] [W] [W] [W]
12/26 Baltimore 1/2 at Buffalo (H8-0, A7-1) AFC Playoff Game (Division 1/15 N.Y. Jets (OT) AFC Championship Game 1/23 New England 2003 Bill Cowher W- 6, L- 10 Ste 9/7 Baltimore 9/14 at Kansas City 9/21 at Cincinnati 9/28 Tennessee 10/5 Cleveland 10/12 at Denver 10/19 Bye Week 10/26 St. Louis *** 11/2 at Seattle 11/9 Arizona 11/17 at San Francisco 11/23 at Cleveland	29 372 20 27 27 28 14 21 16 28 14 13	24 251 17 41 0ppp. 15 41 10 30 33 17 33 23 15 30 6	[W] [L] [W] [U] [U] [U] [U] [U] [U] [U] [U] [U] [U	1/20 AFC Chd 1/27  • Origin  2000 W- 9, L- 9/3 9/10 9/17 9/24 10/1 10/8 10/15 10/22 10/29 11/5 11/12 11/19 11/26	mpionship Game New England nally Scheduled 9/16  Bill Cowher  7 Stee Baltimore Bye Week at Cleveland Tennessee at Jacksonville at N.Y. Jets Cincinnati Cleveland at Baltimore at Tennessee Philadelphia (OT) Jacksonville at Cincinnati	17 elers 0 20 20 24 20 15 22 9 7 23 24 48	24 Opp. 16 23 23 13 3 0 6 9 26 34 28	[L]  [L]  [L]  [L]  [W]  [W]  [W]  [W]	9/14 9/22 9/28 10/5 10/12 10/19 10/26 11/3 11/9 11/16 11/23 11/30 12/17 12/13 12/21 (H 7-1, AFC Pla	at Jacksonville Tennessee at Baltimore Indianapolis at Cincinnati Jacksonville (OT) at Kansas City Baltimore Cincinnati at Philadelphia at Arizona (OT) Denver at New England ( at Tennessee A 4-4) yoff Game (Division New England	Week 21 37 42 24 26 23 10 37 20 26 35 OT)24 6 372 adl	30 24 34 22 10 17 13 0 3 23 20 24 121 16 307	[W] [W] [W] [W] [L] [W] [L] [W] [L] [W] [W]
12/26 Baltimore 1/2 at Buffalo (H8-0, A7-1) AFC Playoff Game (Division 1/15 N.Y. Jets (OT) AFC Championship Game 1/23 New England 2003 Bill Cowher W-6, L-10 Ste 9/17 Baltimore 9/14 at Kansas City 9/21 at Cincinnati 9/28 Tennessee 10/5 Cleveland 10/12 at Denver 10/19 Bye Week 10/26 St. Louis *** 11/2 at Seattle 11/9 Arizona 11/17 at San Francisco 11/23 at Cleveland 11/30 Cincinnati	29 372 20 27 27 28 14 21 16 28 14 13 20	24 251 17 41 0ppp. 15 41 10 30 33 17 33 23 15 30 6 24	[W] (L) (W) (L) (W) (L) (L) (L) (L) (L) (U) (U) (U) (U) (U) (U) (U) (U) (U) (U	1/20 AFC Che 1/27 • Origin  2000 W- 9, L- 9/3 9/10 9/17 10/8 10/15 10/22 11/5 11/12 11/19 11/26 12/3	mpionship Game New England nally Scheduled 9/16  Bill Cowher 7 Ster Baltimore Bye Week at Cleveland Tennessee at Jacksonville at N.Y. Jets Cincinnati Cleveland at Baltimore at Tennessee Philadelphia (OT) Jacksonville at Cincinnati Oakland	17 elers 0 20 20 24 20 15 22 9 7 23 24 48 21	24 Opp. 16 23 23 13 3 0 6 9 26 34 28 20	[L]  [L]  [L]  [L]  [W]  [W]  [W]  [W]	9/14 9/22 9/28 10/5 10/12 10/19 10/26 11/3 11/9 11/16 11/23 11/30 12/17 12/13 12/21 (H 7-1, AFC Pla	at Jacksonville Tennessee at Baltimore Indianapolis at Cincinnati Jacksonville (OT) at Kansas City Baltimore Cincinnati at Philadelphia at Arizona (OT) Denver at New England ( at Tennessee A 4-4) yoff Game [Division New England Impionship Game Invision In	Neek 21 37 42 24 26 23 10 37 20 26 35 OT)24 6 372 aul) 7	30 24 34 22 10 17 13 0 3 23 20 24 121 16 307	[W] [W] [W] [W] [W] [U] [W] [U] [W] [U] [W] [W] [W] [W] [W] [W] [W]
12/26 Baltimore 1/2 at Buffalo (H8-0,A.7-1) AFC Playoff Game (Division 1/15 N.Y. Jets (OT) AFC Championship Game 1/23 New England 2003 Bill Cowher W-6, L-10 Ste 9/7 Baltimore 9/14 at Kansas City 9/21 at Cincinnati 9/28 Tennessee 10/5 Cleveland 10/12 at Denver 10/19 Bye Week 10/26 St. Louis *** 11/2 at Seattle 11/9 Arizona 11/17 at San Francisco 11/23 at Cleveland 11/30 Cincinnati 12/7 Oakland	29 372 20 27 20 27 20 17 13 14 21 16 28 14 13 20 27	24 251 17 41 0pp. 15 41 10 30 33 17 33 23 15 30 6 24 7	[W] [L]  [W] [L]  [W] [L] [L] [L] [L] [U] [U] [U] [W] [U] [W]	1/20 AFC Chd 1/27  • Origin  2000  W- 9, L- 9/3 9/10 9/17 9/24 10/1 10/8 10/15 10/22 11/5 11/12 11/19 11/26 12/3 12/10	mpionship Game New England nally Scheduled 9/16  Bill Cowher 7 Ster Baltimore Bye Week at Cleveland Tennessee at Jacksonville at N.Y. Jets Cincinnati Cleveland at Baltimore at Tennessee Tennessee at Jacksonville at Cincinnati Cleveland at Baltimore at Tennessee at Tennessee at Tennessee at Tennessee Altimore Altimore at Tennessee Altimore at Tennessee Altimore at Tennesse	17 elers 0 20 20 24 20 15 22 9 7 23 24 48 21 10	0pp. 16 23 23 13 3 0 6 9 26 34 28 20 30		9/14 9/22 9/28 10/5 10/12 10/19 10/26 11/3 11/9 11/16 11/23 11/30 12/17 12/13 12/21 (H 7-1, AFC Pla	at Jacksonville Tennessee at Baltimore Indianapolis at Cincinnati Jacksonville (OT) at Kansas City Baltimore Cincinnati at Philadelphia at Arizona (OT) Denver at New England ( at Tennessee A 4-4) yoff Game [Division New England Impionship Game Invision In	Neek 21 37 42 24 26 23 10 37 20 26 35 OT)24 6 372 aul) 7	30 24 34 22 10 17 13 0 3 23 20 24 121 16 307	[W] [W] [W] [W] [W] [U] [W] [U] [W] [U] [W] [W] [W] [W] [W] [W] [W]
12/26 Baltimore 1/2 at Buffalo (H8-0, A7-1) AFC Playoff Game (Division 1/15 N.Y. Jets (OT) AFC Championship Game 1/23 New England 2003 Bill Cowher W- 6, L- 10 Ste 9/7 Baltimore 9/14 at Kansas City 9/21 at Cincinnati 9/28 Tennessee 10/5 Cleveland 10/12 at Denver 10/19 Bye Week 10/26 St. Louis *** 11/2 at Seattle 11/9 Arizona 11/17 at San Francisco 11/23 at Cleveland 11/30 Cincinnati 12/7 Oakland 12/14 at N.Y. Jets	29 372 20 27 27 28 14 21 16 28 14 13 20	24 251 17 41 0pp. 15 41 10 30 33 17 33 23 15 30 6 24 7 6	[W] [L] [W] [L] [W] [L] [L] [L] [U] [U] [W] [U] [W] [U] [W] [U] [W] [U] [U] [U] [U] [U] [U] [U] [U] [U] [U	1/20 AFC Cho 1/27 • Origin  20000 W- 9, L- 9/3 9/10 9/17 10/8 10/15 10/22 10/29 11/5 11/12 11/26 12/3 12/10 12/16	mpionship Game New England nally Scheduled 9/16  Bill Cowher 7 Stee Baltimore Bye Week at Cleveland Tennessee at Jacksonville at N.Y. Jets Cincinnati Cleveland at Baltimore at Tennessee Philadelphia (OT) Jacksonville at Cincinnati Oakland at N.Y. Giants Washington	17 elers 0 20 20 24 20 15 22 23 24 48 21 10 24	24 Oppp. 16 23 23 13 3 0 6 9 26 34 28 20 30 3		9/14 9/22 9/28 10/5 10/12 10/19 10/26 11/3 11/9 11/16 11/23 11/30 12/17 12/13 12/21 (H 7-1, AFC Pla	at Jacksonville Tennessee at Baltimore Indianapolis at Cincinnati Jacksonville (OT) at Kansas City Baltimore Cincinnati at Philadelphia at Arizona (OT) Denver at New England ( at Tennessee A 4-4) yoff Game [Division New England Impionship Game Invision In	Neek 21 37 42 24 26 23 10 37 20 26 35 OT)24 6 372 aul) 7	30 24 34 22 10 17 13 0 3 23 20 24 121 16 307	[W] [W] [W] [W] [W] [U] [W] [U] [W] [U] [W] [W] [W] [W] [W] [W] [W]
12/26 Baltimore 1/2 at Buffalo (H8-0,A.7-1) AFC Playoff Game (Division 1/15 N.Y. Jets (OT) AFC Championship Game 1/23 New England 2003 Bill Cowher W-6, L-10 Ste 9/7 Baltimore 9/14 at Kansas City 9/21 at Cincinnati 9/28 Tennessee 10/5 Cleveland 10/12 at Denver 10/19 Bye Week 10/26 St. Louis *** 11/2 at Seattle 11/9 Arizona 11/17 at San Francisco 11/23 at Cleveland 11/30 Cincinnati 12/7 Oakland	29 372 20 27 20 27 20 17 13 13 14 21 16 28 14 13 20 27 0 40	24 251 17 41 0pp. 15 41 10 30 33 17 33 23 15 30 6 24 7	[W] [L]  [W] [L]  [W] [L] [L] [L] [L] [U] [U] [U] [W] [U] [W]	1/20 AFC Cho 1/27 • Origin  20000 W- 9, L- 9/3 9/10 9/17 10/8 10/15 10/22 10/29 11/5 11/12 11/26 12/3 12/10 12/16	mpionship Game New England nally Scheduled 9/16  Bill Cowher T Stee Baltimore Bye Week at Cleveland Tennessee at Jacksonville at N.Y. Jets Cincinnati Cleveland at Baltimore at Tennessee Philladelphia (OT) Jacksonville at Cincinnati Oakland at N.Y. Giants Washington at San Diego	17 elers 0 20 20 24 20 15 22 9 7 23 24 48 21 10	24 Opp. 16 23 23 13 3 0 6 9 26 34 28 20 30 3 21		9/14 9/22 9/28 10/5 10/12 10/19 10/26 11/3 11/9 11/16 11/23 11/30 12/17 12/13 12/21 (H 7-1, AFC Pla	at Jacksonville Tennessee at Baltimore Indianapolis at Cincinnati Jacksonville (OT) at Kansas City Baltimore Cincinnati at Philadelphia at Arizona (OT) Denver at New England ( at Tennessee A 4-4) yoff Game [Division New England Impionship Game Invision In	Neek 21 37 42 24 26 23 10 37 20 26 35 OT)24 6 372 aul) 7	30 24 34 22 10 17 13 0 3 23 20 24 121 16 307	[W] [W] [W] [W] [W] [U] [W] [U] [W] [U] [W] [W] [W] [W] [W] [W] [W]
12/26 Baltimore 1/2 at Buffalo (H8-0, A7-1) AFC Playoff Game (Division 1/15 N.Y. Jets (OT) AFC Championship Game 1/23 New England 2003 Bill Cowher W-6, L-10 Ste 9/7 Baltimore 9/14 at Kansas City 9/21 at Cincinnati 9/28 Tennessee 10/5 Cleveland 10/12 at Denver 10/19 Bye Week 10/26 St. Louis *** 11/2 at Seattle 11/9 Arizona 11/17 at San Francisco 11/23 at Cleveland 11/30 Cincinnati 12/7 Oakland 12/14 at N.Y. Jets 12/21 San Diego	29 372 20 27 20 27 20 17 13 13 14 21 16 28 14 13 20 27 0 40	24 251 17 41 0ppp. 15 41 10 30 33 17 33 23 15 30 6 24 7 6 24	[W] [L] [W] [L] [W] [L] [L] [L] [L] [U] [U] [U] [W] [U] [W] [U] [W] [W]	1/20 AFC Chd 1/27  • Origin 2000 W- 9, L- 9/3 9/10 9/17 9/24 10/1 10/8 10/15 10/22 11/19 11/126 12/3 12/10 12/16 12/24	mpionship Game New England nally Scheduled 9/16  Bill Cowher T Stee Baltimore Bye Week at Cleveland Tennessee at Jacksonville at N.Y. Jets Cincinnati Cleveland at Baltimore at Tennessee Philladelphia (OT) Jacksonville at Cincinnati Oakland at N.Y. Giants Washington at San Diego	17 elers 0 20 24 20 15 22 9 7 23 24 48 21 10 24 34	24 Opp. 16 23 23 13 3 0 6 9 26 34 28 20 30 3 21		9/14 9/22 9/28 10/5 10/12 10/19 10/26 11/3 11/9 11/16 11/23 11/30 12/17 12/13 12/21 (H 7-1, AFC Pla	at Jacksonville Tennessee at Baltimore Indianapolis at Cincinnati Jacksonville (OT) at Kansas City Baltimore Cincinnati at Philadelphia at Arizona (OT) Denver at New England ( at Tennessee A 4-4) yoff Game [Division New England Impionship Game Invision In	Neek 21 37 42 24 26 23 10 37 20 26 35 OT)24 6 372 aul) 7	30 24 34 22 10 17 13 0 3 23 20 24 121 16 307	[W] [W] [W] [W] [W] [U] [W] [U] [W] [U] [W] [W] [W] [W] [W] [W] [W]
12/26 Baltimore 1/2 at Buffalo (H8-0, A7-1) AFC Playoff Game (Division 1/15 N.Y. Jets (OT) AFC Championship Game 1/23 New England 2003 Bill Cowher W-6, L-10 Ste 9/7 Baltimore 9/14 at Kansas City 9/21 at Cincinnati 9/28 Tennessee 10/5 Cleveland 10/12 at Denver 10/19 Bye Week 10/26 St. Louis*** 11/2 at Seattle 11/9 Arizona 11/17 at San Francisco 11/23 at Cleveland 11/30 Cincinnati 12/7 Oakland 12/14 at N.Y. Jets 12/21 San Diego 12/28 at Baltimore (OT)	29 372 20 27 elers 34 20 17 13 13 14 21 16 28 14 13 20 27 0 40 10 10 10 10 10 10 10 10 10 1	24 251 17 41 0ppp. 15 41 10 30 33 17 33 23 15 30 6 24 7 6 24 13	[W] [L] [W] [L] [W] [L] [L] [L] [L] [U] [U] [U] [W] [U] [W] [U] [W] [W]	1/20 AFC Chd 1/27  • Origin 2000 W- 9, L- 9/3 9/10 9/17 9/24 10/1 10/8 10/15 10/22 11/19 11/126 12/3 12/10 12/16 12/24	mpionship Game New England nally Scheduled 9/16  Bill Cowher T Stee Baltimore Bye Week at Cleveland Tennessee at Jacksonville at N.Y. Jets Cincinnati Cleveland at Baltimore at Tennessee Philladelphia (OT) Jacksonville at Cincinnati Oakland at N.Y. Giants Washington at San Diego	17 elers 0 20 24 20 15 22 9 7 23 24 48 21 10 24 34	24 Opp. 16 23 23 13 3 0 6 9 26 34 28 20 30 3 21		9/14 9/22 9/28 10/5 10/12 10/19 10/26 11/3 11/9 11/16 11/23 11/30 12/17 12/13 12/21 (H 7-1, AFC Pla	at Jacksonville Tennessee at Baltimore Indianapolis at Cincinnati Jacksonville (OT) at Kansas City Baltimore Cincinnati at Philadelphia at Arizona (OT) Denver at New England ( at Tennessee A 4-4) yoff Game [Division New England Impionship Game Invision In	Neek 21 37 42 24 26 23 10 37 20 26 35 OT)24 6 372 aul) 7	30 24 34 22 10 17 13 0 3 23 20 24 121 16 307	[W] [W] [W] [W] [W] [U] [W] [U] [W] [U] [W] [W] [W] [W] [W] [W] [W]

1996	Bill Cowher				1994	Bill Cowh	er
W- 10, L		teelers	Opp.		W- 12, L		Ste
,	at Jacksonville	9	24	[L]		Dallas	
.,.	Baltimore	31	17	[W]		at Cleveland	
	Buffalo	24	6	[W]		Indianapolis	
	AFC Central Bye				10.10	at Seattle	
,	Houston	30	16	[W]		Houston	Dua V
	at Kansas City	17	7	[W]	40 /40	AFC Central I Cincinnati	Буе и
	Cincinnati	20	10	[W]	- /	at N.Y. Giant	
	at Houston	13	23	[L]	10/20	at Arizona (O	
,	at Atlanta	20	17	[W]		at Houston (	
	St. Louis	42	6	[W]	11/11	Buffalo	01)
	at Cincinnati	24	34	[L]		Miami (OT)	
	Jacksonville	28	3	[W]	11/27	at L.A. Raiders	
	at Miami	24	17	[W]		at Cincinnati	
	at Baltimore	17	31	[L]	12/11	Philadelphia	
	San Diego	16	3	[W]		Cleveland	
, .	San Francisco	15	25	[L]	12/24	at San Diego	1
	at Carolina	14	18	[L]	(H 7-1, A	A 5-3)	
(H 7-1,		344	257			yoff Game (Div	ision
	yoff Game (Wild C				1/7	Cleveland	
,	Indianapolis	42	14	[W]	AFC Cho	ımpionship Gai	ne
	yoff Game (Divisi		00		1/15	San Diego	
	at New England	3	28	[L]	1993	Bill Cowh	er
1995	Bill Cowher				W- 9. L-		Stee
W- 11, L		teelers	Opp.		9/5	San Francisc	
	Detroit	23	20	[W]	9/12	at L.A. Rams	
	at Houston	34	17	[W]		Cincinnati	
	at Miami	10	23	[L]	9/27	at Atlanta	
,	Minnesota	24	44	[L]		AFC Central I	Bye V
	San Diego	31	16		,	San Diego	
.,	at Jacksonville	16	20	[L]		New Orleans	
	AFC Central Bye					at Cleveland	
	Cincinnati	9	27	[L]		AFC Central I	Bye V
	Jacksonville	24	7	[W]		at Cincinnati	
	at Chicago (OT)	37	34	[W]		Buffalo	
	Cleveland	20	3	[W]		at Denver	
	at Cincinnati	49	31	[W]		at Houston	
,	at Cleveland	20	17	[W]		New England	
	Houston	21	7	[W]		at Miami	
	at Oakland	29	10	[W]		Houston	
	New England	41	27	[W]		at Seattle	
,	at Green Bay	19	24	[L]		Cleveland	
(H 6-2,		407	327		(H 6-2,		
	yoff Game (Divisi					yoff Game (Wil	
	Buffalo	40	21	[W]		at Kansas Ci	
	impionship Game Indianapolis	20	16	[W]	1992	Bill Cowh	er
	owl XXX (Phoenix		10	[ **]	W- 11, L	- 5	Ste
	Dallas	17	27	[L]	9/6	at Houston	
1, 20				[-]	9/13		
					9/20	at San Diego	)
						at Green Bay AFC Central	

1994	Bill Cowhe	er			1991	Chuck No	ıll		
W- 12, L		Steelers	Орр.		W- 7, L-		Steelers	Opp.	
	Dallas	9	26	[L]		San Diego	26	20	[W]
9/11	at Cleveland	17	10	[W]	9/8	at Buffalo	34	52	[L]
9/18	Indianapolis	31	21	[W]	9/15	New England	20	6	[W]
9/25	at Seattle	13	30	[L]	9/22	at Philadelph		23	[L]
	Houston	30	14	[W]		AFC Central I			
10/4	AFC Central E		4.0			at Indianapo		3	[W]
	Cincinnati	14	10	[W]		N.Y. Giants	20 7	23 27	[L]
	at N.Y. Giants at Arizona (01		-	[W]		Seattle at Cleveland		17	[L]
11/6	at Houston (C		20	[L] [W]	11/3		14 13	20	[L]
	Buffalo	23	10	[W]	11/10			27	[W]
,	Miami (OT)	16	13	[W]	11/17	Washington	14	41	[L]
	at L.A. Raiders	21	3	[W]		Houston	26	14	[W]
	at Cincinnati	38	15	[W]		at Dallas	10	20	[L]
12/11	Philadelphia	14	3	[W]		at Houston	6	31	[L]
	Cleveland	17	7	[W]		Cincinnati	17	10	[W]
12/24	at San Diego	34	37	[L]	12/22	Cleveland	17	10	[W]
(H 7-1, A		316	234		(H 5-3,	A 2-6)	292	344	
	yoff Game (Divi				1990	Chuck No	oll		
	Cleveland	29	9	[W]				•	
	mpionship Gam		47		W- 9, L-		Steelers	Opp.	F1 2
1/15	San Diego	13	17	[L]		at Cleveland Houston	3	13	[L]
1993	Bill Cowhe	er			9/16	at L.A. Raiders	20	20	[W]
W- 9, L-	7	Steelers	Орр.		9/30	Miami	, 5	28	[L]
	San Francisco		24	[L]		San Diego	36	14	[W]
9/12	at L.A. Rams	0	27	[L]		at Denver	34	17	[W]
9/19	Cincinnati	34	7	[W]		at San Franc	isco 7	27	[L]
9/27	at Atlanta	45	17	[W]		L.A. Rams	41	10	[W]
10/3	AFC Central E	ye Week		. ,	11/4		21	9	[W]
10/10	San Diego	16	3	[W]	11/11	AFC Central	Bye Week		
10/17	New Orleans	37	14	[W]	11/18	at Cincinnati	3	27	[L]
	at Cleveland	23	28	[L]		at N.Y. Jets	24	7	[W]
	AFC Central B					Cincinnati	12	16	[L]
	at Cincinnati	24	16	[W]		New England		3	[W]
	Buffalo	23	0	[W]		at New Orlea	ns 9	6	[W]
	at Denver	13	37 23	[L]		Cleveland	35 14	0 34	[W]
	at Houston	3 17	14	[L]	(H 6-2,	at Houston	292	240	[L]
	New England at Miami	21	20	[W]			232	240	
	Houston	17	26	[L]	***!\\011	's 200th win			
	at Seattle	6	16	[L]	1989	Chuck No	II		
	Cleveland	16	9	[W]	W- 9, L-	7	Steelers	Opp.	
(H 6-2,		308	281	[]		Cleveland	0	51	[L]
	yoff Game (Wild	( Card)			9/17	at Cincinnati		41	[L]
	at Kansas Cit		27	[L]	9/24	Minnesota	27	14	[W]
1992					10/1	at Detroit	23	3	[W]
			_		10/8	Cincinnati	16	26	[L]
W- 11, L		Steelers	Opp.		10/15		17	7	[W]
,	at Houston	29	24	[W]	,		0	27	[L]
9/13	N.Y. Jets	27 23	10	[W] [W]		Kansas City	23	17	[W]
9/20 9/27	at San Diego at Green Bay	23	17			at Denver	7	34	[L]
10/4			11	[L]		Chicago San Diego	0 20	20 17	[L]
	at Cleveland	ye week 9	17	[L]		at Miami	34	14	[W]
	Cincinnati	20	0	[W]		Houston	16	23	[L]
	at Kansas Cit		3	[W]		at N.Y. Jets	13	0	[W]
	Houston	21	20	[W]		New England		10	[W]
11/8	at Buffalo	20	28	[L]		at Tampa Ba		22	[W]
	Detroit	17	14	[W]	(H 4-4,		265	326	,
	Indianapolis	30	14	[W]		yoff Game (Wil	ld Card)		
	at Cincinnati	21	9	[W]		at Houston (		23	[W]
12/6	Seattle	20	14	[W]		yoff Game (Div			
	at Chicago	6	30	[L]		at Denver	23	24	[L]
	Minnesota	3	6	[L]					
12/27 (H 7-1,	Cleveland	23 <b>299</b>	13 <b>225</b>	[W]					
	A 4-4) yoff Game (Divi		223						
	Buffalo	swaa, 3	24	[L]					
_, 5		_		[-]					

W- 5, L- 11	366 226 226 226 226 226 226 226 226 226	20 Strike - Stri de rike - Stri rike 10 16 14 13 10 14 21 146 31 00pp. 37 30 10 21	e rike Stri ke
9/11 at Washington 29 30 [L] 9/16 at Cleveland 7 17 [L] 9/19 Cincinnati (0T) 9/18 Cincinnati 12 17 [L] 9/22 Houston 20 0 [W] 9/26 N.Y. Giants(Cance 9/25 at Buffalo 28 36 [L] 9/30 Cincinnati 24 37 [L] 10/3 at Derwer (Cancell 10/9 at Phoenix 14 31 [L] 10/13 at Dallas 13 27 [L] 10/17 at Washington(Cat 10/9 at Phoenix 14 31 [L] 10/13 at Dallas 13 27 [L] 10/17 at Washington(Cat 10/9 at Phoenix 14 34 [L] 10/13 at Dallas 13 27 [L] 10/17 at Washington(Cat 10/9 at Phoenix 14 34 [L] 10/20 St. Louis 23 10 [W] 10/27 at Clincinnati 21 26 [L] 10/31 at Clincinnati(Cancelled 11/6 at Cincinnati 7 42 [L] 11/10 at Kansas City 36 28 [W] 11/14 N.Y. Jets(Cancelled 11/6 at Cincinnati 7 42 [L] 11/10 at Kansas City 36 28 [W] 11/14 N.Y. Jets(Cancelled 11/20 at Cleveland 7 27 [L] 11/24 Washington 23 30 [L] 11/24 at Houston 30 7 [W] 11/24 Washington 23 30 [L] 11/27 at San Diego 14 20 [L] 12/15 Buffalo 30 24 [W] 11/21 at San Diego 14 20 [L] 12/15 Buffalo 30 24 [W] 11/21 at San Diego 14 20 [L] 12/15 Buffalo 30 24 [W] 12/19 at Cleveland 10 34 [L] 12/21 at N.Y. Jets (Cancelled) Strike 10/4 at Atlanta 28 12 [W] 9/26 At N.Y. Jets 23 17 [W] 9/27 N.Y. Jets(Cancelled) Strike 10/4 at Atlanta 28 12 [W] 9/26 At N.Y. Jets 23 17 [W] 9/27 Atlanta 28 12 [W] 9/28 at Cleveland 10 20 [L] 11/21 at Miami 24 35 [L] 10/13 at Clincinnati 30 16 [W] 11/24 at Kansas City 3 20 [W] 10/25 Cincinnati 30 16 [W] 11/24 Atlanta 28 12 [W] 9/26 at N.Y. Jets 30 17 [W] 9/27 New England (IT) 11/29 New Orleans 10/22 at Indicinnati 30 16 [W] 11/24 at Houston 35 7 [W] 10/21 at Nimosota 9 1 [W] 11/25 San Diego 52 24 [W] 11/22 at Cleveland 13 19 [L] 12/26 At Houston 17/26 Cleveland 13 19 [L] 12/26 At Houston 17/26 Cleveland 13 19 [L] 12/26 Cleveland 13 19 [L] 12/26 Cleveland 13 19 [L] 12/26 At Houston 17/26 Cleveland 13 19 [L] 12/26 Cleveland 13 19 [L] 12/26 Cleveland 13 19 [L] 12/26 At Houston 10 20 21	26 26 26 26 26 26 26 26 26 26 26 26 26 2	20 Strike - Stri de rike - Stri rike 10 16 14 13 10 14 21 146 31 00pp. 37 30 10 21	[\text{Ke} \text{ke} \text{crikke} \text{crikke} \text{crikke} \text{crikke} \text{[\text{V} \text{[\text{[\text{V} \text{[\text{[\text{V} \text{[\text{[\text{V} \text{[\text{[\text{V} [\text{
9/18 Cincinnati 12 17 [L] 9/22 Houston 20 0 [W] 9/36 N.Y. Giants(Cance 10/9 at Buffalo 28 36 [L] 10/2 Cleveland 9 23 [L] 10/6 at Miami 20 24 [L] 10/17 philadelphia(Cance 10/9 at Phoenix 14 31 [L] 10/13 at Dallas 13 27 [L] 10/17 philadelphia(Cance 10/9 at N.Y. Jets 20 24 [L] 11/3 Cleveland 10 9 [W] 11/20 Denver 39 21 [W] 10/23 Denver 39 21 [W] 10/23 Denver 39 21 [W] 10/24 Cleveland 10 9 [W] 11/3 Cleveland 10 9 [W] 11/4 Cleveland 10 9 [W] 11/4 A Stansas City 11/4 Denver 23 31 [L] 11/21 At Houston 37 34 [W] 11/22 At Houston 37 34 [W] 11/24 at Houston 37 34 [W] 12/14 at San Diego 14 20 [L] 12/15 Buffalo 30 24 [W] 12/15 Buffalo 30 24 [W] 12/14 Buffalo 30 30 [L] 11/25 At San Francisco 30 17 [W] 9/27 N.Y. Jets(Cancelled) Strike 10/4 at Atlanta 28 12 [W] 10/24 Cleveland 10 34 [L] 9/27 N.Y. Jets(Cancelled) Strike 10/4 at Atlanta 28 12 [W] 10/25 Cincinnati 23 20 [W] 10/25 Cincinnati 23 20 [W] 11/24 at Miami 24 35 [L] 11/3 at Klansas City 17 7 [W] 10/25 Cincinnati 23 20 [W] 11/26 at Cleveland 10 24 [W] 11/27 at Miami 24 35 [L] 11/28 at San Diego 44 54 [L] 12/29 at Cleveland 10 34 [L] 9/27 N.Y. Jets(Cancelled) Strike 10/4 at Atlanta 28 12 [W] 10/21 at La. Rams 21 31 [L] 10/24 Cleveland 10 20 [L] 12/25 an Diego 10/26 Cincinnati 28 20 [W] 11/27 at Miami 7 31 [L] 11/28 at San Diego 10/27 [W] 11/29 at Cleveland 10 20 [W] 11/29 at Cleveland 10 20 [W] 11/20 at Cleveland 10 3 34 [L] 11/24 at Miami 7 31 [L] 11/25 At Atlanta 28 12 [W] 11/26 La. Rams 24 14 [W] 11/27 at Miami 7 31 [L] 11/28 at San Diego 10/27 [W] 11/29 (Invertible 10/27 [W] 11/29 (Invertible 10/27 [W] 11/20 (Invertible 10/27 [W] 11/20 (Invertible 10/27 [W] 11/20 (Invertible 10/27 [W] 11/21 at Miami 7 31 [L] 11/24 (Invertible 10/27 [W] 11/25 (Invertible 10/27 [W] 11/26 (Invertible 10/27 [W] 11/27 (Invertible 10/27 [W] 11/28 (Invertible 10/27 [W] 11/29 (Invertible 10/27 [W] 11/29 (Invertible 10/27 [W] 11/20 (Invertible 10/27 [W] 11/20 (Invertible 10/27 [W] 11/21 (Invertible 10/27 [W] 11/22 (Invertible 10/27 [W] 11/24 (Invertible 10/27 [W] 11/25 (Invertible 10/27 [W] 11	led) - Sid of the led	Strike - Stri Strike - Strike - Strike - Strike - Strike 10 16 14 13 10 14 21 146 31 00pp. 37 30 10 21	ke erike strike [\[ [\] [\] [\] [\] [\] [\] [\] [\] [\]
9/25 at Buffalo 28 36 [L] 9/30 Cincinnati 24 37 [L] 10/3 at Denver(Cancell 10/2 Cleveland 9 23 [L] 10/6 at Minami 20 24 [L] 10/11 philadelphia(Cancell 10/14 at Value 11/2 at Cincinnati 1 24 37 [L] 10/11 at Washington(Cancelled 10/34 heuston 14 34 [L] 10/20 St. Louis 23 10 [W] 10/24 Cleveland(Postpon 10/30 at N.Y. Jets 20 24 [L] 11/10 at Kansas City 21 26 [L] 10/31 at Cincinnati(Cancelled 11/4) philadelphia 26 27 [L] 11/10 at Kansas City 36 28 [W] 11/14 houston 30 7 [W] 11/14 houston 30 7 [W] 11/14 houston 30 7 [W] 11/14 th Houston 37 34 [W] 12/24 at San Diego 14 20 [L] 12/15 Buffalo 30 24 [W] 11/24 at San Francisco 30 17 [W] 9/20 at Cleveland 10 34 [L] 12/21 at San Francisco 30 17 [W] 9/20 at Cleveland 10 34 [L] 19/34 at Cleveland 10 34 [L] 19/35 at San Francisco 30 17 [W] 9/20 at Cleveland 10 34 [L] 19/34 at Cleveland 10 34 [L] 19/35 at San Francisco 30 17 [W] 9/20 at Cleveland 10 34 [L] 19/35 at Cleveland 10 34 [L] 19/36 at N.Y. Jets (Cancelled) Strike 19/35 at San Francisco 30 17 [W] 9/20 at Cleveland 10 34 [L] 19/35 at San Francisco 20	Strike   S	Strike - Stri - Strike - Strike - Strike - Strike 10 16 14 13 10 14 21 146 31 00pp. 37 30 10 21	erike Strike (V)
10/2 Cleveland 9 23 Li 10/6 at Miami 20 24 Li 10/17 at Washington (Claus 10/9 at Phoenix 14 31 Li 10/13 at Dallalas 13 27 Li 10/17 at Washington (Claus 10/18 at N.Y. Jets 20 24 Li 11/20 St. Louis 23 10 [W] 10/24 Cleveland (Claus 10/23 Denver 39 21 [W] 10/27 at Cincinnati 21 26 [Li 11/20 at Cincinnati 7 42 Li 11/3 Cleveland 10 9 [W] 11/4 N.Y. Jets (Cancelled 11/20 at Cleveland 7 7 42 [Li 11/10 at Kansas City 36 28 [W] 11/14 N.Y. Jets (Cancelled 11/20 at Cleveland 7 27 [Li 11/24 Washington 23 30 [Li 11/20 at Cleveland 7 27 [Li 11/24 Washington 23 30 [Li 11/20 at Cleveland 7 27 [Li 11/24 Washington 23 30 [Li 11/24 at Houston 37 34 [W] 12/21 Denver 23 31 [Li 12/25 Kansas City 16 10 [W] 12/21 Denver 23 31 [Li 12/24 at Houston 37 34 [W] 12/24 at N.Y. Glants 10 28 [Li 12/24 at Houston 37 34 [W] 12/21 at N.Y. Glants 10 28 [Li 12/24 at Buffalo 12/24 at Houston 37 34 [W] 12/24 at N.Y. Glants 10 28 [Li 12/25 Kansas City 12/26 New England 10 24 [W] 12/24 at Attanta 28 12 [W] 19/25 At Cleveland 10 34 [Li 10/24 at Attanta 28 12 [W] 10/25 Cincinnati 23 20 [W] 10/25 Cincinnati 30 16 [W] 11/24 at Kansas City 17 16 [W] 11/24 at San Francisco 20 17 [W] 11/24 at Kansas City 17 16 [W] 11/24 at San Francisco 20 17 [W] 11/24 at Ran Diego 20 16 [W] 11/24 at Namina 35 10 [W] 11/24 at Namina 36 16 [W] 11/24 At Namina 36 16 [W] 11/24 At Namina 37 10 [W] 11/25 San Diego 37 24 [W] 11/26 At Namina 38 10 [W] 11/26 Cleveland 13 19 [Li 12/26 Cleveland 23 20 [W] 11/22 at Cleveland 23 20 [W] 11/22 at Cleveland 23 20 [W] 11/22 at Cleveland 23 20 [W] 11/26 Attanta 37 10 [W] 12/26 Attant	Strike   S	- Stri - Strike - Strike - Strike 10 16 14 13 10 14 14 13 10 14 14 13 10 14 14 15 10 16 16 17 16 17 17 18 18 18 18 18 18 18 18 18 18 18 18 18	rike stri ke rik [\ [\ [\ [\ [\ [\ [\ [\ [\ [\ [\ [\ [\
10/9 at Phoenix	celled) - St celled - St celle	Opp. 37 30 10 21	Strike [\
10/24   Houston   14   34   L   10/26   St. Louis   23   10   W   10/27   at Cincinnati   21   26   L   10/28   at Cincinnati   21   27   at Miami   24   26   L   27   at Miami   28   12   W   10/28   at Cincinnati   23   20   W   10/28   at Cincinnati   23   20   W   10/21   at Cincinnati   23   20   W   10/22   at Cincinnati   23   20   W   10/21   at Indicinapolis   21   7   W   10/25   cincinnati   23   20   W   10/24   at San Francisco   20   17   W   9/26   at N.Y. Jets   23   1   U   10/24   at San Francisco   20   17   W   9/26   at N.Y. Jets   23   1   U   10/24   at San Francisco   20   17   W   9/26   at N.Y. Jets   23   1   U   10/24   at San Francisco   20   17   W   9/26   at N.Y. Jets   23   1   U   10/24   at San Francisco   20   17   W   9/26   at N.Y. Jets   23   1   U   10/24   at San Francisco   20   17   W   9/26   at N.Y. Jets   27   37   L   10/24   at San Francisco   20   17   W   9/26   at N.Y. Jets   27   37   L   10/24   at San Francisco   20   17   W   10/25   at Indicinapolis   21   7   W   10/25   at Indicinapolis   21   7   W   10/25   at Indicinapolis   20   20   10   W   10/25   at Indicinapolis   20   20   10   W   10/25   at Indicinapolis   20   20   W   11/29   LA. Rams   12/20   at Houston	ed) - Steelled)	Strike - Strike trike 10 16 14 13 10 14 21 146 31 0 0pp. 37 30 10 21	(e rik
10/23   Denver   39   21   W    10/27   at Cincinnati   21   26   L    10/31   at Cincinnati   10/31   at Cincinnati   10/31   at Cincinnati   11/3   Cleveland   10   9   W    11/4   N.Y. Jets   Cancelle   11/43   Philadelphia   26   27   L    11/10   at Kansas City   36   28   W    11/4   N.Y. Jets (Cancelle   11/24   At Cincinnati   21   26   L    11/24   N.Y. Jets (Cancelle   11/25   N.Y. Jets   N.Y.	elled) - : )) - Strik  24	- Stri rike 10 16 14 13 10 14 21 146 31 <b>Opp.</b> 37 30 10 21	[\ [\ [\ [\ [\
10/30 at N.Y. Jets   20	(a) - Striklin - Strik	rike trike 10 16 14 13 10 14 21 146 31 00pp. 37 30 10 21	/) // // // // // // // // // // // // /
11/6 at Cincinnati	(a) - Strikler (b) - Strikler (c) -	10 16 14 13 10 14 21 14 21 31 0pp. 37 30 10 21	] [] [] [] [] []
11/13   Philadelphia   26   27   L    11/17   at Houston   30   7   W    11/20   at Cleveland   7   27   L    11/24   Washington   23   30   L    12/5   Kansas City   16   10   W    12/1   Denver   23   31   L    12/5   Kansas City   12/14   at Houston   37   34   W    12/15   Buffalo   30   24   W    W    12/15	24 10 10 35 1-35 1-35 1-35 1-35 1-35 1-35 1-35 1	10 16 14 13 10 14 21 146 31 Opp. 37 30 10 21	] [] [] [] [] []
11/20 at Cleveland	0 10 35 14 0 13 9 10 37 1- 37 2- 9 10 4 14 28 3 3 10 3 3 3 10 3 3 8 10 27 2 20 13	16 14 13 10 14 21 146 31 0pp. 37 30 10 21	] [] [] [] [] []
11/2/f kansas City	35 1, 9 10 137 1437 1437 1437 1437 1437 1437 1437	14 13 10 14 21 146 31 Opp. 37 30 10 21	/] //] //] //] //] //] //] //] //] //]
12/11 at San Diego	9 10 37 1 37 2: <b>104 14</b> 28 3: <b>ers Op</b> 333 3: 10 30 38 10 27 2: 20 0 13	10 14 21 146 31 <b>Opp.</b> 37 30 10 21	] /] /] ] ]
12/11 at San Diego	37 1. 37 2: 37 14 28 3:  ers Op 33 3 10 3: 38 1: 27 2: 20 1:	14 21 146 31 <b>Opp.</b> 37 30 10 21	] /] /] ] ]
1987   Chuck Noll   1984   Chuck Noll   W- 9, L- 7   Steelers   Opp.   9/13   San Francisco   30   17   [W]   9/20   at Cleveland   10   34   L]   9/2   At Atlanta   28   12   [W]   9/24   at Atlanta   28   12   [W]   10/11   at Allanta   23   20   [W]   10/12   Clincinnati   32   20   [W]   10/12   Clincinnati   32   32   [W]   10/12   Clincinnati   32   32   [W]   10/12   Clincinnati   32   32   [W]   10/14   At Mainsi   24   35   L]   10/14   At Mainsi   30   16   [W]   11/15   Houston   3   23   L]   11/15   Houston   3   23   L]   11/12   At Clincinnati   30   16   [W]   11/14   At Clincinnati   35   10   [W]   11/15   At Atlanta   35   30   [W]   11/15   At	28 3: ers Opposition of the control	21 146 31 Opp. 37 30 10 21	)] ]] ]] /]
1987   Chuck Noll   1984	28 3: ers Opposition of the control	31 Opp. 37 30 10 21	]
No.	28 3: ers Opposition of the control	31 <b>Opp.</b> 37 30 10 21	]
1/9   1/9	ers Op 33 3 10 3 38 1 27 2 20 (	<b>Opp.</b> 37 30 10 21	]
9/13 San Francisco 30 17 [W] 9/20 at Cleveland 10 34 [L] 9/27 N.Y. Jets(Cancelled) - Strike 10/4 at Atlanta 28 12 [W] 10/11 at L.A. Rams 21 31 [L] 10/13 Indianapolis 21 7 [W] 10/125 Cincinnati 23 20 [W] 10/17 Miami 7 31 [L] 10/25 Cincinnati 24 35 [L] 11/1 at Miami 24 35 [L] 11/1 at Miami 24 35 [L] 11/18 at Kansas City 17 16 [W] 10/21 at Indianapolis 16 17 [L] 11/15 Houston 3 23 [L] 10/28 Atlanta 35 10 [W] 11/15 Houston 3 23 [L] 10/28 Atlanta 35 10 [W] 11/19 at New Orleans 16 20 [L] 11/11 at Cincinnati 20 22 [L] 11/12 San Diego 52 24 [W] 11/29 New Orleans 16 20 [L] 11/11 at Cincinnati 20 22 [L] 11/15 San Diego 52 24 [W] 11/29 Cleveland 13 19 [L] 11/25 San Diego 52 24 [W] 11/26 Cleveland 13 19 [L] 12/26 Cleveland 13 19 [L] 12/29 Cleveland 23 20 [W] 11/29 LA. Rams 12/30 at Denver 10 21 [L] 12/30 at Denver 24 17 [W] 19/28 at Houston (OT) 22 16 [W] 10/35 Chuck Noll 10/15 Cleveland 24 27 [L] 10/33 at Cincinnati 22 24 [L] 10/44 at San Francisco 11/27 at Mainine 28 45 [L] 19/30 Chuck Noll 10/20 New Federal 22 24 [L] 10/20 At Miami 24 at Baltimore 12/20 at Houston (OT) 20 13 [L] 12/20 at Houston (OT) 20 23 [L] 12/20 at Houston (OT) 20 23 [L] 12/27 at Oakland	ers Op 33 3 10 3 38 1 27 2 20 (	<b>Opp.</b> 37 30 10 21	]
9/20 at Cleveland 10 34 [L] 9/6 at N.Y. Jets 23 17 [W] 9/14 at Atlanta 28 12 [W] 10/14 at Atlanta 28 12 [W] 9/23 at Cleveland 10 20 [L] 9/6 Kansas City 9/16 L.A. Rams 24 14 [W] 9/16 L.A. Rams 24 14 [W] 9/16 L.A. Rams 24 14 [W] 9/16 Kansas City 9/16 at Miami 10/15 Cincinnati 38 17 [W] 9/16 at Miami 7 31 [L] 9/26 N.Y. Jets 9/27 New England (OT) 11/4 at Miami 24 35 [L] 10/14 at San Francisco 20 17 [W] 9/27 New England (OT) 11/45 Houston 3 23 [L] 10/24 at Indianapolis 16 17 [L] 10/24 at New Orleans 11/22 at Cincinnati 30 16 [W] 11/4 Houston 35 7 [W] 10/18 at Cincinnati 11/29 New Orleans 16 20 [L] 11/19 at New Orleans 24 27 [L] 11/15 at Atlanta 12/26 Cleveland 13 19 [L] 12/20 at Houston 16 24 [L] 12/2 at Houston (OT) 20 23 [L] 11/15 at Atlanta 12/26 Cleveland 13 19 [L] 12/20 at Houston 16 24 [L] 12/20 at Houston 16 24 [L] 12/20 at Houston (OT) 20 23 [L] 11/15 at Atlanta 12/20 at LA. Rams 12/20 at Houston (OT) 20 23 [L] 12/16 at LA. Raiders 13 7 [W] 11/29 LA. Rams 12/20 at Houston (OT) 20 23 [L] 12/20 at Houston (OT) 20 23	33 3 10 30 38 10 27 22 20 0	37 30 10 21	[\
10/4 at Atlanta 28 12 [W] 9/16 LA. Rams 24 14 [W] 9/16 kansas City 10/11 at L.A. Rams 21 31 [L] 10/12 incinnati ** 38 17 [W] 9/10 at Miami 10/25 Cincinnati 23 20 [W] 10/1 Cincinnati ** 38 17 [W] 9/10 at Miami 10/25 Cincinnati 23 20 [W] 10/1 damin 7 31 [L] 9/20 N.Y. Jets 11/1 at Miami 24 35 [L] 10/24 at San Francisco 20 17 [W] 9/27 New England (OT) 11/18 at Kansas City 17 16 [W] 10/21 at Indianapolis 16 17 [L] 10/4 at New Orleans 11/1/22 at Cincinnati 30 16 [W] 11/4 Houston 35 7 [W] 10/18 at Cincinnati 11/29 at Ceve Orleans 16 20 [L] 11/19 at New Orleans 24 27 [L] 10/26 Seattle 13 9 [W] 11/19 at New Orleans 24 27 [L] 11/15 San Francisco 11/2/20 at Houston 16 24 [L] 11/25 San Diego 52 24 [W] 11/15 at Seattle 12/26 Cleveland 13 19 [L] 12/26 at Houston 16 24 [L] 12/2 at Houston (OT) 20 23 [L] 11/15 at Atlanta 12/29 Cleveland 23 20 [W] 11/29 LA. Rams 12/40 Cleveland 23 20 [W] 11/29 LA. Rams 12/40 Cleveland 23 20 [W] 11/29 LA. Rams 12/40 Cleveland 24 [V] 12/20 at Houston (OT) 20 23 [L] 11/27 at Oakland 12/27 at Oakland 12/27 at Houston (OT) 20 23 [L] 11/29 LA. Rams 12/40 Cleveland 23 20 [W] 11/29 LA. Rams 12/40 Cleveland 24 27 [L] 12/30 at Denver 24 17 [W] 14/20 LA. Rams 12/40 Cleveland 24 27 [L] 14/40 Cleveland 24 27 [L] 14/4	33 3 10 30 38 10 27 22 20 0	37 30 10 21	[\
9/23 at Cleveland   10   20   L    9/6 Kansas City   10/11 at LA. Rams   21   31   L    10/11 (Cincinnati ** 38   17   W    9/10 at Miami   10/25 Cincinnati   23   20   W    10/7 Miami   7   31   L    9/20 N.Y. Jets   11/11 at Miami   24   35   L    10/14 at San Francisco   20   17   W    9/27 New England (OT)   11/8 at Kansas City   17   16   W    10/24 at Indianapolis   16   17   L    10/4 at New Orleans   11/15 Houston   3   23   L    11/22 at Cincinnati   30   16   W    11/41 at Cincinnati   20   22   L    10/26 Houston   11/29 New Orleans   16   20   L    11/11 at Cincinnati   20   22   L    10/26 Houston   12/26 Seattle   13   9   W    11/25 San Diego   52   24   W    11/3 san Francisco   11/25 San Diego   52   24   W    11/3 sat Seattle   12/20 at Houston   16   24   L    12/22 at Houston (OT)   20   23   L    11/25 at Atlanta   12/27 at Oakland   12/36 Cleveland   13   19   L    12/26 Cleveland   13   19   L    12/27 at Oakland   12/27 at Oakland   12/27 at Oakland   12/27 at Oakland   12/28 at Houston (OT)   22   16   W    14/26 At Miami   28   45   L    1980   Chuck Noll   12/20 at Houston   12/27 at Oakland   12/28 at Houston (OT)   12/28 at Ho	33 3 10 30 38 10 27 22 20 0	37 30 10 21	[\
10/11 at L.A.Rams	10 30 38 10 27 2: 20 0	30 10 21	[\
10/25 Cincinnati	38 10 27 2: 20 0 13	10 21	[\
11/1 at Miami	27 2: 20 (	21	
11/8 at Kansas City	20 ( 13		
11/15 Houston 3 23 [L] 10/28 Atlanta 35 10 [W] 10/11 Cleveland 11/122 at Cincinnati 30 16 [W] 11/14 Houston 35 7 [W] 10/18 at Cincinnati 11/29 New Orleans 16 20 [L] 11/11 at Cincinnati 20 22 [L] 10/26 Houston 12/13 at San Diego 20 16 [W] 11/19 at New Orleans 24 27 [L] 11/1 San Francisco 11/2/20 at Houston 16 24 [L] 11/25 San Diego 52 24 [W] 11/8 at Seattle 12/26 Cleveland 13 19 [L] 12/2 at Houston (0T) 20 23 [L] 11/15 at Atlanta 12/26 Cleveland 13 19 [L] 12/2 at Houston (0T) 20 23 [L] 11/15 at Atlanta 12/29 Cleveland 23 20 [W] 11/22 at Cleveland 13/29 Cleveland 23 20 [W] 11/22 at Cleveland 12/16 at L.A. Raiders 13 7 [W] 11/29 L.A. Rams 12/16 at L.A. Raiders 13 7 [W] 11/29 L.A. Rams 12/16 at L.A. Raiders 13 7 [W] 11/29 L.A. Rams 12/16 at L.A. Raiders 13 7 [W] 11/29 L.A. Rams 12/16 at L.A. Raiders 13 7 [W] 11/29 L.A. Rams 12/16 at L.A. Raiders 13 7 [W] 11/29 L.A. Rams 12/16 at L.A. Raiders 13 7 [W] 11/29 L.A. Rams 12/18 clincinnati 12/20 at Houston (H5-3, A.3-5) 12/30 at Denver 24 17 [W] 24/18 Clincinnati 12/20 at Houston (H5-3, A.3-5) 13/19 Chuck Noll 14/18 New Federland 14/18 New Federland 15/19 Chuck Noll 14/18 New Federland 15/19 Chuck Noll 15/19 At Baltimore			[\
11/22 at Cincinnati   30   16   W    11/4   Houston   35   7   W    10/18   at Cincinnati   11/29   New Orleans   16   20   L    11/11   at Cincinnati   20   22   L    10/26   Houston   12/6   Seattle   13   9   W    11/19   at New Orleans   24   27   L    11/1   San Francisco   12/20   at Houston   16   24   L    12/25   San Diego   52   24   W    11/8   at Seattle   12/26   Cleveland   13   19   L    12/2   at Houston (OT)   20   23   L    11/15   at Atlanta   12/26   Cleveland   23   20   W    11/22   at Cleveland   12/26   at Houston (OT)   20   23   L    11/15   at Atlanta   12/9   Cleveland   23   20   W    11/22   at Cleveland   12/16   at L.A. Raiders   13   7   W    11/29   L.A. Rams   12/7   at Oakland   12/13   Cincinnati   12/20   at Houston (OT)   20   21   AFC Championship Game   24   27   L    12/30   at Denver   24   17   W    12/30   at Denver   24   17   W    14/30   AFC Championship Game   1/6   at Miami   28   45   L    19/30   Chuck Noll   W. 9, L. 7   Steril (Not Not Not Not Not Not Not Not Not Not	7 2		ĺ١
11/29   New Orleans   16   20   [L]   11/11   at Cincinnati   20   22   L]   10/26   Houston   12/6   Seattle   13   9   [W]   11/19   at New Orleans   24   27   [L]   11/8   at Seattle   12/20   at Houston   16   24   [L]   11/25   San Diego   52   24   [W]   11/8   at Seattle   12/20   at Houston   13   19   [L]   12/2   at Houston   10   20   23   [L]   11/15   at Atlanta   12/20   Cleveland   23   20   [W]   11/25   at Atlanta   12/20   at Cleveland   13   7   [W]   11/22   at Cleveland   12/21   at Cleveland   12/21   at Cleveland   12/21   at Cleveland   12/21   at Cleveland   12/20   at Houston   12/20	1 3	34	[
12/6 Seattle     13     9 [W]     11/19 at New Orleans     24     27 [L]     11/15 at San Francisco       12/13 at San Diego     20     16 [W]     11/25 San Diego     52     24 [W]     11/18 at Seattle       12/26 Cleveland     13     19 [L]     12/2 at Houston (OT)     20     23 [L]     11/15 at Atlanta       12/9 Cleveland     23     20 [W]     11/22 at Cleveland       13/6 Chuck Noll     12/9 Cleveland     23     20 [W]     11/22 at Cleveland       13/7 at Seattle     0 pp.     12/16 at L.A. Raiders     13     7 [W]     11/29 L.A. Rams       9/7 at Seattle     0 30 [L]     14/25 Perlyorif Game (Divisional)     12/20 at Houston     12/20 at Houston       9/28 at Houston (OT)     22     16 [W]     1/6 at Miami     28     45 [L]       10/5 Cleveland     24     27 [L]       10/13 at Cincinnati     22     24 [L]       10/13 at Cincinnati     22     24 [L]       10/13 at Cincinnati     22     24 [L]       10/14 Alterral Propertiesed     20     24 [L]       11/29 Cleveland     23     20 [W]       12/20 at Houston     12/20 at Houston       12/20 at Houston     12/20 at Houston       12/20 at Houston     19/30 Chuck Noll       10/13 at Cincinnati	26 1	13	[\
12/13 at San Diego   20 16 [W]   11/25 San Diego   52 24 [W]   11/8 at Seattle   12/20 at Houston   16 24 [L]   12/2 at Houston (OT)   20 23 [L]   11/15 at Atlanta   12/26 Cleveland   23 20 [W]   11/29 LA. Rams   12/46 at LA. Raiders   13 7 [W]   11/29 LA. Rams   12/46 at LA. Raiders   13 7 [W]   11/29 LA. Rams   12/46 at LA. Raiders   13 7 [W]   11/29 LA. Rams   12/47 at Oakland   12/45 Cincinnati   12/40 at Houston (He-2, A 3-5)   387 310   12/43 Cincinnati   1	14 1	17	[
12/20 at Houston   16   24   L    12/2 at Houston (OT)   20   23   L    11/15 at Atlanta   12/26 Cleveland   13   19   L    12/9 Cleveland   23   20   [W]   11/22 at Cleveland   14/29 LA. Raiders   13   7   [W]   11/29 LA. Raims   12/16 at LA. Raiders   13   7   [W]   11/29 LA. Raims   12/7 at Oakland   12/13 clincinnati   12/7 at Oakland   12/13 clincinnati   12/20 at Houston (OT)   20   21   L    3/20 at Denwer   24   17   [W]   3/20 at Denwer   24   3/20 at Denwer   24   3/20 at Denwer   24   3/20 at Denwer   3/2	21 2	24	[
12/26 Cleveland     13     19     [L]       (H 4-3, A 4-4)     285     299       1986 Chuck Noll     12/16 at LA. Raiders     13     7 [W]     11/22 at Cleveland       1986 Chuck Noll     (H 6-2, A 3-5)     387     310     12/20 at Oakland       197 at Seattle     0     30 [L]     **Noll's 150th win     12/20 at Houston       9/15 Denver     10     21 [L]     12/30 at Denver     24 17 [W]       9/21 at Minnesota     7     31 [L]     12/30 at Denver     24 17 [W]       9/28 at Houston (OT)     22 16 [W]     1/6 at Miami     28 45 [L]       10/13 at Cincinnati     22 24 [L]       10/13 at Cincinnati     22 24 [L]       10/13 at Cincinnati     22 24 [L]       10/14 Net Perdender     24 27 [L]       10/14 Net Perdender     24 27 [L]       10/15 Cleveland     20 24 [L]       10/16 At Miami     28 45 [L] <td>34 20</td> <td>20</td> <td>[\</td>	34 20	20	[\
1986   Chuck Noll			[\
1986   Chuck Noll			[\
W- 6, L 10   Steelers   Opp.   **Noll's 150th win   12/13 Cincinnation   12/20 at Houston   12/20 at Houst		30	[
9/7 at Seattle 0 30 [L] AFC Playoff Game (Divisional) 12/30 at Denver 24 17 [W] 19/15 Denver 10 21 [L] 12/30 at Denver 24 17 [W] 19/21 at Minnesota 7 31 [L] AFC Championship Game 19/28 at Houston (OT) 22 16 [W] 1/6 at Miami 28 45 [L] W-9,L-7 Stee 10/13 at Cincinnati 22 24 [L] 1983 Chuck Noll 9/7 Houston 9/14 at Baltimore		17	[
9/15     Denver     10     21     [L]     12/30 at Denver     24     17     [W]       9/21     at Minnesota     7     31     [L]     AFC Championship Game     24     17     [W]     1930     Chuck Noll       9/28     at Houston (OT)     22     16     [W]     1/6 at Miami     28     45     [L]       10/15     Cleveland     24     27     [L]       10/13     at Cincinnati     22     24     [L]       10/13     at Cincinnati     22     24     [L]       10/14     New Fordrand     9/14     at Baltimore		21	[
9/21 at Minnesota     7     31     [L]     AFC Championship Game       9/28 at Houston (OT)     22     16     [W]     1/6 at Miami     28     45     [L]       10/5 Cleveland     24     27     [L]       10/13 at Cincinnati     22     24     [L]       10/40 New Forland     0     24     [L]       10/40 New Forland     0     24     [L]	56 29	297	
9/28 at Houston (OT) 22 16 [W] 1/6 at Miami 28 45 [L] W. 9, L. 7 Stee 10/5 Cleveland 24 27 [L] 10/13 at Cincinnati 22 24 [L] Chuck Noll 9/14 at Baltimore			
10/5 Cleveland     24     27     [L]       10/13 at Cincinnati     22     24     [L]       10/40 New Exclusion     22     [L]       10/40 New Exclusion     22     [L]    Chuck Noll  9/7 Houston 9/14 at Baltimore	ers Or	Opp.	
10/13 at Cincinnati 22 24 [L] 9/14 at Baltimore			[\
			[\
9/21 at Chichinati	28 3	30	[
10/26 Cincinnati 30 9 [W] 9/4 Denver 10 14 [L] 9/28 Chicago	38	3	[\
11/2 Green Bay 27 3 [W] 9/11 at Green Bay 25 21 [W] 10/5 at Minnesota	23 1		[\
11/9 at Buffalo 12 16 [L] 9/18 at Houston 40 28 [W] 10/12 Cincinnati	16 1	17	[
11/23 at Cleveland (OT) 31 37 [II] 9/25 New England 23 28 [L] 10/20 Oakland		45	[
11/25 at Cleveland (01) 51 57 [L] 10/2 Houston 17 10 [W] 10/26 at Cleveland 11/30 at Chicago (0T) 10 13 [L] 10/40 + 60 + 60 + 60 + 60 + 60 + 60 + 60 +		27	[
12/7 Detroit 27 17 (W) 10/10 at Cincinnati 24 14 [W] 11/2 Green Bay			[\
12/13 at N.Y. lets 45 24 [W] 10/16 Cleveland 44 17 [W] 11/9 at Tampa Bay			[\
12/21 Kansas City 19 24 [L] 10/23 at Seattle 27 21 [W] 11/16 Cleveland			[\
(H 4-4, A 2-6) 307 336 10/30 Tampa Bay 17 12 [W] 11/23 at Buffalo	13 2	28	[
11/6 San Diego 26 3 [W] 11/30 Miami			[\
11/13 at Baltimore 24 13 [W] 12/4 at Houston	23 1	6	[
11/20 Minnesota 14 17 [L] 12/14 Kansas City	23 1		[\
11/24 at Detroit 3 45 [L] 12/22 at San Diego	23 1 0 ( 21 1		[
12/4 Cincinnati 10 23 [L] (H 6-2, A 3-5)	23 10 0 0 21 10 17 20	16 26 <b>313</b>	L

34

17 30 [L]

355 303

7 [W]

12/10 at N.Y. Jets

12/18 at Cleveland

(H 4-4, A 6-2)

AFC Playoff Game (Divisional) 1/1 at L.A. Raiders 10 38 [L]

1979 Chuck Noll				1976 Chuck Noll				1973 Chuck Noll			
	elers	Орр.		W- 10, L- 4 Ste	eelers	Opp.		W- 10, L- 4 St	eelers	Орр.	
9/3 at New England (C	T)*1	6 13	[W]	9/12 at Oakland	28	31	[L]	9/16 Detroit	24	10	[W]
9/9 Houston	38	7		9/19 Cleveland	31	14	[W]	9/23 Cleveland	33	6	[W]
9/16 at St. Louis	24	21	[W]	9/26 New England	27	30	[L]	9/30 at Houston	36	7	
9/23 Baltimore	17	13	[W]	10/4 at Minnesota 10/10 at Cleveland	6 16	17 18	[L]	10/7 San Diego	38	21	[W]
9/30 at Philadelphia 10/7 at Cleveland	14 51	17 35	[L]	10/17 Cincinnati	23	6	[L]	10/14 at Cincinnati	7	19	[L]
10/14 at Cincinnati	10	34	[W]	10/24 at N.Y. Giants	27		[W]	10/21 N.Y. Jets	26	14	
10/22 Denver	42	7	[W]	10/31 San Diego	23		[W]	10/28 Cincinnati	20	13	[W]
10/28 Dallas	14	3	[W]	11/7 at Kansas City	45		[W]	11/5 Washington	21 17	16 9	[W]
11/4 Washington	38	7	[W]	11/14 Miami	14	3	[W]	11/11 at Oakland 11/18 Denver	13	23	[W]
11/11 at Kansas City	30	3	[W]	11/21 Houston	32	16	[W]	11/25 at Cleveland	16	21	[L]
11/18 at San Diego	7	35	[L]	11/28 at Cincinnati	7		[W]	12/3 at Miami	26	30	[L]
11/25 Cleveland (OT)	33	30	[W]	12/5 Tampa Bay	42		[W]	12/9 Houston	33	7	[W]
12/2 Cincinnati	37	17	[W]	12/11 at Houston	21	0	[W]	12/15 at San Francisco		14	
12/10 at Houston	17	20	[L]	(H 6-1, A 4-3)  AFC Playoff Game (Division	342	138		(H 7-1, A 3-3)	347	210	. ,
12/16 Buffalo***	28	0 <b>262</b>	[W]	12/19 at Baltimore	40	14	[W]	AFC Playoff Game (Division	nal)		
(H 8-0, A 4-4) *** Noll's 100th win	416	202		AFC Championship Game	40	1-7	[**]	12/22 at Oakland	14	33	[L]
AFC Playoff Game (Division	nal1			12/26 at Oakland	7	24	[L]	1972 Chuck Noll			
12/30 Miami	34	14	[W]	1975 Chuck Noll							
AFC Championship Game						_		,	eelers	Opp.	
1/6 Houston	27		[W]		eelers	Opp.	0.10	9/17 Oakland	34	28	
Super Bowl XIV (Pasadena			0.10	9/21 at San Diego	37	0		9/24 at Cincinnati 10/1 at St. Louis	10	15	[L]
1/20 L.A. Rams	31	19	[W]	9/28 Buffalo 10/5 at Cleveland	21 42	30 6	[L] [W]	10/1 at St. Louis	25 13	19 17	[W] [L]
1978 Chuck Noll				10/3 at cleveland 10/12 Denver	20	9	[W]	10/15 Houston	24	7	[W]
W- 14, L- 2 Ste	elers	Орр.		10/19 Chicago	34		[W]	10/22 New England	33	3	
9/3 at Buffalo	28	17	[W]	10/26 at Green Bay	16		[W]	10/29 at Buffalo	38	21	[W]
9/10 Seattle	21	10	[W]	11/2 at Cincinnati	30		[W]	11/5 Cincinnati	40	17	
9/17 at Cincinnati	28	3	[W]	11/9 Houston	24	17	[W]	11/12 Kansas City	16	7	[W]
9/24 Cleveland (OT)	15	9	[W]	11/16 Kansas City	28	3	[W]	11/19 at Cleveland	24	26	[L]
10/1 at N.Y. Jets	28	17	[W]	11/24 at Houston	32	9	[W]	11/26 Minnesota	23	10	[W]
10/8 Atlanta	31	7	[W]	11/30 at N.Y. Jets	20		[W]	12/3 Cleveland	30	0	[W]
10/15 at Cleveland	34	14	[W]	12/7 Cleveland	31	17	[W]	12/10 at Houston	9	3	[W]
10/23 Houston	17	24	[L]	12/13 Cincinnati	35	14		12/17 at San Diego	24	2	[W]
.,	0.7	0.4		12/20 at LA Pame	2	10					
10/29 Kansas City	27	24	[W]	12/20 at L.A. Rams	3 373	10	[L]	(H 7-0, A 4-3)	343	175	
10/29 Kansas City 11/5 New Orleans	20	14	[W]	(H 6-1, A 6-1)	373	10 <b>162</b>	[L]	AFC Playoff Game (Division	nal)		
10/29 Kansas City 11/5 New Orleans 11/12 at L.A. Rams		14 10	[W]		373	162	[W]	AFC Playoff Game (Division 12/23 Oakland		<b>175</b>	[W]
10/29 Kansas City 11/5 New Orleans	20 7	14	[W]	(H 6-1, A 6-1)  AFC Playoff Game (Divisio	373 nal)	162		AFC Playoff Game (Division 12/23 Oakland AFC Championship Game	nal) 13	7	
10/29 Kansas City 11/5 New Orleans 11/12 at L.A. Rams 11/19 Cincinnati	20 7 7	14 10 6	[W] [L] [W]	(H 6-1, A 6-1)  AFC Playoff Game (Division 12/27 Baltimore	373 nal)	<b>162</b> 10		AFC Playoff Game (Division 12/23 Oakland	nal)		[W]
10/29 Kansas City 11/5 New Orleans 11/12 at L.A. Rams 11/19 Cincinnati 11/27 at San Francisco	20 7 7 24	14 10 6 7	[W] [L] [W]	(H 6-1, A 6-1)  AFC Playoff Game (Divisio 12/27 Baltimore AFC Championship Game 1/4 Oakland Super Bowl X (Miami, Fla.)	373 nal) 28 16	10 10	[W]	AFC Playoff Game (Division 12/23 Oakland AFC Championship Game	nal) 13	7	
10/29 Kansas City 11/5 New Orleans 11/12 at L.A. Rams 11/19 Cincinnati 11/27 at San Francisco 12/3 at Houston 12/9 Baltimore 12/16 at Denver	20 7 7 24 13 35 21	14 10 6 7 3 13	[W] [L] [W] [W]	(H 6-1, A 6-1)  AFC Playoff Game (Division 12/27 Baltimore  AFC Championship Game 1/4 Oakland	373 nal) 28	<b>162</b> 10	[W]	AFC Playoff Game (Division 12/23 Oakland AFC Championship Game 12/31 Miami Chuck Noll	13 17	7 21	[L]
10/29 Kansas City 11/5 New Orleans 11/12 at L.A. Rams 11/19 Cincinnati 11/27 at San Francisco 12/3 at Houston 12/9 Baltimore 12/16 at Denver (H 7-1,A 7-1)	20 7 7 24 13 35 21 <b>356</b>	14 10 6 7 3 13	[W] [L] [W] [W] [W] [W]	(H 6-1, A 6-1)  AFC Playoff Game (Divisio 12/27 Baltimore AFC Championship Game 1/4 Oakland Super Bowl X (Miami, Fla.)	373 nal) 28 16	10 10	[W]	AFC Playoff Game (Division 12/23 Oakland AFC Championship Game 12/31 Miami  1971 Chuck Noll W- 6, L- 8	13 17 eeelers	7 21 <b>Opp.</b>	[L]
10/29 Kansas City 11/5 New Orleans 11/12 at L.A. Rams 11/19 Cincinnati 11/27 at San Francisco 12/3 at Houston 12/9 Baltimore 12/16 at Denver (H.7-1, A.7-1) AFC Playoff Game (Division	20 7 7 24 13 35 21 <b>356</b>	14 10 6 7 3 13 17 195	[W] [L] [W] [W] [W] [W]	(H 6-1,A 6-1) AFE Playoff Game (Divisio 12/27 Baltimore AFE Championship Game 1/4 Oakland Super Bowl X (Miami, Fla.) 1/18 Dallas 1974 Chuck Noll	373 nal) 28 16	10 10 10 17	[W] [W]	AFC Playoff Game (Division 12/23 Oakland AFC Championship Game 12/31 Miami 1971 Chuck Noll W-6, L-8 St 9/19 at Chicago	13 17 eeelers 15	7 21 <b>Opp.</b> 17	[L]
10/29 Kansas City 11/5 New Orleans 11/12 at L.A. Rams 11/19 Cincinnati 11/27 at San Francisco 12/3 at Houston 12/9 Baltimore 12/16 at Denver (H 7-1, A 7-1) AFC Playoff Game (Division 12/30 Denver	20 7 7 24 13 35 21 <b>356</b>	14 10 6 7 3 13	[W] [L] [W] [W] [W] [W]	(H 6-1, A 6-1) AFC Playoff Game (Divisio 12/27 Baltimore AFC Championship Game 1/4 Oakland Super Bowl X (Miami, Fla.) 1/18 Dallas 1974 Chuck Noll W-10, L-3, T-1 St	373 nal) 28 16 21	10 10 17 <b>Opp.</b>	[W] [W]	AFC Playoff Game (Division 12/23 Oakland AFC Championship Game 12/31 Miami 1971 Chuck Noll W- 6, L- 8 St 9/19 at Chicago 9/26 Cincinnati	13 17 eeelers	7 21 <b>Opp.</b>	[L] [L]
10/29 Kansas City 11/5 New Orleans 11/12 at L.A. Rams 11/19 Cincinnati 11/27 at San Francisco 12/3 at Houston 12/9 Baltimore 12/16 at Denver (IR 7-1,A 7-1) AFC Playoff Game (Division 12/30 Denver AFC Championship Game	20 7 7 24 13 35 21 <b>356</b> (al) 33	14 10 6 7 3 13 17 <b>195</b>	[W] [L] [W] [W] [W] [W]	(H 6-1, A 6-1) AFC Playoff Game (Divisio 12/27 Baltimore AFC Championship Game 1/4 Oakland Super Bowl X (Miami, Fla.) 1/18 Dallas 1974 Chuck Noll W-10, L-3, T-1 Sto 9/15 Baltimore	373 nal) 28 16	162 10 10 17 <b>Opp.</b>	[W] [W]	AFC Playoff Game (Division 12/23 Oakland AFC Championship Game 12/31 Miami 1971 Chuck Noll W-6, L-8 St 9/19 at Chicago	13 17 eeelers 15 21	7 21 <b>Opp.</b> 17 10	[L]
10/29 Kansas City 11/5 New Orleans 11/12 at L.A. Rams 11/19 Cincinnati 11/27 at San Francisco 12/3 at Houston 12/9 Baltimore 12/16 at Denver (H 7-1,A 7-1) AFC Playoff Gume (Division 12/30 Denver 1/7 Houston	20 7 7 24 13 35 21 <b>356</b> (al) 33	14 10 6 7 3 13 17 <b>195</b>	[W] [L] [W] [W] [W] [W]	(H 6-1, A 6-1) AFC Playoff Game (Divisio 12/27 Baltimore AFC Championship Game 1/4 Oakland Super Bowl X (Miami, Fla.) 1/18 Dallas 1974 Chuck Noll W-10, L-3, T-1 St	373 nal) 28 16 21 eelers 30	10 10 17 <b>Opp.</b>	[W] [W]	AFC Playaff Game (Division 12/23 Oakland AFC Championship Game 12/31 Miami 1971 Chuck Noll W- 6, L- 8 St 9/19 at Chicago 9/26 Cincinnati 10/3 San Diego	13 17 eeelers 15 21 21	7 21 <b>Opp.</b> 17 10 17	[L] [L] [W] [W]
10/29 Kansas City 11/5 New Orleans 11/12 at L.A. Rams 11/19 Cincinnati 11/27 at San Francisco 12/3 at Houston 12/9 Baltimore 12/16 at Denver (IR 7-1,A 7-1) AFC Playoff Game (Division 12/30 Denver AFC Championship Game	20 7 7 24 13 35 21 <b>356</b> (al) 33	14 10 6 7 3 13 17 195	[W] [L] [W] [W] [W] [W]	(H 6-1, A 6-1) AFE Playoff Game (Bivisio 12/27 Baltimore AFE Championship Game 1/4 Oakland Super Bowl X (Miami, Fla.) 1/18 Dallas  1974 Chuck Noll W-10, L-3, T-1 Str 9/15 Baltimore 9/22 at Denver (OT)	373 nal) 28 16 21 eelers 30 35	162 10 10 17 <b>Opp.</b> 0 35	[W] [W] [W]	AFC Playaff Game (Division 12/23 Oakland AFC Championship Game 12/31 Miami 1971 Chuck Noll W. 6, L. 8 St. 9/19 at Chicago 9/26 Cincinnati 10/3 San Diego 10/10 at Cleveland	13 17 eeelers 15 21 21 17	7 21 <b>Opp.</b> 17 10 17 27	[L] [W] [W] [L]
10/29 Kansas City 11/5 New Orleans 11/12 at L.A. Rams 11/19 Cincinnati 11/27 at San Francisco 12/3 at Houston 12/9 Baltimore 12/16 at Denver (H 7-1,A 7-1) AFC Playoff Game (Division 12/30 Denver AFC Championship Game 1/7 Houston Super Bowl XIII (Miami, Fl 1/21 Dallas	20 7 7 24 13 35 21 <b>356</b> (al) 33	14 10 6 7 3 13 17 195	[W] [L] [W] [W] [W] [W] [W]	(H 6-1, A 6-1) AFE Playoff Game (Divisio 12/27 Baltimore AFE Championship Game 1/4 Oakland Super Bowl X (Miami, Fla.) 1/18 Dallas 1974 Chuck Noll W-10, L-3, T-1 Sto 9/15 Baltimore 9/22 at Denver (OT) 9/29 Oakland	373 nal) 28 16 21 eelers 30 35 0	162 10 10 17 <b>Opp.</b> 0 35 17	[W] [W] [W] [T] [L]	AFC Playoff Game (Division 12/23 Oakland AFC Championship Game 12/31 Miami 1971 Chuck Noll W. 6, L. 8 St. 9/19 at Chicago 9/26 Cincinnati 10/3 San Diego 10/10 at Cleveland 10/18 at Kansas City	13 17 eeelers 15 21 21 17 16	7 21 <b>Opp.</b> 17 10 17 27 38	[L]  [L]  [W]  [W]  [L]
10/29 Kansas City 11/5 New Orleans 11/12 at L.A. Rams 11/19 Cincinnati 11/27 at San Francisco 12/3 at Houston 12/9 Baltimore 12/16 at Denver (H 7-1,A 7-1) AFC Playoff Game (Division 12/30 Denver AFC Championship Game 1/7 Houston Super Bowl XIII (Miami, FI	20 7 7 24 13 35 21 <b>356</b> (al) 33	14 10 6 7 3 13 17 195	[W] [L] [W] [W] [W] [W] [W]	(H 6-1, A 6-1) AFE Playoff Game (Bivisio 12/27 Baltimore AFE Championship Game 1/4 Oakland Super Bowl X (Miami, Fla.) 1/18 Dallas  1974 Chuck Noll W-10, L-3, T-1 Str 9/15 Baltimore 9/22 at Deriver (OT) 9/29 Oakland 10/6 at Houston 10/13 at Kansas City 10/20 Cleveland	373 nal) 28 16 21 2eelers 30 35 0 13 34 20	162 10 10 17 <b>Opp.</b> 0 35 17 7 24 16	[W] [W] [W] [W] [W] [W] [W]	AFC Playoff Game (Division 12/23 Oakland AFC Championship Game 12/31 Miami 1971 Chuck Noll W- 6, L- 8 St 9/19 at Chicago 9/26 Cincinnati 10/3 San Diego 10/10 at Cleveland 10/18 at Kansas City 10/24 Houston	13 17 eeelers 15 21 21 17 16 23	7 21 <b>Opp.</b> 17 10 17 27 38 16	[L]  [W]  [W]  [L]  [L]  [W]
10/29 Kansas City 11/5 New Orleans 11/12 at L.A. Rams 11/19 Cincinnati 11/27 at San Francisco 12/3 at Houston 12/9 Baltimore 12/16 at Denver (H7-1,47-1) AFC Playoff Game (Division 12/30 Denver AFC Championship Game 1/7 Houston Super Bowl XIII (Miami, Fl 1/21 Dallas  1977 Chuck Noll W- 9, L- 5 Ste	20 7 7 24 13 35 21 <b>356</b> (al) 33	14 10 6 7 3 13 17 195	[W] [L] [W] [W] [W] [W] [W] [W]	(H 6-1, A 6-1) AFC Playoff Game (Divisio 12/27 Baltimore AFC Championship Game 1/4 Oakland Super Bowl X (Miami, Fla.) 1/18 Dallas  1974 Chuck Noll W-10, L-3, T-1 Str. 9/15 Baltimore 9/22 at Denver (OT) 9/29 Oakland 10/6 at Houston 10/13 at Kansas City 10/20 Cleveland 10/28 Atlanta	373 nal) 28 16 21 eelers 30 35 0 13 34 20 24	162 10 10 17 <b>Opp.</b> 0 35 17 7 24 16 17	[W] [W] [W] [W] [W] [W] [W] [W]	AFC Playoff Game (Division 12/23 Oakland AFC Championship Game 12/31 Miami 1971 Chuck Noll W- 6, L- 8 St 9/19 at Chicago 9/26 Cincinnati 10/3 San Diego 10/10 at Cleveland 10/18 at Kansas City 10/24 Houston 10/31 at Baltimore	13 17 eeelers 15 21 21 17 16 23 21	7 21 <b>Opp.</b> 17 10 17 27 38 16 34	[L]  [W]  [W]  [L]  [W]  [L]
10/29 Kansas City 11/5 New Orleans 11/12 at L.A. Rams 11/19 Cincinnati 11/27 at San Francisco 12/3 at Houston 12/9 Baltimore 12/16 at Denver (IF 7-1,A 7-1) AFC Playoff Game (Division 12/30 Denver AFC Championship Game 1/7 Houston Super Bowl XIII (Miami, Fl 1/21 Dallas  1977 Chuck Noll W-9,L-5 Ste 9/19 San Francisco	20 7 7 24 13 35 21 356 (ad.) 33 34 4a.) 35	14 10 6 7 3 13 17 195 10 5 31	[W] [L] [W] [W] [W] [W] [W] [W] [W]	(H 6-1, A 6-1) AFC Playoff Game (Divisio 12/27 Baltimore AFC Championship Game 1/4 Oakland Super Bowl X (Miami, Fla.) 1/18 Dallas  1974 Chuck Noll W-10, L-3, T-1 Str 9/15 Baltimore 9/22 at Denver (OT) 9/29 Oakland 10/6 at Houston 10/13 at Kansas City 10/20 Cleveland 10/28 Atlanta 11/3 Philadelphia	373 nal) 28 16 21 eelers 30 35 0 13 34 20 24 27	162 10 10 17 <b>Opp.</b> 0 35 17 7 24 16 17 0	[W] [W] [W] [W] [T] [L] [W] [W] [W] [W]	AFC Playoff Game (Division 12/23 Oakland AFC Championship Game 12/31 Miami 1971 Chuck Noll W- 6, L- 8 St 9/19 at Chicago 9/26 Cincinnati 10/3 San Diego 10/10 at Cleveland 10/18 at Kansas City 10/24 Houston 10/31 at Baltimore 11/7 Cleveland 11/14 at Miami 11/21 N.Y. Giants	13 17 eeelers 15 21 17 16 23 21 26 21 17	7 21 17 10 17 27 38 16 34 9 24 13	[L]  (W)  (W)  (L)  (W)  (L)  (W)  (L)  (W)  (U)  (W)  (U)  (W)
10/29 Kansas City 11/5 New Orleans 11/12 at L.A. Rams 11/19 Cincinnati 11/27 at San Francisco 12/3 at Houston 12/9 Baltimore 12/16 at Denver (H 7-1,A 7-1) AFC Playoff Game (Division 12/30 Denver AFC Championship Game 1/7 Houston Super Bowl XIII (Miami, Fl 1/21 Dallas  1377 Chuck Noll W- 9, L- 5 Ste 9/19 San Francisco 9/25 Oakland	20 7 7 24 13 35 21 356 (aal) 33 34 (a.) 35	14 10 6 7 3 13 17 195 10 5 31	[W] [L] [W] [W] [W] [W] [W] [W] [W] [W] [W]	(H 6-1, A 6-1) AFE Playoff Game (Divisio 12/27 Baltimore AFE Championship Game 1/4 Oakland Super Bowl X (Miami, Fla.) 1/18 Dallas 1974 Chuck Noll W-10, L-3, T-1 Str 9/15 Baltimore 9/22 at Denver (OT) 9/29 Oakland 10/6 at Houston 10/13 at Kansas City 10/20 Cleveland 10/28 Atlanta 11/3 Philadelphia 11/10 at Cincinnati	373 nal) 28 16 21 eelers 30 35 0 13 34 20 24 27 10	10 10 17 <b>Opp.</b> 0 35 17 7 24 16 17 0 17	[W]	AFC Playoff Game (Division 12/23 Oakland AFC Championship Game 12/31 Miami 1971 Chuck Noll W- 6, L- 8 Standard Miami 1972 Chuck Noll 1974 Chuck Noll 1974 Chuck Noll 1975 Chuc	13 17 eeelers 15 21 17 16 23 21 26 21 17	7 21 0pp. 17 10 17 27 38 16 34 9 24 13 22	[L] [W] [W] [L] [W] [L] [W] [L] [W] [L]
10/29 Kansas City 11/5 New Orleans 11/12 at L.A. Rams 11/19 Cincinnati 11/27 at San Francisco 12/3 at Houston 12/9 Baltimore 12/16 at Denver (H*7-1,A*7-1) AFC Playoff Game (Division 12/30 Denver AFC Championship Game 1/7 Houston Super Bowl XIII (Miami, Fl 1/21 Dallas  1977 Chuck Noll W-9,L-5 Ste 9/19 San Francisco 9/25 Oakland 10/2 at Cleveland	20 7 7 24 13 35 21 356 (aal) 33 34 (a.) 35 27 7 28	14 10 6 7 3 13 17 195 10 5 31 Opp. 0 16 14	[W] [L] [W] [W] [W] [W] [W] [W] [W] [W]	(H 6-1,A 6-1) AFC Playoff Game (Divisio 12/27 Baltimore AFC Championship Game 1/4 Oakland Super Bowl X (Miami, Fla.) 1/18 Dallas  1974 Chuck Noll W-10,L-3,T-1 Str. 9/15 Baltimore 9/22 at Denver (OT) 9/29 Oakland 10/6 at Houston 10/13 at Kansas City 10/20 Cleveland 10/28 Atlanta 11/3 Philadelphia 11/10 at Cincinnati 11/17 at Cleveland	373 anal] 28 16 21 21 21 20 24 27 10 26	10 10 17 <b>Opp.</b> 0 35 17 7 24 16 17 0 17	[W]	AFC Playoff Game (Division 12/23 Oakland AFC Championship Game 12/31 Miami 15/11 Chuck Noll W-6, L-8 St 9/19 at Chicago 9/26 Cincinnati 10/3 San Diego 10/10 at Cleveland 10/18 at Kansas City 10/24 Houston 10/31 at Baltimore 11/7 Cleveland 11/14 at Miami 11/21 N.Y. Giants 11/28 Denver 12/5 at Houston 12/5 at Houston	13 17 16 21 17 16 23 21 26 21 17 10 3	7 21 0pp. 17 10 17 27 38 16 34 9 24 13 22 29	[L]  [W]  [W]  [L]  [W]  [L]  [W]  [L]  [W]  [L]  [U]
10/29 Kansas City 11/5 New Orleans 11/12 at L.A. Rams 11/19 Cincinnati 11/27 at San Francisco 12/3 at Houston 12/9 Baltimore 12/16 at Denver (H 7-1,4 7-1) AFC Playoff Game (Division 12/30 Denver AFC Championship Game 1/7 Houston Super Bowl XIII (Miami, Fl 1/21 Dallas  1977 Chuck Noll W- 9, L- 5 Ste 9/19 San Francisco 9/25 Oakland 10/2 at Cleveland 10/9 at Houston	20 7 7 24 13 35 21 356 (all) 33 34 (a) 35 27 7 28 10	14 10 6 7 3 13 17 195 10 5 31 Opp. 0 16 14 27	[W] [L] [W] [W] [W] [W] [W] [W] [W] [W] [W]	(H 6-1, A 6-1) AFC Playoff Game (Divisio 12/27 Baltimore AFC Championship Game 1/4 Oakland Super Bowl X (Miami, Fla.) 1/18 Dallas 1974 Chuck Noll W-10, L-3, T-1 Standard 9/15 Baltimore 9/22 at Denver (OT) 9/29 Oakland 10/6 at Houston 10/13 at Kansas City 10/20 Cleveland 10/28 Atlanta 11/3 Philadelphia 11/10 at Cincinnati 11/17 at Cleveland 11/25 at New Orleans	373 nall 28 16 21 21 21 22 21 22 24 27 10 26 28	10 10 17 <b>Opp.</b> 0 35 17 7 24 16 17 0 17	[W] [W] [W] [W] [W] [U] [W] [W] [W] [W] [W] [W] [W] [W] [W]	AFC Playoff Game (Division 12/23 Oakland AFC Championship Game 12/31 Miami 1971 Chuck Noll W- 6, L- 8 St 9/19 at Chicago 9/26 Cincinnati 10/3 San Diego 10/10 at Cleveland 10/18 at Kansas City 10/24 Houston 10/31 at Baltimore 11/7 Cleveland 11/14 at Miami 11/21 N.Y. Giants 11/28 Denver 12/5 at Houston 12/12 at Cincinnati	13 17 eeelers 15 21 21 17 166 23 21 17 10 3 21	7 21 0pp. 17 10 17 27 38 16 34 9 24 13 22 29 13	[L]  (W) (W) (L) (W) (L) (W) (L) (W) (L) (W) (U) (W) (W) (W) (W) (W) (W) (W) (W) (W) (W
10/29 Kansas City 11/5 New Orleans 11/12 at L.A. Rams 11/19 Cincinnati 11/27 at San Francisco 12/3 at Houston 12/9 Baltimore 12/16 at Denver (H 7-1,A 7-1) AFC Playoff Game (Division 12/30 Denver AFC Champianship Game 1/7 Houston Super Bowl XIII (Miami, Fl 1/21 Dallas  1977 Chuck Noll W- 9,L 5 Ste 9/19 San Francisco 9/25 Oakland 10/2 at Cleveland 10/9 at Houston 10/17 Cincinnati	20 7 7 24 13 35 21 356 (adl) 33 34 4a.) 35 27 7 28 10 20	14 10 6 7 3 13 17 195 10 5 31 <b>Oppp</b> 0 16 14 27 14	[W] [L] [W] [W] [W] [W] [W] [W] [W] [W]	(H 6-1, A 6-1) AFE Playoff Game (Divisio 12/27 Baltimore AFE Championship Game 1/4 Oakland Super Bowl X (Miami, Fla.) 1/18 Dallas  1974 Chuck Noll W-10, L-3, T-1 Str 9/15 Baltimore 9/22 at Denver (OT) 9/29 Oakland 10/6 at Houston 10/13 at Kansas City 10/20 Cleveland 10/28 Atlanta 11/3 Philadelphia 11/10 at Cincinnati 11/17 at Cleveland 11/25 at New Orleans 12/1 Houston	373 nall 28 16 21 21 21 22 21 22 24 27 10 26 28 10	10 10 17 <b>Opp.</b> 0 35 17 7 24 16 17 0 17 16 7	[W] [W] [W] [W] [W] [U] [W] [W] [W] [W] [W] [W] [W] [W] [U] [W] [U] [W] [U] [W]	AFC Playoff Game (Division 12/23 Oakland AFC Championship Game 12/31 Miami 1971 Chuck Noll W- 6, L- 8 St 9/19 at Chicago 9/26 Cincinnati 10/3 San Diego 10/10 at Cleveland 10/18 at Kansas City 10/24 Houston 10/31 at Baltimore 11/7 Cleveland 11/14 at Miami 11/21 N.Y. Giants 11/28 Denver 12/5 at Houston 12/12 at Cincinnati 12/19 L.A. Rams	13 17 17 17 18 18 18 18 18 18 18 18 18 18 18 18 18	7 21 17 10 17 27 38 16 34 9 24 13 22 29 13 23	[L]  [W]  [W]  [L]  [W]  [L]  [W]  [L]  [W]  [L]  [U]
10/29 Kansas City 11/5 New Orleans 11/12 at L.A. Rams 11/19 Cincinnati 11/27 at San Francisco 12/3 at Houston 12/9 Baltimore 12/16 at Denver (H.7-1,A.7-1) AFC Playoff Game (Division 12/30 Denver AFC Championship Game 1/7 Houston Super Bowl XIII (Miami, Fl 1/21 Dallas 1977 Chuck Noll W-9,L-5 Ste 9/19 San Francisco 9/25 Oakland 10/2 at Cleveland 10/9 at Houston 10/17 Cincinnati 10/23 Houston	20 7 7 24 13 35 21 356 (adl) 33 34 4a.) 35 27 7 28 10 20 27	14 10 6 7 3 13 17 195 10 5 31 Oppp 0 16 14 27 14 10	[W] [L] [W] [W] [W] [W] [W] [W] [W] [W]	(H 6-1, A 6-1) AFC Playoff Game (Divisio 12/27 Baltimore AFC Championship Game 1/4 Oakland Super Bowl X (Miami, Fla.) 1/18 Dallas 1974 Chuck Noll W-10, L-3, T-1 Standard 9/15 Baltimore 9/22 at Denver (OT) 9/29 Oakland 10/6 at Houston 10/13 at Kansas City 10/20 Cleveland 10/28 Atlanta 11/3 Philadelphia 11/10 at Cincinnati 11/17 at Cleveland 11/25 at New Orleans	373 nall 28 16 21 21 21 22 21 22 24 27 10 26 28	10 10 17 0pp. 0 35 17 7 24 16 17 16 7 13 17	[W] [W] [W] [W] [W] [U] [W] [W] [W] [W] [W] [U] [W] [W] [W] [W] [W] [W] [W] [W] [W] [W	AFC Playoff Game (Division 12/23 Oakland AFC Championship Game 12/31 Miami 1971 Chuck Noll W- 6, L- 8 St 9/19 at Chicago 9/26 Cincinnati 10/3 San Diego 10/10 at Cleveland 10/18 at Kansas City 10/24 Houston 10/31 at Baltimore 11/7 Cleveland 11/14 at Miami 11/21 N.Y. Giants 11/28 Denver 12/5 at Houston 12/12 at Cincinnati	13 17 17 17 18 18 18 18 18 18 18 18 18 18 18 18 18	7 21 0pp. 17 10 17 27 38 16 34 9 24 13 22 29 13	[L]  (W) (W) (L) (W) (L) (W) (L) (W) (L) (W) (U) (W) (W) (W) (W) (W) (W) (W) (W) (W) (W
10/29 Kansas City 11/5 New Orleans 11/12 at L.A. Rams 11/19 Cincinnati 11/27 at San Francisco 12/3 at Houston 12/9 Baltimore 12/16 at Denver (H7-1,A7-1) AFC Playoff Game (Division 12/30 Denver AFC Championship Game 1/7 Houston Super Bowl XIII (Miami, Fl 1/21 Dallas  1977 Chuck Noll W-9,L-5 Ste 9/19 San Francisco 9/25 Oakland 10/2 at Cleveland 10/9 at Houston 10/17 Cincinnati 10/23 Houston 10/30 at Baltimore	20 7 7 24 13 35 21 356 (adl) 33 34 4a.) 35 27 7 28 10 20	14 10 6 7 3 13 17 195 10 5 31 <b>Oppp.</b> 0 6 14 27 14 10 31	[W] [L] [W] [W] [W] [W] [W] [W] [W] [W] [W] [W	(H 6-1, A 6-1) AFC Playoff Game (Divisio 12/27 Baltimore AFC Championship Game 1/4 Oakland Super Bowl X (Miami, Fla.) 1/18 Dallas  1974 Chuck Noll W-10, L-3, T-1 Str. 9/15 Baltimore 9/22 at Denver (OT) 9/29 Oakland 10/6 at Houston 10/13 at Kansas City 10/20 Cleveland 10/28 Atlanta 11/3 Philadelphia 11/10 at Cincinnati 11/17 at Cleveland 11/25 at New Orleans 12/1 Houston 12/8 at New England 11/28 at New England	373 anal] 28 16 21 21 21 21 20 20 24 27 10 26 28 10 21	10 10 17 0pp. 0 35 17 7 24 16 17 16 7 13 17	[W] [W] [W] [W] [W] [U] [W] [W] [W] [W] [W] [W] [W] [W] [U] [W] [U] [W] [U] [W]	AFC Playoff Game (Division 12/23 Oakland AFC Championship Game 12/31 Miami 1971 Chuck Noll W- 6, L- 8 St 9/19 at Chicago 9/26 Cincinnati 10/3 San Diego 10/10 at Cleveland 10/18 at Kansas City 10/24 Houston 10/31 at Baltimore 11/7 Cleveland 11/14 at Miami 11/21 N.Y. Giants 11/28 Denver 12/5 at Houston 12/12 at Cincinnati 12/19 L.A. Rams	13 17 17 17 18 18 18 18 18 18 18 18 18 18 18 18 18	7 21 17 10 17 27 38 16 34 9 24 13 22 29 13 23	[L]  (W) (W) (L) (W) (L) (W) (L) (W) (L) (W) (U) (W) (W) (W) (W) (W) (W) (W) (W) (W) (W
10/29 Kansas City 11/5 New Orleans 11/12 at L.A. Rams 11/19 Cincinnati 11/27 at San Francisco 12/3 at Houston 12/9 Baltimore 12/16 at Denver (H.7-1,A.7-1) AFC Playoff Game (Division 12/30 Denver AFC Championship Game 1/7 Houston Super Bowl XIII (Miami, Fl 1/21 Dallas 1977 Chuck Noll W-9,L-5 Ste 9/19 San Francisco 9/25 Oakland 10/2 at Cleveland 10/9 at Houston 10/17 Cincinnati 10/23 Houston	20 7 7 24 13 35 21 33 34 33 34 27 7 7 28 10 20 27 21	14 10 6 7 3 13 17 195 10 5 31 0 0 16 14 27 14 10 31 21	[W] [L] [W] [W] [W] [W] [W] [W] [W] [W]	(H 6-1, A 6-1)  AFC Playoff Game (Divisio 12/27 Baltimore AFC Championship Game 1/4 Oakland Super Bowl X (Miami, Fla.) 1/18 Dallas  1974 Chuck Noll  W-10, L-3, T-1 Std. 9/15 Baltimore 9/22 at Denver (OT) 9/29 Oakland 10/6 at Houston 10/13 at Kansas City 10/20 Cleveland 10/28 Atlanta 11/3 Philadelphia 11/10 at Cincinnati 11/17 at Cleveland 11/25 at New Orleans 12/1 Houston 12/8 at New England 12/14 Cincinnati	373 anal] 28 16 21 21 22 21 21 20 26 28 10 26 28 10 27 305	162 10 10 17 0pp. 0 35 17 7 24 16 17 0 17 16 7 13 17 3	[W] [W] [W] [W] [W] [U] [W] [W] [W] [W] [W] [U] [W] [W] [W] [W] [W] [W] [W] [W] [W] [W	AFC Playoff Game (Division 12/23 Oakland AFC Championship Game 12/31 Miami 1971 Chuck Noll W- 6, L- 8 St 9/19 at Chicago 9/26 Cincinnati 10/3 San Diego 10/10 at Cleveland 10/18 at Kansas City 10/24 Houston 10/31 at Baltimore 11/7 Cleveland 11/14 at Miami 11/21 N.Y. Giants 11/28 Denver 12/5 at Houston 12/12 at Cincinnati 12/19 L.A. Rams	13 17 17 17 18 18 18 18 18 18 18 18 18 18 18 18 18	7 21 17 10 17 27 38 16 34 9 24 13 22 29 13 23	[L]  (W) (W) (L) (W) (L) (W) (L) (W) (L) (W) (U) (W) (W) (W) (W) (W) (W) (W) (W) (W) (W
10/29 Kansas City 11/5 New Orleans 11/12 at L.A. Rams 11/19 Cincinnati 11/27 at San Francisco 12/3 at Houston 12/9 Baltimore 12/16 at Denver (H7-1,A7-1) AFC Playoff Game (Division 12/30 Denver AFC Championship Game 1/7 Houston Super Bowl XIII (Miami, Fl 1/21 Dallas  1977 Chuck Noll W-9,L-5 Ste 9/19 San Francisco 9/25 Oakland 10/2 at Cleveland 10/9 at Houston 10/17 Cincinnati 10/23 Houston 10/30 at Baltimore 11/6 at Denver	20 7 7 24 13 35 21 33 34 a.) 35 elers 27 7 28 10 20 27 21 7	14 10 6 7 3 13 17 195 10 5 31 0 0 16 14 27 14 10 31 21	[W] [L] [W] [W] [W] [W] [W] [W] [W] [W] [W]	(H 6-1, A 6-1)  AFC Playoff Game (Divisio 12/27 Baltimore AFC Championship Game 1/4 Oakland Super Bowl X (Miami, Fla.) 1/18 Dallas  1974 Chuck Noll  W-10, L-3, T-1 St. 9/15 Baltimore 9/22 at Denver (OT) 9/29 Oakland 10/6 at Houston 10/13 at Kansas City 10/20 Cleveland 10/28 Atlanta 11/3 Philadelphia 11/10 at Cincinnati 11/17 at Cleveland 11/25 at New Orleans 12/1 Houston 12/8 at New England 12/14 Cincinnati (H 5-2, A 5-1-1)  AFC Playoff Game (Divisio 12/22 Buffalo	373 anal] 28 16 21 21 22 21 21 20 26 28 10 26 28 10 27 305	162 10 17 0pp. 0 35 17 7 24 16 17 16 7 13 17 13 189	[W] [W] [W] [W] [W] [U] [W] [W] [W] [W] [W] [U] [W] [W] [W] [W] [W] [W] [W] [W] [W] [W	AFC Playoff Game (Division 12/23 Oakland AFC Championship Game 12/31 Miami 1971 Chuck Noll W- 6, L- 8 St 9/19 at Chicago 9/26 Cincinnati 10/3 San Diego 10/10 at Cleveland 10/18 at Kansas City 10/24 Houston 10/31 at Baltimore 11/7 Cleveland 11/14 at Miami 11/21 N.Y. Giants 11/28 Denver 12/5 at Houston 12/12 at Cincinnati 12/19 L.A. Rams	13 17 17 17 18 18 18 18 18 18 18 18 18 18 18 18 18	7 21 17 10 17 27 38 16 34 9 24 13 22 29 13 23	[L]  (W) (W) (L) (W) (L) (W) (L) (W) (L) (W) (U) (W) (W) (W) (W) (W) (W) (W) (W) (W) (W
10/29 Kansas City 11/5 New Orleans 11/12 at L.A. Rams 11/19 Cincinnati 11/27 at San Francisco 12/3 at Houston 12/9 Baltimore 12/16 at Denver (H.7-1,A.7-1) AFC Playoff Game (Division 12/30 Denver AFC Championship Game 1/7 Houston Super Bowl XIII (Miami, Fl 1/21 Dallas 1977 Chuck Noll W-9,L-5 Ste 9/19 San Francisco 9/25 Oakland 10/2 at Cleveland 10/9 at Houston 10/17 Cincinnati 10/23 Houston 10/30 at Baltimore 11/6 at Denver 11/6 at Denver 11/13 Cleveland	20 7 7 24 13 35 21 356 (all) 33 34 (a.) 7 28 10 20 27 27 27 27 35 35	14 10 6 7 3 13 17 195 10 5 31 0 16 14 27 14 10 31 31 31 31 31 31 31 31 31 31 31 31 31	[W] [L] [W] [W] [W] [W] [W] [W] [W] [W] [U] [W] [U] [U] [W] [U] [W] [W] [W] [W] [W] [W] [W] [W] [W] [W	(H 6-1, A 6-1) AFC Playoff Game (Divisio 12/27 Baltimore AFC Championship Game 1/4 Oakland Super Bowl X (Miami, Fla.) 1/18 Dallas  1974 Chuck Noll W-10, L-3, T-1 Str 9/15 Baltimore 9/22 at Denver (OT) 9/29 Oakland 10/6 at Houston 10/13 at Kansas City 10/20 Cleveland 10/28 Atlanta 11/3 Philadelphia 11/10 at Cincinnati 11/17 at Cleveland 11/25 at New Orleans 12/1 Houston 12/14 Houston 12/14 Cincinnati (H 5-2, A 5-1-1) AFC Playoff Game (Divisio 12/22 Buffalo AFC Championship Game	373 anal) 28 16 21 21 221 221 24 20 24 27 10 26 28 10 21 27 305 32 32	162 10 17 0pp. 0 35 17 7 24 16 17 0 17 16 7 13 17 3 189	[W] [W] [W] [W] [W] [U] [W] [W] [W] [W] [W] [W] [W] [W] [W] [W	AFC Playoff Game (Division 12/23 Oakland AFC Championship Game 12/31 Miami 1971 Chuck Noll W- 6, L- 8 St 9/19 at Chicago 9/26 Cincinnati 10/3 San Diego 10/10 at Cleveland 10/18 at Kansas City 10/24 Houston 10/31 at Baltimore 11/7 Cleveland 11/14 at Miami 11/21 N.Y. Giants 11/28 Denver 12/5 at Houston 12/12 at Cincinnati 12/19 L.A. Rams	13 17 17 17 18 18 18 18 18 18 18 18 18 18 18 18 18	7 21 17 10 17 27 38 16 34 9 24 13 22 29 13 23	[L] [W] [W] [L] [W] [L] [W] [L] [W] [L] [W] [U] [W] [W] [W]
10/29 Kansas City 11/5 New Orleans 11/12 at L.A. Rams 11/19 Cincinnati 11/27 at San Francisco 12/3 at Houston 12/9 Baltimore 12/16 at Denver (H 7-1,A 7-1) AFC Playoff Game (Division 12/30 Denver AFC Championship Game 1/7 Houston Super Bowl XIII (Miami, Fl 1/21 Dallas 1977 Chuck Noll W- 9,L 5 Ste 9/19 San Francisco 9/25 Oakland 10/2 at Cleveland 10/2 at Cleveland 10/17 Cincinnati 10/23 Houston 10/30 at Baltimore 11/6 at Denver 11/13 Cleveland 11/20 Dallas 11/27 at N.Y. Jets 12/4 Seattle	20 7 7 24 13 35 21 356 aal) 33 35 27 7 28 10 20 27 21 7 35 28 23 30 30 30 30 30 30 30 30 30 3	14 10 6 7 3 13 17 195 10 5 31 0ppp. 0 16 14 27 7 14 10 31 21 31 31 21 21 22 20 20 20 20 20 20 20 20 20 20 20 20	[W] [L] [W] [W] [W] [W] [W] [W] [W] [W] [U] [U] [U] [U] [U] [U] [U] [U] [U] [U	(H 6-1, A 6-1)  AFE Playoff Game (Division 12/27 Baltimore AFE Championship Game 1/4 Oakland Super Bowl X (Miami, Fla.) 1/18 Dallas  1974 Chuck Noll  W-10, L-3, T-1 Str. 9/15 Baltimore 9/22 at Denver (OT) 9/29 Oakland 10/6 at Houston 10/13 at Kansas City 10/20 Cleveland 10/28 Atlanta 11/3 Philadelphia 11/10 at Cincinnati 11/17 at Cleveland 11/25 at New Orleans 12/1 Houston 12/8 at New England 12/14 Cincinnati (H5-2, A5-1-1)  AFE Playoff Game (Division 12/22 Buffalon AFE Championship Game 12/29 at Oakland	373 nall 28 16 21 21 21 30 13 35 0 13 34 27 10 26 28 10 27 305 301 32 24	162 10 17 0pp. 0 35 17 7 24 16 17 0 17 16 7 13 17 3 189 14	[W] [W] [W] [W] [W] [U] [W] [W] [W] [U] [W] [U] [W] [U] [W] [U] [W]	AFC Playoff Game (Division 12/23 Oakland AFC Championship Game 12/31 Miami 1971 Chuck Noll W- 6, L- 8 St 9/19 at Chicago 9/26 Cincinnati 10/3 San Diego 10/10 at Cleveland 10/18 at Kansas City 10/24 Houston 10/31 at Baltimore 11/7 Cleveland 11/14 at Miami 11/21 N.Y. Giants 11/28 Denver 12/5 at Houston 12/12 at Cincinnati 12/19 L.A. Rams	13 17 17 17 18 18 18 18 18 18 18 18 18 18 18 18 18	7 21 17 10 17 27 38 16 34 9 24 13 22 29 13 23	[L]  (W) (W) (L) (W) (L) (W) (L) (W) (L) (W) (U) (W) (W) (W) (W) (W) (W) (W) (W) (W) (W
10/29 Kansas City 11/5 New Orleans 11/12 at L.A. Rams 11/19 Cincinnati 11/27 at San Francisco 12/3 at Houston 12/9 Baltimore 12/16 at Denver (H*7-1,A*7-1) AFC Playoff Game (Division 12/30 Denver AFC Championship Game 1/7 Houston Super Bowl XIII (Miami, Fl 1/21 Dallas 1977 Chuck Noll W-9,L-5 Ste 9/19 San Francisco 9/25 Oakland 10/2 at Cleveland 10/9 at Houston 10/17 Cincinnati 10/23 Houston 10/16 at Denver 11/13 Cleveland 11/20 Dallas 11/27 at N.Y. Jets 12/4 Seattle 12/10 at Cincinnati	20 7 7 24 13 35 21 35 33 34 4a.) 35 27 7 28 10 20 20 27 21 7 35 28 20 20 20 20 20 20 20 20 20 20	14 10 6 7 3 13 17 195 10 5 31 0 0 16 14 27 14 10 31 21 31 21 31 20 20 17	[W] [L] [W] [W] [W] [W] [W] [W] [W] [W] [W] [W	(H 6-1, A 6-1) AFC Playoff Game (Divisio 12/27 Baltimore AFC Championship Game 1/4 Oakland Super Bowl X (Miami, Fla.) 1/18 Dallas  1974 Chuck Noll W-10, L-3, T-1 St. 9/15 Baltimore 9/22 at Denver (OT) 9/29 Oakland 10/6 at Houston 10/13 at Kansas City 10/20 Cleveland 10/28 Atlanta 11/10 at Cincinnati 11/17 at Cleveland 11/25 at New Orleans 12/1 Houston 12/18 at New England 12/14 Cincinnati (H 5-2, A 5-1-1) AFC Playoff Game (Divisio 12/22 Buffalo AFC Championship Game 12/29 at Oakland Super Bowl IX (New Orlean 12/29 at Oakland 12/20 at Oakla	373 nall 28 16 21 21 21 35 20 13 35 10 24 27 10 32 24 27 305 305 32 24 27 32 24 27 32 24 27 32 24 27 32 24 27 32 32 24 27 32 32 32 32 32 32 32 32 32 32 32 32 32	162 10 17 0pp. 0 35 17 7 24 16 7 17 16 7 13 17 13 11 189 14	[W]	AFC Playoff Game (Division 12/23 Oakland AFC Championship Game 12/31 Miami 1971 Chuck Noll W- 6, L- 8 St 9/19 at Chicago 9/26 Cincinnati 10/3 San Diego 10/10 at Cleveland 10/18 at Kansas City 10/24 Houston 10/31 at Baltimore 11/7 Cleveland 11/14 at Miami 11/21 N.Y. Giants 11/28 Denver 12/5 at Houston 12/12 at Cincinnati 12/19 L.A. Rams	13 17 17 17 18 18 18 18 18 18 18 18 18 18 18 18 18	7 21 17 10 17 27 38 16 34 9 24 13 22 29 13 23	[L]  (W) (W) (L) (W) (L) (W) (L) (W) (L) (W) (U) (W) (W) (W) (W) (W) (W) (W) (W) (W) (W
10/29 Kansas City 11/5 New Orleans 11/12 at L.A. Rams 11/19 Cincinnati 11/27 at San Francisco 12/3 at Houston 12/9 Baltimore 12/16 at Denver (H*7-1,A*7-1) AFC Playoff Game (Division 12/30 Denver AFC Championship Game 1/7 Houston Super Bowl XIII (Miami, Fl 1/21 Dallas  1977 Chuck Noll W-9,L-5 Ste 9/19 San Francisco 9/25 Oakland 10/2 at Cleveland 10/9 at Houston 10/17 Cincinnati 10/23 Houston 10/17 Cincinnati 10/23 at Denver 11/13 Cleveland 11/20 Dallas 11/27 at N.Y. Jets 12/14 Seattle 12/10 at Cincinnati 12/18 at Cincinnati 12/18 at Cincinnati	20 7 7 24 13 35 21 33 34 33 35 27 7 28 10 20 27 21 7 35 28 23 30 30 30 30 30 30 30 30 30 3	14 10 6 7 3 13 17 195 10 5 31 0 0 16 14 27 14 10 31 13 20 20 20 17 9	[W] [L] [W] [W] [W] [W] [W] [W] [W] [W] [U] [U] [U] [U] [U] [U] [U] [U] [U] [U	(H 6-1, A 6-1)  AFE Playoff Game (Division 12/27 Baltimore AFE Championship Game 1/4 Oakland Super Bowl X (Miami, Fla.) 1/18 Dallas  1974 Chuck Noll  W-10, L-3, T-1 Str. 9/15 Baltimore 9/22 at Denver (OT) 9/29 Oakland 10/6 at Houston 10/13 at Kansas City 10/20 Cleveland 10/28 Atlanta 11/3 Philadelphia 11/10 at Cincinnati 11/17 at Cleveland 11/25 at New Orleans 12/1 Houston 12/8 at New England 12/14 Cincinnati (H5-2, A5-1-1)  AFE Playoff Game (Division 12/22 Buffalon AFE Championship Game 12/29 at Oakland	373 nall 28 16 21 21 21 30 13 35 0 13 34 27 10 26 28 10 27 305 301 32 24	162 10 17 0pp. 0 35 17 7 24 16 7 17 16 7 13 17 13 11 189 14	[W] [W] [W] [W] [W] [U] [W] [W] [W] [W] [W] [W] [W] [W] [W] [W	AFC Playoff Game (Division 12/23 Oakland AFC Championship Game 12/31 Miami 1971 Chuck Noll W- 6, L- 8 St 9/19 at Chicago 9/26 Cincinnati 10/3 San Diego 10/10 at Cleveland 10/18 at Kansas City 10/24 Houston 10/31 at Baltimore 11/7 Cleveland 11/14 at Miami 11/21 N.Y. Giants 11/28 Denver 12/5 at Houston 12/12 at Cincinnati 12/19 L.A. Rams	13 17 17 17 18 18 18 18 18 18 18 18 18 18 18 18 18	7 21 17 10 17 27 38 16 34 9 24 13 22 29 13 23	[L]  (W) (W) (L) (W) (L) (W) (L) (W) (L) (W) (U) (W) (W) (W) (W) (W) (W) (W) (W) (W) (W
10/29 Kansas City 11/5 New Orleans 11/12 ALA. Rams 11/19 Cincinnati 11/27 at San Francisco 12/3 at Houston 12/9 Baltimore 12/16 at Denver (H 7-1,A 7-1) AFC Playoff Game (Division 12/30 Denver AFC Championship Game 1/7 Houston Super Bowl XIII (Miami, Fl 1/21 Dallas  1977 Chuck Noll W- 9,L- 5 Ste 9/19 San Francisco 9/25 Oakland 10/2 at Cleveland 10/2 at Cleveland 10/23 Houston 10/30 at Baltimore 11/6 at Denver 11/13 Cleveland 11/20 Dallas 11/27 at N.Y. Jets 12/4 Seattle 12/10 at Cincinnati 12/18 at San Diego (H 6-1,A 3-4)	20 7 7 24 13 35 21 33 34 33 35 27 7 28 20 27 21 7 35 28 23 30 10 10 10 10 10 10 10 10 10 1	14 10 6 7 3 13 17 195 10 5 31 0 0 16 14 27 14 10 31 21 31 21 31 20 20 17	[W] [L] [W] [W] [W] [W] [W] [W] [W] [W] [W] [W	(H 6-1, A 6-1) AFC Playoff Game (Divisio 12/27 Baltimore AFC Championship Game 1/4 Oakland Super Bowl X (Miami, Fla.) 1/18 Dallas  1974 Chuck Noll W-10, L-3, T-1 St. 9/15 Baltimore 9/22 at Denver (OT) 9/29 Oakland 10/6 at Houston 10/13 at Kansas City 10/20 Cleveland 10/28 Atlanta 11/10 at Cincinnati 11/17 at Cleveland 11/25 at New Orleans 12/1 Houston 12/18 at New England 12/14 Cincinnati (H 5-2, A 5-1-1) AFC Playoff Game (Divisio 12/22 Buffalo AFC Championship Game 12/29 at Oakland Super Bowl IX (New Orlean 12/29 at Oakland 12/20 at Oakla	373 nall 28 16 21 21 21 35 20 13 35 10 24 27 10 32 24 27 305 305 32 24 27 32 24 27 32 24 27 32 24 27 32 24 27 32 32 24 27 32 32 32 32 32 32 32 32 32 32 32 32 32	162 10 17 0pp. 0 35 17 7 24 16 7 17 16 7 13 17 13 11 189 14	[W]	AFC Playoff Game (Division 12/23 Oakland AFC Championship Game 12/31 Miami 1971 Chuck Noll W- 6, L- 8 St 9/19 at Chicago 9/26 Cincinnati 10/3 San Diego 10/10 at Cleveland 10/18 at Kansas City 10/24 Houston 10/31 at Baltimore 11/7 Cleveland 11/14 at Miami 11/21 N.Y. Giants 11/28 Denver 12/5 at Houston 12/12 at Cincinnati 12/19 L.A. Rams	13 17 17 17 18 18 18 18 18 18 18 18 18 18 18 18 18	7 21 17 10 17 27 38 16 34 9 24 13 22 29 13 23	[L]  (W) (W) (L) (W) (L) (W) (L) (W) (L) (W) (U) (W) (W) (W) (W) (W) (W) (W) (W) (W) (W
10/29 Kansas City 11/5 New Orleans 11/12 at L.A. Rams 11/19 Cincinnati 11/27 at San Francisco 12/3 at Houston 12/9 Baltimore 12/16 at Denver (H*7-1,A*7-1) AFC Playoff Game (Division 12/30 Denver AFC Championship Game 1/7 Houston Super Bowl XIII (Miami, Fl 1/21 Dallas  1977 Chuck Noll W-9,L-5 Ste 9/19 San Francisco 9/25 Oakland 10/2 at Cleveland 10/9 at Houston 10/17 Cincinnati 10/23 Houston 10/17 Cincinnati 10/23 at Denver 11/13 Cleveland 11/20 Dallas 11/27 at N.Y. Jets 12/14 Seattle 12/10 at Cincinnati 12/18 at Cincinnati 12/18 at Cincinnati	20 7 7 24 13 35 21 33 34 33 35 27 7 28 20 27 21 7 35 28 23 30 10 10 10 10 10 10 10 10 10 1	14 10 6 7 3 13 17 195 10 5 31 0 16 14 27 14 10 31 21 31 21 31 31 20 20 17 9 9 9 9 9 9 9 9 9 9 9 9 9 9 9 9 9 9	[W] [L] [W] [W] [W] [W] [W] [W] [W] [W] [W] [W	(H 6-1, A 6-1) AFC Playoff Game (Divisio 12/27 Baltimore AFC Championship Game 1/4 Oakland Super Bowl X (Miami, Fla.) 1/18 Dallas  1974 Chuck Noll W-10, L-3, T-1 St. 9/15 Baltimore 9/22 at Denver (OT) 9/29 Oakland 10/6 at Houston 10/13 at Kansas City 10/20 Cleveland 10/28 Atlanta 11/10 at Cincinnati 11/17 at Cleveland 11/25 at New Orleans 12/1 Houston 12/18 at New England 12/14 Cincinnati (H 5-2, A 5-1-1) AFC Playoff Game (Divisio 12/22 Buffalo AFC Championship Game 12/29 at Oakland Super Bowl IX (New Orlean 12/29 at Oakland 12/20 at Oakla	373 nall 28 16 21 21 21 35 20 13 35 10 24 27 10 32 24 27 305 305 32 24 27 32 24 27 32 24 27 32 24 27 32 24 27 32 32 24 27 32 32 32 32 32 32 32 32 32 32 32 32 32	162 10 17 0pp. 0 35 17 7 24 16 7 17 16 7 13 17 13 11 189 14	[W]	AFC Playoff Game (Division 12/23 Oakland AFC Championship Game 12/31 Miami 1971 Chuck Noll W- 6, L- 8 St 9/19 at Chicago 9/26 Cincinnati 10/3 San Diego 10/10 at Cleveland 10/18 at Kansas City 10/24 Houston 10/31 at Baltimore 11/7 Cleveland 11/14 at Miami 11/21 N.Y. Giants 11/28 Denver 12/5 at Houston 12/12 at Cincinnati 12/19 L.A. Rams	13 17 17 17 18 18 18 18 18 18 18 18 18 18 18 18 18	7 21 17 10 17 27 38 16 34 9 24 13 22 29 13 23	[L]  (W) (W) (L) (U) (U) (U) (U) (U) (U) (U) (U) (W) (U) (W) (U) (W) (U) (W) (U) (W) (U) (W) (W) (W) (W) (W) (W) (W) (W) (W) (W

<u> </u>	Cui S with t	iic otec	1013	
1970	Chuck Nol	ı		
W- 5, L-	9	Steelers	Opp.	
9/20	Houston	7	19	[L]
9/27	at Denver	13	16	[L]
10/3	at Cleveland	7	15	[L]
10/11	Buffalo	23	10	[W]
10/18	at Houston	7	3	[W]
10/25	at Oakland	14	31	[L]
11/2	Cincinnati	21	10	[W]
11/8	N.Y. Jets	21	17	[W]
11/15	Kansas City	14	31	[L]
11/22	at Cincinnati	7	34	[L]
11/29	Cleveland	28	9	[W]
12/6	Green Bay	12	20	[L]
12/13	at Atlanta	16	27	[L]
	at Philadelphia	a 20	30	[L]
(H 4-3,	l 1-6)	210	272	
1969	Chuck Nol	I		
W- 1, L-	13	Steelers	Opp.	
9/21	Detroit	16	13	[W]
0/20	at Dhiladalahi	0 27	44	F1.1

1969	CHUCK NOIL			
W- 1, L-	13	Steelers	Opp.	
9/21	Detroit	16	13	[W]
9/28	at Philadelphia	a 27	41	[L]
10/5	St. Louis	14	27	[L]
10/12	at N.Y. Giants	7	10	[L]
10/18	at Cleveland	31	42	[L]
10/26	Washington	7	14	[L]
11/2	Green Bay	34	38	[L]
11/9	at Chicago	7	38	[L]
11/16	Cleveland	3	24	[L]
11/23	at Minnesota	14	52	[L]
11/30	at St. Louis	10	47	[L]
12/7	Dallas	7	10	[L]
12/14	N.Y. Giants	17	21	[L]
12/21	at New Orlean	s 24	27	[L]
(H 1-6, A	\ 0-7)	218	404	
1968	Bill Austin			

1968	BIII Austin			
W- 2, L-	11, T- 1	Steelers	Opp.	
9/15	N.Y. Giants	20	34	[L]
9/22	at L.A. Rams	10	45	[L]
9/29	Baltimore	7	41	[L]
10/5	at Cleveland	24	31	[L]
10/13	at Washington	13	16	[L]
10/20	New Orleans	12	16	[L]
10/27	Philadelphia	6	3	[W]
11/3	at Atlanta	41	21	[W]
11/10	at St. Louis	28	28	[T]
11/17	Cleveland	24	45	[L]
11/24	San Francisco	28	45	[L]
12/1	St. Louis	10	20	[L]
12/8	at Dallas	7	28	[L]
12/15	at New Orlean	s 14	24	[L]
(H 1-6, A	A 1-5-1)	244	397	

## 1967 Bill Austin

	_			
W- 4, L-	9, T- 1	Steelers	Opp.	
9/17	Chicago	41	13	[W
9/24	St. Louis	14	28	[L]
10/1	at Philadelphi	a 24	34	[L]
10/7	at Cleveland	10	21	[L]
10/15	N.Y. Giants	24	27	[L]
10/22	Dallas	21	24	[L]
10/29	at New Orlean	ns 14	10	[W]
11/5	Cleveland	14	34	[L]
11/12	at St. Louis	14	14	[T]
11/19	at N.Y. Giants	20	28	[L]
11/26	Minnesota	27	41	[L]
12/3	at Detroit	24	14	[W]
12/10	Washington	10	15	[L]
12/17	at Green Bay	24	17	[W]

1966	Bill Austin			
W- 5, L-	8, T- 1	Steelers	Opp.	
9/11	N.Y. Giants	34	34	[T]
9/18	Detroit	17	3	[W]
9/25	Washington	27	33	[L]
10/2	at Washington	10	24	[L]
10/8	at Cleveland	10	41	[L]
10/16	Philadelphia	14	31	[L]
10/30	at Dallas	21	52	[L]
11/6	Cleveland	16	6	[W]
11/13	St. Louis	30	9	[W]
11/20	Dallas	7	20	[L]
11/27	at St. Louis	3	6	[L]
12/4	at Philadelphi	a 23	27	[L]
12/11	at N.Y. Giants	47	28	[W]
12/18	at Atlanta	57	33	[W]
(H 3-3-1	., A 2-5)	316	347	
4000	Mika Niva	•		

1965	Mike Nixon			
W- 2, L-	12 Sto	eelers	Opp.	
9/19	Green Bay	9	41	[L]
9/26	at San Francisco	17	27	[L]
10/3	N.Y. Giants	13	23	[L]
10/9	at Cleveland	19	24	[L]
10/17	St. Louis	7	20	[L]
10/24	at Philadelphia	20	14	[W]
10/31	Dallas	22	13	[W]
11/7	at St. Louis	17	21	[L]
11/4	at Dallas	17	24	[L]
11/21	Washington	3	31	[L]
11/28	Cleveland	21	42	[L]
12/5	at N.Y. Giants	10	35	[L]
12/12	Philadelphia	13	47	[L]
12/19	at Washington	14	35	[L]
(H 1-6,	A 1-6)	202	397	

1964	Buddy Par	ker		
W- 5, L-	9	Steelers	Орр	
9/13	L.A. Rams	14	26	[L]
9/20	N.Y. Giants	27	24	[W]
9/27	Dallas	23	17	[W]
10/4	at Philadelphi	a 7	21	[L]
10/10	at Cleveland	23	7	[W]
10/18	at Minnesota	10	30	[L]
10/25	Philadelphia	10	34	[L]
11/1	Cleveland	17	30	[L]
11/8	at St. Louis	30	34	[L]
11/15	Washington	0	30	[L]
11/22	at N.Y. Giants	44	17	[W]
11/29	St. Louis	20	21	[L]
12/6	at Washington	14	7	[W]
12/13	at Dallas	14	17	[L]
(H 2-5,	A 3-4)	253	315	

1963	<b>Buddy Par</b>	ker		
W- 7, L-	4, T- 3	Steelers	Opp.	
9/15	at Philadelphia	a 21	21	[T]
9/22	N.Y. Giants	31	0	[W]
9/29	St. Louis	23	10	[W]
10/5	at Cleveland	23	35	[L]
10/13	at St. Louis	23	24	[L]
10/20	Washington	38	27	[W]
10/27	Dallas	27	21	[W]
11/3	at Green Bay	14	33	[L]
11/10	Cleveland	9	7	[W]
11/17	at Washington	34	28	[W]
11/24	Chicago	17	17	[T]
12/1	Philadelphia	20	20	[T]
12/8	at Dallas	24	19	[W]
12/15	at N.Y. Giants	17	33	[L]
(H 5-0-2	, A 2-4-1)	321	295	

Buddy Par	ker		
	Steelers	Opp.	
Detroit	7	45	[L]
Dallas	30	28	[W]
Y. Giants	27	31	[L]
iladelphia	13	7	[W]
N.Y. Giants	20	17	[W]
llas	27	42	[L]
eveland	14	41	[L]
nnesota	39	31	[W]
St. Louis	26	17	[W]
shington	23	21	[W]
Cleveland	14	35	[L]
Louis	19	7	[W]
Philadelphi	a 26	17	[W]
Washingtor	1 27	24	[W]
2)	312	363	
vI (Miami, F	la.)		
troit	10	17	[L]
	Detroit Dallas Y. Giants iladelphia N.Y. Giants ilas eveland nnesota St. Louis sishington Cleveland Louis Philadelphi Washingtor 2)	Detroit 7 Dallas 30 Y. Giants 20 Ilas 27 Iladelphia 13 N.Y. Giants 20 Ilas 27 veland 14 nnesota 39 St. Louis 26 Ishington 23 Cleveland 14 Louis 19 Philadelphia 26 Washington 23 VI (Miami, Fla.)	Steelers         Opp           Detroit         7         45           Dallas         30         28           Y. Giants         27         31           iladelphia         13         7           N.Y. Giants         20         17           Illas         27         42           eveland         14         41           nnesota         39         31           St. Louis         26         17           Ishington         23         21           Cleveland         14         35           Louis         19         7           Philadelphia         26         17           Washington         27         24           2)         312         363           vl (Miami, Fla.)         36

1961	Buddy Par	ker		
W- 6, L-	8	Steelers	Opp.	
9/17	at Dallas	24	27	[L]
9/24	N.Y. Giants	14	17	[L]
10/1	at L.A. Rams	14	24	[L]
10/8	at Philadelphi	a 16	21	[L]
10/15	Washington	20	0	[W]
10/22	Cleveland	28	30	[L]
10/29	San Francisco	20	10	[W]
11/5	at Cleveland	17	13	[W]
11/12	Dallas	37	7	[W]
11/19	at N.Y. Giants	21	42	[L]
11/26	St. Louis	30	27	[W]
12/3	Philadelphia	24	35	[L]
12/10	at Washington	30	14	[W]
12/17	at St. Louis	0	20	[L]
(H 4-3,	A 2-5)	295	287	

[L]

<u>89 1</u>	ears with th	ne Stee	lers			
1960	Buddy Park	er			1956	Walt Kieslii
W- 5, L-	6, T- 1	Steelers	Opp.		W- 5, L-	7 :
9/24	at Dallas	35	28	[W]	9/30	Washington
10/2	at Cleveland	20	28	[L]	10/6	Cleveland
10/9	N.Y. Giants	17	19	[L]	10/14	Philadelphia
10/16	St. Louis	27	14	[W]	10/21	at New York
10/23	at Washington	27	27	[T]	10/28	at Cleveland
10/30	Green Bay	13	19	[L]	11/4	New York
11/6	at Philadelphia	7	34	[L]	11/11	at Philadelphia
11/13	at N.Y. Giants	24	27	[L]	11/18	Chicago Cards
11/20	Cleveland	14	10	[W]	11/25	at Chicago Car
11/27	Washington	22	10	[W]	12/2	L.A. Rams
12/11	Philadelphia	27	21	[W]	12/9	at Detroit
2/18	at St. Louis	7	38	[L]	12/16	at Washington
H 4-2,	A 1-4-1)	240	275		(H 3-3,	A 2-4)
1959	Buddy Park	er			1955	Walt Kieslii
W- 6, L-	5, T- 1	Steelers	Opp.		W- 4, L-	8 5
9/26	Cleveland	17	7	[W]	9/26	Chicago Cards
10/4	Washington	17	23	[L]	10/2	at L.A. Rams
10/11	at Philadelphia	24	28	[L]	10/9	New York
10/18	at Washington	27	6	[W]	10/15	Philadelphia
10/25	New York	16	21	[L]	10/23	at New York
11/1	at Chicago Car	ds 24	45	[L]	10/30	at Philadelphia
11/8	Detroit	10	10	[T]	11/5	at Chicago Car
11/15	at New York	14	9	[W]	11/13	Detroit

0 [W]

(H 3-2-1	., A 3-3)	257	216	
1958	Buddy Parker			
W- 7, L-	4, T- 1 Ste	elers	Opp.	
9/28	at San Francisco	20	23	[L]
10/5	Cleveland	12	45	[L]
10/12	Philadelphia	24	3	[W]
10/19	at Cleveland	10	27	[L]
10/26	at New York	6	17	[L]
11/2	Washington	24	16	[W]
11/9	at Philadelphia	31	24	[W]
11/16	New York	31	10	[W]
11/23	at Chicago Cards	27	20	[W]
11/30	Chicago Bears	24	10	[W]
12/7	at Washington	14	14	[T]
12/13	Chicago Cards	38	21	[W]
(H 5-1 /	1 2.3.1)	261	230	

11/22 at Cleveland 21 20 [W] 11/29 Philadelphia 31

12/6 at Chicago Bears 21 27 [L] 12/13 Chicago Cards 35 20 [W]

, ,	,			
1957	Buddy Parke	er		
W- 6, L-	6 S	teelers	Opp.	
9/29	Washington	28	7	[W]
10/5	Cleveland	12	23	[L]
10/13	Chicago Cards	29	20	[W]
10/20	at New York	0	35	[L]
10/27	Philadelphia	6	0	[W]
11/3	at Baltimore	19	13	[W]
11/10	at Cleveland	0	24	[L]
11/24	Green Bay	10	27	[L]
12/1	at Philadelphia	6	7	[L]
12/7	New York	21	10	[W]
12/15	at Washington	3	10	[L]
12/22	at Chicago Card	ds 27	2	[W]
(H 4-2, A	(2-4)	161	178	

1956	Walt Kiesling			
W- 5, L-	7 Ste	elers	Opp.	
9/30	Washington	30	13	[W]
10/6	Cleveland	10	14	[L]
10/14	Philadelphia	21	35	[L]
10/21	at New York	10	38	[L]
10/28	at Cleveland	24	16	[W]
11/4	New York	14	17	[L]
11/11	at Philadelphia	7	14	[L]
11/18	Chicago Cards	14	7	[W]
11/25	at Chicago Cards	27	38	[L]
12/2	L.A. Rams	30	13	[W]
12/9	at Detroit	7	45	[L]
12/16	at Washington	23	0	[W]
(H 3-3,	A 2-4)	217	250	

1955	<b>Walt Kiesling</b>			
W- 4, L-	8 Ste	elers	Opp.	
9/26	Chicago Cards	14	7	[W]
10/2	at L.A. Rams	26	27	[L]
10/9	New York	30	23	[W]
10/15	Philadelphia	13	7	[W]
10/23	at New York	19	17	[W]
10/30	at Philadelphia	0	24	[L]
11/5	at Chicago Cards	13	27	[L]
11/13	Detroit	28	31	[L]
11/20	at Cleveland	14	41	[L]
11/27	Washington	14	23	[L]
12/4	Cleveland	7	30	[L]
12/11	at Washington	17	28	[L]
(H 3-3,	A 1-5)	195	285	

1954	Walt Kiesling			
W- 5, L-	7 Ste	elers	Орр.	
9/26	at Green Bay	21	20	[W]
10/2	Washington	37	7	[W]
10/9	at Philadelphia	22	24	[L]
10/17	Cleveland	55	27	[W]
10/23	Philadelphia	17	7	[W]
10/31	at Chicago Cards	14	17	[L]
11/7	New York	6	31	[L]
11/14	at Washington	14	17	[L]
11/20	San Francisco	3	31	[L]
11/28	Chicago Cards	20	17	[W]
12/5	at New York	3	24	[L]
12/12	at Cleveland	7	42	[L]
(H 4-2,	l 1-5)	219	263	
	Ina Dook			

1953	Joe Bach			
W- 6, L-	6 Si	teelers	Орр.	
9/27	at Detroit	21	38	[L]
10/3	New York	24	14	[W]
10/11	Chicago Cards	31	28	[W]
10/17	at Philadelphia	7	23	[L]
10/24	Green Bay	31	14	[W]
11/1	Philadelphia	7	35	[L]
11/8	at Cleveland	16	34	[L]
11/15	at New York	14	10	[W]
11/22	Cleveland	16	20	[L]
11/29	Washington	9	17	[L]
12/6	at Chicago Card	ls 21	17	[W]
12/13	at Washington	14	13	[W]
(H 3-3,	A 3-3)	211	263	

1952	Joe Bach			
W- 5, L-	7 Ste	elers	Opp.	
9/28	Philadelphia	25	31	[L]
10/4	Cleveland	20	21	[L]
10/12	at Philadelphia	21	26	[L]
10/19	Washington	24	28	[L]
10/26	at Chicago Cards	34	28	[W]
11/2	at Washington	24	23	[W]
11/9	Detroit	6	31	[L]
11/16	at Cleveland	28	29	[L]
11/23	Chicago Cards	17	14	[W]
11/30	New York	63	7	[W]
12/7	at San Francisco	24	7	[W]
12/14	at L.A. Rams	14	28	[L]
(H 2-4, A	A 3-3)	300	273	

1951 John Michelosen				
W- 4, L-	7, T- 1	Steelers	Opp.	
10/1	New York	13	13	[T]
10/7	at Green Bay	33	35	[L]
10/14	San Francisco	24	28	[L]
10/21	at Cleveland	0	17	[L]
10/28	at Chicago Car	ds 28	14	[W]
11/4	Philadelphia	13	34	[L]
11/11	Green Bay	28	7	[W]
11/18	Washington	7	22	[L]
11/25	at Philadelphia	17	13	[W]
12/2	at New York	0	14	[L]
12/9	Cleveland	0	28	[L]
12/16	at Washington	20	10	[W]
(H 1-4-1	, A 3-3)	183	235	

1950	John Michelos	sen		
W- 6, L-	6 Ste	elers	Opp.	
9/17	New York	7	18	[L]
9/24	at Detroit	7	10	[L]
10/1	at Washington	26	7	[W]
10/7	Cleveland	17	30	[L]
10/15	at New York	17	6	[W]
10/22	Philadelphia	10	17	[L]
10/29	at Cleveland	7	45	[L]
11/5	at Philadelphia	9	7	[W]
11/12	Baltimore	17	7	[W]
11/23	at Chicago Cards	28	17	[W]
12/3	Washington	7	24	[L]
12/10	Chicago Cards	28	7	[W]
(H 2-4, A	\ 4-2)	180	195	

1949 John Michelosen				
W- 6, L-	5, T- 1 S	teelers	Opp.	
9/25	New York Giant	s 28	7	[W]
10/3	Washington	14	27	[L]
10/8	Detroit	14	7	[W]
10/16	at New York Gia	ants21	17	[W]
10/23	New York Bulld	ogs24	13	[W]
10/30	Philadelphia	7	38	[L]
11/6	at Washington	14	27	[L]
11/13	L.A. Rams	7	7	[T]
11/20	at Green Bay	30	7	[W]
11/27	at Philadelphia	17	34	[L]
12/4	at Chicago Bea	rs 21	30	[L]
12/11	at New York Bull	dogs 27	7 0	[W]
(H 3-2-1	., A 3-3)	224	214	

1948	John Mich	elosen		
W- 4, L-	8	Steelers	Opp.	
9/26	at Washington	14	17	[L]
10/3	Boston	24	14	[W]
10/10	Washington	10	7	[W]
10/17	at Boston	7	13	[L]
10/24	at New York	27	34	[L]
10/31	Philadelphia	7	34	[L]
11/7	Green Bay	38	7	[W]
11/14	Chicago Cards	5 7	24	[L]
11/21	at Detroit	14	17	[L]
11/28	at Philadelphia	a 0	17	[L]
12/5	New York	38	28	[W]
12/12	at L.A. Rams	14	31	[L]
(H 4-2,	A 0-6)	200	243	

1947 Jock Sutherland				
W- 8, L-	4 S	teelers	Opp.	
9/21	Detroit	17	10	[W]
9/29	L.A. Rams	7	48	[L]
10/5	at Washington	26	27	[L]
10/12	at Boston	30	14	[W]
10/19	Philadelphia	35	24	[W]
10/26	at New York	38	21	[W]
11/2	at Green Bay	18	17	[W]
11/9	Washington	21	14	[W]
11/16	New York	24	7	[W]
11/23	at Chicago Bea	rs 7	49	[L]
11/30	at Philadelphia	0	21	[L]
12/7	Boston	17	7	[W]
(H 5-1,	A 3-3)	240	259	
Eastern	Division Playoff			
12/21	Philadelphia	0	21	[L]

1946 Jock Sutherland					
W- 5, L-	W- 5, L- 5, T- 1 Steelers Opp.				
9/20	Chicago Cards	14	7	[W]	
9/29	at Washington	14	14	[T]	
10/6	New York	14	17	[L]	
10/13	Boston	16	7	[W]	
10/20	at Green Bay	7	17	[L]	
10/27	at Boston	33	7	[W]	
11/3	Washington	14	7	[W]	
11/10	at Detroit	7	17	[L]	
11/17	Philadelphia	10	7	[W]	
11/24	at New York	0	7	[L]	
12/1	at Philadelphia	a 7	10	[L]	
(H 4-1,	A 1-4-1)	136	117		

1945	Jim Leonard			
W- 2, L-	8 St	eelers	Opp.	
9/25	at Boston	7	28	[L]
10/7	New York	6	34	[L]
10/14	Washington	0	14	[L]
10/21	at New York	21	7	[W]
10/28	Boston	6	10	[L]
11/4	Philadelphia	3	45	[L]
11/11	Chicago Cards	23	0	[W]
11/18	at Philadelphia	6	30	[L]
11/25	at Chicago Bear	's 7	28	[L]
12/2	at Washington	0	24	[L]
(H 1-4,	\ 1-4)	79	220	

1944	Walt Kiesling Phil Handler	gand		
W- 0, L-	10 St	eelers	Opp.	
9/24	Cleveland	28	30	[L]
10/8	Green Bay	7	34	[L]
10/15	at Chicago Bear	s 7	34	[L]
10/22	at New York	0	23	[L]
10/29	at Washington	20	42	[L]
11/5	Detroit	6	27	[L]
11/12	at Detroit	7	21	[L]
11/19	Cleveland •	6	33	[L]
11/26	Green Bay •	20	35	[L]
12/3	Chicago Bears	7	49	[L]
(H 0-6, A	A 0-4)	108	328	

*Combined with Chicago Cards	;
<ul> <li>Home game played in Chicago</li> </ul>	0

1943*	Walt Kiesling Greasy Neale	and				
W- 5, L-	W- 5, L- 4, T- 1 Steelers Opp.					
10/2	Brooklyn •	17	0	[W]		
10/9	New York •	28	14	[W]		
10/17	at Chicago Bears	21	48	[L]		
10/24	at New York	14	42	[L]		
10/31	Chicago Cards	34	13	[W]		
11/7	Washington •	14	14	[T]		
11/14	at Brooklyn	7	13	[L]		
11/21	Detroit	35	34	[W]		
11/28	at Washington	27	14	[W]		
12/5	Green Bay	28	38	[L]		
(H 4-1-1	, A 1-3)	225	230			

\*Combined with Philadelphia Eagles Home game played in Philadelphia

1942	Walt Kieslin	ıg		
W- 7, L-	4 S	teelers	Орр.	
9/13	Philadelphia	14	24	[L]
9/20	at Washington	14	24	[L]
10/4	New York	13	10	[W]
10/11	at Brooklyn	7	0	[W]
10/18	at Philadelphia	14	0	[W]
10/25	Washington	0	14	[L]
11/1	at New York	17	9	[W]
11/8	at Detroit	35	7	[W]
11/22	Chicago Cards	19	3	[W]
11/29	Brooklyn	13	0	[W]
12/6	at Green Bay	21	24	[L]
(H 3-2,	A 4-2)	167	119	
1941	Burt Bell, A	ldo Dor	nelli,	

	Walt Kiesling						
W- 1, L- 9, T- 1 Steelers Opp.							
	9/7	at Cleveland	14	17	[L]		
	9/21	Philadelphia	7	10	[L]		
	10/5	New York	10	37	[L]		
	10/12	Washington	20	24	[L]		
	10/19	at New York	7	28	[L]		
	10/26	at Chicago Bea	rs 7	34	[L]		
	11/2	at Washington	3	23	[L]		
	11/9	at Philadelphia	7	7	[T]		
	11/16	Brooklyn	14	7	[W]		
	11/23	Green Bay	7	54	[L]		
	11/30	at Brooklyn	7	35	[L]		
	(H 1-4, A	\ 0-5-1)	103	276			

1940 Walt Kiesl	1940 Walt Kiesling							
W- 2, L- 7, T- 2	W- 2, L- 7, T- 2 Steelers Opp.							
9/8 Chicago Card	s 7	7	[T]					
9/15 New York	10	10	[T]					
9/22 at Detroit	10	7	[W]					
9/29 Brooklyn	3	10	[L]					
10/6 Washington	10	40	[L]					
10/13 at Brooklyn	0	21	[L]					
10/20 at New York	0	12	[L]					
10/27 at Green Bay	3	24	[L]					
11/3 at Washingtor	n 10	37	[L]					
11/10 Philadelphia	7	3	[W]					
11/28 at Philadelphi	a 0	7	[L]					
(H 1-2-2, A 1-5)	60	178						

## Walt Kiesling and Johnny "Blood" McNally

W- 1, L-	9, T- 1	Steelers	Opp.	
9/14	at Brooklyn	7	12	[L]
9/24	Chicago Cards	0	10	[L]
10/2	Chicago Bears	0	32	[L]
10/8	New York	7	14	[L]
10/15	at Washington	14	44	[L]
10/22	Washington	14	21	[L]
10/29	at Cleveland	14	14	[T]
11/5	at Brooklyn	13	17	[L]
11/19	at New York	7	23	[L]
11/23	at Philadelphia	a 14	17	[L]
11/26	Philadelphia	24	12	[W]
(H 1-4, A 0-5-1) 114 216				

## 1938 Johnny "Blood" McNally

W- 2, L-	9	Steelers	Орр.	
9/9	at Detroit	7	16	[L]
9/11	New York	14	27	[L]
9/16	at Philadelphia	a 7	27	[L]
9/23	at Brooklyn	17	3	[W]
10/3	at New York	13	10	[W]
10/9	Brooklyn	7	17	[L]
10/23	at Green Bay	0	20	[L]
11/6	Washington	0	7	[L]
11/20	at Philadelphia	a 7	14	[L]
11/27	at Washington	0	15	[L]
12/4	at Cleveland	7	13	[L]
(H 0-3,	A 2-6)	79	169	

## Johnny "Blood" McNally

W- 4, L-	7 S	teelers	Орр.	
9/5	Philadelphia	27	14	[W]
9/19	at Brooklyn	21	0	[W]
9/26	New York	7	10	[L]
10/4	Chicago Bears	0	7	[L]
10/10	at Detroit	3	7	[L]
10/17	at Washington	20	34	[L]
10/24	Chicago Cardin	als 7	13	[L]
10/31	Philadelphia	16	7	[W]
11/7	at New York	0	17	[L]
11/14	Washington	21	13	[W]
11/21	Brooklyn	0	23	[L]
(H 3-4,	A 1-3)	122	145	



1936	Joe Bach			
W- 6, L-	6 5	Steelers	Орр	
9/13	Boston	10	0	[W]
9/23	at Brooklyn	10	6	[W]
9/27	New York	10	7	[W]
10/4	Chicago Bears	9	27	[L]
10/14	Philadelphia	17	0	[W]
10/18	at Chicago Bea	rs 7	26	[L]
10/25	at Green Bay	10	42	[L]
11/1	Brooklyn	10	7	[W]
11/5	at Philadelphia	6	0	[W]
11/8	at Detroit	3	28	[L]
11/15	at Chicago Car	ds 6	14	[L]
11/29	at Boston	0	30	[L]
(H 4-1, A	A 2-5)	98	187	
1925	Ine Bach			

1935	Joe Bach						
W- 4, L- 8 Steelers Opp.							
9/13	at Philadelphia	17	7	[W]			
9/22	New York	7	42	[L]			
9/29	Chicago Bears	7	23	[L]			
10/6	at Green Bay	0	27	[L]			
10/9	Philadelphia	6	17	[L]			
10/20	Chicago Cards	17	13	[W]			
10/27	Boston	6	0	[W]			
11/3	Brooklyn	7	13	[L]			
11/10	at Brooklyn	16	7	[W]			
11/24	Green Bay	14	34	[L]			
12/1	at Boston	3	13	[L]			
12/8	at New York	0	13	[L]			
(H 2-5, A	\ 2-3)	100	209				

1934	Luby DiMe	olo		
W- 2, L-	10	Steelers	Opp.	
9/9	Cincinnati	13	0	[W]
9/16	Boston	0	7	[L]
9/26	Philadelphia	0	17	[L]
10/3	New York	12	14	[L]
10/7	at Philadelphia	a 9	7	[W]
10/10	Chicago Bears	s 0	28	[L]
10/14	at Boston	0	39	[L]
10/21	at New York	7	17	[L]
10/28	at Brooklyn	3	21	[L]
11/4	at Detroit	7	40	[L]
11/11	at St. Louis	0	6	[L]
11/18	Brooklyn	0	10	[L]
(H 1-5, A	1-5)	51	206	

1933	Jap Douds	S		
W- 3, L-	6, T- 2	Steelers	Орр.	
9/20	New York	2	23	[L]
9/27	Chicago Caro	linals 14	13	[W]
10/4	Boston	6	21	[L]
10/11	Cincinnati	17	0	[W]
10/15	at Green Bay	0	47	[L]
10/22	at Cincinnati	0	0	[T]
10/29	at Boston	16	14	[W]
11/5	at Brooklyn	3	3	[T]
11/12	Brooklyn	0	32	[L]
11/19	at Philadelph	ia 6	25	[L]
12/3	at New York	3	27	[L]
(H 2-3, A	1-3-2)	67	205	

STE	STEELERS PLACEMENT (1970-2021)						
Year	Record	Finish	Year	Record	Finish		
1970	5-9	3rd in AFC Central	1997	11-5	AFC Central Champion (14)		
1971	6-8	2nd in AFC Central	1998	7-9	3rd in AFC Central		
1972	11-3	AFC Central Champion (1)	1999	6-10	4th in AFC Central		
1973	10-4	2nd in AFC Central*	2000	9-7	3rd in AFC Central		
1974	10-3-1	AFC Central Champion (2)	2001	13-3	AFC Central Champion (15)		
1975	12-2	AFC Central Champion (3)	2002	10-5-1	AFC North Champion (16)		
1976	10-4	AFC Central Champion (4)	2003	6-10	3rd in AFC North		
1977	9-5	AFC Central Champion (5)	2004	15-1	AFC North Champion (17)		
1978	14-2	AFC Central Champion (6)	2005	11-5	2nd in AFC North*		
1979	12-4	AFC Central Champion (7)	2006	8-8	T-2nd in AFC North		
1980	9-7	3rd in AFC Central	2007	10-6	AFC North Champion (18)		
1981	8-8	2nd in AFC Central	2008	12-4	AFC North Champion (19)		
1982	6-3	4th in AFC Tournament*	2009	9-7	T-2nd in AFC North		
1983	10-6	AFC Central Champion (8)	2010	12-4	AFC North Champion (20)		
1984	9-7	AFC Central Champion (9)	2011	12-4	T-1st in AFC North*		
1985	7-9	3rd in AFC Central	2012	8-8	3rd in AFC North		
1986	6-10	3rd in AFC Central	2013	8-8	2nd in AFC North		
1987	8-7	3rd in AFC Central	2014	11-5	AFC North Champion (21)		
1988	5-11	4th in AFC Central	2015	10-6	2nd in AFC North*		
1989	9-7	3rd in AFC Central*	2016	11-5	AFC North Champion (22)		
1990	9-7	3rd in AFC Central	2017	13-3	AFC North Champion (23)		
1991	7-9	2nd in AFC Central	2018	9-6-1	2nd in AFC North		
1992	11-5	AFC Central Champion (10)	2019	8-8	2nd in AFC North		
1993	9-7	2nd in AFC Central*	2020	12-4	1st in AFC North (24)		
1994	12-4	AFC Central Champion (11)	2021	9-7-1	2nd in AFC North*		
1995	11-5	AFC Central Champion (12)	* Earn	ned Wild C	Card playoff berth		
1996	10-6	AFC Central Champion (13)	(#) — Number of Division Titles		f Division Titles		



# Steelers Preseason Results



2021 Record: 3-1			
Steelers	Opp.		
16	3	[W]	
24	16	[W]	
26	20	[W]	
9	34	[L]	
	\$teelers 16 24 26	Steelers         Opp.           16         3           24         16           26         20	

2020 Record: 0-0				
2019 Record: 3-1				
	Steelers	Opp.		
Tampa Bay	30	28	[W]	
Kansas City	17	7	[W]	
at Tennessee	18	6	[W]	
at Carolina	19	25	[L]	
2018 Record: 3-1				

		Stoolors	Onn	
2017	Record	i: 3-1		
Carolina		39	24	[W]
Tennesse	ee	16	6	[W]
At Green	Bay	34	51	[L]
At Philade	elphia	31	14	[W]
		Steelers	Opp.	

	Steelers	Opp.	
At N.Y. Giants	20	12	[W]
Atlanta	17	3	[W]
Indianapolis	15	19	[L]
At Carolina	17	14	[W]

=020 H000Hu	0		
	Steelers	Opp.	
Detroit	17	30	[L]
Philadelphia	0	17	[L]
At New Orleans	27	14	[W]
At Carolina	6	18	[L]

2015 <b>Record: 1</b>	-4		
	Steelers	Opp.	
At Minnesota (Canton)	3	14	[L]
At Jacksonville	21	23	[L]
Green Bay	24	19	[W]
At Buffalo	19	43	[L]
Carolina	6	23	[L]
2014 Record: 1	-3		

	Steelers	Opp.	
At N.Y. Giants	16	20	[L
Buffalo	19	16	[W
At Philadelphia	21	31	[L
Carolina	0	10	[L

	Steelers	Opp.	
N.Y. Giants	13	18	[L]
At Washington	13	24	[L]
Kansas City (OT)	20	26	[L]
At Carolina	10	25	[1.1
	10	20	[-]
2022 DITTORIDOU STEE	I FRS		

2012	Record: 3-1			
Steelers		Opp.		
At Philade	elphia	23	24	[L]
Indianapo	olis	26	24	[W]
At Buffalo	)	38	7	[W]
Carolina		17	16	[W]
2011	Doggradi 2.1			

2011 Record	l: 3-1		
Steelers	Opp.		
At Washington	7	16	[L]
Philadelphia	24	14	[W]
Atlanta	34	16	[W]
At Carolina	33	17	[W]

2010 Record	: 3-1		
	Steelers	Opp.	
Detroit	23	7	[W]
At N.Y. Giants	24	17	[W]
At Denver	17	34	[L]
Carolina	19	3	[W]

2009 <b>Record: 3-1</b>				
		Steelers	Opp.	
Arizona		20	10	[W]
At Washi	ngton	13	17	[L]
Buffalo		17	0	[W]
At Caroli	na	21	10	[W]
2008	Record: 3-	1		_

	Steelers	Opp.	
Philadelphia	16	10	[W
Buffalo (at Toronto)	21	24	[L
At Minnesota	12	10	[W
Carolina	19	16	[W
2007 Record: 4	1		

	Steelers	Opp.	
New Orleans (at Canton	) 20	7	[W]
Green Bay	9	13	[L]
At Washington	12	10	[W]
Philadelphia	27	13	[W]
At Carolina	19	3	[W]
OOOC Decords O	A		

		Steelers	Opp.	
At Arizona	а	13	21	[L
Minnesot	a	10	17	[L
At Philad	elphia	7	16	[L
Carolina		13	15	[L
2005	Record: 3-	1		

		Steelers	Opp.	
Philadelp	hia	38	31	[W]
Miami		17	3	[W]
At Washi	ngton	10	17	[L]
At Caroli	na	21	17	[W]
2004	Record: 2-	.2		

	Steelers	Opp.	
At Detroit	21	27	[L]
Houston	38	3	[W]
At Philadelphia	27	21	[W]
Carolina	13	16	[L]
2003 Record	l: <b>1-3</b>		

	Steelers	Opp.	
At Detroit	13	26	[L]
Philadelphia	16	21	[L]
Dallas	15	14	[W]
At Carolina	14	21	[L]

2002 Record	: 2-2		
	Steelers	Opp.	
N.Y. Jets	6	16	[L]
At Washington	34	35	[L]
At Detroit	34	22	[W]
Minnesota	17	14	[W]

2001	Record:	3-1		
		Steelers	Opp.	
At Atlanta	a	17	16	[W]
At Minne	sota	10	24	[L]
Detroit		20	7	[W]
Buffalo		20	0	[W]

2000 Record: 3	-2		
<u>.</u>	Steelers	Opp.	
At Dallas	38	10	[W]
Miami	13	10	[W]
Carolina	13	0	[W]
ndianapolis (at Mexico	City)23	24	[L]
At Washington	10	17	[L]

Record: 1-3			
	Steelers	Opp.	
Chicago	30	23	[W]
At Carolina	13	20	[L]
Washington	14	27	[L]
At Buffalo	14	16	[L]

1998 Record: 3	-2		
	Steelers	Opp.	
Tampa Bay (at Canton)	6	30	[L]
Buffalo	24	13	[W]
At Philadelphia	17	21	[L]
Atlanta (at Morgantown	) 28	22	[W]
Carolina	38	24	[W]

1997 Reco	ord: 5-0		
	Steelers	Opp.	
Chicago (at Dubl	in) 30	17	[W]
At Kansas City	28	14	[W]
Philadelphia	42	26	[W]
Detroit	28	20	[W]
At Carolina	27	19	[W]

1996 <b>Record:</b> 2	2-3		
	Steelers	Opp.	
San Diego (at Tokyo)	10	20	[L]
St. Louis	16	10	[W]
At Green Bay	17	24	[L]
Tampa Bay	13	3	[W]
At Philadelphia	19	20	[L]

1995 Record: 1	1-3		
	Steelers	Opp.	
At Buffalo	31	10	[W]
Green Bay	13	36	[L]
At Tampa Bay	7	20	[L]
Philadelphia	6	16	[L]

1994 Record	: 1-3		
	Steelers	Opp.	
At Miami	14	24	[L]
L.A. Raiders	29	17	[W]
Indianapolis	14	17	[L]
At Washington	21	22	[L]

1000	necoru.	0		
		Steelers	Opp.	
San Franc	cisco (at Bai	rcelona)14	21	[L]
N.Y. Jets		17	13	[W]
At N.Y. Gi	ants	23	17	[W]
Washingt	on	3	10	[L]
Minnesot	a (at Minne	apolis)13	30	[L]

# Steelers Preseason Results

1992 <b>Record</b> :	2-2			1982 Record: 4-0	)			1973 Record: 4-2		
	Steelers	Opp.			teelers	Opp.		Steelers	Орр.	
Philadelphia	33	35	[L]	New England (at Knoxville	e) 24	20	[W]	Baltimore 34	7	[V
At New Orleans	0	26	[L]	At N.Y. Giants	13	10	[W]	Minnesota (at Bloomington) 6	10	[
At Chicago	28	17	[W]	Baltimore	37	15	[W]	Philadelphia 17	3	[٧
N.Y. Giants	24	3	[W]	Philadelphia	27	24	[W]	at N.Y. Giants 24	29	[
1991 Record:	2-2			1981 Record: 2-2				At Green Bay 30	22	[V
	Steelers	Орр.			teelers	Орр.		Atlanta 19	0	[V
Washington	16	7	[W]	At Cleveland	35	31	[W]	1972 Record: 4-1-1		
At Minnesota	24	34	[L]	At Philadelphia	20	36	[L]	Steelers	Opp.	
At Philadelphia	20	21	[L]	At Dallas	14	24	[L]	N.Y. Giants 28	10	[V
At Detroit	16	3	[W]	N.Y. Giants	31	6	[W]	N.Y. Jets (at Seattle) 22	3	[٧
1000 Becoude	2.2			1980 Record: 3-1				At Atlanta 31	17	[٧
1990 Record:								Baltimore (at Tampa) 13	16	[
	Steelers	Opp.			teelers	Opp.	51.4.0	New Orleans (at Memphis) 56	7	[٧
New England (at Mon		14	[W]	At N.Y. Giants	13	0	[W]	Washington 10	10	(
At Washington	24	27	[L]	At Atlanta	17 13	14	[W]	1971 Record: 3-2		_
At Dallas	9	20	[L]	N.Y. Jets At Dallas	31	20 10	[L]			
Philadelphia	20	10	[W]			10	[W]	Steelers	Opp.	r) i
1989 Record:	2-2			1979 Record: 3-1				At Green Bay 16	13	[\
	Steelers	Орр.		Si	teelers	Орр.		At Cincinnati 13	20	]
Washington	14	21	[L]	At Buffalo	15	7	[W]	Minnesota 21	26	[]
At Cleveland	24	21	[W]	N.Y. Giants	10	3	[W]	N.Y. Jets (at Cleveland) 35	21	[V
At Philadelphia	14	38	[L]	At N.Y. Jets	27	14	[W]	At N.Y. Giants 20	3	[٧
At N.Y. Giants	13		[W]	At Dallas	14	16	[L]	1970 Record: 4-1		
			[]	1978 Record: 2-2	)			Steelers	Opp.	
1988 Record:	3-1							Miami (at Jacksonville) 10	16	[]
	Steelers	Opp.			teelers	Opp.		Minnesota (at Bloomington)20	13	[٧
At Washington	44	31	[W]	At Baltimore	22	10	[W]	N.Y. Giants 21	6	[٧
Philadelphia	21	16	[W]	Atlanta	13	7	[W]	Boston (at Shreveport) 31	3	[۷
At N.Y. Giants	17	28	[L]	At N.Y. Giants At Dallas	6 13	13 16	[L]	At Oakland 20	6	[٧
At New Orleans	31	28	[W]			10	[L]	1969 Record: 2-3		_
1987 Record:	0-4			1977 Record: 3-3	3				_	
Local	Steelers	Орр.		Si	teelers	Opp.		Steelers	<b>Орр.</b> 27	
At Washington	17	23	[L]	Buffalo	28	24	[W]	St. Louis (at Norfolk) 12 New Orleans (at Baton Rouge)34	24	[] [W]
At Chicago	14	50	[L]	At Kansas City	21	23	[L]	Cincinnati 13	23	[]
At New Orleans	28	31	[L]	At N.Y. Jets	26	13	[W]	At Green Bay 19	31	[]
N.Y. Giants	20	26	[L]	At New England	10	13	[L]	N.Y. Giants (at Montreal) 17	13	_
			1-1	Philadelphia	21	13	[W]		10	. [*
1986 Record:	1-3			At Dallas	0	30	[L]	1968 Record: 1-4		
	Steelers	Opp.		1976 Record: 5-2	2			Steelers	Opp.	
Chicago	13	23	[L]		teelers	Opp.		At St. Louis 7	24	[]
At Washington (OT)	24	27	[L]	All Stars (at Chicago)	24	0	[W]	At San Diego 36	33	[V
At Dallas	41	28	[W]	At New Orleans	24	14	[W]	Cincinnati (at Morgantown) 3	19	[
At N.Y. Giants	3	17	[L]	At Philadelphia	14	7	[W]	Green Bay (at Milwaukee) 17	21	[]
1985 Record:	1-3			At Washington	27	7	[W]	Washington (at Norfolk) 17	24	[]
	Steelers	Opp.		N.Y. Giants	0	17	[L]	1967 Record: 2-3		
At Tampa Bay	42	27	[W]	At Dallas	10	20	[L]	Steelers	Орр.	
Minnesota (at Minnea		41	[L]	N.Y. Jets	41	6	[W]	At Green Bay 20	31	[
At St. Louis	6	14	[L]	1975 Record: 3-4	,			New Orleans (at Baton Rouge)17	20	[
	_	24	[L]					St. Louis (at Nashville) 24	13	[V
	14		[-]		teelers 21	Opp. 14	[W]	At San Diego 16	7	[V
N.Y. Giants	14	24							16	[]
		24		All Stars (at Chicago)				Washington (at Norfolk) 10		L
N.Y. Giants		Opp.		Philadelphia	14	17	[L]	Washington (at Norfolk) 10	10	
N.Y. Giants  1984 Record:	3-1		[W]	Philadelphia Oakland (at Berkley)	14 21	17 24	[L]	Washington (at Norfolk) 10  1966 Record: 1-4	10	
N.Y. Giants  1984 Record:  At Cleveland	<b>3-1</b> Steelers	Орр.	[W]	Philadelphia Oakland (at Berkley) At Baltimore	14 21 31	17 24 10	[L] [L] [W]		Opp.	
N.Y. Giants	<b>3-1</b> Steelers 31	<b>О</b> рр.		Philadelphia Oakland (at Berkley)	14 21 31	17 24	[L]	1966 Record: 1-4		[1]
N.Y. Giants  1984 Record:  At Cleveland Philadelphia	<b>3-1 Steelers</b> 31 20	Орр. 14 17	[W]	Philadelphia Oakland (at Berkley) At Baltimore N.Y. Giants (at Princeton)	14 21 31 7	17 24 10 24 13	[L] [L] [W] [L]	1966 Record: 1-4 Steelers	Орр.	[]
N.Y. Giants  1984 Record:  At Cleveland Philadelphia At Dallas at N.Y. Giants	3-1 Steelers 31 20 20 9	0pp. 14 17 10	[W]	Philadelphia Oakland (at Berkley) At Baltimore N.Y. Giants (at Princeton) New Orleans At Dallas	14 21 31 7 24 16	17 24 10 24	[L] [L] [W] [L]	1966 Record: 1-4 Steelers N.Y. Giants (at Ithaca) 14	<b>0</b> рр.	[]
N.Y. Giants  1984 Record:  At Cleveland Philadelphia At Dallas	3-1 Steelers 31 20 20 9	0pp. 14 17 10	[W]	Philadelphia Oakland (at Berkley) At Baltimore N.Y. Giants (at Princeton) New Orleans	14 21 31 7 24 16	17 24 10 24 13	[L] [L] [W] [L]	1966 Record: 1-4 Steelers N.Y. Giants (at Ithaca) 14 Minnesota (at Portland) 6	<b>О</b> рр. 16 35	[V
N.Y. Giants  1984 Record:  At Cleveland Philadelphia At Dallas at N.Y. Giants  1983 Record:	3-1 Steelers 31 20 20 9 4-1 Steelers	Орр. 14 17 10 16	[W] [W] [L]	Philadelphia Oakland (at Berkley) At Baltimore N.Y. Giants (at Princeton) New Orleans At Dallas  1974  Record: 6-0	14 21 31 7 24 16	17 24 10 24 13 17	[L] [L] [W] [L] [W]	1966 Record: 1-4 Steelers N.Y. Giants (at Ithaca) 14 Minnesota (at Portland) 6 San Francisco (at Portland)34	0pp. 16 35 17	] [V] ]
N.Y. Giants  1984 Record:  At Cleveland Philadelphia At Dallas at N.Y. Giants  1983 Record:  New Orleans (at Cant	3-1 Steelers 31 20 20 9 4-1 Steelers on) 27	Орр. 14 17 10 16 Орр.	[W] [W] [L]	Philadelphia Oakland (at Berkley) At Baltimore N.Y. Giants (at Princeton) New Orleans At Dallas  1974 Record: 6-0  At New Orleans	14 21 31 7 24 16	17 24 10 24 13 17 <b>Opp.</b> 7	[L] [L] [W] [L] [W] [L]	1966 Record: 1-4 Steelers N.Y. Giants (at Ithaca) 14 Minnesota (at Portland) 6 San Francisco (at Portland) 34 At Green Bay 6 Cleveland (at Birmingham) 10	0pp. 16 35 17 17	[V]
N.Y. Giants  1984 Record:  At Cleveland Philadelphia At Dallas at N.Y. Giants  1983 Record:  New Orleans (at Cant New England (at Knox	3-1 Steelers 31 20 20 9  4-1 Steelers on) 27 (ville) 27	Орр. 14 17 10 16 Орр. 14	[W] [W] [L]	Philadelphia Oakland (at Berkley) At Baltimore N.Y. Giants (at Princeton) New Orleans At Dallas  1974 Record: 6-0  St At New Orleans Chicago	14 21 31 7 24 16 teelers 26 50	17 24 10 24 13 17 <b>Opp.</b> 7 21	[L] [L] [W] [L] [W] [L]	1966 Record: 1-4  Steelers N.Y. Giants (at Ithaca) 14 Minnesota (at Portland) 6 San Francisco (at Portland) 34 At Green Bay 6 Cleveland (at Birmingham) 10  1965 Record: 0-5	0pp. 16 35 17 17	[V]
N.Y. Giants  1984 Record:  At Cleveland Philadelphia At Dallas at N.Y. Giants  1983 Record:  New Orleans (at Cant New England (at Knox N.Y. Giants	3-1 Steelers 31 20 20 9  4-1 Steelers on) 27 cville) 27 13	Орр. 14 17 10 16 Орр. 14 16 22	[W] [W] [L]	Philadelphia Oakland (at Berkley) At Baltimore N.Y. Giants (at Princeton) New Orleans At Dallas  1974 Record: 6-0  St At New Orleans Chicago At Philadelphia (ot)	14 21 31 7 24 16 teelers 26 50 33	17 24 10 24 13 17 <b>Opp.</b> 7 21 30	[L] [W] [L] [W] [L] [W] [U]	1966 Record: 1-4  Steelers  N.Y. Giants (at Ithaca) 14  Minnesota (at Portland) 34  At Green Bay 6  Cleveland (at Birmingham) 10  1965 Record: 0-5  Steelers	Орр. 16 35 17 17 14	V] 
N.Y. Giants  1984 Record:  At Cleveland Philadelphia At Dallas at N.Y. Giants  1983 Record:  New Orleans (at Cant New England (at Knoo N.Y. Giants  At Dallas	3-1 Steelers 31 20 20 9 4-1 Steelers on) 27 (ville) 27 13 24	Орр. 14 17 10 16 Орр. 14 16 22 7	[W] [W] [L]	Philadelphia Oakland (at Berkley) At Baltimore N.Y. Giants (at Princeton) New Orleans At Dallas  1974 Record: 6-0  At New Orleans Chicago At Philadelphia (ot) N.Y. Giants	14 21 31 7 24 16 teelers 26 50 33 17	17 24 10 24 13 17 <b>Opp.</b> 7 21 30 7	[L] [W] [L] [W] [L] [W] [W] [W] [W]	1966 Record: 1-4  Steelers  N.Y. Giants (at Ithaca) 14  Minnesota (at Portland) 6  San Francisco (at Portland) 34  4t Green Bay 6  Cleveland (at Birmingham) 10  1965 Record: 0-5  Steelers  Minnesota (at Atlanta) 21	Орр. 16 35 17 17 14 Орр.	]  V]  ]    
N.Y. Giants  1984 Record:  At Cleveland Philadelphia At Dallas at N.Y. Giants  1983 Record:  New Orleans (at Cant New England (at Knox	3-1 Steelers 31 20 20 9  4-1 Steelers on) 27 cville) 27 13	Орр. 14 17 10 16 Орр. 14 16 22 7	[W] [W] [L]	Philadelphia Oakland (at Berkley) At Baltimore N.Y. Giants (at Princeton) New Orleans At Dallas  1974 Record: 6-0  At New Orleans Chicago At Philadelphia (ot) N.Y. Giants At Washington	14 21 31 7 24 16 teelers 26 50 33 17 21	17 24 10 24 13 17 <b>Opp.</b> 7 21 30 7	[L] [W] [L] [W] [L] [W] [W] [W] [W] [W] [W]	1966 Record: 1-4  Steelers N.Y. Giants (at Ithaca) 14 Minnesota (at Portland) 6 San Francisco (at Portland) 34 At Green Bay 6 Cleveland (at Birmingham) 10  1965 Record: 0-5 Steelers Minnesota (at Atlanta) 21 N.Y. Giants (at New Haven) 7	Орр. 16 35 17 17 14 Орр. 31	[] [] [] []
N.Y. Giants  1984 Record:  At Cleveland Philadelphia At Dallas at N.Y. Giants  1983 Record:  New Orleans (at Cant New England (at Knoo N.Y. Giants  At Dallas	3-1 Steelers 31 20 20 9 4-1 Steelers on) 27 (ville) 27 13 24	Орр. 14 17 10 16 Орр. 14 16 22 7	[W] [W] [L] [W] [W] [L] [W]	Philadelphia Oakland (at Berkley) At Baltimore N.Y. Giants (at Princeton) New Orleans At Dallas  1974 Record: 6-0  At New Orleans Chicago At Philadelphia (ot) N.Y. Giants	14 21 31 7 24 16 teelers 26 50 33 17	17 24 10 24 13 17 <b>Opp.</b> 7 21 30 7	[L] [W] [L] [W] [L] [W] [W] [W] [W]	1966 Record: 1-4  Steelers  N.Y. Giants (at Ithaca) 14  Minnesota (at Portland) 6  San Francisco (at Portland) 34  4t Green Bay 6  Cleveland (at Birmingham) 10  1965 Record: 0-5  Steelers  Minnesota (at Atlanta) 21	Opp. 16 35 17 17 14 Opp. 31 16 38	] V] ] ]



# **ARIZONA CARDINALS**

STEEL	ERS WON :	36, LOST 23	, TIED	3 (Home:	23-8-1, Roa	nd: 12-15-2, N	eutral: 1	!-0)			
	STEELERS	CARDINALS			STEELERS	CARDINALS			STEELERS	CARDINALS	
1933 h	14	13	[W]	1955	13	27	[L]	1965 h	7	20	[L]
1935 h	17	13	[W]	1956 h	14	7	[W]	1965	17	21	[L]
1936	6	14	[L]	1956	27	38	[L]	1967 h	14	28	[L]
1937 h	7	13	[L]	1957 h	29	20	[W]	1967	14	14	[T]
1939 h	0	10	[L]	1957	27	2	[W]	1968	28	28	[T]
1940 h	7	7	[T]	1958	27	20	[W]	1968 h	10	20	[L]
1942 h	19	3	[W]	1958 h	38	21	[W]	1969 h	14	27	[L]
1943 h	34	13	[W]	1959	24	45	[L]	1969	10	47	[L]
1945 h	23	0	[W]	1959 h	35	20	[W]	1972	25	19	[W]
1946 h	14	7	[W]	1960 h	27	14	[W]	1979	24	21	[W]
1948 h	7	24	[L]	1960	7	38	[L]	1985 h	23	10	[W]
1950	28	17	[W]	1961 h	30	27	[W]	1988	14	31	[L]
1950 h	28	7	[W]	1961	0	20	[L]	1994	17	20	ot[L]
1951	28	14	[W]	1962	26	17	[W]	1997	26	20	ot[W]
1952	34	28	[W]	1962 h	19	7	[W]	2003 h	28	15	[W]
1952 h	17	14	[W]	1963 h	23	10	[W]	2007	14	21	[L]
1953 h	31	28	[W]	1963	23	24	[L]	2008 •	27	23	[W]
1953	21	17	[W]	1964	30	34	[L]	2011	32	20	[W]
1954	14	17	[L]	1964 h	20	21	[L]	2015 h	25	13	[W]
1954 h	20	17	[W]	1966 h	30	9	[W]	2019	23	17	[W]
1955 h	14	7	[W]	1966	3	6	[L]				

Franchise moved from Chicago to St. Louis after 1959 season. Franchise moved from St. Louis to Phoenix after 1987 season.



# 🖍 ATLANTA FALCONS

STEEL	STEELERS WON 14, LOST 2, TIED 1 (Home: 7-0-1, Road: 7-2)											
	STEELERS	FALCONS			STEELERS	FALCONS			STEELERS	FALCONS		
1966	57	33	[W]	1984 h	35	10	[W]	2002 h	34	34	ot[T]	
1968	41	21	[W]	1987	28	12	[W]	2006	38	41	ot[L]	
1970	16	27	[L]	1990 h	21	9	[W]	2010 h	15	9	ot[W]	
1974 h	24	17	[W]	1993	45	17	[W]	2014	27	20	[W]	
1978 h	31	7	[W]	1996	20	17	[W]	2018 h	41	17	[W]	
1981	34	20	[W]	1999 h	13	9	[W]					



# **BALTIMORE RAVENS**

STEELE	RS WON 3	32, LOST 2	4 (Home	: 19-11, Road	l: 13-13)						
	STEELERS	RAVENS		S	TEELERS	RAVENS		S	TEELERS	RAVENS	
1996 h	31	17	[W]	2005	13	16	ot[L]	2014 h	43	23	[W]
1996	17	31	[L]	2006	0	27	[L]	2014 h •	17	30	[L]
1997	42	34	[W]	2006 h	7	31	[L]	2015 h	20	23	ot[L]
1997 h	37	0	[W]	2007 h	38	7	[W]	2015	17	20	[L]
1998	20	13	[W]	2007	21	27	[L]	2016	14	21	[L]
1998 h	16	6	[W]	2008 h	23	20	ot[W]	2016 h	31	27	[W]
1999	23	20	[W]	2008	13	9	[W]	2017	26	9	[W]
1999 h	24	31	[L]	2008 h •	23	14	[W]	2017 h	39	38	[W]
2000 h	0	16	[L]	2009	17	20	ot[L]	2018 h	14	26	[L]
2000	9	6	[W]	2009 h	23	20	[W]	2018	23	16	[W]
2001 h	10	13	[L]	2010 h	14	17	[L]	2019 h	23	26	ot[L]
2001	26	21	[W]	2010	13	10	[W]	2019	10	28	[L]
2001 h •	27	10	[W]	2010 h •	31	24	[W]	2020	28	24	[W]
2002	31	18	[W]	2011	7	35	[L]	2020 h	19	14	[W]
2002 h	34	31	[W]	2011 h	20	23	[L]	2021 h	20	19	[W]
2003 h	34	15	[W]	2012 h	10	13	[L]	2021	16	13	ot[W]
2003	10	13	ot[L]	2012	23	20	[W]				
2004	13	30	[L]	2013 h	19	16	[W]				
2004 h	20	7	[W]	2013	20	22	[L]				
2005 h	20	19	[W]	2014	6	26	[L]				

Playoff Game
 AFC Championship Game
 Super Bowl



# **UFFALO BILLS**

STEELE	STEELERS WON 17, LOST 11 (Home: 10-3, Road: 7-8)												
	STEELERS	BILLS		9	TEELERS	BILLS			STEELERS	BILLS			
1970 h	23	10	[W]	1988	28	36	[L]	2004	29	24	[W]		
1972	38	21	[W]	1991	34	52	[L]	2007 h	26	3	[W]		
1974 h	32	14	[W]	1992	20	28	[L]	2010	19	16	ot[W]		
1975 h	21	30	[L]	1992 h •	3	24	[L]	2013 h	23	10	[W]		
1978	28	17	[W]	1993 h	23	0	[W]	2016	27	20	[W]		
1979 h	28	0	[W]	1994 h	23	10	[W]	2019 h	10	17	[L]		
1980	13	28	[L]	1995 h •	40	21	[W]	2020	15	26	[L]		
1982	0	13	[L]	1996 h	24	6	[W]	2021	23	16	[W]		
1985 h	30	24	[W]	1999	21	24	[L]						
1986	12	16	[L]	2001	20	3	[W]						



# CAROLINA PANTHERS

STEEL	STEELERS WON 6, LOST 1 (Home: 4-0, Road: 2-1)												
	STEELERS	PANTHERS			STEELERS	PANTHERS			STEELERS	PANTHERS			
1996	14	18	[L]	2006	37	3	[W]	2018 h	52	21	[W]		
1999 h	30	20	[W]	2010 h	27	3	[W]						
2002 h	30	14	[W]	2014	37	19	[W]						



# CHICAGO BEARS

STEEL	ERS WON 8	3, LOST <b>22</b> ,	TIED 1	. (Home: 6-	8-1, Road:	1-14)					
	STEELERS	BEARS			STEELERS	BEARS			STEELERS	BEARS	
1934 h	0	28	[L]	1947	7	49	[L]	1989 h	0	20	[L]
1935 h	7	23	[L]	1949	21	30	[L]	1992	6	30	[L]
1936 h	9	27	[L]	1958 h	24	10	[W]	1995	37	34	ot[W]
1936	7	26	[L]	1959	21	27	[L]	1998 h	17	12	[W]
1937 h	0	7	[L]	1963 h	17	17	[T]	2005 h	21	9	[W]
1939 h	0	32	[L]	1967 h	41	13	[W]	2009	14	17	[L]
1941	7	34	[L]	1969	7	38	[L]	2013 h	23	40	[L]
1943	21	48	[L]	1971	15	17	[L]	2017	17	23	ot[L]
1944	7	34	[L]	1975 h	34	3	[W]	2021 h	29	27	[W]
1944 h	7	49	[L]	1980 h	38	3	[W]				
1945	7	28	[L]	1986	10	13	ot[L]				



# CINCINNATI BENGALS

STEELE	ERS WON (	37, LOST 3	8 (Home	e: 35-17, Roa	d: 32-21)						
	STEELERS	BENGALS			STEELERS	BENGALS			STEELERS	BENGALS	
1970 h	21	10	[W]	1980 h	16	17	[L]	1991 h	17	10	[W]
1970	7	34	[L]	1981	7	34	[L]	1992 h	20	0	[W]
1971 h	21	10	[W]	1981 h	10	17	[L]	1992	21	9	[W]
1971	21	13	[W]	1982 h	26	20	ot[W]	1993 h	34	7	[W]
1972	10	15	[L]	1983	24	14	[W]	1993	24	16	[W]
1972 h	40	17	[W]	1983 h	10	23	[L]	1994 h	14	10	[W]
1973	7	19	[L]	1984 h	38	17	[W]	1994	38	15	[W]
1973 h	20	13	[W]	1984	20	22	[L]	1995 h	9	27	[L]
1974	10	17	[L]	1985 h	24	37	[L]	1995	49	31	[W]
1974 h	27	3	[W]	1985	21	26	[L]	1996 h	20	10	[W]
1975	30	24	[W]	1986	22	24	[L]	1996	24	34	[L]
1975 h	35	14	[W]	1986 h	30	9	[W]	1997	26	10	[W]
1976 h	23	6	[W]	1987 h	23	20	[W]	1997 h	20	3	[W]
1976	7	3	[W]	1987	30	16	[W]	1998	20	25	[L]
1977 h	20	14	[W]	1988 h	12	17	[L]	1998 h	24	25	[L]
1977	10	17	[L]	1988	7	42	[L]	1999	17	3	[W]
1978	28	3	[W]	1989	10	41	[L]	1999 h	20	27	[L]
1978 h	7	6	[W]	1989 h	16	26	[L]	2000 h	15	0	[W]
1979	10	34	[L]	1990	3	27	[L]	2000	48	28	[W]
1979 h	37	17	[W]	1990 h	12	16	[L]	2001 h	16	7	[W]
1980	28	30	[L]	1991	33	27	ot[W]	2001	23	26	ot[L]



# CINCINNATI BENGALS (CONTINUED)

STEELE	RS WON	67, LOST 3	8 (Home	: 35-17, Roa	d: 32-21)						
	STEELERS	BENGALS			STEELERS	BENGALS			STEELERS	BENGALS	
2002	34	7	[W]	2008 h	27	10	[W]	2015	33	20	[W]
2002 h	29	21	[W]	2009	20	23	[L]	2015 •	18	16	[W]
2003	17	10	[W]	2009h	12	18	[L]	2016h	24	16	[W]
2003 h	20	24	[L]	2010	27	21	[W]	2016	24	20	[W]
2004 h	28	17	[W]	2010 h	23	7	[W]	2017h	29	14	[W]
2004	19	14	[W]	2011	24	17	[W]	2017	23	20	[W]
2005	27	13	[W]	2011 h	35	7	[W]	2018	28	21	[W]
2005 h	31	38	[L]	2012	24	17	[W]	2018 h	16	13	[W]
2005 •	31	17	[W]	2012 h	10	13	[L]	2019 h	27	3	[W]
2006 h	20	28	[L]	2013	10	20	[L]	2019	16	10	[W]
2006	23	17	ot[W]	2013 h	30	20	[W]	2020 h	36	10	[W]
2007	24	13	[W]	2014	42	21	[W]	2020	17	27	[L]
2007 h	24	10	[W]	2014 h	30	20	[W]	2021 h	17	27	[L]
2008	38	10	[W]	2015 h	10	16	[L]	2021	10	41	[L]



# **CLEVELAND BROWNS**

STEELE	RS WON 7	79, LOST 6:	1, TIED	<b>1</b> (Home: 5	0-22, Road	l: 29-39-1)					
	STEELERS	BROWNS			STEELERS	BROWNS			STEELERS	BROWNS	
1950 h	17	30	[L]	1965	19	24	[L]	1980	26	27	[L]
1950	7	45	[L]	1965 h	21	42	[L]	1980 h	16	13	[W]
1951	0	17	[L]	1966	10	41	[L]	1981 h	13	7	[W]
1951 h	0	28	[L]	1966 h	16	6	[W]	1981	32	10	[W]
1952 h	20	21	[L]	1967	10	21	[L]	1982	9	10	[L]
1952	28	29	[L]	1967 h	14	34	[L]	1982 h	37	21	[W]
1953	16	34	[L]	1968	24	31	[L]	1983 h	44	17	[W]
1953 h	16	20	[L]	1968 h	24	45	[L]	1983	17	30	[L]
1954 h	55	27	[W]	1969	31	42	[L]	1984	10	20	[L]
1954	7	42	[L]	1969 h	3	24	[L]	1984 h	23	20	[W]
1955	14	41	[L]	1970	7	15	[L]	1985	7	17	[L]
1955 h	7	30	[L]	1970 h	28	9	[W]	1985 h	10	9	[W]
1956 h	10	14	[L]	1971	17	27	[L]	1986 h	24	27	[L]
1956	24	16	[W]	1971 h	26	9	[W]	1986	31	37	ot[L]
1957 h	12	23	[L]	1972	24	26	[L]	1987	10	34	[L]
1957	0	24	[L]	1972 h	30	0	[W]	1987 h	13	19	[L]
1958 h	12	45	[L]	1973 h	33	6	[W]	1988 h	9	23	[L]
1958	10	27	[L]	1973	16	21	[L]	1988	7	27	[L]
1959 h	17	7	[W]	1974 h	20	16	[W]	1989 h	0	51	[L]
1959	21	20	[W]	1974	26	16	[W]	1989	17	7	[W]
1960	20	28	[L]	1975	42	6	[W]	1990	3	13	[L]
1960 h	14	10	[W]	1975 h	31	17	[W]	1990 h	35	0	[W]
1961 h	28	30	[L]	1976 h	31	14	[W]	1991	14	17	[L]
1961	17	13	[W]	1976	16	18	[L]	1991 h	17	10	[W]
1962 h	14	41	[L]	1977	28	14	[W]	1992	9	17	[L]
1962	14	35	[L]	1977 h	35	31	[W]	1992 h	23	13	[W]
1963	23	35	[L]	1978 h	15	9	ot[W]	1993	23	28	[L]
1963 h	9	7	[W]	1978	34	14	[W]	1993 h	16	9	[W]
1964	23	7	[W]	1979	51	35	[W]	1994	17	10	[W]
1964 h	17	30	[L]	1979 h	33	30	ot[W]	1994 h	17	7	[W]

Playoff Game



# CLEVELAND BROWNS (CONTINUED)

STEELER	STEELERS WON 79, LOST 61, TIED 1 (Home: 50-22, Road: 29-39-1)												
S	TEELERS	BROWNS			STEELERS	BROWNS			STEELERS	BROWNS			
1994 h •	29	9	[W]	2005	41	0	[W]	2014 h	30	27	[W]		
1995 h	20	3	[W]	2006	24	20	[W]	2014	10	31	[L]		
1995	20	17	[W]	2006 h	27	7	[W]	2015 h	30	9	[W]		
1999	43	0	[W]	2007	34	7	[W]	2015	28	12	[W]		
1999 h	15	16	[L]	2007 h	31	28	[W]	2016	24	9	[W]		
2000	20	23	[L]	2008	10	6	[W]	2016 h	27	24	ot[W]		
2000 h	22	0	[W]	2008 h	31	0	[W]	2017	21	18	[W]		
2001	15	12	ot[W]	2009 h	27	14	[W]	2017 h	28	24	[W]		
2001 h	28	7	[W]	2009	6	13	[L]	2018	21	21	ot[T]		
2002 h	16	13	ot[W]	2010 h	28	10	[W]	2018 h	33	18	[W]		
2002	23	20	[W]	2010	41	9	[W]	2019	7	21	[L]		
2002 h •	36	33	[W]	2011 h	14	3	[W]	2019 h	20	13	[W]		
2003 h	13	33	[L]	2011	13	9	[W]	2020 h	38	7	[W]		
2003	13	6	[W]	2012	14	20	[L]	2020	22	24	[L]		
2004 h	34	23	[W]	2012 h	24	10	[W]	2020 h	37	48	[L]		
2004	24	10	[W]	2013	27	11	[W]	2021	15	10	[W]		
2005 h	34	21	[W]	2013 h	20	7	[W]	2021 h	26	14	[W]		



# Mallas cowboys

STEELE	STEELERS WON 16, LOST 17 (Home: 8-7, Road: 6-9, Neutral: 2-1)												
	STEELERS	COWBOYS			STEELERS	COWBOYS			STEELERS	COWBOYS			
1960	35	28	[W]	1966	21	52	[L]	1985	13	27	[L]		
1961	24	27	[L]	1966 h	7	20	[L]	1988 h	24	21	[W]		
1961 h	37	7	[W]	1967 h	21	24	[L]	1991	10	20	[L]		
1962	30	28	[W]	1968	7	28	[L]	1994 h	9	26	[L]		
1962 h	27	42	[L]	1969 h	7	10	[L]	1995 •	17	27	[L]		
1963 h	27	21	[W]	1972	13	17	[L]	1997 h	7	37	[L]		
1963	24	19	[W]	1975 •	21	17	[W]	2004	24	20	[W]		
1964 h	23	17	[W]	1977 h	28	13	[W]	2008 h	20	13	[W]		
1964	14	17	[L]	1978 •	35	31	[W]	2012	24	27	ot[L]		
1965 h	22	13	[W]	1979 h	14	3	[W]	2016 h	30	35	[L]		
1965	17	24	[L]	1982	36	28	[W]	2020	24	19	[W]		



# **EX.** DENVER BRONCOS

STEELI	ERS WON:	13, LOST 2	o, TIED	<b>1</b> (Home: 8	-7, Road: 5	5-13-1)					
	STEELERS	BRONCOS			STEELERS	BRONCOS			STEELERS	BRONCOS	
1970	13	16	[L]	1985 h	23	31	[L]	2006 h	20	31	[L]
1971 h	10	22	[L]	1986 h	10	21	[L]	2007	28	31	[L]
1973 h	13	23	[L]	1988 h	39	21	[W]	2009	28	10	[W]
1974	35	35	ot[T]	1989	7	34	[L]	2011 •	23	29	ot[L]
1975 h	20	9	[W]	1989 •	23	24	[L]	2012	19	31	[L]
1977	7	21	[L]	1990	34	17	[W]	2015 h	34	27	[W]
1977 •	21	34	[L]	1991	13	20	[L]	2015 •	16	23	[L]
1978	21	17	[W]	1993	13	37	[L]	2018	24	17	[L]
1978 h	• 33	10	[W]	1997 h	35	24	[W]	2020	26	21	[W]
1979 h	42	7	[W]	1997 h •	21	24	[L]	2021 h	27	19	[W]
1983 h	10	14	[L]	2003	14	17	[L]				
1984	24	17	[W]	2005	34	17	[W]				

<sup>•</sup> Playoff Game • AFC Championship Game • Super Bowl



# **DETROIT LIONS**

STEEL	ERS WON 1	L8, LOST 1	7, TIED	<b>2</b> (Home: 1	2-3-2, Roa	d: 6-13, Neuti	ral: 0-1)				
	STEELERS	LIONS			STEELERS	LIONS			STEELERS	LIONS	
1934	7	40	[L]	1950	7	10	[L]	1986 h	27	17	[W]
1936	3	28	[L]	1952 h	6	31	[L]	1989	23	3	[W]
1937	3	7	[L]	1953	21	38	[L]	1992 h	17	14	[W]
1938	7	16	[L]	1955 h	28	31	[L]	1995 h	23	20	[W]
1940	10	7	[W]	1956	7	45	[L]	1998	16	19	ot[L]
1942	35	7	[W]	1959 h	10	10	[T]	2001 h	47	14	[W]
1943 h	35	34	[W]	1962	7	45	[L]	2005 h	35	21	[W]
1944 h	6	27	[L]	1962 •	10	17	[L]	2009	28	20	[W]
1944	7	21	[L]	1966 h	17	3	[W]	2013 h	37	27	[W]
1946	7	17	[L]	1967	24	14	[W]	2017	20	15	[W]
1947 h	17	10	[W]	1969 h	16	13	[W]	2021 h	16	16	[T]
1948	14	17	[L]	1973 h	24	10	[W]				
1949 h	14	7	[W]	1983	3	45	[L]				



# GREEN BAY PACKERS

STEEL	STEELERS WON 16, LOST 23 (Home: 8-9, Road: 8-13, Neutral: 0-1)												
	STEELERS	PACKERS			STEELERS	PACKERS			STEELERS	PACKERS			
1933	0	47	[L]	1948 h	38	7	[W]	1975	16	13	[W]		
1935	0	27	[L]	1949	30	7	[W]	1980 h	22	20	[W]		
1935 h	14	34	[L]	1951	33	35	[L]	1983	25	21	[W]		
1936	10	42	[L]	1951 h	28	7	[W]	1986 h	27	3	[W]		
1938	0	20	[L]	1953 h	31	14	[W]	1992	3	17	[L]		
1940	3	24	[L]	1954	21	20	[W]	1995	19	24	[L]		
1941 h	7	54	[L]	1957 h	10	27	[L]	1998 h	27	20	[W]		
1942	21	24	[L]	1960 h	13	19	[L]	2005	20	10	[W]		
1943 h	28	38	[L]	1963	14	33	[L]	2009 h	37	36	[W]		
1944	7	34	[L]	1965 h	9	41	[L]	2010 •	25	31	[L]		
1944 h	20	35	[L]	1967	24	17	[W]	2013	38	31	[W]		
1946	7	17	[L]	1969 h	34	38	[L]	2017 h	31	28	[W]		
1947	18	17	[W]	1970 h	12	20	[L]	2021	17	27	[L]		



# MACH HOUSTON TEXANS

STEELE	STEELERS WON 5, LOST 2 (Home: 3-1, Road: 2-1)													
	STEELERS	TEXANS			STEELERS	TEXANS			STEELERS	TEXANS				
2002 h	6	24	[L]	2011	10	17	[L]	2020 h	28	21	[W]			
2005	27	7	[W]	2014 h	30	23	[W]							
2008 h	38	17	[W]	2017	34	6	[W]							



STEELE	RS WON	26, LOST 6	(Home:	17-2, Road: 9	1-4)						
	STEELERS	COLTS			TEELERS	COLTS			STEELERS	COLTS	
1950 h	17	7	[W]	1983	24	13	[W]	2005	7	26	[L]
1957	19	13	[W]	1984	16	17	[L]	2005	21	18	[W]
1968 h	7	41	[L]	1985 h	45	3	[W]	2008 h	20	24	[L]
1971	21	34	[L]	1987 h	21	7	[W]	2011	23	20	[W]
1974 h	30	0	[W]	1991	21	3	[W]	2014 h	51	34	[W]
1975 h	28	10	[W]	1992 h	30	14	[W]	2015 h	45	10	[W]
1976	40	14	[W]	1994 h	31	21	[W]	2016	28	7	[W]
1977	21	31	[L]	1995 h •	20	16	[W]	2017	20	17	[W]
1978 h	35	13	[W]	1996 h •	42	14	[W]	2019 h	26	24	[W]
1979 h	17	13	[W]	1997 h	24	22	[W]	2020 h	28	24	[W]
1980	20	17	[W]	2002 h	28	10	[W]				

Franchise moved from Baltimore to Indianapolis after 1983 season.

• Playoff Game • AFC Championship Game • Super Bowl • Playoff Bowl



# A JACKSONVILLE JAGUARS

STEELE	STEELERS WON 13, LOST 14 (Home: 6-7, Road: 7-7)													
	STEELERS	JAGUARS			STEELERS	JAGUARS			STEELERS	JAGUARS				
1995	16	20	[L]	1999	6	20	[L]	2007 h	22	29	[L]			
1995 h	24	7	[W]	2000	23	13	[W]	2007 h	• 29	31	[L]			
1996	9	24	[L]	2000 h	24	34	[L]	2008	26	21	[W]			
1996 h	28	3	[W]	2001	3	21	[L]	2011 h	17	13	[W]			
1997	21	30	[L]	2001 h	20	7	[W]	2014	17	9	[W]			
1997 h	23	17	ot[W]	2002	25	23	[W]	2017h	9	30	[L]			
1998 h	30	15	[W]	2004	17	16	[W]	2017h	42	45	[L]			
1998	3	21	[L]	2005 h	17	23	ot[L]	2018	20	16	[W]			
1999 h	3	17	[L]	2006	0	9	[L]	2020	27	3	[W]			



## **KANSAS CITY CHIEFS**

STEELE	STEELERS WON 23, LOST 14 (Home: 11-5, Road: 12-9)													
	STEELERS	CHIEFS			STEELERS	CHIEFS			STEELERS	CHIEFS				
1970 h	14	31	[L]	1986 h	19	24	[L]	2009	24	27	ot[L]			
1971	16	38	[L]	1987	17	16	[W]	2011	13	9	[W]			
1972 h	16	7	[W]	1988 h	16	10	[W]	2012 h	16	13	ot[W]			
1974	34	24	[W]	1989 h	23	17	[W]	2014 h	20	12	[W]			
1975 h	28	3	[W]	1992	27	3	[W]	2015	13	23	[L]			
1976	45	0	[W]	1993 •	24	27	ot[L]	2016 h	43	14	[W]			
1978 h	27	24	[W]	1996	17	7	[W]	2016 •	18	16	[W]			
1979	30	3	[W]	1997	10	13	[L]	2017	19	3	[W]			
1980 h	21	16	[W]	1998	20	13	[W]	2018	42	37	[L]			
1981 h	33	37	[L]	1999	19	35	[L]	2021	10	36	[L]			
1982 h	35	14	[W]	2001	20	17	[W]	2021 •	21	42	[L]			
1984 h	27	37	[L]	2003	20	41	[L]							
1985	36	28	[W]	2006 h	45	7	[W]							



# LAS VEGAS RAIDERS

STEELE	STEELERS WON 13, LOST 17 (Home: 8-6, Road: 5-11)													
	STEELERS	RAIDERS			STEELERS	RAIDERS			STEELERS	RAIDERS				
1970	14	31	[L]	1977 h	7	16	[L]	2003 h	27	7	[W]			
1972 h	34	28	[W]	1980 h	34	45	[L]	2004 h	24	21	[W]			
1972 h •	13	7	[W]	1981	27	30	[L]	2006	13	20	[L]			
1973	17	9	[W]	1983 •	10	38	[L]	2009 h	24	27	[L]			
1973 •	14	33	[L]	1984	13	7	[W]	2010 h	35	3	[W]			
1974 h	0	17	[L]	1990	3	20	[L]	2012	31	34	[L]			
1974	24	13	[W]	1994	21	3	[W]	2013	18	21	[L]			
1975 h 🎈	16	10	[W]	1995	29	10	[W]	2015 h	38	35	[W]			
1976	28	31	[L]	2000 h	21	20	[W]	2018	21	24	[L]			
1976	7	24	[L]	2002 h	17	30	[L]	2021 h	17	26	[L]			

Franchise moved from Oakland to Los Angeles after 1981 season, and moved back to Oakland after 1994 season. Franchise moved from Oakland to Las Vegas after the 2019 season.



# R LOS ANGELES RAMS

STEELI	STEELERS WON 10, LOST 17, TIED 2 (Home: 7-6-1, Road: 2-11-1, Neutral: 1-0)												
	STEELERS	RAMS			STEELERS	RAMS			STEELERS	RAMS			
1938	7	13	[L]	1956 h	30	13	[W]	1987	21	31	[L]		
1939	14	14	[T]	1961	14	24	[L]	1990 h	41	10	[W]		
1941	14	17	[L]	1964 h	14	26	[L]	1993	0	27	[L]		
1944 h	28	30	[L]	1968	10	45	[L]	1996 h	42	6	[W]		
1944 h	6	33	[L]	1971 h	14	23	[L]	2003 h	21	33	[L]		
1947 h	7	48	[L]	1975	3	10	[L]	2007	41	24	[W]		
1948	14	31	[L]	1978	7	10	[L]	2011 h	27	0	[W]		
1949 h	7	7	[T]	1979 •	31	19	[W]	2015	12	6	[W]		
1952	14	28	[L]	1981 h	24	0	[W]	2019 h	17	12	[W]		
1955	26	27	[L]	1984 h	24	14	[W]						

Franchise moved from Cleveland to Los Angeles after 1945 season. Franchise moved to St. Louis after 1994 season. Franchise moved to Los Angeles after 2015 season.



# LOS ANGELES CHARGERS

STEELE	STEELERS WON 24, LOST 11 (Home: 15-4, Road: 9-7)													
	STEELERS	CHARGERS			STEELERS	CHARGERS			STEELERS	CHARGERS				
1971 h	21	17	[W]	1987	20	16	[W]	2003	h 40	24	[W]			
1972	24	2	[W]	1988	14	20	[L]	2005	24	22	[W]			
1973 h	38	21	[W]	1989 h	20	17	[W]	2006	13	23	[L]			
1975	37	0	[W]	1990 h	36	14	[W]	2008	h 11	10	[W]			
1976 h	23	0	[W]	1991 h	26	20	[W]	2008	h • 35	24	[W]			
1977	10	9	[W]	1992	23	6	[W]	2009	h 38	28	[W]			
1979	7	35	[L]	1993 h	16	3	[W]	2012	h 24	34	[L]			
1980	17	26	[L]	1994	34	37	[L]	2015	24	20	[W]			
1982 h	28	31	[L]	1994 h	13	17	[L]	2018	h 30	33	[L]			
1983 h	26	3	[W]	1995 h	31	16	[W]	2019	24	17	[W]			
1984 h	52	24	[W]	1996 h	16	3	[W]	2021	37	41	[L]			
1985	44	54	[L]	2000	34	21	[W]							

Franchise moved from Los Angeles to San Diego after 1960 season. Franchise moved from San Diego to Los Angeles after 2016 season.



# ( MIAMI DOLPHINS

STEELER	RS WON:	15, LOST 13	3 (Hom	ie: 9-4, Roa	d: 6-9)						
9	STEELERS	DOLPHINS			STEELERS	DOLPHINS			TEELERS	DOLPHINS	
1971	21	24	[L]	1987	24	35	[L]	2006 h	28	17	[W]
1972 h •	17	21	[L]	1988 h	40	24	[W]	2007 h	3	0	[W]
1973	26	30	[L]	1989	34	14	[W]	2009	30	24	[W]
1976 h	14	3	[W]	1990 h	6	28	[L]	2010	23	22	[W]
1979 h •	34	14	[W]	1993	21	20	[W]	2013 h	28	34	[L]
1980 h	23	10	[W]	1994 h	16	13	ot[W]	2016	15	30	[L]
1981	10	30	[L]	1995	10	23	[L]	2016 h •	30	12	[W]
1984 h	7	31	[L]	1996	24	17	[W]	2019 h	27	14	[W]
1984 •	28	45	[L]	1998	0	21	[L]				
1985	20	24	[L]	2004	13	3	[W]	1			



# IINNESOTA VIKINGS

STEEL	ERS WON S	, LOST <b>10</b>	(Home:	6-4, Road: 2	?-5, Neutra	l: 1-1)					
	STEELERS	VIKINGS			STEELERS	VIKINGS			STEELERS	VIKINGS	
1962 h	39	31	[W]	1980	23	17	[W]	2005	18	3	[W]
1964	10	30	[L]	1983 h	14	17	[L]	2009 h	27	17	[W]
1967 h	27	41	[L]	1986	7	31	[L]	2013 •	27	34	[L]
1969	14	52	[L]	1989 h	27	14	[W]	2017 h	26	9	[W]
1972 h	23	10	[W]	1992 h	3	6	[L]	2021	28	36	[L]
1974 •	16	6	[W]	1995 h	24	44	[L]				
1976	6	17	[L]	2001 h	21	16	[W]				

Playoff Game
 ■ AFC Championship Game
 ■ Super Bowl
 ■ Game at Wembley Stadium (London)



# REW ENGLAND PATRIOTS

STEELI	ERS WON:	16, LOST 1	.7 (Home	e: 12-10, Roa	d: 4-7)						
	STEELERS	PATRIOTS			STEELERS	PATRIOTS			STEELERS	PATRIOTS	
1972 h	33	3	[W]	1993 h	17	14	[W]	2007	13	34	[L]
1974	21	17	[W]	1995 h	41	27	[W]	2008	33	10	[W]
1976 h	27	30	[L]	1996 •	3	28	[L]	2010 h	26	39	[L]
1979	16	13	ot[W]	1997	24	21	ot[W]	2011 h	25	17	[W]
1981 h	27	21	ot[W]	1997 h	7	6	[W]	2013	31	55	[L]
1982 h	37	14	[W]	1998 h	9	23	[L]	2015	21	28	[L]
1983 h	23	28	[L]	2001 h	17	24	[L]	2016	16	27	[L]
1986 h	0	34	[L]	2002	14	30	[L]	2016 •	17	36	[L]
1989 h	28	10	[W]	2004 h	34	20	[W]	2017 h	24	27	[L]
1991 h	20	6	[W]	2004 h	27	41	[L]	2018 h	17	19	[W]
1990 h	24	3	[W]	2005 h	20	23	[L]	2019	3	33	[W]



# NEW ORLEANS SAINTS

STEEL	STEELERS WON 7, LOST 9 (Home: 3-3, Road: 4-6)													
	STEELERS	SAINTS			STEELERS	SAINTS			STEELERS	SAINTS				
1967	14	10	[W]	1981	20	6	[W]	2006 h	38	31	[W]			
1968 h	12	16	[L]	1984	24	27	[L]	2010	10	20	[L]			
1968	14	24	[L]	1987 h	16	20	[L]	2014 h	32	35	[L]			
1969	24	27	[L]	1990	9	6	[W]	2018	28	31	[L]			
1974	28	7	[W]	1993 h	37	14	[W]							
1978 h	20	14	[W]	2002	29	32	[1]							



# NEW YORK GIANTS

CTEFLE	DC WON	OO LOCK	· TIED	O ///							
	STEELERS	32, LOST 4	b, IIEU		5-22-3, RO	GIANTS			STEELERS	GIANTS	
1933 h	2	23	[L]	1947 h	24	7	[W]	1961	21	42	[L]
1933	3	27	[L]	1948	27	34	[L]	1962 h	27	31	[L]
1934 h	12	14	[L]	1948 h	38	28	[W]	1962	20	17	[W]
1934	7	17	[L]	1949 h	28	7	[W]	1963 h	31	0	[W]
1935 h	7	42	[L]	1949	21	17	[W]	1963	17	33	[L]
1935	0	13	[L]	1950 h	7	18	[L]	1964 h	27	24	[W]
1936 h	10	7	[W]	1950	17	6	[W]	1964	44	17	[W]
1937 h	7	10	[L]	1951 h	13	13	[T]	1965 h	13	23	[L]
1937	0	17	[L]	1951	0	14	[L]	1965	10	35	[L]
1938 h	14	27	[L]	1952 h	63	7	[W]	1966 h	34	34	[T]
1938	13	10	[W]	1953 h	24	14	[W]	1966	47	28	[W]
1939 h	7	14	[L]	1953	14	10	[W]	1967 h	24	27	[L]
1939	7	23	[L]	1954 h	6	30	[L]	1967	20	28	[L]
1940 h	10	10	[T]	1954	3	24	[L]	1968 h	20	34	[L]
1940	0	12	[L]	1955 h	30	23	[W]	1969	7	10	[L]
1941 h	10	37	[L]	1955	19	17	[W]	1969 h	17	21	[L]
1941	7	28	[L]	1956	10	38	[L]	1971 h	17	13	[W]
1942 h	13	10	[W]	1956 h	14	17	[L]	1976	27	0	[W]
1942	17	9	[W]	1957	0	35	[L]	1985	10	28	[L]
1943 h	28	14	[W]	1957 h	21	10	[W]	1991 h	20	23	[L]
1943	14	42	[L]	1958	6	17	[L]	1994	10	6	[W]
1944	0	23	[L]	1958 h	31	10	[W]	2000	10	30	[L]
1945 h	6	34	[L]	1959 h	16	21	[L]	2004	33	30	[W]
1945	21	7	[W]	1959	14	9	[W]	2008 h	14	21	[L]
1946 h	14	17	[L]	1960 h	17	19	[L]	2012	24	20	[W]
1946	0	7	[L]	1960	24	27	[L]	2016 h	24	14	[W]
1947	38	21	[W]	1961 h	14	17	[L]	2020	26	16	[W]

Playoff Game
 AFC Championship Game



# NEW YORK JETS

STEELE	RS WON:	20, LOST 6	(Home:	10-1, Road: 1	(0-5)						
	STEELERS	JETS			TEELERS	JETS		S	TEELERS	JETS	
1970 h	21	17	[W]	1988	20	24	[L]	2007	16	19	ot [L]
1973 h	26	14	[W]	1989	13	0	[W]	2010 h	17	22	[L]
1975	20	7	[W]	1990	24	7	[W]	2010 h •	24	19	[W]
1977	23	20	[W]	1992 h	27	10	[W]	2012 h	27	10	[W]
1978	28	17	[W]	2000	20	3	[W]	2013	19	6	[W]
1981 h	38	10	[W]	2001 h	18	7	[W]	2014	13	20	[L]
1983	34	7	[W]	2003	0	6	[L]	2016 h	31	13	[W]
1984	23	17	[W]	2004 h	17	6	[W]	2019	10	16	[L]
1986	45	24	[W]	2004 h •	20	17	ot[W]				



# RHILADELPHIA EAGLES

STEELE	RS WON 2	28, LOST 4	8, TIED	<b>3</b> (Home: :	19-19-1, Ro	ad: 8-27-2, N	eutral: 1	!-2)			
	STEELERS	EAGLES			STEELERS	EAGLES			STEELERS	EAGLES	
1933	6	25	[L]	1948	0	17	[L]	1962	26	17	[W]
1934 h	0	17	[L]	1949 h	7	38	[L]	1963	21	21	[T]
1934	9	7	[W]	1949	17	34	[L]	1963 h	20	20	[T]
1935	17	7	[W]	1950 h	10	17	[L]	1964	7	21	[L]
1935 h	6	17	[L]	1950	9	7	[W]	1964 h	10	34	[L]
1936 h	17	0	[W]	1951 h	13	34	[L]	1965	20	14	[W]
1936 I	6	0	[W]	1951	17	13	[W]	1965 h	13	47	[L]
1937 h	27	14	[W]	1952 h	25	31	[L]	1966 h	14	31	[L]
1937 h	16	7	[W]	1952	21	26	[L]	1966	23	27	[L]
1938 2	7	27	[L]	1953	7	23	[L]	1967	24	34	[L]
1938 3	7	14	[L]	1953 h	7	35	[L]	1968 h	6	3	[W]
1939	14	17	[L]	1954	22	24	[L]	1969	27	41	[L]
1939 h	24	12	[W]	1955 h	13	7	[W]	1970	20	30	[L]
1940 h	7	3	[W]	1955	0	24	[L]	1974 h	27	0	[W]
1940	0	7	[L]	1956 h	21	35	[L]	1979	14	17	[L]
1941 h	7	10	[L]	1956	7	14	[L]	1988 h	26	27	[L]
1941	7	7	[T]	1957 h	6	0	[W]	1991	14	23	[L]
1942 h	14	24	[L]	1957	6	7	[L]	1994 h	14	3	[W]
1942	14	0	[W]	1958 h	24	3	[W]	1997	20	23	[L]
1945 h	3	45	[L]	1958	31	24	[W]	2000 h	23	26	ot[L]
1945	6	30	[L]	1959	24	28	[L]	2004 h	27	3	[W]
1946 h	10	7	[W]	1959 h	31	0	[W]	2008	6	15	[L]
1946	7	10	[L]	1960	7	34	[L]	2012 h	16	14	[W]
1947 h	35	24	[W]	1960 h	27	21	[W]	2016	3	34	[L]
1947	0	21	[L]	1961	16	21	[L]	2020 h	38	29	[W]
1947 h	0	21	[L]	1961 h	24	35	[L]				
1948 h	7	34	[L]	1962 h	13	7	[W]	I			

1-Johnstown, Pa., 2-Buffalo, N.Y., 3-Charleston, W.V.



# AN FRANCISCO 49ERS

STEELE	ERS WON :	10, LOST 1:	<b>2</b> (Home	: 5-6, Road	: 5-6)						
	STEELERS	49ERS			STEELERS	49ERS			STEELERS	49ERS	
1951 h	24	28	[L]	1977 h	27	0	[W]	1999	27	6	[W]
1952	24	7	[W]	1978	24	7	[W]	2003	14	30	[L]
1954 h	3	31	[L]	1981 h	14	17	[L]	2007 h	37	16	[W]
1958	20	23	[L]	1984	20	17	[W]	2011	3	20	[L]
1961 h	20	10	[W]	1987 h	30	17	[W]	2015 h	43	18	[W]
1965	17	27	[L]	1990	7	27	[L]	2019	24	24	[L]
1968 h	28	45	[L]	1993 h	13	24	[L]				
1973	37	14	[W]	1996 h	15	25	[L]				

Playoff Game
 AFC Championship Game



# EATTLE SEAHAWKS

STEELE	STEELERS WON 10, LOST 10 (Home: 8-3, Road: 1-7, Neutral: 1-0)													
	STEELERS	SEAHAWKS			STEELERS	SEAHAWKS			STEELERS	SEAHAWKS				
1977 h	30	20	[W]	1991 h	7	27	[L]	2005 •	21	10	[W]			
1978 h	21	10	[W]	1992 h	20	14	[W]	2007 h	21	0	[W]			
1981	21	24	[L]	1993	6	16	[L]	2011 h	24	0	[W]			
1982	0	16	[L]	1994	13	30	[L]	2015	30	39	[L]			
1983	27	21	[W]	1998 h	13	10	[W]	2019 h	26	28	[L]			
1986	0	30	[L]	1999 h	10	29	[L]	2021 h	23	20	ot[W]			
1987 h	13	9	[W]	2003	16	23	[L]							



# **EXAMPA BAY BUCCANEERS**

STEELERS WON 9, LOST 2 (Home: 3-1, Road: 6-1)													
	STEELERS	BUCCANEERS			STEELERS	BUCCANEERS			STEELERS	BUCCANEERS			
1976 h	42	0	[W]	1998	3	16	[L]	2010	38	13	[W]		
1980	24	21	[W]	2001	17	10	[W]	2014 h	24	27	[L]		
1983 h	17	12	[W]	2002	17	7	[W]	2018	30	27	[W]		
1989	31	22	[W]	2006 h	20	3	[W]						



# TENNESSEE TITANS

STEELER	S WON 4	8, LOST 3:	<b>2</b> (Home	e: 28-12, Roa	d: 20-20)						
S	TEELERS	TITANS			STEELERS	TITANS			STEELERS	TITANS	
1970 h	7	19	[L]	1983	40	28	[W]	1996 h	30	16	[W]
1970	7	3	[W]	1983 h	17	10	[W]	1996	13	23	[L]
1971 h	23	16	[W]	1984 h	35	7	[W]	1997 h	37	24	[W]
1971	3	29	[L]	1984	20	23	ot[L]	1997	6	16	[L]
1972 h	24	7	[W]	1985 h	20	0	[W]	1998 h	31	41	[L]
1972	9	3	[W]	1985	30	7	[W]	1998	14	23	[L]
1973	36	7	[W]	1986	22	16	ot[W]	1999	10	16	[L]
1973 h	33	7	[W]	1986 h	21	10	[W]	1999 h	36	47	[L]
1974	13	7	[W]	1987 h	3	23	[L]	2000 h	20	23	[L]
1974 h	10	13	[L]	1987	16	24	[L]	2000	7	9	[L]
1975 h	24	17	[W]	1988 h	14	34	[L]	2001 h	34	7	[W]
1975	32	9	[W]	1988	37	34	[W]	2001	34	24	[W]
1976 h	32	16	[W]	1989	0	27	[L]	2002	23	31	[L]
1976	21	0	[W]	1989 h	16	23	[L]	2002 •	31	34	ot[L]
1977	10	27	[L]	1989 •	26	23	ot[W]	2003 h	13	30	[L]
1977 h	27	10	[W]	1990 h	20	9	[W]	2005 h	34	7	[W]
1978 h	17	24	[L]	1990	14	34	[L]	2008	14	31	[L]
1978	13	3	[W]	1991 h	26	14	[W]	2009 h	13	10	ot [W]
1978 h •	34	5	[W]	1991	6	31	[L]	2010	19	11	[W]
1979 h	38	7	[W]	1992	29	24	[W]	2011 h	38	17	[W]
1979	17	20	[L]	1992 h	21	20	[W]	2012	23	26	[L]
1979 h •	27	13	[W]	1993	3	23	[L]	2014	27	24	[W]
1980 h	31	17	[W]	1993 h	17	26	[L]	2017 h	40	17	[W]
1980	0	6	[L]	1994 h	30	14	[W]	2020	27	24	[W]
1981 h	26	13	[W]	1994	12	9	ot[W]	2021 h	19	13	[W]
1981	20	21	[L]	1995	34	17	[W]				
1982	24	10	[W]	1995 h	21	7	[W]				

Franchise moved from Houston to Tennessee after 1996 season. Franchise changed from Oilers to Titans after 1998 season.

<sup>•</sup> Playoff Game • AFC Championship Game • Super Bowl



# **WASHINGTON COMMANDERS**

STEEL	ERS WON	34, LOST 4	4, TIED	4 (Home: 2	0-23-1, R	oad: 14-21-3)					
	STEELERS	WASHINGTON			STEELERS	WASHINGTON			STEELERS	WASHINGTON	
1933 h	6	21	[L]	1947 h	21	14	[W]	1961	30	14	[W]
1933	16	14	[W]	1948	14	17	[L]	1962 h	23	21	[W]
1934 h	0	7	[L]	1948 h	10	7	[W]	1962	27	24	[W]
1934	0	39	[L]	1949 h	14	27	[L]	1963 h	38	27	[W]
1935 h	6	0	[W]	1949	14	27	[L]	1963	34	28	[W]
1935	3	13	[L]	1950	26	7	[W]	1964 h	0	30	[L]
1936 h	10	0	[W]	1950 h	7	24	[L]	1964	14	7	[W]
1936	0	30	[L]	1951 h	7	22	[L]	1965 h	3	31	[L]
1937	20	34	[L]	1951	20	10	[W]	1965	14	35	[L]
1937 h	21	13	[W]	1952 h	24	28	[L]	1966 h	27	33	[L]
1938 h	0	7	[L]	1952	24	23	[W]	1966	10	24	[L]
1938	0	15	[L]	1953 h	9	17	[L]	1967 h	10	15	[L]
1939	14	44	[L]	1953	14	13	[W]	1968	13	16	[L]
1939 h	14	21	[L]	1954 h	37	7	[W]	1969 h	7	14	[L]
1940 h	10	40	[L]	1954	14	17	[L]	1973 h	21	16	[W]
1940	10	37	[L]	1955 h	14	23	[L]	1979 h	38	7	[W]
1941 h	20	24	[L]	1955	17	28	[L]	1985 h	23	30	[L]
1941	3	23	[L]	1956 h	30	13	[W]	1988	29	30	[L]
1942	14	28	[L]	1956	23	0	[W]	1991 h	14	41	[L]
1942 h	0	14	[L]	1957 h	28	7	[W]	1997 h	14	13	[W]
1943 h	14	14	[T]	1957	3	10	[L]	2000 h	24	3	[W]
1943	27	14	[W]	1958 h	24	16	[W]	2004 h	16	7	[W]
1944	20	42	[L]	1958	14	14	[T]	2008	23	6	[W]
1945 h	0	14	[L]	1959 h	17	23	[L]	2012 h	27	12	[W]
1945	0	24	[L]	1959	27	6	[W]	2016	38	16	[W]
1946	14	14	[T]	1960	27	27	[T]	2020 h	17	23	[L]
1946 h	14	7	[W]	1960 h	22	10	[W]				
1947	26	27	[L]	1961 h	20	0	[W]	1			

Franchise moved from Boston to Washington after 1936 season.

O Final Game at Three Rivers Stadium



# STEELERS VS. AFC Year-by-year results from 1970

	HOME	AWAY	OVERALL		HOME	AWAY	OVERALL		HOME	AWAY	OVERALL
1970	4-2	1-4	5-6	1988	3-3	1-5	4-8	2006	3-3	2-4	5-7
1971	4-1	1-5	5-6	1989	3-3	4-4	7-7●	2007	5-2	2-4	7-6
1972	7-1	3-2	10-3	1990	4-2	2-4	6-6	2008	7-1	5-1	12-2
1973	5-1	2-4	7-5	1991	5-1	2-4	7-5	2009	4-2	2-4	6-6
1974	4-2	5-1-1	9-3-1	1992	6-1	4-2	10-3	2010	5-3	6-0	11-3
1975	7-1	5-0	12-1	1993	5-1	2-5	7-6	2011	5-1	4-3	9-4
1976	6-1	4-3	10-4	1994	7-1	4-2	11-3	2012	3-3	2-4	5-7
1977	4-1	3-5	7-6	1995	7-1	4-2	11-3	2013	4-2	2-4	6-6
1978	7-1	6-0	13-1	1996	7-0	2-5	9-5●	2014	6-1	3-3	9-4
1979	8-0	3-3	11-3	1997	7-1	3-3	10-4	2015	4-2	4-4	8-6
1980	4-2	1-5	5-7	1998	3-3	2-4	5-7	2016	6-1	5-3	11-4
1981	4-2	1-5	5-7	1999	0-6	3-4	3-10	2017	4-3	6-10	10-3
1982	4-1	1-3	5-4	2000	3-3	5-2	8-5	2018	3-3	3-2-1	6-5-1
1983	3-3	5-2	8-5	2001	6-2	5-2	11-4	2019	4-2	2-4	6-6
1984	4-2	3-5	7-7	2002	5-2	4-3	9-5●	2020	6-1	3-3	9-4
1985	4-2	2-4	6-6	2003	3-3	2-4	5-7	2021	4-2	3-4	7-6
1986	2-4	2-4	4-8	2004	7-1	5-1	12-2	TOTAL:	241-98	166-163-2	407-261-2
1987	3-2	3-3	6-5	2005	3-3	7-2	10-5				



# STEELERS VS. NFC Year-by-year results from 1970

	HOME	AWAY	OVERALL		HOME	AWAY	OVERALL		HOME	AWAY	OVERALL
1970	0-1	0-2	0-3	1988	1-1	0-2	1-3	2006	2-0	1-1	3-1
1971	1-1	0-1	1-2	1989	1-1	2-0	3-1	2007	2-0	1-1	3-1
1972	1-0	1-1	2-1	1990	2-0	1-1	3-1	2008	1-1	1-1	3-2
1973	2-0	1-0	3-0	1991	0-2	0-2	0-4	2009	2-0	1-1	3-1
1974	2-0	1-0	4-0	1992	1-1	0-2	1-3	2010	2-0	1-1	3-20
1975	1-0	1-1	3-1	1993	1-1	1-1	2-2	2011	2-0	1-1	3-1
1976	0-0	1-1	1-1	1994	1-1	1-1	2-2	2012	2-0	1-1	3-1
1977	2-0	0-0	2-0	1995	1-1	1-1	2-30	2013	1-1	1-1	2-2
1978	2-0	1-1	4-1	1996	1-1	1-1	2-2	2014	0-2	2-0	2-2
1979	2-0	1-1	4-1	1997	1-1	1-1	2-2	2015	2-0	1-1	3-1
1980	2-0	2-0	4-0	1998	2-0	0-2	2-2	2016	1-1	1-1	2-2
1981	1-1	2-0	3-1	1999	2-0	1-0	3-0	2017	2-0	1-1	3-1
1982	0-0	1-0	1-0	2000	1-1	0-1	1-2	2018	2-0	1-1	3-1
1983	1-1	1-1	2-2	2001	2-0	1-0	3-0	2019	1-1	1-1	2-2
1984	2-0	1-1	3-1	2002	1-0-1	1-1	2-1-1	2020	1-1	2-0	3-1
1985	1-1	0-2	1-3	2003	1-1	0-2	1-3	2021	2-0-1	0-2	2-2-1
1986	2-0	0-2	2-2	2004	2-0	2-0	4-0	TOTAL:	71-25-2	47-48	124-75-2
1987	1-1	1-1	2-2	2005	2-0	2-0	5-0				

Includes Super Bowl Win
 ○ Includes Super Bowl Loss
 Includes Playoffs
 Includes game at Wembley Stadium (London)

95	3 Selections	196	0 6 Selections	197	0 3 Selections
В	Joe Geri (1)				
3	Jerry Shipkey (1)	DB QB	Dean Derby (1) Bobby Layne (2)	DT E	Joe Greene (1) Roy Jefferson (2)
)	Bill Walsh (1)	QB G	John Nisby (1)	P	Bob Walden (1)
		E	Jimmy Orr (1)		
95	4 Selections	LB	John Reger (1)	197	2 Selections
3	Joe Geri (2)	DT	Ernie Stautner (7)	DT	Joe Greene (2)
3	George Hughes (1)	196	5 Selections	LB	Andy Russell (2)
3	Jerry Shipkey (2)		5 Selections	197	
)	Bill Walsh (2)	LB	John Reger (2)		
95	3 7 Selections	G	Mike Sandusky (1)	DT	Joe Greene (3)
		DT	Ernie Stautner (8)	LB	Andy Russell (3)
3	Lynn Chandnois (1)	HB	Tom Tracy (2)	197	6 Selections
3	Jim Finks (1)	Т	Frank Varrichione (5)		
B E	Ray Mathews (1) Bill McPeak (1)	196	5 Selections	LB	Henry Davis (1)
E	Elbie Nickel (1)	Е	Buddy Dial (1)	PK	Roy Gerela (1)
3	Jerry Shipkey (3)	G	John Nisby (2)	DT	Joe Greene (4)
Γ	Ernie Stautner (1)	LB	Myron Pottios (1)	RB	Franco Harris (1)
		LB LB	John Reger (3)	LB DE	Andy Russell (4) Dwight White (1)
95	4 8 Selections	DT	Ernie Stautner (9)		
3	Lynn Chandnois (2)	196		197	4 8 Selections
à	Dale Dodril (1)		5 Selections	DT	Joe Greene (5)
G	George Hughes (2)	TE	Preston Carpenter (1)	DE	L.C. Greenwood (1)
В	Marv Matuszak (1)	FB	John Henry Johnson (1)	LB	Jack Ham (1)
Ε	Bill McPeak (2)	DT	Gene Lipscomb (1)	RB	Franco Harris (2)
В	Ray Mathews (2)	DE	Lou Michaels (1)	LB	Andy Russell (5)
E	Elbie Nickel (2)	С	Buzz Nutter (1)	WR	Ron Shanklin (1)
T	Ernie Stautner (2)	196	4 6 Selections	G	Bruce Van Dyke (1)
95	5 3 Selections	Т		DE	Dwight White (2)
В	Paul Cameron (1)	FB	Charley Bradshaw (1)	197	5 6 Selections
G	Dale Dodril (2)	DT	John Henry Johnson (2) Joe Krupa (1)	DI	D 01- (0)
В	John Lattner (1)	DT	Lou Michaels (2)	PK	Roy Gerela (2)
	, ,	LB	Myron Pottios (2)	DT DE	Joe Greene (6)
95	5 Selections	DB	Clendon Thomas (1)	LB	L.C. Greenwood (2) Jack Ham (2)
В	Jack Butler (1)			RB	Franco Harris (3)
G	Dale Dodril (3)	196	4 Selections	LB	Andy Russell (6)
В	Ray Mathews (3)	E	Gary Ballman (1)		* ' '
Т	Ernie Stautner (3)	T	Charley Bradshaw (2)	197	6 11 Selections
Т	Frank Varrichione (1)	FB	John Henry Johnson (3)	СВ	Mel Blount (1)
95	6 Selections	LB	Myron Pottios (3)	QB	Terry Bradshaw (1)
99	6 Selections	196	C. A Calcotton	s	Glen Edwards (1)
В	Jack Butler (2)	196	6 1 Selection	DT	Joe Greene (7)
Ξ.	Bill McPeak (3)	E	Gary Ballman (2)	DE	L.C. Greenwood (3)
Ε	Elbie Nickel (3)	196	2 Salastians	LB	Jack Ham (3)
3	Fran Rogel (1)	T90	3 Selections	RB	Franco Harris (4)
Γ	Ernie Stautner (4)	K	Mike Clark (1)	LB	Jack Lambert (1)
Τ	Frank Varrichione (2)	DB	Brady Keys (1)	LB	Andy Russell (7)
95	8 6 Selections	DE	Ben McGee (1)	WR	Lynn Swann (1)
		196	8 1 Selection	s	Mike Wagner (1)
В	Jack Butler (3)			197	9 Selections
à -	Dale Dodril (4)	DB	Marv Woodson (1)		
3	Jack McClairen (1)	196	9 4 Selections	СВ	Mel Blount (2)
-	Earl Morrall (1)			S	Glen Edwards (2)
Γ	Ernie Stautner (5) Frank Varrichione (3)	HB	Dick Hoak (1)	DT	Joe Greene (8)
		E	Roy Jefferson (1)	DE LB	L.C. Greenwood (4) Jack Ham (4)
95	9 5 Selections	DE	Ben McGee (2)	RB	Franco Harris (5)
3	lack Butler (4)	LB	Andy Russell (1)	LB	Jack Lambert (2)
	Jack Butler (4) Bobby Layne (1)			CB	J.T. Thomas (1)
3 T	Ernie Stautner (6)			S	Mike Wagner (2)
3	Tom Tracy (1)			3	······································
	IOIII II acy (±)				

# Steelers in the Pro Bowl (Selections By Game)

LD	Jack Halli (5)				
RB	Franco Harris (6)				
LB	Jack Lambert (3)				
WR	Lynn Swann (2)				
197	9 10 Selections				
CB	Mel Blount (3)				
QB	Terry Bradshaw (2)				
DT	Joe Greene (9)				
DE	L.C. Greenwood (5)				
LB	Jack Ham (6)				
RB	Franco Harris (7)				
LB	Jack Lambert (4)				
S	Donnie Shell (1)				
WR	Lynn Swann (3)				
С	Mike Webster (1)				

1978 4 Selections

198	0	10 Selection
CB	N	fel Blount (4)

QB	Terry Bradshaw (3)
DT	Joe Greene (10)
DE	L.C. Greenwood (6
LB	Jack Ham (7)
RB	Franco Harris (8)
LB	Jack Lambert (5)
S	Donnie Shell (2)
WR	John Stallworth (1
С	Mike Webster (2)

# 1981 5 Selections

LB	Jack Ham (8)	
RB	Franco Harris (9)	
LB	Jack Lambert (6)	
S	Donnie Shell (3)	
С	Mike Webster (3)	

198	4 Selections
CB	Mel Blount (5)
LB	Jack Lambert (7)
S	Donnie Shell (4)
С	Mike Webster (4)
198	5 Selections
OT	Larry Brown (1)
LB	Jack Lambert (8)
S	Donnie Shell (5)
WR	John Stallworth (2)
С	Mike Webster (5)
198	3 Selections
PK	Gary Anderson (1)
LB	Jack Lambert (9)
С	Mike Webster (6)
198	5 Selections
LB	Robin Cole (1)
WR	Louis Lipps (1)
LB	Mike Merriweather (1)
WR	John Stallworth (3)
С	Mike Webster (7)
198	4 Selections
PK	Gary Anderson (2)
WR	Louis Lipps (2)
LB	Mike Merriweather (2)
С	Mike Webster (8)
198	2 Selections
LB	Mike Merriweather (3)
RB	Earnest Jackson (2)

S	Donnie Shell (3)	
S C	Mike Webster (3)	1988 1 Selection
		C Mike Webster (9)
30	THE RESERVE OF THE PERSON NAMED IN	
		A COURT
		JERUME
		JEROME BETTIS
		11/ CO
	200	
	The second second	
	Salar Salar	
	THE RESIDENCE OF	
	ALC: NAME OF TAXABLE PARTY.	
	100 March	
	The Party of the P	
	THE RESERVE OF THE PERSON NAMED IN	
	THE RESERVE OF THE PERSON NAMED IN	
	6 Am	The state of the s
	" watte	And the second of the second second
	THE RESERVE OF	AND RESIDENCE OF THE PARTY OF T
		THE RESERVE OF THE PROPERTY OF

	OT	Tunch Ilkin (1)
	199	0 2 Selections
_	OT KR	Tunch Ilkin (2) Rod Woodson (1)
	199	
	LB	David Little (1)
	CB <b>199</b>	Rod Woodson (2)  2 Selections
	LB	
	CB	Greg Lloyd (1) Rod Woodson (3)
	199	3 6 Selections
	С	Dermontti Dawson (1)
	RB G	Barry Foster (1) Carlton Haselrig (1)
	LB	Greg Lloyd (2)
	QB	Neil O'Donnell (1)
	СВ	Rod Woodson (4)
	199	4 6 Selections
	PK C	Gary Anderson (3) Dermontti Dawson (2)
	RB	Barry Foster (2)*
	TE	Eric Green (1)
	LB	Greg Lloyd (3)
_	CB	Rod Woodson (5)
	199	5 6 Selections
	С	Dermontti Dawson (3)
_	TE	Eric Green (2)
	LB S	Kevin Greene (2) Carnell Lake (1)
	LB	Greg Lloyd (4)
	G	Duval Love (1)
	CB	Rod Woodson (6)
	199	
	С	Dermontti Dawson (4)
1	LB S	Kevin Greene (3) Carnell Lake (2)
	LB	Greg Lloyd (5)
	WR	Yancey Thigpen (1)
	199	6 Selections
	RB	Jerome Bettis (3)
	LB	Chad Brown (1)
	С	Dermontti Dawson (5)
	LB	Levon Kirkland (1)
	S	Carnell Lake (3)
	СВ	Rod Woodson (7)
	199	
	RB	Jerome Bettis (4)
	C LB	Dermontti Dawson (6) Levon Kirkland (2)
	S	Carnell Lake (4)
	DT	Joel Steed (1)
	WR	Yancey Thigpen (2)
	199	9 1 Selection
	С	Dermontti Dawson (7)

1989 1 Selection

() denotes number of Pro Bowl selections \*Did not play

2000 O Selections None 2001 1 Selection LB Jason Gildon (1)

# Steelers in the Pro Bowl (Selections By Game)

### 2002 6 Selections

LB	Kendrell Bell (1)
RB	Jerome Bettis (5)*
G	Alan Faneca (1)

LB Jason Gildon (2)

QB Kordell Stewart (1) Hines Ward (1) WR

### 4 Selections 2003

Alan Faneca (2) IB Jason Gildon (3) IB Joey Porter (1) WR Hines Ward (2)

### 3 Selections 2004

Alan Faneca (3) DT Casey Hampton (1) Hines Ward (3)

### 2005 9 Selections

Jerome Bettis (6) RB Alan Faneca (4)

James Farrior (1) C Jeff Hartings (1)

S Troy Polamalu (1) I R Joey Porter (2) DF Aaron Smith (1) Marvel Smith (1) OT Hines Ward (4)

### 5 Selections 2006

WR

Alan Faneca (5) DT Casey Hamtpon (2) С Jeff Hartings (2)

Troy Polamalu (2) LB Joey Porter (3)

## 2007 4 Selections

Alan Faneca (6) DT Casey Hampton (3) Willie Parker (1) RB Troy Polamalu (3)

# 2008 6 Selections

G Alan Faneca (7) DT Casey Hampton (4) LB James Harrison (1) RB Willie Parker (2) S Troy Polamalu (4)\* QB Ben Roethlisberger (1)

### 2009 3 Selections

LB James Farrior (2) James Harrison (2) Troy Polamalu (5)

### 2010 4 Selections

DT Casey Hampton (5) James Harrison (3) TE Heath Miller (1) LaMarr Woodley (1) IB

### 2011 4 Selections

DE Brett Keisel (1) Trov Polamalu (6) C Maurkice Pouncey (1) IB James Harrison (4)



### 2012 7 Selections

WR Antonio Brown (1) Ryan Clark (1) RB LB James Harrison (5) G Troy Polamalu (7) DT C Maurkice Pouncey (2) C QB Ben Roethlisberger (2) WR Mike Wallace (1)

### 2013 2 Selections

Heath Miller (2)\*

2 Selections

## Maurkice Pouncey (3)

Antonio Brown (2) s Troy Polamalu (8)

2014

### 2015 **5 Selections**

RB Le'Veon Bell (1)\* C Maurkice Pouncey (4) Ben Roethlisberger (3) OB Lawrence Timmons (1) LB WR Antonio Brown (3)

### 2016 3 Selections

WR Antonio Brown (4)\* David DeCastro (1) QB Ben Roethlisberger (4)9

### 2017 **5 Selections**

Antonio Brown (5)\* WR David DeCastro (2) RB Le'Veon Bell (2)\* Maurkice Pouncey (5)\* С QB Ben Roethlisberger (5)\*

### 2018 8 Selections

RB Le'Veon Bell (3) Chris Boswell (1) WR Antonio Brown (6) David DeCastro (3) C Maurkice Pouncey (6) QB Ben Roethlisberger (6) LB Rvan Shazier (1)3 Alejandro Villanueva (1)

## 2019 6 Selections

Antonio Brown (7)\* James Conner (1) David DeCastro (4) Cameron Heyward (1) Maurkice Pouncey (7) Aleiandro Villanueva (2)

### 2020 5 Selections

G David DeCastro (5)\* Minkah Fitzpatrick (1) DT Cameron Heyward (2) Maurkice Pouncey (8) 1 R T.J. Watt (1)

# 2021 5 Selections

G David DeCastro (6) s Minkah Fitzpatrick (2) DT Cameron Heyward (3) Maurkice Pouncey (9) LB T.J. Watt (2)

### 2022 2 Selections

Cameron Heyward (4) ΙR T.J. Watt (3)

() denotes number of Pro Bowl selections

\*Did not play

•2021 Pro Bowl was not played due to the COVID-19 pandemic

# Steelers in the Pro Bowl (Alphabetical)

Anderson, Gary (3)	1984,	1986,	1994
:	3		
Ballman, Gary (2)	1965,	1966	
Bell, Kendrell (1)	2002	1000	
Bell, Le'Veon (3)	2015,	2017*,	2018
Bettis, Jerome (4)	1997,	1998,	
	2002*,	2005	
Blount, Mel (5)	1976, 1980,	1977, 1982	1979,
Boswell, Chris (1)	2018	1302	
Bradshaw, Charlie (2)		1965	
Bradshaw, Charlie (2) Bradshaw, Terry (3)	1976*,	1979,	1980
Brown, Antonio (7)	2012,	,	2015,
	2016*,	2017*,	
Proun Chad (1)	2018, 1997	2019*	
Brown, Chad (1) Brown, Larry (1)	1983		
Butler, Jack (4)	1956,	1957,	
	1958,	1959	
Cameron, Paul (1)	1955*		
Carpenter, Preston (1) Chandois, Lynn (2)	1963 1953,	1054	
Cherundolo, Chuck (2)			
onorandoro, ondor (2)	Dec. 19	942	
Clark, Mike (1)	1967		
Clark, Ryan (1)	2012		
Cole, Robin (1)	1985		
Condit, Merlyn (1)	Dec. 19 2019	940	
Conner, James (1) Coomer, Joe (1)	Jan. 19	12	
000mci, 300 (±)	Julii. 13	72	
,	,		
Dawson, Dermontti (7)	1993,	1994,	
	1995,	1996,	
DeCeatre David (C)	1997,		1999
DeCastro, David (6)	2016,	2017, 2020, 2	2018,
Derby, Dean (1)	1960	2020, 2	.021
Dial, Buddy (2)	1962,	1964*	
Dodril, Dale (4)		1955,	1956,
	1958		
Dudley, Bill (1)	Dec. 19	942	
E			
Edwards, Glen (2)	1976,	1977	
Edwards, dien (2)	1310,	1311	
Faneca, Alan (7)	2002,	2003,	2004,
	2005,	2006,	
Formier James (2)	2007,		
Farrior, James (2) Finks, Jim (1)	2005, 1953	2009	
Fitzpatrick, Minkah (2)		2021•	
Foster, Barry (2)	1993,	1994*	
. , , , ,			
Gentry, Byron (2)	1939, J	an. 194	0
Gerela, Roy (2)		1975	
Cori. Ion (2)	1973,	1050	
Geri, Joe (2)	1951,	1952	2003
Geri, Joe (2) Gildon, Jason (3)	1951, 2001,	2002,	2003
Geri, Joe (2) Gildon, Jason (3) Green, Eric (2)	1951, 2001, 1994,		2003 1972,
Geri, Joe (2) Gildon, Jason (3)	1951, 2001, 1994, 1970, 1973,	2002, 1995	
Geri, Joe (2) Gildon, Jason (3) Green, Eric (2)	1951, 2001, 1994, 1970, 1973, 1976,	2002, 1995 1971,	1972,
Geri, Joe (2) Gildon, Jason (3) Green, Eric (2) Greene, Joe (10)	1951, 2001, 1994, 1970, 1973, 1976, 1980	2002, 1995 1971, 1974, 1977,	1972, 1975,
Geri, Joe (2) Gildon, Jason (3) Green, Eric (2) Greene, Joe (10) Greene, Kevin (2)	1951, 2001, 1994, 1970, 1973, 1976, 1980 1995,	2002, 1995 1971, 1974, 1977,	1972, 1975, 1979,
Geri, Joe (2) Gildon, Jason (3) Green, Eric (2) Greene, Joe (10)	1951, 2001, 1994, 1970, 1973, 1976, 1980 1995, 1974,	2002, 1995 1971, 1974, 1977, 1996 1975,	1972, 1975, 1979,
Geri, Joe (2) Gildon, Jason (3) Green, Eric (2) Greene, Joe (10) Greene, Kevin (2)	1951, 2001, 1994, 1970, 1973, 1976, 1980 1995,	2002, 1995 1971, 1974, 1977,	1972, 1975, 1979,

() denotes	numher	of Pro	Rowl	selections
() uciivics	HUHHUCI	01110	DUWI	SCICULIUIIS

<sup>\*</sup>Did not play

<sup>•2021</sup> Pro Bowl was not played due to the COVID-19 pandemic

al)			
н			
Ham, Jack (8)	1074*	107E	
nam, Jack (8)	1974*, 1976,	1975,	197
		1980*,	
Hampton, Casey (5)	2004,	2006,	200
riampton, casey (5)	2004,	2010	200
Harris, Franco (9)	1973,		197
riamo, riamos (o)	1976,	1974, 1977*,	
	1978,	1979,	198
	1981	,	
Harris, Najee (1)	2022		
Harrison, James (5)	2008,	2009,	201
	2011*,	2012	
Hartings, Jeff (2)	2004, 2	2005	
Haselrig, Carlton (1)	1993		
Heyward, Cameron (5)		2019,	202
	2021 •,	2022	
Hoak, Dick (1)	1968		
Hughes, George (2)	1952,	1954	
	1000	1000	
IIIkin, Tunch (2)	1989,	1990	
J			
Jackson, Earnest (1)	1987		
Jefferson, Roy (2)	1969,	1970	
Johnson, Diontae (1)	2022	1310	
Johnson, John Henry (3)		1964,	196
Jones, Art (1)	Jan. 19		
, ,			
, and the second			
Keisel, Brett (1)	2011*		
Keys, Brady (1)	1967		
Kirkland, Levon (2)	1997,	1998	
Krupa, Joe (1)	1964		
L			
Lake, Carnell (4)	1995,	1996,	199
Lake, Garrieli (4)	1993,	1990,	198
Lambert, Jack (9)	1976,	1977,	197
zambort, saon (o)	1979,	1980,	198
	1982,	1983,	198
Lattner, Johnny (1)	1955		
Lavne, Bobby (2)	1959*,	1960	
Layne, Bobby (2) Lipps, Louis (2)	1985,	1986	
Lipscomb, Gene (1)	1963		
Little, David (1)	1991		
Lloyd, Greg (5)	1992,	1993,	199
	1995,	1996	
Love, Duval (1)	1995		
N			
- N			
Mathews, Ray (2)		1956	
Matuszak, Marv (1)	1954		
McClairen, Jack (1)	1958		
McGee, Ben (2)	1967,	1969	
McPeak, Bill (3)	1953,	1954,	
Manadana akkan Mila (2)	1957	1000	400
Merriweather, Mike (3)	1985,	1986,	198
Michaels, Lou (2) Miller, Heath (2)	1963, 2010,	1964 2013*	
Morrall, Earl (1)	1958	2013*	
N			
Nickel, Elbie (3)	1953,	1954.	195
	1960,	1962	
Nisby, John (2)	2018		
Nix, Roosevelt (1)	1963		
Nix, Roosevelt (1) Nutter, Buzz (1)	1963		
Nix, Roosevelt (1) Nutter, Buzz (1)			
Nisby, John (2) Nix, Roosevelt (1) Nutter, Buzz (1) O'Donnell, Neil (1) Orr, Jimmy (1)	1963 1993 1960		

	•		
Parker, Willie (2)	2007,		
Polamalu, Troy (8)	2005,	2006,	2007,
	2008*	2009,	
	2011*	2012*	
B (0)	2014*	0005	
Porter, Joey (3)	2003,	2005,	2006
Pottios, Myron (3)	1962, 2011*	1964, 2012*	1965
Pouncey, Maurkice (9)		2017*	2013,
	2015,	2020,	
	2019,	2020, 2	2021
F	2		
Reger, John (3)	1960,	1961,	1962
Riffle, Dick (1)	Jan. 19		1002
Roethlisberger, Ben (6)	2008,	2012,	
		2016*	
	2017*	2018	
Rogel, Fran (1)	1957		
Russell, Andy (7)	1969,	1971,	1972,
	1973,	1974,	1975,
	1976		
Sandusky, Mike (1)	1961		
Shanklin, Ron (1)	1974*		
Shazier, Ryan (2)	2017,	2018*	
Shell, Donnie (5)	1979,	1980,	1981,
	1982,	1983	40
Shipkey, Jerry (3)	1951,	1952,	1953
Simington, Milt (1)	Dec. 19	942*	
Smith, Aaron (1)	2005		
Smith, Marvel (1) Smith, Stu (1)	2005		
Smith, Stu (1)	1939		
Smith-Schuster, JuJu (1)	1980,	1983.	
Stallworth, John (3)	1980,	1985,	
Stautner, Ernie (9)	1953,	1954,	1956,
Stautilei, Little (3)	1957,	1958,	1959,
	1960.	1961,	1962
Steed, Joel (1)	1998	1301,	1302
Stewart, Kordell (1)	2002		
Swann, Lynn (3)	1976,	1978,	1979
	_		
Thigpen, Yancey (2)	1996,	1998	
Thomas, Clendon (1)	1964		
Thomas, J.T. (1)	1977		
Timmons, Lawrence (1)	2015		
Tracy, Tom (2)	1959,	1961	
	/		
Van Dyke, Bruce (1)	1974		
Varrichione, Frank (4)	1956,	1958,	1959,
	1961		
Villaneuva, Alejandro (2)	2018,	2019	
V	V		
Martine Miles (O)	4070	4077	
Wagner, Mike (2)	1976,	19//	
Walden, Bobby (1)	1970		
Wallace, Mike (1)	2012	1952	
Walsh, Bill (2)	1951, 2002,	2003,	2004,
Ward, Hines (4)		2003,	2004,
	2005		2021
Watt. T.J. (4)	2005 <b>2019</b> .	2020 :	
Watt, T.J. (4)	2019,	2020,	2021-,
	2019, 2022		
Watt, T.J. (4) Webster, Mike (9)	<b>2019, 2022</b> 1979,	1980,	1981,
	<b>2019</b> , <b>2022</b> 1979, 1982,	1980, 1983,	
Webster, Mike (9)	2019, 2022 1979, 1982, 1985,	1980, 1983, 1986,	1981, 1984,
Webster, Mike (9) White, Dwight (2)	<b>2019</b> , <b>2022</b> 1979, 1982,	1980, 1983,	1981, 1984,
Webster, Mike (9)  White, Dwight (2)  Woodley, LaMarr (1)	2019, 2022 1979, 1982, 1985, 1973,	1980, 1983, 1986,	1981, 1984,
Webster, Mike (9)  White, Dwight (2)  Woodley, LaMarr (1)	2019, 2022 1979, 1982, 1985, 1973, 2010 1968 1990,	1980, 1983, 1986,	1981, 1984,
Webster, Mike (9) White, Dwight (2)	2019, 2022 1979, 1982, 1985, 1973, 2010 1968	1980, 1983, 1986, 1974	1981, 1984, 1988
Webster, Mike (9)  White, Dwight (2)  Woodley, LaMarr (1)	2019, 2022 1979, 1982, 1985, 1973, 2010 1968 1990,	1980, 1983, 1986, 1974	1981, 1984, 1988
Webster, Mike (9)  White, Dwight (2)  Woodley, LaMarr (1)	2019, 2022 1979, 1982, 1985, 1973, 2010 1968 1990, 1993,	1980, 1983, 1986, 1974 1991, 1994,	1981, 1984, 1988

# Steelers in the Pro Bowl (Total App

<u> </u>	.110 1 10	DOWN	(TOTAL A
	10		
Greene, Joe	1970.	1971.	1972.
	1973,	1971, 1974, 1977,	1975,
	1976,	1977,	1979,
	1980		
	9		
Harris, Franco	1973,	1974,	1975,
	1976,	1977*, 1980,	1978,
Lambert, Jack	1979,	1980,	1981
Lambert, Jack	1070	1000	1981
	1982	1983	1984
Pouncey, Maurkice	ン()11*	. ンロコン*.	. 2013.
	2015,	2017*,	2018,
Stautner, Ernie	1053	1054	1056
Ottautici, Erriic	1957,	1954, 1958, 1961,	1959,
	1960,	1958, 1961, 1980,	1962
Webster, Mike	1979,		
	1982,	1983, 1986,	1984,
		1300,	1300
Ham Inch	8	4075	4070
Ham, Jack	1974* 1977,	, 1975, 1978,	1976, 1979,
	1980*	, 1981	,
Polamalu, Troy	2005	2006	
	2007,	2008*,	
	2009,	, 2011*, , 2014*	
	7	, 201 1	
Prown Antonio	-	2014,	2015
Brown, Antonio		2014, , 2017*,	
		2019*	
Dawson, Dermontti	1993,	1994,	1995,
	1996, 1999	1997,	1998,
Faneca, Alan	2002,	2003,	2004,
	2005,	2006,	2007,
	2008		4070
Russell, Andy	1969, 1973,	1971, 1974,	1972, 1975,
	1976	1314,	1515,
Woodson, Rod	1990,	1991,	1992,
	1993,	1994,	1995,
	1997		
	6	0047	0040
DeCastro, David		2017,	
Greenwood, L.C.	1974	, 2020, 1975.	1976
	1977,	1975, 1979,	1980
Roethlisberger, Ben	2008,	2012,	2015*,
		, 2017*,	2018
	5		
Blount, Mel		1977,	1979,
Hampton, Casey	1980, 2004,	2006,	2007,
	2008.	2010	
Harrison, James	2008, 2011*	2009,	2010,
Heyward, Cameron		2012 2019,	2020,
	2021	2022	
Lloyd, Greg	1992,		1994,
Shell, Donnie	1995, 1979	1996 1980,	1981,
Chair, Donnie	2010,	2000,	1001,
	1982,	1983	

*Nid	nnt	nl-	21/

<sup>•2021</sup> Pro Bowl was not played due to the COVID-19 pandemic

earances)			
	4		
Bettis, Jerome	1997, 2005	1998,	2002*,
Butler, Jack	1956, 1959	1957,	1958,
Dodril, Dale	1954, 1958	1955,	1956,
Lake, Carnell	1995, 1998	1996,	1997,
Stallworth, John	1980, 1985	1983,	1984,
Varrichione, Frank	1956, 1961	1958,	1959,
Ward, Hines	2002, 2005	2003,	
Watt, T.J.	2019, 2022	2020,	2021•,
	3		
Anderson, Gary		1986,	1994
Bell, Le'Veon	2015,	2017*	2018
Bradshaw, Terry	1976*,	1979,	1980
Gildon, Jason Johnson, John Henry	2001,	2002,	2003
McPeak, Bill		1954,	
Merriweather, Mike	1985	1986,	1987
Nickel, Elbie	1953,	1950,	1057
Porter, Joey	2003	1954, 2005,	2006
Pottios, Myron	1962	1964,	1965
Reger, John	1960	1961,	1962
Shipkey, Jerry	1951,		1953
Swann, Lynn	1976,	1978,	1979
,	2	,	
Dellaras Osas		4000	
	1965, 1964, 1953, Jan. 19	1966	
Bradshaw, Charlie	1964,	1965	
	1900,	1954	
Chandois, Lynn Cherundolo, Chuck		,	
Cherundolo, Chuck	Dec. 19	942	
Cherundolo, Chuck Dial, Buddy	Dec. 19	942 1964*	
Cherundolo, Chuck  Dial, Buddy  Edwards, Glen	Dec. 19 1962, 1976.	1964* 1977	
Cherundolo, Chuck Dial, Buddy Edwards, Glen Farrior, James	Dec. 19 1962, 1976, 2005,	1964* 1977 2009	
Cherundolo, Chuck Dial, Buddy Edwards, Glen Farrior, James Fitzpatrick, Minkah	Dec. 19 1962, 1976, 2005, <b>2020,</b>	1964* 1977 2009 <b>2021</b> •	
Cherundolo, Chuck  Dial, Buddy Edwards, Glen Farrior, James Fitzpatrick, Minkah Foster, Barry	Dec. 19 1962, 1976, 2005, <b>2020,</b> 1993,	1964* 1977 2009	
Cherundolo, Chuck Dial, Buddy Edwards, Glen Farrior, James Fitzpatrick, Minkah	Dec. 19 1962, 1976, 2005, <b>2020,</b> 1993, 1939,	1964* 1977 2009 <b>2021</b> • 1994*	
Cherundolo, Chuck  Dial, Buddy Edwards, Glen Farrior, James Fitzpatrick, Minkah Foster, Barry	Dec. 19 1962, 1976, 2005, <b>2020,</b> 1993, 1939, Jan. 19	1964* 1977 2009 <b>2021</b> • 1994*	
Cherundolo, Chuck Dial, Buddy Edwards, Glen Farrior, James Fitzpatrick, Minkah Foster, Barry Gentry, Byron	Dec. 19 1962, 1976, 2005, <b>2020,</b> 1993, 1939, Jan. 19 1973,	1964* 1977 2009 <b>2021</b> • 1994*	
Cherundolo, Chuck Dial, Buddy Edwards, Glen Farrior, James Fitzpatrick, Minkah Foster, Barry Gentry, Byron Gerela, Roy Geri, Joe Green, Eric	Dec. 19 1962, 1976, 2005, <b>2020,</b> 1993, 1939, Jan. 19 1973, 1951,	1964* 1977 2009 2021 • 1994* 40 1975 1952 1995	
Cherundolo, Chuck Dial, Buddy Edwards, Glen Farrior, James Fitzpatrick, Minkah Foster, Barry Gentry, Byron Gerela, Roy Geri, Joe Green, Eric Greene, Kevin	Dec. 19 1962, 1976, 2005, <b>2020,</b> 1993, 1939, Jan. 19 1973, 1951,	1964* 1977 2009 2021 • 1994* 40 1975 1952 1995	
Cherundolo, Chuck Dial, Buddy Edwards, Glen Farrior, James Fitzpatrick, Minkah Foster, Barry Gentry, Byron Gerela, Roy Geri, Joe Green, Eric	Dec. 19 1962, 1976, 2005, 2020, 1993, 1939, Jan. 19 1973, 1951, 1994, 1995, 2004,	1964* 1977 2009 2021 • 1994* 40 1975 1952 1995	
Cherundolo, Chuck  Dial, Buddy Edwards, Glen Farrior, James Fitzpatrick, Minkah Foster, Barry Gentry, Byron  Gerela, Roy Gere, Joe Green, Eric Greene, Kevin Hartings, Jeff Hughes, George	Dec. 19 1962, 1976, 2005, 2020, 1993, 1939, Jan. 19 1973, 1951, 1994, 1995, 2004,	1964* 1977 2009 2021* 1994* 40 1975 1952 1995 1996 2005	
Cherundolo, Chuck Dial, Buddy Edwards, Glen Farrior, James Fitzpatrick, Minkah Foster, Barry Gentry, Byron  Gerela, Roy Gerela, Roy Geren, Eric Greene, Kevin Hartings, Jeff Hughes, George Illikin, Tunch	Dec. 19 1962, 1976, 2005, 2020, 1993, 1939, Jan. 19 1973, 1951, 1994, 1995, 2004, 1952, 1989,	1964* 1977 2009 2021* 1994* 40 1975 1952 1995 1996 2005 1954 1990	
Cherundolo, Chuck Dial, Buddy Edwards, Glen Farrior, James Fitzpatrick, Minkah Foster, Barry Gentry, Byron Gerela, Roy Gerela, Roy Geren, Eric Greene, Kevin Hartings, Jeff Hughes, George Illikin, Tunch Jefferson, Roy	Dec. 19 1962, 1976, 2005, 2020, 1993, 1939, Jan. 19 1973, 1951, 1994, 1995, 2004, 1952, 1989, 1969,	1964* 1977 2009 2021• 1994* 40 1975 1952 1996 2005 1994 1990 1990	
Cherundolo, Chuck Dial, Buddy Edwards, Glen Faranes Fitzpatrick, Minkah Foster, Barry Gentry, Byron  Gerela, Roy Geri, Joe Green, Eric Greene, Kevin Hartings, Jeff Hughes, George Illkin, Tunch Jefferson, Roy Kirkland, Levon	Dec. 19 1962, 1976, 2005, 2020, 1993, 1939, 1973, 1951, 1994, 1995, 2004, 1952, 1989, 1969, 1997,	1964* 1977 2009 2021* 1994* 40 1975 1952 1995 1996 2005 1954 1990 1970 1998	
Cherundolo, Chuck Dial, Buddy Edwards, Glen Faranes Fitzpatrick, Minkah Foster, Barry Gentry, Byron  Gerela, Roy Geri, Joe Green, Eric Greene, Kevin Hartings, Jeff Hughes, George Illkin, Tunch Jefferson, Roy Kirkland, Levon	Dec. 19 1962, 1976, 2005, 2020, 1993, 1939, 1973, 1951, 1994, 1995, 2004, 1952, 1989, 1969, 1997,	1964* 1977 2009 2021* 1994* 40 1975 1952 1995 1996 2005 1954 1990 1970 1998	
Cherundolo, Chuck Dial, Buddy Edwards, Glen Farrior, James Fitzpatrick, Minkah Foster, Barry Gentry, Byron Gerela, Roy Gerela, Roy Green, Eric Greene, Kevin Hartings, Jeff Hughes, George Illikin, Tunch Jefferson, Roy Kirkland, Levon Layne, Bobby Lipps, Louis	Dec. 19 1962, 1976, 2005, 2020, 1993, 1939, Jan. 19 1973, 1951, 1994, 1995, 2004, 1952, 1989, 1969, 1997, 1959*	1964* 1977 2009 2021* 1994* 40 1975 1952 1995 1996 2005 1954 1990 1970 1998 1960 1986	
Cherundolo, Chuck Dial, Buddy Edwards, Glen Farrior, James Fitzpatrick, Minkah Foster, Barry Gentry, Byron Gerela, Roy Geri, Joe Green, Eric Greene, Kevin Hartings, Jeff Hughes, George Illikin, Tunch Jefferson, Roy Kirkland, Levon Layne, Bobby Lipps, Louis Mathews, Ray	Dec. 19 1962, 1976, 2005, 2020, 1993, 1939, Jan. 19 1973, 1951, 1994, 1995, 2004, 1952, 1989, 1969, 1997, 1959*	1964* 1977 2009 2021* 1994* 40 1975 1952 1995 1996 2005 1954 1990 1970 1998 1960 1986	
Cherundolo, Chuck Dial, Buddy Edwards, Glen Farrior, James Fitzpatrick, Minkah Foster, Barry Gentry, Byron Gerela, Roy Gerela, Roy Greene, Kevin Hartings, Jeff Hughes, George Illikin, Tunch Jefferson, Roy Kirkland, Levon Layne, Bobby Lipps, Louis Mathews, Ray McGee, Ben	Dec. 19 1962, 1976, 2005, 2020, 1993, 1939, Jan. 19 1973, 1994, 1995, 2004, 1952, 1969, 1997, 1959* 1985, 1985, 1985, 1985, 1985,	1964* 1977 2009 2021• 1994*  40 1975 1952 1996 2005 1954 1990 1970 1998 1960 1986 1956 1956	
Cherundolo, Chuck Dial, Buddy Edwards, Glen Farrior, James Fitzpatrick, Minkah Foster, Barry Gentry, Byron Gerela, Roy Gerela, Roy Geren, Eric Greene, Kevin Hartings, Jeff Hughes, George Illikin, Tunch Jefferson, Roy Kirkland, Levon Layne, Bobby Lipps, Louis Mathews, Ray McGee, Ben Michaels, Lou	Dec. 19 1962, 1976, 2005, 2020, 1993, 1939, Jan. 19 1973, 1994, 1995, 2004, 1952, 1969, 1997, 1959* 1985, 1985, 1985, 1985, 1985,	1964* 1977 2009 2021• 1994*  40 1975 1952 1996 2005 1954 1990 1970 1998 1960 1986 1956 1956	
Cherundolo, Chuck  Dial, Buddy Edwards, Glen Farrior, James Fitzpatrick, Minkah Foster, Barry Gentry, Byron  Gerela, Roy Gere, Loe Green, Eric Greene, Kevin Hartings, Jeff Hughes, George Illikin, Tunch Jefferson, Roy Kirkland, Levon Layne, Bobby Lipps, Louis Mathews, Ray McGee, Ben Michaels, Lou Miller, Heath	Dec. 19 1962, 1976, 2020, 1993, 1939, Jan. 19 1973, 1951, 1994, 1995, 2004, 1952, 1989, 1969, 1997, 1959* 1985, 1963, 1967,	1942 1964* 1977 2009 2021* 1994* 40 1975 1952 1995 1995 1996 2005 1954 1990 1970 1986 1956 1956 1964 2013*	
Cherundolo, Chuck  Dial, Buddy Edwards, Glen Farrior, James Fitzpatrick, Minkah Foster, Barry Gentry, Byron  Gerela, Roy Gerene, Kevin Hartings, Jeff Hughes, George Ilikin, Tunch Jefferson, Roy Kirkland, Levon Layne, Bobby Lipps, Louis Mathews, Ray McGee, Ben Michaels, Lou Miller, Heath Nisby, John	Dec. 19 1962, 1976, 2005, 2020, 1993, 1939, Jan. 19 1973, 1951, 1994, 1995, 2004, 1952, 1989, 1997, 1959* 1985, 1953, 1967, 1963, 2010, 1960,	1942 1964* 1977 2009 2021• 1994* 40 1975 1952 1995 1996 2005 1954 1990 1970 1998 1960 1970 1986 1969 1969 1969 1969 1962 1962	
Cherundolo, Chuck Dial, Buddy Edwards, Glen Farrior, James Fitzpatrick, Minkah Foster, Barry Gentry, Byron Gerela, Roy Geren, Eric Greene, Kevin Hartings, Jeff Hughes, George Illikin, Tunch Jefferson, Roy Kirkland, Levon Layne, Bobby Lipps, Louis Mathews, Ray McGee, Ben Michaels, Lou Miller, Heath Nisby, John Parker, Willie	Dec. 19 1962, 1976, 2002, 1978, 1979	1964* 1975* 1994* 40 1975* 1995 2009 2021* 1994* 40 1975 1952 1995 1954 1990 1970 1998 1960 1966 1969 1964 2003*	
Cherundolo, Chuck Dial, Buddy Edwards, Glen Farrior, James Fitzpatrick, Minkah Foster, Barry Gentry, Byron Gerela, Roy Geren, Eric Greene, Kevin Hartings, Jeff Hughes, George Illikin, Tunch Jefferson, Roy Kirkland, Levon Layne, Bobby Lipps, Louis Mathews, Ray McGee, Ben Michaels, Lou Miller, Heath Nisby, John Parker, Willie	Dec. 19 1962, 1976, 2002, 1978, 1979	1964* 1975* 1994* 40 1975* 1995 2009 2021* 1994* 40 1975 1952 1995 1954 1990 1970 1998 1960 1966 1969 1964 2003*	
Cherundolo, Chuck Dial, Buddy Edwards, Glen Farrior, James Fitzpatrick, Minkah Foster, Barry Gentry, Byron Gerela, Roy Geren, Eric Greene, Kevin Hartings, Jeff Hughes, George Illikin, Tunch Jefferson, Roy Kirkland, Levon Layne, Bobby Lipps, Louis Mathews, Ray McGee, Ben Michaels, Lou Miller, Heath Nisby, John Parker, Willie Shazier, Ryan	Dec. 19 1962, 2020, 1993, 1993, 1995, 1995, 1995, 1996, 1996, 1996, 1997, 1996, 1997, 1999	342 1964* 1977 2009 2021* 1994* 40 1975 1995 1995 1996 1996 1998 1969 1969 1962 2008* 1962 2008* 1998	
Cherundolo, Chuck Dial, Buddy Edwards, Glen Farrior, James Fitzpatrick, Minkah Foster, Barry Gentry, Byron  Gerela, Roy Geri, Joe Greene, Kevin Hartings, Jeff Hughes, George Illikin, Tunch Jefferson, Roy Kirkland, Levon Layne, Bobby Lipps, Louis Mathews, Ray McGee, Ben Michaels, Lou Miller, Heath Nisby, John Parker, Willie Shazier, Ryan Thigpen, Yancey Trace, Tom	Dec. 19 1962, 2020, 1993, 1993, 1991, 1995, 1995, 1995, 1995, 19963, 1907, 19963, 2017, 1996, 1997, 19963, 2017, 1996,	442 1964* 1977 2009 2021 • 1994* 440 1975 1995 1996 2005 1996 1990 1970 1986 1960 1986 1969 1969 1969 2013* 1969 196	
Cherundolo, Chuck Dial, Buddy Edwards, Glen Farrior, James Fitzpatrick, Minkah Foster, Barry Gentry, Byron  Gerela, Roy Geri, Joe Greene, Kevin Hartings, Jeff Hughes, George Illikin, Tunch Jefferson, Roy Kirkland, Levon Layne, Bobby Lipps, Louis Mathews, Ray McGee, Ben Michaels, Lou Miller, Heath Nisby, John Parker, Willie Shazier, Ryan Thigpen, Yancey Trace, Tom	Dec. 19 1962, 2020, 1993, 1993, 1991, 1995, 1995, 1995, 1995, 19963, 1907, 19963, 2017, 1996, 1997, 19963, 2017, 1996,	442 1964* 1977 2009 2021 • 1994* 440 1975 1995 1996 2005 1996 1990 1970 1986 1960 1986 1969 1969 1969 2013* 1969 196	
Cherundolo, Chuck Dial, Buddy Edwards, Glen Farrior, James Fitzpatrick, Minkah Foster, Barry Gentry, Byron Gerela, Roy Geren, Eric Greene, Kevin Hartings, Jeff Hughes, George Illikin, Tunch Jefferson, Roy Kirkland, Levon Layne, Bobby Lipps, Louis Mathews, Ray McGee, Ben Michaels, Lou Miller, Heath Nisby, John Parker, Willie Shazier, Ryan	Dec. 19 1962, 2020, 1993, 1993, 1991, 1995, 1995, 1995, 1995, 19963, 1907, 19963, 2017, 1996, 1997, 19963, 2017, 1996,	442 1964* 1977 2009 2021* 1994* 40 1975 1995 1995 1996 1996 1996 1998 1996 1996 1996 2013* 1996 2018* 1998 2018* 1998 2018* 2018*	



1	
Bell, Kendrell	2002
Boswell, Chris	2018
Brown, Chad	1997
Brown, Larry	1983
Cameron, Paul	1955*
Carpenter, Preston	1963
Clark, Mike	1967
Clark, Ryan	2012
Cole, Robin	1985
Condit, Merlyn	Dec. 1940
Conner, James	2019
Coomer, Joe	Jan. 1942
Derby, Dean	1960
Dudley, Bill	Dec. 1942
Finks, Jim	1953
Harris, Najee	2022
Haselrig, Carlton	1993
Hoak, Dick	1968
Jackson, Earnest	1987
Johnson, Diontae	2022
Jones, Art	Jan. 1942
Keisel, Brett	2011*
Keys, Brady	1967
Krupa, Joe	1964 1955
Lattner, Johnny	
Lipscomb, Gene	1963
Little, David	1991
Love, Duval	1995
Matuszak, Marv	1954
McClairen, Jack	1958
Morrall, Earl	1958
Nix, Roosevelt	2018
Nutter, Buzz	1963
O'Donnell, Neil	1993
Orr, Jimmy	1960
Riffle, Dick	Jan. 1942
Rogel, Fran	1957
Sandusky, Mike	1961
Shanklin, Ron	1974*
Simington, Milt	Dec. 1942*
Smith, Aaron	2005
Smith, Marvel	2005
Smith, Stu	1939
Smith-Schuster, JuJu	2019
Steed, Joel	1998
Stewart, Kordell	2002
Thomas, Clendon	1964
Thomas, J.T.	1977
Timmons, Lawrence	2015
Van Dyke, Bruce	1974
Walden, Bobby	1970
Wallace, Mike	2012
Woodley, LaMarr	2010
Woodson, Marv	1968
Woudenberg, John	Dec. 1942

# Steelers in the Pro Bowl (By Steelers' Draft Eligible Year)

2021	
Harris, Najee	2022
2019	
Johnson, Diontae	2022
2017	
Conner, James Smith-Schuster, JuJu	2019 2019
Watt, T.J.	2019, 2020, 2021•, 2022
2014	
Boswell, Chris	2018
Shazier, Ryan	2017, 2018*
2013	
Bell, Le'Veon	2015, 2017*,2018
2012	
DeCastro, David	2016, 2017, 2018,
	2019*, 2020, 2021
2011	
Heyward, Cameron	2018, 2019, 2020,
	2021•, 2022
2010	
Brown, Antonio	2012, 2014, 2015,
	2016*, 2017*, 2018, 2019*
Pouncey, Maurkice	2013, 2013
. ouncey, maarmoo	2015, 2017*,2018,
	2019, 2020, 2021
Villaneuva, Alejandro	2018, 2019
2009	
Wallace, Mike	2012
2007	
Timmons, Lawrence	2015

2010

2010, 2013\*

2007, 2008\*

2015\*, 2016\*, 2017\*, 2018

2008, 2012,

Woodley, LaMarr

Miller, Heath

Parker, Willie

Roethlisberger, Ben

2005

2004

NAJEE HARRIS	
2003	
Polamalu, Troy	2005, 2006, 2007, 2008*, 2009, 2011* 2012*, 2014*
2002	
Harrison, James	2008, 2009, 2010, 2011*, 2012
Keisel, Brett	2011*
Keisel, Brett	2011*

	2008, 2010
2000	
Smith, Marvel	2005
1999	
Porter, Joey	2003, 2005, 2006



1977

Cole, Robin 1985




# **Steelers** in the Pro Bowl (By Steelers' Draft Eligible Year)

			,
1974			
Lambert, Jack	1976.	1977,	1978,
Edinbort, Saort	1979,	1980,	1981,
	1982.		1984
Shell, Donnie	1979,	1980,	1981,
Sileii, Dollille	1982,	1983	1301,
Challerauth Jahra	1980,		
Stallworth, John	1980,	1983, 1985	
Cuman Lima			1070
Swann, Lynn	1976,	1978,	
Webster, Mike	1979,	1980,	
	1982,	1983,	
	1985,	1986,	1988
1973			
Thomas, J.T.	1977		
1972			
Harris, Franco	1973,		1975,
	1976,	1977*	,1978,
	1979,	1980,	
1971			
Brown, Larry	1983		
Edwards, Glen	1976,	1077	
Ham, Jack	1974*		1976.
naiii, Jack	1977,	1978,	1979,
	1980*		1919,
Maran Mila		1977	
Wagner, Mike	1976, 1973,		
White, Dwight	1973,	1974	
1970			
Blount, Mel	1976,	1977,	1979,
	1980,	1982	
Bradshaw, Terry		1979,	1980
Shanklin, Ron	1974*	,	
1969			
Greene, Joe	1970.	1971,	1972,
Greene, Jue	1970,	1974,	
	1973,	1974,	
		1911,	1919,
Croonwood I C	1980	107F	1076
Greenwood, L.C.	1974,		1976,
	1977,	1979,	TA80
1965			
Jefferson, Roy	1969,	1970	
1964			

McGee, Ben 1967, 1969

	, ,		
1963			
Russell, Andy	1969, 1973, 1976	1971, 1974,	
1962	1370		
Ballman, Gary	1965,	1966	
1961			
Hoak, Dick	1968		
Pottios, Myron	1962,	1964,	1965
1960			
Keys, Brady	1967		
1956			
Krupa, Joe	1964		
1955			
Reger, John	1960,	1961,	1962
Varrichione, Frank	1956,	1958,	1959
	1961		
1954			
Cameron, Paul	1955*		
Lattner, Johnny	1955		
1953			
Johnson, John Henry	1963,	1964,	1965
Matuszak, Marv	1954		
McClairen, Jack	1958		
1951			
Butler, Jack	1956, 1959	1957,	1958
Dodril, Dale	1954, 1958	1955,	1956
Mathews, Ray	1953,	1956	
1950			
Chandois, Lynn	1953,	1954	
Hughes, George	1952,	1954	
Rogel, Fran	1957		
Stautner, Ernie	1953,	1954,	
	1957,	1958,	1959
	1960,	1961,	1962




1949			
Finks, Jim	1953		
Geri, Joe	1951,	1952	
Walsh, Bill	1951,	1952	
1948			
McPeak, Bill	1953,	1954,	1957
1947			
Nickel, Elbie	1953,	1954,	1957
Shipkey, Jerry	1951,	1952,	1953
1942			
Dudley, Bill	Dec. 19	942	
*Did not play			

•2021 Pro Bowl was not played due to the COVID-19 pandemic

# Steelers in the Pro Bowl (By Position)

C			
Webster, Mike	1979,	1980,	1981
	1982,	1983,	1984
	1985,	1986,	1988
Pouncey, Maurkice	2011*	, 2012*,	2013
,	2015,	2017*,	2018
	2019	2020 2	
Dawson, Dermontti	1993	1994,	1995
Dawson, Demonta	1996,	1997,	1998
	1999	1551,	1000
Cherundolo, Chuck		42, Dec.	1942
Hartings, Jeff	2004,		1542
Walsh, Bill	1951,	1952	
Nutter, Buzz	1963	1002	
CB	1000		
	1076	1077	1070
Blount, Mel	1976,	1977,	1979
Rutler Jack	1980,		1050
Butler, Jack	1956,	1957,	1958
Darby Daan	1959		
Derby, Dean	1960		
Keys, Brady	1967		
Thomas, Clendon	1964		
Thomas, J.T.	1977		
Cameron, Paul	1955*		
DE			
Greenwood, L.C.	1974,	1975,	1976
	1977,		1980
McPeak, Bill	1953,	1954,	1957
McGee, Ben		1969	
Michaels, Lou	1963,	1964	
White, Dwight	1973,	1974	
Keisel, Brett	2011*		
Smith, Aaron	2005		
	2005		
	2005 1970,	1971,	
DT		1971, 1974,	
DT	1970,		1975
DT	1970, 1973,	1974,	1975
DT	1970, 1973, 1976,	1974, 1977,	1975 1979
DT Greene, Joe	1970, 1973, 1976, 1980 1953,	1974, 1977,	1975 1979 1956
DT Greene, Joe	1970, 1973, 1976, 1980	1974, 1977, 1954,	1975 1979 1956 1959
DT Greene, Joe	1970, 1973, 1976, 1980 1953, 1957,	1974, 1977, 1954, 1958,	1975 1979 1956 1959 1962
Greene, Joe Stautner, Ernie	1970, 1973, 1976, 1980 1953, 1957, 1960,	1974, 1977, 1954, 1958, 1961, <b>2019,</b>	1975 1979 1956 1959 1962
Greene, Joe Stautner, Ernie	1970, 1973, 1976, 1980 1953, 1957, 1960, <b>2018,</b>	1974, 1977, 1954, 1958, 1961, <b>2019,</b>	1975 1979 1956 1959 1962
Greene, Joe Stautner, Ernie Heyward, Cameron Krupa, Joe	1970, 1973, 1976, 1980 1953, 1957, 1960, <b>2018,</b> <b>2021</b> •,	1974, 1977, 1954, 1958, 1961, <b>2019,</b>	1975 1979 1956 1959 1962
Greene, Joe Stautner, Ernie Heyward, Cameron Krupa, Joe	1970, 1973, 1976, 1980 1953, 1957, 1960, <b>2018,</b> <b>2021</b> •,	1974, 1977, 1954, 1958, 1961, <b>2019,</b>	1975 1979 1956 1959 1962
Greene, Joe Stautner, Ernie Heyward, Cameron Krupa, Joe Lipscomb, Gene FB	1970, 1973, 1976, 1980 1953, 1957, 1960, <b>2018,</b> <b>2021</b> , 1964	1974, 1977, 1954, 1958, 1961, <b>2019,</b>	1975 1979 1956 1959 1962 <b>2020</b>
Greene, Joe Stautner, Ernie Heyward, Cameron Krupa, Joe Lipscomb, Gene FB Johnson, John Henry	1970, 1973, 1976, 1980 1953, 1957, 1960, <b>2018,</b> <b>2021</b> •, 1964, 1963	1974, 1977, 1954, 1958, 1961, 2019, 2022	1975 1979 1956 1959 1962 <b>2020</b>
Greene, Joe Stautner, Ernie Heyward, Cameron Krupa, Joe Lipscomb, Gene FB Johnson, John Henry Rogel, Fran	1970, 1973, 1976, 1980 1953, 1957, 1960, <b>2018,</b> <b>2021</b> •, 1963 1963, 1957	1974, 1977, 1954, 1958, 1961, 2019, 2022	1975 1979 1956 1959 1962 <b>2020</b>
Greene, Joe Stautner, Ernie Heyward, Cameron Krupa, Joe Lipscomb, Gene FB Johnson, John Henry	1970, 1973, 1976, 1980 1953, 1957, 1960, <b>2018,</b> <b>2021</b> •, 1964, 1963	1974, 1977, 1954, 1958, 1961, 2019, 2022	1975 1979 1956 1959 1962 <b>2020</b>
Greene, Joe  Stautner, Ernie  Heyward, Cameron  Krupa, Joe Lipscomb, Gene  FB  Johnson, John Henry Rogel, Fran Nix, Roosevelt  G	1970, 1973, 1976, 1980 1953, 1957, 1960, <b>2021°,</b> 1963 1963, 1957 2018	1974, 1977, 1954, 1958, 1961, 2019, 2022	1975 1979 1956 1959 1962 <b>2020</b>
Greene, Joe Stautner, Ernie Heyward, Cameron Krupa, Joe Lipscomb, Gene FB Johnson, John Henry Rogel, Fran	1970, 1973, 1976, 1980 1953, 1957, 1960, <b>2018,</b> <b>2021</b> , 1963, 1957 2018	1974, 1977, 1954, 1958, 1961, <b>2019</b> , <b>2022</b>	1975 1979 1956 1959 1962 <b>2020</b> 1965
Greene, Joe  Stautner, Ernie  Heyward, Cameron  Krupa, Joe Lipscomb, Gene  FB  Johnson, John Henry Rogel, Fran Nix, Roosevelt  G	1970, 1973, 1976, 1980 1953, 1957, 1960, <b>2018,</b> <b>2021</b> , 1963, 1957 2018	1974, 1977, 1954, 1958, 1961, 2019, 2022	1975 1979 1956 1959 1962 <b>2020</b> 1965
Greene, Joe  Stautner, Ernie  Heyward, Cameron  Krupa, Joe Lipscomb, Gene  FB  Johnson, John Henry Rogel, Fran Nix, Roosevelt  G  Faneca, Alan	1970, 1973, 1976, 1980 1953, 1957, 1960, <b>2018,</b> <b>2021</b> , 1964 1963 1963, 1957, 2018	1974, 1977, 1954, 1958, 1961, <b>2019,</b> <b>2022</b> 1964,	1975 1979 1956 1959 1962 <b>2020</b> 1965 2004
Greene, Joe  Stautner, Ernie  Heyward, Cameron  Krupa, Joe Lipscomb, Gene  FB  Johnson, John Henry Rogel, Fran Nix, Roosevelt  G	1970, 1973, 1976, 1980 1953, 1957, 1960, <b>2018,</b> <b>2021</b> , 1964, 1963, 1957 2018	1974, 1977, 1954, 1958, 1961, 2019, 2022 1964, 2003, 2006, 2017,	1975 1979 1956 1959 1962 <b>2020</b> 1965 2004 2007
Greene, Joe  Stautner, Ernie  Heyward, Cameron  Krupa, Joe Lipscomb, Gene FB  Johnson, John Henry Rogel, Fran Nix, Roosevelt G  Faneca, Alan  DeCastro, David	1970, 1973, 1976, 1980 1953, 1960, 2018, 2021°, 2018 2022, 2002, 2008, 2008, 2019*	1974, 1977, 1954, 1958, 1961, 2019, 2022 1964, 2003, 2006, 2017, 2020, 2	1975 1979 1956 1959 1962 <b>2020</b> 1965 2004 2007 2018
Greene, Joe  Stautner, Ernie  Heyward, Cameron  Krupa, Joe Lipscomb, Gene  FB  Johnson, John Henry Rogel, Fran Nix, Roosevelt  G  Faneca, Alan  DeCastro, David  Gentry, Byron	1970, 1973, 1976, 1980 1953, 1957, 1960, 2018, 2011, 1963, 1963, 1957, 2018 2002, 2005, 2008, 2009, 2019, 1939,	1974, 1977, 1954, 1958, 1961, 2019, 2022 1964, 2003, 2006, 2017, 2020, 2 Jan. 1940	1975 1979 1956 1959 1962 <b>2020</b> 1965 2004 2007 2018
Greene, Joe  Stautner, Ernie  Heyward, Cameron  Krupa, Joe Lipscomb, Gene  FB  Johnson, John Henry Rogel, Fran Nix, Roosevelt  G  Faneca, Alan  DeCastro, David  Gentry, Byron Hughes, George	1970, 1973, 1976, 1980 1953, 1957, 1960, 2018, 2021, 1964 1963, 1957, 2018 2002, 2005, 2008 2016, 2019, 1952, 1952, 1952, 1952, 1952, 1952, 1952, 1952, 1952, 1952, 1952, 1952, 1973	1974, 1977, 1954, 1958, 1961, 2019, 2022 1964, 2003, 2006, 2017, 2020, 2 Jan. 1944	1975 1979 1956 1959 1962 <b>2020</b> 1965 2004 2007 2018
Greene, Joe  Stautner, Ernie  Heyward, Cameron  Krupa, Joe Lipscomb, Gene  FB  Johnson, John Henry Rogel, Fran Nix, Roosevelt  G  Faneca, Alan  DeCastro, David  Gentry, Byron Hughes, George Nisby, John	1970, 1973, 1976, 1980 1952, 1961, 1963, 1957, 2018, 2021*, 2008, 2002, 2008, 2009, 2016, 2019*, 1952, 1960,	1974, 1977, 1954, 1958, 1961, 2019, 2022 1964, 2003, 2006, 2017, 2020, 2 Jan. 1944	1975 1979 1956 1959 1962 <b>2020</b> 1965 2004 2007 2018
Greene, Joe  Stautner, Ernie  Heyward, Cameron  Krupa, Joe Lipscomb, Gene  FB  Johnson, John Henry Rogel, Fran Nix, Roosevelt  G  Faneca, Alan  DeCastro, David  Gentry, Byron Hughes, George Nisby, John Haselrig, Cariton	1970, 1973, 1976, 1980 1953, 1957, 2018, 2021, 2018, 2021, 2018, 2021, 2018, 2021, 2018, 2021, 2031, 2	1974, 1977, 1954, 1958, 1961, 2019, 2022 1964, 2003, 2006, 2017, 2020, 2 Jan. 1944	1975 1979 1956 1959 1962 <b>2020</b> 1965 2004 2007 2018
Greene, Joe  Stautner, Ernie  Heyward, Cameron  Krupa, Joe Lipscomb, Gene FB  Johnson, John Henry Rogel, Fran Nix, Roosevelt  G  Faneca, Alan  DeCastro, David  Gentry, Byron Hughes, George Nisby, John Haselrig, Carlton Love, Duval	1970, 1973, 1976, 1978, 1978, 1957, 1960, 2018, 2021, 2018, 2018, 2018, 2018, 2018, 2018, 2018, 2019,	1974, 1977, 1954, 1958, 1961, 2019, 2022 1964, 2003, 2006, 2017, 2020, 2 Jan. 1944	1975 1979 1956 1959 1962 <b>2020</b> 1965 2004 2007 2018
Greene, Joe  Stautner, Ernie  Heyward, Cameron  Krupa, Joe Lipscomb, Gene  FB  Johnson, John Henry Rogel, Fran Nix, Roosevelt  G  Faneca, Alan  DeCastro, David  Gentry, Byron Hughes, George Nisby, John Haselrig, Cariton	1970, 1973, 1976, 1980 1953, 1957, 2018, 2021, 2018, 2021, 2018, 2021, 2018, 2021, 2018, 2021, 2031, 2	1974, 1977, 1954, 1958, 1961, 2019, 2022 1964, 2003, 2006, 2017, 2020, 2 2020, 2 1954 1954 1954 1954	021•



НВ			
Mathews, Ray	1953,	1956	
Tracy, Tom	1959,	1961	
Condit, Merlyn	Dec. 1	940	
Dudley, Bill	Dec. 1	942	
Jones, Art	Jan. 19	942	
Lattner, Johnny	1955		
Riffle, Dick	Jan. 19	942	
K			
		4000	
Anderson, Gary	1984,	1986,	1994
Anderson, Gary Gerela, Roy	1984, 1973,		1994
			1994
Gerela, Roy	1973,		1994
Gerela, Roy Boswell, Chris	1973, <b>2018</b>		1994

1997

LB			
Lambert, Jack	1976,	1977,	1978,
	1979,	1980,	1981,
	1982,	1983,	1984
Ham, Jack	1974*	, 1975,	1976,
	1977,	1978,	1979,
	1980*	, 1981	
Russell, Andy	1969,		1972,
	1973,	1974,	1975,
	1976		
Harrison, James	2008,		2010,
	2011*		
Lloyd, Greg	1992,		1994,
	1995,	1996	
Dodril, Dale	1954,	1955,	1956,
	1958		
Watt, T.J.	2019,	2020,	
	2021		
Gildon, Jason	2001,	2002,	2003
Merriweather, Mike	1985,	1986,	1987
Porter, Joey	2003,		2006
Pottios, Myron	1962,	,	1965
Reger, John	1960,		
Shipkey, Jerry	1951,	,	1953
Farrior, James	2005,	2009	
Greene, Kevin	1995,	1996	
Kirkland, Levon	1997,	1998	
Shazier, Ryan	2017,	2018*	
Bell, Kendrell	2002		
Brown, Chad	1997		
Cole, Robin	1985		
Little, David	1991		
Matuszak, Marv	1954		
Timmons, Lawrence	2015		

2010

Woodley, LaMarr

Van Dyke, Bruce

1974

# Steelers in the Pro Bowl (By Position)

NT			
Steed, Joel	1998		
NT/DT			
Hampton, Casey	2004, 2008,	2006, 2010	2007
ОТ			
Varrichione, Frank	1956,	1958,	
	1959,	1961	
Bradshaw, Charlie	1964,	1965	
Illkin, Tunch	1989,	1990	
Villaneuva, Alejandro	2018,	2019	
Brown, Larry	1983		
Smith, Marvel	2005		
P			
Walden, Bobby	1970		
QB			
Roethlisberger, Ben	2008	2012,	
rtocamisberger, ben		, 2016*	
		, 2018	,
Bradshaw, Terry		, 1979,	1980
Layne, Bobby		, 1960	1000
Finks, Jim	1953	,	
Morrall, Earl	1958		
O'Donnell, Neil	1993		
Smith, Stu	1939		
Stewart, Kordell	2002		
RB			
Harris, Franco	1973,	1974,	1975.
	1976,	1977*,	1978,
	1979,		
Bettis, Jerome	1997,	1998,	
,	2005	,	
Bell, Le'Veon	2015,	2017*,	2018
Chandois, Lynn		1954	
Foster, Barry	1993,	1994*	
Geri, Joe	1951,	1952	
Parker, Willie	2007,	2008*	
Harris, Najee	2022		
Conner, James	2019		
Conner, James Hoak, Dick	2019 1968		

Polamalu, Troy	2005,	2006.	200
i olamaia, iroy		,2009,	201
		,2009,	201
Shell, Donnie		1980,	198
Sileli, Dollille			190
Lake Careell	1982,	1983	100
Lake, Carnell	1995,	1996,	199
Edwards, Glen	1998 1976.	1077	
Wagner, Mike	1976,		
Clark, Ryan	2012	1977	
		0004	
Fitzpatrick, Minkah		2021	
Woodson, Marv	1968		
T			
Woudenberg, John	Dec. 1	942	
TE			
Nickel, Elbie	1953,	1954,	195
Green, Eric	1994.		
Miller, Heath	2010,		
Carpenter, Preston	1963		
Coomer, Joe	Jan. 19	242	
McClairen, Jack	1958		
WR			
Brown, Antonio	2012.	2014.	201
		,2017*,	
		2019*	
Ward, Hines	2002.		200
11010, 111100	2005	2000,	
Stallworth, John	1980,	1983,	198
2.2	1985	_000,	
Swann, Lynn	1976.	1978.	197
Ballman, Gary	1965,		101
Dial, Buddy	1962.		
Jefferson, Roy	1969,	1970	
Lipps, Louis	1985,	1986	
Thigpen, Yancey	1996,	1998	
Johnson, Diontae	2022	1990	
Orr, Jimmy	1960		
Shanklin, Ron	1974*		
Smith-Schuster, JuJu Wallace, Mike	2019		



•2021 Pro Bowl was not played due to the COVID-19 pandemic



### **Consecutive Selections**

Jack Lambert	9
Franco Harris	9
Joe Greene	8
Mike Webster	8
Jack Ham	8
Ernie Stautner	7
Dermonti Dawson	7
Alan Faneca	7
Rod Woodson	6
Antonio Brown	6
Andy Russell	6
David DeCastro	6
Troy Polamalu	5
Donnie Shell	5
Greg Lloyd	5
James Harrison	5
Maurkice Pouncey	5
Cameron Heyward	5

# Steelers in the Pro Bowl (By Steele

2008*,2009, 2011* 2012*,2014* Pouncey, Maurkice 2011*,2012*, 2013, 2015, 2017*, 2018, 2019, 2020, 2021*  Faneca, Alan 2002, 2003, 2004, 2005, 2006, 2007, 2008  Woodson, Rod 1990, 1991, 1992, 1993, 1997  Roethlisberger, Ben 2008, 2012, 2015* 2016*, 2017*, 2018, 2016*, 2017*, 2018, 2019*, 2020, 2021*  Hampton, Casey 2004, 2006, 2007, 2008, 2010  Heyward, Cameron 2018, 2019, 2020, 2021*  Hampton, Frank 1956, 1958, 1959, 1961  Bradshaw, Terry 1976*, 1979, 1980  Bradshaw, Terry 1976*, 1979, 1980  Swann, Lynn 1976, 1978, 1979  Chandois, Lynn 1953, 1954  Green, Eric 1994, 1995  Lipps, Louis 1985, 1986  Miller, Heath Shazier, Ryan 2017, 2018*  Harris, Najee 2022  Cole, Robin 1985  Dudley, Bill Dec. 1942  Lattnera, J.T. 1977  Timmons, Lawrence 2015				
1973, 1974, 1975, 1976, 1976, 1977, 1978, 1978, 1978, 1974, 1975, 1978, 1979, 1979, 1979, 1979, 1979, 1979, 1979, 1979, 1979, 1979, 1979, 1979, 1979, 1970, 2008*, 2009, 2011*, 2012*, 2014*   Pouncey, Maurkice   2011*, 2012*, 2013*, 2015*, 2017*, 2018, 2019, 2020, 2021*   Paneca, Alan   2002, 2003, 2004, 2005, 2006, 2007, 2008   2009, 2009	Rot	ınd 1		
1973, 1974, 1975, 1976, 1976, 1977, 1979, 1980   Harris, Franco	Croops los	1070	1071	1072
Harris, Franco	dieene, Joe			
1980   1973   1974   1975   1976   1977   1978   1979   1980   1981   1979   1980   1981   1970   1980   1981   1970   1980   1981   1970   1980   1981   1970   1980   1981   1992   1993   1992   1993   1994   1995   1994   1995				
Harris, Franco 1973, 1974, 1975, 1976, 1977, 1978, 1979, 1980, 1981 Polamalu, Troy 2005, 2006, 2007, 2008*, 2011*, 2012*, 2013*, 2015, 2017*, 2018, 2005, 2006, 2007, 2008*, 2009, 2010*, 2015*, 2016*, 2017*, 2018, 2015*, 2017*, 2018, 2015*, 2017*, 2018, 2015*, 2017*, 2018*, 2015*, 2010*, 2			1977,	1979,
Polamalu, Troy	Hamia France		1074	1075
1979, 1980, 1981	nams, rranco			
Polamalu, Troy         2005, 2006, 2007, 2001*           2002*, 2014*         2012*, 2014*           Pouncey, Maurkice         2011*, 2012*, 2013, 2015, 2017*, 2018, 2005, 2006, 2007, 2008           Faneca, Alan         2002, 2003, 2004, 2005, 2006, 2007, 2008           Woodson, Rod         1990, 1991, 1992, 1993, 1994, 1995, 2006*, 2017*, 2018, 2016*, 2017*, 2018, 2016*, 2017*, 2018, 2019*, 2020, 2021*           Roethlisberger, Ben         2006, 2017, 2018, 2019*, 2020, 2021*           Hampton, Casey         2004, 2006, 2007, 2008, 2010           Heyward, Cameron         2018, 2019*, 2020, 2021*           Watt, T.J.         2019, 2020, 2022           Varrichione, Frank         1956, 1958, 1959, 1961           Bradshaw, Terry         1976*, 1979, 1980           Swann, Lynn         1976, 1978, 1979           Chandois, Lynn         1956, 1958, 1959, 1959           Swann, Lynn         1976, 1978, 1979           Chandois, Lynn         1956, 1958, 1959           Shazier, Rya         2017, 2018*           Harris, Najee         202           Cole, Robin         1985           Dudley, Bill         Dec. 1942           Lattner, Johnny         1907           Thomas, J.T.         1977           Timmons, Lawrence         2015				
2008*,2009, 2011*	Polomolu Trov			
Pouncey, Maurkice 2012*, 2014* Pouncey, Maurkice 2011*, 2012*, 2013, 2015, 2017*, 2018, 2019, 2020, 2021* Faneca, Alan 2005, 2006, 2007, 2008 Woodson, Rod 1990, 1991, 1992, 1993, 1994, 1995, 1997 Roethlisberger, Ben 2008, 2012, 2015*, 2016*, 2017*, 2018, 2019*, 2020, 2021* Hampton, Casey 2004, 2006, 2017*, 2018, 2019*, 2020, 2021* Hampton, Casey 2004, 2006, 2017*, 2018, 2019*, 2020, 2021* Hampton, Casey 2004, 2006, 2017*, 2018* Hampton, Casey 1906, 1908, 1959, 1961 Bradshaw, Terry 1976*, 1979, 1980 Swann, Lynn 1976*, 1978, 1979 Chandois, Lynn 1976*, 1978, 1979 Chandois, Lynn 1953, 1954 Green, Eric 1994, 1995 Lipps, Louis 1985 Miller, Heath 2010, 2013* Shazier, Ryan 2017, 2018* Harris, Najee 2022 Cole, Robin 1985 Luther, Johnny 1955 Thomas, J.T. 1977 Timmons, Lawrence 2015	Polamaiu, Iroy			
Pouncey, Maurkice 2011*, 2012*, 2013, 2015, 2017*, 2018, 2019, 2020, 2021*  Faneca, Alan 2002, 2003, 2004, 2005, 2006, 2007, 2008  Woodson, Rod 1990, 1991, 1992, 1993, 1994, 1995, 1997  Roethlisberger, Ben 2008, 2012, 2015* 2016*, 2017*, 2018, 2019*, 2020, 2021*  Hampton, Casey 2004, 2006, 2017, 2018, 2019*, 2020, 2021*  Heyward, Cameron 2018, 2019, 2020, 2021*  Heyward, Cameron 1956, 1958, 1959, 1961  Bradshaw, Terry 1976*, 1979, 1980  Swann, Lynn 1976*, 1979, 1980  Swann, Lynn 1976*, 1979, 1980  Miller, Heath 5018, 1954  Green, Eric 1994, 1995  Lipps, Louis 1985, 1986  Miller, Heath 2010, 2013*  Shazier, Ryan 2017, 2018*  Harris, Najee 2022  Cole, Robin 1985  Luther, Johnny 1955  Thomas, J.T. 1977  Timmons, Lawrence 2015				2011
2015, 2017*, 2018, 2019, 2020, 2021*   Faneca, Alan   2002, 2003, 2004, 2005, 2006, 2007, 2008   1990, 1991, 1992, 1993, 1994, 1995, 1997   2008, 2012, 2015*, 2016*, 2017*, 2018   2016*, 2017*, 2018   2016*, 2017*, 2018   2016*, 2017*, 2018   2019*, 2020, 2021*   2020, 2021*   2020*, 2022   2020*, 2022   2020*, 2022*   2020*, 2	Doupoou Mourking			2012
Paneca, Alan 2019, 2020, 2021 Faneca, Alan 2002, 2003, 2004, 2005, 2006, 2007, 2008 Woodson, Rod 1990, 1991, 1992, 1993, 1994, 1995, 1997 Roethlisberger, Ben 2008, 2012, 2015*, 2016*, 2017*, 2018, 2019*, 2020, 2021* Hampton, Casey 2004, 2006, 2007, 2018, 2010 Heyward, Cameron 2018, 2019, 2020, 2021*, 2020, 2020*, 2021* Watt, T.J. 2019*, 2020, 2020*, 2021* Bradshaw, Terry 1976*, 1979, 1980 Swann, Lynn 1976, 1978, 1979 Chandois, Lynn 1953, 1954 Green, Eric 1994, 1995 Lipps, Louis 1985, 1986 Miller, Heath Shazier, Ryn 2017, 2018* Harris, Najee 2022 Cole, Robin 2017, 2018* Lattner, Johnny 1955 Thomas, J.T. 1977 Timmons, Lawrence 2015	rouncey, Maurice			
Faneca, Alan 2002, 2003, 2004, 2005 2006 2007, 2008  Woodson, Rod 1990, 1991, 1992, 1993, 1994, 1995, 1997  Roethlisberger, Ben 2008, 2012, 2015* 2016*, 2017*, 2018 2019*, 2020, 2021* 2018* 2019*, 2020, 2021* 2019*, 2020, 2021* 2019*, 2020, 2021* 2019*, 2020, 2021* 2019*, 2020*, 2021* 2019*, 2020*, 2021* 2019*, 2020*, 2021* 2019*, 2020*, 2021* 2019*, 2020*, 2021*, 2020*, 2021*, 2020*, 2021*, 2020*, 2021*, 2020*, 2021*, 2020*, 2021*, 2020*, 2021*, 2020*, 2021*, 2020*, 2021*,				
2005, 2006, 2007, 2008   1991, 1992, 1993, 1994, 1995, 1997   1998, 1997   2016*, 2017*, 2018   2016*, 2017*, 2018   2016*, 2017*, 2018   2016*, 2017*, 2018   2016*, 2017*, 2018   2019*, 2020, 2021*   2020*, 2022   2022*   2022*   2022*   2022*   2022*   2022*   2022*   2022*   2022*   2023*   2024*   2024*, 2022*   2025*   2025*   2026*, 2025*   2026*, 2025*   2026*, 2025*   2026*, 2025*   2026*, 2025*   2026*, 2025*   2026*, 2025*   2026*, 2025*   2026*, 2025*   2026*, 2025*   2026*, 2025*   2026*, 2025*   2026*, 2025*   2026*, 2025*   2026	Fancos Alan			
2008   1990, 1991, 1992, 1993, 1994, 1995, 1997, 1998, 1997, 1998, 1997, 1998, 1997, 1998, 1997, 1998, 1997, 1998, 1997, 1998, 1997, 1998, 1997, 1998, 1997, 1998, 1998, 1997, 1998, 1997, 1998, 1998, 1997, 1998, 1998, 1997, 1998, 1997, 1998, 1998, 1997, 1998, 1998, 1998, 1998, 1997, 1998, 1998, 1997, 1998, 1997, 1998, 1998, 1997, 1998, 1997, 1998, 1998, 1997, 1998, 1998, 1997, 1998, 199	raneca, Alan			
Woodson, Rod         1990, 1991, 1992, 1993, 1994, 1995, 1997           Roethlisberger, Ben 2008, 2012, 2015* 2016*, 2017, 2018, 2019*, 2020, 2021*           BeCastro, David         2016, 2017, 2018, 2019*, 2020, 2021*           Hampton, Casey         2004, 2006, 2007, 2008, 2010           Heyward, Cameron         2018, 2020, 2022*           Watt, T.J.         2019, 2020, 2022*           Varrichione, Frank         1956, 1958, 1959, 1961           Bradshaw, Terry         1976*, 1979, 1980           Swann, Lynn         1976*, 1979, 1979           Chandois, Lynn         1953, 1954           Green, Eric         1994, 1995           Lipps, Louis         1985, 1986           Miller, Heath         2010, 2013*           Shazier, Ryn         2017, 2018*           Harris, Najee         2022           Cole, Robin         1985           Dudley, Bill         Dec. 1942           Lattner, Johnny         1997           Thomas, J.T.         1977           Timmons, Lawrence         2015			2000,	2001,
1993, 1994, 1995, 1997   1997   1997   2008, 2012, 2015*   2016*, 2017*, 2018   2016*, 2017*, 2018   2016*, 2017*, 2020   2021*   2004, 2006, 2017*, 2020*, 2022*   2019*, 2020*, 2022*   2019*, 2020*, 2022*   2019*, 2020*, 2022*   2019*, 2020*, 2022*   2019*, 2020*, 2022*   2019*, 2020*, 2022*   2019*, 2020*	Woodson Pod		1001	1002
1997   1997   1997   1997   1997   2008, 2012, 2015*, 2016*, 2017*, 2018   2016*, 2017*, 2018   2019*, 2020, 2021*   2020, 2021*, 2020, 2021*, 2020, 2021*, 2020, 2020*,	Woodson, Nod			
Roethlisberger, Ben 2008, 2012, 2015* 2016*, 2017*, 2018 DeCastro, David 2016, 2017, 2018 Hampton, Casey 2004, 2006, 2007, 2008, 2010  Heyward, Cameron 2018, 2019, 2020, 2021* Watt, T.J. 2019, 2020, 2022* Varrichione, Frank 1956, 1958, 1959, 1961 Bradshaw, Terry 1976*, 1978, 1980 Swann, Lynn 1976, 1978, 1979 Chandois, Lynn 1995, 1995 Lipps, Louis 1985, 1986 Miller, Heath 2010, 2013* Shazier, Ryan 2017, 2018* Harris, Najee 2022 Cole, Robin 1985 Latter, Johnny 1955 Thomas, J.T. 1977 Timmons, Lawrence 2015			1334,	1333,
2016*,2017*,2018	Poethlisherger Ren		2012	2015*
DeCastro, David         2016, 2017, 2018, 2019*, 2020, 2021*           Hampton, Casey         2004, 2006, 2007, 2008, 2010           Heyward, Cameron         2018, 2019, 2020, 2021*, 2022           Watt, T.J.         2019, 2020, 2020*, 2022           Varrichione, Frank         1956, 1958, 1959, 1961           Bradshaw, Terry         1976*, 1979, 1980           Swann, Lynn         1976, 1978, 1979           Chandois, Lynn         1953, 1954           Green, Eric         1994, 1995           Lipps, Louis         1985, 1986           Miller, Heath         2010, 2013*           Shazier, Rya         2017, 2018*           Harris, Najee         2022           Cole, Robin         1985           Dudley, Bill         Dec. 1942           Lattner, Johnny         1907           Thomas, J.T.         1977           Timmons, Lawrence         2015	Noethiisberger, ben			
2019*,2020, 2021*	DeCastro David			
Hampton, Casey 2004, 2006, 2007, 2008, 2010  Heyward, Cameron 2018, 2019, 2020, 2021, 2022  Watt, T.J. 2019, 2020, 2020, 2022  Varrichione, Frank 1956, 1958, 1959, 1961  Bradshaw, Terry 1976*, 1979, 1980 Swann, Lynn 1976, 1978, 1979 Chandois, Lynn 1953, 1954 Green, Eric 1994, 1995 Lipps, Louis 1985, 1986 Miller, Heath 2010, 2013* Shazier, Ryan 2017, 2018* Harris, Najee 2022  Cole, Robin 1985 Dudley, Bill Dec. 1942 Latther, Johnny 1955 Thomas, J.T. 1977 Timmons, Lawrence 2015	Decastro, Davia			
Heyward, Cameron 2018, 2010 2014, 2020, 2021*, 2022 Watt, T.J. 2019, 2020, 2020*, 2022 Varrichione, Frank 1956, 1958, 1959, 1961 1976*, 1979, 1980 Swann, Lynn 1976*, 1979, 1976 Chandois, Lynn 1953, 1954 Green, Eric 1994, 1995 Lipps, Louis 1985, 1986 Miller, Heath 2010, 2013* Shazier, Ryan 2017, 2018* Harris, Najee 2022 Cole, Robin 1985 Undley, Bill Dec. 1942 Lattner, Johnny 1955 Thomas, J.T. 1977 Timmons, Lawrence 2015	Hampton Casey			
Heyward, Cameron         2018, 2019, 2020, 2021, 2022           Watt, T.J.         2019, 2020, 2022           Varrichione, Frank         1956, 1958, 1959, 1956, 1958, 1959, 1961           Bradshaw, Terry         1976, 1978, 1979           Swann, Lynn         1976, 1978, 1979           Chandois, Lynn         1953, 1954           Green, Eric         1994, 1995           Lipps, Louis         1985, 1986           Miller, Heath         2010, 2013*           Shazier, Rya         2017, 2018*           Harris, Najee         2022           Cole, Robin         1985           Dudley, Bill         Dec. 1942           Lattner, Johnny         1955           Thomas, J.T.         1977           Timmons, Lawrence         2015	riampton, oascy			2001,
Watt, T.J.         2021 *, 2022           Watt, T.J.         2019, 2020, 2022           Varrichione, Frank         1956, 1958, 1959, 1961           Bradshaw, Terry         1976 *, 1979, 1980           Swann, Lynn         1976, 1978, 1979           Chandois, Lynn         1953, 1954           Green, Eric         1994, 1995           Lipps, Louis         1985, 1986           Miller, Heath         2010, 2013*           Shazier, Ryan         2017, 2018*           Harris, Najee         2022           Cole, Robin         1985           Dudley, Bill         Dec. 1942           Lattner, Johnny         1955           Thomas, J.T.         1977           Timmons, Lawrence         2015	Heyward, Cameron			2020.
Watt, T.J.         2019, 2020, 2022           2020*,2022         2200*,2022           Varrichione, Frank         1956, 1958, 1959, 1961           Bradshaw, Terry         1976*,1979, 1980           Swann, Lynn         1976, 1978, 1979           Chandois, Lynn         1953, 1954           Green, Eric         1994, 1995           Lipps, Louis         1985, 1986           Miller, Heath         2010, 2013*           Shazier, Ryan         2017, 2018*           Harris, Najee         2022           Cole, Robin         1985           Dudley, Bill         Dec. 1942           Lattner, Johnny         1957           Thomas, J.T.         1977           Timmons, Lawrence         2015	,,			,
2020 *, 2022	Watt. T.J.			
Varrichione, Frank 1956, 1958, 1959, 1961 Bradshaw, Terry 1976*,1979, 1980 Swann, Lynn 1976, 1978, 1979 Chandois, Lynn 1953, 1954 Green, Eric 1994, 1995 Lipps, Louis 1985, 1986 Miller, Heath 2010, 2013* Shazier, Ryan 2017, 2018* Harris, Najee 2022 Cole, Robin 1985 Dudley, Bill Dec. 1942 Lattner, Johnny 1955 Thomas, J.T. 1977 Timmons, Lawrence 2015	,			
Bradshaw, Terry 1961 Bradshaw, Terry 1976, 1979, 1980 Swann, Lynn 1976, 1978, 1979 Chandols, Lynn 1953, 1954 Green, Eric 1994, 1995 Lipps, Louis 1985, 1986 Miller, Heath 2010, 2013* Shazier, Ryan 2017, 2018* Harris, Najee 2022 Cole, Robin 1985 Dudley, Bill Dec. 1942 Latther, Johnny 1955 Thomas, J.T. 1977 Timmons, Lawrence 2015	Varrichione, Frank			1959.
Swann, Lynn         1976, 1978, 1979           Chandois, Lynn         1953, 1954           Green, Eric         1994, 1995           Lipps, Louis         1985, 1986           Miller, Heath         2010, 2013*           Shazier, Ryan         2017, 2018*           Harris, Najee         2022           Cole, Robin         1985           Dudley, Bill         Dec. 1942           Lattner, Johnny         1955           Thomas, J.T.         1977           Timmons, Lawrence         2015				
Swann, Lynn     1976, 1978, 1979       Chandois, Lynn     1953, 1954       Green, Eric     1994, 1995       Lipps, Louis     1985, 1986       Miller, Heath     2010, 2013*       Shazier, Ryan     2017, 2018*       Harris, Najee     2022       Cole, Robin     1985       Dudley, Bill     Dec. 1942       Lattner, Johnny     1955       Thomas, J.T.     1977       Timmons, Lawrence     2015	Bradshaw, Terry	1976*	,1979,	1980
Green, Eric 1994, 1995 Lipps, Louis 1985, 1986 Miller, Heath 2010, 2013* Shazier, Ryan 2017, 2018* Harris, Najee 2022 Cole, Robin 1985 Dudley, Bill Dec. 1942 Lattner, Johnny 1955 Thomas, J.T. 1977 Timmons, Lawrence 2015				
Green, Eric 1994, 1995 Lipps, Louis 1985, 1986 Miller, Heath 2010, 2013* Shazier, Ryan 2017, 2018* Harris, Najee 2022 Cole, Robin 1985 Dudley, Bill Dec. 1942 Lattner, Johnny 1955 Thomas, J.T. 1977 Timmons, Lawrence 2015	Chandois, Lynn	1953,	1954	
Miller, Heath     2010, 2013*       Shazier, Ryan     2017, 2018*       Harris, Najee     2022       Cole, Robin     1985       Dudley, Bil     Dec. 1942       Latmer, Johnny     1955       Thomas, J.T.     1977       Timmons, Lawrence     2015		1994,	1995	
Shazier, Ryan         2017, 2018*           Harris, Najee         2022           Cole, Robin         1985           Dudley, Bill         Dec. 1942           Lattner, Johnny         1955           Thomas, J.T.         1977           Timmons, Lawrence         2015	Lipps, Louis	1985,	1986	
Harris, Najee         2022           Cote, Robin         1985           Dudley, Bill         Dec. 1942           Lattner, Johnny         1955           Thomas, J.T.         1977           Timmons, Lawrence         2015	Miller, Heath	2010,	2013*	
Cole, Robin         1985           Dudley, Bill         Dec. 1942           Lattner, Johnny         1955           Thomas, J.T.         1977           Timmons, Lawrence         2015	Shazier, Ryan	2017,	2018*	
Cole, Robin         1985           Dudley, Bill         Dec. 1942           Lattner, Johnny         1955           Thomas, J.T.         1977           Timmons, Lawrence         2015	Harris, Najee			
Lattner, Johnny 1955 Thomas, J.T. 1977 Timmons, Lawrence 2015		1985		
Thomas, J.T. 1977 Timmons, Lawrence 2015	Dudley, Bill	Dec. 1	942	
Timmons, Lawrence 2015	Lattner, Johnny	1955		
	Thomas, J.T.	1977		
Woudenberg, John Dec. 1942	Timmons, Lawrence	2015		
	Woudenberg, John	Dec. 1	942	
	Rot	ınd 2		

Rou	nd 2		
Lambert, Jack		1977, 1980, 1983,	1978, 1981, 1984
Stautner, Ernie	1957,	1954, 1958, 1961,	1956, 1959, 1962
Ham, Jack		,1975, 1978, ,1981	1976, 1979,
Dawson, Dermontti		1994, 1997,	1995, 1998,
Lake, Carnell	1995, 1998	1996,	1997,
Bell, Le'Veon	2015,	2017*,	2018
Johnson, John Henry	1963,	1964,	1965
Pottios, Myron	1962,	1964,	1965
Jefferson, Roy	1969,	1970	
Kirkland, Levon	1997,	1998	
Bell, Kendrell	2002		
Brown, Chad	1997		
Krupa, Joe	1964		
Shanklin, Ron	1974*		
Smith, Marvel	2005		
Smith-Schuster, JuJu			
Stewart, Kordell	2002		
Woodley, LaMarr *Did not play	2010		

<sup>•2021</sup> Pro Bowl was not played due to the COVID-19 pandemic

ers' Draft Round)			
_			
Rou	ınd 3		
Blount, Mel	1976, 1980,	1977, 1982	1979,
Ward, Hines	2002, 2005	2003,	2004,
Gildon, Jason	2001,	2002,	2003
Merriweather, Mike	1985,	1986,	1987
Porter, Joey	2003,	2005,	2006
Hughes, George	1952,	1954	
Walsh, Bill	1951,	1952	
Johnson, Diontae	2022		
Conner, James	2019		
Matuszak, Marv O'Donnell, Neil	1954 1993		
Steed, Joel	1998		
Wallace, Mike	2012		
ROU	ınd 4		
Stallworth, John	1980, 1984,	1983, 1985	
Geri, Joe	1951,	1952	
McGee, Ben	1967,	1969	
White, Dwight	1973,	1974	
Smith, Aaron	2005		
Rou	ınd 5		
		4000	1001
Webster, Mike	1979,	1980,	1981,
	1982, 1985,	1983, 1986,	1984, 1988
Foster, Barry	1993,	1994*	1300
Brown, Larry	1983	1004	
	and G		
	ınd 6		
Brown, Antonio	2012,	2014,	2015,
	2016*	, 2017*	2018,
	2019*		
Lloyd, Greg	1992, 1995.	1993, 1996	1994,
Dodril, Dale	1954,	1955,	1956,
Dodin, Daic	1958	1555,	1000,
Shipkey, Jerry	1951.	1952,	1953
Illkin, Tunch	1989,	1990	
Roi	ınd 7		
Mathews, Ray	1953,	1956	
Hoak, Dick	1968		
Keisel, Brett	2011*		
Little, David	1991		
Rou	ınd 8		
Ballman, Gary	1965,	1966	
Cameron, Paul	1955*		
Rogel, Fran	1957		
Rou	nd 10		
		1075	4076
Greenwood, L.C.	1974,	1975,	1976,
	1977,	1979,	1980
Rou	nd 11		
Wagner, Mike	1976,	1977	
agiici, wiike	1010,	1011	

Rour	ıd 14				
Keys, Brady	1967				
Rour	1d 16				
Russell, Andy		1971, 1974,			
McPeak, Bill	1953,	1954,	1957		
Rour	1d 17				
Nickel, Elbie	1953,	1954,	1957		
Round 26					
McClairen, Jack	1958				
UE	UDFA				
Harrison, James	2008, 2011*		2010,		
Shell, Donnie	1982,	1980, 1983			
Butler, Jack	1956, 1959	1957,	1958,		
Reger, John Edwards, Glen	1960, 1976,		1962		
Parker, Willie		2008*			
Villaneuva, Alejandro	2018,	2019			
Boswell, Chris	2018				
Clark, Mike	1967				
Smith, Stu	1939				
Gentry, Byron	1939, .	Jan. 194	.0		



Round 12

1953

1993

Finks, Jim

Haselrig, Carlton

# Steelers All-Pro

202:			200	09		199	<b>b</b>	
leyward, Cameron, DT Vatt, T.J., LB	AP-1st, AP-1st,	FW-1st FW-1st	Harrison, James, LB Logan, Stefan, Ret.	AP-2nd, PFF-2nd	SN-2nd	Bettis, Jerome, RB Brown, Chad, LB	AP-1st AP-1st,	FW-1s
101, 101, 12	SN-1st	251	Woodley, LaMarr, LB		AP-2nd	Dawson, Dermontti, C	SN-1st AP-1st,	FW-1s
2020	0		200	80			SN-1st	1 W-13
itzpatrick, Minkah, S	AP-1st SN-1st	FW-1st	Farrior, James, <b>LB</b> Harrison, James, <b>LB</b>	AP-2nd AP-1st,	FW-1st	Kirkland, Levon, <b>LB</b>	AP–2nd	
leyward, Cameron, DT		FW-2nd	Deleverte Torre C	SN-1st	DW 4-4			DW 4
Vatt, T.J., LB	SN-1st	rw-ziiu	Polamalu, Troy, S	AP-1st, SN-1st	FW-1st	Dawson, Dermontti, C	AP-1st, SN-1st	FW-1s
2019	9		200	07		Lake, Carnell, S Lloyd, Greg, LB	AP-2nd AP-1st,	FW-1s
itzpatrick, Minkah, S	AP-1st	FW-1st	Faneca, Alan, <b>G</b> Harrison, James, <b>LB</b>	AP-1st AP-2nd		-	SN-1st	
leyward, Cameron, DT	SN-1st AP-1st	FW-1st	Polamalu, Troy, S	AP-2nd		199		
share Blanta BB	SN-1st		200	06		Dawson, Dermontti, C	AP-1st, SN-1st	FW-1
ohnson, Diontae, PR Vatt, T.J., LB	AP-2nd AP-1st,	FW-1st	Faneca, Alan, G	AP-1st,	FW-1st	Greene, Kevin, LB	AP-1st,	FW-1
	NS-1st	AP-2nd	200			Lake, Carnell, S	SN-1st AP-2nd	
201	3		Faneca, Alan, G	AP-1st,	FW-1st	Lloyd, Greg, LB	AP-1st,	FW-19
ouncey, Maurkice, C	AP-2nd		raneca, Alan, <b>a</b>	SN-1st	I W-ISt	Woodson, Rod, CB/PR	SN-1st AP-1st,	FW-1s
201	7		Polamalu, Troy, S	AP-1st, SN-1st	FW-1st	,,,	SN-1st	
Bell, Le'Veon, RB	AP-1st,	AP-2nd	Porter, Joey, LB	AP-2nd		199	3	
	FW-1st,	SN-1st	Randle El, Antwaan, W	R FW-1st		Dawson, Dermontti, C	AP-1st	
Brown, Antonio, WR	AP-1st, PFF-1st,	FW-1st SN-1st	200	04		Lloyd, Greg, LB	AP-1st,	FW-1:
DeCastro, David, G	AP-1st, PFF-1st,	FW-1st	Farrior, James, LB	AP-1st, SN-1st	FW-1st	Woodson, Rod, CB/PR	AP-1st, SN-1st	FW-1:
leyward, Cameron, DT		314-131	Faneca, Alan, <b>G</b>	AP-1st,	FW-1st	199	2	
2010	6		Hartings, Jeff, C	SN-1st AP-1st,	SN-1st	Foster, Barry, RB	AP-1st,	
Bell, Le'Veon, RB	AP-2nd		Polamalu, Troy, S Porter, Joey, LB	AP-2nd AP-2nd		Lake, Carnell, S	NEA-1st, NEA-2nd	SN-19
Brown, Antonio, WR	AP-1st, PFF-2nd,	FW-1st SN-1st	Ward, Hines, WR	AP-2nd		Woodson, Rod, CB/PR	AP-1st, NEA-1st,	
DeCastro, David, G	AP-2nd		200	03		199		
201			Faneca, Alan, <b>G</b> Ward, Hines, <b>WR</b>	AP-2nd AP-2nd		Woodson, Rod, CB/PR	NEA-2nd	
Brown, Antonio, <b>WR</b>	AP-1st, PFF-1st,	FW-1st SN-1st	200			199		
DeCastro, David, G	AP-1st		Faneca, Alan, G	AP-1st,	FW-1st	Woodson, Rod, CB/PR		
201	4			SN-1st		SN-1st	NEA-1st,	PFW-:
Bell, Le'Veon, RB	AP-1st, PFF-1st,	FW-1st	Porter, Joey, LB	AP-1st, SN-1st	FW-1st			
Brown, Antonio, WR		FW-1st	Ward, Hines, WR	AP-2nd		198		DW 1
Pouncey, Maurkice, C	PFF-1st, AP-1st	SN-1st	200	01		Woodson, Rod, CB/PR	PFW-1st,	
Roethlisberger, Ben, <b>QB</b>	PFF-2nd		Bell, Kendrell, LB	AP-2nd		198	7	
immons, Lawrence, LB	AP-2nd		Faneca, Alan, G	AP-1st, SN-1st	FW-1st	Woodson, Rod, CB/PR		
201:	3		Gildon, Jason, LB	AP-1st,	FW-1st	198		
Brown, Antonio, WR	AP-2nd,	PFF-1st	Hartings, Jeff, C	AP-2nd				
201	2		199	98		Anderson, Gary, K Lipps, Louis, WR/PR	FW-1st AP-2nd,	FW-1:
ouncey, Maurkice, C	AP-2nd,	SN-1st	Dawson, Dermontti, C	AP-1st, SN-1st	FW-1st	Merriweather, Mike, LB	NEA-1st NEA-2nd	
201:	1		199	97		198		
Polamalu, Troy, S	AP-1st,	FW-1st	Bettis, Jerome, RB	AP-2nd		Dunn, Gary, NT	NEA-2nd	
Pouncey, Maurkice, C	PFF-1st, AP-1st,	D	Dawson, Dermontti, C		FW-1st	Lipps, Louis, PR/WR	AP-2nd, PFW-1st	
2010	0		Kirkland, Levon, LB	AP-1st, SN-1st	FW-1st	Merriweather, Mike, LB	NEA-2nd PFW-1st	
Harrison, James, LB	AP-1st, PFF-1st,		Lake, Carnell, S	AP-1st,	FW-1st	Stallworth, John, WR	NEA-2nd	
Polamalu, Troy, S	AP-1st, PFF-2nd,	FW-1st	Thigpen, Yancy, WR	SN-1st AP-2nd		Webster, Mike, C	AP–2nd	
ouncey, Maurkice, C	AP-2nd	311 ±31					AP-1st	
immons, Lawrence, LB	PFF-1st					Anderson, Gary, <b>K</b> Lambert, Jack, <b>LB</b>		FW-1s

# Steelers All-Pro

19	81		19	75		196	3	
Blount, Mel, CB	AP-1st,	FW-1st	Blount, Mel, CB	AP-1st,	FW-1st	Pottios, Myron, LB	AP-2nd,	NFA-1st
ambert, Jack, LB		FW-1st			PFW-1st	Thomas, Clendon, LS	AP-2nd	
	NEA-1st,	PFW-1st,	Greene, Joe, DT	AP-2nd,	FW-2nd		NYDN-2nd	l
	SN-1st			NEA-2nd		Bradshaw, Charlie, OT	AP-2nd	
Shell, Donnie, SS	AP-2nd		Greenwood, L.C., DE	AP-1st,	FW-1st		NYDN-2nd	l,
Vebster, Mike, C		FW-1st	Ham took 18		PFW-1st	Dist Double OF	UPI-2nd	
	NEA-1st,	PFW-1St,	Ham, Jack, LB	AP-1st,	FW-1st PFW-1st	Dial, Buddy, SE	UPI-2nd	
19	80		Harris, Franco, FB		FW-2nd	190	2	
Ham, Jack, LB	NEA-2nd		,,	NEA-2nd		Johnson, John Henry, FB	AD 2nd	
ambert, Jack, LB		FW-1st	Lambert, Jack, MLB	AP-2nd,	FW-1st	Johnson, John Henry, FB	NEA-2nd,	
zambort, saon, <b>zz</b>	NEA-1st,			PFW-1st			UPI-2nd	
Shell, Donnie, S	AP-1st,		Russell, Andy, LB	FW-1st		Michaels, Lou, T	UPI-2nd	
	NEA-1st,		Swann, Lynn, WR	AP-2nd, NEA-2nd	FW-1st	Nutter, Buzz, C	NEA-2nd	
Nebster, Mike, C		FW-1st	White, Dwight, DE	FW-2nd		Sandusky, Mike, LG	UPI-2nd	
	NEA-1st,	PFW-1st,	Willie, Dwight, DL	TW ZIIG		Thomas, Clendon, LS	UPI-2nd	
	SN-1st		19	74		196	1	
19	79		Gerela, Roy, K	AP-2nd	FW-2nd			
Blount, Mel, CB	AP-2nd,	NEA 2nd	,,,	NEA-2nd		Dial, Buddy, <b>SE</b> Lipscomb, Gene, <b>DT</b>	NYDN-2nd NEA-1st	
Bradshaw, Terry, QB	NEA-2nd	NEA-ZIIU	Greene, Joe, DT	AP-1st,	FW-1st	Nisby, John, RG	NEA-1st NEA-2nd	
Greene, Joe, DT	FW-1st,	NFA-2nd			PFW-1st	Reger, John, LB	NEA-2nd,	
Ham, Jack, <b>LB</b>		FW-1st	Greenwood, L.C., DE	AP-1st,	FW-1st	110801, 301111, 22	NYDN-2nd	ı
	NEA-1st,	PFW-1st			, PFW-1st	Sample, Johnny,	NEA-2nd	
Harris, Franco, FB	NEA-2nd		Ham, Jack, LB		FW-1st	KR/LCB/PR	NYDN-1st,	,
Kolb, Jon, <b>OT</b>	NEA-1st		Holmes, Ernie, DT	NEA-1st, NEA-2nd	PFW-1st		UPI-1st	
_ambert, Jack, LB		NEA-1st	Hollics, Ellic, D1	NEA ZIIG		190	en.	
Mullins, Gerry, G	PFW-1st NEA-2nd		19	73				
Shell, Donnie, SS		NEA-1st	Gerela, Roy, K	FW-2nd	NEA-2nd	Reger, John, RLB	NEA-2nd,	UPI–2n
Silcii, Bollille, <b>GG</b>	PFW-1st	INEN ISC	Greene, Joe, DT		FW-1st	Stautner, Ernie, DT	NEA-2nd	NIEA O-
Stallworth, John, WR	AP-1st,	FW-1st		NEA-1st,	PFW-1st	Tracy, Tom, HB	AP-2nd, NYDN-2nd	
	NEA-1st,		Ham, Jack, LB		NEA-2nd		NTDN-2110	
Webster, Mike, C		FW-1st	Wagner, Mike, SS	PFW-1st		195	59	
	NEA-1st,	PFW-1st	19	72		Butler, Jack, DH	AP-1st.	NYDN-:
19	78						UPI-1st	
Blount, Mel, CB	AP-2nd		Gerela, Roy, K	AP-2nd, NEA-2nd	FW-2nd	Derby, Dean, DH		NYDN-:
Bradshaw, Terry, QB		FW-1st	Greene, Joe, DT	AP-1st,	FW-1st		UPI-1st	
brausriaw, rerry, <b>QD</b>	NEA-2nd,		dicerie, Joe, Di		PFW-1st	Layne, Bobby, <b>QB</b>	AP-2nd	
Ham, Jack, LB	AP-1st,		Ham, Jack, LB	FW-2nd		Orr, Jimmy, <b>RE</b> Reger, John, <b>LB</b>	AP-2nd	NYDN-2
	NEA-1st,	PFW-1st	Harris, Franco, RB	AP-2nd,	NEA-2nd	Stautner, Ernie, DE	AP-2nd, NFA-1st	INT DIN-2
Harris, Franco, FB	NEA-2nd		Russell, Andy, LB	AP-2nd,	FW-2nd	Ottadirici, Erriic, DE	NYDN-2nd	l.
Lambert, Jack, <b>LB</b>	NEA-2nd			NEA-2nd			UPI-2nd	
Shell, Donnie, SS	NEA-2nd	DW 4-4	Van Dyke, Bruce, RG	FW-2nd		Tarasovic, George, DE	UPI-2nd	
Swann, Lynn, <b>WR</b>	AP-1st, NEA-1st,	FW-1st	19	71		Varrichione, Frank, RT	NYDN-2nd	l
Nebster, Mike, C		FW-1st	Owner les BT	DW Owd	NEA Out	19!		
riosocoi, illino, e	NEA-1st,		Greene, Joe, DT	FW-2na,	NEA-2nd			
			19	70		Butler, Jack, RS		NEA-1s
19	77		Russell, Andy, LB	NEA-2nd		UPI-1st	NYDN-1st,	
Blount, Mel, CB	NEA-1st		Russell, Alluy, LB	NEA-ZIIU		Layne, Bobby, QB	AP-2nd,	NEA-2n
Greene, Joe, <b>DT</b>	AP-1st		190	69		Layrie, Dobby, QD	NYDN-2nd,	
Ham, Jack, <b>LB</b>	AP-1st, FV		Jefferson, Roy, SE	AD 1ct	NEA-1st		UPI-2nd	'
	NEA-1st, F		Jelierson, Roy, 3E	NYDN-1s		Orr, Jimmy, LE		UPI–2n
Harris, Franco, FB	AP-1st, FV NEA-1st, F		UPI-1st	111511 20	,	Stautner, Ernie, DE		NEA-2r
Swann, Lynn, WR	AP-2nd, Pl						NYDN-2nd	l,
Swarm, Lyrin, Wit	Al Zild, I i	W 13t	190	68		Manufations Front DT	UPI-1st	
19	76		Jefferson, Roy, SE	AP-2nd,	NEA-2nd	Varrichione, Frank, RT	NYDN-2nd	
Mel Blount, CB	NEA-2nd,	PFW-1st		UPI-2nd		19	57	
Glen Edwards, FS		NEA-2nd	Russell, Andy, LB	UPI-2nd		Butler, Jack, RS	AP-1st,	NEA-1s
loe Greene, DT	AP-2nd		190	86		Butter, Jack, R3	NYDN-1st,	
Jack Ham, LB	AP-1st,	FW-1st					UPI-1st	'
	NEA-1st,		Thomas, Clendon, LS	NYDN-2r	ıd	Stautner, Ernie, DE		NYDN-2
ranco Harris, FB	FW-2nd,		190	84		,,	,	
lack Lambert, <b>LB</b>		FW-1st						
Mike Wagner, SS	NEA-1st, AP-2nd	PFW-1st	Baker, John, DE	NYDN-2nd	t			
viine wagilel, 33	MF-ZIIU		Bradshaw, Charlie, OT	NEA-2nd NYDN-2nd				

## Steelers All-Pro

1956				
Butler, Jack, RS	AP-2nd,	NEA-2nd		
Dodrill, Dale, MG	NEA-2nd			
	NYDN-2nd,	UPI-2nd		
Stautner, Ernie, DT	AP-2nd, UPI-1st	NEA-1st		

Dodrill, Dale, MG AP-2nd, NEA-1st NYDN-1st, SN-1st, UPI-1st Stautner, Ernie, RG NYDN-2nd, SN-1st

Dodrill, Dale, MG AP-1st. NYDN-2nd UPI-2nd Stautner, Ernie, RG AP-2nd, NYDN-2nd I IPI-2nd Walsh, Bill, C AP-1st. NYDN-2nd UPI-1st

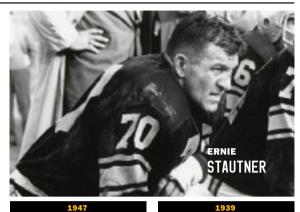
Dodrill, Dale, MG UPI-1st McPeak, Bill, DE UPI-2nd Stautner, Ernie, DT NYDN-2nd, UPI-2nd

Dodrill, Dale, MG AP-2nd Mathews, Ray, LH NYDN-2nd, UPI-2nd Shipkey, Jerry, LB AP-1st. NYDN-1st UPI-2nd Stautner, Ernie, DT AP-2nd, UPI-2nd Walsh, Bill, C UPI-1st

Geri, Joe, TB NYDN-2nd, UPI 2nd Shipkey, Jerry, LB AP-1st, NYDN-2nd

Hogan, Darrell, LB INS-1st AII-NFL/AAFC Walsh, Bill, C NYDN-2nd





Cherundolo, Chuck, C UPI-2nd Clement, Johnny, TB AP-2nd. PFI-2nd UPI-2nd Jansante, Val, LE NYDN-1st, UPI-2nd Mehelich, Charley, DE CHA-1st Moore, Red, LG UPI-1st

Dudley, Bill, TB CHA-1st All-NFL/AAFC AP-2nd, PFI-1st NYDN-1st, UPI-1st

Cherundolo, Chuck, C AP-2nd, INS-2nd NFL-2nd, NYDN-2nd Dudley, Bill, TB AP-1st, INS-1st NFL-1st.

NYDN-1st Simington, Milt, RG NYDN-1st, INS-2nd Jones, Art, WB AP-2nd

INS-1st Gentry, Byron, LG Basrak, Mike, C INS-2nd Gentry, Byron, LG UPI-1st White, Whizzer, TB CFM-1st. FW-1st INS-1st NFI -2nd NYDN-2nd, UPI-1st

Basrak, Mike, C UPI-1st, INS-2nd Gildea, Johnny, TB INS-2nd Karcis, Bull, FB NYDN-2nd

Niccolai, Armand, RT IIPI-2nd Rado, George, LG CDN\_2nd CFM-1st. UPI-2nd Niccolai, Armand, RT

GBPG-3rd

CDN-2nd

Oehler, Cap, C

**NFL All-Pro Team History** AP, Associated Press 1940-present 1923-26 CEM. Collver's Eve Magazine Collyer's Eye and The Baseball World Magazine; 1929-41 FW, Pro Football Writers of America 1938-40, 1966-present (in conjunction with Pro Football Weekly from 1992-2012) GBPG, Green Bay Press-Gazette 1923-31,1933-35 CHA, Chicago Herald-American 1939-41, 1943, 1945-48 INS. International News Service 1937-40, 1942-45, 1949 NEA, Newspaper Enterprise Association 1954-92 NFL, Official NFL Recognition 1931-42 PFW, Pro Football Weekly 1968-84, 1986-91 (FW selections, 1992-2012) SN, The Sporting News 1948, 1954-81, 1983-present UPI. United Press International 1958-96

DARRELL HNGAN

# Steelers First Team All-Pro (By Selections)



6			
Jack Lambert, LB		1070	1980
Jack Lambert, LB	1976, 1981.	1979, 1982.	
leal: Hom. I.D.	1981,		
Jack Ham, <b>LB</b>	1974,		1979
Dermontti Dawson, C-G		1994.	1995
Deminimi Dawson, C-G	1996.	,	
Alan Faneca, G-T	2001,	,	
Aldii Talicoa, G-1	2005.	2006,	
	2000,	2000,	2001
5			
Mike Webster, C-G	1978,	1979	
	1980,		1983
Rod Woodson, DB	1989,	1990	
	1992,	1993,	1994
4			
<u> </u>			
Joe Greene, DT	1972,	1973	
	1974,	1977	
Troy Polamalu, DB	2005,	2008	
	2010,	2011	
Antonio Brown, WR	2014,	2015	
	2016,	2017	
3			
Donnie Shell, DB	1979,	1980,	1982
Greg Lloyd, LB	1993,	1994,	1995
Jack Butler, DB	1957,	1958,	1959
Cameron Heyward, DE	2017,	2019,	2022
T.J. Watt, OLB	2019,	2020,	2002
2			
Maurkice Pouncey, C	2011,	2014	
L.C. Greenwood, <b>DE</b>	1974,	1975	
Mel Blount, DB	1975,	1981	
James Harrison, ROLB	2008.	2010	
David DeCastro, G	2015,	2017	
	1951.	1952	
Jerry Shipkey, LB-FB-DB Le'Veon Bell, RB	1951, 2014.	1952 2017	

1	
Franco Harris, RB	1977
Ernie Stautner, DT-DE-G	1958
Carnell Lake, DB	1997
Jerome Bettis, RB	1996
Dale Dodrill, MG-LB	1954
John Stallworth, WR	1979
Jason Gildon, LB	2001
Lynn Swann, WR	1978
Terry Bradshaw, QB	1978
Joey Porter, LB	2002
Roy Jefferson, WR-SE	1969
Byron Gentry, G	1938
Bill Walsh, C	1954
James Farrior, LB	2004
Barry Foster, RB	1992
Kevin Greene, LB-DE	1994
Levon Kirkland, LB	1997
Joe Geri, TB-HB	1950
Jeff Hartings, C-G	2004
Bill Dudley, HB-TB-QB	1942
Chad Brown, LB	1996
Whizzer White, TB-HB	1938
Mike Basrak, C	1937

### 2000

Steelers MVP, Pro Football Writers' "The Chief Award"

K Kris Brow

AFC Special Teams Player of the Week (Week 8)

IR Jason Gild

AFC Defensive Player of the Week (Week 13), Selected to the

**LB Joey Porte** 

AFC Defensive Player of the Month (October)

Ed Block Courage Award

**FB Dan Kreide** 

Joe Greene Great Performance Award

**CB Hank Pote** 

Pro Football Weekly All-Rookie Team (Punt-Returner)

## 2001

The Football News AFC Coach of the Year

ASSISTANT COACH Mike Mulari

PFW/PFWA Assistant Coach of the Year

**RB Jerome Bettis** 

Walter Payton NFL Man of the Year, AFC Offensive Player of the Month (October), Miller Lite Steelers Man of the Year, Selected to the Pro Bowl

**OG Alan Fa** 

Associated Press All-Pro First Team, Selected to the Pro Bowl

0B Kordell Stewa

Steelers MVP, PFW/PFWA Most Improved Player of the Year, AFC Offensive Player of the Week (Week 14), Miller Lite NFL Player of the Week (Week 14), AFC Offensive Player of the Month (December), Selected to the Pro Bowl

**LB Joev Porte** 

AFC Defensive Player of the Week (Week 6)

ndrell Bell

NFL Defensive Rookie of the Year, NFL Defensive Rookie of the Month (October), NFL Defensive Rookie of the Month (November), Associated Press All-Pro Second Team, Sporting News Defensive Rookie of the Year, The Football News Defensive Rookie of the Year, PFW/PFWA Defensive Rookie of the Year, Football Digest Defensive Rookie of the Year, Sports Illustrated Rookie of the Year, PFW/PFWA All-Rookie Team, Joe Greene Great Performance Award, Selected to the Pro Bowl

LR Jason Gilde

Associated Press All-Pro First Team, AFC Defensive Player of the Week (Week 9), Selected to the Pro Bowl

**WR Troy Edwards** 

AFC Special Teams Player of the Week (Week 11)

Pro Football Writers' "The Chief Award"

Associated Press All-Pro Second Team

**WR Hines Ward** 

Selected to the Pro Bowl

### 2002

Associated Press All-Pro First Team, Pro Football Weekly All-AFC, Pro Football Weekly All-NFL, USA Today Sports Weekly All-Pro, Selected to the Pro Bowl

IR Jason Gild

AFC Defensive Player of the Month (December), Selected to the Pro Rowl

**QB Tommy Ma** 

Associated Press Comeback Player of the Year, PFW/PFWA Comeback Player of the Year, Football Digest Most Improved Player

**LB Joey Porter** 

Associated Press All-Pro First Team, Steelers co-MVP AFC Defensive Player of the Week (Week 2), Pro Football Weekly All-AFC, Pro Football Weekly All-NFL, Selected to the Pro Bowl

WR Antwaan Randle El

Pro Football Weekly All-Rookie Team (Punt Returner), AFC Special Teams Player of the Week (Week 8), AFC Special Teams Player of the Week (Wild Card Week)

PK Jeff Reed

AFC Special Teams Player of the Week (Week 13), AFC Special Teams Player of the Month (December)

**OG Kendall Sim** 

Joe Greene Great Performance Award, Pro Football Weekly All-Rookie Team

**WR Hines Ward** 

Associated Press All-Pro Second Team, Steelers co-MVP, Pro Football Writers' "The Chief Award", Pro Football Weekly All-AFC, Selected to the Pro Bowl

CB Dewayne Washing

Steelers Walter Payton Man of the Year

# 2003

OG Alan Fa

Associated Press All-Pro Second Team, Selected to the Pro

I B J

AFC Defensive Player of the Week (Week 10)

Pro Football Writers' "The Chief Award"

**QB Tommy Maddox** 

AFC Offensive Player of the Week (Week 1)

Joe Greene Great Performance Award

WR Antwaan Randle AFC Special Teams Player of the Week (Week 8)

**WR Hines Ward** 

Associated Press All-Pro Second Team, Steelers MVP, Selected to the Pro Bowl

CR Dewayne

Steelers Walter Payton Man of the Year

**NT Casey Hampton** 

Selected to the Pro Bowl

## 2004

### **HEAD COACH BIII Cowl**

The Sporting News Coach of the Year, Football Digest Coach

### **DEFENSIVE COORDINATOR Dick LeBeau**

Pro Football Weekly Assistant Coach of the Year

### **RB Jerome Bettis**

FedEx Ground Player of the Week (Week 9), AFC Offensive Player of the Week (Week 9), Levitra Play of the Week (10-yard TD pass to Jerame Tuman against the New York Jets in Week 14), Pro Football Writers' "The Chief Award", Selected to the Pro Bowl

### **WR Plaxico Burres**

Levitra Play of the Week (Four-yard touchdown reception against New England in Week 8)

### **OG Alan Faneca**

Associated Press All-Pro First Team, Pro Football Weekly All-AFC, Pro Football Weekly All-NFL, Selected to the Pro Bowl **LB James Farrior** 

Associated Press All-Pro First Team, Pro Football Weekly All-NFL, Pro Football Weekly All-AFC, AFC Defensive Player of the Week (Week 6), Steelers MVP, Selected to the Pro Bowl P Chris Gardock AFC Special Teams Player of the Week (Week 11), AFC Special

# Teams Player of the Week (Week 14)

**LB James Harriso** Levitra Play of the Week (18-yard fumble return for a touchdown against Buffalo in Week 17)

### C Jeff Hartin

Associated Press All-Pro First Team, Pro Football Weekly All-NFL, Selected to the Pro Bowl

Associated Press All-Pro Second Team, Pro Football Weekly All-AFC, Levitra Play of the Week (26-yard INT return for a TD against Cincinnati in Week 4), AFC Defensive Player of the Week (Week 10), Selected to the Pro Bowl

### **LB Joev Porter**

Associated Press All-Pro Second Team, Pro Football Weekly All-AFC, AFC Defensive Player of the Week (Week 8), Selected to the Pro Bowl

### K Jeff Reed

AFC Special Teams Player of the Week (Week 17), AFC Special Teams Player of the Month (Dec./Jan.)

Associated Press Offensive Rookie of the Year, Sports Illustrated Rookie of the Year, The Sporting News Rookie of the Year, PFW/PFWA Offensive Rookie of the Year, Football Digest Offensive Rookie of the Year, PFW/PFWA All-Rookie Team, Pepsi Rookie of the Year, Pepsi NFL Rookie of the Week (Weeks 3-6, 8, 9, 11, 13 & 16), AFC Offensive Player of the Week (Week 6), NFL Rookie of the Month (October), Joe Greene Great Performance Award

### RB Duce Stale

Steelers Walter Payton Man of the Year

Levitra Play of the Week (21-yard fumble recovery vs. Dallas in Week 6)

## **WR Hines Wa**

Associated Press All-Pro Second Team, AFC Player of the Month (September), Selected to the Pro Bowl

## **DE Aaron Smith**

Selected to the Pro Bowl

### **OT Marvel Smith**

Selected to the Pro Bowl



## 2005

Sunday ESPN NFL Primetime Game Ball (Week 7)

### **RR Jerome Bettis**

FedEx Ground Player of the Week (Week 14), AFC Offensive Player of the Week (Week 14), Sunday ESPN NFL Primetime Game Ball (Week 14)

Associated Press All-Pro First Team, Pro Football Weekly All-NFL Team, Pro Football Writers' "The Chief Award", Selected to the Pro Bowl

## **NT Casey Hampton**

Co-Steelers MVP, Selected to the Pro Bowl

USA Today All-Joe Team FB Dan Kreid

USA Today All-Joe Team

### TE Heath Miller

AFC Offensive Rookie of the Month (October), AFC Offensive Rookie of the Week (Week 8), Diet Pepsi NFL Rookie of the Week (Week 8), PFW/PFWA All-Rookie Team, Joe Greene Great Performance Award

# **RB Willie Park**

AFC Offensive Player of the Week (Week 1), FedEx Ground Player of the Week (Week 1)

## S Troy Pola

Associated Press All-Pro Second Team, Pro Football Weekly All-NFL Team, Selected to the Pro Bowl

### **LB Joey Porter**

Associated Press All-Pro Second Team, AFC Defensive Player of the Week (Week 16), Selected to the Pro Bowl

# WR/PR Antwaan Randle El

Pro Football Weekly All-NFL Team (Punt Returner), USA Today All-Joe Team, Steelers Walter Payton Man of the Year

### QB Ben Roethlisberger Sunday ESPN NFL Primetime Game Ball (Wild Card Week),

Sunday ESPN NFL Primetime Game Ball (Divisional Playoffs). Sunday ESPN NFL Primetime Game Ball (AFC Championship Week)

### WR Hines Ward

Super Bowl XL MVP, Co-Steelers MVP, AFC Offensive Player of the Week (Week 10)

## C Jeff Hartings

Selected to the Pro Bowl

### 2006

### **OB Charlie Bat**

Steelers Walter Payton Man of the Year

### **OG Alan Fan**

Associated Press All-Pro First Team, Pro Football Weekly All-NFL team, Pro Football Weekly All-AFC team, USA Today Sports Weekly All-Pro, Selected to the Pro Bowl

### **WR Santonio Holme**

Joe Greene Great Performance Award, Diet Pepsi NFL Rookie of the Week (Week 6), Diet Pepsi NFL Rookie of the Week (Week 11)

### DF Brott Kois

Co-recipient of the Pro Football Writers' "The Chief Award"

### RB Willie Parke

Steelers MVP, AFC Offensive Player of the Week (Week 10), Selected to the Pro Bowl

### Troy Polamalu

AFC Defensive Player of the Week (Week 6), Selected to the

### **CB Deshea Townsend**

Co-recipient of the Pro Football Writers' "The Chief Award"

### **NT Casey Hampton**

Selected to the Pro Bowl

### 2007

Motorola Coach of the Week (Week 1), Motorola Coach of the Week (Week 3)

### **OG Alan Fane**

Associated Press All-Pro First Team, Pro Football Writers' "The Chief Award", PFW/PFWA All-AFC, Selected to the Pro Bowl

Steelers MVP, GMC Defensive Player of the Week (Week 9), AFC Defensive Player of the Month (November), Associated Press All-Pro Second Team, PFW/PFWA All-AFC, Selected to the Pro Bowl

FedEx Ground Player of the Week (Week 8), PFW/PFWA All-AFC, Selected to the Pro Bowl

### S Troy Polamalı

Associated Press All-Pro Second Team, Selected to the Pro

FedEx Air Player of the Week (Week 9), FedEx Air Player of the Week (Week 16), AFC Offensive Player of the Week (Week 10), AFC Offensive Player of the Week (Week 16), Selected to the Pro Rowl

### P Daniel Se

Joe Greene Great Performance Award, PFW/PFWA All-Rookie Team

# CB Ike Taylor

AFC Defensive Player of the Week (Week 5), GMC Defensive Player of the Week (Week 5)

# WR Hines Ward

Steelers Walter Payton Man of the Year

### **NT Casev Hampton**

Selected to the Pro Bowl

### 2008

### **HEAD COACH Mike Tor**

Motorola Coach of the Week (Week 5), Motorola Coach of the Week (Week 9), Motorola Coach of the Week (Week 13), Motorola Coach of the Year

### DEFENSIVE COORDINATOR Dick LoRos

Pro Football Weekly Assistant Coach of the Year, USA Today All-Joe Team Defensive Coordinator

# ASSISTANT COACH Keith B

Pro Football Weekly Linebackers Coach of the Year

Joe Greene Great Performance Award

### one Carte

AFC Defensive Player of the Week (Week 17), GMC Sierra Defensive Player of the Week (Week 17)

### S Ryan Clark

Ed Block Courage Award, Pro Football Writers' "The Chief Award", USA Today All-Joe Team

### LB James Farrior

Associated Press All-Pro Second Team, Selected to the Pro Bowl

### LB Larry Foote

USA Today All-Joe Team

Steelers MVP, Associated Press Defensive Player of the Year, Associated Press All-Pro First Team, PFW/PFWA Defensive Player of the Year, PFW/PFWA All-NFL, PFW/PFWA All-AFC, The Sporting News All-Pro, Sports Illustrated All-Pro, NFL Alumni Linebacker of the Year, GMC Sierra Defensive Player of the Year, AFC Defensive Player of the Week (Week 11), GMC Sierra Defensive Player of the Week (Week 11), GMC Sierra Defensive Player of the Week (Week 13), Selected to the Pro Bowl

# **C Justin Hartwig**

USA Today All-Joe Team

Super Bowl XLIII MVP

### TE Heath Mil

USA Today All-Joe Team

# RB Willie Parker

AFC Offensive Player of the Week (Week 1)

Associated Press All-Pro First Team, AFC Defensive Player of the Week (Week 2), GMC Sierra Defensive Player of the Week (Week 2), Pro Football Weekly Midseason All-Pro Team, PFW/ PFWA All-NFL, PFW/PFWA All-AFC, The Sporting News All-Pro, Sports Illustrated All-Pro, Selected to the Pro Bowl

AFC Special Teams Player of the Week (Week 4)

AFC Offensive Player of the Week (Week 5), FedEx Air Player of the Week (Week 5)

### **DE Aaron Smith**

AFC Defensive Player of the Week (Week 15), USA Today

### CR Deshea Town

GMC Sierra Defensive Player of the Week (Week 14)

Steelers Walter Payton Man of the Year

## arr W

GMC Sierra Defensive Player of the Week (Week 1), GMC Sierra Defensive Player of the Week (Week 7)

# 2009

### **S Tyrone Carte**

AFC Defensive Player of the Week (Week 9)

### LB James Farrior

Pro Football Writers' "The Chief Award"

### **LB James Harris**

AFC Defensive Player of the Week (Week 5), AFC Defensive Player of the Month (October), Pro Football Weekly's Mid-Season All-Pro Team, Selected to the Pro Bowl

### ard Mo

AFC Offensive Player of the Week (Week 4)

AFC Special Teams Player of the Week (Week 1)

## QB Ben Roethlisberge

Steelers MVP, AFC Offensive Player of the Week (Week 15)

# **WR Mike Wallace**

Joe Greene Great Performance Award, Pepsi NFL Rookie of the Week (Week 9), Pepsi NFL Rookie of the Week (Week 15) OT Max Starks

Steelers Walter Payton Man of the Year

# **WR Hines Ward**

Ed Block Courage Award

AFC Defensive Player of the Week (Week 16), Selected to the

### NT Casev Hamp

Selected to the Pro Bowl

### TE Heath Miller

Selected to the Pro Bowl

### 2010

Steelers MVP, Pro Football Weekly's Midseason All-Pro Team, AFC Defensive Player of the Week (Week 13), AFC Defensive Player of the Week (Week 14), Steelers MVP and Walter Payton Man of the Year, Sporting News' All-Pro Defense, NFL 101 AFC Defensive Player of the Year, Associated Press All-Pro First Team, AP NFL Defensive Player of the Year, Sports Illustrated All-Pro, Selected to the Pro Bowl

# LB James Harrison

AFC Defensive Player of the Week (Week 2), Pro Football Weekly's Midseason All-Pro Team, Sporting News' All-Pro Defense, Associated Press All-Pro First Team, PFW/PFWA All-NFL Team, Selected to the Pro Bowl

### C Maurkice Pour

Pro Football Weekly's Midseason All-Pro Team, Joe Greene Great Performance Award, Sporting News' All-Rookie Team, PFW/PFWA All-Rookie, Selected to the Pro Bowl

Pro Football Writers' "The Chief Award", AFC Offensive Player of the Week (Week 17)

### LB Lawrence Tir

AFC Defensive Player of the Week (Week 6), Pro Football Weekly's Midseason All-Pro Team, Sports Illustrated All-Pro

## **WR Emmanuel Sanders**

AFC Special Teams Player of the Week (Week 7)

## DF Brett Keisel

Selected to the Pro Bowl

## 2011

### WR Antonio Brown

AFC Special Teams Player of the Week (Week 12), Steelers MVP, Selected to the Pro Bowl

Pro Football Writers' "The Chief Award"

### OT Marcus Gilb

Joe Greene Great Performance Award

### DE Brett Keise

Steelers Walter Payton Man of the Year

AFC Offensive Player of the Week (Week 6)

### TF Heath Mille

USA Football's All-Fundamentals Team

## S Troy Pola

Pro Football Weekly's Midseason All-Pro Team, AFC Defensive Player of the Week (Week 17), Associated Press All-Pro First Team, Pro Football Weekly/Professional Football Writers of America's All-NFL Team, Selected to the Pro Bowl

Associated Press All-Pro First Team, Pro Football Weekly/Professional Football Writers of America's All-NFL Team, Selected to the Pro Bowl

AFC Offensive Player of the Week (Week 5), AFC Offensive Player of the Week (Week 8), FedEx Air & Ground Player of the Week (Week 8), Selected to the Pro Bowl

# LB LaMarr Woodley

AFC Defensive Player of the Month (October), Pro Football Weekly's Midseason All-Pro Team

## S Rvan Clark

Selected to the Pro Bowl

# **LB James Harrison**

Selected to the Pro Bowl

### Selected to the Pro Bowl

# 2012

Ed Block Courage Award

# K Shaun Suishan

AFC Special Teams Player of the Week (Week 5), AFC Special Teams Player of the Week (Week 13)

Steelers Walter Payton Man of the Year

Steelers MVP Selected to the Pro Bowl

# **CB Ike Taylor**

AFC Defensive Player of the Week (Week 9 at Giants)

2012 USA Football's All-Fundamentals Team, Associated Press All-Pro Second Team, Sporting News All-Pro, Selected to the Pro Rowl

## **NT Casey Hampt**

"The Chief Award" Pro Football Writers'

# **OT Mike Adams**

Joe Greene Great Performance Award

2012 USA Football's All-Fundamentals Team

### **LB Lawrence Tin**

Sports Illustrated All-Pro

Byron "Whizzer" White Award (NFLPA)

## 2013

AFC Offensive Player of the Week (Week 11), FedEx Air Player of the Week (Week 11), AFC Offensive Player of the Month (November), Steelers Walter Payton Man of the Year

AFC Special Teams Player of the Week (Week 7)

### **TE Heath Miller**

Ed Block Courage Award

AFC Defensive Player of the Week (Week 12), Selected to the Pro Rowl

## RB Le'Veon Bell

**CB Ike Taylor** 

Joe Greene Great Performance Award, Pepsi Next NFL Rookie of the Week (Week 16)

Pro Football Writers' "The Chief Award"

Steelers MVP, 2014, Associated Press All-Pro Second Team, PFWA All-AFC Team, Selected to the Pro Bowl

## WR Jerricho Cotchery

USA Today All-Joe Team

## 2014

AFC Offensive Player of the Week (Week 8), AFC Offensive Player of the Week (Week 9), FedEx Air Player of the Week (Week 9), Selected to the Pro Bowl, Selected to the Pro Bowl

## RB Le'Veon Bell

FedEx Ground Player of the Week (Week 3), FedEx Ground Player of the Week (Week 11), AFC Offensive Player of the Week (Week 14), Steelers MVP, Associated Press All-Pro First Team, PFWA All-NFL Team, PFWA All-AFC Team, PFWA Most Improved Player of the Year, NFL 101 AFC Co-Offensive Player of the Year, FedEx Ground Player of the Year, NFL.com Fantasy Player of the Year, ESPN.com AFC North Most Valuable Player, Selected to the Pro Bowl

### **WR Antonio Bro**

Special Teams Player of the Week (Week 17), Offensive Player of the Month (December), Associated Press All-Pro First Team. PFWA All-NFL Team. PFWA All-AFC Team. NFL 101 AFC Co-Offensive Player of the Year, ESPN.com AFC North Offensive Player of the Year, Dapper Dan Sportsman of the Year, Selected to the Pro Bowl

# C Maurkice Pounc

Associated Press All-Pro First Team, Selected to the Pro Bowl

# **DT Cameron Heyward**

Pro Football Writers' "The Chief Award"

Joe Greene Great Performance Award

# Steelers Walter Payton Man of the Year

**LB Sean Spence** 

Ed Block Courage Award LB Lawrence Timn

Associated Press All-Pro Second Team, Selected to the Pro Bowl

# 2015

AFC Offensive Player of the Week (Week 2), AFC Offensive Player of the Week (Week 10), FedEx Air Player of the Week (Week 10), FedEx Air Player of the Week (Week 13), FedEx Air Player of the Week (Week 15), Selected to the Pro Bowl

### WR Antonio B

Castrol Edge Clutch Performer of the Week (Week 9), AFC Special Teams Player of the Week (Week 13), AFC Offensive Player of the Month (November), AFC Offensive Player of the Week (Week 15), Castrol Edge Clutch Performer of the Week (Week 15), AFC Offensive Player of the Month (December/ January), Associated Press All-Pro First Team, Sporting News All-Pro, All-NFL Team and All-AFC Team, NFL.com Fantasy Player of the Year, Courtyard's Greatness on the Road Award, Selected to the Pro Bowl

### David DeCastro

Associated Press All-Pro First Team, All-AFC Team, Selected to the Pro Bowl

### **RB DeAngelo Williams**

FedEx Ground Player of the Week (Week 9), FedEx Ground Player of the Week (Week 13)

## DT

Steelers Walter Payton Man of the Year

## G Rs

Pro Football Writers' "The Chief Award" CB William Gay

### Ed Block Courage Award

K Chris Boswell AFC Special Teams Player of the Week (Week 6), AFC Special Teams Player of the Month (December/January)

## LB Bud Dupre

loe Greene Great Performance Award, Gil Brandt's NEL All-Rookie Team

# 2016

### RB Le

Associated Press All-Pro Second-Team, PFWA All-AFC Team, Steelers' MVP, AFC Offensive Player of the Month (December/ January), AFC Offensive Player of the Week (Week 14), FedEx Ground Player of the Week (Week 14), Courtyard's Greatness on the Road™ Award, Selected to the Pro Bowl

# WR Antonio Brown

Associated Press All-Pro First-Team, PFWA All-NFL Team, PFWA All-AFC Team, Sporting News All-Pro, Castrol Edge Clutch Performer of the Week (Week 16), Selected to the Pro Bowl

# **G David DeCastro**

Associated Press All-Pro Second-Team, Selected to the Pro

AFC Offensive Player of the Week (Week 1), FedEx Ground Player of the Week (Week 1)

### QB Ben Roethlisberg

AFC Offensive Player of the Week (Week 4), FedEx Air Player of the Week (Week 5), Selected to the Pro Bowl

# **DE Stephon Tuit!**

AFC Defensive Player of the Week (Week 11)

## LB Rvan Shazio

Selected as a Pro Bowl Alternate

### C Maurkice Pouncey

Ed Block Courage Award, Selected to the Pro Bowl

Pro Football Writers' "The Chief Award"

Joe Greene Great Performance Award, Gil Brandt's NFL All-Rookie Team

## 2017

### **OB Ben Roethlis**

AFC Offensive Player of the Week (Week 14), FedEx Air Player of the Week (Week 14), Selected to the Pro Bowl

FedEx Ground Player of the Week (Week 4), AFC Offensive Player of the Week (Week 6), AFC Offensive Player of the Month (December), Associated Press All-Pro First-Team (Flex). Associated Press All-Pro Second-Team (RB), PFWA All-NFL and All-AFC Team, Selected to the Pro Bowl

AFC Offensive Player of the Week (Week 11), Catrol Edge Clutch Performer of the Week (Week 12), Steelers MVP, Associated Press All-Pro-First-Team, PFWA All-NFL and All-AFC Team, Selected to the Pro Bowl

### G David DeCastro

Pro Football Writers "The Chief Award", Associated Press All-Pro First-Team, PFWA All-NFL and All-AFC Team, Selected

PFWA All-AFC Team, Selected to the Pro Bowl

### ndro Villanue

PFWA All-AFC Team, Selected to the Pro Bowl

Selected as a Pro Bowl Alternate

### WR JuJu Smith-Schuste

Joe Green Great Performance Award, AFC Offensive Player of the Week (Week 8), AFC Special Teams Player of the Week (Week 17), PFWA All-Rookie Team

### **DT Cameron Heyward**

AFC Defensive Player of the Week (Week 4), AFC Defensive Player of the Week (Week 12), Associated Press All-Pro First-Team, Selected as a Pro Bowl Alternate

PFWA All-AFC Team, Selected to the Pro Bowl

Ed Block Courage Award

AFC Defensive Player of the Week (Week 16)

# LB T.J. Watt

PFWA All-Rookie Team

AFC Special Teams Player of the Week (Week 13), Selected to the Pro Bowl



### 2018

## WR Antonio Brown

Pro Bowl Selection

### RR Is mes Conn

Pro Bowl Selection, FedEx Ground NFL Player of the Week (Week 1), AFC Offensive Player of the Week (Week 8), AFC Offensive Player of the Month (October), FedEx Ground NFL Player of the Week (Week 8)

# G David De

Pro Bowl Selection

Joe Greene Great Performance Award

### CR Ioe Ha

Pro Football Writers' "The Chief Award", AFC Defensive Player of the Week (Week 15)

### DT Cameron Heyward

Pro Rowl Selection

Pro Bowl Selection, Associated Press All-Pro Second Team, PFWA All-AFC Team

### **OB Ben Roethlish**

AFC Offensive Player of the Week (Week 3), AFC Offensive Player of the Week (Week 10)

Pepsi Rookie of the Week (Week 15)

Ed Block Courage Award

## WR JuJu Smith-Schuste

Steelers' MVP. Selected as a Pro Bowl alternate

### **OT Alejandro Villanue** Pro Bowl Selection

LB T.J. Watt

### AFC Defensive Player of the Week (Week 1), AFC Defensive Player of the Week (Week 5), Selected as a Pro Bowl alternate

# 2019

AFC Defensive Player of the Week (Week 6), PFWA All-Rookie Team, Joe Greene Great Performance Award

Ed Block Courage Award, Art Rooney Sportmanship Award Nominee, AFC Offensive Player of the Week (Week 8)

# G David DeCastro

Salute to Service Award Nominee, Selected to the Pro-Bowl

## LB Bud Dupre

AFC Defensive Player of the Week (Week 9)

## S Minkah Fitzp

Selected to the Pro-Bowl, Associated Press First Team All-Pro. Sporting News All-Pro, PFWA All-NFL Team, PFWA All-AFC Team

# **CB Joe Haden**

Selected as a Pro Bowl Alternate

Dapper Dan Sportsman of the Year, PFWA "The Chief Award". Selected to the Pro-Bowl, Associated Press First Team All-Pro, Sporting News All-Pro, PFWA All-NFL Team, PFWA All-AFC Team

AFC Special Teams Player of the Week (Week 14), Associated Press Second Team All-Pro, PFWA All-AFC Team

### **C Maurkice Pounce**

Selected to the Pro-Bowl, Walter Payton Man of the Year Nominee

Steelers' MVP, Selected to the Pro-Bowl, AFC Defensive Player of the Month (November), Associated Press First Team All-Pro, Sporting News All-Pro, PFWA All-NFL Team, PFWA All-AFC Team

### 2020

### **WR Chase Claypoo**

Joe Greene Great Performance Award, AFC Offensive Player of the Week (Week 5), PFWA All-Rookie Team

**G David DeCastro** Selected to the Pro-Bowl

### S Minkah Fitzpatri

Selected to the Pro-Bowl, Associated Press First Team All-Pro, Sporting News All-Pro, PFWA All-NFL Team, PFWA All-AFC Team

### **DT Cam Heyward**

Art Rooney Sportmanship Award Nominee, Selected to the Pro-Bowl, Associated Press Second Team All-Pro, Sporting News All-Pro, PFWA All-NFL Team, PFWA All-AFC Team

## TE Vance McDonald

Selected to the Pro-Bowl, Walter Payton Man of the Year

Selected to the Pro-Bowl

## QB Ben Roethlisberge

PFWA "The Chief Award"

# **DE Stephon Tuitt**

Ed Block Courage Award

Steelers' MVP, Selected to the Pro-Bowl, AFC Defensive Player of the Week (Week 2), AFC Defensive Player of the Month (September), AFC Defensive Player of the Month (November), Deacon Jones Award, 101 Awards AFC Defensive Player of the Year, Associated Press First Team All-Pro, Sporting News All-Pro, PFWA All-NFL Team, PFWA All-AFC Team

### 2021

Ed Block Courage Award

### **RB Najee Harris**

Joe Greene Great Performance Award, Selected to the Pro-Bowl, PFWA All-Rookie Team, NFL Rookie of the Month (November)

PFWA All-Rookie Team

# DT Cam Heywar

Walter Payton Man of the Year Nominee, PFWA "The Chief Award', Selected to the Pro-Bowl, Associated Press First Team All-Pro, PFF All-Pro, PFWA All-NFL Team, PFWA All-AFC Team

### WR Diontae Johnso

Selected to the Pro-Bowl

# QB Ben Roethlisber

Art Rooney Sportmanship Award Nominee

## IR T.J. Watt

Associated Press Defensive Player of the Year presented by Castrol EDGE, PFWA Defensive Player of the Year, Sporting News Defensive Player of the Year, Steelers' MVP, Selected to the Pro-Bowl, AFC Defensive Player of the Week (Week 6), AFC Defensive Player of the Week (Week 13), AFC Defensive Player of the Week (Week 17), Deacon Jones Award, 101 Awards AFC Defensive Player of the Year, Associated Press First Team All-Pro, PFWA All-NFL Team, PFWA All-AFC Team, Sporting News First Team All-Pro



"THE	CHIEF AWARD"		
1988	Dan Rooney	2005	Alan Faneca
1989	Dwayne Woodruff	2006	Brett Keisel
1990	Merril Hoge		Deshea Townsend
1991	Gerald Williams	2007	Alan Faneca
1992	Tunch Ilkin	2008	Ryan Clark
1993	D.J. Johnson	2009	James Farrior
1994	Rod Woodson	2010	Ben Roethlisberger
1995	Levon Kirkland	2011	James Farrior
1996	Chad Brown	2012	Casey Hampton
1997	Darren Perry	2013	Ike Taylor
1998	Jerome Bettis	2014	Cameron Heyward
1999	Lee Flowers	2015	Ramon Foster
2000	Jerome Bettis	2016	Arthur Moats
	Deshea Townsend	2017	David DeCastro
2001	Lee Flowers	2018	Joe Haden
2002	Hines Ward	2019	Cameron Heyward
2003	Mike Logan	2020	Ben Roethlisberger
2004	Jerome Bettis	2021	Cameron Heyward


"JOE	GRI	EENE GREAT PERFO	IRMANC	E AN	WARD"
1984	WR	Louis Lipps	2004	QB	Ben Roethlisberger
1985	Р	Harry Newsome	2005	TE	Heath Miller
1986	LB	Anthony Henton	2006	WR	Santonio Holmes
1987	CB	Delton Hall	2007	Р	Daniel Sepulveda
1988	RB	Warren Williams	2008	LB	Patrick Bailey
1989	SS	Carnell Lake	2009	WR	Mike Wallace
1990	TE	Eric Green	2010	С	Maurkice Pouncey
1991	TE	Adrian Cooper	2011	OT	Marcus Gilbert
1992	FS	Darren Perry	2012	OT	Mike Adams
1993	LB	Chad Brown	2013	RB	Le'Veon Bell
1994	RB	Bam Morris	2014	WR	Martavis Bryant
1995	QB	Kordell Stewart	2015	LB	Bud Dupree
1996	FB	Jon Witman	2016	S	Sean Davis
1998	OG	Alan Faneca	2017	WR	JuJu Smith-Schuster
1999	WR	Troy Edwards	2018	S	Terrell Edmunds
2000	FB	Dan Kreider	2019	LB	Devin Bush
2001	LB	Kendrell Bell	2020	WR	Chase Claypool
2002	OG	Kendall Simmons	2021	RB	Najee Harris
2003	S	Troy Polamalu			

2019	LB LB	T.J. Watt
2018	WR	JuJu Smith-Schuster
2017	WR	Antonio Brown
2016	RB	Le'Veon Bell
2015	WR	Antonio Brown
2014	RB	Le'Veon Bell
2013	WR	Antonio Brown
2012	TE	Heath Miller
2011	WR	Antonio Brown
2010	S	Troy Polamalu
2009	QB	Ben Roethlisberger
2008	LB	James Harrison
2007	LB	James Harrison
2006	RB	Willie Parker
	WR	Hines Ward
2005	NT	Casey Hampton
2004	LB	James Farrior
2003	WR	Hines Ward
	WR	Hines Ward
2002	LB	Joey Porter
2001	QB	Kordell Stewart
2000	RB	Jerome Bettis
1999	LB	Levon Kirkland
1998	LB	Levon Kirkland
1997	RB	Jerome Bettis
1996	RB	Jerome Bettis
1995	QB	Neil O'Donnell
1994	LB	Greg Lloyd
1993	СВ	Rod Woodson
1992	RB	Barry Foster
1991	LB	Greg Lloyd
1990	СВ	Rod Woodson
1989	WR	Louis Lipps
	СВ	Rod Woodson
1988	LB	David Little
1987	LB	Mike Merriweather
1986	LB	Bryan Hinkle
1985	WR	Louis Lipps
1984	WR	John Stallworth
1983	PK	Gary Anderson
1982	СВ	Dwayne Woodruff
1981	LB	Jack Lambert
1980	SS	Donnie Shell
1979	WR	John Stallworth
1978	QB	Terry Bradshaw
1977	QB	Terry Bradshaw
1976	LB	Jack Lambert
1975	СВ	Mel Blount
1974	S	Glen Edwards
1973	WR	Ron Shanklin
1972	RB	Franco Harris
1971	LB	Andy Russell
1970	DT	Joe Greene
1969	WR	Roy Jefferson
STEELE	RS MVPS	

Current players in bold.

A	
Abercrombie, Walter [RB], Baylor	1982-87
Adamchik, Ed [T], Pitt	1967
Adams, Bob [TE], Pacific	1969-71
Adams, Flozell [OT], Michigan State	2010
Adams, Mike [OT], Ohio State	2012-15
Adams, Mike [WR], Texas	1997
Adams, Montravius [DL], Auburn	2021
Adams, Paul [C], Morehead Teachers	1947
Adeniyi, Olasunkanmi [LB], Toledo	2018-20
Agajanian, Ben [K], New Mexico	1945
Alban, Dick [E], Northwestern	1956-59
Alberghini, Tom [G], Holy Cross	1945
Albrecht, Art [C/OT], Wisconsin	1942
Alderton, John [E], Maryland	1953
Alexander, Brent [S], Tennessee State	2000-03
Allen, Brian [CB], Utah	2017-18
Allen, Chuck [LB], Washington	1970-71
Allen, Cortez [CB], The Citadel	2011-15
Allen, Dwane [LB], Santa Ana	1965
Allen, Jim [DB], UCLA	1974-77
Allen, Lou [T], Duke	1950-51
Allen, Marcus [LB], Penn State	2018-21
Allen, Will [S], Ohio State	2010-15
Alley, Don [WR], Adams State	1969
Allred, John [TE], Southern Cal.	2002
Alston, Lyneal [WR], Southern Mississipp	i 1987
Alualu, Tyson [DE], Cal	2017-21
Andabaker, Rudy [G], Pitt	1952, 54
Anderson, Anthony [RB], Temple	1979
Anderson, Art [T], Idaho	1963
Anderson, Chet [E], Minnesota	1967
Anderson, Fred [DE], Prairie View A&M	1978
Anderson, Gary [K], Syracuse	1982-94
Anderson, Jesse [TE], Miss. State	1992
Anderson, Larry [DB], Louisiana Tech	1978-81
Anderson, Melvin [WR], Minnesota	1987
Anderson, Ralph [DB], West Texas State	1971-72
Apke, Steve [LB], Pitt	1987
Archer, Dri [WR/RB], Kent State	2014-15
Archibong, Daniel [DL], Temple	2021
Arndt, Al [G], South Dakota State	1935
Arndt, Dick [T], Idaho	1967-70
Arnfelt, Brian [DE], Northwestern	2013
Arnold, David [CB], Michigan	1989
Arnold, Jahine [WR], Fresno State	1996-98
Arnold, Jay [QB], Texas	1941
Artman, Corwan [T], Stanford	1933
Asbury, Willie [B], Kent State	1966-68
Askson, Burt [DE], Texas Southern	1971
Atkinson, Frank [T], Stanford	1963
August, Steve [OT], Tulsa	1984
Augusterfer, Gene [B], Catholic U.	1935
Austin, Ocie [DB], Utah State	1970-71
Avery, Steve [FB], Northern Michigan	1994-95
Aydelette, Buddy [OT/C], Alabama	1987
Ayers, Demarcus [WR], Houston	2016

		Deffic, Nat [O], c
В		Bernet, Ed [E], S
Badar, Rich [QB], North Carolina	1967	Berry, Jordan [P]
Bahr, Matt [K], Penn State	1979-80	Best, Greg [S], K
Bailey, Henry [WR], UNLV	1997-98	Bettis, Jerome [I
Bailey, Patrick [LB], Duke	2008-09	Bettis, Tom [LB],
Bailey, Rodney [DE], Ohio State	2001-03, 06	Billock, Frank [G
Baker, Conway [T], Centenary	19440	Bingham, Craig [
Baker, Dallas [WR], Florida	2008	Binotto, John [B]
Baker, John [E], N. Carolina College	1963-67	Bishop, Don [B],
Baker, Tim [WR], Texas Tech	2001	Bishop, Harold [
Baldacci, Lou [B], Michigan	1956	Bivins, Charles [
Ballage, Kalen [RB], Arizona State	2021	Blackledge, Todo
Ballman, Gary [B], Michigan State	1962-66	Blackwell, Will [V
Balog, Bob [C], Denver	1949-50	Blake, Antwon [0
Banaszak, John [DE/DT], East. Michig	an 1975-81	Blankenship, Bri



Bankston, Warren [RB], Tulane	1969-72
Banner, Zach [T], Southern Cal.	2019-21
Barbolak, Pete [T], Purdue	1949
Barker, Ed [E], Washington State	1953
Barnes, Johnnie [WR], Hampton	1995
Barnes, Reggie [LB], Oklahoma	1993
Barnett, Tom [B], Purdue	1959-60
Barron, Mark [LB], Alabama	2019
Barry, Fred [DB], Boston College	1970
Bartaanen, Jim [C], Michigan	1938
Bartlett, Earl [B], Centre	1939
Basrak, Mike [C], Duquesne	1937-38
Bassi, Dick [G], Santa Clara	1941
Batch, Baron [RB], Texas Tech	2011-12
Batch, Charlie [QB], Eastern Michigan	2002-12
Battaglia, Marco [TE], Rutgers	2002
Battle, Arnaz [WR], Notre Dame	2010-11
Battles, Ainsley [S], Vanderbilt	2000, 04
Beachum, Kelvin [T/G], SMU	2012-15
Beams, Byron [T], Notre Dame	1959-60
Beasley, Tom [DE/DT], Virginia Tech	1978-83
Beatty, Charles [DB], North Texas State	1969-72
Beatty, Ed [C], Mississippi	1957-61
Becker, Wayland [E], Marquette	1939
Behning, Mark [OT], Nebraska	1986
Bell, Kendrell [LB], Georgia	2001-04
Bell, Le'Veon [RB], Michigan State	2013-17
Bell, Myron [S], Michigan State 1994-97	
Bell, Richard [RB], Nebraska	1990
	976, 78-80
Bentley, Albert [RB], Miami (FL)	1992
Berger, Mitch [P], Colorado	2008
Berhe, Nat [S], San Diego State	2018
Bernet, Ed [E], SMU	1955
	2015-20
Berry, Jordan [P], Eastern Kentucky	
Best, Greg [S], Kansas State	1983
Bettis, Jerome [RB], Notre Dame	
Bettis, Tom [LB], Purdue	1962
Billock, Frank [G], St. Mary's of Minness	
	982-84, 87
Binotto, John [B], Duquesne	1942
Bishop, Don [B], Los Angeles College	1958-59
Bishop, Harold [TE], Louisiana State	1998
Bivins, Charles [B], Morris Brown	1967
Blackledge, Todd [QB], Penn State	1988-89
Blackwell, Will [WR], San Diego State	1997-01
Blake, Antwon [CB], UTEP	2013-15
Blankenship, Brian [G], Nebraska	1987-91

Blankenship, Greg [LB], Cal. St. (Hay.)	1976
Bleier, Rocky [RB], Notre Dame 1968	, 1970-80
Blount, LeGarrette [RB], Oregon	2014
Blount, Mel [CB], Southern	1970-83
Bohannon, Fred [S/CB], Miss. Valley Sta	te 1982
Boiman, Rocky [LB], Notre Dame	2009
Bolkovac, Nick [T], Pitt	1953-54
Bond, Randall [QB], Washington	1939
Bonelli, Ernie [B], Pitt	1946
Bono, Steve [QB], UCLA	1987-88
Booth, Clarence [B], SMU	19440
Bostic, Jon [LB], Florida	2018
Boswell, Chris [K], Rice	2015-21
Botkin, Kirk [TE], Arkansas	1996-97
Boures, Emil [C/G], Pitt	1982-86
Bova, Tony [E], St. Francis 1942, 43 , 4	
Bowers, R.J. [RB], Grove City	2001
Bowman, Bill [B], William & Mary	1957
Boyd, Sam [E], Baylor	1939-40
Boykin, Brandon [CB], Georgia	2015
Boyle, Jim [OT], Tulane	1987-88
Boyle, Shorty [E]	1934
	1972-75
Bradley, Ed [LB], Wake Forest	
Bradshaw, Charles [T], Baylor	1961-66
Bradshaw, Jim [B], Chattanooga	1963-67
Bradshaw, Terry [QB], La. Tech	1970-83
Brady, Jeff [LB], Kentucky	1991
Brady, Pat [B], Nevada	1952-54
Brandau, Art [C], Tennessee	1945-46
Brandt, Jim [B], St. Thomas	1952-54
Bray, Maurice [T], SMU	1935-36
Breedlove, Rod [LB], Maryland	1965-68
Breeden, Bill [B], Oklahoma	1937
Breen, Gene [LB], Virginia Tech	1965-66
Brett, Ed [E], Washington State	1936-37
Brewster, Pete [E], Purdue	1959-60
Brister, Bubby [QB], Northeast La.	1986-92
Britt, Jessie [WR], North Carolina A&T	1986
Britt, Ralph [TE], N.C. State	1987
Brooks Jr., Antoine [S], Maryland	2020
Brooks, Barrett [T], Kansas State	2003-05
Brooks, Dorian [G], James Madison	2010
Broussard, Fred [C], Texas A&M	1955
Brovelli, Angelo [QB], St. Mary's (Cal.)	1933-34
Brown, Antonio [WR], Central Michigan	2010-18
Brown, Anthony [T], Utah	1999
	93-96, 06
Brown, Chris [CB/S], Notre Dame	1984-85
S.C.II., C.III. [OD/ O], NOTIC DATTIE	100-00




Brown, Curtis [CB], Texas	2011-13
Brown, Dante [RB], Memphis	2003-04
Brown, Dave [DB], Michigan	1975
Brown, Dee [RB], Syracuse	2003
Brown, Ed [QB], San Francisco	1962-65
Brown, Ernie [DL], Syracuse	1999
Brown, J. B. [DB], Maryland	1997
Brown, John [T], Syracuse	1967-72
Brown, Justin [WR], Oklahoma	2014
Brown, Kris [K], Nebraska	1999-01
Brown, Lance [CB], Indiana	1998-99
Brown, Larry [TE/OT], Kansas	1971-84
Brown, Levi [OT], Penn State	2013
Brown, Tom [E], William & Mary	1942
Brown, William [QB], Texas Tech	1945
Browning, Gregg [E], Denver	1947
Bruder, Henry [QB], Northwestern	1940
Bruener, Mark [TE], Washington	1995-03
Brumbaugh, Boyd [B], Duquesne	1939-41
Brumfield, Jim [RB], Ind. St. (Ind.)	1971
Brundage, Dewey [E], Brigham Young	1954
Bruney, Fred [B], Ohio State	1956-57
Bruno, John [P], Penn State	1987
Bryant, Corbin [DE], Northwestern	2011
Bryant, Fernando [CB], Alabama	2008
Bryant, Hubie [WR], Minnesota	1970
Bryant, Martavis [WR], Clemson	2014-17
Bucek, Felix [G], Texas A&M	1946
Buckner, Brentson [DE], Clemson	1994-96
Buda, Carl [G], Tulsa	1945
Buggs, Isaiah [DL], Alabama	2019-21
Bukich, Rudy [QB], Southern Cal.	1960-61
Bulger, Chester [T], Auburn	1944 <sup>0</sup>
Bullock, Randy [K], Texas A&M	2016
Bullocks, Amos [B], Southern Illinois	1966
Burleson, John [G], SMU	1933
Burnett, Joe [CB], Florida	2009
Burnett, Len [DB], Oregon	1961
Burnett, Morgan [S], Georgia Tech.	2018
Burnette, Tom [B], North Carolina	1938
Burns, Artie [CB], Miami (FL)	2016-19
Burrell, John [E], Rice	1962-64
Burress, Plaxico [WR], Michigan State 2000	)-04, 2012-13
Bush, Devin [LB], Michigan	2019-21
Butler, Bill [DB/KR], Chattanooga	1961
Butler, Crezdon [CB], Clemson	2010
Butler, Drew [P], Georgia	2012
Butler, Jack [B], St. Bonaventure	1951-59
Butler, Jim [B], Edward Waters	1965-67
Butler, John [B], Tennessee	1943-44
Bykowski, Frank [G], Purdue	1940

C	
Cabrelli, Larry [E], Colgate	1943
Cain, Deon [WR], Clemson	2019-20
Calcagni, Ralph [T], Pennsylvania	1947
Caliguire, Dean [G/C], Pitt	1991-92
Call, John [B], Colgate	1959
Calland, Lee [DB], Louisville	1969-72
Calloway, Chris [WR], Michigan	1990-91
Calvin, Tom [B], Alabama	1952-54
Cameron, Paul [B], UCLA	1954
Campbell, Bob [RB], Penn State	1969
Campbell, Don [T], Carnegie Tech	1939-40
Campbell, Glenn [E], Emporia State	1935
Campbell, John [LB], Minnesota	1965-69
Campbell, Leon [B], Arkansas	1955
Campbell, Ray [LB], Marquette	1958-60
Campbell, Russ [TE], Kansas State	1992
Campbell, Scott [QB], Purdue	1984-86
Canaday, Kameron [LS], Portland State	2017-20
Canale, Rocco [G], Boston College	1943
Capers, Wayne [WR], Kansas	1983-84
Capizzi, Jason [OT], Indiana (PA)	2007-08
Capp, Dick [E], Boston College	1968
Cara, Dom [E], North Carolina State	1937-38
Cardwell, Joe [T], Duke	1937-38
Carpenter, Preston [E], Arkansas	1960-63
Carr, Gregg [LB], Auburn	1985-88
Carter, Chris [LB], Fresno State	2011-13
Carter, Rodney [RB], Purdue	1987-89
Carter, Tyrone [S], Minnesota	2004-09
Cash, Keith [TE], Texas	1991
Casper, Charles [QB], TCU	1935
Catano, Mark [DE/DT], Valdosta State	1984-85
Cenci, John [C], Pitt	1956
Chamberlain, Garth [G], BYU	1945
Chandnois, Lynn [B], Michigan State	1950-56
Charlton, Taco [LB], Michigan	2021
Cheatham, Ernest [T], Loyola	1954
Cherry, Edgar [B], Hardin-Simmons	1939
Cherundolo, Chuck [C],Penn State 1941	
	2015-19
Chickillo, Anthony [LB], Miami Christy, Dick [B], North Carolina State	1958
	1945
Cibulas, Joe [T], Duquesne	
Ciccone, Ben [C], Duquesne	1934-35 1957
Cichowski, Gene [B], Indiana	
Cifelli, Gus [T], Notre Dame	1954
Cifers, Bob [QB], Tennessee	1947-48
Clack, Jim [C/G], Wake Forest	1971-77
Clancy, Kendrick [NT], Mississippi	2000-04
Clark, Jim [B], Pitt	1933-34

Clark, Mike [K], Texas A&M	1964-67
Clark, Reggie [LB], North Carolina	1994
Clark, Ryan [S], LSU	2006-13
Clark, Spark [RB], Akron	1987
Clay, John [RB], Wisconsin	2011
Claypool, Chase [WR], Notre Dame	2020-21
Clayton, Harvey [CB], Florida State	1983-86
Clear, Cameron [TE], Texas A&M	2015
Clement, Henry [TE], North Carolina	1961
Clement, John [B], SMU	1946-48
Cline, Jackie [DE], Alabama	1987
Cline, Tony [TE], Stanford	1999
Clinkscales, Joey [WR], Tennessee	1987-88
Coates, Sammie [WR], Auburn	2015-16
Cobb, Marvin [DB], Southern Cal.	1970
Cobbs, Patrick [RB], North Texas	2006
Cockrell, Ross [CB], Duke	2015-16
Codie, Nakia [S], Baylor	2000
Colclough, Ricardo [CB], Tusculum	2004-06
Cole, Robin [LB], New Mexico	1977-87
Cole, Terry [B], Indiana	1970
Coleman, Andre [WR], Kansas St.	1997-98
Collier, Mike [RB], Morgan State	1975
Collier, Reggie [QB], So. Mississippi	1987
Collins, Jack [RB], Texas	1962
Colon, Willie [OT] Hofstra	2006-12
	78-81, 83-84
Colquitt, Dustin [P], Tennessee	2020
Combs, Chris [DE], Duke	2000-01
Compagno, Tony [B], St. Mary's of Ca	
Compton, Dick [E], McMurry	1967-68
Conaway, Doug [T], TCU	1952
Conaway, Doug [T], TCU Condit, Merlyn [B], Carnegie Tech	1952 1940, 46
Conaway, Doug [T], TCU Condit, Merlyn [B], Carnegie Tech Conley, Steve [LB], Arkansas	1952 1940, 46 1996-98
Conaway, Doug [T], TCU Condit, Merlyn [B], Carnegie Tech Conley, Steve [LB], Arkansas Conn, Dick [DB], Georgia	1952 1940, 46 1996-98 1974
Conaway, Doug [T], TCU Condit, Merlyn [B], Carnegie Tech Conley, Steve [LB], Arkansas Conn, Dick [DB], Georgia Connelly, Mike [C], Utah State	1952 1940, 46 1996-98 1974 1968
Conaway, Doug [T], TCU Condit, Merlyn [B], Carnegie Tech Conley, Steve [LB], Arkansas Conn, Dick [DB], Georgia Connelly, Mike [C], Utah State Conner, James [RB], Pitt	1952 1940, 46 1996-98 1974 1968 2017-20
Conaway, Doug [T], TCU Condit, Merlyn [B], Carnegie Tech Conley, Steve [LB], Arkansas Conn, Dick [DB], Georgia Connelly, Milke [C], Utah State Conner, James [RB], Pitt Conrad, Chris [T], Fresno State	1952 1940, 46 1996-98 1974 1968 2017-20 1998-99
Conaway, Doug [T], TCU Condit, Merlyn [B], Carnegle Tech Conley, Steve [LB], Arkansas Conn, Dick [DB], Georgia Connelly, Mike [C], Utah State Conner, James [RB], Pitt Conrad, Chris [T], Fresno State Conti, Enio [G], Bucknell	1952 1940, 46 1996-98 1974 1968 2017-20 1998-99 1943
Conaway, Doug [T], TCU Condit, Merlyn [B], Carnegie Tech Conley, Steve [LB], Arkansas Conn, Dick [DB], Georgia Connelly, Mike [C], Utah State Conner, James [RB], Pitt Conrad, Chris [T], Fresno State Conti, Enio [G], Bucknell Coomer, Joe [T], Austin	1952 1940, 46 1996-98 1974 1968 2017-20 1998-99 1943.
Conaway, Doug [T], TCU Condit, Mertyn [B], Carnegie Tech Conley, Steve [LB], Arkansas Conn, Dick [DB], Georgia Connelly, Milke [C], Utah State Conner, James [RB], Pitt Conrad, Chris [T], Fresno State Conti, Enio [G], Bucknell Coomer, Joe [T], Austin Cooper, Joftin [TE], Oklahoma	1952 1940, 46 1996-98 1974 1968 2017-20 1998-99 1943. 1941, 45-46 1991-93
Conaway, Doug [T], TCU Condit, Merlyn [B], Carnegie Tech Conley, Steve [LB], Arkansas Conn, Dick [DB], Georgia Connelly, Milke [C], Utah State Conner, James [RB], Pitt Conrad, Chris [T], Fresno State Conti, Enio [G], Bucknell Coomer, Joe [T], Austin Cooper, Adrian [TE], Oklahoma Cooper, Marquis [LB], Washington	1952 1940, 46 1996-98 1974 1968 2017-20 1998-99 1943. 1941, 45-46 1991-93 2006-07
Conaway, Doug [T], TCU Condit, Merlyn [B], Carnegle Tech Conley, Steve [LB], Arkansas Conn, Dick [DB], Georgia Connelly, Mike [C], Utah State Conner, James [RB], Pitt Conrad, Chris [T], Fresno State Conti, Enio [G], Bucknell Coomer, Joe [T], Austin Cooper, Adrian [TE], Oklahoma Cooper, Marquis [LB], Washington Cooper, Sam [T], Geneva	1952 1940, 46 1996-98 1974 1968 2017-20 1998-99 1943 1941, 45-46 1991-93 2006-07
Conaway, Doug [T], TCU Condit, Mertyn [B], Carnegie Tech Conley, Steve [LB], Arkansas Conn, Dick [DB], Georgia Connelly, Mike [C], Utah State Conner, James [RB], Pitt Conrad, Chris [T], Fresno State Conti, Enio [G], Bucknell Coomer, Joe [T], Austin Cooper, Adrian [TE], Oklahoma Cooper, Marquis [LB], Washington Cooper, Sam [T], Geneva Cordileone, Lou [G], Clemson	1952 1940, 46 1996-98 1974 1968 2017-20 1998-99 1943 1941, 45-46 1991-93 2006-07 1933 1962-63
Conaway, Doug [T], TCU Condit, Merlyn [B], Carnegie Tech Conley, Steve [LB], Arkansas Conn, Dick [DB], Georgia Connelly, Mike [C], Utah State Conner, James [RB], Pitt Conrad, Chris [T], Fresno State Conti, Enio [G], Bucknell Coomer, Joe [T], Austin Cooper, Adrian [TE], Oklahoma Cooper, Marquis [LB], Washington Cooper, Sam [T], Geneva Cordileone, Lou [G], Clemson Corley, Anthony [RB], Nevada-Reno	1952 1940, 46 1996-98 1974 1968 2017-20 1998-99 1943. 1941, 45-46 1991-93 2006-07 1933 1962-63
Conaway, Doug [T], TCU Condit, Merlyn [B], Carnegie Tech Conley, Steve [LB], Arkansas Conn, Dick [DB], Georgia Connelly, Mike [C], Utah State Conner, James [RB], Pitt Conrad, Chris [T], Fresno State Conti, Enio [G], Bucknell Coomer, Joe [T], Austin Cooper, Adrian [TE], Oklahoma Cooper, Marquis [LB], Washington Cooper, Sam [T], Geneva Cordileone, Lou [G], Clemson Cordley, Anthony [RB], Nevada-Reno Coronado, Bob [E], Pacific	1952 1940, 46 1996-98 1974 1968 2017-20 1998-99 1941, 45-46 1991-93 2006-07 1933 1962-63 1984
Conaway, Doug [T], TCU Condit, Mertyn [B], Carnegie Tech Conley, Steve [LB], Arkansas Conn, Dick [DB], Georgia Connelly, Mike [C], Utah State Conner, James [RB], Pitt Conrad, Chris [T], Fresno State Conti, Enio [G], Bucknell Coomer, Joe [T], Austin Cooper, Adrian [TE], Oklahoma Cooper, Marquis [LB], Washington Cooper, Sam [T], Geneva Cordileone, Lou [G], Clemson Corley, Anthony [RB], Nevada-Reno Coronado, Bob [E], Pacific Cotchery, Jerricho [WR], N.C. State	1952 1940, 46 1996-98 1974 1988-9 1943- 1941, 45-49 1991-93 2006-07 1933 1962-63 1984 1984
Conaway, Doug [T], TCU Condit, Merlyn [B], Carnegie Tech Conley, Steve [LB], Arkansas Conn, Dick [DB], Georgia Connelly, Mike [C], Utah State Conner, James [RB], Pitt Conrad, Chris [T], Fresno State Contie, Enio [G], Bucknell Coomer, Joe [T], Austin Cooper, Adrian [TE], Oklahoma Cooper, Marquis [LB], Washington Cooper, Sam [T], Geneva Cordileone, Lou [G], Clemson Corley, Anthony [RB], Nevada-Reno Coronado, Bob [E], Pacific Cotchery, Jerricho [WR], N.C. State Cotton, Russell [B], Texas Mines	1952 1940, 46 1996-98 1974 1968 2017-20 1998-99 1941, 45-46 1991-93 2006-07 1933 1962-63 1984 1961 2011-13 1942
Conaway, Doug [T], TCU Condit, Merlyn [B], Carmegie Tech Conley, Steve [LB], Arkansas Conn, Dick [DB], Georgia Connelly, Mike [C], Utah State Conner, James [RB], Pitt Conrad, Chris [T], Fresno State Conti, Enio [G], Bucknell Coomer, Joe [T], Austin Cooper, Adrian [TE], Oklahoma Cooper, Marquis [LB], Washington Cooper, Sam [T], Geneva Cordileone, Lou [G], Clemson Corley, Anthony [RB], Nevada-Reno Coronado, Bob [E], Pacific Cotchery, Jerricho [WR], N.C. State Cotton, Russell [B], Teass Mines Courson, Steve [G], South Carolina	1952 1940, 46 199698 1974 1968 2017-20 1988-99 1943. 1941, 45-46 1991-93 2006-07 1933 1962-63 1984 1961 2011-13
Conaway, Doug [T], TCU Condit, Mertyn [B], Carnegie Tech Conley, Steve [LB], Arkansas Conn, Dick [DB], Georgia Connelly, Mike [C], Utah State Conner, James [RB], Pitt Conrad, Chris [T], Fresno State Conti, Enio [G], Bucknell Cooper, Joel [T], Austin Cooper, Marquis [LB], Washington Cooper, Marquis [LB], Washington Cooper, Marquis [LB], Washington Cooper, Sam [T], Geneva Cordileone, Lou [G], Clemson Corley, Anthony [RB], Nevada-Reno Corley, Jerricho [WR], N.C. State Cotton, Russell [B], Fasas Mines Courson, Steve [G], South Carolina Cousino, Steve [G], South Carolina Cousino, Steve [G], South Carolina Cousino, Bred [LB], Milami (Ohio)	1952 1940, 46 1996-98 1974 1968 2017-20 1988-99 1943. 1941, 45-46 1991-93 1962-63 1984 1961 2011-13 1942 1978-83 1987
Conaway, Doug [T], TCU Condit, Merlyn [B], Carnegie Tech Conley, Steve [LB], Arkansas Conn, Dick [DB], Georgia Connelly, Mike [C], Utah State Conner, James [RB], Pitt Conrad, Chris [T], Fresno State Contie, Enio [G], Bucknell Coomer, Joe [T], Austin Cooper, Marquis [LB], Washington Cooper, Marquis [LB], Washington Cooper, Sam [T], Geneva Corolleone, Lou [G], Clemson Corley, Anthony [RB], Nevada-Reno Corrodo, Bob [E], Pacific Cotchery, Jerricho [WR], N.C. State Cotton, Russell [B], Texas Mines Courson, Steve [G], South Carolina Cousino, Brad [LB], Miami (Ohio) Craft, Russ [B], Alabama	1952 1940, 46 1996-98 1974 1968 2017-20 1988-99 1943- 1941, 45-46 1991-93 2006-07 1933 1962-63 1984 1961 2011-13 1942 1978-83 1987
Conaway, Doug [T], TCU Condit, Merlyn [B], Carnegie Tech Conley, Steve [LB], Arkansas Conn, Dick [DB], Georgia Connelly, Mike [C], Utah State Conner, James [RB], Pitt Conrad, Chris [T], Fresno State Conti, Enio [G], Bucknell Coomer, Joe [T], Austin Cooper, Adrian [TE], Oklahoma Cooper, Marquis [LB], Washington Cooper, Sam [T], Geneva Cordileone, Lou [G], Clemson Corley, Anthony [RB], Nevada-Reno Coronado, Bob [E], Pacific Cottchery, Jerricho [WR], N.C. State Cotton, Russell [B], Texas Mines Courson, Steve [G], South Carolina Cousino, Brad [LB], Miamin (Ohio) Craft, Russ [B], Alabama Cregar, William [G], Holy Cross	1952 1940, 46 1996-88 1974 1968 2017-20 1998-99 1943. 1941, 45-46 1991-93 2006-07 1933 1962-63 1984 1961 2011-13 1942 1978-83 1987 1954
Conaway, Doug [T], TCU Condit, Mertyn [B], Carnegie Tech Conley, Steve [LB], Arkansas Conn, Dick [DB], Georgia Connelly, Mike [C], Utah State Conner, James [RB], Pitt Conrad, Chris [T], Fresno State Conti, Enio [G], Bucknell Cooper, Sam [T], Austin Cooper, Marquis [LB], Washington Cooper, Marquis [LB], Washington Cooper, Marquis [LB], Washington Cooper, Sam [T], Geneva Cordileone, Lou [G], Clemson Corley, Anthony [RB], Nevada-Reno Corley, Jerricho [WR], N.C. State Cotton, Russell [B], Fexas Mines Courson, Steve [G], South Carolina Cousino, Brad [LB], Miami (Ohio) Craft, Russ [B], Alabama Cregar, William [G], Holy Cross Crennel, Carl [LB], West Virginia	1952 1940, 46 1996-98 1974 1968 2017-20 1998-99 1943- 1991-93 2006-07 1933 1962-63 1984 1961 2011-13 1942 1978-93 1987 1978 1978-93 1987
Conaway, Doug [T], TCU Condit, Merlyn [B], Carmegie Tech Conley, Steve [LB], Arkansas Conn, Dick [DB], Georgia Connelly, Mike [C], Utah State Conner, James [RB], Pitt Conrad, Chris [T], Fresno State Conte, Lenic [G], Bucknell Coomer, Joe [T], Austin Cooper, Marquis [LB], Washington Cooper, Marquis [LB], Washington Cooper, Marquis [LB], Washington Cooper, Sam [T], Geneva Cororilleone, Lou [G], Clemson Corley, Anthony [RB], Nevada-Reno Coronado, Bob [E], Pacific Cottchery, Jerricho [WR], N.C. State Cotton, Russell [B], Texas Mines Courson, Steve [G], South Carolina Cousino, Brad [LB], Miami (Ohio) Craft, Russ [B], Alabama Cregar, William [G], Holy Cross Cernenel, Carl [LB], West Virginia Critchfield, Larry [G], Grove City	1952 1940, 46 199698 2017-20 1998-99 1943- 1941, 45-46 1991-93 2006-07 1933 1962-63 1984 1961 2011-13 1942 1978-83 1987 1947-48
Conaway, Doug [T], TCU Condit, Merlyn [B], Carnegie Tech Conley, Steve [LB], Arkansas Conn, Dick [DB], Georgia Connelly, Mike [C], Utah State Conner, James [RB], Pitt Conrad, Chris [T], Fresno State Contie, Enio [G], Bucknell Coomer, Joe [T], Austin Cooper, Marquis [LB], Washington Cooper, Marquis [LB], Washington Cooper, Sam [T], Geneva Corolleone, Lou [G], Clemson Corley, Anthony [RB], Nevada-Reno Corrola, Anthony [RB], Nevada-Reno Coronado, Bob [E], Pacific Cottchery, Jerricho [WR], N.C. State Cotton, Russell [B], Texas Mines Courson, Steve [G], South Carolina Cousino, Brad [LB], Miami (Ohio) Craft, Russ [B], Alabama Cregar, William [G], Holy Cross Crennel, Carl [LB], West Virginia Critchfield, Larry [G], Grove City Croft, Winfield [G], Utah	1952 1940, 46 1996-98 1974 1968 2017-20 1998-99 1943- 1941, 45-46 1991-93 2006-07 1933 1962-63 1984 1961 2011-13 1942-1978-83 1987 1947-48
Conaway, Doug [T], TCU Condit, Mertyn [B], Carnegie Tech Conley, Steve [LB], Arkansas Conn, Dick [DB], Georgia Connelly, Mike [C], Utah State Conner, James [RB], Pitt Conrad, Chris [T], Fresno State Conti, Enio [G], Bucknell Cooper, Sam [T], Austin Cooper, Marquis [LB], Washington Cooper, Marquis [LB], Washington Cooper, Marquis [LB], Washington Cooper, Sam [T], Geneva Cordileone, Lou [G], Clemson Corley, Anthony [RB], Nevada-Reno Corley, Jerricho [WR], N.C. State Cotton, Russell [B], Texas Mines Courson, Steve [G], South Carolina Cousino, Brad [LB], Miami (Ohio) Craft, Russ [B], Alabama Cregar, William [G], Holy Cross Crennel, Carl [LB], West Virginia Critchfield, Larry [G], Grove City Croft, Winfield [G], Utah Cromartie-Smith, Damon [S], UTEP	1952 1940, 46 1996-98 1974 1988 2017-20 1998-99 1943- 1991-93 2006-07 1933 1962-63 1984 1961 2011-13 1942 1978-33 1987 1954 1974-48 19
Conaway, Doug [T], TCU Condit, Merlyn [B], Carnegie Tech Conley, Steve [LB], Arkansas Conn, Dick [DB], Georgia Connelly, Mike [C], Utah State Conner, James [RB], Pitt Conrad, Chris [T], Fresno State Conte, Lenie [G], Bucknell Coomer, Joe [T], Austin Cooper, Adrian [TE], Oklahoma Cooper, Marquis [LB], Washington Cooper, Marquis [LB], Washington Cooper, Sam [T], Geneva Corolleone, Lou [G], Clemson Corley, Anthony [RB], Nevada-Reno Coronado, Bob [E], Pacific Cotchery, Jerricho [WR], N.C. State Cotton, Russell [B], Texas Mines Courson, Steve [G], South Carolina Cousino, Brad [LB], Miami (Ohio) Craft, Russ [B], Alabama Cregar, William [G], Holy Cross Crennel, Carl [LB], West Virginia Critchfield, Larry [G], Grove City Croft, Winfield [G], Utah Cromartie-Smith, Damon [S], UTEP Cropper, Marshall [E], Maryland	1952 1940, 46 199698 2017-20 1998-99 1943- 1941, 45-46 1991-93 1962-63 1984- 1961 2011-13 1942 1978-83 1987 1954 1947-48 1947-48 1947-49 1954 1974-21 1974-21 1974-21 1974-21 1974-21 1974-21 1974-21 1974-21 1974-21 1974-21 1974-21 1976-21 1976-21 1976-69
Conaway, Doug [T], TCU Condit, Merlyn [B], Carnegie Tech Conley, Steve [LB], Arkansas Conn, Dick [DB], Georgia Connelly, Mike [C], Utah State Conner, James [RB], Pitt Conrad, Chris [T], Fresno State Contie, Enio [G], Bucknell Coomer, Joe [T], Austin Cooper, Adrian [TE], Oklahoma Cooper, Marquis [LB], Washington Cooper, Sam [T], Geneva Cororidieone, Lou [G], Clemson Corley, Anthony [RB], Nevada-Reno Coronado, Bob [E], Pacific Cotchery, Jerricho [WR], N.C. State Cotton, Russell [B], Texas Mines Cousino, Brad [LB], Miami (Ohio) Craft, Russ [B], Alabama Cregar, William [G], Holy Cross Crennel, Carl [LB], West Virginia Critchfield, Larry [G], Grove City Croft, Winfield [G], Utah Cromartie-Smith, Damon [S], UTEP Cropper, Marspall [E], Maryland Cuningham, Bennie [TE], Clemson	1952 1940, 46 1996-98 1974 1968 2017-20 1998-99 1943- 1941, 45-46 1991-93 2006-07 1933 1962-63 1984 1961 2011-13 1942- 1978-83 1987 1954-
Conaway, Doug [T], TCU Condit, Mertyn [B], Carnegie Tech Conley, Steve [LB], Arkansas Conn, Dick [DB], Georgia Connelly, Mike [C], Utah State Conner, James [RB], Pitt Conrad, Chris [T], Fresno State Conti, Enio [G], Bucknell Cooper, San [T], Austin Cooper, Marquis [LB], Washington Cooper, Marquis [LB], Washington Cooper, Marquis [LB], Washington Cooper, Marquis [LB], Washington Cooper, Marquis [LB], Nevada-Reno Corley, Anthony [RB], Nevada-Reno Corley, Anthony [RB], Nevada-Reno Corneda, Dob [E], Pacific Cottchery, Jerricho [WR], N.C. State Cotton, Russell [B], Texas Mines Courson, Steve [G], South Carolina Cousino, Brad [LB], Miami (Ohio) Craft, Russ [B], Alabama Cregar, William [G], Holy Cross Crennel, Carl [LB], West Virginia Critchfield, Larry [G], Grove City Croft, Winfield [G], Utah Cromartie-Smith, Damon [S], UTEP Cropper, Marshall [E], Maryland Cunningham, Bennie [TE], Clemson Currivan, Don [E], Boston College	1952 1940, 46 1996-98 1974 1988 2017-20 1998-99 1943- 1991-93 2006-07 1933 1962-63 1984 1961 2011-13 1942 1978-33 1987 1954 1976-93 1937-93 2011-12
Conaway, Doug [T], TCU Condit, Merlyn [B], Carnegie Tech Conley, Steve [LB], Arkansas Conn, Dick [DB], Georgia Connelly, Mike [C], Utah State Conner, James [RB], Pitt Conrad, Chris [T], Fresno State Conte, Lones [RB], Pitt Conrad, Chris [T], Fresno State Conti, Enio [G], Bucknell Cooper, Marquis [LB], Washington Cooper, Marquis [LB], Washington Cooper, Marquis [LB], Washington Cooper, Marquis [LB], Washington Cooper, Anthony [RB], Nevada-Reno Coronado, Bob [E], Pacific Cotchery, Jerricho [WR], N.C. State Cotton, Russell [B], Fexas Mines Courson, Steve [G], South Carolina Cousino, Brad [LB], Miami (Ohio) Craft, Russ [B], Alabama Cregar, William [G], Holy Cross Crennel, Carl [LB], West Virginia Critchfield, Larry [G], Grove City Croft, Winfield [G], Utah Cromartie-Smith, Damon [S], UTEP Cropper, Marshall [E], Maryland Cunningham, Bennie [TE], Clemson Currivan, Don [E], Boston College Curry, Roy [B], Jackson State	1952 1940, 46 1996-98 2017-20 1998-99 1943- 1991-93 2006-07 1991-93 1962-63 1994-1961 2011-13 1997-1958-3 1997-1954 1974-1954 1977-1958-3 1996-1978-3 1996-1978-3 1996-1978-3 1996-1978-3 1996-1978-8
Conaway, Doug [T], TCU Condit, Merlyn [B], Carnegie Tech Conley, Steve [LB], Arkansas Conn, Dick [DB], Georgia Connelly, Mike [C], Utah State Conner, James [RB], Pitt Conrad, Chris [T], Fresno State Conte, Lones [RB], Pitt Conrad, Chris [T], Fresno State Conti, Enio [G], Bucknell Cooper, Marquis [LB], Washington Cooper, Marquis [LB], Washington Cooper, Marquis [LB], Washington Cooper, Marquis [LB], Washington Cooper, Anthony [RB], Nevada-Reno Coronado, Bob [E], Pacific Cotchery, Jerricho [WR], N.C. State Cotton, Russell [B], Fexas Mines Courson, Steve [G], South Carolina Cousino, Brad [LB], Miami (Ohio) Craft, Russ [B], Alabama Cregar, William [G], Holy Cross Crennel, Carl [LB], West Virginia Critchfield, Larry [G], Grove City Croft, Winfield [G], Utah Cromartie-Smith, Damon [S], UTEP Cropper, Marshall [E], Maryland Cunningham, Bennie [TE], Clemson Currivan, Don [E], Boston College Curry, Roy [B], Jackson State	1952 1940, 46 1996-98 1974 1988 2017-20 1998-99 1943- 1991-93 2006-07 1933 1962-63 1984 1961 2011-13 1942 1978-33 1987 1954 1976-93 1937-93 2011-12

D	
Dafney, Bernard, [OL], Tennessee	1996
Daigle, Anthony [RB], Fresno State	1994
Dailey, Ted [E], Pitt	1933
Dangerfield, Jordan [S], Towson 2016,	2018-20
Daniel, Willie [B], Mississippi State	1961-66
Davenport, Charles [WR], N.C. State	1992-94
Davenport, Najeh [RB], Miami (FL)	2006-08
Davidson, Bill [B], Temple	1937-39
Davidson, Kenny [DE], Louisiana State	1990-93
Davis, Art [B], Mississippi State	1956
Davis, Bruce [LB], UCLA	2008
Davis, Carey [FB], Illinois	2007-09
Davis, Carlos [DT], Nebraska	2020-21
Davis, Charlie [DT], TCU	1974
Davis, Dave [WR], Tennessee State	1973
Davis, Henry [LB], Grambling	1970-73
Davis, Lorenzo [WR], Youngstown State	1990
Davis, Paul [QB], Otterbein	1947-48
Davis, Robert [E], Penn State	1946-50
Davis, Russell [RB], Michigan	1980-83
Davis, Sam [G], Allen	1967-79
	19, 2020
Davis, Steve [RB], Delaware State	1972-74
Davis, Travis [S], Notre Dame	1999
Dawkins, Tommy [DE], Appalachian State	1987
Dawson, Dermontti [C], Kentucky	1988-00
Dawson, Len [QB], Purdue	1957-59
DeCarbo, Nick [G], Duquesne	1933
DeCarlo, Art [B], Georgia	1953
DeCastro, David [G], Stanford	2012-20
DeCastro, David [G], Stanford Dekker, Jon [TE], Princeton	2012-20 2007-08
Dekker, Jon [TE], Princeton	2007-08
Dekker, Jon [TE], Princeton Deloplaine, Jack [RB], Salem (W.Va.)	2007-08 1976-79
Dekker, Jon [TE], Princeton Deloplaine, Jack [RB], Salem (W.Va.) Demko, George [T], Appalachian State	2007-08 1976-79 1961
Dekker, Jon [TE], Princeton Deloplaine, Jack [RB], Salem (W.Va.) Demko, George [T], Appalachian State Dempsey, John [T], Bucknell	2007-08 1976-79 1961 1934
Dekker, Jon [TE], Princeton Deloplaine, Jack [RB], Salem (W.Va.) Demko, George [T], Appalachian State Dempsey, John [T], Bucknell DePascal, Carmine [E], Wichita	2007-08 1976-79 1961 1934 1945
Dekker, Jon [TE], Princeton Deloplaine, Jack [RB], Salem (W.Va.) Demko, George [T], Appalachian State Dempsey, John [T], Bucknell DePascal, Carmine [E], Wichita DePaul, Henry [G], Duquesne	2007-08 1976-79 1961 1934 1945 1945
Dekker, Jon [TE], Princeton Deloplaine, Jack [RB], Salem (M.Va.) Demko, George [T], Appalachian State Dempsey, John [T], Bucknell DePascal, Carmine [E], Wichita DePaul, Henry [G], Duquesne Derby, Dean [B], Washington	2007-08 1976-79 1961 1934 1945 1945 1957-61
Dekker, Jon [TE], Princeton Deloplaine, Jack [RB], Salem (W.Va.) Demko, George [T], Appalachian State Dempsey, John [T], Bucknell DePascal, Carmine [E], Wichita DePaul, Henry [G], Duquesne Derby, Dean [B], Washington Dess, Darrell [G], North Carolina State	2007-08 1976-79 1961 1934 1945 1945 1957-61 1958
Dekker, Jon [TE], Princeton Deloplaine, Jack [RB], Salem (W.Va.) Demko, George [T], Appalachian State Dempsey, John [T], Bucknell DePascal, Carmine [E], Wichita DePaul, Henry [G], Duquesne Derby, Dean [B], Washington Dess, Darrell [G], North Carolina State Dial, Buddy [E], Rice	2007-08 1976-79 1961 1934 1945 1945 1957-61 1958 1959-63
Dekker, Jon [TE], Princeton Deloplaine, Jack [RB], Salem (M.Va.) Demko, George [T], Appalachian State Dempsey, John [T], Bucknell DePascal, Carmine [E], Wichita DePaul, Henry [G], Duquesne Derby, Dean [B], Washington Dess, Darrell [G], North Carolina State Dial, Buddy [E], Rice Dickey, Charlie [G], Arizona	2007-08 1976-79 1961 1934 1945 1945 1957-61 1958 1959-63 1987
Dekker, Jon [TE], Princeton Deloplaine, Jack [RB], Salem (M.Va.) Demko, George [T], Appalachian State Dempsey, John [T], Bucknell DePascal, Carmine [E], Wichita DePaul, Henry [G], Duquesne Derdy, Dean [B], Washington Dess, Darrell [G], North Carolina State Dial, Buddy [E], Rice Dickey, Charlie [G], Arizona Dicus, Chuck [WR], Arkansas	2007-08 1976-79 1961 1934 1945 1945 1957-61 1958 1959-63 1987 1973



Dobbs, Joshua [QB], Tennessee	2018, 2020
Dockery, John [DB], Harvard	1972-73
Dodrill, Dale [G], Colorado A&M	1951-59
Dodson, Les [B], Mississippi	1941
Doehring, John [B]	1935
Doering, Chris [WR], Florida	2003-04
Dolly, Dick [E], West Virginia	1941-45
Doloway, Cliff [E], Carnegie Tech	1935
Donelli, Allan [B], Duquesne	1941-42
Donnalley, Rick [C-G], North Carolina	1982-83
Dornbrook, Thom [G-C], Kentucky	1979
Dotson, Kevin [G], Louisiana	2020-21
Douds, Forrest [T], Washington & Jeffer	son 1933-35
Dougherty, Bob [LB], Kentucky	1958
Douglas, Bob [B], Kansas State	1938
Doyle, Dick [B], Ohio State	1955
Doyle, Ted [T], Nebraska 1938-4	12, 43•, 44¢
Drulis, Al [B], Temple	1947
Druschel, Rick [G-OT], N.C. State	1974
Dudley, Bill [B], Virginia	1942, 45-46
Duffy, Roger [C-G], Penn State	1998-01
Dugan, Len [C], Wichita	1939
Duggan, Gil [T], Oklahoma	1944 •
Duhart, Paul [B], Florida	1945
Dunaway, Craig [TE], Michigan	1973
Dungy, Tony [DB], Minnesota	1977-78
Dunn, David [WR], Fresno State	1998
Dunn, Gary [DT-NT], Miami (FL)	1976-87
Dupree, Bud [LB], Kentucky	2015-20
Dutton, Bill [B], Pitt	1946
Dwyer, Jonathan [RB], Georgia Tech	2010-13

Eaton, Vic [QB], Missouri  Ebron, Eric [TE], North Carolina 2  Echols, Errry [LB], Marshall  Edge, Shayne [P], Florida 2  Edmunds, Terrell [S], Virginia Tech 2  Edmunds, Terrell [S], Virginia Tech 2  Edmunds, Terg [RB], Maryland 2  Edwards, Dave [S], Illinois 1  Edwards, Glen [DB], Florida A&M 1  Edwards, Troy [WR], Louisiana Tech 1  Elder, Donnie [CB], Memphis State 1  Elliott, Jayrone [LB], Toledo 2015  Elliott, Jayrone [LB], Toledo 2015  Elliott, Jayrone [LB], Oledahoma 2  Ellistrom, Marv [B], Oklahoma 3  Elter, Leo [B], Duq, and Villa 1953-54  Emmons, Carlos [LB], Arkansas State 1  Engebretsen, Paul [G], Northwestern 2  Engebresen, Paul [G], Northwestern 2  Erenberg, Rich [RB], Colgate 1  Errenter, Paul [P], Northern Arizona 2  Essex, Trai [T], Northwestern 2  Euhus, Tim [TE], Oregon State 2  Euhus, Tim [TE], Oregon State 2  Evans, Donald [DE], Kentucky 1  Evans, Donald [DE], Kelnucky 1  Evans, Donald [DE], Kelnucky 1  Evans, Donald [DE], Kelnucky 1	
Ebron, Eric [TE], North Carolina   2	007-10
Echols, Terry [LB], Marshall	1955
Edge, Shayne [P], Florida           Edmunds, Terrell [S], Virginia Tech         2           Edmunds, Terrell [S], Virginia Tech         2           Edmunds, Terrell [RB], Maryland         2           Edwards, Dave [S], Illinois         1           Edwards, Glen [DB], Florida A&M         1           Edwards, Troy [WR], Louisiana Tech         1           Elder, Donnie (CB], Memphis State         2015           Elliott, Jayrone (LB], Toledo         2015           Elliott, Jayrone (LB], Toledo         2015           Elliott, Jayrone (LB], Oledo         2015           Ellistrom, Marv [B], Oledohoma         2018           Elter, Leo [B], Duq, and Villa         1953-54           Emmons, Carlos [LB], Arkansas State         1           Engebretsen, Paul (G), Northwestern         1           Erenberg, Rick [P], Tulsa         1           Errenberg, Rich [RB], Colgate         1           Errenberg, Rich [RB], Northwestern         2           Eubus, Tim [TE], Oregon State         2           Evans, Donald (DE], Mentucky         1           Evans, Donald (DE], Mentucky         1           Evans, Donald (DE], Mentucky         1	020-21
Edmunds, Terrell [S], Virginia Tech         2           Edmunds, Trey [RB], Maryland         2           Edwards, Dave [S], Illinois         1           Edwards, Glen [DB], Florida A&M         1           Edwards, Troy [WR], Louisiana Tech         1           Eider, Donnie (CB], Memphis State         1           Eillott, Jayrone [LB], Toledo         2015           Eillott, Jim [K], Presbyterian         1           Eilstrom, Marv [B], Oklahoma         1           Eilstrom, Marv [B], Oklahoma         1           Eilrer, Leo [B], Duq, and Villa         1953-54           Emmons, Carlos [LB], Arkansas State         1           Engebertsen, Paul [G], Northwestern         1           Ergeberg, Rick [P], Tulsa         1           Erenberg, Rich [RB], Colgate         1           Ernster, Paul [G], Northwestern         2           Essex, Trai [T], Northwestern         2           Esubus, Tim [TE], Oregon State         1           Evans, Donald [DE], Kentucky         1           Evans, Jon [E], Oklahoma A&M	1984
Edmunds, Trey [RB], Maryland         2           Edwards, Dave [S], Illinois         1           Edwards, Glen [DB], Florida A&M         1           Edwards, Glen [DB], Florida A&M         1           Edwards, Troy [WR], Louisiana Tech         1           Elder, Donnie [CB], Memphis State         2015           Elliott, Jim [K], Presbyterian         2015           Elliott, Jim [K], Presbyterian         2015           Elter, Leo [B], Duq, and Villa         1953-54           Emmons, Carlos [LB], Arkansas State         1           Engebretsen, Paul [G], Northwestern         1           Engles, Rick [P], Tulsa         1           Erneberg, Rich [RB], Colgate         1           Ernster, Paul [P], Northern Arizona         2           Essex, Trai [T], Northwestern         2           Euhus, Tim [TE], Oregon State         2           Evans, Donald [DE], Kentucky         1           Evans, Jon [E], Oklahoma A&M         1	1996
Edwards, Dave [S], Illinois   1	018-21
Edwards, Glen [DB], Florida A&M	018-21
Edwards, Troy [WR], Louisiana Tech         1           Elder, Donnie [CB], Memphis State         2015           Elliott, Jim [K], Presbyterian         2015           Elliott, Jim [K], Presbyterian         1           Ellstrom, Marv [B], Oklahoma         1           Elter, Leo [B], Duq. and Villa.         1953-54           Emmons, Carlos [LB], Arkansas State         1           Engebretsen, Paul [G], Northwestern         1           Engles, Rick [P], Tulsa         1           Erneberg, Rich [RB], Colgate         1           Ernster, Paul [P], Northern Arizona         1           Essex, Trai [T], Northwestern         2           Euhus, Tim [TE], Oregon State         2           Evans, Donald [DE], Kentucky         1           Evans, Jon [E], Oklahoma A&M	.985-87
Elder, Donnie [CB], Memphis State   Elliott, Jayrone [LB], Toledo   2018	971-77
Elliott, Jayrone [LB], Toledo   2015	999-01
Elliott, Jim [K], Presbyterian	1986
Ellstrom, Marv [B], Oklahoma  Elter, Leo [B], Duq, and Villa. 1953-54  Emmons, Carlos [LB], Arkansas State 1  Engebretsen, Paul [G], Northwestern  Engles, Rick [P], Tulsa  Erneherg, Rich [RB], Colgate 1  Ernster, Paul [P], Northern Arizona  Essex, Trai [T], Northwestern 2  Euhus, Tim [TE], Oregon State 2  Evans, Donald [DE], Kentucky 1  Evans, Donald [DE], Kentucky 1	9, 2020
Elter, Leo [B], Duq, and Villa.         1953-54           Emmons, Carlos [LB], Arkansas State         1           Engebretsen, Paul [G], Northwestern         1           Engebretsen, Paul [G], Northwestern         1           Erenberg, Rick [P], Tulsa         1           Erenberg, Rich [RB], Colgate         1           Ernster, Paul [P], Northern Arizona         2           Essex, Trai [T], Northwestern         2           Euhus, Tim [TE], Oregon State         2           Evans, Donald [DE], Mentucky         1           Evans, Donald [DE], Mentucky         1	1967
Emmons, Carlos [LB], Arkansas State 1 Engebretsen, Paul [G], Northwestern Engles, Rick [P], Tulsa 1 Erneberg, Rich [RB], Colgate 1 Ernster, Paul [P], Northern Arizona 2 Essex, Trai [T], Northwestern 2 Euhus, Tim [TE], Oregon State 2 Evans, Donald [DE], Kentucky 1 Evans, Jon [E], Oklahoma A&M	1935
Engebretsen, Paul [G], Northwestern Engles, Rick [P], Tulsa  Erenberg, Rich [RB], Colgate  Ernster, Paul [P], Northern Arizona Essex, Trai [T], Northwestern  Euhus, Tim [TE], Oregon State Evans, Donald [DE], Kentucky  Evans, Jon [E], Oklahoma A&M	, 58-59
Engles, Rick [P], Tulsa         1           Erenberg, Rich [RB], Colgate         1           Ernste, Paul [P], Northern Arizona         2           Essex, Trai [T], Northwestern         2           Euhus, Tim [TE], Oregon State         2           Evans, Donald [DE], Kentucky         1           Evans, Jon [E], Oklahoma A&M	.996-99
Erenberg, Rich [RB], Colgate         1           Ernster, Paul [P], Northern Arizona         2           Essex, Trai [T], Northwestern         2           Euhus, Tim [TE], Oregon State         2           Evans, Donald [DE], Kentucky         1           Evans, Jon [E], Oklahoma A&M	1933
Ernster, Paul [P], Northern Arizona Essex, Trai [T], Northwestern 2 Euhus, Tim [TE], Oregon State Evans, Donald [DE], Kentucky 1 Evans, Jon [E], Oklahoma A&M	1987
Essex, Trai [T], Northwestern 2 Euhus, Tim [TE], Oregon State Evans, Donald [DE], Kentucky 1 Evans, Jon [E], Oklahoma A&M	.984-86
Euhus, Tim [TE], Oregon State Evans, Donald [DE], Kentucky  Evans, Jon [E], Oklahoma A&M	2008
Evans, Donald [DE], Kentucky 1 Evans, Jon [E], Oklahoma A&M	005-11
Evans, Jon [E], Oklahoma A&M	2006
	.990-93
F D(OD) 1/	1958
Evans, Ray [QB], Kansas	1948
Everett, Thomas [FS], Baylor 1	987-91
_	

F	
Faneca, Alan [G], Louisiana State	1998-07
Fangupo, Hebron [DT], Brigham Young	2012-13
Farquhar, John [TE], Duke	1996
Farrar, Venice [B], North Carolina State	1938-39
Farrior, James [LB], Virginia	2002-11
Farrell, Ed [B], Muhlenberg	1938
Farris, Kris [T], UCLA	1999
Farroh, Shipley [GB], Iowa	1938
Faumui, Taase [DL], Hawaii	1994-95
Fedell, Steve [LB], Pittsburgh	1981-82
Feher, Nick [G], Georgia	1955
Feiler, Matt [OL], Bloomsburg (PA)	2016-20

Feniello, Garry [G], Wake Forest	1947
Ferguson, Bob [B], Ohio State	1962-63
Ferry, Lou [T], Villanova	1952-55
Fiala, John [LB], Washington	1998-02
Fife, Ralph [C], Pitt	1946
Figures, Deon [CB], Colorado	1993-96
Fike, Dan [OL], Florida	1993
Filchock, Frank [QB], Indiana	1938
Finks, Jim [QB], Tulsa	1949-55
Finn, Mike [OT], ArkPine Bluff	1993
Finney, BJ [C/G], Kansas State 20	16-19, 2021
Fisher, Doug [LB], San Diego State	1969-70
Fisher, Everett [B], Santa Clara	1940
Fisher, Ray [T], Eastern Illinois	1959
Fiske, Max [B], DePaul	1936-39
Fitzpatrick, Minkah [S], Alabama	2019-21
Flanagan, Dick [G], Ohio State	1953-55
Flowers, Erik [DE], Louisiana State	2003
Flowers, Lee [DB], Georgia Tech	1995-02
Foggie, Fred [CB], Minnesota	1994
Folkins, Lee [E], Washington	1965
Foltz, Vernon [C], St. Vincent	1945
Foote, Larry [LB], Michigan 2002-	08, 2010-13
Ford, Darryl [LB], New Mexico State	1992
Ford, Henry [B], Pitt	1956
Ford, Moses [WR], Fayetteville State	1987
Fordham, Todd [T], Florida State	2003
Fort, L.J. [LB], Northern Iowa	2015-18
Foruria, John [B], Idaho	1967-68
Foster, Barry [RB], Arkansas	1990-94
Foster, Ramon [G], Tennessee	2009-19
Fournet, Sid [G], LSU	1957
Fox, Keyaron, [LB], Georgia Tech	2008-10
Francis, Sam [B], Nebraska	1939
Frank, Joe [T], Georgetown	1943
Frazier, Andre [LB], Cincinnati	2005, 07-09
Freeman, Lorenzo [NT/DT], Pitt	1987-90
Freiermuth, Pat [TE], Penn State	2021
French, Ernest [S], Alabama A&M	1972
Frketich, Len [T], Penn State	1945
Fuamatu-Ma'afala, Chris [RB], Utah	1998-02
Fugler, Dick [T], Tulane	1952
Fuller, Randy, [DB], Tennessee State	1995-97
Fullerton, Ed [B], Maryland	1953
Fuqua, John [B], Morgan State	1970-76
Furness, Steve [DT], Rhode Island	1972-80

G	
Gage, Bob [B], Clemson	1949-50
Gagner, Larry [G], Florida	1966-69
Gaines, Wentford [DB], Cincinnati	1978
Galloway, Joey [WR], Ohio State	2009
Gammon, Kendall [OL], Pittsburg State	1992-95
Gandy, Wayne [T], Auburn	1999-02
Gaona, Bob [T], Wake Forest	1953-56
Gardocki, Chris [P], Clemson	2004-06
Garnaas, Wilford [B], Minnesota	1946-48
Garrett, Reggie [WR], Eastern Michigan	1974-75
Garrity, Gregg [WR], Penn State	1983
Garvin, Terence [LB], West Virginia	2013-15
Gary, Keith [DE], Oklahoma	1983-88
Gasparella, Joe [QB], Notre Dame 19	48, 50-51
Gauer, Charles [E], Colgate	1943
Gay, William [CB], Louisville 2007-11	, 2013-17
Geason, Cory [TE], Tulane	2000, 01
Geathers, Clifton [DE], South Carolina	2014-15
Gentry, Byron [G], Southern Cal.	1937-39
Gentry, Zach [TE], Michigan	2019-21
George, Matt [K], Chapman	1998
Gerela, Roy [PK], New Mexico State	1971-78
Geri, Joe [B], Georgia	1949-51
Gibson, Oliver [DT], Notre Dame	1995-98
Gibson, Thaddeus [LB], Ohio State	2010

Gilbert, Justin [CB], Oklahoma State	2016
Gilbert, Marcus [OT], Florida	2011-18
Gilbert III, Ulysees [LB], Akron	2019-21
Gildea, John [QB], St. Bonaventure	1935-37
Gildon, Jason [LB], Oklahoma State	1994-03
Gillespie, Scoop [RB], William Jewell	1984
Gilliam, Joe [QB], Tennessee State	1972-1975
Gilreath, David [WR], Wisconsin	2012
Girard, Earl [B], Wisconsin	1957
Glamp, Joe [B], LSU	1947-49
Glass, Glenn [B], Tennessee	1962-63
Glass, Park [C], Westminster	1947
Glatz, Fred [E], Pitt	1956
Glick, Gary [B], Colorado A&M	1956-59
Goff, Clark [T], Florida	1940
Golden, Robert [S], Arizona	2012-17
Goldsmith, Bill [C], Emporia Tchrs	1947
Golson, Senquez [CB], Ole Miss	2015-16
Gonda, George [B], Duquesne	1942
Gonzalez, Pete [QB], Pitt	1998-99
Goodman, John [DE/DT], Oklahoma	1981-85
Goodson, John [P], Texas	1982
Gorinski, Walt [B], LSU	1946
Gowdy, Cornell [CB], Morgan State	1987-88
Gothard, Preston [TE], Alabama	1985-88
Grabinski, Ted [C], Duquesne	1939-40
Gradkowski, Bruce [QB], Toledo	2013-15
Graff, Neil [QB], Wisconsin	1976-77
Graham, Jeff [WR], Ohio State	1991-93
Graham, Ken [DB], Washington State	1970
Graham, Kent [QB], Ohio State	2000
Graham, Shayne [K], Virginia Tech	2013
Grant, Doran [CB], Ohio State	2015
Gravelle, Gordon [OT], BYU	1972-76
Graves, Ray [C], Tennessee	1943
Graves, Tom [LB], Michigan State	1979
Gray, Derwin [OL], Maryland	2020
Gray, Sam [E], Tulsa	1946-47
Green, Bob [K], Florida	1960-61
Green, Chaz [OL], Florida	2021
Green, Eric [TE], Liberty	1990-94
Green, Isaiah [CB], Fresno State	2013
Green, Kendrick [C], Illinois	2021
Green, Ladarius [TE], UL Lafayette	2016
Greene, Joe [DT], North Texas State	1969-81
Greene, Kevin [LB], Auburn	1993-95
Greene, Tracy [TE], Grambling	1995
Greeney, Norm [G], Notre Dame	1934-35
Greenwood, L.C. [DE], Ark. AM&N	1969-81
Griffin, Larry [CB/S], North Carolina	1987-93
Grigas, John [B], Holy Cross	1944 <mark>0</mark>
Grimble, Xavier [TE], Southern Cal.	2016-19
Grisham, Tyler [WR] Clemson	2009-10
Gros, Earl [B], LSU	1967-69
Grossman, Randy [TE], Temple	1974-81
Gunderman, Bob [B], Virginia	1957
Gunnels, Riley [T], Georgia	1956-66

Н	
Hackney, Elmer [B], Kansas State	1941
Haden, Joe [CB], Florida	2017-21
Haeg, Joe [OL], North Dakota State	2021
Haggans, Clark [LB], Colorado State	2000-07
Haggerty, Mike [G], Miami	1967-70
Haines, Byron [B], Washington	1937
Hairston, Russell [WR], Kentucky	1987
Haley, Dick [B], Pitt	1961-64
Hall, Delton [CB], Clemson	1987-91
Hall, Ron [B], Missouri Valley	1959
Haller, Alan [CB], Michigan State	1992, 93
Ham, Jack [LB], Penn State	1971-82
Hamilton, Cobi [WR], Arkansas	2016
Hamilton, Ray [TE], Iowa	2015

Hampton, Casey [NT], Texas	2001-12
Hanlon, Bob [B], Loras	1949
Hanneman, Craig [DE], Oregon State	1972-73
Hanratty, Terry [QB], Notre Dame	1969-75
Hanson, Tom [B], Temple	1938
Hargrave, Javon [NT], S.C. State	2016-19
Harkey, Lem [B], Emporia	1955
Harper, Maurice [C], Austin	1941
Harris, Bill [E], Hardin-Simmons	1937
Harris, Franco [RB], Penn State	1972-83
Harris, Josh [RB], Wake Forest	2014
Harris, Lou [B], Kent State	1968
Harris, Najee [RB], Alabama	2021
Harris, Ryan [OT], Notre Dame	2016
Harris, Sunny [DE], Oregon	2009-10
Harris, Tim [RB], Washington State	1983
Harrison, Arnold [LB], Georgia	2006-09
Harrison, James [LB], Kent State 2002, 0	4-12, 14-17
Harrison, Nolan [DE], Indiana	1997-99
Harrison Reggie [RB], Cincinnati	1974-77
Harrison, Richard [E], Boston College	1964
Harrison, Robert [LB], Oklahoma	1964
Hartings, Jeff [C], Penn State	2001-06
Hartley, Garrett [K], Oklahoma	2015
Hartley, Howard [B], Duke	1949-52
Harvin III, Pressley [P], Georgia Tech	2021
Hartwig, Justin [C], Kansas	2008-09
Haselrig, Carlton [G], Pitt-Johnstown	1990-93
Haskins, Dwayne [QB], Ohio State	2021
Hassenauer, J.C. [C], Alabama	2020-21
Hastings, Andre [WR], Georgia	1993-96
Hawkins, Courtney [WR], Michigan State	
	6-17, 2020
Hawthorne, Greg [RB], Baylor	1979-83
Hayduk, Henry [G], Washington State	1935
	959-60, 62
Hayes, Jonathan [TE], Iowa	1994-96
	2002-07
Haynes, Verron [RB], Georgia	1950-52
Hays, George [E], St. Bonaventure	1950-52
Hebert, Ken [E & K], Houston	
Hegarty, Bill [T], Villanova	1953
Held, Paul [QB], San Jose State	1954
Heller, Warren [B], Pitt	1934-36
Henderson, Jon [B], Colorado State	1968-69
Hendley, Dick [QB], Clemson	1951
Henry, Kevin [DE], Mississippi State	1993-00
Henry, Mike [LB], Southern Cal.	1959-61
Henry, Urban [T], Georgia Tech	1964
Hensley, Dick [E], Kentucky	1952
Henson, Ken [C], TCU	1965
Henton, Anthony [LB], Troy State	1986, 88
Hewitt, Bill [E], Michigan	1943
Heyward, Cameron [DT], Ohio State	2011-21
Heyward-Bey, Darrius [WR], Maryland	2014-18
Hickey, Howard [E], Arkansas	1941

Highsmith, Alex [LB], Charlotte	2020-21
Hill, Derek [WR], Arizona	1989-90
Hill, Harlon [E], Florence State	1962
Hill, Jim [B], Tennessee	1955
Hillebrand, Jerry [LB], Colorado	1968-70
Hills, Tony [OT], Texas	2008-10
Hilton, John [E], Richmond	1965-69
Hilton, Mike [CB], Mississippi	2017-20
Hines, Glen Ray [OT], Arkansas	1973
Hinkle, Bryan [LB], Oregon	1982-93
Hinkle, John [B], Syracuse	1943
Hinnant, Mike [TE], Temple	1988-89
Hinte, Hale [E], Pitt	1942
Hinton, Chuck [T], North Carolina College	1964-71
Hipps, Claude [B], Georgia	1952-53
Hoague, Joe [B], Colgate 194	11-42, 46
Hoak, Dick [B], Penn State	1961-70
Hodges, Devlin [QB], Samford	2019
Hoel, Bob [G], Minnesota	1935
Hoffmann, Dave [LB], Washington	1993
Hogan, Darrell [G], Trinity-Texas	1949-53
Hoge, Merril [RB], Idaho State	1987-93
Hohn, Bob [B], Nebraska	1965-69
Hoke, Chris [DT], BYU	2001-11
Holcomb, Bill [T], Texas Tech	1937
Holler, Ed [LB], South Carolina	1964
Holliday, Corey [WR], North Carolina	1995-97
Hollingsworth, Joe [B], East Kansas State	1949-51
Holm, Bernard [B], Alabama	1933
Holmer, Walt [B], Northwestern	1933
Holmes, Earl [LB], Florida A&M	1996-01
Holmes, Ernie [DT], Texas Southern	1972-77
Holmes, Mel [OT], N. Carolina A&T	1971-73
Holmes, Santonio [WR], Ohio State	2006-09
Holton, Johnny [WR], Cincinnati	2019
Hood, Frank [B], Pitt	1933
Hood, Ziggy [DE], Missouri	2009-13
Hope, Chris [S], Florida State	2002-05
Hornick, Bill [T], Tulane	1947
Howe, Garry [NT], Colorado	1992
Howe, Glen [OT], So. Mississippi	1985
Hoyer, Brian [QB], Michigan State	2012
Hubbard, Cal [T], Geneva & Centenary	1936
Hubbard, Chris [G], UAB	2014-17
Hubka, Gene [B], Bucknell	1947
Huff, Alan [NT], Marshall	1987
Hughes, David [RB], Boise State	1986
Hughes, Dennis [TE], Georgia	1970-71
Hughes, Dick [B], Tulsa	1957
Hughes, George [G], William & Mary	1950-54
Hunter, Art [C], Notre Dame	1965
Hunter, Hal [G], Pitt	1956
Hunter, Justin [WR], Tennessee	2017-18
Huntley, Richard [RB], Winston-Salem St.	1998-00



Ilkin, Tunch [OT], Indiana State	1980-92
Itzel, John [B], Pitt	1945
lvy, Corey [CB], Oklahoma	2009
lvy, Frank [E], Oklahoma	1940
Ivy, Mortty [LB], West Virginia	2011
lwuoma, Chidi [CB], California	2002-06
Izo, George [QB], Notre Dame	1966

•	
Jackson, Alonzo [LB], Florida State	2003-04
Jackson, Earnest [RB], Texas A&M	1986-88
Jackson, John [OT], Eastern Kentucky	1988-97
Jackson, Lenzie [WR], Arizona State	2001-02
James, Dan [T], Ohio State	1960-66
James, Jesse [TE], Penn State	2015-18
Janecek, Clarence [G], Purdue	1933, 3
Jansante, Val [E], Duquesne	1946-5
Jarvi, Toimi [B], Northern Illinois	194
Jecha, Ralph [G], Northwestern	1956
Jefferson, Roy [E], Utah	1965-69
Jelley, Tom [E], Miami	195
Jenkins, A.J. [LB/DE], Cal State-Fullerton	1989-90
Jenkins, John [S], Pittsburgh	1998
Jenkins, Ralph [C], Clemson	1947
Jeter, Tony [E], Nebraska	1966, 68
Johnson, Bill [DE], Michigan State	1995-96
Johnson, Brandon [LB], Louisville	2012
Johnson, Buddy [LB], Texas A&M	202
Johnson, Charles [WR], Colorado	1994-98
Johnson, David [CB], Kentucky	1989-93
Johnson, David [TE], Arkansas State 200	9-13, 16
Johnson, Diontae [WR], Toledo	2019-2
Johnson, Jason [WR], Illinois State	1989
Johnson, John Henry [B], Arizona State	1960-6
Johnson, Jovon [CB], Iowa	2006
Johnson, Malcolm [WR], Notre Dame	1999-00
Johnson, Norm [PK], UCLA	1995-98
Johnson, Ron [CB], Eastern Michigan	1978-8
Johnson, Steven [LB], Kansas	2016-17
Johnson, Tim [DE/DT], Penn State	1987-89
Johnson, Troy [WR], Southern	1988
Johnson, Wesley [OL], Vanderbilt	2014
Johnson, Will [FB], West Virginia	2012-1
Johnston, Chet [B], Elmhurst & Marquette	1939-40
Johnston, Rex [B], Southern Cal.	1960
Jones, Aaron [DE/LB], E. Kentucky	1988-92
Jones, Art [B], Richmond	1941, 4
Jones, Bruce [SS], Northern Alabama	1987



Jones, Donta [LB], Nebraska	1995-98
Jones, Felix [RB], Arkansas	2013
Jones, Gary [S], Texas A&M	1990-91, 93-94
Jones, George [RB], San Diego St	ate 1997
Jones, Jacoby [KR/WR], Lane	2015
Jones, Jarvis [LB], Georgia	2013-16
Jones, Jim [G], Notre Dame	2004
Jones, Landry [QB], Oklahoma	2013-17
Jones, Mike [LB], Missouri	2001, 02
Jones, Tevin [WR], Memphis	2019
Jones, Victor [FB], Louisiana State	1993-94
Jordan, Darin [LB], Northeastern	1988
Jorden, Tim [TE], Indiana	1992-93
Joseph, Karl [S], West Virginia	2021

K	
Kahler, Royal [T], Nebraska	1941
Kakasic, George [G], Duquesne	1936-39
Kalina, Dave [WR], Miami (FL)	1970
Kalis, Todd [G], Arizona State	1994
Kapele, John [T], BYU	1960-62
Kapinos, Jeremy [P], Penn State	2010-11
Kaplan, Phil [G], Miami (FL)	1947
Karcis, John [B], Carnegie Tech	1936-38
Karpowich, Ed [T], Catholic U.	1936-39
Karras, Ted [T], Indiana	1958-59
Kase, George [G], Duquesne	1939
Kavel, George [B], Carnegie Tech	1934
Keating, Tom [DT], Michigan	1973
Keisel, Brett [DE], BYU	2002-14
Keith, Craig [TE], Lenoir-Rhyne	1993-94
Kelley, Jim [E], Notre Dame	1964
Kellum, Marv [LB], Wichita State	1974-76
Kelly, Kameron [S], San Diego State	
Kelsay, Chad [LB], Nebraska	1999
Kelsch, Mose [B], Christian	1933-34
Kemoeatu, Chris [G], Utah	2006-11
Kemp, Jack [QB], Occidental	1957
Kemp, Ray [T], Duquesne	1933
Kenerson, John [G], Kentucky State	
Kerkorian, Gary [QB], Stanford	1952
Keys, Brady [B], Colorado State	1961-67
Kichefski, Walt [E], Miami	1940-42, 440
Kielbasa, Max [B], Duquesne	1946
Kiesling, Walt [G], St. Thomas	1937-38
Kiick, George [B], Bucknell	1940, 45
Killebrew, Miles [S], Southern Utah	2021
Killorin, Pat [C], Syracuse	1966
Kilroy, Frank [T], Temple	1943
Kimble, Frank [E], West Virginia	1945
King, Carlos [FB], N.C. State	1998
King, Justin [CB], Penn State	2012
King, Phil [B], Vanderbilt	
Kirchner, Mark [OT], Baylor	1964
	1964 1983
Kirk, Ken [LB], Mississippi	1983 1960
Kirk, Ken [LB], Mississippi Kirkland, Levon [LB], Clemson	1983
Kirk, Ken [LB], Mississippi Kirkland, Levon [LB], Clemson Kirschke, Travis [DE], UCLA	1983 1960 1992-00
Kirk, Ken [LB], Mississippi Kirkland, Levon [LB], Clemson Kirschke, Travis [DE], UCLA Kish, Ben [B], Pitt	1983 1960 1992-00 2004-09 1943•
Kirk, Ken [LB], Mississippi Kirkland, Levon [LB], Clemson Kirschke, Travis [DE], UCLA Kish, Ben [B], Pitt Kissell, Ed [B], Wake Forest	1983 1960 1992-00 2004-09
Kirk, Ken [LB], Mississippi Kirkland, Levon [LB], Clemson Kirschke, Travis [DE], UCLA Kish, Ben [B], Pitt Kissell, Ed [B], Wake Forest Klapstein, Earl [T], Pacific	1983 1960 1992-00 2004-09 1943• 1952-54 1946
Kirk, Ken [LB], Mississippi kirkland, Levon [LB], Clemson Kirschke, Travis [DE], UCLA Kish, Ben [B], Pitt Kissell, Ed [B], Wake Forest Klapstein, Earl [T], Pacific Klein, Dick [T], Iowa	1983 1960 1992-00 2004-09 1943• 1952-54
Kirk, Ken [LB], Mississippi Kirkland, Levon [LB], Clemson Kirschke, Travis [DE], UCLA Kish, Ben [B], Pitt Kissell, Ed [B], Wake Forest Klapstein, Earl [T], Pacific Klein, Dick [T], Iowa Klumb, John [E], Washington State	1983 1960 1992-00 2004-09 1943• 1952-54 1946
Kirk, Ken [LB], Mississippi Kirkland, Levon [LB], Clemson Kirschke, Travis [DE], UCLA Kish, Ben [B], Pitt Kissell, Ed [B], Wake Forest Klapstein, Earl [T], Pacific Klein, Dick [T], Iowa Klumb, John [E], Washington State Knox, Darryl [LB], UNLV	1983 1960 1992-00 2004-09 1943 1952-54 1946 1961
Kirk, Ken (LB), Mississippi Kirkland, Levon (LB), Clemson Kirschke, Travis (DE), UCLA Kish, Ben (B), Pitt Kissell, Ed (B), Wake Forest Klapstein, Earl (T), Pacific Klein, Dick (T), Iowa Klumb, John (E), Washington State Knox, Darryl (LB), UNIV Kohrs, Bob (LB), Arizona State	1983 1960 1992-00 2004-09 1943 1952-54 1946 1961 1940 1987
Kirk, Ken [LB], Mississippi Kirkland, Levon [LB], Clemson Kirschke, Travis [DE], UCLA Kish, Ben [B], Pitt Kissell, Ed [B], Wake Forest Klapstein, Earl [T], Pacific Klein, Dick [T], Iowa Klumb, John [E], Washington State Knox, Darryl [LB], UNLV Kohrs, Bob [LB], Arizona State Kolb, Jon [OT], Oklahoma State	1983 1960 1992-00 2004-09 1943 1952-54 1946 1961 1940 1987
Kirk, Ken [LB], Mississippi Kirkland, Levon [LB], Clemson Kirschke, Travis [DE], UCLA Kish, Ben [B], Pitt Kissell, Ed [B], Wake Forest Klapstein, Earl [T], Pacific Klein, Dick [T], Iowa Klumb, John [E], Washington State Knox, Darryl [LB], UNLV Kohrs, Bob [LB], Arizona State Kolb, Jon [GT], Oklahoma State Kolb, Jon [GT], Oklahoma State Kolberg, Elmer [E], Oregon State	1983 1960 1992-00 2004-09 1943• 1952-54 1946 1961 1940 1987 1981-85
Kirk, Ken (LB), Mississippi Kirkland, Levon (LB), Clemson Kirschke, Travis (DE), UCLA Kish, Ben (B), Pitt Kissell, Ed (B), Wake Forest Klapstein, Earl (T), Pacific Klein, Dick (T), Iowa Klumb, John (E), Washington State Knox, Darry (LB), UNLV Kohrs, Bob (LB), Arizona State Kolb, Jon (OT), Oklahoma State Kolberg, Elmer (E), Oregon State Koldergiski, Chris (TE), Wyoming	1983 1960 1992-00 2004-09 1943 1952-54 1946 1961 1940 1987 1981-85 1969-81
Kirk, Ken (LB), Mississippi Kirkland, Levon (LB), Clemson Kirschke, Travis (DE), UCLA Kish, Ben (B), Pitt Kissell, Ed (B), Wake Forest Klapstein, Earl (T), Pacific Klein, Dick (T), Iowa Klumb, John (E), Washington State Knox, Darryl (LB), UNLV Kohrs, Bob (LB), Arizona State Kolb, Jon (OT), Oklahoma State Kolbeg, Elmer (E), Oregon State Kolodziejski, Chris (TE), Wyoming Kondria, John (T), St. Vincent	1983 1990 1992-00 2004-09 1943 1952-54 1946 1961 1940 1987 1981-85 1969-81 1941
Kirk, Ken [LB], Mississippi Kirkland, Levon [LB], Clemson Kirschke, Travis [DE], UCLA Kish, Ben [B], Pitt Kissell, Ed [B], Wake Forest Klapstein, Earl [T], Pacific Klein, Dick [T], Iowa Klumb, John [E], Washington State Knox, Darryl [LB], UNLV Kohrs, Bob [LB], Arizona State Kolb, Jon [OT], Oklahoma State Kolb, Jon [OT], Oklahoma State Kolodziejski, Chris [TE], Wyoming Kondria, John [T], St. Vincent Kortas, Ken [T], Louisville	1983 1980 1992-00 2004-09 1943• 1952-54 1946 1981 1981-85 1988-81 19941 1984 1985 1985-88
Kirk, Ken (LB), Mississippi Kirschak, Levon (LB), Clemson Kirschke, Travis (DE), UCLA Kish, Ben (B), Pitt Kissell, Ed (B), Wake Forest Klapstein, Earl (T), Pacific Klein, Dick (T), Iowa Klumb, John (E), Washington State Knox, Darry (LB), UNLV Kohrs, Bob (LB), Arizona State Kolb, Jon (OT), Oklahoma State Kolberg, Elmer (E), Oregon State Kolodziejski, Chris (TE), Wyoming Kondria, John (T), St. Vincent Kortas, Ken (T), Louisville Kosanovich, Bronco (C), Penn State	1983 1980 1992-00 2004-09 1943• 1952-54 1946 1981 1981-85 1988-81 19941 1984 1985 1985-88
Kirk, Ken (LB), Mississippi Kirkland, Levon (LB), Clemson Kirschke, Travis (DE), UCLA Kish, Ben (B), Pitt Kissell, Ed (B), Wake Forest Klapstein, Earl (T), Pacific Klein, Dick (T), Iowa Klumb, John (E), Washington State Knox, Darryl (LB), UNLV Kohrs, Bob (LB), Arizona State Kolb, Jon (OT), Oklahoma State Kolberg, Elmer (E), Oregon State Koldeziejski, Chris (TE), Wyoming Kondria, John (T), St. Vincent Kortas, Ken (T), Louisville Kosanovich, Bronco (C), Penn State Koshlap, Jules (B), Georgetown	1983 1960 2004-09 1943• 1952-54 1946 1961 1940 1987 1981-85 1969-81 1941 1944 1945 1965-68
Kirk, Ken (LB), Mississippi Kirschak, Levon (LB), Clemson Kirschke, Travis (DE), UCLA Kish, Ben (B), Pitt Kissell, Ed (B), Wake Forest Klapstein, Earl (T), Pacific Klein, Dick (T), Iowa Klumb, John (E), Washington State Knox, Darry (LB), UNLV Kohrs, Bob (LB), Arizona State Kolb, Jon (OT), Oklahoma State Kolberg, Elmer (E), Oregon State Kolodziejski, Chris (TE), Wyoming Kondria, John (T), St. Vincent Kortas, Ken (T), Louisville Kosanovich, Bronco (C), Penn State	1983 1990 2004-09 1943 1952-54 1961 1940 1987 1981-85 1999-81 1941 1945 1945 1945 1945 1945 1945

Kranchick, Matt [TE], Penn State	2004-05
Kreider, Dan [FB], New Hampshire	2000-07
Kresky, Joe [G], Wisconsin	1935
Kriewaldt, Clint [LB], WiscStevens Point	2003-07
Krisher, Bill [G], Oklahoma	1958
Kruczek, Mike [QB], Boston College	1976-79
Krupa, Joe [OT], Purdue	1956-64
Krutko, Larry [RB], West Virginia	1958-60
Kuhn, John [RB], Shippensburg	2006
Kuntz, Christian [LS], Duquesne	2021
Kurpeikis, Justin [LB], Penn State	2001-02
Kurrasch, Roy [E], UCLA	1948
Kvaternik Zvonimir [G] Kansas	1934

L	
Lach, Steve [B], Duke	1946-47
LaCrosse, Dave [LB], Wake Forest	1940-47
Ladygo, Pete [G], Maryland	1952, 54
Lajousky, Bill [G], Catholic U.	1936
Lake, Carnell [SS], UCLA	1989-98
Lamas, Joe [G], Mount St. Mary's	1942
Lambert, Frank [K], Mississippi	1965-66
Lambert, Jack [LB], Kent State	1974-84
Lantz, Montgomery [C], Grove City	1933
Lanza, Chuck [C], Notre Dame	1988-89
Larose, Dan [T], Missouri	1964
Lassahn, Lou [E], Western Maryland	1938
Lasse, Dick [LB], Syracuse	1958-59
Lattner, John [B], Notre Dame	1954
Laux, Ted [B], St. Joseph (PA)	1943
Law, Hubbard [C], Sam Houston	1942, 45
Lawrence, Ben [G], Indiana (PA)	1942, 43
Layne, Bobby [QB], Texas	1958-62
Layne, Justin [CB], Michigan State	2019-21
Lea, Paul [T], Tulane	1951
Leahy, Bob [QB], Emporia State	1971
Leahy, Gerald [T], Colorado	1957
Lee, Bernard [B], Villanova	1938
Lee, Danzell [TE], Lamar	1987
Lee, Greg [DB], Arkansas State	1988
Lee, Herman [T], Florida A&M	1957
Lee, John [B], Carnegie Tech	1939 1966
Leftridge, Dick [B], West Virginia	
	08, 2010-12
Leglue, John [OL], Tulane	08, 2010-12 2021
Leglue, John [OL], Tulane Legursky, Doug [C], Marshall	08, 2010-12 2021 2009-12, 15
Leglue, John [OL], Tulane Legursky, Doug [C], Marshall Lemek, Ray [G], Notre Dame	08, 2010-12 2021 2009-12, 15 1962-65
Leglue, John [OL], Tulane Legursky, Doug [C], Marshall Lemek, Ray [G], Notre Dame Lester, Tim [FB], Eastern Kentucky	08, 2010-12 2021 2009-12, 15 1962-65 1995-98
Leglue, John [OL], Tulane  Legursky, Doug [C], Marshall  Lemek, Ray [G], Notre Dame  Lester, Tim [FB], Eastern Kentucky  Letsinger, Jim [G], Purdue	08, 2010-12 2021 2009-12, 15 1962-65 1995-98 1933
Leglue, John [OL], Tulane Legursky, Doug (Cj., Marshall Lemek, Ray [G], Notre Dame Lester, Tim [FB], Eastern Kentucky Letsinger, Jim [G], Purdue Levanti, Lou [G], Illinois	08, 2010-12 2021 2009-12, 15 1962-65 1995-98 1933 1951-52
Leglue, John (OL), Tulane Legursky, Doug (C), Marshall Lemek, Ray (G), Notre Dame Lester, Tim (FB), Eastern Kentucky Letsinger, Jim (G), Purdue Levanti, Lou (G), Illinois Levey, Jim (B)	08, 2010-12 2021 2009-12, 15 1962-65 1995-98 1933 1951-52 1934-36
Leglue, John [OL], Tulane Legursky, Doug [C], Marshall 2. Lemek, Ray [G], Notre Dame Lester, Tim [FB], Eastern Kentucky Letsinger, Jim [G], Purdue Levanti, Lou [G], Illinois Levey, Jim [B] Lewis, Frank [WR], Grambling	08, 2010-12 2021 2009-12, 15 1962-65 1995-98 1933 1951-52 1934-36 1971-77
Leglue, John (OL), Tulane Legursky, Doug (C), Marshall Lemek, Ray (G), Notre Dame Lester, Tim (FB), Eastern Kentucky Letsinger, Jim (G), Purdue Levanti, Lou (G), Illinois Levey, Jim (B) Lewis, Frank (WR), Grambling Lewis, Joe (T), Compton Junior	08, 2010-12 2021 2009-12, 15 1962-65 1995-98 1933 1951-52 1934-36 1971-77 1958-60
Leglue, John (DL), Tulane Legursky, Doug (C), Marshall Lemek, Ray (G), Notre Dame Lester, Tim (FB), Eastern Kentucky Letsinger, Jim (G), Purdue Levanti, Lou (G), Illinois Levey, Jim (B) Lewis, Frank (WR), Grambling Lewis, Joe [T], Compton Junior Lewis, Keenan (CB), Oregon State	08, 2010-12 2021 2009-12, 15 1962-65 1995-98 1933 1951-52 1934-36 1971-77 1958-60 2009-12
Leglue, John [OL], Tulane Legursky, Doug [C], Marshall Lemek, Ray [G], Notre Dame Lester, Tim [FB], Eastern Kentucky Letsinger, Jim [G], Purdue Levanti, Lou [G], Illinois Levey, Jim [B] Lewis, Frank [WR], Grambling Lewis, Joe [T], Compton Junior Lewis, Kenan [CB], Oregon State Lewis, Roy [CB], Washington	08, 2010-12 2021 2009-12, 15 1962-65 1995-98 1933 1951-52 1934-36 1971-77 1958-60 2009-12
Leglue, John [OL], Tulane Legursky, Doug [C], Marshall 2. Lemek, Ray [G], Notre Dame Lester, Tim [FB], Eastern Kentucky Letsinger, Jim [G], Purdue Leventi, Lou [G], Illinois Levey, Jim [B] Lewis, Frank [WR], Grambling Lewis, Joe [T], Compton Junior Lewis, Keenan [CB], Oregon State Lewis, Ry [CB], Washington Liddick, Dave [T], George Washington	08, 2010-12 2021 2009-12, 15 1962-65 1995-98 1933 1951-52 1934-36 1971-77 1958-60 2009-12 2008 1957
Leglue, John (DL), Tulane Legursky, Doug (C), Marshall Lemek, Ray (G), Notre Dame Lester, Tim (FB), Eastern Kentucky Letsinger, Jim (G), Purdue Levantl, Lou (G), Illinois Levey, Jim (B) Lewis, Frank (WR), Grambling Lewis, Joe (T), Compton Junior Lewis, Je (T), Compton Junior Lewis, Keenan (CB), Oregon State Lewis, Roy (CB), Washington Lind, Mike (B), Notre Dame	08, 2010-12 2021 2009-12, 15 1962-65 1995-98 1933 1951-52 1934-36 1971-77 1958-60 2009-12 2008 1957
Leglue, John [OL], Tulane Legursky, Doug [C], Marshall Lemek, Ray [G], Notre Dame Lester, Tim [FB], Eastern Kentucky Letsinger, Jim [G], Purdue Levanti, Lou [G], Illinois Levey, Jim [B] Lewis, Frank [WR], Grambling Lewis, Joe [T], Compton Junior Lewis, Keenan (CB], Oregon State Lewis, Roy [CB], Washington Liddick, Dave [T], George Washington Lind, Mike [B], Notre Dame Lipps, Louis [WR/KR], So. Mississippi	08, 2010-12 2021 2009-12, 15 1962-65 1995-98 1933 1951-52 1934-36 1971-77 1958-60 2009-12 2008 1957-66 1984-91
Leglue, John [OL], Tulane Legursky, Doug [C], Marshall Lemek, Ray [G], Notre Dame Lester, Tim [FB], Eastern Kentucky Letsinger, Jim [G], Purdue Levantl, Lou [G], Illinois Levey, Jim [B] Lewis, Frank [WR], Grambling Lewis, Frank [WR], Grambling Lewis, Keenan [CB], Oregon State Lewis, Keenan [CB], Oregon State Lewis, Roy [CB], Washington Lind, Mike [B], Notre Dame Lipps, Louis [WR/KR], So. Mississippi Lipscomb, Gene [T]	08, 2010-12 2021 2009-12, 15 1962-65 1995-98 1933 1951-52 1934-36 1971-77 1975-60 2009-12 2008 1957 1958-60 1958-91 1965-66 1984-91 1961-62
Leglue, John [OL], Tulane Legursky, Doug [C], Marshall Lemek, Ray [G], Notre Dame Lester, Tim [FB], Eastern Kentucky Letsinger, Jim [G], Purdue Levantl, Lou [G], Illinois Levey, Jim [B] Lewis, Frank [WR], Grambling Lewis, Joe [T], Compton Junior Lewis, Keenan [CB], Oregon State Lewis, Roy [CB], Washington Liddick, Dave [T], George Washington Lind, Mike [B], Notre Dame Lipps, Louis [WR/KR], So. Mississippi Lipscomb, Gene [T] Little, David [LB], Florida	08, 2010-12 2021 2009-12, 15 1962-65 1995-98 1933 1951-52 1934-36 1971-77 1958-60 2009-12 2008 1957 1965-66 1984-91 1961-62 1981-92
Leglue, John (DL), Tulane Legursky, Doug (C), Marshall Lemek, Ray (G), Notre Dame Lester, Tim [FB], Eastern Kentucky Letsinger, Jim [G], Purdue Levanti, Lou (G), Illinois Levey, Jim [B] Lewis, Frank [WR], Grambling Lewis, Joe [T], Compton Junior Lewis, Keenan (CB), Oregon State Lewis, Roy (CB), Washington Liddick, Dave [T], George Washington Liddick, Dave [T], George Washington Lidd, Mike [B], Notre Dame Lipps, Louis [WR/KR], So. Mississippi Lipscomb, Gene [T] Little, David (LB), Florida Littlefield, Carl [B], Washington State	08, 2010-12 2021 2009-12, 15 1962-65 1995-98 1933 1951-52 1934-36 1971-77 1958-60 2009-12 2008 1957 1965-66 1984-91 1961-62 1981-92 1939
Leglue, John [OL], Tulane Legursky, Doug [C], Marshall Lemek, Ray [G], Notre Dame Lester, Tim [FB], Eastern Kentucky Letsinger, Jim [G], Purdue Levanti, Lou [G], Illinois Levey, Jim [B] Lewis, Frank [WR], Grambling Lewis, Frank [WR], Grambling Lewis, Franc [CB], Oregon State Lewis, Kenan [CB], Oregon State Lewis, Roy [CB], Washington Liddick, Dave [T], George Washington Lind, Mike [B], Notre Dame Lipps, Louis [WR/KR], So. Mississippi Lipscomb, Gene [T] Little, David [LB], Florida Littlefleid, Carl [B], Washington State Lloyd, Greg [LB], Fort Valley State	08, 2010-12 2021 2009-12, 15 1962-65 1995-98 1933 1951-52 1934-36 1971-77 1958-60 2009-12 2008 1957 1964-62 1984-91 1961-62 1981-92
Leglue, John [OL], Tulane Legursky, Doug [C], Marshall Lemek, Ray [G], Notre Dame Lester, Tim [FB], Eastern Kentucky Letsinger, Jim [G], Purdue Levantl, Lou [G], Illinois Levey, Jim [B] Lewis, Frank [WR], Grambling Lewis, Joe [T], Compton Junior Lewis, Keenan [CB], Oregon State Lewis, Keenan [CB], Oregon State Lewis, Roy [CB], Washington Liddick, Dave [T], George Washington Lind, Mike [B], Notre Dame Lipps, Louis [WR/KR], So. Mississippi Lipscomb, Gene [T] Little, David [LB], Florida Littlefield, Carl [B], Washington State Lloyd, Greg [LB], Fort Valley State Lookett, Charles [WR], Long Beach St.	08, 2010-12 2021 2009-12, 15 1962-65 1995-98 1933 1951-52 1934-36 1971-77 1958-60 2009-12 2008 1957 1965-66 1984-91 1961-62 1981-92 1989-97 1988-97 1988-97
Leglue, John (DL), Tulane Legursky, Doug (C), Marshall Lemek, Ray (G), Notre Dame Lester, Tim [FB], Eastern Kentucky Letsinger, Jim [G], Purdue Levanti, Lou (G), Illinois Levey, Jim [B] Lewis, Frank [WR], Grambling Lewis, Joe [T], Compton Junior Lewis, Keenan (CB), Oregon State Lewis, Roy (CB], Washington Liddick, Dave [T], George Washington Lind, Mike [B], Notre Dame Lipps, Louis [WR/KR], So. Mississippi Lipscomb, Gene [T] Little, David [LB], Florida Littlefield, Carl [B], Washington State Lloyd, Greg [LB], Fort Valley State Lookett, Charles [WR], Long Beach St. Logan, Charles [F], Northwestern	08, 2010-12 2021 2009-12, 15 1962-65 1995-98 1933 1951-52 1934-36 1971-77 1958-60 2009-12 2008 1957 1966-66 1984-91 1961-62 1988-97 1988-97 1988-98 1988-97
Leglue, John [OL], Tulane Legursky, Doug [C], Marshall Lemek, Ray [G], Notre Dame Lester, Tim [FB], Eastern Kentucky Letsinger, Jim [G], Purdue Levanti, Lou [G], Illinois Levey, Jim [B] Lewis, Frank [WR], Grambling Lewis, Frank [WR], Grambling Lewis, Repan [CB], Oregon State Lewis, Rey [CB], Washington Liddick, Dave [T], George Washington Lind, Mike [B], Notre Dame Lipps, Louis [WR/KR], So. Mississippi Lipscomb, Gene [T] Little, David [LB], Florida Littlefleid, Carl [B], Washington State Lookett, Charles [WR], Long Beach St. Logan, Charles [LN, Lornwestern Logan, Mike [S], West Virginia	08, 2010-12 2021 2009-12, 15 1962-65 1995-98 1933 1951-52 1934-36 2009-12 2008 1957-77 1965-66 1984-91 1961-62 1988-97 1988-97 1988-97 1988-88 1957
Leglue, John (OL), Tulane Legursky, Doug [C], Marshall Lemek, Ray [G], Notre Dame Lester, Tim [FB], Eastern Kentucky Letsinger, Jim [G], Purdue Levantl, Lou [G], Illinois Levey, Jim [B] Lewis, Frank [WR], Grambling Lewis, Joe [T], Compton Junior Lewis, Keenan [CB], Oregon State Lewis, Roy [CB], Washington Lindick, Dave [T], George Washington Lind, Mike [B], Notre Dame Lipps, Louis [WR/KR], So. Mississippi Lipscomb, Gene [T] Little, David [LB], Florida Littlefield, Carl [B], Washington State Loyd, Greg [LB], Fort Valley State Lockett, Charles [WR], Long Beach St. Logan, Charles [E], Northwestern Logan, Charles [E], West Virginia Logan, Mike [S], West Virginia Logan, Mike [S], West Virginia	08, 2010-12 2021 2009-12, 15 1962-65 1995-98 1933 1951-52 1934-36 1971-77 1956-60 2009-12 2008 1957 1961-62 1981-92 1981-92 1981-97 1988-97 1987-88 1984-80 2009-1988-97 1987-88 1984-91 1987-88 1984-91 1988-97 1988-97 1988-97 1988-97 1988-96 2009-2009
Leglue, John (DL), Tulane Legursky, Doug (C), Marshall Lemek, Ray (G), Notre Dame Lester, Tim [FB], Eastern Kentucky Letsinger, Jim [G], Purdue Levanti, Lou [G], Illinois Levey, Jim [B] Lewis, Frank [WR], Grambling Lewis, Joe [T], Compton Junior Lewis, Keenan (CB), Oregon State Lewis, Roy (CB), Washington Linddick, Dave [T], George Washington Lind, Milke [B], Notre Dame Lipps, Louis [WR/KR], So. Mississippi Lipscomb, Gen [T] Little, David [LB], Florida Littlefield, Carl [B], Washington State Lloyd, Greg [LB], Fort Valley State Lockett, Charles [WR], Long Beach St. Logan, Charles [E], Northwestern Logan, Mike [S], West Virginia Logan, Stefan [WR], South Dakota Long, Bill [E], Oklahoma A&M	08, 2010-12 2021 2009-12, 15 1962-65 1995-98 1933 1951-52 1934-36 1971-77 1958-60 2009-12 2008 1957-7 1965-66 1984-91 1961-62 1981-92 1989-98 1988-97 1988-88 1964 2001-06 2009 1949-50
Leglue, John [OL], Tulane Legursky, Doug [C], Marshall Lemek, Ray [G], Notre Dame Lester, Tim [FB], Eastern Kentucky Letsinger, Jim [G], Purdue Levanti, Lou [G], Illinois Levey, Jim [B] Lewis, Frank [WR], Grambling Lewis, Joe [T], Compton Junior Lewis, Keenan (CB], Oregon State Lewis, Roy [CB], Washington Liddick, Dave [T], George Washington Liddick, Dave [T], South Saket Lidyd, Greg [LB], Fort Valley State Lockett, Charles [WR], Long Beach St. Logan, Charles [E], Northwestern Logan, Mike [S], West Virginia Logan, Stefan [WR], South Dakota Long, Bill [E], Oklahoma &&M Long, Terry [G], East Carolina	08, 2010-12 2021 2009-12, 15 1962-65 1995-98 1933 1951-52 1934-36 1907-17 1958-60 2009-12 2008 1957-1965-66 1984-91 1961-62 1988-97 1988-97 1987-88 1994-80 2001-06 2009 1949-50 1948-90
Leglue, John (OL), Tulane Legursky, Doug [C], Marshall Lemek, Ray [G], Notre Dame Lester, Tim [FB], Eastern Kentucky Letsinger, Jim [G], Purdue Levantl, Lou [G], Illinois Levey, Jim [B] Lewis, Frank [WR], Grambling Lewis, Joe [T], Compton Junior Lewis, Keenan [CB], Oregon State Lewis, Roy [CB], Washington Lindick, Dave [T], George Washington Lind, Mike [B], Notre Dame Lipps, Louis [WR/KR], So. Mississispip Lipscomb, Gene [T] Little, David [LB], Florida Littlefield, Carl [B], Washington State Loyd, Greg [LB], Fort Valley State Lockett, Charles [WR], Long Beach St. Logan, Charles [E], Northwestern Logan, Mike [S], West Virginia Logan, Stefan [WR], South Dakota Long, Bill [E], Oklahoma A&M Long, Estat Carolina Long, East Carolina Long, East Carolina Long, East Carolina	08, 2010-12 2021 2009-12, 15 1962-65 1995-98 1933 1951-52 1934-36 1971-77 1958-60 2009-12 2008 1957 1965-66 1984-91 1961-62 1981-92 1981-92 1988-97 1987-88 1964 2009-1988-97 1987-88 1964 2009-1949-50 1989-91 1989-91
Leglue, John (DL), Tulane Legursky, Doug (C), Marshall Legursky, Doug (C), Marshall Lemek, Ray (G), Notre Dame Lester, Tim [FB], Eastern Kentucky Letsinger, Jim [G], Purdue Levanti, Lou [G], Illinois Levey, Jim [B] Lewis, Frank [WR], Grambling Lewis, De [T], Compton Junior Lewis, Keenan (CB), Oregon State Lewis, Roy (CB), Washington Liddick, Dave [T], George Washington Lind, Mike [B], Notre Dame Lipps, Louis [WR/KR], So. Mississippi Little, David (LB), Florida Littlefield, Carl [B], Washington State Lloyd, Greg [LB], Fort Valley State Lloyd, Greg [LB], Fort Valley State Logan, Charles [WR], Long Beach St. Logan, Charles [WR], Nong Beach St. Logan, Charles [E], Northwestern Logan, Mike [S], West Virginia Logan, Stefan [WR], South Dakota Long, Bill [E], Oklahoma A&M Long, Ferry [G], East Carolina	08, 2010-12 2021 2009-12, 15 1962-65 1995-98 1933 1951-52 1934-36 1971-77 1958-60 2009-12 2008 1957-7 1965-66 1984-91 1961-62 1981-92 1939 1988-97 1988-88 1964 2001-06 2009 1949-50 1949-50 1949-50 1941-42
Leglue, John [OL], Tulane Legursky, Doug [C], Marshall Lemek, Ray [G], Notre Dame Lester, Tim [FB], Eastern Kentucky Letsinger, Jim [G], Purdue Levanti, Lou [G], Illinois Levey, Jim [B] Lewis, Frank [WR], Grambling Lewis, Joe [T], Compton Junior Lewis, Keenan (CB), Oregon State Lewis, Roy [CB], Washington Liddick, Dave [T], George Washington Liddick, Dave [T], Sundame Lipps, Louis [WR/KR], So. Mississippi Lipscomb, Gene [T] Little, David [LB], Florida Littlefield, Carl [B], Washington State Lloyd, Greg [LB], Fort Valley State Lookett, Charles [WR], Long Beach St. Logan, Charles [E], Northwestern Logan, Mike [S], West Virginia Logan, Stefan [WR], South Dakota Long, Bill [E], Oklahoma &M Long, Terry [G], East Carolina Longnecker, Ken [T], Lebanon Valley Looney, Don [E], TCU Lott, Andre [S], Tennessee	08, 2010-12 2021 2009-12, 15 1962-65 1995-98 1933 1951-52 1934-36 1907-17 1958-60 2009-12 2008 1957-17 1965-66 1984-91 1961-62 1984-91 1988-97 1987-88 1964-62 2009 1989-91 1989-91 1989-97 1987-88 1964-62 1989-91
Leglue, John (OL), Tulane Legursky, Doug [C], Marshall Legursky, Doug [C], Marshall Lemek, Ray (G], Notre Dame Lester, Tim [FB], Eastern Kentucky Letsinger, Jim [G], Purdue Levanti, Lou [G], Illinois Levey, Jim [B] Lewis, Frank [WR], Grambling Lewis, Joe [T], Compton Junior Lewis, Keenan [CB], Oregon State Lewis, Roy [CB], Washington Lind, Mike [B], Notre Dame Lipps, Louis [WR/KR], So. Mississippi Lipscomb, Gene [T] Little, David [LB], Florida Littlefield, Carl [B], Washington State Lloyd, Greg [LB], Fort Valley State Loyd, Greg [LB], Fort Valley State Logan, Charles [WR], Long Beach St. Logan, Charles [WR], Long Beach St. Logan, Charles [WR], South Dakota Long, Bill [E], Oklahoma A&M Long, Erry [G], East Carolina Longnecker, Ken [T], Lebanon Valley Looney, Don [E], TCU	08, 2010-12

Loudermilk, Isaiahh [DL], Wisconsin	2021
Love, Duval [G], UCLA	1992-94
Love, John [T], Pitt	1934
Lowe, Reggie [LB], Troy State	1999
Lowther, Russ [B], Detroit	1945
Lucas, Duck [TE], Boston College	1958
Lucas, Jeff [OT], West Virginia	1987
Lucente, John [B], West Virginia	1945
Luna, Bob [B], Alabama	1959
Lusteg, Booth [K], Connecticut	1968
Lyons, Caushaud [DE], Tusculum	2015
Lyons, Mitch [TE], Michigan State	1997-99

M	
Mack, Red [B], Notre Dame	1961-63, 65
Mack, Rico [LB], Appalachian State	1993
Mackrides, Bill [QB], Nevada	1953
Maddox, Tommy [QB], UCLA	2001-05
Madison, Anthony [CB], Alabama	2006-11
Magac, Mike [G], Missouri	1965-66
Magulick, George [B], St. Francis	1944 <mark>0</mark>
Mahan, Sean [C], Notre Dame	2007
Maher, Francis [B], Toledo	1941
Malecki, John [G], Pittsburgh	2012
Malkovich, Joe [C], Duquesne	1935
Mallick, Francis [T]	1965
Malone, Mark [QB], Arizona State	1980-87
Mandich, Jim [TE], Michigan	1978
Mansfield, Ray [C], Washington	1964-76
Manske, Edgar [E], Northwestern	1938
Manuel, Rod [DE], Oklahoma	1997-98
Maples, Bob [C], Baylor	1971
Maras, Joe [C], Duquesne	1938-40
Marchi, Basilio [C], NYU	1934
Marchibroda, Ted [QB], St. Bonaventure/Detro	it 1953, 55-56
Marion, Jerry [B], Wyoming	1967
Marker, Henry [B], West Virginia	1934
Markland, Jeff [TE], Illinois	1988
Marotti, Lou [G], Toledo	1944 <mark>0</mark>
Marsh, Cassius [LB], UCLA	2020
Marsh, Curtis [WR], Utah	1997
Martha, Paul [B], Pitt	1964-69
Martin, John [B], Oklahoma	1944
Martin, Tee [QB], Tennessee	2000-01
Martin, Vernon [B], Texas	1942, 44 <mark>0</mark>
Mason, Grant [CB], Michigan	2007
Masters, Bob [B], Baylor	1939, 43
Masters, Walt [B], Penn	1944 <mark>0</mark>
Mastrangelo, John [G], Notre Dame	1947-48
Matakevich, Tyler [LB], Temple	2016-19
Matesic, Ed [B], Pitt	1936
Matesic, Joe [T], Arizona State	1954
Mathews, Ray [B], Clemson	1951-59
Mathews, Ricardo [DE], Cincinnati	2016
Mathis, Terance [WR], New Mexico	2002
Mattioli, Fran [G], Pitt	1946
Matuszak, Marv [LB], Tulsa	1953, 55-56
Maulet, Arthur [DB], Memphis	2021
Maxey, Johnny [DT], Mars Hill	2016

Maxson, Alvin [RB], So. Methodist	1977-78
May, Ray [LB], Southern Cal.	1967-69
Mayhew, Hayden [G], Tex. Mines	1936-38
Mays, Alvoid [CB], West Virginia	1995
Mays, Lee [WR], Texas-El Paso	2002-06
Mazzanti, Jerry [E], Arkansas	1967
McAfee, Fred [RB], Mississippi Colle	ge 1994-98
McBean, Ryan [DE], Oklahoma State	e 2007
McBriar, Mat [P], Hawaii	2013
McCabe, Richie [B], Pitt 1	.955, 1957-58
McCaffray, Art [T], Pacific	1946
McCain, Brice [CB], Utah	2014
McCall, Don [RB], Southern Cal.	1969
McCarthy, John [B], St. Francis	1944
McClairen, Jack [E], Bethune-Cookm	an 1955-60
McCloud, Ray-Ray [WR], Clemson	2020-21
McClung, Willie [T], Florida A&M	1955-57
McCombs, Glenn [TE], Central Florid	la 1986-87
McConnell, Dewey [E], Wyoming	1954
McCoy, Jamie [TE], Texas A&M	2012
McCullers, Daniel [DL], Tennessee	2014-19
McCullough, Hugh [B], Oklahoma	1939, 43
McDade, Karl [C], Portland	1938
McDonald, Ed [B], Duquesne	1936
McDonald, Vance [TE], Rice	2018-20
	1939-41, 44
McDonough, Paul [E], Utah	1938
McFadden, Bryant [CB], Florida State 2	2005-08, 10-11
McFadden, Marshall [LB], S.C. State	2012
McFadden, Marv [G], Michigan State	
McFarland Jr., Anthony [RB], Marylar	nd 2020-21
McGee, Ben [E], Jackson State	1964-72
McGovern, Rob [LB], Holy Cross	1991
McGriff, Tyrone [G], Florida A&M	1980-82
McHugh, Sean [TE], Penn State	2008-09
McKyer, Tim [CB], Texas-Arlington	1994
McLendon, Steve [NT], Troy	2010-15
McMakin, John [TE], Clemson	1972-74
McNally, Johnny "Blood" [B], St. John (M	IN) 1934, 37-38
McNamara, Ed [T], Holy Cross	1945
McPeak, Bill [E], Pitt	1949-57
McWilliams, Tom [B], Mississippi St	
Meadows, Ed [E], Duke	1955
Meeks, Bryant [C], South Carolina	1947-48
Mehelich, Chuck [E], Duquesne	1946-51
Meilinger, Steve [E], Kentucky	1961
Mendenhall, Rashard [RB], Illinois	2008-12
Meredith, Jamon [G], South Carolina	
	1944 <mark>0</mark> , 45-46
Merriweather, Mike [LB], Pacific	1982-87
Messner, Max [LB], Cincinnati	1964-65
Mettenberger, Zach [QB], LSU	2016
Meyer, Dennis [DB], Arkansas State	1973
Meyer, Ron [QB], S. Dakota State	1966
Michael, Bill [G], Ohio State	1957
Michaels, Ed [G], Villanova	1943
Michaels, Lou [E], Kentucky	1961-63
Michalik, Art [G], St. Ambrose	1955-56
Middleton, Kelvin [SS], Wichita State	
	, 1301

Midler, Lou [G], Minnesota	1939
Mihalik, Brian [OT], Boston College	2016
Miles, Eddie [LB], Minnesota	1990
Miller, Heath [TE], Virginia	2005-15
Miller, Jim [QB], Michigan State	1995-96
Miller, Josh [P], Arizona	1996-03
Miller, Tom [E], Hampden Sydney	1943
Mills, Ernie [WR], Florida	1991-96
Milons, Freddie [WR], Alabama	2003
Minarik, Henry [E], Michigan State	1951
Miner, Tom [E], Tulsa	1958
Mingo, Gene [K] no college	1969-70
Minini, Frank [B], San Jose State	1949
Mitchell, Mike [S], Ohio	2014-17
Minter, Michael [DT], North Texas State	1987
Moats, Arthur [LB], James Madison	2014-17
Modzelewski, Dick [T], Maryland	1955
Modzelewski, Ed [B], Maryland	1952
Moegle, Dick [B], Rice	1960
Momsen, Tony [C], Michigan	1951
Moncrief, Donte [WR], Mississippi	2019
Mondeaux, Henry [DL], Oregon	2020-21
Moore, Bill [B], Loyola of New Orleans	1933
Moore Jr., Dan [T], Texas A&M	2021
Moore, Lance [WR], Toledo	2014
Moore, Mewelde [RB], Tulane	2008-11
Moore, Red [G], Penn State	1947-49
Morales, Gonzales [B], St. Mary's of Calif.	1947-48
Morey, Sean [WR], Brown	2004-06
Morgan, Bob [B], New Mexico	1967-68
Morgan, Quincy [WR], Kansas State	2005
Moriarty, Tom [S], Bowling Green	1970
Morrall, Earl [QB], Michigan State	1957-58
Morris, Byron "Bam" [RB], Texas Tech	1994-95
Morris, John [B], Oregon	1960
Morse, Steve [RB], Virginia	1985
	-79, 81-82 1942
Mosher, Clure [C], Louisville	
Mosley, Norm [B], Alabama	1948
Moss, Paul [E], Purdue	1933
Motley, Marion [B], Nevada	1955
Mott, Norm [B], Georgia	1934
Moye, Derek [WR], Penn State	2013
Mularkey, Mike [TE], Florida	1989-91
Mulleneaux, Lee [C], Northern Arizona	1935-36
Mullins, Gerry [G/OT], Southern Cal.	1971-79
Mundy, Ryan [S], West Virginia	2009-12
Murley, Dick [T], Purdue	1956
Murphy, Tyler [WR/QB], Boston College	2015
Murray, Earl [G], Purdue	1952
Musulin, George, Pitt	1938
Myslinski, Tom [OL], Tennessee 1996	5-97, 2000
N	
Nagler, Gern [E], Santa Clara	1959
Naiota, John [B], St. Francis	1942, 45
raiota, solii [D], ot. Haliolo	1542, 45





Nixon, Mike [B], Pitt	1935
Nkwenti, Mathias [OT], Temple	2001-03
Nobile, Leo [G], Penn State	1948-49
Nofsinger, Terry [QB], Utah	1961-64
Noppenberg, John [B], Miami	1940-41
Norwood, Tre [DB], Oklahoma	2021
Nosich, John [T], Duquesne	1938
Nua, Shaun [DE], BYU	2005
Nutter, "Buzz" [C], VPI	1961-64
Nuzum, Jerry [B], New Mex. A&M	1948-51

0	
O'Brien, Fran [T], Michigan State	1966-68
O'Brien, John [E], Florida	1954-56
Odelli, Mel [B], Duquesne	1944 <mark>0</mark> , 49
Odom, Henry [RB], South Carolina Stat	e 1983
O'Donnell, Neil [QB], Maryland	1990-9
Oehler, John [C], Purdue	1933-34
Oelerich, John [B], St. Ambrose	1938
Okobi, Chukky [C/G], Purdue	2001-0
Okorafor, Chukwuma [OT], Western Mich	n. 2018-2:
O'Leary, Dan [TE], Notre Dame	2002
Oldham, Chris [CB], Oregon	1995-99
Oldham, Ray [DB], MTSU	1978
Olejniczak, Stan [T], Pitt	193
Oliver, Clarence [DB], San Diego State	1969-70
Olsavsky, Jerry [LB], Pitt	1989-97
Olsen, Eric [C], Notre Dame	2013
Olszewski, Al [E], Penn State & Pitt	1945
O'Malley, Joe [E], Georgia	1955-56
O'Neil, Bob [G], Notre Dame	1956-5
Oniskey, Dick [G], Chattanooga	195
Opfar, Dave [DE/NT], Penn State	1987
Orlando, Bo [S], West Virginia	1998
Orr, Jim [E], Georgia	1958-60
Ortmann, Chuck [QB], Michigan	195
O'Shea, Terry [TE], California (PA)	1989-90
Oswald, Paul [C], Kansas	198
Owens, Darrick [WR], Mississippi	1992

P	
Palelei, Si'ulagi [G], Nevada-Las Vega	s 1993
Palko, Tyler [QB], Pittsburgh	2009
Palmer, Michael [TE], Clemson	2013-14
Palmer, Tom [T], Wake Forest	1953-54
Papach, George [B], Purdue	1948-49
Parker, Frank [DT], Oklahoma State	1968-69
Parker, Willie [RB], North Carolina	2004-09
Parquet, Jeremy [OL], Southern Miss	2007-08
Parrish, James [OL], Temple	1995
Paschell, Bill [B]	1940
Pascka, Gordon [G], Minnesota	1943
Pastin, Frank [G], Waynesburg	1942
Patrick, John [B], Penn State	1941, 45-46
Patterson, Bill [QB], Baylor	1940
Paulson, David [TE], Oregon	2012-13
Pavia, Ralph [G], Dayton	1947
Pavkov, Stonko [G], Idaho	1939-40
Paxson, Scott [DT], Penn State	2008
Pead, Isaiah [RB], Cincinnati	2015
Peaks, Clarence [B], Michigan State	1964-65
Pearson, Barry [WR], Northwestern	1972-73
Pearson, Preston [B], Illinois	1970-74
Pegram, Erric [RB], North Texas State	1995-96
Pense, Leon [QB], Arkansas	1945
Perko, John [G], Duq. 1937-40	, 440, 45-47
Perry, Darren [FS], Penn State	1992-98
Perry, Lowell [B], Michigan	1956
Petchel, John [QB], Duquesne	1945
Petersen, Ted [OT/C], E. Illinois	1977-83, 87
Peterson, Todd [K], Georgia	2002
Petrella, John [B], Penn State	1945
Philip, Marvin [C], California	2006

Pierre, James [CB], Florida Atlantic	2020-21
Pierre, John [E], Pitt	1945
Pillath, Roger [T], Wisconsin	1966
Pine, Ed [LB], Utah	1965
Pinney, Ray [OL], Washington 1976-78, 8	0-82, 85-87
Pirro, Rocco [G], Catholic U.	1940-41
Pittman, Mel [C], Hardin-Simmons	1935
Platukas, George [E], Duquesne	1938-41
Pokorny, Frank [WR], Youngstown State	1985
Polamalu, Troy [S], Southern Cal.	2003-14
Pollard, Frank [RB], Baylor	1980-88
Pope, Leonard [TE], Georgia	2012
Popovich, John [B], St. Vincent	1944 <mark>0</mark> -45
Porter, Joey [LB], Colorado State	1999-06
Postus, Al [B], Villanova	1945
Poteat, Hank [CB], Pitt	2000-02
Pottios, Myron [LB], Notre Dame	1961-65
Potts, Bill [B], Villanova	1934
Pough, Ernest [WR], Texas Southern	1976-77
Pouncey, Maurkice [C], Florida	2010-20
Pourdanesh, Shar [T], Nevada	1999-00
Powell, Tim [E], Northwestern	1966
Powers, John [E], Notre Dame	1962-66
Priatko, Bill [LB], Pitt	1957
Putzier, Rollin [DT], Oregon	1988

1933-34

Quinn, Mike [QB], Stephen F. Austin	1997
R	
Raborn, Carroll [C], SMU	1936-37
Rader, Kevin [TE], Youngstown State	2020-21
Rado, Alex [B], New River State	1934-35
Rado, George [G], Duquesne	1935-37
Radosevich, George [C], Pitt	1953
Ragunas, Vince [B], VMI	1949
Rainey, Chris [RB], Florida	2012
Rajkovich, Pete [B], Detroit	1934
Randle El, Antwaan [WR], Indiana 20	002-05, 2010
Randour, Hub, Pitt	1935
Rankin, Walt [B], Texas Tech	1944 <mark>0</mark>
Rasby, Walter [TE], Wake Forest	1994, 2004
Raskowski, Leo [T], Ohio State	1933
Rasmussen, Randy [C-G], Minnesota	1984-86
Ravotti, Eric [LB], Penn State	1994-96
Raybon, Israel [DE], North Alabama	1996
Reavis, Dave [OT], Arkansas	1974-75
Rechichar, Bert [B], Tennessee	1960
Redman, Isaac [RB], Bowie State	2010-12
Reed, Jeff [K], North Carolina	2002-10
Reeder, Dan [RB], Delaware	1986, 87
Reese, Jerry [DE], Kentucky	1988
Reger, John [LB], Pitt	1955-63

Quatse, Jesse [T], Pitt Quick, Jerry [OT/G], Wichita State

Reid, Willie [WR], Florida State	2006-07
Renfro, Will [G], Memphis State	1960
Repko, Joe [T], Boston College	1946-47
Retkofsky, Jared [LS], TCU	2008-09
Reutershan, Randy [WR], Pitt	1978
Reutt, Ray [E], VMI	1943
Reynolds, Billy [B], Pitt	1958
Reynolds, Jim [B], Oklahoma A&M	1946
Rhodes, Don [T], W & J	1933
Ribble, Loran [G], Hardin-Simmons	1934-35
Ridley, Stevan [RB], Louisiana State	2017-18
Richards, Perry [E], Detroit	1957
Richardson, Daryl [RB], Abilene Christian	2016
Richardson, Huey [LB/DE], Florida	1991
Richardson, Terry [RB], Syracuse	1996
Richmond, Rock [DB], Oregon	1987
	1989-91
Ricketts, Tom [OT], Pitt	2003-04
Riemersma, Jay [TE], Michigan	1986-90
Rienstra, John [G], Temple	
Riffle, Dick [B], Albright	1941-42
Riley, Avon [LB], UCLA	1987
Riley, Cameron [DB], Missouri	1987
Rivera, Gabe [DT], Texas Tech	1983
Rizzo, Tony, Duquesne	1938
Roberts, John [B], Georgia	1934
Robinson, Adrian [LB], Temple	2012
Robinson, Ed [LB], Florida	1994
Robinson, Gil [E], Catawba	1933
Robinson, Jack [T], N.E. Missouri State	1938
Robnett, Marshall [C], Texas A&M	19440
Rodak, Mike [B], Western Reserve	1942
Rodenhauser, Mark [LS/C], Illinois State	1998
Rodgers, John [TE], Louisiana Tech	1982-84
Roethlisberger, Ben [QB], Miami (OH)	2004-21
Rogel, Fran [B], Penn State	1950-57
Rogers, Cullen [B], Texas A&M	1946
	16, 2018
Rorison, Jim [T], Southern Cal.	1938
Rosepink, Marty [G], Pitt	1947
Ross, Oliver [OL], Iowa State	2000-04
Rossum, Allen [PR/KR/CB], Notre Dame	2007
Rostosky, Pete [OT], Connecticut	1984-86
Rouen, Tom [P], Colorado	2002
Rowley, Bob [LB], Virginia	1963
Rowser, John [DB], Michigan	1970-73
Royals, Mark [P], Appalachian State	1992-94
Roye, Orpheus [DE], Florida State 199	96-99, 08
Rozzell, Aubrey [LB], Delta State	1957
Rucinski, Ed [E], Indiana	19440
Rudolph, Mason [QB], Oklahoma State	2019-21
Ruff, Guy [LB], Syracuse	1982
Ruple, Ernie [T], Arkansas	1968-69
Russell, Andy [LB], Missouri 1963,	1966-76
Russell, Gary [RB], Minnesota	2007-08
Ryan, Ed [E], St. Mary's (Cal.)	1948



S	
Sader, Steve [B] no college	1943
Sadowski, Troy [TE], Georgia	1997-98
Salata, Paul [E], Southern Cal.	1950-51
Sample, John [B], Maryland State	1961-62
Samuel, Don [B], Oregon State	1949-50
Samuels, Jaylen [RB], NC State	2018-20
Samuelson, Carl [T], Nebraska	1948-51
Sanchez, Lupe [CB/KR], UCLA	1986-88
Sandberg, Sigurd [T], Iowa Wesleyan	1935-37
Sandefur, Dick [B], Purdue	1936-37
Sanders, Chuck [RB], Slippery Rock	1986-87
Sanders, Emmanuel [WR], SMU	2010-13
Sanders, John [G], SMU	1940-42
Sandig, Curt [B], St. Mary of Texas	1942
Sandusky, Mike [G], Maryland	1957-65
Sapp, Theron [B], Georgia	1963-65
Saul, Bill [LB], Penn State	1964, 66-68
Saumer, Sylvester [B], St. Olaf	1934
Saunders, Weslye [TE], South Carolin	a 2011
Scales, Charles [B], Indiana	1960-61
Scales, Tegray [LB], Toledo	2020-21
Scarbath, Jack [QB], Maryland	1956
Scherer, Bernard [E], Nebraska	1939
Schiechl, John [C], Santa Clara	1941-42
Schmidt, John [C], Carnegie Tech	1940
Schmitz, Bob [LB], Montana State	1961-66
Schneck, Mike [LS], Wisconsin	1999-04
Schnelker, Bob [E], Bowling Green	1961
Schobert, Joe [LB], Wisconsin	2021
Schuelke, Karl [B], Wisconsin	1939
Schultz, Eberle [G], Oregon State	1941-42
Schwartz, Elmer [B], Wash. State	1933
Schweder, John [G], Penn	1951-55
Scobee, Josh [K], Louisiana Tech	2015
Scolnik, Glenn [WR], Indiana	1973
Scott, Wilbert [LB], Indiana	1961
Scott, Chad [CB], Maryland	1997-04
Scott, Chris [OT], Tennessee	2010-11
Scott, Delontae [LB], SMU	2021
Scott, Jonathan [OT], Texas	2010-11
Scudero, Joe [B], San Francisco	1960
Seabaugh, Todd [LB], San Diego Stat	
Seabright, Charles [QB], West Virginia	a 1946-50
Seals, Ray [DE], no college	1994-95
Searcy, Leon [OT], Miami (FL)	1992-95
Sears, Vic [T], Oregon State	1943

Sebastian, Mike [B], Pitt	1935
Seigler, Richard [LB], Oregon State	2006
Seitz, Warren [TE], Missouri	1986
Semes, Bernard [B], Duquesne	1944 0
Sensabaugh, Coty [CB], Clemson	2017-18
Sepulveda, Daniel [P], Baylor	2007-11
Sexton, Brent [DB], Elon	1977
Shabazz, Al-Hajj [CB], West Chester (PA)	2016
Shaffer, George [B], Washington & Jefferso	on 1933
Shanklin, Ron [WR], North Texas State	1970-74
Sharp, Rick [T], Washington	1970-71
Shaw, Bobby [WR], California	1998-01
Shazier, Ryan [LB], Ohio State	2014-17
Sheffield, Chris [CB], Albany State	1986-87
Shell, Donnie [SS], South Carolina State	
Shelton, Richard [CB], Liberty	1990-93
Shepard, Charles [B], North Texas State	1956
Sheriff, Stan [LB], Cal. Polytech	1954
Sherman, Alex [QB], Brooklyn	1943
Sherman, Bob [B], Iowa	1964-65
Shields, Burrell [B], John Carroll	1954
Shields, Scott [S], Weber State	1999-00
Shiner, Dick [QB], Maryland	1968-69
Shipkey, Jerry [B], UCLA	1948-52
Shorter, Jim [B], Detroit	1969
Shugarts, Bret [DE], Indiana (PA)	1987
Shurtz, Hubert [T], LSU	1948
Shy, Don [B], San Diego State	1967-68
Simerson, John [T], Purdue	1958
Simien, Tracy [LB], Texas Christian	1989
Simington, Milt [B], Arkansas	1942
Simmons, Jason [CB], Arizona State	1998-01 1965-66
Simmons, Jerry [WR], Bethune-Cookman	2002-08
Simmons, Kendall [G], Auburn	1962
Simms, Bob [E], Rutgers Simon, John [LB], Ohio State	2021
Simpson, Jack [B], Florida	1961-62
Simpson, Tim [G/C], Illinois	1994
Sims, Darryl [DE], Wisconsin	1985-86
Sims, Steven [WR], Kansas	2021
Sinkovitz, Frank [C], Duke	1947-52
Sirochman, George [G], Duquesne	1942
Sites, Vince [E], Pitt	1936-37
Skansi, Paul [WR], Washington	1983
Skladany, Joe [E], Pitt	1934
Skorich, Nick [G], Cincinnati	1946-48
Skoronski, Ed [E], Purdue	1935-36
Skulos, Mike [G], Washington & Jefferson	
Slater, Walt [B], Tennessee	1947
Sloman, Sam [K], Miami (OH)	2021
Small, Fred [LB], Washington	1985
Smallwood, Wendell [RB], West Virginia	2020
Smaltz, Joe [RB], John Carroll	1960-62
Smith, Aaron [DE], Northern Colorado	1999-11
Smith, Anthony [S], Syracuse	2006-08
Smith, Ben [E], Alabama	1934-35
Smith, Billy Ray [T], Arkansas	1958-60
Smith, Bob [B], North Texas State	1966
Smith, Dave [WR], Indiana (PA)	1970-72
Smith, Jim [WR], Michigan	1977-82
Smith, Kevin [S], Rhode Island	1991
Smith, Laverne [RB], Kansas	1977
Smith, Marvel [OT], Arizona State	2000-08
Smith, Ron [QB], Richmond	1966
Smith, Steve [E], Michigan	1966
Smith, Stu [QB], Bucknell	1937-38
Smith, Truett [QB], Wyoming & Mississippi St.	
Smith, Warren [T], Kansas Wes.	1948
Smith-Schuster, JuJu [WR], Southern Cal.	
Snell, Ray [OT], Wisconsin	1984-85
Snell Jr., Benny [RB], Kentucky	2019-21

Snow, David [C/G], Texas	2013
Snyder, Bill [G], Ohio U.	1934-35
Sodaski, John [DB], Villanova	1970
Soleau, Bob [LB], William & Mary	1964
Solomon, Ariel [G/OT], Colorado	1991-95 1941-42
Somers, George [T], LaSalle Sorce, Ross [T], Georgetown	1941-42
Sortet, Wilbur [E], West Virginia	1933-40
Souchak, Frank [E], Pitt	1939
Spaeth, Matt [TE], Minnesota 2007-10,	2013-15
Spann, Chad [RB], Northern Illinois	2012
	12-15, 17
Spencer, Todd [RB], Sothern Cal.	1984-85
Spillane, Robert [LB], Western Michigan	2019-21
Spinks, Jack [G], Alcorn A&M Spizak, Charley [QB], Carnegie Tech	1952 1938
St. Pierre, Brian [QB], Boston College 2003-	
Staat, Jeremy [DE], Arizona State	1998-00
Staggers, Jon [WR], Missouri	1970-71
Stai, Brenden [G], Nebraska	1995-99
Staley, Duce [RB], South Carolina	2004-06
Stallworth, John [WR], Alabama A&M	1974-87
Stanley, Ron [LB], Michigan State	2006
Stanton, John [B], N.C. State Stapleton, Darnell [G/C], Rutgers	1961 2007-09
Stark, Pat [B], Syracuse	1954-56
Stark, Rohn [P], Florida State	1995
Starks, Max [T], Florida	2004-12
Starret, Ben [B], St. Mary's of California	1941
Station, Larry [LB], Iowa	1986
Stautner, Ernie [T], Boston College	1950-63
Steed, Joel [NT], Colorado	1992-99
Steele, Ernie [B], Washington	1943• 1960-64
Stehouwer, Ron [B], Colorado State Stenger, Brian [LB], Notre Dame	1969-72
Stenn, Paul [T], Villanova	1947
Stephens, Jamain [OT], North Carolina A&T	1996-98
Stephens-Howling, LaRod [RB], Pittsburg	h 2013
Stephens-Howling, LaRod [RB], Pittsburgh Steward, Denn [B], Ursinus	1943
Stephens-Howling, LaRod [RB], Pittsburgt Steward, Denn [B], Ursinus Stewart, Kordell [QB], Colorado	1943 1995-02
Stephens-Howling, LaRod [RB], Pittsburgh Steward, Denn [B], Ursinus Stewart, Kordell [QB], Colorado Stingily, Byron [OT], Louisville	1943• 1995-02 2015
Stephens-Howling, LaRod [RB], Pittsburgl Steward, Denn [B], Ursinus Stewart, Kordell [QB], Colorado Stingily, Byron [OT], Louisville Stock, John [E], Pitt	1943 1995-02
Stephens-Howling, LaRod [RB], Pittsburgl Steward, Denn [B], Ursinus Stewart, Kordell [QB], Colorado Stingily, Byron [OT], Louisville Stock, John [E], Pitt Stock, Mark [WR], Virginia Military	1943 • 1995-02 2015 1956
Stephens-Howling, LaRod [RB], Pittsburgl Steward, Denn [B], Ursinus Stewart, Kordell [QB], Colorado Stingily, Byron [OT], Louisville Stock, John [E], Pitt	1943• 1995-02 2015 1989
Stephens-Howling, LaRod [RB], Pittsburgl Steward, Denn [B], Ursinus Stewart, Kordell [QB], Colorado Stingliy, Byron [OT], Louisville Stock, John [E], Pitt Stock, Mark [WR], Virginia Military Stofko, Ed [B], St. Francis Stone, Dwight [WR/RB/KR], MTSU Stoudt, Cliff [QB], Youngstown State	1943 • 1995-02 2015 1956 1989 1945 1987-94 1977-83
Stephens-Howling, LaRod [RB], Pittsburg! Steward, Denn [B], Ursinus Stewart, Korell [QB], Colorado Stingily, Byron [OT], Louisville Stock, John [E], Pitt Stock, Mark [WR], Virginia Military Stofko, Ed [B], St. Francis Stone, Dwight [WR], RB/KR], MTSU Stoudt, Cliff [QB], Youngstown State Stough, Glen [T], Duke	1943 • 1995-02 2015 1956 1989 1945 1977-83 1945
Stephens-Howling, LaRod [RB], Pittsburgl Steward, Denn [B], Ursinus Stewart, Kordell (QB], Colorado Stingly, Byron [OT], Louisville Stock, John [E], Pitt Stock, John [E], Pitt Stock, Mark [WR], Virginia Military Stofko, Ed [B], St. Francis Stone, Dwight [WR/RB/KR], MTSU Stoudt, Cliff [QB], Youngstown State Stough, Glen [T], Duke Stowe, Tyronne [LB], Rutgers	1943• 1995-02 2015 1956 1989 1945 1987-94 1945 1987-90
Stephens-Howling, LaRod [RB], Pittsburgl Steward, Denn [B], Ursinus Stewart, Kordeli [QB], Colorado Stingily, Byron [OT], Louisville Stock, John [E], Pitt Stock, Mark [WR], Virginia Military Stofko, Ed [B], St. Francis Stone, Dwight [WR/RB/KR], MTSU Stoudt, Cliff [QB], Youngstown State Stough, Glen [T], Duke Stowe, Tyronne [LB], Rutgers Strand, Eli [G], Iowa State College	h 2013 1943 1995-02 2015 1956 1989 1945 1987-94 1977-83 1945 1987-90 1966
Stephens-Howling, LaRod [RB], Pittsburg! Steward, Denn [B], Ursinus Stewart, Kordell (QB], Colorado Stingily, Byron [OT], Louisville Stock, John [E], Pitt Stock, Mark [WR], Virginia Military Stofko, Ed [B], St. Francis Stone, Dwight [WR], RPJ, MTSU Stoudt, Cliff (QB], Youngstown State Stoudt, Cliff (QB], Youngstown State Stough, Glen [T], Duke Stowe, Tyronne [LB], Rutgers Strand, Eli [G, lowa State College Strand, Eli [G, lowa State College	1943 • 1945 • 1956 • 1987 • 1977-83 • 1966 • 1989-93
Stephens-Howling, LaRod [RB], Pittsburg! Steward, Denn [B], Ursinus Stewart, Kordell (QB], Colorado Stinglly, Byron [OT], Louisville Stock, John [E], Pitt Stock, John [E], Pitt Stock, Mark [WR], Virginia Military Stofko, Ed [B], St. Francis Stone, Dwight [WR/RB/KR], MTSU Stoudt, Cliff [QB], Youngstown State Stough, Glen [T], Duke Stowe, Tyronne [LB], Rutgers Strand, Eli [G], lowa State College Strom, Rick [QB], Georgia Tech Strosser, Walter	h 2013 1943 1995-02 2015 1956 1989 1945 1987-94 1977-83 1945 1987-90 1966
Stephens-Howling, LaRod [RB], Pittsburg! Steward, Denn [B], Ursinus Stewart, Kordell (QB], Colorado Stingily, Byron [OT], Louisville Stock, John [E], Pitt Stock, Mark [WR], Virginia Military Stofko, Ed [B], St. Francis Stone, Dwight [WR], RPJ, MTSU Stoudt, Cliff (QB], Youngstown State Stoudt, Cliff (QB], Youngstown State Stough, Glen [T], Duke Stowe, Tyronne [LB], Rutgers Strand, Eli [G, lowa State College Strand, Eli [G, lowa State College	1943 • 1943 • 1995-02 2015 1956 1989 1945 1987-94 1987-90 1966 1989-93 1942
Stephens-Howling, LaRod [RB], Pittsburg! Steward, Denn [B], Ursinus Stewart, Kordell (QB], Colorado Stingily, Byron [OT], Louisville Stock, John [E], Pitt Stock, Mark [WR], Virginia Military Stofko, Ed [B], St. Francis Stone, Dwight [WR]/RB/KR], MTSU Stoudt, Cliff (QB], Youngstown State Stough, Glen [T], Duke Stowe, Tyronne [LB], Rutgers Strand, Eli [G], lows State College Strom, Rick [QB], Georgia Tech Strosser, Walter Strugar, George [T], Washington Strutt, Art [B], Duquesne Stryt, Indiana	1943• 1995-02 2015 1956 1989 1945 1987-94 1977-83 1945 1987-90 1966 1989-93 1942 1962 1935-36
Stephens-Howling, LaRod [RB], Pittsburg! Steward, Denn [B], Ursinus Stewart, Kordeli [QB], Colorado Stingily, Byron [OT], Louisville Stock, John [E], Pitt Stock, John [E], Pitt Stock, Mark [WR], Virginia Military Stoffko, Ed [B], St. Francis Stone, Dwight [WR/RB/KR], MTSU Stoudt, Cliff [QB], Youngstown State Stough, Glen [T], Duke Stowe, Tyronne [LB], Rutgers Strand, Eli [G], lowa State College Strom, Rick [QB], Georgia Tech Strosser, Walter Strugar, George [T], Washington Strutt, Art [B], Duquesne Stryzinski, Dan [P], Indiana Strzelczyk, Justin [OT], Maine	1943• 1943• 1995-02 2015 1956 1989 1945 1987-94 1977-83 1945 1989-93 1942 1962 1935-36 1990-91
Stephens-Howling, LaRod [RB], Pittsburg! Steward, Denn [B], Ursinus Stewart, Kordell [QB], Colorado Stingily, Byron [OT], Louisville Stock, John [E], Pitt Stock, Mark [WR], Virginia Military Stofko, Ed [B], St. Francis Stone, Dwight [WR], RW], MTSU Stoudt, Cliff [QB], Youngstown State Stoudt, Cliff [QB], Youngstown State Stough, Glen [T], Duke Stowe, Tyronne [LB], Rutgers Strand, Eil [G], Iowa State College Strom, Rick [QB], Georgia Tech Strosser, Walter Strugar, George [T], Washington Strutt, Art [B], Duquesne Stryzinski, Dan [P], Indiana Strzelczyk, Justin [OT], Maine Stuvaints, Russell [S], Youngstown State	1943• 1943• 1995-02 2015 1956 1989 1945 1987-94 1977-83 1945 1989-93 1942 1962 1935-36 1990-91 1990-95 2003-05
Stephens-Howling, LaRod [RB], Pittsburg! Steward, Denn [B], Ursinus Stewart, Kordell (QB], Colorado Stingily, Byron [OT], Louisville Stock, John [E], Pitt Stock, Mark [WR], Virginia Military Stofko, Ed [B], St. Francis Stone, Dwight [WR/RB/KR], MTSU Stoudt, Cliff (QB], Youngstown State Stough, Glen [T], Duke Stowe, Tyronne [LB], Rutgers Strand, Eli [G], lowa State College Strom, Rick (QB], Georgia Tech Strosser, Walter Strudgar, George [T], Washington Strutt, Art [B], Duquesne Strytinski, Dan [P], Indiana Strzeiczyk, Justin [OT], Maine Stuvaints, Russell [S], Youngstown State Suhey, Steve [G], Penn State	1935-36 1995-02 2015 1956 1956 1989 1945 1977-83 1945 1987-90 1966 1989-93 1942 1962 1935-36 1990-91 1990-99 2003-05
Stephens-Howling, LaRod [RB], Pittsburg! Steward, Denn [B], Ursinus Stewart, Kordell (QB], Colorado Stingily, Byron [OT], Louisville Stock, John [E], Pitt Stock, John [E], Pitt Stock, Mark [WR], Virginia Military Stofko, Ed [B], St. Francis Stone, Dwight [WR/RB/KR], MTSU Stoudx, Cliff [QB], Youngstown State Stough, Glen [T], Duke Stowe, Tyronne [LB], Rutgers Strand, Eli [G], lowa State College Strom, Rick [QB], Georgia Tech Stromser, Walter Strugar, George [T], Washington Strutt, Art [B], Duquesne Stryzinski, Dan [P], Indiana Strzelczyk, Justin [OT], Maine Stuvaints, Russell [S], Youngstown State Suhey, Steve [G], Penn State Sulima, George [F], Boston U.	19343 1945-02 2015 1956 1989 1945 1987-94 1977-83 1945 1989-93 1942 1962 1935-36 1990-91 1990-95 2003-05 1948-49 1952-54
Stephens-Howling, LaRod [RB], Pittsburg! Steward, Denn [B], Ursinus Stewart, Kordell [QB], Colorado Stingily, Byron [OT], Louisville Stock, John [E], Pitt Stock, Mark [WR], Virginia Military Stofko, Ed [B], St. Francis Stone, Dwight [WR], RW], MTSU Stoudt, Cliff [QB], Youngstown State Stoudt, Cliff [QB], Youngstown State Stough, Glen [T], Duke Stowe, Tyronne [LB], Rutgers Strand, Eli [G], Iowa State College Strom, Rick [QB], Georgia Tech Strosser, Walter Strugar, George [T], Washington Strutt, Art [B], Duquesne Stryzinski, Dan [P], Indiana Strzelczyk, Justin [OT], Maine Stuvaints, Russell [S], Youngstown State Sulhey, Steve [G], Penn State Sulima, George [E], Boston U. Suisham, Shaun [K], Bowling Green	1933 1943 1995-02 2015 1956 1989 1945 1987-94 1962 1995-91 1990-99 2003-05 1942 2010-15
Stephens-Howling, LaRod [RB], Pittsburg! Steward, Denn [B], Ursinus Stewart, Kordell (QB], Colorado Stingily, Byron [OT], Louisville Stock, John [E], Pitt Stock, John [E], Pitt Stock, Mark [WR], Virginia Military Stofko, Ed [B], St. Francis Stone, Dwight [WR/RB/KR], MTSU Stoudx, Cliff [QB], Youngstown State Stough, Glen [T], Duke Stowe, Tyronne [LB], Rutgers Strand, Eli [G], lowa State College Strom, Rick [QB], Georgia Tech Strosser, Walter Strugar, George [T], Washington Strutt, Art [B], Duquesne Stryzinski, Dan [P], Indiana Strzelczyk, Justin [OT], Maine Stuvaints, Russell [S], Youngstown State Suhey, Steve [G], Penn State Sulima, George [F], Boston U.	19343 1945-02 2015 1956 1989 1945 1987-94 1977-83 1945 1989-93 1942 1962 1935-36 1990-91 1990-95 2003-05 1948-49 1952-54
Stephens-Howling, LaRod [RB], Pittsburg! Steward, Denn [B], Ursinus Stewart, Korelle [QB], Colorado Stingily, Byron [OT], Louisville Stock, John [E], Pitt Stock, Mark [WR], Virginia Military Stofko, Ed [B], St. Francis Stone, Dwight [WR], RBJ/KR], MTSU Stoudt, Cliff [QB], Youngstown State Stough, Glien [T], Duke Stowe, Tyronne [LB], Rutgers Strand, Eli [G], lowa State College Strom, Rick [QB], Georgia Tech Strosser, Walter Strugar, George [T], Washington Strutt, Art [B], Duquesne Stryzinski, Dan [P], Indiana Strzelczyk, Justin [OT], Maine Stuvaints, Russell [S], Youngstown State Suhey, Steve [G], Penn State Sulinan, George [E], Boston U. Suisham, Shaun [K], Bowling Green Sullivan, Chris [DE], Boston College	1930 1943 1995-02 2015 1956 1956 1989 1945 1987-94 1987-94 1987-90 1986 1989-93 1942 1962 1935-36 1990-91 1990-99 2003-05 1948-49 1952-54 2010-15 2010-15
Stephens-Howling, LaRod [RB], Pittsburg! Steward, Denn [B], Ursinus Stewart, Korell [QB], Colorado Stingily, Byron [OT], Louisville Stock, John [E], Pitt Stock, Mark [WR], Virginia Military Stofko, Ed [B], St. Francis Stone, Dwight [WR], RBJ, MTSU Stoudt, Cliff [QB], Youngstown State Stough, Glen [T], Duke Stowe, Tyronne [LB], Rutgers Strand, Eli [G], Iowa State College Strom, Rick [QB], Georgia Tech Strosser, Walter Strugar, George [T], Washington Strutt, Art [B], Duquesne Stryzinski, Dan [P], Indiana Strzelczyk, Justin [OT], Maine Struvalints, Russell [S], Youngstown State Sulvaints, Russell [S], Youngstown State Sulvaina, George [E], Boston U. Suisham, Shaun [K], Bowling Green Sullivan, Chris [DE], Boston College Sullivan, Chris [DE], Boston College Sullivan, Robert [B], Holy Cross Iowa Summers, Frank [RB], UNLV	1942 1985-02 2015 1956-02 1989-02 1989-1945 1987-94 1987-90 1989-93 1942 1962 1989-93 1942 1962 1990-91 1990-99 2003-05 1948-49 1952-54 2010-15 2000 1940 1940 1940
Stephens-Howling, LaRod [RB], Pittsburg! Steward, Denn [B], Ursinus Stewart, Korelle [QB], Colorado Stingily, Byron [OT], Louisville Stock, John [E], Pitt Stock, Mark [WR], Virginia Military Stofice, Ed [B], St. Francis Stone, Dwight [WR], RB/KR], MTSU Stoudt, Cliff [QB], Youngstown State Stough, Glen [T], Duke Stowe, Tyronne [LB], Rutgers Strand, Eli [G], Iowa State College Strom, Rick [QB], Georgia Tech Strosser, Walter Strugar, George [T], Washington Strutt, Art [B], Duquesne Stryzinski, Dan [P], Indiana Strzelczyk, Justin [OT], Maine Strzelczyk, Justin [OT], Maine Strvalins, Russell [S], Youngstown State Sulina, George [E], Boston U. Suisham, Shaun [K], Bowling Green Sullivan, Chris [DE], Boston College Sullivan, Frank [C], Loyola (New Orleans) Sullivan, Robert [B], Holy Cross lowa Summers, Frank [RB], UNU Summers, Frank [RB], UNU Sutherin, Don [B], Onio State	h 2013 1943 1943 1943 1943 1943 1943 1950 1950 1950 1950 1950 1950 1950 1950
Stephens-Howling, LaRod [RB], Pittsburg! Steward, Denn [B], Ursinus Stewart, Kordell [QB], Colorado Stingily, Byron [OT], Louisville Stock, John [E], Pitt Stock, Mark [WR], Virginia Military Stofko, Ed [B], St. Francis Stone, Dwight [WR], RW], MTSU Stoudt, Cliff [QB], Youngstown State Stoudt, Cliff [QB], Youngstown State Stough, Glen [T], Duke Stowe, Tyronne [LB], Rutgers Strand, Eli [G], Iowa State College Strand, Eli [G], Iowa State College Strom, Rick [QB], Georgia Tech Strosser, Walter Strugar, George [T], Washington Strutt, Art [B], Duquesne Stryzinski, Dan [P], Indiana Strzelcyk, Justin [OT], Maine Stuvaints, Russell [S], Youngstown State Sulma, George [E], Boston U. Suisham, Shaun [K], Bowling Green Sullivan, Chris [DE], Boston College Sullivan, Fank [C], Loyola (New Orleans) Sullivan, Robert [B], Holy Cross lowa Summers, Frank [RB], UNLV Sutherin, Don [B], Ohlo State	h 2013 1943 • 1945 • 1995 • 2015 1956 6 1989 9 1945 1987 9 1965 1989 9 1945 1987 9 1965 1987 9 1965 1987 9 1965 1987 9 1965 1987 9 1965 1987 9 1965 1987 9 1965 1987 9 1965 1987 9 1965 1987 9 1965 1987 9 1965 1987 9 1965 1987 9 1965 1987 9 1965 1987 9 1965 1987 9 1965 1987 9 1965 1965 1965 1965 1965 1965 1965 19
Stephens-Howling, LaRod [RB], Pittsburg! Steward, Denn [B], Ursinus Stewart, Kordell (QB], Colorado Stingily, Byron [OT], Louisville Stock, John [E], Pitt Stock, John (E], Pitt Stock, Gark (WB], Virginia Military Stofko, Ed [B], St. Francis Stone, Dwight (WR), RB/KR], MTSU Stoudt, Cliff (QB], Youngstown State Stough, Glen [T], Duke Stowe, Tyronne [LB], Rutgers Strand, Eli [G], Iowa State College Strom, Rick (QB], Georgia Tech Strosser, Walter Strugar, George [T], Washington Strutt, Art [B], Duquesne Stryzinski, Dan [P], Indiana Strzelczyk, Justin [OT], Maine Struvalints, Russell [S], Youngstown State Sulvian, George [E], Boston U. Suisham, Shaun [K], Bowling Green Sullivan, Chris [DE], Boston College Sullivan, Frank [C], Loyola (New Orleans) Sullivan, Rober [B], Holy Cross Iowa Summers, Frank [RB], UNLV Sutherin, Don [B], Ohio State Sutton, Cameron (CB], Tennessee Sutton, Ricky [DL], Auburn	h 2013 1943 4 1943 4 1943 4 1943 4 1945 4 1945 1945 1945 1947 1947 1947 1947 1947 1947 1947 1947
Stephens-Howling, LaRod [RB], Pittsburg! Steward, Denn [B], Ursinus Stewart, Kordell [QB], Colorado Stingily, Byron [OT], Louisville Stock, John [E], Pitt Stock, John [E], Pitt Stock, Mark [WR], Virginia Military Stoffo, Ed [B], St. Francis Stone, Dwight [WR], RB/KR], MTSU Stoudt, Cliff [QB], Youngstown State Stough, Glen [T], Duke Stowe, Tyronne [LB], Rutgers Strand, Eli [G], lows State College Strom, Rick [QB], Georgia Tech Strosser, Walter Strugar, George [T], Washington Strutt, Art [B], Duquesne Stryzinski, Dan [P], Indiana Strzelczyk, Justin [OT], Maine Stuvaints, Russell [S], Youngstown State Sulvains, George [E], Boston U. Suisham, Shaun [K], Bowling Green Sullivan, Chris [DE], Boston College Sullivan, Frank [C], Loyola (New Orleans) Sullivan, Robert [B], Holy Cross lowa Summers, Frank [RB], UNLV Sutherin, Don [B], Ohio State Sutton, Ricky [DL], Auburn Swain, John [CB], Miami (FL)	h 2013 1943 1943 1943 1943 1943 1943 1950 1950 1950 1950 1950 1950 1950 1950
Stephens-Howling, LaRod [RB], Pittsburg! Steward, Denn [B], Ursinus Stewart, Kordell [QB], Colorado Stingily, Byron [OT], Louisville Stock, John [E], Pitt Stock, Mark [WR], Virginia Military Stofko, Ed [B], St. Francis Stone, Dwight [WR], RW], MTSU Stoutd, Cliff [QB], Youngstown State Stoudt, Cliff [QB], Youngstown State Stough, Glen [T], Duke Stowe, Tyronne [LB], Rutgers Strand, Eli [G], Iowa State College Strom, Rick [QB], Georgia Tech Strosser, Walter Strugar, George [T], Washington Strutt, Art [B], Duquesne Stryzinski, Dan [P], Indiana Strzelcyk, Justin [OT], Maine Stuvaints, Russell [S], Youngstown State Sulma, George [E], Boston U. Sulisham, Shaun [K], Bowling Green Sullivan, Chris [DE], Boston College Sullivan, Fank [C], Loyola (New Orleans) Sullivan, Robert [B], Holy Cross Iowa Summers, Frank [RB], UNLY Sutherin, Don [B], Ohlo State Sutton, Cameron [CB], Tennessee Sutton, Camenon [CB], Maimn [FL] Swann, Lynn [WR], Southern Cal.	h 2013 1943 • 1945 • 1995 • 2015 1956 • 2015 1956 • 1957 • 3 1945 1957 • 3 1945 1957 • 3 1945 1957 • 3 1945 1957 • 3 1945 1957 • 3 1945 1957 • 3 1945 1957 • 3 1945 1957 • 3 1945 1957 • 3 1945 1957 • 3 1945 1957 • 3 1957
Stephens-Howling, LaRod [RB], Pittsburg! Steward, Denn [B], Ursinus Stewart, Kordell (QB], Colorado Stingily, Byron [OT], Louisville Stock, John [E], Pitt Stock, John [E], Pitt Stock, Gark [WR], Virginia Military Stofko, Ed [B], St. Francis Stone, Dwight [WR], RW], MTSU Stoudt, Cliff (QB], Youngstown State Stough, Glen [T], Duke Stowe, Tyronne [LB], Rutgers Strand, Eli [G], Iowa State College Strom, Rick (QB], Georgia Tech Stroser, Walter Strugar, George [T], Washington Strutt, Art [B], Duquesne Stryzinski, Dan [P], Indiana Strzeiczyk, Justin [OT], Maine Struvaints, Russell [S], Youngstown State Sulma, George [E], Boston U. Suisham, Shanu [K], Bowling Green Sullivan, Chris [DE], Boston College Sullivan, Chris [DE], Boston College Sullivan, Frank [C], Loyola (New Orleans) Sullivan, Robert [B], Holy Cross Iowa Summers, Frank [RB], UNIV Sutherin, Don [B], Ohio State Sutton, Cameron (CB], Ennessee Sutton, Ricky [DL], Auburn Swann, John [CB], Miami (FL) Swann, Lynn [WR], Southern Cal.	h 2013 1943 1943 1943 1943 1943 1943 1950 1950 1950 1950 1950 1950 1950 1950
Stephens-Howling, LaRod [RB], Pittsburg! Steward, Denn [B], Ursinus Stewart, Kordell [QB], Colorado Stingily, Byron [OT], Louisville Stock, John [E], Pitt Stock, John [E], Pitt Stock, Mark [WR], Virginia Military Stofko, Ed [B], St. Francis Stone, Dwight [WR], Klrginia Military Stofko, Ed [B], St. Francis Stone, Dwight [WR], RRJKR], MTSU Stoudt, Cliff [QB], Youngstown State Stoudt, Cliff [QB], Youngstown State Stough, Glen [T], Duke Stowe, Tyronne [LB], Rutgers Strand, Eil [G], Iowa State College Strom, Rick [QB], Georgia Tech Strosser, Walter Strugar, George [T], Washington Strutt, Art [B], Duquesne Stryzinski, Dan [P], Indiana Strzelczyk, Justin [OT], Maine Stuvaints, Russell [S], Youngstown State Sulhey, Steve [G], Penn State Sulman, George [E], Boston U. Suisham, Shaun [K], Bowling Green Sullivan, Chris [DE], Boston College Sullivan, Robert [B], Holy Cross Iowa Summers, Frank [RB], UNLV Sutherin, Don [B], Ohio State Sutton, Cicky [DL], Auburn Swen, John (CB], Miami (FL) Swann, Lynn [WR], Southern Cal. Sweed, Limas [WR], North Carolina	h 2013 1943 4 1949 5 2 1995 0 2 195 6 195 195 6 195 195 195 6 195 195 195 195 195 195 195 195 195 195
Stephens-Howling, LaRod [RB], Pittsburg! Steward, Denn [B], Ursinus Stewart, Kordell (QB], Colorado Stingily, Byron [OT], Louisville Stock, John [E], Pitt Stock, John [E], Pitt Stock, Gark [WR], Virginia Military Stofko, Ed [B], St. Francis Stone, Dwight [WR], RW], MTSU Stoutd, Cliff (QB], Youngstown State Stough, Gien [T], Duke Stowe, Tyronne [LB], Rutgers Strand, Eli [G], Iowa State College Strand, Eli [G], Iowa State College Strom, Rick (QB], Georgia Tech Strosser, Walter Strugar, George [T], Washington Strutt, Art [B], Duquesne Stryzinski, Dan [P], Indiana Strzelczyk, Justin [OT], Maine Stuvaints, Russell [S], Youngstown State Sullma, George [E], Boston U. Suisham, Shanu [K], Bowling Green Sullivan, Chris [DE], Boston College Sullivan, Robert [B], Holy Cross Iowa Sullivan, Robert [B], Holy Cross Iowa Sullivan, Robert [B], Holy Cross Iowa Summers, Frank [RB], UNLV Sutherin, Don [B], Nioli State Sutton, Cameron (CB], Tennessee Sutton, Ricky [DL], Auburn Swain, John [CB], Miami (FL) Swann, Lynn [WR], Southern Cal. Sweed, Limas [WR], Texas	h 2013 1943 4 1943 4 1943 4 1943 4 1945 4 1945 1945 1945 1945 1947 1947 1947 1947 1947 1947 1947 1947
Stephens-Howling, LaRod [RB], Pittsburg! Steward, Denn [B], Ursinus Stewart, Kordell (QB], Colorado Stingily, Byron [OT], Louisville Stock, John [E], Pitt Stock, Mark (WR], Virginia Military Stofko, Ed [B], St. Francis Stone, Dwight (WR], Klrginia Military Stofko, Ed [B], St. Francis Stone, Dwight (WR], KRJKR], MTSU Stoudt, Cliff (QB], Youngstown State Stough, Glen [T], Duke Stowe, Tyronne [LB], Rutgers Strand, Eli [G], lowa State College Strom, Rick (QB], Georgia Tech Strosser, Walter Strugar, George [T], Washington Strutt, Art [B], Duquesne Stryzinski, Dan [P], Indiana Strzelczyk, Justin [OT], Maine Strudt, Art [B], Duquesne Stryzinski, Dan [P], Indiana Strzelczyk, Justin [OT], Maine Strudina, George [E], Boston Ususham, Shaun [K], Bowling Green Sullivan, Chris [DE], Boston College Sullivan, Frank [C], Loyola (New Orleans) Sullivan, Robert [B], Holy Cross Iowa Summers, Frank [RB], UNLV Sutherin, Don [B], Ohio State Sutton, Ricky [DL], Auburn Swain, John [CB], Miami (FL) Swann, Lynn [WR], Southern Cal. Sweed, Limas [WR], Fexas Sweeney, Calvin [WR], Southern Cal.	h 2013 1943 1943 1943 1943 1943 1943 1950 2015 1956 2015 1956 2015 1956 2015 1957 2015
Stephens-Howling, LaRod [RB], Pittsburg! Steward, Denn [B], Ursinus Stewart, Kordell (QB], Colorado Stingily, Byron [OT], Louisville Stock, John [E], Pitt Stock, John [E], Pitt Stock, Gark [WR], Virginia Military Stofko, Ed [B], St. Francis Stone, Dwight [WR], RW], MTSU Stoutd, Cliff (QB], Youngstown State Stough, Gien [T], Duke Stowe, Tyronne [LB], Rutgers Strand, Eli [G], Iowa State College Strand, Eli [G], Iowa State College Strom, Rick (QB], Georgia Tech Strosser, Walter Strugar, George [T], Washington Strutt, Art [B], Duquesne Stryzinski, Dan [P], Indiana Strzelczyk, Justin [OT], Maine Stuvaints, Russell [S], Youngstown State Sullma, George [E], Boston U. Suisham, Shanu [K], Bowling Green Sullivan, Chris [DE], Boston College Sullivan, Robert [B], Holy Cross Iowa Sullivan, Robert [B], Holy Cross Iowa Sullivan, Robert [B], Holy Cross Iowa Summers, Frank [RB], UNLV Sutherin, Don [B], Nioli State Sutton, Cameron (CB], Tennessee Sutton, Ricky [DL], Auburn Swain, John [CB], Miami (FL) Swann, Lynn [WR], Southern Cal. Sweed, Limas [WR], Texas	h 2013 1943 4 1943 4 1943 4 1943 4 1945 4 1945 1945 1945 1945 1947 1947 1947 1947 1947 1947 1947 1947



T	
Ta'amu, Alameda [NT], Washington	2012
Tanguay, Jim [B], NYU	1933
	-53, 56-63
Tate, Ben [RB], Auburn	2014
Tatum, Jesse [E], North Carolina State	1938
Taylor, Ike [CB], Louisiana-Lafayette	2003-14
Taylor, Jim [LB], Baylor	1956
Taylor, Mike [T], Southern Cal. Tepe, Lou [C], Duke	1968-69 1953-59
Terry, Nat [CB], Florida State	1978
Tesser, Ray [E], Carnegie Tech	1933-34
Tharpe, Larry [OT], Tennessee State	2000
Thelwell, Ryan [WR], Minnesota	1999
Thigpen, Yancey [WR], Winston-Salem State	e 1992-97
Thomas, Ben [DE/DT], Auburn	1988
Thomas, Cam [DT], North Carolina	2014-15
Thomas, Clendon [B], Oklahoma	1962-68
	-77, 79-82
Thomas, Shamarko [S], Syracuse	2013-16
Thomas, Matthew [LB], Florida State	2013-18
Thompson, Clarence [B], Minnesota	1937-38
Thompson, Donnel [LB], Wisconsin	2000 1991-93
Thompson, Leroy [RB], Penn State	1991-9
Thompson, Tommy [QB], Tulsa Thompson, Woodio (WR), Florida State	
Thompson, Weegie [WR], Florida State Thornton, Sidney [RB], Northwestern La.	1977-82
	943•-44
Tiller, Morgan [E], Denver	194
Timmons, Lawrence [LB], Florida State	
Tinsley, Sid [B], Clemson	1949
Titus, George [C], Holy Cross	1946
Titus, Silas [E], Holy Cross	194
Todman, Jordan [RB], Connecticut	2019
Toews, Loren [LB], California	1973-83
Tomasetti, Lou [B], Bucknell	1939-40
Tomasic, Andy [B], Temple	1942-4
Tomczak, Mike [QB], Ohio State	1993-9
Tomlinson, Dick [G], Kansas Tommerson, Clarence [B], Wisconsin	1950-51 1938-39
Tosi, John [B], Niagara	1938-3
Totten, Erik [S], Western Washington	2002
Toussaint, Fitzgerald [RB], Michigan	2015-17
	.998-200
Tracy, Tom [B], Tennessee	1958-6
Trout, Dave [PK], Pitt	1981, 87
Tsoutsouvas, Lou [C], Stanford	193
Tuggle, Anthony [CB/S], Nicholls State	1985, 87
Tuitt, Stephon [DE], Notre Dame	2014-20
Tuman, Jerame [TE], Michigan	1999-0
Turk, Dan [C], Wisconsin	1985-86
Turley, John [QB], Ohio Wesleyan	1935-3
Turner, Trai [G], LSU Tuszka, Derek [LB], North Dakota State	202:
Tylski, Rich [G], Utah State	2000-0:
Tyrrell, Tim [RB], Northern Illinois	198
rynon, rim (r.b.), rioranom minolo	100
U	
Urbik, Kraig [G], Wisconsin	200
V	
Valentine, Zack [LB], East Carolina	1979-8
Van Dyke, Bruce [G], Missouri	1967-73
Van Dyke, DeMarcus [CB], Miami	2012
Vannett, Nick [TE], Ohio State	2019
Varrichione, Frank [T], Notre Dame	1955-60
Vaughan, John [QB], Indiana (PA)	1933-34
Veals, Elton [RB], Tulane	1984
Veasey, Craig [DL], Houston	1990-91
Velasco, Fernando [C/G], Georgia Ventrone, Ross [S], Villanova	2013

Victorian, Josh [CB], Louisiana Tech	2012
Vidoni, Vic [E], Duquesne	1935-36
Villanueva, Alejandro [OT], Army	2015-20
Vincent, Keydrick [G], Mississippi	2001-04
Vincent, Shawn [CB], Akron	1991
von Oelhoffen, Kimo [DL], Boise State	2000-05
Voss, Lloyd [T], Nebraska	1966-71
Vrabel, Mike [LB], Ohio State	1997-00
videoi, ivino (EB), orno otato	1001 00
W	
Made Dele (DD) Masses Chats	1968
Wade, Bob [DB], Morgan State	
Wade, Tom [QB], Texas	1964-65
Wager, Clint [E], St. Mary's Minn.	1944 <mark>0</mark>
Wagner, Mike [S], Western Illinois	1971-80
Walden, Bob [P], Georgia	1968-77
Walker, Sammy [CB], Texas Tech	1991-92
Wallace, Cody [G], Texas A&M	2013-16
Wallace, Mike [WR], Mississippi	2009-12
Wallace, Ray [RB], Purdue	1989
Wallace, Rian [LB], Temple	2005-06
Walsh, Bill [C], Notre Dame	1949-55
Walton, L.T. [DE], Central Michigan	2015-18
Ward, Hines [WR], Georgia	1998-11
Warren, Buist [B], Tennessee	1945
Warren, Greg [LS], North Carolina	2005-16
Warren, Xavier [DE/DT], Tulsa	1987
Washington, Anthony [CB], Fresno State	1981-82
Washington, Clarence [DT], Ark. Pine Bluff	1969-70
Washington, Dewayne [CB], N.C. State	1998-03
Washington, James [WR], Oklahoma State	2018-21
Washington, Nate [WR], Tiffin	2005-08
Washington, Robert [OT], Alcorn State	1987
Washington, Sam [CB], Miss. Val. State	1982-85
Watkins, Tom [B], Iowa State	1968
Watson, Allen [K], Newport (Wales)	1970
Watson, Sid [B], Northeastern	1955-57
Watson, Terrell [RB], Azusa Pacific	2017
Watt, Derek [FB], Wisconsin	2020-21
Watt, T.J. [LB], Wisconsin	2017-21
Webb, B.W. [CB], William & Mary	2014
Webster, Elnardo [LB], Rutgers	1992
Webster, George [LB], Michigan State	1972-73
Webster, Mike [C], Wisconsin	1974-88
Weed, Thurlow [K], Ohio State	1955
Weinberg, Henry [G], Duquesne	1934
	1937-38
Weinstock, Izzy [B], Pitt	1937-36
Weisenbaugh, Henry [B], Pitt	1955
Wells, Billy [B], Michigan State	1941
Wendlick, Joe [E], Oregon State	
Wenzel, Ralph [E], Tulane	1942
Wenzel, Ralph [G], San Diego State	1966-70
Westerman, Jamaal [LB], Rutgers	2013
Westfall, Ed [B], Ohio Wesleyan	1933
Wetzel, Damon [B], Ohio State	1935
Wheaton, Markus [WR], Oregon State	2013-16
Wheeler, Ernie [B], North Dakota State	1939
Whelan, Tom [B], Catholic U.	1933
Whimper, Guy [OT], East Carolina	2013
White, Byron [B], Colorado	1938
White, Cody [WR], Michigan State	2021
White, Dwight [DE], East Texas State	1971-80
White, Paul [B], Michigan	1947
Whyte Jr., Kerrith [RB], Florida Atlantic	2019
Wiehl, Joe [T], Duquesne	1935
Wiggins, Paul [OT], Oregon	1997
Wilburn, J. R. [WR], South Carolina	1966-70
Wilcots, Solomon [S], Colorado	1992
Wilcox, J.J. [S], Georgia Southern	2017
Wiley, Jack [T], Waynesburg	1946-50
Wilkerson, Eric [RB/WR], Kent State	1989
Williams, Albert [LB], UTEP	1987
Williams, Dave [WR], Washington	1973
Williams, DeAngelo [RB], Memphis	2015-16

Williams, Don [G], Texas	1941
Williams, Eric [S], North Carolina State	1983-86
Williams, Erwin [WR], Maryland State	1969
Williams, Gerald [NT/DE], Auburn	1986-94
Williams, Jerrol [LB], Purdue	1989-92
Williams, Joe [LB], Grambling	1987
Williams, Joe [B], Ohio State	1939
Williams, John L. [FB], Florida	1994-95
Williams, Nick [DE], Samford	2013
Williams, Ray [CB], Rhode Island	1987
Williams, Robert [S], Eastern Illinois	1984
Williams, Sidney [LB], Southern	1969
Williams, Trae [CB], South Florida	2009
Williams, Vince [LB], Florida State	2013-20
Williams, Warren [RB], Miami (FL)	1988-92
Williams, Willie [CB], Western Car.1993-9	
Williamson, Avery [LB], Kentucky	2020
Williamson, Fred [B], Northwestern	1960
	2-87, 89-91
Wilson, Bill [E], Gonzaga	1938
Wilson, Cedrick [WR], Tennessee	2005-07
Wilson, Frank [TE], Rice	1982
Wilson, Kion [LB], South Florida	2013
Winfrey, Carl [LB], Wisconsin	1972
Wing, Brad [P], LSU	2014
Wingle, Blake [G], UCLA	1983-85
Winston, Dennis [LB], Arkansas 1977	7-81, 85-86
Wisniewski, Stefen [OL], Penn State	2020
Witherspoon, Ahkello [CB], Colorado	2021
Withycombe, Mike [C], Fresno State	1991
Witman, Jon [FB], Penn State	1996-01
Wolf, Jim [DE], Prairie View	1974
Wolfley, Craig [G/OT], Syracuse	1980-89
Wolford, Will [G/T], Vanderbilt	1996-98
Womack, Joe [B], Los Angeles State	1962
Woodard, Ken [LB], Tuskegee Institute	1987
Woodley, David [QB], LSU	1984-85
Woodley, LaMarr [LB], Michigan	2007-13
Woodruff, Dwayne [CB], Louisville 1979	9-85, 87-90
Woods, AI [DE], LSU	2011-13
Woods, Donovan [LB], Oklahoma State	2008-09
Woods, Rick [S/CB], Boise State	1982-86
Woodson, Marv [B], Indiana	1964-69
Woodson, Rod [DB/KR], Purdue	1987-96
Woolford, Donnell [CB], Clemson	1997
Worilds, Jason [LB], Virginia Tech	2010-14
Worley, Tim [RB], Georgia 19	989-91, 93
Wormley, Chris [DT], Michigan	2020-21
Woudenbeg, John [T], Denver	1940-42
Wren, Lowe [B], Missouri	1960
Wright, Anthony [QB], South Carolina	1999
Wright, Matthew [K], UCF	2020
Wukits, Al [C], Duquesne 19	43•-44-45
Wydo, Frank [T], Cornell	1947-51
V	
Young, Al [WR], South Carolina State	1971-72
Vound Dick [B] Chattangoda	1057

Young, Theo [TE], Arkansas	1987
Young, Walter [WR], Illinois	2006
Younger, Paul [B], Grambling	1958
Yurchey, John [B], Duquesne	1940
Z	
Zaninelli, Silvio [B], Duquesne	1934-37
Zereoue, Amos [RB], West Virginia	1999-03
Zgonina, Jeff [DL], Purdue	1993-94
Zimmerman, Leroy [QB], San Jose State	1943
Zombek, Joe [E], Pitt	1954
Zoppetti, Frank [B], Duquesne	1941
Zumwalt, Jordan [LB], UCLA	2014-15

Young, Dick [B], Chattanooga

• Steelers combined with Philadelphia Eagles • Steelers combined with Chicago Cardinals.

Ventrone, Ross [S], Villanova 2014-15 Vick, Mike [QB], Virginia Tech

1957

ALL-IIME Head Co	oaches
Coach (Years)	Overall Record **
Austin, Bill (1966-68)	11-28-3 (.298)
Bach, Joe (1935-36, 52-53)	21-27-0 (.438)
Bell, Bert (1941)	0-2-0 (.000)
Cowher, Bill (1992-06)	161-99-1 (.619)
DiMelio, Luby (1934)	2-10-0 (.167)
Donelli, Aldo (1941)	0-5-0 (.000)
Douds, Forrest (1933)	3-6-2 (.364)
Kiesling, Walt (1939-40, 41-44*,	54-56) 30-55-5 (.361)
Leonard, Jim (1945)	2-8-0 (.200)
McNally, Johnny "Blood" (193	37-39) 6-19-0 (.240)
Michelosen, Johnny (1948-5	51) 20-26-2 (.438)
Nixon, Mike (1965)	2-12-0 (.143)
Noll, Chuck (1969-1991)	209-156-1 (.572)
Parker, Raymond "Buddy" (195	57-64) 51-47-6 (.519)
Sutherland, Jock (1946-47)	13-10-1 (.563)
Tomlin, Mike (2007-21)	162-94-2 (.632)
Total	693-604-23 (.534)



ALL TIME	
ALL-IIME As	sistant Coaches
Anderson, Ken	2007-09
April, Bobby	1994-95
Archer, Mike	1996-02
Arians, Bruce	2004-11
Austin, Teryl	2019-22
Bach, Joe	1935-36
Ball, Herman	1955
Bicknell, Jr., Jack	2013
Blackledge, Ron	1982-91
Bradley, Tom	2018-20
Bratkowski, Bob	1999-00
Brazil, Dave	1989-91
Bridgers, John	1969
Brown, Grady	2021-22
Butler, Jack	1961-63
Butler, Keith	2003-21
Canada, Matt	2020-22
Capers, Dom	1992-94
Carson, Bud	1972-77
Cherundolo, Charles	
Clements, Tom	2001-03
Coley, Max	1969-71
Craft, Russ	1956
Culley, David	1996-98 2004-20
Daniel, James	
Davis, Robert	1951
DePasqua, Carl	1968
DiMancheff, Boris	1958-59
Dorais, Gus	1952
Doran, Jim	1964-65
Dotsch, Rollie	1978-81
Drake, Darryl	2018-19
Dudley, Bill	1956
Dunbar, Karl	2018-22
Dungy, Tony	1981-88
Eatman, Irv	2000
Erhardt, Ron	1992-95
Evans, Walt	1982-88
Everest, Al	2010-12
Faulkner, Eddie	2019-22
Fichtner, Randy	2007-20
Fitzgerald, Dennis	1982-88
Fletcher, Tom	1966-68
Flores, Brian	2022
Fox, John	1989-91
Fry, Bob	1969-73
Furness, Steve	1992-93
Gailey, Chan	1994-97
Gilbride, Kevin	1999-00
Gilmer, Harry	1957-60
Greene, Joe	1987-91
Grimm, Russ	2001-06
Guy, John	1992-93
Hackett, Walter	1969-70

Haley, Todd	2012-17
Handler, Phil	•1944
Harrison, Bob	1992-93
Haslett, Jim	1997-99
Hayes, Jay	1999-01
Hefferle, Ernie	1965
Heinrich, Don	1966-68
Henry, Jack	1990-91
Hilliard, Ike	2020-21
Hoak, Dick	1972-06
Hodgson, Pat	1992-95
Horton, Ray	2004-10
Hughes, Jed	1984-88
Hunter, Hal	1985-88
Jackson, Frisman	2022
Jackson, Kenny	2001-03
Jones, Amos	2007-12
Jones, Edgar	1953
Keane, Tom	1965
Kiesling, Walt •1938-39, 4	11, 49-54, 57-61
Klemm, Adrian	2019-21
Kolb, Jon	1982-91
Kugler, Sean	2010-12
Kuharich, Joe	1946
Lake, Carnell	2011-17
Layne, Bobby	1964-65
LeBeau, Dick	1992-96, 04-14
Leonard, Jim	1942
Lewis, Art	1960-61
Lewis, Marvin	1992-95
Lewis, Tim	1995-03
Ligashesky, Bob	2007-09
Mann, Richard	2013-17
Martin, Denzel	2018-22
McGraw, Thurman	1958-61
Meyer, Steve	2015-17
McLaughlin, Leon	1966-68
McNally, Johnny "Blood"	1936
McPeak, Bill	1956-58
Meyer, Pat	2022
Meyers, Bill	1984
Michelosen, John	1946-47
Mitchell, John	1994-2022
Montgomery, Scottie	2010-12 1977-89
Moore, Tom	2021
Morgan, Chris	1996-03
Mularkey, Mike	2014-18
Munchak, Mike Neale, Greasy	•1943
	1961-65
Nixon, Mike Olsavsky, Jerry	2010-22
Ormiston, Ken	1948-50
Painter, Dwain	1988-91
i airitoi, DWalli	1300-31
Parilli, Babe	1971-73

Patrick, Frank	1948
Perles, George	1972-81
Perry, Darren	2003-06
Perry, Lowell	1957
Plasman, Dick	1958-61
Porter, Joey	2004-18
Radakovich, Dan	1971, 74-77
Ramsey, Buster	1962-64
Reese, Cad	1934-36
Riecke, Lou	1970-79
Roberts, Alfredo	2021-22
Robinson, Willy	2001-03
Ronzani, Gene	1954
Rooker, Harvey	1948
Rooney, Daniel Martin	2015-2017
Rooney, JP	1934-35
Rust, Rod	1989
Sarrett, Shaun	2012-20
Saxon, James	2014-18
Sherman, Ray	1998
Skladany, Joseph	1947
Skorich, Nick	1955-57
Smith, Danny	2013-22
Snyder, Bob	1955
Sortet, Wilbur	1933
Souchak, Frank	1940
Spencer, Kevin	2002-06
Spezzaferro, John	1976
Stautner, Ernie	1963-64
Stephenson, Kent	1992-00
Stewart, Blaine	2018-22
Stewart, George	1989-91
Stilley, Ken	1959-63
Sullivan, Mike	2021-22
Sumner, Charley	1969-72
Symmes, Matt	2018-20
	1966-68
Faylor, Hugh	1970-76
Taylor, Lionel	
Tomsho, Matt	<b>2021-22</b> 1962-68
Forgeson, LaVerne	
Jram, Paul	1972-81
/alesente, Bob	1990-91
Walker, Dick	1978-81
Walls, Will	1962-63
Walton, Frank	1947
Walton, Joe	1990-91
Whipple, Mark	2004-06
Whisenhunt, Ken	2001-06
Widenhofer, Woody	1973-83
Wilson, Kirby	2007-13
Wray, Lud	1945
Zierlein, Larry	2007-09
Zook, Ron	1996-1998

Johnny Clement (46-48)

Jack Collins (62) Johnny Clement (46-48)

Anthony Wright (99), Gary Anderson (82-94), Dave Trout (81), Merlyn Condit (40), Warren Heller (36), \_\_Zeher (35)

Mason Rudolph (19-21), Mike Vick (15), Dennis Dixon (08-09), Brian St. Pierre (03-04, 06-07), Todd Peterson (02), Matt George (98), Jon Staggers (70-72), Bill Lajousky (36), Sigurd Sandberg (35)

Dwayne Haskins (21), Landry Jones (13-17), Brian Hoyer (12), Jeff Reed (02-10), Kris Brown (99-01), Rohn Stark (95), Mark Royals (92-94), Andy Tomasic (42), Bill Dudley (42), Thomas Thompson (40), Maurice Bray (35)

Jordan Berry (15-20), Byron Leftwich (08, 10-12), Tyler Palko (09), Josh Miller (96-03), Dan Stryzinski (90-91), Andy Tomasic (42), Frank Bykowski (40), Mel Pittman (35)

Joshua Dobbs (18, 20) Bruce Gradkowski (13-15), Paul Ernster (08), David Trout (87r), Craig Colquitt (78-81, 83-84), Terry Hanratty (69-76), John Binotto (42), Henry Bruder (40), George Rado (36), Gene Augustferner (35)

Pressley Harvin III (21), Devlin Hodges (19), Shaun Suisham (10-15), Bubby Brister (86-92), Jim Elliott (67), Chester Johnson (40), Thomas Cosgrove (35)

Ben Roethlisberger (04-21), Pete Gonzalez (98-99), Reggie Collier (87r), Jack Kemp (57), John Lyle (56), James Finks (51-52, 54-55), Leroy Zimmerman (43), Reggie Coldagelli (40), Joseph Reznichak (35)

Melvin Ingram III (21), Josh Scobee (15), Tommy Maddox (01-05), Everett Fisher (40), Joseph Yurcic (40), Albert DeLuca (35)



Chris Boswell (15-21), Brad Wing (14), Drew Butler (12), Daniel Sepulveda (07-11), Norm Johnson (95-98), Matt Bahr (79-80), Dick Brown (69), John Foruria (67-68), George Kiick (40), Chas Bush (35)

Ryan Switzer (18-19), Martavis Bryant (14-15, 17), Mat McBriar (13), Dennis Dixon (10-11) Santonio Holmes (06-09), Kordell Stewart (95-02), John Bruno (87r), Scott Campbell (84-86), Roy Gerela (71-78), Kent Nix (67-69), Ron Smith (66), Rudy Bukich (60-61), Dan Nolan (59), Earl Morrall (57-58), Alex Sherman (43), Russell Cotton (42), Boyd Brumbaugh (40), Byron (Whizzer) White (38), Dom Cara (37), Wayne Sandefur (36), Stan Olejniczak (35), Marv Ellstrom (35)

Chase Claypool (20-21), Donte Moncrief (19), Justin Hunter (17-18), Markus Wheaton (13-16), Stefan Logan (09), Quincy Morgan (05), Kent Graham (00), Mike Quinn (97), Rick Strom (89-93), Jeff Quinn (82), Gene Mingo (69), Rich Badar (67), Ron Meyer (65), Howard Hartley (49-51), Norm Mosley (48), Curtis Sandig (42), John Schmidt (40), John Yurchey (40), Mike Basrak (37), Maurice Bray (36), John Valenti (35), \_\_ Van Horn (35)

Terry Bradshaw (70-83), Terry Nofsinger (63-64), Jack Scarbath (56-57), Vic Eaton (55), Stan Zajdel (51), Nick Skorich (48), Dick Riffle (42), Morgan Tiller (42), William Patterson (40), Bill Davidson (37), Henry Weisenbaugh (35), Alex Rado (35)

James Washington (18-21), Jacoby Jones (15), Dri Archer (14-15), Jeremy Kapinos (10-11), Bill Mackrides (54), Lee Mulleneaux (36), Raymond Redding (35), Earl Harbes (35)

Ray-Ray McCloud (20-21), Tevin Jones (19), Sammie Coates (15-16), Derek Moye (13), Limas Sweed (08-09), Tom Rouen (02), Shane Edge (96), Neil O'Donnell (90-95), Todd Blackledge (88-89), Alan Watson (70), Bill Shockley (68), Bill Nelsen (63-67), Vic Eaton (54), Ed Kissell (52-54), Lynn Chandnois (51), Ernest Bonelli (46), Joseph Maras (40), George Kase (36-37), George Nicksich (35), John Gildea (35)

Cody White (21), Demarcus Ayers (16) Justin Brown (14), Willie Reid (06-07), Bobby Shaw (98), Steve Bono (87-88), Mike Kruczek (76-79), George Izo (65), Ed Brown (62-64), Ted Laux (43), Vernon Martin (42), John Blood McNally (37), Vic Vidoni (35), Warren Heller (35)

Matthew Wright (20). Tyler Murphy (15), Lance Moore (14), Charlie Batch (02-12), Jim Miller (94-96), Mark Malone (80-87), Neil Graff (76-77), Dock Mosley (69), Ken Hebert (68), Tommy Wade (64-65), John Green (60), Len Dawson (57-59), Dave Andrzoiewski (56), Gonzales Morales (47-48), Allan Donelli (42), Carroll Raborn (36-37), Clarence Janecek (35), Ben Ciccone (35)

Deon Cain (19), Eli Rogers (16-18) Shayne Graham (13), Mike Wallace (09-12), Mitch Berger (08), Chris Gardocki (04-06), Tee Martin (00-01), Curtis Marsh (97), John Goodson (82), Joe Gilliam (72-75), Dick Shiner (68-69), Ted Marchibroda (55), Paul Held (54), Maurice Duncan (54), Gary Kerkorian (52), Joe Glamp (47-49), Joe Hogue (42), Armand Niccolai (35-37, 40), Bob Hall (35)

Diontae Johnson (19-21), Zach Mettenberger (16) David Gilreath (12), Walter Young (06), Mike Tomczak (93-99), Harry Newsome (85-89), Cliff Stoudt (77-83), Terry Nofsinger (61-62), Jack Stephans (59), Jack Kemp (57-58), Ted Marchibroda (55-57), Pat Brady (54), Chuck Ortmann (52), Alex Lukachik (42), Frank Sullivan (40), Max Fiske (37), Loran Ribble (35), George Rado (35)

JuJu Smith-Schuster (17-21), Tyler Grisham (09), Andre Coleman (97), David Woodley (84-85), Maury Duncan (56), Pat Stark (56), George Somers (42), Max Fiske (37), Vic Vidoni (36), Alfred Turner (35), Thomas Johnson (35)

Cameron Sutton (18-21), Robert Golden (17), Al-Hajj Shabazz (16), Will Allen (13-15), Baron Batch (12), Bryant McFadden (05-08, 10-11), Keenan Lewis (09), Dewayne Washington (98-03), Erric Pegram (95-96), Dwight Stone (87-94), Ernest French (82), Rocky Bleier (71-80), Paul Martha (64-69), Jack Stanton (61-62), Bill Butler (61), Jack Morris (60), Don Sutherin (59), Jack Call (59), Dick Christy (58-59), Eugene Cichowski (57-58),

John Howle (56), Gene Rossi (56), Pat Stark (54), Howard Hartley (52), George Sirochman (42), Elmer Hackney (42), George Rondour (35), Wilbur Sortet (34-37, 40)

Tre Norwood (21), Sean Davis (18-20), Joe Haden (17), Robert Golden (12-16), Mewelde Moore (08-11), Ricardo Colclough (04-06), Amos Zereoue (99-03), Bo Orlando (98), Donnell Woolford (97), Deon Figures (93-96), Richard Bell (90), Greg Lee (88), Eric Williams (83-86), Tony Dungy (77-78), Glenn Scolnick (73), Gene Mingo (70), Jim Shorter (69), Jim Bradshaw (64), Karl Karlivacz (61), Lou Levanti (51), Chuck Cherundolo (42,48), Lou Tomasetti (40), John Vaughan (35)

Najee Harris (21), Steven Nelson (19-20), Stevan Ridley (18), William Gay (07-11, 14-17), Chris Rainey (12), Duce Staley (04-06), Dee Brown (03), Hank Poteat (00-02), Terrance Joseph (98), John L. Williams (94-95), Larry Griffin (87-93), Rick Woods (82-85), Ernie Pough (76), Dick Conn (74), Bobby Layne (58-62), Richie McCabe (58), Fred Bruney (57), Lowell Lander (56), Jack Zachary (54), Harold Payne (52), Jerry Nuzum (48-49,51-52), Ralph Wenzel (42), John Klumb (40), Frank Ivy (40), Silvio Zaninelli (35-37)

Joe Haden (18-21), Mike Mitchell (14-17), Felix Jones (13), Keenan Lewis (10-12), Tyrone Carter (04-09), Jason Simmons (98-01), Anthony Daigle (94-95), Sammy Walker (91-92), Tim Tyrrell (89), Spark Clark (87r), Chris Brown (83-85), Fred Bohannon (82), Mike Wagner (71-80), Bob Campbell (69), Jim "Cannonball" Butler (65-67). Bill "Red" Mack (61-63), Harold Payne (52), Joe Gasparella (51), Ed Paskey (51), Bill Pavlikowski (51), Armand Niccolai (42), John Berdelli (42), Rocco Pirro (40), John Gildea (36), \_\_ Oliver (35)

Benny Snell Jr. (19-21). Coty Sensabaugh (17-18), Justin Gilbert (16), Doran Grant (15), Ike Taylor (03-14), Nakia Codie (00), Chris Oldham (95-99), Tim McKver (94), Richard Shelton (91-93), Rodney Carter (88-89), Rich Erenberg (84-86), J.T. Thomas (73-81), Kenny Graham (70), Jon Henderson (68-69), Jim Bradshaw (64-65), John Sample (61-62), Bob Luna (59), Clive Bullion (59), Billy Wells (57-58), Dick Hughes (57), Henry Ford (56-57), Richie McCabe (55, 58), Russ Craft (54), Claude Hipps (52), Ed Brett (37), John Turley (36), Victor Saufley (35)

Ahkello Witherspoon (21), Antoine Brooks Jr. (20), Artie Burns (16-19) Brandon Boykin (15), Brice McCain (14), Ryan Clark (06-13), B.J. Tucker (03), Fred McAfee (95-98), Gary Jones (90-91, 93-94), David Arnold (89), Anthony Tuggle (85-87), Greg Best (83), Marvin Cobb (80), Ray Oldham (78), Ron Shanklin (70-74), Don Shy (67-69), Jerry Simmons (63, 66), Kraig Lofquist (65), Roy Curry (63), David Ames (60), Ray Mathews (52, 54-59), Dick Hendley (51), Jack Butler (50), John Naiota (42), Coley McDonough (40), Vince Sites (36-37), Bill Snyder (35), Ben Smith (34)

Anthony McFarland (20-21), Mark Barron (19), Le'Veon Bell (13-17), Will Allen (10-12) Deshea Townsend (98-09), Rod Woodson (87-96), John Swain (85-86), Scoop Gillespie (84), Preston Pearson (70-74), John Sodaski (69), Rocky Bleier (68), Brady Keys (61-67), Joe Scudero (60), Ron Hall (59-60), Gary Glick (57-59), Lou Baldacci (56), Dewey McConnell (54-55), Art DeCarlo (54), Bill Robinson (52), Bill Holcomb (37), Ed Skoronski (36), Joe Wiehl (35), John Oehler (34)

Marcus Allen (18-21). J.J. Wilcox (17), Senguez Golson (16), Jonathan Dwyer (10-13), Joe Burnett (09), Anthony Smith (06-08), Willie Williams (04-05), Brent Alexander (00-03), Travis Davis (99), Willie Williams (93-96), Thomas Everett (88-91), Greg Hawthorne (79-83), Glen Edwards (71-77), Clarence Oliver (69-70), Bill Mack (65), Dick Halev (61-64), Dean Derby (57-61), Ted Wegert (57), Gary Glick (56), Lou Baldacci (56), Tad Weed (55), Jim Brandt (52-54), Fran Rogel (51), George Papach (48-49.51), John Butler (43), Dick Riffle (42), Clarence Thompson (37), Ed McDonald (36), Charles Casper (35), George Kavel (34)

Miles Killebrew (21), Mike Hilton (18-20), Sean Davis (16-17), Cortez Allen (11-15), Crezdon Butler (10), Jovon Johnson (06), Chris Hope (02-05), Ainsley Battles (00), John Jenkins (98), Alvoid Mays (95), Lupe Sanchez (86-88), Robert Williams (84), Alvin Maxson (77-78), Ocie Austin (70-71), Clendon Thomas (62-68), Henry Clement (61-62), Rex Johnston (60), Don Nikles (60), Don Bishop (59), Jim Smith (59), George Volkert (58), Dick Hughes (57), Lou Cimarolli (56), Leon Campbell (55), Ed Kissell (55), Al Brosky (54), Pat Brady (52), Tony Momsen (51), John Gruble (51), Bob Davis (48-49), Theo Doyle (40-42), Sigurd Sandberg (36-37), Chase (35)

Kalen Ballage (21),
Kameron Kelly (19), Brian
Allen (17-18), Shamarko Thomas
(13-16), Ryan Mundy (09-12), Chidi
Iwuoma (02-06), Lance Brown
(98-99), Randy Fuller (95-97), Barry
Foster (90-94), Cornell Gowdy (8788), Ron Johnson (77-84), Brent
Sexton (77), John Dockery (72-73),
Fred Barry (70), Bob Hohn (65-69),
Joe Smaltz (60-63), Walt Williamson
(59), Lowell Lander (56), Joe Lamas
(42), Don Campbell (40), Stu Smith
(37), Ben Smith (35)


Tegrav Scales (21), James Conner (17-20), Jordan Todman (15), DeMarcus Van Dyke (12), Chad Spann (11), Roy Lewis (08), Allen Rossum (07), Chad Scott (97-04), Victor Jones (93), Frank Pollard (83-88), Larry Anderson (78-81), Terry Cole (70), Bill Asbury (66-69), Bob Harrison (64), Tom Tracy (58-63), Ed Sears (58), Stan Zajdel (52), Truett Smith (51), Vince Ragunas (49), Bill Garnaas (48), George Gonda (42), Don Looney (42), Stan Pavkov (40), Joe Cardwell (37), John Karcis (36), Norm Greeney (35)

Justin Layne (19-21), Nat Berhe (18), Mike Hilton (17), Ross Cockrell (15-16), Curtis Brown (11-13), Fernando Bryant (08), Mike Logan (01-06), Donnie Shell (74-87), Al Young (72), Carl Crennel (70), Ed Holler (64), C.R. Roberts (59), Larry Krutko (58), Bill Hewitt (43), Bob Masters (43), Tony Bova (42)

32 Franco Harris (72-83), Hubie Bryant (70), Ken Liberto (69), Byron McCabe (68), Joe Womack (62-63), Willie Simpson (61), Ted Wianowski (56), Charles Gauer (43), Tom Brown (42), Ben Vaznelis (42), Henry Marker (34)

Trev Edmunds (18-21). Fitzgerald Toussaint (15-17), Isaac Redman (10-12), Gary Russell (07-08), Russell Stuvaints (03-05), R.J. Bowers (01), Richard Huntley (98-00). Byron "Bam" Morris (94-95), Merril Hoge (87-93), Harvey Clayton (83-86), Anthony Anderson (79), John Fugua (70-76), Walt Mitchell (69), Theron Sapp (63-65), Dick Young (58), Fran Rogel (54-57), Jerry Shipkey (51-52), George Murphy (51), Charles Seabright (48-49), Stephen Sader (43), Allan Donelli (42), Walter Lamas (42), Walter Strosser (42), George Piatukis (40), John Gildea (37), Joe Malkovich (35), Silvio Zaninelli (34)

Terrell Edmunds (18-21), Cameron Sutton (17), DeAngelo Williams (15-16), Ben Tate (14), LaRod Stephens-Howling (13), Rashard Mendenhall (08-12), Verron Haynes (02-07), Tim Lester (95-98), Leroy Thompson (91-93), Walter Abercrombie (82-87), Andy Russell (66-76), Bob Soleau (64), Bob Simms (62), Charles Scales (60-61), Leo Elter (58-59), Lem Harkey (55), Paul Cameron (54), Fran Rogel (52), Hubbard Law (42), Warren Heller (34)



Arthur Maulet (21), Ross Ventrone (14-15), Josh Victorian (12), Baron Batch (11), Trae Williams (09), Corey Ivy (09), Dan Kreider (00-07), Carlos King (98), Fred McAfee (94), Delton Hall (87-91), Ray Williams (87r), Jack Deloplaine (76-79), Steve Davis (72-74), Booth Lusteg (68), Tom Watkins (68), John Henry Johnson (60-65), Rudy Hayes (59), Paul Younger (58), Dick Young (57), Charles Shepard (56), Sam Pino (56), Tom Calvin (52, 54-55), Joe Geri (49-51), Bill Dudley (42), John Schiehl (42), Walt Kiesling (37), Ed Karp (36), John Blood McNally (34)

Jerome Bettis (96-05), Fred Foggie (94), David Hughes (86), Todd Spencer (84-85), Guy Ruff (82), Wentford Gaines (77), Dave Brown (75), Jim Brumfield (71), Don McCall (69), Charlie Blvins (67), Clarence Peaks (64-65), Andy Russell (64), Wilbert Scott (61), Rudy Hayes (60, 62), Marion Motley (55), Don Samuel (49-50), John Woudenberg (40, 42), Ed Karp (36-37, 40), Basilio Marchi (34)

Jordan Dangerfield (16, 18-20), Mike Hilton (17), Justin King (12), Anthony Madison (06-11), Ainsley Battles (04), Carnell Lake (89-98), Kelvin Middleton (87r), Donnie Elder (86), Frank Wilson (82), Laverne Smith (77), Bill Cahill (73), Charles Beatty (69-70, 72), Bob Morgan (67), Bob Smith (66), Ken Kirk (62), Mike Henry (60-61), Bo Dickinson (59), Dale Atkinson (57-58), Marion Motley (55), Burrell Shields (54), Jack Wagner (54), Jack Spinks (52), Joe Hollingsworth (51), Henry Minarik (51), Bill McPeak (49), Ernest Steele (43), Clure Mosher (42), Mose Kelsch (34).

Jaylen Samuels (18-20), Stevan Ridley (17), John Clay (11), Carey Davis (07-09), Jon Witman (96-01), Tim Worley (89-91, 93), Rock Richmond (87), Elton Veals (84), Sidney Thornton (77-81), Ed Bradley (72-75), Earl Gros (67-69), Mike Lind (65-66), Frank Pastin (42), John Love (34) Minkah Fitzpatrick (19-21), Terrell Watson (17), B.W. Webb (14), Isaiah Green (13), Willie Parker (04-09), Erik Totten (02), Darren Perry (92-98), Rick Moser (79-82), Sidney Thornton (78), Bobby Walden (68-77), Larry Krutko (58-61), Allan Cann (58), Sid Watson (55-57), Leo Elter (54), Ed Modzelewski (52), David Bernard (42), George Dobash (42), John Perko (37, 40), Max Fiske (36), Armand Niccolai (34)

Jamir Jones (21), Tegray Scales (20), Kerrith Whyte Jr. (19), Josh Harris (14), Marshall McFadden (12), Patrick Cobbs (06), Myron Bell (94-97, 01), Stan Smagala (92), Richard Shelton (90), Eric Wilkerson (89), Dan Reeder (86-87), Anthony Corley (84), Randy Reutershan (78), Preston Carpenter (60-63), Russ Craft (54), George Hughes (51), Mike Rodak (42), Carl Nery (40), Hayden Mayhew (37), Rudy Tesser (34-35)

Robert Spillane (19-21),
Antwon Blake (13-15), Grant
Mason (07), Andre Lott (06), Lee
Flowers (95-02), Solomon Wilcots
(92), Kevin Smith (91), Chris
Sheffield (86-87), Sam Washington
(82-85), Tom Moriarty (80), Nat Terry
(78), Dennis Meyer (72-73), Larry
Elkins (69), Bernie Wyatt (62), Earl
Girard (57-58), Fred Bruney (56),
Lowell Perry (56), Dick Doyle (55),
Johnny Lattner (54), Tony Bova (42)

TROY

42 James Pierre (20-21),
Morgan Burnett (18),
DaMon Cromartie-Smith (11-12),
John Kuhn (06), Myron Bell (00),
Randy Cuthbert (93), Warren
Williams (88-92), Dave Edwards
(85-87), Anthony Washington (8182), Dick Hoak (61-70), Lowe Wren
(60), Dick Alban (56-59), Jim Hill
(55), Jack Collins (52), Pat Brady
(52), Joe Hollingsworth (49-51),
Harry Sweesy (51), Ray Evans
(48), Walter Kichefski (42), Samuel
Boyd (40)

Troy Polamalu (03-14), George Jones (97), Steve Avery (94-95), Shawn Vincent (91), Ray Wallace (89), Earnest Jackson (87-88), Tim Harris (83), Frank Lewis (71-77), Erwin Williams (69), Glen Glass (63), Overton Curtis (61), Tom Barnett (59-60), Fay Mitchell (58), William Bowman (57), Jim Hill (55), Jack Hinkle (43)

Derek Watt (20-21), Tyler Matakevich (16-19), Isaiah Pead (15), Jamaal Westerman (13). Frank Summers (09-10). Najeh Davenport (06-08), Terry Richardson (96), D.J. Johnson (89-93), Rodney Carter (87), Henry Odom (83), Frank Pollard (80-82), Mike Collier (75-76), Lee Calland (69-72), Bob Wade (68), Bill Daniels (61-66), Bert Rechichar (60), Art Davis (58), Earl Girard (57), Vic Pollock (52), Ray Mathews (51), Dick Hensley (51), Tony Compagno (48), John Sanderson (42), Stu Smith (40), Carl Littlefield (41), Bill Breedon (37), Forrest

RGH STEELERS HISTORY



445 Jayrone Elliott (20), Roosevelt Nix (15-19), Leonard Pope (12), Chris Fuamatu-Ma'afala (98-02), Chuck Sanders (86-87), Russell Davis (80-83), Jim Allen (74-77), John Nice (69), Dick Compton (67-68), Ralph Felton (58), Brad Myers (57), Art Davis (56), Paul Cameron (54), Bob Cifers (47-48), Walter Kichefski (40, 42), Norm Greeney (34)

46 Christian Kuntz (21), Will Johnson (12-15), Arnold Harrison (05), Dante Brown (03), Troy Sadowski (97-98), Reggie Harrison (74-77), Warren Bankston (69-73), Chet Anderson (67), Frank Lambert (65-66), Phil King (64), Bob Ferguson (62-63), Bob Coronado(61), Fred Williamson (60-61), Charley Tolar (59), Billy Reynolds (58), Bill Walsh (49-51), Ed Ryan (48), Arthur Albrecht (42)

47 Ron Stanley (06), Scott Shields (99-00), Bruce Jones (87r), Cameron Riley (87), Steve Morse (85), Mel Blount (70-83), Marv Woodson (64-69), Jackie Simpson (61-62), Dick Moegle (60), Izzy Weinstock (37), Ed Matesic (36)

Derrek Tuszka (21), Bud Dupree (15-20), Matt Cushing (00-04), A.J. Ofodile (95), David Little (81), John Rowser (70-73), Gary Ballman (62), Leroy Reed (58), Lionel Reed (56), Joe Gasparella (48,51), Eberle Schultz (42), Jesse Quatse (34)

Cassius Marsh (20), Sean McHugh (08-09), Barron Miles (95), Dwayne Woodruff (79-90), Ralph Anderson (71-72), John Sodaski (70), Lou Harris (68-69), Amos Bullock (66), Bob Sherman (64-65), Ronnie Hall (59), William Bowman (57), Lynn Chandnois (52, 54-56), Charles Ortman (51), Jerry Shipkey (48-49), Bob Thurban (43)

Ryan Shazier (14-17), Larry Foote (02-08, 10-13), Rocky Boiman (09), Earl Holmes (96-01), Reggie Barnes (93), David Little (80-92), Darryl Knox (87r), Tom Graves (79), Jim Clack (69-77), Bill Saul (64, 66-68), John Reger (55-63), Stan Sheriff (54), Melvin Fulwyler (54), George Tarasovic (52), Al Wukits (43), Harold Hinte (42), Nick Studen (42), John Noppenburg (40)

Trai Turner (21), Avery Williamson (20), Jayrone Elliott (19), Jon Bostic (18), Steven Johnson (16-17), Sean Spence (12-15, 17), James Farrior (02-11), Mike Jones (01), Carlos Emmons (96-99), Ed Robinson (94), Chuck Lanza (88-89), Paul Oswald (87), John Lott (87r), Dan Turk (85-86), Loren Toews (73-83), Bob Maples (71), Jim Powell (66), Ken Henson (65), Buzz Nutter (61-64)

52 Mike Webster (74-89), Jim O'Shea (71), Sid Williamson (69), Mike Connelly (68), Gene Breen (65), Jack Klotz (59), George Tarasovic (57-58), Charles Lattimer (54), Ray Graves (43)

Kendrick Green (21),
Maurkice Pouncey (10-20),
Bruce Davis (08), Clark Haggans
(00-07), Steven Conley (96-98),
Bryan Hinkle (81-93), Dennis
Winston (77-81), Greg Blankenship
(76), Ray Pinney (76), Henry Davis
(70-73), John Campbell (65-69),
Ken Kirk (62), George Tarasovic
(56), Theo Grabinski (40), Byron
Haines (37)

Ulysees Gilbert (19-21), L.J. Fort (15-18), Chris Carter (11-13), Andre Frazier (07-09), Rian Wallace (05-06), Mike Schneck (99-04), Donta Jones (95-98), Hardy Nickerson (87-92), Fred Small (85), Craig Bingham (82-84, 87r), Zack Valentine (79-81), Dave LaCrosse (77), Marv Kellum (74-76), Doug Fisher (69-70), Max Messner (64-65), Val Jansante (46-51)

Devin Bush (19-21), Arthur Moats (14-17), Stevenson Sylvester (10-13), Patrick Bailey (08-09), Marquis Cooper (07), Joey Porter (99-06), Jerry Olsavsky (90-97), Darin Jordan (88), Ken Woodard (87), Dennis Winston (85-86), Rick Donnalley (82-83), Jon Kolb (69-81), Pat Killorin (66), Dan James (60), Buck Grover (59), John Cenci (56), Lou Tepe (55), Tony Momsen (51), Charles Mehelich (46-51), Milt Simington (42)

Alex Highsmith (20-21),
Anthony Chickillo (15-19),
Jordan Zumwalt (14), LaMarr
Woodley (07-13), Chukky Okobi (0106), Mike Vrabel (98-00), Patrick
Scott (95-96), Rico Mack (93-94),
Rob McGovern (91), Tyronne Stowe
(87), Robin Cole (77-87), Ray
Mansfield (68-76), Bob Rowley
(63), George Tarasovic (56), Marvin
Matuszak (55), Fred Broussard
(55), Bill Walsh (51-52, 54), Bob
Balog (49-50,51)




Montravius Adams Sr. (21), Kameron Canaday (17-20), Terence Garvin (13-15), Adrian Robinson (12), Mortty Ivy (11), Keyaron Fox (08-10), Clint Kriewaldt (03-07), John Fiala (98-02), Eric Ravotti (94-96), Jerrol Williams(90-92), Mike Merriweather (82-87), Sam Davis (67-79), Art Hunter (65), Ed Beatty (57-61), Jim Taylor (56-57), Dick Flanagan (54-55), Frank Sinkovitz (47-52)

Jack Lambert (74-84), Chuck Allen (70-71), Ed Pine (65), Gail Clark (63), Roger Pillath (60)

Todd Seabaugh (84), Jack Ham (71-82), Ray May (67-69), Lou Levanti (51-52), Paul O'Brien (51)

J.C. Hassenauer (20-21), Greg Warren (05-16), Oliver Ross (00), Anthony Brown (99), Mark Rodenhauser (98), Kendall Gammon (92-95), Brian Blankenship (87-91), Randy Rasmussen (86), Ben McGee (64-72), Rudy Hayes (61), Don Rohrer (60), Dale Dodrill (51-52, 54-59), Paul Salata (51), Leo Nobile (48-49), Ed Michaels (43)

Fernando Velasco (13). Chris Scott (10), Jared Retkofsky (08-09), Sean Mahan (07), Jeff Smith (02), Tom Myslinski (00), Greg Black (95), Tim Simpson (94), Dean Caliguire (91), Charlie Dickey (87r), Blake Wingle (83-85), Tyrone McGriff (80-82), Brian Stenger (69-73), Jerry Mazzanti (67), Eli Strand (66), Fran Mallick (65), Riley Gunnels (65), Ed Meyer (60), Ted Karras (58-59), Marv McFadden (56), Marv Matuszak (55), Lou Tepe (54-55), Dick Miller (52), Gordon Paschka (43)



Johnny Maxey (16) Daniel McCullers (14-15), Eric Olsen (13), John Malecki (12), Justin Hartwig (08-09), Marvin Philip (06), Roger Duffy (98-01), Tom Myslinski (96-97), Todd Kalis (94), Tunch Ilkin (80-92), Jim Wolf (74-75), Ralph Welzel (66-71), Mike Sandusky (57-65), Art Michalik (55-57), Pete Ladygo (54), Dick Tomlinson (51-52), Steve Suhey (48-49)

Dermontti Dawson (88-00). Robert Washington (87), Pete Rostosky (84-86), Thom Dornbrook (79), Ernie Holmes (72-77), Rod Breedlove (65-67), Art Anderson (63), Pete Perrault (62), Jim Palmer (61), John Perkins (59), Bob Dougherty (58), George Tarasovic (56), Hal Hunter (56), Al Maier (55), Bill Pearman (54), Darrell Hogan (49,51-52), Dick Mace (51)

Danny Isidora (20), Doug Legursky (15), Doug Legursky (09-12), Jeff Hartings (01-06), Kenny Davidson (90-93), Jerry Reese (88), Alan Huff (87r), Edmund Nelson (82-87), Steve Furness (72-80), Chuck Hinton (64-71), John Kapele (60-62), Bill Krisher (58-59), Bill Priatko (57), Bill Michael (57), Marv Matuszak (56-57), Don Penza (56), Don Earley (56), Joe Tyrell (55), Rudy Andabaker (52-54), Bryant Meeks (47-48), Clark Goff (40), John Karcis (37)

Dan Moore Jr. (21). Jerald Hawkins (16-17, 20), Al Woods (11-13), Kraig Urbik (09), Jeremy Parquet (07-08), Rich Tylski (00-01), Alan Faneca (98-99), John Jackson (88-97), Jim Boyle (87), Ray Pinney (85-87), Tom Beasley (78-83), Lloyd Voss (66-71), Bob Nichols (65), Tom Bettis (62), John Nisby (57-61), Bob O'Neil (57), Ralph Jecha (56), Wayne Edmonds (56), George Hughes(51-52, 54-55), Louis Allen (51), John Mastrangelo (48)

David DeCastro (12-20), Tony Hills (08-10), Alan Faneca (98-07), Jim Sweeney (96-99), Tom Newberry (95), Siulagi Palelei (94), Donald Evans (90-93), Mark Behning (86), Ted Petersen (77-83), Bruce Van Dyke (67-73), Myron Pottios (61-63, 65), Dick Campbell (58-60), Aubrey Rozelle (57), Gerald Leahy (57), George Kennard (57), Marv Matuszak (56), John Schweder (54-55), Pete Ladygo (52), Don Samuel (49,51)

B.J. Finney (16-19) Wesley Johnson (14), Levi Brown (13), Kimo von Oelhoffen (00-05), Shar Pourdanesh (99), Jamain Stephens (96-98), Duval Love (92-94), Mike Hinnant (89), Gary Dunn (76, 78-87), Craig Hanneman (72-73), Clarence Washington (69-70), Dick Capp (68), Bob Schmitz (61-64, 66), Earl Butler (60), Claude Billingsley (59), John Nisby (57), Ralph Freeman (57), Jerry Jacobs (56), Nick Feher (55), George Oneskey (55), Truett Smith (52), Enio Conti (43)

Ryan Harris (16) Kelvin Beachum (12-15), Chris Kemoeatu (05-11), Keydrick Vincent (01-04), Shar Pourdanesh (00), Brenden Stai (95-99), Lonnie Palelei (93), Mike Withycombe (91), Lorenzo Freeman (87-90), Jeff Lucas (87), L.C. Greenwood (69-81), Mike Magac (65-66), Ron Stehower (60-64), Mike Henry (59), Bob Dougherty (58), Ed Beatty (57), Frank Palmisano (54), John Schweder (51-52), Alex Aurilio (51), Floyd Simpson (51)

Kevin Dotson (20), Brian Mihalik (16) Brian Arnfelt (13), Hebron Fangupo (12), Jamon Meredith (11), Steve McLendon (10), Jason Capizzi (07-08), Ariel Solomon (91-95), Ben Thomas (88), David Opfar (87), Gabe Rivera (83), Fred Anderson (78), Jerry Hillebrand (68-70), Buck Grover (60), Bob Stark (59), Mike Iannucci (56)

Ernie Stautner (51-63), Darwin Horn (51)

Joe Haeg (21), Matt Feiler (17-20), Clifton Geathers (14), David Snow (13), Chris Scott (11), Flozell Adams (10), Scott Paxson (08), Todd Fordham (03), Larry Tharpe (00), Orpheus Roye (96-99), Dan Fike (93), Tom Ricketts (89-91), Ted Petersen (87r), Emil Boures (83-84), Gordon Gravelle (72-76), Dick Arndt (67-70), Charles Bradshaw (61-66), Ken Longenecker (61), Joe Lewis (58-60), John Coyne (56), Frank Kilroy (43)

Zach Banner (19-21), Cody Wallace (13-16), Jonathan Scott (10-11), Darnell Stapleton (07-09), Barrett Brooks (03-05), Wayne Gandy (99-02), Bernard Dafney (96), Leon Searcy (92-95), Buddy Aydelette (87), Ray Snell (84-85), Gerry Mullins (71-79), Joe Greene (69), Fran O'Brien (66-68), Ray Lemek (62-65), Dick Klein (61), Byron Beams (59-60), John Simerson (59), Darrell Dess (58), Bill Schmitt (58), Willie Lee (57), Sid Fournet (57), Bob Gaona (54-57), Earl Murray (52), Alex Smail (52), Paul Lea (51), Dale Dodrill (51), Red Moore (47-49), Ted Doyle (43)

Carlos Davis (20-21). Ramon Foster (09-19), Kendall Simmons (02-08), Chris Combs (00-01), Justin Strzelczyk (90-99), Craig Wolfley (80-89), Rick Druschel (74-75), Rick Sharp (70-71), Ernie Ruple (68-69), Ray Mansfield (63-67), Frank Atkinson (63), John Baker (62), George Balthazar (61), Will Renfro (60), Ray Fisher (59), Fran Holohan (56), Carl Holben (54), Joseph Fagan (54), Frank Letteri (52), Louis Allen (51-52), Darrell Hogan (51), Bill Cregar (48)

Chris Hubbard (14-17), Willie Colon (06-12), Jim Jones (04), Chris Sullivan (00), Nolan Harrison (97-99), Terry Long (84-91), Mark Kirchner (83), Ray Pinney (76-82), Dave Reavis (74-75), Tom Keating (73), John Brown (67-71), Riley Gunnels (65-66), Urban Henry (64), Lou Cordileone (62-63), John Kenerson (62), George Strugar (62), George Denko (61), Frank Varrichione (55-60), John Lapsley (54), Pete Ladygo (52)

Joe Greene (69-81), Ken Kortas (65-69), Joe Krupa (56-64), Nick Bolkovac (54), Dick Fugler (52), Jack Gearding (52), George Hays (51), John Schweder (51), Jack Wiley (48-49)

Chukwuma Okorafor (18-21), Mike Adams (12-15), Chris Hoke (01-11), Kevin Henry (93-00), Rollin Putzier (88), Jerry Quick (87), Glen Howe (85), John Banaszak (75-81), Glen Ray Hines (73), Burt Askson (71), Mike Haggerty (67, 69-70), Gene Lipscomb (61-62), Ken Longenecker (60), George Belotti (59), Bill McClung (55-58), Pete Ladygo (54-55), Don Tasotti (54), Doug Conaway (52), Tom Brown (42)

John Leglue (21), Marcus Gilbert (11-18), Dorian Brooks (10), Sunny Harris (09), Marvel Smith (00-08), Kris Farris (99), Will Wolford (96-98), Carlton Haselrig (90-93), Jim Boyle (87-88), Mark Smith (87r), Steve August (84), Steve Courson (78-83), Charlie Davis (74-75), Mel Holmes (71-73), Mike Taylor (68-69), Dan James (61-66), Billy Ray Smith (58-60), Tom O'Brien (58), Gus Cifelli (54), Tom Palmer (54-55), John Schweder (52), Walter Szot (52), Ray Mathews (51), Bob Gage (49-50), Paul Davis (48)

Alejandro Villanueva (15-20), Guy Whimper (13), Max Starks (04-12), Mathias Nkwenti (01-03), Chris Conrad (98-99), Taase Faumui (94-95), Garry Howe (92), Tim Johnson (87-89), Mark Catano (84-85), Dwight White (71-80), Frank Parker (68-69), John Baker (63-67), Dick Loncar (60), Dave Liddick (57), John Muldowney (56), Lou Ferry (52, 54-55), George Nicksich (52), Carl Samuelson (51), Nick DeRosa (51)

Rashaad Coward (21), Javon Hargrave (16-19), Byron Stingily (15-16), Trai Essex (05-11), Oliver Ross (01-04), Paul Wiggins (97), James Parrish (95), John Rienstra (86-90), Larry Brown (77-84), Larry Gagner (66-69), Lou Michaels (61-63), John Scott (60), Riley Gunnels (59), John Simerson (58), Tom Gulan (57), Dick Murley (56), Jim Emmons (56), Dick Modzelewski (55), Ernie Cheatham (54), Walter Barnes (52), Frank Wydo (47-51), Vic Sears (43)

Johnny Holton (19), Plaxico Burress (00-04, 12-13), Limas Sweed (10), Cedrick Wilson (05-07), Matt Cushing (99), Jahine Arnold (96-98), Johnnie Barnes (95), Charles Davenport (92-94), Mark Stock (89), Theo Young (87), Russell Hairston (87r), Warren Seitz (86), Frank Pokorny (85), Wayne Capers (83-84), Joe Fowlkes (60), Jack Butler (51-59), George Havs (51)

Zach Gentry (19-21), Jesse James (15-18), David Paulson (12-13), Arnaz Battle (10-11), Dallas Baker (08), Sean Morey (04-06), Freddie Milons (03), Marco Battaglia (02), Dan O'Leary (02), Troy Edwards (99-01), Charles Johnson (94-98), Jeff Graham (91-93), Mike Hinnant (88), Lyneal Alston (87), Darrell Nelson (84-85), Paul Skansi (83), Elbie Nickel (48-49,51-57)

David Johnson (16) Michael Palmer (13-14), Jamie McCoy (12), Weslye Saunders (11), Antwaan Randle El (02-05, 10), Bobby Shaw (99-01), Henry Bailey (98), Yancey Thigpen (92-97), Derek Hill (89-90), John Stallworth (74-87), Dave Williams (73), Dennis Hughes (70-71), John Hilton (65-69), Chuck Logan (64), Tom Miner (58), Bob Gunderman (57), Don Fritz (56), Ed Meadows (55), Pat Brady (55), Joe Zombek (44), Ernie Cheatham (54), Bill Pearman (54), George Hays (52), Henry Minarik (51), Bill Long (49-50)

Cobi Hamilton (16) Heath Miller (05-15), Chris Doering (03-04), Lenzie Jackson (01-02), Kamil Loud (00), Malcolm Johnson (99-00), David Dunn (98), Andre Coleman (98), Corey Holiday (95-97), Louis Lipps (84-91), Melvin Anderson (87), Willie Sydnor (82), Theo Bell (76-80), Barry Pearson (72-73), Don Alley (69), Mike Clark (64-67), John Brown (61), Buddy Dial (59), Dick Lucas (59), Ed Bernet (58), John Nisby (57), Leo Bigbie (57), Fred Glatz (56), Ed Bernet (55), Dewey Brundage (54), Kirk Hinderlider (54), Roger Bradford (54)

Antonio Brown (10-18). Joey Galloway (09), Jerame Tuman (99-07), Harold Bishop (98), Kirk Botkin (96-97), Tracey Greene (95), Walter Rasby (94), Tim Jorden (92-93), Mike Mularkev (89-91), Jeff Markland (88), Danzell Lee (87), Glenn McCombs (86-87), Chris Kolodziejski (84), Randy Grossman (74-80), Chuck Dicus (73), Tony Jeter (66-68), Lee Folkins (65), Buddy Dial (60-63), Gern Nagler (59), R.K. Brown (59), Bill McPeak (51-52, 54-57), Larry Cabrelli (43)

Eric Ebron (20), Xavier Grimble (16-19) Darrius Heyward-Bey (14), David Johnson (09-13), Nate Washington (05-08), Jay Riemersma (03-04), John Allred (02), Cory Geason (00-01), Mitch Lyons (97-99), Jonathan Hayes (94-96), Craig Keith (93), Russ Campbell (92), Terry O'Shea (89-90), Troy Johnson (88), Calvin Sweeney (80-87), Ernie Pough (76-77), Dave Davis (73), Bob Adams (69-71), Jerry Marion (67), Gary Ballman (63-66), Bob Schnelker (62), Clayton Tave (60), Don Bishop (58-59), Bill Michael (57), Joe O'Malley (55-56), Joe Zombek (54-55), Dick Hensley (52), Val Jansante (51), Fred Smith (51), Tony Bova (43)

Hines Ward (98-11), John Farguhar (96), Damon Mays (95), Eric Green (90-94), Preston Gothard (85-88), Ralph Britt (87r), Gregg Garrity (83-84), Jim Smith (77-82), Reggie Garrett (74-75), Glenn Scolnick (73), J.R. Wilburn (66-70), John Burrell (62-64), Len Burnett (61), Jimmie Orr (58-60), Jon Evans (58), Perry Richards (57), Bob O'Neil (56-57), Ed Meadows (55), Pat O'Donohue (55), Don Fritz (54), Tom Jelley (51-52), Charles Mehelich (51), Carl Samuelson (49.51)

Kevin Rader (20-21), Matt Spaeth (13), Tim Euhus (06), Walter Rasby (04), Mark Bruener (95-03), Craig Keith (94), Adrian Cooper (91-93), Weegie Thompson (84-89), John Rodgers (82-83), Johnny Dirden (81), Jim Mandich (78), Larry Brown (71-76), Roy Jefferson (65-69), Don Larose (64), Glen Glass (62), Harlon Hill (62), John Simko (61), Jack McClairen (55-60), Leo Davis (54)

Pat Freiermuth (21), Nick Vannett (19), Darrius Heyward-Bey (15-18), Emmanuel Sanders (10-13), Jon Dekker (07-08), Matt Kranchick (04), Terance Mathis (02), Tim Baker (01), Courtney Hawkins (97-00), Andre Hastings (93-96), Mark Didio (92), Chris Calloway (90-91), Jason Johnson (89), Joey Clinkscales (87-88), Jessie Britt (86), John Rodgers (84), Craig Dunaway (83), Lynn Swann (74-82), Dave Smith (70-72), Dick Kotite (68), Steve Smith (66), John Powers (61-65), Bob Schnelker (61), Steve Meilinger (61), Gary Chestang (61), Pete Brewster (59-60), Tom Miner (58-59), Hal Smith (58), John Stock (56), George Sulima (52, 54, 56), George Nicksich (51)

Vance McDonald (17-20), Ladarius Green (16), Matt Spaeth (14-15), Jerricho Cotchery (11-13), Matt Spaeth (07-10), Lee Mays (02-06), Will Blackwell (97-01), Ernie Mills (91-96), Charles Lockett (87-88), Bennie Cunningham (76-85), John McMakin (72-74), Marsh Cropper (67-69), Jim Kelly (64), Bobby Joe Green (60-61), Tom Barnett (59-60), Dick Lasse (58-59), Perry Richards (57), Jack O'Brien (54-57), Pat Smithwick (52), Ernie Stautner (51), Pete Barbolak (49), Tom Miller (43)

T.J. Watt (17-21), Ricardo Mathews (16), Steve McLendon (11-15), Thaddeus Gibson (10), Travis Kirschke (04-09), Erik Flowers (03), Justin Kurpeikis (01-02), Donnel Thompson (00), Reggie Lowe (99), Bill Johnson (95-96), Jeff Zgonina (93-94), Huey Richardson (91-92), Tyronne Stowe (87-90), Steve Apke (87), Bob Kohrs (81-85), George Webster (72-73), Dick Lasse (58), Leon Jamison (58), John Howle (56)


Stephon Tuitt (14-20), Nick Williams (13), Brandon Johnson (12), Aaron Smith (99-11), Israel Raybon (96), Kevin Greene (93-95), Craig Veasey (91), Jerrol Williams (89), Gregg Carr (85-88), Dan McBride (56)

] Isaiahh Loudermilk (21), Olasunkanmi Adeniyi (18-20), James Harrison (04-12, 14-17), Hebron Fangupo (13), Jason Gildon (94-03), Elnardo Webster (92), Jerry Olsavsky (89), Michael Minter (87r), Keith Gary (83-88), Larry Aldrich (58), Dom Penza (56)

Joe Schobert (21), Daniel McCullers (16-19), Cam Thomas (15), Jason Worilds (11-14), Nick Eason (07-10), Rodney Bailey (06), James Harrison (02), Joel Steed (92-99), Keith Willis (81-87, 89-91), John Stock (56)

Tyson Alualu (17-21), Lawrence Timmons (07-16). Chad Brown (93-96, 06), Andre Frazier (05), Rodney Bailey (01-03), Jeremy Staat (98-00), Jeff Brady (91), Albert Williams (87r), Terry Echols (84), Dick Murley (56)

Chris Wormley (20-21), Jarvis Jones (13-16). Alameda Ta'amu (12), Corbin Bryant (11), Donovan Woods (08-09), Ryan McBean (07), Richard Siegler (06), Marquis Cooper (06), Alonzo Jackson (03-04), Mike Jones (02), Greg Lloyd (88-97), Jackie Cline (87), Xavier Warren (87), John Goodman (81-85)



Isaiah Buggs (19-21), L.T. Walton (15-18), Cam Thomas (14), Ziggy Hood (09-13), Orpheus Roye (08), Shaun Nua (05), Kendrick Clancy (00-04), Mike Vrabel (97), Brentson Buckner (94-96), Ricky Sutton (93), Jackie Cline (87), Anthony Henton (86, 88)

Cameron Heyward (11-21), Jason Worilds (10), Arnold Harrison (06-09), Kendrell Bell (01-04), Chad Kelsay (99), Rod Manuel (97-98), Ray Seals (94-96), Aaron Jones (88-92), Joe Williams (87)

Taco Charlton (21), Vince Williams (14-20), Casey Hampton (01-12), Ernie Brown (99), Oliver Gibson (95-98), Gerald Williams (86-94)

Henry Mondeaux (20-21). Caushaud Lyons (15), Brett Keisel (02-14), Levon Kirkland (92-00), A.J. Jenkins (89-90), Darryl Sims (85-86), Avon Riley (87r), Michael Minter (87)

2022 20TH OVERALL (5 OFFENSIVE, 2 DEFENSIVE)			
Rd	Player	School	Pk(Overall)
1.	Kenny Pickett (QB)	Pittsburgh	20
2.	George Pickens (WR)	Georgia	52
3.	DeMarvin Leal (DE)	Texas A&M	84
4. *	Calvin Austin III (WR)	Memphis	138
6. **	Connor Heyward (TE/FB)	Michigan State	208
	(Compensatory selection)		
7a. *	** Mark Robinson (LB)	Mississippi	156
7b. *Comp	Chris Oladokun (QB) pensatory pick	South Dakota Sta	ate 216

<sup>\*\*</sup> Acquired via trade with Kansas City Chiefs

<sup>\*\*\*</sup> Acquired via trade with N.Y. Jets

2021 24TH OVERALL (4 OFFENSIVE, 4 DEFENSIVE, 1 PUNTER)			
Rd	Player	School	Pk(Overall)
1.	Najee Harris (RB)	Alabama	24
2.	Pat Freiermuth (TE)	Penn State	55
3.	Kendrick Green (C)	Illinois	87
4a.	Dan Moore Jr. (OT)	Texas A&M	128
4b.	Buddy Johnson (LB)	Texas A&M	140
	(Compensatory selection)		
5. *	Isaiahh Loudermilk (DE)	Wisconsin	156
6.	Quincy Roche (LB)	Miami (Fla.)	216
7a. *	* Tre Norwood (DB)	Oklahoma	245
7b. *	**Pressley Harvin III (P)	Georgia Tech	254

<sup>\*</sup>Acquired via trade with Dallas Cowboys \*\* Acquired via trade with Miami Dolphins

## 2020 49TH OVERALL (3 OFFENSIVE, 3 DEFENSIVE)

Rd	Player	School	Pk(Overall)
2.	Chase Claypool (WR)	Notre Dame	49
3.	Alex Highsmith (LB)	Charlotte	102
		(Compensatory sel	ection)
4a.	Anthony McFarland Jr. (RB)	Maryland	124
4b.	Kevin Dotson (OL)	Louisiana**	135
6.	Antoine Brooks (DB)	Maryland	198
7.	Carlos Davis (DT)	Nebraska	232
**Acc	uired via trade with Miami Dolphins		

Acquired via trade with whathi bolphins

## 2019 20TH OVERALL (4 OFFENSIVE, 5 DEFENSIVE)

Rd	Player	School	Pk(Overall)
1.	Devin Bush (LB)	Michigan*	10
За.	Diontae Johnson (WR)	Toledo	66
3b.	Justin Layne (CB)	Michigan State	83
4.	Benjamin Snell (RB)	Kentucky	122
5.	Zach Gentry (TE)	Michigan	141
6a.	Sutton Smith (LB)	Northern Illinois	175
6b.	Isaiah Buggs (DE)	Alabama	192
6c.	Ulysees Gilbert (LB)	Akron	207
7.	Derwin Gray (OT)	Maryland	219
* Acau	ired 10th pick in the first round via tra	de with Denver Bronco	s. The Steelers

<sup>\*</sup>Acquired 10th pick in the first round via trade with Denver Broncos. The Steelers traded the 20th pick, second-round selection (52nd overall) and their third-round pick in 2020.

# 2018 28TH OVERALL (4 OFFENSIVE, 3 DEFENSIVE)

Player	School	Pk(Overall)
Terrell Edmunds (S)	Virginia Tech	28
James Washington (WR)	Oklahoma State	60
Mason Rudolph (QB)	Oklahoma State	76
Chuks Okorafor (OT)	Western Michiga	n 92
Marcus Allen (S)	Penn State	148
Jaylen Samuels (RB)	North Carolina	165
Joshua Frazier (DL)	Alabama	246
	Terrell Edmunds (S) James Washington (WR) Mason Rudolph (QB) Chuks Okorafor (OT) Marcus Allen (S) Jaylen Samuels (RB)	Terrell Edmunds (S) Virginia Tech James Washington (WR) Oklahoma State Mason Rudolph (QB) Oklahoma State Chuks Okorafor (OT) Western Michiga Marcus Allen (S) Penn State Jaylen Samuels (RB) North Carolina

2017 30TH OVERALL (4 OFFENSIVE, 4 DEFENSIVE)			
Rd	Player	School	Pk(Overall)
1.	T.J. Watt (OLB)	Wisconsin	30
2.	JuJu Smith-Schuster (WR)	USC	62
За.	Cameron Sutton (CB)	Tennessee	94
3b.	James Conner (RB)	Pittsburgh	105
		(Compensatory select	tion)
4.	Joshua Dobbs (QB)	Tennessee	135
5.	Brian Allen (CB)	Utah	173
6.	Colin Holba (LS)	Louisville	213
7.	Keion Adams (LR)	Western Michiga	n 248

2016 25TH OVERALL (2 OFFENSIVE, 5 DEFENSIVE)			
Rd	Player	School	Pk(Overall)
1.	Artie Burns (CB)	Miami (Fla.)	25
2.	Sean Davis (S)	Maryland	58
3.	Javon Hargrave (NT)	S. Carolina State	89
4.	Jerald Hawkins (OT)	LSU	123
6.	Travis Feeney (LB)	Washington	220
		(Compensatory selec	ction)
7a.	Demarcus Ayers (WR)	Houston	229
7b.	Tyler Matakevich (LB)	Temple	246
201	5 22ND OVERALL (2.05	EENGIVE & DEEENGIV	Γ\

201	2015 22ND OVERALL (2 OFFENSIVE, 6 DEFENSIVE)			
Rd	Player	School	Pk(Overall)	
1.	Bud Dupree (LB)	Kentucky	22	
2.	Senquez Golson (CB)	Mississippi	56	
3.	Sammie Coates (WR)	Auburn	87	
4.	Doran Grant (CB)	Ohio State	121	
5.	Jesse James (TE)	Penn State	160	
6a.	Leterrius Walton (DE)	Central Michigan	199	
6b.	Anthony Chickillo (LB)	Miami	212	
		(Compensatory selec	tion)	
7.	Gerod Holliman (S)	Louisville	218	

2014 15TH OVERALL (4 OFFENSIVE, 5 DEFENSIVE)			
Rd	Player	School	Pk(Overall)
1.	Ryan Shazier (LB)	Ohio State	15
2.	Stephon Tuitt (DE)	Notre Dame	46
3.	Dri Archer (WR/RB)	Kent State	97
		(Compensatory selec	tion)
4.	Martavis Bryant (WR)	Clemson	118
5a.	Shaquille Richardson (CB)	Arizona	157
5b.	Wesley Johnson (OL)	Vanderbilt	173
		(Compensatory selec	tion)
6a.	Jordan Zumwalt (LB)	UCLA	192
6b.	Daniel McCullers (DL)	Tennessee	215
		(Compensatory selec	tion)
7.	Rob Blanchflower (TE)	Massachusetts	230

2013 17TH OVERALL (4 OFFENSIVE, 5 DEFENSIVE)			
Rd	Player	School	Pk(Overall)
1.	Jarvis Jones (LB)	Georgia	17
2.	Le'Veon Bell (RB)	Michigan State	48
3.	Markus Wheaton (WR)	Oregon State	79
4a.	Shamarko Thomas (S)	Syracuse*	111
4b.	Landry Jones (QB)	Oklahoma	115
5.	Terry Hawthorne (CB)	Illinois	150
6a.	Justin Brown (WR)	Oklahoma	186
6b.	Vince Williams (LB)	Florida State	206
		(Compensatory sele	ction)
7.	Nick Williams (DT)	Samford	223
* Acquired 14th pick in the fourth round (111th overall) via a trade with Cleveland.  The Steelers traded their 2014 third-round selection to Cleveland in return.			

<sup>\*\*\*</sup> Acquired via trade with Baltimore Ravens

2012 24TH OVERALL (6 OFFENSIVE, 3 DEFENSIVE)			
Rd	Player	School	Pk(Overall)
1.	DeCastro, David (OG)	Stanford	24
2.	Adams, Mike (OT)	Ohio State	56
3.	Spence, Sean (LB)	Miami (Fla.)	86
4.	Ta'amu, Alameda (DT)	Washington *	109
5.	Rainey, Chris (RB)	Florida	159
7a.	Clemons, Toney (WR)	Colorado	231
7b.	Paulson, David (TE)	Oregon	240
		(Compensatory selec	tion)
7c.	Frederick, Terrence (CB)	Texas A&M	246
		(Compensatory selec	tion)
7d.	Beachum, Kelvin (OG)	SMU	248
		(Compensatory selec	tion)

<sup>\*</sup> Traded original fourth-round selection (119th overall) and sixth-round selection (193rd overall) to Washington in return for the 109th overall pick

2011 31ST OVERALL (3 OFFENSIVE, 4 DEFENSIVE)			
Rd	Player	School	Pk(Overall)
1.	Heyward, Cameron (DT)	Ohio State	31
2.	Gilbert, Marcus (OT)	Florida	63
3.	Brown, Curtis (CB)	Texas	95
4.	Allen, Cortez (CB)	The Citadel	128
5.	Carter, Chris (LB)	Fresno State	162
6.	Williams, Keith (OG)	Nebraska	196
7.	Batch, Baron (RB)	Texas Tech	232

2010 18TH OVERALL (5 OFFENSIVE, 5 DEFENSIVE)			
Rd	Player	School	Pk(Overall)
1.	Pouncey, Maurkice (C)	Florida	18
2.	Worilds, Jason (LB)	Virginia Tech	52
3.	Sanders, Emmanuel (WR)	Southern Method	ist 82
4.	Gibson, Thaddeus (DE)	Ohio State	116
5a.	Scott, Chris (OT)	Tennessee	151
5b.	Butler, Crezdon (CB)	Clemson	164
		(Compensatory select	tion)
5c.	Sylvester, Stevenson (LB)	Utah	166
		(Compensatory select	tion)
6a.	Dwyer, Jonathan (RB)	Georgia Tech	188
6b.	Brown, Antonio (WR)*	Central Michigan	195
7.	Worthington, Doug (DT)	Ohio State	242
		(Compensatory select	tion)
* 100	grad the 105th selection and CR Rays	ant McEaddon from Arizon	a in avahanda

<sup>\*</sup> Acquired the 195th selection and CB Bryant McFadden from Arizona in exchange for the Steelers' 155th overall selection.

<sup>\*\*</sup> Pittsburgh traded its seventh-round pick (225th overall) to Tampa Bay for QB Byron Leftwich.

2009 32ND OVERALL (5 OFFENSIVE, 4 DEFENSIVE)			
Rd	Player	School	Pk(Overall)
1.	Hood, Evander "Ziggy" (DE/DT)	Missouri	32
2.	Choice to Denver		
За.	Urbik, Kraig (OG)	Wisconsin	79
		(Choice from Denver)	
3b.	Wallace, Mike (WR)	Mississippi	84
		(Choice from Denver)	
3c.	Lewis, Keenan (CB)	Oregon State	96
4.	Choice to Denver		
5a.	Burnett, Joe (CB)	Central Florida	168
5b.	Summers, Frank (RB/FB)	UNLV	169
		(Compensatory select	tion)
6.	Harris, Ra'Shon "Sunny"(DT)	Oregon	205
7a.	Shipley, A.Q. (C)	Penn State	226
		(Choice from Tampa E	lay)
7b.	Johnson, David (TE)	Arkansas State	241

2008 23RD OVERALL (4 OFFENSIVE, 3 DEFENSIVE)			
Rd	Player	School	Pk(Overall)
1.	Mendenhall, Rashard (RB)	Illinois	23
2.	Sweed, Limas (WR)	Texas	53
3.	Davis, Bruce (LB)	UCLA	88
4.	Hills, Tony (OL)	Texas*	130
5.	Dixon, Dennis (QB)	Oregon	156
6a.	Humpal, Mike (LB)	Iowa	188
6b.	Mundy, Ryan (S)	West Virginia	194
7.	Choice to Atlanta		

\* Traded from 123rd to 130th with the N.Y. Giants. Received Giants' 6th round

2007 15TH OVERALL (3 OFFENSIVE, 4 DEFENSIVE, 1 PUNTER)			
Rd	Player	School	Pk(Overall)
1.	Timmons, Lawrence (LB)	Florida State	15
2.	Woodley, LaMarr (LB)	Michigan	46
3.	Spaeth, Matt (TE)	Minnesota	77
4a.	Sepulveda, Daniel (P)	Baylor*	112
4b.	McBean, Ryan (DE)	Oklahoma State	132
		(Compensatory selection	ction)
5a.	Stephenson, Cameron (OG)	Rutgers	156
5b.	Gay, William (CB)	Louisville	170
		(Compensatory selec	ction)
6.	Choice to Green Bay		
7.	Baker, Dallas (WR)	Florida	277

<sup>\*</sup> Acquired via a trade with Green Bay for Steelers' 4th and 6th round picks.

2006 32ND OVERALL (7 OFFENSIVE, 2 DEFENSIVE)				
Rd	Player	School	Pk(Overall)	
1.	Holmes, Santonio (WR)	Ohio State *	25	
2.	Choice to Minnesota			
За.	Smith, Anthony (FS)	Syracuse	83	
		(Choice from Minne	sota)	
3b.	Reid, Willie (WR)	Florida State	95	
		(Choice from Minne	sota)	
4a.	Colon, Willie (OT)	Hofstra	131	
		(Compensatory sele	ection)	
4b.	Harris, Orien (DE)	Miami (Fla.)	133	
		(Compensatory sele	ection)	
5a.	Jacobs, Omar (QB)	Bowling Green	164	
5b.	Davis, Charles (TE)	Purdue	167	
		(Compensatory sele	ection)	
6.	Philip, Marvin (C)	California	201	
7.	Humes, Cedric (RB)	Virginia Tech	240	
T	tun to 25th from 22nd with N.V.C			

<sup>\*</sup> Traded up to 25th from 32nd with N.Y. Giants

Rd	Player	School	Pk(Overall)
1.	Miller, Heath (TE)	Virginia	30
2.	McFadden, Bryant (CB)	Florida State	62
3.	Essex, Trai (OT)	Northwestern	93
4.	Gibson, Fred (WR)	Georgia	131
5.	Wallace, Rian (LB)	Temple	166
6.	Kemoeatu, Chris (OG)	Utah	204
7a.	Nua, Shaun (DE)	Brigham Young	228
		(Choice from Caroli	na)
7b.	Herron, Noah (RB)	Northwestern	244

2004 11TH OVERALL (5 OFFENSIVE, 3 DEFENSIVE)				
Rd	Player	School F	Pk(Overall)	
1.	Roethlisberger, Ben (QB)	Miami (OH)	11	
2.	Colclough, Ricardo (CB)	Tusculum *	38	
3.	Starks, Max (OT)	Florida	75	
4.	Choice to Indianapolis			
5.	Adibi, Nathaniel (LB)	Virginia Tech	145	
6a.	Lacy, Bo (OT)	Arkansas	177	
6b.	Kranchick, Matt (TE)	Penn State	194	
		(Choice from St. Louis)		
6c.	Caylor, Drew (C/LS)	Stanford	197	
		(Choice from New Engl	land)	
7.	Taylor, Eric (DE)	Memphis	212	
* Tradeo	d up to 38th from 44th with Indiana	polis		

2003 27TH OVERALL (2 OFFENSIVE, 3 DEFENSIVE)				
Rd	Player	School Pk	(Overall)	
1.	Polamalu, Troy (S)	USC *	16	
2.	Jackson, Alonzo (LB)	Florida State	59	
3.	Choice to Kansas City			
4.	Taylor, Ivan "Ike" (CB)	Louisiana-Lafayette	125	
5.	St. Pierre, Brian (QB)	Boston College	163	
6.	Choice to Kansas City			
7.	Wall, J.T. (FB)	Georgia	242	
* Trade	d up to 16th from 27th with Kans	as Citv		

*	Traded	ир	to	16th	from	27th	with	Kansas	Cit
---	--------	----	----	------	------	------	------	--------	-----

200	2002 30TH OVERALL (4 OFFENSIVE, 4 DEFENSIVE)					
Rd	Player	School	Pk(Overall)			
1.	Simmons, Kendall (OG)	Auburn	30			
2.	Randle El, Antwaan (WR)	Indiana	62			
3.	Hope, Chris (S)	Florida State	94			
4.	Foote, Larry (LB)	Michigan	128			
5.	Haynes, Verron (FB)	Georgia	166			
6.	Mays, Lee (WR)	UTEP	202			
7a.	Glover, LaVar (CB)	Cincinnati	212			
		(Compensatory sele	ction)			
7b.	Keisel, Brett (DE)	Brigham Young	242			
200	2001 19TH OVERALL (3 OFFENSIVE, 4 DEFENSIVE)					

	(5 6)	TENOTVE, TEETENO		
Rd	Player	School	Pk(Overall)	
1.	Hampton, Casey (DT)	Texas *	19	
2.	Bell, Kendrell (LB)	Georgia **	39	
		(Choice from New	England)	
3.	Forfeited			
4.	Nkwenti, Mathias (OT)	Temple *	111	
		(Choice from N.Y.	Jets)	
5.	Okobi, Chukky (C/OG)	Purdue	146	
6a.	Bailey, Rodney (DE)	Ohio State *	181	
		(Choice from N.Y.	Jets)	
6b.	Knight, Roger (LB)	Wisconsin	182	
7.	Taylor, Chris (WR)	Texas A&M	218	
* Traded from 16th to 19th with N.Y. Jets. Also received Jets' 4th and 6th round				

<sup>\*\*</sup> Traded 50th and 112th picks to New England for their 39th pick.

200	2000 8TH OVERALL (4 OFFENSIVE, 5 DEFENSIVE)				
Rd	Player	School	Pk(Overall)		
1.	Burress, Plaxico (WR)	Michigan State	8		
2.	Smith, Marvel (DT)	Arizona State	38		
За.	Clancy, Kendrick (DE)	Mississippi	72		
3b.	Poteat, Hank (CB)	Pittsburgh	77		
		(Choice from Oaklan	d)		
4.	Farmer, Danny (WR)	UCLA	103		
5a.	Haggans, Clark (LB)	Colorado State	137		
5b.	Martin, Tee (QB)	Tennessee	163		
		(Compensatory sele-	ction)		
6a.	Combs, Chris (DT)	Duke	173		
6b.	Gavadza, Jason (TE)	Kent State	204		
		(Compensatory sele	ction)		
7.	Choice to Washington				

Rd	Player	School	Pk(Overall)
1.	Edwards, Troy (WR)	Louisiana Tech	13
2a.	Choice to Minnesota		
2b.	Shields, Scott (S)	Weber State	59
		(Choice from Minnes	ota)
За.	Porter, Joey (LB)	Colorado State	73
		(Choice from Washir	gton)
3b.	Farris, Kris (T)	UCLA	74
3c.	Zereoue, Amos (RB)	West Virginia	95
		(Compensatory sele	ction)
4.	Smith, Aaron (DE)	Northern Colora	do 109
5a.	Tuman, Jerame (TE)	Michigan	136
		(Choice from Indiana	polis)
5b.	Choice to Oakland		
5c.	Johnson, Malcolm (WR)	Notre Dame	166
		(Compensatory sele	ction)

Virginia

Nebraska

(Choice from San Diego)

Nebraska

(Choice from Arizona)

214

219

228

Choice to N.Y. Jets Dingle, Antonio (DT)

Kelsay, Chad (LB)

Brown, Kris (K)

7b.

7c.

199	8 26TH OVERALL (5 OFF	ENSIVE, 5 DEFENSIVE)	
Rd	Player	School Pk(Ov	erall)
1.	Faneca, Alan (G)	LSU	26
2a.	Staat, Jeremy (DE)	Arizona State (Choice from Philadelphia)	41
2a.	Choice to N.Y. Jets		
За.	Conrad, Chris (T)	Fresno State (Choice from San Diego)	66
3b.	Choice to N.Y. Jets		
3c.	Ward, Hines (WR)	Georgia (Compensatory selection)	92
4a.	Townsend, Deshea (CB)	Alabama	117
4b.	King, Carlos (RB)	North Carolina State (Compensatory selection)	123
5a.	Simmons, Jason (CB)	Arizona State	137
5b.	Choice to N.Y. Jets		
6a.	Fuamatu-Ma'afala, Chris (RB)	Utah	178
6b.	Olson, Ryan (LB)	Colorado (Compensatory selection)	186
7a.	Choice to San Fransisco		
7b.	Rubio, Angel (DE)	Southeast Missouri State (Compensatory selection)	221

Rd	Player	School Pk	(Overall)	Rd	Player	School	Pk(0	era
1.	Scott, Chad (DB)	Maryland	24	1.	Figures, Deon (DB)	Colorado		2
2.	Blackwell, Will (WR)	San Diego State	53	2a.	Brown, Chad (LB)	Colorado		4
Ba.	Wiggins, Paul (T)	Oregon	82			(Choice from India	napolis)	
ßb.	Vrabel, Mike (DE)	Ohio State	91	2b.	Choice to Indianapolis			
		(Compensatory selection)	1	3.	Hastings, Andre (WR)	Georgia		
l.	Choice to Miami			4.	Henry, Kevin (DE)	Mississippi St	ate	1
5.	Jones, George (RB)	San Diego State	154	5a.	Palelei, Lonnie (G)	UNLV		1
a.	Porter, Daryl (DB)	Boston College	186	5b.	Woodard, Marc (LB)	Mississippi St	ate	1
Sb.	Manuel, Rod (DE)	Oklahoma	199		. , ,	(Choice from Dall	as)	
	, (= =)	(Compensatory selection)		6.	Williams, Willie (DB)	Western Carol		1
	Adams, Michael (WR)	Texas	223	7a.	Zgonina, Jeff (DT)	Purdue		1
	Additio, intolider (TTT)	10,00	220		28011110, 3011 (31)	(Choice from Was	hington)	-
90	6 29TH OVERALL (4 OF	EENSIVE 5 DEEENSIVE)		7b.	Keith, Craig (TE)	Lenoir-Rhyne	illigioni	1
	ZOTII OVERNEE (4 OF	FENSIVE, 5 DEFENSIVE)		8.	Van Pelt, Alex (QB)	Pittsburgh		
₹d	Player	School Pk	(Overall)	٥.	van Peit, Alex (QB)	Pittsburgn		2
	Stephens, Jamain (T)	North Carolina A&T	29	4.04	A 11TH OVERALL (COR		· (=)	
2.	Choice to St. Louis			19	92 11TH OVERALL (8 OFF	ENSIVE, 6 DEFENSI	VE)	
a.	Conley, Steve (LB)	Arkansas	72	Rd	Player	School	Pk(0v	/era
		(Choice from St. Louis)		1.	Searcy, Leon (T)	Miami (FL)		
b.	Witman, Jon (RB)	Penn State	92	2.	Kirkland, Levon (LB)	Clemson		
a.	Holmes, Earl (LB)	Florida A&M	126	3.	Steed, Joel (NT)	Colorado		
b.	Arnold, Jahine (WR)	Fresno State	132	4.	Davenport, Charles (WR)	North Carolina	State	
υ.	Arriola, salline (Wit)	(Compensatory selection)		5.	Haller, Alan (DB)	Michigan State		1
	Raybon, Israel (DE)	North Alabama	163	6.	Choice to San Francisco	Wilchigan State	7	
а.	, ,	Florida State	200	7a.		Kansas State		1
	Roye, Orpheus (DE)				Campbell, Russ (TE)			
b.	Fischer, Spence (QB)	Duke	203	7b.	Graham, Scottie (RB)	Ohio State		1
		(Compensatory selection,				(Choice from San	ransisco)	
	Emmons, Carlos (LB)	Arkansas State	242	8a.	Perry, Darren (DB)	Penn State		2
	- OZTU OVEDALI					(Choice from Gree	en Bay)	
95	5 27TH OVERALL (4 OFF	ENSIVE, 5 DEFENSIVE, 1 KICKER	)	8b.	Ismail, Hesham (G)	Florida		2
d	Player	School Pk	(Overall)	8c.	Williams, Nate (DT)	Mississippi St	ate	2
	Bruener, Mark (TE)	Washington	27			(Choice from San	Fransisco)	
	Stewart, Kordell (QB)	Colorado	60	9.	Webster, Elnardo (LB)	Rutgers		2
	Stai, Brenden (G)	Nebraska	91	10.	Saunders, Mike (RB)	Iowa		2
a.	Gibson, Oliver (DE)	Notre Dame	120	11.	Gammon, Kendall (G)	Pittsburg State	9	2
u.	dibson, onver (bb)	(Choice from New Englar		12.	Benton, Cornelius (QB)	Connecticut		3
b.	James Danta (LD)		125					
	Jones, Donta (LB)	Nebraska	151	199	91 15TH OVERALL (7 OFF	ENSIVE, 5 DEFENS	VE)	
a.	Flowers, Lethon (DB)	Georgia Tech	151					_
	. (22)	(Choice from Chicago)		Rd	Player	School	Pk(0	er
b.	Brown, Lance (DB)	Indiana	161	1.	Richardson, Huey (DE)	Florida		
	Miles, Barron (DB)	Nebraska	199	2.	Graham, Jeff (WR)	Ohio State		
a.	Bailey, Henry (WR)	UNLV	235	3.	Mills, Ernie (WR)	Florida		
b.	Ford, Cole (K)	USC	247	4a.	Walker, Sammy (DB)	Texas Tech		
		(Compensatory selection,				(Choice from Der	ver)	
				4b.	Choice to L.A. Raiders			
.99	4 17TH OVERALL (5 OF	FENSIVE, 5 DEFENSIVE)		4c.	Cooper, Adrian (TE)	Oklahoma		1
d	Player	School Pk	(Overall)			(Choice from Was	hington)	
	Johnson, Charles (WR)	Colorado	17	5.	Choice to San Diego			
	Buckner, Brentson (DE)	Clemson	50	6.	Thompson, Leroy (RB)	Penn State		1
а.			88	7.	Jones, Andre (LB)	Notre Dame		1
d.	Gildon, Jason (LB)	Oklahoma State	88	8.	Dingman, Dean (G)	Michigan		2
		(Choice from Minnesota)		9.	McGonnigal, Bruce (TE)	Virginia		2
b.	Morris, Bam (RB)	Texas Tech	91	10.	Solomon, Ariel (T)	Colorado		2
	Faumui, Ta'ase (DE)	Hawaii	122	11.	Thomas, Efrum (DB)	Alabama		2
a.	Bell, Myron (DB)	Michigan State	140					3
		(Choice from Chicago)		12.	Brady, Jeff (LB)	Kentucky		3
b.	Brown, Gary (T)	Georgia Tech	148					
D.								

7.

6a. Miller, Jim (QB)

6b. Ravotti, Eric (LB)

Abrams, Brice (RB)

180

209

Michigan State

Penn State (Choice from Minnesota)

Michigan State

1990 21ST OVERALL (7 OFFENSIVE, 6 DEFENSIVE)				
Rd	Player	School	Pk(Overall)	
1a.	Choice to Dallas			
1b.	Green, Eric (TE)	Liberty (Choice from Minne	21 esota)	
2.	Davidson, Kenny (DE)	LSU	43	
За.	O'Donnell, Neil (QB)	Maryland	70	
3b.	Veasey, Craig (DT)	Houston	81	
		(Choice from San Fra	insisco)	
4.	Calloway, Chris (WR)	Michigan	97	
5.	Foster, Barry (RB)	Arkansas	128	
6.	Heard, Ron (WR)	Bowling Green	155	
7.	Grayson, Dan (LB)	Washington Stat	te 182	
8.	Dunbar, Karl (DT)	LSU	209	
9.	Jones, Gary (DB)	Texas A&M	239	
10.	Miles, Eddie (LB)	Minnesota	266	
11.	Strzelczyk, Justin (T)	Maine	293	
12.	Bell, Richard (RB)	Nebraska	319	

198	1989 7TH OVERALL (5 OFFENSIVE, 8 DEFENSIVE)			
Rd	Player	School	Pk(Overall)	
1a.	Worley, Tim (RB)	Georgia	7	
1b.	Ricketts, Tom (T)	Pittsburgh	24	
		(Choice from Minnes	sota)	
2.	Lake, Carnell (S)	UCLA	34	
3.	Hill, Derek (WR)	Arizona	61	
4.	Williams, Jerrol (LB)	Purdue	91	
5.	Arnold, David (S)	Michigan	118	
6.	Stock, Mark (WR)	Virginia Military	144	
7.	Johnson, D.J. (CB)	Kentucky	174	
8.	Asbeck, Chris (NT)	Cincinnati	201	
9.	Jenkins, A.J. (DE)	Cal State Fullert	on 228	
10.	Olsavsky, Jerry (LB)	Pittsburgh	258	
11.	Slater, Brian (WR)	Washington	285	
12.	Haselrig, Carlton (DE)	PittJohnstown	312	

198	88 18TH OVERALL (7 OF	FENSIVE, 6 DEFENSIVE)	
Rd	Player	School F	k(Overall)
1.	Jones, Aaron (DE)	Eastern Kentucky	18
2.	Dawson, Dermontti (G)	Kentucky	44
3.	Lanza, Chuck (C)	Notre Dame	70
4.	Choice to Kansas		
5a.	Jordan, Darin (LB)	Northeastern	121
		(Choice from Phoenix)	
5b.	Reese, Jerry (NT)	Kentucky	128
6.	Williams, Warren (RB)	Miami (FL)	155
7.	Zeno, Marc (WR)	Tulane	182
8a.	Nichols, Mark (NT)	Michigan State	209
8b.	Hinnant, Mike (TE)	Temple	211
		(Choice from San Dieg	(o)
9.	Lockbaum, Gordie (RB)	Holy Cross	236
10.	Jackson, John (T)	Eastern Kentucky	252
11.	Dawson, Bobby (DB)	Illinois	295
12.	Earle, James (LB)	Clemson	322

1	1987 10TH OVERALL (6 OFFENSIVE, 7 DEFENSIVE)				
Rd	Player	School	Pk(Overall)		
1.	Woodson, Rod (DB)	Purdue	10		
2.	Hall, Delton (DB)	Clemson	38		
3.	Lockett, Charles (WR)	Long Beach State	e 66		
4.	Everett, Thomas (DB)	Baylor	94		
5.	Nickerson, Hardy (LB)	California	122		
6a	. Johnson, Tim (NT)	Penn State	141		
		(Choice from Tampa	Bay)		
6b	. Lloyd, Greg (LB)	Fort Valley State	150		
7.	Kelley, Chris (TE)	Akron	178		
8.	Buchanan, Charles (DE)	Tennessee State	205		
9.	Clinkscales, Joey (WR)	Tennessee	233		
10	. Hoge, Merril (RB)	Idaho State	261		
11	. Oswald, Paul (C)	Kansas	289		
12	. Young, Theo (TE)	Arkansas	317		
4 (	OC OTH OVERALL (CO.	CEENONIE Z DECENONIE			

1986 9TH OVERALL (6 OFFENSIVE, 7 DEFENSIVE)			
Rd	Player	School	Pk(Overall)
1.	Rienstra, John (G)	Temple	9
2.	Williams, Gerald (DE)	Auburn	36
3.	Brister, Bubby (QB)	Louisiana-Monro	e 67
4.	Callahan, Bill (DB)	Pittsburgh	94
5a.	Tucker, Erroll (DB)	Utah	122
5b.	Jones, Brent (TE)	Santa Clara	135
		(Choice from L.A. Ra	iders)
6.	Bryant, Domingo (DB)	Texas A&M	148
7.	Carter, Rodney (RB)	Purdue	175
8.	Boso, Cap (TE)	Illinois	207
9.	Henton, Anthony (LB)	Troy	234
10.	Seitz, Warren (WR)	Missouri	260
11.	Station, Larry (LB)	Iowa	287
12.	Williams, Mike (LB)	Tulsa	314

198	1985 20TH OVERALL (4 OFFENSIVE, 8 DEFENSIVE, 1 PUNTER)			
Rd	Player	School	Pk(Overall)	
1.	Sims, Darryl (DE)	Wisconsin	20	
2.	Behning, Mark (T)	Nebraska	47	
3.	Hobley, Liffort (DB)	LSU	74	
4.	Turk, Dan (C)	Wisconsin	101	
5a.	Choice to Seattle			
5b.	Jacobs, Cam (LB)	Kentucky	136	
		(Choice from Wash	ington)	
6.	Carr, Gregg (LB)	Auburn	160	
7.	Andrews, Alan (TE)	Rutgers	187	
8.	Newsome, Harry (P)	Wake Forest	214	
9a.	Small, Fred (LB)	Washington	241	
9b.	Harris, Andre (DB)	Minnesota	242	
		(Choice from New I	England)	
10.	White, Oliver (TE)	Kentucky	268	
11.	Matichak, Terry (DB)	Missouri	300	
12.	Sanchez, Jeff (DB)	Georgia	327	

1984 23RD OVERALL (10 OFFENSIVE, 2 DEFENSIVE)			
Rd	Player	School	Pk(Overall)
1.	Lipps, Louis (WR)	Southern Miss	23
2.	Kolodziejski, Chris (TE)	Wyoming	52
3.	Choice to Buffalo through Miami		
4a.	Thompson, Weegie (WR)	Florida State	108
4b.	Long, Terry (G)	East Carolina	111
		(Choice from Wash	ington)
5.	Hughes, Van (DT)	Texas State	135
6.	Brown, Chris (DB)	Notre Dame	164
7.	Campbell, Scott (QB)	Purdue	191
8.	Rasmussen, Randy (C)	Minnesota	220
9.	Erenberg, Rich (RB)	Colgate	247
10.	McJunkin, Kirk (T)	Texas	276
11.	Veals, Elton (RB)	Tulane	303
12.	Gillespie, Fernandars (RB)	William Jewell	332

1983 21ST OVERALL (9 OFFENSIVE, 5 DEFENSIVE)			
Rd	Player	School Pk(	Overall)
1.	Rivera, Gabe (DT)	Texas Tech	21
2.	Capers, Wayne (WR)	Kansas	52
3.	Seabaugh, Todd (LB)	San Diego State	79
4.	Metcalf, Bo (DB)	Baylor	106
5a.	Skansi, Paul (WR)	Washington	133
5b.	Garrity, Gregg (WR)	Penn State	140
		(Choice from Washington	)
6.	Williams, Eric (DB)	North Carolina State	164
7.	Kirchner, Mark (G)	Baylor	191
8a.	Odom, Henry (RB)	South Carolina State	199
		(Choice from Denver)	
8b.	Dunaway, Craig (TE)	Michigan	218
9.	Wingle, Blake (G)	UCLA	244
10.	Straughter, Roosevelt (DB)	Louisiana-Monroe	275
11.	Raugh, Mark (TE)	West Virginia	302
12.	Wiley, Roger (RB)	Sam Houston State	330

198	1982 12TH OVERALL (6 OFFENSIVE, 7 DEFENSIVE, 1 KICKER)				
Rd	Player	School	Pk(Overall)		
1.	Abercrombie, Walter (RB)	Baylor	12		
2.	Meyer, John (T)	Arizona State	43		
3.	Merriweather, Mike (LB)	Pacific	70		
4.	Woods, Rick (DB)	Boise State	97		
5.	Dallafior, Ken (T)	Minnesota	124		
6a.	Perko, Mike (DT)	Utah State	155		
6b.	Bingham, Craig (LB)	Syracuse	167		
		(Choice from San Fra	insisco)		
7a.	Nelson, Edmund (DT)	Auburn	172		
7b.	Boures, Emil (C)	Pittsburgh	182		
8.	Goodson, John (P)	Texas	209		
9.	Hirn, Mike (TE)	Central Michigar	1 236		
10.	Sunseri, Sal (LB)	Pittsburgh	267		
11.	Abdul-Saboor, Mikal (G)	Morgan State	293		
12.	Hughes, Al (DE)	Western Michiga	in 320		

198	1981 17TH OVERALL (6 OFFENSIVE, 5 DEFENSIVE)			
Rd	Player	School	Pk(Overall)	
1.	Gary, Keith (DE)	Oklahoma	17	
2.	Washington, Anthony (DB)	Fresno State	44	
3.	Donnalley, Rick (C)	North Carolina	73	
4.	Martin, Robbie (WR)	Cal Poly	100	
5.	Martin, Ricky (WR)	New Mexico	127	
6.	Hinkle, Bryan (LB)	Oregon	156	
7.	Little, David (LB)	Florida	183	
8.	Wilson, Frank (RB)	Rice	209	
9.	Hunter, James (T)	USC	239	
10.	Mayock, Mike (DB)	Boston College	265	
11.	Trocano, Rick (QB)	Pittsburgh	292	
12.	Choice to San Francisco			

198	0 28TH OVERALL (10 OFF	ENSIVE, 5 DEFENSIVE)	
Rd	Player	School Pk(0	verall)
1.	Malone, Mark (QB)	Arizona State	28
2a.	Kohrs, Bob (LB)	Arizona State	35
		(Choice from N.Y. Giants)	
2b.	Goodman, John (DE)	Oklahoma	56
3.	Sydnor, Ray (TE)	Wisconsin	83
4.	Hurley, Bill (QB)	Syracuse	110
5.	Wolfley, Craig (G)	Syracuse	138
6.	Ilkin, Tunch (C)	Indiana State	165
7.	Johnson, Nate (WR)	Hillsdale	193
8.	Walton, Ted (DB)	Connecticut	221
9.	McCall, Ron (WR)	Arkansas-Pine Bluff	249
10a.	Wilson, Woodrow (DB)	North Carolina State	250
		(Choice from San Fransisco)	
10b.	Fritz, Ken (G)	Ohio State	277
11.	Pollard, Frank (RB)	Baylor	305
12a.	Vaclavik, Charles (DB)	Texas	306
		(Choice from San Fransisco)	
12b.	McGriff, Tyrone (G)	Florida A&M	333

197	1979 28TH OVERALL (8 OFFENSIVE, 6 DEFENSIVE, 1 KICKER)			
Rd	Player	School F	k(Overall)	
1.	Hawthorne, Greg (RB)	Baylor	28	
2.	Valentine, Zack (LB)	East Carolina	56	
3.	Forfeited			
4a.	Davis, Russell (RB)	Michigan	86	
		(Choice from Tampa Ba	y)	
4b.	Sweeney, Calvin (WR)	USC	110	
5.	Board, Dwaine (DE)	North Carolina A&	T 137	
6a.	Murrell, Bill (TE)	Winston-Salem	157	
		(Choice from San Diego	0)	
6b.	Woodruff, Dwayne (DB)	Louisville	161	
		(Choice from New Engl	and)	
6c.	Bahr, Matt (K)	Penn State	165	
7.	Kimball, Bruce (G)	Massachusetts	192	
8.	Graves, Tom (LB)	Michigan State	220	
9.	Kirk, Richard (DE)	Denison	248	
10.	Thompson, Tod (TE)	Brigham Young	275	
11.	Moore, Charlie (C)	Wichita State	303	
12a.	Smith, Ed (LB)	Vanderbilt	322	
		(Choice from Philadelp	hia)	
12b.	Almond, Mike (WR)	Northwestern Stat	te 330	

1978 22ND OVERALL (6 OFFENSIVE, 6 DEFENSIVE, 2 KICKER)			
Rd	Player	School Pl	(Overall)
1.	Johnson, Ron (DB)	Eastern Michigan	22
2.	Fry, Willie (DE)	Notre Dame	49
3.	Colquitt, Craig (P)	Tennessee	76
4.	Anderson, Larry (DB)	Louisiana Tech	101
5.	Choice to Green Bay		
6.	Reutershan, Randy (WR)	Pittsburgh	160
7.	Dufresne, Mike (TE)	Nebraska	187
8a.	Moser, Rick (RB)	Rhode Island	208
		(Choice from St. Louis)	
8b.	Keys, Andre (WR)	Cal Poly	214
9.	Reynolds, Lance (T)	Brigham Young	241
10a.	Becker, Doug (LB)	Notre Dame	268
10b.	Jurich, Tom (K)	Northern Arizona	276
		(Choice from Oakland)	
11a.	Terry, Nat (DB)	Florida State	279
		(Choice from Tampa Bay	)
11b.	Brzoza, Tom (C)	Pittsburgh	300
12.	Carr, Brad (LB)	Maryland	327

197	7 21ST OVERALL (10 OFF	ENSIVE, 8 DEFENSIVE)	
Rd	Player	School Pl	(Overall)
1.	Cole, Robin (LB)	New Mexico	21
2.	Thornton, Sidney (RB)	Northwestern State	48
За.	Beasley, Tom (DT)	Virginia Tech	60
		(Choice from N.Y. Jets)	
3b.	Smith, Jim (WR)	Michigan	75
4a.	Petersen, Ted (C)	Eastern Illinois	93
		(Choice from Green Bay)	
4b.	Smith, Laverne (RB)	Kansas	99
		(Choice from Chicago)	
4c.	Audick, Dan (G)	Hawaii	106
5a.	Stoudt, Cliff (QB)	Youngstown State	121
		(Choice from Kansas Cit	y)
5b.	Courson, Steve (G)	South Carolina	125
		(Choice from Detroit)	
5c.	Winston, Dennis (LB)	Arkansas	132
6.	Harris, Paul (LB)	Alabama	159
7.	Frisch, Randy (DT)	Missouri	186
8.	August, Phil (WR)	Miami (FL)	217
9.	Kelly, Roosevelt (TE)	Eastern Kentucky	244
10a.	Cowans, Alvin (DB)	Florida	253
		(Choice from Buffalo)	
10b.	LaCrosse, Dave (LB)	Wake Forest	271
11.	West, Lou (DB)	Cincinnati	298
12.	Stephens, Jimmy (TE)	Florida	310
		(Choice from Seattle)	

197	6 28TH OVERALL (13 OF	FENSIVE, 9 DEFENSIVE)	
Rd	Player	School Pk(Ov	erall)
1.	Cunningham, Bennie (TE)	Clemson	28
2a.	Pinney, Ray (C)	Washington	37
		(Choice from Chicago)	
2b.	Kruczek, Mike (QB)	Boston College	47
		(Choice from Baltimore)	
2c.	Files, James (C)	McNeese State	56
За.	Coder, Ron (DT)	Penn State	70
		(Choice from Green Bay)	
3b.	Pough, Ernest (WR)	Texas Southern	88
4a.	Monds, Wonder (DB)	Nebraska	112
		(Choice from Baltimore)	
4b.	Bell, Theo (WR)	Arizona	120
5.	Norton, Rodney (LB)	Rice	152
6a.	Dunn, Gary (DT)	Miami (FL)	159
		(Choice from San Diego)	
6b.	Deloplaine, Jack (RB)	None	182
7.	Burton, Barry (TE)	Vanderbilt	209
8.	McAleney, Ed (DT)	Massachusetts	237
9.	Gains, Wentford (DB)	Cincinnati	265
10.	Campbell, Gary (LB)	Colorado	291
11.	Fuchs, Rolland (RB)	Arkansas	319
12.	Carroll, Bill (WR)	Texas A&M-Commerce	347
13.	Kain, Larry (TE)	Ohio State	375
14.	Fields, Wayne (DB)	Florida	403
15.	Davis, Mel (DE)	North Texas	431
16.	Butts, Randy (RB)	Nebraska-Kearney	459
17.	Kirk, Kelvin (WR)	Dayton	487

407	2 2CTU OVEDALL 400	A PERSONAL A PRESIDENCE	
	'5 26TH OVERALL (12 0		
Rd	Player		/erall)
1.	Brown, Dave (DB)	Michigan	26
2.	Barber, Bob (DE)	Grambling State	51
3.	White, Walter (TE)	Maryland	78
4.	Evans, Harold (LB)	Houston	104
5.	Sexton, Brent (DB)	Elon	130
6.	Crenshaw, Marvin (T)	Nebraska	156
7.	Mattingly, Wayne (T)	Colorado	182
8a.	Kropp, Tom (LB)	Nebraska-Kearney	190
		(Choice from Kansas City)	
8b.	Humphrey, AI (DE)	Tulsa	208
9a.	Clark, Eugene (G)	UCLA	222
		(Choice from New England)	
9b.	Reimer, Bruce (RB)	North Dakota State	234
10a.	Heyer, Kirt (DT)	Nebraska-Kearney	247
		(Choice from New England)	
10b.	Gray, Archie (WR)	Wyoming	260
11.	Little, Randy (TE)	West Liberty State	286
12.	Murphy, Greg (DE)	Penn State	312
13.	Gaddis, Robert (WR)	Mississippi Valley State	337
14.	Collier, Mike (RB)	Morgan State	364
15a.	Thatcher, James (WR)	Langston	371
		(Choice from Kansas City)	
15b.	Smith, Marty (DT)	Louisville	390
16.	Bassler, Miller (TE)	Houston	415
17.	Hegener, Stan (G)	Nebraska	442

107	4 21ST OVERALL (11 OFF	ENOUVE 40 DEFENOUVE)	
197	4 Z IST UVERALL (11 OFF		
Rd	Player	School Pk(0	verall)
1.	Swann, Lynn (WR)	USC	21
2.	Lambert, Jack (LB)	Kent State	46
3.	Choice to Oakland		
4a.	Stallworth, John (WR)	Alabama A&M (Choice from Chicago)	82
4b.	Allen, Jim (DB)	UCLA	100
5.	Webster, Mike (C)	Wisconsin	125
6a.	Wolfe, Jim (DE)	Prairie View A&M	149
		(Choice from Cleveland)	
6b.	Druschel, Rick (G)	North Carolina State	150
7a.	Sitterle, Allen (T)	North Carolina State	165
		(Choice from New England)	
7b.	Garske, Scott (TE)	Eastern Washington	179
8.	Gefert, Mark (LB)	Purdue	204
9a.	Reamon, Tommy (RB)	Missouri	223
		(Choice from Denver)	
9b.	Davis, Charles (T)	TCU	229
10a.	Kregel, Jim (G)	Ohio State	243
		(Choice from New England)	
10b.	Atkinson, Dave (DB)	Brigham Young	254
11.	Morton, Dick (RB)	Arkansas	283
12.	Lickiss, Hugh (LB)	Simpson	308
13.	Kolch, Frank (QB)	Eastern Michigan	333
14.	Henley, Bruce (DB)	Rice	358
15.	Hunt, Larry (DT)	Iowa State	387
16.	Morgan, Octavus (LB)	Illinois	412
17.	Moore, Larry (DE)	Angelo State	437

197	3 24TH OVERALL (7 OFFE	NSIVE, 13 DEFENSIVE)	
Rd	Player	School Pk(0	verall)
1.	Thomas, J.T. (DB)	Florida State	24
2.	Phares, Ken (DB)	Mississippi State	50
3.	Bernhardt, Roger (G)	Kansas	76
4.	Clark, Gail (LB)	Michigan State	102
5a.	Reavis, Dave (DE)	Arkansas	106
		(Choice from New Orleans)	
5b.	Clark, Larry (LB)	Northern Illinois	128
6a.	Bell, Ron (RB)	Illinois State	140
		(Choice from Denver)	
6b.	Scolnik, Glenn (WR)	Indiana	154
7.	Dorsey, Nate (DE)	Mississippi Valley State	180
8a.	Toews, Loren (LB)	California	192
		(Choice from Denver)	
8b.	Janssen, Bill (T)	Nebraska	206
9.	Bonham, Bracey (G)	North Carolina Central	232
10.	Wunderly, Don (DT)	Arkansas	258
11.	White, Bob (DB)	Arizona	284
12.	Lee, Willie (RB)	Indiana State	310
13.	Fergerson, Rick (WR)	Kansas State	336
14.	Cowan, Roger (DE)	Stanford	362
15.	Cross, Charles (DB)	Iowa	388
16.	Nardi, Glen (DT)	Navy	414
17.	Shannon, Mike (DT)	Oregon State	440

197	2 13TH OVERALL (11 OF	FENSIVE, 9 DEFENSI	VE)
Rd	Player	School	Pk(Overall)
1.	Harris, Franco (RB)	Penn State	13
2.	Gravelle, Gordon (T)	Brigham Young	38
3.	McMakin, John (TE)	Clemson	63
4a.	Brinkley, Lorenzo (DB)	Missouri	80
		(Choice from N.Y. G	iants)
4b.	Bradley, Ed (LB)	Wake Forest	88
5.	Furness, Steve (DE)	Rhode Island	113
6.	Meyer, Dennis (DB)	Arkansas State	143
7a.	Colquitt, Joe (DE)	Kansas State	159
		(Choice from N.Y. G	iants)
7b.	Kelly, Robert (DB)	Jackson State	168
8.	Vincent, Stahle (RB)	Rice	193
9.	Kelley, Don (DB)	Clemson	217
10.	Brown, Bob (DT)	Tampa	243
11.	Gilliam, Joe (QB)	Tennessee State	e 273
12.	Curl, Ron (T)	Michigan State	298
13.	Messmer, Ernie (T)	Villanova	323
14.	Durrance, Tom (RB)	Florida	348
15a.	Hulecki, John (G)	Massachusetts	368
		(Choice from Houst	on)
15b.	Harrington, Charles (G)	Wichita State	373
16.	Hawkins, Nate (WR)	UNLV	403
17.	Linehan, Ron (LB)	Idaho	428
197	1 8TH OVERALL (12 OFFER	NSIVE, 9 DEFENSIVE, 1 KIC	KER)
Rd	Player	School	Pk(Overall)

197	71 8TH OVERALL (12 OFFE	ENSIVE, 9 DEFENSIVE, 1 KICKER)	
Rd	Player	School Pk(Ov	erall)
1.	Lewis, Frank (WR)	Grambling State	8
2.	Ham, Jack (LB)	Penn State	34
3.	Davis, Steve (RB)	Delaware State	60
4a.	Mullins, Gerry (TE)	USC	86
4b.	White, Dwight (DE)	Texas A&M-Commerce	104
		(Choice from Baltimore)	
5a.	Brown, Larry (TE)	Kansas	106
		(Choice from New Orleans)	
5b.	Holmes, Mel (T)	North Carolina A&T	112
5c.	Anderson, Ralph (DB)	West Texas A&M	126
		(Choice from Miami)	
5d.	Brister, Fred (LB)	Mississippi	128
		(Choice from Minnesota)	
6.	Hanneman, Craig (T)	Oregon State	138
7.	McClure, Worthy (T)	Mississippi	164
8a.	Crowe, Larry (RB)	Texas Southern	184
		(Choice from New Orleans)	
8b.	Rogers, Paul (K)	Nebraska	190
8c.	Holmes, Ernie (DT)	Texas Southern	203
		(Choice from Miami)	
9.	Anderson, Mike (LB)	LSU	216
10.	O'Shea, Jim (TE)	Boston College	242
11.	Wagner, Mike (DB)	Western Illinois	268
12.	Choice to Baltimore		
13.	Young, AI (WR)	South Carolina State	320
14.	Evans, McKinney (DB)	New Mexico Highlands	346
15.	Makin, Ray (G)	Kentucky	372
16.	Huntley, Walter (DB)	Trinity (TX)	398
17.	Ehle, Dan (RB)	Howard Payne	424

197	O 1ST OVERALL (10 OFFE	NSIVE, 9 DEFENSIVE)	
Rd	Player	School Pk(0	verall)
1.	Bradshaw, Terry (QB)	Louisiana Tech	1
2.	Shanklin, Ron (WR)	North Texas	28
3.	Blount, Mel (DB)	Southern University	53
4a.	George, Ed (T)	Wake Forest	80
4b.	Evenson, Jim (RB)	Oregon	93
5.	Staggers, Jon (DB)	Missouri	105
6a.	Barrera, Manuel (LB)	Kansas State	132
6b.	Kegler, Clarence (T)	South Carolina State	155
		(Choice from Minnesota)	
7.	Griffin, Danny (RB)	Texas-Arlington	157
8.	Smith, Dave (WR)	Indiana (PA)	184
9.	Crennel, Carl (LB)	West Virginia	209
10.	Brown, Isaiah (DB)	Stanford	236
11.	Hunt, Calvin (C)	Baylor	261
12.	Sharp, Rick (DT)	Washington	288
13.	Main, Billy (RB)	Oregon State	313
14.	Askon, Bert (LB)	Texas Southern	340
15.	Keppy, Glen (DT)	Wisconsin-Platteville	365
16.	Yanossy, Frank (DT)	Tennessee	392
17.	Key, Harry (TE)	Mississippi Valley State	417

1969 41H UVERALL (9 OFFENSIVE, 7 DEFENSIVE, 1 KICKER)	

Rd	Player	School
1.	Greene, Joe (DT)	North Texas State
2a.	Hanratty, Terry (QB)	Notre Dame
2b.	Bankston, Warren (RB)	Tulane
	(choice from San Francisco)	
3.	Kolb, Jon (C)	Oklahoma State
4.	Campbell, Bob (RB)	Penn State
5.	Choice to St.Louis	_
6.	Choice to Green Bay	_
7a.	Beatty, Charles (DB)	North Texas State
7b.	Brown, Chadwick (OT)	East Texas State
8.	Cooper, Joe (WR)	Tennessee State
9.	Sodaski, John (DB)	Villanova
10.	Greenwood, L.C.(DE)	Arkansas AM & N
11.	Washington, Clarence (DT)	Arkansas AM & N
12.	Fisher, Doug (LB)	San Diego State
13.	Lynch, John (LB)	Drake
14.	Houmard, Bob (RB)	Ohio U
15.	Liberto, Ken (WR)	Louisiana Tech
16.	Mosley, Dock (WR)	Alcorn A & M
17.	Eppright, Bill (K)	Kent State

196	8 10TH OVERALL	8 OFFENSIVE, 6 DEFENSIVE, 1 KICKER)
Rd	Player	School
1.	Taylor, Mike (OT)	Southern California
2.	Ruple, Ernie (OT)	Arkansas
3a.	Choice to Cleveland	_
3b.	Henderson, Jon (WR)	Colorado State
	(choice from Minnesota)	
3c.	Herbert, Ken (K)	Houston
	(choice from Los Angeles)	
4.	Choice to Green Bay	_
5.	Choice to Green Bay	_
6.	Choice to Atlanta	_
7a.	Dalton, Doug (RB)	New Mexico State
7b.	Glennon, Bill (DT)	Washington
	(choice from Los Angeles)	
8.	Holman, Danny (QB)	San Jose State
9.	Knight, John (DE)	Weber State
10.	Choice to Cleveland	_
11.	King, Kim (RB)	Georgia Tech
12.	Wheeler, Sam (LB)	Wisconsin
13.	Roundy, Joe (G)	Puget Sound
14.	Harris, Lou (DB)	Kent State
15.	Lanning, Bob (DE)	North Montana
16.	Bleier, Rocky (RB)	Notre Dame
17.	Cole, Bob (LB)	South Carolina

1967 9TH OVERALL (11 OFFENSIVE, 3 DEFENSIVE)		
Rd	Player	School
1.	Choice to Green Bay	-
2.	Shy, Don (RB)	San Diego State
За.	Choice to San Francisco	_
3b.	Freitas, Rockne (C),	Oregon
	(choice from Philadelphia)	
4.	May, Ray (LB)	Southern California
5.	Choice to Green Bay	_
6.	Choice to Atlanta	
6a.	Haggerty, Mikey (OT)	Miami (Fla.)
7.	Choice to Washington	_
8a.	Barnes, Mike (OT)	Purdue
8b.	Foruria, John (QB)	Idaho
	(choice from Minnesota)	
9.	Otis, Paul (DT)	Houston
10.	Wilsey, Bill (LB)	Fresno State
11.	Whitcomb, Jim (WR)	Emporia State(Kan.)
12.	Choice to Baltimore	_
13.	Homan, Jim (G)	Southern California
14.	Anderson, Chet (TE)	Minnesota
15.	Love, Mike (RB)	Abilene Christian
16.	Smith, Bill (C)	Oregon
17.	Davenport, Mike (RB)	Wyoming

1966 3RD OVERALL (14 OFFENSIVE, 1 DEFENSIVE)		
Rd	Player	School
1.	Leftridge, Dick (RB)	West Virginia
2.	Gagner, Larry (G)	Florida
3.	Killorin, Pat (C)	Syracuse
4.	Choice to Chicago	_
5.	Choice to Detroit	_
6.	Choice to Minnesota	_
7.	Boozer, Emerson (RB)	Maryland State
8.	Choice to New York	_
9.	Stewart, Dale (WR)	Pittsburgh
10.	Marion, Jerry (RB)	Wyoming
11.	Washington, Charley (RB)	Grambling
12.	Choice to Dallas	_
13.	Dial, Benjy (QB)	Eastern New Mexico
14.	Novogratz, Joe (LB)	Pittsburgh
15.	Dobson, Joe (OT)	Idaho
16.	Long, Jim (WR)	Purdue
17.	Brundage, Mike (QB)	Oregon
18.	Lucas, Kenny (QB)	Pittsburgh
19.	Neilson, Dave (QB)	Albion
20.	Springer, Ron (OT)	Albion

	AATH OVER ALL	
196	3 11TH OVERALL	
Rd	Player	School
1.	Choice to Chicago	_
2.	Choice to Baltimore	_
3.	Choice to Green Bay	_
4.	Choice to Chicago	_ _ _
5.	Choice to Los Angeles	_
6.	Choice to Chicago	_
7.	Choice to Green Bay	_
8.	Atkinson, Frank (T)	Stanford
9.	Carrington, Gene (T)	Boston College
10.	Nelsen, Bill (QB)	Southern California
11.	Dixon, Hewritt (B)	Florida A & M
12.	Curry, Roy (B)	Jackson State
13.	Gray, Hal (LB)	Los Angeles State
14.	Dickerson, Bob (E)	Bethune-Cookman
15.	Szykowny, Matt (QB)	Iowa
16.	Russell, Andy (LB)	Missouri
17.	Stein, Tim (C)	Miami (Ohio)
18.	Bradshaw, Jim (B)	Chattanooga
19.	Berg, Roger (T)	St. Thomas (Minn.)
20.	Traficant, Jim (QB)	Pittsburgh

196	1965 3RD OVERALL		
Rd	Player	School	
1.	Choice to Chicago	_	
2.	Jefferson, Roy (WR)	Utah	
3.	Choice to New York	_	
4.	Choice to Detroit	_	
5.	Choice to Green Bay	-	
6.	Choice to Green Bay	_	
7.	Browning, Charlie (RB)	Washington	
8.	Howley, Bill (E)	Pittsburgh	
9.	Neville, Tom (T)	Mississippi State	
10.	Tobey, Dave (C)	Oregon	
11.	Molden, Frank (T)	Jackson State	
12.	Lofquist, Craig (B)	Minnesota	
13.	Wilburn, J.R.(B)	South Carolina	
14.	Butler, Jim (B)	Edward Waters	
15.	Carrell, John (T)	Texas Tech	
16.	Dusenbury, Doug (K)	Kansas State	
17.	Canale, Whit (B)	Tennessee	
18.	Howard, Bob (B)	Stanford	
19.	Price, Lonnie (B)	Southwestern Louisiana	
20.	Fertig, Craig (QB)	South Carolina	

ı	1962 5TH OVERALL		
	Rd	Player	School
	1.	Ferguson, Bob (B)	Ohio State
	2.	Choice to Chicago	_
	3.	Choice to Los Angeles	_
	4.	Choice to Detroit	_
	5.	Choice to Baltimore	_
	6.	Choice to San Francisco	_
	7.	Collins, Jack (B)	Texas
	8.	Ballman, Gary (B)	Michigan State
	9.	Powers, John (E)	Notre Dame
	10.	Vignali, Larry (G)	Pitt
	11.	Willis, Bob (E)	California
	12.	Mudie, Sam (QB)	Rutgers
	13.	Woodward, Dave (T)	Auburn
	14.	Whittaker, Jim (E)	Nevada
	15.	Hatch, Vern (E)	North Carolina College
	16.	Ply, Bobby (QB)	Baylor
	17.	Tucker, Nat (B)	Florida A & M
	18.	Yarbrough, Darrell (T)	Northwest Louisiana State
	19.	Kuprok, John (E)	Pittsburgh
	20.	Knight, John (B)	Valparaiso

196	1964 10TH OVERALL		
Rd	Player	School	
1.	Martha, Paul (B)	Pittsburgh	
2a.	Choice to Chicago	_	
2b.	Kelly, Jim (E)	Notre Dame	
	(Choice from Chicago)		
3.	Baker, Ralph (LB)	Penn State	
4.	McGee, Ben (T)	Jackson State	
5.	Alley, T. W.(T)	William & Mary	
6.	Gibson, Tom (G)	South Carolina	
7.	Smith, Bobby (B)	North Texas State	
8.	Currington, Bob (B)	North Carolina College	
9.	Nichols, Bob (T)	Stanford	
10.	Choice to Cleveland	_	
11.	Soleau, Bob (G)	William & Mary	
12.	Sherman, Bob (B)	lowa	
13.	Baker, Glenn (T)	Washington State	
14.	Jenkins, Tom (G)	Ohio State	
15.	Brown, Barry (E)	Florida	
16.	Kesler, Ed (B)	North Carolina	
17.	Shaw, Dennis (C)	Detroit	
18.	Dobbins, Oliver (B)	Morgan State	
19.	Marshall, Don (T)	Lehigh	
20.	Generalovich, Brian (E)	Pittsburgh	

1961 6TH OVERALL		
Rd	Player	School
1.	Choice to San Francisco	_
2.	Pottios, Myron (LB)	Notre Dame
3.	Choice to Detroit	_
4.	Choice to San Francisco	_
5.	Choice to Baltimore	_
6.	Choice to Los Angeles	_
7.	Hoak, Dick (B)	Penn State
8.	Balthazar, George (T)	Tennessee A & I
9.	Choice to San Francisco	_
10.	Mack, Bill (B)	Notre Dame
11.	Clement, Henry (B)	North Carolina
12.	Jackunas, Frank (T)	Detroit
13.	Choice to San Francisco	_
14.	Schmitz, Bob (LB)	Montana State
15.	McCown, Ray (B)	West Texas State
16.	Scott, Wilbert (B)	Indiana
17.	Nofsinger, Terry (QB)	Utah
18.	Simko, John (E)	Augustana (S.D.)
19.	Wyatt, Bernie (B)	Iowa
20.	Jones, Mike (B)	San Jose State

1960 6TH OVERALL		
Rd	Player	School
1.	Spikes, Jack (B)	TCU
2.	Choice to Cleveland	_
3.	Choice to Los Angeles	_
4.	Choice to Detroit	_
5.	Choice to Chicago Cardinals	_
6.	Choice to Los Angeles	_
7.	Dennis, Lonnie (G)	Brigham Young
8.	Lanphear, Dan (G)	Wisconsin
9.	Harris, Marshall (B)	TCU
10.	Kapele, John (T)	Brigham Young
11.	Choice to San Francisco	_
12.	Butler, Earl (T)	North Carolina
13.	Womack, Joe (B)	Los Angeles State
14.	Keys, Brady (B)	Colorado State
15.	Essenmacker, Larry (T)	Alma
16.	Ames, Dave (B)	Richmond
17.	Chamberlain, Dale (B)	Miami (Ohio)
18.	Lee, Charley (T)	Iowa
19.	Turley, Howard (E)	Louisville
20.	Harshberger, George (T)	Wichita

1959 5TH OVERALL		
Rd	Player	School
1.	Choice to San Francisco	_
2.	Choice to Detroit	_
3.	Choice to Los Angeles	_
4.	Choice to Los Angeles	_
5.	Choice to Green Bay	_ _ _
6.	Choice to Detroit	_
7.	Choice to Washington	_
8.	Barnett, Tom (B)	Purdue
9.	Davis, Hal (G)	Houston
10.	Gunnels, Riley (T)	Georgia
11.	Curtis, Overton (B)	Utah State
12.	Pavliska, Bill (B)	Baylor
13.	Bohling, Dewey (B)	Hardin-Simmons
14.	Peppercorn, John (E)	Kansas
15.	Brodnax, John (B)	LSU
16.	Carrico, Bill (G)	North Texas State
17.	Leeka, Bill (T)	UCLA
18.	Seinturier, John (T)	Southern California
19.	Kocourek, Dave (E)	Wisconsin
20.	Hayes, Rudy (B)	Clemson
21.	Green, Johnny (QB)	Chattanooga
22.	Polk, Burley (T)	Hardin-Simmons
23.	Davie, Ernye (B)	McMurry (Tex.)
24.	Farmer, Wayne (T)	Purdue
25.	Miller, Ron (E)	Vanderbilt
26.	Scott, John (T)	Ohio State
27.	Tolar, Charley (B)	Northwestern Louisiana
28.	Hall, Ronnie (B)	Missouri Valley
29.	Loncar, Dick (T)	Notre Dame
30.	Fjerstad, Willus (B)	Minnesota

195	1958 9TH OVERALL			
Rd	Player	School		
1.	Choice to San Francisco	_		
2.	Krutko, Larry (B)	West Virginia		
3.	Krisher, Bill (G)	Oklahoma		
4.	Choice to Los Angeles	_		
5.	Choice to Los Angeles	_		
6.	Lasse, Dick (E)	Syracuse		
7.	Choice to Baltimore	_		
8.	Choice to Detroit	_		
9.	Choice to Detroit	_		
10.	Campbell, Dick (D)	Marquette		
11.	Aldrich, Larry (E)	Idaho		
12.	Reed, Leroy (B)	Mississippi		
13.	Choice to San Francisco	_		
14.	Jennings, Doyle (T)	Oklahoma		
15.	Sears, Ed (B)	Florida		
16.	Perkins, John (T)	Mississippi Southern		
17.	Lewis, Joe (T)	Compten JC (Calif.)		
18.	Choice to Detroit	_		
19.	Keady, Gene (B)	Kansas State		
20.	Johnson, George (T)	Wake Forest		
21.	Jones, Everett (G)	Utah		
22.	Thompson, Bill (E)	Duke		
23.	Trowbridge, Ken (B)	North Carolina State		
24.	Roberts, Norm (E)	East Texas State		
25.	Groce, Bill (B)	North Texas State		
26.	Evans, Jon (E)	Oklahoma A & M		
27.	Dellinger, Floyd (B)	Texas Tech		
28.	Akin, Dean (E)	Jacksonville State (Ala.)		
29.	Fuquay, Mert (E)	Baylor		
30.	Scherer, Dick (E)	Pittsburgh		

1957 5TH OVERALL		
Rd	Player	School
1.	Dawson, Lenny (QB)	Purdue
2.	Michael, Bill (T)	Ohio State
3.	Owens, Don (T)	Mississippi Southern
4.	Choice to Washington	_
5.	Richards, Perry (E)	Detroit
6.	Volkert, George (B)	Georgia Tech
7.	Johnson, Curley (B)	Houston
8.	Choice to Chicago Bears	_
9.	Hutchings, Charley (T)	Miami (Fla.)
10.	Jelic, Ralph (B)	Pittsburgh
11.	Hughes, Dick (B)	Tulsa
12.	Ellison, Vern (G)	Oregon State
13.	Underwood, Dwaine (T)	Oklahoma A & M
14.	Crawford, Jim (B)	Wyoming
15.	Canil, Herman (T)	Pittsburgh
16.	Choice to Baltimore	_
17.	Salvaterra, Corny (B)	Pittsburgh
18.	Bigbee, Len (E)	East Texas State
19.	Bennett, Phil (E)	Miami (Fla.)
20.	Szuchan, John (T)	North Carolina State
21.	Cichowski, Gene (QB)	Indiana
22.	Thomas, Aurelius (G)	Ohio State
23.	Pollock, Bob (T)	Pittsburgh
24.	Francis, Gary (E)	Illinois
25.	Hinesley, Jim (E)	Michigan State
26.	Swann, Bob (T)	Vanderbilt
27.	Konkoly, Bob (B)	Xavier
28.	Kolinsky, Frank (T)	Tennessee
29.	Ramage, Tom (G)	Utah State
30.	Serier, Don (E)	Arkansas State

Bonus Choice: Glick, Gary (B)         Colorado State           1. Davis, Art (B)         Mississippi State           2. Krupa, Joe (T)         Purdue           3. Taylor, Jim (C)         Baylor           4. Murley, Dick (G)         Purdue           5. Murakowski, Bill (B)         Purdue           6. Taylor, Ray (B)         TCL           7. Gaspari, Dick (C)         George Washingtor           8. Wellman, Vere (G)         Wichite           9. Edmonds, Wayne (G)         Notre Dame           10. Baldacci, Lou (B)         Michigar           11. Choice to Detroit         —           12. Tarasovic, Phill (E)         Yale           13. Holley, Weldon (B)         Baylon           14. Emmons, Jim (T)         Alabame           15. Choice to San Francisco         —           16. Reed, Lionel (B)         Central Oklahoma State           17. Schmitt, Bill (G)         Pittsburgh           18. Stephans, John (B)         Holy Cross           19. Jacobs, Jerry (G)         Florida State           20. Glatz, Fred (E)         Pittsburgh           21. Martell, Gene (T)         Notre Dame           22. DiPasquale, Ray (B)         Pittsburgh           24. Engram, Bryan (E)         TCL	19	56 5TH OVERALL	
1.         Davis, Art (B)         Mississippi State           2.         Krupa, Joe (T)         Purdue           3.         Taylor, Jim (C)         Baylor           4.         Murley, Dick (G)         Purdue           5.         Murakowski, Bill (B)         Purdue           6.         Taylor, Ray (B)         TCL           7.         Gaspari, Dick (C)         George Washingtor           8.         Wellman, Vere (G)         Wichite           9.         Edmonds, Wayne (G)         Notre Dame           10.         Baldacci, Lou (B)         Michigar           11.         Choice to Detroit         —           12.         Tarasovic, Phil (E)         Yale           13.         Holley, Weldon (B)         Baylor           14.         Emmons, Jim (T)         Alabame           15.         Choice to San Francisco         —           16.         Reed, Lionel (B)         Central Oklahoma State           17.         Schmitt, Bill (G)         Pittsburgh           18.         Stephans, John (B)         Holy Cross           19.         Jacobs, Jerry (G)         Florida State           20.         Glatz, Fred (E)         Pittsburgh           21.<	Rd	Player	School
2.         Krupa, Joe (T)         Purdue           3.         Taylor, Jim (C)         Baylor           4.         Murley, Dick (G)         Purdue           5.         Murakowski, Bill (B)         Purdue           6.         Taylor, Ray (B)         TCL           7.         Gaspari, Dick (C)         George Washingtor           8.         Wellman, Vere (G)         Wichite           9.         Edmonds, Wayne (G)         Notre Dame           10.         Baldacci, Lou (B)         Michigar           11.         Choice to Detroit         ————————————————————————————————————	Bonus	s Choice: Glick, Gary (B)	Colorado State
3.         Taylor, Jim (C)         Baylor           4.         Murley, Dick (G)         Purdue           5.         Murakowski, Bill (B)         Purdue           6.         Taylor, Ray (B)         TCL           7.         Gaspari, Dick (C)         George Washingtor           8.         Wellman, Vere (G)         Wichitz           9.         Edmonds, Wayne (G)         Notre Dame           10.         Baldacci, Lou (B)         Michigar           11.         Choice to Detroit         —           12.         Tarasovic, Phil (E)         Yale           13.         Holley, Weldon (B)         Baylor           14.         Emmons, Jim (T)         Alabama           15.         Choice to San Francisco         —           16.         Reed, Lionel (B)         Central Oklahoma State           17.         Schmitt, Bill (G)         Pittsburgh           18.         Stephans, John (B)         Holy Cross           19.         Jacobs, Jerry (G)         Florida State           20.         Glatz, Fred (E)         Pittsburgh           21.         Martell, Gene (T)         Notre Dame           22.         DiPasquale, Ray (B)         Pittsburgh           <		Davis, Art (B)	Mississippi State
4. Murley, Dick (G) Purdue 5. Murakowski, Bill (B) Purdue 6. Taylor, Ray (B) TCU 7. Gaspari, Dick (C) George Washingtor 8. Wellman, Vere (G) Wichite 9. Edmonds, Wayne (G) Notre Dame 10. Baldacci, Lou (B) Michigar 11. Choice to Detroit — — 12. Tarasovic, Phil (E) Yale 13. Holley, Weldon (B) Baylor 14. Emmons, Jim (T) Alabame 15. Choice to San Francisco 16. Reed, Lionel (B) Central Oklahoma State 17. Schmitt, Bill (G) Pittsburgh 18. Stephans, John (B) Holy Cross 19. Jacobs, Jerry (G) Florida State 19. Jacobs, Jerry (G) Florida State 20. Glatz, Fred (E) Pittsburgh 21. Martell, Gene (T) Notre Dame 22. DiPasquale, Ray (B) Pittsburgh 23. Neft, Pete (QB) Pittsburgh 24. Engram, Bryan (E) TCU 25. O'Dell, Bill (B) Clemson 26. Sweeney, Frank (G) Xavies 27. Benson, Buddy (B) Arkanse 28. DeGraaf, Bill (B) Cornsel	2.	Krupa, Joe (T)	Purdue
5.         Murakowski, Bill (B)         Purdue           6.         Taylor, Ray (B)         TCL           7.         Gaspari, Dick (C)         George Washingtor           8.         Wellman, Vere (G)         Wichitz           9.         Edmonds, Wayne (G)         Notre Dame           10.         Baldacci, Lou (B)         Michigar           11.         Choice to Detroit         ————————————————————————————————————	3.		Baylor
6. Taylor, Ray (B) TCL 7. Gaspari, Dick (C) George Washingtor 8. Wellman, Vere (G) Wichitz 9. Edmonds, Wayne (G) Notre Dame 10. Baldacci, Lou (B) Michigar 11. Choice to Detroit 12. Tarasovic, Phil (E) Yale 13. Holley, Weldon (B) Baylor 14. Emmons, Jim (T) Alabama 15. Choice to San Francisco 16. Reed, Lionel (B) Central Oklahoma State 17. Schmitt, Bill (G) Pittsburgh 18. Stephans, John (B) Holy Cross 19. Jacobs, Jerry (G) Florida State 20. Glatz, Fred (E) Pittsburgh 21. Martell, Gene (T) Notre Dame 22. DiPasquale, Ray (B) Pittsburgh 23. Neft, Pete (QB) Pittsburgh 24. Engram, Bryan (E) Clemsor 25. O'Dell, Bill (B) Clemsor 26. Sweeney, Frank (G) Xavies 27. Benson, Buddy (B) Arkansas 28. DeGraaf, Bill (B) Cornel	4.	Murley, Dick (G)	Purdue
7. Gaspari, Dick (C) George Washingtor  8. Wellman, Vere (G) Wichite  9. Edmonds, Wayne (G) Notre Dame  10. Baldacci, Lou (B) Michigar  11. Choice to Detroit — —  12. Tarasovic, Phil (E) Yale  13. Holley, Weldon (B) Baylon  14. Emmons, Jim (T) Alabame  15. Choice to San Francisco  16. Reed, Lionel (B) Central Oklahoma State  17. Schmitt, Bill (G) Pittsburgh  18. Stephans, John (B) Holy Cross  19. Jacobs, Jerry (G) Florida State  20. Glatz, Fred (E) Pittsburgh  21. Martell, Gene (T) Notre Dame  22. DiPasquale, Ray (B) Pittsburgh  23. Neft, Pete (QB) Pittsburgh  24. Engram, Bryan (E) TCL  25. O'Dell, Bill (B) Clemson  26. Sweeney, Frank (G) Xavies  27. Benson, Buddy (B) Arkansas  28. DeGraaf, Bill (B) Cornel	5.	Murakowski, Bill (B)	Purdue
8. Wellman, Vere (G) Wichite 9. Edmonds, Wayne (G) Notre Dame 10. Baldacci, Lou (B) Michigar 11. Choice to Detroit 12. Tarasovic, Phil (E) Yale 13. Holley, Weldon (B) Baylon 14. Emmons, Jim (T) Alabame 15. Choice to San Francisco 16. Reed, Lionel (B) Central Oklahoma State 17. Schmitt, Bill (G) Pittsburgh 18. Stephans, John (B) Holy Cross 19. Jacobs, Jerry (G) Florida State 19. Glatz, Fred (E) Pittsburgh 21. Martell, Gene (T) Notre Dame 22. DiPasquale, Ray (B) Pittsburgh 23. Neft, Pete (QB) Pittsburgh 24. Engram, Bryan (E) TCL 25. O'Dell, Bill (B) Clemsor 26. Sweeney, Frank (G) Xavies 27. Benson, Buddy (B) Arkansas 28. DeGraaf, Bill (B) Cornel	6.	Taylor, Ray (B)	TCU
9. Edmonds, Wayne (G) Notre Dame 10. Baldacci, Lou (B) Michigar 11. Choice to Detroit ————————————————————————————————————	7.	Gaspari, Dick (C)	George Washington
10.         Baldacci, Lou (B)         Michigar           11.         Choice to Detroit         —           12.         Tarasovic, Phil (E)         Yale           13.         Holley, Weldon (B)         Baylon           14.         Emmons, Jim (T)         Alabame           15.         Choice to San Francisco         —           16.         Reed, Lionel (B)         Central Oklahoma State           17.         Schmitt, Bill (G)         Pittsburg           18.         Stephans, John (B)         Holy Cross           19.         Jacobs, Jerry (G)         Florida State           20.         Glatz, Fred (E)         Pittsburg           21.         Martell, Gene (T)         Notro Dame           22.         DiPasquale, Ray (B)         Pittsburg           24.         Engram, Bryan (E)         TCL           25.         O'Dell, Bill (B)         Clemsor           26.         Sweeney, Frank (G)         Xavie           27.         Benson, Buddy (B)         Arkansas           28.         DeGraaf, Bill (B)         Cornel	8.	Wellman, Vere (G)	Wichita
11. Choice to Detroit         —           12. Tarasovic, Phil (E)         Yale           13. Holley, Weldon (B)         Baylon           14. Emmons, Jim (T)         Alabame           15. Choice to San Francisco         —           16. Reed, Lionel (B)         Central Oklahoma State           17. Schmitt, Bill (G)         Pittsburgh           18. Stephans, John (B)         Holy Cross           19. Jacobs, Jerry (G)         Florida State           20. Glatz, Fred (E)         Pittsburgh           21. Martell, Gene (T)         Notre Dame           22. DiPasquale, Ray (B)         Pittsburgh           23. Neft, Pete (QB)         Pittsburgh           24. Engram, Bryan (E)         TCL           25. O'Dell, Bill (B)         Clemsor           26. Sweeney, Frank (G)         Xaviet           27. Benson, Buddy (B)         Arkansas           28. DeGraaf, Bill (B)         Cornel	9.	Edmonds, Wayne (G)	Notre Dame
12.         Tarasovic, Phil (E)         Yale           13.         Holley, Weldon (B)         Baylor           14.         Emmons, Jim (T)         Alabama           15.         Choice to San Francisco         —           16.         Reed, Lionel (B)         Central Oklahoma State           17.         Schmitt, Bill (G)         Pittsburgh           18.         Stephans, John (B)         Holy Cross           19.         Jacobs, Jerry (G)         Florida State           20.         Glatz, Fred (E)         Pittsburgh           21.         Martell, Gene (T)         Notre Dame           22.         DiPasquale, Ray (B)         Pittsburgh           23.         Neft, Pete (QB)         Pittsburgh           24.         Engram, Bryan (E)         TCL           25.         O'Dell, Bill (B)         Clemsor           26.         Sweeney, Frank (G)         Xavies           27.         Benson, Buddy (B)         Arkansas           28.         DeGraaf, Bill (B)         Cornel	10.	Baldacci, Lou (B)	Michigan
13.         Holley, Weldon (B)         Baylor           14.         Emmons, Jim (T)         Alabame           15.         Choice to San Francisco         ————————————————————————————————————	11.	Choice to Detroit	_
14.         Emmons, Jim (T)         Alabama           15.         Choice to San Francisco         —           16.         Reed, Lionel (B)         Central Oklahoma State           17.         Schmitt, Bill (G)         Pittsburgh           18.         Stephans, John (B)         Holy Cross           19.         Jacobs, Jerry (G)         Florida State           20.         Glatz, Fred (E)         Pittsburgh           21.         Martell, Gene (T)         Notre Dame           22.         DiPasquale, Ray (B)         Pittsburgh           23.         Neft, Pete (QB)         Pittsburgh           24.         Engram, Bryan (E)         TCL           25.         O'Dell, Bill (B)         Clemsor           26.         Sweeney, Frank (G)         Xavie           27.         Benson, Buddy (B)         Arkansas           28.         DeGraaf, Bill (B)         Cornel	12.	Tarasovic, Phil (E)	Yale
15.         Choice to San Francisco           16.         Reed, Lionel (B)         Central Oklahoma State           17.         Schmitt, Bill (G)         Pittsburgh           18.         Stephans, John (B)         Holy Cross           19.         Jacobs, Jerry (G)         Florida State           20.         Glatz, Fred (E)         Pittsburgh           21.         Martell, Gene (T)         Notre Dame           22.         DiPasquale, Ray (B)         Pittsburgh           23.         Neft, Pete (QB)         Pittsburgh           24.         Engram, Bryan (E)         TCL           25.         O'Dell, Bill (B)         Clemsor           26.         Sweeney, Frank (G)         Xavies           27.         Benson, Buddy (B)         Arkansas           28.         DeGraaf, Bill (B)         Cornel	13.	Holley, Weldon (B)	Baylor
16. Reed, Lionel (B)         Central Oklahoma State           17. Schmitt, Bill (G)         Pittsburgh           18. Stephans, John (B)         Holy Cross           19. Jacobs, Jerry (G)         Florida State           20. Glatz, Fred (E)         Pittsburgh           21. Martell, Gene (T)         Notre Dame           22. DiPasquale, Ray (B)         Pittsburgh           23. Neft, Pete (QB)         Pittsburgh           24. Engram, Bryan (E)         TCL           25. O'Dell, Bill (B)         Clemsor           26. Sweeney, Frank (G)         Xavie           27. Benson, Buddy (B)         Arkansas           28. DeGraaf, Bill (B)         Cornel	14.	Emmons, Jim (T)	Alabama
17.         Schmitt, Bill (G)         Pittsburgh           18.         Stephans, John (B)         Holy Cross           19.         Jacobs, Jerry (G)         Florida State           20.         Glatz, Fred (E)         Pittsburgh           21.         Martell, Gene (T)         Notre Dame           22.         DiPasquale, Ray (B)         Pittsburgh           23.         Neft, Pete (QB)         Pittsburgh           24.         Engram, Bryan (E)         TCL           25.         O'Dell, Bill (B)         Clemsor           26.         Sweeney, Frank (G)         Xaviet           27.         Benson, Buddy (B)         Arkansas           28.         DeGraaf, Bill (B)         Cornel	15.	Choice to San Francisco	_
18. Stephans, John (B)         Holy Cross           19. Jacobs, Jerry (G)         Florida State           20. Glatz, Fred (E)         Pittsburgh           21. Martell, Gene (T)         Notre Dame           22. DiPasquale, Ray (B)         Pittsburgh           23. Neft, Pete (QB)         Pittsburgh           24. Engram, Bryan (E)         TCL           25. O'Dell, Bill (B)         Clemsor           26. Sweeney, Frank (G)         Xavie           27. Benson, Buddy (B)         Arkansas           28. DeGraaf, Bill (B)         Cornel	16.	Reed, Lionel (B)	Central Oklahoma State
19. Jacobs, Jerry (G)       Florida State         20. Glatz, Fred (E)       Pittsburgh         21. Martell, Gene (T)       Notre Dame         22. DiPasquale, Ray (B)       Pittsburgh         23. Neft, Pete (QB)       Pittsburgh         24. Ergram, Bryan (E)       TCL         25. O'Dell, Bill (B)       Clemsor         26. Sweeney, Frank (G)       Xavie         27. Benson, Buddy (B)       Arkansas         28. DeGraaf, Bill (B)       Cornel	17.	Schmitt, Bill (G)	Pittsburgh
20.         Glatz, Fred (E)         Pittsburgh           21.         Martell, Gene (T)         Notre Dame           22.         DiPasquale, Ray (B)         Pittsburgh           23.         Neft, Pete (QB)         Pittsburgh           24.         Engram, Bryan (E)         TCL           25.         O'Dell, Bill (B)         Clemsor           26.         Sweeney, Frank (G)         Xavier           27.         Benson, Buddy (B)         Arkansas           28.         DeGraaf, Bill (B)         Cornel	18.	Stephans, John (B)	Holy Cross
21.         Martell, Gene (T)         Notre Dame           22.         DiPasquale, Ray (B)         Pittsburgh           23.         Neft, Pete (QB)         Pittsburgh           24.         Engram, Bryan (E)         TCL           25.         O'Dell, Bill (B)         Clemsor           26.         Sweeney, Frank (G)         Xavie           27.         Benson, Buddy (B)         Arkansas           28.         DeGraaf, Bill (B)         Cornel	19.	Jacobs, Jerry (G)	Florida State
22.         DiPasquale, Ray (B)         Pittsburgh           23.         Neft, Pete (QB)         Pittsburgh           24.         Engram, Bryan (E)         TCL           25.         O'Dell, Bill (B)         Clemsor           26.         Sweeney, Frank (G)         Xavie           27.         Benson, Buddy (B)         Arkansas           28.         DeGraaf, Bill (B)         Cornel	20.	Glatz, Fred (E)	Pittsburgh
23.       Neft, Pete (QB)       Pittsburgh         24.       Engram, Bryan (E)       TCL         25.       O'Dell, Bill (B)       Clemsor         26.       Sweeney, Frank (G)       Xaviet         27.       Benson, Buddy (B)       Arkansas         28.       DeGraaf, Bill (B)       Cornel	21.	Martell, Gene (T)	Notre Dame
24. Engram, Bryan (E)     TCL       25. O'Dell, Bill (B)     Clemsor       26. Sweeney, Frank (G)     Xavier       27. Benson, Buddy (B)     Arkansas       28. DeGraaf, Bill (B)     Cornel	22.	DiPasquale, Ray (B)	Pittsburgh
25.         O'Dell, Bill (B)         Clemsor           26.         Sweeney, Frank (G)         Xavie           27.         Benson, Buddy (B)         Arkansas           28.         DeGraaf, Bill (B)         Cornel	23.	Neft, Pete (QB)	Pittsburgh
26.         Sweeney, Frank (G)         Xavier           27.         Benson, Buddy (B)         Arkansas           28.         DeGraaf, Bill (B)         Cornel	24.	Engram, Bryan (E)	TCU
27. Benson, Buddy (B)         Arkansas           28. DeGraaf, Bill (B)         Cornel	25.	O'Dell, Bill (B)	Clemson
28. DeGraaf, Bill (B) Cornel	26.	Sweeney, Frank (G)	Xavier
	27.	Benson, Buddy (B)	Arkansas
29. Thompson, Wes (T) Alabama	28.	DeGraaf, Bill (B)	Cornell
	29.	Thompson, Wes (T)	Alabama

19	1954 7TH OVERALL		
Rd	Player	School	
1.	Lattner, John (B)	Notre Dame	
2.	Stark, Pat (B)	Syracuse	
3.	Miner, Tom (E)	Tulsa	
4.	Choice to Los Angeles	_	
5.	Choice to San Francisco	_	
6.	Pepper, Laurin (B)	Mississippi Southern	
7.	O'Brien, Jack (E)	Florida	
8.	Cameron, Paul (B)	UCLA	
9.	Zombeck, Joe (E)	Pittsburgh	
10.	Fisher, Bob (T)	Tennessee	
11.	Cimarolli, Lou (B)	Pittsburgh	
12.	Fritz, Don (E)	Cincinnati	
13.	Lattimer, Charley (C)	Maryland	
14.	Bradford, Roger (E)	Waynesburg & Duquesne	
15.	Drake, Tom (G)	Chattanooga	
16.	Krol, Cas (T)	Detroit	
17.	Fulwyler, Joe (C)	Oregon State	
18.	Penza, Don (E)	Notre Dame	
19.	Rydalch, Don (B)	Utah	
20.	Prender, Fred (B)	West Chester State	
21.	Tassotti, Dan (T)	Miami (Fla.)	
22.	Lapsley, John (G)	Northeastern	
23.	Pascarella, Joe (T)	Penn State	
24.	Flangagan, Jack (E)	Detroit	
25.	Barron, Jim (T)	Mississippi State & Tulsa	
26.	Varaitis, Joe (B)	Penn	
27.	Yewcic, Tom (B)	Michigan State	
28.	Bush Joe (G)	Notre Dame	
29.	Fagan, Joe (T)	John Carroll	
30.	Sweatte, Juel (B)	Oklahoma	

Rd	Player	School
1.	Varrichione, Frank (T)	Notre Dame
2.	Choice to Los Angeles	_
3.	Bernet, Ed (E)	SMU
4.	Broussard, Fred (C)	Texas A & M &
		Northwestern Louisiana
5.	Mason, George (T)	Alabama
6.	Harkey, Lem (B)	Emporia
7.	Reeve, Hal (T)	Oregon
8.	Choice to Detroit	_
9.	Unitas, John (QB)	Louisville
10.	Boyle, Terry (T)	Cincinnat
11.	Eaton, Vic (QB)	Missour
12.	Cooke, Jim (E)	Lincoln (Pa.)
13.	Whitmer, Jim (B)	Purdue
14.	Byrne, John (G)	John Carrol
15.	Duckett, Ellis (B)	Michigan State
16.	Vincent, Frank (C)	Glenville State (W. Va.)
17.	Merchant, Ed (B)	Miami (Ohio
18.	Maier, George (G)	Marshal
19.	Smith Ed (B)	Texas Southern
20.	Matykiewicz, Lou (E)	lowa
21.	Phenix, Rees (T)	Georgia Tech
22.	McCabe, Richie (B)	Pittsburgh
23.	Holz, Gordy (T)	Minnesota
24.	Mayock, Mike (E)	Villanova
25.	Bull, Charlie (G)	Missour
26.	Soltau, Jim (E)	Minnesota
27.	Sanford, Bill (B)	Hofstra
28.	Williams, Dave (G)	Ohio State
29.	Sinclair, Bernie (E)	Texas A & N
30.	Caruzzi, Jim (B)	Marquette

195	3 5TH OVERALL	
Rd	Player	School
1.	Marchibroda, Ted (QB)	Detroit & St. Bonaventure
2.	Johnson, John Henry (B)	St. Marys (Cal.) & Arizona State
3.	Matuszak, Marv (LB)	Tulsa
4.	Colteryann, Lloyd (E)	Maryland
5.	Gaona, Bob (T)	Wake Forest
6.	Barton, Tom (G)	Clemson
7.	Alderton, John (E)	Maryland
8.	Perry, Lowell (E)	Michigan
9.	Sarnese, Pat (T)	Temple
10.	Holohan, Frank (T)	Tennessee
11.	Choice to Chicago Bears	_
12.	Robertson, Jerry (B)	Kansas
13.	Davis, Leo (E)	Bradley
14.	Montgomery, Charley (T)	Mississippi
15.	O'Neill, Bob (E)	Notre Dame
16.	Zachary, John (B)	Miami (Ohio)
17.	Quinn, Reed, (B)	Florida
18.	Holben, Carl (T)	Duke
19.	Williams, John (B)	Louisville
20.	Hayley, Will Lee (E)	Auburn
21.	Earley, Don (G)	South Carolina
22.	O'Connor, Ed (T)	Maryland
23.	Correll, Ray (G)	Kentucky
24.	Schneidenbach, Bob (B)	Miami (Fla.)
25.	Hampel, Vic (E)	Houston
26.	McLairen, Jack (E)	Bethune-Cookman
27.	Delaney, Jack (B)	Cincinnati
28.	Cimini, Joe (T)	Mississippi State
29.	Massaro, Art (B)	W & J
30.	Tepe, Lou (C)	Duke

19	52 6TH OVERALL	
Rd	Player	School
1.	Modzelewski, Ed (B)	Maryland
2.	Tarasovic, George (C)	LSII
3.	Wadiak, Steve (B)	South Carolina
4.	Gearding, Jack (T)	Xavier
5.	Choice to Chicago Bears	
6.	Choice to Los Angeles	_
7.	Hipps, Claude (B)	Georgia
8.	Choice to Chicago Bears	
9.	Payne, Herky (B)	Tennessee
10.	Gilmartin, George (B)	Xavier
11.	Spinks, Jack (B)	Alcorn A & M
12.	McFadden, Marv (T)	Michigan State
13.	Flood, Dave (B)	Notre Dame
14.	Davis, June (G)	Texas
15.	Pivirotto, Dick (B)	Princeton
16.	Ladygo, Pete (G)	Maryland
17.	Smithwick, Pat (E)	St. Norberts
18.	MacDonald, Andy (B)	Cen. Michigan
19.	Kerkorian, Gary (QB)	Stanford
20.	Simeone, Dan (T)	Villanova
21.	Babcock, Harry (E)	Georgia
22.	Byrne, Bob (B)	Montana State
23.	Pollock, Vic (B)	Army
24.	Bestwick, Bob (QB)	Pittsburgh
25.	Robinson, Bill (B)	Lincoln (Mo.)
26.	Wilson, Bobby (B)	Alabama
27.	Doyle, Skip (B)	Ohio State
28.	Hanifan, Jerry (B)	St. Bonaventure
29.	Warriner, Chris (E)	Pittsburgh
30.	Kissell, Ed (B)	Wake Forest

1950 8TH OVERALL		
Rd	Player	School
1.	Chandnois, Lynn (B)	Michigan State
2.	Stautner, Ernie (T)	Boston College
3.	Hughes, George (G)	William & Mary
4.	Choice to Chicago Bears	_
5.	Allen, Lou (T)	Duke
6.	Mattson, Ed (B)	Trinity (Texas)
7.	Smith, Truett (B)	Mississippi State & Wyoming
8.	Rogel, Fran (B)	Penn State
9.	Druen, Max (T)	Tulane
10.	Choice to Chicago Cards	_
11.	Williams, Charley (E)	Sam Houston State
12.	Choice to Chicago Cards	_
13.	Norton, Negley (T)	Penn State
14.	Kynes, Jim (C)	Florida
15.	Russell, Harry (B)	San Jose State
16.	Barkouskie, Bernie (G)	Pittsburgh
17.	Bodine, Al (B)	Georgia
18.	Powell, Kenneth (E)	North Carolina
19.	Gaul, Frank (T)	Notre Dame
20.	DeNoia, Mike (B)	Scranton
21.	Tomlinson, Dick (G)	Kansas
22.	Burak, Stan (B)	George Washington
23.	Kersulis, Walt (E)	Illinois
24.	Weaver, John (G)	Miami (Ohio)
25.	Numbers, Bob (C)	Lehigh
26.	Vaccaro, Nick (B)	Florida
27.	Kreiser, Elmer (E)	Bloomsburg State
28.	Diehl, Jerry (B)	Idaho
29.	DePasqua, Carl (B)	Pittsburgh
30.	Hudak, Ed (T)	Notre Dame

1951 9TH OVERALL		
Rd	Player	School
1.	Avinger, Clarence (B)	Alabama
2.	Ortmann, Chuck (B)	Michigan
3.	Sulima, George (E)	Boston University
4.	French, Barry (T)	Purdue
5.	Sampson, Floyd (B)	McMurry
6.	Dodrill, Dale (G)	Colorado A & M
7.	Mathews, Ray (B)	Clemson
8.	Minarik, Hank (E)	Mlchigan State
9.	Schweder, John (G)	Penn
10.	Salata, Paul (E)	Southern California
11.	McCutcheon, Joe (G)	Washington & Lee
12.	Brandt, Jim (B)	St. Thomas (Minn.)
13.	Szabo, Bill (T)	Bucknell
14.	Mizerany, Mike (G)	Alabama
15.	Webb, Clay (B)	Kentucky
16.	Oberg, Lambert (C)	Trinity (Conn.)
17.	Ghelmann, Ted (T)	William & Mary
18.	Field, Pat (B)	Georgia
19.	Pavilkowski, Bill (B)	Boston University
20.	Donnelly, Tom (T)	Holy Cross
21.	Cheatham, Ernie (T)	Loyola (Cal.)
22.	Hendley, Dick (B)	Clemson
23.	Minor, Joe (E)	John Carroll
24.	Alois, Art (C)	San Francisco
25.	Calvin, Tommy (B)	Alabama
26.	Pearman, Bill (G)	Tennessee
27.	Radcliffe, Bob (B)	Wisconsin
28.	Hansen, Howie (B)	UCLA
29.	Smith, Fred (E)	Tulsa
30.	Gruble, John (E)	Tennessee

1949 GTH OVERALL			
Rd	Player	School	
1.	Gage, Bobby (B)	Clemson	
2.	Davis, Harper (B)	Mississippi State	
3.	Walsh, Bill (C)	Notre Dame	
4.	Geri, Joe (B)	Georgia	
5.	Long, Bill (E)	Oklahoma A & M	
6.	Brightwell, Doug (C)	TCU	
7.	Talarico, Bill (B)	Penn	
8.	Brown, George (G)	TCU	
9.	Breenan, Tom (T)	Boston College	
10.	Hood, Bob (E)	Alabama	
11.	Sanders, AI (C)	Mississippi Southern	
12.	Finks, Jimmy (B)	Tulsa	
13.	Walston, R.R.(G)	North Texas State	
14.	Moon, Dave (B)	SMU	
15.	Sobczak, Ed (E)	Michigan	
16.	Snell, Denvard (T)	Auburn	
17.	Kissell, Veto (B)	Holy Cross	
18.	Shipman, Clint (T)	East Texas State	
19.	McBridge, Jack (E)	Rice	
20.	Mann, Ben (G)	Mississippi	
21.	Jackura, Joe (C)	Georgia	
22.	Johnson, Lloyd (B)	West Texas State	
23.	Owens, Jim (E)	Oklahoma	
24.	Snowden, Ivan (T)	Texas A & I	
25.	Goff, Bobby (B)	Texas A & M	

194	8 9TH OVERALL	
Rd	Player	School
1.	Edwards, Dan (E)	Georgia
2.	Nuzum, Jerry (B)	New Mexico A & M
3.	Wozniak, John (G)	Alabama
4.	Gasparella, Joe (QB)	Notre Dame
5.	Luongo, Bill (B)	Penn
6.	Cooper, Jim (C)	North Texas State
7.	Ryan, Ed (E)	St. Mary's (Cal.)
8.	Deranek, Dick (B)	Indiana
9.	Redfield, Paul (T)	Colgate
10.	Papach, George (B)	Purdue
11.	Finical, Tom (E)	Princeton
12.	Lane, Clayton (T)	New Hampshire
13.	Mazuca, Dick (G)	Canisius
14.	McPeak, Bill (E)	Pittsburgh
15.	Messoline, Frank (B)	Scranton
16.	Lane, Tom (T)	Muhlenburg
17.	Barbolak, Pete (T)	Purdue
18.	Folger, Fred (B)	Duke
19.	Snyder, Charley (T)	Marshall
20.	Stevens, Tally (E)	Utah
21.	Norman, Dike (C)	Washington & Lee
22.	Simmons, Floyd (B)	Notre Dame
23.	Hausser, Paul (T)	Wichita
24.	Ramsey, Bob (B)	SMU
25.	Whitlow, Felton (T)	North Texas State
26.	Bowen, Dinky (B)	Georgia Tech
27.	Gibron, Abe (G)	Purdue
28.	Hilkene, Bruce (T)	Michigan
29.	Zuchowski, Ted (T)	Toledo
30.	DeMatteo, Tony (B)	Pittsburgh

1946 3RD OVERALL			
Rd	Player	School	
1.	Blanchard, Doc (B)	Army	
2.	Clark, George (B)	Duke	
3.	Rowe, Harmond (B)	Baylor & San Francisco	
4.	Tepsic, Joe (B)	Penn State	
5.	Seiferling, Jack (B)	Utah State	
6.	Woods, Marion (G)	Clemson	
7.	Reinhardt, Tom (T)	Minnesota	
8.	Ponsetto, Joe (B)	Michigan	
9.	Evans, Bob (B)	Penn	
10.	Bonwell, Mel (B)	Central Iowa	
11.	Holloway, Doc (G)	William & Mary	
12.	Owen, Carroll (B)	Catawba	
13.	Poppin, George (T)	New Mexico	
14.	McCain, Bob (E)	Mississippi	
15.	Tallchief, Tom (T)	Oklahoma	
16.	Perl, Al (B)	Youngstown & Georgia	
17.	Lopez, Russ (C)	West Virginia	
18.	Garrison, Charles (G)	Wake Forest	
19.	Cloud, Bill (T)	Temple	
20.	Garbinski, Mike, (B)	Penn State	
21.	Loiacano, Charley (C)	Lafayette	
22.	Johnson, George (T)	Pittsburgh	
23.	Leitheiser, Bill (G)	Duke	
24.	Adams, Roger (C)	Florida	
25.	Verkins, Bob (B)	Tulsa	
26.	Castle Clarence (B)	Mississippi	
27.	Marino, Marchi (T)	Penn State	
28.	Hansen, Bob (E)	UCLA	
29.	Graves, Larry (T)	Newberry	
30.	Bruce, Gall (E)	Washington	

194	17 5TH OVERALL	
Rd	Player	School
1.	Bechtol, Hub (E)	Texas
2.	Mastrangelo, John (G)	Notre Dame
3.	Wydo, Frank (T)	Cornell
4.	Aschenbrenner, Frank (B)	Northwestern
5.	Meeks, Bryant (C)	South Carolina
6.	Shipkey, Jerry (B)	UCLA
7.	Vander Clute, Bert (G)	Wesleyan
8.	Gibson, Paul (E)	North Carolina State
9.	Medd, Jack (C)	Wesleyan
10.	Fitch, Jack (B)	North Carolina
11.	Parseghian, Ara (B)	Miami (Ohio)
12.	Moore, Bill (T)	Penn State
13.	Bruno, Larry (B)	Geneva
14.	Jenkins, Ralph (C)	Clemson
15.	Nickel, Elbie (E)	Cincinnati
16.	Cregar, Bill (C)	Holy Cross
17.	Mulready, Jerry (B)	North Dakota State
18.	Smith, Warren (T)	Kansas Wesleyan
19.	Hamilton, Fred (T)	Vanderbilt
20.	Taylor, Fred (E)	TCU
21.	Bushmaier, Binks (B)	Vanderbilt
22.	Davis, Paul (B)	Otterbein
23.	Kalminar, Tommy (B)	Pitt & Nevada
24.	Mohr, Don (E)	Baldwin-Wallace
25.	Young, Art (G)	Dartmouth
26.	Sazio, Ralph (T)	William & Mary
27.	Pitzer, Dick (E)	Army
28.	Stalloni, Tom (T)	Delaware
29.	DiFrancesca, Vince (G)	Northwestern
30.	Lahr, Warren (B)	Western Reserve

1945 2ND OVERALL			
Rd	Player	School	
1.	Duhart, Paul (B)	Florida	
2.	Dugger, Jack (E)	Ohio State	
3.	Dellastatious, Bill (B)	Missouri	
4.	Adamas, Roger (C)	Florida	
5.	Mehelich, Chuck (E)	Duquesne	
6.	Browning, Greg (E)	Denver	
7.	Wolak, Mike (B)	Duquesne	
8.	Hughes, Tom (T)	Purdue & Missouri	
9.	Pense, Leon (B)	Arkansas	
10.	Brandau, Art (C)	Tennessee	
11.	Ball, Ray (B)	Holy Cross	
12.	Basilone, Frank (B)	Duquesne	
13.	Monahan, John (E)	Dartmouth	
14.	Odelli, Mel (B)	Duquesne	
15.	Choice to Chicago Bears	_	
16.	Ungles, Jim (B)	Kansas State	
17.	Itzel, John (B)	Pittsburgh	
18.	Wizbicki, Alex (B)	Holy Cross	
19.	Landrigan, Jim (T)	Holy Cross & Dartmouth	
20.	Lilienthal, Bill (T)	Villanova	
21.	Price, Art (B)	Rutgers	
22.	Malmberg, Don (B)	UCLA	
23.	Hartwell, Everette (E)	Auburn	
24.	Cain, Ed (B)	Rice	
25.	Carlaccini, Angelo (B)	Pittsburgh	
26.	Burns, Ed (B)	Boston College	
27.	Stough, Glen (T)	Duke	
28.	Marsh, Jim (T)	Oklahoma A & M	
29.	Grant, Ralph (B)	Bucknell	
30.	Kondria, John (T)	St. Vincent	

School

Virginia

Sam Houston

Temple Brigham Young

Duquesne

Wake Forest

Colorado

## Steelers All-Time Draft Picks

19	44 10TH OVERALL	
Rd	Player	School
1.	Podesto, Johnny (B)	St. Mary's (Cal.)
2.	Odell, Bob (B)	Penn
3.	Gantt, Bob (E)	Duke
4.	McCaffray, Art (T)	Santa Clara & College of Pacific
5.	Owen, George (G)	Wake Forest
6.	Savage, Dan (B)	Brown
7.	Freitas, Jesse (B)	Santa Clara
8.	Titus, George (C)	Holy Cross
9.	Stofko, Ed (B)	St. Francis
10.	Jansante, Val (E)	Duquesne
11.	Buda, Carl (G)	Tulsa
12.	Gray, Sam (E)	Tulsa
13.	Longacre, Bob (B)	William & Mary
14.	Zetty, Les (E)	Muhlenberg
15.	Myers, Jim (G)	Tennessee
16.	Gottlieb, Joe (B)	Duquesne
17.	Davis, Hugh (B)	Michigan State
18.	Sullivan, Bill (E)	Villanova
19.	Woodside, Jimmy (C)	Temple
20.	Miller, Bill (B)	Penn
21.	Lawson, Bob (E)	Holy Cross
22.	Caver, Hank (B)	Presbyterian
23.	Carter, Paul (T)	Michigan State
24.	Holben, Dick (T)	Muhlenberg
25.	Tippee, Howard (B)	Iowa State
26.	Malmberg, Charley (T)	Rice
27.	Ashbaugh, Russ (B)	Notre Dame
28.	Petroski, Pat (G)	Miami (Fla.)
29.	Tosti, Joe (E)	Scranton
30.	Seelinger, Len (B)	Wisconsin

1949 / IN OVERALL		
Rd	Player	
1.	Daley, Bill (B)	
_	December 1 (F)	

7TU NVEDALI

2.	Russell, Jack (E)	Baylor
3.	Connolly, Harry (B)	Boston College
4.	Sossamon, Lou (C)	South Carolina
5.	Ratto, AI (C)	St.Mary's (Cal.)
6.	Curry, Ray (E)	St.Mary's (Cal.)
7.	Murphy, Ed (E)	Holy Cross
8.	Dwelle, Dick (B)	Rice
9.	Wukits, Al (C)	Duquesne
10.	Repko, Joe (T)	Boston College
11.	Boltrek, Pete (T)	North Carolina State
12.	Shiekman, Mort (G)	Penn
13.	Crain, Milt (B)	Baylor
14.	Kielbasa, Max (B)	Duquesne
15.	Skorich, Nick (G)	Cincinnati
16.	Field, Jackie (B)	Texas
17.	Bucek, Felix (G)	Texas A & M
18.	Welsh, Johnny (B)	Penn
19.	Compagno, Tony (B)	St.Mary's (Cal.)
20.	Zapalac, Willie (B)	Texas A & M
21.	Bain, George (T)	Oregon State
22.	Wynne, Clay (T)	Arkansas
23.	Cibulas, Joe (T)	Duquesne
24.	Yambrick, Bill (C)	Western Michigan
25.	Freeman, Jack (G)	Texas
26.	Goode, Joe (B)	Duquesne
27.	Durishan, Jack (T)	Pittsburgh

### 1942 1ST OVERALL 1. Dudley, Bill (B)

2.	Martin, Vern (B)	Texas
3.	Casanega, Ken(B)	Santa Clara
4.	Kutner, Mal (E)	Texas
5.	Sandig, Curt (B)	St.Mary's (Tex.)
6.	Greene, Charley (T)	Tulsa
7.	Butler, Johnny (B)	Tennessee
8.	Spendlove, Floyd (T)	Utah
9.	Chase, Rayburn (B)	Missouri
10.	Steele, Ernie (B)	Washington
11.	Wood, Thornley (B)	Columbia
12.	Roach, Bill (E)	TCU
13.	Holt, Wayne (G)	Tulsa
14.	Mosher, Clure (C)	Louisville

# Kapriva, Frank (G) 1941 3RD OVERALL

Law, Hubbard (B)

Tomasic, Andy (B)

Rokisky, John (E)

Jenkins, Ray (B)

Chamberlain, Garth (T)

15.

16.

17.

18.

19.

20.

School Minnesota

Rd	Player	School	
1.	Gladchuk, Chet (C)	Boston College	
2.	Knolla, Johnny (B) Crei		
3.	Ringgold, Jim (B)	Wake Forest	
4.	Sears, Vic (T)	Oregon State	
5.	Suffridge, Bob (G)	Tennessee	
6.	Robert, Jim (C)	Marshall	
7.	Elrod, Ervin (E)	Mississippi State	
8.	Fritz, Ralph (G)	Michigan	
9.	Uremovich, Emil (T)	Indiana	
10.	Severin, Paul (E)	North Carolina	
11.	Cotton, Russ (B)	Texas Mines	
12.	Goree, J.W. (G)	LSU	
13.	Eibner, John (T)	Kentucky	
14.	McAfee, Wes (B)	Duke	
15.	Fox, Terry (B)	Miami (Fla.)	
16.	Cornwall, Bill (T)	Furman	
17.	Kerr, George (G)	Boston College	
18.	Bjorcklund, Bob (E)	Minnesota	
19.	Castiglia, Jim (B)	Georgetown	
20.	Landsberg, Mort (B)	Cornell	

## 40 3RD OVERALL

1940 JRD OVERALL						
Rd	Player	School				
1.	Eakin, Kay (B)	Arkansas				
2.	Wenzel, Ralph (E)	Tulane				
3.	Kiick, George (B)	Bucknell				
4.	Ivy, Frank (E)	Oklahoma				
5.	Goff, Clark (T)	Florida				
6.	Bykowski, Frank (G)	Purdue				
7.	Cignetti, Pete (B)	Boston College				
8.	Nery, Carl (G)	Duquesne				
9.	Boisseau, Dick (T)	Washington & Lee				
10.	Shu, Paul (B)	VMI				
11.	Cox, Cary (C)	Alabama				
12.	Pirro, Rocco (B)	Catholic				
13.	Noppenberg, John (B)	Miami (Fla.)				
14.	Stublar, Nick (T)	Santa Clara				
15.	McCarthy, Ray (B)	Santa Clara				
16.	Gajecki, Leon (C)	Penn State				
17.	Sullivan, Mike (E)	North Carolina State				
18.	Daly, Seaton (T)	Gonzaga				
19.	Harvey, Thad (T)	Notre Dame				
20.	Katzenstein, Marvin (T)	Colorado Mines				

28.

29.

30.

Lobpries, Fritz (G)

Jones, Art (B)

Ruman, Bob (B)

Texas

Haverford

Arizona

1939 2ND OVERALL					
Rd	Player	School			
1.	Choice to Chicago Bears	_			
2.	Choice to Brooklyn	_			
3.	Patterson, Bill (B)	Baylor			
4.	McCullough, Hugh (B)	Oklahoma			
5.	Wheeler, Ernie (B)	North Dakota State			
6.	Boyd, Sam (E)	Baylor			
7.	Palumbo, Eddie (B)	Detroit			
8.	Nelson, Ole (E)	Michigan State			
9.	Petro, Steve (G)	Pittsburgh			
10.	Lee, Jack (B)	Carnegie Tech			
11.	Tomasetti, Lou (B)	Bucknell			
12.	Cochran, Denny (B)	St. Louis			
13.	Hoffman, Fabian (E)	Pittsburgh			
14.	Clary, Ed (B)	South Carolina			
15.	Tosi, John (C)	Niagara			
16.	Lezouski, Al (G)	Pittsburgh			
17.	Longhi, Ed (C)	Notre Dame			
18.	Shrik, Dave (E)	Kansas			
19.	Peters, Frank (E)	Washington			
20.	Sheldrake, Tom (E)	Washington			

1938 4TH OVERALL							
Rd	Player	School					
1a.	White, Byron (B)	Colorado					
1b.	Filchock, Frankie (B)	Indiana					
2a.	Choice to New York	_					
2b.	Choice to Detroit	_					
3.	Midler, Lou (T)	Minnesota					
4.	Platukis, George (E)	Duquesne					
5.	King, Ray (E)	Minnesota					
6.	Burnette, Tom (B)	North Carolina					
7.	McDonough, Paul (E)	Utah					
8.	McCarty, Pat (C)	Notre Dame					
9.	Choice to Cleveland	_					
10.	Choice to Chicago Cards	_					

1937 5TH OVERALL						
Rd	Player	Schoo				
1.	Basrak, Mike (C)	Duquesne				
2.	Finley, Bob (B)	SML				
3.	Breeden, Bill (E)	Oklahoma				
4.	Hewes, Bo (B)	Oklahoma				
5.	Frye, Jack (B)	Missour				
6.	Roach, Walt (E)	TCL				
7.	Haines, Byron (E)	Washingtor				
8.	Kordick, Marty (G)	St. Mary's (Cal.)				
9.	Patanelli, Matt (E)	Michigan				
10.	Nevers, Stan (T)	Kentucky				
	Rd 1. 2. 3. 4. 5. 6. 7. 8. 9.	Rd         Player           1.         Basrak, Mike (C)           2.         Finley, Bob (B)           3.         Breeden, Bill (E)           4.         Hewes, Bo (B)           5.         Frye, Jack (B)           6.         Roach, Walt (E)           7.         Haines, Byron (E)           8.         Kordick, Marty (G)           9.         Patanelli, Matt (E)				

19:	36 3RD OVERALL	
Rd	Player	School
1.	Shakespeare, Bill (B)	Notre Dame
2.	Barnum, Len (B)	West Virginia Wesleyan
3.	Grayson, Bobby (B)	Stanford
4.	Spain, Truman(T)	SMU
5.	Sandefur, Wayne (B)	Purdue
6.	Orr, Maurice (T)	SMU
7.	Peters, Marty (E)	Notre Dame
8.	Karpowich, Ed (T)	Catholic
9.	Meglen, Joe (B)	Georgetown

School	Diam	School	Diameter	School	Diamo	Cabaal	
	Players		Players		Players		Play
Pittsburgh	46	Colorado State	6	Hardin-Simmons	2	Furman	
Notre Dame	36	St. Mary's (CA)	6	Hawaii	2	Geneva	
enn State	27	Texas A&M-Commerce	6	Hofstra	2	Glenville State	
lorida	24	Texas Tech	6	Indiana State	2	Gonzaga	
urdue	23	Villanova	6	Iowa State	2	Haverford College	
hio State	22	Arizona	5	Lehigh	2	Hillsdale	
lichigan	21	Fresno State	5	Los Angeles State	2	Howard Payne	
lichigan State	21	Idaho	5	Louisiana-Lafayette	2	Idaho State	
ennessee	19	Kent State	5	Louisiana-Monroe	2	Illinois State	
ieorgia	18	Rutgers	5	Marquette	2	Indiana (PA)	
aylor	17	San Diego State	5	McMurry (TX)	2	Jacksonville State	
lemson	17	Santa Clara	5	Memphis	2	Kansas-Wesleyan	
fiami (FL)	17	Southern Mississippi	5	Montana State	2	Lafayette	
labama	16	Texas Southern	5	Nevada	2	Langston	
klahoma	16	Tulane	5	New Mexico State	2	Lenoir-Rhyne	
exas	16	Virginia Tech	5	Northeastern	2	Liberty	
exas Iinnesota				Northern Illinois			
III II I COOLG	15	Wichita State	5	1101 (110111 111111010	2	Lincoln (MO)	
ebraska	15	Wyoming	5	Northwestern State (LA)		Lincoln (PA)	
lashington	15	Arkansas State	4	Princeton	2	Long Beach State	
rkansas	14	Bucknell	4	Rhode Island	2	Loyola Marymount	
oston College	14	California	4	San Francisco	2	Maine	
uquesne	14	Central Michigan	4	St. Bonaventure	2	Maryland East. Shore	
Maryland	14	Florida A&M	4	St. Thomas	2	McNeese State	
Missouri	14	Jackson State	4	Texas-El Paso	2	Missouri Valley	
ICLA	14	Louisiana Tech	4	Toledo	2	Navy	
entucky	13	Massachusetts	4	Trinity (TX)	2	New Hampshire	
ISC			4		2		
	13	Nevada-Las Vegas		University of Pacific		New Mexico Highlands	
/isconsin	13	Northwestern	4	Virginia Military Inst.	2	Newberry	
olorado	12	South Carolina State	4	Washington State	2	Niagara	
uke	12	Tennessee State	4	Waynesburg	2	North Alabama	
Mississippi	12	Utah State	4	Weber State	2	Northern Arizona	
lorth Carolina State	12	Virginia	4	Wesleyan	2	Northern Colorado	
exas A&M	12	Western Michigan	4	Youngstown State	2	Northern Montana State	
iulsa	12	Xavier (OH)	4	Abilene Christian	1	Ohio University	
Itah	12	Arkansas-Pine Bluff	3	Alabama A&M	1	Otterbein	
lorida State	11	Army	3	Alma	1	Pittsburg State	
Aississippi State	11	Cornell	3	Angelo State	1	Pittsburgh-Johnstown	
)regon	11	Eastern Kentucky	3	Augustana (S.D.)	1	Prairie View A&M	
Vake Forest	11	Grambling State	3	Baldwin-Wallace	1	Presbyterian	
Holy Cross	10	John Carroll	3	Bloomsburg	1	Puget Sound	
North Texas	10	Marshall	3	Boise State	1	Richmond	
South Carolina	10	Mississippi Valley State	3	Bradley	1	Salem (WV)	
exas Christian	10	Morgan State	3	Brown	1	Samford	
uburn	9	Muhlenberg	3	Cal State-Fullerton	1	Simpson (IA)	
Brigham Young	9	Nebraska-Kearney	3	Canisius	1	Southeast Missouri State	_
	_		3				2
Cincinnati	9	New Mexico		Carnegie Mellon	1	Southern University	
louston	9	North Carolina A&T	3	Case Western Reserve	1	St. Francis (PA)	
owa	9	North Carolina Central	3	Catawba	1	St. Louis	
ansas	9	North Dakota State	3	Central Coll. (IA)	1	St. Mary's (TX)	
SU	9	Sam Houston State	3	Central Florida	1	St. Norbert	
klahoma State	9	San Jose State	3	Central Oklahoma	1	St. Vincent	
regon State	9	Scranton	3	Charlotte	1	Tampa	
ennsylvania	9	Tennessee-Chattanooga		Coll. of Emporia	1	Texas A&M - Kingsville	
Stanford	9	Washington & Lee	3	Colorado Mines	1	Texas State	
emple	9	West Texas A&M	3	Columbia	1	Texas-Arlington	
	8	Akron			1	The Citadel	
Georgia Tech			2	Compton CC CA			
linois	8	Albion	2	Creighton	1	Trinity (CT)	
ndiana	8	Alcorn State	2	Dayton	1	Troy	
ouisville	8	Bethune-Cookman	2	Delaware	1	Tusculum	
lorth Carolina	8	Boston University	2	Delaware State	1	Valparaiso	
tice	8	Bowling Green State	2	Denison	1	Washington & Jefferson	
outhern Methodist	8	Cal Poly-S.L.O.	2	Denver	1	West Chester	
yracuse	8	Catholic	2	Drake	1	West Liberty State	
rizona State	7	Colgate	2	Eastern Illinois	1	West Virginia Wesleyan	
	7	Connecticut	2	Eastern New Mexico	1	Western Carolina	
Detroit Mercy							
Cansas State	7	Dartmouth	2	Eastern Washington	1	Western Illinois	
niami (OH)	7	East Carolina	2	Edward Waters	1	William Jewell	
/anderbilt	7	Eastern Michigan	2	Elon	1	Winston-Salem State	
Vest Virginia	7	George Washington	2	Emporia State	1	WisPlatteville	
Villiam & Mary	7	Georgetown	2	Fort Valley State	1	Yale	

#### **2021 3 TRADES**

August 12: Traded 2022 6th round pick (197th overall, Gregory Junior) to Jaguars for Joe Schobert

September 3: Traded 2023 5th round pick to Seahawks for Ahkello Witherspoon

November 2: Traded Melvin Ingram III to Chiefs for 2022 6th round pick (208th overall, Connor Heyward)

#### **2019 6 TRADES**

March 13: Traded Marcus Gilbert to Cardinals for 2019 6th round pick (207th overall, Ulysees Gilbert)

March 13: Traded Antonio Brown to Raiders for 2019 3rd round pick (66th overall, Diontae Johnson) and 2019 5th round pick (141st overall, Zach Gentry)

April 25: Traded 2019 1st round pick (20th overall, Noah Fant), 2019 2nd round pick (52nd overall subsequently traded, Drew Sample) and a 2020 3rd round pick (83rd overall, Lloyd Cushenberry) to Broncos for 2019 1st round pick (10th overall, Devin Bush)

September 9: Traded Joshua Dobbs to Jaguars for a 2020 5th round pick (subsequently traded, Nick Vannett)

September 16: Traded a 2020 1st round pick, a 2021 5th round pick and a 2021 6th round pick to (18th overall, Austin Jackson) Dolphins for Minkah Fitzpatrick, a 2020 4th round pick (135th overall, Kevin Dotson) and a 2021 7th round pick

September 25: Traded a 2020 5th round pick (subsequently traded, Quinton Dunbar) to Seahawks for Nick Vannett

### **2018 3 TRADES**

April 26: Traded Martavis Bryant to Raiders for 2018 3rd round pick (79th overall subsequently traded, Rasheem

April 27: Traded 2018 3rd round pick (79th overall, Rasheem Green) and 2018 7th round pick (220th overall, Alex Mc-Gough) to Seahawks for 2018 3rd round pick (76th overall, Mason Rudolph)

August 27: Traded 2019 5th round pick (158th overall subsequently traded, Michael Jackson) to Raiders for Ryan Switzer and 2019 6th round pick (175th overall, Sutton Smith)

#### **2017 3 TRADES**

August 24: Traded Lucas Crowley to Washing for Dashaun

September 2: Traded Sammie Coates and 2019 7th round pick (234th overall subsequently traded, Myles Gaskin) to Browns for 2018 6th round pick (202nd overall subsequently traded, Jack Cichy)

September 2: Traded Ross Cockrell to Giants for 2018 7th round pick (220th overall subsequently traded, Alex McGough) (conditional pick)

#### **2016 1 TRADE**

September 2: Traded 2018 6th round pick (202nd overall subsequently traded, Jack Cichy) to Browns for Justin Gilbert



### **2015** 3 TRADES

August 1: Traded 2016 5th round pick (164th overall, Halapoulivaati Vaitai) to Eagles for Brandon Boykin

August 31: Traded 2016 6th round pick (201st overall, Brandon Allen) to Jaguars for Josh Scobee

September 4: Traded Brad Wing to Giants for 2016 7th round pick (229th overall, Demarcus Ayers)

#### **2013** 3 TRADES

April 27: Traded 2014 3rd round pick (83rd overall subsequently traded, Louis Nix) to Browns for 2013 4th round pick (111th overall, Shamarko Thomas)

August 23: Traded Adrian Robinson to Eagles for Felix Jones October 2: Traded a conditional 2014 pick (Not exercised) to Cardinals for Levi Brown

#### **2012** 1 TRADE

April 28: Traded 2012 4th round pick (119th overall, Keenan Robinson) and 2012 6th round pick (193rd overall, Tom Compton) to Washington for 2012 4th round pick (109th overall, Alameda Ta'amu)

#### **2010** 3 TRADES

April 12: Traded Santonio Holmes to Jets for 2010 5th round pick (155th overall subsequently traded, John Skelton)

April 21: Traded 2010 7th round pick (225th overall subsequently traded, Syd'Quan Thompson) to Buccaneers for Byron

April 24: Traded 2010 5th round pick (155th overall, John Skelton) to Cardinals for Bryant McFadden and 2010 6th round pick (195th overall, Antonio Brown)

#### **2009 1 TRADE**

April 25: Traded 2009 2nd round pick (64th overall, Richard Quinn) and 2009 4th round pick (132nd overall, Seth Olsen) to Broncos for 2009 3rd round pick (79th overall, Kraig Urbik) and 2009 3rd round pick (84th overall, Mike Wallace)

### **2008 2 TRADES**

April 27: Traded 2008 4th round pick (123rd overall, Bryan Kehl) to Giants for 2008 4th round pick (130th overall, Tony Hills) and 2008 6th round pick (194th overall, Rvan Mundy) September 2: Traded Sean Mahan to Buccaneers for an undisclosed 2008 draft pick

#### **2007 2 TRADES**

April 29: Traded 2007 4th round pick (119th overall, Allen Barbre) and 2007 6th round pick (193rd overall, Mason Crosby) to Packers for 2007 4th round pick (112th overall, Daniel Sepulveda)

September 1: Traded an undisclosed 2007 draft pick to Falcons for Allen Rossum

#### **2006 3 TRADES**

April 29: Traded 2006 2nd round pick (64th overall, Tarvaris Jackson) to Vikings for 2006 3rd round pick (83rd overall, Anthony Smith) and 2006 3rd round pick (95th overall, Willie

April 29: Traded 2006 1st round pick (32nd overall, Mathias Kiwanuka), 2006 3rd round pick (96th overall, Gerris Wilkinson) and 2006 4th round pick (129th overall, Guy Whimper) to Giants for 2006 1st round pick (25th overall, Santonio Holmes)

September 1: Traded 2007 5th round pick to Patriots for Patrick Cobbs

# 2004 2 TRADES

April 24: Traded 2004 2nd round pick (44th overall, Bob Sanders) and 2004 4th round pick (107th overall, Kendyll Pope) to Colts for 2004 2nd round pick (38th overall, Ricardo Colclough)

September 4: Traded Todd Fordham to Panthers for an undisclosed 2004 draft pick

#### **2003** 2 TRADES

April 26: Traded 2003 1st round pick (27th overall, Larry Johnson), 2003 3rd round pick (92nd overall, Julian Battle) and 2003 6th round pick (200th overall subsequently traded, Brooks Bollinger) to Chiefs for 2003 1st round pick (16th overall, Troy Polamalu)

August 30: Traded an undisclosed 2004 draft pick to Eagles for Freddie Milons

#### **2002 1 TRADE**

August 31: Traded Troy Edwards to Rams for 2004 6th round pick (194th overall, Matt Kranchick)

## **2001** 2 TRADES

April 21: Traded 2001 2nd round pick (50th overall subsequently traded, Dominic Raiola) and 2001 4th round pick (112th overall subsequently traded, Carlos Polk) to Patriots for 2001 2nd round pick (39th overall, Kendrell Bell) April 21: Traded 2001 1st round pick (16th overall, Santana Moss) to Jets for 2001 1st round pick (19th overall, Casey Hampton), 2001 4th round pick (111th overall, Mathias Nkwenti) and 2001 6th round pick (181st overall, Rodney Bailey)

#### **1999** 5 TRADES

March 25: Traded 1999 6th round pick (183rd overall, Marc Megna) to Jets for Alex Van Dyke

April 6: Traded Jahine Arnold to Packers for (past considerations)

April 17: Traded 1999 2nd round pick (44th overall, Jim Kleinsasser) to Vikings for 1999 2nd round pick (59th overall, Scott Shields), 1999 3rd round pick (73rd overall, Joey Porter) and 1999 5th round pick (163rd overall subsequently traded, Craig Heimburger)

April 18: Traded 1999 5th round pick (146th overall, Eric Barton) and 1999 5th round pick (163rd overall subsequently traded, Craig Heimburger) to Raiders for 2000 3rd round pick (77th overall, Hank Poteat)

August 13: Traded 2000 7th round pick (216th overall, Delbert Cowsette) to Washington for Shar Pourdanesh

#### 988 TRADES

April 18: Traded 1998 2nd round pick (56th overall, Dorian Boose), 1998 3rd round pick (87th overall, Kevin Williams) and 1998 5th round pick (149th overall, Eric Bateman) to Jets for 1998 2nd round pick (41st overall, Jeremy Staat)

April 18: Traded 1998 7th round pick (199th overall, Ephraim Salaam), 1998 7th round pick (203rd overall, Henry Slay) and 1998 7th round pick (215th overall subsequently traded, Ryan Thelwell) to Falcons for 1998 5th round pick (137th overall, Jason Simmons)

July 2: Traded Erric Pegram to Chargers for 1999 7th round pick (214th overall, Antonio Dingle)

August 24: Traded Angel Rubio to 49ers for (past considerations)

August 24: Traded Bernard Dafney to Ravens for 1998 7th round pick (199th overall subsequently traded, Ephraim Salaam)

August 24: Traded Israel Raybon to Panthers for 1998 7th round pick (203rd overall subsequently traded, Henry Slay) August 25: Traded J.B. Brown to Cardinals for 1999 7th round pick (228th overall, Kris Brown)

August 30: Traded Steve Conley to Colts for 1999 5th round pick (136th overall, Jerame Tuman)

#### **1997 1 TRADE**

April 4: Traded Brentson Buckner to Chargers for 1997 7th round pick (218th overall subsequently traded, Toran James)

#### **1996 2 TRADES**

April 20: Traded 1996 2nd round pick (59th overall, Ernie Conwell) and 1997 4th round pick (121st overall subse quently traded, Jerome Daniels) to Rams for Jerome Bettis and 1996 3rd round pick (72nd overall, Steve Conlev) April 21: Traded 1997 5th round pick (146th overall, Paul Bradford) and 1997 7th round pick (218th overall, Toran James) to Chargers for 1996 6th round pick (192nd overall subsequently traded, Bryan Stoltenberg)

#### **1995** 1 TRADE

May 30: Traded Barry Foster to Panthers for 1996 6th round pick (192nd overall subsequently traded, Bryan Stoltenberg)

#### **1994 2 TRADES**

April 29: Traded Jeff Graham to Bears for 1995 5th round nick (151st overall Lee Flowers)

August 10: Traded Leroy Thompson to Patriots for 1995 4th round pick (120th overall, Oliver Gibson)

# **1993** 2 TRADES

April 25: Traded 1993 2nd round pick (49th overall, Roosevelt Potts) and 1993 4th round pick (107th overall, Devon McDonald) to Colts for 1993 2nd round pick (44th overall, Chad Brown)

October 19: Traded Tim Worley to Bears for 1994 5th round pick (140th overall, Myron Bell)

#### **1992** 3 TRADES

April 26: Traded 1992 6th round pick (151st overall, Damien Russell) to 49ers for 1992 7th round pick (188th overall, Scottie Graham), 1992 8th round pick (203rd overall, Darren Perry) and 1992 8th round pick (215th overall, Nate

September 2: Traded Huey Richardson to Washington for 1993 7th round pick (185th overall, Jeff Zgonina) September 19: Traded Thomas Everett to Cowboys for 1993 5th round pick (140th overall, Marc Woodard)

#### **1991** 1 TRADE

April 21: Traded 1991 4th round pick (100th overall, Raghib Ismail) and 1991 5th round pick (127th overall, Floyd Fields) to Patriots for 1991 4th round pick (88th overall, Sammy Walker)

# **1990** 2 TRADES

April 21: Traded 1990 1st round pick (17th overall, Emmitt Smith) to Cowboys for 1990 1st round pick (21st overall, Eric Green) and 1990 3rd round pick (81st overall, Craig Veasey) August 23: Traded Tim Johnson to Washington for 1991 4th round pick (103rd overall, Adrian Cooper)

#### **1989 1 TRADE**

April 21: Traded Mike Merriweather to Vikings for 1989 1st round pick (24th overall, Tom Ricketts)

#### **1988 3 TRADES**

January 1: Traded Rick Woods to Buccaneers for 1988 10th round pick (252nd overall, John Jackson)

March 29: Traded 1988 4th round pick (96th overall, J.R. Ambrose) to Chiefs for Todd Blackledge

April 12: Traded Mark Malone to Chargers for 1988 8th round pick (211th overall, Mike Hinnant)

#### **1987 3 TRADES**

April 13: Traded Dan Turk to Buccaneers for 1987 6th round pick (141st overall, Tim Johnson)

August 27: Traded 1988 10th round pick (268th overall, Channing Williams) to Broncos for Ken Woodard

September 1: Traded Rick Woods to Buccaneers for 1988 10th round pick (252nd overall, John Jackson)

# **1986** 1 TRADE

September 1: Traded rights to Cliff Stoudt to Cardinals for 1988 5th round pick (121st overall, Darin Jordan)

#### **1985** 1 TRADE

August 31: Traded Jim Smith to Raiders for 1986 5th round pick (135th overall, Brent Jones)

#### **1984** 5 TRADES

February 21: Traded 1984 third round pick (79th overall. Sean McNanie) to Dolphins for David Woodley

July 30: Traded Steve Courson to Buccaneers for Ray Snell August 20: Traded Rick Donnalley to Washington for 1985

fifth round pick (136th overall, Cam Jacobs) August 21: Traded Greg Hawthorne to Patriots for 1985 ninth round pick (242nd overall, Andre Harris)

October 9: Traded 1985 fifth round pick (128th overall, Arnold Brown) to Seahawks for Steve August

# **1983** 2 TRADES

August 10: Traded Isaac Metcalf to Washington for an undisclosed draft nick

August 17: Traded Anthony Washington to Washington for 1984 fourth round pick (111th overall, Terry Long)

#### **1982** 2 TRADES

August 18: Traded J.T. Thomas to Broncos for 1983 eight round pick (199th overall, Henry Odom) August 31: Traded Zack Valentine to Colts for 1983 condi-

# **1981** 1 TRADE

tional 12th round pick (not exercised)

August 18: Traded Steve Furness to Buccaneers for an undisclosed future draft choice

#### **1980 2 TRADES**

April 30: Traded Willie Fry to 49ers for 1980 12th round pick (306th overall, Charles Vaclavik)

July 28: Traded Mike Kruczek to Washington for 1982 seventh round pick (172nd overall, Edmund Nelson) and 1983 fifth round pick (140th overall, Gregg Garrity)

#### **1979** 1 TRADE

August 21: Traded Tony Dungy to 49ers for 1980 10th round pick (250th overall, Woodrow Wilson)

# **1978** 9 TRADES

April 17: Traded Jim Clark and Ernie Pough to Giants for John Hicks

May 2: Traded 1978 fifth round pick (128th overall, Willie Wilder) to Packers for Dave Pureifory

May 3: Traded Ernie Holmes to Buccaneers for 1978 10th round pick (276th overall, Tom Jurich) and 1978 11th round pick (279th overall, Nat Terry)

July 20: Traded Jimmy Allen to Lions for 1979 fourth round pick (86th overall, Russell Davis)

July 22: Traded Rick Engles to Eagles for 1979 12th round pick (322nd overall, Ed Smith)

August 15: Traded Frank Lewis to Bills for Paul Seymour

August 22: Traded Glen Edwards to Chargers for 1979 sixth round pick (157th overall, Bill Murrell)

August 22: Traded Dave Pureifory to Patriots for 1979 sixth round pick (161st overall, Dwayne Woodruff)

September 5: Traded past consideration to Bears for Alvin Maxson

#### **1977 3 TRADES**

August 30: Traded Gordon Gravelle to Giants for 1980 secand round nick (35th overall, Bob Kohrs)

September 11: Traded Mary Kellum to Cardinals for 1978 eighth round pick (208th overall, Rick Moser)

September 20: Traded Ron Schock to Bills for Brian Spencer

#### **1976 4 TRADES**

August 18: Traded Bob Barber to Packers for 1977 fourth round pick (93rd overall, Ted Petersen)

August 27: Traded Tommy Reamon to Chiefs for 1977 fifth round pick (121st overall, Cliff Stoudt)

September 6: Traded Bob Gaddis to Bills for 1977 10th round pick (253rd overall, Alvin Cowans)

September 6: Traded 1977 12th round pick (329th overall, I.V. Wilson) to Seahawks for 1977 10th round pick (310th overall, Jimmy Stephens)

# **1975** 5 TRADES

April 14: Traded rights to Ed George to Colts for 1976 second round pick (47th overall, Mike Kruczek) and 1976 fourth round pick (112th overall, Wonder Monds)

August 12: Traded Steve Davis to Jets for 1977 third round pick (60th overall, Tom Beasley)

August 21: Traded John McMakin to Lions for 1977 fifth round pick (125th overall, Steve Courson)

August 25: Traded Ron Shanklin to Bears for 1976 second round pick (37th overall, Ray Pinney) and 1977 fourth round pick (99th overall, Laverne Smith)

Sentember 15: Traded Charlie Davis to Cardinals for 1976 sixth round pick (159th overall, Gary Dunn)

#### **1974** 7 TRADES

April 14: Traded John Rowser to Broncos for 1974 sixth round pick (149th overall, Jim Wolfe) and 1974 ninth round pick (223rd overall, Tommy Reamon)

July 24: Traded Doug Kotar to Giants for Leo Gasienica August 10: Traded Barry Pearson to Chiefs for 1975 eighth round pick (190th overall, Tom Kropp)

August 16: Traded George Webster to Patriots for 1975 10th round pick (247th overall, Kirt Heyer)

September 5: Traded Tom Keating to Chiefs for 1975 15th round pick (371st overall, James Thatcher)

September 10: Traded Bruce Van Dyke to Packers for 1976 third round pick (70th overall, Ron Coder)

September 11: Traded Craig Hanneman to Patriots for 1975 ninth round pick (222nd overall, Eugene Clark)

#### **1973** 7 TRADES

May 16: Traded Bob Adams to Patriots for 1974 seventh round pick (165th overall, Allen Sitterle)

July 23: Traded 1974 third round pick to Raiders for Tom

August 1: Traded Roger Bernhardt to Jets for Mike Haggard August 29: Traded 1974 third round pick (75th overall, Mark Van Eeghen) and 1974 sixth round pick (150th overall, Rick Druschel) to Raiders for Glen Ray Hines

September 3: Traded Ralph Anderson to Patriots for 1974 fourth round pick (82nd overall, John Stallworth)

September 10: Traded Warren Bankston to Raiders for 1974 fourth round pick (100th overall, Jim Allen) and 1974 sixth round pick (150th overall, Rick Druschel)

September 10: Traded Brian Stenger to Patriots for 1974 10th round pick (243rd overall, Jim Kregel)

#### **1972** 7 TRADES

August 2: Traded Dennis Ferris to Giants for cash

August 3: Traded Dennis Onkotz to Broncos for cash

August 7: Traded cash to Patriots for Ernie Holmes August 31: Traded Bobby Maples to Broncos for 1973 sixth round pick (140th overall, Ron Bell)

September 6: Traded Lloyd Voss to Broncos for 1973 fifth round pick (106th overall, Dave Reavis)

September 20: Traded Rick Sharp to Broncos for 1973 eighth round pick (192 overall, Loren Toews)

October 25: Traded Dave Smith to Oilers for George Webster

# **1971** 7 TRADES

March 12: Traded Mike Haggerty to Patriots for Marty Schottenheimer

July 27: Traded Worthy McClure to Oilers for 1972 15th round pick (368th overall, John Hulecki)

July 31: Traded Larry Gagner to Giants for 1972 fourth round pick (80th overall, Lorenzo Brinkley) and 1972 seventh round pick (159th overall, Joe Colquitt)

#### **1970 9 TRADES**

February 10: Traded Don Alley to Chargers for Chuck Allen

February 28: Traded John Hilton to Packers for John Rowser April 30: Traded Dick Shiner to Giants for Henry Davis and Frenchy Fuqua

May 30: Traded Ray May and 1971 12th round pick (294th overall. Bob Wuensch) to Colts for Preston Pearson and Ocie

June 23: Traded Paul Martha to Broncos for Walter Highsmith and Wallace Dickey

August 20: Traded Roy Jefferson to Colts for Willie Richardson and 1971 fourth round pick (104th overall, Dwight White) August 31: Traded Bob DeMarco to Dolphins for 1971 eighth round pick (203rd overall, Ernie Holmes)

September 1: Traded Earl Gros to Saints for 1971 fifth round pick (106th overall, Larry Brown) and 1971 eighth round pick (184th overall, Larry Crowne)

September 2: Traded Kent Nix to Vikings for 1971 fifth round pick (128th overall, Fred Brister)

#### Steelers Free Agency



#### yers Signed (7):

Ol Mason Cole (from Minnesota) OL James Daniels (from Chicago) LB Myles Jack (from Jacksonville) S Damontae Kazee (from Dallas) WR Gunner Olszewski (from New England) QB Mitch Trubisky (from Buffalo) CB Levi Wallace (from Buffalo)

#### Players Lost (6):

WR Ray-Ray McCloud (to San Francisco) WR JuJu Smith-Schuster (to Kansas City) WR James Washington (to Dallas) G Trai Turner (to Washington) LB Taco Charlton (to New Orleans)

#### 2021

#### Players Signed (4):

RB Kalen Ballage (from L.A. Chargers) OL B.J. Finney (from Cincinnati) OL Joe Haeg (from Tampa Bay) S Miles Killebrew (from Detroit)

#### rs Lost (6):

CB Mike Hilton (to Cincinnati) RB James Conner (to Arizona) OL Alejandro Villanueva (to Baltimore) LB Olasunkanmi Adeniyi (to Tennessee) LB Bud Dupree (to Tennessee) G Matt Feiler (to L.A. Chargers)

# 2020

#### Players Signed (3):

TE Eric Ebron (from Indianapolis) FB Derek Watt (from L.A. Chargers) OL Stefen Wisniewski (from Kansas City)

#### Players Lost (6):

CB Artie Burns (to Chicago) S Sean Davis (to Washington) OL B.J. Finney (to Seattle) DL Javon Hargrave (to Philadelphia) LB Tyler Matakevich (to Buffalo) TE Nick Vannett (to Denver)

#### Players Signed (3):

IR Mark Barron (from LA Rams) WR Donte Moncrief (from Jacksonville) CB Steven Nelson (from Kansas City)

#### rs Lost (5):

RR Le'Veon Rell (to N Y lets) LB Jon Bostic (to Washington) SS Morgan Burnett (to Cleveland) TE Jesse James (to Detroit) CB Coty Sensabaugh (to Denver)

#### Players Signed (3):

CB Nat Berhe (from Kansas City) LB Jon Bostic (from Indianapolis) WR Morgan Burnett (from Jacksonville)

#### rs Lost (6):

OT Chris Hubbard (to Cleveland) S J.J. Wilcox (to N.Y. Jets) S Mike Mitchell (to Indianapolis) LB Arthur Moats (to Arizona) S Robert Golden (to Kansas City) CB William Gay (to N.Y. Giants)

#### 2017

#### Players Signed (5):

CB Joe Haden (from Cleveland) DE Tyson Alualu (from Jacksonville) CB Coty Sensabaugh (from N.Y. Giants) WR Justin Hunter (from Buffalo) RB Knile Davis (from Kansas City)

#### Players Lost (4):

LB Lawrence Timmons (to Miami) WR Markus Wheaton (to Chicago) LB Jarvis Jones (to Arizona) S Shamarko Thomas (to N.Y. Jets)

#### 2016

#### lavers Signed (5):

TE Ladarius Green (from San Diego) OT Ryan Harris (from Denver) IR Steven Johnson (from Tennessee) TE David Johnson (from San Diego) DL Ricardo Mathews (from San Diego)

OT Kelvin Beachum (to Jacksonville) DT Steve McLendon (to N.Y. Jets) LB Sean Spence (to Tennessee) FB Will Johnson (to N.Y. Giants) CB Antwon Blake (to Tennessee) OT Byron Stingily (to N.Y. Giants) OT Mike Adams (to Chicago) DT Cam Thomas (to L.A. Rams) RB Jordan Todman (to Indianapolis)

LB Terence Garvin (to Washington)

#### yers Signed (7):

RB DeAngelo Williams (from Carolina) K Chris Boswell (from N.Y. Giants) QB Michael Vick (from N.Y. Jets) K Garret Hartley (from Cleveland) RB Jordan Todman (from Carolina) C Doug Legursky (from San Diego) RB Isaiah Pead (from St. Louis)

#### Players Lost (2):

CB Brice McCain (to Miami) WR Lance Moore (to Detroit)

#### 2014

#### Players Signed (8):

S Mike Mitchell (from Carolina) DT Cam Thomas (from San Diego) RB LeGarrette Blount (from New England) WR Lance Moore (from New Orleans) P Adam Podlesh (from Chicago) WR Darrius Heyward-Bey (from Indianapolis) CB Brice McCain (from Houston)

# LB Arthur Moats (from Buffalo)

DT Evander Hood (to Jacksonville) WR Emmanuel Sanders (to Denver) LB LaMarr Woodley (to Oakland) WR Jerricho Cotchery (to Carolina) DT Al Woods (to Tennessee) TE David Johnson (to San Diego) S Ryan Clark (to Washington) LB Larry Foote (to Arizona) G Fernando Velasco (to Carolina) RB Jonathan Dwyer (to Arizona) LB Jamaal Westerman (to Cleveland) LB Stevenson Sylvester (to Buffalo) LB Chris Carter (to Indianapolis) C Eric Olsen (to Tennessee)

#### Steelers Free Agency

#### 2013

#### Players Signed (7):

QB Bruce Gradkowski (from Cincinnati) TE Matt Spaeth (from Chicago) G D'Anthony Batiste (from Arizona)

RB LaRod Stephens-Howling (from Arizona)

G Fernando Velasco (from Tennessee)

G Guy Whimper (from Jacksonville) K Shavne Graham (from Cleveland)

#### Players Lost (10):

WR Mike Wallace (to Miami) CB Keenan Lewis (to New Orleans)

LB James Harrison (to Cincinnati)

RR Rashard Mendenhall (to Arizona) C Doug Legursky (to Buffalo)

G Willie Colon (to N.Y. Jets)

P Brian Moorman (to Buffalo) S Will Allen (to Dallas)

S Ryan Mundy (to N.Y. Giants) TE Leonard Pope (to Chicago)

#### 2012

#### lavers Signed (4):

WR Plaxico Burress (from N.Y. Jets) TE Leonard Pope (from Kansas City) LB Brandon Johnson (from Cincinnati) C Matt Katula (from Minnesota)

#### Players Lost (4):

CB William Gay (to Arizona) WR Weslye Saunders (to Indianapolis) RB Mewelde Moore (to Indianapolis) OT Jamon Meredith (to Tampa Bay)

#### 2011

WR Jerricho Cotchery (from N.Y. Jets) \*TE John Gilmore (from Tampa Bay, DNP)

#### Players Lost (2):

TE Matt Spaeth (to Chicago) DE Nick Eason (to Arizona)

#### 2010

#### Players Signed (11):

S Will Allen (from Tampa Bay) WR Arnaz Battle (from San Francisco) P Piotr Czech (out of football) LB Derrick Doggett (from CFL)

LB Larry Foote (from Detroit)

P Adam Graessle (out of football) WR Brandon London (out of football)

CB Bryant McFadden (to Arizona) CB David Pittman (out of football)

WR Antwaan Randle El (from Washington) OT Jonathan Scott (from Buffalo)

#### Players Lost (3):

CB Deshea Townsend (to Indianapolis) RB Willie Parker (not resigned)

RB Carey Davis (not resigned)

#### 2009

#### Players Signed (4):

WR Stefan Logan (from CFL) WR Shaun McDonald (from Detroit) CB Keiwan Ratliff (from Indianapolis) \*WR Brandon Williams (out of football.

#### Players Lost (9):

DNP)

OB Byron Leftwich (to Tampa Bay)

RB Gary Russell (to Oakland) WR Nate Washington (to Tennessee)

OT Marvel Smith (not resigned)

G Kendall Simmons (to Buffalo) DL Orpheus Roye (not resigned)

LB Larry Foote (to Detroit) CB Bryant McFadden (to Arizona) S Anthony Smith (to Jacksonville)

#### 2008

#### Players Signed (9):

P Mitch Berger (from Arizona) CB Fernando Bryant (from New England) P Paul Ernster (from Cleveland) LB Kevaron Fox (from Kansas City) C Justin Hartwig (from Carolina) QB Byron Leftwich (from Atlanta)

TE Sean McHugh (from Detroit) RB Mewelde Moore (from Minnesota) DE Orpheus Rove (from Cleveland)

LB Marquis Cooper (UFA to Oakland) G Alan Faneca (UFA to N.Y. Jets) LB Clark Haggans (UFA to Arizona) RB Verron Haynes (UFA/not resigned) FB Dan Kreider (UFA to St. Louis) QB Brian St. Pierre (UFA to Arizona)

#### 2007

#### Players Signed (6):

\*RB Kevan Barlow (from N.Y. Jets) DF Nick Fason (from Cleveland) LB Andre Frazier (from Cincinnati) C Sean Mahan (from Tampa Bay) OT Jeremy Parquet (from St. Louis) KR Allen Rossum (from Atlanta)

#### Players Lost (7):

DE Rodney Bailey (UFA/not resigned) LB Chad Brown (UFA/not resigned) CB Chidi Iwuoma (UFA/not resigned) S Andre Lott (UFA/not resigned) WR Lee Mays (UFA/not resigned) WR Sean Morey (UFA to Arizona) LB Rian Wallace (UFA/not resigned)

#### 2006

#### Players Signed (8):

DE Rodney Bailey (from Seattle) LB Chad Brown (from Seattle) S Rvan Clark (from Washington) LB Marquis Cooper (from Seattle) FB Najeh Davenport (from Green Bay) FB Carey Davis (from Miami) TE Tim Euhus (from New Orleans) WR Ouincy Morgan (from Dallas)

#### Players Lost (3):

S Chris Hope (UFA to Tennessee) WR Antwaan Randle El (UFA to Washington) DE Kimo von Oelhoffen (UFA to N.Y. Jets)

#### 2005

#### ers Signed (3):

LB Richard Seigler (from San Francisco) WR Cedrick Wilson (from San Francisco) WR Walter Young (from Carolina)

#### Players Lost (5):

LB Kendrell Bell (UFA to Kansas City) WR Plaxico Burress (LIFA to N.Y. Giants) DT Kendrick Clancy (UFA to N.Y. Giants) OT Oliver Ross (UFA to Arizona) G Keydrick Vincent (UFA to Baltimore)

#### 2004

#### Players Signed (9):

CB Ainsley Battle (from Jacksonville) S Tyrone Carter (from N.Y. Jets) P Chris Gardocki (from Cleveland) DE Travis Kirschke (from San Francisco) WR Sean Morey (from Philadelphia) TE Walter Rasby (from Washington) \*LB Adrian Ross (from Cincinnati, DNP) RB Duce Staley (from Philadelphia) CB Willie Williams (from Seattle)

#### Players Lost (2):

DE Rodney Bailey (RFA to New England) OT Mathias Nkwenti (RFA/not resigned/ offer withdrawn)

#### 2003

#### ned (5): vers Sig

OT Barrett Brooks (out of football) RB Dee Brown (from Carolina) WR Chris Doering (from Washington) OT Todd Fordham (from Jacksonville) LB Clint Kriedwaldt (from Detroit)

#### Players Lost (7):

TE John Allred (UFA/not resigned) TE Marco Battaglia (UFA to Miami) S Myron Bell (UFA/not resigned) S Lee Flowers (UFA to Denver) OT Wayne Gandy (UFA to New Orleans) WR Terance Mathis (UFA/not resigned) P Tom Rouen (LIFA to Seattle)

#### 2002

#### yers Signed (8):

TE John Allred (out of football) OB Charlie Batch (from Detroit) TE Marco Battaglia (from Tampa Bay) LB James Farrior (from N.Y. Jets) CB Chidi Iwuoma (from Detroit) WR Terance Mathis (from Atlanta) K Todd Peterson (from Kansas City) P Tom Rouen (from N.Y. Giants)

#### Players Lost (6):

WR Will Blackwell (UFA to St. Louis). K Kris Brown (RFA to Houston) LB Earl Holmes (UFA to Cleveland) WR Bobby Shaw (UFA to Buffalo) CB Jason Simmons (RFA to Houston) FB Jon Witman (UFA/not resigned)

#### Steelers Free Agency

#### 2001

#### Players Signed (5):

C Jeff Hartings (from Detroit) WR Lenzie Jackson (from Cleveland) IR Mike lones (from St. Louis) S Mike Logan (from Jacksonville) QB Tommy Maddox (out of football)

yers Lost (3):

OT Shar Pourdanesh (UFA to Oakland) DL Jeremy Staat (RFA/Offer withdrawn to New Orleans)

LB Mike Vrabel (UFA to New England)

#### Players Signed (9):

S Brent Alexander (from Carolina) S Myron Bell (from Cincinnati) OB Kent Graham (from N.Y. Giants) WR Kamil Loud (from New Orleans) \*LB Gabe Northern (from Buffalo, DNP)

OT Oliver Ross (from Philadelphia) DE Chris Sullivan (from New England) G Rich Tvlski (from Jacksonville) DE Kimo von Oelhoffen (from Cincinnati)

LB Carlos Emmons (to Philadelphia) S Chris Oldham (to New Orleans) DE Orpheus Roye (to Cleveland) QB Mike Tomczak (not re-signed)

#### Players Signed (4):

rs Lost (4):

OT Anthony Brown (from Cincinnati) TE Tony Cline (from San Francisco) S Travis Davis (from Jacksonville) OT Wayne Gandy (from L.A. Rams)

#### rs Lost (5):

DT Oliver Gibson (to Cincinnati) WR Charles Johnson (to Philadelphia) LB Donta Jones (to Carolina) S Carnell Lake (to Jacksonville)

S Darren Perry (to San Diego)

#### 1998

#### Players Signed (9):

TE Harold Bishop (out of football) G Roger Duffy (from N.Y. Jets) WR David Dunn (from Cincinnati) RB Richard Huntley (out of football) S Bo Orlando (from Cincinnati) WR Bobby Shaw (from Seattle) CB Dewayne Washington (from Minnesota)

#### Players Lost (6):

LB Myron Bell (to Cincinnati) CB Randy Fuller (to Atlanta) WR John Jackson (to San Diego) WR Tom Myslinski (to Indianapolis) DE Jerry Olsavsky (to Baltimore) CB Yancey Thigpen (to Tennessee)

#### 1997

#### Players Signed (9):

WR Henry Bailey (from N.Y. Jets) CB J.B. Brown (from Miami) WR Andre Coleman (from Seattle) DE Nolan Harrison (from Oakland) WR Courtney Hawkins (from Tampa Bay) TE Mitch Lyons (from Atlanta) WR Curtis Marsh (from Jacksonville) TE Troy Sadowski (from Cincinnati) CB Donnell Woolford (from Chicago)

#### Players Lost (7):

LB Chad Brown (to Seattle) CR Deon Figures (to Jacksonville) WR Andre Hastings (to New Orleans) WR Ernie Mills (to Carolina) DE Ray Seals (to Carolina) CB Willie Williams (to Seattle) CB Rod Woodson (to San Francisco)

#### 1996

#### Players Signed (5): TF Kirk Botkin (from San Diego)

OL Bernard Dafney (from Denver) OL Tom Myslinski (from Cleveland) G Jim Sweenev (from Atlanta) OT Will Wolford (from L.A. Rams)

#### Players Lost (7):

LS Kendall Gammon (to New Orleans) LB Kevin Greene (to Carolina) G Tom Newberry (not re-signed) OB Neil O'Donnell (to N.Y. Jets) OT Leon Searcy (to Jacksonville) G Ariel Solomon (to Minnesota) FB John L. Williams (not re-signed)

#### 1995

#### Players Signed (11):

WR Johnnie Barnes (from San Diego) CB Randy Fuller (from Denver) DT Bill Johnson (from Cleveland) K Norm Johnson (from Atlanta) FB Tim Lester (from L.A. Rams) CB Alvoid Mays (from Washington) G Tom Newberry (from L.A. Rams) CB Chris Oldham (from Arizona) OT lames Parrish (out of football) RB Erric Pegram (from Atlanta) P Rohn Stark (from Indianapolis)

#### vers Lost (4):

K Gary Anderson (to Philadelphia) TE Eric Green (to Miami) S Gary Jones (to N.Y. Jets) OG Duval Love (to Arizona)

#### Players Signed (8):

RB Steve Avery (out of football) K Dean Biasucci (from Indianapolis) TE Jonathan Hayes (from Kansas City) G Todd Kalis (from Minnesota) RR Fred McAfee (from Arizona) CB Tim McKyer (from Detroit) DF Ray Seals (from Tampa Ray) FB John L. Williams (from Seattle)

DE Kenny Davidson (to Houston) DE Donald Evans (to N.Y. Jets) WR Jeff Graham (to Chicago) S Larry Griffin (not re-signed) RB Merril Hoge (to Chicago) CB DJ Johnson (to Atlanta)

# 1993

#### Players Signed (8): I B Greg Clark (from Seattle)

OL Dan Fike (from Cleveland) LB Kevin Greene (from L.A. Rams) CB Alan Haller (from Cleveland) RB Victor Jones (from Denver) TE Tim Jordan (from Phoenix) WR Yancey Thigpen (from San Diego) QB Mike Tomczak (from Cleveland)

#### Players Lost (4):

OT Tunch Ilkin (to Green Bay) DE Aaron Jones (to New England) LB Hardy Nickerson (to Tampa Bay) LB Jerrol Williams (to San Diego)

Note: Greg Clark, Dean Biasucci, Gabe Northern, Adrian Ross and Kevan Barlow never played a regular-season game for the Steelers after signing with the team as Unrestricted Free Agents during the offseason.



# RECARIS



×

ST	EELERS All-Time Service	
Most	Seasons	
1.	Ben Roethlisberger (2004-21)	18
2.	Mike Webster (1974-88)	15
3.	James Harrison (2002, 04-12, 14-17)	14
	Hines Ward (1998-2011) Donnie Shell (1974-87)	14 14
	John Stallworth (1974-87)	14
	Larry Brown (1971-84)	14
	Mel Blount (1970-83)	14
	Terry Bradshaw (1970-83)	14
	Ernie Stautner (1950-63)	14
11.	Brett Keisel (2002-14)	13 13
	Aaron Smith (1999-2011) Dermontti Dawson (1988-2000)	13
	Gary Anderson (1982-94)	13
	Tunch Ilkin (1980-92)	13
	Jon Kolb (1969-81)	13
	L.C. Greenwood (1969-81)	13
	Joe Greene (1969-81)	13
	Sam Davis (1967-79) Ray Mansfield (1964-76)	13
loct		13
MUSL 1.	Games Ben Roethlisberger (2004-21)	249
2.	Mike Webster (1974-88)	220
3.	Hines Ward (1998-2011)	217
1.	Donnie Shell (1974-87)	201
	Mel Blount (1970-83)	200
j.	Gary Anderson (1982-94)	197
7. 3.	Dermontti Dawson (1988-2000)	184 183
). ).	Deshea Townsend (1998-2009) Ray Mansfield (1964-76)	182
10.	Joe Greene (1969-81)	181
	Greg Warren (2005 -16)	181
Inst	Games Started	
1.	Ben Roethlisberger (2014-21)	247
2.	Mike Webster (1974-88)	194
3.	Hines Ward (1998-2011)	190
4.	Mel Blount (1970-83)	189
5.	Dermontti Dawson (1988-2000)	181
5. 7.	Joe Greene (1969-81) Heath Miller (2005-15)	172 167
/. R	Casey Hampton (2001-12)	164
9.	Donnie Shell (1974-87)	162
10.	Jack Ham (1971-82)	160
<b>l</b> ost	Consecutive Games Played	
1.	Ray Mansfield (1964-76)	182
2.	Mike Webster (1974-85)	177
3.	Dermontti Dawson (1988-99)	170
1.	Andy Russell (1966-76)	154
5. 5.	Levon Kirkland (1992-00)	144 137
7.	Ernie Stautner (1953-63) Ike Taylor (2004-12)	135
3.	Mel Blount (1975-83)	131
).	Jeff Reed (2002-10)	127
10.	Justin Strzelczyk (1990-97)	126
<b>lost</b>	Consecutive Games Started (Since 1970)	
١.	Dermontti Dawson (1988-99)	170
2.	Mike Webster (1975-85)	150
i.	Jason Gildon (1996-2003)	120 107
i.	Levon Kirkland (1994-2000) Lawrence Timmons (2010-17)	107
). ).	Darren Perry (1992-98)	99
'. '.	Alan Faneca (2002-07)	96
ł.	James Rarrior (2005-11)	93
9.	Alejandro Villanueva (2015-20)	90
10.	Dewayne Washington (1998-2003)	88
ςŢ	EELERS All-Time Scoring	
	•	
MUSI Care	Total Points	
Jare I.	Gary Anderson (1982-94), 416 PATs, 309 FGs	1,343
2.	Jeff Reed (2002-10), 307 PATs, 204 FGs	919
3.	Chris Boswell (2015-21), 231 PATs, 182 FGs	777

5. 6. 7.	Shaun Suisham (2014), 45 PATs, 29 FGs	
		132
	Shaun Suisham (2013), 39 PATs, 30 FGs	129
	Jeff Reed (2004), 40 PATs, 28 FGs	124
	Kris Brown (2001) 34 PATs, 30 FGs	124
9.	Roy Gerela (1973), 36 PATs, 29 FGs	123
10.	Jeff Reed (2009), 41 PATs, 27 FGs	122
Game	Jeli Reed (2007), 41 FA13, 27 1 03	122
	Chasa Clauncal (10/11/20 va. Philadalphia) 4	2.4
1.	Chase Claypool (10/11/20 vs. Philadelphia), 4 TDs	24
		24
	Roy Jefferson (11/3/68 at Atlanta), 4 TDs	
	Ray Mathews (10/17/54 vs. Cleveland), 4 TDs	24
4.	Charles Johnson (11/1/98 vs. Tennessee), 3	22
	TDs, 2 2-PTs	
5.	Gary Anderson (10/23/88 vs. Denver), 6 FGs, 3	21
	PATs	
6.	Jeff Reed (12/1/02 at Jacksonville), 6 FGs, 1	19
,	PATs PATS	10
7.	40 times, last time by Le'Veon Bell (12/10/17 vs.	18
	Baltimore), 3 TDs	
Most I	ouchdowns	
Caree	r	
1.	Franco Harris (1972-83)	100
2.	Hines Ward (1998-2011)	86
3.	Jerome Bettis (1996-2005)	80
4.	Antonio Brown (2010-18)	
		79
5.	John Stallworth (1974-87)	64
6.	Lynn Swann (1974-82)	53
7.	Louis Lipps (1984-91)	46
8.	Heath Miller (2005-15)	45
9.	Ray Mathews (1951-59)	43
10.	Le'Veon Bell (2013-17)	42
	Buddy Dial (1959-63)	42
Seaso		42
		16
1.	Willie Parker (2006)	
2.	Antonio Brown (2018)	15
	Louis Lipps (1985)	15
4.	Antonio Brown (2014)	14
	Franco Harris (1976)	14
6.	James Conner (2018)	13
	Rashard Mendenhall (2010)	13
	Jerome Bettis (2004)	13
9.	Antonio Brown (2016)	12
	Hines Ward (2002)	12
	Franco Harris (1979)	12
	Roy Jefferson (1968)	12
_	Buddy Dial (1961)	12
Game		
1.	Chase Claypool (10/11/20 vs. Philadelphia)	4
	Roy Jefferson (11/3/68 at Atlanta)	
	Roy Jefferson (11/3/68 at Atlanta) Ray Mathews (10/17/54 vs. Cleveland)	4
	Ray Mathews (10/17/54 vs. Cleveland)	4
	Ray Mathews (10/17/54 vs. Cleveland) Le'Veon Bell (12/10/17 vs. Baltimore)	4 4 3
	Ray Mathews (10/17/54 vs. Cleveland) Le'Veon Bell (12/10/17 vs. Baltimore) Antonio Brown (11/16/17 vs. Tennessee)	4 4 3 3
	Ray Mathews (10/17/54 vs. Cleveland) Le Veon Bell (12/10/17 vs. Baltimore) Antonio Brown (11/16/17 vs. Tennessee) Le'Veon Bell (12/11/16 at Buffalo)	4 3 3 3
	Ray Mathews (10/17/54 vs. Cleveland) Le'Veon Bell (12/10/17 vs. Baltimore) Antonio Brown (11/16/17 vs. Tennessee) Le'Veon Bell (12/11/16 at Buffalo) Antonio Brown (11/24/16 at Indianapolis)	4 4 3 3 3 3
	Ray Mathews (10/17/54 vs. Cleveland) Le'Veon Bell (12/10/17 vs. Baltimore) Antonio Brown (11/16/17 vs. Tennessee) Le'Veon Bell (12/11/16 at Buffalo) Antonio Brown (11/24/16 at Indianapolis) Antonio Brown (12/6/15 vs. Indianapolis)	4 4 3 3 3 3 3 3
	Ray Mathews (10/17/54 vs. Cleveland) Le'Yeon Bell (12/10/17 vs. Baltimore) Antonio Brown (11/16/17 vs. Tennessee) Le'Yeon Bell (12/11/16 at Buffalo) Antonio Brown (11/24/16 at Indianapolis) Antonio Brown (17/24/16 vs. Indianapolis) DeAngelo Williams (9/20/15 vs. San Francisco)	4 4 3 3 3 3 3 3 3
	Ray Mathews (10/17/54 vs. Cleveland) Le'Veon Bell (12/10/17 vs. Baltimore) Antonio Brown (11/16/17 vs. Tennessee) Le'Veon Bell (12/11/16 at Buffalo) Antonio Brown (11/24/16 at Indianapolis) Antonio Brown (12/6/15 vs. Indianapolis)	4 4 3 3 3 3 3 3 3
	Ray Mathews (10/17/54 vs. Cleveland) Le'Veon Bell (12/10/17 vs. Baltimore) Antonio Brown (11/16/17 vs. Tennessee) Le'Veon Bell (12/11/16 at Buffalo) Antonio Brown (11/24/16 at Indianapolis) Antonio Brown (11/24/16 at Indianapolis) DeAngelo Williams (9/20/15 vs. San Francisco) Le'Veon Bell (12/77/14 at Cincinnati)	4 4 3 3 3 3 3 3 3
	Ray Mathews (10/17/54 vs. Cleveland) Le'Veon Bell (12/10/17 vs. Baltimore) Antonio Brown (11/16/17 vs. Tennessee) Le'Veon Bell (12/11/16 at Buffalo) Antonio Brown (11/24/16 at Indianapolis) Antonio Brown (12/6/15 vs. Indianapolis) DeAngelo Williams (9/20/15 vs. San Francisco) Le'Veon Bell (12/7/14 at Cincinnati) Jerricho Cotchery (11/3/13 at New England)	4 4 3 3 3 3 3 3 3 3
4.	Ray Mathews (10/17/54 vs. Cleveland) Le-Yeon Bell (12/10/17 vs. Raltimore) Antonio Brown (11/16/17 vs. Tennessee) Le-Yeon Bell (12/11/16 at Buffalo) Antonio Brown (11/24/16 ta Indianapolis) Antonio Brown (11/24/16 ta Indianapolis) DeAngelo Williams (9/20/15 vs. San Francisco) Le-Yeon Bell (12/7/14 at Cincinnati) Jerricho Cotchery (11/3/13 at New Enjand) Mewelde Moore (10/19/08 at Cincinnati)	4 4 3 3 3 3 3 3 3 3 3 3
	Ray Mathews (10/17/54 vs. Cleveland) Le'Veon Bell (12/10/17 vs. Baltimore) Antonio Brown (11/16/17 vs. Tennessee) Le'Veon Bell (12/11/16 at Buffalo) Antonio Brown (11/24/16 at Indianapolis) Antonio Brown (11/24/16 at Indianapolis) DeAngelo Williams (9/20/15 vs. San Francisco) Le'Veon Bell (12/71/14 at Cincinnati) Jerricho Cotchery (11/3/13 at New England) Mewelde Moore (10/19/08 at Cincinnati) Willie Parker (9/7/08 vs. Houston)	4 4 3 3 3 3 3 3 3 3 3 3 3 3 3 3
	Ray Mathews (10/17/54 vs. Cleveland) Le/Yeon Bell (12/10/17 vs. Raltimore) Antonio Brown (11/16/17 vs. Tennessee) Le/Yeon Bell (12/11/16 at Buffalo) Antonio Brown (11/24/16 at Indianapolis) Antonio Brown (11/24/16 at Indianapolis) DeAngelo Williams (9/20/15 vs. San Francisco) Le/Yeon Bell (12/7/14 at Cincinnati) Jerricho Cotchey (11/3/13 at New England) Mewelde Moore (10/19/08 at Cincinnati) Willie Parker (9/7/08 vs. Houston) Hines Ward (10/22/06 at Atlanta)	4 4 3 3 3 3 3 3 3 3 3 3 3 3 3 3
	Ray Mathews (10/17/54 vs. Cleveland) Le'Veon Bell (12/10/17 vs. Baltimore) Antonio Brown (11/16/17 vs. Tennessee) Le'Veon Bell (12/11/16 at Buffalo) Antonio Brown (11/24/16 at Indianapolis) Antonio Brown (11/26/15 vs. Indianapolis) DeAngelo Williams (9/20/15 vs. San Francisco) Le'Veon Bell (12/77/14 at Cincinnati) Jerricho Cotchery (11/3/13 at New England) Mewelde Moore (10/19/08 at Cincinnati) Willie Parker (9/7/08 vs. Houston) Hines Ward (10/22/06 at Atlanta) Jerome Bettis (1/1/06 vs. Detroit)	4 4 3 3 3 3 3 3 3 3 3 3 3 3 3 3 3 3 3 3
	Ray Mathews (10/17/54 vs. Cleveland) Le'Yeon Bell (12/10/17 vs. Tennessee) Le'Veon Bell (12/10/17 vs. Tennessee) Le'Veon Bell (12/11/16 at Buffalo) Antonio Brown (11/24/16 at Buffalo) Antonio Brown (11/24/16 at Indianapolis) Antonio Brown (12/6/15 vs. Indianapolis) DeAngelo Williams (9/20/15 vs. San Francisco) Le'Veon Bell (12/7/14 at Cincinnati) Jerricho Cotchey (11/3/13 at New England) Mewelde Moore (10/19/08 at Cincinnati) Willie Parker (9/7/08 vs. Houston) Hines Ward (10/22/06 at Atlanta) Jerome Bettis (11/106 vs. Detroit) Jerome Bettis (19/12/04 vs. Oakland)	4 4 3 3 3 3 3 3 3 3 3 3 3 3 3 3 3 3 3 3
	Ray Mathews (10/17/54 vs. Cleveland) Le-Veon Bell (12/10/17 vs. Baltimore) Antonio Brown (11/16/17 vs. Tennessee) Le-Veon Bell (12/11/16 at Buffalo) Antonio Brown (11/24/16 at Indianapolis) Antonio Brown (11/24/16 at Indianapolis) Antonio Brown (12/6/15 vs. Indianapolis) DeAngelo Williams (9/20/15 vs. San Francisco) Le-Veon Bell (12/7/14 at Cincinnati) Jerricho Cotchery (11/3/13 at New England) Mewelde Moore (10/19/08 at Cincinnati) Willie Parker (9/7/08 vs. Houston) Hines Ward (10/22/06 at Atlanta) Jerome Bettis (11/106 vs. Detroit) Jerome Bettis (9/12/04 vs. Oakland) Richard Huntley (9/12/99 at Cleveland)	4 4 3 3 3 3 3 3 3 3 3 3 3 3 3 3 3 3 3 3
	Ray Mathews (10/17/54 vs. Cleveland) Le'Veon Bell (12/10/17 vs. Baltimore) Antonio Brown (11/16/17 vs. Tennessee) Le'Veon Bell (12/11/16 at Buffalo) Antonio Brown (11/26/16 ts Indianapolis) Antonio Brown (11/26/15 vs. Indianapolis) Antonio Brown (12/6/15 vs. Indianapolis) DeAngelo Williams (9/20/15 vs. San Francisco) Le'Veon Bell (12/71/4 at Cincinnati) Jerricho Cotchery (11/3/13 at New England) Mewelde Moore (10/19/08 at Cincinnati) Willie Parker (9/7/08 vs. Houston) Hines Ward (10/22/06 at Atlanta) Jerome Bettis (11/10/6 vs. Detroit) Jerome Bettis (11/10/6 vs. Detroit) Jerome Bettis (9/12/04 vs. Oakland) Richard Huntley (9/12/99 at Cleveland) Charles Johnson (11/1/98 vs. Tennessee)	4 4 4 3 3 3 3 3 3 3 3 3 3 3 3 3 3 3 3 3
	Ray Mathews (10/17/54 vs. Cleveland) Le-Yeon Bell (12/10/17 vs. Tennessee) Le-Yeon Bell (12/10/17 vs. Tennessee) Le-Yeon Bell (12/10/17 vs. Tennessee) Le-Yeon Bell (12/11/16 at Buffalo) Antonio Brown (11/24/16 at Indianapolis) Antonio Brown (11/24/16 at Indianapolis) DeAngelo Williams (9/20/15 vs. San Francisco) Le-Yeon Bell (12/7/14 at Cincinnati) Jerricho Cotchery (11/3/13 at New England) Mewelde Moore (10/19/08 at Cincinnati) Willie Parker (9/7/08 vs. Houston) Hines Ward (10/22/06 at Atlanta) Jerome Bettis (11/106 vs. Detroit) Jerome Bettis (11/106 vs. Detroit) Jerome Bettis (11/109 vs. Cennessee) Charles Johnson (11/1/98 vs. Tennessee) Yancey Thigpen (12/7/97 vs. Denver)	4 4 3 3 3 3 3 3 3 3 3 3 3 3 3 3 3 3 3 3
	Ray Mathews (10/17/54 vs. Cleveland) Le'Veon Bell (12/10/17 vs. Baltimore) Antonio Brown (11/16/17 vs. Tennessee) Le'Veon Bell (12/11/16 at Buffalo) Antonio Brown (11/26/16 ts Indianapolis) Antonio Brown (11/26/15 vs. Indianapolis) Antonio Brown (12/6/15 vs. Indianapolis) DeAngelo Williams (9/20/15 vs. San Francisco) Le'Veon Bell (12/71/4 at Cincinnati) Jerricho Cotchery (11/3/13 at New England) Mewelde Moore (10/19/08 at Cincinnati) Willie Parker (9/7/08 vs. Houston) Hines Ward (10/22/06 at Atlanta) Jerome Bettis (11/10/6 vs. Detroit) Jerome Bettis (11/10/6 vs. Detroit) Jerome Bettis (9/12/04 vs. Oakland) Richard Huntley (9/12/99 at Cleveland) Charles Johnson (11/1/98 vs. Tennessee)	4 4 3 3 3 3 3 3 3 3 3 3 3 3 3 3 3 3 3 3
	Ray Mathews (10/17/54 vs. Cleveland) Le-Yeon Bell (12/10/17 vs. Tennessee) Le-Yeon Bell (12/10/17 vs. Tennessee) Le-Yeon Bell (12/10/17 vs. Tennessee) Le-Yeon Bell (12/11/16 at Buffalo) Antonio Brown (11/24/16 at Indianapolis) Antonio Brown (11/24/16 at Indianapolis) DeAngelo Williams (9/20/15 vs. San Francisco) Le-Yeon Bell (12/7/14 at Cincinnati) Jerricho Cotchery (11/3/13 at New England) Mewelde Moore (10/19/08 at Cincinnati) Willie Parker (9/7/08 vs. Houston) Hines Ward (10/22/06 at Atlanta) Jerome Bettis (11/106 vs. Detroit) Jerome Bettis (11/106 vs. Detroit) Jerome Bettis (11/109 vs. Cennessee) Charles Johnson (11/1/98 vs. Tennessee) Yancey Thigpen (12/7/97 vs. Denver)	4 4 3 3 3 3 3 3 3 3 3 3 3 3 3 3 3 3 3 3
	Ray Mathews (10/17/54 vs. Cleveland) Le Veon Bell (12/10/17 vs. Tennessee) Le Veon Bell (12/10/17 vs. Tennessee) Le Veon Bell (12/11/16 at Buffal) Antonio Brown (11/16/17 vs. Tennessee) Le Veon Bell (12/11/16 at Buffal) Antonio Brown (11/24/16 at Indianapolis) DeAngelo Williams (9/20/15 vs. San Francisco) Le Veon Bell (12/7/14 at Cincinnati) Jerricho Cotchey (11/3/13 at New England) Mewelde Moore (10/19/08 at Cincinnati) Willie Parker (9/7/08 vs. Houston) Hines Ward (10/22/06 at Atlanta) Jerome Bettis (11/106 vs. Detroit) Jerome Bettis (19/10/4 vs. Oakland) Richard Huntley (9/12/99 at Cleveland) Charles Johnson (11/1/98 vs. Tennessee) Yancey Thigpen (12/7/97 vs. Denver) Jerome Bettis (11/10/95 vs. Tennessee) Yancey Thigpen (12/7/97 vs. Denver) Jerome Bettis (11/30/97 at Arzona, 0.17) Bam Morris (11/11/98 vs. Teninesse)	4 4 3 3 3 3 3 3 3 3 3 3 3 3 3 3 3 3 3 3
	Ray Mathews (10/17/54 vs. Cleveland) Le-Veon Bell (12/10/17 vs. Baltimore) Antonio Brown (11/16/17 vs. Tennessee) Le-Veon Bell (12/11/16 at Buffalo) Antonio Brown (11/24/16 ta Indianapolis) Antonio Brown (11/24/16 ta Indianapolis) Antonio Brown (11/24/16 ta Indianapolis) DeAngelo Williams (9/20/15 vs. San Francisco) Le-Veon Bell (12/7/14 at Cincinnati) Jerricho Cotchery (11/3/13 at New England) Mewelde Moore (10/19/08 at Cincinnati) Willie Parker (9/7/08 vs. Houston) Hines Ward (10/22/06 at Atlanta) Jerome Bettis (11/106 vs. Detroit) Jerome Bettis (11/109 vs. Catland) Richard Huntley (9/12/99 at Cleveland) Charles Johnson (11/1/98 vs. Tennessee) Vancey Thippen (12/7/97 vs. Denver) Jerome Bettis (11/30/97 at Arizona, OT) Bam Morris (11/19/95 at Cincinnati) Erric Pegram (11/5/95 at Chicago)	4 4 4 4 4 4 4 4 4 4 4 4 4 4 4 4 4 4 4 4
	Ray Mathews (10/17/54 vs. Cleveland) Le Veon Bell (12/10/17 vs. Baltimore) Antonio Brown (11/16/17 vs. Tennessee) Le Veon Bell (12/11/16 at Buffalo) Antonio Brown (11/26/16 ts Indianapolis) Antonio Brown (11/26/16 vs. Indianapolis) DeAngelo Williams (9/20/15 vs. Indianapolis) DeAngelo Williams (9/20/15 vs. San Francisco) Le Veon Bell (12/77/14 at Cincinnati) Jerricho Cotchery (11/3/13 at New England) Mewelde Moore (10/19/08 at Cincinnati) Willie Parker (9/7/08 vs. Houston) Hines Ward (10/22/06 at Atlanta) Jerome Bettis (1/1/06 vs. Detroit) Jerome Bettis (1/1/06 vs. Detroit) Jerome Bettis (1/1/06 vs. Celveland) Charles Johnson (11/1/98 vs. Tennessee) Yancey Thigpen (12/7/97 vs. Denver) Jerome Bettis (1/13/09/ at Arizona, 0T) Bam Morris (11/19/95 at Cincinnati) Erric Pegram (11/5/95 at Chicago) Barry Foster (9/27/93 at Atlanta)	4 4 4 4 4 4 4 4 4 4 4 4 4 4 4 4 4 4 4
	Ray Mathews (10/17/54 vs. Cleveland) Le-Yeon Bell (12/10/17 vs. Tennessee) Le-Yeon Bell (12/10/17 vs. Tennessee) Le-Yeon Bell (12/10/17 vs. Tennessee) Le-Yeon Bell (12/11/16 at Buffalo) Antonio Brown (11/24/16 at Indianapolis) Antonio Brown (11/24/16 at Indianapolis) DeAngelo Williams (9/20/15 vs. San Francisco) Le-Yeon Bell (12/7/14 at Cincinnati) Jerricho Cotchery (11/3/13 at New England) Mewelde Moore (10/19/08 at Cincinnati) Willie Parker (9/7/08 vs. Houston) Hines Ward (10/22/06 at Atlanta) Jerome Bettis (11/106 vs. Detroit) Jerome Bettis (11/106 vs. Detroit) Jerome Bettis (11/10/9 vs. Cennessee) Yancey Thigpen (12/7/97 vs. Denver) Jerome Bettis (11/30/97 at Arizona, 0T) Bam Morris (11/11/95 at Chicago) Barry Foster (9/27/93 at Atlanta) Herril Hoge (10/29/90 vs. L.A. Rams)	4 4 4 4 4 4 4 4 4 4 4 4 4 4 4 4 4 4 4 4
	Ray Mathews (10/17/54 vs. Cleveland) Le'Veon Bell (12/10/17 vs. Baltimore) Antonio Brown (11/16/17 vs. Tennessee) Le'Veon Bell (12/11/16 at Buffalo) Antonio Brown (11/26/16 ts. Indianapolis) Antonio Brown (11/26/16 ts. Indianapolis) DeAngelo Williams (9/20/15 vs. San Francisco) Le'Veon Bell (12/71/4 at Cincinnati) Jerricho Cotchery (11/3/13 at New England) Mewelde Moore (10/19/08 at Cincinnati) Willie Parker (9/7/08 vs. Houston) Hines Ward (10/22/06 at Atlanta) Jerome Bettis (9/12/04 vs. Oakland) Richard Huntley (9/12/99 at Cleveland) Charles Johnson (11/1/98 vs. Tennessee) Yancey Thigpen (12/7/97 vs. Denver) Jerome Bettis (11/30/97 at Artzona, 0T) Bam Morris (11/19/95 at Cincinnati) Erric Pegram (11/5/95 at Denver)	4 4 4 4 4 4 4 4 4 4 4 4 4 4 4 4 4 4 4 4
	Ray Mathews (10/17/54 vs. Cleveland) Le/Yeon Bell (1/27/01/7 vs. Paltimore) Antonio Brown (11/16/17 vs. Tennessee) Le/Yeon Bell (1/27/11/6 at Buffalo) Antonio Brown (11/24/16 at Indianapolis) Antonio Brown (11/24/16 at Indianapolis) Antonio Brown (11/24/16 at Indianapolis) DeAngelo Williams (9/20/15 vs. San Francisco) Le/Yeon Bell (12/7/14 at Cincinnati) Jerricho Cotchery (11/3/13 at New England) Mewelde Moore (10/19/08 at Cincinnati) Willie Parker (9/7/08 vs. Houston) Hines Ward (10/22/06 at Atlanta) Jerome Bettis (11/10/6 vs. Detroit) Jerome Bettis (11/10/6 vs. Detroit) Jerome Bettis (19/12/04 vs. Joakland) Richard Huntley (9/12/99 at Cleveland) Charles Johnson (11/1/98 vs. Tennessee) Yancey Thigpen (12/7/97 vs. Denver) Jerome Bettis (11/30/97 at Arizona, 0T) Bam Morris (11/19/95 at Chicianot) Barny Foster (9/27/93 at Atlanta) Merril Hoge (10/29/90 vs. L.A. Rams) Eric Green (10/14/90 at Denver) Merril Hoge (11/26/89 at Miami)	4 4 4 4 4 4 4 4 4 4 4 4 4 4 4 4 4 4 4 4
	Ray Mathews (10/17/54 vs. Cleveland) LeVeon Bell (12/10/17 vs. Saltimore) Antonio Brown (11/16/17 vs. Tennessee) LeVeon Bell (12/11/16 at Buffalo) Antonio Brown (11/26/16 ts. Indianapolis) Antonio Brown (11/26/16 ts. Indianapolis) Antonio Brown (12/6/15 vs. Indianapolis) DeAngelo Williams (9/20/15 vs. San Francisco) LeVeon Bell (12/7/14 at Cincinnati) Jerricho Cotchery (11/3/13 at New England) Mewelde Moore (10/19/08 at Cincinnati) Willie Parker (9/7/08 vs. Houston) Hines Ward (10/22/06 at Atlanta) Jerome Bettis (11/106 vs. Detroit) Jerome Bettis (9/12/04 vs. Oakland) Richard Huntley (9/12/99 at Cleveland) Charles Johnson (11/1/98 vs. Tennessee) Vancey Thigpen (12/1/97 vs. Denver) Jerome Bettis (11/30/97 at Arizona, OT) Bam Morris (11/19/95 at Cincinnati) Erric Pegram (11/5/95 at Cincinnati) Erric Pegram (11/5/95 at Cincinnati) Erric Pegram (11/5/95 at Clinciano) Barry Foster (9/27/93 at Atlanta) Merril Hoge (10/29/90 vs. L. A. Rams) Eric Green (10/14/90 at Denver) Merril Hoge (11/26/89 at Miami) Walter Abercrombie (12/13/86 at N.Y. Jets)	4 4 4 4 4 4 4 4 4 4 4 4 4 4 4 4 4 4 4 4
	Ray Mathews (10/17/54 vs. Cleveland) Le/Yeon Bell (12/10/17 vs. Tennessee) Le Veon Bell (12/10/17 vs. Tennessee) Le Veon Bell (12/10/17 vs. Tennessee) Le Veon Bell (12/11/16 at Buffalo) Antonio Brown (11/24/16 at Buffalo) Antonio Brown (11/24/16 at Indianapolis) DeAngelo Williams (9/20/15 vs. Indianapolis) DeAngelo Williams (9/20/15 vs. San Francisco) Le/Veon Bell (12/7/14 at Cincinnati) Jerricho Cotchey (11/3/13 at New England) Mewelde Moore (10/19/08 at Cincinnati) Willie Parker (9/7/08 vs. Houston) Hines Ward (10/22/06 at Atlanta) Jerome Bettis (11/106 vs. Detroit) Jerome Bettis (19/10/4 vs. Oakland) Richard Huntley (9/12/99 at Cleveland) Charles Johnson (11/1/98 vs. Tennessee) Yancey Thigpen (12/7/97 vs. Denver) Jerome Bettis (11/30/97 at Arizona, 0T) Bam Morris (11/19/95 at Chiciago) Barny Foster (9/27/93 at Altanta) Merril Hoge (10/29/90 vs. L.A. Rams) Eric Green (10/14/90 at Denver) Merril Hoge (11/26/89 at Miami) Walter Abercrombie (12/13/86 at N.Y. Jets) Weegie Thompson (11/2/186 vs. Creen Bay)	4 4 4 4 4 4 4 4 4 4 4 4 4 4 4 4 4 4 4 4
	Ray Mathews (10/17/54 vs. Cleveland) Le-Yeon Bell (12/10/17 vs. Tennessee) Le-Yeon Bell (12/10/17 vs. Tennessee) Le-Yeon Bell (12/10/17 vs. Tennessee) Le-Yeon Bell (12/11/16 at Buffalo) Antonio Brown (11/26/15 vs. Indianapolis) Antonio Brown (11/26/15 vs. Indianapolis) DeAngelo Williams (9/20/15 vs. San Francisco) Le-Yeon Bell (12/71/4 at Cincinnati) Jerricho Cotchery (11/3/13 at New England) Mewelde Moore (10/19/08 at Cincinnati) Willie Parker (9/7/08 vs. Houston) Hines Ward (10/22/06 at Atlanta) Jerome Bettis (11/106 vs. Detroit) Jerome Bettis (11/106 vs. Detroit) Jerome Bettis (11/10/9 vs. Cennessee) Yancey Thigpen (12/7/97 vs. Denver) Jerome Bettis (11/30/97 at Arizona, 0T) Bam Morris (11/19/95 at Cliciago) Barry Foster (9/27/93 at Atlanta) Erric Pegram (11/5/95 at Chicago) Barry Foster (9/27/93 at Atlanta) Meril Hoge (10/29/90 vs. L.A. Rams) Eric Green (10/14/90 at Denver) Merril Hoge (11/26/88 at Miami) Walter Abercrombie (12/13/86 at N.Y. Jets) Weeglie Thompson (11/12/86 vs. Green Bay) Louis Lipps (9/8/85 vs. Indianapolis)	4 4 4 4 4 4 4 4 4 4 4 4 4 4 4 4 4 4 4 4
	Ray Mathews (10/17/54 vs. Cleveland) Le'Veon Bell (12/10/17 vs. Baltimore) Antonio Brown (11/16/17 vs. Tennessee) Le'Veon Bell (12/11/16 at Buffalo) Antonio Brown (11/26/16 ts. Indianapolis) Antonio Brown (11/26/16 ts. Indianapolis) DeAngelo Williams (9/20/15 vs. San Francisco) Le'Veon Bell (12/71/4 at Cincinnati) Jerricho Cotchery (11/3/13 at New England) Mewelde Moore (10/19/08 at Cincinnati) Willie Parker (9/7/08 vs. Houston) Hines Ward (10/22/06 at Atlanta) Jerome Bettis (9/12/04 vs. Oakland) Richard Huntley (9/12/99 at Cleveland) Charles Johnson (11/1/98 vs. Tennessee) Yancey Thigpen (12/7/97 vs. Denver) Jerome Bettis (11/30/97 at Arzona, 0T) Bam Morris (11/19/95 at Cincinnati) Erric Pegram (11/5/95 at Cliciago) Barry Foster (9/27/93 at Atlanta) Merril Hoge (10/29/90 vs. L.A. Rams) Eric Green (10/14/90 at Denver) Merril Hoge (11/26/89 at Miami) Walter Abercombie (12/13/68 at N.Y. Jets) Weegie Thompson (11/12/86 vs. Green Bay) Louis Lipps (9/8/85 vs. Indianapolis) John Stallworth (11/25/84 vs. San Diego)	4 4 4 4 4 4 4 4 4 4 4 4 4 4 4 4 4 4 4 4
	Ray Mathews (10/17/54 vs. Cleveland) Le-Yeon Bell (12/10/17 vs. Tennessee) Le-Yeon Bell (12/10/17 vs. Tennessee) Le-Yeon Bell (12/10/17 vs. Tennessee) Le-Yeon Bell (12/11/16 at Buffalo) Antonio Brown (11/26/15 vs. Indianapolis) Antonio Brown (11/26/15 vs. Indianapolis) DeAngelo Williams (9/20/15 vs. San Francisco) Le-Yeon Bell (12/71/4 at Cincinnati) Jerricho Cotchery (11/3/13 at New England) Mewelde Moore (10/19/08 at Cincinnati) Willie Parker (9/7/08 vs. Houston) Hines Ward (10/22/06 at Atlanta) Jerome Bettis (11/106 vs. Detroit) Jerome Bettis (11/106 vs. Detroit) Jerome Bettis (11/10/9 vs. Cennessee) Yancey Thigpen (12/7/97 vs. Denver) Jerome Bettis (11/30/97 at Arizona, 0T) Bam Morris (11/19/95 at Cliciago) Barry Foster (9/27/93 at Atlanta) Erric Pegram (11/5/95 at Chicago) Barry Foster (9/27/93 at Atlanta) Meril Hoge (10/29/90 vs. L.A. Rams) Eric Green (10/14/90 at Denver) Merril Hoge (11/26/88 at Miami) Walter Abercrombie (12/13/86 at N.Y. Jets) Weeglie Thompson (11/12/86 vs. Green Bay) Louis Lipps (9/8/85 vs. Indianapolis)	4 4 4 4 4 4 4 4 4 4 4 4 4 4 4 4 4 4 4 4
	Ray Mathews (10/17/54 vs. Cleveland) Le-Yeon Bell (12/10/17 vs. Tennessee) Le-Yeon Bell (12/10/17 vs. Tennessee) Le-Yeon Bell (12/10/17 vs. Tennessee) Le-Yeon Bell (12/11/16 at Buffalo) Antonio Brown (11/26/15 vs. Indianapolis) Antonio Brown (11/26/15 vs. Indianapolis) DeAngelo Williams (9/20/15 vs. San Francisco) Le-Yeon Bell (12/7/14 at Cincinnati) Jerricho Cotchery (11/3/13 at New England) Mewelde Moore (10/19/08 at Cincinnati) Willie Parker (9/7/08 vs. Houston) Hines Ward (10/22/06 at Atlanta) Jerome Bettis (11/10/6 vs. Detroit) Jerome Bettis (11/10/6 vs. Detroit) Jerome Bettis (19/12/04 vs. Coakland) Richard Huntley (9/12/99 at Cleveland) Charles Johnson (11/1/98 vs. Tennessee) Vancey Thippen (12/7/97 vs. Denver) Jerome Bettis (11/30/97 at Arizona, 0T) Bam Morris (11/19/95 at Chiciago) Barry Foster (9/27/93 at Atlanta) Merril Hoge (10/29/90 vs. L.A. Rams) Eric Green (10/14/90 at Denver) Merril Hoge (11/12/689 at Miami) Walter Abercrombie (12/13/86 at N.Y. Jets) Weegie Thompson (11/2/86 vs. Green Bay) Louis Lipps (9/8/85 vs. Indianapolis) John Stallworth (11/12/88 vs. Houston)	4 4 4 4 4 4 4 4 4 4 4 4 4 4 4 4 4 4 4 4
	Ray Mathews (10/17/54 vs. Cleveland) Le Veon Bell (1/27/10/17 vs. Tennessee) Le Veon Bell (1/27/10/17 vs. Tennessee) Le Veon Bell (1/27/10/17 vs. Tennessee) Le Veon Bell (1/27/11/6 at Buffalo) Antonio Brown (11/26/16 ts. Indianapolis) Antonio Brown (11/26/15 vs. Indianapolis) DeAngelo Williams (9/20/15 vs. San Francisco) Le Veon Bell (12/7/14 at Cincinnati) Jerricho Cotchery (11/3/13 at New England) Mewelde Moore (10/19/08 at Cincinnati) Willie Parker (9/7/08 vs. Houston) Hines Ward (10/22/06 at Atlanta) Jerome Bettis (11/106 vs. Detroit) Jerome Bettis (9/12/04 vs. Oakland) Richard Huntley (9/12/99 at Cleveland) Charles Johnson (111/198 vs. Tennessee) Vancey Thigpen (12/7/97 vs. Denver) Jerome Bettis (11/30/97 at Arizona, OT) Bam Morris (11/19/95 at Cincinnati) Erric Pegram (11/5/95 at Cincinnati) Erric Pegram (11/5/95 at Cincinnati) Erric Pegram (11/5/97 at Chicago) Barry Foster (9/27/93 at Atlanta) Merrill Hoge (11/26/99 at Mami) Walter Abercrombie (12/13/86 at N.Y. Jets) Weegie Thompson (11/2/66 vs. Green Bay) Louis Lipps (9/8/85 vs. Indianapolis) John Stallworth (11/25/84 vs. San Diego) John Stallworth (11/25/84 vs. Seno)	4 4 4 4 4 4 4 4 4 4 4 4 4 4 4 4 4 4 4 4
	Ray Mathews (10/17/54 vs. Cleveland) Le/Yeon Bell (12/10/17 vs. Tennessee) Le Veon Bell (12/10/17 vs. Tennessee) Le Veon Bell (12/11/16 at Buffalo) Antonio Brown (11/16/17 vs. Tennessee) Le Veon Bell (12/11/16 at Buffalo) Antonio Brown (11/26/15 vs. Indianapolis) Antonio Brown (11/26/15 vs. Indianapolis) DeAngelo Williams (9/20/15 vs. San Francisco) Le Veon Bell (12/7/14 at Cincinnati) Jerricho Cotchery (11/3/13 at New England) Mewelde Moore (10/19/08 at Cincinnati) Willie Parker (9/7/08 vs. Houston) Hines Ward (10/22/06 at Atlanta) Jerome Bettis (11/10/6 vs. Detroit) Jerome Bettis (11/10/6 vs. Detroit) Jerome Bettis (19/12/04 vs. Joakland) Richard Huntley (9/12/99 at Cleveland) Charles Johnson (11/1/98 vs. Tennessee) Yancey Thigpen (12/7/97 vs. Denver) Jerome Bettis (11/30/97 at Arizona, 0T) Bam Morris (11/19/95 at Chiciango) Barny Foster (9/27/93 at Atlanta) Merril Hoge (10/29/90 vs. L.A. Rams) Eric Green (10/14/90 at Denver) Merril Hoge (11/26/89 at Miami) Walter Abercrombie (12/13/86 at N.Y. Jets) Weegie Thompson (11/2/86 vs. Green Bay) Louis Lipps (9/8/85 vs. Indianapolis) John Stallworth (11/25/84 vs. San Diego) John Stallworth (11/25/84 vs. Cleveland)	4 4 4 4 4 4 4 4 4 4 4 4 4 4 4 4 4 4 4 4
	Ray Mathews (10/17/54 vs. Cleveland) Le-Yeon Bell (12/10/17 vs. Tennessee) Le-Yeon Bell (12/10/17 vs. Tennessee) Le-Yeon Bell (12/10/17 vs. Tennessee) Le-Yeon Bell (12/11/16 at Buffalo) Antonio Brown (11/26/15 vs. Indianapolis) Antonio Brown (11/26/15 vs. Indianapolis) Antonio Brown (12/6/15 vs. Indianapolis) DeAngelo Williams (9/20/15 vs. San Francisco) Le-Yeon Bell (12/7/14 at Cincinnati) Jerincho Cotchery (11/3/13 at New England) Mewelde Moore (10/19/08 at Cincinnati) Willie Parker (9/7/08 vs. Houston) Hines Ward (10/22/06 at Atlanta) Jerome Bettis (11/106 vs. Detroit) Jerome Bettis (11/106 vs. Detroit) Jerome Bettis (11/10/9 vs. Oakland) Richard Huntley (9/12/99 at Cleveland) Charles Johnson (11/1/98 vs. Tennessee) Yancey Thippen (12/7/97 vs. Denver) Jerome Bettis (11/30/97 at Arizona, 0T) Bam Morris (11/19/95 at Cincinnati) Erric Pegram (11/5/95 at Cincinnati) Erric Pegram (11/5/95 at Chicago) Barry Foster (9/27/93 at Atlanta) Merril Hoge (10/29/90 vs. La. Rams) Eric Green (10/14/90 at Denver) Merril Hoge (10/29/90 vs. La. Rams) Eric Green (10/14/90 at Denver) Merril Hoge (11/26/89 at Miami) Walter Abercrombie (12/13/86 at N.Y. Jets) Weegie Thompson (11/12/86 vs. Green Bay) Louis Lipps (9/885 vs. Indianapolis) John Stallworth (11/2/84 vs. San Diego) John Stallworth (11/2/874 vs. Succeland) Rocky Bleier (12/5/76 vs. Cleveland)	4 4 4 4 4 4 4 4 4 4 4 4 4 4 4 4 4 4 4 4
	Ray Mathews (10/17/54 vs. Cleveland) Le/Yeon Bell (12/10/17 vs. Tennessee) Le Veon Bell (12/10/17 vs. Tennessee) Le Veon Bell (12/11/16 at Buffal) Antonio Brown (11/16/17 vs. Tennessee) Le Veon Bell (12/11/16 at Buffal) Antonio Brown (11/24/16 at Indianapolis) Antonio Brown (12/6/15 vs. Indianapolis) DeAngelo Williams (9/20/15 vs. San Francisco) Le Veon Bell (12/7/14 at Cincinnatt) Jerricho Cotchery (11/3/13 at New England) Mewelde Moore (10/19/08 at Cincinnatt) Jerricho Cotchery (11/3/13 at New England) Millie Parker (9/7/08 vs. Houston) Hines Ward (10/22/06 at Atlanta) Jerome Bettis (11/10/6 vs. Detroit) Jerome Bettis (19/10/6 vs. Oakland) Richard Huntley (9/12/99 at Cleveland) Charles Johnson (11/19/89 vs. Tennessee) Yancey Thigpen (12/7/97 vs. Denver) Jerome Bettis (11/30/97 at Arizona, 0T) Bam Morris (11/19/95 at Chiciango) Barny Foster (9/27/93 at Atlanta) Merril Hoge (10/29/90 vs. L. A. Rams) Eric Green (10/14/90 at Denver) Merril Hoge (11/26/89 at Miami) Walter Abercrombie (12/13/86 at N.Y. Jets) Weegie Thompson (11/2/68 vs. Green Bay) Louis Lipps (9/8/85 vs. Indianapolis) John Stallworth (11/25/79 vs. Cleveland) Rocky Bleier (12/5/76 vs. Tampa Bay) Steve Davis (9/22/74 at Denver)	4 4 4 4 4 4 4 4 4 4 4 4 4 4 4 4 4 4 4 4
	Ray Mathews (10/17/54 vs. Cleveland) Le-Yeon Bell (12/10/17 vs. Tennessee) Le-Yeon Bell (12/10/17 vs. Tennessee) Le-Yeon Bell (12/10/17 vs. Tennessee) Le-Yeon Bell (12/11/16 at Buffalo) Antonio Brown (11/26/15 vs. Indianapolis) Antonio Brown (11/26/15 vs. Indianapolis) DeAngelo Williams (9/20/15 vs. San Francisco) Le-Yeon Bell (12/7/14 at Cincinnati) Jerricho Cotchery (11/3/13 at New England) Mewelde Moore (10/19/08 at Cincinnati) Willie Parker (9/7/08 vs. Houston) Hines Ward (10/22/06 at Atlanta) Jerome Bettis (11/106 vs. Detroit) Jerome Bettis (11/106 vs. Detroit) Jerome Bettis (11/10/6 vs. Detroit) Jerome Bettis (11/10/9 vs. Tennessee) Yancey Thigpen (12/7/97 vs. Denver) Jerome Bettis (11/30/97 at Arizona, 0T) Bam Morris (11/19/95 at Cincinnati) Erric Pegram (11/5/95 at Chicago) Barry Foster (9/27/93 at Atlanta) Merril Hoge (10/29/90 vs. L.A. Rams) Eric Green (10/14/90 at Denver) Merril Hoge (11/12/68 vs. Green Bay) Louis Lipps (9/8/85 vs. Indianapolis) John Stallworth (11/2/86 vs. San Diego) John Stallworth (11/2/86 vs. Sueload) Franco Harris (11/25/76 vs. Tampa Bay) Steve Davis (9/22/74 at Denver) Franco Harris (11/25/76 vs. Tampa Bay) Steve Davis (9/22/74 at Denver) Franco Harris (11/25/76 vs. Tampa Bay)	4 4 4 4 4 4 4 4 4 4 4 4 4 4 4 4 4 4 4 4
	Ray Mathews (10/17/54 vs. Cleveland) Le-Veon Bell (12/10/17 vs. Tennessee) Le-Veon Bell (12/11/16 at Buffalo) Antonio Brown (11/26/16 st. Indianapolis) Antonio Brown (11/26/16 st. Indianapolis) DeAngelo Williams (9/20/15 vs. San Francisco) Le-Veon Bell (12/7/14 at Cincinnati) Jerricho Cotchery (11/3/13 at New England) Mewelde Moore (10/19/08 at Cincinnati) Willie Parker (9/7/08 vs. Houston) Hines Ward (10/22/06 at Atlanta) Jerome Bettis (11/106 vs. Detroit) Jerome Bettis (9/12/04 vs. Oakland) Richard Huntley (9/12/99 at Cleveland) Charles Johnson (11/1/98 vs. Tennessee) Vancey Thigpen (12/1/97 vs. Denver) Jerome Bettis (11/30/97 at Arizona, OT) Bam Morris (11/18/95 at Cincinnati) Erric Pegram (11/5/95 at Cincinnati) Erric Pegram (11/5/95 at Cincinnati) Erric Pegram (11/5/95 at Cincinnati) Erric Persen (11/5/96 at Cincinnati) Merril Hoge (10/29/90 vs. L. A. Rams) Eric Green (10/14/90 at Denver) Merril Hoge (10/29/90 vs. L. Rams) Eric Green (10/14/90 at Denver) Merril Hoge (11/26/89 at Miami) Walter Abercrombie (12/13/186 at N.Y. Jets) Weegie Thompson (11/2/86 vs. Green Bay) Louis Lipps (9/8/85 vs. Indianapolis) John Stallworth (11/12/5/84 vs. San Diego) John Stallworth (11/12/5/84 vs. San Diego) John Stallworth (11/12/5/84 vs. San Diego) John Stallworth (11/25/79 vs. Cleveland) Rocky Bleier (12/5/76 vs. Tampa Bay) Steve Davis (9/22/74 at Denver)	4 4 4 4 4 4 4 4 4 4 4 4 4 4 4 4 4 4 4 4
	Ray Mathews (10/17/54 vs. Cleveland) Le-Yeon Bell (12/10/17 vs. Tennessee) Le-Yeon Bell (12/10/17 vs. Tennessee) Le-Yeon Bell (12/11/16 at Buffalo) Antonio Brown (11/16/17 vs. Tennessee) Le-Yeon Bell (12/11/16 at Buffalo) Antonio Brown (11/26/15 vs. Indianapolis) Antonio Brown (11/26/15 vs. Indianapolis) DeAngelo Williams (9/20/15 vs. San Francisco) Le-Yeon Bell (12/7/14 at Cincinnati) Jerricho Cotchery (11/3/13 at New England) Mewelde Moore (10/19/08 at Cincinnati) Willie Parker (9/7/08 vs. Houston) Hines Ward (10/22/06 at Atlanta) Jerome Bettis (11/10/6 vs. Detroit) Jerome Bettis (11/10/6 vs. Detroit) Jerome Bettis (19/12/04 vs. Oakland) Richard Huntley (9/12/99 at Cleveland) Charles Johnson (11/19/8 vs. Tennessee) Vancey Thigpen (12/7/97 vs. Denver) Jerome Bettis (11/30/97 at Arizona, 0T) Bam Morris (11/19/95 at Chiciago) Barny Foster (9/27/93 at Atlanta) Merril Hoge (10/29/90 vs. L.A. Rams) Eric Green (10/14/90 at Denver) Merril Hoge (11/26/89 at Miami) Walter Abercrombie (12/13/86 at N.Y. Jets) Weegie Thompson (11/2/368 vs. Green Bay) Louis Lipps (9/8/85 vs. Indianapolis) John Stallworth (11/42/84 vs. Houston) Jim Smith (9/28/80 vs. Chicago) Franco Harris (11/25/79 vs. Leveland) Rocky Bleier (11/25/76 vs. Tampa Bay) Steve Davis (9/22/74 at Burfalo) Earl Gros (12/21/67 vs. New Orleans) Roy Jefferson (11/3/68 at Atlanta)	4 4 4 4 4 4 4 4 4 4 4 4 4 4 4 4 4 4 4 4
	Ray Mathews (10/17/54 vs. Cleveland) Le-Veon Bell (12/10/17 vs. Tennessee) Le-Veon Bell (12/10/17 vs. Tennessee) Le-Veon Bell (12/10/17 vs. Tennessee) Le-Veon Bell (12/11/16 at Buffalo) Antonio Brown (11/26/15 vs. Indianapolis) Antonio Brown (11/26/15 vs. Indianapolis) Antonio Brown (12/6/15 vs. Indianapolis) DeAngelo Williams (9/20/15 vs. San Francisco) Le-Veon Bell (12/7/14 at Cincinnati) Jerricho Cotchery (11/37/3 at New England) Mewelde Moore (10/19/08 at Cincinnati) Willie Parker (9/7/08 vs. Houston) Hines Ward (10/22/06 at Atlanta) Jerome Bettis (11/10/6 vs. Detroit) Jerome Bettis (11/10/6 vs. Detroit) Jerome Bettis (11/10/6 vs. Detroit) Jerome Bettis (11/10/97 at Cleveland) Charles Johnson (11/1/98 vs. Tennessee) Yancey Thippen (12/7/97 vs. Denver) Jerome Bettis (11/30/97 at Arizona, OT) Bam Morris (11/19/95 at Cincinnati) Erric Pegram (11/5/95 at Cincinnati) Erric Pegram (11/5/95 at Cincinnati) Erric Pegram (11/5/95 at Cincinnati) Erric Pegram (11/26/89 at Allanta) Merril Hoge (11/26/89 at Miami) Walter Abercrombie (12/13/86 at N.Y. Jets) Weegie Thompson (11/2/86 vs. Green Bay) Louis Lipps (9/9/85 vs. Indianapolis) John Stallworth (11/2/5/84 vs. San Diego) John Stallworth (11/2/5/97 vs. Cleveland) Rocky Bleier (12/5/76 vs. Tennesse) Franco Harris (11/25/79 vs. Cleveland) Rocky Bleier (12/5/76 vs. Tampa Bay) Steve Davis (9/22/74 at Denver) Franco Harris (11/25/79 vs. New Orleans) Roy Jefferson (11/3/68 at Atlanta)	4 4 4 4 4 4 3 3 3 3 3 3 3 3 3 3 3 3 3 3
	Ray Mathews (10/17/54 vs. Cleveland) Le-Veon Bell (12/10/17 vs. Tennessee) Le-Veon Bell (12/10/17 vs. Tennessee) Le-Veon Bell (12/10/17 vs. Tennessee) Le-Veon Bell (12/11/16 at Buffalo) Antonio Brown (11/26/15 vs. Indianapolis) Antonio Brown (11/26/15 vs. Indianapolis) Antonio Brown (12/6/15 vs. Indianapolis) DeAngelo Williams (9/20/15 vs. San Francisco) Le-Veon Bell (12/7/14 at Cincinnati) Jerricho Cotchery (11/37/3 at New England) Mewelde Moore (10/19/08 at Cincinnati) Willie Parker (9/7/08 vs. Houston) Hines Ward (10/22/06 at Atlanta) Jerome Bettis (11/10/6 vs. Detroit) Jerome Bettis (11/10/6 vs. Detroit) Jerome Bettis (11/10/6 vs. Detroit) Jerome Bettis (11/10/97 at Cleveland) Charles Johnson (11/1/98 vs. Tennessee) Yancey Thippen (12/7/97 vs. Denver) Jerome Bettis (11/30/97 at Arizona, OT) Bam Morris (11/19/95 at Cincinnati) Erric Pegram (11/5/95 at Cincinnati) Erric Pegram (11/5/95 at Cincinnati) Erric Pegram (11/5/95 at Cincinnati) Erric Pegram (11/26/89 at Allanta) Merril Hoge (11/26/89 at Miami) Walter Abercrombie (12/13/86 at N.Y. Jets) Weegie Thompson (11/2/86 vs. Green Bay) Louis Lipps (9/9/85 vs. Indianapolis) John Stallworth (11/2/5/84 vs. San Diego) John Stallworth (11/2/5/97 vs. Cleveland) Rocky Bleier (12/5/76 vs. Tennesse) Franco Harris (11/25/79 vs. Cleveland) Rocky Bleier (12/5/76 vs. Tampa Bay) Steve Davis (9/22/74 at Denver) Franco Harris (11/25/79 vs. New Orleans) Roy Jefferson (11/3/68 at Atlanta)	4 4 4 4 4 4 3 3 3 3 3 3 3 3 3 3 3 3 3 3
	Ray Mathews (10/17/54 vs. Cleveland) Le-Yeon Bell (12/10/17 vs. Tennessee) Le-Yeon Bell (12/10/17 vs. Tennessee) Le-Yeon Bell (12/10/17 vs. Tennessee) Le-Yeon Bell (12/11/16 at Buffalo) Antonio Brown (11/24/16 at Indianapolis) Antonio Brown (11/24/16 at Indianapolis) DeAngelo Williams (9/20/15 vs. San Francisco) Le-Yeon Bell (12/7/14 at Cincinnati) Jerricho Cotchery (11/3/13 at New England) Mewelde Moore (10/19/08 at Cincinnati) Willie Parker (9/7/08 vs. Houston) Hines Ward (10/22/06 at Atlanta) Jerome Bettis (11/106 vs. Detroit) Jerome Bettis (11/106 vs. Detroit) Jerome Bettis (19/12/04 vs. Oakland) Richard Huntley (9/12/99 at Cleveland) Charles Johnson (11/1/98 vs. Tennessee) Yancey Thigpen (12/7/97 vs. Denver) Jerome Bettis (11/30/97 at Arizona, 0T) Bam Morris (11/19/95 at Chiciango) Barn Foster (9/27/93 at Alianta) Merril Hoge (10/29/90 vs. L.A. Rams) Eric Green (10/14/90 at Denver) Merril Hoge (11/26/89 at Miami) Walter Abercrombie (12/13/86 at N.Y. Jets) Weegie Thompson (11/2/68 vs. Green Bay) Louis Lipps (9/8/85 vs. Indianapolis) John Stallworth (11/25/84 vs. San Diego) John Stallworth (11/25/87 vs. Cleveland) Rocky Bleier (12/5/76 vs. Tampa Bay) Steve Davis (9/22/74 at Buffalo) Earl Gros (12/21/69 vs. New Orleans) Roy Jefferson (11/3/68 at Atlanta) John Henry Johnson (10/10/64 at Cleveland)	4 4 4 4 4 3 3 3 3 3 3 3 3 3 3 3 3 3 3 3
	Ray Mathews (10/17/54 vs. Cleveland) Le-Yeon Bell (12/10/17 vs. Tennessee) Le-Yeon Bell (12/10/17 vs. Tennessee) Le-Yeon Bell (12/10/17 vs. Tennessee) Le-Yeon Bell (12/11/16 at Buffalo) Antonio Brown (11/26/15 vs. Indianapolis) Antonio Brown (11/26/15 vs. Indianapolis) DeAngelo Williams (9/20/15 vs. San Francisco) Le-Yeon Bell (12/71/4 at Cincinnati) Jerricho Cotchery (11/3/13 at New England) Mewelde Moore (10/19/08 at Cincinnati) Willie Parker (9/7/08 vs. Houston) Hines Ward (10/22/06 at Atlanta) Jerome Bettis (11/106 vs. Detroit) Jerome Bettis (11/106 vs. Detroit) Jerome Bettis (11/106 vs. Detroit) Jerome Bettis (11/109 vs. Cennessee) Yancey Thigpen (12/7/97 vs. Denver) Jerome Bettis (11/30/97 at Arizona, 0T) Bam Morris (11/19/95 at Cliciago) Barry Foster (9/27/93 at Atlanta) Erric Pegram (11/5/95 at Chicago) Barry Foster (9/27/93 at Atlanta) Meril Hoge (11/26/89 at Mami) Walter Abercrombie (12/13/86 at N.Y. Jets) Weeglie Thompson (11/12/68 vs. Green Bay) Louis Lipps (9/8/85 vs. Indianapolis) John Stallworth (11/25/84 vs. San Diego) John Stallworth (11/25/84 vs. San Diego) John Stallworth (11/25/87 vs. Cleveland) Rocky Bieler (12/57/76 vs. Cleveland) Rocky Bieler (12/57/76 vs. Tampa Bay) Steve Davis (9/22/74 at Denver) Franco Harris (11/25/76 vs. New Orleans) Roy Jefferson (11/3/68 at Atlanta) John Henry Johnson (10/10/64 at Cleveland) Buddy Dial (10/27/68 vs. Dalias)	4 4 4 4 4 4 3 3 3 3 3 3 3 3 3 3 3 3 3 3
	Ray Mathews (10/17/54 vs. Cleveland) Le-Yeon Bell (12/10/17 vs. Tennessee) Le-Yeon Bell (12/10/17 vs. Tennessee) Le-Yeon Bell (12/10/17 vs. Tennessee) Le-Yeon Bell (12/11/16 at Buffalo) Antonio Brown (11/24/16 at Indianapolis) Antonio Brown (11/24/16 at Indianapolis) DeAngelo Williams (9/20/15 vs. San Francisco) Le-Yeon Bell (12/7/14 at Cincinnati) Jerricho Cotchery (11/3/13 at New England) Mewelde Moore (10/19/08 at Cincinnati) Willie Parker (9/7/08 vs. Houston) Hines Ward (10/22/06 at Atlanta) Jerome Bettis (11/106 vs. Detroit) Jerome Bettis (11/106 vs. Detroit) Jerome Bettis (19/12/04 vs. Oakland) Richard Huntley (9/12/99 at Cleveland) Charles Johnson (11/1/98 vs. Tennessee) Yancey Thigpen (12/7/97 vs. Denver) Jerome Bettis (11/30/97 at Arizona, 0T) Bam Morris (11/19/95 at Chiciango) Barn Foster (9/27/93 at Alianta) Merril Hoge (10/29/90 vs. L.A. Rams) Eric Green (10/14/90 at Denver) Merril Hoge (11/26/89 at Miami) Walter Abercrombie (12/13/86 at N.Y. Jets) Weegie Thompson (11/2/68 vs. Green Bay) Louis Lipps (9/8/85 vs. Indianapolis) John Stallworth (11/25/84 vs. San Diego) John Stallworth (11/25/87 vs. Cleveland) Rocky Bleier (12/5/76 vs. Tampa Bay) Steve Davis (9/22/74 at Buffalo) Earl Gros (12/21/69 vs. New Orleans) Roy Jefferson (11/3/68 at Atlanta) John Henry Johnson (10/10/64 at Cleveland)	4 4 4 3 3 3 3 3 3 3 3 3 3 3 3 3 3 3 3 3

4.

6. 7.

8.

3.

10.

Season

Cilis Boswell (2015-21), 231 PATS, 182 FGS Roy Gerela (1971-78), 293 PATS, 146 FGS Franco Harris (1972-83), 100 TDs Shaun Suisham (2010-14), 173 PATS, 124 FGS Hines Ward (1998-2011), 86 TDs, 5 2-PTS

Jerome Bettis (1996-2005), 80 TDs, 1 2-PTs Antonio Brown (2010-18), 79 TDs, 4 2-PTs

Norm Johnson (1995-98), 137 PATs, 105 FGs

Chris Boswell (2017), 37 PATs, 35 FGs

Norm Johnson (1995), 39 PATs, 34 FGs

Gary Anderson (1985), 40 PATs, 33 FGs

Chris Boswell (2021), 27 PATs, 36 FGs

731 600

545 526

482 482

142

141

139

135

	eld Goals			Norm Johnson (11/9/97 at Baltimore) Gary Anderson (11/13/88 vs. Philadelphia)	5: 5:
areer	Cory Anderson (1092 04)	309		Gary Anderson (11/22/87 at Cincinnati)	5:
	Gary Anderson (1982-94) Jeff Reed (2002-10)	204		Gary Anderson (11/17/85 at Houston)	5:
	Chris Boswell (2015-21)	182	25.	Chris Boswell (11/14/21 vs. Detroit)	5
	Roy Gerela (1971-78)	146		Chris Boswell (11/3/19 vs. Indianapolis)	5
	Shaun Suisham (2010-14)	124		Chris Boswell (12/17/17 vs. New England)	5
	Norm Johnson (1995-98)	105		Chris Boswell (12/6/15 vs. Indianapolis)	5
	Kris Brown (1999-2001)	80		Chris Boswell (10/18/15 vs. Arizona)	5
	Lou Michaels (1961-63)	62		Shaun Suisham (12/19/11 at San Francisco)	5
	Mike Clark (1964-67)	57		Jeff Reed (10/17/04 at Dallas) Jeff Reed (9/26/04 at Miami)	5° 5°
).	Matt Bahr (1979-80)	37		Jeff Reed (9/14/03 at Kansas City)	5
eason	Chris Reswell (2021)	26		Kris Brown (10/25/99 vs. Atlanta)	5
	Chris Boswell (2021)	36 35	35.	Chris Boswell (1/3/21 vs. Cleveland)	50
	Chris Boswell (2017) Norm Johnson (1995)	34		Chris Boswell (11/8/18 vs. Carolina)	51
	Gary Anderson (1985)	33		Chris Boswell (11/16/17 vs. Tennessee)	5
	Shaun Suisham (2013)	30		Jeff Reed (12/3/06 vs. Tampa Bay)	5
	Kris Brown (2001)	30		Jeff Reed (12/1/02 at Jacksonville)	5
	Chris Boswell (2019)	29		Norm Johnson (11/19/95 at Cincinnati)	5
	Chris Boswell (2015)	29		Gary Anderson (11/6/94 at Houston)	5
	Shaun Suisham (2014)	29		Gary Anderson (9/13/87 vs. San Francisco)	5
	Roy Gerela (1973)	29		Lou Michaels (9/15/63 at Philadelphia)	5
ame				st Field Goal Percentage	
	Chris Boswell (12/18/16 at Cincinnati)	6		r (Min. 45 Att.)	
	Jeff Reed (12/1/02 at Jacksonville)	6	1.	Chris Boswell (2015-2021)	88.3 (182-206
	Gary Anderson (10/23/88 vs. Denver)	6	2.	Shaun Suisham (2010-14)	87.9 (124-141
	Gary Anderson (11/10/85 at Kansas City) Chris Roswell (10/22/17 vs. Cincinnati)	5 5	3. 4.	Norm Johnson (1995-98)	82.7 (105-127
	Chris Boswell (10/22/17 vs. Cincinnati) Kris Brown (10/22/00 vs. Cleveland)	5	5.	Jeff Reed (2002-10) Gary Anderson (1982-94)	81.9 (204-249 78.2 (309-395
	Kris Brown (11/11/01 at Cleveland)	5	6.	Kris Brown (1999-01)	77.7 (80-103
	Norm Johnson (12/10/95 at Oakland)	5	7.	Roy Gerela (1971-78)	64.3 (146-227
	Jeff Reed (1/2/05 at Buffalo)	5	8.	Matt Bahr (1979-80)	63.8 (37-58
).	35 times, last time by Chris Boswell (1/3/22 vs.	4	9.	Mike Clark (1964-67)	58.2 (57-98
	Cleveland)		10.	Lou Michaels (1961-63)	56.9 (62-109
ost Fie	eld Goal Attempts		Seaso	n (Min. 15 Att.)	
areer			1.	Chris Boswell (2020)	95.0 (19-20
	Gary Anderson (1982-94)	395	2.	Shaun Suisham (2013)	93.8 (30-32
	Jeff Reed (2002-10)	249	3.	Chris Boswell (2019)	93.5 (29-31
	Roy Gerela (1971-78)	227	4.	Shaun Suisham (2010)	93.3 (14-15
	Chris Boswell (2015-21)	206		Gary Anderson (1993)	93.3 (28-30
	Shaun Suisham (2010-14)	141	6.	Chris Boswell (2017)	92.1 (35-38
	Norm Johnson (1995-98)	127	7.	Jeff Reed (2007)	92.0 (23-25
	Lou Michaels (1961-63)	109	8.	Chris Boswell (2015) Shaun Suisham (2014)	90.6 (29-32 90.6 (29-32
	Kris Brown (1999-2001) Mike Clark (1964-67)	103 98	10.	Shaun Suisham (2012)	90.3 (28-31
).	Matt Bahr (1979-80)	58			90.3 (20-31
ason	Matt Balli (1979-00)	30		Consecutive Field Goals Made	2
Luson	Kris Brown (2001)	44	1.	Chris Boswell (2019-20) Shaun Suisham (2013-14)	2
	Roy Gerela (1973)	43	3.	Jeff Reed (2004-05)	2:
	Gary Anderson (1985)	42	4.	Chris Boswell (2021)	2
	Lou Michaels (1962)	42	5.	Gary Anderson (1994)	1
	Norm Johnson (1995)	41		Jeff Reed (2007-08)	1
	Roy Gerela (1972)	41	7.	Gary Anderson (1985)	1
	Lou Michaels (1963)	41	8.	Norm Johnson (1997)	1
	Chris Boswell (2021)	40		Chris Boswell (2016-17)	1
	Chris Boswell (2017)	38	10.	Shaun Suisham (2012-13)	1
).	Gary Anderson (1988)	36		Chris Boswell (2017)	1
	Gary Anderson (1992)	36	Most	Extra Points	
ame	Lou Michaels (12/2/62 at St. Louis)	8	Caree	ľ	
	Chris Boswell (12/18/16 at Cincinnati)	6	1.	Gary Anderson (1982-94)	41
	Jeff Reed (12/1/02 at Jacksonville)	6	2.	Jeff Reed (2002-10)	30
	Kris Brown (12/9/01 vs. N.Y. Jets)	6	3.	Roy Gerela (1971-78)	29
	Kris Brown (11/11/01 at Cleveland)	6	4.	Chris Boswell (2015-21)	23
	Gary Anderson (10/23/88 vs. Denver)	6	5.	Shaun Suisham (2010-14)	17
	Gary Anderson (9/6/84 at N.Y. Jets)	6	6.	Norm Johnson (1995-98)	13
	Roy Gerela (12/9/73 vs. Houston)	6	7.	Mike Clark (1964-67) Kris Brown (1999-2001)	11 9
	Roy Gerela (10/21/73 vs. N.Y. Jets)	6	8. 9.	Lou Michaels (1961-63)	9
	Roy Gerela (11/7/71 vs. Cleveland)	6	10.	Matt Bahr (1979-80)	
ngest	Field Goals (50-Plus Yards)		Seaso		
	Chris Boswell (11/8/2020 at Dallas)	59	1.	Matt Bahr (1979)	5
	Chris Boswell (9/19/2021 vs. Las Vegas)	56	2.	Shaun Suisham (2014)	4
	Kris Brown (10/14/01 at Kansas City)	55		Jeff Reed (2005)	4
	Gary Anderson (11/25/84 vs. San Diego)	55		Gary Anderson (1984)	4
	Chris Boswell (11/8/21 vs. Chicago)	54	5.	Jeff Reed (2007)	4
	Gary Anderson (12/8/91 at Houston)	54		Roy Gerela (1978)	4
	Chris Boswell (12/5/21 vs. Baltimore)	53		Roy Gerela (1975)	4
	Chris Boswell (11/26/17 vs. Green Bay)	53	8.	Chris Boswell (2018)	4
	Shaun Suisham (11/9/14 at N.Y. Jets)	53	9.	Jeff Reed (2009)	4
	Jeff Reed (11/8/10 at Cincinnati)	53 52		Jeff Reed (2006)	4
	Jeff Reed (9/21/08 at Philadelphia)	53	Game	O Kki (11/20/52 N.Y. 0' )	
,	Gary Anderson (10/21/84 at Indianapolis) Chris Boswell (11/8/21 vs. Chicago)	53 52	1.	Gary Kerkorian (11/30/52 vs. N.Y. Giants)	
	Chris Boswell (10/17/21 vs. Chicago)	52	2.	Chris Boswell (11/8/18 vs. Carolina)	
5.	Chris Boswell (10/1//21 vs. Seattle) Chris Boswell (10/3/21 at Green Bay)	52		Shaun Suisham (10/26/14 vs. Indianapolis)	
5.				Gary Anderson (11/25/84 vs. San Diego)	
3.	Chris Boswell (10/3/21 at Green Bay)			Paul Held (10/17/5/Lye Claveland)	
3.	Chris Boswell (12/10/17 vs. Baltimore)	52	6	Paul Held (10/17/54 vs. Cleveland) 13 times last time by Jeff Reed (10/15/16 vs.	
3.	Chris Boswell (12/10/17 vs. Baltimore) Shaun Suisham (10/11/12 at Tennessee) Jeff Reed (9/12/10 vs. Atlanta)		6.	Paul Held (10/17/54 vs. Cleveland) 13 times, last time by Jeff Reed (10/15/16 vs. Kansas City)	

			2	F (1072.02)	47
	dra Point Attempts		2.	Franco Harris (1972-83) Willie Parker (2004-09)	47 25
Career	0 4 - 1 (1000 0.4)	400	4.	Barry Foster (1990-94)	20
1.	Gary Anderson (1982-94)	420	5.	Le'Veon Bell (2013-17)	18
2.	Jeff Reed (2002-10)	310	6.	John Henry Johnson (1960-64)	15
3.	Roy Gerela (1971-78)	306	7.	James Conner (2017-20)	9
4.	Chris Boswell (2015-21)	245	8.	Rashard Mendenhall (2009-11)	8
5.	Shaun Suisham (2010-14) Norm Johnson (1995-98)	173 137	9.	John Fuqua (1970-73)	7
6. 7.	Mike Clark (1964-67)	124		Earnest Jackson (1986-87)	7
8.	Kris Brown (1999-2001)	101	Seaso		
9.	Lou Michaels (1961-63)	97	1.	Barry Foster (1992)	12
10.	Matt Bahr (1979-80)	94	2.	Jerome Bettis (1997)	10
Season		74		Jerome Bettis (1996)	10
1.	Matt Bahr (1979)	52	4.	Willie Parker (2007)	8
2.	Chris Boswell (2018)	48	5.	Willie Parker (2006)	7
3.	Roy Gerela (1975)	46		Jerome Bettis (2000)	7
4.	David Trout (1981)	46		Franco Harris (1972)	7
5.	Gary Anderson (1984)	45	8.	Le'Veon Bell (2016)	6
6.	Roy Gerela (1978)	45		Jerome Bettis (1998)	6
7.	Jeff Reed (2005)	45		Jerome Bettis (2004)	6
8.	Shaun Suisham (2014)	45		Franco Harris (1975)	6
9.	Jeff Reed (2007)	44		Franco Harris (1976)	6
10.	Roy Gerela (1976)	43	Most R	ushing Attempts	
Game	· · · · ·		Career		
1.	Gary Kerkorian (11/30/52 vs. N.Y. Giants)	8	1.	Franco Harris (1972-83)	2,881
2.	Chris Boswell (11/8/18 vs. Carolina)	7	2.	Jerome Bettis (1996-2005)	2,683
	Shaun Suisham (10/26/14 vs. Indianapolis)	7	3.	Willie Parker (2004-09)	1,253
	Gary Anderson (11/25/84 vs. San Diego)	7	4.	Le'Veon Bell (2013-17)	1,229
	Matt Bahr (10/7/79 at Cleveland)	7	5.	Dick Hoak (1961-70)	1,132
6.	13 times, last time by Chris Boswell (10/7/18 vs.	6	6.	John Henry Johnson (1960-65)	1,006
	Atlanta)		7.	Frank Pollard (1980-88)	953
Most Co	onsecutive Extra Points Made		8.	Rocky Bleier (1968, 1970-80)	928
Career			9.	Barry Foster (1990-94)	915
1.	Gary Anderson (9/11/83 at Green Bay; 12/4/88	202	10.	Fran Rogel (1950-57)	900
	at Houston)		Seaso	n	
2.	Jeff Reed (12/28/03 at Baltimore; 11/3/08 at	189	1.	Barry Foster (1992)	390
	Washington)	470	2.	Jerome Bettis (1997)	375
3.	Shaun Suisham (11/21/10 vs. Oakland; 12/28/14	173	3.	Jerome Bettis (2000)	355
4.	vs. Cincinnati) Norm Johnson (9/3/95 vs. Detroit; 12/20/98 vs.	137	4.	Willie Parker (2006)	337
4.	Cincinnati)	137	5.	Rashard Mendenhall (2010)	324
5.	Gary Anderson (12/4/88 at Houston; 9/6/92 at	98	6.	Le'Veon Bell (2017)	321
	Houston)	• •		Willie Parker (2007)	321
6.	Gary Anderson (9/20/92 at San Diego; 12/24/94	87	8.	Jerome Bettis (1996)	320
	at San Diego)		9.	Jerome Bettis (1998)	316
7.	Jeff Reed (11/3/08 at Washington; 11/14/10 vs.	78	10.	Franco Harris (1978)	310
	New England)	7.	Game		
8.	Mike Clark (1965-67)	71	1.	Franco Harris (10/17/76 vs. Cincinnati)	41
9.	Chris Boswell (11/29/15 at Seattle; 11/12/17 at	67	2.	Le'Veon Bell (12/11/16 at Buffalo)	38
10.	Indianapolis) Armand Niccolai (1934-41)	57	3.	Willie Parker (12/31/06 at Cincinnati)	37
10.	Allifaliu Niccolai (1954-41)	37		Amos Zereoue (11/10/02 vs. Atlanta)	37
			5.	Rashard Mendenhall (11/28/10 at Buffalo)	36
CTE	ELEDC All Time Duching			Jerome Bettis (12/18/04 at N.Y. Giants)	36
SIL	ELERS All-Time Rushing		8.	Jerome Bettis (11/30/97 at Arizona) Le'Veon Bell (10/22/17 vs. Cincinnati)	36 35
Most V	ordo Duching		0.	Le'Veon Bell (10/1/17 at Baltimore)	35
	ards Rushing			Rocky Bleier (10/26/75 at Green Bay)	35
Career 1.		11,950	Most D		33
	Franco Harris (1972-83)	10,571		ushing Touchdowns	
2.	Jerome Bettis (1996-2005)	5,378	Career		01
4.	Willie Parker (2004-09) Le'Veon Bell (2013-17)	5,336	1.	Franco Harris (1972-83)	91
5.	John Henry Johnson (1960-65)	4,381	2.	Jerome Bettis (1996-2005)	78
6.	Frank Pollard (1980-88)	3,989	3.	Le'Veon Bell (2013-17)	35
7.	Dick Hoak (1961-70)	3,965	-	Kordell Stewart (1995-02)	35
8.	Barry Foster (1990-94)	3,943	5. 6.	Terry Bradshaw (1970-83) Rashard Mendenhall (2008-12)	32 29
9.	Rocky Bleier (1968, 1970-80)	3,865	7.	Barry Foster (1990-94)	26
10.	Rashard Mendenhall (2008-12)	3,549	7.	John Henry Johnson (1960-65)	26
Season		0,013	9.	Dick Hoak (1961-70)	25
1.	Barry Foster (1992)	1,690	10.	Willie Parker (2004-09)	24
2.	Jerome Bettis (1997)	1,665	Seaso		24
3.	Willie Parker (2006)	1,494	1.	Franco Harris (1976)	14
4.	Jerome Bettis (1996)	1,431		Rashard Mendenhall (2010)	13
5.	Le'Veon Bell (2014)	1,361		Willie Parker (2006)	13
6.	Jerome Bettis (2000)	1,341		Jerome Bettis (2004)	13
7.	Willie Parker (2007)	1,316	5.	James Conner (2018)	12
8.	Le'Veon Bell (2017)	1,291	6.	DeAngelo Williams (2015)	11
9.	Rashard Mendenhall (2010)	1,273		Kordell Stewart (1997)	11
10.	Le'Veon Bell (2016)	1,268		Jerome Bettis (1996)	11
Game				Barry Foster (1992)	11
1.	Le'Veon Bell (12/11/16 at Buffalo)	236		Franco Harris (1979)	11
2.	Willie Parker (12/7/06 vs. Cleveland)	223		Franco Harris (1977)	11
3.	John Fuqua (12/20/70 at Philadelphia)	218	12.	Franco Harris (1975)	10
4.	Willie Parker (11/12/06 vs. New Orleans)	213		Franco Harris (1972)	10
5.	Le'Veon Bell (11/17/14 at Tennessee)	204	Game	, ,	
6.	John Henry Johnson (10/10/64 at Cleveland)	200	1.	Le'Veon Bell (12/11/16 at Buffalo)	3
7.	Barry Foster (9/13/92 vs. N.Y. Jets)	190		DeAngelo Williams (9/20/15 vs. San Francisco)	3
8.	Najee Harris (1/3/21 vs. Cleveland)	188		Willie Parker (9/7/08 vs. Houston)	3
9.	Le'Veon Bell (12/7/14 at Cincinnati)	185		Jerome Bettis (1/1/06 vs. Detroit)	3
10.	John Henry Johnson (12/11/60 vs. Philadelphia)	182		Jerome Bettis (9/12/04 vs. Oakland)	3
Most 1	DO-Yard Rushing Games			Jerome Bettis (11/30/97 at Arizona)	3
Career				Bam Morris (11/19/95 at Cincinnati)	3
1.	Jerome Bettis (1996-2005)	50		Barry Foster (9/27/93 at Atlanta)	3

	Merril Hoge (11/26/89 at Miami)	3	5.	Ben Roethlisberger (11/25/
	Rocky Bleier (12/5/76 at Tampa Bay)	3	6.	Ben Roethlisberger (11/29/
	Earl Gros (12/21/69 at New Orleans) John Henry Johnson (10/10/64 at Cleveland)	3	7. 8.	Ben Roethlisberger (9/16/1 Ben Roethlisberger (11/30/
Hidho	st Rushing Average	3	9.	Ben Roethlisberger (11/5/0
	er (Min. 1,500 Yards)		10.	Ben Roethlisberger (10/18/
1.	Kordell Stewart (1995-2002)	5.2	11.	Bobby Layne (12/13/58 vs.
2.	Terry Bradshaw (1970-83)	5.1	12. 13.	Ben Roethlisberger (11/13/ Ben Roethlisberger (9/22/1
3. 4.	John Henry Johnson (1960-65) James Conner (2017-20)	4.4 4.3	14.	Ben Roethlisberger (11/3/1
4.	Le'Veon Bell (2013-17)	4.3	15.	Ben Roethlisberger (11/22/
	Willie Parker (2004-09)	4.3	16.	Ben Roethlisberger (11/14/
	Barry Foster (1990-94)	4.3	17.	England) Ben Roethlisberger (12/4/2
9.	Sidney Thornton (1977-82) Frank Pollard (1980-88)	4.3	18.	Ben Roethlisberger (9/23/2
J.	Franco Harris (1972-83)	4.2	19.	Ben Roethlisberger (9/29/2
	John Fuqua (1970-76)	4.2	20.	Ben Roethlisberger (12/20/
	Rocky Bleier (1968, 1970-80)	4.2		Ben Roethlisberger (12/23/ Ben Roethlisberger (10/9/2
Seaso 1.	on (Min. 115 Att.) Franco Harris (1972)	5.6	Most 3	00-Yard Passing Games
2.	John Henry Johnson (1960)	5.3	Career	
3.	Johnny Clement (1947)	5.2	1.	Ben Roethlisberger (2004-2
4.	Sidney Thornton (1979)	5.0	2.	Tommy Maddox (2001-05)
6.	Frenchy Fuqua (1970) Le'Veon Bell (2016)	5.0 4.9	4.	Neil O'Donnell (1990-95) Terry Bradshaw (1970-83)
υ.	Dick Hoak (1968)	4.9	5.	Kordell Stewart (1995-02)
8.	Jerome Bettis (2001)	4.8		Mike Tomczak (1993-99)
	Franco Harris (1975)	4.8		Bubby Brister (1986-92)
11	Franco Harris (1974)	4.8 4.7		Bobby Layne (1959-62) Jim Finks (1949-55)
11.	Le'Veon Bell (2014) Willie Parker (2005)	4.7	10.	Mark Malone (1980-87)
	Rocky Bleier (1976)	4.7		Bill Nelsen (1963-67)
			Seasor	
СТІ	TITDE All Time Vends from Continues		1. 2.	Ben Roethlisberger (2014) Ben Roethlisberger (2018)
211	ELERS All-Time Yards from Scrimmage		۷.	Ben Roethlisberger (2015)
	Yards from Scrimmage		4.	Ben Roethlisberger (2020)
Care				Ben Roethlisberger (2013)
1.	Franco Harris (1972-83)	14,234		Ben Roethlisberger (2011)
2.	Hines Ward (1998-11)	12,511	8.	Ben Roethlisberger (2009) Ben Roethlisberger (2017)
3.	Jerome Bettis (1996-05)	11,377		Ben Roethlisberger (2016)
4. 5.	Antonio Brown (2010-18) John Stallworth (1974-87)	11,326 8,834		Tommy Maddox (2003)
j. j.	Le'Veon Bell (2013-17)	7,996	10	Neil O'Donnell (1995)
7.	Heath Miller (2005-15) (TE)	6,577	12.	Ben Roethlisberger (2012) Ben Roethlisberger (2010)
3.	Louis Lipps (1984-91)	6,406		Ben Roethlisberger (2008)
9. 10.	Willie Parker (2004-09) Lynn Swann (1974-82)	6,075 5,534		Terry Bradshaw (1979)
Seas		5,004		assing Attempts
١.	Le'Veon Bell (2014)	2,215	Career 1.	
2.	Barry Foster (1992)	2,034	2.	Ben Roethlisberger (2004-2 Terry Bradshaw (1970-83)
3. 1.	Le'Veon Bell (2017) Le'Veon Bell (2016)	1,946 1,884	3.	Kordell Stewart (1995-2002
5.	Antonio Brown (2015)	1,862	4.	Neil O'Donnell (1990-95)
<b>5</b> .	Jerome Bettis (1997)	1,775	5.	Bubby Brister (1986-92)
7.	Willie Parker (2006)	1,716	6. 7.	Jim Finks (1949-55) Mark Malone (1980-87)
3. 9.	Antonio Brown (2014)	1,711	8.	Bobby Layne (1958-62)
9. 10.	Najee Harris (2021) Jerome Bettis (1996)	1,667 1,553	9.	Tommy Maddox (2001-05)
		.,000	10.	Mike Tomczak (1993-99)
CE	TITED AUT D		Seasor	
211	ELERS All-Time Passing		1. 2.	Ben Roethlisberger (2018) Ben Roethlisberger (2020)
				Ben Roethlisberger (2014)
Wost Care	Yards Passing .r		4.	Ben Roethlisberger (2021)
caree 1.	Ben Roethlisberger (2004-21)	64,088	5. 6.	Ben Roethlisberger (2013)
2.	Terry Bradshaw (1970-83)	27,989	7.	Ben Roethlisberger (2017) Tommy Maddox (2003)
3.	Kordell Stewart (1995-2002)	13,328	8.	Ben Roethlisberger (2011)
4. 5.	Neil O'Donnell (1990-95) Rubby Briefer (1996-92)	12,867	9.	Ben Roethlisberger (2016)
ó. ó.	Bubby Brister (1986-92) Bobby Layne (1958-62)	10,104 9,030	10.	Ben Roethlisberger (2009)
7.	Jim Finks (1949-55)	8,622	Game 1.	Ben Roethlisberger (12/10/
В.	Mark Malone (1980-87)	8,582	2.	Ben Roethlisberger (9/16/1
9.	Tommy Maddox (2001-05)	7,139	3.	Ben Roethlisberger (9/26/2
10. Seas	Mike Tomczak (1993-99)	6,649		Ben Roethlisberger (11/30/
seasi 1.	Ben Roethlisberger (2018)	5,129	5.	Tommy Maddox (12/8/02 v Ben Roethlisberger (11/25/
2.	Ben Roethlisberger (2014)	4,952	6. 7.	Ben Roethlisberger (11/25/ Ben Roethlisberger (10/8/1
3.	Ben Roethlisberger (2009)	4,328		Ben Roethlisberger (12/20/
4. 5	Ben Roethlisberger (2013) Ben Roethlisberger (2017)	4,261		Ben Roethlisberger (11/29/
5. 6.	Ben Roethlisberger (2017) Ben Roethlisberger (2011)	4,251 4,077	11	Neil O'Donnell (12/24/95 a
7.	Ben Roethlisberger (2015)	3,938	11. 12.	Ben Roethlisberger (11/5/0 Ben Roethlisberger (12/7/2
В.	Ben Roethlisberger (2016)	3,819	13.	Neil O'Donnell (11/5/95 at
9.	Ben Roethlisberger (2020)	3,803		Neil O'Donnell (10/19/95 v
10. Same	Ben Roethlisberger (2021)	3,740	15.	Ben Roethlisberger (12/2/2
Same I.	Ben Roethlisberger (10/26/14 vs. Indianapolis)	522	17	Ben Roethlisberger (9/29/1
2.	Ben Roethlisberger (12/10/17 vs. Baltimore)	506	17.	Mason Rudolph (11/14/202 Ben Roethlisberger (12/23/
3.	Ben Roethlisberger (12/20/09 vs. Green Bay) Tommy Maddox (11/10/02 vs. Atlanta)	503 473		Ben Roethlisberger (10/30/
4.				

	Ben Roethlisberger (11/25/18 at Denver)	462
	Ben Roethlisberger (11/29/15 at Seattle)	456
	Ben Roethlisberger (9/16/18 vs. Kansas City)	452
	Ben Roethlisberger (11/30/14 vs. New Orleans)	435
	Ben Roethlisberger (11/5/06 vs. Denver)	433
0.	Ben Roethlisberger (10/18/09 vs. Cleveland)	417
1.	Bobby Layne (12/13/58 vs. Chicago Cards)	409
2.	Ben Roethlisberger (11/13/16 vs. Dallas)	408
3.	Ben Roethlisberger (9/22/13 vs. Chicago)	406
4.	Ben Roethlisberger (11/3/13 at New England)	400
5.	Ben Roethlisberger (11/22/2009 at Kansas City)	398
6.	Ben Roethlisberger (11/14/2010 vs. New	387
0.		307
7	England)	206
7.	Ben Roethlisberger (12/4/2005 vs. Cincinnati)	386
8.	Ben Roethlisberger (9/23/2012 at Oakland)	384
9.	Ben Roethlisberger (9/29/2013 at Minnesota)	383
0.	Ben Roethlisberger (12/20/2015 vs. Denver)	380
	Ben Roethlisberger (12/23/2018 at New Orleans)	380
	Ben Roethlisberger (10/9/2016 vs. N.Y. Jets)	380
		300
lost 30	O-Yard Passing Games	
areer		
	Ben Roethlisberger (2004-21)	68
	Tommy Maddox (2001-05)	6
	Neil O'Donnell (1990-95)	6
	Terry Bradshaw (1970-83)	4
	Kordell Stewart (1995-02)	3
	Mike Tomczak (1993-99)	3
	Bubby Brister (1986-92)	3
	Bobby Layne (1959-62)	3
0	Jim Finks (1949-55)	3
0.	Mark Malone (1980-87)	2
	Bill Nelsen (1963-67)	2
eason		
	Ben Roethlisberger (2014)	9
	Ben Roethlisberger (2018)	8
	Ben Roethlisberger (2015)	8
	Ben Roethlisberger (2020)	5
	Ben Roethlisberger (2013)	5
	Ben Roethlisberger (2011)	5
	Ben Roethlisberger (2009)	5
	Ben Roethlisberger (2017)	4
	Ben Roethlisberger (2016)	4
	Tommy Maddox (2003)	4
	Neil O'Donnell (1995)	4
2.	Ben Roethlisberger (2012)	3
	Ben Roethlisberger (2010)	3
	Ben Roethlisberger (2010) Ben Roethlisberger (2008)	3
	Ben Roethlisberger (2010) Ben Roethlisberger (2008) Terry Bradshaw (1979)	3
lost Pa	Ben Roethlisberger (2010) Ben Roethlisberger (2008) Terry Bradshaw (1979)	3
	Ben Roethlisberger (2010) Ben Roethlisberger (2008)	3
lost Pa areer	Ben Roethlisberger (2010) Ben Roethlisberger (2008) Terry Bradshaw (1979) Ssing Attempts	3 3 3
	Ben Roethlisberger (2010) Ben Roethlisberger (2008) Terry Bradshaw (1979) ssing Attempts Ben Roethlisberger (2004-21)	3 3 3 8,443
	Ben Roethlisberger (2010) Ben Roethlisberger (2008) Terry Bradshaw (1979) ssing Attempts  Ben Roethlisberger (2004-21) Terry Bradshaw (1970-83)	3 3 3 8,443 3,901
	Ben Roethlisberger (2010) Ben Roethlisberger (2008) Terry Bradshaw (1979) ssing Attempts Ben Roethlisberger (2004-21) Terry Bradshaw (1970-83) Kordell Stewart (1995-2002)	3 3 3 8,443 3,901 2,107
	Ben Roethlisberger (2010) Ben Roethlisberger (2008) Terry Bradshaw (1979) ssing Attempts  Ben Roethlisberger (2004-21) Terry Bradshaw (1970-83)	3 3 3 8,443 3,901
	Ben Roethlisberger (2010) Ben Roethlisberger (2008) Terry Bradshaw (1979) ssing Attempts  Ben Roethlisberger (2004-21) Terry Bradshaw (1970-83) Kordell Stewart (1995-2002) Neil O'Donneill (1990-95)	3 3 3 8,443 3,901 2,107 1,871
	Ben Roethlisberger (2010) Ben Roethlisberger (2008) Terry Bradshaw (1979) ssing Aftempts Ben Roethlisberger (2004-21) Terry Bradshaw (1970-83) Kordell Stewart (1995-2002) Neil O'Donneil (1990-95) Bubby Brister (1986-92)	3 3 8,443 3,901 2,107 1,871 1,471
	Ben Roethlisberger (2010) Ben Roethlisberger (2008) Terry Bradshaw (1979) ssing Attempts  Ben Roethlisberger (2004-21) Terry Bradshaw (1970-83) Kordell Stewart (1995-2002) Neil O'Donnell (1990-95) Bubby Brister (1986-92) Jim Finks (1949-55)	3 3 3 8,443 3,901 2,107 1,871 1,477 1,382
	Ben Roethlisberger (2010) Ben Roethlisberger (2008) Terry Bradshaw (1979) ssing Attempts  Ben Roethlisberger (2004-21) Terry Bradshaw (1970-83) Kordell Stewart (1995-2002) Neil O'Donnell (1990-95) Bubby Brister (1986-92) Jim Finks (1949-55) Mark Malone (1980-87)	3 3 3 8,443 3,901 2,107 1,871 1,477 1,382 1,374
	Ben Roethlisberger (2010) Ben Roethlisberger (2008) Terry Bradshaw (1979) ssing Attempts  Ben Roethlisberger (2004-21) Terry Bradshaw (1970-83) Kordell Stewart (1995-2002) Neil O'Donneil (1990-95) Bubby Brister (1986-92) Jim Finks (1949-55) Mark Malone (1980-87) Bobby Layne (1958-62)	3 3 3 8,443 3,901 2,107 1,871 1,477 1,382 1,374 1,156
areer	Ben Roethlisberger (2010) Ben Roethlisberger (2008) Terry Bradshaw (1979) Ssing Attempts  Ben Roethlisberger (2004-21) Terry Bradshaw (1970-83) Kordell Stewart (1995-2002) Neil O'Donnell (1990-95) Bubby Brister (1986-92) Jim Finks (1949-55) Mark Malone (1980-87) Bobby Layne (1958-62) Tommy Maddox (2001-05)	3 3 3 8,443 3,901 2,107 1,871 1,477 1,382 1,374 1,156 5 1,036
	Ben Roethlisberger (2010) Ben Roethlisberger (2008) Terry Bradshaw (1979) ssing Attempts  Ben Roethlisberger (2004-21) Terry Bradshaw (1970-83) Kordell Stewart (1995-2002) Neil O'Donneil (1990-95) Bubby Brister (1986-92) Jim Finks (1949-55) Mark Malone (1980-87) Bobby Layne (1958-62)	3 3 3 8,443 3,901 2,107 1,871 1,477 1,382 1,374 1,156
areer	Ben Roethlisberger (2010) Ben Roethlisberger (2008) Terry Bradshaw (1979) Ssing Attempts  Ben Roethlisberger (2004-21) Terry Bradshaw (1970-83) Kordell Stewart (1995-2002) Neil O'Donnell (1990-95) Bubby Brister (1986-92) Jim Finks (1949-55) Mark Malone (1980-87) Bobby Layne (1958-62) Tommy Maddox (2001-05)	3 3 3 8,443 3,901 2,107 1,871 1,477 1,382 1,374 1,156 5 1,036
career	Ben Roethlisberger (2010) Ben Roethlisberger (2008) Terry Bradshaw (1979) ssing Attempts  Ben Roethlisberger (2004-21) Terry Bradshaw (1970-83) Kordell Stewart (1995-2002) Neil O'Donnell (1990-95) Bubby Brister (1986-92) Jim Finks (1949-55) Mark Malone (1980-87) Bobby Layne (1988-62) Tommy Maddox (2001-05) Mike Tomczak (1993-99)	3 3 3 8,443 3,901 2,107 1,871 1,477 1,382 1,374 1,156 1,036 973
career	Ben Roethlisberger (2010) Ben Roethlisberger (2008) Terry Bradshaw (1979) ssing Aftempts Ben Roethlisberger (2004-21) Terry Bradshaw (1970-83) Kordell Stewart (1995-2002) Neil O'Donneil (1990-95) Bubby Brister (1986-92) Jim Finks (1949-55) Mark Malone (1980-87) Bobby Layne (1988-82) Tommy Maddox (2001-05) Mike Tomezak (1993-99) Ben Roethlisberger (2018)	3 3 3 8,443 3,901 2,107 1,871 1,477 1,382 1,374 1,155 1,036 973
career	Ben Roethlisberger (2010) Ben Roethlisberger (2008) Terry Bradshaw (1979) ssing Attempts  Ben Roethlisberger (2004-21) Terry Bradshaw (1970-83) Kordell Stewart (1995-2002) Neil O'Donnell (1990-95) Bubby Brister (1985-92) Jim Finks (1949-55) Mark Malone (1980-87) Bobby Layne (1958-62) Tommy Maddox (2001-05) Mike Tomczak (1993-99) Ben Roethlisberger (2018) Ben Roethlisberger (2010)	3 3 3 3,443 3,901 1,2107 1,871 1,477 1,382 1,374 1,156 1,036 973 675 608
career	Ben Roethlisberger (2010) Ben Roethlisberger (2008) Terry Bradshaw (1979) ssing Attempts  Ben Roethlisberger (2004-21) Terry Bradshaw (1970-83) Kordell Steward (1995-2002) Neil O'Donnell (1990-95) Bubby Drister (1986-92) Jim Finks (1949-55) Mark Malone (1980-87) Bobby Layne (1988-62) Tommy Maddox (2001-05) Mike Tomczak (1993-99) Ben Roethlisberger (2018) Ben Roethlisberger (2018) Ben Roethlisberger (2020) Ben Roethlisberger (2014)	3 3 3 3,901 2,107 1,871 1,477 1,382 1,374 1,156 1,036 973 675 6088
career	Ben Roethlisberger (2010) Ben Roethlisberger (2008) Terry Bradshaw (1979) ssing Attempts Ben Roethlisberger (2004-21) Terry Bradshaw (1970-83) Ferry Bradshaw (1970-83) Kordell Stewart (1995-2002) Neil O'Donnell (1990-95) Bubby Brister (1986-92) Jim Finks (1949-55) Mark Malone (1980-97) Bobby Layne (1938-82) Tommy Maddox (2001-05) Mike Tomczak (1993-99) Ben Roethlisberger (2018) Ben Roethlisberger (2014) Ben Roethlisberger (2011)	3 3 3 3 8,443 3,901 2,107 1,871 1,477 1,382 1,374 1,156 1,036 973 675 608 608
career	Ben Roethlisberger (2010) Ben Roethlisberger (2008) Terry Bradshaw (1979) ssing Attempts  Ben Roethlisberger (2004-21) Terry Bradshaw (1970-83) Kordell Stewart (1995-2002) Neil O'Donnell (1990-95) Bubby Brister (1986-92) Jim Finks (1949-55) Mark Malone (1980-87) Bobby Layne (1988-62) Tommy Maddox (2001-05) Mike Tomczak (1993-99) Ben Roethlisberger (2018) Ben Roethlisberger (2014) Ben Roethlisberger (2014) Ben Roethlisberger (2011) Ben Roethlisberger (2011)	3 3 3 8,443 3,901 2,107 1,871 1,477 1,382 1,374 1,156 1,036 973 675 608 608 608
career	Ben Roethlisberger (2010) Ben Roethlisberger (2008) Terry Bradshaw (1979) Ssing Aftempts Ben Roethlisberger (2004-21) Terry Bradshaw (1970-83) Kordell Stewart (1995-2002) Neil O'Donneil (1990-95) Bubby Brister (1986-92) Jim Finks (1949-55) Mark Malone (1980-87) Bobby Layne (1988-82) Tommy Maddox (2001-05) Mike Tomczak (1993-99) Ben Roethlisberger (2018) Ben Roethlisberger (2014) Ben Roethlisberger (2011) Ben Roethlisberger (2013) Ben Roethlisberger (2017)	3 3 3 3 8,443 3,901 2,107 1,871 1,477 1,382 1,374 1,156 1,036 973 675 608 608 608 605 584
career	Ben Roethlisberger (2010) Ben Roethlisberger (2008) Terry Bradshaw (1979) ssing Attempts  Ben Roethlisberger (2004-21) Terry Bradshaw (1970-83) Kordell Stewart (1995-2002) Neil O'Donnell (1990-95) Bubby Brister (1986-92) Jim Finks (1949-55) Mark Malone (1980-87) Bobby Layne (1988-62) Tommy Maddox (2001-05) Mike Tomczak (1993-99) Ben Roethlisberger (2018) Ben Roethlisberger (2014) Ben Roethlisberger (2014) Ben Roethlisberger (2011) Ben Roethlisberger (2011)	3 3 3 8,443 3,901 2,107 1,871 1,477 1,382 1,374 1,156 1,036 973 675 608 608 608
career	Ben Roethlisberger (2010) Ben Roethlisberger (2008) Terry Bradshaw (1979) Ssing Aftempts Ben Roethlisberger (2004-21) Terry Bradshaw (1970-83) Kordell Stewart (1995-2002) Neil O'Donneil (1990-95) Bubby Brister (1986-92) Jim Finks (1949-55) Mark Malone (1980-87) Bobby Layne (1988-82) Tommy Maddox (2001-05) Mike Tomczak (1993-99) Ben Roethlisberger (2018) Ben Roethlisberger (2014) Ben Roethlisberger (2011) Ben Roethlisberger (2013) Ben Roethlisberger (2017)	3 3 3 3 8,443 3,901 2,107 1,871 1,477 1,382 1,374 1,156 1,036 973 675 608 608 608 605 584
career	Ben Roethlisberger (2010) Ben Roethlisberger (2008) Terry Bradshaw (1979) ssing Aftempts Ben Roethlisberger (2004-21) Terry Bradshaw (1970-83) Kordell Stewart (1995-2002) Neil O'Donneil (1990-95) Bubby Brister (1986-92) Jim Finks (1949-55) Mark Malone (1980-87) Bobby Layne (1988-82) Tommy Maddox (2001-05) Mike Tomezak (1993-99) Ben Roethlisberger (2018) Ben Roethlisberger (2014) Ben Roethlisberger (2011) Ben Roethlisberger (2011) Ben Roethlisberger (2017) Tommy Maddox (2003) Ben Roethlisberger (2011)	3 3 3 3 8,443 3,901 2,107 1,871 1,477 1,382 1,374 1,155 1,036 973 675 608 605 568 605 554 561 579
	Ben Roethlisberger (2010) Ben Roethlisberger (2008) Terry Bradshaw (1979) Ssing Attempts Ben Roethlisberger (2004-21) Terry Bradshaw (1970-83) Kordell Stewart (1995-2002) Neil O'Donnell (1990-95) Bubby Brister (1986-92) Jim Finks (1949-55) Mark Malone (1980-97) Bobby Layne (1938-62) Tommy Maddox (2001-05) Mike Tomczak (1993-99) Ben Roethlisberger (2018) Ben Roethlisberger (2014) Ben Roethlisberger (2011) Ben Roethlisberger (2017) Tommy Maddox (2003) Ben Roethlisberger (2017) Tommy Maddox (2003) Ben Roethlisberger (2017) Tommy Maddox (2003) Ben Roethlisberger (2011)	3 3 3 3 3 3,901 2,107 1,871 1,477 1,382 1,374 1,156 1,036 973 675 608 608 608 605 584 551 519 513
	Ben Roethlisberger (2010) Ben Roethlisberger (2008) Terry Bradshaw (1979) ssing Aftempts Ben Roethlisberger (2004-21) Terry Bradshaw (1970-83) Kordell Stewart (1995-2002) Neil O'Donneil (1990-95) Bubby Brister (1986-92) Jim Finks (1949-55) Mark Malone (1980-87) Bobby Layne (1988-82) Tommy Maddox (2001-05) Mike Tomezak (1993-99) Ben Roethlisberger (2018) Ben Roethlisberger (2018) Ben Roethlisberger (2014) Ben Roethlisberger (2011) Ben Roethlisberger (2013) Ben Roethlisberger (2017) Tommy Maddox (2003) Ben Roethlisberger (2011)	3 3 3 3 8,443 3,901 2,107 1,871 1,477 1,382 1,374 1,155 1,036 973 675 608 605 568 605 554 561 579
	Ben Roethlisberger (2010) Ben Roethlisberger (2008) Terry Bradshaw (1979) ssing Attempts Ben Roethlisberger (2004-21) Terry Bradshaw (1979-83) Kordell Stewart (1995-2002) Neil O'Donnell (1990-95) Bubby Brister (1986-92) Jim Finks (1949-55) Mark Malone (1980-87) Bobby Layne (1958-62) Tommy Maddox (2001-05) Mike Tomczak (1993-99) Ben Roethlisberger (2018) Ben Roethlisberger (2020) Ben Roethlisberger (2014) Ben Roethlisberger (2013) Ben Roethlisberger (2013) Ben Roethlisberger (2017) Tommy Maddox (2003) Ben Roethlisberger (2017) Tommy Maddox (2003) Ben Roethlisberger (2011) Ben Roethlisberger (2016) Ben Roethlisberger (2016) Ben Roethlisberger (2009)	3 3 3 3 3 8,443 3,901 2,107 1,871 1,477 1,382 1,374 1,156 1,036 973 675 608 608 608 605 584 561 519 513 509 506
	Ben Roethlisberger (2010) Ben Roethlisberger (2008) Terry Bradshaw (1979) Ssing Attempts  Ben Roethlisberger (2004-21) Terry Bradshaw (1970-83) Kordell Stewart (1995-2002) Neil O'Donnell (1990-95) Bubby Brister (1985-92) Jim Finks (1949-55) Mark Malone (1980-87) Bobby Layner (1985-82) Tommy Maddox (2001-05) Mike Tomczak (1993-99) Ben Roethlisberger (2018) Ben Roethlisberger (2010) Ben Roethlisberger (2014) Ben Roethlisberger (2013) Ben Roethlisberger (2017) Tommy Maddox (2003) Ben Roethlisberger (2017) Ben Roethlisberger (2017) Tommy Maddox (2003) Ben Roethlisberger (2011) Ben Roethlisberger (2011) Ben Roethlisberger (2016) Ben Roethlisberger (2016) Ben Roethlisberger (2016) Ben Roethlisberger (2016) Ben Roethlisberger (2009)  Ben Roethlisberger (2016) Ben Roethlisberger (2016) Ben Roethlisberger (2019)	3 3 3 3,901 2,107 1,871 1,477 1,382 1,374 1,156 1,036 973 675 608 608 608 605 554 551 573 599 506
	Ben Roethlisberger (2010) Ben Roethlisberger (2008) Terry Bradshaw (1979) ssing Attempts Ben Roethlisberger (2004-21) Terry Bradshaw (1979-83) Kordell Stewart (1995-2002) Neil O'Donnell (1990-95) Bubby Brister (1986-92) Jim Finks (1949-55) Mark Malone (1980-87) Bobby Layne (1958-62) Tommy Maddox (2001-05) Mike Tomczak (1993-99) Ben Roethlisberger (2018) Ben Roethlisberger (2020) Ben Roethlisberger (2014) Ben Roethlisberger (2013) Ben Roethlisberger (2013) Ben Roethlisberger (2017) Tommy Maddox (2003) Ben Roethlisberger (2017) Tommy Maddox (2003) Ben Roethlisberger (2011) Ben Roethlisberger (2016) Ben Roethlisberger (2016) Ben Roethlisberger (2009)	3 3 3 3 3 8,443 3,901 2,107 1,871 1,477 1,382 1,374 1,156 1,036 973 675 608 608 608 605 584 561 519 513 509 506
	Ben Roethlisberger (2010) Ben Roethlisberger (2008) Terry Bradshaw (1979) Ssing Attempts  Ben Roethlisberger (2004-21) Terry Bradshaw (1970-83) Kordell Stewart (1995-2002) Neil O'Donnell (1990-95) Bubby Brister (1985-92) Jim Finks (1949-55) Mark Malone (1980-87) Bobby Layner (1985-82) Tommy Maddox (2001-05) Mike Tomczak (1993-99) Ben Roethlisberger (2018) Ben Roethlisberger (2018) Ben Roethlisberger (2014) Ben Roethlisberger (2011) Ben Roethlisberger (2017) Tommy Maddox (2003) Ben Roethlisberger (2017) Ben Roethlisberger (2017) Tommy Maddox (2003) Ben Roethlisberger (2011) Ben Roethlisberger (2011) Ben Roethlisberger (2016) Ben Roethlisberger (2016) Ben Roethlisberger (2016) Ben Roethlisberger (2016) Ben Roethlisberger (2009)  Ben Roethlisberger (2016) Ben Roethlisberger (2016) Ben Roethlisberger (2017)	3 3 3 3,901 2,107 1,871 1,477 1,382 1,374 1,156 1,036 973 675 608 608 608 605 554 551 573 599 506
	Ben Roethlisberger (2010) Ben Roethlisberger (2008) Terry Bradshaw (1979) Ssing Attempts Ben Roethlisberger (2004-21) Terry Bradshaw (1979-83) Kordell Stewart (1995-2002) Neil O'Donnell (1990-95) Bubby Brister (1986-92) Jim Finks (1949-55) Mark Malone (1980-87) Bobby Layne (1958-862) Tommy Maddox (2001-05) Mike Tomczak (1993-99) Ben Roethlisberger (2018) Ben Roethlisberger (2014) Ben Roethlisberger (2014) Ben Roethlisberger (2013) Ben Roethlisberger (2017) Tommy Maddox (2003) Ben Roethlisberger (2017) Ben Roethlisberger (2017) Tommy Maddox (2003) Ben Roethlisberger (2017) Ben Roethlisberger (2016) Ben Roethlisberger (1916) Ben Roethlisberger (9716/181 vs. Kansas City)	3 3 3 3 3 3,901 2,107 1,871 1,382 1,374 1,156 1,036 973 675 608 608 608 605 584 45 511 519 513 509 506
	Ben Roethlisberger (2010) Ben Roethlisberger (2008) Terry Bradshaw (1979) ssing Attempts Ben Roethlisberger (2004-21) Terry Bradshaw (1970-83) Kordell Stewart (1995-2002) Neil O'Donneil (1990-95) Bubby Brister (1986-92) Jim Finks (1949-55) Mark Halone (1980-87) Bobby Layne (1988-82) Tommy Maddox (2001-05) Mike Tomezak (1993-99) Ben Roethlisberger (2018) Ben Roethlisberger (2018) Ben Roethlisberger (2014) Ben Roethlisberger (2011) Ben Roethlisberger (2011) Ben Roethlisberger (2017) Tommy Maddox (2003) Ben Roethlisberger (2011) Ben Roethlisberger (2011) Ben Roethlisberger (2016) Ben Roethlisberger (1976/18 vs. Kansas City) Ben Roethlisberger (1976/18 vs. Kansas City) Ben Roethlisberger (1976/18 vs. Kansas City) Ben Roethlisberger (1976/18 vs. Kensas City) Ben Roethlisberger (1976/212 vs. Cincinati)	3 3 3 3 3 3 8,443 3,901 2,107 1,871 1,477 1,382 1,374 1,155 1,036 973 675 608 605 544 561 579 506 606 606 606 606 606 607 606 607 608 608 609 609 609 609 609 609 609 609 609 609
	Ben Roethlisberger (2010) Ben Roethlisberger (2008) Terry Bradshaw (1979) ssing Attempts Ben Roethlisberger (2004-21) Terry Bradshaw (1979-83) Kordell Stewart (1995-2002) Neil O'Donnell (1990-95) Bubby Brister (1986-92) Jim Finks (1949-55) Mark Malone (1980-87) Bobby Layne (1958-62) Tommy Maddox (2001-05) Mike Tomczak (1993-99) Ben Roethlisberger (2018) Ben Roethlisberger (2014) Ben Roethlisberger (2014) Ben Roethlisberger (2013) Ben Roethlisberger (2017) Tommy Maddox (2003) Ben Roethlisberger (2017) Tommy Maddox (2003) Ben Roethlisberger (2017) Ben Roethlisberger (2017) Ben Roethlisberger (2016)	3 3 3 3 3 3 3,901 2,107 1,871 1,477 1,382 1,374 1,156 1,036 973 675 608 608 605 584 551 519 519 506 666 660 660 660 660 660 660 660 660
	Ben Roethlisberger (2010) Ben Roethlisberger (2008) Terry Bradshaw (1979) Ssing Attempts  Ben Roethlisberger (2004-21) Terry Bradshaw (1970-83) Kordell Stewart (1995-2002) Neil O'Donnell (1990-95) Bubby Brister (1985-92) Jim Finks (1949-55) Mark Malone (1980-87) Bobby Layner (1985-862) Tommy Maddox (2001-05) Mike Tomczak (1993-99) Ben Roethlisberger (2010) Ben Roethlisberger (2014) Ben Roethlisberger (2011) Ben Roethlisberger (2017) Tommy Maddox (2003-80) Ben Roethlisberger (2017) Tommy Maddox (2003-80) Ben Roethlisberger (2016) Ben Roethlisberger (2017) Tommy Maddox (2003-80) Ben Roethlisberger (2016) Ben Roethlisberger (2016) Ben Roethlisberger (2016) Ben Roethlisberger (2016) Ben Roethlisberger (1016) Ben Roethlisberger (1016) Ben Roethlisberger (1976/18 vs. Kanasas City)	3 3 3 3,901 2,107 1,871 1,477 1,382 1,374 1,156 1,036 973 675 608 608 605 554 561 573 509 506 666 660 588 589 597 598 598 598 598 598 598 598 598 598 598
	Ben Roethlisberger (2010) Ben Roethlisberger (2008) Terry Bradshaw (1979) Ssing Attempts Ben Roethlisberger (2004-21) Terry Bradshaw (1979-83) Kordell Stewart (1995-2002) Neil O'Donneil (1990-95) Bubby Brister (1986-92) Jim Finks (1949-55) Mark Allone (1980-87) Bobby Layne (1988-62) Tommy Maddox (2001-05) Mike Tomczak (1993-99) Ben Roethlisberger (2018) Ben Roethlisberger (2018) Ben Roethlisberger (2014) Ben Roethlisberger (2011) Ben Roethlisberger (2013) Ben Roethlisberger (2017) Tommy Maddox (2003) Ben Roethlisberger (2017) Tommy Maddox (2003) Ben Roethlisberger (2016) Ben Roethlisberger (2017) Tommy Maddox (2003) Ben Roethlisberger (2016) Ben Roethlisberger (2016) Ben Roethlisberger (2016) Ben Roethlisberger (19716/18 vs. Kansas City) Ben Roethlisberger (19716/18 vs. Kansas City) Ben Roethlisberger (19716/14 vs. New Orleans) Tommy Maddox (218/02 vs. Houston) Ben Roethlisberger (11720/14 vs. Jew Corleans) Tommy Maddox (128/02 vs. Houston) Ben Roethlisberger (11725/18 at Denver) Ben Roethlisberger (11725/18 at Denver) Ben Roethlisberger (11725/18 vs. Jacksonville)	3 3 3 3 3 8,443 3,901 2,107 1,871 1,477 1,382 1,374 1,156 1,036 973 675 608 608 608 605 584 561 519 513 509 506 666 660 660 58 58 58 58 58 57 57 58 58 58 58 58 58 58 58 58 58 58 58 58
	Ben Roethlisberger (2010) Ben Roethlisberger (2008) Terry Bradshaw (1979) Ssing Attempts  Ben Roethlisberger (2004-21) Terry Bradshaw (1979-83) Kordell Stewart (1995-2002) Neil O'Donnell (1990-95) Bubby Brister (1986-92) Jim Finks (1949-55) Mark Malone (1980-87) Bobby Layne (1958-62) Tommy Maddox (2001-05) Mike Tomczak (1993-99)  Ben Roethlisberger (2018) Ben Roethlisberger (2014) Ben Roethlisberger (2014) Ben Roethlisberger (2017) Tommy Maddox (2003) Ben Roethlisberger (2017) Ben Roethlisberger (2017) Tommy Maddox (2003) Ben Roethlisberger (2017) Ben Roethlisberger (2017) Ben Roethlisberger (2017) Tommy Maddox (2003) Ben Roethlisberger (2017) Ben Roethlisberger (2017) Tommy Maddox (2003) Ben Roethlisberger (2017) Ben Roethlisberger (2017) Tommy Maddox (1974/02 vs. Saansas City) Ben Roethlisberger (1011) Ben Roethlisberger (1014) Ben Roethlisberger (1015) Ben Roethlisberger (1016) Ben Roethlisberger (1017) Tommy Maddox (1074/02 vs. New Orleans) Tommy Maddox (1074/02 vs. Houston) Ben Roethlisberger (11725/18 at Denver) Ben Roethlisberger (11725/18 to Jenver) Ben Roethlisberger (11725/18 to Jenver)	3 3 3 3 3,901 1,107 1,871 1,382 1,374 1,156 1,036 973 675 608 608 605 584 451 511 519 513 509 506 66 60 65 58 55 55 55
	Ben Roethlisberger (2010) Ben Roethlisberger (2008) Terry Bradshaw (1979) Ssing Attempts Ben Roethlisberger (2004-21) Terry Bradshaw (1979-83) Kordell Stewart (1995-2002) Neil O'Donneil (1990-95) Bubby Brister (1986-92) Jim Finks (1949-55) Mark Allone (1980-87) Bobby Layne (1988-62) Tommy Maddox (2001-05) Mike Tomczak (1993-99) Ben Roethlisberger (2018) Ben Roethlisberger (2018) Ben Roethlisberger (2014) Ben Roethlisberger (2011) Ben Roethlisberger (2013) Ben Roethlisberger (2017) Tommy Maddox (2003) Ben Roethlisberger (2017) Tommy Maddox (2003) Ben Roethlisberger (2016) Ben Roethlisberger (2017) Tommy Maddox (2003) Ben Roethlisberger (2016) Ben Roethlisberger (2016) Ben Roethlisberger (2016) Ben Roethlisberger (19716/18 vs. Kansas City) Ben Roethlisberger (19716/18 vs. Kansas City) Ben Roethlisberger (19716/14 vs. New Orleans) Tommy Maddox (218/02 vs. Houston) Ben Roethlisberger (11720/14 vs. Jew Corleans) Tommy Maddox (128/02 vs. Houston) Ben Roethlisberger (11725/18 at Denver) Ben Roethlisberger (11725/18 at Denver) Ben Roethlisberger (11725/18 vs. Jacksonville)	3 3 3 3 3 8,443 3,901 2,107 1,871 1,477 1,382 1,374 1,156 1,036 973 675 608 608 605 584 561 519 513 509 506 666 660 588 588 585 577 575 575 575 575 575 575
	Ben Roethlisberger (2010) Ben Roethlisberger (2008) Terry Bradshaw (1979) Ssilig Aftempts Ben Roethlisberger (2004-21) Terry Bradshaw (1979-83) Kordell Stewart (1995-2002) Neil O'Donneil (1990-95) Bubby Brister (1986-92) Jim Finks (1949-55) Mark Allone (1980-87) Bobby Layne (1988-82) Tommy Maddox (2001-05) Mike Tomczak (1993-99) Ben Roethlisberger (2018) Ben Roethlisberger (2018) Ben Roethlisberger (2014) Ben Roethlisberger (2014) Ben Roethlisberger (2013) Ben Roethlisberger (2013) Ben Roethlisberger (2011) Ben Roethlisberger (2011) Ben Roethlisberger (2011) Ben Roethlisberger (2011) Ben Roethlisberger (2016) Ben Roethlisberger (2016) Ben Roethlisberger (1015) Ben Roethlisberger (1016) Ben Roethlisberger (1016) Ben Roethlisberger (1976/18 vs. Kansas City) Ben Roethlisberger (1976/14 vs. New Orleans) Tommy Maddox (12/8/02 vs. Houston) Ben Roethlisberger (11/20/14 vs. New Orleans) Tommy Maddox (12/8/02 vs. Houston) Ben Roethlisberger (11/8/15 ks. Lenver) Ben Roethlisberger (11/8/15 ks. Denver) Ben Roethlisberger (11/8/15 ks. Lenver)	3 3 3 3 3 3 3 3 3 3 3 3 3 3 3 3 3 3 4 8,443 3,901 2,107 1,871 1,477 1,382 1,374 1,155 1,036 973 675 608 608 608 605 584 561 519 513 509 506 66 60 58 58 57 56 55 55 55
	Ben Roethlisberger (2010) Ben Roethlisberger (2008) Terry Bradshaw (1979) ssing Attempts Ben Roethlisberger (2004-21) Terry Bradshaw (1979-83) Kordell Stewart (1995-2002) Neil O'Donnell (1990-95) Bubby Brister (1986-92) Jim Finks (1949-55) Mark Malone (1980-87) Bobby Layne (1958-62) Tommy Maddox (2001-05) Mike Tomczak (1993-99) Ben Roethlisberger (2018) Ben Roethlisberger (2018) Ben Roethlisberger (2014) Ben Roethlisberger (2011) Ben Roethlisberger (2011) Ben Roethlisberger (2017) Tommy Maddox (2003) Ben Roethlisberger (2017) Tommy Maddox (2003) Ben Roethlisberger (2017) Ben Roethlisberger (2017) Ben Roethlisberger (2018) Ben Roethlisberger (2019) Ben Roethlisberger (2017) Tommy Maddox (2003) Ben Roethlisberger (2017) Ben Roethlisberger (2011) Ben Roethlisberger (2011) Ben Roethlisberger (2016) Ben Roethlisberger (2019) Ben Roethlisberger (1710/17 vs. Baltimore) Ben Roethlisberger (17130/14 vs. New Orleans) Tommy Maddox (1/2/8/02 vs. Houston) Ben Roethlisberger (17125/18 at Denver) Ben Roethlisberger (110/8/17 vs. Jacksonville) Ben Roethlisberger (110/25/18 vs. Denver) Ben Roethlisberger (110/25/18 vs. Denver) Ben Roethlisberger (110/25/18 ts. Denver) Ben Roethlisberger (110/274/55 at Seattle) Neil O'Donnell (172/24/55 at Green Bay)	3 3 3 3 3 3 3,901 2,107 1,871 1,477 1,382 1,374 1,156 1,036 608 608 608 605 584 551 519 519 513 509 506 666 666 666 667 668 668 668 669 559 559 559 559 559 559 559 559 559
	Ben Roethlisberger (2010) Ben Roethlisberger (2008) Terry Bradshaw (1979) Ssilg Aftempts Ben Roethlisberger (2004-21) Terry Bradshaw (1970-83) Kordell Stewart (1995-2002) Neil O'Donneil (1990-95) Bubby Brister (1986-92) Jim Finks (1949-55) Mark Malone (1980-87) Bobby Layne (1988-82) Tommy Maddox (2001-05) Mike Tomezak (1993-99) Ben Roethlisberger (2018) Ben Roethlisberger (2018) Ben Roethlisberger (2014) Ben Roethlisberger (2014) Ben Roethlisberger (2013) Ben Roethlisberger (2013) Ben Roethlisberger (2013) Ben Roethlisberger (2017) Tommy Maddox (2003) Ben Roethlisberger (2017) Ben Roethlisberger (2016) Ben Roethlisberger (2016) Ben Roethlisberger (2016) Ben Roethlisberger (2016) Ben Roethlisberger (1976/18 vs. Kansas City) Ben Roethlisberger (1976/17 vs. Jacksonville) Ben Roethlisberger (1176/17 s. Jenver) Ben Roethlisberger (1176/18 vs. Denver) Ben Roethlisberger (1176/18 s. Feren Bay) Ben Roethlisberger (1176/18 vs. Denver)	3 3 3 3 3 3 3 3 3 3 3 3 3 3 3 3 3 3 3
	Ben Roethlisberger (2010) Ben Roethlisberger (2008) Terry Bradshaw (1979) ssing Attempts Ben Roethlisberger (2004-21) Terry Bradshaw (1979-30) Terry Bradshaw (1979-30) Sing Attempts Ben Roethlisberger (2004-21) Terry Bradshaw (1970-83) Kordell Stewart (1995-2002) Neil O'Donnell (1990-95) Bubby Brister (1986-92) Jim Finks (1949-55) Mark Halone (1980-87) Bobby Layne (1958-62) Tommy Maddox (2001-05) Mike Tomczak (1993-99) Ben Roethlisberger (2018) Ben Roethlisberger (2018) Ben Roethlisberger (2014) Ben Roethlisberger (2014) Ben Roethlisberger (2013) Ben Roethlisberger (2013) Ben Roethlisberger (2017) Tommy Maddox (2003) Ben Roethlisberger (2017) Tommy Maddox (2003) Ben Roethlisberger (2016) Ben Roethlisberger (1716/18 vs. Kansas City) Ben Roethlisberger (1716/18 vs. Lenuron) Ben Roethlisberger (1717-70-70-70-70-70-70-70-70-70-70-70-70-70	3 3 3 3 3 3 8,443 3,901 2,107 1,871 1,477 1,382 1,374 1,156 608 608 605 584 561 519 519 513 509 506 666 66 66 66 66 66 66 66 66 66 66 66
	Ben Roethlisberger (2010) Ben Roethlisberger (2008) Terry Bradshaw (1979) Ssing Attempts  Ben Roethlisberger (2004-21) Terry Bradshaw (1979-83) Kordell Stewart (1995-2002) Neil O'Donnell (1990-95) Bubby Brister (1986-92) Jim Finks (1949-55) Mark Malone (1980-87) Bobby Layne (1958-62) Tommy Maddox (2001-05) Mike Tomczak (1993-99)  Ben Roethlisberger (2018) Ben Roethlisberger (2014) Ben Roethlisberger (2014) Ben Roethlisberger (2017) Tommy Maddox (2003) Ben Roethlisberger (2017) Ben Roethlisberger (2017) Ben Roethlisberger (2017) Tommy Maddox (2003) Ben Roethlisberger (2017) Ben Roethlisberger (2017) Tommy Maddox (2003) Ben Roethlisberger (2017) Ben Roethlisberger (2017) Tommy Maddox (2003) Ben Roethlisberger (2017) Ben Roethlisberger (2017) Ben Roethlisberger (2018) Ben Roethlisberger (1018) Ben Roethlisberger (108/17 vs. Baltimore) Ben Roethlisberger (108/17 vs. Jacksonville) Ben Roethlisberger (11/20/18 vs. New Orleans) Tommy Maddox (12/8/02 vs. Houston) Ben Roethlisberger (11/25/18 at Denver) Ben Roethlisberger (11/25/18 ts. Denver) Ben Roethlisberger (11/25/18 ts. Denver) Ben Roethlisberger (11/25/18 ts. Denver) Ben Roethlisberger (11/27/47) st. Seashington) New Gordens (11/5/59 at Chicago)	3 3 3 3 3,901 1,177 1,382 1,374 1,156 1,036 973 675 608 608 605 584 513 513 509 506 66 60 55 55 55 55 55 55 55 55
	Ben Roethlisberger (2010) Ben Roethlisberger (2008) Terry Bradshaw (1979) Ssing Attempts Ben Roethlisberger (2004-21) Terry Bradshaw (1979-8) Sing Attempts Ben Roethlisberger (2004-21) Terry Bradshaw (1970-83) Kordell Stewart (1995-2002) Neil O'Donneil (1990-95) Bubby Brister (1986-92) Jim Finks (1949-55) Mark Allone (1980-87) Bobby Layne (1988-62) Tommy Maddox (2001-05) Mike Tomczak (1993-99) Ben Roethlisberger (2018) Ben Roethlisberger (2018) Ben Roethlisberger (2014) Ben Roethlisberger (2014) Ben Roethlisberger (2013) Ben Roethlisberger (2017) Tommy Maddox (2003) Ben Roethlisberger (2017) Tommy Maddox (2003) Ben Roethlisberger (2017) Ben Roethlisberger (2016) Ben Roethlisberger (2016) Ben Roethlisberger (1017) Ben Roethlisberger (10175) Ben Roethlisberger (1018/17 vs. Jacksonville) Ben Roethlisberger (1018/17 vs. Jacksonville) Ben Roethlisberger (108/17 sv. Denver) Ben Roethlisberger (1198/17 s ta Seattle) Neil O'Donnell (1017/975 s ta Chicago) Neil O'Donnell (1017/975 s t. Clincinnati)	3 3 3 3 3 3 3 3 3 3 3 3 3 3 3 3 3 4 8,443 3,901 2,107 1,871 1,322 1,374 1,156 1,036 973 675 608 608 608 605 584 561 519 513 509 506 66 66 68 58 58 57 56 55 55 55 55 55 55 55 55 55 55 55 55
	Ben Roethlisberger (2010) Ben Roethlisberger (2008) Terry Bradshaw (1979) Ssing Attempts  Ben Roethlisberger (2004-21) Terry Bradshaw (1979-83) Kordell Stewart (1995-2002) Neil O'Donnell (1990-95) Bubby Brister (1986-92) Jim Finks (1949-55) Mark Malone (1980-87) Bobby Layne (1958-62) Tommy Maddox (2001-05) Mike Tomczak (1993-99)  Ben Roethlisberger (2018) Ben Roethlisberger (2014) Ben Roethlisberger (2014) Ben Roethlisberger (2017) Tommy Maddox (2003) Ben Roethlisberger (2017) Ben Roethlisberger (2017) Ben Roethlisberger (2017) Tommy Maddox (2003) Ben Roethlisberger (2017) Ben Roethlisberger (2017) Tommy Maddox (2003) Ben Roethlisberger (2017) Ben Roethlisberger (2017) Tommy Maddox (2003) Ben Roethlisberger (2017) Ben Roethlisberger (2017) Ben Roethlisberger (2018) Ben Roethlisberger (1018) Ben Roethlisberger (108/17 vs. Baltimore) Ben Roethlisberger (108/17 vs. Jacksonville) Ben Roethlisberger (11/20/18 vs. New Orleans) Tommy Maddox (12/8/02 vs. Houston) Ben Roethlisberger (11/25/18 at Denver) Ben Roethlisberger (11/25/18 ts. Denver) Ben Roethlisberger (11/25/18 ts. Denver) Ben Roethlisberger (11/25/18 ts. Denver) Ben Roethlisberger (11/27/47) st. Seashington) New Gordens (11/5/59 at Chicago)	3 3 3 3 3,901 1,177 1,382 1,374 1,156 1,036 973 675 608 608 605 584 513 513 509 506 66 60 55 55 55 55 55 55 55 55
	Ben Roethlisberger (2010) Ben Roethlisberger (2008) Terry Bradshaw (1979) ssing Attempts Ben Roethlisberger (2004-21) Terry Bradshaw (1979-30) Ren Roethlisberger (2004-21) Terry Bradshaw (1970-83) Kordell Stewart (1995-2002) Neil O'Donnell (1990-95) Bubby Brister (1986-92) Jim Finks (1949-55) Mark Malone (1980-87) Bobby Layne (1958-62) Tommy Maddox (2001-05) Mike Tomczak (1993-99)  Ben Roethlisberger (2018) Ben Roethlisberger (2018) Ben Roethlisberger (2014) Ben Roethlisberger (2011) Ben Roethlisberger (2011) Ben Roethlisberger (2017) Tommy Maddox (2003) Ben Roethlisberger (2017) Tommy Maddox (2003) Ben Roethlisberger (2011) Ben Roethlisberger (2019) Ben Roethlisberger (2016) Ben Roethlisberger (2016) Ben Roethlisberger (171/0/17 vs. Baltimore) Ben Roethlisberger (171/0/17 vs. Jacksonville) Ben Roethlisberger (1726/18 vs. Jacksonville) Ben Roethlisberger (1726/18 vs. Jacksonville) Ben Roethlisberger (1172/19 vs. Washington) Neil O'Donnell (1724/95 st Green Bay) Ben Roethlisberger (1172/19 vs. Washington) Neil O'Donnell (1175/95 st. Cincinnati)	3 3 3 3 3 3 3 3 3 3 3 3 3 3 1,477 1,382 1,374 1,156 1,036 608 608 608 605 584 551 519 513 509 506 666 666 660 584 551 551 555 555 555 555 555 555 555 55
	Ben Roethlisberger (2010) Ben Roethlisberger (2008) Terry Bradshaw (1979) ssing Attempts Ben Roethlisberger (2004-21) Terry Bradshaw (1970-83) Kordell Stewart (1995-2002) Neil O'Donneil (1990-95) Bubby Brister (1986-92) Jim Finks (1949-55) Mark Allone (1980-87) Bobby Layne (1988-82) Tommy Maddox (2001-05) Mike Tomczak (1993-99) Ben Roethlisberger (2018) Ben Roethlisberger (2018) Ben Roethlisberger (2014) Ben Roethlisberger (2011) Ben Roethlisberger (2013) Ben Roethlisberger (2013) Ben Roethlisberger (2013) Ben Roethlisberger (2011) Ben Roethlisberger (2011) Ben Roethlisberger (2011) Ben Roethlisberger (2016) Ben Roethlisberger (2016) Ben Roethlisberger (1976/18 vs. Kansas City) Ben Roethlisberger (1976/18 vs. Houston) Ben Roethlisberger (1976/18 vs. Loncinnati) Ben Roethlisberger (11/25/18 at Denver) Ben Roethlisberger (11/25/18 at Denver) Ben Roethlisberger (11/27/49 s at Green Bay) Ben Roethlisberger (11/27/49 s at Kincago) Neil O'Donnell (11/5/95 at Chicago) Neil O'Donnell (11/5/95 at Chicago) Neil O'Donnell (11/5/95 at At Minnesota)	3 3 3 3 3 3 3 3 3 3 3 3 3 3 3 3 3 3 3
	Ben Roethlisberger (2010) Ben Roethlisberger (2008) Terry Bradshaw (1979) ssing Attempts Ben Roethlisberger (2004-21) Terry Bradshaw (1979-30) Sing Attempts Ben Roethlisberger (2004-21) Terry Bradshaw (1970-83) Kordell Stewart (1995-2002) Neil O'Donnell (1990-95) Bubby Brister (1986-92) Jim Finks (1949-55) Mark Malone (1980-87) Bobby Layne (1958-62) Tommy Maddox (2001-05) Mike Tomczak (1993-99) Ben Roethlisberger (2018) Ben Roethlisberger (2010) Ben Roethlisberger (2014) Ben Roethlisberger (2013) Ben Roethlisberger (2013) Ben Roethlisberger (2017) Tommy Maddox (2003) Ben Roethlisberger (2017) Ben Roethlisberger (2017) Ben Roethlisberger (2017) Ben Roethlisberger (2016) Ben Roethlisberger (171/30/14 vs. New Orleans) Tommy Maddox (17/80/2 vs. Houston) Ben Roethlisberger (17/80/15 vs. Denver) Ben Roethlisberger (17/80/15 vs. Denver) Ben Roethlisberger (17/80/15 vs. Denver) Ben Roethlisberger (11/5/06 vs. Denver) Ben Roethlisberger (11/5/08 vs. Denver) Ben Roethlisberger (11/5/08 vs. Denver) Ben Roethlisberger (11/5/09 vs. Washington) Neil O'Donnell (11/5/95 at Chicago)	3 3 3 3 3 3 3 3 3 3 3 3 3 3 1,071 1,477 1,382 1,374 1,156 608 608 605 584 551 519 513 509 506 66 66 66 66 66 66 67 55 55 55 55 55 55 55 55 55 55 55 55 55
	Ben Roethlisberger (2010) Ben Roethlisberger (2008) Terry Bradshaw (1979) ssing Attempts Ben Roethlisberger (2004-21) Terry Bradshaw (1970-83) Kordell Stewart (1995-2002) Neil O'Donneil (1990-95) Bubby Brister (1986-92) Jim Finks (1949-55) Mark Allone (1980-87) Bobby Layne (1988-82) Tommy Maddox (2001-05) Mike Tomczak (1993-99) Ben Roethlisberger (2018) Ben Roethlisberger (2018) Ben Roethlisberger (2014) Ben Roethlisberger (2011) Ben Roethlisberger (2013) Ben Roethlisberger (2013) Ben Roethlisberger (2013) Ben Roethlisberger (2011) Ben Roethlisberger (2011) Ben Roethlisberger (2011) Ben Roethlisberger (2016) Ben Roethlisberger (2016) Ben Roethlisberger (1976/18 vs. Kansas City) Ben Roethlisberger (1976/18 vs. Houston) Ben Roethlisberger (1976/18 vs. Loncinnati) Ben Roethlisberger (11/25/18 at Denver) Ben Roethlisberger (11/25/18 at Denver) Ben Roethlisberger (11/27/49 s at Green Bay) Ben Roethlisberger (11/27/49 s at Kincago) Neil O'Donnell (11/5/95 at Chicago) Neil O'Donnell (11/5/95 at Chicago) Neil O'Donnell (11/5/95 at At Minnesota)	3 3 3 3 3 3 3 3 3 3 3 3 3 3 3 3 3 3 3

Most I	Joe Gilliam (9/22/74 at Denver)	50
Must I Caree	Passes Completed	
1.	Ben Roethlisberger (2004-21)	5,440
2.	Terry Bradshaw (1970-83)	2,025
3. 4.	Kordell Stewart (1995-2002) Neil O'Donnell (1990-95)	1,190 1,069
5.	Bubby Brister (1986-92)	776
6.	Mark Malone (1980-87)	690
7.	Jim Finks (1949-55)	661 603
8. 9.	Tommy Maddox (2001-05) Bobby Layne (1958-62)	569
10.	Mike Tomczak (1993-99)	546
Seaso		450
1. 2.	Ben Roethlisberger (2018) Ben Roethlisberger (2014)	452 408
3.	Ben Roethlisberger (2020)	399
4.	Ben Roethlisberger (2021)	390
5. 6.	Ben Roethlisberger (2013) Ben Roethlisberger (2017)	375 360
7.	Ben Roethlisberger (2009)	337
8.	Ben Roethlisberger (2016)	328
9.	Ben Roethlisberger (2011)	324
10. <b>Game</b>	Ben Roethlisberger (2015)	319
1.	Ben Roethlisberger (12/10/17 vs. Baltimore)	44
2.	Ben Roethlisberger (11/25/18 at Denver)	41
3.	Ben Roethlisberger (12/20/15 vs. Denver)	40
5.	Ben Roethlisberger (10/26/14 vs. Indianapolis) Ben Roethlisberger (9/16/18 vs. Kansas City)	40 39
6.	Ben Roethlisberger (9/26/21 vs. Cincinnati)	38
	Ben Roethlisberger (11/5/06 vs. Denver)	38
8.	Ben Roethlisberger (11/13/16 vs Dallas)	37
9.	Ben Roethlisberger (12/2/20 vs. Baltimore) Ben Roethlisberger (11/29/15 at Seattle)	36 36
	Ben Roethlisberger (9/29/13 at Minnesota)	36
	Ben Roethlisberger (9/23/12 at Oakland)	36
	Ben Roethlisberger (10/30/11 vs. New England)	36
14.	Ben Roethlisberger (12/27/20 vs. Indianapolis) Ben Roethlisberger (10/19/16 vs. NY Jets)	34 34
	Neil O'Donnell (11/5/95 at Chicago)	34
17.	Ben Roethlisberger (12/7/20 vs. Washington)	33
	Ben Roethlisberger (12/23/18 at New Orleans)	33
	Ben Roethlisberger (11/26/17 vs. Green Bay) Ben Roethlisberger (10/8/17 vs. Jacksonville)	33 33
	Ben Roethlisberger (9/10/09 vs. Tennessee)	33
	Neil O'Donnell (12/24/95 at Green Bay)	33
Most (	Consecutive Passes Completed	
1.	Ben Roethlisberger (11/13/16 vs. Dallas, 15;	16
	11/20/16 at Cleveland, 1) Ben Roethlisberger (11/26/07 vs. Miami)	15
	Ben Roethlisberger (11/25/18 at Denver)	15
	Bubby Brister (10/1/89 at Detroit)	15
5.	Mike Tomczak (9/8/96 vs. Baltimore)	14
	Ben Roethlisberger (12/8/13 vs. Miami, 2;12/15/13 vs. Cincinnati, 12)	14
	Ben Roethlisberger (9/28/14 vs. Tampa Bay)	14
	Ben Roethlisberger (10/9/16 vs. N.Y. Jets)	14
9.	Mike Tomczak (11/1/98 vs. Tennessee) Ben Roethlisberger (10/7/07 vs. Seattle)	13 13
	Ben Roethlisberger (10/11/09 at Detroit)	13
	Ben Roethlisberger (10/5/14 at Jacksonville, 10;	13
	10/12/14 at Cleveland, 3)	10
	Ben Roethlisberger (10/2/16 vs. Kansas City) Mason Rudolph (9/30/19 vs. Cincinnati, 4;	13 13
	10/6/19 vs. Baltimore, 9)	
	Bill Nelson (12/18/66 at Atlanta, 11; 9/17/67 vs.	13
Highes	Chicago, 2)	
	st Completion Percentage r (Min. 500 Att.)	
1.	Ben Roethlisberger (5,440-8,443, 2004-21)	64.4%
2.	Tommy Maddox (603-1,036, 2001-05)	58.2%
3.	Neil O'Donnell (1,069-1,871, 1990-95)	57.1%
4. 5.	Kordell Stewart (1,190-2,107, 1995-02) Mike Tomczak (546-973, 1993-99)	56.5%
6.	Bubby Brister (776-1,477, 1986-92)	52.5%
7.	Terry Bradshaw (2,025-3,901, 1970-83)	51.9%
8. o	Mark Malone (690-1,374, 1980-87)	50.2%
9. 10.	Bobby Layne (569-1,156, 1958-62) Jim Finks (661-1,382, 1949-55)	49.2% 47.8%
. •.	Dick Shiner (245-513, 1968-69)	47.8%
	n (Min. 250 Att.)	
1.	Ben Roethlisberger (319-469, 2015)	68.0%
2. 3.	Ben Roethlisberger (408-608, 2014)  Ben Roethlisberger (452-675, 2018)	67.1% 67.0%
3. 4.	Ben Roethlisberger (452-675, 2018) Ben Roethlisberger (337-506, 2009)	66.6%
5.	Ben Roethlisberger (196-295, 2004)	66.4%
6.	Ben Roethlisberger (399-608, 2020)	65.6%
7.	Ben Roethlisberger (264-404, 2007)	65.3%
8. 9.	Ben Roethlisberger (390-605, 2021) Ben Roethlisberger (328-509, 2016)	64.5% 64.4%
10	Ren Roethlisherger (360-561, 2017)	64.2%

	Ben Roethlisberger (375-584, 2013)	64.2%
Game	(Min. 20 Att.)	
1. 2.	Ben Roethlisberger (22-25, 11/8/18 vs. Carolina)	88.0%
3.	Ben Roethlisberger (25-29, 12/9/18 vs. Oakland) Mason Rudolph (24-28, 9/30/19 vs. Cincinnati)	86.2% 85.7%
	Ben Roethlisberger (18-21, 11/26/07 vs. Miami)	85.7%
5.	Landry Jones (23-27, 12/31/17 vs. Cleveland)	85.2%
6. 7.	Kordell Stewart (22-26, 11/24/02 vs. Cincinnati) Ben Roethlisberger (21-25, 10/17/04 at Dallas)	84.6% 84.0%
/.	Neil O'Donnell (21-25, 9/19/93 vs. Cincinnati)	84.0%
9.	Ben Roethlisberger (20-24, 9/27/15 at St. Louis)	83.3%
10.	Ben Roethlisberger (18-22, 10/7/07 vs. Seattle)	81.8%
12.	Mark Malone (18-22, 11/25/84 vs. San Diego) Ben Roethlisberger (40-49, 10/26/14 vs.	81.8% 81.6%
12.	Indianapolis)	01.0%
13.	Mike Tomczak (22-27, 10/27/1996 at Atlanta)	81.5%
	Ben Roethlisberger (40-49, 10/2/16 vs. Kansas City)	81.5%
15.	Ben Roethlisberger (37-46, 11/13/2016 vs.	80.4%
1.0	Dallas)	00.00
16.	Ben Roethlisberger (20-25, 12/15/2013 vs. Cincinnati)	80.0%
	Ben Roethlisberger (16-20, 12/20/2007 at St.	80.0%
18.	Louis Rams) Ben Roethlisberger (27-34, 10/11/2020 vs.	79.4%
10.	Philadelphia)	75.47
19.	Ben Roethlisberger (30-38, 9/24/2018 at Tampa	78.9%
20.	Bay) Ben Roethlisberger (26-33, 10/4/2009 vs. San	78.8%
20.	Diego)	70.0%
Most T	ouchdown Passes	
Caree		410
1. 2.	Ben Roethlisberger (2004-21) Terry Bradshaw (1970-83)	418 212
3.	Kordell Stewart (1995-02)	70
4.	Neil O'Donnell (1990-95)	68
5.	Bobby Layne (1958-62)	66
6. 7.	Jim Finks (1949-55) Mark Malone (1980-87)	55 54
8.	Bubby Brister (1986-92)	51
9.	Tommy Maddox (2001-05)	42
10. Seaso	Ed Brown (1962-65)	38
Seaso	Ben Roethlisberger (2018)	34
2.	Ben Roethlisberger (2020)	33
3.	Ben Roethlisberger (2014)	32
-	Ben Roethlisberger (2007)	32
5. 6.	Ben Roethlisberger (2016) Ben Roethlisberger (2017)	29 28
0.	Ben Roethlisberger (2013)	28
	Terry Bradshaw (1978)	28
9.	Ben Roethlisberger (2012)	26
	Ben Roethlisberger (2009) Terry Bradshaw (1979)	26 26
Game	reny bradonan (1979)	20
1.	Ben Roethlisberger (11/2/14 vs. Baltimore)	6
•	Ben Roethlisberger (10/26/14 vs. Indianapolis)	6
3.	Ben Roethlisberger (11/8/18 vs. Carolina) Ben Roethlisberger (10/2/16 vs. Kansas City)	5
	Ben Roethlisberger (10/9/11 vs. Tennessee)	5
	Ben Roethlisberger (11/5/07 vs. Baltimore)	5
	Mark Malone (9/8/85 vs. Indianapolis)	5
9.	Terry Bradshaw (11/15/81 at Atlanta) Ben Roethlisberger (11/15/20 vs. Cincinnati)	5
J.	Ben Roethlisberger (11/26/17 vs. Green Bay)	4
	Ben Roethlisberger (11/16/17 vs. Tennessee)	4
	Ben Roethlisberger (10/9/16 vs. NY Jets)	4
	Ben Roethlisberger (12/6/15 vs. Indianapolis) Ben Roethlisberger (11/17/13 vs. Detroit)	4
	Ben Roethlisberger (11/3/13 at New England)	4
	Ben Roethlisberger (9/23/12 at Oakland)	4
	Ben Roethlisberger (10/21/07 at Denver)	4
	Ben Roethlisberger (9/9/07 at Cleveland)	4
	Tommy Maddox (11/10/02 vs. Atlanta) Bubby Brister (12/23/90 vs. Cleveland)	2
	Bubby Brister (10/29/90 vs. L.A. Rams)	4
	Bubby Brister (10/14/90 at Denver)	4
	Mark Malone (11/25/84 vs. San Diego)	4
	Terry Bradshaw (9/28/80 vs. Chicago) Terry Bradshaw (11/4/79 vs. Washington)	
	Dick Shiner (11/24/68 vs. San Francisco)	4
	Ed Brown (10/27/63 vs. Dallas)	4
	Bobby Layne (12/10/61 at Washington)	4
	Bobby Layne (9/24/60 at Dallas) Bobby Layne (12/13/59 vs. Chicago Cardinals)	2
	Bobby Layne (12/13/59 vs. Chicago Cardinais) Bobby Layne (11/29/59 vs. Philadelphia)	
	Bobby Layne (11/9/58 at Philadelphia)	4
	Bobby Layne (11/9/58 at Philadelphia) Jim Finks (10/17/54 vs. Cleveland)	4
	Bobby Layne (11/9/58 at Philadelphia)	4 4 4 4

	isses Had Intercepted		8. 9.	JuJu Smith-Schuster (2017-21) Le'Veon Bell (2013-17) (RB)	3
reer	Ben Roethlisberger (2004-21)	211	10.	Franco Harris (1972-83) (RB)	3
	Terry Bradshaw (1970-83)	210	Season		
	Jim Finks (1949-55)	88	1.	Antonio Brown (2015)	1
	Bobby Layne (1958-62)	81	2.	Antonio Brown (2014)	1
	Kordell Stewart (1995-2002)	72	3.	Hines Ward (2002)	1
	Mark Malone (1980-87)	68	4.	JuJu Smith-Schuster (2018)	1
	Bubby Prister (1986-92)	57	5.	Antonio Brown (2013)	1
	Ed Brown (1962-65)	50	6. 7.	Diontae Johnson (2021) Antonio Brown (2016)	1
	Mike Tomczak (1993-99)	43	8.	Antonio Brown (2018)	1
	Tommy Maddox (2001-05)	40	9.	Antonio Brown (2017)	1
son		26	10.	JuJu Smith-Schuster (2020)	
	Jim Finks (1955) Terry Bradshaw (1979)	26	Game	oudu dimini donudici (Edea)	
	Terry Bradshaw (1979)	25 24	1.	Antonio Brown (11/8/15 vs. Oakland)	
	Ben Roethlisberger (2006)	23	2.	Antonio Brown (12/20/15 vs. Denver)	
	Terry Bradshaw (1980)	22	3.	Najee Harris (9/26/21 vs. Cincinnati) (RB)	
	Terry Bradshaw (1971)	22		Antonio Brown (12/23/18 at New Orleans)	
	Bobby Layne (1959)	21		Antonio Brown (11/13/16 vs. Dallas)	
	Cliff Stoudt (1983)	21		Courtney Hawkins (11/1/98 vs. Tennessee)	
	Terry Bradshaw (1978)	20	7.	Jaylen Samuels (11/3/19 vs. Indianapolis) (RB)	
	Ed Brown (1963)	20		JuJu Smith-Schuster (11/25/18 at Denver)	
	Johnny Gildea (1935)	20		JuJu Smith-Schuster (9/16/18 vs. Kansas City)	
e	,			Antonio Brown (1/3/16 at Cleveland)	
Ì	Tommy Wade (12/12/65 vs. Philadelphia)	7		Hines Ward (11/30/03 vs. Cincinnati)	
	Ben Roethlisberger (10/8/17 vs. Jacksonville)	5	12.	Diontae Johnson (1/22/20 at Jacksonville)	
	Mark Malone (9/20/87 at Cleveland)	5		Le'Veon Bell (11/26/17 vs. Green Bay) (RB)	
	Terry Bradshaw (11/18/79 at San Diego)	5		Antonio Brown (9/25/16 at Philadelphia)	
	Terry Bradshaw (10/30/77 at Baltimore)	5		Antonio Brown (9/29/13 at Minnesota)	
	Dick Shiner (11/24/68 vs. San Francisco)	5	47	J.R. Wilburn (10/22/67 vs. Dallas)	
	Dick Shiner (11/17/68 vs. Cleveland)	5	17.	JuJu Smith-Schuster (12/23/18 at New Orleans)	
	John Gildea (12/1/35 at Boston)	5		Antonio Brown (12/10/17 vs. Baltimore)	
	31 times, last time by Devlin Hodges (12/15/19	4		Antonio Brown (9/10/17 vs. Cleveland)	
	vs. Buffalo)			Antonio Brown (9/27/15 at St. Louis)	
	Passer Rating			Antonio Brown (11/2/14 vs. Baltimore) Hines Ward (11/16/08 vs. San Diego)	
er	(Min. 800 Att.)			Hines Ward (12/2/07 vs. Cincinnati)	
	Ben Roethlisberger (2004-21)	93.5		Hines Ward (12/2/07 vs. chichinati)	
	Neil O'Donnell (1990-95)	81.8		Yancey Thigpen (10/26/97 vs. Jacksonville)	
	Tommy Maddox (2001-05)	76.7		John Stallworth (9/30/85 vs. Cincinnati)	
	Kordell Stewart (1995-2002)	72.3		Franco Harris (9/19/82 vs. Cincinnati) (RB)	
	Mike Tomczak (1993-99)	71.6		Roy Jefferson (11/3/68 at Atlanta)	
	Terry Bradshaw (1970-83)	70.9	29.	Jesse James (12/10/17 vs. Baltimore) (TE)	
	Bubby Brister (1986-92)	69.8		Antonio Brown (11/26/17 vs. Green Bay)	
	Bobby Layne (1958-62)	65.5		Antonio Brown (11/16/17 vs. Tennessee)	
	Mark Malone (1980-87)	62.4		Le'Veon Bell (10/8/17 vs. Jacksonville) (RB)	
	Jim Finks (1949-55) (Min. 20 Att./Game)	54.7		Antonio Brown (10/8/17 vs. Jacksonville)	
SUII	Bill Nelsen (1966)	107.8		Antonio Brown (9/24/17 at Chicago)	
	Ben Roethlisberger (2007)	104.1		Antonio Brown (12/25/16 vs. Baltimore)	
	Ben Roethlisberger (2014)	103.3		Le'Veon Bell (10/23/16 vs. New England) (RB)	
	Ben Roethlisberger (2009)	100.5		Martavis Bryant (12/20/15 vs. Denver)	
	Ben Roethlisberger (2005)	98.6		Heath Miller (12/13/15 at Cincinnati) (TE)	
	Ben Roethlisberger (2004)	98.1		Antonio Brown (11/15/15 vs. Cleveland)	
	Ben Roethlisberger (2012)	97.0		Heath Miller (11/1/15 vs. Cincinnati) (TE)	
	Ben Roethlisberger (2010)	97.0		Antonio Brown (12/14/14 at Atlanta)	
	Ben Roethlisberger (2018)	96.5		Antonio Brown (10/26/14 vs. Indianapolis)	
	Ben Roethlisberger (2016)	95.4		Heath Miller (9/28/14 vs. Tampa Bay) (TE)	
e (	Min. 20 Att./Game)			Antonio Brown (9/21/14 at Carolina)	
•	Ben Roethlisberger (22-25, 328, 5 TD, 0 INT;	158.3		Hines Ward (11/22/09 at Kansas City)	
	11/8/2018 vs. Carolina)			Hines Ward (11/17/02 at Tennessee)	
	Ben Roethlisberger (16-20, 261, 3 TD, 0 INT;	158.3		Hines Ward (12/9/01 vs. N.Y. Jets)	
	12/20/2007 at St. Louis Rams)			Yancey Thigpen (9/24/95 vs. Minnesota)	
	Bubby Brister (21-28, 353, 4 TD, 0 INT;	156.3		Yancey Thigpen (11/5/95 at Chicago)	
	10/14/1990 at Denver) Ben Roethlisberger (21-27, 369, 3 TD, 0 INT;	155.0		Andre Hastings (9/18/95 at Miami)	
	9/20/2015 vs. San Francisco)	155.8		Dick Compton (10/7/67 at Cleveland)	
	Mark Malone (18-22, 253, 4 TD, 0 INT;	154.2		Elbie Nickel (12/14/52 at Los Angeles) (TE)	
	11/25/1984 vs. San Diego)	104.2	10.00	Val Jansante (10/30/49 vs. Philadelphia)	
	Ben Roethlisberger (22-27, 300, 5 TD, 0 INT;	152.5		ards Receiving	
	10/2/2016 vs. Kansas City)		Career		
	Ben Roethlisberger (40-49, 522, 6 TD, 0 INT:	150.6	1.	Hines Ward (1998-2011)	12,0
	10/26/2014 vs. Indianapolis)		2.	Antonio Brown (2010-18)	11,2
	Neil O'Donnell (24-31, 377, 3 TD, 0 INTI	149.5	3.	John Stallworth (1974-87)	8,7
	11/19/1995 at Cincinnati)	147.3	4.	Heath Miller (2005-15) (TE)	6,5
	Ben Roethlisberger (16-22, 238, 3 TD, 0 INT; 10/22/2006 at Atlanta)	147.3	5.	Louis Lipps (1984-91)	6,0
	Ben Roethlisberger (14-20, 221, 3 TD, 0 INT;	146.0	6.	Lynn Swann (1974-82)	5,4
	11/24/2016 at Indianapolis)	140.0	7.	Elbie Nickel (1947-57) (TE)	5,1
			8.	Buddy Dial (1959-63)	4,7
-			9.	Plaxico Burress (2000-04, 12-13)	4,2
П	ELERS All-Time Receiving		10.	Mike Wallace (2009-12)	4,0
Ц	LLING AIR HILLE NECEIVING		Season		
D	eceptions		1.	Antonio Brown (2015)	1,8
er			2.	Antonio Brown (2014)	1,6
eſ	Hines Ward (1998-2011)	1,000	3. 4.	Antonio Brown (2017)	1,5
	Antonio Brown (2010-18)	837		Antonio Brown (2013)	1,4
	Heath Miller (2005-15) (TE)	592	5.	JuJu Smith-Schuster (2018)	1,4
	John Stallworth (1974-87)	537	6.	Yancey Thigpen (1997) John Stallworth (1984)	1,3
	John Stallworth (1974-87) Louis Lipps (1984-91)	358	7.		1,3
	Lynn Swann (1974-82)	336	8. 9.	Hines Ward (2002)	1,3
		330	9.	Plaxico Burress (2002)	1,3

Game 1.		204
2.	Antonio Brown (11/8/15 vs. Oakland) Plaxico Burress (11/10/02 vs. Atlanta)	284 253
3.	Buddy Dial (10/22/61 vs. Cleveland)	235
4.	Antonio Brown (12/10/17 vs. Baltimore)	213
5.	Jimmy Orr (12/13/58 vs. Chicago Cardinals)	205
6.	Elbie Nickel (12/14/52 at L.A. Rams) (TE)	202
7. 8.	Markus Wheaton (11/29/15 at Seattle) Roy Jefferson (11/3/68 at Atlanta)	201 199
9.	Antonio Brown (9/22/13 vs. Chicago)	196
	Yancey Thigpen (10/26/97 vs. Jacksonville)	196
11.	Antonio Brown (9/20/2015 vs. San Francisco)	195
12.	JuJu Smith-Schuster (10/29/2017 at Detroit)	193
13.	Jeff Graham (12/19/1993 vs. Houston Oilers)	192
15.	Lynn Swann (12/2/1979 vs. Cincinnati) JuJu Smith-Schuster (11/25/2018 at Denver)	192 189
13.	Antonio Brown (12/20/2015 vs. Denver)	189
17.	Antonio Brown (1/3/2016 at Cleveland)	187
18.	Antonio Brown (12/23/2018 at New Orleans)	185
19.	Louis Lipps (9/2/1984 vs. Kansas City)	183
20.	Antonio Brown (9/10/2017 at Cleveland)	182
	100-Yard Receiving Games	
Caree 1.	Antonio Brown (2010-18)	42
2.	Hines Ward (1998-11)	29
3.	John Stallworth (1974-87)	25
4.	Buddy Dial (1959-63)	18
5.	Louis Lipps (1984-91)	16
6.	Mike Wallace (2009-12)	14
7.	Roy Jefferson (1965-69)	13
8.	JuJu Smith-Schuster (2017-21) Plaxico Burress (2000-04, 12-13)	12 12
10.	Lynn Swann (1974-82)	11
	Gary Ballman (1962-66)	11
Seaso	on .	
1.	Antonio Brown (2015)	9
2.	JuJu Smith-Schuster (2018) Antonio Brown (2017)	8
	Antonio Brown (2014)	8
5.	Mike Wallace (2010)	7
	John Stallworth (1984)	7
7.	Yancey Thigpen (1997)	6
	Buddy Dial (1963)	6
9.	Antonio Brown (2018) Antonio Brown (2013)	5 5
	Hines Ward (2009)	5
	Louis Lipps (1989)	5
	Roy Jefferson (1969)	5
	Jimmy Orr (1958)	5
15.	Antonio Brown (2016)	4
	Mike Wallace (2011)	4
	Hines Ward (2010) Hines Ward (2008)	4
	Hines Ward (2005)	4
	Hines Ward (2002)	4
	Plaxico Burress (2002)	4
	Plaxico Burress (2001)	4
	Charles Johnson (1996)	4
	Yancey Thigpen (1995)	4
	Louis Lipps (1985) John Stallworth (1981)	4
	Theo Bell (1980)	4
	Roy Jefferson (1968)	4
	Buddy Dial (1962)	4
и	Buddy Dial (1961)	4
	Touchdowns Receiving	
Caree		or
1.	Hines Ward (1998-2011) Antonio Brown (2010-18)	85 74
3.	John Stallworth (1974-87)	63
4.	Lynn Swann (1974-82)	51
5.	Heath Miller (2005-15) (TE)	45
6.	Buddy Dial (1959-63)	42
7.	Louis Lipps (1984-91)	39
8. 9.	Elbie Nickel (1947-57) (TE)	37
9. 10.	Ray Mathews (1951-59) Mike Wallace (2009-12)	34 32
Seaso		- 02
1.	Antonio Brown (2018)	15
2.	Antonio Brown (2014)	13
3.	Antonio Brown (2016)	12
	Hines Ward (2002)	12
	Louis Lipps (1985) Buddy Dial (1961)	12 12
7.	Hines Ward (2005)	11
	John Stallworth (1984)	11
	Lynn Swann (1978)	11
	Lynn Swann (1975)	11
	Roy Jefferson (1968)	11
Game 1.	Roy Jefferson (11/3/1968 at Atlanta)	4
1.	NOT OCHEROUS (11/0/1700 dl Alidilld)	4

,	Chase Claypool (10/11/2020 vs. Philadelphia)	3
	Antonio Brown (11/16/2017 vs. Tennessee)	3
	Antonio Brown (11/24/2016 at Indianapolis)	3
	Jerricho Cotchery (11/3/2013 at New England)	3
	Hines Ward (10/22/2006 at Atlanta) Charles Johnson (11/1/1998 vs. Tennessee)	3
	Yancey Thigpen (12/7/1997 vs. Denver)	3
	Eric Green (10/14/1990 at Denver) (TE)	3
	Weegie Thompson (11/2/1986 vs. Green Bay)	3
	Louis Lipps (9/8/1985 vs. Indianapolis)	3
	John Stallworth (11/25/1984 vs. San Diego) John Stallworth (11/4/1984 vs. Houston)	3
	Jim Smith (9/28/1980 vs. Chicago)	3
	Buddy Dial (10/27/1963 vs. Dallas)	3
	Jimmy Orr (12/13/1958 vs. Chicago Cardinals)	3
	Tom Tracy (11/9/1958 at Philadelphia)	3
1 0-	Ray Mathews (10/17/1954 vs. Cleveland)	3
lost Co		186
	Hines Ward (11/9/1998 vs. Green Bay; 11/8/2010 at Cincinnati)	186
<u>.</u>	Antonio Brown (10/3/2010 vs. Baltimore; 12/23/2018 at New Orleans)	128
ł.	Heath Miller (11/20/2008 vs. Cincinnati; 10/18/2015 vs. Arizona)	103
l.	Elbie Nickel (10/14/1951 vs. San Francisco;	68
	12/22/1957 at Chicago Cardinals)	
i.	John Stallworth (10/9/1977 at Houston; 12/5/1982 vs. Kansas City)	67
i.	JuJu Smith-Schuster (9/17/1917 vs. Minnesota;	61
	10/03/2021 at Green Bay)	01
<b>'</b> .	Santonio Holmes (9/7/2006 vs. Miami; 1/3/2010	60
	at Miami)	
l.	Plaxico Burress (9/9/2001 at Jacksonville; 12/26/2004 vs. Baltimore)	59
).	Buddy Dial (10/25/1959 vs. New York Giants;	57
^	12/15/1963 at New York Giants)	50
0.	Mike Wallace (12/6/2009 vs. Oakland; 12/23/2012 vs. Cincinnati)	52
	12,20,2012 10. 0	
OTE	11500 AUT D 12	
SIE	ELERS All-Time Punting	
lost Pi Career	IIIIS	
dieei	Bobby Walden (1968-77)	711
<u>.</u>	Josh Miller (1996-2003)	572
ł.	Craig Colquitt (1978-81, 1983-84)	429
l.	Jordan Berry (2015-20)	385
i.	Harry Newsome (1985-89)	375
i. '.	Mark Royals (1992-94) Pat Brady (1952-54)	259 223
3.	Daniel Sepulveda (2007-11)	221
١.	Chris Gardocki (2004-06)	199
0.	Joe Geri (1949-51)	171
eason		97
,	Mark Royals (1994) Josh Miller (2000)	97
i.	Mark Royals (1993)	89
l.	Harry Newsome (1986)	86
i.	Josh Miller (2003)	84
	Josh Miller (1999)	84
1.	Craig Colquitt (1981) Harry Newsome (1989)	84 82
). ).	Josh Miller (1998)	81
0.	Craig Colquitt (1983)	80
	Pat Brady (1953)	80
ame		
!.	Josh Miller (10/15/00 vs. Cincinnati)	12 11
	Mark Royals (11/6/94 at Houston) Mark Royals (12/5/93 vs. New England)	11
l.	Harry Newsome (11/9/86 at Buffalo)	10
	Harry Newsome (9/16/85 at Cleveland)	10
i.	18 times, last time by Jordan Berry (11/10/19 vs.	9
lidhect	L.A. Rams)	
	Punting Average	
	(Min. 100 Punts) Bobby Joe Green (1960-61)	45.7
!	Pat Brady (1952-54)	44.5
١.	Jordan Berry (2015-20)	44.4
l.	Frank Lambert (1965-66)	43.9
i.	Daniel Sepulveda (2007-11)	43.7
i. '.	Josh Miller (1996-2003)	42.9 42.8
I.	Harry Newsome (1985-89) Chris Gardocki (2004-06)	42.8 42.1
). ).	Mark Royals (1992-94)	41.7
0.	Bobby Walden (1968-77)	41.4
eason	(Min. 50 Punts)	
	Harry Newsome (1988)	50.0
<u>!</u> .	Bobby Joe Green (1961)	47.0 46.9
l. I.	Pat Brady (1953) Jordan Berry (2020)	45.9 45.8
i.	Frank Lambert (1965)	45.7
	. ,	

# STEELERS ALL-TIME INDIVIDUAL LEADERS

		1			
6.	Jordan Berry (2016)	45.6	10.	Paul Skanski (10/30/1983 vs. Tampa Bay)	100
7.	Jordan Berry (2019)	45.5		ouchdowns Punt Returns	100
	Daniel Sepulveda (2010)	45.5	Career		
9.	Bobby Walden (1970)	45.2	1.	Antonio Brown (2010-18)	4
	Josh Miller (1999)	45.2		Antwaan Randle El (2002-05, 10)	4
	Bobby Walden (1972)	45.2	3.	Louis Lipps (1984-91)	3
Longest	Punt			Ray Mathews (1951-59)	3
1.	Joe Geri (11/20/49 at Green Bay)	82	5.	Rod Woodson (1987-96)	2
2.	Jordan Berry (10/18/15 vs. Arizona)	79	6.	12 times, last time by Diontae Johnson (12/8/19	1
	Drew Butler (12/9/12 vs. San Diego)	79		at Arizona)	
4.	Josh Miller (12/2/99 at Jacksonville)	75	Seasor		
	Bobby Joe Green (1960)	75	1.	Antwaan Randle El (2005)	2
6.	Brad Wing (12/7/14 at Cincinnati)	74		Antwaan Randle El (2003)	2
	Craig Colquitt (12/7/81 at Oakland)	74		Louis Lipps (1985)	2
	Bob Cifers (1947)	74	-	Ray Mathews (1952)	2
9.	Josh Miller (9/20/98 at Miami)	73	5.	20 times, last time by Diontae Johnson (12/8/2019 at Arizona)	1
10.	Josh Miller (11/30/03 vs. Cincinnati)	72	Game	(12/0/2013 at Alizolia)	
	Josh Miller (10/26/97 vs. Jacksonville)	72	1.	27 times, last time by Diontae Johnson	1
				(12/8/2019 at Arizona)	·
стг	TIFDC All Time Don't Deturne		Highest	t Punt Return Average	
31E	ELERS All-Time Punt Returns			(Min. 75 Ret.)	
_			1.	Louis Lipps (1984-91)	11.3
	int Returns		2.	Hank Poteat (2000-02)	10.4
Career			3.	Antonio Brown (2010-18)	9.5
1.	Rod Woodson (1987-96)	257		Glen Edwards (1971-77)	9.5
2.	Antonio Brown (2010-18)	186	5.	Rod Woodson (1987-96)	9.2
3.	Antwaan Randle El (2002-05, 10)	182	6.	Antwaan Randle El (2002-05, 2010)	9.1
4.	Theo Bell (1976, 1978-80)	139		Theo Bell (1976, 1978-80)	9.1
5.	Louis Lipps (1984-91)	107	8.	Andre Hastings (1993-96)	8.4
6.	Glen Edwards (1971-77)	99	9.	Jim Smith (1977-82)	7.5
7. 8.	Jim Smith (1977-82) Andre Hastings (1993-96)	98 87		n (Min. 1.25 Ret./Gm.)	
9.	Hank Poteat (2000-02)	74	1.	Art Jones (1941)	16.6
10.	Rick Woods (1982-86)	70	2.	Bobby Gage (1949)	15.9
Season		70	3.	Walt Slater (1947)	15.5
1.	Louis Lipps (1984)	53	4.	Ray Matthews (1951)	15.4
2.	Andre Hastings (1995)	48	5.	Ray Matthews (1952)	15.3
3.	Antwaan Randle El (2003)	45	6.	Bill Dudley (1946)	14.3
0.	Theo Bell (1979)	45	7.	Lynn Swann (1974)	14.1
5.	Antwaan Randle El (2005)	44	8. 9.	Bill Dudley (1942)	13.6
6.	Paul Skansi (1983)	43	9. 10.	Hank Poteat (2000)	13.0 12.9
7.	Antwaan Randle El (2004)	42		Buss Warren (1945)	12.9
	Rod Woodson (1993)	42	1.	(Min. 3 Ret.) Lynn Swann (3-112; 12/14/1974 vs. Cincinnati)	37.3
9.	Lynn Swann (1974)	41	2.	Louis Lipps (4-128; 11/19/1984 at New Orleans)	32.0
10.	Rod Woodson (1994)	39	3.	Ray-Ray McCloud (3-83; 10/25/2020 at	27.7
	Theo Bell (1976)	39	٥.	Tennessee)	27.7
Game				Andre Hastings (3-83; 9/10/1995 at Houston	27.7
1.	Theo Bell (12/16/1979 vs. Buffalo)	10		Oilers)	
2.	Andre Hastings (11/13/1995 vs. Cleveland)	9	5.	Antwaan Randle El (5-132; 12/7/2003 vs.	26.4
3.	Jim Smith (9/9/1979 vs. Houston)	8	,	Oakland)	06.0
	Willie Sydnor (12/26/1982 vs. New England)	8	6.	Santonio Holmes (3-78; 12/17/2006 at Carolina)	26.3
	Paul Skansi (10/30/1983 vs. Tampa Bay)	8	7.	Emmanuel Sanders (3-76; 11/4/2012 at N.Y. Giants)	26.0
6.	Jon Staggers (9/26/1971 vs. Cincinnati)	7	8.	Antwaan Randle El (4-92; 10/26/2003 vs. St.	25.3
	Lynn Swann (10/28/1974 vs. Atlanta) Antwaan Randle El (11/21/2004 at Cincinnati)	7	•	Louis Rams)	
	Antonio Brown (11/21/2010 vs. Oakland)	7	9.	Antonio Brown (3-65; 12/4/2011 vs. Cincinnati)	23.5
10.	27 times, last time by Ray-Ray McCloud	6	10.	Antwaan Randle El (3-64; 11/9/2003 vs. Arizona)	23.0
10.	(11/14/2021 vs. Detroit)	· ·		Louis Lipps (6-128; 11/10/1985 at Kansas City)	23.0
Most Va	rds Punt Returns				
Career	nuo i une noturiili		OTE	FLEDO AUT. IC L CCD L	
1.	Rod Woodson (1987-96)	2,362	SIE	ELERS All-Time Kickoff Returns	
2.	Antonio Brown (2010-18)	1,759			
3.	Antwaan Randle El (2002-05, 10)	1,650	Most K	ickoff Returns	
4.	Theo Bell (1976, 1978-80)	1,259	Career		
5.	Louis Lipps (1984-91)	1,212	1.	Rod Woodson (1987-96)	220
6.	Glen Edwards (1971-77)	941	2.	Larry Anderson (1978-81)	122
7.	Bill Dudley (1942, 1945-46)	838	3.	Dwight Stone (1987-94)	109
8.	Ray Mathews (1951-59)	779	4.	Lynn Chandnois (1950-56)	92
9.	Hank Poteat (2000-02)	744	5.	Antwaan Randle El (2002-05, 10)	78
10.	Lynn Swann (1974-82)	739	7	Will Blackwell (1997-01)	78
Season			7. 8.	Ernie Mills (1991-96)	76 64
1.	Louis Lipps (1984)	656	9.	Gary Ballman (1962-66) Ray-Ray McCloud III (2020-21)	64 63
2.	Lynn Swann (1974)	577	10.	lke Taylor (2003-14)	55
3.	Antwaan Randle El (2003)	542	10.	Stefan Logan (2009)	55
4. 5.	Andre Hastings (1995) Antwaan Randle El (2005)	474 448	Seasor		33
6.	Louis Lipps (1985)	437	1.	Stefan Logan (2009)	55
7.	Walt Slater (1947)	435	2.	Ernie Mills (1995)	54
8.	Hank Poteat (2000)	423	3.	Rod Woodson (1991)	44
9.	Antonio Brown (2013)	409	4.	Chris Rainey (2012)	39
10.	Rod Woodson (1990)	398		Henry Odom (1983)	39
Game	,		6.	Allen Rossum (2007)	38
1.	Antwaan Randle El (12/7/2003 vs. Oakland)	132	7.	Ike Taylor (2003)	37
2.	Andre Hastings (11/13/1995 vs. Cleveland)	131		Rod Woodson (1988)	37
3.	Louis Lipps (11/19/1984 at Kansas City)	128		Larry Anderson (1981)	37
	Louis Lipps(11/10/1985 at New Orleans)	128		Larry Anderson (1978)	37
5.	Lynn Swann (12/14/1974 vs. Cincinnati)	112	Game	Disk French (0/0/1004 1/	-
6.	Antwaan Randle El (11/28/2004 vs. Washington)	111	1.	Rich Erenberg (9/2/1984 vs. Kansas City)	7
7.	Lynn Swann (11/25/1974 at New Orleans)	106	2	Jack Deloplaine (9/26/1976 vs. New England)	7
8.	Theo Bell (12/16/1979 vs. Buffalo)	105	3.	17 times, last time by Emmanuel Sanders (11/14/2010 vs. New England)	6
9.	Lynn Swann (10/28/1974 vs. Atlanta)	102		(,, zo to 13. Herr England)	

1. Rod Woodson (1987-96) 4,894		rds Kickoff Returns	
2. Larry Anderson (1978-81) 2,866 3. Lynn Chandnois (1995-56) 2,720 4. Dwight Stone (1987-94) 2,086 5. Will Blackwell (1997-2001) 1,772 6. Emie Mills (1991-96) 1,753 7. Antwaan Randle El (2002-05,10) 1,742 8. Gary Ballman (1962-66) 1,711 9. Stefan Logan (2009) 1,466 10. Ray-Ray McCloud (2020-21) 1,462 2. Ernie Mills (1995) 1,306 3. Chris Rainey (2012) 1,035 3. Chris Rainey (2012) 1,035 3. Chris Rainey (2012) 1,035 5. Larry Anderson (1978) 930 6. Allen Rossum (1978) 930 6. Allen Rossum (1977) 885 6. Allen Rossum (1978) 885 10. Larry Anderson (1988) 850 10. Larry Anderson (1981) 825 6. Allen Rossum (1981) 189 6. Rod Woodson (1988) 850 6. Rossum (1989) 850 6. Rossum (1989) 850 6. Rossum (1980) 850 6	Career 1	Rod Woodson (1987-96)	4 894
3. Lynn Chandnois (1950-56) 2,720 4. Dwight Stone (1987-94) 2,086 5. Will Blackwell (1997-2001) 1,772 6. Ernie Mills (1991-96) 1,753 7. Antwaan Randle El (2002-05,10) 1,742 8. Gary Ballman (1962-66) 1,711 9. Stefan Logan (2009) 1,466 10. Ray-Ray McCloud (2020-21) 1,422 Season 1. Stefan Logan (2009) 1,466 2. Ernie Mills (1995) 1,306 3. Chris Rainey (2012) 1,035 4. Rod Woodson (1989) 922 5. Larry Anderson (1978) 932 6. Allen Rossum (2007) 885 7. Rod Woodson (1989) 982 8. Rod Woodson (1981) 880 8. Rod Woodson (1981) 880 8. Rod Woodson (1981) 881 10. Larry Anderson (1971) 881 8. Rod Woodson (1981) 825 6. Allen Rossum (2007) 885 8. Rod Woodson (1981) 825 6. Allen Rossum (2007) 885 8. Rod Woodson (1981) 870 8. Rod Woodson (1987) 870 8. Rod Woodson (1971/1989 at Cincinnati) 168 8. Rod Woodson (9717/1989 at Cincinnati) 168 8. Rod Woodson (9717/1989 at Cincinnati) 169 9. Gary Ballman (1117/17963 at Washington) 159 9. Rod Woodson (1987-96) 220 1. Lynn Chandnois (1950-56) 29.6 1. Rod Woodson (1987-94) 191 1. Lynn Chandnois (1950-56) 29.6 1. Lynn Chandnois (1950-56) 29.6 1. Rod Woodson (1987-96) 29.2 2. Gary Ballman (1970) 29.7 2. Dwingt Stone (1987-94) 191 2. Tyne Edwards (3-145; 11/125/2001 at Tennessee) 48.3 2. Will Blackwell (1970) 29.7 2. Rod Woodson (1989) 29.0 2. Antwaan Randle El (1971/3/2002 at Cincinnati) 49.0 2. Rod Woodson (1989) 29.0 3. Stefan Logan (3-135; 12/6/2009 vs. Oakland) 45.0 3. Lynn Chandnois (1957		Larry Anderson (1978-81)	
Number   N	3.	Lynn Chandnois (1950-56)	
6. Ernie Mills (1991-96) 1,753 Antwaan Randle El (2002-05,10) 1,742 8. Gary Ballman (1962-66) 1,711 9. Stefan Logan (2009) 1,466 10. Ray-Ray McCloud (200-21) 1,422 Season		Dwight Stone (1987-94)	
7. Antwaan Randle El (2002-05,10) 1,742 Season (2009) 1,466 1.711 9. Stefan Logan (2009) 1,466 1.712 1. Stefan Logan (2009) 1,466 2. Ernie Mills (1995) 1,306 3. Chris Rainey (2012) 1,395 4. Rod Woodson (1989) 992 5. Larry Anderson (1978) 932 6. Allen Rossum (2007) 885 6. Allen Rossum (2007) 885 7. Rod Woodson (1988) 892 8. Rod Woodson (1988) 893 8. Rod Woodson (1988) 893 10. Larry Anderson (1981) 825 6. Mills (1995) 1,306 6. Allen Rossum (2007) 885 7. Rod Woodson (1988) 893 10. Larry Anderson (1981) 825 6. Mills (1997) 1,306 6. Mills (1997) 1,307 10. Larry Anderson (1981) 825 6. Mills (1997) 1,307 10. Larry Anderson (1981) 825 6. Mills (1997) 1,307 10. Larry Anderson (1981) 1,307 10. Don Shy (11/17/1968 vs. Cleveland) 1,307 10. Larry Anderson (1981) 1,307 10. David Dunn (12/20/1998 vs. Kansas City) 1,307 1,		Frnie Mills (1991-96)	
9. Stefan Logan (2009)         1,466           10. Ray-Ray McCloud (2020-21)         1,422           Season         1.           1. Stefan Logan (2009)         1,466           2. Errie Mills (1995)         1,306           3. Chris Rainey (2012)         1,035           4. Rod Woodson (1989)         982           5. Larry Anderson (1978)         930           6. Allen Rossum (2007)         885           7. Rod Woodson (1981)         880           8. Rod Woodson (1988)         850           9. Ike Taylor (2003)         831           10. Larry Anderson (1981)         825           6ame         1           1. Don Shy (11/17/1968 vs. Cleveland)         190           2. Jack Deloplaine (9/26/1976 vs. New England)         189           3. Brady Keys (9/30/1962 vs. N.Y. Glants)         184           4. Rich Erenberg (9/27/1984 vs. Rosas City)         174           4. Rich Erenberg (9/27/1984 vs. Rosas City)         174           5. Chris Rainey (11/4/2012 at N.Y. Glants)         173           6. David Dunn (12/20/1998 vs. Clicinnati)         168           8. Rod Woodson (9/17/1989 at Cincinnati)         168           8. Rod Woodson (11/87/1993) at Cincinnati)         155           9. Gary Ballman (11/17/1963		Antwaan Randle El (2002-05,10)	
Name	8.		
Season		Stefan Logan (2009)	
1. Stefan Logan (2009)		Ray-Ray McCloud (2020-21)	1,422
3. Chris Rainey (2012)         1,035           4. Rod Woodson (1989)         982           5. Larry Anderson (1978)         930           6. Allen Rossum (2007)         885           7. Rod Woodson (1981)         880           8. Rod Woodson (1988)         850           9. Ike Tay Anderson (1981)         825           6mme         1         Don Shy (11/17/1968 vs. Cleveland)         190           2. Jack Deloplaine (9/26/1976 vs. New England)         189           3. Brady Keys (9/30/1964 vs. N. V. Glants)         184           4. Rich Erenberg (9/21/1984 vs. Kansas City)         174           5. David Dunn (12/20/1998 vs. Cincinnatt)         168           6. David Dunn (12/20/1998 vs. Cincinnatt)         168           6. Clarence Peaks (11/21/1965 vs. Washington)         168           8. Rod Woodson (9/17/1989 at Cincinnatt)         165           9. Gary Ballman (11/17/1963 at Washington)         159           9. Gary Ballman (11/17/1963 vs. Washington)         159           10. Rod Woodson (11/18/1990 at Clincinnatt)         165           11. Eynn Chandnois (1950-56)         29.6           2. Larry Anderson (1978-81)         23.5           3. Errice Mills (1991-1996)         23.1           4. Will Blackwell (1997-2001)         22.7	1.		
4. Rod Woodson (1989) 5. Larry Anderson (1978) 6. Allen Rossum (2007) 7. Rod Woodson (1981) 8. Rod Brady Reys (9/30/1962 vs. NV. Giants) 8. Rod Woodson (1971/1989 vs. Cincennati) 8. Rod Woodson (11/4/2012 at NV. Giants) 8. Rod Woodson (11/4/2012 at NV. Giants) 8. Rod Woodson (11/18/1999 vs. Cincinnati) 10. Rod Woodson (11/18/1999 at Cincinnati) 110. Rod Woodson (11/18/1990 at Cincinnati) 111. Lynn Chandnois (1950-56) 112. Lynn Chandnois (1950-56) 113. Ernie Mills (1991-1996) 124. Larry Anderson (1987-881) 125. Antwaan Randle El (2002-05, 2010) 126. Rod Woodson (1987-94) 127. Dwingt Stone (1987-94) 129. Dwingt Stone (1987-94) 129. Dwingt Stone (1987-94) 129. Dwingt Stone (1987-94) 129. Lynn Chandnois (1952) 129. Gary Ballman (1963) 130. Mel Blount (1970) 140. Lynn Chandnois (1952) 151. Lynn Chandnois (1952) 152. Gary Ballman (1963) 153. Mel Blount (1970) 154. Lynn Chandnois (1955) 155. Antonio Brown (2011) 165. Rod Woodson (1987-96) 176. Rod Woodson (1987-96) 177. Season (Min. 1.25 Ret. (Game) 177. Season (Min. 1.25 Ret. (Game) 178. Will Blackwell (1997) 179. Season (Min. 1.25 Ret. (Game) 179. Lynn Chandnois (1952) 179. Season (Min. 1.25 Ret. (Game) 179. Rod Woodson (1989) 170. Season (Min. 1.25 Ret. (Game) 170. Dwingt Stone (1987-94) 170. Lynn Chandnois (1952) 170. Season (Min. 1.25 Ret. (Game) 170. Rod Woodson (1989) 171. Rod Woodson (1989) 172. Season (Min. 1.25 Ret. (Game) 170. Rod Woodson (1989) 170. Rod Woodson (1989) 171. Rod Woodson (1989) 172. Stefan Logan (2009) 178. Stefan Logan (2009) 179. Stefan Logan (2017) 179. Ste		Ernie Mills (1995)	1,306
5. Larry Anderson (1978) 930 6. Allen Rossum (2007) 885 7. Rod Woodson (1981) 880 8. Rod Woodson (1988) 850 9. Ike Taylor (2003) 831 10. Larry Anderson (1981) 825 6ame 1. Don Shy (11/17/1968 vs. Cleveland) 190 2. Jack Deloplaine (9/26/1976 vs. New England) 189 3. Brady Neys (9/30)1962 vs. N.Y. Giants) 184 4. Rich Erenberg (9/27/1984 vs. Kansas City) 174 4. Rich Erenberg (9/27/1984 vs. Kansas City) 174 5. Chris Rainey (11/4/2012 at N.Y. Giants) 168 6. David Dunn (12/20/1998 vs. Cincinnati) 168 6. Rod Woodson (9/17/1989 at Cincinnati) 168 7. Rod Woodson (9/17/1989 at Cincinnati) 169 9. Gary Ballman (11/17/1963 at Washington) 159 9. Rod Woodson (9/17/1989 at Cincinnati) 158 14 lighest Kickoff Return Average 6. Career (Min. 75 Ret.) 178 6. Larry Anderson (1978-81) 23.5 6. Terine Mills (1991-1996) 23.1 6. Rod Woodson (1978-81) 23.5 6. Terine Mills (1991-1996) 23.1 6. Rod Woodson (1987-96) 22.2 7. Dwingt Stone (1987-94) 19.1 7. Season (Min. 1.25 Ret./Game) 1.2 7. Dwingt Stone (1987-94) 19.1 7. Season (Min. 1.25 Ret./Game) 1.2 7. Dwingt Stone (1987-94) 19.1 7. Season (Min. 1.25 Ret./Game) 2.2 7. Dwingt Stone (1987-95) 2.2 7. Stefan Logan (2009) 2.2 7. Stefan Logan (2009) 2.2 7. Stefan Logan (2009) 2.2 8. Chris Rainey (2012) 2.5 8. Chris Rainey (2012) 2.5 8. Chris Rainey (2012) 2.5 8. Will Blackwell (3-140; 11/25/2001 at Tennessee) 48.3 8. Will Blackwell (3-140; 11/25/2001 at Tennessee) 48.3 8. Will Blackwell (3-140; 11/25/2001 at Tennessee) 48.3 9. Will Blackwell (3-140; 11/25/2001 at Tennessee) 48.3 9. Will Blackwell (3-140; 11/274/2000 at San Diego) 46.7 9. Rod Woodson (3-125; 11/19/1999 vs. Calcinnati) 49.0 9. Gary Ballman (11/17/1963 at Washington) 49.0 9. Jun Larry Anderson (3-115; 10/15/1979 vs. Cleveland) 49.0 9. Jun Larry Anderson (13-15/1979 vs. Cleveland) 49.0 9. Jun Chand		Rod Woodson (1989)	
6. Allen Rossum (2007)         885           7. Rod Woodson (1981)         880           8. Rod Woodson (1988)         850           9. Ike Taylor (2003)         831           10. Larry Anderson (1981)         825           Game         825           1. Don Shy (11/17/1968 vs. Cleveland)         190           2. Jack Deloplaine (9/26/1976 vs. New England)         188           3. Brady Keys (9/30/1962 vs. N.Y. Giants)         173           4. Rich Erenberg (9/27/1984 vs. Kansas City)         174           5. Chris Rainey (11/4/2012 at N.Y. Giants)         173           6. David Dunn (12/20/1989 vs. Cincinnati)         168           Rod Woodson (9/17/1998 vs. Washington)         168           8. Rod Woodson (11/18/1999 at Cincinnati)         158           9. Gary Ballman (11/17/1963 at Washington)         159           10. Rod Woodson (11/18/1990 at Cincinnati)         158           Highest Kiccloff Return Average         Career (Min. 75 Ret.)           Career (Min. 75 Ret.)         29.6           1. Lynn Chandnois (1950-56)         29.6           2. Larry Anderson (1978-81)         23.5           3. Ernie Mills (1991-1996)         23.1           4. Will Blackwell (1972-2001)         22.7           5. Antwaan Randle El (2002-05, 2010)		Larry Anderson (1978)	
8. Rod Woodson (1988)  8. Ike Taylor (2003)  8. 18. Ike Taylor (2003)  8. 10. Larry Anderson (1981)  8. 25. Same  8. 25. Same  8. 25. Same  8. 26. Same  8. 26. Same  8. 27. Same Same  8. 27. Same Same  8. 28. Same Same  8. 28. Same Same  8. 29. Same  8.	6.	Allen Rossum (2007)	
Ne   Taylor (2003)   821			
Larry Anderson (1981)			
Came		Larry Anderson (1981)	
2. Jack Deloplaine (9/26/1976 vs. New England) 3. Brady Keys (9/30/1962 vs. N.Y. Giants) 4. Rich Erenberg (9/2/1984 vs. Kansas City) 5. Chris Rainey (11/4/2012 at N.Y. Giants) 6. David Dunn (12/20/1998 vs. Cincinnati) 7. Chris Rainey (11/4/2012 at N.Y. Giants) 7. Carence Peaks (11/21/1965 vs. Washington) 7. B. Rod Woodson (9/17/1998 at Cincinnati) 8. Rod Woodson (9/17/1998 at Cincinnati) 9. Gary Ballman (11/17/1963 at Washington) 1. B. Rod Woodson (11/18/1990 at Cincinnati) 1. B. Rod Woodson (11/18/1990 at Cincinnati) 1. B. Rod Woodson (11/18/1990 at Cincinnati) 1. Lynn Chandnois (1950-56) 2. Larry Anderson (1978-81) 2. Ernie Mills (1991-1996) 2. Larry Anderson (1978-81) 2. Ernie Mills (1991-1996) 2. Larry Anderson (1978-81) 2. Ernie Mills (1991-1996) 2. 2. Antwaan Randle El (2002-05, 2010) 2. 2. Rod Woodson (1897-94) 2. Dwingt Stone (1987-94) 2. Dwingt Stone (1987-94) 2. Dwingt Stone (1987-94) 3. Mel Blount (1970) 3. Antonio Brown (2011) 3. Rod Woodson (1898) 3. Stefan Logan (2009) 3. Antonio Brown (2011) 3. Chris Rainey (2012) 3. Stefan Logan (3-145, 11/25/2001 at Tennessee) 3. Chris Rainey (2012) 3. Stefan Logan (3-145, 11/25/2001 at Tennessee) 4. Will Blackwell (3-140, 12/24/2000 at San Diego 4. Chris Rainey (2012) 5. Will Blackwell (3-140, 12/24/2000 at San Diego 4. Dwight Stone (3-135, 12/6/2009 vs. Oakland) 4. Dwight Stone (3-135, 11/19/1989 vs. San Diego) 4. Antwaan Randle El (10/13/2002 at Cincinnati) 4. Jim Butler (10/30/1966 at Dallas) 4. Dwight Stone (3-135, 11/19/1989 vs. San Diego) 4. Antwaan Randle El (10/13/2002 at Cincinnati) 4. Jim Butler (10/30/1966 at Dallas) 4. Dwight Stone (3-135, 12/6/1979 at Baltimore) 5. Will Blackwell (11/29/1906 at Minnesota) 6. JuJu Smith-Schuster (12/31/2017 vs. Cleveland) 7. Milk Ed			
3. Brady Keys (9/30/1962 vs. N.Y. Giants) 134 Rich Erenberg (9/21/2944 vs. Kansas City) 174 S. Chris Rainey (11/4/2012 at N.Y. Giants) 173 Chris Rainey (11/4/2012 at N.Y. Giants) 173 Clarence Peaks (11/21/1965 vs. Washington) 168 Rod Woodson (19/17/1999 at Clincinnati) 165 S. Rod Woodson (19/17/1999 at Uncinnati) 159 Gary Ballman (11/17/1963 at Washington) 159 10. Rod Woodson (11/18/1990 at Clincinnati) 158 Highest Kickoff Return Average Career (Min. 75 Ret.) 29.6 Larry Anderson (1978-81) 23.5 3. Ernie Mills (1991-1996) 23.1 4. Will Blackwell (1997-2001) 22.7 5. Antwaan Randle El (2002-05, 2010) 22.3 6. Rod Woodson (1987-96) 22.2 7. Dwingt Stone (1987-94) 19.1 1. Lynn Chandnois (1952) 25.2 2. Gary Ballman (1963) 31.7 3. Mel Blount (1970) 29.7 4. Lynn Chandnois (1952) 55.2 2. Gary Ballman (1963) 31.7 3. Mel Blount (1970) 29.7 5. Antonio Brown (2011) 27.3 8. Mel Blount (1970) 29.7 8. Chris Rainey (2012) 26.5 5. Antonio Brown (2011) 27.3 8. Chris Rainey (2012) 26.5 5. Will Blackwell (3-140, 12/24/2000 at San Diego 46.7 Chargers) 31. Stefan Logan (30-135, 12/6/2009 vs. Oakland) 45.0 4. Dwight Stone (3-130, 12/4/1988 at Houston 43.3 4. Will Blackwell (3-129, 10/5/1997 at Baltimore) 43.0 6. Rod Woodson (4-165, 9/17/1998 at Houston 43.3 6. Will Blackwell (3-129, 10/5/1997 at Baltimore) 43.0 6. Rod Woodson (4-165, 9/17/1998 at Cleveland) 99.6 6. Julus Smith-Schuster (12/31/2017 vs. Cleveland) 99.6 6			
4. Rich Erenberg (9/21/984 vs. Kansas City) 174 5. Chris Rainey (11/4/2012 at N.Y. Giants) 173 6. David Dunn (12/20/1998 vs. Cincinnati) 168 Clarence Peaks (11/21/1965 vs. Washington) 168 Rod Woodson (9/17/1998 at Clincinnati) 165 9. Gary Ballman (11/17/1993 at Washington) 159 10. Rod Woodson (11/18/1999 at Cincinnati) 158 Highest Kickoff Return Average Career (Min. 75 Ret.) 29. 11. Lynn Chandnois (1950-56) 29.6 2. Larry Anderson (1978-81) 23.5 3. Ernie Mills (1991-1996) 23.1 3. Ernie Mills (1991-1996) 23.1 5. Antwaan Randle El (2002-05, 2010) 22.3 6. Rod Woodson (1987-96) 22.2 7. Dwingt Stone (1987-94) 19.1 5. Antwaan Randle El (2002-05, 2010) 22.3 6. Rod Woodson (1987-96) 22.2 7. Dwingt Stone (1987-94) 31.7 3. Mel Blount (1970) 29.7 4. Lynn Chandnois (1952) 35.2 6. Gary Ballman (1963) 31.7 8. Mel Blount (1970) 29.0 5. Antonia Rome (1950) 25.2 6. Antonia Rome (1950) 26.7 6. Antonia Rome (1950) 26.7 6. Antonia Rome (1950) 26.7 6. Kris Rainey (2011) 27.3 8. Mod Woodson (1989) 27.3 7. Stefan Logan (2009) 26.7 7. Stefan Logan (2009) 26.7 8. Chris Rainey (2012) 26.5 9. Chris Rainey		Brady Keys (9/30/1962 vs. N.V. Giants)	
5. Chris Rainey (11/4/2012 at N.Y. Giants) 173  6. David Dunn (12/20/1998 ws. Cincinnati) 168  Clarence Peaks (11/21/1965 vs. Washington) 168  8. Rod Woodson (19/71/1989 at Cincinnati) 155  9. Gary Ballman (11/17/1963 at Washington) 159  10. Rod Woodson (11/18/1990 at Cincinnati) 158  Highest Kickoff Return Average  Career (Min. 75 Ret.) 29.6  2. Larry Anderson (1978-81) 23.5  3. Ernie Mills (1991-1996) 23.1  4. Will Blackwell (1997-2001) 22.7  5. Antwaan Randle El (2002-05, 2010) 22.3  6. Rod Woodson (1987-96) 22.2  7. Dwingt Stone (1987-94) 19.1  1. Lynn Chandnois (1952) 35.2  2. Gary Ballman (1963) 31.7  Mel Blount (1970) 29.7  4. Lynn Chandnois (1952) 35.2  2. Gary Ballman (1963) 31.7  Mel Blount (1970) 29.7  5. Antonio Brown (2011) 27.3  Mel Blount (1970) 29.7  5. Antonio Brown (2011) 27.3  Mel Blount (1970) 29.7  5. Lynn Chandnois (1953) 29.0  5. Antonio Brown (2011) 27.3  Mel Blount (1970) 29.7  5. Stefan Logan (2009) 26.7  8. Chris Rainey (2012) 26.5  Sid Watson (1955) 26.5  3. Stefan Logan (3-145, 11/25/2001 at Tennessee) 48.3  Chris Rainey (2012) 26.5  Sid Watson (1955) 35.2  Same (Min. 3 KR) 31.7  1. Troy Edwards (3-145, 11/25/2001 at Tennessee) 48.3  Stefan Logan (3-135, 12/6/2009 vs. Oakland) 45.0  4. Dwight Stone (3-130, 12/4/1988 at Houston Oilers) 45.7  Rod Woodson (3-155, 11/197) 499 vs. San Diego) 46.7  Rod Woodson (3-155, 11/197) 499 vs. San Diego) 41.7  Rod Woodson (3-155, 11/197) 894 at Baltimore) 43.0  6. Rod Woodson (3-155, 11/197) 894 at Baltimore) 49.0  9. Gary Ballman (11/17/1963 at Washington) 998  3. Allen Rossum (9/3/20/207 vs. San Francisco) 981  Will Blackwell (10/19/197) 48 talkington) 996  3. Allen Rossum (9/3/20/207 vs. San Francisco) 981  Will Blackwell (10/19/197) 48 talkington) 991  3. Allen Rossum (9/3/20/207) 575 at Green Bay) 941  10. Jim Butler (10/3/1969 at Mainnesota) 991  4. Lynn Chandnois (10/3/1955 at Delashington) 993  4. Lynn Chandnois (10/3/1955 at Delashington) 991  4. Jynn Chandnois (10/3/1955 at Delashington) 993  4. Lynn Chandnois (10/3/1955 at Delashington)		Rich Erenberg (9/2/1984 vs. Kansas City)	
Bavid Dunn (12/20/1998 vs. (nicinnati)   168		Chris Rainey (11/4/2012 at N.Y. Giants)	
8. Rod Woodson (19/17/189 at Unishington) 159 9. Gary Ballman (11/17/196 at Washington) 159 10. Rod Woodson (11/18/1990 at Cincinnati) 158 Highest Kickoff Return Average Career (Min. 75 Ret.) 29.6 2. Larry Anderson (1978-81) 23.5 3. Ernie Mills (1991-1996) 23.1 4. Will Blackwell (1997-2001) 22.7 5. Antwaan Randle El (2002-05, 2010) 22.3 6. Rod Woodson (1987-96) 22.2 7. Dwingt Stone (1987-94) 19.1 8eason (Min. 1.25 Ret./Game) 11. Lynn Chandnois (1952) 25.2 2. Gary Ballman (1963) 31.7 3. Mel Blount (1970) 29.7 4. Lynn Chandnois (1955) 29.7 5. Antonio Brown (2011) 27.3 8. Antonio Brown (2011) 27.3 8. Chris Rainey (2012) 26.5 5. Antonio Brown (2011) 27.3 8. Chris Rainey (2012) 26.5 9. Sid Watson (1953) 25.8 6. Chris Rainey (2012) 26.5 9. Chris Rainey (2012) 26.5 9. Will Blackwell (3-145, 11/25/2001 at Tennessee) 46.7 9. Will Blackwell (3-140, 12/24/2000 at San Diego 46.7 9. Stefan Logan (3-135, 12/6/2009 ws. Oakland) 45.0 9. Dwight Stone (3-130, 12/4/1988 at Houston 43.3 9. Gary Ballman (1973) 49.9 9. Stefan Logan (3-135, 12/6/2009 ws. Oakland) 45.0 9. Gary Ballman (11/19/196) at Baltimore) 43.0 9. Gary Ballman (11/1970) 45.0 9. Julus Smith-Schuster (12/31/1979 at Cleveland) 99. Mill Blackwell (1-12/24/2000 at San Diego) 41.7 9. Rod Woodson (3-125, 11/19/1989 ws. San Diego) 41.7 9. Rod Woodson (3-125, 11/19/1989 ws. San Diego) 41.7 9. Rod Woodson (3-125, 11/19/1989 at Cleveland) 99. Mill Blackwell (10/13/2002 at Cincinnati) 99. Antwan Randle El (10/13/2002 at Cincinnati) 99. Mill Blackwell (10/13/1959 st. Chicago Cardinals) 96. Julus Smith-Schuster (12/31/2017 vs. Cleveland) 99. Mill Blackwell (10/13/1959 st. Mill Black	6.	David Dunn (12/20/1998 vs. Cincinnati)	
9. Gary Ballman (11/17/1963 at Washington) 159 Rod Woodson (11/18/1990 at Cincinnati) 158 Highest Kickoff Return Average Career (Min. 75 Ret.) 29.6 2. Larry Anderson (1978-81) 23.5 3. Errie Milki (1991-1996) 23.1 3. Errie Milki (1991-1996) 23.1 5. Antwaan Randle El (2002-05, 2010) 22.3 6. Rod Woodson (1987-96) 22.2 7. Dwingt Stone (1987-94) 19.1 Season (Min. 1.25 Ret./Game) 11. 1. Lynn Chandnois (1952) 35.2 2. Gary Ballman (1963) 31.7 3. Mel Blount (1970) 29.7 4. Lynn Chandnois (1953) 29.0 5. Antonia Brown (2011) 27.3 6. Rod Woodson (1989) 27.3 7. Stefan Logan (2009) 26.7 8. Chris Rainey (2012) 26.5 8. Chris Rainey (2012) 26.5 9. Chris Rainey (2012) 26.5 9. Garw (Min. 3 KR) 25.0 1. Johnny Lattner (1954) 25.8 6ame (Min. 3 KR) 45.0 1. Troy Edwards (3-145; 11/25/2001 at Tennessee) 48.3 4. Dwight Stone (3-135; 12/6/2009 vs. Oakland) 45.0 4. Dwight Stone (3-135; 12/6/2009 vs. Oakland) 45.0 4. Dwight Stone (3-135; 12/6/2009 vs. Oakland) 45.0 4. Dwight Stone (3-135; 12/6/1999 at Cincinnati) 41.3 8. Jim Butler (10/30/1966 at Dallas) 40.0 9. Gary Ballman (11/17/1963 at Washington) 99.8 10. Larry Anderson (3-115; 10/15/1978 at Cincinnati) 99.1 11. Min. Stone (3-115; 10/15/1978 at Cincinnati) 99.1 22. Antwaan Randle El (10/13/2002 at Cincinnati) 99.1 23. Allen Rossum (9/32/2007 vs. San Firencisco) 98.1 24. Milk Blackwell (12/24/2000 at San Diego) 99.8 35. Will Blackwell (12/24/2000 at San Diego) 99.8 36. Gary Ballman (11/17/1963 at Washington) 99.8 36. Gary Ballman (11/17/1963 at Washington) 99.8 37. Allen Rossum (9/32/2007 vs. San Firencisco) 99.8 38. Will Blackwell (10/9/1997 at Baltimore) 97.0 39. Allen Rossum (9/32/2007 vs. San Firencisco) 99.8 39. Will Blackwell (10/9/1997 at Baltimore) 97.0 40. Larry Anderson (1/23/1969 at Minnesota) 99.0 41.7 42. Antwaan Randle El (10/13/2002 at Cincinnati) 99.1 43. Allen Rossum (9/32/2007 vs. San Firencisco) 99.8 44. Dwight Stone (3-135; 10/15/1978 at Ciceland) 99.1 45. Will Blackwell (10/26/1975 at Green Bay) 94.1 46. July Smith-Schuster (12/31/2017 vs. Ciceland) 99.1 47. Milk El	•	Clarence Peaks (11/21/1965 vs. Washington)	
158		Gary Rallman (11/17/1969 at Unclinitati)	150
Highest Kickoff Return Average         Career (Min. 75 Ret.)           Career (Min. 75 Ret.)         29.6           1. Lynn Chandnois (1950-56)         29.6           2. Larry Anderson (1978-81)         23.5           3. Ernie Mills (1997-2001)         22.7           4. Will Blackwell (1997-2001)         22.7           5. Antwaan Randle El (2002-05, 2010)         22.2           6. Rod Woodson (1987-96)         22.2           7. Dwingt Stone (1987-94)         19.1           Sesson (Min. 1-25 Ret./Game)         1           1. Lynn Chandnois (1952)         35.2           Gary Ballman (1963)         31.7           3. Mel Blount (1970)         29.7           4. Lynn Chandnois (1953)         29.0           5. Antonio Brown (2011)         27.3           8. Chris Rainey (2012)         26.5           9. Stefan Logan (2009)         26.7           8. Chris Rainey (2012)         26.5           9. Sid Watson (1955)         26.5           10. Johnny Lattner (1954)         25.8           2ame (Min. 3 KR)         1           1. Troy Edwards (3-145; 11/25/2001 at Tennessee)         48.3           2. Will Blackwell (3-140; 12/24/2000 at San Diego)         45.7           Will Blackwell (3-139; 12/41/988 at Houston <td></td> <td></td> <td></td>			
Career (Min. 75 Ret.)         29.6           1. Lynn Chandnois (1970-56)         29.6           2. Larry Anderson (1978-81)         23.5           3. Ernie Mills (1991-1996)         23.1           4. Will Blackwell (1979-2001)         22.3           5. Antwaan Randle El (2002-05, 2010)         22.3           6. Rod Woodson (1987-94)         19.1           5. Season (Min. 1.25 Ret./Game)         19.1           7. Dwingt Stone (1987-94)         19.1           5. Season (Min. 1.25 Ret./Game)         31.7           2. Gary Ballman (1963)         31.7           3. Mel Blount (1970)         29.7           4. Lynn Chandnois (1953)         29.0           5. Antonia Brown (2011)         27.3           8. Antonia Brown (2011)         27.3           8. Chris Rainey (2012)         26.5           5. Matson (1955)         25.8           9. Chris Rainey (2012)         26.5           5. Game (Min. 3 KR)         25.           1. Troy Edwards (3-145; 11/25/2001 at Tennessee)         48.3           4. Will Blackwell (3-140; 12/24/2000 at San Diego         46.7           Chris Rainey (2012)         56.5           5. Will Blackwell (3-140; 12/24/2000 at San Diego         46.7           Chargers)         31. <td></td> <td></td> <td></td>			
2. Larry Anderson (1978-81) 2. Errine Mills (1991-1996) 2. S. Tarrine Mills (1991-1996) 2. Antwaan Randle El (2002-05, 2010) 2. Z. Antwaan Randle El (2002-05, 2010) 2. Z. Antwaan Randle El (2002-05, 2010) 2. Dwingt Stone (1987-94) 2. Dwingt Stone (1987-94) 2. Dwingt Stone (1987-94) 2. Lynn Chandnois (1952) 3. Mel Blount (1970) 4. Lynn Chandnois (1953) 3. Mel Blount (1970) 3. Rod Woodson (1989) 3. Antonio Brown (2011) 3. Rod Woodson (1989) 3. Stefan Logan (2009) 3. Chris Rainey (2012) 3. Will Blackwell (3-145; 11/25/2001 at Tennessee) 3. Will Blackwell (3-146; 11/25/2001 at Tennessee) 3. Stefan Logan (3-145; 11/25/2001 at Tennessee) 4. Will Blackwell (3-140; 12/24/2000 at San Diego 4. Dwight Stone (3-130; 12/4/1988 at Houston 4. Dwight Stone (3-130; 12/4/1988 at Houston 4. Dwight Stone (3-130; 12/4/1988 at Houston 4. Dwight Stone (3-130; 12/4/1989 at Cincinnati) 4. Will Blackwell (3-129; 10/5/1997 at Baltimore) 4. Rod Woodson (4-165; 9/17/1989 at Cincinnati) 4. Jim Butler (10/30/1966 at Dallas) 4. Domest Kickoff Returns 4. Domest Kickoff Returns 5. Will Blackwell (1-172/4/2000 at San Diego) 4. Antwaan Randle El (10/173/7002 at Cincinnati) 4. Jim Butler (10/30/1966 at Dallas) 4. Domest Kickoff Returns 4. Domest Kickoff Returns 5. Will Blackwell (10/9/1997 at Baltimore) 6. JuJu Smith-Schuster (12/31/2017 vs. Cleveland) 9. Mile Collier (10/26/1957 at Green Bay) 9. Mile Collier (10/26/1957 at Green Bay) 9. Mile Collier (10/26/1957 at Returns) 9. Will Blackwell (10/26/1957 at Green Bay) 9. Mile Collier (10/26/1957 at Balti		(Min. 75 Ret.)	
3. Ernie Mills (1991-1996) 23.1 4. Will Blackwell (1997-2001) 22.7 5. Antwaan Randle El (2002-05, 2010) 22.3 6. Rod Woodson (1987-96) 22.2 7. Dwingt Stone (1987-94) 19.1 8eason (Min. 1.25 Ret. (6ame) 3.1 1. Lynn Chandnois (1952) 35.2 2. Gary Ballman (1963) 31.7 3. Mel Blount (1970) 29.7 4. Lynn Chandnois (1953) 29.0 4. Lynn Chandnois (1953) 29.0 5. Antonio Brown (2011) 27.3 Rod Woodson (1989) 27.3 6. Rod Woodson (1989) 26.7 6. Stefan Logan (2009) 26.7 6. Chris Rainey (2012) 26.5 6. Sid Watson (1955) 25.8 6 Chris Rainey (2012) 26.5 6 Sid Watson (1955) 26.5 7. Stefan Logan (3-145, 11/25/2001 at Tennessee) 48.3 7. Troy Edwards (3-145, 11/25/2001 at Tennessee) 48.3 7. Stefan Logan (3-145, 11/25/2000 at San Diego 46.7 6 Chargers) 3. Stefan Logan (3-135, 12/6/2009 vs. Oakland) 45.0 7. Will Blackwell (3-140, 12/24/2000 at San Diego 46.7 7. Rod Woodson (3-155, 11/19/199 vs. San Diego) 41.7 7. Rod Woodson (3-155, 11/19/199 vs. San Diego) 41.7 7. Rod Woodson (3-155, 11/19/199 vs. San Diego) 41.7 7. Rod Woodson (3-155, 11/19/199 vs. San Diego) 41.7 7. Rod Woodson (3-155, 19/17/1989 vs. San Diego) 41.7 7. Rod Woodson (3-155, 19/17/198 vs. San Diego) 41.7 8. Jim Butler (10/30/1966 at Dallas) 40.0 9. Gary Ballman (11/17/1963 at Washington) 998 8. Jalles Rossum (9/23/2007 vs. San Francisco) 988 Will Blackwell (10/19/197 vs. Cleveland) 991 8. Jalles Rossum (9/23/2007 vs. San Francisco) 988 Will Blackwell (10/19/197) at Baltimore) 971 8. Jun Butler (10/30/1966 at Dallas) 961 8. Larry Anderson (11/25/1979 vs. Cleveland) 965 9. Milk E Collier (10/26/1975 at Green Bay) 941 9. Jim Butler (10/30/1966 at Dallas) 931 9. Lynn Chandnois (10/3/1953 vs. N.Y. Giants) 931		Lynn Chandnois (1950-56)	
4. Will Blackwell (1997-2001) 22.7 5. Antwan Randle EI (2002-05, 2010) 22.3 6. Rod Woodson (1987-96) 22.2 7. Dwingt Stone (1987-96) 19.1 Season (Min. 1.25 Ret./Game) 19.1 Season (Min. 1.25 Ret./Game) 35.2 Gary Ballman (1963) 31.7 3. Mel Blount (1970) 29.7 4. Lynn Chandnois (1953) 29.0 5. Antonio Brown (2011) 27.3 Rod Woodson (1989) 27.3 Rod Woodson (1989) 27.3 Rod Woodson (1989) 26.5 5. Antonio Brown (2011) 26.5 Sid Watson (1955) 26.5 Sid Watson (1955) 26.5 Sid Watson (1955) 26.5 Sid Watson (1955) 26.5 10. Johnny Lattner (1954) 25.8 Game (Min. 3 KR) 1 1. Troy Edwards (3-145; 11/25/2001 at Tennessee) 48.3 2. Will Blackwell (3-140; 12/24/2000 at San Diego 46.7 Chargers) 3. Stefan Logan (3-135; 12/6/2009 vs. Oakland) 45.0 Might Stone (3-130, 12/4/1988 at Houston 43.3 Oliers) 5. Will Blackwell (3-129; 10/5/1997 at Baltimore) 43.0 Geny Ballman (11/17/1963 at Washington) 39.8 Jim Butler (10/30/1966 at Dallas) 40.0 Gary Ballman (11/17/1963 at Washington) 39.8 Junest Kickoff Returns 1. Donn Call (11/23/1969 at Minnesota) 1011 2. Antwaan Randle EI (10/13/2002 at Cincinnati) 991 3. Allen Rossum (9/23/2007 vs. San Francisco) 981 Mill Blackwell (11/24/2000 at San Diego) 998 5. Will Blackwell (11/19/1979 st. Baltimore) 977 Antwaan Randle EI (10/13/2002 at Cincinnati) 994 5. Will Blackwell (11/17/1963 at Washington) 998 5. Will Blackwell (11/17/1979 st. Ciceveland) 961 Billy Wells (10/13/1957 vs. Chicago Cardinals) 961 6. Larry Anderson (13-115, 10/17/1979 st. Ciceveland) 961 Billy Wells (10/13/1957 vs. Chicago Cardinals) 961 6. JuJu Smith-Schuster (12/31/2017 vs. Ciceveland) 971 9. Mike Collier (10/26/1975 at Green Bay) 941 10. Jim Butler (10/30/1966 at Dallas) 931 Lynn Chandnois (10/3/1953 at Washington) 93 Lynn Chandnois (10/3/1953 at Washington) 931 Lynn Chandnois (10/12/1952 at Philadelphia) 931		Larry Anderson (1978-81)	
5. Antwaan Randle El (2002-05, 2010) 22.3 6. Rod Woodson (1987-94) 19.1 5. Season (Min. 1.25 Ret./Game) 19.1 5. Lynn Chandnois (1952) 35.2 6. Gary Ballman (1963) 31.7 4. Lynn Chandnois (1953) 29.0 5. Antonia Brown (2011) 27.3 Rod Woodson (1989) 27.3 Rod Woodson (1989) 27.3 Rod Woodson (1989) 26.7 6. Chris Rainey (2012) 26.5 Sid Watson (1955) 26.5 10. Johnny Lattner (1954) 25.8 6. Chris Rainey (2012) 26.5 Sid Watson (1955) 26.5 Chris Rainey (2012) 26.5 Sid Watson (1955) 26.5 Sid		Will Blackwell (1997-2001)	
6. Rod Woodson (1987-96) 22.2  7. Dwingt Stone (1987-94) 19.1.  Season (Min. 1.25 Ret./Game) 35.2  Gary Ballman (1963) 31.7  3. Mel Blount (1970) 29.7  4. Lynn Chandnois (1953) 29.0  5. Antonio Brown (2011) 27.3  Rod Woodson (1989) 27.3  Rod Woodson (1989) 27.3  7. Stefan Logan (2009) 26.7  8. Chris Rainey (2012) 26.5  Sid Watson (1955) 26.5  10. Johnny Lattner (1954) 25.8  Game (Min. 3 KR)  1. Troy Edwards (3-145; 11/25/2001 at Tennessee) 48.3  2. Will Blackwell (3-140; 12/24/2000 at San Diego Chargers) 46.7  Chargers) 3. Stefan Logan (3-135; 12/6/2009 vs. Oakland) 45.0  4. Dwight Stone (3-130, 12/4/1988 at Houston 43.3  4. Dwight Stone (3-130, 12/4/1988 at Houston 43.3  5. Will Blackwell (3-129; 10/5/1979 at Baltimore) 43.0  6. Rod Woodson (3-125; 11/19/1989 vs. San Diego 41.7  Rod Woodson (3-155; 91/71989 at Cleveland) 49.0  Gary Ballman (111/17/1963 at Washington) 39.8  8. Jim Butler (10/30/1966 at Dallas) 40.0  Gary Ballman (111/17/1963 at Washington) 99.8  10. Larry Anderson (3-115; 10/15/1978 at Cleveland) 99.1  21. Antwaan Randle El (10/13/2002 at Cincinnatt) 99.1  22. Antwaan Randle El (10/13/2002 at Cincinnatt) 99.1  23. Allen Rossum (9/23/2007 vs. San Francisco) 98.1  24. Millen Rossum (9/23/2007 vs. San Francisco) 98.1  25. Will Blackwell (11/24/2000 at San Diego) 99.1  26. Rod Woodson (4-165; 91/71989 at Cleveland) 99.1  27. Bod Woodson (4-165; 91/71989 at Cleveland) 99.1  28. Jim Butler (10/30/1966 at Dallas) 99.1  29. Mille Blackwell (11/24/2000 at San Diego) 99.1  30. Allen Rossum (9/23/2007 vs. San Francisco) 98.1  31. Jim Butler (10/36/1957 vs. Chicago Cardinals) 99.1  32. Jim Butler (10/36/1957 vs. Chicago Cardinals) 99.1  33. Allen Rossum (9/23/2007 vs. San Francisco) 99.1  34. Jim Butler (10/36/1957 vs. Chicago Cardinals) 99.1  35. Jim Butler (10/36/1957 vs. Chicago Cardinals) 99.1  36. Larry Anderson (11/37/1953 at Washington) 93.2  37. Allen Rossum (9/23/2007 vs. San Francisco) 99.1  38. Larry Anderson (11/37/1953 at Washington) 93.2  39. Lynn Chandnois (10/37/1953 at Green Bay) 94.1		Antwaan Randle El (2002-05, 2010)	
Season (Min. 1.25 Ret. (Same)         35.2           L. Lynn Chandnois (1952)         35.2           2. Gary Ballman (1963)         31.7           3. Mel Blount (1970)         29.7           4. Lynn Chandnois (1953)         29.0           5. Antonio Brown (2011)         27.3           8. Rod Woodson (1889)         27.3           7. Stefan Logan (2009)         26.7           8. Chris Rainey (2012)         26.5           5. Game (Min. 3 KR)         25.8           8. Chris Rainey (2012)         25.5           5. Game (Min. 3 KR)         25.8           1. Troy Edwards (3-145; 11/25/2001 at Tennessee)         48.3           2. Will Blackwell (3-140; 12/24/2000 at San Diego         45.7           Chargers)         35.2           3. Stefan Logan (3-135; 12/6/2009 vs. Oakland)         45.0           4. Dwight Stone (3-130; 12/4/1988 at Houston Oilers)         43.3           Oilers)         30.8           5. Will Blackwell (3-129; 10/5/1997 at Baltimore)         43.0           6. Rod Woodson (3-125; 11/19/1989 vs. San Diego)         41.7           7. Rod Woodson (3-155; 91/7/1989 at Cincinnati)         41.3           8. Jim Butler (10/30/1966 at Dallas)         40.0           9. Gary Ballman (11/17/1963 at Washington)         39.8 <td></td> <td>Rod Woodson (1987-96)</td> <td>22.2</td>		Rod Woodson (1987-96)	22.2
1.       Lynn Chandnois (1952)       35.2         2.       Gary Ballman (1963)       31.7         3.       Mel Blount (1970)       29.7         4.       Lynn Chandnois (1953)       29.0         5.       Antonio Brown (2011)       27.3         Rod Woodson (1989)       27.3         7.       Stefan Logan (2009)       26.7         8.       Chris Rainey (2012)       26.5         8.       Chris Rainey (2012)       26.5         9.       Sid Watson (1955)       25.5         8.       Chris Rainey (2012)       26.5         10.       Johnny Lattner (1954)       25.8         8.       Game (Min. 3 KR)       3         1.       Troy Edwards (3-145; 11/25/2001 at Tennessee)       48.3         2.       Will Blackwell (3-140; 12/24/2000 at San Diego       46.7         Chargers)       45.0       46.7         Nelson (3-135; 12/6/2009 vs. Oakland)       45.0         4.       Dwight Stone (3-130; 10/5/1997 at Baltimore)       43.0         5.       Will Blackwell (3-129; 10/5/1997 at Baltimore)       43.0         6.       Rod Woodson (4-165; 9/17/1988 at Cincinnati)       41.3         8.       Jim Butler (10/30/1966 at Dallas)       40.0 <td></td> <td>Dwingt Stone (1987-94)</td> <td>19.1</td>		Dwingt Stone (1987-94)	19.1
2. Gary Ballman (1963)       31.7         3. Mel Blount (1970)       29.7         4. Lynn Chandnois (1953)       29.0         5. Antonio Brown (2011)       27.3         7. Stefan Logan (2009)       26.7         8. Chris Rainey (2012)       26.5         9. Gary Balman (1955)       25.5         10. Johny Lattner (1954)       25.8         Game (Min. 3 KR)       4.         1. Troy Edwards (3-145, 11/25/2001 at Tennessee)       48.3         2. Will Blackwell (3-140, 12/24/2000 at San Diego       46.7         Chargers)       3.         3. Stefan Logan (3-135, 12/6/2009 vs. Oakland)       45.0         4. Dwight Stone (3-130, 12/4/1988 at Houston       43.3         Oilers)       31.7         5. Will Blackwell (3-129, 10/5/1997 at Baltimore)       43.0         6. Rod Woodson (3-125, 11/19/1989 vs. San Diego)       41.7         7. Rod Woodson (3-155, 19/17/1989 at Cincinnait)       41.3         8. Jim Butler (10/30/1965 at Dallas)       40.0         9 Gary Ballman (11/17/1963 at Washington)       39.8         Longest Kickoff Returns       10         1. Don McCall (11/23/1969 at Minnesota)       101t         2. Antwaan Randle El (10/13/2002 at Cincinnait)       99t         3. Allen Rossum (9/32/2007 vs			35.2
3. Mel Blount (1970) 29.7 4. Lynn Chandnois (1953) 29.0 5. Antonio Brown (2011) 27.3 Rod Woodson (1989) 27.3 7. Stefan Logan (2009) 26.5 Sid Watson (1985) 26.5 Sid Watson (1955) 26.5 Sid Watson (1955) 26.5 10. Johnny Lattner (1954) 37.0 Rome (Min. 3 KR) 38.0 1. Troy Edwards (3-145; 11/25/2001 at Tennessee) 48.3 2. Will Blackwell (3-140; 11/25/2000 at San Diego) 46.7 Chargers) 3. Stefan Logan (3-135; 12/6/2009 vs. Oakland) 45.0 3. Stefan Logan (3-135; 12/6/2009 vs. Oakland) 45.0 45.7 Mill Blackwell (3-129; 10/5/1997 at Baltimore) 43.3 Gene (Min. 3 Kill) 45.0 Sid Watson (3-135; 11/19/1999 vs. San Diego) 41.7 Rod Woodson (3-125; 11/19/1999 vs. San Diego) 41.7 Rod Woodson (3-125; 11/19/1999 vs. San Diego) 40.0 Gary Ballman (11/17/1963 at Washington) 39.8 Jim Butler (10/30/1966 at Dallas) 40.0 Gary Ballman (11/17/1963 at Washington) 39.8 Lurry Anderson (3-115; 10/15/1978 at Cleveland) 38.3 Lungest Kickoff Returns 1. Donn Accall (11/23/1969 at Minnesota) 1011 2. Antwaan Rande El (10/13/2002 at Cincinnati) 991 3. Allen Rossum (9/23/2007 vs. San Prancisco) 981 Mill Blackwell (10/19/1997 ss. Chicago Cardinals) 961 Guld Mill Blackwell (10/9/1997 ss. Cleveland) 961 Billy Wells (10/13/1969 vs. Chicago Cardinals) 961 Guld Mill Blackwell (10/3/1969 st. Baltimore) 971 Milk Collier (10/26/1975 at Green Bay) 941 10. Jim Butler (10/30/1966 at Dallas) 931 Lynn Chandnois (10/3/1953 at Washington) 93 Lynn Chandnois (10/3/1953 at Washington) 931 Lynn Chandnois (10/3/1954 at Philadelphia) 931 Lynn Chandnois (10/3/1954 at Philadelphia) 931		Gary Ballman (1963)	
5.       Antonio Brown (2011)       27.3         Rod Woodson (1989)       27.3         7.       Stefan Logan (2009)       26.5         8.       Chris Rainey (2012)       26.5         5.       36.4       52.5         6ame (Min. 3 KR)       25.8         1.       Troy Edwards (3-145; 11/25/2001 at Tennessee)       48.3         2.       Will Blackwell (3-140; 12/24/2000 at San Diego       46.7         Chargers)       3.5       Stefan Logan (3-135; 12/6/2009 vs. Oakland)       45.0         4.       Dwight Stone (3-130; 12/4/1988 at Houston       43.3         4.       Dwight Stone (3-130; 12/4/1988 at Houston       43.3         5.       Will Blackwell (3-129; 10/5/1997 at Baltimore)       43.0         6.       Rod Woodson (3-125; 11/19/1989 vs. San Diego)       41.7         7.       Rod Woodson (3-155; 19/17989 at Incinnatt)       41.3         8.       Jim Butler (10/30/1966 at Dallas)       40.0         9.       Gary Ballman (11/17/1983 at Washington)       39.8         10.       Larry Anderson (3-115; 10/15/1978 at Cleveland)       38.3         10.       Larry Anderson (12/4/2000 at San Diego)       101.         2.       Allen Rossum (9/23/2007 vs. San Francisco)       98t	3.	Mel Blount (1970)	29.7
Rod Woodson (1989) 27.3  Stefan Logan (2009) 26.7  Stefan Logan (2012) 26.5  Sid Watson (1955) 26.5  10. Johnny Lattner (1954) 25.8  Game (Min. 3 KR) 27.3  Tory Edwards (3-145; 11/25/2001 at Tennessee) 48.3  Will Blackwell (3-140; 12/24/2000 at San Diego 46.7  Chargers) 45.7  Stefan Logan (3-135; 12/6/2009 vs. Oakland) 45.0  Will Blackwell (3-130; 12/4/1988 at Houston 43.3  Oilers) 5. Will Blackwell (3-129; 10/5/1997 at Baltimore) 43.0  New Cook (3-130; 12/4/1988 at Houston 43.3  Dilers) 5. Will Blackwell (3-129; 10/5/1997 at Baltimore) 43.0  Rod Woodson (4-155; 9/17/1989 at Cincinnati) 41.3  Jim Butler (10/30/1966 at Dallas) 40.0  Gary Ballman (11/17/1963 at Washington) 39.8  Longest Kickoff Returns 10. Don McCall (11/23/1969 at Minnesota) 10.1  Larry Anderson (3-115; 10/15/1978 at Cleveland) 10.1  Antwaan Randle El (10/13/2002 at Cincinnati) 99  Will Blackwell (12/24/2000 at San Diego) 981  Will Blackwell (11/2/4/2000 at San Diego) 981  Will Blackwell (10/3/1979 at Baltimore) 977  Will Blackwell (10/3/1969 at Minnesota) 961  Will Will Will Will Will Will Will Wil			
7. Stefan Logan (2009) 26.7 S. Chris Rainey (2012) 26.5. Sid Watson (1955) 26.5 Sid Watson (1954) 26.5 Same (Min. 3 KR)  1. Troy Edwards (3-145, 11/25/2001 at Tennessee) 48.3 Chris Rainey (2012) 46.7 Chargers) 46.7 Sid	5.	Antonio Brown (2011) Pod Woodson (1090)	27.3
8. Chris Rainey (2012) Sid Watson (1955) 26.5 Sid Watson (1955) 26.5 10. Johnny Lattner (1954) 25.8 Game (Min. 3 KR) 1. Troy Edwards (3-145; 11/25/2001 at Tennessee) 2. Will Blackwell (3-140; 12/24/2000 at San Diego Chargers) 3. Stefan Logan (3-135; 12/6/2009 vs. Oakland) 4. Dwight Stone (3-130; 12/4/1988 at Houston Oliers) 5. Will Blackwell (3-129; 10/5/1997 at Baltimore) 6. Rod Woodson (3-125; 11/19/1989 vs. San Diego) 7. Rod Woodson (3-125; 11/19/1989 vs. San Diego) 9. Gary Ballman (11/17/1963 at Washington) 10. Larry Anderson (3-115; 107/15/1978 at Cleveland) 12. Antwaan Randle El (10/13/2020 at Clicninati) 12. Antwaan Randle El (10/13/2020 at Clicninati) 23. Allen Rossum (9/23/2007 vs. San Francisco) Will Blackwell (1/2/4/2000 at San Diego) 98 Will Blackwell (1/12/4/2000 at San Diego) 99 the Will Blackwell (1/19/19/97 at Baltimore) 97 the Will Blackwell (1/19/19/97 at Baltimore) 98 Will Blackwell (1/19/19/97 at Baltimore) 99 the Will Blackwell (1/19/19/97 at Baltimore) 99 the Will Blackwell (1/19/19/97 at Baltimore) 91 July Usmith-Schuster (12/31/2017 vs. Cleveland) 92 Mike Collier (10/3/1975 vs. Chicago Cardinals) 96 the Will Blackwell (1/19/19/1975 at Green Bay) 94 Mike Collier (10/26/1975 at Green Bay) 95 Lynn Chandnois (10/3/1955 vs. N.Y. Giants) 97 Lynn Chandnois (10/3/1955 vs. N.Y. Giants) 98 Lynn Chandnois (10/12/1952 at Philadelphia)	7.	Stefan Logan (2009)	
10.	8.	Chris Rainey (2012)	
Game (Min. 3 KR)         48.3           1. Troy Edwards (3-145; 11/25/2001 at Tennessee)         48.3           2. Will Blackwell (3-140; 12/24/2000 at San Diego         46.7           Chargers)         3. Stefan Logan (3-135; 12/6/2009 vs. Oakland)         45.0           4. Dwight Stone (3-130; 12/4/1988 at Houston         43.3           5. Will Blackwell (3-129; 10/5/1997 at Baltimore)         43.0           6. Rod Woodson (3-125; 11/19/1989 vs. San Diego)         41.7           7. Rod Woodson (4-165; 9/17/1989 at Cincinnati)         41.3           8. Jim Butler (10/30/1966 at Dallas)         40.0           9. Gary Ballman (11/17/1963 at Washington)         39.8           10. Larry Anderson (3-115; 10/15/1978 at Cleveland)         38.3           Longest Kickoff Returns         10.           1. Don McCall (11/23/1969 at Minnesota)         101t           2. Antwaan Randle El (10/13/2002 at Cincinnati)         99t           Will Blackwell (12/24/2000 at San Diego)         98t           Will Blackwell (10/9/1997 at Baltimore)         97t           6. JuJu Smith-Schuster (12/31/2017 vs. Cleveland)         96t           8. Larry Anderson (11/25/199 vs. Cleveland)         95t           9. Mike Collier (10/26/1975 at Green Bay)         94t           10. Jim Butler (10/30/1966 at Dallas)         93t		Sid Watson (1955)	26.5
1. Troy Edwards (3-145, 11/25/2001 at Tennessee)         48.3           2. Will Blackwell (3-10, 12/24/2000 at San Diego         46.7           Chargers)         3. Stefan Logan (3-135, 12/6/2009 vs. Oakland)         45.0           4. Dwight Stone (3-130, 12/4/1988 at Houston         43.3           5. Will Blackwell (3-129; 10/5/1997 at Baltimore)         43.0           6. Rod Woodson (3-125, 11/19/1989 vs. San Diego)         41.7           7. Rod Woodson (3-125, 11/19/1989 vs. San Diego)         41.7           8. Jim Butler (10/30/1966 at Dallas)         40.0           9. Gary Ballman (11/17/1963 at Washington)         39.8           10. Larry Anderson (3-115; 10/15/1978 at Cleveland)         38.3           Longest Kickoff Returns         101           1. Don McCall (11/23/1969 at Minnesota)         101t           2. Antwaan Randle El (10/13/2002 at Cincinnati)         99t           3. Allen Rossum (9/23/2007 vs. San Francisco)         98t           Will Blackwell (10/19/197 vs. Clivalnot)         96t           5. Will Blackwell (10/13/1957 vs. Chicago Cardinals)         96t           6. JuJu Smith-Schuster (12/31/2017 vs. Cleveland)         96t           9. Larry Anderson (11/25/1979 vs. Cleveland)         96t           9. Mike Collier (10/26/1935 at Green Bay)         94t           10. Jim Butler (10/30/1964 at Dallas)	10.	Johnny Lattner (1954)	25.8
2. Will Blackwell (3-140; 12/24/2000 at San Diego Chargers)         46.7 Chargers)           3. Stefan Logan (3-135; 12/6/2009 vs. Oakland)         45.0 Dwight Stone (3-130; 12/4/1988 at Houston         43.3 Oilers)           5. Will Blackwell (3-129; 10/5/1997 at Baltimore)         43.0 Oilers)           6. Rod Woodson (3-125; 11/19/1989 vs. San Diego)         41.7           7. Rod Woodson (4-165; 9/17/1989 at Cincinnati)         41.3 Oilers)           8. Jim Butler (10/30/1966 at Dallas)         40.0 Oilers           10. Larry Anderson (3-115; 10/15/1978 at Cleveland)         38.3 Oilengest Kiccher Returs           1. Don McCall (11/23/1969 at Minnesota)         101t           2. Antwaan Randle El (10/13/2002 at Clincinnati)         991           3. Allen Rossum (9/23/2007 vs. San Francisco)         98t           Will Blackwell (10/9/1997 at Baltimore)         97t           6. JuJu Smith-Schuster (12/31/2017 vs. Cleveland)         96t           8. Larry Anderson (11/25/1979 vs. Cicveland)         96t           8. Larry Anderson (11/25/1979 vs. Cicveland)         95t           9. Mike Collier (10/26/1975 at Green Bay)         94t           9. Jim Butler (10/30/1957s vs. N.Y. Giants)         93t           Lynn Chandnois (10/3/1953 vs. N.Y. Giants)         93t           Lynn Chandnois (10/3/1953 vs. N.Y. Giants)         93t           Lynn Chandnois (10/12/1952 at	1.	Troy Edwards (3-145: 11/25/2001 at Tennessee)	48.3
3. Stefan Logan (3-135, 12/6/2009 vs. Oakland) 45.0 4. Dwight Stone (3-130; 12/4/1988 at Houston 01ers) 43.0 Oilers) 43.0 Oilers) 43.0 Oilers) 43.0 Oilers) 43.0 Oilers) 43.0 Oilers) 44.0 Oilers 45.0 Oilers) 44.0 Oilers 50.0 Oilers 50.0 Oilers 61.0 Oilers 61.		Will Blackwell (3-140; 12/24/2000 at San Diego	
4. Dwight Stone (3-130; 12/4/1988 at Houston Oliers) 5. Will Blackwell (3-129; 10/5/1997 at Baltimore) 6. Rod Woodson (3-125; 11/19/1989 vs. San Diego) 41.7 7. Rod Woodson (3-155; 11/19/1989 vs. San Diego) 41.7 8. Jim Butler (10/30/1966 at Dallas) 40.0 9. Gary Ballman (11/17/1963 at Washington) 39.8 10. Larry Anderson (3-115; 10/15/1978 at Cleveland) 11. Don McCall (11/23/1969 at Minnesota) 12. Antwaan Randle El (10/13/2002 at Cincinnati) 13. Allen Rossum (9/32/2000 vs. San Francisco) 98t Will Blackwell (12/24/2000 at San Diego) 98t Will Blackwell (10/9/1997 at Baltimore) 97t 98t 99t 10. JuJu Smith-Schuster (12/31/2017 vs. Cleveland) 99t 81bl Will Blackwell (10/9/1997 st. Cleveland) 99t 81bl Larry Anderson (11/25/1979 vs. Cleveland) 99t 90t 90t 91t Mike Collier (10/26/1975 at Green Bay) 94t 91t Jim Butler (10/30/1966 at Dallas) 93t 94t 95t 95t 97t 97t 97t 97t 97t 97t 97t 97t 97t 97	3.	Stefan Logan (3-135; 12/6/2009 vs. Oakland)	45.0
5.         Will Blackwell (3-129; 10/5/1997 at Baltimore)         43.0           6.         Rod Woodson (3-125; 11/19/1989 vs. San Diego)         41.7           7.         Rod Woodson (4-165; 9/17/1989 at Cincinnati)         41.3           8.         Jim Butler (10/30/1966 at Dallas)         40.0           9.         Gary Ballman (11/17/963 at Washington)         39.8           10.         Larry Anderson (3-115; 10/15/1978 at Cleveland)         38.3           Longest Kizkoff Returns         1.         Don McCall (11/23/1969 at Minnesota)         101t           2.         Antwaan Randle El (10/13/2002 at Cincinnati)         99t           3.         Allen Rossum (9/32/2007 vs. San Francisco)         98t           Will Blackwell (12/24/2000 at San Diego)         98t           5.         Will Blackwell (10/9/1997 at Baltimore)         97t           6.         JuJu Smith-Schuster (12/31/2017 vs. Cleveland)         96t           8.         Larry Anderson (11/25/1979 vs. Cleveland)         95t           9.         Mike Collier (10/26/1975 at Green Bay)         94t           10.         Jim Butler (10/30/1955 vs. N.Y. Giants)         93t           Lynn Chandnois (10/3/1953 vs. N.Y. Giants)         93t           Lynn Chandnois (10/3/1952 at Philadelphia)         93t           Lynn		Dwight Stone (3-130; 12/4/1988 at Houston	
6. Rod Woodson (3-125; 11,119/1989 vs. San Diego) 41.7 7. Rod Woodson (4-165; 9/17/1989 vs. San Diego) 41.3 8. Jim Butler (10/30/1966 at Dallas) 40.0 9. Gary Ballman (11/17/1963 at Washington) 39.8 1. Don McCall (11/17/1963 at Washington) 39.8 1. Don McCall (11/23/1969 at Minnesota) 1011 2. Antwaan Randle El (10/13/2002 at Cincinnati) 991 3. Allen Rossum (9/23/2007 vs. San Francisco) 981 Will Blackwell (10/19/1997 at Baltimore) 997 5. Will Blackwell (10/19/1997 at Baltimore) 997 6. JuJu Smith-Schuster (12/31/2017 vs. Cleveland) 961 Billy Wells (10/13/1957 vs. Chicago Cardinals) 961 8. Larry Anderson (11/25/1979 vs. Cheveland) 951 9. Mike Collier (10/26/1975 at Green Bay) 941 Mike Collier (10/26/1975 at Green Bay) 931 Gary Ballman (11/17/1963 at Washington) 93 Lynn Chandnois (10/3/1953 vs. N.Y. Giants) 931 Lynn Chandnois (10/3/1953 vs. N.Y. Giants) 931 Lynn Chandnois (10/12/1952 at Philadelphia) 931	5		42 N
8. Jim Butler (10/30/1966 at Dallas) 40.0 9. Gary Ballman (11/17/1963 at Washington) 39.8. 10. Larry Anderson (3-115; 10/15/1978 at Cleveland) 38.3 10. Longest Kickoff Returns 1. Don McCall (11/23/31/969 at Minnesota) 101t 2. Antwaan Randle El (10/13/2002 at Cincinnati) 99t 3. Allen Rossum (9/32/2007 vs. San Francisco) 98t Will Blackwell (12/24/2000 at San Diego) 98t 5. Will Blackwell (10/9/1997 at Baltimore) 97t 6. JuJu Smith-Schuster (12/31/2017 vs. Cleveland) 96t 8. Larry Anderson (11/25/1979 vs. Chicago Cardinals) 96t 9. Mike Collier (10/26/1975 at Green Bay) 94t 10. Jim Butler (10/30/1966 at Dallas) 93t 10. Jim Butler (10/30/1963 at Washington) 93 10. Lynn Chandnois (10/3/1953 vs. N.Y. Giants) 93t 10. Lynn Chandnois (10/3/1952 at Philadelphia) 93t 11. Lynn Chandnois (10/3/1952 at Philadelphia) 93t		Rod Woodson (3-125; 11/19/1989 vs. San Diego)	
8. Jim Butler (10/30/1966 at Dallas) 40.0 9. Gary Ballman (11/17/1963 at Washington) 39.8. 10. Larry Anderson (3-115; 10/15/1978 at Cleveland) 38.3 10. Longest Kickoff Returns 1. Don McCall (11/23/31/969 at Minnesota) 101t 2. Antwaan Randle El (10/13/2002 at Cincinnati) 99t 3. Allen Rossum (9/32/2007 vs. San Francisco) 98t Will Blackwell (12/24/2000 at San Diego) 98t 5. Will Blackwell (10/9/1997 at Baltimore) 97t 6. JuJu Smith-Schuster (12/31/2017 vs. Cleveland) 96t 8. Larry Anderson (11/25/1979 vs. Chicago Cardinals) 96t 9. Mike Collier (10/26/1975 at Green Bay) 94t 10. Jim Butler (10/30/1966 at Dallas) 93t 10. Jim Butler (10/30/1963 at Washington) 93 10. Lynn Chandnois (10/3/1953 vs. N.Y. Giants) 93t 10. Lynn Chandnois (10/3/1952 at Philadelphia) 93t 11. Lynn Chandnois (10/3/1952 at Philadelphia) 93t		Rod Woodson (4-165; 9/17/1989 at Cincinnati)	41.3
10. Larry Anderson (3-115; 10/15/1978 at Cleveland)   38.3   10.		Jim Butler (10/30/1966 at Dallas)	
Longest Kickoff Returns   1.			
1. Don McCall (11/23/1969 at Minnesota)     101t       2. Antwaan Randle El (10/13/2002 at Cincinnati)     99t       3. Allen Rossum (9/23/2007 vs. San Francisco)     98t       Will Blackwell (12/24/2000 at San Diego)     98t       5. Will Blackwell (10/19/1997 at Baltimore)     97t       6. JuJu Smith-Schuster (12/31/2017 vs. Clevaland)     96t       8. Larry Anderson (11/25/1979 vs. Chicago Cardinals)     96t       9. Mike Collier (10/26/1975 at Green Bay)     94t       10. Jim Butler (10/30/1956 at Dallas)     93t       Gary Ballman (11/17/1963 at Washington)     93       Lynn Chandnois (10/3/1953 vs. N.Y. Giants)     93t       Lynn Chandnois (10/12/1952 at Philadelphia)     93t			38.3
2. Antwaan Randle El (10/13/20/20 at Cincinnati)       991         3. Allen Rossum (9/32/20/07 vs. San Francisco)       98t         Will Blackwell (12/24/2000 at San Diego)       98t         6. JuJu Smith-Schuster (12/31/2017 vs. Cleveland)       96t         Billy Wells (10/31/957 vs. Chicago Cardinals)       96t         8. Larry Anderson (11/25/1979 vs. Cleveland)       95t         9. Mike Collier (10/26/1975 at Green Bay)       94t         10. Jim Butler (10/30/1964 at Dallas)       93t         Gary Ballman (11/17/1963 at Washington)       93         Lynn Chandnois (10/3/1952 at Philadelphia)       93t         Lynn Chandnois (10/12/1952 at Philadelphia)       93t		Don McCall (11/22/1969 at Minnasota)	101+
3. Allen Rossum (9/23/2007 vs. San Francisco)       98t         Will Blackwell (12/24/2000 at San Diego)       98t         5. Will Blackwell (10/9/1997 at Baltimore)       97t         6. JuJu Smith-Schuster (12/31/2017 vs. Cleveland)       96t         8. Larry Anderson (11/25/1979 vs. Clicago Cardinals)       96t         8. Larry Anderson (11/25/1979 vs. Cleveland)       95t         9. Mike Collier (10/26/1975 at Green Bay)       94t         10. Jim Butler (10/30/1966 at Dallas)       93t         Gary Ballman (11/17/1963 at Washington)       93         Lynn Chandnois (10/3/1953 vs. N.Y. Giants)       93t         Lynn Chandnois (10/12/1952 at Philadelphia)       93t			
Will Blackwell (1/2/4/2000 at San Diego) 98t  Will Blackwell (10/9/1997 at Baltimore) 97t  6. JuJu Smith-Schuster (12/31/2017 vs. Cleveland) 96t  8l. Larry Anderson (11/25/1979 vs. Cleveland) 95t  9. Mike Collier (10/26/1975 at Green Bay) 94t  10. Jim Butler (10/30/1965 at Dallas) 93t  Gary Ballman (11/17/1963 at Washington) 93  Lynn Chandnois (10/3/1952 at Philadelphia) 93t		Allen Rossum (9/23/2007 vs. San Francisco)	
6. JJJJ Smith-Schuster (12/31/2017 vs. Cleveland) 96t Billy Wells (10/13/1957 vs. Chicago Cardinals) 96t 8. Larry Anderson (11/25/1979 vs. Cheveland) 95t 9. Mike Collier (10/26/1975 at Green Bay) 94t University (10/26/196 at Dallas) 93t Gary Ballman (11/17/1963 at Washington) 93 Lynn Chandnois (10/3/1953 vs. N.Y. Giants) 93t Lynn Chandnois (10/3/1952 at Philadelphia) 93t		Will Blackwell (12/24/2000 at San Diego)	
Billy Wells (10/13/1957 vs. Chicago Cardinals) 96f 8. Larry Anderson (11/25/1979 vs. Cleveland) 95f 9. Mike Collier (10/26/1975 at Green Bay) 94t 10. Jim Butler (10/30/1966 at Dallas) 93t Gary Ballman (11/17/1963 at Washington) 93 Lynn Chandnois (10/3/1953 vs. N.Y. Giants) 93t Lynn Chandnois (10/3/1952 at Philadelphia) 93t			
8. Larry Anderson (11/25/1979 vs. Cleveland)       95t         9. Mike Collier (10/26/1975 at Green Bay)       94t         10. Jim Butler (10/30/1966 at Dallas)       93t         Gary Ballman (11/17/1963 at Washington)       93         Lynn Chandnois (10/3/1953 vs. N.V. Giants)       93t         Lynn Chandnois (10/12/1952 at Philadelphia)       93t	0.	Rilly Walls (10/13/1957 vs. Chicago Cardinals)	
9. Mike Collier (10/26/1975 at Green Bay) 94t  10. Jim Butler (10/30/1966 at Dallas) 93t  Gary Ballman (11/17/1963 at Washington) 93  Lynn Chandnois (10/3/1953 vs. N.Y. Giants) 93t  Lynn Chandnois (10/12/1952 at Philadelphia) 93t	8.	Larry Anderson (11/25/1979 vs. Cleveland)	
10.     Jim Butler (10/30/1966 at Dallas)     93t       Gary Ballman (11/17/1963 at Washington)     93       Lynn Chandnois (10/3/1953 vs. N.V. Giants)     93t       Lynn Chandnois (10/12/1952 at Philadelphia)     93t	9.	Mike Collier (10/26/1975 at Green Bay)	94t
Lynn Chandnois (10/3/1953 vs. N.Y. Giants)         93t           Lynn Chandnois (10/12/1952 at Philadelphia)         93t	10.	Jim Butler (10/30/1966 at Dallas)	
Lynn Chandnois (10/12/1952 at Philadelphia) 93t		Gary Ballman (11/17/1963 at Washington)	
STEELERS All-Time Interceptions			331
SIEELERS All-Time Interceptions	OT THE	TIEDO III TI	
	SIEE	LERS All-Time Interceptions	

5.	Dwayne woodruif (1979-65, 1987-90)	3.
6.	Mike Wagner (1971-80)	36
7.	Troy Polamalu (2003-14)	32
	Darren Perry (1992-98)	32
10.	Jack Ham (1971-82)	32 28
	Jack Lambert (1974-84)	20
Season 1.	Mel Blount (1975)	11
2.	Jack Butler (1957)	10
۷.	Howard Hartley (1951)	10
	Bill Dudley (1946)	10
5.		
J.	Jack Butler (1958)	
7	Jack Butler (1953) Rod Woodson (1993)	
7.		
	Mike Wagner (1973)	
	Clendon Thomas (1963)	
Game	Johnny Sample (1961)	
1.	Jack Butler (12/13/1953 at Washington)	4
2.	Darren Perry (9/11/1994 at Cleveland) Richard Shelton (12/22/1991 vs. Cleveland)	
		3
	Donnie Shell (11/22/1981 at Cleveland)	
	Mike Wagner (9/28/1980 vs. Chicago)	3
	Mike Wagner (10/28/1973 vs. Cincinnati)	
	Jim Bradshaw (10/24/1965 at Philadelphia)	3
	Johnny Sample (10/8/1961 at Philadelphia)	
	Dicky Moegle (10/9/1960 vs. N.Y. Giants)	3
	Dean Derby (12/13/1958 vs. Chicago Cardinals)	
	Dick Alban (11/2/1958 vs. Washington)	3
	Jack Butler (11/3/1957 at Baltimore)	
	Claude Hipps (11/30/1952 vs. New York Giants)	3
	Ed Kissell (10/4/1952 vs. Cleveland)	
16	Tony Compagno (10/10/1948 vs. Washington)	
16.	Many; last time by Ahkello Witherspoon (12/9/21	1
Mart	at Minnesota)	
MOST II	nterception Return Yards	
Career		
1.	Jack Butler (1951-59)	827
2.	Rod Woodson (1987-96)	779
3.	Mel Blount (1970-83)	736
4.	Dwayne Woodruff (1979-85, 1987-90)	689
5.	Glen Edwards (1971-78)	652
6.	Darren Perry (1992-98)	574
7.	Mike Wagner (1971-80)	49
8.	Donnie Shell (1974-87)	490
9.	Troy Polamalu (2003-14)	398
		382
10.	Tony Compagno (1946-48)	304
10. Seaso		
		242
Seaso	n	
Season 1.	n Bill Dudley (1946)	242
Season 1. 2.	n Bill Dudley (1946) Chad Scott (2001)	242 204
Season 1. 2. 3.	n Bill Dudley (1946) Chad Scott (2001) Glen Edwards (1973)	242 204 186
Season 1. 2. 3. 4.	n Bill Dudley (1946) Chad Scott (2001) Glen Edwards (1973) Tony Compagno (1948)	242 204 186 179
Season 1. 2. 3. 4. 5.	n Bill Dudley (1946) Chad Scott (2001) Glen Edwards (1973) Tony Compagno (1948) Dewayne Washington (1998)	242 204 186 179 178
Season 1. 2. 3. 4. 5. 6.	n Bill Dudley (1946) Chad Scott (2001) Glen Edwards (1973) Tony Compagno (1948) Dewayne Washington (1998) Jack Butler (1952)	242 204 186 179 178
Season 1. 2. 3. 4. 5. 6. 7.	n Bill Dudley (1946) Chad Scott (2001) Glen Edwards (1973) Tony Compagno (1948) Dewayne Washington (1998) Jack Butler (1952) Tony Compagno (1947)	242 204 186 179 178 168 163
Season 1. 2. 3. 4. 5. 6. 7.	n Bill Dudley (1946) Chad Scott (2001) Glen Edwards (1973) Tony Compagno (1948) Dewayne Washington (1998) Jack Butler (1952) Tony Compagno (1947) Glen Edwards (1974) Joey Potter (2002)	242 20- 186 179 178 166 166 153
Season 1. 2. 3. 4. 5. 6. 7. 8.	n Bill Dudley (1946) Chad Scott (2001) Glen Edwards (1973) Tony Compagno (1948) Dewayne Washington (1998) Jack Butler (1952) Tony Compagno (1947) Glen Edwards (1974)	242 20- 186 179 178 166 166
Season 1. 2. 3. 4. 5. 6. 7. 8.	Bill Dudley (1946) Chad Scott (2001) Glen Edwards (1973) Tony Compagno (1948) Dewayne Washington (1998) Jack Butler (1952) Tony Compagno (1947) Glen Edwards (1974) Joey Porter (2002) Jack Butler (1953)	24: 20- 180: 17: 17: 16: 16: 15: 15:
Season 1. 2. 3. 4. 5. 6. 7. 8.  10.  Game 1.	Bill Dudley (1946) Chad Scott (2001) Glen Edwards (1973) Tony Compagno (1948) Dewayne Washington (1998) Jack Butler (1952) Tony Compagno (1947) Glen Edwards (1974) Joey Porter (2002) Jack Butler (1953) Dewayne Washington (11/22/1998 vs. Jacksowille)	24: 20- 18( 17' 17' 16( 16: 15: 15: 14:
Season 1. 2. 3. 4. 5. 6. 7. 8. 10. Game	Bill Dudley (1946) Chad Scott (2001) Glen Edwards (1973) Tony Compagno (1948) Dewayne Washington (1998) Jack Butler (1952) Tony Compagno (1947) Glen Edwards (1974) Joey Porter (2002) Jack Butler (1953)  Dewayne Washington (11/22/1998 vs.	24: 20- 180: 17: 17: 16: 16: 15: 15:
Season 1. 2. 3. 4. 5. 6. 7. 8.  10. Game 1. 2. 3.	Bill Dudley (1946) Chad Scott (2001) Glen Edwards (1973) Tony Compagno (1948) Dewayne Washington (1998) Jack Butler (1952) Tony Compagno (1947) Glen Edwards (1974) Joey Porter (2002) Jack Butler (1953)  Dewayne Washington (11/22/1998 vs. Jacksonville) Jim Bradshaw (10724/1965 at Philadelphia)	24: 200 18( 17: 17: 16( 16: 15: 14: 13: 13:
Season 1. 2. 3. 4. 5. 6. 7. 8.  10. Game 1. 2. 3. 4.	Bill Dudley (1946) Chad Scott (2001) Glen Edwards (1973) Tony Compagno (1948) Dewayne Washington (1998) Jack Butler (1952) Tony Compagno (1947) Glen Edwards (1974) Joey Porter (2002) Jack Butler (1953) Dewayne Washington (11/22/1998 vs. Jacksonville) Joey Porter (9/15/2002 vs. Oakland) Jim Bradshaw (10/24/1965 at Philadelphia) Minkah Fitzpatrick (11/3/2019 vs. Indianapolis)	24' 20- 188 17' 174 166 165 155 14' 130 111 10' 99
Season 1. 2. 3. 4. 5. 6. 7. 8.  10. Game 1. 2. 3.	Bill Dudley (1946) Chad Scott (2001) Glen Edwards (1973) Tony Compagno (1948) Dewayne Washington (1998) Jack Butler (1952) Tony Compagno (1947) Glen Edwards (1974) Joey Porter (2002) Jack Butler (1953)  Dewayne Washington (11/22/1998 vs. Jacksonville) Jack Bottler (1975) Diewayne Washington (11/22/1998 vs. Jacksonville) Jim Bradshaw (10/24/1965 at Philadelphia) Minkah Fitzpatrick (11/3/2019 vs. Indianapolis) Lawrence Timmons (11/30/2008 at New	24: 200 18( 17: 17: 16( 16: 15: 14: 13: 13:
Season 1. 2. 3. 4. 5. 6. 7. 8.  10. Game 1. 2. 3. 4. 5.	Bill Dudley (1946) Chad Scott (2001) Glen Edwards (1973) Tony Compagno (1948) Dewayne Washington (1998) Jack Butler (1952) Tony Compagno (1947) Glen Edwards (1974) Joey Porter (2002) Jack Butler (1953) Dewayne Washington (11/22/1998 vs. Jacksonville) Joey Porter (9/15/2002 vs. Oakland) Jim Bradshaw (10/24/1965 at Philadelphia) Minkah Fitzpatrick (11/3/2019 vs. Indianapolis) Lawrence Timmons (11/30/2008 at New England)	24' 200 188 17' 178 166 166 155 155 14' 130 111 10' 96
Season 1. 2. 3. 4. 5. 6. 7. 8. 10. Game 1. 2. 3. 4. 5. 6.	Bill Dudley (1946) Chad Scott (2001) Glen Edwards (1973) Tony Compagno (1948) Dewayne Washington (1998) Jack Butler (1952) Tony Compagno (1947) Glen Edwards (1974) Joey Porter (2002) Jack Butler (1953)  Dewayne Washington (11/22/1998 vs. Jacksonville) Joey Porter (9/15/2002 vs. Oakland) Jim Bradshaw (10/24/1965 at Philadelphia) Minkah Fitzpatrick (11/3/2019 vs. Indianapolis) Lawrence Timmons (11/30/2008 at New England) Glen Edwards (9/30/1973 at Houston Oilers)	24: 20- 18: 17: 17: 16: 16: 15: 15: 14: 13: 10: 9: 8:
Seasol 1. 2. 3. 4. 5. 6. 7. 8 10. Game 1. 2. 3. 4. 5. 6. 7. 6. 7. 7. 6. 7. 8. 8. 9. 9. 9. 9. 9. 9. 9. 9. 9. 9. 9. 9. 9.	Bill Dudley (1946) Chad Scott (2001) Glen Edwards (1973) Tony Compagno (1948) Dewayne Washington (1998) Jack Butler (1952) Tony Compagno (1947) Glen Edwards (1974) Joey Porter (2002) Jack Butler (1953) Dewayne Washington (11/22/1998 vs. Jacksonville) Joey Porter (91/15/2002 vs. Oakland) Jim Bradshaw (10/24/1965 at Philadelphia) Minkah Fitzpatrick (11/3/2019 vs. Indianapolis) Lawrence Timmons (11/30/2008 at New England) Glen Edwards (9/30/1973 at Houston Oilers) John Rowser (12/15/1973 at San Francisco)	244 20- 188 17: 17: 16: 16: 15: 14: 13: 11- 10: 96: 88:
Seasol 1. 2. 3. 4. 5. 6. 7. 8. 10. Game 1. 2. 3. 4. 5. 6. 7. 8. 10. 8. 10. 8. 10. 10. 10. 10. 10. 10. 10. 10. 10. 10	Bill Dudley (1946) Chad Scott (2001) Glen Edwards (1973) Tony Compagno (1948) Dewayne Washington (1998) Jack Butler (1952) Tony Compagno (1947) Glen Edwards (1974) Joey Porter (2002) Jack Butler (1953)  Dewayne Washington (11/22/1998 vs. Jacksonville) Joey Porter (9/15/2002 vs. Oakland) Jim Bradshaw (10/24/1965 at Philadelphia) Minkah Fitzpatrick (11/3/2019 vs. Indianapolis) Lawrence Timmons (11/30/2008 at New England) Glen Edwards (9/30/1973 at Houston Oilers) John Rowser (12/15/1973 at San Francisco) Mike Wägner (11/2/1975 at Cincinnati)	244 200 188 1777 173 166 166 167 173 167 173 174 175 175 175 175 175 175 175 175 175 175
Seasol 1. 2. 3. 4. 5. 6. 7. 8. 10. Game 1. 2. 3. 4. 5. 6. 7. 8. 9.	Bill Dudley (1946) Chad Scott (2001) Glen Edwards (1973) Tony Compagno (1948) Dewayne Washington (1998) Jack Butler (1952) Tony Compagno (1947) Glen Edwards (1974) Joey Porter (2002) Jack Butler (1953) Dewayne Washington (11/22/1998 vs. Jacksonville) Joey Porter (9/15/2002 vs. Oakland) Jim Bradshaw (10/24/1965 at Philadelphia) Minkah Fitzpatrick (11/3/2019 vs. Indianapolis) Lawrence Timmons (11/30/2008 at New England) John Rowser (12/15/1973 at San Francisco) Mike Wagner (11/2/1975 at Cincinnati) Keyaron Fox (10/25/2009 vs. Minnesota)	244 20-20-188 187 177 166 163 155 155 153 144 110 101 9 9 88 88 88 88 88
Seasol 1. 2. 3. 4. 5. 6. 7. 8. 10. Game 1. 2. 3. 4. 5. 6. 7. 8. 10. 8. 10. 8. 10. 10. 10. 10. 10. 10. 10. 10. 10. 10	Bill Dudley (1946) Chad Scott (2001) Glen Edwards (1973) Tony Compagno (1948) Dewayne Washington (1998) Jack Butler (1952) Tony Compagno (19447) Glen Edwards (1974) Joey Porter (2002) Jack Butler (1953) Dewayne Washington (11/22/1998 vs. Jacksonville) Joey Porter (9002) Jack Butler (1953) Dewayne Washington (11/22/1998 vs. Jacksonville) Joey Porter (9/15/2002 vs. Oakland) Jim Bradshaw (10/24/1965 at Philadelphia) Minkah Fitzpatrick (11/3/2019 vs. Indianapolis) Lawrence Timmons (11/30/2008 at New England) John Rowser (12/15/1973 at San Francisco) Mike Wagner (11/2/1975 at Cincinnati) Keyaron Fox (10/25/2009 vs. Minnesota) Brett Keisel (9/26/2010 at Tampa Bay)	244 200 188 1777 177 166 166 166 167 177 178 179 179 179 179 179 179 179 179 179 179
Seasol 1. 2. 3. 4. 5. 6. 7. 8. 10. Game 1. 2. 3. 4. 5. 6. 7. 8. 10. 9. 10. 10. 10. 10. 10. 10. 10. 10. 10. 10	Bill Dudley (1946) Chad Scott (2001) Glen Edwards (1973) Tony Compagno (1948) Dewayne Washington (1998) Jack Butler (1952) Tony Compagno (1947) Glen Edwards (1974) Joep Porter (2002) Jack Butler (1953)  Dewayne Washington (11/22/1998 vs. Jacksonville) Joep Porter (1975/2002 vs. Oakland) Jim Bradshaw (10/24/1965 at Philadelphia) Minkah Fitzpatrick (11/3/2019 vs. Indianapolis) Lawrence Timmons (11/30/2008 at New England) Glen Edwards (9/30/1973 at Houston Oilers) John Rowser (12/15/1973 at San Francisco) Mike Wägner (11/2/1975 at Cincinnati) Keyaron Fox (10/25/2009 vs. Minnesota) Brett Keisel (9/26/2010 at Tampa Bay) Dwayne Woodruff (10/16/1983 vs. Cleveland)	244 20-20-188 187 177 166 163 155 155 153 144 110 101 9 9 88 88 88 88 88
Seasoi 1. 2. 3. 4. 5. 6. 7. 8. 10. Game 1. 2. 3. 4. 5. 6. 7. 8. 10. Most To.	Bill Dudley (1946) Chad Scott (2001) Glen Edwards (1973) Tony Compagno (1948) Dewayne Washington (1998) Jack Butler (1952) Tony Compagno (1947) Glen Edwards (1974) Joey Porter (2002) Jack Butler (1953) Dewayne Washington (11/22/1998 vs. Jacksonville) Joey Porter (915/2002 vs. Oakland) Jim Bradshaw (10/24/1965 at Philadelphia) Minkah Fitzpatrick (11/3/2019 vs. Indianapolis) Lawrence Timmons (11/30/2008 at New England) Glen Edwards (9/30/1973 at Houston Oilers) John Rowser (12/15/1975 at Cincinnati) Keyaron Fox (10/25/2009 vs. Minnesota) Brett Keisel (9/26/2010 at Tampa Bay) Dwayne Woodruff (10/16/1983 vs. Cleveland) uuchdowns on Interceptions	244 200 188 1777 177 166 166 166 167 177 178 179 179 179 179 179 179 179 179 179 179
Seasol 1. 2. 3. 4. 5. 6. 7. 8. 10. Game 1. 2. 3. 4. 5. 6. 7. 8. 10. 9. 10. 10. 10. 10. 10. 10. 10. 10. 10. 10	Bill Dudley (1946) Chad Scott (2001) Glen Edwards (1973) Tony Compagno (1948) Dewayne Washington (1998) Jack Butler (1952) Tony Compagno (1947) Glen Edwards (1974) Joey Porter (2002) Jack Butler (1953) Dewayne Washington (11/22/1998 vs. Jacksonville) Joey Porter (915/2002 vs. Oakland) Jim Bradshaw (10/24/1965 at Phidaelphia) Minkah Fitzpatrick (11/3/2019 vs. Indianapolis) Lawrence Timmons (11/30/2008 at New England) Glen Edwards (9/30/1973 at Houston Oilers) John Rowser (12/15/1973 at San Francisco) Mike Wagner (11/2/1975 at Cincinnati) Keyaron Fox (10/25/2009 vs. Minnesota) Brett Keise (19/26/2010 at Tampa Bay) Dwayne Woodruff (10/16/1983 vs. Cleveland) Ouchdowns on Interceptions	244 200 188 177 178 186 186 186 187 187 187 187 187 187 187 187 187 187
Seasoi 1. 2. 3. 4. 5. 6. 7. 8. 10. Game 1. 2. 3. 4. 5. 6. 7. 8. 10. Most To.	Bill Dudley (1946) Chad Scott (2001) Glen Edwards (1973) Tony Compagno (1948) Dewayne Washington (1998) Jack Butler (1952) Tony Compagno (1947) Glen Edwards (1974) Joey Porter (2002) Jack Butler (1953) Dewayne Washington (11/22/1998 vs. Jacksonville) Joey Porter (915/2002 vs. Oakland) Jim Bradshaw (10/24/1965 at Philadelphia) Minkah Fitzpatrick (11/3/2019 vs. Indianapolis) Lawrence Timmons (11/30/2008 at New England) Glen Edwards (9/30/1973 at Houston Oilers) John Rowser (12/15/1975 at Cincinnati) Keyaron Fox (10/25/2009 vs. Minnesota) Brett Keisel (9/26/2010 at Tampa Bay) Dwayne Woodruff (10/16/1983 vs. Cleveland) uuchdowns on Interceptions	244 200 188 1777 177 166 166 166 167 177 178 179 179 179 179 179 179 179 179 179 179
Seasol 1. 2. 3. 4. 5. 6. 7. 8. 9. 10. 6. 7. 8. 9. 10. Most Iv. Career	Bill Dudley (1946) Chad Scott (2001) Glen Edwards (1973) Tony Compagno (1948) Dewayne Washington (1998) Jack Butler (1952) Tony Compagno (1947) Glen Edwards (1974) Joey Porter (2002) Jack Butler (1953) Dewayne Washington (11/22/1998 vs. Jacksonville) Joey Porter (9/15/2002 vs. Oakland) Jim Bradshaw (10/24/1965 at Philadelphia) Minkah Fitzpatrick (11/3/2019 vs. Indianapolis) Lawrence Timmons (11/30/2008 at New England) John Rowser (12/15/1973 at San Francisco) Mike Wagner (11/21/1975 at Cincinnati) Keyaron Fox (10/25/2009 vs. Minnesota) Brett Kelsel (9/26/2010 at Tampa Bay) Dwayne Woodruff (10/16/1983 vs. Cleveland) Ouchdowns on Interceptions William Gay (2007-11, 13-17) William Gay (2007-11, 13-17) Rod Woodson (1987-96)	244 200 188 177 178 186 186 186 187 187 187 187 187 187 187 187 187 187
Seasol 1. 2. 3. 4. 5. 6. 7. 8. 9. 10. 6. 7. 8. 9. 10. Most Iv. Career	Bill Dudley (1946) Chad Scott (2001) Glen Edwards (1973) Tony Compagno (1948) Dewayne Washington (1998) Jack Butler (1952) Tony Compagno (1947) Glen Edwards (1974) Joep Porter (2002) Jack Butler (1953)  Dewayne Washington (11/22/1998 vs. Jacksonville) Joep Porter (1975/2002 vs. Oakland) Jim Bradshaw (10/24/1965 at Philadelphia) Minkah Fitzpatrick (11/3/2019 vs. Indianapolis) Lawrence Timmons (11/30/2008 at New England) Glen Edwards (9/30/1973 at Houston Oilers) John Rowser (12/15/1973 at San Francisco) Mike Wägner (11/2/1975 at Clincinnati) Keyaron Fox (10/25/2009 vs. Minnesota) Brett Keisel (9/26/2010 at Tampa Bay) Dwayne Woodruff (10/16/1983 vs. Cleveland) ouchdowns on Interceptions (*William Gay (2007-11, 13-17)	244 200 188 177 173 166 165 165 165 165 165 165 165 165 165
Seasol 1. 2. 3. 4. 5. 6. 7. 8. 10. Game 1. 2. 3. 4. 5. 6. 7. 8. 9. 10. Most Ir Career 1.	Bill Dudley (1946) Chad Scott (2001) Glen Edwards (1973) Tony Compagno (1948) Dewayne Washington (1998) Jack Butler (1952) Tony Compagno (1947) Glen Edwards (1974) Joey Porter (2002) Jack Butler (1953) Dewayne Washington (11/22/1998 vs. Jacksonville) Joey Porter (9/15/2002 vs. Oakland) Jim Bradshaw (10/24/1965 at Philadelphia) Minkah Fitzpatrick (11/3/2019 vs. Indianapolis) Lawrence Timmons (11/30/2008 at New England) John Rowser (12/15/1973 at San Francisco) Mike Wagner (11/21/1975 at Cincinnati) Keyaron Fox (10/25/2009 vs. Minnesota) Brett Kelsel (9/26/2010 at Tampa Bay) Dwayne Woodruff (10/16/1983 vs. Cleveland) Ouchdowns on Interceptions William Gay (2007-11, 13-17) William Gay (2007-11, 13-17) Rod Woodson (1987-96)	244 200 188 177 177 177 186 186 187 187 187 187 187 187 187 187 187 187
Seasol 1. 2. 3. 4. 5. 6. 7. 8. 10. Game 1. 2. 3. 4. 5. 6. 7. 8. 9. 10. Most Ir Career 1.	Bill Dudley (1946) Chad Scott (2001) Glen Edwards (1973) Tony Compagno (1948) Dewayne Washington (1998) Jack Butler (1952) Tony Compagno (1947) Glen Edwards (1974) Joey Porter (2002) Jack Butler (1953) Dewayne Washington (11/22/1998 vs. Jacksonville) Joey Porter (1975) Dewayne Washington (11/22/1998 vs. Jacksonville) Joey Porter (1975/2002 vs. Oakland) Jim Bradshaw (10/24/1965 at Philadelphia) Minkah Fitzpatrick (11/3/2019 vs. Indianapolis) Lawrence Timmons (11/30/2008 at New England) Glen Edwards (19/30/1973 at Houston Oilers) John Rowser (12/15/1973 at San Francisco) Mike Wagner (11/2/1975 at Cincinnati) Keyaron Fox (10/25/2009 vs. Minnesota) Brett Keise (19/26/2010 at Tampa Bay) Dwayne Woodruff (10/16/1983 vs. Cleveland) Ouchdowns on Interceptions  William Gay (2007-11, 13-17) Rod Woodson (1987-96) Chad Scott (1997-04) Jack Butler (1951-59) Troy Polamalu (2003-14)	244 200 188 177 173 166 165 165 165 165 165 165 165 165 165
Seasol 1. 2. 3. 4. 5. 6. 7. 8. 10. Game 1. 2. 3. 4. 5. 6. 7. 8. 10. Career 1. 2. 3. 4. 5. 6. 7. 8. 9. 10. Most I. 2. 3. 4. 3. 3. 3. 3. 3. 3. 3. 3. 3. 3. 3. 3. 3.	Bill Dudley (1946) Chad Scott (2001) Glen Edwards (1973) Tony Compagno (1948) Dewayne Washington (1998) Jack Butler (1952) Tony Compagno (1944) Glen Edwards (1974) Joey Porter (2002) Jack Butler (1953) Dewayne Washington (11/22/1998 vs. Jacksonville) Joey Porter (915/2002 vs. Oakland) Jim Bradshaw (10/24/1965 at Philadelphia) Minkah Fitzpatrick (11/3/2019 vs. Indianapolis) Lawrence Timmons (11/30/2008 at New England) Glen Edwards (9/30/1973 at Houston Oilers) John Rowser (12/15/1975 at Cincinnati) Keyaron Fox (10/25/2009 vs. Minnesota) Brett Keisel (9/26/2010 at Tampa Bay) Dwayne Woodruff (10/16/1983 vs. Cleveland)  ucuchdowns on Interceptions  (William Gay (2007-11, 13-17) Rod Woodson (1987-96) Chad Scott (1997-04) Jack Butler (1951-59)	244 200 188 187 177 177 177 166 165 155 155 155 155 155 155 155 155
Seasol 1. 2. 3. 4. 5. 6. 7. 8. 10. Game 1. 2. 3. 4. 5. 6. 7. 8. 10. Career 1. 2. 3. 4. 5. 6. 7. 8. 9. 10. Most I. 2. 3. 4. 3. 3. 3. 3. 3. 3. 3. 3. 3. 3. 3. 3. 3.	Bill Dudley (1946) Chad Scott (2001) Glen Edwards (1973) Tony Compagno (1948) Dewayne Washington (1998) Jack Butler (1952) Tony Compagno (1947) Glen Edwards (1974) Joey Porter (2002) Jack Butler (1953) Dewayne Washington (11/22/1998 vs. Jacksonville) Joey Porter (2002) Jack Butler (1953) Dewayne Washington (11/22/1998 vs. Jacksonville) Joey Porter (9/15/2002 vs. Oakland) Jim Bradshaw (10/24/1965 at Philadelphia) Minkah Fitzpatrick (11/3/2019 vs. Indianapolis) Lawrence Timmons (11/30/2008 at New England) Slen Edwards (9/30/1973 at Hoston Oilers) John Rowser (12/15/1973 at San Francisco) Mike Wagner (11/2/1975 at Cincinnati) Keyaron Fox (10/25/2009 vs. Minnesota) Brett Keise (19/26/2010 at Tampa Bay) Dwayne Woodruff (10/16/1983 vs. Cleveland) ouchdowns on Interceptions  William Gay (2007-11, 13-17) Rod Woodson (1987-96) Chad Scott (1997-04) Jack Butler (1951-59) Troy Polamalu (2003-14) Deshea Townsend (1998-09) Carnell Lake (1989-98)	244 200 188 177 173 166 166 166 167 167 177 167 167 167 167
Seasol 1. 2. 3. 4. 5. 6. 7. 8. 10. Game 1. 2. 3. 4. 5. 6. 7. 8. 10. Career 1. 2. 3. 4. 5. 6. 7. 8. 9. 10. Most I. 2. 3. 4. 3. 3. 3. 3. 3. 3. 3. 3. 3. 3. 3. 3. 3.	Bill Dudley (1946) Chad Scott (2001) Glen Edwards (1973) Tony Compagno (1948) Dewayne Washington (1998) Jack Butler (1952) Tony Compagno (1947) Glen Edwards (1974) Joey Porter (2002) Jack Butler (1953) Dewayne Washington (11/22/1998 vs. Jacksonville) Joey Porter (915/2002 vs. Oakland) Jim Bradshaw (10/24/1965 at Philadelphia) Minkah Fitzpatrick (11/3/2019 vs. Indianapolis) Lawrence Timmons (11/30/2008 at New England) John Rowser (12/15/1973 at San Francisco) Mike Wagner (11/2/1975 at Cincinnati) Keyaron Fox (10/25/2009 vs. Minnesota) Brett Keisel (9/26/2010 at Tampa Bay) Dwayne Woodruft (10/16/1983 vs. Cleveland) Ouchdowns on Interceptions  William Gay (2007-11, 13-17) Rod Woodson (1987-96) Chad Scott (1997-04) Jack Butler (1951-59) Troy Polamalu (2003-14) Deshea Townsend (1988-09)	244 20-4 188 177 177 1616 163 155 155 155 155 155 155 155 155 155 15
Seasol 1. 2. 3. 4. 5. 6. 7. 8. 10. Game 1. 2. 3. 4. 5. 6. 7. 8. 10. Career 1. 2. 3. 4. 5. 6. 7. 8. 9. 10. Most I. 2. 3. 4. 3. 3. 3. 3. 3. 3. 3. 3. 3. 3. 3. 3. 3.	Bill Dudley (1946) Chad Scott (2001) Glen Edwards (1973) Tony Compagno (1948) Dewayne Washington (1998) Jack Butler (1952) Tony Compagno (1947) Glen Edwards (1974) Joey Porter (2002) Jack Butler (1953) Dewayne Washington (11/22/1998 vs. Jacksonville) Joey Porter (2002) Jack Butler (1953) Dewayne Washington (11/22/1998 vs. Jacksonville) Joey Porter (9/15/2002 vs. Oakland) Jim Bradshaw (10/24/1965 at Philadelphia) Minkah Fitzpatrick (11/3/2019 vs. Indianapolis) Lawrence Timmons (11/30/2008 at New England) Slen Edwards (9/30/1973 at Hoston Oilers) John Rowser (12/15/1973 at San Francisco) Mike Wagner (11/2/1975 at Cincinnati) Keyaron Fox (10/25/2009 vs. Minnesota) Brett Keise (19/26/2010 at Tampa Bay) Dwayne Woodruff (10/16/1983 vs. Cleveland) ouchdowns on Interceptions  William Gay (2007-11, 13-17) Rod Woodson (1987-96) Chad Scott (1997-04) Jack Butler (1951-59) Troy Polamalu (2003-14) Deshea Townsend (1998-09) Carnell Lake (1989-98)	244 200 188 177 178 166 166 166 167 188 188 188 188 187 79 188 188 188 188 188 188 188 188 188 18
Seasol 1. 2. 3. 4. 5. 6. 7. 8. 10. Game 1. 2. 3. 4. 5. 6. 7. 8. 10. Career 1. 2. 3. 4. 5. 6. 7. 8. 9. 10. Most I. 2. 3. 4. 3. 3. 3. 3. 3. 3. 3. 3. 3. 3. 3. 3. 3.	Bill Dudley (1946) Chad Scott (2001) Chad Scott (2001) Glen Edwards (1973) Tony Compagno (1948) Dewayne Washington (1998) Jack Butler (1952) Tony Compagno (1947) Glen Edwards (1974) Joey Porter (2002) Jack Butler (1953)  Dewayne Washington (11/22/1998 vs. Jacksonville) Joey Porter (9/15/2002 vs. Oakland) Joey Porter (9/15/2002 vs. Oakland) Jim Bradshaw (10/24/1965 at Philadelphia) Minkah Fitzpatrick (11/3/2019 vs. Indianapolis) Lawrence Timmons (11/30/2008 at New England) Glen Edwards (9/30/1973 at Houston Oilers) John Rowser (12/15/1973 at San Francisco) Mike Wägner (11/2/1975 at Cincinnati) Keyaron Fox (10/25/2009 vs. Minnesota) Brett Keisel (9/26/2010 at Tampa Bay) Dwayne Woodruff (10/16/1983 vs. Cleveland)  uuchdowns on Interceptions  'William Gay (2007-11, 13-17) Rod Woodson (1987-96) Chad Scott (1997-04) Jack Butler (1951-59) Troy Polamalu (2003-14) Deshea Townsend (1998-98) Troy Polamalu (2003-14) Deshea Townsend (1998-98) Dwayne Woodruff (1979-55, 1987-90)	244 200 188 177 173 166 116 166 155 155 155 155 167 147 100 199 188 188 188 187 75 155 155 155 155 155 155 155 155 155
Seasoi 1. 2. 3. 4. 5. 6. 7. 8. 10. Game 1. 2. 3. 4. 5. 6. 7. 8. 9. 10.  Most I Career 1. 3.	Bill Dudley (1946) Chad Scott (2001) Glen Edwards (1973) Tony Compagno (1948) Dewayne Washington (1998) Jack Butler (1952) Tony Compagno (1947) Glen Edwards (1974) Joey Porter (2002) Jack Butler (1953) Dewayne Washington (11/22/1998 vs. Jacksonville) Joey Porter (2002) Jack Butler (1953) Dewayne Washington (11/22/1998 vs. Jacksonville) Joey Porter (9/15/2002 vs. Oakland) Jim Bradshaw (10/24/1965 at Philadelphia) Minkah Fitzpatrick (11/3/2019 vs. Indianapolis) Lawrence Timmons (11/30/2008 at New England) Glen Edwards (9/30/1973 at Houston Oilers) John Rowser (12/15/1973 at San Francisco) Mike Wagner (11/2/1975 at Cincinnati) Keyaron Fox (10/25/2009 vs. Minnesota) Brett Keise (19/26/2010 at Tampa Bay) Dwayne Woodruff (10/16/1983 vs. Cleveland) ouchdowns on Interceptions  William Gay (2007-11, 13-17) Rod Woodson (1987-96) Chad Scott (1997-04) Jack Butler (1951-59) Troy Polamalu (2003-14) Deshea Townsend (1998-09) Carnell Lake (1989-98) Dwayne Woodruff (1979-95, 1987-90) Tony Compagno (1946-48) Minkah Fitzpatrick (2019-20)	244 200 188 177 177 186 186 187 187 187 187 187 187 187 187 187 187
Seasoi 1. 2. 3. 4. 5. 6. 7. 8. 10. Game 1. 2. 3. 4. 5. 6. 7. 8. 9. 10.  Most I Career 1. 3.	Bill Dudley (1946) Chad Scott (2001) Glen Edwards (1973) Tony Compagno (1948) Dewayne Washington (1998) Jack Butler (1952) Tony Compagno (1947) Glen Edwards (1974) Joey Porter (2002) Jack Butler (1953) Dewayne Washington (11/22/1998 vs. Jacksonville) Joey Porter (915/2002 vs. Oakland) Jim Bradshaw (10/24/1965 at Philadelphia) Minkah Fitzpatrick (11/3/2019 vs. Indianapolis) Lawrence Timmons (11/30/2008 at New England) Silen Edwards (1974) Glen Edwards (1973) Solve (17/5/1975 at San Francisco) Mike Wagner (11/21/1975 at Cincinnati) Keyaron Fox (10/25/2009 vs. Minnesota) Brett Keisel (9/26/2010 at Tampa Bay) Dwayne Woodruff (10/16/1983 vs. Cleveland) Ouchdowns on Interceptions  William Gay (2007-11, 13-17) Rod Woodson (1987-96) Chad Scott (1997-04) Jack Butler (1951-59) Troy Polamalu (2003-14) Deshea Townsend (1998-09) Carnell Lake (1989-98) Dwayne Woodpuff (1979-55, 1987-90) Tony Compagno (1946-48) Minkah Fitzpatrick (2001-90)	244 200 188 1777 1771 166 166 166 167 1771 167 1771 167 1771
Seasoi 1. 2. 3. 4. 5. 6. 7. 8. 10. Game 1. 2. 3. 4. 5. 6. 7. 8. 9. 10.  Most I Career 1. 3.	Bill Dudley (1946) Chad Scott (2001) Glen Edwards (1973) Tony Compagno (1948) Dewayne Washington (1998) Jack Butler (1952) Tony Compagno (1947) Glen Edwards (1974) Joey Porter (2002) Jack Butler (1953) Dewayne Washington (11/22/1998 vs. Jacksonville) Joey Porter (2002) Jack Butler (1953) Dewayne Washington (11/22/1998 vs. Jacksonville) Joey Porter (9/15/2002 vs. Oakland) Jim Bradshaw (10/24/1965 at Philadelphia) Minkah Fitzpatrick (11/3/2019 vs. Indianapolis) Lawrence Timmons (11/30/2008 at New England) Glen Edwards (9/30/1973 at Houston Oilers) John Rowser (12/15/1973 at San Francisco) Mike Wagner (11/2/1975 at Cincinnati) Keyaron Fox (10/25/2009 vs. Minnesota) Brett Keise (19/26/2010 at Tampa Bay) Dwayne Woodruff (10/16/1983 vs. Cleveland) ouchdowns on Interceptions  William Gay (2007-11, 13-17) Rod Woodson (1987-96) Chad Scott (1997-04) Jack Butler (1951-59) Troy Polamalu (2003-14) Deshea Townsend (1998-09) Carnell Lake (1989-98) Dwayne Woodruff (1979-95, 1987-90) Tony Compagno (1946-48) Minkah Fitzpatrick (2019-20)	244 200 188 187 177 177 177 186 186 187 187 187 187 187 187 187 187 187 187
Seasoi 1. 2. 3. 4. 5. 6. 7. 8. 10. Game 1. 2. 3. 4. 5. 6. 7. 8. 9. 10.  Most I Career 1. 3.	Bill Dudley (1946) Chad Scott (2001) Glen Edwards (1973) Tony Compagno (1948) Dewayne Washington (1998) Jack Butler (1952) Tony Compagno (1947) Glen Edwards (1974) Joey Porter (2002) Jack Butler (1953) Dewayne Washington (11/22/1998 vs. Jacksonville) Joey Porter (9/15/2002 vs. Oakland) Jim Bradshaw (10/24/1965 at Philadelphia) Minkah Fitzpatrick (11/3/2019 vs. Indianapolis) Lawrence Timmons (11/30/2008 at New England) John Rowser (12/15/1973 at San Francisco) Mike Wagner (11/21/1975 at Cincinnati) Keyaron Fox (10/25/2009 vs. Minesota) Brett Keisel (9/26/2010 at Tampa Bay) Dwayne Woodruff (10/16/1983 vs. Cleveland) Ouchdowns on Interceptions  William Gay (2007-11, 13-17) Rod Woodson (1987-96) Chad Scott (1997-04) Jack Butler (1951-59) Troy Polamalu (2003-14) Deshea Townsend (1988-99) Carnell Lake (1989-98) Dwayne Woodruff (10/99-95, 1987-90) Trony Compagno (1946-48) Minkah Fitzpatrick (2019-20) Tyrone Carter (2004-09) Dewayne Washington (1998-00)	244 20-188 188 188 188 188 188 189 189 189 189
Seasoi 1. 2. 3. 4. 5. 6. 7. 8. 10. Game 1. 2. 3. 4. 5. 6. 7. 8. 9. 10.  Most I Career 1. 3.	Bill Dudley (1946) Chad Scott (2001) Glen Edwards (1973) Tony Compagno (1948) Dewayne Washington (1998) Jack Butler (1952) Tony Compagno (1947) Glen Edwards (1974) Joey Porter (2002) Jack Butler (1953) Dewayne Washington (11/22/1998 vs. Jacksonville) Joey Porter (9/15/2002 vs. Oakland) Jim Bradshaw (10/24/1965 at Philadelphia) Minkah Fitzpatrick (11/3/2019 vs. Indianapolis) Lawrence Timmons (11/30/2008 at New England) John Rowser (12/15/1973 at San Francisco) Mike Wagner (11/21/975 at Cincinnati) Keyaron Fox (10/25/2009 vs. Minnesota) Brett Keisel (9/26/2010 at Tampa Bay) Dwayne Woodruff (10/16/1983 vs. Cleveland) Duckdowns on Interceptions  William Gay (2007-11, 13-17) Rod Woodson (1987-96) Chad Scott (1997-04) Jack Butler (1951-59) Troy Polamalu (2003-14) Deshea Townsend (1998-09) Carnell Lake (1988-98) Dwayne Woodruff (10/1979-85, 1987-90) Tony Compagno (1946-48) Minkah Fitzpatrick (2019-20) Tyrone Carter (2004-09) Dewayne Washington (1998-03) Bryan Hinkle (1982-93) Mike Merriveather (1982-87)	244 20-20-188
Seasoi 1. 2. 3. 4. 5. 6. 7. 8. 10. Game 1. 2. 3. 4. 5. 6. 7. 8. 9. 10.  Most I Career 1. 3.	Bill Dudley (1946) Chad Scott (2001) Glen Edwards (1973) Tony Compagno (1948) Dewayne Washington (1998) Jack Butler (1952) Tony Compagno (1947) Glen Edwards (1974) Glen Edwards (1974) Joey Porter (2002) Jack Butler (1953) Dewayne Washington (11/22/1998 vs. Jacksonville) Joey Porter (9/15/2002 vs. Oakland) Jim Bradshaw (10/24/1965 at Philadelphia) Minkah Fitzpatrick (11/3/2019 vs. Indianapolis) Lawrence Timmons (11/30/2008 at New England) Glen Edwards (9/30/1973 at Houston Oilers) John Rowser (12/15/1973 at San Francisco) Mike Wagner (11/2/1975 at Cincinnati) Keyaron Fox (10/25/2009 vs. Minnesota) Brett Keisel (9/26/2010 at Tampa Bay) Dwayne Woodmuff (10/16/1983 vs. Cleveland) ouchdowns on Interceptions  William Gay (2007-11, 13-17) Rod Woodson (1987-96) Chad Scott (1997-04) Jack Butler (1997-04) Jack Butler (1997-09) Deshea Townsend (1998-09) Carnell Lake (1989-98) Dwayne Woodmuff (1974-87) Tony Compagno (1998-09) Tony Compagno (1998-09) Dewayne Washington (1998-03) Bryan Hinkle (1982-93) Mike Merriweather (1982-87) Donnie Shell (1974-87)	244 20-20-188
Seasoi 1. 2. 3. 4. 5. 6. 7. 8. 10. Game 1. 2. 3. 4. 5. 6. 7. 8. 9. 10.  Most I Career 1. 3.	Bill Dudley (1946) Chad Scott (2001) Glen Edwards (1973) Tony Compagno (1948) Dewayne Washington (1998) Jack Butler (1952) Tony Compagno (1947) Glen Edwards (1974) Joey Porter (2002) Jack Butler (1953) Dewayne Washington (11/22/1998 vs. Jacksonville) Joey Porter (915/2002 vs. Oakland) Jim Bradshaw (10/24/1965 at Philadelphia) Minkah Fitzpatrick (11/3/2019 vs. Indianapolis) Lawrence Timmons (11/30/2008 at New England) Jim Bradshaw (10/24/1965 at Philadelphia) Minkah Fitzpatrick (11/3/2019 vs. Indianapolis) Lawrence Timmons (11/30/2008 at New England) John Rowser (12/15/1973 at San Francisco) Mike Wagner (11/21/975 at Cincinnati) Keyaron Fox (10/25/2009 vs. Minnesota) Brett Keisel (9/26/2010 at Tampa Bay) Dwayne Woodruff (10/16/1983 vs. Cleveland) Ouchdowns on Interceptions (William Gay (2007-11, 13-17) Rod Woodson (1987-96) Chad Scott (1997-04) Jack Butler (1951-59) Troy Polamalu (2003-14) Deshea Townsend (1998-09) Carnell Lake (1989-98) Dwayne Woodruff (1979-85, 1987-90) Tony Compagno (1946-48) Minkah Fitzpatrick (2019-20) Tyrone Carter (2004-09) Dewayne Washington (1998-03) Bryan Hinklet (1982-93) Mike Merriweather (1982-87) Donnie Shell (1974-487) Sam Washington (1982-85)	244 20-20-188
Seasoi 1. 2. 3. 4. 5. 6. 7. 8. 10. Game 1. 2. 3. 4. 5. 6. 7. 8. 9. 10.  Most I Career 1. 3.	Bill Dudley (1946) Chad Scott (2001) Glen Edwards (1973) Tony Compagno (1948) Dewayne Washington (1998) Jack Butler (1952) Tony Compagno (1947) Glen Edwards (1974) Glen Edwards (1974) Joey Porter (2002) Jack Butler (1953) Dewayne Washington (11/22/1998 vs. Jacksonville) Joey Porter (9/15/2002 vs. Oakland) Jim Bradshaw (10/24/1965 at Philadelphia) Minkah Fitzpatrick (11/3/2019 vs. Indianapolis) Lawrence Timmons (11/30/2008 at New England) Glen Edwards (9/30/1973 at Houston Oilers) John Rowser (12/15/1973 at San Francisco) Mike Wagner (11/2/1975 at Cincinnati) Keyaron Fox (10/25/2009 vs. Minnesota) Brett Keisel (9/26/2010 at Tampa Bay) Dwayne Woodmuff (10/16/1983 vs. Cleveland) ouchdowns on Interceptions  William Gay (2007-11, 13-17) Rod Woodson (1987-96) Chad Scott (1997-04) Jack Butler (1997-04) Jack Butler (1997-09) Deshea Townsend (1998-09) Carnell Lake (1989-98) Dwayne Woodmuff (1974-87) Tony Compagno (1998-09) Tony Compagno (1998-09) Dewayne Washington (1998-03) Bryan Hinkle (1982-93) Mike Merriweather (1982-87) Donnie Shell (1974-87)	244 20-20-188

Mel Blount (1970-83) Jack Butler (1951-59) Donnie Shell (1974-87) Rod Woodson (1987-96)

	John Rowser (1970-73)	
	Marv Woodson (1964-69)	
	Jim Bradshaw (1963-67)	
Seas		
1.	William Gay (2014)	
2.	Chad Scott (2001)	
	Dewayne Washington (1998)	
	Rod Woodson (1994)	
	Sam Washington (1984) Jack Butler (1954)	
	Tony Compagno (1947)	
amo	Tony Compagno (1947)	
	Dewayne Washington (11/22/98 vs. Jacksonville; 78, 52)	
	Many, last time by Joe Haden (12/2/20 vs. Baltimore)	
lost		
	Mel Blount (1975)	
	Sam Washington (1984)	
	Troy Polamalu (2008)	
	19 times, last time by Minkah Fitzpatrick (2019)	
onge	est Interception Returns	
	Martin Kottler (9/27/33 vs. Chicago Cardinals)	91
	Minkah Fitzpatrick (11/3/19 vs. Indianapolis)	91
	Jack Hinkle (10/9/43 vs. N.Y. Giants)	ç
	Lawrence Timmons (11/30/08 at New England)	8
	Glen Edwards (9/30/73 at Houston)	8
	Joey Porter (9/15/02 vs. Oakland)	8
	Keyaron Fox (10/25/09 vs. Minnesota)	8:
	Jim Bradshaw (10/24/65 at Philadelphia)	8:
0.	Tony Compagno (11/7/48 vs. Green Bay) Russ Craft (10/17/54 vs. Cleveland)	8:
0.	Nuss Graff (10/17/34 vs. Gleverallu)	
STI	EELERS All-Time Sacks	
· ·		
lost	Quarterback Sacks	
are		00
	James Harrison (2002, 2004-12, 2014-17)	80 77
	Jason Gildon (1994-03)	
	L.C. Greenwood (1969-81)	73
	T.J. Watt (2017-21)	72 68
	Cameron Heyward (2011-21) Joe Greene (1969-81)	66
	Joey Porter (1999-06)	60
	Keith Willis (1982-87,89-91)	59
	LaMarr Woodley (2007-13)	57
0.	Greg Lloyd (1988-97)	53
eas		
	T.J. Watt (2021)	22
	James Harrison (2008)	16
	T.J. Watt (2020)	15
	Mike Merriweather (1984)	15
	T.J. Watt (2019)	14
	Kevin Greene (1994)	14
	Keith Willis (1983)	14
	LaMarr Woodley (2009)	13
0.	Jason Gildon (2000)	13 13
U.	T.J. Watt (2018) Chad Brown (1996)	13
ame	•	
	Joe Greene (12/10/72 at Houston)	5
	Chad Brown (10/13/96 vs. Cincinnati)	4
	L.C. Greenwood (11/25/79 vs. Cleveland)	4
	T.J. Watt (1/3/22 vs. Cleveland)	4
	Joey Porter (10/14/01 at Tampa Bay)	4
	Jerrol Williams (12/22/91 vs. Cleveland)	4
	Edmund Nelson (9/16/84 vs. L.A. Rams)	4
	T.J. Watt (12/5/21 vs. Baltimore)	3
	James Harrison (11/5/07 vs. Baltimore) Keith Willis (10/23/83 at Seattle)	3
lost	Consecutive Games with at Least a Half-Sack	ŭ
	LaMarr Woodley (2009-10)	1
	T.J. Watt (2019)	
	Greg Lloyd (1994)	
	Joe Greene (1974)	
	Ernie Holmes (1974)	
	T.J. Watt (2020-21)	
	Jason Gildon (1998)	
	Chad Brown (1994)	
	Kevin Greene (1993)	
	Keith Willis (1983)	

# STEELERS All-Time Fumble Recoveries

JII	LLLING All Hille Fullible Recoveries	
	umble Recoveries	
Caree		
1.	Ernie Stautner (1950-63)	23
2.	Jack Ham (1971-82)	21
3.	Donnie Shell (1974-87)	19
4.	John Reger (1955-63)	17
	Jack Lambert (1974-84)	17
6.	Joe Greene (1969-81)	16
7.	Carnell Lake (1989-98)	15
	Greg Lloyd (1988-97)	15
9.	Robin Cole (1977-87)	14
	L.C. Greenwood (1969-81)	14
	George Tarasovic (1952-63)	14
Seaso	-	
1.	Jack Lambert (1976)	8
2.	Carnell Lake (1989)	5
	Donnie Shell (1978)	5
	Joe Greene (1978)	5
	L.C. Greenwood (1971)	5 5
	Gary Glick (1957)	5
	John Reger (1957)	5
	John Reger (1955)	5
9.	15 times, last time by T.J. Watt (2019) and Devin Bush (2019)	4
Game		
1.	Devin Bush (9/22/2019 at San Francisco)	2
	Ryan Clark (11/12/2006 vs. New Orleans)	2
	Donald Evans (9/13/1992 vs. N.Y. Jets)	2 2 2 2 2
	James Farrior (9/26/2004 at Miami)	2
	Lee Flowers (12/03/2000 vs. Oakland)	2
	Larry Foote (10/7/2012 vs. Philadelphia)	2
	Kevin Greene (10/3/1994 vs. Houston Oilers)	2
	Levon Kirkland (9/24/1995 vs. Minnesota)	2
	Chris Oldham (11/26/1998 at Detroit)	2
	Darren Perry (11/5/1995 at Chicago)	2
	Troy Polamalu (11/6/2005 at Green Bay)	2
	Kimo von Oelhoffen (11/18/2001 vs. Jacksonville)	2

211	ELLERS Forced fumbles (since 1994)	
Force	d Fumbles (since 1994)	
Care		
1.	James Harrison (2002-12, 2014-17)	32
2.	Greg Lloyd (1988-97)	*30
3.	T.J. Watt (2017-21)	22
4.	Jason Gildon (1994-2003)	18
	Joey Porter (1999-2006)	18
6.	Levon Kirkland (1992-2000)	14
7.	Troy Polamalu (2003-14)	13
8.	James Farrior (2002-11)	12
10	Lawrence Timmons (2007-16)	12
10.	Carnell Lake (1989-98)	*11
Seas	omplete Data (stat was not tracked during some included years)	
1.	T.J. Watt (2019)	8
2.	James Harrison (2008)	7
3.	James Harrison (2010)	(
	James Harrison (2007)	(
	Greg Lloyd (1991)	- (
	Greg Lloyd (1995)	(
	T.J. Watt (2018)	(
8.	James Harrison (2009)	
	Greg Lloyd (1994)	
	Greg Lloyd (1993)	
	Greg Lloyd (1992)	
	Troy Polamalu (2013)	
	T.J. Watt (2021)	
Game		
1.	James Farrior (10/17/2004 at Dallas)	
2.	Cortez Allen (12/30/2012 vs. Cleveland)	- 3
	Jason Gildon (11/26/2000 at Cincinnati)	
	Kevin Greene (9/27/1993 at Atlanta)	- 3
	Clark Haggans (9/25/2005 vs. New England)	- 1
	Clark Haggans (9/12/2004 vs. Oakland)	- 3
	Casey Hampton (12/23/2002 at Tampa Bay)	- 3
	James Harrison (9/19/2010 at Tennessee)	- 3
	James Harrison (11/30/2008 at New England)	- 1
	James Harrison (11/5/2007 vs. Baltimore)	- 3
	James Harrison (11/11/2007 vs. Cleveland)	- 3
	Levon Kirkland (1/2/1994 vs. Cleveland)	- 3
	Levon Kirkland (12/26/1999 vs. Carolina)	
	Greg Lloyd (10/10/1993 vs. San Diego)	3
	Greg Lloyd (1/2/1994 vs. Cleveland)	2
	Chris Oldham (10/5/1997 at Baltimore)	
	Darren Perry (12/22/1996 at Carolina)	
	Troy Polamalu (11/24/2013 at Cleveland)	- 1

Joey Porter (10/31/2004 vs. New England)	2
Ryan Shazier (9/24/2017 at Chicago)	2
Lawrence Timmons (10/18/2009 vs. Cleveland)	2
Stephon Tuitt (10/2/2016 vs. Kansas City)	2
T.J. Watt (10/28/2019 vs. Miami)	2
T.J. Watt (11/18/2018 at Jacksonville)	2
T.J. Watt (12/30/2018 vs. Cincinnati)	2

			7 (1007, 1000)
STEELERS Games	s Won	Season Most Points After Touchdown	7 (1987; 1983)
Games Won		Game Season	9 (11/30/52 vs. N.Y. Giants) 50 (1979)
Season	15 (2004)	Most Points After Touchdown Allo	
Most Consecutive Most Consecutive (One S	16 (2004-05) leason) 14 (2004)	<b>Game</b> 7 (9/8/91 at Bu <b>Season</b>	ffalo; 11/23/69 at Minnesota; 10/30/66 at Dallas) 49 (1969; 1968; 1965)
STEELERS Scoring	<b>d</b>	Most Field Goals Game 6 (3 times	s, the last time 12/18/16 at Cincinnati 12/11/02 at Jacksonville; 10/23/88 vs. Denver)
Most Points		Season	36 (2021)
Game	63 (11/30/52 vs. N.Y. Giants)	Most Field Goals Allowed Game	7 (9/24/67 vs. St. Louis Cardinals)
Season	436 (2014)	Season	34 (2021)
Most Points Allowed	FF (11/2/12 -+ N FI I)		
Game Season	55 (11/3/13 at New England) 421 (1988)	STEELERS First Down	20
Fewest Points	(	SIEEFERS LIIST DOMI	15
Game	0 (many times, last time 11/26/06 at Baltimore)	Most First Downs	
Season	51 (1934 - 12 games) 202 (1965 - 14 games)	Game	36 (twice, last time 11/30/14 vs. New Orleans)
	263 (1998 - 16 games)	Season	379 (2014)
	343 (2021 - 17 games)	Most First Downs by Opponent Game	35 (11/23/86 at Cleveland)
Fewest Points Allowed		Season	354 (2021)
Game Season	0 (many times, last time 12/24/11 vs. St. Louis) 117 (1946 - 11 games)	Most First Downs, Combined	
Genoui	138 (1976 - 14 games)	Game	60 (10/26/14; Pittsburgh 34 Indianapolis 26)
	195 (1978 - 16 games)	Season Most Rushing First Downs	695 (2018)
Most Points, Combined	398 (2021 - 17 games)	Game	21 (11/7/76 at Kansas City)
Game	98 (12/8/85, San Diego 54, Pittsburgh 44)	Season	163 (1976)
Season	804 (2014)	Most Rushing First Downs Allowe	
Fewest Points, Combined	0 (40 (00 (00 Piv I - 10 0) - 10 10)	Game Season	18 (11/9/69 vs. Chicago Bears) 251 (2018)
Game Season	0 (10/22/33, Pittsburgh 0, Cincinnati 0) 238 (1940 - 11 games)	Most Passing First Downs	,
	339 (1957 - 12 games)		25 (three times, last time 9/16/18 vs. Kansas City)
	480 (1976 - 14 games) 524 (1992 - 16 games)	Season Most Descind First Downs Allows	243 (2014)
	741 (2021 - 17 games)	Most Passing First Downs Allower Game	22 (twice, last time 9/24/18 at Tampa Bay)
Most Touchdowns	, ,	Season	231 (2015)
Game	9 (11/30/52 vs. N.Y. Giants)	Most First Downs by Penalties	7/10/10/14 10/11 13
Season Fewest Touchdowns	54 (2018)	Game Season	7 (12/18/16 at Cincinnati) 39 (2018)
Game	0 (many times, last time 9/8/19 at New England)	Most First Downs by Penalties by	
Season	6 (1940 - 11 games)	Game	9 (10/30/77 at Baltimore)
	25 (1965 - 14 games) 27 (1998 - 16 games)	Season	40 (1978)
	34 (2021 - 17 games)		
Most Touchdowns Allowed	0/10/0/05 0 - D: 11/00/41 0 D ->	STEELERS Total Net	Yards
Game Season	8 (12/8/85 vs. San Diego; 11/23/41 vs. Green Bay) 53 (1965)	Most Net Yards Gained	
<b>Fewest Touchdowns Allowed</b>		Game	683 (12/13/58 vs. Chicago Cardinals)
Game	0 (several times, last time 11/22/20 at Jacksonville)	Season	6,577 (2014)
Season	14 (1976 - 14 games) 21 (2008 - 16 games)	Fewest Net Yards Gained	F0 (0 (10 (00 · · · · 0) · · · l · · · l)
	43 (2021 - 17 games)	Game Season	53 (9/10/89 vs. Cleveland) 3,354 (1965 - 14 games)
Most Rushing Touchdowns			3,996 (1989 - 16 games)
Game Season	5 (9/20/81 vs. N.Y. Jets; 11/7/76 at Kansas City 33 (1976)	Most Not Youds Column by Onnon	6,139 (2021 - 17 games)
Fewest Rushing Touchdowns	33 (1970)	Most Net Yards Gained by Oppon Game	610 (11/3/13 at New England)
Game	0 (many times, last time 11/28/21 at Cincinnati)	Season	6,139 (2021)
Season	2 (1940 - 11 games)	Fewest Net Yards Gained by Oppo	
	7 (1968 - 14 games) 7 (2019 - 16 games)	Game Season	40 (9/12/99 at Cleveland) 3,074 (1974 - 14 games)
	10 (2021 - 17 games)	Season	3,795 (2008 - 16 games)
Most Rushing Touchdowns Al			6,139 (2021 - 17 games)
Game Season	6 (10/24/53 vs. Green Bay; 10/14/34 at Boston) 20 (1988; 1947)		
<b>Fewest Rushing Touchdowns</b>	Allowed	STEELERS Rushing	
Game	0 (many times, last time 10/10/21 vs. Denver Broncos)		
Season Most Passing Touchdowns	5 (2010; 2001; 1997; 1982; 1976)	Most Yards Gained Rushing Game	361 (10/7/79 at Cleveland)
Game	6 (twice, last time 11/21/14 vs. Baltimore)	Season	2,971 (1976)
Season	35 (2018, 2020)	Fewest Yards Gained Rushing	
Fewest Passing Touchdowns	0 (many times lost time 10/00/10 at Dali'	Game Season	-3 (11/9/52 vs. Detroit) 1,092 (1966 - 14 games)
Game Season	0 (many times, last time 12/29/19 at Baltimore) 0 (1945 - 10 games)	Season	1,383 (2013 - 16 games)
	10 (1989)		1,583 (2021 - 17 games)
Most Passing Touchdowns Al		Most Yards Gained Rushing by Op Game	oponents 426 (11/4/34 at Detroit)
Game Season	6 (9/8/91 vs. Buffalo; 8/16/18 vs. Kansas City) 34 (1962)	Season	2,193 (1954 - 12 games)
Fewest Passing Touchdowns			2,483 (2021 - 17 games)
Game	0 (many times, last time 11/14/21 vs. Detroit)	Fewest Yards Gained Rushing by Game	Opponents -33 (10/2/43 vs. Brooklyn)
Season Most Defensive Touchdowns	6 (1946)	Season	1,004 (2010 - 16 games)
Game	3 (10/10/83 vs. Cincinnati)		

Season	owed (Per Game) 62.8 (2010)	9.0 (9/4/94 vs. Dallas; 11/26/06 at Baltimore)  Season 52.0 (1983; 1969)*
Most Rushing Attempts		* Sacks did not become an official NFL stat until 1982.
Season	64 (10/10/64 at Cleveland)	
Game Fewest Rushing Attempts	653 (1976)	STEELERS Interceptions
Game	11 (three times, last time 11/18/18 at Jacksonville)	
Season	329 (1946 - 11 games)	Most Interceptions  Game 7 (10/13/74 at Kansas City; 11/30/52 vs. N.Y. Giants; 11/2/41 at
	345 (2018 - 16 games)	Game 7 (10/13/74 at Kansas City; 11/30/52 vs. N.Y. Giants; 11/2/41 at Washington)
Most Ducking Attompts by	411 (2021 - 17 games)	Season 37 (1973)
Most Rushing Attempts by Game	64 (11/18/51 vs. Washington; 10/18/36 at Chicago Bears)	Fewest Interceptions
Season	516 (1988)	Game 0 (last time 12/19/21 vs. Tennessee) Season 8 (2018)
<b>Fewest Rushing Attempts</b>		Most Interceptions by Opponents
Game Season	6 (10/31/04 vs. New England) 333 (2010)	Game 9 (12/12/65 vs. Philadelphia)
Jeason	333 (2010)	Season 35 (1965)
OTES: 500 0		Fewest Interceptions by Opponents  Game  O (last time 12/19/21 vs. Tennessee)
STEELERS Pass	ing	Season 9 (2010; 1994)
Most Net Yards Gained Pa	<u> </u>	Most Interception Return Yards
Game	522 (10/26/14 vs. Indianapolis)	Game 147 (10/17/54 vs. Cleveland)
Season	5,008 (2016)	Season 673 (1973)
Fewest Net Yards Gained		Fewest Interception Return Yards Game -3 (12/23/10 vs. Carolina; 10/13/85 at Dallas
Game	-16 (10/17/65 vs. St. Louis Cardinals)	Season 62 (1940)
Season	650 (1945 - 10 games) 650 (1941 - 11 games)	Most Interception Return Yards by Opponents
	1,666 (1976 - 14 games)	Game 172 (12/12/65 vs. Philadelphia)
	2,178 (1989 - 16 games)	Season 646 (1965)
Mact Not Varde Cainad D	3,778 (2021 - 17 games)	Fewest Interception Return Yards by Opponents Game -1 (12/27/15 at Baltimore)
Most Net Yards Gained Pa Game	422 (9/11/88 vs. Washington)	Season 29 (2014)
Season	4,350 (2015)	Most Touchdowns on Interceptions
Fewest Net Yards Gained		Game 2 (8 times, last time 12/12/10 vs. Cincinnati)
Game Season	-28 (12/7/58 at Washington) 1,466 (1974 - 14 games)	Season 5 (1987)
Season	2,394 (1978 - 14 games)	Most Touchdowns on Interceptions  Game 3 (9/29/68 vs. Baltimore; 12/12/65 vs. Philadelphia)
	3,656 (2021 - 17 games)	Season 6 (1965; 1964)
Most Passes Attempted	44 (44 (44 )	Most Touchdowns on Interceptions by Opponents
Game Season	66 (12/10/17 vs. Baltimore) 689 (2018)	Game 3 (9/29/68 vs. Baltimore; 12/12/65 vs. Philadelphia) Season 6 (1965; 1964)
Fewest Passes Attempted	355 (2515)	Jeason 0 (1903, 1904)
Game	0 (11/13/49 vs. Los Angeles; 11/16/41 vs. Brooklyn)	OTEFLEDO D. I.
Season	158 (1941 - 11 games)	STEELERS Punting
	277 (1976 - 14 games) 358 (2004 - 16 games)	Most Punts
	664 (2021 - 17 games)	Game 12 (10/15/00 vs. Cincinnati)
Most Passes Attempted by		Season 97 (1994)
Game Season	68 (12/30/01 at Cincinnati/OT) 625 (2015)	Fewest Punts Game 0 (3 times, last time 12/26/04 vs. Baltimore)
Fewest Passes Attempted		Season 33 (1945 - 10 games)
Game	8 (12/14/74 vs. Cincinnati; 12/1/57 at Philadelphia)	51 (1958 - 12 games)
Season	162 (1946 - 11 games) 339 (1974 - 14 games)	59 (1995 - 16 games) 77 (2021 - 17 games)
	442 (1978 - 16 games)	Most Punts by Opponents
	563 (2021 - 17 games)	Game 12 (9/9/18 at Cleveland)
Most Passes Attempted, (		Season 100 (1979)
Game	101 (12/10/17; Pittsburgh 66, Baltimore 35)	Fewest Punts by Opponents
Cassan		
Season Most Passos Completed	1,255 (2018)	Game 0 (9/17/89 at Cincinnati)
Season Most Passes Completed Game	1,255 (2018)	Game         0 (9/17/89 at Cincinnati)           Season         54 (1960; 1954)
<b>Most Passes Completed</b>		Game 0 (9/17/89 at Cincinnati)
Most Passes Completed Game Season Fewest Passes Completed	1,255 (2018) 44 (12/10/17 vs. Baltimore) 459 (2018)	Game         0 (9/17/89 at Cincinnati)           Season         54 (1960; 1954)           Highest Punting Average
Most Passes Completed Game Season Fewest Passes Completed Game	1,255 (2018)  44 (12/10/17 vs. Baltimore) 459 (2018)  0 (11/13/49 vs. L.A. Rams; 11/16/41 vs. Brooklyn)	Game         0 (9/17/89 at Cincinnati)           Season         54 (1960; 1954)           Highest Punting Average         58 (1960; 1964)           Season         47.0 (1961)           Highest Punting Average by Opponents         58 (2019)           Season         46.1 (2019)
Most Passes Completed Game Season Fewest Passes Completed	1,255 (2018) 44 (12/10/17 vs. Baltimore) 459 (2018)	Game 0 (9/17/89 at Cincinnati) Season 54 (1960; 1954) Highest Punting Average Season 47.0 (1961) Highest Punting Average by Opponents Season 46.1 (2019) Highest Net Punting Average
Most Passes Completed Game Season Fewest Passes Completed Game	1,255 (2018)  44 (12/10/17 vs. Baltimore) 459 (2018)  0 (11/13/49 vs. L.A. Rams; 11/16/41 vs. Brooklyn) 42 (1941 - 11 games) 140 (1973 - 14 games) 210 (1989 - 16 games)	Game         0 (9/17/89 at Cincinnati)           Season         54 (1960; 1954)           Highest Punting Average         47.0 (1961)           Highest Punting Average by Opponents         3           Season         46.1 (2019)           Highest Net Punting Average         40.9 (2019)
Most Passes Completed Game Season Fewest Passes Completed Game Season	1,255 (2018)  44 (12/10/17 vs. Baltimore) 459 (2018)  0 (11/13/49 vs. L.A. Rams; 11/16/41 vs. Brooklyn) 42 (1941 - 11 games) 140 (1973 - 14 games) 210 (1989 - 16 games) 425 (2021 - 17 games)	Game 0 (9/17/89 at Cincinnaty) Season 54 (1960; 1954) Highest Punting Average Season 47.0 (1961) Highest Punting Average by Opponents Season 46.1 (2019) Highest Net Punting Average Season 40.9 (2019) Highest Net Punting Average 40.9 (2019)
Most Passes Completed Game Season Fewest Passes Completed Game Season  Most Passes Completed b	1,255 (2018)  44 (12/10/17 vs. Baltimore) 459 (2018)  0 (11/13/49 vs. L.A. Rams; 11/16/41 vs. Brooklyn) 42 (1941 - 11 games) 140 (1973 - 14 games) 210 (1989 - 16 games) 425 (2021 - 17 games)	Game   0 (9/17/89 at Cincinnati)
Most Passes Completed Game Season Fewest Passes Completed Game Season	1,255 (2018)  44 (12/10/17 vs. Baltimore) 459 (2018)  0 (11/13/49 vs. L.A. Rams; 11/16/41 vs. Brooklyn) 42 (1941 - 11 games) 140 (1973 - 14 games) 210 (1989 - 16 games) 425 (2021 - 17 games)	Game 0 (9/17/89 at Cincinnaty) Season 54 (1960; 1954) Highest Punting Average Season 47.0 (1961) Highest Punting Average by Opponents Season 46.1 (2019) Highest Net Punting Average Season 40.9 (2019) Highest Net Punting Average by Opponents Season 41.8 (2017)
Most Passes Completed Game Season Fewest Passes Completed Game Season  Most Passes Completed b Game Season Fewest Passes Completed b	1,255 (2018)  44 (12/10/17 vs. Baltimore) 459 (2018)  0 (11/13/49 vs. L.A. Rams; 11/16/41 vs. Brooklyn) 42 (1941 - 11 games) 140 (1973 - 14 games) 210 (1989 - 16 games) 425 (2021 - 17 games)  y Opponents 43 (9/15/02 vs. Oakland) 402 (2015)	Game 0 (9/17/89 at Cincinnaty) Season 54 (1960; 1954) Highest Punting Average Season 47.0 (1961) Highest Punting Average by Opponents Season 46.1 (2019) Highest Net Punting Average Season 40.9 (2019) Highest Net Punting Average 40.9 (2019)
Most Passes Completed Game Season Fewest Passes Completed Game Season Most Passes Completed b Game Season Fewest Passes Completed Game Game Game Game Game Game	1,255 (2018)  44 (12/10/17 vs. Baltimore) 459 (2018)  0 (11/13/49 vs. L.A. Rams; 11/16/41 vs. Brooklyn) 42 (1941 - 11 games) 140 (1973 - 14 games) 210 (1989 - 16 games) 425 (2021 - 17 games)  y Opponents 43 (9/15/02 vs. Oakland) 402 (2015)  by Opponents 3 (several times; last time 12/8/02 vs. Houston)	Game 0 (9/17/89 at Cincinnaty) Season 54 (1960; 1954) Highest Punting Average Season 47.0 (1961) Highest Punting Average by Opponents Season 46.1 (2019) Highest Net Punting Average Season 40.9 (2019) Highest Net Punting Average by Opponents Season 41.8 (2017)
Most Passes Completed Game Season Fewest Passes Completed Game Season  Most Passes Completed b Game Season Fewest Passes Completed b	1,255 (2018)  44 (12/10/17 vs. Baltimore) 459 (2018)  0 (11/13/49 vs. L.A. Rams; 11/16/41 vs. Brooklyn) 42 (1941 - 11 games) 140 (1973 - 14 games) 210 (1989 - 16 games) 425 (2021 - 17 games)  y Opponents 43 (9/15/02 vs. Oakland) 402 (2015)  by Opponents 3 (several times; last time 12/8/02 vs. Houston) 65 (1946 - 11 games) 147 (1974 - 14 games)	Game 0 (9/17/89 at Cincinnaty) Season 54 (1960; 1954) Highest Punting Average Season 47.0 (1961) Highest Punting Average by Opponents Season 46.1 (2019) Highest Net Punting Average Season 40.9 (2019) Highest Net Punting Average by Opponents Season 41.8 (2017)  STEELERS Punt Returns  Most Punt Returns Game 10 (12/16/79 vs. Buffalo)
Most Passes Completed Game Season Fewest Passes Completed Game Season Most Passes Completed b Game Season Fewest Passes Completed Game Game Game Game Game Game Game Game	1,255 (2018)  44 (12/10/17 vs. Baltimore) 459 (2018)  0 (11/13/49 vs. L.A. Rams; 11/16/41 vs. Brooklyn) 42 (1941 - 11 games) 140 (1973 - 14 games) 210 (1989 - 16 games) 425 (2021 - 17 games) 402 (2017 games) 402 (2015)  by Opponents 3 (several times; last time 12/8/02 vs. Houston) 65 (1946 - 11 games) 147 (1974 - 14 games) 221 (1978 - 16 games)	Game 0 (9/17/89 at Cincinnaty) Season 54 (1960; 1954) Highest Punting Average Season 47.0 (1961) Highest Punting Average by Opponents Season 46.1 (2019) Highest Net Punting Average Season 40.9 (2019) Highest Net Punting Average by Opponents Season 41.8 (2017)  STEELERS Punt Returns Most Punt Returns Game 10 (12/16/79 vs. Buffalo) Season 71 (1976)
Most Passes Completed Game Season Fewest Passes Completed Game Season Most Passes Completed b Game Season Fewest Passes Completed Game	1,255 (2018)  44 (12/10/17 vs. Baltimore) 459 (2018)  0 (11/13/49 vs. L.A. Rams; 11/16/41 vs. Brooklyn) 42 (1941 - 11 games) 140 (1973 - 14 games) 210 (1989 - 16 games) 425 (2021 - 17 games)  y Opponents 43 (9/15/02 vs. Oakland) 402 (2015)  by Opponents 3 (several times; last time 12/8/02 vs. Houston) 65 (1946 - 11 games) 147 (1974 - 14 games)	Game 0 (9/17/89 at Cincinnat) Season 54 (1960; 1954) Highest Punting Average Season 47.0 (1961) Highest Punting Average by Opponents Season 46.1 (2019) Highest Net Punting Average by Opponents Season 40.9 (2019) Highest Net Punting Average by Opponents Season 41.8 (2017)  STEELERS Punt Returns Most Punt Returns Game 10 (12/16/79 vs. Buffalo) Season 71 (1976) Most Punt Returns by Opponents
Most Passes Completed Game Season Fewest Passes Completed Game Season  Most Passes Completed b Game Season Fewest Passes Completed b Game Season	1,255 (2018)  44 (12/10/17 vs. Baltimore) 459 (2018)  0 (11/13/49 vs. L.A. Rams; 11/16/41 vs. Brooklyn) 42 (1941 - 11 games) 140 (1973 - 14 games) 210 (1989 - 16 games) 425 (2021 - 17 games)  y Opponents 43 (9/15/02 vs. Oakland) 402 (2015)  by Opponents 3 (several times; last time 12/8/02 vs. Houston) 65 (1946 - 11 games) 147 (1974 - 14 games) 221 (1978 - 16 games) 355 (2021 - 17 games)	Game 0 (9/17/89 at Cincinnaty) Season 54 (1960; 1954) Highest Punting Average Season 47.0 (1961) Highest Punting Average by Opponents Season 46.1 (2019) Highest Net Punting Average Season 40.9 (2019) Highest Net Punting Average by Opponents Season 40.9 (2017)  STEELERS Punt Returns  Most Punt Returns Game 10 (12/16/79 vs. Buffalo) Season 771 (1976) Most Punt Returns by Opponents Game 10 (12/5/93 vs. New England)
Most Passes Completed Game Season Fewest Passes Completed Game Season Most Passes Completed b Game Season Game Season Game Season	1,255 (2018)  44 (12/10/17 vs. Baltimore) 459 (2018)  0 (11/13/49 vs. L.A. Rams; 11/16/41 vs. Brooklyn) 42 (1941 - 11 games) 140 (1973 - 14 games) 210 (1989 - 16 games) 425 (2021 - 17 games)  y Opponents 43 (9/15/02 vs. Oakland) 402 (2015)  by Opponents 3 (several times; last time 12/8/02 vs. Houston) 65 (1946 - 11 games) 147 (1974 - 14 games) 221 (1978 - 16 games) 355 (2021 - 17 games)	Game 0 (9/17/89 at Cincinnaty) Season 54 (1960; 1954) Highest Punting Average Season 47.0 (1961) Highest Punting Average by Opponents Season 46.1 (2019) Highest Net Punting Average Season 40.9 (2019) Highest Net Punting Average by Opponents Season 40.9 (2017)  STEELERS Punt Returns  Most Punt Returns Game 10 (12/16/79 vs. Buffalo) Season 771 (1976) Most Punt Returns by Opponents Game 10 (12/5/93 vs. New England)
Most Passes Completed Game Season Fewest Passes Completed Game Season  Most Passes Completed b Game Season Fewest Passes Completed Game Season Fewest Passes Completed Game Season	1,255 (2018)  44 (12/10/17 vs. Baltimore) 459 (2018)  0 (11/13/49 vs. L.A. Rams; 11/16/41 vs. Brooklyn) 42 (1941 - 11 games) 140 (1973 - 14 games) 210 (1989 - 16 games) 425 (2021 - 17 games)  y Opponents 43 (9/15/02 vs. Oakland) 402 (2015)  by Opponents 3 (several times; last time 12/8/02 vs. Houston) 65 (1946 - 11 games) 147 (1974 - 14 games) 221 (1978 - 16 games) 355 (2021 - 17 games)	Game 0 (9/17/89 at Cincinnati) Season 54 (1960; 1954) Highest Punting Average Season 47.0 (1961) Highest Punting Average by Opponents Season 46.1 (2019) Highest Net Punting Average Season 40.9 (2019) Highest Net Punting Average Season 40.9 (2017)  STEELERS Punt Returns  Most Punt Returns Game 10 (12/16/79 vs. Buffalo) Season 71 (1976) Most Punt Returns by Opponents Game 10 (12/5/93 vs. New England) Season 51 (1970) Most Yardage by Punt Returns Game 178 (11/29/42 vs. Brooklyn)
Most Passes Completed Game Season Fewest Passes Completed Game Season  Most Passes Completed b Game Season Fewest Passes Completed Game Season Fewest Passes Completed Game Season STEELERS Sack Most Sacks	1,255 (2018)  44 (12/10/17 vs. Baltimore) 459 (2018)  0 (11/13/49 vs. L.A. Rams; 11/16/41 vs. Brooklyn) 42 (1941 - 11 games) 140 (1973 - 14 games) 210 (1989 - 16 games) 425 (2021 - 17 games)  y Opponents  43 (9/15/02 vs. Oakland) 402 (2015)  by Opponents  3 (several times; last time 12/8/02 vs. Houston) 65 (1946 - 11 games) 147 (1974 - 14 games) 221 (1978 - 16 games) 355 (2021 - 17 games)	Game 0 (9/17/89 at Cincinnati) Season 54 (1960; 1954) Highest Punting Average Season 47.0 (1961) Highest Punting Average by Opponents Season 46.1 (2019) Highest Net Punting Average by Opponents Season 40.9 (2019) Highest Net Punting Average by Opponents Season 41.8 (2017)  STEELERS Punt Returns  Most Punt Returns Game 10 (12/16/79 vs. Burfalo) Season 771 (1976) Most Punt Returns 10 (12/5/93 vs. New England) Season 51 (1970) Most Yardage by Punt Returns Game 178 (11/29/42 vs. Brooklyn) Season 774 (1974)
Most Passes Completed Game Season Fewest Passes Completed Game Season Most Passes Completed b Game Season Fewest Passes Completed Game Season Fewest Passes Completed Game Season STEELERS Sack Most Sacks Game	1,255 (2018)  44 (12/10/17 vs. Baltimore) 459 (2018)  0 (11/13/49 vs. L.A. Rams; 11/16/41 vs. Brooklyn) 42 (1941 - 11 games) 140 (1973 - 14 games) 210 (1989 - 16 games) 425 (2021 - 17 games)  y Opponents 43 (9/15/02 vs. Oakland) 402 (2015)  by Opponents 3 (several times; last time 12/8/02 vs. Houston) 65 (1946 - 11 games) 147 (1974 - 14 games) 221 (1978 - 16 games) 355 (2021 - 17 games)	Game 0 (9/17/89 at Cincinnati) Season 54 (1960; 1954) Highest Punting Average Season 47.0 (1961) Highest Punting Average by Opponents Season 46.1 (2019) Highest Net Punting Average by Opponents Season 40.9 (2019) Highest Net Punting Average by Opponents Season 41.8 (2017)  SIEELERS Punt Returns  Most Punt Returns Game 10 (12/16/79 vs. Buffalo) Season 71 (1976) Most Punt Returns by Opponents Game 10 (12/5/93 vs. New England) Season 51 (1970) Most Yardage by Punt Returns Game 178 (11/29/42 vs. Brooklyn) Season 774 (1974) Most Yardage by Punt Returns by Opponents
Most Passes Completed Game Season  Most Passes Completed Game Season  Most Passes Completed b Game Season  Fewest Passes Completed Game Season  Fewest Passes Completed Game Season  STEELERS Sack Most Sacks	1,255 (2018)  44 (12/10/17 vs. Baltimore) 459 (2018)  0 (11/13/49 vs. L.A. Rams; 11/16/41 vs. Brooklyn) 42 (1941 - 11 games) 140 (1973 - 14 games) 210 (1989 - 16 games) 425 (2021 - 17 games)  y Opponents  43 (9/15/02 vs. Oakland) 402 (2015)  by Opponents  3 (several times; last time 12/8/02 vs. Houston) 65 (1946 - 11 games) 147 (1974 - 14 games) 221 (1978 - 16 games) 355 (2021 - 17 games)	Game 0 (9/17/89 at Cincinnati) Season 54 (1960; 1954) Highest Punting Average Season 47.0 (1961) Highest Punting Average by Opponents Season 46.1 (2019) Highest Net Punting Average by Opponents Season 40.9 (2019) Highest Net Punting Average by Opponents Season 41.8 (2017)  STEELERS Punt Returns  Most Punt Returns Game 10 (12/16/79 vs. Burfalo) Season 71 (1976) Most Punt Returns 10 (12/5/93 vs. New England) Season 5 (1970) Most Yardage by Punt Returns Game 178 (11/29/42 vs. Brooklyn) Season 774 (1974)

12.0 (11/20/66 vs. Dallas)\*

Most Touchdowns by Punt Retur	rne	Fewest Penalty Yards by	Onnonent
Game	1 (last time, 12/8/19 at Arizona)	Game	0 (3 times, last time 12/1/02 at Jacksonville)
Season	3 (1952)	Season	556 (2007)
Most Touchdowns by Punt Retur	ns by Opponents	Most Penalty Yards Com	bined, Both Teams
Game 2 (10	/24/93 at Cleveland; 11/1/59 at Chicago Cardinals)	Game	239 (12/4/17 at Cincinnati; 10/25/70 at Oakland)
Season	3 (1993; 1959)	Season	2,196 (2018)
		Fewest Penalty Yards Co	
STEELERS Kickoff R	eturns	Game Season	0 (11/10/40 vs. Philadelphia; 10/28/34 at Brooklyn) 858 (1941 - 11 games) 941 (1965 - 14 games)
Most Kickoff Returns			1,322 (2001 - 16 games)
Game	9 (9/25/88 at Buffalo)		
Season	74 (1988)	CTEFLEDC F	.u
Most Kickoff Returns by Oppone		STEELERS Fum	idies
Game	10 (12/18/66 at Atlanta)	Most Fumbles	
Season	88 (1995)	Most Fumbles	10 (10 (0 (42 ··· N )/ Ci+-)
Most Kickoff Return Yardage		Game Season	10 (10/9/43 vs. N.Y. Giants) 47 (1979)
Game	226 (11/17/68 vs. Cleveland)	Most Fumbles by Oppon	
Season	1,581 (2009)	Game	9 (12/23/90 vs. Cleveland)
Highest Kickoff Return Average	20.0 (40.50)	Season	42 (1976)
Season	28.9 (1952)	Most Fumbles Lost	12 (1370)
Most Kickoff Return Yardage by		Game	7 (10/14/79 at Cincinnati)
Game	259 (12/18/04 at N.Y. Giants)	Season	29 (1950)
Season	1,795 (2009)	Most Fumbles Lost by O	pponents
Highest Kickoff Return Average Season	24.7 (1964)	Game	8 (12/23/90 vs. Cleveland)
	` ,	Season	24 (1976)
Most Touchdowns by Kickoff Re	1 (last time 9/19/10 at Tennessee)		
Season	2 (1988; 1952)	CTELLEDO MIO	- allamanua
Most Touchdowns by Kickoff Re		STEELERS Mis	cenaneous
Game	1 (many times, last time 12/31/17 vs.Cleveland)	Most Shutouts	
Season	4 (2009)	Season	5 (1976)
		Most Shutouts Against	0 (1576)
OTEFLEDO D. III		Season	6 (1934)
STEELERS Penalties		Consecutive Quarters Wi	
		9 (9/23/90 - 10/7/90)	
Most Penalties	47 (10 (00 /77 + P. lt' )	Consecutive Quarters Wi	
Game Season	17 (10/30/77 at Baltimore) 122 (1977)	22 (10/10/76 - 11/21	
Most Penalties by Opponents	122 (1977)	21 (10/1/00 - 11/12/	
Game Opposite Control of the Control	14 (4 times, last time 12/16/18 vs. New England)	,	
Season	136 (2018)	OTEFLEDO D	THE TENE
Fewest Penalties	(=)	SIEELERS BY	The Half Records
Game	0 (9 times, last time 12/16/12 at Dallas)		
Season	69 (2006)	By The Half	OF prints (look time in the 1st helf or Indianaselie
Fowest Denottice by Opponents		Scoring	35 points (last time in the 1st half vs. Indianapolis
Fewest Penalties by Opponents		-	10/26/14)
Game	0 (3 times, last time 12/1/02 at Jacksonville)	Total Net Yards	10/26/14) 372 (1st half, 10/15/06 vs. Kansas City)
Game Season	71 (2001)	Turnovers	372 (1st half, 10/15/06 vs. Kansas City) 7 (2nd half, 12/12/65 vs. Philadelphia)
Game Season Most Penalties Combined, Both	71 (2001) Teams	Turnovers Sacks	372 (1st half, 10/15/06 vs. Kansas City) 7 (2nd half, 12/12/65 vs. Philadelphia) 8.0 (2nd half, 10/21/01 at Tampa Bay)
Game Season Most Penalties Combined, Both Game	71 (2001) Teams 25 (12/18/05 at Minnesota)	Turnovers Sacks Lead	372 (1st half, 10/15/06 vs. Kansas City) 7 (2nd half, 12/12/65 vs. Philadelphia) 8.0 (2nd half, 10/21/01 at Tampa Bay) 56 points (2nd half, 11/30/52 vs. N.Y. Giants)
Game Season Most Penalties Combined, Both Game Season	71 (2001)  Teams  25 (12/18/05 at Minnesota) 247 (2018)	Turnovers Sacks	372 (1st half, 10/15/06 vs. Kansas City) 7 (2nd half, 12/12/65 vs. Philadelphia) 8.0 (2nd half, 10/21/01 at Tampa Bay)
Game Season Most Penalties Combined, Both Game Season Fewest Penalties Combined, Bot	71 (2001)  Teams  25 (12/18/05 at Minnesota) 247 (2018) th Teams	Turnovers Sacks Lead Deficit	372 (1st half, 10/15/06 vs. Kansas City) 7 (2nd half, 12/12/65 vs. Philadelphia) 8.0 (2nd half, 10/21/01 at Tampa Bay) 56 points (2nd half, 11/30/52 vs. N.Y. Giants) 51 points (2nd half, 9/10/89 vs. Cleveland)
Game Season Most Penalties Combined, Both Game Season Fewest Penalties Combined, Bot Game	71 (2001)  Teams 25 (12/18/05 at Minnesota) 247 (2018) th Teams 2 (11/10/40 vs. Philadelphia; 10/28/34 at Brooklyn)	Turnovers Sacks Lead Deficit	372 (1st half, 10/15/06 vs. Kansas City) 7 (2nd half, 12/12/65 vs. Philadelphia) 8.0 (2nd half, 10/21/01 at Tampa Bay) 56 points (2nd half, 11/30/52 vs. N.Y. Giants) 51 points (2nd half, 9/10/89 vs. Cleveland)
Game Season Most Penalties Combined, Both Game Season Fewest Penalties Combined, Bot Game Season Season	71 (2001)  Teams  25 (12/18/05 at Minnesota) 247 (2018) th Teams	Turnovers Sacks Lead Deficit	372 (1st half, 10/15/06 vs. Kansas City) 7 (2nd half, 12/12/65 vs. Philadelphia) 8.0 (2nd half, 10/21/01 at Tampa Bay) 56 points (2nd half, 11/30/52 vs. N.Y. Giants)
Game Season Most Penalties Combined, Both Game Season Fewest Penalties Combined, Bot Game Season Most Penalty Yards	71 (2001)  Teams  25 (12/18/05 at Minnesota) 247 (2018)  th Teams 0 (11/10/40 vs. Philadelphia; 10/28/34 at Brooklyn) 98 (1941; 1962; 1965)	Turnovers Sacks Lead Deficit	372 (1st half, 10/15/06 vs. Kansas City) 7 (2nd half, 12/12/65 vs. Philadelphia) 8.0 (2nd half, 10/21/01 at Tampa Bay) 56 points (2nd half, 11/30/52 vs. N.Y. Giants) 51 points (2nd half, 9/10/89 vs. Cleveland)
Game Season Most Penalties Combined, Both Game Season Fewest Penalties Combined, Bot Game Season Season	71 (2001)  Teams 25 (12/18/05 at Minnesota) 247 (2018) th Teams 2 (11/10/40 vs. Philadelphia; 10/28/34 at Brooklyn)	Turnovers Sacks Lead Deficit  STEELERS By 1	372 (1st half, 10/15/06 vs. Kansas City) 7 (2nd half, 12/12/65 vs. Philadelphia) 8.0 (2nd half, 10/21/01 at Tampa Bay) 56 points (2nd half, 11/30/52 vs. N.Y. Giants) 51 points (2nd half, 9/10/89 vs. Cleveland)  The Quarter Records  28 points (last time 2nd quarter, 10/26/14 vs.
Game Season Most Penalties Combined, Both Game Season Fewest Penalties Combined, Bot Game Season Most Penalty Yards Game Season Season	71 (2001)  Teams  25 (12/18/05 at Minnesota) 247 (2018)  Teams 0 (11/10/40 vs. Philadelphia; 10/28/34 at Brooklyn) 98 (1941; 1962; 1965)  163 (11/21/10 vs. Oakland) 1,026 (2018)	Turnovers Sacks Lead Deficit  STEELERS By 1  By The Quarter Scoring	372 (1st half, 10/15/06 vs. Kansas City) 7 (2nd half, 12/12/65 vs. Philadelphia) 8.0 (2nd half, 10/21/01 at Tampa Bay) 56 points (2nd half, 11/30/52 vs. N.Y. Giants) 51 points (2nd half, 9/10/89 vs. Cleveland)  The Quarter Records  28 points (last time 2nd quarter , 10/26/14 vs. Indianapolis)
Game Season Most Penalties Combined, Both Game Season Game Game Game Season Most Penalty Yards Game	71 (2001)  Teams  25 (12/18/05 at Minnesota) 247 (2018)  Teams 0 (11/10/40 vs. Philadelphia; 10/28/34 at Brooklyn) 98 (1941; 1962; 1965)  163 (11/21/10 vs. Oakland) 1,026 (2018)	Turnovers Sacks Lead Deficit  STEELERS By 1  By The Quarter Scoring  Total Net Yards	372 (1st half, 10/15/06 vs. Kansas City) 7 (2nd half, 12/12/65 vs. Philadelphia) 8.0 (2nd half, 10/21/01 at Tampa Bay) 56 points (2nd half, 11/30/52 vs. N.Y. Giants) 51 points (2nd half, 9/10/89 vs. Cleveland)  The Quarter Records  28 points (last time 2nd quarter, 10/26/14 vs. Indianapolis) 261 (4th quarter, 11/14/10 vs. New England)
Game Season Most Penalties Combined, Both Game Season Fewest Penalties Combined, Bot Game (Season Most Penalty Yards Game Season Most Penalty Yards by Opponen Most Penalty Yards by Opponen	71 (2001)  Teams  25 (12/18/05 at Minnesota) 247 (2018)  th Teams 0 (11/10/40 vs. Philadelphia; 10/28/34 at Brooklyn) 98 (1941; 1962; 1965)  163 (11/21/10 vs. Oakland) 1,026 (2018)	Turnovers Sacks Lead Deficit  STEELERS By 1  By The Quarter Scoring	372 (1st half, 10/15/06 vs. Kansas City) 7 (2nd half, 12/12/65 vs. Philadelphia) 8.0 (2nd half, 10/21/01 at Tampa Bay) 56 points (2nd half, 11/30/52 vs. N.Y. Giants) 51 points (2nd half, 9/10/89 vs. Cleveland)  The Quarter Records  28 points (last time 2nd quarter , 10/26/14 vs. Indianapolis)

0 (9 times, last time 12/16/12 at Dallas)

west Penalty Yards Game

Season

# STEELERS First Downs

	IIJI DUMIIJ					
Year-by-Year First Down	ns		T	D	D.	D
YEAR 1969	OFF.	<b>G</b> 14	Tot. 210	<b>Run</b> 81	<b>Pass</b> 115	<b>Pen.</b> 14
	DEF.	14	260	101	142	17
1970	OFF.	14	206	84	97	25
1971	DEF. OFF.	14 14	225 226	91 98	120 111	14 17
1,7,1	DEF.	14	225	81	132	12
1972	OFF.	14	228	131	79	18
1973	DEF. OFF.	14 14	228 217	79 111	116 89	24 17
1973	DEF.	14	210	95	91	24
1974	OFF.	14	251	136	98	17
1075	DEF.	14	200	87	83	30
1975	OFF. DEF.	14 14	288 214	149 91	125 97	14 26
1976	OFF.	14	271	163	94	14
4077	DEF.	14	182	69	96	17
1977	OFF. DEF.	14 14	266 228	122 80	124 112	20 36
1978	OFF.	16	316	133	149	34
4070	DEF.	16	264	105	119	40
1979	OFF. DEF.	16 16	337 260	141 95	179 135	17 30
1980	OFF.	16	308	111	177	20
	DEF.	16	302	101	171	30
1981	OFF. DEF.	16 16	318 323	137 114	156 181	25 28
1982	OFF.	9	171	69	91	11
	DEF.	9	174	49	111	14
1983	OFF. DEF.	16 16	312 278	156 100	141 151	15 27
1984	OFF.	16	302	117	167	18
	DEF.	16	282	87	167	28
1985	OFF. DEF.	16 16	315 273	125 105	165 144	25 24
1986	OFF.	16	292	125	140	27
4007	DEF.	16	303	97	176	30
1987	OFF. DEF.	15 15	263 289	114 94	126 170	23 25
1988	OFF.	16	292	125	140	27
4000	DEF.	16	319	110	181	28
1989	OFF. DEF.	16 16	244 323	106 112	117 177	21 34
1990	OFF.	16	263	93	150	20
1001	DEF.	16	257	102	130	25
1991	OFF. DEF.	16 16	254 320	82 98	158 194	14 28
1992	OFF.	16	284	119	143	22
1993	DEF. OFF.	16 16	266 307	99 116	146 180	21 11
1770	DEF.	16	267	74	163	30
1994	OFF.	16	307	138	148	21
1995	DEF. OFF.	16 16	262 344	76 117	156 193	30 34
1770	DEF.	16	272	67	181	24
1996	OFF.	16	296	138	146	12
1997	DEF. OFF.	16 16	286 326	80 154	174 157	32 15
1777	DEF.	16	286	80	174	32
1998	OFF.	16	268	106	135	27
1999	DEF. OFF.	16 16	266 295	88 111	155 159	23 25
	DEF.	16	260	92	142	26
2000	OFF.	16	283	124	128	31
2001	DEF. OFF.	16 16	252 314	82 148	153 150	17 16
	DEF.	16	254	70	160	24
2002	OFF.	16	343	119	200	24
2003	DEF. OFF.	16 16	279 275	77 77	178 174	24 24
	DEF.	16	270	89	155	26
2004	OFF.	16	310	134	147	29
2005	DEF. OFF.	16 16	248 297	79 120	146 144	23 33
	DEF.	16	275	75	179	21
2006	OFF.	16	327	100	201	26
2007	DEF. OFF.	16 16	269 298	72 108	176 179	21 11
	DEF.	16	249	74	158	17
2008	OFF.	16	290	93	179	18
2009	DEF. OFF.	16 16	240 331	73 96	149 210	18 25
	DEF.	16	274	70	186	18
2010	OFF.	16	295	106	175	14
2011	DEF. OFF.	16 16	272 341	61 96	182 221	29 24
	DEF.	16	264	82	156	26

2012	OFF.	16	307	80	202	25
2012						
	DEF.	16	273	78	169	26
2013	OFF.	16	312	81	207	24
	DEF.	16	303	106	174	23
2014	OFF.	16	379	98	243	38
	DEF.	16	314	88	193	33
2015	OFF.	16	331	91	207	33
	DEF.	16	327	71	231	25
2016	OFF.	16	336	97	210	29
	DEF.	16	313	95	184	34
2017	OFF.	16	348	96	217	35
	DEF.	16	270	89	157	24
2018	OFF.	16	378	88	251	39
	DEF.	16	317	84	200	33
2019	OFF.	16	265	75	147	43
	DEF.	16	304	110	164	30
2020	OFF.	16	322	81	206	35
	DEF.	16	281	94	163	24
2021	OFF.	17	323	85	204	34
	DEF.	17	354	144	186	24

# STEELERS Offensive & Defensive Statistics

			otal Offe			Rushin	ıg			Pass	sing	
		Yards	Plays	Avg.	Yards	Att.	Avg.	Net	Sacks	Gross	Att/Cmp/Int	Pct
969	OFF.	3,626	843	4.3	1,542	400	3.9	2,084	52/374	2,458	391/176/29	45.
	DEF.	4,401	898	4.9	1,732	455	3.8	2,669	33/304	2,973	410/227/25	55.
970	OFF.	3,752	844	4.4	1,715	432	4.0	2,037	28/275	2,312	384/150/32	39.
	DEF.	3,396	906	4.4	1,679	487	3.4	2,317	26/238	2,555	393/191/23	48.
971	OFF.	3,882	867	4.5	1,758	416	4.2	2,124	37/322	2,446	414/214/26	51.
	DEF.	4,248	881	4.8	1,482	440	3.4	2,766	33/294	3,060	408/235/17	57.
972	OFF.	4,231	853	5.0	2,520	497	5.1	1,711	32/247	1,958	324/156/12	48.
	DEF.	3,771	896	4.2	1,715	445	3.9	2,056	40/337	2,393	411/206/28	50
1973	OFF.	4,070	894	4.6	2,143	555	3.9	1,927	30/230	2,157	309/140/26	45
	DEF.	3,324	880	3.8	1,652	488	3.8	1,672	33/251	1,923	359/164/37	45
1974	OFF.	4,375	950	4.6	2,417	546	4.4	1,958	18/196	2,154	386/166/21	43
1774	DEF.	3,074	863	3.6	1,608	472	3.4	1,466	52/406	1,872	339/147/25	43
1975	OFF.	4,887	949	5.1	2,633	581	4.5	2,254	31/290	2,544	337/191/12	56
17/3	DEF.	3,661	870	4.2	1,825	431	4.2	1,836	43/358	2,194	396/183/27	46
1976	OFF.	4,637	957	4.8	2,971	653	4.5	1,666	27/269	1,935	277/143/12	51
19/0						452	3.2					
A77	DEF. OFF.	3,322	866 949	3.8	1,457 2,258	581		1,865	41/313 27/245	2,178	373/158/22	42
1977		4,645		4.9			3.9	2,387		2,632	341/173/21	50
070	DEF.	3,692	882	4.2	1,723	493	3.5	1,969	32/285	2,254	357/157/31	44
978	OFF.	4,987	1,046	4.8	2,297	641	3.6	2,690	25/271	2,961	380/212/22	55
	DEF.	4,168	999	4.2	1,774	513	3.5	2,394	44/361	2,755	442/221/27	50
1979	OFF.	6,258	1,080	5.8	2,603	561	4.6	3,655	27/222	3,877	492/272/26	55
	DEF.	4,270	1,035	4.1	1,709	506	3.4	2,561	49/351	2,912	480/226/27	47
1980	OFF.	5,554	1,033	5.4	1,986	512	3.9	3,568	37/264	3,832	484/250/24	51
	DEF.	5,134	1,036	5.0	1,762	486	3.6	3,372	18/145	3,517	532/280/26	52
1981	OFF.	5,598	1,042	5.4	2,372	554	4.3	3,226	27/231	3,457	461/247/19	53
	DEF.	5,652	1,084	5.2	1,869	500	3.7	3,783	40/325	4,107	542/302/30	55
982	OFF.	2,970	583	5.1	1,187	289	4.1	1,783	19/139	1,922	275/141/16	51
	DEF.	2,874	599	4.8	762	236	3.2	2,112	34/273	2,385	329/176/17	53
1983	OFF.	5,014	1,075	4.7	2,610	614	4.3	2,404	52/350	2,754	409/211/23	51
	DEF.	4,728	1,006	4.7	1,833	509	3.6	2,895	50/361	3,256	447/238/28	53
1984	OFF.	5,420	1,052	5.2	2,179	574	3.8	3,241	35/278	3,519	443/240/25	54
	DEF.	4,916	1,016	4.8	1,617	454	3.6	3,299	47/390	3,689	515/299/31	58
1985	OFF.	5,350	1,085	4.9	2,177	541	4.0	3,173	33/224	3,397	512/254/27	49
1703	DEF.	4,659	989	4.7	1,876	470	4.0	2,783	36/305	3,088	484/287/20	59
1986	OFF.	4,811	1,075	4.5	2,223	564	3.9	2,588	20/159	2,747	491/238/20	48
1700	DEF.	5,252	1,073	5.0	1.872	470	4.0	3.380	43/289	3.669	536/311/20	58
1987	OFF.	4,410	973	4.5	2,144	517	4.1	2,266			429/198/25	
198/									27/198	2,464		46
	DEF.	4,920	962	5.1	1,610	455	3.5	3,310	26/196	3,506	481/290/27	60
1988	OFF.	5,204	1,030	5.1	2,228	499	4.5	2,976	42/331	3,307	489/226/20	46
	DEF.	5,805	1,067	5.4	1,864	516	3.6	3,941	19/145	4,086	532/309/20	58
1989	OFF.	3,996	955	4.2	1,818	500	3.6	2,178	51/484	2,662	404/210/13	52
	DEF.	5,549	1,077	5.2	2,008	498	4.0	3,541	31/180	3,721	548/290/21	52
1990	OFF.	4,525	897	5.0	1,880	456	4.1	2,645	33/242	2,887	408/237/15	58
	DEF.	4,115	940	4.4	1,615	446	3.6	2,500	32/228	2,728	460/236/24	51
1991	OFF.	4,581	915	5.0	1,627	394	4.1	2,954	45/359	3,313	476/259/16	54
	DEF.	5,168	1,039	5.0	1,582	466	3.4	3,586	38/257	3,843	535/334/19	62
992	OFF.	4,906	989	5.0	2,156	518	4.2	2,750	40/296	3,046	431/249/14	57
	DEF.	4,658	949	4.9	1,841	435	4.2	2,817	36/248	3,065	478/252/22	52
993	OFF.	5,235	1,079	4.9	2,003	491	4.1	3,232	48/374	3,606	540/299/12	55
	DEF.	4,531	962	4.7	1,368	399	3.4	3,163	42/277	3,440	521/277/24	53
1994	OFF.	5,144	1,048	4.9	2,180	546	4.0	2,964	2,964	3,247	463/266/9	57
,,,,	DEF.	4,326	1,008	4.3	1,452	421	3.5	2,874	55/382	3,256	532/280/17	52
995	OFF.	5,769	1,110	5.2	1,852	494	3.7	3,917	24/176	4,093	592/348/21	58
,,,,	DEF.	4,561	943	4.8	1,321	370	3.6	3,240	42/272	3,512	531/314/22	59
996	OFF.	5,140	1,002	5.1	2.299	525	4.4	2,841	21/149	2,990	456/246/19	53
770	DEF.	5,140 4,362	1,002	4.3		525 411		2,841	51/369			58
007					1,415		3.4			3,316	547/322/23	
1997	OFF.	5,542	1,058	5.2	2,479	572	4.3	3,063	20/152	3,215	466/253/19	54
	DEF.	4,705	1,005	4.7	1,318	403	3.3	3,387	48/294	3,681	554/295/20	53
1998	OFF.	4,586	1,014	4.5	2,034	490	4.2	2,552	35/229	2,781	489/274/20	56
	DEF.	4,963	1,002	5.0	1,642	479	3.4	3,321	41/238	3,559	482/268/16	55
1999	OFF.	4,874	1,067	4.6	1,991	495	4.0	2,883	37/235	3,118	535/301/18	56
	DEF.	4,878	953	5.1	1,958	450	4.4	2,920	40/247	3,167	463/245/14	52
2000	OFF.	4,766	1,009	4.7	2,248	527	4.3	2,518	43/220	2,738	439/217/10	49
	DEF.	4,713	985	4.8	1,693	425	4.0	3,020	39/229	3,249	521/280/17	53

2001	OFF.	5,887	1,065	5.5	2,774	580	4.8	3,113	31/182	3,295	442/274/12	60.4
	DEF.	4,137	919	4.5	1,195	339	3.5	2,942	55/367	3,309	525/295/16	56.2
2002	OFF.	5,952	1,097	5.4	2,120	512	4.1	3,832	34/204	4,036	551/350/22	63.5
	DEF.	4,835	982	4.9	1,375	359	3.8	3,460	50/313	3,773	573/336/19	58.6
2003	OFF.	4,792	1,020	4.7	1,488	446	3.3	3,304	42/244	3,548	532/306/17	57.5
	DEF.	4,783	968	4.9	1,741	449	3.9	3,042	35/203	3,245	484/294/14	60.7
2004	OFF.	5,184	1,012	5.1	2,464	618	4.0	2,720	36/250	2,970	295/196/11	66.4
	DEF.	4,134	882	4.7	1,299	357	3.6	2,835	41/225	3,060	484/269/19	55.6
2005	OFF.	5,149	960	5.4	2,223	549	4.0	2,926	32/178	2,969	379/228/14	60.2
	DEF.	4,544	998	4.6	1,376	402	3.4	3,168	47/312	3,480	549/312/15	57.4
2006	OFF.	5,725	1,041	5.5	1,992	469	4.2	2,969	49/293	4,026	523/312/23	59.7
	DEF.	4,805	998	4.9	1,412	408	3.5	3,393	39/226	3,480	529/319/20	60.3
2007	OFF.	5,239	1,000	5.2	2,168	511	4.2	3,071	47/347	3,418	442/282/14	63.8
	DEF.	4,262	933	4.6	1,438	361	4.0	2,824	36/243	3,067	536/292/11	54.5
2008	OFF.	4,991	1,015	4.9	1,690	460	3.7	3,301	49/306	3,607	442/282/14	63.8
	DEF.	3,795	974	3.9	1,284	390	3.3	2,511	51/350	2,861	522/301/20	56.5
2009	OFF.	5,941	1,014	5.9	1,793	428	4.2	4,148	50/348	4,148	536/351/14	65.5
	DEF.	4,885	967	5.1	1,438	372	3.9	3,447	47/314	3,761	548/319/12	58.2
2010	OFF.	5,525	993	5.6	1,924	471	4.1	2,601	43/289	3,890	479/298/9	62.2
	DEF.	4,429	974	4.5	1,004	333	3.0	3,425	48/319	3,744	593/363/21	61.2
2011	OFF.	5,957	1,015	5.9	1,903	434	4.4	4,054	42/279	4,333	539/341/15	63.3
	DEF.	4,348	964	4.5	1,597	399	4.0	2,751	35/230	2,981	530/289/11	54.5
2012	OFF.	5,324	1,023	5.2	1,537	412	3.7	3,787	37/225	4,012	574/354/14	61.7
	DEF.	4,413	951	4.6	1,450	391	3.7	2,963	37/196	3,159	523/299/10	57.2
2013	OFF.	5,400	1,023	5.3	1,383	394	3.5	4,017	43/289	4,306	586/377/14	64.3
	DEF.	5,402	1,036	5.2	1,849	433	4.3	3,553	34/198	3,751	569/329/10	57.8
2014	OFF.	6,577	1,068	6.2	1,752	423	4.1	4,825	33/172	4,997	612/411/10	67.2
	DEF.	5,654	944	6.0	1,605	368	4.4	4,049	33/194	4,243	543/350/11	64.5
2015	OFF.	6,327	1,011	6.3	1,724	388	4.4	4,603	33/219	4,822	590/391/21	66.3
	DEF.	5,809	1,055	5.5	1,459	382	3.8	4,350	48/311	4,661	625/402/17	64.3
2016	OFF.	5,962	1,026	5.8	1,760	409	4.3	4,202	21/175	4,377	596/381/15	63.9
	DEF.	5,482	997	5.5	1,600	369	4.3	3,882	38/259	4,141	590/381/13	64.6
2017	OFF.	6,047	1,051	5.8	1,667	437	3.8	4,380	24/154	4,534	5901/384/15	65.1
	DEF.	4,910	940	5.2	1,693	385	4.4	3,271	56/393	3,610	499/297/16	59.5
2018	OFF.	6,453	1,058	6.1	1,445	345	4.2	5,008	24/166	5,174	689/459/17	66.6
	DEF.	5,235	987	5.3	1,538	369	4.2	3,697	52/347	4,044	566/362/8	64.0
2019	OFF.	4,428	937	4.7	1,447	395	3.7	2,981	32/233	3,214	510/315/19	61.8
	DEF.	4,866	1,030	4.7	1,753	462	3.8	3,113	54/342	3,455	514/314/20	61.1
2020	OFF.	5,354	1,043	5.1	1,351	373	3.6	4,129	14/126	4,003	656/428/11	65.2
	DEF.	4,893	996	4.9	1,783	414	4.3	3,494	56/384	3,110	526/298/18	56.7
2021	OFF.	5,361	1,113	4.8	1,583	411	3.9	3,778	38/239	4,017	664/425/11	64.0
	DEF.	6,139	1,116	5.5	2,483	498	5.0	3,656	55/321	3,977	563/355/13	63.1

# STEELERS Miscellaneous

JILLLLINJ	เพารเตาเตบนร									
Year-hy-Year Miscella	aneous Offense and Defense Statistics									
Year	moods offense and perense otalisties	Punt/Avg. Po	en/Yds.	Fum/Lost	t Tot Pts.	TD Run	Pass	Ret	PATs FGs	T.O.P.
1969	OFF.		7/659	36/20	218		17		26/26 12/25	
	DEF.		4/772	25/16	404	50 17		6	49/50 17/25	
1970	OFF.		2/835	30/16	210	26 13		1	24/26 10/28	
	DEF.	85/41.9 76	6/790	29/15	272	32 8	21	3	29/32 15/32	
1971	OFF.	79/43.9 88	8/898	37/16	246	28 10		3	27/28 17/27	
	DEF.	77/41.5 81	1/784	27/18	292	32 13	16	3	30/32 22/35	
1972	OFF.	66/43.6 81	1/728	27/14	343	37 22	12	3	35/37 28/41	
	DEF.	74/40.3 77	7/712	37/20	175	18 6	9 :	3	17/18 15/27	,
1973	OFF.	62/41.1 84	4/817	36/14	347	37 12	20	5	36/37 29/43	3
	DEF.	75/42.4 86	6/757	41/18	210	22 8	11 :	3	21/21 19/29	j
1974	OFF.	78/39.0 10	04/978	33/19	305	35 19	12	4	33/35 20/29	j
	DEF.	91/41.2 76	6/575	38/22	189	22 7	14	1	21/22 12/17	,
1975	OFF.	69/39.4 89	9/756	34/23	373	46 22	21	3	44/46 17/21	
	DEF.	90/40.1 85	5/700	22/10	162	19 8	9	2	15/19 11/18	3
1976	OFF.	76/39.2 11	11/836	40/19	342	43 33	10	0	40/43 14/26	5
	DEF.	94/37.4 80	0/637	42/24	138	14 5	9	0	13/14 14/24	ļ
1977	OFF.	73/36.3 12	22/973	41/28	283	27 20	17	0	34/37 9/14	
	DEF.	79/40.3 82	2/784	28/13	243	29 9	16	4	27/29 14/21	i
1978	OFF.	66/40.0 10	08/943	35/17	356	46 16	28	2	44/45 12/26	5
	DEF.	82/39.4 10	06/954	33/21	195	22 11	10	1	21/22 14/26	5
1979	OFF.		08/866	47/26	416	52 25	26	1	50/52 18/30	)
	DEF.	100/40.0 95	5/744	32/15	262	31 9	19	3	28/31 16/26	5
1980	OFF.		11/933	38/18	352	42 15		1	39/42 19/28	
	DEF.		3/806	23/14	313	37 9		3	34/37 19/29	j
1981	OFF.	84/43.3 97	7/840	39/22	356	47 21	25	1	38/46 12/17	,
	DEF.		12/960	31/16	297	35 10		3	33/35 18/33	3
1982	OFF.		9/459	18/9	204	25 7		1	22/23 10/12	2
	DEF.	53/38.1 44	4/345	17/8	146	17 5		0	17/17 9/14	
1983	OFF.		9/836	42/20	355	39 17		7	38/39 27/31	
	DEF.		6/782	34/17	303	37 14		4	36/37 15/20	
1984	OFF.		12/948	40/15	387	45 13		7	45/45 24/32	2 30:33
	DEF.			30/11	310	35 12		4	34/35 22/28	
1985	OFF.		5/665	31/9	379	40 14		3	40/40 33/42	
	DEF.		9/679	34/15	355	43 19		6	40/41 19/25	
1986	OFF.			28/16	307	35 18		1	32/34 21/32	
	DEF.		07/876		336	39 10		7	36/38 22/39	30:15
1987	OFF.			37/8	285	31 11		7	31/31 22/29	
	DEF.		5/771	41/17	299	34 8		4	31/34 20/26	
1988	OFF.		9/803	40/19	336	36 17		4	34/36 28/36	
	DEF.		9/705	35/13	421	49 20		4	47/49 26/32	
1989	OFF.		16/986	32/18	265			2	28/29 21/30	
	DEF.		6/785	40/21	326	38 16		5	37/38 19/27	
1990	OFF.	66/37.2 11	10/928	40/17	292	33 11	20	2	32/33 20/25	30:06

	DEF.	64/40.9	89/719 3	33/18	240	26 13	9	4	26/26 18/28 29:54
1991	OFF.	75/39.9		37/14	292	32 8	20	4	31/31 23/33 27:05
	DEF.	65/41.6		27/11	344	38 14	21	3	38/38 26/41 32:55
1992	OFF.	74/42.1		28/18	299	31 13		3	29/31 28/36 32:05
1772		74/42.0							
1000	DEF.			34/21	225	24 5	15	3	24/24 19/28 27:55
1993	OFF.	89/42.5		28/15	308	32 13	16	3	32/32 28/30 32:15
	DEF.	82/43.9		37/14	281	30 6	16	8	29/30 24/29 27:45
1994	OFF.	97/39.7		18/8	316	35 15	17	3	32/32 24/29 31:58
	DEF.	97/42.2	91/763 3	31/14	234	23 7	12	4	22/22 24/29 28:02
1995	OFF.	59/40.1	109/839 2	24/13	407	44 17	21	6	39/39 34/41 32:26
	DEF.	85/43.3	101/931 3	30/12	327	37 9	24	4	34/34 23/25 27:24
1996	OFF.	72/40.7		27/14	344	39 18	15	6	37/37 23/30 30:08
1770	DEF.	86/43.8		28/17	257	27 7	17	3	26/26 21/26 29:52
1997	OFF.	64/42.6		25/14	372	44 19	22	3	40/40 22/25 32:05
1997									
	DEF.	66/42.5		26/14	307	31 5	24	1	26/26 21/26 27:55
1998	OFF.	82/43.5		18/12	263	26 8	13	5	23/23 26/32 30:20
	DEF.	76/45.8		28/13	303	30 8	17	5	23/24 32/41 29:40
1999	OFF.	84/45.2	119/945 1	19/7	317	35 14	19	2	30/31 25/29 31:28
	DEF.	92/40.6	101/813 2	29/14	320	36 10	20	6	34/35 20/26 28:32
2000	OFF.	91/43.3		24/11	321	35 19	12	4	32/33 25/30 31:27
	DEF.	81/43.3		25/18	255	24 9	13	2	24/24 29/34 28:33
2001	OFF.	63/41.4		28/9	352	38 17		5	34/37 30/44 34:10
2001	DEF.	87/42.3		27/12	212	26 5	19	2	
0000									23/24 9/20 25:50
2002	OFF.	63/41.0		26/14	390	43 15		2	35/37 29/40 32:47
	DEF.	77/40.3	106/927 2		345		19	6	37/38 20/26 27:13
2003	OFF.	84/41.4	111/1,005 2		300	33 10	19	4	31/32 23/32 30:42
	DEF.	91/40.6	96/709 2	24/11	327	38 14	20	4	32/25 21/24 29:18
2004	OFF.	67/43.0	99/837 2	20/8	372	41 16	20	5	40/40 28/33 34:00
	DEF.	79/42.7	104/875 2	28/13	251	26 8	14	4	24/24 23/27 26:01
2005	OFF.	69/41.7		22/9	389	45 21	21	3	45/45 24/29 31:16
	DEF.	80/43.3	120/1,031 3		258	27 10	15	2	24/25 24/30 28:44
2006	OFF.	66/41.3		27/14	353	42 16	23	3	41/41 20/27 31:13
2000	DEF.	86/43.8		16/9	315	36 9	21		
2027								6	36/36 21/27 28:47
2007	OFF.	68/42.4		21/8	393	46 9	34	3	44/44 23/25 33:18
	DEF.	82/43.0		30/14	269	31 6	22	3	29/30 18/22 26:42
2008	OFF.	78/39.8		28/10	347	38 16	19	3	36/37 27/31 31:29
	DEF.	91/42.5		22/9	223	21 7	12	2	21/21 24/27 28:31
2009	OFF.	72/42.7	85/769 2	21/11	368	41 10	28	3	41/41 27/31 32:13
	DEF.	86/42.8	102/903 2	21/10	324	37 7	22	8	32/32 22/29 27:47
2010	OFF.	74/44.3	100/903 2	22/9	375	41 15	22	4	38/38 29/37 31:53
	DEF.	81/40.4	86/716 2	28/14	232	22 5	15	2	18/19 26/30 28:07
2011	OFF.	60/44.7		16/13	325		21	2	36/36 23/31 32:33
	DEF.	87/43.6		13/4	227	23 7	15	1	21/21 22/27 27:27
2012	OFF.	78/43.6		33/16	336	36 8	27	1	34/34 28/31 32:07
2012	DEF.	88/45.2		19/10	314	33 9	19	5	30/31 28/33 27:53
0040						41 9			
2013	OFF.	75/41.1		16/10	379		28	4	39/39 30/32 30:53
	DEF.	79/43.0		21/10	370	41 18	21	2	38/39 28/31 29:07
2014	OFF.	62/43.0		16/11	436	49 10	33	6	45/45 29/32 32:24
	DEF.	68/45.3		20/10	368	40 9	30	1	38/38 30/32 27:36
2015	OFF.	59/42.6	94/868 1	16/7	423	45 16	26	3	32/34 35/42 29:24
	DEF.	70/43.8	121/1,149 2	27/13	319	35 6	29	0	29/32 26/31 30:36
2016	OFF.	69/44.9	113/1,068 1	10/3	399	47 13	33	1	37/37 24/28 30:22
	DEF.	70/43.4	109/920 2		327	36 15		1	29/32 26/31 29:38
2017	OFF.	64/43.2	101/896 1		406	43 12	29	2	37/39 35/38 31:56
	DEF.	77/45.1	110/1,041 1		308	36 14		2	28/31 20/24 28:04
0040									
2018	OFF.	64/43.4	111/1,026 2		428	54 16	35	2	44/49 16/23 30:41
	DEF.	82/44.0	136/1,170 1		360	42 13	27	2	38/39 22/26 29:19
2019	OFF.	74/45.5	111/893 3		289	29 7	18	4	28/28 29/31 28:42
	DEF.	73/46.1	115/1,118 3		303	32 7	23	2	30/31 25/31 31:18
2020	OFF.	77/45.1	81/691 2	22/7	416	50 12	35	3	41/45 23/24 30:49
	DEF.	81/45.7	103/980 1	18/9	312	36 13	22	1	32/33 20/24 29:11
2021	OFF.	77/43.5	106/831 1		343	34 10		1	27/29 36/40 29:17
	DEF.	78/44.5	123/1.017 2		398	43 17		2	38/41 34/38 30:43

# STEELERS Leaders

Year-by-Year Rushing	g Leaders		•			_	
Year	Player	Att.	Yards	Avg.	LG	TD	
1934	Warren Heller	132	528	4.0		1	
1935	Art Strutt	92	323	3.5		1	
1936	Warren Heller	106	332	3.1		0	
1937	John Karcis	127	513	4.0		3	
1938	Byron "Whizzer" White (Rookie)	152	567&	3.7		4	
1939	Boyd Brumbaugh	86	282	3.3		2	
1940	Lou Tomasetti	68	246	3.6		1	
1941	Dick Riffle	109	388	3.6	54	1	
1942	Bill Dudley (Rookie)	162	696&	4.3	66	5	
1943	Jack Hinkle	116	571	4.9		4	
1944	John Grigas	185	610	3.2		3	
1945	Buist Warren	96	285	3.0	75	2	
1946	Bill Dudley	146	604&	4.1	42	3	
1947	Johnny Clement	129	670	5.2	43	4	
1948	Bob Cifers	112	361	3.2	21	1	
1949	Jerry Nuzum	139	611	4.4	64t	5	
1950	Joe Geri	188	705	3.8	47	2	
1951	Fran Rogel	109	385	3.5	51	3	
1952	Ray Mathews	66	315	4.8	36	0	
1953	Fran Rogel	137	527	3.8	58	2	
1954	Fran Rogel	111	415	3.7	16	1	
1955	Fran Ronel	168	588	3.5	19	2	

1956	Fran Rogel	131	476	3.6	40	2	
1957	Billy Wells	154	532	3.5	51	0	
1958	Tom Tracy	169	714	4.2	64	5	
1959	Tom Tracy	199	794	4.0	51	3	
1960	Tom Tracy	192	680	3.5	28t	5	
1961	John Henry Johnson	213	787	3.7	44	6	
1962	John Henry Johnson	251	1.141	4.5	40	7	
1963	John Henry Johnson	186	773	4.2	48	4	
1964	John Henry Johnson	235	1.048	4.5	45t	7	
1965		131	426	3.3	43t 42t	5	
1966	Dick Hoak	169		3.3		5 7	
	Bill Asbury		544		45		
1967	Don Shy (Rookie)	99	341	3.4	33t	4	
1968	Dick Hoak	175	858	4.9	77t	3	
1969	Dick Hoak	151	531	3.5	13	2	
1970	John "Frenchy" Fuqua	138	691	5.0	85t	7	
1971	John "Frenchy" Fugua	155	625	4.0	30t	4	
1972	Franco Harris (Rookie)	188	1.055	5.6*	75t	10	
1973	Franco Harris	188	698	3.7	35	3	
1974	Franco Harris	208	1,006	4.8	54	5	
1975	Franco Harris	262	1,246	4.8	36	10	
1976	Franco Harris	289	1,128	3.9	30	14*&	
1970		220		4.7	28	5	
4077	Rocky Bleier		1,036				
1977	Franco Harris	300	1,162	3.9	61t	11	_
1978	Franco Harris	310	1,082	3.5	37	8	
1979	Franco Harris	267	1,186	4.4	71t	11	
1980	Franco Harris	208	789	3.8	26	4	
1981	Franco Harris	242	987	4.1	50	8	
1982	Franco Harris	140	604	4.3	21	2	
1983	Franco Harris	279	1,007	3.6	19	5	
1984	Frank Pollard	213	851	4.0	52	6	
1985	Frank Pollard	233	991	4.3	56	3	
1986	Earnest Jackson	216	910	4.2	31	5	
1987	Earnest Jackson	180	696	3.9	39	1	
1988	Merril Hoge	170	705	4.1	20	3	
1989	Tim Worley (Rookie)	195	770	3.9	38	5	
1990	Merril Hoge	203	772	3.8	41t	7	
1991	Merril Hoge	165	610	3.7	24	2	
1992	Barry Foster	390*&	1,690 ^*	4.3	69	11^	
1993	Leroy Thompson	205	763	3.7	36	3	
1994	Barry Foster	216	851	3.9	29t	5	
1995	Erric Pegram	213	813	3.8	38	5	
1996	Jerome Bettis	320	1,431	4.5	50t	11	
1997	Jerome Bettis	375	1,665	4.4	34	7	
1998	Jerome Bettis	316	1,185	3.8	42	3	
1999	Jerome Bettis	299	1,091	3.6	35	7	
2000	Jerome Bettis	355	1,341	3.8	30	8	
2001	Jerome Bettis	225	1,072	4.8	48	4	
2002	Amos Zereoue	193	762	3.9	42	4	
2002	AHIUS ZEIEUUE	190		3.9			
2003	I But	046		0.0			
0004	Jerome Bettis	246	811	3.3	21	7	
2004	Jerome Bettis	250	811 941	3.8	29	13	
2005	Jerome Bettis Willie Parker	250 255	811 941 1,202	3.8 4.7	29 80t	13 4	
2005 2006	Jerome Bettis Willie Parker Willie Parker	250 255 337	811 941 1,202 1,494	3.8 4.7 4.4	29 80t 76	13 4 13	
2005 2006 2007	Jerome Bettis Willie Parker Willie Parker Willie Parker	250 255 337 321	811 941 1,202 1,494 1,316	3.8 4.7 4.4 4.1	29 80t 76 32	13 4 13 2	
2005 2006	Jerome Bettis Willie Parker Willie Parker	250 255 337 321 210	811 941 1,202 1,494	3.8 4.7 4.4	29 80t 76	13 4 13	
2005 2006 2007	Jerome Bettis Willie Parker Willie Parker Willie Parker	250 255 337 321 210 242	811 941 1,202 1,494 1,316	3.8 4.7 4.4 4.1	29 80t 76 32	13 4 13 2 5 7	
2005 2006 2007 2008	Jerome Bettis Willie Parker Willie Parker Willie Parker Willie Parker	250 255 337 321 210	811 941 1,202 1,494 1,316 791 1,108	3.8 4.7 4.4 4.1 3.7	29 80t 76 32 34t	13 4 13 2 5	
2005 2006 2007 2008 2009	Jerome Bettis Willie Parker Willie Parker Willie Parker Willie Parker Rashard Mendenhall	250 255 337 321 210 242	811 941 1,202 1,494 1,316 791	3.8 4.7 4.4 4.1 3.7 4.6	29 80t 76 32 34t 60	13 4 13 2 5 7	
2005 2006 2007 2008 2009 2010 2011	Jerome Bettis Willie Parker Willie Parker Willie Parker Willie Parker Rashard Mendenhall Rashard Mendenhall	250 255 337 321 210 242 324 228	811 941 1,202 1,494 1,316 791 1,108 1,273 928	3.8 4.7 4.4 4.1 3.7 4.6 3.9 4.1	29 80t 76 32 34t 60 50t 68	13 4 13 2 5 7 13	
2005 2006 2007 2008 2009 2010 2011 2012	Jerome Bettis Willie Parker Willie Parker Willie Parker Willie Parker Willie Parker Rashard Mendenhall Rashard Mendenhall Rashard Mendenhall Jonathan Dwyer	250 255 337 321 210 242 324 228 156	811 941 1,202 1,494 1,316 791 1,108 1,273 928 623	3.8 4.7 4.4 4.1 3.7 4.6 3.9 4.1 4.0	29 80t 76 32 34t 60 50t 68 34	13 4 13 2 5 7 13 9	
2005 2006 2007 2008 2009 2010 2011 2012 2013	Jerome Bettis Willie Parker Willie Parker Willie Parker Willie Parker Willie Parker Rashard Mendenhall Rashard Mendenhall Rashard Mendenhall Jonathan Dwyer Le Veon Bell (Rookie)	250 255 337 321 210 242 324 228 156	811 941 1,202 1,494 1,316 791 1,108 1,273 928 623 860	3.8 4.7 4.4 4.1 3.7 4.6 3.9 4.1 4.0 3.5	29 80t 76 32 34t 60 50t 68 34 43	13 4 13 2 5 7 13 9 2 8	
2005 2006 2007 2008 2009 2010 2011 2012 2013 2014	Jerome Bettis Willie Parker Willie Parker Willie Parker Willie Parker Rashard Mendenhall Rashard Mendenhall Rashard Mendenhall Jonathan Dwyer Le Veon Bell (Rookie) Le Veon Bell	250 255 337 321 210 242 324 228 156 244 290^	811 941 1,202 1,494 1,316 791 1,108 1,273 928 623 860 1,361^	3.8 4.7 4.4 4.1 3.7 4.6 3.9 4.1 4.0 3.5 4.7	29 80t 76 32 34t 60 50t 68 34 43 81	13 4 13 2 5 7 13 9 2 8	
2005 2006 2007 2008 2009 2010 2011 2012 2013 2014 2015	Jerome Bettis Willie Parker Willie Parker Willie Parker Willie Parker Willie Parker Rashard Mendenhall Rashard Mendenhall Rashard Mendenhall Jonathan Dwyer Le Veon Bell (Rookie) Le Veon Bell De Angelo Williams	250 255 337 321 210 242 324 228 156 244 290^ 200	811 941 1,202 1,494 1,316 791 1,108 1,273 928 623 860 1,361 <sup>4</sup> 907	3.8 4.7 4.4 4.1 3.7 4.6 3.9 4.1 4.0 3.5 4.7	29 80t 76 32 34t 60 50t 68 34 43 81	13 4 13 2 5 7 13 9 2 8 8	
2005 2006 2007 2008 2009 2010 2011 2012 2013 2014 2015 2016	Jerome Bettis Willie Parker Willie Parker Willie Parker Willie Parker Willie Parker Rashard Mendenhall Rashard Mendenhall Jonathan Dwyer Le'Veon Bell (Rookie) Le'Veon Bell DeAngelo Williams Le'Veon Bell	250 255 337 321 210 242 324 228 156 244 290^ 200	811 941 1,202 1,494 1,316 791 1,108 1,273 928 623 860 1,361* 907 1,268	3.8 4.7 4.4 4.1 3.7 4.6 3.9 4.1 4.0 3.5 4.7 4.5	29 80t 76 32 34t 60 50t 68 34 43 81 55	13 4 13 2 5 7 13 9 2 8 8 11	
2005 2006 2007 2008 2009 2010 2011 2012 2013 2014 2015 2016	Jerome Bettis Willie Parker Willie Parker Willie Parker Willie Parker Rashard Mendenhall Rashard Mendenhall Rashard Mendenhall Jonathan Dwyer Le Veon Bell DeAngelo Williams Le'Veon Bell Le Veon Bell Le Veon Bell Le Veon Bell	250 255 337 321 210 242 324 228 156 244 290^ 200 261	811 941 1,202 1,494 1,316 791 1,108 1,273 928 623 860 1,361* 907 1,268 1,291	3.8 4.7 4.4 4.1 3.7 4.6 3.9 4.1 4.0 3.5 4.7 4.5 4.9	29 80t 76 32 34t 60 50t 68 34 43 81 55 44 27	13 4 13 2 5 7 7 13 9 2 8 8 11 7	
2005 2006 2007 2008 2009 2010 2011 2012 2013 2014 2015 2016 2017 2018	Jerome Bettis Willie Parker Willie Parker Willie Parker Willie Parker Willie Parker Rashard Mendenhall Rashard Mendenhall Rashard Mendenhall Jonathan Dwyer Le'Veon Bell (Rookie) Le'Veon Bell Oeden Sell Le'Veon Bell Le Veon Bell Le Veon Bell Le Veon Bell Le Veon Bell Le Weon Bell Le Weon Bell	250 255 337 321 210 242 324 228 156 244 290 200 261 321	811 941 1,202 1,494 1,316 791 1,108 1,273 928 623 860 1,361* 907 1,268 1,291	3.8 4.7 4.4 4.1 3.7 4.6 3.9 4.1 4.0 3.5 4.7 4.5 4.9	29 80t 76 32 34t 60 50t 68 34 43 81 55 44 27	13 4 13 2 5 7 13 9 2 8 8 8 11 7	
2005 2006 2007 2008 2009 2010 2011 2012 2013 2014 2015 2016 2017 2018 2019	Jerome Bettis Willie Parker Willie Parker Willie Parker Willie Parker Willie Parker Rashard Mendenhall Rashard Mendenhall Jonathan Dwyer Le'Veon Bell (Rookie) Le'Veon Bell DeAngelo Williams Le'Veon Bell Le'Veon Bell James Conner James Conner	250 255 337 321 210 242 324 228 156 244 290 <sup>a</sup> 200 261 321 215	811 941 1,202 1,494 1,316 791 1,108 1,273 928 623 860 1,361 <sup>4</sup> 907 1,268 1,291 973 464	3.8 4.7 4.4 4.1 3.7 4.6 3.9 4.1 4.0 3.5 4.7 4.5 4.9 4.0	29 80t 76 32 34t 60 50t 68 34 43 81 55 44 27 30 25	13 4 13 2 5 7 13 9 2 8 8 11 7 9	
2005 2006 2007 2008 2009 2010 2011 2012 2013 2014 2015 2016 2017 2018 2019 2020	Jerome Bettis Willie Parker Willie Parker Willie Parker Willie Parker Willie Parker Rashard Mendenhall Rashard Mendenhall Rashard Mendenhall Jonathan Dwyer Le'Veon Bell (Rookie) Le'Veon Bell Oeden Sell Le'Veon Bell Le Veon Bell Le Veon Bell Le Veon Bell Le Veon Bell Le Weon Bell Le Weon Bell	250 255 337 321 210 242 324 228 156 244 290° 200 261 321 215 116	811 941 1,202 1,494 1,316 791 1,108 1,273 928 623 860 1,361 <sup>4</sup> 907 1,268 1,291 973 464	3.8 4.7 4.4 4.1 3.7 4.6 3.9 4.1 4.0 3.5 4.7 4.5 4.9 4.0 4.5	29 80t 76 32 34t 60 50t 68 34 43 81 555 44 27 30 25 59	13 4 13 2 5 7 13 9 2 8 8 11 7 9	
2005 2006 2007 2008 2009 2010 2011 2012 2013 2014 2015 2016 2017 2018 2019	Jerome Bettis Willie Parker Willie Parker Willie Parker Willie Parker Willie Parker Rashard Mendenhall Rashard Mendenhall Jonathan Dwyer Le'Veon Bell (Rookie) Le'Veon Bell DeAngelo Williams Le'Veon Bell Le'Veon Bell James Conner James Conner	250 255 337 321 210 242 324 228 156 244 290 <sup>a</sup> 200 261 321 215	811 941 1,202 1,494 1,316 791 1,108 1,273 928 623 860 1,361 <sup>4</sup> 907 1,268 1,291 973 464	3.8 4.7 4.4 4.1 3.7 4.6 3.9 4.1 4.0 3.5 4.7 4.5 4.9 4.0	29 80t 76 32 34t 60 50t 68 34 43 81 55 44 27 30 25	13 4 13 2 5 7 13 9 2 8 8 11 7 9	

# Year-by-Year Total Yards from Scrimmage Leaders

Year	Player	Total Yards	Rush Yards	Rec. Yards
1947	Johnny Clement	676	670	6
1948	Val Jansante	620	-3	623
1949	Jerry Nuzum	692	611	81
1950	Joe Geri	738	705	33
1951	Lynn Chandnois	772	332	440
1952	Elbie Nickel (TE)	884	0	884
1953	Lynn Chandnois	882	470	412
1954	Ray Mathews	894	242	652
1955	Ray Mathews	949	187	762
1956	Fran Rogel	564	476	88
1957	Jack McClairen	630	0	630
1958	Tom Tracy	1,249	714	535
1959	Tom Tracy	1,067	794	273
1960	Tom Tracy	1,029	680	349
1961	Buddy Dial	1,053	6	1,047
1962	John Henry Johnson	1,367	1,141	226
1963	Buddy Dial	1,295	0	1,295
1964	John Henry Johnson	1,117	1,048	69

<sup>\*</sup>AFC Leader
\*Team Record
& NFL Leader
%Tied for NFL Lead

1965	Gary Ballman	905	46	859
1966	Roy Jefferson	808	36	772
1967	J.R. Wilburn	767	0	767
1968	Roy Jefferson	1,131	57	1,074
1969	Roy Jefferson	1,125	46	1,079
1970	John "Frenchy" Fuqua	980	691	289
1971	John "Frenchy" Fuqua	1,052	625	427
1972	Franco Harris (Rookie)	1,235	1,055	180
1973	Franco Harris	767	698	69
1974	Franco Harris	1,206	1,006	200
1975	Franco Harris	1,460	1,246	214
1976	Rocky Bleier	1,330	1,036	294
1977	Franco Harris	1,224	1,162	62
1978	Franco Harris	1,226	1,082	144
1979	Franco Harris	1,477	1,186	291
1980	Franco Harris	985	789	196
1981	Franco Harris	1,237	987	250
1982	Franco Harris	853	604	249
1983	Franco Harris	1,285	1,007	278
1984	John Stallworth	1,395	0	1,395
1985	Frank Pollard	1,241	991	250
1986	Walter Abercrombie	1,272	977	395
1987	Earnest Jackson	748	696	52
1988	Merril Hoge	1,192	705	487
1989	Louis Lipps	1,124	180	944
1990	Merril Hoge	1,114	772	342
1991	Merril Hoge	989	610	379
1992	Barry Foster	2,034	1,690*	344
1993	Leroy Thompson	1,022	763	259
1994	Byron "Bam" Morris (Rookie)	1,040	836	204
1995	Yancey Thigpen	1,308	1	1,307
1996	Jerome Bettis	1,553	1,431	122
1997	Jerome Bettis	1,775	1,665	110
1998	Jerome Bettis	1,275	1,185	90
1999	Jerome Bettis	1,201	1,091	110
2000	Jerome Bettis	1,438	1,341	97
2001	Jerome Bettis	1,120	1,072	48
2002	Hines Ward	1,471	142	1,329
2003	Hines Ward	1,224	61	1,163
2004	Hines Ward	1,029	25	1,004
2005	Willie Parker	1,420	1,202	218
2006	Willie Parker	1,716	1,494	222
2007	Willie Parker	1,480	1,316	164
2008	Hines Ward	1,047	4	1,043
2009	Rashard Mendenhall	1,369	1,108	261
2010	Rashard Mendenhall	1,440	1,273	167
2011	Mike Wallace	1,250	57	1.193
2012	Mike Wallace	843	7	836
2012	Antonio Brown		4	1,499
2013	Le'Veon Bell	1,503 2215^*	1,361^	854
				854 1,834^
2015	Antonio Brown	1862^	28	
2016	Le'Veon Bell	1,884^	1,268	616
2017	Le'Veon Bell	1,946^	1,291	655
2018	James Conner	1,470^	973	497
2019	James Washington	735	0	735
2020	Diontae Johnson	938	15	923
2021	Najee Harris (Rookie)	1,667	1,200	467

ear-by-Year Passi	ing Leaders						
Year	Player	Att.	Comp.	Yards	TDs	Ints	Rtg.
1934	Warren Heller	112	31	511	2	15	12.5
1935	Warren Heller	41	9	88	0	8	0.0
1936	Ed Matesic	138	64	850	4	16	36.5
1937	Max Fiske	43	17	318	4	4	58.1
1938	Frank Filchock (Rookie)	101	41	469	3	11	25.6
1939	Hugh McCullough (Rookie)	100	32	443	2	12	14.3
1940	Bill Patterson	117	34	529	3	15	14.9
1941	Boyd Brumbaugh	41	13	260	2	8	31.6
1942	Bill Dudley (Rookie)	94	35	438	2	5	37.5
1943	Roy Zimmerman	124	43	846	9	17	44.0
1944	Johnny Grigas	131	50	690	6	21	31.5
1945	Buist Warren	92	36	368	0	10	11.8
1946	Bill Dudley	90	32	452	2	9	20.5
1947	Johnny Clement	123	52	1,004	7	9	59.8
1948	Ray Evans	137	64	924	5	17	41.7
1949	Joe Geri (Rookie)	77	31	554	5	5	60.2
1950	Joe Geri	113	41	866	6	15	42.4
1951	Chuck Ortmann (Rookie)	139	56	671	3	13	24.0
1952	Jim Finks	336	158	2,307	20&	19	66.2
1953	Jim Finks	292	131	1,484	8	14	49.8
1954	Jim Finks	306	164	2,003	14	19	63.4
1955	Jim Finks	344	165	2,270	10	26*	47.7
1956	Ted Marchibroda	275	124	1,585	12	19	49.4
1957	Earl Morrall	289	139	1,900	11	12	64.9
1958	Bobby Layne	268	133	2,339	14	12	78.4
1959	Bobby Layne	297	142	1,986	20	21	62.8
1960	Bobby Layne	209	103	1,814	13	17	66.2
1961	Rudy Bukich	156	89	1,253	11	16	67.2

<sup>\*</sup>AFC Leader
\*Team Record
& NFL Leader
%Tied for NFL Lead

40/0	B.11-1	000	***	1.00			F 0
1962 1963	Bobby Layne	233 362	116	1,686	9 21	17 20	56.2 71.4
1964	Ed Brown Ed Brown	272	168 121	2,982 1,990	12	19	55.2
1965		272	121		8		52.7
1966	Bill Nelsen Ron Smith	181	79	1,917 1,249	8	17 12	54.3
1967		268	136		8	19	49.5
1968	Kent Nix Dick Shiner	304	148	1,587 1,856	18	17	64.5
1969	Dick Shiner	209	97	1,422	7	10	60.3
1970	Terry Bradshaw (Rookie)	218	83	1,422	6	24	30.4
1970	Terry Bradshaw	373	203		13	22	59.8
1971		308	147	2,259	12	12	64.1
1972	Terry Bradshaw Terry Bradshaw	180	89	1,887	10	15	54.5
1973	Joe Gilliam	212	96	1,183	4	8	55.4
1974		286	165	1,274 2,055		9	88.0
1976	Terry Bradshaw	192			18 10	9	
1976	Terry Bradshaw	314	92 162	1,177	17	19	65.4
	Terry Bradshaw			2,523			71.4
1978	Terry Bradshaw	368	207	2,915^	28	20	84.7
1979	Terry Bradshaw	472	259	3,724	25	25	77.0
1980	Terry Bradshaw	424	218	3,339	24	22	75.0
1981	Terry Bradshaw	370	201	2,887	22	14	83.9
1982	Terry Bradshaw	240	127	1,768	17	11	81.4
1983	Cliff Stoudt	381	197	2,553	12	21	60.6
1984	Mark Malone	272	147	2,137	16	17	73.4
1985	Mark Malone	233	117	1,428	13	7	75.5
1986	Mark Malone	425	216	2,444	15	18	62.5
1987	Mark Malone	336	156	1,896	6	19	46.7
1988	Bubby Brister	370	175	2,634	11	14	65.3
1989	Bubby Brister	342	187	2,365	9	10	73.1
1990	Bubby Brister	387	223	2,725	20	14	81.6
1991	Neil O'Donnell	286	156	1,963	11	7	78.8
1992	Neil O'Donnell	313	185	2,283	13	9	83.6
1993	Neil O'Donnell	486	270	3,208	14	7	79.5
1994	Neil O'Donnell	370	212	2,443	13	9	78.9
1995	Neil O'Donnell	416	246	2,970	17	7	87.7
1996	Mike Tomczak	401	222	2,767	15	17	71.8
1997	Kordell Stewart	440	236	3,020	21	17	75.2
1998	Kordell Stewart	458	252	2,560	11	18	62.9
1999	Mike Tomczak	258	139	1,526	12	8	75.8
2000	Kordell Stewart	289	151	1,860	11	8	73.6
2001	Kordell Stewart	442	266	3,106	14	11	81.7
2002	Tommy Maddox	377	234	2,836	20	16	85.2
2003	Tommy Maddox	519	298	3,414	18	17	75.3
2004	Ben Roethlisberger (Rookie)	295	196	2,621	17	11	98.1
2005	Ben Roethlisberger	268	168	2,385	17	9	98.6
2006	Ben Roethlisberger	469	280	3,513	18	23	75.4
2007	Ben Roethlisberger	404	264	3,154	32	11	104.1*
2008	Ben Roethlisberger	469	281	3,301	17	15	80.1
2009	Ben Roethlisberger	506	337	4,328	26	12	100.5
2010	Ben Roethlisberger	389	240	3,200	17	5	97.0
2011	Ben Roethlisberger	513	324	4,077	21	14	90.1
2012	Ben Roethlisberger	449	284	3,265	26	8	97.0
2013	Ben Roethlisberger	584	375	4,261	28	14	92.0
2014	Ben Roethlisberger	608	408^	4952%	32	9	103.3
2015	Ben Roethlisberger	469	319	3,938	21	16	94.5
2016	Ben Roethlisberger	509	328	3,819	29	13	95.4
2017	Ben Roethlisberger	561	360	4,251	28	14	93.4
2018	Ben Roethlisberger	675*&	452*&	5,129*&	34*	16	96.5
2019	Mason Rudolph	283	176	1,765	13	9	82.0
2020	Ben Roethlisberger	608	399	3,803	33	10	94.1
2021 AFC Leader	Ben Roethlisberger	605	390	3,740	22	10	86.8

rear-by-rear Pass R	receptions Leaders					
Year	Player	No.	Yards	Avg.	LG	TDs
1934	Ben Smith	14	218	15.6		0
1935	Jim Levey	7	112	16		2
1936	Wilbur Sortet	14	197	14.1		1
1937	John "Blood" McNally	10	168	16.8		4
1938	Bill Davidson	12	229	19.1		0
1939	Sam Boyd (Rookie)	21	423	20.1		2
1940	George Platukis	15	290	19.3		2
1941	Don Looney	10	186	18.6	66	1
1942	Walt Kichefski	15	189	12.6	26	0
1943	Tony Bova	17	419	24.6	51	5
1944	Ed Rucinski	22	284	12.9	40t	1
1945	Tony Bova	15	215	14.3	52	0
1946	Val Jansante	10	136	13.6	34	1
1947	Val Jansante	35	599	17.1	46	5
1948	Val Jansante	39	623	16	66t	3
1949	Val Jansante	29	445	15.3	47t	4
1950	Val Jansante	26	353	13.6	40	0
1951	Hank Minarik (Rookie)	35	459	13.1	37	1
1952	Elbie Nickel (TE)	55	884	16.1	54t	9
1953	Elbie Nickel (TE)	62	743	12	40	4
1954	Ray Mathews (RB)	44	652	14.8	78t	6
1955	Ray Mathews (RB)	42	762	18.1	61t	6
1956	Ray Mathews (RB)	31	540	17.4	64t	5
1957	Jack McClairen	46	630	13.7	48t	2
1958	Jimmy Orr	33	910	27.6	78t	7

<sup>\*</sup>AFC Leader
\*Team Record
& NFL Leader
%Tied for NFL Lead

1959	Jimmy Orr	35	604	17.3	43	5
1960	Buddy Dial	40	972	24.3	70t	9
1961	Buddy Dial	53	1,047	19.8	88t	12
1962	Buddy Dial	50	981	19.6	62	6
1963	Buddy Dial	60	1,295	21.6	83t	9
1964	Gary Ballman	47	935	19.9	47t	7
1965 1966	Gary Ballman John Hilton (TE)	40 46	859 603	21.5 13.1	87t 32t	5 4
1967	J.R. Wilburn	46 51	767	15.1	321 66t	5
1968	Roy Jefferson	58	1,074	18.5	62	11
1969	Roy Jefferson	67	1,074	16.1	63	9
1970	Ron Shanklin (Rookie)	30	691	23	81t	4
1971	Ron Shanklin	49	652	13.3	42	6
.,,,	John "Frenchy" Fuqua (RB)	49	427	8.7	40t	i i
1972	Ron Shanklin	38	669	17.6	57	3
1973	Ron Shanklin	30	711	23.7	67	10
1974	Frank Lewis	30	365	12.2	31t	4
1975	Lynn Swann	49	781	15.9	43t	11
1976	Lynn Swann	28	516	18.4	47	3
1977	Lynn Swann	50	789	15.8	46	7
1978	Lynn Swann	61	880	14.4	62	11
1979	John Stallworth	70	1,183	16.9	65t	8
1980	Lynn Swann	44	710	16.1	68t	7
1981	John Stallworth	63	1,098	17.4	55	5
1982	Franco Harris (RB)	31	249	8	20	0
1983	Calvin Sweeney	39	577	14.8	42	5
1984	John Stallworth	80	1,395	17.4	51	11
1985	John Stallworth	75	937	12.5	41	5
1986	Walter Abercrombie (RB)	47	395	8.4	27	2
1987	John Stallworth	41	521	12.7	45 89t	2
1988	Louis Lipps	50	973	19.5		5
1989	Merril Hoge (RB)	50 50	487 944	9.7 18.9	40 79t	3 5
1989	Louis Lipps Louis Lipps	50	682	13.6	37	3
1991	Louis Lipps	55	671	12.2	35	2
1992	Jeff Graham	49	711	14.5	51	1
1993	Eric Green (TE)	61	942#	15	71t	5
1994	John L. Williams (RB)	51	378	7.4	23	2
1995	Yancey Thigpen	85	1,307	15.4	43	5
1996	Andre Hastings	72	739	10.3	38	6
1997	Yancey Thigpen	79	1,398	17.7	69t	7
1998	Courtney Hawkins	66	751	11.4	53	1
1999	Troy Edwards (Rookie)	61	714	11.7	41	5
	Hines Ward	61	638	10.5	42	7
2000	Hines Ward	48	672	14	77t	4
2001	Hines Ward	94	1,003	10.7	34	4
2002	Hines Ward	112	1,329	11.9	72t	12
2003	Hines Ward	95	1,163	12.2	50	10
2004	Hines Ward	80	1,004	12.6	58	4
2005	Hines Ward	69	975	14.1	85t	11
2006	Hines Ward	74	975	13.2	70t	6
2007 2008	Hines Ward Hines Ward	71 81	732 1,043	10.3 12.9	25 49	7 7
2008	Hines Ward Hines Ward	95	1,043	12.9	49 54	6
2010	Mike Wallace	60	1,167	21	54 56t	10
2011	Mike Wallace	72	1,193	16.6	95t	8
2012	Heath Miller (TE)	71	816	11.5	43	8
2013	Antonio Brown	110	1,499	13.6	56	8
2014	Antonio Brown	129&	1,698&	13.2	63t	13^*
2015	Antonio Brown	136*%	1,834*^	13.5	59	10
2016	Antonio Brown	106^	1,284	12.1	51	12^
2017	Antonio Brown	101	1,533&	15.2	57	9
2018	JuJu Smith-Schuster	111	1,426	12.8	97t^	7
2019	Diontae Johnson (Rookie)	59	680	11.5	45	5
2020	JuJu Smith-Schuster	97	831	8.6	31t	9
2021	Diontae Johnson	107	1,161	10.9	50t	8
^ AFC Leader						
*Team Record						
O NICL Landan						

& NFL Leader %Tied for NFL Lead #Team Record for TE

Year-b	y-\	/ear	Scori
Year			

Year	Player	TDs	PATs	FGs	TP
1935	Armand Niccolai	0	10	6	28
1936	Armand Niccolai	0	7	7	28
1937	John "Blood" McNally	5	0	0	30
1938	Byron "Whizzer" White (Rookie)/Bill Sortet	4	0	0	24
1939	Armand Niccolai	0	15	3	24
1940	Armand Niccolai	0	6	6	24
1941	Art Jones	5	0	0	30
1942	Bill Dudley (Rookie)	6	0	0	36
1943	Ernie Steele/Bob Thurbon	6	0	0	36
1944	Bob Thurbon	5	0	0	30
1945	Bill Dudley	3	2	0	20
1946	Bill Dudley	5	12	2	48
1947	Steve Lach	9	0	0	54
1948	Joe Glamp	3	26	4	56
1949	Joe Geri (Rookie)	5	12	1	45
1950	Joe Geri	3	22	8	64
1951	Joe Geri	4	22	7	67
1952	Elbie Nickel (TE)	9	0	0	54

1953	Nick Bolkovac	1	27	4	45
1954	Ray Mathews	8	0	0	48
1955	Ray Mathews	7	0	0	42
1956	Sid Watson	4	10	1	37
1957	Earl Girard	4	2	1	29
1958	Tom Miner	0	31	14	73
1959	Bobby Layne	2	32	11	77
1960	Tom Tracy	9	0	3	63
1961	Buddy Dial	12	0	0	72
	Lou Michaels	0	27	15	72
1962	Lou Michaels	0	32	26	110
1963	Lou Michaels	0	32	21	95
1964	Mike Clark	0	28	13	67
1965	Mike Clark	0	19	11	52
1966	Mike Clark	0	34	21	97
1967	Mike Clark	0	35	12	71
1968	Roy Jefferson	12	0	0	72
1969	Gene Mingo	9	26	12	62
1970	John "Frenchy" Fuqua	0	0 27	0 17	54
1971	Roy Gerela		35	28	78 119
1972 1973	Roy Gerela	0	36	29	123
	Roy Gerela	0		20	93^
1974 1975	Roy Gerela	0	33 44	17	95
1976	Roy Gerela Franco Harris	14	0	0	95 84
1977	Franco Harris Franco Harris	11	0	0	66
1978	Roy Gerela	0	44	12	80
1979	Matt Bahr (Rookie)	0	50*	18	104
1980	Matt Bahr	0	39	19	96
1981	Dave Trout (Rookie)	0	38	12	74
1982	Gary Anderson (Rookie)	0	22	10	52
1983	Gary Anderson	0	38	27	119^
1984	Gary Anderson	0	45	24	117^
1985	Gary Anderson	0	40	33&	139^
1986	Gary Anderson	0	32	21	95
1987	Gary Anderson	0	21	22	87
1988	Gary Anderson	0	34	28	118
1989	Gary Anderson	0	28	21	91
1990	Gary Anderson	0	32	20	92
1991	Gary Anderson	0	31	23	100
1992	Gary Anderson	0	29	28	113
1993	Gary Anderson	0	32	28	116
1994	Gary Anderson	0	32	24	104
1995					
	Norm Johnson	0			
1996	Norm Johnson Norm Johnson	0	39 37	34 23	141^ 106
			39	34	141^
1996	Norm Johnson	0	39 37	34 23	141^ 106
1996 1997	Norm Johnson Norm Johnson	0	39 37 40	34 23 22	141 <sup>^</sup> 106 106
1996 1997 1998	Norm Johnson Norm Johnson Norm Johnson	0 0 0	39 37 40 21	34 23 22 26 25 25	141 <sup>^</sup> 106 106 99 105 107
1996 1997 1998 1999 2000 2001	Norm Johnson Norm Johnson Norm Johnson Kris Brown (Rookie)	0 0 0 0 0	39 37 40 21 30 32 34	34 23 22 26 25 25 30	141 <sup>^</sup> 106 106 99 105 107 124
1996 1997 1998 1999 2000	Norm Johnson Norm Johnson Norm Johnson Kris Brown (Rookie) Kris Brown	0 0 0 0	39 37 40 21 30 32 34 0	34 23 22 26 25 25 30 0	141 <sup>^</sup> 106 106 99 105 107 124 78
1996 1997 1998 1999 2000 2001 2002 2002 2003	Norm Johnson Norm Johnson Norm Johnson Kris Brown (Rookie) Kris Brown Kris Brown Hines Ward Jeff Reed	0 0 0 0 0 0 0 12	39 37 40 21 30 32 34 0	34 23 22 26 25 25 30 0	141 <sup>^</sup> 106 106 99 105 107 124 78 100
1996 1997 1998 1999 2000 2001 2002 2003 2004	Norm Johnson Norm Johnson Norm Johnson Kris Brown (Rookie) Kris Brown Kris Brown Hines Ward Jeff Reed Jeff Reed	0 0 0 0 0 0 0 12 0	39 37 40 21 30 32 34 0 31 40	34 23 22 26 25 25 30 0 23 28	141* 106 106 99 105 107 124 78 100 124
1996 1997 1998 1999 2000 2001 2002 2003 2004 2005	Norm Johnson Norm Johnson Norm Johnson Kris Brown (Rookie) Kris Brown Kris Brown Hines Ward Jeff Reed Jeff Reed Jeff Reed	0 0 0 0 0 0 0 12 0 0	39 37 40 21 30 32 34 0 31 40 45	34 23 22 26 25 25 30 0 23 28 24	141* 106 106 99 105 107 124 78 100 124 117
1996 1997 1998 1999 2000 2001 2002 2003 2004 2005 2006	Norm Johnson Norm Johnson Norm Johnson Kris Brown (Rookie) Kris Brown Kris Brown Hines Ward Jeff Reed Jeff Reed Jeff Reed Jeff Reed	0 0 0 0 0 0 12 0 0 0	39 37 40 21 30 32 34 0 31 40 45 41	34 23 22 26 25 25 30 0 23 28 24 20	141 <sup>4</sup> 106 106 99 105 107 124 78 100 124 117
1996 1997 1998 1999 2000 2001 2002 2003 2004 2005 2006 2007	Norm Johnson Norm Johnson Norm Johnson Kris Brown (Rookie) Kris Brown Hines Ward Jeff Reed Jeff Reed Jeff Reed Jeff Reed Jeff Reed Jeff Reed	0 0 0 0 0 0 0 12 0 0 0	39 37 40 21 30 32 34 0 31 40 45 41 44	34 23 22 26 25 25 30 0 23 28 24 20 24	141 <sup>4</sup> 106 106 99 105 107 124 78 100 124 117 101
1996 1997 1998 1999 2000 2001 2002 2003 2004 2005 2006 2007 2008	Norm Johnson Norm Johnson Norm Johnson Kris Brown (Rookie) Kris Brown Kris Brown Hines Ward Jeff Reed	0 0 0 0 0 0 12 0 0 0 0	39 37 40 21 30 32 34 0 31 40 45 41 44 36	34 23 22 26 25 25 30 0 23 28 24 20 24 27	141* 106 106 99 105 107 124 78 100 124 117 101 113 117
1996 1997 1998 1999 2000 2001 2002 2003 2004 2005 2006 2007 2008	Norm Johnson Norm Johnson Norm Johnson Kris Brown (Rookie) Kris Brown Hines Ward Jeff Reed	0 0 0 0 0 0 0 0 0 0 0 0 0 0 0 0 0 0 0	39 37 40 21 30 32 34 0 31 40 45 41 44 36 41	34 23 22 26 25 25 30 0 23 28 24 20 24 27	141 <sup>4</sup> 106 106 99 105 107 124 78 100 124 117 113 117 112 122
1996 1997 1998 1999 2000 2001 2002 2003 2004 2005 2006 2007 2008 2009 2010	Norm Johnson Norm Johnson Norm Johnson Norm Johnson Kris Brown (Rookie) Kris Brown Kris Brown Hines Ward Jeff Reed Jeff Read Jeff Read	0 0 0 0 0 0 12 0 0 0 0 0 0 0 0 0 0 0 0 0	39 37 40 21 30 32 34 0 31 40 45 41 44 36	34 22 22 22 26 25 25 30 0 23 28 24 20 24 27 0	141 <sup>4</sup> 106 106 99 105 107 124 78 100 124 117 101 113 117 122 78
1996 1997 1998 1999 2000 2001 2002 2003 2004 2005 2006 2007 2008 2009 2010	Norm Johnson Norm Johnson Norm Johnson Kris Brown (Rookie) Kris Brown Kris Brown Hines Ward Jeff Reed	0 0 0 0 0 0 0 12 0 0 0 0 0 0 0 0 0 0 0 0	39 37 40 21 30 32 32 34 0 45 41 44 44 45 41 0 36	34 22 22 25 25 25 25 20 0 23 22 24 24 20 24 27 27 27 23	141 <sup>4</sup> 106 106 99 105 107 124 78 100 124 117 101 113 117 122 78 1005
1996 1997 1998 1999 2000 2001 2002 2003 2004 2005 2006 2007 2007 2008 2009 2010 2011 2011	Norm Johnson Norm Johnson Norm Johnson Norm Johnson Kris Brown (Rookie) Kris Brown Kris Brown Hines Ward Jeff Reed Jeff Reed Jeff Reed Jeff Reed Jeff Reed Jeff Reed Seff Resed	0 0 0 0 0 0 0 12 0 0 0 0 0 0 0 0 0 0 0 0	39 37 40 21 30 32 34 0 0 31 40 45 41 44 44 45 36 41 0 36 37 38 49 40 40 40 40 40 40 40 40 40 40	34 22 22 26 25 25 25 30 0 0 23 28 24 27 0 27 0 23 28 24 27 27 27 28 28 28 24 27 27 28 28 28 28 28 28 28 28 28 28 28 28 28	141 <sup>4</sup> 106 106 99 105 107 124 78 100 124 117 101 113 117 122 78 105 118
1996 1997 1998 1999 2000 2001 2002 2003 2004 2005 2006 2007 2008 2009 2010 2011 2012 2013	Norm Johnson Norm Johnson Norm Johnson Norm Johnson Kris Brown (Rookie) Kris Brown Kris Brown Hines Ward Jeff Reed Seff Reed Jeff Reed Seff Reed S	0 0 0 0 0 0 0 12 0 0 0 0 0 0 0 0 0 0 0 0	39 37 40 21 30 32 32 34 0 45 45 41 44 44 36 41 0 36 34 39 39 39 39 40 40 40 40 40 40 40 40 40 40 40 40 40	34 22 22 25 25 25 25 20 0 23 28 24 20 24 27 27 27 27 27 28 30	141 <sup>4</sup> 106 106 99 107 124 78 100 124 117 101 113 117 122 78 105 118 118 129
1996 1997 1998 1999 2000 2001 2002 2003 2004 2005 2006 2007 2008 2009 2010 2011 2011 2012 2013	Norm Johnson Norm Johnson Norm Johnson Norm Johnson Kris Brown (Rookie) Kris Brown Hines Ward Jeff Reed Jeff Rend Jeff Reed Jeff Rend Je	0 0 0 0 0 0 0 12 0 0 0 0 0 0 0 0 0 0 0 0	39 37 40 21 30 32 34 0 0 31 40 45 44 44 44 44 45 47 48 49 40 40 40 40 40 40 40 40 40 40	34 22 22 26 25 25 25 30 0 23 28 24 27 0 24 27 27 0 23 28 24 27 27 27 27 28 28 29 29 29 29 29 29 29 29 29 29 29 29 29	141 <sup>4</sup> 106 106 99 105 107 124 78 100 124 117 113 117 122 78 100 118 129 132
1996 1997 1998 1999 2000 2001 2001 2002 2003 2004 2005 2006 2007 2008 2009 2010 2011 2011 2012 2013 2014	Norm Johnson Norm Johnson Norm Johnson Norm Johnson Kris Brown (Rookie) Kris Brown Kris Brown Hines Ward Jeff Reed Jeff Reen Jeff Reed J	0 0 0 0 0 0 0 0 12 0 0 0 0 0 0 0 0 0 0 0	39 37 40 21 30 32 34 0 31 40 45 41 44 36 41 0 36 34 39 45 41 26	34 22 22 26 25 25 25 20 0 23 28 24 20 24 27 27 0 23 28 29 29 29	141 <sup>4</sup> 106 106 99 105 107 124 78 100 124 117 101 122 78 105 118 129 132 113
1996 1997 1998 1999 2000 2001 2002 2003 2004 2005 2006 2007 2008 2009 2010 2011 2012 2013 2014 2015 2016	Norm Johnson Norm Johnson Norm Johnson Norm Johnson Kris Brown (Rookie) Kris Brown Kris Brown Hines Ward Jeff Reed Jeff Resem Jeff Reed Jeff Reed Jeff Reed Jeff Reed Jeff Reed Jeff Resem Jeff Reed	0 0 0 0 0 0 0 12 0 0 0 0 0 0 0 0 0 0 0 0	39 37 40 21 30 32 32 34 0 31 40 45 41 44 43 36 41 0 36 37 49 40 41 41 42 43 43 44 45 46 47 48 48 48 48 48 48 48 48 48 48	34 22 22 26 25 25 25 20 23 28 24 20 24 27 27 0 0 23 28 29 29 29 29 29 29 29 20 20 20 20 20 20 20 20 20 20 20 20 20	141 <sup>4</sup> 106 106 99 105 107 124 78 100 124 117 1101 113 117 1122 78 118 119 129 132 113 199
1996 1997 1998 1999 2000 2001 2002 2003 2004 2005 2006 2007 2008 2009 2010 2011 2011 2012 2013 2014 2015 2016	Norm Johnson Norm Johnson Norm Johnson Norm Johnson Kris Brown (Rookie) Kris Brown Kris Brown Hines Ward Jeff Reed Jeff Resed Jeff R	0 0 0 0 0 0 0 12 0 0 0 0 0 0 0 0 0 0 0 0	39 37 40 21 30 32 34 0 0 31 40 45 41 41 0 36 37	34 22 22 25 25 25 30 0 0 23 28 24 27 0 22 27 0 23 29 29 29 29 29 29 29 29 21 33 30 23 24 27 27 27 27 27 27 27 27 27 27 27 27 27	141 <sup>4</sup> 106 106 99 105 107 124 78 100 124 117 101 113 117 101 113 117 122 78 105 118 129 132 113 99
1996 1997 1998 1999 2000 2001 2002 2003 2004 2005 2006 2007 2008 2009 2010 2011 2012 2013 2014 2015 2016 2017 2016 2017 2018	Norm Johnson Norm Johnson Norm Johnson Norm Johnson Kris Brown (Rookie) Kris Brown Hines Ward Jeff Reed Je	0 0 0 0 0 0 0 12 0 0 0 0 0 0 0 0 0 0 0 0	39 37 40 21 30 32 32 34 0 31 40 45 41 44 44 43 36 41 0 36 37 36 37 36 37 38 49 40 40 40 40 40 40 40 40 40 40	34 22 22 25 25 25 25 20 23 22 24 20 24 27 27 27 27 27 28 30 9 9 9 9 9 9 9 9 9 9 9 9 9 9 9	141 <sup>4</sup> 106 106 99 105 107 124 78 100 124 117 113 113 117 122 78 118 129 132 132 131 99 142* 90
1996 1997 1998 1999 2000 2001 2001 2002 2003 2004 2005 2006 2007 2008 2009 2010 2011 2012 2013 2014 2015 2016 2017 2018 2019	Norm Johnson Norm Johnson Norm Johnson Norm Johnson Norm Johnson Kris Brown (Rookie) Kris Brown Kris Brown Hines Ward Jeff Reed Jeff Ree	0 0 0 0 0 0 12 0 0 0 0 0 0 0 0 0 0 0 0 0	39 37 40 21 30 32 32 34 0 0 31 40 45 41 44 43 36 36 37 0 0 37 0 0	34 22 22 25 25 25 25 20 23 24 24 27 27 0 23 28 30 29 29 29 29 29 29 29 29 29 29 29 29 29	141 <sup>4</sup> 106 106 99 105 107 124 78 100 124 117 113 117 118 119 122 78 108 118 129 132 113 199 142 <sup>4</sup> 90
1996 1997 1998 1999 2000 2001 2002 2003 2004 2005 2006 2007 2008 2009 2010 2011 2012 2013 2014 2015 2016 2017 2016 2017 2018	Norm Johnson Norm Johnson Norm Johnson Norm Johnson Kris Brown (Rookie) Kris Brown Hines Ward Jeff Reed Je	0 0 0 0 0 0 0 12 0 0 0 0 0 0 0 0 0 0 0 0	39 37 40 21 30 32 32 34 0 31 40 45 41 44 44 43 36 41 0 36 37 36 37 36 37 38 49 40 40 40 40 40 40 40 40 40 40	34 22 22 25 25 25 25 20 23 22 24 20 24 27 27 27 27 27 28 30 9 9 9 9 9 9 9 9 9 9 9 9 9 9 9	141 <sup>4</sup> 106 106 99 105 107 124 78 100 124 117 113 113 117 122 78 118 129 132 132 131 99 142* 90

2021
AFC Leader
\*Team Record
& NFL Leader
%Tied for NFL Lead
#Team Record for TE

Year-by-Year Interceptions					
Year	Player	No.	Yards	LG	TDs
1946	Bill Dudley	10&	242*	80t	1
1947	Tony Compagno	4	163	64t	2
	Walt Slater	4	38	38	0
1948	Tony Compagno	7	79	82t	1
1949	Howard Hartley	6	63	41	0
1950	Howard Hartley	5	84	38	0
1951	Howard Hartley	10	69	23	0
1952	Jack Butler	7	168	41	0
1953	Jack Butler	9	147	28	1
1954	Paul Cameron (Rookie)	7	118	32	0
1955	Richie McCabe (Rookie)	3	29	25	0
1956	Jack Butler	6	113	34	0
1957	Jack Butler	10	85	20	0
1958	Jack Butler	9	81	19	0

1959	Dean Derby	7	127	24	0	
1960	Dick Moegle	6	49	31	Ö	
1961	John Sample	8	141	42	1	
1962	Clendon Thomas	7	48	15	Ö	
1963	Clendon Thomas	8	122	32	0	
1964		2	11		0	
1704	Brady Keys	2	11	11	0	
	Dick Haley			8		
1965	Willie Daniel	2	4		0	
	Jim Bradshaw	5	117	82t	1	
1966	Jim Bradshaw	4	82	28	1	
	Mary Woodson	4	91	56t	1	
	Brady Keys	4	0	0	0	
1967	Mary Woodson	7	49	24	0	
1968	Paul Martha	3	43	23	0	
	Ray May	3	31	25t	1	
	Marv Woodson	3	23	12	0	
	Clendon Thomas	3	0	0	0	
1969	Bob Hohn	5	64	24	0	
	Paul Martha	5	37	15	0	
1970	Lee Calland	7	38	21	0	
1971	John Rowser	4	94	70t	1	
1972	Jack Ham	7	83	32t	1	
1973	Mike Wagner	8%	134	38	0	
1974	Glen Edwards	5	153	59	1	
	J.T. Thomas	5	22	14	0	
	Jack Ham	5	13	10	0	
1975	Mel Blount	11*&	121	47	0	
1976	Glen Edwards	6	95	55	0	
	Mel Blount	6	75	28	0	
1977	Mel Blount	6	65	37	0	
1978	Tony Dungy	6	95	65	0	
1979	Jack Lambert	6	29	23	0	
1980	Donnie Shell	7	135	67	0	
1981	Mel Blount	6	106	50t	1	
	Jack Lambert	6	76	31	0	
1982	Dwayne Woodruff	5^	53	30	0	
	Donnie Shell	5^	27	18	0	
1983	Rick Woods	5	53	31	0	
	Donnie Shell	5	18	18	0	
1984	Donnie Shell	7	71	52t	1	
1985	Dwayne Woodruff	5	80	33	0	
1986	Lupe Sanchez	3	71	67t	1	
.,,,,	Eric Williams	3	44	25	O	
	Donnie Shell	3	29	17	Ö	
	Rick Woods	3	26	23	0	
	Harvey Clayton	3	18	14	Ö	
	Bryan Hinkle	3	7	6	0	
1987	Dwayne Woodruff	5	91	33t	1	
1988	Dwayne Woodruff	4	109	78t	1	
1700	Rod Woodson	4	98	29	0	
1989	Dwayne Woodruff	4	57	35	0	
1990		5				
1991	Rod Woodson		67	34	0	
	Thomas Everett	4	53	27	0	
1992	Darren Perry (Rookie)	6	69	34	0	
1993	Rod Woodson	8	138	63t	1	
1994	Darren Perry	7	112	42	0	
1995	Willie Williams	7^	122	63t	1	
1996	Rod Woodson	6	121	43t	1	
1997	Donnell Woolford	4	91	34	0	
	Darren Perry	4	77	42	0	
1998	Dewayne Washington	5	178	78t	2	
1999	Scott Shields (Rookie)	4	75	25	0	
	Dewayne Washington	4	1	1	0	
2000						
2000	Dewayne Washington	5	59	31	0	
	Chad Scott	5 5	59 49	31 33	0	
2001	Chad Scott Chad Scott	5 5 5	59 49 204	31 33 62	0 2	
	Chad Scott Chad Scott Joey Porter	5 5 5 4	59 49 204 153	31 33 62 84	0 2 0	
2001 2002	Chad Scott Chad Scott Joey Porter Brent Alexander	5 5 5 4 4	59 49 204 153 37	31 33 62 84 25	0 2 0 0	
2001 2002 2003	Chad Scott Chad Scott Joey Porter Brent Alexander Brent Alexander	5 5 5 4 4	59 49 204 153 37 63	31 33 62 84 25 34	0 2 0 0	
2001 2002 2003 2004	Chad Scott Chad Scott Joey Porter Brent Alexander Brent Alexander Troy Polamalu	5 5 5 4 4 4 5	59 49 204 153 37 63 58	31 33 62 84 25 34 26t	0 2 0 0 0	
2001 2002 2003 2004 2005	Chad Scott Chad Scott Joey Porter Brent Alexander Brent Alexander Troy Polamalu Chris Hope	5 5 4 4 4 5 5	59 49 204 153 37 63 58 60	31 33 62 84 25 34 26t 55	0 2 0 0 0 1	
2001 2002 2003 2004	Chad Scott Chad Scott Joey Porter Brent Alexander Brent Alexander Troy Polamalu Chris Hope Troy Polamalu	5 5 4 4 4 5 3	59 49 204 153 37 63 58 60	31 33 62 84 25 34 26t 55 49	0 2 0 0 0 1 0	
2001 2002 2003 2004 2005 2006	Chad Scott Chad Scott Joey Porter Brent Alexander Brent Alexander Troy Polamalu Chris Hope Troy Polamalu Bryant McFadden	5 5 5 4 4 4 5 3 3	59 49 204 153 37 63 58 60 51	31 33 62 84 25 34 26t 55 49 39	0 2 0 0 0 1	
2001 2002 2003 2004 2005 2006	Chad Scott Chad Scott Joey Porter Brent Alexander Brent Alexander Troy Polamalu Chris Hope Troy Polamalu Bryant McFadden Ike Taylor	5 5 4 4 4 5 3 3 3	59 49 204 153 37 63 58 60 51 39 56	31 33 62 84 25 34 26t 55 49 39 51t	0 2 0 0 0 1 1 0 0	
2001 2002 2003 2004 2005 2006 2007 2008	Chad Scott Chad Scott Joey Porter Brent Alexander Brent Alexander Troy Polamalu Chris Hope Troy Polamalu Bryant McFadden Ike Taylor Troy Polamalu	5 5 5 4 4 4 5 3 3 3 3	59 49 204 153 37 63 58 60 51 39 56	31 33 62 84 25 34 261 55 49 39 51t	0 2 0 0 0 1 1 0 0 0	
2001 2002 2003 2004 2005 2006	Chad Scott Chad Scott Joey Porter Brent Alexander Brent Alexander Troy Polamalu Chris Hope Troy Polamalu Bryant McFadden Ike Taylor Troy Polamalu Troy Polamalu Troy Polamalu	5 5 5 4 4 4 5 3 3 3 3 3 7 7	59 49 204 153 37 63 58 60 51 39 56 59	31 33 62 84 25 34 26t 55 49 39 51t 23	0 2 0 0 0 1 0 0 0 1 0 0	
2001 2002 2003 2004 2005 2006 2007 2008 2009	Chad Scott Chad Scott Joey Porter Brent Alexander Brent Alexander Troy Polamalu Chris Hope Troy Polamalu Bryant McFadden Ike Taylor Troy Polamalu Troy Polamalu Troy Polamalu Ryan Clark	5 5 5 4 4 4 5 3 3 3 3 7 7	59 49 204 153 37 63 58 60 51 39 56 59 17	31 33 62 84 25 34 26t 55 49 39 51t 23 16	0 2 0 0 0 1 1 0 0 0 1 1 0 0	
2001 2002 2003 2004 2005 2006 2007 2008 2009	Chad Scott Chad Scott Joey Porter Brent Alexander Brent Alexander Troy Polamalu Chris Hope Troy Polamalu Bryant McFadden Ike Taylor Troy Polamalu Troy Polamalu Ryan Clark Troy Polamalu Ryan Clark Troy Polamalu	5 5 5 4 4 4 5 3 3 3 3 3 7 7 3 3	59 49 204 153 37 63 58 60 51 39 56 59	31 33 62 84 25 34 26t 55 49 39 51t 23 16 0	0 2 0 0 0 1 0 0 0 1 0 0	
2001 2002 2003 2004 2005 2006 2007 2008 2009	Chad Scott Chad Scott Joey Porter Brent Alexander Brent Alexander Troy Polamalu Chris Hope Troy Polamalu Bryant McFadden Ike Taylor Troy Polamalu Ryan Clark Troy Polamalu Ryan Clark Troy Polamalu Ryan Clark Troy Polamalu	5 5 5 4 4 4 5 3 3 3 3 7 7 3 3	59 49 204 153 37 63 58 60 51 39 56 59 17 0	31 33 62 84 25 34 26t 55 49 39 51t 23 16 0	0 2 0 0 0 1 0 0 0 0 0 1 0 0 0 0 0 1 0	
2001 2002 2003 2004 2005 2006 2007 2008 2009	Chad Scott Chad Scott Joey Porter Brent Alexander Brent Alexander Troy Polamalu Chris Hope Troy Polamalu Bryant McFadden Ike Taylor Troy Polamalu	5 5 5 4 4 4 5 3 3 3 3 7 7 3 3 3 7	59 49 204 153 37 63 58 60 51 39 56 59 17 0	31 33 62 84 25 34 26t 55 49 39 51t 23 16 0	0 2 0 0 0 1 1 0 0 0 1 1 0 0	
2001 2002 2003 2004 2005 2006 2007 2008 2009 2010	Chad Scott Chad Scott Joey Porter Brent Alexander Brent Alexander Troy Polamalu Chris Hope Troy Polamalu Bryant McFadden Ike Taylor Troy Polamalu Ryan Clark Troy Polamalu Troy Polamalu Ryan Clark Troy Polamalu Ke Taylor William Gay	5 5 5 4 4 4 5 3 3 3 3 7 7 3 3	59 49 204 153 37 63 58 60 51 39 56 59 17 0 101 33 29	31 33 62 84 25 34 26t 55 49 39 51t 23 16 0 45t 33 29	0 2 0 0 0 1 0 0 0 0 0 1 0 0 0 0 0 1 0	
2001 2002 2003 2004 2005 2006 2007 2008 2009	Chad Scott Chad Scott Joey Porter Brent Alexander Brent Alexander Troy Polamalu Chris Hope Troy Polamalu Bryant McFadden Ike Taylor Troy Polamalu Ryan Clark Troy Polamalu Troy Polamalu Ryan Clark Troy Polamalu Ke Taylor William Gay	5 5 5 4 4 4 5 3 3 3 3 3 7 7 2 2 2	59 49 204 153 37 63 58 60 51 39 56 59 17 0 101 33 29	31 33 62 84 25 34 26t 55 49 39 51t 23 16 0 45t 33 29	0 2 0 0 0 1 0 0 0 0 1 0 0 0 0 0 1 0 0 0 0	
2001 2002 2003 2004 2005 2006 2007 2008 2009 2010 2011	Chad Scott Chad Scott Joey Porter Brent Alexander Brent Alexander Troy Polamalu Chris Hope Troy Polamalu Bryant McFadden Ike Taylor Troy Polamalu Troy Polamalu Troy Polamalu Troy Polamalu Ryan Clark Troy Polamalu Itroy Polamalu Itroy Polamalu Le Taylor Uniliam Gay Lawrence Timmons	5 5 5 4 4 4 5 3 3 3 3 7 7 2 2 2 2 2 2	59 49 204 153 37 63 58 60 51 39 56 59 17 0 101 33 29 12 80	31 33 62 84 25 34 261 55 49 39 51t 23 16 0 45t 33 29 12	0 2 0 0 0 1 1 0 0 0 1 1 0 0 0 1 1 0 0	
2001 2002 2003 2004 2005 2006 2007 2008 2009 2010	Chad Scott Chad Scott Joey Porter Brent Alexander Brent Alexander Troy Polamalu Chris Hope Troy Polamalu Bryant McFadden Ike Taylor Troy Polamalu Ryan Clark Troy Polamalu Troy Polamalu Ryan Clark Troy Polamalu Ke Taylor William Gay	5 5 5 4 4 4 5 3 3 3 3 3 7 7 3 3 3 7 7 2 2 2 2	59 49 204 153 37 63 58 60 51 39 56 59 17 0 101 33 29	31 33 62 84 25 34 26t 55 49 39 51t 23 16 0 45t 33 29 12	0 2 0 0 0 1 0 0 0 0 1 0 0 0 0 0 0 1 0	
2001 2002 2003 2004 2005 2006 2007 2008 2009 2010 2011	Chad Scott Chad Scott Joey Porter Brent Alexander Brent Alexander Troy Polamalu Chris Hope Troy Polamalu Bryant McFadden Ike Taylor Troy Polamalu Ryan Clark Troy Polamalu Ryan Clark Uroy Polamalu Ryan Clark Uroy Polamalu Ryan Clark Care Taylor William Gay Lawrence Timmons Ryan Clark Cortez Allen	5 5 5 4 4 4 5 3 3 3 3 7 7 2 2 2 2	59 49 204 153 37 63 58 60 51 39 56 59 17 0 101 33 29 12 80 50	31 33 62 84 25 34 26t 55 49 39 51t 23 16 0 45t 33 29 12 53t 37 40t	0 2 0 0 0 1 0 0 0 0 1 0 0 0 0 1 0 0 0 0	
2001 2002 2003 2004 2005 2006 2007 2008 2009 2010 2011	Chad Scott Chad Scott Joey Porter Brent Alexander Brent Alexander Troy Polamalu Chris Hope Troy Polamalu Bryant McFadden Ike Taylor Troy Polamalu Troy Polamalu Troy Polamalu Ryan Clark Troy Polamalu Troy Polamalu Troy Polamalu Troy Polamalu Seryon Clark Troy Polamalu	5 5 5 4 4 4 4 5 3 3 3 3 3 7 7 2 2 2 2 2 2	59 49 204 153 37 63 58 60 51 39 56 59 17 0 101 33 29 12 80 50 43 36	31 33 62 84 25 34 26t 55 49 39 51t 23 16 0 45t 33 29 12 55t 37 40t	0 2 0 0 0 1 1 0 0 0 1 1 0 0 0 0 1 1 0	
2001 2002 2003 2004 2005 2006 2007 2008 2009 2010 2011 2012 2013	Chad Scott Chad Scott Joey Porter Brent Alexander Brent Alexander Troy Polamalu Chris Hope Troy Polamalu Bryant McFadden Ike Taylor Troy Polamalu Ryan Clark Troy Polamalu Ryan Clark Troy Polamalu Ke Taylor William Gay Lawrence Timmons Ryan Clark Cortez Allen Troy Polamalu Lawrence Timmons	5 5 5 4 4 4 4 5 5 3 3 3 3 3 3 7 7 2 2 2 2 2 2 2	59 49 204 153 37 63 58 60 51 39 56 59 17 0 101 33 29 12 80 50 43 36	31 33 62 84 25 34 26t 55 49 39 51t 23 16 0 45t 33 29 12 53t 49 40 41 41 41 41 41 41 41 41 41 41 41 41 41	0 2 0 0 0 1 0 0 0 0 0 1 0 0 0 0 0 0 0 1 0 0 0 0 0 1 0	
2001 2002 2003 2004 2005 2006 2007 2008 2009 2010 2011	Chad Scott Chad Scott Joey Porter Brent Alexander Brent Alexander Troy Polamalu Chris Hope Troy Polamalu Bryant McFadden Ike Taylor Troy Polamalu Troy Polamalu Troy Polamalu Troy Polamalu Ikyan Clark Troy Polamalu Ike Taylor William Gay Lawence Timmons Ryan Clark Cortez Allen Troy Polamalu Lawence Timmons Warence Timmons Warence Timmons Warence Timmons William Gay	5 5 5 4 4 4 5 3 3 3 3 7 7 2 2 2 2 2 2 2 2 2	59 49 204 153 37 63 58 60 51 39 56 59 17 0 101 33 29 12 80 50 43 36 26 113	31 33 62 84 25 34 261 55 49 39 511 23 16 0 45t 33 29 12 53t 49 40t 19 19 23	0 2 0 0 0 1 1 0 0 0 1 1 0 0 0 1 1 0 0 0 0	
2001 2002 2003 2004 2005 2006 2007 2008 2009 2010 2011 2012 2013	Chad Scott Chad Scott Joey Porter Brent Alexander Brent Alexander Troy Polamalu Chris Hope Troy Polamalu Bryant McFadden Ike Taylor Troy Polamalu Ryan Clark Troy Polamalu Ryan Clark Troy Polamalu Ryan Clark Troy Polamalu Iroy Polamalu Ixe Taylor William Gay Lawrence Timmons Ryan Clark Cortez Allen Troy Polamalu Lawrence Timmons William Gay Brice McCain	5 5 5 4 4 4 4 5 3 3 3 3 3 7 7 3 3 3 7 2 2 2 2 2 2 2 2 3 3 3	59 49 204 153 37 63 58 60 51 39 56 59 17 0 101 33 29 12 80 50 43 36 26 113 56	31 33 62 84 25 34 26t 55 49 39 51t 23 16 0 45t 33 29 12 53t 37 40t 19t 23 52t	0 2 0 0 0 1 0 0 0 0 1 1 0 0 0 0 1 1 0 0 0 0 1 1 0 0 0 0 0 1 1 0 0 0 0 1 1 0 0 0 0 1 1 0 0 0 0 0 0 1 1 0 0 0 0 1	
2001 2002 2003 2004 2005 2006 2007 2008 2009 2010 2011 2012 2013	Chad Scott Chad Scott Joey Porter Brent Alexander Brent Alexander Troy Polamalu Chris Hope Troy Polamalu Bryant McFadden Ike Taylor Troy Polamalu Ryan Clark Troy Polamalu Ryan Clark Troy Polamalu Ryan Clark Troy Polamalu Ike Taylor William Gay Lawrence Timmons Ryan Clark Cortez Allen Troy Polamalu Lawrence Timmons Ryan Clark Cortez Allen Troy Polamalu Lawrence Timmons William Gay Brice McCain Mike Mitchell	5 5 5 4 4 4 5 3 3 3 3 7 7 2 2 2 2 2 2 2 2 2 2 3 3 3	59 49 204 153 37 63 58 60 51 39 56 59 17 0 101 33 29 12 80 50 43 36 26 113 56	31 33 62 84 25 34 261 55 49 39 51t 23 16 0 45t 33 29 12 53t 37 40t 19t 23 52t 37	0 2 0 0 0 1 1 0 0 0 1 1 0 0 0 1 1 0 0 0 1 1 0 0 0 0 1 1 0	
2001 2002 2003 2004 2005 2006 2007 2008 2009 2010 2011 2012 2013	Chad Scott Chad Scott Joey Porter Brent Alexander Brent Alexander Troy Polamalu Chris Hope Troy Polamalu Bryant McFadden Ike Taylor Troy Polamalu Troy Polamalu Troy Polamalu Ryan Clark Troy Polamalu Troy Polamalu Ryan Clark Troy Polamalu Ike Taylor William Gay Lawrence Timmons Ryan Clark Cortez Allen Troy Polamalu Lawrence Timmons William Gay Brice McCain Mike Mitchell Artie Burns	5 5 5 4 4 4 4 5 3 3 3 3 7 7 3 3 3 7 2 2 2 2 2 2 2 2 2 3 3 3 3	59 49 204 153 37 63 58 60 51 39 56 59 17 0 101 33 29 12 80 50 43 36 26 113 56 16	31 33 62 84 25 34 26t 55 49 39 51t 23 16 0 45t 33 29 12 53t 37 40t 19t 23 52t 31 9	0 2 0 0 0 1 0 0 0 0 1 1 0 0 0 0 1 1 0 0 0 0 0 1 0 0 0 0 0 0 1 0 0 0 0 0 1 0 0 0 0 0 1 0 0 0 0 1 1 0 0 0 1 1 0 0 0 0 1 1 0	
2001 2002 2003 2004 2005 2006 2007 2008 2009 2010 2011 2012 2013	Chad Scott Chad Scott Joey Porter Brent Alexander Brent Alexander Troy Polamalu Chris Hope Troy Polamalu Bryant McFadden Ike Taylor Troy Polamalu Ryan Clark Troy Polamalu Ryan Clark Troy Polamalu Ryan Clark Troy Polamalu Ike Taylor William Gay Lawrence Timmons Ryan Clark Cortez Allen Troy Polamalu Lawrence Timmons Ryan Clark Cortez Allen Troy Polamalu Lawrence Timmons William Gay Brice McCain Mike Mitchell	5 5 5 4 4 4 5 3 3 3 3 7 7 2 2 2 2 2 2 2 2 2 2 3 3 3	59 49 204 153 37 63 58 60 51 39 56 59 17 0 101 33 29 12 80 50 43 36 26 113 56	31 33 62 84 25 34 261 55 49 39 51t 23 16 0 45t 33 29 12 53t 37 40t 19t 23 52t 37	0 2 0 0 0 1 1 0 0 0 1 1 0 0 0 1 1 0 0 0 1 1 0 0 0 0 1 1 0	

	Ryan Shazier	3	2	2	0
2018	Joe Haden	2	0	0	0
2019	Joe Haden	5	20	16	0
	Minkah Fitzpatrick	5	130	96t	1
2020	Minkah Fitzpatrick	4	77	37t	1
2021	Ahkello Witherspoon	3	45	41	0
^ AFC Leader					
*Team Record & NFL Leader					
%Tied for NFL Lead					
Year-by-Year Sacks	Diama		No.		
Year 1972	Player Joe Greene		NO. 11		
1973	L.C. Greenwood		8.5		
1974	Ernie Holmes		11.5		
1975	Ernie Holmes		8.5		
1976	Joe Greene		6		
1977	Steve Furness		8.5		
1978	L.C. Greenwood		9		
1979	L.C. Greenwood		7		
	Steve Furness		7		
1980	L.C. Greenwood		5		
1981	Gary Dunn		8		
1982	Tom Beasley		6		
1983	Gary Dunn		6 14		
1983	Keith Willis Mike Merrweather		14		
1985	Keith Willis		5.5		
1986	Keith Willis		12		
1987	Mike Merrweather		5.5		
1988	Tim Johnson		4		
1989	Greg Lloyd		7		
1990	Gerald Williams		6		
1991	Jerrol Williams		9		
1992	Greg Lloyd		6.5		
1993	Kevin Greene		12.5		
1994	Kevin Greene		14		
1995	Kevin Greene		9		
1996 1997	Kevin Greene Carnell Lake		13 6		
1998	Jason Gildon		11		
1999	Jason Gildon		8.5		
2000	Jason Gildon		13.5		
2001	Jason Gildon		12		
2002	Jason Gildon		9		
	Joey Porter		9		
2003	Kimo von Oelhoffen		8		
2004	Aaron Smith		8		
2005	Joey Porter		10.5		
2006	Joey Porter		7		
2007 2008	James Harrison James Harrison		8.5 16*		
2008	LaMarr Woodley		13.5		
2010	James Harrison		10.5		
2011	James Harrison		9		
	LaMarr Woodley		9		
2012	James Harrison		6		
	Lawrence Timmons		6		
2013	Jason Worilds		8		
2014	Cameron Heyward		7.5		
	Jason Worilds		7.5		
2015	Cameron Heyward		7		
2016	James Harrison		5		
2017	Cameron Heyward		12		
2018 2019	T.J. Watt		13 14.5^		
2019	T.J. Watt T.J. Watt		14.5*		
2021	T.J. Watt		22.5&(	n	
^ AFC Leader	1.J. Wall		22.3&(		
*Team Record					
& NFL Leader					
@tied NFL record					
_					

# STEELERS 300-Yard Passing Games

			1970 NFL Merger			
ate	Opponent	Score	Player	Yards	TDs	
1/16/1952	at Cleveland	[L 29-28]	Jim Finks	306	4	
/26/1954	at Green Bay	[W 21-20]	Jim Finks	327	N/A	
1/5/1955	at Chicago Cards	[L 27-13]	Jim Finks	337	N/A	
2/13/1958	Chicago Cards	[W 38-21]	Bobby Layne	409	2	
2/18/1966	at Atlanta	[W 57-33]	Bill Nelsen	334	N/A	
		Since	1970 NFL Merger			
ate	Opponent	Score	Player	AttCompYards	TDs	Int
22/1974	at Denver (ot)	[T 35-35]	Joe Gilliam	50-31-348	1	1
21-79***	vs. Dallas	[W 35-31]	Terry Bradshaw	30-17-318	4	1
1/4/1979	Washington	[W 38-7]	Terry Bradshaw	27-15-311	4	1
1/25/1979	Cleveland	[W 33-30]	Terry Bradshaw	44-30-364	1	1
2/2/1979	Cincinnati	[W 37-17]	Terry Bradshaw	29-17-339	2	1
/20/1980***	vs. L.A. Rams	[W 31-19]	Terry Bradshaw	21-14-309	2	3
0/26/1980	at Cleveland	[L 27-26]	Cliff Stoudt	37-18-310	0	1
6/1981	Kansas City	[L 37-33]	Terry Bradshaw	36-21-319	2	2
/9/1983*	San Diego	[L 31-28]	Terry Bradshaw	39-28-335	2	2
6/1985*	at Miami	[L 45-28]	Mark Malone	36-20-312	3	3
/30/1985	Cincinnati	[L 37-24]	Mark Malone	44-26-374	3	2
2/21/1986	Kansas City	[L 24-19]	Mark Malone	43-22-351	0	1
/25/1988	at Buffalo	[L 36-28]	Bubby Brister	36-22-330	2	3
2/4/1988	at Houston	[W 37-34]	Bubby Brister	36-17-311	3	0
0/14/1990	at Denver	[W 34-17]	Bubby Brister	28-21-353	4	0
1/10/1991	at Cincinnati (ot)	[W 33-27]	Neil O'Donnell	39-24-309	3	0
0/24/1993	at Cleveland	[L 28-23]	Neil O'Donnell	39-25-355	0	1
1/20/1994	Miami (ot)	[W 16-13]	Mike Tomczak	42-26-343	0	0
15/1995**	San Diego	[L 17-13]	Neil O'Donnell	54-32-349	1	0
0/19/1995	Cincinnati	[L 27-9]	Neil O'Donnell	52-30-359	0	1
1/5/1995	at Chicago (ot)	[W 37-34]	Neil O'Donnell	52-34-341	2	2
1/19/1995	at Cincinnati	[W 49-31]	Neil O'Donnell	31-24-377	3	0
2/24/1995	at Green Bay	[L 24-19]	Neil O'Donnell	55-33-318	1	0
0/7/1996	at Kansas City	[W 17-7]	Mike Tomczak	32-20-338	0	1
0/26/1997	Jacksonville	[W 23-17]	Kordell Stewart	42-25-317	2	1
2/7/1997	Denver	[W 35-24]	Kordell Stewart	29-18-303	3	1
/2/2000	Tennessee	[L 47-36]	Mike Tomczak	39-21-309	2	1
2/16/2001	at Baltimore	[W 26-21]	Kordell Stewart	31-20-333	2	0
1/10/2002						
	Atlanta (ot) Houston	[T 34-34]	Tommy Maddox Tommy Maddox	41-28-473	4	1
2/8/2002		[L 24-6]		57-30-325	0	2
/5/2003*	Cleveland	[W 36-33]	Tommy Maddox	38-30-367	3	2
/14/2003	at Kansas City	[L 41-20]	Tommy Maddox	47-28-336	1	3
/28/2003	Tennessee	[L 30-13]	Tommy Maddox	47-31-332	0	2
1/17/2003	at San Francisco	[L 30-14]	Tommy Maddox	44-25-327	1	1
1/30/2003	Cincinnati	[L 24-20]	Tommy Maddox	42-28-313	1	1
2/18/2004	at N.Y. Giants	[W 33-30]	Ben Roethlisberger	28-18-316	1	2
2/4/2005	Cincinnati	[L 38-31]	Ben Roethlisberger	41-29-386	3	3
0/29/2006	at Oakland	[L 20-13]	Ben Roethlisberger	37-25-301	1	4
1/5/2006	Denver	[L 31-20]	Ben Roethlisberger	54-38-433	1	3
/5/2008*	Jacksonville	[L 31-29]	Ben Roethlisberger	42-29-337	2	3
0/5/2008	at Jacksonville	[W 26-21]	Ben Roethlisberger	41-26-309	3	1
1/16/2008	San Diego	[W 11-10]	Ben Roethlisberger	41-31-308	0	1
2/21/2008	Tennessee	[L 31-14]	Ben Roethlisberger	39-25-329	2	2
10/2009	Tennessee	[W 13-10]	Ben Roethlisberger	43-33-363	1	2
0/4/2009	San Diego	[W 38-28]	Ben Roethlisberger	33-26-333	2	0
0/19/2009	Cleveland	[W 27-14]	Ben Roethlisberger	35-23-417	2	1
1/22/2009	at Kansas City	[L 27-24]	Ben Roethlisberger	42-32-398	3	2
2/20/2009	Green Bay	[W 37-36]	Ben Roethlisberger	46-29-503	3	0
0/24/2010	at Miami	[W 23-22]	Ben Roethlisberger	27-19-302	2	0
1/14/2010	New England	[L 39-26]	Ben Roethlisberger	49-30-387	3	1
2/23/2010	Carolina	[W 27-3]	Ben Roethlisberger	32-22-320	1	0
25/2011	at Indianapolis	[W 23-20]	Ben Roethlisberger	37-25-364	1	1
0/23/2011	at Arizona	[W 32-20]	Ben Roethlisberger	39-26-361	3	0
0/30/2011	New England	[W 25-17]	Ben Roethlisberger	50-36-365	2	1
1/6/2011	Baltimore	[L 23-20]	Ben Roethlisberger	37-20-330	1	1
2/19/2011	at San Francisco	[L 20-3]	Ben Roethlisberger	44-25-330	0	3
23/2012	at Oakland	[L 34-31]	Ben Roethlisberger	49-36-384	4	0
0/11/2012	at Tennessee	[L 26-23]	Ben Roethlisberger	40-24-363	1	
2/16/2012	at Dallas (ot)	[L 27-24]	Ben Roethlisberger	40-24-339	2	1
22/2013	Chicago	[L 40-23]	Ben Roethlisberger	41-26-406	2	2
29/2013!	vs. Minnesota	[L 34-27]	Ben Roethlisberger	51-36-383	ī	1
1/3/2013	at New England	[L 55-31]	Ben Roethlisberger	48-28-400	4	2
1/17/2013	Detroit	[W 37-27]	Ben Roethlisberger	45-29-367	4	0
2/8/2013	Miami	[L 34-28]	Ben Roethlisberger	39-23-349	3	0
7/2014	Cleveland	[W 30-27]	Ben Roethlisberger	34-23-365	1	1
/28/2014	Tampa Bay	[L 27-24]	Ben Roethlisberger	40-29-314	3	0
0/26/2014	Indianapolis	[W 51-34]	Ben Roethlisberger	49-40-522&	6&	0
1/2/2014	Baltimore	[W 43-23]	Ben Roethlisberger	37-25-340	6&	0
			Ben Roethlisberger			2
1/9/2014	at N.Y. Jets New Orleans	[L 20-13]		43-30-343	1	
1/30/2014		[L 35-32]	Ben Roethlisberger	58-32-435	2	2
2/7/2014	at Cincinnati	[W 42-21]	Ben Roethlisberger	39-25-350	3	0
2/14/2014	at Atlanta	[W 27-20]	Ben Roethlisberger	35-27-360	0	0
2/28/2014	Cincinnati	[W 27-17]	Ben Roethlisberger	38-24-317	2	1
/3/2015	Baltimore	[L 30-17]	Ben Roethlisberger	45-31-334	1	2
/10/2015	at New England	[L 28-21]	Ben Roethlisberger	38-26-351	1	1
20/2015	San Francisco	[W 43-18]	Ben Roethlisberger	27-21-369	3	0
1/8/2015	Oakland	[W 38-35]	Ben Roethlisberger	44-24-334	2	1
1/15/2015	Cleveland	[W 30-9]	Ben Roethlisberger	33-22-379	3	1

11/29/2015	at Seattle	[L 39-30]	Ben Roethlisberger	55-36-456	1	2
12/6/2015	Indianapolis	[W 45-10]	Ben Roethlisberger	39-24-364	4	0
12/20/2015	Denver	[W 34-27]	Ben Roethlisberger	55-40-380	3	2
1/3/2016	at Cleveland	[W 28-12]	Ben Roethlisberger	36-24-349	3	2
1/17/2016*	at Denver	[L 23-16]	Ben Roethlisberger	37-24-339	0	0
9/12/2016	at Washington	[W 38-16]	Ben Roethlisberger	37-27-300	3	1
10/2/2016	Kansas City	[W 43-14]	Ben Roethlisberger	27-22-300	5	0
10/9/2016	NY Jets	[W 31-13]	Ben Roethlisberger	47-34-380	4	0
11/13/2016	Dallas	[L 35-30]	Ben Roethlisberger	46-37-408	3	0
1/22/2017*	at New England	[L 36-17]	Ben Roethlisberger	47-31-314	1	1
10/8/2017	Jacksonville	[L 30-9]	Ben Roethlisberger	55-33-312	0	5
10/29/2017	at Detroit	[ W20-15]	Ben Roethlisberger	31-17-317	1	1
11/26/2017	Green Bay	[W 31-28]	Ben Roethlisberger	45-33-351	4	2
12/10/2017	Baltimore	[ W39-38]	Ben Roethlisberger	66-44-506	2	0
1/14/2018*	Jacksonville	[L45-42]	Ben Roethlisberger	58-37-469	5	1
9/9/2018	at Cleveland	[T 21-21 OT]	Ben Roethlisberger	41-23-335	1	3
9/16/2018	Kansas City	[L 42-37]	Ben Roethlisberger	60-39-452	3	0
9/24/2018	at Tampa Bay	[W 30-27]	Ben Roethlisberger	30-27-353	3	1
10/14/2018	at Cincinnati	[W 28-21]	Ben Roethlisberger	46-32-369	1	0
11/8/2018	Carolina	[W 52-21]	Ben Roethlisberger	25-22-328	5	0
11/18/2018	at Jacksonville	[W 20-16]	Ben Roethlisberger	47-27-314	2	3
11/25/2018	at Denver	[L 24-17]	Ben Roethlisberger	56-41-462	1	2
12/23/2018	at New Orleans	[L 31-28]	Ben Roethlisberger	50-33-380	3	0
9/20/2020	Denver	[W 26-21]	Ben Roethlisberger	41-29-311	2	1
11/8/2020	at Dallas	[W 24-19]	Ben Roethlisberger	42-29-306	3	0
11/15/2020	Cincinnati	[W 36-10]	Ben Roethlisberger	46-27-333	4	0
12/7/2020	Washington	[L 23-17]	Ben Roethlisberger	53-33-305	2	1
12/27/2020	Indianapolis	[W 28-24]	Ben Roethlisberger	49-34-341	3	0
1/3/2021	at Cleveland	[L 24-22]	Mason Rudolph	39-22-315	2	1
1/10/2021*	Cleveland	[L 48-37]	Ben Roethlisberger	68&-47&-501	4	4
9/26/2021	Cincinnati	[L, 24-10]	Ben Roethlisberger	58-38-318	1	2
12/9/2021	at Minnesota	[L, 36-28]	Ben Roethlisberger	28-40-308	3	1
Since 1970 NFI Merger			•			

Since 197.0 NrL Merger Total Games with 300-Yards Passing: 111 Wins: 55 Losses: 53 Ties: 3 Total Home Games with 300-Yards Passing: 60 Wins: 32 Losses: 27 Ties: 1 Total Away Games with 300-Yards Passing: 48 Wins: 21 Losses: 25 Ties: 2 Total Neutral Games with 300-Yards Passing: 3 Wins: 2 Losses: 1

\*AFC Playoff Game

\*\*AFC Championship Game

\*\*\*Super Bowl

! Game at Wembley Stadium (London)

&Team Record

Opponent at Philadelphia	Score [L 41-27]	Player	AttCompYards	TDs	Int.
	[1 41-27]				
		Norm Snead	30-22-335	5	1
		) NFL Merger			
Opponent	Score	Player	AttCompYards	TDs	Int
N.Y. Giants	[W 17-13]	Fran Tarkenton	41-27-302	1	2
at Cincinnati	[W 30-24]	Ken Anderson	42-19-331	3	3
					4
					1
					1
					3
					1
					1
					1
					0
					1
at Cincinnati	[L 34-7]	Ken Anderson	28-16-346		0
at Atlanta	[W 34-20]	Steve Bartkowski	50-33-416		2
at Houston	[L 21-20]	Gifford Nielsen	37-24-377		2
at Dallas	[W 36-28]	Danny White	36-25-347	4	2
Cincinnati	[W 26-20]	Ken Anderson	38-27-323	0	3
Cleveland	[W 37-21]	Paul McDonald	47-22-313	3	4
San Diego	[L 31-28]	Dan Fouts	42-27-333	3	0
at Houston	[W 40-28]	Archie Manning	35-16-300	1	4
Cleveland	[W 44-17]	Brian Sipe	49-27-310	0	6
at Houston	[L 23-20]	Warren Moon	45-27-303	1	3
at Miami	[L 45-28]	Dan Marino	32-21-421	4	1
at San Diego		Dan Fouts	33-21-372	3	3
at Cleveland (ot)	[L 37-31]	Bernie Kosar	46-28-414	2	1
San Francisco	[W 30-17]	Joe Montana	49-34-316	2	3
Cincinnati		Boomer Esiason		2	2
at Miami		Dan Marino		4	2
at Cincinnati		Roomer Esiason			3
					1
					1
					2
					0
					2
					0
					2
					1
					0
					5
					3
					5
					1
					2
					1
					1
	at Atlanta at Houston at Dallas Cincinnati Cleveland San Diego at Houston Cleveland at Houston at Miami at San Diego at Cleveland of San Diego at Cleveland of San Francisco Cincinnati	at Cincinnati	at Cincinnati	At Cincinnati	At Cincinnati

12/24/1995	at Green Bay	[W 24-19]	Brett Favre	32-23-301	2	0
9/22/1997	at Jacksonville	[L 30-21]	Mark Brunell	42-24-306	1	0
12/6/1998	New England	[L 23-9]	Drew Bledsoe	34-21-327	i	3
12/20/1998	Cincinnati	[L 25-24]	Jeff Blake	36-20-367	1	1
12/2/1999	at Jacksonville	[L 20-6]	Mark Brunell	37-25-308	i	0
9/17/2000	at Cleveland	[L 23-20]	Tim Couch	31-23-316	2	0
12/10/2000	at N.Y. Giants	[L 30-10]	Kerry Collins	35-24-333	2	1
11/25/2001	at Tennessee	[W 34-24]	Steve McNair	37-23-334	2	2
	at rennessee at Cincinnati		John Kitna	68-35-411	2	1
12/30/2001		[L 26-23]				2
9/15/2002	Oakland	[L 30-17]	Rich Gannon	64-43-403	1	3
10/21/2002	Indianapolis	[W 28-10]	Peyton Manning	48-32-304	2	2
12/29/2002	Baltimore	[W 34-31]	Jeff Blake	26-19-336		
1/5/2003	Cleveland	[W 36-33]	Kelly Holcomb	43-26-429	3	1
1/11/2003	at Tennessee	[L 34-31]	Steve McNair	44-27-338	2	2
10/26/2003	St. Louis	[L 33-21]	Marc Bulger	37-22-375	1	0
11/9/2003	Arizona	[W 28-15]	Jeff Blake	43-23-307	2	0
9/12/2004	Oakland	[W 24-21]	Rich Gannon	37-20-305	2	2
9/25/2005	New England	[L 23-20]	Tom Brady	41-31-372	0	1
11/12/2006	New Orleans	[W 38-31]	Drew Brees	47-31-398	1	0
12/9/2007	at New England	[L 34-13]	Tom Brady	46-32-399	4	0
1/11/2009*	San Diego	[W 35-24]	Philip Rivers	35-21-377	3	1
2/1/2009***	vs. Arizona	[W 27-23]	Kurt Warner	43-31-377	3	1
10/25/2009	Minnesota	[W 27-17]	Brett Favre	50-33-334	0	1
12/6/2009	Oakland	[L 27-24]	Bruce Gradkowski	33-20-308	3	0
12/20/2009	Green Bay	[W 37-36]	Aaron Rodgers	48-26-383	3	0
10/31/2010	at New Orleans	[L 20-10]	Drew Brees	44-34-305	2	1
11/14/2010	New England	[L 39-26]	Tom Brady	43-30-350	3	0
***2/6/2011	vs. Green Bay	[L 31-25]	Aaron Rodgers	39-24-304	3	0
11/6/2011	Baltimore	[L 23-20]	Joe Flacco	47-28-300	1	0
1/9/2012	at Denver (ot)	[L 29-23]	Tim Tebow	21-10-316	2	0
12/16/2012	at Dallas (ot)	[L 27-24]	Tony Romo	42-30-341	2	0
11/3/2013	at New England	[L 55-31]	Tom Brady	33-23-432	4	0
11/17/2013	Detroit	[L 37-27]	Matthew Stafford	46-19-362	2	1
9/28/2014	Tampa Bay	[L 27-24]	Mike Glennon	42-21-302	2	1
10/26/2014	Indianapolis	[W 51-34]	Andrew Luck	45-26-400	3	2
11/2/2014	Baltimore	[W 43-23]	Joe Flacco	45-30-303	2	1
12/7/2014	at Cincinnati	[W 42-21]	Andy Dalton	29-21-302	2	0
12/14/2014	at Atlanta	[W 27-20]	Matt Ryan	37-26-310	2	1
12/21/2014	Kansas City	[W 20-12]	Alex Smith	45-31-311	0	0
9/20/2015	San Francisco	[W 43-18]	Colin Kaepernick	46-33-335	2	0
10/12/2015	at San Diego	[W 24-20]	Philip Rivers	48-35-365	2	1
10/18/2015	Arizona	[W 25-13]	Carson Palmer	45-29-421	1	2
11/8/2015	Oakland	[W 38-35]	Derek Carr	44-24-301	4	1
11/15/2015	Cleveland	[W 30-9]	Johnny Manziel	45-33-372	1	1
11/29/2015	at Seattle	[L 39-30]	Russell Wilson	30-21-345	5	0
9/12/2016	at Washington	[W 38-16]	Kirk Cousins	43-30-329	0	2
9/18/2016	Cincinnati	[W 24-16)	Andy Dalton	54-31-366	1	0
9/25/2016	at Philadelphia	[L 34-3]	Carson Wentz	31-23-301	2	0
11/13/2016	Dallas	[L 35-30]	Dak Prescott	32-22-319	2	0
***1/22/2017	at New England	[L 36-17]	Tom Brady	42-32-384	3	0
10/29/2017	at Detroit	[W 20- 15]	Matthew Stafford	45-27-432	0	0
11/16/2017	Tennessee	[W 40-17]	Marcus Mariota	33-22-306	1	4
12/31/2017	Cleveland	[W 28-24]	DeShone Kizer	30-16-314	2	1
9/24/2018	at Tampa Bay	[W 30-27]	Ryan Fitzpatrick	50-30-411	3	3
9/30/2018	Baltimore	[L 26-14]	Joe Flacco	42-28-363	2	0
9/16/2018	Kansas City	[L 42-37]	Patrick Mahomes	28-23-326	6	0
12/9/2018	at Oakland	[L 24-21]	Derek Carr	34-25-322	2	0
12/9/2018	at New Orleans	[L 31-28]	Drew Brees	39-27-326	1	0
9/8/2019	at New Orleans	[L 33-3]	Tom Brady	36-24-341	3	0
9/15/2019	Seattle	[L 28-26]	Russell Wilson	35-29-300	3	0
10/13/2019	at L.A. Chargers	[L 28-20] [W 24-17]	Phillip Rivers	44-26-320	2	2
9/19/2021	Las Vegas	[L 26-17]	Derek Carr	37-28-382	2	0
11/21/2021	at L.A. Chargers	[L 20-17] [L 41-37]	Justin Herbet	30-49-382	3	1
*1/16/2022	at E.A. Chargers at Kansas City Chiefs		Patrick Mahomes	30-39-404	5	1
1/10/2022	at Kalisas Gity Gillers	[L 42-21]	r dulck widilonies	30-39-404	3	- 1

at LAR. Ladgers at LAR. Chargers 11/10/202 at Kansas City Chiefs L47-21]
Total Games with Opponent 300-Yards Passing: 108 Wins: 56 Losses: 52
Total Home Games with Opponent 300-Yards Passing: 51 Wins: 35 Losses: 16
Total Away Games with Opponent 300-Yards Passing: 55 Wins: 20 Losses: 35
Total Neutral Games with Opponent 300-Yards Passing: 2 Wins: 1 Losses: 1
\*AFC Playoff Game\*

# STEELERS 100-Yard Rushing Games

# 100-Yard Rushing Games by Steelers

		Before 1970 N	FL Merger		
Date	Opponent	Score	Player	Att./Yards	TDs
11-20-38	at Philadelphia	[L 14-7]	Whizzer White	11-133	1
9/13/1942	Philadelphia	[L 24-14]	Bill Dudley	13-107	1
11/1/1942	at N.Y. Giants	[W 17-9]	Bill Dudley	24-135	1
11/22/1942	Chicago Cardinals	[W 19-3]	Dick Riffle	14-104	1
10/13/1946	Boston	[W 16-7]	Bill Dudley	16-112	0
10/20/1946	at Green Bay	[L 17-7]	Bill Dudley	17-133	1
9/26/1948	at Washington	[L 17-14]	Johnny Clement	19-127	1
12/5/1948	N.Y. Giants	[W 38-28]	George Papach	17-148	0
10/23/1949	N.Y. Bulldogs	[W 24-13]	Jerry Nuzum	16-117	2
		[W 24-13]	George Papach	15-113	0
11/20/1949	at Green Bay	[W 30-7]	Jerry Nuzum	20-168	1
10/7/1950	Cleveland	[L 30-17]	Joe Geri	23-145	0
11/5/1950	at Philadelphia	[W 9-7]	Joe Geri	25-113	0

<sup>\*\*</sup>AFC Championship Game \*\*\*Super Bowl

11/23/1950	at Chicago Cardinals	[W 28-17]	Joe Geri	24-105	2
10/24/1953	Green Bay	[W 31-14]	Fran Rogel	19-168	0
11/28/1954	Chicago Cardinals	[W 20-17]	Fran Rogel	22-102	0
11/18/1956	Chicago Cardinals	[W 14-7]	Lou Baldacci	16-110	0
	•	[W 14-7]	Fran Rogel	18-112	1
11/30/1958	Chicago Bears	[W 24-10]	Tom Tracy	17-156	2
12/13/1958	Chicago Cardinals	[W 38-21]	Tank Younger	13-106	0
11/29/1959	Philadelphia	[W 31-0]	Tom Tracy	23-122	0
12/6/1959	at Chicago Bears	[L 27-21]	Tom Tracy	14-109	1
11/27/1960	Washington	[W 22-10]	John Henry Johnson	18-109	0
12/11/1960	Philadelphia	[W 27-21]	John Henry Johnson	19-182	1
10/29/1961	San Francisco	[W 20-10]	John Henry Johnson	15-103	1
11/5/1961	at Cleveland	[W 17-13]	John Henry Johnson	22-105	0
9/30/1962	N.Y. Giants	[L 31-27]	John Henry Johnson	20-113	1
10/6/1962	Philadelphia	[W 13-7]	John Henry Johnson	22-128	0
10/14/1962	at N.Y. Giants	[W 20-17]	John Henry Johnson	22-123	0
11/11/1962	at St. Louis	[W 26-17]	John Henry Johnson	25-138	1
9/22/1963	N.Y. Giants	[W 31-0]	John Henry Johnson	24-123	1
11/10/1963	Cleveland	[W 9-7]	John Henry Johnson	27-131	0
11/17/1963	at Washington	[W 34-28]	John Henry Johnson	34-105	2
12/8/1963	at Dallas	[W 24-19]	Theron Sapp	20-119	1
12/15/1963	at N.Y. Giants	[L 33-17]	John Henry Johnson	14-104	0
10/10/1964	at Cleveland	[W 23-7]	John Henry Johnson	30-200	3
10/25/1964	Philadelphia	[L 34-10]	Clarence Peaks	11-101	1
11/1/1964	Cleveland	[L 30-17]	John Henry Johnson	16-100	1
11/22/1964	at N.Y. Giants	[W 44-17]	John Henry Johnson	23-106	2
10/9/1965	at Cleveland	L 24-191	Dick Hoak	15-107	2
9/17/1967	Chicago	[W 41-13]	Willie Asbury	12-107	2
10/29/1967	at New Orleans	[W 14-10]	Don Shy	10-108	1
10/13/1968	at Washington	[L 16-13]	Dick Hoak	12-115	0
10/20/1968	New Orleans	[L 16-12]	Dick Hoak	16-166	1
11/17/1968	Cleveland	[L 45-24]	Earl Gros	13-109	0
12/8/1968	at Dallas	[L 28-7]	Dick Hoak	17-114	0
Poforo 1070 NEL Morgor	2. 2 230	[3 ,]			

12/8/1908 at Dallas Before 1970 NFL Merger Total number of 100-yard rushers: 46 Total games: 44 Wins: 29 Losses: 15 Ties: 0 Total Home games: 24 Wins: 17 Losses: 7 Ties: 0 Total Away games: 20 Wins: 12 Losses: 8 Ties: 0 Total Mergard armse; 0 Wins: 10 Losses: 0 Total Mergard armse; 0 Wins: 10 Losses: 0

tal Neutral games: 0 Wir		Since 1970 NFI	L Merger		
Date	Opponent	Score	Player	Att./Yards	TD
11/22/1970	at Cincinnati	[L 34-7]	John Fugua	17-119	1
12/20/1970	at Philadelphia	[L 30-20]	John Fuqua	20-218	2
9/19/1971	at Chicago	[L 17-15]	John Fugua	17-114	0
10/24/1971	Houston	[W 23-16]	John Fugua	16-113	1
11/7/1971	Cleveland	[W 26-9]	John Fugua	30-131	0
10/15/1972	Houston	[W 24-7]	Franco Harris	19-115	1
10/22/1972	New England	[W 33-3]	John Fugua	17-111	0
10/29/1972	at Buffalo	[W 38-21]	Franco Harris	15-138	2
11/5/1972	Cincinnati	[W 40-17]	Franco Harris	15-101	1
11/12/1972	Kansas City	[W 16-7]	Franco Harris	17-134	i
11/19/1972	at Cleveland	[L 26-24]	Franco Harris	12-136	1
11/26/1972	Minnesota	[W 23-10]	Franco Harris	17-128	i
12/3/1972	Cleveland	[W 30-0]	Franco Harris	20-102	2
9/16/1973	Detroit	[W 24-10]	John Fugua	26-102	0
10/21/1973	N.Y. Jets	[W 26-14]	Franco Harris	25-102	1
			Franco Harris		1
12/3/1973	at Miami	[L 30-26]		15-105	1
10/6/1974	at Houston	[W 13-7]	Preston Pearson	15-117	
10/28/1974	Atlanta	[W 24-17]	Franco Harris	28-141	1
11/17/1974	at Cleveland	[W 26-16]	Franco Harris	23-156	0
11/25/1974	at New Orleans	[W 28-7]	Franco Harris	19-114	0
12/8/1974	at New England	[W 21-17]	Franco Harris	29-136	1
12-29-74**	at Oakland	[W 24-13]	Franco Harris	29-111	2
1/12/1975***	at Minnesota	[W 16-6]	Franco Harris	34-158	1
10/26/1975	at Green Bay	[W 16-13]	Rocky Bleier	35-163	0
11/2/1975	at Cincinnati	[W 30-24]	Franco Harris	27-157	0
11/16/1975	Kansas City	[W 28-3]	Franco Harris	17-119	0
11/24/1975	at Houston	[W 32-9]	Franco Harris	21-149	2
12/7/1975	Cleveland	[W 31-17]	Franco Harris	25-103	2
12/13/1975	Cincinnati	[W 35-14]	Franco Harris	20-118	2
12/20/1975	at L.A. Rams	[L 10-3]	Franco Harris	21-126	0
12-27-75*	Baltimore	[W 28-10]	Franco Harris	27-153	1
9/19/1976	Cleveland	[W 31-14]	Franco Harris	25-118	1
10/17/1976	Cincinnati	[W 23-6]	Franco Harris	41-143	2
10/24/1976	at N.Y. Giants	[W 27-0]	Franco Harris	27-106	2
10/31/1976	San Diego	[W 23-0]	Reggie Harrison	13-108	0
11/7/1976	at Kansas City	[W 45-0]	Franco Harris	23-117	2
		[W 45-0]	Rocky Bleier	15-102	0
11/14/1976	Miami	[W 14-3]	Franco Harris	22-110	1
11,11,1370	·····	[W 14-3]	Rocky Bleier	20-110	0
12/5/1976	Tampa Bay	[W 42-0]	Rocky Bleier	29-118	3
12/11/1976	at Houston	[W 21-0]	Franco Harris	23-104	1
12/11/17/0	at Houston	[W 21-0]	Rocky Bleier	22-104	0
12/19/1976*	at Baltimore	[W 40-14]	Franco Harris	18-132	0
9/19/1977	San Francisco	[W 40-14] [W 27-0]	Franco Harris	27-100	2
			Franco Harris	29-179	2
11/20/1977	Dallas	[W 28-13]			
12/4/1977	Seattle	[W 30-20]	Franco Harris	23-103	0
10/8/1978	Atlanta	[W 31-7]	Franco Harris	20-104	0
12/3/1978	at Houston	[W 13-3]	Franco Harris	27-102	0
12/30/1978*	Denver	[W 33-10]	Franco Harris	24-105	2
9/23/1979	Baltimore	[W 17-13]	Sidney Thornton	13-129	0
10/7/1979	at Cleveland	[W 51-35]	Franco Harris	19-153	2

10/22/1979	Denver	[W 42-7]	Franco Harris	17-121	2
10/28/1979	Dallas	[W 14-3]	Franco Harris	18-102	2
11/25/1979	Cleveland	[W 33-30]	Franco Harris	32-151	2
12/16/1979	Buffalo	[W 28-0]	Franco Harris	21-100	2
10/5/1980	at Minnesota	[W 23-17]	Franco Harris	22-102	1
11/30/1980	Miami	[W 23-10]	Franco Harris	28-116	1
9/20/1981	N.Y. Jets	[W 38-10]	Russell Davis	13-100	1
11/1/1981	San Francisco	[L 17-14]	Franco Harris	17-104	0
11/29/1981	L.A. Rams	[W 24-0]	Franco Harris	18-114	1
9/13/1982	at Dallas	[W 36-28]	Franco Harris	24-103	0
12/26/1982	New England	[W 37-14]	Franco Harris	23-101	0
1/2/1983	Cleveland	[W 37-21]	Franco Harris	23-120	1
9/11/1983	at Green Bay	[W 25-21]	Franco Harris	22-118	1
9/18/1983	at Houston	[W 40-28]	Franco Harris	26-115	1
9/25/1983	New England	[L 28-23]	Franco Harris	25-106	0
10/23/1983	at Seattle	[W 27-21]	Franco Harris	31-132	1
12/10/1983	at N.Y. Jets	[W 34-7]	Franco Harris	26-103	0
10/14/1984	at San Francisco	[W 20-17]	Frank Pollard	24-105	0
	Atlanta		Frank Pollard	14-111	
10/28/1984		[W 35-10] [W 52-24]	Walter Abercrombie		1
11/25/1984	San Diego			19-109	0
12/16/1984	at L.A. Raiders	[W 13-7]	Walter Abercrombie	28-111	0
11/17/1985	at Houston	[W 30-7]	Frank Pollard Walter Abercrombie	23-123	1
10/06/11006	0''	[W 30-7]		23-107	1
10/26/1986	Cincinnati	[W 30-9]	Earnest Jackson	21-132	1
10/7/1004		[W 30-9]	Walter Abercrombie	22-109	0
12/7/1986	Detroit	[W 27-17]	Earnest Jackson	28-147	1
12/13/1986	at N.Y. Jets	[W 45-24]	Earnest Jackson	23-101	0
9/13/1987	San Francisco	[W 30-17]	Earnest Jackson	25-103	0
10/4/1987	at Atlanta	[W 28-12]	Earnest Jackson	29-104	1
10/18/1987	Indianapolis	[W 21-7]	Earnest Jackson	24-134	0
11/8/1987	at Kansas City	[W 17-16]	Earnest Jackson	23-125	0
12/6/1987	Seattle	[W 13-9]	Frank Pollard	22-106	1
10/23/1988	Denver	[W 39-21]	Rodney Carter	11-105	1
11/13/1988	Philadelphia	[L 27-26]	Merril Hoge	21-102	0
12/18/1988	Miami	[W 40-24]	Warren Williams	16-117	0
12/3/1989	Houston	[L 23-16]	Tim Worley	18-103	0
12/17/1989	New England	[W 28-10]	Tim Worley	19-104	1
12-31-89*	at Houston	[W 26-23]	Merril Hoge	17-100	1
01-07-90*	at Denver	[L 24-23]	Merril Hoge	16-120	1
12/9/1990	New England	[W 24-3]	Merril Hoge	19-117	2
12/23/1990	Cleveland	[W 35-0]	Barry Foster	16-100	0
9/8/1991	at Buffalo	[L 52-34]	Barry Foster	9-121	1
9/6/1992	at Houston	[W 29-24]	Barry Foster	26-107	1
9/13/1992	N.Y. Jets	[W 27-10]	Barry Foster	33-190	2
9/27/1992	at Green Bay	[L 17-3]	Barry Foster	12-117	0
10/19/1992	Cincinnati	[W 20-0]	Barry Foster	24-108	0
10/25/1992	at Kansas City	[W 27-3]	Barry Foster	24-105	1
11/1/1992	Houston	[W 21-20]	Barry Foster	31-118	1
			Barry Foster	25-106	10
11/15/1442					
11/15/1992	Detroit Indiananolis	[W 17-14] [W 30-14]			
11/22/1992	Indianapolis	[W 30-14]	Barry Foster	28-168	2
11/22/1992 11/29/1992	Indianapolis at Cincinnati	[W 30-14] [W 21-9]	Barry Foster Barry Foster	28-168 25-102	2 2
11/22/1992 11/29/1992 12/6/1992	Indianapolis at Cincinnati Seattle	[W 30-14] [W 21-9] [W 20-14]	Barry Foster Barry Foster Barry Foster	28-168 25-102 33-125	2 2 1
11/22/1992 11/29/1992 12/6/1992 12/20/1992	Indianapolis at Cincinnati Seattle Minnesota	[W 30-14] [W 21-9] [W 20-14] [L 6-3]	Barry Foster Barry Foster Barry Foster Barry Foster	28-168 25-102 33-125 24-118	2 2 1 1
11/22/1992 11/29/1992 12/6/1992 12/20/1992 12/27/1992	Indianapolis at Cincinnati Seattle Minnesota Cleveland	[W 30-14] [W 21-9] [W 20-14] [L 6-3] [W 23-13]	Barry Foster Barry Foster Barry Foster Barry Foster Barry Foster	28-168 25-102 33-125 24-118 26-103	2 2 1 1 1
11/22/1992 11/29/1992 12/6/1992 12/20/1992 12/27/1992 1/9/1993*	Indianapolis at Cincinnati Seattle Minnesota Cleveland Buffalo	[W 30-14] [W 21-9] [W 20-14] [L 6-3] [W 23-13] [L 24-3]	Barry Foster Barry Foster Barry Foster Barry Foster Barry Foster Barry Foster	28-168 25-102 33-125 24-118 26-103 20-104	2 2 1 1 1 0
11/22/1992 11/29/1992 12/6/1992 12/20/1992 12/27/1992 1/9/1993* 9/19/1993	Indianapolis at Cincinnati Seattle Minnesota Cleveland Buffalo Cincinnati	[W 30-14] [W 21-9] [W 20-14] [L 6-3] [W 23-13] [L 24-3] [W 34-7]	Barry Foster Barry Foster Barry Foster Barry Foster Barry Foster Barry Foster	28-168 25-102 33-125 24-118 26-103 20-104 23-103	2 2 1 1 1 0
11/22/1992 11/29/1992 12/6/1992 12/20/1992 12/27/1992 1/9/1993* 9/19/1993 10/10/1993	Indianapolis at Cincinnati Seattle Minnesota Cleveland Buffalo Cincinnati San Diego	[W 30-14] [W 21-9] [W 20-14] [L 6-3] [W 23-13] [L 24-3] [W 34-7] [W 16-3]	Barry Foster	28-168 25-102 33-125 24-118 26-103 20-104 23-103 23-110	2 2 1 1 1 0 0
11/22/1992 11/29/1992 12/6/1992 12/20/1992 12/27/1992 1/9/1993* 9/19/1993 10/17/1993	Indianapolis at Cincinnati Seattle Minnesota Cleveland Buffalo Cincinnati San Diego New Orleans	[W 30-14] [W 21-9] [W 20-14] [L 6-3] [W 23-13] [L 24-3] [W 34-7] [W 16-3] [W 37-14]	Barry Foster Leroy Thompson	28-168 25-102 33-125 24-118 26-103 20-104 23-103 23-110 16-101	2 2 1 1 1 0 0 0
11/22/1992 11/29/1992 12/6/1992 12/20/1992 12/27/1992 19/1993* 9/19/1993 10/17/1993 11/7/1993	Indianapolis at Cincinnati Seattle Minnesota Cleveland Buffalo Cincinnati San Diego New Ofleans at Cincinnati	[W 30-14] [W 21-9] [W 20-14] [L 6-3] [W 23-13] [L 24-3] [W 34-7] [W 16-3] [W 37-14] [W 24-16]	Barry Foster Leroy Thompson Barry Foster	28-168 25-102 33-125 24-118 26-103 20-104 23-103 23-110 16-101 25-120	2 2 1 1 1 0 0 0
11/22/1992 11/29/1992 12/6/1992 12/20/1992 12/27/1992 1/9/1993 10/10/1993 10/17/1993 11/7/1993 11/15/1993	Indianapolis at Cincinnati Seattle Minnesota Cleveland Buffalo Cincinnati San Diego New Orleans at Cincinnati Buffalo	[W 30-14] [W 21-9] [W 20-14] [L 6-3] [W 23-13] [L 24-3] [W 34-7] [W 16-3] [W 37-14] [W 23-0]	Barry Foster Leroy Thompson Barry Foster Leroy Thompson	28-168 25-102 33-125 24-118 26-103 20-104 23-103 23-110 16-101 25-120 30-108	2 2 1 1 1 0 0 0 0 0
11/22/1992 11/29/1992 12/6/1992 12/20/1992 12/27/1992 19/1993 10/10/1993 10/17/1993 11/7/1993 11/7/1993 11/7/1993 9/18/1994	Indianapolis at Cincinnati Seattie Minnesota Cleveland Buffalo Cincinnati San Diego New Orleans at Cincinnati Buffalo Indianapolis	[W 30-14] [W 21-9] [W 20-14] [L 6-3] [W 23-13] [U 24-3] [W 34-7] [W 16-3] [W 37-14] [W 24-16] [W 23-0] [W 33-12]	Barry Foster Leroy Thompson Barry Foster Leroy Thompson Barry Foster	28-168 25-102 33-125 24-118 26-103 20-104 23-103 23-110 16-101 25-120 30-108 31-179	2 2 1 1 1 0 0 0 0 1 1
11/22/1992 11/29/1992 12/6/1992 12/20/1992 12/27/1992 19/1993* 9/19/1993 10/10/1993 11/7/1993 11/15/1993 9/18/1994	Indianapolis at Cincinnati Seattle Minnesota Cleveland Buffalo Cincinnati San Diego New Orleans at Cincinnati Buffalo Indianapolis Houston	[W 30-14] [W 21-9] [W 20-14] [L 6-3] [W 23-13] [L 24-3] [W 34-7] [W 16-3] [W 37-14] [W 23-0] [W 33-14] [W 30-14]	Barry Foster Leroy Thompson Barry Foster Leroy Thompson Barry Foster Leroy Thompson Barry Foster Leroy Thompson Barry Foster	28-168 25-102 33-125 24-118 26-103 20-104 23-103 23-110 16-101 25-120 30-108 31-179 21-115	2 2 1 1 1 0 0 0 0 0 1 1 1 1
11/22/1992 11/29/1992 12/6/1992 12/20/1992 12/27/1992 1/9/1993 10/10/1993 10/17/1993 11/75/1993 9/18/1994 10/3/1994	Indianapolis at Cincinnati Seattle Minnesota Cleveland Buffalo Cincinnati San Diego New Orleans at Cincinnati Buffalo Indianapolis Houston at N.Y. Giants	[W 30-14] [W 21-9] [W 20-14] [L 6-3] [W 23-13] [L 24-3] [W 34-7] [W 16-3] [W 37-14] [W 24-16] [W 22-16] [W 32-0] [W 31-21] [W 30-14] [W 10-6]	Barry Foster Leroy Thompson Barry Foster Leroy Thompson Barry Foster Barry Foster Barry Foster Barry Foster Barry Foster Barry Foster	28-168 25-102 33-125 24-118 26-103 20-104 23-103 23-110 16-101 25-120 30-108 31-179 21-115 29-146	2 2 1 1 1 0 0 0 0 0 1 1 1 1 1
11/22/1992 11/29/1992 12/6/1992 12/20/1992 12/27/1992 19/1993 10/10/1993 10/17/1993 11/17/1993 11/15/1993 11/15/1993 11/23/1994 10/23/1994 10/23/1994	Indianapolis at Cincinnati Seattle Minnesota Cleveland Buffalo Cincinnati San Diego New Orleans at Cincinnati Buffalo Indianapolis Houston at N.Y. Glants at Cincinnati	[W 30-14] [W 21-9] [W 20-14] [L 6-3] [W 23-13] [L 24-3] [W 34-7] [W 16-3] [W 37-14] [W 24-16] [W 23-0] [W 31-21] [W 30-14] [W 10-6] [W 38-15]	Barry Foster Leroy Thompson Barry Foster Leroy Thompson Barry Foster Leroy Thompson Barry Foster	28-168 25-102 33-125 24-118 26-103 20-104 23-103 23-110 16-101 25-120 30-108 31-179 21-115 29-146 24-108	2 2 1 1 1 0 0 0 0 0 1 1 1 1 1 1 1 1 1 1
11/22/1992 11/29/1992 12/20/1992 12/20/1992 12/27/1992 1/9/1993 10/10/1993 10/17/1993 11/17/1993 11/15/1993 9/18/1994 10/23/1994 10/23/1994 12/4/1994	Indianapolis at Cincinnati Seattle Minnesota Cleveland Buffalo Cincinnati San Diego New Orleans at Cincinnati Buffalo Indianapolis Houston at N.Y. Giants at Cincinnati	[W 30-14] [W 21-9] [W 20-14] [L 6-3] [W 23-13] [L 24-3] [W 33-7] [W 16-3] [W 37-14] [W 24-16] [W 22-10] [W 31-21] [W 10-6] [W 38-15] [W 17-7]	Barry Foster Leroy Thompson Barry Foster Leroy Thompson Barry Foster	28-168 25-102 33-125 24-118 26-103 20-104 23-103 23-110 16-101 25-120 30-108 31-179 21-115 29-146 24-108 32-106	2 2 1 1 1 1 0 0 0 0 0 1 1 1 1 1 1 1 1 1
11/22/1992 11/29/1992 12/6/1992 12/20/1992 12/27/1992 19/1993 10/10/1993 10/17/1993 11/15/1993 11/15/1993 11/3/1994 10/3/1994 10/3/1994 12/4/1994 12/4/1994 12/4/1994	Indianapolis at Cincinnati Seattle Minnesota Cleveland Buffalo Cincinnati San Diego New Orleans at Cincinnati Buffalo Indianapolis Houston at N.Y. Giants at Cincinnati Cleveland Cleveland	[W 30-14] [W 20-14] [L 6-3] [W 23-13] [L 24-3] [W 34-7] [W 16-3] [W 37-14] [W 23-0] [W 32-16] [W 32-16] [W 33-14] [W 10-6] [W 38-15] [W 17-7] [W 29-9]	Barry Foster Leroy Thompson Barry Foster Leroy Thompson Barry Foster	28-168 25-102 33-125 24-118 26-103 20-104 23-103 23-110 16-101 25-120 30-108 31-179 21-115 29-146 24-108 32-106 32-106	2 2 1 1 1 0 0 0 0 0 1 1 1 1 1 1 2 1 1 1 0 0 0 0
11/22/1992 11/29/1992 12/6/1992 12/20/1992 12/27/1992 19/1993* 9/19/1993 10/10/1993 10/17/1993 11/15/1993 11/15/1994 10/23/1994 10/23/1994 12/4/1994 12/18/1994 11/13/1995*	Indianapolis at Cincinnati Seattle Minnesota Cleveland Buffalo Cincinnati San Diego New Orleans at Cincinnati Buffalo Indianapolis Houston at N.Y. Giants at Cincinnati Cleveland Cleveland	[W 30-14] [W 21-9] [W 20-14] [L 6-3] [W 23-13] [L 24-3] [W 34-7] [W 16-3] [W 37-14] [W 24-16] [W 23-0] [W 31-21] [W 10-6] [W 38-15] [W 17-7] [W 29-9] [W 20-3]	Barry Foster Leroy Thompson Barry Foster Leroy Thompson Barry Foster Leroy Thompson Barry Foster	28-168 25-102 33-125 24-118 26-103 20-104 23-103 23-110 16-101 25-120 30-108 31-179 21-115 29-146 24-108 32-106 24-133 26-112	2 2 1 1 1 0 0 0 0 1 1 1 1 1 1 1 2 0 0 0 0
11/22/1992 11/29/1992 12/6/1992 12/20/1992 12/27/1992 19/1993 10/10/1993 10/17/1993 11/7/1993 11/7/1993 11/7/1994 10/3/1994 10/3/1994 12/4/1994 12/18/1995 11/13/1995	Indianapolis at Cincinnati Seattie Minnesota Cleveland Buffalo Cincinnati San Diego New Orleans at Cincinnati Buffalo Indianapolis Houston at N.Y. Giants at Cincinnati Cleveland Cleveland Cleveland Cleveland Cleveland Cleveland	[W 30-14] [W 20-14] [L 6-3] [W 22-14] [L 6-3] [W 23-13] [L 24-3] [W 34-7] [W 16-3] [W 37-14] [W 22-16] [W 23-0] [W 31-21] [W 30-14] [W 10-6] [W 38-15] [W 17-7] [W 29-9] [W 20-3] [W 49-31]	Barry Foster Leroy Thompson Barry Foster Leroy Thompson Barry Foster Erric Pegram Barry Foster	28-168 25-102 33-125 24-118 26-103 20-104 23-103 23-110 16-101 25-120 30-108 31-179 21-115 29-146 24-108 32-106 24-133 26-112 16-101	2 2 1 1 1 0 0 0 0 1 1 1 1 1 1 2 1 1 0 0 0 0
11/22/1992 11/29/1992 12/6/1992 12/20/1992 12/27/1992 19/1993 10/10/1993 10/17/1993 11/7/1993 11/7/1993 11/7/1993 11/15/1993 10/3/1994 10/3/1994 12/4/1994 12/4/1995* 11/13/1995* 11/13/1995 11/19/1995	Indianapolis at Cincinnati Seattle Minnesota Cleveland Buffalo Cincinnati San Diego New Orleans at Cincinnati Buffalo Indianapolis Houston at N.Y. Glants at Cincinnati Cleveland Cleveland Cleveland Cleveland The Cincinnati Cleveland Cleveland Cleveland Cleveland Cleveland The Cincinnati Houston	[W 30-14] [W 21-9] [W 20-14] [L 6-3] [W 23-13] [L 24-3] [W 34-7] [W 16-3] [W 37-14] [W 24-16] [W 23-0] [W 31-21] [W 30-14] [W 10-6] [W 38-15] [W 17-7] [W 29-9] [W 20-3] [W 49-31] [W 21-7]	Barry Foster Leroy Thompson Barry Foster Leroy Thompson Barry Foster	28-168 25-102 33-125 24-118 26-103 20-104 23-103 23-110 16-101 25-120 30-108 31-179 21-115 29-146 24-108 32-106 24-133 26-112 16-101 18-102	2 2 1 1 1 0 0 0 0 1 1 1 1 1 1 1 2 1 1 0 0 0 0
11/22/1992 11/29/1992 12/6/1992 12/20/1992 12/27/1992 1/9/1993 10/10/1993 10/17/1993 11/17/1993 11/15/1993 9/18/1994 10/23/1994 10/23/1994 12/4/1994 12/4/1994 17/1995 11/19/1995 12/3/1995 12/3/1995	Indianapolis at Cincinnati Seattle Minnesota Cleveland Buffalo Cincinnati San Diego New Orleans at Cincinnati Buffalo Indianapolis Houston at N.Y. Giants at Cincinnati Cleveland Cleveland Cleveland at Cincinnati Houston at Cincinnati Cleveland Cleveland at Cincinnati Houston at Oakland	[W 30-14] [W 21-9] [W 20-14] [L 6-3] [W 23-13] [L 24-3] [W 34-7] [W 16-3] [W 37-14] [W 24-16] [W 23-0] [W 31-21] [W 10-6] [W 38-15] [W 17-7] [W 29-9] [W 29-10]	Barry Foster Leroy Thompson Barry Foster Leroy Thompson Barry Foster	28-168 25-102 33-125 24-118 26-103 20-104 23-103 23-110 16-101 25-120 30-108 31-179 21-115 29-146 24-108 32-106 24-133 26-112 16-101 18-102 26-122	2 2 1 1 1 0 0 0 0 0 1 1 1 1 1 1 2 1 1 0 0 0 0
11/22/1992 11/29/1992 12/6/1992 12/20/1992 12/27/1992 19/1993 10/10/1993 10/17/1993 11/7/1993 11/7/1993 11/7/1993 11/7/1994 10/3/1994 10/3/1994 12/4/1994 12/4/1995 11/13/1995 11/19/1995 12/10/1995 12/10/1996	Indianapolis at Cincinnati Seattle Minnesota Cleveland Buffalo Cincinnati San Diego New Orleans at Cincinnati Buffalo Indianapolis Houston at N.Y. Giants at Cincinnati Cleveland Cleveland Cleveland Cleveland Cleveland at Cincinnati Houston at Olaveland Cleveland Cleveland Cleveland Cleveland Cleveland At Cincinnati Houston at Olakland Buffalo	[W 30-14] [W 20-14] [L 6-3] [W 23-13] [L 24-3] [W 34-7] [W 16-3] [W 37-14] [W 24-16] [W 23-0] [W 31-21] [W 30-14] [W 10-6] [W 38-15] [W 17-7] [W 29-9] [W 20-3] [W 20-7] [W 20-7] [W 20-7] [W 20-7] [W 20-7]	Barry Foster Leroy Thompson Barry Foster Leroy Thompson Barry Foster Erric Pegram Barry Foster	28-168 25-102 33-125 24-118 26-103 20-104 23-103 23-110 16-101 16-101 25-120 30-108 31-179 21-115 29-146 24-108 32-106 24-133 26-112 16-101 18-102 26-122 26-122 25-106	2 2 1 1 1 0 0 0 0 0 1 1 1 1 1 1 2 1 0 0 0 0
11/22/1992 11/29/1992 12/6/1992 12/20/1992 12/27/1992 19/1993* 9/19/1993 10/10/1993 10/10/1993 11/7/1993 11/7/1993 11/15/1993 9/18/1994 10/23/1994 12/4/1994 12/4/1994 12/18/1994 11/13/1995 11/19/1995 12/10/1995 12/10/1995 18/1996	Indianapolis at Cincinnati Seattle Minnesota Cleveland Buffalo Cincinnati San Diego New Orleans at Cincinnati Buffalo Indianapolis Houston at N.Y. Giants at Cincinnati Cleveland Cleveland Cleveland at Cincinnati Cleveland Buffalo Baltimore	[W 30-14] [W 21-9] [W 20-14] [L 6-3] [W 23-13] [L 24-3] [W 34-7] [W 16-3] [W 37-14] [W 37-14] [W 39-14] [W 10-6] [W 38-15] [W 17-7] [W 29-9] [W 20-3] [W 49-31] [W 10-6] [W 38-15] [W 17-7] [W 29-9] [W 20-3] [W 49-31] [W 40-21] [W 40-21] [W 31-17]	Barry Foster Leroy Thompson Barry Foster Leroy Thompson Barry Foster	28-168 25-102 33-125 24-118 26-103 20-104 23-103 23-110 16-101 25-120 30-108 31-179 21-115 29-146 24-108 32-106 24-133 26-112 16-101 18-102 26-122 25-106 21-116	2 2 1 1 1 0 0 0 0 1 1 1 1 1 1 2 2 1 0 0 0 0
11/22/1992 11/29/1992 12/6/1992 12/20/1992 12/27/1992 12/27/1992 19/1993 10/17/1993 10/17/1993 11/7/1993 11/7/1993 11/7/1994 10/3/1994 10/3/1994 12/4/1994 12/18/1994 12/18/1995 11/19/1995 11/19/1995 12/3/1995 12/10/1996 9/8/1996	Indianapolis at Cincinnati Seattie Minnesota Cleveland Buffalo Cincinnati San Diego New Orleans at Cincinnati Buffalo Indianapolis Houston at N.Y. Giants at Cincinnati Cleveland Cleveland Cleveland Cleveland Cleveland Cleveland Buffalo Baltimore Buffalo Baltimore Buffalo	[W 30-14] [W 20-14] [L 6-3] [W 29-13] [L 24-3] [W 33-13] [W 34-7] [W 16-3] [W 37-14] [W 22-16] [W 32-16] [W 30-14] [W 10-6] [W 38-15] [W 17-7] [W 29-9] [W 20-3] [W 29-9] [W 20-3] [W 21-7] [W 29-10] [W 31-17] [W 29-10] [W 31-17] [W 24-6]	Barry Foster Leroy Thompson Barry Foster Leroy Thompson Barry Foster Erric Pegram Barry Foster Erric Pegram Barry Foster	28-168 25-102 33-125 24-118 26-103 20-104 23-103 23-110 16-101 25-120 30-108 31-179 21-115 29-146 24-108 32-106 24-133 26-112 16-101 18-102 25-102 25-106 21-116 20-133	2 2 1 1 1 0 0 0 0 0 1 1 1 1 1 1 2 1 0 0 0 0
11/22/1992 11/29/1992 12/6/1992 12/20/1992 12/27/1992 12/27/1992 19/1993 10/10/1993 10/17/1993 11/17/1993 11/17/1993 11/17/1993 11/17/1994 10/23/1994 10/23/1994 12/4/1994 12/4/1995 11/13/1995* 11/13/1995 11/19/1995 12/10/1995 12/10/1996 9/8/1996	Indianapolis at Cincinnati Seattle Minnesota Cleveland Buffalo Cincinnati San Diego New Orleans at Cincinnati Buffalo Indianapolis Houston at N.Y. Glants at Cincinnati Cleveland Cleveland Cleveland Cleveland at Cincinnati	[W 30-14] [W 21-9] [W 20-14] [L 6-3] [W 23-13] [L 24-3] [W 34-7] [W 16-3] [W 37-14] [W 22-16] [W 23-0] [W 31-21] [W 30-14] [W 10-6] [W 38-15] [W 17-7] [W 29-9] [W 20-3] [W 20-3] [W 21-7] [W 29-10] [W 30-16]	Barry Foster Leroy Thompson Barry Foster Leroy Thompson Barry Foster	28-168 25-102 33-125 24-118 26-103 20-104 23-103 23-110 16-101 25-120 30-108 31-179 21-115 29-146 24-108 32-106 24-133 26-112 16-101 18-102 26-122 25-106 21-116 20-133 29-115	2 2 1 1 1 0 0 0 0 1 1 1 1 1 1 2 1 0 0 0 0
11/22/1992 11/29/1992 12/6/1992 12/6/1992 12/27/1992 12/27/1992 19/17/933 10/17/1993 10/17/1993 11/7/1993 11/7/1993 11/7/1993 11/7/1994 10/3/1994 10/3/1994 12/4/1994 12/18/1995 11/19/1995 11/19/1995 12/3/1995 12/10/1995 1/6/1996 9/8/1996 9/16/1996	Indianapolis at Cincinnati Seattie Minnesota Cleveland Buffalo Cincinnati San Diego New Orleans at Cincinnati Buffalo Indianapolis Houston at N.Y. Giants at Cincinnati Cleveland Cleveland Cleveland Cleveland Cleveland Cleveland Buffalo Battimore Buffalo Battimore Buffalo Houston Buffalo Battimore Buffalo Houston	[W 30-14] [W 20-14] [L 6-3] [W 20-14] [L 6-3] [W 23-13] [L 24-3] [W 34-7] [W 16-3] [W 32-7] [W 16-3] [W 32-7] [W 30-14] [W 30-16] [W 30-16] [W 30-16] [W 30-16]	Barry Foster Leroy Thompson Barry Foster Leroy Thompson Barry Foster Erric Pegram Barry Foster	28-168 25-102 33-125 24-118 26-103 20-104 23-103 23-110 16-101 25-120 30-108 31-179 21-115 29-146 24-108 32-106 24-133 26-112 16-101 18-102 26-122 25-106 21-116 20-133 29-115 20-133	2 2 1 1 1 0 0 0 0 1 1 1 1 1 1 2 1 1 0 0 0 0
11/22/1992 11/29/1992 12/6/1992 12/6/1992 12/27/1992 12/27/1992 19/1993 10/10/1993 10/10/1993 11/77/1993 11/77/1993 11/77/1993 11/77/1993 11/77/1994 10/33/1994 10/33/1994 10/33/1994 12/4/1994 12/4/1995 11/19/1995 11/19/1995 11/19/1995 12/3/1996 9/8/1996 9/8/1996 9/29/1996 10/77/1996	Indianapolis at Cincinnati Seattle Minnesota Cleveland Buffalo Cincinnati San Diego New Orleans at Cincinnati Buffalo Indianapolis Houston at N.Y. Glants at Cincinnati Cleveland Cleveland Cleveland Cleveland at Cincinnati Houston at Osakland Buffalo Baltimore Buffalo Houston	[W 30-14] [W 21-9] [W 20-14] [L 6-3] [W 23-13] [L 24-3] [W 37-14] [W 16-3] [W 37-14] [W 23-0] [W 31-21] [W 30-14] [W 10-6] [W 38-15] [W 17-7] [W 29-9] [W 20-3] [W 49-31] [W 21-7] [W 30-16] [W 31-17] [W 30-16] [W 31-17] [W 30-16] [W 31-17] [W 30-16] [W 31-17] [W 30-16] [W 30-16] [W 17-7] [W 30-16]	Barry Foster Leroy Thompson Barry Foster Leroy Thompson Barry Foster Erric Pegram Barry Foster E	28-168 25-102 33-125 24-118 26-103 20-104 23-103 23-110 16-101 16-101 25-120 30-108 31-179 21-115 29-146 24-108 32-106 24-133 26-112 16-101 18-102 26-122 25-106 21-116 20-133 29-115 27-103 28-109	2 2 1 1 1 0 0 0 0 0 1 1 1 1 1 1 2 1 0 0 0 0
11/22/1992 11/29/1992 12/20/1992 12/20/1992 12/27/1992 12/27/1992 19/1993 9/19/1993 10/10/1993 11/17/1993 11/15/1993 9/18/1994 10/23/1994 10/23/1994 12/4/1994 12/4/1994 12/4/1995 11/19/1995 11/19/1995 12/10/1995 12/10/1996 9/16/1996 10/7/1996	Indianapolis at Cincinnati Seattle Minnesota Cleveland Buffalo Cincinnati San Diego New Orleans at Cincinnati Buffalo Indianapolis Houston at N.Y. Giants at Cincinnati Cleveland Cleveland Cleveland Cleveland at Cincinnati Houston at Oakland Buffalo Baitimore Buffalo Houston at Oakland	[W 30-14] [W 21-9] [W 20-14] [L 6-3] [W 23-13] [L 24-3] [W 34-7] [W 16-3] [W 37-14] [W 37-14] [W 39-14] [W 10-6] [W 38-15] [W 17-7] [W 29-9] [W 20-3] [W 49-31] [W 10-6] [W 38-15] [W 17-7] [W 29-9] [W 20-1] [W 30-16] [W 17-7] [W 20-17] [W 20-17]	Barry Foster Leroy Thompson Barry Foster Leroy Thompson Barry Foster B	28-168 25-102 33-125 24-118 26-103 20-104 23-103 23-110 16-101 25-120 30-108 31-179 21-115 29-146 24-108 32-106 24-133 26-112 16-101 18-102 26-122 25-106 21-116 20-133 29-115 27-103 28-109 26-126	2 2 1 1 1 0 0 0 0 1 1 1 1 1 1 2 2 1 0 0 0 0
11/22/1992 11/29/1992 12/6/1992 12/6/1992 12/20/1992 12/27/1992 19/1993 10/10/1993 10/17/1993 11/17/1993 11/17/1993 11/17/1993 11/17/1994 10/33/1994 10/33/1994 10/23/1994 12/4/1994 12/4/1994 12/18/1994 12/18/1995 11/19/1995 11/19/1995 12/3/1995 12/10/1995 12/3/1996 10/27/1996 10/27/1996 10/27/1996 10/27/1996	Indianapolis at Cincinnati Seattle Minnesota Cleveland Buffalo Cincinnati San Diego New Orleans at Cincinnati Buffalo Indianapolis Houston at N.Y. Giants at Cincinnati Cleveland at Cincinnati Houston at Oakland Buffalo Baltimore Buffalo Houston at Kansas City Cincinnati at Atlanta St. Louis	[W 30-14] [W 20-14] [L 6-3] [W 29-13] [L 24-3] [W 33-13] [L 24-3] [W 16-3] [W 37-14] [W 24-16] [W 23-0] [W 31-21] [W 30-14] [W 10-6] [W 38-15] [W 17-7] [W 29-9] [W 20-3] [W 20-3] [W 21-7] [W 29-10] [W 30-16] [W 30-16] [W 30-16] [W 30-17] [W 20-10] [W 30-17] [W 20-10] [W 30-17] [W 20-17]	Barry Foster Leroy Thompson Barry Foster Leroy Thompson Barry Foster Leroy Thompson Barry Foster Erric Pegram Barry Foster Barry Foster Erric Pegram Barry Foster	28-168 25-102 33-125 24-118 26-103 20-104 23-103 23-110 16-101 16-101 15-120 30-108 31-179 21-115 29-146 24-108 32-106 32-112 16-101 18-102 26-122 25-106 21-116 20-133 29-115 27-103 28-109 26-126 19-129	2 2 1 1 1 0 0 0 0 0 1 1 1 1 1 1 2 1 0 0 0 0
11/22/1992 11/29/1992 12/6/1992 12/6/1992 12/27/1992 12/27/1992 19/1993 10/10/1993 10/10/1993 11/17/1993 11/17/1993 11/17/1993 11/17/1993 11/17/1994 10/23/1994 10/23/1994 12/4/1994 12/4/1994 12/18/1994 12/18/1995 11/13/1995 11/13/1995 11/19/1995 12/3/1996 9/8/1996 9/8/1996 10/73/1996 10/73/1996 10/73/1996 10/73/1996 10/73/1996 11/3/1996 11/3/1996	Indianapolis at Cincinnati Seattle Minnesota Cleveland Buffalo Cincinnati San Diego New Orleans at Cincinnati Buffalo Indianapolis Houston at N.Y. Glants at Cincinnati Cleveland Cleveland Cleveland Cleveland at Cincinnati Houston at Oakland Buffalo Baltimore Buffalo Baltimore Buffalo Saltimore Suffalo Saltimore Suffa	[W 30-14] [W 21-9] [W 20-14] [L 6-3] [W 23-13] [L 24-3] [W 34-7] [W 16-3] [W 37-14] [W 24-16] [W 23-0] [W 31-21] [W 30-14] [W 10-6] [W 38-15] [W 17-7] [W 29-9] [W 20-3] [W 49-31] [W 20-17] [W 24-6] [W 30-16] [W 17-7] [W 29-10] [W 40-21] [W 31-17] [W 24-6] [W 30-16] [W 17-7] [W 24-6] [W 30-16] [W 17-7] [W 24-6] [W 30-16] [W 17-7] [W 20-10] [W 20-17] [W 42-6] [W 12-7] [W 42-6] [W 14-7] [W 42-6]	Barry Foster Leroy Thompson Barry Foster Leroy Thompson Barry Foster Erric Pegram Barry Foster B	28-168 25-102 33-125 24-118 26-103 20-104 23-103 23-110 16-101 25-120 30-108 31-179 21-115 29-146 24-108 32-106 24-133 26-112 16-101 18-102 26-122 25-106 21-116 20-133 29-115 27-103 28-109 26-126 19-129 21-111	2 2 1 1 1 0 0 0 0 0 1 1 1 1 1 1 1 2 1 0 0 0 0
11/22/1992 11/29/1992 12/6/1992 12/6/1992 12/20/1992 12/27/1992 19/1993 10/17/1993 10/17/1993 11/7/1993 11/7/1993 11/7/1994 10/3/1994 10/3/1994 12/4/1994 12/4/1994 12/4/1994 12/4/1995 11/19/1995 11/19/1995 12/30/1996 10/17/1996 10/13/1996 10/13/1996 11/3/1996 11/3/1996 11/3/1996 11/3/1996	Indianapolis at Cincinnati Seattie Minnesota Cleveland Buffalo Cincinnati San Diego New Orleans at Cincinnati Buffalo Indianapolis Houston at N.Y. Giants at Cincinnati Cleveland Cleveland Cleveland Cleveland Cleveland Cleveland Buffalo Baltimore Buffalo Baltimore Buffalo Buffalo Baltimore Buffalo Houston at Assas City Cincinnati at Allanta St. Louis at Cincinnati at Allanta St. Louis at Cincinnati at Miami	[W 30-14] [W 20-14] [L 6-3] [W 20-14] [L 6-3] [W 23-13] [L 24-3] [W 34-7] [W 16-3] [W 37-14] [W 24-16] [W 33-14] [W 10-6] [W 38-15] [W 17-7] [W 29-9] [W 20-3] [W 21-7] [W 29-10] [W 40-21] [W 30-16] [W 30-16] [W 30-16] [W 30-17] [W 20-10] [W 20-17] [W 22-17] [W 22-17]	Barry Foster Leroy Thompson Barry Foster Leroy Thompson Barry Foster Erric Pegram Barry Foster Erric Pegram Barry Foster B	28-168 25-102 33-125 24-118 26-103 20-104 23-103 23-110 16-101 25-120 30-108 31-179 21-115 29-146 24-108 32-106 24-133 26-112 26-112 25-106 21-116 20-133 29-115 27-103 28-109 26-122 21-111 27-119	2 2 1 1 1 0 0 0 0 1 1 1 1 1 1 2 1 0 0 0 0
11/22/1992 11/29/1992 12/6/1992 12/6/1992 12/20/1992 12/27/1992 19/1993 10/10/1993 10/17/1993 11/17/1993 11/17/1993 11/17/1993 11/17/1993 11/17/1994 10/23/1994 10/23/1994 10/23/1994 12/4/1994 12/4/1995 11/19/1995 11/19/1995 11/19/1995 11/19/1996 9/8/1996 9/8/1996 9/29/1996 10/77/1996 10/27/1996 10/27/1996 11/25/1996 11/25/1996 11/25/1996 11/25/1996 11/25/1996 11/25/1996 11/25/1996 11/25/1996 11/25/1996 11/25/1996 11/25/1996 11/25/1996	Indianapolis at Cincinnati Seattle Minnesota Cleveland Buffalo Cincinnati San Diego New Orleans at Cincinnati Buffalo Indianapolis Houston at N.Y. Glants at Cincinnati Cleveland Cleveland Cleveland Cleveland Cleveland Cleveland Cleveland at Cincinnati Houston at Oakland Buffalo Baltimore Buffalo Houston at Claveland Cleveland Cleveland Cleveland Cleveland Cleveland Cleveland Cleveland Cleveland At Cincinnati Houston at Claveland Buffalo Baltimore Buffalo Buffalo Baltimore Buffalo Houston at Kansas City Cincinnati at Atlanta St. Louis at Cincinnati at Miami at Baltimore	[W 30-14] [W 21-9] [W 20-14] [L 6-3] [W 23-13] [L 24-3] [W 37-14] [W 16-3] [W 37-14] [W 24-16] [W 23-0] [W 31-21] [W 30-14] [W 10-6] [W 38-15] [W 17-7] [W 29-9] [W 20-3] [W 49-31] [W 22-7] [W 29-10] [W 31-17] [W 29-10] [W 30-16] [W 17-7] [W 29-10] [W 30-16] [W 17-7] [W 20-10] [W 20-17] [W 20-10] [W 20-17] [W 20-10] [W 20-17] [W 22-6] [L 34-24] [W 22-6]	Barry Foster Leroy Thompson Barry Foster Leroy Thompson Barry Foster Erric Pegram B	28-168 25-102 33-125 24-118 26-103 20-104 23-103 23-110 16-101 16-101 25-120 30-108 31-179 21-115 29-146 24-108 32-106 24-113 26-112 16-101 18-102 26-122 25-106 21-116 20-133 29-115 27-103 28-109 26-122 1-116 20-133 29-115 27-110 21-116 20-133 29-115 27-110 21-116 20-133 29-115 27-110 21-111 27-119 24-105	2 2 1 1 1 1 1 1 1 1 1 1 1 1 1 1 1 1 1 1
11/22/1992 11/29/1992 11/29/1992 12/20/1992 12/20/1992 12/27/1992 19/17/1993 10/17/1993 10/17/1993 11/7/1993 11/7/1993 11/7/1993 11/7/1993 11/7/1994 10/33/1994 10/33/1994 12/43/1994 12/43/1994 12/18/1995 11/19/1995 11/19/1995 12/33/1995 12/10/1995 10/7/1996 10/73/1996 10/73/1996 10/73/1996 11/33/1996 11/33/1996 11/33/1996 11/33/1996 11/33/1996 11/33/1996 11/33/1996 11/33/1996 11/33/1996 11/33/1996 11/33/1996 11/33/1996 11/35/1996 11/35/1996 11/35/1996 11/35/1996 11/35/1996 12/15/1996	Indianapolis at Cincinnati Scattie Minnesota Cleveland Buffalo Cincinnati San Diego New Orleans at Cincinnati Buffalo Indianapolis Houston at N.Y. Giants at Cincinnati Cleveland Cleveland Cleveland Cleveland Cleveland Cleveland Cleveland Cleveland Cleveland Saltimore Buffalo Baltimore Buffalo Baltimore Buffalo Houston at Assas City Cincinnati at Allanta St. Louis at Cincinnati at Milami at Baltimore San Francisco	W 30-14    W 21-9    W 20-14    L 6-3    W 23-13    L 24-3    W 34-7    W 16-3    W 34-7    W 16-3    W 37-14    W 24-16    W 23-0    W 31-21    W 30-14    W 10-6    W 38-15    W 17-7    W 29-9    W 20-3    W 21-7    W 29-10    W 40-21    W 31-77    W 29-10    W 40-21    W 31-77    W 29-10    W 40-21    W 31-77    W 20-10    W 20-17    W 22-6    L 34-24    W 24-17    L 31-17    L 12-5-15	Barry Foster Leroy Thompson Barry Foster Leroy Thompson Barry Foster Erric Pegram Barry Foster B	28-168 25-102 33-125 24-118 26-103 20-104 23-103 23-110 16-101 15-101 25-120 30-108 31-179 21-115 29-146 24-108 32-106 24-133 26-112 16-101 18-102 26-122 25-106 21-116 20-133 29-115 27-103 28-109 26-126 19-129 21-111 27-119 24-105 20-103	2 2 1 1 1 0 0 0 0 1 1 1 1 1 1 2 1 1 0 0 0 0
11/22/1992 11/29/1992 12/6/1992 12/6/1992 12/20/1992 12/27/1992 19/1993 10/10/1993 10/17/1993 11/17/1993 11/17/1993 11/17/1993 11/17/1993 11/17/1994 10/33/1994 10/33/1994 10/33/1994 12/4/1994 12/18/1994 12/18/1995 11/19/1995 11/19/1995 12/10/1995 12/10/1996 9/29/1996 10/7/1996 10/7/1996 11/25/1996 11/19/1996 11/19/1996 11/25/1996 11/19/1996 11/15/1996 11/15/1996 11/15/1996 11/15/1996 12/15/1996 12/15/1996 12/15/1996	Indianapolis at Cincinnati Seattle Minnesota Cleveland Buffalo Cincinnati San Diego New Orleans at Cincinnati Buffalo Indianapolis Houston at N.Y. Giants at Cincinnati Cleveland Cleveland Cleveland Cleveland Cleveland Cleveland Cleveland At Cincinnati Houston at Oakland Buffalo	[W 30-14] [W 21-9] [W 20-14] [L 6-3] [W 23-13] [L 24-3] [W 37-14] [W 16-3] [W 37-14] [W 24-16] [W 23-0] [W 31-21] [W 30-14] [W 10-6] [W 38-15] [W 17-7] [W 29-9] [W 20-3] [W 20-17] [W 29-10] [W 30-16] [W 30-17] [W 22-10] [W 31-17] [W 31-	Barry Foster Leroy Thompson Barry Foster Leroy Thompson Barry Foster Leroy Thompson Barry Foster Erric Pegram Barry Foster Barry Foster Barry Foster Erric Pegram Barry Foster Erric Pegram Barry Foster Erric Pegram Barry Foster Barry Foster Barry Foster Erric Pegram Barry Foster Erric Pegram Barry Foster Erric Pegram Barry Bettis Jerome Bettis	28-168 25-102 33-125 24-118 26-103 20-104 23-103 23-110 16-101 16-101 15-120 30-108 31-179 21-115 29-146 24-108 32-100 32-100 32-100 32-101 18-102 26-122 26-122 26-122 25-106 21-116 20-133 29-115 27-103 28-109 26-126 21-111 27-119 24-105 20-103 20-103 21-110 21	2 2 1 1 1 0 0 0 0 0 1 1 1 1 1 1 2 1 0 0 0 0
11/22/1992 11/29/1992 12/6/1992 12/6/1992 12/20/1992 12/27/1992 19/1993 10/10/1993 10/10/1993 11/17/1993 11/17/1993 11/17/1993 11/17/1993 11/17/1994 10/23/1994 10/23/1994 10/23/1994 12/18/1994 12/18/1994 12/18/1995 11/13/1995* 11/13/1995* 11/13/1995 12/10/1995 12/10/1995 12/10/1996 10/13/1996 10/13/1996 10/13/1996 11/10/1996 11/12/1996 11/12/1996 11/12/1996 11/12/1996 11/12/1996 11/12/1996 11/12/1996 11/12/1996 11/12/1996 11/12/1996 11/12/1996 11/1996 11/12/1996 11/12/1996 11/12/1996 11/12/1996 11/12/1996 11/12/1996 11/12/1996	Indianapolis at Cincinnati Seattle Minnesota Cleveland Buffalo Cincinnati San Diego New Orleans at Cincinnati Buffalo Indianapolis Houston at N.Y. Glants at Cincinnati Cleveland Cleveland Cleveland Cleveland Cleveland Cleveland Seat Cincinnati Houston at Oakland Buffalo Baltimore Buffalo Baltimore Buffalo Saltimore Suffalo Saltimore Saltimore San Francisco at Carolina Indianapolis	[W 30-14] [W 21-9] [W 20-14] [L 6-3] [W 23-13] [L 24-3] [W 34-7] [W 16-3] [W 37-14] [W 24-16] [W 23-0] [W 31-21] [W 30-14] [W 10-6] [W 38-15] [W 17-7] [W 29-9] [W 20-3] [W 20-17] [W 29-10] [W 30-16] [W 31-17] [W 29-10] [W 30-16] [W 17-7] [W 29-10] [W 42-6] [W 17-7] [W 29-10] [W 31-17] [W 24-6] [W 31-17] [W 24-6] [W 31-17] [W 24-6] [W 31-17] [W 24-6] [W 17-7] [W 25-15] [L 13-17] [L 25-15] [L 13-14] [W 42-14]	Barry Foster Leroy Thompson Barry Foster Leroy Thompson Barry Foster Erric Pegram Barry Foster Bettis Jerome Bettis Erric Pegram Kordell Stewart Jerome Bettis	28-168 25-102 33-125 24-118 26-103 20-104 23-103 23-110 16-101 25-120 30-108 31-179 21-115 29-146 24-108 32-106 24-133 26-112 16-101 18-102 26-122 25-106 21-116 20-133 29-115 27-103 28-109 26-126 19-129 21-111 27-119 24-105 20-103 7-102 25-102	2 2 1 1 1 0 0 0 0 0 1 1 1 1 1 1 1 1 2 1 0 0 0 0
11/22/1992 11/29/1992 12/6/1992 12/6/1992 12/20/1992 12/27/1992 19/1993 10/10/1993 10/17/1993 11/7/1993 11/7/1993 11/7/1993 11/7/1993 11/7/1994 10/33/1994 10/33/1994 10/23/1994 12/4/1994 12/4/1994 12/4/1995 11/19/1995 11/19/1995 11/19/1995 11/19/1996 10/27/1996 10/27/1996 11/25/1996 11/19/1997	Indianapolis at Cincinnati Seattle Minnesota Cleveland Buffalo Cincinnati San Diego New Orleans at Cincinnati Buffalo Indianapolis Houston at N.Y. Giants at Cincinnati Cleveland Cleveland Cleveland Cleveland Cleveland Cleveland Cleveland Cleveland Cleveland at Cincinnati Houston at Oakland Buffalo Baltimore Buffalo Buffalo Houston at Claveland Suffalo Baltimore Buffalo Houston at Alanta St. Louis at Cincinnati at Atlanta St. Louis at Cincinnati at Miami at Baltimore San Francisco at Carolina Indianapolis Washington	W 30-14    W 20-14    L 6-3    W 20-14    L 6-3    W 23-13    L 24-3    W 34-7    W 16-3    W 37-14    W 24-16    W 32-0    W 31-21    W 30-14    W 10-6    W 38-15    W 17-7    W 29-9    W 20-3    W 49-31    W 21-7    W 29-10    W 40-21    W 31-17    W 29-10    W 40-21    W 31-17    W 29-10    W 40-21    W 31-17    W 21-7    W 22-10    W 31-17    W 22-10    W 31-17    W 22-10    W 31-17    W 31-17    W 31-17    W 31-17    W 31-17    W 31-18    W 31-18    W 31-17    W 31-18    W	Barry Foster Leroy Thompson Barry Foster Leroy Thompson Barry Foster Leroy Thompson Barry Foster Erric Pegram Barry Foster Barry Foster Barry Foster Erric Pegram Barry Foster Barry Foster Barry Foster Erric Pegram Barry Foster Barry Foster Barry Foster Erric Pegram Barry Bettis Jerome Bettis	28-168 25-102 33-125 24-118 26-103 20-104 23-103 23-110 16-101 25-120 30-108 31-179 21-115 29-146 24-108 32-106 32-112 16-101 18-102 26-122 25-106 21-116 20-133 29-115 27-103 28-109 26-126 19-129 21-111 27-119 24-105 20-103 7-102 25-102 25-102 25-103	2 2 1 1 1 0 0 0 0 0 1 1 1 1 1 1 2 1 0 0 0 0
11/22/1992 11/29/1992 12/6/1992 12/6/1992 12/20/1992 12/27/1992 12/27/1992 19/1993 10/10/1993 10/10/1993 11/17/1993 11/17/1993 11/17/1993 11/17/1993 11/17/1994 10/23/1994 10/23/1994 10/23/1994 10/23/1994 12/41/1995 11/19/1995 11/19/1995 11/19/1995 11/19/1995 12/10/1996 19/8/1996 10/13/1996 10/27/1996 11/25/1996 11/25/1996 11/25/1996 11/25/1996 12/12/1996 12/12/1996 12/12/1996 12/29/1996 12/29/1996 12/29/1996 12/29/1996 12/29/1996 12/29/1996 12/29/1996 12/29/1996 12/29/1996 12/29/1996 12/29/1996 12/29/1996	Indianapolis at Cincinnati Seattle Minnesota Cleveland Buffalo Cincinnati San Diego New Orleans at Cincinnati Buffalo Indianapolis Houston at N.Y. Glants at Cincinnati Cleveland Cleveland Cleveland Cleveland Cleveland Cleveland Cleveland Cleveland Seat Cincinnati Houston at Oakland Buffalo Baltimore Buffalo Houston at Cancinnati Houston at Cancinnati Houston at Cancinnati Cleveland at Cincinnati Houston at Cancinnati at Miami at Atlanta St. Louis at Cincinnati at Miami at Baltimore San Francisco at Carolina Indianapolis Washington	W 30-14    W 21-9    W 20-14    L 6-3    W 23-13    L 24-3    W 34-7    W 16-3    W 37-14    W 24-16    W 23-0    W 31-21    W 30-14    W 10-6    W 38-15    W 17-7    W 29-9    W 20-3    W 49-31    W 21-7    W 29-10    W 49-31    W 21-7    W 29-10    W 49-31    W 21-7    W 29-10    W 49-31    W 21-7    W 22-10    W 31-17    L	Barry Foster Leroy Thompson Barry Foster Leroy Thompson Barry Foster Erric Pegram Bettis Jerome Bettis	28-168 25-102 33-125 24-118 26-103 20-104 23-103 23-110 16-101 16-101 25-120 30-108 31-179 21-115 29-146 24-108 32-106 24-133 26-112 16-101 18-102 26-122 25-106 21-116 20-133 29-115 27-103 28-109 26-126 19-129 21-111 27-119 24-105 20-103 27-103 27-102 25-102 27-134 27-114	2 2 2 1 1 1 1 1 1 1 1 1 1 1 1 1 1 1 1 1
11/22/1992 11/29/1992 12/6/1992 12/6/1992 12/20/1992 12/27/1992 19/1993 10/10/1993 10/17/1993 11/7/1993 11/7/1993 11/7/1993 11/7/1993 11/7/1994 10/33/1994 10/33/1994 10/23/1994 12/4/1994 12/4/1994 12/4/1995 11/19/1995 11/19/1995 11/19/1995 11/19/1996 10/27/1996 10/27/1996 11/25/1996 11/19/1997	Indianapolis at Cincinnati Seattle Minnesota Cleveland Buffalo Cincinnati San Diego New Orleans at Cincinnati Buffalo Indianapolis Houston at N.Y. Giants at Cincinnati Cleveland Cleveland Cleveland Cleveland Cleveland Cleveland Cleveland Cleveland Cleveland at Cincinnati Houston at Oakland Buffalo Baltimore Buffalo Buffalo Houston at Claveland Suffalo Baltimore Buffalo Houston at Alanta St. Louis at Cincinnati at Atlanta St. Louis at Cincinnati at Miami at Baltimore San Francisco at Carolina Indianapolis Washington	W 30-14    W 20-14    L 6-3    W 20-14    L 6-3    W 23-13    L 24-3    W 34-7    W 16-3    W 37-14    W 24-16    W 32-10    W 31-21    W 30-14    W 10-6    W 38-15    W 17-7    W 29-9    W 20-3    W 40-21    W 30-16    W 30-16    W 30-16    W 30-16    W 17-7    W 20-10    W 40-21    W 20-17    W 20-10    W 20-17    L 31-17	Barry Foster Leroy Thompson Barry Foster Leroy Thompson Barry Foster Leroy Thompson Barry Foster Erric Pegram Barry Foster Barry Foster Barry Foster Erric Pegram Barry Foster Barry Foster Barry Foster Erric Pegram Barry Foster Barry Foster Barry Foster Erric Pegram Barry Bettis Jerome Bettis	28-168 25-102 33-125 24-118 26-103 20-104 23-103 23-110 16-101 25-120 30-108 31-179 21-115 29-146 24-108 32-106 32-112 16-101 18-102 26-122 25-106 21-116 20-133 29-115 27-103 28-109 26-126 19-129 21-111 27-119 24-105 20-103 7-102 25-102 25-102 25-103	2 2 1 1 1 0 0 0 0 0 1 1 1 1 1 1 2 1 0 0 0 0
11/22/1992 11/29/1992 12/6/1992 12/6/1992 12/20/1992 12/27/1992 12/27/1992 19/1993 10/10/1993 10/10/1993 11/7/1993 11/7/1993 11/7/1993 11/7/1993 11/7/1994 10/23/1994 10/23/1994 10/23/1994 10/23/1994 12/4/1994 12/4/1995 11/19/1995 11/19/1995 11/19/1995 11/19/1996 10/77/1996 10/77/1996 11/25/1996 11/25/1996 11/25/1996 11/25/1996 11/25/1996 12/22/1996 12/22/1996 12/22/1996 12/22/1996 12/22/1997 10/52/1997 10/52/1997	Indianapolis at Cincinnati Seattle Minnesota Cleveland Buffalo Cincinnati San Diego New Orleans at Cincinnati Buffalo Indianapolis Houston at N.Y. Glants at Cincinnati Cleveland Cleveland Cleveland Cleveland Cleveland Cleveland Cleveland Cleveland Seat Cincinnati Houston at Oakland Buffalo Baltimore Buffalo Houston at Cancinnati Houston at Cancinnati Houston at Cancinnati Cleveland at Cincinnati Houston at Cancinnati at Miami at Atlanta St. Louis at Cincinnati at Miami at Baltimore San Francisco at Carolina Indianapolis Washington	W 30-14    W 21-9    W 20-14    L 6-3    W 23-13    L 24-3    W 34-7    W 16-3    W 37-14    W 24-16    W 23-0    W 31-21    W 30-14    W 10-6    W 38-15    W 17-7    W 29-9    W 20-3    W 49-31    W 21-7    W 29-10    W 49-31    W 21-7    W 29-10    W 49-31    W 21-7    W 29-10    W 49-31    W 21-7    W 22-10    W 31-17    L	Barry Foster Leroy Thompson Barry Foster Leroy Thompson Barry Foster Erric Pegram Bettis Jerome Bettis	28-168 25-102 33-125 24-118 26-103 20-104 23-103 23-110 16-101 16-101 25-120 30-108 31-179 21-115 29-146 24-108 32-106 24-133 26-112 16-101 18-102 26-122 25-106 21-116 20-133 29-115 27-103 28-109 26-126 19-129 21-111 27-119 24-105 20-103 27-103 27-102 25-102 27-134 27-114	2 2 2 1 1 1 1 1 1 1 1 1 1 1 1 1 1 1 1 1
11/22/1992 11/29/1992 11/29/1992 12/20/1992 12/20/1992 12/27/1992 12/27/1992 19/1993 10/17/1993 10/17/1993 11/7/1993 11/7/1993 11/7/1993 11/7/1994 10/23/1994 10/23/1994 12/4/1994 12/18/1994 12/18/1995 11/19/1995 11/19/1995 11/19/1996 19/29/1996 10/27/1996 10/27/1996 11/25/1996 11/25/1996 11/19/1996 11/25/1996 11/19/1997 11/1997	Indianapolis at Cincinnati Seattie Minnesota Cleveland Buffalo Cincinnati San Diego New Orleans at Cincinnati Buffalo Indianapolis Houston at Cincinnati Cleveland Cleveland Cleveland Cleveland Cleveland Cleveland Cleveland Cleveland Saltimore Buffalo Baltimore Buffalo Baltimore Surfalo Houston at Oakland Buffalo Baltimore Surfalo Baltimore Surfalo Houston at General Cleveland Cleveland Cleveland Cleveland Cleveland Cleveland Cleveland Saltimore Buffalo Baltimore Buffalo Baltimore Surfalo Houston at General Cleveland Saltimore Surfalona St. Louis at Cincinnati at Allanta St. Louis at Cincinnati at Allanta St. Louis at Cincinnati at Miami at Baltimore San Francisco at Carolina Indianapolis Washington at Jacksonville at Baltimore Indianapolis at Cincinnati	W 30-14    W 20-14    L 6-3    W 20-14    L 6-3    W 23-13    L 24-3    W 34-7    W 16-3    W 34-7    W 16-3    W 37-14    W 24-16    W 23-0    W 31-21    W 30-14    W 10-6    W 38-15    W 17-7    W 29-9    W 20-3    W 49-31    W 21-7    W 29-10    W 40-21    W 31-17    W 24-6    W 30-16    W 30-16    W 30-16    W 17-7    W 22-10    W 42-21    W 34-17    L 31-17    L 31	Barry Foster Leroy Thompson Barry Foster Leroy Thompson Barry Foster Erric Pegram Barry Foster Barry Foster Barry Foster Erric Pegram Barry Foster B	28-168 25-102 33-125 24-118 26-103 20-104 23-103 23-110 16-101 16-101 25-120 30-108 31-179 21-115 29-146 24-108 32-106 24-133 26-112 26-112 25-106 21-116 20-133 29-115 27-103 28-109 26-122 25-106 21-116 20-133 29-115 27-103 28-109 26-126 19-129 21-111 27-119 24-105 20-103 27-104 21-114 21-114 28-137	2 2 2 1 1 1 1 1 0 0 0 0 0 1 1 1 1 1 1 1
11/22/1992 11/29/1992 12/6/1992 12/6/1992 12/20/1992 12/27/1992 12/27/1992 19/1993 10/10/1993 10/10/1993 11/7/1993 11/7/1993 11/7/1993 11/7/1993 11/7/1994 10/23/1994 10/23/1994 10/23/1994 10/23/1994 12/4/1994 12/4/1995 11/19/1995 11/19/1995 11/19/1995 11/19/1996 10/77/1996 10/77/1996 11/25/1996 11/25/1996 11/25/1996 11/25/1996 11/25/1996 12/22/1996 12/22/1996 12/22/1996 12/22/1996 12/22/1997 10/52/1997 10/52/1997	Indianapolis at Cincinnati Seattle Minnesota Cleveland Buffalo Cincinnati San Diego New Orleans at Cincinnati Buffalo Indianapolis Houston at N.Y. Giants at Cincinnati Cleveland Cleveland Cleveland Cleveland Cleveland Cleveland Cleveland at Cincinnati Houston at Oakland Buffalo Baltimore Buffalo Baltimore Buffalo Buffalo Baltimore Suffalo Buffalo Baltimore Suffalo Buffalo Baltimore Buffalo Houston at Kansas City Cincinnati at Atlanta St. Louis at Cincinnati at Miami at Baltimore San Francisco at Carolina Indianapolis Washington at Jacksonville at Baltimore Indianapolis	W 30-14    W 21-9    W 20-14    L 6-3    W 23-13    L 24-3    W 34-7    W 16-3    W 37-14    W 24-16    W 23-01    W 30-14    W 10-6    W 38-15    W 17-7    W 29-9    W 20-3    W 40-21    W 31-17    W 29-10    W 40-21    W 31-17    W 29-10    W 40-21    W 31-17    W 29-10    W 40-21    W 31-17    W 24-10    W 31-17    W 24-10    W 30-16    W 30-16    W 30-16    W 30-16    W 30-17    W 24-11    L 31-17    L 31-21    W 42-34    W 42-23    W 42-34	Barry Foster Leroy Thompson Barry Foster Leroy Thompson Barry Foster Erric Pegram Bettis Jerome Bettis	28-168 25-102 33-125 24-118 26-103 20-104 23-103 23-110 16-101 16-101 15-120 30-108 31-179 21-115 29-146 24-108 32-106 24-133 26-112 16-101 18-102 26-122 25-106 21-116 20-133 29-115 27-103 28-109 26-126 19-129 21-111 27-119 24-105 20-103 7-102 25-100 27-134 21-114 28-137 30-164	2 2 1 1 1 0 0 0 0 0 1 1 1 1 1 1 1 2 1 0 0 0 0
11/22/1992 11/29/1992 11/29/1992 12/20/1992 12/20/1992 12/27/1992 12/27/1992 12/27/1993 10/17/1993 10/17/1993 11/7/1993 11/7/1993 11/7/1993 11/7/1993 11/7/1994 10/33/1994 10/33/1994 12/4/1994 12/4/1994 12/18/1995 11/19/1995 11/19/1995 11/19/1995 12/30/1996 9/16/1996 9/29/1996 10/7/1996 10/7/1996 10/7/1996 11/35/1996 11/25/1996 11/19/1996 11/25/1996 12/15/1997 10/5/1997 10/12/1997	Indianapolis at Cincinnati Seattie Minnesota Cleveland Buffalo Cincinnati San Diego New Orleans at Cincinnati Buffalo Indianapolis Houston at Cincinnati Cleveland Cleveland Cleveland Cleveland Cleveland Cleveland Cleveland Cleveland Saltimore Buffalo Baltimore Buffalo Baltimore Surfalo Houston at Oakland Buffalo Baltimore Surfalo Baltimore Surfalo Houston at General Cleveland Cleveland Cleveland Cleveland Cleveland Cleveland Cleveland Saltimore Buffalo Baltimore Buffalo Baltimore Surfalo Houston at General Cleveland Saltimore Surfalona St. Louis at Cincinnati at Allanta St. Louis at Cincinnati at Allanta St. Louis at Cincinnati at Miami at Baltimore San Francisco at Carolina Indianapolis Washington at Jacksonville at Baltimore Indianapolis at Cincinnati	W 30-14    W 20-14    L 6-3    W 20-14    L 6-3    W 23-13    L 24-3    W 34-7    W 16-3    W 34-7    W 16-3    W 37-14    W 24-16    W 23-0    W 31-21    W 30-14    W 10-6    W 38-15    W 17-7    W 29-9    W 20-3    W 49-31    W 21-7    W 29-10    W 40-21    W 31-17    W 24-6    W 30-16    W 30-16    W 30-16    W 17-7    W 22-10    W 42-21    W 34-17    L 31-17    L 31	Barry Foster Leroy Thompson Barry Foster Leroy Thompson Barry Foster Erric Pegram Barry Foster Barry Foster Barry Foster Erric Pegram Barry Foster B	28-168 25-102 33-125 24-118 26-103 20-104 23-103 23-110 16-101 15-101 25-120 30-108 31-179 21-115 29-146 24-108 22-106 24-133 26-112 26-112 25-106 21-116 20-133 29-115 27-103 28-109 26-122 25-106 21-116 21-115 27-119 24-105 21-115 27-119 24-105 25-106 21-116 21-116 21-116 21-117 27-119 24-105 28-109 21-111 27-119 24-105 20-103 27-104 21-114 21-114 28-137 30-164 34-135	2 2 1 1 1 0 0 0 0 1 1 1 1 1 1 2 1 1 0 0 0 0
11/22/1992 11/29/1992 12/6/1992 12/6/1992 12/20/1992 12/27/1992 12/27/1992 19/1993 10/10/1993 10/17/1993 11/17/1993 11/17/1993 11/17/1993 11/17/1994 10/23/1994 10/23/1994 10/23/1994 12/4/1994 12/4/1994 12/4/1994 12/4/1995 11/19/1995 11/19/1995 12/3/1995 12/10/1995 12/10/1996 10/27/1996 10/27/1996 10/27/1996 11/25/1996 11/25/1996 12/17/1996 11/25/1996 12/17/1996 12/15/1996 12/15/1996 12/15/1996 12/15/1996 12/15/1996 12/15/1996 12/15/1996 12/15/1997 10/12/1997 10/12/1997 10/12/1997 10/12/1997	Indianapolis at Cincinnati Seattle Minnesota Cleveland Buffalo Cincinnati San Diego New Orleans at Cincinnati Buffalo Indianapolis Houston at N.Y. Giants at Cincinnati Cleveland Cleveland Cleveland Cleveland Cleveland Cleveland Cleveland Cleveland Seaton At Oakland Buffalo Baltimore Buffalo Houston at Oakland Buffalo Baltimore Suffalo Houston at Cincinnati Cleveland Clevela	W 30-14    W 21-9    W 20-14    L 6-3    W 23-13    L 24-3    W 34-7    W 16-3    W 37-14    W 24-16    W 23-01    W 30-14    W 10-6    W 38-15    W 17-7    W 29-9    W 20-31   W 29-9    W 20-31   W 29-9    W 20-31   W 29-10    W 30-16    W 38-15    W 17-7    W 29-10    W 30-16    W 30-16    W 30-16    W 31-17    W 24-6    L 34-24    W 24-17    L 31-17    L 25-15    L 18-14    W 42-14    W 42-14    W 42-14    W 42-14    W 42-14    W 42-24    W 14-13    L 30-21    W 20-34    W 24-22    W 26-10    L 1-31-10	Barry Foster Leroy Thompson Barry Foster Leroy Thompson Barry Foster Erric Pegram Barry Foster Erric Pegram Barry Foster Erric Pegram Barry Foster Erric Pegram Barry Barry Bettis Jerome Bettis	28-168 25-102 33-125 24-118 26-103 20-104 23-100 23-110 16-101 16-101 15-120 30-108 31-179 21-115 29-146 24-108 32-106 24-133 26-112 16-101 18-102 26-122 25-106 21-116 20-133 29-115 27-103 28-109 26-126 19-129 21-111 27-119 24-105 20-103 7-102 25-100 27-134 21-114 28-137 30-164 34-135	2 2 2 1 1 1 1 1 1 1 1 1 1 1 1 1 1 1 1 1

11/30/1997	at Arizona	[W 26-20]	Jerome Bettis	36-142	3
12/7/1997	Denver	[W 35-24]	Jerome Bettis	24-125	0
1/11/1998**	Denver	[L 24-21]	Jerome Bettis	23-105	1
9/13/1998	Chicago	[W 17-12]	Jerome Bettis	21-131	1
9/27/1998	Seattle	[W 13-10]	Jerome Bettis	28-138	0
10/11/1998	at Cincinnati	[L 25-20]	Kordell Stewart	7-103	0
10/26/1998	at Kansas City	[W 20-13]	Jerome Bettis	33-119	0
11/9/1998	Green Bay	[W 27-20]	Jerome Bettis	34-100	0
12/20/1998	Cincinnati	[L 25-24]	Jerome Bettis	21-104	1
12/28/1998	at Jacksonville	[L 21-3]	Jerome Bettis	26-139	0
10/17/1999	at Cincinnati	[W 17-3]	Jerome Bettis	26-111	2
12/26/1999	Carolina	[W 30-20]	Jerome Bettis	33-137	1
9/17/2000	at Cleveland	[L 23-20]	Jerome Bettis	24-133	1
10/8/2000	at N.Y. Jets	[W 20-3]	Jerome Bettis	25-107	1
10/15/2000	Cincinnati	[W 15-0]	Jerome Bettis	29-101	0
10/22/2000	Cleveland	[W 22-0]	Jerome Bettis	33-105	1
11/12/2000	Philadelphia	[L 26-23]	Jerome Bettis	30-134	1
12/3/2000	Oakland	[W 21-20]	Jerome Bettis	24-128	0
12/16/2000	Washington	[W 24-3]	Jerome Bettis	25-104	0
9/30/2001	at Buffalo	[W 20-3]	Jerome Bettis	22-114	Ö
10/7/2001	Cincinnati	[W 16-7]	Jerome Bettis	23-153	0
10/14/2001	at Kansas City	[W 20-17]	Jerome Bettis	19-112	Ö
10/21/2001	at Tampa Bay	[W 17-10]	Jerome Bettis	17-143	1
11/11/2001	at Cleveland	[W 15-12]	Jerome Bettis	29-163	0
12/23/2001	Detroit	[W 47-14]	Chris Fuamatu-Ma'afala	26-126	0
10/13/2002	at Cincinnati	[W 34-7]	Jerome Bettis	21-109	2
11/3/2002	at Cleveland	[W 23-20]	Amos Zereoue	29-111	0
11/10/2002	Atlanta	[T 34-34]	Amos Zereoue	37-123	0
12/29/2002	Baltimore	[W 34-31]	Amos Zereoue	26-104	2
12/7/2003	Oakland	[W 27-7]	Jerome Bettis	27-106	1
12/7/2003	San Dlego	[W 40-24]	Jerome Bettis	32-115	1
9/26/2004	at Miami	[W 13-3]	Duce Staley	22-101	0
10/3/2004	Cincinnati	[W 28-17]	Duce Staley Duce Staley	25-123	0
10/3/2004	Cleveland		Duce Staley Duce Staley	21-117	1
10/10/2004	New England	[W 34-23] [W 34-20]	Duce Staley Duce Staley	25-125	0
	Philadelphia		Jerome Bettis		
11/7/2004		[W 27-3]		33-149 29-103	0
11/14/2004	at Cleveland	[W 24-10]	Jerome Bettis		2
11/21/2004	at Cincinnati	[W 19-14]	Jerome Bettis	29-129	0
11/28/2004	Washington	[W 16-7]	Jerome Bettis	31-100	1
12/18/2004	at N.Y. Giants	[W 33-30]	Jerome Bettis	36-140	1
12/26/2004	Baltimore	[W 20-7]	Jerome Bettis	27-117	0
12/26/2004	Buffalo	[W 29-24]	Willie Parker	19-102	0
1/15/2005*	N.Y. Jets	[W 20-17]	Jerome Bettis	27-101	1
9/11/2005	Tennessee	[W 34-7]	Willie Parker	22-161	1
9/18/2005	at Houston	[W 27-7]	Willie Parker	25-111	1
10/23/2005	at Cincinnati	[W 27-13]	Willie Parker	18-131	1
12/11/2005	Chicago	[W 21-9]	Jerome Bettis	17-101	2
12/24/2005	at Cleveland	[W 41-0]	Willie Parker	17-130	1
1/1/2006	Detroit	[W 35-21]	Willie Parker	26-135	0
9/7/2006	Miami	[W 28-17]	Willie Parker	29-115	0
9/24/2006	Cincinnati	[L 28-20]	Willie Parker	31-133	2
10/15/2006	Kansas City	[W 45-7]	Willie Parker	21-109	2
11/12/2006	New Orleans	[W 38-31]	Willie Parker	22-213	2
12/7/2006	Cleveland	[W 27-7]	Willie Parker	32-223	1
12/17/2006	at Carolina	[W 37-3]	Willie Parker	23-132	1
12/31/2006	at Cincinnati	[W 23-17]	Willie Parker	37-134	2
9/9/2007	at Cleveland	[W 34-7]	Willie Parker	27-109	0
9/16/2007	Buffalo	[W 26-3]	Willie Parker	23-126	1
9/23/2007	San Francisco	[W 37-16]	Willie Parker	24-133	0
10/7/2007	Seattle	[W 21-0]	Willie Parker	28-102	0
10/28/2007	at Cincinnati	[W 24-13]	Willie Parker	22-126	1
11/11/2007	Cleveland	[W 31-28]	Willie Parker	25-105	0
12/9/2007	at New England	[L 34-13]	Willie Parker	21-124	0
12/16/2007	Jacksonville	[L 29-22]	Willie Parker	14-100	0
12/20/2007	at St. Louis	[W 41-24]	Najeh Davenport	24-123	1
9/7/2008	Houston	[W 38-17]	Willie Parker	25-138	3
9/14/2008	at Cleveland	[W 10-6]	Willie Parker	28-105	0
10/19/2008	at Cincinnati	[W 38-10]	Mewelde Moore	20-120	2
11/16/2008	San Diego	[W 11-10]	Willie Parker	25-115	0
12/28/2008	Cleveland	[W 31-0]	Willie Parker	23-116	1
1/11/2009*	San Diego	[W 35-24]	Willie Parker	27-146	2
10/4/2009	San Diego	[W 38-28]	Rashard Mendenhall	29-165	2
11/9/2009	at Denver	[W 28-10]	Rashard Mendenhall	22-155	0
12/6/2009	Oakland	[L 27-24]	Rashard Mendenhall	20-103	1
9/12/2010	Atlanta	[W 15-9]	Rashard Mendenhall	22-120	1
9/26/2010	at Tampa Bay	[W 38-13]	Rashard Mendenhall	19-143	1
11/28/2010	at Buffalo	[W 19-16]	Rashard Mendenhall	36-151	1
1/23/2011*	N.Y. Jets	[W 24-19]	Rashard Mendenhall	27-121	1
10/9/2011	Tennessee	[W 38-17]	Jonathan Dwyer	11-107	0
10/16/2011	Jacksonville	[W 17-13]	Rashard Mendenhall	23-146	1
12/24/2011	St. Louis	[W 27-0]	Rashard Mendenhall	18-116	1
1/8/2012*	at Denver	[L 29-23]	Isaac Redman	17-121	0
10/21/2012	at Cincinnati	[W 24-17]	Jonathan Dwyer	17-122	0
10/28/2012	Washington	[W 27-12]	Jonathan Dwyer	17-107	0
11/4/2012	at N.Y. Giants	[W 24-20]	Isaac Redman	26-147	1
12/22/2013	at Green Bay	[W 38-31]	Le'Veon Bell	26-124	1
9/7/2014	Cleveland	[W 30-27]	Le'Veon Bell	21-109	1
9/21/2014	at Carolina	[W 37-19]	Le'Veon Bell	21-147	0
			LeGarrette Blount	10-118	1
11/17/2014	at Tennessee	[W 27-24]	Le'Veon Bell	33-204	1
12/7/2014	at Cincinnati	[W 42-21]	Le'Veon Bell	26-185	2
9/10/2015	at New England	[L 28-21]	DeAngelo Williams	21-127	0

10/1/2015	Baltimore	[L 23-20 OT]	Le'Veon Bell	22-129	1
10/12/2015	at San Diego	[W 24-20]	Le'Veon Bell	21-111	1
10/25/2015	at Kansas City	[L 23-13]	Le'Veon Bell	17-121	0
11/8/2015	Oakland	[ W 38-35]	DeAngelo Williams	27-170	2
12/6/2015	Indianapolis	[ W 45-10]	DeAngelo Williams	26-134	0
12/27/2015	at Baltimore	[L 20-17]	DeAngelo Williams	17-100	2
9/12/2016	at Washington	[W 38-16]	DeAngelo Williams	26-143	2
10/2/2016	Kansas City	[W 43-14]	Le'Veon Bell	18-144	0
11/20/2016	at Cleveland	[W 24-9]	Le'Veon Bell	28-146	1
11/24/2016	at Indianapolis	[W 28-7]	Le'Veon Bell	23-120	1
12/4/2016	N.Y. Giants	[W 24-14]	Le'Veon Bell	29-118	0
12/11/2016	at Buffalo	[W 27-20]	Le'Veon Bell	33-236	3
12/25/2016	Baltimore	[W 31-27]	Le'Veon Bell	20-122	1
1/8/2017*	Miami	[W 30-12]	Le'Veon Bell	29-167	2
1/15/2017*	at Kansas City	[W 18-16]	Le'Veon Bell	30-170	0
10/1/2017	at Baltimore	[W 26-9]	Le'Veon Bell	35-144	2
10/15/2017	at Kansas City	[W 19-13]	Le'Veon Bell	32-179	1
10/22/2017	Cincinnati	[W 29-14]	Le'Veon Bell	35-134	0
12/17/2017	New England	[L 27-24]	Le'Veon Bell	24-117	0
9/9/2018	at Cleveland	[T 21-21 OT]	James Conner	31-135	2
10/7/2018	Atlanta	[W 41-17]	James Conner	21-110	2
10/14/2018	at Cincinnati	[W 28-21]	James Conner	19-111	2
10/28/2018	Cleveland	[W 33-18]	James Conner	24-146	2
11/4/2018	at Baltimore	[W 23-16]	James Conner	24-107	0
12/16/2018	New England	[W 17-10]	Jaylen Samuels	19-142	0
10/28/2019	Miami	[W 27-14]	James Conner	23-145	1
9/14/2020	at New York Giants	[W 26-16]	Benny Snell Jr.	19-113	0
9/20/2020	Denver	[W 26-21]	James Conner	16-106	1
9/27/2020	Houston	[W 28-21]	James Conner	18-109	1
10/18/2020	Cleveland	[W 38-7]	James Conner	20-101	1
10/10/2021	Denver	[W 27-19]	Najee Harris	23-122	1
11/14/2021	Detroit	[T 16-16]	Najee Harris	26-105	0
1/3/2022	Cleveland	[W 26-14]	Najee Harris	28-188	1
Total Number of 100 yard Du	abara: 260				

Total Number of 100-yard Rushers: 268
Total Games: 262 Wins: 222 Losses: 37 Ties: 3

Total Home Games: 152 Wins: 135 Losses: 15 Ties: 2 Total Away Games: 109 Wins: 86 Losses: 22 Ties: 1

Total Neutral Games: 1 Wins: 1 Losses: 0

\*AFC Playoff Game
\*\*AFC Championship Game
\*\*\*Super Bowl

LOO-Yard Rushing Gam		Before 1970	NFL Merger		
Date	Opponent	Score	Plaver	Att./Yards	TDs
10/31/1948	Philadelphia	[L 34-7]	Steve Van Buren	22-109	1
0/30/1949	Philadelphia	[L 38-7]	Steve Van Buren	17-103	2
1/6/1949	at Washington	[L 27-14]	Pete Stout	7-107	2
1/13/1949	L.A. Rams	[T 7-7]	Dick Hoerner	22-100	0
1/20/1949	at Green Bay	[W 30-7]	Tony Canadeo	21-116	0
1/27/1949	at Philadelphia	[L 34-17]	Steve Van Buren	27-205	0
/24/1950	at Detroit	[L 10-7]	Bobby Layne	15-118	0
0/29/1950	at Cleveland	[L 45-7]	Marion Motley	11-188	1
0/21/1951	at Cleveland	[L 17-0]	Emerson Cole	17-126	0
1/18/1951	Washington	[W 22-7]	Rob Goode	22-108	2
2/16/1951	at Washington	[W 20-10]	Rob Goode	22-107	0
1/9/1952	Detroit	[L 31-6]	Bob Hoernschemeyer	20-107	0
1/20/1954	San Francisco	[L 31-3]	Joe Perry	21-122	1
1,20,1301	04.1.14.101300	[20.0]	John Henry-Johnson	17-124	i
1/28/1954	Chicago Cardinals	[W 20-17]	Ollie Matson	10-115	0
1/5/1955	at Chicago Cardinals	[L 27-13]	Ollie Matson	13-130	0
1/20/1955	at Cleveland	[L 41-14]	Fred Morrison	17-140	0
1/27/1955	Washington	[L 23-14]	Leo Elter	19-136	2
2/4/1955	Cleveland	[L 30-7]	Fred Morrison	13-104	0
2/11/1955	at Washington	[L 28-17]	Jin Monachino	15-104	0
1/25/1956	at Chicago Cardinals	[L 38-27]	Ollie Matson	16-159	2
0/5/1958	Cleveland	[L 45-12]	Jim Brown	17-129	3
0/19/1958	at Cleveland	[L 27-10]	Jim Brown	19-153	1
0/19/1930	at Gievelaliu	[L 27*10]	Bobby Mitchell	13-108	Ó
2/7/1958	at Washington	[T 14-14]	Don Bosseler	25-145	2
0/18/1959	at Washington	[W 27-6]	Don Bosseler Don Bosseler	18-136	0
1/22/1959	at Cleveland	[W 27-0]	Jim Brown	15-111	0
0/30/1960	Green Bay	[W 21-20] [L 19-13]		25-105	1
			Jim Taylor		0
2/18/1960	at St. Louis	[L 38-7]	John David Crow	24-203	3
0/22/1961	Cleveland	[L 30-28]	Bobby Mitchell Jim Brown	14-119 29-114	0
1/5/1061	101-1-1	[W 47 40]			
1/5/1961	at Cleveland	[W 17-13]	Jim Brown	18-110	1
/23/1962	at Dallas	[W 30-28]	Don Perkins	20-108	2
1/25/1962	at Cleveland	[L 35-14]	Jim Brown	19-110	2
0/5/1963	at Cleveland	[L 35-23]	Jim Brown	21-175	1
1/3/1963	at Green Bay	[L 33-14]	Jim Taylor	30-141	1
0/4/1964	at Philadelphia	[L 21-7]	Timmy Brown	16-116	0
		f	Earl Gros	19-129	0
0/18/1964	at Minnesota	[L 30-10]	Tommy Mason	14-114	0
1/1/1964	Cleveland	[L 30-17]	Jim Brown	23-149	0
0/9/1965	at Cleveland	[L 24-19]	Jim Brown	29-168	1
1/28/1965	Cleveland	[L 42-21]	Jim Brown	20-146	3
0/8/1966	at Cleveland	[L 41-20]	Leroy Kelly	19-113	2
			Ernie Green	16-103	0
2/4/1966	at Philadelphia	[L 27-23]	Jack Concannon	15-129	1
0/7/1967	at Cleveland	[L 21-10]	Ernie Green	11-108	0
10/5/1968	at Cleveland	[L 31-24]	Leroy Kelly	25-128	1

11/24/1968	San Francisco	[L 45-28]	Ken Willard	21-110	2
11/9/1969	at Chicago	[L 38-7]	Gale Sayers	28-112	2
11/30/1969	at St. Louis	[L 47-10]	Cleophus Edwards	13-128	1

\*AFC Playoff Game Before 1970 NFL Merger

Total Number of Opponent 100-Yard rushers: 50

Total Games with Opponent 100-Yard Rusher. 45 Wins: 7 Losses: 36 Ties: 2
Total Home Games with Opponent 100-Yard Rusher: 15 Wins: 1 Losses: 13 Ties: 1
Total Away Games with Opponent 100-Yard Rusher: 30 Wins: 6 Losses: 23 Ties: 1

	Since	1970	NFL	Merg	ger
--	-------	------	-----	------	-----

Since 1970 NFL Merger								
Date	Opponent	Score	Player	Att./Yards	TDs			
10/25/1970	at Oakland	[L 31-14]	Hewritt Dixon	19-106	0			
11/22/1970	at Cincinnati	[L 34-7]	Paul Robinson	18-119	1			
11/7/1971	Cleveland	[W 26-9]	Leroy Kelly	22-102	1			
10/8/1972	at Dallas	[L 17-13]	Calvin Hill	23-108	1			
10/29/1972	at Buffalo	[W 38-21]	O.J. Simpson	22-189	1			
11/19/1972	at Cleveland	[L 26-24]	Leroy Kelly	21-107	0			
10/14/1973	at Cincinnati	[L 19-7]	Boobie Clark	28-112	1			
9/22/1974	at Denver	[T 35-35 OT]	Otis Armstrong	19-131	0			
9/28/1975	Buffalo	[L 30-21]	O.J. Simpson	23-227	1			
10/19/1975	Chicago	[W 34-3]	Mike Adamle	17-110	0			
10/4/1976	at Minnesota	[L 17-6]	Chuck Foreman	27-148	2			
10/23/1977	Houston	[W 27-10]	Ronnie Coleman	26-114	0			
11/13/1977	Cleveland	[W 35-31]	Greg Pruitt	19-108	0			
11/27/1977	at N.Y. Jets	[W 23-20]	Scott Dierking	23-107	0			
11/12/1978	at L.A. Rams	[L 10-7]	John Capeletti	20-106	0			
12/10/1979	at Houston	[L 20-17]	Earl Campbell	33-109	0			
11/23/1980	at Buffalo	[L 28-13]	Joe Cribbs	24-110	0			
12/22/1980	at San Diego	[L 26-17]	Chuck Muncie	26-114	1			
12/7/1981	at Oakland	[L 30-27] [L 13-0]	Kenny King	11-102	0			
12/12/1982	at Buffalo		Joe Cribbs	30-143	0			
01-09-83*	San Diego	[L 31-28]	Chuck Muncie	25-126	0			
10/16/1983	Cleveland	[W 44-17]	Boyce Green	28-137	2			
10/30/1983	Tampa Bay	[W 17-12] [L 45-3]	James Wilder	42-126	0			
11/24/1983	at Detroit	[L 45-3]	Billy Sims	26-106	2			
12/4/1983	Cincinnati	[L 23-10]	Pete Johnson	38-126	2			
1/1/1984*	at L.A. Raiders	[L 38-10]	Marcus Allen	13-121	2			
12/9/1984	Cleveland	[W 23-20]	Earnest Byner	15-103	0			
9/30/1985	Cincinnati	[L 37-24] [L 27-13]	James Brooks	18-133	2			
10/13/1985	at Dallas		Tony Dorsett	21-113	1			
12/15/1985	Buffalo	[W 30-24]	Greg Bell	19-123				
12/21/1985	at N.Y. Giants	[L 28-10]	Joe Morris	36-202	3			
9/7/1986	at Seattle	[L 30-0]	Curt Warner	21-114	0			
11/9/1986	at Buffalo	[L 16-12] [L 37-31 OT]	Robb Riddick	25-108 24-106	1			
11/23/1986	at Cleveland		Kevin Mack		1			
12/13/1986	at N.Y. Jets	[W 45-24]	Freeman McNeil	23-137	0			
10/11/1987	at L.A. Rams	[L 31-21]	Charles White	33-166	1			
11/1/1987	at Miami	[L 35-24]	Troy Stradford	19-110	1			
11/15/1987	Houston	[L 23-3]	Mike Rozier	29-112	0			
11/6/1988	at Cincinnati	[L 42-7]	Ickey Woods	10-110	3			
12/11/1988 9/17/1989	at San Diego	[L 20-14] [L 41-10]	Gary Anderson	26-170	0			
	at Cincinnati		James Brooks	20-113	1			
10/8/1989	Cincinnati	[L 26-16] [W 23-17]	James Brooks	17-127 23-101	2			
10/29/1989	Kansas City		Christian Okoye					
11/5/1989	at Denver Houston	[L 34-7] [L 23-16]	Bobby Humphrey Lorenzo White	25-105 23-115	2			
12/3/1989 11/18/1990	at Cincinnati	[L 23-10] [L 27-3]	James Brooks	20-105	0			
9/8/1991	at Buffalo	[L 27-3] [L 52-34]	Thurman Thomas	15-107	0			
11/3/1991	at Denver	[L 20-13]	Greg Lewis	19-111	1			
11/28/1991	at Dallas	[L 20-13] [L 20-10]	Emmitt Smith	32-109	1			
9/6/1992	at Houston	[W 29-24]	Lorenzo White	13-100	0			
11/8/1992	at Buffalo	[L 28-20]	Thurman Thomas	37-155	1			
11/29/1992	at Cincinnati	[W 21- 9]	Harold Green	16-116	0			
12/20/1992	Minnesota	[L 6-3]	Terry Allen	33-172	0			
01-09-93*	Buffalo	[L 24-3]	Kenneth Davis	10-104	0			
12/19/1993	Houston	[L 26-17]	Gary Brown	20-100	0			
12/26/1993	at Seattle	[L 16-6]	Jon Vaughn	26-131	0			
9/4/1994	Dallas	[W 26-9]	Emmitt Smith	31-179	1			
9/25/1994	at Seattle	[W 30-13]	Chris Warren	26-126	i			
9/3/1995	Detroit	[L 23-20]	Barry Sanders	21-108	0			
9/24/1995	Minnesota	[W 44-24]	Robert Smith	15-115	1			
12/16/1995	New England	[L 41-27]	Curtis Martin	20-120	Ö			
12/10/1996	at Baltimore	[L 31-17]	Bam Morris	28-100	0			
1/5/1997	at New England	[L 28-3]	Curtis Martin	19-166	3			
1/11/1998*	Denver	[L 24-21]	Terrell Davis	26-139	1			
9/20/1998	at Miami	[L 21-0]	Karim Abdul-Jabbar	33-108	i			
11/1/1998	Tennessee	[L 41-31]	Eddie George	34-153	1			
9/19/1999	at Baltimore	[W 23-20]	Errict Rhett	35-101	i			
11/7/1999	at San Francisco	[W 27-6]	Charlie Garner	20-166	Ö			
11/28/1999	Cincinnati	[L 27-20]	Corey Dillon	23-120	0			
12/2/1999	at Jacksonville	[L 20-6]	James Stewart	30-145	1			
12/12/1999	Baltimore	[L 31-24]	Priest Holmes	18-130	i			
9/3/2000	Baltimore	[L 16-0]	Priest Holmes	29-119	Ö			
11/19/2000	Jacksonville	[L 34-24]	Fred Taylor	30-234	3			
11/26/2000	Cincinnati	[W 48-28]	Corey Dillon	23-128	2			
10/14/2001	at Kansas City	[W 20-17]	Priest Holmes	20-150	2			
9/29/2002	Cleveland	[ W 16-13]	Jamel White	16-105	1			
10/6/2002	at New Orleans	[L 32-29]	Deuce McAllister	23-123	2			
11/10/2002	Atlanta	[T 34-34]	Warrick Dunn	20-129	1			
9/14/2003	at Kansas City	[L 41-20]	Priest Holmes	26-122	3			
10/5/2003	Cleveland	[L 33-13]	William Green	33-115	0			
12/14/2003	at N.Y. Jets	[L 6-0]	Curtis Martin	30-174	0			
,, 2000		[= 0 0]	-unio marin		·			

12/28/2003	at Baltimore	[L 13-10]	Jamal Lewis	27-114	1
10/3/2004	Cincinnati	[W 28-17]	Rudi Johnson	24-123	1
11/28/2005	at Indianapolis	[L 26-7]	Edgerrin James	29-124	1
11/18/2007	at N.Y. Jets	[L 19-16]	Thomas Jones	30-117	0
12/16/2007	Jacksonville	[L 29-22]	Fred Taylor	25-147	1
12/27/2009	Baltimore	[W 23-20]	Ray Rice	30-141	0
9/11/2011	at Baltimore	[L 35-7]	Ray Rice	19-107	1
10/2/2011	at Houston	[L 17-10]	Arian Foster	30-155	1
12/24/2011	St. Louis	[W 27-0]	Steven Jackson	24-103	0
9/23/2012	at Oakland	[L 34-31]	Darren McFadden	18-113	1
11/12/2012	Kansas City	[W 16-13]	Jamaal Charles	23-100	1
09-29-13^	at Minnesota	[L 34-27]	Adrian Peterson	23-140	2
10/27/2013	at Oakland	[L 21-18]	Terrelle Pryor	9-106	1
11/3/2013	at New England	[L 55-31]	Stevan Ridley	26-115	2
12/8/2013	Miami	[L 34-28]	Daniel Thomas	16-105	1
9/7/2014	Cleveland	[ W 30-27]	Terrance West	16-100	0
10/20/2014	Houston	[W 30-23]	Arian Foster	20-102	0
11/30/2014	New Orleans	[L 35-32]	Mark Ingram	23-122	0
12/28/2014	Cincinnati	[W 27-17]	Jeremy Hill	23-100	0
10/1/2015	Baltimore	[L 23-20 OT]	Justin Forsett	27-150	0
10/25/2015	at Kansas City	[L 23-13]	Charcandrick West	22-110	1
10/16/2016	at Miami	[L 30-15]	Jay Ajayi	25-204	2
10/23/2016	New England	[L 27-16]	LeGarrette Blount	24-127	2
11/13/2016	Dallas	[L 35-30]	Ezekiel Elliott	21-114	2
1/1/2017	Cleveland	[W 27-24]	Isaiah Crowell	19-152	0
9/24/2017	at Chicago	[L 23-17 OT]	Jordan Howard	23-140	2
10/8/2017	Jacksonville	[L 30-9]	Leonard Fournette	28-181	2
12/10/2017	Baltimore	[W 39-38]	Alex Collins	18-120	1
12/25/2017	at Houston	[W 34-6]	Alfred Blue	16-108	0
1/14/2018*	Jacksonville	[L 45-42]	Leonard Fournette	25-109	3
11/25/2018	at Denver	[L 24-17]	Phillip Lindsay	14-110	1
12/30/2018	Cincinnati	[W 16-13]	Joe Mixon	13-105	0
12/29/2019	at Baltimore	[L 28-10]	Gus Edwards	21-130	0
11/1/2020	at Baltimore	[W 28-24]	J.K. Dobbins	15-113	0
1/3/2021	at Cleveland	[L 24-22]	Nick Chubb	14-108	1
10/17/2021	vs. Seattle	[W 23-20, ot]	Alex Collins	20-101	1
11/14/2021	vs. Detroit	[T 16-16]	D'Andre Swift	33-130	0
11/28/2021	at Cincinnati	[ L41-10]	Joe Mixon	28-165	2
12/9/2021	at Minnesota	[L 36-28]	Dalvin Cook	27-205	2
12/19/2021	vs. Tennessee	[W 19-13]	D'Onta Foreman	22-108	0
*AFC Playoff Game					

\*AFC Playoff Game

\*Game at Wembley Stadium (London)

Total number of Opponent 100-yard rushers: 121

Total Games with Opponent 100-Yard Rushers: 121 Wins: 34 Losses: 29 Ties: 3 Total Games with Opponent 100-Yard Rushers: 121 Wins: 34 Losses: 29 Ties: 3 Total Home Games with Opponent 100-Yard Rushers: 67 Wins: 11 Losses: 57 Ties: 1 Total Away Games with Opponent 100-Yard Rushers: 67 Wins: 11 Losses: 55 Ties: 1 Total Nuetral Games with Opponent 100-Yard Rushers: 1 Wins: 0 Losses: 1 Ties: 0

# STEELERS 100-Yard Receiving Games

100-Yard Receiving Ga	mes by Steelers							
Before 1970 NFL Merger Date Opponent Score Player Rec./Yards TDs								
10/10/1948	Opponent	Score [W 10-7]	Player Val Jansante	Kec./Yards 6-104	1 DS			
10/10/1948	Washington at L.A. Rams	[W 10-7] [L 31-14]	Val Jansante Val Jansante	6-104				
9/25/1948	at L.A. Rams N.Y. Giants	[L 31-14] [W 28-7]		6-104 4-107	0			
			Elbie Nickel		1			
10/30/1949	Philadelphia	[L 38-7]	Val Jansante	8-110	1			
12/4/1949	at Chicago Bears	[L 30-21]	Elbie Nickel	7-192	1			
10/1/1951	N.Y. Giants	[T 13-13]	Lynn Chandnois	3-104	0			
10/14/1951	San Francisco	[L 28-24]	Elbie Nickel	5-149	2			
12/16/1951	at Washington	[W 20-10]	Henry Minarik	8-121	0			
11/9/1952	Detroit	[L 31-6]	Lynn Chandnois	8-109	0			
11/16/1952	at Cleveland	[L 29-28]	Ray Mathews	5-126	2			
		[L 29-28]	Elbie Nickel	9-120	1			
11/30/1952	N.Y. Giants	[W 63-7]	Dick Hensley	7-154	2			
12/14/1952	at L.A. Rams	[L 28-14]	Elbie Nickel	10-202	1			
9/27/1953	at Detroit	[L 38-21]	Elbie Nickel	6-107	2			
10/11/1953	Chicago Cardinals	[W 31-28]	Lynn Chandnois	6-110	0			
11/8/1953	at Cleveland	[L 34-16]	Ray Mathews	4-113	1			
10/17/1954	Cleveland	[W 55-27]	Ray Mathews	5-152	3			
11/5/1955	at Chicago Cardinals	[L 27-13]	Ray Mathews	6-156	1			
11/13/1955	Detroit	[L 31-28]	Lynn Chandnois	8-108	0			
11/27/1955	Washington	[L 23-14]	Sid Watson	7-128	1			
10/28/1956	at Cleveland	[W 24-16]	Lowell Perry	2-112	1			
11/25/1956	at Chicago Cardinals	[L 38-27]	Ray Mathews	7-119	1			
11/3/1957	at Baltimore	[W 19-13]	Ray Mathews	6-165	2			
10/26/1958	at N.Y. Giants	[L 17-6]	Tank Younger	6-165	0			
11/2/1958	Washington	[W 24-16]	Jimmy Orr	5-133	1			
11/9/1958	at Philadelphia	[W 31-24]	Ray Mathews	3-115	1			
		[W 31-24]	Tom Tracy	5-116	3			
11/23/1958	at Chicago Cardinals	[W 27-20]	Jimmy Orr	3-116	1			
, ==,	2. 223go ourumulo	[W 27-20]	Tom Tracy	5-125	0			
11/30/1958	Chicago Bears	[W 24-10]	Jimmy Orr	5-163	1			
12/7/1958	at Washington	[T 14-14]	Jimmy Orr	4-123	1			
12/13/1958	Chicago Cardinals	[W 38-21]	Tom Tracy	7-106	Ö			
12/10/1700	Onicago Cardinais	[W 38-21]	Jack McClairen	9-139	0			
		[W 38-21]	Jimmy Orr	6-205	3			
10/4/1959	Washington	[L 23-17]	Pete Brewster	8-123	1			
10/4/1939	N.Y. Giants	[L 23-17] [L 21-16]	Buddy Dial	4-146	1			
12/6/1959	at Chicago Bears	[L 27-16]		4-146 4-106	1			
12/0/1909	at Unicago Bears	[L Z/-Z1]	Buddy Dial	4-106	1			

9/24/1960 at Dallas [W.3528] Preston Carpenter 5116 2 10/23/1960 at Cleveland [L.28-20] Preston Carpenter 3100 0 10/23/1960 at Washington [T.27-27] Buddy Dial 7.187 1 11/33/1960 at W. Gentley Company of the Company o	0.104.11060		[wor ool	D	F.116	
10/23/1960   at Washington   17.272    Buddy Dial   7-187   1   1   1   1   1   1   1   1   1						
11/13/1960   at N.Y. Giants   1.27-24    Buddy Dial   5-137   1   1   1   1   1   1   1   1   1						
9/17/1961 at Dallas   1,27-24  Buddy Dial   9-137   1 11/27/1961   Cleveland   1,30-28  Buddy Dial   9-255   2 11/5/1961   Cleveland   W17-13    Bob Schnelker   7-160   1 11/17/1961   Dallas   W3.7-71   Buddy Dial   6-148   2 11/17/1961   at N.Y. Giants   1,42-21    Buddy Dial   7-117   2 12/17/1961   at St. Louis   1,20-01   Buddy Dial   7-117   2 12/17/1961   at St. Louis   1,20-01   Buddy Dial   6-153   0 10/27/1962   Dallas   1,42-27    Buddy Dial   6-103   0 11/27/1962   St. Louis   W19-71   Buddy Dial   6-103   0 12/27/1962   St. Louis   W19-71   Buddy Dial   7-186   0 12/27/1962   At Washington   W2.7-24   Buddy Dial   7-116   0 12/27/1963   At Philadelphia   T.7-121   Buddy Dial   7-116   0 15/5/1963   At Cleveland   L.35-23   Buddy Dial   7-116   0 16/5/1963   At St. Louis   L.24-23   Buddy Dial   7-144   2 10/13/1963   At St. Louis   L.24-23   Buddy Dial   7-144   2 10/13/1963   At St. Louis   L.24-23   Buddy Dial   7-144   2 10/13/1963   At St. Louis   L.24-23   Buddy Dial   7-144   2 10/27/1963   Buddy Dial   7-146   2 11/17/1963   Cleveland   W3-271   Buddy Dial   7-162   3 11/17/1963   Cleveland   W9-71   Buddy Dial   7-162   3 11/17/1963   At Washington   W3-428   Garp Ballman   8-161   1 11/17/1964   At St. Louis   W3-428   Garp Ballman   8-161   1 11/17/1964   At St. Louis   W3-428   Garp Ballman   8-161   1 11/17/1965   At Washington   W3-428   Garp Ballman   8-163   1 11/17/1966   At Washington   W3-428   Garp Ballman						
10/22/1961   Cleveland   Li 30/28    Buddy Dial   9-235   2   11/15/1961   at Cleveland   W17-13    Bob Schnelker   7-160   1   11/15/1961   at N. Giants   Li 42-21    Buddy Dial   6-148   2   11/15/1961   at N. Giants   Li 42-21    Buddy Dial   6-148   2   12/17/1961   at St. Louis   Li 20-0    Red Mack   5-101   0   0   10/17/1962   Dallas   Li 42-27    Buddy Dial   6-103   0   12/17/1962   Minnesota   W39-31    Buddy Dial   6-103   0   0   12/16/1962   St. Louis   W19-7    Buddy Dial   6-103   0   12/16/1962   at Washington   W27-24    Buddy Dial   2-101   1   1   1   1   1   1   1   1   1						
11/5/1961   Dallas   W 37-7  Buddy Dial   6-148   2   11/19/1961   Dallas   W 37-7  Buddy Dial   6-148   2   11/19/1961   at N X Giants   L 42-21  Buddy Dial   7-117   2   12/17/1961   at St. Louis   L 20-01   Red Mack   5-101   0   0   10/21/1962   Dallas   L 42-27  Buddy Dial   9-157   2   11/19/1962   Dallas   L 42-27  Buddy Dial   9-157   2   11/19/1962   Minesota   W 39-31  Buddy Dial   9-157   2   11/19/1962   St. Louis   W 19-71   Buddy Dial   7-186   0   12/21/1962   St. Louis   W 19-71   Buddy Dial   7-186   0   12/21/1963   at Washington   W 27-24  Buddy Dial   7-186   0   12/21/1963   at Washington   W 27-24  Buddy Dial   7-116   0   10/5/1963   at Cleveland   L 35-23  Buddy Dial   7-114   2   10/20/1963   At Cleveland   L 35-23  Buddy Dial   7-144   2   10/20/1963   At St. Louis   L 24-23  Buddy Dial   7-144   2   10/20/1963   At St. Louis   L 24-23  Buddy Dial   7-144   2   10/20/1963   At St. Louis   L 24-23  Buddy Dial   7-144   2   10/20/1963   At St. Louis   L 24-23  Buddy Dial   6-155   1   10/20/1963   Washington   W 39-27  Buddy Dial   6-155   1   10/27/1963   Dallas   W 27-21  Buddy Dial   6-155   1   10/27/1963   Dallas   W 27-21  Buddy Dial   6-155   1   10/27/1963   At Washington   W 39-27  Buddy Dial   6-155   1   10/27/1963   At Washington   W 39-27  Buddy Dial   6-155   1   10/27/1963   At Washington   W 39-27  Buddy Dial   6-155   1   10/27/1963   At Washington   W 39-27  Buddy Dial   6-156   1   1   1   1   1   1   1   1   1						
11/12/1961   Dallas   W 37-7    Buddy Dial   7-117   2						
1/19/196  at St. Louis						
12/17/1961   at St. Louis   L.20-0    Red Mack   5-101   0						
10/21/1962   Dallas   L42/27  Buddy Dial   9-157   2						
11/4/1962   Minnesota   W39-31   Buddy Dial   6-103   0   12/26/1962   St. Louis   W19-71   Buddy Dial   2-101   1   1   1   1   1   1   1   1   1						
12/21/952   St. Louis   W 19-7    Buddy Dial   7-186   0     12/16/1962   at Washington   W 27-24   Buddy Dial   2-101   1     13/16/1963   at Philadelphia   T 21-21   Buddy Dial   7-116   0     10/5/1963   at Cleveland   L 35-23   Red Mack   6-130   0     10/5/1963   at Cleveland   L 35-23   Buddy Dial   7-144   2     10/20/1963   St. Louis   L 24-23   Red Mack   3-124   1     10/20/1963   Washington   W 38-27   Buddy Dial   6-155   1     10/27/1963   Dalias   W 27-21   Red Mack   3-129   1     W 27-21   Red Mack   3-129   1     W 27-21   Buddy Dial   7-162   3     11/10/1963   Cleveland   W 9-7   Buddy Dial   5-114   0     11/17/1963   at Washington   W 34-28   Gary Ballman   8-161   1     11/17/1963   At Washington   W 34-28   Gary Ballman   8-161   1     12/17/1963   Philadelphia   T 20-20   Gary Ballman   7-128   2     12/15/1963   at Dalias   W 24-19   Buddy Dial   2-103   1     12/15/1963   at N.Y. Giants   L 33-17   Gary Ballman   6-104   1     12/15/1964   at St. Louis   L 34-30   Gary Ballman   6-104   1     11/22/1964   at M.Y. Giants   L 34-30   Gary Ballman   6-125   2     11/14/1965   Dalias   W 24-19   Gary Ballman   6-114   0     11/22/1966   Dalias   W 24-19   Gary Ballman   6-125   2     11/14/1965   Dalias   W 24-19   Gary Ballman   6-125   2     11/14/1965   Dalias   W 24-19   Gary Ballman   6-125   2     11/14/1965   Dalias   W 24-19   Gary Ballman   6-125   2     11/14/1966   Dalias   W 24-14   Gary Ballman   6-125   2     11/14/1966   Dalias   W 24						
12/16/1962   at Washington   W 27/24    Buddy Dial   2-101   1   1   1   1   1   1   1   1   1						
9/15/1963						
10/5/1963   at Cleveland   L35-23    Red Mack   6-130   0						
1.35-23  Buddy Dial   7-144   2						
10/13/1963	10/5/1963	at Cleveland		Red Mack		
10/20/1963   Washington   W 38-27    Buddy Dial   6-155   1   1   1   1   1   1   1   1   1				Buddy Dial		
10/27/1963   Dallas   W 27-21   Red Mack   3-129   1	10/13/1963	at St. Louis	[L 24-23]	Red Mack	3-124	1
W 27-21	10/20/1963	Washington	[W 38-27]	Buddy Dial	6-155	
11/10/1963   Cleveland   W 9-7    Buddy Dia    5-114   0     11/17/1963   at Washington   W 34-28    Gary Ballman   8-161   1     12/17/1963   Philadelphia   T 20-20    Gary Ballman   7-128   2     12/8/1963   at Dallas   W 24-19    Buddy Dia    2-103   1     12/15/1963   at N.Y. Giants   L 33-17    Gary Ballman   6-104   1     9/27/1964   Dallas   W 23-17    Gary Ballman   6-104   1     9/27/1964   at St. Louis   L 34-30    Gary Ballman   6-125   2     11/28/1964   at St. Louis   L 34-30    Gary Ballman   6-125   2     11/29/1964   AT N.Y. Giants   W 44-17    Gary Ballman   6-125   2     11/29/1964   St. Louis   L 21-20    Clendon Thomas   4-113   0     10/31/1965   Dallas   W 22-13    Gary Ballman   3-120   2     11/14/1965   at Dallas   L 24-17    Roy Jefferson   4-108   0     11/28/1965   Cleveland   L 42-21    Gary Ballman   3-118   1     12/12/1965   Philadelphia   L 47-13    Gary Ballman   9-163   1     12/12/1965   Philadelphia   L 47-13    Gary Ballman   9-163   1     12/13/1966   N.Y. Giants   T 34-34    Gary Ballman   9-163   1     13/13/1966   St. Louis   W 30-9    Roy Jefferson   4-106   1     13/13/1966   St. Louis   W 30-9    Roy Jefferson   4-105   1     13/13/1966   St. Louis   W 30-9    Roy Jefferson   4-105   1     10/27/1967   Dallas   L 24-21    J.R. Wilburn   12-142   1     10/7/1967   at Cleveland   L 21-10    Dick Compton   10-108   0     10/22/1967   Dallas   L 24-21    J.R. Wilburn   9-133   0     11/3/1968   at Atlanta   W 57-33   Roy Jefferson   5-129   1     12/3/1967   at Detroit   W 24-14    J.R. Wilburn   9-133   0     11/3/1968   at Atlanta   W 14-21    Roy Jefferson   5-113   0     11/3/1968   At Atlanta   W 14-21    Roy Jefferson   5-113   0     11/3/1969   At Atlanta   W 14-21    Roy Jefferson   5-113   0     11/3/1969   At Atlanta   W 14-21    Roy Jefferson   7-110   2     11/3/1969   At Philadelphia   L 41-27    Roy Jefferson   7-110   2     11/3/1969   Green Bay   L 38-34    Roy Jefferson   7-110   2     11/3/1969   Green Bay   L 38-34    Roy Jefferson   7-110   2     11	10/27/1963	Dallas	[W 27-21]	Red Mack		
11/17/1963			[W 27-21]	Buddy Dial	7-162	3
12/11/963   Philadelphia   T 20-20    Gary Ballman   7-128   2   12/81/963   at Dallas   W 24-19    Buddy Dial   2-103   1   1   1   1   1   1   1   1   1	11/10/1963	Cleveland	[W 9-7]	Buddy Dial	5-114	0
12/8/1963   at Dallas   W 24-19    Buddy Dial   2-103   1	11/17/1963	at Washington	[W 34-28]	Gary Ballman	8-161	1
12/15/1963	12/1/1963	Philadelphia	[T 20-20]	Gary Ballman	7-128	2
9/27/1964 Dallas   W 23-17   Gary Ballman   5-135   1   11/8/1964 at St. Louis   L 3430  Gary Ballman   6-125   2   11/22/1964 at N.Y. Glants   W 44-17  Gary Ballman   5-135   1   11/22/1964 St. Louis   L 21-20  Clendon Thomas   4-113   0   11/23/1965 Dallas   W 22-13  Gary Ballman   3-120   2   11/14/1965 at Dallas   L 24-17  Roy Jefferson   4-108   0   11/28/1965   Cleveland   L 42-21  Gary Ballman   3-118   1   12/12/1965   Philadelphia   L 47-13  Gary Ballman   3-118   1   12/12/1965   Philadelphia   L 47-13  Gary Ballman   9-163   1   12/12/1966   N.Y. Glants   T 34-34  Gary Ballman   9-163   1   12/13/1966   N.Y. Glants   T 34-34  Gary Ballman   5-114   1   12/18/1966   St. Louis   W 30-9  Roy Jefferson   4-105   1   12/18/1966   St. Louis   W 30-9  Roy Jefferson   4-105   1   10/7/1967   at Cleveland   L 21-10  Dick Compton   10-108   0   10/22/1967   Dallas   L 24-21  J.R. Wilburn   12-142   1   11/19/1967   at N.Y. Glants   L 28-20  Roy Jefferson   5-129   1   12/23/1967   at Detroit   W 24-14  J.R. Wilburn   6-135   1   12/23/1967   at Detroit   W 24-14  J.R. Wilburn   6-135   1   12/23/1968   N.Y. Glants   L 34-20  Roy Jefferson   5-113   0   9/15/1968   At Atlanta   W 41-21  Roy Jefferson   5-113   0   9/15/1968   At Atlanta   W 41-21  Roy Jefferson   5-113   0   9/15/1968   At Atlanta   W 41-21  Roy Jefferson   5-113   0   9/15/1968   At Atlanta   W 41-21  Roy Jefferson   5-113   0   9/15/1969   At N.Y. Glants   L 42-21  Roy Jefferson   7-120   1   11/24/1969   San Francisco   L 45-28  Roy Jefferson   7-120   1   11/24/1969   At N.Y. Glants   L 14-27  Roy Jefferson   7-110   2   11/21/1969   Green Bay   L 38-34  Roy Jefferson   7-110   2   11/21/1969   Green Bay   L 38-34  Roy Jefferson   7-110   2   11/21/1969   Green Bay   L 38-34  Roy Jefferson   7-110   2   11/21/1969   Green Bay   L 38-34  Roy Jefferson   7-110   2	12/8/1963	at Dallas	[W 24-19]	Buddy Dial	2-103	1
9/27/1964 Dallas   W 23-17   Gary Ballman   5-135   1   11/8/1964 at St. Louis   L 3430  Gary Ballman   6-125   2   11/22/1964 at N.Y. Glants   W 44-17  Gary Ballman   5-135   1   11/22/1964 St. Louis   L 21-20  Clendon Thomas   4-113   0   11/23/1965 Dallas   W 22-13  Gary Ballman   3-120   2   11/14/1965 at Dallas   L 24-17  Roy Jefferson   4-108   0   11/28/1965   Cleveland   L 42-21  Gary Ballman   3-118   1   12/12/1965   Philadelphia   L 47-13  Gary Ballman   3-118   1   12/12/1965   Philadelphia   L 47-13  Gary Ballman   9-163   1   12/12/1966   N.Y. Glants   T 34-34  Gary Ballman   9-163   1   12/13/1966   N.Y. Glants   T 34-34  Gary Ballman   5-114   1   12/18/1966   St. Louis   W 30-9  Roy Jefferson   4-105   1   12/18/1966   St. Louis   W 30-9  Roy Jefferson   4-105   1   10/7/1967   at Cleveland   L 21-10  Dick Compton   10-108   0   10/22/1967   Dallas   L 24-21  J.R. Wilburn   12-142   1   11/19/1967   at N.Y. Glants   L 28-20  Roy Jefferson   5-129   1   12/23/1967   at Detroit   W 24-14  J.R. Wilburn   6-135   1   12/23/1967   at Detroit   W 24-14  J.R. Wilburn   6-135   1   12/23/1968   N.Y. Glants   L 34-20  Roy Jefferson   5-113   0   9/15/1968   At Atlanta   W 41-21  Roy Jefferson   5-113   0   9/15/1968   At Atlanta   W 41-21  Roy Jefferson   5-113   0   9/15/1968   At Atlanta   W 41-21  Roy Jefferson   5-113   0   9/15/1968   At Atlanta   W 41-21  Roy Jefferson   5-113   0   9/15/1969   At N.Y. Glants   L 42-21  Roy Jefferson   7-120   1   11/24/1969   San Francisco   L 45-28  Roy Jefferson   7-120   1   11/24/1969   At N.Y. Glants   L 14-27  Roy Jefferson   7-110   2   11/21/1969   Green Bay   L 38-34  Roy Jefferson   7-110   2   11/21/1969   Green Bay   L 38-34  Roy Jefferson   7-110   2   11/21/1969   Green Bay   L 38-34  Roy Jefferson   7-110   2   11/21/1969   Green Bay   L 38-34  Roy Jefferson   7-110   2	12/15/1963	at N.Y. Giants	[L 33-17]	Gary Ballman	6-104	1
11/8/1964   at St. Louis   1,34:30  Gary Ballman   5-125   2   11/22/1964   at N.Y. Giants   W.44-17  Gary Ballman   5-117   1   11/29/1964   St. Louis   L. 21:20  Clendon Thomas   4-113   0   10/31/1965   Dallas   W.22-13  Gary Ballman   3-120   2   2   11/14/1965   at Dallas   L. 24-17  Roy Jefferson   4-108   0   0   11/28/1965   Cleveland   L. 42:21  Gary Ballman   3-118   1   12/12/1965   Philadelphia   L. 47-13  Gary Ballman   9-163   1   9/11/1966   N.Y. Giants   T. 34:34  Gary Ballman   9-163   1   9/11/1966   N.Y. Giants   T. 34:34  Gary Ballman   5-114   1   1   1   1   1   1   1   1   1						1
11/22/1964         at N.Y. Giants         W 44-17         Gary Ballman         5-117         1           11/29/1964         St. Louis         L 21-20         Clendon Thomas         4-113         0           10/31/1965         Dallas         [W 22-13]         Gary Ballman         3-120         2           11/1/4/1965         at Dallas         [L 24-17]         Roy Jefferson         4-108         0           11/2/1965         Cleveland         [L 42-21]         Gary Ballman         3-118         1           12/12/1965         Philadelphia         [L 47-13]         Gary Ballman         9-163         1           9/11/1966         N.Y. Giants         [T 34-34]         Gary Ballman         5-114         1           9/12/1966         Washington         [L 33-27]         Gary Ballman         2-128         2           11/13/1966         St. Louis         [W 30-9]         Roy Jefferson         5-142         1           10/7/1967         at Cleveland         [L 21-10]         Dick Compton         10-108         0           10/22/1967         Dallas         [L 24-21]         J.R. Wilburn         12-142         1           11/19/1967         at N.Y. Giants         [L 28-20]         Roy Jefferson		at St. Louis				2
11/29/1964   St. Louis   L. 21-20    Clendon Thomas   4-113   0						1
10/31/1965   Dallas   W.2-13    Gary Ballman   3-120   2     11/14/1965   at Dallas   L.24-17    Roy Jefferson   4-108   0     11/28/1965   Cleveland   L.42-21    Gary Ballman   3-118   1     12/12/1965   Philadelphia   L.47-13    Gary Ballman   9-163   1     12/12/1965   Philadelphia   L.47-13    Gary Ballman   9-163   1     19/11/1966   N.Y. Giants   T.34-34    Gary Ballman   5-114   1     19/25/1966   Washington   L.33-27    Gary Ballman   2-128   2     11/13/1966   St. Louis   W.30-9    Roy Jefferson   4-105   1     12/18/1966   at Atlanta   W.57-33    Roy Jefferson   5-142   1     10/7/1967   at Cleveland   L.21-10    Dick Compton   10-108   0     10/22/1967   Dallas   L.24-21    J.R. Wilburn   12-142   1     11/19/1967   at N.Y. Giants   L.28-20    Roy Jefferson   5-129   1     12/3/1967   at Detroit   W.24-14    J.R. Wilburn   6-135   1     12/10/1967   Washington   L.15-10    J.R. Wilburn   9-133   0     9/15/1968   N.Y. Giants   L.34-20    Roy Jefferson   5-113   0     11/3/1968   at Atlanta   W.41-21    Roy Jefferson   5-113   0     11/3/1968   at St. Louis   T.28-28    J.R. Wilburn   6-117   0     11/24/1969   San Francisco   L.45-28    Roy Jefferson   8-132   2     12/15/1969   at Philadelphia   L.41-27    Roy Jefferson   7-123   1     10/5/1969   St. Louis   L.27-14    Roy Jefferson   7-123   1     10/5/1969   Green Bay   L.38-34    Roy Jefferson   7-164   2     12/14/1969   N.Y. Giants   L.21-17    Roy Jefferson   5-112   2						
11/14/1965   at Dallas   1.24-17    Roy Jefferson   4-108   0     11/28/1965   Cleveland   L.42-21    Gary Ballman   3-118   1     12/12/1965   Philadelphia   L.47-13    Gary Ballman   9-163   1     12/12/1965   Philadelphia   L.47-13    Gary Ballman   9-163   1     17/11/1966   N.Y. Giants   T.34-34    Gary Ballman   2-128   2     17/13/1966   Washington   L.33-27    Gary Ballman   2-128   2     17/13/1966   St. Louis   W.30-9    Roy Jefferson   4-105   1     12/21/81/1966   at Atlanta   W.57-33    Roy Jefferson   5-142   1     10/7/1967   at Cleveland   L.21-10    Dick Compton   10-108   0     10/22/1967   Dallas   L.24-21    J.R. Wilburn   12-142   1     11/19/1967   at N.Y. Giants   L.28-20    Roy Jefferson   5-129   1     12/3/1967   at Detroit   W.24-14    J.R. Wilburn   6-135   1     12/3/1968   N.Y. Giants   L.34-20    Roy Jefferson   5-113   0     9/15/1968   At Atlanta   W.41-21    Roy Jefferson   5-113   0     11/3/1968   at Atlanta   W.41-21    Roy Jefferson   11-199   4     11/10/1969   San Francisco   L.45-28    J.R. Wilburn   6-117   0     11/24/1969   San Francisco   L.45-28    Roy Jefferson   7-123   1     10/5/1969   St. Louis   L.24-21    Roy Jefferson   7-123   1     10/5/1969   Green Bay   L.38-34    Roy Jefferson   7-110   2     10/18/1969   Green Bay   L.38-34    Roy Jefferson   7-164   2     12/14/1969   N.Y. Giants   L.21-17    Roy Jefferson   5-112   2						
11/28/1965         Cleveland         [L 42:21]         Gary Ballman         3-118         1           12/12/1965         Philadelphia         [L 47-13]         Gary Ballman         9-163         1           9/11/1966         N.Y. Giants         [T 34-34]         Gary Ballman         5-114         1           9/25/1966         Washington         [L 33-27]         Gary Ballman         2-128         2           11/13/1966         St. Louis         [W 30-9]         Roy Jefferson         4-105         1           12/18/1966         at Atlanta         [W 57-33]         Roy Jefferson         5-142         1           10/7/1967         at Cleveland         [L 21-10]         Dick Compton         10-108         0           10/22/1967         Dallas         [L 24-21]         J.R. Wilburn         12-142         1           11/197967         at N.Y. Giants         [L 28-20]         Roy Jefferson         5-129         1           12/3/1967         at Detroit         [W 24-14]         J.R. Wilburn         6-135         1           12/10/1967         Washington         [L 15-10]         J.R. Wilburn         6-135         1           12/10/1967         Washington         [L 15-10]         J.R. Wilburn						
12/12/1965   Philadelphia   1.47-13  Gary Ballman   9-163   1   9/11/1966   N.Y. Giants   T.34-34  Gary Ballman   5-114   1   9/11/1966   Washington   L.33-27  Gary Ballman   2-128   2   11/13/1966   St. Louis   W.30-9  Roy Jefferson   4-105   1   12/18/1966   at Atlanta   W.57-33  Roy Jefferson   5-142   1   10/7/1967   at Cleveland   L.21-10  Dick Compton   10-108   0   10/22/1967   Dallas   L.24-21  J.R. Wilburn   12-142   1   11/19/1967   at N.Y. Giants   L.26-20  Roy Jefferson   5-129   1   12/3/1967   at Detroit   W.24-14  J.R. Wilburn   6-135   1   12/3/1967   at Detroit   W.24-14  J.R. Wilburn   9-133   0   9/15/1968   N.Y. Giants   L.34-20  Roy Jefferson   5-113   0   11/3/1968   at Atlanta   W.41-21  Roy Jefferson   11-199   4   11/10/1968   at St. Louis   T.28-28  J.R. Wilburn   6-117   0   11/24/1968   San Francisco   L.45-28  Roy Jefferson   8-132   2   12/15/1968   at New Orleans   L.24-14  Roy Jefferson   6-139   1   19/28/1969   at Philadelphia   L.41-27  Roy Jefferson   7-123   1   10/5/1969   St. Louis   L.27-14  Roy Jefferson   7-110   2   10/5/1969   Green Bay   L.38-34  Roy Jefferson   7-164   2   11/21/1969   N.Y. Giants   L.21-17  Roy Jefferson   7-164   2   11/21/1969   N.Y. Giants   L.21-17  Roy Jefferson   7-164   2   11/21/1969   N.Y. Giants   L.21-17  Roy Jefferson   7-164   2						
9/11/1966 N.Y. Giants [T 34-34] Gary Ballman 5-114 1 9/25/1966 Washington [L 33-27] Gary Ballman 2-128 2 11/13/1966 St. Louis [W 30-9] Roy Jefferson 4-105 1 12/18/1966 at Atlanta [W 57-33] Roy Jefferson 5-142 1 11/17/1967 at Cleveland [L 21-10] Dick Compton 10-108 0 10/22/1967 Dallas [L 24-21] J.R. Wilburn 12-142 1 11/19/1967 at N.Y. Giants [L 28-20] Roy Jefferson 5-129 1 12/23/1967 at Detroit [W 24-14] J.R. Wilburn 6-135 1 12/23/1967 Washington [L 15-10] J.R. Wilburn 9-133 0 12/10/1967 Washington [L 15-10] J.R. Wilburn 9-133 0 17/15/1968 N.Y. Giants [L 34-20] Roy Jefferson 5-113 0 11/13/1968 at Atlanta [W 41-21] Roy Jefferson 11-199 4 11/17/1968 at St. Louis [T 28-28] J.R. Wilburn 6-117 0 11/24/1968 San Francisco [L 45-28] J.R. Wilburn 6-117 0 11/24/1968 San Francisco [L 45-28] Roy Jefferson 8-132 2 12/15/1968 at New Orleans [L 24-14] Roy Jefferson 6-139 1 1/23/1969 at Philadelphia [L 41-27] Roy Jefferson 7-123 1 10/5/1969 St. Louis [L 27-14] Roy Jefferson 7-123 1 10/5/1969 Green Bay [L 38-34] Roy Jefferson 7-110 2 11/24/1969 N.Y. Giants [L 21-17] Roy Jefferson 7-164 2 11/24/1969 N.Y. Giants [L 21-17] Roy Jefferson 7-164 2						
9/25/1966 Washington L 33·27] Gary Ballman 2-128 2 11/13/1966 St. Louis   W 30·9  Roy Jefferson 4-10.5 1 12/18/1966 at Atlanta   W 57·33  Roy Jefferson 5-142 1 10/7/1967 at Cleveland   L 21·10  Dick Compton 10·108 0 10/22/1967 Dallas   L 24·21  J.R. Wilburn 12-142 1 11/19/1967 at N.Y. Giants   L 28·20  Roy Jefferson 5-129 1 11/19/1967 at Detroit   W 24·14  J.R. Wilburn 6-135 1 12/23/1967 at Detroit   W 24·14  J.R. Wilburn 9-133 0 9/15/1968 N.Y. Giants   L 34·20  Roy Jefferson 5-113 0 9/15/1968 N.Y. Giants   L 34·20  Roy Jefferson 5-113 0 11/23/1968 at Atlanta   W 41·21  Roy Jefferson 11·199 4 11/10/1968 at St. Louis   T 28·28  J.R. Wilburn 6-117 0 11/24/1960 San Francisco   L 45·28  Roy Jefferson 6-132 2 12/15/1968 at New Orleans   L 24·41  Roy Jefferson 6-139 1 17/24/1969 at New Orleans   L 24·14  Roy Jefferson 6-139 1 19/28/1969 at Philadelphia   L 41·27  Roy Jefferson 7·123 1 10/5/1969 St. Louis   L 27·14  Roy Jefferson 9·115 2 10/18/1969 at Cleveland   L 42·31  Roy Jefferson 7·164 2 11/27/1969 Green Bay   L 38·34  Roy Jefferson 7·164 2 12/14/1969 N.Y. Giants   L 21·17  Roy Jefferson 5·112 2						
11/13/1966         St. Louis         W 30-91         Roy Jefferson         4-105         1           12/18/1966         at Atlanta         W 57-331         Roy Jefferson         5-142         1           10/27/1967         at Cleveland         L 21-101         Dick Compton         10-108         0           10/22/1967         Dallas         L 24-211         J.R. Wilburn         12-142         1           11/19/1967         at N.Y. Giants         L 28-201         Roy Jefferson         5-129         1           12/2/1967         at Detroit         W 24-14         J.R. Wilburn         6-135         1           12/10/1967         Washington         L 15-101         J.R. Wilburn         9-133         0           9/15/1968         N.Y. Giants         L 34-201         Roy Jefferson         5-113         0           11/2/1968         at Atlanta         W 41-211         Roy Jefferson         11-199         4           11/2/1968         at St. Louis         T 28-281         J.R. Wilburn         6-117         0           11/2/1968         San Francisco         L 45-281         Roy Jefferson         8-132         2           2/15/1969         at New Orleans         L 24-141         Roy Jefferson						
12/18/1966						
10/7/1967         at Cleveland         [1 21-10]         Dick Compton         10-108         0           10/22/1967         Dallas         [2 421]         J.R. Willium         12-142         1           11/19/1967         at N.Y. Giants         [L 28-20]         Roy Jefferson         5-129         1           12/3/1967         at Detroit         [W 24-14]         J.R. Willium         6-135         1           12/10/1967         Washington         [L 15-10]         J.R. Willium         9-133         0           9/15/1988         N.Y. Giants         [L 34-20]         Roy Jefferson         5-113         0           9/15/1988         at Atlanta         [W 41-21]         Roy Jefferson         5-113         0           11/3/1968         at St. Louis         [T 28-28]         J.R. Wilburn         6-117         0           11/2/1968         at St. Louis         [T 28-28]         J.R. Wilburn         6-117         0           11/2/1968         San Francisco         [L 45-28]         Roy Jefferson         8-132         2           2/2/15/1968         at New Orleans         [L 24-14]         Roy Jefferson         6-139         1           9/28/1999         at Philadelphia         [L 41-27]         Roy Jeffe						
10/22/1967   Dallas   L 24/21   J.R. Wilburn   12-14/2   1   1/11/1967   at N.Y. Giants   L 28/20   Roy Jefferson   5-129   1   1/12/3/1967   at Detroit   W24-14   J.R. Wilburn   6-135   1   1/2/3/1967   washington   L 15-10   J.R. Wilburn   9-133   0   9/15/1968   N.Y. Giants   L 34/20   Roy Jefferson   5-113   0   9/15/1968   at Atlanta   W41-21   Roy Jefferson   11-199   4   11/3/1968   at Atlanta   W41-21   Roy Jefferson   11-199   4   11/3/1968   at St. Louis   T 28/28   J.R. Wilburn   6-117   0   11/24/1968   San Francisco   L 45/28   Roy Jefferson   8-132   2   2   12/15/1968   at New Orleans   L 24-14   Roy Jefferson   6-139   1   9/28/1969   at Philadelphia   L 41-27   Roy Jefferson   7-123   1   10/5/1969   St. Louis   L 27-14   Roy Jefferson   9-115   2   10/18/1969   at Cleveland   L 42-31   Roy Jefferson   7-110   2   11/2/1969   Green Bay   L 38-34   Roy Jefferson   7-164   2   12/14/1969   N.Y. Giants   L 21-17   Roy Jefferson   5-112   2   12/14/1969   N.Y. Giants   L 21-17   Roy Jefferson   5-112   2   12/14/1969   N.Y. Giants   L 21-17   Roy Jefferson   5-112   2   12/14/1969   N.Y. Giants   L 21-17   Roy Jefferson   5-112   2   12/14/1969   N.Y. Giants   L 21-17   Roy Jefferson   5-112   2   12/14/1969   N.Y. Giants   L 21-17   Roy Jefferson   5-112   2   12/14/1969   N.Y. Giants   L 21-17   Roy Jefferson   5-112   2   12/14/1969   N.Y. Giants   L 21-17   Roy Jefferson   5-112   2   12/14/1969   N.Y. Giants   L 21-17   Roy Jefferson   5-112   2   12/14/1969   N.Y. Giants   L 21-17   Roy Jefferson   5-112   2   12/14/1969   N.Y. Giants   L 21-17   Roy Jefferson   5-112   2   12/14/1969   N.Y. Giants   L 21-17   Roy Jefferson   5-112   2   12/14/1969   Roy Jefferson   5-						
11/19/1967         at N.Y. Giants         L 28-20]         Roy Jefferson         5-129         1           12/3/1967         at Detroit         W24-14]         J.R. Wilburn         6-135         1           12/10/1967         Washington         L 15-10]         J.R. Wilburn         9-133         0           9/15/1968         N.Y. Giants         L 34-20]         Roy Jefferson         5-113         0           11/3/1968         at Atlanta         W 41-21]         Roy Jefferson         11-199         4           11/10/1968         at St. Louis         T 28-28          J.R. Wilburn         6-117         0           11/24/1960         San Francisco         L 45-28          Roy Jefferson         6-132         2           2/21/5/1968         at New Orleans         L 24-14          Roy Jefferson         6-139         1           9/28/1969         at Philadelphia         L 41-27          Roy Jefferson         7-123         1           10/5/1969         St. Louis         L 27-14          Roy Jefferson         7-115         2           10/18/1969         at Cleveland         L 42-31          Roy Jefferson         7-110         2           11/27/1969         Green Bay         L 38-34          Roy Jefferson </td <td></td> <td></td> <td></td> <td></td> <td></td> <td></td>						
12/3/1967   al Detroit   W 24-14   J.R. Wilburn   6-135   1     12/10/1967   Washington   L 15-10   J.R. Wilburn   9-133   0     9/15/1968   N.Y. Giants   L 34/20   Roy Jefferson   5-113   0     11/3/1968   at Atlanta   W 41-21   Roy Jefferson   11-199   4     11/10/1968   at St. Louis   T 28-28   J.R. Wilburn   6-117   0     11/24/1968   San Francisco   L 45-28   Roy Jefferson   8-132   2     21/215/1968   at New Orleans   L 24-14   Roy Jefferson   6-139   1     9/28/1969   at Philadelphia   L 41-27   Roy Jefferson   7-123   1     10/5/1969   St. Louis   L 27-14   Roy Jefferson   9-115   2     10/18/1969   at Cleveland   L 42-31   Roy Jefferson   7-110   2     11/2/1969   Green Bay   L 38-34   Roy Jefferson   7-164   2     21/21/4/1969   N.Y. Giants   L 21-17   Roy Jefferson   5-112   2						
12/10/1967   Washington   1.15-10  J.R. Wilburn   9-133   0   9/15/1968   N.Y. Giants   L.34-20  Roy Jefferson   5-113   0   11/3/1968   at Atlanta   W.41-21  Roy Jefferson   11-199   4   11/3/1968   at St. Louis   T.28-28  J.R. Wilburn   6-117   0   11/2/4/1968   San Francisco   L.45-28  Roy Jefferson   8-132   2   12/15/1968   at New Orleans   L.24-14  Roy Jefferson   6-139   1   9/28/1969   at Philadelphia   L.41-27  Roy Jefferson   7-123   1   10/5/1969   St. Louis   L.27-14  Roy Jefferson   9-115   2   10/18/1969   at Cleveland   L.42-31  Roy Jefferson   7-110   2   11/2/1969   Green Bay   L.38-34  Roy Jefferson   7-164   2   12/14/1969   N.Y. Giants   L.21-17  Roy Jefferson   5-112   2						
9/15/1968 N.Y. Giants 1.34/20] Roy Jefferson 5-113 0 11/3/1968 at Atlanta [W 41-21] Roy Jefferson 11-199 4 11/10/1968 at St. Louis 1728/28] J.R. Wilburn 6-117 0 11/24/1968 San Francisco [L 45/28] Roy Jefferson 8-132 2 12/15/1968 at New Orleans [L 24-14] Roy Jefferson 6-139 1 1/24/1969 at Philadelphia [L 41-27] Roy Jefferson 7-123 1 10/5/1969 St. Louis [L 27-14] Roy Jefferson 7-123 1 10/5/1969 at Cleveland [L 42-31] Roy Jefferson 7-110 2 11/2/1969 Green Bay [L 38-34] Roy Jefferson 7-164 2 11/2/1969 N.Y. Giants [L 21-17] Roy Jefferson 5-112 2						
11/3/1968         at Atlanta         [W 41-21]         Roy Jefferson         11-199         4           11/10/1968         at St. Louis         [T 28-28]         J.R. Wilburn         6-117         0           11/24/1968         San Francisco         [L 45-28]         Roy Jefferson         8-132         2           12/15/1968         at New Orleans         [L 24-14]         Roy Jefferson         6-139         1           9/28/1969         at Philadelphia         [L 41-27]         Roy Jefferson         7-123         1           10/5/1969         St. Louis         [L 27-14]         Roy Jefferson         9-115         2           10/18/1969         at Cleveland         [L 42-31]         Roy Jefferson         7-110         2           11/2/1969         Green Bay         [L 38-34]         Roy Jefferson         7-164         2           12/14/1969         N.Y. Giants         [L 21-17]         Roy Jefferson         5-112         2						
11/10/1968         at St. Louis         [7 28 28]         J.R. Wilburn         6-117         0           11/24/1968         San Francisco         L 45-28]         Roy Jefferson         8-132         2           12/15/1968         at New Orleans         L 24-14          Roy Jefferson         6-139         1           9/28/1969         at Philadelphia         L 41-27          Roy Jefferson         7-123         1           10/5/1969         St. Louis         L 27-14          Roy Jefferson         9-115         2           10/18/1969         at Cleveland         L 42-31          Roy Jefferson         7-110         2           11/2/1969         Green Bay         L 38-34          Roy Jefferson         7-164         2           12/14/1969         N.Y. Giants         L 21-17          Roy Jefferson         5-112         2						
11/24/1968         San Francisco         [L 45-28]         Roy Jefferson         8-132         2           12/15/1968         at New Orleans         [L 24-14]         Roy Jefferson         6-139         1           9/28/1969         at Philadelphia         [L 41-27]         Roy Jefferson         7-123         1           10/5/1969         St. Louis         [L 27-14]         Roy Jefferson         9-115         2           10/18/1969         at Cleveland         [L 42-31]         Roy Jefferson         7-110         2           11/2/1969         Green Bay         [L 38-34]         Roy Jefferson         7-164         2           12/14/1969         N.Y. Giants         [L 21-17]         Roy Jefferson         5-112         2						
12/15/1968         at New Orleans         [L 24-14]         Roy Jefferson         6-139         1           9/28/1969         at Philadelphia         [L 41-27]         Roy Jefferson         7-123         1           10/5/1969         St. Louis         [L 27-14]         Roy Jefferson         9-115         2           10/18/1969         at Cleveland         [L 42-31]         Roy Jefferson         7-110         2           11/2/1969         Green Bay         [L 38-34]         Roy Jefferson         7-164         2           12/14/1969         N.Y. Giants         [L 21-17]         Roy Jefferson         5-112         2						
9/28/1969 at Philadelphia [1 41-27] Roy Jefferson 7-123 1 10/5/1969 St. Louis [L 27-14] Roy Jefferson 9-115 2 10/18/1969 at Cleveland [L 42-31] Roy Jefferson 7-110 2 11/2/1969 Green Bay [L 38-34] Roy Jefferson 7-164 2 12/14/1969 N.Y. Giants [L 21-17] Roy Jefferson 5-112 2						
10/5/1969         St. Louis         [L 27-14]         Roy Jefferson         9-115         2           10/18/1969         at Cleveland         [L 42-31]         Roy Jefferson         7-110         2           11/2/1969         Green Bary         [L 38-34]         Roy Jefferson         7-164         2           12/14/1969         N.Y. Giants         [L 21-17]         Roy Jefferson         5-112         2						
10/18/1969         at Cleveland         [L 42-31]         Roy Jefferson         7-110         2           11/2/1969         Green Bay         [L 38-34]         Roy Jefferson         7-164         2           12/14/1969         N.Y. Glants         [L 21-17]         Roy Jefferson         5-112         2						
11/2/1969         Green Bay         [L 38-34]         Roy Jefferson         7-164         2           12/14/1969         N.Y. Giants         [L 21-17]         Roy Jefferson         5-112         2						
12/14/1969 N.Y. Giants [L 21-17] Roy Jefferson 5-112 2						
		N.T. GIANTS	[L Z1-1/]	KUY JETTERSON	5-11Z	۷

Refore 1970 NFL Merger
Total number of 100-yard receivers: 90
Total games: 83 Wins: 31 Losses: 45 Ties: 7
Total Home games: 40 Wins: 17 Losses: 20 Ties: 3

Total Away games: 43 V	Vins: 14 Losses: 25 Ties: 4				
		Since 1970	NFL Merger		
Date	Opponent	Score	Player	Rec./Yards	TDs
9/27/1970	at Denver	[L 16-13]	Ron Shanklin	6-123	0
11/29/1970	Cleveland	[W 28-9]	John Fuqua	4-116	1
		[W 28-9]	Ron Shanklin	3-121	2
12/6/1970	Green Bay	[L 20-12]	Dave Smith	3-111	1
9/19/1971	at Chicago	[L 17-15]	Ron Shanklin	6-113	0
9/26/1971	Cincinnati	[W 21-10]	Dave Smith	8-162	1
10/22/1972	New England	[W 33-3]	Ron Shanklin	5-111	1
11/19/1972	at Cleveland	[L 26-24]	Ron Shanklin	5-108	0
12/3/1972	Cleveland	[W 30-0]	John McMakin	3-113	1
10/28/1973	Cincinnati	[W 20-13]	Ron Shanklin	3-104	1
12/14/1974	Cincinnati	[W 27-3]	John Stallworth	6-105	1
9/28/1975	Buffalo	[L 30-21]	John Stallworth	3-103	0
10/5/1975	at Cleveland	[W 42-6]	Lynn Swann	5-126	1
		[W 42-6]	John Stallworth	4-109	1
11/2/1975	at Cincinnati	[W 30-24]	Lynn Swann	6-116	2
1/18/1976***	Dallas	[W 21-17]	Lynn Swann	4-161	1
12/19/1976*	at Baltimore	[W 40-14]	Frank Lewis	2-103	1
10/9/1977	at Houston	[L 27-10]	Lynn Swann	6-102	0
11/13/1977	Cleveland	[W 35-31]	John Stallworth	6-126	2
		[W 35-31]	Lynn Swann	5-129	1
9/17/1978	at Cincinnati	[W 28-3]	Bennie Cunningham	4-107	1
10/1/1978	at N.Y. Jets	[W 28-17]	Lynn Swann	7-100	2
10/8/1978	Atlanta	[W 31-7]	John Stallworth	6-114	1
10/23/1978	Houston	[L 24-17]	Randy Grossman	9-116	0
11/27/1978	at San Francisco	[W 24-7]	Lynn Swann	8-134	2
12/30/1978*	Denver	[W 33-10]	John Stallworth	10-156	
1/21/1979***	at Dallas	[W 35-31]	John Stallworth	3-115	2
		[W 35-31]	Lynn Swann	7-124	1
9/30/1979	at Philadelphia	[L 17-14]	John Stallworth	5-102	1
10/14/1979	at Cincinnati	[L 34-10]	John Stallworth	6-126	1
11/4/1979	Washington	[W 38-7]	Lynn Swann	5-106	0
	<b>3</b>	[W 38-7]	John Stallworth	6-126	2

12/2/1979	Cincinnati	[W 37-17]	Lynn Swann	5-192	2
1/20/1980*** 9/7/1980	L.A. Rams Houston	[W 31-19] [W 31-17]	John Stallworth John Stallworth	3-121 5-125	1
9/28/1980	Chicago	[W 38-3]	Jim Smith	6-131	3
10/5/1980	at Minnesota	[W 23-17]	Lynn Swann	6-107	0
10/20/1980	Oakland	[L 45-34]	Jim Smith	6-102	2
		[L 45-34]	Theo Bell	5-114	1
10/26/1980	at Cleveland	[L 27-26]	Theo Bell	4-125	0
11/16/1980	Cleveland	[W 16-13]	Lynn Swann	9-138	1
11/30/1980	Miami	[W 23-10]	Theo Bell	4-173	0
12/22/1980 9/6/1981	at San Diego Kansas City	[L 26-17] [L 37-33]	Theo Bell John Stallworth	5-127 6-107	0
9/20/1981	N.Y. Jets	[W 38-10]	John Stallworth	8-134	0
10/4/1981	at New Orleans	[W 20-6]	John Stallworth	7-158	1
10/26/1981	Houston	[W 26-13]	Jim Smith	5-100	1
11/15/1981	at Atlanta	[W 34-20]	John Stallworth	6-127	2
9/13/1982	at Dallas	[W 36-28]	John Stallworth	7-137	1
12/5/1982	Kansas City	[W 35-14]	John Stallworth	4-107	2
1/2/1983	Cleveland	[W 37-21]	Lynn Swann John Stallworth	5-114	0
1/9/1983* 11/13/1983	San Diego at Baltimore	[L 31-28] [W 24-13]	Calvin Sweeney	8-116 6-104	1
9/2/1984	Kansas City	[L 37-27]	John Stallworth	8-167	1
7/2/1701	nanous only	[L 37-27]	Louis Lipps	6-183	2
9/16/1984	L.A. Rams	[W 24-14]	John Stallworth	6-100	0
10/1/1984	Cincinnati	[W 38-17]	John Stallworth	6-119	0
10/21/1984	at Indianapolis	[L 17-16]	John Stallworth	5-101	0
11/4/1984	Houston	[W 35-7]	John Stallworth	4-109	3
11/25/1984	San Diego	[W 52-24]	John Stallworth	7-116	3
12/2/1984	San Diego at Houston	[W 52-24] [L 23-20]	Louis Lipps John Stallworth	7-118 6-113	1 0
1/6/1985**	at Miami	[L 45-28]	John Stallworth	4-111	2
9/8/1985	Indianapolis	[W 45-3]	Louis Lipps	9-154	3
9/30/1985	Cincinnati	[L 37-24]	John Stallworth	11-151	1
		[L 37-24]	Louis Lipps	5-100	1
11/10/1985	at Kansas City	[W 36-28]	John Stallworth	7-126	1
11/24/1985	Washington	[L 30-23]	Louis Lipps	5-121	1
12/1/1985	Denver	[L 31-23]	Calvin Sweeney	8-119	0
12/15/1985 12/7/1986	Buffalo Detroit	[W 30-24] [W 27-17]	Louis Lipps	4-116 8-150	1 2
10/4/1987	at Atlanta	[W 28-12]	Louis Lipps Joey Clinkscales	6-150	1
10/25/1987	Cincinnati	[W 23-20]	John Stallworth	7-100	i
9/25/1988	at Buffalo	[L 36-28]	Weegie Thompson	4-118	1
10/16/1988	Houston	[L 34-14]	Louis Lipps	8-109	0
11/13/1988	Philadelphia	[L 27-26]	Louis Lipps	6-171	1
12/4/1988	at Houston	[W 37-34]	Louis Lipps	4-166	2
9/17/1989	at Cincinnati	[L 41-10]	Louis Lipps	5-122	0
10/1/1989	at Detroit	[W 23-3]	Louis Lipps	7-126	1 2
10/29/1989 11/12/1989	Kansas City Chicago	[W 23-17] [L 20-0]	Louis Lipps Louis Lipps	7-130 4-112	0
12/24/1989	at Tampa Bay	[W 31-22]	Louis Lipps	4-137	2
10/14/1990	at Denver	[W 34-17]	Louis Lipps	9-141	1
12/30/1990	at Houston	[L 34-14]	Eric Green (TE)	7-105	0
9/1/1991	San Diego	[W 26-20]	Dwight Stone	4-124	1
9/22/1991	at Philadelphia	[L 23-14]	Eric Green (TE)	8-158	1
9/13/1992	N.Y. Jets	[W 27-10]	Jeff Graham	6-146	0
9/27/1992	at Green Bay	[L 17-3]	Dwight Stone	5-101	0
10/19/1992 10/24/1993	Cincinnati at Cleveland	[W 20-0] [L 28-23]	Jeff Graham Eric Green (TE)	7-115 6-108	0
11/28/1993	at Houston	[L 23-3]	Jeff Graham	8-102	0
12/19/1993	Houston	[L 26-17]	Jeff Graham	7-192	Ö
12/26/1993	at Seattle	[L 16-6]	Eric Green (TE)	7-119	0
12/26/1993	at Seattle	[L 16-6]	Dwight Stone	4-100	0
12/24/1994	at San Diego	[L 37-34]	Charles Johnson	4-165	2
1/7/1995* 1/15/1995**	Cleveland	[W 29-9]	Ernie Mills	5-117 9-106	0
9/24/1995	San Diego Minnesota	[L 17-13] [L 44-24]	Ernie Mills Yancey Thigpen	8-106 10-141	1
10/8/1995	at Jacksonville	[L 20-16]	Yancey Thigpen	6-160	0
11/5/1995	at Chicago	[W 37-34]	Yancey Thigpen	10-108	Ö
11/26/1995	at Cleveland	[W 20-17]	Yancey Thigpen	5-106	0
10/7/1996	at Kansas City	[W 17-7]	Charles Johnson	6-125	0
10/20/1996	at Houston	[L 23-13]	Charles Johnson	5-155	1
10/27/1996	at Atlanta	[W 20-17]	Charles Johnson	8-110	0
12/1/1996	at Baltimore	[L 31-17]	Charles Johnson	8-117	0
12/29/1996* 10/5/1997	Indianapolis at Baltimore	[W 42-14] [W 42-34]	Charles Johnson Yancey Thigpen	5-109 7-162	0
10/19/1997	at Cincinnati	[W 26-10]	Yancey Thigpen	6-120	1
10/26/1997	Jacksonville	[W 23-17]	Yancey Thigpen	11-196	0
11/9/1997	Baltimore	[W 37-0]	Yancey Thigpen	6-130	1
11/16/1997	Cincinnati	[W 20-3]	Yancey Thigpen	5-101	1
11/23/1997	at Philadelphia	[L 23-20]	Charles Johnson	7-106	0
12/7/1997	Denver	[W 35-24]	Yancey Thigpen	6-175	3
11/1/1998	Tennessee	[L 41-31]	Courtney Hawkins	14-147	1
1/2/2000	Tennessee	[L 41-31] [L 47-36]	Charles Johnson Bobby Shaw	9-115 7-131	3
10/29/2001	Tennessee	[L 47-36] [W 34-7]	Plaxico Burress	6-151	0
11/18/2001	Jacksonville	[W 20-7]	Hines Ward	9-112	1
11/25/2001	at Tennessee	[W 34-24]	Plaxico Burress	8-114	i
12/9/2001	N.Y. Jets	[W 18-7]	Hines Ward	10-124	0
12/16/2001	at Baltimore	[W 26-21]	Plaxico Burress	8-164	1
		[W 26-21]	Bobby Shaw	2-100	1
12/30/2001	at Cincinnati	[L 26-23]	Plaxico Burress	6-102	2
9/29/2002	Cleveland	[W 16-13]	Hines Ward	9-104	0

10/13/2002	at Cincinnati	[W 34-7]	Plaxico Burress	8-149	0
11/10/2002	Atlanta	[T 34-34]	Plaxico Burress Hines Ward	9-253 11-139	2
11/17/2002	at Tennessee	[T 34-34] [L 31-23]	Hines Ward	10-168	2
11/24/2002	Cincinnati	[W 29-21]	Hines Ward	5-125	1
12/15/2002	Carolina	[W 30-14]	Plaxico Burress	6-120	1
12/23/2002	at Tampa Bay	[W 17-7]	Plaxico Burress	5-127	0
1/5/2003*	Cleveland Cleveland	[W 36-33] [W 36-33]	Plaxico Burress Hines Ward	6-100 11-104	1
9/7/2003	Baltimore	[W 34-15]	Plaxico Burress	6-116	0
9/14/2003	at Kansas City	[L 41-20]	Plaxico Burress	7-115	i
		[L 41-20]	Hines Ward	9-146	0
11/30/2003	Cincinnati	[L 24-20]	Plaxico Burress	8-112	0
9/19/2004	at Baltimore	[L 24-20] [L 30-13]	Hines Ward Hines Ward	13-149 6-151	1
10/10/2004	Cleveland	[W 34-23]	Plaxico Burress	6-136	1
12/18/2004	at N.Y. Giants	[W 33-30]	Antwaan Randle El	5-149	i
		[W 33-30]	Hines Ward	9-134	0
1/15/2005*	N.Y. Jets	[W 20-17]	Hines Ward	10-105	1
1/23/2005** 9/25/2005	New England New England	[L 41-27] [L 23-20]	Hines Ward Hines Ward	5-109 4-110	1 2
11/13/2005	Cleveland	[W 34-21]	Hines Ward	8-124	1
12/4/2005	Cincinnati	[L 38-31]	Hines Ward	9-135	2
12/24/2005	at Cleveland	[W 41-0]	Hines Ward	7-105	1
1/8/2006*	at Cincinnati	[W 31-17]	Cedrick Wilson	3-104	1
2/5/2006*** 9/7/2006	Seattle Miami	[W 21-10] [W 28-17]	Hines Ward Heath Miller (TE)	5-123 3-101	1
10/22/2006	at Atlanta	[W 28-17] [L 41-38]	Heath Miller (TE) Hines Ward	3-101 8-171	3
11/5/2006	Denver	[L 31-20]	Hines Ward	7-127	0
12/31/2006	at Cincinnati	[W 23-17]	Santonio Holmes	4-124	1
9/30/2007	at Arizona	[L 21-14]	Santonio Holmes	6-128	2
11/5/2007	Baltimore	[W 38-7]	Santonio Holmes	4-110	2
12/20/2007 1/5/2008*	at St. Louis Jacksonville	[W 41-24] [L 31-29]	Santonio Holmes Hines Ward	4-133 10-135	0
11/9/2008	Indianapolis	[L 24-20]	Hines Ward	8-112	0
11/16/2008	San Diego	[W 11-10]	Hines Ward	11-124	0
12/14/2008	at Baltimore	[W 13-9]	Hines Ward	8-107	0
12/21/2008	at Tennessee	[L 31-14]	Hines Ward	7-109	1
2/1/2009***	at Arizona	[W 27-23]	Santonio Holmes	9-131	1
9/10/2009	Tennessee	[W 13-10]	Santonio Holmes Hines Ward	9-131 8-103	1 0
9/27/2009	at Cincinnati	[W 13-10] [L 23-20]	Mike Wallace	7-102	0
10/4/2009	San Diego	[W 38-28]	Hines Ward	8-113	0
10/18/2009	Cleveland	[W 27-14]	Santonio Holmes	5-104	0
		[W 27-14]	Hines Ward	8-159	1
11/22/2009	at Kansas City	[L 27-24]	Hines Ward	10-128	1
12/6/2009 12/20/2009	Oakland Green Bay	[L 27-24] [W 37-36]	Santonio Holmes Heath Miller (TE)	8-149 7-118	1 0
12/20/2009	Green bay	[W 37-36]	Hines Ward	7-116	0
9/12/2010	Atlanta	[W 15-9]	Hines Ward	6-108	0
9/26/2010	at Tampa Bay	[W 38-13]	Mike Wallace	3-100	2
10/24/2010	at Miami	[W 23-22]	Hines Ward	7-131	1
11/8/2010 11/14/2010	at Cincinnati New England	[W 27-21] [L 39-26]	Mike Wallace Mike Wallace	5-110 8-136	1 2
11/21/2010	Oakland	[W 35-3]	Mike Wallace	3-116	1
11/28/2010	at Buffalo	[W 19-16]	Hines Ward	7-107	0
12/12/2010	Cincinnati	[W 23-7]	Hines Ward	8-115	0
12/19/2010	N.Y. Jets	[L 22-17]	Mike Wallace	7-102	0
12/23/2010 1/2/2011	Carolina at Cleveland	[W 27-3] [W 41-9]	Mike Wallace Mike Wallace	4-104 3-105	1
9/11/2011	at Baltimore	[L 35-7]	Mike Wallace	8-107	0
9/18/2011	Seattle	[W 24-0]	Mike Wallace	8-126	1
9/25/2011	at Indianapolis	[W 23-20]	Mike Wallace	5-144	1
10/23/2011	at Arizona	[W 32-20]	Antonio Brown	7-102	0
11/6/2011	Baltimore	[W 32-20]	Mike Wallace Antonio Brown	3-118 5-109	1
11/6/2011 12/8/2011	Cleveland	[L 23-20] [W 14-3]	Antonio Brown Antonio Brown	5-109 5-151	0
9/23/2012	at Oakland	[L 34-31]	Mike Wallace	8-123	1
10/11/2012	at Tennessee	[L 26-23]	Isaac Redman (RB)	4-105	0
12/9/2012	San Diego	[L 34-24]	Mike Wallace	7-112	2
9/22/2013 9/29/2013 <sup>^</sup>	Chicago et Minnocete	[L 40-23]	Antonio Brown	9-196 5-103	2
9/29/2013^ 11/10/2013	at Minnesota Buffalo	[L 34-27] [W 23-10]	Jerricho Cotchery Antonio Brown	5-103 6-104	1
11/17/2013	Oakland	[W 37-27]	Antonio Brown	7-147	2
12/8/2013	Miami	[L 34-28]	Antonio Brown	5-138	1
12/22/2013	at Green Bay	[W 38-31]	Antonio Brown	6-105	0
9/7/2014	Cleveland	[W 30-27]	Antonio Brown	5-116	1
9/28/2014 10/12/2014	Tampa Bay at Cleveland	[L 27-24] [L 31-10]	Antonio Brown Antonio Brown	7-131 7-118	2
10/12/2014	Indianapolis	[W 51-34]	Antonio Brown	10-133	2
	·	[W 51-34]	Heath Miller (TE)	7-112	1
11/2/2014	Baltimore	[W 43-23]	Antonio Brown	11-144	1
11/9/2014	at N.Y. Jets	[L 20-13]	Martavis Bryant	4-143	1
11/30/2014	New Orleans	[L 35-32]	Le'Veon Bell (RB)	8-159	0
12/7/2014	at Cincinnati	[W 42-21] [W 42-21]	Antonio Brown Martavis Bryant	9-117 4-109	0 1
12/14/2014	at Atlanta	[W 27-20]	Antonio Brown	10-123	0
12/28/2014	Cincinnati	[W 27-17]	Antonio Brown	7-128	1
1/3/2015*	Baltimore	[L 30-17]	Antonio Brown	9-117	0
9/10/2015	at New England	[L 28-21]	Antonio Brown	9-133	1
9/20/2015 9/27/2015	San Francisco at St. Louis	[W 43-18] [W 12-6]	Antonio Brown Antonio Brown	9-195 11-108	1 0
5/2//2013	di Si. Ludis	[W 1Z-0]	AIILUIIU DIUWII	11-108	U

10/18/2015	Arizona	[W 25-13]	Martavis Bryant	6-137	2
10/25/2015	at Kansas City	[L 23-13]	Antonio Brown	6-124	0
11/1/2015	Cincinnati	[L 16-10]	Heath Miller (TE)	10-105	0
11/8/2015	Oakland	[W 38-35]	Antonio Brown	178-284&	0
11/15/2015	Cleveland	[W 30-9]	Antonio Brown	10-139	2
11/13/2013	Cievelaliu			6-178	1
11/00/0015	10 11	[W 30-9]	Martavis Bryant		
11/29/2015	at Seattle	[L 39-30]	Markus Wheaton	9-201	1
12/6/2015	Indianapolis	[W 45-10]	Antonio Brown	8-118	2
		[W 45-10]	Martavis Bryant	4-114	1
12/20/2015	Denver	[W 34-27]	Antonio Brown	16-189	2
1/3/2016	at Cleveland	[W 28-12]	Antonio Brown	13-187	1
1/9/2016*	at Cincinnati	[W 18-16]	Antonio Brown	7-119	0
1/17/2016*	at Denver	[L 23-16]	Martavis Bryant	9-154	0
9/12/2016	at Washington	[W 38-16]	Antonio Brown	8-126	2
9/25/2016	at Philadelphia	[L 34-3]	Antonio Brown	12-140	0
10/9/2016	N.Y. Jets	[W 31-13]	Sammie Coates	6-139	2
10/23/2016	New England	[L 27-16]	Antonio Brown	7-106	0
11/6/2016	at Baltimore	[L 21-14]	Eli Rogers	6-103	0
11/13/2016	Dallas	[L 35-30]	Antonio Brown	14-154	i
12/4/2016	N.Y. Giants	[W 24-14]	Ladarius Green (TE)	6-110	1
1/8/2017*	Miami	[W 30-12]	Antonio Brown	5-124	2
1/15/2017*	at Kansas City	[W 18-16]	Antonio Brown	6-108	0
9/10/2017	at Cleveland	[W 21-18]	Antonio Brown	11-182	0
					1
9/24/2017	at Chicago	[L 23-17 OT]	Antonio Brown	10-110	•
10/8/2017	Jacksonville	[L 30-9]	Antonio Brown	10-157	0
10/15/2017	at Kansas City	[W 19-13]	Antonio Brown	8-155	1
10/29/2017	at Detroit	[W 20-15]	JuJu Smith-Schuster	7-193	1
11/16/2017	Tennessee	[W 40-17]	Antonio Brown	10-144	3
11/26/2017	Green Bay	[W 31-28]	Antonio Brown	10-169	2
12/4/2017	at Cincinnati	[W 23-20]	Le'Veon Bell (RB)	5-106	1
			Antonio Brown	8-101	1
12/10/2017	Baltimore	[W 39-38]	Antonio Brown	11-213	0
12/17/2017	New England	[L 27-24]	JuJu Smith-Schuster	6-114	0
12/31/2017	Cleveland	[W 28-24]	JuJu Smith-Schuster	9-143	1
1/14/2018*	Jacksonville	[L 45-42]	Antonio Brown	7-132	2
			Vance McDonald (TE)	10-112	0
9/9/2018	at Cleveland	[T 21-21 OT]	JuJu Smith-Schuster	5-119	0
9/16/2018	Kansas City	[L 42-37]	Jesse James (TE)	5-138	1
-77		[=]	JuJu Smith-Schuster	13-121	1
9/24/2018	at Tampa Bay	[W 30-27]	JuJu Smith-Schuster	9-116	0
3/21/2010	at rampa bay	[11 00 27]	Vance McDonald (TE)	4-112	1
10/7/2018	Atlanta	[W 41-17	Antonio Brown	6-101	2
10/14/2018	at Cincinnati	[W 28-21]	JuJu Smith-Schuster	7-111	0
10/14/2010	at Cilicililati	[₩ 20-21]	Antonio Brown	5-105	1
11/10/0010	at Jacksonville	[W 20-16]	Antonio Brown		1
11/18/2018	at Jacksonville	[W 20-10]		5-117	
44 (0.5) (0.040		fr a	JuJu Smith-Schuster	8-104	0
11/25/2018	at Denver	[L 24-17]	JuJu Smith-Schuster	13-189	1
12/2/2018	LA Charger	[W 33-30]	Antonio Brown	10-154	1
12/9/2018	at Oakland	[L 24-21]	JuJu Smith-Schuster	8-130	2
12/23/2018	at New Orleans	[L 31-28]	Antonio Brown	14-185	2
			JuJu Smith-Schuster	11-115	0
10/28/2019	Miami	[W 27-14]	JuJu Smith-Schuster	5-103	1
12/1/2019	Cleveland	[W 20-13]	James Washington	4-111	1
10/11/2020	Philadelphia	[W 38-29]	Chase Claypool	7-110	3
11/15/2020	Cincinnati	[W 36-10]	Diontae Johnson	6-116	1
11/22/2020	at Jacksonville	[W 27-3]	Diontae Johnson	12-111	0
1/3/2021	at Cleveland	[L 24-22]	Chase Claypool	5-101	1
1/10/2021*	Cleveland	[L 48-37]	Juju Smith-Schuster	13-157	1
17 10/2021	Olevelaria	[L 48-37]	Diontae Johnson	11-117	0
9/19/2021	Las Vegas	[L 26-17]	Diontae Johnson	9-105	0
9/26/2021	Cincinnati		Najee Harris	14-104	0
10/10/2021	Denver	[L 24-10] [W 27-19]	Chase Claypool	5-130	1
*AFC Playoff Game	Deliver	[VV 2/*19]	Gliase Glaypool	J*13U	
**AFC Championship G					

### 100-Yard Receiving Games by Opponents

Date	0	Before 1970 NFL Me Score	rger Plaver	Rec./Yards	TDs
	Opponent				
9/26/1948	at Washington	[L 17-14]	Hal Crisler	6-130	0
11/14/1948	Chicago Cardinals	[L 24-7]	Mal Kutner	6-126	1
11/28/1948	at Philadelphia	[L 17-0]	Pete Pihos	7-112	1
10/3/1949	Washington	[L 27-14]	Hugh Taylor	5-111	2
10/23/1949	N.Y. Bulldogs	[W 24-13]	Bill Chipley		
10/1/1950	at Washington	[ W 26-7]	Hugh Taylor		
10/22/1950	Philadelphia	[L 17-10]	Jack Ferrante	5-118	0
12/10/1950	Chicago Cardinals	[W 28-7]	Bob Shaw	7-128	1
10/14/1951	San Francisco	[W 24-7]	J.R. Boone	5-101	0
9/28/1952	Philadelphia	[L 31-25]	Bud Grant	4-135	1
10/12/1952	at Philadelphia	[L 26-21]	Bud Grant	5-111	1
10/19/1952	Washington	[L 28-24]	Hugh Taylor	3-111	2
10/26/1952	at Chicago Cardinals	[W 34-28]	Ollie Matson	3-121	3
11/2/1952	at Washington	[ W 24-23]	Hugh Taylor	4-139	1
11/16/1952	at Cleveland	[L 29-28]	Dante Lavelli	6-107	2

<sup>\*\*</sup>AFC Championship Game \*\*\*Super Bowl

<sup>\*</sup>Game at Wembley Stadium (London) &Team Record

<sup>&</sup>amp; Leam Record Since 1970 NFL Merger Total number of 100-yard receivers: 276 Total games: 245 Wins: 148 Losses: 95 Ties: 2 Total Home games: 133 Wins: 87 Losses: 45 Ties: 1

Total Away games: 106 Wins: 56 Losses: 49 Ties: 1

Neutral games: 6 Wins: 5 Losses: 1

12/7/1952	at San Francisco	[W 24-7]	J.R. Boone	5-101	0
12/1/1952	at L.A. Rams	[W 24-7] [L 28-14]	Elroy Hirsch	4-108	1
12/14/1932	di L.A. Rdilis	[L 28-14]	Tom Fears	10-122	2
9/27/1953	at Detroit	[L 38-21]	Cloyce Box	5-143	0
11/15/1953	at N.Y. Giants	[W 14-10]	Cliff Anderson	7-128	0
10/2/1954	Washington	[ W 37-7]	Hugh Taylor	8-111	0
10/17/1954	Cleveland	[W 55-27]	Dante Lavelli	7-134	2
10/23/1954	Philadelphia	[W 17-7]	Pete Pihos	7-111	1
11/28/1954	Chicago Cardinals	[W 20-17]	Ollie Matson	5-161	1
12/5/1954	at N.Y. Giants	[L 24-3]	Kyle Rote	5-147	1
10/2/1955	at L.A. Rams	[L 27-26]	Bob Boyd	3-114	1
10/9/1955	N.Y. Giants	[W 30-23]	Kyle Rote	3-114	2
11/13/1955	Detroit	[L 31-28]	Dave Middleton	5-102	1
10/14/1956	Philadelphia	[L 35-21]	Bobby Walston	4-108	1
10/21/1956	at N.Y. Giants	[L 38-10]	Frank Gifford	7-100	0
9/28/1958	at San Francisco	[L 23-20]	R.C. Owens	9-103	0
10/5/1958	Cleveland	[L 45-12]	Preston Carpenter	7-131	1
11/2/1958	Washington	[ W 24-16]	Joe Walton	4-106	1
12/13/1958	Chicago Cardinals	[W 38-21]	Joe Childress	8-118	0
10/4/1959	Washington	[L 23-17]	Bill Anderson	3-106	1
10/25/1959	N.Y. Giants	[L 21-16]	Frank Gifford	4-135	2
11/22/1959	at Cleveland	[W 21-20]	Ray Renfro	5-161	3
9/24/1960	at Dallas	[W 35-28]	Jim Doran	4-154	2
10/2/1960	at Cleveland	[L 28-20]	Rich Kreitling	3-157	1
10/9/1960	N.Y. Giants	[L 19-17]	Kyle Rote	7-116	1
11/6/1960	at Philadelphia	[L 34-7]	Tommy McDonald	8-141	3
11/20/1960	Cleveland	[W 14-10]	Gern Nagler	10-177	0
12/11/1960	Philadelphia	[W 27-21]	Timmy Brown	3-112	1
12/18/1960	at St. Louis Cardinals	[L 38-7]	Sonny Randle	5-115	3
9/17/1961	at Dallas	[L 27-24]	Billy Howton	6-138	i
10/29/1961	San Francisco	[W 20-10]	R.C. Owens	6-122	0
11/19/1961	at N.Y. Giants	[L 42-21]	Kyle Rote	6-129	2
11/26/1961	St. Louis Cardinals	[W 30-27]	Sonny Randle	7-113	1
9/30/1962	N.Y. Giants	[L 31-27]	Alex Webster	5-101	1
10/21/1962	Dallas	[L 42-27]	Lee Folkins	5-123	1
11/4/1962	Minnesota	[W 39-31]	Charley Ferguson	4-106	2
11/11/1962	at St. Louis Cardinals	[W 26-17]	Bobby Joe Conrad	4-101	0
12/2/1962	St. Louis Cardinals	[W 19-7]	Bobby Joe Conrad	7-106	0
12/9/1962	at Philadelphia	[W 26-17]	Pete Retzlaff	7-122	2
12/16/1962	at Washington	[W 27-24]	Dick James	5-140	2
9/15/1963	at Philadelphia	[T 21-21]	Tommy McDonald	7-179	2
10/13/1963	at St. Louis Cardinals	[L 24-23]	Jackie Smith	9-212	2
10/20/1963	Washington	[W 38-27]	Bobby Mitchell	4-173	0
10/27/1963	Dallas	[W 27-21]	Billy Howton	7-103	1
11/17/1963	at Washington	[W 34-28]	Gary Ballman	8-161	i
11/24/1963	Chicago	[T 17-17]	Mike Ditka	7-146	Ö
12/15/1963	at N.Y. Giants	[L 33-17]	Del Shofner	3-110	1
9/27/1964	Dallas	[W 23-17]	Frank Clarke	7-110	1
10/4/1964				2-110	2
	at Philadelphia	[L 21-7]	Timmy Brown		
10/25/1964	Philadelphia	[L 34-10]	Red Mack	3-104	1
12/13/1964	at Dallas	[L 17-14]	Buddy Dial	5-100	0
9/19/1965	Green Bay	[L 41-9]	Boyd Dowler	6-104	0
11/7/1965	at St. Louis Cardinals	[L 21-17]	Billy Gambrell	3-100	1
9/11/1966	N.Y. Giants	[T 34-34]	Homer Jones	2-173	2
10/2/1966	at Washington	[L 24-10]	Bobby Mitchell	6-150	2
11/13/1966	St. Louis Cardinals	[W 30-9]	Jackie Smith	5-106	0
12/11/1966	at N.Y. Giants	[W 47-28]	Homer Jones	3-111	1
12/18/1966	at Atlanta	[W 57-33]	Alex Hawkins	5-104	0
10/1/1967	at Philadelphia	[L 34-24]	Ben Hawkins	8-187	2
10/15/1967	N.Y. Giants	[L 27-24]	Joe Morrison	6-125	2
10/22/1967	Dallas	[L 24-21]	Bob Hayes	7-170	2
10/29/1967	at New Orleans	[W 14-10]	Danny Abramowicz	12-156	0
9/15/1968	N.Y. Giants	[L 34-20]	Homer Jones	3-101	0
9/22/1968	at L.A. Rams	[L 45-10]	Bernie Casey	3-108	2
10/27/1968	Philadelphia	[W 6-3]	Ben Hawkins	7-108	0
11/10/1968	at St. Louis Cardinals	[T 28-28]	Bobby Joe Conrad	5-133	1
		[T 28-28]	Dave Williams	5-114	2
		[T 28-28]	Jackie Smith	5-105	0
11/17/1968	Cleveland	[L 45-24]	Milt Morin	5-103	1
11/24/1968	San Francisco	[L 45-28]	John David Crow	4-144	1
12/8/1968	at Dallas	[L 28-7]	Lance Rentzel	2-100	1
12/15/1968	at New Orleans	[L 24-14]	Dave Parks	6-103	0
	at Philadelphia	[L 41-27]	Ben Hawkins	7-145	4
9/28/1969		[L 27-14]	John Gilliam	10-197	1
9/28/1969 10/5/1969					
10/5/1969	St. Louis Cardinals				2
10/5/1969 10/18/1969	St. Louis Cardinals at Cleveland	[L 42-31]	Gary Collins	7-103	2
10/5/1969 10/18/1969 11/2/1969	St. Louis Cardinals at Cleveland Green Bay	[L 42-31] [L 38-34]	Gary Collins Carroll Dale	7-103 7-134	1
10/5/1969 10/18/1969 11/2/1969 11/16/1969	St. Louis Cardinals at Cleveland Green Bay Cleveland	[L 42-31] [L 38-34] [L 24-3]	Gary Collins Carroll Dale Paul Warfield	7-103 7-134 5-132	1 1
10/5/1969 10/18/1969 11/2/1969	St. Louis Cardinals at Cleveland Green Bay Cleveland at New Orleans	[L 42-31] [L 38-34]	Gary Collins Carroll Dale	7-103 7-134	1

Total number of Opponent 100-yard receivers: 93
Total Games with Opponents 100-Yards Receiving: 90 Wins: 50 Losses: 34 Ties: 6
Total Home Games with Opponents 100-Yards Receiving: 46 Wins: 24 Losses: 20 Ties: 2
Total Away Games with Opponents 100-Yards Receiving: 44 Wins: 26 Losses: 14 Ties: 4
Since 1970 NFL Mi

		Silice 1970 i	NI L MICI YEI		
Date	Opponent	Score	Player	Rec./Yards	TDs
10/11/1970	Buffalo	[W 23-10]	Haven Moses	4-122	0
10/25/1970	at Oakland	[L 31-14]	Raymond Chester	5-107	3
10/3/1971	San Diego	[W 21-17]	Billy Parks	8-111	1
10/10/1971	at Cleveland	[L 27-17]	Milt Morin	8-126	1
10/18/1971	at Kansas City	[L 38-16]	Otis Taylor	6-190	2
10/31/1971	at Baltimore	[L 34-21]	Ray Perkins	2-124	1
			Willie Richardson	4-100	2

11/14/1971	at Miami	[L 24-21]	Paul Warfield	3-158	3	
11/21/1971	N.Y. Giants	[W 17-13]	Bob Tucker	5-108	0	
9/17/1972	Oakland	[W 34-28]	Mike Siani	4-111	2	
	Detroit	[W 24-10]				
9/16/1973			Ron Jessie	3-131	1	
11/11/1973	at Oakland	[W 17-9]	Fred Biletnikoff	4-105	1	
12/29/1974*	at Oakland	[W 24-13]	Cliff Branch	9-186	1	
11/2/1975	at Cincinnati	[W 30-24]	Charlie Joiner	5-114	1	
9/12/1976	at Oakland	[L 31-28]	Dave Casper (TE)	7-124	2	
9/26/1976	New England	[L 30-27]	Russ Francis	6-139	1	
11/7/1976	at Kansas City	[W 45-0]	Walter White	6-105	0	
11/13/1977	Cleveland	[W 35-31]	Reggie Pucker	4-104	0	
12/10/1977	at Cincinnati	[L 17-10]	Billy Brooks	6-166	0	
12/16/1978	at Denver	[W 21-17]	Haven Moses	5-116	1	
10/22/1979	Denver	[W 42-7]	Haven Moses	5-133	1	
11/18/1979	at San Diego	[L 35-7]	John Jefferson	5-106	1	
11/25/1979	Cleveland	[W 33-30 OT]	Dave Logan	7-135	1	
12/2/1979	Cincinnati	[W 37-17]	Isaac Curtis	5-119	2	
9/14/1980	at Baltimore	[W 20-17]	Roger Carr	6-108	0	
10/20/1980	Oakland	[L 45-34]	Cliff Branch	5-123	2	
10/26/1980	at Cleveland	[L 27-26]	Dave Logan	8-131	0	
			Aundra Thompson		2	
11/2/1980	Green Bay	[W 22-20]		7-106		
11/9/1980	at Tampa Bay	[W 24-21]	Jimmie Giles	6-128	1	
12/22/1980	at San Diego	[L 26-17]	Kellen Winslow (TE)	10-171	0	
9/27/1981	at New Englan	[W 27-21 OT]	Harold Jackson	5-126	0	
10/11/1981	Cleveland	[W 13-7]	Ozzie Newsome (TE)	5-120	1	
11/15/1981	at Atlanta	[W 34-20]	William Andrews	15-124	0	
, ,		[W 34-20]	Alfred Jackson	5-109	ī	
12/20/1981	at Houston	[L 21-20]	Dave Casper (TE)	6-139	3	
12/20/1701	at Houstoll					
0/40/4000		[L 21-20]	Mike Holston	5-128	0	
9/13/1982	at Dallas	[W 36-28]	Tony Hill	6-130	1	
		[W 36-28]	Doug Cosbie	5-102	1	
9/19/1982	Cincinnati	[W 26-20 OT]	Cris Collinsworth	9-144	0	
11/28/1982	at Seattle	[L 16-0]	Steve Largent	5-109	2	
12/26/1982	New England	[W 37-14]	Stanley Morgan	4-127	1	
1/2/1983	Cleveland	[W 37-21]	Ozzie Newsome (TE)	9-123	0	
1/2/1903	Cievelaliu					
	a n:	[W 37-21]	Ricky Feacher	7-109	2	
1/9/1983*	San Diego	[L 31-28]	Wes Chandler	9-124	0	
		[L 31-28]	Kellen Winslow (TE)	7-102	2	
9/11/1983	at Green Bay	[W 25-21]	James Lofton	5-169	3	
9/25/1983	New England	[L 28-23]	Stephen Starring	2-108	1	
10/16/1983	Cleveland	[W 44-17]	Ozzie Newsome (TE)	9-103	0	
10/23/1983	at Seattle	[W 27-21]	Paul Jones	6-118	1	
12/10/1983			Lam Jones	7-146	1	
	at N.Y. Jets	[W 34-7]				
9/16/1984	L.A. Rams	[L 24-14]	Drew Hill	4-152	1	
10/7/1984	Miami	[L 31-7]	Mark Clayton	5-110	0	
11/25/1984	San Diego	[W 52-24]	Wes Chandler	4-105	1	
12/2/1984	at Houston	[L 23-20]	Tim Smith	7-108	0	
12/30/1984*	at Denver	[W 24-17]	Steve Watson	11-177	1	
1/6/1985*	at Miami	[L 45-28]	Mark Duper	5-148	2	
., .,		[L 45-28]	Tony Nathan	8-114	0	
12/0/1005	at Can Diago		Wes Chandler	5-154	2	
12/8/1985	at San Diego	[L 54-44]				
		[L 54-44]	Charlie Joiner	6-110	0	
9/21/1986	at Minnesota	[L 31-7]	Hassan Jones	6-140	2	
10/5/1986	Cleveland	[L 27-24]	Reggie Langhorne	4-108	0	
11/16/1986	Houston	[W 21-10]	Ernest Givins	8-156	1	
11/23/1986	at Cleveland	[L 37-31 OT]	Webster Slaughter	6-134	1	
9/13/1987	San Francisco	[W 30-17]	Jerry Rice	8-106	1	
11/1/1987	Miami	[L 35-24]	Mark Duper	5-100	1	
11/15/1987	Houston	[L 23-3]	Drew Hill	4-107	i	
			Wes Chandler			
12/13/1987	at San Diego	[W 20-16]		7-116		
12/20/1987	at Houston	[L 24-16]	Drew Hill	4-109	2	
9/11/1988	at Washington	[L 30-29]	Ricky Sanders	5-145	1	
10/9/1988	at Phoenix	[L 31-14]	Roy Green	4-119	0	
10/16/1988	Houston	[L 35-14]	Ernest Givins	5-104	1	
10/23/1988	Denver	[W 39-21]	Ricky Nattiel	3-102	1	
11/6/1988	at Cincinnati	[L 42-7]	Eddie Brown	7-216	2	
12/18/1988	Miami	[W 40-24]	Scott Schwedes	4-110	0	
9/17/1989	at Cincinnati	[L 41-10]	Tim McGee	6-100	0	
10/1/1989	at Detroit	[W 23-3]	Robert Clark	6-124	0	
	at Cleveland					
10/15/1989		[W 17-7]	Webster Slaughter	7-106	0	
10/29/1989	Kansas City	[W 23-17]	Stephone Paige	7-163	0	
11/19/1989	San Diego	[W 20-17]	Anthony Miller	7-104	2	
12/17/1989	New England	[W 28-10]	Hart Lee Dykes	10-130	0	
12/24/1989	at Tampa Bay	[W 31-22]	Mark Carrier	6-101	2	
12/31/1989*	at Houston	[W 26-23]	Ernest Givins	11-136	2	
1/7/1990*	at Denver	[L 24-23]	Mark Jackson	5-111	0	
9/23/1990	at L.A. Rams	[L 20-3]	Mervin Fernandez	5-130	1	
9/8/1991	at Buffalo	[L 52-34]	Don Beebe		4	
וללו /0/נ	at Durial0			10-112		
0.100.14.004		[L 52-34]	Andre Reed	9-118	1	
9/22/1991	at Philadelphia	[L 23-14]	Roy Green	6-114	0	
10/20/1991	Seattle	[L 27-7]	Tom Kane	6-102	0	
11/10/1991	at Cincinnati	[W 33-27]	Tim McGee	3-101	0	
11/17/1991	Washington	[L 41-14]	Art Monk	8-130	1	
		[W 26-14]	Haywood Jeffires	8-122	1	
11/24/1991			Michael Irvin	8-157	1	
11/24/1991	Houston at Dallas					
11/28/1991	at Dallas	[L 20-10]				
11/28/1991 12/22/1991	at Dallas Cleveland	[W 17-10]	Webster Slaughter	11-138	0	
11/28/1991 12/22/1991 9/6/1992	at Dallas Cleveland at Houston	[W 17-10] [W 29-24]	Webster Slaughter Haywood Jeffires	11-138 7-117	0	
11/28/1991 12/22/1991 9/6/1992 11/8/1992	at Dallas Cleveland at Houston at Buffalo	[W 17-10] [W 29-24] [L 28-21]	Webster Slaughter Haywood Jefflres Don Beebe	11-138 7-117 8-101	0 0 0	
11/28/1991 12/22/1991 9/6/1992	at Dallas Cleveland at Houston at Buffalo Detroit	[W 17-10] [W 29-24]	Webster Slaughter Haywood Jeffires	11-138 7-117	0	
11/28/1991 12/22/1991 9/6/1992 11/8/1992	at Dallas Cleveland at Houston at Buffalo	[W 17-10] [W 29-24] [L 28-21]	Webster Slaughter Haywood Jefflres Don Beebe	11-138 7-117 8-101	0 0 0	
11/28/1991 12/22/1991 9/6/1992 11/8/1992 11/15/1992 9/12/1993	at Dallas Cleveland at Houston at Buffalo Detroit at L.A. Rams	[W 17-10] [W 29-24] [L 28-21] [W 17-14] [L 27-0]	Webster Slaughter Haywood Jeffires Don Beebe Willie Green	11-138 7-117 8-101 6-115 9-127	0 0 0 1	
11/28/1991 12/22/1991 9/6/1992 11/8/1992 11/15/1992	at Dallas Cleveland at Houston at Buffalo Detroit	[W 17-10] [W 29-24] [L 28-21] [W 17-14]	Webster Slaughter Haywood Jefflres Don Beebe Willie Green Henry Ellard	11-138 7-117 8-101 6-115	0 0 0 1	

12/13/1993	at Miami	[W 21-20]	Terry Kirby (RB)	7-107	0
1/2/1994	Cleveland	[L16-9]	Mark Carrier	4-118	Ö
9/4/1994	Dallas	[L 26-9]	Michael Irvin	8-139	0
11/20/1994	Miami	[W 16-13 OT]	Irving Fryar	6-113	0
12/4/1994	at Cincinnati	[W 38-15]	Carl Pickens	4-105	1
9/3/1995	Detroit	[W 23-30]	Herman Moore	10-131	1
10/19/1995	Cincinnati	[L 27-9]	Carl Pickens	8-108	1
11/5/1995	at Chicago	[W 37-34 OT]	Jeff Graham	5-111	0
11/19/1995	at Cincinnati	[W 49-31]	Carl Pickens	8-129	1
12/24/1995	at Green Bay	[L 24-19]	Robert Brooks	11-137	1
11/3/1996	St. Louis	[W 42-6]	Isaac Bruce	7-108	0
11/10/1996	at Cincinnati	[L 34-24]	Carl Pickens	12-103	0
12/1/1996	Baltimore	[L 31-17]	Derrick Alexander	7-198	1
8/31/1997	Dallas	[L 37-7]	Michael Irvin	7-153	2
9/22/1997	at Jacksonville	[L 30-21]	Jimmy Smith	10-164	1
11/23/1997	at Philadelphia	[L 23-20]	Irving Fryar	7-116	1
11/30/1997	at Arizona	[W 26-20 OT]	Rob Moore	8-188	0
12/7/1997	Denver	[W 35-24]	Rod Smith	4-115	2
1/3/1998*	New England	[W 7-6]	Shawn Jefferson	9-104	0
9/27/1998	Seattle	[W 13-10]	Joey Galloway	7-139	0
10/11/1998	at Cincinnati	[L 25-20]	Carl Pickens	13-204	1
11/26/1998	at Detroit	[L 19-16 OT]	Herman Moore	8-148	1
12/6/1998	New England	[L 23-9]	Terry Glenn	9-193	1
12/20/1998	Cincinnati	[L 25-24]	Darnay Scott	7-152	1
12/20/1990	Sillonniau	[L 25-24]	Brandon Bennett (RB)	3-119	o o
9/26/1999	Seattle	[L 26-10]	Sean Dawkins	5-105	Ö
10/10/1999	at Buffalo	[L 24-21]	Eric Moulds	6-122	1
10/25/1999	Atlanta	[W 13-9]	Terance Mathis	12-166	1
11/28/1999	Cincinnati	[L 27-20]	Darnay Scott	4-123	1
12/2/1999	at Jacksonville	[L 20-6]	Jimmy Smith	10-124	1
, _, . , , ,		[L 20-6]	Keenan McCardell	5-113	0
12/12/1999	Baltimore	[L 31-24]	Qadry Ismail	6-258	3
12/26/1999	Carolina	[W 30-20]	Patrick Jeffers	5-160	1
9/3/2000	Baltimore	[L 16-0]	Qadry Ismail	7-102	1
9/24/2000	Tennessee	[L 23-20]	Carl Pickens	2-105	0
10/1/2000	at Jacksonville	[W 24-13]	Keenan McCardell	11-137	1
12/10/2000	at N.Y. Giants	[L 30-10]	Amani Toomer	9-136	1
12/24/2000	at San Diego	[W 34-21]	Jeff Graham	5-113	1
9/9/2001	at Jacksonville	[L 21-3]	Jimmy Smith	8-126	2
10/21/2001	at Tampa Bay	[W 17-10]	Keyshawn Johnson	10-159	0
11/25/2001	at Tennessee	[W 34-24]	Derrick Mason	7-114	0
11/23/2001	at remiessee	[W 34-24]	Kevin Dyson	4-112	1
12/2/2001	Minnesota	[W 21-16]	Randy Moss	8-144	1
12/30/2001		[L 26-23]	Darnay Scott	7-113	0
12/30/2001	at Cincinnati	[L 26-23]	Peter Warrick	10-109	0
1/27/2002	New England	[L 24-17]	Troy Brown	8-121	0
11/10/2002	Atlanta	[T 34-34 OT]	Shawn Jefferson	9-131	1
11/24/2002	Cincinnati	[W 29-21]	Chad Johnson	7-152	0
12/23/2002	at Tampa Bay	[W 17-7]	Keyshawn Johnson	8-132	1
12/29/2002	Baltimore	[W 17-7] [W 34-31]	Todd Heap (TE)	7-146	1
	Cleveland		Kevin Johnson	4-140	0
1/5/2003	at Tennessee	[W 36-33]	Frank Wycheck (TE)	10-123	1
1/11/2003	St. Louis	[L 34-31]		7-174	
10/26/2003	Arizona	[L 33-21]	Torry Holt	8-118	1
11/9/2003 11/17/2003	at San Francisco	[W 28-15] [L 30-14]	Anquan Bolden Terrell Owens		1
11/30/2003	Cincinnati	[L 24-20]	Chad Johnson	8-155 6-117	1
12/21/2003	San Diego	[W 40-24]	Kassim Osgood	4-102	1
12/28/2003	at Baltimore	[L 13-10 OT]	Marcus Robinson	6-102	0
10/10/2004	Cleveland	[W 34-23]	Andre' Davis	5-101	1
10/17/2004	at Dallas	[W 24-20]	Terry Glenn	7-140	0
10/31/2004	New England	[W 34-20]	David Givens	8-101	2
1/23/2005	New England	[L 41-27]	Deion Branch	4-116	1
9/25/2005	New England	[L 23-20]	David Givens	9-130	0
11/28/2005	at Indianapolis	[L 26-7]	Marvin Harrison	4-128	1
10/22/2006	at Atlanta	[L 41-38 OT]	Alge Crumpler (TE)	6-117	3
11/5/2006	Denver	[L 31-20]	Javon Walker	6-134	2
11/12/2006	New Orleans	[W 38-31]	Marques Colston	10-169	0
11/19/2006	at Cleveland	[W 24-20]	Braylon Edwards	7-137	0
12/7/2006	Cleveland	[W 27-7]	Joe Jurevicius	7-137	0
12/24/2006	Baltimore	[L 31-7]	Mark Clayton	7-118	1
12/31/2006	at Cincinnati	[W 23-17 OT]	Chris Henry	4-124	1
9/30/2007	at Arizona	[L 21-14]	Larry Fitzgerald	11-123	0
12/9/2007	at New England	[L 34-13]	Randy Moss	7-135	2
, 3/200/	2. Non England	[L 34-13]	Jabar Gaffnev	7-133	1
9/7/2008	Houston	[W 38-17]	Andre Johnson	10-112	0
9/29/2008	Baltimore	[W 23-20 OT]	Derrick Mason	8-137	0
10/5/2008	at Jacksonville	[W 26-21]	Mike Walker	6-107	0
11/9/2008	Indianapolis	[L 24-20]	Reggie Wayne	6-114	1
12/21/2008	at Tennessee	[L 31-14]	Justin Gage	5-104	1
2/1/2009	Arizona	[W 27-23]	Larry Fitzgerald	7-127	2
10/4/2009	San Diego	[W 38-28]	Antonio Gates (TE)	9-124	2
10/25/2009	Minnesota	[W 27-17]	Sidney Rice	10-136	0
11/9/2009	at Denver	[W 28-10]	Brandon Marshall	11-112	0
11/22/2009	at Kansas City	[L 27-24 OT]	Chris Chambers	4-119	0
11/29/2009	at Baltimore	[L 20-17 OT]	Mark Clayton	7-129	0
12/6/2009	Oakland	[L 27-24]	Louis Murphy	4-128	1
12/20/2009	Green Bay	[W 37-36]	Greg Jennings	5-118	1
9/12/2010	Atlanta	[W 15-9 OT]	Roddy White	13-111	0
11/8/2010	at Cincinnati	[W 27-21]	Terrell Owens	10-141	2
11/28/2010	at Buffalo	[W 27-21] [W 19-16 OT]	Fred Jackson (RB)	5-104	1
			Anguan Boldin	5-118	1
12/5/2010	at Raltimore				
12/5/2010 12/19/2010	at Baltimore N.Y. Jets	[W 13-10] [L 22-17]	Braylon Edwards	8-100	0

2/6/2011*** vs. Green Bay   [.31-25]	
9/9/2012	
12/23/2012   Cincinnati   1.13-10   A.J. Green   10-116   0   0   0   0   0   0   0   0   0	
9/29/2013*	
11/3/2013	
1.55-31	
L 55:31   Danny Amendola   4:122   1	
11/17/2013         Detroit         [W 37-27]         Calvin Johnson         6-179         2           11/24/2013         at Cleveland         [W 27-11]         Josh Gordon         14-237         1           9/21/2014         at Carolina         [W 37-19]         Kelvin Benjamin         8-115         1           10/12/2014         at Cleveland         [L 31-10]         Jordan Cameron (TE)         3-102         1           10/20/2014         Houston         [W 30-23]         DeAndre Hopkins         6-108         0           10/26/2014         Indianapolis         [W 51-34]         T. Y. Hilton         6-155         1           [W 51-34]         Donte Moncrief         7-113         1           11/30/2014         New Orleans         [L 35-32]         Kenny Stills         5-162         1           12/7/2014         at Clincinnati         [W 42-21]         A.J. Green         11-224         1           12/14/2014         at Atlanta         [W 27-20]         Harry Douglas         10-131         0	
11/24/2013   at Cleveland   W 27-11   Josh Gordon   14-237   1   9/21/2014   at Carolina   W 37-19   Kelvin Benjamin   8-115   1   1   1   1   1   1   1   1   1	
9/21/2014 at Carolina [W 37-19] Kelvin Benjamin 8-115 1 10/12/2014 at Cleveland [L 31-10] Jordan Cameron (TE) 3-102 1 10/20/2014 Houston [W 30-23] DeAndre Hopkins 6-108 0 10/26/2014 Indianapolis [W 51-34] T. Y. Hilton 6-155 1 11/30/2014 New Orleans [L 35-32] Kenny Stills 5-162 1 11/30/2014 at Clincinnati [W 42-21] A.J. Green 11-224 1 12/14/2014 at Atlanta [W 27-20] Harry Douglas 10-131 0	
10/12/2014   at Cleveland   L 31-10   Jordan Cameron (TE)   3-102   1	
10/20/2014         Houston         [W 30-23]         DeAndre Hopkins         6-108         0           10/26/2014         Indianapolis         [W 51-34]         T. Y. Hilton         6-155         1           [W 51-34]         Donte Moncrief         7-113         1           11/30/2014         New Orleans         [L 35-32]         Kenny Stills         5-162         1           12/7/2014         at Cincinati         [W 42-21]         A.J. Green         11-224         1           12/14/2014         at Atlainat         [W 27-20]         Harry Douglas         10-131         0	
10/26/2014         Indianapolis         W 51:34          T. Y. Hilton         6-155         1           IW 51:34          Donte Moncrief         7-113         1           11/30/2014         New Orleans         L 35-32          Kenny Stills         5-162         1           12/7/2014         at Clincinnati         [W 42-27]         A.J. Green         11-224         1           12/14/2014         at Atlanta         [W 27-20]         Harry Douglas         10-131         0	
W 51-34   Donte Moncrief   7-113   1   1   11/30/2014   New Orleans   L 35-32   Kenny Stills   5-162   1   12/7/2014   at Cincinnati   W 42-21   A J. Green   11-224   1   12/14/2014   at Atlanta   W 27-20   Harry Douglas   10-131   0	
11/30/2014         New Orleans         [1.35-32]         Kenny Stills         5-162         1           12/7/2014         at Cincinnati         [W 42-21]         A.J. Green         11-224         1           12/14/2014         at Atlanta         [W 27-20]         Harry Douglas         10-131         0	
12/7/2014         at Cincinnati         [W 42-21]         A.J. Green         11-224         1           12/14/2014         at Atlanta         [W 27-20]         Harry Douglas         10-131         0	
12/14/2014 at Atlanta [W 27-20] Harry Douglas 10-131 0	
9/20/2015 San Francisco [W 43-18] Torrey Smith 6-120 2	
9/27/2015 at St. Louis [W 12-6] Kenny Britt 7-102 0	
10/18/2015 Arizona [W 25-13] John Brown 10-196 0	
11/1/2015 Cincinnati [L 16-10] A.J. Green 11-118 1	
11/8/2015 Oakland [W 38-35] Michael Crabtree 7-108 2	
11/15/2015 Cleveland [W 30-9] Travis Benjamin 7-113 0	
11/29/2015 at Seattle [L 39-30] Doug Baldwin 6-145 3	
12/13/2015 at Cincinnati [W 33-20] A.J. Green 6-132 1	
12/20/2015 Denver [W 34-27] Emmanuel Sanders 10-181 1	
9/12/2016 at Washington [W 38-16] DeSean Jackson 6-102 0	
9/18/2016 Cincinnati [W 24-16] Giovani Bernard (RB) 9-100 1	
9/25/2016 at Philadelphia [I. 34-3] Darren Sproles (RB) 6-128 1	
10/9/2016 N.Y. Jets [W 31-13] Brandon Marshall 8-114 1	
11/6/2016 at Baltimore [L 21-14] Mike Wallace 4-124 1	
11/13/2016 Dallas [L 35-30] Dez Bryant 6-116 1	
12/4/2016 N.Y. Giants [W 24-14] Odell Beckham Jr. 10-100 0	
1/8/2017* Miami [W 30-12] Jarvis Landry 11-102 0	
1/22/2017* at New England [L 36-17] Chris Hogan 9-180 2	
[L 36-17] Julian Edelman 8-118 1	
10/29/2017 at Detroit W 20-15 Marvin Jones Jr. 6-128 0	
11/12/2017 at Indianapolis [W 20-17] Chester Rogers 6-104 1	
11/16/2017 Tennessee [W 40-17] Rishard Matthews 5-113 1	
12/17/2017 New England [L 27-24] Rob Gronkowski (TE) 9-168 0	
12/31/2017 Cleveland [W 28-24] Josh Gordon 4-115 0	
9/9/2018 at Cleveland [T 21-21 OT] Jarvis Landry 7-106 0	
9/16/2018 Kansas City [L 42-37] Travis Kelce (TE) 7-109 2	
[L 42-37] Sammy Watkins 6-100 0	
9/24/2018 at Tampa Bay [W 30-27] Mike Évans 6-137 1	
9/30/2018 Baltimore [L 26-14] John Brown 3-116 1	
12/2/2018 L.A. Chargers [W 33-30] Keenan Allen 14-148 1	
12/9/2018 at Oakland [L 24-21] Jared Cook (TE) 7-116 0	
12/23/2018 at New Orleans [L 31-28] Michael Thomas 11-109 1	
10/13/2019 at L.A. Chargers [W 24-17] Hunter Henry (TE) 8-100 2	
12/24/2019 at Cincinnati [W 16-10] Tyler Boyd 5-101 1	
9/14/2020 at N.Y. Giants [W 26-16] Darius Slayton 6-102 2	
10/11/2020 Philadelphia [W 38-29] Travis Fulgham 10-152 1	
10/25/2020 at Tennessee [W 27-24] A.J. Brown 6-153 1	
11/1/2020 at Baltimore [W 28-24] Willie Snead 5-106 0	
11/15/2020 Cincinnati [W 36-10] Tee Higgins 7-115 1	
12/13/2020 at Buffalo [L 26-15] Stefon Diggs 10-130 1	
9/19/21 Las Vegas [L 26-17] Henry Ruggs III 5-113 1	
10/10/2021 Denver [W 27-19] Courtland Sutton 7-120 1	
*1/16/2022 at Kansas City [L 42-21] Travis Kelce (TE) 5-108 1	
*AFC Playoff Game	

<sup>\*</sup>AFC Playoff Game
\*\*\* Super Bowl

\* Game at Wembley Stadium (London)
Since 1970 NFL Merger
Total number of Opponent 100-yard receivers: 254

Total Games with Opponents 100-Yards Receiving: 238 Wins: 126 Losses: 110 Ties: 2
Total Games with Opponents 100-Yards Receiving: 128 Wins: 126 Losses: 40 Ties: 1
Total Away Games with Opponents 100-Yards Receiving: 112 Wins: 71 Losses: 40 Ties: 1
Total Away Games with Opponents 100-Yards Receiving: 121 Wins: 53 Losses: 67 Ties: 1
Total Neutral Games with Opponents 100-Yards Receiving: 5 Wins: 2 Losses: 3

## STEELERS Opponent Performances (Single Game)

Game		Att. Yds. TDs
1.	Fred Taylor (11/19/2000 vs. Jacksonville)	30-234-3
2.	O.J. Simpson (9/28/1975 vs. Buffalo)	23-227-1
3.	Steve Van Buren (11/27/1949 at Philadelphia)	27-205-0
	Dalvin Cook (12/9/2021 at Minnesota)	27-205-2
5.	Jay Ajayi (10/16/2016 at Miami)	25-204-2
5.	John David Crow (12/18/1960 at St. Louis)	24-203-0
7.	Joe Morris (12/21/1985 at N.Y. Giants)	36-202-3
3.	O.J. Simpson (10/29/1972 at Buffalo)	22-189-1
Э.	Marion Motley (10/29/1950 at Cleveland)	11-188-1
10.	Leonard Fournette (10/8/2017 vs. Jacksonville)	28-181-2

10.	Leonard Fournette (10/8/2017 vs. Jacksonville)	28-181-2
Top :	10 Receiving Performances	
Game	1	Rec. Yds. TDs
1.	Qadry Ismail (12/12/1999 vs. Baltimore)	6-258-3
2.	Josh Gordon (11/24/2013 at Cleveland)	14-237-1
3.	A.J. Green (12/17/2014 at Cincinnati)	11-224-1
4. 5.	Bobby Mitchell (11/17/1963 at Washington)	11-218-2
	Eddie Brown (11/6/1988 at Cincinnati)	7-216-2
6.	Jackie Smith (10/13/1963 at St. Louis)	9-212-2
7.	Carl Pickens (10/11/1998 at Cincinnati)	13-204-1
8.	Derrick Alexander (12/1/1996 at Baltimore)	7-198-1
9.	John Gilliam (10/5/1969 vs. St. Louis)	10-197-1
10.	John Brown (10/18/2015 vs. Arizona)	10-196-0
Ton '	10 Passing Performances	

TUP	TO LUSSING L'OLIDINANCES	
Gan	10	Att. Comp. Yds. TDs INTs
1.	Tom Brady (11/3/13 at New England)	33-23-432-4-0
2.	Doug Williams (9/11/88 at Washington)	52-30-430-2-1
3.	Charley Johnson (10/13/63 at St. Louis)	41-20-428-2-1
4.	Norm Snead (11/17/63 at Washington)	40-23-424-2-2
5.	Matthew Stafford (10/29/17 at Detroit)	45-27-423-0-0
6.	Carson Palmer (10/18/15 vs. Arizona)	45-29-421-1-2
7.	Steve Bartkowski (11/15/81 at Atlanta)	50-33-416-2-2
8.	Bernie Kosar (11/23/86 at Cleveland)	46-28-414-2-1
9.	Ryan Fitzpatrick (9/24/18 at Tampa Bay)	50-30-411-3-3
	Jon Kitna (12/30/01 at Cincinnati)	68-35-411-2-1

## STEELERS Opponent Performances (Career)

Caree	r	Att. Yds. TDs
1.	Jim Brown (1957-65)	342-1,985-14
2.	Leroy Kelly (1964-73)	282-1,096-7
3.	James Brooks (1983-91)	221-989-10
4.	Jamal Lewis (2000-09)	282-955-7
5.	Corey Dillon (1997-2005)	239-954-7
6.	Fred Taylor (1998-2008)	215-934-7
7.	Ollie Matson (1952-66)	189-926-5
8.	Eddie George (1996-2004)	287-884-5
9.	Mike Pruitt (1976-86)	200-709-0
10.	Earl Campbell (1978-84)	206-683-6
	IOD III ID C	

IOD T	U NECEIVING FEITULMANCES	
Career		Rec. Yds. TDs
1.	Carl Pickens (1992-2000)	91-1,289-6
2.	Ozzie Newsome (1978-90)	94-1,219-6
3.	A.J. Green (2011-20)	90-1,218-8
4.	Derrick Mason (1997-2010)	100-1,214-1
5.	Chad Johnson (2001-11)	87-1,198-3
6.	Ernest Givins (1986-95)	75-1,134-8
7.	Frank Gifford (1953-64)	65-1,107-9
8.	Bobby Mitchell (1958-68)	63-1,087-7
9.	Jimmy Smith (1995-2005)	78-1,037-6
10.	Drew Hill (1981-93)	57-1,006-7

Gam	e	Att. Comp. Yds. TDs INTs
1.	Joe Flacco (2008-18)	744-454-4,860-25-12
2.	Warren Moon (1984-98)	648-364-4,604-25-30
3.	Ken Anderson (1971-86)	559-306-3,928-15-24
4.	Tom Brady (2002-19)	449-309-3,744-29-5
5.	Boomer Esiason (1984-92)	437-261-3,589-18-17
6.	Andy Dalton (2011-19)	548-320-3,331-19-14
7.	Jeff Blake (1994-03)	371-228-3,037-16-15
8.	Carson Palmer (2004-15)	489-287-3,032-21-14
9.	Brian Sipe (1974-83)	463-237-3,022-25-28
	Sonny Jurgensen (1957-73)	413-203-2,971-27-23

INAL REGL	JLAK	δEA	90I/	91	AII	) I	Ŀί	j	
TEEL EDO .	2004	/114							
TEELERS :	2021	. (W	on 9	, Lo	st /	,	iec	11)	
hedule									
Date		Score		ponen					ndance
9/12		23-16		Buffalo				69,7	
9/19		26-17		Vega				63,7	
9/26 10/3		24-10 27-17		cinnat Green				58,0° 78,2	
10/3		27-17		iver	Day			59,8	
10/17		23-20		attle				60,8	
11/31	W 1	5-10	at (	Clevela	and			67,4	
11/8		9-27		cago				60,7	
11/14		6-16		roit				58,7	
11/21		11-37		.A. Cl		rs		70,2	
11/28 12/5		11-10 20-19		Cincini timore				63,2 59,3	
12/3		36-28		Minnes				66,7	
12/19		9-13		nesse				59,5	
12/26	L 3	86-10	at I	Kansa:	s City			73,3	
1/3		26-14		veland				63,6	
1/9	W 1	6-13	at I	Baltim	ore			70,4	53
m Statistics					Pitts	bur	ah	On	ponent
Total First Down	ns				323		•	354	1
Rushing					85			144	
Passing					204			186	5
Penalty 3rd Down: Made	λ/Λ++				34 93/2	20		24	232
3rd Down, Made 3rd Down Pct.	=/All				38.9			37.	
4th Down: Made	e/Att				10/2			13/	
4th Down Pct.					47.6	%		54.	2%
Possession Avg					29:17			30:	
Total Net Yards					5361			613	
Avg. Per Game Total Plays					315.4			361 111	
Avg. Per Play					4.8			5.5	
Net Yards Rushi	ing				1583			248	
Avg. Per Game	,				93.1			146	
Total Rushes					411			498	3
Net Yards Passi	ing				3778			365	
Avg. Per Game					222.			215	
Sacked/Yards L Gross Yards	UST				38/2 4017			397	'321 77
Attempts/Comp	letions				664/				3/355
Completion Pct.					64.0			63.	
Had Intercepted					11			13	
Punts/Average					77/4	3.5			44.5
Net Punting Avg					38.4	00-		38.	
Penalties/Yards					106/	831			3/1017
Fumbles/Ball Lo Touchdowns	วรเ				19/9			23/ 43	7
Rushina					10			17	
Passing					23			24	
Returns					1			2	
ore by Period		Q1	Q2	, ,	Q3	Q	4	ОТ	Pts
Steelers		37	77		<b>ų3</b> 54		<b>4</b> 69	6	343
Opponents		66	12		100		09	0	398
ssing	A	Cm-	Vda	Cmrs	, TD	ln*	l er	Cook/I	t Deti-
Roethlisberger		Cmp 390		64.59			<b>Lg</b>	Sack/Los 38/239	t Ratin 86.8
Rudolph	58	35	277	60.39		1		0/0	70.8
Boswell	1	0	0	0.0%	0	0	0	0/0	39.6
Steelers		4 425		64.09			59	38/239	85.3
Opponents	563	355	3977	63.19	6 24	13	62t	55/321	88.7

Passing						3				24		
Returns					1					2		
core by Period												
		Q1	Q	2	Q	3	Q	4	OT		Pts	
Steelers		37	7	7	54	ļ	1	69	6		343	
Opponents		66	1	23	10	0	11	09	0		398	
Passing												
	Att	Cmp	Yds	Cr	np%	TD	Int	La	Sack/	Lost		Rating
Roethlisberger		390	3740				10		38/23			86.8
Rudolph	58	35	277	60	1.3%	1	1	36	0/0			70.8
Boswell	1	0	0	0.	0%	0	0	0	0/0			39.6
Steelers	664	425	4017	64	.0%	23	11	59	38/23	9		85.3
Opponents	563	355	3977	63	.1%	24	13	62t	55/32	1		88.7
Scoring												
700TIII)		TD	Ru	Pa	Rt	PA	т	F	G	2Pt		Pts
Boswell		0	0	0	0	27/			5/40	0		135
Harris		10	7	3	0	0/0		0,		0		60
Johnson		8	0	8	0	0/0	1	0,	0	1		50
Freiermuth		7	0	7	0	0/0	1	0,	0	1		44
Ebron		2	1	1	0	0/0	1	0,	0	0		12
Washington		2	0	2	0	0/0	1	0,	0	0		12
Claypool		2	0	2	0	0/0	1	0,	0	0		12
Roethlisberger		1	1	0	0	0/0	1	0,	0	0		6
Smith-Schuster		1	1	0	0	0/0	1	0,	0	0		6
Gilbert		1	0	0	1	0/0	1	0,	0	0		6
Steelers		34	10	23	1	27/			5/40	2		343
Opponents		43	17	24	2	38/	41	34	4/38	0		398
2-Pt. Conversions: St												
Sacks:Watt 22.5, Hey												zka
2.0, Mondeaux 2.0, É			I, Ingr	am	1.0, l	ouc	iern	nilk '	1.0, Ch	aritor	1 0.5	
Steelers: 55.0, Oppor	ents:	37.0										

			No.	Yds	Avg		.ong		TD	
Harris			307	1200	3.9		87t		7	
Snell			36	98	2.7	9			0	
Claypool			14	96	6.9		25		0	
Rudolph			5	53	10.6		26		0	
Johnson			•	53	10.6	-	25		0	
Ballage McCloud			12	36 15	3.0 7.5		0		0	
Washington			2	13	6.5		2		0	
Smith-Schuster			3	9	3.0		Bt.		1	
Roethlisberger			20	5	0.3				1	
McFarland			3	3	1.0	3			0	
Ebron			1	1	1.0	1	t		1	
Watt			1	1	1.0	1			0	
Steelers			411	1583	3.9	3	87t		10	
Opponents			498	2483	5.0	4	19		17	
ceiving										
			No.	Yds	Avg	ı	.ong		TD	
Johnson			107	1161	10.9		0t		8	
Harris			74	467	6.3		25t		3	
Freiermuth			60	497	8.3		24		7	
Claypool			59	860	14.6		59		2	
McCloud			39	277	7.1		24		0	
Washington			24	285	11.9		12		2	
Gentry			19	167	8.8		25		0	
Smith-Schuster			15	129	8.6		24		0	
Ebron			12	84	7.0		9		1	
White			5	33	6.6		1		0	
Watt			3	15	5.0	9			0	
Snell			2	13	6.5	7			0	
Ballage			2	8	4.0	6			0	
Rader			2	8	4.0	7			0	
McFarland			1	11	11.0		1		0	
Miller			1 425	2 4017	2.0 9.5	2	<u>′</u> iq		0	
Steelers			425 355	3977	11.2		52t		24	
Opponents			333	39//	11.2	(	)Zl		24	
terceptions			No.	Yds	Aua				TD	
Witherspoon			NO.	45	Avg 15.0	41	ng		0	
Fitzpatrick			2	19	9.0	18			0	
Edmunds			2	15	7.5	15			0	
Sutton			2	4	2.0	4	,		0	
Schobert			1	23	23.0	23	3		0	
Heyward			1	0	0.0	0			0	
Pierre			1	0	0.0	0			0	
Norwood			1	0	0.0	0			0	
Steelers			13	105	8.1	41			0	
Opponents			11	133	12.1	50	)		1	
nting										
	No.	Yds	s	Avg	Net	TB	In	Lg	В	
Harvin III	70	298		42.6	38.0	3	25	64	0	
Waitman	7	365	5	52.1	42.6	1	1	63	0	
Steelers	77	334	47	43.5	38.4	4	26	64	0	
Opponents	78	347	73	44.5	38.0	7	25	65	2	
nt Returns										
		Ret	FC	Yds	Avg	L	ong		TD	
McCloud		38	12	367	9.7	2			0	
Sutton		2	0	3	1.5	3			0	
Steelers		40	12	370	9.3	2	3		0	
Opponents		32	19	308	9.6	5	5		0	
ck Returns										
		No.	Y	ds	Avg	Lo	ng		TD	
McCloud		35		76	22.2	40			0	
McFarland		3	7:		24.3	25			0	
Steelers		38		49	22.3	40			0	
Opponents		46	1	100	23.9	75	;		0	
eld Goals										
ora abuito	1-19	21	0-29	30-	.39	40-4	9		50+	
Boswell	0/0	9/		8/9		11/1			8/9	
Steelers	0/0	9/		8/9		11/1			8/9	
Opponents	0/0	10	0/10	12/	13	11/1	2		1/3	
oswell: (24G, 20G, 4	5G) (56G	(42)	WL. 2	6G) (52)	G) (48G.	43G)	(270	. 52G	37G)	
oswell: (24G, 20G, 4 1G) (54G, 52G, 40G 6G, 56SH, 28G, 46G	(20G, 2	3G, 5	1G) (3	36G, 36G	G, 45G) (	40G) 48G)	(53G (280	, 43G)	(49W)	L)

STEELERS <mark>20</mark>	ZU (	won	14.		JST 4					Rushing		N	lo.	Yds	Avç	, Lo	ong	TD
			,			•				Conner			69	721	4.3	59		6
redule										Snell		1	11	368	3.3	30	)	4
Date W	-L Sc	re	Oppo					Attenda	nce	McFarland		3		113	3.4	20		0
9/14 W	26-	16	at N.	.Y. G	iants			-		McCloud		4		65	16.3	3 58	3	0
9/20 W	26-	21	Denv							Samuels		9		28	3.1	6		0
9/27 W			Hous							Dobbs		2	,	20	10.		ł	0
10/11 W			Phila					4,708		Claypool			0	16	1.6	8		2
10/18 W			Cleve					5,260		Johnson		3		15	5.0	9		0
10/15 W			at Te					10,355				2		11	0.4	11		0
			at Ba							Roethlisberger								
								4,345		Rudolph		7		-6	-0.9			0
11/08 W			at Da					31,700		Steelers			73	1351	3.6	59		12
11/15 W	- 00		Cinci					5,909		Opponents		4	114	1783	4.3	74	łt .	13
11/22 W	27-				onville			17,244		Receiving								
12/02 W			Balti					-					No.	Yds	Avo		ong	TD
12/07 L	23-	17	Wasl	hing	ton			-		Smith-Schuster			97	831	8.6	31		9
12/13 L	26-	15	at Bu	uffal	0					Johnson			38	923	10.			7
12/21 L	27-	17	at Ci	ncin	nati			10,249							14.			9
12/27 W	28-	24	India	anap	olis					Claypool			52	873				
01/03 L	24	22	at Cl					11,989		Ebron			56	558	10.			5
			ut o.		unu			, , , , ,		Conner			35	215	6.1	18		0
m Statistics										Washington		3	30	392	13.	1 50	Jt	5
					Pittsbu	rgh		Oppone	nt	McCloud		2	20	77	3.9	13	3	0
Total First Downs					322			281		McDonald		1	15	99	6.6	15	í	0
Rushing				8	81			94		Snell			10	61	6.1	14		0
Passing				1	206			163		Samuels		(		46	5.1	12		0
Penalty				1	35			24		McFarland		6		54	9.0	17		0
Brd Down: Made/At	+				97/230			83/222		Rader		(		0	0.0	0		
3rd Down Pct.					42.2%			37.4%						-				0
4th Down: Made/At					42.2% 10/19			5/20		Hawkins		(		0	0.0	0		0
	ıı									Steelers			428	4129		84		35
4th Down Pct.					52.6%			25.0%		Opponents		2	298	3494	11.	7 73	Зt	22
Possession Avg.					30:49			29:11		Interceptions								
Total Net Yards					5354			4893		riitorooptiviis		Ne		Yds	Avg	Lon		TD
Avg. Per Game				- 3	334.6			305.8		F14		4					y	
Total Plays				- 1	1043			996		Fitzpatrick				77	19.3	37		1
Avg. Per Plav					5.1			4.9		Hilton		3		5	1.7	8		0
Net Yards Rushing					1351			1783		Haden		2		38	19.0	24		1
										Edmunds		2		11	5.5	7		0
Avg. Per Game					84.4			111.4		Nelson		2		3	1.5	3		0
Total Rushes					373			414		Spillane		1		33	33.0	33t		1
Net Yards Passing					4003			3110		Highsmith		1		2	2.0	2		0
Avg. Per Game				- 2	250.2			194.4		Heyward		1		0	0.0	0		0
Sacked/Yards Lost				- 1	14/126			56/384				1		0		0		0
Gross Yards					4129			3494		Watt					0.0			
Attempts/Completi	one				656/42	0		526/29	2	Sutton		1		0	0.0	0		0
Completion Pct.	UIIS				65.2%	o .		56.7%	,	Steelers		18		169	9.4	37		3
										Opponents		11	1 :	221	20.1	53		1
Had Intercepted					11			18		Punting								
Punts/Average					77/45.1			81/45.7		runung	No.	Yds		•		TB		
Net Punting Avg.				3	39.6			41						Avg	Net		In L	
Penalties/Yards					81/691			103/98	)	Berry	57	260		45.8	40.5		23 6	
Fumbles/Ball Lost				- 7	22/7			18/9		Colquitt	20	861		43.1	37.1		6 5	
Touchdowns					50			36		Steelers	77	347	0	45.1	39.6	5	29 6	2 (
Rushing					12			13		Opponents	81	370	1	45.7	41	1	24 6	7 (
								22		<b>Punt Returns</b>								
Passing					35					Fullt Returns		ъ.		v. I				TD
Returns				3	3			1				Ret	FC	Yds	Avg		ng	TD
ore by Period										McCloud		29	19	298	10.3			0
,		Q1	Q2		Q3 (	Q4	OT	Pt		Johnson		8	2	58	7.3	18		0
Ctaclara		62					0	41		Haden		0	1	0	0.0	0		0
Steelers			154			132				Steelers		37	22	356	9.6	57		0
Opponents		54	115	- (	66 7	77	0	31	<b>L</b>	Opponents		32	27	320	10.0			0
ssing												JZ	41	J2U	10.0	/3		U
	Att C	np Yd	s Cr	np%	TD In	t La	Sack/	Lost	Rating	Kickoff Returns								
Roethlisberger	608 39				33 10				94.1			No.	Y	ds	Avg	Lon	g	TD
Rudolph	43 25			3.1%				Ů.	87.8	McCloud		28		46	23.1	49		0
										Johnson		1	2		24.0	24		0
Dobbs	5 4	2		0.0%			0/0		79.2	Steelers		29		<del>7</del> 0	23.1	49		0
Steelers					35 11				93.5			41						
Opponents	526 29	8 34	94 56	.7%	22 18	3 73t	56/38	4	76.7	Opponents		41	91	80	22.1	64		0
nring										Field Goals								
nms	т	n n	D-	Rt	PAT	FG		2Pt	Pts		1-19	2	0-29	3	0-39	40-49	)	50+
D !!										Boswell	0/0	5,		6,		7/8		1/1
Boswell	0	0	0	0	34/38		/20	0	91									
Claypool	1		9	0	0/0	0/0		0	66	Wright	0/0	1,		1,		2/2		0/0
Carial Calcuster	9	0	9	0	0/0	0/0	0	1	56	Steelers	0/0	6,		7,		9/10		1/1
Smith-Schuster	7	0	7	0	0/0	0/0		0	42	Opponents	0/0	5,	/5	6,	/6	7/8		2/5
	6	6	0	0	0/0	0/1		0	36	Boswell: (41G,36G)(2 (45N,44G,47G)(25G,2	1G)(330	3,26G)(	41G)	(35G (	38G,300	i)(59G,4	3G)(4	1G,30G,4
Johnson	5	0	5	0	0/0	0/1		1	32	(45N,44G,47G)(25G,2	7G)(250	G) '`	/				/( '	
Johnson Conner										Wright: (37G)(29G,46	G,46G)							
Johnson Conner Ebron		0	5	0	0/0	0/0		0	30	Opponent: (21G)(49G	58N 28	G)(57N	(51	G.45N	)(51G)(3	8G.44G	45G 3	9G)(37G
Johnson Conner Ebron Washington	5	4	0	0	0/0	0/0		0	24	Opponent: (21G)(49G (41G)(49G,45G,45G)(	34G 230	3)(346	55N 1	33G) (2	28G)(23	3)	,	- 5/(5/ 6
Johnson Conner Ebron Washington Snell	4		0	0	7/7	4/4		0	19	()(,(,)()(	0,200	,,,,,,,,,,,,,,,,,,,,,,,,,,,,,,,,,,,,,,,	_ 0,0	, (2		-,		
Johnson Conner Ebron Washington Snell		0		-	0.10	0/0		0	6									
Johnson Conner Ebron Washington Snell Wright	4	0	0	1	0/0					1								
Johnson Conner Ebron Washington Snell Wright Spillane	4 0 1	0	0		0/0				6									
Johnson Conner Ebron Washington Snell Wright Spillane Fitzpatrick	4	0	0	1	0/0	0/0	0	0	6									
Johnson Conner Ebron Washington Snell Wright Spillane Fitzpatrick Haden	4 0 1 1	0 0	0 0 0	1	0/0 0/0	0/0	0	0	6									
Smith-Schuster Johnson Conner Ebron Washington Snell Wright Spillane Fitzpatrick Haden Watt	4 0 1 1 1 0	0 0 0	0 0 0 0	1 1 0	0/0 0/0 0/0	0/I 0/I 0/I	0 0 0	0 0 0	6									
Johnson Conner Ebron Washington Snell Wright Spillane Fitzpatrick Haden	4 0 1 1	0 0 0	0 0 0 0 0 35	1	0/0 0/0	0/0 0/0 0/0 1 23	0	0	6									

Steelers: 56.0, Opponents: 14.0

Sacks: Wat 15.0, Tuitt 11.0, Dupree 8.0, Heyward 4.0, Hilton 3.0, Williams 3.0, Alualu 2.0, Highsmith 2.0, Spillane 2.0, Edmunds 1.0, Wormley 1.0, Williams son 1.0, Elliott 1.0, Bush 1.0, Sutton 1.0

TEELERS 2	TUL	J (W	VII (	o, L	บอเ	. 0)					0		No.		Avg	Long		TD
edule											Conner Snell Jr.		116 108		4.0 3.9	25 23		2
	/-L S	core		Орро	nent				Attendar	ice	Samuels		66	175	2.7	13		1
9/8 L		3-3		at Ne		alan	d		65,878		Whyte		24	122	5.1	21		0
/15 L		8-26		Seattl		giuii			65,063		Edmunds		22	92	4.2	45		0
/22 L		4-20		at Sar		ncis	20		69,439		Hodges		21	68	3.2	22		0
/30 W		7-3		Cincir					57,959		Rudolph		21	42	2.0	13		0
0/6 L	. 2	6-23/0		Baltin					64,037		Johnson		4	41	10.3			0
0/13 W		4-17		at L.A	. Cha	argei	rs		25,425		Holton		1	9	9.0	9		0
0/28 W	V 2	7-14		Miam	i				59,244		Brooks-James		8	7	0.9	8		0
1/3 W	V 2	6-24		Indiar	napol	lis			61,115		Roethlisberger		1	7	7.0	7		0
1/10 W	/ 1	7-12		L.A. R	ams				63,627		McDonald		1	2	2.0	2		0
1/14 L	. 2	1-7		at Cle	vela	nd			67,431		Berry		2	-8	-4.0	0		0
1/24 W		6-10		at Cin		ati			47,423		Steelers		395	144	7 3.7	45		7
2/1 W		0-13		Cleve					62,157		Opponents		462	175	3.8	38		7
2/08 W		3-17		at Ari:					63,880		Receiving							
2/15 L		7-10		Buffa					64,694				No.	Yds	Avq	Long		TD
2/22 L		6-10		at N.Y					78,523		Johnson		59	680	11.5	45t		5
2/29 L	. 2	8-10		at Bal	timo	re			70,695		Samuels		47	305	6.5	27		1
n Statistics											Washington		44	735	16.7	79t		3
					Pi	ttsb	urgh		Opponen	ıt	Smith-Schuster		42	552	13.1	76t		3
otal First Down	s				26				304		McDonald		38	273	7.2	22		3
tushing					75				110		Conner		34	251	7.4	26t		3
assing					14				164		Vannett		13	128	9.8	18		0
enalty					43				30		Switzer		8	27	3.4	8		0
rd Down: Made	/Att					7/19	5		76/209		Edmunds		6	48	8.0	11		0
rd Down Pct.						1.4%			36.4%		Cain		5	72	14.4	35		0
th Down: Made	/Att					15			10/21		Jones		4	61	15.3	28		0
th Down Pct.						3.3%			47.6%		Moncrief		4	18	4.5	11		0
ossession Avg.						3:42			31:18		Snell Jr.		3	23	7.7	14		0
otal Net Yards						128			4866		Holton		3	21	7.0	18		0
lvg. Per Game						76.8			304.1		Nix		2	4	2.0	4		0
otal Plays					93				1030		Whyte		1	9	9.0	9		0
vg. Per Play					4.				4.7		Gentry		1	4	4.0	4		0
let Yards Rushir	ng					147			1753		Grimble		1	3	3.0	3		0
lvg. Per Game						).4			109.6		Steelers		315	3214		79t		79t
otal Rushes					39				462		Opponents		314	3455	11.0	58t		58t
let Yards Passir	ng					981			3113		Interceptions							
lvg. Per Game						36.3			194.6				No.	Yds	Avg	Long		TD
Sacked/Yards Lo	ost					2/233	3		54/342		Fitzpatrick		5	130	26.0	96t		1
Gross Yards						214			3455		Haden		5	20	4.0	16		0
Attempts/Compl	letion:	:				0/3	15		514/314		Watt		2	7	3.5	7		0
Completion Pct.						.8%			61.1%		Bush		2	6	3.0	6		0
lad Intercepted					19		-		20		Nelson		1	33	33.0	33		0
Punts/Average Vet Punting Avg.						1/45. ).9	3		73/46.1 40.0		Sutton		1	26	26.0	26		0
Penalties/Yards						1/89	12		115/111	0	Kelly		1	10	10.0	10		0
umbles/Ball Lo	ct					)/11	93		33/18	0	Edmunds		1	2	2.0	2		0
ouchdowns	οι				29				32		Hilton		1	1	1.0	1		0
Rushing					7	,			7		Barron		1	0	0.0	0		0
Passing					18	2			23		Steelers		20	235	11.8	96t		1
Returns					4	•			2		Opponents		19	228	12.0	49		0
					•				-		Punting							
re by Period					~	•	••	^=				No.	Yds	Avg	Net	TB In	Lg	
teelers			<b>)1</b>  7	<b>Q2</b> 96	Q3 89		<b>Q4</b> 57	<b>OT</b>	Pts 289		Berry	74	3368	45.5	40.9	4 24	69	- (
			7	96	49		90	3	289 303		Steelers	74	3368	45.5	40.9	4 24	69	(
pponents			,,	94	49	,	30	3	303		Opponents	73	3366	46.1	40	8 29	63	(
sing		_		_						_	Punt Returns							
	At	Cmp	Yds	Cmp	% T	D In		Sack/		Rating		F	Ret FO	: Yds	Avg	Long		TD
ludolph		3 176					76t	15/12		82.0	Johnson		20 7	248	12.4	85t		1
lodges	16			62.5			79t	15/10	JZ	71.4	Switzer	8	3 11	29	3.6	13		0
loethlisberger	62	35	351	56.5			45	2/7		66.0	Sutton	1		8	8.0	8		0
amuels	5	4	35		1% 0		21	0/0	20	56.3	Steelers		29 19		9.8	85t		1
teelers		315		61.8				32/23		76.1	Opponents	2	29 24		9.1	29		0
pponents	51	4 314	3455	61.1	% 2	3 20	581	54/34	+2	79.2	Kickoff Returns							
ring											okon kotumo		No.	Yds	Avg	Long		TD
		TD				PAT	F		2Pt	Pts	Whyte		14	264	18.9	34		0
loswell		0	0			28/2		9/31	0	115	Switzer		9	166	18.4	26		0
conner		7	4			0/0	0,		0	42	Holton		3	55	18.3	21		0
ohnson		6	0	-		0/0	0,		0	36	Brooks-James		2	32	16.0	16		0
Vashington		3	0			0/0	0,		0	18	Snell Jr.		1	8	8.0	8		0
mith-Schuster		3	0			0/0	0,		0	18	Steelers		29	525	18.1	34		0
/IcDonald		3	0			0/0	0,		0	18	Opponents		44	946	21.5	46		0
amuels		2	1			0/0	0,		0	12				240	21.0	70		•
itzpatrick		2	0	-		0/0	0,		0	12	Field Goals	1 10	00.0		0.20	40.40		FC:
Snell Jr.		2	2			0/0	0,		0	12	D==!!	1-19	20-29		0-39	40-49		50+
Bush		1	0	-		0/0	0,		0	6	Boswell	1/1	11/1		/7	9/10		1/2
teelers		29	7			28/2			0	289	Steelers	1/1	11/1		/7	9/10		1/2
pponents		32	7	23		30/3	1 2	5/31	0	303	Opponents	0/0	8/8		/9	7/10		1/4
	Steele				: 0/1	1					Boswell: (19G)(41G,33 (42G,54N,41G)(21G,5 (30G,37G,25G)(49G)(4	(46G,2	(29 (29)	G,49G)(4	11G,29G,	33G)(20G)	200)	
. Conversions:											1420.0411.41011216.5		ט כנו וטע	7(44N)(.	200,4/6,	עטעון טעט,	(טכי	
	upree	11.5, 1	leywa	ard 9.	U, Ha	argra	ve 4.0	, Tuitt 3	3.5, Barro	n 3.0,	(306,376,256)(496)(/	19G)(26G	) , (	· · ·				

0

13

## STEELERS 2018 (Won 9, Lost 6, Tied 1)

Schedule			•			
Date	W-L	Score	Opponent	Attendance		
9/9	T	21-21	at Cleveland	67,431		
9/16	L	42-37	Kansas City	63,956		
9/24	W	30-27	at Tampa Bay	62,571		
9/30	L	26-14	Baltimore	62,030		
10/7	W	41-17	Atlanta	64,781		
10/14	W	28-21	at Cincinnati	60,594		
10/28	W	33-18	Cleveland	63,780		
11/4	W	23-16	at Baltimore	70,997		
11/8	W	52-21	Carolina	62,881		
11/18	W	20-16	at Jacksonville	67,683		
11/25	L	24-17	at Denver	76,536		
12/2	L	33-30	Los Angeles	61,069		
12/9	L	24-21	at Oakland	53,960		
12/16	W	17-10	New England	65,280		
12/23	L	31-28	at New Orleans	73,086		
12/30	W	16-13	Cincinnati	63,874		
Toom Ctatistics						

	12/30	**	10-13	Gilicillia	u '	00,074
e	am Statistics					
					Pittsburgh	Opponent
	Total First Down	IS			378	317
	Rushing				88	84
	Passing				251	200
	Penalty				39	33
	3rd Down: Made	/Att			88/198	72/197
	3rd Down Pct.				44.4%	36.5%
	4th Down: Made	/Att			9/14	7/13
	4th Down Pct.				64.3%	53.8%
	Possession Avg				30:41	29:19
	<b>Total Net Yards</b>				6453	5235
	Avg. Per Game				403.3	327.2
	Total Plays				1058	987
	Avg. Per Play				6.1	5.3
	Net Yards Rushi	ng			1445	1538
	Avg. Per Game				90.3	96.1
	Total Rushes				345	369
	Net Yards Passi	ng			5008	3697
	Avg. Per Game				313.0	231.1
	Sacked/Yards Lo	ost			24/166	52/347
	Gross Yards				5174	4044
	Attempts/Comp	letion:	S		689/459	566/362
	Completion Pct.				66.6%	64.0%
	Had Intercepted				17	8
	Punts/Average				64/43.4	82/44.0
	Net Punting Avg				38.4	39.5
	Penalties/Yards				111/2016	136/1170
	Fumbles/Ball Lo	st			21/9	16/7
	Touchdowns				54	42
	Rushing				16	13
	Passing				35	27
	Returns				3	2

## Score by Period

	Q1	Q2	Q3	Q4	OT.	Pts	
Steelers	70	166	101	91	0	428	
Opponents	96	69	72	123	0	360	

		Att	Cmp	Yds	Cmp%	TD	Int	Long	Sack/Lost	Rating
	Roethlisberger	675	452	5129	67.0%	34	16	97t	24/166	96.5
	Dobbs	12	6	43	50.0%	0	1	22	0/0	24.0
	Boswell	1	1	2	100.0%	1	0	2t	0/0	118.8
	Brown	1	0	0	0.0%	0	0	0	0/0	39.6
	Steelers	689	459	5174	66.6%	35	17	97t	24/166	95.5
	Opponents	566	362	4044	64.0%	27	8	71	52/347	95.2
_										

SCOTING								
	TD	Ru	Pa	Rt	PAT	FG	2Pt	Pts
Brown	15	0	15	0	0/0	0/0	0	90
Boswell	0	0	0	0	43/48	13/20	0	82
Conner	13	12	1	0	0/0	0/0	2	82
Smith-Schuster	7	0	7	0	0/0	0/0	1	44
McDonald	4	0	4	0	0/0	0/0	0	24
Samuels	3	0	3	0	0/0	0/0	0	18
Roethlisberger	3	3	0	0	0/0	0/0	0	18
James	2	0	2	0	0/0	0/0	0	12
McCrane	0	0	0	0	1/1	3/3	0	10
Washington	1	0	1	0	0/0	0/0	0	6
Dupree	1	0	0	1	0/0	0/0	0	6
Switzer	1	0	1	0	0/0	0/0	0	6
Villanueva	1	0	1	0	0/0	0/0	0	6
Ridley	1	1	0	0	0/0	0/0	0	6
Fort	1	0	0	1	0/0	0/0	0	6
Williams	1	0	0	1	0/0	0/0	0	6
Rogers	0	0	0	0	0/0	0/0	1	2
Burns	0	0	0	0	0/0	0/0	0	2
Steelers	54	16	35	3	44/49	16/23	4	428
Opponents	42	13	27	2	38/39	22/26	2	360

2-Pt. Conversions: Steelers 4/5, Opponents: 2/3
Sacks: Watt 13.0, C.Heyward 8.0, Hargrave 6.5, Tuitt 5.5, Dupree 5.5, Williams 4.5,
Bostic 2.5, Chickillo 1.5, Edmunds 1.0, Fort 1.0, Hilton 1.0, McCullers 1.0

### Steelers: 51.0, Opponents: 24.0

Rushing					
	No.	Yds	Avg	Long	TD
Conner	215	973	4.5	30	12
Samuels	56	256	4.6	25	0
Roethlisberger	31	98	3.2	18	3
Ridley	29	80	2.8	12	1
Switzer	6	21	3.5	8	0
Smith-Schuster	1	13	13.0	13	0
Dobbs	4	11	2.8	10	0
Nix	1	4	4.0	4	0
Rogers	1	-4	-4.0	-4	0

369

-7.0

51

1445 4.2

### Steelers Opponents

Heyward-Bey

	No.	Yds	Avg	Long	TD
Smith-Schuster	111	1426	12.8	97t	7
Brown	104	1297	12.5	78t	15
Conner	55	497	9.0	29	1
McDonald	50	610	12.2	75t	4
Switzer	36	253	7.0	24	1
James	30	423	14.1	51	2
Samuels	26	199	7.7	23	3
Washington	16	217	13.6	47	1
Rogers	12	79	6.6	17	0
Grimble	6	86	14.3	23	0
Nix	4	38	9.5	19	0
Hunter	3	21	7.0	12	0
Ridley	3	18	6.0	10	0
Heyward-Bey	1	9	9.0	9	0
Villanueva	1	2	2.0	2t	1
Roethlisberger	1	-1	-1.0	-1	0
Steelers	459	5174	11.3	97t	35
Opponents	362	4044	11.2	71	27

	No.	Yds	Avg	Long	TD
Haden	2	0	0.0	0	0
Edmunds	1	35	35.0	35	0
Davis	1	27	27.0	27	0
Williams	1	17	17.0	17t	1
Dupree	1	10	10.0	10t	1
Hilton	1	0	0.0	0	0
Sutton	1	0	0.0	0	0
Steelers	8	89	11.1	35	2
Opponents	17	147	8.6	58t	1

NO.	Yas	AVG	Net	IR	ın	Lg	В
63	2753	43.7	38.8	4	28	69	0
1	27	27.0	9.0	0	0	27	0
64	2780	43.4	38.4	4	28	69	0
82	3610	44.0	39.5	6	28	64	1
	63 1 64	63 2753 1 27 64 2780	63 2753 43.7 1 27 27.0 64 2780 43.4	63 2753 43.7 38.8 1 27 27.0 9.0 64 2780 43.4 38.4	63 2753 43.7 38.8 4 1 27 27.0 9.0 0 64 2780 43.4 38.4 4	63 2753 43.7 38.8 4 28 1 27 27.0 9.0 0 0 64 2780 43.4 38.4 4 28	63 2753 43.7 38.8 4 28 69 1 27 27.0 9.0 0 0 27 64 2780 43.4 38.4 4 28 69

	Ret	FC	Yds	Avg	Long	TD
Switzer	30	26	252	8.4	23	0
Samuels	1	0	0	0.0	0	0
Team	31	26	252	8.1	23	0
Opponents	17	25	245	14.4	73t	1

### **Kickoff Returns**

	No.	Yds	Avg	Long	TD
Switzer	30	607	20.2	35	0
Nix	1	12	12.0	12	0
Samuels	1	0	0.0	0	0
Steelers	32	619	19.3	35	0
Onnonents	35	727	20.8	51	n

		1-19	20-29	30-39	40-49	50+
	Boswell	0/0	3/3	4/6	5/10	1/1
	McCrane	0/0	0/0	2/2	1/1	0/0
	Steelers	0/0	3/3	6/8	6/11	1/1
	Opponents	0/0	6/6	6/6	10/12	0/2
	D 11 (4041)(40	(000 1711)	(0.40 000)	0 /040 040		E0010/100

Boswell: (42N)(49N)(38G, 47N)(34G, 39G)() (21G, 24G)(42G)(29G)(50G)()(48B, 41G)(48G) (39N, 40N)(32N, 48G)(49G, 30G)

416)(486) (3974, 401)(2274, 485)(495, 305) 171. 420)(491)(386, 470)(346, 396)()(216, 246)(426)(296)(506)()(48B, 416)(486)(3904, 400)(3204, 486)(496, 306)(396, 476, 356) 0PP: (43B)()(216, 286)(476, 496, 286, 316) (476,)()(346, 456, 410)(236, 236, 376)()(486, 386, 436)(416)(526, 296)(446)(336)(436, 50B)(496, 326)

STEELERS <mark>20</mark>	) I T (	NUII	15, L	.031	J			Pall		No. 321	Yds 1291	Avg	Long	
hedule								Bell Conner		321	144	4.0 4.5	27 23	
	-L Sco	re	Opponer	nt		Δtter	dance	Ridley		26	108	4.3	23	
9/10 W			at Clevel			67,43		Roethlisberger		28	47	1.7	14	
9/17 W			Minneso			65,97		Heyward-Bey		2	32	16.0	29t	
9/24 L	23-1		at Chica			61,17		Toussaint		6	25	4.2	7	
10/1 W			at Baltim			71,12		Bryant		6	22	3.7	13	
10/8 L	30-9		Jackson			66,23		Watson		5	8	1.6	3	
10/15 W	19-1	3	at Kansa	s City		76,99	14	Nix		3	0	0.0	1t	
10/22 W	29-1		Cincinna			65,36		Jones		8	-10	-1.3	0	
10/29 W	20-1		at Detroi			64,98		Steelers		437	1667	3.8	29t	
11/12 W	20-1		at Indian		3	66,14		Opponents		385	1693	4.4	90t	
11/16 W			Tenness			60,70				000	1070		701	
11/26 W			Green Ba			62,14		Keceiving			v I.			
12/4 W			at Cincin			56,02		Brown		No.	Yds	Avg	Long	
12/10 W			Baltimor			60,06				101	1533			
12/17 L	27-2		New Eng			68,57		Bell		85	655	7.7	42	
12/25 W			at Houst			71,84		Smith-Schuster		58	917	15.8		
12/31 W			Clevelan			50,70		Bryant		50	603	12.1	51	
12/01	202		Oicveian	u		30,70		James		43	372	8.7	32	
am Statistics				D'		•		Rogers		18	149	8.3	18t	
T + 15' + D					burgh		onent	McDonald		14	188	13.4		
Total First Downs				348		270	1	Grimble		5	32	6.4	12	
Rushing				96		89		Hunter		4	23	5.8	7	
Passing				217		157	,	Heyward-Bey		2	47	23.5	44	
Penalty				35		34		Toussaint		2	9	4.5	7	
3rd Down: Made/A	tt			92/20			199	Nix		2	6	3.0	5	
3rd Down Pct.				44.09	6	36.		Conner		0	0	0.0	0	
4th Down: Made/A	tt			3/8		6/1		Steelers		384	4534	11.8		
4th Down Pct.				37.59	6	31.	6%	Opponents		297	3610			
Possession Avg.				31:56		28:		Interceptions						
Total Net Yards				6047		491	0	inter ceptions		No.	Yds	A	Long	1
Avg. Per Game				377.9	)	306	.9	Davis		3	76	Avg	41	ď
Total Plays				1051		940	1					25.3		
Avg. Per Play				5.8		5.2		Shazier		3	2	0.7	2	(
Net Yards Rushing	ı			1667		169	13	Hilton		2	45	22.5	26	0
Avg. Per Game				104.2	,	105		Sensabaugh		1	32	32.0	32	0
Total Rushes				437	-	385		Watt		1	17	17.0	17	0
Net Yards Passing				4380		321		Williams		1	13	13.0	13	0
Avg. Per Game				273.8		201		Haden		1	1	1.0	1	0
Sacked/Yards Los	+			24/15			393	Wilcox		1	0	0.0	0	0
Gross Yards				4534		361		Burns		1	0	0.0	0	0
Attempts/Complet	ione			590/3			/297	Golden		1	-1	-1.0	-1	0
Completion Pct.	10113			65.19		59.		Gay		1	-1	-1.0	-1	0
Had Intercepted				15	0	16	J /0	Steelers		16	184	11.5	41	0
					2.2		AE 1	Opponents		15	152	10.1	61t	2
Punts/Average				64/43	5.Z		45.1	Punting						
Net Punting Avg.				39.8		42.		runung	No.	Yds	Avg	Net	TB In	Lg
Penalties/Yards				101/8	396		/1041	Berry	64	2763	43.2	39.8	2 26	62
Fumbles/Ball Lost				15/5		19/	6	Steelers	64	2763	43.2	39.8	2 26	62
Touchdowns				43		36				3469		42.4		
Rushing				12		14		Opponents	77	3409	45.1	42.4	0 30	62
Passing				29		20		Punt Returns						
Returns				2		2				Ret FC	Yds	Avg	Long	
ore by Period								Rogers		19 10	146	7.7	27	
ore by remou		Q1	Q2	Q3	Q4	OT	Pts	Brown		11 10	61	5.5	16	
Steelers		79	137	87	103	0	406	Steelers		30 20	207	6.9	27	
		65	84	91	62	6	308	Opponents		23 24	177	7.7	32	
Opponents		00	84	91	02	0	308	W 1 C D .						
ISSING								Kickoff Returns			v.			
			Cmp%			Sack/Los		Contab Colouration		No.	Yds	Avg	Long	
Roethlisberger	561 360		1 64.2%		14 97t	21/139	93.4	Smith-Schuster		9	240	26.7	96t	
Jones	28 23	239			1 46	3/15	99.3	Bryant		9	151	16.8	38	
	1 1	44	100.09		0 44	0/0	118.8	Watson		7	140	20.0	25	
Golden	590 384		4 65.1%		15 97t	24/154	94.1	Toussaint		6	94	15.7	23	
Golden Steelers		361	0 59.5%	20	16 75t	56/393	81.8	Golden		1	5	5.0	5	
	499 297							Grimble		1	0	0.0	0	
Steelers Opponents	499 297		Pa R	t PA	T FG	2P	t Pts	Steelers		33	630	19.1	96t	
Steelers		D P	ra N			/38 O	142	Opponents		43	906	21.1	40	
Steelers Opponents coring	T		0 0	27/		,,,,,,,,,,,,,,,,,,,,,,,,,,,,,,,,,,,,,,,	66	Field Goals						
Steelers Opponents coring Boswell	<b>T</b> I	0	0 0			0 0			1-19	20-29	30	)-39	40-49	
Steelers Opponents Foring Boswell Bell	T) 0	0	2 0	0/0	0/0									
Steelers Opponents Oring  Boswell Bell Brown	T) 0 1' 9	0 9 0	2 0 9 0	0/0 0/0	0/0	0 1	56	Bosweii				2/14	9/10	
Steelers Opponents Oring  Boswell Bell Brown Smith-Schuster	T1 0 1' 9	0 1 9 0	2 0 9 0 7 1	0/0 0/0 0/0	0/0	0 1 0 0	56 48		0/0	10/10	12		9/10 9/10	
Steelers Opponents Oring  Boswell Bell Brown Smith-Schuster Bryant	TI 0 1' 9 8	0 1 9 0 0	2 0 9 0 7 1 3 0	0/0 0/0 0/0 0/0	0/0	0 1 0 0 0 1	56 48 20	Steelers	0/0 0/0	10/10 10/10	12 12	2/14	9/10	
Steelers Opponents Oring  Boswell Bell Brown Smith-Schuster Bryant James	TI 0 1' 9 8 3 3	0 1 9 0 0 0	2 0 9 0 7 1 3 0 3 0	0/0 0/0 0/0 0/0 0/0 0/0	0/I 0/I 0/I 0/I 0/I	0 1 0 0 0 1 0 0	56 48 20 18	Steelers Opponents	0/0 0/0 1/1	10/10 10/10 2/2	12 12 5/	2/14	9/10 10/12	
Steelers Opponents Oring  Boswell Bell Brown Smith-Schuster Bryant James Nix	T1 0 1 9 8 3 3 2	0 1 9 0 0 0 0	2 0 9 0 7 1 3 0 3 0 1 0	0/0 0/0 0/0 0/0 0/0 0/0	0/0 0/0 0/0 0/0 0/0 0/0	0 1 0 0 0 1 0 0 0 0	56 48 20 18 12	Steelers Opponents	0/0 0/0 1/1	10/10 10/10 2/2	12 12 5/	2/14	9/10 10/12	
Steelers Opponents Oring  Boswell Bell Brown Smith-Schuster Bryant James Nix Grimble	TI 0 1' 9 8 3 3 2	0 1 9 0 0 0 0 1	2 0 9 0 7 1 3 0 3 0 1 0	0/0 0/0 0/0 0/0 0/0 0/0 0/0	0/0 0/0 0/0 0/0 0/0 0/0 0/0	0 1 0 0 0 1 0 0 0 0 0 0	56 48 20 18 12 6	Steelers Opponents	0/0 0/0 1/1	10/10 10/10 2/2	12 12 5/	2/14	9/10 10/12	
Steelers Opponents Oring Boswell Bell Brown Smith-Schuster Bryant James Nix Grimble Heyward-Bey	Ti 0 11 9 8 3 3 3 2	0 1 9 0 0 0 0 0	2 0 9 0 7 1 3 0 3 0 1 0 1 0 0 0	0/0 0/0 0/0 0/0 0/0 0/0 0/0 0/0	0/0 0/0 0/0 0/0 0/0 0/0 0/0 0/0	0 1 0 0 0 1 0 0 0 0 0 0	56 48 20 18 12 6	Steelers Opponents Boswell: ()(46G, 29G, 3 (22G, 24G, 41G, 49G, 2! (41G, 37N, 33G)(41G, 2 46G)(51G) (34G, 36G)(	0/0 0/0 1/1 7G, 43 5G)(34 28G, 50	10/10 10/10 2/2 G)(35B, 32 G, 38G) IG, 26G)(53	12 12 5/ (G)(31G, 8G) (30G	2/14 5 , 49G, 44I G, 37G, 38	9/10 10/12 N)(29G, 34 8G)(52G, 4	G, 20G 3G, 240
Steelers Opponents Oring  Boswell Bell Bell Brown Smith-Schuster Bryant James Nix Grimble Heyward-Bey Rogers	TI 0 11 9 8 3 3 2 1 1	0 1 9 0 0 0 0 1 0	2 0 9 0 7 1 3 0 3 0 1 0 1 0 0 0 1 0	0/0 0/0 0/0 0/0 0/0 0/0 0/0 0/0	0/0 0/0 0/0 0/0 0/0 0/0 0/0 0/0 0/0	0 1 0 0 0 1 0 0 0 0 0 0 0 0	56 48 20 18 12 6 6	Steelers Opponents Boswell: ()(46G, 29G, 3 (22G, 24G, 41G, 49G, 2! (41G, 37N, 33G)(41G, 2 46G)(51G) (34G, 36G)(	0/0 0/0 1/1 7G, 43 5G)(34 28G, 50	10/10 10/10 2/2 G)(35B, 32 G, 38G) IG, 26G)(53	12 12 5/ (G)(31G, 8G) (30G	2/14 5 , 49G, 44I G, 37G, 38	9/10 10/12 N)(29G, 34 8G)(52G, 4	G, 20G 3G, 240
Steelers Opponents Oring Boswell Bell Brown Smith-Schuster Bryant James Nix Grimble Heyward-Bey Rogers Chickillo	Ti 0 11 9 8 3 3 3 2	0 1 9 0 0 0 0 1 0 1 0	2 0 9 0 7 1 3 0 3 0 1 0 0 0 1 0 0 0	0/0 0/0 0/0 0/0 0/0 0/0 0/0 0/0 0/0	0/0 0/0 0/0 0/0 0/0 0/0 0/0 0/0 0/0 0/0	0 1 0 0 0 1 0 0 0 0 0 0 0 0 0 0	56 48 20 18 12 6 6 6	Steelers Opponents Boswell: ()(46G, 29G, 3 (22G, 24G, 41G, 49G, 2! (41G, 37N, 33G)(41G, 2 46G)(51G) (34G, 36G)(	0/0 0/0 1/1 7G, 43 5G)(34 28G, 50	10/10 10/10 2/2 G)(35B, 32 G, 38G) IG, 26G)(53	12 12 5/ (G)(31G, 8G) (30G	2/14 5 , 49G, 44I G, 37G, 38	9/10 10/12 N)(29G, 34 8G)(52G, 4	G, 20G 3G, 240
Steelers Opponents Oring Boswell Bell Bell Brown Smith-Schuster Bryant James Nix Grimble Heyward-Bey Rogers	TI 0 11 9 8 3 3 2 1 1	0 1 9 0 0 0 0 1 0	2 0 9 0 7 1 3 0 3 0 1 0 1 0 0 0 1 0	0/0 0/0 0/0 0/0 0/0 0/0 0/0 0/0 0/0	0/0 0/0 0/0 0/0 0/0 0/0 0/0 0/0 0/0 0/0	0 1 0 0 0 1 0 0 0 0 0 0 0 0 0 0	56 48 20 18 12 6 6	Steelers Opponents Boswell: ()(466, 296, 3 (226, 246, 416, 496, 2) (416, 37N, 336)(416, 2 466)(516) (346, 366)( TM: ()(466, 296, 376, 4 246, 416, 496, 250)(3 376, 386)(526, 436, 24	0/0 0/0 1/1 37G, 43 5G)(34 28G, 50 ) 43G)(3 4G, 38 4G, 46	10/10 10/10 2/2 G)(35B, 32 G, 38G) IG, 26G)(53 5B, 32G)(3 G)(41G, 37 G)(51G) (34	12 5/ (G)(31G, 8G) (30G 1G, 49G N, 33G)( 4G, 36G)	2/14 5 , 49G, 44I 6, 37G, 38 6, 44N)(29 (41G, 28G	9/10 10/12 N)(29G, 34 3G)(52G, 4 9G, 34G, 26 G, 50G, 260	G, 20G 3G, 240 3G)(240 3)(53G)
Steelers Opponents Oring Boswell Beil Brown Smith-Schuster Bryant James Nix Grimble Heyward-Bey Rogers Chickillo	TI 0 11 9 8 3 3 2 1 1 1	0 1 9 0 0 0 0 1 0 1 0	2 0 9 0 7 1 3 0 3 0 1 0 0 0 1 0 0 0	0/0 0/0 0/0 0/0 0/0 0/0 0/0 0/0 0/0	0// 0// 0// 0// 0// 0// 0// 0// 0// 0//	0 1 0 0 0 1 0 0 0 0 0 0 0 0 0 0 0 0	56 48 20 18 12 6 6 6	Steelers Opponents Boswell: ()(466, 296, 3 (226, 246, 416, 496, 2! (416, 37N, 336)(416, 2 466)(516) (346, 366)( TM: ()(466, 296, 376, 4 246, 416, 496, 256)(34, 376, 386)(526, 436, 24 OPP: (246)(426)(47N,	0/0 0/0 1/1 27G, 43 5G)(34 28G, 50 ) 43G)(3 44G, 38 44G, 46 24G, 3	10/10 10/10 2/2 G)(35B, 32 G, 38G) IG, 26G)(53 5B, 32G)(3 G)(41G, 37 G)(51G) (34 2G)(62N, 4	12 5/ (G)(31G, 8G) (30G 1G, 49G N, 33G)( 4G, 36G)	2/14 5 , 49G, 44I 6, 37G, 38 6, 44N)(29 (41G, 286 (0)(46G, 3	9/10 10/12 N)(29G, 34 3G)(52G, 4 9G, 34G, 20 3, 50G, 260 33G)()(480	G, 20G 3G, 240 3G)(240 3)(53G)
Steelers Opponents Opponen	TI 0 11 99 88 33 22 11 11 11	0 1 9 0 0 0 0 1 0 1	2 0 9 0 7 1 3 0 3 0 1 0 0 0 1 0 0 1 0 0	0/0 0/0 0/0 0/0 0/0 0/0 0/0 0/0 0/0 0/0	0/1 0/1 0/1 0/1 0/1 0/1 0/1 0/1 0/1 0/1	0 1 0 0 0 1 0 0 0 0 0 0 0 0 0 0 0 0 0 0	56 48 20 18 12 6 6 6 6	Steelers Opponents Boswell: ()(466, 296, 3 (226, 246, 416, 496, 2) (416, 37N, 336)(416, 2 466)(516) (346, 366)( TM: ()(466, 296, 376, 4 246, 416, 496, 250)(3 376, 386)(526, 436, 24	0/0 0/0 1/1 27G, 43 5G)(34 28G, 50 ) 43G)(3 44G, 38 44G, 46 24G, 3	10/10 10/10 2/2 G)(35B, 32 G, 38G) IG, 26G)(53 5B, 32G)(3 G)(41G, 37 G)(51G) (34 2G)(62N, 4	12 5/ (G)(31G, 8G) (30G 1G, 49G N, 33G)( 4G, 36G)	2/14 5 , 49G, 44I 6, 37G, 38 6, 44N)(29 (41G, 286 (0)(46G, 3	9/10 10/12 N)(29G, 34 3G)(52G, 4 9G, 34G, 20 3, 50G, 260 33G)()(480	OG)(240 G)(53G)
Steelers Opponents Oring Boswell Bell Brown Brown Brown Bryant James Nix Grimble Heyward-Bey Rogers Chickillo Ridley McDonald Hunter	Ti 0 1 1 1 1 1 1 1 1 1 1 1 1 1 1 1 1 1 1	0 1 9 0 0 0 0 1 0 1 0 0	2 0 9 0 7 1 3 0 1 0 0 0 1 0 0 1 0 0 1 0	0/0 0/0 0/0 0/0 0/0 0/0 0/0 0/0 0/0 0/0	0/1 0/1 0/1 0/1 0/1 0/1 0/1 0/1 0/1 0/1	0 1 0 0 0 1 0 0 0 0 0 0 0 0 0 0 0 0 0 0	56 48 20 18 12 6 6 6 6 6 6	Steelers Opponents Boswell: ()(466, 296, 3 (226, 246, 416, 496, 2! (416, 37N, 336)(416, 2 466)(516) (346, 366)( TM: ()(466, 296, 376, 4 246, 416, 496, 256)(34, 376, 386)(526, 436, 24 OPP: (246)(426)(47N,	0/0 0/0 1/1 27G, 43 5G)(34 28G, 50 ) 43G)(3 44G, 38 44G, 46 24G, 3	10/10 10/10 2/2 G)(35B, 32 G, 38G) IG, 26G)(53 5B, 32G)(3 G)(41G, 37 G)(51G) (34 2G)(62N, 4	12 5/ (G)(31G, 8G) (30G 1G, 49G N, 33G)( 4G, 36G)	2/14 5 , 49G, 44I 6, 37G, 38 6, 44N)(29 (41G, 286 (0)(46G, 3	9/10 10/12 N)(29G, 34 3G)(52G, 4 9G, 34G, 20 3, 50G, 260 33G)()(480	G, 20G 3G, 240 3G)(240 3)(53G)
Steelers Opponents Opponents Oring Boswell Bell Brown Smith-Schuster Bryant James Nix Grimble Heyward-Bey Rogers Chickillo Ridley McDonald Hutter Steelers	TI 0 1 1 1 1 1 1 4 4 4 4 1 1 1 1 4 4 1	0 1 9 0 0 0 0 1 0 1 0 0 1 0 0 3 12	2 0 9 0 7 1 3 0 1 0 0 0 1 0 0 1 0 0 1 0 0 1 0 0 1 0 29 2	0/0 0/0 0/0 0/0 0/0 0/0 0/0 0/0 0/0 0/0	0/1 0/1 0/1 0/1 0/1 0/1 0/1 0/1 0/1 0/1	0 1 0 0 0 1 0 0 0 0 0 0 0 0 0 0 0 0 0 0	56 48 20 18 12 6 6 6 6 6 6 6 6 6	Steelers Opponents Boswell: ()(466, 296, 3 (226, 246, 416, 496, 2! (416, 37N, 336)(416, 2 466)(516) (346, 366)( TM: ()(466, 296, 376, 4 246, 416, 496, 256)(34, 376, 386)(526, 436, 24 OPP: (246)(426)(47N,	0/0 0/0 1/1 27G, 43 5G)(34 28G, 50 ) 43G)(3 44G, 38 44G, 46 24G, 3	10/10 10/10 2/2 G)(35B, 32 G, 38G) IG, 26G)(53 5B, 32G)(3 G)(41G, 37 G)(51G) (34 2G)(62N, 4	12 5/ (G)(31G, 8G) (30G 1G, 49G N, 33G)( 4G, 36G)	2/14 5 , 49G, 44I 6, 37G, 38 6, 44N)(29 (41G, 286 (0)(46G, 3	9/10 10/12 N)(29G, 34 3G)(52G, 4 9G, 34G, 20 3, 50G, 260 33G)()(480	G, 20G 3G, 24G 3G)(24G 3G)(53G)
Steelers Opponents Opponents Opponents Boswell Bell Brown Smith-Schuster Bryant James Nix Grimble Heyward-Bey Rogers Chickillo Ridley McDonald Hunter Steelers	Ti 0 0 11 9 8 8 3 3 2 1 1 1 1 1 1 1 1 1 1 1 1 1 1 1 1 1	0 1 9 0 0 0 0 1 0 1 0 0 1 0 0 0 1 0 0 0 1 0 0 0 1 0 0 0 1 0	2 0 9 0 7 1 3 0 1 0 0 0 1 0 0 1 0 0 1 0 1 0 29 2 20 2	0/0 0/0 0/0 0/0 0/0 0/0 0/0 0/0 0/0 0/0	0/1 0/1 0/1 0/1 0/1 0/1 0/1 0/1 0/1 0/1	0 1 0 0 0 1 0 0 0 0 0 0 0 0 0 0 0 0 0 0	56 48 20 18 12 6 6 6 6 6 6	Steelers Opponents Boswell: ()(466, 296, 3 (226, 246, 416, 496, 2! (416, 37N, 336)(416, 2 466)(516) (346, 366)( TM: ()(466, 296, 376, 4 246, 416, 496, 256)(34, 376, 386)(526, 436, 24 OPP: (246)(426)(47N,	0/0 0/0 1/1 27G, 43 5G)(34 28G, 50 ) 43G)(3 44G, 38 44G, 46 24G, 3	10/10 10/10 2/2 G)(35B, 32 G, 38G) IG, 26G)(53 5B, 32G)(3 G)(41G, 37 G)(51G) (34 2G)(62N, 4	12 5/ (G)(31G, 8G) (30G 1G, 49G N, 33G)( 4G, 36G)	2/14 5 , 49G, 44I 6, 37G, 38 6, 44N)(29 (41G, 286 (0)(46G, 3	9/10 10/12 N)(29G, 34 3G)(52G, 4 9G, 34G, 20 3, 50G, 260 33G)()(480	G, 20G 3G, 24G 3G)(24G 3G)(53G)
Steelers Opponents Opponents Opponents Oping Boswell Bell Brown Bryant James Nix Grimble Rogers Chickillo Ridley McDonald Hunter Steelers Opponents Pt. Conversions: St	Ti 0 11 9 8 3 3 2 1 1 1 1 1 1 1 4 3 3 9 8 3 3 2 1 1 1 1 1 1 1 1 1 1 1 1 1 1 1 1 1	0 1 9 0 0 0 0 1 0 1 0 0 1 0 0 3 12 5 14	2 0 9 0 7 1 3 0 3 0 1 0 0 0 1 0 0 1 0 0 1 0 0 1 0 0 1 0 29 2 20 2	0/0 0/0 0/0 0/0 0/0 0/0 0/0 0/0 0/0 0/0	0/1 0/1 0/1 0/1 0/1 0/1 0/1 0/1 0/1 0/1	0 1 0 0 0 0 1 0 0 0 0 0 0 0 0 0 0 0 0 0	56 48 20 18 12 6 6 6 6 6 6 6 6 6 6 6 6 6 308	Steelers Opponents Boswell: ()(466, 296, 3 (226, 246, 416, 496, 2! (416, 37N, 336)(416, 2 466)(516) (346, 366)( TM: ()(466, 296, 376, 4 246, 416, 496, 256)(34, 376, 386)(526, 436, 24 OPP: (246)(426)(47N,	0/0 0/0 1/1 27G, 43 5G)(34 28G, 50 ) 43G)(3 44G, 38 44G, 46 24G, 3	10/10 10/10 2/2 G)(35B, 32 G, 38G) IG, 26G)(53 5B, 32G)(3 G)(41G, 37 G)(51G) (34 2G)(62N, 4	12 5/ (G)(31G, 8G) (30G 1G, 49G N, 33G)( 4G, 36G)	2/14 5 , 49G, 44I 6, 37G, 38 6, 44N)(29 (41G, 286 (0)(46G, 3	9/10 10/12 N)(29G, 34 3G)(52G, 4 9G, 34G, 20 3, 50G, 260 33G)()(480	G, 20G) 3G, 24G 3G)(24G 3G)(53G)
Steelers Opponents Oring Boswell Bell Brown Smith-Schuster Bryant James Nix Grimble Heyward-Bey Rogers Chickillo Ridley McDonald Hunter Steelers Steelers	Ti 0 11 9 8 3 3 2 1 1 1 1 1 1 4 3 eelers 2, William	0 1 9 0 0 0 0 1 0 1 0 0 1 0 0 3 12 5 14 4, Opps 8.0, V	2 0 9 0 7 1 3 0 3 0 1 0 0 0 0 1 0 0 1 0 29 2 20 2 20 2	0/0 0/0 0/0 0/0 0/0 0/0 0/0 0/0 0/0 0/0	0/0 0/0 0/0 0/0 0/0 0/0 0/0 0/0 0/0 0/0	0 1 0 0 0 0 0 0 0 0 0 0 0 0 0 0 0 0 0 0	56 48 20 18 12 6 6 6 6 6 6 6 6 6 6 6 6 8 406 308	Steelers Opponents Boswell: ()(466, 296, 3 (226, 246, 416, 496, 2! (416, 37N, 336)(416, 2 466)(516) (346, 366)( TM: ()(466, 296, 376, 4 246, 416, 496, 256)(34, 376, 386)(526, 436, 24 OPP: (246)(426)(47N,	0/0 0/0 1/1 27G, 43 5G)(34 28G, 50 ) 43G)(3 44G, 38 44G, 46 24G, 3	10/10 10/10 2/2 G)(35B, 32 G, 38G) IG, 26G)(53 5B, 32G)(3 G)(41G, 37 G)(51G) (34 2G)(62N, 4	12 5/ (G)(31G, 8G) (30G 1G, 49G N, 33G)( 4G, 36G)	2/14 5 , 49G, 44I 6, 37G, 38 6, 44N)(29 (41G, 286 (0)(46G, 3	9/10 10/12 N)(29G, 34 3G)(52G, 4 9G, 34G, 20 3, 50G, 260 33G)()(480	G, 20G 3G, 240 3G)(240 3)(53G)

TEELEDO	204	0 /11		4.4			-	١			
TEELERS	201	6 (W	on :	11,	L	ost	<u></u> 5	)			
nedule Date	W-L	Score	0	ppor	neni	t				Attendar	ice
9/12	W	38-16		t Wa	shir	• ngto	n			79,124	
9/18	W	24-16		incin					6	79,124 55,072	
9/25	L	34-3		t Phi			ia		6	9,596	
10/2	W	43-14		ansa		ity			6	1,278	
10/9	W	31-13		.Y. J					6	6,385	
10/16 10/23	L	30-15 27-16		t Mia						55,351	
11/6	L	21-14		ew E t Bal						6,009	
11/13	L	35-30		allas		uie			,	71,286	
11/20	W	24-9		t Cle		and			6	57,431	
11/24	W	28-7		t Ind			is			6,583	
12/4	W	24-14	N	.Y. G	ian	ts			6	55,825	
12/11	W	27-20	a	t Buf	falc	)				9,657	
12/18	W	24-20		t Cin						2,096	
12/25	W	31-27		altim					6	6,276	
1/1	W	27-24	C	level	anc	1			;	55,921	
ım Statistics										_	
T . IF: . D						Pitt	sbu	rgh		Oppon	ent
Total First Down	ıs					336 97				313 95	
Rushing Passing						97 210				95 184	
Penalty						210 29				34	
3rd Down: Made	Att					29 83/:	202			88/214	
3rd Down Pct.	., ,					41.1				41.1%	
4th Down: Made	/Att					9/1				11/21	
4th Down Pct.						56.3	3%			52.4%	
Possession Avo						30:2				29:38	
Total Net Yards						596				5482	
Avg. Per Game						372				342.6	
Total Plays						102	6			997	
Avg. Per Play Net Yards Rush						5.8	^			5.5	
Net Yards Rush Avg. Per Game	ing					176 110				1600 100.0	
Total Rushes						409	.0			269	
Net Yards Pass	inα					420	2			3882	
Avg. Per Game	9					262				242.6	
Sacked/Yards L	ost					21/				38/259	
Gross Yards						437				4141	
Attempts/Comp	letion:	S				596		1		590/38	1
Completion Pct						63.9	9%			64.6%	
Had Intercepted						15				13	
Punts/Average						69/		)		70/43.	4
Net Punting Avo	J.					40.2				38.8	^
Penalties/Yards						113		68		109/92	U
Fumbles/Ball Lo	ost					16/: 47	3			21/10 36	
Touchdowns Rushing						4/ 13				36 15	
Rusning Passing						33				20	
Returns						33 1				1	
ore by Period			)1	02	-	12	^	4	OT	Pt	
Steelers				Q2 94		<b>)3</b>	Q	<b>4</b> 45	6	30	
Opponents				94 83		4		45 05	3	32	
ceind		U	-	50	- /	7	- 11	-	J	32	
MILE	Δ+	Cmp	Vde	Cm	n%	TD	Int	Long	Sack	/I net	Ratin
Roethlisberger		9 328	3819					72t	17/1		95.4
Jones	86		558		6%	4	2	51	4/34		86.3
Bell	1	0	0	0.0	%	0	0	0	0/0		39.6
Steelers	59	6 381	4377	63.	9%	33		72t	21/1	75	93.9
Opponents		0 381	4141	64.	6%	20		95t	38/2		87.3
oring											
		TD				P/		FG		2Pt	Pts
Boswell		0	0	0	0		/36		/25	0	99
Brown		12 9	7	12	0	0/		0/		0	72
Bell D. Williams			4	2	0	0/		0/		1	56 36
D. Williams Heyward-Bey		6	1	2	0	0/		0/		0	18
Rogers		3	0	3	0	0/		0/		0	18
James		3	0	3	0	0/		0/		0	18
Coates		2	0	2	0	0/		0/		0	12
Grimble		2	0	2	0	0/		0/		0	12
Hamilton		2	0	2	0	0/		0/		0	12
Bullock		0	0	0	0	1/		3/		0	10
Wheaton		1	0	1	0	0/		0/		1	8
		1	0	1	0	0/		0/		0	6
Green											
Green Roethlisberger		1	1	0	0	0/		0/		0	6
Green Roethlisberger Ayers Hargraye		1	1 0	0 1 0	0	0/ 0/	0	0/ 0/ 0/	0	0 0	6 6

Sacks: Harrison 5.0, Dupree 4.5, Tuitt 4.0, Shazier 3.5, Moats 3.5, Heyward 3.0, Timmons 2.5, Chickillo 2.5, Hargrave 2.0, V. Williams 2.0, Davis 1.5, Gay 1.0, Mathews 1.0, McCullers 1.0, J.Jones 1.0 Steelers: 38.0, Opponents: 21.0

	No.	Yds	Avg	Long	TD
Bell	261	1268	4.9	44	7
D. Williams	98	343	3.5	17	4
Heyward-Bey	1	60	60.0	60t	1
Toussaint	14	58	4.1	16	0
Roethlisberger	16	14	0.9	14	1
Coates	4	14	3.5	15	0
Brown	3	9	3.0	13	0
Richardson	2	7	3.5	6	0
Rogers	1	6	6.0	6	0
Berry	1	-3	-3.0	-3	0
L. Jones	6	-4	-0.7	0	0
Ayers	2	-12	-6.0	0	0
Steelers	409	1760	4.3	60t	13
Opponents	369	1600	4.3	67	15

Brown	106	1284	12.1	51	12
Bell	75	616	8.2	32	2
Rogers	48	594	12.4	39	3
James	39	338	8.7	24	3
Coates	21	435	20.7	72t	2
Green	18	304	16.9	37	1
D. Williams	18	118	6.6	20	2
Hamilton	17	234	13.8	39	2
Grimble	11	118	10.7	20t	2
Johnson	7	80	11.4	26	0
Heyward-Bey	6	114	19.0	46	2
Ayers	6	53	8.8	15	1
Wheaton	4	51	12.8	30t	1
Toussaint	3	33	11.0	15	0
Nix	2	5	2.5	3	0
Steelers	381	4377	11.5	72t	33
Opponents	381	4141	10.9	95t	20

No. Yds

Avg

Long

### Interceptions

	No.	Yds	Avg	Long	TD	
Burns	3	13	4.3	9	0	
Shazier	3	0	0.0	0	0	
Timmons	2	74	37.0	58	0	
Mitchell	1	26	26.0	26	0	
J. Jones	1	20	20.0	20	0	
Gay	1	0	0.0	0	0	
Davis	1	0	0.0	0	0	
Harrison	1	0	0.0	0	0	
Steelers	13	133	10.2	58	0	
Opponents	15	220	14.7	67	0	
and a						

		No.	Yds	Avg	Net	TB	In	Lg	В
Berry	/	68	3100	45.6	40.2	3	25	64	1
Stee	lers	68	3100	45.6	40.2	3	25	64	1
Орро	onents	70	3039	43.4	38.8	7	23	58	0

### **Punt Returns**

	ĸet	FU	ras	Avg	Long	עו
Brown	15	15	140	9.3	33	0
Rogers	7	4	45	6.4	15	0
Steelers	22	19	185	8.4	33	0
Opponents	28	17	269	9.6	39	0

### **Kickoff Returns**

	110.	ius	719	Long	10
Toussaint	13	278	21.4	33	0
Coates	6	150	25.0	44	0
Hamilton	5	83	16.6	20	0
J. Gilbert	3	69	23.0	32	0
Brown	1	23	23.0	23	0
Steelers	28	603	21.5	44	0
Opponents	29	717	24.7	72	0

# Field Goals

	1-19	20-29	30-39	40-49	50+
Boswell	0/0	2/2	8/9	11/12	0/2
Bullock	0/0	0/0	2/2	1/1	0/0
Steelers	0/0	2/2	10/11	12/13	0/2
Opponents	0/0	8/9	10/10	7/9	1/3
ocwoll: (46C)(40C)(2)	SR ANCIA	(47C)()(42N	22C 46C 4/	IC 54NI)()	

(39G,55N,25G)(32G,33G,22G)()()(37G,39G) (45G,49G,49G,40G,49G,30G)(36G)() TM: (466)(496)(368,406))(1(476)) (42N)326,466,446,54N)(1(396,55N)256) (326,336,226))(1(463,346,386)(376,396) (456,496,496,406,496,306)(366)) 0 0 PP: (316,406,346)(256,336,216)(296,336,316)(246,346)(376,356,466)(37

Hargrave

Steelers

Opponents

D. Johnson

0 0 0/0 0/0 0 6

47 13 33 1

36 15 20 1

37/37 24/28

29/32 26/31

0 0 0 0 0/0 0/0

2-Pt. Conversions: Steelers 3/9, Opponents: 2/4

399

327

OTEEL EDG	- 00	CE /144	40 1 40	
SIEELERS	- 201	L5 (Won	10, Lost 6)	
		(	,, _,	
Schedule				
Date	W-L	Score	Opponent	Attendance
9/10	L	28-21	at New England	66,829
9/20	W	43-18	San Francisco	66,472
9/27	W	12-6	at St. Louis	52,433
10/1	L	23-20/OT	Baltimore	66,929
10/12	W	24-20	at San Diego	67,658
10/18	W	25-13	Arizona	63,846
10/25	L	23-13	at Kansas City	76,365
11/1	L	16-10	Cincinnati	64,750
11/8	W	38-35	Oakland	65,520
11/15	W	30-9	Cleveland	64,402
11/29	L	39-30	at Seattle	69,055
12/6	W	45-10	Indianapolis	58,701
12/13	W	33-20	at Cincinnati	65,564
12/20	W	34-27	Denver	67,234
12/27	L	20-17	at Baltimore	71,261
1/3	W	28-12	at Cleveland	66,693
<b>Team Statistics</b>				
			Pittsburgh	Opponent
Total First Do	owns		331	327
Rushing			91	71
Passing			207	231
Penalty			33	25
3rd Down: Ma			75/193	90/225
3rd Down Pc			38.9%	40.0%
4th Down: Ma			4/12	7/24
4th Down Pc			33.3%	29.2%
Possession A			29:24	30:36
Total Net Yar			6327	5809
Avg. Per Gan	ne		395.4	363.1
Total Plays			1011	1055
Avg. Per Play			6.3	5.5
Net Yards Ru			1724	1459
Avg. Per Gan			107.8	91.2
Total Rushes			388	382
Net Yards Pa Avg. Per Gan			4603 287.7	4350 271.9
Sacked/Yard			33/219	48/311
Gross Yards	S LOST		4822	46/311
Attempts/Co			590/391	625/402
Completion F		ns	66.3%	64.3%
Had Intercep			21	04.3% 17
Punts/Averag			59/42.6	70/43.8
Net Punting			39,42.0	38.8
Penalties/Ya	rde		94/868	121/1149
Fumbles/Bal			16/7	27/13
Touchdowns			45	35
Rushing			16	5
Passing			26	29
Returns			3	0
			•	•
Score by Period				

	Q1	Q2	Q3	Q4	OT.	Pts
Steelers	63	134	81	145	0	423
Opponents	64	92	37	123	3	319

	Att	Cmp	Yds	Cmp%	TD	Int	Long	Sack/Lost	Rating
Roethlisberger	469	319	3938	68.0%&	21	16	69t	20/141	94.1
Jones	55	32	513	58.2%	3	4	88t	2/17	77.3
Vick	66	40	371	60.6%	2	1	72t	10/53	79.8
A. Brown	0	0	0	0.0%	0	0	0	1/8	0.0
Steelers	590	391	4822	66.3%	26	21	88t	33/219	91.2
Opponents	625	402	4661	64.3%	29	17	80t	48/311	90.9
&Team Record									

	עו	ĸu	Pa	κι	PAI	ru	ZPt	PIS
Boswell	0	0	0	0	26/27	0	0	113
A. Brown	11	0	10	1	0/0	2	2	70
Williams	11	11	0	0	0/0	1	1	68
Bryant	7	1	6	0	0/0	0	0	42
Wheaton	5	0	5	0	0/0	1	1	32
Scobee	0	0	0	0	6/10	0	0	24
Bell	3	3	0	0	0/0	0	0	18
Miller	2	0	2	0	0/0	1	1	14
Heyward-Bey	2	0	2	0	0/0	0	0	12
James	1	0	1	0	0/0	1	1	8
Johnson	1	1	0	0	0/0	1	1	8
Blake	1	0	0	1	0/0	0	0	6
Gay	1	0	0	1	0/0	0	0	6
Toussaint	0	0	0	0	0/0	1	1	2
Steelers	45	16	26	3	35/42	8	8	423
Opponents	35	6	29	0	26/31	1	1	319

2-Pt. Conversions: Steelers 8/11, Opponents: 1, 29 0 20/31 1 1 319
2-Pt. Conversions: Steelers 8/11, Opponents: 1, 319
Sacks: Heyward 7.0, Tuitt 6.5, Harrison 5.0, Timmons 5.0, Moats 4.0, Allen 4.0, Dupree 4.0, Shazier 3.5, J. Jones 2.0, Blake 1.0, Boykin 1.0, McLendon 1.0, Spence 1.0, Gay 1.0, Williams 0.5, McCullers 0.5

Steelers: 47.0, Opponents: 33.0

	No.	Yds	Avg	Long	TD	
Williams	200	907	4.5	55	11	
Bell	113	556	4.9	42	3	
Vick	20	99	5.0	24	0	
Toussaint	18	42	2.3	7	0	
Bryant	5	37	7.4	13	1	
Roethlisberger	15	29	1.9	13	0	
A. Brown	3	28	9.3	16	0	
Todman	4	22	5.5	11	0	
Johnson	4	7	1.8	6	1	
Miller	1	2	2.0	2	0	
Jac. Jones	5	-5	-1.0	0	0	
Steelers	388	1724	4.4	55	16	
Opponents	382	1459	3.8	44	6	

### Receiving

	No.	Yds	Avg	Long	TD
A. Brown	136&	1834&	13.5	59	10
Miller	60	535	8.9	27	2
Bryant	50	765	15.3	88t	6
Wheaton	44	749	17.0	72t	5
Williams	40	367	9.2	34	0
Bell	24	136	5.7	20	0
Heyward-Bey	21	314	15.0	66	2
James	8	56	7.0	20	1
Johnson	2	16	8.0	11	0
Nix	2	16	8.0	10	0
Spaeth	2	10	5.0	6	0
Murphy	1	16	16.0	16	0
Coates	1	11	11.0	11	0
Toussaint	0	0	0.0	0	0
Villanueva	0	0	0.0	0	0
Todman	0	0	0.0	0	0
Roethlisberger	0	-3	0.0	-3	0
Steelers	391	4822	12.3	88t	26
Opponents	402	4661	11.6	80t	29
&Team Record					

	No.	Yds	Avg	Long	TD
Mitchell	3	16	5.3	9	0
Blake	2	112	56.0&	70t	1
Cockrell	2	62	31.0	37	0
Gay	2	30	15.0	23t	1
Golden	1	27	27.0	27	0
W. Allen	1	20	20.0	20	0
Harrison	1	6	6.0	6	0
J. Jones	1	5	5.0	5	0
Tuitt	1	3	3.0	3	0
Boykin	1	1	1.0	1	0
Timmons	1	0	0.0	0	0
Shazier	1	0	0.0	0	0
Steelers	17	282	16.6	70t	2
Opponents	21	241	11.5	54	0
&Team Record					

	No.	Yds	Avg	Net	TB	In	Lg	В
Berry	59	2511	42.6	39.1	2	28	79	0
Steelers	59	2511	42.6	39.1	2	28	79	0
Opponents	70	3066	43.8	38.8	6	23	67	0

	Ret	FC	Yds	Avg	Long	TD
Brown	22	13	212	9.6	71t	1
Jac. Jones	6	4	19	3.2	14	0
Steelers	28	17	231	8.3	71t	1
Opponents	19	21	165	8.7	25	0

### **Kickoff Returns**

	140.	ius	Avy	Luiig	טו
Archer	14	354	25.3	38	0
Jac. Jones	9	220	24.4	36	0
Wheaton	5	105	21.0	28	0
Todman	1	22	22.0	22	0
Steelers	29	701	24.2	38	0
Opponents	54	1200	22.2	60	0

		1-19	20-29	30-39	40-49	50+	
	Boswell	1/1	9/9	8/8	9/12	2/2	
	Scobee	0/0	2/2	1/1	3/7	0/0	
	Steelers	1/1	11/11	9/9	12/19	2/2	
	Opponents	0/0	7/7	7/7	9/11	3/6	
^	TARREST ACRES	40 040111	[010 410]	[450 000	4011 4411		

Scobee: [44N, 46N, 446, 246] [] [216, 416] [456, 366, 49N, 41N] Boswell: [476] [476, 486, 516, 286] [246, 366] [326] [346, 386, 41N, 186] [246, 346, 256] [446, 256, 226] [296, 516, 47N, 426] [426, 476, 456, 316] [246, 416] [346] [48N, 396, 216]

[306, 226, 276, 540] [476, [496, 276] [406, 426, 526] [60N, 406, 546] [47N, 316, 396] [306, 226, 276, 540] [446, 456, 42N, 446] [] [236] [] [356] [54N, 466, 276] [] [376, 506] [296, 396, 336, 296]

STEELERS :	<u> 201</u>	4 (N	on 1	1, L	ost	5)			
chedule		•		,		- /			
Date	W-L	Score		ponen					ndance
9/7	W	30-27		eveland				64,59	
9/11	L	26-6		Baltim				71,18	
9/21	W	37-19		Carolin				73,9	
9/28	L	27-24		ımpa B				62,9	
10/5	W	17-9		Jackso		•		66,19	
10/12	W	31-10		Clevel	ana			67,43	
10/20	W	30-23		ouston	-1:-			56,37 62,47	
10/26	W	51-34		dianap					
11/2 11/9	L	43-23 20-13		Itimore N.Y. Je				63,91 78,10	
11/17	W	27-24		Tenne:				69,14	
11/30	L	35-52		ew Orle				61,9	
12/7	W	42-21		Cincin				65,5	
12/14	W	27-20		Atlanta				71,10	
12/21	w	20-12		insas C				60,8	
12/28	W	27-17		ncinnat				64,69	
am Statistics	•	2, 1,	0.		••			01,0	
T . 15' . 10					Pittsl	ourg	h		ponent
Total First Down	ıs				379&			314	1
Rushing					98			88	,
Passing					243			193	5
Penalty	/^+				38	10		33	/100
3rd Down: Made 3rd Down Pct.	MIL				93/20			37.	/189 6%
4th Down: Made	/Δ++				44./9 5/10	0		10/	
4th Down Pct.	, nu				50.09	ć		71.	
Possession Avg					32:24			27:	
Total Net Yards					6577			56	
Avg. Per Game					411.1	_		353	
Total Plays					1068			94	
Avg. Per Play					6.2			6.0	
Net Yards Rushi	na				1752			160	
Avg. Per Game	,				109.5			100	
Total Rushes					423			368	3
Net Yards Passi	ng				4825			404	
Avg. Per Game					301.6	&		253	3.1
Sacked/Yards L	ost				33/17			33,	/194
Gross Yards					4997			424	
Attempts/Comp	letion	s			612/4	111		543	3/350
Completion Pct.					67.29	6		64.	5%
Had Intercepted					10			11	
Punts/Average					62/43	3.0			45.3
Net Punting Avg					38.2			39.	
Penalties/Yards					103/8				/835
Fumbles/Ball Lo	st				16/11			20/	10
Touchdowns					49			40 9	
Rushing Passing					10 33			30	
Returns					33 6			30 1	
&Team Record					J			-	
core by Period		0.5			12	04		T	Pts
Ottobless		<b>Q1</b> 65	<b>Q2</b>		2	Q4 152			Pts 426&
Steelers			10		8	99	0		
Opponents &Team Record		77	104	+ ŏ	U	99	U		368
assing									
usonig	Att		Yds	Cmp9		Int	Long	Sack/L	ost Ratin
Roethlisberger	608	& 4088	49528	3 67.19	32	<u>3</u> 9	94t	33/172	103.3
Golden	1	1	25	100.0		0	25	0/0	118.8
A. Brown	2	2	20	100.0	% 1	0	17	0/0	147.9
Wing	1	0	0	0.0%	0	1	0	0/0	0.0
Steelers	612		4997	67.2%			94t	33/172	103.2
Opponents	543	350	4243	64.5%	30	11	81t	33/194	98.3
&Team Record									
coring									
&Team Record			lu Pa		PAT		FG	2Pt	Pts
Suisham		0 0			45/4	5	29/3	2 0	132
A. Brown		14 0		1	0/0		0/0	1	86
Bell		11 8	3	0	0/0		0/0	0	66
Bryant		8 0	8	0	0/0		0/0	0	48
Miller		3 0		0	0/0		0/0	1	20
Gay		3 0			0/0		0/0	0	18
Moore		2 0			0/0		0/0	1	14
Blount		2 2			0/0		0/0	0	12
Wheaton		2 0			0/0		0/0	0	12
Spaeth		1 0			0/0		0/0	1	8
McCain		1 0			0/0		0/0	0	6
Palmer		1 0			0/0		0/0	0	6
Golden		1 0			0/0		0/0	0	6
Steelers			0 33		45/4		29/3		436
Opponents		40 9		1	38/38		30/3		368
		ate A N	Jones	2.0. Ti	mmoi	ns 2	.0, Mc	Lendon	1.0, Spence
acks: Heyward 7. .0, Tuitt 1.0, Keise	J, IVIU	TL	- 0 5	,					

Rushing								
			o. Yd:		j Lo	ng		TD
Bell			90 136		81			8
Blount		6			50			2
Archer Roethlisberger		10		4.0 0.8	15 8			0
Wheaton		4	19	4.8	12			0
Harris		9	16	1.8	4			0
A. Brown		4	13	3.3	9			0
Bryant		3	12	4.0	9			0
Johnson		2	0	0.0	0			0
Wing		1	0	0.0	0			0
Gradkowski		2	-2	-1.0				0
Steelers			23 175		81			10
Opponents		3	58 160	05 4.4	41			9
Receiving								
		No.		Avg	Lon	ıg		TD
A. Brown		129			63t			13&
Bell		83	854	10.3	48			3
Miller		66	761	11.5	49			3
Wheaton		53	644	12.2	47t 94t			2
Bryant Moore		26 14	549 198	21.1	94t 29			8 2
J. Brown		12	94	7.8	18			0
Archer		7	23	3.3	15			0
Johnson		6	41	6.8	18			0
Blount		6	36	6.0	13			0
Spaeth		3	46	15.3	33t			1
Heyward-Bey		3	33	11.0	17			0
Blake		1	25	25.0	25			1
Palmer		1	1	1.0	1t			0
Pouncey		1	0	0.0	0			0
Roethlisberger		0	-6	0.0	-6			0
Steelers		411			94t			33
Opponents		350	4243	12.1	81t			30
&Team Record								
Interceptions								
		No.	Yds	Avg	Long			TD
Gay		3	113	37.7	52t			3&
McCain		3	56	18.7	31			1
C. Allen		2	27	13.5	27			0
Worilds		1	30	30.0	30			0
Keisel		1	16	16.0	16			0
Blake Steelers		1	0 242	0.0 22.0	0 52t			0 4
Opponents		10	29	2.9	13			0
&Team Record		10	23	2.7	13			U
Punting	No.	Yds	A	Net	тв і	n	1 -	В
Wing	NO.	2668	Avg 43.7			n 20	<b>Lg</b> 74	0
Steelers	62	2668		38.2		20	74	1
Opponents		3078	45.3			20		0
			40.0					
	68	30/0			3 .		69	
	80		EC V4				69	TD
Punt Returns	08	Ret	FC Yd	ls Avg	Lo		69	<b>TD</b>
Punt Returns  A. Brown	08	Ret 30	16 31	ls Avg 9 10.6	<b>Lo</b> 71		69	1
Punt Returns  A. Brown Archer	80	Ret	16 31 0 2	ls Avg 9 10.6 2.0	Lo 71 2		69	1
A. Brown Archer Williams	68	<b>Ret</b> 30	16 31	9 10.6 2.0 0.0	<b>Lo</b> 71	t	69	1
A. Brown Archer Williams Steelers	68	Ret 30 1 1 32	16 31 0 2 0 0 16 32	9 10.6 2.0 0.0 1 10.0	Lo 71 2 0 71	t	69	1 0 0
A. Brown Archer Williams Steelers Opponents	68	<b>Ret</b> 30 1	16 31 0 2 0 0	9 10.6 2.0 0.0 1 10.0	Lo 71 2	t	69	1 0 0
A. Brown Archer Williams Steelers Opponents	68	Ret 30 1 1 32 27	16 31 0 2 0 0 16 32 18 22	9 10.6 2.0 0.0 1 10.0 1 8.2	Lo 71 2 0 71 33	t	69	1 0 0 1
A. Brown Archer Williams Steelers Opponents Kickoff Returns	68	Ret 30 1 1 32 27	16 31 0 2 0 0 16 32 18 22	9 10.6 2.0 0.0 1 10.0 1 8.2	Lo 71 2 0 71 33	t	69	1 0 0 1 0
A. Brown Archer Williams Steelers Opponents Kickoff Returns Wheaton	68	Ret 30 1 1 32 27	16 31 0 2 0 0 16 32 18 22	9 10.6 2.0 0.0 1 10.0 1 8.2 <b>Avg</b> 24.7	Lo 71 2 0 71 33	t	69	1 0 0 1
A. Brown Archer Williams Steelers Opponents Kickoff Returns	68	Ret 30 1 1 32 27 No. 20 9	16 31 0 2 0 0 16 32 18 22 <b>Yds</b> 494 161	9 10.6 2.0 0.0 1 10.0 1 8.2 <b>Avg</b> 24.7 17.9	Lo 71 2 0 71 33 Lon 41 23	t	69	1 0 0 1 0 <b>TD</b> 0
A. Brown Archer Williams Steelers Opponents Kickoff Returns Wheaton Archer Blount	68	Ret 30 1 1 32 27 No. 20	16 31 0 2 0 0 16 32 18 22 <b>Yds</b> 494	9 10.6 2.0 0.0 1 10.0 1 8.2 Avg 24.7 17.9 20.6	Lo 71 2 0 71 33	t	69	1 0 0 1 0 <b>TD</b>
A. Brown Archer Williams Steelers Opponents Kickoff Returns Wheaton Archer	68	Ret 30 1 1 32 27 No. 20 9 5	16 31 0 2 0 0 16 32 18 22 <b>Yds</b> 494 161 103	9 10.6 2.0 0.0 1 10.0 1 8.2 <b>Avg</b> 24.7 17.9	Lo 71 2 0 71 33 Lon 41 23 29	t	69	1 0 0 1 0 <b>TD</b> 0
A. Brown Archer Williams Steelers Opponents Kickoff Returns Wheaton Archer Blount A. Brown	68	Ret 30 1 1 32 27 No. 20 9 5 1	16 31 0 2 0 0 16 32 18 22 <b>Yds</b> 494 161 103 0	s Avg 9 10.6 2.0 0.0 1 10.0 1 8.2 Avg 24.7 17.9 20.6 0.0	Lo 71 2 0 71 33 Lon 41 23 29	t t	69	1 0 0 1 0 TD 0 0
A. Brown Archer Williams Steelers Opponents Gickoff Returns Wheaton Archer Blount A. Brown Steelers Opponents	68	Ret 30 1 1 32 27 No. 20 9 5 1 35	16 31 0 2 0 0 16 32 18 22 <b>Yds</b> 494 161 103 0 758	S   Avg   9   10.6   2.0   0.0   1   10.0   1   8.2     Avg   24.7   17.9   20.6   0.0   21.7	Lo 71 2 0 71 33 Lon 41 23 29 0 41	t t	69	1 0 0 1 0 1 0
A. Brown Archer Williams Steelers Opponents Gickoff Returns Wheaton Archer Blount A. Brown Steelers Opponents		Ret 30 1 1 32 27 No. 20 9 5 1 35 54	16 31 0 2 0 0 16 32 18 22 Yds 494 161 103 0 758 1249	S	Lon 71 23 29 0 41 108	t t	69	1 0 0 1 0 1 0
A. Brown Archer Williams Steelers Opponents Gickoff Returns Wheaton Archer Blount A. Brown Steelers Opponents	1-19 0/0	Ret 30 1 1 32 27 No. 20 9 5 1 35 54	16 31 0 2 0 0 16 32 18 22 Yds 494 161 103 0 758 1249	S   Avg   9   10.6   2.0   0.0   1   10.0   1   8.2     Avg   24.7   17.9   20.6   0.0   21.7	Lo 71 2 0 71 33 Lon 41 23 29 0 41	t t	69	1 0 0 1 0 1 0 0 0 0 0 0 0 0
A. Brown Archer Williams Steelers Opponents Kickoff Returns Wheaton Archer Blount A. Brown Steelers Opponents Field Goals	1-19	Ret 30 1 1 32 27 No. 20 9 5 1 35 54 20-	16 31 0 2 0 0 1 16 32 18 22 Yds 494 161 103 0 758 1249	18 Avg 9 10.6 2.0 0.0 1 1 10.0 1 8.2 Avg 24.7 17.9 20.6 0.0 21.7 23.1 30-39 66/6 66/6	Lon 711 22 0 711 333   Lon 41 23 29 0 41 108 40-49	t t	69	1 0 0 1 0 TD 0 0 0 0 0 1 1 50+
A. Brown Archer Williams Steelers Opponents Kickoff Returns Wheaton Archer Blount A. Brown Steelers Opponents Steelers Opponents Steelers Opponents Field Goals Suisham Steelers Opponents	1-19 0/0 0/0 0/0	Ret 30 1 1 32 27 No. 20 9 5 1 35 54 20-12/12/12/	16 31 0 2 0 0 1 16 32 18 22 Yds 494 161 103 0 758 1249	10.6 2.0 0.0 1 10.0 1 8.2 Avg 24.7 17.9 20.0 21.7 23.1 30-39 6/6 6/6	Lon 711 2 0 711 33   Lon 41 23 29 0 41 108   40-49 10/10 10/10 6/7	t t		1 0 0 1 0 1 0 0 0 0 0 0 0 1 1 50+ 1/3
A. Brown Archer Williams Steelers Opponents Kickoff Returns Wheaton Archer Blount A. Brown Steelers Opponents Steelers Opponents Steelers Opponents Field Goals Suisham Steelers Opponents	1-19 0/0 0/0 0/0	Ret 30 1 1 32 27 No. 20 9 5 1 35 54 20-12/12/12/	16 31 0 2 0 0 1 16 32 18 22 Yds 494 161 103 0 758 1249	10.6 2.0 0.0 1 10.0 1 8.2 Avg 24.7 17.9 20.0 21.7 23.1 30-39 6/6 6/6	Lon 711 2 0 711 333   Lon 41 23 29 0 41 108   40-49 10/10 10/10 6/7	t t		1 0 0 1 0 TD 0 0 0 0 0 0 1 1 50+ 1/3 1/3
A. Brown Archer Williams Steelers Opponents Kickoff Returns Wheaton Archer Blount A. Brown Steelers Opponents Steelers Opponents Steelers Opponents Field Goals Suisham Steelers Opponents	1-19 0/0 0/0 0/0	Ret 30 1 1 32 27 No. 20 9 5 1 35 54 20-12/12/12/	16 31 0 2 0 0 1 16 32 18 22 Yds 494 161 103 0 758 1249	10.6 2.0 0.0 1 10.0 1 8.2 Avg 24.7 17.9 20.0 21.7 23.1 30-39 6/6 6/6	Lon 711 2 0 711 333   Lon 41 23 29 0 41 108   40-49 10/10 10/10 6/7	t t		1 0 0 1 0 TD 0 0 0 0 0 0 1 1 50+ 1/3 1/3
A. Brown Archer Williams Steelers Opponents Kickoff Returns Wheaton Archer Blount A. Brown Steelers Opponents Field Goals Suisham Steelers Opponents	1-19 0/0 0/0 0/0 0/0 0/25G 2,23N, 2	Ret 30 1 1 32 27 No. 20 9 5 1 35 54 20-12/, 436)(4,76)(49,	16 31 0 2 0 0 1 16 32 18 22 Yds 494 161 103 0 758 1249 29 13 12 26,246,4 5,236) (6) (236)	Avg 24.7 20.6 2.0 0.0 1 10.0 1 8.2 Avg 24.7 17.9 20.6 0.0 21.7 23.1 30-39 6/6 6/6 11/11 55G) (25G);	Lon 711 2 0 711 333   Lon 41 23 29 0 41 108   40-49 10/10 10/10 6/7	t t		1 0 0 1 0 TD 0 0 0 0 0 0 1 1 50+ 1/3 1/3
A. Brown Archer Williams Steelers Opponents Kickoff Returns Wheaton Archer Blount A. Brown Steelers Opponents Field Goals Suisham Steelers Opponents Steelers Opponents Steelers Opponents Steelers Opponents G66,346,41 (446,306,406),476,727	1-19 0/0 0/0 0/0 0/0 0/25G 2,23N, 2	Ret 30 1 1 32 27 No. 20 9 5 1 35 54 20-12/, 436)(4,76)(49,	16 31 0 2 0 0 1 16 32 18 22 Yds 494 161 103 0 758 1249 29 13 12 26,246,4 5,236) (6) (236)	Avg 24.7 20.6 2.0 0.0 1 10.0 1 8.2 Avg 24.7 17.9 20.6 0.0 21.7 23.1 30-39 6/6 6/6 11/11 55G) (25G);	Lon 711 2 0 711 333   Lon 41 23 29 0 41 108   40-49 10/10 10/10 6/7	t t		1 0 0 1 0 TD 0 0 0 0 0 0 1 1 50+ 1/3 1/3
A. Brown Archer Williams Steelers Opponents Kickoff Returns Wheaton Archer Blount A. Brown Steelers Opponents Field Goals Suisham Steelers Opponents Steelers Opponents Steelers Opponents Steelers Opponents G66,346,41 (446,306,406),476,727	1-19 0/0 0/0 0/0 0/0 0/25G 2,23N, 2	Ret 30 1 1 32 27 No. 20 9 5 1 35 54 20-12/, 436)(4,76)(49,	16 31 0 2 0 0 1 16 32 18 22 Yds 494 161 103 0 758 1249 29 13 12 26,246,4 5,236) (6) (236)	Avg 24.7 20.6 2.0 0.0 1 10.0 1 8.2 Avg 24.7 17.9 20.6 0.0 21.7 23.1 30-39 6/6 6/6 11/11 55G) (25G);	Lon 711 2 0 711 333   Lon 41 23 29 0 41 108   40-49 10/10 10/10 6/7	t t		1 0 0 1 0 TD 0 0 0 0 0 0 1 1 50+ 1/3 1/3
A. Brown Archer Williams Steelers Opponents Kickoff Returns Wheaton Archer Blount A. Brown Steelers Opponents Field Goals Suisham Steelers Opponents	1-19 0/0 0/0 0/0 0/0 0/25G 2,23N, 2	Ret 30 1 1 32 27 No. 20 9 5 1 35 54 20-12/, 436)(4,76)(49,	16 31 0 2 0 0 1 16 32 18 22 Yds 494 161 103 0 758 1249 29 13 12 26,246,4 5,236) (6) (236)	Avg 24.7 20.6 2.0 0.0 1 10.0 1 8.2 Avg 24.7 17.9 20.6 0.0 21.7 23.1 30-39 6/6 6/6 11/11 55G) (25G);	Lon 711 2 0 711 333   Lon 41 23 29 0 41 108   40-49 10/10 10/10 6/7	t t		1 0 0 1 0 TD 0 0 0 0 0 0 1 1 50+ 1/3 1/3
A. Brown Archer Williams Steelers Opponents Kickoff Returns Wheaton Archer Blount A. Brown Steelers Opponents Steelers Opponents Steelers Opponents Field Goals Suisham Steelers Opponents	1-19 0/0 0/0 0/0 0/0 6)(25G 2,23N, 2	Ret 30 1 1 32 27 No. 20 9 5 1 35 54 20-12/, 436)(4,76)(49,	16 31 0 2 0 0 1 16 32 18 22 Yds 494 161 103 0 758 1249 29 13 12 26,246,4 5,236) (6) (236)	Avg 24.7 20.6 2.0 0.0 1 10.0 1 8.2 Avg 24.7 17.9 20.6 0.0 21.7 23.1 30-39 6/6 6/6 11/11 55G) (25G);	Lon 711 2 0 711 333   Lon 41 23 29 0 41 108   40-49 10/10 10/10 6/7	t t		1 0 0 1 0 TD 0 0 0 0 0 0 1 1 50+ 1/3 1/3
A. Brown Archer Williams Steelers Opponents Kickoff Returns Wheaton Archer Blount A. Brown Steelers Opponents Field Goals Suisham Steelers Opponents	1-19 0/0 0/0 0/0 0/0 6)(25G 2,23N, 2	Ret 30 1 1 32 27 No. 20 9 5 1 35 54 20-12/, 436)(4,76)(49,	16 31 0 2 0 0 1 16 32 18 22 Yds 494 161 103 0 758 1249 29 13 12 26,246,4 5,236) (6) (236)	Avg 24.7 20.6 2.0 0.0 1 10.0 1 8.2 Avg 24.7 17.9 20.6 0.0 21.7 23.1 30-39 6/6 6/6 11/11 55G) (25G);	Lon 711 2 0 711 333   Lon 41 23 29 0 41 108   40-49 10/10 10/10 6/7	t t		1 0 0 1 0 TD 0 0 0 0 0 0 1 1 50+ 1/3 1/3
A. Brown Archer Williams Steelers Opponents Kickoff Returns Wheaton Archer Blount A. Brown Steelers Opponents Field Goals Suisham Steelers Opponents	1-19 0/0 0/0 0/0 0/0 6)(25G 2,23N, 2	Ret 30 1 1 32 27 No. 20 9 5 1 35 54 20-12/, 436)(4,76)(49,	16 31 0 2 0 0 1 16 32 18 22 Yds 494 161 103 0 758 1249 29 13 12 26,246,4 5,236) (6) (236)	Avg 24.7 20.6 2.0 0.0 1 10.0 1 8.2 Avg 24.7 17.9 20.6 0.0 21.7 23.1 30-39 6/6 6/6 11/11 55G) (25G);	Lon 711 2 0 711 333   Lon 41 23 29 0 41 108   40-49 10/10 10/10 6/7	t t		1 0 0 1 0 TD 0 0 0 0 0 0 1 1 50+ 1/3 1/3

TEELERS 2	012 (N	VII	U, LI	ωι 0	1				D-II			No.	Yds	Avg	Long		TD
edule									Bell			244 49	860 197	3.5 4.0	43 30		8
	N-L Score		)ppone	nt		Attor	ndance		Dwyer Jones			48	184	3.8	14		0
9/8 L			ennes			61,58		-	Roethlisberger			27	99	3.8	19		1
/16 L			t Cinci			64,58			Sanders			1	25	25.0	25		0
/22 I			hicago			61,57			Stephens-Howling			6	19	3.2	5		0
/29 L			t Minn			83,51			Redman			10	12	1.2	8		0
0/13 \	V 19-6		t N.Y.			76,95			Brown			7	4	0.6	10		0
	V 19-16		Baltimo			62,29			Cotchery			1	-5	-5.0	-5		0
0/27 L	21-18	a	t Oakla	and		52,95	50		Suisham			1	-12	-12.0			0
1/3 L	55-31	a	t New	Englan	d	68,75	56		Steelers			394	1383	3.5	43		9
1/10 \		Е	Buffalo			60,40	)6		Opponents			433	1849	4.3	93t		18
	N 37-27		)etroit			57,90			Receiving								
1/24 \			t Cleve			71,51						No.	Yds	Avq	Long		TD
1/28 L			t Baltir	nore		71,00			Brown			110	1499	13.6	56		8
2/8 L			/liami			52,48			Sanders			67	740	11.0	55t		6
2/15 \			Cincinn			45,87			Miller			58	593	10.2	31		1
2/22			t Greer			77,99			Cotchery			46	602	13.1	36		10
·	V 20-7	(	Clevela	10		56,36	) I		Bell			45	399	8.9	43		0
n Statistics									Jones			9	63	7.0	15		0
					burgh		onen	t	Dwyer			8	64	8.0	23		0
otal First Downs				312		303			Johnson			8	41	5.1	9		1
ushing				81		106			Paulson			6	102	17.0	34		0
assing				207		174			Wheaton			6	64	10.7	21		0
enalty				24	16	23	220		Johnson			4	70	17.5	32		0
rd Down: Made/	AſĬ			82/2			230		Redman			4	14	3.5	7		0
rd Down Pct.	۸++			38.09 9/15	ľo –	39.			Moye			2	20	10.0	19		1
th Down: Made/	MIL			60.09	v	9/2			Stephens-Howling			2	11	5.5	7		0
th Down Pct. ossession Avg.				30:53		45. 29:			Spaeth			1	11	11.0	11t		1
otal Net Yards				5400		540			Palmer			1	8	8.0	8		0
vg. Per Game				337.5		337			Roethlisberger			0	5	0.0	5		0
otal Plays				1023		103			Gilbert Steelers			0	0	0.0	0		0
vg. Per Play				5.3		5.2	,,					377 329	4306 3751	11.4 11.4	56 81t		28 21
let Yards Rushin	n			1383		184	19		Opponents			329	3/31	11.4	011		21
vg. Per Game	9			86.4		115			Interceptions								
otal Rushes				394		433					No.				Long		TD
let Yards Passin	a			4017		355			Clark		2	50	25		37		0
vg. Per Game	,			251.		222			Allen		2	43	21		40t		1
acked/Yards Lo	st			43/2			198		Polamalu		2	36	18		19t		1
Fross Yards				4306		375			Timmons		2	26 27	13		23 27		0
ttempts/Comple	etions			586/			/329		Allen		1	21	27		21t		1
completion Pct.				64.39		57.			Gay Steelers		10	203			40t		3
lad Intercepted				14		10					14	170			57		1
unts/Average				76/4	1.1	79/	43.0		Opponents		14	170	12	. 1	37		1
let Punting Avg.				35.2		35.	8		Punting								
enalties/Yards				80/6	77	92/	798				No.	Yds	Avg	Net	TB In	Lg	
umbles/Ball Los	t			16/1	0	21/	10		McBriar		40	1652	41.3	3	3 13	70	
ouchdowns				41		41			Mesko		34	1445	42.5	2	2 3	65	
tushing				9		18			Roethlisberger		1	28 3125	28.0 35.7	5		28 70	
assing				28		21			Steelers Opponents		75 79	3397	35.8	8	5 17 8 22	61	
leturns				4		2					/ >	3371	33.0	0	0 22	01	
e by Period									Punt Returns								
	Q	1 (	Q2	Q3	Q4	OT	Pts				Ret		Yds	Avg	Long		TD
teelers	7		37	106	108	0	379		Brown		32 32		409 409	12.8	67t		1
pponents	8-	1 '	108	57	121	0	370		Steelers					12.8	67t 43		1
ing									Opponents		35	16	313	8.9	43		0
	Att Cmp	Yds	Cmp9	6 TD	Int Lond	Sack/Los	st	Rating	Kickoff Returns								
oethlisberger	584 375				14 67	42/282		92.0				No.	Yds	Avg	Long		TD
lcBriar	1 1	30	100.0	% 0	0 30	0/0		118.8	Jones			23	510	22.2	42		0
rown	1 1	15	100.0	% 0	0 15	1/7		118.8	Sanders			10	268	26.8	46		0
teelers	586 377	4306			14 67	43/289		92.3	Dwyer			4	90	22.5	27		0
pponents			57.8%		10 81t	34/198		92.7	Wheaton			2	37	18.5	25		0
ing									Stephens-Howling			1	25	25.0	25		0
····A	TD	Ru	Pa R	t PA	r FG	2Pt	t	Pts	Brown			1	16	16.0	16		0
uisham	0	0	0 0			/32 0		129	Heyward			1	11	11.0	11		0
otchery	10	0	10 0		0/			60	Palmer			1	5	5.0	5		0
rown	9	0	8 1	0/0	0/			54	Steelers			43	962	22.4	46		0
ell	8	8	0 0		0/			48	Opponents			55	1225	22.3	73		0
anders	6	0	6 0		0/			38	Field Goals								
olamalu	1	0	0 1	0/0	0/	•		6		1-19		0-29	30-3		40-49		50+
oethlisberger	1	1	0 0	-, -	0/			6	Suisham	0/0		/9	13/1		8/8		0/0
liller	1	0	1 0		0/			6	Steelers	0/0		/9	13/1		8/8		0/0
paeth	i	0	1 0		0/			6	Opponents	1/1		/8	10/1		8/10		1/2
ay	1	0	0 1		0/			6	Suisham: (21G,35G)(4 (42G,47G,42G)(48G,2	45G,45G	)(33G	(20G,	34G,34G	)(29G,2	28G,52G,5	4N)	
llen	i	0	0 1		0/			6	(42G,47G,42G)(48G,2	7G)(30G	(35G	,31G,23	3G)	110)			
ohnson	1	0	1 0		0/			6	(226)()(466,416,426	)(496)(3	326)(2	4N,4UU	i,53N) (4	116)			
loye	i	0	1 0		0/			6	Opponents:(26G)(38G	)(326,4	36)()	(226,31	56,4/6,4 C)	₩UG)(48	48G,4)(4	oG)	
teelers	41	9	28 4			/32 1		379	(51N,50G,23G)(22G,3 (28G,32G)(45G,23G)(	51G 390	(200,4 (500	.21G) (	41G 56N	L43G)/	39N.51G)		
pponents	41	18	21 2			/31 1		370	(200,020)(400,200)(	010,070	,,,,,,,,,,	,=10)(	. 10,001	.,+00)(	J11,010)		
ks: Worilds 8.0,							3.0. Hr		Ì								
					,		, . 10	,	I .								
ds 2.0, Polamal	u 2.0, Gav 1																

TEELERS	ZUI.	Z (11)	UII C	J, LU	ט טו					Dwyer		No. 156	<b>Yds</b> 623	Avg 4.0	Long 34		<b>TD</b> 2
nedule										Redman		110	410	3.7	28		2
	W-L	Score		Oppon	ent		Atte	ndance	2	Mendenhall		51	182	3.7	20		0
		31-19		at Den			76,8			Rainey		26	102	3.9	19		2
9/16	W :	27-10		N.Y. Je			64,5			Roethlisberger		26	92	3.5	14		0
	L :	34-31		at Oak	land		62,3			Batch		25	49	2.0	10		1
10/7	W	16-14		Philade	elphia		64,7	37		Leftwich		1	31	31.0	31t		1
		26-23		at Teni		9	69,1			Brown		7	24	3.4	13		0
		24-17		at Cinc			63,4			Wallace		5	7	1.4	13		0
		27-12		Washir			62,3			Johnson		2	7	3.5	5		0
		24-20		at N.Y.		S	80,9			Gilreath		1	7	7.0	7		0
		16-13/C	Л	Kansas			57,6			Sanders		1	4	4.0	4		0
,		13-10 20-14		Baltim at Clev			63,4			Suisham		1	-1	-1.0	-1		0
		23-20		at Balt			69,60 71,4			Steelers		412	1537	3.7	34 64t		8
		34-24		San Di			61,3			Opponents		391	1450	3.7	b4t		9
		27-24/C	)T	at Dall			95,59			Receiving							
		13-10		Cincin			63,2					No.	Yds	Avg	Long		TD
		24-10		Clevela			51,8			Miller		71	816	11.5	43		8
am Statistics				Oleven	unu		01,01			Brown		56	787	11.9	60t		5
am statistics					Pittsb	urah	Opr	ponent		Wallace		54	836	13.1	82t		8
Total First Down	ne				307	urgn	273			Sanders		14	626	14.2	37		1
Rushing	115				80		78	)		Redman		19	244	12.8	55		0
Passing					202		169	)		Dwyer		18	106	5.9	15		0
Penalty					25		26			Cotchery		17	205	12.1	24		0
3rd Down: Made	e/Δtt				94/22	4		206		Johnson Rainey		15 14	137 60	9.1 4.3	26 14		0
3rd Down Pct.	_,,,,,,,,				42.0%		35.4			Mendenhall		9	62	6.9	15		1
4th Down: Made	e/Att				6/13		8/1			Paulson		9 7	51	7.3	9		0
4th Down Pct.	_,,,,,,,,				46.2%		72.			Paulson Batch		4	32	7.8	15		0
Possession Avg	α.				32:07		27:			Burress		<del>1</del> 3	42	14.0	18		1
Total Net Yards					5324		441			Pope		3	9	3.0	7		2
Avg. Per Game					332.8		275			Starks		)	0	0.0	0		0
Total Plays					1023		951			Colon		)	0	0.0	0		0
Avg. Per Play					5.2		4.6			Gilreath		)	0	0.0	0		0
Net Yards Rush	ina				1537		145			Steelers		354	4012	11.3	82t		27
Avg. Per Game					96.1		90.			Opponents		299	3159	10.6	71t		19
Total Rushes					412		391						0107	10.0	/11		17
Net Yards Pass	ing				3787		296			Interceptions		N-	V-1-	A	Lana		TD
Avg. Per Game					236.7		185			Timmons		<b>No.</b> 3	Yds 80	Avg 26.7	Long 53t		<b>TD</b>
Sacked/Yards L					37/22	5	37/			Clark		3 2	26	13.0	26		0
Gross Yards					4012		315			Allen		2	6	3.0	6		0
Attempts/Comp	pletion:	s			574/3	54		3/299		Woodley		1	11	11.0	11		0
Completion Pct	t.				61.7%		57.:	2%		Taylor		1	3	3.0	3		0
Had Intercepted	d				14		10			Polamalu		1	1	1.0	1		0
Punts/Average					79/43	.0	88/	45.2		Steelers		10	127	12.7	53t		1
Net Punting Avo	g.				37.2		40.0	0				14	168	12.7	43		2
Penalties/Yards	s				92/93	В	100	)/882		Opponents		14	100	12.0	43		2
Fumbles/Ball Lo					33/16		19/			Punting							
Touchdowns					36		33				No.	Yds	Avg		TB In	Lg	
Rushing					8		9			Butler	77	337			6 26	79	
Passing					27		19			Roethlisberger	1	26	26.0		0 1	26	
Returns					1		5			Steelers	78	340			6 27	79	
core by Period										Opponents	88	397	9 45.2	40.0	8 35	64	
oro by roriou		Q	1 (	Q2	Q3	Q4	OT	Pts		Punt Returns							
Steelers		57		114	71	91	3	336			Re	t FC	Yds	Avg	Long		TD
Opponents		60		103	78	70	3	314		Brown	27	8	183	6.8	29		0
		-						• • • •		Sanders	9	9	93	10.3	63		0
assing		+ C	Vda	Cmn®	TD I-	t I cnc	Sack/Los	+	Rating	Rainey	3	0	16	5.3	13		0
Roethlisberger				63.3%		82t	30/182		97.0	Gilreath	2	2	8	4.0	5		0
Batch	70			64.3%		43	3/12		97.0 64.9	Steelers	41	19		7.3	63		0
Leftwich	53			47.2%		37	3/12		54.9	Opponents	30	20	306	10.2	63t		1
Brown	2	0	0	0.0%		0	0/0		0.0	Kickoff Returns							
Sanders	0	0	0	0.0%	0 0	0	1/7		0.0		N	lo.	Yds	Avg	Long		TD
Steelers			4012		27 14	-	37/225		88.1	Rainey			1035	26.5	68		0
			3159		19 10		37/196		79.0	Sanders	1		27	27.0	27		0
Opponents	52	J 299	3139	פו	19 11	///	3//190		19.0	Paulson	1		16	16.0	16		0
coring				_						Johnson	1		8	8.0	8		0
			lu Pa		PAT	FG	2Pt		Pts	Pope	1		0	0.0	0		0
Suisham		0 0	_		34/34	28/			118	Steelers	4		1086	25.3	68		0
Miller		8 0	-		0/0	0/0	1		50	Opponents			1103	24.0	51		0
Wallace		8 0	8	0	0/0	0/0	0		18	Field Goals					-		
Brown		5 0	-		0/0	0/0	0		30		I-19	20-29	0 20	)-39	40-49		50+
Redman		2 2			0/0	0/0	0		12		)/0	7/8	9 <b>3</b> (		12/12		1/3
Dwyer		2 2			0/0	0/0	0		12		)/U )/0	7/8	8/		12/12		
Rainey		2 2			0/0	0/0	0		12		)/U )/0	8/8	6/		10/11		1/3
Pope		2 0			0/0	0/0	0		12		,, U : 45C)(22	0) (2)	1G 24C 3	4C)(30C	280 520 5	AN)	4/6
Timmons		1 0			0/0	0/0	0			(42G.47G.42G)(48G.27G)	(30G)(33	G 310	30,340,3 3.23G)	40)(296,	200,020,0	+14)	
Mendenhall		1 0			0/0	0/0	0		5	Suisham: (21G,35G)(45G (42G,47G,42G)(48G,27G) (22G)()(46G,41G,42G)(49	9G)(32G)	(24N.	40G,53N	) (41G)			
Sanders		1 0			0/0	0/0	0			Opponents: (26G)(38G)(	32G,43G	() (22	G,38G.4	7G,40G)(4	18G)(48G.4	5G)	
Burress		1 0			0/0	0/0	0		5	(51N,50G,23G)(22G,33N,	,46G)(26	G,41N	,39G)			-,	
		1 1	_		0/0	0/0	0			(28G,32G)(45G,23G)(51G	G,39Ġ)(50	)G,210	G) (41G,5	6N,43G)(	(39N,51G)		
Leftwich		1 1	0		0/0	0/0	0		5								
Batch			1	0	0/0	0/0	0	- (	5								
Batch Johnson		1 0															
Batch Johnson Steelers		36 8	27	7 1	34/34	28/	31 1	3	336								
Batch Johnson		36 8 33 9	27 19	7 1 9 5	34/34 30/31	28/	31 1 33 1	3	336 314								

2-Pt. Conversions: Steelers 1-2, Opponents: 1-2

STEELERS	201	.1 (W	on	12. l	ost 4				Rushing		No.	. Yds	s Avq	Long		TD
		``		,		<u>'</u>			Mendenhall		228			68		9
Schedule		_	_						Redman		110			27		3
Date	W-L	Score		pponent			Attenda	nce	Moore		22	157		21		0
9/11 9/18	W	35-7 24-0		t Baltimo eattle	ore		71,434 63,663		Dwyer		16	123		76		0
9/18	W	23-20		eattie t Indiana	nolic		66,309		Roethlisberger Wallace		31 5	70 57	2.3	11 4 21		0
10/2	ı,	17-10		t Housto			71,585		Brown		7	41	5.9	10		0
10/9	w	38-17		ennesse			63,875		Clay		10	41	4.1	10t		1
10/16	W	17-13		acksonvi			62,934		Miller		1	6	6.0	6		0
10/23	W	32-20		t Arizona			62,475		Cotchery		1	3	3.0	3		0
10/30	W	25-17		ew Engla			64,424		Batch		3	-2	-0.7	0		0
11/6	L	23-20		altimore			64,851		Steelers		434	1 190	3 4.4	76		13
11/13	W	14-17		t Cincinn			63,262		Opponents		399	159	7 4.0	42t		7
11/27	W	13-9		t Kansas			72,173		Receiving							
12/4	W	35-7		incinnati			63,697		<u> </u>		No.	Yds	Avg	Long		TD
12/8 12/19	W	14-3 20-3		leveland t San Fra			60,754 69,732		Wallace		72	1193	16.6	95t		8
12/19	W	27-0		t. Louis	incisco		60,081		Brown		69	1108	16.1	79t		2
1/1	W	13-9		t Clevela	nd		68,266		Miller		51	631	12.4	39		2
<b>Team Statistics</b>	•••	10 )	u	Oicveia	iiiu		00,200		Ward		46	381	8.3	31		2
realli Statistics					Pittsb	urah	Oppon	ont	Sanders		22	288	13.1	32		2
Total First De	owne				341	urgn	264	EIIL	Mendenhall Redman		18 18	154 78	8.6 4.3	35 12		0
Rushing	OWIIS				96		82		Cotchery		16	237	14.8	36		2
Passing					221		156		Johnson		12	91	7.6	25		1
Penalty					24		26		Moore		11	104	9.5	24		1
3rd Down: M	ade/Att				90/19	6	86/221		Saunders		4	29	7.3	14		1
3rd Down Pc					45.9%		38.9%		Mundy		1	33	33.0	33		0
4th Down: M					3/8		8/13		Dwyer		1	6	6.0	6		0
4th Down Pc					37.5%		61.5%		Steelers		341	4333	12.7	95t		21
Possession /					32:33		27:27		Opponents		289	2981	10.3	73t		15
Total Net Ya					5957		4348		Interceptions							
Avg. Per Gan	ne				372.3		271.8				No.	Yds	Avg	Long		TD
Total Plays					1015		964 4.5		Polamalu		2	33	16.5	33		0
Avg. Per Play Net Yards Ru					5.9 1903		1597		Taylor		2	29	14.5	29		0
Avg. Per Gan					118.9		99.8		Gay		2	12	6.0	12		0
Total Rushes	:				434		399		Clark		1	10	10.0	10		0
Net Yards Pa					4054		2751		Lewis		1	9	9.0	9		0
Avg. Per Gan					253.4		171.9		Mundy		1	5	5.0 1.0	5 1		0
Sacked/Yard	ls Lost				42/27	9	35/230		Woodley Timmons		1	0	0.0	0		0
Gross Yards					4333		2981		Steelers		11	99	9.0	33		0
Attempts/Co	mpletio	ns			539/3	41	530/28	9	Opponents		15	201	13.4	31		0
Completion F					63.3%		54.5%				10	201	10.4	01		U
Had Intercep					15	_	11		Punting	No.	Yds	Avq	Net	TB In	Lg	В
Punts/Avera					60/44	./	87/43.	b	Kapinos	34	1530	45.0		1 10		0
Net Punting A Penalties/Ya					38.6 101/8	F.4	38.9 96/777		Sepulveda	25	1153	46.		5 8	66	1
Fumbles/Bal					16/13	34	13/4		Steelers	60	2683	44.7		6 18	66	1
Touchdowns					36		23		Opponents	87	3789	43.6		3 30		0
Rushing					13		7		<b>Punt Returns</b>							
Passing					21		15		T unt Hotalilo		Ret	FC	Yds A	vg Lon	q	TD
Returns					2		1		Brown		30	26&		0.8 60t	•	1
Score by Period									Sanders		3	0		.3 10		0
Coord by Foriou		(	01	Q2	Q3	Q4	OT Pt	s	Steelers		33	26&		0.5 60t		1
Steelers		6	9	121	63	72	0 32		Opponents		29	13	245 8	.4 20		0
Opponents		4	13	71	56	57	0 22	7	&Team Record							
Passing									Kickoff Returns							
	Α	tt Cmp	Yds	Cmp%	TD I	nt Lone	Sack/Lost	Rating			No.	Yds	Avg	Long		TD
Roethlisberg				7 63.2%		4 95t	40/269	90.1	Brown		27	737	27.3	52		0
Batch	2	4 15	208	62.5%	0 1	46	2/10	72.9	Saunders		5	93	18.6	25		0
Sepulveda	1	1	33	100.09	600	33	0/0	118.8	Cotchery		1	19	19.0	19		0
Sanders	1	1	15	100.09			0/0	118.8	Moore		1	10	10.0	10		0
Steelers		39 341		3 63.3%		5 95t	42/279	89.7	Redman		1 25	18	18.0	18		0
Opponents	5	30 289	2981	1 54.5%	15 1	1 73t	35/230	71.7	Steelers		35 43	877 1018	25.1 23.7	52 45		0
Scoring									Opponents		43	1018	23./	40		U
				Pa Rt	PAT	FG	2Pt	Pts	Field Goals	4 40		••	00.00	40.40		F0.
		0 (			36/36	23/		105	Outel	1-19	20-2		30-39	40-49		50+
Suisham		9 9			0/0	0/0		54	Suisham	2/2	8/8		6/8	6/11		1/2
Mendenhall		8 (			0/0	0/0		48	Steelers	2/2	8/8		6/8	6/11		1/2
Mendenhall Wallace		3 (			0/0	0/0		18	Opponents Suisham: ()(20G 41N	1/1	8/8 1 44G 38	8G) (301	2/4 3 26G)(19)	10/12 G)(21G 468	N)(/10	1/2
Mendenhall Wallace Brown		3 3			0/0	0/0		18	Suisham: ()(20G,41N (33G,21G,23G,44N) ( (50N)()(51G,48N)(21	7(466,361 36G.30G)	*,446,38 (39G)(2	1G,49G	),200)(191 )	3)(216,46	1)(416,	,420,396)
Mendenhall Wallace Brown Redman					0/0	0/0	0	12	(50N)()(51G.48N)(21	G 49G)(4	SN 196	200)				
Mendenhall Wallace Brown Redman Cotchery		2 (									014, 1 20,	290)				
Mendenhall Wallace Brown Redman Cotchery Miller		2 (	) 2	2 0	0/0	0/0		12	Opponent: (29G,30G)	()(21G,25	G)(25G	29G) )(29G) (	46G,45G)	)		
Mendenhall Wallace Brown Redman Cotchery Miller Sanders		2 (	) 2	2 0	0/0 0/0	0/0	0	12	Opponent: (29G,30G) (46G,42N)(18G,40N,4	()(21G,25 43G,51G)(	G)(25G) 43G) (4	)(29G) ( 1G,49G,	46G,45G) (40G)	0		
Mendenhall Wallace Brown Redman Cotchery Miller Sanders Ward		2 (2 (2 (2 (2 (2 (2 (2 (2 (2 (2 (2 (2 (2	) 2	2 0 2 0 2 0	0/0 0/0 0/0	0/0 0/0 0/0	0	12 12	Opponent: (29G,30G) (46G,42N)(18G,40N,4 (33B)(20G)(22G,38G)	()(21G,25 43G,51G)(	G)(25G) 43G) (4	)(29G) ( 1G,49G,	46G,45G) (40G)	0		
Mendenhall Wallace Brown Redman Cotchery Miller Sanders Ward Clay		2 (2 2 (2 2 (1 1 1	) 2 ) 2 ) 2	2 0 2 0 2 0	0/0 0/0 0/0 0/0	0/0 0/0 0/0 0/0	0 0 0	12 12 6	Opponent: (29G,30G) (46G,42N)(18G,40N,4	()(21G,25 43G,51G)(	G)(25G) 43G) (4	)(29G) ( 1G,49G,	46G,45G) (40G)	0		
Mendenhall Wallace Brown Redman Cotchery Miller Sanders Ward Clay Johnson		2 (2 2 (2 2 (1 1 1	) 2 ) 2 ) 2   0	2 0 2 0 2 0 0 0 1 0	0/0 0/0 0/0 0/0 0/0 0/0	0/0 0/0 0/0 0/0 0/0	0 0 0 0	12 12 6 6	Opponent: (29G,30G) (46G,42N)(18G,40N,4	()(21G,25 43G,51G)(	G)(25G) 43G) (4	)(29G) ( 1G,49G,	46G,45G) (40G)	0		
Mendenhall Wallace Brown Redman Cotchery Miller Sanders Ward Clay		2 (2 2 (2 2 (1 1 1	) 2 ) 2 ) 2   0   1	2 0 2 0 2 0 0 0 1 0	0/0 0/0 0/0 0/0	0/0 0/0 0/0 0/0	0 0 0 0	12 12 6	Opponent: (29G,30G) (46G,42N)(18G,40N,4	()(21G,25 43G,51G)(	G)(25G) 43G) (4	)(29G) ( 1G,49G,	46G,45G) (40G)	0		

2-Pt. Conversions: Steelers 0-0, Opponents: 1-2

Steelers 36 13 21 2 36/36 23/31 0 325 Opponents 23 7 15 1 21/21 22/27 1 227 Sacks: Harrison 9.0, Woodley 9.0, Keisel 3.0, Worlids 3.0, Farrior 2.0, Timmons 2.0, Foote 1.5, Hood 1.5, Clark 1.0, Heyward 1.0, McLendon 1.0, Polamalu 1.0 Steelers: 35.0, Opponents: 42.0 2-Pt. Conversions: Steelers 0.0 C 1 0 1 0

chedule Date 9/12 9/19 9/26 10/3 10/17 10/24 10/31	W-L W	Score									
9/12 9/19 9/26 10/3 10/17 10/24	W			Орро	nne	nt				Δtton	dance
9/26 10/3 10/17 10/24	\\/	15-9/		Atlar						63,60	
10/3 10/17 10/24		19-11		at Te					- (	69,14	3
10/17 10/24	W	38-13		at Ta			lay			61,03	
10/24	L W	17-14 28-10		Balti						64,72 65,16	
	W	23-22		at M						69,86	7
	L	20-10		at Ne	ew	Orle				70,01	
11/8	W	27-21		at Ci						65,62	
11/14	L W	39-26 35-3		New Oakl			nd			64,35	
11/21 11/28	W	19-16	/OT	at Bu						64,98 69,64	
12/5	W	13-10		at Ba			e			71,41	8
12/12	W	23-7		Cinc	inn	ati				57,50	1
12/19	L	22-17		N.Y.						62,56	8
12/23	W	27-3 41-9		Caro at Cl						61,74	
1/2 eam Statistics	VV	41-9		at G	eve	eran	u			68,30	3
							sbui	gh			onent
Total First Do	wns					295				272	
Rushing						106 175				61 182	
Passing Penalty						175 14				29	
3rd Down: Ma	de/Att					94/:	218			70/2	09
3rd Down Pct						43.1	۱%			33.5	%
4th Down: Ma						2/5	201			10/1	
4th Down Pct						40.0 31:5				62.5° 28:07	
Possession A Total Net Yan						31.3 552				4429	
Avg. Per Gam						345				276.8	8
Total Plays						993				974	
Avg. Per Play	. 1. 5					5.6				4.5	
Net Yards Rus Avg. Per Gam						192 120				1004 62.8	•
Total Rushes	c					471	.3			333	
Net Yards Pas	ssing					360	1			3425	i
Avg. Per Gam						225				214.	
Sacked/Yards	Lost					43/: 389				48/3 3744	
Gross Yards Attempts/Cor	nnletio	ns					u /298	₹		593/	
Completion P		113				62.2		_		61.29	
Had Intercept						9				21	
Punts/Averag							44.3			81/4	0.4
Net Punting A Penalties/Yar						37.3	3 /903	)		36.4 86/7	16
Fumbles/Ball						22/		)		28/1	
Touchdowns						41				22	
Rushing						15				5	
Passing						22				15	
Returns core by Period						4				2	
JULE BY PELLOU			Q1	Q2		23	Q	4	0T		Pts
Steelers			58	148		13		17	9		375
Opponents			49	42		39	1	02	0		232
assing	Α.	tt Cm	n Vda	Cmn	0/	TD	Int	Long	Cook	/I aat	. Doti
Roethlisberge		11 CM 39 240		61.7°				Long 56t	32/2		t <b>Rati</b> 97.0
Batch	49		352	59.2		3		46t	4/21		76.2
Dixon	32		254	68.8	%	1	52	52	5/41		79.4
Leftwich	7	5	42	71.4		0	14		2/7		86.6
Randle El Steelers	2	2 79 298	42	100.0		9		39t 56t	0/0	00	158. 95.3
Opponents		79 298 93 363		61.2				501 67	48/3		73.1
coring		,,,,,,,,,,,,,,,,,,,,,,,,,,,,,,,,,,,,,,,	0, 1		-0		٠,	0,	.0,0		,
JUTHIS		TD	Ru	Pa	Rt	PA	ıΤ	FG		2Pt	Pts
Mendenhall		13	13		0	0/		0/0	)	0	78
Reed		0	0	0	0	19	/19	15/	22	0	64
Suisham		0	0		0		/19	14/		0	61
Wallace		10	0		0	0/		0/0		0	60
Ward Miller		5	0		0	0/		0/0		0	30 12
Redman		2	0		0	0/		0/0		0	12
Roethlisberge	er .	2	1		0	0/		0/0		0	12
Sanders		2	0		0	0/	0	0/0	)	0	12
Woodley		1	0		1	0/		0/0		0	6
Spaeth		1	0		0	0/		0/0		0	6
Keisel Polamalu		1	0		1 1	0/		0/0		0	6
Brown		1	0		1	0/		0/0		0	6
Moore		0	0		0	0/		0/0		2	4
Steelers		41	15	22	4		/38	29,	37	2	375
Opponents	10 5	22	5		2		/19	26/		1	232
acks: Harrison .0, Gay 2.0, Mc ladison 1.0, Po	10.5, W Fadden	2.0 W	/ 1U.U, orilde	2.0 F:	asr I b	.u, h n 1	1000 5. F	เ 3.U, l note 1	.0. H	3.U,	n 1.0

Rushing								
		No.	Yds	Avg	Lon	ıg	T	
Mendenhall Redman		324 52	1273 247	3.9 4.8	50t 23		1:	3
Roethlisberger		34	176	5.2	31		2	
Moore		33	99	3.0	18		0	
Wallace		5	39	7.8	19		0	
Dixon		5	32	6.4	21		0	
Batch		7	30	4.3	24		0	
Dwyer		9	28	3.1	7		0	
Randle El		1	2	2.0	2		0	
Ward		1	-2	-2.0	-2		0	
Steelers		471	1924	4.1	50t		1	5
Opponents		333	1004	3.0	24		5	
Receiving							_	
		0.	Yds	Avg	Lon	g	TI	
Wallace	6		1257	21.0	56t		10	)
Ward Miller	5 4		755 512	12.8 12.2	43 36		5 2	
Sanders	2		376	13.4	35		2	
Moore	2		205	7.9	29		0	
Mendenhall	2		167	7.3	24		0	
Randle El	2		253	11.5	34		0	
Brown	1		167	10.4	26		0	
Spaeth	9	-	80	8.9	13		1	
Redman	9		72	8.0	16t		2	
Johnson	4		46	11.5	25		0	
Battle	0		0	0.0	0		0	
Steelers		98	3890	13.1	56t		22	
Opponents	3	63	3744	10.3	67		15	i
Interceptions								
		No.	Yds	Avq	Long		TD	1
Polamalu		7	101	14.4	45t		1	
Clark		2	34	17.0	23		0	
Harrison		2	2	1.0	2		0	
McFadden		2	-3	-1.5	0		0	
Taylor		2	9	4.5	9		0	
Timmons		2	5	2.5	5		0	
Woodley		2	22	11.0	14t		1	
Keisel		1	79	79.0	79t		1	
Madison		1	-1 248	-1.0	-1 79t		0	
Steelers Opponents		21 9	122	11.8 13.6	62		3	
		9	122	13.0	02			
Punting		Yds			TD			
Sepulveda	No. 56	Yas 2550	Avg 45.5	Net 39.1&	<b>TB</b>	<b>In</b> 16	<b>Lg</b> 62	<b>B</b>
								U
								Λ
Kapinos	14	576	41.1	32.3	2	5	59	0
Kapinos Suisham	14 3	576 115	41.1 38.3	32.3 34.3	2	5	59 39	0
Kapinos Suisham Roethlisberger	14 3 1	576 115 35	41.1 38.3 35.0	32.3 34.3 15.0	2 0 1	5 1 0	59 39 35	0
Kapinos Suisham Roethlisberger Steelers	14 3	576 115 35 3276	41.1 38.3 35.0 44.3	32.3 34.3 15.0 37.3	2	5	59 39 35 62	0
Kapinos Suisham Roethlisberger Steelers Opponents	14 3 1 74	576 115 35	41.1 38.3 35.0 44.3	32.3 34.3 15.0	2 0 1 11	5 1 0 22	59 39 35	0 0
Kapinos Suisham Roethlisberger Steelers Opponents &Team Record	14 3 1 74	576 115 35 3276	41.1 38.3 35.0 44.3	32.3 34.3 15.0 37.3	2 0 1 11	5 1 0 22	59 39 35 62	0 0
Kapinos Suisham Roethlisberger Steelers Opponents	14 3 1 74 80	576 115 35 3276 3275	41.1 38.3 35.0 44.3 40.4	32.3 34.3 15.0 37.3 36.4	2 0 1 11 5	5 1 0 22 36	59 39 35 62 67	0 0 0 1
Kapinos Suisham Roethlisberger Steelers Opponents &Team Record Punt Returns	14 3 1 74 80	576 115 35 3276 3275	41.1 38.3 35.0 44.3 40.4 Yds	32.3 34.3 15.0 37.3 36.4	2 0 1 11 5	5 1 0 22 36	59 39 35 62 67	0 0 0 1
Kapinos Suisham Roethlisberger Steelers Opponents &Team Record Punt Returns	14 3 1 74 80	576 115 35 3276 3275	41.1 38.3 35.0 44.3 40.4 Yds 110	32.3 34.3 15.0 37.3 36.4 Avg 5.8	2 0 1 11 5	5 1 0 22 36	59 39 35 62 67	0 0 0 1
Kapinos Suisham Roethlisberger Steelers Opponents &Team Record Punt Returns	14 3 1 74 80	576 115 35 3276 3275	41.1 38.3 35.0 44.3 40.4 Yds 110	32.3 34.3 15.0 37.3 36.4	2 0 1 11 5 <b>Lor</b> 21	5 1 0 22 36	59 39 35 62 67	0 0 0 1
Kapinos Suisham Roethlisberger Steelers Opponents &Team Record Punt Returns Brown Randle El	14 3 1 74 80 <b>Ret</b> 19	576 115 35 3276 3275 FC 1	41.1 38.3 35.0 44.3 40.4 <b>Yds</b> 110 56 60	32.3 34.3 15.0 37.3 36.4 <b>Avg</b> 5.8 4.0	2 0 1 11 5 <b>Lor</b> 21 15	5 1 0 22 36	59 39 35 62 67 <b>T</b> 0	0 0 0 1
Kapinos Suisham Roethlisberger Steelers Opponents *Team Record Punt Returns Brown Randle El Sanders Steelers	14 3 1 74 80 <b>Ret</b> 19 14	576 115 35 3276 3275 <b>FC</b> 1 17	41.1 38.3 35.0 44.3 40.4 Yds 110 56 60 226	32.3 34.3 15.0 37.3 36.4 <b>Avg</b> 5.8 4.0 15.0	2 0 1 11 5 <b>Lor</b> 21 15 38	5 1 0 22 36	59 39 35 62 67 <b>T</b> 0 0	0 0 0 1
Kapinos Suisham Roethilisberger Steelers Opponents & Team Record Punt Returns  Brown Randle EI Sanders Steelers Opponents	14 3 1 74 80 <b>Ret</b> 19 14 4	576 115 35 3276 3275 FC 1 17 1	41.1 38.3 35.0 44.3 40.4 Yds 110 56 60 226	32.3 34.3 15.0 37.3 36.4 <b>Avg</b> 5.8 4.0 15.0 6.1	2 0 1 11 5 <b>Lor</b> 21 15 38 38	5 1 0 22 36	59 39 35 62 67 <b>T</b> 0 0	0 0 0 1
Kapinos Suisham Roethlisberger Steelers Opponents *Team Record Punt Returns Brown Randle El Sanders Steelers	14 3 1 74 80 <b>Ret</b> 19 14 4 37	576 115 35 3276 3275 FC 1 17 1 19 25	41.1 38.3 35.0 44.3 40.4 • Yds 110 56 60 226 294	32.3 34.3 15.0 37.3 36.4 <b>Avg</b> 5.8 4.0 15.0 6.1 9.2	2 0 1 11 5 <b>Lor</b> 21 15 38 38 38	5 1 0 22 36	59 39 35 62 67 <b>T</b> 0 0	0 0 0 1
Kapinos Suisham Roethilisberger Steelers Opponents & Team Record Punt Returns  Brown Randle EI Sanders Steelers Opponents	14 3 1 74 80 <b>Ret</b> 19 14 4	576 115 35 3276 3275 FC 1 17 1 19 25	41.1 38.3 35.0 44.3 40.4 Yds 110 56 60 226	32.3 34.3 15.0 37.3 36.4 <b>Avg</b> 5.8 4.0 15.0 6.1 9.2 <b>Avg</b>	2 0 1 11 5 <b>Lor</b> 21 15 38 38	5 1 0 22 36	59 39 35 62 67 <b>T</b> 0 0 0	0 0 0 1
Kapinos Suisham Roethlisberger Steelers Opponents &Team Record Punt Returns Brown Randle El Sanders Steelers Opponents Kickoff Returns	14 3 1 74 80 <b>Ret</b> 19 14 4 37 32	576 115 35 3276 3275 FC 1 17 1 19 25	41.1 38.3 35.0 44.3 40.4 Yds 110 56 60 226 294	32.3 34.3 15.0 37.3 36.4 <b>Avg</b> 5.8 4.0 15.0 6.1 9.2 <b>Avg</b> 25.1 23.4	2 0 1 11 5 <b>Lor</b> 21 15 38 38 38	5 1 0 22 36	59 39 35 62 67 <b>T</b> 0 0 0	0 0 0 1
Kapinos Suisham Roethilisberger Steelers Opponents &Team Record Punt Returns  Brown Randle El Sanders Steelers Opponents Kickoff Returns  Sanders	14 3 1 74 80 <b>Ret</b> 19 14 4 37 32	576 115 35 3276 3275 FC 1 17 1 19 25	41.1 38.3 35.0 44.3 40.4 • Yds 110 56 60 226 294 • 294	32.3 34.3 15.0 37.3 36.4 <b>Avg</b> 5.8 4.0 15.0 6.1 9.2 <b>Avg</b> 25.1 23.4	2 0 1 11 5 <b>Lor</b> 21 15 38 38 38 38	5 1 0 22 36	59 39 35 62 67 <b>T</b> 0 0 0 0	0 0 0 1
Kapinos Suisham Roethilisberger Steelers Opponents &Team Record Punt Returns  Brown Randle El Sanders Steelers Opponents Kickoff Returns Sanders Sanders Sanders Sanders Sanders Sanders	14 3 1 74 80 <b>Ret</b> 19 14 4 37 32 <b>No</b> 25	576 115 35 3276 3275 FC 1 17 1 19 25 . Y	41.1 38.3 35.0 44.3 40.4 • Yds 110 56 60 226 2294 • Z28 997	32.3 34.3 15.0 37.3 36.4 <b>Avg</b> 5.8 4.0 15.0 6.1 9.2 <b>Avg</b>	2 0 1 11 5 <b>Lor</b> 21 15 38 38 38 38	5 1 0 22 36	59 39 35 62 67 <b>T</b> 0 0 0 0 0 <b>T</b> 1	0 0 0 1
Kapinos Suisham Roethilsberger Steelers Opponents & Team Record Punt Returns  Brown Randle El Sanders Steelers Opponents Kickoff Returns  Sanders Brown Redman	14 3 1 74 80 Ret 19 14 4 37 32 No 25 17 4 3 3 3 3	576 115 35 3276 3275 FC 1 17 1 19 25 6 3 8 8 4 4	41.1 38.3 35.0 44.3 40.4 • Yds 110 56 60 226 2294 • 294	32.3 34.3 15.0 37.3 36.4 <b>Avg</b> 5.8 4.0 15.0 6.1 9.2 <b>Avg</b> 25.1 23.4 20.3 15.7 23.5	2 0 1 1 11 5 5	5 1 0 22 36	59 39 35 62 67 T 0 0 0 0 0 0 1	0 0 0 1
Kapinos Suisham Roethilisberger Steelers Opponents &Team Record Punt Returns  Brown Randle El Sanders Steelers Opponents Kickoff Returns  Sanders Brown Redman Moore	14 3 1 74 80 <b>Ret</b> 19 14 4 37 32 <b>No</b> 25 17 4 3	576 115 35 3276 3275 FC 1 17 1 19 25 6 3 8 8 4 4	41.1 38.3 35.0 44.3 40.4 • Yds 110 56 60 226 2294 • Z28 997	32.3 34.3 15.0 37.3 36.4 <b>Avg</b> 5.8 4.0 15.0 6.1 9.2 <b>Avg</b> 25.1 23.4 20.3 15.7	2 0 1 11 5 <b>Lor</b> 21 15 38 38 38 <b>Lor</b> 48 89t 21 17	5 1 0 22 36	59 39 35 62 67 0 0 0 0 0 TI 0 1 0	0 0 0 1
Kapinos Suisham Roethilsberger Steelers Opponents & Team Record Punt Returns  Brown Randle El Sanders Steelers Opponents Kickoff Returns  Sanders Brown Redman Moore Steelers Opponents	14 3 1 74 80 Ret 19 14 4 37 32 No 25 17 4 3 3 3 3	576 115 35 3276 3275 FC 1 17 1 19 25 6 3 8 8 4 4	41.1 38.3 35.0 44.3 40.4 • Yds 110 56 60 226 2294 • 294	32.3 34.3 15.0 37.3 36.4 <b>Avg</b> 5.8 4.0 15.0 6.1 9.2 <b>Avg</b> 25.1 23.4 20.3 15.7 23.5	2 0 1 1 11 5 5	5 1 0 22 36	59 39 35 62 67 T 0 0 0 0 0 0 1	0 0 0 1
Kapinos Suisham Roethlisberger Steelers Opponents &Team Record Punt Returns Brown Randle El Sanders Steelers Opponents Kickoff Returns Sanders Brown Redman Moore Steelers	14 3 1 74 80 Ret 19 14 4 37 32 No 25 17 4 3 3 3 3	576 115 35 3276 3275 FC 1 17 1 19 25 6 3 8 8 4 4	41.1 38.3 35.0 44.3 40.4 • Yds 110 56 60 226 294 • 228 97 11 7 153 540	32.3 34.3 15.0 37.3 36.4 <b>Avg</b> 5.8 4.0 15.0 6.1 9.2 <b>Avg</b> 25.1 23.4 20.3 15.7 23.5	2 0 1 1 11 5 5	5 1 0 22 36	59 39 35 62 67 T 0 0 0 0 0 0 1	0 0 0 1
Kapinos Suisham Roethilsberger Steelers Opponents & Team Record Punt Returns  Brown Randle El Sanders Steelers Opponents Kickoff Returns  Sanders Brown Redman Moore Steelers Opponents	14 3 1 74 80 Ret 19 14 4 37 32 No 25 17 4 3 3 49	576 115 35 3276 3275 FC 1 17 19 25 6 3 3 8 4 4 1 1	41.1 38.3 35.0 44.3 40.4 110 56 60 226 294 (ds 28 97 11 7 7 153 540	32.3 34.3 15.0 37.3 36.4 <b>Avg</b> 5.8 4.0 15.0 6.1 9.2 <b>Avg</b> 25.1 23.4 20.3 15.7 23.5 20.0	2 0 1 111 5 21 15 38 38 38 38 48 89t 21 17 89t 97t	5 1 0 22 36	59 39 35 62 67 0 0 0 0 0 0 1 1 0 0 1 1	0 0 0 1 1
Kapinos Suisham Roethlisberger Steelers Opponents &Team Record Punt Returns Brown Randle El Sanders Steelers Opponents Kickoff Returns Sanders Brown Redman Moore Steelers Opponents Field Goals Reed	14 3 1 74 80 Ret 19 19 14 4 37 32 No 25 17 4 3 3 4 9 77	576 115 35 3276 3275 FC 1 17 19 25 0. Y 6 3 3 8 4 4 1 1	41.1 38.3 35.0 44.3 40.4 110 56 60 226 294 11.7 153 540	32.3 34.3 15.0 37.3 36.4 Avg 5.8 4.0 6.1 9.2 Avg 25.1 23.4 20.3 15.7 23.5 20.0	2 0 1 11 5 5	5 1 0 22 36	59 39 35 62 67 7 0 0 0 0 0 0 0 0 0 1 1 1 1 5 5 1 6 1 1 1 1 1 1 1 1 1 1 1 1	0 0 0 1 1 D
Kapinos Suisham Roethilsberger Steelers Opponents &Team Record Punt Returns  Brown Randle El Sanders Steelers Opponents Kickoff Returns  Sanders Brown Redman Moore Steelers Opponents Field Goals  Reed	14 3 1 74 80  Ret 19 14 4 37 32  No 25 17 4 3 49 77	576 115 35 3276 3275 FC 1 177 1 19 25 6 6 3 8 4 4 1 1 1 2 0-7 6 6 7 7 4 7 4 7 4 7 4 7 4 7 7 8 7 8 7 8 7 8	41.1 38.3 35.0 44.3 40.4 110 56 60 226 294 153 153 540 299 3	32.3 34.3 15.0 37.3 36.4 Avg 5.8 4.0 6.1 9.2 Avg 25.1 23.4 20.3 15.7 23.5 20.0	2 0 1 11 5 21 15 38 38 38 38 48 89t 21 17 89t 97t 40-49	5 1 0 22 36	59 39 35 62 67 0 0 0 0 0 0 0 0 1 1 1 5 5 2 2 2	0 0 0 1 1 D
Kapinos Suisham Roethlisberger Steelers Opponents &Team Record Punt Returns Brown Randle El Sanders Steelers Opponents Kickoff Returns Sanders Brown Redman Moore Steelers Opponents Field Goals Reed Suisham Steelers Opponents	14 3 1 74 80 Ret 19 14 4 37 32 No 25 25 17 4 3 3 49 77	576 115 35 3276 3275 1 17 17 19 25 3 8 8 4 4 1 1 1 20-: 4 4 10// 4 10// 10// 10// 10// 10// 10/	41.1 38.3 35.0 44.3 45.4 40.4 40.4 110 226 60 226 228 294 17.7 153 540 229 3 55.0 111 111 111 111 111 111 111 111 111 1	32.3 34.3 36.4 Avg 5.8 4.0 15.0 6.1 9.2 25.1 23.4 20.3 15.7 20.0 01.0 15.0 0.1 15.0 0.0 0.0 0.0 0.0 0.0 0.0 0.0 0.0 0.0	2 0 1 111 5 5 Loron 15 38 38 38 38 21 17 89t 97t 40-49 9/4 8/9 8/13 5/8	5 1 0 22 36	59 39 35 62 67 TT 00 00 00 00 11 1 1 55 52 00 00 00 00 00 00 00 00 00 00 00 00 00	0 0 0 1 1 D
Kapinos Suisham Roethlisberger Steelers Opponents &Team Record Punt Returns Brown Randle El Sanders Steelers Opponents Kickoff Returns Sanders Brown Redman Moore Steelers Opponents Field Goals Reed Suisham Steelers Opponents	14 3 1 74 80 Ret 19 14 4 37 32 No 25 25 17 4 3 3 49 77	576 115 35 3276 3275 1 17 17 19 25 3 8 8 4 4 1 1 1 20-: 4 4 10// 4 10// 10// 10// 10// 10// 10/	41.1 38.3 35.0 44.3 45.4 40.4 40.4 110 226 60 226 228 294 17.7 153 540 229 3 55.0 111 111 111 111 111 111 111 111 111 1	32.3 34.3 36.4 Avg 5.8 4.0 15.0 6.1 9.2 25.1 23.4 20.3 15.7 20.0 01.0 15.0 0.1 15.0 0.0 0.0 0.0 0.0 0.0 0.0 0.0 0.0 0.0	2 0 1 111 5 5 Loron 15 38 38 38 38 21 17 89t 97t 40-49 9/4 8/9 8/13 5/8	5 1 0 22 36	59 39 35 62 67 TT 00 00 00 00 11 1 1 55 52 00 00 00 00 00 00 00 00 00 00 00 00 00	0 0 0 1 1 D
Kapinos Suisham Roethlisberger Steelers Opponents &Team Record Punt Returns Brown Randle El Sanders Steelers Opponents Kickoff Returns Sanders Brown Redman Moore Steelers Opponents Field Goals Reed Suisham Steelers Opponents	14 3 1 74 80 Ret 19 14 4 37 32 No 25 25 17 4 3 3 49 77	576 115 35 3276 3275 1 17 17 19 25 3 8 8 4 4 1 1 1 20-: 4 4 10// 4 10// 10// 10// 10// 10// 10/	41.1 38.3 35.0 44.3 45.4 40.4 40.4 110 226 60 226 228 294 17.7 153 540 229 3 55.0 111 111 111 111 111 111 111 111 111 1	32.3 34.3 36.4 Avg 5.8 4.0 15.0 6.1 9.2 25.1 23.4 20.3 15.7 20.0 01.0 15.0 0.1 15.0 0.0 0.0 0.0 0.0 0.0 0.0 0.0 0.0 0.0	2 0 1 111 5 5 Loron 15 38 38 38 38 21 17 89t 97t 40-49 9/4 8/9 8/13 5/8	5 1 0 22 36	59 39 35 62 67 TT 00 00 00 00 11 1 1 55 52 00 00 00 00 00 00 00 00 00 00 00 00 00	0 0 0 1 1 D
Kapinos Suisham Roethilsberger Steelers Opponents & Team Record Punt Returns  Brown Randle El Sanders Steelers Opponents Kickoff Returns  Sanders Brown Redman Moore Steelers Opponents Field Goals  Reed Suisham Steelers Opponents (46N, 49G, 39 (460, 33G) (39G) (39G	14 3 1 74 80  Ret 19 14 4 37 32  No 255 17 4 3 49 77  1-19 2/2 1/1 3/3 6/236(21637(256.37(255.346)(2)	576 115 35 3276 3275 5 6 1 1 17 1 1 1 1 1 1 1 1 1 1 1 1 1 1 1	41.1 38.3 35.0 35.0 35.0 35.0 35.0 35.0 35.0 35	32.3 34.3 34.3 35.3 36.4  Avg 5.8 4.0 9.2  5.1 5.0 6.1 9.2 25.1 5.7 22.3 5.7 20.0 10-39 1/5 1/6 0/10 10-10 1	2 0 1 11 15 5	5 1 0 22 36	59 39 35 62 67 T T 0 0 0 0 0 1 1 1 1 1 2 2,2,0,0,0,0,0,0,0,0,0,0,0,0,0,0,0,0,0	0 0 0 1 1 DD
Kapinos Suisham Roethilsberger Steelers Opponents & Team Record Punt Returns  Brown Randle El Sanders Steelers Opponents Kickoff Returns  Sanders Brown Redman Moore Steelers Opponents Field Goals  Reed Suisham Steelers Opponents (46N, 49G, 39 (460, 33G) (39G) (39G	14 3 1 74 80  Ret 19 14 4 37 32  No 255 17 4 3 49 77  1-19 2/2 1/1 3/3 6/236(21637(256.37(255.346)(2)	576 115 35 3276 3275 5 6 1 1 17 1 1 1 1 1 1 1 1 1 1 1 1 1 1 1	41.1 38.3 35.0 35.0 35.0 35.0 35.0 35.0 35.0 35	32.3 34.3 34.3 35.3 36.4  Avg 5.8 4.0 9.2  5.1 5.0 6.1 9.2 25.1 5.7 20.0 6.1 6.7 6.0 6.1 6.7 6.7 6.7 6.7 6.7 6.7 6.7 6.7 6.7 6.7	2 0 1 11 15 5	5 1 0 22 36	59 39 35 62 67 T T 0 0 0 0 0 1 1 1 1 1 2 2,2,0,0,0,0,0,0,0,0,0,0,0,0,0,0,0,0,0	0 0 0 1 1 DD
Kapinos Suisham Roethilsberger Steelers Opponents & Team Record Punt Returns  Brown Randle El Sanders Steelers Opponents Kickoff Returns  Sanders Brown Redman Moore Steelers Opponents Field Goals  Reed Suisham Steelers Opponents (46N, 49G, 39 (460, 33G) (39G) (39G	14 3 1 74 80  Ret 19 14 4 37 32  No 255 17 4 3 49 77  1-19 2/2 1/1 3/3 6/236(21637(256.37(255.346)(2)	576 115 35 3276 3275 5 6 1 1 17 1 1 1 1 1 1 1 1 1 1 1 1 1 1 1	41.1 38.3 35.0 35.0 35.0 35.0 35.0 35.0 35.0 35	32.3 34.3 34.3 35.3 36.4  Avg 5.8 4.0 9.2  5.1 5.0 6.1 9.2 25.1 5.7 20.0 6.1 6.7 6.0 6.1 6.7 6.7 6.7 6.7 6.7 6.7 6.7 6.7 6.7 6.7	2 0 1 11 15 5	5 1 0 22 36	59 39 35 62 67 T T 0 0 0 0 0 1 1 1 1 1 2 2,2,0,0,0,0,0,0,0,0,0,0,0,0,0,0,0,0,0	0 0 0 1 1 DD
Kapinos Suisham Roethlisberger Steelers Opponents &Team Record Punt Returns Brown Randle El Sanders Steelers Opponents Kickoff Returns Sanders Brown Redman Moore Steelers Opponents Field Goals Reed Suisham Steelers Opponents	14 3 1 74 80  Ret 19 14 4 37 32  No 255 17 4 3 49 77  1-19 2/2 1/1 3/3 6/236(21637(256.37(255.346)(2)	576 115 35 3276 3275 5 6 1 1 17 1 1 1 1 1 1 1 1 1 1 1 1 1 1 1	41.1 38.3 35.0 35.0 35.0 35.0 35.0 35.0 35.0 35	32.3 34.3 34.3 35.3 36.4  Avg 5.8 4.0 9.2  5.1 5.0 6.1 9.2 25.1 5.7 20.0 6.1 6.7 6.0 6.1 6.7 6.7 6.7 6.7 6.7 6.7 6.7 6.7 6.7 6.7	2 0 1 11 15 5	5 1 0 22 36	59 39 35 62 67 T T 0 0 0 0 0 1 1 1 1 1 2 2,2,0,0,0,0,0,0,0,0,0,0,0,0,0,0,0,0,0	0 0 0 1 1 DD
Kapinos Suisham Roethilsberger Steelers Opponents & Team Record Punt Returns  Brown Randle El Sanders Steelers Opponents Kickoff Returns  Sanders Brown Redman Moore Steelers Opponents Field Goals  Reed Suisham Steelers Opponents (46N, 49G, 39 (460, 33G) (39G) (39G	14 3 1 74 80  Ret 19 14 4 37 32  No 255 17 4 3 49 77  1-19 2/2 1/1 3/3 6/236(21637(256.37(255.346)(2)	576 115 35 3276 3275 5 6 1 1 17 1 1 1 1 1 1 1 1 1 1 1 1 1 1 1	41.1 38.3 35.0 35.0 35.0 35.0 35.0 35.0 35.0 35	32.3 34.3 34.3 35.3 36.4  Avg 5.8 4.0 9.2  5.1 5.0 6.1 9.2 25.1 5.7 20.0 6.1 6.7 6.0 6.1 6.7 6.7 6.7 6.7 6.7 6.7 6.7 6.7 6.7 6.7	2 0 1 11 15 5	5 1 0 22 36	59 39 35 62 67 T T 0 0 0 0 0 1 1 1 1 1 2 2,2,0,0,0,0,0,0,0,0,0,0,0,0,0,0,0,0,0	0 0 0 1 1 DD
Kapinos Suisham Roethilsberger Steelers Opponents & Team Record Punt Returns  Brown Randle El Sanders Steelers Opponents Kickoff Returns  Sanders Brown Redman Moore Steelers Opponents Field Goals  Reed Suisham Steelers Opponents (46N, 49G, 39 (460, 33G) (39G) (39G	14 3 1 74 80  Ret 19 14 4 37 32  No 255 17 4 3 49 77  1-19 2/2 1/1 3/3 6/236(21637(256.37(255.346)(2)	576 115 35 3276 3275 5 6 1 1 17 1 1 1 1 1 1 1 1 1 1 1 1 1 1 1	41.1 38.3 35.0 35.0 35.0 35.0 35.0 35.0 35.0 35	32.3 34.3 34.3 35.3 36.4  Avg 5.8 4.0 9.2  5.1 5.0 6.1 9.2 25.1 5.7 20.0 6.1 6.7 6.0 6.1 6.7 6.7 6.7 6.7 6.7 6.7 6.7 6.7 6.7 6.7	2 0 1 11 15 5	5 1 0 22 36	59 39 35 62 67 T T 0 0 0 0 0 1 1 1 1 1 2 2,2,0,0,0,0,0,0,0,0,0,0,0,0,0,0,0,0,0	0 0 0 1 1 DD
Kapinos Suisham Roethilsberger Steelers Opponents & Team Record Punt Returns  Brown Randle El Sanders Steelers Opponents Kickoff Returns  Sanders Brown Redman Moore Steelers Opponents Field Goals  Reed Suisham Steelers Opponents (46N, 49G, 39 (460, 33G) (39G) (39G	14 3 1 74 80  Ret 19 14 4 37 32  No 255 17 4 3 49 77  1-19 2/2 1/1 3/3 6/236(21637(256.37(255.346)(2)	576 115 35 3276 3275 5 6 1 1 17 1 1 1 1 1 1 1 1 1 1 1 1 1 1 1	41.1 38.3 35.0 35.0 35.0 35.0 35.0 35.0 35.0 35	32.3 34.3 34.3 35.3 36.4  Avg 5.8 4.0 9.2  5.1 5.0 6.1 9.2 25.1 5.7 20.0 6.1 6.7 6.0 6.1 6.7 6.7 6.7 6.7 6.7 6.7 6.7 6.7 6.7 6.7	2 0 1 111 5 5 Lorn 21 15 38 38 38 89t 17 89t 97t 40-49 97t 40-49 5N)(31 5/8 5N)(31	5 1 0 22 36	59 39 35 62 67 T T 0 0 0 0 0 1 1 1 1 1 2 2,2,0,0,0,0,0,0,0,0,0,0,0,0,0,0,0,0,0	0 0 0 1 1 DD
Kapinos Suisham Roethilsberger Steelers Opponents & Team Record Punt Returns  Brown Randle El Sanders Steelers Opponents Kickoff Returns  Sanders Brown Redman Moore Steelers Opponents Field Goals  Reed Suisham Steelers Opponents (46N, 49G, 39 (460, 33G) (39G) (39G	14 3 1 74 80  Ret 19 14 4 37 32  No 255 17 4 3 49 77  1-19 2/2 1/1 3/3 6/236(21637(256.37(255.346)(2)	576 115 35 3276 3275 5 6 1 1 17 1 1 1 1 1 1 1 1 1 1 1 1 1 1 1	41.1 38.3 35.0 35.0 35.0 35.0 35.0 35.0 35.0 35	32.3 34.3 34.3 35.3 36.4  Avg 5.8 4.0 9.2  5.1 5.0 6.1 9.2 25.1 5.7 20.0 6.1 6.7 6.0 6.1 6.7 6.7 6.7 6.7 6.7 6.7 6.7 6.7 6.7 6.7	2 0 1 111 5 5 Lorn 21 15 38 38 38 89t 17 89t 97t 40-49 97t 40-49 5N)(31 5/8 5N)(31	5 1 0 22 36	59 39 35 62 67 T T 0 0 0 0 0 1 1 1 1 1 2 2,2,0,0,0,0,0,0,0,0,0,0,0,0,0,0,0,0,0	0 0 0 1 1 DD
Kapinos Suisham Roethilsberger Steelers Opponents & Team Record Punt Returns  Brown Randle El Sanders Steelers Opponents Kickoff Returns  Sanders Brown Redman Moore Steelers Opponents Field Goals  Reed Suisham Steelers Opponents (46N, 49G, 39 (460, 33G) (39G) (39G	14 3 1 74 80  Ret 19 14 4 37 32  No 255 17 4 3 49 77  1-19 2/2 1/1 3/3 6/236(21637(256.37(255.346)(2)	576 115 35 3276 3275 5 6 1 1 17 1 1 1 1 1 1 1 1 1 1 1 1 1 1 1	41.1 38.3 35.0 35.0 35.0 35.0 35.0 35.0 35.0 35	32.3 34.3 34.3 35.3 36.4  Avg 5.8 4.0 9.2  5.1 5.0 6.1 9.2 25.1 5.7 20.0 6.1 6.7 6.0 6.1 6.7 6.7 6.7 6.7 6.7 6.7 6.7 6.7 6.7 6.7	2 0 1 111 5 5 Lorn 21 15 38 38 38 89t 17 89t 97t 40-49 97t 40-49 5N)(31 5/8 5N)(31	5 1 0 22 36	59 39 35 62 67 T T 0 0 0 0 0 1 1 1 1 1 2 2,2,0,0,0,0,0,0,0,0,0,0,0,0,0,0,0,0,0	0 0 0 1 1 DD
Kapinos Suisham Roethilsberger Steelers Opponents & Team Record Punt Returns  Brown Randle El Sanders Steelers Opponents Kickoff Returns  Sanders Brown Redman Moore Steelers Opponents Field Goals  Reed Suisham Steelers Opponents (46N, 49G, 39 (460, 33G) (39G) (39G	14 3 1 74 80  Ret 19 14 4 37 32  No 255 17 4 3 49 77  1-19 2/2 1/1 3/3 6/236(21637(256.37(255.346)(2)	576 115 35 3276 3275 5 6 1 1 17 1 1 1 1 1 1 1 1 1 1 1 1 1 1 1	41.1 38.3 35.0 35.0 35.0 35.0 35.0 35.0 35.0 35	32.3 34.3 34.3 35.3 36.4  Avg 5.8 4.0 9.2  5.1 5.0 6.1 9.2 25.1 5.7 20.0 6.1 6.7 6.0 6.1 6.7 6.7 6.7 6.7 6.7 6.7 6.7 6.7 6.7 6.7	2 0 1 111 5 5 Lorn 21 15 38 38 38 89t 17 89t 97t 40-49 97t 40-49 5N)(31 5/8 5N)(31	5 1 0 22 36	59 39 35 62 67 T T 0 0 0 0 0 1 1 1 1 1 2 2,2,0,0,0,0,0,0,0,0,0,0,0,0,0,0,0,0,0	0 0 0 1 1 DD
Kapinos Suisham Roethilsberger Steelers Opponents & Team Record Punt Returns  Brown Randle El Sanders Steelers Opponents Kickoff Returns  Sanders Brown Redman Moore Steelers Opponents Field Goals  Reed Suisham Steelers Opponents (46N, 49G, 39 (460, 33G) (39G) (39G	14 3 1 74 80  Ret 19 14 4 37 32  No 255 17 4 3 49 77  1-19 2/2 1/1 3/3 6/236(21637(256.37(255.346)(2)	576 115 35 3276 3275 5 6 1 1 17 1 1 1 1 1 1 1 1 1 1 1 1 1 1 1	41.1 38.3 35.0 35.0 35.0 35.0 35.0 35.0 35.0 35	32.3 34.3 34.3 35.3 36.4  Avg 5.8 4.0 9.2  5.1 5.0 6.1 9.2 25.1 5.7 20.0 6.1 6.7 6.0 6.1 6.7 6.7 6.7 6.7 6.7 6.7 6.7 6.7 6.7 6.7	2 0 1 111 5 5 Lorn 21 15 38 38 38 89t 17 89t 97t 40-49 97t 40-49 5N)(31 5/8 5N)(31	5 1 0 22 36	59 39 35 62 67 T T 0 0 0 0 0 1 1 1 1 1 2 2,2,0,0,0,0,0,0,0,0,0,0,0,0,0,0,0,0,0	0 0 0 1 1 DD

STEELERS	200	9 (N	ION	<b>y</b> ,	LO:	SI I					
chedule											
Date	W-L	Score		0p	pon	ent				Atten	lance
9/10		13-10/	OT		nne					65,110	
9/20 9/27		17-14			Chic		4:			62,231	
10/4		23-20 38-28			n Di	cinna ono	u			64,538 64,045	
10/11		28-20			Detr					59,333	
10/18		27-14			evel					64,398	
10/25		27-17			nne					65,597	
11/9		28-10			Den					76,716	
11/15		18-12	OT		ncin		?;+.,			65,392	
11/22 11/29		27-24/ 20-17/				sas ( imor				70,261 71,314	
12/6		27-24	01		klar					61,820	
12/10		13-6				relan	d			69,009	
12/20		37-36			een					57,452	
12/27		23-20			ltim					64,068	
1/3	W	30-24		at	Mia	mi				70,102	2
am Statistics						Pitts	hiii	rah		Орро	nent
Total First Dow	ns					331	, Du	ıyıı		274	iiciit
Rushing						96				70	
Passing						210				186	
Penalty	- / ^ 44					25				18	27
3rd Down: Mad 3rd Down Pct.	e/Att					80/2 39.4				96/23	
4th Down: Mad	e/Att					8/12				7/10	
4th Down Pct.	.,					66.7				70.09	6
Possession Av	g.					32:1	3			27:47	7
Total Net Yards	S					594				4885	
Avg. Per Game						371.				305.3	3
Total Plays						1014	ļ			967	
Avg. Per Play Net Yards Rush	nina					5.9 179:	2			5.1 1438	
Avg. Per Game						112.				89.9	
Total Rushes						428				372	
Net Yards Pass	sing					414	3			3447	
Avg. Per Game						259.				215.4	
Sacked/Yards I	Lost					50/3				47/3	14
Gross Yards	1.0					449				3761	210
Attempts/Com Completion Pc		S				536, 65.5		1		548/3	
Had Intercepte						14	/0			12	6
Punts/Average						72/4	2.7			86/4	2.8
Net Punting Av						37.1				37.8	
Penalties/Yard	S					85/7	69			102/9	903
Fumbles/Ball L	.ost					21/1	1			21/10	)
Touchdowns						41				37 7	
Rushing Passing						10 28				22	
Returns						3				8	
ore by Period											
			)1	Q2		Q3		)4	OT.		Pts
Steelers			31 52	126 75		61 56		7 35	6		368 324
Opponents		ü	)2	/3		30		33	U		324
ISSING	Δt	t Cmp	Vde	Cm	ıp%	TD	Int	Long	Sack	/I net	Rat
Roethlisberger		6 337	4328					60t	50/3		100
Dixon	26		145			1	1	33t	0/0		60.
Batch	2	1	17		.0%	0	0	17	0/0		79.:
Moore	1	1	6		0.0%		0	6t	0/0		131
Holmes	1	0	0	0.0		0	1	0	0/0		0.0
Steelers		6 351	4496					60t	50/3		98.
Opponents	54	8 319	3761	38.	.2%	22	12	83t	47/3	14	83.
oring		TD	Ru	Pa	Rt	PA	т	FG		2Pt	Pts
Reed		0	0	0	0	41/		27/	31	0	122
Mendenhall		8	7	1	0	0/0	1	0/0	)	0	48
Miller		6	0	6	0	0/0		0/0		0	36
Wallace		6	0	6	0	0/0		0/0		0	36
Ward		6	0	6	0	0/0		0/0		0	36
Holmes		5	0	5	0	0/0		0/0		0	30 12
Moore Roethlisberger		2	2	0	0	0/0		0/0		0	12
Carter		1	0	0	1	0/0		0/0		0	6
Dixon		1	1	0	0	0/0		0/0		0	6
Fox		1	0	0	1	0/0		0/0		0	6
Parker		1	0	1	0	0/0	1	0/0	)	0	6
		1	0	1	0	0/0		0/0		0	6
Spaeth		1	0	0	1	0/0		0/0		0	6
Woodley					3	41/	11	27/	21	0	368
Woodley Steelers		41	10	28	-						
Woodley	2 5 17	37	7	22	8	32	32	22/	29	2	324

Mendenhall			No	. Yds	Avg	Long	TD
Parker	Mendenhall				4.6		
Moore							0
Roethisberger   40			35		3.4	15	
Wallace				82			
Dixon   3							
Davis			3	27			1
Holmes	Davis		2	15		14	0
Opponents   372   1438   3,9   37   T	Holmes		3	6	2.0	7	0
No.   Value   Value			42	1793		60	10
Ward			37:	2 1438	3.9	37	7
Mard							
Holmes					Avg		
Miller         76         789         10.4         41         6           Wallace         39         756         19.4         601         6           Mendenhall         25         261         10.4         26         1           Moore         21         153         7.3         191         2           Parker         6         64         10.7         27t         1           Spaeth         5         25         5.0         9         1           Johnson         2         9         4.5         5         0           Grisham         1         14         14.0         14         0           Sweed         1         5         5.0         5         0           Logan         1         5         5.0         5         0           Steelers         351         4496         12.8         60t         28           Opponents         319         3761         11.8         83t         22           Ieceptions         No.         Vds.         Avg.         Long         TD           Polamalu         3         17         5.7         16         0					12.3		
Wallace         39         756         19.4         60t         6           Mendenhall         25         261         10.4         26         1           Moore         21         153         7.3         19!         2           Parker         6         64         10.7         27t         1           Spaeth         5         25         50         9         1           Johnson         2         9         4.5         5         0           Grisham         1         14         14.0         14         0           Sweed         1         5         5.0         5         0           Logan         1         5         5.0         5         0           Steelers         351         4496         12.8         60t         28           Opponents         319         3761         11.8         83t         22           Iecreptions         No.         Vds         Avg         Long         TD           Clark         3         0         0         0         0           Clark         3         0         0         0         0           Carter							•
Mendenhall					10.4		
Moore							-
Parker							
Spaeth							
Johnson							
Grisham  1 14 14,0 14 0 Sweed  1 5 5,0 5 0 Clagan  1 5 5,0 5 0 Steelers  351 4496 12.8 601 28 Opponents  319 3761 11.8 831 22  IECCEPTIONS  Polamalu  3 17 5,7 16 0 Clark  3 0 0,0 0 0 Carter  2 2 53 26.5 48t 1 Farrior  1 18 18,0 18 0 Fox 1 82 82 0 E2 2 1 1 Taylor  1 1 82 18,0 18 0 Fox 1 1 82 82 0 E2 2 1 Taylor  1 1 20 20,0 20 0 Townsend  1 -1 -1 -1 -1 -1 0 Steelers  12 189 15.8 82t 2 Copponents  14 398 28.4 94 2  Inting  No. Yds Avg Long  0 0 0 0 0 0 0 0 0 0 0 0 0 0 0 0 0 0 0							
Sweed							
Logan							
Steelers							
Opponents         319         3761         11.8         83t         22           Ierceptions           No.         Vds         Avg         Long         TD           Polamalu         3         17         5.7         16         0           Clark         3         0         0         0         0           Clark         2         53         26.5         48t         1           Fox         1         82         82.0         82t         1           Fox         1         82         82.0         82t         1           Taylor         1         20         20.0         20         0           Townsend         1         -1 </td <td></td> <td></td> <td></td> <td></td> <td></td> <td></td> <td></td>							
No.   Yas   Avg   Long   TD							
No.   Yes   No.   Compose   TD			319	3/01	11.8	ost	22
Polamalu	terceptions		N-	V-1-	A	1	TD
Clark         3         0         0.0         0         0           Carter         2         53         26.5         48t         1           Farmor         1         18         18.0         18         0           Fox         1         82         82.0         82t         1           Taylor         1         20         20.0         20         0           Townsend         1         -1         -1.0         -1         0           Steelers         12         189         15.8         82t         2           Opponents         14         398         28.4         94         2           Inting         No.         Yds         Avg         No.         18         Lg         2           Opponents         72         3074         42.7         37.1         4         29         60         0           Steelers         72         3074         42.7         37.1         4         29         60         0           Opponents         86         3684         42.8         37.8         7         28         63         0           Logan         30         15	Dolomolu				AVG		
Carter         2         5.3         26.5         48t         1           Farrior         1         18         18.0         18         0           Fox         1         82         82.0         82t         1           Taylor         1         20         20.0         20         0           Townsend         1         -1         -1.0         -1         0           Steelers         12         189         15.8         82t         2           Opponents         72         3074         42.7         37.1         4         29         60         0           Steelers         72         3074         42.7         37.1         4         29         60         0         0           Steelers         72         3074         42.8         37.8         7         28         60         0         0           Opponents         86         3684         42.8         9.3         1.0         29         60         0         0           Moore         30         15         280         9.3         2.5         0         0           Holmes         2         1         6							
Farrior							
Fox 1 82 82 0 821 17 17 18 10 18 18 18 18 18 18 18 18 18 18 18 18 18							
Taylor         1         20         20.0         20.0         0           Townsend         1         -1         -1.0         -1         0           Steelers         12         189         15.8         82t         2           Opponents         14         398         28.4         94         2           unting         No.         Yds         Avg         No.         TB         In         Lg         B           Stepulveda         72         3074         42.7         37.1         4         29         60         0         0           Steelers         72         3074         42.7         37.1         4         29         60         0         0           Opponents         86         3684         42.8         37.8         7         28         63         0           Logan         30         15         280         9.3         25         0         0           Horrison         1         0         1         0         1         0         1         0         1         1         0         1         0         1         0         1         0         1         0							
Townsend							
Steelers							
Opponents							
No.   Yds   Avg   Net   TB   In   Lg   B							
No.   Vds			14	390	20.4	94	2
Sepulveda   72   3074   42.7   37.1   4   29   60   0   0     Steelers   72   3074   42.7   37.1   4   29   60   0   0     Opponents   86   3684   42.8   37.8   7   28   63   0   0     Int Returns   Ret   FC   Vds   Avg   Long   TD     Logan   30   15   280   9.3   25   0     Holmes   2   1   6   3.0   3   0   0     Harrison   1   0   1   1.0   1   0     Steelers   36   25   2901   8.1   25   0     Opponents   33   18   325   9.8   55   0     Ckoff Returns   No.   Vds   Avg   Long   TD     Logan   558   14668   26.7   83   0     Moore   4   44   11.0   13   0     Burnett   3   23   7.7   13   0     Burnett   1   16   26.0   26   0     Davis   1   13   13.0   13   0     Spaeth   1   1   1   1   0   1   0     Steelers   66   1581   24.0   83   0     Opponents   74   1795   24.3   98t   4     Reed   1/1   7/7   15/16   4/5   0/2     Reed   1/1   7/7   15/16   4/5   0/2     Reed   1/1   7/7   15/16   4/5   0/2     Steelers   1/1   7/7   15/16   4/5   0/2     Copponents   1/1   9/9   4/7   8/9   0/3     Reed   30   30   30   30   30     Reed   1/1   7/7   15/16   4/5   0/2     Steelers   1/1   7/7   15/16   4/5   0/2     Steelers   1/1   7/7   15/16   4/5   0/2     Copponents   1/1   9/9   4/7   8/9   0/3     Red   30   30   30   30   30     Copponents   1/1   9/9   4/7   8/9   0/3     Reed   30   30   30   30   30     Reed   30   30   30   30     Reed   30   30   30   30     Reed   30   30   30   30     Reed	Inting						
Steelers   72   3074   42.7   37.1   4   29   60   0	0 1 1				Net		
Opponents in Returns         86         3684         42.8         37.8         7         28         63         0           Int Returns         Ret         FC         Vds         Avg         Long         TD           Logan         30         15         280         9.3         25         0           Moore         3         9         3         1.0         2         0           Holmes         2         1         6         3.0         3         0         0           Harrison         1         0         1         1.0         1         25         0           Steelers         36         25         2901         8.1         25         0           Opponents         33         18         325         9.8         55         0           Ckoff Returns         Vds         Avg         Long         TD           Logan         558         14668         26.7         83         0           Moore         4         4         11.0         13         0           Burnett         3         23         7.7         13         0           Wallace         1         16 <td></td> <td></td> <td></td> <td></td> <td></td> <td></td> <td></td>							
No.   Yes   1   Yes							
New York   New York   New York   New York		80	3084	42.8	37.8	/ 28	03 U
Logan   30   15   280   9.3   25   0	IIIT KETUTIIS			- v.			
Moore         3         9         3         1.0         2         0           Holmes         2         1         6         3.0         3         0           Harrison         1         0         1         1.0         1         0           Steelers         36         25         2901         8.1         25         0           Opponents         33         18         325         9.8         55         0            558         1868         26.7         83         0           Moore         4         44         11.0         13         0           Burnett         3         23         7.7         13         0           Wallace         1         26         26.0         26         0           Davis         1         13         13.0         13         0           Mendenhall         1         8         8         0         8         0           Spaeth         1         1         1         1         1         0         1           Elegers         66         1581         24.0         83         0         0         0	1						
Holmes 2 1 6 3.0 3 0 Harrison 1 0 1 1.0 1 0 Steelers 36 25 2901 8.1 25 0 Opponents 33 18 325 9.8 55 0  Ckoff Returns    No.   Yets   Avg   Long   TD   Logan 558 14668 26.7 83 0 Moore 4 4 44 11.0 13 0 Burnett 3 23 7.7 13 0 Wallace 1 26.0 26 0 26 0 Davis 1 13 13.0 13 0 Wallace 1 26.0 26 0 0 Davis 1 13 13.0 13 0 Spaeth 1 1 13 1.0 1 0 Spaeth 1 1 1 0 1 0 0 Spaeth 1 1 1 0 1 0 0 Steelers 66 1581 24.0 83 0 Opponents 74 1795 24.3 98t 4  & Team Record eld Goal's    No.   Yets   Yets   Yets   Yets	Moore				1.0		
Harrison							
Steelers   36   25   2901   8.1   25   0							
Opponents         33         18         325         9,8         55         0           ckoff Returns         No.         Vds         Avg         Long         TD           Logan         558         14668         26,7         83         0           Moore         4         44         11.0         13         0           Burnett         3         23         7,7         13         0           Wallace         1         26         26.0         26         0           Davis         1         13         13.0         13         0           Mendenhall         1         8         8.0         8         0           Spaeth         1         1         1.0         1         0           Steelers         66         1581         24.0         98         0           Opponents         74         1795         24.3         98t         4           Effect Goals         4         177         15/16         4/5         0/2           Steelers         1/1         7/7         15/16         4/5         0/2           Steelers         1/1         7/7         15/16         4/5<							
Ckolf Returns         No.         Vds.         Avg.         Long.         TD           Logan         558.         14668.         26.7         83.         0           Moore         4.         44.         11.0         13.         0           Burnett         3.         23.         7.7         13.         0           Wallace         1.         26.         26.0         26.         0           Davis         1.         13.         13.0         13.         0           Mendenhall         1.         8.         8.         0         8.         0           Spaeth         1.         1.         1.0         1.         0         5           Steelers         66.         1581.         24.0         83.         0         0           Opponents         74.         1795.         24.3         98t.         4         4           Alf Cam Record         1.1         77.7         15/16.         4/5.         0/2         0         9         50+         8         0         0         9         9         50+         8         0         0         0         9         0         9         9							
No.   Yds   Avg   Long   TD			00	10 020	5.0	55	0
Logan         558         14668         26,7         83         0           Moore         4         44         11.0         13         0           Burnett         3         23         7.7         13         0           Wallace         1         26         26.0         26         0           Davis         1         13         13.0         13         0           Mendenhall         1         8         8.0         8         0           Spaeth         1         1         1.0         1         0           Steelers         66         1581         24.0         83         0           Opponents         74         1795         24.3         98t         4           4 Team Record         4         17         15/16         4/5         0/2           Reed         1/1         7/7         15/16         4/5         0/2           Steelers         1/1         7/7         15/16         4/5         0/2           Opponents         1/1         7/7         15/16         4/5         0/2           1/2         1/2         1/4         5         0/2         0/2	CKOII RELUIUS		N-	V-1-	A	1	TD
Moore	Logon						
Burnett         3         23         7.7         13         0           Wallace         1         26         26.0         26         0           Davis         1         13         13.0         13         0           Mendenhall         1         8         8.0         8         0           Spaeth         1         1         1.0         1         0           Steelers         66         1581         24.0         83         0           Opponents         74         1795         24.3         98t         4           Eream Record         eld Goals         8         98t         4         4           Reed         1/1         7/7         15/16         4/5         0/2           Opponents         1/1         7/7         15/16         4/5         0/2           Opponents         1/1         9/9         4/7         8/9         0/3           eed(326,336)(38N,43N)(190,246,52N)(46G))         26,396,38G)(29G,276)(286,336,35G,34G,36G)(26G,36G,36G,36G,36G,36G,36G,36G,36G,36G,3							
Wallace         1         26         26.0         26         0           Davis         1         13         13.0         13         0           Mendenhall         1         8         8.0         8         0           Spaeth         1         1         1.0         1         0           Steelers         66         1581         24.0         83         0           Opponents         74         1795         24.3         98t         4           4 Team Record         4         1795         24.3         98t         4           4 Fleam Record         1         1.77         15/16         4/5         0/2           Steelers         1/1         7/7         8/9					7.7		-
Davis         1         13         13.0         13         0           Mendenhall         1         8         8.0         8         0           Spaeth         1         1         1.0         1         0           Steelers         66         1581         24.0         83         0           Opponents         74         1795         24.3         98t         4           & Team Record         1         77         15/16         4/5         0/2           Steelers         1/1         7/7         15/16         4/5         0/2           Steelers         1/1         7/7         15/16         4/5         0/2           Opponents         1/1         9/9         4/7         8/9         0/3           eed(326,330(38N,43N)(190,24,52N)(460(0))         126,52N)(460(0))         126,390,390(276)(266,396,336,340,340(266))         126,252N(360,0)           40/9(336,53N)(776,426)(376,364,430(166,396,386)(226,216,336)         126,252N(366)         126,252N(366)         126,252N(366)			•				
Mendenhall							
Spaeth         1         1         1.0         1         0           Steelers         66         1581         24.0         83         0           Opponents         74         1795         24.3         98t         4           A Team Record         1.0         1.7         1.7         1.5         4         5           Peld Galls         1.1         7.7         15/16         4/5         0/2         50+           Reed         1/1         7/7         15/16         4/5         0/2         5         5         6         0/2         5         6         0/2         0/3         6         0/2         0/3         6         0/3							
Steelers   66   1581   24.0   83   0	Mendenhall						
Opponents         74         1795         24.3         98t         4           ETeam Record           eld Goals         1-19         20-29         30-39         40-49         50+           Reed         1/1         7/7         15/16         4/5         0/2           Steelers         1/1         7/7         15/16         4/5         0/2           Opponents         1/1         9/9         4/7         8/9         0/3           eed(32G,33G)(38N,43N)(19G,24G,52N)(4GG)()         12G,39G,19G,19G,27G,10(28G,33G,35G,34G)(3EG)         4/6(1)GG,36G,39G,34G,43G)(2GG,39G,38G)(22G,21G,33G)			1				
&Team Record           eld Goals         1-19         20-29         30-39         40-49         50+           Reed         1/1         7/7         15/16         4/5         0/2           Steelers         1/1         7/7         15/16         4/5         0/2           Opponents         1/1         9/9         4/7         8/9         0/3           eed/326/330/38N/43NI/1902-46/52NI/46G0/10         246,052NI/46G0/10         260,010	Spaeth					83	
Reed         1-19         20-29         30-39         40-49         50+           Reed         1/1         7/7         15/16         4/5         0/2           Steelers         1/1         7/7         15/16         4/5         0/2           Opponents         1/1         9/9         4/7         8/9         0/3           eed(326,33G)(38N,43N)(196,246,52N)(46G))         226,39G)(39G,27G)()(286,336,35G,34G)(36G)         4/6(36,53N)(47C,45G)(37G,34C,45G)(26G,39G,38G)(22G,216,33G)	Spaeth Steelers		66	1581	24.0		
Reed         1-19         20-29         30-39         40-49         50+           Steelers         1/1         7/7         15/16         4/5         0/2           Steelers         1/1         9/7         15/16         4/5         0/2           Opponents         1/1         9/9         4/7         8/9         0/3           eed/32G,33G)(38N,43N)(196,24G,52N)(46G)(1)         252N)(46G)(1)         252N)(46G)(1)         252N)(46G)(1)           2G,39G,199,C27G)(1986,33G,35G,34G,13G)(24G,34G	Spaeth Steelers Opponents		66	1581	24.0		
Reed 1/1 7/7 15/16 4/5 0/2 Steelers 1/1 7/7 15/16 4/5 0/2 Opponents 1/1 9/9 4/7 8/9 0/3 eed;(326,336)(38N,43N)(196,246,52N)(466)() 226,396,(396,276)(286,336,356,346)(366)	Spaeth Steelers Opponents &Team Record		66	1581	24.0		
Steelers         1/1         7/7         15/16         4/5         0/2           Opponents         1/1         9/9         4/7         8/9         0/3           eed(326,336)(38N,43N)(196,246,52N)(466)()         26,396)(396,276)(286,336,356,346)(366)         40,366,380,464,436)(266,396,386)(226,216,336)	Spaeth Steelers Opponents &Team Record	1 4/	66 74	1581 1795	24.0 24.3	98t	4
Opponents 1/1 9/9 4/7 8/9 0/3 eed; (236, 336) (38N, 43N) (196, 246, 52N) (466) () 126, 396 (396, 276) () (286, 336, 356, 346) (366) (46) (336, 53N) (276, 426) (376, 346, 436) (266, 396, 386) (226, 216, 336)	Spaeth Steelers Opponents &Team Record		66 74 20	1581 1795	24.0 24.3 30-39	98t <b>40-49</b>	4 50+
eed:(22G,33G)(38N,43N)(19G,24G,52N)(46G)() (2G,39G)(39G,27G)()(28G,33G,35G,34G)(36G) (4G)(33G,53N)(27G,42G)(37G,34G,436)(26G,39G,38G)(22G,21G,33G)	Spaeth Steelers Opponents &Team Record eld Goals Reed	1/1	66 74 <b>20</b> 7/	1581 1795 1-29	24.0 24.3 <b>30-39</b> 15/16	98t <b>40-49</b> 4/5	<b>50+</b> 0/2
224,395,1952,290,1953,346,436)(266,396,386)(226,216,336) 46(3(3(3,58))(276,426)(376,346,436)(266,396,386)(226,216,336) 46(3(3(3,58))(276,426)(346,520)(346,520)(466,466,49N) (186)(4(36)(51),23(3,62,326)(436) (186)(4(36)(51),23(3,62,326)(436) (186)(4(36)(51),23(3,62,326)(236)(34N)(276,356)(256)	Spaeth Steelers Opponents &Team Record eld Goals Reed Steelers	1/1 1/1	66 74 20 7/ 7/ 7/	1581 1795 1-29 7	24.0 24.3 <b>30-39</b> 15/16 15/16	98t <b>40-49</b> 4/5 4/5	50+ 0/2 0/2
pponents:(37N,318,45G)(44G)(34G,52N))((46G,46G,49N) (18G)(40G)(51N,23G,32G,32G,43G) (7G,22G)(24G,56N,29G)(48G,43G)(29G,29G)(34N)(27G,35G)(25G)	Spaeth Steelers Opponents &Team Record eld Goals  Reed Steelers Opponents	1/1 1/1 1/1	66 74 20 7/ 7/ 9/	1581 1795 1-29 7	24.0 24.3 <b>30-39</b> 15/16 15/16 4/7	98t <b>40-49</b> 4/5 4/5 8/9	50+ 0/2 0/2 0/3
(†86)(406)(51N,236,326,326,436) 76,226)(246,56N,296)(486,436)(296,296)(34N)(276,356)(256)	Spaeth Steelers Opponents &Team Record eld Goals  Reed Steelers Opponents	1/1 1/1 1/1	66 74 20 7/ 7/ 9/	1581 1795 1-29 7	24.0 24.3 <b>30-39</b> 15/16 15/16 4/7	98t <b>40-49</b> 4/5 4/5 8/9	50+ 0/2 0/2 0/3
27G,22G)(24G,56N,29G)(48G,43G)(29G,29G)(34N)(27G,35G)(25G)	Spaeth Steelers Opponents &Team Record eld Goals  Reed Steelers Opponents seet (326,336)(38N,4 26,396)(396,276)(1) 46)(336,538)(1/276,4	1/1 1/1 1/1 3N)(190 (28G,330 2G)(370	66 74 74 7/ 7/ 9/ 3,24G,52 3,35G,33 3,34G,43	1581 1795 7 7 7 9 2N)(46G)(46G)(46G)(36G)(36G)(26G,3	24.0 24.3 <b>30-39</b> 15/16 15/16 4/7 0	98t <b>40-49</b> 4/5 4/5 8/9	50+ 0/2 0/2 0/3
	Spaeth Steelers Opponents &Team Record eld Goals  Reed Steelers Opponents seet (326,336)(38N,4 26,396)(396,276)(1) 46)(336,538)(1/276,4	1/1 1/1 1/1 3N)(190 (28G,330 2G)(370	66 74 74 7/ 7/ 9/ 3,24G,52 3,35G,33 3,34G,43	1581 1795 7 7 7 9 2N)(46G)(46G)(46G)(36G)(36G)(26G,3	24.0 24.3 30-39 15/16 15/16 4/7 0	98t <b>40-49</b> 4/5 4/5 8/9	50+ 0/2 0/2 0/3
	Spaeth Steelers Opponents &Team Record eld Goals  Reed Steelers Opponents seet (326,336)(38N,4 26,396)(396,276)(1) 46)(336,538)(1/276,4	1/1 1/1 1/1 3N)(190 (28G,330 2G)(370	66 74 74 7/ 7/ 9/ 3,24G,52 3,35G,33 3,34G,43	1581 1795 7 7 7 9 2N)(46G)(46G)(46G)(36G)(36G)(26G,3	24.0 24.3 30-39 15/16 15/16 4/7 0	98t <b>40-49</b> 4/5 4/5 8/9	50+ 0/2 0/2 0/3
	Spaeth Steelers Opponents &Team Record eld Goals  Reed Steelers Opponents seet (326,336)(38N,4 26,396)(396,276)(1) 46)(336,538)(1/276,4	1/1 1/1 1/1 3N)(190 (28G,330 2G)(370	66 74 74 7/ 7/ 9/ 3,24G,52 3,35G,33 3,34G,43	1581 1795 7 7 7 9 2N)(46G)(46G)(46G)(36G)(36G)(26G,3	24.0 24.3 30-39 15/16 15/16 4/7 0	98t <b>40-49</b> 4/5 4/5 8/9	50+ 0/2 0/2 0/3
	Spaeth Steelers Opponents &Team Record eld Goals  Reed Steelers Opponents seet (326,336)(38N,4 26,396)(396,276)(1) 46)(336,538)(1/276,4	1/1 1/1 1/1 3N)(190 (28G,330 2G)(370	66 74 74 7/ 7/ 9/ 3,24G,52 3,35G,33 3,34G,43	1581 1795 7 7 7 9 2N)(46G)(46G)(46G)(36G)(36G)(26G,3	24.0 24.3 30-39 15/16 15/16 4/7 0	98t <b>40-49</b> 4/5 4/5 8/9	50+ 0/2 0/2 0/3
	Spaeth Steelers Opponents &Team Record eld Goals  Reed Steelers Opponents seet (326,336)(38N,4 26,396)(396,276)(1) 46)(336,538)(1/276,4	1/1 1/1 1/1 3N)(190 (28G,330 2G)(370	66 74 74 7/ 7/ 9/ 3,24G,52 3,35G,33 3,34G,43	1581 1795 7 7 7 9 2N)(46G)(46G)(46G)(36G)(36G)(26G,3	24.0 24.3 30-39 15/16 15/16 4/7 0	98t <b>40-49</b> 4/5 4/5 8/9	50+ 0/2 0/2 0/3
	Spaeth Steelers Opponents &Team Record eld Goals  Reed Steelers Opponents seet (326,336)(38N,4 26,396)(396,276)(1) 46)(336,538)(1/276,4	1/1 1/1 1/1 3N)(190 (28G,330 2G)(370	66 74 74 7/ 7/ 9/ 3,24G,52 3,35G,33 3,34G,43	1581 1795 7 7 7 9 2N)(46G)(46G)(46G)(36G)(36G)(26G,3	24.0 24.3 30-39 15/16 15/16 4/7 0	98t <b>40-49</b> 4/5 4/5 8/9	50+ 0/2 0/2 0/3
	Spaeth Steelers Opponents &Team Record eld Goals  Reed Steelers Opponents seet (326,336)(38N,4 26,396)(396,276)(1) 46)(336,538)(1/276,4	1/1 1/1 1/1 3N)(190 (28G,330 2G)(370	66 74 74 7/ 7/ 9/ 3,24G,52 3,35G,33 3,34G,43	1581 1795 7 7 7 9 2N)(46G)(46G)(46G)(36G)(36G)(26G,3	24.0 24.3 30-39 15/16 15/16 4/7 0	98t <b>40-49</b> 4/5 4/5 8/9	50+ 0/2 0/2 0/3

STEELERS :	2008	Won	12. I	ost 4	)			Rushing			No.	Yds	Avq		Long		TD
	_000	,,,,,,,,,	, -		,			Parker			210	791	3.8		34t		5
Schedule								Moore			140	588	4.2		32t		5
	W-L Sco		Oppon			Attend	ance	Roethlisberger			34	101	3.0		17		2
	W 38-1		Housto			64,001		Russell			28	77	2.8		15		3
	W 10-6 L 15-6		at Clev	erano adelphia		73,048 69,144		Mendenhall			19	58	3.1		12		0
		0/OT	Baltime			64,038		C. Davis			12	35	2.9		11		0
	W 26-2			sonville		65,908		Washington Holmes				18 9	3.6 4.5		8 10		0
	W 38-1		at Cinc			65,860		Leftwich		- 1		7	1.8		8t		1
	L 21-1		N.Y. Gi			64,991		Davenport				5	2.5		3		0
	W 23-6			hington		90,512		Ward				4	4.0		4		0
11/9 I	L 24-2	0	Indiana			64,043		Berger				0	0.0		0		0
	W 11-1		San Die			62,051		Dixon			2	-3	-1.5		-1		0
	W 27-1		Cincin			59,854		Steelers			160	1690	3.7		34t		16
	W 33-1			England	j	68,756		Opponents		;	390	1284	3.3		41		7
	W 20-1		Dallas			60,594		Receiving									
	W 13-9		at Balti			71,502				N	0.	Yds	Avq		Long		TD
	L 31-1		at Tenr			69,143		Ward		8		1043	12.9		49		7
	W 31-0		Clevela	ind		63,553		Holmes		5	5	821	14.9		48		5
eam Statistics								Miller		4	8	514	10.7		22		3
				Pittsbu	rgh	Орроі	ent	Washington		4	0	631	15.8		65t		3
Total First Down	ns			290		240		Moore		4		320	8.0		25		1
Rushing				93		73		Spaeth		1	7	136	8.0		13		0
Passing				179		149		Sweed		6		64	10.7		17		0
Penalty				18		18		C. Davis		5		27	5.4		14		0
3rd Down: Made	e/Att			92/224		71/22	6	McHugh		3		24	8.0		15		0
3rd Down Pct.				41.1%		31.4%		Parker		3		13	4.3		5		0
4th Down: Made	e/Att			3/12		10/21		Mendenhall		2		17	8.5		11		0
4th Down Pct.	_			25.0% 31:29		47.6%		Baker		1		6	6.0		6		0
Possession Avg Total Net Yards				4991		28:31 3795		Russell		1		-2	-2.0		-2		0
Avg. Per Game				311.9		237.2		Roethlisberger		1		-7	-7.0		-7		0
Total Plays				101.5		974		Steelers				3607	11.9		65t		19
Avg. Per Play				4.9		3.9		Opponents		3	01	2861	9.5		65t		12
Net Yards Rushi	ina			1690		1284		Interceptions									
Avg. Per Game	iiiy			105.6		80.3				No		ds	Avg		ong		TD
Total Rushes				460		390		Polamalu		7		9	8.4	2			0
Net Yards Passi	ina			3301		2511		Carter		3		4	21.3		2t		1
Avg. Per Game	mg .			206.3		156.9		Townsend		2		7	13.5	2			1
Sacked/Yards L	nst			49/306		51/35	n	McFadden		2	0		0.0	0			0
Gross Yards				3607		2861		Timmons		1		9	89.0	89			0
Attempts/Comp	oletions			506/50	3	533/3	01	J. Harrison		1		3	33.0	3			0
Completion Pct.				59.9%		56.5%		Gay		1		2	12.0	1:			0
Had Intercepted				15		20		Woodley		1	6		6.0	6			0
Punts/Average				78/39.	3	91/42	.5	Clark		1	0		0.0	0			0
Net Punting Avg	g.			35.6		38.5		Taylor		1	0	90	0.0 14.5	0			2
Penalties/Yards				95/812		91/80	1	Steelers Opponents		20 15		34	15.6	8:			2
Fumbles/Ball Lo	ost			28/10		22/9				10		.54	13.0	0.	οι		2
Touchdowns				38		21		Punting									_
Rushing				16		7			No.	Yds		Avg	Net	TB		Lg	В
Passing				19		12		Berger	66	272		11.3	36.4	4	19	61	0
Returns				3		2		Ernster Steelers	12 78	379 310		31.6 39.8	31.3 35.6	0	4 23	43 61	0
Score by Period									90	386		12.5	38.5	6	28	64	1
		Q1	Q2	Q3 (	Q4 O	T F	ts	Opponents	90	380	5 4	12.5	38.5	0	28	04	- 1
Steelers		47	106		104 3	3	47	Punt Returns		_							
Opponents		54	65	29	75 0	2	23			Ret	FC	Yds	Avg		Long		TD
Passing								Holmes		34	7	226	6.6		35 12		0
	Att C	np Yds	Cmp%	TD In	t Long Sa	ack/Lost	Rating	Moore Sweed		6	12	21	3.5 0.0		)		0
Roethlisberger		31 3301		17 15		5/284	80.1	Steelers		41	19	247	6.0		35		0
Leftwich	36 2	303	58.3%	2 0	50 3/	/22	104.3	Opponents		40	17	247	6.2		46		0
Dixon	1 1	3	100.09	600	3 0/		79.2			40	17	247	0.2		+0		U
Steelers	506 3			19 15		9/306	81.8	Kickoff Returns			v.		•				TD
Opponents	533 3	1 2861	1 56.5%	12 20	65t 51	1/350	63.4	Duranil		No.	Yds		Avg		Long		<b>TD</b> 0
Scoring								Russell		16	371		23.2		43		
		D Ru	Pa Rt	PAT	FG	2Pt	Pts	Davenport		10	217		217.0		27		0
Reed	-		0 0	36/37			117	Moore Mendenhall		10	185		185.0		27		0
Ward		0	7 0	0/0	0/0	0	42	C. Davis		6	115		115.0 106.0		24		0
Moore		5	1 0	0/0	0/0	0	36	Carter		1	16		16.0		16		0
Holmes	,		5 0	0/0	0/0	0	30	Spaeth		1	3		3.0		3		0
Parker		5	0 0	0/0	0/0	0	30	Steelers		50	101		1013.0		43		0
Russell	:		0 0	0/0	0/0	0	18	Opponents		71	135		1357		40		0
Washington			3 0	0/0	0/0	0	18			• •			. 501				•
Miller			3 0	0/0	0/0	0	18	Field Goals	1.10		20	20	20	40	40		En.
	:		0 0	0/0	0/0	0	12	Dood	1-19		-29		-39	40-			50+
Roethlisberger			0 1	0/0	0/0	0	6	Reed	1/1	9/		8/		8/1			1/2
Carter			0 0	0/0	0/0	0	6	Steelers Opponents	1/1 0/0	9/	9 /12	8/ 9/		8/1 4/5			1/2 0/1
Carter Leftwich			0 1	0/0	0/0	0	6	Rood: (MAC)(MAC)(27)	G 53G)/4	ا ا 100 عوا	, 14 3 460	7(300	23C)(21	C)(3	56)		J/ I
Carter Leftwich Woodley		0	0 1	0/0	0/0	0	6	Reed: (44G)(48G)(37 (42G,24G)(51N,21G,4 (31G,30G)(33N)(22G)	1G.32G)	(37G.3	8G) (	OG 25	G.20G.4	ON 4	5G)(4	5N.24	G.41G)
Carter Leftwich Woodley Townsend							2	(21G 20G)(22N)(22G)	. 5,020)	, , , , , , ,	, (			, T	/( T	,	-,)
Carter Leftwich Woodley Townsend J. Harrison		0 (	0 0	0/0	0/0	0		(310,300)(3311)(220									
Carter Leftwich Woodley Townsend J. Harrison Steelers	. (	0 18 16	19 3	36/37	27/31	I 0	347	Opponents: (34G)(31	G.38G)(3	31G.31	3)						
Carter Leftwich Woodley Townsend J. Harrison Steelers Opponents	(	0 18 16 21 7	19 3 12 2	36/37 21/21	27/31 24/27	1 0 7 0	347 223	Opponents: (34G)(31	G.38G)(3	31G.31	3)						
Carter Leftwich Woodley Townsend J. Harrison Steelers Opponents Sacks: J. Harrison	16.0, Wo	0 8 16 1 7 odley 11	19 3 12 2 .5, Aa. S	36/37 21/21 mith 5.5	27/31 24/27 5, Timmor	I 0 7 0 ns 5.0, Fai	347 223 rior 3.5,	Opponents: (34G)(31 (33G,20G)()(26G)(26 (36G)(42N,22G)(26G)	G.38G)(3	31G.31	3)						
Carter Leftwich Woodley Townsend J. Harrison Steelers Opponents Sacks: J. Harrison Kirschke 2.0, Foote	16.0, Wo	0 8 16 1 7 odley 11	19 3 12 2 .5, Aa. S	36/37 21/21 mith 5.5	27/31 24/27 5, Timmor	I 0 7 0 ns 5.0, Fai	347 223 rior 3.5,	Opponents: (34G)(31	G.38G)(3	31G.31	3)						
Carter Leftwich Woodley Townsend J. Harrison Steelers Opponents Sacks: J. Harrison	16.0, Wor e 1.5, Eas ke 0.5	0 88 16 21 7 odley 11 on 1.5, K	19 3 12 2 .5, Aa. S	36/37 21/21 mith 5.5	27/31 24/27 5, Timmor	I 0 7 0 ns 5.0, Fai	347 223 rior 3.5,	Opponents: (34G)(31	G.38G)(3	31G.31	3)						

	/ //OT	Opposit Cli Buffi. San at Ar Seat at De at Ci Balti Clev. at N. Jack at St at Ba	eve alo Fra izo tle env noi elar Y., ni inni ew soor . Lo	er nna er nna re nnd Jets ati Engli nvilli puis more	co ti land e			Attendar 74,3089 64,307 64,313 64,844 64,447 77,038 66,188 63,457 77,659 57,704 58,842 65,705 71,353 Oppone 249 74 158	
9.99 W 34-7 9.716 W 26-3 9.723 W 37-16 9.730 L 21-14 10.77 W 21-0 10.721 L 31-28 11/5 W 38-7 11/15 W 38-7 11/16 W 3-0 11/17 W 31-28 11/16 W 3-0 12/2 W 24-12 12/9 L 34-13 12/16 L 29-22 12/20 W 41-24 12/30 L 27-21 12/30 L 27-21 12/30 L 27-21 12/30 W 41-24 12/30 L 27-21	/ //OT	at CI Buffi San at Ar Seat at De at Ci Balti Cleve at N. Miar Cinc at No Jack at St	eve alo Fra izo tle env noi elar Y., ni inni ew soor . Lo	er nnatire not sina er nnatire nd Jets end pouis end pouis end 108 179 11 103 46.8	co ti land e			73,089 64,307 64,313 64,314 64,478 77,038 66,188 63,457 77,659 57,704 58,842 68,756 58,793 65,705 71,353  Oppone 249 74 158	
9/16 W 26-3 9/23 W 37-16 9/30 L 21-14 10/7 W 21-0 10/21 L 31-28 10/28 W 24-13 11/15 W 38-7 11/11 W 31-28 11/18 L 19-16 11/26 W 3-0 12/2 W 24-10 12/9 L 34-13 12/16 L 29-22 12/20 W 41-24 12/30 L 27-21 am Statistics  Total First Downs Rushing Penatty 3rd Down: Made/Att 4th Down: Made/Att 4th Down: Made/Att 4th Down Pct. Possession Avg. Total Net Avd. Avg. Per Game Total Plays Avg. Per Game Total Rushes Net Yards Rushing Avg. Per Game Total Rushes Net Yards Passing Avg. Per Game Total Rushes Net Yards Passing Avg. Per Game Total Rushes Net Yards Passing Avg. Per Game Total Completion Pct. Had Intercepted Punts/Average Net Punting Avg.	/ //OT	Buffi San at Ar Seat at De at Ci Balti Clev at N. Miar Cinc at No Jack at St	alo Fra izo tle env nci mo elai Y., ni inni ew sor Lo	ncis na er nna re nd Jets ati Engli buis nore 108 179 11 103 46.8	co ti land e			64,307 64,313 64,844 64,478 77,038 66,188 63,457 64,781 77,659 57,704 58,842 68,756 71,353 Oppone 249 74	nt
9/23 W 37-16 9/30 L 21-14 10/7 W 21-0 10/21 L 31-28 10/28 W 24-13 11/5 W 38-7 11/15 W 38-7 11/17 W 31-28 11/18 L 19-16 11/18 L 19-16 11/18 L 19-16 11/29 L 34-13 12/2 W 24-10 12/9 L 34-13 12/16 L 29-22 12/20 W 41-24 12/20 W 41-24 12/20 W 41-24 12/20 W 24-10 12/9 L 37-21 12/30 L 27-21 3m Statistics  Total First Downs Rushing Penalty 3rd Down: Made/Att 4th Down Pct. 6th Description Pct. 6th Des	/ //OT	at Ar Seat at De at Ci Balti Cleve at N. Miar Cinc at No Jack at St	tle envenci mo elar Y., ni inn ew sor Loaltir	er nnate re nd Jets ati Engl ouis more 179 11 103, 46.8	land e e			64,313 64,844 64,478 77,038 66,188 63,457 64,781 77,659 57,704 58,742 68,756 58,793 65,705 71,353 <b>Oppone</b> 249 74	nt
9/30 L 21-14 10/7 W 21-0 10/21 L 31-28 10/28 W 24-13 11/5 W 38-7 11/11 W 31-28 11/18 L 19-16 11/26 W 3-0 12/2 W 24-10 12/2 W 24-10 12/2 W 24-10 12/9 L 34-13 12/16 L 29-22 12/30 L 27-21 am Statistics  Total First Downs Rushing Penalty 3rd Down: Made/Att 3rd Down Pet. 4th Down Pet. 4	/OT	at Ar Seat at De at Ci Balti Cleve at N. Miar Cinc at No Jack at St	tle envenci mo elar Y., ni inn ew sor Loaltir	er nnate re nd Jets ati Engl ouis more 179 11 103, 46.8	land e e			64,844 64,478 77,038 66,188 63,457 77,659 57,704 58,842 68,756 58,793 65,705 71,353 Oppone 249 74	nt
10/21	/OT	at De at Ci Balti Clev at N. Miar Cinc at No Jack at St	envinci mo elar Y., ni inni ew sor Lo	nnatire nd Jets ati Englis north puis north 11 103, 46.8	land e e sbur			77,038 66,188 63,457 64,781 77,659 57,704 58,842 68,756 65,705 71,353 <b>Oppone</b> 249 74	nt
10/28 W 24-12 11/5 W 38-7 11/11 W 31-28 11/18 L 19-16 11/18 L 19-16 11/26 W 3-0 12/2 W 24-10 12/2 W 24-10 12/2 W 24-10 12/2 W 24-10 12/20 W 41-24 12/20 W 41-24 12/30 L 27-21 am Statistics  Total First Downs Rushing Penatty 3rd Down: Made/Att 3rd Down: Made/Att 3rd Down: Made/Att 4th Down Pct. Possession Avg. Total New Pct. Possession Avg. Total Plays Avg. Per Game Total Rushes Net Yards Rushing Avg. Per Game Total Rushes Net Yards Passing Avg. Per Game Total Rushes Net Yards Passing Avg. Per Game Total Rushes Net Yards Passing Avg. Per Game Total Rushes Completion Pct. Had Intercepted Punts/Average Net Punting Avg.	/OT	at Ci Balti Cleve at N. Miar Cinc at Ne Jack at St	nci mo elai Y, ni iinni ew soor . Lc	nnatire nd Jets ati Englis north puis north 11 103, 46.8	land e e sbur			66,188 63,457 64,781 77,659 57,704 58,842 68,756 58,793 65,705 71,353 <b>Oppone</b> 249 74	nt
11/5 W 38-7 11/11 W 31-28 11/11 W 31-28 11/16 W 3-0 11/26 W 3-0 12/2 W 24-16 12/2 L 34-13 12/16 L 29-22 12/20 W 41-24 12/30 L 27-21 12/30 L 27	o/OT	Balti Cleve at N. Miar Cinc at Ne Jack at St	mo elar Y ni inn ew sor . Lo	re nd Jets ati Enginville ouis more 108 179 11 103, 46.8	land e e sbur			63,457 64,781 77,659 57,704 58,842 68,756 58,793 65,705 71,353 <b>Oppone</b> 249 74 158	nt
11/11	OT	Cleve at N. Miar Cinc at Ne Jack at St	elar Y, ni inn: ew soor . Lo	nd Jets ati Engli Duis more Pitt: 298 108 179 11 103,	land e e s <b>bur</b>			64,781 77,659 57,704 58,842 68,756 58,793 65,705 71,353 <b>Oppone</b> 249 74	nt
11/18	OT	at N. Miar Cinc at No Jack at St	Y ni inn: ew sor . Lo	Jets ati Englinville Duis more Pitts 298 108 179 11 103 46.8	land e e s <b>bur</b>			77,659 57,704 58,842 68,756 58,793 65,705 71,353 <b>Oppone</b> 249 74 158	nt
11/26 W 3-0 12/2 W 24-10 12/2 W 24-10 12/9 L 34-13 12/16 L 29-22 12/20 W 41-24 12/30 L 27-21 am Statistics  Total First Downs Rushing Penalty Ard Down Pet. 4th Down Made/Att 3rd Down Pet. 4th Down Pet. Possession Avg. Total First Avg. Per Game Total Rushes Net Yards Rushing Avg. Per Game Total Rushes Net Yards Rushing Avg. Per Game Total Rushes Net Yards Rushing Avg. Per Game Cross Yards Attempts/Completions Completion Pet. Had Intercepted Punts/Average Net Punting Avg.		Miar Cinc at No Jack at St	ni inn: ew soor . Lo	ati Englinvilli Duis More Pitt: 298 108 179 11	land e e s <b>bur</b>			57,704 58,842 68,756 58,793 65,705 71,353 <b>Oppone</b> 249 74 158	nt
12/2		Cinc at No Jack at St	inn ew sor . Lo	Englinville puis more 298 108 179 11 103 46.8	e sbur			58,842 68,756 58,793 65,705 71,353 <b>Oppone</b> 249 74 158	nt
12/9 L 34-12 12/16 L 29-22 12/20 W 41-24 12/30 L 27-21 am Satistics  Total First Downs Rushing Passing Penaity 3rd Down: Made/Att 4th Down: Made/Att 4th Down: Made/Att 4th Down: Pct. Possession Avg. Total Net Yards Avg. Per Game Total Plays Avg. Per Game Total Plays Avg. Per Game Total Rushing Avg. Per Game Total Rushes Net Yards Rushing Avg. Per Game Total Rushes Net Yards Passing Avg. Per Game Total Rushes Completion Pct. Had Intercepted Punits/Average Punits/Average Net Punting Avg.		at No Jack at St	ew sor . Lo	Englinville puis more 298 108 179 11 103 46.8	e sbur			68,756 58,793 65,705 71,353 <b>Oppone</b> 249 74 158	nt
12/20 W 41-24 12/30 L 27-21 am Statistics  Total First Downs Rushing Penalty 3rd Down: Made/Att 3rd Down: Made/Att 4th Down Pet.		at St	. Lo	Pitt: 298 108 179 11 103,	sbur			65,705 71,353 <b>Oppone</b> 249 74 158	nt
12/30 L 27-21 am Statistics  Total First Downs Rushing Passing Penalty Ard Down Pct. 4th Down Pct. 4th Down Pct. 4th Down Pct. 4th Down Pct. Total Net Yards Avg. Per Game Total Rushes Avg. Per Game Total Rushes Net Yards Rushing Avg. Per Game Total Rushes Net Yards Passing Avg. Per Game Completion Pct. Had Intercepted Punts/Average Net Purly Average Ne			altir	Pitts 298 108 179 11 103, 46.8	sbur			71,353 Oppone 249 74 158	nt
am Statistics  Total First Downs Rushing Passing Penalty 3rd Down: Made/Att 3rd Down: Made/Att 4th Down Pct. 4th Down Pct. Possession Avg. Total Net Yards Avg. Per Game Total Plays Avg. Per Play Net Yards Rushing Avg. Per Game Total Rushes Net Yards Passing Avg. Per Game Total Rushes Net Yards Passing Avg. Per Game Total Rushes Completion Pct. Had Intercepted Punts/Average Net Punting Avg.		at Ba		Pitt: 298 108 179 11 103, 46.8	sbur			Oppone 249 74 158	nt
Total First Downs Rushing Passing Penaity 3rd Down: Made/Att 3rd Down Pet. 4th Down: Made/Att 4th Down: Made/Att 4th Down Pet. Possession Avg. Total Net Yards Avg. Per Game Total Plays Avg. Per Play Net Yards Rushing Avg. Per Game Total Rushes Total Ru				298 108 179 11 103, 46.8				249 74 158	nt
Rushing Peasing Penalty 3rd Down: Made/Att 3rd Down: Made/Att 4th Down Pct. 4th Down Pct. 4th Down Pct. Possession Avg. Total Net Yards Avg. Per Game Total Plays Avg. Per Play Net Yards Rushing Avg. Per Game Total Rushes Net Yards Passing Avg. Per Game Total Rushes Net Yards Passing Avg. Per Game Completion Completions Completion Pct. Had Intercepted Punts/Average Net Punting Avg.				298 108 179 11 103, 46.8				249 74 158	iit
Rushing Peasing Penalty 3rd Down: Made/Att 3rd Down: Made/Att 4th Down Pct. 4th Down Pct. 4th Down Pct. Possession Avg. Total Net Yards Avg. Per Game Total Plays Avg. Per Play Net Yards Rushing Avg. Per Game Total Rushes Net Yards Passing Avg. Per Game Total Rushes Net Yards Passing Avg. Per Game Completion Completions Completion Pct. Had Intercepted Punts/Average Net Punting Avg.				108 179 11 103, 46.8	/220			74 158	
Passing Penalty 3rd Down: Made/Att 3rd Down Pct. 4th Down: Made/Att 4th Down Pct. Possession Avg. Total Net Yards Avg. Per Game Total Plays Avg. Per Game Total Plays Avg. Per Game Total Rushes Net Yards Rushing Avg. Per Game Sacked/Yards Lost Gross Yards Attempts/Completions Completion Pct. Had Intercepted Punts/Average Net Punty Avg.				179 11 103 46.8	/220			158	
Penalty 3rd Down: Made/Att 3rd Down: Made/Att 4th Down Pot. 4th Down Pot. Possession Avg. Total Net Yards Avg. Per Game Total Plays Avg. Per Play Net Yards Rushing Avg. Per Game Total Rushes Net Yards Passing Avg. Per Game Sacked/Yards Lost Gross Yards Attempts/Completions Completion Pct. Had Intercepted Punts/Average Net Punting Avg.				11 103, 46.8	/220				
3rd Down Pct. 4th Down: Made/Att 4th Down: Made/Att 4th Down: Made/Att 4th Down Pct. Possession Avg. Total Net Yards Avg. Per Game Total Plays Avg. Per Game Total Rushing Avg. Per Game Total Rushes Net Yards Rushing Avg. Per Game Sacked/Yards Lost Gross Yards Attempts/Completion Pct. Had Intercepted Punts/Average Net Punting Avg.				46.8	/220				
4th Down: Made/Att 4th Down Pct. Possession Avg. Total Net Yards Avg. Per Game Total Plays Avg. Per Play Net Yards Rushing Avg. Per Game Total Rushing Avg. Per Game Total Rushes Net Yards Rushing Avg. Per Game Sacked/Yards Lost Gross Yards Attempts/Completions Completion Pct. Had Intercepted Punts/Average Net Punting Avg.						1		87/215	
4th Down Pct. Possession Avg. Total Net Yards Avg. Per Game Total Plays Avg. Per Play Net Yards Rushing Avg. Per Game Total Rushes Net Yards Passing Avg. Per Game Sacked/Yards Lost Gross Yards Attempts/Completions Completion Pct. Had Intercepted Punts/Average Net Punting Avg.				1/13				40.5%	
Possession Avg. Total Net Yards Avg. Per Game Total Plays Avg. Per Play Net Yards Rushing Avg. Per Game Total Rushes Net Yards Passing Avg. Per Game Sacked/Yards Lost Gross Yards Attempts/Completions Completion Pct. Had Intercepted Punts/Average Net Punting Avg.								6/19	
Total Net Yards Avg. Per Game Total Plays Avg. Per Play Net Yards Rushing Avg. Per Game Total Rushes Net Yards Passing Avg. Per Game Sacked/Yards Lost Gross Yards Attempts/Completions Completion Pct. Had Intercepted Punts/Average Net Punting Avg.				53.8 33:1				31.6% 26:42	
Avg. Per Game Total Plays Avg. Per Plays Net Yards Rushing Avg. Per Game Total Rushes Net Yards Passing Avg. Per Game Sacked/Yards Lost Gross Yards Attempts/Completions Completion Pct. Had Intercepted Punts/Average Net Punting Avg.				33:1 523				4262	
Total Plays Avg. Per Play Net Yards Rushing Avg. Per Game Total Rushes Net Yards Passing Avg. Per Game Sacked/Yards Lost Gross Yards Attempts/Completions Completion Pct. Had Intercepted Punts/Average Net Punting Avg.				327				266.4	
Avg. Per Play Net Yards Rushing Avg. Per Game Total Rushes Net Yards Passing Avg. Per Game Sacked/Yards Lost Gross Yards Attempts/Completions Completion Pct. Had Intercepted Punts/Average Net Punting Avg.				100				933	
Net Yards Rüshing Avg. Per Game Total Rushes Net Yards Passing Avg. Per Game Sacked/Yards Lost Gross Yards Attempts/Completions Completion Pct. Had Intercepted Punts/Average Net Punting Avg.				5.2				4.6	
Total Rushes Net Yards Passing Ayg, Per Game Sacked/Yards Lost Gross Yards Attempts/Completions Completion Pct. Had Intercepted Punts/Average Net Punting Ayg.				216				1438	
Net Yards Passing Avg. Per Game Sacked/Yards Lost Gross Yards Attempts/Completions Completion Pct. Had Intercepted Punts/Average Net Punting Avg.				135	.5			89.9	
Avg. Per Game Sacked/Yards Lost Gross Yards Attempts/Completions Completion Pct. Had Intercepted Punts/Average Net Punting Avg.				511				361	
Sacked/Yards Lost Gross Yards Attempts/Completions Completion Pct. Had Intercepted Punts/Average Net Punting Avg.				307 191				2824 176.5	
Gross Yards Attempts/Completions Completion Pct. Had Intercepted Punts/Average Net Punting Avg.				47/3				36/243	
Attempts/Completions Completion Pct. Had Intercepted Punts/Average Net Punting Avg.				341				3067	
Completion Pct. Had Intercepted Punts/Average Net Punting Avg.					/282			536/292	2
Punts/Average Net Punting Avg.				63.8	3%			54.5%	
Net Punting Avg.				14				11	
				68/4				82/43.0	
				37.9				38.6	
Fumbles/Ball Lost				80/6 21/8				73/556 30/14	
Touchdowns				21/0 46	,			30/14	
Rushing				9				6	
Passing				34				22	
Returns				3				3	
ore by Period					_			_	
Steelers	<b>Q1</b> 75	<b>Q2</b> 129		<b>Q3</b> 68	Q	<b>4</b> 21	<b>OT</b>	Pts 393	
Opponents	67	78		70	5		3	269	
ssing									
Att Cm	p Yds	Cmp	%	TD	Int	Long	Sack	/Lost	Ra
Roethlisberger 404 264					11		47/3	47	10
Batch 36 17	232			2		59t	0/0		52.
Sepulveda 1 1	32	100.				32	0/0		11
Parker 1 0 Wilson 0 0	0	0.0%		0		0	0/0		39.
Wilson 0 0 Steelers 442 282	0 3418	0.0%		34	0 14	0 83	0/0 47/3	47	99
Opponents 536 292		7 54.5			11		36/2		76
&Team Record	2007	20	Ì	Ī	Ė		23,2		
oring									
TI			Rt	PA		FG		2Pt	Pt
Reed 0	0		0	44	/44	23	/25	0	11
Holmes 8	0		0	0/0		0/0		1	50
Ward 7	0		0	0/0		0/0		1	44
Davenport 7	5		0	0/0		0/0		0	42
Miller 7 Washington 5	0		0	0/0		0/0		0	42 30
Spaeth 3	0		0	0/0		0/0		0	18
Parker 2	2		0	0/0		0/0		0	12
Roethlisberger 2	2		0	0/0		0/0		0	12
Taylor 1	0		1	0/0		0/0		0	6
Wilson 1	0		0	0/0	)	0/0	)	0	6
Rossum 1	0		1	0/0		0/0		0	6
Tuman 1	0		0	0/0		0/0		0	6
McFadden 1			1	0/0		0/0	) /25	0	6
Steelers 46 Opponents 31	0		3		/44	23	120	2	39
oko: I Harrison 9 E Farriso	9	22	3				122	0	
5, Kirschke 2.0, Keisel 2.0, ( 5	6 6	loodlo	3 v 4	.O. F	/30	18	/22 I.O. Fo	0 ote 3.0. /	26

Rushing							_	
			o. Yds	Avg	Lor	ıg	TI	D
Parker		37	21 1316 07 499	4.1 4.7	32 45		2	
Davenport Roethlisberger		3		5.8	45 30t		2	
Davis		1		4.0	12		0	
Wilson		2	37	18.5	37		0	
Russell		7	21	3.0	8		0	
Holmes		5	17	3.4	11		0	
Ward		3	11	3.7	7		0	
Kreider		1	2	2.0	2		0	
Washington		1	0	0.0	0		0	
Batch		10		-0.6	0		0	
Steelers		5	11 2168	3 4.2	45		9	
Opponents		3	51 1438	3 4.0	38		6	
Receiving								
		No.	Yds	Avg	Long	3	TE	)
Ward		71	732	10.3	25		7	
Holmes		52	942	18.1	83		8	
Miller		47	566	12.0	29		7	
Washington		29	450	15.5	40		5	
Parker		23	164	7.1	22		0	
Wilson		18	207	11.5	18		1	
Davenport		18	184 49	10.2	32t		2	
Davis Spaeth		12 5	34	4.1 6.8	10 13t		3	
Spaetn Reid		4	54 54	13.5	25		0	
Kreider		1	15	15.0	15		0	
Haynes		1	12	12.0	12		0	
Tuman		1	9	9.0	9t		1	
Steelers		282	3418	12.1	83		34	
Opponents		292	3067	10.5	63t		22	
Interceptions								
тисогоорской		No.	Yds	Avg	Long		TD	ı
Taylor		3	56	18.7	51t		1	
An. Smith		2	50	25.0	50		0	
Townsend		2	44	22.0	23		0	
McFadden		1	50	50.0	50t		1	
Harrison		1	20	20.0	20		0	
Foote		1	14	14.0	14		0	
Farrior		1	0 234	0.0	0		0	
Steelers		11			51t		2	
				21.3				
Opponents		14	110	7.9	29		0	
		14	110	7.9	29		0	
Opponents Punting	No.	14 Yds	110 Avg	7.9 <b>Net</b>	29 TB II		0 <b>Lg</b>	В
Opponents Punting Sepulveda	68	14 Yds 2880	110 Avg	7.9 <b>Net</b> 37.9	29 <b>TB</b> II 2 2	8	0 <b>Lg</b> 59	0
Opponents Punting Sepulveda Steelers	68 68	14 Yds 2880 2880	110  Avg 12.4 142.4	7.9 <b>Net</b> 37.9 37.9	29 <b>TB</b> II 2 2 2 2	8	0 <b>Lg</b> 59 59	0
Opponents Punting Sepulveda Steelers Opponents	68	14 Yds 2880	110  Avg 12.4 142.4	7.9 <b>Net</b> 37.9	29 <b>TB</b> II 2 2 2 2	8	0 <b>Lg</b> 59	0
Opponents Punting Sepulveda Steelers	68 68	7ds 2880 2880 3525	Avg 42.4 42.4 43.0	7.9 Net 37.9 37.9 38.6	29 <b>TB</b> li 2 2 2 2 6 2	8 8 5	0 <b>Lg</b> 59 59 66	0 0 0
Opponents Punting Sepulveda Steelers Opponents Punt Returns	68 68	14 Yds 2880 2880 3525 Ret	Avg 110  Avg 42.4 42.4 5 43.0	7.9 Net 37.9 37.9 38.6	29  TB II 2 2 2 2 6 2  Lone	8 8 5	0 <b>Lg</b> 59 59 66	0 0 0
Opponents Punting Sepulveda Steelers Opponents Punt Returns Rossum	68 68	14 Yds 2880 2880 3525 Ret 36	Avg 110  Avg 42.4 43.0  FC Yds 8 232	7.9  Net 37.9 37.9 38.6  Avg 6.4	29  TB II 2 2 2 2 6 2  Lone 49	8 8 5	0 <b>Lg</b> 59 59 66	0 0 0
Opponents Punting  Sepulveda Steelers Opponents Punt Returns  Rossum Wilson	68 68	14 Yds 2880 2880 3525 Ret	Avg 110  Avg 12.4 12.4 13.0  FC Yds 8 232 1 6	7.9  Net 37.9 37.9 38.6  Avg 6.4 3.0	29  TB II 2 2 2 2 6 2  Lone 49 6	8 8 5	0 <b>Lg</b> 59 59 66	0 0 0
Opponents Punting  Sepulveda Steelers Opponents Punt Returns  Rossum Wilson Gay	68 68	14 Yds 2880 3525 Ret 36 2	Avg 110 Avg 1 42.4 2 42.4 3 43.0 FC Yds 8 232 1 6 0 0	7.9  Net 37.9 37.9 38.6  Avg 6.4 3.0 0.0	29  TB li 2 2 2 2 6 2  Lon 49 6 0	8 8 5	0 <b>Lg</b> 59 59 66 <b>T</b> C 0 0	0 0 0
Opponents Punting  Sepulveda Steelers Opponents Punt Returns  Rossum Wilson Gay Steelers	68 68	14 Yds 2880 3529 Ret 36 2	Avg 110 Avg 1 42.4 2 42.4 3 43.0 FC Yds 8 232 1 6 0 0	7.9  Net 37.9 37.9 38.6  Avg 6.4 3.0	29  TB II 2 2 2 2 6 2  Lone 49 6	8 8 5	0 <b>Lg</b> 59 59 66 <b>TI</b> 0	0 0 0
Opponents Punting  Sepulveda Steelers Opponents Punt Returns  Rossum Wilson Gay Steelers Opponents	68 68	7ds 2880 3525 Ret 36 2 1 39	Avg 0 42.4 0 42.4 5 43.0  FC Yds 8 232 1 6 0 0 9 238	7.9  Net 37.9 37.9 38.6  Avg 6.4 3.0 0.0 6.1	29  TB II 2 2 2 6 2  Lony 49 6 0 49	8 8 5	0 <b>Lg</b> 59 59 66 <b>TI</b> 0 0 0	0 0 0
Opponents Punting  Sepulveda Steelers Opponents Punt Returns  Rossum Wilson Gay Steelers	68 68	7ds 2886 2886 3525 <b>Ret</b> 36 2 1 39 31	Avg 0 42.4 0 42.4 5 43.0  FC Yds 8 232 1 6 0 0 9 238	7.9  Net 37.9 37.9 38.6  Avg 6.4 3.0 0.0 6.1 8.6	29  TB li 2 2 2 6 2  Lon 49 6 0 49 73t	8 8 5 9	0 <b>Lg</b> 59 59 66 <b>TI</b> 0 0 0	0 0 0 0
Opponents Punting  Sepulveda Steelers Opponents Punt Returns  Rossum Wilson Gay Steelers Opponents	68 68	7ds 2880 3525 Ret 36 2 1 39	Avg 110 42.4 10 42.4 15 43.0 45 43.0 16 6 0 0 9 238 14 266 17 48 885	7.9  Net 37.9 37.9 38.6  Avg 6.4 3.0 0.0 6.1 8.6  Avg 23.3	29  TB II 2 2 2 6 2  Lony 49 6 0 49	8 8 5 9	0 <b>Lg</b> 59 59 66 <b>TI</b> 0 0 0 1	0 0 0 0
Opponents Punting  Sepulveda Steelers Opponents Punt Returns  Rossum Wilson Gay Steelers Opponents Kickoff Returns	68 68	7ds 2880 2880 3525 <b>Ret</b> 36 2 1 39 31	Avg 110  Avg 2 42.4 3 42.4 5 43.0  FC Yds 8 232 1 1 6 0 0 9 238 14 266	7.9  Net 37.9 37.9 38.6  Avg 6.4 3.0 0.0 6.1 8.6	29  TB II 2 2 2 6 2  Long 49 6 0 49 73t  Long	8 8 5 9	0	0 0 0 0
Opponents Punting Sepulveda Steelers Opponents Punt Returns Rossum Wilson Gay Steelers Opponents Kickoff Returns Rossum	68 68	7ds 2880 3523 Ret 36 2 1 39 31	Avg 110 42.4 10 42.4 15 43.0 45 43.0 16 6 0 0 9 238 14 266 17 48 885	7.9  Net 37.9 37.9 38.6  Avg 6.4 3.0 0.0 6.1 8.6  Avg 23.3	29  TB II 2 2 2 6 2 6 2  Long 49 73t  Long 98t	8 8 5 9	0 <b>Lg</b> 59 59 66  TE 0 0 1	0 0 0 0
Opponents Punting Sepulveda Steelers Opponents Punt Returns  Rossum Wilson Gay Steelers Opponents Kickoff Returns  Rossum Davenport Reid Eason	68 68	14  Yds 2880 2880 3525  Ret 36 2 1 39 31  No. 38 7 6 1	Avg 42.4 2.4 43.0 44.6 43.0 FC Yds 88 232 1 6 0 0 9 238 14 266 Yds 885 123 127 10	7.9  Net 37.9 37.9 38.6  Avg 6.4 3.0 0.0 6.1 8.6  Avg 23.3 17.6 21.2 10.0	29  TB II 2 2 2 6 2  Long 49 73t  Long 98t 29 30 10	8 8 5 9	0  Lg 59 59 66  TE 0 0 0 1  TE 1 0 0 0 0 0	0 0 0 0
Opponents Punting Sepulveda Steelers Opponents Punt Returns Rossum Wilson Gay Steelers Opponents Kickoff Returns Rossum Davenport Reid Eason Steelers	68 68	14  Yds 2886 2886 3529  Ret 36 2 1 39 31  No. 38 7 6 1 52	Avg 42.4 43.0 42.4 43.0 65 43.0 0 9 238 14 266   Yds 885 123 127 10 1145	7.9  Net 37.9 37.9 38.6  Avg 6.4 3.0 0.0 6.1 8.6  Avg 23.3 17.6 21.2 10.0 22.0	29  TB II 2 2 2 6 2  Long 49 6 0 49 73t  Long 98t 29 30 10 98t	8 8 5 9	0 Lg 59 59 66  TE 0 0 0 1  TE 1 0 0 0 1	0 0 0 0
Opponents Punting Sepulveda Steelers Opponents Punt Returns Rossum Wilson Gay Steelers Opponents Kickoff Returns Rossum Davenport Reid Eason Steelers Opponents	68 68	14  Yds 2880 2880 3525  Ret 36 2 1 39 31  No. 38 7 6 1	Avg 42.4 2.4 43.0 44.6 43.0 FC Yds 88 232 1 6 0 0 9 238 14 266 Yds 885 123 127 10	7.9  Net 37.9 37.9 38.6  Avg 6.4 3.0 0.0 6.1 8.6  Avg 23.3 17.6 21.2 10.0	29  TB II 2 2 2 6 2  Long 49 73t  Long 98t 29 30 10	8 8 5 9	0  Lg 59 59 66  TE 0 0 0 1  TE 1 0 0 0 0 0	0 0 0 0
Opponents Punting Sepulveda Steelers Opponents Punt Returns Rossum Wilson Gay Steelers Opponents Kickoff Returns Rossum Davenport Reid Eason Steelers	68 68 82	74 Yds 2888 2888 3528 Ret 36 2 1 39 31 No. 38 7 6 1 52 73	Avg 1110  Avg 2 42.4 0 42.4 5 43.0  FC Yds 8 232 1 6 0 0 9 238 14 266  Yds 885 123 127 10 1145 1647	7.9  Net 37.9 37.9 38.6  Avg 6.4 3.0 0.0 6.1 8.6  Avg 23.3 17.6 21.2 10.0 22.6	29  TB II 2 2 2 2 2 6 2  Lony 49 6 0 49 73t  Long 98t 29 30 10 98t 100t	8 8 5 9	0 Lg 59 59 666 TU 0 0 0 0 1 1 1 1	0 0 0
Opponents Punting Sepulveda Steelers Opponents Punt Returns Rossum Wilson Gay Steelers Opponents Kickoff Returns Rossum Bavenport Reid Eason Steelers Opponents	68 68 82	74 Yds 2888 2888 3528 Ret 36 2 1 39 31 No. 38 7 6 1 52 73	Avg 2 42.4 5 43.0 FC Yds 8 232 1 6 0 9 238 14 266 Yds 885 123 127 10 1145 1647 -29 3	7.9  Net 37.9 37.9 38.6  Avg 6.4 3.0 0.0 6.1 8.6  Avg 23.3 17.6 21.2 10.0 22.0 22.6	29  TB II 2 2 2 2 2 6 2 2 6 2 2 2 6 2 2 2 6 2 2 2 6 2 2 2 6 1 2 2 2 2	8 8 5 9	0 Lg 59 59 59 666 TILL 0 0 0 0 0 0 1 1 1 500 0 0 0 0 1 1 1 500 0 0 0	0 0 0
Opponents Punting  Sepulveda Steelers Opponents Punt Returns  Rossum Wilson Gay Steelers Opponents Kickoff Returns  Rossum Davenport Reid Eason Steelers Opponents Field Goals  Reed	68 68 82 1-19 0/0	14  Yds 2888(3523  8et 36 2 1 1 39 31  No. 38 7 6 1 552 73	Avg 24.4 2.4 43.0 42.4 43.0 65 43.0 6 9 238 14 266 70 1145 11647	7.9  Net 37.9 37.9 38.6  Avg 6.4 3.0 0.0 6.1 8.6  Avg 23.3 17.6 21.2 10.0 22.0 22.6  0-39 0/10	TB II	8 8 5 9	0 Lg 559 559 666 TIT 1 1 1 0 0 0 0 1 1 1 500 0 0 0 0 0 1 1 1 1	0 0 0
Opponents Punting  Sepulveda Steelers Opponents Punt Returns  Rossum Wilson Gay Steelers Opponents Kickoff Returns  Rossum Davenport Reid Eason Steelers Opponents Field Goals  Reed Steelers	68 68 82 1-19 0/0 0/0	14  Yds 2886(2886) 3528  Ret 36 2 1 39 31  No. 38 7 6 1 52 73  20 9/9/9/9/9/9/9/9/9/9/9/9/9/9/9/9/9/9/9/	Avg 42.4 0 42.4 0 42.4 1 6 43.0 FC Yds 8 232 1 6 0 0 9 238 14 266 Vds 885 123 127 10 1145 1647 -29 3 9 1	7.9  Net 37.9 37.9 38.6  Avg 6.4 3.0 0.0 6.1 8.6  Avg 23.3 17.6 21.2 10.0 22.0 22.6  0-39 0/10 0/10	29  TB II 2 2 2 6 2 6 2  Long 49 73t  Long 98t 29 30 10 98t 100t  40-49 4/5 4/5	8 8 5 9	0 Lg 559 559 666 TILL 0 0 0 0 0 1 1 1 1 500 0 0 0 0 0 1 1 1 1	0 0 0 0
Opponents Punting  Sepulveda Steelers Opponents Punt Returns  Rossum Wilson Gay Steelers Opponents Kickoff Returns  Rossum Davenport Reid Eason Steelers Opponents Field Goals  Reed Steelers Opponents Food Goals	68 68 82 1-19 0/0 0/0 1/1	14  Yds 288(288(352)  Ret 36 2 1 39 31  No. 38 7 6 1 52 73  20 9// 8// 8//	Avg 2.4 42.4 43.0 42.4 43.0 6 6 0 0 9 238 14 266 1145 1647	7.9  Net 37.9 37.9 38.6  Avg 6.4 3.0 0.0 6.1 8.6  Avg 23.3 17.6 21.2 10.0 22.0 22.6  0-39 0/10 0/10 0/10	29  TB II 2 2 2 2 2 6 2 6 2  Lonn 49 6 0 49 73t  Long 98t 100t 40-49 4/5 4/5 2/4	8 8 5 5	0 Lg S S S S S S S S S S S S S S S S S S	0 0 0 0
Opponents Punting  Sepulveda Steelers Opponents Punt Returns  Rossum Wilson Gay Steelers Opponents Kickoff Returns  Rossum Davenport Reid Eason Steelers Opponents Field Goals  Reed Steelers Opponents Reed: (266,316)(346,2	68 68 82 1-19 0/0 0/0 1/1 1/1 1/3 1/3 1/3 1/3 1/3 1/3 1/3 1/3	14  Yds 2880 2880 3529  Ret 36 2 1 39 31  No. 38 7 6 1 52 73 20 9// 9// 9// 8// 333(6) 6333(6)	Avg 42.4 (1) 42.4 (5) 43.0 (7) 42.4 (7) 42.4 (7) 42.4 (7) 43.0 (7) 42.4 (7) 43.0 (7)	7.9  Net 37.9 37.9 38.6  Avg 6.4 3.0 0.0 6.1 8.6  Avg 22.0 22.0 0-39 0/10 0/5 55G((65N))	29  TB II 2 2 2 2 6 2 6 2 6 2 6 2 6 2 6 2 6 2 73t Long 98t Long 10 98t 100t 40-49 4/5 2/4	8 8 8 5 5	0 Lg 559 559 666 TITE 1 1 1 0 0 0 0 1 1 1 1 500 0 0 0 0 0 1 1 1 1	0 0 0 0
Opponents Punting  Sepulveda Steelers Opponents Punt Returns  Rossum Wilson Gay Steelers Opponents Kickoff Returns  Rossum Davenport Reid Eason Steelers Opponents Field Goals  Reed Steelers Opponents Reed: (266,316)(346,2	68 68 82 1-19 0/0 0/0 1/1 1/1 1/3 1/3 1/3 1/3 1/3 1/3 1/3 1/3	14  Yds 2880 2880 3529  Ret 36 2 1 39 31  No. 38 7 6 1 52 73 20 9// 9// 9// 8// 333(6) 6333(6)	Avg 42.4 (1) 42.4 (5) 43.0 (7) 42.4 (7) 42.4 (7) 42.4 (7) 43.0 (7) 42.4 (7) 43.0 (7)	7.9  Net 37.9 37.9 38.6  Avg 6.4 3.0 0.0 6.1 8.6  Avg 22.0 22.0 0-39 0/10 0/5 55G((65N))	29  TB II 2 2 2 2 6 2 6 2 6 2 6 2 6 2 6 2 6 2 6 2	8 8 8 5 5	0 Lg 559 559 666 TITE 1 1 1 0 0 0 0 1 1 1 1 500 0 0 0 0 0 1 1 1 1	0 0 0 0
Opponents Punting  Sepulveda Steelers Opponents Punt Returns  Rossum Wilson Gay Steelers Opponents Kickoff Returns  Rossum Davenport Reid Eason Steelers Opponents Field Goals  Reed Steelers Opponents Food Goals	68 68 82 1-19 0/0 0/0 1/1 1/1 1/3 1/3 1/3 1/3 1/3 1/3 1/3 1/3	14  Yds 2880 2880 3529  Ret 36 2 1 39 31  No. 38 7 6 1 52 73 20 9// 9// 9// 8// 333(6) 6333(6)	Avg 42.4 (1) 42.4 (5) 43.0 (7) 42.4 (7) 42.4 (7) 42.4 (7) 43.0 (7) 42.4 (7) 43.0 (7)	7.9  Net 37.9 37.9 38.6  Avg 6.4 3.0 0.0 6.1 8.6  Avg 22.0 22.0 0-39 0/10 0/5 55G((65N))	29  TB II 2 2 2 2 6 2 6 2 6 2 6 2 6 2 6 2 6 2 6 2	8 8 8 5 5	0 Lg 559 559 666 TITE 1 1 1 0 0 0 0 1 1 1 1 500 0 0 0 0 0 1 1 1 1	0 0 0 0
Opponents Punting  Sepulveda Steelers Opponents Punt Returns  Rossum Wilson Gay Steelers Opponents Kickoff Returns  Rossum Davenport Reid Eason Steelers Opponents Field Goals  Reed Steelers Opponents Reed: (266,316)(346,2	68 68 82 1-19 0/0 0/0 1/1 1/1 1/3 1/3 1/3 1/3 1/3 1/3 1/3 1/3	14  Yds 2880 2880 3529  Ret 36 2 1 39 31  No. 38 7 6 1 52 73 20 9// 9// 9// 8// 333(6) 6333(6)	Avg 42.4 (1) 42.4 (5) 43.0 (7) 42.4 (7) 42.4 (7) 42.4 (7) 43.0 (7) 42.4 (7) 43.0 (7)	7.9  Net 37.9 37.9 38.6  Avg 6.4 3.0 0.0 6.1 8.6  Avg 22.0 22.0 0-39 0/10 0/5 55G((65N))	29  TB II 2 2 2 2 6 2 6 2 6 2 6 2 6 2 6 2 6 2 6 2	8 8 8 5 5	0 Lg 559 559 666 TITE 1 1 1 0 0 0 0 1 1 1 1 500 0 0 0 0 0 1 1 1 1	0 0 0 0
Opponents Punting  Sepulveda Steelers Opponents Punt Returns  Rossum Wilson Gay Steelers Opponents Kickoff Returns  Rossum Davenport Reid Eason Steelers Opponents Field Goals  Reed Steelers Opponents Reed: (266,316)(346,2	68 68 82 1-19 0/0 0/0 1/1 1/1 1/3 1/3 1/3 1/3 1/3 1/3 1/3 1/3	14  Yds 2880 2880 3529  Ret 36 2 1 39 31  No. 38 7 6 1 52 73 20 9// 9// 9// 8// 333(6) 6333(6)	Avg 42.4 (1) 42.4 (5) 43.0 (7) 42.4 (7) 42.4 (7) 42.4 (7) 43.0 (7) 42.4 (7) 43.0 (7)	7.9  Net 37.9 37.9 38.6  Avg 6.4 3.0 0.0 6.1 8.6  Avg 22.0 22.0 0-39 0/10 0/5 55G((65N))	29  TB II 2 2 2 2 6 2 6 2 6 2 6 2 6 2 6 2 6 2 6 2	8 8 8 5 5	0 Lg 559 559 666 TITE 1 1 1 0 0 0 0 1 1 1 1 500 0 0 0 0 0 1 1 1 1	0 0 0 0
Opponents Punting  Sepulveda Steelers Opponents Punt Returns  Rossum Wilson Gay Steelers Opponents Kickoff Returns  Rossum Davenport Reid Eason Steelers Opponents Field Goals  Reed Steelers Opponents Reed: (266,316)(346,2	68 68 82 1-19 0/0 0/0 1/1 1/1 1/3 1/3 1/3 1/3 1/3 1/3 1/3 1/3	14  Yds 2880 2880 3529  Ret 36 2 1 39 31  No. 38 7 6 1 52 73 20 9// 9// 9// 8// 333(6) 6333(6)	Avg 42.4 (1) 42.4 (5) 43.0 (7) 42.4 (7) 42.4 (7) 42.4 (7) 43.0 (7) 42.4 (7) 43.0 (7)	7.9  Net 37.9 37.9 38.6  Avg 6.4 3.0 0.0 6.1 8.6  Avg 22.0 22.0 0-39 0/10 0/5 55G((65N))	29  TB II 2 2 2 2 6 2 6 2 6 2 6 2 6 2 6 2 6 2 6 2	8 8 8 5 5	0 Lg 559 559 666 TITE 1 1 1 0 0 0 0 1 1 1 1 500 0 0 0 0 0 1 1 1 1	0 0 0 0
Opponents Punting  Sepulveda Steelers Opponents Punt Returns  Rossum Wilson Gay Steelers Opponents Kickoff Returns  Rossum Davenport Reid Eason Steelers Opponents Field Goals  Reed Steelers Opponents Reed: (266,316)(346,2	68 68 82 1-19 0/0 0/0 1/1 1/1 1/3 1/3 1/3 1/3 1/3 1/3 1/3 1/3	14  Yds 2880 2880 3529  Ret 36 2 1 39 31  No. 38 7 6 1 52 73 20 9// 9// 9// 8// 333(6) 6333(6)	Avg 42.4 (1) 42.4 (5) 43.0 (7) 42.4 (7) 42.4 (7) 42.4 (7) 43.0 (7) 42.4 (7) 43.0 (7)	7.9  Net 37.9 37.9 38.6  Avg 6.4 3.0 0.0 6.1 8.6  Avg 22.0 22.0 0-39 0/10 0/5 55G((65N))	29  TB II 2 2 2 2 6 2 6 2 6 2 6 2 6 2 6 2 6 2 6 2	8 8 8 5 5	0 Lg 559 559 666 TITE 1 1 1 0 0 0 0 1 1 1 1 500 0 0 0 0 0 1 1 1 1	0 0 0 0
Opponents Punting  Sepulveda Steelers Opponents Punt Returns  Rossum Wilson Gay Steelers Opponents Kickoff Returns  Rossum Davenport Reid Eason Steelers Opponents Field Goals  Reed Steelers Opponents Reed: (266,316)(346,2	68 68 82 1-19 0/0 0/0 1/1 1/1 1/3 1/3 1/3 1/3 1/3 1/3 1/3 1/3	14  Yds 2880 2880 3529  Ret 36 2 1 39 31  No. 38 7 6 1 52 73 20 9// 9// 9// 8// 333(6) 6333(6)	Avg 42.4 (1) 42.4 (5) 43.0 (7) 42.4 (7) 42.4 (7) 42.4 (7) 43.0 (7) 42.4 (7) 43.0 (7)	7.9  Net 37.9 37.9 38.6  Avg 6.4 3.0 0.0 6.1 8.6  Avg 22.0 22.0 0-39 0/10 0/5 55G((65N))	29  TB II 2 2 2 2 6 2 6 2 6 2 6 2 6 2 6 2 6 2 6 2	8 8 8 5 5	0 Lg 559 559 666 TITE 1 1 1 0 0 0 0 1 1 1 1 500 0 0 0 0 0 1 1 1 1	0 0 0 0
Opponents Punting  Sepulveda Steelers Opponents Punt Returns  Rossum Wilson Gay Steelers Opponents Kickoff Returns  Rossum Davenport Reid Eason Steelers Opponents Field Goals  Reed Steelers Opponents Reed: (266,316)(346,2	68 68 82 1-19 0/0 0/0 1/1 1/1 1/3 1/3 1/3 1/3 1/3 1/3 1/3 1/3	14  Yds 2880 2880 3529  Ret 36 2 1 39 31  No. 38 7 6 1 52 73 20 9// 9// 9// 8// 333(6) 6333(6)	Avg 42.4 (1) 42.4 (5) 43.0 (7) 42.4 (7) 42.4 (7) 42.4 (7) 43.0 (7) 42.4 (7) 43.0 (7)	7.9  Net 37.9 37.9 38.6  Avg 6.4 3.0 0.0 6.1 8.6  Avg 22.0 22.0 0-39 0/10 0/5 55G((65N))	29  TB II 2 2 2 2 6 2 6 2 6 2 6 2 6 2 6 2 6 2 6 2	8 8 8 5 5	0 Lg 559 559 666 TITE 1 1 1 0 0 0 0 1 1 1 1 500 0 0 0 0 0 1 1 1 1	0 0 0 0
Opponents Punting  Sepulveda Steelers Opponents Punt Returns  Rossum Wilson Gay Steelers Opponents Kickoff Returns  Rossum Davenport Reid Eason Steelers Opponents Field Goals  Reed Steelers Opponents Reed: (266,316)(346,2	68 68 82 1-19 0/0 0/0 1/1 1/1 1/3 1/3 1/3 1/3 1/3 1/3 1/3 1/3	14  Yds 2880 2880 3529  Ret 36 2 1 39 31  No. 38 7 6 1 52 73 20 9// 9// 9// 8// 333(6) 6333(6)	Avg 42.4 (1) 42.4 (5) 43.0 (7) 42.4 (7) 42.4 (7) 42.4 (7) 43.0 (7) 42.4 (7) 43.0 (7)	7.9  Net 37.9 37.9 38.6  Avg 6.4 3.0 0.0 6.1 8.6  Avg 22.0 22.0 0-39 0/10 0/5 55G((65N))	29  TB II 2 2 2 2 6 2 6 2 6 2 6 2 6 2 6 2 6 2 6 2	8 8 8 5 5	0 Lg 559 559 666 TITE 1 1 1 0 0 0 0 1 1 1 1 500 0 0 0 0 0 1 1 1 1	0 0 0 0
Opponents Punting  Sepulveda Steelers Opponents Punt Returns  Rossum Wilson Gay Steelers Opponents Kickoff Returns  Rossum Davenport Reid Eason Steelers Opponents Field Goals  Reed Steelers Opponents Reed: (266,316)(346,2	68 68 82 1-19 0/0 0/0 1/1 1/1 1/3 1/3 1/3 1/3 1/3 1/3 1/3 1/3	14  Yds 2880 2880 3529  Ret 36 2 1 39 31  No. 38 7 6 1 52 73 20 9// 9// 9// 8// 333(6) 6333(6)	Avg 42.4 (1) 42.4 (5) 43.0 (7) 42.4 (7) 42.4 (7) 42.4 (7) 43.0 (7) 42.4 (7) 43.0 (7)	7.9  Net 37.9 37.9 38.6  Avg 6.4 3.0 0.0 6.1 8.6  Avg 22.0 22.0 0-39 0/10 0/5 55G((65N))	29  TB II 2 2 2 2 6 2 6 2 6 2 6 2 6 2 6 2 6 2 6 2	8 8 8 5 5	0 Lg 559 559 666 TITE 1 1 1 0 0 0 0 1 1 1 1 500 0 0 0 0 0 1 1 1 1	0 0 0 0
Opponents Punting  Sepulveda Steelers Opponents Punt Returns  Rossum Wilson Gay Steelers Opponents Kickoff Returns  Rossum Davenport Reid Eason Steelers Opponents Field Goals  Reed Steelers Opponents Reed: (266,316)(346,2	68 68 82 1-19 0/0 0/0 1/1 1/1 1/3 1/3 1/3 1/3 1/3 1/3 1/3 1/3	14  Yds 2880 2880 3529  Ret 36 2 1 39 31  No. 38 7 6 1 52 73 20 9// 9// 9// 8// 333(6) 6333(6)	Avg 42.4 (1) 42.4 (5) 43.0 (7) 42.4 (7) 42.4 (7) 42.4 (7) 43.0 (7) 42.4 (7) 43.0 (7)	7.9  Net 37.9 37.9 38.6  Avg 6.4 3.0 0.0 6.1 8.6  Avg 22.0 22.0 0-39 0/10 0/5 55G((65N))	29  TB II 2 2 2 2 6 2 6 2 6 2 6 2 6 2 6 2 6 2 73t Long 98t Long 10 98t 100t 40-49 4/5 2/4	8 8 8 5 5	0 Lg 559 559 666 TITE 1 1 1 0 0 0 0 1 1 1 1 500 0 0 0 0 0 1 1 1 1	0 0 0 0
Opponents Punting  Sepulveda Steelers Opponents Punt Returns  Rossum Wilson Gay Steelers Opponents Kickoff Returns  Rossum Davenport Reid Eason Steelers Opponents Field Goals  Reed Steelers Opponents Reed: (266,316)(346,2	68 68 82 1-19 0/0 0/0 1/1 1/1 1/3 1/3 1/3 1/3 1/3 1/3 1/3 1/3	14  Yds 2880 2880 3529  Ret 36 2 1 39 31  No. 38 7 6 1 52 73 20 9// 9// 9// 8// 333(6) 6333(6)	Avg 42.4 (1) 42.4 (5) 43.0 (7) 42.4 (7) 42.4 (7) 42.4 (7) 43.0 (7) 42.4 (7) 43.0 (7)	7.9  Net 37.9 37.9 38.6  Avg 6.4 3.0 0.0 6.1 8.6  Avg 22.0 22.0 0-39 0/10 0/5 55G((65N))	29  TB II 2 2 2 2 6 2 6 2 6 2 6 2 6 2 6 2 6 2 73t Long 98t Long 10 98t 100t 40-49 4/5 2/4	8 8 8 5 5	0 Lg 559 559 666 TITE 1 1 1 0 0 0 0 1 1 1 1 500 0 0 0 0 0 1 1 1 1	0 0 0 0

	ZUL	)6 (W	ווע	ο, Ι	-02	ιo					Dork		No		Avg	Long		TD 12
edule											Parker		33 60		4.4	76 48		13
Date	W-L	Score		Onr	onei	nt			Attendan	ce.	Davenport Roethlisberger		32		3.1	20		2
9/7	W	28-17		Mia					64,927		Haynes		15		5.2	13		0
9/18	L	9-0				sonvil	le		67,164		Ward		2	30	15.0			0
9/24	Ĺ	28-20			cinna				64,922		Kuhn		2	18	9.0	16		0
10/8	L	23-13			an D				67,837		Batch		13		1.2	12		0
10/15	W	45-7		Kan	sas	City			64,727		Wilson		2	14	7.0	14		0
10/22	L	41-38/0	T	at A	tlant	ta			71,151		Holmes		1	13	13.0			0
10/29	L	20-13		at 0	)akla	ınd			62,385		Washington		3	8	2.7	8		0
11/5	L	31-20		Den					64,661		Kreider		1	5	5.0	5		0
11/12	W	38-31				eans			61,911		McFadden		1	-2	-2.0	-2		0
11/19	W	24-20			leve				73,296		Steelers		46	9 1992		76		16
11/26	L	27-0			laltin				70,946		Opponents		40	8 1412	2 3.5	72t		9
12/3	W	20-3			npa E				59,843		Receiving							
12/7	W	27-7			velan				55,246				No.	Yds	Avq	Long		TD
12/17	W	37-3			aroli				73,798		Ward		74	975	13.2	70t		6
12/24	L	31-7	~		timor				63,224		Holmes		49	824	16.8	67t		2
12/31	W	23-17/0	T	at C	incir	nnati			66,049		Wilson		37	504	13.6	38t		1
m Statistics											Washington		35	624	17.8	49t		4
					P	Pittsb	urgh		Opponen	ıt	Miller		34	393	11.6	87t		5
Total First Dow	vns					327			269		Parker		31	222	7.2	25t		3
Rushing						100			72		Haynes		18	95	5.3	16		0
Passing						201			176		Davenport		15	193	12.9	32		1
Penalty						26			21		Kreider		8	62	7.8	15		0
3rd Down: Mad	le/Att					3/21			86/219		Tuman		7	73	10.4	21		1
3rd Down Pct.						12.9%			39.3		Morey		2	29	14.5	15		0
4th Down: Mad	le/Att					0/21			6/12		Young		1	17	17.0	17		0
4th Down Pct.						17.6%			50.0%		Kuhn		1	15	15.0	15		0
Possession Av						31:13			28:47		Steelers		312	4026	12.9	87t		23
Total Net Yard:						725			4805		Opponents		319	3619	11.3	66t		21
Avg. Per Game						357.8			300.3		Interceptions							
Total Plays						041			976		THE COUNTY OF TH		No.	Yds	Avg	Long		TD
Avg. Per Play						5.5			4.9		Polamalu		3	51	17.0	49		0
Net Yards Rush						1992			1412		McFadden		3	39	13.0	39		0
Avg. Per Game	9					24.5			88.3		Porter		2	49	24.5	42t		1
Total Rushes						169			408		An. Smith		2	40	20.0	20		0
Net Yards Pass						3733			3393		Taylor		2	34	17.0	34		0
Avg. Per Game						233.3			212.1		Townsend		2	6	3.0	6		0
Sacked/Yards	Lost					19/29	3		39/226		Wallace		1	30	30.0	30t		1
Gross Yards	-1-4:-					1026	10		3619		Kriewaldt		1	12	12.0	12		0
Attempts/Com		ns				23/3			529/319		Foote		1	11	11.0	11		0
Completion Pc						59.7%			60.3%		Farrior		1	1	1.0	1		0
Had Intercepte						23	2		20		Haggans		1	0	0.0	0		0
Punts/Average						55/41			86/43.8		Clark		1	-1	-1.0	-1		0
Net Punting Av						55/36			86/38.0		Steelers		20	272	13.6	49		2
Penalties/Yard						9/61			104/862		Opponents		23	441	19.2	100t		3
Fumbles/Ball L	LOST					27/14			16/9		Punting							
Touchdowns						12			36		runding	No.	Yds	Avq	Net	TB In	Lg	
Rushing						16			9		Gardocki	65	2687	41.3	36.7	4 11	56	
Passing						23			21		Steelers	65	2687	41.3	36.7	4 11	56	
Returns					3	3			6		Opponents	86	3769	43.8	38	11 31	67	
re by Period											_ /2_ /	00	5707	40.0	50	11 01	07	
		Q1		Q2		13	Q4	OT.	Pts		Punt Returns		D-4	ro v.		1		TD
Steelers		66		107		8	116	6	353		Holmon			FC Yds		Long		<b>TD</b>
Opponents		49		98	6	5	100	3	315		Holmes Colclough			21 264	10.2	65t		
sing											Wilson			0 6 1 4	2.0	3		0
	Α	tt Cmp '	Yds	Cmr	р%	TD I	nt Lon	Sack	/Lost	Rating	Reid			0 11	11.0	3 11		0
Roethlisberger		69 280 3					3 67t	46/2		75.4	Taylor			0 0	0.0	0		0
Batch				58.5	5%	5 0	87t	3/13		121.0	Steelers			0 0 22 285		65t		1
Wilson	1		21			0 0		0/0		118.8	Opponents			22 285 10 219		47		0
Steelers	5	23 312 4		59.7	7%			49/2	93	80.2			30	10 219	3.8	4/		U
Opponents	5	29 319 3	3619	60.3	3%	21 2	0 66t	39/2	26	78.3	Kickoff Returns			v .				
ring													No.	Yds	Avg	Long		TD
n		TD	Ru	Pa	Rt	PAT	F	G	2Pt	Pts	Davenport		21	448	21.3	40		0
Reed		0	0	0	0	41/4		0/27	0	101	Holmes		18	436	24.2	42		0
Parker		16&	13	3	0	0/0		/0	0	96	Morey		8	202 72	25.3	76 23		0
Ward		6	0	6	0	0/0		/0	0	36	Taylor		1	26	18.0 26.0	23		0
Miller		5	0	5	0	0/0		/0	0	30	Colclough Kirschke		1	0	0.0	0		0
Washington		4	0	4	0	0/0		/0	0	24	Reid		1	19	19.0	19		0
Holmes		3	0	2	1	0/0		/0	0	18					17.0			•
Davenport		2	1	1	0	0/0		/0	0	12	Wilson		1	11	11.0	11 76		0
Roethlisberger		2	2	0	0	0/0		/0	0	12	Steelers		55 70	1214 1570	22.1 22.4	76 92t		
Porter		1	0	0	1	0/0		/0	0	6	Opponents		70	13/0	22.4	92l		1
Tuman		1	0	1	0	0/0		/0	0	6	Field Goals							
Wallace		1	0	0	1	0/0		/0	0	6		1/19	20-		0-39	40-49		50+
Wilson		1	0	1	0	0/0		/0	0	6	Reed	1/1	6/7		/11	4/7		1/1
Steelers		42	16	23	3	41/4		0/27	0	353	Steelers	1/1	6/7		/11	4/7		1/1
Opponents		36	9	21	6	36/		1/27	0	315	Opponents	1/1	8/8	9	/11	3/5		0/2
	11										Reed: (44N) (48B, 3 29G) (32G, 35N) (4	37G, 36G) (	39G, 44	G) (32G, 2	28N) (280	(29G, 39	G) (40	N, 46
ks: Porter 7.0,	, mauc						Polam			.,	1 30C) (33C 35N) (4:	3(4) (50G 3	3.3M 3.0U	i) (23G 3	5B 28G)	LING ASC	266)	(35G i, 41G iG) (3

TEELERS 2	UU5	(Won	11, L	ost 5					Rushing		No.	Yds	Avg		1
nedule									Parker		255 110	1202 368	2 4.7 3.3	80t 39	4
	-L Sco	re	Oppon	ent		Att	endanc	:e	Bettis Haynes		74	274	3.7	20	3
9/11 W	34-		Tennes				931		Staley		38	148	3.9	17	1
9/18 W	27-	7	at Hou				742		Randle El		12	73	6.1	43	(
9/25 L	23-	20	New Er				868		Roethlisberger		31	69	2.2	13	3
10/10 W	24-		at San			68,	537		Batch		11	30	2.7	15	1
10/16 L		17/0T	Jackso				891		Maddox		8	26	3.3	16	(
10/23 W	27-		at Cinc				104		Kreider		3	21	7.0	12	(
10/31 W			Baltime				178		Ward		3	10	3.3	7	(
11/6 W 11/13 W	20- 34-		at Gree				607		Herron		3	2	0.7	1	(
11/13 W 11/20 L		13/OT	Clevela at Balti				491 601		Wilson		1	0	0.0	0	(
11/20 L	26-			iniore anapolis	,		442		Steelers		549 402	2223 1376		80t 36	1
12/4 L	38-		Cincin		,		044		Opponents		402	13/0	3.4	30	
12/11 W			Chicag				237		Receiving			v I	•		Т
12/18 W	18-		at Minr				136		Ward		<b>lo.</b> 9	<b>Yds</b> 975	Avg 14.1	Long 85t	1
12/24 W	41-	J	at Clev				136		Miller		9	459	11.8	50	6
1/1 W	35-	21	Detroit			63,	794		Randle El		5	558	15.9	63t	1
m Statistics									Wilson		6	451	17.3	46	0
				Pittsbu	rgh	0	ponen	t	Parker		8	218	12.1	48	1
Total First Downs				297	•	27			Haynes	1		113	10.3	18	0
Rushing				120		75	i		Morgan	9		150	16.7	31t	2
Passing				144		17			Kreider	7		43	6.1	9	0
Penalty				33		21			Staley	6		34	5.7	9	0
Brd Down: Made/	Att			68/192			2/232		Bettis	4		40	10.0	16	0
Brd Down Pct.				35.4%			1.7%		Tuman	3		57	19.0	27	0
Ith Down: Made/	ηn			5/12		6/			Kranchick	1		6	6.0	6	0
4th Down Pct.				41.7% 31:16			5.3% 5:44		Steelers		28	3104	13.6	85t	2
Possession Avg. Fotal Net Yards				5149			5:44 544		Opponents	3	15	3480	11.0	80t	1
Avg. Per Game				321.8			4.0		Interceptions						
Total Plays				960		99					No.	Yds	Avg	Long	T
Avg. Per Play				5.4		4.			Hope		3	60	20.0	55	0
let Yards Rushing	1			2223			76		Polamalu		2	42	21.0	36	0
vg. Per Game	•			138.9		86			Townsend		2	26	13.0	26 9	0
Total Rushes				549		40			Porter Harrison		1	9 25	4.5 25.0	25	0
let Yards Passing	9			2926		31	68		Colclough		1	14	14.0	14	0
Avg. Per Game				182.9		19	0.8		Carter		i	3	3.0	3	0
Sacked/Yards Los	st			32/178			//312		Smith		1	0	0.0	0	0
Gross Yards				3104			180		McFadden		1	0	0.0	0	0
Attempts/Comple	tions			379/22	8		9/315		Taylor		1	0	0.0	0	0
Completion Pct.				60.2%			.4%		Steelers		15	179	11.9	55	0
Had Intercepted Punts/Average				69/41.7	7	15	/43.3		Opponents		14	194	13.9	41t	1
Net Punting Avg.				34.5	,	34			Punting						
Penalties/Yards				99/876			0/1031			No.	Yds	Av.	y Net	TB In	Lg
Fumbles/Ball Lost	t			22/9			/15		Gardocki	67	280				
Touchdowns				45		27			Roethlisberger	2	72	36.		1 1	39
Rushing				21		10	)		Steelers	69	287				
Passing				21		15	i		Opponents	80	346	3 43.	3 34.7	11 19	58
Returns				3		2			Punt Returns						
re by Period										Re			Avg	Long	
		Q1	Q2	Q3	Q4	OT	Pts		Randle El	44	1:		10.2	81t	- :
Steelers		99		103	66	0	389		Taylor	1	0	19 3	19.0 3.0	19 3	(
Opponents		78	49	54	68	9	258		lwuoma Harrison	0	1	0	0.0	0	,
sing									Steelers	46	1:		10.2	81t	
			Cmp%			Sack/Lo	ost	Rating	Opponents	37	1:		9.1	36	(
Roethlisberger			35 62.7%	17 9	85t	23/129		98.6	&Team Record	- 37		000	J		
Maddox	71 3			2 4		8/43		51.7	Kickoff Returns						
Batch	36 2			1 1	43	1/6		81.5	Monori Acturns		No.	Yds	Avg	Long	Т
Randle El Gardocki	3 3		100.0%	0 0	51t 0	0/0		158.3 39.6	Morgan		23	583	25.3	74	0
ardocki Steelers	379 2		0.0%		-	32/178		89.4	Colclough		22	473	21.3	63	0
opponents	549 3		30 57.4%	15 15		47/312		74.0	Taylor		3	59	19.7	24	0
	077 3	. 5 540	U U/.44	10 10	. 001	17,312		. 4.0	Wilson	:	3	53	17.7	29	0
ring		TD Ru	Pa Rt	PAT	FG	2F	)+	Pts	Keisel		2	23	11.5	12	0
Reed			0 0	45/45			•	117	Randle El		1	16	16.0	16	0
Vard		1 0	11 0	0/0	0/0			66	Kreider		1	3	3.0	3	0
Bettis		9	0 0	0/0	0/0			54	Harrison		1	-2	-2.0	-2	0
Miller	6		6 0	0/0	0/0			36	Steelers		56	1208	21.6	74	0
Parker	5		1 0	0/0	0/0			30	Opponents		77	1685	21.9	94	0
Randle El	3		1 2	0/0	0/0			18	Field Goals						
Roethlisberger	3		0 0	0/0	0/0			18		1/19	20-2		0-39	40-49	5
laynes	3		0 0	0/0	0/0			18	Reed	0/0	9/9		/9	6/9	0
layiles	2		2 0	0/0	0/0			12	Steelers	0/0	9/9		/9	6/9	0
	1	1	0 0	0/0	0/0	0 0		6	Opponents (CTC)	0/0	8/8	5	/8	11/13	0
Morgan	-	0	0 1	0/0	0/0			6	Reed: (44G, 27G) (37 37G) (32G,24G, 51B) (26G, 31G)	G, 35G) (33I	5, 52N	1, 24G)(4	UG) (29G	, 46N) (270	41C 3
Morgan Staley Polamalu			0 0	010	0.10	0 0		6	370) (326,246, 31B)	(420, 330,	+4D) (	440, 3/(	) (4 IN)(2	200) (ZTG,	→10, Zb
Morgan Staley Polamalu Batch	1		0 0	0/0	0/0				(26G, 31G)						
Morgan Staley Polamalu Batch Foote	1	0 (	0 0	0/0	0/0	0 0		2	(26G, 31G) Opponents: (47N) ( )	(53N, 48G	35G. 4	3G)(34G	. 32G. 41	G) (23G) (3	ION, 260
Morgan Staley Polamalu Batch	1				0/0				(26G, 31G) Opponents: (47N) () (22G,43N, 40G, 49G, (29G) (20G,32B)	(53N, 48G, 3	35G, 4	3G)(34G	, 32G, 41	G) (23G) (3	30N, 260

Steelers: 47.0, Opponents: 32.0 2-Pt. Conversions: Steelers 0-0, Opponents: 0-1

	200	4 (W	ON .	15, L	.OST	1)				Sacks: A. Smith 8.0,P Colclough 1.5, Harriso 1.0, Williams 1.0, Krie	on 1.0, H waldt 0.5	oke 1.0, 5	Kirschk	e 1.U, Pola	malu 1.0,	von O	einotfe
hedule										Steelers: 41.0, Oppon	ents: 36.	0					
Date	W-L	Score		pponen	nt			tendanc	e	Rushing							
9/12	W	24-21		akland				,147		D. 111		No		Avg	Long		TD
9/19	L	30-13		t Baltim				,859		Bettis Stalev		25 19:		3.8 4.3	29 38		13
9/26 10/3	W	13-3 28-17		t Miami incinna				,225		Haynes		55	272	4.3	18		0
10/3	W	34-23		levelan				,609		Parker		32	186	5.8	58		0
10/10	W	24-20		t Dallas				,162		Roethlisberger		56	144	2.6	20		1
10/17	W	34-20		lew Eng				,737		Randle El		8	34	4.3	12		0
11/7	W	27-3		hiladel			64	,975		Ward		7	25	3.6	16t		1
11/14	W	24-10		t Clevel				,703		Kreider		4	18	4.5	6		0
11/21	W	19-14		t Cincin				,780		Maddox		9	15	1.7	10		0
11/28	W	16-7		Vashing			63	,707		Brown TM		1	2	2.0	2		0
12/5	W	17-16	a	t Jacks	onvill	е	76	,877		St. Pierre		4	-3	-0.8	2		0
12/12	W	17-6		I.Y. Jets				,581		Steelers		61			58		16
12/18	W	33-30		t N.Y. G				,836		Opponents		35	7 129	9 3.6	35		8
12/26	W	20-7		altimor				,227		Receiving							
1/2	W	29-24	a <sup>s</sup>	t Buffal	0		73	,414				No.	Yds	Avg	Long		TD
am Statistics										Ward		80	1004	12.6	58		4
						burgh		Opponen	t	Randle El		43	601	14.0	39		3
Total First Dow	ns				310			248		Burress		35	698	19.9	48		5
Rushing					134			79		Haynes		18	142	7.9	26		2
Passing					147			146		Kreider		10	75	7.5	13		1
Penalty					29			23		Mays		9	137	15.2	46		0
3rd Down: Mad	e/Att				94/2	19		53/193		Tuman Riemersma		7	89 82	9.9 11.7	26 26t		2
3rd Down Pct.					42.9			32.6		Staley		6	55	9.2	21		0
4th Down: Mad	e/Att				7/12			7/13		Bettis		6	46	7.7	20		0
4th Down Pct.					58.3°			53.8% 26:01		Rasby LG		5	52	10.4	13		0
Possession Ave Total Net Yards					5184			4134		Parker		3	16	5.3	12		0
Avg. Per Game	•				324.			258.4		Cushing		1	17	17.0	17		0
Total Plays					1012			382		Morey		1	8	8.0	8		0
Avg. Per Play					5.1			1.7		Steelers		228	2970	13.0	58		20
Net Yards Rush	ina				2464			1299		Opponents		269	3060	11.4	58t		14
Avg. Per Game					154.	)		31.2		Interceptions							
Total Rushes					618			357		interceptions		No.	Yds	Avq	Long		TD
Net Yards Pass	ina				2720			2835		Polamalu		5	58	11.6	26t		1
Avg. Per Game					170.	)	1	177.2		Farrior		4	113	28.3	41		1
Sacked/Yards I					36/2			11/225		Townsend		4	54	13.5	39t		1
Gross Yards					2970		3	3060		Норе		1	41	41.0	41		0
Attempts/Comp	pletion	S			358/			184/269		Scott		1	23	23.0	23		0
Completion Pct	t.				63.7	%	5	55.6%		Porter		1	3	3.0	3		0
Had Intercepted	d				13		1	19		Foote		1	1	1.0	1		0
Punts/Average					67/4			79/42.7		Taylor		1	0	0.0	0		0
Net Punting Av					67/3			79/36.3		Williams		1	0	0.0	0		0
Penalties/Yard:					99/8	37		104/875		Steelers		19	293	15.4	41		3
Fumbles/Ball L	ost				20/8			28/13		Opponents		13	190	14.6	51t		3
Touchdowns					41			26		Punting							
Rushing					16		8				No.	Yds	Avg	Net	TB In	Lg	E
Passing					20			14		Gardocki	67	2879	43.0	37.4	6 24	61	(
Returns					5		4	1		Steelers	67	2879	43.0	37.4	6 24	61	(
ore by Period										Opponents	79	3375	42.7	36.3	7 26	63	(
		Q		Q2	Q3	Q4	OT.	Pts		Punt Returns							
Steelers			23	90	47	112	0	372		T unt Hotalino		Ret	FC Yd	s Avg	Long		TD
Opponents		7	9	42	66	64	0	251		Randle El			13 34		60		0
ssing										Colclough			0 13	13.0	13		0
		Cmp		Cmp%		Int Long			Rating	Haynes			0 5	5.0	5		0
Roethlisberger				66.4%		11 58	30/21	3	98.1	Steelers			13 36		60		0
Maddox	60	30	329	50.0%		2 39	6/37		58.3	Opponents		34	8 25	2 7.4	33		0
Bettis	1	1	10	100.09		0 10t	0/0		147.9	Kickoff Returns							
Randle El	1	1	10	100.09		0 10t	0/0		147.9			No.	Yds	Avg	Long		TD
St. Pierre	1	0	0	0.0%		0 0	0/0	•	39.6	Colclough		26	566	21.8	48		0
Steelers				63.7%		13 58	36/25		93.2	Randle El		21	527	25.1	41		0
Opponents	48	4 269	3000	55.6%	14	19 58t	41/22	э	68.0	Taylor		11	184	16.7	22		0
ring		_		_						Cushing		3	45	15.0	20		0
		TD		Pa Rt				2Pt	Pts	Kirschke		1	13	13.0	13		0
Reed		0	0	0 0	40/		/33 (		124	Steelers		62	1335	21.5	48		0
Bettis		13		0 0	0/0	0/		0	78	Opponents		74	1595	21.6	91t		1
Burress		5	0	5 0	0/0	0/		0	30	Field Goals							
Ward		5	1	4 0	0/0	0/		0	30		1/19			30-39	40-49		50+
Randle El		3	0	3 0	0/0	0/			18	Reed	1/1	8/9	)	12/13	5/8		2/2
Tuman		3	0	3 0	0/0	0/			18	Steelers	1/1	8/9		12/13	5/8		2/2
Havnaa		2	0	2 0	0/0	0/			12 12	Opponents	0/0	7/8		11/12	5/6		0/1
		1	0	0 1	0/0	0/		-		Reed: (42G)(48N)(400	,44N,45	N,51G)(	47G,26G	)(51G)			
Riemersma			U	υI	U/U	U/	υl	Ú	6	(19G,29G)(33N,42G,3	1G)(20G,	24N)(32	2G)(33G,	36G.32G)			
Riemersma Farrior			0	0 1	0./0	0.4	n 1	n	6	(270)(240)(220 240)	יספר 'ספרי	1220 11	nol(non-	210 210 2	70 2201		
Riemersma Farrior Harrison		1	0	0 1	0/0	0/			6	(19G,29G)(33N,42G,3 (37G)(34G)(33G,21G,3 Oppopulation (29G,39G)	36Ġ,28Ġ)	(23G,40	)G)(22G,	21G,31G,3	7G,33G)		
Riemersma Farrior Harrison Kreider		1 1	0	1 0	0/0	0/	0 (	0	6	(37G)(34G)(33G,21G,3 Opponents: (28G,38G) (47G,39G)(43G,25G)(5	36Ġ,28Ġ) )(35G,27 33G)(316	(23G,40 G,34G)( 3)(32N 2	0G)(22G, 34G)(34 20G,29G	21G,31G,3 G)(24G,34 36G,60N)	7G,33G) G,46G)		
Kreider Polamalu		1 1 1	0	1 0 0 1	0/0	0/	0 (	D D	6	(37G)(34G)(33G,21G, Opponents: (28G,38G (47G,39G)(43G,25G)( (43G,41G)(22G)(44N)	)(35G,27 33G)(310	G,34G)( G)(32N,2	0G)(22G, 34G)(34 20G,29G,	21G,31G,3 G)(24G,34 36G,60N)	7G,33G) G,46G)		
Riemersma Farrior Harrison Kreider		1 1	0	1 0	0/0	0/	0 ( 0 ( 0 (	D D D	6	Opponents: (28G,38G) (47G,39G)(43G,25G)(3	)(35G,27 33G)(310	G,34G)( G)(32N,2	0G)(22G, 34G)(34 20G,29G,	21G,31G,3 G)(24G,34 36G,60N)	7G,33G) G,46G)		

Stuvaints

Townsend

Steelers

Opponents

2-Pt. Conversions: Steelers: 0-1, Opponents: 1-2

41 16 20 5 40/40 26 8 14 4 24/24

0

0 0 0/0 0/0 0 6

0/0

28/33

23/27 0 372

251

STEELERS	201	no l	WUI	ΙU	, μ	IJι	щ	ונ			
hedule											
Date	W-L	Scor			ppon						ndance
9/7	W	34-15			altim					63,1	
9/14	L	41-20			t Kan					78,4	
9/21 9/28	W	17-10 30-13			t Cinc					64,5	
10/5	L	33-13			enne: level:					64,5	
10/12	Ĺ	17-14			t Den					75,9	
10/26	ī	33-21			t. Lou					62,6	
11/2	Ĺ	23-16			t Sea					66,5	
11/9	W	28-15			rizon					59,5	
11/17	L	30-14		at	t San	Fran	ncis	CO		67,8	
11/23	W	13-6			t Clev		d			73,6	58
11/30	L	24-20	)		incin					58,79	
12/7	W	27-7			aklar					53,0	79
12/14	L	6-0			t N.Y.		S			77,9	00
12/21	W	40-24			an Di		_			52,5	
12/28 I,000th game ir		13-10		aı	t Balt	IIIIOI	е			70,0	JI
4.0 .4.0 .4.0	i Steei	ers m	Story								
am Statistics						D:	L	urgh		0	
Total First Dov	una					27		urgn		270	onent
Rushing	VIIS					77	J			89	
Passing						17	4			155	
Penalty						24				26	
3rd Down: Mad	de/Att					82	22	7		71/2	209
3rd Down Pct.						36	1%			34.0	
4th Down: Mad	le/Att						/22			7/16	
4th Down Pct.							.0%			43.8	
Possession Av						30				29:1	
Total Net Yard						47				4783 298	
Avg. Per Game	;					29				298. 968	9
Total Plays Avg. Per Play						4.7				4.9	
Net Yards Rus	hina					14				174	1
Avg. Per Game						93				108	
Total Rushes						44				449	_
Net Yards Pas	sina					33				3042	2
Avg. Per Game						20	5.5			190.	1
Sacked/Yards	Lost					42	/24	4		35/2	203
Gross Yards						35				324	
Attempts/Com		ns					2/3	06		484/	
Completion Po							5%			60.7	%
Had Intercepte						17	/41.	4		14 91/4	10.6
Punts/Average Net Punting Av						36		.4		32.1	IU.0
Penalties/Yard								005		96/7	709
Fumbles/Ball I						24				24/1	
Touchdowns						33				38	
Rushing						10				14	
Passing						19				20	
Returns						4				4	
ore by Period											
			Q1	(	Q2	Q3		Q4	0T		Pts
Steelers			50		94	93		63	0		300
Opponents			61	9	98	71		94	3		327
ssing											
	Att	Cmp	Yds	Cm		TD	Int	Long	Sack	/Lost	Rati
Maddox		298	3414			18	17	53	41/2	42	75.3
Miller	1	1	84		0.0%	1	0	81t	0/0		158
Batch	8	4	47	50.		0	0	22	1/2		68.2
Randle El Steelers	4	306	6	75.		0	0 17	9	0/0	44	77.1 76.4
		294	3548 3245			19 20		81t 61t	42/2 35/2		82.4
Opponents	484	294	3243	OU.	.7%	20	14	OIL	33/2	U3	82.4
oring					ъ.		-	FG		۵۵.	ъ.
DI		TD	Ru	Pa	Rt	PA			122	2Pt	Pts
Reed Ward		10	0	0 10	0	0/0		23/		0	100 60
Bettis		7	7	0	0	0/0		0/0		1	44
Burress		4	0	4	0	0/0		0/0		0	24
Randle El		3	0	1	2	0/0		0/0		0	18
Zereoue		2	2	0	0	0/0		0/0		0	12
Bruener		1	0	1	0	0/0		0/0		0	6
Doering		1	0	1	0	0/0		0/0		0	6
Норе		1	0	1	0	0/0	)	0/0	)	0	6
Kreider		1	1	0	0	0/0	)	0/0	)	0	6
Riemersma		1	0	1	0	0/0	)	0/0	)	0	6
Scott		1	0	0	1	0/0		0/0		0	6
Townsend		1	0	0	1	0/0		0/0		0	6
		33	10	19	4	31,		23/		1	300
Steelers											
Steelers Opponents acks: vonOelhot		38	14	20	4	32		21/		1	327

Rushing								
		No.	Yds	Avg		ng	TD	
Bettis		246 132	811 433	3.3	21		7	
Zereoue Randle El		152	433 75	3.3 5.0	32		0	
Haynes		20	63	3.2	15		0	
Ward		11	61	5.5	25		0	
Kreider		7	29	4.1	9		1	
Maddox		13	12	0.9	6		0	
Batch		1	11	11.0	11		0	
Burress Steelers		446	-7 1488	-7.0 3.3	-7 32		0 10	
Opponents		449	1741	3.9	78		14	
Receiving								
		No.	Yds	Avg	Lo	nq	TD	
Ward		95	1163	12.2	50	)	10	
Burress		60	860	14.3	47		4	
Zereoue Randle El		40 37	310 364	7.8 9.8	32		0	
Doering		18	240	13.3	53		1	
Bettis		13	86	6.6	16		0	
Tuman		12	113	9.4	23		0	
Riemersma		10	138	13.8	24		1	
Kreider		9	107	11.9	26		0	
Haynes		7	57 17	8.1	13 9		0	
Mays Bruener		2	1/	8.5 6.0	9		1	
Hope		1	81	81.0	81		1	
Steelers		306	3548	11.6	81		19	
Opponents		294	3245	11.0	61	t	20	
Interceptions								
		No.	Yds	Avg	Lo	ng	TD	
Alexander		4	63	15.8	34		0	
Scott Townsend		3	50 24	16.7 8.0	26 25		1	
Bell		1	61	61.0	42		0	
Farrior		1	9	9.0	9		0	
Washington		1	7	7.0	7		0	
Gildon		1	1	1.0	1		0	
Steelers		14	215	15.4	42		2	
Opponents		17	386	22.7	75	τ	3	
Punting	N-	VJ-	A	N-A	TD	l	1-	
	No.	Yds 358	<b>Avg</b>	Net 36	TB 8	In 27	<b>Lg</b>	<b>B</b>
Miller	<b>No.</b> 84 84	Yds 358 358	Avg 41.9 41.9	36	<b>TB</b> 8	In 27 27	<b>Lg</b> 69 69	<b>B</b> 1
	84	358	41.9		8	27	69	1
Miller Steelers	84 84	358 358 3694	41.9 41.9 40.6	36 36 32.1	8	27 27	69 69 61	1 1 0
Miller Steelers Opponents Punt Returns	84 84 91	358 358 3694 tet F	41.9 41.9 40.6 <b>C</b> Yds	36 36 32.1 Avg	8 8 11	27 27 23	69 69 61	1 1 0
Miller Steelers Opponents Punt Returns Randle El	84 84 91	358 358 3694 tet F	41.9 41.9 40.6 <b>C Yds</b> 2 542	36 36 32.1 <b>Avg</b> 12.0	8 8 11	27 27 23	69 69 61 <b>TE</b> 28	1 1 0
Miller Steelers Opponents Punt Returns Randle El Doering	84 84 91 <b>F</b> 4	358 358 3694 set Fi	41.9 41.9 40.6 <b>C Yds</b> 2 542 9	36 36 32.1 <b>Avg</b> 12.0 0.0	8 8 11 <b>L</b> ( 8	27 27 23 ong 4t	69 69 61 <b>TE</b> 28 0	1 1 0
Miller Steelers Opponents Punt Returns  Randle El Doering Steelers	84 84 91 <b>F</b> 4	358 358 3694 Set Fi 5 1: 0 0.5	41.9 41.9 40.6 <b>C Yds</b> 2 542 9 2 551	36 36 32.1 <b>Avg</b> 12.0 0.0 12.2	8 8 11 La 8 9	27 27 23 ong 4t	69 69 61 <b>TE</b> 28 0 2	1 1 0
Miller Steelers Opponents Punt Returns  Randle El Doering Steelers Opponents	84 84 91 <b>F</b> 4	358 358 3694 set Fi	41.9 41.9 40.6 <b>C Yds</b> 2 542 9 2 551	36 36 32.1 <b>Avg</b> 12.0 0.0	8 8 11 <b>L</b> ( 8	27 27 23 ong 4t	69 69 61 <b>TE</b> 28 0	1 1 0
Miller Steelers Opponents Punt Returns  Randle El Doering Steelers Opponents &Team Record	84 84 91 <b>F</b> 4	358 358 3694 Set Fi 5 1: 0 0.5	41.9 41.9 40.6 <b>C Yds</b> 2 542 9 2 551	36 36 32.1 <b>Avg</b> 12.0 0.0 12.2	8 8 11 La 8 9	27 27 23 ong 4t	69 69 61 <b>TE</b> 28 0 2	1 1 0
Miller Steelers Opponents Punt Returns  Randle El Doering Steelers Opponents	84 84 91 <b>F</b> 4	358 358 3694 Set Fi 5 1: 0 0.5	41.9 41.9 40.6 <b>C Yds</b> 2 542 9 2 551	36 36 32.1 <b>Avg</b> 12.0 0.0 12.2 6.3	8 8 11 La 8 9	27 27 23 ong 4t 4t 5	69 69 61 <b>TE</b> 28 0 2	1 1 0
Miller Steelers Opponents Punt Returns  Randle El Doering Steelers Opponents & Team Record Kickoff Returns  Taylor	84 84 91 <b>F</b> 4	358 358 3694 tet Fi 5 1: 0 0 55 1: 7 1: No. 37	41.9 41.9 40.6 <b>C Yds</b> 2 542 9 2 551 2 296 <b>Yds</b> 831	36 36 32.1 <b>Avg</b> 12.0 0.0 12.2 6.3 <b>Avg</b> 22.5	8 8 11 8 9 8 4	27 27 23 ong 4t 4t 5	69 69 61 <b>TE</b> 28 0 2 0	1 1 0
Miller Steelers Opponents Punt Returns Randle El Doering Steelers Opponents &Team Record Kickoff Returns Taylor Randle El	84 84 91 <b>F</b> 4	358 358 3694 Ret F( 5 1: 0 0 5 1: 7 1: No. 37 24	41.9 41.9 40.6 C Yds 2 542 9 2 551 2 296 Yds 831 466	36 36 32.1 <b>Avg</b> 12.0 0.0 12.2 6.3 <b>Avg</b> 22.5 19.4	8 8 11 8 9 8 4 <b>Lo</b> 53 34	27 27 23 ong 4t 4t 5	69 69 61 <b>TE</b> 28 0 2 0	1 1 0
Miller Steelers Opponents Punt Returns  Randle El Doering Steelers Opponents &Team Record Kickoff Returns  Taylor Randle El Mays	84 84 91 <b>F</b> 4	358 358 3694 Ret F( 5 1: 0 0 5 1: 7 1: No. 37 24	41.9 41.9 40.6 C Yds 2 542 9 2 551 2 296 Yds 831 466 79	36 36 32.1 <b>Avg</b> 12.0 0.0 12.2 6.3 <b>Avg</b> 22.5 19.4 19.8	8 8 11 8 9 8 4 <b>Lo</b> 53 34 27	27 27 23 <b>Dong</b> 4t 4t 5	69 69 61 <b>TE</b> 28 0 2 0	1 1 0
Miller Steelers Opponents Punt Returns Randle El Doering Steelers Opponents &Team Record Kickoff Returns Taylor Randle El Mays Kreider	84 84 91 <b>F</b> 4	358 358 3694 <b>tet F</b> <sub>1</sub> 55 1: 0 0 55 1: 7 1: <b>No.</b> 37 24 4	41.9 41.9 40.6 C Yds 2 542 9 2 551 2 296 Yds 831 466 79 29	36 36 32.1 <b>Avg</b> 12.0 0.0 12.2 6.3 <b>Avg</b> 22.5 19.4 19.8 9.7	8 8 11 8 9 8 4 4 <b>Lo</b> 53 34 27 15	27 27 23 <b>Dong</b> 4t 4t 5	69 69 61 <b>TE</b> 28 0 2 0 <b>TD</b> 0 0 0	1 1 0
Miller Steelers Opponents Punt Returns Randle El Doering Steelers Opponents &Team Record Kickoff Returns Taylor Randle El Mays Kreider Steelers	84 84 91 <b>F</b> 4	358 358 3694 Ret Fi 5 1: 0 0 55 1: 7 1: No. 37 24 4 3 68	41.9 41.9 40.6 C Yds 2 542 9 2 551 2 296 Yds 831 466 79 29 1405	36 36 32.1 <b>Avg</b> 12.0 0.0 12.2 6.3 <b>Avg</b> 22.5 19.4 19.8 9.7 20.7	8 8 11 8 9 8 4 4 <b>Lo</b> 53 34 27 15 53	27 27 23 23 23 4t 4t 5	69 69 61 <b>TE</b> 28 0 0 2 0 <b>TD</b> 0 0 0	1 1 0
Miller Steelers Opponents Punt Returns  Randle El Doering Steelers Opponents & Team Record Kickoff Returns  Taylor Randle El Mays Kreider Steelers Opponents	84 84 91 <b>F</b> 4	358 358 3694 <b>tet F</b> <sub>1</sub> 55 1: 0 0 55 1: 7 1: <b>No.</b> 37 24 4	41.9 41.9 40.6 C Yds 2 542 9 2 551 2 296 Yds 831 466 79 29	36 36 32.1 <b>Avg</b> 12.0 0.0 12.2 6.3 <b>Avg</b> 22.5 19.4 19.8 9.7	8 8 11 8 9 8 4 4 <b>Lo</b> 53 34 27 15	27 27 23 23 23 4t 4t 5	69 69 61 <b>TE</b> 28 0 2 0 <b>TD</b> 0 0	1 1 0
Miller Steelers Opponents Punt Returns Randle El Doering Steelers Opponents &Team Record Kickoff Returns Taylor Randle El Mays Kreider Steelers	84 84 91 <b>F</b> 4 4	358 358 3694 tet F1 5 1: 0 0: 5 1: 7 1: No. 37 24 4 3 68 66	41.9 41.9 40.6 C Yds 2 542 9 2 551 2 296 Yds 831 466 79 29 1405 1359	36 36 32.1 Avg 12.0 0.0 12.2 6.3 Avg 22.5 19.4 19.8 9.7 20.7 20.6	8 8 111 Lu 8.8 9 8.4 4 Lo 533 344 277 155 33 10	27 27 23 <b>Dong</b> 4t 4t 55	69 69 61 TE 28 0 2 0 TD 0 0 0 0	1 1 0 0
Miller Steelers Opponents Punt Returns  Randle El Doering Steelers Opponents & Team Record Kickoff Returns  Taylor Randle El Mays Kreider Steelers Opponents	84 84 91 <b>F</b> 4	358 358 3694 Ret Fi 5 1: 0 0 55 1: 7 1: No. 37 24 4 3 68	41.9 40.6 C Yds 2 542 9 2 551 2 296 Yds 831 466 79 29 1405 1359	36 36 32.1 Avg 12.0 0.0 12.2 6.3 Avg 22.5 19.4 19.8 9.7 20.7 20.6	8 8 11 8 9 8 4 4 <b>Lo</b> 53 34 27 15 53	27 27 23 <b>Dong</b> 4t 4t 55	69 69 61 <b>TE</b> 28 0 0 2 0 <b>TD</b> 0 0 0	1 1 0 0
Miller Steelers Opponents Punt Returns Randle El Doering Steelers Opponents &Team Record Kickoff Returns Taylor Randle El Mays Kreider Steelers Opponents	84 84 91 F 4 0 4 4	358 358 3694 tet Fi 5 1: 0 0 5 1: 7 1: No. 37 24 4 3 68 66	41.9 40.6 C Yds 2 542 9 2 551 2 296 Vds 831 466 79 29 1405 1359	36 36 32.1 Avg 12.0 0.0 12.2 6.3 Avg 22.5 19.4 19.8 9.7 20.7 20.6	8 8 11 8. 8. 9 8. 4 4 Lo 53 34 27 15 53 10	27 27 23 <b>Dong</b> 4t 4t 5	69 69 61 <b>TE</b> 28 0 2 0 <b>TD</b> 0 0 0 0	1 1 0 0
Miller Steelers Opponents Punt Returns  Randle El Doering Steelers Opponents & Team Record Kickoff Returns  Taylor Randle El Mays Kreider Steelers Opponents Field Goals  Reed Steelers Opponents Field Goals	84 84 91 <b>F</b> 4 0 4 4 <b>1/19</b> 0/0 0/0	358 3694 3694 <b>tetet F</b> 1 5 1: 0 0 5 5 1: 7 7 1: <b>No.</b> 37 24 4 4 3 68 66 <b>20-2</b> 9/12 9/12	41.9 41.6 C Yds 2 542 2 551 2 296 Yds 831 466 79 29 1405 1359 29 6 6	36 36 32.1 <b>Avg</b> 12.0 0.0 12.2 6.3 <b>Avg</b> 22.5 19.4 19.8 9.7 20.7 20.6	8 8 11 8.8 9 8.4 4 Lo 53 34 27 15 53 10 40-4 7/12 8/9	27 27 23 28 29 29 44 44 45 5	69 69 69 61 <b>TE</b> 28 0 0 2 0 0 0 0 0 0 1 1/1 1/1	1 1 0 0
Miller Steelers Opponents Punt Returns  Randle El Doering Steelers Opponents & Team Record Kickoff Returns  Taylor Randle El Mays Kreider Steelers Opponents Field Goals  Reed Steelers Opponents Field Goals	84 84 91 <b>F</b> 4 0 4 4 <b>1/19</b> 0/0 0/0	358 3694 3694 <b>tetet</b> FI 5 1: 0 0 5 5 1: 7 7 1: <b>No.</b> 37 24 4 3 68 66 <b>20-2</b> 9/12 9/12 7/7	41.9 41.6 C Yds 2 542 2 551 2 296 Yds 831 466 79 29 1405 1359 29 6 6	36 36 32.1 <b>Avg</b> 12.0 0.0 12.2 6.3 <b>Avg</b> 22.5 19.4 19.8 9.7 20.7 20.6	8 8 11 8.8 9 8.4 4 Lo 53 34 27 15 53 10 40-4 7/12 8/9	27 27 23 28 29 29 44 44 45 5	69 69 69 61 <b>TE</b> 28 0 0 2 0 0 0 0 0 0 1 1/1 1/1	1 1 0 0
Miller Steelers Opponents Punt Returns Randle El Doering Steelers Opponents & Team Record Kickoff Returns Taylor Randle El Mays Kreider Steelers Opponents Field Goals Reed Opponents Reed: (296,316)(206, (496,336,216)(204, (236,336)(216,234))(236,336,216)(234), (236,336,216)(244), (236,336,216), (246,236,2	84 84 91 <b>F</b> 4 0 0 4 4 4 4 <b>1/19</b> 0/0 0/0 0/0 1/1 1/1 51G)(24)(45WR)(45W	358 358 3694 <b>tet F</b> 5 1: 0 0 5 1: 7,7 1: <b>No.</b> 337 224 4 3 666 66 <b>20-2</b> 9/112 7/77 WR,33G/43/WJ	41.9 41.9 40.6 C Yds 2 542 9 2 551 2 296 Yds 831 466 79 29 1405 1359 2 6, 2 6, 5 (266,23) 36,466) (266,23) 36,466)	36 36 32.1 Avg 12.0 0.0 12.2 6.3 Avg 22.5 19.4 19.8 9.7 20.7 20.6 O-0-39 (77 77 77 77 74 74 75 75 75 76 76 76 76 76 76 76 76 77 77 77 77 74 74 74 74 74 74 74 74 74	8 8 111 L. 8. 8. 9 8. 4 4 Lo 53 344 27 15 53 10 40-4 7/12 7/12 8/9 30G,3	27 27 23 23 23 23 24 4t 4t 5 0t 9	69 69 69 61 <b>TE</b> 28 0 0 2 0 0 0 0 0 0 1 1 1/1 1/1 0/2 24G,26G)	1 1 0 0
Miller Steelers Opponents Punt Returns Randle El Doering Steelers Opponents & Team Record Kickoff Returns Taylor Randle El Mays Kreider Steelers Opponents Field Goals Reed Opponents Reed: (296,316)(206, (496,336,216)(204, (236,336)(216,234))(236,336,216)(234), (236,336,216)(244), (236,336,216), (246,236,2	84 84 91 <b>F</b> 4 0 0 4 4 4 4 <b>1/19</b> 0/0 0/0 0/0 1/1 1/1 51G)(24)(45WR)(45W	358 358 3694 <b>tet F</b> 5 1: 0 0 5 1: 7,7 1: <b>No.</b> 337 224 4 3 666 66 <b>20-2</b> 9/112 7/77 WR,33G/43/WJ	41.9 41.9 40.6 C Yds 2 542 9 2 551 2 296 Yds 831 466 79 29 1405 1359 2 6, 2 6, 5 (266,23) 36,466) (266,23) 36,466)	36 36 32.1 Avg 12.0 0.0 12.2 6.3 Avg 22.5 19.4 19.8 9.7 20.7 20.6 O-0-39 (77 77 77 77 74 74 75 75 75 76 76 76 76 76 76 76 76 77 77 77 77 74 74 74 74 74 74 74 74 74	8 8 111 L. 8. 8. 9 8. 4 4 Lo 53 344 27 15 53 10 40-4 7/12 7/12 8/9 30G,3	27 27 23 23 23 23 24 4t 4t 5 0t 9	69 69 69 61 <b>TE</b> 28 0 0 2 0 0 0 0 0 0 1 1 1/1 1/1 0/2 24G,26G)	1 1 0 0
Miller Steelers Opponents Punt Returns  Randle El Doering Steelers Opponents & Team Record Kickoff Returns  Taylor Randle El Mays Kreider Steelers Opponents Field Goals  Reed Steelers Opponents Field Goals	84 84 91 <b>F</b> 4 0 0 4 4 4 4 <b>1/19</b> 0/0 0/0 0/0 1/1 1/1 51G)(24)(45WR)(45W	358 358 3694 <b>tet F</b> 5 1: 0 0 5 1: 7,7 1: <b>No.</b> 337 224 4 3 666 66 <b>20-2</b> 9/112 7/77 WR,33G/43/WJ	41.9 41.9 40.6 C Yds 2 542 9 2 551 2 296 Yds 831 466 79 29 1405 1359 2 6, 2 6, 5 (266,23) 36,466) (266,23) 36,466)	36 36 32.1 Avg 12.0 0.0 12.2 6.3 Avg 22.5 19.4 19.8 9.7 20.7 20.6 O-0-39 (77 77 77 77 74 74 75 75 75 76 76 76 76 76 76 76 76 77 77 77 77 74 74 74 74 74 74 74 74 74	8 8 111 L. 8. 8. 9 8. 4 4 Lo 53 344 27 15 53 10 40-4 7/12 7/12 8/9 30G,3	27 27 23 23 23 23 24 4t 4t 5 0t 9	69 69 69 61 <b>TE</b> 28 0 0 2 0 0 0 0 0 0 1 1 1/1 1/1 0/2 24G,26G)	1 1 0 0
Miller Steelers Opponents Punt Returns Randle El Doering Steelers Opponents & Team Record Kickoff Returns Taylor Randle El Mays Kreider Steelers Opponents Field Goals Reed Opponents Reed: (296,316)(206, (496,336,216)(204, (236,336)(216,234), (236,336,216)(234), (236,336,216,236,236,236,236,236,236), (236,336,236,236,236,236,236,236,236,236,	84 84 91 <b>F</b> 4 0 0 4 4 4 4 <b>1/19</b> 0/0 0/0 0/0 1/1 1/1 51G)(24)(45WR)(45W	358 358 3694 <b>tet F</b> 5 1: 0 0 5 1: 7,7 1: <b>No.</b> 337 224 4 3 666 66 <b>20-2</b> 9/112 7/77 WR,33G/43/WJ	41.9 41.9 40.6 C Yds 2 542 9 2 551 2 296 Yds 831 466 79 29 1405 1359 2 6, 2 6, 5 (266,23) 36,466) (266,23) 36,466)	36 36 32.1 Avg 12.0 0.0 12.2 6.3 Avg 22.5 19.4 19.8 9.7 20.7 20.6 O-0-39 (77 77 77 77 74 74 75 75 75 76 76 76 76 76 76 76 76 77 77 77 77 74 74 74 74 74 74 74 74 74	8 8 111 L. 8. 8. 9 8. 4 4 Lo 53 344 27 15 53 10 40-4 7/12 7/12 8/9 30G,3	27 27 23 23 23 23 24 4t 4t 5 0t 9	69 69 69 61 <b>TE</b> 28 0 0 2 0 0 0 0 0 0 1 1 1/1 1/1 0/2 24G,26G)	1 1 0 0
Miller Steelers Opponents Punt Returns Randle El Doering Steelers Opponents & Team Record Kickoff Returns Taylor Randle El Mays Kreider Steelers Opponents Field Goals Reed Opponents Reed: (296,316)(206, (496,336,216)(204, (236,336)(216,234), (236,336,216)(234), (236,336,216,236,236,236,236,236,236), (236,336,236,236,236,236,236,236,236,236,	84 84 91 <b>F</b> 4 0 0 4 4 4 4 <b>1/19</b> 0/0 0/0 0/0 1/1 1/1 51G)(24)(45WR)(45W	358 358 3694 <b>tet F</b> 5 1: 0 0 5 1: 7,7 1: <b>No.</b> 337 224 4 3 666 66 <b>20-2</b> 9/112 7/77 WR,33G/43/WJ	41.9 41.9 40.6 C Yds 2 542 9 2 551 2 296 Yds 831 466 79 29 1405 1359 2 6, 2 6, 5 (266,23) 36,466) (266,23) 36,466)	36 36 32.1 Avg 12.0 0.0 12.2 6.3 Avg 22.5 19.4 19.8 9.7 20.7 20.6 O-0-39 (77 77 77 75 55 6,3,0CR)(476,446 64 64 64 64 64 64 64 64 64 64 64 64	8 8 111 L. 8. 8. 9 8. 4 4 Lo 53 344 27 15 53 10 40-4 7/12 7/12 8/9 30G,3	27 27 23 23 23 23 24 4t 4t 5 0t 9	69 69 69 61 <b>TE</b> 28 0 0 2 0 0 0 0 0 0 1 1 1/1 1/1 0/2 24G,26G)	1 1 0 0
Miller Steelers Opponents Punt Returns Randle El Doering Steelers Opponents & Team Record Kickoff Returns Taylor Randle El Mays Kreider Steelers Opponents Field Goals Reed Opponents Reed: (296,316)(206, (496,336,216)(204, (236,336)(216,234), (236,336,216)(234), (236,336,216,236,236,236,236,236,236), (236,336,236,236,236,236,236,236,236,236,	84 84 91 <b>F</b> 4 0 0 4 4 4 4 <b>1/19</b> 0/0 0/0 0/0 1/1 1/1 51G)(24)(45WR)(45W	358 358 3694 <b>tet F</b> 5 1: 0 0 5 1: 7,7 1: <b>No.</b> 337 224 4 3 666 66 <b>20-2</b> 9/112 7/77 WR,33G/43/WJ	41.9 41.9 40.6 C Yds 2 542 9 2 551 2 296 Yds 831 466 79 29 1405 1359 2 6, 2 6, 5 (266,23) 36,466) (266,23) 36,466)	36 36 32.1 Avg 12.0 0.0 12.2 6.3 Avg 22.5 19.4 19.8 9.7 20.7 20.6 O-0-39 (77 77 77 75 55 6,3,0CR)(476,446 64 64 64 64 64 64 64 64 64 64 64 64	8 8 111 L. 8. 8. 9 8. 4 4 Lo 53 344 27 15 53 10 40-4 7/12 7/12 8/9 30G,3	27 27 23 23 23 23 24 4t 4t 5 0t 9	69 69 69 61 <b>TE</b> 28 0 0 2 0 0 0 0 0 0 1 1 1/1 1/1 0/2 24G,26G)	1 1 0 0
Miller Steelers Opponents Punt Returns Randle El Doering Steelers Opponents & Team Record Kickoff Returns Taylor Randle El Mays Kreider Steelers Opponents Field Goals Reed Opponents Reed: (296,316)(206, (496,336,216)(204, (236,336)(216,234), (236,336,216)(234), (236,336,216,236,236,236,236,236,236), (236,336,236,236,236,236,236,236,236,236,	84 84 91 <b>F</b> 4 0 0 4 4 4 4 <b>1/19</b> 0/0 0/0 0/0 1/1 1/1 51G)(24)(45WR)(45W	358 358 3694 <b>tet F</b> 5 1: 0 0 5 1: 7,7 1: <b>No.</b> 337 224 4 3 666 66 <b>20-2</b> 9/112 7/77 WR,33G/43/WJ	41.9 41.9 40.6 C Yds 2 542 9 2 551 2 296 Yds 831 466 79 29 1405 1359 2 6, 2 6, 5 (266,23) 36,466) (266,23) 36,466)	36 36 32.1 Avg 12.0 0.0 12.2 6.3 Avg 22.5 19.4 19.8 9.7 20.7 20.6 O-0-39 (77 77 77 75 55 6,3,0CR)(476,446 64 64 64 64 64 64 64 64 64 64 64 64	8 8 111 L. 8. 8. 9 8. 4 4 Lo 53 344 27 15 53 10 40-4 7/12 7/12 8/9 30G,3	27 27 23 23 23 23 24 4t 4t 5 0t 9	69 69 69 61 <b>TE</b> 28 0 0 2 0 0 0 0 0 0 1 1 1/1 1/1 0/2 24G,26G)	1 1 0 0
Miller Steelers Opponents Punt Returns Randle El Doering Steelers Opponents & Team Record Kickoff Returns Taylor Randle El Mays Kreider Steelers Opponents Field Goals Reed Opponents Reed: (296,316)(206, (496,336,216)(204, (236,336)(216,234), (236,336,216)(234), (236,336,216,236,236,236,236,236,236), (236,336,236,236,236,236,236,236,236,236,	84 84 91 <b>F</b> 4 0 0 4 4 4 4 <b>1/19</b> 0/0 0/0 0/0 1/1 1/1 51G)(24)(45WR)(45W	358 358 3694 <b>tet F</b> 5 1: 0 0 5 1: 7,7 1: <b>No.</b> 337 224 4 3 666 66 <b>20-2</b> 9/112 7/77 WR,33G/43/WJ	41.9 41.9 40.6 C Yds 2 542 9 2 551 2 296 Yds 831 466 79 29 1405 1359 2 6, 2 6, 5 (266,23) 36,466) (266,23) 36,466)	36 36 32.1 Avg 12.0 0.0 12.2 6.3 Avg 22.5 19.4 19.8 9.7 20.7 20.6 O-0-39 (77 77 77 75 55 6,3,0CR)(476,446 64 64 64 64 64 64 64 64 64 64 64 64	8 8 111 L. 8. 8. 9 8. 4 4 Lo 53 344 27 15 53 10 40-4 7/12 7/12 8/9 30G,3	27 27 23 23 23 23 24 4t 4t 5 0t 9	69 69 69 61 <b>TE</b> 28 0 0 2 0 0 0 0 0 0 1 1 1/1 1/1 0/2 24G,26G)	1 1 0 0
Miller Steelers Opponents Punt Returns Randle El Doering Steelers Opponents & Team Record Kickoff Returns Taylor Randle El Mays Kreider Steelers Opponents Field Goals Reed Opponents Reed: (296,316)(206, (496,336,216)(204, (236,336)(216,234), (236,336,216)(234), (236,336,216,236,236,236,236,236,236), (236,336,236,236,236,236,236,236,236,236,	84 84 91 <b>F</b> 4 0 0 4 4 4 4 <b>1/19</b> 0/0 0/0 0/0 1/1 1/1 51G)(24)(45WR)(45W	358 358 3694 <b>tet F</b> 5 1: 0 0 5 1: 7,7 1: <b>No.</b> 337 224 4 3 666 66 <b>20-2</b> 9/112 7/77 WR,33G/43/WJ	41.9 41.9 40.6 C Yds 2 542 9 2 551 2 296 Yds 831 466 79 29 1405 1359 2 6, 2 6, 5 (266,23) 36,466) (266,23) 36,466)	36 36 32.1 Avg 12.0 0.0 12.2 6.3 Avg 22.5 19.4 19.8 9.7 20.7 20.6 O-0-39 (77 77 77 75 55 6,3,0CR)(476,446 64 64 64 64 64 64 64 64 64 64 64 64	8 8 111 L. 8. 8. 9 8. 4 4 Lo 53 344 27 15 53 10 40-4 7/12 7/12 8/9 30G,3	27 27 23 23 23 23 24 4t 4t 5 0t 9	69 69 69 61 <b>TE</b> 28 0 0 2 0 0 0 0 0 0 1 1 1/1 1/1 0/2 24G,26G)	1 1 0 0
Miller Steelers Opponents Punt Returns Randle El Doering Steelers Opponents & Team Record Kickoff Returns Taylor Randle El Mays Kreider Steelers Opponents Field Goals Reed Opponents Reed: (296,316)(206, (496,336,216)(204, (236,336)(216,234), (236,336,216)(234), (236,336,216,236,236,236,236,236,236), (236,336,236,236,236,236,236,236,236,236,	84 84 91 <b>F</b> 4 0 0 4 4 4 4 <b>1/19</b> 0/0 0/0 0/0 1/1 1/1 51G)(24)(45WR)(45W	358 358 3694 <b>tet F</b> 5 1: 0 0 5 1: 7,7 1: <b>No.</b> 337 224 4 3 666 66 <b>20-2</b> 9/112 7/77 WR,33G/43/WJ	41.9 41.9 40.6 C Yds 2 542 9 2 551 2 296 Yds 831 466 79 29 1405 1359 2 6, 2 6, 5 (266,23) 36,466) (266,23) 36,466)	36 36 32.1 Avg 12.0 0.0 12.2 6.3 Avg 22.5 19.4 19.8 9.7 20.7 20.6 O-0-39 (77 77 77 75 55 6,3,0CR)(476,446 64 64 64 64 64 64 64 64 64 64 64 64	8 8 111 L. 8. 8. 9 8. 4 4 Lo 53 344 27 15 53 10 40-4 7/12 7/12 8/9 30G,3	27 27 23 23 23 23 24 4t 4t 5 0t 9	69 69 69 61 <b>TE</b> 28 0 0 2 0 0 0 0 0 0 1 1 1/1 1/1 0/2 24G,26G)	1 1 0 0
Miller Steelers Opponents Punt Returns Randle El Doering Steelers Opponents & Team Record Kickoff Returns Taylor Randle El Mays Kreider Steelers Opponents Field Goals Reed Opponents Reed: (296,316)(206, (496,336,216)(204, (236,336)(216,234), (236,336,216)(234), (236,336,216,236,236,236,236,236,236), (236,336,236,236,236,236,236,236,236,236,	84 84 91 <b>F</b> 4 0 0 4 4 4 4 <b>1/19</b> 0/0 0/0 0/0 1/1 1/1 51G)(24)(45WR)(45W	358 358 3694 <b>tet F</b> 5 1: 0 0 5 1: 7,7 1: <b>No.</b> 337 224 4 3 666 66 <b>20-2</b> 9/112 7/77 WR,33G/43/WJ	41.9 41.9 40.6 C Yds 2 542 9 2 551 2 296 Yds 831 466 79 29 1405 1359 2 6, 2 6, 5 (266,23) 36,466) (266,23) 36,466)	36 36 32.1 Avg 12.0 0.0 12.2 6.3 Avg 22.5 19.4 19.8 9.7 20.7 20.6 O-0-39 (77 77 77 75 55 6,3,0CR)(476,446 64 64 64 64 64 64 64 64 64 64 64 64	8 8 111 L. 8. 8. 9 8. 4 4 Lo 53 344 27 15 53 10 40-4 7/12 7/12 8/9 30G,3	27 27 23 23 23 23 24 4t 4t 5 0t 9	69 69 69 61 <b>TE</b> 28 0 0 2 0 0 0 0 0 0 1 1 1/1 1/1 0/2 24G,26G)	1 1 0 0
Miller Steelers Opponents Punt Returns Randle El Doering Steelers Opponents & Team Record Kickoff Returns Taylor Randle El Mays Kreider Steelers Opponents Field Goals Reed Opponents Reed: (296,316)(206, (496,336,216)(204, (236,336)(216,234), (236,336,216)(234), (236,336,216,236,236,236,236,236,236), (236,336,236,236,236,236,236,236,236,236,	84 84 91 <b>F</b> 4 0 0 4 4 4 4 <b>1/19</b> 0/0 0/0 0/0 1/1 1/1 51G)(24)(45WR)(45W	358 358 3694 <b>tet F</b> 5 1: 0 0 5 1: 7,7 1: <b>No.</b> 337 224 4 3 666 66 <b>20-2</b> 9/112 7/77 WR,33G/43/WJ	41.9 41.9 40.6 C Yds 2 542 9 2 551 2 296 Yds 831 466 79 29 1405 1359 2 6, 2 6, 5 (266,23) 36,466) (266,23) 36,466)	36 36 32.1 Avg 12.0 0.0 12.2 6.3 Avg 22.5 19.4 19.8 9.7 20.7 20.6 O-0-39 (77 77 77 75 55 6,3,0CR)(476,446 64 64 64 64 64 64 64 64 64 64 64 64	8 8 111 L. 8. 8. 9 8. 4 4 Lo 53 344 27 15 53 10 40-4 7/12 7/12 8/9 30G,3	27 27 23 23 23 23 24 4t 4t 5 0t 9	69 69 69 61 <b>TE</b> 28 0 0 2 0 0 0 0 0 0 1 1 1/1 1/1 0/2 24G,26G)	1 1 0 0

nedule Date	W-L	Scor	e	n	ppor	nent				Atter	dance
	L	30-14	1	а	t Nev	w En		nd		68,43	
-,	L	30-17			akla					62,26	
	W	16-13			level					62,86	4
	L W	32-29	,		t Nev			1S		67,73 63,90	
	W	28-10	)		ndian					62,80	
	W	31-18			t Bal					69,63	
11/3	W	23-20		а	t Cle	vela	nd			73,71	8
,	T	34-34			tlant					62,77	'9
	L W	31-23 29-21			t Ter incir					68,80 60,47	14
	W	25-23			t Jac			le		55,26	in
	Ľ	24-6	•		oust					58,55	
	W	30-14	1		aroli					58,58	
	W	17-7		a	t Tar	mpa	Bay			65,68	
	W	34-31		В	altim	nore				61,96	1
ım Statistics						Di	ttch	urgh		Onn	onent
Total First Dow	ns					34		urgn		279	Jileiit
Rushing	13					11				77	
Passing						20	0			178	
Penalty						24				24	
3rd Down: Made 3rd Down Pct.	e/Att						1/22 2.2%			98/2	
ard Down Pct. 4th Down: Made	-/Δtt						1.2%			7/13	
4th Down Pct.	.,						1.9%			53.8	
Possession Avo						32	:47			27:1	
Total Net Yards							52			4835	
Avg. Per Game Total Plays							2.0 197			302. 982	2
Avg. Per Play						5.				4.9	
Net Yards Rush	ing						20			1375	5
Avg. Per Game	•						2.5			85.9	
Total Rushes						51				359	
Net Yards Pass Avg. Per Game	ing						32 19.5			3460 216.	
Sacked/Yards L	nst						1/20	4		50/3	
Gross Yards							136			3773	
Attempts/Comp		ns					1/3			573/	
Completion Pct							.5%			58.6	%
Had Intercepted Punts/Average	i					22	/41	^		19 77/4	0.0
Net Punting Ave	,						1.2	.0		35.0	0.3
Penalties/Yards							/71	2		106/	927
Fumbles/Ball Lo	ost						/14			22/1	7
Touchdowns						43				41	
Rushing Passing						15 26				16 19	
Returns						2	•			6	
ore by Period						_				-	
ore by remou			Q1	q	2	Q	3	Q4	OT		Pts
Steelers			113		24	6	1	89	3		390
Opponents			79	7	3	8	б	107	0		345
ssing											
Madday	Att	Cmp			n <b>p%</b> .1%			Long			Ratin
Maddox Stewart	377 166	234 109	2836 1155		.7%	20 6	16	72t 64t	26/14 7/46	ru	85.2 82.8
Randle El	8	7	45		.5%	0	0	25	1/10		90.1
Steelers	551		4036	63	.5%	26	22	72t	34/20		84.6
Opponents	573	336	3773	58	.6%	19	19	64	50/31	3	75.6
oring		TO	D	n.	р.	р.				an.	
Ward		<b>TD</b> 12		<b>Pa</b> 12	Rt 0	PA 0/0		<b>FG</b>		2Pt 3&	<b>Pts</b> 78
Ward Peterson		0		0	0		/26	12,		3& 0	61
Reed		0		0	0		/11	17,		0	61
Bettis		9	9	0	0	0/0	)	0/0		0	54
Burress		7	-	7	0	0/0		0/0		1	44
Zereoue Dondlo El		4		0	0	0/0		0/0		0	24
Randle El Mathis		2		2	0	0/0		0/0		0	18 12
Stewart		2		0	0	0/0		0/0		0	12
Kreider		1		1	0	0/0		0/0		1	8
Tuman		1		1	0	0/0	)	0/0	)	0	6
Scott		1		0	1	0/0		0/0		0	6
Bruener		1		26	0	0/0		0/0		0	6
		43		26	2		/37 /38	29,	26	5	390
Steelers Opponents		41	16	19	6						345

Rushing									
			No.	Yds	Avg		Long		TD
Zereoue			193	762	3.9		42		4
Bettis Stewart			187 43	666 191	3.6 4.4		41t 28t		9
Ward			12	142	11.8		2οι 39		0
Randle El			19	134	7.1		24		0
Fuamatu-Ma'afala			23	115	5.0		17		0
Haynes			10	51	5.1		20		0
Maddox			19	43	2.3		21		0
Kreider Steelers			6 512	16 2120	2.7		5 42		0 15
Opponents			359	1375			59t		16
Receiving									
			No.	Yds	Avg		Long		TD
Ward			112	1329	11.9	1	72t		12
Burress			78	1325			62t		7
Randle El			47 42	489 341	10.4 8.1		36 54		0
Zereoue Mathis			23	218	9.5		54 22		2
Kreider			18	122	6.8		15		1
Bruener			13	66	5.1		10		1
Bettis			7	57	8.1		15		0
Tuman			4	63	15.8		27		1
Haynes			3	10	3.3		7		0
Fuamatu-Ma'afala Cushing			2	12	6.0 4.0		6 4		0
Steelers			350	4036			72t		26
Opponents			336	3773			64		19
Interceptions									
		No		ds	Avg	Lo	ng		ΓD
Porter		4		53	38.3	84		(	,
Alexander		4	3		9.3	25		(	
Washington		3	5		17.0	28		(	
Townsend Flowers		2	3		1.0 15.5	25		(	•
Scott		2	3		15.0	30	t	1	
Logan		1	4		46.0	46		(	
Steelers		19		51	18.5	84		1	
Opponents		22	4	21	19.1	70	t	2	2
Punting									_
	No.	Yds		Avg	Net	TB	In	Lg	В
Millor		226			22 1				
Miller Rouen	55 7	2267 316		11.2 15.1	33.1 38.7	5	14	62 55	1
	55 7 62	2267 316 2583	4	11.2 15.1 11.6	33.1 38.7 33.2	5 1 6	1 15	62 55 62	0
Rouen	7	316	3 4	15.1	38.7	1	1	55	0
Rouen Steelers	7 62	316 2583	4 3 4 2 4	15.1 11.6 10.3	38.7 33.2 35.0	1	1	55 62	0 1
Rouen Steelers Opponents Punt Returns	7 62	316 2583 3102 Ret	4 3 4 2 4	15.1 11.6 10.3 Yds	38.7 33.2 35.0	1 6 6	1 15 17 ong	55 62 63	0 1 1
Rouen Steelers Opponents Punt Returns	7 62	316 2583 3102 <b>Ret</b> 42	FC 13	15.1 11.6 10.3 <b>Yds</b> 347	38.7 33.2 35.0 <b>Avg</b> 8.3	1 6 6	1 15 17 <b>ong</b>	55 62 63	0 1 1 7 <b>D</b> 0
Rouen Steelers Opponents Punt Returns Randle El Colclough	7 62	316 2583 3102 <b>Ret</b> 42 1	FC 13 0	15.1 11.6 10.3 <b>Yds</b> 347 13	38.7 33.2 35.0 <b>Avg</b> 8.3 13.0	1 6 6 6	1 15 17 <b>ong</b>	55 62 63	0 1 1 7 <b>D</b> 0
Rouen Steelers Opponents Punt Returns Randle El Colclough Haynes	7 62	316 2583 3102 <b>Ret</b> 42 1	FC 13 0 0	15.1 11.6 10.3 <b>Yds</b> 347 13 5	38.7 33.2 35.0 <b>Avg</b> 8.3 13.0 5.0	1 6 6 1 5	1 15 17 <b>ong</b> 0 3	55 62 63	0 1 1 <b>TD</b> 0 0
Rouen Steelers Opponents Punt Returns Randle El Colclough Haynes Steelers	7 62	316 2583 3102 <b>Ret</b> 42 1	FC 13 0	15.1 11.6 10.3 <b>Yds</b> 347 13	38.7 33.2 35.0 <b>Avg</b> 8.3 13.0	1 6 6 6	1 15 17 <b>ong</b> 0 3	55 62 63	0 1 1 7 <b>D</b> 0
Rouen Steelers Opponents Punt Returns Randle El Colclough Haynes Steelers Opponents	7 62	316 2583 3102 <b>Ret</b> 42 1 1 44	FC 13 0 0 13	15.1 11.6 10.3 Yds 347 13 5 365	38.7 33.2 35.0 <b>Avg</b> 8.3 13.0 5.0 8.3	1 6 6 1 5	1 15 17 <b>ong</b> 0 3	55 62 63	0 1 1 7 <b>D</b> 0 0 0
Rouen Steelers Opponents Punt Returns Randle El Colclough Haynes Steelers	7 62	316 2583 3102 <b>Ret</b> 42 1 1 44	FC 13 0 0 13 8	Yds 347 13 5 365 252	38.7 33.2 35.0 <b>Avg</b> 8.3 13.0 5.0 8.3	1 6 6 1 5	1 15 17 ong 0 3	55 62 63	0 1 1 7 <b>D</b> 0 0 0
Rouen Steelers Opponents Punt Returns  Randle El Colclough Haynes Steelers Opponents Kickoff Returns  Randle El	7 62	316 2583 3102 <b>Ret</b> 42 1 1 44 34 <b>No.</b> 32	FC 13 0 0 13 8	15.1 11.6 10.3 Yds 347 13 5 365 252	38.7 33.2 35.0 <b>Avg</b> 8.3 13.0 5.0 8.3 7.4 <b>Avg</b> 22.9	1 6 6 6 1 5 6 3 <b>Lo</b> 99	1 15 17 ong 0 3	55 62 63	0 1 1 1 <b>TD</b> 0 0 0 0 0 0
Rouen Steelers Opponents Punt Returns Randle El Colclough Haynes Steelers Opponents Kickoff Returns Randle El Mays	7 62	316 2583 3102 <b>Ret</b> 42 1 1 44 34 <b>No.</b> 32 32	FC 13 0 0 13 8 Yds 733 671	Yds 347 13 5 365 252	38.7 33.2 35.0 <b>Avg</b> 8.3 13.0 5.0 8.3 7.4 <b>Avg</b> 22.9 21.0	1 6 6 6 1 5 6 3 <b>Lo</b> 99 35	1 15 17 ong 0 3	55 62 63	0 1 1 1 <b>TD</b> 0 0 0 0 0
Rouen Steelers Opponents Punt Returns Randle El Colclough Haynes Steelers Opponents Kickoff Returns Randle El Mays Poteat	7 62	316 2583 3102 <b>Ret</b> 42 1 1 44 34 <b>No.</b> 32 32 5	FC 13 0 0 13 8 Yds 733 671 103	Yds 347 13 5 365 252	38.7 33.2 35.0 <b>Avg</b> 8.3 13.0 5.0 8.3 7.4 <b>Avg</b> 22.9 21.0 20.6	1 6 6 6 1 5 6 3 2 9 9 3 5 2 5	1 15 17 ong 0 3	55 62 63	0 1 1 1 <b>TD</b> 0 0 0 0 0 0
Rouen Steelers Opponents Punt Returns Randle El Colciough Haynes Steelers Opponents Kickoff Returns Randle El Mays Poteat Kreider	7 62	316 2583 3102 <b>Ret</b> 42 1 1 44 34 <b>No.</b> 32 32 5 1	FC 13 0 0 13 8 Yds 733 671 103 18	Yds 347 13 5 365 252	38.7 33.2 35.0 Avg 8.3 13.0 5.0 8.3 7.4 Avg 22.9 21.0 20.6 18.0	1 6 6 6 1 5 6 3 3 <b>Lo</b> 9 9 3 5 2 5 1 8 1 8 1 8 1 8 1 8 1 8 1 8 1 8 1 8 1	1 15 17 ong 0 3	55 62 63	0 1 1 1 <b>TD</b> 0 0 0 0 0 0 0 0
Rouen Steelers Opponents Punt Returns  Randle EI Colclough Haynes Steelers Opponents Kickoff Returns  Randle EI Mays Poteat Kreider Bailey	7 62	316 2583 3102 <b>Ret</b> 42 1 1 44 34 <b>No.</b> 32 32 5	FC 13 0 0 13 8 Yds 733 671 103	Yds 347 13 5 365 252	38.7 33.2 35.0 Avg 8.3 13.0 5.0 8.3 7.4 Avg 22.9 21.0 20.6 18.0 12.0	1 6 6 6 1 5 6 3 2 9 9 3 5 2 5	1 15 17 ong 0 3	55 62 63	0 1 1 1 <b>TD</b> 0 0 0 0 0 0 0
Rouen Steelers Opponents Punt Returns Randle El Colciough Haynes Steelers Opponents Kickoff Returns Randle El Mays Poteat Kreider	7 62	316 2583 3102 <b>Ret</b> 42 1 1 44 34 <b>No.</b> 32 32 5 1 1 1 72	44 3 4 2 4 FC 13 0 0 13 8 Yds 733 671 103 18 12 7	15.1 11.6 10.3 Yds 347 13 5 365 252	38.7 33.2 35.0 <b>Avg</b> 8.3 13.0 5.0 8.3 7.4 <b>Avg</b> 22.9 21.0 20.6 18.0 7.0 21.4	1 6 6 6 1 5 6 3 2 5 2 5 2 5 1 8 1 2 7 7 9 9	1 15 17 0 0 3 0 3 0 3 1 t	55 62 63	0 1 1 1 <b>TD</b> 0 0 0 0 0 0 0 0
Rouen Steelers Opponents Punt Returns Randle El Colclough Haynes Steelers Opponents Kickoff Returns Randle El Mays Poteat Kreider Bailey Allred	7 62	316 2583 3102 Ret 42 1 1 44 34 No. 32 32 5 1 1	44 33 44 22 44 FC 13 0 0 13 8 Yds 733 671 103 18 12 7	15.1 11.6 10.3 Yds 347 13 5 365 252	38.7 33.2 35.0 <b>Avg</b> 8.3 13.0 5.0 8.3 7.4 <b>Avg</b> 22.9 21.0 20.6 18.0 12.0 7.0	1 6 6 6 1 5 6 3 2 5 2 5 2 5 1 8 1 8 1 8 1 8 1 8 1 8 1 8 1 8 1 8 1	1 15 17 0 0 3 0 3 0 3 1 t	55 62 63	0 1 1 1 <b>TD</b> 0 0 0 0 0 0 0 0
Rouen Steelers Opponents Punt Returns Randle El Colclough Haynes Steelers Opponents Kickoff Returns Randle El Mays Poteat Kreider Bailey Allred	7 62	316 2583 3102 <b>Ret</b> 42 1 1 44 34 <b>No.</b> 32 5 1 1 1 72 78	44 33 4 44 FC 13 0 0 13 8 Ydsi 733 671 103 18 12 7 154 167	15.1 11.6 10.3 Yds 347 13 5 365 252	38.7 33.2 35.0 Avg 8.3 13.0 5.0 8.3 7.4 Avg 22.9 21.0 20.6 18.0 12.0 7.0 21.4 21.4	1 6 6 1 5 6 3 2 5 25 18 12 7 99 96	1 15 17 0 0 3 3 0 3 3	55 62 63	0 1 1 1 <b>TD</b> 0 0 0 0 0 0 0 0
Rouen Steelers Opponents Punt Returns  Randle El Colclough Haynes Steelers Opponents Kickoff Returns  Randle El Mays Poteat Kreider Bailey Allred Steelers Opponents Field Goals	7 62 77 77	316 2583 3102 Ret 42 1 1 44 34 No. 32 32 5 1 1 1 72 78	44 33 4 44 FC 13 0 0 13 8 Ydsi 733 671 103 18 12 7 154 167	15.1 11.6 10.3 Yds 347 13 5 365 252 8 8	38.7 33.2 35.0 <b>Avg</b> 8.3 13.0 5.0 8.3 7.4 <b>Avg</b> 22.9 21.0 20.6 18.0 12.0 7.0 21.4 21.4	1 6 6 1 5 6 3 <b>Lo</b> 9 9 3 5 2 5 1 8 1 2 7 9 9 9 4 4 4 4 4 4 4 4 4 4 4 4 4 4 4 4	1 15 17 0 0 3 3 0 3 3	55 62 63	0 1 1 1 <b>TD</b> 0 0 0 0 0 0 0 0 0
Rouen Steelers Opponents Punt Returns Randle El Colclough Haynes Steelers Opponents Kickoff Returns  Randle El Mays Poteat Kreider Bailey Allred Steelers Opponents Field Goals  T. Peterson	7 62 77 1/19 1/1	316 2583 3102 Ret 42 1 1 1 44 34 No. 32 5 1 1 1 72 78	44 3 4 4 2 4 FC 13 0 0 13 8 Ydss 733 671 103 18 12 7 154 167	15.1 11.6 10.0.3 Yds 347 13 5 365 252 S 8 8 8 8	38.7 33.2 35.0 Avg 8.3 13.0 5.0 8.3 7.4 Avg 22.9 21.0 20.6 18.0 7.0 7.0 21.4 21.4	1 6 6 6 1 1 5 5 6 6 3 3 5 2 5 5 1 8 8 1 2 2 7 9 9 9 6 40-4 3/7	1 15 17 0 0 3 3 0 3 3	55 62 63	0 1 1 1 <b>TD</b> 0 0 0 0 0 0 0 0 0 0 0 0 0 0 0 0 0 0
Rouen Steelers Opponents Punt Returns  Randle El Colciough Haynes Steelers Opponents Kickoff Returns  Randle El Mays Poteat Kreider Bailey Allred Steelers Opponents Field Goals T. Peterson J. Reed	7 62 77 1/19 1/1 0/0	316 2583 3102 Ret 42 1 1 1 44 34 No. 32 32 5 1 1 1 7 7 7 8	44 3 4 FC 13 0 0 0 13 8 Ydss 733 671 103 18 12 7 154 167 1-29 3 5	15.1 11.6 10.0.3 Yds 347 13 5 365 252 3 8 8 8 14 71	38.7 33.2 35.0 <b>Avg</b> 8.3 13.0 5.0 8.3 7.4 <b>Avg</b> 22.9 21.0 20.6 18.0 12.0 7.0 21.4 21.4	1 6 6 11 5 6 3 3 <b>Loo</b> 99 35 25 18 12 7 99 96 <b>40-4</b>	1 15 17 0 0 3 3 0 3 3	55 62 63	0 1 1 1 <b>TD</b> 0 0 0 0 0 0 0 0 0 0 0 0 0 0 0 0 0 0 0
Rouen Steelers Opponents Punt Returns Randle El Colclough Haynes Steelers Opponents Kickoff Returns Randle El Mays Poteat Kreider Bailey Allred Steelers Opponents T. Peterson J. Reed Steelers	7 62 77 1/19 1/1 1/1 0/0 1/1	316 2583 3102 Ret 42 1 1 44 34 No. 32 32 5 1 1 1 72 78	FC 13 0 0 13 8 Yds 733 671 103 18 12 7 154 167 1-29 3 15 8	15.1 11.6 10.3 Yds 347 13 5 365 252 3 3 1 3 3 6/7 1 5/8 1 1 1	38.7 33.2 35.0 Avg 8.3 13.0 5.0 8.3 7.4 Avg 22.9 21.0 20.6 12.0 7.0 21.4 21.4	1 6 6 1 5 6 3 3 Lo 9 9 3 5 2 5 1 8 1 2 7 9 9 6 4 0 - 4 3 / 7 6 / 7 9 / 1 4 0 -	1 15 17 0 0 0 3 0 3 0 3 1 t	55 62 63	0 1 1 1 1 1 1 1 1 1 1 1 1 1 1 1 1 1 1 1
Rouen Steelers Opponents Punt Returns  Randle El Colclough Haynes Steelers Opponents Kickoff Returns  Randle El Mays Poteat Kreider Bailey Allred Steelers Opponents T. Peterson J. Reed Steelers Opponents Opponents	7 62 77 77 1/19 1/1 0/0 1/1	316 2583 3102 Ret 42 1 1 1 44 34 No. 32 32 5 1 1 77 77 77	FC 13 0 0 13 8 Yds 733 671 103 18 12 7 154 167 9-29 3 5 5 8 7 7	15.1 11.6 10.3 Yds 347 13 5 365 252 3 3 6/7 5/8 11, 2/3	38.7 33.2 35.0 Avg 8.3 13.0 5.0 8.3 7.4 Avg 22.9 21.0 20.6 18.0 12.0 12.0 21.4 21.4 39 0 5	1 6 6 6 1 5 6 3 3 5 25 18 12 7 99 6 6 7 6 6 7 7 9 1 1 1 1 1 1 1 1 1 1 1 1 1 1 1 1 1	1 15 17 ong 0 3 0 3 0 3 t	55 62 63	0 1 1 1 1 1 1 1 1 1 1 1 1 1 1 1 1 1 1 1
Rouen Steelers Opponents Punt Returns  Randle El Colclough Haynes Steelers Opponents Kickoff Returns  Randle El Mays Poteat Kreider Bailey Allred Steelers Opponents T. Peterson J. Reed Steelers Opponents Pield Goals  T. Peterson J. Reed Steelers Opponents Peterson(39N)(46G)(13VL) 30G/48SHI(34C)	7 62 77 77 1/1 0/0 1/1 0/0 196,27	316 258:3102 Ret 42 1 1 1 44 33 32 5 1 1 1 72 78	44 3 4 2 4 FC 13 0 0 13 8 Yds 733 671 103 18 12 7 154 167 167 17 18 18 19 19 19 19 19 19 19 19 19 19	15.1 11.6 10.3 Yds 347 13 5 252 3 3 3 1 3 3 3 5 252 1 3 1 1 1 2/3 1 1 1 1 1 1 1 1 1 1 1 1 1 1 1 1 1 1 1	38.7 33.2 35.0 Avg 8.3 7.4 13.0 5.0 8.3 7.4 22.9 21.0 20.6 18.0 12.0 7.7 0 12.0 12.0 12.0 12.0 13.0 13.0 13.0 13.0 13.0 13.0 13.0 13	1 6 6 6 1 5 6 6 3 3 Lo 99 9 3 5 5 2 5 7 9 9 6 40 - 4 3 / 7 6 / 7 9 / 1 / 1 / 1 / 3 4 G . 4 6 . 4	1 15 17 0 0 3 0 3 0 3 0 3 t	55 62 63 11 11 11 11 11 11 11 11 11 11 11 11 11	0 1 1 1 1 1 1 1 1 1 1 1 1 1 1 1 1 1 1 1
Rouen Steelers Opponents Punt Returns  Randle El Colclough Haynes Steelers Opponents Kickoff Returns  Randle El Mays Poteat Kreider Bailey Allred Steelers Opponents T. Peterson J. Reed Steelers Opponents Pield Goals  T. Peterson J. Reed Steelers Opponents Peterson(39N)(46G)(13VL) 30G/48SHI(34C)	7 62 77 77 1/1 0/0 1/1 0/0 196,27	316 258:3102 Ret 42 1 1 1 44 33 32 5 1 1 1 72 78	44 3 4 2 4 FC 13 0 0 13 8 Yds 733 671 103 18 12 7 154 167 167 17 18 18 19 19 19 19 19 19 19 19 19 19	15.1 11.6 10.3 Yds 347 13 5 252 3 3 3 1 3 3 3 5 252 1 3 1 1 1 2/3 1 1 1 1 1 1 1 1 1 1 1 1 1 1 1 1 1 1 1	38.7 33.2 35.0 Avg 8.3 7.4 13.0 5.0 8.3 7.4 22.9 21.0 20.6 18.0 12.0 7.7 0 12.0 12.0 12.0 12.0 13.0 13.0 13.0 13.0 13.0 13.0 13.0 13	1 6 6 6 1 5 6 6 3 3 Lo 99 9 3 5 5 2 5 7 9 9 6 40 - 4 3 / 7 6 / 7 9 / 1 / 1 / 1 / 3 4 G . 4 6 . 4	1 15 17 0 0 3 0 3 0 3 0 3 t	55 62 63 11 11 11 11 11 11 11 11 11 11 11 11 11	0 1 1 1 1 1 1 1 1 1 1 1 1 1 1 1 1 1 1 1
Rouen Steelers Opponents Punt Returns  Randle El Colclough Haynes Steelers Opponents Kickoff Returns  Randle El Mays Poteat Kreider Bailey Allred Steelers Opponents Field Goals T. Peterson J. Reed Steelers Opponents Peterson(39N)(465)(132WL,306)(485H)(346 Reed(336,515H,4364 Reed(336,515H,4364	7 62 77 1/19 1/1 0/0 1/1 0/0 1/1 0/0 1/36,3 156) (236,4	316 258:3102 Ret 42 1 1 1 44 34 No. 32 5 1 1 72 78 20 2/ 2/ 7/ 7/ 7/ 7/ 7/ 3,3,24B,3	44 3 4 2 4 FC 13 0 0 13 8 Yds 733 671 103 18 12 7 154 167 1-54 167 1-75 167 167 167 167 167 167 167 167	15.1 11.6 10.3 Yds 347 13 5 365 252 3 3 3 1 1 1 1 2/3 14 6/1 5/8 1 1,2/3 1 1 1 1 1 1 1 1 1 1 1 1 1 1 1 1 1 1 1	38.7 33.2 35.0 Avg 8.3 13.0 5.0 8.3 7.4 Avg 22.9 21.0 12.0 21.4 21.4 21.4 39 10 15 15 15 15 15 15 15 15 15 15	1 6 6 6 1 5 6 6 3 3 Lo 99 9 3 5 5 2 5 7 9 9 6 40 - 4 3 / 7 6 / 7 9 / 1 / 1 / 1 / 3 4 G . 4 6 . 4	1 15 17 0 0 3 0 3 0 3 0 3 t	55 62 63 11 11 11 11 11 11 11 11 11 11 11 11 11	0 1 1 1 1 1 1 1 1 1 1 1 1 1 1 1 1 1 1 1
Rouen Steelers Opponents Punt Returns  Randle El Colclough Haynes Steelers Opponents Kickoff Returns  Randle El Mays Poteat Kreider Bailey Allred Steelers Opponents Field Goals T. Peterson J. Reed Steelers Opponents Peterson(39N)(465)(132WL,306)(485H)(346 Reed(336,515H,4364 Reed(336,515H,4364	7 62 77 1/19 1/1 0/0 1/1 0/0 1/1 0/0 1/36,3 156) (236,4	316 258:3102 Ret 42 1 1 1 44 34 No. 32 5 1 1 72 78 20 2/ 2/ 7/ 7/ 7/ 7/ 7/ 3,3,24B,3	44 3 4 2 4 FC 13 0 0 13 8 Yds 733 671 103 18 12 7 154 167 1-54 167 1-75 167 167 167 167 178 188 198 198 198 198 198 198 19	15.1 11.6 10.3 Yds 347 13 5 365 252 3 3 3 1 1 1 1 2/3 14 6/1 5/8 1 1,2/3 1 1 1 1 1 1 1 1 1 1 1 1 1 1 1 1 1 1 1	38.7 33.2 35.0 Avg 8.3 13.0 5.0 8.3 7.4 Avg 22.9 21.0 12.0 21.4 21.4 21.4 39 10 15 15 15 15 15 15 15 15 15 15	1 6 6 6 1 5 6 6 3 3 Lo 99 9 3 5 5 2 5 7 9 9 6 40 - 4 3 / 7 6 / 7 9 / 1 / 1 / 1 / 3 4 G . 4 6 . 4	1 15 17 0 0 3 0 3 0 3 0 3 t	55 62 63 11 11 11 11 11 11 11 11 11 11 11 11 11	0 1 1 1 1 1 1 1 1 1 1 1 1 1 1 1 1 1 1 1
Rouen Steelers Opponents Punt Returns  Randle El Colclough Haynes Steelers Opponents Kickoff Returns  Randle El Mays Poteat Kreider Bailey Allred Steelers Opponents T. Peterson J. Reed Steelers Opponents Pield Goals  T. Peterson J. Reed Steelers Opponents Peterson(39N)(46G)(13VL) 30G/48SHI(34C)	7 62 77 1/19 1/1 0/0 1/1 0/0 1/1 0/0 1/36,3 156) (236,4	316 258:3102 Ret 42 1 1 1 44 34 No. 32 5 1 1 72 78 20 2/ 2/ 7/ 7/ 7/ 7/ 7/ 3,3,24B,3	44 3 4 2 4 FC 13 0 0 13 8 Yds 733 671 103 18 12 7 154 167 1-54 167 1-75 167 167 167 167 178 188 198 198 198 198 198 198 19	15.1 11.6 10.3 Yds 347 13 5 365 252 3 3 3 1 1 1 1 2/3 14 6/1 5/8 1 1,2/3 1 1 1 1 1 1 1 1 1 1 1 1 1 1 1 1 1 1 1	38.7 33.2 35.0 Avg 8.3 13.0 5.0 8.3 7.4 Avg 22.9 21.0 12.0 21.4 21.4 21.4 39 10 15 15 15 15 15 15 15 15 15 15	1 6 6 6 1 5 6 6 3 3 Lo 99 9 3 5 5 2 5 7 9 9 6 40 - 4 3 / 7 6 / 7 9 / 1 / 1 / 1 / 3 4 G . 4 6 . 4	1 15 17 0 0 3 0 3 0 3 0 3 t	55 62 63 11 11 11 11 11 11 11 11 11 11 11 11 11	0 1 1 1 1 1 1 1 1 1 1 1 1 1 1 1 1 1 1 1
Rouen Steelers Opponents Punt Returns  Randle El Colclough Haynes Steelers Opponents Kickoff Returns  Randle El Mays Poteat Kreider Bailey Allred Steelers Opponents Field Goals T. Peterson J. Reed Steelers Opponents Peterson(39N)(465)(132WL,306)(485H)(346 Reed(336,515H,4364 Reed(336,515H,4364	7 62 77 1/19 1/1 0/0 1/1 0/0 1/1 0/0 1/36,3 156) (236,4	316 258:3102 Ret 42 1 1 1 44 34 No. 32 5 1 1 72 78 20 2/ 2/ 7/ 7/ 7/ 7/ 7/ 3,3,24B,3	44 3 4 2 4 FC 13 0 0 13 8 Yds 733 671 103 18 12 7 154 167 1-54 167 1-75 167 167 167 167 178 188 198 198 198 198 198 198 19	15.1 11.6 10.3 Yds 347 13 5 365 252 3 3 3 1 1 1 1 2/3 14 6/1 5/8 1 1,2/3 1 1 1 1 1 1 1 1 1 1 1 1 1 1 1 1 1 1 1	38.7 33.2 35.0 Avg 8.3 13.0 5.0 8.3 7.4 Avg 22.9 21.0 12.0 21.4 21.4 21.4 39 10 15 15 15 15 15 15 15 15 15 15	1 6 6 6 1 5 6 6 3 3 Lo 99 9 3 5 5 2 5 7 9 9 6 40 - 4 3 / 7 6 / 7 9 / 1 / 1 / 1 / 3 4 G . 4 6 . 4	1 15 17 0 0 3 0 3 0 3 0 3 t	55 62 63 11 11 11 11 11 11 11 11 11 11 11 11 11	0 1 1 1 1 1 1 1 1 1 1 1 1 1 1 1 1 1 1 1
Rouen Steelers Opponents Punt Returns  Randle El Colclough Haynes Steelers Opponents Kickoff Returns  Randle El Mays Poteat Kreider Bailey Allred Steelers Opponents Field Goals T. Peterson J. Reed Steelers Opponents Peterson(39N)(465)(132WL,306)(485H)(346 Reed(336,515H,4364 Reed(336,515H,4364	7 62 77 1/19 1/1 0/0 1/1 0/0 1/1 0/0 1/36,3 156) (236,4	316 258:3102 Ret 42 1 1 1 44 34 No. 32 5 1 1 72 78 20 2/ 2/ 7/ 7/ 7/ 7/ 7/ 3,3,24B,3	44 3 4 2 4 FC 13 0 0 13 8 Yds 733 671 103 18 12 7 154 167 1-54 167 1-75 167 167 167 167 178 188 198 198 198 198 198 198 19	15.1 11.6 10.3 Yds 347 13 5 365 252 3 3 3 1 1 1 1 2/3 14 6/1 5/8 1 1,2/3 1 1 1 1 1 1 1 1 1 1 1 1 1 1 1 1 1 1 1	38.7 33.2 35.0 Avg 8.3 13.0 5.0 8.3 7.4 Avg 22.9 21.0 12.0 21.4 21.4 21.4 39 10 15 15 15 15 15 15 15 15 15 15	1 6 6 6 1 5 6 6 3 3 Lo 99 9 3 5 5 2 5 7 9 9 6 40 - 4 3 / 7 6 / 7 9 / 1 / 1 / 1 / 3 4 G . 4 6 . 4	1 15 17 0 0 3 0 3 0 3 0 3 t	55 62 63 11 11 11 11 11 11 11 11 11 11 11 11 11	0 1 1 1 1 1 1 1 1 1 1 1 1 1 1 1 1 1 1 1
Rouen Steelers Opponents Punt Returns  Randle El Colclough Haynes Steelers Opponents Kickoff Returns  Randle El Mays Poteat Kreider Bailey Allred Steelers Opponents Field Goals T. Peterson J. Reed Steelers Opponents Peterson(39N)(465)(132WL,306)(485H)(346 Reed(336,515H,4364 Reed(336,515H,4364	7 62 77 1/19 1/1 0/0 1/1 0/0 1/1 0/0 1/36,3 156) (236,4	316 258:3102 Ret 42 1 1 1 44 34 No. 32 5 1 1 72 78 20 2/ 2/ 7/ 7/ 7/ 7/ 7/ 3,3,24B,3	44 3 4 2 4 FC 13 0 0 13 8 Yds 733 671 103 18 12 7 154 167 1-54 167 1-75 167 167 167 167 178 188 198 198 198 198 198 198 19	15.1 11.6 10.3 Yds 347 13 5 365 252 3 3 3 1 1 1 1 2/3 14 6/1 5/8 1 1,2/3 1 1 1 1 1 1 1 1 1 1 1 1 1 1 1 1 1 1 1	38.7 33.2 35.0 Avg 8.3 13.0 5.0 8.3 7.4 Avg 22.9 21.0 12.0 21.4 21.4 21.4 39 10 15 15 15 15 15 15 15 15 15 15	1 6 6 6 1 5 6 6 3 3 Lo 99 9 3 5 5 2 5 7 9 9 6 40 - 4 3 / 7 6 / 7 9 / 1 / 1 / 1 / 3 4 G . 4 6 . 4	1 15 17 0 0 3 0 3 0 3 0 3 t	55 62 63 11 11 11 11 11 11 11 11 11 11 11 11 11	0 1 1 1 1 1 1 1 1 1 1 1 1 1 1 1 1 1 1 1

STEELERS 20	01 (Won	13, Lo:	st 3)
-------------	---------	---------	-------

Schedule				
Date	W-L	Score	Opponent	Attendance
9/9	L	21-3	at Jacksonville	63,785
9/30	W	20-3	at Buffalo	72,874
10/7	W	16-7	Cincinnati	62,335
10/14	W	20-17	at Kansas City	78,413
10/21	W	17-10	at Tampa Bay	65,588
10/29	W	34-7	Tennessee	63,763
11/4	L	13-10	Baltimore	62,906
11/11	W	15-12/OT	at Cleveland	73,218
11/18	W	20-7	Jacksonville	62,644
11/25	W	34-24	at Tennessee	68,801
12/2	W	21-16	Minnesota	62,661
12/9	W	18-7	N.Y. Jets	62,884
12/16	W	26-21	at Baltimore	69,506
12/23	W	47-14	Detroit	62,809
12/30	L	26-23/OT	at Cincinnati	63,751
1/6	W	28-7	Cleveland	59,189
T 01 11 11				

e	am Statistics			
		Pittsburgh	Opponent	
	Total First Downs	314	254	
	Rushing	148	70	
	Passing	150	160	
	Penalty	16	24	
	3rd Down: Made/Att	106/232	68/199	
	3rd Down Pct.	45.7%	34.2%	
	4th Down: Made/Att	6/12	4/17	
	4th Down Pct.	50.0%	23.5%	
	Possession Avg.	34:10	25:50	
	Total Net Yards	5887	4137	
	Avg. Per Game	367.9	258.6	
	Total Plays	1065	919	
	Avg. Per Play	5.5	4,.5	
	Net Yards Rushing	2774	1195	
	Avg. Per Game	173.4	74.7	
	Total Rushes	580	339	
	Net Yards Passing	3113	2942	
	Avg. Per Game	194.6	183.9	
	Sacked/Yards Lost	31/182	55/367	
	Gross Yards	3295	3309	
	Attempts/Completions	454/274	525/295	
	Completion Pct.	60.4%	56.2%	
	Had Intercepted	12	16	
	Punts/Average	63/41.4	87/42.3	
	Net Punting Avg.	63/34.6	87/36.3	
	Penalties/Yards	86/737	71/585	
	Fumbles/Ball Lost	28/9	27/12	
	Touchdowns	38	26	
	Rushing	17	5	
	Passing	16	19	
	Returns	5	2	

### Score by Period

	Q1	Q2	Q3	Q4	OT	Pts	
Steelers	60	108	102	79	3	352	
Opponents	33	81	13	82	3	212	

Passing									
	Att	Cmp	Yds	Cmp%	TD	Int	Long	Sack/Lost	Rating
Stewart	442	266	3109	60.2%	14	11	90t	20/175	81.7
Maddox	9	7	154	77.8%	1	1	57	1/4	116.2
Bettis	2	1	32	50.0%	1	0	32t	0/0	135.4
Ward	1	0	0	0.0%	0	0	0	1/3	39.6
Steelers	454	274	3295	60.4%	16	12	90t	31/182	83.4
Opponents	525	295	3309	56.2%	19	16	80t	55/367	74.5

COTTING								
	TD	Ru	Pa	Rt	PAT	FG	2Pt	Pts
Brown	0	0	0	0	34/37	30/44	0	124
Burress	6	0	6	0	0/0	0/0	0	36
Stewart	5	5	0	0	0/0	0/0	0	30
Bettis	4	4	0	0	0/0	0/0	0	24
Fuamatu-Ma'afala	4	3	1	0	0/0	0/0	0	24
Ward	4	0	4	0	0/0	0/0	0	24
Edwards	2	1	0	1	0/0	0/0	0	12
Scott	2	0	0	2	0/0	0/0	0	12
Shaw	2	0	2	0	0/0	0/0	0	12
Zereoue	2	1	1	0	0/0	0/0	0	12
Bowers	1	1	0	0	0/0	0/0	0	6
Cushing	1	0	1	0	0/0	0/0	0	6
Gildon	1	0	0	1	0/0	0/0	0	6
Kreider	1	1	0	0	0/0	0/0	0	6
Maddox	1	1	0	0	0/0	0/0	0	6
Tuman	1	0	1	0	0/0	0/0	0	6
Washington	1	0	0	1	0/0	0/0	0	6
Steelers	38	17	16	5	34/37	30/44	0	352
Opponents	26	5	19	2	23/24	9/20	2	212
2-Pt. Conversions: Steelers	0-1, Oppo	nent	s 1-2					

Sacks: Gildon 12.0, Bell 9.0, Porter 9.0, A. Smith 8.0, von Oelhoffen 4.0, Alexander 2.0, Bailey 2.0, Holmes 2.0, Logan 2.0, Townsend 2.0, Flowers 1.0, Hampton 1.0,

			No.	Yds	Avç		Long		TD
Bettis			225	1072			48		4
Stewart			96	537	5.6		48t		5
Fuamatu-Ma'afala			120	453	3.8		46		3
Zereoue			85	441	5.2		32		1
Bowers			18	84	4.7		21t		1
Ward			10	83	8.3		36		0
Kreider			7	29	4.1		12 12t		1
Edwards			5	28 24	5.6		12t 14		1
Witman Maddox			6	9	4.8 1.5		14 B		0
Martin			1	8	8.0		B R		0
Steelers			578	2768			48t		17
Opponents			339	1195			36		5
ceiving									
Ward			<b>No.</b> 94	Yds 1003	Avg 10.7		Long 34		TD 4
Burress			66	1003	15.3		34 43		6
Shaw			24	409	17.0		43 90t		2
Edwards			19	283	14.9		57		0
Fuamatu-Ma'afala			16	127	7.9		54		1
Zereoue			13	154	11.8		62		1
Bruener			12	98	8.2		21		0
Bettis			8	48	6.0		16		0
Tuman			7	96	13.7		32t		1
Witman			6	32	5.3		12		0
Cushing			5	24	4.8		9		1
Kreider			2	5	2.5		5		0
Blackwell			1	9	8.0		8		0
Bowers			1	0	0.0		0		0
Steelers			274 295	3295 3309	12.0		90t 80t		16 19
Opponents			293	3309	11.2		out		19
terceptions			lo.	Yds	Avg	١٠	ng		TD
Scott				204	40.8	62			2
Alexander		4		39	9.8	22			0
Townsend		2		7	3.5	7			0
Logan		2		2	1.0	2			0
Washington		1		15	15.0	15	i		0
Clancy		1		3	3.0	3			0
Gildon		1		0	0.0	0			0
Steelers			6	270	16.9	62			2
Opponents		1	2	101	8.4	39	1		0
nting	No.	. Yds		Avg	Net	ТВ	ln	Lg	
Miller	59	250		42.5	34.9	5	23	64	
K. Brown	3	106		35.3	27.3	0	0	46	
Steelers	62	261	1	42.1	34.6	5	23	64	
Opponents	87	367		42.3	36.3	5	28	57	
nt Returns									
Poteat		Ret 36	FC 14	Yds 292	<b>Avg</b> 8.1	. L	ong q		<b>TD</b> 0
Edwards		10	0	83	8.3	2			0
Shaw		4	1	45	11.3	2			0
Steelers		50	15	420	8.4	3			0
Opponents		28	14	334	11.9	6	2		0
ckoff Returns		No.	V	ds	Avg	Lo	na		TD
Edwards		20		62	23.1	81			0
Poteat		16		50	15.6	30			0
Jackson		6	1:	25	20.8	25			0
Blackwell		2	3		18.0	20			0
Logan		1	9		9.0	9			0
Shaw		1	2		2.0	2			0
Steelers		46		84	19.2	81			0
Opponents		73	13	561	21.4	95	H		1
eld Goals	1/19	2	0-29	30-	20	40-4	0		50+
K. Brown	0/0		17 17	15/		6/15			2/2
Steelers	0/0		/7	15/		6/15			2/2
Onnonents	0/0	3	/5	4/6		2/7			0/2
own: (41G)(33N,300 8N,42G,27G)(38G,4 8G,28G)(39G,47N,3 2G,33G,32N)(48N,3	6,52G) 1N,33N 7G)(401	(26G,4 ,48N,3 V) (260	2G,48 5N) (3 6,33G	G)(42G, 31G,27G ,40N,44I	55G)(35 ,37G,370 N,38G,20	G) G,45N IG)	1,32G	i)	.,_
2G,33G,32N)(48N,3: pponents: (22N)(49N 5G,39G)(40G)(47N)	/G,38N	,31G)(: 51N)(:	38G)	1011)					

**TB In**8 34
8 34
8 29 **Lg** 67 67 65 

	201	ו) ענ	IVVI	19, Lo	JSL	1]				D. W.			No.	Yds	Avg	Long	
edule										Bettis			355	1341		30	-
Date	W-L	Score		Оррог	nont			Attendan	co	Stewart			78 46	436 215	5.6 4.7	45t 30t	3
9/3	1	16-0		Baltin				55.049		Huntley Fuamatu-Ma'afala			21	149	7.1	23	1
9/17	Ĺ	23-20		at Cle		nd		73,018		Ward			4	53	13.3		(
9/24	L	23-20		Tenne				51,769		Kreider			2	24	12.0		Ò
10/1	W	24-13		at Jac	kso	rville	(	64,351		Zereoue			6	14	2.3	11	Ċ
10/8	W	20-3		at N.Y		S		78,441		Graham			8	7	0.9	7	(
10/15	W	15-0		Cincir				54,328		Witman			3	5	1.7	2	(
10/22	W	22-0		Cleve				57,659		Edwards			3	4	1.3	15	(
10/29	W	9-6		at Bal			(	69,405		Miller			1	0	0.0	0	(
11/5	L	9-7		at Ter				68,498		Steelers			527	2248		45t	1
11/12	L	26-23		Philad				56,702		Opponents			425	1693	3 4.0	46	9
11/19	L	34-24		Jacks				50,925		Receiving							
11/26	W	48-28		at Cin Oakla		atı		63,925		<u> </u>			No.	Yds	Avg	Long	
12/3 12/10	W	21-20				-4-		55,811		Ward			48	672	14.0	77t	
12/10	W	24-3		at N.Y Wash				78,164 58,183		Shaw			40	672	16.8	45t	
12/10	W	34-21		at Sar				50,809		Burress			22	273	12.4		- (
	vv	34-71		at Jai	DIE	yu	,	30,009		Hawkins			19	238	12.5		
m Statistics					D:	4-bb		^		Edwards			18	215	11.9		
Total First Dov						tsburgh		Opponer	ıτ	Bruener			17	192	11.3		
Rushing	VIIS				28 12			252 82		Bettis			13	97	7.5	25	
Passing					12			153		Fuamatu-Ma'afala			11	107	9.7	25	
Penalty					31	0		17		Huntley			10	91	9.1	19	
ard Down: Mac	le/Att					/229		78/222		Kreider			5	42	8.4	14	- 1
Brd Down Pct.	ac, Atl					.6%		35.1%		Witman Cushing			5	33 17	6.6	11	
4th Down: Mac	le/Att				5/			8/17		Geason			3	66	4.3 22.0	5 36	1
4th Down Pct.	- u, mil					.0%		47.1%		Blackwell			2	23	11.5		
Possession Av	/q.				31			28:33		Steelers			217	2738			
Total Net Yard					47			4713		Opponents			280	3249			
Avg. Per Game						7.6		294.6					200	0247	11.0	,,	
Total Plays					10	09		985		Interceptions		N	. ,	/ds	Avq	Long	TI
Avg. Per Play					4.7	,		4.8		Washington		5		59	11.8	31	0
Net Yards Rus					22			1693		Scott		5		19	9.8	33	0
Avg. Per Game	9					0.5		105.8		Alexander		3		31	10.3	15	0
Total Rushes					52			425		Codie		1		14	14.0	14	0
Net Yards Pas	sing				25			3020		Kirkland		1		1	1.0	1	0
Avg. Per Game						7.4		188.8		Flowers		1		)	0.0	0	0
Sacked/Yards	Lost					/220		39/229		Porter		1		)	0.0	0	0
Gross Yards	1.0				27			3249		Steelers		1	7 1	154	9.1	33	0
Attempts/Com		ns				9/217		521/280		Opponents		1	) '	150	15.0	63t	2
Completion Po					10	.4%		53.7% 17		Punting							
Had Intercepte Punts/Average						/43.3		84/43.3		Tultung	No.	Yds		Avg	Net	TB In	Lg
Net Punting Av						/37.5		84/35.5		Miller	90	3944		43.8	37.5	8 34	67
Penalties/Yard						/667		105/876		Steelers	90	3944	&	43.8	37.5	8 34	67
Fumbles/Ball I						/11		25/18		Opponents	84	3641		43.3	35.5	8 29	65
Touchdowns	-001				35			24		&Team Record							
Rushing					19			9		Punt Returns							
Passing					12			13		Tune notario		Ret	FC	Yds	Avg	Lona	Т
Returns					4			2		Poteat		36	7	467	13.0	54	1
re by Period										Hawkins		4	11	15	3.8	9	0
it by I cilou			Q1	Q2	Q3	Q4	OT	Pts		Shaw		2	1	17	8.5	10	0
Steelers			58	99	67	97	0	321		Edwards		0	1	0	-	-	0
Opponents			67	76	50	59	3	255		Steelers		42	20	499	11.9	54	1
sing										Opponents		44	14	371	8.4	27	0
JIIIS	A++	Cmp	Vde	Cmn%	TD	Int Lone	Sack/L	oct	Rating	Kickoff Returns							
Stewart				52.2%		8 45t	30/150		73.6			No.	Yd	s	Avg	Long	T
Graham	148		878	44.6%		1 77t	13/70		63.4	Poteat		24	46	5	19.4	31	0
lettis	2		0	0.0%		1 0	0/0		0.0	Edwards		15	29		19.9	37	0
Steelers			2738				43/220	)	68.9	Blackwell		10	28		28.1	98t	1
Opponents						17 79	39/229		67.6	Ward		7	18	6	26.6	57	0
ring					-				-	Kreider		1	0		0.0	0	0
ning			TD	Ru Pa	Rt	PAT	FG	2Pt	Pts	Tuman		1	-1		-1.0	-1	0
Brown				0 0		32/33	25/30	0	107	Steelers		58	12		21.1	98t	1
Bettis				8 0		0/0	0/0	0	48	Opponents		69	14	96	21.7	62	0
Stewart				7 0		0/0	0/0	0	42	Field Goals							
Shaw				0 4		0/0	0/0	0	24		1/	19	20-29	3	0-39	40-49	5
Ward				0 4		0/0	0/0	0	24	K. Brown	1/	1	8/8	9	/10	6/9	1,
Huntley				3 0	0	0/0	0/0	1	20	Steelers	1/	1	8/8	9	/10	6/9	1,
Bruener				0 3		0/0	0/0	0	18	Opponents	2/		9/11		/7	11/13	1,
Porter				0 0	1	0/0	0/0	0	8	Brown:(45N)(41G,31G) (36G,28G)(44G,20G,31 (44G,28G)(32G,36N,44	(32G,3	2G,50I	V)(190	G)(43G	29G)		
Blackwell				0 0		0/0	0/0	0	6	(36G,28G)(44G,20G,31	G,26G,	33G)(2	4G)(3	8G,520	6,40G)(40	G,42N)	
Fuamatu-Ma'a	fala			1 0	0	0/0	0/0	0	6	(446,286)(326,36N,44	303/00	3)(32G	28G)	240 40	0.400\/3	00 4001	20D 400
Gildon				0 0		0/0	0/0	0	6	Opponents:(23G,26G,3 (42N)(51G,49G)(21G,2 (40G,42G,44N)(38G,40	JG)(23	2001	196)( 260.4	246,4L	10,40G)(1 1.42G.424	96,486)( 3)(360.22	29B,40G
Hawkins				0 1	0	0/0	0/0	0	6	(40G,42G,44N)(38G,40	G.21G	)(32G)	200,4	JU,301	*,420,421	55,000,33	-0)
Poteat				0 0		0/0	0/0	0	6	(,)(000,40	.,	,,0)					
				19 12	4	32/33	25/30	1	321								
Steelers				9 13		24/24	29/34	0	255								
Steelers Opponents										1							
Opponents cks: Gildon 13.	.5, Por	ter 10.	5, A.:	Smith 4.	0, Tc	wnsend	3.5, Alex	ander 1.	b,								
Opponents	ers 1.0	, Holm	es 1.	Smith 4. 0, von 0	0, To elhot	wnsend fen 1.0,	3.5, Alex Vrabel 1.	ander 1.: .0	ò,								

9/19 9/26 10/3 10/10 10/17 10/25 11/7 11/14 11/21 11/28	W :	Score 43-0	Opponer						Bettis			299 93	109	1 3.6 6.1			7
Date 9/12 9/19 9/19 9/26 10/3 10/10 10/17 10/25 11/7 11/14 11/21 11/28	W :		Onnoner						Huntley								5
9/12 9/19 9/19 10/26 10/3 10/10 10/17 10/25 11/7 11/14 11/21 11/28	W :					Δtto	ndano	·a	Stewart			56	567 258	4.6			2
9/19 9/26 10/3 10/10 10/17 10/25 11/7 11/14 11/21 11/28	W :		at Clevel			73,1			Zereoue			18	48	2.7			0
0/26 10/3 10/10 10/10 10/17 10/25 11/7 11/14 11/21 11/28 12/2	L :	23-20	at Baltim			68,9			Tomczak			16	19	1.2			0
10/3 10/10 10/17 10/25 11/7 11/14 11/21 11/28		29-10	Seattle	iorc		57,8			Witman			6	18	3.0			0
10/10 10/17 10/25 11/7 11/14 11/21 11/28 12/2	L '	17-3	Jackson	ville		57,3			Fuamatu-Ma'afala			1	4	4.0			0
10/17 10/25 11/7 11/14 11/21 11/28		24-21	at Buffal			71,0			Ward			2	-2				0
10/25 11/7 11/14 11/21 11/28 12/2		17-3	at Cincin			59,6								-1.			
11/7 11/14 11/21 11/28 12/2		13-9		IIIdli					Gonzalez			2	-3	-1.			0
11/14 11/21 11/28 12/2			Atlanta			58,1			Miller			2	-9	-4.			0
11/21 11/28 12/2		27-6	at San Fi		)	68,6			Steelers			495	199				14
11/28 12/2		16-15	Clevelan			58,2			Opponents			451	195	8 4.3	82t		10
12/2		16-10	at Tenne			66,6			Receiving								
		27-20	Cincinna			50,9					No.	Yd	s	Avg	Long		TD
12/12		20-6	at Jacks			68,8			Edwards		61	71		11.7	41		5
		31-24	Baltimor			46,7			Ward		61	63		10.5	42		7
		35-19	at Kansa			78,6			Hawkins		30	28		9.5	23		0
12/26		30-20	Carolina			39,4	28		Shaw		28	38		13.8	49		3
1/2	L	47-36	Tenness	ee		48,0	25		Huntley		27	25		9.4	25		3
m Statistics									Bettis		21	11		5.2	17		0
Ottatiotics				Pittsb	urah	On	poner	nt	Blackwell		20	18		9.3	26		0
Total First Dowr	ne			295	u. y	26					18	17		9.8	29		0
Rushing	113			111		92			Bruener								
Passing				159		14:			Witman		12	10		8.8	38		0
							۷.		Stewart		9	11	3	12.6	28		1
Penalty	- / ^ ++			25		26	(202		Lyons		8	81		10.1	25		0
3rd Down: Made	e/Att			90/23	4		/203		Cline		4	45		11.3	30		0
3rd Down Pct.				38.5%			.5%		Cushing		2	29		14.5	22		0
4th Down: Made	e/Att			7/24		8/1			Johnson		2	23		11.5	18		0
4th Down Pct.				29.2%		50.			Zereoue		2	17		8.5	14		0
Possession Avg				31:28		28:			Steelers		301	31	18	10.4	49		19
Total Net Yards				4874		48	84		Opponents		245	31		12.9	88		20
Avg. Per Game				304.6		30											
Total Plays				1067		95:			Interceptions				/	A	1		TD
Avg. Per Play				4.6		5.1					No		'ds	Avg	Long		TD
Net Yards Rushi	ina			1991		19			Shields		4		5	18.8	25		0
Avg. Per Game				124.4		13:			Washington		4	1		0.3	1		0
Total Rushes				495		45			Kirkland		1			23.0	23		0
Net Yards Passi									Emmons		1	2	2	22.0	22		0
				2883		29:			Scott		1	1	6	16.0	16		0
Avg. Per Game				180.2	_	18:			Oldham		1	9		9.0	9		0
Sacked/Yards L	Lost			37/23	5		/241		Roye		1	2		2.0	2		0
Gross Yards				3118		31			Davis		1	1		1.0	1		0
Attempts/Comp				535/3			3/245		Steelers		14		49	10.6	25		0
Completion Pct.	t.			56.3%		52.	.9%		Opponents		18		04	16.9	58t		3
Had Intercepted	d			18		14					- 10		104	10.5	301		
Punts/Average				84/45	.2	92,	40.6		Punting								
Net Punting Avg	q.			91/27	.5	84,	/35.5			No.	Yds		lvg	Net	TB In	Lg	
Penalties/Yards				119/9	45	10	1/813		Miller	84	3795		5.2	38.1	10 27	75	
Fumbles/Ball Lo				19/7		29,			Steelers	84	3795	4	5.2	38.1	10 27	75	
Touchdowns				35		36			Opponents	92	3737	' 4	0.6	34.3	10 32	78	
Rushing				14		10			Punt Returns								
Passing				19		20			i unt Returns		Ret	FC	Yds	Avq	Long		TD
				2					Edwards			4	234				
Returns				2		6			Edwards		25			9.4	48		0
re by Period									Hawkins		11	6	49	4.5	14		0
		Q1	Q2	Q3	Q4	OT	Pts		Shaw		4	3	53	13.3	17		0
Steelers		102	72	60	83	0	317		Blackwell		1	1	39	39.0	39		0
Opponents		100	102	59	59	0	320	1	Ward		1	0	2	2.0	2		0
ssing									Steelers		42	14	377	9.0	48		0
onig	A++ ^	VJ	C===0*	TD I.	Larr	Cook!		Datin -	Opponents		39	13	392	10.1	94t		1
04		mp Yds				Sack/Los	ı	Rating	Kickoff Returns								
	275 1				42	22/131		64.9				No.	Yds	Avo	ı Lond		TD
	258 1			12 8	49	15/104		75.8	Huntley			15	336	22.			0
	1 1	21	100.0%			0/0		158.3	Blackwell			14	282	20.			0
Gonzalez	1 1	8	100.0%		9	0/0		100.0									
Steelers	535 3		8 56.3%	19 18		37/235		71.1	Edwards			13	234	18.			0
Opponents	463 2	45 316	7 52.9%	20 14	88t	40/247		76.5	Zereoue			7	169	24.			0
ring									Lyons			3	42	14.			0
	т	D Ru	Pa Rt	PAT	FG	2Pt		Pts	Cline LG			2	8	4.0	8		0
Brown	0		0 0	30/31	25/			105	Cline TM			2	8	4.0	8		0
			3 0	0/0		29 0		48	Fuamata-Ma'afala			1	9	9.0	9		0
Huntley	8				0/0				Vrabel			1	6	6.0	6		0
Ward	7		7 0	0/0	0/0	1		44	Ward			1	24	24.			0
Bettis	7		0 0	0/0	0/0	0		44	Steelers			57	1,110				0
Edwards	5		5 0	0/0	0/0	0		30	Opponents			67	1,209		0 75		n
Shaw	3		3 0	0/0	0/0	0		18				٠.	.,20	10.	. 70		,
Stewart	3	2	1 0	0/0	0/0	0		18	Field Goals								_
Davis	1	0	0 1	0/0	0/0	0		6		1/19		0-29		-39	40-49		50+
Porter	1		0 1	0/0	0/0	0		6	K. Brown	2/2	5	/5	9/		8/11		1/1
Steelers		5 14	19 2	30/31	25/			317	Steelers	2/2		/5	9/		8/11		1/1
Opponents					20/			320	Opponents	2/2	8	/9	4/	6	5/8		1/1
	3			34/35			·		K Brown: (10G 28G 10	C)(33C	28C 3	6G)(2	3G)(4º	G)(43G)	5, 5		., .
cks: Gildon 8.5,	Emmo	ns 6.0, F	lowers 5.0	, Roye 4	.5, Old	nam 3.0, 9	teed	3.0,	(51G.25G)(28G.38G.31	N)(416	32G A	7G\\4	4N.240	)(35G 3	3G)		
kland 2.0, Porte			u, L. Browi	n 1.0, He	enry 1.0	, Snields	1.0		K. Brown: (19G,28G,19 (51G,25G)(28G,38G,31 (40G,38G)(31G,46N)(4	2G,49B	47G)(	46G)	,270	.,(000,0	-0,		
elers: 39.0, Opp									Opponents: (45G,28G)	(45G 51	G.41G	26G 1	30N 38	G)(27G	41G)(29G	36N)/	37G
t. Conversions:	: Steele	rs 1-4, 0	pponents	0-1					(47N)(19G, 20G,49N)(	396)(20	G)	,200,0	, J14, JC	.5/(2/0		JOI4)(	., 0,
									()(, 200, 7514)(	) (23	-,						

EELERS	19	1) 00	NUII	Ι,	LU2	ιIJ					Bettis			<b>No.</b> 316	Yds 118			Long 42	<b>TD</b>
dule											Stewart			81	406			56	2
ate	W-L	Score	2	Opr	oner	nt			Attend	ance	Huntley			55	242			48	1
/6	W	20-13		at B	altim	nore			58,847		McAfee			18	111			14	0
/13	W	17-12			cago				59,084		Hawkins			10	41	4.		14	0
/20	L	21-0			/liami				73,948		Fuamatu-Ma'afala			7	30	4.:		10t	2
/27	W	13-10	J		ttle				58,413		Ward			1	13	13		13	0
0/11	L	25-20			incin	nati			59,979		C. Johnson			1	4	4.		4	0
0/18	W	16-6			timor				58.620		Witman			1	2	2.		2	0
0/26	W	20-13				s Cit	v		79,431		Steelers			490	203			56	8
1/1	L	41-31			ness		,		58,222		Opponents			479	164			37t	8
1/9	W	27-20			en Ba				50,507		_ ``.			7,,	104	2 0.	•	,,,	U
1/15	L	23-14				essee			41,104		Receiving								
1/22	W	30-15			kson				59,124					No.	Yds	Av		Long	TD
1/26	L	19-16			etroi				78,139		Hawkins			66	751	11.		53	1
2/6	L	23-9	,01		v Ena				58,632		C. Johnson			65	815	12.		55t	7
2/13	Ĺ	16-3				a Bay	,		55,335		Blackwell			32	297	9.3		24t	1
2/20	L	25-24			cinna				52,017		Bruener			19	157	8.3	: :	20	2
	Ĺ		-				1-				Bettis			16	90	5.6	. :	26	0
2/28	L	21-3		at J	acks	onvil	ie		74,143		Ward			15	246	16.	.4	45	0
ı Statistics											Witman			13	74	5.7	, .	15	0
					P	ittsb	urgh		Oppon	ent	Dunn			9	87	9.7	' :	24	0
otal First Dov	wns					68			266		Fuamatu-Ma'afala			9	84	9.3		26t	1
ushing						06			88		Lester			9	46	5.1		9	0
assing						35			155		McAfee			9	27	3.0		1	0
enalty						.7			23		Coleman			4	49	12.		13t	1
rd Down: Mad	de/Att					., 17/22	4		89/23	6									
rd Down Pct.						8.8%			37.7%		Lyons			3	19	6.3		11	0
th Down: Mad						1/15			8/18		Huntley			3	18	6.0		7	0
											Stewart			1	17	17.		17	0
th Down Pct.						0.0%			44.4%		Bishop			1	4	4.0		4	0
ossession Av						0:20			29:40		Steelers			274	278			55t	13
otal Net Yard						586			4963		Opponents			268	3559	9 13.	.3	B6t	17
vg. Per Game	e					86.6			310.2		Interceptions								
otal Plays						014			1002		The cop done		No	,	/ds	Avg	Lo	na	TD
vg. Per Play						.5			5.0		Washington		5		178	35.6	78		2
et Yards Rus						034			1642		Lake		4		33	8.3	27		1
vg. Per Game	e				1	27.1			102.6		Perry		2		59	34.5	40		0
otal Rushes					4	90			479		Holmes		1		36	36.0	36		0
et Yards Pas	ssing				2	552			3321										
vg. Per Game						59.5			207.6		Oldham		1		14	14.0	14		0
acked/Yards						5/22	q		41/23	8	Emmons		1		2	2.0	2		0
ross Yards	Loot					781	_		3559	•	Flowers		1	- 2		2.0	2		0
ttempts/Com	nnletio	ne				89/2	7.4		482/2	68	Kirkland		1	- 1		1.0	1		0
ompletion Po		113				6.0%			55.6%		Steelers		16	:	335	20.9	78	į.	3
											Opponents		20	1	169	8.5	33		2
ad Intercepte						0			16		Punting								
unts/Average						2/43			76/45		runding	No.	Yds		Avq	Net	TB	In L	.g
et Punting Av						2/36			76/38		Miller	81	3530		43.6	36.8	12		'3
enalties/Yard						9/69			106/8	54		1					0		
umbles/Ball I	Lost					8/12			28/13		Stewart		35		35.0	35			
ouchdowns						16			30		Steelers	82	3565		43.5	36.8	12		'3
ushing					8				8		Opponents	76	3482	. 4	45.8	38.9	13	22 7	1
assing					1	3			17		Punt Returns								
eturns					5				5				Ret	FC	Yds	Avg	L	onq	TD
											Hawkins		15	8	175	11.7			0
e by Period			01	00	_	12	04	O.T.	_	Ha.	Coleman		10	3	53	5.3	1		0
			Q1	Q2		)3	Q4	OT		ts	Arnold		4	1	19	4.8	8		0
teelers			40	86		0	67	0		63	Blackwell		4	4	22	5.5	1		0
pponents			24	112	6	3	101	3	3	03	Steelers		33		269		4		0
ing														16		8.2			
	Att	Cmp '	Yds	Cmp9	6 Т	D Int	Long	Sack/l	Lost	Rating	Opponents		30	18	310	10.3	4	0	0
tewart						1 18		33/21		62.9	Kickoff Returns								
omczak			204	70.0%				2/18		83.2			No.	Yd		Avg	Lo		TD
ard	1		17	100.0			17	0/0		118.8	Dunn		21	52	5	25.0	44		0
teelers			2781	56.0%		3 20		35/22	9	64.3	Blackwell		20	38	2	19.1	43		0
pponents						3 20 7 16		41/23		77.1	Huntley		6	11		19.8	26		0
	402	200	0009	JJ.07	, 1	, 10	σσι	÷1/∠3		77.1	Arnold		3	78		26.0	31		0
ing											Lyons		2	-4		-2.0	6		0
				Ru P				FG	2Pt	Pts	Gibson		1	9		9.0	9		0
. Johnson			0	0 0	0	21,	/21	26/31	0	99	McAfee		1	10		10.0	25		0
Johnson			7	0 7	0	0/0		0/0	2	46			1	0		0.0	0		0
ettis				3 0	0	0/0		0/0	0	18	Roye				10				
uamatu-Ma'a	fala			2 1	0	0/0		0/0	0	18	Steelers		55		12	20.2	44		0
ruener				0 2	0	0/0		0/0	0	12	Opponents		64	12	12	18.9	53		0
ewart						0/0			0		Field Goals								
					0			0/0		12		1/	19 2	20-2	9 :	30-39	40-	49	50+
ashington				0 0	2	0/0		0/0	0	12	N. Johnson	0/		10/10		5/5	11/		0/2
lackwell				0 1	0	0/0		0/0	1	8	George	0/		0/0		0/1	0/0		0/0
-1				0 1	0	0/0		0/0	0	6	Steelers	0/		10/10		5/6	11/		0/2
				0 1	0	0/0		0/0	0	6	Opponents	1/	1 (	9/9	- (	9/10	12/		1/4
awkins			1	1 0	0	0/0	)	0/0	0	6	N Johnson: (270 400)/4	06//4-	(B)(330	AON	2501/	40G 400	12/		1/4
awkins			1	0 0	1	0/0		0/0	0	6	(41G.42G 40G)(34G 22G)	של (4) (52N)	45G 21	(42N G)(31	,206)(4 3G,290	400,406 (41G)	,		
awkins untley			1	0 0	1	0/0		0/0	0	6	N. Johnson: (27G,49G)(4 (41G,42G,40G)(34G,22G) (30G,38G,53N,25G)(49G,	26G.43	G)(27G	)(22	G)(47N	,24G)			
awkins untley ake				0 0	1	0/0		0/0	0	6	George: (36B)	,	,,	^	,,	,			
awkins untley ake IcAfee				0 0				0/1	0	2	Opponents: (41G,42N,42I	N.45N	25G)/10	9G 36	G)(47	G.52N)//	14G 48	3)(410	40G)
awkins untley ake IcAfee Idham					0	414					(20G,28G)(43G,32G)(51N (45G,51G,43N,35G,42G)(	1.42C 2	7G)(46	G 2/1	2367	^	,-01	.,(.10,	.00)
awkins untley ake IcAfee Idham eorge					3 5	22.	/23	76/37	3	763	)								
oleman awkins untley ake IcAfee Idham eorge teelers			26	8 13				26/32	3	263	(45G,51G,43N,35G,42G)(	21G,29	G,35G)	(39G	,37G,3	) 3B,21G)	(33G,37	G,43G	53N,46N
awkins untley ake lcAfee ldham eorge teelers pponents	0.11	nn 4 0	26 30	8 13 8 13	7 5	23/	/24	32/41	0	303	(45G,51G,43N,35G,42G)(	21G,29	(G,35G)	(39G	,37G,3	3B,21G)	(33G,37	7G,43G,	53N,46N
awkins untley ake IcAfee Idham eorge teelers pponents ks: Gildon 11.			26 30 , Emm	8 13 8 13 nons 3	7 5 .5, Ha	23, arriso	/24 on 3.5,	32/41 Roye 3.	0 .5, D. J	303 ones 3.0,	(45G,51G,43N,35G,42G)(	21G,29	(G,35G)	(39G	,37G,3	3B,21G)	(33G,37	7G,43G,	53N,46N
awkins untley ake cAfee Idham eorge eelers pponents	bel 2.5		26 30 , Emm	8 13 8 13 nons 3	7 5 .5, Ha	23, arriso	/24 on 3.5,	32/41 Roye 3.	0 .5, D. J	303 ones 3.0,	(45G,51G,43N,35G,42G)(	21G,29	iG,35G)	(39G	,37G,3:	3B,21G)	(33G,37	7G,43G,	.53N,46N

TEELERS	19	11	WUI	11	,	LUST	ונ				Rushing		No.	Yds		Avg	Lon	g		D
											Bettis		375	166		4.4	34		7	
edule											Stewart		88	476		5.4	74t		1	
Date	W-L	Score	•			ent			ttenda	ince	Jones		72	23	5	3.3	32		1	
3/31	L	37-7			llas				0,396		McAfee		13	41		3.2	9		0	
9/7	W	14-13				ngton			8,059		Hawkins		5	17		3.4	11		0	
9/22	L	30-21				ksonvil	le		3,016		Blackwell		2	14		7.0	11		0	
9/28	W	37-24				ssee			7,507		Tomczak		7	13		1.9	17		0	
10/5	W	42-34				imore			4,421		Witman		5	11		2.2	4		0	
10/12	W	24-22				apolis			7,925		Lester		2	9		4.5	6		0	
10/19	W	26-10				cinnati			0,020		Thigpen		1	3		3.0	3		0	
10/26	W	23-17	/OT	Jac	cks	onville		5	7,011		Marsh		1	2		2.0	2		0	
11/3	L	13-10	)	at I	Kan	sas Cit	y	7	8,301		Miller		1	-7		-7.0	-7		0	
11/9	W	37-0		Bal	ltim	ore		5	6,669		Steelers		572	247	79	4.3	74t		1	9
11/16	W	20-3		Cin	cin	nati		5	5,226		Opponents		403	131	18	3.3	47		5	
11/23	L	23-20	)	at I	Phil	adelph	ia	6	7,166		Receiving									
11/30	W	26-20	/OT	at /	Ariz	ona		6	6,341		NCCCIVIIIE		M-	V-1-		A	1	_		rn.
12/7	W	35-24	ļ	Dei	nve	r			9,739		71.		No.	Yds		Avg	Lon	ıg		ΓD
12/13	W	24-21		at I	Nev	v Engla	nd		0,013		Thigpen		79	139		17.7	69t			7
12/21	Ĺ	16-6				nessee			0,677		C. Johnson		46	568		12.3	49			2
	-			ut				·	0,011		Hawkins		45	555		12.3	44t			3
ım Statistics											Bruener		18	117	'	6.5	18t			5
						Pittsl	urgh		ppone	ent	Jones		16	96		6.0	25			
Total First Dov	wns					326			85		Bettis		15	110		7.3	19t			2
Rushing						154			2		Blackwell		12	168	}	14.0	46			
Passing						157			77		Lester		10	51		5.1	14			)
Penalty						15			6		Lyons		4	29		7.3	13		(	j
3rd Down: Ma						98/21			02/22	8	McAfee		2	44		22.0	30			)
3rd Down Pct.						44.7%	,	4	4.7%		Marsh		2	14		7.0	8		(	
4th Down: Mad	de/Att					11/18			/13		Adams		1	39		39.0	39			)
4th Down Pct.						61.1%			3.8%		Sadowksi		i	12		12.0	12		ì	
Possession Av						32:05			7:55		Botkin		1	11		11.0	11			)
Total Net Yard						5542			705		Witman		1	3		3.0	3			)
Avg. Per Game						346.4			94.1		Steelers		253	321	-	12.7	69t			22
Total Plays						1058			005				295	368			55			24
Avg. Per Play						5.2			.7		Opponents		295	308	91	12.5	55			24
Net Yards Rus	hina					2479			318		Interceptions									
Avg. Per Game						154.9			2.4				No.	Yds		Avg	Long	9	Т	
	-					572			03		Woolford		4	91		22.8	34		0	
Total Rushes											Perry		4	77		19.3	42		0	
Net Yards Pas						3063			387		Lake		3	16		5.3	11		0	
Avg. Per Game						191.4			11.7		Oldham		2	16		8.0	8		0	
Sacked/Yards	Lost					20/15	2		8/294		Kirkland		2	14		7.0	11		0	
Gross Yards						3215			681	_	Scott		2	-4		-2.0	0		0	
Attempts/Con		ns				466/2			54/29	5	Henry		1	36		36.0	36		0	
Completion Po	ct.					54.3%			3.2%		Bell		1	10		10.0	7		0	
Had Intercepte	ed					19		2	0		Conley		1	-3		3.0	3		0	
Punts/Average	е					64/42	.6	6	6/42.5	5	Steelers		20	253		12.7	42		0	
Net Punting Av	vg.					64/35	.0	6	6/37.9	9	Opponents		19	270		14.2	43		0	
Penalties/Yard	ds					95/88	1	9	0/708				19	2/0		14.2	43		U	
Fumbles/Ball I						25/14		2	6/14		Punting									
Touchdowns						44		3	1			No.	Yds	Av	rg 💮	Net		ln	Lg	
Rushing						19					Miller	64	2729	42	.6	35.0	11 '	17	72	
Passing						22			4		Steelers	64	2729	42	.6	35.0	11 1	17	72	
Returns						3		2			Opponents	66	2804	42	.5	37.9	4	17	59	
						•		•			Punt Returns									
ore by Period									_		T une recurso		Ret	FC '	Yds	Avg	Lo	na		TD
0			Q1	Q2		Q3	Q4	OT.	Pt		Blackwell		23		149	6.5	15			0
Steelers			67	98		86	106	15	37		Coleman		5		5	1.0	5			0
Opponents			69	106		65	67	0	30	)7	Hawkins		4		5 68	17.0	30			0
ssing													32							
	Att	Cmp	Yds	Cmr	%	TD Int	Long	Sack/Lo	st	Rating	Steelers				222	6.9	30			0
Stewart	440		3020			21 17		20/152		75.2	Opponents		23	6	271	11.8	38			0
Tomczak	24	16	185	66.7		1 2	28t	0/0		68.9	Kickoff Returns									
Ouinn	2	1	103	50.0		0 0	10	0/0		64.6			No.	Yds		Avg	Lon	g		ΓD
Steelers		253	3215			22 19		20/152		74.8	Blackwell		32	791		24.7	97t			1
Opponents		295	3681			24 20		48/294		73.5	Coleman		24	487		20.3	28			)
	JJ4	230	JU0 I	JJ.2	70	∠ <del>+</del> ∠U	JJ	+0/274		10.0	Adams		10	215		21.5	31			)
oring		_	_								Vrabel		1	0		0.0	0			)
		TD			Rt	PAT	FG		Pt	Pts	Witman		1	10		10.0	10			)
N. Johnson		0			0	40/40		/25 0		106	Steelers		67	1493	3	22.3	97t		- 3	
Stewart		11			0	0/0	0/0			66	Opponents		74	1556		21.0	97t			
Bettis		9	7	2 (	0	0/0	0/0	0 (		54			/4	1000		21.0	3/L			
Thigpen		7	0	7 (	0	0/0	0/0	) 1		44	Field Goals									
Bruener		6			0	0/0	0/0			36		1/19	20			0-39	40-49			<del>5</del> 0+
Hawkins		3			0	0/0	0/0			18	N. Johnson	1/1	6/6	5	8/	8	6/8		1	1/2
Blackwell		2			1	0/0	0/0			12	Steelers	1/1	6/6		8/		6/8			1/2
C. Johnson		2	-		0	0/0	0/0			12	Opponents	1/1	13/	/14	11	1/12	3/6			1/2
		2			0	0/0	0/0			12	N. Johnson: (40R)(4	46N.48G.2	5G.44G	)(23G)						ō
Jones		-			-						N. Johnson: (40B)(4 (43G,32G)(19G)(270 (46G,40G)(40G,39G	G)(52G.22)	3,39G)(	34G.25	5G)					
Gildon		1			1	0/0	0/0			6	(46G,40G)(40G,39G	)(51N)(36	G,34G,3	1G) (2	3G,3	16G)				
Lake		1			1	0/0	0/0			6	Onnonents: (53G 24	LG 28G)(37	G 28G)	(29N 2	กด					
Steelers		44			3	40/40		/25 1		372	45G,38N,27G)(43N,	37G,47G,2	8Ġ)(34i	Ġ) (370	G,27	G,35G,42	N)(33G	(20	G)(35	3,4
Opponents		31			2	28/28		/35 1		307	(25G)(23G,35G,25G	)(32G,19G	46N)(3	5G,53I	N) (3	4G,29G,2	26Ġ)		,,	•
	Gildor	5.0, F	irklan	d 5.0,	He	nry 4.5	, Conle	y 4.0, Ha	rrison	4.0,	1		,,,							
cks: Lake 6.0,		) I lov	d 3.5,	Bell 1	1.5,	Vrabel	1.5, Fu	Iller 1.0,	Gibsor	n 1.0,										
lmes 4.0, Oldh	nam 4.	0, 210,																		
ks: Lake 6.0, mes 4.0, Oldh ry 1.0, Roye 1 elers: 48.0, Ol	.0, Ste	ed 1.0																		

TEELERS	199	ן ט	WUII	IU,	LUSL	U				Bettis		No. 320	Yds 1431	Avg 4.5	Long 50t		<b>TD</b> 11
edule										Pegram		97	509	5.2	27		1
Date	W-L	Sco	re	Oppone	nt		Atte	ndanc	e	Stewart		39	171	4.4	80t		5
9/1	L	24-9		at Jack			70,2			Hastings		4	71	17.8	37		0
9/8	W	31-1		Baltimo			57,2			Witman		17	69	4.1	15		0
9/16	W	24-6	ò	Buffalo			59,0	02		Mills		2	24	12.0	15		0
9/29	W	30-1		Housto			58,6			Lester		8	20	2.5	5t		1
10/7	W	17-7		at Kans			79,1			McAfee		7	17	2.4	5		0
10/13	W	20-1		Cincinn			58,8			Richardson		5	17	3.4	8		0
10/20	L	23-1		at Hous			50,3			Arnold		1	-3	-3.0	-3		0
10/27	W	20-1		at Atlan			58,7			Miller		2	-4	-2.0	0		0
11/3	W	42-6		St. Loui			58,1			Tomczak		22	-7	-0.3	6		0
11/10	L W	34-2 28-3		at Cinci Jackson			57,2 58,8			Edge		1	-16	-16.0			0
11/17 11/25	W	24-1		at Mian			73,4			Steelers		525	2299	4.4	80t		18 7
12/1	L	31-1		at Baltin			51,8			Opponents		411	1415	3.4	33t		/
12/8	W	16-3		San Die			56,3			Receiving							
12/15	Ĺ	25-1		San Fra			59,8			11		No.	Yds	Avg	Long		TD
12/22	Ĺ	18-1		at Caro			72,2			Hastings		72	739	10.3			6
m Statistics							,			C. Johnson		60	1008	16.8			3
iii otatistics					Pittsb	urah	On	poner	nt	Bettis Stewart		22 17	122 293	5.5 17.2	16 48		0
Total First Dov	vns				296	u. y	28			Pegram		17	112	6.6	14		0
Rushing					138		80			Thigpen		12	244	20.3			2
Passing					146		17			Bruener		12	141	11.8			0
Penalty					12		32			Mills		7	92	13.1			1
3rd Down: Mad	le/Att				84/20			/213		Lester		7	70	10.0			0
3rd Down Pct.					40.4%			.2%		Arnold		6	76	12.7			0
4th Down: Mad	le/Att				4/10		4/			McAfee		5	21	4.2	9		0
4th Down Pct.					40.0%			.4%		Botkin		4	36	9.0	17		0
Possession Av					30:08		29			Witman		2	15	7.5	11		0
Total Net Yard					5140		43			Hayes		2	14	7.0	7		0
Avg. Per Game					321.3			2.6		Holliday		1	7	7.0	7		0
Total Plays					1002		10			Steelers		246	2990	12.2			15
Avg. Per Play Net Yards Rus	hina				5.1 2299		4.3			Opponents		322	3316	10.3	53		17
										Interceptions							
Avg. Per Game	•				143.7		88					No.	Yds	Avg	Long		TD
Total Rushes Net Yards Pas	nina				525 2841		41 29			Woodson		6	121	20.2	43t		1
Avg. Per Game					177.6			4.2		Perry		5	115	23.0	28		1
Sacked/Yards					21/14			/369		Kirkland		4	12	3.0	6		0
Gross Yards	LUST				2990	7	33			Brown		2	20	10.0	16		0
Attempts/Com	nlation	10			456/2	46		7/322		Figures		2	13	6.5	13		0
Completion Po					53.9%			.9%		Lake		1	47	47.0	47t		1
Had Intercepte					19		23			Olsavsky		1	5	5.0	5		0
Punts/Average					72/40	.7		/43.8		Williams		1	1	1.0	1		0
Net Punting Av					72/33			/38.1		Fuller		1	0	0.0	0		0
Penalties/Yard	ls				84/66	5	97.	/746		Steelers		23 19	334 234	14.5 12.3	47t 61t		2
Fumbles/Ball I	ost				27/14		28	/17		Opponents		19	234	12.3	OIL		2
Touchdowns					39		27			Punting							
Rushing					18		7			A 4711	No.	Yds	Avg	Net	TB In	Lg	
Passing					15		17			Miller	55 17	2256 675	41.0 39.7	33.6 34.1	8 18 3 7	61 48	
Returns					6		3			Edge Steelers	72	2931	40.7		11 25		
ore by Period										Opponents	86	3771	43.8		12 25		
			Q1	Q2	Q3	Q4	OT	Pts			00	3//1	40.0	30.1	12 23	04	
Steelers			84	115	92	53	0	344		Punt Returns		D-4	FO V	J. A.			TD
Opponents			67	85	42	63	0	257		Hastings		Ret 37		ds Av 42 6.			<b>TD</b>
ssing										Arnold		2	0 6				0
	Att	Cmp	Yds	Cmp%	TD Int	Long	Sack/Los	t	Rating	Jones		1	0 3				0
Tomczak	401	222	2767	55.4%	15 17		16/105		71.8	Steelers		40		50 6.			0
Stewart		11	100	36.7%	0 2	15	3/37		18.8	Opponents		32		30 0. 84 8.			0
Miller		13	123			17	2/7		65.9	Kickoff Returns		U2	, U Z	υτ O.	, 40		v
Steelers	456		2990				21/149		68.0	MICKUII NELIIIIS		No.	Yds	Avg	lan-		TD
Opponents	547	322	3316	58.9%	17 23	53	51/369		69.2	Arnold		No. 19	425	22.4	Long 30		0
oring										Pegram		17	425	24.6	91t		1
				Pa Rt	PAT	FG			Pts	Mills		8	146	18.3	27		0
N. Johnson				0 0	37/37		/30 0		106	Johnson		6	111	18.5	31		0
Bettis				0 0	0/0	0/			66	Hastings		1	42	42.0	42		0
Stewart				3 0	0/0	0/			48	Perry		1	8	8.0	8		0
Hastings				6 0	0/0	0/			36	Witman		1	20	20.0	20		0
C. Johnson		-		3 0	0/0	0/			20	Steelers		53	1171	22.1	91t		1
Lake				0 2	0/0	0/			12	Opponents		69	1509	21.9	90t		1
Pegram				0 1	0/0	0/			12	Field Goals			-	-			
Thigpen				0 1	0/0	0/			12	rioiu uolii3	1/19	20	-29	30-39	40-49		50+
Woodson				0 2	0/0	0/			12	N. Johnson	0/0	10,		8/10	5/7		0/1
Lester				0 0	0/0	0/			6	Steelers	0/0		/12	8/10	5/7		0/1
Mills			-	1 0	0/0	0/			6	Opponents	1/1	7/7		6/7	6/9		1/2
Perry				0 1	0/0	0/			6	Johnson: (48G 20G	23G)(35G	)(30G 3	7B24R)	3/ /	0/ 2		1/2
Bruener				0 0	0/0	0/			244	(33G,36G,36G)(21G.	32G,28B.	43G)(33	G,22G) (	26G,			
Steelers Opponents				15 6	37/37		/30 2		344	Johnson: (48G,29G,2 (33G,36G,36G)(21G, 38N,29G)(27G,20G)(	)(46G,42	N)(51N)	(47G,47	N)(22G)	(49G,39G,2°	G)	
				17 3	26/26 Ruckne		/26 3	Emm	257	Opponents: (52G)(29	9G)(31G.4	15G)(47	N) (43N)	((19G)(2)	G.32G.48G	1(41G)	(25G,
	Dovet	ti 2 N	Oldha	am 2 N I	Henry 1	5 Perr	v 1 0 Willia	ams 1	0	(32G,34G)(40G)(56N	,41G,48N	I)(40G)(	(25G) (39	∙N,22G)(	35G,30G,29	(فا	
cks: Brown 13.		4.0	orunic	0 11-1-	00.1.0	I lovd	1 0 Raybor	1.0.	Olsavsky								
e 2 0 Rell 2 0	, Ravoi hnson	1.0, J	ones i	.U,HOIII	es 1.U.												
ks: Brown 13. e 2.0, Bell 2.0 odson 1.0, Jol TM 1.0 elers: 51.0, Op	hnson			.0,00111	1.0,	Lioyu	r.o, naybor	,	,								

STEELERS	1J.	/J (	TTUI	ι Ι	⊥,	LUC	,	7			
chedule Date	W-L	Scor	•		)nno	nent				Attor	ndance
	W	23-2			etro					58,00	
9/10	W	34-1				usto	n			44,12	
	L	23-1			t Mi					72,87	
	L W	44-2- 31-1				esot Diego				57,85 57,0	
	L L	20-1				ckso		le		72,04	
	L	27-9	0			nnat		ic		56,68	
10/29	W	24-7		J	lack:	sonv	ille			54,5	
	W	37-3	4/0T			icag				61,83	
	W	20-3	1			land				58,67	
	W	49-3				ncinr evela				54,63	
	W	21-7	,		lous		IIIu			56,0	
	W	29-1	0			klan	d			53,5	
	W	41-2				Engl				57,15	
	L	24-1	9	а	it Gr	een E	Bay			60,64	49
am Statistics						D:	Hah	urgh		0	anant
Total First Down	ns					34		urgn		272	onent
Rushing						11				67	
Passing						19				181	
Penalty						34				24	
3rd Down: Made	e/Att						/23	0		68/2	
3rd Down Pct. 4th Down: Made	/A++						.2% /20			33.7 8/13	
4th Down Pct.	., nil						.0%			61.5	
Possession Avg	J.						:36			27:2	
Total Net Yards						57				456	
Avg. Per Game							0.6			285	
Total Plays Avg. Per Play						5.2				943 4.8	
Net Yards Rush	ina					18				132	1
Avg. Per Game	9						5.8			82.6	
Total Rushes						49				370	
Net Yards Pass	ing					39				324	
Avg. Per Game							4.8	,		202	
Sacked/Yards L Gross Yards	ost					40	/17	0		42/2 351	
Attempts/Comp	letio	ns					2/3	48			/314
Completion Pct							.8%			59.1	
Had Intercepted						21				22	
Punts/Average							/40			85/4	
Net Punting Avo							/33				36.3
Penalties/Yards Fumbles/Ball Lo							9/8 /13	39		30/	/931
Touchdowns	JSI					44				37	12
Rushing						17				9	
Passing						21				24	
Returns						6				4	
core by Period											
			Q1	Q2		Q3		Q4	OT		Pts
Steelers			72 33	13		109	1	135	3		407 327
Opponents			33	12	4	10	,	υI	U		321
assing	Att	Cmp	Vde	۲-	np%	TD	lp#	Long	Sank	/I cet	Rating
O'Donnell		246	2970		.1%	17	7	71t	15/2°		87.7
Tomczak	113		666		.5%	1	9	29	6/42		44.3
Miller	56	32	397	57	.1%	2	5	42t	2/8		53.9
Stewart	7	5	60		.4%	1	0	32	0/0		136.9
Steelers		348	4093		.8%	21	21	71t	24/1		76.9
Opponents	531	314	3512	59	.1%	24	22	76t	42/2	12	76.7
oring		TD	Ru	Pa	Rt	PAT		FG		2Pt	Pts
N. Johnson		0	0	0	0	39/		34&	///1	0	141&
Morris		9	9	0	0	0/0	39	0/0	41	0	54
Mills		8	0	8	0	0/0		0/0		0	48
Pegram		6	5	1	0	0/0		0/0		0	38
Thigpen		5	0	5	0	0/0		0/0		1	30
Bruener		3	0	3	0	0/0		0/0		0	18
Hastings		2	0	1	1	0/0		0/0		0	12
Stewart Avery		2	1	1	0	0/0		0/0		0	12 6
Buckner		1	0	0	1	0/0		0/0		0	6
Lake		1	0	0	1	0/0		0/0		0	6
Lester		1	1	0	0	0/0		0/0		0	6
Mays		1	0	0	1	0/0		0/0		0	6
McAfee		1	1	0	0	0/0		0/0		0	6
Oldham		1	0	0	1	0/0		0/0		0	6
J. Williams W. Williams		1	0	1	0	0/0		0/0		0	6
W. Williams Steelers		44	17	21	6	0/0 39/	30	0/0 34/4	11	1	6 407
								23/2			
Opponents		37	9	24	4	34/			'5	0	327

shing		No.	Yds	Avg	Long	ı TD	
Pegram		213	813	3.8	38	5	
Morris		148	559	3.8	30t	9	
McAfee J. Williams		39 29	156 110	4.0 3.8	22t 31	1	
Stewart		15	86	5.7	22t	1	
O'Donnell		24	45	1.9	14	0	
Mills		5	39	7.8	20	0	
Tomczak		11	25	2.3	11	0	
Hastings		1 5	14 9	14.0	14	0	
Lester Avery		1	3	3.0	3	0	
Miller		1	2	2.0	2	0	
Thigpen		1	1	1.0	1	0	
C. Johnson		1	-10	-10.0	-10	0	
Steelers		494	1852	3.7	38 58t	17	
Opponents		370	1321	3.6	581	9	
ceiving		No.	Yds	Avg	Long	ı TD	
Thigpen		NO. 85	1307	15.4	43	עו ן 5	
Hastings		48	502	10.5	36	1	
Mills		39	679	17.4	62t	8	
C. Johnson		38	432	11.4	33	0	
Bruener Pegram		26 26	238	9.2 7.9	29 22	3	
J. Williams		24	127	5.3	20	1	
McAfee		15	88	5.9	18	0	
Stewart		14	235	16.8	71t	1	
Hayes		11	113	10.3	32	0	
Avery Morris		11 8	82 36	7.5 4.5	18t 13	1	
Barnes		3	48	16.0	25	0	
Steelers		348	4093	11.8	71t	21	
Opponents		314	3512	11.2	76t	24	
erceptions							
		No.	Yds	Avg	Long	TD	
W. Williams		7	122 71	17.4 17.8	63t 26	1 0	
Perry Lloyd		3	85	28.3	52	0	
Mays		2	35	17.5	32t	1	
Bell		2	4	2.0	4	0	
Lake		1	32	32.0	32t	1	
Oldham Greene		1	12 0	12.0 0.0	12 0	0	
Seals		1	0	0.0	0	0	
Steelers		22	361	16.4	63t	3	
Opponents		21	185	8.8	60t	3	
ıting							
	No.	Yds	Avg	Net	TB In		В
Stark	59 59	2368	40.1	33.3	11 2		0
Steelers Opponents	85	2368 3682	40.1 43.3	33.3 36.3	11 2		0
it Returns	03	3002	40.0	30.3	0 1	9 00	U
it neturns		Ret	FC Yd:	s Avg	Long	ı TD	
Hastings		48	8 47	9.9	72t	1	
Steelers		48	8 47	9.9	72t	1	
Opponents		22	9 186	8.5	16	0	
koff Returns			ν.				
Mills		<b>No.</b> 54	Yds 1306	Avg 24.2	Long 57	<b>TD</b>	
McAfee		5	56	11.2	25	0	
Pegram		4	85	21.3	28	0	
Bruener		2	19	9.5	10	0	
Johnson		2	47	23.5	40	0	
Gibson		1	10	10.0	10 7	0	
T. Greene Steelers		69	1530	7.0	57	0	
Opponents		88	1544	17.5	62	0	
ld Goals					-	-	
aouio	1/	19 2	0-29	30-39	40-49	50+	٠
N. Johnson	1/	1 1	0/10	14/16	8/13	1/1	
Steelers	1/		0/10	14/16	8/13	1/1	
Opponents	0/	0 8	/8 40C)/40	7/7	7/8	1/2	
Johnson: (39G,45 IG,19G,22G)(39N, IG,26G)(33G,27G)	N,4/G,31	(42G	,406)(40	45N,47	10.7400	00)(256)	

											1								
<b>STEELERS</b>	199	14 (	Won	12.	Ĵι	nst 4	4)				Rushing		No		Yds	Avg	Long		TD
OTELLINO		· · \			-	•••	٠,				Foster		21		351	3.9	29t		5
Schedule											Morris		19		336	4.2	20		7
Date	W-L	Scor	e	Орј	pone	ent		At	tendan	ce	J. Williams		68		317	4.7	23		1
9/4	L	26-9		Dal					,049		O'Donnell		31	- 1	30	2.6	18		1
9/11	W	17-1				eland			,018		McAfee (LG)		18		51	2.8	13		2
9/18	W	31-2				polis			,769		McAfee (TM)		16		56	3.5	13		1
9/25	L	30-1			Seat				,351		Tomczak		4		22	5.5	13		0
10/3	W	30-1			usto				,441		Mills		3		18	6.0	17		0
10/16	W	14-1			cinn				,328		Stone		2		7	3.5	4		0
10/23	W	10-6				Giant	S		,659		Avery		2		4	2.0	5		0
10/30	L	20-1			Arizo				,405		Anderson		1		3	3.0	3		0
11/6	W	12-9			lous				,498		Johnson		4		1	-0.2	7		0
11/14	W	23-1			falo				,702		Royals		1		13	-13.0	-13		0
11/20	W		3/0T	Mia		D 11			,925		Steelers		54		2180	4.0	29t		15
11/27 12/4	W	21-3 38-1				Raide innati	15		,925 ,811		Opponents		42	1	1452	3.4	46		7
12/11	W	14-3				Iphia			,164		Receiving								
12/11	W	17-7			vela				,183				No.	Y	ds	Avg	Long		TD
12/16	L	37-3	4			nu Dieao			,809		J. Williams		51	3	78	7.4	23		2
	L	37-3	4	att	oaii i	Diego		30	,009		Green		46		18	13.4	46		4
Team Statistics								_			Johnson		38		77	15.2	84t		3
						Pittsb	urgh		pponen	ıt	Thigpen		36		46	15.2	60t		4
Total First Do	wns					307			62		Morris		22		04	9.3	49		0
Rushing						138		7			Hastings		20		B1	14.1	46		2
Passing						148			56		Foster		20		24	6.2	27		0
Penalty	J _ / A					21	0	3			Mills		19		84	20.2	43		1
3rd Down: Ma						89/22			2/225		Stone		7	8		11.6	25		0
3rd Down Pct.						39.0%			2.0%		Hayes		5	5		10.0	17		1
4th Down: Ma						4/10			1/19		McAfee (LG)		1	4		4.0	4		0
4th Down Pct.						40.0%	1		7.9%		Avery		1	2		2.0	2		0
Possession Av Total Net Yard						31:58			8:02		Keith		1	2		2.0	2		0
Avg. Per Gam						5144 321.5			326 70.4		Steelers		266		247	12.2	84t		17
Total Plays	е					321.5 1048			008		Opponents		280	3:	249	11.6	76t		12
Avg. Per Play						4.9		4			Interceptions								
Net Yards Rus	hina					2180			452				No.	Yo		Avg	Long		TD
Avg. Per Gam						136.2			0.8		Perry		7	11		16.0	42		0
Total Rushes						546			21		Woodson		4	10	)9	27.3	37t		2
Net Yards Pas	eina					2946			874		Kirkland		2	0		0.0	0		0
Avg. Per Gam						185.3			79.6		Brown		1	9		9.0	9		0
Sacked/Yards						39/28	3		5/382		Lloyd		1	8		8.0	8		0
Gross Yards						3247	•		256		Lake		1	2		2.0	2		0
Attempts/Con	nnletio	ns				463/2	66		32/280		G. Jones		1	0		0.0	0		0
Completion Po						57.5%			2.6%		Steelers		17	24		14.1	42		2
Had Intercept						9		1			Opponents		9	10	)6	11.8	35t		1
Punts/Average						97/39	.7		7/42.2		Punting								
Net Punting A						97/35			7/37.0			No.	Yds		١vg	Net	TB In	Lg	В
Penalties/Yard						119/9			1/763		Royals	97	3849		9.7	35.7	6 35	64	0
Fumbles/Ball						18/8			1/14		Steelers	97	3849		39.7	35.7	6 35	64	0
Touchdowns						35		2	3		Opponents	97	4096	4	2.2	37.0	4 31	59	0
Rushing						15		7			Punt Returns								
Passing						17		1	2				Ret	FC	Yds	Avg	Long		TD
Returns						3		4			Woodson		39	9	319	8.2	42		0
Score by Period											Johnson		15	7	90	6.0	15		0
ocore by I criou			Q1	Q2		Q3	Q4	OT	Pts		Hastings		2	0	15	7.5	12		0
Steelers			64	106		20	120	6	316		Steelers		56	16	424	7.6	42		0
Opponents			50	86		31	64	3	234		Opponents		39	23	263	6.7	19		0
Passing				-00					204		Kickoff Returns								
i usaliig	A ++	Cmr	۷d۰	Cmr	, -	'n !	Long	Sank/I -	ct	Datin-			No.	Y	ds	Avq	Long		TD
O'Donnell	Att 370		Yds 2443	Cmp <sup>9</sup>			Long 60t	Sack/Lo	əl	Rating 78.9	Johnson		16		45	21.6	71		0
Tomczak	93	54	804	57.39 58.19			84t	35/250 4/33		100.8	Woodson		15		55	24.3	54		0
Steelers			3247				84t	39/283		83.3	Stone		11		32	16.5	31		0
	532			52.69		7 9 2 17		55/382		65.6	McAfee (LG)		7		13	16.1	29		0
Opponents	332	200	3230	32.07	no I	2 1/	76t	33/302		03.0	Thigpen		5	12		24.2	31		0
Scoring										D:	Morris		4		14	28.5	45		0
		TD				PAT	FG		7	Pts	Mills		2	6		3.0	6		0
Anderson		0		0 0		32/32		/29 0		104	Zgonina		2	8		4.0	8		0
Morris		7		0 0		0/0	0/0			42	Steelers		55		141	20.7	71		0
Foster		5		0 0		0/0	0/0			30	Opponents		68		530	22.5	95t		2
Green		4		4 0		0/0	0/1			24	Field Goals								
Thigpen				4 0		0/0	0/0			24	Tiota avais	1/1	9 2	0-29	2	0-39	40-49		50+
Johnson		3		3 0		0/0	0/1			18	Anderson	1/1	7.			/9	7/9		1/2
J. Williams		3		2 0		0/0	0/0			18	Steelers	1/1		/8		/9	7/9		1/2
Hastings		2		2 0		0/0	0/1			12	Opponents	1/1		/5		0/13	7/8		2/2
McAfee (LG)		2		0 0		0/0	0/1			12	Anderson: (41G)(46N	.25G)(46	G)(316	386	(42G	25G 22G			-,-
McAfee (TM)		1		0 0		0/0	0/1			6	Anderson: (41G)(46N (29G)(23G)(50G,39G,	37G,40G	)(39G.3	9G,3	0G)(1	9G,48G,3	9G)		
Woodson		2		0 2		0/0	0/0			12	(49N,54N,2/N)(41G)(	496,321	1)(286,2	28G)					
Hayes		1		1 0		0/0	0/1			6	Opponents: (40G.31G	.21G.32	G)(23G.	32N)	()(31G	,40G,310	G)(48N)(47	7G)	
Mills O'Donnoll		1		1 0		0/0	0/1			6	(19G,49G)(20G,26N,5	1G)(320	,49G,38	3G)(5	2G,32	B)(34G,3	6N,48G)		
O'Donnell G Williams		1	-	0 0		0/0	0/1			6	(32G)(21G)(37G,40G,	o26)							
G. Williams		1		0 1		0/0	0/1			6									
Stone		-		0 0		0/0 22/22	0/1			216									
Steelers		35		17 3 12 4		32/32 22/22		/29 1 /29 0		316 234									
Opponents		23																	
Sacks: Greene 14																			

2-Pt. Conversions: Steelers 1-3, Opponents 1-1

Sacks: Greene 14.0, Lloyd 10.0, Brown 8.5, Seals 7.0, Kirkland 3.0, Woodson 3.0, Buckner 2.0,Gildon 2.0, Steed 2.0, Williams 1.5, Figures 1.0, Lake 1.0 Steelers: 55.0, Opponents: 39.0

edule											
Date	W-L				pon				Atten		е
9/5 9/12	L	24-	13			ancisco Rams			57,50 50,58	2	
9/12	W	34-			ncinr				53,68		
9/27	W	45-			Atla				65,47		
10/10	W	16-			n Die				55,26	4	
10/17	W	37-				rleans			56,05	6	
10/24	L	28-				eland			78,11		
11/7	W	24-				innati			51,20		
11/15 11/21	L	23- 37-			iffalo Deni				60,26 74,84		
11/28	L	23-			Hou				61,23		
12/5	W	17-				ngland			51,35		
12/13	W	21-	20	at	Miar	ni			70,23		
12/19	L	26-			ousto				57,59	2	
12/26	L	16-			Seat				51,81	4	
1/2	W	16-	9	CI	evela	ind			49,20	8	
m Statistics						D'			•		
Total First Down	10					Pittsl 307	ourgh		<b>Op</b> <sub>1</sub>	oner	It
rotal First Dowl Rushing	15					116			74		
Passing						180			163		
Penalty						11			30		
Brd Down: Made	/Att					92/23				201	
Brd Down Pct.						39.19	6		33.		
Total Net Yards						5235			453		
Avg. Per Game Total Plays						327.2 1079			283 962		
Avg. Per Play						4.9			4.7		
Net Yards Rushi	ing					2003			136	8	
Avg. Per Game						125.2			85.	5	
Total Rushes						491			399		
Net Yards Passi	ing					3232			316		
Avg. Per Game						202.2			197		
Sacked/Yards L Gross Yards	ost					48/37 3606	/4		344	277	
Attempts/Comp	letio	15				540/2	299			/277	
Completion Pct.	ictioi	13				55.49			53.		
Had Intercepted						12			24		
Punts/Average						89/42				43.9	
Net Punting Avo						89/34				38.1	
Penalties/Yards						100/8				652	
Fumbles/Ball Lo Fouchdowns	ISI					28/15	)		37/	14	
Rushina						13			6		
Passing						16			16		
Returns						3			8		
re by Period											
			Q1		2	Q3	Q4	01	Γ	Pts	
Steelers			38		10	79	81	0		308	
Opponents			75	1	02	40	64	0		281	
sing											
ND "	Att	Cmp			mp%	TD In					Rating
D'Donnell Tomozok	486 54		3208		5.6% 3.7%	14 7	71t	41/3			79.5
Fomczak Steelers	540	29	398		5.4%	2 5 12 12	39t	7/4:			51.3 76.7
Opponents	521		3440			24 24		42/			64.9
ring				- 50				,.			
5		TD	Ru	Pa	Rt	PAT	F	G	2Pt		Pts
Anderson		0	0	0	0	32/32		8/30	0		116
oster		9	8	1	0	0/0	0	/0	0		54
Green		5	0	5	0	0/0		/0	0		30
loge		5	1	4	0	0/0		/0	0		30
Stone		3	1	2	0	0/0		/0	0		18
Thigpen Thompson		3	0	3	0	0/0		/0 /0	0		18
nompson Davidson		1	0	0	1	0/0		/U /0	0		6
Cirkland		1	0	0	1	0/0		/U /0	0		6
Mills		1	0	1	0	0/0		/0	0		6
Voodson		1	0	0	1	0/0	0	/0	0		6
Steelers		32	13	16	3	32/32	2	8/30	0		308
Opponents		30	6	16	8	29/30	) 2	4/29	0		281
cks: Greene 12. odson 2.0, Stee											

tushing								
T1		No.	Yds	Avg	Lor	ıg	TE	)
Thompson		205 177	763 711	3.7 4.0	36 38		3	
Foster		51	249	4.0	38		1	
Hoge Stone		12	121	10.1	30 38t		1	
O'Donnell		26	111	4.3	27		0	
Worley Mills		10	33 12	3.3	8 19		0	
				4.0				
Cuthbert		1	7	7.0	7		0	
Woodson		1	0 -4	0.0	0		0	
Tomczak		5 491	-4 2003	-0.8	2		0	
Steelers				4.1	38t		13	
Opponents		399	1368	3.4	37		6	
eceiving								
		No.	Yds	Avg	Lor		TI	)
Green		63	942	15.0	71t		5	
Stone		41	587	14.3	44		2	
Graham		38	579	15.2	51		0	
Thompson		38	259	6.8	28		0	
Hoge		33	247	7.5	18		4	
Mills		29	386	13.3	30		1	
Foster		27	217	8.0	21		1	
Thigpen		9	154	17.1	29t		3	
Cooper		9	112	12.4	38		0	
Davenport		4	51	12.8	19		0	
Hastings		3	44	14.7	18		0	
Worley		3	13	4.3	9		0	
Jorden		1	12	12.0	12		0	
Cuthbert		1	3	3.0	3		0	
Steelers		299	3606	12.1	71t		16	,
Opponents		277	3440	12.4	66t		16	,
iterceptions								
iterceptions		No.	Yds	Avg	Lone		TD	
Woodson		8	138	17.3	63t	y	1	
Perry		4	61	15.3	30		0	
Lake		4	31	7.8	26		0	
Johnson		3	51	17.0	26		0	
Figures		1	78	78.0	78		0	
		1	10		10		0	
Henry				10.0				
Davidson		1 24	6 386	6.0 16.1	6 78		0	
Steelers		12	216	18.0	78 97t		2	
Opponents		12	216	18.0	9/1		2	
unting								
	No.	Yds	Avg	Net		ln	Lg	В
Royals	89	3781	42.5	34.2		28	61	0
					3	28	61	0
Steelers	89	3781	42.5	34.2				0
Steelers Opponents		3781 3600		38.1	6	23	58	U
Opponents	89				6	23	58	U
Opponents	89	3600		38.1		23 ng	58 T	
Opponents unt Returns	89	3600	43.9	38.1 <b>Avg</b>		ng		
Opponents	89	3600 <b>Ret</b> 41	43.9 FC Yds	38.1 Avg	Lo	ng	т	
Opponents unt Returns  Woodson Figures	89	3600 <b>Ret</b> 41	43.9 FC Yds 11 338	38.1 Avg 8.2 3.0	Lo 39	ng	<b>T</b>	
Opponents unt Returns  Woodson Figures Steelers	89	3600 <b>Ret</b> 41 5	43.9 FC Yds 11 338 2 15	38.1 Avg 8.2 3.0 7.7	<b>Lo</b> 39 6	ng	T 0	
Opponents unt Returns  Woodson Figures Steelers Opponents	89	3600 Ret 41 5 46	43.9 FC Yds 11 338 2 15 13 353	38.1 Avg 8.2 3.0 7.7	Lo 39 6 39	ng	T 0 0	
Opponents unt Returns  Woodson Figures Steelers Opponents	89	3600 <b>Ret</b> 41 5 46 50	43.9 FC Yds 11 338 2 15 13 353 16 678	38.1 Avg 8.2 3.0 7.7 13.6	29 6 39 91	ng t	T 0 0 0	D
Opponents unt Returns  Woodson Figures Steelers Opponents ckoff Returns	89	3600 Ret 41 5 46 50	43.9  FC Yds 11 338 2 15 13 353 16 678  Yds	38.1 Avg 8.2 3.0 7.7 13.6	Lo 39 6 39 91	ng t	T 0 0 0 0 3	D
Opponents unt Returns  Woodson Figures Steelers Opponents ickoff Returns  Woodson	89	3600 Ret 41 5 46 50 No. 15	43.9  FC Yds 11 338 2 15 13 353 16 678  Yds 294	38.1 Avg 8.2 3.0 7.7 13.6 Avg 19.6	Lo 39 6 39 91 Lor 44	ng t	T 0 0 0 0 3 TI 0	D
Opponents unt Returns  Woodson Figures Steelers Opponents ckoff Returns  Woodson Hastings	89	3600 Ret 41 5 46 50 No. 15 12	43.9  FC Yds 11 338 2 15 13 353 16 678  Yds 294 177	38.1  Avg 8.2 3.0 7.7 13.6  Avg 19.6 14.8	Lor 39 6 39 91 Lor 44 22	ng t	T 0 0 0 3 3 TI 0 0	D
Opponents unt Returns  Woodson Figures Steelers Opponents ckoff Returns  Woodson Hastings Stone	89	3600 Ret 41 5 46 50 No. 15 12 11	43.9  FC Yds 11 338 2 15 13 353 16 678  Yds 294 177 168	38.1  Avg 8.2 3.0 7.7 13.6  Avg 19.6 14.8 15.3	Lor 39 6 39 91 Lor 44 22 30	ng t	T 0 0 0 0 3 3 TI 0 0 0 0 0	D
Opponents unt Returns  Woodson Figures Steelers Opponents ickoff Returns  Woodson Hastings Stone	89	3600 Ret 41 5 46 50 No. 15 12 11 4	43.9  FC Yds 11 338 2 15 13 353 16 678  Yds 294 177 168 77	38.1 38.1 3.0 7.7 13.6 Avg 19.6 14.8 15.3 19.3	Lor 39 6 39 91 Lor 44 22 30 27	ng t	T 0 0 0 0 3 3 TI 0 0 0 0 0 0 0 0	D
Opponents unt Returns  Woodson Figures Steelers Opponents ickoff Returns  Woodson Hastings Stone Thompson Worley	89	3600 Ret 41 5 46 50 No. 15 12 11 4 4	43.9  FC Yds 11 3382 2 15 13 353 16 678  Yds 294 177 168 77 85	38.1 38.2 3.0 7.7 13.6 Avg 19.6 14.8 15.3 19.3 21.3	Lor 39 6 39 91 Lor 44 22 30 27 26	ng t	TI 0 0 0 0 0 0 0 0 0 0 0 0 0 0 0 0 0 0 0	D
Opponents unt Returns  Woodson Figures Steelers Opponents cckoff Returns  Woodson Hastings Stone Thompson Worley Hoge	89	3600 Ret 41 5 46 50 No. 15 12 11 4 4 3	43.9  FC Yds 11 3382 2 15 13 353 16 678  Yds 294 177 168 77 85 33	38.1 38.2 3.0 7.7 13.6 Avg 19.6 14.8 15.3 19.3 21.3 11.0	Lor 39 6 39 91 Lor 44 22 30 27 26 15	ng t	T1 0 0 0 0 0 0 0 0 0 0 0 0 0 0 0 0 0 0 0	D
Opponents unt Returns  Woodson Figures Steelers Opponents ickoff Returns  Woodson Hastings Stone Thompson Worley Hoge Cooper	89	3600  Ret 41 5 46 50  No. 15 12 11 4 4 3 1	43.9  FC Yds 11 338 2 15 13 353 16 678  Yds 294 177 168 77 85 33 2	38.1 38.2 3.0 4.7,7 13.6 Avg 19.6 14.8 15.3 19.3 21.3 11.0 2.0	Lor 39 6 39 91 Lor 44 22 30 27 26 15 2	ng t	T1 0 0 0 0 0 0 0 0 0 0 0 0 0 0 0 0 0 0 0	D
Opponents unt Returns  Woodson Figures Steelers Opponents ickoff Returns  Woodson Hastings Stone Thompson Worley Hoge Cooper Thigpen	89	3600 Ret 41 5 46 50 No. 15 12 11 4 4 3 1	43.9  FC Yds 11 338 2 15 13 353 16 678  Yds 294 177 168 77 85 33 2 23	38.1 38.1 3.0 3.0 7.7 13.6 Avg 19.6 14.8 15.3 19.3 21.3 11.0 2.0 23.0	Lor 39 6 39 91 Lor 44 22 30 27 26 15 2	ng t	T1000000000000000000000000000000000000	D
Opponents unt Returns  Woodson Figures Steelers Opponents ickoff Returns  Woodson Hastings Stone Wordson Hoge Cooper Thippen Williams	89	3600  Ret 41 5 46 50  No. 15 12 11 4 4 3 1 1	43.9  FC Yds 338 2 15 13 353 16 678  Yds 294 177 168 77 85 33 2 2 23 19	38.1 38.2 3.0 7.7 13.6 Avg 19.6 14.8 15.3 19.3 21.3 11.0 2.0 23.0 19.0	Lor 39 6 39 91 Lor 44 22 30 27 26 15 2 23 19	ng t	T1000000000000000000000000000000000000	D
Opponents unt Returns  Woodson Figures Steelers Opponents ickoff Returns  Woodson Hastings Stone Thompson Worley Hoge Cooper Thigpen Williams Steelers	89	3600  Ret 41 5 46 50  No. 15 12 11 4 4 3 1 1 1 52	43.9  FC Yds 338 2 15 13 353 16 678  Yds 294 177 168 77 85 33 2 23 19 878	38.1 38.2 3.0 7.7 13.6 Avg 19.6 14.8 15.3 19.3 21.3 21.3 21.0 2.0 23.0 19.6	Lor 399 6 399 91 Lor 44 222 30 27 26 15 2 23 19	t t	T1000000000000000000000000000000000000	D
Opponents unt Returns  Woodson Figures Steelers Opponents Cckoff Returns  Woodson Hastings Stone Woodson Hoge Cooper Thippen Williams	89	3600  Ret 41 5 46 50  No. 15 12 11 4 4 3 1 1	43.9  FC Yds 338 2 15 13 353 16 678  Yds 294 177 168 77 85 33 2 2 23 19	38.1 38.2 3.0 7.7 13.6 Avg 19.6 14.8 15.3 19.3 21.3 11.0 2.0 23.0 19.0	Lor 39 6 39 91 Lor 44 22 30 27 26 15 2 23 19	t t	T1000000000000000000000000000000000000	D
Opponents unt Returns  Woodson Figures Steelers Opponents cckoff Returns  Woodson Hastings Stone Hoge Cooper Thiuppen Williams Steelers Opponents Opponents	89	3600  Ret 41 5 46 50  No. 15 12 11 4 4 3 1 1 1 52	43.9  FC Yds 338 2 15 13 353 16 678  Yds 294 177 168 77 85 33 2 23 19 878	38.1 38.2 3.0 7.7 13.6 Avg 19.6 14.8 15.3 19.3 21.3 21.3 21.0 2.0 23.0 19.6	Lor 399 6 399 91 Lor 44 222 30 27 26 15 2 23 19	t t	T1000000000000000000000000000000000000	D
Opponents unt Returns  Woodson Figures Steelers Opponents cckoff Returns  Woodson Hastings Stone Hoge Cooper Thiuppen Williams Steelers Opponents Opponents	89	3600  Ret 41 5 46 50  No. 15 12 11 4 4 3 1 1 1 52 54	43.9  FC Yds 2 15 13 353 16 678  Yds 294 177 168 77 85 33 2 23 19 878 1,165	38.1 38.2 3.0 7.7 13.6 Avg 19.6 14.8 15.3 19.3 21.3 21.3 21.0 2.0 23.0 19.6	Lor 39 6 39 91 Lor 44 22 30 27 26 15 2 23 19	t	T1000000000000000000000000000000000000	D
Opponents unt Returns  Woodson Figures Steelers Opponents cckoff Returns  Woodson Hastings Stone Hoge Cooper Thiuppen Williams Steelers Opponents Opponents	89 82	36000  Ret 41 5 46 50  No. 15 12 11 4 4 3 1 1 5 52 54	43.9  FC Yds  11 338  2 15  13 353  16 678  Yds  294  177  168  77  85  33  2  23  19  878  1,165	38.1 8 8.2 3.0 7.7 13.6 Avg 19.6 14.8 15.3 21.3 11.0 2.0 23.0 19.0 16.9 21.6	Lor 399 6 399 91 Lor 44 22 30 27 26 15 2 23 19 44 971	t	T1000000000000000000000000000000000000	D )
Opponents unt Returns  Woodson Figures Steelers Opponents ickoff Returns  Woodson Hastings Stone Thompson Worley Hoge Cooper Thigpen Williams Steelers Opponents ield Goals	89 82	3600  Ret 41 5 46 50  No. 15 12 11 4 4 3 1 1 1 5 52 54	43.9  FC Yds 11 338 2 15 13 353 16 678  Yds 294 177 168 77 85 33 2 23 19 878 1,165	38.1 38.1 3.0 7.7 13.6 Avg 19.6 14.8 15.3 19.3 21.3 11.0 2.0 23.0 19.0 16.9 21.6	Lor 399 6 399 91 Lor 444 222 300 277 266 155 2 233 199 44 971 40-4 5/6	t	T1 0 0 0 0 0 0 0 0 0 0 0 1 1 50	D +
Opponents unt Returns  Woodson Figures Steelers Opponents ickoff Returns  Woodson Hastings Stone Hastings Stone Cooper Thioppen Worley Hoge Cooper Thiuppen Williams Steelers Opponents ickl Goals  Anderson	89 82 1/ 1/	3600  Ret 41 5 46 50  No. 15 12 11 4 4 3 1 1 52 54	43.9  FC Yds 11 338 2 15 13 353 16 678  Yds 294 177 168 77 168 77 293 19 878 1,165	38.1 38.1 3.0 7.7 13.6 Avg 19.6 14.8 15.3 19.3 21.3 20.0 23.0 19.0 21.6 30.3 11.0 20.0 23.0 21.0 23.0 21.0 23.0 24.0 25.0 26.0 27.	Lor 39 6 39 91 Lor 44 22 30 27 26 15 2 23 19 44 97t	t	TT 0 0 0 0 0 0 0 0 0 0 0 0 0 0 1 1 500 0/4	• •

chodulo	Tät	<del>1</del> 2 (	Wor	1	1, I	Los	t :	o)			
		•									
Date	W-L	. Sco	ore	Opi	pone	nt			-	Attend	dance
9/6	W	29-	24	at I	Hous	ton			6	3,713	3
9/13	W	27-			'. Jet					6,050	
9/20	W	23-			San [					6,127	
9/27	L	17- 17-		at (	Greei	ı Ba	y			8,724	
10/11 10/19	L W	20-			Cleve		)			8,080 5,411	
10/19	W	27-			cinn (ans		itu		-	6,175	5
11/1	W	21-			ustoi		ity		,	8,074	1
11/8	L	28-			Buffa					30.924	
11/15	W	17-	14	Det	roit					2,242	2
11/22	W	30-		Ind	iana	polis	3		5	1,101	1
11/29	W	21-			Cinci	nnat	i			4,253	
12/6	W	20-			attle					7,015	
12/13	L	30-			Chica					2,904	
12/20 12/27	L	6-3 23-			nnes velai					3,613	
eam Statistics	VV	23-	23	CIE	veiai	IU				3,776	0
dili Statistics						Dit	teh	urgh		Onn	onent
Total First Down	ns					28		urgn		266	onent
Rushing	13					111				99	
Passing						14				146	
Penalty						22				21	
3rd Down: Made	e/Att						/21	1		65/1	
3rd Down Pct.							6%			33.3	
Total Net Yards						49				465	
Avg. Per Game						30				291	.1
Total Plays Avg. Per Play						5.0				949 4.9	
Net Yards Rushi	inc					21				184	1
Avg. Per Game	iig					13				115	
Total Rushes						51				425	••
Net Yards Passi	ina					27				281	7
Avg. Per Game						17	1.9			176	.1
Sacked/Yards L	ost					36	/24	В		40/2	296
Gross Yards						304				306	
Attempts/Comp		ns					1/2	49			/252
Completion Pct.						57.	.8%			52.7	7%
Had Intercepted						14				22	
Punts/Average							42			84/4	
Net Punting Avg Penalties/Yards	J.						/35. 6/9			84/3	34.4 /814
Fumbles/Ball Lo							/18	+1		34/2	
Touchdowns	Jai					31	10			24	41
Rushing						13				6	
Passing						15				15	
Returns						3				3	
core by Period											
			Q1	Q:	2	Q3		Q4	OT		Pts
Steelers			58	90		51		100	0		299
Opponents			33	86	ó	56		50	0		225
assing											
	Att		Yds	Cm		TD		Long			Ratin
O'Donnell		185	2283	59.		13		51	27/20		83.6
Brister	116		719	54.		2	5	42	13/88	3	61.0
Foster	1	0	0	0.0		0	0	0	0/0		39.6
	1 431	1 249	44 3046		0.0%	0 15	0 14	44 51	0/0 40/29	16	118.8 77.7
Royals			3046				22		36/24		64.0
Steelers		232	3003	υZ.	1 /0	13	22	01	30/24	+0	04.0
Steelers Opponents	478			Pa	Rt	PA	т	FG		2Pt	Pts
Steelers Opponents	478	TD	Dii		T.L	FA					
Steelers Opponents Coring	478	<b>TD</b>	Ru 0		0	29		28	36	0	113
Steelers Opponents	478	<b>TD</b> 0	<b>Ru</b> 0	0 0	0	29/		28/		0	113 66
Steelers Opponents Coring Anderson Foster	478	0	0	0		0/0	)	0/0			
Steelers Opponents coring Anderson	478	0	0	0	0		)			0	66
Steelers Opponents Coring  Anderson Foster Cooper Mills Stone	478	0 11 3 3	0 11 0 0 0	0 3 3 3	0 0 0 0	0/0 0/0 0/0	) ) )	0/0 0/0 0/0 0/0		0 0 0	66 18 18 18
Steelers Opponents Coring Anderson Foster Cooper Mills Stone Green	478	0 11 3 3 3	0 11 0 0 0	0 0 3 3 3 2	0 0 0 0	0/0 0/0 0/0 0/0	) ) ) )	0/0 0/0 0/0 0/0		0 0 0 0	66 18 18 18 12
Steelers Opponents Coring  Anderson Foster Cooper Mills Stone Green Jorden	478	0 11 3 3 3 2 2	0 11 0 0 0 0	0 0 3 3 3 2 2	0 0 0 0 0	0/0 0/0 0/0 0/0 0/0 0/0	) ) ) )	0/0 0/0 0/0 0/0 0/0		0 0 0 0 0	66 18 18 18 12 12
Steelers Opponents Coring  Anderson Foster Cooper Mills Stone Green Jorden Davenport	478	0 11 3 3 3 2 2	0 11 0 0 0 0 0	0 0 3 3 3 2 2	0 0 0 0 0 0	0/0 0/0 0/0 0/0 0/0 0/0	) ) ) )	0/0 0/0 0/0 0/0 0/0 0/0		0 0 0 0 0 0	66 18 18 18 12 12
Steelers Opponents Coring  Anderson Foster Cooper Mills Stone Green Jorden Davenport Graham	478	0 11 3 3 3 2 2 1	0 111 0 0 0 0 0	0 0 3 3 3 2 2 0	0 0 0 0 0 0 0	0/0 0/0 0/0 0/0 0/0 0/0 0/0	) ) ) ) )	0/0 0/0 0/0 0/0 0/0 0/0 0/0		0 0 0 0 0 0	66 18 18 18 12 12 6 6
Steelers Opponents Coring  Anderson Foster Cooper Mills Stone Green Jorden Davenport Graham Griffin	478	0 11 3 3 3 2 2 1 1	0 111 0 0 0 0 0 0	0 0 3 3 3 2 2 0 1	0 0 0 0 0 0 1	0/0 0/0 0/0 0/0 0/0 0/0 0/0		0/0 0/0 0/0 0/0 0/0 0/0 0/0		0 0 0 0 0 0 0	66 18 18 18 12 12 6 6
Steelers Opponents Coring Anderson Foster Cooper Mills Stone Green Jorden Davenport Graham Griffin Hoge	478	0 11 3 3 3 2 2 1 1 1	0 111 0 0 0 0 0 0 0	0 0 3 3 3 2 2 0 1 0	0 0 0 0 0 0 1 0	0/0 0/0 0/0 0/0 0/0 0/0 0/0 0/0	) ) ) ) ) ) )	0/0 0/0 0/0 0/0 0/0 0/0 0/0 0/0		0 0 0 0 0 0 0 0	66 18 18 18 12 12 6 6 6
Steelers Opponents Coring  Anderson Foster Cooper Mills Stone Green Jorden Davenport Graham Griffin Hoge O'Donnell	478	0 11 3 3 3 2 2 1 1 1 1	0 111 0 0 0 0 0 0 0 0	0 0 3 3 3 2 2 0 1 0	0 0 0 0 0 0 1 0 1	0/0 0/0 0/0 0/0 0/0 0/0 0/0 0/0	) ) ) ) ) ) ) )	0/0 0/0 0/0 0/0 0/0 0/0 0/0 0/0		0 0 0 0 0 0 0 0 0	66 18 18 18 12 12 6 6 6 6
Steelers Opponents Coring Anderson Foster Cooper Mills Stone Green Jorden Davenport Graham Griffin Hoge O'Donnell Thompson	478	0 11 3 3 3 2 2 1 1 1 1 1	0 111 0 0 0 0 0 0 0 0 0	0 0 3 3 3 2 2 0 1 0 1	0 0 0 0 0 0 1 0 1 0	0/0 0/0 0/0 0/0 0/0 0/0 0/0 0/0 0/0	) ) ) ) ) ) ) ) )	0/0 0/0 0/0 0/0 0/0 0/0 0/0 0/0 0/0		0 0 0 0 0 0 0 0 0 0	66 18 18 18 12 12 6 6 6 6 6
Steelers Opponents Coring  Anderson Foster Cooper Mills Stone Green Jorden Davenport Graham Griffin Hoge O'Donnell Thompson Woodson	478	0 11 3 3 3 2 2 1 1 1 1 1 1	0 111 0 0 0 0 0 0 0 0 0 0	0 0 3 3 3 3 2 2 0 1 0 0 0	0 0 0 0 0 0 1 0 1 0 0 0	0/C 0/C 0/C 0/C 0/C 0/C 0/C 0/C 0/C 0/C	) ) ) ) ) ) ) ) ) ) ) ) ) ) ) ) ) ) )	0/0 0/0 0/0 0/0 0/0 0/0 0/0 0/0 0/0 0/0		0 0 0 0 0 0 0 0 0 0	66 18 18 18 12 12 6 6 6 6 6 6 6
Steelers Opponents Coring  Anderson Foster Cooper Mills Stone Green Jorden Davenport Graham Griffin Hoge O'Donnell Thompson Woodson Steelers	478	0 11 3 3 3 2 2 1 1 1 1 1 1 0 31	0 111 0 0 0 0 0 0 0 0 0 0 0 1 1 1	0 0 3 3 3 2 2 0 1 0 0 0 0 0	0 0 0 0 0 0 1 0 1 0 0 0	0/0 0/0 0/0 0/0 0/0 0/0 0/0 0/0 0/0 0/0	) ) ) ) ) ) ) ) ) ) ) )	0/0 0/0 0/0 0/0 0/0 0/0 0/0 0/0 0/0 0/0	36	0 0 0 0 0 0 0 0 0 0 0	66 18 18 18 12 12 6 6 6 6 6 6 6
Steelers Opponents Dorring Dorring Anderson Foster Cooper Mills Stone Green Jorden Davenport Graham Griffin Hoge O'Donnell Thompson Woodson		0 11 3 3 3 2 2 1 1 1 1 1 1 0 31 24	0 111 0 0 0 0 0 0 0 0 0 0 0 1 1 1 0	0 0 3 3 3 3 2 2 0 1 0 0 0 0 0 15 15	0 0 0 0 0 0 1 0 1 0 0 0	0/0 0/0 0/0 0/0 0/0 0/0 0/0 0/0 0/0 0/0	) ) ) ) ) ) ) ) ) ) ) ) ) ) ) ) ) ) )	0/0 0/0 0/0 0/0 0/0 0/0 0/0 0/0 0/0 0/0	36	0 0 0 0 0 0 0 0 0 0 0	66 18 18 18 12 12 6 6 6 6 6 6 6 6 6 6 6 299 225

Rushing								
		No.	Yds	Avg	L	ong		TD
Foster		390&	1690&	4.3	6			11
Thompson		35 41	157 150	4.5 3.7	2			1
Hoge Stone		12	118	9.8	3			)
Mills		1	20	20.0	2			0
Brister		10	16	1.6	8			0
O'Donnell		27	5	0.2	9			1
Williams		2	0	0.0	2			0
Steelers		518	2156	4.2	6			13
Opponents		435	1841	4.2	4	4		б
&Team Record								
Receiving								
01		No.	Yds	Avg		ng		ΓD
Graham Foster		49 36	711 344	14.5 9.6	51 42		1	
Stone		34	501	14.7	42		3	
Mills		30	383	12.8	22		3	
Hoge		28	231	8.3	20		1	
Thompson		22	278	12.6	29		(	)
Cooper		16	197	12.3	27		3	
Green		14	152	10.9	24		2	
Davenport		9	136	15.1	31		(	
Jorden Didio		6	28 39	4.7 13.0	8 18	,	2	
Williams		1	39 44	13.0 44.0	18		(	
Thigpen		1	2	2.0	2		(	
Steelers		249	3046	12.2	51			15
Opponents		252	3065	12.0	81			15
Interceptions								
Intercoptions		No	. Yds	Avg	Lor	na	T	D
Perry		6	69	11.5	34	•	0	
Johnson		5	67	13.4	35		0	
Woodson		4	90	22.5	57		0	
Griffin		3	98	32.7	65t		1	
Little		2	6	3.0	6		0	
Lloyd Williams		1	35 4	35.0 4.0	35 4		0	
Shelton		0	15	4.0	15		0	
Steelers		22	384	17.5	65t		1	
Opponents		14						
Opponents Punting		14	235	16.8	77t		1	
Opponents Punting	No.	14 Yds	235				1	В
	<b>No.</b> 73		235 Avg	16.8	77t			<b>B</b>
Punting	73 73	Yds 3119 3119	235 Avg 9 42.7 9 42.7	16.8 Net 35.6 35.6	77t <b>TB</b> 9	In	1 <b>Lg</b> 58 58	
Punting Royals	73	Yds 311	235 Avg 9 42.7 9 42.7	16.8 Net 35.6	77t <b>TB</b> 9	In 22	1 <b>Lg</b> 58	1
Punting  Royals Steelers	73 73 74	Yds 3119 3119 310	235 Avg 9 42.7 9 42.7 7 42.0	Net 35.6 35.6 34.4	77t <b>TB</b> 9 10	In 22 22 22	1 <b>Lg</b> 58 58	1 1
Royals Steelers Opponents Punt Returns	73 73 74	Yds 3119 3119 3100	235  Avg 9 42.7 9 42.7 7 42.0  FC Yds	Net 35.6 35.6 34.4	77t  TB  9  10	In 22 22 12 ong	1 <b>Lg</b> 58 58	1 1 1
Punting  Royals Steelers Opponents  Punt Returns  Woodson	73 73 74	Yds 3119 3119 3100	235  Avg 9 42.7 9 42.7 7 42.0  FC Yds 13 364	Net 35.6 35.6 34.4 Avg 11.4	77t  TB  9  10	In 22 22 12 12 ong 0t	1 <b>Lg</b> 58 58	1 1 1 <b>TD</b>
Punting  Royals Steelers Opponents  Punt Returns  Woodson Steelers	73 73 74	Yds 3111 3111 3101 Ret 22	235  Avg 9 42.7 9 42.7 7 42.0  FC Yds 13 364 13 364	Net 35.6 35.6 34.4 Avg 11.4 11.4	77t  TB 9 9 10  L 8 8	In 22 22 12 12 ong 0t 0t	1 <b>Lg</b> 58 58	1 1 1 1 <b>TD</b> 1
Punting  Royals Steelers Opponents  Punt Returns  Woodson Steelers Opponents	73 73 74	Yds 3119 3119 3100	235  Avg 9 42.7 9 42.7 7 42.0  FC Yds 13 364	Net 35.6 35.6 34.4 Avg 11.4	77t  TB  9  10	In 22 22 12 12 ong 0t 0t	1 <b>Lg</b> 58 58	1 1 1 <b>TD</b>
Punting  Royals Steelers Opponents  Punt Returns  Woodson Steelers	73 73 74	Yds 3119 3100 3100 Ret 32 32	235  Avg 9 42.7 9 42.7 7 42.0  FC Yds 13 364 13 364 7 308	Net 35.6 35.6 34.4 Avg 11.4 7.9	77t  TB 9 9 10  L 8 8 3	In 22 22 12 12 ong 0t 0t 6	1 <b>Lg</b> 58 58 84	1 1 1 1 <b>TD</b> 1 1
Punting  Royals Steelers Opponents Punt Returns  Woodson Steelers Opponents Kickoff Returns	73 73 74	Yds 3119 3119 3100 Ret 12 12 19	235  Avg 9 42.7 9 42.7 7 42.0  FC Yds 13 364 13 364 7 308	Net 35.6 35.6 34.4 Avg 11.4 7.9	77t  TB 9 9 10  L 8 8 3	In 22 22 12 10 0ng 0t 0t 6	1 <b>Lg</b> 58 58 84	TD 1 1 0 0 FD
Punting  Royals Steelers Opponents Punt Returns  Woodson Steelers Opponents Kickoff Returns  Woodson	73 73 74	Yds 3119 3100 Ret 12 12 19 No. 25	235  Avg 9 42.7 9 42.7 7 42.0  FC Yds 13 364 7 308  Yds 469	Net 35.6 35.6 34.4 Avg 11.4 7.9 Avg 18.8	77t  TB 9 9 10  L 8 8 3	In 22 22 12 12 10 10 10 10 10 10 10 10 10 10 10 10 10	1 <b>Lg</b> 58 58 84	1 1 1 1 1 1 1 1 0
Punting  Royals Steelers Opponents Punt Returns  Woodson Steelers Opponents Kickoff Returns  Woodson Stone	73 73 74	Yds 3119 3119 3100 Ret 12 12 19	235  Avg 9 42.7 9 42.7 7 42.0  FC Yds 13 364 13 364 7 308	Net 35.6 35.6 34.4 Avg 11.4 7.9 Avg 18.8 18.3	77t  TB 9 9 10  L 8 8 3  L 28	In 22 22 12 10 00 00 00 00 00 00 00 00 00 00 00 00	1 <b>Lg</b> 58 58 84	TD 1 1 1 0 0 FD 1 1 1 1 0 1 1 1 1 1 1 1 1 1 1 1 1 1 1
Punting  Royals Steelers Opponents Punt Returns  Woodson Steelers Opponents Kickoff Returns  Woodson	73 73 74	Yds 3111 3110 3100 Ret 12 12 19 No. 25 12 2 2 2	235  Avg 42.7 9 42.7 7 42.0  FC Yds 13 364 13 364 7 308  Yds 469 219 51 44	Net 35.6 35.6 34.4 Avg 11.4 7.9 Avg 18.8 18.3 25.5 22.0	77t TB 9 9 10 L 8 8 3 3 Lc 32 28 33 29	In 22 22 12 10 to 0t 6 6 13 3 3 3 3 3 3 3	1 <b>Lg</b> 58 58 84	TD 1 1 1 0 0 1 1 1 1 1 1 1 1 1 1 1 1 1 1
Punting  Royals Steelers Opponents Punt Returns  Woodson Steelers Opponents Kickoff Returns  Woodson Stone Thompson Thigpen Hoge	73 73 74	Yds 3111 3111 3101 3101   Ret 12 12 12 12 12 12 12 12 12 12 12 12 12	235  Avg 9 42.7 9 42.7 7 42.0  FC Yds 13 364 13 364 7 308  Yds 469 219 51 44 28	Net 35.6 35.6 34.4 Avg 11.4 7.9 Avg 18.8 18.3 25.5 22.0 14.0	77t TB 9 9 10 Lt 8 8 3 3 22 28 33 29 17	In 22 22 12 10 00 00 00 00 00 00 00 00 00 00 00 00	1 <b>Lg</b> 58 58 84	TD 1 1 1 0 0 0 0 0 0 0 0 0 0 0 0 0 0 0 0
Punting  Royals Steelers Opponents Punt Returns  Woodson Steelers Opponents Kickoff Returns  Woodson Stone Thompson Thigpen Hoge Bentley	73 73 74	Yds 3111 3111 3101 3101 3101 3101 3101 310	235  Avg 9 42.7 9 42.7 7 42.0  FC Yds 13 364 13 364 7 308  Yds 469 219 51 44 28 17	Net 35.6 35.6 34.4 Avg 11.4 7.9 Avg 18.8 18.3 25.5 22.0 14.0 17.0	77t TB 9 9 10 L 8 8 8 3 3 2 2 2 2 2 3 3 7 17	In 22 22 12 10 00 00 00 00 00 00 00 00 00 00 00 00	1 Lg 58 58 84 84	TD 1 1 1 0 0 0 0 0 0 0 0 0 0 0 0 0 0 0 0
Punting  Royals Steelers Opponents Punt Returns  Woodson Steelers Opponents Kickoff Returns  Woodson Stoelers Opponents Thompson Thompson Thigpen Hoge Bentley Mills	73 73 74	Yds 31119 31119 31010 31119 31010 31119 311010 31119 311010 31119 3119 311	235  Avg 42.7 9 42.7 7 42.0  FC Yds 13 364 13 364 7 308  Yds 469 219 51 44 28 17 11	Net 35.6 35.6 34.4 Avg 11.4 7.9 Avg 18.8 18.3 25.5 22.0 14.0 17.0 11.0	77t TB 9 9 10 L 88 83 3 29 17 11 11	In 22 22 12 10 00 00 00 00 00 00 00 00 00 00 00 00	1 Lg 58 58 84 1 1 ( ( ( ( ( ( ( ( ( ( ( ( ( ( ( ( (	TD 1 1 1 0 0 0 0 0 0 0 0 0 0 0 0 0 0 0 0
Punting  Royals Steelers Opponents Punt Returns  Woodson Steelers Opponents Kickoff Returns  Woodson Stone Thompson Thigpen Hoge Bentley Mills Cooper	73 73 74	Yds 31119 3110101 311010	235  Avg 9 42.7 7 42.0  FC Yds 13 364 7 308  Yds 469 219 51 44 28 17 11 8	Net 35.6 35.6 34.4 Avg 11.4 7.9 Avg 18.8 18.3 25.5 22.0 14.0 17.0 11.0 8.0	77tt TB 9 9 10 L 8 8 8 3 3 L 2 2 8 17 11 8	In 22 22 12 10 00 00 00 00 00 00 00 00 00 00 00 00	1 Lg 58 58 84 1 1 ( ( ( ( ( ( ( ( ( ( ( ( ( ( ( ( (	TD 1 1 1 0 0 0 0 0 0 0 0 0 0 0 0 0 0 0 0
Punting  Royals Steelers Opponents Punt Returns  Woodson Steelers Opponents Kickoff Returns  Woodson Stone Thompson Thigpen Hoge Bentley Mills Cooper Campbell	73 73 74	Yds 31111 3110101 311010	235  Avg 9 42.7 9 42.7 7 42.0  FC Yds 13 364 17 308  Yds 469 219 51 44 28 17 11 8 0	Net 35.6 35.6 34.4 Avg 11.4 7.9 Avg 18.8 18.3 25.5 22.0 14.0 17.0 11.0 8.0 0.0	77tt  TB 9 9 10  L 8 8 3 3  L 2 2 8 17 11 8 0	In 22 22 12 10 00 00 00 00 00 00 00 00 00 00 00 00	1 Lg 58 58 84 84 84 84 84 84 84 84 84 84 84 84 84	TD 1 1 1 0 0 1 1 1 1 1 1 1 1 1 1 1 1 1 1
Punting  Royals Steelers Opponents Punt Returns  Woodson Steelers Opponents Kickoff Returns  Woodson Stone Thompson Thigpen Hoge Bentley Mills Cooper Campbell Williams	73 73 74	Yds 31111 3110101 311010	235  Avg 9 42.7 9 42.7 7 42.0  FC Yds 13 364 7 308  Yds 469 219 51 44 28 17 11 8 0 0	Net 35.6 35.6 34.4 Avg 11.4 7.9 Avg 18.8 18.3 25.5 22.0 14.0 17.0 11.0 8.0 0.0	77th TB 9 9 10 LL 8 8 3 3 2 8 3 3 2 17 11 8 0 0	In 22 22 12 12 10 10 16 16 16 16 16 16 16 16 16 16 16 16 16	1 Lg	TD 1 1 1 1 0 0 1 1 1 1 1 1 1 1 1 1 1 1 1
Punting  Royals Steelers Opponents Punt Returns  Woodson Steelers Opponents Kickoff Returns  Woodson Stone Thompson Thigpen Hoge Bentley Mills Cooper Campbell Williams Steelers	73 73 74	Yds 3111 3110 3110 3110 3110 3110 3110 311	235  Avg 9 42.7 9 42.7 7 42.0  FC Yds 13 364 17 308  Yds 469 219 51 44 28 17 11 8 0 0 847	Net 35.6 35.6 34.4 Avg 11.4 7.9 Avg 18.8 18.3 25.5 22.0 17.0 11.0 8.0 0.0	77th TB 9 9 10 LL 88 8 3 3 22 17 11 8 0 0 33	In 22 22 12 12 10 10 16 6 16 17 7 7 1 1 1 1 1 1 1 1 1 1 1 1	1 Lg	TD 1 1 1 0 0 0 0 0 0 0 0 0 0 0 0 0 0 0 0
Punting  Royals Steelers Opponents Punt Returns  Woodson Steelers Opponents Kickoff Returns  Woodson Stone Thompson Thigpen Hoge Bentley Mills Cooper Campbell Williams Steelers Opponents	73 73 74	Yds 31111 3110101 311010	235  Avg 9 42.7 9 42.7 7 42.0  FC Yds 13 364 7 308  Yds 469 219 51 44 28 17 11 8 0 0	Net 35.6 35.6 34.4 Avg 11.4 7.9 Avg 18.8 18.3 25.5 22.0 14.0 17.0 11.0 8.0 0.0	77th TB 9 9 10 LL 8 8 3 3 2 8 3 3 2 17 11 8 0 0	In 22 22 12 12 10 10 16 6 16 17 7 7 1 1 1 1 1 1 1 1 1 1 1 1	1 Lg	TD 1 1 1 0 0 0 0 0 0 0 0 0 0 0 0 0 0 0 0
Punting  Royals Steelers Opponents Punt Returns  Woodson Steelers Opponents Kickoff Returns  Woodson Stone Thompson Thigpen Hoge Bentley Mills Cooper Campbell Williams Steelers	73 73 74	Yds 3111 3110 3110 3110 3110 3110 3110 311	235  Avg 9 42.7 9 42.7 7 42.0  FC Yds 13 364 7 308  Yds 469 219 51 44 28 17 11 8 0 0 847 1,052	16.8  Net 35.6 35.6 34.4  Avg 11.4 11.4 7.9  Avg 18.8 18.3 25.5 22.0 14.0 17.0 8.0 0.0 17.6 20.2	77t TB 9 9 10 L. 8 8 8 3 3 3 2 2 5 17 11 8 8 0 0 0 3 3 4 8	In 22 22 12 12 12 15 16 16 16 16 16 16 16 16 16 16 16 16 16	1 Lg	1 1 1 1 1 1 1 1 1 1 1 1 1 1 1 1 1 1 1
Punting  Royals Steelers Opponents Punt Returns  Woodson Steelers Opponents Kickoff Returns  Woodson Stone Thompson Thigpen Hoge Bentley Mills Cooper Campbell Williams Steelers Opponents Field Goals	73 73 74 <b>F</b> 3 3 3	Yds 3111 3101 3101 3101 3101 3101 3101 310	235  Avg 42.7 9 42.7 9 42.0  FC 13 364 13 364 7 308  Yds 469 219 51 44 28 17 11 8 0 0 847 1,052	16.8  Net 35.6 35.6 34.4 11.4 7.9  Avg 18.8 18.3 25.5 22.0 17.0 17.0 11.0 0.0 0.1 17.6 20.2	77t TB 9 9 10 L. 8 8 8 3 3 2 2 8 3 3 2 2 9 17 17 11 8 8 0 0 0 3 3 4 8 4 4 4 4 4 4 4 4 4 4 4 4 4 4 4 4	In 22 22 12 12 12 15 16 16 16 16 16 16 16 16 16 16 16 16 16	1 Lg	TD 1 1 1 0 0 1 1 1 1 1 1 1 1 1 1 1 1 1 1
Punting  Royals Steelers Opponents Punt Returns  Woodson Steelers Opponents Kickoff Returns  Woodson Stone Thompson Thigpen Hoge Bentley Mills Cooper Campbell Williams Steelers Opponents	73 73 74	Yds 3111 3101 3111 3101 3111 3101 3101 310	235  Avg 9 42.7 9 42.7 7 42.0  FC Yds 13 364 7 308  Yds 469 219 51 44 28 17 11 8 0 0 847 1,052	16.8  Net 35.6 35.6 34.4  Avg 11.4 11.4 7.9  Avg 18.8 18.3 25.5 22.0 14.0 17.0 8.0 0.0 17.6 20.2	77t TB 9 9 10 L. 8 8 8 3 3 3 2 2 5 17 11 8 8 0 0 0 3 3 4 8	In 22 22 12 12 12 10 10 16 6 10 17 7 7 11 13 3 3 3 3 14 9	1 Lg	1 1 1 1 1 1 1 1 1 1 1 1 1 1 1 1 1 1 1
Punting  Royals Steelers Opponents Punt Returns  Woodson Steelers Opponents Kickoff Returns  Woodson Stone Thompson Thigpen Hoge Bentley Mills Cooper Campbell Williams Steelers Opponents Field Goals  Anderson Steelers	73 73 74 <b>F</b> 3 3 3 3	Yds 3111 3111 3111 3110 3110 3110 3110 311	235  Avg 9 42.7 9 42.0 7 42.0  FC Yds 13 364 13 364 7 308  Yds 469 219 51 44 28 17 11 8 0 0 847 1,052	Net 35.6 35.6 34.4 Avg 11.4 7.9 18.8 18.3 25.5 22.0 11.0 0.0 0.0 17.6 20.2 30.39 12/15	77t TB 9 9 10 Lt 8 8 8 3 3 2 2 9 17 17 18 8 0 0 3 3 3 4 8 4 4 4 6 4 4 6 6 4 4 6 6 6 6 6 6 6 6	In 22 22 12 12 12 10 10 16 6 10 17 7 7 11 13 3 3 3 3 14 9	1 Lg Lg 58 84 84 84 84 84 84 84 84 84 84 84 84 84	1 1 1 1 1 1 1 1 1 0 0 0 0 0 0 0 0 0 0 0
Punting  Royals Steelers Opponents Punt Returns  Woodson Steelers Opponents Kickoff Returns  Woodson Steelers Opponents Kickoff Returns  Woodson Thompson Thigpen Hoge Bentley Mills Cooper Campbell Williams Steelers Opponents Field Goals  Anderson	73 73 74 <b>F</b> 3 3 3 3 3	Yds 3111 3111 3111 3110 3110 3110 3110 311	235  Avg 9 42.7 9 42.7 42.0  FC Yds 13 364 13 364 459 219 219 219 44 28 0 0 847 1,052 20-29	Net 35.6 33.6 34.4 11.4 7.9 Avg 11.4 11.4 7.9 L4 11.4 0.0 0.0 17.6 20.2 30-39 12/15	77t TB 9 9 10 L 8 8 8 3 3 2 2 2 2 1 7 1 1 1 1 1 2 2 8 8 0 0 0 3 3 3 4 8 4 4 4 4 4 4 4 4 4 4 4 4 4 4 4	In 22 22 12 12 12 10 10 16 6 10 17 7 7 11 13 3 3 3 3 14 9	1 Lg Lg 58 84 84 84 84 84 84 84 84 84 84 84 84 84	1 1 1 1 1 1 1 1 1 1 1 1 1 1 1 1 1 1 1
Punting  Royals Steelers Opponents Punt Returns  Woodson Steelers Opponents Kickoff Returns  Woodson Stone Thompson Thigpen Hoge Bentley Mills Cooper Campbell Williams Steelers Opponents Field Goals  Anderson Steelers	73 73 74 <b>F</b> 3 3 3 3 3	Yds 3111 3111 3111 3110 3110 3110 3110 311	235  Avg 9 42.7 9 42.7 42.0  FC Yds 13 364 13 364 459 219 219 219 44 28 0 0 847 1,052 20-29	Net 35.6 33.6 34.4 11.4 7.9 Avg 11.4 11.4 7.9 L4 11.4 0.0 0.0 17.6 20.2 30-39 12/15	77t TB 9 9 10 L 8 8 8 3 3 2 2 2 2 1 7 1 1 1 1 1 2 2 8 8 0 0 0 3 3 3 4 8 4 4 4 4 4 4 4 4 4 4 4 4 4 4 4	In 22 22 12 12 12 10 10 16 6 10 17 7 7 11 13 3 3 3 3 14 9	1 Lg Lg 58 84 84 84 84 84 84 84 84 84 84 84 84 84	1 1 1 1 1 1 1 1 1 1 1 1 1 1 1 1 1 1 1
Punting  Royals Steelers Opponents Punt Returns  Woodson Steelers Opponents Kickoff Returns  Woodson Stone Thompson Thigpen Hoge Bentley Mills Cooper Campbell Williams Steelers Opponents Field Goals  Anderson Steelers	73 73 74 <b>F</b> 3 3 3 3 3	Yds 3111 3111 3111 3110 3110 3110 3110 311	235  Avg 9 42.7 9 42.7 42.0  FC Yds 13 364 13 364 459 219 219 219 44 28 0 0 847 1,052 20-29	Net 35.6 33.6 34.4 11.4 7.9 Avg 11.4 11.4 7.9 L4 11.4 0.0 0.0 17.6 20.2 30-39 12/15	77t TB 9 9 10 L 8 8 8 3 3 2 2 2 2 1 7 1 1 1 1 1 2 2 8 8 0 0 0 3 3 3 4 8 4 4 4 4 4 4 4 4 4 4 4 4 4 4 4	In 22 22 12 12 12 10 10 16 6 10 17 7 7 11 13 3 3 3 3 14 9	1 Lg Lg 58 84 84 84 84 84 84 84 84 84 84 84 84 84	1 1 1 1 1 1 1 1 1 1 1 1 1 1 1 1 1 1 1
Punting  Royals Steelers Opponents Punt Returns  Woodson Steelers Opponents Kickoff Returns  Woodson Stone Thompson Thigpen Hoge Bentley Mills Cooper Campbell Williams Steelers Opponents Field Goals  Anderson Steelers	73 73 74 <b>F</b> 3 3 3 3 3	Yds 3111 3111 3111 3110 3110 3110 3110 311	235  Avg 9 42.7 9 42.7 42.0  FC Yds 13 364 13 364 459 219 219 219 44 28 0 0 847 1,052 20-29	Net 35.6 33.6 34.4 11.4 7.9 Avg 11.4 11.4 7.9 L4 11.4 0.0 0.0 17.6 20.2 30-39 12/15	77t TB 9 9 10 L 8 8 8 3 3 2 2 2 2 1 7 1 1 1 1 1 2 2 8 8 0 0 0 3 3 3 4 8 4 4 4 4 4 4 4 4 4 4 4 4 4 4 4	In 22 22 12 12 12 10 10 16 6 10 17 7 7 11 13 3 3 3 3 14 9	1 Lg Lg 58 84 84 84 84 84 84 84 84 84 84 84 84 84	1 1 1 1 1 1 1 1 1 1 1 1 1 1 1 1 1 1 1
Punting  Royals Steelers Opponents Punt Returns  Woodson Steelers Opponents Kickoff Returns  Woodson Stone Thompson Thigpen Hoge Bentley Mills Cooper Campbell Williams Steelers Opponents Field Goals  Anderson Steelers	73 73 74 <b>F</b> 3 3 3 3 3	Yds 3111 3111 3111 3110 3110 3110 3110 311	235  Avg 9 42.7 9 42.7 42.0  FC Yds 13 364 13 364 459 219 219 219 44 28 0 0 847 1,052 20-29	Net 35.6 33.6 34.4 11.4 7.9 Avg 11.4 11.4 7.9 L4 11.4 0.0 0.0 17.6 20.2 30-39 12/15	77t TB 9 9 10 L 8 8 8 3 3 2 2 2 2 1 7 1 1 1 1 1 2 2 8 8 0 0 0 3 3 3 4 8 4 4 4 4 4 4 4 4 4 4 4 4 4 4 4	In 22 22 12 12 12 10 10 16 6 10 17 7 7 11 13 3 3 3 3 14 9	1 Lg Lg 58 84 84 84 84 84 84 84 84 84 84 84 84 84	1 1 1 1 1 1 1 1 1 1 1 1 1 1 1 1 1 1 1
Punting  Royals Steelers Opponents Punt Returns  Woodson Steelers Opponents Kickoff Returns  Woodson Stone Thompson Thigpen Hoge Bentley Mills Cooper Campbell Williams Steelers Opponents Field Goals  Anderson Steelers	73 73 74 <b>F</b> 3 3 3 3 3	Yds 3111 3111 3111 3110 3110 3110 3110 311	235  Avg 9 42.7 9 42.7 42.0  FC Yds 13 364 13 364 459 219 219 219 44 28 0 0 847 1,052 20-29	Net 35.6 33.6 34.4 11.4 7.9 Avg 11.4 11.4 7.9 L4 11.4 0.0 0.0 17.6 20.2 30-39 12/15	77t TB 9 9 10 L 8 8 8 3 3 2 2 2 2 1 7 1 1 1 1 1 2 2 8 8 0 0 0 3 3 3 4 8 4 4 4 4 4 4 4 4 4 4 4 4 4 4 4	In 22 22 12 12 12 10 10 16 6 10 17 7 7 11 13 3 3 3 3 14 9	1 Lg Lg 58 84 84 84 84 84 84 84 84 84 84 84 84 84	1 1 1 1 1 1 1 1 1 1 1 1 1 1 1 1 1 1 1

**TD** 2

TD

50+ 1/6 1/6

1/4

STEELERS	195		WUI	II, L	บรเ 9	1						No.	Yds		Long	
chedule										Hoge		165	610	3.7	24	
	W-I	C	_	0				endance		Foster		96	488	5.1	56t	
Date 9/1	W-L	26-20		Oppo San D	nent					Williams		57	262	4.6	21	
9/1	VV	52-34		at Bu				848 545		Worley		22	117	5.3	16	
9/8	W	20-6	+		Traio England			703		O'Donnell		18	82	4.6	22	
9/15	I	23-14								Thompson		20	60	3.0	14	
10/6	W	21-3	+		iladelph Jianapo			511 383		Brister		11	17	1.5	8	
10/0	I	23-20	,			IIS				Stone		1	2	2.0	2	
	_		J		Giants			608		Stryzinski		4	-11	-2.8	0	
10/20	L	27-7 17-14		Seatt	ie eveland			678 285		Steelers		394	162		56t	
10/27 11/3	L	20-13		at De				285 973		Opponents		466	158	2 3.4	14	
	W	33-27								Receiving						
11/10 11/17	I I	41-14			ncinnati nington			503 813				No.	Yds	Avg	Long	
	W									Lipps		55	671	12.2	35	
11/24 11/28	W	26-24		Hous at Da				795 253		Hoge		49	379	7.7	25	
	i		,							Green		41	582	14.2	49	
12/8 12/15	W	31-6 17-10	,	Cinci	uston			225 420		Stone		32	649	20.3	89t	
	W									Calloway		15	254	16.9	33t	
12/22	W	17-10	)	Cleve	eiana		47,	070		W. Williams		15	139	9.3	29	
eam Statistics										Thompson		14	118	8.4	32	
					Pittsl	burgh		ponent		Cooper		11	147	13.4	47t	
Total First Do	wns				254		32	0		Foster		9	117	13.0	31	
Rushing					82		98			Cash		7	90	12.9	20	
Passing					158		19	4		Mularkey		6	67	11.2	21	
Penalty					14		28			Mills		3	79	26.3	35t	
3rd Down: Ma	de/Att				62/19	97	94	/218		Graham		2	21	10.5	15	
3rd Down Pct.					31.5%	6	43	.1%		Steelers		259	3313		89t	
Total Net Yard					4581		51			Opponents		334	3843		66t	
Avg. Per Gam	ie				286.3		32	3.0				004	5045	11.0	000	
Total Plays					915		10			Interceptions			v.			
Avg. Per Play					5.0		5.0					No.	Yds	Avg	Long	
Net Yards Rus	shina				1627		15			Everett		4	53	13.3	27	(
Avg. Per Gam	ie Ie				101.7	,	98			Woodson		3	72	24.0	41	(
Total Rushes					394		46			Shelton		3	57	19.0	57t	1
Net Yards Pas	ccina				2954			86		Hinkle		2	68	34.0	57t	1
Avg. Per Gam					186.4			4.1		Vincent		2	52	26.0	27	- (
Sacked/Yards					45/35			/257		Griffin		1	22	22.0	22	(
Gross Yards	LUST				3313	19	38			Little		1	5	5.0	5	(
						250				Jones		1	0	0.0	0	(
Attempts/Con		ns			476/2			5/334		Johnson		1	0	0.0	0	(
Completion P					54.4%	6		.4%		Lloyd		1	0	0.0	0	(
Had Intercept					19		16			Steelers		19	329	17.3	57t	2
Punts/Averag					75/39			/41.6		Opponents		16	182	11.4	40	2
Net Punting A					75/36			/35.3		Punting						
Penalties/Yar					116/9			/685		runung	No.	Yds	Av	q Net	TB In	l a
Fumbles/Ball	Lost				37/14	1		/11		Oterrainald	74	2996				Lg
Touchdowns					32		38			Stryzinski Steelers						
Rushing					8		14				74	2996			3 10	
Passing					20		21			Opponents	65	2/05	5 41	.6 35.3	2 17	59
Returns					4		3			Punt Returns						
core by Period												Ret		'ds Avg		
			Q1	Q2	Q3	Q4	OT	Pts		Woodson		28		20 11.4		
Steelers			42	53	67	124	6	292		Graham		8		6 5.8	13	
Opponents			61	116	64	113	0	344		Cash		1	0 6		6	
assing										Mills		1	0 0		0t	
assing		•	v I		TD L		0 1/1			Vincent		1	0 1	1.0	1	
e.m			Yds	Cmp%	I U IN		Sack/Los		ting	Steelers		39	14 3	73 9.6	40	
O'Donnell		156	1963		11 7	89t	30/214		.8	Opponents		29	27 2	10 7.2	24	
Brister		103		54.2%		65t	15/145			Kickoff Returns						
Steelers		259	3313	54.4%	20 16	89t	45/359		.4	RIGROTI RECUITIS		No.	Yds	Avg	Lona	
Opponents	535	334	3843	62.4%	21 19	66t	38/257	8	.3	Woodson		44	880	20.0	47	
coring										Mills		11	284		54	
		TD	Ru	Pa Rt	PAT	FG	2P	t F	s					25.8	٠.	
Anderson		0	0	0 0	31/31	23	/33 0	1	0	Stone		6	75 48	12.5	25 23	
Green		6		6 0	0/0	0/1		3		Graham		3		16.0	0	
Stone		5		5 0	0/0	0/0		2		McGovern		1	0	0.0	0	
W. Williams		4		0 0	0/0	0/1		1		Thompson		1	8	8.0	8	
Hoge		3		1 0	0/0	0/1		1		Williams		1	19	19.0	19	
Cooper		2		2 0	0/0	0/1		1		Steelers		67	1314		54	
Foster		2		1 0	0/0	0/1		1		Opponents		43	825	19.2	63	
rustei		2								Field Goals						
Linno					0/0	0/1		1		Tiona addition	1/1	9 2	20-29	30-39	40-49	
Lipps		2	-	1 1	0/0	0/0		6		Anderson	0/0		3/10	9/11	5/6	
Mills		1		1 0	0/0	0/0		6		Steelers	0/0		3/10	9/11	5/6	
Mills Calloway		1	-	1 0	0/0	0/0		6							7/13	
Mills Calloway Cash		1		0 1	0/0	0/0		6		Opponents	3/3		3/9	7/12	//13	
Mills Calloway Cash Hinkle				0	0/0	0/1	0 0	6								
Mills Calloway Cash Hinkle O'Donnell		1		U												
Mills Calloway Cash Hinkle				0 1		0/1		6								
Mills Calloway Cash Hinkle O'Donnell		1	0	-	0/0 0/0		0 0	6								
Mills Calloway Cash Hinkle O'Donnell Shelton J. Williams		1 1 1	0	0 1	0/0 0/0	0/0	0 0	6	2							
Mills Calloway Cash Hinkle O'Donnell Shelton		1	0 0 8	0 1	0/0	0/0 0/0 23	0 0	2	2							

Steelers: 38.0, Opponents: 45.0 2-Pt. Conversions: Steelers 0-0, Opponents 0-0

TEELERS	199	U (I	VUII	9,	-USL					N		Yds	Avg	Long	TI
									Hoge		03	772	3.8	41t	7
edule									Worley		09	418	3.8	38	0
)ate	W-L	Scor		Oppon				endance	Williams	6		389	5.7	70t	3
1/9	L	13-3		at Clev			78,2		Foster	3	5	203	5.6	38	1
/16	W	20-9		Housto			54,8	314	Brister	2	5	64	2.6	11	0
/23	L	20-3	á	at L.A.	Raiders	3	50,6	557	Bell	5		18	3.6	12	0
/20	1	28-6		Miami			54,6		Stryzinski	3		17	5.7	9	0
0/7	w	36-14		San Di	one		53,4			4		10		10	0
0/14	W	34-17		at Den			74,2		Strom				2.5		
		27-7							Lipps	1		-5	-5.0	-5	0
0/21	L				Francis	·co	64,3		Stone	2		-6	-3.0	10	0
0/29	W	41-10		L.A. Ra			56,4		Steelers	4	56	1880	4.1	70t	11
1/4	W	21-9		Atlanta			57,0		Opponents	4	46	1615	3.6	31	13
1/18	L	27-3	á	at Cinc	innati		60.0	064							
1/25	W	24-7		at N.Y.			57,8	806	Receiving						_
2/2	i.	16-12		Cincin			58,2			N		Yds	Avg	Long	T
2/9	w	24-3			ngland		48,3		Lipps	5	0	682	13.6	37	3
									Hoge	4	0	342	8.6	27	3
2/16	W	9-6			Orlean	S	68,5		Green	3	4	387	11.4	46	7
2/23	W	35-0		Clevela			51,6		Mularkey	3		265	11.4	28	3
2/30	L	34-14	l a	at Hou	ston		56,9	906	Hill	2		391	15.6	66	0
<b>Statistics</b>												0,,			
oranone2					D:				Stone	1		332	17.5	90	1
						sburgh		ponent	Bell	1		137	11.4	43	1
otal First Dov	wns				263		25		Calloway	1	0	124	12.4	20t	1
ushing					93		10	2	Worley	8		70	8.8	27	Ö
assing					150		13	0	W. Williams	5		42	8.4	13	1
enalty					20		25		O'Shea	1		13	13.0	13	0
d Down: Ma	do/Att				74/	197	0	/205							
									Foster	1		2	2.0	2	0
d Down Pct.					39.6			.5%	Steelers		37	2887	12.2	90	2
otal Net Yard					452		41		Opponents	2	36	2728	11.6	66t	9
vg. Per Gami	ie				282	.8		7.2	Interceptions						
otal Plays					897		94		inter-relations		N -	V.2	A		-
vg. Per Play					5.0		4.4	1			No.	Yds	Avg	Long	TI
et Yards Rus	ohina				188	0		15	Woodson		5	67	13.4	34	0
									Griffin		4	75	18.8	36	0
vg. Per Gam	ie				117.			0.9	Woodruff		3	110	36.7	59	0
otal Rushes					456		44	6	Everett		3	2	0.7	2	0
et Yards Pas	ssing				264	5	25	00							
vg. Per Gam					165		15	6.3	Johnson		2	60	30.0	34	1
acked/Yards					33/2			/228	Little		1	35	35.0	35	0
ross Yards	LUST				288		27		Hinkle		1	19	19.0	19	0
									Lloyd		1	9	9.0	9	0
ttempts/Con		18				/237		0/236	Willis		1	5	5.0	5	0
ompletion Po					58.1	1%		.3%	Jones		1	3	3.0	3	0
ad Intercepte	ted				20		9								
unts/Average						37.2		/40.9	Hall		1	0	0.0	0	0
et Punting A	lva				66/3			/33.7	Lake		1	0	0.0	0	0
						/928			Steelers		24	385	16.0	59	1
enalties/Yard								/719	Opponents		15	124	8.3	24	0
					40/	1/	33	/18							
									Dunting						
					33		26		Punting						
ouchdowns											'ds	Avg	Net	TB In	Lg
ouchdowns ushing					33 11		26		Punting Stryzinski		' <b>ds</b> 454	Avg 37.8	Net 34.1	5 18	<b>Lg</b> 51
ouchdowns ushing assing					33 11 20		26 13 9		Stryzinski	65 2	454	37.8	34.1	5 18	51
ouchdowns ushing assing eturns					33 11		26 13		Stryzinski Steelers	65 2 65 2	454 454	37.8 37.8	34.1 34.1	5 18 5 18	51 51
ouchdowns ushing assing eturns					33 11 20		26 13 9		Stryzinski Steelers Opponents	65 2 65 2	454	37.8	34.1	5 18	51
ouchdowns ushing assing eturns			Q1	Q2	33 11 20	Q4	26 13 9		Stryzinski Steelers	65 2 65 2 64 2	454 454 616	37.8 37.8 40.9	34.1 34.1 33.7	5 18 5 18 3 13	51 51 62
ouchdowns ushing assing eturns e by Period			Q1 64		33 11 20 2	Q4	26 13 9 4		Stryzinski Steelers Opponents Punt Returns	65 2 65 2 64 2	454 454 616 <b>F</b> C	37.8 37.8 40.9	34.1 34.1 33.7 Avg	5 18 5 18 3 13	51 51 62
ouchdowns ushing assing eturns e by Period			64	71	33 11 20 2 <b>Q3</b> 54	<b>Q4</b> 103	26 13 9 4 <b>OT</b> 0	Pts 292	Stryzinski Steelers Opponents	65 2 65 2 64 2	454 454 616	37.8 37.8 40.9	34.1 34.1 33.7	5 18 5 18 3 13	51 51 62
ouchdowns ushing assing eturns e by Period eelers oponents					33 11 20 2	Q4	26 13 9 4	Pts	Stryzinski Steelers Opponents Punt Returns Woodson	65 2 65 2 64 2	454 454 616 <b>F</b> C	37.8 37.8 40.9	34.1 34.1 33.7 <b>Avg</b> 10.5	5 18 5 18 3 13	51 51 62
ouchdowns ushing assing eturns e by Period eeelers pponents	Lost		64 58	71 86	33 11 20 2 <b>Q3</b> 54 56	<b>Q4</b> 103 40	26 13 9 4 <b>OT</b> 0	Pts 292 240	Stryzinski Steelers Opponents Punt Returns Woodson Hill	65 2 65 2 64 2 <b>Ret</b> 38	454 454 616 <b>FC</b> 8 0	37.8 37.8 40.9 <b>Yds</b> 398 0	34.1 34.1 33.7 <b>Avg</b> 10.5 0.0	5 18 5 18 3 13 <b>Long</b> 52t 0	51 51 62
ouchdowns ushing assing eturns e by Period eeelers pponents	Lost	Cmp	64 58	71 86	33 11 20 2 <b>Q3</b> 54 56	<b>Q4</b> 103 40	26 13 9 4 <b>OT</b> 0	Pts 292 240	Stryzinski Steelers Opponents Punt Returns Woodson Hill Steelers	65 2 65 2 64 2 <b>Ret</b> 38 1 39	454 454 616 <b>FC</b> 8 0 8	37.8 37.8 40.9 2 Yds 398 0 398	34.1 34.1 33.7 <b>Avg</b> 10.5 0.0 10.2	5 18 5 18 3 13 Long 52t 0 52t	51 51 62
ouchdowns ushing assing eturns e by Period eelers oponents	Lost		64 58 <b>Yds</b>	71 86 Cmp <sup>4</sup>	33 11 20 2 <b>Q3</b> 54 56	<b>Q4</b> 103 40	26 13 9 4 <b>OT</b> 0 0	Pts 292 240	Stryzinski Steelers Opponents Punt Returns Woodson Hill Steelers Opponents	65 2 65 2 64 2 <b>Ret</b> 38	454 454 616 <b>FC</b> 8 0	37.8 37.8 40.9 2 Yds 398 0 398	34.1 34.1 33.7 <b>Avg</b> 10.5 0.0	5 18 5 18 3 13 <b>Long</b> 52t 0	51 51 62
ouchdowns ushing assing eturns e by Period eelers pponents ing	Att 387	223	64 58 <b>Yds</b> 2725	71 86 <b>Cmp</b> <sup>4</sup> 57.69	33 11 20 2 <b>Q3</b> 54 56 <b>TD</b> II	<b>Q4</b> 103 40 int Long	26 13 9 4 OT 0 0 1 Sack/Los 28/213	Pts 292 240 Rating 81.6	Stryzinski Steelers Opponents Punt Returns Woodson Hill Steelers	65 2 65 2 64 2 <b>Ret</b> 38 1 39	454 454 616 <b>FC</b> 8 0 8	37.8 37.8 40.9 2 Yds 398 0 398	34.1 34.1 33.7 <b>Avg</b> 10.5 0.0 10.2	5 18 5 18 3 13 Long 52t 0 52t	51 51 62
ouchdowns ushing assing eturns e by Period eeelers pponents ing	Att 387 21	223 14	64 58 <b>Yds</b> 2725 162	71 86 Cmp <sup>1</sup> 57.69 66.79	33 11 20 2 <b>Q3</b> 54 56 <b>TD</b> Ii 6 20 1	Q4 103 40 int Long 14 90 1 22	26 13 9 4 OT 0 0 1 Sack/Los 28/213 5/29	Pts 292 240  tt Rating 81.6 69.9	Stryzinski Steelers Opponents Punt Returns Woodson Hill Steelers Opponents	65 2 65 2 64 2 Ret 38 1 39 16	454 454 616 <b>FC</b> 8 0 8	37.8 37.8 40.9 <b>Yds</b> 398 0 398 2 105	34.1 34.1 33.7 <b>Avg</b> 10.5 0.0 10.2 6.6	5 18 5 18 3 13 Long 52t 0 52t 39	51 51 62
ouchdowns ushing assing eturns e by Period eeelers ppponents ing rister crom eeelers	Att 387 21 408	223 14 237	64 58 <b>Yds</b> 2725 162 2887	71 86 <b>Cmp</b> 57.69 66.79 58.19	33 11 20 2 <b>Q3</b> 54 56 <b>TD</b> Ii 6 20 1 6 0 1 6 20 1	Q4 103 40 <b>int Long</b> 14 90 1 22 15 90	26 13 9 4 OT 0 0 1 Sack/Los 28/213 5/29 33/242	Pts 292 240 Rating 81.6 69.9 81.0	Stryzinski Steelers Opponents Punt Returns Woodson Hill Steelers Opponents Kickoff Returns	65 2 65 2 64 2 Ret 38 1 39 16	454 454 616 FC 8 0 8 32	37.8 37.8 40.9 <b>Yds</b> 398 0 398 2 105 <b>Yds</b>	34.1 34.1 33.7 Avg 10.5 0.0 10.2 6.6	5 18 5 18 3 13 Long 52t 0 52t 39	51 51 62
ouchdowns ushing assing eturns e by Period eeelers ppponents ing rister crom eeelers	Att 387 21	223 14 237	64 58 <b>Yds</b> 2725 162 2887	71 86 <b>Cmp</b> 57.69 66.79 58.19	33 11 20 2 <b>Q3</b> 54 56 <b>TD</b> Ii 6 20 1	Q4 103 40 <b>int Long</b> 14 90 1 22 15 90	26 13 9 4 OT 0 0 1 Sack/Los 28/213 5/29	Pts 292 240  tt Rating 81.6 69.9	Stryzinski Steelers Opponents Punt Returns Woodson Hill Steelers Opponents Kickoff Returns Woodson	65 2 65 2 64 2 Ret 38 1 39 16	454 454 616 <b>FC</b> 8 0 8 32 <b>lo</b> .	37.8 37.8 40.9 <b>Yds</b> 398 0 398 2 105 <b>Yds</b> 764	34.1 34.1 33.7 <b>Avg</b> 10.5 0.0 10.2 6.6 <b>Avg</b> 21.8	5 18 5 18 3 13 Long 52t 0 52t 39 Long 49	51 51 62
ouchdowns ushing assing esturns te by Period eelers pponents ing rister crom eelers pponents	Att 387 21 408	223 14 237	64 58 <b>Yds</b> 2725 162 2887	71 86 <b>Cmp</b> 57.69 66.79 58.19	33 11 20 2 <b>Q3</b> 54 56 <b>TD</b> Ii 6 20 1 6 0 1 6 20 1	Q4 103 40 <b>int Long</b> 14 90 1 22 15 90	26 13 9 4 OT 0 0 1 Sack/Los 28/213 5/29 33/242	Pts 292 240 Rating 81.6 69.9 81.0	Stryzinski Steelers Opponents Punt Returns  Woodson Hill Steelers Opponents Kickoff Returns  Woodson Stone	65 2 65 2 64 2 <b>Ret</b> 38 1 39 16	454 454 616 <b>FC</b> 8 0 8 32 <b>lo</b> .	37.8 37.8 40.9 C Yds 398 0 398 2 105 Yds 764 91	34.1 34.1 33.7 <b>Avg</b> 10.5 0.0 10.2 6.6 <b>Avg</b> 21.8 18.2	5 18 5 18 3 13 Long 52t 0 52t 39 Long 49 24	51 51 62 1 1 0 0
ouchdowns ushing assing esturns te by Period eelers pponents ing rister crom eelers pponents	Att 387 21 408	223 14 237 236	64 58 <b>Yds</b> 2725 162 2887 2728	71 86 Cmp <sup>4</sup> 57.69 66.79 58.19 51.39	33 11 20 2 <b>Q3</b> 54 56 <b>TD</b> II 6 20 1 6 0 2	Q4 103 40 <b>Int Long</b> 14 90 1 22 15 90 24 66t	26 13 9 4 OT 0 0 1 Sack/Los 28/213 5/29 33/242 34/228	Pts 292 240 at Rating 81.6 69.9 81.0 54.3	Stryzinski Steelers Opponents Punt Returns Woodson Hill Steelers Opponents Kickoff Returns Woodson Stone J. Williams	65 2 65 2 64 2 Ret 38 1 39 16	454 454 616 <b>FC</b> 8 0 8 32 <b>lo.</b>	37.8 37.8 40.9 2 Yds 398 0 398 2 105 Yds 764 91 31	34.1 34.1 33.7 Avg 10.5 0.0 10.2 6.6 Avg 21.8 18.2 10.3	5 18 5 18 3 13 Long 52t 0 52t 39 Long 49 24 20	51 51 62 1 1 0 0 0 0
ouchdowns ushing assing teturns by Period eelers ponents ing ister rom eelers ponents	Att 387 21 408	223 14 237 236	64 58 Yds 2725 162 2887 2728	71 86 Cmp <sup>4</sup> 57.69 66.79 58.19 51.39	33 11 20 2 <b>Q3</b> 54 56 <b>TD</b> Ii 6 20 1 6 0 2 <b>t PAT</b>	Q4 103 40 Int Long 14 90 1 22 15 90 24 66t	26 13 9 4 OT 0 0 1 Sack/Los 28/213 5/29 33/242 34/228	Pts 292 240 tt Rating 81.6 69.9 81.0 54.3 tt Pts	Stryzinski Steelers Opponents Punt Returns  Woodson Hill Steelers Opponents Kickoff Returns  Woodson Stone	65 2 65 2 64 2 <b>Ret</b> 38 1 39 16	454 454 616 <b>FC</b> 8 0 8 32 <b>lo.</b>	37.8 37.8 40.9 C Yds 398 0 398 2 105 Yds 764 91	34.1 34.1 33.7 <b>Avg</b> 10.5 0.0 10.2 6.6 <b>Avg</b> 21.8 18.2	5 18 5 18 3 13 Long 52t 0 52t 39 Long 49 24	51 51 62 1 1 0 0
puchdowns ushing assing teturns e by Period eelers pponents ing rister rrom eelers pponents ing defers pponents	Att 387 21 408	223 14 237 236 <b>TD</b> 0	64 58 Yds 2725 162 2887 2728 Ru   0	71 86 57.69 66.79 58.19 51.39 Pa R	33 11 20 2 <b>Q3</b> 54 56 <b>TD</b> II 6 20 1 6 0 2 <b>t PAT</b> 32/3	Q4 103 40 int Long 14 90 1 22 15 90 24 66t	26 13 9 4 <b>OT</b> 0 0 1 <b>Sack/Los</b> 28/213 5/29 33/242 34/228 <b>G 2P</b> i	Pts 292 240 81.6 69.9 81.0 54.3 t Pts 92	Stryzinski Steelers Opponents Punt Returns  Woodson Hill Steelers Opponents Kickoff Returns  Woodson Stone J. Williams Foster	65 2 65 2 64 2 Ret 38 1 39 16	454 454 616 FC 8 0 8 322	37.8 37.8 40.9 2 Yds 398 0 398 2 105 Yds 764 91 31 29	34.1 34.1 33.7 Avg 10.5 0.0 10.2 6.6 Avg 21.8 18.2 10.3 9.7	5 18 5 18 3 13 Long 52t 0 52t 39 Long 49 24 20	51 51 62 1 1 0 0 0 0
ouchdowns ushing assing teturns by Period eelers opponents ng ister rrom eelers opponents ng dderson oge	Att 387 21 408	223 14 237 236 <b>TD</b> 0 10	64 58 Yds 2725 162 2887 2728 Ru   0	71 86 57.69 66.79 58.19 51.39 Pa R 0 0 3 0	33 11 20 2 <b>Q3</b> 54 56 <b>TD</b> II 6 20 1 6 0 2 <b>t PAT</b> 32/3 0/0	Q4 103 40 Int Long 14 90 1 22 15 90 24 66t	26 13 9 4 <b>OT</b> 0 0 1 <b>Sack/Los</b> 28/213 5/29 33/242 34/228 <b>G</b> 2Pi 0/25 0	Pts 292 240  at Rating 81.6 69.9 81.0 54.3   t Pts 92 60	Stryzinski Steelers Opponents Punt Returns  Woodson Hill Steelers Opponents Kickoff Returns  Woodson Stone J. Williams Foster Griffin	65 2 64 2 64 2 8 Ret 38 1 39 16 8 5 5 3 3 3 3 2 2 6 6 7 6 7 6 7 6 7 6 7 6 7 6 7 6 7 6	454 454 616 FC 8 0 8 32	37.8 37.8 40.9 2 Yds 398 0 398 2 105 Yds 764 91 31 29 16	34.1 34.1 33.7 <b>Avg</b> 10.5 0.0 10.2 6.6 <b>Avg</b> 21.8 18.2 10.3 9.7 8.0	5 18 5 18 3 13 Long 52t 0 52t 39 Long 49 24 20 13 14	51 51 62 1 1 0 0 0 0 0 0
puchdowns ushing ushing sissing eturns  by Period  eelers pponents  ng  ister room eelers pponents  ng  mderson opge een	Att 387 21 408	223 14 237 236 <b>TD</b> 0 10 7	64 58 Yds 2725 162 2887 2728 Ru   0	71 86 57.69 66.79 58.19 51.39 Pa R	33 11 20 2 <b>Q3</b> 54 56 <b>TD</b> II 6 0 1 6 0 2 1 1 PAT 32/3 0/0	Q4 103 40 Int Long 14 90 1 22 15 90 24 66t T FC 0/ 0/	26 13 9 4 <b>OT</b> 0 0 1 <b>Sack/Los</b> 28/213 5/29 33/223 34/228 <b>3 2P</b> (0 0/25 0	Pts 292 240 81.6 69.9 81.0 54.3 t Pts 92 60 42	Stryzinski Steelers Opponents Punt Returns  Woodson Hill Steelers Opponents Kickoff Returns  Woodson Stone J. Williams Foster Griffin Green	65 2 65 2 64 2 Ret 38 1 39 16	454 454 616 <b>FC</b> 8 0 8 32 <b>Io.</b>	37.8 37.8 40.9 2 Yds 398 0 398 2 105 Yds 764 91 31 29 16 16	34.1 34.1 33.7 Avg 10.5 0.0 10.2 6.6 Avg 21.8 18.2 10.3 9.7 8.0 16.0	5 18 5 18 3 13 Long 52t 0 52t 39 Long 49 24 20 13 14	51 51 62 7 0 0 0 0 0 0 0
puchdowns ushing ushing sissing eturns  by Period  eelers pponents  ng  ister room eelers pponents  ng  mderson opge een	Att 387 21 408	223 14 237 236 <b>TD</b> 0 10 7	64 58 Yds 2725 162 2887 2728 Ru   0 7	71 86 Cmp <sup>1</sup> 57.69 66.79 58.19 51.39 Pa R 0 0 3 0 7 0	33 11 20 2 <b>Q3</b> 54 56 <b>TD</b> II 6 20 1 6 0 2 <b>t PAT</b> 32/3 0/0	Q4 103 40 Int Long 14 90 1 22 15 90 24 66t	26 13 9 4 <b>OT</b> 0 0 1 <b>Sack/Los</b> 28/213 5/29 33/223 34/228 <b>3 2P</b> (0 0/25 0	Pts 292 240  at Rating 81.6 69.9 81.0 54.3   t Pts 92 60	Stryzinski Steelers Opponents Punt Returns  Woodson Hill Steelers Opponents Kickoff Returns  Woodson Stone J. Williams Foster Griffin Green Lipps	65 2 65 2 64 2 Ret 38 1 1 39 16	454 454 456 616 <b>FC</b> 8 0 8 32	37.8 37.8 40.9 C Yds 398 0 398 2 105 Yds 764 91 31 29 16 16 9	34.1 34.1 33.7 <b>Avg</b> 10.5 0.0 10.2 6.6 <b>Avg</b> 21.8 18.2 10.3 9.7 8.0 16.0 9.0	5 18 5 18 3 13 Long 52t 0 52t 39 Long 49 24 20 13 14 16 9	51 51 62 7 0 0 0 0 0 0 0
suchdowns usking ussing usual ussing usual usual ussing ussing ussing uson usual uson uson uson uson uson uson uson uson	Att 387 21 408	223 14 237 236 <b>TD</b> 0 10 7	64 58 Yds 2725 162 2887 2728 Ru 1 0 7	71 86 <b>Cmp</b> <sup>6</sup> 57.69 66.79 58.19 51.39 <b>Pa R</b> 0 0 3 0 7 0 1 0	33 11 20 2 <b>Q3</b> 54 56 <b>TD</b> II 6 20 1 6 0 2 1 <b>PAT</b> 32/3 0/0 0/0	Q4 103 40 Int Long 14 90 1 22 15 90 24 66t F FC 0/ 0/ 0/	26 13 9 4 OT 0 0 1 Sack/Los 28/213 5/29 33/242 34/228 G 2P/10/25 0 0 0 0 0	Pts 292 240  t Rating 81.6 69.9 81.0 54.3  t Pts 92 60 42 24	Stryzinski Steelers Opponents Punt Returns  Woodson Hill Steelers Opponents Kickoff Returns  Woodson Stone J. Williams Foster Griffin Green Lipps Steelers	65 2 65 2 64 2 Ret 38 1 1 39 16	454 454 4616 FC 8 0 8 32	37.8 37.8 40.9 2 Yds 398 0 398 2 105 Yds 764 91 31 29 16 16 9 956	34.1 34.1 33.7 <b>Avg</b> 10.5 0.0 10.2 6.6 <b>Avg</b> 21.8 18.2 10.3 9.7 8.0 16.0 9.0	5 18 5 18 3 13 Long 52t 0 52t 39 Long 49 24 20 13 14 16 9	51 51 62 1 1 0 0 0 0 0 0 0 0 0 0
puchdowns ushing ushing ushing eturns up by Period eelers oponents us ister rom eelers oponents us defens op	Att 387 21 408	223 14 237 236 <b>TD</b> 0 10 7 4 3	64 58 <b>Yds</b> 2725 162 2887 2728 <b>Ru</b> 1 0 0 7 3 0 3	71 86 57.69 66.79 58.19 51.39 Pa R 0 0 3 0 7 0 1 0 3 0	33 11 20 2 <b>Q3</b> 54 56 <b>K TD I</b> 6 20 1 6 20 1 0/0 0/0 0/0 0/0	Q4 103 40 nnt Long 14 90 122 15 90 24 66t F FC 0/ 0/ 0/	26 13 9 4 OT 0 0 1 Sack/Los 28/213 5/29 33/228 34/228 0 0 0 0 0 0	Pts 292 240 st Rating 81.6 69.9 81.0 54.3 st Pts 92 60 42 24 18	Stryzinski Steelers Opponents Punt Returns  Woodson Hill Steelers Opponents Kickoff Returns  Woodson Stone J. Williams Foster Griffin Green Lipps	65 2 65 2 64 2 Ret 38 1 1 39 16	454 454 456 616 <b>FC</b> 8 0 8 32	37.8 37.8 40.9 C Yds 398 0 398 2 105 Yds 764 91 31 29 16 16 9	34.1 34.1 33.7 <b>Avg</b> 10.5 0.0 10.2 6.6 <b>Avg</b> 21.8 18.2 10.3 9.7 8.0 16.0 9.0	5 18 5 18 3 13 Long 52t 0 52t 39 Long 49 24 20 13 14 16 9	51 51 62 7 0 0 0 0 0 0 0
puchdowns ushing assing eturns e by Period eelers pponents ing sister rrom eelers pponents ing derson oge reen . Williams ppoul arkey	Att 387 21 408	223 14 237 236 <b>TD</b> 0 10 7 4 3 3	64 58 <b>Yds</b> 22725 1162 22887 2728 <b>Ru</b>   1	71 86 57.69 66.79 58.19 51.39 <b>Pa R</b> 0 0 3 0 7 0 1 0 3 0 3 0	33 11 20 2 <b>Q3</b> 54 56 <b>K TD I</b> 6 20 1 6 0 2 1 7 8 9 9 9 9 9 9 9 9 9 9 9 9 9 9 9 9 9 9	Q4 103 40 nt Long 14 90 1 22 15 90 24 66t 7 FC 0/ 0/ 0/ 0/	26 13 9 4 OT 0 0 1 Sack/Los 28/213 5/29 33/242 34/228 G 2PI 7/0 0 0'0 0 0'0 0	Pts 292 240  tt Rating 81.6 69.9 81.0 54.3  t Pts 92 60 42 24 18 18 18	Stryzinski Steelers Opponents Punt Returns  Woodson Hill Steelers Opponents Kickoff Returns  Woodson Stone J. Williams Foster Griffin Green Lipps Steelers Opponents	65 2 65 2 64 2 Ret 38 1 1 39 16	454 454 4616 FC 8 0 8 32	37.8 37.8 40.9 2 Yds 398 0 398 2 105 Yds 764 91 31 29 16 16 9 956	34.1 34.1 33.7 <b>Avg</b> 10.5 0.0 10.2 6.6 <b>Avg</b> 21.8 18.2 10.3 9.7 8.0 16.0 9.0	5 18 5 18 3 13 Long 52t 0 52t 39 Long 49 24 20 13 14 16 9	51 51 62 1 1 0 0 0 0 0 0 0 0 0 0
puchdowns usshing assing seturns ee by Period eelers ppponents ing rister room eelers pponents ing diderson oge eeen . Williams pps ullarkey ell	Att 387 21 408	223 14 237 236 <b>TD</b> 0 10 7 4 3 3	64 58 <b>Yds</b> 22725 162 22887 2728 <b>Ru</b>   1 0 0 0 3 3 0 0 0 0	71 86 57.69 66.79 58.19 51.39 <b>Pa R</b> 0 0 3 0 7 0 1 0 3 0 3 0 1 0	33 11 20 2 <b>Q3</b> 54 56 <b>TD II</b> 6 0 1 6 0 0 2 7 7 8 9 9 9 9 9 9 9 9 9 9 9 9 9 9 9 9 9	Q4 103 40 int Long 1 4 90 1 22 15 90 24 66t 7 FC 0/ 0/ 0/ 0/ 0/ 0/ 0/ 0/ 0/ 0/ 0/ 0/ 0/	26 13 9 4  OT 0 0   Sack/Los 28/213 5/29 33/242 34/228  G 2Pi 00 0 00 0 00 0 00 0 00 0 00 0	Pts 292 240  at Rating 81.6 69.9 81.0 54.3  t Pts 92 60 42 24 18 18 6 6	Stryzinski Steelers Opponents Punt Returns  Woodson Hill Steelers Opponents Kickoff Returns  Woodson Stone J. Williams Foster Griffin Green Lipps Steelers	65 2 65 2 64 2 Ret 38 1 39 16 N 3 3 5 3 3 2 2 1 1 1 5 5 5 5 5 5 5 5 5 5 5 5 5 5 5	454 454 616 FC 8 0 8 32 32 0. 5	37.8 37.8 40.9 2 Yds 398 0 398 2 105 Yds 764 91 31 29 16 16 9 956 1245	34.1 34.1 33.7 <b>Avg</b> 10.5 0.0 10.2 6.6 <b>Avg</b> 21.8 18.2 10.3 9.7 8.0 16.0 9.0 19.1 22.2	5 18 5 18 3 13 Long 52t 0 52t 39 Long 49 24 20 13 14 16 9 99t	51 51 62 1 1 0 0 0 0 0 0 0 0 0
puchdowns usshing assing seturns ee by Period eelers ppponents ing rister room eelers pponents ing diderson oge eeen . Williams pps ullarkey ell	Att 387 21 408	223 14 237 236 <b>TD</b> 0 10 7 4 3 3	64 58 <b>YYds</b> 22725 1162 22887 22728 <b>RRu</b>   1 0   0 0   3 3 0   3 0   0	71 86 57.69 66.79 58.19 51.39 <b>Pa R</b> 0 0 3 0 7 0 1 0 3 0 3 0	33 11 20 2 <b>Q3</b> 54 56 <b>K TD II</b> 6 0 0 1 6 0 0 2 1 <b>T PAT</b> 32/3 0/0 0/0 0/0 0/0	Q4 103 40 nt Long 14 90 1 22 15 90 24 66t 7 FC 0/ 0/ 0/ 0/	26 13 9 4  OT 0 0   Sack/Los 28/213 5/29 33/242 34/228  G 2Pi 00 0 00 0 00 0 00 0 00 0 00 0	Pts 292 240  tt Rating 81.6 69.9 81.0 54.3  t Pts 92 60 42 24 18 18 18	Stryzinski Steelers Opponents Punt Returns  Woodson Hill Steelers Opponents Kickoff Returns  Woodson Stone J. Williams Foster Griffin Green Lipps Steelers Opponents Field Goals	65 2 64 2 64 2 Ret 38 3 1 39 16	454 454 616 FC 8 0 8 32 8 32	37.8 37.8 40.9 2 Yds 398 0 398 2 105 Yds 764 91 31 29 16 16 9 956 1245	34.1 34.1 33.7 <b>Avg</b> 10.5 0.0 10.2 6.6 <b>Avg</b> 21.8 18.2 10.3 9.7 8.0 16.0 9.0 19.1 22.2	5 18 5 18 3 13 Long 52t 0 52t 39 Long 49 24 20 13 14 16 9 49 99t	51 51 62 11 0 0 0 0 0 0 0 0 0 0
puchdowns usshing usshing usshing usshing usshing usshing usshing usshing eleurs ponents ing usster usshing us	Att 387 21 408	223 14 237 236 <b>TD</b> 0 10 7 4 3 3 1	64 58 Yds 2725 162 22887 2728 Ru   0 0 0 0 0 0 0	71 86 57.69 66.79 58.19 51.39 <b>Pa R</b> 0 0 3 0 7 0 1 0 3 0 3 0 1 0	33 11 20 2 <b>Q3</b> 54 56 <b>K TD I</b> 1 6 0 1 1 6 0 0 20 1 0 0 0/0 0/0 0/0 0/0 0/0 0/0	Q4 103 40  Int Long 14 90 1 22 15 90 10 24 66t  F FC 0/ 0/ 0/ 0/ 0/ 0/ 0/ 0/ 0/ 0/ 0/ 0/ 0/	26 13 9 4 OT 0 0 1 Sack/Los 28/213 5/29 33/242 34/228 G 2Pi 70 0 0 0 0 0 0 0	Pts 292 240  tt Rating 81.6 69.9 81.0 54.3 tt Pts 92 60 42 24 18 18 6 6 6	Stryzinski Steelers Opponents Punt Returns  Woodson Hill Steelers Opponents Kickoff Returns  Woodson Stone J. Williams Foster Griffin Green Lipps Steelers Opponents Field Goals  Anderson	65 2 64 2 84 1 38 1 1 39 1 16 1 1 1 5 5 5 1/19 1/1	454 454 616 FC 8 0 8 32 32 0 6	37.8 37.8 40.9 2 Yds 398 0 398 2 105 Yds 764 91 31 29 16 16 19 9 956 1245	34.1 34.1 33.7 Avg 10.5 0.0 10.2 6.6 Avg 21.8 18.2 10.3 9.7 8.0 16.0 19.1 22.2	5 18 5 18 3 13 Long 52t 0 52t 39 Long 49 24 20 13 14 16 9 94 49 99t	51 51 62  (1  0 0 0 0 0 0 0 0 0 0 0 0 0 0 0 0 0
puchdowns usshing assing seturns eelers pponents ing sister from eelers pponents ing derson oge reeen . Williams pps ularkey ell alloway sister	Att 387 21 408	223 14 237 236 <b>TD</b> 0 10 7 4 3 3 1 1	64 58 Yds 2725 162 2887 2728 Ru   0 0 0 0 0 0 0 0	711 86  Cmp <sup>r</sup> 57.666.75 58.13 51.33 00 00 00 00 00 00 00 00 00 00 00 00 00	33 11 20 2 Q3 54 56 % TD II 6 20 1 6 20 1 7 32/3 0/0 0/0 0/0 0/0 0/0 0/0 0/0 0/0 0/0 0	Q4 103 40  nt Long 14 90 1 22 15 90 0 00 0 00 0 00 0 00 0 00 0 00 0 00	26 13 9 4  OT 0 0   Sack/Los 28/213 5/29 33/242 34/228   S 2Pi 0/25 0 0 0 0 0 0 0 0 0 0 0 0 0 0 0 0 0 0 0	Pts 292 240  t Rating 81.6 69.9 81.0 54.3  t Pts 92 60 42 24 18 18 6 6 6 6 6 6	Stryzinski Steelers Opponents Punt Returns  Woodson Hill Steelers Opponents Kickoff Returns  Woodson Stone J. Williams Foster Griffin Green Lipps Steelers Opponents Field Goals  Anderson	65 2 64 2 84 1 38 1 1 39 1 16 1 1 1 5 5 5 1/19 1/1	454 454 616 FC 8 0 8 32 32 0 6	37.8 37.8 40.9 2 Yds 398 0 398 2 105 Yds 764 91 31 29 16 16 19 9 956 1245	34.1 34.1 33.7 Avg 10.5 0.0 10.2 6.6 Avg 21.8 18.2 10.3 9.7 8.0 16.0 19.1 22.2	5 18 5 18 3 13 Long 52t 0 52t 39 Long 49 24 20 13 14 16 9 94 49 99t	51 51 62 1 1 0 0 0 0 0 0 0 0 0 0 0 0 0 0 0 0 0
sushing usshing usshing usshing usshing usshing usshing usturns a by Period useelers poponents use useelers poponents useelers	Att 387 21 408	223 14 237 236 <b>TD</b> 0 10 7 4 3 3 1 1 1	64 58 Yds 2725 162 22887 2728 RRu   1 0 0 0 0 0 1 1 1 1 1 0 0	71 86  Cmp <sup>r</sup> 57.63 66.75 58.15 51.33  Pa R 0 7 0 0 11 0 0 0 0 0 11 0 0 0 0 0 0 1	33 111 20 2  Q3 54 56 6 20 1 6 0 2  1 PAT 32/3 0/0 0/0 0/0 0/0 0/0 0/0 0/0 0/0 0/0 0	Q4 103 40  nt Long 14 90 1 22 15 90 24 66t  7 FC 00 00 00 00 00 00 00 00 00 00 00 00 00	26 13 9 4  OT 0 0 1 Sack/Los 28/213 5/29 33/242 34/228  3 2Pi 0/0 0 0 0 0 0 0 0 0 0 0 0 0 0 0 0 0 0	Pts 292 240  tt Rating 81.6 69.9 81.0 54.3  t Pts 92 60 42 24 18 6 6 6 6 6 6	Stryzinski Steelers Opponents Punt Returns  Woodson Hill Steelers Opponents Kickoff Returns  Woodson Stone J. Williams Foster Griffin Green Lipps Steelers Opponents Field Goals  Anderson Steelers	65 2 65 2 64 2 Ret 38 1 39 16 N 3 5 5 3 2 2 1 1 1,71 1/1	454 454 616 FC 8 0 8 32 100. 5 5	37.8 37.8 40.9 Yds 398 0 398 2 105 Yds 764 91 31 29 16 9 9 956 1245	34.1 34.1 33.7 Avg 10.5 0.0 10.2 6.6 Avg 21.8 18.2 10.3 9.7 8.0 9.0 19.1 22.2	5 18 5 18 3 13 Long 52t 0 52t 39 Long 49 24 20 13 14 16 9 49 99t 40-49 8/11 8/11	51 51 62 11 (0 11 0 0 0 0 0 0 0 0 0 0 0 0 0 0 0
puchdowns ushing assing assing assing assing assing assing eturns are by Period eelers apponents ing rister room eelers apponents ing miderson age eeen after a williams pps ulularkey ell alloway sister shinson one	Att 387 21 408	223 14 237 236 <b>TD</b> 0 10 7 4 3 3 1 1 1	64 58 Yds 2725 162 22887 2728 RRu   1 0 0 0 0 0 1 1 1 1 0 0	71 86  Cmp <sup>c</sup> 57.63 66.75 58.15 51.33  Pa R 0 0 0 0 0 0 0 0 0 0 0 0 0 0 0 0 0 0 0	33 11 20 2  Q3 54 56  % TD Ii 6 0 20 1 6 0 20 1 7 20 7 7 8 7 8 7 8 8 8 8 7 8 9 9 9 9 9 9 9 9	Q4 103 40 104 90 122 15 90 24 66t 7 FG 00 00 00 00 00 00 00 00 00 00 00 00 00	26 13 9 4  OT 0 0 1 Sack/Los 28/213 5/29 33/228 34/228 6 2Pi 7/25 0 0 0 0 0 0 0 0 0 0 0 0 0 0 0 0 0 0 0	Pts 292 240  tt Rating 81.6 66.9 81.0 54.3  tt Pts 92 60 42 24 18 18 6 6 6 6 6 6 6 6 6	Stryzinski Steelers Opponents Punt Returns  Woodson Hill Steelers Opponents Kickoff Returns  Woodson Stone J. Williams Foster Griffin Green Lipps Steelers Opponents Field Goals  Anderson	65 2 64 2 84 1 38 1 1 39 1 16 1 1 1 5 5 5 1/19 1/1	454 454 616 FC 8 0 8 32 32 0 6	37.8 37.8 40.9 Yds 398 0 398 2 105 Yds 764 91 31 29 16 9 9 956 1245	34.1 34.1 33.7 Avg 10.5 0.0 10.2 6.6 Avg 21.8 18.2 10.3 9.7 8.0 16.0 19.1 22.2	5 18 5 18 3 13 Long 52t 0 52t 39 Long 49 24 20 13 14 16 9 94 49 99t	51 51 62 11 (0 11 0 0 0 0 0 0 0 0 0 0 0 0 0 0 0
puchdowns ushing assing eturns ushing assing eturns eturns eturns eturns ing rister trom etelers pponents ing rister trom etelers pponents ing nigeroen (a. Williams pps ulularkey ell alloway sister shinson tone	Att 387 21 408	223 14 237 236 <b>TD</b> 0 10 7 4 3 3 1 1 1 1	64 58 Yds 22725 162 22887 2728 RRu   1 0 0 0 0 0 0 0 0	71 86  Cmp <sup>r</sup> 57.63 66.75 58.15 51.33  Pa R 0 7 0 0 11 0 0 0 0 0 11 0 0 0 0 0 0 1	33 111 20 2  Q3 54 56 6 TD II 6 20 1 1 6 00 1 7 7 7 7 7 7 7 7 7 7 7 7 7 7 7 7 7 7 7	Q4 103 40  Int Long 14 90 1 22 15 90 24 66t  F FC 00 00 00 00 00 00 00 00 00 00 00 00 00	26 13 9 4  OT 0 0 1 Sack/Los 28/213 5/29 33/242 34/228  G 2P/765 0 0 0 0 0 0 0 0 0 0 0 0 0 0 0 0 0 0 0	Pts 292 240  tt Rating 81.6 69.9 81.0 54.3  t Pts 92 60 42 24 18 6 6 6 6 6 6	Stryzinski Steelers Opponents Punt Returns  Woodson Hill Steelers Opponents Kickoff Returns  Woodson Stone J. Williams Foster Griffin Green Lipps Steelers Opponents Field Goals  Anderson Steelers	65 2 65 2 64 2 Ret 38 1 39 16 N 3 5 5 3 2 2 1 1 1,71 1/1	454 454 616 FC 8 0 8 32 100. 5 5	37.8 37.8 40.9 Yds 398 0 398 2 105 Yds 764 91 31 29 16 9 9 956 1245	34.1 34.1 33.7 Avg 10.5 0.0 10.2 6.6 Avg 21.8 18.2 10.3 9.7 8.0 9.0 19.1 22.2	5 18 5 18 3 13 Long 52t 0 52t 39 Long 49 24 20 13 14 16 9 49 99t 40-49 8/11 8/11	51 51 62 1 1 0 0 0 0 0 0 0 0 0 0 0 0 0 0 0 0 0
ouchdowns usshing assing teturns e by Period teelers poponents ing rister trom teelers poponents ing derson oge reen . Williams pps ularkey ell alloway oster pohnson one oodson	Att 387 21 408	223 14 237 236 <b>TD</b> 0 10 7 4 3 3 1 1 1 1	64 58 Yds 22725 162 22887 77 :: 00 ::	71 86  Cmp <sup>c</sup> 57.63 66.75 58.15 51.33  Pa R 0 0 0 0 0 0 0 0 0 0 0 0 0 0 0 0 0 0 0	33 11 20 2  Q3 54 56  % TD Ii 6 0 20 1 6 0 20 1 7 20 7 7 8 7 8 7 8 8 8 8 7 8 9 9 9 9 9 9 9 9	Q4 103 40  Int Long 14 90 1 22 15 90 24 66t  F FC 00 00 00 00 00 00 00 00 00 00 00 00 00	26 13 9 4  OT 0 0 1 Sack/Los 28/213 5/29 33/228 34/228 6 2Pi 7/25 0 0 0 0 0 0 0 0 0 0 0 0 0 0 0 0 0 0 0	Pts 292 240  tt Rating 81.6 66.9 81.0 54.3  tt Pts 92 60 42 24 18 18 6 6 6 6 6 6 6 6 6	Stryzinski Steelers Opponents Punt Returns  Woodson Hill Steelers Opponents Kickoff Returns  Woodson Stone J. Williams Foster Griffin Green Lipps Steelers Opponents Field Goals  Anderson Steelers	65 2 65 2 64 2 Ret 38 1 39 16 N 3 5 5 3 2 2 1 1 1,71 1/1	454 454 616 FC 8 0 8 32 100. 5 5	37.8 37.8 40.9 Yds 398 0 398 2 105 Yds 764 91 31 29 16 9 9 956 1245	34.1 34.1 33.7 Avg 10.5 0.0 10.2 6.6 Avg 21.8 18.2 10.3 9.7 8.0 9.0 19.1 22.2	5 18 5 18 3 13 Long 52t 0 52t 39 Long 49 24 20 13 14 16 9 49 99t 40-49 8/11 8/11	51 51 62 T 1 1 0 0 1 1 0 0 0 0 0 0 0 0 0 0 0 0 0 0
umbles/Ball outches/Ball outche	Att 387 21 408	2223 14 237 236 TD 0 10 7 4 3 3 1 1 1 1 1 1 1 3 3	64 58 Yds 22725 162 22887 22728 Ru   10 0   0 0   0 0   0 0   0 0   0 0   0 0   0 0   0 0   0 11   11   11   11   11   11   11   11	71 86  Cmp <sup>r</sup> 57.63 66.75 58.13 51.33 00 0 1 1 0 0 0 1 1 0 0 0 1 1 0 0 0 1 1 0 0 0 1 1 20 2 2 2	33 11 20 2  Q3 54 56 6 20 1 6 6 0 0 1 6 20 1 6 0 0 0 00 00 00 00 00 00 00 00 00 00 00	Q4 103 40 104 105 14 90 122 15 90 00 00 00 00 00 00 00 00 00 00 00 00 0	26 13 9 4  OT 0 0 1 Sack/Loss 28/213 5/29 33/242 33/242 6 0 0 0 0 0 0 0 0 0 0 0 0 0 0 0 0 0 0	Pts 292 240  at Rating 81.6 69.9 81.0 54.3  t Pts 92 60 42 24 18 18 6 6 6 6 6 6 6 6 6 6 6 6 6 6	Stryzinski Steelers Opponents Punt Returns  Woodson Hill Steelers Opponents Kickoff Returns  Woodson Stone J. Williams Foster Griffin Green Lipps Steelers Opponents Field Goals  Anderson Steelers	65 2 65 2 64 2 Ret 38 1 39 16 N 3 5 5 3 2 2 1 1 1,71 1/1	454 454 616 FC 8 0 8 32 100. 5 5	37.8 37.8 40.9 Yds 398 0 398 2 105 Yds 764 91 31 29 16 9 9 956 1245	34.1 34.1 33.7 Avg 10.5 0.0 10.2 6.6 Avg 21.8 18.2 10.3 9.7 8.0 9.0 19.1 22.2	5 18 5 18 3 13 Long 52t 0 52t 39 Long 49 24 20 13 14 16 9 49 99t 40-49 8/11 8/11	51 51 62 7 1 0 0 0 0 0 0 0 0 0 0 0
ouchdowns usshing assing seturns e by Period teelers tepponents ing rister trom teelers pponents ing mderson oge reen to Williams pps ularkey tell alloway soster oodson teelers oodson teelers pponents	Att 387 21 408 460	223 14 237 236 <b>TD</b> 0 10 7 4 3 3 1 1 1 1 1 1 1 3 3 2 3	64 58 Yds 2725 162 2887 77 0 0 0 0 0 11 11 13	71 86 Cmp <sup>p</sup> 57.69 66.79 58.19 51.39 PPa R 00 0 0 00 0 33 0 0 11 0 0 00 0 0 11 1 0 00 0 1 11 1 0 00 1 11 1 0 00 1	33 11 20 2  Q3 54 56 6 TD II 6 0 1 6 0 2  1	Q4 103 40 11 22 103 104 109 107 108 108 108 108 108 108 108 108 108 108	26 13 9 4  OT 0 0 1 Sack/Los 28/213 5/29 33/242 34/228  6 2Pi 7/0 0 0 0 0 0 0 0 0 0 0 0 0 0 0 0 0 0 0	Pts 292 240  at Rating 81.6 69.9 81.0 54.3  by Pts 92 60 42 24 18 18 6 6 6 6 6 6 6 6 6 6 6 6 6 6 6 6 6	Stryzinski Steelers Opponents Punt Returns  Woodson Hill Steelers Opponents Kickoff Returns  Woodson Stone J. Williams Foster Griffin Green Lipps Steelers Opponents Field Goals  Anderson Steelers	65 2 65 2 64 2 Ret 38 1 39 16 N 3 5 5 3 2 2 1 1 1,71 1/1	454 454 616 FC 8 0 8 32 100. 5 5	37.8 37.8 40.9 Yds 398 0 398 2 105 Yds 764 91 31 29 16 9 9 956 1245	34.1 34.1 33.7 Avg 10.5 0.0 10.2 6.6 Avg 21.8 18.2 10.3 9.7 8.0 9.0 19.1 22.2	5 18 5 18 3 13 Long 52t 0 52t 39 Long 49 24 20 13 14 16 9 49 99t 40-49 8/11 8/11	51 51 62 T 1 1 0 0 1 1 0 0 0 0 0 0 0 0 0 0 0 0 0 0

	198	9 (N	on	19, Lo	ost 7					Rushing		No.	Yds	Avg	Long	TD
OTELLINO	100	٠ (١١)	VII	J, L	יייייייייייייייייייייייייייייייייייייי	<u>/</u>				Worley		195	770	3.9	38	5
chedule										Hoge		186	621	3.3	31	8
Date	W-L	Score	e	Oppon	ent		At	tendanc	e	Lipps		13	180	13.8	58t	1
9/10	1	51-0		Clevela				,928	-	W. Williams		37	131	3.5	13	1
9/17	ī	41-10	)	at Cinc			53	,885		Stone		10	53	5.3	32	0
9/24	W	27-14		Minnes				,744		Brister		27	25	0.9	15	0
10/1	w	23-3		at Detr				,804		Blackledge		9	20	2.2	11	0
10/8	ï	26-16	i	Cincin				,785		Carter		11	16	1.5	7	1
10/15	W	17-7	_	at Clev				,840		Wallace		5	10	2.0	5	1
10/13	1	27-0		at Hou				,040		Tyrell		1	3	3.0	3	0
10/22	W	23-17	7	Kansas				,194				4	-3	-0.8	0	0
11/5	L	34-7		at Den				,739		Strom		2			0	
11/12	Ĺ	20-0		Chicag				.505		Newsome			-8	-4.0		0
11/12	W	20-0	,							Steelers		500	1818	3.6	58t	17
	W	34-14		San Die				,203		Opponents		498	2008	4.0	65t	16
11/26	• • • • • • • • • • • • • • • • • • • •			at Miar				,936		Receiving						
12/3	L	23-16	)	Housto				,541		_		No.	Yds	Avg	Long	TD
12/10	W	13-0		at N.Y.				,037		Lipps		50	944	18.9	79t	5
12/17	W	28-10		New Er				,594		Carter		38	267	7.0	22t	3
12/24	W	31-22	2	at Tam	ipa Bay		29	,690		Hoge		34	271	8.0	22	0
am Statistics										Hill		28	455	16.3	53	1
					Pittsb	urgh		Opponer	ıt	Mularkey		22	326	14.8	34	1
Total First Dow	vns				244	-		323		Worley		15	13	7.5	19	'n
Rushing					106			1123		Stone		7	92	13.1	16	0
Passing					117			177		W. Williams		6	48	8.0	16	0
Penalty					21			34		Stock		4	74	18.5	27	0
3rd Down: Mad	le/Att				66/20	19		106/229		Thompson		4	74	18.5	28	0
3rd Down Pct.	,,,,,,,,,,,,,,,,,,,,,,,,,,,,,,,,,,,,,,,				31.6%			46.3%				1	9			0
Total Net Yards	9				2178			3541		O'Shea Brister		1	-10	8.0 -10.0	-10	0
Avg. Per Game					249.8			346.8								
Total Plays	•				955			1077		Steelers		210	2662	12.7	79t	10
Avg. Per Play					4.2			5.2		Opponents		290	3721	12.8	66t	17
Net Yards Rush	hina				1818			2008		Interceptions						
Avg. Per Game					113.6			125.5				No.	Yds	Avg	Long	TD
Total Rushes					500			123.3 498		Woodruff		4	57	14.3	35	0
	-:				2178			3541		Everett		3	68	22.7	32	0
Net Yards Pass										Lloyd		3	49	16.3	31	0
Avg. Per Game					157.4			188.8		Woodson		3	39	13.0	39	0
Sacked/Yards I	LOST				43/22	.0		39/229		Little		3	23	7.7	13	0
Gross Yards					2738			3249		Griffin		1	15	15.0	15	0
Attempts/Com		S			404/2			548/290		Hall		1	6	6.0	6	0
Completion Pct					52.0%	,		52.9%		Hinkle		1	4	4.0	4	0
Had Intercepted					13			21		Johnson		1	0	0.0	0	0
Punts/Average					83/40			69/40.5		Lake		1	0	0.0	0	0
Net Punting Av					83/34			84/33.8		Steelers		21	261	12.4	39	0
Penalties/Yard:					116/9		9	96/785		Opponents		13	103	7.9	21	1
Fumbles/Ball L	_ost				32/18	1		40/21					.00			
Touchdowns					29			38		Punting						
Rushing					17			16			No.	Yds	Avg	Net	TB In	Lg i
Passing					10			17		Newsome	82	3368	41.1		9 15	57 1
Returns					2			5		Steelers		3368	41.1	34.1	9 15	57 1
and his Danied											82					
										Opponents	82 69	2793			9 16	62 (
ore by Period			11	02		04	ОТ	Dte							9 16	62 (
			Q1	Q2	Q3	Q4	<b>OT</b>	Pts		Opponents	69	2793	40.5	33.8		
Steelers			57	91	<b>Q3</b> 72	45	0	265		Opponents	69 I	2793 Ret I		33.8 s Avg	9 16  Long 20	62 ( TD 0
Steelers Opponents					Q3					Opponents Punt Returns	69 I	2793 Ret	40.5	33.8 s Avg	Long	TD
Steelers Opponents			57 78	91 110	<b>Q3</b> 72 60	45 78	0	265 326		Opponents Punt Returns  Woodson Hill	69 I	2793 Ret   129   2	40.5 FC Yds 2 207 0 22	33.8 <b>Avg</b> 7 7.1	Long 20	<b>TD</b> 0
Steelers Opponents SSING		Cmp Y	57 78 /ds	91 110 Cmp%	Q3 72 60	45 78 t Long	0 0 Sack/L	265 326 ost	Rating	Opponents Punt Returns  Woodson Hill Lipps	69	2793  Ret   129   15   1	40.5 FC Yds 2 207 0 22 0 27	33.8 <b>Avg</b> 7 7.1 4.4	Long 20 12	<b>TD</b> 0 0 0
Steelers Opponents SSING Brister	342	Cmp Y 187 1	57 78 <b>/ds</b>	91 110 <b>Cmp%</b> 54.7%	<b>Q3</b> 72 60 <b>TD Int</b> 9 10	45 78 <b>Long</b> 79t	0 0 Sack/L 45/452	265 326 ost	Rating 73.1	Opponents Punt Returns  Woodson Hill Lipps Johnson	69	2793  Ret   129   15   16   16   16   16   16   16   16	40.5  FC Yds 2 207 0 22 0 27 0 22	33.8 <b>Avg</b> 7 7.1 4.4 6.8 11.0	Long 20 12 9	TD 0 0 0 0 0
Steelers Opponents SSING Brister Blackledge	342 60	Cmp Y 187 1	57 78 <b>/ds</b> 187 22	91 110 <b>Cmp%</b> 54.7% 36.7%	<b>Q3</b> 72 60 <b>TD Int</b> 9 10 1 3	45 78 <b>Long</b> 79t 30	0 0 <b>Sack/L</b> 45/452 4/25	265 326 ost	<b>Rating</b> 73.1 36.9	Opponents Punt Returns  Woodson Hill Lipps Johnson Steelers	69	2793  Ret   129   15   14   12   14   14   14   14   14   14	40.5  FC Yds 2 207 0 22 0 27 0 22 2 278	33.8 <b>Avg</b> 7 7.1 4.4 6.8 11.0 3 7.0	Long 20 12 9 13 20	TD 0 0 0 0
Steelers Opponents ssing Brister	342 60	Cmp Y 187 1	57 78 <b>/ds</b> 187 22	91 110 <b>Cmp%</b> 54.7%	<b>Q3</b> 72 60 <b>TD Int</b> 9 10	45 78 <b>Long</b> 79t	0 0 Sack/L 45/452	265 326 ost	Rating 73.1	Opponents Punt Returns  Woodson Hill Lipps Johnson Steelers Opponents	69	2793  Ret   129   15   14   12   14   14   14   14   14   14	40.5  FC Yds 2 207 0 22 0 27 0 22	33.8 <b>Avg</b> 7 7.1 4.4 6.8 11.0 3 7.0	Long 20 12 9	TD 0 0 0 0 0
Steelers Opponents ssing Brister Blackledge	342 60 1	Cmp Y 187 1 22 2	57 78 <b>/ds</b> 187 22	91 110 <b>Cmp%</b> 54.7% 36.7%	<b>Q3</b> 72 60 <b>TD Int</b> 9 10 1 3	45 78 <b>Long</b> 79t 30	0 0 <b>Sack/L</b> 45/452 4/25	265 326 ost	<b>Rating</b> 73.1 36.9	Opponents Punt Returns  Woodson Hill Lipps Johnson Steelers	69	2793  Ret   129   15   14   12   140   145	40.5  FC Yds 2 207 0 22 0 27 0 22 2 278 19 361	33.8  S Avg 7 7.1  4.4  6.8  11.0  3 7.0  8	Long 20 12 9 13 20 42	TD 0 0 0 0 0
Steelers Opponents SSING Brister Blackledge Carter	342 60 1	Cmp Y 187 1 22 2 1 1	57 78 <b>/ds</b> 187 22	91 110 <b>Cmp%</b> 54.7% 36.7% 100.0%	<b>Q3</b> 72 60 <b>TD Int</b> 9 10 1 3 0 0	45 78 <b>Long</b> 79t 30 15	0 0 <b>Sack/L</b> 45/452 4/25 2/7	265 326 ost	Rating 73.1 36.9 118.8	Opponents Punt Returns  Woodson Hill Lipps Johnson Steelers Opponents Kickoff Returns	69	2793  Ret   129   15   16   16   16   16   16   16   16	40.5  FC Ydds  2 207 0 22 0 27 0 22 2 278 19 361  Yds	33.8 <b>Avg</b> 7 7.1  4.4  6.8  11.0  3 7.0  8	Long 20 12 9 13 20 42 Long	TD 0 0 0 0 0 0 0 0 TD
Steelers Opponents SSING  Brister Blackledge Carter Strom Steelers	342 60 1 1 404	Cmp Y 187 1 22 2 1 1 0 0 210 2	78 78 7ds 187 22	91 110 Cmp% 54.7% 36.7% 100.0% 0.0% 52.0%	Q3 72 60 TD Int 9 10 1 3 0 0 0 0 13 13	45 78 <b>Long</b> 79t 30 15 0	0 0 8ack/Li 45/452 4/25 2/7 0/0 51/484	265 326 ost	Rating 73.1 36.9 118.8 39.6 67.7	Opponents Punt Returns  Woodson Hill Lipps Johnson Steelers Opponents Kickoff Returns  Woodson	69	2793  Ret   129   15   16   17   17   17   17   17   17   17	40.5  FC Yds 2 207 0 22 0 27 0 22 2 278 19 361  Yds 982	33.8  S Avg 7 7.1 4.4 6.8 11.0 3 7.0 1 8  Avg 27.3	Long 20 12 9 13 20 42 Long 84t	TD 0 0 0 0 0 0 0 0 TD 1
Steelers Opponents SSSING  Brister Blackledge Carter Strom Steelers Opponents	342 60 1	Cmp Y 187 1 22 2 1 1 0 0 210 2	78 78 7ds 187 22	91 110 <b>Cmp%</b> 54.7% 36.7% 100.0% 0.0%	<b>Q3</b> 72 60 <b>TD Int</b> 9 10 1 3 0 0 0 0	45 78 <b>Long</b> 79t 30 15 0	0 0 <b>Sack/L</b> 45/452 4/25 2/7 0/0	265 326 ost	Rating 73.1 36.9 118.8 39.6	Opponents Punt Returns  Woodson Hill Lipps Johnson Steelers Opponents Kickoff Returns  Woodson	69	2793  Ret   129   15   14   17   17   17   17   17   17   17	40.5  FC Yds 2 207 0 22 0 27 0 22 2 78 19 361  Yds 982 173	33.8 <b>8 Avg</b> 7 7.1  4.4  6.8  11.0  3 7.0  8 <b>Avg</b> 27.3  24.7	Long 20 12 9 13 20 42 Long 84t 73	TD 0 0 0 0 0 0 0 0 TD 1 0 0
Steelers Opponents SSING  Brister Blackledge Carter Strom Steelers Opponents	342 60 1 1 404 548	Cmp Y 187 1 22 2 1 1 0 0 210 2 290 2	78 78 78 187 22 1 10 210 290	91 110 Cmp% 54.7% 36.7% 100.0% 0.0% 52.0% 52.9%	Q3 72 60 TD Int 9 10 1 3 0 0 0 0 13 13 21 21	45 78 1 79t 30 15 0 179t 66t	0 0 8ack/L 45/452 4/25 2/7 0/0 51/484 31/180	265 326 ost	Rating 73.1 36.9 118.8 39.6 67.7 68.8	Opponents Punt Returns  Woodson Hill Lipps Johnson Steelers Opponents Kickoff Returns  Woodson Stone Thompson	69	2793  Ret   129   15   16   16   16   16   16   16   16	40.5  FC Yds 2 207 0 22 0 27 0 22 2 278 19 361  Yds 982 173 41	33.8 <b>Avg</b> 7 7.1 4.4 6.8 11.0 3 7.0 1 8 <b>Avg</b> 27.3 24.7 10.3	Long 20 12 9 13 20 42  Long 84t 73 15	TD 0 0 0 0 0 0 0 0 0 0 0 0 0 0 0 0 0 0 0
Steelers Opponents SSING Brister Blackledge Carter Strom Steelers Opponents Oring	342 60 1 1 404 548	Cmp Y 187 1 22 2 1 1 0 0 210 2 290 2	78 78 /ds 187 22 1 0 210 290	91 110 Cmp% 54.7% 36.7% 100.0% 52.0% 52.9%	Q3 72 60 TD Int 9 10 1 3 0 0 0 0 13 13 21 21	45 78 1 <b>Long</b> 1 79t 30 15 0 79t 66t	0 0 1 Sack/Li 45/452 4/25 2/7 0/0 51/484 31/180	265 326 ost	Rating 73.1 36.9 118.8 39.6 67.7 68.8	Opponents Punt Returns Woodson Hill Lipps Johnson Steelers Opponents Kickoff Returns Woodson Stone Thompson J. Williams	69	2793  Ret   129   15   14   17   17   17   17   17   17   17	40.5  FC Yds 2 207 0 22 0 27 0 22 2 78 19 361  Yds 982 173	33.8 <b>8 Avg</b> 7 7.1  4.4  6.8  11.0  3 7.0  8 <b>Avg</b> 27.3  24.7	Long 20 12 9 13 20 42 Long 84t 73	TD 0 0 0 0 0 0 0 0 TD 1 0 0
Steelers Opponents SSING Brister Blackledge Carter Strom Steelers Opponents Oring Anderson	342 60 1 1 404 548	Cmp Y 187 1 222 2 1 1 0 0 210 2 290 2 TD R 9 0	57 78 /ds 187 222 10 210 290	91 110 Cmp% 54.7% 36.7% 100.0% 52.0% 52.9% Pa Rt 0 0	Q3 72 60 TD Int 9 10 1 3 0 0 0 0 13 13 21 21 PAT 28/28	45 78 <b>Long</b> 79t 30 15 0 79t 66t <b>FG</b>	0 0 0 45/452 4/25 2/7 0/0 51/484 31/180	265 326 ost	Rating 73.1 36.9 118.8 39.6 67.7 68.8 Pts 91	Opponents Punt Returns  Woodson Hill Lipps Johnson Steelers Opponents Kickoff Returns  Woodson Thompson J. Williams J. Johnson	69	2793  Ret   129   15   16   16   16   16   16   16   16	40.5  FC Yds 2 207 0 22 0 27 0 22 2 278 19 361  Yds 982 173 41	33.8 <b>Avg</b> 7 7.1 4.4 6.8 11.0 3 7.0 1 8 <b>Avg</b> 27.3 24.7 10.3	Long 20 12 9 13 20 42  Long 84t 73 15	TD 0 0 0 0 0 0 0 0 0 0 0 0 0 0 0 0 0 0 0
Steelers Opponents SSING Brister Blackledge Carter Strom Steelers Opponents Oring Anderson Hoge	342 60 1 1 404 548	Cmp Y 187 1 22 2 1 1 1 0 0 210 2 290 2 TD R 9 0 8 8	7ds   187	91 110 Cmp% 54.7% 36.7% 100.0% 52.0% 52.9% Pa Rt 0 0 0 0	Q3 72 60  TD Int 9 10 1 3 0 0 0 0 13 13 21 21  PAT 28/28 0/0	45 78 <b>Long</b> 79t 30 15 0 79t 66t <b>FG</b> 3 21	0 0 0 8 Sack/Li 45/452 4/25 2/7 0/0 51/484 31/180 6 2 1/30 0	265 326 ost	Rating 73.1 36.9 118.8 39.6 67.7 68.8  Pts 91 48	Opponents Punt Returns Woodson Hill Lipps Johnson Steelers Opponents Kickoff Returns Woodson Stone Thompson J. Williams	69	2793  Ret   129   15   16   16   16   16   16   16   16	40.5  FC Yds 2 207 0 22 0 27 0 22 2 278 19 361  Yds 982 173 41 31	33.8  S Avg 7 7.1 4.4 6.8 11.0 3 7.0 1 8  Avg 27.3 24.7 10.3 7.8	Long 20 12 9 13 20 42 Long 84t 73 15 22	TD 0 0 0 0 0 0 0 0 0 0 0 0 0 0 0 0 0 0 0
Steelers Opponents SSING  Brister Blackledge Carter Strom Steelers Opponents Oring Anderson Hoge Lipps	342 60 1 1 404 548	Cmp Y 187 1 22 2 1 1 1 0 0 210 2 290 2 TD R 9 0 8 8 6 1	/ds //ds //ds //ds //ds //ds //ds //ds	91 110 Cmp% 54.7% 36.7% 100.0% 52.0% 52.9% Pa Rt 0 0 0 0 5 0	Q3 72 60  TD Int 9 10 1 3 0 0 0 13 13 21 21  PAT 28/28 0/0 0/0	45 78 1 Long 1 79t 30 15 0 79t 66t FG 3 21	0 0 0 8 Sack/Li 45/452 4/25 2/7 0/0 51/484 31/180 6 2 1/30 0 0 0	265 326 ost	Rating 73.1 36.9 118.8 39.6 67.7 68.8 Pts 91 48 36	Opponents Punt Returns  Woodson Hill Lipps Johnson Steelers Opponents Kickoff Returns  Woodson Thompson J. Williams J. Johnson	69	2793  Ret   129   25   14   17   17   17   17   17   17   17	40.5  FC Yds 2 207 0 22 0 27 0 22 2 278 119 361  Yds 982 173 41 31 43	33.8 Avg 7 7.1 4.4 6.8 11.0 8 7.0 1 8 Avg 27.3 24.7 10.3 7.8 14.3	Long 20 12 9 13 20 42 Long 84t 73 15 22 19	TD 0 0 0 0 0 TD 1 0 0 0 0 0 0 0 0 0 0 0 0 0 0 0 0 0 0
Steelers Opponents SSING Brister Blackledge Carter Strom Steelers Opponents Oring Anderson Hoge Lipps Worley	342 60 1 1 404 548	Cmp Y 187 1 22 2 1 1 1 0 0 210 2 290 2 TD R 9 0 8 8 8 8 6 1 5 5	/ds   /ds	91 110 Cmp% 54.7% 36.7% 100.0% 52.0% 52.9% Pa Rt 0 0 0 0 0 5 0 0 0	Q3 72 60  TD Int 9 10 1 3 0 0 0 13 13 21 21  PAT 28/28 0/0 0/0 0/0	45 78 1 Long 1 79t 30 15 0 79t 66t FG 3 21 0/0	0 0 0 0 0 0 0 0 0 0 0 0 0 0 0 0 0 0 0	265 326 ost	Rating 73.1 36.9 118.8 39.6 67.7 68.8 Pts 91 48 36 30	Opponents Punt Returns  Woodson Hill Lipps Johnson Steelers Opponents Kickoff Returns  Woodson Thompson J. Williams J. Johnson Griffin Hinnant	69	2793  Ret   1   29   3   5   1   1   1   1   1   1   1   1   1	40.5  FC Yds 2 207 0 22 0 27 0 22 2 278 119 361  Yds 982 173 41 31 43 21 13	33.8  8 Avg 7 7.1 4.4 6.8 11.0 3 7.0 8  Avg 27.3 24.7 10.3 7.8 14.3 21.0 13.0	Long 20 12 9 13 20 42  Long 84t 73 15 22 19 21	TD 0 0 0 0 0 0 0 0 0 0 0 0 0 0 0 0 0 0 0
Steelers Opponents SSING Brister Blackledge Carter Strom Steelers Opponents Oring Anderson Hoge Lipps Worley Carter	342 60 1 1 404 548	Cmp Y 187 1 22 2 1 1 0 0 210 2 290 2 TD R 9 0 8 8 8 8 6 1 5 5	7ds   187   122   190	91 110 Cmp% 54.7% 36.7% 100.0% 52.0% 52.9% Pa Rt 0 0 0 0 0 0 5 0 0 0 0 0 3 0	Q3 72 60  TD Int 9 10 1 3 0 0 0 13 13 21 21  PAT 28/28 0/0 0/0 0/0 0/0	45 78 t Long 79t 30 15 0 79t 66t FG 3 21 0/0	0 0 0 0 0 0 0 0 0 0 0 0 0 0 0 0 0 0 0	265 326 ost	Rating 73.1 36.9 118.8 39.6 67.7 68.8  Pts 91 48 36 30 24	Opponents Punt Returns  Woodson Hill Lipps Johnson Steelers Opponents Kickoff Returns  Woodson Stone Thompson J. Williams J. Johnson Griffin Hinnant Steelers	69	2793 2793 2793 2793 29 : 1 29 : 1 55 : 4 : 1 22 : 1 440 : 2 45 : 5 : 6 : 6 : 7 4 : 4 : 4 : 7 3 : 1 1 : 56	40.5 FC Yds 2 207 0 22 0 27 0 22 2 278 19 361  Yds 982 173 41 31 43 21 13 1304	33.8  S Avg 7 7.1 4.4 6.8 11.0 3 7.0 1 8  Avg 27.3 24.7 10.3 7.8 14.3 21.0 23.3	Long 20 12 9 13 20 42 Long 84t 73 15 22 19 21 13 84t	TD 0 0 0 0 0 0 0 0 0 0 0 0 0 0 0 0 0 0 0
Steelers Opponents Ssing Brister Blackledge Carter Strom Steelers Opponents Oring Anderson Hoge Lipps Worley Carter Hill	342 60 1 1 404 548	Cmp Y 187 1 222 2 1 1 1 0 0 210 2 290 2 TD R 9 0 8 8 8 6 1 5 5 4 1 1 0	5778  7/ds  187  222  100  210  290	91 110 Cmp% 54.7% 36.7% 100.0% 52.0% 52.9% Pa Rt 0 0 0 0 5 0 0 0 1 0	Q3 72 60  TD Int 9 10 1 3 0 0 0 13 13 21 21  PAT 28/28 0/0 0/0 0/0 0/0 0/0	45 78 1 Long 1 79t 30 15 0 79t 66t FG 3 21 0/0 0/0 0/0	0 0 0 0 0 0 0 0 0 0 0 0 0 0 0 0 0 0 0	265 326 ost	Rating 73.1 36.9 118.8 39.6 67.7 68.8 Pts 91 48 36 30	Opponents Punt Returns  Woodson Hill Lipps Johnson Steelers Opponents Kickoff Returns  Woodson Stone Thompson J. Williams J. Johnson Grifffin Hinnant Steelers Opponents	69	2793  Ret   1   29   3   5   1   1   1   1   1   1   1   1   1	40.5  FC Yds 2 207 0 22 0 27 0 22 2 278 119 361  Yds 982 173 41 31 43 21 13	33.8  8 Avg 7 7.1 4.4 6.8 11.0 3 7.0 8  Avg 27.3 24.7 10.3 7.8 14.3 21.0 13.0	Long 20 12 9 13 20 42  Long 84t 73 15 22 19 21	TD 0 0 0 0 0 0 0 0 0 0 0 0 0 0 0 0 0 0 0
Steelers Opponents SSING Brister Blackledge Carter Strom Steelers Opponents Orring Anderson Hoge Lipps Worley Carter	342 60 1 1 404 548	Cmp Y 187 1 22 2 1 1 0 0 210 2 290 2 TD R 9 0 8 8 8 8 6 1 5 5	5778  7/ds  187  222  100  210  290	91 110 Cmp% 54.7% 36.7% 100.0% 52.0% 52.9% Pa Rt 0 0 0 0 0 0 5 0 0 0 0 0 3 0	Q3 72 60  TD Int 9 10 1 3 0 0 0 13 13 21 21  PAT 28/28 0/0 0/0 0/0 0/0	45 78 t Long 79t 30 15 0 79t 66t FG 3 21 0/0	0 0 0 0 0 0 0 0 0 0 0 0 0 0 0 0 0 0 0	265 326 ost	Rating 73.1 36.9 118.8 39.6 67.7 68.8  Pts 91 48 36 30 24	Opponents Punt Returns  Woodson Hill Lipps Johnson Steelers Opponents Kickoff Returns  Woodson Stone Thompson J. Williams J. Johnson Griffin Hinnant Steelers	69	2793  Ret   1   29   5   6   6   6   6   6   6   6   6   6	40.5 FC Yds 0 22 0 27 0 22 0 27 0 22 2 78 19 361  Yds 982 173 41 31 43 21 13 1304 1096	33.8  S Avg 7 7.1 4.4 6.8 11.0 3 7.0 1 8  Avg 27.3 24.7 10.3 7.8 14.3 21.0 13.0 23.3 20.7	Long 20 12 9 13 20 42  Long 84t 73 15 22 19 21 13 84t 42	TD 0 0 0 0 0 0 0 0 0 0 0 0 0 0 0 0 0 0 0
Steelers Opponents Ssing Brister Blackledge Carter Strom Steelers Oring Anderson Hoge Lipps Worley Carter Hill	342 60 1 1 404 548	Cmp Y 187 1 222 2 1 1 1 0 0 210 2 290 2 TD R 9 0 8 8 8 6 1 5 5 4 1 1 0	757 778 768 768 778 778 778 778 778 778 77	91 110 Cmp% 54.7% 36.7% 100.0% 52.0% 52.9% Pa Rt 0 0 0 0 5 0 0 0 1 0	Q3 72 60  TD Int 9 10 1 3 0 0 0 13 13 21 21  PAT 28/28 0/0 0/0 0/0 0/0 0/0	45 78 1 Long 1 79t 30 15 0 79t 66t FG 3 21 0/0 0/0 0/0	0 0 0 0 0 0 0 0 0 0 0 0 0 0 0 0 0 0 0	265 326 ost	Rating 73.1 36.9 118.8 39.6 67.7 68.8 Pts 91 48 36 30 24 6	Opponents Punt Returns  Woodson Hill Lipps Johnson Steelers Opponents Kickoff Returns  Woodson Stone Thompson J. Williams J. Johnson Griffin Hinnant Steelers Opponents Field Goals	69	2793  Ret   1929   1936   1940	40.5 FC Yds 207 0 22 207 0 22 2 77 19 361  Yds 982 173 41 31 43 21 13 1304 1096	33.8  Avg 7 7.1  4.4 6.8 11.0 3 7.0 1 8  Avg 27.3 24.7 10.3 7.8 14.3 21.0 13.0 23.3 20.7	Long 20 12 9 13 20 42  Long 84t 73 15 22 19 21 13 84t 42  40-49	TD 0 0 0 0 0 0 0 0 0 0 0 0 0 0 0 0 0 0 0
Steelers Opponents SSING Brister Blackledge Carter Strom Steelers Opponents Oring Anderson Hoge Lipps Worley Carter Hill Mularkey	342 60 1 1 404 548	CCmp Y 187 1 187 1 1 187 1 1 1 1 1 1 1 1 1 1 1	7ds   187   187   197	91 110 Cmp% 54.7% 36.7% 100.0% 52.0% 52.9% Pa Rt 0 0 0 0 0 0 5 0 0 0 1 0 1 0	Q3 72 60  TD Int 9 10 0 0 1 3 13 21 21  PAT 28/28 0/0 0/0 0/0 0/0 0/0 0/0 0/0	45 78 1 <b>Long</b> 1 79t 30 15 0 179t 66t <b>FG</b> 8 21 0/0 0/0 0/0	0 0 0 0 0 0 0 0 0 0 0 0 0 0 0 0 0 0 0	265 326 ost	Rating 73.1 36.9 118.8 39.6 67.7 68.8  Pts 91 48 36 30 24 6 6	Opponents Punt Returns  Woodson Hill Lipps Johnson Steelers Opponents Kickoff Returns  Woodson J. Williams J. Johnson Griffin Hinnant Steelers Opponents Field Gaals  Anderson	69	2793  Ret   1   29   1   1   1   1   1   1   1   1   1	40.5  FC Yds 2 207 0 22 0 27 0 22 2 278 19 361  Yds 982 173 31 43 21 13 1304 1096  0-29 /5	33.8  8 Avg 7 7.1 4.4 6.8 11.0 3 7.0 1 8  Avg 27.3 24.7 10.3 7.8 14.3 21.0 13.0 23.3 20.7  30-39 5/8	Long 20 12 9 13 20 42  Long 84t 73 15 22 19 21 13 84t 42  40-49 9/15	TD 0 0 0 0 0 0 0 0 0 0 0 0 0 0 0 0 0 0 0
Steelers Opponents SSIIIR Brister Blackledge Carter Strom Streelers Opponents Oring Anderson Hoge Lipps Worley Carter Hill Mularkey Wallace Wallace W. Williams	342 60 1 1 404 548	CCmp \ \ \ \ \ \ \ \ \ \ \ \ \ \ \ \ \ \ \	557 778 74ds 187 222 10 10 2210 2210 10 10 10 10 10 10 10 10 10 10 10 10 1	91 110 Cmp% 54.7% 36.7% 100.0% 52.9% Pa Rt 0 0 0 0 0 0 5 0 0 0 1 0 1 0 0 0 0 0	Q3 72 60  TD Int 9 10 1 3 0 0 0 0 13 13 13 21 21  PAT 28/28 0/0 0/0 0/0 0/0 0/0 0/0 0/0 0/0 0/0 0/	45 78 1 79t 30 0 1 79t 66t 1 79t 66t 1 79t 66t 0 0 0 0 0 0 0 0 0 0 0 0 0 0 0 0 0 0 0	0 0 0 0 0 0 0 0 0 0 0 0 0 0 0 0 0 0 0	265 326 ost	Rating 73.1 36.9 118.8 39.6 67.7 68.8  Pts 91 48 30 24 6 6 6 6 6	Opponents Punt Returns  Woodson Hill Lipps Johnson Steelers Opponents Kickoff Returns  Woodson Stone Thompson J. Williams J. Johnson Griffin Hinnant Steelers Opponents Field Goals	69	2793  Ret   1   29   1   1   1   1   1   1   1   1   1	40.5 FC Yds 207 0 22 207 0 22 2 77 19 361  Yds 982 173 41 31 43 21 13 1304 1096	33.8  Avg 7 7.1  4.4 6.8 11.0 3 7.0 1 8  Avg 27.3 24.7 10.3 7.8 14.3 21.0 13.0 23.3 20.7	Long 20 12 9 13 20 42  Long 84t 73 15 22 19 21 13 84t 42  40-49	TD 0 0 0 0 0 0 0 0 0 0 0 0 0 0 0 0 0 0 0
Steelers Opponents SSING Brister Blackledge Carter Strom Steelers Opponents Uring Anderson Hoge Lipps Worley Carter Hill Mularkey Wallace W. Williams	342 60 1 1 404 548	CCmp Y 187 1 187 1 1 1 1 1 1 1 1 1 1 1 1 1 1 1	778 //ds //ds //ds //ds //ds //ds //ds //d	91 110 Cmp% 54.7% 36.7% 100.0% 52.0% 52.9% Pa Rt 0 0 0 0 5 0 0 0 1 0 1 0 0 0 0 0 1 0 1 0 0 0 0	Q3 72 60  TD Int 9 10 1 3 0 0 0 0 13 13 21 21  PAT 28/28 0/0 0/0 0/0 0/0 0/0 0/0 0/0 0/0 0/0 0/	45 78 1 79t 30 15 0 0 79t 66t 15 0/0 0/0 0/0 0/0 0/0 0/0 0/0 0/0 0/0 0/	0 0 0 0 0 0 0 0 0 0 0 0 0 0 0 0 0 0 0	265 326 ost	Rating 73.1 36.9 118.8 39.6 67.7 68.8  Pts 91 48 36 30 24 6 6 6 6 6	Opponents Punt Returns  Woodson Hill Lipps Johnson Steelers Opponents Kickoff Returns  Woodson J. Williams J. Johnson Griffin Hinnant Steelers Opponents Field Gaals  Anderson	69	2793  Ret   1 29   1 4   1 5   1 1   1 5   5 5   5 5   5	40.5  FC Yds 2 207 0 22 0 27 0 22 2 278 19 361  Yds 982 173 31 43 21 13 1304 1096  0-29 /5	33.8  8 Avg 7 7.1 4.4 6.8 11.0 3 7.0 1 8  Avg 27.3 24.7 10.3 7.8 14.3 21.0 13.0 23.3 20.7  30-39 5/8	Long 20 12 9 13 20 42  Long 84t 73 15 22 19 21 13 84t 42  40-49 9/15	TD 0 0 0 0 0 0 0 0 0 0 0 0 0 0 0 0 0 0 0
Steelers Opponents SSSING  Brister Blackledge Carter Strom Steelers Opponents Oring  Anderson Hoge Lipps Worley Carter Hill Mularkey Wallace W. Williams Woodson Steelers	342 60 1 1 404 548	187   187	5778  778  708  708  708  708  708  708	91 110 Cmp% 54.7% 36.7% 100.0% 52.9% Pa Rt 0 0 0 0 5 0 0 0 1 0 0 0 1 0 0 0 0 0 1 0 1	Q3 72 60 TD Int 9 10 1 3 0 0 0 0 13 3 13 21 21  PAT 28/28 0/0 0/0 0/0 0/0 0/0 0/0 0/0 0/0 0/0 0/	45 78 1 P9t 30 15 0 15 66t FG 3 21 0// 0// 0// 0// 0// 0// 0// 0// 0// 0/	0 0 0 0 0 0 0 0 0 0 0 0 0 0 0 0 0 0 0	265 326 ost	Rating 73.1 36.9 118.8 39.6 67.7 68.8  Pts 91 48 36 30 24 6 6 6 6 6 6 6 259	Opponents Punt Returns  Woodson Hill Lipps Johnson Steelers Opponents Kickoff Returns  Woodson Thompson J. Williams J. Johnson Griffin Hinnant Steelers Opponents Field Goals  Anderson Stelers	69	2793  Ret   1   29   5   6   6   6   6   6   6   6   6   6	40.5 FC Yds 2 207 0 22 0 27 0 22 2 278 19 361  Yds 982 173 41 31 43 21 13 1304 1096  0-29 /5	33.8  Avg 7 7.1  4.4 6.8 11.0 3 7.0 1 8  Avg 27.3 24.7 10.3 7.8 14.3 21.0 13.0 23.3 20.7 30-39 5/8 5/8	Long 20 12 9 13 20 42  Long 84t 73 5 22 19 21 13 84t 40 40 49 9/15	TD 0 0 0 0 0 0 0 0 0 0 0 0 0 0 0 0 0 0 0
Opponents SSSING Brister Blackledge Carter Strom Steelers Opponents Oring Anderson Hoge Lipps Worley Carter Hill Mularkey Wallace W. Williams Woodson Steelers Opponents	342 60 1 1 404 548	Section   Sect	77 6	91 110 Cmp% 54.7% 36.7% 100.0% 52.0% 52.9% Pa Rt 0 0 0 0 0 0 5 0 0 0 0 0 1 0 0 0 0 0 1 1 0 1 0 0 1 0 0 1 1 0 0 1 0 0 1 1 0 0 1 0 0	Q3 72 60 TD Int 9 10 1 3 0 0 0 0 0 13 13 21 21  PAT 28/28 0/0 0/0 0/0 0/0 0/0 0/0 0/0 0/0 0/0 0/	45 78 t Long 79t 30 15 0 179t 66t 79t 66t 0// 0// 0// 0// 0// 0// 0// 0// 0// 0/	0 0 0 0 0 0 0 0 0 0 0 0 0 0 0 0 0 0 0	265 326	Rating 73.1 36.9 118.8 39.6 67.7 68.8  Pts 91 30 24 6 6 6 6 6 6 6 6 6 6 7 7 6 7 7 8 8 8 8 9 8 9 8 9 8 9 9 9 9 9 9 9 9	Opponents Punt Returns  Woodson Hill Lipps Johnson Steelers Opponents Kickoff Returns  Woodson Thompson J. Williams J. Johnson Griffin Hinnant Steelers Opponents Field Goals  Anderson Stelers	69	2793  Ret   1   29   5   6   6   6   6   6   6   6   6   6	40.5 FC Yds 2 207 0 22 0 27 0 22 2 278 19 361  Yds 982 173 41 31 43 21 13 1304 1096  0-29 /5	33.8  Avg 7 7.1  4.4 6.8 11.0 3 7.0 1 8  Avg 27.3 24.7 10.3 7.8 14.3 21.0 13.0 23.3 20.7 30-39 5/8 5/8	Long 20 12 9 13 20 42  Long 84t 73 5 22 19 21 13 84t 40 40 49 9/15	TD 0 0 0 0 0 0 0 0 0 0 0 0 0 0 0 0 0 0 0
Steelers Opponents SSSIIIg  Brister Blackledge Carter Strom Steelers Opponents Opponents Oring Anderson Hoge Lipps Worley Carter Hill Mularkey Wallace W. Williams Woodson Steelers Steelers Strom Steelers	342 60 1 1 404 548	CCmp Y 187 1 187 1 187 1 1 1 1 1 1 1 1 1 1 1 1	78 (ds	91 110 Cmp% 54.7% 36.7% 100.0% 00.0% 52.9% Pa Rt 00.00 00.00 11.00 1	Q3 72 60 TD Int 9 10 1 3 0 0 0 0 13 13 21 21  PAT 28/28 0/0 0/0 0/0 0/0 0/0 0/0 0/0 0/0 0/0 0/	45 78 1 Long 30 15 0 179t 66t FG 8 211 0// 0// 0// 0// 0// 0// 0// 0// 0// 0	0 0 0 0 0 0 0 0 0 0 0 0 0 0 0 0 0 0 0	265 326	Rating 73.1 36.9 118.8 39.6 67.7 68.8  Pts 91 30 24 6 6 6 6 6 6 6 6 6 6 7 7 6 7 7 8 8 8 8 9 8 9 8 9 8 9 9 9 9 9 9 9 9	Opponents Punt Returns  Woodson Hill Lipps Johnson Steelers Opponents Kickoff Returns  Woodson Thompson J. Williams J. Johnson Griffin Hinnant Steelers Opponents Field Goals  Anderson Stelers	69	2793  Ret   1   29   5   6   6   6   6   6   6   6   6   6	40.5 FC Yds 2 207 0 22 0 27 0 22 2 278 19 361  Yds 982 173 41 31 43 21 13 1304 1096  0-29 /5	33.8  Avg 7 7.1  4.4 6.8 11.0 3 7.0 1 8  Avg 27.3 24.7 10.3 7.8 14.3 21.0 13.0 23.3 20.7 30-39 5/8 5/8	Long 20 12 9 13 20 42  Long 84t 73 5 22 19 21 13 84t 40 40 49 9/15	TD 0 0 0 0 0 0 0 0 0 0 0 0 0 0 0 0 0 0 0

2-Pt. Conversions: Steelers 0-0, Opponents 0-0

Date   W-L   Score   Opponent   Attendance   9/14   W   24-21   Dallas   56,813   9/11   L   30-29   at Washington   54,083   9/18   L   17-12   Cincinnati   56,647   9/18   L   17-12   Cincinnati   56,647   9/19   9/25   L   36-28   at Buffalo   78,735   10/2   L   23-9   Cieveland   56,410   10/9   L   31-14   at Phoenix   53,278   10/10   L   34-14   Houston   52,229   10/23   W   39-21   Denver   49,811   10/30   L   24-20   at N.Y. Jets   64,862   11/6   L   34-14   Houston   56,403   11/10   L   27-7   at Cieveland   77,131   11/13   L   27-26   Philadelphia   46,026   11/20   L   27-7   at Cieveland   77,131   11/27   L   27-7   at Cieveland   77,131   12/11   L   20-14   at San Diego   33,816   12/18   W   40-24   Miami   36,051   33,16   12/18   W   40-24   Miami   36,051   33,16   12/18   W   40-24   Miami   36,051   33,16   34,051   34,052	chedule											
9/11							ent					
9/18 L 17-12 Cincimati							hina	ton				
9/25 L 36-28 at Buffalo 78,735   10/2 L 23-9   Cleveland 56,6410   10/9 L 31-14 at Phoenix 53,278   10/16 L 34-14   Houston 52,229   10/30 L 24-20 at NY, Jets 64,862   11/30 L 24-20 at NY, Jets 64,862   11/173 L 27-26   Philadelphia 64,026   11/173 L 27-27 at Cleveland 77,131   11/173 L 27-27 at Cleveland 77,131   11/173 L 27-27 at Cleveland 77,131   11/174 W 37-34 at Houston 47,791   12/18 W 40-24   Miami 33,816   12/18 W 40-24   Miami 36,051   20 Steplers 19		_						ton		5	6.647	
10/16 L 31-14   Houston   53,278   10/16 L 34-14   Houston   52,229   10/23   W 39-21   Denver   49,811   10/30 L 24-20   at NY, Jets   64,862   11/16 L 42-7   at Cincinnati   56,643   11/17   40 L 27-26   Philadelphia   46,026   11/17   11/17   W 16-10   Kansas City   42,057   11/17   11/17   W 16-10   Kansas City   42,057   11/17   12/14   W 37-34   at Houston   47,791   12/11   L 20-14   at San Diego   33,816   12/18   W 40-24   Miam   36,051   333   36,051   333   336,	9/25	L								7	8,735	
10/16		L								5	6,410	
10/23		_										
10/30							n				02,229	
11/16							Jets					
11/13 L 27-26 Philadelphia 46,026 11/20 L 27-7 at Clevelsnd 77,131 11/27 W 16-10 Kansas City 42,057 12/4 W 37-34 at Houston 47,791 12/11 L 20-14 at San Diego 33,816 12/18 W 40-24 Miami 36,051  am Statistics		_										
11/27   W   16-10   Kanassa City   42,057		L								4	6,026	
12/14										7	7,131	
12/11								/		4	2,057	
Total First Downs								^				
Total First Downs   292   319							Dieg					
Total First Downs		•		- '							,0,001	
Rushing Passing Arg, Per Game Passing									urgh			onent
Passing		ıs										
Penalty												
3rd Down Made/Att												
Total Met Yards Avg. Per Game	3rd Down: Made	/Att					78.	/21	б		98/2	
Avg. Per Game												
Total Plays Avg. Per Play Net Yards Rushing Avg. Per Game 139.3 116.5 170 al Rushes Net Yards Passing Net Yards Lost Completion Pct Net Parting Avg. Penalities/Yards Penalities/Yards Net Punting Avg. Punting Avg. Penalities/Yards Net Punting Avg. Punting Avg. Penalities/Yards Net Punting Avg. Punti												
Avg. Per Play  Net Yards Rushing  Avg. Per Game  139.3  116.5  Total Rushes  499  516  Net Yards Passing  2976  3941  Avg. Per Game  186.0  246.3  Sacked/Yards Lost  Gross Yards  3307  4086  Attempts/Completions  Attempts/Completions  Attempts/Completions  489/226  42/331  19/145  Gross Yards  3307  4086  Attempts/Completions  489/226  432/309  Completion Pet.  46.2  58.1  48/9/226  432/309  Completion Pet.  4087  Attempts/Completions  71/32.8  67/35.0  Penalites/Yards  99/803  79/705  Fumbles/Ball Lost  40/19  35/13  Touchdowns  36  49  Rushing  17  20  Passing  17  Passing  17  20  Passing  15  25  Returns  70  Steelers  85  94  47  110  336  49  120  120  120  120  120  120  120  12												
Net Yards Rushing												
Arg, Per Game		ng										1
Net Yards Passing	Avg. Per Game											5
Avg. Per Game  Sacked/Yards Lost  Sacked/Yards Los												
Sacked/Yards	Net Yards Passi	ng										
Gross Vards  Attempts/Completion Pct.		nst							1			
Attempts/Completions		Jol										
Completion Port.		letio	ns				48	9/2	26		432/	309
Punts/Average	Completion Pct.											%
Net Punting Åvg.									_			0.7
Penalties/Yard's   99/803   79/705												
Fumbles/Ball Lost												
Touchdowns   36   49   Rushing   17   20   Passing   17   20   Passing   20   37   Returns   4   7   Steelers   85   94   47   110   0   Opponents   64   138   103   116   0   Essing   20   21   Steelers   85   94   47   110   0   Opponents   64   138   103   116   0   Essing   21   22   23   Essing   22   23   24   Essing   23   24   27   110   Essing   24   27   110   0   Essing   25   26   27   27   Essing   25   27   27   Essing   27   27   27   Essing   28   29   29   Essing   28   29   20   20   Essing   28   29   20   Essing   29   20   20   Essing   29   20   Essing   29   20   Essing   29   20   Essing   29   20   Essing   20   20   Essing   21   21   21   Essing   21   21   Essing   21   21   21   Essing   21   21   Essing   21   21   Essing   21   21   21   Essing   21   21   Essing   21   21   Essing   21   21   21   Essing   21   21   21   E												
Passing Returns  15 25  Steelers 85 94 47 110 0 336  Opponents 64 138 103 116 0 421  Steelers 370 175 2634 47.3% 11 14 891 36/292 65.3  Blackledge 79 38 494 48.1% 2 3 34 4/25 60.8  Blackledge 79 38 494 48.1% 2 3 34 4/25 60.8  Blono 35 10 110 28.6% 1 2 15 17.8 25.9  Carter 3 2 56 66.7% 0 0 40 0/0 109.7  Cipponents 489 226 3307 46.2% 15 20 891 42/331 62.0  Opponents 532 39 4086 58.1% 2 50 891 42/331 62.0  Opponents 532 39 4086 58.1% 25 20 891 42/331 62.0  Opponents 632 39 4086 58.1% 2 50 891 42/331 62.0  Opponents 632 39 4086 58.1% 2 50 891 42/331 62.0  Opponents 632 39 4086 58.1% 2 50 891 42/331 62.0  Opponents 632 39 4086 58.1% 2 50 891 42/331 62.0  Opponents 632 39 4086 58.1% 2 50 891 42/331 62.0  Opponents 632 39 4086 58.1% 2 50 891 42/331 62.0  Opponents 632 39 4086 58.1% 2 50 891 42/331 62.0  Opponents 632 39 4086 58.1% 2 50 891 42/331 62.0  Opponents 632 39 4086 58.1% 2 50 891 42/331 62.0  Opponents 64 89 26 88.1% 10 1 1 131 1/6 70.8  Steelers 65 8 9 0 0 0 0 0 0 0 0 0 0 0 0 0 0 0 0 0 0	Touchdowns						36				49	
Returns												
Steelers   Ref												
Steelers							4				-	
Steelers   85   94   47   110   0   336     Opponents   64   138   103   116   0   421     Still®	wie ni i ciion			Q1	Q2		Q3		Q4	OT		Pts
Brister   370 175   2634   47.3%   11 14 891   36/292   65.3     Blackledge   79   38   494   481.%   2 3 3 44   4/25   60.8     Bono   35   10   110   28.6%   1 2   15   1/8   25.9     Carter   3   2   56   66.7%   0 0 40   0/0   109.7     Lipps   2   1   13   50.0%   1   131   1/6   70.8     Streelers   489   263   307   46.2%   15   20   391   42/331   62.0     Opponents   532   309   4086   58.1%   25   20   391   42/331   62.0     Opponents   532   309   4086   58.1%   25   20   391   42/331   62.0     Opponents   532   309   4086   58.1%   25   20   391   42/331   62.0     Opponents   6   0 0 0 0 0 0 0 0 0 0 0 0 0 0 0 0 0					94		47		110	0		336
Ratin   Rat				64	138	3	103		116	0		421
Brister 370 175 2634 47.3% 11 14 891 36/292 65.3 Blackledge 79 38 494 48.1% 2 3 34 4/25 60.8 Bono 35 10 110 26.6% 1 2 15 178 25.9 Carter 3 2 56 66.7% 0 0 40 0/0 109.7 Lipps 2 1 13 50.0% 1 1 131 1/6 70.8 Steelers 489 226 3307 46.2% 15 20 891 42/331 62.0 Opponents 532 309 4086 58.1% 25 20 891 42/331 62.0 Opponents 532 309 4086 58.1% 25 20 891 42/331 62.0 Opponents 532 309 4086 58.1% 25 20 891 42/331 62.0 Opponents 6 3 3 0 0 0/0 0/0 0/0 0 36 Lipps 6 1 5 0 0/0 0/0 0/0 0 36 Lipps 6 1 5 0 0/0 0/0 0/0 0 36 Lipps 6 1 5 0 0/0 0/0 0/0 0 36 Lipps 6 1 5 0 0/0 0/0 0/0 0 36 Lipps 6 1 5 0 0/0 0/0 0/0 0 36 Brister 5 3 2 0 0/0 0/0 0/0 0 36 Lipps 6 1 5 0 0/0 0/0 0/0 0 36 Lipps 6 1 5 0 0/0 0/0 0/0 0 36 Lipps 6 1 5 0 0/0 0/0 0/0 0 36 Lipps 6 1 5 0 0/0 0/0 0/0 0 36 Lipps 6 1 5 0 0/0 0/0 0/0 0 36 Lipps 6 1 5 0 0/0 0/0 0/0 0 36 Lipps 6 1 5 0 0/0 0/0 0/0 0 36 Lipps 6 1 5 0 0/0 0/0 0/0 0 36 Lipps 6 1 5 0 0/0 0/0 0/0 0 36 Lipps 6 1 5 0 0/0 0/0 0/0 0 36 Lipps 6 1 5 0 0/0 0/0 0/0 0 36 Lipps 6 1 5 0 0/0 0/0 0/0 0 36 Lipps 6 1 5 0 0/0 0/0 0/0 0 36 Lipps 6 1 5 0 0/0 0/0 0/0 0 36 Lipps 6 1 5 0 0/0 0/0 0/0 0 36 Lipps 6 1 5 0 0/0 0/0 0/0 0 36 Lipps 6 1 5 0 0/0 0/0 0/0 0 36 Lipps 6 1 5 0 0/0 0/0 0/0 0 6 Lipps 6 1 5 0 0/0 0/0 0/0 0 6 Lipps 6 1 5 0 0/0 0/0 0/0 0 6 Lipps 6 0 0/0 0/0 0/0 0/0 0 6 Lipps 6 0 0/0 0/0 0/0 0 6 Lipps 6 0 0/0 0/0 0/0 0 6 Lipps 6 0 0/0 0/0 0/0 0/0 0/0 0/0 0/0 0/0 0/0	assing	۸++	Cmr	Vda	C	- Or	TP	In.	l an-	Coole	II aat	Det!
Blackledge 79 38 494 48.1% 2 3 34 4/25 60.8 Bono 35 10 110 28.6% 1 2 15 1/8 25.9 Carter 3 2 56 66.7% 0 0 40 0/0 109.7 Lipps 2 1 13 50.0% 1 1 131 1/6 70.8 Steelers 489 226 3307 46.2% 15 20 891 42/331 62.0 Opponents 532 309 4086 58.1% 25 20 891 42/331 62.0 Opponents 532 309 4086 58.1% 25 20 891 42/331 62.0 Opponents 532 309 4086 58.1% 25 20 881 19/145 82.5  Offing  TD Ru Pa Rt PAT FG 2Pt Pis Anderson 0 0 0 0 0 0 34/35 28/36 0 118 Brister 6 6 0 0 0/0 0/0 0/0 0 36 Lipps 6 1 5 0 0/0 0/0 0/0 0 36 Lipps 6 1 5 0 0/0 0/0 0/0 0 36 Carter 5 3 3 2 0 0 0/0 0/0 0 0 36 Carter 5 3 3 2 0 0 0/0 0/0 0 0 36 Carter 5 3 3 0 0 0/0 0/0 0 0 36 Stone 2 0 1 1 1 0/0 0/0 0/0 0 18 Stone 2 0 1 1 1 0/0 0/0 0/0 0 12 Blackledge 1 1 0 0 0 0/0 0/0 0 6 Gothard 1 0 0 1 0 0/0 0/0 0 6 Jordan 1 0 0 1 0 0/0 0/0 0 6 Lockett 1 0 1 0 0 0/0 0/0 0 6 Moodruff 1 0 0 1 0 0/0 0/0 0 6 Woodruff 1 0 0 1 0 0/0 0/0 0 6 Woodruff 1 0 0 1 0 0/0 0/0 0 6 Woodruff 1 0 0 1 0 0/0 0/0 0 6 Woodruff 1 0 0 1 0 0/0 0/0 0 6 Woodruff 1 0 0 1 0 0/0 0/0 0 6 Woodruff 1 0 0 1 0 0/0 0/0 0 6 Woodruff 1 0 0 1 0 0/0 0/0 0 6 Steelers 36 17 15 4 34/36 28/36 0 36	Brister			2634	47	3%						
Bono         35         10         110         28.6%         1 ≥ 15         1/8         25.9           Carter         3         2         56         66.7%         0         0         40         0/0         109.7           Lipps         2         1         13         50.0%         1         1 31         1/6         70.8           Steelers         489         226         3307         46.2%         15 20         89t         42/331         62.0           Opponents         532         309         4086         58.1%         25 20         89t         42/331         62.5           Oring         T         Nu         Pa         Rt         PAT         FG         2Pt         Pts           Anderson         0         0         0         0         34/35         28/36         0         118           Brister         6         6         0         0         0/0         0/0         0         36           Lipps         6         1         5         0         0/0         0/0         0         36           Lipps         6         1         5         0         0/0         0/0												
Lipps         2         1         13         50.0%         1         1         12         1/6         70.8           Steelers         489         226         3307         46.2%         15         20         89t         42/331         62.0           Opponents         532         309         408         58.1%         25         20         80t         19/145         62.0           TD         Ru         Pa         Rt         PAT         FG         2Pt         Pts           Anderson         0         0         0         0         34/35         28/36         0         118           Brister         6         6         0         0         0/0         0/0         0/0         36           Lipps         6         1         5         0         0/0         0/0         0         36           Carter         5         3         2         0         0/0         0/0         0         30           Jackson         3         3         0         0         0/0         0/0         0         30           Blackledge         1         1         0         0         0												
Steelers												109.7
Opponents         532         309         4086         58.1%         25         20         861         19/145         82.5           Until         TD         Ru         Pa         Rt         PAT         FG         2Pt         Pts           Anderson         0         0         0         0         34/35         28/35         0         118           Brister         6         6         0         0         0/0         0/0         0         36           Hoge         6         3         3         0         0/0         0/0         0         36           Lipps         6         1         5         0         0/0         0/0         0         36           Carter         5         3         2         0         0/0         0/0         0         36           Stone         2         0         1         0         0/0         0/0         0         118           Stone         2         0         1         0         0/0         0/0         0         1           Blackledge         1         0         0         0         0         0         6											11	
Anderson 0 0 0 0 0 34/35 28/36 0 118 Brister 6 6 6 0 0 0/0 0/0 0/0 0 36 Hoge 6 3 3 0 0/0 0/0 0 36 Lipps 6 1 5 0 0/0 0/0 0 36 Lipps 6 1 5 0 0/0 0/0 0 36 Lipps 6 1 5 0 0/0 0/0 0 36 Lipps 6 1 5 0 0/0 0/0 0/0 0 36 Lipps 6 1 5 0 0/0 0/0 0/0 0 36 Lipps 6 1 5 0 0/0 0/0 0/0 0 36 Lipps 6 1 5 0 0/0 0/0 0/0 0 36 Lipps 6 1 5 0 0/0 0/0 0/0 0 36 Lipps 6 1 5 0 0/0 0/0 0/0 0 36 Lipps 6 1 5 0 0/0 0/0 0/0 0 36 Lipps 6 1 5 0 0/0 0/0 0/0 0 36 Lipps 6 1 5 0 0/0 0/0 0/0 0 36 Lipps 6 1 5 0 0/0 0/0 0/0 0 18 Lipps 6 1 5 0 0/0 0/0 0/0 0 18 Lipps 6 1 0 0/0 0/0 0/0 0 18 Lipps 6 1 0 0 0/0 0/0 0/0 0 6 Lipps 6 1 0 0 0/0 0/0 0/0 0 6 Lipps 6 1 0 0 0/0 0/0 0/0 0 6 Lipps 6 1 0 0 0/0 0/0 0/0 0 6 Lipps 6 1 0 0 0/0 0/0 0/0 0 6 Lipps 6 1 0 0 0/0 0/0 0 0 6 Lipps 6 1 0 0 0/0 0/0 0 0 6 Lipps 6 1 0 0 0/0 0/0 0 0 6 Lipps 6 1 0 0 0/0 0/0 0 0 6 Lipps 6 1 0 0 0/0 0/0 0 0 6 Lipps 6 1 0 0 0 0/0 0/0 0 6 Lipps 6 1 0 0 0 0/0 0/0 0 6 Lipps 6 1 0 0 0 0/0 0/0 0 6 Lipps 6 0 0/0 0/0 0 6 Lipps 6 0 0 0/0 0/0 0 0 6 Lipps 6 0 0 0/0 0/0 0 0 0/0 0 0 Lipps 6 0 0 0/0 0/0 0 0 0 Lipps 6 0 0 0/0 0/0 0 0 Lipps 6 0 0/0 0/0 0 0 Lipps 6 0 0 0/0 0/0 0 Lipps 6 0 0/0 0/0 0 Lipps 6 0 0 0/0 0/0 0 Lipps 6 0 0 0/0 0/0 0 Lipps 6												
TO Ru Pa Rt PAT   FG   2Pt   Pts		JJZ	309	+∪00	JO.	1/0	20	۷	JUL	19/14	rJ	02.3
Anderson         0         0         0         0         34/35         28/35         0         118           Brister         6         6         0         0         0/0         0/0         0         36           Hoge         6         3         3         0         0/0         0/0         0         36           Lipps         6         1         5         0         0/0         0/0         0         36           Carter         5         3         2         0         0/0         0/0         0         36           Stone         2         0         1         1         0         0/0         0/0         0         18           Stone         2         0         1         1         0         0/0         0/0         0         12           Blackledge         1         1         0         0/0         0/0         0         6         6           Jordan         1         0         1         0         0/0         0/0         0         6           Lockett         1         0         1         0         0/0         0/0         0         6	willig		TD	Ru	Pa	Rt	PA	T	FG		2Pt	Pts
Hoge         6         3         3         0         0/0         0/0         0         36           Lipps         6         1         5         0         0/0         0/0         0         36           Carter         5         3         2         0         0/0         0/0         0         36           Jackson         3         3         0         0         0/0         0/0         0         18           Stone         2         0         1         1         0         0/0         0/0         0         12           Blackledge         1         1         0         0         0         0/0         0/0         0         6           Jordan         1         0         1         1         0         0         0         0         6           Lockett         1         0         1         0         0         0         0         0         0         6           Wwilliams         1         0         1         0         0         0         0         6           Woodson         1         0         0         0         0         0			0	0	0	0	34	/35			0	118
Lipps         6         1         5         0         0/0         0/0         0         36           Carter         5         3         2         0         0/0         0/0         0         38           Jackson         3         3         0         0         0/0         0/0         0         18           Stone         2         0         1         1         0         0         0/0         0/0         0         12           Blackledge         1         1         0         0         0         0         0         6         6         6         6         6         6         1         0         0         0         0         0         6         6         6         4         0         0         0         0         0         6         6         1         0         0         0         0         0         6         6         0         0         0         0         0         6         0         0         0         0         6         0         0         0         0         0         6         0         0         0         0         0         0 <td< td=""><td></td><td></td><td></td><td></td><td></td><td></td><td></td><td></td><td></td><td></td><td></td><td></td></td<>												
Carter         5         3         2         0         0/0         0/0         0         3         3         2         0         0/0         0/0         0         0         3         3         0         0         0/0         0/0         0         0         18         3         3         0         0         0         0         0         0         0         0         0         0         0         0         12         18         2         0         1         1         0												
Jackson         3         3         0         0         0/0         0/0         0         18           Stone         2         0         1         1         0/0         0/0         0         0         12           Blackledge         1         1         0         0         0/0         0/0         0         6           Gothard         1         0         1         0         0/0         0/0         0         6           Jordan         1         0         0         1         0/0         0/0         0         6           Lockett         1         0         1         0         0/0         0/0         0         6           Thompson         1         0         1         0         0/0         0/0         0         6           Woodluff         1         0         0         0         0         0         6           Woodson         1         0         0         1         0/0         0/0         0         6           Steelers         36         17         15         4         34/36         28/36         0         336												
Stone         2         0         1         1         0/0         0/0         0         1         12           Blackledge         1         1         0         0         0/0         0/0         0         6           Gothard         1         0         1         0         0/0         0/0         0/0         0         6           Jordan         1         0         1         0/0         0/0         0/0         0         6           Lockett         1         0         1         0         0/0         0/0         0         6           Thompson         1         0         1         0         0/0         0/0         0         6           W. Williams         1         0         1         0         0/0         0/0         0         6           Woodson         1         0         0         1         0         0         6           Woodson         1         0         0         1         0         0         6           Woodson         1         0         0         1         0         0         0         6           Steelers <td< td=""><td></td><td></td><td></td><td></td><td></td><td></td><td></td><td></td><td></td><td></td><td></td><td></td></td<>												
Blackledge 1 1 0 0 0/0 0/0 0/0 0 6 Gothard 1 0 0 1 0 0/0 0/0 0 6 Jordan 1 0 0 1 0 0/0 0/0 0 6 Lockett 1 0 1 0 1 0 0/0 0/0 0 6 Lockett 1 0 1 0 0 0/0 0/0 0 6 W. Williams 1 0 1 0 0/0 0/0 0 6 W. Williams 1 0 1 0 0/0 0/0 0 6 W. Woodson 1 0 0 1 0/0 0/0 0 6 Steelers 36 17 15 4 34/36 28/36 0 336												
Jordan         1         0         0         1         0/0         0/0         0         6           Lockett         1         0         1         0         0/0         0/0         0         6           Thompson         1         0         1         0         0/0         0/0         0         6           W. Williams         1         0         1         0         0/0         0/0         0         6           Woodufuff         1         0         0         1         0/0         0/0         0         6           Woodson         1         0         0         1         0/0         0/0         0         6           Steelers         36         17         15         4         34/36         28/36         0         336	Blackledge		1	1	0	0	0/0	0	0/0	)	0	6
Lockett         1         0         1         0         0/0         0/0         0         6           Thompson         1         0         1         0         0/0         0/0         0         6           W. Williams         1         0         1         0         0/0         0/0         0         6           Woodufff         1         0         0         1         0/0         0/0         0         6           Woodson         1         0         0         1         0/0         0/0         0         6           Steelers         36         17         15         4         34/36         28/36         0         336												
Thompson         1         0         1         0         0         0         0         0         0         6           W. Williams         1         0         1         0         0         0         0         0         6           Woodson         1         0         0         1         0         0         0         6           Woodson         1         0         0         1         0         0         6           Steelers         36         17         15         4         34/36         28/36         0         336												
W. Williams 1 0 1 0 0/0 0/0 0 6 Woodruff 1 0 0 1 0/0 0/0 0 6 Woodson 1 0 0 1 0/0 0/0 0 6 Steelers 36 17 15 4 34/36 28/36 0 336												
Woodruff         1         0         0         1         0/0         0/0         0         6           Woodson         1         0         0         1         0/0         0/0         0         6           Steelers         36         17         15         4         34/36         28/36         0         336												
Woodson         1         0         0         1         0/0         0/0         0         6           Steelers         36         17         15         4         34/36         28/36         0         336												
Steelers 36 17 15 4 34/36 28/36 0 336							0/0	0				
Opponents 47 20 25 2 47/48 26/32 0 409							34	/36	28	/36		
acks: Johnson 4.0, Nickerson 3.5, G. Williams 3.5, Carr 3.5, Jones 1.5, Reese 1				20	25	2	47	/48	26	/32	0	409

Rushing						
		No.	Yds	Avg	Long	TD
Hoge Williams		170 87	705 409	4.1 4.7	20 33	3
Jackson		74	315	4.7	29t	3
Carter		36	216	6.0	64t	3
Brister		45	209	4.6	20	6
Lipps		6	129	21.5	39t	1
Stone		40	127	3.2	11	0
Pollard		31	93	3.0	7	0
Blackledge		8	25	3.1	10	1
Newsome		2	0	0.0	0	0
Steelers		499	2228	4.5	64t	17
Opponents		516	1864	3.6	64	20
Receiving						
		No.	Yds	Avg	Long	TD
Lipps		50	973	19.5	89t	5
Hoge		50	487	9.7	40	3
Carter		32	363	11.3	33	2
Lockett		22	365	16.6	44	1
Thompson		16	370	23.1	50	1
Gothard		12	121	10.1	26	1
Stone		11	196	17.8	72t	1
W. Williams Johnson		11 10	66 237	6.0 23.7	21 60	1 0
Jonnson Jackson		9	84	9.3	24	0
Pollard		2	22	9.3	19	0
Hinnant		1	23	23.0	23	0
Steelers		226	3307	14.6	89t	15
Opponents		309	4086	13.2	86t	25
nterceptions		-007	.000		- 000	
IIICICCPUUIIS		No	. Yds	Avq	Lona	TD
Woodruff		4	109	27.3	78t	1
Woodson		4	98	24.5	29	0
Everett		3	31	10.3	29	n
Griffin		2	63	31.5	33	0
Jordan		1	28	28.0	28t	1
Carr		1	27	27.0	27	0
Gowdy		- 1	24	24.0	24	0
Hinkle		1	1	1.0	1	0
Little		1	0	0.0	0	0
Nickerson		1	0	0.0	0	0
Sanchez		1	0	0.0	0	0
Steelers		20	381	19.1	78t	2
Opponents		20	367	18.4	75t	1
Punting						
	No.	Yds	Avg	Net	TB In	Lg B
Newsome	65	295			10 9	62 0
Steelers	65	295			10 9	62 0
Opponents	67	272	6 40.7	35.0	3 16	63 0
unt Returns						
		Ret	FC Yd		Long	TD
Woodson		33	6 28		28	0
Lipps		4	2 30		11	0
Sanchez		2	4 11	5.5	6	0
Steelers		39	12 32		28	0
Opponents		40	9 41	8 10.5	32	0
inkoff Doturno						
ackon keturiis			. Yds	Avg	Long	TD
		No				1
Woodson		37	850	23.0	92t	
Woodson Stone		37 29	610	21.0	92t	1
Woodson Stone Sanchez		37 29 4	610 71	21.0 17.8	92t 19	1 0
Woodson Stone Sanchez Boyle		37 29 4 1	610 71 19	21.0 17.8 19.0	92t 19 19	1 0 0
Woodson Stone Sanchez Boyle Jackson		37 29 4 1	610 71 19 10	21.0 17.8 19.0 10.0	92t 19 19 10	1 0 0 0
Woodson Stone Sanchez Boyle Jackson W. Williams		37 29 4 1 1	610 71 19 10	21.0 17.8 19.0 10.0 10.0	92t 19 19 10	1 0 0 0 0
Woodson Stone Sanchez Boyle Jackson W. Williams Blankenship		37 29 4 1 1 1	610 71 19 10 10 5	21.0 17.8 19.0 10.0 10.0 5.0	92t 19 19 10 10	1 0 0 0 0
Woodson Stone Sanchez Boyle Jackson W. Williams Blankenship Steelers		37 29 4 1 1 1 74	610 71 19 10 10 5 1575	21.0 17.8 19.0 10.0 10.0 5.0 21.3	92t 19 19 10 10 5	1 0 0 0 0 0 0
Woodson Stone Sanchez Boyle Jackson W. Williams Blankenship Steelers Opponents		37 29 4 1 1 1	610 71 19 10 10 5	21.0 17.8 19.0 10.0 10.0 5.0	92t 19 19 10 10	1 0 0 0 0
Woodson Stone Sanchez Boyle Jackson W. Williams Blankenship Steelers Opponents		37 29 4 1 1 1 74 63	610 71 19 10 10 5 1575 1351	21.0 17.8 19.0 10.0 10.0 5.0 21.3 21.4	92t 19 19 10 10 5 92t 90t	1 0 0 0 0 0 0 2
Woodson Stone Sanchez Boyle Jackson W. Williams Blankenship Steelers Opponents	1/1	37 29 4 1 1 1 74 63	610 71 19 10 10 5 1575 1351	21.0 17.8 19.0 10.0 10.0 5.0 21.3 21.4	92t 19 19 10 10 5 92t 90t	1 0 0 0 0 0 0 2 1
Woodson Stone Sanchez Boyle Jackson W. Williams Blankenship Steelers Opponents ield Goals	1/1	37 29 4 1 1 1 74 63	610 71 19 10 10 5 1575 1351	21.0 17.8 19.0 10.0 5.0 21.3 21.4 <b>30-39</b> 9/10	92t 19 19 10 10 5 92t 90t 40-49 6/12	1 0 0 0 0 0 0 2 1
Woodson Stone Sanchez Boyle Jackson W. Williams Blankenship Steelers Opponents Teld Goals Anderson Steelers	1/1 1/1	37 29 4 1 1 1 74 63	610 71 19 10 10 5 1575 1351 20-29	21.0 17.8 19.0 10.0 5.0 21.3 21.4 <b>30-39</b> 9/10 9/10	92t 19 19 10 10 5 92t 90t <b>40-49</b> 6/12 6/12	1 0 0 0 0 0 2 1 <b>50+</b> 1/2
Stone Sanchez Boyle Jackson W. Williams Blankenship Steelers Opponents Field Goals Anderson	1/1	37 29 4 1 1 1 74 63	610 71 19 10 10 5 1575 1351	21.0 17.8 19.0 10.0 5.0 21.3 21.4 <b>30-39</b> 9/10	92t 19 19 10 10 5 92t 90t 40-49 6/12	1 0 0 0 0 0 0 2 1
Woodson Stone Sanchez Boyle Jackson W. Williams Blankenship Steelers Opponents Field Goals Anderson Steelers	1/1 1/1	37 29 4 1 1 1 74 63	610 71 19 10 10 5 1575 1351 20-29	21.0 17.8 19.0 10.0 5.0 21.3 21.4 <b>30-39</b> 9/10 9/10	92t 19 19 10 10 5 92t 90t <b>40-49</b> 6/12 6/12	1 0 0 0 0 0 2 1 <b>50+</b> 1/2
Woodson Stone Sanchez Boyle Jackson W. Williams Blankenship Steelers Opponents Teld Goals Anderson Steelers	1/1 1/1	37 29 4 1 1 1 74 63	610 71 19 10 10 5 1575 1351 20-29	21.0 17.8 19.0 10.0 5.0 21.3 21.4 <b>30-39</b> 9/10 9/10	92t 19 19 10 10 5 92t 90t <b>40-49</b> 6/12 6/12	1 0 0 0 0 0 2 1 <b>50+</b> 1/2
Woodson Stone Sanchez Boyle Jackson W. Williams Blankenship Steelers Opponents Teld Goals Anderson Steelers	1/1 1/1	37 29 4 1 1 1 74 63	610 71 19 10 10 5 1575 1351 20-29	21.0 17.8 19.0 10.0 5.0 21.3 21.4 <b>30-39</b> 9/10 9/10	92t 19 19 10 10 5 92t 90t <b>40-49</b> 6/12 6/12	1 0 0 0 0 0 2 1 <b>50+</b> 1/2

TEELERS	100	ין יי	TUII	O, L	JJ 1	1				1.5, Cole 1.0, Dawkins Steelers: 26.0, Oppon		0					
edule Date	W-L	Score	. (	Opponei	nt		Δt	tendance		Rushing		No.	Yds	Avq	Long		TD
9/13	W	30-17		San Fran				,735		Jackson		180	696	3.9	39		1
9/20	L	34-10		t Cleve				.543		Pollard		128	536	4.2	33		3
/27	Cano	elled		N.Y. Jet			(P	ayer Strik	e)	Abercrombie		123	459	3.7	28t		2
0/4	W	28-12		t Atlant				,667		Malone		34	162	4.8	42t		3
0/11	L	31-21		it L.A. F				,219		Stone		17	135	7.9	51		0
0/18	W	21-7		ndianap				,627		Sanders		11	65	5.9	14		1
0/25	W	23-20		Cincinna				,692		Bono Collier		8	27 20	3.4 5.0	23 12		0
1/1 1/8	L W	35-24 17-16		t Miam				,578 ,249		Newsome		2	16	8.0	16		0
1/15	ï	23-3		t Kansa louston				,177		Carter		5	12	2.4	4		0
1/22	W	30-16		t Cincir				,910		Hoge		3	8	2.7	5		0
1/29	L	20-16		New Orl				896		Reeder		2	8	4.0	4		0
2/6	W	13-9		Seattle				,881		Steelers		517	2144	4.1	51		11
2/13	W	20-16		it San D				,605		Opponents		455	1610	3.5	58		8
2/20	L	24-16		t Houst				,683		Receiving							
2/26	L	19-13	3 (	Clevelar	ıd		56	,394				No.	Yds	Avg	Long		Т
n Statistics										Stallworth		41	521	12.7	45		2
					Pittsl	urgh		Opponer	nt	Abercrombie		24	209	8.7	24		0
otal First Dov	vns				263			289		Thompson		17	313	18.4	63		1
Rushing					114			94		Sweeney		16	217	13.6	34		0
assing					126			170		Carter		16	180	11.3	26t		3
enalty	10/4+				23 86/22	0		25 78/222		Pollard Clinkscales		14 13	77 240	5.5 18.5	17 57		1
rd Down: Mac rd Down Pct.					39.5%			34.0%		Lee		12	124	10.3	24		0
otal Net Yard					39.5% 4410	,		34.0% 4920		Lipps		11	164	14.9	24		0
otal Net Yard vg. Per Game					294.0			328.0		Lockett		7	116	16.6	25		1
otal Plays					973			962		Steelers		198	2464	12.4	63		1
vg. Per Play					4.5			5.1		Opponents		290	3506	12.1	52t		2
let Yards Rusi	hing				2144			1610		Interceptions							1
vg. Per Game					142.9			107.3		тистосриона		No.	Yds	Avg	Long		TI
otal Rushes					517			455		Woodruff		5	91	18.2	33t		1
let Yards Pas					2266			3310		Hall		3	29	9.7	25t		1
vg. Per Game					151.1			220.7		Everett		3	22	7.3	21		0
acked/Yards	Lost				27/19	8		26/196		Hinkle		3	15	5.0	8		0
ross Yards					2464	00		3506		Gowdy		2	50	25.0	45t		1
ttempts/Com	pletio	18			429/1			481/290		Merriweather		2	26	13.0	15		0
Completion Po					46.2%	•		60.3%		Griffin		2	2	1.0	2		0
lad Intercepte Punts/Average					25 82/40	2		70/39.2		Shell		1	50	50.0	50t		1
Punts/Average Net Punting Av	/n				82/40			70/39.2		Woodson		1	45	45.0	45t		1
Penalties/Yard					105/8			95/771		Riley		1	4	4.0	4		0
umbles/Ball L					37/8	٠.		41/17		Sheffield		1	2	2.0	2		0
Touchdowns	_001				31/0			34		Cole		1	0	0.0	0		0
Rushing					11			8		Edwards Williams		1	0	0.0	0		0
Passing					13			22		Williams Steelers		27	336	12.4	50t		5
Returns					7			4		Opponents		25	330	13.2	49		1
re by Period										D		23	000	10.2	77		- 4
,			Q1	Q2	Q3	Q4	OT	Pts		Punting	No.	Yds	Avg	Net	TB In	Lg	
Steelers			50	88	51	96	0	285		Newsome	64	2678	41.8	31.5	13 8	57	
pponents			45	79	77	98	0	299		Bruno	16	619	38.7	30.4	4 5	56	
sing										Steelers	80	3297	41.2	31.2	17 13		
	Att	Cmp	Yds	Cmp%	TD Int	Long	Sack	Lost	Rating	Opponents	70	2741	39.2	33.4	8 17	55	
Malone			1896	46.4%	6 19	63	18/15		46.7	<b>Punt Returns</b>							
Bono	74		438	45.9%		57	6/30		76.3			Ret F	C Yds	Avg	Long		Т
rister	12		20	33.3%		10	2/14		2.8	Woodson		16 1		8.4	20		0
Collier	7		110	57.1%		49	1/3		101.8	Lipps		7 1		6.6	12		0
teelers	429			46.2%			27/19		50.3	Anderson		7 1	38	5.4	10		0
pponents	481	290	3506	60.3%	22 27	52t	26/19	16	74.6	Everett		4 2	2 22	5.5	11		0
ing										Lockett		2 1		1.5	5		0
		TI		Pa R		F		2Pt	Pts	Steelers		36 6		6.8	20		0
nderson		0	0	0 0			2/27	0	87	Opponents		46 7	395	8.6	44		0
arter		3	0	3 0			/0	0	18	Kickoff Returns							
Malone		3	3	0 0		0,		0	18			No.	Yds	Avg	Long		T
ollard		3	3	0 0			/0	0	18	Woodson		36	982	27.3	84t		1
bercrombie		2	2	0 0		0,		0	12	Stone		7	173	24.7	73		0
Iston		2	0	2 0			/0 /0	0	12	Thompson		4	41	10.3	15		0
tallworth		2	0	2 0			/0	0	12	J. Williams		4	31	7.8	22		0
rout		0	0	0 0			/2	0	10	J. Johnson		3	43	14.3	19		0
lono linkscales		1	0	0 0			/0 /0	0	6	Griffin		1	21	21.0	21		0
othard		1	0	1 0			/0	0	6	Hinnant		1	13	13.0	13		0
ounard		1	0	0 1			/0	0	6	Steelers		56	1304	23.3	84t		1
lall		2	0	0 2			/0	0	6	Opponents		53	1096	20.7	42		0
lairston		1	0	1 0			/0	0	6	Field Goals							
loge		1	0	1 0			/0	0	6		1/1			30-39	40-49		50
lackson		1	1	0 0			/0	0	6	Anderson	0/0			1/4	8/12		2/:
ockett		1	0	1 0			/0	0	6	Trout	0/0			)/1	0/0		0/
Sanders		1	1	0 0			/0	0	6	Steelers	0/0			1/5	8/12		2/
Shell		2	Ö	0 2			/0	0	6	Opponents	0/0	6/0	5 1	10/10	4/7		0/3
		1	0	1 0			/0	0	6								
hompson .		1	0	0 1			/0	0	6	İ							
								-		1							
Thompson Woodruff Woodson		1	0	0 1	0/0	0.	/0	0	6								
			0				/0 2/29	0	6 273								

redule											
Date	W-L		e	0	pp	onent					ndance
9/7 9/15	L	30-0 21-1	0		t Se env	eattle				61,46 57,30	
9/21	Ĺ	31-7	U			inneso	ota			56,79	
9/28	W		6/0T			oustor				42,00	
10/5	L	27-2	4	С	lev	eland				57,32 54,28	27
10/13	L	24-2				ncinna					
10/19	L	34-0				Engla				54,74	
10/26	W	30-9				innati				50,8	
11/2 11/9	W	27-3 16-1	^			n Bay ıffalo				52,83 72,00	
11/9	W	21-1				ittaio ston				/2,UI 49,72	
11/23	ï		1/0T			evelar	hr			76,4	52
11/30	Ĺ		0/OT			nicago				51,42	25
12/7	W	27-1	7	D	etr	oit				45,04	
12/13	W	45-2	4			Y. Jet				58,04	44
12/21	L	24-1	9	K	ans	as Cit	ty			47,1	50
m Statistics						Pitts	bu	rah		Opr	onent
Total First Dow	ns					292		<b>J</b>		303	
Rushing						125				97	
Passing						140				176	i
Penalty						27				30	000
3rd Down: Mad 3rd Down Pct.	e/Att					86/2 37.1				35.	228
3rd Down Pct. Total Net Yard:						37.1 4811				35. 525	
Avg. Per Game						300.				328	
Total Plays						1075				105	
Avg. Per Play						4.5				5.0	
Net Yards Rush						2223				187	
Avg. Per Game						138.	9			117	
Total Rushes Net Yards Pass						564 2588	,			471 338	
Net Yarus Pass Avg. Per Game	ing					161.				211	
Sacked/Yards I	nst					20/1					289
Gross Yards						2747				366	
Attempts/Com	pletio	ns				491/	23	8		536	/311
Completion Pc						48.5	%			58.	ე%
Had Intercepte						20				20	
Punts/Average						89/3					39.0
Net Punting Av Penalties/Yard						89/3 104/					31.0
Fumbles/Ball L						28/1		3		31/	
Touchdowns	001					35				39	
Rushing						18				10	
Passing						16				22	
Returns						1				7	
ore by Period			Q1	Q2		Q3		Q4	OT		Pts
Steelers			<b>Q1</b>	83		90		<b>Q4</b> 77	6		907
Opponents			67	129	9	54		77	9		336
ssing											
		Cmp		Cmp					Sack/		
Malone Brister	425 60	216 21	2444 291	50.8 35.0		15 1		48 58	13/97 6/57		62. 37.
Brister Campbell	4	0	0	0.09		0 0		58 D	1.5		37.
Newsome	2	1	12	50.0		1 0		12t	0/0		108
Steelers	491	238	2747	48.5	5%	16 2	0	58	20/15		59.
Opponents	536	311	3669	58.0	)%	22 2	0	55t	43/28	9	77.
oring		TD	Ru	Pa	Rt	PA	т	F		2Pt	: Pts
Anderson		0	0	0	0	32/			1/32	0	95
Abercrombie		8	6	2	0	0/0		0,		0	48
Jackson		5	5	0	0	0/0		0,	0	0	30
Malone		5	5	0	0	0/0		0,	0	0	30
Thompson		5	0	5	0	0/0		0,		0	30
Erenberg		4	1	3	0	0/0		0,		0	24
Lipps Brister		3	2	1	0	0/0		0,		0	18 6
Brister Gothard		1	1	1	0	0/0		0,		0	6
Gotnard Sanchez		1	0	0	1	0/0		0,		0	6
Stallworth		1	0	1	0	0/0		0,		0	6
Sweeney		1	0	1	0	0/0		0,		0	6
		35	18	16	1	32/	34	2	/32	0	30
					7	000	20	21	2/39	0	32
Steelers Opponents cks: Willis 12.0 5, Dunn 2.5, Sim		39	10	22	7	36/	38	۷.	2/39		

Rushing									
			No.	Yds	Avg		ong		TD
Jackson			216	910	4.2	3			5
Abercrombie			214 42	877 170	4.1 4.0	1	8t		6 1
Erenberg Malone			31	107	3.5	4			5
Pollard			24	86	3.6	1			0
Hughes			14	32	2.3	8	_		0
Reeder			6	20	3.3	6			0
Sanders			4	12	3.0	1	3		0
Brister			6	10	1.7	9			1
Seitz			3	2	0.7	2			0
Lipps Steelers			564	-3 223	-0.8 3.9	4	5		0 18
Opponents			471	1872			o 1t		10
Receiving						-			
MODEL MILE			No.	Yds	Avg	L	ona		TD
Abercrombie			47	395	8.4	2	7		2
Lipps			38	590	15.5	4	8		3
Stallworth			34	466	13.7		0t		1
Erenberg			27	217	8.0		9		3
Sweeney			21	337	16.0		8		1
Gothard			21 17	246 191	11.7		4		1 5
Thompson Jackson			17 17	191 176	11.2 9.9		0 8		0
Jackson Hughes			10	98	9.9		2		0
Sanders			2	19	9.5		0		0
Pollard			2	15	7.5		0		0
Reeder			2	4	2.0	3			0
Steelers			238	2747			8		16
Opponents			311	3669	11.8	5	5t		22
Interceptions									
			No.	Yds	Avg		ng		TD
Sanchez			3	71	23.7	67			1
Williams			3	44	14.7	25			0
Shell Woods			3	29 26	9.7 8.7	17 23			0 0
Clayton			3	18	6.0	14			n n
Hinkle			3	7	2.3	6			0
Merriweather			2	14	7.0	11			0
Swain			0	9	1.0	1			0
Steelers			20	218	10.9	67	't		1
Opponents			20	244	12.2	37	't		2
Punting									
	No.		ds	Avg	Net	TB	In	Lg	В
Newsome	86		447	40.1	38.7	11	18	64	0
Steelers	86		447	40.1	38.7	11	18	64	0
Opponents	82	3	194	39.0	31.0	7	17	69	0
Punt Returns				v 1	• • • • • • • • • • • • • • • • • • • •				
Woods		Ret 33	FC 12	Yds 294		4	ong		<b>TD</b> 0
Lipps		3	1	16	5.3	1			0
Steelers		36	13	310		4			0
Opponents		34	14	364		4	4		0
Kickoff Returns									
THOUSEN THOUSEN			No.	Yds	Avg	L	ong		TD
Sanchez			25	591	23.6		4		0
Elder			21	425	20.2		6		0
Sanders			8	148	18.5		9		0
			4	52	13.0		7		0
Reeder			2	16	8.0		6		0
Hughes				25	12.5		4		0
Hughes Seitz					27.0		7		
Hughes Seitz Merriweather			1	27	27.0		7		0
Hughes Seitz Merriweather Woods			1	27 17	17.0	1	7		0
Hughes Seitz Merriweather Woods Rostosky			1 1 1	27 17 3	17.0 3.0	1	7		0
Hughes Seitz Merriweather Woods			1	27 17	17.0	1 3 0	7		0
Hughes Seitz Merriweather Woods Rostosky Sweeney			1 1 1 1	27 17 3 0	17.0 3.0 0.0 19.8	1 3 0 6	7		0 0 0
Hughes Seitz Merriweather Woods Rostosky Sweeney Steelers			1 1 1 1 1 66	27 17 3 0 1,304	17.0 3.0 0.0 19.8	1 3 0 6	7		0 0 0 0
Hughes Seitz Merriweather Woods Rostosky Sweeney Steelers Opponents		/19	1 1 1 1 1 66	27 17 3 0 1,304 1,362	17.0 3.0 0.0 19.8 24.3	1 3 0 6 1	7 4 00t	5	0 0 0 0 0 3
Hughes Seitz Merriweather Woods Rostosky Sweeney Steelers Opponents Field Goals Anderson	0/	/1	1 1 1 1 1 66 56 <b>20</b> - 6/7	27 17 3 0 1,304 1,362	17.0 3.0 0.0 19.8 24.3 <b>30-39</b> 6/7	1 3 0 6 1 <b>40-4</b> 9/14	7 4 00t	5	0 0 0 0 0 3 3
Hughes Seitz Merriweather Woods Rostosky Sweeney Steelers Opponents Field Goals Anderson Steelers	0/	/1 /1	1 1 1 1 1 66 56 <b>20</b> - 6/7 6/7	27 17 3 0 1,304 1,362	17.0 3.0 0.0 19.8 24.3 <b>30-39</b> 6/7 6/7	1 3 0 6 1 40-4 9/14 9/14	7 4 00t	5	0 0 0 0 0 3 3 60+
Hughes Seitz Merriweather Woods Rostosky Sweeney Steelers Opponents Field Goals Anderson	0/	/1 /1	1 1 1 1 1 66 56 <b>20</b> - 6/7	27 17 3 0 1,304 1,362	17.0 3.0 0.0 19.8 24.3 <b>30-39</b> 6/7	1 3 0 6 1 <b>40-4</b> 9/14	7 4 00t	5	0 0 0 0 0 3 3

Date	W.I	Soc	re	Орр	ope	nt				Δtton	dance
9/19	W	45-		Indi			s			55,27	
9/16	L	17-		at C						79,04	
9/22	W	20-	0	Hou						58,75	
9/30	L	37-		Cinc						59,54	
10/6	L	24-		at M						72,82	
10/13 10/20	W	27-		at D St. L						62,93 56,47	
10/27	1	26-		at C			ti			55,42	
11/3	w	10-		Clev						51,97	6
11/10	W	36-		at K						46,12	
11/17	W	30-		at H						45,97	
11/24	L	30-		Was		gto	n			59,29	
12/1 12/8	L	31-: 54-		Den at S		Dior				56,79 52,09	
12/15	W	30-		Buff			ĮU .			35,95	
12/21	L	28-		at N			nts			66,78	
am Statistics										,	
								urgh			onent
Total First Dow	ns					31				273	
Rushing						12				105	
Passing Penalty						25				144 24	
3rd Down: Mad	e/Att						/23	7		71/	207
3rd Down Pct.	0,,,,,						.8%			34.3	3%
Total Net Yards							50			465	
Avg. Per Game						-	4.4			291	
Total Plays						4.	86			990	
Avg. Per Play Net Yards Rush	ina						9 77			4.7 187	6
Avg. Per Game	iiiig						6.1			117	
Total Rushes						54				470	
Net Yards Pass	ing						73			278	
Avg. Per Game							8.3			173	
Sacked/Yards I Gross Yards	Lost						/22 97	4		36/3	
Attempts/Comp	nletin	ne					2/2	54			/287
Completion Pct		113					.6%	J-T		59.3	
Had Intercepted						27				20	
Punts/Average							/39				40.9
Net Punting Av							/32				32.9
Penalties/Yard: Fumbles/Ball L						31	/66	5		89/ 34/	
Touchdowns	USI					40				43	14
Rushing						14				19	
Passing						23				18	
Returns						3				6	
ore by Period											
0			Q1	Q2		Q:		Q4	OT		Pts
Steelers Opponents			58 72	134 129		83 53		104	0		379 355
ISSING			12	123		J		101	U		333
issing	Δtt	Cmr	Yds	Cm	0%	TD	Int	Long	Sack	/Lost	Ratin
Malone	233	117	1428	50.2		13	7	45t	10/8		75.6
Woodley	183		1357	51.4	1%			69	13/8	4	54.7
Campbell	96	43	612	44.8		4	6	51	10/6		53.7
Steelers			3397					69	33/2		64.0
Opponents	484	287	3088	59.3	3%	18	20	75t	36/3	05	73.3
oring		TD	Ru	Pa	D	t P			G	2Pt	Pts
Anderson		0	0	0	0		0/4		3/42	0	139
Lipps		15	1	12	2		/0 /0		/0	0	90
Abercrombie		9	7	2	0	0	/0	C	/0	0	54
Stallworth		5	0	5	0		/0		/0	0	30
Erenberg		3	0	3	0		/0		/0	0	18
Pollard		3	3	0	0		/0		/0	0	18
Woodley		2	2	0	0		/0		/0	0	12
Malone Thompson		1	0	0	0		/0 /0		/0 /0	0	6
		1	0	0	1		/0		/0	0	6
					3		0/4		3/42	0	379
Merriweather Steelers		40	14	23	J					U	3/9
Merriweather		42	19	18	6	3	9/4	0 1	9/25	0	349

Rushing Pollard								
Dollard		No.	Yds	Avg	Lor	ıg	1	ΓD
rullalu		233	991	4.3	56		3	3
Abercrombie		227	851	3.8	32t		7	7
Malone		15	80	5.3	25		1	
Woodley		17	71	4.2	13		2	
Erenberg		16	67	4.2	12		(	
Spencer		13	56	4.3	11		(	
Campbell		9	28	3.1	14		(	
Morse		8	17	2.1	9		(	
Lipps		3	16	5.3	15t		1	
Steelers		541	2177		56			14
Opponents		470	1876	4.0	77t		1	19
Receiving								
		No.	Yds	Avg	Lo	ng		TD
Stallworth		75	937	12.5	41			5
Lipps		59	1134	19.2	51			12
Erenberg		33	326	9.9	35			3
Pollard		24	250	10.4	20			0
Abercrombie		24	209	8.7	27			2
Sweeney		16	234	14.6	69			0
Thompson		8	138	17.3	42			1
Gothard		6	83	13.8	24			0
Cunningham		6	61	10.2	17			0
Spencer		3 254	25 3397	8.3 13.4	13 69			0 23
Steelers		254			75			
Opponents		287	3088	10.8	/5	τ		18
Interceptions								
		No.	Yds	Avg	Lon	g		D D
Woodson		5	80	16.0	33		0	
Williams		4	47	11.8	29		0	
Shell		4	40	10.0	26		0	
Merriweather		2	36	18.0	35t		1	
Swain		2	4	2.0	4		0	
Little		2	0	0.0	3		0	
Cole Steelers		1 20	4 211	4.0 10.6	4 35t		0	
Steelers				10.6	351			
0			400	15.0	F74			
Opponents		27	409	15.2	57t		5	
Punting		27					5	i
Punting	No.	27 Yds	Avg	Net	ТВ	In	Lg	В
Punting Newsome	78	27 Yds 3088	Avg 39.6	Net 32.5	<b>TB</b> 7	17	<b>Lg</b> 59	<b>B</b> 0
Punting  Newsome Steelers	78 78	27 Yds 3088 3088	Avg 39.6 39.6	Net 32.5 32.5	<b>TB</b> 7	17 17	<b>Lg</b> 59 59	<b>B</b> 0
Punting  Newsome Steelers Opponents	78	27 Yds 3088	Avg 39.6	Net 32.5	<b>TB</b> 7	17	<b>Lg</b> 59	<b>B</b> 0
Punting  Newsome Steelers	78 78 86	27 Yds 3088 3088 3515	Avg 39.6 39.6 40.9	Net 32.5 32.5 32.9	<b>TB</b> 7 7 10	17 17 17	<b>Lg</b> 59 59 65	<b>B</b> 0 0 0
Punting  Newsome Steelers Opponents Punt Returns	78 78 86 Re	27 Yds 3088 3088 3515 t FC	Avg 39.6 39.6 40.9 Yds	Net 32.5 32.5 32.9	<b>TB</b> 7 7 10 <b>Lon</b>	17 17 17	<b>Lg</b> 59 59 65	B 0 0 0 0
Punting  Newsome Steelers Opponents Punt Returns  Lipps	78 78 86 <b>Re</b> 36	27 Yds 3088 3088 3515 t FC 2	Avg 39.6 39.6 40.9 Yds 437	Net 32.5 32.5 32.9 Avg 12.0	TB 7 7 10 Lon 71t	17 17 17	<b>Lg</b> 59 59 65	B 0 0 0 0 0 TD 2&
Punting  Newsome Steelers Opponents Punt Returns  Lipps Woods	78 78 86 <b>Re</b> 36 13	27  Yds 3088 3088 3515  t FC 2 2	Avg 39.6 39.6 40.9 <b>Yds</b> 437 46	Net 32.5 32.5 32.9 Avg 12.0 3.5	TB 7 7 10 Lon 71t 10	17 17 17	Lg 59 59 65	B 0 0 0 0 0 0 0 0 0 0 0 0 0 0 0 0 0 0 0
Punting  Newsome Steelers Opponents Punt Returns  Lipps Woods Steelers	78 78 86 <b>Re</b> 36 13 49	27  Yds 3088 3088 3515  t FC 2 2 4	Avg 39.6 39.6 40.9 Yds 437 46 483	Net 32.5 32.5 32.9 Avg 12.0 3.5 9.9	TB 7 7 10 Lon 71t 10 71t	17 17 17	Lg 59 59 65	B 0 0 0 0 0 0 0 0 0 0 0 0 0 0 0 0 0 0 0
Punting  Newsome Steelers Opponents Punt Returns  Lipps Woods Steelers Opponents	78 78 86 <b>Re</b> 36 13	27  Yds 3088 3088 3515  t FC 2 2	Avg 39.6 39.6 40.9 <b>Yds</b> 437 46	Net 32.5 32.5 32.9 Avg 12.0 3.5	TB 7 7 10 Lon 71t 10	17 17 17	Lg 59 59 65	B 0 0 0 0 0 0 0 0 0 0 0 0 0 0 0 0 0 0 0
Punting  Newsome Steelers Opponents Punt Returns  Lipps Woods Steelers Opponents & Team Record	78 78 86 <b>Re</b> 36 13 49	27  Yds 3088 3088 3515  t FC 2 2 4	Avg 39.6 39.6 40.9 Yds 437 46 483	Net 32.5 32.5 32.9 Avg 12.0 3.5 9.9	TB 7 7 10 Lon 71t 10 71t	17 17 17	Lg 59 59 65	B 0 0 0 0 0 0 0 0 0 0 0 0 0 0 0 0 0 0 0
Punting  Newsome Steelers Opponents Punt Returns  Lipps Woods Steelers Opponents	78 78 86 <b>Re</b> 36 13 49	27  Yds 3088 3088 3515  t FC 2 2 4 8	Avg 39.6 39.6 40.9 Yds 437 46 483 380	Net 32.5 32.5 32.9 Avg 12.0 3.5 9.9 8.8	TB 7 7 10 Lon 71t 10 71t 31	17 17 17 17	<b>Lg</b> 59 59 65	B 0 0 0 0 0 0 0 0 0 0 0 0 0 0 0 0 0 0 0
Punting  Newsome Steelers Opponents Punt Returns  Lipps Woods Steelers Opponents &Team Record Kickoff Returns	78 78 86 <b>Re</b> 36 13 49	27  Yds 3088 3088 3515  t FC 2 4 8	Avg 39.6 39.6 40.9 Yds 437 46 483 380	Net 32.5 32.5 32.9 Avg 12.0 3.5 9.9 8.8	TB 7 7 10 Lon 71t 10 71t 31	17 17 17 17	Lg 59 59 65	B 0 0 0 0 0 0 0 0 0 0 0 0 0 0 0 0 0 0 0
Punting  Newsome Steelers Opponents Punt Returns  Lipps Woods Steelers Opponents & Team Record Kickoff Returns  Spencer	78 78 86 <b>Re</b> 36 13 49	27  Yds 3088 3088 3515  t FC 2 2 4 8	Avg 39.6 39.6 40.9 Yds 437 46 483 380 Yds 617	Net 32.5 32.5 32.9 Avg 12.0 3.5 9.9 8.8	TB 7 7 10 Lon 71t 10 71t 31 Lon 40	17 17 17 17	Lg 59 59 65 65 65	B 0 0 0 0 0 0 0 0 0 0 0 0 0 0 0 0 0 0 0
Punting  Newsome Steelers Opponents Punt Returns  Lipps Woods Steelers Opponents &Team Record Kickoff Returns  Spencer Erenberg	78 78 86 <b>Re</b> 36 13 49	27  Yds 3088 3088 3515  t FC 2 2 4 8  No. 27 21	Avg 39.6 39.6 40.9 Yds 437 46 483 380 Yds 617 441	Net 32.5 32.5 32.9 Avg 12.0 3.5 9.9 8.8 Avg 22.9 21.0	TB 7 7 10  Lon 71t 10 71t 31  Loi 40 35	17 17 17 17	<b>Lg</b> 59 59 65	B 0 0 0 0 0 0 0 0 0 0 0 0 0 0 0 0 0 0 0
Punting  Newsome Steelers Opponents Punt Returns  Lipps Woods Steelers Opponents &Team Record Kickoff Returns  Spencer Erenberg Lipps	78 78 86 <b>Re</b> 36 13 49	27  Yds 3088 3088 3515  t FC 2 4 8  No. 27 21 13	Avg 39.6 39.6 40.9 Yds 437 46 483 380 Yds 617 441 237	Net 32.5 32.5 32.9 Avg 12.0 3.5 9.9 8.8 Avg 22.9 21.0 18.2	TB 7 7 10  Lon 71t 10 71t 31  Lon 40 35 24	17 17 17 17	Lg 59 59 65	B 0 0 0 0 0 0 0 0 0 0 0 0 0 0 0 0 0 0 0
Punting  Newsome Steelers Opponents Punt Returns  Lipps Woods Steelers Opponents Fram Record Kickoff Returns  Spencer Erenberg Lipps Washington	78 78 86 <b>Re</b> 36 13 49	27  Yds 3088 3088 3515  t FC 2 2 4 8  No. 27 21 13 3	Avg 39.6 39.6 40.9 Yds 437 46 483 380 Yds 617 441 237 34	Net 32.5 32.5 32.9 Avg 12.0 3.5 9.9 8.8 Avg 22.9 21.0 18.2 11.3	TB 7 7 10 Lon 71t 10 71t 31 Lon 40 35 24 14	17 17 17 17	Lg 59 59 65	B 0 0 0 0 0 0 0 0 0 0 0 0 0 0 0 0 0 0 0
Punting  Newsome Steelers Opponents Punt Returns  Lipps Woods Steelers Opponents &Team Record Kickoff Returns  Spencer Erenberg Lipps Washington Tuggle	78 78 86 <b>Re</b> 36 13 49	27  Yds 3088 3088 3515  t FC 2 4 8  No. 27 21 13 3 1	Avg 39.6 39.6 40.9 Yds 437 46 483 380 Yds 617 441 237 34 8	Net 32.5 32.5 32.9 Avg 12.0 3.5 9.9 8.8 Avg 22.9 21.0 18.2 11.3 8.0	TB 7 7 10 Lond 10 10 10 10 10 10 10 10 10 10 10 10 10	17 17 17 17	59 59 65 · · · · · · · · · · · · · · · · · ·	B 0 0 0 0 0 0 0 0 0 0 0 0 0 0 0 0 0 0 0
Punting  Newsome Steelers Opponents Lipps Woods Steelers Opponents &Team Record Kickoff Returns  Spencer Erenberg Lipps Washington Tuggle Steelers	78 78 86 <b>Re</b> 36 13 49	27  Yds 3088 3088 3515  t FC 2 2 4 8  No. 27 21 13 3 1 65	Avg 39.6 39.6 40.9 Yds 437 46 483 380 Yds 617 441 237 34 8 1337	Net 32.5 32.9 Avg 12.0 3.5 9.9 8.8 Avg 22.9 21.0 18.2 11.3 8.0 20.6	TB 7 7 10 Lon 71t 10 71t 31 Loi 40 35 24 14 8 40	17 17 17 17	5 Lg 59 59 65	B 0 0 0 0 0 0 0 0 0 0 0 0 0 0 0 0 0 0 0
Punting  Newsome Steelers Opponents Punt Returns  Lipps Woods Steelers Opponents Team Record Kickoff Returns  Spencer Erenberg Lipps Washington Tuggle Steelers Opponents	78 78 86 <b>Re</b> 36 13 49	27  Yds 3088 3088 3515  t FC 2 4 8  No. 27 21 13 3 1	Avg 39.6 39.6 40.9 Yds 437 46 483 380 Yds 617 441 237 34 8	Net 32.5 32.5 32.9 Avg 12.0 3.5 9.9 8.8 Avg 22.9 21.0 18.2 11.3 8.0	TB 7 7 10 Lond 10 10 10 10 10 10 10 10 10 10 10 10 10	17 17 17 17	5 Lg 59 59 65	B 0 0 0 0 0 0 0 0 0 0 0 0 0 0 0 0 0 0 0
Punting  Newsome Steelers Opponents Lipps Woods Steelers Opponents &Team Record Kickoff Returns  Spencer Erenberg Lipps Washington Tuggle Steelers	78 78 886 <b>Re</b> e 36 13 49 43	27  Yds 3088 3088 3088 3515  t FC 2 4 8  No. 27 21 13 3 1 65 65	Avg 39.6 39.6 40.9   Vds 437 46 483 380   Vds 617 441 237 34 8 1337 1566	Net 32.5 32.5 32.9 Avg 12.0 3.5 9.9 8.8 Avg 22.9 21.0 18.2 20.6 24.1	TB 7 7 10 Lorn 71t 10 71t 31 Lord 40 35 24 14 8 40 95	17 17 17 17 19	5 Lg 59 59 65	B 0 0 0 0 0 0 0 0 0 0 0 0 0 0 0 0 0 0 0
Punting  Newsome Steelers Opponents Punt Returns  Lipps Woods Steelers Opponents Fram Record Kickoff Returns  Spencer Erenberg Lipps Washington Tuggle Steelers Opponents Field Goals	78 78 86 <b>Re</b> e 36 13 49 43	27  Yds 3088 3088 3088 3515  t FC 2 2 4 8  No. 27 27 113 3 1 65 65 65	Avg 39.6 39.6 40.9   Yds 437 46 483 380   Yds 617 441 237 34 8 1337 1566	Net 32.5 32.5 32.9 Avg 12.0 3.5 9.9 8.8 Avg 22.9 21.0 18.2 11.3 8.0 20.6 24.1	TB 7 7 10 Lorn 71t 10 71t 31 Lord 40 35 24 4 4 4 40 95	17 17 17 17 19	5 Lg 59 59 65	B 0 0 0 0 0 0 0 0 0 0 0 0 0 0 0 0 0 0 0
Punting  Newsome Steelers Opponents Punt Returns  Lipps Woods Steelers Opponents &Team Record Kickoff Returns  Spencer Erenberg Lipps Washington Tuggle Steelers Opponents Field Goals  Anderson	78 78 86 <b>Re</b> e 36 13 49 43 <b>1/19</b>	27  Yds 3088 3088 3088 3515  t FC 2 4 8  No. 27 21 13 3 1 65 65	Avg 39.6 39.6 40.9 Yds 437 46 483 380 Yds 81 1337 1566	Net 32.5 32.5 32.9 Avg 12.0 3.5 9.9 8.8 Avg 22.9 21.0 18.2 11.3 8.0 20.6 24.1	TB 7 7 10 Lon 71tt 10 71tt 31 Lol 40 40 40 40 40 5/9	17 17 17 17 19	59 59 65	B
Punting  Newsome Steelers Opponents Punt Returns  Lipps Woods Steelers Opponents Fram Record Kickoff Returns  Spencer Erenberg Lipps Washington Tuggle Steelers Opponents Field Goals	78 78 86 <b>Re</b> e 36 13 49 43	27  Yds 3088 3088 3088 3515  t FC 2 2 4 8  No. 27 27 113 3 1 65 65 65	Avg 39.6 39.6 40.9 Yds 437 46 483 380 Yds 81 1337 1566	Net 32.5 32.5 32.9 Avg 12.0 3.5 9.9 8.8 Avg 22.9 21.0 18.2 11.3 8.0 20.6 24.1	TB 7 7 10 Lorn 71t 10 71t 31 Lord 40 35 24 4 4 4 40 95	17 17 17 17 19	59 59 65	B 0 0 0 0 0 0 0 0 0 0 0 0 0 0 0 0 0 0 0

	13	04 (	IVUII	J,	LU	st 7)					Pollard		No.		Avg	Long		TD
edule													213		4.0	52 31		6
ate	W-L	Score		Орр	one	ont			Attenda	nco	Abercrombie Erenberg		115		3.5	31t		2
/2	1	37-27				City			56,709	nice .	Corley		18	89	4.9	23		0
/6	W	23-17				Jets			70,564		Veals		31	87	2.8	9		0
/16	W	24-14		L.A.					58.104		Lipps		3	71	23.7	36t		1
/23	ï	20-10				eland			77,312		Malone		25	42	1.7	13t		3
0/1	W	38-17		Cinc					57,098		Gillespie		7	18	2.6	9		0
0/7	Ľ	31-7		Mia		uti			59,103		Woodley		11	14	1.3	7		0
0/14	W	2017				Francis	200		59,103		Spencer			0	0.0	0		0
0/14	ï	17-16				napolis			60,026				1	0	-3.0	0		0
0/21	W	35-10		Atla			,		55,971		Colquitt Capers		1	-3	-5.0	-3		0
1/4	W	35-7		Hou					48,892				3					0
1/11	L	22-20				innati			52,497		Campbell		574	-5 1 2179	3.8	-5		
11/19	i	27-24				Orlean	ıc.		66,005		Steelers					52		13
1/25	W	52/24		San			3		55,586		Opponents		454	1 1617		31		12
2/2	L	23-20		at H					39,786		Receiving							
12/2	W	23-20		Clev					55,825				No.		Avg	Long		TD
12/16	W	13-7				Raiders			83,056		Stallworth		80	1395	17.4	51		11
	VV	13-7		dl L	.A. I	Raiueis			03,030		Lipps		45	860	19.1	80t		9
n Statistics											Erenberg		38	358	9.4	25		1
						Pittsb	urgh		Oppone	nt	Pollard		21	186	8.9	18		0
otal First Dov	wns					302			282		Thompson		17	291	17.1	59		3
lushing						117			87		Abercrombie		16	135	8.4	59		0
assing						167			167		Capers		7	81	11.6	19		0
enalty						19			28		Kolodziejski		5	59	11.8	22		0
Brd Down: Ma						92/22			75/225		Cunningham		4	64	16.0	29		1
ard Down Pct.						40.5%			33.3%		D. Nelson		2	31	15.5	19		0
Total Net Yard						5420			4916		Sweeney		2	25	12.5	16		0
Avg. Per Game	е					338.8			307.3		Garrity		2	22	11.0	12		0
Total Plays						1052			1016		Gillespie		1	12	12.0	12		0
Avg. Per Play						5.2			4.8		Steelers		240	3519	14.7	80t		25
Net Yards Rus						2179			1617		Opponents		299		12.3	68		19
Avg. Per Game	e					136.2			101.1		Interceptions							
Total Rushes						574			454		Interceptions		No	o. Yds	Avg	Long		TD
Net Yards Pas	ssing					3241			3299		Shell		7	61	8.7	52t		1
Avg. Per Game						202.6			206.2		Washington		6	138	23.0	69t		2
Sacked/Yards	Lost					35/27			47/390									
Gross Yards						3519			3689		Woodruff		5	56	11.2	42t		1
Attempts/Com	npletio	ns				443/2	40		515/29	9	Hinkle		3	77	25.7	43		0
Completion Po						54.2%			58.1%		E. Williams		3	49	16.3	44		0
Had Intercepte						25			31		Merriweather		2	9	4.5	8		0
Punts/Average						70/41	2		90/42.4		Woods		2	0	0.0	0		0
Net Punting A	vn					70/34			90/32.5		C. Brown		1	31	31.0	31		0
Penalties/Yard	de.					112/9			107/94		Cole		1	12	12.0	12		0
Fumbles/Ball						40/15				,	Clayton		1	0	0.0	0		0
Touchdowns	LUST					45			30/11 35		Steelers		31		14.0	69t		4
Rushing						13			12		Opponents		25	371	14.8	70		1
Passing						25			19		Punting							
						7			4		T untilly	No.	Yds	Avg	Net	TB In	La	
Returns						/			4		Colquitt	70	2883	41.2	34.7	5 21	62	
re by Period											Steelers	70	2883	41.2	34.7	5 21	62	
			Q1	Q2		Q3	Q4	OT.	Pt		Opponents	90	3818	42.4	32.5	10 13	60	
Steelers			50	147		95	95	0	38									
Opponents			26	105		69	107	3	31	0	Punt Returns		et F	C Yds				TD
sing											L. Committee				Avg	Long		
	Att	Cmp	Yds	Cmp	1%	TD Int	Lona	Sack/L	.ost	Rating	Lipps		3& 0		12.4	76t 14		1
Malone			2137			16 17		25/21		73.4	Woods	6	0		6.7	14		•
Voodley	156	85		54.5	%	8 7	80t	10/67		79.9	Clayton				0.0			0
Campbell	15	8	109	53.3		1 1	25t	0/0		71.3	Long	1	1 (		0.0	0		0
Steelers			3519			25 25		35/278	3	75.6	Steelers	6			11.4	76t		1
Opponents						19 31		47/390		67.5	Opponents	3	7 0	351	9.5	58t		1
	010	2,,,	3007	50.1	10	17 01	00	47/07	,	07.0	&Team Record							
ring			_	_						_	Kickoff Returns							
		TD		Pa	Rt		FG		2Pt	Pts			No.	Yds	Avg	Long		TD
Anderson		0	0	0	0	45/4			0	117	Erenberg		28	575	20.5	47		0
Stallworth		11	0	11	0	0/0	0/		0	66	Spencer		18	373	10.7	40		0
ipps		11	1	9	1	0/0	0/		0	66	Veals		4	40	10.0	18		0
Pollard		6	6	0	0	0/0	0/		0	36	Corley		1	15	15.0	15		0
renberg		3	2	1	0	0/0	0/		0	18	Gillespie		1	12	12.0	12		0
//alone		3	3	0	0	0/0	0/	0	0	18	C. Brown		1	11	11.0	11		0
'hompson		3	0	3	0	0/0	0/		0	18	Catano		1	0	0.0	0		0
Vashington		2	0	0	2	0/0	0/	0	0	12				1026	19.0	47		
		1	1	0	0	0/0	0/		0	6	Steelers		54					0
Abercromble		1	0	0	1	0/0	0/		0	6	Opponents		61	1338	21.9	97t		1
Abercrombie Shell		i	0	1	0	0/0	0/		0	6	Field Goals							
hell		1	0	0	1	0/0	0/		0	6		1/1	9 2	0-29	30-39	40-49		50+
hell unningham										-	Anderson	0/0			6/9	0/11		2/3
hell Cunningham Voodruff			12	25	5	45/4	5 24	1/22	n							8/11		
thell Cunningham Voodruff Steelers		43	13	25	5	45/4			0	375						8/11		
	*he- *	43	12	19	3	34/3	5 22	2/28	0	310	Steelers Opponents	0/0	8 (	/9	6/9 8/10	8/11 6/9		2/3

STEELERS chedule											
Date	W-L	. Sco	ore	Орр	one	ent				Attend	dance
9/4	L	14-	10	Den	ver					58,233	3
9/11	W	25-		at G						58,154	
9/18	W	40-		at H						44,150	
9/25	L W	28-		Nev			nd			58,282	
10/2 10/10	W	17- 24-		Hou at C			.+;			56,901 56,086	
10/16	W	44-		Cle			211			59,263	
10/23	W	27-		at S						51,615	
10/30	W	17-		Tan			,			57,468	
11/6	W	26-	3	San						58,191	
11/13	W	24-		at B						57,319	
11/20	L	17-		Min						58,417	
11/24	L	45-		at D						77,724	
12/4 12/10	L W	23-		Cinc			_			55,832	
12/10	L	34- 30-		at N						53,996 72,313	
eam Statistics	L	30-	17	at t	HEV	ciai	iu			12,010	,
Julii Juustics						Pit	tsb	urgh		Opp	onent
Total First Dow	ns					31	2			278	
Rushing						15	6			100	
Passing						14	1			151	
Penalty						15				27	
3rd Down: Mad	e/Att						/23	1		77/2	
3rd Down Pct.						42 50	.9%			35.6 472	
Total Net Yards Avg. Per Game							14 3.4			295	
Total Plays							3.4 75			100	
Avg. Per Play						4.7				4.7	
Net Yards Rush	ing					26				183	3
Avg. Per Game	Ů						3.1			114	.6
Total Rushes						61				509	
Net Yards Pass	ing					24				289	
Avg. Per Game							0.3	^		180	
Sacked/Yards I	Lost					27	/35	U		50/3	
Gross Yards Attempts/Com	nletin	ne					อ4 9/2	11		325	/238
Completion Pc		113					.6%			53.2	
Had Intercepte						23	0			28	
Punts/Average						80	/41	.9			41.1
Net Punting Av	g.						/35			88/3	33.1
Penalties/Yard							/83	6		96/	
Fumbles/Ball L	ost						/20			34/	17
Touchdowns						39 17				37 14	
Rushing Passing						15				19	
Returns						7				4	
						,				7	
core by Period			Q1	Q2		Q3		Q4	OT.		Pts
Steelers			95	105		30		125	0		355
Opponents			80	78		72		73	0		303
assing											
ussing	Att	Cmp	Yds	Cmp	%	TD	Int	Lona	Sack	/Lost	Ratin
Stoudt	381	197	2553	51.7	1%		21		51/3		60.6
Malone	20	9	124	45.0		1	2	38	1/11		42.5
Bradshaw	8	5	77	62.5		2	0	24	0/0		133.9
Steelers	409		2754	51.6		15	23		52/3		61.9
Opponents	447	238	3256	53.2	1%	19	28	76t	50/3	b'l	64.9
coring		T	P	D-	p.				•	20.	Di.
Anderson		<b>TD</b>	Ru 0	<b>Pa</b> 0	Rt 0		AT 8/3	F 9	<b>5</b> 7/31	2Pt 0	Pts 119
Abercrombie		7	4	3	0		o/ 3 /0		//31	0	42
F. Harris		7	5	2	0		/0		/0	0	42
Sweeney		5	0	5	0		/0		/0	0	30
Pollard		4	4	0	0		/0		/0	0	24
Stoudt		4	4	0	0	0	/0	0.	/0	0	24
Cunningham		3	0	3	0		/0		/0	0	18
Hinkle		1	0	0	1	-	/0	-	/0	0	6
Johnson		1	0	0	1		/0		/0	0	6
Clayton		1	0	0	1		/0		/O	0	6
Marriweather		1	0	0	1		/0		/O	0	6
Capers		1	0	1	0		/0		/0 /0	0	6
Garrity Steelers		36	17	15	0		/0 8/3		/0 7/31	0	6 337
Opponents		36	14	19	4		8/3 6/3		7/31 5/20	0	337
	Carv										3.0, Beasle
acks: Willis 14 n											

Rushing										
Ausining		No		'ds	Avq	- 1	ona		TD	
F. Harris		27		007	3.6	1			5	
Pollard		13		08	4.5	3			4	
Stoudt		77		79	6.2	2			4	
Abercrombie		11		46	4.0		Dt .		4	
Hawthorne		5		7	9.4	2			0	
T. Harris		2		5	7.5	1			0	
Odom		2	7		3.5	4	U		0	
Bradshaw		8	7		0.9	7			0	
Sweeney		3	5		1.7	2			0	
Steelers		61		610	4.3		0t		17	
		50		833	3.6	3			14	
Opponents		50	9 1	833	3.0	31	U		14	
Receiving										
		No.			Avg		ong		TD	
Sweeney		39	57		14.8		2		5	
Cunningham		35	44		12.6		5		3	
F. Harris		34	27		8.2		9t		2	
Abercrombie		26	39		15.0		1t		3	
Hawthorne		19	30		15.8		2		0	
Garrity		19	27		14.7		8		1	
Pollard		16	12		7.9		7		0	
Capers		10	18		18.5		6		1	
Stallworth		8	10		12.5		0		0	
Skansi		3	39		13.0		1		0	
Rodgers		2	36		18.0		5		0	
Steelers		211		754	13.1		2		15	
Opponents		238	32	256	13.7	7	6t		19	
nterceptions										
		No	o. Y	ds	Avq	Lo	na		TD	
Woods		5	5	3	10.6	31	•		0	
Shell		5	18	В	3.6	18	t		0	
Blount		4	3	2	8.0	21			0	
Woodruff		3	8	5	28.3	47	,		0	
Johnson		3	8		28.0	34			1	
Merriweather		3	5		18.3	31			1	
Lambert		2	-1		-0.5	0			0	
Clayton		1	7		70.0	70	lt		1	
Washington		1	2		25.0	25			0	
Hinkle		1	14		14.0	14			1	
Steelers		28		35	15.5	70			4	
Opponents		23		52	11.0	41			2	
			_				•		_	
Punting	No.	Yds		va	Net	ТВ	In	1-	В	
0.1				<b>vg</b> 1.9				<b>Lg</b> 58	0	
Colquitt	80 80	3352 3352		1.9	35.0	7	20	58	0	
Steelers		3615		1.1	35.0 33.1	14	10		0	
Opponents	88	3013	4	1.1	33.1	14	10	61	U	
Punt Returns										
		Ret		Yds	Avg		ong		TD	
Skansi		43		363	8.4	57			0	
Woods		5		46	9.2	13	3		0	
T. Harris		3		12	4.0	6			0	
Steelers		51		421	8.3	57			0	
Opponents		44	5	418	9.5	8	1t		1	
Kickoff Returns										
		No.	Yds		Avq	Lo	na		TD	
Odom		39	758		19.4	35			0	
T. Harris		18	289		16.1	32			0	
Bingham		1	15		15.0	15			0	
Kohrs		1	6		6.0	6			0	
Steelers		59	106	В	18.1	35			0	
Opponents		65	150		23.2	97			1	
Field Goals		00				,,	-			
icia angis	1/1		20-29		-39	40-4			i0+	
A					1- <b>39</b> 10					
Anderson	2/2		3/9 3/9		10 10	8/10			)/0 )/0	
Steelers	1/2									
Opponents	1/		5/7	6/	U	2/5		(	)/1	

TEELERA	400			_			نم				
STEELERS	198	32 (	Won	6.	L	ost	3				
		·- \		-1		-	- 1				
hedule Date	W-L	Sco	70	0	lnn/	oner				۸+	tendance
9/13	W-L	36-2				illas	ı				,431
9/19	W		20/OT	u		inna	ti				,973
9/26	Cano		20/01			Giar				33	,773
10/3	Cano					enve					
10/11	Cano					delp		٨			
10/17	Cano					ashi					
10/31	Cano					ncin					
11/7	Cano					ston					
11/14	Cano					Jets					
11/21	W	24-1	10	11	1. T. + Ll.	oust	nn			42	,338
11/21	I	16-0				attl				42	,553
12/5	W	35-1				as (					.090
12/12	L	13-0				ıffal					,391
12/19	ì	10-9				evel					,139
12/19	W	37-1				Eng					,515
1/2	W	37-2				Eng elan		J		50	,312
				U	ievi	eian	ш			32	,312
ame cancelled	tor pia	ayer s	trike								
am Statistics											
								urgh			ponent
Total First Dov	/ns					17				174	1
Rushing						69				92	
Passing						91				142	2
Penalty						11				14	
3rd Down: Mad	le/Att						/12				126
3rd Down Pct.							.0%			37.	
Total Net Yard						29				287	
Avg. Per Game						33	0.0			319	
Total Plays						58				599	
Avg. Per Play						5.	1			4.8	
Net Yards Rusl	ning					11	87			762	2
Avg. Per Game						13	1.9			84.	7
Total Rushes						28	9			236	ó
Net Yards Pass	sing					17	83			211	12
Avg. Per Game						19	8.1			234	1.7
Sacked/Yards	Lost					19	/13	9		34/	273
Gross Yards						19	22			238	
Attempts/Com	pletio	ns				27	5/1	41		329	9/176
Completion Po						51	.3%			53.	
Had Intercepte	d					16				17	
Punts/Average							/40	.4			38.1
Net Punting Av							/35			53/	30.6
Penalties/Yard							/45				345
Fumbles/Ball L						18	/7			17/	
Touchdowns						25				17	
Rushing						7				5	
Passing						17				12	
Returns						1				6	
						•				•	
ore by Period				_							_
			Q1	Q:		Q3		Q4	OT.		Pts
Steelers			47	54		38		59	6		204
Opponents			13	43	3	38		52	0		146
ssing											
	Att	Cmp	Yds	Cm	p%	TD	Int	Long	Sack	/Lost	Rat
Bradshaw	240	127	1768	52.9		17	11	74t	18/1		81.
Stoudt	35	14	154	40.0		0	5	24	1/8		14.:
Steelers	275		1922			17	16	74t	19/1	39	70.
Opponents		176	3285					75t	34/2		67.
									- 1, 2	-	
oring		TD	Ru	Pa	Rt	ь	ΑT		G	2Pt	Pts
Andoro			0	Pa 0					~	0	
Anderson		7	0	7	0		2/22		0/12	0	52
Stallworth					0	0,			/0		42
Smith		4	0	4	0	0,			/0	0	24
Hawthorne		3	0	3	0	0,			/0	0	18
Cunningham		2	0	2	0	0,			/0	0	12
Pollard		2	2	0	0	0,			/0	0	12
Harris		2	2	0	0	0,			/0	0	12
Abercrombie		2	2	0	0	0,			/0	0	12
Thornton		1	1	0	0	0,			/0	0	6
Pinney		1	0	1	0	0,			/0	0	6
Steelers		24	7	17	0		2/22		0/12	0	198
Opponents		17	5	12	0	1	7/17	7 9	/14	0	146
Opponents											
cks: Beasley 6. D, Goodman 1.5	0, Dur	n 6.0,	, Cole !	5.0, L	_am	bert	4.0	, Han	า 3.0, ไ	oews	3 2.5, Kohi

Rushing								
		No.	Yds			ng		TD
Harris		140	604	4.3	2			2
Pollard		62	238		18			2
Abercrombie		21 24	100 72	4.8 3.0	34	1		2 0
Davis Hawthorne		15	68	4.5	1			0
Thornton		6	33	5.5	13			1
Stoudt		11	28	2.5	8			0
Swann		1	25	25.0	2	5		0
Bradshaw		8	10	2.3	6			0
Stallworth		1	9	9.0	9			0
Steelers		289 236	118 762		34			7 5
Opponents		236	/62	3.2	3.	3		5
Receiving		No.	v.	•				TD
Harris		No. 31	Yds 249	Avg 8.0	20	ng		υ 0
Stallworth		27	441	16.3	74			7
Cunningham		21	277	13.2	31			2
Swann		18	265	14.7	60	)		0
Smith		17	387	22.8	51			4
Hawthorne		12	182	15.2	46			3
Pollard		6	39	6.5	11			0
Sweeney Abercrombie		5 1	50 14	10.0 14.0	17			0
Davis		1	11	11.0	11			0
Thornton		1	4	4.0	4			0
Pinney		1	3	3.0	3t			1
Steelers		141	1922		74			17
Opponents		176	2385	13.6	75	it		12
Interceptions								
		No.	Yds	Avg	Lon	g		D
Woodruff		5	53	10.6	30		0	
Shell		5	27	5.2	18		0	
Johnson Toews		2	5 20	2.5	5 20		0	
Woods		1	12	12.0	12		0	
Lambert		1	6	6.0	6		0	
Ham		1	2	2.0	2		0	
Blount		1	2	7.0	2		0	
Steelers		17	127	7.5	30		0	
Opponents		16	168	10.5	28		0	
Punting								
	No.	Yds	Avg	Net	TB	In	Lg	В
Goodson Steelers	49 49	1981 1981	40.4		4	11 11	66 66	1
Opponents	53	2019	38.1		4	9	54	2
Punt Returns	00	2017	50.1	50.0	7	,	04	-
runt noturns		Ret	FC Y	ds Avo		ona		TD
Sydnor		22		72 7.8	2			0
Woods		13	2 1	42 10.	9 2	0		0
Merriweather		1	0 3	3.0	3			0
Steelers		36		17 8.8	2			0
Opponents		28	4 1	82 6.5	1	7		0
Kickoff Returns								
Bohannon		No. 14	Yds 329	Avg 23.5	<b>Lo</b> 57	ng		T <b>D</b>
Abercrombie		7	139	19.9	46			0
French		2	38	19.0	26			0
Sydnor		2	37	18.5	20			0
Moser		1	18	18.0	18			0
Donnalley		1	8	8.0	8			0
Swann		1	0	0.0	0			0
Steelers		28	569	20.3	57			0
Opponents		36	821	22.8	39			0
Field Goals	# 1e		0-29	30-39	40.	•	_	0+
Anderson	0/0	9 2		30-39 1/2	<b>40-4</b> 5/5	9		<b>0+</b> /1
Steelers	0/0	4,		1/2	5/5			/1
Opponents	0/0	4,		1/2	5/5			/1

2-Pt. Conversions: Steelers 0-0, Opponents 0-0

chedule											
Date	W-L			Орро						Attend	
9/6	L	37-3		Kans			1			53,305	
9/10 9/20	L W	30-1 38-1		at Mi N.Y.						74,190 52,973	
9/27	W	27-2		New			hd			52,973 53,344	
10/4	W	20-6		at Ne						54,578	
10/11	W	13-7	,	Cleve						53,255	
10/18	L	34-7		at Cir			ti			57,090	
10/26	W	26-1		Hous						52,732	
11/1 11/8	L L	17-1 24-2		San F at Se			CO			52,878 59,058	
11/15	W	34-2		at At						57,485	
11/22	W	32-1		at Cle			d			77,958	
11/29	W	24-0		L.A. I						51,854	
12/7	L	30-2		at 0a						51,769	
12/13	L	17-1		Cinci						50,623	
12/20 am Statistics	L	21-2	20	at Ho	ust	on				41,056	
am statistics						Pi	ttsb	urgh		Орро	nent
Total First Down	ıs					31	8			323	
Rushing						13				114	
Passing Penalty						15				181	
3rd Down: Made	/Att						) 3/20	3		90/2	31
3rd Down Pct.							).9%			39.09	
Total Net Yards							98			5652	
Avg. Per Game							19.9			353.3	
Total Plays Avg. Per Play						5.	)42 1			1084 5.2	
Net Yards Rushi	no						4 372			1869	
Avg. Per Game	9						18.3			116.8	
Total Rushes						55	54			500	
Net Yards Passi	ing						226			3783	
Avg. Per Game							1.6	1		236.4	
Sacked/Yards L Gross Yards	ost						7/23 157	ı		40/3:	25
Attempts/Comp	letio	ns					1/2	47		542/	302
Completion Pct.							3.6%			55.59	
Had Intercepted						19				30	
Punts/Average							1/43			78/4	
Net Punting Avg Penalties/Yards							1/35 7/84			78/3	
Fumbles/Ball Lo							/22	U		31/1	
Touchdowns						47				35	-
Rushing						21				10	
Passing						25	5			22	
Returns						1				3	
core by Period			Q1	Q2		Q3		Q4	OT		Pts
Steelers			90	97		84		79	6		356
Opponents			33	97		58		109	3		297
essing				_							
Bradshaw		<b>Cmp</b> 201	Yds 2887	Cmp 54.3				Lon 90t	g Sack/ 17/15		Ratin 83.9
Malone	88	45	553	51.1		3	5	30	10/76		58.6
Stoudt	3	1	17	33.3		0	0	17	0/0		53.5
Steelers	461	247	3457	53.6	%	25	19	90t	27/23		78.9
Opponents	544	302	4107	55.5	%	22	30	73t	40/32	25	70.3
coring					ъ.					001	D:
Trout		<b>TD</b>	Ru 0	<b>Pa</b> 0	Rt 0		PAT 38/4	16	FG 12/17	2Pt	Pts 74
Harris		9	8	1	0		36/4 D/O		0/0	0	54
Smith		7	0	7	0	(	0/0		0/0	0	42
Stallworth		5	0	5	0		0/0		0/0	0	30
Swann		5	0	5	0		0/0		0/0	0	30
Thornton		4	4	0	0		0/0		0/0	0	24 18
Cunningham Malone		3	2	1	0		0/0 0/0		0/0	0	18
Pollard		2	2	0	0		0/0		0/0	0	12
Hawthorne		2	2	0	0		0/0		0/0	0	12
Bradshaw		2	2	0	0	(	0/0		0/0	0	12
Davis		1	1	0	0		0/0		0/0	0	6
Blount		1	0	0	0		0/0		0/0	0	6
Grossman Pinney		1	0	1	0	- (	0/0		0/0 0/0	0	6
Moser		1	0	1	0		0/0		0/0	0	6
Steelers		47	21	25	1		38/4	16	38/46	0	356
Opponents		34		22	3	3	33/3	15	18/33	0	291
				. F O	0-0	one	. 4 5	Rai	naszak 4		

Rushing									
		No		Yds	Avg		ng		TD
Harris		24		987	4.1 4.6	50			8
Pollard Davis		12 47	3	570 270	5.7	29			2
Thornton		56		202	3.6	17			4
Bradshaw		38		162	4.3	16			2
Malone		16		68	4.3	19			2
Hawthorne		25		58	2.3	16	5		2
Stallworth		1		17	17.0	17	7		0
Smith		1		15	15.0	15	,		0
Stoudt		3		11	3.7	10	)		0
Colquitt		1		8	8.0	8			0
Moser		1		4	4.0	4			0
Steelers Opponents		55 50		2372 1869	4.3 3.7	50 60			21 10
		30	U	1009	3.7	00	,		10
Receiving			0	Vds					TD
Stallworth		N 6		1098	Avg 17.4	5	ong		5
Cunningham		4		574	14.0	3			3
Harris		3		250	6.8	2			1
Swann		3.		505	14.9	4			5
Smith		2	9	571	19.7		6t		7
Pollard		1		156	8.2	2			0
Thornton		8		78	9.8	3			0
Davis		4		34	8.5	11			0
Hawthorne		4		23	5.8	1:			0
Grossman		3		19	6.3		4t		1
Sweeney		2		53 90	26.5 90.0	3:			0
Malone Moser		1		90 5	90.0 5.0	5			1
Pinney		1		1	1.0	11			1
Steelers			47	3457	14.0		Ot .		25
Opponents		3	02	4108	13.6	7:	3t		22
Interceptions									
		N	lo.	Yds	Avg	Lo	ng		TD
Blount		6		106	17.7	50	t		1
Lambert		6		76	12.7	31			0
Shell		5		52	10.4	25			0
Thomas		4		18	4.5	16			0
Washington		3		46 8	15.3 4.0	35 8			0
Johnson Cole		1		29	29.0	29			0
Ham		1		23	23.0	23			0
Woodruff		1		17	17.0	17			0
Winston		1		1	1.0	1			0
Steelers			0	376	12.5	50			1
Opponents		1	9	226	11.9	34			0
Punting									
	No.	Yds		Avg	Net	TB	In	Lg	В
Colquitt	84	364	1	43.3	35.3	16&	25	74	0
Steelers	84	364		43.3	35.3	16	25	74	0
Opponents	78	328	6	42.1	35.8	4	12	62	0
&Team Record									
Punt Returns		Ret	FC	Yds	Avg		ong		TD
Smith		30	1	204			8		0
Anderson		20	8	204			3		0
Steelers		50	9	412			3		0
Opponents		34	10				7t		2
Kickoff Returns									
		No	).	Yds	Avq	Lo	onq		TD
Anderson		37		825	22.3	35	5		0
Hawthorne		7		138	19.7	30			0
Moser		3		76	25.3	29			0
Dirden		3		45	15.0	18	3		0
Davis Malone		1		8	8.0 3.0	8			0
Malone Thornton		1		1	1.0	1			0
Steelers		53		1096	20.7	3!	5		0
Opponents		52		1253	24.1	51			0
Field Goals		-							-
uvuiv	1.	/19	20-	29	30-39	40-4	9		50+
Trout	4,		4/4		1/2	3/5			0/1
Steelers	4,	/5	4/4		1/2	3/5			0/1
Opponents	0,	0	5/5		7/10	6/14			0/4

TEELERS	120	υl	WUII	J, L	ו וכט						N		ds	Avg	Long	TD
redule										Harris	20		89	3.8	26	4
Date	W-L	Sco		0				ndanc	_	Bleier	78		40	4.4	19	1
9/7	W-L			Oppor					е	Thornton	78		25	4.2	28	3
9/14	W	31- 20-		Houst			54,3			Hawthorne	63		26	3.6	15	4
9/14	I I	30-		at Balt	cinnati		54,9 52.4			Davis	33		32	4.0	12	1
										Bradshaw	36		11	3.1	18	2
9/28 10/5	W	38- 230		Chica	go inesota		53,9			Stoudt	9		5	3.9	12	0
							47,5			Colquitt	1		7	17.0	17	0
10/12	L	17-		Cincin			53,6			Pollard	4		6	4.0	12	0
10/20	L	45-		Oaklaı			53,9			Smith	1			-1.0	-1	0
10/26	L	27-		at Cle			79,0			Swann	1	-4		-4.0	-4	0
11/2	W	22-		Green			52,1			Steelers	51		986	3.9	28	15
11/9	W	24-			npa Bay		71,6			Opponents	48	B6 1	762	3.6	37	9
11/16	W	16-		Clevel			54,5			Receiving						
11/23	L	28-		at Buf			79,6				N	lo. ۱	/ds	Avg	Long	TD
11/30	W	23-		Miami			51,3			Swann	4		710	16.1	68t	7
12/4	L	6-0		at Hou			53,9			Smith	3		711	19.2	45t	9
12/14	W	21-		Kansa			50,0			Harris	3		96	6.5	31	2
12/22	L	26-	17	at San	n Diego		51,7	85		Bell	2		748	25.8	72	2
m Statistics										Grossman	2		293	12.7	35	0
iii otatistios					Pitts	burgh	Or	poner	nt	Bleier	2		174	8.3	17	1
Total First Do	wns				308	Julyn	30									2
Rushing	***************************************				111		10			Cunningham	1		232	12.9	35	
Passing					177		17			Thornton	1		31	8.7	29t	1
										Sweeney	1		282	23.5	34	1
Penalty					20	20.4	30			Hawthorne	1		58	13.2	33	0
3rd Down: Ma					101/2			/232		Stallworth	9		97	21.9	50t	1
3rd Down Pct.					45.19	6		.5%		Steelers			8832	15.3	72	26
Total Net Yard					5554		51			Opponents			3517	12.6	69t	25
Avg. Per Gam	ie				347.1			0.9		Interceptions						
Total Plays					1033			36		тистосраниз		No. Y	'ds	Avq	Long	TD
Avg. Per Play					5.4		5.0			Shell			35	19.3	67	0
Net Yards Rus					1986			62					35 7	4.5		0
Avg. Per Gam					124.1			0.1		Wagner	6				6	
Total Rushes					512		48			Blount	4		28	7.0	17	0
Net Yards Pas	eeina				3568		33			Ham	2		6	8.0	15	0
Avg. Per Gam					223.0	١		0.8		Lambert	2			0.5	1	0
Sacked/Yards										Thomas	2			0.0	0	0
Gross Yards	S LUST				18/14 3832		35	/264		Cole	1	1 3	14	34.0	34	0
										Johnson	1	1 1	9	19.0	19	0
Attempts/Con		S			484/2	200		2/280		Woodruff	1	1 (	)	0.0	0	0
Completion P					51.79	6		.6%		Steelers	2	26 2	260	10.0	67	0
Had Intercept					24		26			Opponents			26	9.4	36	2
Punts/Averag					66/40			/40.7		Punting						
Penalties/Yar					111/9			/806		ruliulig		v.				
Fumbles/Ball	Lost				38/18	3		/14			No.	Yds			B In Lg	E
Touchdowns					42		37			Colquitt	61	2483		0.7 5		(
Rushing					15		9			Bradshaw	5	173		4.6 0		(
Passing					26		25			Steelers	66	2656		0.2 5		(
Returns					1		3			Opponents	73	2970	4	0.7 1	0 18 61	1
re by Period										Punt Returns						
ie by reilou			04	00		•		ъ.			Ret	FC	Yds	Avg	Long	TD
			Q1	Q2	Q3	Q4	OT .	Pts		Rell	34	6	339	10.0	27	0
Steelers			79	115	76	82	0	352		Smith	7	0	28	4.0	11	0
Opponents			57	91	81	84	0	313		Cobb	3	0	19	6.3	13	0
sing										Pollard		0	5	5.0	5	0
	Att	Cmp	Yds	Cmp%	TD In	t Lona	Sack/Los	t	Rating		1					
Bradshaw	424		218	51.4%			33/245		75.0	Steelers	45	6	391	8.7	27	0
Stoudt		32	493	53.3%			4/19		78.0	Opponents	34	6	217	6.4	33	0
Steelers		250	3832				37/264		75.4	Kickoff Returns						
Opponents	532		3517				18/145		68.8		N	o. Yo	İs	Avg	Long	TD
	JJZ	200	3317	JZ.U/6	20 20	ולטי	10/143		0.00	Pollard	2			22.5	34	0
ring									_	Anderson	14			27.1	63	0
			Ru P		PAT	FG	2Pt		Pts	Hawthorne	9			18.8	36	0
Bahr			0 0		39/42	19/2			96	Davis	9			17.7	24	0
Smith			0 9		0/0	0/0	0		54	Bell	3	50		16.7	21	0
Swann		7	0 7		0/0	0/0	0		42	Sweeney	3			14.0	25	0
Harris		5	4 2	. 0	0/0	0/0	0		36		3 1	10		14.0	19	0
Hawthorne			4 0		0/0	0/0	0		24	Cobb				12.0		
Thornton		•	3 1		0/0	0/0	0		24	Thornton	1	15		15.0	15	0
Bradshaw		-	2 0		0/0	0/0	0		12	Winston	1	13		13.0	13	0
Bell			0 2		0/0	0/0	0		12	Blount	1	9		9.0	9	0
										Valentine	1	0		0	0	0
Bleier			1 1	•	0/0	0/0	0		12	Steelers	6	5 1.	350	20.8	63	0
			0 2		0/0	0/0	0		12	Opponents	6		339	19.7	41	0
		1	0 1		0/0	0/0	0		6							
Cunningham Stallworth			0 1	0	0/0	0/0	0		6	Field Goals						
Stallworth Sweeney		1	1 0	0	0/0	0/0	0		6		1/19	20-29		80-39	40-49	50+
Stallworth Sweeney			0 0	1	0/0	0/0	0		6	Bahr	2/2	8/9	7	//10	2/6	0/1
Stallworth		1														
Stallworth Sweeney Davis Vinston										Steelers	2/2	8/9	7	//10	2/6	0/1
Stallworth Sweeney Davis		42		1	39/42 34/37	19/2	28 0		352 313	Steelers Opponents	2/2 0/0	8/9 8/9		7/10 7/11	2/6 3/6	0/1 1/3

Bradshaw 472 259 3724 54 98 26 25 651 24/196 77.0 Kruczek 20 13 153 65.0 % 0 1 31 3/26 67.3 Steelers 492 272 3877 55.3 % 26 26 651 27/222 75.6 Coring TD Ru Pa Rt PAT FG 2Pt Pts Bahr 0 0 0 0 0 0 508/52 18/30 0 104 Harris 12 11 1 0 0/0 0/0 0 0 72 Thomton 10 6 4 0 0 0/0 0/0 0 0 0 72 Stallworth 8 0 8 0 0/0 0/0 0/0 0 60 Stallworth 8 0 8 0 0/0 0/0 0/0 0 48 Swann 6 1 5 0 0/0 0/0 0/0 0 36 Cunningham 4 0 4 0 0/0 0/0 0/0 0 24 Bleier 4 4 0 0 0/0 0/0 0 0 24 Smith 2 0 0 0/0 0/0 0 0 12 Hawthorne 1 1 0 0 0/0 0/0 0/0 0 6 60 Stallworth 2 0 0 0/0 0/0 0 0 12 Hawthorne 1 1 0 0 0/0 0/0 0/0 0 6 60 Stallworth 2 0 0/0 0/0 0 0 6 60 Stallworth 2 0 0/0 0/0 0/0 0 36 60 60 60 60 60 60 60 60 60 60 60 60 60	CTEEL EDG	10	70 /	М	. 44	<u> </u>		41			
Date   W-L   Score   Opponent   at New England   60,978     9/3   W   16-13/OT   at New England   60,978     9/9   W   38-7   Houston   49,792     9/16   W   24-21   at St. Louis   50,416     9/23   W   17-13   Baltimore   49,483     9/30   L   17-14   at Philadelphia   70,352     10/14   L   34-10   at Cincinnati   52,381     10/14   L   34-10   at Cincinnati   52,381     10/14   W   42-7   Denver   49,699     10/22   W   42-7   Denver   49,699     10/28   W   14-3   Dallas   50,199     11/14   W   38-7   Washington   49,462     11/11   W   30-3   at Kanasas City   70,132     11/18   L   35-7   at San Diego   51,910     11/17   W   33-7   Cincinnati   46,521     11/18   L   35-7   at Houston   55,923     12/10   L   20-17   at Houston   55,923     12/16   W   28-0   Buffalo   48,002     2am Statistics   Pittsburgh   337   260     2am Statistics   Pittsburgh   141   95     Passing   141   95     Passing   141   95     Passing   141   95     Passing   179   135     Penalty   17   30     30 Down: Made/Att   106/245   76/247     37d Down: Made/Att   106/245   76/247     37d Down Pet.   43,2%   30,8%     37d Down: Made/Att   106/245   76/247     37d Down Statistics   106/245   76/247     37d Down Statistics   106/245   76/247     37d Down Pet.   43,2%   30,8%     37d Down: Made/Att   106/245   76/247     37d Down Pet.   43,2%   30,8%     37d Down: Made/Att   106/245   76/247     37d Down Pet.   43,2%   30,8%     37d Down: Made/Att   106/245   76/247     37d Down Pet.   43,2%   30,8%     37d Down: Made/Att   106/245   76/247     37d Down Pet.   43,2%   30,8%     37d Down: Made/Att   106/245   76/247	STEELERS_	19	19 (	won	1,	۷,	Lost	4)			
9/3 W 16-13/OT at New England 60.978 9/99 W 38-7 Houston 49,792 9/16 W 24-21 at St. Louis 50,416 9/23 W 17-13 Baltimore 49,483 19/30 L 17-14 at Philadelphia 70,352 10/7 W 51-35 at Cleveland 81,260 11/14 L 34-10 at Clininati 52,381 10/22 W 42-7 Denver 49,689 110/28 W 14-3 Dallas 50,199 11/14 W 38-7 Washington 49,462 11/11 W 30-3 at Kansas City 70,132 11/17 W 30-3 at Kansas City 70,132 11/17 W 30-3 at Kansas City 70,132 11/17 W 30-3 at Kansas City 70,132 11/17 W 30-3 at Kansas City 70,132 11/17 W 30-3 at Kansas City 70,132 11/17 W 30-3 at Kansas City 70,132 11/17 W 30-3 at Kansas City 70,132 11/17 W 30-3 at Kansas City 70,132 11/17 W 30-3 at Kansas City 70,132 11/17 Clincinnati 46,521 12/16 W 28-0 Buffalo 48,773 12/16 W 28-0 Buffalo 48,773 12/16 W 28-0 Buffalo 48,773 12/16 W 28-0 Buffalo 48,773 12/16 W 28-0 Buffalo 48,773 12/16 W 28-0 Buffalo 48,773 12/16 W 28-0 Buffalo 48,773 12/17 30 30 337 260 000 300 300 300 300 000 300 300 300 3											
9/9	Date	W-L	Score	е	0	ppo	nent			Atte	ndance
9/16		••		3/OT				and		60,9	78
9/23 W 17-13 Baltimore											
9/30			24-21	ļ.						50,4	16
10/7 W 51-35 at Cleveland 10/14 L 34-10 at Cincinnati 52,381 10/12 W 42-7 Denver 49,699 110/28 W 14-3 Dallas 50,199 11/14 W 38-7 Washington 49,462 11/11 W 30-3 at Kansas City 70,132 11/11 W 30-3 at Kansas City 70,132 11/11 W 30-3 at Kansas City 70,132 11/12 W 37-17 Cincinnati 46,521 12/12 W 37-17 Cincinnati 46,521 12/10 L 20-17 at Houston 55,923 12/16 W 28-0 Buffalo 48,002 23 23 24 8,002 23 24 8,00								nio.			
10/14										81.2	52 60
10/22 W 42-7 Denver 49,699 11/4 W 38-7 Washington 49,462 11/11 W 30-3 at Kansas City 70,132 11/12 W 37-17 clincinnati 46,521 11/12 W 37-17 clincinnati 46,521 12/10 L 20-17 at Houston 55,923 12/16 W 28-0 Buffalo 48,002  12/16 W 28-0 Buffalo 55,923 12/16 W 28-0 Buffalo 79,003  Total First Downs 337 260  Rushing 179 135  Penalty 17 30 37d Downer Made/Att 100/245 76/247 37d Downer Made/Att 100/245 76/			34-10	)							
10/28		W									
11/14   W   38-7   Washington   49,462		W	14-3		Da	allas	3				
11/18 L 35-7 at San Diego 51,910 11/25 W 33-30/OT Cleveland 48,773 12/2 W 37-17 clincimati 46,521 12/10 L 20-17 at Houston 55,923 12/16 W 28-0 Buffalo W 28-0  m Statistics    Pittsburgh	11/4	W	38-7		W	ash	ington			49,4	62
11/25 W 33-30/OT Cleveland 48,773 12/12 W 37-17 Clincinnati 46,521 12/10 L 20-17 at Houston 55,923 12/16 W 28-0 Buffalo 55,923 12/16 W 28-0 Buffalo 55,923 12/16 W 28-0 Buffalo 55,923 12/16 W 28-0 Buffalo 55,923 12/16 W 28-0 Buffalo 55,923 12/16 W 28-0 Buffalo 55,923 12/16 W 28-0 Buffalo 55,923 12/16 W 28-0 Buffalo 55,923 12/16 W 28-0 Buffalo 55,923 13/10 Suppose 55,923 13/10 Suppose 55,923 13/10 Suppose 55,923 13/10 Suppose 57,923 13/10 Suppose 57,923 13/10 Suppose 57,923 13/10 Suppose 57,924 141 95 17 30 13/10 Down Ender/Att 100/245 76/247 13/10 Down: Made/Att 1		••	000								
12/2   W   37-17   Cincinnati   46.521								)			
12/10 L 20-17 Buffold Sequence   Sequence										48,7	73
12/16   W 28-0   Buffalo   Wa,002										46,5	21
Total First Downs				_							
Total First Downs		VV	20"0		DI	ulld	10			40,0	UZ
Total First Downs  Rushing  141  Passing  179  135  Penalty  170  106/245  106/245  106/245  106/245  108/84  108/86  108	alli Statistics						Ditte	hurah		One	onent
Rushing	Total First Dow	/ns						oai gii			
Passing											
Penalty											
3rd Down Pet.	Penalty										
Total Net Yards         6258         4270           Avg. Per Game         391.1         266.9           Total Plays         5.8         4.1           Avg. Per Play         5.8         4.1           Net Yards Rushing         2603         1709           Avg. Per Game         162.7         106.8           Total Rushes         561         506           Net Yards Passing         228.4         160.1           Avg. Per Game         228.4         160.1           Sacked/Yards Lost         27/222         49/351           Gross Yards         3877         2912           Attempts/Completions         492/272         480/226           Completion Pct.         55.3%         47.1%           Had Intercepted         26         27           Punts/Average         68/40.2         100/40.0           Penalties/Yards         108/866         95/744           Fumbles/Ball Lost         47/26         32/15           Touchdowns         52         31           Returns         1         3         30/4         TPts           Steelers         89         11.4         62         15         9           Steelers		le/Att									
Avg. Per Game         391.1         266,9           Total Plays         5.8         4.1           Net Yards Rushing         2603         1709           Avg. Per Play         5.8         4.1           Net Yards Rushing         2603         1709           Avg. Per Game         162.7         106.8           Total Rushes         561         506           Net Yards Passing         3655         2561           Avg. Per Game         228.4         160.1           Sascked/Yards Lost         27/222         49/351           Gross Yards         3877         2912           Attempts/Completions         492/272         480/226           Completion Pet.         55.3%         47.1%           Had Intercepted         26         27           Punts/Average         68/40.2         100/40.0           Penalities/Yards         108/866         95/744           Fumbles/Ball Lost         47/26         32/15           Touchdowns         52         31           Touchdowns         52         31           Steelers         89         114         62         145           Steelers         89         144         62 <td></td> <td></td> <td></td> <td></td> <td></td> <td></td> <td></td> <td>%</td> <td></td> <td></td> <td></td>								%			
Total Plays         1080         1035           Avg. Per Play         5.8         4.1           Net Yards Rushing         2603         1709           Avg. Per Game         162.7         106.8           Total Rushes         561         506           Net Yards Passing         3655         2561           Avg. Per Game         228.4         160.1           Sacked/Yards Lost         27/222         49/351           Gross Yards         3877         2912           Attempts/Completions         492/272         480/226           Completion Pet.         55.3%         47.1%           Had Intercepted         26         27           Punts/Average         68/4/0.2         100/40.0           Penalties/Yards         108/866         95/744           Fumbles/Ball Lost         47/25         32/15           Touchdowns         52         31           Returns         1         3           Bressing         25         9           Passing         26         19           Steelers         89         114         62         145         6         416           Opponents         57         104											
Avg. Per Play         5.8         4.1           Net Yards Rushing         2603         1709           Avg. Per Game         162.7         106.8           Total Rushes         561         506           Net Yards Passing         3655         2561           Avg. Per Game         228.4         160.1           Sacked/Vards Lost         277/222         49/351           Gross Yards         3877         2912           Attempts/Completions         49/2772         480/226           Completion Pct.         55.3%         47.1%           Had intercepted         26         27           Punts/Average         68/40.2         100/40.0           Penalities/Yards         108/866         95/744           Fumbles/Ball Lost         47/26         32/15           Touchdowns         52         31           Returns         1         3           Touchdowns         52         31           Steelers         89         114         62         145         6         416           Opponents         57         104         53         48         0         262           Steelers         39         14         6	Avg. Per Game										
Net Yards Rushing	Avg Dor Dlay										5
Avg. Per Game         162.7         106.8           Total Rushes         561         506           Net Yards Passing         3655         2561           Avg. Per Game         228.4         160.1           Sacked/Vards Lost         277/222         49/351           Gross Yards         3877         2912           Attempts/Completions         492/2772         480/226           Completion Pct.         55.3%         47.1%           Had Intercepted         26         27           Punts/Average         68/40.2         100/40.0           Penalties/Yards         108/866         95/744           Fumbles/Ball Lost         47/26         32/15           Touchdowns         52         31           Rushing         25         9           Passing         26         19           Returns         1         3           Opponents         57         104         53         48         0         262           Steelers         89         114         62         145         6         416         77.0           Steelers         49         272         375         5.8         24/196         77.0	Not Varde Ruel	nina									Q
Total Rushes  Net Yards Passing  3655  298.4  Avg. Per Game  228.4  160.1  287/222  497351  Gross Yards  3877  2912  Attempts/Completions  492/277  480/226  Completion Pet.  55.3%  47.1%  Had Intercepted  26  27  Punts/Average  68/40.2  100/40.0  Penalties/Yards  108/866  95/744  Fumbles/Ball Lost  702  81  825  31  71  726  731  732  74  75  75  75  76  76  77  77  76  77  77								7			
Net Yards Passing											.0
Avg. Per Game 229.4   160.1   Sacked/Yards Lost 27/22   49/351   Gross Yards   3877   2912   Attempts/Completions   492/272   480/226   Completion Pct   55.3%   47.1%   Had Intercepted   26   27   Punts/Average   68/40.2   100/40.0   Penalites/Yards   108/866   95/744   Fumbles/Ball Lost   47/26   32/15   Touchdowns   52   31   Touchdowns   26   19   Sassing   26   19   Returns   1   3   Touchdowns   26   19   Steelers   89   114   62   145   6   416   Opponents   57   104   53   48   0   262   SSing   26   51   Bradshaw   472   259   3724   54.9%   26   25   65t   Esteelers   20   13   153   65.0%   0   1   31   3/26   Furucek   20   13   153   65.0%   0   1   31   3/26   Furucek   20   13   153   65.0%   0   1   31   3/26   Furucek   20   27   27   27   6.0%   Furucek   20   27   27   17   19   27   64t   49/351   Furucek   20   27   27   17   Furuch   480   262   2912   47.1%   19   27   64t   49/351   Furucek   30   30   30   30   Furucek   30   30   Furucek   30   30   30   Furucek   30		sing					3655				1
Gross Yards Attempts/Completions Completion Pct.  Attempts/Completions Completion Pct.  Attempts/Completions Completion Pct.  Attempts/Completions Completion Pct.  Attempts/Completions Completion Pct.  Add Intercepted Completion Pct.  Completi	Avg. Per Game						228.4	1		160	.1
Attempts/Completions		Lost						22			
Completion Pct.         55.3%         47.1%           Had Intercepted         26         27           Punts/Average         68/40.2         100/40.0           Penalties/Yards         108/866         95/744           Fumbles/Ball Lost         47/26         32/15           Touchdowns         52         31           Rushing         25         9           Passing Returns         1         3           Touchdowns         26         19           Returns         1         3           Ore by Period         7         Very Period           Steelers         89         114         62         145         6         416           Opponents         57         104         62         145         6         416           Steelers         48         114         62         145         6         416           Steelers         48         114         62         15         6         40           Steelers         49         77.0         78         78         78         78         78         78         78         78         78         78         78         78         78											
Had intercepted			ns								
Punts/Average								%			1%
Penalties/Yards   108/866   95/744								0.0			/40.0
Fumbles/Ball Lost										05/	744.U
Touchdowns											
Rushing 25 9 Passing 26 19 Returns 1 27 02 03 04 07 Pts  Steelers 89 114 62 145 6 416 Opponents 57 104 53 48 0 262  SSING  Mat Cmp Yds Cmp* TD Int Long Sack/Lost Rations  Bradshaw 472 259 3724 54.9% 26 25 65t 24/195 67.0  Steelers 492 272 38.77 55.3% 26 26 65t 24/195 67.0  Steelers 492 272 38.77 55.3% 26 26 65t 24/195 67.0  Steelers 492 272 38.77 55.3% 26 26 65t 24/195 67.0  Steelers 492 272 38.77 55.3% 26 26 65t 24/195 67.0  Steelers 492 272 38.77 55.3% 26 26 65t 24/195 67.0  Steelers 492 272 38.77 55.3% 26 26 65t 24/195 67.0  Steelers 492 272 38.77 55.3% 26 26 65t 24/195 67.0  Steelers 492 272 38.77 55.3% 26 26 65t 24/195 67.0  Steelers 492 272 38.77 55.3% 26 26 65t 24/195 67.0  Steelers 492 272 38.77 55.3% 26 26 65t 24/195 67.0  Steelers 40 20 0 0 0 0 508/52 18/30 0 1040  Harris 12 11 1 0 0 0/0 0/0 0/0 0 0.0  Harris 12 11 1 0 0 0/0 0/0 0/0 0 0.0  Stallworth 8 0 8 0 0/0 0/0 0/0 0 48  Swann 6 1 5 0 0/0 0/0 0/0 0 24  Smith 22 0 2 0 0/0 0/0 0/0 0 24  Smith 22 0 2 0 0/0 0/0 0/0 0 6  Grossman 1 0 0 1 0/0 0/0 0/0 0 6  Grossman 1 0 0 0 1 0/0 0/0 0/0 0 6  Grossman 1 0 0 0 1 0/0 0/0 0/0 0 6  Grossman 1 0 0 0 0 0/0 0/0 0 6  Grossman 1 0 0 0 0 0/0 0/0 0 6  Grossman 1 0 0 0 0 0/0 0/0 0 6  Grossman 1 0 0 0 0 0/0 0/0 0 6  Steelers 52 25 6 1 50/52 18/30 0 416  Grossman 31 9 19 3 28/31 16/26 0 2626		.001									
Returns   T   3   3   3   3   3   3   3   3   3	Rushing						25				
ore by Period           Steelers         89         114         62         145         6         416           Opponents         57         104         53         48         0         262           SSING           Att         Cmp Yds         Cmp%         TD Int Long         Sack/Lost         Rati           Bradshaw         472         259         3724         54.9%         26         25         651         24/196         77.0           Kruczek         20         13         13         3/26         673.         55.3%         26         26         55!         24/196         77.0           Steelers         492         272         3877         55.3%         26         26         55!         27/222         76.6           Opponents         480         26         2912         47.1%         19         27         64!         49/35!         56.4           Opponents         480         26         2912         47.1%         19         27         64!         49/35!         56.4           Opponents         10         0         0         56.852         18/30         0         10											
Steelers   Steelers	Returns						1			3	
Steelers   99   114   62   145   6   416	ore by Period										
Att Cmp				Q1	Q2		Q3	Q4	OT		
Stille											
Bradshaw         Att Cmp Yds         Cmps, TD Int Long         Sack/Lost         Ratifadshaw         Att Cmp Yds         Cmps, TD Int Long         Sack/Lost         Ratifadshaw         Att 272 593 724 549%         26 25 65t         24/196         77.2         Att 72 593 724 549%         26 25 65t         24/196         77.2         Att 75 75.3%         26 26 65t         27/222         76.6         67.3         Att 75 75.3%         26 26 65t         27/222         76.6         67.3         76.0         77.2         76.0         77.2         76.0         77.2         76.0         77.2         76.0         77.2         76.0         77.2         76.0         77.2         76.0         77.2         76.0         77.2         76.0         77.2         76.0         77.2         76.0         77.2         76.0         77.2         76.0         77.2         76.0         77.2         76.0         77.2         76.0         77.2         76.0         77.2         76.0         77.2         77.2         76.0         77.2         77.2         77.2         77.2         77.2         77.2         77.2         77.2         77.2         77.2         77.2         77.2         77.2         77.2         77.2         77.2         77.2         77.2         77.2				57	10	4	53	48	0		262
Bradshaw         Att Cmp Yds         Cmps, TD Int Long         Sack/Lost         Ratifadshaw         Att Cmp Yds         Cmps, TD Int Long         Sack/Lost         Ratifadshaw         Att 272 593 724 549%         26 25 65t         24/196         77.2         Att 72 593 724 549%         26 25 65t         24/196         77.2         Att 75 75.3%         26 26 65t         27/222         76.6         67.3         Att 75 75.3%         26 26 65t         27/222         76.6         67.3         76.0         77.2         76.0         77.2         76.0         77.2         76.0         77.2         76.0         77.2         76.0         77.2         76.0         77.2         76.0         77.2         76.0         77.2         76.0         77.2         76.0         77.2         76.0         77.2         76.0         77.2         76.0         77.2         76.0         77.2         76.0         77.2         76.0         77.2         76.0         77.2         76.0         77.2         77.2         76.0         77.2         77.2         77.2         77.2         77.2         77.2         77.2         77.2         77.2         77.2         77.2         77.2         77.2         77.2         77.2         77.2         77.2         77.2         77.2	ssing										
Kruczek         20         13         15         65.0%         0         1         31         3/26         67.5           Steelers         492         272         3877         55.3%         26         26         65t         27/222         76.6         67.2           Opponents         480         26b         2912         47.1%         19         27         64t         49/351         56.4           Bahr         0         0         0         0         508/52         18/30         0         104           Harris         12         11         1         0         0/0         0/0         0         6         2Pt         Pts           Stallworth         8         0         8         0         0/0         0/0         0         0         36           Swann         6         1         5         0         0/0         0/0         0         0         24           Smith         2         2         0         0/0         0/0         0         0         24           Hawthorne         1         1         0         0         0/0         0/0         0         6           A. A					Cm	ıp%					Ratin
Steelers										96	77.0
Opponents										20	
Oring         TD         Ru         Pa         Rt         PAT         FG         2Pt         Pts           Bahr         0         0         0         0         508/52         18/30         0         104           Harris         12         11         1         0         0/0         0/0         0         0         72           Thornton         10         6         4         0         0/0         0/0         0         60         58         0         0/0         0/0         0         0         40         0         0         0         0         40         0         0         0         0         40         0         0         0         0         0         40         0         0         0         0         0         0         40         0         0         0         0         0         36         0         0         0         0         0         0         0         0         2         4         0         0         0         0         0         0         0         0         0         2         1         0         0         0         0         0         0         0					55.	3%					
TO Ru Pa Rt PAT FG 2Pt Pts		480	220	2912	4/.	.1%	19 2	04t	49/3	ונ	56.4
Bahr 0 0 0 0 0 508/52 18/30 0 104 Harris 12 11 1 0 0/0 0/0 0/0 0 72 Thornton 10 6 4 0 0/0 0/0 0/0 0 60 Stallworth 8 0 8 0 0/0 0/0 0/0 0 48 Swann 6 1 5 0 0/0 0/0 0/0 0 36 Cunningham 4 0 4 0 0/0 0/0 0/0 0 24 Bleier 4 4 0 0 0/0 0/0 0/0 0 24 Bleier 4 4 0 0 0/0 0/0 0/0 0 24 Hawthorne 1 1 0 0 0/0 0/0 0/0 0 124 Hawthorne 1 1 0 0 0 0/0 0/0 0 6 A. Anderson 1 1 0 0 0 0/0 0/0 0 6 Grossman 1 0 0 1 0/0 0/0 0/0 0 6 Grossman 1 0 0 0 1 0/0 0/0 0 6 Brown 1 0 0 1 0/0 0/0 0/0 6 Brown 1 0 1 0 0 0/0 0/0 0 6 Brown 1 0 1 0 0 0/0 0/0 0 6 Steelers 52 25 26 1 50/52 18/30 0 416 Opponents 31 9 19 3 28/31 16/26 0 2626 scks: Greenwood 7.0, Furness 7.0, Banaszak 5.5, Ham 5.0, Dunn 5.0, Greene	UTING		TP	D	D-	D.	DAT		EC	an-	D.
Harris 12 11 1 0 0 0/0 0/0 0 72 Thornton 10 6 4 0 0 0/0 0/0 0 60 Stallworth 8 0 8 0 0/0 0/0 0/0 0 60 Stallworth 8 0 8 0 0/0 0/0 0/0 0 48 Swann 6 1 5 0 0/0 0/0 0/0 0 36 Cunningham 4 0 4 0 0/0 0/0 0/0 0 24 Bleier 4 4 0 0 0/0 0/0 0/0 0 24 Smith 2 0 2 0 0/0 0/0 0/0 0 12 Hawthorne 1 1 0 0 0/0 0/0 0/0 0 6 Winston 1 0 0 1 0/0 0/0 0/0 6 Grossman 1 0 0 0 1 0/0 0/0 0 6 Grossman 1 0 0 0 1 0/0 0/0 0 6 Grossman 1 0 0 0 0/0 0/0 0 6 Brown 1 0 0 0 0/0 0/0 0 6 Steelers 52 25 26 1 50/52 18/30 0 416 Opponents 31 9 19 3 28/31 16/26 0 262 scks: Greenwood 7.0, Furness 7.0, Banaszak 5.5, Ham 5.0, Dunn 5.0, Greene	Dobe							E2			
Thomton								JZ			
Stallworth         8         0         8         0         0/0         0/0         0         48           Swann         6         1         5         0         0/0         0/0         0         36           Cunningham         4         0         4         0         0/0         0/0         0         0         24           Bleier         4         4         0         0         0/0         0/0         0         24           Smith         2         0         2         0         0/0         0/0         0         12           Hawthorne         1         1         0         0         0/0         0/0         0         6           Winston         1         0         0         0/0         0/0         0         6           A. Anderson         1         0         0         0/0         0/0         0         6           Grossman         1         0         0         0         0/0         0/0         0         6           Brown         1         0         0         0         0/0         0/0         0         6           Steelers         2 <td></td> <td></td> <td></td> <td></td> <td></td> <td></td> <td></td> <td></td> <td></td> <td></td> <td></td>											
Swann         6         1         5         0         0/0         0/0         0         36           Cunningham         4         0         4         0         0/0         0/0         0/0         0         24           Bleier         4         4         0         0         0/0         0/0         0         24           Smith         2         0         2         0         0         0/0         0         0         12           Hawthorne         1         1         0         0         0         0         0         6           Winston         1         0         0         1         0/0         0/0         0/0         0         6           A. Anderson         1         1         0         0         0         0/0         0/0         0         6           Grossman         1         0         0         1         0         0         0/0         0/0         0         6           Steelers         2         25         26         1         50/52         18/30         0         416         0         0         0         416         0         0											
Cunningham         4         0         4         0         0/0         0/0         0/0         0         24           Bleier         4         4         0         0         0/0         0/0         0/0         24           Smith         2         0         2         0         0/0         0/0         0         1         12           Hawthorne         1         1         0         0         1         0/0         0/0         0         6           Minston         1         0         0         1         0/0         0/0         0/0         0         6           A. Anderson         1         1         0         0         0/0         0/0         0         6           Moser         1         1         0         0         0/0         0/0         0         6           Brown         1         0         1         0         0         0         0         0         6           Steelers         1         0         1         0         0         0         0         0         6           Frown         1         0         1         0         0											
Bleier 4 4 0 0 0 0/0 0/0 0 24 Smith 2 0 2 0 0/0 0/0 0/0 0 12 Hawthorne 1 1 0 0 0/0 0/0 0/0 0 6 Winston 1 0 0 1 0/0 0/0 0/0 6 Grossman 1 0 0 0 1 0/0 0/0 0/0 6 Grossman 1 1 0 0 0 10 0/0 0/0 0 6 Grossman 1 0 0 0 1 0/0 0/0 0/0 6 Grossman 1 0 0 0 1 0/0 0/0 0/0 6 Grossman 1 0 0 0 1 0/0 0/0 0/0 6 Steelers 5 2 10 0/0 0/0 0/0 0 6 Steelers 5 2 25 26 1 50/52 18/30 0 416 Opponents 31 9 19 3 28/31 16/26 0 262 cks: Greenwood 7.0, Furness 7.0, Banaszak 5.5, Ham 5.0, Dunn 5.0, Greene	Cunningham		4	0	4	0			0/0	0	24
Hawthome 1 1 0 0 0 0/0 0/0 0 6 6 Winston 1 0 0 1 1 0/0 0/0 0 6 6 A. Anderson 1 1 0 0 0 1 0/0 0/0 0 6 6 6 6 6 6 6 6 6 6 6 6 6 6 6			4		0						
Winston         1         0         0         1         0/0         0/0         0         0         6           A. Anderson         1         1         0         0         0         0         0         0         6           Grossman         1         0         0         1         0/0         0/0         0         0         6           Moser         1         1         0         0         0/0         0/0         0         6           Brown         1         0         1         0         0/0         0/0         0         6           Steelers         5         25         26         1         50/52         18/30         0         416           Opponents         31         9         9         32/8/31         16/26         26/6         26/6           cks: Greenwood 7.0, Furness 7.0, Banaszak 5.5, Ham 5.0, Dunn 5.0, Greene         10         10         1         1         1         1         1         0         1         0         1         0         1         0         1         0         1         0         1         0         1         0         1         0         1         <				0							
A. Anderson 1 1 0 0 0 0/0 0/0 0 6 Grossman 1 0 0 1 0/0 0/0 0/0 0 6 Moser 1 1 0 0 0 0/0 0/0 0/0 0 6 Brown 1 0 1 0 0 0/0 0/0 0 0 6 Brown 1 0 1 0 1 0 0/0 0/0 0 0 6 Steelers 52 25 26 1 50/52 18/30 0 416 Opponents 31 9 19 3 28/31 16/26 0 256: Cks: Greenwood 7.0, Furness 7.0, Banaszak 5.5, Ham 5.0, Dunn 5.0, Greene											
Grossman 1 0 0 1 0/0 0/0 0 6 Moser 1 1 0 0 0/0 0/0 0 6 Brown 1 0 1 0 0/0 0/0 0/0 0 6 Steelers 52 25 26 1 50/52 18/30 0 416 Opponents 31 9 19 3 28/31 16/26 0 262 cks: Greenwood 7.0, Furness 7.0, Banaszak 5.5, Ham 5.0, Dunn 5.0, Greene											
Moser         1         1         0         0         0/0         0/0         0         6           Brown         1         0         1         0         0         0/0         0         6           Steelers         52         25         26         1         50/52         18/30         0         46           Opponents         31         9         19         3         28/31         16/26         0         262           acks: Greenwood 7.0, Furness         7.0, Banszak         5.5, Ham 5.0, Dunn 5.0, Greene         10 <td>A. Anderson</td> <td></td>	A. Anderson										
Brown         1         0         1         0         00         00         0         0         6           Steelers         52         25         26         1         50/52         18/30         0         416           Opponents         31         9         19         3         28/31         16/26         0         262           acks: Greenwood 7-0, Ermess 7-0, Banaszak 5-5, Ham 5-0, Dunn 5-0, Greene         18/16											
Steelers         52         25         26         1         50/52         18/30         0         416           Opponents         31         9         19         3         28/31         16/26         0         262           screenwood 7.0, Furness 7.0, Banaszak 5.5, Ham 5.0, Dunn 5.0, Greene         10         <	Grossman										
Opponents 31 9 19 3 29/31 16/26 0 262 cks: Greenwood 7.0, Furness 7.0, Banaszak 5.5, Ham 5.0, Dunn 5.0, Greene	Grossman Moser			U				2			
acks: Greenwood 7.0, Furness 7.0, Banaszak 5.5, Ham 5.0, Dunn 5.0, Greene	Grossman Moser Brown			25	26						
nell 4.0, Lambert 3.5, Cole 2.5, Beasley 1.0, Winston 1.0, Toews 1.0, White 1.0	Grossman Moser Brown Steelers		52								
	Grossman Moser Brown Steelers Opponents	d 7 n	52 31	9	19	3	28/3	1	16/26	0	262

Rushing						
nusining		No.	Yds	Avq	Long	TD
Harris		267	1186	4.4	71t	11
Thornton		118	585	5.0	75	6
Bleier		92	454	4.7	70t	4
Hawthorne		28	123	4.4	19	1
A. Anderson		18	118	6.6	31	1
Bradshaw		21	83	4.0	28	0
Moser		11	33	3.0	8	1
Kruczek		4	20	5.0	22	0
Smith Swann		1	12	12.0 9.0	12 9t	0 1
Steelers		1 561	2603	4.6	9t 75	25
Opponents		506	1709	3.4	34	9
_ ''.		300	1709	3.4	34	9
Receiving		No.	Yds	Ava	Lona	TD
Stallworth		<b>NO.</b> 70	1183	16.9	65t	8 8
Swann		70 41	808	19.7	65	5
Cunningham		36	512	14.2	41	4
Harris		36	291	8.1	21	1
Bleier		31	277	8.9	28	Ö
Smith		17	243	14.3	25	2
Thornton		16	231	14.4	32	4
Grossman		12	217	18.1	54	1
Hawthorne		8	47	5.9	17	Ö
Bell		3	61	20.3	31	0
Moser		1	6	6.0	6	0
Brown		1	1	1.0	1t	1
Steelers		272	3877	14.3	65t	26
Opponents		226	3912	12.9	64t	19
Interceptions						
		No.	Yds	Avq	Long	TD
Lambert		6	29	4.8	23	0
Shell		5	10	2.0	8	0
Wagner		4	31	7.8	19	0
Winston		3	48	16.0	41t	1
Blount		3	1	0.3	1	0
Ham		2	8	4.0	6	0
Woodruff		1	31	31.0	31	0
Johnson		1	20	20.0	20	0
L. Anderson		1	19	19.0	19	0
Banaszak		1	3	3.0	3	0
Steelers		27	200	7.4	41t	1
Opponents		26	401	15.4	77t	1
Punting						
	No.	Yds		Avg T		Lg B
Colquitt	68	273	3 4	40.2 8	19	61 0
Steelers	68	273		40.2 8	19	61 0
Opponents	100	399	5 4	40.0 6	23	59 0
Punt Returns						
	Re				Long	TD
Bell	45	7	378		27	0
Smith	16	1	146		38	0
Woodruff	1	0	0	0.0	0	0
Swann	1	3	-1	-1.0	-1	0
Steelers	63	11	523		38	0
Opponents	31	10	276	8.9	68	0
Kickoff Returns						
		No.	Yds	Avg	Long	TD
L. Anderson		34	732	21.5	44	0
A. Anderson		13	200	15.4	26	0
Hawthorne		2	46	23.0	23	0
Moser		1	6	6.0	6	0
Cole		1	3	3.0	3	0
Steelers		51	987	19.4	44	0
Opponents		81	1668	20.6	38	0
Field Goals						
	1/19	20-2			40-49	50+
Bahr	0/0	6/6			6/12	0/1
Steelers	0/0	6/6			6/12	0/1
Opponents	0/0	7/8		5/8	4/9	0/1

hedule											-
	W-L	Scor	e	Орр	one	ent				Atte	ndance
9/3	w	28-17	7	at B						64.1	47
9/10	W	21-10	)	at B						48,2	.77
9/17	W	28-3		at C			ti			50,2	
9/24	W	15-9/		Cle	/ela	nd				49,5	13
10/1	W	28-17	7	at N		Jets	3			52,0	
10/8 10/15	W	31-7 34-14		Atla at C			_			48,2 81.3	
10/15	L L	24-17		Hou			u			48,0	
10/29	w	27-24		Kan			,			48,1	
11/5	W	20-14		Nev						48,5	25
11/12	L	10-7		at L						63,0	89
11/19	W	7-6		Cino						47,5	
11/27	W	24-7		at S				00		51,6	57
12/3	W	13-3		at H						54,2	
12/9 12/16	W	35-13 21-13	3	Balt						41,9 74,1	
	VV	21-17	,	at D	env	er				/4,1	04
am Statistics						Die	tch	urgh		Onr	nonont
Total First Dow	ns					31		urgn		264	onent
Rushing	.10					13				105	
Passing						14	9			119	
Penalty						34				40	
3rd Down: Mad	e/Att						2/2	33		90/	
3rd Down Pct.							.1%			39.	
Total Net Yards	:					49				416	
Avg. Per Game Total Plays						31 10	1.7			260 999	
Avg. Per Play						4.8				4.2	
Net Yards Rush	ina					22				177	4
Avg. Per Game	9					14	3.6			110	),6
Total Rushes						64	1			513	\$
Net Yards Pass	ing					26				239	
Avg. Per Game							8.1			149	
Sacked/Yards I	ost						/27	1		44/	
Gross Yards	-1-41-					29	61 0/2	10		275	2/221
Attempts/Comp Completion Pct		15					.8%	12		50.0	
Had Intercepted						22				27	J /6
Punts/Average							/40	.0			39.4
Penalties/Yard:	S					10	8/9	43			/954
Fumbles/Ball L	ost						/17			33/	21
Touchdowns						46				22	
Rushing						16 28				11	
Passing Returns						28				10	
						2				,	
ore by Period			Q1	02		Q:	,	Q4	OT		Pts
Steelers			63	13		76		79	6		356
Opponents			6	63		57		62	0		195
ssing			•	00		٠,		02			170
Johns	Att	Cmp	Yds	Cm	n%	TD	Int	Long	Sack	/Lost	Ratin
Bradshaw	368	207	2915	56.3		28		70	21/2		84.8
Kruczek	11	5	46	45.		0	2	21	4/49		17.8
Harris	1	0	0	0.0	%	0	0	0	0/0		39.6
Steelers	380		2961	55.8		28			25/2		81.6
Opponents	442	221	2755	50.0	J%	10	27	49	44/3	61	52.0
oring			_	_	_	_		_			_
0		TD	Ru	Pa	Rt		AT	F		2Pt	
Gerela Swann		0 11	0	0 11	0	0/	1/45		2/26 /0	0	80 66
Stallworth		9	0	9	0	0/			/U /0	0	54
Harris		8	8	0	0	0/			/0	0	48
Bleier		6	5	1	0	0/			/0	0	36
Thornton		3	2	1	0	0/	0		/0	0	18
Cunningham		2	0	2	0	0/	0	0	/0	0	12
Smith		2	0	2	0	0/			/0	0	12
Bradshaw		1	0	0	0	0/			/0	0	6
Bell		1	0	1	0	0/			/0	0	6
L. Anderson		1	0	0	1	0/			/O	0	6
Shell Grossman		1	0	0	0	0/			/0 /0	0	6
Steelers		46	16	28	2		1/45		2/26	0	356
					-					-	
орропсии	105	Green	e 4.5	Ham	4.0	ı, Dıı	nn 4	4.0. T	oews:	3.5.1	195 ambert 3.5, , Oldham 1.
acks: Greenwood											

		lo.	Yds	Avg	Long		D
Harris		10	1082	3.5	37	8	
Bleier		65	633	3.8	24	5	
Thornton		1	264	3.7	27	2	
Moser		2	153	3.6	15	0	
Bradshaw		2	93	2.9	17	1	
Deloplaine Maxson	4	1	49 9	4.5 2.3	19 7	0	
Swann	1		7	7.0	7	0	
Kruczek	5		7	1.4	8	0	
Steelers		41	2297	3.6	37	1	
Opponents		13	1774	3.5	30	i	
ceiving	-						
<u>.</u>	- 1	No.	Yds	Avg	Lon	g 1	TD .
Swann		51	880	14.1	62		1
Stallworth		41	798	19.5	70	ç	
Grossman		37	448	12.1	26	1	
Harris		22	144	6.5	15	(	
Bleier		17	168	9.9	32	1	
Cunningham		16	321	20.1	48	2	
Smith Bell		5 5	83 53	13.8 8.8	29t 15t	1	
Thornton		5	66	13.2	24	1	
Moser		) 1	-1	-1.0	-1		
Bradshaw		)	1	-1.0	1		
Steelers		212	2961	14.0	70		28
Opponents		221	2755	12.5	49	1	0
erceptions							
or cop a on o		lo. '	Yds	Avg	Long	Т	D
Dungy	6	, ,	95	15.8	65	0	
Blount	4		55	13.8	35	0	
Lambert	4		41	10.3	24	0	
Johnson	4		24	6.0	21	0	
Shell	3		21	7.0	20	0	
Ham	3		7	2.3	7	0	
Wagner	2		34	17.0	20	0	
Toews	1		12 289	12.0	12	0	
Steelers Opponents			289 212	10.7 9.6	65 31	0	
nting	2		212	9.0	31	U	
iiulig	No.	Yds	Δ	lvg	TB In	Lq	В
Colquitt	66	2642		0.0	4 14	58	0
Steelers	66	2642	. 4	0.0	4 14	58	0
Opponents	82	3228	3	9.4	6 18	60	1
nt Returns							
	Ret		Yds	Avg			ΓD
Bell	21	2	152	7.2	18	(	
Reutershan	20	0	148	7.4	18	(	
Smith	9	0	65	7.2	13	(	
Terry	7	0	80	11.4		(	
Shell Steelers	1 58	0	6 451	6.0 7.8	6 24	(	
Opponents	38	9	239	6.3	42	(	
ckoff Returns	30	,	239	0.3	42	,	,
MOII RELUIIS		No.	Yds	Ava	Lone	. 1	D
L. Anderson			930	25.1	95t	y '	
Maxson			33	16.5	21	Ċ	
Thornton			37	37.0	37	Č	
Deloplaine			19	19.0	19	Ċ	
Smith		1	16	16.0	16	C	1
Moser			8	8.0	8	(	
Mullins			0	0.0	0	(	
Steelers		44	1043	23.7	95t	1	
Opponents		60	1336	22.3	40	(	)
ld Goals							
	1/19	20-2		30-39	40-49	50	
Bahr	2/2	8/9		7/10	2/6	0/	
Steelers	2/2	8/9		7/10 7/11	2/6 3/6	0/	
Opponents	0/0	8/9					

TEELERS	197		Von	9.	LC	ost 5					Rushing			Yds	Avg	Long	TD
		١,									Harris			1162	3.9	61t	11
nedule – – – – – – – – – – – – – – – – – – –											Bleier	1	35	465	3.4	16	4
Date	W-L	Sco	re	Орр	one	ent		Atten	idanc	e	Harrison	3	6	175	4.9	33	0
9/19	W	27-0	)	San	Fra	ncisco		48,04	16		Bradshaw	3		171	5.5	26	3
9/25	L	16-	7	0ak	land	d		50,39	98		Thornton	2		103	3.8	18	2
10/2	W	28-	14	at C	leve	eland		80,58	88		Maxson	1		56	3.1	8	0
10/9	L	27-	10	at H	ous	ston		49.22			L. Smith	1		55	3.9	16	0
0/17	W	20-		Cinc				47,95			Stallworth	6		47	7.8	15	0
10/23	W	27-		Hou				48,51			Swann	2		6	3.0	14	0
10/30	ï	31-				more		60,22			Dungy	3		8	2.7	6	0
11/6	L	21-		at D				74,96									
11/13	W	35-3		Clev				47,05			Deloplaine	2		7	3.5	5	0
						na					Graff	5		3	0.6	4	0
11/20	W	28-		Dall				49,76			Kruczek	1		0	0.0	0	0
11/27		23-2				Jets		47,38			Walden	1		0	0.0	0	0
12/4	W	30-2		Sea				45,42			Steelers			2258	3.9	61t	20
12/10	L	17-				innati		36,13			Opponents	4	93	1723	3.5	39	9
12/18	W	10-9	9	at S	an I	Diego		50,72	27		Receiving						
m Statistics											Hooding		No.	Yds	Avq	Long	TD
Otatiotico						Pittsb	urah	Oni	poner	nt	Swann			789	15.8	47	7
Total First Dow	/ns					266	9"	228									
Rushing	1113					122		80			Stallworth			784	17.8	49t	7
						124		112			Cunningham			347	17.4	43t	2
Passing											Bleier			161	8.9	30	0
Penalty						20		36			Lewis			263	23.9	65t	1
Brd Down: Mad	ie/Att					65/20	1		/188		Harrison			62	5.6	15	0
Brd Down Pct.						32.3%		34.			Maxson	5	5	70	14.0	34	0
Total Net Yard:						4645		369			Grossman	5	5	57	11.4	20	0
Avg. Per Game						331.8		263	3.7		J. Smith	4		80	20.0	26	0
Total Plays						949		882	2		Harrison	3		11	3.7	7	Ö
Avg. Per Play						4.9		4.2			Thornton	1		5	5.0	5	0
Net Yards Rush	nina					2258		172	23		Pough	1		3	3.0	3	Ö
Avg. Per Game						161.3		123			Steelers			2632	15.2	65t	17
Total Rushes						581		493						2032		65t	
Net Yards Pass	nina					2387		196			Opponents		157	2234	14.4	001	16
Avg. Per Game						170.5		140			Interceptions						
							-					N	lo. Y	ds	Avg	Long	TD
Sacked/Yards	Lost					27/24	5		/285		Blount	6	6	5	10.8	37	0
Gross Yards						2632		225			Allen	5		6	15.2	48	0
Attempts/Com		S				341/1			7/157		Ham	4		7	4.3	9	0
Completion Pc						50.7%		44.	.0%		Edwards	3		16	38.7	51	0
Had Intercepte	d					21		31				3			12.3	29	0
Punts/Average						73/36	.3	79/	/40.3		Dungy						
Penalties/Yard						122/9			/784		Shell	3		4	4.7	8	0
Fumbles/Ball L						41/28	, 0	28/			White	2			13.5	19	0
Touchdowns	.031					37		29	10		Thomas	2		0	5.0	12	0
Rushing						20		9			Winston	2			3.5	7	0
						17		16			Lambert	1	5		5.0	5	0
Passing											Steelers	3	1 3	74	12.1	51	0
Returns						0		4			Opponents	2		99	14.2	47t	1
re by Period																	
			Q1	Q2		Q3	Q4	OT	Pts		Punting						
Steelers			30	109		47	97	0	283		W. LL	No.	Yds			「B In Lo	
Opponents			59	71		44	69	0	243		Walden	67	2482		7.0 5		
			0,	,,			0,	·	0		Engles	5	169		3.8		
sing				_							Steelers	72	2651		6.8 5		
	Att					TD Int			1	Rating	Opponents	79	3180	4	0.3 7	15 63	3 0
Bradshaw	314		2523			17 19		26/235		71.2	Punt Returns						
Graff		6	47	50.0			21	1/10		20.5	. unt noturno	Ret	FC	Yds	Avq	Long	TD
Dungy	8	3	43	37.5	%	0 2	18	0/0		16.1	J. Smith	36	0	294			0
(ruczek		2	19	28.6		0 0	13	0/0		39.6		36		88		30 31	
Steelers	341		2632				65t	27/245		67.3	Swann		0		9.8		0
Opponents			2254	43.9			65t	32/285		43.7	Deloplaine	1	0	7	7.0	7	0
	001	.0/		70.9	70	10 01	JUL	JZ/ ZUJ		70.7	Steelers	46	0	389		31	0
ring			_	_	_					_	Opponents	34	11	380	11.2	87t	1
		TD			Rt	PAT	FG			Pts	Kickoff Returns						
larris		11			0	0/0	0/0			66	monori noturna	No	). Y	łe	Avg	Long	TD
Gerela		0	0	0	0	34/37	9/	14 0		61	J. Smith	16			23.8	37	0
Stallworth		7	0	7	0	0/0	0/0	0 0		42							
Swann		7	0		0	0/0	0/0			42	L. Smith	16			22.8	33	0
Bleier		4	-		n	0/0	0/0			24	Pough	7	10		15.1	22	0
		3	-	•	n n					18	Maxson	5	12		24.0	43	0
Bradshaw					•	0/0	0/0				Deloplaine	1	18	3	18.0	18	0
Cunningham		2		-	0	0/0	0/0			12	Steelers	45			22.0	43	0
Thornton		2			1	0/0	0/0			12	Opponents	48		080	22.5	48	0
		1	0	1	0	0/0	0/0	0 0		6		40		,00	22.3	40	U
_ewis		37			0	34/37	9/			283	Field Goals						
		29			4	27/29		/22 0		243		1/19	20-2		30-39	40-49	50+
Steelers											1	0.10			0.10		0.14
Steelers Opponents	5 Whit			nec A	5 0	Greene	1 0 Gr	eenwood 2	5 R	naszak	Gerela	0/0	4/5		2/2	3/6	0/1
teelers	.5, Whit	e 6.5	, Holm	nes 4	.5, (	Greene -	4.0, Gr	eenwood 2	2.5, Ba	anaszak	Gerela Steelers	0/0	4/5		2/2	3/6	0/1

STEELERS	197	6 (V	Von	10.	Lost	4)				Rushing	N	n	Yds	Avq	Long	TD
OTELLENO	101	٠,٠		-0,	LUUL	''				Harris	28		1128	3.9	30	14&
Schedule										Bleier	22		1036	4.7	28	5
Date	W-L	Scor		Oppone				Attendan	ce	Harrison	54	1	235	4.4	27	4
9/12	L	31-2		at Oakl				51,371		Bradshaw	31		219	7.1	17	3
9/19	W	31-1		Clevela				49,169		Kruczek	18		106	5.9	22t	2
9/26	L	30-2	7	New Er				47,379		Deloplaine	17		91	5.4	19	2
10/4	L	17-6		at Minn				47,809		Fuqua	15		63	4.2	12	1
10/10	L	18-1	6	at Clev				76,411		Lewis	2		24	12.0	16t	1
10/17	W	23-6		Cincinn				48,311		Pough	2		8	4.0	6	0
10/24	W	27-0		at N.Y.		š		69,783		Walden	3		7	2.3	7	0
10/31	W	23-0		San Die				45,484		Bell	1		5	5.0	5	0
11/7	W	45-0		at Kans	sas Cit	.y		71,516		Swann	1		2	2.0	2	0
11/14	W	14-3		Miami				48,945		Stallworth	0		47	47.0	47t	1
11/21	W	32-1	b	Housto				47,947		Steelers	65		2971	4.5	47t	33
11/28	W	7-3		at Cinc				55,142		Opponents	45	52	1457	3.2	30	5
12/5	W	42-0		Tampa				43,385		&Team Record						
12/11	W	21-0		at Hous	ston			44,743		Receiving						
eam Statistics												No.	Yds	Avq	Long	TD
						sburgh		Oppon	ent	Swann		28	516	18.4	47	3
Total First Dov	wns				271			182		Bleier		24	294	12.3	32	0
Rushing					163			68		Harris		23	151	6.6	39	0
Passing					94			96		Lewis		17	306	18.0	64	1
Penalty					14			17		Grossman		15	181	12.1	35	1
3rd Down: Mar	de/Att				81/2	204		61/210		Stallworth		9	111	12.3	25	2
3rd Down Pct.					38.9	3%		29.0%		Pough		8	161	20.1	50	1
Total Net Yard					463			3322		Brown		7	97	13.9	35	Ö
Avg. Per Game	е				331.	.2		237.3		Cunningham		5	49	9.8	20	1
Total Plays					957			866		Bell		3	43	14.3	19	1
Avg. Per Play					4.8			3.8		Harrison		2	19	9.5	10	Ö
Net Yards Rus	hing				297	1		1457		Fuqua		1	4	4.0	4	0
Avg. Per Game	e				212			104.1		Deloplaine		1	3	3.0	3	0
Total Rushes					653			452		Steelers		143	1935	13.5	64	10
Net Yards Pas	sing				166	6		1865		Opponents		158	2178	13.8	69t	9
Avg. Per Game	e				119	.0		133.2					2.70	10.0	031	•
Sacked/Yards					27/2	269		41/313		Interceptions		No.	Yds	A	1	TD
Gross Yards					193	5		2178		Edwards		NO. fi	95	Avg 15.8	Long 55	0
Attempts/Com	npletion	s				/143		373/15	8			~	,,		28	
Completion Po					51.6			42.4%		Blount Thomas		6 2	75 43	12.5	38	0
Had Intercepte					12			22				-		21.5	00	0
Punts/Average					76/3	39.2		94/37.	4	Lambert		2	32	16.0	22 13	0
Penalties/Yard	ds				111	/836		80/637	'	Ham			13	6.5		
Fumbles/Ball					40/1			42/24		Wagner		2	0	0.0	0	0
Touchdowns					43			14		Shell		1	4	4.0	4	0
Rushing					33			5		Russell		1	0	0.0	0	0
Passing					10			9		Steelers		22	262	11.9	55	0
Returns					0			0		Opponents		12	106	8.8	30	0
Score by Period										Punting						
ocole by reliou			01	02	03	04	OT.	Pt	•		No.	Yds			TB In L	
Steelers			37	57	69	116	0	27		Walden	76	298			13 33 5	
			15	44	36	43	0	13		Steelers	76	298			13 33 5	
Opponents			13	44	30	43	U	13	ō	Opponents	94	351	3 3	37.4	4 11 6	3 1
'assing										Punt Returns						
	Att		/ds			nt Long			Rating		Re	t F	C Yd	s Avg	Long	TD
Bradshaw	192		1177	47.9%			16/64		65.3	Bell	39	2				0
Kruczek			758	60.0%			11/10		74.7	Deloplaine	17	0	150	8.8	36	0
Steelers				51.6%			27/26		68.2	Fugua	11	0		7.0	13	0
Opponents	373	158 2	2178	42.4%	9 2	2 69t	41/3	13	45.2	Swann	3	0	- 11	3.8	7	0
coring										Edwards	1	0		8.0	8	0
		TD	Ru	Pa R	Rt PA	T F	G	2Pt	Pts	Steelers	71	2			36	0
Harris		14	14&	0 0		) (	/0	0	84	Opponents	36	0			32	0
Gerela		0	0	0 0			4/26	0	82			٠		0.,	02	٠
Bleier		5	5	0 0			/0	0	30	Kickoff Returns						
Harrison		4	4	0 0			/0	0	24		N		Yds	Avg	Long	TD
		3	1	2 0			/0	0	18	Pough	1		369	20.5	29	0
Stallworth		3	3	0 0			/0	0	18	Deloplaine	1		385	22.6	39	0
Stallworth Bradshaw		3	0	3 0			/0	0	18	Fuqua	4		75	18.8	26	0
Bradshaw		2	1	1 0			/0	0	12	Harrison	1		26	26.0	26	0
Bradshaw Swann			2	0 0			/0	0	12	Clack	1		0	0.0	0	0
Bradshaw Swann Lewis		2					/0	0	12	Steelers	4		855	20.9	39	0
Bradshaw Swann Lewis Deloplaine		2		0 0			, 0		6	Opponents	6	1	1284	21.0	47	0
Bradshaw Swann Lewis			2	0 0		) (	/0	n		Field Goals						
Bradshaw Swann Lewis Deloplaine Kruczek Bell		2 2 1	2	1 0	0/0		/0	•	6	riciu uvais						
Bradshaw Swann Lewis Deloplaine Kruczek Bell Grossman		2 2 1 1	2 0 0	1 0	0/0	0 0	/0	0	6	riciu duais	1/19	20-	-29	30-39	40-49	50+
Bradshaw Swann Lewis Deloplaine Kruczek Bell Grossman Cunningham		2 2 1 1	2 0 0	1 0 1 0 1 0	0 0/0 0 0/0 0 0/0	0 0	/0 /0	0	6	Gerela	<b>1/19</b> 1/1			<b>30-39</b> 6/10		
Bradshaw Swann Lewis Deloplaine Kruczek Bell Grossman Cunningham Pough		2 2 1 1 1 1	2 0 0 0	1 0 1 0 1 0 1 0	0 0/0 0 0/0 0 0/0 0 0/0	0 0	//0 //0 //0	0 0 0	6 6	Gerela	1/1	3/7	7	6/10	4/7	0/1
Bradshaw Swann Lewis Deloplaine Kruczek Bell Grossman Cunningham Pough Fuqua		2 2 1 1 1 1 1	2 0 0 0 0	1 0 1 0 1 0 1 0 0 0	0 0/0 0 0/0 0 0/0 0 0/0 0 0/0	0 0 0 0 0 0	i/0 i/0 i/0 i/0	0 0 0	6 6 6				7			
Bradshaw Swann Lewis Deloplaine Kruczek Bell Grossman Cunningham Pough Fuqua Toews		2 2 1 1 1 1 1 1 0	2 0 0 0 0 1	1 0 1 0 1 0 1 0 0 0 0 0	0 0/0 0 0/0 0 0/0 0 0/0 0 0/0 0 0/0		//0 //0 //0 //0 //0	0 0 0 0 0	6 6 6 2	Gerela Steelers	1/1 1/1	3/7	7	6/10 6/10	4/7 4/7	0/1 0/1
Bradshaw Swann Lewis Deloplaine Kruczek Bell Grossman Cunningham Pough Fuqua Toews Steelers		2 2 1 1 1 1 1 1 0 43	2 0 0 0 0 1 0 33	1 0 1 0 1 0 1 0 0 0 0 0	0 0/0 0 0/0 0 0/0 0 0/0 0 0/0 0 0/0 0 0/0	0 0 0 0 0 0 0 0 0 0	//0 //0 //0 //0 //0 //0 //0 4/26	0 0 0 0 1	6 6 6 2 342	Gerela Steelers	1/1 1/1	3/7	7	6/10 6/10	4/7 4/7	0/1 0/1
Bradshaw Swann Lewis Deloplaine Kruczek Bell Grossman Cunningham Pough Fuqua Toews Steelers Opponents	0 Hors	2 2 1 1 1 1 1 0 43 14	2 0 0 0 0 1 0 33 5	1 0 1 0 1 0 1 0 0 0 0 0 10 0 9 0	0 0/0 0 0/0 0 0/0 0 0/0 0 0/0 0 0/0 0 0/0 0 40/0	0 0 0 0 0 0 0 0 0 0 0 0 1/43 1	//0 //0 //0 //0 //0 //0 4/26 4/24	0 0 0 0 1 1	6 6 6 2 342 138	Gerela Steelers	1/1 1/1	3/7	7	6/10 6/10	4/7 4/7	0/1 0/1
Bradshaw Swann Lewis Deloplaine Kruczek Bell Grossman Cunningham Pough Fruqua Toews Steelers Opponents Sacks: Greene 6.	0, Ham	2 2 1 1 1 1 1 0 43 14 4.5, G	2 0 0 0 0 1 0 33 5	1 0 1 0 1 0 1 0 0 0 0 0 10 0 9 0 wood 4.5	0 0/0 0 0/0 0 0/0 0 0/0 0 0/0 0 0/0 0 40, 0 12,	0 0 0 0 0 0 0 0 0 0 743 1 144 1 mes 4.0	//0 //0 //0 //0 //0 //0 4/26 4/24 , Lamb	0 0 0 0 1 1 0 ert 3.5, V	6 6 2 342 138 /hite 3.0,	Gerela Steelers	1/1 1/1	3/7	7	6/10 6/10	4/7 4/7	0/1 0/1
Bradshaw Swann Lewis Deloplaine Kruczek Bell Grossman Cunningham Pough Fuqua Toews Steelers Opponents Sacks: Greene 6.	aszak, 3	2 2 1 1 1 1 1 0 43 14 4.5, G	2 0 0 0 0 1 0 33 5	1 0 1 0 1 0 1 0 0 0 0 0 10 0 9 0 wood 4.5	0 0/0 0 0/0 0 0/0 0 0/0 0 0/0 0 0/0 0 40, 0 12, 5, Holr	0 0 0 0 0 0 0 0 0 0 743 1 144 1 mes 4.0	//0 //0 //0 //0 //0 //0 4/26 4/24 , Lamb	0 0 0 0 1 1 0 ert 3.5, V	6 6 2 342 138 /hite 3.0,	Gerela Steelers	1/1 1/1	3/7	7	6/10 6/10	4/7 4/7	0/1 0/1
Bradshaw Swann Lewis Deloplaine Kruczek Bell Grossman Cunningham Pough Fuqua Toews Steelers	aszak, 3	2 2 1 1 1 1 1 0 43 14 4.5, G	2 0 0 0 0 1 0 33 5 reenv	1 0 1 0 1 0 1 0 0 0 0 0 10 0 9 0 wood 4.5	0 0/0 0 0/0 0 0/0 0 0/0 0 0/0 0 0/0 0 40, 0 12, 5, Holr	0 0 0 0 0 0 0 0 0 0 743 1 144 1 mes 4.0	//0 //0 //0 //0 //0 //0 4/26 4/24 , Lamb	0 0 0 0 1 1 0 ert 3.5, V	6 6 2 342 138 /hite 3.0,	Gerela Steelers	1/1 1/1	3/7	7	6/10 6/10	4/7 4/7	0/1 0/1

ATEC								21				
STEELERS	197	5 (	Wor	11	2.	0.9	st '	2)				
		- 1		_	-,			-/				
Schedule				_								
Date 0/21	W-I		ore	0	pon	ent				ttend		
9/21 9/28	W	37 30	-U -21	at P.	San Iffalo	nie	yυ		3	7,987		
10/5	W	42			Clev		nd			9,348 3,595		
10/12	W	20			enver		ıu			9,164		
10/19	w	34	-3		icag				4	7,579		
10/26	W	16	-13		Gree		ay		5	2,815		
11/2	W	30	-24		Cinc					8,418		
11/9	W	24			ousto					9,460		
11/16	W	28			insa					8,803		
11/24	W	32			Hou					9,947		
11/30	W	20			N.Y.		S			2,618		
12/7 12/13	W	31			evela ncini				4	7,962		
12/13	L	10	-14		L.A.		<b></b>			8,889 9,389		
	L	10	-3	aı	L.M.	I\ai	113		U	12,302		
Team Statistics						n:	++ah	urgh		0	onont	
Total First Dow	ne					28		urgn		214	onent	
Rushing	115					14				91		
Passing						12				97		
Penalty						14				26		
3rd Down: Mad	e/Att							5		79/2	216	
3rd Down Pct.						44	.9%			36.6	5%	
Total Net Yards	;						87			366	1	
Avg. Per Game							9.1			261.	.5	
Total Plays						94				870		
Avg. Per Play						5.	•			4.2		
Net Yards Rush	ing						33			182		
Avg. Per Game Total Rushes						18	8.1			130.	.4	
Net Yards Pass	inc					-	54			183	6	
Avg. Per Game	ing						1.0			131.		
Sacked/Yards I	ost						/29	0		43/3		
Gross Yards							44			219		
Attempts/Comp	pletio	ns				33	7/1	91		369	/183	
Completion Pct							.7%			46.2	2%	
Had Intercepted	b					27				12		
Punts/Average							/39			90/4		
Penalties/Yard							/75			85/7		
Fumbles/Ball L	ost					34	/23			22/1	ΙÜ	
Touchdowns Rushing						22				19 8		
Rushing Passing						21				9		
Returns						3				2		
Score by Period						Ü				-		
Score by Period			Q1	Q2		Q3		Q4	OT		Pts	
Steelers			<b>Q1</b>	11		R1		111	01		273	
Opponents			9	62		23		68	0		162	
Passing			,	UZ		20		50	U		. 02	
i usaliig	Att	Cmp	Vde	C-	no%	TD	ln*	Long	Sack	/I net	D.	ating
Bradshaw	286	165	2055	57	1 <b>p%</b> .7%	18		59	31/29	1001		aung 8.2
Gilliam	48	24	450	50	.0%	3	3	53	0/0	, ,		7.6
Walden	3	2	39		.7%	0	0	20	0/0			09.7
Steelers	337	191	2544	56	.7%	21		59	31/29	90		5.5
Opponents	396		2194		.2%	9	27	51	43/35			3.0
Scoring												
		TD	Ru	Pa	Rt	PA	T	FG		2Pt	Pt	ts
Gerela		0	0	0	0	44	/46	17	/21	0	95	
Swann		11	0	11	0	0/	0	0/		0	66	5
Harris		11	10	1	0	0/		0/		0	66	
Collier		4	3	0	1	0/		0/0		0	24	
Stallworth		4	0	4	0	0/		0/		0	24	
Harrison		3	3	0	0	0/		0/0		0	18	
Bradshaw		3	3	0	0	0/		0/0		0	18	
Bleier		2	2	0	0	0/		0/0		0	12	
Lewis Mullins		1	0	0	1	0/		0/		0	12 6	_
Grossman		1	0	1	0	0/		0/1		0	6	
Garrett		1	0	1	0	0/		0/1		0	6	
L. Brown		i	0	1	0	0/		0/1		0	6	
Fugua		1	1	0	0	0/		0/1		0	6	
Thomas		1	0	0	1	0/		0/	0	0	6	
White		0	0	0	0	0/	0	0/	0	1	2	
Steelers		46	22	21	3		/46	17	/21	1		73
Opponents		19	8	9	2	15	/19	11	/18	0		52
Sacks: Holmes 8. Russell 3.0, Toew	5, Whi	te 7.5	, Furn	ess	6.5,	Gree	nw	ood 6.	0, Gree	ene 3.	0, Ham	3.0,
Kussell J.U, Toew	575	manas	szak 2	L.U, L	.amb	eπ	ı.U					
Steelers: 43.0, Op												

Rushing					
	No.	Yds	Avg	Long	TD
Harris	262		4.8	36	10
Bleier	140		3.8	17	2
Fuqua	74	285	3.9	18	1
Bradshaw	35	210	6.0	27	3
Harrison	43	191	4.4	17	3
Collier Lewis	21	124 36	5.9 18.0	23 24	3
Lewis Swann	3	13	4.3	11	0
Hanratty	3 1	0	0.0	0	0
Steelers	581	2633	4.5	36	22
Opponents	431	1825	4.2	88t	8
_ ``.	401	1020	7.2	001	Ü
Receiving	No.	Yds	Ava	Long	TD
Swann	NO. 49	781	15.9	43t	11
Harris	28	214	7.6	43t	1
Stallworth	20	423	21.2	59	4
Fuqua	18	146	8.1	21	0
Lewis	17	308	18.1	40	2
L. Brown	16	244	15.3	27	1
Bleier	15	65	4.3	13	o o
Garrett	13	178	13.7	45	1
Grossman	11	135	12.3	21	1
Shell	2	39	19.5	20	0
Collier	1	7	7.0	7	0
Harrison	1	4	4.0	4	0
Steelers	191	2544	13.3	59	21
Opponents	183	2194	12.0	59t	9
Interceptions					
	No.	Yds	Avg	Long	TD
Blount	118		11.0	47	0
Wagner	4	122	30.5	65	0
Edwards	3	68	22.7	47	0
Thomas	3	44	14.7	14	0
Lambert	2	35	17.5	24	0
Allen	2	0	0.0	0	0
Shell	1	29	29.0	29	0
Ham	1	2	2.0	2	0
Steelers	27 12	421 47	15.6	65	0
Opponents &Team Record	12	4/	3.9	25	U
Punting					_
W. I.I.	No		Avg	Lg	В
Walden Steelers	69 69	2717 2717	39.4 39.4		1
Opponents	90	3612	40.1	68	1
	90	3012	40.1	00	'
Punt Returns		FO V.			Th
Edwards	Ret	FC Yds 3 267		Long	TD
D. Brown	25 22	3 267 9 217		25 48	0
Swann	7	1 64	9.9	21	0
Steelers	54	13 548		48	0
Opponents	36	3 199		19	0
Kickoff Returns		0 17.	0.0	.,	Ü
VICKOLL VECTILIS	No.	Yds	Avg	Long	TD
Collier	NO. 22	523	23.8	94t	1
Blount	8	139	17.4	23	0
D. Brown	6	126	21.0	26	0
Harris	1	27	27.0	27	0
Fugua	i	0	0.0	0	0
Steelers	38	815	21.4	94t	1
Opponents	64	1304	20.4	40	Ó
Field Goals					
riora avais	1/19	20-29	30-39	40-49	50+
Gerela	4/4	7/7	5/7	1/2	0/1
Steelers	4/4	7/7	5/7	1/2	0/1
Opponents	0/0	5/5	5/7	1/6	0/0

TEELERS	131	4 (	WUII	ΙU,	LUSI	J, II	cu .	-/		Harris	No. 208		<b>is</b> 006	Avg 4.8	Long 54	<b>TI</b>
redule										Bleier	88	3		4.0	18	2
Date	W-L	Score	•	Орр	onent			Attenda	nce	Pearson	70	3		4.5	53	4
9/15	W	30-0			more			48,890		S. Davis	71	24		3.5	22	2
9/22	T	35-35	70/o	at De	enver			51,068		Bradshaw	34	2		6.6	34	2
9/29	L	17-0		0akl	and			48,304		Fugua	50	15	56	3.2	14	2
10/6	W	13-7			ouston			30,049		Gilliam	14	4		2.9	13	1
10/13	W	34-24			ansas Ci	ty		65,517		Harrison	6	30		5.0	15	1
10/20	W	20-16			eland			48,100		Lewis	2	2		12.5	22	0
10/28	W	24-17	'	Atla				48,094		Swann	1	14		14.0	14	0
11/3	W	27-0			delphia			47,996		Hanratty	1	-6		-6.0	-6	0
11/10	L	17-10			ncinnati			57,532		Stallworth	1	-9		-9.0	-9	0
11/17	W	26-16	)		eveland			77,739		Steelers	546		117	4.4	54	19
11/25 12/1	L	28-7 13-10	,	Hous	ew Orlea	ns		71,907 41,195		Opponents	472	2 10	808	3.4	47t	7
12/8	W	21-17			ew Engla	nd		52,107		Receiving						
12/14	w	27-3			innati	iiiu		42,878			No.	Yo		Avg	Long	TI
m Statistics	**	27 0		Onic	iiiiiati			42,070		Lewis	30	36		12.2	31t	4
iii ətatistics					Pitts	hurah		Oppone		Harrison	23	20		8.7	31t	1
Total First Dow	ne				251	Juigii		200	ent	Shanklin	19	32		17.1	35	1
Rushing	113				136			87		Brown	17	19		11.2	35	1
Passing					98			83		Stallworth	16	28		16.8	56	
Penalty					17			30		Grossman Swann	13 11	16		12.6 18.9	32 54t	0
3rd Down: Mad	e/Att				89/22	27		68/208		S. Davis	11	15		13.8	61t	1
3rd Down Pct.	.,				39.29			32.7%		S. Davis Pearson	11	11		10.7	31	0
Total Net Yard:	3				4375			3074		Bleier	7	87		12.3	24	0
Avg. Per Game					312.5	5		219.6		Fuqua	6	68		11.3	18	0
Total Plays					950			863		Mullins	1	7		7.0	7t	1
Avg. Per Play					4.6			3.6		Harrison	i	2		2.0	2	0
Net Yards Rush	ing				2417			1608		Steelers	166		54	13.0	61t	12
Avg. Per Game					172.6	,		114.9		Opponents	147		72	12.7	52	14
Total Rushes					546			472		Interceptions						
Net Yards Pass	ing				1958			1466		пистоориона	No	. v	ds	Avq	Long	TD
Avg. Per Game					139.2			104.7		Edwards	5		53	30.6	59	1
Sacked/Yards	Lost				18/19	96		52/406	1	Thomas	5	2		4.4	14	0
Gross Yards					2154			1872	_	Ham	5	1:		2.6	10	0
Attempts/Com		ns			386/			339/14	.7	Blount	2	7-		37.0	52t	1
Completion Pc					43.09	6		43.4%		Lambert	2	11	9	19.0	19	0
Had Intercepte	а				21	١.		25		Wagner	2	13	3	6.5	9	0
Punts/Average Penalties/Yard	_				78/39			91/41.2		Greene	1	2	5	26.0	26	0
					33/19			76/575 38/22		Kellum	1	0		0.0	0	0
Fumbles/Ball L Touchdowns	USI				35	,		22		Russell	1	0		0.0	0	0
Rushing					19			7		Shell	1	0		0.0	0	0
Passing					12			14		Steelers	25		20	12.8	59	2
Returns					4			1		Opponents	21	2:	22	10.6	62	1
					7					Punting						
ore by Period			01	00	00	04	ОТ	D.	_		No	. Ү	ds	Avg	Lg	Е
Steelers			<b>Q1</b> 69	<b>Q2</b> 102	<b>Q3</b> 78	Q4	<b>OT</b>	Pt 30		Walden	68		040	39.0	65	0
			41	74	44	56 30	0	18		Steelers	68		040	39.0	65	0
Opponents			41	/4	44	30	U	10	9	Opponents	91	3	749	41.2	62	0
ssing	•	_								Punt Returns						
	Att	Cmp			TD In				Rating		Ret	FC	Yds	Avg	Long	Т
Gilliam	212			45.3%		61t	7/79		55.4	Swann	41	3	577	14.1	59	1
Bradshaw	148	67	785	45.3%		56	10/1		55.1	Edwards	16	0	128	8.0	19	0
Hanratty	26 386	3	95	11.5%		35	1/13		15.4	Conn	10	0	69	5.9	18	0
Steelers		166		43.0%			18/1		49.0 44.1	Steelers	67	3	774	11.6	69	1
Opponents	339	174	10/2	43.4%	14 25	32	52/4	UU	44.1	Opponents	47	4	413	8.8	74	0
oring		TF						001	D:	Kickoff Returns						
0 1		TD		Pa R		FG		2Pt	Pts		No.	Yd:	5	Avg	Long	TI
Gerela		0		0 0	33/35		/29	0	93	S. Davis	12	26	)	22.4	34	0
Harris Pearson		6 4	5 4	1 0	0/0 0/0	0/		0	36 24	Pearson	12	25	3	21.5	25	0
Pearson Lewis		4		4 0	0/0	0/		0	24	Blount	5	15	2	30.4	60	0
Lewis S. Davis		3		1 0	0/0	0/		0	18	Harrison	4	72		18.0	27	0
S. Davis Swann		3		2 1	0/0	0/		0	18	Bleier	3	67		22.3	35	0
Swann Fuqua		2		0 0	0/0	0/		0	12	Edwards	2	31		15.5	19	0
ruqua Bleier		2		0 0	0/0	0/		0	12	Swann	2	11		5.5	11	0
Bradshaw		2		0 0	0/0	0/		0	12	Conn	1	34		34.0	34	0
Gilliam		1		0 0	0/0	0/		0	6	Allen	1	7		7.0	7	0
Fdwards		1		0 1	0/0	0/		0	6	Steelers	42	90		21.5	60	0
Blount		1	-	0 1	0/0	0/		0	6	Opponents	56	1,2	75	22.8	45	0
Shanklin		1		1 0	0/0	0/		0	6	Field Goals						
Thomas		1	-	0 1	0/0	0/		0	6		1/19	20-29			40-49	50
Brown		1		1 0		0/		0	6	Gerela	0/0	8/9		8/12	4/7	0/
Stallworth		1	-	1 0		0/		0	6	Steelers	0/0	8/9	-	8/12	4/7	0/
Mullins		1		1 0		0/		0	6	Opponents	1/1	3/4			2/5	0/0
Harrison		1		0 0		0/		0	6							
Greenwood		Ö		0 0		0/		1	2							
		35		12 4			/29	1	305							
Steelers										1						
Steelers Opponents		22	7	14 1	21/22	2 12	/17	0	189							

# STEELERS 1973 (Won 10, Lost 4

П					
S	chedule				
	Date	W-L	Score	Opponent	Attendance
	9/16	W	24-10	Detroit	48,913
	9/23	W	33-6	Cleveland	49,936
	9/30	W	36-7	at Houston	39,331
	10/7	W	38-21	San Diego	48,795
	10/14	L	19-7	at Cincinnati	55,819
	*10/21	W	26-14	N.Y. Jets	48,682
	10/28	W	20-13	Cincinnati	45,761
	11/5	W	21-16	Washington	48,969
	11/11	W	17-9	at Oakland	47,535
	11/18	L	23-13	Denver	48,580
	11/25	L	21-16	at Cleveland	67,773
	12/3	L	30-26	at Miami	68,901
	12/9	W	33-7	Houston	38,004
	12/15	W	37-14	at San Francisco	52,752

<sup>\*\*</sup> Came played at Three Rivers Stadium was technically an away game. The Jets could not host a home game due to the World Series being played at Shea Stadium.

## Team Statistics

	um otutistics		
		Pittsburgh	Opponent
	Total First Downs	217	210
	Rushing	111	95
	Passing	89	91
	Penalty	17	24
	3rd Down: Made/Att	84/223	69/207
	3rd Down Pct.	37.7%	33.3%
	Total Net Yards	4070	3324
	Avg. Per Game	290.7	237.4
	Total Plays	894	880
	Avg. Per Play	4.6	3.8
	Net Yards Rushing	2143	1652
	Avg. Per Game	153.1	118.0
	Total Rushes	555	488
	Net Yards Passing	1927	1672
	Avg. Per Game	137.6	119.4
	Sacked/Yards Lost	30/230	33/251
	Gross Yards	2157	1923
	Attempts/Completions	309/140	359/164
	Completion Pct.	45.3%	45.7%
	Had Intercepted	26	37
	Punts/Average	62/41.1	75/42.4
	Penalties/Yards	84/817	86/757
	Fumbles/Ball Lost	36/14	41/18
	Touchdowns	37	22
	Rushing	12	8
	Passing	20	11
	Returns	5	3
•	1 B 1 I		

### Score by Period

	Ų١	Q2	ŲJ	ųΨ	01	гіз	
Steelers	60	93	83	111	0	347	
Opponents	56	56	27	71	0	210	
Desains							

		Att	Cmp	Yds	Cmp%	ΙD	Int	Long	Sack/Lost	Rating
	Bradshaw	180	89	1183	49.4%	10	15	67	24/186	54.7
	Hanratty	69	31	643	44.9%	8	5	53t	3/27	86.6
	Gilliam	60	20	331	33.3%	2	6	46t	3/7	24.3
	Steelers	309	140	2157	45.3%	20	26	67	30/230	55.3
	Opponents	359	164	1923	45.7%	11	37	84t	33/251	33.3
e,	oring									

		TD	Ru	Pa	Rt	PAT	FG	2Pt	Pts
	Gerela	0	0	0	0	36/37	29/43	0	123
	Shanklin	10	0	10	0	0/0	0/0	0	60
	P. Pearson	4	2	2	0	0/0	0/0	0	24
	Bradshaw	3	3	0	0	0/0	0/0	0	18
	Harris	3	3	0	0	0/0	0/0	0	18
	B. Pearson	3	0	3	0	0/0	0/0	0	18
	Lewis	3	0	3	0	0/0	0/0	0	18
	S. Davis	3	3	1	0	0/0	0/0	0	18
	Fuqua	2	3	0	0	0/0	0/0	0	12
	McMakin	1	0	1	0	0/0	0/0	0	6
	Edwards	1	0	0	1	0/0	0/0	0	6
	Wagner	1	0	0	1	0/0	0/0	0	6
	Ham	1	0	0	1	0/0	0/0	0	6
	Russell	1	0	0	1	0/0	0/0	0	6
	Rowser	1	0	0	1	0/0	0/0	0	6
	White	0	0	0	0	0/0	0/0	1	2
	Steelers	37	12	20	5	36/37	29/43	1	347
	Opponents	22	8	11	3	21/21	19/29	0	210
^	1.0	140 14	7.5	11.1.		7 0 0	4 0 D	11 0 0 11	1.0

Sacks: Greenwood 8.5, White 7.5, Holmes 7.0, Greene 4.0, Russell 2.0, Ham 1.0, Furness 1.0, H. Davis 1.0, Keating 1.0

Steelers: 33.0, Opponents: 30.0

Rushing						
	No.	Yds	Avg	Long	TD	
Harris	188 132		3.7 4.2	35 47	3	
P. Pearson Fugua	117		3.9	25	2	
S. Davis	67	266	4.0	27	2	
Bradshaw	34	145	4.3	21	3	
Gilliam	6	23	3.8	14	0	
Shanklin	3	1	0.3	10	0	
Bleier	3	0	0.0	1	0	
Hanratty	3	0	0.0	0	0	
Walden	1	0	0.0	0	0	
Lewis Steelers	1 555	-1 2143	-1.0 3.9	0 47	0 12	
Opponents	488		3.4	50	8	
	400	1032	3.4	30	0	
Receiving	No.	Yds	A	Long	TD	
Shanklin	NO. 30	711	Avg 23.7	67	10	
Lewis	23	409	17.8	53t	3	
B. Pearson	23	317	13.8	46t	3	
Fugua	17	150	8.8	22	0	
McMakin	13	195	15.0	44	1	
P. Pearson	11	173	15.7	36	2	
Harris	10	69	6.9	19	0	
S. Davis	7	31	4.4	9	1	
Brown	5	88	17.6	45	0	
D. Davis	1	14	14.0	14	0	
Steelers	140	2157	15.4	67	20	
Opponents	164	1923	11.7	84t	11	
Interceptions						
14/	No.	Yds	Avg	Long	TD	
Wagner	8	134 186	16.8	38 86t	0	
Edwards Rowser	6	131	31.0 21.8	71t	1	
Blount	4	82	20.5	24	0	
Russell	3	54	18.0	45t	1	
Ham	2	30	15.0	27	0	
H. Davis	2	23	11.5	15	0	
Toews	2	13	6.5	8	0	
White	2	10	5.0	8	0	
White Thomas	1	10	10.0	10	0	
White Thomas Dockery	1 1	10 0	10.0 0.0	10 0	0	
White Thomas Dockery Steelers	1 1 37	10 0 673	10.0 0.0 18.2	10 0 86t	0 0 3	
White Thomas Dockery Steelers Opponents	1 1	10 0	10.0 0.0	10 0	0	
White Thomas Dockery Steelers	1 1 37 26	10 0 673 512	10.0 0.0 18.2 19.7	10 0 86t 55	0 0 3 2	
White Thomas Dockery Steelers Opponents Punting	1 1 37 26	10 0 673 512 <b>Yds</b>	10.0 0.0 18.2 19.7	10 0 86t 55	0 0 3 2	
White Thomas Dockery Steelers Opponents Punting Walden	1 1 37 26 <b>No.</b> 62	10 0 673 512 <b>Yds</b> 2548	10.0 0.0 18.2 19.7 Avg 41.1	10 0 86t 55 <b>Lg</b> 57	0 0 3 2 <b>B</b>	
White Thomas Dockery Steelers Opponents Punting Walden Steelers	1 1 37 26 <b>No.</b> 62 62	10 0 673 512 <b>Yds</b> 2548 2548	10.0 0.0 18.2 19.7 <b>Avg</b> 41.1 41.1	10 0 86t 55 <b>Lg</b> 57 57	0 0 3 2 <b>B</b> 1	
White Thomas Dockery Steelers Opponents Punting Walden Steelers Opponents	1 1 37 26 <b>No.</b> 62	10 0 673 512 <b>Yds</b> 2548	10.0 0.0 18.2 19.7 Avg 41.1	10 0 86t 55 <b>Lg</b> 57	0 0 3 2 <b>B</b>	
White Thomas Dockery Steelers Opponents Punting Walden Steelers Opponents	1 1 37 26 <b>No.</b> 62 62 75	10 0 673 512 <b>Yds</b> 2548 2548 3182	10.0 0.0 18.2 19.7 <b>Avg</b> 41.1 41.1 42.4	10 0 86t 55 <b>Lg</b> 57 57 60	0 0 3 2 <b>B</b> 1 1	
White Thomas Dockery Steelers Opponents Punting Walden Steelers Opponents Punt Returns	1 1 37 26 <b>No.</b> 62 62	10 0 673 512 <b>Yds</b> 2548 2548 3182 <b>FC Yds</b>	10.0 0.0 18.2 19.7 Avg 41.1 41.1 42.4	10 0 86t 55 <b>Lg</b> 57 57	0 0 3 2 <b>B</b> 1	
White Thomas Dockery Steelers Opponents Punting Walden Steelers Opponents	1 1 37 26 <b>No.</b> 62 62 75	10 0 673 512 <b>Yds</b> 2548 2548 3182	10.0 0.0 18.2 19.7 <b>Avg</b> 41.1 41.1 42.4	10 0 86t 55 <b>Lg</b> 57 57 60 <b>Long</b>	0 0 3 2 <b>B</b> 1 1	
White Thomas Dockery Steeliers Opponents Punting Walden Steeliers Opponents Punt Returns Edwards	1 1 37 26 <b>No.</b> 62 62 75 <b>Ret</b> 34	10 0 673 512 <b>Yds</b> 2548 2548 3182 <b>FC Yds</b> 5 376	10.0 0.0 18.2 19.7 <b>Avg</b> 41.1 41.1 42.4 <b>Avg</b> 9.9	10 0 86t 55 <b>Lg</b> 57 57 60 <b>Long</b>	0 0 3 2 <b>B</b> 1 1 1	
White Thomas Dockery Steelers Opponents Punting Walden Steelers Opponents Punt Returns Edwards Meyer	1 1 37 26 <b>No.</b> 62 62 75 <b>Ret</b> 34	10 0 673 512 <b>Yds</b> 2548 2548 3182 <b>FC Yds</b> 5 376 2 80 2 0 9 416	10.0 0.0 18.2 19.7 <b>Avg</b> 41.1 42.4 <b>Avg</b> 9.9 4.4	10 0 86t 55 <b>Lg</b> 57 57 60 <b>Long</b> 44 18 0	0 0 3 2 <b>B</b> 1 1 1 1 <b>TD</b> 0	
White Thomas Dockery Steeliers Opponents Punting Walden Steeliers Opponents Punt Returns  Edwards Meyer Bleier	1 1 37 26 <b>No.</b> 62 62 75 <b>Ret</b> 34 18	10 0 673 512 <b>Yds</b> 2548 2548 3182 <b>FC Yds</b> 5 376 2 80 2 0	10.0 0.0 18.2 19.7 <b>Avg</b> 41.1 41.1 42.4 <b>Avg</b> 9.9 4.4	10 0 86t 55 <b>Lg</b> 57 57 60 <b>Long</b> 44 18	0 0 3 2 <b>B</b> 1 1 1 7 <b>TD</b> 0 0	
White Thomas Dockery Steelers Opponents Punting Walden Steelers Opponents Punt Returns  Edwards Meyer Bleier Steelers Opponents	1 1 37 26 <b>No.</b> 62 62 75 <b>Ret</b> 34 18 0 52	10 0 673 512 <b>Yds</b> 2548 2548 3182 <b>FC Yds</b> 5 376 2 80 2 0 9 416	10.0 0.0 18.2 19.7 <b>Avg</b> 41.1 41.1 42.4 <b>Avg</b> 9.9 4.4 0.0 8.0	10 0 86t 55 <b>Lg</b> 57 57 60 <b>Long</b> 44 18 0	0 0 3 2 <b>B</b> 1 1 1 7 <b>TD</b> 0 0	
White Thomas Dockery Steelers Opponents Punting Walden Steelers Opponents Punt Returns  Edwards Meyer Bleier Steelers Opponents	1 1 37 26 <b>No.</b> 62 62 75 <b>Ret</b> 34 18 0 52	10 0 673 512 <b>Yds</b> 2548 2548 3182 <b>FC Yds</b> 5 376 2 80 2 0 9 416	10.0 0.0 18.2 19.7 <b>Avg</b> 41.1 41.1 42.4 <b>Avg</b> 9.9 4.4 0.0 8.0	10 0 86t 55 <b>Lg</b> 57 57 60 <b>Long</b> 44 18 0	0 0 3 2 <b>B</b> 1 1 1 7 <b>TD</b> 0 0	
White Thomas Dockery Steeliers Opponents Punting  Walden Steeliers Opponents Punt Returns  Edwards Meyer Bleier Steelers Opponents Kickoff Returns  P. Pearson	1 1 37 26 <b>No.</b> 62 62 75 <b>Ret</b> 34 18 0 52 37	10 0 673 512 Yds 2548 2548 3182 FC Yds 5 376 2 80 2 0 9 416 8 308	10.0 0.0 18.2 19.7 <b>Avg</b> 41.1 42.4 <b>Avg</b> 9.9 4.4 0.0 8.0 8.3 <b>Avg</b> 19.3	10 0 86t 55 57 57 60 <b>Long</b> 44 18 0 44 62	0 0 3 2 <b>B</b> 1 1 1 1 <b>TD</b> 0 0 0	
White Thomas Dockery Steelers Opponents Punting Walden Steelers Opponents Punt Returns Edwards Meyer Bleier Steelers Opponents Kickoff Returns P. Pearson S. Davis	1 1 37 26 <b>No.</b> 62 62 75 <b>Ret</b> 34 18 0 52 37 <b>No.</b>	10 0 673 512    Yds 2548 3182    FC Yds 5 376 2 80 2 0 9 416 8 308    Yds 308 404	10.0 0.0 18.2 19.7 <b>Avg</b> 41.1 41.1 42.4 <b>Avg</b> 9.9 4.4 0.0 8.0 8.3 <b>Avg</b> 19.3 26.9	10 0 86t 55 <b>Lg</b> 57 57 60 <b>Long</b> 44 18 0 44 62 <b>Long</b> 28	0 0 3 2 <b>B</b> 1 1 1 1 0 0 0 0	
White Thomas Dockery Steelers Opponents Punting Walden Steelers Opponents Punt Returns Edwards Meyer Bleier Steelers Opponents Kickoff Returns P. Pearson S. Davis Bleier	1 1 37 26 <b>No.</b> 62 62 75 <b>Ret</b> 34 18 0 52 37	10 0 673 512 <b>Yds</b> 2548 2548 3182 <b>FC Yds</b> 2 80 2 0 9 416 8 308 <b>Yds</b> 308 404 47	10.0 0.0 18.2 19.7 <b>Avg</b> 41.1 41.1 42.4 <b>Avg</b> 9.9 4.4 0.0 8.0 8.3 <b>Avg</b> 19.3 26.9 15.7	10 0 86t 55 <b>Lg</b> 57 60 <b>Long</b> 44 18 0 44 62 <b>Long</b> 28 48	0 0 3 2 8 1 1 1 1 7 0 0 0 0 0	
White Thomas Dockery Steelers Opponents Punting  Walden Steelers Opponents Punt Returns  Edwards Meyer Bleier Steelers Steelers Steelers Opponents Kickoff Returns  F. Pearson S. Davis Bleier Harris	1 1 37 26 No. 62 62 62 75 Ret 34 18 0 52 37 No.	10 0 673 512 Yds 2548 2548 3182 FC Yds 5 376 2 80 9 416 8 308 Vds 308 404 47 23	10.0 0.0 18.2 19.7 <b>Avg</b> 41.1 42.4 <b>Avg</b> 9.9 4.4 0.0 8.0 8.3 <b>Avg</b> 19.3 26.9 15.7 23.0	10 0 86t 55 57 57 60 <b>Long</b> 44 18 0 44 62 <b>Long</b> 28 48 20 23	0 0 0 3 2 8 1 1 1 1 1 0 0 0 0 0 0	
White Thomas Dockery Steelers Opponents Punting Walden Steelers Opponents Punt Returns  Edwards Meyer Bleier Steelers Opponents Vickoff Returns P. Pearson S. Davis Bleier Harris Fuqua	1 1 37 26 No. 62 62 75 Ret 34 18 0 52 37 No. 16 15 3	10 0 673 512    Yds 2548 2548 3182    FC Yds 5 376 2 80 2 0 9 416 8 308    Yds 308 404 47 23 22	10.0 0.0 18.2 19.7 <b>Avg</b> 41.1 42.4 <b>Avg</b> 9.9 4.4 0.0 8.0 8.3 <b>Avg</b> 19.3 26.9 15.7 23.0 22.0	10 0 86t 55 57 57 60 <b>Long</b> 44 18 0 44 62 <b>Long</b> 28 8 20 22 23 22	0 0 3 2 8 1 1 1 1 7D 0 0 0 0 0	
White Thomas Dockery Steeliers Opponents Punting  Walden Steeliers Opponents Punt Returns  Edwards Meyer Bleier Steelers Opponents Kickoff Returns  P. Pearson S. Davis Bleier Harris Fuqua Hanneman	1 1 37 26 No. 62 62 62 75 Ret 34 18 0 52 37	10 0 673 512    Yds 2548 2548 3182    FC Yds 5 376 2 80 2 0 9 416 8 308    Yds 308 404 47 23 22 20	10.0 0.0 18.2 19.7 <b>Avg</b> 41.1 42.4 <b>Avg</b> 9.9 4.4 0.0 8.0 8.3 <b>Avg</b> 19.3 26.9 15.7 23.0 22.0	10 0 86t 55 57 57 60 <b>Long</b> 44 18 0 44 62 <b>Long</b> 28 48 20 23 22 20	0 0 3 2 <b>B</b> 1 1 1 1 <b>TD</b> 0 0 0 0 0	
White Thomas Dockery Steelers Opponents Punting Walden Steelers Opponents Punt Returns  Edwards Meyer Bleier Steelers Opponents Cickoff Returns P. Pearson S. Davis Bleier Harris Fuqua Hanneman Edwards	1 1 37 26 No. 62 62 62 75 Ret 34 18 0 52 37 No. 16 15 3	10 0 673 512    Yds 2548 2548 3182    FC Yds 2 80 9 416 8 308    404 47 23 22 20 10	10.0 0.0 18.2 19.7  Avg 41.1 41.1 42.4  Avg 9.9 4.4 0.0 8.0 8.0 19.3 26.9 15.7 23.0 22.0 20.0 10.0	10 0 86t 55 57 57 60 Long 44 18 0 44 62 Long 28 48 20 23 22 20	0 0 3 2 8 1 1 1 1 7 0 0 0 0 0 0 0 0	
White Thomas Dockery Steelers Opponents Punting Walden Steelers Opponents Punt Returns Edwards Meyer Bleier Steelers Opponents Kickoff Returns P. Pearson S. Davis Bleier Harris Fuqua Hanneman Edwards Webster	1 1 37 26 No. 62 62 75 Ret 34 18 0 52 37 No. 16 15 3	10 0 673 512   Yds 2548 2548 2548 3182   FC Yds 308 308 404 47 23 22 20 10 9	10.0 0.0 18.2 19.7  Avg 41.1 42.4  Avg 9.9 4.4 0.0 8.0 8.3  Avg 19.3 26.9 15.7 23.0 20.0 10.0 9.0	10 0 86t 55 57 57 60 <b>Long</b> 44 18 0 44 62 <b>Long</b> 28 48 20 23 22 20 10 9	0 0 3 2 <b>B</b> 1 1 1 1 <b>TD</b> 0 0 0 0 0 0	
White Thomas Dockery Steelers Opponents Punting  Walden Steelers Opponents Punt Returns  Edwards Meyer Bleier Steelers Opponents Vickoff Returns P. Pearson S. Davis Bleier Harris Fuqua Hanneman Edwards Webster Mansfield	1 1 37 26 No. 62 62 25 75 Ret 34 18 0 52 37 No. 16 15 3 1 1 1 1	10 0 673 512   Yds 2548 2548 2548 2548 3182   FC Yds 3 376 2 80 9 416 8 308   Yds 308 404 47 23 22 20 10 9 0	10.0 0.0 18.2 19.7  Avg 41.1 42.4  Avg 9.9 4.4 0.0 8.3  Avg 19.3 26.9 15.7 23.0 22.0 20.0 10.0 9.0 0.0	10 0 86t 55 <b>Lg</b> 57 57 60 <b>Long</b> 44 18 0 44 46 2 <b>Long</b> 28 48 20 23 22 20 10 9	0 0 3 2 B 1 1 1 1 1 TD 0 0 0 0 0 0 0 0	
White Thomas Dockery Steelers Opponents Punting  Walden Steelers Opponents Punt Returns  Edwards Meyer Bleier Steelers Opponents Vickoff Returns  P. Pearson S. Davis Bleier Harris Fuqua Hanneman Edwards Webster Mansfield Steelers Mansfield Steelers	1 1 37 26 No. 62 62 75 Ret 34 18 0 52 37 No. 16 15 3 1 1 1 1 1	10 0 673 512   Yds 2548 2548 2548 3182   FC Yds 376 2 80 2 0 9 416 8 308   Vds 308 404 47 23 22 20 10 9 9 843	10.0 0.0 18.2 19.7  Avg 41.1 42.4  Avg 9.9 4.4 0.0 8.0 8.3  Avg 19.3 26.9 15.7 23.0 20.0 10.0 9.0 0.0 21.1	10 0 86t 55 57 57 60 <b>Long</b> 44 18 0 44 62 <b>Long</b> 28 20 23 22 20 9 0	0 0 3 2 B 1 1 1 1 TD 0 0 0 0 0 0 0 0 0 0 0	
White Thomas Dockery Steeliers Opponents Punting  Walden Steeliers Opponents Punt Returns  Edwards Meyer Bleier Steelers Opponents Kickoff Returns  P. Pearson S. Davis Bleier Harris Fuqua Hanneman Edwards Webster Mansfield Steeliers Opponents	1 1 37 26 No. 62 62 25 75 Ret 34 18 0 52 37 No. 16 15 3 1 1 1 1	10 0 673 512   Yds 2548 2548 2548 2548 3182   FC Yds 3 376 2 80 9 416 8 308   Yds 308 404 47 23 22 20 10 9 0	10.0 0.0 18.2 19.7  Avg 41.1 42.4  Avg 9.9 4.4 0.0 8.3  Avg 19.3 26.9 15.7 23.0 22.0 20.0 10.0 9.0 0.0	10 0 86t 55 <b>Lg</b> 57 57 60 <b>Long</b> 44 18 0 44 46 2 <b>Long</b> 28 48 20 23 22 20 10 9	0 0 3 2 B 1 1 1 1 1 TD 0 0 0 0 0 0 0 0	
White Thomas Dockery Steeliers Opponents Punting  Walden Steeliers Opponents Punt Returns  Edwards Meyer Bleier Steelers Opponents Kickoff Returns  P. Pearson S. Davis Bleier Harris Fuqua Hanneman Edwards Webster Mansfield Steeliers Opponents	1 1 37 26 No. 62 62 75 Ret 34 18 0 52 37 No. 16 15 3 1 1 1 1 1 1 1 4 0 59	10 0 673 512    Yds 2548 3182    FC Yds 5 376 2 0 9 4116 8 308    Yds 308 404 47 23 22 20 9 10 9 0 843 1,357	10.0 0.0 18.2 19.7 <b>Avg</b> 41.1 42.4 <b>Avg</b> 9.9 4.4 0.0 8.0 8.0 8.0 8.0 26.9 15.7 22.0 0.0 0.0 0.0 0.0 23.0 0.0 0.0	10 0 86t 55 57 60 Long 44 18 0 44 62 Long 28 48 20 23 22 20 9 0 48 46	0 0 3 2 B 1 1 1 1 1 0 0 0 0 0 0 0 0 0 0 0 0 0 0	
White Thomas Dockery Steelers Opponents Punting Walden Steelers Opponents Punt Returns  Edwards Meyer Bleier Steelers Opponents Vickoff Returns P. Pearson S. Davis Bleier Harris Fuqua Hanneman Edwards Webster Mansfield Steelers Opponents Field Goals	1 1 37 26 No. 62 62 75 Ret 34 18 0 52 37 No. 16 15 3 1 1 1 1 1 1 1	10 0 673 512    Yds 2548 3182    FC Yds 3182    FC Yds 308 404 47 23 308 404 47 23 10 10 9 0 843 1,357	10.0 10.0 118.2 119.7 Avg 41.1 42.4 Avg 9.9 4.4 0.0 8.0 8.3 Avg 119.3 26.9 115.7 23.0 10.0	10 0 86t 55 57 60 <b>Long</b> 44 18 0 44 62 <b>Long</b> 28 48 20 23 22 20 10 9 9 0 44 48 46	0 0 3 2 B 1 1 1 1 TD 0 0 0 0 0 0 0 0 0 0 0 0 0 0 0 0 0 0	
White Thomas Dockery Steelers Opponents Punting  Walden Steelers Opponents Punt Returns  Edwards Meyer Bleier Steelers Opponents Kickoff Returns  P. Pearson S. Davis Bleier Harris Fuqua Hanneman Edwards Webster Mansfield Steelers Opponents Field Goals  Gerela	1 1 37 26 No. 62 62 75 Ret 34 18 0 52 37 No. 16 15 3 1 1 1 1 1 1 1	10 0 673 512    Yds 2548 3182    FC Yds 2548 3182    FC Yds 376 2 9 416 308 404 42 22 20 10 9 9 9 9 843 1.357 806 11.357	10.0 0.0 18.2 19.7 Avg 41.1 42.4 Avg 9.9 4.4 0.0 8.0 8.3 26.9 22.0 10.0 0.0 22.0 0.0 30.0	10 86t 555 Lg 57 60 Long 44 18 0 444 62 28 48 20 23 22 20 10 9 0 44 44 44 44 44 45 46 47 47 48 48 48 48 48 48 49 49 49 49 49 49 49 49 49 49 49 49 49	0 0 3 2 8 1 1 1 1 1 7 0 0 0 0 0 0 0 0 0 0 0 0 0 0	
White Thomas Dockery Steelers Opconents Punting Walden Steelers Opponents Punt Returns  Edwards Meyer Bleier Steelers Opponents Pupt Returns  Fund Returns  Edwards Meyer Bleier Steelers Opponents Fueler Steelers Opponents Fueluns  P. Pearson S. Davis Bleier Harris Fuqua Hanneman Edwards Webster Mansfield Steelers Opponents Field Goals	1 1 37 26 No. 62 62 75 Ret 34 18 0 52 37 No. 16 15 3 1 1 1 1 1 1 1 1 1 1 1 1 1 1 1 1 1	10 0 673 512    Yds 2548 3182    FC Yds 376 7 9 416 8 308    Yds 308 404 447 23   22 20 10 9 0 843 1,357    20-20-9 0/12    20	10.0 10.0 118.2 119.7 Avg 41.1 42.4 Avg 9.9 4.4 0.0 8.0 8.3 Avg 119.3 26.9 115.7 23.0 10.0	10 0 86t 55 57 60 <b>Long</b> 44 18 0 44 62 <b>Long</b> 28 48 20 23 22 20 10 9 9 0 44 48 46	0 0 3 2 B 1 1 1 1 TD 0 0 0 0 0 0 0 0 0 0 0 0 0 0 0 0 0 0	

STEELERS 1	197	2 (V	Von	11.	Lost	3)			Rushing	No.	Yds	Avg	Long	Т
		- 1.		1		- /			Harris	188	1055	5.6&	75t	1
hedule									Fuqua	150	665	4.4	47	4
Date	W-L	Sco		Oppon				ndance	Bradshaw	58	346	6.0	20t	7
9/17	W	34-2		Oaklar			50,1		Pearson	67	264	3.9	21	0
9/24	L	15-1		at Cind			54,2		S. Davis	20	85	4.3	28t	1
10/1	W	25-1		at St. I			49,1		Lewis	3	68	22.7	41	0
10/8	L	17-1		at Dall			65,5		Bankston	7	20	2.9	11	0
10/15	W	24-7		Houst			42,9		Bleier	1	17	17.0	17	0
10/22	W	33-3			ngland		46,0		McMakin	1	0	0.0	0	0
10/29	W	38-2		at Buf			45,8		Gilliam	2	0	0.0	0	0
11/5	W	40-1		Cincin			50,3		Steelers	497	2520	5.1	75t	2
11/12	W	16-7		Kansa			50,3		Opponents	444	1719	3.9	94t	6
11/19	L	26-2		at Clev			83,0		&Team Record					
11/26	W	23-1		Minne			50,3		Receiving					
12/3	W	30-0	)	Clevel			50,3			No	. Yds	Avg	Long	Т
12/10	W	9-3		at Hou			36,5		Shanklin	38	669	17.9	57t	3
12/17	W	24-2		at San	Diego		52,8	73	Lewis	27	391	14.5	52	5
am Statistics									McMakin	21	277	13.2	78t	1
					Pittsl	ourah	01	ponent	Harris	21	180	8.6	29	1
Total First Down	ıs				228		21		Fugua	18	152	8.4	28	0
Rushing	-				131		79				79	7.2		0
Passing					79		11		Pearson Smith	11 10	98	9.8	15 25	0
Penalty					18		24							
3rd Down: Made	/Att				63/18	28		/208	Young	6	86	14.3	33	0
3rd Down, Made 3rd Down Pct.	/All				33.5%			.7%	L. Brown	1	13	13.0	13t	1
Total Net Yards					33.5% 4231	0		.7%	Bankston	1	5	5.0	5	0
									S. Davis	1	5	5.0	5	0
Avg. Per Game					302.2 853		26	9.4	Mullins	11	3	3.0	3	0
Total Plays									Steelers	150			78t	1
Avg. Per Play					5.0		4.		Opponents	200	6 2393	11.6	70t	9
Net Yards Rushii	ng				2520			15	Interceptions					
Avg. Per Game					180.0			2.5		No	o. Yds	Avg	Long	Т
Total Rushes					497		44		Ham	7	83	11.8	32t	1
Net Yards Passi	ng				1711			56	Wagner	6	77	12.9	35	0
Avg. Per Game					122.2			6.9	Bowser	4	30	7.5	23	0
Sacked/Yards Lo	ost				32/24	17		/337	Blount	3	75	25.0	34	0
Gross Yards					1958			93	Anderson	3	68	22.7	41	0
Attempts/Comp	letion:	3			324/1			1/206	H. Davis	2	32	16.0	28	0
Completion Pct.					48.19	5	50	.1%	Beatty	2	16	8.0	16	0
Had Intercepted					12		28		Edwards	1	14	14.0	14	0
Punts/Average					66/43	3.6		/40.3		28		14.0	41	1
Penalties/Yards					81/72	28	77	/712	Steelers					
Fumbles/Ball Lo					27/14			/20	Opponents	12	195	16.3	65t	1
Touchdowns					37		18		Punting					
Rushina					22		6			No.	Yds	Avg	Lg	
Passing					12		9		Walden	65	2846		72	
Returns					3		3		Gerela	1	29	29.0	29	
					J		3		Steelers	66	2875		72	
ore by Period									Opponents	74	2982		65.0	
			Q1	Q2	Q3	Q4	OT	Pts		,-	2,02		00.0	
Steelers			66	103	73	101	0	343	Punt Returns		FC Y	'ds Ava	1	1
Opponents		. :	28	40	46	61	0	175	F1 1	Ret			Long	
ssing									Edwards	22		02 9.2	52	(
<u>-</u>	Att (	mn '	Vde	Cmn%	TD In	Long	Sack/Los	t Rating	Lewis	5		6 11.2	26	(
Bradshaw	308		1897	47.7%	12 12		29/237	64.3	Bleier	2	0 1		1	(
Gilliam	11 :		48	63.6%		9	29/23/	73.3	Pearson	1	0 3		3	(
	4 :		48 23	50.0%	0 0	14			Steelers	30		62 8.7	52	(
Hanratty	1 (						1/2	67.7	Opponents	37	10 1	69 4.6	30	(
Walden			0	0.0%	0 0	0	0/0	39.6	Kickoff Returns					
	324				12 12		32/247	64.3	Monori Acturns	No	. Yds	Ava	Lona	1
Opponents	411 2	206	2393	50.1%	9 28	70t	40/337	47.0	Pearson	13	292	Avg 22.4	42	0
oring									Pearson Harris	8	183	22.4	32	0
		TD	Ru	Pa Rt	PAT	FG	2P	t Pts						0
Gerela		0	0	0 0	35/36	28	/41 0	119	S. Davis	7	207 40	29.6	82 20	
Harris				1 0	0/0	0/		66	Bleier	2		20.0		0
Bradshaw				0 0	0/0	0/		42	Bankston	1	20	20.0	20	0
Lewis				5 0	0/0	0/		30	Edwards	1	18	18.0	18	0
Fugua		-	-	0 0	0/0	0/		24	McMakin	1	0	0.0	0	0
Shanklin				3 0	0/0	0/		18	Steelers	33	760	23.0	82	0
H. Davis				0 1	0/0	0/		6	Opponents	54	1190	22.0	47	0
					0/0	0/			Field Goals					
Blount								6		1/19	20-29	30-39	40-49	50
Ham				0 1	0/0	0/		6	Gerela	9/9	8/10	8/12	3/9	0.
L. Brown				1 0	0/0	0/		6		9/9	8/10	8/12	3/9	0/
S. Davis				0 0	0/0	0/		6	Steelers					
Mullins				1 0	0/0	0/		6	Opponents	3/3	4/6	6/9	3/6	0/
McMakin		1	0	1 0	0/0	0/	0 0	6						
Anderson				0 0	0/0	0/		2						
		37	22	12 3	35/36		/41 1	343						
Steelers					17/18		/27 1	175	1					
Opponents		18	6	9 3	1//18	10	/ 2/	1/3						

STEELERS	131	1 /	WUI	U,	, Ll	IJί	0)				
hedule											
Date	W-L	. Sco	ore	Op	pone	nt				Atten	dance
9/19	L	17-			Chica					55,049	
9/26	W	21-			cinn					18,448	
10/3	W	21-			n Die					14,339	
10/10 10/18	L	38-			Cleve Kans					33,39° 49,533	
10/24	W	23-			usto		ıty			15,872	
10/31	L	34-			Baltir		2			50,238	
11/7	W	26-		Cle	vela	nd				50,202	2
11/14	L	24-	21		Mian					66,43	
11/21 11/28	W	17- 22-			/. Gia	ants				50,008 39,710	
12/5	L	29-			nver Hous	ton				39,710 37,778	
12/12	W	21-			Cinci		i			50.022	
12/19	L	23-			. Rai					15,233	
am Statistics											
Total First Down	ns					Pit 22		ırgh		<b>Opp</b> 225	onent
Rushing						98				81	
Passing						11	1			132	
Penalty						17				12	
Total Net Yards						38				424	
Avg. Per Game Total Plays						27 86				303 881	.4
Avg. Per Play						4.5				4.8	
Net Yards Rush	ing					17				148	2
Avg. Per Game						12	0.0			105	.9
Total Rushes						41				440	
Net Yards Pass	ing						24.0	)		276	
Avg. Per Game Sacked/Yards L	nst					15	1.7 /322	)		197	
Gross Yards	.001					24	46			306	
Attempts/Comp		ns					4/21	14			/235
Completion Pct							7%			57.6	5%
Had Intercepted Punts/Average	]					26	/43.	0		17 77/4	41 E
Penalties/Yards	,						/898			81/3	
Fumbles/Ball Lo						37				27/9	
Touchdowns						28				32	
Rushing						10				13	
Passing						15 3				16	
Returns						3				3	
ore by Period			01	0:	2	Q	1	04	ОТ		Pts
Steelers			59	60		57		76	0		246
Opponents			69		17	42		64	0		292
ssing											
	Att			Cm				Long			Ratin
Bradshaw	373 29	203 7	2259 159	54. 24.		13	22	49	33/2 3/32	8/	59.7 33.3
Hanratty Leahy	11	3	18	24.		0	1	18	1/3		1.7
Walden	1	1	10		1.0%	0	0	10	0/0		108.3
Steelers	414	214	2157	51.	7%	15	26	49	37/3		52.8
Opponents	408	235	3060	57.	6%	16	17	86	33/2	94	66.8
oring				_				_			
Gerela		<b>TD</b>	Ru 0	<b>Pa</b> 0	Rt 0	PA 27/		FG 17/	27	2Pt 0	Pts 78
Shanklin		6	0	6	0	0/0		0/0		0	36
Bradshaw		5	5	0	0	0/0		0/0		0	30
Smith		5	0	5	0	0/0		0/0		0	30
Fuqua		5	4	1	0	0/0		0/0		0	30
Pearson		3	0	2	1	0/0		0/0		0	18
Staggers		1	0	0	1	0/0		0/0		0	6
Rowser Hanratty		1	1	0	0	0/0		0/0		0	6
L. Brown		1	0	1	0	0/0		0/0		0	6
L. Brown					3	27/				0	
Steelers		28	10	15	3	2//	27	17/	21		246
		28 32	10 13	16	3	30/		22/		0	246

Rushing						
RUSHING	No	. Yds		Avg	Long	ı TD
Fugua	155			1.0	30	4
Pearson	131	1 605	, 4	1.6	27	0
Bankston	70	274		3.9	30	0
Bradshaw	53	247		1.7	39	5
Walden	1	14		4.0	14	0
Staggers	1	5		5.0	5	0
Hanratty	1	3		3.0	3	1
Shanklin	2	-6		0.5 6.0	2 -6	0
Leahy Smith	1	-10		10.0	-10	0
Steelers	416			1.2	39	10
Opponents	440			3.4	28	13
Receiving						
NCCCIVING	No.	Yds		Avg	Long	ı TD
Shanklin	49	652		13.3	42	6
Fugua	49	427		3.7	40	1
Smith	47	663		14.1	49	5
Pearson	20	246		12.3	44	2
Adams	20	160		3.0	21	0
Bankston	17	148		3.7	31	0
Staggers	8	103		12.9	20	0
Lewis	3	44		4.8	22	0
L. Brown	1	3		3.0	3t	1
Steelers	214			11.4	49	15
Opponents	235	306	0 1	13.0	86	16
Interceptions						
	No				Long	TD
Rowser	4	94 45	23		70 29	1
Allen	3	45 53	15		29	0
Wagner Blount	2	16	26 8.		16	0
Ham	2	4	2.		4	0
Callard	2	0	0.		0	0
Edwards	1	20	20		20	0
Anderson	1	14	14		14	0
Steelers	17				70	1
Opponents	26	350	13	.5	44	1
Punting						
	No.	. Yd:	S	Avq	L	q B
Walden	79	34		43.7	5	
Steelers	79	34		43.7	5	
Opponents	77	319	95	41.5	7	3 1
Punt Returns						
	Ret	FC	Yds	Avg	Lon	
Staggers	31	14	262	8.5	67	1
Wagner	2	3	2	1.0	2	0
Edwards	1	0	0	0.0	0	0
Fuqua Bleier	1	0	0	0.0	0	0
Steelers	35	18	264	7.5	67	1
Opponents	45	15	319	7.1	47	1
	40	13	315	7.1	47	
Kickoff Returns	No.	. Yds			Long	ı TD
Brumfield	12	. Yas		<b>vg</b> 2.6	35	0
Staggers	10	261		6.1	47	0
		198		2.0	29	0
				9.3	77	0
Edwards	9 7	205				
		205 76		5.2	23	0
Edwards Pearson	7		1		23 23	
Edwards Pearson Bankston	7 5 4 1	76 76 21	1 1 2	5.2 9.0 1.0		0 0 0
Edwards Pearson Bankston Blount Bleier Clack	7 5 4 1	76 76 21 12	1 1 2 1	5.2 9.0 1.0 2.0	23 21 12	0 0 0
Edwards Pearson Bankston Blount Bleier Clack Steelers	7 5 4 1 1 49	76 76 21 12 1120	1 1 2 1 0 2	5.2 9.0 1.0 2.0 2.9	23 21 12 77	0 0 0 0
Edwards Pearson Bankston Blount Bleier Clack Steelers Opponents	7 5 4 1	76 76 21 12	1 1 2 1 0 2	5.2 9.0 1.0 2.0	23 21 12	0 0 0
Edwards Pearson Bankston Blount Bleier Clack Steelers	7 5 4 1 1 49 45	76 76 21 12 1120	1 1 2 1 0 2 2 2	5.2 9.0 1.0 2.0 2.9 2.3	23 21 12 77 57	0 0 0 0 0
Edwards Pearson Bankston Blount Bleier Clack Steelers Opponents Field Goals	7 5 4 1 1 49 45	76 76 21 12 1120 1002	1 1 2 1 0 2 2 2	5.2 9.0 1.0 2.0 2.9 2.3	23 21 12 77 57	0 0 0 0 0
Edwards Pearson Bankston Blount Bleier Clack Steelers Opponents Field Goals  Gerela	7 5 4 1 1 49 45 <b>1/19</b> 5/6	76 76 21 12 1120 1002 <b>20-29</b> 5/7	1 1 2 1 0 2 2 2 30- 4/7	5.2 9.0 1.0 2.0 2.9 2.3	23 21 12 77 57 <b>40-49</b> 3/6	0 0 0 0 0 0 0 0
Edwards Pearson Bankston Blount Bleier Clack Steelers Opponents Field Goals	7 5 4 1 1 49 45	76 76 21 12 1120 1002	1 1 2 1 0 2 2 2	5.2 9.0 1.0 2.0 2.9 2.3	23 21 12 77 57	0 0 0 0 0

											İ						
STEELERS	197	0 (	Wor	15.	lo	ist 9					Rushing	No		Yds	Avq	Long	TD
OTELLENO		٠ ,		٠٠,			<u> </u>				Fuqua	13		691	5.0	85	7
Schedule											Pearson	17:		503	2.9	30	2
Date	W-L	Sco	re	Орр	one	nt		Att	endanc	е	Bradshaw	32		233	7.3	22	1
9/20	L	19-		Hou					538		Bankston	26		122	4.7	31	2
9/27	L	16-		at De					705		Hoak	40		115	2.6	13	1
10/3	L	15-		at Cl					349		Bryant	3		25	8.3	24	0
10/11	W	23-	10	Buff	alo			42.	140		Wilburn	5		25	5.0	10	0
10/18	W	7-3		at H		ton			799		Cole	9		8	0.9	6	0
10/25	i.	31-	14	at O					423		Smith	í		6	6.0	6	0
11/2	w	21-		Cinc					968		Hanratty	4		-5	-1.3	0	0
11/8	W	21-		N.Y.					028		Hughes	1		-8	-8.0	-8	0
11/15	L	31-		Kans					081		Steelers	43:		1715	4.0	85	13
11/22	Ĺ	34-		at Ci					276			48		1679	3.4	40	8
11/29	W	28-		Clev					214		Opponents	48	/	10/9	3.4	40	8
12/6	i i	20-		Gree					418		Receiving						
12/13	L	27-		at At					126			No.		ds	Avg	Long	TD
											Shanklin	30		91	23.0	81	4
12/20	L	30-2	20	at Pi	illa	delphia		55,	252		Smith	30	4	58	15.3	87	2
Team Statistics											Hughes	24	3	32	13.8	72	3
						Pittsb	urgh		Opponer	ıt	Fugua	23	21	89	12.6	57	2
Total First Do	wns					206			25		Bryant	8		54	19.3	63	0
Rushing						84		9	)1		Bankston	7	31		4.3	20	0
Passing						97		1	20		Staggers	6		18	19.7	31	1
Penalty						25			4		Wilburn	6	7		12.8	15	0
Total Net Yar	ds					3752			1996		Pearson	6	7		11.8	18	0
Avg. Per Gam						268.0			85.4		Hoak	4	2		6.3	18	0
Total Plays						844			06		Adams	3	31		12.0	17	0
Avg. Per Play						4.4			1.4		Cole	3	3		10.4	20	0
Net Yards Rus	china					1715			679		Steelers	150		312	15.4	87	12
Avg. Per Gam						122.5			19.9					555		65	21
Total Rushes	ic					432			187		Opponents	191	2	555	13.4	65	21
Net Yards Pa	ooina					2037			2317		Interceptions						
Avg. Per Gam						145.5			65.5			N-		Yds	Avg	Long	TD
											Calland	7		38	5.4	21	0
Sacked/Yards Gross Yards	SLOSI					28/27 2312	3		26/238		Allen	4		48	12.0	30	0
							F0.		2555		Russell	3	-	64	21.3	37	0
Attempts/Cor		IS				384/1			93/191		Rowser	3		27	9.0	12	0
Completion P						39.1%	•		18.6%		Beatty	2		49	24.5	30	1
Had Intercept						32			23		Hillenbrand	2		14	7.0	14	0
Punts/Averag						78/44			35/41.9		Austin	1		22	22.0	22	0
Penalties/Yar						82/83			6/790		Blount	1		4	4.0	4	0
Fumbles/Ball	Lost					30/14			29/14		Steelers	23		266	11.5	37	1
Touchdowns						26			32		Opponents	32		318	9.9	57	1
Rushing						13		8				02		010	5.5	07	•
Passing						12		2	21		Punting						_
Returns						1		3	3			No.		/ds	Avg	Lg	В
Score by Period											Walden	75		3393	45.2	66	1
ocore by r criou			Q1	Q2	,	Q3	Q4	OT	Pts		Bradshaw	3		12	17.3	39	0
Steelers			33	76		50	51	0	210		Steelers	78		3445	44.2	66	1
Opponents			63	65		82	62	0	272		Opponents	85	3	3517	41.9	61.0	1
			03	03		02	02	U	212		Punt Returns						
Passing												Ret	FC	Yds	Avg	Long	TD
	Att			Cmp				Sack/Lo		Rating	Bryant	37	7	159	4.3	33	0
Bradshaw	218		1460				87	25/242		31.3	Staggers	13	12	70	5.4	15	0
Hanratty	163		792	39.3		5 8	72	3/33		44.8	Blount	1	0	52	52.0	52	0
Hoak		2	40	100.		1 0	27	0/0		158.3	Steelers	51	19	281	5.5	52	0
Walden	1	1	20	100.	0%	0 0	20	0/0		118.8	Opponents	51	11	304	6.0	31	0
Steelers	384	150	2312	39.1	%	12 32	87	28/247		35.4		31	11	304	0.0	31	U
Opponents	393		2355			21 23		26/238		63.1	Kickoff Returns						
								,				No.		Yds	Avg	Long	TD
Scoring		TD			n.	DAT			٠.	Pts	Blount	18	3	535	29.7	91	0
Francis .					Rt	PAT	FG	21	rl		Staggers	14	1 :	333	23.8	46	0
Fuqua		9	7		0	0/0	0/0			54	Pearson	4		114	28.5	35	0
Mingo		0	0		0	17/17	5/			32	Sharp	1		9	9.0	9	0
Shanklin		4	0		0	0/0	0/0			24	Wenzel	1		6	6.0	6	0
Watson		0	0		0	7/9	5/			22	Calland	1		0	0.0	0	0
Hughes		3	0		0	0/0	0/0			18	Washington	1		0	0.0	0	0
Pearson		2	2		0	0/0	0/0			12	Steelers	40		997	24.9	91	0
Bankston		2	2		0	0/0	0/0			12	Opponents	49		1068	21.8	100	1
Smith		2	0		0	0/0	0/0			12		4:	•	. 500	21.0	100	
Hoak		1	1		0	0/0	0/0			6	Field Goals	,,,,,,	•				
Bradshaw		1	1	0	0	0/0	0/0			6		1/19	20-2		30-39	40-49	50+
Staggers		1	0	1	0	0/0	0/0	0		6	Mingo	2/2	1/6		0/0	2/7	0/3
Beatty		1	0	0	1	0/0	0/0			6	Watson	2/2	2/2		0/1	1/4	0/1
Steelers		26	13		1	24/26	10			210	Steelers	4/4	3/8		0/1	3/11	0/4
Opponents		32	8		3	29/32	15			272	Opponents	7/9	1/3		4/7	2/12	1/1
Sacks: N/A		,,,				,02	. 0			-							
Steelers: 28.0, 0	nnonen	ts: 26	. 0														

STEELERS 2  Schedule  Date 9/21 9/28 10/5 10/12 10/18 10/26 11/2 11/9	<b>W-L S</b>	core	11, Lo		3)			Rushing Hoak Gros	No. 151 116	53	1	Avg 3.5 3.0	Long 13	<b>TD</b> 2
Schedule  Date 9/21 9/28 10/5 10/12 10/18 10/26 11/2	<b>W-L S</b>	core			-1				151	53	1	3.5	13	2
9/21 9/28 10/5 10/12 10/18 10/26 11/2	W 1		Oppone											
9/21 9/28 10/5 10/12 10/18 10/26 11/2	W 1		Oppone					Gros					16	4
9/28 10/5 10/12 10/18 10/26 11/2				nt		Atter	ndance	Bankston	62	25		4.2	15	1
9/28 10/5 10/12 10/18 10/26 11/2		5-13	Detroit			51,36	50	Hanratty	10	10	6	10.6	31	0
10/5 10/12 10/18 10/26 11/2		1-27	at Phila	delphia		60,65		McCall	30	98		3.3	14	0
10/12 10/18 10/26 11/2	L 2	7-14	St. Loui			45.01		Nix	10	70		7.0	20	0
10/18 10/26 11/2		)-7	at N.Y.			62,98		Shiner	14	55		3.9	18	1
10/26 11/2		2-31	at Cleve			84,07		Jefferson	4	46		11.5	22	0
11/2		1-7	Washin			47,55		Wilburn	2	29		14.5	35	0
		3-34	Green B			46,40		Campbell	1	5		5.0	5	0
		3-7	at Chica			45,85		Steelers	400		42	3.9	35	8
11/16		1-3	Clevela			47.67		Opponents	455		32	3.8	54	17
11/23		2-14	at Minn			47,07			400	, ,,	UZ	0.0	U-T	
11/23		7-14	at St. Lo			47,20		Receiving						
12/7		)-7	Dallas	Juis		24,99			No			Avg	Long	TD
12/14		J-7 1-17						Jefferson	67	10		16.1	63	9
			N.Y. Gia			21,06		Wilburn	20	37		18.7	53	0
12/21	L 2	7-24	at New	urieans		72,25	00	Hoak	20	19		9.5	26	1
Team Statistics								Gros	17	13		7.7	20	3
				Pittsb	ourgh	Орј	ponent	Hilton	12	23	1	19.3	34	0
Total First Down	ns			210		260		Henderson	12	18		15.7	45	3
Rushing				81		101		Cropper	9	11	6	12.9	19	0
Passing				115		142	2	Adams	6	80		13.3	19	0
Penalty				14		17		Bankston	6	6		1.0	8	0
Total Net Yards				3626		440	)1	Williams	3	14		4.7	6t	1
Avg. Per Game				259.0		314		McCall	2	2		1.0	5	0
Total Plays				843		898		Campbell	1	32		32.0	32	Ů.
Avg. Per Play				4.3		4.9		Allev	i	16		16.0	16	0
Net Yards Rushi	ina			1542		173		Steelers	17			14.0	63	17
Avg. Per Game	iiig			110.1		123		Opponents	22			13.1	58	27
Total Rushes				400		455				, 2,	, ,	10.1	00	2,
Net Yards Passi	ina			2084		266		Interceptions						
	iliy								N			Avg	Long	TD
Avg. Per Game Sacked/Yards Lo				158.9 52/37		190	304	Hohn	5			12.8	24	0
	.081				4			Martha	5			7.4	15	0
Gross Yards				2458		297		Shorter	3			15.7	23	0
Attempts/Comp				391/1			)/227	Stenger	3			12.0	19	0
Completion Pct.				45.0%	•	55.	4%	Russell	2	41	3	24.0	26	0
Had Intercepted	i			29		25		May	2	4		2.0	2	0
Punts/Average				77/42			40.1	Calland	2	0		0.0	0	0
Penalties/Yards				67/65			772	Hillebrand	1	14	1	14.0	14	0
Fumbles/Ball Lo	ost			36/16	,	25/	9	Hinton	1	7		7.0	7	0
Touchdowns				26		50		Woodson	1	0		0.0	0	0
Rushing				8		17		Steelers	2			10.3	26	0
Passing				17		27		Opponents	2			18.4	77t	3
Returns				1		6		Punting	_	, 0,	,,		,,,	
Score by Period								runung						_
Jeore by I criou		Q1	Q2	Q3	Q4	OT	Pts		No		ls	Avg	Lg	В
Steelers		57	47	35	79	0	218	Walden	77		254	42.3		0
		63	114	85	142	0	404	Steelers	77		254	42.3		0
Opponents		03	114	83	142	U	404	Opponents	65	2	508	40.1	55	0
Passing								Punt Returns						
	Att Cm	p Yds			Long	Sack/Lost			Ret	FC	Yds	Avq	Long	TD
Shiner	209 97	1422	46.4%	7 10	63	24/157	60.3	Campbell	28	7	133	4.8	23	0
Hanratty	126 52	716	41.3%	8 13	41	20/168	41.7	Jefferson	4	2	23	5.8	9	0
	53 25	290	47.2%	2 6	47	7/39	37.2	Martha	3	2	0	0.0	0	0
	3 2	30	66.7%		16	1/10	99.3	Hoak	1	1	9	9.0	9	0
	391 17	2458				52/374	49.4	Davis	1	0	0	0.0	0	0
	410 22		55.4%			33/304	75.0	Beatty	0	1	0	0.0	0	0
							, 5.0	Steelers	37	13	165	4.5	23	0
Scoring	-	n n	Do D	DAT		00.	D.		41		396	9.7	23 83t	1
10		D Ru	Pa Rt	PAT	FG		Pts	Opponents	41	15	396	9.7	831	
Mingo	0		0 0	26/26		/16 0	62	Kickoff Returns						
Jefferson	9		9 0	0/0	0/0		54		No.	Yds		Avg	Long	TD
Gros	7		3 0	0/0	0/0		42	Campbell	26	522		20.1	46	0
Hoak	3		1 0	0/0	0/0		18	McCall	21	532		25.3	101t&	1
Henderson	3	0	3 0	0/0	0/0		18	Bankston	4	89		22.3	41	0
Bankston	1	1	0 0	0/0	0/0		6	Jefferson	4	80		20.0	27	0
Shiner	1	1	0 0	0/0	0/0		6	Woodson	1	18		18.0	18	0
Williams	1	0	1 0	0/0	0/0		6	Davis	3	0		0.0	0	0
McCall	1	0	0 1	0/0	0/0	0 0	6	Kolb	1	0		0.0	0	0
Steelers	2	6 8	17 1	26/26	12	/16 0	218	Steelers	60	124		21.0	101t	1
Opponents	5		27 6	49/50		/25 2	404	Opponents	46	962		20.9	96t	1
Sacks: N/A								&Team Record	40	702			701	
Steelers: 33.0, Opp	onents:	52.0												
								Field Goals			_			
									1/19	20-29		0-39	40-49	50+
								Mingo	5/6	1/4	4,		2/9	0/0
								Steelers	5/6	1/4	4,	7	2/9	0/0
								Opponents	3/3	5/7	6,	/9	3/6	0/0