







# Steelers vs. Raiders

Saturday, Dec. 24 8:15 p.m. ET Pittsburgh, PA Acrisure Stadium TABLE OF CONTENTS **Steelers** 

# PITTSBURGH STEELERS COMMUNICATIONS

Burt Lauten - Senior Director of Communications Michael Bertsch - Communications Manager Angela Tegnelia - Communications Coordinator MacKaiya Cherry - Communications Assistant/Social Media Emily Mears - Communications Intern



# UPMC ROONEY SPORTS COMPLEX

# PITTSBURGH STEELERS

3400 South Water Street • Pittsburgh, PA 15203 412-432-7820

											112 132 7020		
PITT	'SBI	JRGH ST	ΓΕΕ	LERS G	AME RELEAS	SE WEEK 16	;		L	AS VEGA	S RAIDERS		
		GA	ME	INFORM	ATION		20	22 REGU	LAR SEASON	SCHEDUL	.E (6-8)		
J	Saturd	ay, Dec. 24			Acrisure Stadium		Day	Date	Opponent	TV	Time/Result		
	8:15 p	.m. ET	Pittsburgh, PA			Sun.	Sept. 11	at Cincinnati	•	W, 23-20 (ot)			
					Capacity 68,400 // N	atural Grass	Sun.	Sept. 18	New England	•	L, 14-17		
		etwork			Rich Eisen (play-by-p		Thur.	Sept. 22	at Cleveland	•	L, 17-29		
	Locally	KDKA-TV			Kurt Warner (analysi		Sun.	0ct. 2	N.Y. Jets	0	L, 20-24		
		HE AV	ET	WORK	Allison Williams (sid	. ,	Sun.	0ct. 9	at Buffalo*	•	L, 3-38		
	Cr I.	(1)	V22507613	7605,028089696	Steve Wyche (sidelin		Sun.	Oct. 16	Tampa Bay*	FOX	W, 20-18		
		rs Radio Netv		,	Bill Hillgrove (play-b Craig Wolfley (analy:	, , ,, ,	Sun.	Oct. 23	at Miami*	12	L, 10-16		
	102.5 WDVE-FM (Pittsburgh) 970 WBGG-AM (Pittsburgh)				Missi Matthews (side		Sun.	0ct. 30	at Philadelphia*	•	L, 13-35		
	<i>)</i> / 0 11	III) MIN DDG	Coburg	j'''/	Max Starks (sideline)	· ·			BYE WEEK				
	Westwood One With Watts (play-by-play)  Westwood One Ross Tucker (analysis)			Sun.	Nov. 13	New Orleans*	FOX	W, 20-10					
				Sun.	Nov. 20	Cincinnati*	•	L, 30-37					
	THE SERIES				Mon.	Nov. 28	at Indianapolis	ESPIT	W, 24-17				
A 11 W				0.2024)	Sun.	Dec. 4	at Atlanta*	•	W, 19-16				
All-Time	- 111	iders lead, 17			rs Win, 26-17 (Sept. 1		Sun.	Dec. 11	Baltimore*	•	L, 14-16		
Home		elers lead, 8			rs Win, 26-17 (Sept. 1		Sun.	Dec. 18	at Carolina*	Õ	W, 24-16		
Away		iders lead, 11	1-5		rs Win, 24-21 (Dec. 9,		Sat.	Dec. 24	Las Vegas	<b>NETWONIC</b>	8:15 p.m.		
Playoffs	<b>s</b>   Se	ries tied, 3-3			rs Win, 38-10 (Jan. 1,	1984)	Sun.	Jan. 1	at Baltimore*	•	1 p.m.		
			TH	IE COACH	ES		TBD	TBD	Cleveland*		TBD		
		Head Coac	h .	At Franchise	0verall	vs. Opp	* *Times a	nd TV networl	may change due t	o flexible sch	eduling		
Steelers	s	Mike Tomlir	n	160-93-2 (16	160-93-2 (16)	2-5	NOTE: All tir	nes are Easteri	1				
Raiders		Josh McDan	iels	6-8 (1)	17-25 (3)	0-1	Home games in <b>BOLD</b>						
		COM	MUN	ICATION	S STAFF			2022	POSTSEASON	SCHEDUI	.E		
Senior [	Direct	or of	Burt I	Lauten	lautenb@steelers.nf	l.com	Day	Date	Game				
Commu	nicati	ons			412-432-7821		SatMon.	Jan. 14-16	Wildcard Playoff G	Wildcard Playoff Games			
Commu	nicati	ons	Micha	ael Bertsch	bertschm@steelers.r	nfl.com	Sun.	Jan. 22	Divisional Playoff	Games			
Manage	er				412-432-7822		Sun.	Jan. 29	Conference Champ	oionships			
Commu	nicati	ons	Ange	la Tegnelia	tegneliaa@steelers.r	nfl.com	Sun.	Feb. 12	Super Bowl LVII (G	ilendale, AZ)			
Coordin	ator			-	412-432-7820								
Commu	nicati	ons	MacK	(aiya Cherry	cherrym@steelers.nf	1.com							
Assistant/Social Media					412-432-7893								

412-432-7600 X0019							
			WHAT	S INSIE	E		
3	Covering The Steelers	70	NFL Standings	214	Big Plays (GBG)	239	Weekly Team Rankings
4	Connections	71	Steelers Record When	215	Opp. (GBG)	240-41	Offense (GBG)/Defense (GBG)
5	Countdown to Kickoff	72-75	Roster Information	216	Big Returns/Opp. (GBG)	242-43	Turnover Chart
6-9	Series History vs. Raiders	76	How the Steelers Were Built	217-19	Drive Charts	244-45	Ind. GBG (Passing)
10-21	Immaculate Reception	77	Depth Chart	220	Opening Drives	246	Ind. GBG (Rushing)
22-31	Franchise Notes	78-79	Transactions	221	Drive Production (GBG)	247-48	Ind. GBG (Receiving)
31-34	Team Notes	80-203	Updated Player Bios	222	Opp. Drive Production (GBG)	249-51	Ind. GBG (Defense)
35-36	Rookie QB/First Time Starter	204	Results/Team Statistics	223-25	Scoring Drives/Opp.	252	Ind. GBG (Fumble Returns)
37	Mike Tomlin's Record When	205	Defensive Statistics	226-27	Longest Drives/Opp.	253	Ind. GBG (Int. Returns)
38-44	Mike Tomlin Notes	206	Special Teams Tackles	228-29	Red-Zone Efficiency	254-55	Ind. GBG (Special Teams)
44-45	Team Offense Notes	207	Game-by-Game Starters	230	Yards Gained by Down	256	Ind. GBG (Punting)
45-54	Individual Offense Notes	208	Participation	231	Third Down Eff./Opp.	257	Ind. GBG (Field Goals)
54-58	Team Defense Notes	209-10	Individual Game Highs	232	Fourth Down Eff./Opp.	258	Ind. GBG (Kickoff Returns)
58-67	Individual Defense Notes	211	Big Yardage Games	233-36	Defensive Summaries	259	Ind. GBG (Punt Returns)
68-69	Individual Special Teams	212	Big Pass Plays (20+)	237	Defensive Stats (GBG)	260-73	Game Summaries
	Notes	213	Big Run Plays (10+)	238	Team Rankings	274-76	The Last Time

Communications

Intern

**Emily Mears** 

mearse@steelers.nfl.com

412-432-7800 x6019

#### **WEEKLY MEDIA SCHEDULE**

The Steelers will make head coach Mike Tomlin available for a press conference at Noon on Tuesday, Dec. 20. Tomlin will be available in the new media work room at the UPMC Rooney Sports Complex.

#### Tuesday, Dec. 20

- · Mike Tomlin press conference: Noon
- No player availability: day off

#### Wednesday, Dec. 21

- Pre-practice open locker room: 10:45 11 a.m.
- Practice: 12:15 2:15 p.m.
- · Mike Tomlin available upon request after practice on the field
- Post-practice open locker room: 2:15 2:45 p.m.

#### Thursday, Dec. 22

- Pre-practice open locker room: 10:45 11 a.m.
- Matt Canada, Tervl Austin available after walk thru, approx. 11:45 a.m.
- Practice: 12:15 p.m. 2:15 p.m.
- Post-practice open locker room: 2:15 2:45 p.m.

#### Friday, Dec. 23

- Practice: 10:30 a.m. 12:30 p.m.
- Post-practice open locker room: 12:30 1:15 p.m.
- . Mike Tomlin available upon request after practice on the field

#### Saturday, Dec. 24

· Pittsburgh Steelers vs. Las Vegas Raiders: 8:15 p.m. (NFLN, locally KDKA-TV)

#### Sunday, Sun. 25

· No media availability: day off

\*Schedule subject to change

#### PITTSBURGH STEELERS ON OMG

- The Steelers media website is www.NFLOMG.com. Please follow the link and click on the Steelers logo to access the team's page.
- For general access to the NFL OMG site, use the following user name (steelersmedia) and password (steelersmedia).
- · For customized access to the NFL OMG site, please email Michael Bertsch at BertschM@steelers.nfl.com, Angela Tegnelia at TegneliaA@steelers.nfl.com and/or Emily Mears at MearsE@steelers.nfl.com. An account will be setup that utilizes your email address as your username and "SteelersMedia" as your password.
- The Steelers interactive site will contain the complete 2022 Media Guide, all weekly game releases, player bios and rosters, Steelers staff information and bios, weekly flip cards, a game tracker, all Steelers team and individual records and statistics, Steelers historical information, daily press releases and transcripts and much more
- The game releases and media guide are updated weekly during the season and available in a PDF format. Team notes, player bios, team and individual records, miscellaneous stats and game summaries are updated following each game and posted on the site.
- On gamedays, the site will host live statistics, updated player notes, postgame quotes and more. It is an easy-to use, one-stop shop for all media needs and information regarding the Steelers.
- Starting in 2022, the Steelers Communications department will accept credential requests through https://www.nflomg.com/members/main/credentialing for all home games. The credential site will be available 24 hours a day, seven days a week. The site serves as the team's only media credentialing system. A credential must be requested by an editor through the website in order to cover Steelers' home games. Emailed requests will not be accepted.

# STEELERS RADIO COVERAGE

For the 24th consecutive year, WDVE-FM (102.5) and WBGG-AM (970) are carrving all Steelers games.

Additionally, Steelers games can be heard on a 48-station network spanning Pennsylvania, West Virginia, Ohio, Maryland, New York and South Carolina. All Steelers games will be broadcast in both English and Spanish on Steelers.com.

For the 29th straight season, Bill Hillgrove serves as the "Voice of the Steelers" and handles play-by-play duties for the broadcast, Joining Hillgrove for his 21st season is former Steelers offensive lineman Craig Wolfley, who provides analysis. In her fourth year, Missi Matthews will be on the sideline throughout the regular season. Former Steelers offensive lineman Max Starks will provide sideline analysis.

Fans in Mexico can also listen to Steelers broadcasts on Grupo Imagen and games are heard on www.steelers.com/espanol. Stations on the Steelers Radio Network include:

#### FLAGSHIP STATIONS

WDVE-FM (102.5), WBGG-AM (970)

#### AFFILIATES

#### PENNSYLVANIA Altoona-WVAM (1430)

Altoona-WRKY (104.9) Beaver Falls-WBVP (1230) Beaver Falls-WMBA (1460)

Bedford-WBVE (107.5)

Butler-WISR (680) Chambersburg-WCHA (800)

Clarendon-WKNB (104.3) Clarion-WCCR (92.7)

Cooperstown-WUUZ (107.7)

DuBois-WIFT (102.1) DuBois-WKFT (101.3)

Erie-WRKT (104.9) Johnstown-WNTJ (1490) Johnstown-WRKW (99.1)

Latrobe-WCNS (1480) Milton-WVLY (100.9)

Saegertown-WUZZ (94.3) Somerset-WNTI (990)

Starview-WONN (92.7) State College-WQWK (1450)

# PENNSYLVANIA (MORE)

Uniontown-WMBS (590) Washington-WJPA (1450) Williamsport-WCXR (99.3) Williamsport-WZXR (103.7)

#### MARYLAND

Cumberland-WR0E (106.1) Hagerstown-WHAG (1410)

#### оню

Fremont-WOHF (92.1) Marietta-WJAW (630) Youngstown-WNIO (1390)

#### VIRGINIA

Vienna-WDMX (100.1)

### **WEST VIRGINIA**

Fairmont-WRLF (94.3) Fairmont-WMMN (920) New Martinsville-WXCR (92.3)

#### NFLCOMMUNICATIONS.COM

· Journalists worldwide have access to the dedicated media website featuring news from the NFL and its teams. Daily releases, statistics, domestic and international NFL updates and other information about the NFL are available.

#### OFFICIAL STEELERS WEBSITE

Media and fans can read about the latest Steelers news on the official Steelers website. The site, www.steelers.com, features breaking news statistics, player biographies and much more.

#### STEELERS NATION HD RADIO

- Steelers Nation Radio is a 24-hour/day HD radio station dedicated specifically to the Pittsburgh Steelers. It can be heard on www.steelers.com, the official Steelers app or the iheart app on your smartphone, and at 102.5 WDVE HD2.
- A daily schedule of what is on Steelers Nation HD Radio is available at www. facebook com/steelersnationradio

# @STEELERSPRDEPT

The Steelers Communications Department has created a Twitter account for media to follow for news and information. The department's Twitter account is the primary platform for how the team disseminates news and information including press releases, media advisories, practice and media availability times and more.

CONNECTIONS Steelers

#### **FORMER STEELERS/RAIDERS**

- Pittsburgh S Karl Joseph played for Las Vegas from 2016-19.
- Raiders defensive backs coach and pass game coordinator Jason Simmons was drafted by the Steelers in the 1998 NFL Draft and played for Pittsburgh the first four years of his career.
- Raiders strength and conditioning assistant D'Anthony Batiste spent a few weeks on the Steelers roster in 2013 as an offensive lineman.
- Pittsburgh CB Mark Gilbert's uncle, Sean Gilbert, played for the Raiders in 2003.

#### NFL CONNECTIONS

- Steelers WR Gunner Olszewski was teammates with Raiders S Duron Harmon (2019), G/T Jermaine Eluemunor (2019-20), RB Brandon Bolden (2019-21), FB Jakob Johnson (2019-21), QB Jarrett Stidham (2019-21) and T Justin Herron (2020-21) at the New England Patriots.
- Pittsburgh OL Jesse Davis played with Las Vegas WR Mack Hollins for the Miami Dolphins from 2019-21.
- Pittsburgh CB Josh Jackson and DT Montravius Adams Sr. played with Las Vegas WR Davante Adams (2017-20) and LB Curtis Bolton (2019-20) for the Green Bay Packers.
- Steelers S Miles Killebrew played with Raiders RB Ameer Abdullah (2016-18) and S Duron Harmon (2020) for the Detroit Lions.
- Pittsburgh C Mason Cole played with Las Vegas RB Ameer Abdullah for the Minnesota Vikings in 2021.
- Pittsburgh LB Myles Jack was teammates with Las Vegas CB Sidney Jones IV at the Jacksonville Jaguars in 2020.
- Raiders S Roderic Teamer and DL Jerry Tillery played with Steelers FB Derek Watt and OL Trent Scott for the Los Angeles Chargers in 2019.
- Steelers S Minkah Fitzpatrick and OL Jesse Davis were teammates with Raiders RB Brandon Bolden in Miami in 2018. Pittsburgh S Damontae Kazee and Las Vegas CB Tyler Hall played together for
- the Atlanta Falcons in 2020.
- Steelers CB Arthur Maulet played with Raiders S Matthias Farley at the Indianapolis Colts in 2018 and the New York Jets from 2019-20.
- Las Vegas LB Denzel Perryman was teammates with Pittsburgh FB Derek Watt (2016-19) and OL Trent Scott (2018-19) at the Chargers. Pittsburgh LB Malik Reed played with Las Vegas G Netane Muti (2020-21) and
- LB Micah Kiser (2021) for the Denver Broncos. Steelers C Mason Cole and Raiders DE Chandler Jones were teammates at the
- Arizona Cardinals from 2018-20.
- Pittsburgh QB Mitch Trubisky and OL James Daniels played with Las Vegas G Alex Bars, TE Jesper Horsted and DT Bilal Nichols for the Chicago Bears from
- Raiders C Hroniss Grasu played with Steelers OB Mitch Trubisky (2017-18) and OL James Daniels (2018) for Chicago along with CB Ahkello Witherspoon (2020) for the San Francisco 49ers.
- · Pittsburgh DL Chris Wormley was teammates with Las Vegas G/T Jermaine Eluemunor at the Baltimore Ravens from 2017-19.
- Steelers LB Myles Jack played with Raiders WR Keelan Cole for the Jacksonville Jaguars from 2017-20.
- Pittsburgh DL Jonathan Marshall played with Raiders WR Keelan Cole for the New York Jets in 2021.
- Raiders DT Andrew Billings played with Steelers CB William Jackson III for the Cincinnati Bengals (2017-19) and S Karl Joseph and DT Larry Ogunjobi for the Cleveland Browns (2020).
- Las Vegas CB Anthony Averett played for the Baltimore Ravens with Pittsburgh DL Chris Wormley (2018-19) and WR Miles Boykin (2019-21).
- Steelers LB Robert Spillane and Raiders LB Jayon Brown were teammates at the Tennessee Titans from 2018-19.
- Pittsburgh CB Arthur Maulet and Las Vegas DE Jordan Jenkins played for the New York Jets together from 2019-20.

#### **COLLEGE CONNECTIONS**

- Steelers DT Montravius Adams Sr. and Raiders K Daniel Carlson played together at Auburn from 2013-16.
- Raiders WR Mack Hollins caught passes from Steelers QB Mitch Trubisky at the University of North Carolina from 2014-16.
- Pittsburgh WR George Pickens and Las Vegas RB Zamir White played together at Georgia from 2019-21 and won a national championship together in 2021.
- Steelers DB Tre Norwood and Raiders LB Curtis Bolton were teammates at the University of Oklahoma from 2017-18.
- Steelers OL James Daniels and Raiders CB Nate Hobbs played together at Illinois from 2018-19.
- Pittsburgh CB Cam Sutton and Las Vegas FB Jakob Johnson were teammates at Tennessee from 2014-16.
- · Steelers LB Jamir Jones and Steelers WR Miles Boykin and Raiders G Alex Bars and DL Jerry Tillery all played together at Notre Dame from 2016-18.
- · Pittsburgh WR Calvin Austin III and Las Vegas G Dylan Parham spent their entire four-year careers together at Memphis (2018-21).
- Steelers LB Myles Jack played at UCLA with Raiders LB Javon Brown from 2013-15 and T Kolton Miller in 2015.
- Pittsburgh S Terrell Edmunds and Las Vegas LB Divine Deablo manned the defense together at Virginia Tech from 2016-17.
- Steelers S Minkah Fitzpatrick, CB Levi Wallace, RB Najee Harris and C J.C. Hassenauer played with Raiders RB Josh Jacobs, CB Anthony Averett and G Lester Cotton Sr. at Alabama in 2017.

#### AREA CONNECTIONS

- Steelers S Miles Killebrew is from Henderson, Nev. which is just 15 minutes outside of Las Vegas.
- Raiders offensive line coach Carmen Bricillo is a native of Shelocta, Pa. an hour outside of Pittsburgh and played college football at Duquesne University.
- Steelers CB Arthur Maulet and Raiders S Roderic Teamer and TE Foster Moreau are all from New Orleans, La.
- Pittsburgh DE Tyson Alualu and Las Vegas LB Curtis Bolton are both from Honolulu, Hawaii.
- Steelers LB Marcus Allen and Raiders T Justin Herron are both from Silver Spring, Md.

	COUNTDOWN TO KICKOFF		COUNTDOWN TO KICKOFF
1000	The Steelers rank in the top three in sacks dating back to the start of every		Pittsburgh is 29-15 (.659) in the regular season when starting a rookie
1982	season since 1982 (except 2021).	29	quarterback since the 1970 AFL-NFL merger. The Steelers' 29 regular-season
	Pittsburgh recorded its 500th regular-season win since the 1970 AFL-NFL	29	victories when starting a rookie quarterback are tied for the most since the
501	merger in Week 13 at Atlanta.The Steelers are 501-318-4 (.611) during the		1970 AFL-NFL merger.
301	regular season since the 1970 AFL-NFL merger. Pittsburgh's 501 victories		S Minkah Fitzpatrick's 20 total takeaways (15 interceptions and five
	since the 1970 AFL-NFL merger are the most in the League.	50	fumble recoveries) are the fourth-most in the NFL since the start of the 2019
	RB <b>Najee Harris</b> opened his NFL career with 430 regular-season scrimmage		season.
430	touches (347 rushes and 83 receptions) without a fumble, which was the		Pittsburgh's 20 victories in one-score games are the second-most in the NFL since the start of the 2020 season. The Steelers' .683 (20-9-1) winning
	seventh-most scrimmage touches (sixth among RBs) without a fumble to open a career in NFL history.	50	percentage in one-score games is the third-highest in the NFL since the start
	RB <b>Najee Harris</b> opened his NFL career with with 428 regular-season rushes		of the 2020 season (min. 20 games).
428	without a fumble, which is the fifth-most rushes without a fumble to open		LB <b>Alex Highsmith</b> has recorded 14.0 sacks in his last 17 games, which
	a career in NFL history.	14.0	dates back to Week 16 of the 2021 season. His 14.0 sacks are tied for the
	WR <b>Diontae Johnson</b> has played in 61 career games for the Steelers. He		fifth-most in the NFL over the span.
331	has registered 331 catches for 3,509 yards and 20 TDs. His 331 receptions are	10+	The Steelers have won four games when trailing at halftime by 10+ points
331	the most by a player in franchise history and 11th-most in NFL history over		since the start of the 2020 season, which is the most in the NFL.
	their first 61 career games.	11.0	LB <b>Alex Highsmith</b> has registered 11.0 sacks this season, which is tied
300+	Pittsburgh has allowed 300+ passing yards in a game six times since the	11.0	for the seventh-most in the NFL. He has also recorded five forced fumbles,
	start of the 2019 season, which is tied for the second-fewest in the NFL.		which is the most in the League.  The Steelers have played in eight games and hold a 4-4 (.500) mark on
300	WR <b>Diontae Johnson</b> reached 300 career receptions in his 56th game in the NFL, which was the fewest games needed to reach 300 receptions in	8	Christmas Eve, including 1-1 (.500) at home and 3-3 (.500) on the road.
300	franchise history and tied for the 11th-fewest game in League history.		The Steelers have won eight games when trailing at the end of the third
	Mike Tomlin became the 24th, and fourth active, head coach in NFL his-	8	quarter since the start of 2020, which is the most in the NFL.
250	tory to coach in 250 regular-season games. He also became the sixth head		DT <b>Cameron Heyward</b> has registered at least 7.0 sacks in a season six
630	coach to coach in 250 regular-season games with one franchise since the	7.0+	different times in his career, which is tied for the eighth-most by a defensive
	1970 AFL-NFL merger.		tackle since 1982.
100	Mike Tomlin is the 17th head coach in NFL history to reach 160 career wins.	7	Pittsburgh has won seven games when trailing at halftime since the start of
160	He registered 160 victories in 255 games coached, which is the fifth-fewest		the 2020 season, which is tied for the third-most in the NFL.  Mike Tomlin is one of five active NFL head coaches to defeat at least 31
	games coached in League history to reach 160 wins.  Pittsburgh has averaged 144.3 yards rushing/game since Week 8, which is	5	current NFL franchises (lone exception is Pittsburgh).
144.3	the ninth-best in the League over the span.		LB <b>Alex Highsmith</b> has recorded five strip sacks in his last 17 games, which
	Mike Tomlin recorded 157 regular-season victories in his first 250 career	5	dates back to Week 16 of the 2021 season. His five strip sacks are the most
157	games coached, which are the most by a head coach in their first 250 career		in the NFL over the span.
137	games since the 1970 AFL-NFL merger and fourth-most by a head coach in	5	The coldest gametime temperature ever recorded for a Steelers home game
	NFL history.		was 5 degrees on Dec. 17, 1989, vs. New England
	QB <b>Kenny Pickett</b> enters Saturday's game with a streak of 129 consecutive passes without an interception, which is the fifth-longest active streak in		DT <b>Cameron Heyward</b> was selected as a defensive captain for the eighth consecutive year (2015-22). Only four players in franchise history have been
129	the NFL. He has not thrown an interception since the fourth quarter of Week	4	selected captain more than Heyward Ben Roethlisberger (13), Sam Davis
	8 at Philadelphia.		(11), Andy Russell (10) and Mike Webster (nine).
112	TE <b>Pat Freiermuth's</b> 113 receptions are the most by a TE in franchise		S Minkah Fitzpatrick became the fourth player in NFL history with
113	history and tied for 12th-most in NFL history over their first 29 career games.	4TH	an interception return for TD in four of his first five seasons, joining Nate
104	Pittsburgh has 104 takeaways in the regular season since the start of the		Clements, Pro Football Hall of Famer Ken Houston and Deion Jones.
101	2019 campaign, which is the second-most in the NFL in that span.	3RD	S Minkah Fitzpatrick's five defensive TDs rank tied for third in the NFL
75.0	LB T.J. Watt became the third-fastest player to reach 75.0 NFL sacks since		among active players.  RB <b>Najee Harris</b> is one of three RBs in the NFL with 1,900+ rushing yards
	1982 (Reggie White, 65 games; J.J. Watt, 83 games and T.J. Watt, 84 games).  TE <b>Pat Freiermuth</b> is one of two tight ends in the League this season with	3	and 600+ receiving yards since the start of the 2021 season.
75	at least five games of at least 75 yards receiving (Travis Kelce, 8).		QB <b>Kenny Pickett</b> was one of two QBs in the League to start Weeks 10-14
	LB <b>T.J. Watt's</b> 76.0 career sacks, third-most in franchise history and tied for	5	and not throw an interception. Jared Goff (Detroit) was the only other signall
76.0	the fifth-most in NFL history over first six seasons, are tied for the second-		caller in the League to accomplish the feat.
	most over a player's first 84 career regular-season games in NFL history.		LB <b>T.J. Watt</b> is one of two players since 1982 to register 75.0+ sacks and
745	DT <b>Cameron Heyward's</b> 74.5 career sacks are the most by a Steelers' de-	5	13+ takeaways in their first 100 career games (Watt has played in 84
74.5	fensive lineman since 1982, third-most by an active NFL defensive tackle,		games). His brother, J.J., had 87.5 sacks and 14 takeaways in his first 100 games.
	fourth-most in franchise history and fourth-most by a Steeler since 1982.  Since Saturday NFL football debuted in 1940, the Steelers have played in		LB <b>T.J. Watt</b> is off to a record-setting pace for sacks to open his NFL career.
63	63 games and hold a 35-28 (.556) mark on Saturday, including 24-9 (.727)	IST	He has averaged 0.90 sacks/game since entering the League back in 2017,
	at home.		which is the best in NFL history (min. 80 games played).
	Pittsburgh's 40 victories in one-score games are the most in the NFL since the		LB <b>T.J. Watt</b> is the only player since 1982 with 75.0+ sacks and 6+
40	start of the 2017 season (seven more than any other team in the League).	1	interceptions in his first six NFL seasons. He is also the only player to
10	The Steelers' .651 (40-21-2) winning percentage in one-score games is the	'	accomplish the feat in their first 100 games since 1982 (he did it in 84
	highest in the NFL since the start of the 2017 season (min. 48 games).		games).  Ditteburgh course the NEL/c second best record in the month of December.
	The Steelers will retire <b>Franco Harris</b> ' Number '32' in a halftime ceremony on Saturday night. Pittsburgh will also celebrate the 50th Anniversary of	.599	Pittsburgh owns the NFL's second-best record in the month of December with a 121-81 (.599) mark since the 1970 AFL-NFL merger.
32	the Immaculate Reception. Harris' Number '32' has not been issued by the		2. 01 (327) manasine die 1770 nie menicyci.
36	Steelers since his last season in Pittshurgh in 1982. The Steelers have also		

Steelers since his last season in Pittsburgh in 1982. The Steelers have also

# STEELERS-RAIDERS SERIES HISTORY

- Saturday's game will mark the 31st overall and 25th regular-season meeting between the Steelers and Raiders.
- The Raiders own a four-game lead in the overall series (17-13) and a four-game lead in the regular-season series (14-10).
- Saturday's game will mark the 15th overall meeting and 13th regular-season meeting between the Steelers and Raiders in Pittsburgh.
- The Steelers own a two-game lead in the overall series (8-6) and the regularseason series is tied (6-6) in Pittsburgh.
- · Saturday's game will mark the eighth regular-season meeting between the Steelers and Raiders at Acrisure Stadium.
- The Steelers own a one-game lead in the regular-season series (4-3) at Arisure Stadium
- · Saturday's game will be the 12th overall and eighth regular-season meeting between the two teams in the month of December.
- The Steelers own a one-game advantage in the overall series (6-5) and onegame advanatge in the regular-season series (4-3) in the month of December.
- Saturday's game will be the fourth regular-season meeting in Pittsburgh between the two teams in the month of December.
- The Steelers own a one-game advantage in the regular-season series (2-1) in Pittsburgh in the month of December.

#### INSIDE THE SERIES

CATEGORY	RECORD
Series History	Started in 1970
Overall	Raiders lead, 17-13
In Pittsburgh	Steelers lead, 8-6
At Las Vegas/Oakland/L.A.	Raiders lead, 11-5
Neutral	
Overall Regular Season	Raiders lead, 14-10
In Pittsburgh	Series tied, 6-6
At Las Vegas/Oakland/L.A.	Raiders lead, 8-4
Neutral	
Streak	Las Vegas won last two meetings
Last Regular-Season Game	L, 17-26 (Sept. 19, 2021 in Pittsburgh)
Postseason Series	Series tied, 3-3
In Pittsburgh	Steelers lead, 2-0
At Las Vegas/Oakland/L.A.	Raiders lead, 3-1
Last Postseason Game	L, 10-38 (Jan. 1, 1984 in L.A.)

#### 2022 STATS COMPARISON

	STEELERS	RAIDERS
Total Games	14	14
Total Drives	151	143
Total Drives per Game	10.8	10.2
First downs	281	280
Rushing 1st downs	100	102
Passing 1st downs	157	156
1st downs from penalties	24	22
3rd down eff. (Made-Att-Pct)	82-191-43%	65-170-38%
4th down eff. (Made-Att-Pct)	9-13-69%	13-21-62%
Total Net Yards	4,450	5,013
Avg. Yards per Game	317.9	358.1
Total Plays	906	864
Yards per play	4.9	5.8
Net Yards Rushing	1625	1767
Rush Attempts	395	352
Yards per rush	4.11	5.02
Net Yards Passing	2825	3246
Sacks-Yards lost	35-229	26-178
Gross Yards	3054	3424
Comp-Att-Pct	310-476-65%	298-486-61%
Yards per pass	5.93	6.68
Interceptions thrown	13	11
Punts (Num-Yds)	61-2689	50-2473
Punts blocked	0	0
Net Punting Avg Yds	40.3	46.4
Gross Punting Avg Yds	44.1	49.5

	STEELERS	RAIDERS
Total Return Yds (no Kickoffs)	256	252
Punt Returns (Num-Yds)	23-131	24-135
Kickoff Returns (Num-Yds)	22-466	28-593
Int. Returns (Num-Yds)	14-125	4-117
Penalties-Yards	81-613	99-816
Turnovers	17	14
Fumbles lost	4	3
Interceptions thrown	13	11
Total Return Yds (no Kickoffs)	256	252
Punt Returns (Num-Yds)	23-131	24-135
Kickoff Returns (Num-Yds)	22-466	28-593
Int. Returns (Num-Yds)	14-125	4-117
Penalties-Yards	81-613	99-816
Turnovers	17	14
Fumbles lost	4	3
Interceptions thrown	13	11
Defensive/Special Teams TDs	1	3
Extra Points (Made-Att)	21-21	22-27
Kicking (Made-Att)	19-19	21-23
2Pt Conversions (Made-Att)	2-2	1-4
Safeties	0	0
Kickoffs (Num-EZ-TB)	57-29-18	65-45-36
Field Goals (Made-Att)	26-33	25-27
FGs Blocked - PATs Blocked	1-0	0-0
Goal to Go (Made-Att-Pct)	15-19-79%	7-10-70%
Red Zone (Made-Att-Pct)	20-41-49%	18-34-53%

	ALL-TIME SERIES RESULTS						
Raiders lead, 17-13 (H: 8-6, A: 5-11)							
Date	Site	Wk	Result				
09/19/2021	Н	2	L, 17-26				
12/09/2018	A	14	L, 21-24				
11/08/2015	Н	9	W, 38-35				
10/27/2013	A	8	L, 18-21				
09/23/2012	A	3	L, 31-34				
11/21/2010	Н	11	W, 35-3				
12/06/2009	Н	13	L, 24-27				
10/29/2006	A	8	L, 13-20				
09/12/2004	Н	1	W, 24-21				
12/07/2003	Н	14	W, 27-7				
09/15/2002	Н	2	L, 17-30				
12/03/2000	Н	14	W, 21-20				
12/10/1995	Α	15	W, 29-10				
11/27/1994	A	13	W, 21-3				
09/23/1990	A	3	L, 3-20				
12/16/1984	A	16	W, 13-7				
01/01/1984	A	DIV	L, 10-38				
12/07/1981	A	14	L, 27-30				
10/20/1980	Н	7	L, 34-45				
09/25/1977	Н	2	L, 7-16				
12/26/1976	A	LC	L, 7-24				
09/12/1976	A	1	L, 28-31				
01/04/1976	Н	LC	W, 16-10				
12/29/1974	A	LC	W, 24-13				
09/29/1974	Н	3	L, 0-17				
12/22/1973	A	DIV	L, 14-33				
11/11/1973	A	9	W, 17-9				
12/23/1972	Н	DIV	W, 13-7				
09/17/1972	Н	1	W, 34-28				
10/25/1970	A	6	L, 14-31				
indicates playof	f game						

	STEELERS VS. F		JPER	LAT	IVES
		assing Yards			
	Name	Date	Site	Wk	Result
384	Ben Roethlisberger	09/23/2012	Α	3	L, 31-34
334	Ben Roethlisberger	11/08/2015	Н	9	W, 38-35
301	Ben Roethlisberger	10/29/2006	Α	8	L, 13-20
		ss Completions			
36	Ben Roethlisberger	09/23/2012	Α	3	L, 31-34
29	Ben Roethlisberger	10/27/2013	Α	8	L, 18-21
27	Ben Roethlisberger	09/09/2021	Н	2	L, 26-17
	P	ass Attempts			
49	Ben Roethlisberger	09/23/2012	Α	3	L, 31-34
45	Ben Roethlisberger	10/27/2013	Α	8	L, 18-21
44	Ben Roethlisberger	11/08/2015	Н	9	W, 38-35
	Pass	ing Touchdowr	15		
4	Ben Roethlisberger	09/23/2012	Α	3	L, 31-34
3	Ben Roethlisberger	11/21/2010	Α	3	L, 31-34
2	10 different times				,
	Last: Ben Roethlisberger	12/09/2018	Α	14	L, 21-24
		Long Pass	1	1	1-/
59	Mark Malone	12/16/1984	A	16	W, 13-7
	Ben Roethlisberger	11/08/2015	Н	9	W, 13-7
57	Terry Bradshaw	09/17/1972	Н	1	W, 34-28
JI	Ben Roethlisberger	12/06/2009	H	13	
	Landry Jones	11/08/2015	Н	9	L, 24-27 W, 38-35
	1 /			1-	W, 38-33
06.2	Completion Per			_	1 21 24
86.2	Ben Roethlisberger	12/09/2018	A	14	L, 21-24
75.0	Ben Roethlisberger	12/06/2009	Н	13	L, 24-27
73.5	Ben Roethlisberger	09/23/2012	Α	3	L, 31-34
		ing (min. 14 pa	_	_	
130.2	Ben Roethlisberger	12/09/2018	Α	14	L, 21-24
127.8	Ben Roethlisberger	11/21/2010	Н	11	W, 35-3
123.3	Ben Roethlisberger	12/06/2009	Н	13	L, 24-27
		ushing Yards	,		
170	De'Angelo Williams	11/08/2015	Н	9	W, 38-35
128	Jerome Bettis	12/03/2000	Н	14	W, 21-20
122	Erric Pegram	12/10/1995	Α	15	W, 29-10
	Rus	shing Attempts			
29	Franco Harris	12/29/1974	Α	LC	W, 24-13
28	Walter Abercrombie	12/16/1984	Α	16	W, 13-7
27	Franco Harris	01/04/1976	Н	LC	W, 16-10
	Jerome Bettis	12/07/2003	Н	14	W, 27-7
	De'Angelo Williams	11/08/2015	Н	9	W, 38-35
		ing Touchdow	15		
3	Jerome Bettis	09/12/2004	Н	1	W, 24-21
2	Terry Bradshaw	09/17/1972	Н	1	W, 34-28
	Franco Harris	01/04/1976	Н.	LC	W, 16-10
	De'Angelo Williams	11/08/2015	Н.	9	W, 38-35
	De Angelo Williams	Long Rush	1	1	11, 30 33
60	Rashard Mendenhall	12/06/2009	Н	13	L, 24-27
53	DeAngelo Williams	11/08/2015	Н	9	W, 38-35
53 47	John Stallworth	09/12/1976	A	1	L, 28-21
	es play occured on a lateral		Λ		L, 20-2 I
mulcale	es piay occureu on a iaterai				
17	Antonio Pra	Receptions	ш	0	W 20 25
17	Antonio Brown	11/08/2015	Н	9	W, 38-35
9	Antonio Brown	10/27/2013	A	8	L, 18-21
	Diontae Johnson	09/19/2021	Н	2	L, 17-26
	T	ceiving Yards			
284	Antonio Brown	11/08/2015	Н	9	W, 38-35
149	Santonio Holmes	12/06/2009	Н	13	L, 24-27
130	JuJu Smith-Schuster	12/09/2018	Α	14	L, 21-24

	STEELERS VS. RA	AIDERS SI	JPER	LAT	IVES
	Receivi	ng Touchdow	ns		
2	Six different times				
	Last: JuJu Smith-Schuster	12/09/2018	Α	14	L, 21-24
	Lon	g Reception			
59	Walter Abercrombie	12/16/1984	Α	16	W, 13-7
	Antonio Brown	11/08/2015	Н	9	W, 38-35
57	Ron Shanklin	09/17/1972	Н	1	W, 34-28
	Santonio Holmes	12/06/2009	Н	13	L, 24-27
	Antonio Brown	11/08/2015	Н	9	W, 38-35
	Scrin	nmage Yards			,
306	Antonio Brown	11/08/2015	Н	9	W, 38-35
225	De'Angelo Williams	11/08/2015	Н	9	W, 38-35
183	Walter Abercrombie	12/16/1984	Α	16	W, 13-7
103		urpose Yards	17.	1.0	111/13/
306	Antonio Brown	11/08/2015	Н	9	W, 38-35
225	Antwaan Randle El	12/07/2003	Н	14	W, 27-7
225	De'Angelo Williams	11/08/2015	Н	9	W, 38-35
223	De Aligelo Williams	Tackles	111	12	11, 30-33
12	Janu Partor	т —	Н	2	I 17 20
12	Joey Porter	09/15/2002	A	8	L, 17-30
11	Ryan Clark Chad Scott	10/27/2013	1	-	L, 18-21
11	Cuad Scott	09/15/2002	Н	2	L, 17-30
	1	Sacks	T.,	1-	I=
3.0	Joey Porter	09/15/2002	Н	2	L, 17-30
	Kimo Von Oelhoffen	12/07/2003	Н	14	W, 27-7
2.0	Six different players				
	Last: James Harrison	11/21/2010	Н	11	W, 35-3
	Int	erceptions			
2	Eight different players				
	Last: Joey Porter	09/15/2002	Н	2	L, 17-30
	Most	Points Scored	l		
38	11/08/2015		Н	9	W, 38-35
35	11/21/2010		Н	11	W, 35-3
34	09/17/1972		Н	1	W, 34-28
	10/20/1980		Н	7	L, 45-34
	Fewes	t Points Score	d		
0	09/29/1974		Н	3	L, 0-17
3	09/23/1990		Α	3	L, 3-20
7	12/16/1976		Α	LC	L, 7-24
	09/25/1977		Н	2	L, 7-16
	<u> </u>	Points Allowe	1	1-	12,7 10
45	10/20/1980	OIIICS AIIOWC	H H	7	L, 45-34
38	01/01/1984		A	DIV	L, 10-38
35	11/08/2015		Н	9	W, 38-35
ככ			П	] 7	W, 30-33
	Enwart	Dointe Allow	٠d		
2		Points Allow	т —	12	W 21.2
3	11/27/1994	Points Allow	Α	13	W, 21-3
	11/27/1994 11/21/2010	Points Allow	A H	11	W, 35-3
7	11/27/1994 11/21/2010 12/23/1972	Points Allow	A H H	11 DIV	W, 35-3 W, 13-7
	11/27/1994 11/21/2010 12/23/1972 12/16/1984	Points Allow	A H H	11 DIV 16	W, 35-3 W, 13-7 W, 13-7
	11/27/1994 11/21/2010 12/23/1972 12/16/1984 12/07/2003		A H H A	11 DIV	W, 35-3 W, 13-7
7	11/27/1994 11/21/2010 12/23/1972 12/16/1984 12/07/2003	Points Allow	A H H A H	11 DIV 16 14	W, 35-3 W, 13-7 W, 13-7 W, 27-7
7	11/27/1994 11/21/2010 12/23/1972 12/16/1984 12/07/2003 Largest I		A H H A H	11 DIV 16 14	W, 35-3 W, 13-7 W, 13-7 W, 27-7
7 32 20	11/27/1994 11/21/2010 12/23/1972 12/16/1984 12/07/2003 Largest I 11/21/2010 12/07/2003		A H H A H tory	11 DIV 16 14	W, 35-3 W, 13-7 W, 13-7 W, 27-7 W, 27-7
7	11/27/1994 11/21/2010 12/23/1972 12/16/1984 12/07/2003 Largest I 11/21/2010 12/07/2003 12/10/1995	Margin of Vict	A H H A H H H H A H H A A H A A A A A A	11 DIV 16 14	W, 35-3 W, 13-7 W, 13-7 W, 27-7
7 32 20	11/27/1994 11/21/2010 12/23/1972 12/16/1984 12/07/2003 Largest I 11/21/2010 12/07/2003 12/10/1995		A H H A H H H H A H H A A H A A A A A A	11 DIV 16 14	W, 35-3 W, 13-7 W, 13-7 W, 27-7 W, 27-7
7 32 20	11/27/1994 11/21/2010 12/23/1972 12/16/1984 12/07/2003 Largest I 11/21/2010 12/07/2003 12/10/1995	Margin of Vict	A H H A H H H H A H H A A H A A A A A A	11 DIV 16 14	W, 35-3 W, 13-7 W, 13-7 W, 27-7 W, 27-7
7 32 20 19	11/27/1994 11/21/2010 12/23/1972 12/16/1984 12/07/2003 Largest I 11/21/2010 12/07/2003 12/10/1995 Largest	Margin of Vict	A H H A H tory H H A	11 DIV 16 14 11 14 15	W, 35-3 W, 13-7 W, 13-7 W, 27-7 W, 27-7 W, 29-10
7 32 20 19	11/27/1994 11/21/2010 12/23/1972 12/16/1984 12/07/2003 Largest I 12/07/2003 12/10/1995 Largest I 01/01/1984	Margin of Vict	A H H A H tory H A A Eeat A	11 DIV 16 14 11 14 15	W, 35-3 W, 13-7 W, 13-7 W, 27-7 W, 27-7 W, 29-10 L, 10-38
7 32 20 19 28 19	11/27/1994 11/21/2010 12/23/1972 12/16/1984 12/07/2003 Largest I 11/21/2010 12/07/2003 12/10/1995 Largest I 01/01/1984 12/22/1973 10/25/1970	Margin of Vict	A H H A H H A H A A A A	11 DIV 16 14 11 14 15 DIV	W, 35-3 W, 13-7 W, 13-7 W, 27-7 W, 27-7 W, 29-10 L, 10-38 L, 14-33 L, 14-31
7 32 20 19 28 19	11/27/1994 11/21/2010 12/23/1972 12/16/1984 12/07/2003 Largest I 11/21/2010 12/07/2003 12/10/1995 Largest I 01/01/1984 12/22/1973	Margin of Vict	A H H A H H A H A A A A A A	11 DIV 16 14 11 14 15 DIV DIV	W, 35-3 W, 13-7 W, 13-7 W, 27-7 W, 27-7 W, 29-10 L, 10-38 L, 14-33



# 2021 WEEK 2 Las Vegas Raiders 26, Pittsburgh Steelers 17 63,707 ③ Heinz Field ③ Sep 19, 2021



Las Vegas Raiders ...... 3 10 17 Pittsburgh Steelers ..... 0 7 0 10

											_	-							
									SCOR	NG I	DRIVES								
TEAM	OTR	TIME	SC	ORING	PLAY													LV	PIT
Raiders	1	03:10	D.	Carlson	1 46 yd.	Field	Goa	l (5-12	2, 2:34)									3	0
Raiders	2	09:34							7, 3:58)									6	0
Steelers	2	06:25								k) (7-	75, 3:09)							6	7
Raiders	2	00:02	D.	Carlson	1 41 yd.	Field	Goa	1 (13-5	3, 6:23	3)								9	7
Raiders	3	05:02	F.N	Moreau	9 yd. p	ass f	rom I	D.Carr	(D.Carl	son k	ick) (7-82, 4:09)							16	7
Steelers	4	11:15	N.	Harris :	25 yd. r	ass f	rom	B.Roet	thlisber	ger (C	.Boswell kick) (5-80, 1:41)							16	14
Raiders	4	09:35	Н.	Ruggs	61 yd. i	ass 1	rom	D.Carr	(D.Carl	son k	tick) (5-75, 1:40)							23	14
Steelers	4	03:42	C.I	Boswel	I 56 vd.	Field	Goa	I (8-30	), 2:09)									23	17
Raiders	4	00:20							3; 3:22)									26	17
		LAS V	EGA	S RAII	DERS						F	ITTSBI	JRGI	I STEE	LERS				
PASSING		ATT	СР	YDS	SK/YD	TD	LG	INT	RTG		PASSING	ATT	СР	YDS	SK/YD	TD	LG	INT	RTG
Derek Carr		37	28	382	2/9		61t		126.2		Ben Roethlisberger	40	27	295	2/3	1	52	1	87.0
TOTAL				382	2/9		61T		126.2		TOTAL	40	27	295	2/3	1		1	
RUSHING			ATT	v	DS	AVG		LG	TD		RUSHING		ATT	YD		AVG		LG	TD
Peyton Barber			13		32	2.5		13	0		Najee Harris		10		э , 8	3.8		14	0
Kenyan Drake			7		9	1.3		5	0		JuJu Smith-Schuster		1		3	3.0		3t	1
Derek Carr			4		9	2.3		5	0		Benny Snell Jr.		2		-	0.5		1	0
Henry Ruggs I			1		2	2.0		2	0		Chase Claypool		1			3.0		-3	0
TOTAL			25		52	2.0		13	0		TOTAL		14		9	2.8		14	1
TOTAL			25		32	2.1		13	U		TOTAL		14	3	9	2.0		14	_
RECEIVING			NO	YE	S	AVG		LG	TD		RECEIVING	- 1	OV	YDS	, A	WG		LG	TD
Henry Ruggs I	II		5	11	.3	22.6		61t	1		Diontae Johnson		9	105	5 1	1.7		41	0
Darren Waller			5	6	55	13.0		25	0		JuJu Smith-Schuster		6	41		6.8		17	0
Hunter Renfro	w		5	5	7	11.4		23	0		Najee Harris		5	43	3	8.6	- :	25t	1
Kenyan Drake			5	4	16	9.2		13	0		Pat Freiermuth		4	36	6	9.0		14	0
Bryan Edwards	3		3	4	10	13.3		18	0		Chase Claypool		3	70	) 2	3.3		52	0
Foster Moreau	1		2	3	34	17.0		25	1		TOTAL		27	295	5 1	0.9		52	1
Derek Carrier			2	1	.3	6.5		9	0										
Willie Snead I	V		1	1	.4	14.0		14	0										
TOTAL			28	38	32	13.6		61T	2										
TOP DEFENSE		TC	T	SOLO	AST	S	CK	YDS	INT		TOP DEFENSE	то	Т	SOLO	AST	SC	K	YDS	INT
Denzel Perrym	an	1	2	6	6	(	0.0	0.0	0		Robert Spillane	1	0	7	3	0.	0	0.0	0
Trayvon Muller	n Jr.		7	6	1	. (	0.0	0.0	1		Joe Schobert	1	0	6	4	0.	0	0.0	0
Johnathan Abi	am		7	5	2	(	0.0	0.0	0		Cameron Heyward		7	4	3	0.	0	0.0	0

Team Statistics	Raiders	Steelers
First Downs	22	17
3rd-Down Eff. (Made/Att/Pct)	5/13/38%	5/12/42%
4th-Down Eff. (Made/Att/Pct)	1/1/100%	0/1/0%
Total Net Yards	425	331
Total Plays	64	56
Yards Per Play	6.6	5.9
Rushes/Net Yards	25/52	14/39
Net Passing	373	292
Pass Attempts/Completions	37/28	40/27
Had Intercepted	0	1
Sacked/Yards Lost	2/9	2/3
Punts/Average	4/47.5	4/49.3
Penalties/Yards	5/40	5/43
Fumbles/Lost	2/0	1/0
Possession Time	34:22	25:38

FIELD GOALS

Chris Boswell

TOTAL

FGM/FGA

1-1

PERCENT

100.0

100.0

RESULTS

56G

RESULTS

46G, 33G, 41G, 45G

FIELD GOALS


Daniel Carlson

TOTAL

FGM/FGA PERCENT

4-4 100.0

4-4 100.0



NOM

FUMBLES OUT OF BOUNDS,

NONE

F BOUNDS\_

LINE JUDGE ROYAL CATHCART

FOLLOWING ICIPATED IN THIS GAME: NOTE: ONE PER TO A LINE -- NO DUPLICATES

	S		
		(STARTERS) OFFENSE	HOME TEAM DEFE
WR SIRNI	LE KLINE	WR YOUNG	LE GREENWOOD
LT SHELL	LT SISTRUNK	LT KOLB	LT GREENE
LG UPSHAW	RT THOMS	LO DAVIS SAM	RT McGEE
c OTTO, JIM	RE JONES	C MANSFIELD	RE WHITE
RG BUEHLER	LLB VILLAPIANO	RG VAN DYKE	LLB HAM
RT BROWN , BOB	MLB CONNERS	RT MULLINS	MLB DAVIS, HUNRY
TE CHESTER	RLB /RONS	TE MC MAKIN	RLB RUSSELL
WR BILETNIKOFF	LCB WILSON	WR SHANKLIN	LCB ROWSER
48 LAMONICA	RCB BROWN, WILLIE	QB BRADSHAW	RCB BLOUNT
RB SMITH	LS ATKINSON	RB HARRIS	LS EDWARDS
RB HUBBARO	RS TATUM	RB FUQUA	RS WAGNER
St	BSTITUTES		SUBSTITUTES
POS. (OFFENSE)	POS. (DEFENSE)	POS. (OFFENSE)	POS. (DEFENSE)
WR BRANCH	LT OATS	WR PEARSON B	ARRY LL FURNESS
LT SEILER	LLB SLULIGH	LT GRAVELLE	RT HOLMES
LG VELLA	RLB OTTO, GUS	C CLACK	RE HANNEMAN
C DALBY	RLB CARROLL	TE BROWN	LLB BRADLEY
TE MOORE	LCB WARREN	RB PEARSON, PRE	STON MLB STENGER
OB STABLER	RCB THOMAS	RB DAVIS STEVE	
RB DAVIS		RB BLEVER	LCB DOCKERY
RB BANASZAK		P WALDEN	15 ANDERSON
QB BLANDA		K GERELA	
RB QUEEN		] [	
P,K DEPOYSTER			
		1	
*	*		
	4		
		j *	
		-	
DID	NOT PLAY	QB HANKATTY	DID NOT PLAY
	AT KEATING	1 20 7777 7	
	<del></del>	<del> </del>	
		_	

Elopsed Time	QTR	TYPE	YD\$	VISITORS' SCORING	PLAYS	PATS	Elopsed Time	ОТЯ	TYPE	YDS	HOME SCORING PLAYS	PATS
/3:47	4	Rusal	30	Stabler	·	BLANUA	5:08 11:10	3	FLD FLD FLD	18 29	GERELA  GERELA  BRAUSHAW TO HARRIS	
					· ×		14.55	4	Fuu PASS	60	BRAUSHAW TO HARRIS	GERELA
		S <sub>1.</sub> .										
											_	
			<i>y</i> :									
					v 3							
			·									
	Γ.							Γ				
				*				Γ				
				.*								
_												

Mixeellaneous Notes (i.e., returned field goals, disqualifications):

3RD DOWN EFFICIENCY: MAUL ATT

NOTL

16 5 OAKLAND 6 PITTSBURGH - 18

IST QUARTER -- GLRULA (PIAH) -51 YARD FILLU GOAL ATTEMPT WAS SHORT AND RUNBACK II YARUS GROM THE I'TS THE 12) By ATKINSON (OAK.)

WINNING TOUCHDOWN - BRAISHAW PASSES

FOR FUQUA FROM PAH 40 TO DAK 35

TATUM HIT FUDUM + THE BALL THE BALL

BOUNCE HARRIS ON ONE AV NOW HE RAN

2022 PITTSBURGH STEELERS

BOUNCE FOR

MMACULATE RECEPTION

	Market and the second	al Finish Lingue, A nij im Line Los p 1972 DAY OF V					100	* 12e v	enistis. Eugus
/ISITING TEAN	Oakland	Raiders V	S HOME	Pittsbur	gh Ste	elers	AT 3 Rive	rs Sta	adium
3,000		ast TEMP	2.5				rion. 5 ai		V
		sed Swearing						1 No. 1	
INESMAN AL							UDGE TO		
-INCOMPANY				VEUPS		_FIELU J		,	
OFFEN	VISITOR			NEWP3	OFFENS		HOME	DEFENSE	
//R Siani .T Shell .G Uphawaw .J. Otto .G Buehler .T B. Brown .E Chester .//R Biletnik .B Lamonica .B C. Smith .B Hubbard	L R R A A R Off	t or c out	<del></del> .	LG S. C Ma RG Va RT Mu TE Mo WR Sh QB Br RB Ha	ung lb Davis nsfield n Dyke llins Makin anklin adshaw			nwood ne ee avis ell er nt	
	-		DID 8	OT PLAY					
Keating,	PAPA /				ratty			i julie Si e ava	
Stabler				II IAL SCOR HDOWNS_		ris (1	,	Ar of	
Blanda (	1)		FIELD	A.T.'S O GOALS DALS MISSE	Ger	ela <i>12</i> ela (2 ela (1	)		<u> </u>
								in the second se	
	Raider	(Visitor)	0	0	3	<del>4</del>	7		
	Steele	rs (Home)	0	0	3	10	13 🎉.		il de Tenti
TEAM PERIO	ELAPSED D TIME		error	SCORING	PLAY			SCI VISITOR	
teelers 3	5:08	Gerela FG,	18 ya:	rds. Wa	lden ho	lding.		0	3
teelers 4	11:10	Gerela PG,			alden h		a myselet i ny	0.4	6
aiders 4	13:47	Stabler TD	- 1 Ti		Bland	a kick		7	6
teelers 4	14:55	Harris TO, Gerela kid	60-ya:						13
				, K		, a 1			

•											
TEDES	9 25		G32" 3.1	8 6 2 pm	<b>.</b> 18. 75.	manan ang manang manang manang manang sangan			436	i	Δ
377	1 1	م.م.ا	~11:4/A.	. ANL	2) ¥ 2;	HOME TEAM PITTE		7.72	3.07	age.	+-yZ75\-
		and				HOME TEAM PITTING	2.41 Y			terracus	
RUSHING	ATT	TAK		GAIN		RUSHING	ATT.	YARD		GA!N	
Hubbard	14			10	10	Harris	18	64		14	0
Smith	14		14.1	9	0	Fugua	16	125	A STATE OF THE PARTY OF THE PAR	5	0
Davis			3.5	2	0	Bradshaw		19	9.5	12	0
Stobler	<del>- '</del>	30	30.0	30					<b>-</b>		+-1
	+-	+-	+	<del> </del>	+			<b></b> -	+	-	-
	+	1	1	$\vdash$	+-		'				1-1
			<del> </del> -	<del> </del>	-		<del></del>				
TOTALS	31	138	4.5	30	1	TOTALS	36	108	#3.0	14	0
PASSING ATT	r. COM	YARDS		TD LG	Had Int.	PASSING ATT.	COMP.	YARDS	TKO YDS.	TD LG	Hac Int.
famonica 18	16	45	110	019		Bradshaw 25	11	175		160	T 1
Stobler 12	- 6	57	3-14	010	0						
TOTALS 30		103			2	TOTALS 25	//_	175	331	160	
PASS RECEIVING	i	NO.	YARDS	LG.	TD	PASS RECEIVING		NO.	YARDS	LG	TD
Hubbard		1	2	2-	0	Shanklin'		3	-55	23	- 1
Beletrockafe		3	128	12	0	Harris		5	96	60	/
Smith		1 2	8	<u>₹</u>	10	Mc Makin.			19	19	0
Charter	<del>-</del>	3	40	19	0	Young			4	7	의
Jim Otto		1	5	-5	2	FUQUA .			//	11	9
Sangszak		-	1/2	1/2	2					-	$\vdash$
Siani		-/-	_Z		0					<del> </del>	$\vdash$
		-									-1
TOTALS		/2	102	19	0	TOTALS			175	60	7
INTERCEPTIONS		NO.	YARDS	LG.	TD	INTERCEPTIONS		NO.	YARDS	LG.	TD
	· · · · · · · · · · · · · · · · · · ·	1	7	7	0			-	0	0	
Wilson	ι,				2	Kussell	-+	-	0	0	띪
						Ham					4
											7
**************************************	1.4.4						$\neg \uparrow$		7.		
TOTALS		1	7	7	0	TOTALS		2	0	0	0
PUNTING		NO.	YDS. AV	G. L	G.	PUNTING		NÓ.	YDS. AV	G. LC	i.
De Payster		7	366 4.	5.1 1	7	Walden		6 2	89 48	1.2 6	7
				-	21450			-			
TOTALS		7	316 45	1.1 3	2	TOTALS		6	289 4	9.26	2
PUNT RETURNS	NO.	FC	YARDS	LG.	TD	PUNT RETURNS	NO.	FC	YARDS	LG.	TD
Atkinson	1	0	37	37	0	Edwards	3	1	39	2./	0
BRANCH	0	1	0	0	0						
3											
TOTALS	1		37	37	0	TOTALS	3	1	39	2/	0
KICKOFF RETURNS	1,00	No.	YARDS	LG.		KICKOFF RETURNS	10.00	NO.	YARDS	LG.	TD
Davis		1	26	26	0	Preston Pearso	24	1	21	21	0
								7.			
										30 30 1	
TOTALS		$\bot \mathcal{L}$	26	26	0	TOTALS		1	<b>Y</b> /		0
FUMBLES			TO REC. Y	DS. TD	OUT BOS.	FUMBLES	FUIZ.	200 200	TP REC. Y	s, TB	OUT BDS.
Hulbard	1	00	0	1		Edwards	0	00	0110	20	0
Seiler	0	10	0			Wagner			01	00	0
stabler	12	00	0			7			44		
			9 1				1				
(A) 2000/01/2004/EQ			7 04 0							أعتياره	FOFDTIO
TOTALS	13	110	0			TOTALS	اوا	OC	d yla	210	(7: "°

(Visiting Team) VS / 11/5 k u vg h

the Dec. 23, 1972 At Pittsburgh, A

# FINAL TEAM STATISTICS

THAT ILLAND STATISTIC		
	VISITING TEAM	HOME TEAM
TOTAL FIRST DOWNS	13	
FIRST DOWNS RUSHING	9	7
FIRST DOWNS PASSING	4	6
FIRST DOWNS BY PENALTY		
TOTAL OFFENSIV: YARDAGE	2/6	252
TOTAL NO. OFFENSIVE PLAYS (Inc. times thrown passing)	65	64
AVERAGE GAIN PER OFFENSIVE PLAY	3.5	4.0
NET RUSHING YARDAGE	138	_108
TCTAL RUSHING PLAYS	3/	36_
VERAGE GAIN PER RUSHING PLAY	4,5	3.0
NET ASSING YARDAGE		144
GROSS YARDS GAINED PASSING	102	175
TIMES THROWN AND YARDS LOST ATTEMPTING TO PASS	4-24	3-31
FASSES ATTEMPTED—COMPLETED—HAD INTERCEPTED	0-17-2	<u> 25-11 -1</u>
AVERAGE GAIN PER PASS PLAY (Inc. times thrown passing) .	2.3	5.2
PUNTS-NUMBER AND AVERAGE	7-451	7-48.2
HAD BLOCKED		
RUMBLES—NUMBER AND LOST	3-2	0-0
PENALTIES-NUMBER AND YARDS	2-15,	<u> </u>
TOTAL RETURN YARDAGE	_81_	60
NO. AND YARDS PUNT RETURNS	1-37	3-39
NO. AND YARDS KICKOFF RETURNS	1-26	-1-21
NO. AND YARDS INTERCEPTION RETURNS	1-7	2-0
NO. AND YARDS MISCELLANEOUS RETURNS (Fumbles, Field Goals and Blocked Punts)	1-11	0-0
3 rd down Effecience	16-5	18-6

TIRSE QUARTER

klant Pittsburch accmber 23, 1972

Page 100 C

Temps to a damagement k overcast

Oakland wins toss, will receive. Steelers to defend North goab. Gerela kicked off into the end gone where hall was downed.

(Wagner)

iders - 14:54 Rubbard over left tackle, gains 5, FIRST DOWN on R32, (White &Davis) Hubbard into left tackle, gains 7. (White) -10-R20 - 3∞R27 Smith around left endo gains 7. (Blount) -10-R32 ⇒ 3-R39 Smith into left end, gains 2. (Ham) Smith into left tackle, gains one, FIRST DOWN on R42 ~ 1-R41 Hubbard broke over left end, gains 10. =in=S48 ; Hubbard left tackle, one yard, FIRST DOWN on S47. Rubbard pitchout around left end, loses one, (White) -10-S47 -112548 Rubbard on draw up center, no gain. (McGee) Lamonica's pass for Smith was intercepted by Russell.

teelers - 9:06

--11--S48

Harris into center, gains 2, (Cline) -10-536 Oakland penalized 5 yards for offside. Fuqua over left tackle, cains 3, Short of first down. (Thomas) 2- 8-638 3- in-846 Harris into right tackle, gains one, FIRST DOWN on 847, (Cline) Harris pitchout around right end, dains 2, (Villapionao) -10-547 Bradshaw's pass overshot Shanklin (Wilson defend) 2- 8-849

Bradshaw, unable to pass, runs left end, cains 7, (Irons) Gerela attempted a 52-yard field goal but it was short and 3-8-649 4- 1-R-1 returned 11 yards byy Atkinson to the R12. (Kolb)

Raisers - 5:42 1-10-R12

Hubbard around right end, gains 5. (Greenwood) Hubbard into left tackle, gains 4. 2- 5-R17 Smith over left end, cains 2, FIRST DOWN on R23. (White) 3- 1-R21 Lamonica incomplete pass for Siani, (Ham defend) 1-10-R23

Davis into center, gains 2, (Greenwood) 2-10-R23 Lamonica's pass hit by Greenwood and incomplete.

3-- 8-R25 DePoyster's punt of 56 yards, rolled dead on S19 4- 8-R25

Steelers - 2:20

(Villapiano) Harris over right tackle, cains 5. 1-10-519 Fugua into right quard, gains 3. (Thoms) Bradshaw passes to Shanklin who made diving catch, cains 20. First DOWN 2- 5-524

3- 2-827 Rradshaw passes to Harris for 8 yards. (Conners)

1-10-647 2- 2-R45

> PITTSBURGH 0, OAKLAND 0 END OF FIRST QUARTER:

#### SECOND CHARTER

```
Oakland คอ คิมกอกโดยปก
Pittsburgh - 15:00
           Fuqua into right quard, wains no cain, (Thoms)
2- 2-R45
          Harris around left end, dains one. (Otto) (THROUT * Pitt)
3- 2-R45
         Walden punted 44 yards into the end zone.
4- 1-R44
Raiders - 13:28
           Smith over right tackle, cains 3, FIRST DOWN on R31. (Davis)
1-10-R20
2- 2-R28
           Smith around left end, gains one. (Blount)
1-10-R31
          Lamonica, almost sacked, passes to Hubbard for 2 yards. (Ham)
2∞ 9∞₽32
          Laminica passes to Biletnikoff for 11, FIRST DOWN on R45,
3-- 7-R34
          Hubbard around left and, fumba no cain, fumbles recovered
1-10=R45
           by Edwards on S49. Hubbard was hit by Russell.
          10:17
Steelers -
           Fuqua into left center, dains 3. (Thoms)
1-10-549
           Harris around left end, cains 5. (Jones)
2- 7-R48
          Fugua le aped over right quard for 4 y is, FIRST DOWN on R39, (Conners)
3- 2-R43
          Fugua into left tackle, no cain. (Villapiano)
1~1.0~R39
           Hafris trying left end, caught by Thoms for 4 yard loss,
2-10-R39
           Bradshaw passes to Shanklin for 12 yards. (Wilson)
3-14-R43
          Fuqua into right quard, cains one. (Tatum)
4- 2-R31*
Raiders - 7:25
          Rubbard into left guard, gains 3, FIRST COWN on R42.
1-10-R31
2- 1-R40
          Laminica a long pass for Slane was broken up by l'agner.
1-10-R42
          Davis into right tabble, cains 5. (Davis)
2-10-R42
          Lambnica's pass for Siani was hit by rusher. (Green or White)
3- 5-R47
          DePyster punts 40 yards, returned 20 yards by Edwards, to 834
4. 5.R47
          5:37
Stealers -
          Harris around right end, gains 14 yards, FIRST DOWN on S47, (Sistrunk)
1-10-633
          Fugua tries left tackle, hit by Sistrunk for 3 yard loss.
1-10-847
          Bradshaw's as for Fugua was underthrown. (Irons defend)
2-13-644
          Bradshaw's pass for McMakin was almost intercepted by Villapiana)
3-13-544
          Walden punts 40 yards ball rolls dead on R16.
4-13-844
Raiders
          Smith cuts in over right tackle, gains 2x1 (Grashwood)
1-10-R16
          Smith around left end, gains 3. (Bloumt)
2= 9=R17
          Laminca's pass for Biletnikoff was incomplete. 22 (Dockery defend)
3- 6-R20
          DePyster punts 47 yards to Edwards, return of Max 15 yds, to 848,
4- 6-R20
Steelers -
          2:50
                                            (Sistrunk)
          Harris around left end, cains 2.
1-10-548
2- 8-94650 Fuqua hit by Sistrunk for 3 yard loss.
                                                       (%:57 left)
          Bra dshaw trying to pass hit by Sistrunk for 18 yard loss.
3-11-847
          Walden punted 59yards to Atkinson who returned 37 yards to R49./
4-29-529
Raiders - 1:24
          Lamanca s pass to Hubbard was dropped.
1-10-R49
          Lambura s pass to Siani was incomplete. (Rowser defend)
2-10-R49
          Lamonica s pass was incomplete as he was rushed.
3-10-849
          DePoyster's punt of 51 yards, rolled into end zone.
4⇔10-R49
          0:38
Steelers -
          Harris around left end, cains 6. (Conners)
1-10-520
2- 4-526
```

END OF HALF: PITTSHIRGH O. OAKLAND O

9 K 9 h		\Y3	KJ	t tobe	<u>Argl</u>	<u> </u>	Dec. 23, 19	12	Kit	TEBUY	dh.	1/4
	-C.C.			HOME	[E-W	PER	DATE IOD SCORES		,	\$in:	V	į
	`			SITORS	à		2 = 0 (HALFTIME SCORE)					
TEAM PERIO	ᄠ	PSED	НО	OME	0_	۲ -			10	i i i i i i i i i i i i i i i i i i i	SCORE	£
TEAM PERIO	<del>,</del>	IME				<del></del>	SCORING PLAY	· · · · ·	<del>.</del>	visite	X T	HOME
												1
										1		1
												-
				-			VISITING	TEAM	<del></del>	BMCH :		
		T DOW!						7			4	_
				sing-by !	Penalty	,	6-1			3-1		<del>,</del>
			YARDA ive Play					2/_		7	<u></u>	-
(In	iclude t	times th	rown po	s assing)				3		2	<b>Z</b> _	_
		G YAR						8		4		-
		S YARD										_
			ed Passi d Yards					<u> </u>		4	2	-
	Atte	empting	g to Pas	\$			<u>_0</u>	0		1	18	<i>,</i>
					D — F	IAD	INTERCEPTED 11-2	_/_		6.3		_
PUNTS							4 .	48.5			47.7	<u>*</u>
FUMBLE								<u>/</u>		0	0	-
PENALT	TIES	I. I.	- 1	fards			014	<u>ی</u>		0	0	
RUSHING	<u>,                                    </u>	ATT.	NET YARDS	AVG.	LONG	T-70	HOME TEAM: P. 4 To	r b u		<u>h_</u>	- ONE	
tubbax	1	ATT.	YARDS	3.8	LONG GAIN	TD O	RUSHING	10	YARDS		LONG GAIN	
5mith		9	29	3.2	9	0	Fugua	9	8	1,9	14	0
Davis		2	7	3.5	5	0	Bradshaw	1	7	7.0	7	0
						$\forall$	<del>                                   </del>		-	+-+		$\vdash$
	_	$\Box$		$\Box$	_	口						
·····	-+	-				H	<del> </del>		-	1-+		_
						<del></del>	<del></del>		<b> </b>	<del></del>		上
			178	<u></u>		Щ	<u> </u>		-	1		Hod Int.
PASSING	<del>  -</del>		ARDS TK	<del>-      </del>		$\overline{}$	PASSING ATT.			KD YOS, TO		•
PASSING MOMICS	ATT. C		ARDS TK	<del>-      </del>	TD LG.	Had Int.	PASSING ATT. C		ARDS TI	YOS I'V	20	0
~	<del>                                     </del>			<del>-      </del>		int.		3		YOS I'V		0
PASS RECEIV	//			<del>-      </del>		Int. /	Bradshaw 6	3		1 18 0	20	
PASS RECEIV	//		13 9	YARDS 2	0 // 	Int.	PASS RECEIVING	3	70	YOS I'V	20 IG.	τĐ
PASS RECEIV	//		/3 g	YARDS	0 // 	Int.	Brads haw 6  PASS RECEIVING	3	<b>40</b>	YARDS	20	P O
PASS RECEIV	//		/3 g	YARDS 2	0 // 	Int.	PASS RECEIVING	3	%0.	778 0 YARDS	20 16.	P O
PASS RECEIV	//		/3 g	YARDS 2	0 // 	Int.	PASS RECEIVING Shanklin Hay Tis	3	70 No.	YARDS 32.	20 19 20 8	P O
PASS RECEIV	//		/3 g	YARDS 2	0 // 	Int.	PASS RECEIVING Shanklin Hay -14	3	10 No. 2	YARDS 32 8	20 19 20 8	P 0
PASS RECEIV	//		/3 g	YARDS 2	0 // 	Int.	PASS RECEIVING Shanklin Hay -14	3	10 No. 2	YARDS 32.	16. 20 8	P O
PASS RECEIV	//		/3 g	YARDS 2	0 // 	Int.	PASS RECEIVING Shanklin Hay -14	3	70 No. 2	YARDS 32 8	16. 20 8	P 0

#### THIRD QUARTER

Qakland at Pittsburch

December 23, 19

Depayster kicks off to Pearson who returns 20 yds to S22.

Steeelers - 14:31

1-10-922 Fugua around right end, dains 3. (Irons)

2-7-825 Rradshaw passes to Harris for 11 vds, FIRST DOWN on 836. 1-10-836 Bra dshaw passes to Harris for 8 yds, (Villapiana)

2- 2-844 Fuqua into left tackle, cains5, FIRST DOWN on S49.

1-10-849 Bradshaw passes to Shanklin for 23 yds, FIRST DOWN on R28.

Bradshaw's pass for Young was incomplete down center. 1-10-R28 2-10-R28 Fugua takes pitchout around left end, gains 4. (Jones)

3- 6-R24 Bradshaw basses to McMakin for 9 yes, FTRST DOWN on R15. (Villapina

Bradshaw's pass was too long for Shanklin. (Wilson defend) 1-10-R15 Bradshaw passes to Young for 4 yds. (Prown)

2-10-R15 3- 6-R11 Bradshaw's mas to Fugua was dropped, (Conners defend)

4- 6-R11 Gerela, with Walden holding, kicked an 18-yard FIELD GOAL at 5:08

# STEELERS 3, RAIDERS O

Gerela kicked off to C. Davis who returned 26 yards to R21.

# Raiders - 9:22

Lamonica passes to Smith for 5 yards. (Nam defend) 1-10-R21

Smith into right tackle, cains 8 yds, FIRST DOWN on R34 (Russell) 2- 5-R26

1-10-R34 Hubbard into right tackle, no gain, (White) 2-10-R34 Lamonica's pass for Chester was tipped by rusher.

3-10-R34 Lamonica's pass for Biletnikoff was overthrown, (Rowser defend)

4-10-R34 DePoyster punts 45 yards to Edwards, return of 4 yds to S25.

# Steelers - 7:38

1-10-525 Harris into right left tackle, gains 2. (Irons)

2- 8-527 Harris into left tackle, gains 7. (Tatum)

Warris bulled his way over left end, gains 4, FIRST DOI: on SEERS38, 3- 1-534

1-10-638 Bradshaw's pass for blanklin was incomplete. (Wilson defend) Bra dshaw, trying to pass, was sacked by Cline for 9 yard loss: 2-10-838

3-19-529 Bradshaw's pass for Mcdakin was almost intercepted by Warren.

Walden punted 42 yards to Branch, fair catch on R29, 4-19-829

# Raiders - 4:46

1-10-R29 Lamonica, trying to pass, sacked by White for 10 yard loss,

Smith over right tackle, cains 9. (Russell) 2-20-R19 3-11-R28

Lamonica passes to Chester for 19 yds, PIRST DOWN on R47, (Wagner) 1-10-R47 Smith into right quard, gains one. (Greene)

2- 9-R48 Lamonica, rushed, passes to Smith for3 yards, (Davis)

3- 6-649 Lamonica's pass was deflected at line, caught by Otto for 5 yard,

4- 1-644 DePoyster punts 44 yards into the end zone.

# Stacelers - 0:32

1-10-520 Fuqua into right tackle, gains 2.

2-8-622

END OF THIRD: PITTSBURGH 3, OAKLAND 0

i de la compania de la compaña de la comp

```
Makland at "ittsburgh
```

Peccaban 21, 1910

```
Steelers - 15:00
  2- 8-522
             Bradshaw's long pass for Shanklin was broken up by Wilson.
  3- 8-822
             Bradshaw, unable to pass, runs, loses 4 yards. (Thous)
  4-12-518
             Walden punts 61 yards, ball & rolls dead on R21.
  Raiders - 14:06
  1-10-R21
             Smith around right end, gains 6, (McGee)
             Rubbard into right tackle, no gain. (Russell)
  2- ¢-R27
  3- 4-R27
             Lamonica's long pass for Biletnikoff was intercepted by Ham on S38,
 Steelers -
             12:18
 1-10-538
             Harris around left end, gains 4. (Tatum)
 2- 6-542
             Kamasax Fuqua into right quard, no gain. (Thoms)
 3- 6-842
             Bradshaw, chased in backfield, passes in complete for McMakin,
 4- 6-542
             Walden punts 43 yards, ball downed on xxxxx R15.
 Raid
            11,12
 1-10-00005 Stables passes to Biletnikoff for 5 yards.
 2∞ 5-R20
             Stable to the second caught, passes to Chester but Raiders penalized
             10 yang for holding, (Rolding on Upshaw)
 2-15 -R10
            Stable : pur set to Sammell for 11 vards. (Russell)
 3- 4-R21
            Stable ; in ing to mass, hit by White for 7 yard loss;
 4-11-R14
            DePoys bur burth 30 yards to Rdwards, fair catch on R47,
 Steelers - 9:20
            Fuqua into contery cains 2, (Jones)
 1-10-R47
 2- 8-P45
            Bradshaw circles left and for 12 yards. FIRST DOWN on R33 (Brown)
 1-10-R33
            Fuqua sato right tackle, gains one, (Villapiana)
 2- 9-R32
            Bradshau to moss for Shanklin was intercepted by Wilson who returned 7
 Raiders - 7:30
            Mubbard around right and, gains 2,
 1-10-729
 2- 8-831
            Stabler, rushed by Greenwood, fumbled, recovered by Sailer for 5 yd /
 3-13-R26
            Stabler fumbled, recovered by Wagner on R35, (Oakland holding, decline
Steelers 0 6:05
 1-10-R35
            Harris around right end for 11, FIRST DOWN onR24,
1-10-R24
            Harrismak gains one yard,
2- 9-R23
            Harris into right tackle, loses 2 yards, (Cline)
3-11-R25
            Harris into right end, gains 3.
4- 7-R22 Gerela, with Walden holding, kicked a 29-yard FIELD GOAL at 11:10
                        PITTSBURGH 6, OAKLAND O
            Gerala kicked off into end zone where Davis downed.
Raiders - 3:42
1-10-R20
           Stabler passes incomplete for Siani,
2-10-x20
           Stabler's pass for Chester was broken up by Davis.
3-10-220
           Stabler passes to Chester for 10, no first down.
4- in-R30
           Smith circles left end, gains 4, FIRST DOWN on R34, (Edwards)
1-10-R34
           Stabler passes incomple for Manaszak.
           Stabler passes screen to Banaszak for 12 yds, FIRST DOWN on R46.
2-10-R34
1-10-R46
           1:57 Stabler's pass for Chester was broken up by Edwards,
           Stabler passes to Biletnikoff for 12 yds, FIRST NOWN ON S42.
2-10-R46
           1:43 Stabler passes incomplete for Chester, (Rowser defend) penalty
1:38 Stabler passes incompable for Chester, Steelers offside, 5 yds/
1-10-642
2-10-842
           Stabler passes to Ciani for 7 yds, FIRST DOWN on 830.
2- 5-837
1-10-830
           Stabler, almost caught in backfield, circled left end and
             ran untouched into end zone for a 30-yard TOUCHDOWN rum at 13:47
              Blanda, with Stabler holding, converted,
                         PITTSBURGH 6, OAKLAND 7
DePoyster kicks off, ball hits goal posts.
<u> Steelers - 1:13</u>
           Bradshaw passes to Harris for 9 yards.
1-10-520
           0:53 Bradshaw passes to Fugua for 11 yds, FIRST DOWN on 840. (P-TO)
2- 1-829
           0:37 Bradshaw's pass for McMakin was broken up by Tatum.
1-10-640
2-10-640
           0:31 Rradshaw's pass for Shanklin was incomplete.
3-10-840
           0:26 Bradshaw's pass for McHakin was broken up by Tatum.
4-10-640
           Bra dshaw's for F qua was broken up by defender, the ball (ball bounce
           bouncing into the hands of Harris who ran into end tone off Tatum for a 60-yard TOUCHDOWN/BTBS at 14:55. Garakasanasana Carala kick
                   PITTSBURGH 13, OAKLAND 7
daiders -00:05 Stabler's long pacs for Chaster ass broken by by
```

3 2022 PITTSBURGH STEEL PILSE. SINGE: PITTS RINGE 13, OAKLAND A

Annell 3 1 1 1 98 Recurel 1 1 1 1 1 1 1 1 1 1 1 1 1 1 1 1 1 1 1		IMMACULATE RECEPTION														Ste	eler		
3   1   1   98 ROWSEL   3   5   3   5   3   5   3   5   3   5   3   5   3   5   3   5   3   5   3   5   3   5   3   5   3   5   5						leuter	Hadright	Ralls	amanak			ame.	Samo	Thomas	eating	Samotan	CNANNE	Carroll	Laght
1 1 1 98 ROWDEN 1 1 3 5 3 7 1 1 1 1 1 1 1 1 1 1 1 1 1 1 1 1 1 1					-		-	-	ر ال	1			2	- د ا		τ ₹	1		ຍ້
															-	<b>D</b> (	8		
			-		-	-	-	<del> </del>	+	-	-	┼	ļ			<u> </u>		ļ	- '
		•	-		-	-		-	+	-	-	+-	+	-	-	<del>  -</del>	-	-	
	V	<b>§</b> 3									-	T A	<u> </u>	-	-	æ 3			-
		<b>a b b c c c c c c c c c c</b>	83 G	26.0	39 W	S	W GF	# 06	78	25	\$ 83	67 9	44	1	6). x	i	23	53 H	88
		<b>\$</b> \$		Pen	John	3	dess	تعطيا	نطل	Bree	heens	fann	E W	Hote	stema	$m_{c}$	Ha	Oas	moy
		\$	אמושא	2	R		7	2		<u> </u>	- Joseph	emani	8	3	60/	Bee	3	8	Ser
		. · \$	<u> </u>	ļ	_		]_										-	ا ب	
		<b>* * * *</b>	$\blacksquare$		-	-	-	-	F.		2	-		ļ	_	ບ້	ζ,	(x )	1
					-	-	1	+	-	<del>  -</del>		<u> </u>	-		<u> </u>	<u> </u>		<u> </u>	
			<b>!</b>	_	-	ļ	<del> </del>	+	_			<u> </u>	1	1_	_			ນ້	
	3.41			1	1	4	1	1	1	1 .	1	1	1	1	1	1	<u> </u>	1	

20

COI	DEST GAMES IN FRAN	CHISE HISTO	DRY
Date	Opponent	Result	Temperature
12/10/1977	at Cincinnati Bengals	L, 10-17	2°
12/17/1989	vs. New England Patriots	W, 28-10	5°
12/31/2017	vs. Cleveland Browns	W, 28-24	11°
01/23/2005	vs. New England Patriots	L, 27-41	11°
12/10/2009	at Cleveland Browns	L, 6-13	15°
01/04/1976	vs. Oakland Raiders	W, 16-10	16°
01/08/2017	vs. Miami Dolphins	W, 30-12	17°
01/23/2011	vs. N.Y. Jets	W, 24-19	17°
01/14/2018	vs. Jacksonville Jaguars	L, 42-45	18°
11/24/2013	at Cleveland Browns	W, 27-11	20°
12/07/2006	vs. Cleveland Browns	W, 27-7	20°
12/30/2001	at Cincinnati Bengals	L, 23-26 (ot)	20°
12/18/1983	at Cleveland Browns	L, 17-30	20°
01/20/2002	vs. Baltimore Ravens	W, 27-10	21°
12/07/2008	vs. Dallas Cowboys	W, 20-13	22°
12/15/1985	vs. Buffalo Bills	W, 30-24	22°
12/12/1982	at Buffalo Bills	L, 0-13	22°
01/06/1980	vs. Houston Oilers	W, 27-13	22°
*indicates playo	off game		

#### STEELERS IN THE COLD

- Recent forecasts have called for a high of 9 degrees and a low of 8 for Saturday, with winds of more than 20 mph predicted (wind chill could approach minus-15).
- The coldest gametime temperature ever recorded for a Steelers home game was 5 degrees on Dec. 17, 1989, vs. New England.
- It was 11 degrees for a New Year's Eve meeting with Cleveland in 2017 and the 2004 AFC championship game vs. New England.
- The coldest temperature on record for any Steelers game was a Dec. 10, 1977, loss at the Cincinnati Bengals, when it was announced as 2 degrees at Riverfront Stadium.

#### STEELERS ON CHRISTMAS EVE

• The Steelers have played in eight games and hold a 4-4 (.500) mark on Christmas Eve, including 1-1 (.500) at home and 3-3 (.500) on the road.

	CHRISTMAS EVE RESULTS (4-4)										
	Home: 1-1, Road: 3-3										
Date	Opponent	Site	Week	Result							
12/24/2011	St. Louis Rams	Н	16	W, 27-0							
12/24/2006	Baltimore Ravens	Н	16	L, 7-31							
12/24/2005	Cleveland Browns	Α	16	W, 41-0							
12/24/2000	San Diego Chargers	Α	17	W, 34-21							
12/24/1995	Green Bay Packers	Α	17	L, 19-24							
12/24/1994	San Diego Chargers	A	17	L, 34-37							
12/24/1989	Tampa Bay Buccaneers	Α	16	W, 31-22							
12/24/1977	Denver Broncos	A	DIV	L, 34-21							

\*indicates home game

\*indicates playoff game

#### STEELERS SCHEDULE

- Pittsburgh is 296-176-2 (.627) in regular-season games against the opponents on its 2022 schedule.
- · The Steelers have a winning record in the regular season against 12 of their 14 opponents.

#### STEELERS VS. 2022 REGULAR-SEASON FOES

TEAM	RECORD	LAST TIME	DATE
Cincinnati Bengals	66-39	L, 30-37	11/20/2022
New England Patriots	15-14	L, 14-17	09/18/2022
Cleveland Browns	68-30-1	L, 17-29	09/22/2022
N.Y. Jets	18-7	L, 20-24	10/02/2022
Buffalo Bills	15-11	L, 3-38	10/09/2022
Tampa Bay Buccaneers	10-2	W, 20-18	10/16/2022
Miami Dolphins	13-12	L, 10-16	10/23/2022
Philadelphia Eagles	5-9	L, 13-35	10/30/2022
New Orleans Saints	7-6	W, 20-10	11/13/2022
Indianapolis Colts	20-5	W, 24-17	11/28/2022
Atlanta Falcons	13-2-1	W, 19-16	12/04/2022
Baltimore Ravens	29-24	L, 16-14	12/11/2022
Carolina Panthers	7-1	W, 24-16	12/18/2022
Las Vegas Raiders	10-14	L, 17-26	09/19/2021
Total	296-176-2	W, 24-16 (at CAR)	12/18/2022

#### STEELERS 2022 TEAM CAPTAINS

- · The Steelers selected five players to serve as team captains for the 2022 season determined by a vote of their teammates.
- QB Mitch Trubisky and RB Najee Harris were selected to serve as offensive captains, DT Cameron Heyward and LB T.J. Watt were picked to serve as defensive captains and S Miles Killebrew was chosen to serve as the special teams captain.
- Heyward was selected as a captain for the eighth consecutive year (2015-22).
- Only four players in franchise history have been selected captain more than Heyward -- Ben Roethlisberger (13), Sam Davis (11), Andy Russell (10) and Mike Webster (nine).
- Watt was named captain for the second time in his career.
- · Harris, Killebrew and Trubisky were each named captain for the first time.

#### THE STANDARD IS THE STANDARD

· Pittsburgh has recorded 18 consecutive seasons with a .500 record or better, which is the longest active streak in the NFL and the longest streak in team history (previous record was 13, 1972-1984).

# MOST ACTIVE CONSECUTIVE NON-LOSING SEASONS

RANK	TEAM	SEASONS	YEARS
1.	Pittsburgh Steelers	18	2004-21
2.	Kansas City Chiefs	10	2013-22
3.	Tennessee Titans	6	2016-21
4.	L.A. Rams	5	2017-21

# MOST CONSECUTIVE NON-LOSING SEASONS SINCE 1970 AFL-NFL MERGER

RAN	IK TEAM	SEASONS	YEARS
1.	New England Patriots	19	2001-19
2.	Pittsburgh Steelers	18	2004-21
3.	San Francisco 49ers	16	1983-98
	Dallas Cowboys	16	1970-85
5.	Miami Dolphins	15	1989-2003
6.	Pittsburgh Steelers	13	1972-84
	Green Bay Packers	13	1992-2004

				:					
ST	EELERS ON FIVE DA	YS RES	T (60-5	5-1)					
Home: 41-30-1, Road: 19-25									
Date	Opponent	Site	Week	Result					
12/04/2022	Atlanta Falcons	A	13	W, 19-16					
01/09/2022	Baltimore Ravens	A	18	W, 16-13					
11/14/2021	Detroit Lions	H	10	T 16-16					
12/27/2020	Indianapolis Colts	Н	16	W, 28-24					
12/13/2020 09/20/2020	Buffalo Bills  Denver Broncos	A H	14	L, 15-26 W, 26-21					
11/03/2019	Indianapolis Colts	H	9	W, 26-24					
10/06/2019	Baltimore Ravens	Н	5	L, 23-26					
09/30/2018	Baltimore Ravens	Н	4	L, 14-26					
12/31/2017	Cleveland Browns	Н	17	W, 28-24					
12/10/2017	Baltimore Ravens	Н	14	W, 39-38					
09/18/2016	Cincinnati Bengals	Н	2	W, 24-16					
10/18/2015	Arizona Cardinals	Н	6	W, 25-13					
10/26/2014	Indianapolis Colts	Н	8	W, 51-34					
09/22/2013	Chicago Bears	Н	3	L, 23-40					
11/18/2012	Baltimore Ravens	Н	11	L, 10-13					
11/14/2010	New England Patriots	Н	10	L, 26-39					
11/15/2009	Cincinnati Bengals	Н	10	L, 12-18					
11/09/2008	Indianapolis Colts	Н	10	L, 20-24					
10/05/2008	Jacksonville Jaguars	A H	5	W, 26-21					
12/02/2007	Cincinnati Bengals Cleveland Browns	Н	13	W, 24-10 W, 31-28					
09/24/2006	Cincinnati Bengals	Н	3	L, 20-28					
12/24/2005	Cleveland Browns	A	16	W, 41-0					
12/04/2005	Cincinnati Bengals	Н	13	L, 31-38					
11/06/2005	Green Bay Packers	A	9	W, 20-10					
10/16/2005	Jacksonville Jaquars	Н	6	L, 17-23					
12/18/2004	N.Y. Giants	Α	15	W, 33-30					
11/23/2003	Cleveland Browns	A	12	W, 13-6					
12/29/2002	Baltimore Ravens	Н	17	W, 34-31					
10/27/2002	Baltimore Ravens	A	8	W, 31-18					
09/15/2002	Oakland Raiders	Н	2	L, 17-30					
11/04/2001	Baltimore Ravens	Н	8	L, 10-13					
12/16/2000	Washington Redskins	Н	16	W, 24-3					
12/18/1999	Kansas City Chiefs	A	15	L, 19-35					
11/15/1998	Houston Oilers	A	11	L, 14-23					
11/01/1998 12/13/1997	New England Patriots	H A	9 16	L, 31-41					
11/09/1997	Baltimore Ravens	Н	11	W, 24-21 W, 37-0					
09/28/1997	Houston Oilers	Н	5	W, 37-24					
12/01/1996	Baltimore Ravens	A	14	L, 17-31					
10/13/1996	Cincinnati Bengals	Н	7	W, 20-10					
12/16/1995	New England Patriots	Н	16	W, 41-27					
11/19/1995	Cincinnati Bengals	Α	12	W, 49-31					
09/24/1995	Minnesota Vikings	Н	4	L, 24-44					
12/24/1994	San Diego Chargers	A	17	L, 34-37					
11/20/1994	Miami Dolphins	Н	12	W, 16-13					
12/19/1993	Houston Oilers	Н	16	L, 17-26					
11/21/1993	Denver Broncos	A	12	L, 13-37					
10/25/1992	Kansas City Chiefs	A	8	W, 27-3					
10/20/1991	Seattle Seahawks	H	8	L, 7-27					
11/04/1990	Atlanta Falcons	Н	9	W, 21-9					
12/26/1987	Cleveland Browns	Н	16	L, 13-19					
12/13/1986 10/19/1986	N.Y. Jets New England Patriots	A H	15 7	W, 45-24 L, 0-34					
09/21/1986	Minnesota Vikings	A	3	L, 7-31					
12/21/1985	N.Y. Giants	A	16	L, 10-28					
10/06/1985	Miami Dolphins	A	5	L, 10-28					
09/22/1985	Houston Oilers	Н	3	W, 20-0					

CT.	EELERS ON FIVE DA	VC DEC	ר ופח_כב	-n
51.				-11
	Home: 41-30-1, I			
Date	Opponent	Site	Week	Result
11/25/1984	San Diego Chargers	Н	13	W, 52-24
10/07/1984	Miami Dolphins	H	6	L, 7-31
12/10/1983	N.Y. Jets	A	15	W, 34-7
10/16/1983	Cleveland Browns	Н	7	W, 44-17
09/19/1982	Cincinnati Bengals	Н	2	W, 26-20
12/13/1981	Cincinnati Bengals	Н	15	L, 10-17
11/01/1981	San Francisco 49ers	Н	9	L, 14-17
10/26/1980	Cleveland Browns	A	8	L, 26-27
12/16/1979	Buffalo Bills	Н	16	W, 28-0
10/28/1979	Dallas Cowboys	Н	9	W, 14-3
09/09/1979	Houston Oilers Baltimore Colts	H	2	W, 38-7
12/09/1978		H A	15 14	W, 35-13
12/03/1978	Houston Oilers			W, 13-3
10/29/1978 12/10/1977	Kansas City Chiefs Cincinnati Bengals	H A	13	W, 27-24
10/23/1977	Houston Oilers	Н	6	L, 10-17 W, 27-10
09/25/1977	Oakland Raiders	Н	2	L, 7-16
12/11/1976	Houston Oilers	A	14	-
10/10/1976	Cleveland Browns	A	5	W, 21-0 L, 16-18
12/13/1975	Cincinnati Bengals	Н	13	W, 35-14
11/30/1975	N.Y. Jets	A	11	W, 20-7
12/14/1974	Cincinnati Bengals	Н	14	W, 27-3
12/14/1974	Houston Oilers	Н	12	L, 10-13
11/03/1974	Philadelphia Eagles	Н	8	W, 27-0
12/15/1973	San Francisco 49ers	A	14	W, 27-0 W, 37-14
12/09/1973	Houston Oilers	Н	13	W, 33-7
11/11/1973	Oakland Raiders	A	9	W, 17-9
10/24/1971	Houston Oilers	Н	6	W, 17-3 W, 23-16
11/08/1970	N.Y. Jets	Н	8	W, 21-17
10/03/1970	Cleveland Browns	A	3	L, 7-15
10/18/1969	Cleveland Browns	A	-	L, 31-42
10/05/1968	Cleveland Browns	A	-	L, 24-31
10/07/1967	Cleveland Browns	A	-	L, 10-21
10/08/1966	Cleveland Browns	Α	-	L, 10-41
10/09/1965	Cleveland Browns	Α	-	L, 19-24
10/10/1964	Cleveland Browns	Α	-	W, 23-7
10/05/1963	Cleveland Browns	Α	-	L, 23-35
10/06/1962	Philadelphia Eagles	Н	-	W, 13-7
12/13/1958	Chicago Cardinals	Н	-	W, 38-21
12/07/1957	N.Y. Giants	Н	-	W, 21-10
10/05/1957	Cleveland Browns	Н	-	L, 12-23
10/06/1956	Cleveland Browns	Н	-	L, 10-14
11/05/1955	Chicago Cardinals	Α	-	L, 13-27
10/15/1955	Philadelphia Eagles	Н	-	W, 13-7
10/02/1955	Rams	A	-	L, 26-27
11/20/1954	San Francisco 49ers	Н	-	L, 3-31
10/23/1954	Philadelphia Eagles	Н	-	W, 17-7
10/02/1954	Washington Redskins	Н	-	W, 37-7
10/17/1953	Philadelphia Eagles	A	-	L, 7-23
10/03/1953	N.Y. Giants	Н	-	W, 24-14
10/04/1952	Cleveland Browns	Н	-	L, 20-21
10/07/1951	Green Bay Packers	Α		L, 33-35
10/07/1950	Cleveland Browns	Н	-	L, 17-30
10/05/1947	Washington Redskins	Α	-	L, 26-27
10/08/1939	N.Y. Giants	Н	-	L, 7-14
10/09/1938	Brroklyn Dodgers	Н	-	L, 7-17
10/10/1937	Detroit Lions	A	-	L, 3-7
indicates home	game			

# **GAME NOTES**

#### STEELERS ON FIVE DAYS REST

- Pittsburgh has played 116 games in franchise history on five days rest.
- The Steelers own a 60-55-1 (.522) mark in such contests, including a victory at Atlanta in Week 13 of 2022.
- · Pittsburgh has won 10 of its last 13 games on five days rest.
- Pittsburgh is 41-30-1 (.576) at home and 19-25 (.432) on the road on five days
- Pittsburgh's 116 regular-season games played on five days rest are the most in NFL history.

#### MOST REGULAR-SEASON GAMES PLAYED ON FIVE DAYS REST

RANK	TEAM	GAMES
1.	Pittsburgh Steelers	116
2.	N.Y. Giants	110
3.	Washington Commanders	105
4.	Las Vegas Raiders	101
	Miami Dolphins	101

· The Steelers' 60 regular-season victories on five days rest are the second-most in NFL history.

#### MOST REGULAR-SEASON WINS ON FIVE DAYS REST

RANK	TEAM	WINS
1.	San Francisco 49ers	61
2.	Pittsburgh Steelers	60
3.	Washington Commanders	58
	Denver Broncos	58
	N.Y. Giants	58

• Pittsburgh's .522 winning percentage on five days rest is the fourth-highest in NFL history (min. 100 games).

#### BEST WIN PERCENTAGE ON FIVE DAYS REST (MIN. 100 GAMES)

RANK	TEAM	W	L	T	WIN PCT.
1.	San Francisco 49ers	61	39	0	.610
2.	Washington Commanders	58	47	0	.552
3.	N.Y. Giants	58	52	0	.527
4.	Pittsburgh Steelers	60	55	1	.522
5.	Miami Dolphins	51	48	2	.515

· Pittsburgh's 72 regular-season home games played on five days rest are the most in NFL history.

#### MOST REGULAR-SEASON HOME GAMES PLAYED ON FIVE DAYS REST

RANK	TEAM	GAMES
1.	Pittsburgh Steelers	72
2.	N.Y. Giants	63
3.	N.Y. Jets	61
4.	L.A. Rams	60
5.	San Francisco 49ers	59

• The Steelers' 41 regular-season home victories on five days rest are the secondmost in NFL history.

#### MOST REGIII AR-SEASON HOME WINS ON FIVE DAYS REST

RANK	TEAM	WINS
1.	San Francisco 49ers	42
2.	Pittsburgh Steelers	41
3.	Denver Broncos	38
4.	L.A. Rams	35
5.	N.Y. Giants	33
	Miami Dolphins	33
	Washington Commanders	33

 The Steelers own an 13-8-1 (.614) record under head coach Mike Tomlin on five days rest.

#### STEELERS ON SATURDAY

- Since Saturday football debuted in 1940, the Steelers have played in 63 games and hold a 35-28 (.556) mark on Saturday, including 24-9 (.727) at home and 11-19 (.367) on the road.
- Pittsburgh's 64 appearances on Saturday are the second-most in the NFL since

#### MOST SATURDAY FOOTBALL GAMES SINCE 1940

RANK	TEAM	GAMES
1.	N.Y. Jets	64
2.	Pittsburgh Steelers	63
3.	Indianapolis Colts	62
4.	Buffalo Bills	58
5.	New England Patriots	57

· The Steelers' 35 victories on Saturday are the most in the NFL since 1940.

#### **MOST SATURDAY WINS SINCE 1940**

RANK	TEAM	WINS
1.	Pittsburgh Steelers	35
2.	San Francisco 49ers	31
3.	New England Patriots	30
4.	Green Bay Packers	29
5.	Buffalo Bills	28

· Pittsburgh's .556 winning percentage on Saturday is the second-highest in the NFL since 1940 (min. 50 games).

# **BEST SATURDAY WIN PERCENTAGE SINCE 1940 (MIN. 50 GAMES)**

RANK	TEAM	W	L	T	WIN PCT.
1.	San Francisco 49ers	31	21	0	.596
2.	Pittsburgh Steelers	35	28	0	.556
3.	New England Patriots	30	26	1	.536
4.	Buffalo Bills	28	28	2	.500
	Washington Commanders	26	26	0	.500

· Pittsburgh's 33 home appearances on Saturday are tied for the third-most in the NFL since 1940.

#### MOST SATURDAY HOME GAMES SINCE 1940

RANK	TEAM	GAMES
1.	N.Y. Jets	40
2.	San Francisco 49ers	39
3.	Pittsburgh Steelers	33
	Buffalo Bills	33
5.	Philadelphia Eagles	29
	Miami Dolphins	29

SATURDAY FOOTBALL RESULTS (35-28)						
Home: 24-9, Road: 11-19						
Date	Opponent	Site Week Result				
01/09/2016	Cincinnati Bengals	Α	WC	W, 18-16		
01/03/2015	Baltimore Ravens	Н	WC	L, 17-30		
12/24/2011	L.A. Rams	Н	16	W, 27-0		
01/15/2011	Baltimore Ravens	Н	DIV	W, 31-24		
01/05/2008	Jacksonville Jaguars	Н	WC	L, 29-31		
12/24/2005	Cleveland Browns	Α	16	W, 41-0		
01/15/2005	N.Y. Jets	Н	DIV	W, 20-17		
12/18/2004	N.Y. Giants	Α	15	W, 33-30		
01/11/2003	Tennessee Titans	Α	DIV	L, 31-34		
12/16/2000	Washington Commanders	Н	16	W, 24-3		
12/18/1999	Kansas City Chiefs	Α	15	L, 19-35		
01/03/1998	New England Patriots	Н	DIV	W, 7-6		
12/13/1997	New England Patriots	Α	16	W, 24-21		
01/06/1996	Buffalo Bills	Н	DIV	W, 40-21		
12/16/1995	New England Patriots	Н	16	W, 41-27		
01/07/1995	Cleveland Browns	Н	DIV	W, 29-9		
12/24/1994	L.A. Chargers	Α	17	L, 34-37		
01/08/1994	Kansas City Chiefs	Α	WC	L, 24-27		
01/09/1993	Buffalo Bills	Н	DIV	L, 3-24		
12/26/1987	Cleveland Browns	Н	16	L, 13-19		
12/13/1986	N.Y. Jets	Α	15	W, 45-24		
12/21/1985	N.Y. Giants	Α	16	L, 10-28		
12/10/1983	N.Y. Jets	Α	15	W, 34-7		
12/30/1978	Denver Broncos	Н	DIV	W, 33-10		
12/16/1978	Denver Broncos	Α	16	W, 21-17		
12/09/1978	Indianapolis Colts	Н	15	W, 35-13		
12/24/1977	Denver Broncos	Α	DIV	L, 21-34		
12/10/1977	Cincinnati Bengals	Α	13	L, 10-17		
12/11/1976	Houston Oilers	Α	14	W, 21-0		
12/27/1975	Indianapolis Colts	Н	DIV	W, 28-10		
12/20/1975	L.A. Rams	Α	14	L, 3-10		
12/13/1975	Cincinnati Bengals	Н	13	W, 35-14		

• The Steelers' 22 home victories on Saturday are tied for the most in the NFL since MOST SATURDAY ROAD GAMES 1940.

#### **MOST SATURDAY HOME WINS SINCE 1940**

RANK	TEAM	WINS
1.	Pittsburgh Steelers	24
	San Francisco 49ers	24
3.	Buffalo Bills	19
4.	New England Patriots	18
5.	L.A. Chargers	17

• Pittsburgh's .727 home winning percentage on Saturday is the highest in the NFL since 1940 (min. 25 games).

# **BEST SATURDAY HOME WIN PERCENTAGE SINCE 1940 (MIN. 25 GAMES)**

RANK	TEAM	W	L	T	WIN PCT.
1.	Pittsburgh Steelers	24	9	0	.727
2.	Indianapolis Colts	16	9	0	.640
3.	San Francisco 49ers	24	15	0	.615
4.	N.Y. Giants	15	10	0	.600
5.	Buffalo Bills	19	13	1	.594

• Pittsburgh's 30 road appearances on Saturday are tied for the fourth-most in the NFL since 1940 (min. 25 games).

SATURDAY FOOTBALL RESULTS (35-28)						
	Home: 24-9, Road: 11-19					
Date	Opponent	Site	Week	Result		
12/14/1974	Cincinnati Bengals	Н	14	W, 27-3		
12/22/1973	Oakland Raiders	Α	DIV	L, 14-33		
12/15/1973	San Francisco 49ers	Α	14	W, 37-14		
12/23/1972	Oakland Raiders	Н	DIV	W, 13-7		
10/03/1970	Cleveland Browns	Α	3	L, 7-15		
10/18/1969	Cleveland Browns	Α	-	L, 31-42		
10/05/1968	Cleveland Browns	Α	-	L, 24-31		
10/07/1967	Cleveland Browns	Α	-	L, 10-21		
10/08/1966	Cleveland Browns	Α	-	L, 10-41		
10/09/1965	Cleveland Browns	Α	-	L, 19-24		
10/10/1964	Cleveland Browns	Α	-	W, 23-7		
10/05/1963	Cleveland Browns	Α	-	L, 23-35		
10/06/1962	Philadelphia Eagles	Н	-	W, 13-7		
09/24/1960	Dallas Cowboys	Α	-	W, 35-28		
09/26/1959	Cleveland Browns	Н	-	W, 17-7		
12/13/1958	Chicago Cardinals	Н	-	W, 38-21		
12/07/1957	N.Y. Giants	Н	-	W, 21-10		
10/05/1957	Cleveland Browns	Н	-	L, 12-23		
10/06/1956	Cleveland Browns	Н	-	L, 10-14		
11/05/1955	Chicago Cardinals	Α	-	L, 13-27		
10/15/1955	Philadelphia Eagles	Н	-	W, 13-7		
11/20/1954	San Francisco 49ers	Н	-	L, 3-31		
10/23/1954	Philadelphia Eagles	Н	-	W, 17-7		
10/09/1954	Philadelphia Eagles	Α	-	L, 22-24		
10/02/1954	Washington Commanders	Н	-	W, 37-7		
10/24/1953	Green Bay Packers	Н	-	W, 31-14		
10/17/1953	Philadelphia Eagles	Α	-	L, 7-23		
10/03/1953	N.Y. Giants	Н	-	W, 24-14		
10/04/1952	Cleveland Browns	Н	-	L, 20-21		
10/07/1950	Cleveland Browns	Н	-	L, 17-30		
10/08/1949	Detroit Lions	Н	-	W, 14-7		
indicates playo	ff game					

RANK	TEAM	GAMES
1.	Indianapolis Colts	37
2.	Washington Commanders	34
3.	New England Patriots	33
4.	Pittsburgh Steelers	30
	Kansas City Chiefs	30
	Las Vegas Raiders	30

• The Steelers' 11 road victories on Saturday are tied for the fifth-most in the NFL since 1940.

# MOST SATURDAY ROAD WINS

RANK	TEAM	WINS
1.	Green Bay Packers	16
2.	Washington Commanders	15
3.	Kansas City Chiefs	13
4.	Kansas City Chiefs	12
5.	Pittsburgh Steelers	11
	Indianapolis Colts	11
	Minnesota Vikings	11

#### **ACRISURE ADVANTAGE**

- Pittsburgh owns an overall record of 132-55-2 (.704) at Acrisure Stadium.
- The Steelers are 124-49-2 (.714) in regular-season games at Acrisure Stadium since the stadium opened in 2001.
- Pittsburgh's 124 regular-season victories at Acrisure Stadium are the fourthmost in the NFL since 2001.

#### MOST REGULAR-SEASON HOME WINS SINCE 2001

RANK	TEAM	WINS
1.	New England Patriots	139
2.	Baltimore Ravens	126
	Green Bay Packers	126
4.	Pittsburgh Steelers	124
5.	Seattle Seahawks	118

• Pittsburgh's .714 regular-season winning percentage at Acrisure Stadium is the fourth-highest in the NFL since 2001.

#### HIGHEST REGULAR-SEASON HOME WINNING PERCENTAGE SINCE 2001

RANK	TEAM	W	L	T	WIN PCT.
1.	New England Patriots	139	36	0	.794
2.	Green Bay Packers	126	46	2	.730
3.	Baltimore Ravens	126	49	0	.720
4.	Pittsburgh Steelers	124	49	2	.714
5.	Seattle Seahawks	118	57	0	.674

• Pittsburgh's .714 regular-season winning percentage at Acrisure Stadium is the second-highest of any NFL franchise in its current stadium (minimum of 100 games).

# BEST ALL-TIME RECORD IN CURRENT STADIUM (MIN. 100 GAMES)

RANK	STADIUM	RECORD	WIN PCT.
1.	Gillette Stadium	133-34	.796
2.	Acrisure Stadium	124-49-2	.714
3.	M&T Bank Stadium	140-59	.704
4.	Lumen Field	112-55	.671
5.	Lambeau Field	217-111-4	.660

- Pittsburgh is 97-47 (.674) overall against the AFC at Acrisure Stadium.
- The Steelers are 89-41 (.685) in the regular season against the AFC at Acrisure Stadium.
- Pittsburgh's 89 regular-season victories against the AFC at Acrisure Stadium are the third-most in the AFC since 2001.

# **MOST REGULAR-SEASON HOME WINS SINCE 2001**

RANK	TEAM	WINS
1.	New England Patriots	107
2.	Baltimore Ravens	92
3.	Pittsburgh Steelers	89
4.	Indianapolis Colts	87
5.	Denver Broncos	78

 Pittsburgh's .685 regular-season winning percentage against the AFC at Acrisure Stadium is the third-highest in the AFC since 2001.

#### HIGHEST REGILI AR-SEASON HOME WINNING PERCENTAGE SINCE 2001

RANK	TEAM	W	L	T	WIN PCT.
1.	New England Patriots	107	23	0	.823
2.	Baltimore Ravens	92	39	0	.702
3.	Pittsburgh Steelers	89	41	0	.685
4.	Indianapolis Colts	87	43	0	.669
5.	Denver Broncos	78	52	0	.595

- Pittsburgh is 20-1 (.952) in the regular season vs. Cleveland at Acrisure Stadium.
- The Steelers' .952 winning percentage against the Browns at Acrisure Stadium is the third-highest in NFL history for a team vs. a single opponent at a single stadium (min. 10 games).

### HIGHEST WINNING PERCENTAGE VS. SINGLE OPPONENT AT SINGLE STADIUM IN NFL HISTORY (MIN. 10 GAMES)

TEAM (OPP.)	STADIUM	W-L-T (PCT.)
Pittsburgh (San Diego Chargers)	Three Rivers Stadium	11-0-0 (1.000)
Washington (Detroit Lions)	RFK Memorial Stadium	11-0-0 (1.000)
Pittsburgh (Cleveland Browns)	Acrisure Stadium	20-1-0 (.952)
San Francisco (Detroit Lions)	Candlestick Park	12-1-0 (.923)
L.A. Rams (Atlanta Falcons)	L.A. Coliseum	11-1-2 (.917)

#### **QUICK LOOK BACK TO WEEK 15 AT CAROLINA**

- . Mike Tomlin became the 17th head coach in NFL history to reach 160 career wins. He has registered 160 victories in 255 games coached, which is the fifthfewest games coached in League history to reach 160 wins (Don Shula, 219; George Halas, 236; Curly Lambeau, 243; Bill Belichick, 254).
- Pittsburgh (6-0) is one of four teams with a perfect record this season when scoring first, joining Kansas City (7-0), Minnesota (8-0) and Cincinnati (7-0).
- The Steelers improved to 6-1 this season when they did not commit a turnover.
- Pittsburgh scored TDs on its first two offensive possessions for the first time since Week 7 of 2020 at Tennessee.
- Pittsburgh has faced 15 or more third down attempts in a game on 180 occasions since 1991. The Steelers' 75.0-percent conversion rate vs. Carolina (12-for-16) was their highest over the span. The previous high of 73.3-percent (11-for-15) on Oct. 11, 2020 vs. Philadelphia.
- Pittsburgh rushed the football 45 times (for 156 yards) at Carolina. The 45 carries are the most for the Steelers since Dec. 7, 2006 when Pittsburgh ran it 52 times.
- The 21-play, 11:43 drive was the Steelers longest drive in terms of both plays and time of possession since 1993. The previous long drive since 1993 in terms of plays was a 19-play drive at Green Bay on Dec. 24, 1995. The previous long drive since 1994 in terms of time of possession was an 11:15 drive at Baltimore on Dec. 16, 2001.
- Pittsburgh's scoring drive to open the third guarter (11:43) was the longest drive in terms of time of possession in the NFL this season and the second-longest in the last four seasons (San Francisco had a 13:05 drive in 2021 vs. Jacksonville). The Steelers also registered 106 total yards on the drive.
- The only longer drives, in terms of plays, in the NFL since 1993: Nov. 30, 1997, when San Diego had a 25-play drive vs. Denver, Oct. 7, 2007, when New Orleans had a 24-play drive vs. Carolina, Oct. 8, 2000, when Indianapolis had a 22-play drive at New England and Dec. 24, 1994, when Oakland had a 22-play drive vs. Kansas City.

#### LONGEST STEELERS' DRIVES BY PLAYS SINCE 1993

RANK	VS. OPP. (DATE)	PLAYS	NET YDS	TOP
1.	at Carolina (Dec. 18, 2022)	21	91	11:43
2.	at Green Bay (Dec. 24, 1995)	19	74	5:16
3.	vs. Cincinnati (Sept. 26, 2021)	18	88	9:03
	at Cleveland (Sept. 12, 1999)	18	79	7:37
	at Baltimore (Dec. 1, 1996)	18	85	10:09
indicates dr	ive resulted in TD			
indicates dr	ive resulted in FG			
indicates dr	ive resulted in no points			

#### LONGEST STEELERS' DRIVES BY TIME SINCE 1994

RANK	VS. OPP. (DATE)	PLAYS	NET YDS	TOP	
1.	at Carolina (Dec. 18, 2022)	21	91	11:43	
2.	at Baltimore (Dec. 16, 2001)	17	70	11:15	
3.	at Baltimore (Oct. 1, 2017)	16	84	10:23	
4.	vs. Seattle (Oct. 7, 2007)	17	80	10:17	
5.	vs. N.Y. Jets (Sept. 16, 2012)	14	75	10:13	
indicates drive resulted in TD					
indicates d	rive resulted in FG				
indicates d	rive resulted in no points				

#### LONGEST NEL DRIVES BY PLAYS SINCE 1993

RANK	GAME (DATE)	PLAYS	NET YDS	TOP	
1.	LAC vs. DEN (Nov. 30, 1997)	25	91	11:43	
2.	NO vs. CAR (Oct. 7, 2007)	24	93	10:22	
3.	IND at NE (Oct. 8, 2000)	22	65	10:19	
	LV at KC (Dec. 24, 1994)	22	86	12:14	
t-5.	at Carolina (Dec. 18, 2022)	21	91	11:43	
indicates drive resulted in TD					
indicates drive resulted in FG					

• Pittsburgh held Carolina to only 14 yards rushing in the first half - the fewest yards rushing in a first half by the Panthers since Week 1 vs. Cleveland (11 yards). Carolina rushed for 78 and 93 yards, respectively, in the first half of each of their

last two games (at Seattle, vs. Denver).

indicates drive resulted in no points

 Pittsburgh did not allow Carolina a single rushing first down. The Steelers have not held an opponent without a first down by rush since Dec. 6, 2015 vs.

· Pittsburgh limited the Panthers to just 21 yards rushing on 16 carries (1.3 avg.). The 21 yards rushing for Carolina was its fewest in a game since Week 1 of 2012 at Tampa Bay (10 yards rushing). The 21 yards rushing for the Panthers was their fifth-fewest in franchise history (dating back to 1995).

#### FEWEST RUSH YARDS BY CAROLINA IN FRANCHISE HISTORY

RANK	OPP. (DATE)	RUSH YDS
1.	at New Orleans (10/15/2000)	10
	at Tampa Bay (09/09/2012)	10
3.	vs. San Diego (12/17/2000)	11
4.	at Green Bay (12/12/1999)	13
5.	vs. Pittsburgh (12/18/2022)	21

• The Steelers grounded Carolina's run game to the tune of just 1.3 yards/rush. The 1.3 yards/rush for the Panthers was its worst in a game since Week 5 of 2017 at Detroit (1.0 avg.). The 1.3 yards/rush for Carolina was its sixth-lowest effort in franchise history (dating back to 1995).

#### FEWEST YARDS/RUSH BY CAROLINA IN FRANCHISE HISTORY

RANK	OPP. (DATE)	YDS/RUSH
1.	vs. San Diego (12/17/2000)	0.73
2.	at Tampa Bay (09/09/2012)	0.77
3.	at New Orleans (10/15/2000)	0.83
4.	at Green Bay (12/12/1999)	1.00
	at Detroit (10/08/2017)	1.00
6.	vs. Pittsburgh (12/18/2022)	1.31

 Pittsburgh has not held an opponent to 21 yards rushing or less since Week 10 of 2015 when the Steelers held Cleveland to just 15 yards rushing. The 21 yards rushing allowed by Pittsburgh is the ninth-fewest in a game since the 1970 AFL-NFL merger.

#### FEWEST RUSH VARDS ALLOWED BY PITTSRURGH SINCE 1970 AFI-NEL MERGER

RANK	OPP. (DATE)	RUSH YDS
1.	vs. New England (10/31/2004)	5
2.	at Cleveland (09/12/1999)	9
3.	vs. Cincinnati (12/23/2012)	14
4.	vs. Cleveland (11/15/2015)	15
5.	vs. San Diego Chargers (10/04/2009)	16
6.	at Detroit (10/01/1989)	18
	vs. Cleveland (12/07/2006)	18
8.	vs. San Diego Chargers (10/10/1993)	19
9.	at Carolina (12/18/2022)	21
10.	at New England (12/09/2007)	22

Pittsburgh has not held an opponent to 1.3 vards/rush or less since Week 10 of 2015 when the Steelers held Cleveland to just 1.1 vards/rush. The 1.3 vards/ rush allowed by Pittsburgh is the sixth-lowest in a game since the 1970 AFL-NFL merger.

#### FEWEST YARDS/RUSH ALLOWED BY PITTSBURGH SINCE 1970 AFL-NFL MERGER

RANK	OPP. (DATE)	YDS/RUSH
1.	vs. New England (10/31/2004)	0.83
2.	vs. Cincinnati (12/23/2012)	0.88
3.	vs. San Diego Chargers (10/10/1993)	0.95
4.	at Cleveland (09/12/1999)	1.00
5.	vs. Cleveland (11/15/2015)	1.07
6.	at Carolina (12/18/2022)	1.31
7.	vs. Cleveland (12/19/1982)	1.41
	vs. Houston Oilers (11/24/1991)	1.41
9.	vs. Houston Texans (12/08/2002)	1.42
10.	at New Orleans (10/31/2010)	1.43

- · Carolina entered Week 15 vs. Pittsburgh having run for 169 or more yards in five of their previous seven games, including four games with at least 173 yards on the ground.
- · Carolina was averaging 154.6 yards rushing/game and 4.6 yards/rush over the last seven outings.

# **UNDER THE LIGHTS**

- Pittsburgh is 93-67 (.581) in regular-season primetime games since the 1970 AFL-NFL merger.
- Pittsburgh has made three primetime appearances in 2022 (Week 3 at Cleveland; Week 7 at Miami; Week 12 at Indianapolis; Week 16 vs. Las Vegas).
- Pittsburgh's 160 regular-season appearances in primetime are the second-most in the NFL since the 1970 AFL-NFL merger.

#### MOST REGULAR-SEASON PRIMETIME GAMES SINCE 1970 AFL-NFL MERGER

RANK	TEAM	GAMES
1.	Dallas Cowboys	181
2.	Pittsburgh Steelers	160
3.	Denver Broncos	152
4.	N.Y. Giants	147
5.	Green Bay Packers	142

• The Steelers' 92 regular-season victories in primetime are the second-most in the NFL since the 1970 AFL-NFL merger.

# MOST REGULAR-SEASON PRIMETIME WINS SINCE 1970 AFL-NFL MERGER

RANK	TEAM	WINS
1.	Dallas Cowboys	99
2.	Pittsburgh Steelers	93
3.	San Francisco 49ers	85
4.	Green Bay Packers	81
5.	Philadelphia Eagles	80

 Pittsburgh's .581 winning percentage in primetime is the fourth-highest in the NFL since the 1970 AFL-NFL merger.

# BEST REGULAR-SEASON PRIMETIME WIN PERCENTAGE SINCE 1970 AFL-NFL MERGER (MIN. 100 GAMES)

RANK	TEAM	W	L	T	WIN PCT.
1.	Kansas City Chiefs	69	40	0	.633
2.	Seattle Seahawks	64	37	1	.632
3.	San Francisco 49ers	85	56	0	.603
4.	Pittsburgh Steelers	93	67	0	.581
5.	Green Bay Packers	81	60	1	.574

 Pittsburgh's 68 regular-season home appearances in primetime are tied for the seventh-most in the NFL since the 1970 AFL-NFL merger.

### MOST REGULAR-SEASON HOME PRIMETIME GAMES SINCE 1970 AFL-NFL MERGER

RANK	TEAM	GAMES
1.	Miami Dolphins	87
2.	Dallas Cowboys	82
3.	San Francisco 49ers	80
4.	Denver Broncos	74
5.	Philadelphia Eagles	71
	L.A. Chargers	71
7.	Pittsburgh Steelers	68
	New Orleans Saints	68
	Seattle Seahawks	68

 The Steelers' 51 regular-season home victories in primetime are tied for the second-most in the NFL since the 1970 AFL-NFL merger.

# MOST REGULAR-SEASON HOME PRIMETIME WINS SINCE 1970 AFL-NFL MERGER

RANK	TEAM	WINS
1.	Miami Dolphins	56
2.	Pittsburgh Steelers	51
	San Francisco 49ers	51
4.	Seattle Seahawks	48
5.	Denver Broncos	46
	Dallas Cowboys	46

 Pittsburgh's .750 home winning percentage in primetime is the highest in the NFL since the 1970 AFL-NFL merger.

# BEST REGULAR-SEASON HOME PRIMETIME WIN PERCENTAGE SINCE 1970 AFL-NFL MERGER (MIN. 50 GAMES)

RANK	TEAM	W	L	T	WIN PCT.
1.	Pittsburgh Steelers	51	17	0	.750
2.	Green Bay Packers	45	17	1	.722
3.	Seattle Seahawks	48	20	0	.706
4.	Kansas City Chiefs	37	17	0	.685
5.	New England Patriots	40	21	0	.656

 Pittsburgh's 92 regular-season road appearances in primetime are the thirdmost in the NFL since the 1970 AFL-NFL merger.

#### MOST REGULAR-SEASON ROAD PRIMETIME GAMES SINCE 1970 AFL-NEI MERGER

RANK	TEAM	GAMES
1.	Dallas Cowboys	99
2.	N.Y. Giants	93
3.	Pittsburgh Steelers	92
4.	Las Vegas Raiders	85
5.	Chicago Bears	82

 Pittsburgh's 42 regular-season road victories in primetime are the second-most in the NFL since the 1970 AFL-NFL merger.

# MOST REGULAR-SEASON ROAD PRIMETIME WINS SINCE 1970 AFL-NFL MERGER

RANK	TEAM	WINS
1.	Dallas Cowboys	53
2.	Pittsburgh Steelers	42
3.	Las Vegas Raiders	39
4.	Philadelphia Eagles	38
5.	Green Bay Packers	36
	New England Patriots	36
	Indianapolis Colts	36

#### **CLOCK TURNS TO DECEMBER**

- Pittsburgh owns the NFL's second-best record in the month of December with a 121-81 (.599) mark since the 1970 AFL-NFL merger.
- The Steelers have been undefeated in December six times (1972, 1976, 1978, 2004, 2014 and 2016).
- Pittsburgh's 121 victories in the month of December are the third-most since the 1970 AFL-NFL merger.

#### MOST DECEMBER VICTORIES SINCE THE 1970 AFL-NFL MERGER

RANK	TEAM	VICTORIES
1.	Green Bay Packers	125
2.	San Francisco 49ers	122
3.	Pittsburgh Steelers	121
4.	New England Patriots	117
5.	Miami Dolphins	115

 The Steelers' .599 winning percentage in the month of December is the secondhighest since the 1970 AFL-NFL merger.

# HIGHEST DECEMBER WINNING PERCENTAGE SINCE THE 1970 AFL-NFL MERGER

RANK	TEAM	W	L	T	WIN PCT.
1.	Green Bay Packers	125	72	2	.634
2.	Pittsburgh Steelers	121	81	0	.599
3.	San Francisco 49ers	122	82	0	.598
4.	New England Patriots	117	83	0	.585
5.	Baltimore Ravens	65	47	0	.580

- Pittsburgh is 75-30 (.714) in December home games since the 1970 AFL-NFL merger.
- The Steelers' 75 home victories in the month of December are the second-most since the 1970 AFL-NFL merger.

#### MOST DECEMBER HOME VICTORIES SINCE THE 1970 AFL-NFL MERGER

RANK	TEAM	VICTORIES
1.	Miami Dolphins	80
2.	Pittsburgh Steelers	75
3.	San Francisco 49ers	72
4.	Kansas City Chiefs	70
5.	Cincinnati Bengals	69

· Pittsburgh's .714 home winning percentage in the month of December is the fourth-highest since the 1970 AFL-NFL merger.

### HIGHEST DECEMBER HOME WINNING PERCENTAGE SINCE THE 1970 AFL-NFL MERGER

RANK	TEAM	W	L	T	WIN PCT.
1.	Green Bay Packers	68	21	0	.764
2.	Baltimore Ravens	45	17	0	.726
3.	Kansas City Chiefs	70	27	1	.719
4.	Pittsburgh Steelers	75	30	0	.714
5.	San Francisco 49ers	72	32	0	.692
	New England Patriots	63	28	0	.692

- · Pittsburgh is 46-51 (.474) in December road games since the 1970 AFL-NFL merger.
- Pittsburgh owns a 43-26 (.623) record in the month of December since 2007.
- The Steelers' 43 victories in the month of December since 2007 are tied for the third-most in the NFL over the span.

#### MOST DECEMBER VICTORIES SINCE 2007

RANK	TEAM	WINS
1.	New England Patriots	49
2.	Green Bay Packers	46
3.	Pittsburgh Steelers	43
	L.A. Chargers	43
	Philadelphia Eagles	43

• Pittsburgh's .623 winning percentage in the month of December since 2007 is tied for the fifth-highest in the NFL over the span.

#### **BEST DECEMBER WIN PERCENTAGE SINCE 2007**

RANK	TEAM	W	L	T	WIN PCT.	
1.	New England Patriots	49	19	0	.721	
2.	Green Bay Packers	46	18	0	.719	
3.	Philadelphia Eagles	43	25	0	.632	
4.	Indianapolis Colts	42	25	0	.627	
5.	Pittsburgh Steelers	43	26	0	.623	
	L.A. Chargers	43	26	0	.623	

- Pittsburgh is 15-15 (.500) in December road games since 2007.
- Pittsburgh owns a 28-11 (.718) home record in the month of December since
- The Steelers' 28 home victories in the month of December since 2007 are tied for the most in the NFL over the span.

#### MOST DECEMBER HOME VICTORIES SINCE 2007

RANK	TEAM	WINS
1.	Pittsburgh Steelers	28
	Green Bay Packers	28
3.	Baltimore Ravens	26
	Seattle Seahawks	26
5.	New England Patriots	25

 Pittsburgh's .718 home winning percentage in the month of December since 2007 is the fifth-highest in the NFL over the span.

#### **BEST DECEMBER HOME WIN PERCENTAGE SINCE 2007**

RANK	TEAM	W	L	T	WIN PCT.
1.	Green Bay Packers	28	5	0	.848
2.	Indianapolis Colts	22	7	0	.759
3.	New England Patriots	25	8	0	.758
4.	San Francisco 49ers	23	8	0	.742
5.	Pittsburgh Steelers	28	11	0	.718

#### SINCE THE 1970 AFL-NFL MERGER

- Pittsburgh recorded its 500th regular-season win since the 1970 AFL-NFL merger in Week 13 at Atlanta.
- The Steelers are 501-318-4 (.611) during the regular season since the 1970 AFL-NFL merger.
- · The Steelers are the only team with at least 485 regular-season wins since the 1970 AFL-NFL merger.
- · Pittsburgh's 501 victories since the 1970 AFL-NFL merger are the most in the League.

#### MOST REGULAR-SEASON WINS SINCE 1970 AFL-NFL MERGER

RANK	TEAM	WINS
1.	Pittsburgh Steelers	501
2.	Dallas Cowboys	481
3.	New England Patriots	473
4.	Miami Dolphins	469
5.	Minnesota Vikings	462

· Pittsburgh's .611 winning percentage since the 1970 AFL-NFL merger is the highest in the League.

### **BEST REGULAR-SEASON WIN PERCENTAGE SINCE 1970 AFL-NFL** MERGER

RANK	TEAM	W	L	T	WIN PCT.
1.	Pittsburgh Steelers	501	318	4	.611
2.	Dallas Cowboys	481	342	0	.584
3.	New England Patriots	473	350	0	.575
4.	Miami Dolphins	469	352	2	.571
5.	Minnesota Vikings	462	357	4	.564

- · The Steelers own the best regular-season home record in the NFL with a 293-116-2 mark (.715) since 1970.
- The Steelers are the only team with at least 280 regular-season home wins since the 1970 AFL-NFL merger.
- · Pittsburgh's 293 regular-season home victories since the 1970 AFL-NFL merger are the most in the League.

### MOST REGULAR-SEASON HOME WINS SINCE 1970 AFL-NFL MERGER

RANK	TEAM	WINS
1.	Pittsburgh Steelers	293
2.	Minnesota Vikings	276
3.	Denver Broncos	275
4.	Miami Dolphins	269
	Dallas Cowboys	269

• Pittsburgh's .715 regular-season home winning percentage since the 1970 AFL-NFL merger is the highest in the League.

#### **BEST REGULAR-SEASON HOME WIN PERCENTAGE SINCE 1970 AFL-NFL** MFRGFR

RANK	TEAM	W	L	T	WIN PCT.
1.	Pittsburgh Steelers	293	116	2	.715
2.	Baltimore Ravens	147	67	1	.686
3.	Denver Broncos	275	134	4	.672
4.	Minnesota Vikings	276	136	1	.669
5.	Miami Dolphins	269	140	1	.657

- 208-202-2 mark (.507) since the 1970 AFL-NFL merger.
- The Steelers are one of five teams (Dallas, 212; New England, 206; San Francisco 206 and Miami, 200) with at least 200 regular-season road wins since the 1970 AFL-NFL merger.
- Pittsburgh's 208 regular-season road victories since the 1970 AFL-NFL merger
   MOST REGULAR-SEASON HOME WINS VS. AFC SINCE 1970 AFL-NFL are the second-most in the League.

#### MOST REGILI AR-SEASON ROAD WINS SINCE 1970 AFI -NEI MERGER

RANK	TEAM	WINS
1.	Dallas Cowboys	212
2.	Pittsburgh Steelers	208
3.	New England Patriots	206
	San Francisco 49ers	206
5.	Miami Dolphins	200

• Pittsburgh's .507 regular-season road winning percentage since the 1970 AFL-NFL merger is the second-highest in the League.

### BEST REGULAR-SEASON ROAD WIN PERCENTAGE SINCE 1970 AFL-NFL MERGER

RANK	TEAM	W	L	T	WIN PCT.
1.	Dallas Cowboys	212	199	0	.516
2.	Pittsburgh Steelers	208	202	2	.507
3.	San Francisco 49ers	206	205	1	.501
4.	New England Patriots	206	206	0	.500
5.	Miami Dolphins	200	212	1	.485

#### KINGS OF THE AFC

- Pittsburgh owns the NFL's best record vs. AFC opponents with a 379-244-2 (.608) mark since the 1970 AFL-NFL merger.
- The Steelers' 379 regular-season victories against the AFC since the 1970 AFL-NFL merger are the most among AFC teams.
- · Pittsburgh is the only team with at least 370 regular-season victories against the AFC since the 1970 AFL-NFL merger.

#### MOST REGULAR-SEASON WINS VS. AFC SINCE 1970 AFL-NFL MERGER

RANK	TEAM	WINS
1.	Pittsburgh Steelers	379
2.	New England Patriots	365
3.	Miami Dolphins	350
4.	Denver Broncos	347
5.	Kansas City Chiefs	324

• The Steelers' .608 regular-season winning percentage against the AFC since the 1970 AFL-NFL merger is the highest among AFC teams.

#### REST REGILIAR-SEASON WIN PERCENTAGE VS. AFC SINCE 1970 AFI NEI MERGER

RANK	TEAM	W	L	T	WIN PCT.
1.	Pittsburgh Steelers	379	244	2	.608
2.	New England Patriots	365	262	0	.582
3.	Denver Broncos	347	269	4	.563
4.	Miami Dolphins	350	273	2	.562
5.	Baltimore Ravens	178	146	0	.549

- The Steelers own the second-best regular-season road record in the NFL with a Pittsburgh is 220-91 (.707) in regular-season home games against the AFC since the 1970 AFL-NFL merger.
  - The Steelers' 220 regular-season home victories against the AFC since the 1970 AFL-NFL merger are the most among AFC teams.

# MERGER

RANK	TEAM	WINS
1.	Pittsburgh Steelers	220
2.	New England Patriots	211
3.	Denver Broncos	205
4.	Miami Dolphins	204
5.	Kansas City Chiefs	188

 Pittsburgh's .707 regular-season home winning percentage against the AFC since the 1970 AFL-NFL merger is the highest among AFC teams.

#### **BEST REGULAR-SEASON HOME WIN PERCENTAGE VS. AFC SINCE 1970** AFL-NFL MERGER

RANK	TEAM	W	L	T	WIN PCT.
1.	Pittsburgh Steelers	220	91	0	.707
2.	New England Patriots	211	102	0	.674
3.	Denver Broncos	205	101	4	.669
4.	Baltimore Ravens	108	55	0	.663
5.	Miami Dolphins	204	108	1	.653

- · Pittsburgh is 159-153-2 (.510) in regular-season road games against the AFC since the 1970 AFL-NFL merger.
- The Steelers' 159 regular-season road victories against the AFC since the 1970 AFL-NFL merger are the most among AFC teams.

#### MOST REGULAR-SEASON ROAD WINS VS. AFC SINCE 1970 AFL-NFL MERGER

RANK	TEAM	WINS
1.	Pittsburgh Steelers	159
2.	New England Patriots	154
3.	Indianapolis Colts	148
4.	Miami Dolphins	146
5.	Denver Broncos	142

 Pittsburgh's .510 regular-season road winning percentage against the AFC since the 1970 AFL-NFL merger is the highest among AFC teams.

# **BEST REGULAR-SEASON ROAD WIN PERCENTAGE VS. AFC SINCE 1970 AFL-NFL MERGER**

RANK	TEAM	W	L	T	WIN PCT.
1.	Pittsburgh Steelers	159	153	2	.510
2.	New England Patriots	154	160	0	.490
3.	Miami Dolphins	146	165	1	.469
4.	Indianapolis Colts	148	168	1	.468
5.	Denver Broncos	142	168	0	.458

#### WINNING FREE AGENCY

- Pittsburgh has the third-best regular-season record in the NFL during the free agency era (since 1993) with a 298-178-3 (.625) mark.
- The Steelers are one of three teams (New England, 320; Green Bay, 302) with at least 275 regular-season wins since 1993.

# MOST REGULAR-SEASON WINS IN THE FREE AGENCY ERA

RANK	TEAM	WINS
1.	New England Patriots	320
2.	Green Bay Packers	302
3.	Pittsburgh Steelers	298
4.	Kansas City Chiefs	274
5.	Indianapolis Colts	270

• Pittsburgh's .625 regular-season winning percentage during the free agency era (since 1993) is the third-highest in the League.

# BEST REGULAR-SEASON WIN PERCENTAGE IN THE FREE AGENCY ERA

RANK	TEAM	W	L	T	WIN PCT.
1.	New England Patriots	320	159	0	.668
2.	Green Bay Packers	302	174	2	.634
3.	Pittsburgh Steelers	298	178	3	.625
4.	Kansas City Chiefs	274	205	0	.572
5.	Indianapolis Colts	270	208	1	.565

• Pittsburgh's 168 regular-season home victories during the free agency era (since 1993) are the third-most in the League.

#### MOST REGULAR-SEASON HOME WINS IN THE FREE AGENCY ERA

RANK	TEAM	WINS
1.	Green Bay Packers	180
2.	New England Patriots	176
3.	Pittsburgh Steelers	168
4.	Minnesota Vikings	161
5.	Kansas City Chiefs	157

• Pittsburgh's .707 regular-season home winning percentage during the free agency era (since 1993) is the third-highest in the League.

#### BEST REGULAR-SEASON HOME RECORD IN THE FREE AGENCY ERA

RANK	TEAM	W	L	T	WIN PCT.
1.	Green Bay Packers	180	56	2	.761
2.	New England Patriots	176	63	0	.736
3.	Pittsburgh Steelers	168	69	2	.707
4.	Baltimore Ravens	147	67	1	.686
5.	Minnesota Vikings	161	79	0	.671

Pittsburgh's 130 regular-season road victories during the free agency era (since 1993) are the second-most in the League.

# MOST REGULAR-SEASON ROAD WINS IN THE FREE AGENCY ERA

RANK	TEAM	WINS
1.	New England Patriots	143
2.	Pittsburgh Steelers	130
3.	Philadelphia Eagles	124
4.	Green Bay Packers	122
5.	New Orleans Saints	120

· Pittsburgh's .544 regular-season road winning percentage during the free agency era (since 1993) is the second-highest in the League.

#### REST REGILI AR-SEASON ROAD RECORD IN THE EREE AGENCY FRA

RANK	TEAM	W	L	T	WIN PCT.
1.	New England Patriots	144	96	0	.600
2.	Pittsburgh Steelers	130	109	1	.544
3.	Philadelphia Eagles	124	114	2	.521
4.	Green Bay Packers	122	118	0	.508
5.	New Orleans Saints	120	119	0	.502

# DON'T LEAVE EARLY

- The Steelers have played 10 games decided by one score (eight points or less)
- Pittsburgh beat Cincinnati, 23-20, in OT in Week 1, lost to New England, 17-14, in Week 2, lost to N.Y. Jets, 24-20, in Week 4, beat Tampa Bay, 20-18, in Week 6, lost at Miami, 16-10, in Week 7, lost vs. Cincinnati, 37-30, in Week 11, beat Indianapolis, 24-17, in Week 12, beat Atlanta, 19-16, in Week 13, lost vs. Baltimore, 16-14, in Week 14 and won at Carolina, 24-16, in Week 15.
- · Pittsburgh has played games decided by one score (eight points or less) in each of the last five weeks.
- · Pittsburgh's 10 one-score games are tied for the sixth-most in the NFL this season.

#### MOST ONE-SCORE GAMES IN 2022

RANK	TEAM	GAMES
1.	Denver Broncos	11
	Atlanta Falcons	11
	N.Y. Giants	11
	L.A. Chargers	11
	Las Vegas Raiders	11
6.	Pittsburgh Steelers	10
	Indianapolis Colts	10
	Minnesota Vikings	10
9.	Nine teams tied with	9

· Pittsburgh's 21 one-score games are tied for the second-most in the NFL since the start of the 2021 season.

#### MOST ONE-SCORE GAMES SINCE 2021

TEAM	GAMES
Minnesota Vikings	24
Pittsburgh Steelers	21
Baltimore Ravens	21
L.A. Chargers	21
Las Vegas Raiders	20
Atlanta Falcons	20
	Minnesota Vikings Pittsburgh Steelers Baltimore Ravens L.A. Chargers Las Vegas Raiders

- The Steelers own a 13-7-1 (.643) record in one-score games since the start of the 2021 season.
- · Pittsburgh's 13 victories in one-score games are the second-most in the NFL since the start of the 2021 season.

# MOST VICTORIES IN ONE-SCORE GAMES SINCE 2021

1 Minne		
1.	esota Vikings	16
2. Pittsb	urgh Steelers	13
3. L.A. C	hargers	12
4. Six te	ams tied with	11

• The Steelers' .643 winning percentage in one-score games is the fifth-highest in the NFL since the start of the 2021 season (min. 16 games).

### HIGHEST WIN PERCENTAGE IN ONE-SCORE GAMES SINCE 2021 (MIN. 16 GAMES)

RANK	TEAM	W	L	T	WIN PCT.
1.	N.Y. Giants	11	5	1	.676
2.	Minnesota Vikings	16	8	0	.667
3.	Tennessee Titans	11	6	0	.647
	Kansas City Chiefs	11	6	0	.647
5.	Pittsburgh Steelers	13	7	1	.643

• Pittsburgh's 30 one-score games are tied for the third-most in the NFL since the start of the 2020 season.

# **MOST ONE-SCORE GAMES SINCE 2020**

RANK	TEAM	GAMES
1.	Minnesota Vikings	34
2.	L.A. Chargers	33
3.	Pittsburgh Steelers	30
	Atlanta Falcons	30
5.	Las Vegas Raiders	29

- The Steelers own a 20-9-1 (.683) record in one-score games since the start of the 2020 season.
- Pittsburgh's 20 victories in one-score games are the second-most in the NFL since the start of the 2020 season.

#### MOST VICTORIES IN ONE-SCORE GAMES SINCE 2020

RANK	TEAM	WINS
1.	Minnesota Vikings	22
2.	Pittsburgh Steelers	20
3.	Tennessee Titans	19
4.	Kansas City Chiefs	18
5.	L.A. Chargers	17

• The Steelers' .683 winning percentage in one-score games is the third-highest in • Pittsburgh has won four games in which it trailed by 10 or more points at the NFL since the start of the 2020 season (min. 24 games).

# HIGHEST WIN PERCENTAGE IN ONE-SCORE GAMES SINCE 2020 (MIN. 24 GAMES)

RANK	TEAM	W	L	T	WIN PCT.
1.	Kansas City Chiefs	19	7	0	.731
2.	Tennessee Titans	18	8	0	.692
3.	Pittsburgh Steelers	20	9	1	.683
4.	Minnesota Vikings	22	12	0	.647
5.	N.Y. Giants	16	10	1	.611

2017 season.

# **MOST ONE-SCORE GAMES SINCE 2017**

RANK	TEAM	GAMES
1.	Pittsburgh Steelers	63
2.	Seattle Seahawks	61
3.	L.A. Chargers	59
4.	Atlanta Falcons	55
5.	Chicago Bears	54

· Pittsburgh's 40 victories in one-score games are the most in the NFL since the start of the 2017 season.

#### MOST VICTORIES IN ONE-SCORE GAMES SINCE 2017

RANK	TEAM	WINS
1.	Pittsburgh Steelers	40
2.	Seattle Seahawks	33
3.	Minnesota Vikings	32
	Kansas City Chiefs	32
5.	Tennessee Titans	31

• The Steelers' .651 winning percentage in one-score games is the highest in the NFL since the start of the 2017 season (min. 48 games).

# HIGHEST WIN PERCENTAGE IN ONE-SCORE GAMES SINCE 2017 (MIN. 48 GAMES)

RANK	TEAM	W	L	T	WIN PCT.
1.	Pittsburgh Steelers	40	21	2	.651
2.	Tennessee Titans	31	18	0	.633
3.	Green Bay Packers	30	18	1	.622
4.	Kansas City Chiefs	32	20	0	.615
5.	Minnesota Vikings	32	20	1	.613

#### HALFTIME GOT YOU DOWN

 Pittsburgh has won seven games when trailing at halftime since the start of the 2020 season, which is tied for the third-most in the NFL over the span.

#### MOST VICTORIES WHEN TRAILING AT HALFTIME SINCE 2020

RANK	TEAM	WINS
1.	Kansas City Chiefs	13
2.	Tampa Bay Buccaneers	9
3.	Pittsburgh Steelers	7
	Tennessee Titans	7
	L.A. Chargers	7
	Dallas Cowboys	7

halftime since the start of the 2020 season, which is the most in the League.

#### MOST VICTORIES WHEN TRAILING BY 10+ POINTS AT HALFTIME SINCE 2020

RANK	TEAM	WINS
1.	Pittsburgh Steelers	4
2.	Tampa Bay Buccaneers	3
	Minnesota Vikings	3
	Cincinnati Bengals	3
5.	Seven teams tied with	2

• Pittsburgh's 63 one-score games are the most in the NFL since the start of the • Pittsburgh's .400 winning percentage in games in which it trailed by 10 or more points at halftime is the highest in the NFL since the start of the 2020 season.

# BEST WIN PERCENTAGE WHEN TRAILING BY 10+ POINTS AT HALFTIME **SINCE 2020**

RANK	TEAM	W	L	T	WIN PCT.
1.	Pittsburgh Steelers	4	6	0	.400
2.	Kansas City Chiefs	2	4	0	.333
	Arizona Cardinals	2	4	0	.333
4.	Tampa Bay Buccaneers	3	7	0	.300
5.	Miami Dolphins	2	5	0	.286

· Pittsburgh has won five games in which it trailed by 10 or more points in the second half since the start of the 2020 season, which is tied for the second-most in the League.

### MOST VICTORIES WHEN TRAILING BY 10+ POINTS IN SECOND HALF **SINCE 2020**

RANK	TEAM	WINS
1.	Minnesota Vikings	7
2.	Pittsburgh Steelers	5
	Tampa Bay Buccaneers	5
4.	Four teams tied with	4

· Pittsburgh's .278 winning percentage in games in which it trailed by 10 or more points in the second half is the fourth-highest in the NFL since the start of the . 2020 season.

#### BEST WIN PERCENTAGE WHEN TRAILING BY 10+ POINTS IN SECOND HALF SINCE 2020

RANK	TEAM	W	L	T	WIN PCT.
1.	Kansas City Chiefs	4	5	0	.444
2.	Minnesota Vikings	7	14	0	.333
3.	Tampa Bay Buccaneers	5	12	0	.294
4.	Pittsburgh Steelers	5	13	0	.278
5.	Tennessee Titans	4	11	0	.267

• The Steelers have won six games in which they trailed by 10 or more points since the start of the 2020 season, which is tied for the fourth-most in the NFL over the span.

#### MOST VICTORIES WHEN TRAILING BY 10+ POINTS SINCE 2020

RANK	TEAM	WINS
1.	Minnesota Vikings	8
2.	Kansas City Chiefs	7
	Tampa Bay Buccaneers	7
4.	Pittsburgh Steelers	6
	Las Vegas Raiders	6
	Tennessee Titans	6
	Philadelphia Eagles	6

• Pittsburgh's .273 winning percentage in games in which it trailed by 10 or more LARGEST FOURTH-QUARTER SCORING MARGIN SINCE 2020 points is the seventh-highest in the NFL since the start of the 2020 season.

#### BEST WIN PERCENTAGE WHEN TRAILING BY 10+ POINTS SINCE 2020

RANK	TEAM	W	L	T	WIN PCT.
1.	Kansas City Chiefs	7	6	0	.538
2.	Tampa Bay Buccaneers	7	12	0	.368
3.	Minnesota Vikings	8	14	0	.364
4.	Tennessee Titans	6	11	0	.353
5.	Las Vegas Raiders	6	14	0	.300
6.	Buffalo Bills	2	5	0	.286
7.	Pittsburgh Steelers	6	16	0	.273
8.	Green Bay Packers	4	11	0	.267
9.	Baltimore Ravens	3	9	0	.250
	Philadelphia Eagles	6	18	0	.250

#### FOURTH QUARTER IS WINNING TIME

• The Steelers have won nine games when trailing at the end of the third guarter since the start of the 2020 season, which is the most in the NFL over the span.

#### MOST VICTORIES WHEN TRAILING AFTER 3RD QUARTER SINCE 2020

RANK	TEAM	WINS
1.	Pittsburgh Steelers	9
2.	Kansas City Chiefs	8
3.	L.A. Chargers	7
	Minnesota Vikings	7
5.	Chicago Bears	6
	Tampa Bay Buccaneers	6

· Pittsburgh's .352 winning percentage when trailing at the end of the third guarter is the second-highest in the NFL since the start of the 2020 season.

# **BEST WIN PERCENTAGE WHEN TRAILING AT HALFTIME SINCE 2020**

RANK	TEAM	W	L	T	WIN PCT.
1.	Kansas City Chiefs	8	3	0	.727
2.	Pittsburgh Steelers	9	17	1	.352
3.	L.A. Chargers	7	13	0	.350
4.	Baltimore Ravens	5	10	0	.333
5.	Tennessee Titans	5	12	0	.294

#### **FOURTH QUARTER EXPLOSION**

Pittsburgh has scored 364 points in the fourth quarter since the start of the 2020 season, which is the fifth-most in the NFL.

# **MOST FOURTH-QUARTER POINTS SINCE 2020**

RANK	TEAM	PTS
1.	Dallas Cowboys	380
2.	New Orleans Saints	376
3.	Minnesota Vikings	375
4.	Buffalo Bills	373
5.	Pittsburgh Steelers	364

· Pittsburgh owns a 100-point scoring margin (364-264) in the fourth guarter since the start of the 2020 season, which is the third-best in the NFL.

RANK	TEAM	MARGIN
1.	Tampa Bay Buccaneers	+128
2.	New England Patriots	+110
3.	Pittsburgh Steelers	+100
4.	Dallas Cowboys	+92
5.	New Orleans Saints	+84

#### STEELERS WITH A STARTING ROOKIE QUARTERBACK

- Pittsburgh is 29-15 (.659) in the regular season when starting a rookie guarterback since the 1970 AFL-NFL merger.
- · The Steelers' 29 regular-season victories when starting a rookie quarterback are tied for the most since the 1970 AFL-NFL merger.

#### MOST REGULAR-SEASON WINS WITH ROOKIE STARTING OB SINCE 1970 AFL-NFL MERGER

RANK	TEAM	WINS
1.	Pittsburgh Steelers	29
	Indianapolis Colts	29
3.	Chicago Bears	28
	New England Patriots	28
5.	Buffalo Bills	27

 Pittsburgh's .659 regular-season winning percentage when starting a rookie quarterback is the second-highest since the 1970 AFL-NFL merger.

• Only four franchises have a winning record when starting a rookie guarterback since the 1970 AFL-NFL merger.

#### BEST REGULAR-SEASON WIN PERCENTAGE WITH ROOKIE STARTING OB SINCE 1970 AFI-NEI MERGER

RANK	TEAM	W	L	T	WIN PCT.
1.	Baltimore Ravens	23	11	0	.676
2.	Pittsburgh Steelers	29	15	0	.659
3.	Seattle Seahawks	19	15	0	.559
4.	Miami Dolphins	26	25	0	.510
5.	Green Bay Packers	9	10	2	.475

- NFL starting rookie quarterbacks are 18-32-1 (.360) against Las Vegas, including 8-12-1 (.400) at home.
- Here's a look at notable rookie quarterbacks vs. Las Vegas.

#### NOTABLE ROOKIE STARTING OR VS. LAS VEGAS

PLAYER	DATE	W-L	C-A-Y	TD-INT	RTG
Justin Herbert	12/17/2020	W, 30-27	22-32-314	2-0	121.1
Tua Tagovailoa	12/26/2020	W, 26-25	17-22-94	1-0	99.4
Lamar Jackson	11/25/2018	W, 34-17	14-25-178	1-2	58.4
Matt Ryan	11/02/2008	W, 24-0	17-22-220	2-0	138.4
Baker Mayfield	09/30/2018	L, 42-45	21-41-295	2-2	70.7
Warren Moon	09/02/1984	L, 14-24	12-29-201	2-0	88.4
John Elway	09/25/1983	L, 7-22	6-11-71	0-1	36.6
Dan Fouts	10/14/1973	L, 17-27	12-30-183	2-1	69.2
Archie Manning	11/07/1971	T, 21-21	0-2-0	0-1	0.0
Jim Plunkett	09/19/1971	W, 20-6	6-15-127	2-1	82.5
Terry Bradshaw	10/25/1970	L, 14-31	12-27-138	1-4	33.2

#### NFL ROOKIE OB RECORDS VS. LAS VEGAS

CATEGORY	NAME	STAT
Completions	Justin Herbert, 2020	28
Attempts	Justin Herbert, 2020	42
Completion Percentage	Tua Tagovaila, 2020	77.3%
Passing Yards	Brandon Weeden, 2012	364
Passing TDs	Marcus Mariota, 2015	3
-	Josh Rosen, 2018	3
Passer Rating	Matt Ryan, 2008	138.4
Passing Yards/Attempt	Brandon Weeden, 2012	10.11

- Pittsburgh is 16-5 (.762) in regular-season home games when starting a rookie quarterback since the 1970 AFL-NFL merger.
- The Steelers' .762 regular-season home winning percentage when starting a rookie quarterback is the third-highest since the 1970 AFL-NFL merger.

### **BEST REGULAR-SEASON HOME WIN PERCENTAGE WITH ROOKIE** STARTING OR SINCE 1970 AFL-NFL MERGER

RANK	TEAM	W	L	T	WIN PCT.
1.	Baltimore Ravens	14	3	0	.824
2.	Seattle Seahawks	13	4	0	.765
3.	Pittsburgh Steelers	16	5	0	.762
4.	Miami Dolphins	16	9	0	.640
5.	Atlanta Falcons	13	8	0	.619

- Pittsburgh is 13-10 (.565) in regular-season road games when starting a rookie guarterback since the 1970 AFL-NFL merger.
- The Steelers' .565 regular-season road winning percentage when starting a rookie quarterback is the highest since the 1970 AFL-NFL merger.
- · Pittsburgh and Baltimore are the only franchises with an above .500 road record when starting a rookie quarterback since the 1970 AFL-NFL merger.

#### BEST REGULAR-SEASON ROAD WIN PERCENTAGE WITH ROOKIE STARTING OR SINCE 1970 AFL-NFL MERGER

RANK	TEAM	W	L	T	WIN PCT.
1.	Pittsburgh Steelers	13	10	0	.565
2.	Baltimore Ravens	9	8	0	.529
3.	Kansas City Chiefs	5	5	0	.500
4.	Washington Commanders	10	11	0	.476
5.	Miami Dolphins	10	16	0	.385

- · QB Kenny Pickett became the fourth rookie quarterback to pick up a victory in their first start at home since the 1970 AFL-NFL merger.
- Pittsburgh improved to 4-2 (.667) in franchise history when a rookie guarterback made their first start at home since the 1970 AFL-NFL merger.

#### WHEN FACING TOM BRADY WITH A ROOKIE OB

- Rookie guarterbacks have started 30 games vs. Tom Brady over his 23-year NFL career and own a 7-23 (.233) record.
- · The seven rookie signal callers to lead their teams to victories over a Tom Bradyled team include Kenny Pickett (2022), Brock Purdy (2022), Geno Smith (2013), Russell Wilson (2012), Colt McCov (2010), Mark Sanchez (2009) and Ben Roethlisberger (2004).
- Pickett snapped Brady's 12-game winning streak when starting against a rookie QBs. The last rookie to ever beat Brady was Geno Smith in Week 7, 2013. The first rookie to ever beat Brady was the last OB the Steelers drafted in the 1st round. Ben Roethlisberger in Week 8, 2004.
- · Brady is 10-4 in his career against guarterbacks making their 1st or 2nd career start. The losses include Week 14, 2022 at San Francisco (Brock Purdy), Week 6, 2022 vs. Pittsburgh (Kenny Pickett), Week 2, 2009 at N.Y. Jets (Mark Sanchez) and Week 12, 2015 at Denver Broncos (Brock Osweiler), Ironically, three of the four signal callers were making their 2nd career start (Purdy made his first career

#### WINNING ROOKIE QB VS. TOM BRADY

PLAYER	DATE	RESULT	C-A-YDS-TD-INT
Brock Purdy	12/11/2022	vs. TB (W, 35-7)	16-21-185-2-0
Kenny Pickett	11/16/2022	vs. TB (W, 20-18)	11-18-67-1-0
Geno Smith, NYJ	10/20/2013	vs. NE (W, 30-27)	17-33-233-1-1
Russell Wilson, SEA	10/14/2012	vs. NE (W, 24-23)	16-27-293-3-0
Colt McCoy, CLE	11/07/2010	vs. NE (W, 34-14)	14-19-174-0-0
Mark Sanchez, NYJ	09/20/2009	vs. NE (W, 16-9)	14-22-163-1-0
Ben Roethlisberger	10/31/2004	vs. NE (W. 34-20)	18-24-196-2-0

	STEEL	ERS, QB ST.	ATS IN FIR	ST START	WITH TEA	M (SINCE 1	952)	
Player	Date	Opponent	Result	Comp-Att	Comp. Pct.	Yards	TD	INT
Kenny Pickett	10/09/2022	at Bills	L, 3-38	34-52	65.4	327	0	1
Mitch Trubisky	09/11/2022	at Bengals	W, 23-20 (ot)	21-38	55.3	194	1	0
Devlin Hodges	10/13/2019	at Chargers	W, 24-17	15-20	75.0	132	1	1
Mason Rudolph	09/22/2019	at 49ers	L, 20-24	14-27	51.9	174	2	1
Landry Jones	10/25/2015	at Chiefs	L, 13-23	16-29	55.2	209	1	2
Mike Vick	10/01/2015	vs. Ravens	L, 20-23	19-26	73.1	124	1	0
Byron Leftwich	11/18/2012	vs. Ravens	L, 10-13	18-39	46.2	199	0	1
Dennis Dixon	11/29/2009	at Ravens	L, 17-20	12-26	46.2	145	1	1
Charlie Batch	11/06/2005	at Packers	W, 20-10	9-16	56.3	65	0	1
Ben Roethlisberger	09/26/2004	at Dolphins	W, 13-3	12-22	54.5	163	1	1
Tommy Maddox	10/06/2002	at Saints	L, 29-32	22-38	57.9	268	3	1
Kent Graham	09/03/2000	vs. Ravens	L, 0-16	17-38	44.7	199	0	0
Kordell Stewart	08/31/1997	vs. Cowboys	L, 7-37	13-28	46.4	104	1	1
Jim Miller	09/01/1996	at Jaguars	L, 9-24	9-17	52.9	83	0	0
Mike Tomczak	09/05/1993	vs. 49ers	L, 13-24	4-11	36.4	46	0	2
Neil O'Donnell	10/20/1991	vs. Seahawks	L, 7-27	14-22	63.6	184	1	1
Todd Blackledge	10/09/1988	at Cardinals	L, 14-31	8-20	40.0	114	0	0
Steve Bono	10/04/1987	at Falcons	W, 28-12	12-23	52.2	164	1	1
Bubby Brister	10/13/1986	at Bengals	L, 22-24	12-33	36.4	191	0	0
Scott Campbell	11/24/1985	vs. Redskins	L, 23-30	15-35	42.9	224	2	3
David Woodley	09/02/1984	vs. Chiefs	L, 27-37	11-17	64.7	225	2	1
Mark Malone	12/13/1981	vs. Bengals	L, 10-17	15-30	50.0	137	1	2
Cliff Stoudt	10/26/1980	at Browns	L, 26-27	18-37	48.6	310	0	1
Mike Kruczek	10/17/1976	vs. Bengals	W, 23-6	5-12	41.7	58	0	1
Joe Gilliam	12/03/1973	at Dolphins	L, 26-30	0-7	0	0	0	3
Terry Bradshaw	09/20/1970	vs. Oilers	L, 7-19	4-16	25.0	70	0	1
Terry Hanratty	10/26/1969	vs. Redskins	L, 7-14	11-28	39.3	156	1	2
Dick Shiner	10/05/1968	at Browns	L, 24-31	11-24	45.8	141	2	1
Kent Nix	10/01/1967	at Eagles	L, 24-34	12-26	46.2	159	1	3
George Izo	10/16/1966	vs. Eagles	L, 14-31	10-28	35.7	105	1	2
Ron Smith	09/25/1966	vs. Redskins	L, 27-33	12-24	50.0	276	2	3
Tom Wade	11/21/1965	vs. Redskins	L, 3-31	1-7	14.3	15	0	2
Bill Nelsen	11/15/1964	vs. Redskins	L, 0-30	4-15	26.7	69	0	1
Ed Brown	09/16/1962	at Lions	L, 7-45	4-12	33.3	83	1	1
Rudy Bukich	10/23/1960	at Redskins	T, 27-27	14-28	50.0	265	2	0
Bobby Layne	10/12/1958	vs. Eagles	W, 24-3	10-20	50.0	81	0	1
Len Dawson	12/01/1957	at Eagles	L, 6-7	2-4	50.0	25	0	0
Earl Morrall	09/29/1957	vs. Redskins	W, 28-7	15-32	46.9	249	3	0
Jack Scarbath	12/02/1956	vs. Rams	W, 30-13	6-14	42.9	117	2	1
Ted Marchibroda	09/30/1956	vs. Redskins	W, 30-13	6-10	60.0	83	1	0
Bill Mackrides	11/29/1953	vs. Redskins	L, 9-17	23-43	53.5	238	0	3
Jim Finks	09/28/1952	vs. Eagles	L, 25-31	13-24	54.2	235	1	2
indicates Steelers via		, 5	,	1		1		

#### indicates Steelers victory

# WHEN QB MAKING FIRST START FOR STEELERS

- Pittsburgh owns a 10-31-1 (.250) record since 1952 when its quarterback makes his Steelers starting debut, including 5-14-1 (.275) mark on the road.
- The 10 signal callers to pick up victories in their first career start with the franchise include: Mitch Trubisky (2022), Devlin Hodges (2019), Charlie Batch (2005), Ben Roethlisberger (2004), Steve Bono (1987), Mike Kruczek (1976), Bobby Layne (1958), Earl Morrall (1957), Jack Scarbath (1956) and Ted Marchibroda (1956).
- The five signal callers to pick up road victories in their first career start with the franchise include: Mitch Trubisky (2022), Devlin Hodges (2019), Charlie Batch (2005), Ben Roethlisberger (2004) and Steve Bono (1987).
- QB Kenny Pickett completed 34-of-52 passes (65.4 percent) for 327 yards, one interception and a 74.8 rating in Week 5 at Buffalo.
- Pickett set franchise records for pass completions, pass attempts and passing yards by quarterbacks in Steelers starting debut.

# FRANCHISE QB RECORDS IN TEAM STARTING DEBUT

CATEGORY	NAME	STAT
Completions	Kenny Pickett	34
Attempts	Kenny Pickett	52
Completion Percentage	Devlin Hodges	75.0%
Passing Yards	Kenny Pickett	327
Passing TDs	Tommy Maddox	3
	Earl Morrall	3
Quarterback Rating	Ted Marchibroda	120.0
Passing Yards/Attempt	Ron Smith	11.50

	STEELERS WITH A FIRST-TIME STARTING QB (SINCE 1952)							
Player	Date	Opponent	Result	Comp-Att	Comp. Pct.	Yards	TD	INT
Kenny Pickett	10/09/2022	at Bills	L, 3-38	34-52	65.4	327	0	1
Devlin Hodges	10/13/2019	at Chargers	W, 24-17	15-20	75.0	132	1	1
Mason Rudolph	09/22/2019	at 49ers	L, 20-24	14-27	51.9	174	2	1
Landry Jones	10/25/2015	at Chiefs	L, 13-23	16-29	55.2	209	1	2
Dennis Dixon	11/29/2009	at Ravens	L, 17-20	12-26	46.2	145	1	1
Ben Roethlisberger	09/26/2004	at Dolphins	W, 13-3	12-22	54.5	163	1	1
Kordell Stewart	08/31/1997	vs. Cowboys	L, 7-37	13-28	46.4	104	1	1
Jim Miller	09/01/1996	at Jaguars	L, 9-24	9-17	52.9	83	0	0
Neil O'Donnell	10/20/1991	vs. Seahawks	L, 7-27	14-22	63.6	184	1	1
Steve Bono	10/04/1987	at Falcons	W, 28-12	12-23	52.2	164	1	1
Bubby Brister	10/13/1986	at Bengals	L, 22-24	12-33	36.4	191	0	0
Scott Campbell	11/24/1985	vs. Redskins	L, 23-30	15-35	42.9	224	2	3
Mark Malone	12/13/1981	vs. Bengals	L, 10-17	15-30	50.0	137	1	2
Cliff Stoudt	10/26/1980	at Browns	L, 26-27	18-37	48.6	310	0	1
Mike Kruczek	10/17/1976	vs. Bengals	W, 23-6	5-12	41.7	58	0	1
Joe Gilliam	12/03/1973	at Dolphins	L, 26-30	0-7	0	0	0	3
Terry Bradshaw	09/20/1970	vs. Oilers	L, 7-19	4-16	25.0	70	0	1
Terry Hanratty	10/26/1969	vs. Redskins	L, 7-14	11-28	39.3	156	1	2
Kent Nix	10/01/1967	at Eagles	L, 24-34	12-26	46.2	159	1	3
Ron Smith	09/25/1966	vs. Redskins	L, 27-33	12-24	50.0	276	2	3
Tom Wade	11/21/1965	vs. Redskins	L, 3-31	1-7	14.3	15	0	2
Bill Nelsen	11/15/1964	vs. Redskins	L, 0-30	4-15	26.7	69	0	1
Rudy Bukich	10/23/1960	at Redskins	T, 27-27	14-28	50.0	265	2	0
Len Dawson	12/01/1957	at Eagles	L, 6-7	2-4	50.0	25	0	0
Ted Marchibroda	09/30/1956	vs. Redskins	W, 30-13	6-10	60.0	83	1	0
Bill Mackrides	11/29/1953	vs. Redskins	L, 9-17	23-43	53.5	238	0	3
Jim Finks	09/28/1952	vs. Eagles	L, 25-31	13-24	54.2	235	1	2
di								

# indicates Steelers victory

# STEELERS WITH A FIRST-TIME STARTING QB

- Pittsburgh owns a 5-21-1 (.204) all-time record with a first-time starting quarterback. The five signal callers to register victories in their first career starts include: Devlin Hodges (2019), Ben Roethlisberger (2004), Steve Bono (1987), Mike Kruczek (1976) and Ted Marchibroda (1956).
- QB Kenny Pickett completed 34-of-52 passes (65.4 percent) for 327 yards, one interception and a 74.8 rating in Week 5 at Buffalo.
- · Pickett set franchise records for pass completions, pass attempts and passing yards in first career start.

#### FRANCHISE OB RECORDS IN CAREER STARTING DEBUT

CATEGORY	NAME	STAT
Completions	Kenny Pickett	34
Attempts	Kenny Pickett	52
Completion Percentage	Devlin Hodges	75.0%
Passing Yards	Kenny Pickett	327
Passing TDs	Mason Rudolph	2
	Ron Smith	2
	Rudy Bukich	2
	Scott Campbell	2
Quarterback Rating	Ted Marchibroda	120.0
Passing Yards/Attempt	Ron Smith	11.50

- · Pickett's 34 completions are the most by a rookie quarterback in their first career start since the 1970 NFL-AFL merger (previous record was 32, Sam Bradford, St. Louis Rams, vs. Arizona Cardinals in 2010).
- · Pickett's 52 pass attempts are tied for the third-most by a rookie quarterback in their first career start since the 1970 NFL-AFL merger (record is 55, Sam Bradford, St. Louis Rams, vs. Arizona Cardinals in 2010).

· Pickett's 327 passing yards are the eighth-most by a rookie quarterback in their first career start since the 1970 NFL-AFL merger (record is 422, Cam Newton, Carolina Panthers, at Arizona Cardinals in 2011).

#### NFL ROOKIE OB RECORDS IN CAREER STARTING DEBUT

CATEGORY	NAME	STAT
Completions	Kenny Pickett, 2022	34
Attempts	Sam Bradford, 2010	55
Completion Percentage	Marcus Mariota, 2015	86.7%
Passing Yards	Cam Newton, 2011	422
Passing TDs	Marcus Mariota, 2015	4
	Todd Bouman, 2001	4
Quarterback Rating	Marcus Mariota, 2015	158.3
Passing Yards/Attempt	Dennis Shaw	15.10

#### KENNY PICKETT RANKS IN NFL ROOKIE OB CAREER STARTING DEBUT

CATEGORY	STAT	RANK
Completions	34	1st
Attempts	52	2nd
Passing Yards	327	8th

TOMLIN'S RECOR		_	
Overall	160	93	2
Home	90	36	1
Away	70	57	1
In overtime	9	7	2
Grass	125	68	2
Turf	35	25	0
Indoors	13	6	0
Outdoors	147	87	2
AFC	117	71	1
AFC North	63	30	1
AFC East	15	19	0
AFC South	24	7	0
AFC West	15	15	0
NFC	43	22	1
NFC North	9	6	1
NFC East	10	7	0
NFC South	12	4	0
NFC West	12	5	0
Playoffs	8	9	0
Wild Card	2	5	0
Divisional	3	2	0
Title Game	2	1	0
Super Bowl	1	1	0
On Sunday Night Football	18	14	0
On Monday Night Football	19	3	0
On Thursday Night Football	8	9	0
On Saturday	1	0	0
On Sunday at 1 pm ET	86	39	2
On Sunday at 4:25 pm ET	26	27	1
In September	28	25	1
In October	41	19	0
In November	41	22	1
In December	43	26	0
In January	7	1	0
Coming off a loss	56	33	0
Coming off a win	94	53	1
Coming off a tie	0	2	0
Opponent Coming off a loss	71	47	1
	78	40	0
Opponent Coming off a win	_	0	0
Opponent Coming off a tie	1 12	4	0
Coming off a Bye	_	-	+
Opponent coming off a Bye	9	7	1
Scoring first	99	34	2
Opponent scores first	61	59	0
Leading at any point	158	55	2
Trailing at any point	92	92	1
Leading at halftime	113	22	1
Tied at halftime	13	9	1
Trailing at halftime	33	62	0
Decided by 3 points or fewer	35	29	2
Decided by 7 points or fewer	79	58	2
Decided by 8 pts or fewer	87	59	2
*Opp. Missed Playoffs	95	51	2
*Opp. Lost Wild Card	24	15	0
*Opp. Lost Divisional Playoff	27	11	0
*Opp. Lost Title Game	8	7	0
*Opp. Lost Super Bowl	4	3	0
*Opp. Won Super Bowl	2	6	0

TOMLIN'S RECOR	$\neg$		
Leading after three quarters	122	17	1
Tied after three quarters	11	8	0
Trailing after three quarters	27	68	1
Scoring 40+ points	11	0	0
Scoring 30-39 points	37	9	0
Scoring 20-29 points	83	28	1
Scoring 0-19 points	29	56	1
Allowing 40+ points	0	5	0
Allowing 30-39 points	5	25	0
Allowing 20-29 points	46	46	1
Allowing 0-19 Points	110	16	1
3 days rest	7	8	0
4 days rest	1	1	0
5 days rest	13	8	1
6 days rest	89	60	0
7 days rest	16	2	0
9 days rest	12	4	0
	1	1	0
10 days rest		1	0
12 days rest	0		+
13 days rest	9	3	0
14 days rest	2	0	0
Opp. 3 days rest	7	8	0
Opp. 5 days rest	9	8	0
Opp. 6 days rest	101	56	0
Opp. 7 days rest	15	3	0
Opp. 8 days rest	1	0	0
Opp. 9 days rest	6	5	0
Opp. 10 days rest	2	1	0
Opp. 13 days rest	8	7	1
Opp. 14 days rest	1	0	0
Outrushing opponent	112	24	0
Getting outrushed	47	69	2
Rushing Yards tied	1	0	0
Passing for more yards	50	37	0
Passing for fewer yards	110	56	2
Outgaining opponent	123	41	2
Outgained by opponent	37	52	0
Clear	138	83	1
Rain	19	7	1
Snow	3	3	0
	14	7	0
Above 32 degrees	146	86	2
Above 32-degrees		-	-
Winning time of possession	120	40	2
Losing time of possession	40	53	0
Scoring a defensive TD	29	2	0
Allowing a defensive TD	7	13	0
Scoring a special teams TD	11	0	0
Allowing a special teams TD	6	7	0
Fewer penalty yards	86	53	1
More penalty yards	74	40	1
Winning turnover battle	90	14	0
Losing turnover battle	26	60	2
Tied turnover battled	44	19	0
-1 Turnovers	20	25	0
-2 Turnovers	3	14	0
-3 Turnovers	3	10	1
-4 Turnovers	0	8	0
	- 1	-	_

TOMLIN'S RECORD	WE	IEN	
-7 Turnovers	0	2	0
+1 Turnovers	40	11	0
+2 Turnovers	31	2	0
+3 Turnovers	11	1	0
+4 Turnovers	6	0	0
+5 Turnovers	1	0	0
+6 Turnovers	1	0	0
100-yard rusher	53	8	2
100-yard receiver	62	41	1
200-yard passer	119	68	2
200-yard rusher	2	0	0
200-yard receiver	2	1	0
300-yard passer	38	27	1
400-yard passer	4	7	0
500-yard passer	3	0	0
Opp. 100-yard rusher	13	24	2
Opp. 100-yard receiver	42	34	1
Opp. 200-yard passer	91	60	0
Opp. 200-yard rusher	0	2	0
Opp. 200-yard receiver	2	0	0
Opp. 300-yard passer	21	21	0
Opp. 400-yard passer	4	1	0
Opp. 500-yard passer	0	0	0
Rookie Starting QB	7	8	0
Vs. Rookie Starting QB	23	4	0
Arizona Cardinals	3	1	0
Atlanta Falcons	4	0	0
Baltimore Ravens	16	15	0
Buffalo Bills	5	3	0
Carolina Panthers	4	0	0
Chicago Bears	1	3	0
Cincinnati Bengals	23	9	0
Cleveland Browns	24	5	1
Dallas Cowboys	2	2	0
Denver Broncos	4	3	0
Detroit Lions	3	0	1
Green Bay Packers	3	1	0
Houston Texans	4	1	0
Indianapolis Colts	8	1	0
Jacksonville Jaguars	5	2	0
Kansas City Chiefs	5	4	0
Las Vegas Raiders	2	5	0
L.A. Chargers	4	3	0
L.A. Rams	4	0	0
Miami Dolphins	4	3	0
Minnesota Vikings	2	2	0
New England Patriots	3	8	0
New Orleans Saints	1	3	0
N.Y. Giants	3	1	0
N.Y. Jets	3	5	0
Philadelphia Eagles	2	3	0
San Francisco 49ers	2	2	0
Seattle Seahawks	3	2	0
Tampa Bay Buccaneers	3	1	0
Tennessee Titans	7	3	0
Washington Football Team	3	1	0

#### WALKOFF WIN

- Pittsburgh defeated Cincinnati in Week 1 after K Chris Boswell connected on a 53-yard field goal in overtime to win the game, 23-20.
- The Steelers played in three overtime games in 2021. Pittsburgh went 2-0-1 in those games.
- The Steelers four overtime games are tied for the fourth-most in the NFL since the start of the 2021 season.

#### **MOST OT GAMES SINCE 2021**

RANK	TEAM	GAMES
1.	Las Vegas Raiders	7
2.	Indianapolis Colts	5
	Minnesota Vikings	5
4.	Pittsburgh Steelers	4
	Baltimore Ravens	4
	Cincinnati Bengals	4
	Tennessee Titans	4
	Dallas Cowboys	4

Pittsburgh's .875 winning percentage in overtime games is the highest in the NFL since the start of the 2021 season (min. four games).

# HIGHEST OT WIN PERCENTAGE SINCE 2021 (MIN. FOUR GAMES)

RANK	TEAM	W	L	T	WIN PCT.
1.	Pittsburgh Steelers	3	0	1	.875
2.	Las Vegas Raiders	6	1	0	.857
3.	Minnesota Vikings	3	2	0	.600
4.	Baltimore Ravens	2	2	0	.500
	Tennessee Titans	2	2	0	.500

• The Steelers are 26-21-4 (.541) in overtime games in franchise history (14-4-2, .750, at home) and to 8-4-2 (.682) at Acrisure Stadium.

# TOMLIN IN HIS FIRST 250 CAREER NFL GAMES COACHED

- . Mike Tomlin became the 24th, and fourth active, head coach in NFL history to coach in 250 regular-season games.
- Tomlin also became the sixth head coach to coach in 250 regular-season games with one franchise since the 1970 AFL-NFL merger.

# MOST REGULAR-SEASON GAMES COACHED WITH ONE NFL FRANCHISE **SINCE 1970**

RANK	COACH. TEAM	GAMES
1.	Bill Belichick, New England Patriots	367
2.	Chuck Noll, Pittsburgh Steelers	342
3.	Tom Landry, Dallas Cowboys	280
4.	Jeff Fisher, Tennessee Titans	262
5.	Marvin Lewis, Cincinnati Bengals	256
6.	Mike Tomlin, Pittsburgh Steelers	255

 Tomlin's 157 regular-season victories in his first 250 games are the fourth-most in NFL history.

### MOST REGULAR-SEASON VICTORIES IN FIRST 250 CAREER GAMES COACHED IN NEI HISTORY

RANK	COACH, TEAM	WINS
1.	Don Shula	179
2.	George Halas	171
3.	Curly Lambeau	166
4.	Mike Tomlin	157
5.	Bill Belichick	156
	Marty Schottenheimer	156

 Tomlin's 157 regular-season victories in his first 250 games are the most since the 1970 AFL-NFL merger.

# MOST REGULAR-SEASON VICTORIES IN FIRST 250 CAREER GAMES **COACHED SINCE 1970 AFL-NFL MERGER**

RANK	COACH, TEAM	WINS
1.	Mike Tomlin	157
2.	Marty Schottenheimer	156
	Bill Belichick	156
4.	Joe Gibbs	154
5.	Mike Holmgren	153

#### **TOMLIN GETS TO 31**

- Mike Tomlin is one of three active NFL head coaches with over 160 victories and one of five active NFL head coaches to defeat at least 31 current NFL franchises.
- Tomlin has registered victories against 31 of the 32 NFL teams (lone exception is Pittsburgh).
- Tomlin became 14th head coach in NFL history to accomplish that feat.
- · Four of the 14 head coaches to defeat 31 of the current NFL franchises, Tomlin, Bill Cowher, Marvin Lewis and Sean Payton, only coached with one team.

#### DIFFERENT CURRENT FRANCHISES Regular Season Only Coach **Teams Defeated Teams Missing** Bill Belichick 32 **Tony Dungy** John Fox 32 Bill Parcells 32 Andy Reid Mike Shanahan 32 Mike Tomlin 31 Steelers Bruce Arians 31 Steelers Pete Carroll Seahawks Bill Cowher 31 Steelers John Harbaugh Ravens Mike Holmaren 31 Washington 31 Marvin Lewis Bengals Sean Payton 31 Saints 31 Ravens Marty Schottenheimer Tom Coughlin 30 Chargers, Colts Jeff Fisher 30 Chargers, Titans Joe Gibbs 30 Ravens, Washington Mike McCarthy 30 Packers, Steelers Wade Phillips 30 Broncos, Cowboys 30 Ron Rivera Broncos, Chiefs George Seifert 30 Jaguars, Texans Dick Vermeil 30 Chiefs, Eagles indicates active coach

GAME NOTES Steelers

#### **TOMLIN T-160 COACH**

 Mike Tomlin became the 17th head coach in NFL history to reach 160 career wins. He registered 160 victories in 255 games coached, which is the fifth-fewest games coached in League history to reach 160 wins.

# **FEWEST GAMES COACHED TO 160 CAREER VICTORIES**

RANK	PLAYER	GAMES
1.	Don Shula	219
2.	George Halas	236
3.	Curly Lambeau	243
4.	Bill Belichick	254
5.	Mike Tomlin	255

# **TOMLIN AMONG THE BEST**

- Mike Tomlin has led Pittsburgh to a 160-93-2 (.631) record in the regular season since becoming the team's head coach in 2007.
- Tomlin ranks 12th in NFL history with a regular-season record of 67 games over .500.

#### MOST GAMES ABOVE .500 BY HEAD COACH IN NFL HISTORY

RANK	COACH	<b>GAMES &gt; .500</b>
8.	Marty Schottenheimer, 1984-2006	74
9.	John Madden, 1969-1978	71
10.	Tony Dungy, 1996-2008	70
11.	George Allen, 1966-1977	69
12.	Mike Tomlin, 2007-2022	67

- Tomlin, Bill Belichick, Andy Reid and Marty Schottenheimer are the only coaches in NFL history with career records of 60 or more games over .500 not in the Pro Football Hall of Fame.
- Tomlin's 160 regular-season victories are the third-most in the NFL since 2007.

# **NFL HEAD COACH RECORDS SINCE 2007**

RANK	COACH	RECORD		SUPER BOWL APPS.
1.	Bill Belichick	186-69	13	6
2.	Andy Reid	164-90-1	11	2
3.	Mike Tomlin	160-93-2	10	2
4.	John Harbaugh	146-92	9	1
5.	Mike McCarthy	145-88-2	10	1

 His 160 regular-season victories are the third-most among active coaches in the NFL.

# MOST REGULAR-SEASON WINS BY AN ACTIVE NFL HEAD COACH

RANK	COACH	WINS
1.	Bill Belichick	296
2.	Andy Reid	243
3.	Mike Tomlin	160
4.	Pete Carroll	159
5.	Mike McCarthy	153

• Tomlin's 160 regular-season victories are the 17th-most in NFL history.

#### MOST REGULAR-SEASON WINS BY HEAD COACH IN NFL HISTORY

RANK	COACH	WINS
13.	Tom Coughlin	170
	Mike Shanahan	170
15.	Paul Brown	166
16.	Mike Holmgren	161
17.	Mike Tomlin	160
18.	Pete Carroll	159
→ 20:	22 PITTSBURGH STEELERS	

 Tomlin's .631 regular-season win percentage is tied for the 11th-highest in NFL history (minimum 100 games).

# HEAD COACH WIN PERCENTAGE IN NFL HISTORY (MIN. 100 GAMES)

RANK	COACH	W	L	T	WIN PCT.
1.	John Madden	103	32	7	.759
2.	Vince Lombardi	96	34	6	.738
3.	George Allen	116	47	5	.712
4.	Blanton Collier	76	34	2	.691
5.	George Halas	318	148	31	.682
6.	Don Shula	328	156	6	.677
7.	Tony Dungy	139	69	0	.668
8.	Bill Belichick	297	150	0	.664
9.	George Seifert	114	62	0	.648
10.	Andy Reid	244	138	1	.638
11.	Mike Tomlin	160	93	2	.631
	Curly Lambeau	226	132	22	.631
	Sean Payton	152	89	0	.631

 Tomlin's .631 regular-season win percentage is the third-highest among active NFL head coaches (min. 100 games).

# ACTIVE HEAD COACH WINNING PERCENTAGE (MIN. 100 GAMES)

RANK	COACH	W	L	T	WIN PCT.
1.	Bill Belichick	297	150	0	.664
2.	Andy Reid	244	138	1	.638
3.	Mike Tomlin	160	93	2	.631
4.	Mike McCarthy	153	96	2	.614
5.	John Harbaugh	146	92	0	.613

#### TOMLIN VS. AFC

- During his career, Mike Tomlin's regular-season record against the AFC is 117-71-1 (.622).
- Tomlin's 117 regular-season victories against the AFC are the fifth-most in NFL history.

# MOST REGULAR-SEASON WINS VS. AFC BY HEAD COACH IN NFL HISTORY

RANK	COACH	WINS
1.	Bill Belichick	222
2.	Don Shula	190
3.	Chuck Noll	147
4.	Marty Schottenheimer	142
5.	Mike Tomlin	117
6.	Mike Shanahan	116
7.	Bill Cowher	115
	Andy Reid	115
9.	Marv Levy	112
10.	Chuck Knox	109

 Tomlin's 117 regular-season victories against the AFC are the second-most in the NFL since 2007.

# MOST REGULAR-SEASON WINS VS. AFC SINCE 2007

RANK	COACH	WINS
1.	Bill Belichick	140
2.	Mike Tomlin	117
3.	John Harbaugh	107
4.	Andy Reid	98
5.	Marvin Lewis	71

• Pittsburgh's 117 regular-season victories against the AFC under Tomlin are the MOST REGULAR-SEASON HOME WINS VS. AFC BY HEAD COACH IN NFL second-most among AFC teams since 2007.

#### MOST REGULAR-SEASON WINS VS. AFC SINCE 2007

RANK	TEAM	WINS
1.	New England Patriots	140
2.	Pittsburgh Steelers	117
3.	Indianapolis Colts	109
	Baltimore Ravens	109
5.	Kansas City Chiefs	102

• Tomlin's .622 regular-season winning percentage against the AFC is the seventh-highest in NFL history (min. 100 games).

# BEST REGULAR-SEASON WIN PERCENTAGE VS. AFC BY HEAD COACH IN NFL HISTORY (MIN. 100 GAMES)

RANK	COACH	W	L	T	WIN PCT.
1.	Tony Dungy	79	29	0	.731
2.	John Madden	70	26	5	.724
3.	Bill Belichick	222	111	0	.667
4.	Andy Reid	115	58	1	.664
5.	Don Shula	109	111	2	.631
6.	Bill Cowher	115	68	0	.628
7.	Mike Tomlin	117	71	1	.622
8.	John Harbaugh	107	70	0	.605
9.	Marty Schottenheimer	142	95	1	.599
10.	Chuck Noll	147	105	1	.583

• Tomlin's .622 regular-season winning percentage against the AFC is the thirdhighest since 2007.

# BEST REGULAR-SEASON WIN PERCENTAGE VS. AFC SINCE 2007 (MIN. 100 GAMES)

RANK	COACH	W	L	T	WIN PCT.
1.	Bill Belichick	140	49	0	.741
2.	Andy Reid	98	43	1	.694
3.	Mike Tomlin	117	71	1	.622
4.	John Harbaugh	107	70	0	.605
5.	Gary Kubiak	55	50	0	.524

· Pittsburgh's .622 regular-season winning percentage against the AFC under Tomlin is the second-highest among AFC teams since 2007.

### REST REGILIAR-SEASON WIN PERCENTAGE VS. AEC SINCE 2007

RANK	TEAM	W	L	T	WIN PCT.
1.	New England Patriots	140	49	0	.741
2.	Pittsburgh Steelers	117	71	1	.622
3.	Indianapolis Colts	109	80	1	.576
4.	Baltimore Ravens	109	81	0	.574
5.	Kansas City Chiefs	102	88	0	.532

- Tomlin's regular-season home record against the AFC is 65-29 (.691).
- Tomlin's 65 regular-season home victories against the AFC are the seventh-most in NFL history.

# HISTORY

RANK	COACH	WINS
1.	Bill Belichick	124
2.	Don Shula	110
3.	Chuck Noll	91
4.	Marty Schottenheimer	84
5.	Mike Shanahan	68
6.	Chuck Knox	67
7.	Mike Tomlin	65
8.	Bill Cowher	64
	Marv Levy	64
	Dan Reeves	64

 Pittsburgh's 65 regular-season home victories against the AFC under Tomlin are tied for the second-most among AFC teams since 2007.

#### MOST REGULAR-SEASON HOME WINS VS. AEC SINCE 2007

RANK	TEAM	WINS
1.	New England Patriots	80
2.	Pittsburgh Steelers	65
	Baltimore Ravens	65
4.	Indianapolis Colts	61
5.	L.A. Chargers	55

 Pittsburgh's .691 regular-season home winning percentage against the AFC under Tomlin is the second-highest among AFC teams since 2007.

RANK	TEAM	W	L	T	WIN PCT.
1.	New England Patriots	80	14	0	.851
2.	Pittsburgh Steelers	65	29	0	.691
3.	Baltimore Ravens	65	30	0	.684
4.	Indianapolis Colts	61	33	0	.649
5.	Cincinnati Bengals	54	40	0	.574

• Tomlin's .691 regular-season home winning percentage against the AFC is the 12th-highest in NFL history (min. 50 games).

# BEST REGULAR-SEASON HOME WIN PERCENTAGE VS. AFC BY HEAD **COACH IN NFL HISTORY (MIN. 50 GAMES)**

RANK	COACH	W	L	T	WIN PCT.
1.	John Madden	37	11	2	.765
2.	Tony Dungy	41	13	0	.759
3.	Bill Belichick	124	42	0	.747
4.	Pete Carroll	37	13	0	.740
5.	Don Shula	110	41	1	.727
6.	Chuck Noll	91	36	0	.717
7.	Chuck Knox	67	27	0	.713
8.	Marty Schottenheimer	84	34	0	.712
9.	Bill Cowher	64	26	0	.711
10.	John Harbaugh	63	26	0	.708
11.	Dan Reeves	64	28	0	.696
12.	Mike Tomlin	65	29	0	.691

- · Tomlin's regular-season road record against the AFC is 52-42-1 (.553).
- · Tomlin's 52 regular-season road victories against the AFC are the sixth-most in NFL history.

# MOST REGULAR-SEASON ROAD WINS VS. AFC BY HEAD COACH IN NFL HISTORY

RANK	COACH	WINS
1.	Bill Belichick	98
2.	Don Shula	80
3.	Marty Schottenheimer	58
4.	Chuck Noll	56
5.	Andy Reid	55
6.	Mike Tomlin	52
7.	Bill Cowher	51
8.	Jeff Fisher	49
9.	Mike Shanahan	48
	Marv Levy	48

• Tomlin's .553 regular-season road winning percentage against the AFC is the fifth-highest in NFL history (min. 50 games).

# REST REGILI AR-SEASON ROAD WIN PERCENTAGE VS. AEC RY HEAD COACH IN NFL HISTORY (MIN. 50 GAMES)

RANK	COACH	W	L	T	WIN PCT.
1.	Tony Dungy	38	16	0	.704
2.	John Madden	33	15	3	.684
3.	Andy Reid	55	31	1	.638
4.	Bill Belichick	98	69	0	.587
5.	Mike Tomlin	52	42	1	.553
6.	Bill Cowher	51	42	0	.548
7.	Don Shula	80	70	1	.533
8.	Bill Parcells	32	32	0	.500
9.	John Harbaugh	44	44	0	.500
10.	Marty Schottenheimer	58	61	1	.487

· Pittsburgh's 52 regular-season road victories against the AFC under Tomlin are the second-most among AFC teams since 2007.

# **MOST REGULAR-SEASON ROAD WINS VS. AFC SINCE 2007**

RANK	TEAM	WINS
1.	New England Patriots	60
2.	Pittsburgh Steelers	52
3.	Kansas City Chiefs	51
4.	Indianapolis Colts	48
5.	L.A. Chargers	46

· Pittsburgh's .553 regular-season road winning percentage against the AFC under Tomlin is the second-highest among AFC teams since 2007.

# **BEST REGULAR-SEASON ROAD WIN PERCENTAGE VS. AFC SINCE 2007**

RANK	TEAM	W	L	T	WIN PCT.
1.	New England Patriots	60	35	0	.632
2.	Pittsburgh Steelers	52	42	1	.553
3.	Kansas City Chiefs	51	44	0	.537
4.	Indianapolis Colts	48	47	1	.505
5.	L.A. Chargers	46	48	0	.489

 Including the postseason, Tomlin has a .610 winning percentage (124-79-1) against the AFC during his 16 years.

# PRIMETIME SPECIALIST

- Mike Tomlin has guided Pittsburgh to a 46-27 (.630) record in regular-season primetime games.
- Tomlin's 73 games coached in primetime (7 p.m. ET or later) are the third-most in the NFL since the start of the 2000 season.

# MOST REGULAR-SEASON PRIMETIME GAMES COACHED SINCE 2000

RANK	COACH	GAMES
1.	Andy Reid	97
2.	Bill Belichick	93
3.	Mike Tomlin	73
4.	Mike McCarthy	70
5.	Tom Coughlin	61

• Tomlin's 46 victories in primetime games are the third-most in the NFL since the start of the 2000 season.

# MOST REGULAR-SEASON PRIMETIME WINS SINCE 2000

RANK	COACH	WINS
1.	Bill Belichick	59
	Andy Reid	59
3.	Mike Tomlin	46
4.	Sean Payton	36
	Mike McCarthy	36

• Tomlin's .630 winning percentage in primetime games is the fourth-highest in the NFL since the start of the 2000 season (min. 50 games).

# **BEST REGULAR-SEASON PRIMETIME WIN PERCENTAGE SINCE 2000** (MIN. 50 GAMES)

RANK	COACH	W	L	T	WIN PCT.
1.	John Harbaugh	35	16	0	.686
2.	Sean Payton	36	20	0	.643
3.	Bill Belichick	59	34	0	.634
4.	Mike Tomlin	46	27	0	.630
5.	Andy Reid	59	38	0	.608

· Tomlin's 73 games coached in primetime (7 p.m. ET or later) are tied for the most in the NFL since the start of the 2007 season.

## MOST REGULAR-SEASON PRIMETIME GAMES COACHED SINCE 2007

RANK	COACH	GAMES
1.	Mike Tomlin	73
	Andy Reid	73
3.	Bill Belichick	72
4.	Mike McCarthy	66
5.	Sean Payton	54

· Tomlin's 46 victories in primetime games are the second-most in the NFL since the start of the 2007 season.

#### MOST REGULAR-SEASON PRIMETIME WINS SINCE 2000

RANK	COACH	WINS
1.	Bill Belichick	47
2.	Mike Tomlin	46
3.	Andy Reid	42
4.	John Harbaugh	35
5.	Sean Payton	34
	Mike McCarthy	34

highest in the NFL since the start of the 2007 season (min. 50 games).

# **BEST REGULAR-SEASON PRIMETIME WIN PERCENTAGE SINCE 2007** (MIN. 50 GAMES)

RANK	COACH	W	L	T	WIN PCT.
1.	John Harbaugh	35	16	0	.686
2.	Bill Belichick	47	25	0	.653
3.	Mike Tomlin	46	27	0	.630
	Sean Payton	34	20	0	.630
5.	Andy Reid	42	31	0	.575

second-most in the NFL since the start of the 2007 season.

# MOST REGULAR-SEASON HOME PRIMETIME GAMES COACHED SINCE 2007

RANK	COACH	GAMES
1.	Andy Reid	35
2.	Mike Tomlin	33
3.	Bill Belichick	32
	Mike McCarthy	32
5.	Sean Payton	31

 Tomlin's 25 home victories in primetime games are the most in the NFL since the TOMLIN AT ACRISURE STADIUM start of the 2007 season.

#### MOST REGULAR-SEASON HOME PRIMETIME WINS SINCE 2000

RANK	COACH	WINS
1.	Mike Tomlin	25
2.	Bill Belichick	24
3.	Pete Carroll	23
	Mike McCarthy	23
5.	Andy Reid	21
	Sean Payton	21

· Tomlin's .758 winning percentage in home primetime games is the secondhighest in the NFL since the start of the 2007 season (min. 25 games).

# **BEST REGULAR-SEASON HOME PRIMETIME WIN PERCENTAGE SINCE** 2007 (MIN. 25 GAMES)

RANK	COACH	W	L	T	WIN PCT.
1.	Pete Carroll	23	6	0	.793
2.	Mike Tomlin	25	8	0	.758
3.	Bill Belichick	24	8	0	.750
4.	Mike McCarthy	23	9	0	.709
5.	Sean Payton	21	10	0	.677

• Tomlin's 39 road games coached in primetime (7 p.m. ET or later) are the most in the NFL since the start of the 2007 season.

# MOST REGULAR-SEASON ROAD PRIMETIME GAMES COACHED SINCE 2007

RANK	COACH	GAMES
1.	Mike Tomlin	40
	Bill Belichick	40
3.	Andy Reid	38
4.	Mike McCarthy	34
5.	John Harbaugh	30

• Tomlin's .625 winning percentage in primetime games is tied for the third- • Tomlin's 21 road victories in primetime games are tied for the second-most in the NFL since the start of the 2007 season.

#### MOST REGULAR-SEASON ROAD PRIMETIME WINS SINCE 2000

RANK	COACH	WINS
1.	Bill Belichick	23
2.	Mike Tomlin	21
	Andy Reid	21
4.	John Harbaugh	16
5.	Mike McCarthy	11
	Tom Coughlin	11

• Tomlin's 33 home games coached in primetime (7 p.m. ET or later) are the • Tomlin's .525 winning percentage in road primetime games is the fourthhighest in the NFL since the start of the 2007 season (min. 25 games).

# **BEST REGULAR-SEASON ROAD PRIMETIME WIN PERCENTAGE SINCE** 2007 (MIN. 25 GAMES)

RANK	COACH	W	L	T	WIN PCT.
1.	Bill Belichick	23	17	0	.575
2.	Andy Reid	21	17	0	.553
3.	John Harbaugh	16	14	0	.533
4.	Mike Tomlin	21	19	0	.525
5.	Tom Coughlin	11	16	0	.407

- Mike Tomlin has guided Pittsburgh to a 90-36-1 (.713) regular-season record at Acrisure Stadium.
- · Tomlin earned his 90th regular-season home win in Week 10 vs. New Orleans and joined Chuck Noll (119) as the second head coach in Steelers history with at least 90 regular-season home victories.
- Tomlin has led Pittsburgh to at least five home wins in each of his first 15 seasons as the team's head coach and six home wins in 10 of his 15 at the helm.
- Tomlin's 90 regular-season home victories are the second-most in the NFL since 2007.

#### MOST REGULAR-SEASON HOME WINS SINCE 2007

RANK	COACH	WINS
1.	Bill Belichick	102
2.	Mike Tomlin	90
3.	John Harbaugh	86
	Mike McCarthy	86
5.	Andy Reid	83

 Tomlin's .713 regular-season home winning percentage is the fourth-highest in the NFL since 2007 (min. 50 games coached).

# BEST REGULAR-SEASON HOME WIN PERCENTAGE SINCE 2007 (MIN. 50 GAMES)

RANK	COACH	W	L	T	WIN PCT.
1.	Bill Belichick	102	25	0	.803
2.	Mike McCarthy	86	30	2	.737
3.	John Harbaugh	86	33	0	.723
4.	Mike Tomlin	90	36	1	.713
5.	Mike Smith	39	17	0	.696

· Tomlin and the Steelers' 90 regular-season home victories are tied for the thirdmost in the NFL since 2007.

#### MOST REGILI AR-SEASON HOME WINS SINCE 2007

RANK	TEAM	WINS
1.	New England Patriots	102
2.	Green Bay Packers	96
3.	Pittsburgh Steelers	90
	Baltimore Ravens	90
5.	Minnesota Vikings	85

• Tomlin and the Steelers' .718 regular-season home winning percentage is the third-highest in the NFL since 2007.

# **BEST REGULAR-SEASON HOME WIN PERCENTAGE SINCE 2007**

RANK	TEAM	W	L	T	WIN PCT.
1.	New England Patriots	102	25	0	.803
2.	Green Bay Packers	96	28	2	.770
3.	Pittsburgh Steelers	90	36	1	.713
4.	Baltimore Ravens	90	37	0	.709
5.	Minnesota Vikings	85	43	0	.664

· Tomlin's 90 regular-season home victories are tied for the 18th-most in NFL history.

# MOST REGULAR-SEASON HOME WINS IN NFL HISTORY

RANK	COACH	WINS
15.	Tom Coughlin	92
	Paul Brown	92
17.	Pete Carroll	91
18.	Mike Tomlin	90
	Steve Owen	90

• Tomlin's .713 winning percentage in regular-season home games is tied for the eighth-highest in NFL history (min. 100 games coached).

# **BEST REGULAR-SEASON HOME WIN PERCENTAGE IN NFL HISTORY** (MIN. 100 GAMES)

RANK	COACH	W	L	T	WIN PCT.
1.	Don Shula	183	59	3	.755
2.	Tony Dungy	78	26	0	.750
3.	George Halas	182	61	20	.749
4.	Mike Holmgren	101	35	0	.743
5.	Bill Belichick	162	61	0	.726
6.	John Harbaugh	86	33	0	.723
7.	Mike McCarthy	89	35	2	.714
8.	Mike Tomlin	90	36	1	.713
	Bill Cowher	85	34	1	.713
10.	Marty Schottenheimer	115	48	0	.706

# **TOMLIN T-150 COACH**

- Mike Tomlin is the 20th head coach in NFL history to reach 150 career wins.
- · Tomlin registered 150 career victories in the fourth-fewest game in League history.

## **FEWEST GAMES COACHED TO 150 CAREER VICTORIES**

RANK	PLAYER	GAMES
1.	Don Shula	204
2.	George Halas	223
3.	Curly Lambeau	228
4.	Mike Tomlin	232
5.	Bud Grant	239

#### WIN NO. 140

- Mike Tomlin earned his 140th regular-season win with the Steelers in the 28-24 victory at Baltimore in Week 8 of 2020.
- The game was Tomlin's 215th of his regular-season tenure, tying him with Curly Lambeau for the third-fewest games by an NFL head coach to secure 140 wins.

# FEWEST NFL GAMES COACHED TO 140 WINS

RANK	HEAD COACH	TEAMS	GAMES
1.	Don Shula	Baltimore-Miami	185
2.	George Halas	Chicago	210
3.	Mike Tomlin	Pittsburgh	215
	Curly Lambeau	Green Bay	215
5.	Joe Gibbs	Washington	216

#### **TOMLIN IN 15**

- In his first 15 seasons as the head coach of the Steelers, Mike Tomlin has an extensive list of accomplishments.
- · Tomlin's 154 regular-season wins in his first 15 seasons rank as the most wins in team history for any coach in his first 15 campaigns, and his two Super Bowl appearances rank second in the franchise for a coach in his first 15 seasons.
- Tomlin's 10 postseason berths rank tied for first in a coach's first 15 seasons with the Steelers and his seven division titles rank tied for second.

#### STEELERS HEAD COACHES RECORD THROUGH 15 SEASONS

RANK	COACH	RECORD	YEARS
1.	Mike Tomlin	154-85-1 (.643)	2007-21
2.	Bill Cowher	149-90-1 (.623)	1992-2006
3.	Chuck Noll	133-81-1 (.621)	1969-1983
RANK	COACH	SUPER BOWL APP.	TITLES
1.	Chuck Noll	4 (1974, '75, '78, '79)	4 (1974, '75, '78, '79)
2.	Mike Tomlin	2 (2008, '10)	1 (2008)
	Bill Cowher	2 (1995, 2006)	1 (2006)
RANK	COACH	PLAYOFF APP.	YEARS
1.	Mike Tomlin	10	2007-08, '10-11, '14-17, '20-'21
	Bill Cowher	10	1992-97, 2001-02, '04-'05
	Chuck Noll	10	1972-79, 1982-83
RANK	COACH	DIVISION TITLES	YEARS
1.	Bill Cowher	8 (AFC Central/North)	1992, '94-97, 2001, '02, '04
2.	Mike Tomlin	7 (AFC North)	2007-08, '10, '14, '16-17, '20
	Chuck Noll	7 (AFC Central)	1972, '74-79
1. RANK 1.	COACH Mike Tomlin Bill Cowher Chuck Noll COACH Bill Cowher Mike Tomlin	PLAYOFF APP.  10  10  10  DIVISION TITLES  8 (AFC Central/North)  7 (AFC North)	YEARS 2007-08, '10-11, '14-17, '20-'21 1992-97, 2001-02, '04-'05 1972-79, 1982-83 YEARS 1992, '94-97, 2001, '02, '04 2007-08, '10, '14, '16-17, '20

# **AMONG COACHES IN FIRST 15 YEARS**

- · Mike Tomlin earned his 154th regular-season victory in Week 18 of 2021 at Baltimore, and accumulated a 154-85-2 regular-season record in his first 15 seasons as a head coach in the NFL (2007-21).
- · Tomlin's 154 regular-season victories are tied Pro Football Hall of Famer Don Shula (1963-77) for the most in a coach's first 15 career seasons.

# MOST WINS AMONG NFL HEAD COACHES DURING FIRST 15 SEASONS

RANK	COACH	YEARS	WINS
1.	Mike Tomlin	2007-21	154
	Don Shula	1963-77	154
3.	Sean Payton	2006-21	152*
4.	Bill Cowher	1992-2006	149
5.	Bill Belichick	1991-95, 2000-09	148
*Does not include 2012 suspended season in 15 seasons count			

• Tomlin's .643 regular-season winning percentage is the seventh-highest by a • Pittsburgh has averaged 32.7 rush attempts/game since Week 8, which is the head coach in his first 15 career seasons.

# **BEST WIN PERCENTAGE AMONG NEL HEAD COACHES DURING FIRST** 15 SEASONS

RANK	COACH	YEARS	WIN PCT.
1.	George Halas	1920-29, 1933-37	.762
2.	Don Shula	1963-77	.751
3.	Curly Lambeau	1921-35	.693
4.	Steve Owen	1930-44	.667
5.	Paul Brown	1946-60	.648
6.	Bud Grant	1967-81	.647
7.	Mike Tomlin	2007-21	.643
8.	Sean Payton	2006-21	.631*
9.	Marty Schottenheimer	1984-98	.630
10.	Chuck Knox	1973-87	.628
*Does not include 2012 suspended season in 15 seasons count			

# **RUNNING GAME, RUNNING WELL**

- The Steelers ran for 156 yards on 46 carries (3.5 avg.) at Carolina in Week 15. The 45 rushes were the most for Pittsburgh since Dec. 7, 2006 when the Steelers ran it 52 times.
- Pittsburgh rushed for 154 yards on 37 carries (4.2 avg.) at Atlanta in Week 13 and 172 yards on 36 carries (4.8 avg.) at Indianapolis in Week 12.
- The Steelers have rushed for over 100 yards in six of their last seven games. Pittsburgh has rushed for 1,010 yards on 229 carries (4.4 avg) in the seven-game
- The Steelers rushing attack has improved significantly over the last seven games.

# **RUSH OFFENSE BREAKDOWN**

	WEEKS 1-7 (RK)	WEEKS 8-15 (RK)
Rushes	166 (22nd)	229 (7th)
Rushes/Game	23.7 (24th)	32.7 (5th)
Rush Yards	615 (25th)	1,010 (10th)
Rush Yards/Game	87.9 (27th)	144.3 (9th)
Yds/Rush	3.7 (28th)	4.4 (15th)
10+ Runs	19 (t-18th)	25 (t-9th)
10+ Run Pct.	11.4% (17th)	10.9% (17th)
Rush TDs	4 (t-23rd)	10 (t-4th)
First Downs by Rush	34 (t-26th)	66 (t-6th)
First Downs by Rush Pct.	20.5% (t-27th)	28.8% (5th)

• Pittsburgh has averaged 144.3 yards rushing/game since Week 8, which is the ninth-best in the League over the span.

# MOST RUSHING YARDS/GAME IN THE NFL SINCE WEEK 8

RANK	TEAM	RUSH YDS/GM
1.	Chicago Bears	192.7
2.	Baltimore Ravens	173.1
3.	Atlanta Falcons	171.3
4.	Dallas Cowboys	168.6
5.	Philadelphia Eagles	160.5
6.	Washington Commanders	148.3
7.	Buffalo Bills	147.6
8.	San Francisco 49ers	146.1
9.	Pittsburgh Steelers	144.3
10.	Green Bay Packers	143.0

fifth-best in the League over the span.

# MOST RUSH ATTEMPTS/GAME IN THE NFL SINCE WEEK 8

RANK	TEAM	RUSH ATT/GM
1.	Washington Commanders	35.1
2.	Dallas Cowboys	35.0
3.	Chicago Bears	34.7
4.	Baltimore Ravens	33.7
5.	Pittsburgh Steelers	32.7
6.	Atlanta Falcons	32.3
	Carolina Panthers	32.3
8.	San Francisco 49ers	32.1
9.	Cleveland Browns	32.0
10.	Philadelphia Eagles	30.1.

· Pittsburgh has registered 10 rushing TDs since Week 8, which is tied for the fourth-most in the League over the span.

# MOST RUSH TDS IN THE NFL SINCE WEEK 8

RANK	TEAM	RUSH TDS
1.	Philadelphia Eagles	17
2.	Dallas Cowboys	16
3.	Detroit Lions	12
4.	Pittsburgh Steelers	10
	Chicago Bears	10
6.	Buffalo Bills	9
	Carolina Panthers	9
	Minnesota Vikings	9
9.	Cincinnati Bengals	8
	N.Y. Giants	8
	San Francisco 49ers	8
	Tennessee Titans	8

 Pittsburgh has recorded 66 first downs by rush since Week 8, which is tied for the sixth-most in the League over the span.

# MOST RUSHES RESULTING IN FIRST DOWN IN THE NFL SINCE WEEK 8

RANK	TEAM	RUSH FDS
1.	Philadelphia Eagles	83
2.	Baltimore Ravens	79
3.	Chicago Bears	75
4.	Dallas Cowboys	70
5.	Buffalo Bills	69
6.	Pittsburgh Steelers	66
	Cincinnati Bengals	66
8.	Atlanta Falcons	64
9.	San Francisco 49ers	58
10.	Las Vegas Raiders	56

• Pittsburgh has registered a first down on 28.8% of its running plays since Week 8, which is the fifth-highest in the League over the span.

# HIGHEST PERCENTAGE OF RUSHES RESULTING IN FIRST DOWN IN THE NEI SINCE WEEK &

RANK	TEAM	IST%
1.	Philadelphia Eagles	34.4
2.	Baltimore Ravens	33.5
3.	Chicago Bears	30.9
4.	Buffalo Bills	30.3
5.	Pittsburgh Steelers	28.8
6.	Dallas Cowboys	28.6
7.	Atlanta Falcons	28.3
8.	Cincinnati Bengals	28.0
9.	Kansas City Chiefs	27.2
10.	Washington Commanders	26.8

• Pittsburgh has registered 25 runs of 10 or more yards since Week 8, which is tied for the ninth-most in the League over the span.

#### MOST RUNS OF 10+ YARDS IN THE NEL SINCE WEEK 8

RANK	TEAM	10+ YDS
1.	Philadelphia Eagles	40
2.	Dallas Cowboys	39
3.	Chicago Bears	36
	Baltimore Ravens	36
5.	Buffalo Bills	31
	Atlanta Falcons	31
7.	San Francisco 49ers	28
	Cleveland Browns	28
9.	Pittsburgh Steelers	25
	Jacksonville Jaguars	25
	Kansas City Chiefs	25

#### **LIMITING SACKS**

 Since the start of the 2019 season, Pittsburgh ranks tied for third in sacks allowed per pass attempt (4.9%).

#### NFL FEWEST SACKS ALLOWED PER PASS ATTEMPT SINCE 2019

RANK	TEAM	SACKS ALLOWED PCT.
1.	Kansas City Chiefs	3.9
2.	Tampa Bay Buccaneers	4.1
3.	Pittsburgh Steelers	4.9
	Dallas Cowboys	4.9
5.	L.A. Chargers	5.0

· Pittsburgh has allowed 119 sacks since the start of the 2019 season, which is tied for the fourth-fewest in the NFL over the span.

# **NFL FEWEST SACKS ALLOWED SINCE 2019**

RANK	TEAM	SACKS ALLOWED
1.	Kansas City Chiefs	100
2.	Tampa Bay Buccaneers	111
3.	Green Bay Packers	114
4.	Pittsburgh Steelers	119
	Dallas Cowboys	119

 The Steelers have not allowed a sack in 10 games since the start of the 2019 season, which is tied for the seventh-most games without allowing a sack in the NFL over the span.

#### MOST NEL GAMES WITHOUT ALLOWING A SACK SINCE 2019

RANK	TEAM	GAMES
1.	Tampa Bay Buccaneers	15
2.	New Orleans Saints	13
	Kansas City Chiefs	13
4.	Detroit Lions	12
5.	Dallas Cowboys	11
	Las Vegas Raiders	11
7.	Pittsburgh Steelers	10
	Buffalo Bills	10
	L.A. Rams	10
	Green Bay Packers	10
	San Francisco 49ers	10

• The Steelers have allowed 1.0 sack or less in 28 games since the start of the 2019 season, which is tied for the ninth-most games in the NFL without allowing multiple sacks over the span.

# MOST NFL GAMES WITHOUT ALLOWING MULTIPLE SACKS SINCE 2019

RANK	TEAM	GAMES
1.	Kansas City Chiefs	35
2.	Green Bay Packers	33
3.	Buffalo Bills	31
	Tampa Bay Buccaneers	31
5.	L.A. Rams	30
	Dallas Cowboys	30
7.	Indianapolis Colts	29
	New Orleans Saints	29
9.	Pittsburgh Steelers	28
10.	Cleveland Browns	27

# **PICKETT NO LONGER ON THE FENCE**

 OB Kenny Pickett was one of two OBs in the League to start Weeks 10-14 and not throw an interception. Jared Goff (Detroit) was the only other signall caller in the League to accomplish the feat.

### PICKETT'S FIRST FOUR STARTS VS. LAST FIVE STARTS

UR LAST FIVE*		
3-2		
15.8		
61.2%		
167.0		
6.47		
10.57		
0.0%		
0		
85.3		
11		
1		

- Pickett enters Saturday's game with a streak of 129 consecutive passes without an interception, which is the fifth-longest active streak in the NFL.
- · Pickett has not thrown an interception since the fourth guarter of Week 8 at Philadelphia.

# MOST CONSECUTIVE PASSES WITHOUT AN INTERCEPTION, ACTIVE

RANK	PLAYER	ATT.	LAST INT
1.	Jared Goff, Detroit	219	11/06/2022 (Q3)
2.	C.J. Beathard, Jacksonville	147	10/21/2018 (Q3)
3.	Daniel Jones, N.Y. Giants	146	11/20/2022 (Q2)
4.	Jimmy Garoppolo, San Francisco	141	10/23/2022 (Q2)
5.	Kenny Pickett, Pittsburgh	129	10/30/2022 (Q4)

· Pickett's streak of 129 consecutive passes without an interception is the 17thlongest streak by an NFL rookie since 2000.

# MOST CONSECUTIVE PASSES WITHOUT AN INTERCEPTION BY ROOKIE **OB SINCE 2000**

RANK	PLAYER	ATT.	START	END
1.	Kyler Murray, Arizona	211	09/29/2019	11/10/2019
2.	Dak Prescott, Dallas	176	09/11/2016	10/16/2016
	Derek Carr, Oakland	176	11/30/2014	12/28/2014
4.	Dak Prescott, Dallas	171	10/30/2016	12/11/2016
5.	Sam Bradford, St. Louis	169	10/10/2010	11/21/2010
6.	Nick Foles, Philadelphia	168	11/18/2012	12/13/2012
7.	Gardner Minshew, Jacksonville	163	09/08/2019	10/13/2019
8.	Mike Glennon, Tampa Bay	158	10/13/2013	11/11/2013
9.	Zach Wilson, N.Y. Jets	156	12/05/2021	01/09/2022
10.	Tua Tagovailoa, Miami	152	10/18/2020	12/13/2020
11.	Joe Burrow, Cincinnati	151	10/25/2020	11/22/2020
12.	Bruce Gradkowski, Tampa Bay	147	10/15/2006	11/13/2006
13.	Ryan Tannehill, Miami	139	11/25/2012	12/30/2012
14.	Trevor Lawrence, Jacksonville	136	10/31/2021	11/28/2021
15.	Carson Wentz, Philadelphia	134	09/11/2016	10/09/2016
	Jameis Winston, Tampa Bay	134	10/04/2015	11/15/2015
17.	Kenny Pickett, Pittsburgh	129	11/13/2022	12/04/2022

· Pickett's streak of 129 consecutive passes without an interception is the 17thlongest streak in the NFL this season.

# MOST CONSECUTIVE PASSES WITHOUT AN INTERCEPTION IN 2022

RANK	PLAYER	ATT.
1.	Tom Brady, Tampa Bay	399
2.	Jared Goff, Detroit	219
3.	Trevor Lawrence, Jacksonville	204
4.	Tua Tagovailoa, Miami	193
5.	Jacoby Brissett, Cleveland	165
6.	Justin Herbert, L.A. Chargers	162
7.	Mac Jones, New England	161
8.	Aaron Rodgers, Green Bay	155
9.	Daniel Jones, N.Y. Giants	153
10.	Justin Herbert, L.A. Chargers	150
11.	Jalen Hurts, Philadelphia	149
12.	Joe Burrow, Cincinnati	146
	Daniel Jones, N.Y. Giants	146
14.	Jimmy Garoppolo, San Francisco	141
15.	Jalen Hurts, Philadelphia	138
16.	Ryan Tannehill, Tennessee	135
17.	Kenny Pickett, Pittsburgh	129
indicates a	ctive streak	

# MOST CONSECUTIVE PASSES WITHOUT AN INTERCEPTION IN FRANCHISE HISTORY (SPANS SEASONS)

RANK	PLAYER	ATT.	START	END
1.	Ben Roethlisberger	207	11/10/2013	12/15/2013
2.	Bubby Brister	178	09/10/1989	11/05/1989
3.	Ben Roethlisberger	174	10/10/2021	11/28/2021
4.	Ben Roethlisberger	173	12/05/2010	09/11/2011
5.	Ben Roethlisberger	165	11/30/2014	12/28/2014
6.	Ben Roethlisberger	162	11/06/2016	12/04/2016
7.	Kordell Stewart	159	10/29/2001	12/02/2001
8.	Neil O'Donnell	149	09/20/1992	11/01/1992
9.	Neil O'Donnell	147	12/11/1994	10/19/1995
10.	Ben Roethlisberger	146	10/12/2014	11/09/2014
	Kenny Pickett	129	10/30/2022	

# MOST CONSECUTIVE PASSES WITHOUT AN INTERCEPTION IN FRANCHISE HISTORY (SINGLE SEASON)

RANK	PLAYER	ATT.	START	END
1.	Ben Roethlisberger	207	11/10/2013	12/15/2013
2.	Bubby Brister	178	09/10/1989	11/05/1989
3.	Ben Roethlisberger	174	10/10/2021	11/28/2021
4.	Ben Roethlisberger	165	11/30/2014	12/28/2014
5.	Ben Roethlisberger	162	11/06/2016	12/04/2016
6.	Kordell Stewart	159	10/29/2001	12/02/2001
7.	Ben Roethlisberger	158	12/05/2010	01/02/2011
8.	Neil O'Donnell	149	09/20/1992	11/01/1992
9.	Ben Roethlisberger	146	10/12/2014	11/09/2014
10.	Kent Graham	145	10/12/2014	11/09/2014
	Kenny Pickett	129	10/30/2022	

- Pickett completed 25-of-42 passes (59.5 percent) for 265 yards, one TD and an 85.9 rating in Week 11 vs. Cincinnati. He threw a 24-yard TD pass to WR George Pickens with 1:52 left in the second guarter that tied the game, 17-17.
- Pickett registered five completions of 20+ vards vs. Cincinnati, which is a careerbest for the rookie signal caller.
- The five completions of 20+ yards is the most for a Steelers' quarterback since Week 16 of 2018 when Ben Roethlisberger has six at New Orleans.
- Pickett completed 34-of-52 passes (65.4 percent) for 327 yards, one interception and a 74.8 rating in first career start (Week 5 at Buffalo).
- · Pickett set franchise records for pass completions, pass attempts and passing yards in first career start.

# FRANCHISE OB RECORDS IN TEAM STARTING DEBUT

CATEGORY	NAME	STAT
Completions	Kenny Pickett	34
Attempts	Kenny Pickett	52
Completion Percentage	Devlin Hodges	75.0%
Passing Yards	Kenny Pickett	327
Passing TDs	Tommy Maddox	3
	Earl Morrall	3
Quarterback Rating	Ted Marchibroda	120.0
Passing Yards/Attempt	Ron Smith	11.50

#### FRANCHISE OB RECORDS IN CAREER STARTING DEBUT

CATEGORY	NAME	STAT
Completions	Kenny Pickett	34
Attempts	Kenny Pickett	52
Completion Percentage	Devlin Hodges	75.0%
Passing Yards	Kenny Pickett	327
Passing TDs	Mason Rudolph	2
	Ron Smith	2
	Rudy Bukich	2
	Scott Campbell	2
Quarterback Rating	Ted Marchibroda	120.0
Passing Yards/Attempt	Ron Smith	11.50

- Pickett's 34 completions are the most by a rookie guarterback in their first career start since the 1970 NFL-AFL merger (previous record was 32, Sam Bradford, St. Louis Rams, vs. Arizona Cardinals in 2010).
- Pickett's 52 pass attempts are tied for the third-most by a rookie guarterback in their first career start since the 1970 NFL-AFL merger (record is 55, Sam Bradford, St. Louis Rams, vs. Arizona Cardinals in 2010).
- Pickett's 327 passing yards are the eighth-most by a rookie quarterback in their first career start since the 1970 NFL-AFL merger (record is 422, Cam Newton, Carolina Panthers, at Arizona Cardinals in 2011).

#### NFL ROOKIE OB RECORDS IN CAREER STARTING DEBUT

CATEGORY	NAME	STAT
Completions	Kenny Pickett, 2022	34
Attempts	Sam Bradford, 2010	55
Completion Percentage	Marcus Mariota, 2015	86.7%
Passing Yards	Cam Newton, 2011	422
Passing TDs	Marcus Mariota, 2015	4
	Todd Bouman, 2001	4
Quarterback Rating	Marcus Mariota, 2015	158.3
Passing Yards/Attempt	Dennis Shaw	15.10

# KENNY PICKETT RANKS IN NFL ROOKIE OB CAREER STARTING DEBUT

CATEGORY	STAT	RANK
Completions	34	1st
Attempts	52	2nd
Passing Yards	327	8th

- Pickett completed 11-of-18 passes (61.1 percent) for 67 yards, one TD and an 87.0 rating in Week 6 vs. Tampa Bay prior to leaving the game with an injury in the third quarter.
- Pickett threw a six-vard TD pass to RB Naiee Harris on the Steelers opening drive of the game to give Pittsburgh a 7-0 lead with 7:38 remaining in the first quarter.
- Pickett was the 29th rookie quarterback to start vs. Tom Brady over his 23-year NFL career and rookie signal callers are 7-23 (.233) record vs. Brady.
- The seven rookie signal callers to lead their teams to victories over a Tom Bradyled team include Brock Purdy (2022), Kenny Pickett (2022), Geno Smith (2013), Russell Wilson (2012), Colt McCoy (2010), Mark Sanchez (2009) and Ben Roethlisberger (2004).
- Pickett snapped Brady's 12-game winning streak when starting against a rookie quarterback. The last rookie quarterback to ever beat Brady was Geno Smith in Week 7, 2013. The first rookie to ever beat Brady was the last quarterback the Steelers drafted in the 1st round, Ben Roethlisberger in Week 8, 2004.
- · Brady is 10-4 (.714) in his career against guarterbacks making their first or second career start. The losses include vs. San Francisco (Brock Purdy), vs. Pittsburgh (Kenny Pickett), Week 2, 2009 at N.Y. Jets (Mark Sanchez) and Week 12, 2015 at Denver Broncos (Brock Osweiler). Ironically, all three of the four signal callers were making their second career start (Purdy made his first).

- Pickett completed 32-of-44 passes (72.7 percent) for 257 yards, one TD, three interceptions and a 66.2 rating in Week 7 at Miami. He threw a seven-yard TD pass to WR George Pickens that cut Miami's lead to 13-10 with 1:50 left in the second quarter. The TD pass was the second of his career (and second in as many weeks).
- Pickett completed all eight of his pass attempts for 64 yards on the scoring drive.
- Pickett completed 10-of-11 for 80 yards and a TD in the second guarter against

## PICKETT BY HALF VS. MIAMI IN WEEK 7

CATEGORY	FIRST HALF	SECOND HALF
Completions	13	19
Attempts	16	28
Completion Percentage	81.3	67.9%
Passing Yards	98	159
Passing TDs	1	0
Passing Yards/Attempt	6.1	8.4

- Pickett made his NFL debut in Week 4 vs. N.Y. Jets. He entered the game following halftime and completed 10-of-13 passes (76.9 percent) for 120 yards and a 65.1 rating.
- Pickett registered a one-yard TD run (the first of his career) with 7:22 remaining in the third quarter that gave the Steelers a 13-10 lead.
- Pickett became the first quarterback since the 1970 AFL-NFL merger to have multiple rushing TDs in his first career game
- Pickett registered a two-yard TD run (the second of his career) with 13:41 remaining in the fourth guarter that gave the Steelers a 20-10 lead.
- Pickett is the first rookie quarterback in franchise history with multiple rushing TDs in a single game.
- Pickett is the fifth quarterback in franchise history with multiple rushing TDs in a single game and first since Kordell Stewart at San Diego Chargers (12/24/2000).
- · Pickett joins Kordell Stewart (six times), Bubby Brister (once), Mark Malone (once) and Terry Bradshaw (three times) as quarterbacks in franchise history with multiple rushing TDs in a single game.

# MITCH EXCELLS IN A PINCH

- QB Mitch Trubisky completed 17-of-22 passes for 179 yards with no interceptions and helped convert a season-high 12-of-16 third-down conversions in Week 15 at Carolina.
- · Trubsiky, who started the first four games of the season, has made three appearances for an injured QB Kenny Pickett.
- Trubsiky completed 22-of-30 passes for 276 yards and a TD in Week 14 vs. Baltimore.
- In duty vs. Carolina, Baltimore and Tampa Bay, Trubsiky has completed 48-of-64 passes for 599 yards, two TDs and three interceptions. His passer rating is 94.46.
- Trubisky completed 9-of-12 passes (75.0 percent) for 144 yards, one TD and a 142.4 rating in Week 6 vs. Tampa Bay after entering the game following a thirdquarter injury to Kenny Pickett.
- Trubisky threw a six-yard TD pass to WR Chase Claypool to give Pittsburgh a 20-12 lead with 9:55 remaining in the fourth quarter.
- Trubisky was lights out on third down against the Buccaneers. He completed 5-of-7 passes (71.4 percent) for 118 yards on third down, including five completions that netted a first down.

#### TRUBISKY ON THIRD DOWN VS. TAMPA BAY

QTR	LOS	DIST	PLAY
3	PIT 20	3rd-15	Pass to Chase Claypool to PIT 36 for 16 yards
3	PIT 41	3rd-5	Pass incomplete to Diontae Johnson
3	TB 47	3rd-5	Pass incomplete to Jaylen Warren
4	PIT 26	3rd-13	Pass to George Pickens to PIT 40 for 14 yards
4	PIT 44	3rd-6	Pass to Co. Heyward to TB 11 for 45 yards
4	PIT 20	3rd-15	Pass to Chase Claypool to PIT 37 for 17 yards
4	PIT 36	3rd-11	Pass to Chase Claypool to TB 38 for 26 yards

- Trubisky converted a quartet of third down plays of longer than 11 yards in the second half vs. Tampa Bay in Week 6.
- The four such third-down conversions (11+ yards) are the most by a Steelers guarterback since Ben Roethlisberger had four at Denver in Week 1 of 2012.

# MOST THIRD-DOWN PASS CONVERSIONS OF 11+ YARDS BY STEELERS **QB SINCE 2000**

RK	PLAYER, OPP.	YEAR	3RD 11+ YDS
1.	Mitch Trubisky vs. Tampa Bay	2022, Wk 6	4
	Ben Roethlisberger at Denver	2012, Wk 1	4
3.	Ben Roethlisberger vs. Tennessee	2020, Wk 7	3
	Mason Rudolph vs. Miami	2019, Wk 8	3
	Ben Roethlisberger vs. New England	2011, Wk 8	3
	Tommy Maddox vs. Cincinnati	2003, Wk 13	3

- Trubisky is 31-24 (.564) in his career as a starter, including a 27-16 (.628) mark since the start of 2018.
- His .564 career winning percentage is the ninth-highest by an active QB in the League with a minimum of 60 starts.

#### HIGHEST CAREER WIN PERCENTAGE (ACTIVE QB, MIN. 55 STARTS)

RANK	PLAYER	W	L	T	WIN PCT.
1.	Patrick Mahomes	61	16	0	.792
2.	Tom Brady	249	81	0	.755
3.	Lamar Jackson	45	16	0	.738
4.	Jimmy Garoppolo	40	17	0	.702
5.	Josh Allen	50	24	0	.676
6.	Aaron Rodgers	144	74	1	.660
7.	Russell Wilson	107	62	1	.632
8.	Dak Prescott	59	35	0	.628
9.	Mitch Trubisky	31	24	0	.564
10.	Joe Flacco	99	80	0	.553

- Pittsburgh owns an 10-30-1 (.256) record since 1952 when its guarterback makes his Steelers starting debut, including 5-13-1 (.289) mark on the road.
- The 10 signal callers to pick up victories in their first career start with the franchise include: Trubisky (2022), Devlin Hodges (2019), Charlie Batch (2005), Ben Roethlisberger (2004), Steve Bono (1987), Mike Kruczek (1976), Bobby Layne (1958), Earl Morrall (1957), Jack Scarbath (1956) and Ted Marchibroda (1956).
- The five signal callers to pick up road victories in their first career start with the franchise include: Trubisky (2022), Devlin Hodges (2019), Charlie Batch (2005), Ben Roethlisberger (2004) and Steve Bono (1987).
- The Steelers are 3-8 (.273) in season openers when its guarterback makes his Steelers starting debut.
- The three signal callers to pick up season-opening victories in their first career start with the franchise include: Trubisky (2022), Earl Morrall (1957) and Ted Marchibroda (1956).
- Pittsburgh is 2-2 (.500) against Cincinnati when its quarterback makes his Steelers starting debut.
- The two signal callers to pick up season-opening victories in their first career start with the franchise include against Cincinnati: Trubisky (2022) and Mike Kruczek (1976).
- Trubisky is the first quarterback to not throw an interception in his Steelers starting debut since Michael Vick vs. Baltimore on Oct. 1, 2015.
- Trubisky is the first quarterback to not throw an interception in his Steelers starting debut (on the road) since Jim Miller at Jacksonville on Sept. 1, 1996.

#### **NAJEE HARRIS (ING) OPPOSING DEFENSES**

- · RB Najee Harris has improved over Weeks 10-15 (vs. New Orleans, vs. Cincinnati, at Indianapolis, at Atlanta, vs. Baltimore and at Carolina). He has rushed for 429 yards on 103 carries (4.2 per rush) and five TDs. Harris was injured in the first half in Week 12 at Indianapolis.
- Harris registered a season-high 24 carries for 86 yards (3.6 avg.) and a rush TD. The TD run was his sixth of the season and 13th of his career.
- Harris recorded 17 carries for 86 vards (5.1 avg.) while adding six receiving vards on one reception (6.0 avg.) at Atlanta.

#### HARRIS WEEKS 10-15 VS. HARRIS WEEKS 1-8 (FOLLOWING BYE WEEK)

	WEEKS 10-15	WEEKS 1-8
Rushes/Game	17.17	13.50
Rush Yards/Game	71.50	45.13
Yards/Rush	4.2	3.3
Rushing TDs/Game	0.83	0.13
Rushing 1st downs/Game	3.17	1.88
Yds before Contact/Rush	1.04	0.46
Yds after Contact/Rush	3.13	2.89
10+ Yards Runs	7	9
10+ Yards Runs/Game	1.17	1.12

- · Harris recorded 10 carries for 35 yards (3.5 avg.) while adding four receiving vards on one reception (4.0 avg.) at Indianapolis. He registered a six-vard TD run with 7:46 remaining in the second guarter that gave the Steelers a 13-0 lead.
- · Harris led the team with 20 carries for 90 yards (4.5 avg.) while adding 26 receiving yards on four receptions (6.5 avg.) in Week 11 vs. Cincinnati. He registered a 19-yard TD run with 12:58 remaining in the second guarter that tied the game, 10-10. Harris added a one-yard TD run with 0:45 remaining in the fourth guarter that cut the Bengals lead to 37-30.
- · Harris' 19-yard TD run was the longest TD of the season for the Steelers at the time (Pickens' 24-vard TD catch just before halftime surpassed).
- Harris connected with OB Kenny Pickett for a six-vard TD pass that gave the Steelers a 7-0 lead with 7:38 left in the first quarter in Week 6 vs. Tampa Bav.
- · Harris went 430 scrimmage touches (347 rushes and 83 receptions) to open his career without a fumble, which was tied for the seventh-most scrimmage touches (sixth among running backs) without a fumble to open a career in NFL
- Harris' only career fumble came when the Steelers were attempting multiple laterals on the final play of the Week 3 loss at Cleveland.

# MOST CONSECUTIVE SCRIMMAGE TOUCHES TO BEGIN CAREER WITHOUT FUMBLE (SINCE 1991)

RANK	PLAYER	TOUCHES	START	END
1.	Jamaal Williams	747	09/10/2017	12/05/2021
2.	Phillip Lindsay	724	09/09/2018	Active
3.	James White	631	09/29/2014	11/09/2020
4.	BenJarvus Green-Ellis	590	10/12/2008	09/23/2012
5.	Marvin Jones Jr.	550	09/30/2012	Active
6.	Jerick McKinnon	433	09/07/2014	10/01/2017
7.	Najee Harris	430	09/12/2021	09/22/2022
	Darnay Scott	430	09/04/1994	12/29/2002
9.	Deion Branch	409	09/09/2002	09/26/2010
10.	Cordarrelle Patterson	401	09/08/2013	09/19/2021

- Harris led the team with 20 carries for a season-best 99 yards (5.0 avg.), including a season-long 36-yard run in Week 10 vs. New Orleans.
- · His 56 rushing yards (on five carries) was the most by a Steelers running back in a first quarter since James Conner had 62 yards (on eight carries) in Week 5 of 2018 vs. Atlanta
- · Harris registered a 36-yard rush in the first quarter, which was the Steelers' longest run of the season and longest run since Harris had a career-best 37-yard TD run in Week 17 vs. Cleveland in 2021.
- Harris registered his first career regular-season fumble on a running play.

most rushes without a fumble to open a career in NFL history.

# MOST CONSECUTIVE RUSHES TO BEGIN CAREER WITHOUT FUMBLE (SINCE 1991)

RANK	PLAYER	RUSHES	START	END
1.	Phillip Lindsay	637	09/09/2018	Active
2.	Saquon Barkley	606	09/09/2018	12/19/2021
3.	Jamaal Williams	603	09/10/2017	12/05/2021
4.	BenJarvus Green-Ellis	560	10/20/2008	09/23/2012
5.	Najee Harris	428	09/12/2021	11/13/2022
6.	Scottie Graham	364	12/20/1992	11/16/1997
7.	Darrell Henderson Jr.	396	09/08/2019	Active
8.	Jerick McKinnon	334	09/07/2014	10/01/2017
9.	Jackie Battle	326	12/23/2007	12/28/2014
10.	C.J. Anderson	320	10/27/2013	12/28/2015

• Harris is one of three players in the NFL with 1,900 or more rushing yards and 600 or more receiving yards since the start of the 2021 season.

### PLAYERS WITH 1,900+ RUSH YARDS, 600+ REC, YARDS SINCE 2021

PLAYER. TEAM	RUSH YDS	REC YDS
Najee Harris, Pittsburgh Steelers	1,990	632
Joe Mixon, Cincinnati Bengals	1,927	671
Josh Jacobs, Las Vegas Raiders	2,367	711

· Harris is one of two players in franchise history with 1,900 or more rushing yards and 600 or more receiving yards in the first two years in the NFL.

# STEELERS WITH 1,900+ RUSH YARDS, 600+ REC, YARDS IN FIRST TWO YEARS IN THE NFL

PLAYER, TEAM	RUSH YDS	REC YDS
Najee Harris, Pittsburgh Steelers	1,990	632
Le'Veon Bell, Pittsburgh Steelers	2,221	1,253

- · Harris is the second player in franchise history (Le'Veon Bell, 2,283 and 1,323) with 1,900 or more rushing yards and 600 or more receiving yards in their first 30 career games played.
- Harris is the 12th player in the NFL with 1,900 or more rushing yards and 600 or more receiving yards in their first 30 career games played since 2010.

# PLAYERS WITH 1,900+ RUSH YARDS, 600+ REC. YARDS IN FIRST 30 **CAREER GAMES PLAYED SINCE 2010**

PLAYER, TEAM	RUSH YDS	REC YDS
Le'Veon Bell, Pittsburgh Steelers	2,283	1,323
Jonathan Taylor, Indianapolis Colts	2,795	635
Saquon Barkley, N.Y. Giants	2,316	1,219
Dalvin Cook, Minnesota Vikings	2,154	912
Leonard Fournette, Jacksonville Jaguars	2,331	804
Kareem Hunt, Kansas City Chiefs	2,230	932
Eddie Lacy, Green Bay Packers	2,217	658
DeMarco Murray, Dallas Cowboys	2,019	617
Ezekiel Elliott, Dallas Cowboys	3,094	787
Ryan Matthews, San Diego Chargers	2,028	731
Arian Foster, Houston Texans	2,356	1,049
Najee Harris, Pittsburgh Steelers	1,904	632

• Harris had 428 career rushes before his first fumble on a rush, which is the fifth- • Harris' 2,622 scrimmage yards are the seventh-most by a running back in the NFL since the start of the 2021 season.

#### MOST SCRIMMAGE YARDS BY RUNNING BACK SINCE 2021

RANK	PLAYER, TEAM	YDS
1.	Jonathan Taylor, Indianapolis Colts	3,175
2.	Josh Jacobs, Las Vegas Raiders	3,078
3.	Austin Ekeler, L.A. Chargers	2,885
4.	Nick Chubb, Cleveland Browns	2,857
5.	Derek Henry, Tennessee Titans	2,773
6.	Dalvin Cook, Minnesota Vikings	2,693
7.	Najee Harris, Pittsburgh Steelers	2,622
8.	Joe Mixon, Cincinnati Bengals	2,598
9.	Alvin Kamara, New Orleans Saints	2,424
10.	Aaron Jones, Green Bay Packers	2,365

- · Harris rushed for a career-high 188 yards on 28 carries, including a 37-yard TD run with 0:51 remaining in the fourth quarter that extended the Steelers lead, 26-14, in Week 17 of 2021 vs. Cleveland.
- · Harris caught 14 passes for 102 yards and rushed for 40 yards on 14 carries vs. Cincinnati in Week 3 of 2021.
- His 14 receptions are the most in franchise history by a running back and tied for the third-most in Steelers history by any player.

# MOST RECEPTIONS BY RUNNING BACK IN SINGLE-GAME FRANCHISE HISTORY

RANK	PLAYER	REC.
1.	Najee Harris vs. Cincinnati, 9/26/2021	14
2.	Jaylen Samuels vs. Indianapolis, 11/3/2019	13
3.	Le'Veon Bell vs. Green Bay, 11/26/2017	12
4.	Franco Harris vs. Cincinnati, 9/19/1982	11
5.	Le'Veon Bell vs. New England, 10/23/2016	10
	Le'Veon Bell vs. Jacksonville, 10/8/2017	10

#### MOST RECEPTIONS IN SINGLE-GAME FRANCHISE HISTORY

RANK	PLAYER	REC.
1.	Antonio Brown vs. Oakland, 11/8/2015	17
2.	Antonio Brown vs. Denver, 12/20/2015	16
3.	Najee Harris vs. Cincinnati, 9/26/2021	14
	Antonio Brown vs. Dallas, 11/13/2016	14
	Antonio Brown at New Orleans, 12/23/2018	14
	Courtney Hawkins vs. Tennessee, 11/1/1998	14

· His 14 receptions are tied for the seventh-most in League history by a running

# MOST RECEPTIONS IN SINGLE-GAME NFL HISTORY

RANK	PLAYER	REC.
1.	Clark Gaines vs. San Francisco, 9/21/1980	17
2.	William Andrews vs. Pittsburgh, 11/15/1981	15
	Austin Ekeler vs. Denver, 10/6/2019	15
	Alvin Kamara at Atlanta, 9/23/2018	15
	Christian McCaffrey at Indianapolis, 12/22/2019	15
	Ricky Young vs. New England, 12/16/1979	15
t-7.	Najee Harris vs. Cincinnati, 9/26/2021	14

 Harris' 14 catches are tied with Saguon Barkley (September 16, 2018) and Roy Helu (November 6, 2011) for the most receptions by a rookie running back in single-game NFL history.

### MOST RECEPTIONS BY ROOKIE RUNNING BACK IN SINGLE-GAME NEL HISTORY

RANK	PLAYER	REC.
1.	Najee Harris vs. Cincinnati, 9/26/2021	14
	Saquon Barkley at Dallas, 9/16/2018	14
	Roy Helu vs. San Francisco, 9/26/2011	14
4.	LaDainian Tomlinson vs. Arizona, 11/25/2001	13
5.	Four players tied with	12

- · Harris registered the sixth 100-yard receiving game by a running back in franchise history. It marked the first 100-yard receiving game by a running back since Le'Veon Bell vs. Cincinnati on Dec. 4, 2017.
- · Harris is the fourth running back in franchise history to post a 100-yard receiving

# MOST RECEIVING VARDS BY RUNNING BACK IN SINGLE-GAME FRANCHISE HISTORY

RANK	PLAYER	YDS
1.	Le'Veon Bell vs. New Orleans, 11/30/2014	159
2.	French Fuqua vs. Cleveland, 11/29/1970	116
3.	Le'Veon Bell at Cincinnati, 12/4/2017	106
4.	Isaac Redman at Tennessee, 10/11/2012	105
5.	Najee Harris vs. Cincinnati, 9/26/2021	102

# FREIERMUTH, FLYING HIGH

- TE Pat Freiermuth caught three passes for 33 yards (11.0 avg.), including a 10-yard TD reception in Week 14 vs. Baltimore.
- Freiermuth caught three passes for 76 yards (25.3 avg.), including a career-long 57-yard reception in Week 13 at Atlanta.
- His 57-vard reception snapped the Steelers' 21-game streak without a 50+ vard pass play for the Steelers. The 21-game streak without a 50+ yard pass play was the second-longest active streak in the NFL.
- · His 57-yard catch was the longest reception by a Pittsburgh tight end since Vance McDonald's 75-yard reception against the Buccaneers in 2018. It was the second-longest reception Steelers' tight end in the Mike Tomlin era.
- · His 57-yard catch was the second-longest reception by a Pittsburgh tight end since 2000.

# **LONGEST RECEPTION BY STEELERS TIGHT END SINCE 2000**

RANK	PLAYER	YDS
1.	Heath Miller at Miami, 09/07/2006	87
2.	Vance McDonald at Tampa Bay, 09/24/2018	75
3.	Pat Freiermuth at Atlanta, 12/04/2022	57
4.	Jesse James at Baltimore, 11/04/2018	51
5.	Heath Miller at Minnesota, 12/18/2005	50

· Freiermuth's 57-yard catch was the third-longest reception by a tight end this season.

#### **LONGEST RECEPTION BY NFL TIGHT END IN 2022**

RANK	PLAYER	YDS
1.	T.J. Hockenson vs. Seattle, Week 4	81
2.	T.J. Hockenson vs. Miami, Week 8	58
3.	Pat Freiermuth at Atlanta, Week 13	57
4.	Ross Dwelley at L.A. Rams, Week 8	56
5.	Jonnu Smith at Cleveland, Week 6	53

- Freiermuth caught a team-high eight passes for 79 yards (9.9 avg.), including a 27-yard grab, in Week 11 vs. Cincinnati.
- Freiermuth recorded a team-high eight receptions for a team-high 75 vards. including a 21-vard reception on fourth down in the fourth quarter at Miami in
- · Freiermuth is one of two tight ends in the League this season with at least five games of at least 75 yards receiving (Travis Kelce, 8).
- Freiermuth has registered five games of 75 or more receiving yards, which is the second-most NFL tight ends this season.

#### MOST 75-YARD RECEIVING GAMES BY TE IN 2022

RANK	PLAYER	GAMES
1.	Travis Kelce, Kansas City Chiefs	8
2.	Pat Freiermuth, Pittsburgh Steelers	5
3.	Mark Andrews, Baltimore Ravens	4
	George Kittle, San Francisco 49ers	4
5.	Dallas Goedert, Philadelphia Eagles	3
	T.J. Hockenson, Minnesota Vikings	3

 His 113 receptions are the most by a tight end in franchise history over their first 29 career games played.

#### MOST RECEPTIONS BY STEELERS TIGHT END IN FIRST 29 GAMES

RANK	PLAYER	REC.
1.	Pat Freiermuth	113
2.	Eric Green	85
3.	Heath Miller	68
4.	Jesse James	65
5.	Mark Bruener	40

- · Freiermuth was the 10th tight end in NFL history to reach 100 career receptions in 25 games or less.
- Freiermuth reached 100 career receptions in his 25th game in the NFL, which is the 10th-fewest games needed to reach 100 yards in NFL history.
- · His 113 receptions are tied for the 12th-most by a tight end in NFL history over their first 29 career games played.

#### MOST RECEPTIONS BY NEL TIGHT END IN FIRST 29 GAMES

RANK	PLAYER	REC.
1.	Kellen Winslow, Cleveland Browns	156
2.	Jordan Reed, Washington Commanders	150
3.	Kellen Winslow, San Diego Chargers	145
4.	Jeremy Shockey, N.Y. Giants	144
5.	Keith Jackson, Philadelphia Eagles	142
6.	Evan Engram, N.Y. Giants	132
7.	Aaron Hernandez, New England Patriots	130
8.	Charle Young, Philadelphia Eagles	124
9.	Travis Kelce, Kansas City Chiefs	123
10.	Jimmy Graham, New Orleans Saints	118
11.	George Kittle, San Francisco 49ers	115
12.	Pat Freiermuth, Pittsburgh Steelers	113
	Joe Senser, Minnesota Vikings	113
	Rob Gronkowski, New England Patriots	113

- Freiermuth reached 1,000 receiving yards in his 26th career games, which is tied for the fastest by a tight end in franchise history (Eric Green).
- · Freiermuth is the 38th different TE in NFL history to accomplish the feat in their first 26 career games.

• His 1,127 receiving yards are the most by a tight end in franchise history over their first 29 career games played.

#### MOST RECEIVING YARDS BY STEELERS TIGHT END IN FIRST 29 GAMES

RANK	PLAYER	YDS
1.	Pat Freiermuth	1,127
2.	Eric Green	1,080
3.	Heath Miller	815
4.	Bennie Cunningham	689
5.	Jesse James	545

- · Freiermuth caught a 10-vard TD pass from OB Kenny Pickett in the fourth quarter of Week 14 that cut the Ravens' lead to 16-14. The TD catch was his second of the season and ninth of his career.
- His nine TD receptions are tied for the eighth-most among tight ends since the MOST 5+ RECEPTION, 50+ RECEIVING YARD GAMES SINCE 2019 start of the 2021 season.

#### MOST TO RECEPTIONS BY TIGHT FND SINCE 2021

RANK	PLAYER	TDS
1.	Travis Kelce, Kansas City Chiefs	21
2.	Mark Andrews, Baltimore Ravens	14
3.	Dawson Knox, Buffalo Bills	13
4.	George Kittle, San Francisco 49ers	12
5.	Hunter Henry, Cincinnati Bengals	11
	Dalton Schultz, Dallas Cowboys	11
	Juwan Johnson, New Orleans Saints	11
8.	Pat Freiermuth, Pittsburgh Steelers	9
	Zach Ertz, Arizona Cardinals	9
10.	T.J. Hockenson, Minnesota Vikings	8

• His nine TD catches are the third-most by a tight end in franchise history over MOST 5+ RECEPTION, 50+ RECEIVING YARD GAMES SINCE 2021 their first 29 career games played.

# MOST TO RECEPTIONS BY STEELERS TIGHT END IN FIRST 29 GAMES

RANK	PLAYER	TDS
1.	Eric Green	15
2.	Heath Miller	10
3.	Pat Freiermuth	9
4.	Jesse James	6
5.	Adrian Cooper	5
	Bennie Cunningham	5

- In Week 1 at Cincinnati, Freiermuth had five catches for a career-high 75 yards, including a career-best 31-vard grab. His 15.0 vards/catch was also a career high.
- Freiermuth was the first Steelers tight end to average at least 15 yards/reception with five catches since Jesse James on Sept. 16, 2018 vs. Kansas City. James caught five passes for 138 yards.

# JOHNSON LEADS WIDE RECEIVER CORP

- WR Diontae Johnson caught a season-high 10 passes (on 10 targets) for 98 yards in Week 15 at Carolina. He is the first Pittsburgh wideout to catch at least 10 targets, without a drop or incompletion, since Antonio Brown in 2017. Johnson and Brown (who accomplished the feat three different times) are the only Steelers' wideouts to accomplish the feat since 1992.
- · Seven of Johnson's 10 receptions resulted in first downs and five of those seven came on third-down.
- · Johnson caught six passes for 82 yards (13.7 avg.), including a season-long 27yard reception in the fourth quarter vs. Baltimore in Week 14.
- · Johnson caught five passes for 60 yards (12.0 avg.), including a 20-yard reception, in Week 13 at Atlanta.

 Johnson's 42 games with five or more receptions are the fifth-most in the NFL since he entered the NFL in 2019.

#### MOST 5+ RECEPTION GAMES SINCE 2019

RANK	PLAYER	GAMES
1.	Cooper Kupp	47
2.	Davante Adams	46
3.	Travis Kelce	45
4.	Stefon Diggs	44
5.	Diontae Johnson	42

 His 33 games with five or more receptions and 50 or more receiving yards are the eighth-most in the NFL since he entered the NFL in 2019.

RANK	PLAYER	GAMES
1.	Travis Kelce	42
2.	Cooper Kupp	41
3.	Stefon Diggs	40
4.	Davante Adams	39
5.	Tyreek Hill	35
	Chris Godwin	35
7.	Keenan Allen	34
8.	Diontae Johnson	33
9.	Tyler Lockett	32
	DeAndre Hopkins	32

 His 19 games with five or more receptions and 50 or more receiving yards are tied for the sixth-most in the NFL since the start of the 2021 season.

RANK	PLAYER	GAMES
1.	Cooper Kupp	24
2.	Justin Jefferson	23
3.	Stefon Diggs	22
4.	Davante Adams	21
5.	Michael Pittman	20
6.	Diontae Johnson	19
	Travis Kelce	19
	Tyreek Hill	19
9.	Mark Andrews	18
	CeeDee Lamb	18
	Chris Godwin	18
	Amon-Ra St. Brown	18

- · Johnson recorded five or more catches in 15 straight games, which was the longest active streak in the NFL, before it ended in Week 4 vs. N.Y. Jets.
- The 15-game streak was the second-longest streak in franchise history.

# LONGEST STREAK WITH 5+ RECEPTIONS IN FRANCHISE HISTORY

RANK	PLAYER	GAMES
1.	Antonio Brown, 2013-15	36
2.	Diontae Johnson, 2021-22	15
3.	Antonio Brown, 2018	13
4.	Antonio Brown, 2015-16	11
5.	Hines Ward, 2002	8

• The 15-game streak was the tied for the 14th-longest streak in NFL history.

# LONGEST NFL STREAK WITH 5+ RECEPTIONS

RANK	PLAYER	GAMES
1.	Antonio Brown	36
2.	Cooper Kupp	23
	DeAndre Hopkins	23
4.	Michael Thomas	20
	Jarvis Landry	20
6.	Laveranues Coles	19
7.	Jimmy Smith	18
	Sterling Sharpe	18
9.	Davante Adams	17
	Pierre Garcon	17
	Herman Moore	17
	Jerry Rice	17
t-14.	Diontae Johnson, Pittsburgh Steelers	15

- · Johnson has now played in 61 career games for the Steelers. He has registered 331 catches for 3,509 yards and 20 TDs.
- Johnson's 331 receptions are the most by a player in franchise history over their FEWEST GAMES TO 3,000 RECEIVING YARDS IN FRANCHISE HISTORY first 61 career games played.

# MOST RECEPTIONS IN FIRST 61 GAMES FRANCHISE HISTORY

RANK	PLAYER	REC.
1.	Diontae Johnson	331
2.	JuJu Smith-Schuster	321
3.	Antonio Brown	311
4.	Le'Veon Bell	307
5.	Mike Wallace	230

· Johnson's 331 receptions are the 11th-most by a player in NFL history over their first 61 career games played.

# MOST RECEPTIONS IN FIRST 61 GAMES IN NFL HISTORY

RANK	PLAYER	REC.
1.	Michael Thomas	454
2.	Odell Beckham Jr.	403
3.	Julio Jones	380
4.	Jarvis Landry	376
5.	Anquan Boldin	375
6.	Christian McCaffrey	367
7.	Keenan Allen	364
8.	Cooper Kupp	344
9.	A.J. Green	334
10.	Larry Fitzgerald	333
11.	Diontae Johnson	331

• Johnson reached 300 career receptions in his 56th game in the NFL, which was the fewest games needed to reach 300 receptions in franchise history and tied for the 11th-fewest game in League history.

# FEWEST GAMES TO 300 CAREER RECEPTIONS IN NFL HISTORY

RANK	PLAYER	GP
1.	Michael Thomas	45
	Odell Beckham Jr.	45
3.	Anquan Boldin	47
4.	Christian McCaffrey	48
5.	Jarvis Landry	49
6.	Keenan Allen	51
	Julio Jones	51
8.	Alvin Kamara	53
9.	Stefon Diggs	55
	A.J. Green	55
11.	Diontae Johnson	56
	Larry Fitzgerald	56
	Cooper Kupp	56

 Johnson eclipsed 3,000 career receiving yards in his 52nd game in the NFL, which was tied for the sixth-fewest games needed to reach 3,000 yards in franchise history.

RANK	PLAYER	GP
1.	JuJu Smith-Schuster	44
2.	Mike Wallace	45
3.	Antonio Brown	48
4.	Plaxico Burris	50
5.	Santonio Holmes	51
6.	Diontae Johnson	52
	Louis Lipps	52
8.	Ron Shanklin	64
9.	Lynn Swann	65
10.	Charles Johnson	69

 Johnson's 3,509 receiving yards are the fifth-most by a player in franchise history over their first 61 career games played.

#### MOST RECEIVING YARDS IN FIRST 61 GAMES FRANCHISE HISTORY

RANK	PLAYER	YDS
1.	Antonio Brown	4,280
2.	Mike Wallace	3,934
3.	JuJu Smith-Schuster	3,844
4.	Louis Lipps	3,673
5.	Diontae Johnson	3,509
6.	Plaxico Burress	3,489
7.	Lynn Swann	2,883
8.	Ron Shanklin	2,856
9.	Charles Johnson	2,653
10.	Eric Green	2,637

season.

#### MOST RECEPTIONS SINCE 2021

RANK	PLAYER	REC.
1.	Cooper Kupp	220
	Tyreek Hill	220
3.	Justin Jefferson	219
4.	Davante Adams	209
5.	Stefon Diggs	202
6.	Diontae Johnson	184
7.	Travis Kelce	183
8.	Chris Godwin	179
	Amon-Ra St. Brown	179
10.	Michael Pittman	174

· Johnson's 331 receptions are the eighth-most in the NFL since he entered the League in 2019.

# **MOST RECEPTIONS SINCE 2019**

RANK	PLAYER	REC.
1.	Davante Adams	407
2.	Cooper Kupp	406
3.	Stefon Diggs	392
4.	Travis Kelce	385
5.	Tyreek Hill	365
6.	Keenan Allen	352
7.	Tyler Lockett	333
8.	Diontae Johnson	331
9.	Chris Godwin	330
10.	DeAndre Hopkins	324

- In 2021 Johnson registered the ninth 100-reception season in franchise history.
- · Johnson was the fourth wide receiver in franchise history with 100 receptions in a season.
- Johnson's 107 receptions were the sixth-most in single-season franchise history.

# MOST RECEPTIONS IN SINGLE-SEASON IN FRANCHISE HISTORY

RANK	PLAYER. YEAR	REC.	
1.	Antonio Brown, 2015	136	
2.	Antonio Brown, 2014	129	
3.	Hines Ward, 2002	112	
4.	JuJu Smith-Schuster, 2018	111	
5.	Diontae Johnson, 2021	107	
6.	Antonio Brown, 2013	110	
7.	Antonio Brown, 2016	106	
8.	Antonio Brown, 2018	104	
9.	Antonio Brown, 2017 101		
10.	JuJu Smith-Schuster, 2020 97		

- · Johnson registered his first career 1,000-yard receiving season in 2021. He recorded the 31st 1,000-yard receiving season in franchise history. Johnson is the 13th player in franchise history to register a 1,000-yard receiving season.
- · Johnson was the fourth Steelers' wideout with multiple TD grabs in the fourth quarter of a game in franchise history and first since Antonio Brown in Week 13 of 2014 vs. New Orleans.

# Johnson's 184 receptions are the sixth-most in the NFL since the start of the 2021 MOST FOURTH-OUARTER TD RECEPTIONS IN SINGLE-GAME FRANCHISE HISTORY

RANK	PLAYER	TDS
1.	Diontae Johnson vs. Baltimore, 12/5/2021	2
	Vance McDonald vs. Seattle, 9/15/2019	2
	Antonio Brown vs. New Orleans, 11/30/2014	2
	Mike Wallace vs. New England, 11/14/2010	2

# PICK(ENS) OF THE LITTER

- WR George Pickens registered two catches for 53 yards (26.5 avg.), including a 38-yard reception in Week 15 at Carolina.
- Pickens caught three passes for 78 yards (26.0 avg.), including a season-long 42vard reception in Week 14 vs. Baltimore.
- Pickens has caught 42 passes for 643 vards and two TDs in 2022.
- His 643 receiving yards are the seventh-most by a player in franchise history over their first 14 career games played.

### MOST RECEIVING YARDS BY STEELERS PLAYER IN FIRST 14 GAMES

RANK	PLAYER	YDS
1.	JuJu Smith-Schuster	917
2.	Louis Lipps	860
3.	Martavis Bryant	811
4.	Chase Claypool	718
5.	Ron Shanklin	691
6.	Troy Edwards	651
7.	George Pickens	643
8.	Santonio Holmes	610
9.	Mike Wallace	609
10.	Eli Rogers	605

· Pickens needs 12 receptions this week to move into a tie for the seventh-most catches through 15 games in franchise history.

# **MOST RECEPTIONS BY STEELERS PLAYER IN FIRST 15 GAMES**

RANK	PLAYER	REC.	
1.	Najee Harris	67	
2.	JuJu Smith-Schuster	63	
3.	Troy Edwards	58	
4.	Chase Claypool	57	
5.	Le'Veon Bell	56	
6.	Diontae Johnson	55	
7.	Eli Rogers	54	
	Pat Freiermuth	54	
	Louis Lipps	54	
10.	Martavis Bryant	48	
	George Pickens	42	
indicates only 14 games played			

 Pickens needs 57 vards receiving this week to move into a tie for the sixth-most
 ROOKIE WIDE RECEIVERS WITH 100-YD REC. GAME receiving yards through 15 games in franchise history.

#### MOST RECEIVING YARDS BY STEELERS PLAYER IN FIRST 15 GAMES

RANK	PLAYER	YDS.
1.	JuJu Smith-Schuster	1,036
2.	Louis Lipps	1,014
3.	Martavis Bryant	989
4.	Ron Shanklin	804
5.	Chase Claypool	772
6.	Santonio Holmes	700
7.	Mike Wallace	692
8.	Troy Edwards	687
9.	Eli Rogers	648
10.	George Pickens	643
*indicates	only 14 games played	

- Pickens caught three passes for 57 yards (19.0 avg.), including a 35-yard grab at Indianapolis in Week 12. He connected with QB Kenny Pickett for a twopoint reception with 9:55 remaining in the fourth quarter that gave the Steelers a 24-17 lead.
- Pickens caught four passes for 83 yards (20.8 avg.), including a 33-yard grab and 24-vard TD reception. He connected with OB Kenny Pickett for a 24-vard TD pass with 1:52 left in the second guarter that tied the game, 17-17. The 24-yard TD reception was the second of his career and longest passing TD by the Steelers this season.
- Pickens caught three passes for 32 yards, and added a career-long 22-yard run and one-vard TD rush in Week 10 vs. New Orleans.
- He registered a one-yard TD run with 5:06 remaining in the first quarter that gave the Steelers a 7-0 lead over the Saints.
- Pickens recorded his first career rushing TD and second career scrimmage TD.
- · Pickens caught six passes for a team-high 83 yards, including a 29-yard reception, in Week 5 at Buffalo.
- · Pickens caught six passes for 102 yards in Week 4 vs. N.Y. Jets. He set singlegame career highs in both receptions and receiving yards.
- Pickens recorded the first 100-yard receiving game by a Steelers wideout since Diontae Johnson in 2021 vs. Baltimore (12/05/21). Pickens registered the first 100-vard receiving game by a Steelers rookie since
- Naiee Harris in 2021 vs. Cincinnati (09/26/21). Pickens recorded the first 100-yard receiving game by a Steelers rookie wideout
- since Chase Claypool in 2020 at Cleveland (01/03/21). Pickens is the sixth player (fifth wideout) in franchise history to register a 100yard receiving game prior to Week 5 of his rookie season.

# STEELERS WITH 100-YD REC. GAME BEFORE WEEK 5 OF ROOKIE SEASON

YEAR	PLAYER, OPP.	REC	YDS	TD
2022, Week 4	George Pickens vs. N.Y. Jets	6	102	0
2021, Week 3	Najee Harris vs. Cincinnati Bengals	14	102	0
2009, Week 3	Mike Wallace at Cincinnati Bengals	7	102	0
1987, Week 3	Joey Clinkscales at Atlanta Falcons	6	150	1
1984, Week 1	Louis Lipps vs. Kansas City Chiefs	6	183	2
1970, Week 2	Ron Shanklin at Denver Broncos	6	123	0

· Pickens is one of seven rookie wide receivers to register a 100-yard receiving game this season.

WEEK	PLAYER, OPP.	REC	YDS	TD
Week 15	Jahan Dotson vs. N.Y. Giants	4	105	1
Week 13	Garrett Wilson at Minnesota	8	162	0
Week 12	Christian Watson at Philadelphia	4	110	1
Week 11	Treylon Burks at Green Bay	7	111	0
Week 11	Wan'Dale Robinson vs. Detroit	9	100	0
Week 11	Chris Olave vs. L.A. Rams	5	102	1
Week 10	Christian Watson vs. Dallas	4	107	3
Week 8	Garrett Wilson vs. New England	6	115	0
Week 7	Chris Olave at Arizona Cardinals	7	106	0
Week 4	George Pickens vs. N.Y. Jets	6	102	0
Week 3	Chris Olave at Carolina Panthers	9	147	0
Week 2	Garrett Wilson at Cleveland Browns	8	102	2

# BLITZBURGH

- · In the Week 1 victory at Cincinnati, Pittsburgh became the first team with four or more interceptions, five or more takeaways, 7.0 or more sacks and an interception return for TD in the same game since Atlanta in Week 12 of 2002.
- The Steelers had not previously accomplished this feat in franchise history and no team in the NFL has done it Week 1 since 1967 (Detroit).
- The Steelers are the first team in the NFL to record 50 or more sacks in five consecutive seasons since Washington, Chicago and Dallas (1983-87).
- Pittsburgh is the fourth team to accomplish the feat since sacks became an official statistic in 1982.
- The five-year streak with 50 or more sacks is tied for the longest in NFL history.

# NFL MOST CONSECUTIVE 50-SACK SEASONS SINCE 1982

RANK	TEAM	SEASONS
1.	Pittsburgh Steelers (2017-21)	5
	Washington (1983-87)	5
	Chicago Bears (1983-87)	5
	Dallas Cowboys (1983-87)	5
5.	N.Y. Giants (1985-88)	4
	Philadelphia Eagles (1984-87)	4
	San Francisco 49ers (1983-86)	4
	L.A. Raiders (1983-86)	4

The Steelers have eclipsed the 50-sack plateau 11 times since sacks became an official statistic in 1982. No NFL team has registered more 50-sack seasons over that span.

# **NFL MOST 50-SACK SEASONS SINCE 1982**

RANK	TEAM	SEASONS
1.	Pittsburgh Steelers	11
	Philadelphia Eagles	11
3.	L.A. Rams	10
4.	New Orleans Saints	9
5.	N.Y. Giants	7

- Pittsburgh led the NFL with 55.0 sacks in 2021. The Steelers have led the League in sacks in each of the previous five seasons (2017-21). The Steelers are the first team in NFL history to lead the NFL in sacks in four straight seasons, let alone
- · Pittsburgh registered 9.0 sacks in Week 17 of 2021 vs. Cleveland, which is the most since Oct. 21, 2001 at Tampa Bay when the Steelers had a franchise-tying record 10 and tied for the fifth-most in franchise history.

#### MOST STEELERS SACKS IN SINGLE-GAME SINCE 1982

RANK	OPP DATE	SACKS
1.	at Cincinnati, 11/29/1992	10.0
	at Tampa Bay, 10/21/2001	10.0
	at Arizona, 11/30/1997	10.0
	vs. Cincinnati, 10/13/1996	10.0
5.	vs. Cleveland, 1/3/2022	9.0
	at Cincinnati, 10/13/1996	9.0

# STACKING UP SACKS

- The Steelers have registered a sack in 101 of their last 106 games, dating back to Nov. 6, 2016 at Baltimore (LB T.J. Watt did not play in four of the five games without a sack).
- · Pittsburgh has recorded a sack in 231 of Mike Tomlin's 255 career games as head coach.
- The Steelers rank in the top three in sacks dating back to the start of every season since 1982 (except 2021).

# MOST SACKS DATING BACK

YEAR	CACVC	NFL RANK	CECOND IN NEI
	SACKS		SECOND IN NFL
2020-	140	1st	Tampa Bay, 135
2019-	194	1st	Tampa Bay, 182
2018-	246	1st	New Orleans, 229
2017-	302	1st	New Orleans, 271
2016-	340	1st	New Orleans, 301
2015-	388	1st	L.A. Rams, 341
2014-	421	1st	L.A. Rams, 381
2013-	455	1st	L.A. Rams, 434
2012-	492	1st	L.A. Rams, 486
2011-	527	1st	L.A. Rams, 525
2010-	575	1st	L.A. Rams, 568
2009-	622	1st	L.A. Rams, 593
2008-	673	1ct	Philadelphia/
2008-	6/3	1st	Minnesota, 626
2007-	709	1st	Minnesota, 664
2006-	748	1st	Philadelphia, 703
2005-	795	1st	Philadelphia, 732
2004-	836	1st	Philadelphia, 779
2003-	871	1st	Philadelphia, 817
2002-	921	1st	Philadelphia, 873
2001-	976	1st	Philadelphia, 918
2000-	1,015	1st	Philadelphia, 968
1999-	1,054	1st	Philadelphia, 1,005
1998-	1,095	1st	Philadelphia, 1,047
1997-	1,143	1st	Philadelphia, 1,090
1996-	1,194	1st	Philadelphia, 1,130
1995-	1,236	1st	Philadelphia, 1,178
1994-	1,291	1st	Philadelphia, 1,220
1993-	1,333	1st	Philadelphia, 1,256
1992-	1,369	1st	Philadelphia, 1,311
1991-	1,407	1st	Philadelphia, 1,366
1990-	1,441	1st	Philadelphia, 1,411
1989-	1,472	2nd	Philadelphia, 1,473 (1st)
1988-	1,491	2nd	Philadelphia, 1,515 (1st)
1987-	1,517	2nd	Philadelphia, 1,572 (1st)
1986-	1,560	2nd	Philadelphia, 1,625 (1st)
1985-	1,596	2nd	Philadelphia, 1,678 (1st)
1984-	1,643	2nd	Philadelphia, 1,738 (1st)
1983-	1,693	3rd	Philadelphia, 1,774 (1st)
1982-	1,727	3rd	Philadelphia, 1,804 (1st)

- . The Steelers' 7.0 sacks vs. Cincinnati in Week 1 are tied for the most by the franchise in a season opener. The Steelers also registered 7.0 in 2018 (at Cleveland), 2017 (at Cleveland), 1990 (at Cleveland) and 1983 (vs. Denver).
- Pittsburgh has registered 27 strip sacks since the start of the 2019 season, which is the fourth-most in the NFL over the span.

# MOST STRIP SACKS SINCE 2019

RANK	TEAM	STRIP SACKS
1.	Arizona Cardinals	33
2.	Tampa Bay Buccaneers	30
3.	Philadelphia Eagles	29
4.	Pittsburgh Steelers	27
5.	Dallas Cowboys	26

• The Steelers have registered at least 1.0 sacks in 58 games since the start of the 2019 season, which is tied for the fourth-most in the NFL over the span.

# MOST GAMES WITH 1.0 SACK SINCE 2019

RANK	TEAM	GAMES
1.	Tampa Bay Buccaneers	60
2.	New Orleans Saints	59
	San Francisco 49ers	59
4.	Pittsburgh Steelers	58
	Miami Dolphins	58
	Dallas Cowboys	58
	Indianapolis Colts	58

· The Steelers have registered at least 2.0 sacks in 50 games since the start of the 2019 season, which is the most in the NFL over the span.

### **MOST GAMES WITH 2.0 SACKS SINCE 2019**

RANK	TEAM	GAMES
1.	Pittsburgh Steelers	50
2.	L.A. Rams	49
	New Orleans Saints	49
	San Francisco 49ers	49
5.	Dallas Cowboys	47
	Minnesota Vikings	47
	Tampa Bay Buccaneers	47

• The Steelers have registered at least 3.0 sacks in 35 games since the start of the 2019 season, which is tied for the second-most in the NFL over the span.

# MOST GAMES WITH 3.0 SACKS SINCE 2019

RANK	TEAM	GAMES
1.	L.A. Rams	36
2.	Pittsburgh Steelers	35
	New Orleans Saints	35
4.	Tampa Bay Buccaneers	34
5.	Philadelphia Eagles	32

· Pittsburgh has recorded at least 4.0 sacks in 25 games since the start of the 2019, which is the most in the NFL over the span.

# MOST GAMES WITH 4.0 SACKS SINCE 2019

RANK	TEAM	GAMES
1.	Pittsburgh Steelers	25
2.	Tampa Bay Buccaneers	20
3.	L.A. Rams	19
	Washington Commanders	19
5.	Philadelphia Eagles	17

• The Steelers have registered 5.0 or more sacks in 13 games since the start of the 2019 season, which is the second-most in the NFL over the span.

#### MOST GAMES WITH 5.0 SACKS SINCE 2019

RANK	TEAM	GAMES
1.	Tampa Bay Buccaneers	14
2.	Pittsburgh Steelers	13
3.	L.A. Rams	12
4.	Philadelphia Eagles	11
5.	Dallas Cowboys	10

• The Steelers have registered 7.0 or more sacks in five games since the start of the 2019 season, which is the most in the NFL over the span.

# **MOST GAMES WITH 7.0 SACKS SINCE 2019**

RANK	TEAM	GAMES
1.	Pittsburgh Steelers	5
2.	Philadelphia Eagles	4
3.	New Orleans Saints	3
	Buffalo Bills	3
	Arizona Cardinals	3

- · Pittsburgh's NFL record streak of 75 consecutive regular-season games with a sack came to an end in Week 3 of 2021 vs. Cincinnati.
- The Steelers' streak started on Nov. 6, 2016 at Baltimore.
- Pittsburgh's previous game that did not include a defensive sack came on Oct. 23, 2016 vs. New England.

# STEELERS LONGEST STREAK OF CONSECUTIVE GAMES WITH AT LEAST 1 SACK

RANK	DATES	STRK
1.	Nov. 6, 2016 - Sept. 19, 2021	75
2.	Nov. 3, 2008 - Nov. 8, 2010	33
3.	Jan. 2, 2005 - Nov. 19, 2006	27
4.	Dec. 21, 1997 - Nov. 14, 1999	26
	Sept. 13, 1992 - Nov. 28, 1993	26

 The previous NFL record for consecutive games with at least 1.0 sack was 69 games by Tampa Bay (Oct. 10, 1999 to Nov. 9, 2003). Head coach Mike Tomlin was on the Buccaneers staff during the final three seasons of the streak.

# LONGEST STREAK OF CONSECUTIVE GAMES WITH AT LEAST 1 SACK IN NEL HISTORY

RANK	TEAM (YEARS)	GAMES
1.	Pittsburgh Steelers (2016-2021)	75
2.	Tampa Bay Buccaneers (1999-2003)	69
3.	New Orleans Saints (1994-98)	60
	Washington Commanders (1984-87)	60
5.	Arizona Cardinals (2015-19)	59

#### STEELERS GROUND THE PASSING GAME

 Atlanta QB Marcus Mariota completed just 54.2% of his passes (13-of-24) in Week 13. Pittsburgh has limited 30 opponents at or below a 60.0 completion percentage since the start of the 2019 season, which is tied for the most in the NFL over the span.

# MOST GAMES WITH 60.0 OR LESS OPPONENT COMPLETION PERCENTAGE SINCE 2019

RANK	TEAM	GAMES
1.	Pittsburgh Steelers	30
	New Orleans Saints	30
3.	New England Patriots	28
4.	Buffalo Bills	27
5.	Cincinnati Bengals	26
	Cleveland Browns	26

- · Baltimore QB Tyler Huntley and QB Anthony Brown combined to throw for just 104 yards in Week 14 (94 net yards). The 94 net passing yards allowed is the fewest since Week 10 of the 2021 season (77 vs. Detroit).
- The Steelers have held 30 opponents under 200 passing yards since the start of the 2019 season, which is tied for the fifth-most in the NFL over the span.

#### MOST GAMES WITH 200 OR LESS PASSING YARDS ALLOWED SINCE 2019

RANK	TEAM	GAMES
1.	San Francisco 49ers	35
2.	Buffalo Bills	34
3.	New England Patriots	32
4.	Denver Broncos	31
5.	Pittsburgh Steelers	30
	L.A. Chargers	30

- · Atlanta QB Marcus Mariota threw for just 167 yards in Week 13 and New Orleans QB Andy Dalton threw for just 174 yards in Week 10 of 2022.
- Pittsburgh has held 57 opponents under 300 passing yards since the start of the 2019 season, which is tied for the second-most in the NFL over the span.

#### MOST GAMES WITH 300 OR LESS PASSING YARDS ALLOWED SINCE 2019

RANK	TEAM	GAMES
1.	New Orleans Saints	58
2.	Pittsburgh Steelers	57
	Green Bay Packers	57
4.	L.A. Chargers	56
	San Francisco 49ers	56
	New England Patriots	56

• Pittsburgh has allowed 300 or more passing yards in a game just six times since the start of the 2019 season, which is tied for the second-fewest in the NFL over the span. The teams to throw for 300 yards against the Steelers over their last 63 games, include Cincinnati (2022), Buffalo (2022), L.A. Chargers (2021), Las Vegas Raiders (2021), New England (2019) and L.A. Chargers (2019).

# FEWEST 300-YARD+ PASSING YARDS ALLOWED SINCE 2019

RANK	TEAM	GAMES
1.	New Orleans Saints	5
2.	Pittsburgh Steelers	6
	Green Bay Packers	6
4.	L.A. Chargers	7
	New England Patriots	7
	San Francisco 49ers	7

#### STEELERS TAKEAWAYS

- Pittsburgh forced five turnovers at Cincinnati in Week 1, which is the most turnovers forced by the Steelers since Sept. 22, 2019 at San Francisco.
- The five takeaways are tied for the most by the franchise in a season opener. The Steelers also registered five in 2007 (at Cleveland), 1992 (at Houston Oilers) and 1980 (vs. Houston Oilers).
- Pittsburgh has registered 104 takeaways since the start of the 2019 season, which is the second-most in the NFL over the span.

#### NEL MOST TAKEAWAYS SINCE 2019

RANK	TEAM	TAKEAWAYS
1.	New England Patriots	110
2.	Pittsburgh Steelers	104
3.	Buffalo Bills	101
4.	Dallas Cowboys	99
5.	Minnesota Vikings	98

 Pittsburgh has registered 312 points off turnovers since the start of the 2019
 MOST GAMES WITH FOUR TAKEAWAYS SINCE 2019 season, which is the seventh-most in the NFL over the span.

#### **NEL MOST POINTS OFF TURNOVERS SINCE 2019**

RANK	TEAM	PTS OFF TO
1.	Tampa Bay Buccaneers	371
2.	New England Patriots	366
3.	Dallas Cowboys	359
4.	Baltimore Ravens	325
5.	Green Bay Packers	324
6.	Indianapolis Colts	319
7.	Pittsburgh Steelers	312

 The Steelers have forced a turnover in 48 games since the start of the 2019 season, which is tied for the eighth-most in the NFL over the span.

#### NFL MOST GAMES WITH AT LEAST ONE TAKEAWAY SINCE 2019

RANK	TEAM	GAMES
1.	Minnesota Vikings	52
	New England Patriots	52
3.	Tampa Bay Buccaneers	51
	Baltimore Ravens	51
	Seattle Seahawks	51
6.	Indianapolis Colts	50
	Buffalo Bills	50
8.	Pittsburgh Steelers	48
	Kansas City Chiefs	48
10.	Tennessee Titans	47
	L.A. Chargers	47
	Miami Dolphins	47
	San Francisco 49ers	47

· The Steelers have forced multiple turnovers in 35 games since the start of the 2019 season, which leads the NFL over the span.

# **NFL MOST GAMES WITH MULTIPLE TAKEAWAYS SINCE 2019**

RANK	TEAM	GAMES
1.	Pittsburgh Steelers	35
2.	Indianapolis Colts	31
3.	Dallas Cowboys	30
	New England Patriots	30
5.	Seattle Seahawks	29
	Buffalo Bills	29

 Pittsburgh has forced three or more turnovers in 12 different games since the start of the 2019 season, which is tied for the fourth-most in the NFL over the

#### MOST GAMES WITH THREE TAKEAWAYS SINCE 2019

RANK	TEAM	GAMES
1.	New England Patriots	16
2.	Dallas Cowboys	15
3.	New Orleans Saints	13
4.	Pittsburgh Steelers	12
	Tennessee Titans	12
	Arizona Cardinals	12
	Minnesota Vikings	12

· Pittsburgh has forced four or more turnovers in seven different games since the start of the 2019 season, which is the fourth-most in the NFL over the span.

RANK	TEAM	GAMES
1.	New England Patriots	9
	Dallas Cowboys	9
2.	Buffalo Bills	8
4.	Pittsburgh Steelers	7
5.	Tampa Bay Buccaneers	6
	San Francisco 49ers	6

- · Pittsburgh picked off Cincinnati QB Joe Burrow six times in the two meetings with the Bengals in 2022 and eight times in the last three meetings.
- · Burrow has not thrown more than three interceptions against any other opponent in his NFL career.
- The six interceptions this season against Burrow by the Steelers came from five different players (T.J. Watt, 2; Minkah Fitzpatrick; Ahkello Witherspoon; Cameron Sutton; Levi Wallace).
- · Pittsburgh's six interceptions of Burrow this season are tied for the third-most vs. an opposing QB in a single season for the Steelers since the 1970 AFL-NFL merger. The only quarterbacks with more interceptions against Pittsburgh in a single season are Cleveland's Brian Sipe (seven in 1981) and Houston's Dan Pastorini (seven in 1977).

# MOST INTERCEPTIONS VS. PITTSBURGH IN A SEASON SINCE 1970 AFL-NFL MERGER

RANK	QUARTERBACK, TEAM (YEAR)	INT
1.	Brian Sipe, Cleveland (1981)	7
	Dan Pastorini, Houston Oilers (1977)	7
3.	Joe Burrow, Cincinnati (2022)	6
	Vinny Testaverde, Cleveland (1994)	6
	Warren Moon, Houston Oilers (1991)	6
	Brian Sipe, Cleveland (1983)	6
	Ken Stabler, Houston Oilers (1980)	6
	Mike Phipps, Cleveland Browns (1973)	6

- · Pittsburgh picked off Burrow four times in Week 1. The four interceptions are tied for the second-most by the franchise in a season opener. The Steelers registered five in 1992 (at Houston Oilers) and 1980 (vs. Houston Oilers).
- · Pittsburgh registered four interceptions in a game for the first time since Nov. 22, 2020 (at Jacksonville).
- S Minkah Fitzpatrick, LB T.J. Watt, CB Ahkello Witherspoon and CB Cam Sutton all registered interceptions against the Bengals.
- · The Steelers had not had four different players registered interceptions in the same game since Nov. 16, 2017, at Tennessee (Robert Golden, Mike Hilton, Sean Davis and Coty Sensabaugh).

• Pittsburgh has recorded 14 interceptions in 2022, which is tied for the secondmost in the NFL.

#### **NFL MOST INTERCEPTIONS IN 2022**

RANK	TEAM	INT
1.	Philadelphia Eagles	15
2.	Pittsburgh Steelers	14
	San Francisco 49ers	14
	Baltimore Ravens	14
	New England Patriots	14
	Denver Broncos	14

· Pittsburgh has recorded 65 interceptions since the start of the 2019 season, which is the second-most in the NFL over the span.

# **NFL MOST INTERCEPTIONS SINCE 2019**

RANK	TEAM	INT
1.	New England Patriots	80
2.	Pittsburgh Steelers	65
3.	Buffalo Bills	61
4.	Minnesota Vikings	60
5.	Green Bay Packers	56
	Indianapolis Colts	56
	L.A. Rams	56
	Tennessee Titans	56

· Pittsburgh has recovered 36 opponent fumbles since the start of the 2019 season, which is the sixth-most in the NFL over the span.

### **NFL MOST FUMBLE RECOVERIES SINCE 2019**

RANK	TEAM	FR
1.	Dallas Cowboys	43
2.	Tampa Bay Buccaneers	42
3.	Baltimore Ravens	38
	Arizona Cardinals	38
5.	Indianapolis Colts	37
6.	Pittsburgh Steelers	36

· Pittsburgh has registered 56 forced fumbles since the start of the 2019 season, which is tied for the fifth-most in the NFL over the span.

# **NFL MOST FORCED FUMBLES SINCE 2019**

RANK	TEAM	FF
1.	San Francisco 49ers	65
2.	Arizona Cardinals	62
3.	Tampa Bay Buccaneers	59
4.	Baltimore Ravens	57
5.	Pittsburgh Steelers	56
	Dallas Cowboys	56

#### PITTSBURGH 311

- Pittsburgh limited Carolina to only 209 yards of total offense in Week 15.
- The Steelers have held 29 opponents to 311 total yards or less since the start of the 2019 season, which is tied for the fourth-most in the NFL over the span.

#### MOST GAMES OF 311 VARDS ALLOWED OR LESS SINCE 2019

RANK	TEAM	GAMES
1.	San Francisco 49ers	40
2.	Buffalo Bills	34
3.	Philadelphia Eagles	30
4.	Pittsburgh Steelers	29
	Baltimore Ravens	29
	New England Patriots	29

### WATT WAS MISSING

- · LB T.J. Watt returned in Week 10 vs. New Orleans. He missed seven games this season (and 11 games in his career due to injury). The Steelers dropped 10 of those 11 games without Watt, including six of the seven games in 2022 (lone victory came in Week 6 vs. Tampa Bay).
- Pittsburgh is 5-2 this season when Watt plays. He played in Week 1 at Cincinnati. Week 10 vs. New Orleans, Week 11 vs. Cincinnati, Week 12 at Indianapolis, Week 13 at Atlanta, Week 14 vs. Baltimore and Week 15 at Carolina.

#### STEELERS WITH WATT VS. WITHOUT WATT IN 2022

	WATT	WATT(LESS)
Points allowed per Game	18.9	25.3
Rushing 1st downs per Game	5.0	6.4
3rd down eff.	33.7	42.3
4th down eff.	50.0	77.8
Avg. Total Yards per Game	305.7	389.9
Yards per play	5.06	6.19
Avg. Rush Yards per Game	102.3	115.7
Yards per rush	3.89	4.29
Avg. Pass Yards per Game	203.4	274.1
Comp-Att-Pct	19.1-31.1-61.5	24.43-36.71-66.5%
Yards per Pass Attempt	7.17	8.07
Strip Sacks per Game	0.57	0.14
Passes Defensed per Game	4.29	4.86
Forced Fumbles per Game	1.00	0.29
Fumble Recoveries per Game	0.29	0.14
Interceptions per Game	1.43	0.57
Takeaways per Game	1.71	0.71
QB Hits per Game	5.43	3.29
Sacks per Game	3.00	1.14
TFLs per Game	4.14	3.29
Opp. Pct. of Pass Attempts Int.	4.6	1.6
Opp. Pct. of Pass Attempts Sack	9.6	3.3
Opp. Passer Rating	79.3	100.3

#### 11 GAMES WITHOUT T.J. WATT SINCE 2017

DATE	OPP. (SCORE)	SACKS	QBH	TFL	PA
10/30/2022	at Philadelphia (L, 13-35)	3.0	4	4	35
10/23/2022	at Miami (L, 10-16)	0.0	1	4	16
10/16/2022	vs. Tampa Bay (W, 20-18)	2.0	5	4	18
10/09/2022	at Buffalo (L, 3-38)	0.0	2	1	38
10/02/2022	vs. N.Y. Jets (L, 20-24)	1.0	6	5	24
09/22/2022	at Cleveland (L, 17-29)	2.0	4	3	29
09/18/2022	New England (L, 14-17)	0.0	3	1	17
11/21/2021	at L.A. Chargers (L, 37-41)	2.0	5	2	41
09/26/2021	vs. Cincinnati (L, 10-24)	0.0	0	2	24
01/03/2021	at Cleveland (L, 22-24)	4.0	4	6	24
09/24/2017	at Chicago (L, 17-23)	2.0	3	7	23
Steelers witho	Steelers without Watt (1-10)			3.5	26.3
Steelers with \	3.5	7.1	5.9	20.4	

DATE	OPP. (SCORE)	TOT. DEF.	RUSH DEF.
10/30/2022	at Philadelphia (L, 13-35)	53-401-7.6	20-111-5.6
10/23/2022	at Miami (L, 10-16)	62-372-6.0	27-111-4.1
10/16/2022	vs. Tampa Bay (W, 20-18)	68-304-4.5	26-75-2.9
10/09/2022	at Buffalo (L, 3-38)	54-552-10.2	18-120-6.7
10/02/2022	vs. N.Y. Jets (L, 20-24)	67-348-5.2	29-98-3.4
09/22/2022	at Cleveland (L, 17-29)	71-376-5.3	38-171-4.5
09/18/2022	New England (L, 14-17)	66-376-5.7	31-124-4.0
11/21/2021	at L.A. Chargers (L, 37-41)	69-533-7.7	26-159-6.1
09/26/2021	vs. Cincinnati (L, 10-24)	42-268-6.4	24-96-4.0
01/03/2021	at Cleveland (L, 22-24)	62-358-5.8	31-192-6.2
09/24/2017	at Chicago (L, 17-23)	62-306-4.9	38-222-4.9
Steelers witho	ut Watt (1-10)	61.5-381.3-6.3	28.0-134.5-4.8
Steelers with \	Watt (53-24-2)	63.2-230.6-5.1	26.2-111.7-4.3

# TAKE DOWN FOR WATT

- LB T.J. Watt was placed on the Injured/Reserved List on Sept. 15 and missed seven games before returning to the lineup in Week 10 vs. New Orleans. He registered four tackles (two solo) and one quarterback hit.
- Watt registered six tackles (two solo), 0.5 sack, one QB hit, one interception and two passes defensed in Week 11 vs. Cincinnati. He shared a sack with LB Alex Highsmith of QB Joe Burrow.
- In Week 15 at Carolina, Watt appearing in his 84th career game became the
  third-fastest player to reach 75.0 NFL sacks since 1982, when the individual sack
  became an official statistic, trailing only Pro Football Hall of Famer Reggie White
  (65 games) and his brother J.J. Watt (83 games).

# FEWEST GAMES TO 75.0 SACKS IN NFL CAREER - SINCE 1982

RANK	PLAYER	GAMES
1.	Reggie White	65
2.	J.J. Watt	83
3.	T.J. Watt	84
4.	Bruce Smith	85
5.	Von Miller	90

- Watt is the only player since 1982 with 75.0 or more sacks and six or more interceptions in his first six NFL seasons.
- Watt is the only player to accomplish the feat in their first 100 games since 1982.

# 75.0 SACKS, SIX INTERCEPTIONS IN FIRST 100 CAREER GAMES

PLAYER	SACKS	INT
T.J. Watt	76.0	6

• Watt is one of two players since 1982 to register 75.0 or more sacks and 13 takeaways in their first 100 career games.

#### 75.0 SACKS, 13 TAKEAWAYS IN FIRST 100 CAREER GAMES

P	LAYER	SACKS	TAKEAWAYS
T.J	J. Watt	76.0	13
J.J	. Watt	87.5	14

 Watt is off to a record-setting pace for sacks to open his NFL career. He has averaged 0.90 sacks/game since entering the League back in 2017, which is the best in NFL history (min. 80 games played).

### SACKS PER GAME LEADERS IN NFL HISTORY (MIN. 80 GAMES PLAYED)

RANK	PLAYER	SACKS/GM
1.	T.J. Watt	0.90
2.	Myles Garrett	0.89
3.	Reggie White	0.85
4.	Mark Gastineau	0.83
5.	Lawrence Taylor	0.79
6.	DeMarcus Ware	0.78
7.	Dexter Manley	0.77
	Von Miller	0.77
9.	J.J. Watt	0.75
	Derrick Thomas	0.75
	Aaron Donald	0.75

- Watt recorded two tackles (one solo), 1.5 sacks (14 yards), two quarterback hits and one tackle for loss in Week 15 at Carolina.
- Watt has recorded at least 1.5 sacks in 21 career games, which is the most by a Steeler since 1982, when the individual sack became an official statistic.

# MOST GAMES WITH AT LEAST 1.5 SACKS IN FRANCHISE HISTORY

RANK	PLAYER	GAMES
1.	T.J. Watt	21
2.	James Harrison	19
3.	Jason Gildon	17
4.	LaMarr Woodley	16
5.	Joey Porter	14

 Watt has recorded at least 2.0 sacks in 16 career games, which is the second-most by a Steeler since 1982, when the individual sack became an official statistic.

# MOST GAMES WITH AT LEAST 2.0 SACKS IN FRANCHISE HISTORY

RANK	PLAYER	GAMES
1.	James Harrison	17
2.	T.J. Watt	16
3.	Jason Gildon	15
4.	LaMarr Woodley	13
	Joey Porter	13

 Watt has recorded at least 3.0 sacks in five career games, which is tied for the second-most by a Steeler since 1982, when the individual sack became an official statistic.

# MOST GAMES WITH AT LEAST 3.0 SACKS IN FRANCHISE HISTORY

RANK	PLAYER	GAMES
1.	James Harrison	6
2.	T.J. Watt	5
	Joey Porter	5
4.	Mike Merriweather	3
	Chad Brown	3

- Watt has sacked QB Baker Mayfield 8.5 times in his career, more than he's sacked Below is a look at his career regular-season sacks by opponent: any other quarterback. Watt has brought down 34 different passers in his career, including 21 more than once.
- Below is a look at his career regular-season sacks by quarterback:

SACKS	PLAYER	MOST RECENT
8.5	Baker Mayfield	vs. Cleveland, Jan. 3, 2022
5.5	Lamar Jackson	vs. Baltimore, Dec. 5, 2021
3.5	Jeff Driskel	vs. Denver, Sept. 20, 2020
3.5	Joe Burrow	vs. Cincinnati, Nov. 20, 2022
3.0	Jared Goff	vs. Detroit, Nov. 14, 2021
3.0	Justin Fields	vs. Chicago, Nov. 8, 2021
3.0	Philip Rivers	vs. Indianapolis, Dec. 27, 2020
3.0	Blake Bortles	at Jacksonville, Nov. 18, 2018
3.0	Matt Ryan	vs. Atlanta, Oct. 7, 2018
3.0	Tyrod Taylor	at Cleveland, Sept. 9, 2018
3.0	DeShone Kizer	vs. Cleveland, Dec. 31, 2017
2.5	Sam Darnold	at N.Y. Jets, Dec. 22, 2019
2.5	Josh Allen	at Buffalo, Sept. 12, 2022
2.5	Ryan Tannehill	vs. Tennessee. Dec. 19, 2021
2.5	Robert Griffin III	vs. Baltimore, Dec. 2, 2020
2.5	Andy Dalton	vs. Cincinnati, Sept. 30, 2019
2.0	Geno Smith	vs. Seattle, Oct. 17, 2021
2.0	Aaron Rodgers	at Green Bay, Oct. 3, 2021
2.0	Ryan Finley	at Cincinnati, Dec. 21, 2020
2.0	Ryan Fitzpatrick	vs. Miami, Oct. 28, 2019
1.5	Brian Hoyer	vs. Indianapolis, Nov. 3, 2019
1.0	Anthony Brown	vs. Baltimore, Dec. 11, 2022
1.0	Tyler Huntley	at Baltimore, Jan. 9, 2021
1.0	Derek Carr	vs. Las Vegas, Sept. 19, 2021
1.0	Alex Smith	vs. Washington, Dec. 7, 2020
1.0	Carson Wentz	vs. Philadelphia, Oct. 11, 2020
1.0	Deshaun Watson	vs. Houston, Sept. 27, 2020
1.0	Russell Wilson	vs. Seattle, Sept. 15, 2019
1.0	Drew Brees	at New Orleans, Dec. 23, 2018
1.0	Tom Brady	vs. New England, Dec. 16, 2018
1.0	Cam Newton	at Carolina, Nov. 8, 2018
1.0	Joe Flacco	vs. Baltimore, Dec. 10, 2017
1.0	Brett Hundley	vs. Green Bay, Nov. 26, 2017
0.5	Garrett Gilbert	at Dallas, Nov. 8, 2020

sack against 23 teams and multiple sacks against 14 teams.

SACKS	TEAM	MOST RECENT
14.5	Cleveland Browns	vs. Cleveland, Jan. 3, 2022
11.0	Baltimore Ravens	vs. Baltimore, Dec. 11, 2022
9.0	Cincinnati Bengals	vs. Cincinnati, Nov. 20, 2022
3.5	Indianapolis Colts	vs. Indianapolis, Dec. 27, 2020
3.0	Jacksonville Jaguars	at Jacksonville, Nov. 18, 2018
3.0	Seattle Seahawks	vs. Seattle, Oct. 17, 2021
3.0	Atlanta Falcons	vs. Atlanta, Oct. 7, 2018
3.0	Chicago Bears	vs. Chicago, Nov. 8, 2021
3.0	Green Bay Packers	at Green Bay, Oct. 3, 2021
2.5	Carolina Panthers	at Carolina, Dec. 18, 2020
2.5	Denver Broncos	vs. Denver, Sept. 20, 2020
2.5	Tennessee Titans	vs. Tennessee. Dec. 19, 2021
2.5	Buffalo Bills	at Buffalo, Sept. 12, 2022
2.0	Miami Dolphins	vs. Miami, Oct. 28, 2019
2.0	L.A. Rams	vs. L.A. Rams, Nov. 10, 2019
1.0	Houston Texans	vs. Houston, Sept. 27, 2020
1.0	Philadelphia Eagles	vs. Philadelphia, Oct. 11, 2020
1.0	Washington Commanders	vs. Washington, Dec. 7, 2020
1.0	New England Patriots	vs. New England, Dec. 16, 2018
1.0	N.Y. Jets	at N.Y. Jets, Dec. 22, 2019
1.0	Las Vegas Raiders	vs. Las Vegas, Sept. 19, 2021
1.0	New Orleans Saints	at New Orleans, Dec. 23, 2018
1.0	Detroit Lions	vs. Detroit, Nov. 14, 2021
0.5	Dallas Cowboys	at Dallas, Nov. 8, 2020
0.5	L.A. Chargers	at L.A. Chargers, Oct. 13, 2019
0.0	New York Giants	-
0.0	San Francisco 49ers	-
0.0	Arizona Cardinals	-
0.0	Kansas City Chiefs	-
0.0	Tampa Bay Buccaneers	-
0.0	Minnesota Vikings	-

- · Watt registered six tackles (all solo), three for loss, two passes defensed, one interception, one quarterback hit and 1.0 sack at Cincinnati in Week 1 before leaving the game with an injury.
- · Watt led the NFL with 22.5 sacks, tied with Pro Football Hall of Famer Michael Strahan (22.5 sacks in 2001) for the most in a season since 1982, when the individual sack became an official statistic
- Watt has registered at least half a sack against 25 different teams, at least 1.0 Watt became the second player since 1982 with at least 13.0 sacks in four consecutive NFL seasons (2018-21), joining Pro Football Hall of Famer Reggie White (1985-88; 1990-93).
  - · Watt also joined White (1987-88) and Mark Gastineau (1983-84) as the only players to lead the NFL in sacks in back-to-back seasons.
  - Watt was the fifth player to reach 22.0 sacks in a single season since 1982, when the individual sack became an official NFL statistic.

#### **NFL SINGLE-SEASON SACK LEADERS**

RANK	PLAYER, YEAR	SACKS
1.	T.J. Watt, 2021	22.5
	Michael Strahan, 2001	22.5
3.	Jared Allen, 2011	22.0
	Mark Gastineau, 1984	22.0
	Justin Houston, 2014	22.0
6.	Chris Doleman, 1989	21.0
	Reggie White, 1987	21.0
8.	Aaron Donald, 2018	20.5
	Lawrence Taylor, 1986	20.5
	J.J. Watt, 2012	20.5
	J.J. Watt, 2014	20.5

- Watt was the 12th player (13th season) to reach 20.0 sacks in a single season
   MOST SACKS IN SECOND HALF/OVERTIME SINCE 2021 since 1982, when the individual sack became an official NFL statistic.
- · Watt's 22.5 sacks led the NFL in 2021, despite missing two full games and portions of four others.

# **NFL SACK LEADERS IN 2021**

RANK	PLAYER	SACKS
1.	T.J. Watt	22.5
2.	Robert Quinn	18.5
3.	Myles Garrett	16.0
4.	Nick Bosa	15.5
5.	Trey Hendrickson	14.0

• Watt led the NFL in 2021 with 1.50 sacks per game (min. 12 games).

# SACKS/GAME LEADERS IN 2021 (MIN. 12 GAMES)

RANK	PLAYER	SACKS/GM
1.	T.J. Watt	1.50
2.	Robert Quinn	1.16
3.	Myles Garrett	0.94
	Nick Bosa	0.91
5.	Trey Hendrickson	0.88

• Watt's average of 1.50 sacks per game in 2021 was the second-highest in single season NFL history (min. 12 games).

# SINGLE-SEASON SACKS/GAME LEADERS NFL HISTORY (MIN. 12 GAMES)

RANK	PLAYER, YEAR	SACKS/GM
1.	Reggie White, 1987	1.75
2.	T.J. Watt, 2021	1.50
3.	Shawne Merriman, 2006	1.42
4.	Michael Strahan, 2001	1.41
5.	Justin Houston, 2014	1.38
	Mark Gastineau, 1984	1.38
	Jared Allen, 2011	1.38

· Watt registered five tackles, including a career-high 4.0 sacks, three tackles for loss, two passes defensed and five QB hits in Week 17 vs. Cleveland.

#### MOST SACKS IN SINGLE-GAME FRANCHISE HISTORY

RANK	PLAYER	SACKS
1.	Joe Greene (12/10/72 at Houston)	5.0
2.	Chad Brown (10/13/96 vs. Cincinnati)	4.5
	L.C. Greenwood (11/25/79 vs. Cleveland)	4.5
4.	T.J. Watt (1/3/22 vs. Cleveland)	4.0
	Joey Porter (10/14/01 at Tampa Bay)	4.0
	Jerrol Williams (12/22/91 vs. Cleveland)	4.0
	Edmund Nelson (9/16/84 vs. L.A. Rams)	4.0
8.	T.J. Watt (12/5/21 vs. Baltimore)	3.5
	James Harrison (11/5/07 vs. Baltimore)	3.5
	Keith Willis (10/23/83 at Seattle)	3.5

· Watt has 15.5 sacks in the second half and overtime since the start of the 2021 season, which is the third-most in the NFL over the span.

RANK	PLAYER	SACKS
1.	Nick Bosa	19.5
2.	Myles Garrett	17.5
3.	T.J. Watt	15.5
4.	Trey Hendrickson	15.0
5.	Micah Parsons	13.5

· Watt's 76.0 career sacks are tied for the second-most over a player's first 84 career regular-season games in NFL history.

# MOST SACKS IN NFL HISTORY OVER FIRST 84 REGULAR-SEASON GAMES

RANK	PLAYER	SACKS
1.	Reggie White	91.5
2.	T.J. Watt	76.0
	J.J. Watt	76.0
4.	Von Miller	73.5
5.	Bruce Smith	72.5

· Watt's 26.5 sacks are the fourth-most in the NFL since the start of the 2021 season.

#### **NFL SACK LEADERS SINCE 2021**

RANK	PLAYER	SACKS
1.	Nick Bosa	31.0
2.	Myles Garrett	29.5
3.	Matt Judon	37.0
4.	T.J. Watt	26.5
5.	Micah Parsons	26.0

Watt's 41.5 sacks are tied for the NFL lead since the start of the 2020 season.

#### **NFL SACK LEADERS SINCE 2020**

RANK	PLAYER	SACKS
1.	T.J. Watt	41.5
	Myles Garrett	41.5
3.	Haason Redick	35.5
4.	Trey Hendrickson	34.5
5.	Matt Judon	33.0

· Watt's 56.0 sacks lead the NFL since the start of the 2019 season.

### **NFL SACK LEADERS SINCE 2019**

PLAYER	SACKS
T.J. Watt	56.0
Myles Garrett	51.5
Aaron Donald	43.5
Matt Judon	42.5
Cameron Jordan	41.0
	T.J. Watt Myles Garrett Aaron Donald Matt Judon

· Watt's 69.0 sacks lead the NFL since the start of the 2018 season.

# **NFL SACK LEADERS SINCE 2018**

RANK	PLAYER	SACKS
1.	T.J. Watt	69.0
2.	Myles Garrett	65.0
3.	Aaron Donald	64.0
4.	Cameron Jordan	53.0
5.	Chris Jones	52.0

 Watt's 76.0 career sacks are the most in the NFL since the start of the 2017
 Watt's 76.0 sacks are the third-most in franchise history. season.

#### **NFL SACK LEADERS SINCE 2017**

RANK	PLAYER	SACKS
1.	T.J. Watt	76.0
2.	Aaron Donald	75.0
3.	Myles Garrett	72.0
4.	Cameron Jordan	66.0
5.	Chandler Jones	65.0

· Watt ranks in the top 10 for the most sacks over any two, three, four and fiveyear span in NFL history.

YEARS	SACKS	NFL RANK (LEADER)
2020-21 (two-year)	37.5	5th (Mark Gastineau, 41.0)
2019-21 (three-year)	52.0	t-3rd (Reggie White, 57.0)
2018-21 (four-year)	65.0	5th (Reggie White, 70.0)
2017-21 (five-year)	72.0	t-8th (Reggie White, 82.0)

- Watt is the third player in NFL history with at least 14.5 sacks in three consecutive seasons, joining Jared Allen (2007-09) and Reggie White (1986-88).
- · Watt's 22.5 sacks in 2021, not only led the NFL but are the most in single-season franchise history (James Harrison, 16.0, 2008). His previous single-season high in sacks was 15.0 in 2020.
- · Watt's 15.0 sacks in 2020 rank tied for third in single-season franchise history. His 14.5 sacks in 2019 rank fifth and his 13.0 sacks in 2018 rank tied for 10th in a season by a Steelers' defender since the statistic became official in 1982.
- · Watt is the only player in franchise history with 13.0 sacks or more in multiple seasons

### STEELERS SINGLE-SEASON SACK LEADERS

RANK	PLAYER. YEAR	SACKS
1.	T.J. Watt, 2021	22.5
2.	James Harrison, 2008	16.0
3.	T.J. Watt, 2020	15.0
	Mike Merriweather, 1984	15.0
5.	T.J. Watt, 2019	14.5
6.	Kevin Greene, 1994	14.0
	Keith Willis, 1983	14.0
8.	LaMarr Woodley, 2009	13.5
	Jason Gildon, 2000	13.5
10.	T.J. Watt, 2018	13.0
	Chad Brown, 1996	13.0

 Watt, who has registered at least 13.0 sacks in four of his five seasons in the NFL, FIVE YEARS is already tied for the fourth-most 13.0 or more sack seasons in League history.

# MOST SEASONS WITH 13.0+ SACKS IN NFL HISTORY

RANK	PLAYER	SEASONS
1.	Reggie White	9
2.	Bruce Smith	7
3.	Kevin Greene	6
4.	T.J. Watt	4
	Nine players tied with	4

#### STEELERS CAREER SACK LEADERS

RANK	PLAYER, YEARS	SACKS
1.	James Harrison, 2002, 2004-12, 2014-17	80.5
2.	Jason Gildon, 1994-2003	77.0
3.	T.J. Watt, 2017-22	76.0
4.	Cameron Heyward, 2011-22	74.5
5.	L.C. Greenwood, 1969-81	73.5
6.	Joe Greene, 1969-81	66.0
7.	Joey Porter, 1999-2006	60.0
8.	Keith Willis, 1982-91	59.0
9.	LaMarr Woodley, 2007-13	57.0
10.	Greg Lloyd, 1998-97	53.5

· Watt has collected 76.0 sacks over his first six seasons in the NFL, which is the most by a Steelers player in their first six seasons in the League.

#### MOST SACKS BY STEELER IN FIRST SIX NEL SEASONS

RANK	PLAYER, YEARS	SACKS
1.	T.J. Watt, 2017-22	76.0
2.	LaMarr Woodley, 2007-12	54.0
3.	Joey Porter, 1999-2004	42.5
4.	Keith Willis, 1982-87	40.5
5.	Bud Dupree, 2015-20	39.5

· Watt (76.0) is the sixth player since 1982 to record at least 76.0 sacks over his first six seasons.

#### MOST SACKS IN FIRST SIX SEASONS IN NEL HISTORY

RANK	PLAYER, YEARS	SACKS
1.	Reggie White, 1985-1990	95.0
2.	DeMarcus Ware, 2005-10	80.0
3.	Derrick Thomas, 1989-94	77.0
4.	Bruce Smith, 1985-1990	76.5
5.	T.J. Watt, 2017-22	76.0
	J.J. Watt, 2011-15	76.0

· Watt (four seasons) has joined Pro Football Hall of Famers Reggie White (four) as the only players to record at least 13 sacks in four of their first five seasons since 1982, when the individual sack became an official NFL statistic, Watt recorded 13 sacks in 2018, 14.5 sacks in 2019, 15.0 sacks in 2020 and 16.0 sacks in 2021.

# NFL PLAYERS WITH FOUR OR MORE 13.0+ SACK SEASONS IN FIRST

PLAYER	YEARS
Reggie White	4 (1985-88)
T.J. Watt	4 (2018-21)

· Watt is the only active player in the NFL with at least 13.0 sacks in each of the last four seasons.

# NFL PLAYERS WITH FOUR STRAIGHT 13.0+ SACK SEASONS

PLAYER	YEARS
Reggie White	4 (1990-93)
Reggie White	4 (1985-88)
T.J. Watt	4 (2018-21)

#### PLAYERS WITH 4 SACKS, 3 TFL AND 2 PD IN GAME SINCE 2005

PLAYER	
T.J. Watt, Pittsburgh vs. Cleveland (Jan. 3, 2022)	
Justin Houston, Kansas City at Philadelphia (Sept. 19, 2013)	
Shaun Phillips, San Diego vs. Arizona (Oct. 3, 2010)	

#### PLAYERS WITH 3 TFL, 3 PDS, 2.0 SACKS, 1 FF IN GAME SINCE 2005

PLAYER
T.J. Watt, Pittsburgh vs. Seattle (Oct. 17, 2021)
Justin Houston, Kansas City at Philadelphia (Sept. 19, 2013)

 Watt is the fourth player in the NFL to register at least three passes defensed, 2.0
 NFL QUARTERBACK HIT LEADERS SINCE 2020 sacks and one forced fumble in the same game since 2005.

#### PLAYERS WITH 3 PDS, 2.0 SACKS, 1 FF IN GAME SINCE 2005

PLAYER
T.J. Watt, Pittsburgh vs. Seattle (Oct. 17, 2021)
Anthony Lanier, Washington vs. Arizona (Dec. 17, 2017)
Alex Brown, Chicago at Tampa Bay (Nov. 27, 2005)
Justin Houston, Kansas City at Philadelphia (Sept. 19, 2003)

- Watt has recorded 51.5 sacks in 43 career games at Acrisure Stadium. He has collected at least half a sack in 29 of the last 33 home games.
- No player (Derrick Thomas had 49.5) has registered more sacks over the first 43 career home games in NFL history.

# MOST SACKS IN NFL HISTORY OVER FIRST 43 CAREER HOME GAMES

RANK	PLAYER	SACKS
1.	T.J. Watt	51.5
2.	Derrick Thomas	49.5
3.	Reggie White	47.0
4.	J.J. Watt	40.5
5.	Jared Allen	39.0

# T.J. (S)WATT THE QUARTERBACK

• LB T.J. Watt's has registered 157 QB hits since entering the NFL in 2017, which NFL TFL LEADERS SINCE 2017 is the most in the League over the span.

# **NFL QUARTERBACK HIT LEADERS SINCE 2017**

RANK	PLAYER	QB HITS
1.	T.J. Watt	157
2.	Aaron Donald	156
3.	Matt Judon	144
4.	Myles Garrett	138
5.	Chris Jones	125
	Chandler Jones	125

Watt's 144 OB hits lead the NFL since the start of the 2018 season.

# **NFL QUARTERBACK HIT LEADERS SINCE 2018**

RANK	PLAYER	QB HITS
1.	T.J. Watt	144
2.	Aaron Donald	129
3.	Matt Judon	125
4.	Myles Garrett	120
5.	Chris Jones	112

Watt's 123 OB hits lead the NFL since the start of the 2019 season.

# **NFL QUARTERBACK HIT LEADERS SINCE 2019**

RANK	PLAYER	QB HITS
1.	T.J. Watt	123
2.	Matt Judon	105
3.	Nick Bosa	96
4.	Myles Garrett	91
5.	Aaron Donald	88

Watt's 87 OB hits lead the NFL since the start of the 2020 season.

RANK	PLAYER	QB HITS
1.	T.J. Watt	87
2.	Trey Hendrickson	74
3.	Myles Garrett	73
4.	Matt Judon	72
	Maxx Crosby	72

· Watt's 157 QB hits are the second-most over a player's first 84 career regularseason games in NFL history.

# MOST OB HITS IN NFL HISTORY OVER FIRST 84 REGULAR-SEASON

RANK	PLAYER	QB HITS
1.	J.J. Watt	214
2.	T.J. Watt	157
3.	Aaron Donald	155
4.	Von Miller	145
5.	Myles Garrett	138

# T.J. WATT KNOWS THE TFL

· LB T.J. Watt's has registered 85 tackles for loss since entering the NFL in 2017, which is the second-most in the League over the span.

RANK	PLAYER	TFLS
1.	Aaron Donald	103
2.	T.J. Watt	85
3.	Cameron Jordan	84
4.	Matt Judon	76
5.	Myles Garrett	74

 Watt's 75 tackles for loss are the second-most in NFL since the start of the 2018 season

# **NFL TFL LEADERS SINCE 2018**

RANK	PLAYER	TFLS
1.	Aaron Donald	88
2.	T.J. Watt	75
3.	Cameron Jordan	67
4.	Myles Garrett	65
5.	Maxx Crosby	62

• Watt's 63 tackles for loss are tied for the most in the NFL since the start of the • Watt's 22 forced fumbles lead the NFL since the start of the 2018 season. 2019 season.

# **NFL TFL LEADERS SINCE 2019**

RANK	PLAYER	TFLS
1.	T.J. Watt	63
	Aaron Donald	63
3.	Maxx Crosby	62
4.	Nick Bosa	53
	Myles Garrett	53

Watt's 49 tackles for loss lead the NFL since the start of the 2020 season.

#### **NFL TFL LEADERS SINCE 2020**

RANK	PLAYER	TFL
1.	T.J. Watt	49
2.	Maxx Crosby	46
3.	Aaron Donald	43
4.	Myles Garrett	42
5.	Roquan Smith	39

· Watt's 85 TFL are the fifth-most over a player's first 84 career regular-season games in NFL history.

# MOST TFL IN NFL HISTORY OVER FIRST 83 REGULAR-SEASON GAMES

RANK	PLAYER	TFL
1.	J.J. Watt	133
2.	Aaron Donald	105
3.	Von Miller	93
4.	Lavonte David	89
5.	T.J. Watt	95

# WATT WRESTLES AWAY THE FOOTBALL

• LB T.J. Watt's has registered 23 forced fumbles since entering the NFL in 2017, which is the most in the League over the span.

# **NFL FORCED FUMBLE LEADERS SINCE 2017**

RANK	PLAYER	FF
1.	T.J. Watt	23
2.	Aaron Donald	20
	Chandler Jones	20
4.	Shaquille Leonard	17
	Yannick Ngakoue	17
	Khalil Mack	17

· Watt's 23 career forced fumbles are the second-most by a Steelers player since 1994.

# STEELERS FORCED FUMBLE LEADERS SINCE 1994

RANK	PLAYER	GP	FF
1.	James Harrison	177	32
2.	T.J. Watt	84	23
3.	Joey Porter	122	18
	Jason Gildon	158	18
5.	Levon Kirkland	144	14

#### **NFL FORCED FUMBLE LEADERS SINCE 2018**

RANK	PLAYER	FF
1.	T.J. Watt	22
2.	Chandler Jones	18
3.	Shaquille Leonard	17
4.	Khalil Mack	16
5.	Aaron Donald	15

Watt's 16 forced fumbles lead the NFL since the start of the 2019 season.

#### **NFL FORCED FUMBLE LEADERS SINCE 2019**

RANK	PLAYER	FF
1.	T.J. Watt	16
2.	Chandler Jones	15
3.	Shaquille Leonard	13
4.	Shaquil Barrett	12
	Haason Reddick	12

 Watt's 23 career forced fumbles are tied for the third-most over a player's first 84 career regular-season games.

# MOST FORCED FUMBLES IN NFL HISTORY OVER FIRST 84 REGULAR-SEASON GAMES

RANK	PLAYER	FF
1.	Dwight Freeney	29
2.	Robert Mathis	26
3.	T.J. Watt	23
	John Abraham	23
	DeMarcus Ware	23

· Watt's seven fumble recoveries are the third-most in the NFL since the start of the 2019 season.

# **NFL FUMBLE RECOVERIES LEADERS SINCE 2019**

RANK	PLAYER	FR
1.	Vonn Bell	8
	Chandler Jones	8
3.	T.J. Watt	7
4.	Justin Houston	6
	DeForest Buckner	6
	Devin White	6
	Khalil Mack	6
	Kyle Van Noy	6

· Watt's 28 combined interceptions (five), forced fumbles (16) and fumble recoveries (seven) are tied for the most in the NFL since the start of the 2019 season.

# NFL COMBINED (INT, FF, FR) LEADERS SINCE 2019

RANK	PLAYER	INT.	FF	FR	TOT.
1.	T.J. Watt	5	16	7	28
	Shaquille Leonard	10	13	5	28
3.	J.C. Jackson	22	1	2	25
4.	Minkah Fitzpatrick	15	4	5	24
	Xavien Howard	17	3	4	24

#### **LET MY CAMERON GO**

• DT Cameron Heyward's 74.5 career sacks are the most by a Steelers' defensive lineman since 1982, third-most by an active NFL defensive tackle, fourth-most in ACTIVE NFL PASSES DEFENDED LEADERS BY DEFENSIVE TACKLES franchise history and fourth-most by a Steeler since 1982.

# STEELERS DEFENSIVE LINEMAN CAREER SACK LEADERS SINCE 1982

RANK	PLAYER, YEARS	SACKS
1.	Cameron Heyward, 2011-22	74.5
2.	Keith Willis, 1982-91	59.0
3.	Aaron Smith, 1999-2011	44.0
4.	Stephon Tuitt, 2014-20	34.5
5.	Brett Keisel, 2002-14	30.0

#### STEELERS CAREER SACK LEADERS

RANK	PLAYER, YEARS	SACKS
1.	James Harrison, 2002, 2004-12, 2014-17	80.5
2.	Jason Gildon, 1994-2003	77.0
3.	T.J. Watt, 2017-22	76.0
4.	Cameron Heyward, 2011-22	74.5
5.	L.C. Greenwood, 1969-81	73.5
6.	Joe Greene, 1969-81	66.0
7.	Joey Porter, 1999-2006	60.0
8.	Keith Willis, 1982-91	59.0
9.	LaMarr Woodley, 2007-13	57.0
10.	Greg Lloyd, 1998-97	53.5

#### **ACTIVE NFL SACK LEADERS BY DEFENSIVE TACKLES**

RANK	PLAYER	SACKS
1.	Aaron Donald	103.0
2.	Calais Campbell	99.0
3.	Cameron Heyward	74.5
4.	Ndamukong Suh	71.0
5.	Fletcher Cox	64.0

· Heyward's 106 tackles for loss are the fourth-most by an active NFL defensive tackle.

# **ACTIVE NFL TFL LEADERS BY DEFENSIVE TACKLES**

RANK	PLAYER	TFL
1.	Calais Campbell	165
2.	Aaron Donald	160
3.	Ndamukong Suh	130
4.	Cameron Heyward	106
5.	Fletcher Cox	84

Heyward's 595 tackles are the fourth-most by an active NFL defensive tackle.

# **ACTIVE NFL TACKLE LEADERS BY DEFENSIVE TACKLES**

RANK	PLAYER	TACKLES
1.	Calais Campbell	800
2.	Linval Joseph	656
3.	Ndamukong Suh	597
4.	Cameron Heyward	595
5.	Aaron Donald	490

Heyward's 44 passes defended rank second among active NFL defensive tackles.

RANK	PLAYER	PDS
1.	Calais Campbell	57
2.	Cameron Heyward	44
3.	Ndamukong Suh	38
4.	Chris Jones	33
5.	DeForest Buckner	20

 Heyward's 281 tackles lead the NFL among defensive tackles since the start of the 2019 season.

# **NFL TACKLE LEADERS BY DEFENSIVE TACKLES SINCE 2019**

RANK	PLAYER	TACKLES
1.	Cameron Heyward	281
2.	Christian Wilkins	273
3.	Jonathan Allen	251
4.	DeForest Buckner	247
5.	Grady Jarrett	233

· Heyward's 20 passes defended lead all defensive tackles in the NFL since the start of the 2019 season.

# NFL PASSES DEFENDED LEADERS BY DEFENSIVE TACKLES SINCE 2019

PLAYER	PDS
Cameron Heyward	20
Jeffrey Simmons	19
Chris Jones	17
Derrick Brown	14
Christian Wilkins	13
Shy Tuttle	13
	Cameron Heyward  Jeffrey Simmons Chris Jones Derrick Brown Christian Wilkins

· Heyward's 29.5 sacks are the fourth-most among defensive tackles in the NFL since the start of the 2019 season.

# **NFL SACK LEADERS BY DEFENSIVE TACKLES SINCE 2019**

RANK	PLAYER	SACKS
1.	Aaron Donald	43.5
2.	Chris Jones	36.5
3.	DeForest Buckner	30.5
4.	Cameron Heyward	29.5
5.	Quinnen Williams	26.5

Heyward's 41 tackles for loss are the second-most among defensive tackles in the NFL since the start of the 2019 season.

# NFL TACKLES FOR LOSS LEADERS BY DEFENSIVE TACKLES SINCE 2019

RANK	PLAYER	TFLS
1.	Aaron Donald	63
2.	Cameron Heyward	41
3.	DeForest Buckner	37
4.	Jonathan Allen	36
5.	Grady Jarrett	34

- · Heyward registered his 10th sack of the 2021 season in Week 18 at Baltimore, which secured his second career (had 12.0 in 2017) double-digit sack season.
- · Heyward is the only defensive lineman in franchise history with 9.0 or more sacks in at least four seasons.

#### STEFLERS DEFENSIVE LINEMAN SINGLE-SEASON SACK LEADERS

RANK	PLAYER, YEAR	SACKS
1.	Keith Willis, 1983	14.0
2.	Cameron Heyward, 2017	12.0
	Keith Willis, 1986	12.0
4.	Stephon Tuitt, 2020	11.0
5.	Cameron Heyward, 2021	10.0
6.	Cameron Heyward, 2019	9.0
7.	Ray Seals, 1995	8.5
8.	Cameron Heyward, 2018	8.0
	Aaron Smith, 2004	8.0
	Kimo von Oelhoffen, 2003	8.0
	Aaron Smith, 2001	8.0

· Heyward's six seasons of 7.0 or more sacks are tied for the eighth-most by a defensive tackle since 1982.

# MOST 7.0+ SACK SEASONS BY DEFENSIVE TACKLE SINCE 1982

RANK	PLAYER, YEARS	SEASONS
1.	John Randle	12
2.	Steve McMichael	9
3.	Aaron Donald	8
4.	Calais Campbell	7
	Warren Sapp	7
	Henry Thomas	7
	Trevor Pryce	7
8.	Cameron Heyward	6
	Geno Atkins	6
	Ray Childress	6
	Justin Smith	6

# FITZPATRICK DOES IT AGAIN

- S Minkah Fitzpatrick recorded 11 tackles (six solo) vs. Baltimore in Week 14. lt was his second game this season with 10 or more tackles (Week 1 at Cincinnati, 14). Fitzpatrick has registered 10 or more tackles in eight career games.
- · Fitzpatrick registered seven tackles (five solo), one tackle for loss, one interception and one pass defensed in the Week 13 victory at Atlanta. He intercepted a pass from Atlanta QB Marcus Mariota at the Falcons' 20-yard line and returned it to the six-yard line before stepping out of bounds (secured Pittsburgh's victory as it came on the Falcons final drive of the game).
- Fitzpatrick registered his fourth interception of the season and 17th of his career.
- Fitzpatrick's four interceptions are tied for the fifth-most in the NFL this season.

# **NFL INTERCEPTION LEADERS IN 2022**

RANK	PLAYER	INT
1.	C.J. Gardner-Johnson	6
	Tariq Woolen	6
3.	Harrison Smith	5
	Justin Simmons	5
5.	Minkah Fitzpatrick	4
	Five other players tied with	4

- Fitzpatrick posted his third season for the Steelers with at least four interceptions.
- Fitzpatrick's 20 total takeaways (15 interceptions and five fumble recoveries) are the fourth-most in the NFL since the start of the 2019 season.

#### NFL TAKEAWAY (INT AND FR) LEADERS SINCE 2019

ı	RANK	PLAYER	INT.	FR	TOT.
	1.	J.C. Jackson	22	2	24
	2.	Xavien Howard	17	4	21
		Justin Simmons	19	2	21
	4.	Minkah Fitzpatrick	15	5	20
	5.	Tyrann Mathieu	15	4	19

• Fitzpatrick's 15 interceptions are tied for the fifth-most in the NFL since the start of the 2019 season.

# **NFL INTERCEPTION LEADERS SINCE 2019**

RANK	PLAYER	INTS
1.	J.C. Jackson	22
2.	Justin Simmons	19
3.	Trevon Diggs	17
	Xavien Howard	17
5.	Minkah Fitzpatrick	15
	Tyrann Mathieu	15
	Quandre Diggs	15

· Fitzpatrick's 24 combined interceptions (15), forced fumbles (four) and fumble recoveries (five) are tied for the fourth-most in the NFL since the start of the 2019 season.

# NFL COMBINED (INT, FF, FR) LEADERS SINCE 2019

RANK	PLAYER	INT.	FF	FR	TOT.
1.	T.J. Watt	5	16	7	28
	Shaquille Leonard	10	13	5	28
3.	J.C. Jackson	22	1	2	25
4.	Minkah Fitzpatrick	15	4	5	24
	Xavien Howard	17	3	4	24

- · Fitzpatrick registered eight tackles (five solo), two passes defensed and one interception in Week 4 vs. N.Y. Jets. He intercepted QB Zach Wilson at the Jets' 38-yard line and returned it to the four-yard line (Steelers scored three plays later to take a 13-10 lead in the third quarter).
- Fitzpatrick recorded six tackles (two solo), one pass defensed and one interception in Week 2 vs. New England. He intercepted a pass from Patriots' QB Mac Jones at the Steelers' 21-yard line and returned it 13 yards.
- Fitzpatrick was the first Steelers player with an interception in each of the first two games of the season since Troy Polamalu in 2010.
- Fitzpatrick is the 10th player in franchise history to pick off passes in each of the Steelers first two games.
- · Fitzpatrick recorded 14 tackles (10 solo), one interception return for TD, one pass defensed and blocked the Bengals game-wining PAT to send the game into overtime in Week 1.
- Fitzpatrick intercepted a pass from Cincinnati QB Joe Burrow at the Bengals' 31yard line and returned it for a TD that gave the Steelers a 7-0 first-quarter lead.
- He became the fourth player in NFL history with an interception return for TD in four of his first five seasons, joining Nate Clements, Pro Football Hall of Famer Ken Houston and Deion Jones.
- · Fitzpatrick's five defensive TDs rank tied for third in the NFL among active players.

# NFL ACTIVE DEFENSIVE TOUCHDOWN LEADERS

PLAYER	TDS
Marcus Peters	7
Eddie Jackson	6
Minkah Fitzpatrick	5
Deion Jones	5
10 players tied with	4
	Marcus Peters Eddie Jackson Minkah Fitzpatrick Deion Jones

• Fitzpatrick's five defensive TDs lead the NFL since he entered the League in 2018. NFL SACK LEADERS SINCE WEEK 16 OF 2021

#### **NFL DEFENSIVE TOUCHDOWN LEADERS SINCE 2018**

RANK	PLAYER	TDS
1.	Minkah Fitzpatrick	5
2.	Marcus Peters	4
	Eddie Jackson	4
	Darius Slay	4
	Denzel Ward	4

Fitzpatrick has two career multi-interception games (2018-22).

#### ALEX(ANDER) THE GREAT

• LB Alex Highsmith has registered 11.0 sacks this season, which is tied for the seventh-most in the NFL.

#### **NFL SACK LEADERS IN 2022**

RANK	PLAYER	SACKS
1.	Nick Bosa	15.5
2.	Matt Judon	14.5
3.	Myles Garrett	13.5
4.	Micah Parsons	13.0
5.	Haason Reddick	12.0
6.	Maxx Crosby	11.5
7.	Alex Highsmith	11.0
	Chris Jones	11.0
	Quinnen Williams	11.0
10.	Brian Burns	10.5
	Josh Uche	10.5

· Highsmith has recorded five forced fumbles this season, which is the most in the League.

## **NFL FORCED FUMBLE LEADERS IN 2022**

RANK	PLAYER	FF
1.	Alex Highsmith	5
2.	Coby Bryant	4
	Haason Reddick	4
4.	Nine players are tied with	3

 Highsmith has registered four strip sacks this season, which is tied for the most in the League.

# **NFL STRIP SACKS LEADER IN 2022**

RANK	PLAYER	STRIP SACKS
1.	Alex Highsmith	4
	Haason Reddick	4
3.	Darrell Taylor	3
	Micah Parsons	3
	Bradley Chubb	3

- · Highsmith has recorded 14.0 sacks in his last 17 games, which dates back to Week 16 of the 2021 season.
- His 14.0 sacks are tied for the fifth-most in the NFL over the span.

RANK	PLAYER	SACKS
1.	Nick Bosa	16.0
2.	Maxx Crosby	14.5
	Matt Judon	14.5
	Myles Garrett	14.5
5.	Alex Highsmith	14.0
	Micah Parsons	14.0

- · Highsmith has recorded five strip sacks in his last 16 games, which dates back to Week 16 of the 2021 season.
- · His five strip sacks are the most in the NFL over the span.

# **NFL STRIP SACK LEADERS SINCE WEEK 16 OF 2021**

RANK	PLAYER	STRIP SACKS
1.	Alex Highsmith	5
2.	Hasson Reddick	4
3.	Trevis Gipson	3
	Jadeveon Clowney	3
	Darrell Taylor	3
	Micah Parsons	3
	Bradley Chubb	3

- · Highsmith has registered six forced fumbles in his last 16 games, which dates back to Week 16 of the 2021 season.
- His six forced fumbles are the most in the NFL over the span.

#### NFL FORCED FUMBLES LEADERS SINCE WEEK 16 OF 2021

RANK	PLAYER	FF
1.	Alex Highsmith	6
2.	Hasson Reddick	4
	Coby Bryant	4
4.	16 players are tied with	3

- · Highsmith recorded six tackles (four solo), 1.0 sack, two QB hits and one forced fumble at Indianapolis in Week 12.
- Highsmith registered five tackles (three solo), 2.0 sacks, one tackle for loss, one QB hits and one forced fumble in Week 10 vs. New Orleans.
- · Highsmith recorded nine tackles (six solo), 3.0 sacks, four QB hits, two tackles for loss and one forced fumble in the Week 1 victory at Cincinnati.
- · His 3.0 sacks and four QB hits were both career highs.
- · Highsmith registered 2.0 sacks, tackle for loss, three QB hits and forced fumble in the first half against the Bengals, including a forced fumble that led to a DT Cam Heyward fumble recovery.
- · Highsmith recorded eight tackles (six solo), 1.5 sacks, two QB hits and two tackles for loss in the Week 3 loss at Cleveland.
- · Highsmith recorded his second multi-sack game of the season and fifth of his career (last came at Cincinnati in Week 1).

#### WIZARD OF BOZ

- K Chris Boswell was placed on the Injured/Reserved List on Nov. 10 and missed five games before returning to the lineup in Week 14 vs. Baltimore.
- Boswell connected on field goals of 55 and 25-yards in Week 6 vs. Tampa Bay.
- Since joining the Steelers in 2015, Boswell is 195-of-224 field goal attempts (87.1%), including 86-of-108 (79.6%) on attempts of 40 yards or longer.
- Boswell ranks fourth in field goal percentage (87.1%) among all NFL kickers with at least 200 field goal attempts since the start of the 2015 season.

# FG PERCENTAGE LEADERS SINCE 2015 (MIN. 200 ATTEMPTS)

RANK	KICKER	M-A	FG%
1.	Justin Tucker	258-284	90.8
2.	Graham Gano	187-212	88.2
3.	Robbie Gould	197-225	87.6
4.	Chris Boswell	195-224	87.1
5.	Jason Myers	187-217	86.2

- · Boswell connected on field goals of 51 and 59-yards in Week 4 vs. N.Y. Jets. He registered the second game of his career with multiple field goals of 50 yards or longer (Nov. 8, 2021 vs. Chicago).
- Boswell is one of five kickers in the NFL with multiple field goals of 50 yards or longer in a single game since the start of the 2021 season.
- Boswell connected on three field goals (20, 48 and 53 yards) at Cincinnati in Week 1, including the 53-yarder with 0:00 remaining in overtime that gave the Steelers a 23-20 victory.
- Boswell's 87.1 field goal percentage is the highest in Steelers history among kickers with at least 200 field goal attempts.

# STEELERS ALL-TIME FG PERCENTAGE LEADERS (MIN. 200 ATTEMPTS)

RANK	KICKER, YEARS	FGM-FGA	FG%
1.	Chris Boswell, 2015-current	195-224	87.1
2.	Jeff Reed, 2002-10	204-249	81.9
3.	Gary Anderson, 1982-94	309-395	78.2
4.	Roy Gerela, 1971-78	146-227	64.3

· Boswell became the third player in team history with at least 150 field goals made in Week 2 of 2021.

# STEELERS ALL-TIME FG MADE LEADERS

RANK	KICKER, YEARS	FGM
1.	Gary Anderson, 1982-94	309
2.	Jeff Reed, 2002-10	204
3.	Chris Boswell, 2015-current	195
4.	Roy Gerela, 1971-78	146
5.	Shaun Suisham, 2010-14	124

- Boswell has registered 32 career games with three or more field goals made.
- Boswell has connected on four or more field goals in a single game 12 times in his career.
- Boswell made a franchise record 25 consecutive field goals, which was the longest active streak in the NFL when it ended in Week 11 of 2020 at Jacksonville.
- Boswell's streak of 20 consecutive field goals made was snapped in Week 14 at Minnesota. His 20 consecutive field goals made is the fourth-longest in franchise history.

#### MOST CONSECUTIVE EG IN STEEL ERS HISTORY

RANK	KICKER, YEARS	CONSECUTIVE FGS
1.	Chris Boswell, 2019-20	25
2.	Shaun Suisham, 2013-14	24
3.	Jeff Reed, 2004-05	22
4.	Chris Boswell, 2021	20
5.	Gary Anderson, 1994	19
	Jeff Reed, 2007-08	19
7.	Gary Anderson, 1985	18
8.	Chris Boswell, 2016-17	17
	Norm Johnson, 1997	17
10.	Chris Boswell, 2017	16
	Shaun Suisham, 2012-13	16

### **BOZ FROM 50-PLUS**

- K Chris Boswell connected on a 55-yard field goal with 4:12 remaining in the second quarter that gave the Steelers a 10-6 lead in Week 6 vs. Tampa Bay.
- Boswell connected on field goals of 51 and 59-vards in Week 4 vs. N.Y. Jets. He registered the second game of his career with multiple field goals of 50 yards or longer (Nov. 8, 2021 vs. Chicago).
- Boswell is one of five kickers in the NFL with multiple field goals of 50 yards or longer in a single game since the start of the 2021 season.
- Boswell has connected on 21 of his last 24 field goals of 50+ vards, including 16 of his last 18
- Boswell's recent streak of nine straight made field goals of 50+ yards was the longest such streak in franchise history.

# MOST CONSECUTIVE FG MADE FROM 50+ YARDS IN STEELERS HISTORY

RANK	KICKER, SPAN	STREAK
1.	Chris Boswell, 11/03/2019 - 12/5/2021	9
2.	Chris Boswell, 11/16/2017 - 11/08/2018	5
3.	Jeff Reed, 12/01/2002 - 10/17/2004	4
4.	Kris Brown, 11/12/2000 - 10/14/2001	3

· Boswell's nine straight made field goals of 50+ yards was tied for the 10thlongest such streak in the NFL since the start of the 1983 season.

# MOST CONSECUTIVE FG MADE FROM 50+ YARDS SINCE 1983

MICKED TRAM (CDAM)

<b>HANK</b>	KICKER, TEAM (SPAN)	STREAK
1.	Stephen Hauschka, Sea-Buf (9/20/2015-11/19/2017)	13
2.	Robbie Gould, Chi (11/18/2010 - 10/10/2013)	12
	Blair Walsh, Min (09/09/2012 - 09/29/2013)	12
	Justin Tucker, Bal (12/27/2015 - 12/18/2016)	12
	Matt Prater, Det (01/03/2016 - 09/24/2017)	12
i.	Younghoe Koo, Atl (12/08/2019 - 10/31/2021)	11
	Tony Zendejas, Hou-LAN (11/13/1988 - 10/31/1993)	11
<b>'</b> .	Jason Hanson, Det (11/22/2007 - 11/08/2009)	10
	Jason Sanders, Mia (10 12/01/2019 - 11/29/2020)	10
	Ryan Longwell, Min (09/14/2008 - 10/23/2011)	10
0.	Chris Boswell, Pit (11/03/2019 - 12/5/2021)	9
	Adam Vinatieri, Ind (10/04/2015 - 10/09/2016)	9
	Justin Tucker, Bal (10/15/2017 - 11/18/2018)	9
	Matt Bryant, Atl (11/11/2010 - 11/10/2013)	9
	Matt Bryant, Atl (11/05/2017 - 11/18/2018)	9
15.	Morten Andersen, Atl (10/01/1995 - 10/20/1996)	8
	Phil Dawson, SF (11/10/2013 - 10/13/2014)	8
	Robbie Gould, Chi-SF (12/20/2015 - 11/12/2018)	8
	Harrison Butker, KC (12/01/2019 - 10/17/2021)	8
	Brandon McManus, Den (09/27/2020 - 12/06/2020)	8
	Stephen Gostkowski, NE (12/01/2013 - 11/15/2015)	8

- Boswell has made 23-of-28 (82.1%) field goal attempts in his NFL career from 50 yards or further, including franchise-best 59-yards in Week 9 of 2020 at AT&T Stadium against Dallas and Week 4 of 2022 at Acrisure Stadium against N.Y. Jets.
- No kicker made a field goal of at least 50 yards in the first nine seasons of Acrisure MOST 50+ YARD FIELD GOALS IN 2022 Stadium (2001-09). Prior to Boswell joining the Steelers in 2015, Acrisure Stadium witnessed just four field goals of at least 50 yards.
- Boswell has 18 field goals of at least 50 yards at Acrisure Stadium in his career.
- Boswell's 23 field goals made from 50-plus vards are the most in Steelers history (Gary Anderson and Jeff Reed shared the previous franchise record with eight).

# HIGHEST 50+ YARD FG PERCENTAGE FRANCHISE HISTORY (MIN. 15 50+ FGA)

RANK	PLAYER	FG-FGA	PCT.
1.	Chris Boswell	23-28	82.1
2.	Jeff Reed	8-17	47.1
3.	Gary Anderson	8-27	29.6

# HIGHEST 50+ YARD FG PERCENTAGE DURING SUPER BOWL ERA (MIN. 20 50+ FGA)

RANK	PLAYER	FG-FGA	PCT.
1.	Jeff Wilkins	20-24	83.3
2.	Chris Boswell	23-28	82.1
3.	Daniel Carlson	22-27	81.5
4.	Younghoe Koo	19-24	79.2
5.	Stephen Gostkowski	32-43	74.4

#### LONGEST FG IN FRANCHISE HISTORY

RANK	PLAYER (DATE, OPP.)	FG
1.	Chris Boswell (10/2/22 vs. N.Y. Jets)	59
	Chris Boswell (11/8/20 at Dallas)	59
3.	Chris Boswell (9/19/21 vs. Las Vegas)	56
4.	Chris Boswell (10/16/22 vs. Tampa Bay)	55
	Gary Anderson (11/25/84 vs. San Diego)	55
	Kris Brown (10/14/01 at Kansas City)	55
7.	Chris Boswell (11/8/21 vs. Chicago)	54
	Gary Anderson (12/8/91 at Houston)	54
9.	Chris Boswell (9/1/22 at Cincinnati)	53
	Chris Boswell (12/5/21 vs. Baltimore)	53
	Chris Boswell (11/26/17 vs. Green Bay)	53
	Gary Anderson (10/21/84 at Indianapolis)	53
	Jeff Reed (11/8/10 at Cincinnati)	53
	Jeff Reed (9/21/08 at Philadelphia)	53
	Shaun Suisham (11/9/14 at N.Y. Jets)	53

# LONGEST FG IN ACRISURE STADIUM HISTORY

RANK	PLAYER, TEAM (DATE, OPP.)	FG
1.	Chris Boswell, Pittsburgh (10/2/22 vs. N.Y. Jets)	59
2.	Chris Boswell, Pittsburgh (9/19/21 vs. Las Vegas)	56
3.	Chris Boswell (10/16/22 vs. Tampa Bay)	55
4.	Chris Boswell, Pittsburgh (11/8/21 vs. Chicago)	54
5.	Chris Boswell, Pittsburgh (12/5/21 vs. Baltimore)	53
	Chris Boswell, Pittsburgh (11/26/17 vs. Green Bay)	53
	Dan Bailey, Dallas (11/13/16 at Pittsburgh)	53
8.	Chris Boswell, Pittsburgh (9/18/22 vs. New England)	52
	Chris Boswell, Pittsburgh (11/8/21 vs. Chicago)	52
	Chris Boswell, Pittsburgh (10/17/21 vs. Seattle)	52
	Chris Boswell, Pittsburgh (12/10/17 vs. Baltimore)	52
	Jeff Reed, Pittsburgh (9/12/10 vs. Atlanta)	52
	Justin Tucker, Baltimore (10/1/15 at Pittsburgh)	52

 Boswell has made six field goals of 50 yards or longer in 2022 (on seven attempts), which is tied for the seventh-most in the NFL this season.

RANK	KICKER	FGM
1.	Daniel Carlson	9
	Brett Maher	9
3.	Chase McLaughlin	8
4.	Justin Tucker	7
	Brandon McManus	7
	Graham Gano	7
7.	Chris Boswell	6
	Three players tied with	6

· Boswell has made 14 field goals of 50 yards or longer since the start of the 2021 season, which is tied for the second-most in the NFL over the span.

# MOST 50+ YARD FIELD GOALS SINCE 2021

RANK	KICKER	FGM
1.	Daniel Carlson	15
2.	Chris Boswell	14
	Evan McPherson	14
	Graham Gano	14
5.	Justin Tucker	12

• Boswell made eight field goals of 50 yards or longer in 2021 — the most by a Steelers kicker in a single season and second-most in the NFL.

# MOST 50+ YARD FIELD GOALS IN SINGLE-SEASON STEELERS HISTORY

RANK	KICKER. YEAR	FGM
1.	Chris Boswell, 2021	8
2.	Chris Boswell, 2022	4
	Chris Boswell, 2017	4
4.	Chris Boswell, 2015	2
	Kris Brown, 2001	2
	Jeff Reed, 2010	2
	Jeff Reed, 2004	2

· His eight 50+-yard field goals in 2021 were tied for the fifth-most in an NFL single season since 2000.

# MOST 50+ YARD FIELD GOALS SINCE 2000

RANK	KICKER. YEAR	FGM
1.	Brandon McManus, 2020	10
	Justin Tucker, 2016	10
	Blaire Walsh, 2012	10
4.	Evan McPherson, 2021	9
t-5.	Chris Boswell, 2021	8

AMERICAN FOOTBALL CONFERENCE												
EAST DIVISION					MERICAN	TOOTBALL	COMI ENEM	<u> </u>				
TEAM	W	L	Т	PCT	PF	PA	NET PTS	HOME	AWAY	CONF	DIV	STREAK
Buffalo Bills	11	3	0	.786	385	250	135	6-1-0	5-2-0	8-2-0	3-2-0	Won 5
Miami Dolphins	8	6	0	.571	345	344	1	5-1-0	3-5-0	6-4-0	2-2-0	Lost 3
New England Patriots	7	7	0	.500	300	269	31	3-3-0	4-4-0	5-4-0	2-2-0	Lost 1
New York Jets	7	7	0	.500	281	263	18	3-4-0	4-3-0	5-5-0	2-3-0	Lost 3
NORTH DIVISION												
TEAM	W	L	Т	PCT	PF	PA	NET PTS	HOME	AWAY	CONF	DIV	STREAK
Cincinnati Bengals	10	4	0	.714	369	288	81	5-1-0	5-3-0	6-3-0	2-3-0	Won 6
Baltimore Ravens	9	5	0	.643	304	263	41	4-2-0	5-3-0	6-4-0	3-1-0	Lost 1
Cleveland Browns	6	8	0	.429	313	326	-13	4-3-0	2-5-0	4-7-0	3-2-0	Won 1
Pittsburgh Steelers	6	8	0	.429	251	309	-58	2-4-0	4-4-0	2-7-0	1-3-0	Won 1
SOUTH DIVISION												
TEAM	W	L	т	PCT	PF	PA	NET PTS	HOME	AWAY	CONF	DIV	STREAK
Tennessee Titans	7	7	0	.500	255	293	-38	3-3-0	4-4-0	5-5-0	3-1-0	Lost 4
Jacksonville Jaguars	6	8	0	.429	334	328	6	4-3-0	2-5-0	5-4-0	2-2-0	Won 2
Indianapolis Colts	4	9	1	.321	245	337	-92	2-4-0	2-5-1	4-5-1	1-3-1	Lost 4
Houston Texans	1	12	1	.107	235	344	-109	0-6-1	1-6-0	1-7-1	1-1-1	Lost 9
WEST DIVISION												
TEAM	W	L	Т	PCT	PF	PA	NET PTS	HOME	AWAY	CONF	DIV	STREAK
Kansas City Chiefs	11	3	0	.786	414	322	92	5-1-0	6-2-0	7-3-0	4-0-0	Won 2
Los Angeles Chargers	8	6	0	.571	312	340	-28	4-3-0	4-3-0	6-4-0	2-3-0	Won 2
Las Vegas Raiders	6	8	0	.429	338	337	1	4-2-0	2-6-0	5-5-0	3-2-0	Won 1
Denver Broncos	4	10	0	.286	218	253	-35	3-4-0	1-6-0	2-8-0	0-4-0	Won 1
				ı	NATIONAL I	FOOTBALL	CONFEREN	CE				
EAST DIVISION												
TEAM	W	L	Т	PCT	PF	PA	NET PTS	HOME	AWAY	CONF	DIV	STREAK
Philadelphia Eagles	13	1	0	.929	411	268	143	6-1-0	7-0-0	8-1-0	3-1-0	Won 5
Dallas Cowboys	10	4	0	.714	394	269	125	7-1-0	3-3-0	7-3-0	3-1-0	Lost 1
New York Giants	8	5	1	.607	287	312	-25	4-3-1	4-2-0	4-5-1	1-3-1	Won 1
Washington Commanders	7	6	1	.536	265	276	-11	3-4-0	4-2-1	4-5-1	1-3-1	Lost 1
NORTH DIVISION												
TEAM	W	L	Т	PCT	PF	PA	NET PTS	HOME	AWAY	CONF	DIV	STREAK
Minnesota Vikings	11	3	0	.786	351	349	2	7-1-0	4-2-0	6-3-0	3-1-0	Won 1
Detroit Lions	7	7	0	.500	369	364	5	4-4-0	3-3-0	5-4-0	3-1-0	Won 3
Green Bay Packers	6	8	0	.429	287	314	-27	4-3-0	2-5-0	5-5-0	2-2-0	Won 2
Chicago Bears	3	11	0	.214	290	358	-68	2-5-0	1-6-0	1-9-0	0-4-0	Lost 7
SOUTH DIVISION												
TEAM	W	L	T	PCT	PF	PA	NET PTS	HOME	AWAY	CONF	DIV	STREAK
Tampa Bay Buccaneers	6	8	0	.429	247	288	-41	4-4-0	2-4-0	6-3-0	3-1-0	Lost 2
Carolina Panthers	5	9	0	.357	276	314	-38	4-4-0	1-5-0	4-5-0	3-1-0	Lost 1
Atlanta Falcons	5	9	0	.357	306	333	-27	4-3-0	1-6-0	4-6-0	1-4-0	Lost 3
New Orleans Saints	5	9	0	.357	286	315	-29	4-4-0	1-5-0	4-6-0	2-3-0	Won 1
WEST DIVISION												
TEAM	W	L	T	PCT	PF	PA	NET PTS	HOME	AWAY	CONF	DIV	STREAK
San Francisco 49ers	10	4	0	.714	338	210	128	6-1-0	4-3-0	8-2-0	5-0-0	Won 7
Seattle Seahawks	7	7	0	.500	355	355	0	3-4-0	4-3-0	5-6-0	3-2-0 1-4-0	Lost 2
Los Angeles Rams	4	10	0	.286	230	320	-90	3-5-0	1-5-0	3-8-0		Lost 1
Arizona Cardinals	4	10	0	.286	292	372	-80	1-7-0	3-3-0	3-6-0	1-4-0	Lost 4

STEELERS 2	022 REGULAR SEA	SON RECORD WHEN	
	2022 SEASON		2022 SEASON
CATEGORY	W-L	CATEGORY	W-L
STEELERS AT ACRISURE STADIUM	2-4	IN SEPTEMBER	1-2
STEELERS ON THE ROAD	4-4	IN OCTOBER	1-4
STEELERS ON GRASS	2-7	IN NOVEMBER	2-1
STEELERS ON ARTIFICIAL TURF	4-1	IN DECEMBER	2-1
STEELERS IN DOMES	0-0	IN JANUARY	0-0
STEELERS IN RETRACTABLE ROOF STADIUMS	0-0		
STEELERS OUTDOORS	0-1	ON SUNDAY NIGHT	0-1
STEELERS INDOORS	0-0	ON THURSDAY NIGHT	0-1
ACRISURE STADIUM ROOF OPEN	0-0	ON MONDAY NIGHT	1-0
ACRISURE STADIUM ROOF CLOSED	0-0	ON SATURDAY	0-0
STEELERS SCORE FIRST	5-0	DAY GAMES	5-6
OPPONENT SCORES FIRST	1-8	KICKOFF AT 12:00 EST	0-0
STEELERS SCORE ON FIRST POSSESSION	4-0	KICKOFF AT 3:00/3:05/3:15/3:35 EST	0-0
STEELERS SCORE 20 OR MORE POINTS	5-2	NIGHT GAMES	1-2
STEELERS SCORE 19 OR LESS POINTS	1-6		
STEELERS ALLOW 20 OR MORE	1-5	VS. AFC NORTH OVERALL	1-3
STEELERS ALLOW 19 OR LESS POINTS	5-3	VS. AFC NORTH AT HOME	0-2
		VS. AFC NORTH ON THE ROAD	1-1
STEELERS LEAD AFTER 1ST QUARTER	6-0		
STEELERS TRAIL AFTER 1ST QUARTER	0-7	VS. AFC	2-7
SCORE TIED AFTER 1ST QUARTER	0-1	VS. AFC EAST	0-4
STEELERS LEAD AT HALFTIME	5-2	VS. AFC SOUTH	1-0
STEELERS TRAIL AT HALFTIME	0-6	VS. AFC WEST	0-0
SCORE TIED AT HALFTIME	1-0		
STEELERS LEAD AFTER 3RD QUARTER	4-1	VS. NFC	4-1
STEELERS TRAIL AFTER 3RD QUARTER	1-7	VS. NFC EAST	0-1
SCORE TIED AFTER 3RD QUARTER	1-0	VS. NFC SOUTH	4-0
GAME GOES TO OVERTIME	1-0	VS. NFC NORTH	0-0
		VS. NFC WEST	0-0
STEELERS HAVE + TURNOVER RATIO	4-1		
STEELERS HAVE - TURNOVER RATIO	0-6		
TURNOVER RATIO EVEN	2-1		
STEELERS HAVE 30:00+TOP	4-4		
STEELERS HAVE LESS THAN 30:00 TOP	2-4		
STEELERS HAVE 100-YARD RUSHER	0-0		
STEELERS HAVE 300 NET PASSING YARDS	0-1		
STEELERS HAVE 1 100-YARD RECEIVER	0-1		
STEELERS HAVE 2 100-YARD RECEIVERS	0-0		
S. ZZZENO IMTE Z 100 IAND NEOLITENO			
STEELERS WIN COIN TOSS	2-4		
STEELERS LOSE COIN TOSS	4-4		

NO.	NAME	POS	HT	WT	DOB	EXP	COLLEGE	HOMETOWN	HOW ACQ
57	Adams Sr., Montravius	DT	6-4	304	7/24/1995	6	Auburn	Vienna, GA	FA '21
27	Allen, Marcus	LB	6-2	215	8/7/1996	4	Penn State	Silver Spring, MD	D5a '18
94	Alualu, Tyson	DE	6-3	304	5/12/1987	13	California	Honolulu, HI	UFA '17
9	Boswell, Chris	K	6-2	185	3/16/1991	8	Rice	Fort Worth, TX	FA '15
13	Boykin, Miles	WR	6-4	220	10/12/1996	4	Notre Dame	New Lenox, IL	W '22 (BAL)
55	Bush, Devin	LB	5-11	234	7/18/1998	4	Michigan	Pembroke Pines, FL	D1 '19
61	Cole, Mason	OL.	6-5	298	3/28/1996	5	Michigan	Tarpon Springs, FL	UFA '22
78	Daniels, James	OL.	6-4	327	9/13/1997	5	lowa	Warren. OH	UFA '22
77	Davis, Jesse	OL	6-6	318	9/15/1991	6	Idaho	Asotin, WA	TR '22 (MIN)
69	Dotson, Kevin	OL.	6-4	321	9/18/1996	3	Louisiana	Plaquemine, LA	D4b '20
34	Edmunds, Terrell	S	6-1	217	1/20/1997	5	Virginia Tech	Danville, VA	D1 '18
39	Fitzpatrick, Minkah	S	6-1	207	11/17/1996	5	Alabama	Old Bridge, NJ	TR '19 (MIA)
88	Freiermuth, Pat	TE	6-5	258	10/25/1998	2	Penn State	Merrimac. MA	D2 '21
81	Gentry, Zach	TE	6-8	265	9/10/1996	4	Michigan	Albuquerque, NM	D5 '19
53	Green, Kendrick	G	6-4	315	12/22/1998	2	Illinois	Peoria, IL	D3 '21
22	Harris, Najee	RB	6-1	242	3/9/1998	2	Alabama	Antioch, CA	D1 '21
6	Harvin III, Pressley	P	6-0	255	9/17/1998	2	Georgia Tech	Alcolu, SC	D7b '21
60	Hassenauer, J.C.	Ċ	6-2	295	9/15/1995	3	Alabama	Woodbury, MN	FA '19
97	Heyward, Cameron	DT	6-5	295	5/6/1989	12	Ohio State	Pittsburgh, PA	D1 '11
83		TE/FB		230	1/22/1999	R	Michigan State	Duluth, GA	D6 '22
	Heyward, Connor	LB		242	8/7/1997				D3 '20
56	Highsmith, Alex		6-4 6-1		9/3/1995	3 7	Charlotte UCI A	Wilmington, NC	
51	Jack, Myles	LB		255				Scottsdale, AZ	FA '22
16	Jackson, Josh	DB	6-0	196	4/3/1996	4 4	lowa	Corinth, Texas	FA '22
18	Johnson, Diontae	WR	5-10		7/5/1996		Toledo	Ruskin, FL	D3a '19
48	Jones, Jamir	LB	6-3	255	6/14/1998	2	Notre Dame	Rochester, NY	W '22 (JAX)
23	Kazee, Damontae	S	5-11	174	6/5/1993	6	San Diego State	San Bernardino, CA	FA '22
28	Killebrew, Miles	S	6-2	222	5/10/1993	7	Southern Utah	Henderson, NV	D4 '16
46	Kuntz, Christian	LS	6-1	228	4/13/1994	2	Duquesne	Pittsburgh, PA	FA '20
98	Leal, DeMarvin	DE	6-4	290	7/1/2000	R	Texas A&M	San Antonio, TX	D3 '22
92	Loudermilk, Isaiahh	DT	6-7	293	10/10/1997	2	Wisconsin	Howard, KS	D5 '21
91	Marshall, Jonathan	DL	6-3	310	9/16/1997	2	Arkansas	Shepherd, TX	Claimed '22 (NYJ)
35	Maulet, Arthur	CB	5-10	190	7/13/1993	6	Memphis	New Orleans, LA	FA '21
65	Moore Jr., Dan	OT	6-5	315	9/28/1998	2	Texas A&M	Beaumont, TX	D4a '21
21	Norwood, Tre	DB	6-0	194	4/19/1999	2	Oklahoma	Fort Smith, AR	D7a '21
99	Ogunjobi, Larry	DT	6-3	305	6/3/1994	6	Charlotte	Greensboro, NC	FA '22
76	Okorafor, Chukwuma	0L	6-6	320	8/8/1997	5	Western Michigan	Southfield, MI	D3b '18
89	Olszewski, Gunner	WR	6-0	190	11/26/1996	4	Bemidji State	Alvin, TX	UFA '22
14	Pickens, George	WR	6-3	200	3/4/2001	R	Georgia	Hoover, AL	D2 '22
8	Pickett, Kenny	QB	6-3	220	6/6/1998	R	Pittsburgh	Oakhurst, NJ	D1 '22
42	Pierre, James	CB	6-2	185	9/16/1996	3	Florida Atlantic	Deerfield Beach, FL	UDFA '20
50	Reed, Malik	OLB	6-2	235	8/5/1996	4	Nevada	Dothan, AL	TR '22 (DEN)
93	Robinson, Mark	LB	5-11	235	8/14/1999	R	Mississippi	Leesburg, GA	D7a '22
2	Rudolph, Mason	QB	6-5	235	6/17/1995	5	Oklahoma State	Rock Hill, SC	D3a '18
72	Scott, Trent	0L	6-5	320	1/25/1994	5	Grambling State	Huntsville, AL	FA '22
82	Sims, Steven	WR	5-10	176	3/31/1997	3	Kansas	Houston, TX	FA '21
24	Snell Jr., Benny	RB	5-10		2/26/1998	4	Kentucky	Columbus, OH	D4 '19
41	Spillane, Robert	LB	6-1	229	12/14/1995	4	Western Michigan	Oak Park, IL	FA '19
20	Sutton, Cameron	CB	5-11	188	2/27/1995	6	Tennessee	Jonesboro, GA	D3a '17
10	Trubisky, Mitch	QB	6-2	220	8/20/1994	6	North Carolina	Mentor, OH	UFA '22
29	Wallace, Levi	CB	6-0	179	6/12/1995	5	Alabama	Tucson, AZ	UFA '22
30	Warren, Jaylen	RB	5-8	215	11/1/1998	R	Oklahoma State	Cottonwoods Heights, UT	UDFA '22
44	Watt. Derek	FB	6-2	234	11/7/1992	7	Wisconsin	Pewaukee, WI	UFA '20
90	Watt, T.J.	LB	6-4	252	10/11/1994	6	Wisconsin	Pewaukee, WI	D1 '17
							-		
	Reserve (8)								B 4 100
19	Austin III, Calvin	WR	5-9	162	3/24/1999	R	Memphis	Memphis, TN	D4 '22
17	Jackson III, William	CB	6-0	196	10/27/1992		Houston	Houston, TX	TR '22 (WAS)
38	Joseph, Karl	S	5-10		9/8/1993	7	West Virginia	Orlando, FL	FA '21
33	McNichols, Jeremy	RB	5-9	205	12/26/1995	2	Boise State	Santa Margarita, Calif.	FA '20
17	Miller, Anthony	WR	5-11	199	10/9/1994	5	Memphis	Memphis, TN	FA '21
30	Platel, Carlins	DB	6-1	205	8/15/1999	R	South Carolina	Everett, MA	UDFA '22
25	Witherspoon, Ahkello	CB	6-2	195	3/21/1995	6	Colorado	Sacramento, CA	TR '21 (SEA)
95	Wormley, Chris	DL	6-5	300	10/25/1993	6	Michigan	Toledo, OH	TR '20 (BAL)
							_		
Practice	Squad (15)						-		
84	Bradley, Ja'Marcus	WR	6-1	198	12/11/1996	2	Louisiana-Lafayette	Ackerman, Miss.	FA '22
73	Davis, Carlos	DT	6-2	320	8/22/1996	3	Nebraska	Blue Springs, MO	D7 '20
33	Davis, Carlos Dawson, Duke	CB	5-10	198	10/13/1995	4	Florida	Cross City, FL	FA '22
68	Dunkle, William	G	6-5	330	12/30/1999	R R		Chula Vista, CA	FA 22 FA '22
45	Egbule, Emeke	OLB	6-2	245	10/13/1999	4	San Diego State Houston	Houston, Texas	FA '22 FA '22
40	Gilbert, Mark	CB	6-1	192	6/1/1997	2	Duke	Fayetteville, NC	FA '22
38	Huntley, Jason	RB	5-9	195	4/20/1998	2	New Mexico State	Arlington, Texas	D5 '20
74	Leglue, John	0L	6-7	310	4/17/1996	2	Tulane	Alexandria, LA	FA '20
62	McCollum, Ryan	С	6-5	300	3/4/1998	2	Texas A&M	Spring, TX	W '22 (DET)
26	McFarland Jr., Anthony	RB	5-8	193	3/4/1999	3	Maryland	Hyattsville, MD	D4a '20
37	Riley, Elijah	S	6-0	205	6/12/1998	3	Army	Port Jefferson, NY	W '22 (NYJ)
49	Russell, Chapelle	LB	6-1	230	1/20/1997	3	Temple	Lakewood, NJ	FA '22
15	White, Cody	WR	6-3	215	11/28/1998	2	Michigan State	Novi, MI	FA '20
87	Williams, Rodney	TE	6-4	235	4/10/2000	R	UT Martin	Memphis, TN	FA '22
79	Wren, Renell	DT	6-5	315	10/23/1995	3	Arizona State	St. Louis, MO	FA '22
CUVCHI	NG STAFF								

HEAD COACH: Mike Tomlin
ASSISTANTS: John Mitchell (Asst. Head Coach); Teryl Austin (Defensive Coordinator); Matt Canada (Offensive Coordinator); Danny Smith (Special Teams Coordinator);
Brian Flores (Seien) Defensive Assistant); Grady Brown (Secondary); Karl Dunbar (Defensive Line); Eddie Faulkner (Running Backs); Frisman Jackson (Wide Receivers); Pat
Meyer (Offensive Line); Jerry Olsaysky (Inside Linebackers); Alfredo Roberts (Tight Ends); Mike Sullivan (Quarterbacks); David Corley (Assistant Quarterbacks); Denzel Martin
(Assistant Outside Linebackers); Isaac Williams (Assistant Offensive Line); Blaine Stewart (Assistant Wide Receives), Matt Tomsho (Quality Control); Garrett Giemont
(Senior Conditioning Coordinator); Marcel Pastoor (Head Strength & Conditioning Coach); Rodain Delus (Strength & Conditioning Assistant)

NO.	NAME	POS	НТ	WT	DOB	EXP	COLLEGE	HOMETOWN	HOW ACQ
2	Rudolph, Mason	QB	6-5	235	6/17/1995	5	Oklahoma State	Rock Hill, SC	D3a '18
6	Harvin III, Pressley	P	6-0	255	9/17/1998	2	Georgia Tech	Alcolu, SC	D7b '21
8	Pickett, Kenny	QB	6-3	220	6/6/1998	R	Pittsburgh	Oakhurst, NJ	D1 '22
9	Boswell, Chris	K	6-2	185	3/16/1991	8	Rice	Fort Worth, TX	FA '15
				220					
10	Trubisky, Mitch	QB	6-2		8/20/1994	6	North Carolina	Mentor, OH	UFA '22
13	Boykin, Miles	WR	6-4	220	10/12/1996	4	Notre Dame	New Lenox, IL	W '22 (BAL)
14	Pickens, George	WR	6-3	200	3/4/2001	R	Georgia	Hoover, AL	D2 '22
16	Jackson, Josh	DB	6-0	196	4/3/1996	4	lowa	Corinth, Texas	FA '22
18	Johnson, Diontae	WR	5-10	183	7/5/1996	4	Toledo	Ruskin, FL	D3a '19
20	Sutton, Cameron	CB	5-11	188	2/27/1995	6	Tennessee	Jonesboro, GA	D3a '17
21	Norwood, Tre	DB	6-0	194	4/19/1999	2	Oklahoma	Fort Smith, AR	D7a '21
22	Harris, Najee	RB	6-1	242	3/9/1998	2	Alabama	Antioch, CA	D1 '21
23	Kazee, Damontae	S	5-11	174	6/5/1993	6	San Diego State	San Bernardino, CA	FA '22
24	Snell Jr., Benny	RB	5-10		2/26/1998	4	Kentucky	Columbus, OH	D4 '19
27	Allen, Marcus	LB	6-2	215	8/7/1996	4	Penn State	Silver Spring, MD	D5a '18
28	Killebrew, Miles	S	6-2	222	5/10/1993	7	Southern Utah	Henderson, NV	D4 '16
29	Wallace, Levi	CB	6-0	179	6/12/1995	5	Alahama	Tucson, AZ	UFA '22
					0/12/1995				
30	Warren, Jaylen	RB	5-8	215	11/1/1998	R	Oklahoma State	Cottonwoods Heights, UT	UDFA '22
34	Edmunds, Terrell	S	6-1	217	1/20/1997	5	Virginia Tech	Danville, VA	D1 '18
35	Maulet, Arthur	CB	5-10		7/13/1993	6	Memphis	New Orleans, LA	FA '21
39	Fitzpatrick, Minkah	S	6-1	207	11/17/1996	5	Alabama	Old Bridge, NJ	TR '19 (MIA)
41	Spillane, Robert	LB	6-1	229	12/14/1995	4	Western Michigan	Oak Park, IL	FA '19
42	Pierre, James	CB	6-2	185	9/16/1996	3	Florida Atlantic	Deerfield Beach, FL	UDFA '20
44	Watt, Derek	FB	6-2	234	11/7/1992	7	Wisconsin	Pewaukee, WI	UFA '20
46	Kuntz, Christian	LS	6-1	228	4/13/1994	2	Duquesne	Pittsburgh, PA	FA '20
48	Jones, Jamir	LB	6-3	255	6/14/1998	2	Notre Dame	Rochester, NY	W '22 (JAX)
50	Reed, Malik	OLB	6-2	235	8/5/1996	4	Nevada	Dothan, AL	TR '22 (DEN)
		LB	6-1	255	9/3/1995	7	UCLA		FA '22 (DEN)
51	Jack, Myles		6-1				UCLA Illinois	Scottsdale, AZ	
53	Green, Kendrick	G		315	12/22/1998	2		Peoria, IL	D3 '21
55	Bush, Devin	LB	5-11	234	7/18/1998	4	Michigan	Pembroke Pines, FL	D1 '19
56	Highsmith, Alex	LB	6-4	242	8/7/1997	3	Charlotte	Wilmington, NC	D3 '20
57	Adams Sr., Montravius	DT	6-4	304	7/24/1995	6	Auburn	Vienna, GA	FA '21
60	Hassenauer, J.C.	С	6-2	295	9/15/1995	3	Alabama	Woodbury, MN	FA '19
61	Cole, Mason	0L	6-5	298	3/28/1996	5	Michigan	Tarpon Springs, FL	UFA '22
65	Moore Jr., Dan	OT	6-5	315	9/28/1998	2	Texas A&M	Beaumont, TX	D4a '21
69	Dotson, Kevin	OL.	6-4	321	9/18/1996	3	Louisiana	Plaquemine, LA	D4b '20
72	Scott, Trent	OL.	6-5	320	1/25/1994	5	Grambling State	Huntsville, AL	FA '22
	Okorafor, Chukwuma	OL.	6-6	320	8/8/1997	5	Western Michigan	Southfield, MI	D3b '18
76									D3D 18
77	Davis, Jesse	0L	6-6	318	9/15/1991	6	Idaho	Asotin, WA	TR '22 (MIN)
78	Daniels, James	0L	6-4	327	9/13/1997	5	lowa	Warren, OH	UFA '22
81	Gentry, Zach	TE	6-8	265	9/10/1996	4	Michigan	Albuquerque, NM	D5 '19
82	Sims, Steven	WR	5-10	176	3/31/1997	3	Kansas	Houston, TX	FA '21
83	Heyward, Connor	TE/FB		230	1/22/1999	R	Michigan State	Duluth, GA	D6 '22
88	Freiermuth, Pat	TE	6-5	258	10/25/1998	2	Penn State	Merrimac, MA	D2 '21
89	Olszewski, Gunner	WR	6-0	190	11/26/1996	4	Bemidji State	Alvin, TX	UFA '22
90	Watt, T.J.	LB	6-4	252	10/11/1994	6	Wisconsin	Pewaukee, WI	D1 '17
91	Marshall, Jonathan	DL	6-3	310	9/16/1997	2	Arkansas	Shepherd, TX	Claimed '22 (NYJ)
92	Loudermilk, Isaiahh	DT	6-7	293	10/10/1997	2	Wisconsin	Howard, KS	D5 '21
93	Robinson, Mark	LB	5-11	235	8/14/1999	R	Mississippi	Leesburg, GA	D7a '22
94	Alualu, Tyson	DE	6-3	304	5/12/1987	13	California	Honolulu, HI	UFA '17
97	Heyward, Cameron	DT	6-5	295	5/6/1989	12	Ohio State	Pittsburgh, PA	D1 '11
98		DF		290					D3 '22
	Leal, DeMarvin		6-4		7/1/2000	R	Texas A&M	San Antonio, TX	
99	Ogunjobi, Larry	DT	6-3	305	6/3/1994	6	Charlotte	Greensboro, NC	FA '22
							_		
Injured D	eserve (8)						•		
17	Miller, Anthony	WR	5-11	100	10/9/1994	5	Memphis	Memphis, TN	FA '21
17	Jackson III, William	CB	6-0	196	10/9/1994	6	Houston	Houston, TX	TR '22 (WAS)
17	Austin III, Calvin	WR	5-9	162	3/24/1999	R	Memphis	Memphis, TN	D4 '22
25	Witherspoon, Ahkello	CB	6-2	195	3/21/1995	6	Colorado	Sacramento, CA	TR '21 (SEA)
30	Platel, Carlins	DB	6-1	205	8/15/1999	R	South Carolina	Everett, MA	UDFA '22
33	McNichols, Jeremy	RB	5-9	205	12/26/1995	2	Boise State	Santa Margarita, Calif.	FA '20
38	Joseph, Karl	S	5-10	200	9/8/1993	7	West Virginia	Orlando, FL	FA '21
95	Wormley, Chris	DL	6-5	300	10/25/1993	6	Michigan	Toledo, OH	TR '20 (BAL)
	01(45)						•		
	Squad (15)								E . 100
15	White, Cody	WR	6-3	215	11/28/1998	2	Michigan State	Novi, MI	FA '20
26	McFarland Jr., Anthony	RB	5-8	193	3/4/1999	3	Maryland	Hyattsville, MD	D4a '20
33	Dawson, Duke	CB	5-10	198	10/13/1995	4	Florida	Cross City, FL	FA '22
37	Riley, Elijah	S	6-0	205	6/12/1998	3	Army	Port Jefferson, NY	W '22 (NYJ)
38	Huntley, Jason	RB	5-9	195	4/20/1998	2	New Mexico State	Arlington, Texas	D5 '20
40	Gilbert, Mark	CB	6-1	192	6/1/1997	2	Duke	Fayetteville, NC	FA '22
45	Egbule, Emeke	OLB	6-2	245	10/13/1996	4	Houston	Houston, Texas	FA '22
49	Russell, Chapelle	LB	6-1	230	1/20/1997	3	Temple	Lakewood, NJ	FA '22
			6-5	300	3/4/1998	2	Temple Texas A&M	Spring, TX	W '22 (DET)
62	McCollum, Ryan	C							
68	Dunkle, William	G	6-5	330	12/30/1999	R	San Diego State	Chula Vista, CA	FA '22
73	Davis, Carlos	DT	6-2	320	8/22/1996	3	Nebraska	Blue Springs, MO	D7 '20
74	Leglue, John	OL	6-7	310	4/17/1996	2	Tulane	Alexandria, LA	FA '20
79	Wren, Renell	DT	6-5	315	10/23/1995	3	Arizona State	St. Louis, MO	FA '22
84	Bradley, Ja'Marcus	WR	6-1	198	12/11/1996	2	Louisiana-Lafayette	Ackerman, Miss.	FA '22
87	Williams, Rodney	TE		235	4/10/2000	R	UT Martin	Memphis, TN	FA '22
COACHII	IG STAFF								
HEAD OF	AOU ACL TO E								

HEAD COACH: Mike Tomlin
ASSISTANTS: John Mitchell (Asst. Head Coach); Teryl Austin (Defensive Coordinator); Matt Canada (Offensive Coordinator); Danny Smith (Special Teams Coordinator);
Brian Flores (Seien) Defensive Assistant); Grady Brown (Secondary); Karl Dunbar (Defensive Line); Eddie Faulkner (Running Backs); Frisman Jackson (Wide Receivers); Pat
Meyer (Offensive Line); Jerry Olsaysky (Inside Linebackers); Alfredo Roberts (Tight Ends); Mike Sullivan (Quarterbacks); David Corley (Assistant Quarterbacks); Denzel Martin
(Assistant Outside Linebackers); Isaac Williams (Assistant Offensive Line); Blaine Stewart (Assistant Wide Receives), Matt Tomsho (Quality Control); Garrett Giemont
(Senior Conditioning Coordinator); Marcel Pastoor (Head Strength & Conditioning Coach); Rodain Delus (Strength & Conditioning Assistant)

QUARTERBACKS (3)			
2 Mason Rudolph		8 Kenny Pickett Q	įΒ
RUNNING BACKS (4)			
22 Najee Harris		24 Benny Snell Jr. R 44 Derek Watt F	B B
WIDE RECEIVERS (5)			
13 Miles Boykin 18 Diontae Johnson 89 Gunner Olszewski	WR	14 George Pickens W 82 Steven Sims W	IR IR
TIGHT ENDS (3)			
81 Zach Gentry	TE TE	83 Connor Heyward TE/F	В
OFFENSIVE LINE (9)			
53 Kendrick Green 61 Mason Cole 69 Kevin Dotson 76 Chukwuma Okorafor 78 James Daniels	. OL . OL . OL	60 J.C. Hassenauer 65 Dan Moore Jr	)T )L
LINEBACKERS (9)			
27 Marcus Allen 48 Jamir Jones 51 Myles Jack 56 Alex Highsmith 93 Mark Robinson	. LB . LB . LB	41 Robert Spillane       L         50 Malik Reed       OL         55 Devin Bush       L         90 T.J. Watt       L	.B .B
DEFENSIVE BACKS (10)			
16 Josh Jackson	DB S S	20 Cameron Sutton         C           23 Damontae Kazee         C           29 Levi Wallace         C           35 Arthur Maulet         C           42 James Pierre         C	S B B
DEFENSIVE LINE (7)			
57 Montravius Adams Sr. 92 Isaiahh Loudermilk	DT DT	91 Jonathan Marshall C 94 Tyson Alualu C 98 DeMarvin Leal C	Œ
SPECIALISTS (3)			
6 Pressley Harvin III 46 Christian Kuntz		9 Chris Boswell	K

			201	רום כו	TCRUDCL	CTE	EI ED	S EXDEDIENCE (AC.	OF DECEMBER 24, 2022	)				
NO	NAME	POS	HT	Z PII		AGE			HOMETOWN	HOW ACO	GP	GS	DPN	INA
	Tyson Alualu	DE		204	05/12/87		TH	IRTEENTH SEASON (1) California	Honolulu, HI	UFA '17			0	
							Т	WELFTH SEASON (1)						
97	Cameron Heyward	DT	6-5	295	05/06/89	33		Ohio State EIGHTH SEASON (1)	Pittsburgh, PA	D1 '11	14	14	0	0
9	Chris Boswell	K	6-2	185	03/16/91	31	8	Rice EVENTH SEASON (4)	Fort Worth, TX	FA '15	9	0	0	1
44	Derek Watt	FB	6-2	234	11/07/92	30	7	Wisconsin	Pewaukee, WI	UFA '20	14	3	0	0
	Karl Joseph	S	5-10	200	09/08/93	29	7	West Virginia	Orlando, FL	FA '21	0	0	0	0
	Miles Killebrew	S	6-2	222	05/10/93	29	7	Southern Utah	Henderson, NV	D4 '16	14	0	0	0
51	Myles Jack	LB	6-1	255	09/03/95	27	7	UCLA SIXTH SEASON (11)	Scottsdale, AZ	FA '22	12	12	1	1
25	Ahkello Witherspoon	CB	6-2	195	03/21/95	27	6	Colorado	Sacramento, CA	TR '21 (SEA)	4	4	0	7
35	Arthur Maulet	CB	5-10	190	07/13/93	29	6	Memphis	New Orleans, LA	FA '21	14	6	0	0
20	Cameron Sutton	CB	5-11	188	02/27/95	27	6	Tennessee	Jonesboro, GA	D3a '17	13	12	0	1
95		DL	6-5	300	10/25/93	29	6	Michigan	Toledo, OH	TR '20 (BAL)	13	1	0	0
23	Damontae Kazee	S	5-11	174	06/05/93	29	6	San Diego State	San Bernardino, CA	FA '22	6	3	0	0
	Jesse Davis	OL.	6-6	318	09/15/91	31	6	Idaho	Asotin, WA	TR '22 (MIN)	11	0	2	0
99	Larry Ogunjobi Mitch Trubisky	DT OB	6-3	305 220	06/03/94	28	6	Charlotte North Carolina	Greensboro, NC	FA '22 UFA '22	7	13	7	0
	Montravius Adams Sr.	DT	6-4	304	08/20/94	27	6	Auhurn	Mentor, OH Vienna, GA	FA '21	14	5	0	0
	T.J. Watt	I B	6-4	252	10/11/94	28	6	Wisconsin	Pewaukee, WI	D1 '17	7	7	0	0
	William Jackson III	CB	6-0	196	10/27/92	30	6	Houston	Houston, TX	TR '22 (WAS)	4	4	0	4
								FIFTH SEASON (9)			-			
	Anthony Miller	WR	5-11	199	10/09/94	28	5	Memphis	Memphis, TN	FA '21	0	0	0	0
76	Chukwuma Okorafor	OL.	6-6	320	08/08/97	25	5	Western Michigan	Southfield, MI	D3b '18	14	14	0	0
	James Daniels	OL.	6-4	327	09/13/97	25	5	lowa	Warren, OH	UFA '22	14	14	0	0
29	Levi Wallace	CB	6-0	179	06/12/95	27	5	Alabama	Tucson, AZ	UFA '22	12	7	0	2
61	Mason Cole Mason Rudolph	OL OB	6-5	298	03/28/96	26 27	5	Michigan Oklahoma State	Tarpon Springs, FL Rock Hill, SC	UFA '22 D3a '18	14	14	1	13
39	Minkah Fitzpatrick	S	6-1	207	11/17/96	26	5	Alahama	Old Bridge, NJ	TR '19 (MIA)	12	12	0	13
34	Terrell Edmunds	8	6-1	217	01/20/97	25	5	Virginia Tech	Danville, VA	D1 '18	13	13	0	1
	Trent Scott	OL	6-5	320	01/25/94	28	5	Grambling State	Huntsville, AL	FA '22	6	0	8	0
								OURTH SEASON (12)						
24	Benny Snell Jr.	RB	5-10	224	02/26/98	24	4	Kentucky	Columbus, OH	D4 '19	14	0	0	0
55	Devin Bush	LB	5-11	234	07/18/98	24	4	Michigan	Pembroke Pines, FL	D1 '19	14	14	0	0
18	Diontae Johnson	WR	5-10	183	07/05/96	26	4	Toledo	Ruskin, FL	D3a '19	14	14	0	0
33	Duke Dawson	CB	5-10	198	10/13/95	27	4	Florida	Cross City, FL	FA '22	0	0	0	0
	Emeke Egbule	OLB	6-2	245	10/13/96	26	4	Houston	Houston, Texas	FA '22	0	0	0	0
89 16	Gunner Olszewski Josh Jackson	WR DB	6-0	190 196	11/26/96 04/03/96	26 26	4	Bemidji State Iowa	Alvin, TX Corinth, Texas	UFA '22 FA '22	13	2	0	1
50	Malik Reed	OLB	6-2	235	08/05/96	26	4	Nevada	Dothan, AL	TR '22 (DEN)	12	2	0	6
27	Marcus Allen	LB	6-2	215	08/07/96	26	4	Penn State	Silver Spring, MD	D5a '18	14	0	0	0
13	Miles Boykin	WR	6-4	220	10/12/96	26	4	Notre Dame	New Lenox, IL	W '22 (BAL)	13	0	0	1
41	Robert Spillane	LB	6-1	229	12/14/95	27	4	Western Michigan	Oak Park, IL	FA '19	13	2	0	1
	Zach Gentry	TE	6-8	265	09/10/96	26	4	Michigan	Albuquerque, NM	D5 '19	14	11	0	0
								THIRD SEASON (10)	house a second					
56	Alex Highsmith	LB	6-4	242	08/07/97	25	3	Charlotte	Wilmington, NC	D3 '20	14	14	0	0
26	Anthony McFarland Jr. Carlos Davis	RB	5-8 6-2	193 320	03/04/99	23	3	Maryland Nebraska	Hyattsville, MD	D4a '20 D7 '20	1	0	0	0
49	Chapelle Russell	LB	6-1	230	01/20/97	25	3	Temple	Blue Springs, MO Lakewood, NJ	FA '22	0	0	0	0
37	Elijah Riley	S	6-0	205	06/12/98	24	3	Army	Port Jefferson, NY	W '22 (NYJ)	1	0	1	1
	J.C. Hassenauer	C	6-2	295	09/15/95	27	3	Alabama	Woodbury, MN	FA '19	14	0	0	0
42	James Pierre	CB	6-2	185	09/16/96	26	3	Florida Atlantic	Deerfield Beach, FL	UDFA '20	14	2	0	0
69	Kevin Dotson	0L	6-4	321	09/18/96	26	3	Louisiana	Plaquemine, LA	D4b '20	14	14	0	0
79	Renell Wren	DT	6-5	315	10/23/95	27	3	Arizona State	St. Louis, MO	FA '22	0	0	0	0
82	Steven Sims	WR	5-10	176	03/31/97	25	3	Kansas	Houston, TX	FA '21	9	1	0	5
46	Christian Kuntz	LS	6-1	228	04/13/94	28	2	ECOND SEASON (17) Duquesne	Pittsburgh, PA	FA '20	14	0	0	0
	Cody White	WR	6-3	215	11/28/98	28	2	Michigan State	Novi. MI	FA 20 FA '20	14	1	0	0
65	Dan Moore Jr.	OT	6-5	315	09/28/98	24	2	Texas A&M	Beaumont, TX	D4a '21	14	14	0	0
92	Isaiahh Loudermilk	DT	6-7	293	10/10/97	25	2	Wisconsin	Howard, KS	D5 '21	8	3	0	6
84	Ja'Marcus Bradley	WR	6-1	198	12/11/96	26	2	Louisiana-Lafayette	Ackerman, Miss.	FA '22	0	0	0	0
48	Jamir Jones	LB	6-3	255	06/14/98	24	2	Notre Dame	Rochester, NY	W '22 (JAX)	1	0	0	0
	Jason Huntley	RB	5-9	195	04/20/98	24	2	New Mexico State	Arlington, Texas	D5 '20	0	0	0	0
33	Jeremy McNichols	RB	5-9	205	12/26/95	26	2	Boise State	Santa Margarita, Calif.	FA '20	0	0	0	0
74	John Leglue	0L	6-7	310	04/17/96	26	2	Tulane	Alexandria, LA	FA '20	0	0	0	0
91	Jonathan Marshall	DL	6-3	310	09/16/97	25	2	Arkansas	Shepherd, TX	Claimed '22 (NYJ)		0	0	0
53	Kendrick Green Mark Gilbert	G	6-4	315 192	12/22/98	23	2	Illinois	Peoria, IL	D3 '21 FA '22	0	0	0	14
	Najee Harris	CB RB	6-1	242	06/01/97	25	2	Duke Alabama	Fayetteville, NC Antioch, CA	D1 '21	14	14	0	0
88	Pat Freiermuth	TF	6-5	258	10/25/98	24	2	Penn State	Merrimac, MA	D1 21	13	7	0	1
6	Pressley Harvin III	P	6-0	255	09/17/98	24	2	Georgia Tech	Alcolu, SC	D7b '21	14	0	0	0
	Ryan McCollum	C	6-5	300	03/04/98	24	2	Texas A&M	Spring, TX	W '22 (DET)	0	0	0	0
	Tre Norwood	DB	6-0	194	04/19/99	23	2	Oklahoma	Fort Smith, AR	D7a '21	14	3	0	0
								ROOKIE (10)						
	Calvin Austin III	WR	5-9	162	03/24/99	23	R	Memphis	Memphis, TN	D4 '22	0	0	0	0
30	Carlins Platel	DB	6-1	205	08/15/99	23	R	South Carolina	Everett, MA	UDFA '22	0	0	0	0
83	Connor Heyward	TE/FB	6-0	230	01/22/99	23	R	Michigan State	Duluth, GA	D6 '22	14	0	0	0
98	DeMarvin Leal	DE	6-4	290	07/01/00	22	R	Texas A&M	San Antonio, TX	D3 '22	8	1	0	0
14	George Pickens	WR	6-3	200	03/04/01	21	R	Georgia Oklahama Ctata	Hoover, AL	D2 '22	14	9	0	0
30 8	Jaylen Warren Kenny Pickett	RB OB	5-8 6-3	215	11/01/98	24	R	Oklahoma State Pittsburgh	Cottonwoods Heights, UT Oakhurst, NJ	UDFA '22 D1 '22	13	9	3	1
93	Mark Robinson	I B	5-11	235	08/14/99	23	R	Mississippi	Leesburg, GA	D7a '22	2	0	1	11
87	Rodney Williams	TE	6-4	235	04/10/00	22	R	UT Martin	Memphis, TN	FA '22	0	0	0	0
	William Dunkle	G	6-5	330	12/30/99	22	R	San Diego State	Chula Vista, CA	FA '22	0	0	0	0
			, ,,,,,,,,,,,,,,,,,,,,,,,,,,,,,,,,,,,,,	,	,,,			,	,	,		, ,		

YEAR	DRAFTEES (26)	FREE AGENTS (18)	COLLEGE FREE AGENTS (2)	TRADES/WAIVERS (4)	PRACTICE SQUAD (1)
2022	QB Kenny Pickett (1) WR George Pickens (2) DE DeMarvin Leal (3) TE/FB Connor Heyward (6) LB Mark Robinson (7a)	OL Mason Cole (UFA '22) OL James Daniels (UFA '22) LB Myles Jack (FA '22) S Damontae Kazee (FA '22) T Larry Ogunjobi (FA '22) WR Gunner Olszewski (UFA '22) OL Trent Scott (FA '22) QB Mitch Trubisky (UFA '22) CB Levi Wallace (UFA '22)	RB Jaylen Warren (UDFA '22)	WR Miles Boykin (W '22 BAL) LB Jamir Jones (W '22 JAX) OLB Malik Reed (TR '22 DEN)	DL Jonathan Marshall (Claimed '22 NYJ)
2021	RB Najee Harris (1) TE Pat Freiermuth (2) G Kendrick Green (3) OT Dan Moore Jr. (4a) DT Isaiahh Loudermilk (5) DB Tre Norwood (7a) P Pressley Harvin III (7b)	DT Montravius Adams Sr. (FA '21) CB Arthur Maulet (FA '21) WR Steven Sims (FA '21)			
2020	LB Alex Highsmith (3) OL Kevin Dotson (4)	LS Christian Kuntz (FA '20) FB Derek Watt (UFA '20)	CB James Pierre (UDFA '20)		
2019	LB Devin Bush (1) WR Diontae Johnson (3) RB Benny Snell Jr. (4) TE Zach Gentry (5)	C J.C. Hassenauer (FA '19) LB Robert Spillane (FA '19)		S Minkah Fitzpatrick (TR '19 MIA)	
2018	S Terrell Edmunds (1) OL Chukwuma Okorafor (3) QB Mason Rudolph (3) LB Marcus Allen (5)				
2017	LB T.J. Watt (1) CB Cameron Sutton (3)	DE Tyson Alualu (UFA '17)			
2016	S Miles Killebrew (4)				
2015		K Chris Boswell (FA '15)			
2011	DT Cameron Heyward (1)				

		(As of December 20, 2022)	
		OFFENSE	
WR WR LT LG C	14 George Pickens 18 Diontae Johnson 65 Dan Moore Jr. 69 Kevin Dotson 61 Mason Cole	13 Miles Boykin 82 Steven Sims 72 Trent Scott 53 Kendrick Green 60 J.C. Hassenauer	89 Gunner Olszewski
RG RT TE QB RB FB	78 James Daniels 76 Chukwuma Okorafor 88 Pat Freiermuth 8 Kenny Pickett 22 Najee Harris 44 Derek Watt	77 Jesse Davis 81 Zach Gentry 10 Mitch Trubisky 30 Jaylen Warren	83. Connor Heyward 2. Mason Rudolph 24. Benny Snell Jr.
		DEFENSE	
DE DT NT LOLB LILB RILB ROLB LCB RCB SS FS NB	99 Larry Ogunjobi 97 Cameron Heyward 57 Montravius Adams Sr. 90 T.J. Watt 55 Devin Bush 51 Myles Jack 56 Alex Highsmith 29 Levi Wallace 20 Cameron Sutton 34 Terrell Edmunds 39 Minkah Fitzpatrick 35 Arthur Maulet	92 Isaiahh Loudermilk 98 DeMarvin Leal 94 Tyson Alualu 50 Malik Reed 41 Robert Spillane 27 Marcus Allen 48 Jamir Jones 42 James Pierre 16 Josh Jackson 28 Miles Killebrew 23 Damontae Kazee	91 Jonathan Marshall  93 Mark Robinson  21 Tre Norwood
		SPECIALISTS	
K H P LS PR KR	9 Chris Boswell 6 Pressley Harvin III 6 Pressley Harvin III 46 Christian Kuntz 82 Steven Sims 82 Steven Sims	89 Gunner Olszewski 89 Gunner Olszewski	
		PRONUNCIATION GUIDE	
Pat Frei Najee H	lualuermutharrisssenauer	Friar-mooth Larry Ogunjobi	mah-LET O-gun-joe-be Chuck-WOO-muh oh-KOR-uh-fc O-sheh-sl

Damontae Kazee duh-MON-tay KAY-zee Miles Killebrew KILLA-brew DeMarvin Leal .....lee-AL

	. PLAYER	TRANSACTION	POS.		TRANSACTION
L2/14 DT	Chris Wormley	Placed on Reserve/Injured List	DT	Jonathan Marshall	Signed from N.Y. Jets Practice Squ
2/10 K	Chris Boswell	Activated from Reserve/Injured List	K	Matthew Wright	Released
2/7 OLE	Emeke Egbule	Signed to Practice Squad	RB	Master Teague	Released from Practice Squad
2/3 DL	DeMarvin Leal	Activated from Reserve/Injured List	CB	Ahkello Witherspoon	Placed on Reserve/Injured List
L/29 DT	Renell Wren	Signed to Practice Squad	WR	Josh Malone	Released from Practice Squad
WR	Anthony McFarland Jr.	. Restored to Practice Squad	RB	Cody White	Restored to Practice Squad
L/28 RB	Anthony McFarland Jr.	. Elevated to Active/Inactive Roster	WR	Cody White	Elevated to Active/Inactive Roster
L/23 RB	Master Teague	Signed to Practice Squad	DT	Renell Wren	Released from Practice Squad
WR	Ja'Marcus Bradley	Signed to Practice Squad			
L/22 CB	Quincy Wilson	Released from Practice Squad			
/ <b>15</b> LB	Hamilcar Rashed	Released from Practice Squad			
L/12 S	Elijah Riley	Elevated to Active/Inactive Roster	LB	T.J. Watt	Activated from Reserve/Injured Lis
CB	William Jackson III	Placed on Reserve/Injured List			
1/10 S 1/9 K	Damontae Kazee Matthew Wright	Activated from Reserve/Injured List Signed from Kansas City Practice Squad	K	Chris Boswell	Placed on Reserve/Injured List
L/8 WR K	Josh Malone Nick Sciba	Signed to Practice Squad Released from Practice Squad	LB	Ryan Anderson	Released
<b>1/1</b> WR	Chase Claypool	Traded for a 2023 second-round pick from the Chicago Bears	СВ	William Jackson III	Acquired along with a conditional 2025 seventh-round pick from the Washington Commanders for a conditional 2025 sixth-round pick
0/31 DT	Carlos Davis	Restored to Practice Squad	K	Nick Sciba	Restored to Practice Squad
0/29 K	Nick Sciba	Signed to Practice Squad	WR	Josh Malone	Released from Practice Squad
K	Nick Sciba	Elevated to Active/Inactive Roster	DT	Carlos Davis	Elevated to Active/Inactive Roster
/ <b>18</b> RB	Jason Huntley	Signed to Practice Squad	S	Scott Nelson	Released from Practice Squad
WR	Josh Malone	Signed to Practice Squad			
/ <b>16</b> S	Elijah Riley	Restored to Practice Squad	CB	Quincy Wilson	Restored to Practice Squad
/ <b>15</b> DL	DeMarvin Leal	Placed on Reserve/Injured List	CB	Josh Jackson	Promoted to 53-man Roster
CB	Quincy Wilson	Elevated to Active/Inactive Roster	S	Elijah Riley	Elevated to Active/Inactive Roster
/ <b>12</b> CB	Duke Dawson Jr.	Signed to Practice Squad	RB	Jason Huntley	Released from Practice Squad
/11 LB	David Anenih	Signed to Practice Squad			
/9 CB	Josh Jackson	Restored to Practice Squad	CB	Elijah Riley	Restored to Practice Squad
)/8 LB	Ryan Anderson	Signed to 53-man roster	CB	Josh Jackson	Elevated to Active/Inactive Roster
S	Elijah Riley	Elevated to Active/Inactive Roster	LB	David Anenih	Released
)/5 P	Jordan Berry	Released from Practice Squad	WR	Jaquarii Roberson	Released from Practice Squad
0/4 C	Ryan McCollum	Signed to Practice Squad	S	Scott Nelson	Signed to Practice Squad
0/2 LB	Ryan Anderson	Restored to Practice Squad	CB	Josh Jackson	Restored to Practice Squad
0/1 LB	Ryan Anderson	Elevated to Active/Inactive Roster	CB	Josh Jackson	Elevated to Active/Inactive Roster
/30 DB	Mark Gilbert	Signed to Practice Squad	С	Ryan McCollum	Released from Practice Squad
27 P	Jordan Berry	Signed to Practice Squad	LB	Delontae Scott	Released from Practice Squad
			LD	Delontae Scott	Released Irom Fractice Squad
/23 LB	Delontae Scott	Restored to Practice Squad			
22 LB	Delontae Scott	Elevated to Active/Inactive Roster			
21 DB	Quincy Wilson	Signed to Practice Squad	СВ	Mark Gilbert	Dologood from Desettes Court
20 WR	Jaquarii Roberson	Signed to Practice Squad	CB	Mark Gilbert	Released from Practice Squad
/18 LB /17 LB	Delontae Scott	Restored to Practice Squad			
/17 LB /15 LB	Delontae Scott David Anenih	Elevated to Active/Inactive Roster Signed to 53-man roster (off Tennessee Practice	LB	T.J. Watt	Placed on Reserve/Injured List
/13 LB	Ryan Anderson	Squad) Signed to Practice Squad	WR	Jaquarii Roberson	Released from Practice Squad
TE	Justin Rigg	Released from Practice Squad			D D: 0. 1/1: 11
7 WR	Jaquarii Roberson	Signed to Practice Squad	LB	Hamilcar Rashed	Placed on Practice Squad/Injured I
/ <b>5</b> S	Andrew Adams	Signed to Practice Squad	CB	Josh Jackson	Signed to Practice Squad
LB	Delontae Scott	Signed to Practice Squad			
<b>2</b> RB	Jason Huntley	Signed to Practice Squad	DT	Renell Wren	Signed to Practice Squad
'1 LB	Marcus Allen	Signed to 53-man roster	T	Trent Scott	Signed to 53-man roster
WR	Calvin Austin	Placed on Reserve/Injured List	S	Damontae Kazee	Placed on Reserve/Injured List
CB	Mark Gilbert	Signed to Practice Squad	LB	Chapelle Russell	Signed to Practice Squad
TE	Justin Rigg	Signed to Practice Squad			
/ <b>31</b> RB	Anthony McFarland Jr.	. Signed to Practice Squad	WR	Cody White	Signed to Practice Squad
G	William Dunkle	Signed to Practice Squad	OL	John Leglue	Signed to Practice Squad
		Signed to Practice Squad		Carlos Davis	Signed to Practice Squad
С	Ryan McCollum		DT		
C LB	Hamilcar Rashed		S	Elijah Riley	Signed to Practice Squad
LB	Hamilcar Rashed	Signed to Practice Squad	S		Signed to Practice Squad . Released
30 T	Hamilcar Rashed Trent Scott	Signed to Practice Squad Released	S RB	Elijah Riley Anthony McFarland Jr	. Released
30 T S	Hamilcar Rashed Trent Scott Elijah Riley	Signed to Practice Squad Released Released	S RB CB	Elijah Riley Anthony McFarland Jr Chris Steele	. Released Released
30 T S DB	Hamilcar Rashed Trent Scott Elijah Riley Linden Stephens	Signed to Practice Squad Released Released Released	S RB CB DT	Elijah Riley Anthony McFarland Jr Chris Steele Carlos Davis	. Released Released Released
/30 T S DB DT	Hamilcar Rashed Trent Scott Elijah Riley Linden Stephens Khalil Davis	Signed to Practice Squad Released Released Released Released	S RB CB DT NT	Elijah Riley Anthony McFarland Jr Chris Steele Carlos Davis Donovan Jeter	Released Released Released Released
/30 T S DB DT DE	Hamilcar Rashed Trent Scott Elijah Riley Linden Stephens Khalil Davis Henry Mondeaux	Signed to Practice Squad Released Released Released Released Released Released	S RB CB DT NT LB	Elijah Riley Anthony McFarland Jr Chris Steele Carlos Davis Donovan Jeter Ron'Dell Carter	Released Released Released Released Released
Z30 T S DB DT DE LB	Hamilcar Rashed Trent Scott Elijah Riley Linden Stephens Khalil Davis Henry Mondeaux Buddy Johnson	Signed to Practice Squad Released Released Released Released Released Released Released	S RB CB DT NT LB	Elijah Riley Anthony McFarland Jr Chris Steele Carlos Davis Donovan Jeter Ron'Dell Carter Hamilcar Rashed	Released Released Released Released Released Released
IB (30 T S DB DT DE LB LB	Hamilcar Rashed Trent Scott Elijah Riley Linden Stephens Khalil Davis Henry Mondeaux Buddy Johnson Delontae Scott	Signed to Practice Squad Released	S RB CB DT NT LB LB	Elijah Riley Anthony McFarland Jr Chris Steele Carlos Davis Donovan Jeter Ron'Dell Carter Hamilcar Rashed James Vaughters	Released Released Released Released Released Released Released
LB /30 T S DB DT DE LB LB G	Hamilcar Rashed Trent Scott Elijah Riley Linden Stephens Khalil Davis Henry Mondeaux Buddy Johnson Delontae Scott William Dunkle	Signed to Practice Squad Released	S RB CB DT NT LB LB LB	Elijah Riley Anthony McFarland Jr Chris Steele Carlos Davis Donovan Jeter Ron'Dell Carter Hamilcar Rashed James Vaughters Adrian Ealy	Released Released Released Released Released Released Released Released
IB S DB DT DE LB LB G T	Hamilcar Rashed Trent Scott Elijah Riley Linden Stephens Khalil Davis Henry Mondeaux Buddy Johnson Delontae Scott William Dunkle Chaz Green	Signed to Practice Squad Released	S RB CB DT NT LB LB LB T	Elijah Riley Anthony McFarland Jr Chris Steele Carlos Davis Donovan Jeter Ron'Dell Carter Hamilcar Rashed James Vaughters Adrian Ealy John Leglue	Released Released Released Released Released Released Released Released Released
IB S DB DT DE LB LB G T C	Hamilcar Rashed Trent Scott Elijah Riley Linden Stephens Khalii Davis Henry Mondeaux Buddy Johnson Delontae Scott William Dunkle Chaz Green Ryan McCollum	Signed to Practice Squad Released	S RB CB DT NT LB LB LB T OL RB	Elijah Riley Anthony McFarland Jr Chris Steele Carlos Davis Donovan Jeter Ron'Dell Carter Hamilcar Rashed James Vaughters Adrian Ealy John Leglue Max Borghi	Released Released Released Released Released Released Released Released Released
LB S DB DT DE LB LB G T C TE	Hamilicar Rashed Trent Scott Elijah Riley Linden Stephens Khalil Davis Henry Mondeaux Buddy Johnson Delontae Scott William Dunkle Chaz Green Ryan McCollum Kevin Rader	Signed to Practice Squad Released	S RB CB DT NT LB LB LB T OL RB TE	Elijah Riley Anthony McFarland Jr Chris Steele Carlos Davis Donovan Jeter Ron'Dell Carter Hamilcar Rashed James Vaughters Adrian Ealy John Leglue Max Borghi Jace Stemberger	Released Released Released Released Released Released Released Released Released Released Released Released
LB 30 T S DB DT DE LB LB G T C TE	Hamilicar Rashed Trent Scott Elijah Riley Linden Stephens Khalil Davis Henry Mondeaux Buddy Johnson Delontae Scott William Dunkle Chaz Green Ryan McCollum Kevin Rader Tyler Snead	Signed to Practice Squad Released	S RB CB DT NT LB LB LB T OL RB TE WR	Elijah Riley Anthony McFarland Jr Chris Steele Carlos Davis Donovan Jeter Ron 'Dell Carter Hamilicar Rashed James Vaughters Adrian Ealy John Leglue Max Borghi Jace Sternberger Tyler Vaughns	Released
LB 30 T S DB DT DE LB LB G T C TE WR	Hamilcar Rashed Trent Scott Elijah Riley Linden Stephens Khalil Davis Henry Mondeaux Buddy Johnson Delontae Scott William Dunkle Chaz Green Ryan McCollum Kevin Rader Tyler Snead Cody White	Signed to Practice Squad Released	S RB CB DT NT LB LB LB T OL RB TE WR DB	Elijah Riley Anthony McFarland Jr Chris Steele Carlos Davis Donovan Jeter Ron'Dell Carter Hamilicar Rashed James Vaughters Adrian Ealy John Leglue Max Borghi Jace Sternberger Tyler Vaughns Carlins Platel	Released
LB S DB DT DE LB LB G T C TE WR WR T	Hamilicar Rashed Trent Scott Elijah Riley Linden Stephens Khalii Davis Henry Mondeaux Buddy Johnson Delontae Scott William Dunkle Chaz Green Ryan McCollum Kevin Rader Tyler Snead Cody White Jesse Davis	Signed to Practice Squad Released	S RB CB DT NT LB LB LB T OL RB TE WR DB LB	Elijah Riley Anthony McFarland Jr Chris Steele Carlos Davis Donovan Jeter Ron 'Dell Carter Hamilicar Rashed James Vaughters Adrian Ealy John Leglue Max Borghi Jace Sternberger Tyler Vaughns Carlins Platel Marcus Allen	Released
LB S DB DT DE LB LB G T C TE WR WR T CB	Hamilicar Rashed Trent Scott Elijah Riley Linden Stephens Khalii Davis Henry Mondeaux Buddy Johnson Delontae Scott William Dunkle Chaz Green Ryan McCollum Kevin Rader Tyler Snead Cody White Jesse Davis Justin Layne	Signed to Practice Squad Released	S RB CB DT NT LB LB LB T OL RB TE WR DB	Elijah Riley Anthony McFarland Jr Chris Steele Carlos Davis Donovan Jeter Ron'Dell Carter Hamilicar Rashed James Vaughters Adrian Ealy John Leglue Max Borghi Jace Sternberger Tyler Vaughns Carlins Platel	Released
LB 30 T S DB DT DE LB LB G T C TE WR WR T CB LB	Hamilicar Rashed Trent Scott Elijah Riley Linden Stephens Khalil Davis Henry Mondeaux Buddy Johnson Delontae Scott William Dunkle Chaz Green Ryan McCollum Kevin Rader Tyler Snead Cody White Jesse Davis Justin Layne Malik Reed	Signed to Practice Squad Released Acquired via Trade (MIN) Released	S RB CB DT NT LB LB LB T OL RB TE WR DB LB T	Elijah Riley Anthony McFarland Jr Chris Steele Carlos Davis Donovan Jeter Ron'Dell Carter Hamilicar Rashed James Vaughters Adrian Ealy John Leglue Max Borghi Jace Sternberger Tyler Vaughns Carlins Platel Marcus Allen Joe Haeg	Released
Z30 T S DB DT DE LB LB C TE WR WR T C LB LB LB LB C TE WR WR T LB	Hamilicar Rashed Trent Scott Elijah Riley Linden Stephens Khalii Davis Henry Mondeaux Buddy Johnson Delontae Scott William Dunkle Chaz Green Ryan McCollum Kevin Rader Tyler Snead Cody White Jesse Davis Justin Layne Malik Reed Genard Avery	Signed to Practice Squad Released	S RB CB DT NT LB LB LB T OL RB TE WR DB LB T	Elijah Riley Anthony McFarland Jr Chris Steele Carlos Davis Donovan Jeter Ron'Dell Carter Hamilicar Rashed James Vaughters Adrian Ealy John Leglue Max Borghi Jace Sternberger Tyler Vaughns Carlins Platel Marcus Allen Joe Haeg Christian Blake	Released
LB /30 T S DB DT DE LB LB G T C TE WR WR T CB LB LB LB RB /23 LB RB	Hamilicar Rashed Trent Scott Elijah Riley Linden Stephens Khalil Davis Henry Mondeaux Buddy Johnson Delontae Scott William Dunkle Chaz Green Ryan McCollum Kevin Rader Tyler Snead Cody White Jesse Davis Justin Layne Malik Reed Genard Avery Mataeo Durant	Signed to Practice Squad Released	S RB CB DT NT LB LB LB T OL RB TE WR DB LB T	Elijah Riley Anthony McFarland Jr Chris Steele Carlos Davis Donovan Jeter Ron'Dell Carter Hamilicar Rashed James Vaughters Adrian Ealy John Leglue Max Borghi Jace Sternberger Tyler Vaughns Carlins Platel Marcus Allen Joe Haeg	Released
LB /30 T S DB DT DE LB LB G T C TE WR T CB LB LB K 23 LB R R R R R R R R R R R R R R R R R R	Hamilicar Rashed Trent Scott Elijah Riley Linden Stephens Khalii Davis Henry Mondeaux Buddy Johnson Delontae Scott William Dunkle Chaz Green Ryan McCollum Kevin Rader Tyler Snead Cody White Jesse Davis Justin Layne Malik Reed Genard Avery Mataeo Durant Nick Sciba	Signed to Practice Squad Released	S RB CB DT NT LB LB LB T OL RB TE WR DB LB T	Elijah Riley Anthony McFarland Jr Chris Steele Carlos Davis Donovan Jeter Ron'Dell Carter Hamilicar Rashed James Vaughters Adrian Ealy John Leglue Max Borghi Jace Sternberger Tyler Vaughns Carlins Platel Marcus Allen Joe Haeg Christian Blake	Released
Z30 T S DB DT DE LB LB C TE WR T CB LB LB RB RB RB K	Hamilicar Rashed Trent Scott Elijah Riley Linden Stephens Khalil Davis Henry Mondeaux Buddy Johnson Delontae Scott William Dunkle Chaz Green Ryan McCollum Kevin Rader Tyler Snead Cody White Jesse Davis Justin Layne Malik Reed Genard Avery Mataeo Durant	Signed to Practice Squad Released	S RB CB DT NT LB LB LB T OL RB TE WR DB LB T	Elijah Riley Anthony McFarland Jr Chris Steele Carlos Davis Donovan Jeter Ron'Dell Carter Hamilicar Rashed James Vaughters Adrian Ealy John Leglue Max Borghi Jace Sternberger Tyler Vaughns Carlins Platel Marcus Allen Joe Haeg Christian Blake	Released
LB /30 T S DB DT DE LB LB LB WR WR T CB LB LB LB LB K /23 LB RB K /22 T	Hamilicar Rashed Trent Scott Elijah Riley Linden Stephens Khalii Davis Henry Mondeaux Buddy Johnson Delontae Scott William Dunkle Chaz Green Ryan McCollum Kevin Rader Tyler Snead Cody White Jesse Davis Justin Layne Malik Reed Genard Avery Mataeo Durant Nick Sciba	Signed to Practice Squad Released	S RB CB DT NT LB LB LB T OL RB TE WR DB LB T	Elijah Riley Anthony McFarland Jr Chris Steele Carlos Davis Donovan Jeter Ron'Dell Carter Hamilicar Rashed James Vaughters Adrian Ealy John Leglue Max Borghi Jace Sternberger Tyler Vaughns Carlins Platel Marcus Allen Joe Haeg Christian Blake Christ Oladokun	Released
LB T DB DB DT DE LB LB C T C TE WR WR T C C TE E B LB LB C B C B C B C B C B C B C B C B	Hamilicar Rashed Trent Scott Elijah Riley Linden Stephens Khalil Davis Henry Mondeaux Buddy Johnson Delontae Scott William Dunkle Chaz Green Ryan McCollum Kevin Rader Tyler Snead Cody White Jesse Davis Justin Layne Malik Reed Genard Avery Mataeo Durant Nick Sciba Adrian Ealy Max Borghi	Signed to Practice Squad Released Seleased Released Released Seleased Seleased Seleased Seleased Seleased Seleased Seleased Seleased Released	S RB CB DT NT LB LB LB T OL RB TE WR DB LB T WR QB	Elijah Riley Anthony McFarland Jr Chris Steele Carlos Davis Donovan Jeter Ron'Dell Carter Hamilicar Rashed James Vaughters Adrian Ealy John Leglue Max Borghi Jace Sternberger Tyler Vaughns Carlins Platel Marcus Allen Joe Haeg Christian Blake Chris Oladokun Jordan Tucker Master Teague	Released
LB 30 T S DB DT DE LB LB G T C TE WR T CB LB 23 LB RB K 123 LB RB	Hamilicar Rashed Trent Scott Elijah Riley Linden Stephens Khalii Davis Henry Mondeaux Buddy Johnson Delontae Scott William Dunkle Chaz Green Ryan McCollum Kevin Rader Tyler Snead Cody White Jesse Davis Justin Layne Malik Reed Genard Avery Mataeo Durant Nick Sciba Adrian Ealy Max Borghi Ryan McCollum	Signed to Practice Squad Released Seleased Released Released Seleased Selea	S RB CB DT NT LB LB LB T OL RB TE WR DB LB T T RB G	Elijah Riley Anthony McFarland Jr Chris Steele Carlos Davis Donovan Jeter Ron'Dell Carter Hamilicar Rashed James Vaughters Adrian Ealy John Leglue Max Borghi Jace Sternberger Tyler Vaughns Carlins Platel Marcus Allen Joe Haeg Christian Blake Chris Oladokun Jordan Tucker Master Teague Mate Gilliam	Released Waived Waived Waived Waived
LB T S DB DT DE LB LB G T C TE WR WR T C C TE LB	Hamilcar Rashed Trent Scott Elijah Riley Linden Stephens Khalil Davis Henry Mondeaux Buddy Johnson Delontae Scott William Dunkle Chaz Green Ryan McCollum Kevin Rader Tyler Snead Cody White Jesse Davis Justin Layne Malik Reed Genard Avery Mataeo Durant Nick Sciba Adrian Ealy Max Borghi Ryan McCollum William Dunkle	Signed to Practice Squad Released Signed to one-year contract Claimed off waivers (DET) Signed to one-year contract	S RB CB DT NT LB LB LB T OL RB TE WR DB LB T WR QB	Elijah Riley Anthony McFarland Jr Chris Steele Carlos Davis Donovan Jeter Ron'Dell Carter Hamilicar Rashed James Vaughters Adrian Ealy John Leglue Max Borghi Jace Sternberger Tyler Vaughns Carlins Platel Marcus Allen Joe Haeg Christian Blake Chris Oladokun Jordan Tucker Master Teague	Released
LB 30 T S DB DT DE LB LB G T C TE WR T CB LB RB RB K123 LB RB K126 C G G WR	Hamilicar Rashed Trent Scott Elijah Riley Linden Stephens Khalii Davis Henry Mondeaux Buddy Johnson Delontae Scott William Dunkle Chaz Green Ryan McCollum Kevin Rader Tyler Snead Cody White Jesse Davis Justin Layne Malik Reed Genard Avery Mataeo Durant Nick Sciba Adrian Ealy Max Borghi Ryan McCollum William Dunkle Anthony Miller	Signed to Practice Squad Released Reseased Released Reseased Reseased Released Reseased Resea	S RB CB DT NT LB LB LB T OL RB TE WR QB T RB G S	Elijah Riley Anthony McFarland Jr Chris Steele Carlos Davis Donovan Jeter Ron'Dell Carter Hamilcar Rashed James Vaughters Adrian Ealy John Leglue Max Borghi Jace Sternberger Tyler Vaughns Carlins Platel Marcus Allen Joe Haeg Christian Blake Chris Oladokun  Jordan Tucker Master Teague Nate Gilliam Karl Joseph	Released Waived/Injured Released Released Released Released
LB T S DB DT DE LB LB LB WR T CB LB	Hamilicar Rashed Trent Scott Elijah Riley Linden Stephens Khalil Davis Henry Mondeaux Buddy Johnson Delontae Scott William Dunkle Chaz Green Ryan McCollum Kevin Rader Tyler Snead Cody White Jesse Davis Justin Layne Malik Reed Genard Avery Mataeo Durant Nick Sciba Adrian Ealy Max Borghi Ryan McCollum William Dunkle Anthony Miller Tuzar Skipper	Signed to Practice Squad Released Relea	S RB CB DT NT LB LB LB T OL RB LB T WR QB T RB G S LB	Elijah Riley Anthony McFarland Jr Chris Steele Carlos Davis Donowan Jeter Ron'Dell Carter Hamilicar Rashed James Vaughters Adrian Ealy John Leglue Max Borghi Jace Stemberger Tyler Vaughns Carlins Platel Marcus Allen Joe Haeg Christian Blake Christoladokun Jordan Tucker Master Teague Nate Gilliam Karl Joseph James Vaughters	Released Waived/Injured Released Waived/Injured Waived/Injured Waived Waived Placed on Reserve/Injured List Signed to one-year contract
LB T S DB DT DE LB LB LB G T C TE WR T CB LB LB RB RB (16 C G WR (15 LB LB LB T 15 LB	Hamilicar Rashed Trent Scott Elijah Riley Linden Stephens Khalil Davis Henry Mondeaux Buddy Johnson Delontae Scott William Dunkle Chaz Green Ryan McCollum Kevin Rader Tyler Snead Cody White Jesse Davis Justin Layne Malik Reed Genard Avery Mataeo Durant Nick Sciba Adrian Ealy Max Borghi Ryan McCollum William Dunkle Anthony Miller Tuzar Skipper Hamilicar Rashed	Signed to Practice Squad Released Coujired via Trade (DEN) Released Release	S RB CB DT NT LB LB LB T OL RB TE WR QB T RB G S LB	Elijah Riley Anthony McFarland Jr Chris Steele Carlos Davis Donovan Jeter Ron'Dell Carter Hamilicar Rashed James Vaughters Adrian Ealy John Leglue Max Borghi Jace Sternberger Tyler Vaughns Carlins Platel Marcus Allen Joe Haeg Christian Blake Chris Oladokun Jordan Tucker Master Teague Nate Gilliam Karl Joseph James Vaughters Ulysees Gilbert III	Released Waived/Injured Released Signed to one-year contract Waived/Injured
LB (30 T S DB DT DE LB LB G T C TE WR WR T C C S LB LB (23 LB RB K K (22 T 118 RB (16 C G G C G C G C C C C C C C C C C C C	Hamilicar Rashed Trent Scott Elijah Riley Linden Stephens Khalil Davis Henry Mondeaux Buddy Johnson Delontae Scott William Dunkle Chaz Green Ryan McCollum Kevin Rader Tyler Snead Cody White Jesse Davis Justin Layne Malik Reed Genard Avery Mataeo Durant Nick Sciba Adrian Ealy Max Borghi Ryan McCollum William Dunkle Anthony Miller Tuzar Skipper	Signed to Practice Squad Released Relea	S RB CB DT NT LB LB LB T OL RB LB T WR QB T RB G S LB	Elijah Riley Anthony McFarland Jr Chris Steele Carlos Davis Donowan Jeter Ron'Dell Carter Hamilicar Rashed James Vaughters Adrian Ealy John Leglue Max Borghi Jace Stemberger Tyler Vaughns Carlins Platel Marcus Allen Joe Haeg Christian Blake Christoladokun Jordan Tucker Master Teague Nate Gilliam Karl Joseph James Vaughters	Released Waived/Injured Released Waived/Injured Waived/Injured Waived/Injured Waived Placed on Reserve/Injured List Signed to one-year contract

8/4 8/3	S RB	Minkah Fitzpatrick Master Teague	Activated from Active/NFI List Signed to one-year contract	WR RB	Diontae Johnson Jeremy McNichols	Signed to three-year contract Placed on Reserve/Injured List
3/1	WR	Javon McKinley	Signed to one-year contract	LB	Tyree Johnson	Waived
7/26	DE	Tyson Alualu	Placed on Active/PUP List	S	Minkah Fitzpatrick	Placed on Active/NFI List
	RB	Jeremy McNichols	Signed to one-year contract	RB	Trey Edmunds	Released
/19	DT	Doug Costin	Signed to one-year contract			
/23	QB	Kenny Pickett	Signed to four-year contract			
/21		Larry Ogunjobi	Signed to one-year contract			
/15		Minkah Fitzpatrick	Signed to five-year contract			
/6	WR	Calvin Austin	Signed to four-year contract			
/2	LB	Tuzar Skipper	Signed to one-year contract			
/1	DE	Stephon Tuitt	Retired			
/31		Trevon Mason	Waived			
/20		DeMarvin Leal	Signed to four-year contract			
/16		Trevon Mason	Signed to one-year contract	DB	Carlins Platel	Signed to one-year contract
	K	Nick Sciba	Signed to one-year contract	WR	Tyler Snead	Signed to one-year contract
	K	Sam Sloman	Waived	WR	Rico Bussey	Waived
/14		3 Connor Heyward	Signed to four-year contract	LB	Mark Robinson	Signed to four-year contract
	QB	Chris Oladokun	Signed to four-year contract			
/13	WR	George Pickens	Signed to four-year contract	OL	Trent Scott	Signed to one-year contract
	G	Malcolm Pridgeon	Waived			
/10		Rex Sunahara	Waived	LB	Tegray Scales	Waived
	CB	Isaiah Johnson	Waived/Injured			
/3	S	Damontae Kazee	Signed to one-year contract			
/1	OL	Jake Dixon	Agreed to terms	RB	Mataeo Durant	Agreed to terms
	DL	Donovan Jeter	Agreed to terms	LB	Tyree Johnson	Agreed to terms
	LB	T.D. Moultry	Agreed to terms	С	Chris Owens	Agreed to terms
	CB	Chris Steele	Agreed to terms	OL	Jordan Tucker	Agreed to terms
	RB	Jaylen Warren	Agreed to terms	CB	Bryce Watts	Agreed to terms
/30	WR	Calvin Austin	Drafted in 4th round of 2022 NFL Draft (138th	TE/FE	3 Connor Heyward	Drafted in 6th round of 2022 NFL
			overall)			Draft (208th overall)
	LB	Mark Robinson	Drafted in 7th round of 2022 NFL Draft (225th	QB	Chris Oladokun	Drafted in 7th round of 2022 NFL
/00	WD	O Distress	overall)	DI	DeMania Last	Draft (241st overall)
/29	WR	George Pickens	Drafted in 2nd round of 2022 NFL Draft (52nd overall)	DL	DeMarvin Leal	Drafted in 3rd round of 2022 NFL Draft (84th overall)
/28	OB	Kenny Pickett	Drafted in 1st round of 2022 NFL Draft (20th			Diait (64til overall)
, 20	QD	riching i loricit	overall)			
/25	S	Terrell Edmunds	Signed to one-year contract			
/19		Marcus Allen	Signed to one-year exclusive rights tender	WR	Miles Boykin	Claimed off waivers (BAL)
/12		J.C. Hassenauer	Signed to one-year exclusive rights tender			,
/8	LB	Robert Spillane	Signed to one-year restricted free agent tender			
/31		Genard Avery	Signed to one-year contract	S	Karl Joseph	Signed to one-year contract
3/25		Ahkello Witherspoon	Signed to two-year contract	Ŭ	rian socopii	oignou to one your contract
3/22		Montravius Adams	Signed to two-year contract			
3/21		Gunner Olszewski	Signed to two-year contract			
3/17		Mitchell Trubisky	Signed to two-year contract	G	James Daniels	Signed to three-year contract
, 11	OL.	Mason Cole	Signed to three-year contract	LB	Joe Schobert	Released
				LB	Joe Schobert	Released
140	CB	Levi Wallace	Signed to two-year contract	-	7 D	Delegand
3/16		Dwayne Haskins Jr.	Signed to one-year restricted free agent tender	T	Zach Banner	Released
3/15		Miles Killebrew	Signed to two-year contract	OB	Anthony Mandat	Cida and the true contract
3/14		Chukwuma Okorafor	Signed to three-year contract	CB	Arthur Maulet	Signed to two-year contract
L/27		John Simon	Signed Reserve/Future Contract			
/26		Cameron Nizialek	Signed Reserve/Future Contract			
/24		Anthony Miller	Signed Reserve/Future Contract	DD	T F.J	Circuit December (Entress Contract
/21		Chaz Green	Signed Reserve/Future Contract	RB	Trey Edmunds	Signed Reserve/Future Contract
/19		Christian Kuntz	Signed to one-year contract	DB	Isaiah Johnson	Signed Reserve/Future Contract
	WR	Steven Sims Sr.	Signed Reserve/Future Contract			
/18		Daniel Archibong	Signed Reserve/Future Contract	WR	Rico Bussey	Signed Reserve/Future Contract
	DT	Khalil Davis	Signed Reserve/Future Contract	G	Nate Gilliam	Signed Reserve/Future Contract
	G	Malcolm Pridgeon	Signed Reserve/Future Contract	LB	Delontae Scott	Signed Reserve/Future Contract
	K	Sam Sloman	Signed Reserve/Future Contract	DB	Linden Stephens	Signed Reserve/Future Contract
	TE	Jace Sternberger	Signed Reserve/Future Contract	S	Donovan Stiner	Signed Reserve/Future Contract
	LS	Rex Sunahara	Signed Reserve/Future Contract	WR	Tyler Vaughns	Signed Reserve/Future Contract
L/ <b>1</b> 5		JuJu Smith-Schuster	Activated from Reserve/Injured List	Р	Corliss Waitman	Released
L/14		Sam Sloman	Signed to Practice Squad	WR	Tyler Vaughns	Released from Practice Squad
/4.0	CB	James Pierre	Placed on Reserve/COVID 19 List		Donaldo Jak	Diameter Desertion Co. 1/00/17
/13	WR	James Washington	Activated from the Reserve/COVID List	LB	Buddy Johnson	Placed on Practice Squad/COVID 19 List
		Tolan Managhan	Signed to Practice Squad	K	Sam Sloman	Released from Practice Squad
/10	WP					Activated from the Reserve/COVID L
		Tyler Vaughns			Diontag Johnson	
L/10 L/8	CB	Joe Haden	Activated from the Reserve/COVID List	WR	Diontae Johnson	
	CB WR	Joe Haden James Washington	Activated from the Reserve/COVID List Placed on Reserve/COVID 19 List	WR G	Rashaad Coward	Elevated to the Active/Inactive Rost
	CB WR DL	Joe Haden James Washington Isaiah Buggs	Activated from the Reserve/COVID List Placed on Reserve/COVID 19 List Released	WR		
L/8	CB WR DL K	Joe Haden James Washington Isaiah Buggs Sam Sloman	Activated from the Reserve/COVID List Placed on Reserve/COVID 19 List Released Signed to Practice Squad	WR G WR	Rashaad Coward Tyler Vaughns	Elevated to the Active/Inactive Rost Released from Practice Squad
	CB WR DL K WR	Joe Haden James Washington Isaiah Buggs Sam Sloman Diontae Johnson	Activated from the Reserve/COVID List Placed on Reserve/COVID 19 List Released Signed to Practice Squad Activated from the Reserve/COVID List	WR G WR	Rashaad Coward Tyler Vaughns Nate Gilliam	Elevated to the Active/Inactive Rost Released from Practice Squad Signed to Practice Squad
L/8	CB WR DL K WR LB	Joe Haden James Washington Isaiah Buggs Sam Sloman Diontae Johnson Buddy Johnson	Activated from the Reserve/COVID List Placed on Reserve/COVID 19 List Released Signed to Practice Squad Activated from the Reserve/COVID List Placed on Reserve/Injured List	WR G WR	Rashaad Coward Tyler Vaughns	Elevated to the Active/Inactive Rost Released from Practice Squad
./8	CB WR DL K WR LB	Joe Haden James Washington Isaiah Buggs Sam Sloman Diontae Johnson Buddy Johnson Damion Willis	Activated from the Reserve/COVID List Placed on Reserve/COVID 19 List Released Signed to Practice Squad Activated from the Reserve/COVID List Placed on Reserve/Injured List Released from Practice Squad	WR G WR G WR	Rashaad Coward Tyler Vaughns Nate Gilliam Rico Bussey	Elevated to the Active/Inactive Rost Released from Practice Squad Signed to Practice Squad Released from Practice Squad
./8	CB WR DL K WR LB WR DL	Joe Haden James Washington Isaiah Buggs Sam Sloman Diontae Johnson Buddy Johnson Damion Willis Daniel Archibong	Activated from the Reserve/COVID List Placed on Reserve/COVID 19 List Released Signed to Practice Squad Activated from the Reserve/COVID List Placed on Reserve/Injured List Released from Practice Squad Restored to Practice Squad	WR G WR	Rashaad Coward Tyler Vaughns Nate Gilliam	Elevated to the Active/Inactive Rost Released from Practice Squad Signed to Practice Squad
./7	CB WR DL K WR LB WR DL C	Joe Haden James Washington Isaiah Buggs Sam Sloman Diontae Johnson Buddy Johnson Damion Willis Daniel Archibong Kendrick Green	Activated from the Reserve/COVID List Placed on Reserve/COVID 19 List Released Signed to Practice Squad Activated from the Reserve/COVID List Placed on Reserve/Injured List Released from Practice Squad Restored to Practice Squad Placed on Reserve/COVID 19 List	WR G WR G WR	Rashaad Coward Tyler Vaughns Nate Gilliam Rico Bussey Diontae Johnson	Elevated to the Active/Inactive Rost Released from Practice Squad Signed to Practice Squad Released from Practice Squad Placed on Reserve/COVID 19 List
./7	CB WR DL K WR LB WR DL C	Joe Haden James Washington Isaiah Buggs Sam Sloman Diontae Johnson Buddy Johnson Damion Willis Daniel Archibong Kendrick Green Joe Haden	Activated from the Reserve/COVID List Placed on Reserve/COVID 19 List Released Signed to Practice Squad Activated from the Reserve/COVID List Placed on Reserve/Injured List Released from Practice Squad Restored to Practice Squad Placed on Reserve/COVID 19 List Placed on Reserve/COVID 19 List Placed on Reserve/COVID 19 List	WR G WR G WR WR	Rashaad Coward Tyler Vaughns  Nate Gilliam Rico Bussey  Diontae Johnson  Joe Schobert	Elevated to the Active/Inactive Rost Released from Practice Squad Signed to Practice Squad Released from Practice Squad Placed on Reserve/COVID 19 List Activated from the Reserve/COVID L
./7	CB WR DL K WR LB WR DL C CB DL	Joe Haden James Washington Isaiah Buggs Sam Sloman Diontae Johnson Buddy Johnson Damion Willis Daniel Archibong Kendrick Green Joe Haden Chris Wormley	Activated from the Reserve/COVID List Placed on Reserve/COVID 19 List Released Signed to Practice Squad Activated from the Reserve/COVID List Placed on Reserve/Injured List Released from Practice Squad Restored to Practice Squad Placed on Reserve/COVID 19 List Placed on Reserve/COVID 19 List Placed from the Reserve/COVID List	WR G WR G WR LB T	Rashaad Coward Tyler Vaughns  Nate Gilliam Rico Bussey  Diontae Johnson  Joe Schobert Zach Banner	Elevated to the Active/Inactive Rost Released from Practice Squad Signed to Practice Squad Released from Practice Squad Placed on Reserve/COVID 19 List Activated from the Reserve/COVID L Activated from the Reserve/COVID L
./7	CB WR DL K WR LB WR DL C CB DL LB	Joe Haden James Washington Isaiah Buggs Sam Sloman Diontae Johnson Damion Willis Daniel Archibong Kendrick Green Joe Haden Chris Wormley Devin Bush	Activated from the Reserve/COVID List Placed on Reserve/COVID 19 List Released Signed to Practice Squad Activated from the Reserve/COVID List Placed on Reserve/Injured List Released from Practice Squad Restored to Practice Squad Placed on Reserve/COVID 19 List Placed on Reserve/COVID 19 List Activated from the Reserve/COVID List Activated from the Reserve/COVID List	WR G WR G WR WR	Rashaad Coward Tyler Vaughns  Nate Gilliam Rico Bussey  Diontae Johnson  Joe Schobert	Elevated to the Active/Inactive Rost Released from Practice Squad Signed to Practice Squad Released from Practice Squad Placed on Reserve/COVID 19 List Activated from the Reserve/COVID L Activated from the Reserve/COVID L
./8 ./7 ./6 ./5	CB WR DL K WR LB WR DL C CB DL LB RB	Joe Haden James Washington Isaiah Buggs Sam Sloman Diontae Johnson Buddy Johnson Damion Willis Daniel Archibong Kendrick Green Joe Haden Chris Wormley Devin Bush Anthony McFarland Jr.	Activated from the Reserve/COVID List Placed on Reserve/COVID 19 List Released Signed to Practice Squad Activated from the Reserve/COVID List Placed on Reserve/Injured List Released from Practice Squad Restored to Practice Squad Placed on Reserve/COVID 19 List Placed on Reserve/COVID 19 List Activated from the Reserve/COVID List	WR G WR G WR WR	Rashaad Coward Tyler Vaughns Nate Gilliam Rico Bussey Diontae Johnson Joe Schobert Zach Banner Arthur Maulet	Elevated to the Active/Inactive Rost Released from Practice Squad Signed to Practice Squad Released from Practice Squad Placed on Reserve/COVID 19 List Activated from the Reserve/COVID L Activated from the Reserve/COVID L
./8 ./7 ./6 ./5	CB WR DL K WR LB WR DL C CB DL LB RB	Joe Haden James Washington Isaiah Buggs Sam Sloman Diontae Johnson Buddy Johnson Damion Willis Daniel Archibong Kendrick Green Joe Haden Chris Wormley Devin Bush Anthony McFarland Jr. Anthony Miller	Activated from the Reserve/COVID List Placed on Reserve/COVID 19 List Released Signed to Practice Squad Activated from the Reserve/COVID List Placed on Reserve/Injured List Released from Practice Squad Restored to Practice Squad Placed on Reserve/COVID 19 List Placed on Reserve/COVID 19 List Placed on Reserve/COVID 19 List Activated from the Reserve/COVID List Activated from the Reserve/COVID List Activated from the Reserve/COVID List Restored to Practice Squad	WR G WR G WR WR	Rashaad Coward Tyler Vaughns  Nate Gilliam Rico Bussey  Diontae Johnson  Joe Schobert Zach Banner Arthur Maulet  Steven Sims Sr.	Elevated to the Active/Inactive Rost Released from Practice Squad Signed to Practice Squad Released from Practice Squad Placed on Reserve/COVID 19 List Activated from the Reserve/COVID L Activated from the Reserve/COVID L
/8 /7 /6 /5	CB WR DL K WR LB WR DL C CB DL LB RB WR WR	Joe Haden James Washington Isaiah Buggs Sam Sloman Diontae Johnson Buddy Johnson Damion Willis Daniel Archibong Kendrick Green Joe Haden Chris Wormley Devin Bush Anthony McFarland Jr. Anthony Miller Tyler Vaughns	Activated from the Reserve/COVID List Placed on Reserve/COVID 19 List Released Signed to Practice Squad Activated from the Reserve/COVID List Placed on Reserve/Injured List Released from Practice Squad Restored to Practice Squad Restored to Practice Squad Placed on Reserve/COVID 19 List Placed on Reserve/COVID 19 List Activated from the Reserve/COVID List Restored to Practice Squad Restored to Practice Squad Restored to Practice Squad	WR G WR G WR WR LB T DB	Rashaad Coward Tyler Vaughns  Nate Gilliam Rico Bussey  Diontae Johnson  Joe Schobert Zach Banner Arthur Maulet  Steven Sims Sr. Cameron Nizialek	Elevated to the Active/Inactive Rost Released from Practice Squad Signed to Practice Squad Released from Practice Squad Placed on Reserve/COVID 19 List Activated from the Reserve/COVID L Activated from the Reserve/COVID L Activated from the Reserve/COVID L Restored to Practice Squad Released from Practice Squad
/8 /7 /6 /5	CB WR DL K WR LB WR DL C CB DL LB RB	Joe Haden James Washington Isaiah Buggs Sam Sloman Diontae Johnson Buddy Johnson Damion Willis Daniel Archibong Kendrick Green Joe Haden Chris Wormley Devin Bush Anthony McFarland Jr. Anthony Miller	Activated from the Reserve/COVID List Placed on Reserve/COVID 19 List Released Signed to Practice Squad Activated from the Reserve/COVID List Placed on Reserve/Injured List Released from Practice Squad Restored to Practice Squad Placed on Reserve/COVID 19 List Placed on Reserve/COVID 19 List Placed on Reserve/COVID 19 List Activated from the Reserve/COVID List Activated from the Reserve/COVID List Activated from the Reserve/COVID List Restored to Practice Squad	WR G WR G WR WR	Rashaad Coward Tyler Vaughns  Nate Gilliam Rico Bussey  Diontae Johnson  Joe Schobert Zach Banner Arthur Maulet  Steven Sims Sr.	Elevated to the Active/Inactive Rost Released from Practice Squad Signed to Practice Squad Released from Practice Squad Placed on Reserve/COVID 19 List Activated from the Reserve/COVID L Activated from the Reserve/COVID L Activated from the Reserve/COVID L Restored to Practice Squad Released from Practice Squad Terminated his own Practice Squad
//8 //7 //6 //5	CB WR DL K WR LB WR DL C CB DL LB RB WR WR K	Joe Haden James Washington Isaiah Buggs Sam Sloman Diontae Johnson Buddy Johnson Damion Willis Daniel Archibong Kendrick Green Joe Haden Chris Wormley Devin Bush Anthony McFarland Jr. Anthony Miller Tyler Waughns Sam Sloman	Activated from the Reserve/COVID List Released Signed to Practice Squad Activated from the Reserve/COVID List Placed on Reserve/Injured List Released from the Reserve/COVID List Placed on Reserve/Injured List Released from Practice Squad Restored to Practice Squad Placed on Reserve/COVID 19 List Placed on Reserve/COVID 19 List Activated from the Reserve/COVID List Activated from the Reserve/COVID List Activated from the Reserve/COVID List Restored to Practice Squad Restored to Practice Squad Restored to Practice Squad Released from Practice Squad Released from Practice Squad	WR G WR G WR WR WR LB T DB WR P LB	Rashaad Coward Tyler Vaughns  Nate Gilliam Rico Bussey  Diontae Johnson  Joe Schobert Zach Banner Arthur Maulet  Steven Sims Sr. Cameron Nizialek Jacob Tuioti-Mariner	Elevated to the Active/Inactive Rost Released from Practice Squad Released from Practice Squad Placed on Reserve/COVID 19 List Activated from the Reserve/COVID L Activated from the Reserve/COVID L Activated from the Reserve/COVID L Restored to Practice Squad Released from Practice Squad Terminated his own Practice Squad Contract
L/8	CB WR DL K WR LB WR DL C CB DL LB RB WR WR	Joe Haden James Washington Isaiah Buggs Sam Sloman Diontae Johnson Buddy Johnson Damion Willis Daniel Archibong Kendrick Green Joe Haden Chris Wormley Devin Bush Anthony McFarland Jr. Anthony Miller Tyler Vaughns	Activated from the Reserve/COVID List Placed on Reserve/COVID 19 List Released Signed to Practice Squad Activated from the Reserve/COVID List Placed on Reserve/Injured List Released from Practice Squad Restored to Practice Squad Placed on Reserve/COVID 19 List Placed on Reserve/COVID 19 List Placed on Reserve/COVID 19 List Activated from the Reserve/COVID List Activated from the Reserve/COVID List Activated from the Reserve/COVID List Restored to Practice Squad Restored to Practice Squad Released from Practice Squad Released from Practice Squad Released from Practice Squad	WR G WR G WR WR LB T DB	Rashaad Coward Tyler Vaughns  Nate Gilliam Rico Bussey  Diontae Johnson  Joe Schobert Zach Banner Arthur Maulet  Steven Sims Sr. Cameron Nizialek	Elevated to the Active/Inactive Rosts Released from Practice Squad Signed to Practice Squad Released from Practice Squad Placed on Reserve/COVID 19 List Activated from the Reserve/COVID L Activated from the Reserve/COVID L Activated from the Reserve/COVID L Restored to Practice Squad Released from Practice Squad Terminated his own Practice Squad Contract Elevated to Active/Inactive Roster as
//8 //7 //6 //5	CB WR DL K WR LB WR DL C CB DL LB RB WR WR K G	Joe Haden James Washington Isaiah Buggs Sam Sloman Diontae Johnson Buddy Johnson Damion Willis Daniel Archibong Kendrick Green Joe Haden Chris Wormley Devin Bush Anthony McFarland Jr. Anthony Miller Tyler Vaughns Sam Sloman Rashaad Coward	Activated from the Reserve/COVID List Placed on Reserve/COVID 19 List Released Signed to Practice Squad Activated from the Reserve/COVID List Placed on Reserve/Injured List Released from Practice Squad Restored to Practice Squad Placed on Reserve/COVID 19 List Placed on Reserve/COVID 19 List Placed on Reserve/COVID 19 List Activated from the Reserve/COVID List Restored to Practice Squad Restored to Practice Squad Released from Practice Squad	WR G WR G WR WR LB T DB WR P LB RB	Rashaad Coward Tyler Vaughns  Nate Gilliam Rico Bussey  Diontae Johnson  Joe Schobert Zach Banner Arthur Maulet  Steven Sims Sr. Cameron Nizialek Jacob Tuioti-Mariner  Trey Edmunds	Elevated to the Active/Inactive Rosts Released from Practice Squad Released from Practice Squad Released from Practice Squad Placed on Reserve/COVID 19 List Activated from the Reserve/COVID Lactivated from the Reserve/COVID Lactivated from the Reserve/COVID Lactivated from the Reserve/COVID Lactivated from Practice Squad Released from Practice Squad Released from Practice Squad Contract Elevated to Active/Inactive Roster at COVID-19 Replacement
//8 //7 //6 //5	CB WR DL K WR LB WR DL C CB DL LB RB WR WR K	Joe Haden James Washington Isaiah Buggs Sam Sloman Diontae Johnson Buddy Johnson Damion Willis Daniel Archibong Kendrick Green Joe Haden Chris Wormley Devin Bush Anthony McFarland Jr. Anthony Miller Tyler Waughns Sam Sloman	Activated from the Reserve/COVID List Placed on Reserve/COVID 19 List Released Signed to Practice Squad Activated from the Reserve/COVID List Placed on Reserve/Injured List Released from Practice Squad Restored to Practice Squad Placed on Reserve/COVID 19 List Placed on Reserve/COVID 19 List Placed on Reserve/COVID 19 List Activated from the Reserve/COVID List Activated from the Reserve/COVID List Activated from the Reserve/COVID List Restored to Practice Squad Restored to Practice Squad Released from Practice Squad Released from Practice Squad Released from Practice Squad	WR G WR G WR WR WR LB T DB WR P LB	Rashaad Coward Tyler Vaughns  Nate Gilliam Rico Bussey  Diontae Johnson  Joe Schobert Zach Banner Arthur Maulet  Steven Sims Sr. Cameron Nizialek Jacob Tuioti-Mariner	Elevated to the Active/Inactive Rosts Released from Practice Squad Signed to Practice Squad Released from Practice Squad Placed on Reserve/COVID 19 List Activated from the Reserve/COVID L Activated from the Reserve/COVID L Activated from the Reserve/COVID L Restored to Practice Squad Released from Practice Squad Terminated his own Practice Squad Contract Elevated to Active/Inactive Roster at COVID-19 Replacement Placed on Practice Squad/COVID 19
//8 //7 //6 //5	CB WR DL K WR LB WR DL C CB DL LB RB WR K G	Joe Haden James Washington Isaiah Buggs Sam Sloman Diontae Johnson Buddy Johnson Damion Willis Daniel Archibong Kendrick Green Joe Haden Chris Wormley Devin Bush Anthony McFarland Jr Anthony Miller Tyler Vaughns Sam Sloman Rashaad Coward Sam Sloman	Activated from the Reserve/COVID List Placed on Reserve/COVID 19 List Released Signed to Practice Squad Activated from the Reserve/COVID List Placed on Reserve/Injured List Released from Practice Squad Restored to Practice Squad Placed on Reserve/COVID 19 List Placed on Reserve/COVID 19 List Placed on Reserve/COVID 19 List Activated from the Reserve/COVID List Restored to Practice Squad Restored to Practice Squad Released from Practice Squad Released from Practice Squad Released from Practice Squad COVID-19 Replacement Signed to Practice Squad	WR G WR G WR WR LB T DB WR P LB RB	Rashaad Coward Tyler Vaughns  Nate Gilliam Rico Bussey  Diontae Johnson  Joe Schobert Zach Banner Arthur Maulet  Steven Sims Sr. Cameron Nizialek Jacob Tuioti-Mariner  Trey Edmunds	Elevated to the Active/Inactive Rosts Released from Practice Squad Released from Practice Squad Released from Practice Squad Placed on Reserve/COVID 19 List Activated from the Reserve/COVID Lactivated from the Reserve/COVID Lactivated from the Reserve/COVID Lactivated from the Reserve/COVID Lactivated from Practice Squad Released from Practice Squad Released from Practice Squad Contract Elevated to Active/Inactive Roster at COVID-19 Replacement
//8 //7 //6 //5	CB WR DL K WR LB WR DL C CB DL LB RB WR WR K G	Joe Haden James Washington Isaiah Buggs Sam Sloman Diontae Johnson Buddy Johnson Damion Willis Daniel Archibong Kendrick Green Joe Haden Chris Wormley Devin Bush Anthony McFarland Jr. Anthony Miller Tyler Vaughns Sam Sloman Rashaad Coward	Activated from the Reserve/COVID List Placed on Reserve/COVID 19 List Released Signed to Practice Squad Activated from the Reserve/COVID List Placed on Reserve/Injured List Released from Practice Squad Restored to Practice Squad Placed on Reserve/COVID 19 List Placed on Reserve/COVID 19 List Placed on Reserve/COVID 19 List Activated from the Reserve/COVID List Restored to Practice Squad Restored to Practice Squad Released from Practice Squad	WR G WR G WR WR LB T DB WR P LB RB	Rashaad Coward Tyler Vaughns  Nate Gilliam Rico Bussey  Diontae Johnson  Joe Schobert Zach Banner Arthur Maulet  Steven Sims Sr. Cameron Nizialek Jacob Tuioti-Mariner  Trey Edmunds	Elevated to the Active/Inactive Rost Released from Practice Squad Signed to Practice Squad Released from Practice Squad Placed on Reserve/COVID 19 List Activated from the Reserve/COVID LACTIVATED ACTIVATED



# NTRAVIUS **ADAMS SR.**

HEIGHT: 6-4 WEIGHT: 304 COLLEGE: Auburn BORN: July 24, 1995 BIRTHPLACE Vienna, GA HOW ACQUIRED: FA '21 NFL EXPERIENCE: 6th year

#### REGULAR SEASON COMPARISON: DEFENSIVE - LAS VEGAS RAIDERS

			1	ACKLES									MISC	
DATE OPP	W/L	GP/GS	TOT	SOLO	ASST	SACK	YDS.	INT	TFL	PD	QBH	TD	FF	FR
10/20/19 GB vs. OAK	W	Р	2	1	1	0.0	0.0	0	0	0	0	0	0	0
TOTALS	1/0	1/0	2	1	1	0.0	0.0	0	0	0	0	0	0	0

			MON	TRA	VIUS	ADA	MS S	R.'S	NFL	REGU	LAR SI	EASO	N DEI	FENS	IVE	STAT	ISTI	CS									
							TA	CKLES				ı,	NTERC	EPTI	ONS			0. F	JMB				ST		П	MIS	C
DATE	TEAM	GP	GS	TK	S	Α	TFL	YDS	SK	YDS	QBH	NO	YDS	LG	TD	PD	FF	FR	TD	YDS	TK	S	Α	FF	FR	S	Α
2017	Packers	7	0	2	1	1	0	0	0.0	0.0	1	0	0	0	0	0	0	0	0	0	0	0	0	0	0	0	0
2018	Packers	16	1	20	11	9	1	2	1.5	3.5	0	0	0	0	0	0	1	0	0	0	0	0	0	0	0	0	0
2019	TE TEAM GP GS TK S A TFL YDS SK YDS 08H NO YDS LG TD PD FF FR TD YDS TK S A FF FR S 7														0												
2020	TE TEAM GP GS TK S A TFL VDS SK VDS QBH NO VDS LG TD PD FF FR TD VDS TK S A FF FR S A														0												
2021	Patriots	0	0	0	0	0	0	0	0.0	0.0	0	0	0	0	0	0	0	0	0	0	0	0	0	0	0	0	0
							Wen	t from	New	Engla	nd to Ņ	ew O	rleans		· ·						· ·						
2021	Saints	5	1	7	1	6	1							0	0	1	0	0	0	0	0	0	0	0	0	0	0
							We	nt fror	n Ne	w Orlea	ans to I	Pittsb	urgh.														
2021	Steelers	5	3	8	6	2	1	3	0.0	0.0	3	0	0	0	0	1	0	0	0	0	0	0	0	0	0	0	0
2021	TOTAL	10	4	15	7	8	2	5	0.0	0.0	3	0	0	0	0	2	0	0	0	0	0	0	0	0	0	0	0
2022	Steelers	14	6	20	9	11	1	2	0.0	0.0	0	0	0	0	0	1	0	0	0	0	0	0	0	0	0	0	0
NFL TO	TALS	69	13	79	38	41	6	10	1.5	3.5	6	0	0	0	0	6	1	1	0	0	0	0	0	0	0	0	0

			M	DNTI	RAV	IUS	ADA	MS SI	R.'S I	NFL PO	OSTSE	ASON	I DEFI	ENSI	IE S	TATIS	STICS	;									
							T	ACKLE	S				NTERO	EPTI	ONS			0. F	UMB				ST			MIS	SC
DATE	TEAM	GP	GS	TK	S	Α	TFL	YDS	SK	YDS	QBH	NO	YDS	LG	TD	PD	FF	FR	TD	YDS	TK	S	Α	FF	FR	S	Α
2019	Packers	2	0	0	0	0	0	0	0.0	0.0	1	0	0	0	0	0	0	0	0	0	0	0	0	0	0	0	0
2020	Packers	0	0	0	0	0	0	0	0.0	0.0	0	0	0	0	0	0	0	0	0	0	0	0	0	0	0	0	0
2021	Steelers	1	0	2	2	0	1	10	1.0	10.0	1	0	0	0	0	0	0	0	0	0	0	0	0	0	0	0	0
NFL TO	TALS	3	0	2	2	0	1	10	1.0	10.0	2	0	0	0	0	0	0	0	0	0	0	0	0	0	0	0	0

#### SINGLE-GAME HIGHS: DEFENSIVE

Forced Fumbles

Fumble Recoveries

Tackles For Loss

1 at Chicago Bears, Dec 16, 2018

2 at New York Jets, Dec 23, 2018

2 at Chicago Bears, Dec 16, 2018

1 vs. Carolina Panthers, Nov 10, 2019

Total Tackles 7 vs. Detroit Lions, Dec 30, 2018

5 at Los Angeles Chargers, Nov 03, 2019 Solo Tackles 5 at Los Angeles Chargers, Nov 03, 2019

4 vs. Detroit Lions, Dec 30, 2018

1.0 vs. Miami Dolphins, Nov 11, 2018

0.5 at Chicago Bears, Dec 16, 2018

Passes Defensed 1 vs. Baltimore Ravens, Dec 05, 2021

1 at Washington Football Team, Oct 10, 2021

...3 more at 1.

#### SINGLE-GAME HIGHS - POSTSEASON: DEFENSIVE

2 at Kansas City Chiefs, Jan 16, 2022 **Total Tackles** Sacks 1.0 at Kansas City Chiefs, Jan 16, 2022 Solo Tackles 2 at Kansas City Chiefs, Jan 16, 2022 Tackles For Loss 1 at Kansas City Chiefs, Jan 16, 2022

Sacks

						T/	CKLE	S			- 11	ITERC	EPTI	ONS			0. F	UMB				ST			MIS			
DATE	OPPONENT	P/S	TK	S	Α	SK	YDS	TFL	YDS	QBH	NO	YDS	LG	TD	PD	FF	FR	TD	YDS	TK	S	Α	FF	FR	S	Α	W/L	SCORE
09/11	at Bengals	Р	1	1	0	0.0	0.0	0	0	0	0	0	0	0	0	0	0	0	0	0	0	0	0	0	0	0	W	23-20+
09/18	Patriots	P	1	0	1	0.0	0.0	0	0	0	0	0	0	0	0	0	0	0	0	0	0	0	0	0	0	0	L	14-17
09/22	at Browns	P	0	0	0	0.0	0.0	0	0	0	0	0	0	0	1	0	0	0	0	0	0	0	0	0	0	0	L	17-29
10/02	Jets	S	2	2	0	0.0	0.0	0	0	0	0	0	0	0	0	0	0	0	0	0	0	0	0	0	0	0	L	20-24
10/09	at Bills	P	0	0	0	0.0	0.0	0	0	0	0	0	0	0	0	0	0	0	0	0	0	0	0	0	0	0	L	3-38
10/16	Buccaneers	P	1	0	1	0.0	0.0	0	0	0	0	0	0	0	0	0	0	0	0	0	0	0	0	0	0	0	W	20-18
10/23	at Dolphins	P	2	1	1	0.0	0.0	0	0	0	0	0	0	0	0	0	0	0	0	0	0	0	0	0	0	0	L	10-16
10/30	at Eagles	P	0	0	0	0.0	0.0	0	0	0	0	0	0	0	0	0	0	0	0	0	0	0	0	0	0	0	L	13-35
11/13	Saints	S	2	1	1	0.0	0.0	0	0	0	0	0	0	0	0	0	0	0	0	0	0	0	0	0	0	0	W	20-10
11/20	Bengals	P	2	1	1	0.0	0.0	1	2	0	0	0	0	0	0	0	0	0	0	0	0	0	0	0	0	0	L	30-37
11/28	at Colts	S	3	1	2	0.0	0.0	0	0	0	0	0	0	0	0	0	0	0	0	0	0	0	0	0	0	0	W	24-17
12/04	at Falcons	S	3	0	3	0.0	0.0	0	0	0	0	0	0	0	0	0	0	0	0	0	0	0	0	0	0	0	W	19-16
12/11	Ravens	S	3	2	1	0.0	0.0	0	0	0	0	0	0	0	0	0	0	0	0	0	0	0	0	0	0	0	L	14-16
12/18	at Panthers	S	0	0	0	0.0	0.0	0	0	0	0	0	0	0	0	0	0	0	0	0	0	0	0	0	0	0	W	24-16
2022 TO	OTALS	14-6	20	9	11	0.0	0.0	1	2	0	0	0	0	0	1	0	0	0	0	0	0	0	0	0	0	0	6-8	

<sup>+ -</sup> Overtime

# 2021 GAME-BY-GAME REGULAR-SEASON STATISTICS (PATRIOTS/SAINTS/STEELERS)

																•											
					T	ACKLE	S			- IN	ITERC	EPTI	DNS		(	). Fl	JMB				ST			MIS	C		
OPPONENT	P/S	TK	S	Α	SK	YDS	TFL	YDS	QBH	NO	YDS	LG	TD	PD	FF	FR	TD	YDS	ΤK	S	Α	FF	FR	S	Α	W/L	SCORE
Dolphins																										L	16-17
										Wer					aints.												
at Panthers											ON II	NACT														L	7-26
at Patriots	P	1	0	1	0.0	0.0	0	0	0	0	0	0	0	0	0	0	0	0	0	0	0	0	0	0	0	W	28-13
Giants											ONI	NACT	IVE L	IST												L	21-27+
at Football	P	3	1	2	0.0	0.0	1	2	0	0	0	0	0	1	0	0	0	0	0	0	0	0	0	0	0	W	33-22
Team																											
at Seahawks	S	2	0	2	0.0	0.0	0	0	0	0	0	0	0	0	0	0	0	0	0	0	0	0	0	0	0	W	13-10
Buccaneers	P	1	0	1	0.0	0.0	0	0	0	0	0	0	0	0	0	0	0	0	0	0	0	0	0	0	0	W	36-27
Falcons		1									ONII	NACT	IVE L	ISŤ											- 1	L	25-27
at Titans	P	0	0	0	0.0	0.0	0	0	0	0	0	0	0	0	0	0	0	0	0	0	0	0	0	0	0	L	21-23
at Eagles											PRA	CTIC	E SQL	ΑĎ											- 1	L	29-40
Bills											PRA	CTIC	E SQL	ΑD											- 1	L	6-31
		1								Wen	t from	Sain	ts to	Ste	elers.										- 1		
Ravens	S	2	1	1	0.0	0.0	0	0	0	0	0	0	0	1	0	0	0	0	0	0	0	0	0	0	0	W	20-19
at Vikings	P	2	1	1	0.0	0.0	1	3	2	0	0	0	0	0	0	0	0	0	0	0	0	0	0	0	0	L	28-36
Titans											RESE	RVE/	COVII	)-19	)											W	19-13
at Chiefs	P	2	2	0	0.0	0.0	0	0	1	0	0	0	0	0	0	0	0	0	0	0	0	0	0	0	0	L	10-36
Browns	S	0	0	0	0.0	0.0	0	0	o	0	0	0	0	0	0	0	0	0	0	0	0	0	0	0	0	W	26-14
at Ravens	S	2	2	0	0.0	0.0	0	0	0	0	0	0	0	0	0	0	0	0	0	0	0	0	0	0	0	W	16-13+
TALS	10-4	15	7	8	0.0	0.0	2	5	3	0	0	0	0	2	0	0	0	0	0	0	0	0	0	0	0	8-9	
	Dolphins at Panthers at Patriots Giants at Football Team at Seahawks Buccaneers Falcons at Titans at Eagles Bills Ravens at Vikings Titans at Chiefs Browns	Dolphins at Panthers at Patriots Giants at Football Team at Seahawks Buccaneers Pfalcons at Titans at Eagles Bills  Ravens S at Vikings Titans at Chiefs P Browns S at Ravens S At Ravens S	Dolphins   at Panthers   at Patriots   P   Giants   at Football   Team   at Seahawks   S   Buccaneers   P   1 Falcons   at Titans   at Eagles   Bills   Ravens   S   2 at Vikings   P   2 Titans   at Chiefs   P   2 Browns   S   2 at Ravens   S	Dolphins   at Panthers   at Patriots   P   1 0   Giants   at Football   P   Team   at Seahawks   S   2 0   Buccaneers   P   1 0   Falcons   at Titans   P   0 0   at Eagles   Bills   Browns   S   2 1   at Vikings   P   2 1   Titans   at Chiefs   P   2 2   Browns   S   0 0   0   at Ravens   S   2 2   2   Chiefs   P   2 2   Chiefs   P   2 2   Chiefs   P   2 2   Chiefs   P   2 2   Chiefs   P   2 2   Chiefs   P   2 2   Chiefs   P   2 2   Chiefs   P   2 2   Chiefs   P   2 2   Chiefs   P   2 2   Chiefs   P   2 2   Chiefs   P   2 2   Chiefs   P   2 2   Chiefs   P   2 2   Chiefs   P   2 2   Chiefs   P   2 2   Chiefs   P   2 2   Chiefs   Chiefs   P   2 2   Chiefs   Chiefs   P   2 2   Chiefs   Chiefs   P   2 2   Chiefs   Chie	Dolphins	OPPONENT	OPPONENT	Dolphins   State   Color   C	OPPONENT	OPPONENT	Deponent	Deponent	Deponent	Deponent	OPPONENT	OPPONENT	Deponent	OPPONENT	OPPONENT   P/S	OPPONENT	OPPONENT	OPPONENT   P/S					

<sup>+ -</sup> Overtime

						T.	ACKLE	S			IN	TERC	EPTI	ONS			0. F	JMB				ST			MIS	C		
DATE	OPPONENT	P/S	TK	S	Α	SK	YDS	TFL	YDS	QBH	NO	YDS	LG	TD	PD	FF	FR	TD	YDS	TK	S	Α	FF	FR	S	Α	W/L	SCORE
09/13	at Vikings										G/	AME II	NACT	IVE/	INJĹ	JRY											W	43-34
09/20	Lions	P	1	0	1	0.0	0.0	0	0	0	0	0	0	0	0	0	0	0	0	0	0	0	0	0	0	0	W	42-21
09/27	at Saints	P	1	0	1	0.0	0.0	0	0	0	0	0	0	0	0	0	0	0	0	0	0	0	0	0	0	0	W	37-30
10/05	Falcons	P	1	0	1	0.0	0.0	0	0	0	0	0	0	0	0	0	0	0	0	0	0	0	0	0	0	0	W	30-16
10/18	at Buccaneers	P	4	3	1	0.0	0.0	1	0	0	0	0	0	0	0	0	0	0	0	0	0	0	0	0	0	0	L	10-38
10/25	at Texans	P	1	0	1	0.0	0.0	0	0	0	0	0	0	0	0	0	0	0	0	0	0	0	0	0	0	0	W	35-20
11/01	Vikings	P	0	0	0	0.0	0.0	0	0	0	0	0	0	0	0	0	0	0	0	0	0	0	0	0	0	0	L	22-28
11/05	at 49ers	P	2	2	0	0.0	0.0	1	1	0	0	0	0	0	0	0	0	0	0	0	0	0	0	0	0	0	W	34-17
11/15	Jaguars	P	1	1	0	0.0	0.0	0	0	0	0	0	0	0	0	0	0	0	0	0	0	0	0	0	0	0	W	24-20
11/22	at Colts										G/	AME II	NACT	IVE/	INJĹ	JRY											L	31-34+
11/29	Bears											INJU	IRED	RESE	RVE												W	41-25
12/06	Eagles											INJU	IRED	RESE	RVE												W	30-16
12/13	at Lions											INJU	IRED	RESE	RVE												W	31-24
12/19	Panthers											INJU	IRED	RESE	RVE												W	24-16
12/27	Titans											INJU	IRED	RESE	RVE												W	40-14
01/03	at Bears											INJU	IRED	RESE	RVE												W	35-16
2020 TO	TALS	8-0	11	6	5	0.0	0.0	2	1	0	0	0	0	0	0	0	0	0	0	0	0	0	0	0	0	0	13-3	

<sup>+ -</sup> Overtime

						T.	ACKL	ES			IN	TERC	EPTI	ONS			0. F	UMB				ST			MIS	C		
DATE	OPPONENT	P/S	TK	S	Α	SK	YDS	TFL	YDS	QBH	NO	YDS	LG	TD	PD	FF	FR	TD	YDS	TK	S	Α	FF	FR	S	Α	W/L	SCORE
09/05	at Bears	S	1	1	0	0.0	0.0	0	0	0	0	0	0	0	0	0	0	0	0	0	0	0	0	0	0	0	W	10-3
09/15	Vikings	S	1	0	1	0.0	0.0	0	0	0	0	0	0	0	0	0	0	0	0	0	0	0	0	0	0	0	W	21-16
09/22	Broncos										G/	AME II	NACT	IVE/	INJL	JRY											W	27-16
09/26	Eagles										G/	AME II	NACT	IVE/	INJL	JRY											L	27-34
10/06	at Cowboys	P	0	0	0	0.0	0.0	0	0	0	0	0	0	0	0	0	0	0	0	0	0	0	0	0	0	0	W	34-24
10/14	Lions	P	0	0	0	0.0	0.0	0	0	0	0	0	0	0	1	0	0	0	0	0	0	0	0	0	0	0	W	23-22
10/20	Raiders	P	2	1	1	0.0	0.0	0	0	0	0	0	0	0	0	0	0	0	0	0	0	0	0	0	0	0	W	42-24
10/27	at Chiefs	P	0	0	0	0.0	0.0	0	0	0	0	0	0	0	1	0	0	0	0	0	0	0	0	0	0	0	W	31-24
11/03	at Chargers	P	3	1	2	0.0	0.0	0	0	0	0	0	0	0	0	0	0	0	0	0	0	0	0	0	0	0	L	11-26
11/10	Panthers	P	2	1	1	0.0	0.0	0	0	0	0	0	0	0	1	0	1	0	0	0	0	0	0	0	0	0	W	24-16
11/24	at 49ers	P	1	0	1	0.0	0.0	0	0	0	0	0	0	0	0	0	0	0	0	0	0	0	0	0	0	0	L	8-37
12/01	at Giants	P	1	0	1	0.0	0.0	0	0	0	0	0	0	0	0	0	0	0	0	0	0	0	0	0	0	0	W	31-13
12/08	Redskins	P	0	0	0	0.0	0.0	0	0	0	0	0	0	0	0	0	0	0	0	0	0	0	0	0	0	0	W	20-15
12/15	Bears	P	0	0	0	0.0	0.0	0	0	0	0	0	0	0	0	0	0	0	0	0	0	0	0	0	0	0	W	21-13
12/23	at Vikings	P	0	0	0	0.0	0.0	0	0	0	0	0	0	0	0	0	0	0	0	0	0	0	0	0	0	0	W	23-10
12/29	at Lions	Р	0	0	0	0.0	0.0	0	0	0	0	0	0	0	0	0	0	0	0	0	0	0	0	0	0	0	W	23-20
2019 TO	TALS	14-2	11	4	7	0.0	0.0	0	0	0	0	0	0	0	3	0	1	0	0	0	0	0	0	0	0	0	13-3	

# 2018 GAME-BY-GAME REGULAR-SEASON STATISTICS (PACKERS)

							_									_					_				_			
						TA	CKLE	S			- 11	ITERC	EPTI				D. Fl	JMB				ST			MISC	;		
DATE	OPPONENT	P/S	TK	S	Α	SK	YDS	TFL	YDS	QBH	NO	YDS	LG	TD	PD	FF	FR	TD	YDS	TK	S	Α	FF	FR	S	Α	W/L	SCORE
09/09	Bears	Р	1	1	0	0.0	0.0	0	0	0	0	0	0	0	0	0	0	0	0	0	0	0	0	0	0	0	W	24-23
09/16	Vikings	P	0	0	0	0.0	0.0	0	0	0	0	0	0	0	0	0	0	0	0	0	0	0	0	0	0	0	T	29-29
09/23	at Redskins	P	0	0	0	0.0	0.0	0	0	0	0	0	0	0	0	0	0	0	0	0	0	0	0	0	0	0	L	17-31
09/30	Bills	Р	0	0	0	0.0	0.0	0	0	0	0	0	0	0	0	0	0	0	0	0	0	0	0	0	0	0	W	22-0
10/07	at Lions	Р	0	0	0	0.0	0.0	0	0	0	0	0	0	0	0	0	0	0	0	0	0	0	0	0	0	0	L	23-31
10/15	49ers	Р	0	0	0	0.0	0.0	0	0	0	0	0	0	0	0	0	0	0	0	0	0	0	0	0	0	0	W	33-30
10/28	at Rams	Р	1	0	1	0.0	0.0	0	0	0	0	0	0	0	0	0	0	0	0	0	0	0	0	0	0	0	L	27-29
11/04	at Patriots	Р	0	0	0	0.0	0.0	0	0	0	0	0	0	0	0	0	0	0	0	0	0	0	0	0	0	0	L	17-31
11/11	Dolphins	Р	1	1	0	1.0	2.0	1	2	1	0	0	0	0	0	0	0	0	0	0	0	0	0	0	0	0	W	31-12
11/15	at Seahawks	Р	0	0	0	0.0	0.0	0	0	0	0	0	0	0	0	0	0	0	0	0	0	0	0	0	0	0	L	24-27
11/25	at Vikings	Р	3	2	1	0.0	0.0	0	0	0	0	0	0	0	0	0	0	0	0	0	0	0	0	0	0	0	L	17-24
12/02	Cardinals	Р	1	1	0	0.0	0.0	0	0	0	0	0	0	0	0	0	0	0	0	0	0	0	0	0	0	0	L	17-20
12/09	Falcons	Р	1	1	0	0.0	0.0	0	0	0	0	0	0	0	0	0	0	0	0	0	0	0	0	0	0	0	W	34-20
12/16	at Bears	P	3	2	1	0.5	1.5	0	0	1	0	0	0	0	0	1	0	0	0	0	0	0	0	0	0	0	L	17-24
12/23	at Jets	S	2	0	2	0.0	0.0	0	0	0	0	0	0	0	0	0	0	0	0	0	0	0	0	0	0	0	W	44-38+
12/30	Lions	Р	7	3	4	0.0	0.0	0	0	0	0	0	0	0	0	0	0	0	0	0	0	0	0	0	0	0	L	0-31
2018 TO	TALS	16-1	20	11	9	1.5	3.5	1	2	2	0	0	0	0	0	1	0	0	0	0	0	0	0	0	0	0	6-9-1	

<sup>+ -</sup> Overtime

																			-									
						T	ACKL	ES			ı I	NTERC	EPTI	ONS		(	D. Fl	JMB				ST			MIS	C		
DATE	OPPONENT	P/S	TK	S	Α	SK	YDS	TFL	YDS	QBH	NO	YDS	LG	TD	PD	FF	FR	TD	YDS	TK	S	Α	FF	FR	S	Α	W/L	SCORE
09/10	Seahawks												INAC	TIVE													W	17-9
09/17	at Falcons												INAC	TIVE													L	23-34
09/24	Bengals	Р	0	0	0	0.0	0.0	0	0	0	0	0	0	0	0	0	0	0	0	0	0	0	0	0	0	0	W	27-24+
09/28	Bears												INAC	TIVE													W	35-14
10/08	at Cowboys												INAC	TIVE													W	35-31
10/15	at Vikings												INAC	TIVE													L	10-23
10/22	Saints												INAC	TIVE													L	17-26
11/06	Lions	P	0	0	0	0.0	0.0	0	0	0	0	0	0	0	0	0	0	0	0	0	0	0	0	0	0	0	L	17-30
11/12	at Bears	P	0	0	0	0.0	0.0	0	0	1	0	0	0	0	0	0	0	0	0	0	0	0	0	0	0	0	W	23-16
11/19	Ravens												INAC	TIVE													L	0-23
11/26	at Steelers	P	1	0	1	0.0	0.0	0	0	0	0	0	0	0	0	0	0	0	0	0	0	0	0	0	0	0	L	28-31
12/03	Buccaneers												INAC	TIVE													W	26-20+
12/10	at Browns	P	1	1	0	0.0	0.0	0	0	0	0	0	0	0	0	0	0	0	0	0	0	0	0	0	0	0	W	27-21+
12/17	at Panthers												INAC	TIVE												- 1	L	24-31
12/23	Vikings	P	0	0	0	0.0	0.0	0	0	0	0	0	0	0	0	0	0	0	0	0	0	0	0	0	0	0	L	0-16
12/31	at Lions	P	0	0	0	0.0	0.0	0	0	0	0	0	0	0	0	0	0	0	0	0	0	0	0	0	0	0	L	11-35
2017 TO	DIATO	7-0	2	1	1	0.0	0.0	n	n	1	n	0	n	n	n	n	n	n	n	n	n	n	n	n	n	n	7-0	

<sup>2017</sup> TOTALS + - Overtime



# প্রস MARCUS ALLEN

HEIGHT: 6-2 WEIGHT: 215

WEIGHT: 215 COLLEGE: Penn State BORN: August 7, 1996 BIRTHPLACE Silver Spring, MD HOW ACQUIRED: 05a'18 NFL EXPERIENCE: 4th year

				MA	RCUS	AL	LEN'S	NFL	REGI	JLAR S	SEASC	)N DI	EFENS	SIVE	STAT	ISTI	CS										
							TA	CKLES	;			ı	NTERC	EPT	IONS			0. F	UMB				ST			MIS	C
DATE	TEAM	GP	GS	TK	S	Α	TFL	YDS	SK	YDS	QBH	NO	YDS	LG	TD	PD	FF	FR	TD	YDS	TK	S	Α	FF	FR	S	Α
2018	Steelers	2	0	2	1	1	0	0	0.0	0.0	0	0	0	0	0	0	0	0	0	0	0	0	0	0	0	0	0
2019	Steelers	1	0	0	0	0	0	0	0.0	0.0	0	0	0	0	0	0	0	0	0	0	0	0	0	0	0	0	0
2020	Steelers	14	2	24	14	10	2	3	0.0	0.0	2	0	0	0	0	0	0	0	0	0	6	5	1	0	0	0	0
2021	Steelers	16	1	7	3	4	0	0	0.0	0.0	0	0	0	0	0	0	0	0	0	0	6	3	3	0	0	0	0
2022	Steelers	14	0	0	0	0	0	0	0.0	0.0	0	0	0	0	0	0	0	0	0	0	10	7	3	0	0	0	0
NFL TO	TALS	47	3	33	18	15	2	3	0.0	0.0	2	0	0	0	0	0	0	0	0	0	22	15	7	0	0	0	0

				N	IAR	CUS	ALLE	N'S N	IFL P	OSTSI	EASON	I DEF	ENSI	VE ST	ATIS	TICS											
							T/	CKLE	S				NTER	CEPT	ONS			0. F	UMB				ST			MIS	C
DATE	TEAM	GP	GS	TK	S	Α	TFL	YDS	SK	YDS	QBH	NO	YDS	LG	TD	PD	FF	FR	TD	YDS	TK	S	Α	FF	FR	S	A
2020	Steelers	1	0	0	0	0	0	0	0.0	0.0	0	0	0	0	0	0	0	0	0	0	0	0	0	0	0	0	0
2021	Steelers	1	0	1	0	1	0	0	0.0	0.0	0	0	0	0	0	0	0	0	0	0	1	0	1	0	0	0	0
NFL TO	TALS	2	0	1	0	1	0	0	0.0	0.0	0	0	0	0	0	0	0	0	0	0	1	0	1	0	0	0	0

#### SINGLE-GAME HIGHS: DEFENSIVE

Total Tackles 8 at Buffalo Bills, Dec 13, 2020

8 at Buffalo Bills, Dec 13, 2020 7 at Cleveland Browns, Jan 03, 2021

Solo Tackles 6 at Cleveland Browns, Jan 03, 2021 5 at Buffalo Bills, Dec 13, 2020 Tackles For Loss

1 at Cleveland Browns, Jan 03, 2021 1 at Buffalo Bills, Dec 13, 2020

Special Teams Tackles 3 vs. Cincinnati Bengals, Nov 20, 2022

3 at Baltimore Ravens, Jan 09, 2022

#### SINGLE-GAME HIGHS - POSTSEASON: DEFENSIVE

Total Tackles 1 at Kansas City Chiefs, Jan 16, 2022

Special Teams Tackles

1 at Kansas City Chiefs, Jan 16, 2022

### 2022 GAME-BY-GAME REGULAR-SEASON STATISTICS (STEELERS)

						T	ACKL	ES			l II	NTERC	EPTI	ONS			0. F	UMB				ST			MISC			
DATE	OPPONENT	P/S	TK	S	Α	SK	YDS	TFL	YDS	QBH	NO	YDS	LG	TD	PD	FF	FR	TD	YDS	TK	S	Α	FF	FR	S	Α	W/L	SCORE
09/11	at Bengals	Р	0	0	0	0.0	0.0	0	0	0	0	0	0	0	0	0	0	0	0	0	0	0	0	0	0	0	W	23-20+
09/18	Patriots	P	0	0	0	0.0	0.0	0	0	0	0	0	0	0	0	0	0	0	0	1	1	0	0	0	0	0	L	14-17
09/22	at Browns	P	0	0	0	0.0	0.0	0	0	0	0	0	0	0	0	0	0	0	0	0	0	0	0	0	0	0	L	17-29
10/02	Jets	P	0	0	0	0.0	0.0	0	0	0	0	0	0	0	0	0	0	0	0	0	0	0	0	0	0	0	L	20-24
10/09	at Bills	P	0	0	0	0.0	0.0	0	0	0	0	0	0	0	0	0	0	0	0	0	0	0	0	0	0	0	L	3-38
10/16	Buccaneers	P	0	0	0	0.0	0.0	0	0	0	0	0	0	0	0	0	0	0	0	- 1	0	1	0	0	0	0	W	20-18
10/23	at Dolphins	P	0	0	0	0.0	0.0	0	0	0	0	0	0	0	0	0	0	0	0	0	0	0	0	0	0	0	L	10-16
10/30	at Eagles	Р	0	0	0	0.0	0.0	0	0	0	0	0	0	0	0	0	0	0	0	2	2	0	0	0	0	0	L	13-35
11/13	Saints	P	0	0	0	0.0	0.0	0	0	0	0	0	0	0	0	0	0	0	0	0	0	0	0	0	0	0	W	20-10
11/20	Bengals	P	0	0	0	0.0	0.0	0	0	0	0	0	0	0	0	0	0	0	0	3	2	1	0	0	0	0	L	30-37
11/28	at Colts	P	0	0	0	0.0	0.0	0	0	0	0	0	0	0	0	0	0	0	0	1	0	1	0	0	0	0	W	24-17
12/04	at Falcons	Р	0	0	0	0.0	0.0	0	0	0	0	0	0	0	0	0	0	0	0	1	1	0	0	0	0	0	W	19-16
12/11	Ravens	Р	0	0	0	0.0	0.0	0	0	0	0	0	0	0	0	0	0	0	0	1	1	0	0	0	0	0	L	14-16
12/18	at Panthers	Р	0	0	0	0.0	0.0	0	0	0	0	0	0	0	0	0	0	0	0	0	0	0	0	0	0	0	W	24-16
2022 TO	PIATO	14-0	n	n	n	0.0	0.0	0	n	n	n	0	n	n	n	n	n	n	n	10	7	2	n	n	n	n	6-9	

<sup>2022</sup> TOTALS + - Overtime

83

						T	ACKLE	S			l)	ITERC	EPTI	ONS			0. F	UMB				ST			MIS	C		
DATE	OPPONENT	P/S	TK	S	Α	SK	YDS	TFL	YDS	QBH	NO	YDS	LG	TD	PD	FF	FR	TD	YDS	TK	S	Α	FF	FR	S	Α	W/L	SCORE
09/12	at Bills	P	0	0	0	0.0	0.0	0	0	0	0	0	0	0	0	0	0	0	0	0	0	0	0	0	0	0	W	23-16
09/19	Raiders	P	0	0	0	0.0	0.0	0	0	0	0	0	0	0	0	0	0	0	0	0	0	0	0	0	0	0	L	17-26
09/26	Bengals	P	0	0	0	0.0	0.0	0	0	0	0	0	0	0	0	0	0	0	0	0	0	0	0	0	0	0	L	10-24
10/03	at Packers	P	0	0	0	0.0	0.0	0	0	0	0	0	0	0	0	0	0	0	0	0	0	0	0	0	0	0	L	17-27
10/10	Broncos	P	0	0	0	0.0	0.0	0	0	0	0	0	0	0	0	0	0	0	0	0	0	0	0	0	0	0	W	27-19
10/17	Seahawks	P	0	0	0	0.0	0.0	0	0	0	0	0	0	0	0	0	0	0	0	0	0	0	0	0	0	0	W	23-20+
10/31	at Browns	P	0	0	0	0.0	0.0	0	0	0	0	0	0	0	0	0	0	0	0	0	0	0	0	0	0	0	W	15-10
11/08	Bears	P	0	0	0	0.0	0.0	0	0	0	0	0	0	0	0	0	0	0	0	0	0	0	0	0	0	0	W	29-27
11/14	Lions	P	0	0	0	0.0	0.0	0	0	0	0	0	0	0	0	0	0	0	0	- 1	1	0	0	0	0	0	T	16-16
11/21	at Chargers	P	0	0	0	0.0	0.0	0	0	0	0	0	0	0	0	0	0	0	0	- 1	1	0	0	0	0	0	L	37-41
11/28	at Bengals	P	0	0	0	0.0	0.0	0	0	0	0	0	0	0	0	0	0	0	0	0	0	0	0	0	0	0	L	10-41
12/05	Ravens	P	0	0	0	0.0	0.0	0	0	0	0	0	0	0	0	0	0	0	0	0	0	0	0	0	0	0	W	20-19
12/09	at Vikings	P	1	0	1	0.0	0.0	0	0	0	0	0	0	0	0	0	0	0	0	0	0	0	0	0	0	0	L	28-36
12/19	Titans	P	1	1	0	0.0	0.0	0	0	0	0	0	0	0	0	0	0	0	0	0	0	0	0	0	0	0	W	19-13
12/26	at Chiefs											RESE	RVE/	COVI	D-19	9											L	10-36
01/03	Browns	S	4	2	2	0.0	0.0	0	0	0	0	0	0	0	0	0	0	0	0	1	0	1	0	0	0	0	W	26-14
01/09	at Ravens	P	1	0	1	0.0	0.0	0	0	0	0	0	0	0	0	0	0	0	0	3	1	2	0	0	0	0	W	16-13+
2021 TC	TALS	16-1	7	3	4	0.0	0.0	0	0	0	0	0	0	0	0	0	0	0	0	6	3	3	0	0	0	0	9-7-1	

<sup>+ -</sup> Overtime

#### 2021 GAME-BY-GAME POSTSEASON STATISTICS (STEELERS)

						T.	ACKLE	S			ll ll	ITERC	EPT	IONS			0. F	UMB				ST			MIS	C		
DATE	OPPONENT	P/S	TK	S	Α	SK	YDS	TFL	YDS	QBH	NO	YDS	LG	TD	PD	FF	FR	TD	YDS	TK	S	Α	FF	FR	S	Α	W/L	SCORE
01/16	at Chiefs	Р	1	0	1	0.0	0.0	0	0	0	0	0	0	0	0	0	0	0	0	1	0	1	0	0	0	0	L	21-42
2021 TC	TALS	1-0	1	0	1	0.0	0.0	0	0	0	0	0	0	0	0	0	0	0	0	1	0	1	0	0	0	0	0-1	

# 2020 GAME-BY-GAME POSTSEASON STATISTICS (STEELERS)

																-			-									
						T	ACKL	ES			l II	ITERC	EPT	IONS			0. F	UMB				ST			MIS	C		
DATE	OPPONENT	P/S	TK	S	Α	SK	YDS	TFL	YDS	QBH	NO	YDS	LG	TD	PD	FF	FR	TD	YDS	TK	S	Α	FF	FR	S	Α	W/L	SCORE
01/10	Browns	P	0	0	0	0.0	0.0	0	0	0	0	0	0	0	0	0	0	0	0	0	0	0	0	0	0	0	L	37-48
2020 TO	PIATO	1-0	l n	n	n	0.0	0.0	n	n	n	0	0	n	n	n	n	n	n	n	0	n	Λ	n	n	n	n	0-1	

UPDATED PLAYER BIOS



# ON TYSON ALUALU

HEIGHT: 6-3 WEIGHT: 304 COLLEGE: California BORN: May 12, 1987 BIRTHPLACE Honolulu, HI HOW ACQUIRED: UFA '17 NFL EXPERIENCE: 13th year



#### REGULAR SEASON COMPARISON: DEFENSIVE - LAS VEGAS RAIDERS

			Т	ACKLES									MISC	
DATE OPP	W/L	GP/GS	TOT	SOLO	ASST	SACK	YDS.	INT	TFL	PD	QBH	TD	FF	FR
12/12/10 JAX vs. OAK	W	S	1	1	0	0.0	0.0	0	0	0	0	0	0	0
10/21/12 JAX @ OAK	L	S	1	1	0	0.0	0.0	0	0	0	0	0	0	0
9/15/13 JAX @ OAK	L	S	3	2	1	0.5	2.5	0	0	0	0	0	0	0
10/23/16 JAX vs. OAK	L	P	2	2	0	0.0	0.0	0	0	0	0	0	0	0
12/9/18 PIT @ OAK	L	P	1	1	0	0.0	0.0	0	0	0	1	0	0	0
TOTALS	1/4	5/3	8	7	1	0.5	2.5	0	0	0	1	0	0	0

				TYSO	IN AL	UALU	'S N	FL RE	GULAI	R SEAS	ON DI	EFEN	SIVE S	STAT	ISTIC	CS											
								CKLES				- 11	ITERC	EPTI	ONS			0. F	UMB				ST			MIS	C
DATE	TEAM	GP	GS	TK	S	Α	TFL	YDS	SK	YDS	QBH	NO	YDS	LG	TD	PD	FF	FR	TD	YDS	TK	S	Α	FF	FR	S	Α
2010	Jaguars	16	16	38	29	9	7	0	3.5	24.5	9	0	0	0	0	1	0	0	0	0	0	0	0	0	0	0	0
2011	Jaguars	16	16	40	21	19	3	0	2.5	8.5	8	0	0	0	0	1	1	1	0	7	0	0	0	0	0	0	0
2012	Jaguars	16	16	45	34	11	3	0	3.5	21.5	4	0	0	0	0	1	0	1	0	0	0	0	0	0	0	0	0
2013	Jaguars	16	16	42	33	9	3	12	1.5	12.5	9	0	0	0	0	1	0	0	0	0	0	0	0	0	0	0	0
2014	Jaguars	16	0	30	13	17	2	3	2.0	3.0	5	0	0	0	0	0	0	0	0	0	0	0	0	0	0	0	0
2015	Jaguars	16	13	26	18	8	6	27	2.0	17.0	10	0	0	0	0	2	0	1	0	0	0	0	0	0	0	0	0
2016	Jaguars	14	10	36	28	8	6	31	2.5	14.0	6	0	0	0	0	0	1	0	0	0	1	1	0	0	0	0	0
2017	Steelers	16	5	39	25	14	6	27	4.0	27.0	6	0	0	0	0	1	0	0	0	0	0	0	0	0	0	0	0
2018	Steelers	15	2	22	12	10	1	1	0.0	0.0	1	0	0	0	0	0	0	0	0	0	0	0	0	0	0	0	0
2019	Steelers	16	5	41	21	20	4	15	1.0	8.0	3	0	0	0	0	2	1	0	0	0	0	0	0	0	0	0	0
2020	Steelers	15	10	38	17	21	4	16	2.0	18.0	5	0	0	0	0	5	1	0	0	0	0	0	0	0	0	0	0
2021	Steelers	2	2	5	2	3	0	0	0.0	0.0	1	0	0	0	0	0	0	0	0	0	0	0	0	0	0	0	0
2022	Steelers	14	2	12	5	7	0	0	0.5	3.0	2	0	0	0	0	1	0	0	0	0	0	0	0	0	0	0	0
NFL TO	ΓALS	188	113	414	258	156	45	132	25.0	157.0	69	0	0	0	0	15	4	3	0	7	1	1	0	0	0	0	0

				ľ	YSO	)N	ALUAL	U'S N	IFL P	OSTSE	ASON	DEF	ENSIV	E ST	ATIS	TICS											
	TACKLES INTERCEPTIONS O. FUMB																		ST			MIS	C				
DATE	TEAM	GP	GS	TK	S	Α	TFL	YDS	SK	YDS	QBH	NO	YDS	LG	TD	PD	FF	FR	TD	YDS	TK	S	Α	FF	FR	S	Α
2017	Steelers	1	0	1	1	0	0	0	0.0	0.0	0	0	0	0	0	0	0	0	0	0	0	0	0	0	0	0	0
2020	Steelers	1	1	3	2	1	0	0	0.0	0.0	0	0	0	0	0	0	0	0	0	0	0	0	0	0	0	0	0
2021	Steelers	0	0	0	0	0	0	0	0.0	0.0	0	0	0	0	0	0	0	0	0	0	0	0	0	0	0	0	0
NFL TO	TALS	2	1	4	3	1	0	0	0.0	0.0	0	0	0	0	0	0	0	0	0	0	0	0	0	0	0	0	0

### SINGLE-GAME HIGHS: DEFENSIVE

Total Tackles	8 vs. Cleveland Browns, Dec 31, 2017	Fumble Recoveries	1 at Baltimore Ravens, Nov 15, 2015
	7 at Jacksonville Jaguars, Nov 18, 2018		1 at Miami Dolphins, Dec 16, 2012
	1 more at 7.		1 more at 1.
Solo Tackles	6 vs. Cleveland Browns, Dec 31, 2017	Tackles For Loss	4 vs. Cleveland Browns, Dec 31, 2017
	6 vs. San Diego Chargers, Oct 20, 2013		2 at New York Giants, Sep 14, 2020
	1 more at 6.		3 more at 2.
Sacks	2.0 vs. Cleveland Browns, Dec 31, 2017	Special Teams Tackles	1 vs. Baltimore Ravens, Sep 25, 2016
	1.0 at Buffalo Bills, Dec 13, 2020	Longest Opponent's Fumble Return	7 at Indianapolis Colts, Nov 13, 2011
	19 more at 1.0.		
Passes Defensed	1 at Cleveland Browns, Jan 03, 2021		
	1 at Jacksonville Jaguars, Nov 22, 2020		
	12 more at 1.		
Forced Fumbles	1 at Buffalo Bills, Dec 13, 2020		
	1 vs. Buffalo Bills, Dec 15, 2019		
	2 more at 1.		

# SINGLE-GAME HIGHS - POSTSEASON: DEFENSIVE

Total Tackles	3 vs. Cleveland Browns, Jan 10, 2021	Solo Tackles	2 vs. Cleveland Browns, Jan 10, 2021
	1 vs. Jacksonville Jaguars, Jan 14, 2018		1 vs. Jacksonville Jaguars, Jan 14, 2018

Receiving Yards

### SINGLE-GAME HIGHS: RUSHING/RECEIVING

Rush Attempts 1 vs. Buffalo Bills, Oct 25, 2015
Receptions 1 at Tennessee Titans, Dec 06, 2015

1 at Tennessee Titans, Dec 06, 2015 1 vs. Miami Dolphins, Sep 20, 2015 16 at Tennessee Titans, Dec 06, 2015 3 vs. Miami Dolphins, Sep 20, 2015 16 at Tennessee Titans, Dec 06, 2015

Longest Receptions 16 at Tennessee Titans, Dec 06, 2015 3 vs. Mlami Dolphins, Sep 20, 2015 16 at Tennessee Titans, Dec 06, 2015 12 at Baltimore Ravens, Dec 14, 2014 Kickoff Return 1 at Baltimore Ravens, Dec 14, 2014
Kickoff Return Yards 12 at Baltimore Ravens, Dec 14, 2014
Longest Kickoff Return 12 at Baltimore Ravens, Dec 14, 2014
Special Teams Tackles 1 vs. Baltimore Ravens, Sep 25, 2016

#### 2022 GAME-BY-GAME REGULAR-SEASON STATISTICS (STEELERS)

						T.	ACKLE	S			II.	ITERC	EPTI	ONS			0. F	UMB				ST			MIS	C		
DATE	OPPONENT	P/S	TK	S	Α	SK	YDS	TFL	YDS	QBH	NO	YDS	LG	TD	PD	FF	FR	TD	YDS	TK	S	Α	FF	FR	S	Α	W/L	SCORE
09/11	at Bengals	Р	1	0	1	0.0	0.0	0	0	0	0	0	0	0	0	0	0	0	0	0	0	0	0	0	0	0	W	23-20+
09/18	Patriots	S	2	0	2	0.0	0.0	0	0	1	0	0	0	0	0	0	0	0	0	0	0	0	0	0	0	0	L	14-17
09/22	at Browns	S	3	3	0	0.0	0.0	0	0	0	0	0	0	0	0	0	0	0	0	0	0	0	0	0	0	0	L	17-29
10/02	Jets	P	0	0	0	0.0	0.0	0	0	0	0	0	0	0	0	0	0	0	0	0	0	0	0	0	0	0	L	20-24
10/09	at Bills	P	0	0	0	0.0	0.0	0	0	0	0	0	0	0	0	0	0	0	0	0	0	0	0	0	0	0	L	3-38
10/16	Buccaneers	P	1	1	0	0.0	0.0	0	0	0	0	0	0	0	0	0	0	0	0	0	0	0	0	0	0	0	W	20-18
10/23	at Dolphins	P	1	0	1	0.0	0.0	0	0	0	0	0	0	0	0	0	0	0	0	0	0	0	0	0	0	0	L	10-16
10/30	at Eagles	Р	0	0	0	0.0	0.0	0	0	0	0	0	0	0	0	0	0	0	0	0	0	0	0	0	0	0	L	13-35
11/13	Saints	P	0	0	0	0.0	0.0	0	0	0	0	0	0	0	0	0	0	0	0	0	0	0	0	0	0	0	W	20-10
11/20	Bengals	P	1	1	0	0.0	0.0	0	0	0	0	0	0	0	1	0	0	0	0	0	0	0	0	0	0	0	L	30-37
11/28	at Colts	P	0	0	0	0.0	0.0	0	0	0	0	0	0	0	0	0	0	0	0	0	0	0	0	0	0	0	W	24-17
12/04	at Falcons	P	1	0	1	0.0	0.0	0	0	0	0	0	0	0	0	0	0	0	0	0	0	0	0	0	0	0	W	19-16
12/11	Ravens	P	1	0	1	0.5	3.0	0	0	1	0	0	0	0	0	0	0	0	0	0	0	0	0	0	0	0	L	14-16
12/18	at Panthers	Р	1	0	1	0.0	0.0	0	0	0	0	0	0	0	0	0	0	0	0	0	0	0	0	0	0	0	W	24-16
2022 TC	TALS	14-2	12	5	7	0.5	3.0	0	0	2	0	0	0	0	1	0	0	0	0	0	0	0	0	0	0	0	6-8	

<sup>+ -</sup> Overtime

#### 2021 GAME-BY-GAME REGULAR-SEASON STATISTICS (STEELERS)

						T	ACKLE	S			- IN	ITERC	<b>EPTIO</b>	NS		0. F	UMB				ST			MIS	C		
DATE	OPPONENT	P/S	TK	S	Α	SK	YDS	TFL	YDS	QBH	NO	YDS	LG 1	TD PD	FF	FR	TD	YDS	TK	S	Α	FF	FR	S	Α	W/L	SCORE
09/12	at Bills	S	5	2	3	0.0	0.0	0	0	1	0	0	0	0 0	0	0	0	0	0	0	0	0	0	0	0	W	23-16
09/19	Raiders											INJU	IRED R	ESERVE												L	17-26
09/26	Bengals											INJU	IRED R	ESERVE												L	10-24
10/03	at Packers											INJU	IRED R	ESERVE												L	17-27
10/10	Broncos											INJU	IRED R	ESERVE												W	27-19
10/17	Seahawks											INJU	IRED R	ESERVE												W	23-20+
10/31	at Browns											INJU	IRED R	ESERVE												W	15-10
11/08	Bears											INJU	IRED R	ESERVE												W	29-27
11/14	Lions											INJU	IRED R	ESERVE												T	16-16
11/21	at Chargers											INJU	IRED R	ESERVE												L	37-41
11/28	at Bengals											INJU	IRED R	ESERVE												L	10-41
12/05	Ravens											INJU	IRED R	ESERVE												W	20-19
12/09	at Vikings											INJU	IRED R	ESERVE												L	28-36
12/19	Titans											INJU	IRED R	ESERVE												W	19-13
12/26	at Chiefs											INJU	IRED R	ESERVE												L	10-36
01/03	Browns											INJU	IRED R	ESERVE												W	26-14
01/09	at Ravens											INJU	IRED R	ESERVE												W	16-13+
2021 TO	TALS	1-1	5	2	3	0.0	0.0	0	0	1	0	0	0	0 0	0	0	0	0	0	0	0	0	0	0	0	9-7-1	

<sup>+ -</sup> Overtime

						T/	CKLE	S			IN	TERC	EPTI	ONS			0. F	UMB				ST			MIS	C		
DATE	OPPONENT	P/S	TK	S	Α	SK	YDS	TFL	YDS	QBH	NO	YDS	LG	TD	PD	FF	FR	TD	YDS	TK	S	Α	FF	FR	S	Α	W/L	SCORE
09/14	at Giants	S	4	3	1	0.0	0.0	2	4	1	0	0	0	0	0	0	0	0	0	0	0	0	0	0	0	0	W	26-16
09/20	Broncos	Р	5	3	2	1.0	10.0	1	10	2	0	0	0	0	1	0	0	0	0	0	0	0	0	0	0	0	W	26-21
09/27	Texans	Р	1	1	0	0.0	0.0	0	0	0	0	0	0	0	1	0	0	0	0	0	0	0	0	0	0	0	W	28-21
10/11	Eagles	S	2	0	2	0.0	0.0	0	0	0	0	0	0	0	0	0	0	0	0	0	0	0	0	0	0	0	W	38-29
10/18	Browns	S	2	1	1	0.0	0.0	0	0	0	0	0	0	0	1	0	0	0	0	0	0	0	0	0	0	0	W	38-7
10/25	at Titans	S	2	1	1	0.0	0.0	0	0	0	0	0	0	0	0	0	0	0	0	0	0	0	0	0	0	0	W	27-24
11/01	at Ravens	S	0	0	0	0.0	0.0	0	0	0	0	0	0	0	0	0	0	0	0	0	0	0	0	0	0	0	W	28-24
11/08	at Cowboys											NI NO	ACTI	VE L	IST												W	24-19
11/15	Bengals	Р	3	1	2	0.0	0.0	0	0	0	0	0	0	0	0	0	0	0	0	0	0	0	0	0	0	0	W	36-10
11/22	at Jaguars	S	0	0	0	0.0	0.0	0	0	0	0	0	0	0	1	0	0	0	0	0	0	0	0	0	0	0	W	27-3
12/02	Ravens	S	1	1	0	0.0	0.0	0	0	1	0	0	0	0	0	0	0	0	0	0	0	0	0	0	0	0	W	19-14
12/07	Football Team	Р	4	0	4	0.0	0.0	0	0	0	0	0	0	0	0	0	0	0	0	0	0	0	0	0	0	0	L	17-23
12/13	at Bills	Р	4	2	2	1.0	8.0	0	0	1	0	0	0	0	0	1	0	0	0	0	0	0	0	0	0	0	L	15-26
12/21	at Bengals	S	5	2	3	0.0	0.0	0	0	0	0	0	0	0	0	0	0	0	0	0	0	0	0	0	0	0	L	17-27
12/27	Colts	S	3	2	1	0.0	0.0	- 1	2	0	0	0	0	0	0	0	0	0	0	0	0	0	0	0	0	0	W	28-24
01/03	at Browns	S	2	0	2	0.0	0.0	0	0	0	0	0	0	0	1	0	0	0	0	0	0	0	0	0	0	0	L	22-24
2020 TO	TALS	15-10	38	17	21	2 0	18 0	4	16	5	Ο	0	n	n	5	1	0	n	0	n	n	n	n	0	n	n	12-4	

						TA	CKLE	S			IN	TERC	EPTI	ONS			0. F	UMB				ST			MIS	0		
DATE	OPPONENT	P/S	TK	S	Α	SK	YDS	TFL	YDS	QBH	NO	YDS	LG	TD	PD	FF	FR	TD	YDS	TK	S	Α	FF	FR	S	Α	W/L	SCORE
09/08	at Patriots	P	3	2	1	0.0	0.0	0	0	0	0	0	0	0	0	0	0	0	0	0	0	0	0	0	0	0	L	3-33
09/15	Seahawks	P	2	2	0	0.0	0.0	0	0	0	0	0	0	0	0	0	0	0	0	0	0	0	0	0	0	0	L	26-28
09/22	at 49ers	P	2	1	1	0.0	0.0	0	0	0	0	0	0	0	0	0	0	0	0	0	0	0	0	0	0	0	L	20-24
09/30	Bengals	P	1	1	0	1.0	8.0	1	8	1	0	0	0	0	0	0	0	0	0	0	0	0	0	0	0	0	W	27-3
10/06	Ravens	P	1	0	1	0.0	0.0	0	0	0	0	0	0	0	0	0	0	0	0	0	0	0	0	0	0	0	L	23-26+
10/13	at Chargers	Р	3	1	2	0.0	0.0	0	0	0	0	0	0	0	1	0	0	0	0	0	0	0	0	0	0	0	W	24-17
10/28	Dolphins	S	2	1	1	0.0	0.0	0	0	1	0	0	0	0	0	0	0	0	0	0	0	0	0	0	0	0	W	27-14
11/03	Colts	Р	1	1	0	0.0	0.0	0	0	0	0	0	0	0	0	0	0	0	0	0	0	0	0	0	0	0	W	26-24
11/10	Rams	Р	4	1	3	0.0	0.0	0	0	0	0	0	0	0	0	0	0	0	0	0	0	0	0	0	0	0	W	17-12
11/14	at Browns	S	4	2	2	0.0	0.0	2	4	0	0	0	0	0	0	0	0	0	0	0	0	0	0	0	0	0	L	7-21
11/24	at Bengals	P	0	0	0	0.0	0.0	0	0	0	0	0	0	0	0	0	0	0	0	0	0	0	0	0	0	0	W	16-10
12/01	Browns	S	4	2	2	0.0	0.0	0	0	0	0	0	0	0	0	0	0	0	0	0	0	0	0	0	0	0	W	20-13
12/08	at Cardinals	S	1	1	0	0.0	0.0	0	0	1	0	0	0	0	0	0	0	0	0	0	0	0	0	0	0	0	W	23-17
12/15	Bills	S	4	2	2	0.0	0.0	0	0	0	0	0	0	0	1	1	0	0	0	0	0	0	0	0	0	0	L	10-17
12/22	at Jets	P	5	1	4	0.0	0.0	1	3	0	0	0	0	0	0	0	0	0	0	0	0	0	0	0	0	0	L	10-16
12/29	at Ravens	P	4	3	1	0.0	0.0	0	0	0	0	0	0	0	0	0	0	0	0	0	0	0	0	0	0	0	L	10-28
2019 TO	TALS	16-5	41	21	20	1.0	8.0	4	15	3	0	0	0	0	2	1	0	0	0	0	0	0	0	0	0	0	8-8	

<sup>+ -</sup> Overtime

### 2018 GAME-BY-GAME REGULAR-SEASON STATISTICS (STEELERS)

																	•		•									
						TA	CKLE	S			- 11	ITERC	EPTI	ONS			0. F	UMB				ST			MIS	C		
DATE	OPPONENT	P/S	TK	S	Α	SK	YDS	TFL	YDS	QBH	NO	YDS	LG	TD	PD	FF	FR	TD	YDS	TK	S	Α	FF	FR	S	Α	W/L	SCORE
09/09	at Browns	Р	1	0	1	0.0	0.0	0	0	0	0	0	0	0	0	0	0	0	0	0	0	0	0	0	0	0	T	21-21
09/16	Chiefs											- 11	NAC1	IVE													L	37-42
09/24	at Buccaneers	P	2	1	1	0.0	0.0	0	0	0	0	0	0	0	0	0	0	0	0	0	0	0	0	0	0	0	W	30-27
09/30	Ravens	P	1	0	1	0.0	0.0	0	0	0	0	0	0	0	0	0	0	0	0	0	0	0	0	0	0	0	L	14-26
10/07	Falcons	P	0	0	0	0.0	0.0	0	0	0	0	0	0	0	0	0	0	0	0	0	0	0	0	0	0	0	W	41-17
10/14	at Bengals	P	1	0	1	0.0	0.0	0	0	0	0	0	0	0	0	0	0	0	0	0	0	0	0	0	0	0	W	28-21
10/28	Browns	P	1	1	0	0.0	0.0	1	1	0	0	0	0	0	0	0	0	0	0	0	0	0	0	0	0	0	W	33-18
11/04	at Ravens	P	0	0	0	0.0	0.0	0	0	0	0	0	0	0	0	0	0	0	0	0	0	0	0	0	0	0	W	23-16
11/08	Panthers	P	1	1	0	0.0	0.0	0	0	0	0	0	0	0	0	0	0	0	0	0	0	0	0	0	0	0	W	52-21
11/18	at Jaguars	S	7	5	2	0.0	0.0	0	0	0	0	0	0	0	0	0	0	0	0	0	0	0	0	0	0	0	W	20-16
11/25	at Broncos	S	2	1	1	0.0	0.0	0	0	0	0	0	0	0	0	0	0	0	0	0	0	0	0	0	0	0	L	17-24
12/02	Chargers	P	0	0	0	0.0	0.0	0	0	0	0	0	0	0	0	0	0	0	0	0	0	0	0	0	0	0	L	30-33
12/09	at Raiders	P	1	1	0	0.0	0.0	0	0	1	0	0	0	0	0	0	0	0	0	0	0	0	0	0	0	0	L	21-24
12/16	Patriots	P	2	1	1	0.0	0.0	0	0	0	0	0	0	0	0	0	0	0	0	0	0	0	0	0	0	0	W	17-10
12/23	at Saints	Р	1	1	0	0.0	0.0	0	0	0	0	0	0	0	0	0	0	0	0	0	0	0	0	0	0	0	L	28-31
12/30	Bengals	Р	2	0	2	0.0	0.0	0	0	0	0	0	0	0	0	0	0	0	0	0	0	0	0	0	0	0	W	16-13
2018 TC	TALS	15-2	22	12	10	0.0	0.0	1	1	1	0	0	0	0	0	0	0	0	0	0	0	0	0	0	0	0	9-6-1	

### 2017 GAME-BY-GAME REGULAR-SEASON STATISTICS (STEELERS)

																	•		•									
						T/	CKLE	S			IN	ITERC	EPTI	ONS			0. F	UMB				ST			MIS	C		
DATE	OPPONENT	P/S	TK	S	Α	SK	YDS	TFL	YDS	QBH	NO	YDS	LG	TD	PD	FF	FR	TD	YDS	TK	S	Α	FF	FR	S	Α	W/L	SCORE
09/10	at Browns	Р	5	2	3	0.0	0.0	0	0	0	0	0	0	0	0	0	0	0	0	0	0	0	0	0	0	0	W	21-18
09/17	Vikings	S	3	1	2	0.0	0.0	0	0	1	0	0	0	0	0	0	0	0	0	0	0	0	0	0	0	0	W	26-9
09/24	at Bears	S	3	2	1	0.0	0.0	0	0	0	0	0	0	0	0	0	0	0	0	0	0	0	0	0	0	0	L	17-23+
10/01	at Ravens	Р	1	1	0	0.0	0.0	0	0	0	0	0	0	0	0	0	0	0	0	0	0	0	0	0	0	0	W	26-9
10/08	Jaguars	Р	4	2	2	0.0	0.0	0	0	0	0	0	0	0	0	0	0	0	0	0	0	0	0	0	0	0	L	9-30
10/15	at Chiefs	Р	0	0	0	0.0	0.0	0	0	0	0	0	0	0	0	0	0	0	0	0	0	0	0	0	0	0	W	19-13
10/22	Bengals	S	4	4	0	1.0	11.0	1	11	1	0	0	0	0	0	0	0	0	0	0	0	0	0	0	0	0	W	29-14
10/29	at Lions	S	3	2	1	1.0	1.0	1	1	1	0	0	0	0	1	0	0	0	0	0	0	0	0	0	0	0	W	20-15
11/12	at Colts	Р	1	0	1	0.0	0.0	0	0	0	0	0	0	0	0	0	0	0	0	0	0	0	0	0	0	0	W	20-17
11/16	Titans	Р	0	0	0	0.0	0.0	0	0	0	0	0	0	0	0	0	0	0	0	0	0	0	0	0	0	0	W	40-17
11/26	Packers	Р	1	0	1	0.0	0.0	0	0	0	0	0	0	0	0	0	0	0	0	0	0	0	0	0	0	0	W	31-28
12/04	at Bengals	Р	0	0	0	0.0	0.0	0	0	0	0	0	0	0	0	0	0	0	0	0	0	0	0	0	0	0	W	23-20
12/10	Ravens	Р	2	2	0	0.0	0.0	0	0	0	0	0	0	0	0	0	0	0	0	0	0	0	0	0	0	0	W	39-38
12/17	Patriots	Р	2	2	0	0.0	0.0	0	0	1	0	0	0	0	0	0	0	0	0	0	0	0	0	0	0	0	L	24-27
12/25	at Texans	Р	2	1	1	0.0	0.0	0	0	0	0	0	0	0	0	0	0	0	0	0	0	0	0	0	0	0	W	34-6
12/31	Browns	S	8	6	2	2.0	15.0	4	15	2	0	0	0	0	0	0	0	0	0	0	0	0	0	0	0	0	W	28-24
2017 TO	DTALS	16-5	39	25	14	4.0	27.0	6	27	6	0	0	0	0	1	0	0	0	0	0	0	0	0	0	0	0	13-3	
± - Overtin	me																											

<sup>+ -</sup> Overtime

# 2016 GAME-BY-GAME REGULAR-SEASON STATISTICS (JAGUARS)

						T/	CKLE	S			IN	TERC	EPTI	ONS			0. Fl	JMB				ST			MIS	C		
DATE	OPPONENT	P/S	TK	S	Α	SK	YDS	TFL	YDS	QBH	NO	YDS	LG	TD	PD	FF	FR	TD	YDS	TK	S	Α	FF	FR	S	Α	W/L	SCORE
09/11	Packers											- 11	NACT	IVE													L	23-27
09/18	at Chargers											- 11	NACT	IVE													L	14-38
09/25	Ravens	S	2	1	1	0.0	0.0	0	0	0	0	0	0	0	0	0	0	0	0	1	1	0	0	0	0	0	L	17-19
10/02	Colts	S	2	1	1	1.0	8.0	1	8	1	0	0	0	0	0	0	0	0	0	0	0	0	0	0	0	0	W	30-27
10/16	at Bears	P	2	2	0	0.0	0.0	0	0	1	0	0	0	0	0	0	0	0	0	0	0	0	0	0	0	0	W	17-16
10/23	Raiders	P	2	2	0	0.0	0.0	0	0	0	0	0	0	0	0	0	0	0	0	0	0	0	0	0	0	0	L	16-33
10/27	at Titans	S	3	1	2	0.0	0.0	1	12	0	0	0	0	0	0	0	0	0	0	0	0	0	0	0	0	0	L	22-36
11/06	at Chiefs	S	1	1	0	0.0	0.0	1	1	0	0	0	0	0	0	0	0	0	0	0	0	0	0	0	0	0	L	14-19
11/13	Texans	P	4	4	0	0.0	0.0	0	0	0	0	0	0	0	0	0	0	0	0	0	0	0	0	0	0	0	L	21-24
11/20	at Lions	P	2	1	1	1.0	6.0	1	6	1	0	0	0	0	0	0	0	0	0	0	0	0	0	0	0	0	L	19-26
11/27	at Bills	S	5	4	1	0.5	0.0	1	2	1	0	0	0	0	0	0	0	0	0	0	0	0	0	0	0	0	L	21-28
12/04	Broncos	S	3	3	0	0.0	0.0	1	2	0	0	0	0	0	0	0	0	0	0	0	0	0	0	0	0	0	L	10-20
12/11	Vikings	S	3	3	0	0.0	0.0	0	0	0	0	0	0	0	0	0	0	0	0	0	0	0	0	0	0	0	L	16-25
12/18	at Texans	S	4	3	1	0.0	0.0	0	0	1	0	0	0	0	0	1	0	0	0	0	0	0	0	0	0	0	L	20-21
12/24	Titans	S	2	1	1	0.0	0.0	0	0	0	0	0	0	0	0	0	0	0	0	0	0	0	0	0	0	0	W	38-17
01/01	at Colts	S	1	1	0	0.0	0.0	0	0	1	0	0	0	0	0	0	0	0	0	0	0	0	0	0	0	0	L	20-24
2016 TC	TALS	14-10	36	28	8	2.5	14.0	6	31	6	0	0	0	0	0	1	0	0	0	1	1	0	0	0	0	0	3-13	

UPDATED PLAYER BIOS

### 2015 GAME-BY-GAME REGULAR-SEASON STATISTICS (JAGUARS)

						T/	CKLE	S			IN	TERC	EPTI	ONS			0. FI	JMB				ST.			MIS	C		
DATE	OPPONENT	P/S	TK	S	Α	SK	YDS	TFL	YDS	QBH	NO	YDS	LG	TD	PD	FF	FR	TD	YDS	TK	S	Α	FF	FR	S	Α	W/L	SCORE
09/13	Panthers	S	2	2	0	0.0	0.0	0	0	0	0	0	0	0	0	0	0	0	0	0	0	0	0	0	0	0	L	9-20
09/20	Dolphins	S	1	1	0	0.0	0.0	0	0	1	0	0	0	0	0	0	0	0	0	0	0	0	0	0	0	0	W	23-20
09/27	at Patriots	S	1	0	1	0.0	0.0	0	0	0	0	0	0	0	0	0	0	0	0	0	0	0	0	0	0	0	L	17-51
10/04	at Colts	S	2	1	1	0.0	0.0	0	0	0	0	0	0	0	0	0	0	0	0	0	0	0	0	0	0	0	L	13-16+
10/11	at Buccaneers	S	4	4	0	0.0	0.0	1	0	1	0	0	0	0	0	0	0	0	0	0	0	0	0	0	0	0	L	31-38
10/18	Texans	S	1	1	0	0.0	0.0	0	0	0	0	0	0	0	0	0	0	0	0	0	0	0	0	0	0	0	L	20-31
10/25	Bills	S	1	1	0	1.0	9.0	1	9	1	0	0	0	0	0	0	0	0	0	0	0	0	0	0	0	0	W	34-31
11/08	at Jets	P	3	0	3	0.0	0.0	0	0	0	0	0	0	0	0	0	0	0	0	0	0	0	0	0	0	0	L	23-28
11/15	at Ravens	P	2	1	1	0.0	0.0	0	0	0	0	0	0	0	0	0	1	0	0	0	0	0	0	0	0	0	W	22-20
11/19	Titans	S	1	1	0	0.0	0.0	1	3	0	0	0	0	0	0	0	0	0	0	0	0	0	0	0	0	0	W	19-13
11/29	Chargers	P	0	0	0	0.0	0.0	0	0	1	0	0	0	0	0	0	0	0	0	0	0	0	0	0	0	0	L	25-31
12/06	at Titans	S	2	2	0	1.0	8.0	2	9	1	0	0	0	0	0	0	0	0	0	0	0	0	0	0	0	0	L	39-42
12/13	Colts	S	1	1	0	0.0	0.0	0	0	0	0	0	0	0	1	0	0	0	0	0	0	0	0	0	0	0	W	51-16
12/20	Falcons	S	0	0	0	0.0	0.0	0	0	2	0	0	0	0	1	0	0	0	0	0	0	0	0	0	0	0	L	17-23
12/27	at Saints	S	2	2	0	0.0	0.0	1	6	3	0	0	0	0	0	0	0	0	0	0	0	0	0	0	0	0	L	27-38
01/03	at Texans	S	3	1	2	0.0	0.0	0	0	0	0	0	0	0	0	0	0	0	0	0	0	0	0	0	0	0	L	6-30
2015 TC	TALS	16-13	26	18	8	2.0	17.0	6	27	10	0	0	0	0	2	0	1	0	0	0	0	0	0	0	0	0	5-11	

<sup>+</sup> Overtime

### 2014 GAME-BY-GAME REGULAR-SEASON STATISTICS (JAGUARS)

																	•		•									
						TA	CKLE	S			- IV	TERC	EPTI	ONS			0. F	UMB				ST			MIS	C		
DATE	OPPONENT	P/S	TK	S	Α	SK	YDS	TFL	YDS	QBH	NO	YDS	LG	TD	PD	FF	FR	TD	YDS	TK	S	Α	FF	FR	S	Α	W/L	SCORE
09/07	at Eagles	P	1	1	0	0.0	0.0	0	0	0	0	0	0	0	0	0	0	0	0	0	0	0	0	0	0	0	L	17-34
09/14	at Redskins	P	7	3	4	0.0	0.0	0	0	0	0	0	0	0	0	0	0	0	0	0	0	0	0	0	0	0	L	10-41
09/21	Colts	P	1	1	0	0.0	0.0	0	0	0	0	0	0	0	0	0	0	0	0	0	0	0	0	0	0	0	L	17-44
09/28	at Chargers	P	0	0	0	0.0	0.0	0	0	1	0	0	0	0	0	0	0	0	0	0	0	0	0	0	0	0	L	14-33
10/05	Steelers	P	2	0	2	0.0	0.0	0	0	0	0	0	0	0	0	0	0	0	0	0	0	0	0	0	0	0	L	9-17
10/12	at Titans	P	0	0	0	0.0	0.0	0	0	0	0	0	0	0	0	0	0	0	0	0	0	0	0	0	0	0	L	14-16
10/19	Browns	P	0	0	0	0.0	0.0	0	0	0	0	0	0	0	0	0	0	0	0	0	0	0	0	0	0	0	W	24-6
10/26	Dolphins	P	3	2	1	0.0	0.0	0	0	1	0	0	0	0	0	0	0	0	0	0	0	0	0	0	0	0	L	13-27
11/02	at Bengals	P	4	0	4	0.0	0.0	0	0	0	0	0	0	0	0	0	0	0	0	0	0	0	0	0	0	0	L	23-33
11/09	Cowboys	P	1	1	0	0.0	0.0	0	0	0	0	0	0	0	0	0	0	0	0	0	0	0	0	0	0	0	L	17-31
11/23	at Colts	P	1	1	0	0.0	0.0	0	0	0	0	0	0	0	0	0	0	0	0	0	0	0	0	0	0	0	L	3-23
11/30	Giants	P	1	1	0	1.0	1.0	1	1	2	0	0	0	0	0	0	0	0	0	0	0	0	0	0	0	0	W	25-24
12/07	Texans	P	0	0	0	0.0	0.0	0	0	0	0	0	0	0	0	0	0	0	0	0	0	0	0	0	0	0	L	13-27
12/14	at Ravens	P	4	1	3	0.0	0.0	0	0	0	0	0	0	0	0	0	0	0	0	0	0	0	0	0	0	0	L	12-20
12/18	Titans	P	1	0	1	0.0	0.0	0	0	0	0	0	0	0	0	0	0	0	0	0	0	0	0	0	0	0	W	21-13
12/28	at Texans	P	4	2	2	1.0	2.0	1	2	1	0	0	0	0	0	0	0	0	0	0	0	0	0	0	0	0	L	17-23
2014 TC	TALS	16-0	30	13	17	2.0	3.0	2	3	5	0	0	0	0	0	0	0	0	0	0	0	0	0	0	0	0	3-13	

# 2013 GAME-BY-GAME REGULAR-SEASON STATISTICS (JAGUARS)

						T/	ACKLE	S			- IN	TERC	EPTI	ONS			0. Fl	JMB				ST			MIS	C		
DATE	OPPONENT	P/S	TK	S	Α	SK	YDS	TFL	YDS	QBH	NO	YDS	LG	TD	PD	FF	FR	TD	YDS	TK	S	Α	FF	FR	S	Α	W/L	SCORE
09/08	Chiefs	S	0	0	0	0.0	0.0	0	0	0	0	0	0	0	0	0	0	0	0	0	0	0	0	0	0	0	L	2-28
09/15	at Raiders	S	3	2	1	0.5	2.5	0	0	0	0	0	0	0	0	0	0	0	0	0	0	0	0	0	0	0	L	9-19
09/22	at Seahawks	S	5	2	3	0.0	0.0	0	0	0	0	0	0	0	0	0	0	0	0	0	0	0	0	0	0	0	L	17-45
09/29	Colts	S	1	1	0	1.0	10.0	1	10	2	0	0	0	0	0	0	0	0	0	0	0	0	0	0	0	0	L	3-37
10/06	at Rams	S	3	3	0	0.0	0.0	0	0	0	0	0	0	0	0	0	0	0	0	0	0	0	0	0	0	0	L	20-34
10/13	at Broncos	S	1	1	0	0.0	0.0	0	0	1	0	0	0	0	0	0	0	0	0	0	0	0	0	0	0	0	L	19-35
10/20	Chargers	S	6	6	0	0.0	0.0	0	0	0	0	0	0	0	0	0	0	0	0	0	0	0	0	0	0	0	L	6-24
10/27	49ers	S	3	3	0	0.0	0.0	0	0	0	0	0	0	0	1	0	0	0	0	0	0	0	0	0	0	0	L	10-42
11/10	at Titans	S	3	2	1	0.0	0.0	0	0	0	0	0	0	0	0	0	0	0	0	0	0	0	0	0	0	0	W	29-27
11/17	Cardinals	S	1	1	0	0.0	0.0	0	0	0	0	0	0	0	0	0	0	0	0	0	0	0	0	0	0	0	L	14-27
11/24	at Texans	S	3	3	0	0.0	0.0	0	0	1	0	0	0	0	0	0	0	0	0	0	0	0	0	0	0	0	W	13-6
12/01	at Browns	S	1	1	0	0.0	0.0	1	1	1	0	0	0	0	0	0	0	0	0	0	0	0	0	0	0	0	W	32-28
12/05	Texans	S	3	3	0	0.0	0.0	0	0	2	0	0	0	0	0	0	0	0	0	0	0	0	0	0	0	0	W	27-20
12/15	Bills	S	6	4	2	0.0	0.0	1	1	1	0	0	0	0	0	0	0	0	0	0	0	0	0	0	0	0	L	20-27
12/22	Titans	S	1	1	0	0.0	0.0	0	0	1	0	0	0	0	0	0	0	0	0	0	0	0	0	0	0	0	L	16-20
12/29	at Colts	S	2	0	2	0.0	0.0	0	0	0	0	0	0	0	0	0	0	0	0	0	0	0	0	0	0	0	L	10-30
2013 TO	TALS	16-16	42	33	9	1.5	12.5	3	12	9	0	0	0	0	1	0	0	0	0	0	0	0	0	0	0	0	4-12	

# 2012 GAME-BY-GAME REGULAR-SEASON STATISTICS (JAGUARS)

						TA	CKLES	3			IN	ITERC	EPTI	ONS		1	O. Fl	JMB				ST			MIS	C		
DATE	OPPONENT	P/S	TK	S	Α	SK	YDS	TFL	YDS	QBH	NO	YDS	LG	TD	PD	FF	FR	TD	YDS	TK	S	Α	FF	FR	S	Α	W/L	SCORE
09/09	at Vikings	S	4	3	1	1.0	0.0	0	0	1	0	0	0	0	0	0	0	0	0	0	0	0	0	0	0	0	L	23-26+
09/16	Texans	S	6	6	0	0.0	0.0	- 1	0	0	0	0	0	0	0	0	0	0	0	0	0	0	0	0	0	0	L	7-27
09/23	at Colts	S	2	1	1	0.0	0.0	0	0	0	0	0	0	0	0	0	0	0	0	0	0	0	0	0	0	0	W	22-17
09/30	Bengals	S	3	1	2	0.0	0.0	0	0	0	0	0	0	0	0	0	0	0	0	0	0	0	0	0	0	0	L	10-27
10/07	Bears	S	2	2	0	0.0	0.0	0	0	0	0	0	0	0	0	0	0	0	0	0	0	0	0	0	0	0	L	3-41
10/21	at Raiders	S	1	1	0	0.0	0.0	0	0	0	0	0	0	0	0	0	0	0	0	0	0	0	0	0	0	0	L	23-26+
10/28	at Packers	S	1	1	0	0.0	0.0	0	0	0	0	0	0	0	0	0	0	0	0	0	0	0	0	0	0	0	L	15-24
11/04	Lions	S	3	3	0	0.0	0.0	0	0	0	0	0	0	0	0	0	0	0	0	0	0	0	0	0	0	0	L	14-31
11/08	Colts	S	5	5	0	1.0	6.0	- 1	0	1	0	0	0	0	1	0	0	0	0	0	0	0	0	0	0	0	L	10-27
11/18	at Texans	S	2	2	0	0.0	0.0	0	0	1	0	0	0	0	0	0	0	0	0	0	0	0	0	0	0	0	L	37-43+
11/25	Titans	S	1	1	0	0.0	0.0	0	0	0	0	0	0	0	0	0	0	0	0	0	0	0	0	0	0	0	W	24-19
12/02	at Bills	S	6	1	5	0.0	0.0	0	0	0	0	0	0	0	0	0	0	0	0	0	0	0	0	0	0	0	L	18-34
12/09	Jets	S	3	3	0	0.0	0.0	0	0	0	0	0	0	0	0	0	0	0	0	0	0	0	0	0	0	0	L	10-17
12/16	at Dolphins	S	2	1	1	0.5	5.5	0	0	0	0	0	0	0	0	0	1	0	0	0	0	0	0	0	0	0	L	3-24
12/23	Patriots	S	2	2	0	1.0	10.0	1	0	1	0	0	0	0	0	0	0	0	0	0	0	0	0	0	0	0	L	16-23
12/30	at Titans	S	2	1	1	0.0	0.0	0	0	0	0	0	0	0	0	0	0	0	0	0	0	0	0	0	0	0	L	20-38
2012 TO	TALS	16-16	45	34	11	3.5	21.5	3	0	4	0	0	0	0	1	0	1	0	0	0	0	0	0	0	0	0	2-14	

<sup>+ -</sup> Overtime

# 2011 GAME-BY-GAME REGULAR-SEASON STATISTICS (JAGUARS)

						TA	CKLE	\$			IN	ITERC	EPTI	ONS			0. F	UMB				ST			MIS	C		
DATE	OPPONENT	P/S	TK	S	Α	SK	YDS	TFL	YDS	QBH	NO	YDS	LG	TD	PD	FF	FR	TD	YDS	TK	S	Α	FF	FR	S	Α	W/L	SCORE
09/11	Titans	S	2	1	1	0.0	0.0	0	0	0	0	0	0	0	1	0	0	0	0	0	0	0	0	0	0	0	W	16-14
09/18	at Jets	S	4	4	0	0.0	0.0	0	0	1	0	0	0	0	0	0	0	0	0	0	0	0	0	0	0	0	L	3-32
09/25	at Panthers	S	3	1	2	0.0	0.0	1	0	0	0	0	0	0	0	0	0	0	0	0	0	0	0	0	0	0	L	10-16
10/02	Saints	S	2	2	0	0.0	0.0	0	0	0	0	0	0	0	0	0	0	0	0	0	0	0	0	0	0	0	L	10-23
10/09	Bengals	S	4	0	4	0.0	0.0	0	0	1	0	0	0	0	0	0	0	0	0	0	0	0	0	0	0	0	L	20-30
10/16	at Steelers	S	3	3	0	1.0	3.0	1	0	1	0	0	0	0	0	0	0	0	0	0	0	0	0	0	0	0	L	13-17
10/24	Ravens	S	0	0	0	0.0	0.0	0	0	0	0	0	0	0	0	0	0	0	0	0	0	0	0	0	0	0	W	12-7
10/30	at Texans	S	4	4	0	0.0	0.0	0	0	1	0	0	0	0	0	0	0	0	0	0	0	0	0	0	0	0	L	14-24
11/13	at Colts	S	3	0	3	0.0	0.0	0	0	0	0	0	0	0	0	0	1	0	7	0	0	0	0	0	0	0	W	17-3
11/20	at Browns	S	3	1	2	0.5	3.5	0	0	1	0	0	0	0	0	0	0	0	0	0	0	0	0	0	0	0	L	10-14
11/27	Texans	S	4	1	3	0.0	0.0	0	0	0	0	0	0	0	0	0	0	0	0	0	0	0	0	0	0	0	L	13-20
12/05	Chargers	S	2	2	0	0.0	0.0	0	0	2	0	0	0	0	0	0	0	0	0	0	0	0	0	0	0	0	L	14-38
12/11	Buccaneers	S	3	2	1	1.0	2.0	1	0	1	0	0	0	0	0	1	0	0	0	0	0	0	0	0	0	0	W	41-14
12/15	at Falcons	S	2	0	2	0.0	0.0	0	0	0	0	0	0	0	0	0	0	0	0	0	0	0	0	0	0	0	L	14-41
12/24	at Titans	S	0	0	0	0.0	0.0	0	0	0	0	0	0	0	0	0	0	0	0	0	0	0	0	0	0	0	L	17-23
01/01	Colts	S	1	0	1	0.0	0.0	0	0	0	0	0	0	0	0	0	0	0	0	0	0	0	0	0	0	0	W	19-13
2011 TO	TALS	16-16	40	21	19	2.5	8.5	3	0	8	0	0	0	0	1	1	1	0	7	0	0	0	0	0	0	0	5-11	

### 2010 GAME-BY-GAME REGULAR-SEASON STATISTICS (JAGUARS)

																			,									
						T/	CKLE	S			IN	TERC	EPTI	ONS			0. F	UMB				ST			MIS	C		
DATE	OPPONENT	P/S	TK	S	Α	SK	YDS	TFL	YDS	QBH	NO	YDS	LG	TD	PD	FF	FR	TD	YDS	TK	S	Α	FF	FR	S	Α	W/L	SCORE
09/12	Broncos	S	3	3	0	1.0	6.0	1	0	1	0	0	0	0	0	0	0	0	0	0	0	0	0	0	0	0	W	24-17
09/19	at Chargers	S	3	2	1	0.0	0.0	0	0	0	0	0	0	0	0	0	0	0	0	0	0	0	0	0	0	0	L	13-38
09/26	Eagles	S	3	2	1	0.5	3.5	0	0	3	0	0	0	0	0	0	0	0	0	0	0	0	0	0	0	0	L	3-28
10/03	Colts	S	0	0	0	0.0	0.0	0	0	0	0	0	0	0	0	0	0	0	0	0	0	0	0	0	0	0	W	31-28
10/10	at Bills	S	3	3	0	0.0	0.0	1	0	0	0	0	0	0	0	0	0	0	0	0	0	0	0	0	0	0	W	36-26
10/18	Titans	S	5	4	1	0.0	0.0	0	0	1	0	0	0	0	0	0	0	0	0	0	0	0	0	0	0	0	L	3-30
10/24	at Chiefs	S	4	1	3	0.0	0.0	0	0	0	0	0	0	0	0	0	0	0	0	0	0	0	0	0	0	0	L	20-42
10/31	at Cowboys	S	2	2	0	1.0	8.0	2	0	1	0	0	0	0	0	0	0	0	0	0	0	0	0	0	0	0	W	35-17
11/14	Texans	S	1	1	0	0.0	0.0	0	0	0	0	0	0	0	0	0	0	0	0	0	0	0	0	0	0	0	W	31-24
11/21	Browns	S	2	2	0	1.0	7.0	1	0	1	0	0	0	0	1	0	0	0	0	0	0	0	0	0	0	0	W	24-20
11/28	at Giants	S	3	1	2	0.0	0.0	1	0	0	0	0	0	0	0	0	0	0	0	0	0	0	0	0	0	0	L	20-24
12/05	at Titans	S	1	1	0	0.0	0.0	0	0	1	0	0	0	0	0	0	0	0	0	0	0	0	0	0	0	0	W	17-6
12/12	Raiders	S	1	1	0	0.0	0.0	0	0	0	0	0	0	0	0	0	0	0	0	0	0	0	0	0	0	0	W	38-31
12/19	at Colts	S	2	2	0	0.0	0.0	0	0	1	0	0	0	0	0	0	0	0	0	0	0	0	0	0	0	0	L	24-34
12/26	Redskins	S	2	2	0	0.0	0.0	1	0	0	0	0	0	0	0	0	0	0	0	0	0	0	0	0	0	0	L	17-20+
01/02	at Texans	S	3	2	1	0.0	0.0	0	0	0	0	0	0	0	0	0	0	0	0	0	0	0	0	0	0	0	L	17-34
2010 TO	TALS	16-16	38	29	9	3.5	24.5	7	0	9	0	0	0	0	1	0	0	0	0	0	0	0	0	0	0	0	8-8	
+ - Overtim	ne																											



# CHRIS BOSWELL

HEIGHT: 6-2 WEIGHT: 185 COLLEGE: Rice BORN: March 16, 1991 BIRTHPLACE Fort Worth, TX HOW ACQUIRED: FA 15 NFL EXPERIENCE: 8th year



# REGULAR SEASON COMPARISON: KICKING - LAS VEGAS RAIDERS

DATE	OPP	W/L	GP/GS	FGM	FGA	PCT	LONG	XPM	XPA	PTS	1-19	20-29	30-39	40-49	50+	KO	TB
11/8/15	PIT vs. OAK	W	Р	3	4	75%	38	3	3	12	0-0	0-0	1-1	0-0	0-0	8	2
12/9/18	PIT @ OAK	L	P	0	2	0%	0	3	3	3	0-0	0-0	0-0	0-1	0-0	4	2
9/19/21	PIT vs. LV	L	P	1	1	100%	56	2	2	5	0-0	0-0	0-0	0-0	1-1	4	3
TOTALS		1/2	3/0	4	7	57.1%	56	8	8	20	0-0	0-0	1-1	0-1	1-1	16	7

			CHRIS	BOSWELL'S I	NFL REGULAR	SEASON KI	CKING STATIS	STICS			
DATE	TEAM	GP	FGM	FGA	PCT.	LG	XP	XPA	PCT.	BLK	PTS
2015	Steelers	12	29	32	90.6	51	26	27	96.3	0	113
2016	Steelers	15	21	25	84.0	49	36	36	100.0	1	99
2017	Steelers	16	35	38	92.1	53	37	39	94.9	1	142
2018	Steelers	15	13	20	65.0	50	43	48	89.6	1	82
2019	Steelers	16	29	31	93.5	51	28	28	100.0	0	115
2020	Steelers	13	19	20	95.0	59	34	38	89.5	0	91
2021	Steelers	17	36	40	90.0	56	27	29	93.1	0	135
2022	Steelers	9	13	18	72.2	59	14	14	100.0	1	53
NFL TO	TALS	113	195	224	87.1	59	245	259	94.6	4	830

			CHR	IS BOSWELL'	S NFL POSTSE	ASON KICKI	NG STATISTI	CS			
DATE	TEAM	GP	FGM	FGA	PCT.	LG	XP	XPA	PCT.	BLK	PTS
2015	Steelers	2	7	7	100.0	47	1	1	100.0	0	22
2016	Steelers	3	8	8	100.0	45	3	5	60.0	0	27
2017	Steelers	1	0	0	0.0	0	6	6	100.0	0	6
2020	Steelers	1	1	1	100.0	49	2	2	100.0	0	5
2021	Steelers	1	0	0	0.0	0	3	3	100.0	0	3
NFL TO	TALS	8	16	16	100.0	49	15	17	88.2	0	63

		CH	RIS BOSWEL	L'S NFL REGI	ULAR SEASOI	I FIELD-GOAI	L ACCURACY	STATISTICS			
DATE	TEAM	1-19	PCT.	20-29	PCT.	30-39	PCT.	40-49	PCT.	50÷	PCT.
2015	Steelers	1-1	100.0	9-9	100.0	8-8	100.0	9-12	75.0	2-2	100.0
2016	Steelers	0-0	0.0	2-2	100.0	8-9	88.9	11-12	91.7	0-2	0.0
2017	Steelers	0-0	0.0	10-10	100.0	12-14	85.7	9-10	90.0	4-4	100.0
2018	Steelers	0-0	0.0	3-3	100.0	4-6	66.7	5-10	50.0	1-1	100.0
2019	Steelers	1-1	100.0	11-11	100.0	7-7	100.0	9-10	90.0	1-2	50.0
2020	Steelers	0-0	0.0	5-5	100.0	6-6	100.0	7-8	87.5	1-1	100.0
2021	Steelers	0-0	0.0	9-9	100.0	8-9	88.9	11-13	84.6	8-9	88.9
2022	Steelers	0-0	0.0	3-3	100.0	2-3	66.7	2-5	40.0	6-7	85.7
NFL TO	TALS	2-2	100.0	52-52	100.0	55-62	88.7	63-80	78.8	23-28	82.1

		C	HRIS BOSW	ELL'S NFL PO	STSEASON F	IELD-GOAL A	CCURACY STA	TISTICS			
DATE	TEAM	1-19	PCT.	20-29	PCT.	30-39	PCT.	40-49	PCT.	50+	PCT.
2015	Steelers	0-0	0.0	1-1	100.0	4-4	100.0	2-2	100.0	0-0	0.0
2016	Steelers	0-0	0.0	2-2	100.0	3-3	100.0	3-3	100.0	0-0	0.0
2017	Steelers	0-0	0.0	0-0	0.0	0-0	0.0	0-0	0.0	0-0	0.0
2020	Steelers	0-0	0.0	0-0	0.0	0-0	0.0	1-1	100.0	0-0	0.0
2021	Steelers	0-0	0.0	0-0	0.0	0-0	0.0	0-0	0.0	0-0	0.0
NFL TO	TALS	0-0	0.0	3-3	100.0	7-7	100.0	6-6	100.0	0-0	0.0

#### SINGLE-GAME HIGHS: KICKER

Field Goals Made 6 at Cincinnati Bengals, Dec 18, 2016 Points 18 at Cincinnati Bengals, Dec 18, 2016 5 vs. Cincinnati Bengals, Oct 22, 2017 17 vs. Cincinnati Bengals, Oct 22, 2017 Field Goal Attempts 6 at Cincinnati Bengals, Dec 18, 2016 Special Teams Tackles 1 vs. Baltimore Ravens, Oct 06, 2019 5 vs. Tennessee Titans, Dec 19, 2021 1 vs. Cleveland Browns, Oct 28, 2018 ...2 more at 5. ...5 more at 1. Longest Field Goals Made 59 vs. New York Jets. Oct 02, 2022 Kickoff Average 68.0 vs. Kansas City Chiefs, Oct 02, 2016 59 at Dallas Cowboys, Nov 08, 2020 67.4 vs. Minnesota Vikings, Sep 17, 2017 Longest Field Goals Attempt 59 vs. New York Jets, Oct 02, 2022 ..1 more at 67.4. 59 at Dallas Cowboys, Nov 08, 2020 Extra Point Attempt Percentage 100.0 vs. Cleveland Browns, Oct 18, 2020 PATs Made 7 vs. Carolina Panthers, Nov 08, 2018 100.0 vs. Philadelphia Eagles, Oct 11, 2020 5 vs. Cleveland Browns, Oct 18, 2020 ...3 more at 100.0. Field Goal Percentage 100.0 vs. Cleveland Browns, Jan 03, 2022 ...4 more at 5. 7 vs. Carolina Panthers, Nov 08, 2018 PAT Attempts 100.0 vs. Indianapolis Colts, Nov 03, 2019

6 vs. Atlanta Falcons, Oct 07, 2018 ...7 more at 100.0. SINGLE-GAME HIGHS - POSTSEASON: KICKER Field Goals Made 6 at Kansas City Chiefs, Jan 15, 2017 PAT Attemnts 6 vs. Jacksonville Jaguars, Jan 14, 2018 4 at Cincinnati Bengals, Jan 09, 2016 4 vs. Miami Dolphins, Jan 08, 2017 3 at Denver Broncos, Jan 17, 2016 3 at Kansas City Chiefs, Jan 16, 2022 1 vs. Cleveland Browns, Jan 10, 2021 2 vs. Cleveland Browns, Jan 10, 2021 1 at New England Patriots, Jan 22, 2017 1 at New England Patriots, Jan 22, 2017 1 more at 1 1 more at 1 Field Goal Attempts 6 at Kansas City Chiefs, Jan 15, 2017 Points 18 at Kansas City Chiefs, Jan 15, 2017 4 at Cincinnati Bengals, Jan 09, 2016 12 at Cincinnati Bengals, Jan 09, 2016 3 at Denver Broncos, Jan 17, 2016 10 at Denver Broncos, Jan 17, 2016 1 vs. Cleveland Browns, Jan 10, 2021 6 vs. Jacksonville Jaguars, Jan 14, 2018 1 at New England Patriots, Jan 22, 2017 6 vs. Miami Dolphins, Jan 08, 2017 1 more at 1 Kickoff Average 66.3 at Cincinnati Bengals, Jan 09, 2016 49 vs. Cleveland Browns, Jan 10, 2021 62.0 at Kansas City Chiefs, Jan 15, 2017 Longest Field Goals Made 47 at Denver Broncos, Jan 17, 2016 60.2 vs. Miami Dolphins, Jan 08, 2017 45 at Kansas City Chiefs, Jan 15, 2017 57.2 at Denver Broncos, Jan 17, 2016 39 at Cincinnati Bengals, Jan 09, 2016 54.2 vs. Cleveland Browns, Jan 10, 2021 34 vs. Miami Dolphins, Jan 08, 2017 Extra Point Attempt Percentage 100.0 vs. Jacksonville Jaguars, Jan 14, 2018 Longest Field Goals Attempt 49 vs. Cleveland Browns, Jan 10, 2021 Field Goal Percentage 100.0 at Kansas City Chiefs, Jan 15, 2017 47 at Denver Broncos, Jan 17, 2016 100.0 at Cincinnati Bengals, Jan 09, 2016 45 at Kansas City Chiefs, Jan 15, 2017 43 at Kansas City Chiefs, Jan 15, 2017 43 at Kansas City Chiefs, Jan 15, 2017 ...1 more at 43. 6 vs. Jacksonville Jaguars, Jan 14, 2018 PATs Made 3 at Kansas City Chiefs Ian 16 2022 3 vs. Miami Dolphins, Jan 08, 2017 2 vs. Cleveland Browns, Jan 10, 2021

#### 2022 GAME-BY-GAME REGULAR-SEASON STATISTICS (STEELERS)

1 at Denver Broncos, Jan 17, 2016

				FIELD GOA	LS			EXT	RA POINTS				
DATE	OPPONENT		FGM	FGA	PCT	LG	XP	XPA	PCT	BLK	PTS	W/L	SCORE
09/11	at Bengals	Р	3	4	75.0	53	2	2	100.0	0	11	W	23-20+
09/18	Patriots	Р	2	2	100.0	52	0	0	0.0	0	6	L	14-17
09/22	at Browns	Р	1	2	50.0	34	2	2	100.0	0	5	L	17-29
10/02	Jets	Р	2	2	100.0	59	2	2	100.0	0	8	L	20-24
10/09	at Bills	Р	1	3	33.3	29	0	0	0.0	0	3	L	3-38
10/16	Buccaneers	Р	2	2	100.0	55	2	2	100.0	0	8	W	20-18
10/23	at Dolphins	Р	1	1	100.0	45	1	1	100.0	0	4	L	10-16
10/30	at Eagles					ON IN	ACTIVE LIST					L	13-35
11/13	Saints					DID	NOT PLAY					W	20-10
11/20	Bengals					INJUR	ED RESERVE					L	30-37
11/28	at Colts					INJUR	ED RESERVE					W	24-17
12/04	at Falcons					INJUR	ED RESERVE					W	19-16
12/11	Ravens	P	0	1	0.0	0	2	2	100.0	0	2	L	14-16
12/18	at Panthers	P	1	1	100.0	50	3	3	100.0	0	6	W	24-16
2022 TO	TALS	9	13	18	72.2	59	14	14	100.0	0	53	6-8	

+ - Overtime

				FIELD GOA	LS			EXT	RA POINTS				
DATE	OPPONENT		FGM	FGA	PCT	LG	XP	XPA	PCT	BLK	PTS	W/L/T	SCORE
09/12	at Bills	P	3	3	100.0	45	2	2	100.0	0	11	W	23-16
09/19	Raiders	P	1	1	100.0	56	2	2	100.0	0	5	L	17-26
09/26	Bengals	P	1	2	50.0	26	1	1	100.0	0	4	L	10-24
10/03	at Packers	P	1	1	100.0	52	2	2	100.0	0	5	L	17-27
10/10	Broncos	P	2	2	100.0	48	3	3	100.0	0	9	W	27-19
10/17	Seahawks	P	3	3	100.0	52	2	2	100.0	0	11	W	23-20+
10/31	at Browns	P	1	1	100.0	31	0	0	0.0	0	3	W	15-10
11/08	Bears	P	3	3	100.0	54	2	3	66.7	0	11	W	29-27
11/14	Lions	P	3	3	100.0	51	1	1	100.0	0	10	T	16-16
11/21	at Chargers	P	3	3	100.0	45	4	4	100.0	0	13	L	37-41
11/28	at Bengals	P	1	1	100.0	40	1	1	100.0	0	4	L	10-41
12/05	Ravens	Р	2	2	100.0	53	0	1	0.0	0	6	W	20-19
12/09	at Vikings	Р	0	1	0.0	0	2	2	100.0	0	2	L	28-36
12/19	Titans	P	4	5	80.0	48	1	1	100.0	0	13	W	19-13
12/26	at Chiefs	P	1	2	50.0	34	1	1	100.0	0	4	L	10-36
01/03	Browns	P	4	4	100.0	50	2	2	100.0	0	14	W	26-14
01/09	at Ravens	Р	3	3	100.0	40	1	1	100.0	0	10	W	16-13+
2021 TO		17	36	40	90.0	56	27	29	93.1	0	135	9-7-1	

### 2020 GAME-BY-GAME REGULAR-SEASON STATISTICS (STEELERS)

				FIELD GOA	LS			EXT	RA POINTS				
DATE	OPPONENT		FGM	FGA	PCT	LG	XP	XPA	PCT	BLK	PTS	W/L	SCORE
09/14	at Giants	Р	2	2	100.0	41	2	3	66.7	0	8	W	26-16
09/20	Broncos	P	1	1	100.0	21	3	3	100.0	0	6	W	26-21
09/27	Texans	Р	2	2	100.0	33	2	2	100.0	0	8	W	28-21
10/11	Eagles	P	1	1	100.0	41	5	5	100.0	0	8	W	38-29
10/18	Browns	P	1	1	100.0	35	5	5	100.0	0	8	W	38-7
10/25	at Titans	P	2	2	100.0	38	3	3	100.0	0	9	W	27-24
11/01	at Ravens	P	0	0	0.0	0	4	4	100.0	0	4	W	28-24
11/08	at Cowboys	P	2	2	100.0	59	0	2	0.0	1	6	W	24-19
11/15	Bengals	P	3	3	100.0	45	3	3	100.0	0	12	W	36-10
11/22	at Jaguars	P	2	3	66.7	47	3	3	100.0	0	9	W	27-3
12/02	Ravens	P	2	2	100.0	27	1	2	50.0	0	7	W	19-14
12/07	Football Team					II NO	NACTIVE LIST					L	17-23
12/13	at Bills	P	0	0	0.0	0	1	1	100.0	0	1	L	15-26
12/21	at Bengals	P	1	1	100.0	25	2	2	100.0	0	5	L	17-27
12/27	Colts					II NO	NACTIVE LIST					W	28-24
01/03	at Browns					II NO	NACTIVE LIST					L	22-24
2020 TO	TALS	13	19	20	95.0	59	34	38	89.5	1	91	12-4	

# 2019 GAME-BY-GAME REGULAR-SEASON STATISTICS (STEELERS)

				FIELD GOA	LS			EXT	RA POINTS				
DATE	OPPONENT		FGM	FGA	PCT	LG	XP	XPA	PCT	BLK	PTS	W/L	SCORE
09/08	at Patriots	P	1	1	100.0	19	0	0	0.0	0	3	L	3-33
09/15	Seahawks	P	2	2	100.0	41	2	2	100.0	0	8	L	26-28
09/22	at 49ers	P	2	2	100.0	46	2	2	100.0	0	8	L	20-24
09/30	Bengals	P	2	2	100.0	49	3	3	100.0	0	9	W	27-3
10/06	Ravens	P	3	3	100.0	41	2	2	100.0	0	11	L	23-26+
10/13	at Chargers	P	1	1	100.0	20	3	3	100.0	0	6	W	24-17
10/28	Dolphins	P	2	3	66.7	42	3	3	100.0	0	9	W	27-14
11/03	Colts	P	4	4	100.0	51	2	2	100.0	0	14	W	26-24
11/10	Rams	P	1	1	100.0	33	2	2	100.0	0	5	W	17-12
11/14	at Browns	P	0	1	0.0	0	1	1	100.0	0	1	L	7-21
11/24	at Bengals	Р	3	3	100.0	47	1	1	100.0	0	10	W	16-10
12/01	Browns	Р	2	2	100.0	39	2	2	100.0	0	8	W	20-13
12/08	at Cardinals	Р	3	3	100.0	37	2	2	100.0	0	11	W	23-17
12/15	Bills	Р	1	1	100.0	49	1	1	100.0	0	4	L	10-17
12/22	at Jets	Р	1	1	100.0	49	1	1	100.0	0	4	L	10-16
12/29	at Ravens	P	1	1	100.0	26	1	1	100.0	0	4	L	10-28
2019 TO	TALS	16	29	31	93.5	51	28	28	100.0	0	115	8-8	

				FIELD GOA	LS			EXT	RA POINTS				
DATE	OPPONENT		FGM	FGA	PCT	LG	XP	XPA	PCT	BLK	PTS	W/L/T	SCORE
09/09	at Browns	Р	0	1	0.0	0	3	3	100.0	0	3	T	21-21
09/16	Chiefs	P	0	1	0.0	0	3	4	75.0	0	3	L	37-42
09/24	at Buccaneers	P	1	2	50.0	38	3	4	75.0	0	6	W	30-27
09/30	Ravens	P	2	2	100.0	39	0	0	0.0	0	6	L	14-26
10/07	Falcons	P	0	0	0.0	0	5	6	83.3	0	5	W	41-17
10/14	at Bengals	P	2	2	100.0	24	2	2	100.0	0	8	W	28-21
10/28	Browns	P	1	1	100.0	42	4	4	100.0	0	7	W	33-18
11/04	at Ravens	P	1	1	100.0	29	2	3	66.7	0	5	W	23-16
11/08	Panthers	P	1	1	100.0	50	7	7	100.0	0	10	W	52-21
11/18	at Jaguars	P	0	0	0.0	0	2	2	100.0	0	2	W	20-16
11/25	at Broncos	P	1	2	50.0	41	2	2	100.0	0	5	L	17-24
12/02	Chargers	P	1	1	100.0	48	3	4	75.0	0	6	L	30-33
12/09	at Raiders	P	0	2	0.0	0	3	3	100.0	0	3	L	21-24
12/16	Patriots	P	1	2	50.0	48	2	2	100.0	0	5	W	17-10
12/23	at Saints	P	2	2	100.0	49	2	2	100.0	0	8	L	28-31
12/30	Bengals					DID	NOT PLAY					W	16-13
2018 TO	TALS	15	13	20	65.0	50	43	48	89.6	0	82	9-6-1	

				FIELD GOA	LS			EXT	RA POINTS				
DATE	OPPONENT		FGM	FGA	PCT	LG	XP	XPA	PCT	BLK	PTS	W/L	SCORE
09/10	at Browns	P	0	0	0.0	0	3	3	100.0	0	3	W	21-18
09/17	Vikings	P	4	4	100.0	46	2	2	100.0	0	14	W	26-9
09/24	at Bears	P	1	2	50.0	32	2	2	100.0	0	5	L	17-23+
10/01	at Ravens	P	2	3	66.7	49	2	2	100.0	0	8	W	26-9
10/08	Jaguars	P	3	3	100.0	34	0	0	0.0	0	9	L	9-30
10/15	at Chiefs	P	1	1	100.0	24	2	2	100.0	0	5	W	19-13
10/22	Bengals	P	5	5	100.0	49	2	2	100.0	0	17	W	29-14
10/29	at Lions	P	2	2	100.0	38	2	2	100.0	0	8	W	20-15
11/12	at Colts	P	2	3	66.7	41	0	1	0.0	1	6	W	20-17
11/16	Titans	P	4	4	100.0	50	4	4	100.0	0	16	W	40-17
11/26	Packers	P	1	1	100.0	53	2	3	66.7	0	5	W	31-28
12/04	at Bengals	P	3	3	100.0	38	2	2	100.0	0	11	W	23-20
12/10	Ravens	P	4	4	100.0	52	3	3	100.0	0	15	W	39-38
12/17	Patriots	P	1	1	100.0	51	3	3	100.0	0	6	L	24-27
12/25	at Texans	P	2	2	100.0	36	4	4	100.0	0	10	W	34-6
12/31	Browns	P	0	0	0.0	0	4	4	100.0	0	4	W	28-24
2017 TC	TALS	16	35	38	92.1	53	37	39	94.9	1	142	13-3	

<sup>+</sup> Overtime

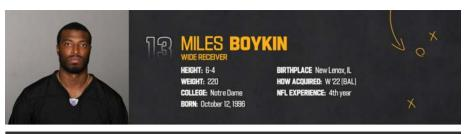
# 2016 GAME-BY-GAME REGULAR-SEASON STATISTICS (STEELERS)

				FIELD GOA	LS			EXT	RA POINTS				
DATE	OPPONENT		FGM	FGA	PCT	LG	XP	XPA	PCT	BLK	PTS	W/L	SCORE
09/12	at Redskins	Р	1	1	100.0	46	5	5	100.0	0	8	W	38-16
09/18	Bengals	P	1	1	100.0	49	3	3	100.0	0	6	W	24-16
09/25	at Eagles	P	1	2	50.0	40	0	0	0.0	0	3	L	3-34
10/02	Chiefs	P	0	0	0.0	0	5	5	100.0	0	5	W	43-14
10/09	Jets	P	1	1	100.0	47	4	4	100.0	0	7	W	31-13
10/16	at Dolphins	P	0	0	0.0	0	1	1	100.0	0	1	L	15-30
10/23	Patriots	P	3	5	60.0	46	1	1	100.0	0	10	L	16-27
11/06	at Ravens	P	0	0	0.0	0	2	2	100.0	0	2	L	14-21
11/13	Cowboys	P	2	3	66.7	39	0	0	0.0	0	6	L	30-35
11/20	at Browns	P	3	3	100.0	33	1	1	100.0	0	10	W	24-9
11/24	at Colts	P	0	0	0.0	0	4	4	100.0	0	4	W	28-7
12/04	Giants						INACTIVE					W	24-14
12/11	at Bills	P	2	2	100.0	39	3	3	100.0	0	9	W	27-20
12/18	at Bengals	P	6	6	100.0	49	0	0	0.0	0	18	W	24-20
12/25	Ravens	P	1	1	100.0	36	4	4	100.0	0	7	W	31-27
01/01	Browns	P	0	0	0.0	0	3	3	100.0	0	3	W	27-24+
2016 TO	TALS	15	21	25	84.0	49	36	36	100.0	0	99	11-5	

<sup>+ -</sup> Overtime

				FIELD GOA	LS			EXT	RA POINTS				
DATE	OPPONENT		FGM	FGA	PCT	LG	XP	XPA	PCT	BLK	PTS	W/L	SCORE
09/10	at Patriots					NOT	ON ROSTER					L	21-28
09/20	49ers					NOT	ON ROSTER					W	43-18
09/27	at Rams					NOT	ON ROSTER					W	12-6
10/01	Ravens					NOT	ON ROSTER					L	20-23+
10/12	at Chargers	P	1	1	100.0	47	3	3	100.0	0	6	W	24-20
10/18	Cardinals	P	4	4	100.0	51	1	1	100.0	0	13	W	25-13
10/25	at Chiefs	P	2	2	100.0	36	1	1	100.0	0	7	L	13-23
11/01	Bengals	P	1	1	100.0	32	1	1	100.0	0	4	L	10-16
11/08	Raiders	P	3	4	75.0	38	3	3	100.0	0	12	W	38-35
11/15	Browns	P	3	3	100.0	34	1	2	50.0	0	10	W	30-9
11/29	at Seahawks	P	3	3	100.0	44	1	1	100.0	0	10	L	30-39
12/06	Colts	P	3	4	75.0	51	4	4	100.0	0	13	W	45-10
12/13	at Bengals	P	4	4	100.0	47	3	3	100.0	0	15	W	33-20
12/20	Broncos	P	2	2	100.0	41	4	4	100.0	0	10	W	34-27
12/27	at Ravens	P	1	1	100.0	34	2	2	100.0	0	5	L	17-20
01/03	at Browns	P	2	3	66.7	39	2	2	100.0	0	8	W	28-12
2015 TC	TALS	12	29	32	90.6	51	26	27	96.3	0	113	10-6	

<sup>+ -</sup> Overtime



#### **COMMUNITY SERVICE**

- ♦ Participated in Crucial Catch PSA to encourage fans to get early detection cancer screenings (2020)
- Joined teammates to converse and play games (virtually) during the Ravens' A Purple Evening, the team's annual event dedicated to female fans (2020)
- ♦ Hosted virtual meet & greets with fans to raise money for the United Way's COVID-19 Relief Fund (2020)
- Attended the Ravens' annual Holiday Helpers event at Target to shop for gifts with Baltimore youth in need (2019)
- Supported teammates Willie Snead IV and former teammate Seth Roberts at their Turkey Giveaway at Zion Baptist Church for Baltimore City residents during Thanksgiving (2019)
- ♦ Supported children of service members at Fort Meade by participating in the Ravens' Salute to Service Military Kids Clinic (2019)
- Alongside teammates, participated in the St. John Baptist 5K Run, Walk and Roll/Walk for Bobbi Engram Foundation, hosted by tight ends coach Bobby Engram (2019)
- Signed autographs and played games at the Ravens' A Purple Evening, the team's annual event dedicated to female fans (2019)
- Participated as a celebrity bowler in Anthony Levine Sr.'s Celebrity Bowling Night to benefit his 4every1 Foundation (2019)
- Participated in the organization-wide day of service, Caw to Action a celebration of the NFL's Huddle for 100 initiative (2019)
- ♦ Participated in Anthony Levine Sr.'s 10th Annual Home Run Derby & Softball Game with Ravens teammates (2019)
- Participated in the Ravens' Signature Project with M&T Bank to renovate the facility and visit with children at the Webster Kendrick Boys & Girls Club
  in Baltimore (2019)

			MILES	BOYKIN'S I	NFL REGULA	IR SEASON I	RUSHING/	RECEIVIN	G STATISTIC	:S			
					REC	EIVING				RU:	SHING		
DATE	TEAM	GP	GS	NO.	YDS.	AVG.	LG	TD	NO.	YDS.	AVG.	LG	TD
2019	Ravens	16	11	13	198	15.2	50	3	0	0	0.0	0	0
2020	Ravens	16	13	19	266	14.0	43t	4	0	0	0.0	0	0
2021	Ravens	8	0	1	6	6.0	6	0	0	0	0.0	0	0
2022	Steelers	13	0	2	11	5.5	11	0	0	0	0.0	0	0
NFL TO	TALS	53	24	35	481	13.7	50	7	0	0	0.0	0	0

			MILE	S BOYKIN'	S NFL POST	SEASON RUS	SHING/RE	CEIVING	STATISTICS				
					REC	EIVING				RU:	SHING		
DATE	TEAM	GP	GS	NO.	YDS.	AVG.	LG	TD	NO.	YDS.	AVG.	LG	TD
2019	Ravens	1	0	3	26	8.7	13	0	0	0	0.0	0	0
2020	Ravens	2	2	3	20	6.7	11	0	0	0	0.0	0	0
NFL TO	TALS	3	2	6	46	7.7	13	0	0	0	0.0	0	0

			MILES I	BOYKIN'S NF	L REGULA	R SEASON	RETURN STA	ATISTICS				
			KICKOFF	RETURNS					PUNT RETUR	RNS		
DATE	TEAM	RET.	YDS.	AVG.	LG	TD	NO.	FC	YDS.	AVG.	LG	TD
2019	Ravens	0	0	0.0	0	0	0	0	0	0.0	0	0
2020	Ravens	0	0	0.0	0	0	0	0	0	0.0	0	0
2021	Ravens	0	0	0.0	0	0	0	0	0	0.0	0	0
2022	Steelers	0	0	0.0	0	0	0	0	0	0.0	0	0
NFL TO	TALS	0	0	0.0	0	0	0	0	0	0.0	0	0

			MILE	S BOYKIN'S	NFL POSTS	SEASON R	ETURN STATI	STICS				
			KICKOFF	RETURNS					PUNT RETUR	RNS		
DATE	TEAM	RET.	YDS.	AVG.	LG	TD	NO.	FC	YDS.	AVG.	LG	TD
2019	Ravens	0	0	0.0	0	0	0	0	0	0.0	0	0
2020	Ravens	0	0	0.0	0	0	0	0	0	0.0	0	0
NFL TO	TALS	0	0	0.0	0	0	0	0	0	0.0	0	0

#### SINGLE-GAME HIGHS: RECEIVING

Receptions 4 at Houston Texans, Sep 20, 2020

3 vs. Cleveland Browns, Sep 13, 2020

...1 more at 3.

Receiving Yards 55 at Seattle Seahawks, Oct 20, 2019 54 at Los Angeles Rams, Nov 25, 2019

Receiving Average 12.3 vs. Cleveland Browns, Sep 13, 2020 10.7 vs. Cleveland Browns, Sep 29, 2019

Longest Receptions 50 at Seattle Seahawks, Oct 20, 2019

43t at Cincinnati Bengals, Jan 03, 2021 1 at Cincinnati Bengals, Jan 03, 2021

1 vs. Jacksonville Jaguars, Dec 20, 2020

...5 more at 1.

All-Purpose Yards

Most TDs

55 at Seattle Seahawks, Oct 20, 2019

54 at Los Angeles Rams, Nov 25, 2019 Special Teams Tackles 2 vs. New England Patriots, Sep 18, 2022 2 at Cincinnati Bengals, Sep 11, 2022

> 1 at Cincinnati Bengals, Jan 03, 2021 1 vs. Jacksonville Jaguars, Dec 20, 2020

5 more at 1

Miscellaneous Tackles 1 at Washington Football Team, Oct 04, 2020

SINGLE-GAME HIGHS - POSTSEASON: RECEIVING

Receptions

Receiving TDs

3 at Buffalo Bills, Jan 16, 2021 3 vs. Tennessee Titans, Jan 11, 2020

Receiving Yards 26 vs. Tennessee Titans, Jan 11, 2020

20 at Buffalo Bills, Jan 16, 2021 8.7 vs. Tennessee Titans, Jan 11, 2020 Receiving Average 6.7 at Buffalo Bills, Jan 16, 2021

Longest Receptions

13 vs. Tennessee Titans, Jan 11, 2020 11 at Buffalo Bills, Jan 16, 2021 9 vs. Tennessee Titans, Jan 11, 2020 5 at Buffalo Bills, Jan 16, 2021 4 at Buffalo Bills, Jan 16, 2021

...1 more at 4. 26 vs. Tennessee Titans, Jan 11, 2020

All-Purpose Yards

20 at Buffalo Bills, Jan 16, 2021 Miscellaneous Tackles 1 at Tennessee Titans, Jan 10, 2021 1 vs. Tennessee Titans, Jan 11, 2020

2022 GAME-BY-GAME REGULAR-SEASON STATISTICS (STEELERS)

				REC	EIVING				RUS	HING				
DATE	OPPONENT	P/S	NO.	YDS.	AVG.	LG	TD	NO.	YDS.	AVG.	LG	TD	W/L	SCORE
09/11	at Bengals	Р	0	0	0.0	0	0	0	0	0.0	0	0	W	23-20+
09/18	Patriots	Р	0	0	0.0	0	0	0	0	0.0	0	0	L	14-17
09/22	at Browns	Р	0	0	0.0	0	0	0	0	0.0	0	0	L	17-29
10/02	Jets	Р	0	0	0.0	0	0	0	0	0.0	0	0	L	20-24
10/09	at Bills	Р	1	11	11.0	11	0	0	0	0.0	0	0	L	3-38
10/16	Buccaneers	Р	0	0	0.0	0	0	0	0	0.0	0	0	W	20-18
10/23	at Dolphins	Р	0	0	0.0	0	0	0	0	0.0	0	0	L	10-16
10/30	at Eagles	Р	0	0	0.0	0	0	0	0	0.0	0	0	L	13-35
11/13	Saints	Р	0	0	0.0	0	0	0	0	0.0	0	0	W	20-10
11/20	Bengals	P	0	0	0.0	0	0	0	0	0.0	0	0	L	30-37
11/28	at Colts					10	N INACTIVI	E LIST					W	24-17
12/04	at Falcons	Р	0	0	0.0	0	0	0	0	0.0	0	0	W	19-16
12/11	Ravens	Р	0	0	0.0	0	0	0	0	0.0	0	0	L	14-16
12/18	at Panthers	Р	1	0	0.0	0	0	0	0	0.0	0	0	W	24-16
2022 TO + - Overtin		13-0	2	11	5.5	11	0	0	0	0.0	0	0	6-8	

#### 2021 GAME-BY-GAME REGULAR-SEASON STATISTICS (RAVENS)

				REC	EIVING				RU:	SHING				
DATE	OPPONENT	P/S	NO.	YDS.	AVG.	LG	TD	NO.	YDS.	AVG.	LG	TD	W/L	SCORE
09/13	at Raiders					II.	JURED RES	ERVE					L	27-33+
09/19	Chiefs					IN	JURED RES	ERVE					W	36-35
09/26	at Lions					II.	JURED RES	ERVE					W	19-17
10/03	at Broncos				INJUR	ED RESER	VE - DESIGN	IATED FOR	RETURN				W	23-7
10/11	Colts	Р	0	0	0.0	0	0	0	0	0.0	0	0	W	31-25+
10/17	Chargers	Р	1	6	6.0	6	0	0	0	0.0	0	0	W	34-6
10/24	Bengals	Р	0	0	0.0	0	0	0	0	0.0	0	0	L	17-41
11/07	Vikings	Р	0	0	0.0	0	0	0	0	0.0	0	0	W	34-31+
11/11	at Dolphins	Р	0	0	0.0	0	0	0	0	0.0	0	0	L	10-22
11/21	at Bears					0	N INACTIVE	LIST					W	16-13
11/28	Browns					0	N INACTIVE	LIST					W	16-10
12/05	at Steelers					0	N INACTIVE	LIST					L	19-20
12/12	at Browns					0	N INACTIVE	LIST					L	22-24
12/19	Packers	Р	0	0	0.0	0	0	0	0	0.0	0	0	L	30-31
12/26	at Bengals	Р	0	0	0.0	0	0	0	0	0.0	0	0	L	21-41
01/02	Rams					0	N INACTIVE	LIST					L	19-20
01/09	Steelers	Р	0	0	0.0	0	0	0	0	0.0	0	0	L	13-16+
2021 TO	TALS	8-0	1	6	6.0	6	0	0	0	0.0	0	0	8-9	

<sup>+ -</sup> Overtime

# 2020 GAME-BY-GAME REGULAR-SEASON STATISTICS (RAVENS)

				DEC	EN IINO				DU	allino.				
					EIVING					SHING				
DATE	OPPONENT	P/S	NO.	YDS.	AVG.	LG	TD	NO.	YDS.	AVG.	LG	TD	W/L	SCORE
09/13	Browns	S	3	37	12.3	25	0	0	0	0.0	0	0	W	38-6
09/20	at Texans	S	4	38	9.5	14	0	0	0	0.0	0	0	W	33-16
09/28	Chiefs	Р	1	8	8.0	8	0	0	0	0.0	0	0	L	20-34
10/04	at Football Team	S	2	28	14.0	15	0	0	0	0.0	0	0	W	31-17
10/11	Bengals	P	0	0	0.0	0	0	0	0	0.0	0	0	W	27-3
10/18	at Eagles	s	1	11	11.0	11	0	0	0	0.0	0	0	W	30-28
11/01	Steelers	s	2	20	10.0	14	1	0	0	0.0	0	0	L	24-28
11/08	at Colts	S	1	11	11.0	11	0	0	0	0.0	0	0	W	24-10
11/15	at Patriots	s	0	0	0.0	0	0	0	0	0.0	0	0	L	17-23
11/22	Titans	P	0	0	0.0	0	0	0	0	0.0	0	0	L	24-30+
12/02	at Steelers	S	0	0	0.0	0	0	0	0	0.0	0	0	L	14-19
12/08	Cowboys	s	1	38	38.0	38t	1	0	0	0.0	0	0	W	34-17
12/14	at Browns	s	1	15	15.0	15	0	0	0	0.0	0	0	W	47-42
12/20	Jaguars	s	1	4	4.0	4t	1	0	0	0.0	0	0	W	40-14
12/27	Giants	s	1	13	13.0	13	0	0	0	0.0	0	0	W	27-13
01/03	at Bengals	s	1	43	43.0	43t	1	0	0	0.0	0	0	W	38-3
2020 TO + - Overtin		16-13	19	266	14.0	43T	4	0	0	0.0	0	0	11-5	

### 2019 GAME-BY-GAME REGULAR-SEASON STATISTICS (RAVENS)

				REC	EIVING				RUS	HING				
DATE	OPPONENT	P/S	NO.	YDS.	AVG.	LG	TD	NO.	YDS.	AVG.	LG	TD	W/L	SCORE
09/08	at Dolphins	S	1	5	5.0	5t	1	0	0	0.0	0	0	W	59-10
09/15	Cardinals	S	1	11	11.0	11	0	0	0	0.0	0	0	W	23-17
09/22	at Chiefs	S	0	0	0.0	0	0	0	0	0.0	0	0	L	28-33
09/29	Browns	S	3	32	10.7	18	1	0	0	0.0	0	0	L	25-40
10/06	at Steelers	S	0	0	0.0	0	0	0	0	0.0	0	0	W	26-23+
10/13	Bengals	S	2	28	14.0	18	0	0	0	0.0	0	0	W	23-17
10/20	at Seahawks	P	2	55	27.5	50	0	0	0	0.0	0	0	W	30-16
11/03	Patriots	S	0	0	0.0	0	0	0	0	0.0	0	0	W	37-20
11/10	at Bengals	Р	0	0	0.0	0	0	0	0	0.0	0	0	W	49-13
11/17	Texans	S	0	0	0.0	0	0	0	0	0.0	0	0	W	41-7
11/25	at Rams	S	2	54	27.0	39	0	0	0	0.0	0	0	W	45-6
12/01	49ers	P	0	0	0.0	0	0	0	0	0.0	0	0	W	20-17
12/08	at Bills	S	0	0	0.0	0	0	0	0	0.0	0	0	W	24-17
12/12	Jets	P	1	5	5.0	5t	1	0	0	0.0	0	0	W	42-21
12/22	at Browns	P	1	8	8.0	8	0	0	0	0.0	0	0	W	31-15
12/29	Steelers	S	0	0	0.0	0	0	0	0	0.0	0	0	W	28-10
2019 TO	TALS	16-11	13	198	15.2	50	3	0	0	0.0	0	0	14-2	

<sup>+ -</sup> Overtime



# COMMUNITY

- ◆ Serves on the Steelers Social Justice Committee
- ♦ Was honored as the Steelers recipient of the 2021 Ed Block Courage Award

1 at Buffalo Bills, Sep 12, 2021 1 at Cincinnati Bengals, Nov 24, 2019

				DEV	/IN B	USH'	S NFL	. REG	ULAF	R SEAS	ON D	EFEN	ISIVE	STA	ISTI	CS											
							TAC	(LES				- 1	NTERC	EPT	ONS			0. F	UMB				ST			MIS	SC
DATE	TEAM	GP	GS	TK	S	Α	TFL	YDS	SK	YDS	QBH	NO	YDS	LG	TD	PD	FF	FR	TD	YDS	TK	S	Α	FF	FR	S	Α
2019	Steelers	16	15	109	72	37	9	17	1.0	9.0	2	2	6	6	0	4	1	4	1	20	0	0	0	0	0	0	0
2020	Steelers	5	5	26	16	10	0	0	1.0	6.5	2	0	0	0	0	3	0	0	0	0	0	0	0	0	0	0	0
2021	Steelers	14	14	70	41	29	2	18	2.0	18.0	4	0	0	0	0	4	1	1	0	0	0	0	0	0	0	0	0
2022	Steelers	14	14	76	42	34	2	0	0.0	0.0	2	0	0	0	0	2	0	0	0	0	0	0	0	0	0	0	0
NFL TO	TALS	49	48	281	171	110	13	35	4.0	33.5	10	2	6	6	0	13	2	5	1	20	0	0	0	0	0	0	0

					DE۱	/IN	BUSI	ł'S NI	FL PO	STSEA	SON	DEFE	NSIVE	STA	TIST	CS											
							T	ACKLE	S			I	NTERO	EPT	IONS			0. F	UMB				ST			MI	SC
DATE	TEAM	GP	GS	TK	S	Α	TFL	YDS	SK	YDS	QBH	NO	YDS	LG	TD	PD	FF	FR	TD	YDS	TK	S	Α	FF	FR	S	Α
2020	Steelers	0	0	0	0	0	0	0	0.0	0.0	0	0	0	0	0	0	0	0	0	0	0	0	0	0	0	0	0
2021	Steelers	1	1	1	1	0	0	0	0.0	0.0	0	1	10	10	0	1	0	0	0	0	0	0	0	0	0	0	0
NFL TO	TALS	1	1	1	1	0	0	0	0.0	0.0	0	1	10	10	0	1	0	0	0	0	0	0	0	0	0	0	0

#### SINGLE-GAME HIGHS: DEFENSIVE

Total Tackles	12 at Baltimore Ravens, Dec 29, 2019	Fumble Recoveries	2 at San Francisco 49ers, Sep 22, 2019
	11 at Cleveland Browns, Sep 22, 2022		1 vs. Seattle Seahawks, Oct 17, 2021
	1 more at 11.		2 more at 1.
Solo Tackles	11 at Baltimore Ravens, Dec 29, 2019	Tackles For Loss	3 vs. Cincinnati Bengals, Sep 30, 2019
	7 at San Francisco 49ers, Sep 22, 2019		2 vs. Buffalo Bills, Dec 15, 2019
	1 more at 7.	Interceptions	1 at Los Angeles Chargers, Oct 13, 2019
Sacks	1.0 vs. Denver Broncos, Oct 10, 2021		1 vs. Baltimore Ravens, Oct 06, 2019
	1.0 at Green Bay Packers, Oct 03, 2021	Interception Return Yards	6 at Los Angeles Chargers, Oct 13, 2019
	1 more at 1.0.	Longest Opponent's Fumble Re	eturn 11 vs. Seattle Seahawks, Sep 15, 2019
Passes Defensed	2 at Minnesota Vikings, Dec 09, 2021		9 at Los Angeles Chargers, Oct 13, 2019
	2 vs. Denver Broncos, Sep 20, 2020		

### SINGLE-GAME HIGHS - POSTSEASON: DEFENSIVE

Total Tackles 1 at Kansas City Chiefs, Jan 16, 2022 Interceptions 1 at Kansas City Chiefs, Jan 16, 2022
Solo Tackles 1 at Kansas City Chiefs, Jan 16, 2022 Interception Return Yards 10 at Kansas City Chiefs, Jan 16, 2022
Passes Defensed 1 at Kansas City Chiefs, Jan 16, 2022

### 2022 GAME-BY-GAME REGULAR-SEASON STATISTICS (STEELERS)

						TA	CKLE	S			IN	TERC	EPTI	ONS			O. Fl	UMB				ST			MIS			
DATE	OPPONENT	P/S	TK	S	Α	SK	YDS	TFL	YDS	QBH	NO	YDS	LG	TD	PD	FF	FR	TD	YDS	TK	S	Α	FF	FR	S	Α	W/L	SCORE
09/11	at Bengals	S	5	2	3	0.0	0.0	0	0	0	0	0	0	0	0	0	0	0	0	0	0	0	0	0	0	0	W	23-20+
09/18	Patriots	S	4	2	2	0.0	0.0	0	0	0	0	0	0	0	0	0	0	0	0	0	0	0	0	0	0	0	L	14-17
09/22	at Browns	S	11	6	5	0.0	0.0	0	0	0	0	0	0	0	0	0	0	0	0	0	0	0	0	0	0	0	L	17-29
10/02	Jets	S	6	5	1	0.0	0.0	0	0	1	0	0	0	0	0	0	0	0	0	0	0	0	0	0	0	0	L	20-24
10/09	at Bills	S	4	3	1	0.0	0.0	0	0	0	0	0	0	0	0	0	0	0	0	0	0	0	0	0	0	0	L	3-38
10/16	Buccaneers	S	6	4	2	0.0	0.0	0	0	0	0	0	0	0	0	0	0	0	0	0	0	0	0	0	0	0	W	20-18
10/23	at Dolphins	S	6	5	1	0.0	0.0	1	0	0	0	0	0	0	1	0	0	0	0	0	0	0	0	0	0	0	L	10-16
10/30	at Eagles	S	2	0	2	0.0	0.0	0	0	0	0	0	0	0	0	0	0	0	0	0	0	0	0	0	0	0	L	13-35
11/13	Saints	S	3	2	1	0.0	0.0	0	0	0	0	0	0	0	0	0	0	0	0	0	0	0	0	0	0	0	W	20-10
11/20	Bengals	S	7	2	5	0.0	0.0	0	0	0	0	0	0	0	0	0	0	0	0	0	0	0	0	0	0	0	L	30-37
11/28	at Colts	S	8	2	6	0.0	0.0	0	0	0	0	0	0	0	1	0	0	0	0	0	0	0	0	0	0	0	W	24-17
12/04	at Falcons	S	4	3	1	0.0	0.0	0	0	1	0	0	0	0	0	0	0	0	0	0	0	0	0	0	0	0	W	19-16
12/11	Ravens	S	6	4	2	0.0	0.0	1	0	0	0	0	0	0	0	0	0	0	0	0	0	0	0	0	0	0	L	14-16
12/18	at Panthers	S	4	2	2	0.0	0.0	0	0	0	0	0	0	0	0	0	0	0	0	0	0	0	0	0	0	0	W	24-16
2022 TO	TALS	14-14	76	42	34	0.0	0.0	2	0	2	0	0	0	0	2	0	0	0	0	0	0	0	0	0	0	0	6-8	

Forced Fumbles

						TA	CKLES				IN'	TERC	PTI	ONS			0. Fl	JMB				ST.			MIS	C		
DATE	OPPONENT	P/S	TK	S	Α	SK	YDS	TFL	YDS	QBH	NO	YDS	LG	TD	PD	FF	FR	TD	YDS	TK	S	Α	FF	FR	S	Α	W/L	SCORE
09/12	at Bills	S	10	6	4	0.0	0.0	0	0	0	0	0	0	0	0	1	0	0	0	0	0	0	0	0	0	0	W	23-16
09/19	Raiders										(	N IN	ACTI	VE L	ST												L	17-26
09/26	Bengals	S	2	0	2	0.0	0.0	0	0	0	0	0	0	0	0	0	0	0	0	0	0	0	0	0	0	0	L	10-24
10/03	at Packers	S	6	5	- 1	1.0	6.0	1	6	2	0	0	0	0	0	0	0	0	0	0	0	0	0	0	0	0	L	17-27
10/10	Broncos	S	1	1	0	1.0	12.0	1	12	2	0	0	0	0	0	0	0	0	0	0	0	0	0	0	0	0	W	27-19
10/17	Seahawks	S	6	3	3	0.0	0.0	0	0	0	0	0	0	0	0	0	1	0	0	0	0	0	0	0	0	0	W	23-20+
10/31	at Browns	S	5	3	2	0.0	0.0	0	0	0	0	0	0	0	0	0	0	0	0	0	0	0	0	0	0	0	W	15-10
11/08	Bears	S	3	2	1	0.0	0.0	0	0	0	0	0	0	0	1	0	0	0	0	0	0	0	0	0	0	0	W	29-27
11/14	Lions	S	9	5	4	0.0	0.0	0	0	0	0	0	0	0	0	0	0	0	0	0	0	0	0	0	0	0	T	16-16
11/21	at Chargers	S	4	4	0	0.0	0.0	0	0	0	0	0	0	0	0	0	0	0	0	0	0	0	0	0	0	0	L	37-41
11/28	at Bengals	S	5	2	3	0.0	0.0	0	0	0	0	0	0	0	0	0	0	0	0	0	0	0	0	0	0	0	L	10-41
12/05	Ravens	S	2	2	0	0.0	0.0	0	0	0	0	0	0	0	0	0	0	0	0	0	0	0	0	0	0	0	W	20-19
12/09	at Vikings	S	8	3	5	0.0	0.0	0	0	0	0	0	0	0	2	0	0	0	0	0	0	0	0	0	0	0	L	28-36
12/19	Titans	S	5	3	2	0.0	0.0	0	0	0	0	0	0	0	1	0	0	0	0	0	0	0	0	0	0	0	W	19-13
12/26	at Chiefs										R	ESER\	/E/C	OVID	-19												L	10-36
01/03	Browns										R	ESER\	/E/C	OVID	-19												W	26-14
01/09	at Ravens	S	4	2	2	0.0	0.0	0	0	0	0	0	0	0	0	0	0	0	0	0	0	0	0	0	0	0	W	16-13+
2021 TO	TALS	14-14	70	41	29	2.0	18.0	2	18	4	0	0	0	0	4	1	1	0	0	0	0	0	0	0	0	0	9-7-1	

# 2020 GAME-BY-GAME REGULAR-SEASON STATISTICS (STEELERS)

						TA	CKLE	S			ll.	ITERC	EPTI	ONS			0. F	JMB				ST.			MIS	C		
DATE	OPPONENT	P/S	TK	S	Α	SK	YDS	TFL	YDS	QBH	NO	YDS	LG	TD	PD	FF	FR	TD	YDS	TK	S	Α	FF	FR	S	Α	W/L	SCORE
09/14	at Giants	S	7	5	2	0.0	0.0	0	0	0	0	0	0	0	0	0	0	0	0	0	0	0	0	0	0	0	W	26-16
09/20	Broncos	S	7	6	1	0.0	0.0	0	0	0	0	0	0	0	2	0	0	0	0	0	0	0	0	0	0	0	W	26-21
09/27	Texans	S	4	2	2	0.5	3.0	0	0	1	0	0	0	0	1	0	0	0	0	0	0	0	0	0	0	0	W	28-21
10/11	Eagles	S	3	1	2	0.0	0.0	0	0	0	0	0	0	0	0	0	0	0	0	0	0	0	0	0	0	0	W	38-29
10/18	Browns	S	5	2	3	0.5	3.5	0	0	1	0	0	0	0	0	0	0	0	0	0	0	0	0	0	0	0	W	38-7
10/25	at Titans											DID	NOT	PLA'	Y												W	27-24
11/01	at Ravens											DID	NOT	PLA'	Υ												W	28-24
11/08	at Cowboys											DID	NOT	PLA'	Υ												W	24-19
11/15	Bengals											DID	NOT	PLA'	Υ												W	36-10
11/22	at Jaguars											DID	NOT	PLA'	Υ												W	27-3
12/02	Ravens											DID	NOT	PLA'	Υ												W	19-14
12/07	Football Team											DID	NOT	PLA'	Υ												L	17-23
12/13	at Bills											DID	NOT	PLA'	Υ												L	15-26
12/21	at Bengals											DID	NOT	PLA'	Υ												L	17-27
12/27	Colts											DID	NOT	PLA'	Υ												W	28-24
01/03	at Browns											DID	NOT	PLA'	Y												L	22-24
2020 TO	TALS	5-5	26	16	10	1.0	6.5	0	0	2	0	0	0	0	3	0	0	0	0	0	0	0	0	0	0	0	12-4	

						TA	CKLES	•			- IN	ITERC	EPT	ONS			0. F	UMB				ST			MIS	C		
DATE	OPPONENT	P/S	TK	S	Α	SK	YDS	TFL	YDS	QBH	NO	YDS	LG	TD	PD	FF	FR	TD	YDS	TK	S	Α	FF	FR	S	Α	W/L	SCORE
09/08	at Patriots	S	11	7	4	0.0	0.0	0	0	0	0	0	0	0	0	0	0	0	0	0	0	0	0	0	0	0	L	3-33
09/15	Seahawks	Р	7	3	4	0.0	0.0	0	0	0	0	0	0	0	0	0	1	0	11	0	0	0	0	0	0	0	L	26-28
09/22	at 49ers	S	10	7	3	0.0	0.0	0	0	0	0	0	0	0	0	0	2	0	0	0	0	0	0	0	0	0	L	20-24
09/30	Bengals	S	9	6	3	1.0	9.0	3	13	1	0	0	0	0	1	0	0	0	0	0	0	0	0	0	0	0	W	27-3
10/06	Ravens	S	8	5	3	0.0	0.0	0	0	0	1	0	0	0	1	0	0	0	0	0	0	0	0	0	0	0	L	23-26+
10/13	at Chargers	S	7	4	3	0.0	0.0	0	0	0	1	6	6	0	1	0	1	1	9	0	0	0	0	0	0	0	W	24-17
10/28	Dolphins	S	7	6	1	0.0	0.0	0	0	0	0	0	0	0	0	0	0	0	0	0	0	0	0	0	0	0	W	27-14
11/03	Colts	S	7	4	3	0.0	0.0	1	0	0	0	0	0	0	1	0	0	0	0	0	0	0	0	0	0	0	W	26-24
11/10	Rams	S	3	2	1	0.0	0.0	0	0	0	0	0	0	0	0	0	0	0	0	0	0	0	0	0	0	0	W	17-12
11/14	at Browns	S	6	2	4	0.0	0.0	1	1	0	0	0	0	0	0	0	0	0	0	0	0	0	0	0	0	0	L	7-21
11/24	at Bengals	S	4	3	1	0.0	0.0	0	0	1	0	0	0	0	0	1	0	0	0	0	0	0	0	0	0	0	W	16-10
12/01	Browns	S	7	5	2	0.0	0.0	1	0	0	0	0	0	0	0	0	0	0	0	0	0	0	0	0	0	0	W	20-13
12/08	at Cardinals	S	2	0	2	0.0	0.0	0	0	0	0	0	0	0	0	0	0	0	0	0	0	0	0	0	0	0	W	23-17
12/15	Bills	S	4	4	0	0.0	0.0	2	2	0	0	0	0	0	0	0	0	0	0	0	0	0	0	0	0	0	L	10-17
12/22	at Jets	S	5	3	2	0.0	0.0	1	1	0	0	0	0	0	0	0	0	0	0	0	0	0	0	0	0	0	L	10-16
12/29	at Ravens	S	12	11	1	0.0	0.0	0	0	0	0	0	0	0	0	0	0	0	0	0	0	0	0	0	0	0	L	10-28
2019 TO		16-15	109	72	37	1.0	9.0	9	17	2	2	6	6	0	4	1	4	1	20	0	0	0	0	0	0	0	8-8	
+ - Overtin	ne																											



# RI MASON COLE

HEIGHT: 6-5 WEIGHT: 298 COLLEGE: Michigan BORN: March 28, 1996 BIRTHPLACE Tarpon Springs, FL HOW ACQUIRED: UFA '22 NFL EXPERIENCE: 5th year



#### MASON COLE'S NFL REGULAR SEASON STATISTICS **DATE** 2018 TEAM Cardinals 16 16 2 14 7 14 2019 Cardinals 16 2020 Cardinals 14 2021 Vikings 14 2022 Steelers 14 **NFL TOTALS** 74 53

			· · ·		
DATE	OPPONENT	P/S		W/L	SCOR
09/11	at Bengals	S		W	23-20
09/18	Patriots	S		L	14-1
09/22	at Browns	S		L	17-29
10/02	Jets	S		L	20-24
10/09	at Bills	S		L	3-38
10/16	Buccaneers	S		W	20-18
10/23	at Dolphins	S		L	10-10
10/30	at Eagles	S		L	13-3
11/13	Saints	S		W	20-10
11/20	Bengals	S		L	30-37
11/28	at Colts	S		W	24-17
12/04	at Falcons	S		W	19-16
12/11	Ravens	S		L	14-16
12/18	at Panthers	S		W	24-10
2022 TO	TALS	14-14		6-8	



# 7 JAMES DANIELS

HEIGHT: 6-4 WEIGHT: 327 COLLEGE: lowa

BORN: September 13, 1997

BIRTHPLACE Warren, OH HOW ACQUIRED: UFA '22

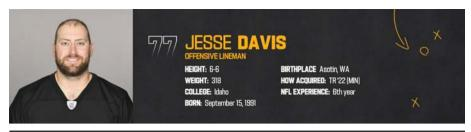
COUIRED: UFA 22

#### JAMES DANIELS' NFL REGULAR SEASON STATISTICS DATE TEAM 2018 Bears 16 10 2019 Bears 16 16 2020 Bears 2021 Bears 17 17 14 2022 Steelers 14 **NFL TOTALS** 62

				JAMES DANIELS' NFL POSTSEASON STATISTICS
DATE	TEAM	GP	GS	
2018 2020	Bears	1	1	
2020	Bears	0	0	
NFL TO	TALS	1	1	

ATE	OPPONENT	P/S	W/L	
9/11	at Bengals	S	W	
9/18	Patriots	S	L	
9/22	at Browns	S	L	
0/02	Jets	S	L	
0/09	at Bills	S	L	
0/16	Buccaneers	S	W	
0/23	at Dolphins	S	L	
0/30	at Eagles	S	L	
1/13	Saints	S	W	
1/20	Bengals	S	L	
1/28	at Colts	S	W	
12/04	at Falcons	S	W	
2/11	Ravens	S	L	
2/18	at Panthers	S	W	
2022 TO	TALS	14-14	6-8	

<sup>2022</sup> TOTALS + - Overtime



# **COMMUNITY SERVICE**

- ♦ Rode the 14-mile Dolphins Ride in the 2020 Dolphins Cancer Challenge
- Annually participated in the AARP Foundation Million Meal Pack to pack more than one million meals in a single day for older adults in the South Florida community
- ♦ In 2019, packed meals with the Parkland community following the shooting at Marjory Stoneman Douglas High School
- ◆ Participated in the 2019 DCC 5K
- Participated in the 2018 Dolphins Cancer Challenge Golf Tournament
- Fished in the 2017 Fins Weekend Fishing Tournament

				JESSE DAVIS' NFL REGULAR SEASON STATISTICS
DATE	TEAM	GP	GS	
2017	Dolphins	16	10	
2018	Dolphins	16	16	
2019	Dolphins	15	15	
2020	Dolphins	15	14	
2021	Dolphins	17	16	
2022	Vikings	0	0	
	•			Went from Minnesota to Pittsburgh.
2022	Steelers	11	0	•
2022	TOTAL	11	0	
NFL TO	TALS	90	71	

DATE	OPPONENT	P/S		W/L	SCORE
09/11	Packers		DID NOT PLAY	W	23-7
			Went from Vikings to Steelers.		ĺ
09/18	Patriots		DID NOT PLAY (NON-INJURY)	L	14-17
09/22	at Browns		DID NOT PLAY (NON-INJURY)	L	17-29
10/02	Jets	P		L	20-24
10/09	at Bills	P		L	3-38
10/16	Buccaneers	P		w	20-18
10/23	at Dolphins	P		L	10-16
10/30	at Eagles	P		L	13-35
11/13	Saints	P		W	20-10
11/20	Bengals	P		L	30-37
11/28	at Colts	P		w	24-17
12/04	at Falcons	P		w	19-16
12/11	Ravens	P		L	14-16
12/18	at Panthers	P		w	24-16
2022 TO	TALS	11-0		6-8	





				KEVIN DOTSON'S NFL REGULAR SEASON STATISTICS
DATE	TEAM	GP	GS	
2020	Steelers	13	4	
2021	Steelers	9	9	
2022	Steelers	14	14	
NFL TO	TALS	36	27	

				KEVIN DOTSON'S NFL POSTSEASON STATISTICS
DATE	TEAM	GP	GS	
2020	Steelers	1	0	
2021	Steelers	0	0	
NFL TO	TALS	1	0	

OPPONE	NT	P/S	W	I/L
at Ben	gals	S	W	1
Patrio	ots	S	L	
at B	rowns	S	L	
Jet	s	S	L	
at	t Bills	S	L	
E	Buccaneers	S	W	
	at Dolphins	S	L	
	at Eagles	S	L	
	Saints	S	W	
	Bengals	S	L	
	at Colts	S	W	
	at Falcons	S	W	
	Ravens	S	L	
	at Panthers	S	W	
1	TALS	14-14	6-8	



# 图/ TERRELL EDMUNDS

HEIGHT: 6-1 WEIGHT: 217 COLLEGE: Virginia Tech BORN: January 20, 1997 BIRTHPLACE Danville, VA HOW ACQUIRED: 01'18 NFL EXPERIENCE: 5th year



#### COMMUNITY

Helped My Brother's Keeper Outreach Center pack a truck for Texas relief full of water and non-perishables. Co-authored a children's book with his brothers called My Brother's Keeper

### REGULAR SEASON COMPARISON: DEFENSIVE - LAS VEGAS RAIDERS

				T	ACKLES									MISC	
DATE	OPP	W/L	GP/GS	TOT	SOLO	ASST	SACK	YDS.	INT	TFL	PD	QBH	TD	FF	FR
12/9/18	PIT @ OAK	L	S	7	4	3	0.0	0.0	0	0	0	0	0	0	0
9/19/21	PIT vs. LV	L	S	6	5	1	0.0	0.0	0	2	0	0	0	0	0
TOTALS		0/2	2/2	13	9	4	0.0	0.0	0	2	0	0	0	0	0

			TE	ERRE	LL ED	MUN	DS' I	NFL R	EGUI	LAR SI	EASON	DEI	ENSI	VE S	TATI	STIC	S										
							TAC	KLES					NTERC	EPT	IONS			0. F	UMB				ST			MIS	SC
DATE	TEAM	GP	GS	TK	S	Α	TFL	YDS	SK	YDS	QBH	NO	YDS	LG	TD	PD	FF	FR	TD	YDS	TK	S	Α	FF	FR	S	Α
2018	Steelers	16	15	73	52	21	1	9	1.0	9.0	3	1	35	35	0	4	0	1	0	0	5	3	2	0	0	0	0
2019	Steelers	16	16	105	71	34	2	7	0.0	0.0	2	0	0	0	0	3	0	0	0	0	0	0	0	0	0	0	0
2020	Steelers	15	12	68	46	22	1	11	1.0	11.0	1	2	11	7	0	8	0	0	0	0	0	0	0	0	0	0	0
2021	Steelers	17	17	89	63	26	8	29	1.0	13.0	1	2	15	15	0	6	0	0	0	0	0	0	0	0	0	0	0
2022	Steelers	13	13	60	34	26	2	9	1.0	7.0	1	0	0	0	0	3	0	0	0	0	0	0	0	0	0	0	0
NFL TO	TALS	77	73	395	266	129	14	65	4.0	40.0	8	5	61	35	0	24	0	1	0	0	5	3	2	0	0	0	0

				TEF	RRE	Ш	EDML	INDS'	NFL	POST:	SEASO	N DE	FENS	IVE S	STATI	ISTIC	S										
							T	ACKLE	S				NTERO	EPTI	ONS			0. F	UMB				ST			MIS	SC
DATE	TEAM	GP	GS	TK	S	Α	TFL	YDS	SK	YDS	QBH	NO	YDS	LG	TD	PD	FF	FR	TD	YDS	TK	S	Α	FF	FR	S	Α
2020	Steelers	1	1	6	3	3	1	1	0.0	0.0	0	0	0	0	0	1	0	0	0	0	0	0	0	0	0	0	0
2021	Steelers	1	1	6	6	0	0	0	0.0	0.0	0	0	0	0	0	0	0	0	0	0	0	0	0	0	0	0	0
NFL TO	TALS	2	2	12	9	3	1	1	0.0	0.0	0	0	0	0	0	1	0	0	0	0	0	0	0	0	0	0	0

### SINGLE-GAME HIGHS: DEFENSIVE

Total Tackles	11 vs. Buffalo Bills, Dec 15, 2019	Tackles For Loss	2 vs. Tennessee Titans, Dec 19, 2021
	11 vs. Seattle Seahawks, Sep 15, 2019		2 vs. Detroit Lions, Nov 14, 2021
Solo Tackles	10 vs. Buffalo Bills, Dec 15, 2019		1 more at 2.
	8 vs. Seattle Seahawks, Sep 15, 2019	Interceptions	2 at Jacksonville Jaguars, Nov 22, 2020
	1 more at 8.		1 at Baltimore Ravens, Jan 09, 2022
Sacks	1.0 vs. Detroit Lions, Nov 14, 2021		2 more at 1.
	1.0 vs. Denver Broncos, Sep 20, 2020	Interception Return Yards	35 at Tampa Bay Buccaneers, Sep 24, 2018
	1 more at 1.0.		15 vs. Cincinnati Bengals, Sep 26, 2021
Passes Defensed	3 at Baltimore Ravens, Jan 09, 2022	Special Teams Tackles	1 vs. Cincinnati Bengals, Dec 30, 2018
	2 at Miami Dolphins, Oct 23, 2022		1 vs. Los Angeles Chargers, Dec 02, 2018
	2 more at 2.		3 more at 1.
Fumble Recoveries	1 vs. Baltimore Ravens, Sen 30, 2018		

#### SINGLE-GAME HIGHS - POSTSEASON: DEFENSIVE

Total Tackles	6 at Kansas City Chiefs, Jan 16, 2022	Passes Defensed	1 vs. Cleveland Browns, Jan 10, 2021
	6 vs. Cleveland Browns, Jan 10, 2021	Tackles For Loss	1 vs. Cleveland Browns, Jan 10, 2021
Solo Tackles	6 at Kansas City Chiefs, Jan 16, 2022		

3 vs. Cleveland Browns, Jan 10, 2021

			TACKLES								IN	TERC	EPTI	ONS			0. F	UMB				ST			MIS	C		
DATE	OPPONENT	P/S	TK	S	Α	SK	YDS	TFL	YDS	QBH	NO	YDS	LG	TD	PD	FF	FR	TD	YDS	TK	S	Α	FF	FR	S	Α	W/L	SCORE
09/11	at Bengals	S	6	5	1	0.0	0.0	0	0	0	0	0	0	0	0	0	0	0	0	0	0	0	0	0	0	0	W	23-20+
09/18	Patriots	S	4	3	1	0.0	0.0	0	0	0	0	0	0	0	1	0	0	0	0	0	0	0	0	0	0	0	L	14-17
09/22	at Browns	S	2	1	1	0.0	0.0	0	0	0	0	0	0	0	0	0	0	0	0	0	0	0	0	0	0	0	L	17-29
10/02	Jets	S	1	0	1	0.0	0.0	0	0	0	0	0	0	0	0	0	0	0	0	0	0	0	0	0	0	0	L	20-24
10/09	at Bills											ON IN	ACTI	VE L	IST												L	3-38
10/16	Buccaneers	S	10	6	4	0.0	0.0	1	2	0	0	0	0	0	0	0	0	0	0	0	0	0	0	0	0	0	W	20-18
10/23	at Dolphins	S	5	2	3	0.0	0.0	0	0	0	0	0	0	0	2	0	0	0	0	0	0	0	0	0	0	0	L	10-16
10/30	at Eagles	S	4	2	2	0.0	0.0	0	0	0	0	0	0	0	0	0	0	0	0	0	0	0	0	0	0	0	L	13-35
11/13	Saints	S	2	0	2	0.0	0.0	0	0	0	0	0	0	0	0	0	0	0	0	0	0	0	0	0	0	0	W	20-10
11/20	Bengals	S	2	2	0	0.0	0.0	0	0	0	0	0	0	0	0	0	0	0	0	0	0	0	0	0	0	0	L	30-37
11/28	at Colts	S	6	4	2	1.0	7.0	1	7	1	0	0	0	0	0	0	0	0	0	0	0	0	0	0	0	0	W	24-17
12/04	at Falcons	S	4	2	2	0.0	0.0	0	0	0	0	0	0	0	0	0	0	0	0	0	0	0	0	0	0	0	W	19-16
12/11	Ravens	S	9	3	6	0.0	0.0	0	0	0	0	0	0	0	0	0	0	0	0	0	0	0	0	0	0	0	L	14-16
12/18	at Panthers	S	5	4	1	0.0	0.0	0	0	0	0	0	0	0	0	0	0	0	0	0	0	0	0	0	0	0	W	24-16
2022 TC	022 TOTALS 13-13		60	34	26	1.0	7.0	2	9	1	0	0	0	0	3	0	0	0	0	0	0	0	0	0	0	0	6-8	

<sup>+ -</sup> Overtime

#### 2021 GAME-BY-GAME REGULAR-SEASON STATISTICS (STEELERS)

					-		G I I I I I		u. i.iii		0211	. 01.		0			(0		,									
						T/	CKLES	3			- II	ITERC	EPTI	ONS		1	0. FI	JMB				ST			MIS	C		
DATE	OPPONENT	P/S	TK	S	Α	SK	YDS	TFL	YDS	QBH	NO	YDS	LG	TD	PD	FF	FR	TD	YDS	TK	S	Α	FF	FR	S	Α	W/L	SCORE
09/12	at Bills	S	5	4	1	0.0	0.0	0	0	0	0	0	0	0	0	0	0	0	0	0	0	0	0	0	0	0	W	23-16
09/19	Raiders	S	6	5	1	0.0	0.0	2	2	0	0	0	0	0	0	0	0	0	0	0	0	0	0	0	0	0	L	17-26
09/26	Bengals	S	5	2	3	0.0	0.0	1	0	0	1	15	15	0	1	0	0	0	0	0	0	0	0	0	0	0	L	10-24
10/03	at Packers	S	7	6	1	0.0	0.0	0	0	0	0	0	0	0	0	0	0	0	0	0	0	0	0	0	0	0	L	17-27
10/10	Broncos	S	7	4	3	0.0	0.0	0	0	0	0	0	0	0	0	0	0	0	0	0	0	0	0	0	0	0	W	27-19
10/17	Seahawks	S	3	2	1	0.0	0.0	0	0	0	0	0	0	0	0	0	0	0	0	0	0	0	0	0	0	0	W	23-20+
10/31	at Browns	S	5	4	1	0.0	0.0	0	0	0	0	0	0	0	0	0	0	0	0	0	0	0	0	0	0	0	W	15-10
11/08	Bears	S	4	4	0	0.0	0.0	0	0	0	0	0	0	0	0	0	0	0	0	0	0	0	0	0	0	0	W	29-27
11/14	Lions	S	5	4	1	1.0	13.0	2	16	1	0	0	0	0	1	0	0	0	0	0	0	0	0	0	0	0	T	16-16
11/21	at Chargers	S	4	3	1	0.0	0.0	0	0	0	0	0	0	0	0	0	0	0	0	0	0	0	0	0	0	0	L	37-41
11/28	at Bengals	S	6	5	1	0.0	0.0	1	4	0	0	0	0	0	0	0	0	0	0	0	0	0	0	0	0	0	L	10-41
12/05	Ravens	S	4	3	1	0.0	0.0	0	0	0	0	0	0	0	0	0	0	0	0	0	0	0	0	0	0	0	W	20-19
12/09	at Vikings	S	5	4	1	0.0	0.0	0	0	0	0	0	0	0	1	0	0	0	0	0	0	0	0	0	0	0	L	28-36
12/19	Titans	S	10	7	3	0.0	0.0	2	7	0	0	0	0	0	0	0	0	0	0	0	0	0	0	0	0	0	W	19-13
12/26	at Chiefs	S	5	2	3	0.0	0.0	0	0	0	0	0	0	0	0	0	0	0	0	0	0	0	0	0	0	0	L	10-36
01/03	Browns	S	5	1	4	0.0	0.0	0	0	0	0	0	0	0	0	0	0	0	0	0	0	0	0	0	0	0	W	26-14
01/09	at Ravens	S	3	3	0	0.0	0.0	0	0	0	1	0	0	0	3	0	0	0	0	0	0	0	0	0	0	0	W	16-13+
2021 TO	OTALS	17-17	89	63	26	1.0	13.0	8	29	1	2	15	15	0	6	0	0	0	0	0	0	0	0	0	0	0	9-7-1	

<sup>+ -</sup> Overtime

# 2020 GAME-BY-GAME REGULAR-SEASON STATISTICS (STEELERS)

						TA	CKLES		IN	ITERC	EPTI	ONS			0. F	UMB				ST			MIS	C				
DATE	OPPONENT	P/S	TK	S	Α	SK	YDS	TFL	YDS	QBH	NO	YDS	LG	TD	PD	FF	FR	TD	YDS	TK	S	Α	FF	FR	S	Α	W/L	SCORE
09/14	at Giants	S	8	7	1	0.0	0.0	0	0	0	0	0	0	0	0	0	0	0	0	0	0	0	0	0	0	0	W	26-16
09/20	Broncos	S	4	2	2	1.0	11.0	1	11	1	0	0	0	0	1	0	0	0	0	0	0	0	0	0	0	0	W	26-21
09/27	Texans	S	4	4	0	0.0	0.0	0	0	0	0	0	0	0	0	0	0	0	0	0	0	0	0	0	0	0	W	28-21
10/11	Eagles	P	5	5	0	0.0	0.0	0	0	0	0	0	0	0	1	0	0	0	0	0	0	0	0	0	0	0	W	38-29
10/18	Browns	S	2	1	1	0.0	0.0	0	0	0	0	0	0	0	1	0	0	0	0	0	0	0	0	0	0	0	W	38-7
10/25	at Titans	S	2	2	0	0.0	0.0	0	0	0	0	0	0	0	2	0	0	0	0	0	0	0	0	0	0	0	W	27-24
11/01	at Ravens	S	2	2	0	0.0	0.0	0	0	0	0	0	0	0	0	0	0	0	0	0	0	0	0	0	0	0	W	28-24
11/08	at Cowboys	P	5	3	2	0.0	0.0	0	0	0	0	0	0	0	0	0	0	0	0	0	0	0	0	0	0	0	W	24-19
11/15	Bengals	S	8	5	3	0.0	0.0	0	0	0	0	0	0	0	0	0	0	0	0	0	0	0	0	0	0	0	W	36-10
11/22	at Jaguars	S	4	2	2	0.0	0.0	0	0	0	2	11	7	0	2	0	0	0	0	0	0	0	0	0	0	0	W	27-3
12/02	Ravens	S	4	3	1	0.0	0.0	0	0	0	0	0	0	0	0	0	0	0	0	0	0	0	0	0	0	0	W	19-14
12/07	Football Team	S	5	3	2	0.0	0.0	0	0	0	0	0	0	0	1	0	0	0	0	0	0	0	0	0	0	0	L	17-23
12/13	at Bills	S	8	3	5	0.0	0.0	0	0	0	0	0	0	0	0	0	0	0	0	0	0	0	0	0	0	0	L	15-26
12/21	at Bengals	S	3	2	1	0.0	0.0	0	0	0	0	0	0	0	0	0	0	0	0	0	0	0	0	0	0	0	L	17-27
12/27	Colts	P	4	2	2	0.0	0.0	0	0	0	0	0	0	0	0	0	0	0	0	0	0	0	0	0	0	0	W	28-24
01/03	at Browns											ON IN	ACTI	VE L	ST												L	22-24
2020 TO	TALS	15-12	68	46	22	1.0	11.0	1	11	1	2	11	7	0	8	0	0	0	0	0	0	0	0	0	0	0	12-4	

						TA	CKLES				- 11	ITERC	EPTI	ONS			0. Fl	JMB				ST			MIS	C		
DATE	OPPONENT	P/S	TK	S	Α	SK	YDS	TFL	YDS	QBH	NO	YDS	LG	TD	PD	FF	FR	TD	YDS	TK	S	Α	FF	FR	S	Α	W/L	SCORE
09/08	at Patriots	S	7	5	2	0.0	0.0	0	0	0	0	0	0	0	0	0	0	0	0	0	0	0	0	0	0	0	L	3-33
09/15	Seahawks	S	11	8	3	0.0	0.0	0	0	0	0	0	0	0	1	0	0	0	0	0	0	0	0	0	0	0	L	26-28
09/22	at 49ers	S	10	7	3	0.0	0.0	0	0	2	0	0	0	0	0	0	0	0	0	0	0	0	0	0	0	0	L	20-24
09/30	Bengals	S	4	1	3	0.0	0.0	0	0	0	0	0	0	0	0	0	0	0	0	0	0	0	0	0	0	0	W	27-3
10/06	Ravens	S	5	4	1	0.0	0.0	0	0	0	0	0	0	0	0	0	0	0	0	0	0	0	0	0	0	0	L	23-26+
10/13	at Chargers	S	5	3	2	0.0	0.0	0	0	0	0	0	0	0	1	0	0	0	0	0	0	0	0	0	0	0	W	24-17
10/28	Dolphins	S	4	3	1	0.0	0.0	0	0	0	0	0	0	0	0	0	0	0	0	0	0	0	0	0	0	0	W	27-14
11/03	Colts	S	8	4	4	0.0	0.0	0	0	0	0	0	0	0	0	0	0	0	0	0	0	0	0	0	0	0	W	26-24
11/10	Rams	S	8	4	4	0.0	0.0	1	0	0	0	0	0	0	1	0	0	0	0	0	0	0	0	0	0	0	W	17-12
11/14	at Browns	S	3	3	0	0.0	0.0	0	0	0	0	0	0	0	0	0	0	0	0	0	0	0	0	0	0	0	L	7-21
11/24	at Bengals	S	5	3	2	0.0	0.0	0	0	0	0	0	0	0	0	0	0	0	0	0	0	0	0	0	0	0	W	16-10
12/01	Browns	S	6	4	2	0.0	0.0	0	0	0	0	0	0	0	0	0	0	0	0	0	0	0	0	0	0	0	W	20-13
12/08	at Cardinals	S	7	6	1	0.0	0.0	1	7	0	0	0	0	0	0	0	0	0	0	0	0	0	0	0	0	0	W	23-17
12/15	Bills	S	11	10	1	0.0	0.0	0	0	0	0	0	0	0	0	0	0	0	0	0	0	0	0	0	0	0	L	10-17
12/22	at Jets	S	4	1	3	0.0	0.0	0	0	0	0	0	0	0	0	0	0	0	0	0	0	0	0	0	0	0	L	10-16
12/29	at Ravens	S	7	5	2	0.0	0.0	0	0	0	0	0	0	0	0	0	0	0	0	0	0	0	0	0	0	0	L	10-28
2019 TO	TALS	16-16	105	71	34	0.0	0.0	2	7	2	0	0	0	0	3	0	0	0	0	0	0	0	0	0	0	0	8-8	

<sup>+ -</sup> Overtime

						TA	CKLE	S			IN	ITERC	EPTI	ONS			0. F	UMB				ST			MIS	C		
DATE	OPPONENT	P/S	TK	S	Α	SK	YDS	TFL	YDS	QBH	NO	YDS	LG	TD	PD	FF	FR	TD	YDS	TK	S	Α	FF	FR	S	Α	W/L	SCORE
09/09	at Browns	S	0	0	0	0.0	0.0	0	0	1	0	0	0	0	1	0	0	0	0	0	0	0	0	0	0	0	T	21-21
09/16	Chiefs	P	3	3	0	0.0	0.0	0	0	0	0	0	0	0	0	0	0	0	0	1	1	0	0	0	0	0	L	37-42
09/24	at Buccaneers	S	1	1	0	0.0	0.0	0	0	0	1	35	35	0	1	0	0	0	0	0	0	0	0	0	0	0	W	30-27
09/30	Ravens	S	7	4	3	0.0	0.0	0	0	0	0	0	0	0	0	0	1	0	0	0	0	0	0	0	0	0	L	14-26
10/07	Falcons	S	7	5	2	0.0	0.0	0	0	0	0	0	0	0	0	0	0	0	0	0	0	0	0	0	0	0	W	41-17
10/14	at Bengals	S	3	3	0	0.0	0.0	0	0	0	0	0	0	0	0	0	0	0	0	0	0	0	0	0	0	0	W	28-21
10/28	Browns	S	3	2	1	0.0	0.0	0	0	0	0	0	0	0	0	0	0	0	0	1	1	0	0	0	0	0	W	33-18
11/04	at Ravens	S	4	2	2	0.0	0.0	0	0	0	0	0	0	0	1	0	0	0	0	0	0	0	0	0	0	0	W	23-16
11/08	Panthers	S	4	3	1	0.0	0.0	0	0	0	0	0	0	0	0	0	0	0	0	0	0	0	0	0	0	0	W	52-21
11/18	at Jaguars	S	4	3	1	0.0	0.0	0	0	1	0	0	0	0	0	0	0	0	0	0	0	0	0	0	0	0	W	20-16
11/25	at Broncos	S	8	8	0	0.0	0.0	0	0	0	0	0	0	0	0	0	0	0	0	1	0	1	0	0	0	0	L	17-24
12/02	Chargers	S	7	5	2	1.0	9.0	1	9	1	0	0	0	0	1	0	0	0	0	1	0	1	0	0	0	0	L	30-33
12/09	at Raiders	S	7	4	3	0.0	0.0	0	0	0	0	0	0	0	0	0	0	0	0	0	0	0	0	0	0	0	L	21-24
12/16	Patriots	S	7	2	5	0.0	0.0	0	0	0	0	0	0	0	0	0	0	0	0	0	0	0	0	0	0	0	W	17-10
12/23	at Saints	S	4	4	0	0.0	0.0	0	0	0	0	0	0	0	0	0	0	0	0	0	0	0	0	0	0	0	L	28-31
12/30	Bengals	S	4	3	1	0.0	0.0	0	0	0	0	0	0	0	0	0	0	0	0	1	1	0	0	0	0	0	W	16-13
2018 TO	TALS	16-15	73	52	21	1.0	9.0	1	9	3	1	35	35	0	4	0	1	0	0	5	3	2	0	0	0	0	9-6-1	





#### COMMUNITY

- Raised \$59,000 for KidsVoice last season through his Unshackled Foundation tackle campaign
- Worked with UPMC Children's Hospital of Pittsburgh Family Connection Center to have a holiday cookie decorating party. Also partnered with Giant Eagle to provide the families who attend groceries and gift cards
- + Hosted a bike giveaway, providing 35 bikes to youth serviced by KidsVoice. In addition to the bikes, the youth also received helmets and shoes.

#### REGULAR SEASON COMPARISON: DEFENSIVE - LAS VEGAS RAIDERS

				1	ACKLES									MISC	
DATE	OPP	W/L	GP/GS	TOT	SOLO	ASST	SACK	YDS.	INT	TFL	PD	QBH	TD	FF	FR
9/23/18	MIA vs. OAK	W	S	10	2	8	0.0	0.0	0	0	0	0	0	0	0
9/19/21	PIT vs. LV	L	S	6	4	2	0.0	0.0	0	0	0	0	0	0	0
TOTALS		1/1	2/2	16	6	10	0.0	0.0	0	0	0	0	0	0	0

			MI	NKA	ł FITZ	PATR	ICK'S	NFL	REG	ULAR	SEAS	ON D	EFEN	SIVE	STAT	ISTI	CS										
TACKLES   INTERCEPTIONS															C												
DATE	2018 Dolphins 16 11 79 50 29 2 5 0.0 0.0 0 2 64 50t 1 9 0 0 0 0 1 1 0 0 0 0															A											
2018 Dolphins 16 11 79 50 29 2 5 0.0 0.0 0 2 64 50t 1 9 0 0 0 0 1 1 0 0 0 0 0 0 0 0 0 0 0 0															0												
2019 Dolphins 2 2 11 7 4 0 0 0.0 0.0 0 0 0 0 0 0 1 1 0 0 1 1 0 0 0 0															0												
2019 Dol <sup>°</sup> phins 2 2 11 7 4 0 0 0.0 0.0 0 0 0 0 0 0 0 1 1 0 0 1 1 0 0 0 0																											
2019 Dolphins 2 2 11 1 7 4 0 0 0.0 0.0 0 0 0 0 0 0 0 1 1 0 0 1 1 0 0 1 1 0 0 0 0 0 0 0 0 0 0 0 0 0 0 0 1 1 1 0															0												
2019 Dolphins 2 2 11 7 4 0 0 0.0 0.0 0 0 0 0 0 0 1 1 0 0 1 1 0 Went from <b>Miami</b> to <b>Pittsburgh</b> .															0	0	0	0									
2019 TOTAL 16 16 68 43 25 1 1 0.0 0.0 1 5 1 2020 Steelers 16 16 79 60 19 1 1 0.0 0.0 0 4														37	1	11	1	1	0	-1	0	0	0	0	0	0	0
2021	Steelers	16	16	124	84	40	1	1	0.0	0.0	0	2	18	18	0	7	1	1	0	-1	0	ol	0	0	0	0	0
2022	Steelers	12	12	74	45	29	1	4	0.0	0.0	1	4	94	34	1	9	0	0	0	0	0	0	0	0	0	0	0
NFL TO	TALS	76	71	424	282	142	6	12	0.0	0.0	2	17	383	96T	4	45	4	5	1	77	2	2	0	0	0	0	0

			ı	MIN	KAH	l Fl	IZPAI	'RICK'	S NF	L POS	TSEAS	ON I	DEFEN	ISIVE	STA	TIST	ICS										
							T/	ACKLE	S			I	NTER	CEPTI	IONS			0. F	UMB				ST			MIS	SC
DATE	TEAM	GP	GS	TK	S	Α	TFL	YDS	SK	YDS	QBH	NO	YDS	LG	TD	PD	FF	FR	TD	YDS	TK	S	Α	FF	FR	S	Α
2020	Steelers	1	1	6	4	2	0	0	0.0	0.0	0	0	0	0	0	0	0	0	0	0	0	0	0	0	0	0	0
2021	Steelers	1	1	6	5	1	0	0	0.0	0.0	0	0	0	0	0	0	0	0	0	0	0	0	0	0	0	0	0
NFL TO	TALS	2	2	12	9	3	0	0	0.0	0.0	0	0	0	0	0	0	0	0	0	0	0	0	0	0	0	0	0

#### SINGLE-GAME HIGHS: DEFENSIVE

Total Tackles	14 at Cincinnati Bengals, Sep 11, 2022	Tackles For Loss	1 at Atlanta Falcons, Dec 04, 2022
	14 vs. Tennessee Titans, Dec 19, 2021		1 vs. Denver Broncos, Oct 10, 2021
Solo Tackles	12 vs. Tennessee Titans, Dec 19, 2021		4 more at 1.
	10 at Cincinnati Bengals, Sep 11, 2022	Interceptions	2 at Jacksonville Jaguars, Nov 22, 2020
Passes Defensed	2 vs. New York Jets, Oct 02, 2022		2 vs. Miami Dolphins, Oct 28, 2019
	2 vs. Baltimore Ravens, Dec 02, 2020	Interception Return Yards	96 vs. Indianapolis Colts, Nov 03, 2019
	7 more at 2.		50 at Minnesota Vikings, Dec 16, 2018
Forced Fumbles	1 vs. Seattle Seahawks, Oct 17, 2021	Special Teams Tackles	1 vs. Baltimore Ravens, Sep 08, 2019
	1 at Baltimore Ravens, Nov 01, 2020		1 vs. Detroit Lions, Oct 21, 2018
	2 more at 1.	Longest Opponent's Fumble Retur	n 43 vs. Los Angeles Rams, Nov 10, 2019
Fumble Recoveries	1 vs. Tennessee Titans, Dec 19, 2021		36 at Cincinnati Bengals, Nov 24, 2019
	1 at Dallas Cowboys, Nov 08, 2020		
	3 more at 1.		

#### SINGLE-GAME HIGHS - POSTSEASON: DEFENSIVE

Total Tackles 6 at Kansas City Chiefs, Jan 16, 2022 Solo Tackles 5 at Kansas City Chiefs, Jan 16, 2022 6 vs. Cleveland Browns, Jan 10, 2021 4 vs. Cleveland Browns, Jan 10, 2021

						TA	CKLE	S			IN	TERC	EPTI	ONS			0. F	UMB				ST			MIS	C		
DATE	OPPONENT	P/S	TK	S	Α	SK	YDS	TFL	YDS	QBH	NO	YDS	LG	TD	PD	FF	FR	TD	YDS	TK	S	Α	FF	FR	S	Α	W/L	SCORE
09/11	at Bengals	S	14	10	4	0.0	0.0	0	0	0	1	31	31	1	1	0	0	0	0	0	0	0	0	0	0	0	W	23-20+
09/18	Patriots	S	6	2	4	0.0	0.0	0	0	0	1	13	13	0	1	0	0	0	0	0	0	0	0	0	0	0	L	14-17
09/22	at Browns	S	4	2	2	0.0	0.0	0	0	0	0	0	0	0	0	0	0	0	0	0	0	0	0	0	0	0	L	17-29
10/02	Jets	S	8	5	3	0.0	0.0	0	0	0	1	34	34	0	2	0	0	0	0	0	0	0	0	0	0	0	L	20-24
10/09	at Bills	S	1	0	1	0.0	0.0	0	0	1	0	0	0	0	0	0	0	0	0	0	0	0	0	0	0	0	L	3-38
10/16	Buccaneers											ON IN	IACT	IVE L	IST												W	20-18
10/23	at Dolphins	S	6	4	2	0.0	0.0	0	0	0	0	0	0	0	1	0	0	0	0	0	0	0	0	0	0	0	L	10-16
10/30	at Eagles	S	6	5	1	0.0	0.0	0	0	0	0	0	0	0	1	0	0	0	0	0	0	0	0	0	0	0	L	13-35
11/13	Saints											ON IN	IACT	IVE L	IST												W	20-10
11/20	Bengals	S	3	1	2	0.0	0.0	0	0	0	0	0	0	0	1	0	0	0	0	0	0	0	0	0	0	0	L	30-37
11/28	at Colts	S	7	5	2	0.0	0.0	0	0	0	0	0	0	0	0	0	0	0	0	0	0	0	0	0	0	0	W	24-17
12/04	at Falcons	S	7	5	2	0.0	0.0	1	4	0	1	16	16	0	1	0	0	0	0	0	0	0	0	0	0	0	W	19-16
12/11	Ravens	S	11	6	5	0.0	0.0	0	0	0	0	0	0	0	0	0	0	0	0	0	0	0	0	0	0	0	L	14-16
12/18	at Panthers	S	1	0	1	0.0	0.0	0	0	0	0	0	0	0	1	0	0	0	0	0	0	0	0	0	0	0	W	24-16
2022 TO	TALS	12-12	74	45	29	0.0	0.0	1	4	1	4	94	34	1	9	0	0	0	0	0	0	0	0	0	0	0	6-8	

<sup>+ -</sup> Overtime

#### 2021 GAME-BY-GAME REGULAR-SEASON STATISTICS (STEELERS)

							A111111		a,			. 0211	,,,,,,,,,,,,,,,,,,,,,,,,,,,,,,,,,,,,,,,	0			(0		,									
						TA	CKLES				II.	NTERC	EPT	IONS			0. F	JMB				ST			MIS	C		
DATE	OPPONENT	P/S	TK	S	Α	SK	YDS	TFL	YDS	QBH	NO	YDS	LG	TD	PD	FF	FR	TD	YDS	TK	S	Α	FF	FR	S	Α	W/L	SCORE
09/12	at Bills	S	10	6	4	0.0	0.0	0	0	0	0	0	0	0	0	0	0	0	0	0	0	0	0	0	0	0	W	23-16
09/19	Raiders	S	6	4	2	0.0	0.0	0	0	0	0	0	0	0	0	0	0	0	0	0	0	0	0	0	0	0	L	17-26
09/26	Bengals	S	4	3	1	0.0	0.0	0	0	0	0	0	0	0	0	0	0	0	0	0	0	0	0	0	0	0	L	10-24
10/03	at Packers	S	8	6	2	0.0	0.0	0	0	0	0	0	0	0	0	0	0	0	0	0	0	0	0	0	0	0	L	17-27
10/10	Broncos	S	10	5	5	0.0	0.0	1	1	0	0	0	0	0	0	0	0	0	0	0	0	0	0	0	0	0	W	27-19
10/17	Seahawks	S	9	7	2	0.0	0.0	0	0	0	0	0	0	0	0	1	0	0	0	0	0	0	0	0	0	0	W	23-20+
10/31	at Browns	S	4	3	1	0.0	0.0	0	0	0	0	0	0	0	1	0	0	0	0	0	0	0	0	0	0	0	W	15-10
11/08	Bears	S	8	8	0	0.0	0.0	0	0	0	0	0	0	0	0	0	0	0	0	0	0	0	0	0	0	0	W	29-27
11/14	Lions	S	5	2	3	0.0	0.0	0	0	0	0	0	0	0	0	0	0	0	0	0	0	0	0	0	0	0	T	16-16
11/21	at Chargers										F	RESER'	VE/C	OVID	-19												L	37-41
11/28	at Bengals	S	9	5	4	0.0	0.0	0	0	0	1	18	18	0	1	0	0	0	0	0	0	0	0	0	0	0	L	10-41
12/05	Ravens	S	9	7	2	0.0	0.0	0	0	0	1	0	0	0	1	0	0	0	0	0	0	0	0	0	0	0	W	20-19
12/09	at Vikings	S	6	3	3	0.0	0.0	0	0	0	0	0	0	0	1	0	0	0	0	0	0	0	0	0	0	0	L	28-36
12/19	Titans	S	14	12	2	0.0	0.0	0	0	0	0	0	0	0	0	0	1	0	-1	0	0	0	0	0	0	0	W	19-13
12/26	at Chiefs	S	12	5	7	0.0	0.0	0	0	0	0	0	0	0	1	0	0	0	0	0	0	0	0	0	0	0	L	10-36
01/03	Browns	S	4	3	1	0.0	0.0	0	0	0	0	0	0	0	1	0	0	0	0	0	0	0	0	0	0	0	W	26-14
01/09	at Ravens	S	6	5	1	0.0	0.0	0	0	0	0	0	0	0	1	0	0	0	0	0	0	0	0	0	0	0	W	16-13+
2021 TO	OTALS	16-16	124	84	40	0.0	0.0	1	1	0	2	18	18	0	7	1	1	0	-1	0	0	0	0	0	0	0	9-7-1	

<sup>+ -</sup> Overtime

### 2020 GAME-BY-GAME REGULAR-SEASON STATISTICS (STEELERS)

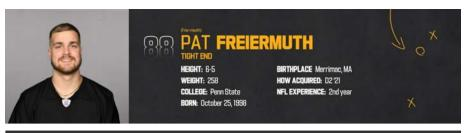
						TA	CKLE	S			- IN	TERC	EPTI	ONS			0. F	JMB				ST			MIS	C		
DATE	OPPONENT	P/S	TK	S	Α	SK	YDS	TFL	YDS	QBH	NO	YDS	LG	TD	PD	FF	FR	TD	YDS	TK	S	Α	FF	FR	S	Α	W/L	SCORE
09/14	at Giants	S	2	2	0	0.0	0.0	0	0	0	0	0	0	0	0	0	0	0	0	0	0	0	0	0	0	0	W	26-16
09/20	Broncos	S	6	4	2	0.0	0.0	0	0	0	0	0	0	0	0	0	0	0	0	0	0	0	0	0	0	0	W	26-21
09/27	Texans	S	5	5	0	0.0	0.0	0	0	0	0	0	0	0	0	0	0	0	0	0	0	0	0	0	0	0	W	28-21
10/11	Eagles	S	4	3	1	0.0	0.0	0	0	0	0	0	0	0	0	0	0	0	0	0	0	0	0	0	0	0	W	38-29
10/18	Browns	S	1	0	1	0.0	0.0	0	0	0	1	33	33	1	1	0	0	0	0	0	0	0	0	0	0	0	W	38-7
10/25	at Titans	S	5	3	2	0.0	0.0	0	0	0	0	0	0	0	0	0	0	0	0	0	0	0	0	0	0	0	W	27-24
11/01	at Ravens	S	7	4	3	0.0	0.0	0	0	0	0	0	0	0	1	1	0	0	0	0	0	0	0	0	0	0	W	28-24
11/08	at Cowboys	S	6	5	1	0.0	0.0	0	0	0	1	7	7	0	2	0	1	0	-1	0	0	0	0	0	0	0	W	24-19
11/15	Bengals	S	6	6	0	0.0	0.0	0	0	0	0	0	0	0	0	0	0	0	0	0	0	0	0	0	0	0	W	36-10
11/22	at Jaguars	S	5	3	2	0.0	0.0	0	0	0	2	37	37	0	2	0	0	0	0	0	0	0	0	0	0	0	W	27-3
12/02	Ravens	S	3	3	0	0.0	0.0	0	0	0	0	0	0	0	2	0	0	0	0	0	0	0	0	0	0	0	W	19-14
12/07	Football Team	S	3	2	1	0.0	0.0	0	0	0	0	0	0	0	1	0	0	0	0	0	0	0	0	0	0	0	L	17-23
12/13	at Bills	S	6	4	2	0.0	0.0	0	0	0	0	0	0	0	0	0	0	0	0	0	0	0	0	0	0	0	L	15-26
12/21	at Bengals	S	7	6	1	0.0	0.0	1	1	0	0	0	0	0	0	0	0	0	0	0	0	0	0	0	0	0	L	17-27
12/27	Colts	S	8	6	2	0.0	0.0	0	0	0	0	0	0	0	1	0	0	0	0	0	0	0	0	0	0	0	W	28-24
01/03	at Browns	S	5	4	1	0.0	0.0	0	0	0	0	0	0	0	1	0	0	0	0	0	0	0	0	0	0	0	L	22-24
2020 TO	TALS	16-16	79	60	19	0.0	0.0	1	1	0	4	77	37	1	11	1	1	0	-1	0	0	0	0	0	0	0	12-4	

						TA	CKLE	\$			ll ll	NTERC	EPTI	DNS			O. Fl	JMB				T			MIS	C		
DATE	OPPONENT	P/S	TK	S	Α	SK	YDS	TFL	YDS	QBH	NO	YDS	LG	TD	PD	FF	FR	TD	YDS	TK	S	Α	FF	FR	S	Α	W/L	SCORE
09/08	Ravens	S	5	3	2	0.0	0.0	0	0	0	0	0	0	0	0	0	0	0	0	1	1	0	0	0	0	0	L	10-59
09/15	Patriots	S	6	4	2	0.0	0.0	0	0	0	0	0	0	0	0	1	1	0	0	0	0	0	0	0	0	0	L	0-43
										V	Vent f	rom D	olphir	ıs to	Ste	elers												
09/22	at 49ers	S	5	4	1	0.0	0.0	0	0	1	1	14	14	0	1	1	0	0	0	0	0	0	0	0	0	0	L	20-24
09/30	Bengals	S	4	2	2	0.0	0.0	0	0	0	0	0	0	0	0	0	0	0	0	0	0	0	0	0	0	0	W	27-3
10/06	Ravens	S	7	6	1	0.0	0.0	0	0	0	0	0	0	0	1	0	0	0	0	0	0	0	0	0	0	0	L	23-26+
10/13	at Chargers	S	5	5	0	0.0	0.0	0	0	0	0	0	0	0	1	0	0	0	0	0	0	0	0	0	0	0	W	24-17
10/28	Dolphins	S	2	1	1	0.0	0.0	0	0	0	2	6	6	0	2	0	0	0	0	0	0	0	0	0	0	0	W	27-14
11/03	Colts	S	7	4	3	0.0	0.0	0	0	0	1	96	96	1	1	0	0	0	0	0	0	0	0	0	0	0	W	26-24
11/10	Rams	S	4	3	1	0.0	0.0	0	0	0	1	14	14	0	2	0	1	1	43	0	0	0	0	0	0	0	W	17-12
11/14	at Browns	S	2	0	2	0.0	0.0	0	0	0	0	0	0	0	0	0	0	0	0	0	0	0	0	0	0	0	L	7-21
11/24	at Bengals	S	6	1	5	0.0	0.0	0	0	0	0	0	0	0	0	0	1	0	36	0	0	0	0	0	0	0	W	16-10
12/01	Browns	S	3	2	1	0.0	0.0	0	0	0	0	0	0	0	1	0	0	0	0	0	0	0	0	0	0	0	W	20-13
12/08	at Cardinals	S	1	1	0	0.0	0.0	1	1	0	0	0	0	0	0	0	0	0	0	0	0	0	0	0	0	0	W	23-17
12/15	Bills	S	2	2	0	0.0	0.0	0	0	0	0	0	0	0	0	0	0	0	0	0	0	0	0	0	0	0	L	10-17
12/22	at Jets	S	5	2	3	0.0	0.0	0	0	0	0	0	0	0	0	0	0	0	0	0	0	0	0	0	0	0	L	10-16
12/29	at Ravens	S	4	3	1	0.0	0.0	0	0	0	0	0	0	0	0	0	0	0	0	0	0	0	0	0	0	0	L	10-28
2019 TO	TALS	16-16	68	43	25	0.0	0.0	1	1	1	5	130	96T	1	9	2	3	1	79	1	1	0	0	0	0	0	8-8	

# 2018 GAME-BY-GAME REGULAR-SEASON STATISTICS (DOLPHINS)

						TA	CKLE	S			ll II	NTERO	EPTIC	ONS			0. Fl	JMB				ST			MIS	C		
DATE	OPPONENT	P/S	TK	S	Α	SK	YDS	TFL	YDS	QBH	NO	YDS	LG	TD	PD	FF	FR	TD	YDS	TK	S	Α	FF	FR	S	Α	W/L	SCORE
09/09	Titans	P	6	3	3	0.0	0.0	0	0	0	0	0	0	0	1	0	0	0	0	0	0	0	0	0	0	0	W	27-20
09/16	at Jets	P	3	2	1	0.0	0.0	0	0	0	0	0	0	0	0	0	0	0	0	0	0	0	0	0	0	0	W	20-12
09/23	Raiders	S	10	2	8	0.0	0.0	0	0	0	0	0	0	0	0	0	0	0	0	0	0	0	0	0	0	0	W	28-20
09/30	at Patriots	S	10	4	6	0.0	0.0	0	0	0	1	14	14	0	2	0	0	0	0	0	0	0	0	0	0	0	L	7-38
10/07	at Bengals	P	5	4	1	0.0	0.0	1	4	0	0	0	0	0	0	0	0	0	0	0	0	0	0	0	0	0	L	17-27
10/14	Bears	S	3	2	1	0.0	0.0	0	0	0	0	0	0	0	1	0	0	0	0	0	0	0	0	0	0	0	W	31-28+
10/21	Lions	P	2	2	0	0.0	0.0	0	0	0	0	0	0	0	0	0	0	0	0	1	1	0	0	0	0	0	L	21-32
10/25	at Texans	P	4	2	2	0.0	0.0	0	0	0	0	0	0	0	0	0	0	0	0	0	0	0	0	0	0	0	L	23-42
11/04	Jets	S	6	3	3	0.0	0.0	0	0	0	0	0	0	0	0	0	0	0	0	0	0	0	0	0	0	0	W	13-6
11/11	at Packers	S	2	- 1	1	0.0	0.0	0	0	0	0	0	0	0	1	0	0	0	0	0	0	0	0	0	0	0	L	12-31
11/25	at Colts	S	3	3	0	0.0	0.0	0	0	0	0	0	0	0	0	0	0	0	0	0	0	0	0	0	0	0	L	24-27
12/02	Bills	S	5	4	1	0.0	0.0	0	0	0	0	0	0	0	2	0	0	0	0	0	0	0	0	0	0	0	W	21-17
12/09	Patriots	S	7	6	1	0.0	0.0	0	0	0	0	0	0	0	0	0	0	0	0	0	0	0	0	0	0	0	W	34-33
12/16	at Vikings	S	6	6	0	0.0	0.0	0	0	0	1	50	50	1	2	0	0	0	0	0	0	0	0	0	0	0	L	17-41
12/23	Jaguars	S	5	5	0	0.0	0.0	1	1	0	0	0	0	0	0	0	0	0	0	0	0	0	0	0	0	0	L	7-17
12/30	at Bills	S	2	1	1	0.0	0.0	0	0	0	0	0	0	0	0	0	0	0	0	0	0	0	0	0	0	0	L	17-42
2018 TO	TALS	16-11	79	50	29	0.0	0.0	2	5	0	2	64	50T	1	9	0	0	0	0	1	1	0	0	0	0	0	7-9	

<sup>+ -</sup> Overtime



# **COMMUNITY SERVICE**

- Provided a holiday shopping trip for kids from the North Hills area
- \* As a rookie, helped with Tomlins Thanksgiving distribution, distributed backpacks for a back to school event with the Charlie Batch Foundation, and packed nonperishables for Greater Pittsburgh Community Food Bank
- ♦ Served as the keynote speaker for the Brockway Youth Sports Luncheon

### REGULAR SEASON COMPARISON: RECEIVING - LAS VEGAS RAIDERS

DATE OPP	W/L	GP/GS	REC	YDS.	AVG.	TD	LG	TGTS	YAC
9/19/21 PIT vs. LV	L	S	4	36	9.0	0	14	4	14
TOTALS	0/1	1/1	4	36	9.0	0	14	4	14

PAT FREIERMUTH'S NFL REGULAR SEASON RUSHING/RECEIVING STATISTICS														
	RECEIVING RUSHING													
DATE	NESELVINO NOSTINIO													
2021	Steelers	16	9	60	497	8.3	24	7	0	0	0.0	0	0	
2022	Steelers	13	7	53	630	11.9	57	2	0	0	0.0	0	0	
NFL TO	NFL TOTALS 29 16 113 1,127 10.0 57 9 0 0 0.0 0 0													

			PAT	FREIERMUT	H'S NFL PO	STSEASON R	RUSHING/	RECEIVIN	NG STATISTICS	6			
					RUSHING								
DATE	TEAM	GP	GS	NO.	YDS.	AVG.	TD	NO.	YDS.	AVG.	LG	TD	
2021	2021 Steelers 1 1 4 25 6.3 9 0									0	0.0	0	0
NFL TO	NFL TOTALS 1 1   4 25 6.3 9 0  0 0 0.0 0 0											0	

	PAT FREIERMUTH'S NFL REGULAR SEASON RETURN STATISTICS													
			KICKOFF	RETURNS	PUNT RETURNS									
DATE	TEAM	RET.	YDS.	AVG.	LG	TD	NO.	FC	YDS.	AVG.	LG	TD		
2021	Steelers	0	0	0.0	0	0	0	0	0	0.0	0	0		
2022	Steelers	0	0.0	0	0	0	0	0	0.0	0	0			
NFL TO	FL TOTALS 0 0 0.0 0						0	0	0	0.0	0	0		

			PAT FI	REIERMUTH'S	NFL POS	ISEASON I	RETURN STAT	ISTICS					
			KICKOFF	RETURNS		PUNT RETURNS							
DATE	TEAM	RET.	YDS.	AVG.	LG	TD	NO.	FC	YDS.	AVG.	LG	TD	
2021	Steelers	0	0	0	0	0	0.0	0	0				
NFL TO	TALS	0	0	0	0	0.0	0	0					

## SINGLE-GAME HIGHS: RECEIVING

Receptions	8 vs. Cincinnati Bengals, Nov 20, 2022	Receiving TDs	2 vs. Chicago Bears, Nov 08, 2021
	8 at Miami Dolphins, Oct 23, 2022		1 vs. Baltimore Ravens, Dec 11, 2022
Receiving Yards	85 vs. New York Jets, Oct 02, 2022		6 more at 1.
	79 vs. Cincinnati Bengals, Nov 20, 2022	All-Purpose Yards	85 vs. New York Jets, Oct 02, 2022
Receiving Average	25.3 at Atlanta Falcons, Dec 04, 2022		79 vs. Cincinnati Bengals, Nov 20, 2022
	15.0 at Cincinnati Bengals, Sep 11, 2022	Most TDs	2 vs. Chicago Bears, Nov 08, 2021
Longest Receptions	57 at Atlanta Falcons, Dec 04, 2022		1 vs. Baltimore Ravens, Dec 11, 2022
	31 at Cincinnati Bengals, Sep 11, 2022		6 more at 1.
		Miscellaneous Tackles	1 vs. Cleveland Browns, Jan 03, 2022

SINGLE-GAME HIGHS - POSTSEASON: RECEIVING	
Receiving Yards         25 at Kansas City Chiefs, Jan 16, 2022         8           Receiving Average         6.3 at Kansas City Chiefs, Jan 16, 2022         5	at Kansas City Chiefs, Jan 16, 2022 at Kansas City Chiefs, Jan 16, 2022 at Kansas City Chiefs, Jan 16, 2022 at Kansas City Chiefs, Jan 16, 2022
All-Purpose Yards 29	5 at Kansas City Chiefs, Jan 16, 2022

				REC	EIVING				RUS	HING				
DATE	OPPONENT	P/S	NO.	YDS.	AVG.	LG	TD	NO.	YDS.	AVG.	LG	TD	W/L	SCORE
09/11	at Bengals	S	5	75	15.0	31	0	0	0	0.0	0	0	W	23-20+
09/18	Patriots	S	4	22	5.5	8t	1	0	0	0.0	0	0	L	14-17
09/22	at Browns	S	2	41	20.5	26	0	0	0	0.0	0	0	L	17-29
10/02	Jets	S	7	85	12.1	24	0	0	0	0.0	0	0	L	20-24
10/09	at Bills	Р	2	12	6.0	8	0	0	0	0.0	0	0	L	3-38
10/16	Buccaneers			ON INACTIVE LIST									W	20-18
10/23	at Dolphins	Р	8	75	9.4	21	0	0	0	0.0	0	0	L	10-16
10/30	at Eagles	P	4	57	14.3	21	0	0	0	0.0	0	0	L	13-35
11/13	Saints	S	4	36	9.0	12	0	0	0	0.0	0	0	W	20-10
11/20	Bengals	Р	8	79	9.9	27	0	0	0	0.0	0	0	L	30-37
11/28	at Colts	Р	3	39	13.0	17	0	0	0	0.0	0	0	W	24-17
12/04	at Falcons	S	3	76	25.3	57	0	0	0	0.0	0	0	W	19-16
12/11	Ravens	S	3	33	11.0	14	1	0	0	0.0	0	0	L	14-16
12/18	at Panthers	P	0	0	0.0	0	0	0	0	0.0	0	0	W	24-16
2022 TC + - Overtin		13-7	53	630	11.9	57	2	0	0	0.0	0	0	6-8	

			RECEIVING						RU:	SHING				
DATE	OPPONENT	P/S	NO.	YDS.	AVG.	LG	TD	NO.	YDS.	AVG.	LG	TD	W/L/T	SCORE
09/12	at Bills	S	1	24	24.0	24	0	0	0	0.0	0	0	W	23-16
09/19	Raiders	S	4	36	9.0	14	0	0	0	0.0	0	0	L	17-26
09/26	Bengals	P	3	22	7.3	15	1	0	0	0.0	0	0	L	10-24
10/03	at Packers	S	1	11	11.0	11	0	0	0	0.0	0	0	L	17-27
10/10	Broncos	P	2	7	3.5	4	0	0	0	0.0	0	0	W	27-19
10/17	Seahawks	P	7	58	8.3	12	0	0	0	0.0	0	0	W	23-20+
10/31	at Browns	P	4	44	11.0	22	1	0	0	0.0	0	0	W	15-10
11/08	Bears	S	5	43	8.6	13	2	0	0	0.0	0	0	W	29-27
11/14	Lions	S	5	31	6.2	10	0	0	0	0.0	0	0	T	16-16
11/21	at Chargers	S	4	11	2.8	5t	1	0	0	0.0	0	0	L	37-41
11/28	at Bengals	S	4	40	10.0	15t	1	0	0	0.0	0	0	L	10-41
12/05	Ravens	S	3	26	8.7	17	0	0	0	0.0	0	0	W	20-19
12/09	at Vikings	P	2	32	16.0	17	1	0	0	0.0	0	0	L	28-36
12/19	Titans	S	4	37	9.3	14	0	0	0	0.0	0	0	W	19-13
12/26	at Chiefs		ĺ			10	INACTIV	E LIST					L	10-36
01/03	Browns	P	5	22	4.4	12	0	0	0	0.0	0	0	W	26-14
01/09	at Ravens	P	6	53	8.8	14	0	0	0	0.0	0	0	W	16-13+
2021 TC	TALS	16-9	60	497	8.3	24	7	0	0	0.0	0	0	9-7-1	

<sup>+ -</sup> Overtime



# PACH GENTRY

HEIGHT: 6-8
WEIGHT: 265
COLLEGE: Michigan
BORN: September 10, 1996

BIRTHPLACE Albuquerque, NM HOW ACQUIRED: 05'19 NFL EXPERIENCE: 4th year



			ZACH G	ENTRY'S N	IFL REGULA	R SEASON R	USHING/	RECEIVING	G STATISTIC	S					
	RECEIVING RUSHING														
DATE															
2019	Steelers	4	0	1	4	4.0	4	0	0	0	0.0	0	0		
2020	Steelers	2	1	0	0	0.0	0	0	0	0	0.0	0	0		
2021	Steelers	17	12	19	167	8.8	25	0	0	0	0.0	0	0		
2022	2022 Steelers 14 11 17 108 6.4 32									0	0.0	0	0		
NFL TO	TALS	37	24	37	279	7.5	32	0	0	0	0.0	0	0		

	ZACH GENTRY'S NFL POSTSEASON RUSHING/RECEIVING STATISTICS													
	RECEIVING RUSHING													
DATE	TEAM													
2020	Steelers	0	0	0	0	0.0	0	0	0	0	0.0	0	0	
2021	Steelers	1	0	4	33	8.3	11	0	0	0	0.0	0	0	
NFL TOTALS 1 0 4 33 8.3 11 0 0 0 0.0 0										0				

	ZACH GENTRY'S NFL REGULAR SEASON RETURN STATISTICS														
	KICKOFF RETURNS  DATE TEAM RET. YDS. AVG. LG TD NO. FC YDS. AVG. LG TD														
DATE	TEAM	RET.	YDS.	AVG.	TD	NO.	FC	YDS.	AVG.	LG	TD				
2019	Steelers	0	0	0.0	0	0	0	0	0	0.0	0	0			
2020	Steelers	0	0	0.0	0	0	0	0	0	0.0	0	0			
2021	Steelers	0	0	0.0	0	0	0	0	0	0.0	0	0			
2022	Steelers	0	0	0.0	0	0	0	0	0	0.0	0	0			
NFL TO	TALS	0	0	0	0	0	0.0	0	0						

	ZACH GENTRY'S NFL POSTSEASON RETURN STATISTICS													
			KICKOFF	RETURNS				PUNT RETUR	RNS					
DATE	TEAM	RET.	YDS.	AVG.	LG	TD	NO.	FC	YDS.	AVG.	LG	TD		
2020	Steelers	0	0	0.0	0	0	0	0	0	0.0	0	0		
2021	Steelers	0	0	0.0	0	0	0	0	0	0.0	0	0		
NFL TO	TALS	0	0	0.0	0	0	0	0	0	0.0	0	0		

# SINGLE-GAME HIGHS: RECEIVING

5 at Buffalo Bills, Oct 09, 2022 Longest Receptions 32 at Cincinnati Bengals, Sep 11, 2022 Receptions 4 at Baltimore Ravens, Jan 09, 2022 25 at Baltimore Ravens, Jan 09, 2022 ...1 more at 4. All-Purpose Yards 43 at Buffalo Bills, Oct 09, 2022 43 at Buffalo Bills, Oct 09, 2022 40 at Cincinnati Bengals, Sep 11, 2022 Receiving Yards 40 at Cincinnati Bengals, Sep 11, 2022 Miscellaneous Tackles 1 at Kansas City Chiefs, Dec 26, 2021 Receiving Average 13.0 at Cleveland Browns, Oct 31, 2021 1 at San Francisco 49ers, Sep 22, 2019 9.8 at Baltimore Ravens, Jan 09, 2022

### SINGLE-GAME HIGHS - POSTSEASON: RECEIVING

Receptions 4 at Kansas City Chiefs, Jan 16, 2022 Longest Receptions 11 at Kansas City Chiefs, Jan 16, 2022 10 at Kansas City Chiefs, Jan 16, 2022 10 at Kansas City Chiefs, Jan 16, 2022 75 at Kansas City Chiefs, Ja

				REC	EIVING				RUS	HING				
DATE	OPPONENT	P/S	NO.	YDS.	AVG.	LG	TD	NO.	YDS.	AVG.	LG	TD	W/L	SCORE
09/11	at Bengals	Р	2	40	20.0	32	0	0	0	0.0	0	0	W	23-20+
09/18	Patriots	S	0	0	0.0	0	0	0	0	0.0	0	0	L	14-17
09/22	at Browns	S	0	0	0.0	0	0	0	0	0.0	0	0	L	17-29
10/02	Jets	Р	1	2	2.0	2	0	0	0	0.0	0	0	L	20-24
10/09	at Bills	S	5	43	8.6	11	0	0	0	0.0	0	0	L	3-38
10/16	Buccaneers	S	1	4	4.0	4	0	0	0	0.0	0	0	W	20-18
10/23	at Dolphins	S	2	0	0.0	4	0	0	0	0.0	0	0	L	10-16
10/30	at Eagles	S	1	3	3.0	3	0	0	0	0.0	0	0	L	13-35
11/13	Saints	Р	0	0	0.0	0	0	0	0	0.0	0	0	W	20-10
11/20	Bengals	S	2	8	4.0	9	0	0	0	0.0	0	0	L	30-37
11/28	at Colts	S	1	-4	-4.0	-4	0	0	0	0.0	0	0	W	24-17
12/04	at Falcons	S	1	8	8.0	8	0	0	0	0.0	0	0	W	19-16
12/11	Ravens	S	0	0	0.0	0	0	0	0	0.0	0	0	L	14-16
12/18	at Panthers	S	1	4	4.0	4	0	0	0	0.0	0	0	W	24-16
2022 TO	TALS	14-11	17	108	6.4	32	0	0	0	0.0	0	0	6-8	
+ - Overtin	ne													

### 2021 GAME-BY-GAME REGULAR-SEASON STATISTICS (STEELERS)

				REC	EIVING				RUS	SHING				
DATE	OPPONENT	P/S	NO.	YDS.	AVG.	LG	TD	NO.	YDS.	AVG.	LG	TD	W/L/T	SCORE
09/12	at Bills	Р	1	-2	-2.0	-2	0	0	0	0.0	0	0	W	23-16
09/19	Raiders	Р	0	0	0.0	0	0	0	0	0.0	0	0	L	17-26
09/26	Bengals	S	0	0	0.0	0	0	0	0	0.0	0	0	L	10-24
10/03	at Packers	P	1	10	10.0	10	0	0	0	0.0	0	0	L	17-27
10/10	Broncos	S	1	13	13.0	13	0	0	0	0.0	0	0	W	27-19
10/17	Seahawks	S	0	0	0.0	0	0	0	0	0.0	0	0	W	23-20+
10/31	at Browns	S	3	39	13.0	24	0	0	0	0.0	0	0	W	15-10
11/08	Bears	S	0	0	0.0	0	0	0	0	0.0	0	0	W	29-27
11/14	Lions	Р	0	0	0.0	0	0	0	0	0.0	0	0	T	16-16
11/21	at Chargers	Р	0	0	0.0	0	0	0	0	0.0	0	0	L	37-41
11/28	at Bengals	S	1	10	10.0	10	0	0	0	0.0	0	0	L	10-41
12/05	Ravens	S	2	10	5.0	5	0	0	0	0.0	0	0	W	20-19
12/09	at Vikings	S	0	0	0.0	0	0	0	0	0.0	0	0	L	28-36
12/19	Titans	S	1	17	17.0	17	0	0	0	0.0	0	0	W	19-13
12/26	at Chiefs	S	4	31	7.8	12	0	0	0	0.0	0	0	L	10-36
01/03	Browns	S	1	0	0.0	0	0	0	0	0.0	0	0	W	26-14
01/09	at Ravens	S	4	39	9.8	25	0	0	0	0.0	0	0	W	16-13+
2021 TO	DTALS	17-12	19	167	8.8	25	0	0	0	0.0	0	0	9-7-1	

<sup>+ -</sup> Overtime

				REC	EIVING			RUS	HING					
DATE	OPPONENT	P/S	NO.	YDS.	AVG.	LG	TD	NO.	YDS.	AVG.	LG	TD	W/L	SCORE
09/14	at Giants					01	N INACTIVE	LIST					W	26-16
09/20	Broncos					01	N INACTIVE	LIST					W	26-21
09/27	Texans					01	NINACTIVE	LIST					W	28-21
10/11	Eagles						INACTIVE						W	38-29
10/18	Browns					01	N INACTIVE	LIST					W	38-7
10/25	at Titans					01	NINACTIVE	LIST					W	27-24
11/01	at Ravens		ON INACTIVE LIST											
11/08	at Cowboys		ON INACTIVE LIST											
11/15	Bengals	P	0	0	0.0	0	0	0	0	0.0	0	0	W	36-10
11/22	at Jaguars	s	0	0	0.0	0	0	0	0	0.0	0	0	W	27-3
12/02	Ravens						DID NOT PL	AY					W	19-14
12/07	Football Team						DID NOT PL	AY					L	17-23
12/13	at Bills						DID NOT PL	AY					L	15-26
12/21	at Bengals		DID NOT PLAY										L	17-27
12/27	Colts						DID NOT PL	AY					W	28-24
01/03	at Browns						DID NOT PL	AY					L	22-24
2020 TO	TALS	2-1	0	0	0.0	0	0	0	0	0.0	0	0	12-4	

			RECEIVING						RUS	SHING				
DATE	OPPONENT	P/S	NO.	YDS.	AVG.	LG	TD	NO.	YDS.	AVG.	LG	TD	W/L	SCORE
09/08	at Patriots					C	N INACTIVE	LIST					L	3-33
09/15	Seahawks						INACTIV	E					L	26-28
09/22	at 49ers	Р	0	0	0.0	0	0	0	0	0.0	0	0	L	20-24
09/30	Bengals	P	0	0	0.0	0	0	0	0	0.0	0	0	W	27-3
10/06	Ravens						INACTIV	E					L	23-26+
10/13	at Chargers	P	0	0	0.0	0	0	0	0	0.0	0	0	W	24-17
10/28	Dolphins						INACTIV	E					W	27-14
11/03	Colts		INACTIVE										W	26-24
11/10	Rams		INACTIVE										W	17-12
11/14	at Browns						INACTIV	E					L	7-21
11/24	at Bengals						INACTIV	E					W	16-10
12/01	Browns						INACTIV	E					W	20-13
12/08	at Cardinals						INACTIV	E					W	23-17
12/15	Bills	Р	1	4	4.0	4	0	0	0	0.0	0	0	L	10-17
12/22	at Jets						INACTIV	E					L	10-16
12/29	at Ravens					C	N INACTIVE	LIST					L	10-28
2019 TO + - Overtin		4-0	1	4	4.0	4	0	0	0	0.0	0	0	8-8	



# KENDRICK GREEN

HEIGHT: 6-4 WEIGHT: 315 COLLEGE: Illinois BORN: December 22, 1998

BIRTHPLACE Peoria, IL HOW ACQUIRED: 03'21 NFL EXPERIENCE: 2nd year



#### KENDRICK GREEN'S NFL REGULAR SEASON STATISTICS TEAM **GS** 15 Steelers 15 2022 Steelers 0 0 NFL TOTALS 15 15

KENDRICK GREEN'S NFL POSTSEASON STATISTICS												
DATE	TEAM	GP	GS									
2021	Steelers	0	0									
NFL TO	TALS	0	0									

DATE	OPPONENT	P/S		W/L	SCORE
09/11	at Bengals		ON INACTIVE LIST	W	23-20+
09/18	Patriots		ON INACTIVE LIST	L	14-17
09/22	at Browns		INACTIVE	L	17-29
10/02	Jets		ON INACTIVE LIST	L	20-24
10/09	at Bills		ON INACTIVE LIST	L	3-38
10/16	Buccaneers		ON INACTIVE LIST	W	20-18
10/23	at Dolphins		ON INACTIVE LIST	L	10-16
10/30	at Eagles		ON INACTIVE LIST	L	13-35
11/13	Saints		ON INACTIVE LIST	W	20-10
11/20	Bengals		ON INACTIVE LIST	L	30-37
11/28	at Colts		ON INACTIVE LIST	W	24-17
12/04	at Falcons		ON INACTIVE LIST	W	19-16
12/11	Ravens		ON INACTIVE LIST	L	14-16
12/18	at Panthers		ON INACTIVE LIST	W	24-16
2022 TO	TALS	0-0		6-8	

<sup>+ -</sup> Overtime



## COMMUNITY

- His foundation partnered with Lowes to help renovate his childhood shelter Helped installed new appliances in the facility
- → Helped pack and sort food for North Texas Food Bank
- ♦ Recorded videos to sick children staying at the Children's Hospital of Mobile, Alabama
- ◆ Da' Bigger Picture Foundation supports underserved families with areas of focus in education, homelessness, addressing hunger and utilizing sports a platform to develop life skills.

# REGULAR SEASON COMPARISON: RECEIVING - LAS VEGAS RAIDERS

DATE OPP	W/L	GP/GS	REC	YDS.	AVG.	TD	LG	TGTS	YAC
9/19/21 PIT vs. LV	L	S	5	43	8.6	1	25t	5	41
TOTALS	0/1	1/1	5	43	8.6	1	25t	5	41

	NAJEE HARRIS' NFL REGULAR SEASON RUSHING/RECEIVING STATISTICS													
						REC	EIVING							
DATE	TEAM	GP	GS	NO.	YDS.	AVG.	LG	TD	NO.	YDS.	AVG.	LG	TD	
2021	Steelers	17	17	307	1,200	3.9	37t	7	74	467	6.3	25t	3	
2022	Steelers	14	14	211	790	3.7	36	6	32	165	5.2	14	2	
NFL TO	TALS	31	31	518	1,990	3.8	37T	13	106	632	6.0	25T	5	

NAJEE HARRIS' NFL POSTSEASON RUSHING/RECEIVING STATISTICS													
					REC	EIVING							
DATE	TEAM	GP	GS	NO.	YDS.	AVG.	LG	TD	NO.	YDS.	AVG.	LG	TD
2021	Steelers	1	1	12	29	0	2	-1	-0.5	0	0		
NFL TO	TALS	1	1	12	29	2.4	8	0	2	-1	-0.5	0	0

	NAJEE HARRIS' NFL REGULAR SEASON RETURN STATISTICS													
			KICKOFF	RETURNS				PUNT RETUR	RNS					
DATE	TEAM	RET.	YDS.	AVG.	LG	TD	NO.	FC	YDS.	AVG.	LG	TD		
2021	Steelers	0	0	0.0	0	0	0	0	0	0.0	0	0		
2022	Steelers	0	0	0.0	0	0	0	0	0	0.0	0	0		
NFL TO	TALS	0	0	0.0	0	0	0	0	0	0.0	0	0		

	NAJEE HARRIS' NFL POSTSEASON RETURN STATISTICS													
			KICKOFF	RETURNS					PUNT RETU	RNS				
DATE	TEAM	RET.	YDS.	AVG.	LG	TD	NO.	FC	YDS.	AVG.	LG	TD		
2021	Steelers	0	0	0.0	0	0	0	0	0	0.0	0	0		
NFL TO	TALS	0	0	0.0	0	0	0	0	0	0.0	0	0		

### SINGLE-GAME HIGHS: RUSHING/RECEIVING

Rush Attempts	28 vs. Cleveland Browns, Jan 03, 2022	Receiving Average	9.7 at Cleveland Browns, Oct 31, 2021
	26 vs. Detroit Lions, Nov 14, 2021		8.6 vs. Las Vegas Raiders, Sep 19, 2021
	1 more at 26.	Longest Receptions	25t vs. Las Vegas Raiders, Sep 19, 2021
Rushing Yards	188 vs. Cleveland Browns, Jan 03, 2022		21 vs. Cincinnati Bengals, Sep 26, 2021
	122 vs. Denver Broncos, Oct 10, 2021	Receiving TDs	1 at Minnesota Vikings, Dec 09, 2021
Rushing Average	6.7 vs. Cleveland Browns, Jan 03, 2022		1 vs. Seattle Seahawks, Oct 17, 2021
	5.3 vs. Denver Broncos, Oct 10, 2021		1 more at 1.
Longest Runs	37t vs. Cleveland Browns, Jan 03, 2022	All-Purpose Yards	206 vs. Cleveland Browns, Jan 03, 2022
	36 vs. New Orleans Saints, Nov 13, 2022		142 vs. Denver Broncos, Oct 10, 2021
Rushing TDs	2 vs. Cincinnati Bengals, Nov 20, 2022		1 more at 142.
	1 at Carolina Panthers, Dec 18, 2022	Most TDs	2 vs. Cincinnati Bengals, Nov 20, 2022
	10 more at 1.		2 at Minnesota Vikings, Dec 09, 2021
Receptions	14 vs. Cincinnati Bengals, Sep 26, 2021	Miscellaneous Tackles	1 at Minnesota Vikings, Dec 09, 2021
	6 at Philadelphia Eagles, Oct 30, 2022		1 at Cincinnati Bengals, Nov 28, 2021
	2 more at 6.		1 more at 1.
Receiving Yards	102 vs. Cincinnati Bengals, Sep 26, 2021		

46 vs. Seattle Seahawks, Oct 17, 2021

# SINGLE-GAME HIGHS - POSTSEASON: RUSHING/RECEIVING

Rush Attempts 12 at Kansas City Chiefs, Jan 16, 2022
Rushing Yards 29 at Kansas City Chiefs, Jan 16, 2022
Rushing Average 2.4 at Kansas City Chiefs, Jan 16, 2022

Longest Runs 8 at Kansas City Chiefs, Jan 16, 2022 4 at Kansas City Chiefs, Jan 16, 2022

4 at Kansas City Chiefs, Jan 16, 2022 4 at Kansas City Chiefs, Jan 16, 2022

37t

...1 more at 4.

Receptions 2 at Kansas City Chiefs, Jan 16, 2022 All-Purpose Yards 28 at Kansas City Chiefs, Jan 16, 2022

### 100-YARD RECEIVING GAMES (1): REGULAR SEASON

DATE	TEAM	NO.	YDS.	AVG.	LG	TD
09/26/21	BENGALS	14	102	7.3	21	0
		100-YARD RUS	HING GAMES (3): REGUL	AR SEASON		
DATE	TEAM	ATT.	YDS.	AVG.	LG	TD
10/10/21	BRONCOS	23	122	5.3	20	1
11/14/21	LIONS	26	105	4.0	12	0

# 2022 GAME-BY-GAME REGULAR-SEASON STATISTICS (STEELERS)

				RU	SHING				REC	EIVING				1
DATE	OPPONENT	P/S	NO.	YDS.	AVG.	LG	TD	NO.	YDS.	AVG.	LG	TD	W/L	SCORE
09/11	at Bengals	S	10	23	2.3	11	0	2	3	1.5	2	1	W	23-20+
09/18	Patriots	S	15	49	3.3	8	0	5	40	8.0	14	0	L	14-17
09/22	at Browns	S	15	56	3.7	10	1	3	5	1.7	9	0	L	17-29
10/02	Jets	S	18	74	4.1	16	0	0	0	0.0	0	0	L	20-24
10/09	at Bills	S	11	20	1.8	6	0	3	16	5.3	9	0	L	3-38
10/16	Buccaneers	S	14	42	3.0	14	0	2	7	3.5	6t	1	W	20-18
10/23	at Dolphins	S	17	65	3.8	16	0	3	15	5.0	12	0	L	10-16
10/30	at Eagles	S	8	32	4.0	18	0	6	26	4.3	9	0	L	13-35
11/13	Saints	S	20	99	5.0	36	0	0	0	0.0	0	0	W	20-10
11/20	Bengals	S	20	90	4.5	19t	2	4	26	6.5	12	0	L	30-37
11/28	at Colts	S	10	35	3.5	8	1	1	4	4.0	4	0	W	24-17
12/04	at Falcons	S	17	86	5.1	14	0	1	6	6.0	6	0	W	19-16
12/11	Ravens	S	12	33	2.8	8	1	2	17	8.5	10	0	L	14-16
12/18	at Panthers	S	24	86	3.6	10	1	0	0	0.0	0	0	W	24-16
2022 TO	DTALS	14-14	211	790	3.7	36	6	32	165	5.2	14	2	6-8	
+ - Overtin	me		•											

# 2021 GAME-BY-GAME REGULAR-SEASON STATISTICS (STEELERS)

				RU:	SHING				REC	EIVING				
DATE	OPPONENT	P/S	NO.	YDS.	AVG.	LG	TD	NO.	YDS.	AVG.	LG	TD	W/L/T	SCORE
09/12	at Bills	S	16	45	2.8	18	0	1	4	4.0	4	0	W	23-16
09/19	Raiders	S	10	38	3.8	14	0	5	43	8.6	25t	1	L	17-26
09/26	Bengals	S	14	40	2.9	20	0	14	102	7.3	21	0	L	10-24
10/03	at Packers	S	15	62	4.1	11	1	6	29	4.8	9	0	L	17-27
10/10	Broncos	S	23	122	5.3	20	1	2	20	10.0	14	0	W	27-19
10/17	Seahawks	S	24	81	3.4	10	0	6	46	7.7	12	1	W	23-20+
10/31	at Browns	S	26	91	3.5	11	1	3	29	9.7	20	0	W	15-10
11/08	Bears	S	22	62	2.8	13	1	3	16	5.3	9	0	W	29-27
11/14	Lions	S	26	105	4.0	12	0	4	28	7.0	10	0	T	16-16
11/21	at Chargers	S	12	39	3.3	12	1	5	20	4.0	7	0	L	37-41
11/28	at Bengals	S	8	23	2.9	5	0	3	14	4.7	12	0	L	10-41
12/05	Ravens	S	21	71	3.4	13	0	5	36	7.2	18	0	W	20-19
12/09	at Vikings	S	20	94	4.7	23	1	3	10	3.3	6	1	L	28-36
12/19	Titans	S	12	18	1.5	7	0	2	8	4.0	5	0	W	19-13
12/26	at Chiefs	S	19	93	4.9	21	0	5	17	3.4	6	0	L	10-36
01/03	Browns	S	28	188	6.7	37t	1	3	18	6.0	13	0	W	26-14
01/09	at Ravens	S	11	28	2.5	15	0	4	27	6.8	11	0	W	16-13+
2021 TC	TALS	17-17	307	1,200	3.9	37T	7	74	467	6.3	25T	3	9-7-1	

01/03/22

BROWNS



# PRESSLEY HARVIN III

HEIGHT: 6-0 WEIGHT: 255 COLLEGE: Georgia Tech BORN: September 17, 1998 BIRTHPLACE Alcolu, SC HOW ACQUIRED: D7b 21 NFL EXPERIENCE: 2nd year



# REGULAR SEASON COMPARISON: PUNTING - LAS VEGAS RAIDERS

DATE OPP	W/L	GP/GS	NO.	YDS.	AVG.	TB	120	LG
9/19/21 PIT vs. LV	L	P	4	197	49.3	0	3	59
TOTALS	0/1	1/0	4	197	49.3	0	3	59

			P	RESSLEY HA	RVIN III'S N	IFL REGULA	R SEASON	PUNTING STA	TISTICS				
DATE	TEAM	GP	NO.	YDS.	AVG.	OPP. RET.	YDS.	NET YDS.	AVG.	ТВ	IN20	LG	ВК
2021	Steelers	15	70	2,982	42.6	27	261	2,661	38.0	3	25	64	0
2022	Steelers	14	61	2,689	44.1	21	117	2,472	40.5	5	17	69	0
NFL TO	TALS	29	131	5,671	43.3	48	378	5,133	39.2	8	42	69	0

				PRESSLEY	HARVIN III'	S NFL POST	SEASON PL	INTING STATI	STICS				
OPP. NET DATE TEAM GP NO. YDS. AVG. RET. YDS. YDS. AVG. TB IN20 LG BK													
2021	Steelers	1	7	348	49.7	4	62	286	40.9	0	1	56	0
NFL TO	NFL TOTALS 1 7 348 49.7 4 62 286 40.9 0 1 56 0												

#### SINGLE-GAME HIGHS: PUNTER

Punts 8 at Cincinnati Bengals, Sep 11, 2022 8 at Baltimore Ravens, Jan 09, 2022 Gross Punting Yards 388 at Cincinnati Bengals, Sep 11, 2022 335 vs. Seattle Seahawks, Oct 17, 2021 Gross Punting Avg 59.5 vs. Denver Broncos, Oct 10, 2021

51.5 vs. New England Patriots, Sep 18, 2022 Net Punting Yards 337 at Cincinnati Bengals, Sep 11, 2022

298 at Baltimore Ravens, Jan 09, 2022

Net Punting Avg

46.5 vs. Denver Broncos, Oct 10, 2021 69 at Buffalo Bills, Oct 09, 2022 Longest Punts 69 vs. New England Patriots, Sep 18, 2022 Inside the 20 4 vs. Seattle Seahawks, Oct 17, 2021 3 at Baltimore Ravens, Jan 09, 2022

Special Teams Tackles 1 vs. Detroit Lions, Nov 14, 2021

### SINGLE-GAME HIGHS - POSTSEASON: PUNTER

Gross Punting Yards Gross Punting Avg Net Punting Yards

7 at Kansas City Chiefs, Jan 16, 2022 348 at Kansas City Chiefs, Jan 16, 2022 49.7 at Kansas City Chiefs, Jan 16, 2022 286 at Kansas City Chiefs, Jan 16, 2022

Net Punting Avg Longest Punts Inside the 20

40.9 at Kansas City Chiefs, Jan 16, 2022 56 at Kansas City Chiefs, Jan 16, 2022 1 at Kansas City Chiefs, Jan 16, 2022

47.0 at Los Angeles Chargers, Nov 21, 2021

DATE	OPPONENT		NO.	YDS.	AVG.	RET.	YDS.	YDS.	AVG	TB	IN20	LG	BK	W/L	SCORE
09/11	at Bengals	P	8	388	48.5	5	31	337	42.1	1	1	60	0	W	23-20+
09/18	Patriots	P	4	206	51.5	3	21	165	41.3	1	0	69	o	L	14-17
09/22	at Browns	P	5	212	42.4	2	11	201	40.2	0	1	48	0	L	17-29
10/02	Jets	P	4	158	39.5	0	0	158	39.5	0	2	51	0	L	20-24
10/09	at Bills	P	4	163	40.8	0	0	163	40.8	0	1	69	0	L	3-38
10/16	Buccaneers	P	5	221	44.2	3	14	207	41.4	0	2	53	0	W	20-18
10/23	at Dolphins	P	6	251	41.8	1	1	250	41.7	0	2	57	0	L	10-16
10/30	at Eagles	P	4	180	45.0	2	8	172	43.0	0	1	55	0	L	13-35
11/13	Saints	P	3	123	41.0	0	0	123	41.0	0	2	48	0	W	20-10
11/20	Bengals	P	6	273	45.5	4	22	251	41.8	0	2	56	0	L	30-37
11/28	at Colts	P	4	182	45.5	0	0	162	40.5	1	2	54	0	W	24-17
12/04	at Falcons	P	2	85	42.5	0	0	85	42.5	0	1	47	0	W	19-16
12/11	Ravens	P	3	111	37.0	1	9	82	27.3	1	0	48	0	L	14-16
12/18	at Panthers	P	3	136	45.3	0	0	116	38.7	1	0	54	0	W	24-16
2022 TO	TALS	14	61	2,689	44.1	21	117	2,472	40.5	5	17	69	0	6-8	

						OPP.		NET							
DATE	OPPONENT		NO.	YDS.	AVG.	RET.	YDS.	YDS.	AVG	TB	IN20	LG	BK	W/L/T	SCORE
09/12	at Bills	Р	5	207	41.4	1	1	206	41.2	0	2	51	0	W	23-16
09/19	Raiders	P	4	197	49.3	2	26	171	42.8	0	3	59	0	L	17-26
09/26	Bengals	P	4	162	40.5	2	9	153	38.3	0	1	50	0	L	10-24
10/03	at Packers	P	3	102	34.0	1	0	102	34.0	0	1	45	0	L	17-27
10/10	Broncos	P	2	119	59.5	2	26	93	46.5	0	0	63	0	W	27-19
10/17	Seahawks	P	7	335	47.9	3	20	295	42.1	1	4	58	0	W	23-20+
10/31	at Browns	P	4	176	44.0	2	1	175	43.8	0	1	56	0	w	15-10
11/08	Bears	P	5	196	39.2	0	0	176	35.2	1	2	46	0	w	29-27
11/14	Lions	P	6	280	46.7	3	71	189	31.5	1	3	61	0	T	16-16
11/21	at Chargers	P	1	46	46.0	1	-1	47	47.0	0	0	46	0	L	37-41
11/28	at Bengals	P	5	190	38.0	2	17	173	34.6	0	2	42	0	L	10-41
12/05	Ravens	P	5	217	43.4	2	12	205	41.0	0	1	64	0	w	20-19
12/09	at Vikings	P	6	258	43.0	3	31	227	37.8	0	1	49	0	L	28-36
12/19	Titans	P	5	199	39.8	2	48	151	30.2	0	1	51	0	w	19-13
12/26	at Chiefs						ON INACT	IVE LIST						L	10-36
01/03	Browns						ON INACT	IVE LIST						w	26-14
01/09	at Ravens	P	8	298	37.3	1	0	298	37.3	0	3	49	0	w	16-13+
2021 TO	OTALS	15	70	2.982	42.6	27	261	2.661	38.0	3	25	64	0	9-7-1	

<sup>2021</sup> TOTALS + - Overtime





HEIGHT: 6-2 WEIGHT: 295 COLLEGE: Alabama BORN: September 15, 1995 BIRTHPLACE Woodbury, MN HOW ACQUIRED: FA 19 NFL EXPERIENCE: 3rd year

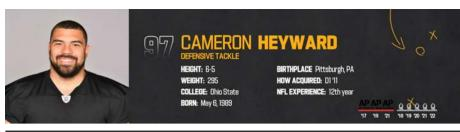


#### J.C. HASSENAUER'S NFL REGULAR SEASON STATISTICS **GS** 0 0 DATE TEAM 2018 Falcons 0 2019 Steelers 0 2020 Steelers 15 4 2021 Steelers 13 2022 Steelers 14 0 **NFL TOTALS** 42

				J.C. HASSENAUER'S NFL POSTSEASON STATISTICS
DATE	TEAM	GP	GS	
2020	Steelers	1	0	
2021	Steelers	1	1	
NFL TO	TALS	2	1	

ONENT		P/S	W/L	SCORE
engals		Р	W	23-20-
iots		P	L	14-17
ſ	owns	P	L	17-2
S	S	P	L	20-2
t B	ills	P	L	3-38
Buc	caneers	P	w	20-1
at D	olphins	Р	L	10-1
at E	agles	Р	L	13-3
Sair	nts	Р	W	20-1
Ben	gals	Р	L	30-3
at C	olts	Р	W	24-1
at F	alcons	Р	W	19-1
Rav	ens	P	L	14-1
at P	anthers	P	W	24-1
TOTALS		14-0	6-8	

<sup>+ -</sup> Overtime



# COMMUNITY

- → Three-time Steelers Walter Payton Man of the Year (2015, 2018, 2021)
- ◆ Created his foundation, The Heyward House, in 2015, which supports Pittsburghers in need through a variety of programs and partnerships.
- Began the Rufus and Judy Jordan Literacy Program in 2020, and as part of the program, built Little Free Libraries where he stocks books in underserved communities.
- ♦ Built the Heyward Performance Center field house for his high school, Peachtree Ridge, in 2020.
- Created a birthday club, Cam's Birthday Bash, where every year on his birthday, he throws a birthday party at Dave and Buster's complete with food, games and gifts, for children who often don't get the opportunity to celebrate their birthdays.
- Through Craig's Closet, a program he named after his father, high school boys in the Pittsburgh area with free dress clothes for interviews, internships, banquets, and more.
- + Partners with Blessings in a Backpack to provide backpacks of food for students to take home over the weekend.
- Began Voices of Hope Scholarship to provide brain tumor patients, or the family members of those affected by a brain tumor diagnosis, the
  opportunity to pursue a post-secondary education.
- Annually treats 200 families per year to Thanksgiving dinner through his food distribution with Greater Pittsburgh Food Bank.
- Has donated \$150,000 over the last two seasons to the Steelers Social Justice Fund.
- ♦ Serves on the Steelers Social Justice Committee and led one of the Social Justice Film Series nights.

### REGULAR SEASON COMPARISON: DEFENSIVE - LAS VEGAS RAIDERS

			T	ACKLES									MISC	
DATE OPP	W/L	GP/GS	TOT	SOLO	ASST	SACK	YDS.	INT	TFL	PD	QBH	TD	FF	FR
10/27/13 PIT @ OAK	L	S	6	3	3	0.0	0.0	0	0	1	0	0	0	0
11/8/15 PIT vs. OAK	W	S	8	6	2	0.0	0.0	0	1	0	0	0	0	0
12/9/18 PIT @ OAK	L	S	6	4	2	0.0	0.0	0	0	0	0	0	0	0
9/19/21 PIT vs. LV	L	S	7	4	3	0.0	0.0	0	1	1	0	0	0	0
TOTALS	1/3	4/4	27	17	10	0.0	0.0	0	2	2	0	0	0	0

			CA	MERO	ON H	EYW <i>F</i>	RD'S	NFL	REGU	LAR SE	ASON	DEF	ENSI	VE S	TATI	STIC	S									
							TA	CKLES				IN	ITERC	EPTI	ONS			0. F	UMB			ST			MIS	C
DATE	TEAM	GP	GS	TK	S	Α	TFL	YDS	SK	YDS	QBH	NO	YDS	LG	TD	PD	FF	FR	TD	YDS	TK S	Α	FF	FR	S	Α
2011	Steelers	16	0	11	10	1	0	0	1.0	8.0	3	0	0	0	0	1	1	0	0	0	0 0	0	0	0	0	0
2012	Steelers	16	0	20	13	7	2	0	1.5	5.0	3	0	0	0	0	0	0	0	0	0	0 0	0	0	0	0	0
2013	Steelers	16	13	59	35	24	7	51	5.0	41.0	10	0	0	0	0	7	0	1	0	8	0 0	0	0	0	0	0
2014	Steelers	16	16	53	33	20	11	54	7.5	47.0	16	0	0	0	0	4	0	0	0	0	0 0	0	0	0	0	0
2015	Steelers	16	16	54	39	15	15	69	7.0	35.0	13	0	0	0	0	2	1	0	0	0	0 0	0	0	0	0	0
2016	Steelers	7	7	21	17	4	4	18	3.0	16.0	5	0	0	0	0	4	0	1	0	1	0 0	0	0	0	0	0
2017	Steelers	15	15	45	30	15	16	78	12.0	71.0	22	0	0	0	0	3	2	1	0	0	0 0	0	0	0	0	0
2018	Steelers	16	16	51	29	22	10	55	8.0	60.0	18	0	0	0	0	3	1	1	0	0	0 0	0	0	0	0	0
2019	Steelers	16	16	83	51	32	11	53	9.0	61.0	23	0	0	0	0	6	1	1	0	0	0 0	0	0	0	0	0
2020	Steelers	15	15	54	30	24	7	20	4.0	28.5	19	1	0	0	0	3	0	0	0	0	0 0	0	0	0	0	0
2021	Steelers	17	17	89	53	36	15	58	10.0	55.5	17	1	0	0	0	9	1	1	0	0	0 0	0	0	0	0	0
2022	Steelers	14	14	55	30	25	8	30	6.5	40.0	16	0	0	0	0	3	1	1	0	0	0 0	0	0	0	0	0
NFL TO	TALS	180	145	595	370	225	106	486	74.5	468.0	165	2	0	0	0	45	8	7	0	9	0 0	0	0	0	0	0

				CAM	ERO	N F	IEYW.	ARD'S	NFL	POST	SEASO	)N DI	EFENS	IVE	STAT	ISTIC	CS										
							T/	CKLES	}				NTERC	EPTI	ONS			0. F	UMB				ST			MIS	C
DATE	TEAM	GP	GS	TK	S	Α	TFL	YDS	SK	YDS	QBH	NO	YDS	LG	TD	PD	FF	FR	TD	YDS	TK	S	Α	FF	FR	S	Α
2011	Steelers	1	0	4	3	1	0	0	0.0	0.0	0	0	0	0	0	0	0	0	0	0	0	0	0	0	0	0	0
2014	Steelers	1	1	2	2	0	0	0	0.0	0.0	2	0	0	0	0	0	0	0	0	0	0	0	0	0	0	0	0
2015	Steelers	2	2	1	1	0	0	0	1.0	11.0	4	0	0	0	0	0	1	0	0	0	0	0	0	0	0	0	0
2017	Steelers	1	1	1	1	0	1	2	0.0	0.0	0	0	0	0	0	0	ol	0	0	0	0	0	0	0	0	0	0
2020	Steelers	1	1	1	1	0	0	0	0.0	0.0	0	0	0	0	0	1	ol	0	0	0	0	0	0	0	0	0	0
2021	Steelers	1	1	4	2	2	0	0	0.0	0.0	0	0	0	0	0	0	1	0	0	0	0	0	0	0	0	0	0
NFL TO	TALS	7	6	13	10	3	1	2	1.0	11.0	6	0	0	0	0	1	2	0	0	0	0	0	0	0	0	0	0

#### SINGLE-GAME HIGHS: DEFENSIVE

Total Tackles 10 vs. Miami Dolphins, Dec 08, 2013 Fumble Recoveries 1 at Cincinnati Bengals, Sep 11, 2022 1 at Buffalo Bills, Sep 12, 2021

9 vs. Seattle Seahawks, Oct 17, 2021 ...1 more at 9. ...5 more at 1.

7 vs. Kansas City Chiefs, Oct 02, 2016 Tackles For Loss 3 vs. Kansas City Chiefs, Oct 02, 2016

7 vs. Baltimore Ravens, Oct 01, 2015 2 vs. Cincinnati Bengals, Nov 20, 2022 ...20 more at 2.

Sacks 3.0 vs. Kansas City Chiefs, Oct 02, 2016 Intercentions 1 vs. Chicago Bears, Nov 08, 2021 2.5 vs. Cincinnati Bengals, Sep 30, 2019 1 at New York Giants, Sep 14, 2020

2 vs. Cleveland Browns, Jan 03, 2022 Longest Opponent's Fumble Return 8 at Cleveland Browns, Nov 24, 2013

2 vs. Denver Broncos, Oct 10, 2021 1 vs. Cincinnati Bengals, Sep 18, 2016

...5 more at 2. Forced Fumbles 1 at Buffalo Bills, Oct 09, 2022

> 1 at Buffalo Bills, Sep 12, 2021 ...6 more at 1.

#### SINGLE-GAME HIGHS - POSTSEASON: DEFENSIVE

Total Tackles 4 at Kansas City Chiefs, Jan 16, 2022 Paccas Dafancad 1 vs. Cleveland Browns, Jan 10, 2021 4 at Denver Broncos, Jan 08, 2012 Forced Fumbles 1 at Kansas City Chiefs, Jan 16, 2022

2 vs. Baltimore Ravens, Jan 03, 2015 1 at Cincinnati Bengals, Jan 09, 2016 1 vs. Cleveland Browns, Jan 10, 2021 Tackles For Loss 1 vs. Jacksonville Jaguars, Jan 14, 2018

1 vs. Jacksonville Jaguars, Jan 14, 2018 ...1 more at 1.

1 vs. Baltimore Ravens, Oct 20, 2013

Solo Tackles 3 at Denver Broncos, Jan 08, 2012

2 at Kansas City Chiefs, Jan 16, 2022 2 vs. Baltimore Ravens, Jan 03, 2015 1 vs. Cleveland Browns, Jan 10, 2021

1 vs. Jacksonville Jaguars, Jan 14, 2018

...1 more at 1.

Kickoff Returns

Solo Tackles

Sacks 1.0 at Cincinnati Rengals, Jan 09, 2016

### SINGLE-GAME HIGHS: RUSHING/RECEIVING

All-Purpose Yards 11 vs. Baltimore Ravens, Oct 20, 2013 Kickoff Return Yards 11 vs. Baltimore Ravens, Oct 20, 2013 8 at Cleveland Browns, Nov 24, 2013 Longest Kickoff Return 11 vs. Baltimore Ravens, Oct 20, 2013

### 2022 GAME-BY-GAME REGULAR-SEASON STATISTICS (STEELERS)

						TA	CKLES	3			IN	TERC	EPTI	ONS			0. F	UMB				ST			MIS	C		
DATE	OPPONENT	P/S	TK	S	Α	SK	YDS	TFL	YDS	QBH	NO	YDS	LG	TD	PD	FF	FR	TD	YDS	TK	S	Α	FF	FR	S	Α	W/L	SCORE
09/11	at Bengals	S	2	2	0	1.0	5.0	1	5	3	0	0	0	0	0	0	1	0	0	0	0	0	0	0	0	0	W	23-20+
09/18	Patriots	S	5	3	2	0.0	0.0	0	0	0	0	0	0	0	1	0	0	0	0	0	0	0	0	0	0	0	L	14-17
09/22	at Browns	S	7	4	3	0.0	0.0	- 1	2	0	0	0	0	0	0	0	0	0	0	0	0	0	0	0	0	0	L	17-29
10/02	Jets	S	2	0	2	0.0	0.0	0	0	0	0	0	0	0	0	0	0	0	0	0	0	0	0	0	0	0	L	20-24
10/09	at Bills	S	5	1	4	0.0	0.0	0	0	0	0	0	0	0	1	1	0	0	0	0	0	0	0	0	0	0	L	3-38
10/16	Buccaneers	S	3	2	1	1.0	5.0	1	5	2	0	0	0	0	0	0	0	0	0	0	0	0	0	0	0	0	W	20-18
10/23	at Dolphins	S	5	4	1	0.0	0.0	1	1	0	0	0	0	0	0	0	0	0	0	0	0	0	0	0	0	0	L	10-16
10/30	at Eagles	S	2	2	0	1.0	5.0	1	5	2	0	0	0	0	0	0	0	0	0	0	0	0	0	0	0	0	L	13-35
11/13	Saints	S	3	2	1	0.0	0.0	0	0	0	0	0	0	0	0	0	0	0	0	0	0	0	0	0	0	0	W	20-10
11/20	Bengals	S	7	4	3	1.0	3.0	2	5	2	0	0	0	0	0	0	0	0	0	0	0	0	0	0	0	0	L	30-37
11/28	at Colts	S	1	0	1	0.0	0.0	0	0	3	0	0	0	0	0	0	0	0	0	0	0	0	0	0	0	0	W	24-17
12/04	at Falcons	S	4	2	2	1.0	7.0	1	7	1	0	0	0	0	1	0	0	0	0	0	0	0	0	0	0	0	W	19-16
12/11	Ravens	S	6	3	3	0.0	0.0	0	0	1	0	0	0	0	0	0	0	0	0	0	0	0	0	0	0	0	L	14-16
12/18	at Panthers	S	3	1	2	1.5	15.0	0	0	2	0	0	0	0	0	0	0	0	0	0	0	0	0	0	0	0	W	24-16
2022 TC	TALS	14-14	55	30	25	6.5	40.0	8	30	16	0	0	0	0	3	1	1	0	0	0	0	0	0	0	0	0	6-8	

+ - Overtime

#### 2021 GAME-BY-GAME REGULAR-SEASON STATISTICS (STEELERS)

						TA	CKLES				- 11	ITERC	EPTI	ONS			O. Fl	JMB				ST			MIS	C		
DATE	OPPONENT	P/S	TK	S	Α	SK	YDS	TFL	YDS	QBH	NO	YDS	LG	TD	PD	FF	FR	TD	YDS	TK	S	Α	FF	FR	S	Α	W/L	SCORE
09/12	at Bills	S	4	2	2	1.0	6.0	1	6	1	0	0	0	0	2	1	1	0	0	0	0	0	0	0	0	0	W	23-16
09/19	Raiders	S	7	4	3	0.0	0.0	1	0	0	0	0	0	0	1	0	0	0	0	0	0	0	0	0	0	0	L	17-26
09/26	Bengals	S	5	1	4	0.0	0.0	0	0	0	0	0	0	0	0	0	0	0	0	0	0	0	0	0	0	0	L	10-24
10/03	at Packers	S	8	5	3	0.0	0.0	1	1	1	0	0	0	0	0	0	0	0	0	0	0	0	0	0	0	0	L	17-27
10/10	Broncos	S	3	2	1	0.0	0.0	0	0	0	0	0	0	0	2	0	0	0	0	0	0	0	0	0	0	0	W	27-19
10/17	Seahawks	S	9	6	3	1.0	8.0	2	12	1	0	0	0	0	0	0	0	0	0	0	0	0	0	0	0	0	W	23-20+
10/31	at Browns	S	4	3	1	0.5	2.5	0	0	2	0	0	0	0	0	0	0	0	0	0	0	0	0	0	0	0	W	15-10
11/08	Bears	S	2	2	0	0.0	0.0	0	0	3	1	0	0	0	1	0	0	0	0	0	0	0	0	0	0	0	W	29-27
11/14	Lions	S	5	3	2	2.0	18.0	2	18	2	0	0	0	0	0	0	0	0	0	0	0	0	0	0	0	0	T	16-16
11/21	at Chargers	S	2	2	0	0.0	0.0	0	0	0	0	0	0	0	1	0	0	0	0	0	0	0	0	0	0	0	L	37-41
11/28	at Bengals	S	8	3	5	1.0	6.0	1	6	1	0	0	0	0	0	0	0	0	0	0	0	0	0	0	0	0	L	10-41
12/05	Ravens	S	4	3	1	1.0	3.0	2	5	1	0	0	0	0	0	0	0	0	0	0	0	0	0	0	0	0	W	20-19
12/09	at Vikings	S	6	3	3	0.0	0.0	1	2	0	0	0	0	0	0	0	0	0	0	0	0	0	0	0	0	0	L	28-36
12/19	Titans	S	6	2	4	0.5	5.0	0	0	1	0	0	0	0	0	0	0	0	0	0	0	0	0	0	0	0	W	19-13
12/26	at Chiefs	S	6	3	3	1.0	4.0	1	4	1	0	0	0	0	0	0	0	0	0	0	0	0	0	0	0	0	L	10-36
01/03	Browns	S	4	4	0	1.0	1.0	1	1	2	0	0	0	0	2	0	0	0	0	0	0	0	0	0	0	0	W	26-14
01/09	at Ravens	S	6	5	1	1.0	2.0	2	3	1	0	0	0	0	0	0	0	0	0	0	0	0	0	0	0	0	W	16-13+
2021 TO	TALS	17-17	89	53	36	10.0	55.5	15	58	17	1	0	0	0	9	1	1	0	0	0	0	0	0	0	0	0	9-7-1	

+ - Overtime

Steelers

						TA	CKLES	3			IN	TERC	EPTI	ONS			0. F	JMB				ST			MIS	C		
DATE	OPPONENT	P/S	TK	S	Α	SK	YDS	TFL	YDS	QBH	NO	YDS	LG	TD	PD	FF	FR	TD	YDS	TK	S	Α	FF	FR	S	Α	W/L	SCORE
09/08	at Patriots	S	7	3	4	0.0	0.0	0	0	0	0	0	0	0	0	0	0	0	0	0	0	0	0	0	0	0	L	3-33
09/15	Seahawks	S	3	3	0	0.0	0.0	1	0	0	0	0	0	0	1	0	0	0	0	0	0	0	0	0	0	0	L	26-28
09/22	at 49ers	S	5	4	1	0.0	0.0	1	1	0	0	0	0	0	0	0	0	0	0	0	0	0	0	0	0	0	L	20-24
09/30	Bengals	S	6	4	2	2.5	23.0	1	11	3	0	0	0	0	0	1	0	0	0	0	0	0	0	0	0	0	W	27-3
10/06	Ravens	S	4	4	0	1.0	3.0	1	3	2	0	0	0	0	0	0	0	0	0	0	0	0	0	0	0	0	L	23-26+
10/13	at Chargers	S	3	2	1	0.0	0.0	0	0	0	0	0	0	0	0	0	0	0	0	0	0	0	0	0	0	0	W	24-17
10/28	Dolphins	S	6	3	3	1.0	4.0	1	4	2	0	0	0	0	1	0	0	0	0	0	0	0	0	0	0	0	W	27-14
11/03	Colts	S	6	4	2	0.0	0.0	0	0	1	0	0	0	0	0	0	0	0	0	0	0	0	0	0	0	0	W	26-24
11/10	Rams	S	3	2	1	1.0	10.0	1	10	3	0	0	0	0	2	0	0	0	0	0	0	0	0	0	0	0	W	17-12
11/14	at Browns	S	6	5	1	0.0	0.0	1	1	1	0	0	0	0	0	0	0	0	0	0	0	0	0	0	0	0	L	7-21
11/24	at Bengals	S	6	2	4	1.0	8.0	1	8	5	0	0	0	0	0	0	0	0	0	0	0	0	0	0	0	0	W	16-10
12/01	Browns	S	6	3	3	0.5	1.0	1	3	1	0	0	0	0	0	0	1	0	0	0	0	0	0	0	0	0	W	20-13
12/08	at Cardinals	S	3	2	1	1.0	5.0	1	5	1	0	0	0	0	0	0	0	0	0	0	0	0	0	0	0	0	W	23-17
12/15	Bills	S	9	5	4	0.0	0.0	0	0	1	0	0	0	0	1	0	0	0	0	0	0	0	0	0	0	0	L	10-17
12/22	at Jets	S	6	2	4	0.0	0.0	0	0	1	0	0	0	0	0	0	0	0	0	0	0	0	0	0	0	0	L	10-16
12/29	at Ravens	S	4	3	1	1.0	7.0	1	7	2	0	0	0	0	1	0	0	0	0	0	0	0	0	0	0	0	L	10-28
2019 TO	TALS	16-16	83	51	32	9.0	61.0	11	53	23	0	0	0	0	6	1	1	0	0	0	0	0	0	0	0	0	8-8	

<sup>+ -</sup> Overtime

# 2018 GAME-BY-GAME REGULAR-SEASON STATISTICS (STEELERS)

																			.,									
						TA	CKLES	3			- II	ITERC	EPTI	ONS			0. F	UMB				ST			MIS	C		
DATE	OPPONENT	P/S	TK	S	Α	SK	YDS	TFL	YDS	QBH	NO	YDS	LG	TD	PD	FF	FR	TD	YDS	TK	S	Α	FF	FR	S	Α	W/L	SCORE
09/09	at Browns	S	7	5	2	1.0	11.0	- 1	11	1	0	0	0	0	0	0	0	0	0	0	0	0	0	0	0	0	T	21-21
09/16	Chiefs	S	3	3	0	0.0	0.0	0	0	2	0	0	0	0	0	1	0	0	0	0	0	0	0	0	0	0	L	37-42
09/24	at Buccaneers	S	1	1	0	0.0	0.0	1	0	1	0	0	0	0	0	0	0	0	0	0	0	0	0	0	0	0	W	30-27
09/30	Ravens	S	5	2	3	0.0	0.0	0	0	0	0	0	0	0	0	0	0	0	0	0	0	0	0	0	0	0	L	14-26
10/07	Falcons	S	3	2	1	1.5	8.5	1	6	2	0	0	0	0	0	0	0	0	0	0	0	0	0	0	0	0	W	41-17
10/14	at Bengals	S	0	0	0	0.0	0.0	0	0	0	0	0	0	0	0	0	0	0	0	0	0	0	0	0	0	0	W	28-21
10/28	Browns	S	1	0	1	0.0	0.0	0	0	0	0	0	0	0	0	0	0	0	0	0	0	0	0	0	0	0	W	33-18
11/04	at Ravens	S	1	0	1	0.0	0.0	0	0	2	0	0	0	0	0	0	0	0	0	0	0	0	0	0	0	0	W	23-16
11/08	Panthers	S	3	2	1	2.0	15.0	2	15	2	0	0	0	0	0	0	0	0	0	0	0	0	0	0	0	0	W	52-21
11/18	at Jaguars	S	5	4	1	1.0	7.0	2	8	1	0	0	0	0	0	0	1	0	0	0	0	0	0	0	0	0	W	20-16
11/25	at Broncos	S	3	2	1	0.5	3.5	0	0	1	0	0	0	0	1	0	0	0	0	0	0	0	0	0	0	0	L	17-24
12/02	Chargers	S	4	1	3	0.0	0.0	1	0	2	0	0	0	0	1	0	0	0	0	0	0	0	0	0	0	0	L	30-33
12/09	at Raiders	S	6	4	2	0.0	0.0	0	0	0	0	0	0	0	0	0	0	0	0	0	0	0	0	0	0	0	L	21-24
12/16	Patriots	S	4	1	3	0.0	0.0	0	0	2	0	0	0	0	0	0	0	0	0	0	0	0	0	0	0	0	W	17-10
12/23	at Saints	S	3	0	3	0.0	0.0	0	0	0	0	0	0	0	1	0	0	0	0	0	0	0	0	0	0	0	L	28-31
12/30	Bengals	S	2	2	0	2.0	15.0	2	15	2	0	0	0	0	0	0	0	0	0	0	0	0	0	0	0	0	W	16-13
2018 TO	TALS	16-16	51	29	22	8.0	60.0	10	55	18	0	0	0	0	3	1	1	0	0	0	0	0	0	0	0	0	9-6-1	

# 2017 GAME-BY-GAME REGULAR-SEASON STATISTICS (STEELERS)

																			.,									
						TA	CKLES				- II	ITERC	EPTI	ONS			0. F	UMB				ST			MIS	C		
DATE	OPPONENT	P/S	TK	S	Α	SK	YDS	TFL	YDS	QBH	NO	YDS	LG	TD	PD	FF	FR	TD	YDS	TK	S	Α	FF	FR	S	Α	W/L	SCORE
09/10	at Browns	S	3	1	2	1.0	4.0	1	4	1	0	0	0	0	0	0	0	0	0	0	0	0	0	0	0	0	W	21-18
09/17	Vikings	S	6	2	4	0.0	0.0	1	0	2	0	0	0	0	0	0	0	0	0	0	0	0	0	0	0	0	W	26-9
09/24	at Bears	S	3	3	0	0.0	0.0	0	0	0	0	0	0	0	0	0	0	0	0	0	0	0	0	0	0	0	L	17-23+
10/01	at Ravens	S	4	3	1	2.0	14.0	2	14	2	0	0	0	0	0	1	1	0	0	0	0	0	0	0	0	0	W	26-9
10/08	Jaguars	S	2	1	1	0.0	0.0	0	0	1	0	0	0	0	0	0	0	0	0	0	0	0	0	0	0	0	L	9-30
10/15	at Chiefs	S	2	2	0	0.0	0.0	0	0	1	0	0	0	0	0	0	0	0	0	0	0	0	0	0	0	0	W	19-13
10/22	Bengals	S	4	4	0	1.0	1.0	2	1	1	0	0	0	0	0	0	0	0	0	0	0	0	0	0	0	0	W	29-14
10/29	at Lions	S	3	3	0	1.0	11.0	2	12	2	0	0	0	0	0	0	0	0	0	0	0	0	0	0	0	0	W	20-15
11/12	at Colts	S	2	1	1	0.0	0.0	0	0	2	0	0	0	0	0	0	0	0	0	0	0	0	0	0	0	0	W	20-17
11/16	Titans	S	3	2	1	2.0	23.0	2	23	3	0	0	0	0	0	0	0	0	0	0	0	0	0	0	0	0	W	40-17
11/26	Packers	S	6	3	3	2.0	7.0	2	7	3	0	0	0	0	0	0	0	0	0	0	0	0	0	0	0	0	W	31-28
12/04	at Bengals	S	1	1	0	0.0	0.0	1	1	0	0	0	0	0	1	0	0	0	0	0	0	0	0	0	0	0	W	23-20
12/10	Ravens	S	1	0	1	0.0	0.0	0	0	0	0	0	0	0	1	0	0	0	0	0	0	0	0	0	0	0	W	39-38
12/17	Patriots	S	1	1	0	1.0	8.0	1	8	2	0	0	0	0	1	0	0	0	0	0	0	0	0	0	0	0	L	24-27
12/25	at Texans	S	4	3	1	2.0	3.0	2	8	2	0	0	0	0	0	1	0	0	0	0	0	0	0	0	0	0	W	34-6
12/31	Browns											IN	ACT	IVE													W	28-24
2017 TO	TALS	15-15	45	30	15	12.0	71.0	16	78	22	0	0	0	0	3	2	1	0	0	0	0	0	0	0	0	0	13-3	

<sup>2017</sup> TOTALS + - Overtime

						T/	ACKLE	S			- 11	ITERC	EPT	IONS			0. F	UMB				ST			MIS	C		
DATE	OPPONENT	P/S	TK	S	Α	SK	YDS	TFL	YDS	QBH	NO	YDS	LG	TD	PD	FF	FR	TD	YDS	TK	S	Α	FF	FR	S	Α	W/L	SCORE
09/12	at Redskins	S	2	1	1	0.0	0.0	0	0	0	0	0	0	0	0	0	0	0	0	0	0	0	0	0	0	0	W	38-16
09/18	Bengals	S	2	2	0	0.0	0.0	0	0	0	0	0	0	0	2	0	1	0	1	0	0	0	0	0	0	0	W	24-16
09/25	at Eagles	S	5	4	1	0.0	0.0	0	0	0	0	0	0	0	0	0	0	0	0	0	0	0	0	0	0	0	L	3-34
10/02	Chiefs	S	7	7	0	3.0	16.0	3	16	3	0	0	0	0	2	0	0	0	0	0	0	0	0	0	0	0	W	43-14
10/09	Jets	S	1	1	0	0.0	0.0	0	0	1	0	0	0	0	0	0	0	0	0	0	0	0	0	0	0	0	W	31-13
10/16	at Dolphins											ONIN	IACT	IVE I	IST												L	15-30
10/23	Patriots											- 11	NAC'	TIVE													L	16-27
11/06	at Ravens	S	2	1	1	0.0	0.0	1	2	1	0	0	0	0	0	0	0	0	0	0	0	0	0	0	0	0	L	14-21
11/13	Cowboys	S	2	1	1	0.0	0.0	0	0	0	0	0	0	0	0	0	0	0	0	0	0	0	0	0	0	0	L	30-35
2016 TO	TALS	7-7	21	17	4	3.0	16.0	4	18	5	0	0	0	0	4	0	1	0	1	0	0	0	0	0	0	0	4-5	

						TA	CKLES	3			IN	TERC	EPTI	ONS			0. FI	UMB				ST			MIS	C		
DATE	OPPONENT	P/S	TK	S	Α	SK	YDS	TFL	YDS	QBH	NO	YDS	LG	TD	PD	FF	FR	TD	YDS	TK	S	Α	FF	FR	S	Α	W/L	SCORE
09/10	at Patriots	S	4	1	3	0.0	0.0	0	0	0	0	0	0	0	0	0	0	0	0	0	0	0	0	0	0	0	L	21-28
09/20	49ers	S	5	5	0	1.0	7.0	2	11	1	0	0	0	0	0	0	0	0	0	0	0	0	0	0	0	0	W	43-18
09/27	at Rams	S	1	0	1	0.0	0.0	0	0	0	0	0	0	0	0	0	0	0	0	0	0	0	0	0	0	0	W	12-6
10/01	Ravens	S	7	7	0	1.0	0.0	2	15	1	0	0	0	0	0	1	0	0	0	0	0	0	0	0	0	0	L	20-23+
10/12	at Chargers	S	1	- 1	0	0.0	0.0	0	0	2	0	0	0	0	0	0	0	0	0	0	0	0	0	0	0	0	W	24-20
10/18	Cardinals	S	2	2	0	0.0	0.0	2	5	2	0	0	0	0	0	0	0	0	0	0	0	0	0	0	0	0	W	25-13
10/25	at Chiefs	S	4	3	1	1.0	5.0	1	5	1	0	0	0	0	0	0	0	0	0	0	0	0	0	0	0	0	L	13-23
11/01	Bengals	S	3	1	2	0.0	0.0	1	1	0	0	0	0	0	1	0	0	0	0	0	0	0	0	0	0	0	L	10-16
11/08	Raiders	S	8	6	2	0.0	0.0	1	0	0	0	0	0	0	0	0	0	0	0	0	0	0	0	0	0	0	W	38-35
11/15	Browns	S	3	2	1	1.0	3.0	2	8	1	0	0	0	0	0	0	0	0	0	0	0	0	0	0	0	0	W	30-9
11/29	at Seahawks	S	3	1	2	1.0	8.0	1	8	2	0	0	0	0	0	0	0	0	0	0	0	0	0	0	0	0	L	30-39
12/06	Colts	S	2	1	1	0.0	0.0	0	0	0	0	0	0	0	0	0	0	0	0	0	0	0	0	0	0	0	W	45-10
12/13	at Bengals	S	2	2	0	1.0	4.0	1	4	1	0	0	0	0	1	0	0	0	0	0	0	0	0	0	0	0	W	33-20
12/20	Broncos	S	2	1	1	1.0	8.0	1	8	2	0	0	0	0	0	0	0	0	0	0	0	0	0	0	0	0	W	34-27
12/27	at Ravens	S	6	5	1	0.0	0.0	1	4	0	0	0	0	0	0	0	0	0	0	0	0	0	0	0	0	0	L	17-20
01/03	at Browns	S	1	1	0	0.0	0.0	0	0	0	0	0	0	0	0	0	0	0	0	0	0	0	0	0	0	0	W	28-12
2015 TO	TALS	16-16	54	39	15	7.0	35.0	15	69	13	0	0	0	0	2	1	0	0	0	0	0	0	0	0	0	0	10-6	

<sup>+</sup> Overtime

# 2014 GAME-BY-GAME REGULAR-SEASON STATISTICS (STEELERS)

																	•		•									
						T#	CKLES	\$			- II	ITERC	EPTI	ONS			0. F	UMB				ST			MIS	C		
DATE	OPPONENT	P/S	TK	S	Α	SK	YDS	TFL	YDS	QBH	NO	YDS	LG	TD	PD	FF	FR	TD	YDS	TK	S	Α	FF	FR	S	Α	W/L	SCORE
09/07	Browns	S	4	3	1	1.0	6.0	2	8	1	0	0	0	0	0	0	0	0	0	0	0	0	0	0	0	0	W	30-27
09/11	at Ravens	S	7	2	5	0.0	0.0	0	0	0	0	0	0	0	0	0	0	0	0	0	0	0	0	0	0	0	L	6-26
09/21	at Panthers	S	1	1	0	0.0	0.0	0	0	2	0	0	0	0	0	0	0	0	0	0	0	0	0	0	0	0	W	37-19
09/28	Buccaneers	S	2	2	0	1.0	15.0	2	19	1	0	0	0	0	0	0	0	0	0	0	0	0	0	0	0	0	L	24-27
10/05	at Jaguars	S	1	0	1	0.0	0.0	0	0	0	0	0	0	0	0	0	0	0	0	0	0	0	0	0	0	0	W	17-9
10/12	at Browns	S	4	2	2	1.0	7.0	1	7	1	0	0	0	0	0	0	0	0	0	0	0	0	0	0	0	0	L	10-31
10/20	Texans	S	3	3	0	0.0	0.0	0	0	0	0	0	0	0	0	0	0	0	0	0	0	0	0	0	0	0	W	30-23
10/26	Colts	S	0	0	0	0.0	0.0	0	0	0	0	0	0	0	1	0	0	0	0	0	0	0	0	0	0	0	W	51-34
11/02	Ravens	S	2	2	0	0.0	0.0	1	2	1	0	0	0	0	0	0	0	0	0	0	0	0	0	0	0	0	W	43-23
11/09	at Jets	S	6	4	2	1.0	0.0	1	0	2	0	0	0	0	0	0	0	0	0	0	0	0	0	0	0	0	L	13-20
11/17	at Titans	S	2	1	1	0.0	0.0	0	0	1	0	0	0	0	0	0	0	0	0	0	0	0	0	0	0	0	W	27-24
11/30	Saints	S	4	3	1	0.0	0.0	1	4	1	0	0	0	0	1	0	0	0	0	0	0	0	0	0	0	0	L	32-35
12/07	at Bengals	S	4	1	3	1.0	2.0	1	0	1	0	0	0	0	0	0	0	0	0	0	0	0	0	0	0	0	W	42-21
12/14	at Falcons	S	2	1	1	0.0	0.0	0	0	1	0	0	0	0	1	0	0	0	0	0	0	0	0	0	0	0	W	27-20
12/21	Chiefs	S	4	2	2	1.5	10.0	1	7	3	0	0	0	0	0	0	0	0	0	0	0	0	0	0	0	0	W	20-12
12/28	Bengals	S	7	6	1	1.0	7.0	1	7	1	0	0	0	0	1	0	0	0	0	0	0	0	0	0	0	0	W	27-17
2014 TC	TALS	16-16	53	33	20	7.5	47.0	11	54	16	0	0	0	0	4	0	0	0	0	0	0	0	0	0	0	0	11-5	

# 2013 GAME-BY-GAME REGULAR-SEASON STATISTICS (STEELERS)

						TA	CKLES	3			- II	ITERCI	EPTI	ONS		1	0. FL	JMB				ξŢ			MIS	C		
DATE	OPPONENT	P/S	TK	S	Α	SK	YDS	TFL	YDS	QBH	NO	YDS	LG	TD	PD	FF	FR	TD	YDS	TK	S	Α	FF	FR	S	Α	W/L	SCORE
09/08	Titans	Р	1	1	0	0.0	0.0	0	0	0	0	0	0	0	0	0	0	0	0	0	0	0	0	0	0	0	L	9-16
09/16	at Bengals	P	0	0	0	0.0	0.0	0	0	2	0	0	0	0	1	0	0	0	0	0	0	0	0	0	0	0	L	10-20
09/22	Bears	S	1	1	0	0.0	0.0	0	0	0	0	0	0	0	0	0	0	0	0	0	0	0	0	0	0	0	L	23-40
09/29	at Vikings	P	0	0	0	0.0	0.0	0	0	0	0	0	0	0	1	0	0	0	0	0	0	0	0	0	0	0	L	27-34
10/13	at Jets	S	2	1	1	0.0	0.0	0	0	1	0	0	0	0	0	0	0	0	0	0	0	0	0	0	0	0	W	19-6
10/20	Ravens	S	1	1	0	0.0	0.0	0	0	0	0	0	0	0	0	0	0	0	0	0	0	0	0	0	0	0	W	19-16
10/27	at Raiders	S	6	3	3	0.0	0.0	0	0	0	0	0	0	0	1	0	0	0	0	0	0	0	0	0	0	0	L	18-21
11/03	at Patriots	S	5	2	3	1.0	8.0	- 1	8	2	0	0	0	0	0	0	0	0	0	0	0	0	0	0	0	0	L	31-55
11/10	Bills	S	6	5	1	1.0	11.0	- 1	11	1	0	0	0	0	0	0	0	0	0	0	0	0	0	0	0	0	W	23-10
11/17	Lions	S	6	5	1	0.0	0.0	0	0	0	0	0	0	0	2	0	0	0	0	0	0	0	0	0	0	0	W	37-27
11/24	at Browns	S	2	1	1	1.0	7.0	- 1	7	1	0	0	0	0	0	0	1	0	8	0	0	0	0	0	0	0	W	27-11
11/28	at Ravens	S	7	2	5	0.0	0.0	- 1	8	0	0	0	0	0	0	0	0	0	0	0	0	0	0	0	0	0	L	20-22
12/08	Dolphins	S	10	7	3	1.0	8.0	1	8	1	0	0	0	0	1	0	0	0	0	0	0	0	0	0	0	0	L	28-34
12/15	Bengals	S	3	1	2	0.0	0.0	0	0	0	0	0	0	0	0	0	0	0	0	0	0	0	0	0	0	0	W	30-20
12/22	at Packers	S	6	3	3	0.0	0.0	0	0	0	0	0	0	0	1	0	0	0	0	0	0	0	0	0	0	0	W	38-31
12/29	Browns	S	3	2	1	1.0	7.0	2	9	2	0	0	0	0	0	0	0	0	0	0	0	0	0	0	0	0	W	20-7
2013 TO	TALS	16-13	59	35	24	5.0	41.0	7	51	10	0	0	0	0	7	0	1	0	8	0	0	0	0	0	0	0	8-8	

						T/	CKLE	S			11	TERC	EPTI	ONS			0. Fl	UMB				ST			MIS	0		
DATE	OPPONENT	P/S	TK	S	Α	SK	YDS	TFL	YDS	QBH	NO	YDS	LG	TD	PD	FF	FR	TD	YDS	TK	S	Α	FF	FR	S	Α	W/L	SCORE
09/09	at Broncos	Р	3	2	1	0.0	0.0	0	0	0	0	0	0	0	0	0	0	0	0	0	0	0	0	0	0	0	L	19-31
09/16	Jets	P	1	1	0	1.0	3.0	1	0	1	0	0	0	0	0	0	0	0	0	0	0	0	0	0	0	0	W	27-10
09/23	at Raiders	P	0	0	0	0.0	0.0	0	0	0	0	0	0	0	0	0	0	0	0	0	0	0	0	0	0	0	L	31-34
10/07	Eagles	Р	0	0	0	0.0	0.0	0	0	0	0	0	0	0	0	0	0	0	0	0	0	0	0	0	0	0	W	16-14
10/11	at Titans	Р	1	0	1	0.0	0.0	0	0	0	0	0	0	0	0	0	0	0	0	0	0	0	0	0	0	0	L	23-26
10/21	at Bengals	Р	1	1	0	0.0	0.0	0	0	0	0	0	0	0	0	0	0	0	0	0	0	0	0	0	0	0	W	24-17
10/28	Redskins	Р	3	2	1	0.0	0.0	0	0	0	0	0	0	0	0	0	0	0	0	0	0	0	0	0	0	0	W	27-12
11/04	at Giants	Р	0	0	0	0.0	0.0	0	0	0	0	0	0	0	0	0	0	0	0	0	0	0	0	0	0	0	W	24-20
11/12	Chiefs	Р	0	0	0	0.0	0.0	0	0	0	0	0	0	0	0	0	0	0	0	0	0	0	0	0	0	0	W	16-13+
11/18	Ravens	Р	2	2	0	0.0	0.0	0	0	0	0	0	0	0	0	0	0	0	0	0	0	0	0	0	0	0	L	10-13
11/25	at Browns	Р	1	1	0	0.0	0.0	0	0	0	0	0	0	0	0	0	0	0	0	0	0	0	0	0	0	0	L	14-20
12/02	at Ravens	Р	0	0	0	0.0	0.0	0	0	0	0	0	0	0	0	0	0	0	0	0	0	0	0	0	0	0	W	23-20
12/09	Chargers	Р	1	1	0	0.0	0.0	0	0	1	0	0	0	0	0	0	0	0	0	0	0	0	0	0	0	0	L	24-34
12/16	at Cowboys	Р	1	1	0	0.0	0.0	0	0	0	0	0	0	0	0	0	0	0	0	0	0	0	0	0	0	0	L	24-27+
12/23	Bengals	Р	2	1	1	0.0	0.0	1	0	0	0	0	0	0	0	0	0	0	0	0	0	0	0	0	0	0	L	10-13
12/30	Browns	Р	4	1	3	0.5	2.0	0	0	1	0	0	0	0	0	0	0	0	0	0	0	0	0	0	0	0	W	24-10
2012 TO	TALS	16-0	20	13	7	1.5	5.0	2	0	3	0	0	0	0	0	0	0	0	0	0	0	0	0	0	0	0	8-8	
→ - Overtire	ma																											

																	•											
						T/	ACKLE	S			- 11	ITERC	EPT	ONS			0. F	UMB				ST			MIS	0		
DATE	OPPONENT	P/S	TK	S	Α	SK	YDS	TFL	YDS	QBH	NO	YDS	LG	TD	PD	FF	FR	TD	YDS	TK	S	Α	FF	FR	S	Α	W/L	SCORE
09/11	at Ravens	P	1	1	0	0.0	0.0	0	0	0	0	0	0	0	0	0	0	0	0	0	0	0	0	0	0	0	L	7-35
09/18	Seahawks	P	0	0	0	0.0	0.0	0	0	0	0	0	0	0	0	0	0	0	0	0	0	0	0	0	0	0	W	24-0
09/25	at Colts	P	0	0	0	0.0	0.0	0	0	0	0	0	0	0	0	0	0	0	0	0	0	0	0	0	0	0	W	23-20
10/02	at Texans	P	2	2	0	0.0	0.0	0	0	1	0	0	0	0	0	0	0	0	0	0	0	0	0	0	0	0	L	10-17
10/09	Titans	P	2	2	0	1.0	8.0	0	0	1	0	0	0	0	0	1	0	0	0	0	0	0	0	0	0	0	W	38-17
10/16	Jaguars	P	0	0	0	0.0	0.0	0	0	0	0	0	0	0	0	0	0	0	0	0	0	0	0	0	0	0	W	17-13
10/23	at Cardinals	P	0	0	0	0.0	0.0	0	0	0	0	0	0	0	0	0	0	0	0	0	0	0	0	0	0	0	W	32-20
10/30	Patriots	P	0	0	0	0.0	0.0	0	0	0	0	0	0	0	0	0	0	0	0	0	0	0	0	0	0	0	W	25-17
11/06	Ravens	P	0	0	0	0.0	0.0	0	0	0	0	0	0	0	0	0	0	0	0	0	0	0	0	0	0	0	L	20-23
11/13	at Bengals	P	0	0	0	0.0	0.0	0	0	0	0	0	0	0	0	0	0	0	0	0	0	0	0	0	0	0	W	24-17
11/27	at Chiefs	P	2	2	0	0.0	0.0	0	0	0	0	0	0	0	0	0	0	0	0	0	0	0	0	0	0	0	W	13-9
12/04	Bengals	P	1	0	1	0.0	0.0	0	0	0	0	0	0	0	0	0	0	0	0	0	0	0	0	0	0	0	W	35-7
12/08	Browns	P	0	0	0	0.0	0.0	0	0	1	0	0	0	0	0	0	0	0	0	0	0	0	0	0	0	0	W	14-3
12/19	at 49ers	P	0	0	0	0.0	0.0	0	0	0	0	0	0	0	1	0	0	0	0	0	0	0	0	0	0	0	L	3-20
12/24	Rams	P	3	3	0	0.0	0.0	0	0	0	0	0	0	0	0	0	0	0	0	0	0	0	0	0	0	0	W	27-0
01/01	at Browns	P	0	0	0	0.0	0.0	0	0	0	0	0	0	0	0	0	0	0	0	0	0	0	0	0	0	0	W	13-9
2011 TO	PIATO	16-0	11	10	1	1 0	8.0	n	n	3	n	n	n	n	1	1	Λ	n	U	n	n	n	Λ	n	n	n	12-4	



# **CONNOR HEYWARD**

HEIGHT: 6-0 WEIGHT: 230 COLLEGE: Michigan State BORN: January 22, 1999

BIRTHPLACE Duluth, GA HOW ACQUIRED: 06'22 NFL EXPERIENCE: R

V	

# CONNOR HEYWARD'S NFL REGULAR SEASON RUSHING/RECEIVING STATISTICS

					REC	EIVING				RUS	SHING		
DATE	TEAM	GP	GS	NO.	YDS.	AVG.	LG	TD	NO.	YDS.	AVG.	LG	TD
2022	Steelers	14	0	9	106	11.8	45	1	0	0	0.0	0	0
NFL TO	TALS	14	0	9	106	11.8	45	1	0	0	0.0	0	0

# CONNOR HEYWARD'S NFL REGULAR SEASON RETURN STATISTICS

			KICKOFF	RETURNS					PUNT RETU	RNS		
DATE	TEAM	RET.	YDS.	AVG.	LG	TD	NO.	FC	YDS.	AVG.	LG	TD
2022	Steelers	0	0	0.0	0	0	0	0	0	0.0	0	0
NFL TO	TALS	0	0	0.0	0	0	0	0	0	0.0	0	0

# SINGLE-GAME HIGHS: RECEIVING

Receptions 2 vs. New Orleans Saints, Nov 13, 2022

2 vs. Tampa Bay Buccaneers, Oct 16, 2022

...1 more at 2.

Receiving Yards 49 vs. Tampa Bay Buccaneers, Oct 16, 2022

12 at Buffalo Bills, Oct 09, 2022

Longest Receptions 45 vs. Tampa Bay Buccaneers, Oct 16, 2022

17t at Atlanta Falcons, Dec 04, 2022

All-Purpose Yards

49 vs. Tampa Bay Buccaneers, Oct 16, 2022

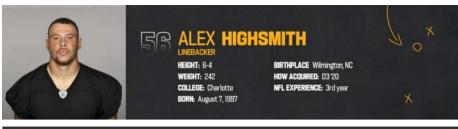
12 at Buffalo Bills, Oct 09, 2022

Special Teams Tackles 2 at Philadelphia Eagles, Oct 30, 2022 1 at Atlanta Falcons, Dec 04, 2022

...4 more at 1.

1 at Atlanta Falcons, Dec 04, 2022

				REC	EIVING				RUS	SHING				
DATE	OPPONENT	P/S	NO.	YDS.	AVG.	LG	TD	NO.	YDS.	AVG.	LG	TD	W/L	SCORE
09/11	at Bengals	P	0	0	0.0	0	0	0	0	0.0	0	0	W	23-20+
09/18	Patriots	P	0	0	0.0	0	0	0	0	0.0	0	0	L	14-17
09/22	at Browns	P	0	0	0.0	0	0	0	0	0.0	0	0	L	17-29
10/02	Jets	P	0	0	0.0	0	0	0	0	0.0	0	0	L	20-24
10/09	at Bills	P	2	12	6.0	7	0	0	0	0.0	0	0	L	3-38
10/16	Buccaneers	P	2	49	24.5	45	0	0	0	0.0	0	0	W	20-18
10/23	at Dolphins	P	1	6	6.0	6	0	0	0	0.0	0	0	L	10-16
10/30	at Eagles	P	0	0	0.0	0	0	0	0	0.0	0	0	L	13-35
11/13	Saints	P	2	9	4.5	8	0	0	0	0.0	0	0	W	20-10
11/20	Bengals	P	0	0	0.0	0	0	0	0	0.0	0	0	L	30-37
11/28	at Colts	P	0	0	0.0	0	0	0	0	0.0	0	0	W	24-17
12/04	at Falcons	P	1	17	17.0	17t	1	0	0	0.0	0	0	W	19-16
12/11	Ravens	P	1	13	13.0	13	0	0	0	0.0	0	0	L	14-16
12/18	at Panthers	P	0	0	0.0	0	0	0	0	0.0	0	0	W	24-16
2022 TC	TALS	14-0	9	106	11.8	45	1	0	0	0.0	0	0	6-8	



## COMMUNITY

Foundation supports development in physical and family involvement, athletic participation, academic support, social/emotional support, and family involvement

Has hosted youth football camps during the past two off-season's

Donated backpacks and school supplies to Clairton Elementary school last season.

Serves on the Steelers Social Justice Committee and led one of the Social Justice Film Series nights.

### REGULAR SEASON COMPARISON: DEFENSIVE - LAS VEGAS RAIDERS

				T	ACKLES									MISC	
DATE	OPP	W/L	GP/GS	TOT	SOLO	ASST	SACK	YDS.	INT	TFL	PD	QBH	TD	FF	FR
9/19/21	PIT vs. LV	L	S	4	3	1	0.0	0.0	0	1	0	0	0	0	0
TOTALS		0/1	1/1	4	3	1	0.0	0.0	0	1	0	0	0	0	0

			I	ALEX I	HIGH	SMI	TH'S	NFL	REGUL	AR SE	ASON	DEFI	NSIV	E ST	ATIS	TICS											
							TA	CKLES	3			- 11	NTERC	EPTI	ONS			O. Fl	JMB				ST			MIS	C
DATE	TEAM	GP	GS	TK	S	Α	TFL	YDS	SK	YDS	QBH	NO	YDS	LG	TD	PD	FF	FR	TD	YDS	TK	S	Α	FF	FR	S	Α
2020	Steelers	16	5	42	26	16	5	22	2.0	16.0	6	1	2	2	0	1	0	0	0	0	6	4	2	0	0	0	0
2021	Steelers	16	16	74	46	28	15	54	6.0	35.5	15	0	0	0	0	0	1	0	0	0	0	0	0	0	0	0	0
2022	Steelers	14	14	51	31	20	9	60	11.0	82.0	16	0	0	0	0	1	5	0	0	0	0	0	0	0	0	0	0
NFL TO	TALS	46	35	167	103	64	29	136	19.0	133.5	37	1	2	2	0	2	6	0	0	0	6	4	2	0	0	0	0

				AL	EX	HIG	HSM	ITH'S	NFL	POSTS	EASO	N DEI	FENSI	VE S	TATI	STIC	S										
							T.	ACKLE	S			- 1	NTERC	EPTI	ONS			0. F	UMB				ST			MIS	SC
DATE	TEAM	GP	GS	TK	S	Α	TFL	YDS	SK	YDS	QBH	NO	YDS	LG	TD	PD	FF	FR	TD	YDS	TK	S	Α	FF	FR	S	Α
2020	Steelers	1	1	2	1	1	0	0	0.0	0.0	0	0	0	0	0	0	0	0	0	0	0	0	0	0	0	0	0
2021	Steelers	1	1	3	2	1	1	10	1.0	10.0	- 1	0	0	0	0	0	0	0	0	0	0	0	0	0	0	0	0
NFL TO	TALS	2	2	5	3	2	1	10	1.0	10.0	1	0	0	0	0	0	0	0	0	0	0	0	0	0	0	0	0

### SINGLE-GAME HIGHS: DEFENSIVE

Total Tackles	11 vs. Detroit Lions, Nov 14, 2021	Tackles For Loss
	9 at Cincinnati Bengals, Sep 11, 2022	
	1 more at 9.	

8 vs. Detroit Lions, Nov 14, 2021 Interceptions 7 vs. Cleveland Browns, Jan 03, 2022 Interception Return Yards 3.0 at Cincinnati Bengals, Sep 11, 2022 Special Teams Tackles

2.0 vs. New Orleans Saints, Nov 13, 2022 ...1 more at 2.0. 1 at Baltimore Rayens, Nov 01, 2020

1 at Carolina Panthers, Dec 18, 2022 1 at Indianapolis Colts, Nov 28, 2022

4 more at 1

## SINGLE-GAME HIGHS - POSTSEASON: DEFENSIVE

Total Tackles 3 at Kansas City Chiefs, Jan 16, 2022 1.0 at Kansas City Chiefs, Jan 16, 2022 Sacks Tackles For Loss 2 vs. Cleveland Browns, Jan 10, 2021 1 at Kansas City Chiefs, Jan 16, 2022

Solo Tackles 2 at Kansas City Chiefs, Jan 16, 2022

1 vs. Cleveland Browns, Jan 10, 2021

Solo Tackles

Passes Defensed

Forced Fumbles

Sacks

3 vs. Cleveland Browns, Jan 03, 2022 2 at Cleveland Browns, Sep 22, 2022

1 at Baltimore Ravens, Nov 01, 2020

2 at Baltimore Ravens, Nov 01, 2020

3 vs. Cleveland Browns, Oct 18, 2020

1 vs. Indianapolis Colts, Dec 27, 2020

...5 more at 2.

...2 more at 1.

																			-									
						TA	CKLES				- 11	NTERC	EPT	IONS		-	0. F	UMB				ST			MIS	C		
DATE	OPPONENT	P/S	TK	S	Α	SK	YDS	TFL	YDS	QBH	NO	YDS	LG	TD	PD	FF	FR	TD	YDS	TK	S	Α	FF	FR	S	Α	W/L	SCORE
09/11	at Bengals	S	9	6	3	3.0	23.0	2	14	4	0	0	0	0	0	1	0	0	0	0	0	0	0	0	0	0	W	23-20+
09/18	Patriots	S	3	2	1	0.0	0.0	0	0	1	0	0	0	0	0	0	0	0	0	0	0	0	0	0	0	0	L	14-17
09/22	at Browns	S	8	6	2	1.5	11.0	2	12	2	0	0	0	0	0	0	0	0	0	0	0	0	0	0	0	0	L	17-29
10/02	Jets	S	4	1	3	1.0	4.0	1	4	1	0	0	0	0	0	0	0	0	0	0	0	0	0	0	0	0	L	20-24
10/09	at Bills	S	1	1	0	0.0	0.0	1	4	0	0	0	0	0	0	0	0	0	0	0	0	0	0	0	0	0	L	3-38
10/16	Buccaneers	S	1	1	0	1.0	9.0	0	0	1	0	0	0	0	1	1	0	0	0	0	0	0	0	0	0	0	W	20-18
10/23	at Dolphins	S	1	0	1	0.0	0.0	0	0	0	0	0	0	0	0	0	0	0	0	0	0	0	0	0	0	0	L	10-16
10/30	at Eagles	S	4	2	2	0.0	0.0	1	10	0	0	0	0	0	0	0	0	0	0	0	0	0	0	0	0	0	L	13-35
11/13	Saints	S	5	3	2	2.0	17.0	1	8	1	0	0	0	0	0	1	0	0	0	0	0	0	0	0	0	0	W	20-10
11/20	Bengals	S	1	0	1	0.5	3.0	0	0	3	0	0	0	0	0	0	0	0	0	0	0	0	0	0	0	0	L	30-37
11/28	at Colts	S	6	4	2	1.0	7.0	0	0	2	0	0	0	0	0	1	0	0	0	0	0	0	0	0	0	0	W	24-17
12/04	at Falcons	S	1	1	0	0.0	0.0	0	0	0	0	0	0	0	0	0	0	0	0	0	0	0	0	0	0	0	W	19-16
12/11	Ravens	S	3	1	2	0.0	0.0	0	0	0	0	0	0	0	0	0	0	0	0	0	0	0	0	0	0	0	L	14-16
12/18	at Panthers	S	4	3	1	1.0	8.0	1	8	1	0	0	0	0	0	1	0	0	0	0	0	0	0	0	0	0	W	24-16
2022 TC	OTALS	14-14	51	31	20	11.0	82.0	9	60	16	0	0	0	0	1	5	0	0	0	0	0	0	0	0	0	0	6-8	

<sup>+ -</sup> Overtime

# 2021 GAME-BY-GAME REGULAR-SEASON STATISTICS (STEELERS)

																	٠.		٠,									
						TA	CKLES	3			IN	ITERC	EPTI	ONS			0. F	UMB				ST			MIS	C		
DATE	OPPONENT	P/S	TK	S	Α	SK	YDS	TFL	YDS	QBH	NO	YDS	LG	TD	PD	FF	FR	TD	YDS	TK	S	Α	FF	FR	S	Α	W/L	SCORE
09/12	at Bills	S	4	3	1	0.0	0.0	0	0	0	0	0	0	0	0	0	0	0	0	0	0	0	0	0	0	0	W	23-16
09/19	Raiders	S	4	3	1	0.0	0.0	- 1	4	0	0	0	0	0	0	0	0	0	0	0	0	0	0	0	0	0	L	17-26
09/26	Bengals											ON IN	ACTI	VE LI	ST												L	10-24
10/03	at Packers	S	5	2	3	0.0	0.0	0	0	0	0	0	0	0	0	0	0	0	0	0	0	0	0	0	0	0	L	17-27
10/10	Broncos	S	1	1	0	0.0	0.0	0	0	0	0	0	0	0	0	0	0	0	0	0	0	0	0	0	0	0	W	27-19
10/17	Seahawks	S	7	2	5	1.5	15.5	2	9	4	0	0	0	0	0	0	0	0	0	0	0	0	0	0	0	0	W	23-20+
10/31	at Browns	S	4	1	3	0.0	0.0	- 1	1	0	0	0	0	0	0	0	0	0	0	0	0	0	0	o	0	0	W	15-10
11/08	Bears	S	3	0	3	0.0	0.0	0	0	2	0	0	0	0	0	0	0	0	0	0	0	0	0	0	0	0	W	29-27
11/14	Lions	S	11	8	3	0.0	0.0	2	9	1	0	0	0	0	0	0	0	0	0	0	0	0	0	0	0	0	T	16-16
11/21	at Chargers	S	6	3	3	1.5	6.0	- 1	4	3	0	0	0	0	0	0	0	0	0	0	0	0	0	0	0	0	L	37-41
11/28	at Bengals	S	5	3	2	0.0	0.0	2	8	0	0	0	0	0	0	0	0	0	0	0	0	0	0	0	0	0	L	10-41
12/05	Ravens	S	3	3	0	0.0	0.0	2	3	0	0	0	0	0	0	0	0	0	0	0	0	0	0	0	0	0	W	20-19
12/09	at Vikings	S	1	1	0	0.0	0.0	- 1	0	0	0	0	0	0	0	0	0	0	0	0	0	0	0	0	0	0	L	28-36
12/19	Titans	S	4	4	0	0.0	0.0	0	0	1	0	0	0	0	0	0	0	0	0	0	0	0	0	0	0	0	W	19-13
12/26	at Chiefs	S	5	2	3	1.0	0.0	0	0	1	0	0	0	0	0	1	0	0	0	0	0	0	0	0	0	0	L	10-36
01/03	Browns	S	7	7	0	2.0	14.0	3	16	2	0	0	0	0	0	0	0	0	0	0	0	0	0	0	0	0	W	26-14
01/09	at Ravens	S	4	3	1	0.0	0.0	0	0	1	0	0	0	0	0	0	0	0	0	0	0	0	0	0	0	0	W	16-13+
2021 TO	TALS	16-16	74	46	28	6.0	35.5	15	54	15	0	0	0	0	0	1	0	0	0	0	0	0	0	0	0	0	9-7-1	

<sup>+ -</sup> Overtime

						TA	CKLES	3			IN	ITERC	EPTI	ONS			0. FL	JMB				ST			MISC	;		
DATE	OPPONENT	P/S	TK	S	Α	SK	YDS	TFL	YDS	QBH	NO	YDS	LG	TD	PD	FF	FR	TD	YDS	TK	S	Α	FF	FR	S	Α	W/L	SCORE
09/14	at Giants	P	1	1	0	0.0	0.0	0	0	0	0	0	0	0	0	0	0	0	0	0	0	0	0	0	0	0	W	26-16
09/20	Broncos	P	0	0	0	0.0	0.0	0	0	0	0	0	0	0	0	0	0	0	0	0	0	0	0	0	0	0	W	26-21
09/27	Texans	P	1	1	0	0.0	0.0	1	1	0	0	0	0	0	0	0	0	0	0	0	0	0	0	0	0	0	W	28-21
10/11	Eagles	P	1	1	0	0.0	0.0	0	0	0	0	0	0	0	0	0	0	0	0	0	0	0	0	0	0	0	W	38-29
10/18	Browns	P	0	0	0	0.0	0.0	0	0	0	0	0	0	0	0	0	0	0	0	3	2	1	0	0	0	0	W	38-7
10/25	at Titans	P	4	3	1	0.0	0.0	0	0	0	0	0	0	0	0	0	0	0	0	0	0	0	0	0	0	0	W	27-24
11/01	at Ravens	P	2	0	2	0.0	0.0	0	0	0	1	2	2	0	1	0	0	0	0	0	0	0	0	0	0	0	W	28-24
11/08	at Cowboys	P	2	2	0	1.0	6.0	- 1	6	1	0	0	0	0	0	0	0	0	0	1	1	0	0	0	0	0	W	24-19
11/15	Bengals	P	1	1	0	0.0	0.0	1	1	0	0	0	0	0	0	0	0	0	0	0	0	0	0	0	0	0	W	36-10
11/22	at Jaguars	P	2	2	0	0.0	0.0	0	0	0	0	0	0	0	0	0	0	0	0	0	0	0	0	0	0	0	W	27-3
12/02	Ravens	P	1	0	1	0.0	0.0	0	0	0	0	0	0	0	0	0	0	0	0	1	0	1	0	0	0	0	W	19-14
12/07	Football Team	S	5	2	3	0.0	0.0	0	0	0	0	0	0	0	0	0	0	0	0	0	0	0	0	0	0	0	L	17-23
12/13	at Bills	S	1	1	0	0.0	0.0	1	4	1	0	0	0	0	0	0	0	0	0	0	0	0	0	0	0	0	L	15-26
12/21	at Bengals	S	5	3	2	0.0	0.0	0	0	1	0	0	0	0	0	0	0	0	0	0	0	0	0	0	0	0	L	17-27
12/27	Colts	S	7	3	4	0.0	0.0	0	0	2	0	0	0	0	0	0	0	0	0	1	1	0	0	0	0	0	W	28-24
01/03	at Browns	S	9	6	3	1.0	10.0	1	10	1	0	0	0	0	0	0	0	0	0	0	0	0	0	0	0	0	L	22-24
2020 TO	TALS	16-5	42	26	16	2.0	16.0	- 5	22	6	1	2	2	Ω	1	n	Ω	Ω	n	6	4	2	n	n	0	n	12-4	





# REGULAR SEASON COMPARISON: DEFENSIVE - LAS VEGAS RAIDERS

			1	ACKLES									MISC	
DATE OPP	W/L	GP/GS	TOT	SOLO	ASST	SACK	YDS.	INT	TFL	PD	QBH	TD	FF	FR
10/23/16 JAX vs. OAK	L	S	1	1	0	0.0	0.0	0	0	0	0	0	0	0
TOTALS	0/1	1/1	1	1	0	0.0	0.0	0	0	0	0	0	0	0

				MY	LES J	ACK'	S NFL	REG	ULAF	R SEAS	SON D	EFEN	ISIVE	STAT	ISTI	CS										
							TAC	(LES					NTER	CEPTI	ONS			0. F	UMB			ST			MIS	SC
DATE	TEAM	GP	GS	TK	S	Α	TFL	YDS	SK	YDS	QBH	NO	YDS	LG	TD	PD	FF	FR	TD	YDS	TK :	S A	FF	FR	S	Α
2016	Jaguars	16	10	22	16	6	1	1	0.5	0.0	2	0	0	0	0	2	0	0	0	0	2 :	0	0	0	0	0
2017	Jaguars	16	16	90	66	24	5	11	2.0	11.5	5	0	0	0	0	3	0	1	1	81	0	0	0	0	0	0
2018	Jaguars	16	16	107	75	32	1	11	2.5	15.0	4	1	32	32t	- 1	1	1	1	0	0	0	0	0	0	0	0
2019	Jaguars	11	11	66	42	24	3	13	0.5	4.0	2	1	14	14	0	4	0	0	0	0	0	0	0	0	0	0
2020	Jaguars	14	14	118	72	46	6	11	1.0	6.0	2	1	0	0	0	5	1	2	0	16	0	0	0	0	0	0
2021	Jaguars	16	16	108	62	46	3	5	0.0	0.0	2	0	0	0	0	0	0	0	0	0	0	0	0	0	0	0
2022	Steelers	12	12	100	59	41	3	5	0.0	0.0	1	0	0	0	0	3	0	0	0	0	0	0	0	0	0	0
NFL TO	TALS	101	95	611	392	219	22	57	6.5	36.5	18	3	46	32T	1	18	2	4	1	97	2	0	0	0	0	0

					MYL	ES.	JACK	'S NFI	L POS	STSEA	SON D	EFEN	ISIVE	STAT	ISTI	CS											
							TA	CKLES	3				NTERO	EPTI	IONS			0. F	UMB				ST			MIS	SC
DATE	TEAM	GF	GS	TK	S	Α	TFL	YDS	SK	YDS	QBH	NO	YDS	LG	TD	PD	FF	FR	TD	YDS	TK	S	Α	FF	FR	S	Α
2017	Jaguars	3	3	19	16	3	2	8	1.0	7.0	2	1	0	0	0	3	1	1	0	0	0	0	0	0	0	0	0
NFL TO	TALS	:	3	19	16	3	2	8	1.0	7.0	2	1	0	0	0	3	1	1	0	0	0	0	0	0	0	0	0

# SINGLE-GAME HIGHS: DEFENSIVE

	******		
Total Tackles	14 at Houston Texans, Sep 10, 2017 13 vs. New England Patriots, Sep 18, 2022 1 more at 13.	Tackles For Loss	1 vs. Baltimore Ravens, Dec 11, 2022 1 vs. New England Patriots, Sep 18, 2022 20 more at 1.
Solo Tackles	8 vs. Indianapolis Colts, Sep 13, 2020 8 at Tennessee Titans, Dec 06, 2018 3 more at 8.	Interceptions	1 at Cincinnati Bengals, Oct 04, 2020 1 at Cincinnati Bengals, Oct 20, 2019 1 more at 1.
Sacks	1.0 vs. Indianapolis Colts, Sep 13, 2020 1.0 at Tennessee Titans, Dec 06, 2018	Interception Return Yards	32 at New York Giants, Sep 09, 2018 14 at Cincinnati Bengals, Oct 20, 2019
Passes Defensed	3 more at 1.0. 2 at Cincinnati Bengals, Oct 20, 2019	Special Teams Tackles	1 vs. Houston Texans, Nov 13, 2016 1 at Chicago Bears, Oct 16, 2016
	2 at Carolina Panthers, Oct 06, 2019	Longest Opponent's Fumble Retur	n 81 at New York Jets, Oct 01, 2017
Forced Fumbles	1 vs. Houston Texans, Nov 08, 2020 1 at Buffalo Bills, Nov 25, 2018		16 at Green Bay Packers, Nov 15, 2020
Fumble Recoveries	1 at Minnesota Vikings, Dec 06, 2020 1 at Green Bay Packers, Nov 15, 2020 2 more at 1.		
	CINCLE CAME HIGHE	DOCTOFACON, DEFENCIVE	

#### SINGLE-GAME HIGHS - POSTSEASON: DEFENSIVE

Total Tackles	7 at New England Patriots, Jan 21, 2018	Forced Fumbles	1 at New England Patriots, Jan 21, 2018
	6 at Pittsburgh Steelers, Jan 14, 2018	Fumble Recoveries	1 at New England Patriots, Jan 21, 2018
	6 vs. Buffalo Bills, Jan 07, 2018	Tackles For Loss	1 at Pittsburgh Steelers, Jan 14, 2018
Solo Tackles	6 at New England Patriots, Jan 21, 2018		1 vs. Buffalo Bills, Jan 07, 2018
	5 at Pittsburgh Steelers, Jan 14, 2018	Interceptions	1 at Pittsburgh Steelers, Jan 14, 2018
	5 vs. Buffalo Bills, Jan 07, 2018		
Sacks	1.0 vs. Buffalo Bills, Jan 07, 2018		
Passes Defensed	2 vs. Buffalo Bills. Jan 07, 2018		

1 at Pittsburgh Steelers, Jan 14, 2018

						TA	CKLES				- IN	ITERC	EPTI	ONS		-	0. F	UMB				ST			MIS	C		
DATE	OPPONENT	P/S	TK	S	Α	SK	YDS	TFL	YDS	QBH	NO	YDS	LG	TD	PD	FF	FR	TD	YDS	TK	S	Α	FF	FR	S	Α	W/L	SCORE
09/11	at Bengals	S	10	6	4	0.0	0.0	1	3	0	0	0	0	0	1	0	0	0	0	0	0	0	0	0	0	0	W	23-20+
09/18	Patriots	S	13	6	7	0.0	0.0	1	0	0	0	0	0	0	0	0	0	0	0	0	0	0	0	0	0	0	L	14-17
09/22	at Browns	S	12	7	5	0.0	0.0	0	0	0	0	0	0	0	0	0	0	0	0	0	0	0	0	0	0	0	L	17-29
10/02	Jets	S	9	5	4	0.0	0.0	0	0	1	0	0	0	0	0	0	0	0	0	0	0	0	0	0	0	0	L	20-24
10/09	at Bills	S	6	4	2	0.0	0.0	0	0	0	0	0	0	0	0	0	0	0	0	0	0	0	0	0	0	0	L	3-38
10/16	Buccaneers	S	8	6	2	0.0	0.0	0	0	0	0	0	0	0	1	0	0	0	0	0	0	0	0	0	0	0	W	20-18
10/23	at Dolphins	S	10	7	3	0.0	0.0	0	0	0	0	0	0	0	0	0	0	0	0	0	0	0	0	0	0	0	L	10-16
10/30	at Eagles	S	4	2	2	0.0	0.0	0	0	0	0	0	0	0	0	0	0	0	0	0	0	0	0	0	0	0	L	13-35
11/13	Saints										ID N	OT PL	AY (I	NON-	INJI	JRY)											W	20-10
11/20	Bengals	S	9	5	4	0.0	0.0	0	0	0	0	0	0	0	1	0	0	0	0	0	0	0	0	0	0	0	L	30-37
11/28	at Colts	S	7	5	2	0.0	0.0	0	0	0	0	0	0	0	0	0	0	0	0	0	0	0	0	0	0	0	W	24-17
12/04	at Falcons	S	5	2	3	0.0	0.0	0	0	0	0	0	0	0	0	0	0	0	0	0	0	0	0	0	0	0	W	19-16
12/11	Ravens	S	7	4	3	0.0	0.0	1	2	0	0	0	0	0	0	0	0	0	0	0	0	0	0	0	0	0	L	14-16
12/18	at Panthers										-	NI NC	ACTI	VE LI	ST												W	24-16
2022 TO	TALS	12-12	100	59	41	0.0	0.0	3	5	1	0	0	0	0	3	0	0	0	0	0	0	0	0	0	0	0	6-8	

<sup>+ -</sup> Overtime

# 2021 GAME-BY-GAME REGULAR-SEASON STATISTICS (JAGUARS)

																			.,									
						TA	CKLES	•			II.	NTERC	EPT	IONS			0. F	JMB				ST			MIS	C		
DATE	OPPONENT	P/S	TK	S	Α	SK	YDS	TFL	YDS	QBH	NO	YDS	LG	TD	PD	FF	FR	TD	YDS	TK	S	Α	FF	FR	S	Α	W/L	SCORE
09/12	at Texans	S	9	6	3	0.0	0.0	1	4	0	0	0	0	0	0	0	0	0	0	0	0	0	0	0	0	0	L	21-37
09/19	Broncos	S	6	3	3	0.0	0.0	0	0	0	0	0	0	0	0	0	0	0	0	0	0	0	0	0	0	0	L	13-23
09/26	Cardinals	S	10	6	4	0.0	0.0	0	0	0	0	0	0	0	0	0	0	0	0	0	0	0	0	0	0	0	L	19-31
09/30	at Bengals	S	7	2	5	0.0	0.0	0	0	0	0	0	0	0	0	0	0	0	0	0	0	0	0	0	0	0	L	21-24
10/10	Titans	S	4	2	2	0.0	0.0	0	0	0	0	0	0	0	0	0	0	0	0	0	0	0	0	0	0	0	L	19-37
10/17	Dolphins											IN	ACT	IVE													W	23-20
10/31	at Seahawks	S	8	5	3	0.0	0.0	1	0	0	0	0	0	0	0	0	0	0	0	0	0	0	0	0	0	0	L	7-31
11/07	Bills	S	7	5	2	0.0	0.0	1	1	1	0	0	0	0	0	0	0	0	0	0	0	0	0	0	0	0	W	9-6
11/14	at Colts	S	4	4	0	0.0	0.0	0	0	1	0	0	0	0	0	0	0	0	0	0	0	0	0	0	0	0	L	17-23
11/21	49ers	S	12	5	7	0.0	0.0	0	0	0	0	0	0	0	0	0	0	0	0	0	0	0	0	0	0	0	L	10-30
11/28	Falcons	S	8	4	4	0.0	0.0	0	0	0	0	0	0	0	0	0	0	0	0	0	0	0	0	0	0	0	L	14-21
12/05	at Rams	S	7	3	4	0.0	0.0	0	0	0	0	0	0	0	0	0	0	0	0	0	0	0	0	0	0	0	L	7-37
12/12	at Titans	S	9	6	3	0.0	0.0	0	0	0	0	0	0	0	0	0	0	0	0	0	0	0	0	0	0	0	L	0-20
12/19	Texans	S	6	5	1	0.0	0.0	0	0	0	0	0	0	0	0	0	0	0	0	0	0	0	0	0	0	0	L	16-30
01/02	at Patriots	S	6	4	2	0.0	0.0	0	0	0	0	0	0	0	0	0	0	0	0	0	0	0	0	0	0	0	L	10-50
01/09	Colts	S	5	2	3	0.0	0.0	0	0	0	0	0	0	0	0	0	0	0	0	0	0	0	0	0	0	0	W	26-11
2021 TO	TALS	15-15	108	62	46	0.0	0.0	3	5	2	0	0	0	0	0	0	0	0	0	0	0	0	0	0	0	0	3-13	

# 2020 GAME-BY-GAME REGULAR-SEASON STATISTICS (JAGUARS)

					_														,									
						TA	CKLES				- II	ITERC	EPT	ONS			0. F	UMB				ST			MIS	C		
DATE	OPPONENT	P/S	TK	S	Α	SK	YDS	TFL	YDS	QBH	NO	YDS	LG	TD	PD	FF	FR	TD	YDS	TK	S	Α	FF	FR	S	Α	W/L	SCORE
09/13	Colts	S	11	8	3	1.0	6.0	1	6	2	0	0	0	0	0	0	0	0	0	0	0	0	0	0	0	0	W	27-20
09/20	at Titans	S	11	5	6	0.0	0.0	0	0	0	0	0	0	0	1	0	0	0	0	0	0	0	0	0	0	0	L	30-33
09/24	Dolphins	S	11	7	4	0.0	0.0	0	0	0	0	0	0	0	0	0	0	0	0	0	0	0	0	0	0	0	L	13-31
10/04	at Bengals	S	4	3	1	0.0	0.0	0	0	0	1	0	0	0	1	0	0	0	0	0	0	0	0	0	0	0	L	25-33
10/11	at Texans											IN	ACT	IVE												- 1	L	14-30
10/18	Lions	S	4	3	1	0.0	0.0	1	1	0	0	0	0	0	0	0	0	0	0	0	0	0	0	0	0	0	L	16-34
10/25	at Chargers											IN	ACT	IVE													L	29-39
11/08	Texans	S	11	6	5	0.0	0.0	1	2	0	0	0	0	0	1	1	0	0	0	0	0	0	0	0	0	0	L	25-27
11/15	at Packers	S	8	3	5	0.0	0.0	0	0	0	0	0	0	0	0	0	1	0	16	0	0	0	0	0	0	0	L	20-24
11/22	Steelers	S	5	3	2	0.0	0.0	1	0	0	0	0	0	0	0	0	0	0	0	0	0	0	0	0	0	0	L	3-27
11/29	Browns	S	9	3	6	0.0	0.0	1	1	0	0	0	0	0	0	0	0	0	0	0	0	0	0	0	0	0	L	25-27
12/06	at Vikings	S	11	6	5	0.0	0.0	0	0	0	0	0	0	0	0	0	1	0	0	0	0	0	0	0	0	0	L	24-27+
12/13	Titans	S	10	7	3	0.0	0.0	1	1	0	0	0	0	0	0	0	0	0	0	0	0	0	0	0	0	0	L	10-31
12/20	at Ravens	S	10	7	3	0.0	0.0	0	0	0	0	0	0	0	1	0	0	0	0	0	0	0	0	0	0	0	L	14-40
12/27	Bears	S	8	6	2	0.0	0.0	0	0	0	0	0	0	0	0	0	0	0	0	0	0	0	0	0	0	0	L	17-41
01/03	at Colts	S	5	5	0	0.0	0.0	0	0	0	0	0	0	0	1	0	0	0	0	0	0	0	0	0	0	0	L	14-28
2020 TO	DTALS	14-14	118	72	46	1.0	6.0	6	11	2	1	0	0	0	5	1	2	0	16	0	0	0	0	0	0	0	1-15	

<sup>+ -</sup> Overtime

# 2019 GAME-BY-GAME REGULAR-SEASON STATISTICS (JAGUARS)

						TA	CKLES	5			IN	TERC	EPTI	ONS			0. FI	UMB				ST			MIS	C		
DATE	OPPONENT	P/S	TK	S	Α	SK	YDS	TFL	YDS	QBH	NO	YDS	LG	TD	PD	FF	FR	TD	YDS	TK	S	Α	FF	FR	S	Α	W/L	SCORE
09/08	Chiefs	S	2	2	0	0.0	0.0	0	0	0	0	0	0	0	0	0	0	0	0	0	0	0	0	0	0	0	L	26-40
09/15	at Texans	S	7	4	3	0.5	4.0	0	0	1	0	0	0	0	0	0	0	0	0	0	0	0	0	0	0	0	L	12-13
09/19	Titans	S	2	2	0	0.0	0.0	1	1	0	0	0	0	0	0	0	0	0	0	0	0	0	0	0	0	0	W	20-7
09/29	at Broncos	S	6	3	3	0.0	0.0	0	0	0	0	0	0	0	0	0	0	0	0	0	0	0	0	0	0	0	W	26-24
10/06	at Panthers	S	9	3	6	0.0	0.0	1	12	0	0	0	0	0	2	0	0	0	0	0	0	0	0	0	0	0	L	27-34
10/13	Saints	S	8	3	5	0.0	0.0	0	0	0	0	0	0	0	0	0	0	0	0	0	0	0	0	0	0	0	L	6-13
10/20	at Bengals	S	5	3	2	0.0	0.0	0	0	0	1	14	14	0	2	0	0	0	0	0	0	0	0	0	0	0	W	27-17
10/27	Jets	S	4	3	1	0.0	0.0	0	0	0	0	0	0	0	0	0	0	0	0	0	0	0	0	0	0	0	W	29-15
11/03	Texans	S	7	6	1	0.0	0.0	0	0	0	0	0	0	0	0	0	0	0	0	0	0	0	0	0	0	0	L	3-26
11/17	at Colts	S	9	7	2	0.0	0.0	0	0	1	0	0	0	0	0	0	0	0	0	0	0	0	0	0	0	0	L	13-33
11/24	at Titans	S	7	6	1	0.0	0.0	1	0	0	0	0	0	0	0	0	0	0	0	0	0	0	0	0	0	0	L	20-42
12/01	Buccaneers											- 11	IACT	IVE													L	11-28
12/08	Chargers											DID	NOT	PLA	Υ												L	10-45
12/15	at Raiders											DID	NOT	PLA	Υ												W	20-16
12/22	at Falcons											INJUR	ED R	ESEF	RVE												L	12-24
12/29	Colts											INJUR	ED R	ESEF	RVE												W	38-20
2019 TO	TALS	11-11	66	42	24	0.5	4.0	3	13	2	1	14	14	0	4	0	0	0	0	0	0	0	0	0	0	0	6-10	

# 2018 GAME-BY-GAME REGULAR-SEASON STATISTICS (JAGUARS)

						TA	CKLES				ll ll	ITERO	EPTI	DNS			0. FI	JMB	;			ST			MIS	C		
DATE	OPPONENT	P/S	TK	S	Α	SK	YDS	TFL	YDS	QBH	NO	YDS	LG	TD	PD	FF	FR	TD	YDS	TK	S	Α	FF	FR	S	Α	W/L	SCORE
09/09	at Giants	S	10	7	3	0.0	0.0	0	0	0	1	32	32	1	1	0	0	0	0	0	0	0	0	0	0	0	W	20-15
09/16	Patriots	S	8	7	1	0.0	0.0	0	0	0	0	0	0	0	0	0	0	0	0	0	0	0	0	0	0	0	W	31-20
09/23	Titans	S	3	2	1	0.0	0.0	0	0	0	0	0	0	0	0	0	0	0	0	0	0	0	0	0	0	0	L	6-9
09/30	Jets	S	5	4	1	0.0	0.0	0	0	0	0	0	0	0	0	0	0	0	0	0	0	0	0	0	0	0	W	31-12
10/07	at Chiefs	S	10	5	5	0.0	0.0	0	0	0	0	0	0	0	0	0	0	0	0	0	0	0	0	0	0	0	L	14-30
10/14	at Cowboys	S	5	3	2	0.0	0.0	0	0	0	0	0	0	0	0	0	0	0	0	0	0	0	0	0	0	0	L	7-40
10/21	Texans	S	6	5	1	0.0	0.0	0	0	0	0	0	0	0	0	0	0	0	0	0	0	0	0	0	0	0	L	7-20
10/28	Eagles	S	5	2	3	1.0	11.0	1	11	1	0	0	0	0	0	0	0	0	0	0	0	0	0	0	0	0	L	18-24
11/11	at Colts	S	3	3	0	0.0	0.0	0	0	0	0	0	0	0	0	0	0	0	0	0	0	0	0	0	0	0	L	26-29
11/18	Steelers	S	1	1	0	0.0	0.0	0	0	0	0	0	0	0	0	0	0	0	0	0	0	0	0	0	0	0	L	16-20
11/25	at Bills	S	4	3	1	0.0	0.0	0	0	1	0	0	0	0	0	1	0	0	0	0	0	0	0	0	0	0	L	21-24
12/02	Colts	S	10	7	3	0.0	0.0	0	0	0	0	0	0	0	0	0	1	0	0	0	0	0	0	0	0	0	W	6-0
12/06	at Titans	S	13	8	5	1.0	0.0	0	0	1	0	0	0	0	0	0	0	0	0	0	0	0	0	0	0	0	L	9-30
12/16	Redskins	S	6	5	1	0.0	0.0	0	0	0	0	0	0	0	0	0	0	0	0	0	0	0	0	0	0	0	L	13-16
12/23	at Dolphins	S	8	7	1	0.0	0.0	0	0	0	0	0	0	0	0	0	0	0	0	0	0	0	0	0	0	0	W	17-7
12/30	at Texans	S	10	6	4	0.5	4.0	0	0	1	0	0	0	0	0	0	0	0	0	0	0	0	0	0	0	0	L	3-20
2018 TO	TALS	16-16	107	75	32	2.5	15.0	1	11	4	1	32	32T	1	1	1	1	0	0	0	0	0	0	0	0	0	5-11	

# 2017 GAME-BY-GAME REGULAR-SEASON STATISTICS (JAGUARS)

						TA	CKLES	3			IN	TERC	EPTI	ONS			0. FI	JMB				ST			MIS	C		
DATE	OPPONENT	P/S	TK	S	Α	SK	YDS	TFL	YDS	QBH	NO	YDS	LG	TD	PD	FF	FR	TD	YDS	TK	S	Α	FF	FR	S	Α	W/L	SCORE
09/10	at Texans	S	14	8	6	0.0	0.0	1	1	0	0	0	0	0	0	0	0	0	0	0	0	0	0	0	0	0	W	29-7
09/17	Titans	S	6	5	1	1.0	4.0	1	4	1	0	0	0	0	0	0	0	0	0	0	0	0	0	0	0	0	L	16-37
09/24	Ravens	S	4	4	0	0.0	0.0	0	0	0	0	0	0	0	0	0	0	0	0	0	0	0	0	0	0	0	W	44-7
10/01	at Jets	S	9	8	1	0.0	0.0	1	4	1	0	0	0	0	0	0	1	1	81	0	0	0	0	0	0	0	L	20-23+
10/08	at Steelers	S	9	5	4	0.0	0.0	0	0	0	0	0	0	0	0	0	0	0	0	0	0	0	0	0	0	0	W	30-9
10/15	Rams	S	6	5	1	0.0	0.0	1	1	0	0	0	0	0	0	0	0	0	0	0	0	0	0	0	0	0	L	17-27
10/22	at Colts	S	8	4	4	1.0	7.5	0	0	2	0	0	0	0	1	0	0	0	0	0	0	0	0	0	0	0	W	27-0
11/05	Bengals	S	1	1	0	0.0	0.0	0	0	0	0	0	0	0	0	0	0	0	0	0	0	0	0	0	0	0	W	23-7
11/12	Chargers	S	9	8	1	0.0	0.0	1	1	0	0	0	0	0	0	0	0	0	0	0	0	0	0	0	0	0	W	20-17+
11/19	at Browns	S	2	1	1	0.0	0.0	0	0	0	0	0	0	0	1	0	0	0	0	0	0	0	0	0	0	0	W	19-7
11/26	at Cardinals	S	3	3	0	0.0	0.0	0	0	0	0	0	0	0	0	0	0	0	0	0	0	0	0	0	0	0	L	24-27
12/03	Colts	S	5	3	2	0.0	0.0	0	0	0	0	0	0	0	0	0	0	0	0	0	0	0	0	0	0	0	W	30-10
12/10	Seahawks	S	6	5	1	0.0	0.0	0	0	0	0	0	0	0	0	0	0	0	0	0	0	0	0	0	0	0	W	30-24
12/17	Texans	S	2	1	1	0.0	0.0	0	0	0	0	0	0	0	1	0	0	0	0	0	0	0	0	0	0	0	W	45-7
12/24	at 49ers	S	3	3	0	0.0	0.0	0	0	0	0	0	0	0	0	0	0	0	0	0	0	0	0	0	0	0	L	33-44
12/31	at Titans	S	3	2	1	0.0	0.0	0	0	1	0	0	0	0	0	0	0	0	0	0	0	0	0	0	0	0	L	10-15
2017 TO	TALS	16-16	90	66	24	2.0	11.5	5	11	5	0	0	0	0	3	0	1	1	81	0	0	0	0	0	0	0	10-6	

<sup>+ -</sup> Overtime

# 2016 GAME-BY-GAME REGULAR-SEASON STATISTICS (JAGUARS)

						T/	CKLE	S			- IN	TERC	EPTI	ONS			0. F	JMB				ST			MIS	:		
DATE	OPPONENT	P/S	TK	S	Α	SK	YDS	TFL	YDS	QBH	NO	YDS	LG	TD	PD	FF	FR	TD	YDS	TK	S	Α	FF	FR	S	Α	W/L	SCORE
09/11	Packers	P	0	0	0	0.0	0.0	0	0	0	0	0	0	0	0	0	0	0	0	0	0	0	0	0	0	0	L	23-27
09/18	at Chargers	P	2	2	0	0.0	0.0	0	0	0	0	0	0	0	0	0	0	0	0	0	0	0	0	0	0	0	L	14-38
09/25	Ravens	P	0	0	0	0.0	0.0	0	0	0	0	0	0	0	0	0	0	0	0	0	0	0	0	0	0	0	L	17-19
10/02	Colts	S	4	3	1	0.0	0.0	0	0	0	0	0	0	0	1	0	0	0	0	0	0	0	0	0	0	0	W	30-27
10/16	at Bears	S	1	1	0	0.0	0.0	0	0	0	0	0	0	0	0	0	0	0	0	1	1	0	0	0	0	0	W	17-16
10/23	Raiders	S	1	1	0	0.0	0.0	0	0	0	0	0	0	0	0	0	0	0	0	0	0	0	0	0	0	0	L	16-33
10/27	at Titans	S	0	0	0	0.0	0.0	0	0	0	0	0	0	0	0	0	0	0	0	0	0	0	0	0	0	0	L	22-36
11/06	at Chiefs	S	1	1	0	0.0	0.0	0	0	0	0	0	0	0	0	0	0	0	0	0	0	0	0	0	0	0	L	14-19
11/13	Texans	S	2	2	0	0.0	0.0	0	0	1	0	0	0	0	0	0	0	0	0	1	1	0	0	0	0	0	L	21-24
11/20	at Lions	P	3	2	1	0.0	0.0	1	1	0	0	0	0	0	0	0	0	0	0	0	0	0	0	0	0	0	L	19-26
11/27	at Bills	S	5	2	3	0.5	0.0	0	0	1	0	0	0	0	0	0	0	0	0	0	0	0	0	0	0	0	L	21-28
12/04	Broncos	S	1	1	0	0.0	0.0	0	0	0	0	0	0	0	0	0	0	0	0	0	0	0	0	0	0	0	L	10-20
12/11	Vikings	P	1	0	1	0.0	0.0	0	0	0	0	0	0	0	0	0	0	0	0	0	0	0	0	0	0	0	L	16-25
12/18	at Texans	P	1	1	0	0.0	0.0	0	0	0	0	0	0	0	0	0	0	0	0	0	0	0	0	0	0	0	L	20-21
12/24	Titans	S	0	0	0	0.0	0.0	0	0	0	0	0	0	0	0	0	0	0	0	0	0	0	0	0	0	0	W	38-17
01/01	at Colts	S	0	0	0	0.0	0.0	0	0	0	0	0	0	0	1	0	0	0	0	0	0	0	0	0	0	0	L	20-24
2016 TO	PIATO	16-10	22	16	6	0 5	0.0	- 1	- 1	2	0	0	0	0	2	0	0	0	0	2	2	0	0	0	0	n	2 12	



### REGULAR SEASON COMPARISON: DEFENSIVE - LAS VEGAS RAIDERS

				TACKLES									MISC	
DATE OPP	W/L	GP/GS	TOT	SOLO	ASST	SACK	YDS.	INT	TFL	PD	QBH	TD	FF	FR
10/20/19 GB vs.	OAK W	Р	1	1	0	0.0	0.0	0	0	0	0	0	0	0
12/12/21 KC vs.	LV W	P	1	0	1	0.0	0.0	0	0	0	0	0	0	0
TOTALS	2/0	2/0	2	1	1	0.0	0.0	0	0	0	0	0	0	0

				JOS	H JA	CKS	ON'S	NFL	REGU	LAR S	EASO	N DE	FENS	IVE S	TATI	STIC	S										
							TA	CKLES				l l	NTERC	EPTI	ONS			O. Fl	JMB				ST			MIS	C
DATE	TEAM	GP	GS	TK	S	Α	TFL	YDS	SK	YDS	QBH	NO	YDS	LG	TD	PD	FF	FR	TD	YDS	TK	S	Α	FF	FR	S	Α
2018	Packers	16	10	45	35	10	1	1	0.0	0.0	0	0	0	0	0	10	0	0	0	0	4	4	0	0	1	0	0
2019	Packers	14	0	6	6	0	0	0	0.0	0.0	0	0	0	0	0	0	0	0	0	0	5	5	0	0	0	0	0
2020	Packers	12	5	24	21	3	1	1	0.0	0.0	0	0	0	0	0	2	0	0	0	0	2	0	2	0	0	0	0
2021	Packers	0	0	0	0	0	0	0	0.0	0.0	0	0	0	0	0	0	0	0	0	0	0	0	0	0	0	0	0
							W	ent fro	m Gr	een Ba	y to Ka	ınsas	City.														
2021	Chiefs	2	0	3	1	2	0	0	0.0	0.0	0	0	0	0	0	0	0	0	0	0	1	0	1	0	0	0	0
2021	TOTAL	2	0	3	1	2	0	0	0.0	0.0	0	0	0	0	0	0	0	0	0	0	1	0	1	0	0	0	0
2022	Steelers	4	1	6	5	1	0	0	0.0	0.0	0	0	0	0	0	0	0	1	0	0	0	0	0	0	0	0	0
NFL TO	TALS	48	16	84	68	16	2	2	0.0	0.0	0	0	0	0	0	12	0	1	0	0	12	9	3	0	1	0	0

				J	DSF	I JA	CKSO	N'S N	IFL P	OSTSI	EASON	DEF	ENSIV	E ST	ATIS	TICS											
							T	ACKLE	S				NTERC	EPTI	ONS			0. F	UMB				ST			MIS	SC
DATE	TEAM	GP	GS	TK	S	Α	TFL	YDS	SK	YDS	QBH	NO	YDS	LG	TD	PD	FF	FR	TD	YDS	TK	S	Α	FF	FR	S	Α
2019	Packers	1	0	0	0	0	0	0	0.0	0.0	0	0	0	0	0	0	0	0	0	0	1	1	0	0	0	0	0
2020	Packers	0	0	0	0	0	0	0	0.0	0.0	0	0	0	0	0	0	0	0	0	0	0	0	0	0	0	0	0
2021	Chiefs	0	0	0	0	0	0	0	0.0	0.0	0	0	0	0	0	0	0	0	0	0	0	0	0	0	0	0	0
NFL TO	TALS	1	0	0	0	0	0	0	0.0	0.0	0	0	0	0	0	0	0	0	0	0	1	1	0	0	0	0	0

#### SINGLE-GAME HIGHS: DEFENSIVE

Total Tackles	9 at Minnesota Vikings, Nov 25, 2018	Tackles For Loss	1 at Houston Texans, Oct 25, 2020
	7 vs. Buffalo Bills, Sep 30, 2018		1 vs. Chicago Bears, Sep 09, 2018
Solo Tackles	7 at Minnesota Vikings, Nov 25, 2018	Special Teams Tackles	2 at San Francisco 49ers, Nov 24, 2019
	5 at Tampa Bay Buccaneers, Oct 18, 2020		1 vs. Pittsburgh Steelers, Dec 26, 2021
Passes Defensed	2 vs. Atlanta Falcons, Dec 09, 2018		9 more at 1.
	2 at New England Patriots, Nov 04, 2018	Special Teams Fumble Recoveries	1 at Chicago Bears, Dec 16, 2018

...2 more at 2.
Fumble Recoveries 1 at Buffalo Bills, Oct 09, 2022

SINGLE-GAME HIGHS - POSTSEASON: DEFENSIVE

Special Teams Tackles 1 at San Francisco 49ers, Jan 19, 2020

						T	ACKL	S			ı II	ITERC	EPTI	ONS			0. F	UMB				ST			MIS	C		
DATE	OPPONENT	P/S	TK	S	Α	SK	YDS	TFL	YDS	QBH	NO	YDS	LG	TD	PD	FF	FR	TD	YDS	TK	S	Α	FF	FR	S	Α	W/L	SCORE
09/11	at Bengals											PRA	CTIC	E SQI	JAD												W	23-20+
09/18	Patriots											PRA	CTIC	E SQL	JAD												L	14-17
09/22	at Browns											PRA	CTIC	E SQL	JAD												L	17-29
10/02	Jets	P	0	0	0	0.0	0.0	0	0	0	0	0	0	0	0	0	0	0	0	0	0	0	0	0	0	0	L	20-24
10/09	at Bills	P	2	1	1	0.0	0.0	0	0	0	0	0	0	0	0	0	1	0	0	0	0	0	0	0	0	0	L	3-38
10/16	Buccaneers	S	4	4	0	0.0	0.0	0	0	0	0	0	0	0	0	0	0	0	0	0	0	0	0	0	0	0	W	20-18
10/23	at Dolphins	P	0	0	0	0.0	0.0	0	0	0	0	0	0	0	0	0	0	0	0	0	0	0	0	0	0	0	L	10-16
10/30	at Eagles											ONI	NACT	TIVE L	IST												L	13-35
11/13	Saints										DID	NOT F	PLAY	(NON)	I-IN.	URY	)										W	20-10
11/20	Bengals											ONI	NACT	TIVE I	IST												L	30-37
11/28	at Colts											ONI	NACT	TIVE I	IST												W	24-17
12/04	at Falcons											ONI	NACT	TIVE I	IST												W	19-16
12/11	Ravens											ONI	NACT	TIVE I	IST												L	14-16
12/18	at Panthers											ONI	NACT	TIVE L	IST												W	24-16
2022 TO	PIATO	1-1	6	5	1	0.0	0.0	n	n	n	n	0	n	n	n	n	1	n	n	n	n	Λ	n	n	n	n	6-8	

# 2021 GAME-BY-GAME REGULAR-SEASON STATISTICS (PACKERS/CHIEFS)

						T.	ACKLI	S			I	NTERC	EPTI	DNS		C	). FU	MB				ST			MIS	C		
DATE	OPPONENT	P/S	TK	S	Α	SK	YDS	TFL	YDS	QBH	NO	YDS	LG	TD P	D	FF I	FR	TD Y	DS	ΤK	S	Α	FF	FR	S	Α	W/L	SCORE
09/12	at Saints											NO.	ГОΝ	ROSTE	R												L	3-38
09/20	Lions											NO.	ГОΝ	ROSTE	R												W	35-17
09/26	at 49ers											NO.	ГОΝ	ROSTE	R												W	30-28
10/03	Steelers											NO.	ГОΝ	ROSTE	R												W	27-17
10/10	at Bengals											NO.	ГОΝ	ROSTE	R											- 1	W	25-22+
10/17	at Bears											NO.	ГОΝ	ROSTE	R												W	24-14
10/24	Football Team											NO.	ГОΝ	ROSTE	R												W	24-10
											Wei	nt from	Pacl	cers to	Chi	efs.												
11/01	Giants											PRA	CTIC	E SQU	٩D												W	20-17
11/07	Packers											PRA	CTIC	E SQU	٩D												W	13-7
11/14	at Raiders											PRA	CTIC	E SQU	٩D												W	41-14
11/21	Cowboys											PRA	CTIC	E SQU	٩D												W	19-9
12/05	Broncos											PRA	CTIC	E SQU	٩D												W	22-9
12/12	Raiders	P	1	0	1	0.0	0.0	0	0	0	0	0	0	0	0	0	0	0	0	0	0	0	0	0	0	0	W	48-9
12/16	at Chargers											PRA	CTIC	E SQU	٩D											- 1	W	34-28+
12/26	Steelers	P	2	1	1	0.0	0.0	0	0	0	0	0	0	0	0	0	0	0	0	1	0	1	0	0	0	0	W	36-10
01/02	at Bengals											PRA	CTIC	E SQU	٩Ď											- 1	L	31-34
01/08	at Broncos		l									PRA	CTIC	E SQU	٩D											- 1	W	28-24
2021 TO	TALS	2-0	3	1	2	0.0	0.0	0	0	0	0	0	0	0	0	0	0	0	0	1	0	1	0	0	0	0	15-2	
+ - Overtin	ne																											

# 2020 GAME-BY-GAME REGULAR-SEASON STATISTICS (PACKERS)

																	•		.,									
						T/	ACKLE	S			- 10	ITERC	EPTI	ONS			0. F	UMB				ST			MIS	C		
DATE	OPPONENT	P/S	TK	S	Α	SK	YDS	TFL	YDS	QBH	NO	YDS	LG	TD	PD	FF	FR	TD	YDS	TK	S	Α	FF	FR	S	Α	W/L	SCORE
09/13	at Vikings	Р	0	0	0	0.0	0.0	0	0	0	0	0	0	0	0	0	0	0	0	0	0	0	0	0	0	0	W	43-34
09/20	Lions	Р	0	0	0	0.0	0.0	0	0	0	0	0	0	0	1	0	0	0	0	0	0	0	0	0	0	0	W	42-21
09/27	at Saints	P	0	0	0	0.0	0.0	0	0	0	0	0	0	0	0	0	0	0	0	0	0	0	0	0	0	0	W	37-30
10/05	Falcons	P	2	2	0	0.0	0.0	0	0	0	0	0	0	0	0	0	0	0	0	0	0	0	0	0	0	0	W	30-16
10/18	at Buccaneers	S	6	5	1	0.0	0.0	0	0	0	0	0	0	0	0	0	0	0	0	0	0	0	0	0	0	0	L	10-38
10/25	at Texans	S	4	4	0	0.0	0.0	1	1	0	0	0	0	0	0	0	0	0	0	0	0	0	0	0	0	0	W	35-20
11/01	Vikings	S	5	4	1	0.0	0.0	0	0	0	0	0	0	0	0	0	0	0	0	0	0	0	0	0	0	0	L	22-28
11/05	at 49ers	S	4	4	0	0.0	0.0	0	0	0	0	0	0	0	1	0	0	0	0	0	0	0	0	0	0	0	W	34-17
11/15	Jaguars	S	3	2	1	0.0	0.0	0	0	0	0	0	0	0	0	0	0	0	0	0	0	0	0	0	0	0	W	24-20
11/22	at Colts	P	0	0	0	0.0	0.0	0	0	0	0	0	0	0	0	0	0	0	0	1	0	1	0	0	0	0	L	31-34+
11/29	Bears										G/	ME IN	NACT	IVE/I	NJU	RY											W	41-25
12/06	Eagles										G/	ME IN	NACT	IVE/I	NJU	RY											W	30-16
12/13	at Lions	Р	0	0	0	0.0	0.0	0	0	0	0	0	0	0	0	0	0	0	0	0	0	0	0	0	0	0	W	31-24
12/19	Panthers											- 1	NAC'	TIVE													W	24-16
12/27	Titans	P	0	0	0	0.0	0.0	0	0	0	0	0	0	0	0	0	0	0	0	1	0	1	0	0	0	0	W	40-14
01/03	at Bears											- 1	NAC'	TIVE													W	35-16
2020 TO	TALS	12-5	24	21	3	0.0	0.0	1	1	0	0	0	0	0	2	0	0	0	0	2	0	2	0	0	0	0	13-3	
+ - Overtin	ne																											

																	-											
						T.	ACKLE	S			ll ll	ITERC	EPTI	ONS			0. Fl	JMB				ST			MIS	C		
DATE	OPPONENT	P/S	TK	S	Α	SK	YDS	TFL	YDS	QBH	NO	YDS	LG	TD	PD	FF	FR	TD	YDS	TK	S	Α	FF	FR	S	Α	W/L	SCORE
09/05	at Bears	P	0	0	0	0.0	0.0	0	0	0	0	0	0	0	0	0	0	0	0	0	0	0	0	0	0	0	W	10-3
09/15	Vikings	P	0	0	0	0.0	0.0	0	0	0	0	0	0	0	0	0	0	0	0	0	0	0	0	0	0	0	W	21-16
09/22	Broncos	P	1	1	0	0.0	0.0	0	0	0	0	0	0	0	0	0	0	0	0	0	0	0	0	0	0	0	W	27-16
09/26	Eagles	P	0	0	0	0.0	0.0	0	0	0	0	0	0	0	0	0	0	0	0	0	0	0	0	0	0	0	L	27-34
10/06	at Cowboys	P	2	2	0	0.0	0.0	0	0	0	0	0	0	0	0	0	0	0	0	0	0	0	0	0	0	0	W	34-24
10/14	Lions	P	0	0	0	0.0	0.0	0	0	0	0	0	0	0	0	0	0	0	0	0	0	0	0	0	0	0	W	23-22
10/20	Raiders	P	1	1	0	0.0	0.0	0	0	0	0	0	0	0	0	0	0	0	0	0	0	0	0	0	0	0	W	42-24
10/27	at Chiefs	P	0	0	0	0.0	0.0	0	0	0	0	0	0	0	0	0	0	0	0	0	0	0	0	0	0	0	W	31-24
11/03	at Chargers												INAC	TIVE													L	11-26
11/10	Panthers												INAC	TIVE													W	24-16
11/24	at 49ers	P	0	0	0	0.0	0.0	0	0	0	0	0	0	0	0	0	0	0	0	2	2	0	0	0	0	0	L	8-37
12/01	at Giants	P	1	1	0	0.0	0.0	0	0	0	0	0	0	0	0	0	0	0	0	- 1	1	0	0	0	0	0	W	31-13
12/08	Redskins	P	1	1	0	0.0	0.0	0	0	0	0	0	0	0	0	0	0	0	0	0	0	0	0	0	0	0	W	20-15
12/15	Bears	P	0	0	0	0.0	0.0	0	0	0	0	0	0	0	0	0	0	0	0	- 1	1	0	0	0	0	0	W	21-13
12/23	at Vikings	P	0	0	0	0.0	0.0	0	0	0	0	0	0	0	0	0	0	0	0	- 1	1	0	0	0	0	0	W	23-10
12/29	at Lions	P	0	0	0	0.0	0.0	0	0	0	0	0	0	0	0	0	0	0	0	0	0	0	0	0	0	0	W	23-20
2019 TO	TALS	14-0	6	6	0	0.0	0.0	0	0	0	0	0	0	0	0	0	0	0	0	5	5	0	0	0	0	0	13-3	

						TA	CKLE:	S			- 11	TERC	EPTI	ONS			0. Fl	UMB				ST			MIS	C		
DATE	OPPONENT	P/S	TK	S	Α	SK	YDS	TFL	YDS	QBH	NO	YDS	LG	TD	PD	FF	FR	TD	YDS	TK	S	Α	FF	FR	S	Α	W/L/T	SCORE
09/09	Bears	S	3	3	0	0.0	0.0	1	1	0	0	0	0	0	0	0	0	0	0	0	0	0	0	0	0	0	W	24-23
09/16	Vikings	P	3	3	0	0.0	0.0	0	0	0	0	0	0	0	0	0	0	0	0	1	1	0	0	0	0	0	T	29-29
09/23	at Redskins	P	3	2	1	0.0	0.0	0	0	0	0	0	0	0	0	0	0	0	0	0	0	0	0	0	0	0	L	17-31
09/30	Bills	S	5	4	1	0.0	0.0	0	0	0	0	0	0	0	2	0	0	0	0	0	0	0	0	0	0	0	W	22-0
10/07	at Lions	S	2	2	0	0.0	0.0	0	0	0	0	0	0	0	1	0	0	0	0	0	0	0	0	0	0	0	L	23-31
10/15	49ers	P	1	1	0	0.0	0.0	0	0	0	0	0	0	0	0	0	0	0	0	1	1	0	0	0	0	0	W	33-30
10/28	at Rams	P	0	0	0	0.0	0.0	0	0	0	0	0	0	0	0	0	0	0	0	0	0	0	0	0	0	0	L	27-29
11/04	at Patriots	P	2	0	2	0.0	0.0	0	0	0	0	0	0	0	2	0	0	0	0	0	0	0	0	0	0	0	L	17-31
11/11	Dolphins	S	6	5	1	0.0	0.0	0	0	0	0	0	0	0	0	0	0	0	0	1	1	0	0	0	0	0	W	31-12
11/15	at Seahawks	S	2	2	0	0.0	0.0	0	0	0	0	0	0	0	0	0	0	0	0	0	0	0	0	0	0	0	L	24-27
11/25	at Vikings	S	8	5	3	0.0	0.0	0	0	0	0	0	0	0	0	0	0	0	0	0	0	0	0	0	0	0	L	17-24
12/02	Cardinals	S	2	2	0	0.0	0.0	0	0	0	0	0	0	0	1	0	0	0	0	0	0	0	0	0	0	0	L	17-20
12/09	Falcons	S	2	2	0	0.0	0.0	0	0	0	0	0	0	0	2	0	0	0	0	1	1	0	0	0	0	0	W	34-20
12/16	at Bears	S	5	3	2	0.0	0.0	0	0	0	0	0	0	0	0	0	0	0	0	0	0	0	0	1	0	0	L	17-24
12/23	at Jets	P	0	0	0	0.0	0.0	0	0	0	0	0	0	0	1	0	0	0	0	0	0	0	0	0	0	0	W	44-38+
12/30	Lions	S	1	1	0	0.0	0.0	0	0	0	0	0	0	0	1	0	0	0	0	0	0	0	0	0	0	0	L	0-31
2018 TO	TALS	16-10	45	35	10	0.0	0.0	1	1	0	0	0	0	0	10	0	0	0	0	4	4	0	0	1	0	0	6-9-1	

# 2021 GAME-BY-GAME POSTSEASON STATISTICS (CHIEFS)

						T.	ACKLE	ES			I	NTERC	EPTI	ONS			0. F	UMB				ST			MIS	C		
DATE	OPPONENT	P/S	TK	S	Α	SK	YDS	TFL	YDS	QBH	NO	YDS	LG	TD	PD	FF	FR	TD	YDS	TK	S	Α	FF	FR	S	Α	W/L	SCORE
01/16	Steelers											PRA	CTIC	E SQ	UAD												W	42-21
01/23	Bills											NO	T ON	ROS	TER												W	42-36+
2021 TC	TALS		0	0	0	0.0	0.0	0	0	0	0	0	0	0	0	0	0	0	0	0	0	0	0	0	0	0	2-0	
+ - Overtin	me																											

# 2020 GAME-BY-GAME POSTSEASON STATISTICS (PACKERS)

						T/	ACKLI	ES				NTERC	EPTI	IONS			0. F	UMB				ST			MIS	9		
DATE	OPPONENT	P/S	TK	S	Α	SK	YDS	TFL	YDS	QBH	NO	YDS	LG	TD	PD	FF	FR	TD	YDS	TK	S	Α	FF	FR	S	Α	W/L	SCORE
01/16	Rams												INAC	CTIVE													W	32-18
01/24	Buccaneers												INAC	CTIVE													L	26-31
2020 TO	TALS		0	0	0	0.0	0.0	0	0	0	0	0	0	0	0	0	0	0	0	0	0	0	0	0	0	0	1-1	

### 2019 GAME-BY-GAME POSTSEASON STATISTICS (PACKERS)

						T	ACKLE	S			ı	NTERC	EPTI	ONS			0. F	UMB				ST			MIS	C		
DATE	OPPONENT	P/S	TK	S	Α	SK	YDS	TFL	YDS	QBH	NO	YDS	LG	TD	PD	FF	FR	TD	YDS	TK	S	Α	FF	FR	S	Α	W/L	SCORE
01/12	Seahawks										(	AME I	NAC'	ΓΙΥΕ	/INJ	JRY											W	28-23
01/19	at 49ers	P	0	0	0	0.0	0.0	0	0	0	0	0	0	0	0	0	0	0	0	1	1	0	0	0	0	0	L	20-37
2019 TO	2 IATO	1-0	n	n	n	0.0	0.0	n	n	n	n	n	n	Λ	n	n	n	n	n	1	1	n	n	n	n	n	1-1	



# TO DIONTAE JOHNSON

HEIGHT: 5-10 WEIGHT: 183 COLLEGE: Toledo BORN: July 5, 1996 BIRTHPLACE Ruskin, FL HOW ACQUIRED: 03a 19 NFL EXPERIENCE: 4th year



# REGULAR SEASON COMPARISON: RECEIVING - LAS VEGAS RAIDERS

DATE OPP	W/L	GP/GS	REC	YDS.	AVG.	TD	LG	TGTS	YAC
9/19/21 PIT vs. LV	L	S	9	105	11.7	0	41	12	60
TOTALS	0/1	1/1	9	105	11.7	0	41	12	60

		I	DIONTAE .	JOHNSON'	S NFL REGU	LAR SEASON	N RUSHING	/RECEIVI	NG STATIST	ICS					
	RECEIVING RUSHING														
DATE	TEAM	GP	GS	NO.	YDS.	AVG.	LG	TD	NO.	YDS.	AVG.	LG	TD		
2019	Steelers	16	12	59	680	11.5	45t	5	4	41	10.3	17	0		
2020	Steelers	15	13	88	923	10.5	47	7	3	15	5.0	9	0		
2021	Steelers	16	14	107	1,161	10.9	50t	8	5	53	10.6	25	0		
2022	Steelers	14	14	77	745	9.7	37	0	7	25	3.6	8	0		
NFL TO	TALS	61	53	331	3,509	10.6	50T	20	19	134	7.1	25	0		

			DIONTA	E JOHNSO	N'S NFL PO	STSEASON I	RUSHING/	RECEIVING	G STATISTIC	S					
	RECEIVING RUSHING														
DATE	TEAM	GP GS NO. YDS. AVG. LG TD NO. YDS. AVG. LG													
2020	Steelers	1	1	11	117	10.6	19	0	0	0	0.0	0	0		
2021	Steelers	1	1	5	13t	1	0	0	0.0	0	0				
NFL TO	TALS	2	2	16	151	9.4	19	1	0	0	0.0	0	0		

			DIONTAE	JOHNSON'S	NFL REGU	LAR SEASO	N RETURN	STATISTICS	5					
	KICKOFF RETURNS PUNT RETURNS													
DATE	TEAM	RET.	YDS.	AVG.	LG	TD	NO.	FC	YDS.	AVG.	LG	TD		
2019	Steelers	0	0	0.0	0	0	20	7	248	12.4	85t	1		
2020	Steelers	1	24	24.0	24	o	8	2	58	7.3	18	0		
2021	Steelers	0	0	0.0	0	o	0	0	0	0.0	0	0		
2022	Steelers	0	0	0.0	0	0	0	0	0	0.0	0	0		
NFL TO	TALS	1	24	24.0	24	0	28	9	306	10.9	85T	1		

			DIONTA	E JOHNSON'	S NFL POS	STSEASON	RETURN STA	TISTICS				
			KICKOFF	RETURNS				PUNT RETUR	RNS			
DATE TEAM RET. YDS. AVG. LG TD NO. FC YDS. AVG. LG TD												
2020	Steelers	0	0	0.0	0	0	0	0	0	0.0	0	0
2021	Steelers	0	0	0.0	0	0	0	0	0	0.0	0	0
NFL TO	TALS	0	0	0.0	0	0	0	0	0	0.0	0	0

#### SINGLE-GAME HIGHS: RUSHING/RECEIVING

Rush Attempts 2 vs. Tampa Bay Buccaneers, Oct 16, 2022

2 vs. New York Jets, Oct 02, 2022

...1 more at 2.

Rushing Yards 25 vs. Seattle Seahawks, Oct 17, 2021 17 vs. Cleveland Browns, Dec 01, 2019

Longest Runs 25 vs. Seattle Seahawks, Oct 17, 2021 17 vs. Cleveland Browns, Dec 01, 2019 Receptions 12 at Jacksonville Jaguars, Nov 22, 2020

10 at Carolina Panthers, Dec 18, 2022 Receiving Yards 116 vs. Cincinnati Bengals, Nov 15, 2020

111 at Jacksonville Jaguars, Nov 22, 2020 Receiving Average 32.0 at Cleveland Browns, Jan 03, 2021

19.3 vs. Cincinnati Bengals, Nov 15, 2020 Longest Receptions 50 at Cleveland Browns, Oct 31, 2021

50t vs. Denver Broncos, Oct 10, 2021 Receiving TDs 2 vs. Baltimore Ravens, Dec 05, 2021

2 at Tennessee Titans, Oct 25, 2020 All-Purpose Yards 162 at Arizona Cardinals, Dec 08, 2019 141 vs. Denver Broncos, Sep 20, 2020

Kickoff Returns 1 vs. Denver Broncos, Sen 20, 2020. Kickoff Return Yards 24 vs. Denver Broncos, Sep 20, 2020 Longest Kickoff Return

Punt Returns

24 vs. Denver Broncos, Sep 20, 2020 Fair Catches 3 vs. Buffalo Bills, Dec 15, 2019

2 at Cincinnati Bengals, Nov 24, 2019 Punt Return Yards 86 at Arizona Cardinals, Dec 08, 2019 40 at New York Jets, Dec 22, 2019 Longest Punt Return 85t at Arizona Cardinals, Dec 08, 2019

18 vs. Denver Broncos, Sen 20, 2020 4 at Cincinnati Bengals, Nov 24, 2019 3 at New York Giants, Sep 14, 2020

2 more at 3

Punt Return TDs 1 at Arizona Cardinals, Dec 08, 2019 Punt Return Average 13.3 at New York Jets. Dec 22, 2019 7.3 vs. Los Angeles Rams, Nov 10, 2019 Most TDs 2 vs. Baltimore Ravens, Dec 05, 2021 2 at Tennessee Titans, Oct 25, 2020

...1 more at 2.

Miscellaneous Tackles 1 at Green Bay Packers, Oct 03, 2021 1 at Cincinnati Bengals, Dec 21, 2020

...2 more at 1.

Longest Own Fumble Return 4 vs. Indianapolis Colts, Dec 27, 2020

#### SINGLE-GAME HIGHS - POSTSEASON: RECEIVING

Most TDs

Receptions 11 vs. Cleveland Browns, Jan 10, 2021 5 at Kansas City Chiefs, Jan 16, 2022

Receiving Yards 117 vs. Cleveland Browns, Jan 10, 2021 34 at Kansas City Chiefs, Jan 16, 2022

Receiving Average 10.6 vs. Cleveland Browns, Jan 10, 2021 6.8 at Kansas City Chiefs, Jan 16, 2022 Longest Receptions 19 vs. Cleveland Browns, Jan 10, 2021

15 vs. Cleveland Browns, Jan 10, 2021 15 vs. Cleveland Browns, Jan 10, 2021 15 vs. Cleveland Browns, Jan 10, 2021 13t at Kansas City Chiefs, Jan 16, 2022 Receiving TDs 1 at Kansas City Chiefs, Jan 16, 2022 All-Purpose Yards 117 vs. Cleveland Browns, Jan 10, 2021

34 at Kansas City Chiefs, Jan 16, 2022 1 at Kansas City Chiefs, Jan 16, 2022

# 100-YARD RECEIVING GAMES (5): REGULAR SEASON

DATE	TEAM	NO.	YDS.	AVG.	LG	TD
11/15/20	BENGALS	6	116	19.3	46	1
11/22/20	at Jaguars	12	111	9.3	23	0
09/19/21	RAIDERS	9	105	11.7	41	0
11/21/21	at Chargers	7	101	14.4	32	1
12/05/21	RAVENS	8	105	13.1	29t	2

#### 100-YARD RECEIVING GAMES (1): POSTSEASON

DATE	TEAM	NO.	YDS.	AVG.	LG	TD
01/10/21	BROWNS	11	117	10.6	19	0

				REC	EIVING				RUS	SHING				
DATE	OPPONENT	P/S	NO.	YDS.	AVG.	LG	TD	NO.	YDS.	AVG.	LG	TD	W/L	SCORE
09/11	at Bengals	S	7	55	7.9	25	0	0	0	0.0	0	0	W	23-20+
09/18	Patriots	S	6	57	9.5	17	0	0	0	0.0	0	0	L	14-17
09/22	at Browns	S	8	84	10.5	16	0	0	0	0.0	0	0	L	17-29
10/02	Jets	S	2	11	5.5	6	0	2	11	5.5	8	0	L	20-24
10/09	at Bills	S	5	60	12.0	23	0	0	0	0.0	0	0	L	3-38
10/16	Buccaneers	S	5	28	5.6	9	0	2	8	4.0	5	0	W	20-18
10/23	at Dolphins	S	5	42	8.4	14	0	1	3	3.0	3	0	L	10-16
10/30	at Eagles	S	5	35	7.0	14	0	0	0	0.0	0	0	L	13-35
11/13	Saints	S	4	63	15.8	36	0	0	0	0.0	0	0	W	20-10
11/20	Bengals	S	4	21	5.3	8	0	1	1	1.0	1	0	L	30-37
11/28	at Colts	S	5	49	9.8	11	0	0	0	0.0	0	0	W	24-17
12/04	at Falcons	S	5	60	12.0	20	0	0	0	0.0	0	0	W	19-16
12/11	Ravens	S	6	82	13.7	37	0	0	0	0.0	0	0	L	14-16
12/18	at Panthers	S	10	98	9.8	19	0	1	2	2.0	2	0	W	24-16
2022 TO	TALS	14-14	77	745	9.7	37	0	7	25	3.6	8	0	6-8	
+ - Overtir	ne		•											

				REC	EIVING				RU	SHING				
DATE	OPPONENT	P/S	NO.	YDS.	AVG.	LG	TD	NO.	YDS.	AVG.	LG	TD	W/L/T	SCORE
09/12	at Bills	S	5	36	7.2	14	1	0	0	0.0	0	0	W	23-16
09/19	Raiders	S	9	105	11.7	41	0	0	0	0.0	0	0	L	17-26
09/26	Bengals					ON	INACTIV	E LIST					L	10-24
10/03	at Packers	S	9	92	10.2	45t	1	0	0	0.0	0	0	L	17-27
10/10	Broncos	s	2	72	36.0	50t	1	0	0	0.0	0	0	W	27-19
10/17	Seahawks	S	9	71	7.9	23	0	1	25	25.0	25	0	W	23-20+
10/31	at Browns	s	6	98	16.3	50	0	0	0	0.0	0	0	W	15-10
11/08	Bears	P	5	56	11.2	22	0	2	11	5.5	11	0	W	29-27
11/14	Lions	S	7	83	11.9	36	0	0	0	0.0	0	0	T	16-16
11/21	at Chargers	s	7	101	14.4	32	1	0	0	0.0	0	0	L	37-41
11/28	at Bengals	s	9	95	10.6	16	0	0	0	0.0	0	0	L	10-41
12/05	Ravens	S	8	105	13.1	29t	2	0	0	0.0	0	0	W	20-19
12/09	at Vikings	s	5	76	15.2	37	0	1	7	7.0	7	0	L	28-36
12/19	Titans	s	5	38	7.6	16	0	1	10	10.0	10	0	W	19-13
12/26	at Chiefs	s	6	51	8.5	18	1	0	0	0.0	0	0	L	10-36
01/03	Browns	s	8	31	3.9	10	1	0	0	0.0	0	0	W	26-14
01/09	at Ravens	P	7	51	7.3	16	0	0	0	0.0	0	0	W	16-13+
2021 TO	TALS	16-14	107	1,161	10.9	50T	8	5	53	10.6	25	0	9-7-1	
+ - Overtin	me						,							

# 2020 GAME-BY-GAME REGULAR-SEASON STATISTICS (STEELERS)

				REC	EIVING				RUS	SHING				
DATE	OPPONENT	P/S	NO.	YDS.	AVG.	LG	TD	NO.	YDS.	AVG.	LG	TD	W/L	SCORE
09/14	at Giants	S	6	57	9.5	18	0	0	0	0.0	0	0	W	26-16
09/20	Broncos	S	8	92	11.5	28t	1	0	0	0.0	0	0	W	26-21
09/27	Texans	S	0	0	0.0	0	0	1	9	9.0	9	0	W	28-21
10/11	Eagles	S	1	-2	-2.0	-2	0	0	0	0.0	0	0	W	38-29
10/18	Browns					40	INACTIV	/E LIST					W	38-7
10/25	at Titans	S	9	80	8.9	14	2	0	0	0.0	0	0	W	27-24
11/01	at Ravens	S	1	6	6.0	6	0	0	0	0.0	0	0	W	28-24
11/08	at Cowboys	S	6	77	12.8	42	0	1	4	4.0	4	0	W	24-19
11/15	Bengals	S	6	116	19.3	46	1	0	0	0.0	0	0	W	36-10
11/22	at Jaguars	S	12	111	9.3	23	0	0	0	0.0	0	0	W	27-3
12/02	Ravens	S	8	46	5.8	11	0	0	0	0.0	0	0	W	19-14
12/07	Football Team	Р	8	71	8.9	17	1	0	0	0.0	0	0	L	17-23
12/13	at Bills	S	4	40	10.0	17	0	0	0	0.0	0	0	L	15-26
12/21	at Bengals	S	8	59	7.4	23t	1	0	0	0.0	0	0	L	17-27
12/27	Colts	S	8	74	9.3	39t	1	1	2	2.0	2	0	W	28-24
01/03	at Browns	P	3	96	32.0	47	0	0	0	0.0	0	0	L	22-24
2020 TO	TALS	15-13	88	923	10.5	47	7	3	15	5.0	9	0	12-4	

				REC	EIVING				RU:	SHING				
DATE	OPPONENT	P/S	NO.	YDS.	AVG.	LG	TD	NO.	YDS.	AVG.	LG	TD	W/L	SCORE
09/08	at Patriots	Р	3	25	8.3	9	0	0	0	0.0	0	0	L	3-33
09/15	Seahawks	P	1	17	17.0	17	0	0	0	0.0	0	0	L	26-28
09/22	at 49ers	S	3	52	17.3	39t	1	1	6	6.0	6	0	L	20-24
09/30	Bengals	S	6	77	12.8	43t	1	0	0	0.0	0	0	W	27-3
10/06	Ravens	S	5	27	5.4	13	0	0	0	0.0	0	0	L	23-26+
10/13	at Chargers	S	2	14	7.0	7	0	0	0	0.0	0	0	W	24-17
10/28	Dolphins	S	5	84	16.8	45t	1	0	0	0.0	0	0	W	27-14
11/03	Colts	S	1	3	3.0	3	0	1	2	2.0	2	0	W	26-24
11/10	Rams	S	4	64	16.0	30	0	0	0	0.0	0	0	W	17-12
11/14	at Browns	S	2	17	8.5	13	0	0	0	0.0	0	0	L	7-21
11/24	at Bengals	Р	3	29	9.7	14	0	0	0	0.0	0	0	W	16-10
12/01	Browns	S	1	14	14.0	14	0	1	17	17.0	17	0	W	20-13
12/08	at Cardinals	S	6	60	10.0	18	1	1	16	16.0	16	0	W	23-17
12/15	Bills	Р	5	62	12.4	29	0	0	0	0.0	0	0	L	10-17
12/22	at Jets	S	8	81	10.1	29t	1	0	0	0.0	0	0	L	10-16
12/29	at Ravens	S	4	54	13.5	21	0	0	0	0.0	0	0	L	10-28
2019 TO	TALS	16-12	59	680	11.5	45T	5	4	41	10.3	17	0	8-8	

				KICKOFF	RETURNS					PUNT RETU	RNS				
DATE	OPPONENT	P/S	RET	YDS	AVG	LG	TD	NO	FC	YDS	AVG	LG	TD	W/L	SCORE
09/12	at Bills	S	0	0	0.0	0	0	0	0	0	0.0	0	0	W	23-16
09/19	Raiders	S	0	0	0.0	0	0	0	0	0	0.0	0	0	L	17-26
09/26	Bengals						ON INA	CTIVE LIST						L	10-24
10/03	at Packers	S	0	0	0.0	0	0	0	0	0	0.0	0	0	L	17-27
10/10	Broncos	S	0	0	0.0	0	0	0	0	0	0.0	0	0	W	27-19
10/17	Seahawks	S	0	0	0.0	0	0	0	0	0	0.0	0	0	W	23-20+
10/31	at Browns	S	0	0	0.0	0	0	0	0	0	0.0	0	0	W	15-10
11/08	Bears	P	0	0	0.0	0	0	0	0	0	0.0	0	0	W	29-27
11/14	Lions	S	0	0	0.0	0	0	0	0	0	0.0	0	0	T	16-16
11/21	at Chargers	S	0	0	0.0	0	0	0	0	0	0.0	0	0	L	37-41
11/28	at Bengals	S	0	0	0.0	0	0	0	0	0	0.0	0	0	L	10-41
12/05	Ravens	S	0	0	0.0	0	0	0	0	0	0.0	0	0	W	20-19
12/09	at Vikings	S	0	0	0.0	0	0	0	0	0	0.0	0	0	L	28-36
12/19	Titans	S	0	0	0.0	0	0	0	0	0	0.0	0	0	W	19-13
12/26	at Chiefs	S	0	0	0.0	0	0	0	0	0	0.0	0	0	L	10-36
01/03	Browns	S	0	0	0.0	0	0	0	0	0	0.0	0	0	W	26-14
01/09	at Ravens	P	0	0	0.0	0	0	0	0	0	0.0	0	0	W	16-13+
2021 TO	TALS	16-14	0	0	0.0	0	0	0	0	0	0.0	0	0	9-7	

#### + - Overtime

# 2020 GAME-BY-GAME REGULAR-SEASON STATISTICS (STEELERS)

				VICKOE	F RETURNS				<u> </u>	PUNT RETU	IDMC				
DATE	OPPONENT	P/S	RET	YDS	AVG	LG	TD	NO	FC	YDS	AVG	LG	TD	W/L	SCORE
09/14	at Giants	S	0	0	0.0	0	0	3	1	13	4.3	12	0	W	26-16
09/20	Broncos	S	1	24	24.0	24	0	2	0	25	12.5	18	0	W	26-21
09/27	Texans	S	0	0	0.0	0	0	0	1	0	0.0	0	0	W	28-21
10/11	Eagles	S	0	0	0.0	0	0	2	0	12	6.0	6	0	W	38-29
10/18	Browns						ON INA	CTIVE LIST						W	38-7
10/25	at Titans	S	0	0	0.0	0	0	0	0	0	0.0	0	0	W	27-24
11/01	at Ravens	S	0	0	0.0	0	0	0	0	0	0.0	0	0	W	28-24
11/08	at Cowboys	S	0	0	0.0	0	0	0	0	0	0.0	0	0	W	24-19
11/15	Bengals	S	0	0	0.0	0	0	0	0	0	0.0	0	0	W	36-10
11/22	at Jaguars	S	0	0	0.0	0	0	0	0	0	0.0	0	0	W	27-3
12/02	Ravens	S	0	0	0.0	0	0	0	0	0	0.0	0	0	W	19-14
12/07	Football Team	Р	0	0	0.0	0	0	0	0	0	0.0	0	0	L	17-23
12/13	at Bills	S	0	0	0.0	0	0	0	0	0	0.0	0	0	L	15-26
12/21	at Bengals	S	0	0	0.0	0	0	0	0	0	0.0	0	0	L	17-27
12/27	Colts	S	0	0	0.0	0	0	1	0	8	8.0	8	0	W	28-24
01/03	at Browns	Р	0	0	0.0	0	0	0	0	0	0.0	0	0	L	22-24
2020 TO	TALS	15-13	1	24	24.0	24	0	8	2	58	7.3	18	0	12-4	

				KICKOFF	RETURNS					<b>PUNT RET</b>	URNS				
DATE	OPPONENT	P/S	RET	YDS	AVG	LG	TD	NO	FC	YDS	AVG	LG	TD	W/L	SCORE
09/08	at Patriots	P	0	0	0.0	0	0	0	0	0	0.0	0	0	L	3-33
09/15	Seahawks	P	0	0	0.0	0	0	1	0	11	11.0	11	0	L	26-28
09/22	at 49ers	S	0	0	0.0	0	0	0	0	0	0.0	0	0	L	20-24
09/30	Bengals	S	0	0	0.0	0	0	0	0	0	0.0	0	0	W	27-3
10/06	Ravens	S	0	0	0.0	0	0	0	0	0	0.0	0	0	L	23-26+
10/13	at Chargers	S	0	0	0.0	0	0	0	0	0	0.0	0	0	W	24-17
10/28	Dolphins	S	0	0	0.0	0	0	0	0	0	0.0	0	0	W	27-14
11/03	Colts	S	0	0	0.0	0	0	0	0	0	0.0	0	0	W	26-24
11/10	Rams	S	0	0	0.0	0	0	3	0	22	7.3	14	0	W	17-12
11/14	at Browns	S	0	0	0.0	0	0	1	1	10	10.0	10	0	L	7-21
11/24	at Bengals	P	0	0	0.0	0	0	4	2	21	5.3	7	0	W	16-10
12/01	Browns	S	0	0	0.0	0	0	2	0	14	7.0	13	0	W	20-13
12/08	at Cardinals	S	0	0	0.0	0	0	2	1	86	43.0	85t	1	W	23-17
12/15	Bills	P	0	0	0.0	0	0	2	3	20	10.0	13	0	L	10-17
12/22	at Jets	S	0	0	0.0	0	0	3	0	40	13.3	17	0	L	10-16
12/29	at Ravens	S	0	0	0.0	0	0	2	0	24	12.0	13	0	L	10-28
2019 TO	TALS	16-12	0	0	0.0	0	0	20	7	248	12.4	85T	1	8-8	

<sup>+ -</sup> Overtime



### REGULAR SEASON COMPARISON: DEFENSIVE - LAS VEGAS RAIDERS

				T	ACKLES									MISC	
DATE	OPP	W/L	GP/GS	TOT	SOLO	ASST	SACK	YDS.	INT	TFL	PD	QBH	TD	FF	FR
9/19/21	PIT vs. LV	L	Р	1	1	0	0.0	0.0	0	0	0	1	0	0	0
TOTALS		0/1	1/0	1	1	0	0.0	0.0	0	0	0	1	0	0	0

				JA	MIR	l Jo	NES'	NFL	REGU	ILAR S	EASO	N DEI	ENSI	VE S	TATIS	TICS	;										
							T	ACKLE	S			l II	ITERC	EPTI	ONS			O. Fl	JMB				ST			MIS	C
DATE	TEAM	GP	GS	TK	S	Α	TFL	YDS	SK	YDS	QBH	NO	YDS	LG	TD	PD	FF	FR	TD	YDS	TK	S	Α	FF	FR	S	Α
2020	Texans	0	0	0	0	0	0	0	0.0	0.0	0	0	0	0	0	0	0	0	0	0	0	0	0	0	0	0	0
2021	Steelers	3	1	1	1	0	0	0	0.0	0.0	1	0	0	0	0	0	0	0	0	0	2	2	0	0	0	0	0
								Went	from i	Pittsbu	rgh to	L.A.	Rams.														
2021	Rams	10	0	3	1	2	0	0	0.0	0.0	1	0	0	0	0	0	0	0	0	0	2	2	0	0	0	0	0
							Ý	Vent fi	om L	A. Rar	ns to	lackso	nville	. '													
2021	Jaguars	2	0	2	1	1	0	0	0.0	0.0	0	0	0	0	0	0	0	0	0	0	0	0	0	0	0	0	0
2021	TOTAL	15	1	6	3	3	0	0	0.0	0.0	2	0	0	0	0	0	0	0	0	0	4	4	0	0	0	0	0
2022	Jaguars	0	0	0	0	0	0	0	0.0	0.0	0	0	0	0	0	0	0	0	0	0	0	0	0	0	0	0	0
	•						Ý	Vent fr	om <b>J</b>	ackson	ville t	Pitts	burgh	. '													
2022	Steelers	1	0	5	3	2	0	0	0.0	0.0	0		0	0	0	1	0	0	0	0	3	3	0	0	0	0	0
2022	TOTAL	1	0	5	3	2	0	0	0.0	0.0	0	0	0	0	0	1	0	0	0	0	3	3	0	0	0	0	0
NFL TO	TALS	16	1	11	6	5	0	0	0.0	0.0	2	0	0	0	0	1	0	0	0	0	7	7	0	0	0	0	0

### SINGLE-GAME HIGHS: DEFENSIVE

Total Tackles 2 at Cleveland Browns, Sep 22, 2022 2 at New England Patriots, Jan 02, 2022

Solo Tackles 2 at Cleveland Browns, Sep 22, 2022

1 at Pittsburgh Steelers, Sep 18, 2022

...3 more at 1.

Passes Defensed

1 at Cincinnati Bengals, Sep 11, 2022 Special Teams Tackles 1 vs. Cincinnati Bengals, Nov 20, 2022

1 at Pittsburgh Steelers, Oct 02, 2022

...5 more at 1.

# 2022 GAME-BY-GAME REGULAR-SEASON STATISTICS (STEELERS)

						T	ACKL	S			ll ll	ITERC	EPT	IONS			0. F	UMB				ST			MIS	C		
DATE	OPPONENT	P/S	TK	S	Α	SK	YDS	TFL	YDS	QBH	NO	YDS	LG	TD	PD	FF	FR	TD	YDS	TK	S	Α	FF	FR	S	Α	W/L	SCORE
11/20	Bengals	P	0	0	0	0.0	0.0	0	0	0	0	0	0	0	0	0	0	0	0	1	1	0	0	0	0	0	L	30-37
2022 TO	OTALS	1-0	0	0	0	0.0	0.0	0	0	0	0	0	0	0	0	0	0	0	0	1	1	0	0	0	0	0	0-1	

# 2021 GAME-BY-GAME REGULAR-SEASON STATISTICS (STEELERS/RAMS/JAGUARS)

						T	ACKL	ES			ll ll	ITERC	EPTI	ONS			0. F	UMB				ST			MIS	C		
DATE	OPPONENT	P/S	TK	S	Α	SK	YDS	TFL	YDS	QBH	NO	YDS	LG	TD	PD	FF	FR	TD	YDS	TK	S	Α	FF	FR	S	Α	W/L	SCORE
09/12	at Bills	Р	0	0	0	0.0	0.0	0	0	0	0	0	0	0	0	0	0	0	0	0	0	0	0	0	0	0	W	23-16
09/19	Raiders	P	1	1	0	0.0	0.0	0	0	1	0	0	0	0	0	0	0	0	0	1	1	0	0	0	0	0	L	17-26
09/26	Bengals	S	0	0	0	0.0	0.0	0	0	0	0	0	0	0	0	0	0	0	0	1	1	0	0	0	0	0	L	10-24
											Wei	nt from																
10/03	Cardinals											ONI		TIVE I													L	20-37
10/07	at Seahawks	Р	0	0	0	0.0	0.0	0	0	0	0	0	0	0	0	0	0	0	0	0	0	0	0	0	0	0	W	26-17
10/17	at Giants	P	1	0	1	0.0	0.0	0	0	1	0	0	0	0	0	0	0	0	0	1	1	0	0	0	0	0	W	38-11
10/24	Lions	P	1	1	0	0.0	0.0	0	0	0	0	0	0	0	0	0	0	0	0	0	0	0	0	0	0	0	W	28-19
10/31	at Texans	P	0	0	0	0.0	0.0	0	0	0	0	0	0	0	0	0	0	0	0	0	0	0	0	0	0	0	W	38-22
11/07	Titans	Р	0	0	0	0.0	0.0	0	0	0	0	0	0	0	0	0	0	0	0	- 1	1	0	0	0	0	0	L	16-28
11/15	at 49ers	Р	0	0	0	0.0	0.0	0	0	0	0	0	0	0	0	0	0	0	0	0	0	0	0	0	0	0	L	10-31
11/28	at Packers	Р	0	0	0	0.0	0.0	0	0	0	0	0	0	0	0	0	0	0	0	0	0	0	0	0	0	0	L	28-36
12/05	Jaguars	Р	1	0	1	0.0	0.0	0	0	0	0	0	0	0	0	0	0	0	0	0	0	0	0	0	0	0	W	37-7
12/13	at Cardinals	Р	0	0	0	0.0	0.0	0	0	0	0	0	0	0	0	0	0	0	0	0	0	0	0	0	0	0	W	30-23
12/21	Seahawks	Р	0	0	0	0.0	0.0	0	0	0	0	0	0	0	0	0	0	0	0	0	0	0	0	0	0	0	W	20-10
12/26	at Vikings		1									DII	D NO	T PL/	λY ΄											- 1	W	30-23
											Wei	nt fron	Ran	ns to	Jag	uars.										- 1		
01/02	at Patriots	Р	2	1	1	0.0	0.0	0	0	0	0	0	0	0	0	0	0	0	0	0	0	0	0	0	0	0	L	10-50
01/09	Colts	Р	0	0	0	0.0	0.0	0	0	0	0	0	0	0	0	0	0	0	0	0	0	0	0	0	0	0	W	26-11
2021 TO	TALS	15-1	6	3	3	0.0	0.0	0	0	2	0	0	0	0	0	0	0	0	0	4	4	0	0	0	0	0	10-7	



### REGULAR SEASON COMPARISON: DEFENSIVE - LAS VEGAS RAIDERS

			1	ACKLES									MISC	
DATE OPP	W/L	GP/GS	TOT	SOLO	ASST	SACK	YDS.	INT	TFL	PD	QBH	TD	FF	FR
11/25/21 DAL vs. LV	L	S	4	3	1	0.0	0.0	0	0	0	0	0	0	0
TOTALS	0/1	1/1	4	3	1	0.0	0.0	0	0	0	0	0	0	0

			[	AMO	NTAE	KAZ	'EE'S	NFL I	REGU	LAR S	SEASO	N DE	FENS	SIVE	STAT	ISTI	CS										
							TAC	KLES				- 11	ITERO	EPT	IONS			0. Fl	JMB				ST			MIS	C
DATE	TEAM	GP	GS	TK	S	Α	TFL	YDS	SK	YDS	QBH	NO	YDS	LG	TD	PD	FF	FR	TD	YDS	TK	S	Α	FF	FR	S	Α
2017	Falcons	16	1	18	10	8	0	0	0.0	0.0	0	0	0	0	0	0	1	0	0	0	5	4	1	1	0	0	0
2018	Falcons	16	15	80	58	22	1	1	0.0	0.0	0	7	54	33	0	10	1	0	0	0	2	2	0	0	0	0	0
2019	Falcons	16	14	69	42	27	2	1	0.0	0.0	0	3	53	22	0	3	0	0	0	0	5	4	1	1	0	0	0
2020	Falcons	4	4	20	17	3	0	0	0.0	0.0	0	0	0	0	0	0	1	0	0	0	0	0	0	0	0	0	0
2021	Cowboys	17	15	51	34	17	0	0	0.0	0.0	0	2	8	8	0	4	2	0	0	0	1	1	0	0	0	0	0
2022	Steelers	6	3	11	7	4	0	0	0.0	0.0	0	1	2	2	0	1	0	0	0	0	1	0	1	0	0	0	0
NFL TO	TALS	75	52	249	168	81	3	2	0.0	0.0	0	13	117	33	0	18	5	0	0	0	14	11	3	2	0	0	0

				DA	MO	NTA	E KA	ZEE'S	NFL	POSTS	SEASO	N DE	FENS	IVE S	STATI	STIC	S										
							T/	ACKLE	S			I	NTERO	EPTI	ONS			0. F	UMB				ST			MIS	SC
DATE	TEAM	GP	GS	TK	S	Α	TFL	YDS	SK	YDS	QBH	NO	YDS	LG	TD	PD	FF	FR	TD	YDS	TK	S	Α	FF	FR	S	Α
2017	Falcons	2	0	0	0	0	0	0	0.0	0.0	0	0	0	0	0	0	0	0	0	0	3	3	0	1	0	0	0
2021	Cowboys	1	1	8	3	5	0	0	0.0	0.0	0	0	0	0	0	0	0	0	0	0	0	0	0	0	0	0	0
NFL TO	TALS	3	1	8	3	5	0	0	0.0	0.0	0	0	0	0	0	0	0	0	0	0	3	3	0	1	0	0	0

# SINGLE-GAME HIGHS: DEFENSIVE

Total Tackles	9 vs. Tampa Bay Buccaneers, Nov 24, 2019 9 vs. New Orleans Saints, Sep 23, 2018 1 more at 9.	Interceptions	2 vs. Carolina Panthers, Dec 08, 2019 1 vs. New Orleans Saints, Nov 13, 2022 10 more at 1.
Solo Tackles	7 at Dallas Cowboys, Sep 20, 2020 7 vs. Cincinnati Bengals, Sep 30, 2018	Interception Return Yards	43 vs. Carolina Panthers, Dec 08, 2019 33 at Cleveland Browns, Nov 11, 2018
	1 more at 7.	Special Teams Tackles	2 at Philadelphia Eagles, Jan 08, 2022
Passes Defensed	2 vs. Carolina Panthers, Dec 08, 2019 1 vs. New Orleans Saints, Nov 13, 2022		2 vs. Philadelphia Eagles, Sep 15, 20191 more at 2.
	15 more at 1.	Special Teams Forced Fumbles	1 vs. Carolina Panthers, Dec 08, 2019
Forced Fumbles	1 vs. Washington Football Team, Dec 26, 2021 1 at Tampa Bay Buccaneers, Sep 09, 2021 3 more at 1.		1 at Chicago Bears, Sep 10, 2017
Tackles For Loss	2 vs. Los Angeles Rams, Oct 20, 2019 1 vs. New York Giants, Oct 22, 2018		

#### SINGLE-GAME HIGHS - POSTSEASON: DEFENSIVE

Total Tackles	9 vs. San Francisco 49ers, Jan 16, 2022	Special Teams Tackles	3 at Los Angeles Rams, Jan 06, 2018
Solo Tackles	Euro Con Francisco 40oro Jon 16, 2022	Special Teams Forced Fumbles	1 at Loc Angolos Pame, Jan 06, 2019

						T.	ACKL	ES			- 1	NTERC	EPTI	IONS			0. FI	UMB				ST			MIS	C		
DATE	OPPONENT	P/S	TK	S	Α	SK	YDS	TFL	YDS	QBH	NO	YDS	LG	TD	PD	FF	FR	TD	YDS	TK	S	Α	FF	FR	S	Α	W/L	SCORE
09/11	at Bengals											INJL	IRED	RESI	ERVE												W	23-20+
09/18	Patriots											INJL	IRED	RESI	RVE												L	14-17
09/22	at Browns											INJL	IRED	RESI	RVE												L	17-29
10/02	Jets											INJL	IRED	RESI	RVE												L	20-24
10/09	at Bills											INJU	IRED	RESI	ERVE												L	3-38
10/16	Buccaneers											INJL	IRED	RESI	ERVE												W	20-18
10/23	at Dolphins											INJL	IRED	RESI	ERVE												L	10-16
10/30	at Eagles											INJL	IRED	RESI	ERVE												L	13-35
11/13	Saints											INJL	IRED	RESI	ERVE												W	20-10
11/20	Bengals	P	1	0	1	0.0	0.0	0	0	0	0	0	0	0	0	0	0	0	0	0	0	0	0	0	0	0	L	30-37
11/28	at Colts	P	1	1	0	0.0	0.0	0	0	0	0	0	0	0	0	0	0	0	0	0	0	0	0	0	0	0	W	24-17
12/04	at Falcons	S	1	1	0	0.0	0.0	0	0	0	0	0	0	0	0	0	0	0	0	0	0	0	0	0	0	0	W	19-16
12/11	Ravens	S	3	2	1	0.0	0.0	0	0	0	0	0	0	0	0	0	0	0	0	1	0	1	0	0	0	0	L	14-16
12/18	at Panthers	Р	1	0	1	0.0	0.0	0	0	0	0	0	0	0	0	0	0	0	0	0	0	0	0	0	0	0	W	24-16
2022 TO	OTALS	5-2	7	4	3	0.0	0.0	0	0	0	0	0	0	0	0	0	0	0	0	1	0	1	0	0	0	0	6-8	

<sup>+ -</sup> Overtime

# 2021 GAME-BY-GAME REGULAR-SEASON STATISTICS (COWBOYS)

																	,											
						TA	CKLE	S			IN	TERC	EPTI	ONS			0. F	UMB				ST			MIS	C		
DATE	OPPONENT	P/S	TK	S	Α	SK	YDS	TFL	YDS	QBH	NO	YDS	LG	TD	PD	FF	FR	TD	YDS	TK	S	Α	FF	FR	S	Α	W/L	SCORE
09/09	at Buccaneers	S	2	2	0	0.0	0.0	0	0	0	0	0	0	0	1	1	0	0	0	0	0	0	0	0	0	0	L	29-31
09/19	at Chargers	S	2	1	1	0.0	0.0	0	0	0	1	0	0	0	1	0	0	0	0	0	0	0	0	0	0	0	W	20-17
09/27	Eagles	S	3	1	2	0.0	0.0	0	0	0	0	0	0	0	1	0	0	0	0	0	0	0	0	0	0	0	W	41-21
10/03	Panthers	S	4	3	- 1	0.0	0.0	0	0	0	0	0	0	0	0	0	0	0	0	0	0	0	0	0	0	0	W	36-28
10/10	Giants	S	3	3	0	0.0	0.0	0	0	0	0	0	0	0	0	0	0	0	0	0	0	0	0	0	0	0	W	44-20
10/17	at Patriots	S	3	3	0	0.0	0.0	0	0	0	0	0	0	0	0	0	0	0	0	0	0	0	0	0	0	0	W	35-29+
10/31	at Vikings	S	2	2	0	0.0	0.0	0	0	0	0	0	0	0	0	0	0	0	0	0	0	0	0	0	0	0	W	20-16
11/07	Broncos	S	1	0	1	0.0	0.0	0	0	0	0	0	0	0	0	0	0	0	0	0	0	0	0	0	0	0	L	16-30
11/14	Falcons	P	2	2	0	0.0	0.0	0	0	0	0	0	0	0	0	0	0	0	0	0	0	0	0	0	0	0	W	43-3
11/21	at Chiefs	P	1	1	0	0.0	0.0	0	0	0	0	0	0	0	0	0	0	0	0	0	0	0	0	0	0	0	L	9-19
11/25	Raiders	S	4	3	1	0.0	0.0	0	0	0	0	0	0	0	0	0	0	0	0	0	0	0	0	0	0	0	L	33-36+
12/02	at Saints	S	2	1	1	0.0	0.0	0	0	0	1	8	8	0	1	0	0	0	0	0	0	0	0	0	0	0	W	27-17
12/12	at Football Team	S	3	2	1	0.0	0.0	0	0	0	0	0	0	0	0	0	0	0	0	0	0	0	0	0	0	0	W	27-20
12/19	at Giants	S	۱,	3	4	0.0	0.0	0	0	0	0	0	0	0	٨	0	0	0	ام	0	n	0	0	ام	0	0	W	21-6
			′	3		0.0		-	-	U		-	-	-	U U	U	U	-	۰	-	٠	-	-	٩	-	- 1		
12/26	Football Team	S	5	3	2	0.0	0.0	0	0	0	0	0	0	0	0	- 1	U	0	0	0	0	0	0	0	0	0	W	56-14
01/02	Cardinals	S	1	0	1	0.0	0.0	0	0	0	0	0	0	0	0	0	0	0	0	0	0	0	0	0	0	0	L	22-25
01/08	at Eagles	S	6	4	2	0.0	0.0	0	0	0	0	0	0	0	0	0	0	0	0	1	1	0	0	0	0	0	W	51-26
2021 TO	TALS	17-15	51	34	17	0.0	0.0	0	0	0	2	8	8	0	4	2	0	0	0	1	1	0	0	0	0	0	12-5	

<sup>+ -</sup> Overtime

# 2020 GAME-BY-GAME REGULAR-SEASON STATISTICS (FALCONS)

						TA	CKLE	S			II.	TERC	EPTI	ONS			O. Fl	JMB				ST			MIS	C		
DATE	OPPONENT	P/S	TK	S	Α	SK	YDS	TFL	YDS	QBH	NO	YDS	LG	TD	PD	FF	FR	TD	YDS	TK	S	Α	FF	FR	S	Α	W/L	SCORE
09/13	Seahawks	S	4	4	0	0.0	0.0	0	0	0	0	0	0	0	0	0	0	0	0	0	0	0	0	0	0	0	L	25-38
09/20	at Cowboys	S	8	7	1	0.0	0.0	0	0	0	0	0	0	0	0	0	0	0	0	0	0	0	0	0	0	0	L	39-40
09/27	Bears	S	3	3	0	0.0	0.0	0	0	0	0	0	0	0	0	1	0	0	0	0	0	0	0	0	0	0	L	26-30
10/05	at Packers	S	5	3	2	0.0	0.0	0	0	0	0	0	0	0	0	0	0	0	0	0	0	0	0	0	0	0	L	16-30
10/11	Panthers											INJU	RED I	RESE	RVE												L	16-23
10/18	at Vikings											INJU	RED I	RESE	RVE												W	40-23
10/25	Lions											INJU	RED I	RESE	RVE												L	22-23
10/29	at Panthers											INJU	RED I	RESE	RVE												W	25-17
11/08	Broncos											INJU	RED I	RESE	RVE												W	34-27
11/22	at Saints											INJU	RED I	RESE	RVE												L	9-24
11/29	Raiders											INJU	RED I	RESE	RVE												W	43-6
12/06	Saints											INJU	RED I	RESE	RVE												L	16-21
12/13	at Chargers											INJU	RED I	RESE	RVE												L	17-20
12/20	Buccaneers											INJU	RED I	RESE	RVE												L	27-31
12/27	at Chiefs											INJU	RED I	RESE	RVE												L	14-17
01/03	at Buccaneers											INJU	RED I	RESE	RVE												L	27-44
2020 TO	TALS	4-4	20	17	3	0.0	0.0	0	0	0	0	0	0	0	0	1	0	0	0	0	0	0	0	0	0	0	4-12	

# 2019 GAME-BY-GAME REGULAR-SEASON STATISTICS (FALCONS)

						TA	CKLE	S			IN	TERC	EPTI	ONS			0. F	JMB				ST			MIS	C		
DATE	OPPONENT	P/S	TK	S	Α	SK	YDS	TFL	YDS	QBH	NO	YDS	LG	TD	PD	FF	FR	TD	YDS	TK	S	Α	FF	FR	S	Α	W/L	SCORE
09/08	at Vikings	Р	1	1	0	0.0	0.0	0	0	0	0	0	0	0	0	0	0	0	0	0	0	0	0	0	0	0	L	12-28
09/15	Eagles	S	6	3	3	0.0	0.0	0	0	0	0	0	0	0	0	0	0	0	0	2	1	1	0	0	0	0	W	24-20
09/22	at Colts	S	6	4	2	0.0	0.0	0	0	0	0	0	0	0	0	0	0	0	0	0	0	0	0	0	0	0	L	24-27
09/29	Titans	S	1	1	0	0.0	0.0	0	0	0	0	0	0	0	0	0	0	0	0	0	0	0	0	0	0	0	L	10-24
10/06	at Texans	S	2	0	2	0.0	0.0	0	0	0	0	0	0	0	0	0	0	0	0	0	0	0	0	0	0	0	L	32-53
10/13	at Cardinals	S	4	2	2	0.0	0.0	0	0	0	0	0	0	0	0	0	0	0	0	0	0	0	0	0	0	0	L	33-34
10/20	Rams	S	8	6	2	0.0	0.0	2	1	0	0	0	0	0	0	0	0	0	0	0	0	0	0	0	0	0	L	10-37
10/27	Seahawks	S	5	5	0	0.0	0.0	0	0	0	0	0	0	0	0	0	0	0	0	1	1	0	0	0	0	0	L	20-27
11/10	at Saints	P	5	2	3	0.0	0.0	0	0	0	0	0	0	0	0	0	0	0	0	1	1	0	0	0	0	0	W	26-9
11/17	at Panthers	S	3	3	0	0.0	0.0	0	0	0	1	10	10	0	1	0	0	0	0	0	0	0	0	0	0	0	W	29-3
11/24	Buccaneers	S	9	2	7	0.0	0.0	0	0	0	0	0	0	0	0	0	0	0	0	0	0	0	0	0	0	0	L	22-35
11/28	Saints	S	4	3	1	0.0	0.0	0	0	0	0	0	0	0	0	0	0	0	0	0	0	0	0	0	0	0	L	18-26
12/08	Panthers	S	2	1	1	0.0	0.0	0	0	0	2	43	22	0	2	0	0	0	0	1	1	0	1	0	0	0	W	40-20
12/15	at 49ers	S	7	4	3	0.0	0.0	0	0	0	0	0	0	0	0	0	0	0	0	0	0	0	0	0	0	0	W	29-22
12/22	Jaguars	S	1	1	0	0.0	0.0	0	0	0	0	0	0	0	0	0	0	0	0	0	0	0	0	0	0	0	W	24-12
12/29	at Buccaneers	S	5	4	1	0.0	0.0	0	0	0	0	0	0	0	0	0	0	0	0	0	0	0	0	0	0	0	W	28-22+
2019 TO	TALS	16-14	69	42	27	0.0	0.0	2	1	0	3	53	22	0	3	0	0	0	0	5	4	1	1	0	0	0	7-9	

140

# 2018 GAME-BY-GAME REGULAR-SEASON STATISTICS (FALCONS)

						TA	CKLES	S			IN	TERC	EPTI	ONS			0. FI	JMB				ST			MIS	C		
DATE	OPPONENT	P/S	TK	S	Α	SK	YDS	TFL	YDS	QBH	NO	YDS	LG	TD	PD	FF	FR	TD	YDS	TK	S	Α	FF	FR	S	Α	W/L	SCORE
09/06	at Eagles	Р	2	2	0	0.0	0.0	0	0	0	0	0	0	0	1	0	0	0	0	1	1	0	0	0	0	0	L	12-18
09/16	Panthers	S	3	3	0	0.0	0.0	0	0	0	0	0	0	0	0	0	0	0	0	0	0	0	0	0	0	0	W	31-24
09/23	Saints	S	9	7	2	0.0	0.0	0	0	0	0	0	0	0	0	0	0	0	0	1	1	0	0	0	0	0	L	37-43+
09/30	Bengals	S	7	7	0	0.0	0.0	0	0	0	1	23	23	0	1	0	0	0	0	0	0	0	0	0	0	0	L	36-37
10/07	at Steelers	S	6	5	1	0.0	0.0	0	0	0	1	0	0	0	1	1	0	0	0	0	0	0	0	0	0	0	L	17-41
10/14	Buccaneers	S	4	3	1	0.0	0.0	0	0	0	1	-4	-4	0	1	0	0	0	0	0	0	0	0	0	0	0	W	34-29
10/22	Giants	S	5	3	2	0.0	0.0	1	1	0	0	0	0	0	1	0	0	0	0	0	0	0	0	0	0	0	W	23-20
11/04	at Redskins	S	5	3	2	0.0	0.0	0	0	0	1	0	0	0	1	0	0	0	0	0	0	0	0	0	0	0	W	38-14
11/11	at Browns	S	3	1	2	0.0	0.0	0	0	0	1	33	33	0	1	0	0	0	0	0	0	0	0	0	0	0	L	16-28
11/18	Cowboys	S	5	2	3	0.0	0.0	0	0	0	0	0	0	0	0	0	0	0	0	0	0	0	0	0	0	0	L	19-22
11/22	at Saints	S	5	4	1	0.0	0.0	0	0	0	1	0	0	0	1	0	0	0	0	0	0	0	0	0	0	0	L	17-31
12/02	Ravens	S	6	3	3	0.0	0.0	0	0	0	0	0	0	0	0	0	0	0	0	0	0	0	0	0	0	0	L	16-26
12/09	at Packers	S	5	4	1	0.0	0.0	0	0	0	0	0	0	0	0	0	0	0	0	0	0	0	0	0	0	0	L	20-34
12/16	Cardinals	S	6	4	2	0.0	0.0	0	0	0	0	0	0	0	0	0	0	0	0	0	0	0	0	0	0	0	W	40-14
12/23	at Panthers	S	4	3	1	0.0	0.0	0	0	0	0	0	0	0	1	0	0	0	0	0	0	0	0	0	0	0	W	24-10
12/30	at Buccaneers	S	5	4	1	0.0	0.0	0	0	0	1	2	2	0	1	0	0	0	0	0	0	0	0	0	0	0	W	34-32
2018 TO	TALS	16-15	80	58	22	0.0	0.0	1	1	0	7	54	33	0	10	1	0	0	0	2	2	0	0	0	0	0	7-9	

<sup>+</sup> Overtime

# 2017 GAME-BY-GAME REGULAR-SEASON STATISTICS (FALCONS)

																	•											
						T/	ACKLE	S			- 11	ITERC	EPTI	ONS			0. F	UMB				ST			MIS	C		
DATE	OPPONENT	P/S	TK	S	Α	SK	YDS	TFL	YDS	QBH	NO	YDS	LG	TD	PD	FF	FR	TD	YDS	TK	S	Α	FF	FR	S	Α	W/L	SCORE
09/10	at Bears	Р	1	1	0	0.0	0.0	0	0	0	0	0	0	0	0	0	0	0	0	1	1	0	1	0	0	0	W	23-17
09/17	Packers	P	0	0	0	0.0	0.0	0	0	0	0	0	0	0	0	0	0	0	0	0	0	0	0	0	0	0	W	34-23
09/24	at Lions	P	0	0	0	0.0	0.0	0	0	0	0	0	0	0	0	0	0	0	0	0	0	0	0	0	0	0	W	30-26
10/01	Bills	S	9	4	5	0.0	0.0	0	0	0	0	0	0	0	0	1	0	0	0	0	0	0	0	0	0	0	L	17-23
10/15	Dolphins	P	0	0	0	0.0	0.0	0	0	0	0	0	0	0	0	0	0	0	0	0	0	0	0	0	0	0	L	17-20
10/22	at Patriots	P	0	0	0	0.0	0.0	0	0	0	0	0	0	0	0	0	0	0	0	0	0	0	0	0	0	0	L	7-23
10/29	at Jets	P	0	0	0	0.0	0.0	0	0	0	0	0	0	0	0	0	0	0	0	0	0	0	0	0	0	0	W	25-20
11/05	at Panthers	P	0	0	0	0.0	0.0	0	0	0	0	0	0	0	0	0	0	0	0	0	0	0	0	0	0	0	L	17-20
11/12	Cowboys	P	0	0	0	0.0	0.0	0	0	0	0	0	0	0	0	0	0	0	0	0	0	0	0	0	0	0	W	27-7
11/20	at Seahawks	P	1	1	0	0.0	0.0	0	0	0	0	0	0	0	0	0	0	0	0	1	1	0	0	0	0	0	W	34-31
11/26	Buccaneers	P	5	3	2	0.0	0.0	0	0	0	0	0	0	0	0	0	0	0	0	0	0	0	0	0	0	0	W	34-20
12/03	Vikings	P	2	1	1	0.0	0.0	0	0	0	0	0	0	0	0	0	0	0	0	0	0	0	0	0	0	0	L	9-14
12/07	Saints	P	0	0	0	0.0	0.0	0	0	0	0	0	0	0	0	0	0	0	0	2	1	1	0	0	0	0	W	20-17
12/18	at Buccaneers	P	0	0	0	0.0	0.0	0	0	0	0	0	0	0	0	0	0	0	0	1	1	0	0	0	0	0	W	24-21
12/24	at Saints	P	0	0	0	0.0	0.0	0	0	0	0	0	0	0	0	0	0	0	0	0	0	0	0	0	0	0	L	13-23
12/31	Panthers	Р	0	0	0	0.0	0.0	0	0	0	0	0	0	0	0	0	0	0	0	0	0	0	0	0	0	0	W	22-10
2017 TO	TALS	16-1	18	10	8	0.0	0.0	0	0	0	0	0	0	0	0	1	0	0	0	5	4	1	1	0	0	0	10-6	





HEIGHT: 6-2 WEIGHT: 222 COLLEGE: Southern Utah BORN: May 10, 1993

BIRTHPLACE Henderson, NV HOW ACQUIRED: D4'16 NFL EXPERIENCE: 7th year



			N	IILE	S KII	LLEB	REW	'S NF	L RE	GULAI	R SEA	SON	DEFE	NSIVI	ST/	ISIT	TCS										
							TA	CKLES					INTER	CEPTI	ONS			0. F	UMB				ST			MIS	SC
DATE	TEAM	GP	GS	TK	S	Α	TFL	YDS	SK	YDS	QBH	NO	YDS	LG	TD	PD	FF	FR	TD	YDS	TK	S	Α	FF	FR	S	Α
2016	Lions	16	0	20	15	5	0	0	0.0	0.0	0	- 1	7	7	0	1	0	0	0	0	8	8	0	0	0	0	0
2017	Lions	16	3	31	25	6	1	4	0.0	0.0	1	1	35	35t	1	5	1	0	0	0	7	7	0	0	0	0	0
2018	Lions	16	0	0	0	0	0	0	0.0	0.0	0	0	0	0	0	0	0	0	0	0	7	5	2	0	0	0	0
2019	Lions	15	1	5	5	0	0	0	0.0	0.0	0	0	0	0	0	0	0	0	0	0	15	13	2	0	0	0	0
2020	Lions	15	0	0	0	0	0	0	0.0	0.0	0	0	0	0	0	0	0	0	0	0	12	10	2	0	0	0	0
2021	Steelers	17	0	6	5	1	1	0	0.0	0.0	0	0	0	0	0	0	0	0	0	0	7	4	3	0	0	0	0
2022	Steelers	14	0	0	0	0	0	0	0.0	0.0	0	0	0	0	0	0	0	0	0	0	3	1	2	0	0	0	0
NFL TO	TALS	109	4	62	50	12	2	4	0.0	0.0	1	2	42	35T	1	6	1	0	0	0	59	48	11	0	0	0	0

				MI	LES	KII	LLEBR	EW'S	NFL	POSTS	SEASO	N DE	FENS	IVE S	STATI	ISTIC	S										
							T/	ACKLE	S				NTERO	EPT	IONS			0. F	UMB				ST			MIS	SC
DATE	TEAM	GP	GS	TK	S	Α	TFL	YDS	SK	YDS	QBH	NO	YDS	LG	TD	PD	FF	FR	TD	YDS	TK	S	Α	FF	FR	S	Α
2016	Lions	1	0	1	1	0	0	0	0.0	0.0	0	0	0	0	0	0	0	0	0	0	0	0	0	0	0	0	0
2021	Steelers	1	0	1	0	1	0	0	0.0	0.0	0	0	0	0	0	0	0	0	0	0	2	1	1	0	0	0	0
NFL TO	TALS	2	0	2	1	1	0	0	0.0	0.0	0	0	0	0	0	0	0	0	0	0	2	1	1	0	0	0	0

### SINGLE-GAME HIGHS: DEFENSIVE

Total Tackles	8 vs. Atlanta Falcons, Sep 24, 2017	Tackles For Loss	1 at Minnesota Vikings, Dec 09, 2021
	5 vs. Jacksonville Jaguars, Nov 20, 2016		1 vs. Arizona Cardinals, Sep 10, 2017
Solo Tackles	7 vs. Atlanta Falcons, Sep 24, 2017	Interceptions	1 vs. Arizona Cardinals, Sep 10, 2017
	4 vs. Minnesota Vikings, Nov 24, 2016		1 at New Orleans Saints, Dec 04, 2016
	1 more at 4.	Interception Return Yards	35 vs. Arizona Cardinals, Sep 10, 2017
Passes Defensed	2 at Minnesota Vikings, Oct 01, 2017		7 at New Orleans Saints, Dec 04, 2016
	2 vs. Arizona Cardinals, Sep 10, 2017	Special Teams Tackles	2 at Cleveland Browns, Oct 31, 2021
Forced Fumbles	1 at New Orleans Saints, Oct 15, 2017		2 at Green Bay Packers, Oct 03, 2021
			11 more at 2.

# SINGLE-GAME HIGHS - POSTSEASON: DEFENSIVE

Special Teams Tackles Total Tackles 1 at Kansas City Chiefs, Jan 16, 2022 2 at Kansas City Chiefs, Jan 16, 2022

1 at Seattle Seahawks, Jan 07, 2017 Solo Tackles 1 at Seattle Seahawks, Jan 07, 2017

## 2022 GAME-BY-GAME REGULAR-SEASON STATISTICS (STEELERS)

							ACKL	ES				HERC	EPII	ONS			0. F	NMR				SI			MIS			
DATE	OPPONENT	P/S	TK	S	Α	SK	YDS	TFL	YDS	QBH	NO	YDS	LG	TD	PD	FF	FR	TD	YDS	TK	S	Α	FF	FR	S	Α	W/L	SCORE
09/11	at Bengals	Р	0	0	0	0.0	0.0	0	0	0	0	0	0	0	0	0	0	0	0	0	0	0	0	0	0	0	W	23-20+
09/18	Patriots	P	0	0	0	0.0	0.0	0	0	0	0	0	0	0	0	0	0	0	0	0	0	0	0	0	0	0	L	14-17
09/22	at Browns	P	0	0	0	0.0	0.0	0	0	0	0	0	0	0	0	0	0	0	0	1	1	0	0	0	0	0	L	17-29
10/02	Jets	P	0	0	0	0.0	0.0	0	0	0	0	0	0	0	0	0	0	0	0	0	0	0	0	0	0	0	L	20-24
10/09	at Bills	P	0	0	0	0.0	0.0	0	0	0	0	0	0	0	0	0	0	0	0	0	0	0	0	0	0	0	L	3-38
10/16	Buccaneers	P	0	0	0	0.0	0.0	0	0	0	0	0	0	0	0	0	0	0	0	1	0	1	0	0	0	0	W	20-18
10/23	at Dolphins	P	0	0	0	0.0	0.0	0	0	0	0	0	0	0	0	0	0	0	0	1	0	1	0	0	0	0	L	10-16
10/30	at Eagles	P	0	0	0	0.0	0.0	0	0	0	0	0	0	0	0	0	0	0	0	0	0	0	0	0	0	0	L	13-35
11/13	Saints	P	0	0	0	0.0	0.0	0	0	0	0	0	0	0	0	0	0	0	0	0	0	0	0	0	0	0	W	20-10
11/20	Bengals	P	0	0	0	0.0	0.0	0	0	0	0	0	0	0	0	0	0	0	0	0	0	0	0	0	0	0	L	30-37
11/28	at Colts	P	0	0	0	0.0	0.0	0	0	0	0	0	0	0	0	0	0	0	0	0	0	0	0	0	0	0	W	24-17
12/04	at Falcons	P	0	0	0	0.0	0.0	0	0	0	0	0	0	0	0	0	0	0	0	0	0	0	0	0	0	0	W	19-16
12/11	Ravens	P	0	0	0	0.0	0.0	0	0	0	0	0	0	0	0	0	0	0	0	0	0	0	0	0	0	0	L	14-16
12/18	at Panthers	P	0	0	0	0.0	0.0	0	0	0	0	0	0	0	0	0	0	0	0	0	0	0	0	0	0	0	W	24-16
2022 TC	TALS	14-0	0	0	0	0.0	0.0	0	0	0	0	0	0	0	0	0	0	0	0	3	1	2	0	0	0	0	6-8	

+ - Overtime

						T.	ACKLI	ES			l)	ITERC	EPTI	ONS			0. F	UMB				ST			MIS	C		
DATE	OPPONENT	P/S	TK	S	Α	SK	YDS	TFL	YDS	QBH	NO	YDS	LG	TD	PD	FF	FR	TD	YDS	TK	S	Α	FF	FR	S	Α	W/L	SCORE
09/12	at Bills	Р	0	0	0	0.0	0.0	0	0	0	0	0	0	0	0	0	0	0	0	0	0	0	0	0	0	0	W	23-16
09/19	Raiders	P	0	0	0	0.0	0.0	0	0	0	0	0	0	0	0	0	0	0	0	0	0	0	0	0	0	0	L	17-26
09/26	Bengals	P	0	0	0	0.0	0.0	0	0	0	0	0	0	0	0	0	0	0	0	0	0	0	0	0	0	0	L	10-24
10/03	at Packers	P	0	0	0	0.0	0.0	0	0	0	0	0	0	0	0	0	0	0	0	2	1	1	0	0	0	0	L	17-27
10/10	Broncos	P	0	0	0	0.0	0.0	0	0	0	0	0	0	0	0	0	0	0	0	0	0	0	0	0	0	0	W	27-19
10/17	Seahawks	P	0	0	0	0.0	0.0	0	0	0	0	0	0	0	0	0	0	0	0	1	0	1	0	0	0	0	W	23-20+
10/31	at Browns	P	0	0	0	0.0	0.0	0	0	0	0	0	0	0	0	0	0	0	0	2	2	0	0	0	0	0	W	15-10
11/08	Bears	P	0	0	0	0.0	0.0	0	0	0	0	0	0	0	0	0	0	0	0	0	0	0	0	0	0	0	W	29-27
11/14	Lions	P	1	1	0	0.0	0.0	0	0	0	0	0	0	0	0	0	0	0	0	0	0	0	0	0	0	0	T	16-16
11/21	at Chargers	P	0	0	0	0.0	0.0	0	0	0	0	0	0	0	0	0	0	0	0	- 1	1	0	0	0	0	0	L	37-41
11/28	at Bengals	P	0	0	0	0.0	0.0	0	0	0	0	0	0	0	0	0	0	0	0	0	0	0	0	0	0	0	L	10-41
12/05	Ravens	P	0	0	0	0.0	0.0	0	0	0	0	0	0	0	0	0	0	0	0	- 1	0	1	0	0	0	0	W	20-19
12/09	at Vikings	P	2	2	0	0.0	0.0	1	0	0	0	0	0	0	0	0	0	0	0	0	0	0	0	0	0	0	L	28-36
12/19	Titans	P	1	1	0	0.0	0.0	0	0	0	0	0	0	0	0	0	0	0	0	0	0	0	0	0	0	0	W	19-13
12/26	at Chiefs	P	0	0	0	0.0	0.0	0	0	0	0	0	0	0	0	0	0	0	0	0	0	0	0	0	0	0	L	10-36
01/03	Browns	P	0	0	0	0.0	0.0	0	0	0	0	0	0	0	0	0	0	0	0	0	0	0	0	0	0	0	W	26-14
01/09	at Ravens	Р	2	1	1	0.0	0.0	0	0	0	0	0	0	0	0	0	0	0	0	0	0	0	0	0	0	0	W	16-13+
2021 TO	TALS	17-0	6	5	1	0.0	0.0	1	0	0	0	0	0	0	0	0	0	0	0	7	4	3	0	0	0	0	9-7-1	

# 2020 GAME-BY-GAME REGULAR-SEASON STATISTICS (LIONS)

						T.	ACKLI	ES			- II	ITERC	EPTI	ONS			0. FI	JMB				Т			MIS	C		
DATE	OPPONENT	P/S	TK	S	Α	SK	YDS	TFL	YDS	QBH	NO	YDS	LG	TD	PD	FF	FR	TD	YDS	TK	S	Α	FF	FR	S	Α	W/L	SCORE
09/13	Bears	Р	0	0	0	0.0	0.0	0	0	0	0	0	0	0	0	0	0	0	0	0	0	0	0	0	0	0	L	23-27
09/20	at Packers	P	0	0	0	0.0	0.0	0	0	0	0	0	0	0	0	0	0	0	0	0	0	0	0	0	0	0	L	21-42
09/27	at Cardinals	P	0	0	0	0.0	0.0	0	0	0	0	0	0	0	0	0	0	0	0	1	1	0	0	0	0	0	W	26-23
10/04	Saints	P	0	0	0	0.0	0.0	0	0	0	0	0	0	0	0	0	0	0	0	2	2	0	0	0	0	0	L	29-35
10/18	at Jaguars	P	0	0	0	0.0	0.0	0	0	0	0	0	0	0	0	0	0	0	0	2	0	2	0	0	0	0	W	34-16
10/25	at Falcons											ON	NAC	TIVE	LIST												W	23-22
11/01	Colts	P	0	0	0	0.0	0.0	0	0	0	0	0	0	0	0	0	0	0	0	1	1	0	0	0	0	0	L	21-41
11/08	at Vikings	P	0	0	0	0.0	0.0	0	0	0	0	0	0	0	0	0	0	0	0	1	1	0	0	0	0	0	L	20-34
11/15	Football Team	P	0	0	0	0.0	0.0	0	0	0	0	0	0	0	0	0	0	0	0	1	1	0	0	0	0	0	W	30-27
11/22	at Panthers	P	0	0	0	0.0	0.0	0	0	0	0	0	0	0	0	0	0	0	0	1	1	0	0	0	0	0	L	0-20
11/26	Texans	P	0	0	0	0.0	0.0	0	0	0	0	0	0	0	0	0	0	0	0	0	0	0	0	0	0	0	L	25-41
12/06	at Bears	P	0	0	0	0.0	0.0	0	0	0	0	0	0	0	0	0	0	0	0	1	1	0	0	0	0	0	W	34-30
12/13	Packers	P	0	0	0	0.0	0.0	0	0	0	0	0	0	0	0	0	0	0	0	0	0	0	0	0	0	0	L	24-31
12/20	at Titans	P	0	0	0	0.0	0.0	0	0	0	0	0	0	0	0	0	0	0	0	1	1	0	0	0	0	0	L	25-46
12/26	Buccaneers	P	0	0	0	0.0	0.0	0	0	0	0	0	0	0	0	0	0	0	0	1	1	0	0	0	0	0	L	7-47
01/03	Vikings	Р	0	0	0	0.0	0.0	0	0	0	0	0	0	0	0	0	0	0	0	0	0	0	0	0	0	0	L	35-37
2020 TO	TALS	15-0	0	0	0	0.0	0.0	0	0	0	0	0	0	0	0	0	0	0	0	12	10	2	0	0	0	0	5-11	

# 2019 GAME-BY-GAME REGULAR-SEASON STATISTICS (LIONS)

						<u> </u>	ACKL	ES			- 11	ITERC	EPTI	<u>ons</u>			0. FL	JMB				ST			MIS	С		
DATE	OPPONENT	P/S	TK	S	Α	SK	YDS	TFL	YDS	QBH	NO	YDS	LG	TD	PD	FF	FR	TD	YDS	TK	S	Α	FF	FR	S	Α	W/L	SCORE
09/08	at Cardinals	Р	0	0	0	0.0	0.0	0	0	0	0	0	0	0	0	0	0	0	0	2	2	0	0	0	0	0	T	27-27+
09/15	Chargers	P	0	0	0	0.0	0.0	0	0	0	0	0	0	0	0	0	0	0	0	0	0	0	0	0	0	0	W	13-10
09/22	at Eagles	P	0	0	0	0.0	0.0	0	0	0	0	0	0	0	0	0	0	0	0	2	2	0	0	0	0	0	W	27-24
09/29	Chiefs	P	0	0	0	0.0	0.0	0	0	0	0	0	0	0	0	0	0	0	0	0	0	0	0	0	0	0	L	30-34
10/14	at Packers	P	0	0	0	0.0	0.0	0	0	0	0	0	0	0	0	0	0	0	0	1	1	0	0	0	0	0	L	22-23
10/20	Vikings	P	0	0	0	0.0	0.0	0	0	0	0	0	0	0	0	0	0	0	0	2	2	0	0	0	0	0	L	30-42
10/27	Giants	P	2	2	0	0.0	0.0	0	0	0	0	0	0	0	0	0	0	0	0	2	1	1	0	0	0	0	W	31-26
11/03	at Raiders	P	0	0	0	0.0	0.0	0	0	0	0	0	0	0	0	0	0	0	0	1	1	0	0	0	0	0	L	24-31
11/10	at Bears		l										INA	CTIVI													L	13-20
11/17	Cowboys	P	0	0	0	0.0	0.0	0	0	0	0	0	0	0	0	0	0	0	0	1	1	0	0	0	0	0	L	27-35
11/24	at Redskins	P	0	0	0	0.0	0.0	0	0	0	0	0	0	0	0	0	0	0	0	0	0	0	0	0	0	0	L	16-19
11/28	Bears	P	0	0	0	0.0	0.0	0	0	0	0	0	0	0	0	0	0	0	0	1	1	0	0	0	0	0	L	20-24
12/08	at Vikings	P	0	0	0	0.0	0.0	0	0	0	0	0	0	0	0	0	0	0	0	0	0	0	0	0	0	0	L	7-20
12/15	Buccaneers	P	0	0	0	0.0	0.0	0	0	0	0	0	0	0	0	0	0	0	0	1	1	0	0	0	0	0	L	17-38
12/22	at Broncos	P	0	0	0	0.0	0.0	0	0	0	0	0	0	0	0	0	0	0	0	1	0	1	0	0	0	0	L	17-27
12/29	Packers	S	3	3	0	0.0	0.0	0	0	0	0	0	0	0	0	0	0	0	0	1	1	0	0	0	0	0	L	20-23
2019 TO	TALS	15-1	5	5	0	0.0	0.0	0	0	0	0	0	0	0	0	0	0	0	0	15	13	2	0	0	0	0	3-12-1	

### + - Overtime

						T/	ACKLE	S			INTERCEPTIONS						0. F	UMB			ST			MIS	;			
DATE	OPPONENT	P/S	TK	S	Α	SK	YDS	TFL	YDS	QBH	NO	YDS	LG	TD	PD	FF	FR	TD	YDS	TK	S	Α	FF	FR	S	Α	W/L	SCORE
09/10	Jets	Р	0	0	0	0.0	0.0	0	0	0	0	0	0	0	0	0	0	0	0	0	0	0	0	0	0	0	L	17-48
09/16	at 49ers	P	0	0	0	0.0	0.0	0	0	0	0	0	0	0	0	0	0	0	0	0	0	0	0	0	0	0	L	27-30
09/23	Patriots	P	0	0	0	0.0	0.0	0	0	0	0	0	0	0	0	0	0	0	0	1	1	0	0	0	0	0	W	26-10
09/30	at Cowboys	P	0	0	0	0.0	0.0	0	0	0	0	0	0	0	0	0	0	0	0	0	0	0	0	0	0	0	L	24-26
10/07	Packers	P	0	0	0	0.0	0.0	0	0	0	0	0	0	0	0	0	0	0	0	0	0	0	0	0	0	0	W	31-23
10/21	at Dolphins	P	0	0	0	0.0	0.0	0	0	0	0	0	0	0	0	0	0	0	0	1	0	1	0	0	0	0	W	32-21
10/28	Seahawks	P	0	0	0	0.0	0.0	0	0	0	0	0	0	0	0	0	0	0	0	0	0	0	0	0	0	0	L	14-28
11/04	at Vikings	P	0	0	0	0.0	0.0	0	0	0	0	0	0	0	0	0	0	0	0	1	0	1	0	0	0	0	L	9-24
11/11	at Bears	P	0	0	0	0.0	0.0	0	0	0	0	0	0	0	0	0	0	0	0	0	0	0	0	0	0	0	L	22-34
11/18	Panthers	P	0	0	0	0.0	0.0	0	0	0	0	0	0	0	0	0	0	0	0	0	0	0	0	0	0	0	W	20-19
11/22	Bears	P	0	0	0	0.0	0.0	0	0	0	0	0	0	0	0	0	0	0	0	0	0	0	0	0	0	0	L	16-23
12/02	Rams	P	0	0	0	0.0	0.0	0	0	0	0	0	0	0	0	0	0	0	0	2	2	0	0	0	0	0	L	16-30
12/09	at Cardinals	P	0	0	0	0.0	0.0	0	0	0	0	0	0	0	0	0	0	0	0	0	0	0	0	0	0	0	W	17-3
12/16	at Bills	P	0	0	0	0.0	0.0	0	0	0	0	0	0	0	0	0	0	0	0	0	0	0	0	0	0	0	L	13-14
12/23	Vikings	P	0	0	0	0.0	0.0	0	0	0	0	0	0	0	0	0	0	0	0	0	0	0	0	0	0	0	L	9-27
12/30	at Packers	P	0	0	0	0.0	0.0	0	0	0	0	0	0	0	0	0	0	0	0	2	2	0	0	0	0	0	W	31-0
2018 TOTALS		16-0	0	0	0	0.0	0.0	0	0	0	0	0	0	0	0	0	0	0	0	7	5	2	0	0	0	0	6-10	

						T#	CKLE	S			INTERCEPTIONS						0. FI	JMB		\$T					MIS	C		
DATE	OPPONENT	P/S	TK	S	Α	SK	YDS	TFL	YDS	QBH	NO	YDS	LG	TD	PD	FF	FR	TD	YDS	TK	S	Α	FF	FR	S	Α	W/L	SCORE
09/10	Cardinals	P	2	2	0	0.0	0.0	1	4	0	1	35	35	1	2	0	0	0	0	1	1	0	0	0	0	0	W	35-23
09/18	at Giants	P	4	3	1	0.0	0.0	0	0	0	0	0	0	0	1	0	0	0	0	0	0	0	0	0	0	0	W	24-10
09/24	Falcons	S	8	7	1	0.0	0.0	0	0	0	0	0	0	0	0	0	0	0	0	1	1	0	0	0	0	0	L	26-30
10/01	at Vikings	S	3	3	0	0.0	0.0	0	0	0	0	0	0	0	2	0	0	0	0	0	0	0	0	0	0	0	W	14-7
10/08	Panthers	S	2	1	1	0.0	0.0	0	0	0	0	0	0	0	0	0	0	0	0	0	0	0	0	0	0	0	L	24-27
10/15	at Saints	P	2	1	1	0.0	0.0	0	0	0	0	0	0	0	0	1	0	0	0	0	0	0	0	0	0	0	L	38-52
10/29	Steelers	P	2	2	0	0.0	0.0	0	0	0	0	0	0	0	0	0	0	0	0	0	0	0	0	0	0	0	L	15-20
11/06	at Packers	P	1	1	0	0.0	0.0	0	0	0	0	0	0	0	0	0	0	0	0	1	1	0	0	0	0	0	W	30-17
11/12	Browns	P	1	1	0	0.0	0.0	0	0	0	0	0	0	0	0	0	0	0	0	0	0	0	0	0	0	0	W	38-24
11/19	at Bears	P	1	1	0	0.0	0.0	0	0	0	0	0	0	0	0	0	0	0	0	0	0	0	0	0	0	0	W	27-24
11/23	Vikings	P	2	2	0	0.0	0.0	0	0	1	0	0	0	0	0	0	0	0	0	1	1	0	0	0	0	0	L	23-30
12/03	at Ravens	P	3	1	2	0.0	0.0	0	0	0	0	0	0	0	0	0	0	0	0	0	0	0	0	0	0	0	L	20-44
12/10	at Buccaneers	P	0	0	0	0.0	0.0	0	0	0	0	0	0	0	0	0	0	0	0	1	1	0	0	0	0	0	W	24-21
12/16	Bears	P	0	0	0	0.0	0.0	0	0	0	0	0	0	0	0	0	0	0	0	0	0	0	0	0	0	0	W	20-10
12/24	at Bengals	P	0	0	0	0.0	0.0	0	0	0	0	0	0	0	0	0	0	0	0	0	0	0	0	0	0	0	L	17-26
12/31	Packers	P	0	0	0	0.0	0.0	0	0	0	0	0	0	0	0	0	0	0	0	2	2	0	0	0	0	0	W	35-11
2017 TOTALS		16-3	31	25	6	0.0	0.0	1	4	1	1	35	35T	1	5	1	0	0	0	7	7	0	0	0	0	0	9-7	

																	•		•									
			TACKLES								- 11	ITERC	EPTI	ONS			0. F	UMB		ST					MIS	0		
DATE	OPPONENT	P/S	TK	S	Α	SK	YDS	TFL	YDS	QBH	NO	YDS	LG	TD	PD	FF	FR	TD	YDS	TK	S	Α	FF	FR	S	Α	W/L	SCORE
09/11	at Colts	Р	0	0	0	0.0	0.0	0	0	0	0	0	0	0	0	0	0	0	0	0	0	0	0	0	0	0	W	39-35
09/18	Titans	P	0	0	0	0.0	0.0	0	0	0	0	0	0	0	0	0	0	0	0	0	0	0	0	0	0	0	L	15-16
09/25	at Packers	Р	0	0	0	0.0	0.0	0	0	0	0	0	0	0	0	0	0	0	0	0	0	0	0	0	0	0	L	27-34
10/02	at Bears	Р	1	1	0	0.0	0.0	0	0	0	0	0	0	0	0	0	0	0	0	0	0	0	0	0	0	0	L	14-17
10/09	Eagles	Р	0	0	0	0.0	0.0	0	0	0	0	0	0	0	0	0	0	0	0	0	0	0	0	0	0	0	W	24-23
10/16	Rams	Р	0	0	0	0.0	0.0	0	0	0	0	0	0	0	0	0	0	0	0	0	0	0	0	0	0	0	W	31-28
10/23	Redskins	Р	1	0	1	0.0	0.0	0	0	0	0	0	0	0	0	0	0	0	0	0	0	0	0	0	0	0	W	20-17
10/30	at Texans	Р	2	1	1	0.0	0.0	0	0	0	0	0	0	0	0	0	0	0	0	2	2	0	0	0	0	0	L	13-20
11/06	at Vikings	Р	0	0	0	0.0	0.0	0	0	0	0	0	0	0	0	0	0	0	0	2	2	0	0	0	0	0	W	22-16+
11/20	Jaguars	Р	5	4	1	0.0	0.0	0	0	0	0	0	0	0	0	0	0	0	0	0	0	0	0	0	0	0	W	26-19
11/24	Vikings	Р	4	4	0	0.0	0.0	0	0	0	0	0	0	0	0	0	0	0	0	- 1	1	0	0	0	0	0	W	16-13
12/04	at Saints	Р	2	2	0	0.0	0.0	0	0	0	1	7	7	0	1	0	0	0	0	- 1	1	0	0	0	0	0	W	28-13
12/11	Bears	Р	0	0	0	0.0	0.0	0	0	0	0	0	0	0	0	0	0	0	0	0	0	0	0	0	0	0	W	20-17
12/18	at Giants	Р	1	0	1	0.0	0.0	0	0	0	0	0	0	0	0	0	0	0	0	- 1	1	0	0	0	0	0	L	6-17
12/26	at Cowboys	Р	0	0	0	0.0	0.0	0	0	0	0	0	0	0	0	0	0	0	0	- 1	1	0	0	0	0	0	L	21-42
01/01	Packers	Р	4	3	1	0.0	0.0	0	0	0	0	0	0	0	0	0	0	0	0	0	0	0	0	0	0	0	L	24-31
2016 TOTALS		16-0	20	15	5	0.0	0.0	0	0	0	1	7	7	0	1	0	0	0	0	8	8	0	0	0	0	0	9-7	

<sup>+ -</sup> Overtime



# CHRISTIAN KUNTZ

HEIGHT: 6-1

WEIGHT: 228 COLLEGE: Duquesne BORN: April 13, 1994

BIRTHPLACE Pittsburgh, PA HOW ACQUIRED: FA '20 NFL EXPERIENCE: 2nd year

### CHRISTIAN KUNTZ'S NFL REGULAR SEASON STATISTICS

DATE	TEAM	GP
2021	Steelers	17
2022	Steelers	14
NFL TO	TALS	31

### CHRISTIAN KUNTZ'S NFL POSTSEASON STATISTICS

DATE	TEAM	GP
2021	Steelers	1
NFL T	OTALS	1

### CHRISTIAN KUNTZ'S NFL REGULAR SEASON DEFENSIVE STATISTICS

							T/	ACKLE	S			- 1	NTERO	EPTI	ONS			0. F	UMB				ST			MIS	SC
DATE	TEAM	GP	GS	TK	S	Α	TFL	YDS	SK	YDS	QBH	NO	YDS	LG	TD	PD	FF	FR	TD	YDS	TK	S	Α	FF	FR	S	Α
2021	Steelers	17	0	0	0	0	0	0	0.0	0.0	0	0	0	0	0	0	0	0	0	0	2	2	0	0	0	0	0
2022	Steelers	14	0	0	0	0	0	0	0.0	0.0	0	0	0	0	0	0	0	0	0	0	0	0	0	0	0	0	0
NFL TO	TALS	31	0	0	0	0	0	0	0.0	0.0	0	0	0	0	0	0	0	0	0	0	2	2	0	0	0	0	0

### CHRISTIAN KUNTZ'S NFL POSTSEASON DEFENSIVE STATISTICS

							T/	ACKLE	S				NTERC	EPTI	ONS			0. F	UMB				ST			MI	SC
DATE	TEAM	GP	GS	TK	S	Α	TFL	YDS	SK	YDS	QBH	NO	YDS	LG	TD	PD	FF	FR	TD	YDS	TK	S	Α	FF	FR	S	Α
2021	Steelers	1	0	0	0	0	0	0	0.0	0.0	0	0	0	0	0	0	0	0	0	0	0	0	0	0	0	0	0
NFL TO	TALS	1	0	0	0	0	0	0	0.0	0.0	0	0	0	0	0	0	0	0	0	0	0	0	0	0	0	0	0

### SINGLE-GAME HIGHS: DEFENSIVE

Special Teams Tackles

1 vs. Denver Broncos, Oct 10, 2021 1 at Green Bay Packers, Oct 03, 2021

	OPPONENT	
9/11	at Bengals	Р
09/18	Patriots	Р
09/22	at Browns	P
10/02	Jets	P
10/09	at Bills	P
10/16	Buccaneers	P
10/23	at Dolphins	P
10/30	at Eagles	P
11/13	Saints	P
11/20	Bengals	P
11/28	at Colts	P
12/04	at Falcons	P
12/11	Ravens	P
12/18	at Panthers	P
2022 TO	TALS	14

<sup>+ -</sup> Overtime

						T	ACKL	ES			- 1	ITERC	EPTI	ONS			0. F	UMB				ST			MISC	;		
DATE	OPPONENT	P/S	TK	S	Α	SK	YDS	TFL	YDS	QBH	NO	YDS	LG	TD	PD	FF	FR	TD	YDS	TK	S	Α	FF	FR	S	Α	W/L	SCORE
09/11	at Bengals	P	0	0	0	0.0	0.0	0	0	0	0	0	0	0	0	0	0	0	0	0	0	0	0	0	0	0	W	23-20+
09/18	Patriots	P	0	0	0	0.0	0.0	0	0	0	0	0	0	0	0	0	0	0	0	0	0	0	0	0	0	0	L	14-17
09/22	at Browns	P	0	0	0	0.0	0.0	0	0	0	0	0	0	0	0	0	0	0	0	0	0	0	0	0	0	0	L	17-29
10/02	Jets	P	0	0	0	0.0	0.0	0	0	0	0	0	0	0	0	0	0	0	0	0	0	0	0	0	0	0	L	20-24
10/09	at Bills	P	0	0	0	0.0	0.0	0	0	0	0	0	0	0	0	0	0	0	0	0	0	0	0	0	0	0	L	3-38
10/16	Buccaneers	P	0	0	0	0.0	0.0	0	0	0	0	0	0	0	0	0	0	0	0	0	0	0	0	0	0	0	W	20-18
10/23	at Dolphins	P	0	0	0	0.0	0.0	0	0	0	0	0	0	0	0	0	0	0	0	0	0	0	0	0	0	0	L	10-16
10/30	at Eagles	P	0	0	0	0.0	0.0	0	0	0	0	0	0	0	0	0	0	0	0	0	0	0	0	0	0	0	L	13-35
11/13	Saints	P	0	0	0	0.0	0.0	0	0	0	0	0	0	0	0	0	0	0	0	0	0	0	0	0	0	0	W	20-10
11/20	Bengals	P	0	0	0	0.0	0.0	0	0	0	0	0	0	0	0	0	0	0	0	0	0	0	0	0	0	0	L	30-37
11/28	at Colts	P	0	0	0	0.0	0.0	0	0	0	0	0	0	0	0	0	0	0	0	0	0	0	0	0	0	0	W	24-17
12/04	at Falcons	P	0	0	0	0.0	0.0	0	0	0	0	0	0	0	0	0	0	0	0	0	0	0	0	0	0	0	W	19-16
12/11	Ravens	P	0	0	0	0.0	0.0	0	0	0	0	0	0	0	0	0	0	0	0	0	0	0	0	0	0	0	L	14-16
12/18	at Panthers	P	0	0	0	0.0	0.0	0	0	0	0	0	0	0	0	0	0	0	0	0	0	0	0	0	0	0	W	24-16
2022 TO	PIATO	14-0	n	n	U	0.0	0.0	Λ	n	U	n	Λ	n	n	n	n	n	n	U	n	n	n	n	U	n	n	6-8	

<sup>+ -</sup> Overtime

### 2021 GAME-BY-GAME REGULAR-SEASON STATISTICS (STEELERS)

																	,		,									
						T.	ACKLE	S			- II	ITERC	EPTI	ONS			0. F	UMB				ST			MIS	C		
DATE	OPPONENT	P/S	TK	S	Α	SK	YDS	TFL	YDS	QBH	NO	YDS	LG	TD	PD	FF	FR	TD	YDS	TK	S	Α	FF	FR	S	Α	W/L	SCORE
09/12	at Bills	P	0	0	0	0.0	0.0	0	0	0	0	0	0	0	0	0	0	0	0	0	0	0	0	0	0	0	W	23-16
09/19	Raiders	P	0	0	0	0.0	0.0	0	0	0	0	0	0	0	0	0	0	0	0	0	0	0	0	0	0	0	L	17-26
09/26	Bengals	P	0	0	0	0.0	0.0	0	0	0	0	0	0	0	0	0	0	0	0	0	0	0	0	0	0	0	L	10-24
10/03	at Packers	P	0	0	0	0.0	0.0	0	0	0	0	0	0	0	0	0	0	0	0	1	1	0	0	0	0	0	L	17-27
10/10	Broncos	P	0	0	0	0.0	0.0	0	0	0	0	0	0	0	0	0	0	0	0	1	1	0	0	0	0	0	W	27-19
10/17	Seahawks	P	0	0	0	0.0	0.0	0	0	0	0	0	0	0	0	0	0	0	0	0	0	0	0	0	0	0	W	23-20+
10/31	at Browns	P	0	0	0	0.0	0.0	0	0	0	0	0	0	0	0	0	0	0	0	0	0	0	0	0	0	0	W	15-10
11/08	Bears	P	0	0	0	0.0	0.0	0	0	0	0	0	0	0	0	0	0	0	0	0	0	0	0	0	0	0	W	29-27
11/14	Lions	Р	0	0	0	0.0	0.0	0	0	0	0	0	0	0	0	0	0	0	0	0	0	0	0	0	0	0	T	16-16
11/21	at Chargers	Р	0	0	0	0.0	0.0	0	0	0	0	0	0	0	0	0	0	0	0	0	0	0	0	0	0	0	L	37-41
11/28	at Bengals	P	0	0	0	0.0	0.0	0	0	0	0	0	0	0	0	0	0	0	0	0	0	0	0	0	0	0	L	10-41
12/05	Ravens	P	0	0	0	0.0	0.0	0	0	0	0	0	0	0	0	0	0	0	0	0	0	0	0	0	0	0	W	20-19
12/09	at Vikings	P	0	0	0	0.0	0.0	0	0	0	0	0	0	0	0	0	0	0	0	0	0	0	0	0	0	0	L	28-36
12/19	Titans	P	0	0	0	0.0	0.0	0	0	0	0	0	0	0	0	0	0	0	0	0	0	0	0	0	0	0	W	19-13
12/26	at Chiefs	P	0	0	0	0.0	0.0	0	0	0	0	0	0	0	0	0	0	0	0	0	0	0	0	0	0	0	L	10-36
01/03	Browns	P	0	0	0	0.0	0.0	0	0	0	0	0	0	0	0	0	0	0	0	0	0	0	0	0	0	0	W	26-14
01/09	at Ravens	P	0	0	0	0.0	0.0	0	0	0	0	0	0	0	0	0	0	0	0	0	0	0	0	0	0	0	W	16-13+
2021 TO	TALS	17-0	0	0	0	0.0	0.0	0	0	0	0	0	0	0	0	0	0	0	0	2	2	0	0	0	0	0	9-7-1	

<sup>+ -</sup> Overtime

### 2021 GAME-BY-GAME POSTSEASON STATISTICS (STEELERS)

						T.	ACKLI	ES			l l	NTERC	EPT	IONS			0. F	UMB				ST			MIS	C		
DATE	OPPONENT	P/S	TK	S	Α	SK	YDS	TFL	YDS	QBH	NO	YDS	LG	TD	PD	FF	FR	TD	YDS	TK	S	Α	FF	FR	S	Α	W/L	SCORE
01/16	at Chiefs	P	0	0	0	0.0	0.0	0	0	0	0	0	0	0	0	0	0	0	0	0	0	0	0	0	0	0	L	21-42
2021 TC	OTALS	1-0	0	0	0	0.0	0.0	0	0	0	0	0	0	0	0	0	0	0	0	0	0	0	0	0	0	0	0-1	



				DEM	IAR	VIN	LEAI	'S NF	L REO	GULAF	R SEAS	ON I	DEFEN	ISIVI	STA	TIST	ICS										
	TACKLES INTERCEPTIONS O. FUMB TEAM GP GS TK S A TFL YDS SK YDS OBH NO YDS LG TD PD FF FR TD YDS TK																ST			MI	SC						
DATE	TEAM	GP	GS	TK	S	Α	TFL	YDS	SK	YDS	QBH	NO	YDS	LG	TD	PD	FF	FR	TD	YDS	TK	S	Α	FF	FR	S	Α
2022	Steelers	8	1	9	5	4	1	0	0.0	0.0	0	0	0	0	0	3	0	0	0	0	0	0	0	0	0	0	0
NFL TO	TALS	8	1	9	5	4	1	0	0.0	0.0	0	0	0	0	0	3	0	0	0	0	0	0	0	0	0	0	0

### SINGLE-GAME HIGHS: DEFENSIVE

Total Tackles 4 vs. New York Jets, Oct 02, 2022

2 vs. New England Patriots, Sep 18, 2022

Solo Tackles 2 vs. New York Jets, Oct 02, 2022

1 at Buffalo Bills, Oct 09, 2022

...2 more at 1.

Passes Defensed 2 at Buffalo Bills, Oct 09, 2022

1 vs. New England Patriots, Sep 18, 2022

Tackles For Loss 1 vs. New York Jets, Oct 02, 2022

						T	ACKLI	ES			ll ll	ITERC	EPTI	ONS		- 1	0. Fl	JMB				ST			MIS	C		
DATE	OPPONENT	P/S	TK	S	Α	SK	YDS	TFL	YDS	QBH	NO	YDS	LG	TD	PD	FF	FR	TD	YDS	TK	S	Α	FF	FR	S	Α	W/L	SCORE
09/11	at Bengals	Р	1	0	1	0.0	0.0	0	0	0	0	0	0	0	0	0	0	0	0	0	0	0	0	0	0	0	W	23-20+
09/18	Patriots	P	2	1	1	0.0	0.0	0	0	0	0	0	0	0	1	0	0	0	0	0	0	0	0	0	0	0	L	14-17
09/22	at Browns	P	1	1	0	0.0	0.0	0	0	0	0	0	0	0	0	0	0	0	0	0	0	0	0	0	0	0	L	17-29
10/02	Jets	P	4	2	2	0.0	0.0	1	0	0	0	0	0	0	0	0	0	0	0	0	0	0	0	0	0	0	L	20-24
10/09	at Bills	S	1	1	0	0.0	0.0	0	0	0	0	0	0	0	2	0	0	0	0	0	0	0	0	0	0	0	L	3-38
10/16	Buccaneers											INJU	IRED	RESE	RVE												W	20-18
10/23	at Dolphins											INJU	IRED	RESE	RVE												L	10-16
10/30	at Eagles											INJU	IRED	RESE	RVE												L	13-35
11/13	Saints											INJU	IRED	RESE	RVE												W	20-10
11/20	Bengals											INJU	IRED	RESE	RVE												L	30-37
11/28	at Colts											INJU	IRED	RESE	RVE												W	24-17
12/04	at Falcons	P	0	0	0	0.0	0.0	0	0	0	0	0	0	0	0	0	0	0	0	0	0	0	0	0	0	0	W	19-16
12/11	Ravens	P	0	0	0	0.0	0.0	0	0	0	0	0	0	0	0	0	0	0	0	0	0	0	0	0	0	0	L	14-16
12/18	at Panthers	P	0	0	0	0.0	0.0	0	0	0	0	0	0	0	0	0	0	0	0	0	0	0	0	0	0	0	W	24-16
2022 TO	TALS	8-1	9	5	4	0.0	0.0	1	U	0	0	U	0	0	3	0	n	0	0	0	U	U	n	U	0	U	6-8	

<sup>+ -</sup> Overtime



### REGULAR SEASON COMPARISON: DEFENSIVE - LAS VEGAS RAIDERS

			1	TACKLES									MISC	
DATE OPP	W/L	GP/GS	TOT	SOLO	ASST	SACK	YDS.	INT	TFL	PD	QBH	TD	FF	FR
9/19/21 PIT vs. LV	L	Р	1	0	1	0.0	0.0	0	0	0	0	0	0	0
TOTALS	0/1	1/0	1	0	1	0.0	0.0	0	0	0	0	0	0	0

			ISA	IAHI	ł LO	UDE	RMIL	K'S N	FL R	EGUL	AR SE	ASON	DEFE	ENSI	VE S	TATIS	TIC	S									
							TA	CKLES					NTERC	EPT	ONS			0. F	UMB				ST			MIS	C
DATE	TEAM	GP	GS	TK	S	Α	TFL	YDS	SK	YDS	QBH	NO	YDS	LG	TD	PD	FF	FR	TD	YDS	TK	S	Α	FF	FR	S	Α
2021	Steelers	15	2	23	16	7	0	0	1.0	0.0	0	0	0	0	0	3	0	0	0	0	0	0	0	0	0	0	0
2022	Steelers	8	3	6	3	3	1	1	0.0	0.0	0	0	0	0	0	0	0	0	0	0	0	0	0	0	0	0	0
NFL TO	TALS	23	5	29	19	10	1	1	1.0	0.0	0	0	0	0	0	3	0	0	0	0	0	0	0	0	0	0	0

			I	SAIA	۱HH	LO	UDEI	RMILK	'S NI	FL PO	STSEA	SON	DEFE	ISIV	E ST	ATIST	ICS										
							T.	ACKLE	S				NTERO	EPT	IONS			0. F	UMB				ST			MIS	SC
DATE	TEAM	GP	GS	TK	S	Α	TFL	YDS	SK	YDS	QBH	NO	YDS	LG	TD	PD	FF	FR	TD	YDS	TK	S	Α	FF	FR	S	Α
2021	Steelers	1	0	3	1	2	0	0	0.0	0.0	0	0	0	0	0	0	0	0	0	0	0	0	0	0	0	0	0
NFL TO	TALS	1	0	3	1	2	0	0	0.0	0.0	0	0	0	0	0	0	0	0	0	0	0	0	0	0	0	0	0

### SINGLE-GAME HIGHS: DEFENSIVE

Total Tackles	6 at Kansas City Chiefs, Dec 26, 2021	Sacks	1.0 at Cleveland Browns, Oct 31, 2021
	4 vs. Tennessee Titans, Dec 19, 2021	Passes Defensed	1 vs. Cleveland Browns, Jan 03, 2022
Solo Tackles	4 vs. Tennessee Titans, Dec 19, 2021		1 at Cincinnati Bengals, Nov 28, 2021
	3 at Kansas City Chiefs, Dec 26, 2021		1 more at 1.

### SINGLE-GAME HIGHS - POSTSEASON: DEFENSIVE

Total Tackles 3 at Kansas City Chiefs, Jan 16, 2022 Solo Tackles 1 at Kansas City Chiefs, Jan 16, 2022

						T.	ACKLE	S			II.	NTERC	EPTI	ONS			0. FL	JMB				ST			MIS	C		
DATE	OPPONENT	P/S	TK	S	Α	SK	YDS	TFL	YDS	QBH	NO	YDS	LG	TD	PD	FF	FR	TD	YDS	TK	S	Α	FF	FR	S	Α	W/L	SCORE
09/11	at Bengals											ONI	NACT	IVE	LIST												W	23-20+
09/18	Patriots											ONI	NACT	IVE	LIST												L	14-17
09/22	at Browns												INAC	TIVE													L	17-29
10/02	Jets											ONI	NACT	IVE	LIST												L	20-24
10/09	at Bills											ONI	NACT	IVE	LIST												L	3-38
10/16	Buccaneers	S	2	1	1	0.0	0.0	0	0	0	0	0	0	0	0	0	0	0	0	0	0	0	0	0	0	0	W	20-18
10/23	at Dolphins	S	0	0	0	0.0	0.0	0	0	0	0	0	0	0	0	0	0	0	0	0	0	0	0	0	0	0	L	10-16
10/30	at Eagles	S	3	1	2	0.0	0.0	0	0	0	0	0	0	0	0	0	0	0	0	0	0	0	0	0	0	0	L	13-35
11/13	Saints	P	0	0	0	0.0	0.0	0	0	0	0	0	0	0	0	0	0	0	0	0	0	0	0	0	0	0	W	20-10
11/20	Bengals	P	0	0	0	0.0	0.0	0	0	0	0	0	0	0	0	0	0	0	0	0	0	0	0	0	0	0	L	30-37
11/28	at Colts	P	0	0	0	0.0	0.0	0	0	0	0	0	0	0	0	0	0	0	0	0	0	0	0	0	0	0	W	24-17
12/04	at Falcons											ONI	NACT	IVE	LIST												W	19-16
12/11	Ravens	P	0	0	0	0.0	0.0	0	0	0	0	0	0	0	0	0	0	0	0	0	0	0	0	0	0	0	L	14-16
12/18	at Panthers	P	1	1	0	0.0	0.0	1	1	0	0	0	0	0	0	0	0	0	0	0	0	0	0	0	0	0	W	24-16
2022 TO	TALS	8-3	6	3	3	0.0	0.0	1	1	0	0	0	0	0	0	0	0	0	0	0	0	0	0	0	0	0	6-8	

						T#	CKLE	S			IN	TERC	EPTI	ONS			0. Fl	JMB				ST			MISC	;		
DATE	OPPONENT	P/S	TK	S	Α	SK	YDS	TFL	YDS	QBH	NO	YDS	LG	TD	PD	FF	FR	TD	YDS	TK	S	Α	FF	FR	S	Α	W/L	SCORE
09/12	at Bills											ONIN	IACT	IVE L	IST												W	23-16
09/19	Raiders	P	1	0	1	0.0	0.0	0	0	0	0	0	0	0	0	0	0	0	0	0	0	0	0	0	0	0	L	17-26
09/26	Bengals	P	1	1	0	0.0	0.0	0	0	0	0	0	0	0	0	0	0	0	0	0	0	0	0	0	0	0	L	10-24
10/03	at Packers	P	0	0	0	0.0	0.0	0	0	0	0	0	0	0	1	0	0	0	0	0	0	0	0	0	0	0	L	17-27
10/10	Broncos	P	0	0	0	0.0	0.0	0	0	0	0	0	0	0	0	0	0	0	0	0	0	0	0	0	0	0	W	27-19
10/17	Seahawks	P	1	1	0	0.0	0.0	0	0	0	0	0	0	0	0	0	0	0	0	0	0	0	0	0	0	0	W	23-20+
10/31	at Browns	P	2	2	0	1.0	0.0	0	0	0	0	0	0	0	0	0	0	0	0	0	0	0	0	0	0	0	W	15-10
11/08	Bears	P	0	0	0	0.0	0.0	0	0	0	0	0	0	0	0	0	0	0	0	0	0	0	0	0	0	0	W	29-27
11/14	Lions	P	2	2	0	0.0	0.0	0	0	0	0	0	0	0	0	0	0	0	0	0	0	0	0	0	0	0	T	16-16
11/21	at Chargers											ONIN	IACT	IVE L	IST											-	L	37-41
11/28	at Bengals	P	1	0	1	0.0	0.0	0	0	0	0	0	0	0	1	0	0	0	0	0	0	0	0	0	0	0	L	10-41
12/05	Ravens	P	1	1	0	0.0	0.0	0	0	0	0	0	0	0	0	0	0	0	0	0	0	0	0	0	0	0	W	20-19
12/09	at Vikings	P	2	1	1	0.0	0.0	0	0	0	0	0	0	0	0	0	0	0	0	0	0	0	0	0	0	0	L	28-36
12/19	Titans	P	4	4	0	0.0	0.0	0	0	0	0	0	0	0	0	0	0	0	0	0	0	0	0	0	0	0	W	19-13
12/26	at Chiefs	S	6	3	3	0.0	0.0	0	0	0	0	0	0	0	0	0	0	0	0	0	0	0	0	0	0	0	L	10-36
01/03	Browns	S	1	0	1	0.0	0.0	0	0	0	0	0	0	0	1	0	0	0	0	0	0	0	0	0	0	0	W	26-14
01/09	at Ravens	P	1	1	0	0.0	0.0	0	0	0	0	0	0	0	0	0	0	0	0	0	0	0	0	0	0	0	W	16-13+
2021 TO	DTALS	15-2	23	16	7	1.0	0.0	0	0	0	0	0	0	0	3	0	0	0	0	0	0	0	0	0	0	0	9-7-1	

<sup>+ -</sup> Overtime



# 91 JONATHAN MARSHALL

HEIGHT: 6-3 WEIGHT: 310 COLLEGE: Arkansas

BORN: September 16, 1997

BIRTHPLACE Shepherd, TX HOW ACQUIRED: Claimed '22 (NYJ) NFL EXPERIENCE: 2nd year



			JOI	NATH	AN	MA	RSH/	ALL'S	NFL	REGU	LAR SI	EASO	N DEF	ENS	IVE S	STATI	STIC	:S									
							T/	ACKLE	S				NTERO	EPT	IONS			0. F	UMB				ST			MIS	C
DATE	TEAM	GP	GS	TK	S	Α	TFL	YDS	SK	YDS	QBH	NO	YDS	LG	TD	PD	FF	FR	TD	YDS	TK	S	Α	FF	FR	S	Α
2021	Jets	4	0	2	1	1	0	0	0.0	0.0	- 1	0	0	0	0	0	0	0	0	0	0	0	0	0	0	0	0
2022	Jets	0	0	0	0	0	0	0	0.0	0.0	0	0	0	0	0	0	0	0	0	0	0	0	0	0	0	0	0
NFL TO	TALS	4	0	2	1	1	0	0	0.0	0.0	1	0	0	0	0	0	0	0	0	0	0	0	0	0	0	0	0

### SINGLE-GAME HIGHS: DEFENSIVE

Total Tackles 2 at Miami Dolphins, Dec 19, 2021 Solo Tackles 1 at Miami Dolphins, Dec 19, 2021

### 2022 GAME-BY-GAME REGULAR-SEASON STATISTICS (JETS)

						T.	ACKLE	S			I	NTERO	EPTI	ONS		-	0. F	UMB				ST			MIS	C		
DATE	OPPONENT	P/S	TK	S	Α	SK	YDS	TFL	YDS	QBH	NO	YDS	LG	TD	PD	FF	FR	TD	YDS	TK	S	Α	FF	FR	S	Α	W/L	SCORE
09/25	Bengals											PRA	CTIC	E SQ	UAD												L	12-27
10/02	at Steelers											PRA	CTIC	E SQ	UAD												W	24-20
10/09	Dolphins											PRA	CTIC	E SQ	UAD												W	40-17
10/16	at Packers											PRA	CTIC	E SQ	UAD												W	27-10
10/23	at Broncos											PRA	CTIC	E SQ	UAD												W	16-9
10/30	Patriots											PRA	CTIC	E SQ	UAD												L	17-22
11/06	Bills											PRA	CTIC	E SQ	UAD												W	20-17
11/20	at Patriots											PRA	CTIC	E SQ	UAD												L	3-10
11/27	Bears											PRA	CTIC	E SQ	UAD												W	31-10
12/04	at Vikings											PRA	CTIC	E SQ	UAD												L	22-27
12/11	at Bills											PRA	CTIC	E SQ	UAD												L	12-20
2022 TO	TALS		0	0	0	0.0	0.0	0	0	0	0	0	0	0	0	0	0	0	0	0	0	0	0	0	0	0	6-5	

						T	ACKLE	ES			I	NTERO	EPTI	ONS		0. F	JMB				ST			MIS	C		
DATE	OPPONENT	P/S	TK	S	Α	SK	YDS	TFL	YDS	QBH	N0	YDS		TD PD	FF	FR	TD	YDS	TK	S	Α	FF	FR	S	Α	W/L	SCORE
09/12	at Panthers											ON	INACT	TIVE LIST												L	14-19
09/19	Patriots											ON	INACT	TIVE LIST												L	6-25
09/26	at Broncos											ON	INACT	TIVE LIST												L	0-26
10/03	Titans	P	0	0	0	0.0	0.0	0	0	0	0	0	0	0 0	0	0	0	0	0	0	0	0	0	0	0	W	27-24+
10/10	at Falcons											ON	INACT	TIVE LIST												L	20-27
10/24	at Patriots											ON	INACT	TIVE LIST												L	13-54
10/31	Bengals											ON	INACT	TIVE LIST												W	34-31
11/04	at Colts												INAC	TIVE												L	30-45
11/14	Bills											ON	INACT	TIVE LIST												L	17-45
11/21	Dolphins											ON	INACT	TIVE LIST												L	17-24
11/28	at Texans											ON	INACT	TIVE LIST												W	21-14
12/05	Eagles	P	0	0	0	0.0	0.0	0	0	0	0	0	0	0 0	0	0	0	0	0	0	0	0	0	0	0	L	18-33
12/12	Saints											ON	INACT	TIVE LIST												L	9-30
12/19	at Dolphins	Р	2	1	1	0.0	0.0	0	0	1	0	0	0	0 0	0	0	0	0	0	0	0	0	0	0	0	L	24-31
12/26	Jaguars											D	D NO	T PLAY												W	26-21
01/02	Buccaneers	Р	0	0	0	0.0	0.0	0	0	0	0	0	0	0 0	0	0	0	0	0	0	0	0	0	0	0	L	24-28
01/09	at Bills											ON	INACT	TIVE LIST												L	10-27
2021 TO	OTALS	4-0	2	1	1	0.0	0.0	0	0	1	0	0	0	0 0	0	0	0	0	0	0	0	0	ol	0	0	4-13	



### REGULAR SEASON COMPARISON: DEFENSIVE - LAS VEGAS RAIDERS

			T	ACKLES									MISC	
DATE OPP	W/L	GP/GS	TOT	SOLO	ASST	SACK	YDS.	INT	TFL	PD	QBH	TD	FF	FR
10/28/18 IND @ OAK	W	P	3	3	0	0.0	0.0	0	0	0	0	0	0	0
11/24/19 NYJ vs. OAK	W	S	7	5	2	0.0	0.0	0	3	0	0	0	0	0
12/6/20 NYJ vs. LV	L	S	0	0	0	0.0	0.0	1	0	1	0	0	0	0
TOTALS	2/1	3/2	10	8	2	0.0	0.0	1	3	1	0	0	0	0

			I	ARTHI	UR M	AUL	ET'S I	NFL R	EGUI	LAR SI	EASON	l DEI	ENSI	VE S	TATI	STIC	S										
	TACKLES INTERCEPTIONS OF FUMB ST																MIS	C									
DATE	E TEAM GP GS TK S A TFL YDS SK YDS QBH NO YDS LG TD P															PD	FF	FR	TD	YDS	TK	S	Α	FF	FR	S	Α
2017	7 Saints 6 0 0 0 0 0 0 0 0.0 0.0 0 0 0 0 0 0 0 0															0	1	1	0	0	0	0	0				
2018	Colts	5	1	9	6	3	0	0	0.0	0.0	0	0	0	0	0	0	0	0	0	0	0	0	0	0	0	0	0
2019	Jets	12	6	37	25	12	5	11	0.0	0.0	0	1	13	13	0	2	0	0	1	0	1	1	0	0	1	0	0
2020	Jets	11	5	23	19	4	0	0	1.0	3.0	1	1	20	20	0	5	0	0	0	0	6	4	2	0	0	0	0
2021	Steelers	16	2	46	37	9	5	15	0.0	0.0	2	0	0	0	0	1	1	0	0	0	1	1	0	0	0	0	0
2022	Steelers	14	6	42	27	15	2	9	2.0	12.0	2	0	0	0	0	2	1	0	0	0	11	7	4	0	0	0	0
NFL TO	TALS	64	20	157	114	43	12	35	3.0	15.0	5	2	33	20	0	10	2	0	1	0	20	14	6	0	1	0	0

				AF	RTH	UR	MAUI	ET'S	NFL I	POSTS	EASOI	N DEI	ENSI	VE S	TATIS	STICS	5										
							T/	CKLE	S			I	NTERC	EPTI	ONS			0. F	UMB				ST			MIS	SC
DATE	TEAM	GP	GS	TK	S	Α	TFL	YDS	SK	YDS	QBH	NO	YDS	LG	TD	PD	FF	FR	TD	YDS	TK	S	Α	FF	FR	S	Α
2017	Saints	2	0	0	0	0	0	0	0.0	0.0	0	0	0	0	0	0	0	0	0	0	0	0	0	0	0	0	0
2021	Steelers	1	0	0	0	0	0	0	0.0	0.0	0	0	0	0	0	0	0	0	0	0	1	0	1	0	0	0	0
NFL TO	TALS	3	0	0	0	0	0	0	0.0	0.0	0	0	0	0	0	0	0	0	0	0	1	0	1	0	0	0	0

	SINGLE-GAME I	IIGHS: DEFENSIVE	
Total Tackles	8 vs. Pittsburgh Steelers, Dec 22, 2019	Tackles For Loss	3 vs. Oakland Raiders, Nov 24, 2019
	7 vs. New York Jets, Oct 02, 2022		2 at Green Bay Packers, Oct 03, 2021
	2 more at 7.		1 more at 2.
Solo Tackles	6 at Buffalo Bills, Dec 29, 2019	Interceptions	1 vs. Las Vegas Raiders, Dec 06, 2020
	5 vs. Cincinnati Bengals, Nov 20, 2022		1 at Buffalo Bills, Dec 29, 2019
	4 more at 5.	Interception Return Yards	20 vs. Las Vegas Raiders, Dec 06, 2020
Sacks	1.0 at Indianapolis Colts, Nov 28, 2022		13 at Buffalo Bills, Dec 29, 2019
	1.0 at Cincinnati Bengals, Sep 11, 2022	Special Teams Tackles	4 at Indianapolis Colts, Nov 28, 2022
Passes Defensed	3 vs. Cleveland Browns, Dec 27, 2020		2 vs. Baltimore Ravens, Dec 11, 2022
	1 vs. New Orleans Saints, Nov 13, 2022		2 more at 2.
	6 more at 1.	Special Teams Fumble Recoveries	1 at New England Patriots, Sep 22, 2019
Forced Fumbles	1 at Cincinnati Bengals, Sep 11, 2022		
	1 vs. Tennessee Titans, Dec 19, 2021		

### SINGLE-GAME HIGHS - POSTSEASON: DEFENSIVE

Special Teams Tackles 1 at Kansas City Chiefs, Jan 16, 2022

						T#	CKLES	3			IN	TERC	EPTI	ONS			0. F	UMB				ST			MIS	C		
DATE	OPPONENT	P/S	TK	S	Α	SK	YDS	TFL	YDS	QBH	NO	YDS	LG	TD	PD	FF	FR	TD	YDS	TK	S	Α	FF	FR	S	Α	W/L	SCORE
09/11	at Bengals	P	3	3	0	1.0	7.0	0	0	1	0	0	0	0	0	1	0	0	0	0	0	0	0	0	0	0	W	23-20+
09/18	Patriots	S	2	1	1	0.0	0.0	0	0	0	0	0	0	0	0	0	0	0	0	0	0	0	0	0	0	0	L	14-17
09/22	at Browns	P	1	0	1	0.0	0.0	0	0	0	0	0	0	0	0	0	0	0	0	0	0	0	0	0	0	0	L	17-29
10/02	Jets	P	7	5	2	0.0	0.0	0	0	0	0	0	0	0	1	0	0	0	0	0	0	0	0	0	0	0	L	20-24
10/09	at Bills	S	4	3	1	0.0	0.0	0	0	0	0	0	0	0	0	0	0	0	0	1	1	0	0	0	0	0	L	3-38
10/16	Buccaneers	S	3	2	1	0.0	0.0	0	0	0	0	0	0	0	0	0	0	0	0	0	0	0	0	0	0	0	W	20-18
10/23	at Dolphins	S	4	2	2	0.0	0.0	1	4	0	0	0	0	0	0	0	0	0	0	0	0	0	0	0	0	0	L	10-16
10/30	at Eagles	S	2	1	1	0.0	0.0	0	0	0	0	0	0	0	0	0	0	0	0	0	0	0	0	0	0	0	L	13-35
11/13	Saints	P	1	0	1	0.0	0.0	0	0	0	0	0	0	0	1	0	0	0	0	2	2	0	0	0	0	0	W	20-10
11/20	Bengals	S	6	5	1	0.0	0.0	0	0	0	0	0	0	0	0	0	0	0	0	1	1	0	0	0	0	0	L	30-37
11/28	at Colts	P	6	4	2	1.0	5.0	1	5	1	0	0	0	0	0	0	0	0	0	4	1	3	0	0	0	0	W	24-17
12/04	at Falcons	P	0	0	0	0.0	0.0	0	0	0	0	0	0	0	0	0	0	0	0	0	0	0	0	0	0	0	W	19-16
12/11	Ravens	P	1	1	0	0.0	0.0	0	0	0	0	0	0	0	0	0	0	0	0	2	2	0	0	0	0	0	L	14-16
12/18	at Panthers	P	2	0	2	0.0	0.0	0	0	0	0	0	0	0	0	0	0	0	0	1	0	1	0	0	0	0	W	24-16
2022 TC	TALS	14-6	42	27	15	2.0	12.0	2	9	2	0	0	0	0	2	1	0	0	0	11	7	4	0	0	0	0	6-8	

<sup>+ -</sup> Overtime

### 2021 GAME-BY-GAME REGULAR-SEASON STATISTICS (STEELERS)

						2021	univ	L DI	univi	IL ILL	UULN	N JL	1001	1 317	IIIJ	1100	(31		.noj									
						T/	CKLE	S			- II	TERC	EPTI	ONS			0. F	UMB				ST			MIS	C		
DATE	OPPONENT	P/S	TK	S	Α	SK	YDS	TFL	YDS	QBH	NO	YDS	LG	TD	PD	FF	FR	TD	YDS	TK	S	Α	FF	FR	S	Α	W/L	SCORE
09/12	at Bills	Р	2	1	1	0.0	0.0	0	0	0	0	0	0	0	0	0	0	0	0	1	1	0	0	0	0	0	W	23-16
09/19	Raiders	P	0	0	0	0.0	0.0	0	0	0	0	0	0	0	0	0	0	0	0	0	0	0	0	0	0	0	L	17-26
09/26	Bengals	P	2	2	0	0.0	0.0	1	2	0	0	0	0	0	0	0	0	0	0	0	0	0	0	0	0	0	L	10-24
10/03	at Packers	P	4	3	1	0.0	0.0	2	5	0	0	0	0	0	0	0	0	0	0	0	0	0	0	0	0	0	L	17-27
10/10	Broncos	S	2	1	1	0.0	0.0	0	0	0	0	0	0	0	1	0	0	0	0	0	0	0	0	0	0	0	W	27-19
10/17	Seahawks	P	3	3	0	0.0	0.0	1	3	0	0	0	0	0	0	0	0	0	0	0	0	0	0	0	0	0	W	23-20+
10/31	at Browns	P	4	3	1	0.0	0.0	0	0	0	0	0	0	0	0	0	0	0	0	0	0	0	0	0	0	0	W	15-10
11/08	Bears	P	4	4	0	0.0	0.0	0	0	0	0	0	0	0	0	0	0	0	0	0	0	0	0	0	0	0	W	29-27
11/14	Lions	P	0	0	0	0.0	0.0	0	0	0	0	0	0	0	0	0	0	0	0	0	0	0	0	0	0	0	T	16-16
11/21	at Chargers	P	3	3	0	0.0	0.0	0	0	1	0	0	0	0	0	0	0	0	0	0	0	0	0	0	0	0	L	37-41
11/28	at Bengals	P	6	3	3	0.0	0.0	0	0	0	0	0	0	0	0	0	0	0	0	0	0	0	0	0	0	0	L	10-41
12/05	Ravens	P	2	1	1	0.0	0.0	0	0	0	0	0	0	0	0	0	0	0	0	0	0	0	0	0	0	0	W	20-19
12/09	at Vikings	P	1	1	0	0.0	0.0	0	0	0	0	0	0	0	0	0	0	0	0	0	0	0	0	0	0	0	L	28-36
12/19	Titans	P	5	5	0	0.0	0.0	0	0	0	0	0	0	0	0	1	0	0	0	0	0	0	0	0	0	0	W	19-13
12/26	at Chiefs	S	4	3	1	0.0	0.0	0	0	0	0	0	0	0	0	0	0	0	0	0	0	0	0	0	0	0	L	10-36
01/03	Browns											RESE	RVE/	COVI	D-19									·			W	26-14
01/09	at Ravens	Р	4	4	0	0.0	0.0	1	5	1	0	0	0	0	0	0	0	0	0	0	0	0	0	0	0	0	W	16-13+
2021 TO	TALS	16-2	46	37	9	0.0	0.0	5	15	2	0	0	0	0	1	1	0	0	0	1	1	0	0	0	0	0	9-7-1	

<sup>+ -</sup> Overtime

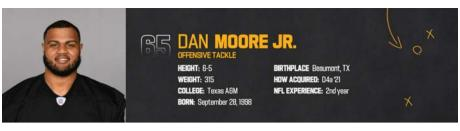
### 2020 GAME-BY-GAME REGULAR-SEASON STATISTICS (JETS)

														• • • • •	• • • • • • • • • • • • • • • • • • • •		,		,									
						T/	ACKLE	S			- II	TERC	EPTI	ONS			0. F	UMB				ST			MIS			
DATE	OPPONENT	P/S	TK	S	Α	SK	YDS	TFL	YDS	QBH	NO	YDS	LG	TD	PD	FF	FR	TD	YDS	TK	S	Α	FF	FR	S	Α	W/L	SCORE
09/13	at Bills	Р	0	0	0	0.0	0.0	0	0	0	0	0	0	0	0	0	0	0	0	0	0	0	0	0	0	0	L	17-27
09/20	49ers	Р	0	0	0	0.0	0.0	0	0	0	0	0	0	0	0	0	0	0	0	1	0	1	0	0	0	0	L	13-31
09/27	at Colts											INJU	RED I	RESE	RVE												L	7-36
10/01	Broncos											INJU	RED I	RESE	RVE											- 1	L	28-37
10/11	Cardinals											NOT	ON	ROST	ER												L	10-30
11/22	at Chargers											INJU	RED I	RESE	RVE												L	28-34
10/25	Bills											NOT	ON	ROST	ER												L	10-18
11/01	at Chiefs											INJU	RED I	RESE	RVE												L	9-35
11/09	Patriots											INJU	RED I	RESE	RVE												L	27-30
11/29	Dolphins	S	5	4	1	0.0	0.0	0	0	0	0	0	0	0	1	0	0	0	0	0	0	0	0	0	0	0	L	3-20
12/06	Raiders	S	0	0	0	0.0	0.0	0	0	0	1	20	20	0	1	0	0	0	0	1	1	0	0	0	0	0	L	28-31
12/13	at Seahawks	P	3	3	0	0.0	0.0	0	0	0	0	0	0	0	0	0	0	0	0	2	1	1	0	0	0	0	L	3-40
12/20	at Rams	S	2	2	0	0.0	0.0	0	0	0	0	0	0	0	0	0	0	0	0	0	0	0	0	0	0	0	W	23-20
12/27	Browns	S	5	4	1	0.0	0.0	0	0	0	0	0	0	0	3	0	0	0	0	0	0	0	0	0	0	0	W	23-16
01/03	at Patriots	S	2	1	1	0.0	0.0	0	0	0	0	0	0	0	0	0	0	0	0	0	0	0	0	0	0	0	L	14-28
2020 TO	TALS	8-5	17	14	3	0.0	0.0	0	0	0	1	20	20	0	5	0	0	0	0	4	2	2	0	0	0	0	2-13	

						TA	CKLE	S			II.	ITERC	EPTI	ONS			0. FI					ST			MIS	C		
DATE	OPPONENT	P/S	TK	S	Α	SK	YDS	TFL	YDS	QBH	NO	YDS	LG	TD	PD	FF	FR	TD	YDS	TK	S	Α	FF	FR	S	Α	W/L/T	SCORE
09/08	Bills	Р	0	0	0	0.0	0.0	0	0	0	0	0	0	0	0	0	0	0	0	0	0	0	0	0	0	0	L	16-17
09/16	Browns	P	0	0	0	0.0	0.0	0	0	0	0	0	0	0	0	0	0	0	0	0	0	0	0	0	0	0	L	3-23
09/22	at Patriots	Р	1	1	0	0.0	0.0	0	0	0	0	0	0	0	0	0	0	1	0	0	0	0	0	1	0	0	L	14-30
10/06	at Eagles	Р	0	0	0	0.0	0.0	0	0	0	0	0	0	0	0	0	0	0	0	1	1	0	0	0	0	0	L	6-31
10/13	Cowboys	Р	0	0	0	0.0	0.0	0	0	0	0	0	0	0	0	0	0	0	0	0	0	0	0	0	0	0	W	24-22
10/21	Patriots											DID	NOT	PLA'	Ϋ́											- 1	L	0-33
10/27	at Jaguars											DID	NOT	PLA'	Υ											- 1	L	15-29
11/03	at Dolphins	Р	1	1	0	0.0	0.0	0	0	0	0	0	0	0	0	0	0	0	0	0	0	0	0	0	0	0	L	18-26
11/10	Giants	S	5	3	2	0.0	0.0	0	0	0	0	0	0	0	0	0	0	0	0	0	0	0	0	0	0	0	W	34-27
11/17	at Redskins	S	2	0	2	0.0	0.0	0	0	0	0	0	0	0	0	0	0	0	0	0	0	0	0	0	0	0	W	34-17
11/24	Raiders	S	7	5	2	0.0	0.0	3	5	0	0	0	0	0	0	0	0	0	0	0	0	0	0	0	0	0	W	34-3
12/01	at Bengals	S	6	5	1	0.0	0.0	0	0	0	0	0	0	0	1	0	0	0	0	0	0	0	0	0	0	0	L	6-22
12/08	Dolphins											11	NAC1	IVE												- 1	W	22-21
12/12	at Ravens											11	NAC1	IVE												- 1	L	21-42
12/22	Steelers	S	8	4	4	0.0	0.0	0	0	0	0	0	0	0	0	0	0	0	0	0	0	0	0	0	0	0	W	16-10
12/29	at Bills	S	7	6	1	0.0	0.0	2	6	0	1	13	13	0	1	0	0	0	0	0	0	0	0	0	0	0	W	13-6
2019 TO	TALS	12-6	37	25	12	0.0	0.0	5	11	0	1	13	13	0	2	0	0	1	0	1	1	0	0	1	0	0	7-9	

						T/	ACKLI	ES			- 1	NTERC	EPT	ONS			0. F	JMB				ST			MIS	C		
DATE	OPPONENT	P/S	TK	S	Α	SK	YDS	TFL	YDS	QBH	NO	YDS	LG	TD	PD	FF	FR	TD	YDS	TK	S	Α	FF	FR	S	Α	W/L	SCORE
09/09	Bengals											NO	T ON	ROST	ER												L	23-34
09/16	at Redskins											NO	T ON	ROST	ER												W	21-9
09/23	at Eagles											NO	T ON	ROST	ER												L	16-20
09/30	Texans	P	0	0	0	0.0	0.0	0	0	0	0	0	0	0	0	0	0	0	0	0	0	0	0	0	0	0	L	34-37+
10/04	at Patriots	S	5	2	3	0.0	0.0	0	0	0	0	0	0	0	0	0	0	0	0	0	0	0	0	0	0	0	L	24-38
10/14	at Jets												INAC	TIVE													L	34-42
10/21	Bills												INAC	TIVE													W	37-5
10/28	at Raiders	Р	3	3	0	0.0	0.0	0	0	0	0	0	0	0	0	0	0	0	0	0	0	0	0	0	0	0	W	42-28
11/11	Jaguars	P	1	1	0	0.0	0.0	0	0	0	0	0	0	0	0	0	0	0	0	0	0	0	0	0	0	0	W	29-26
11/18	Titans	P	0	0	0	0.0	0.0	0	0	0	0	0	0	0	0	0	0	0	0	0	0	0	0	0	0	0	W	38-10
11/25	Dolphins											NO	T ON	ROST	ER												W	27-24
12/02	at Jaguars											NO	T ON	ROST	ER												L	0-6
12/09	at Texans											NO	T ON	ROST	ER												W	24-21
12/16	Cowboys											NO	T ON	ROST	ER												W	23-0
12/23	Giants											NO	T ON	ROST	ER												W	28-27
12/30	at Titans											NO	T ON	ROST	ER												W	33-17
2018 TO	TALS	5-1	9	6	3	0.0	0.0	0	0	0	0	0	0	0	0	0	0	0	0	0	0	0	0	0	0	0	10-6	
+ - Overtim	ne																											

						T.	ACKLE	S			ll.	ITERC	EPTI	DNS			0. F	UMB				ST			MIS	C		
DATE	OPPONENT	P/S	TK	S	Α	SK	YDS	TFL	YDS	QBH	NO	YDS	LG	TD	PD	FF	FR	TD	YDS	TK	S	Α	FF	FR	S	Α	W/L	SCORE
09/24	at Panthers	Р	0	0	0	0.0	0.0	0	0	0	0	0	0	0	0	0	0	0	0	0	0	0	0	0	0	0	W	34-13
10/15	Lions											DII	ONO	T PL/	ΑY												W	52-38
10/22	at Packers											DII	ONO	T PL/	λY												W	26-17
10/29	Bears											DII	ON C	T PL/	λY												W	20-12
11/05	Buccaneers											DII	ON C	T PL/	λY												W	30-10
11/12	at Bills											PRA	CTIC	E SQI	JAD												W	47-10
11/19	Redskins											PRA	CTIC	E SQI	JAD												W	34-31+
11/26	at Rams											PRA	CTIC	E SQI	JAD												L	20-26
12/03	Panthers	Р	0	0	0	0.0	0.0	0	0	0	0	0	0	0	0	0	0	0	0	0	0	0	0	0	0	0	W	31-21
12/07	at Falcons	Р	0	0	0	0.0	0.0	0	0	0	0	0	0	0	0	0	0	0	0	- 1	1	0	0	0	0	0	L	17-20
12/17	Jets	Р	0	0	0	0.0	0.0	0	0	0	0	0	0	0	0	0	0	0	0	0	0	0	0	0	0	0	W	31-19
12/24	Falcons	Р	0	0	0	0.0	0.0	0	0	0	0	0	0	0	0	0	0	0	0	0	0	0	0	0	0	0	W	23-13
12/31	at Buccaneers	Р	0	0	0	0.0	0.0	0	0	0	0	0	0	0	0	0	0	0	0	0	0	0	0	0	0	0	L	24-31
2017 TO	TALS	6-0	0	0	0	0.0	0.0	0	0	0	0	0	0	0	0	0	0	0	0	1	1	0	0	0	0	0	10-3	



				DAN MOORE JR.'S NFL REGULAR SEASON STATISTICS
DATE	TEAM	GP	GS	
2021	Steelers	16	16	
2022	Steelers	14	14	
NFL TO	TALS	30	30	

				DAN MOORE JR.'S NFL POSTSEASON STATISTICS
DATE	TEAM	GP	GS	
2021	Steelers	1	1	
NFL TO	TALS	1	1	

						T.	ACKLI	ES			ll ll	ITERC	EPTI	ONS		1	0. FI	UMB				ST			MIS	C		
DATE	OPPONENT	P/S	TK	S	Α	SK	YDS	TFL	YDS	QBH	NO	YDS	LG	TD	PD	FF	FR	TD	YDS	TK	S	Α	FF	FR	S	Α	W/L	SCORE
09/11	at Bengals	S	0	0	0	0.0	0.0	0	0	0	0	0	0	0	0	0	0	0	0	0	0	0	0	0	0	0	W	23-20+
09/18	Patriots	S	0	0	0	0.0	0.0	0	0	0	0	0	0	0	0	0	0	0	0	0	0	0	0	0	0	0	L	14-17
09/22	at Browns	S	0	0	0	0.0	0.0	0	0	0	0	0	0	0	0	0	0	0	0	0	0	0	0	0	0	0	L	17-29
10/02	Jets	S	0	0	0	0.0	0.0	0	0	0	0	0	0	0	0	0	0	0	0	0	0	0	0	0	0	0	L	20-24
10/09	at Bills	S	0	0	0	0.0	0.0	0	0	0	0	0	0	0	0	0	0	0	0	0	0	0	0	0	0	0	L	3-38
10/16	Buccaneers	S	0	0	0	0.0	0.0	0	0	0	0	0	0	0	0	0	0	0	0	0	0	0	0	0	0	0	W	20-18
10/23	at Dolphins	S	0	0	0	0.0	0.0	0	0	0	0	0	0	0	0	0	0	0	0	0	0	0	0	0	0	0	L	10-16
10/30	at Eagles	S	0	0	0	0.0	0.0	0	0	0	0	0	0	0	0	0	0	0	0	0	0	0	0	0	0	0	L	13-35
11/13	Saints	S	0	0	0	0.0	0.0	0	0	0	0	0	0	0	0	0	0	0	0	0	0	0	0	0	0	0	W	20-10
11/20	Bengals	S	0	0	0	0.0	0.0	0	0	0	0	0	0	0	0	0	0	0	0	0	0	0	0	0	0	0	L	30-37
11/28	at Colts	S	0	0	0	0.0	0.0	0	0	0	0	0	0	0	0	0	0	0	0	0	0	0	0	0	0	0	W	24-17
12/04	at Falcons	S	0	0	0	0.0	0.0	0	0	0	0	0	0	0	0	0	0	0	0	0	0	0	0	0	0	0	W	19-16
12/11	Ravens	S	0	0	0	0.0	0.0	0	0	0	0	0	0	0	0	0	0	0	0	0	0	0	0	0	0	0	L	14-16
12/18	at Panthers	S	0	0	0	0.0	0.0	0	0	0	0	0	0	0	0	0	0	0	0	0	0	0	0	0	0	0	W	24-16
2022 TO	TALS	14-14	0	0	0	0.0	0.0	0	0	0	0	0	0	0	0	0	0	0	0	0	0	0	0	0	0	0	6-8	
+ - Overtim	ne																											

DATE	OPPONENT	P/S
09/11	at Bengals	S
09/18	Patriots	S
09/22	at Browns	S
10/02	Jets	S
10/09	at Bills	S
10/16	Buccaneers	S
10/23	at Dolphins	S
10/30	at Eagles	S
11/13	Saints	S
11/20	Bengals	S
11/28	at Colts	S
12/04	at Falcons	S
12/11	Ravens	S
12/18	at Panthers	S
2022 TC	TALS	14-14

<sup>+ -</sup> Overtime



HEIGHT: 6-0 WEIGHT: 194 COLLEGE: Oklahoma BORN: April 19, 1999

BIRTHPLACE Fort Smith, AR HOW ACQUIRED: D7a 21 NFL EXPERIENCE: 2nd year

### REGULAR SEASON COMPARISON: DEFENSIVE - LAS VEGAS RAIDERS

				T	ACKLES									MISC	
DATE	OPP	W/L	GP/GS	TOT	SOLO	ASST	SACK	YDS.	INT	TFL	PD	QBH	TD	FF	FR
9/19/21	PIT vs. LV	L	Р	1	1	0	0.0	0.0	0	0	0	0	0	0	0
TOTALS		0/1	1/0	1	1	0	0.0	0.0	0	0	0	0	0	0	0

				TRE	NOI	RWO	DOD'S	NFL	REGI	JLAR :	SEASO	)N DI	EFENS	IVE :	STAT	ISTIC	S										
							TA	CKLES				I	NTERC	EPT	ONS			0. F	UMB				ST			MIS	C
DATE	TEAM	GP	GS	TK	S	Α	TFL	YDS	SK	YDS	QBH	NO	YDS	LG	TD	PD	FF	FR	TD	YDS	TK	S	Α	FF	FR	S	Α
2021	Steelers	17	3	35	30	5	2	4	0.0	0.0	0	1	0	0	0	4	0	0	0	0	3	2	1	0	0	0	0
2022	Steelers	14	3	19	16	3	2	3	0.0	0.0	0	0	0	0	0	0	0	0	0	0	3	1	2	0	0	0	0
NFL TO	TALS	31	6	54	46	8	4	7	0.0	0.0	0	1	0	0	0	4	0	0	0	0	6	3	3	0	0	0	0

				Ī	RE I	NOF	RWOC	D'S N	IFL P	OSTSI	EASON	I DEF	ENSIN	/E ST	ATIS	TICS											
							T.	ACKLE	S				NTER	CEPT	IONS			0. F	UMB				ST			MI	SC
DATE	TEAM	GP	GS	TK	S	Α	TFL	YDS	SK	YDS	QBH	NO	YDS	LG	TD	PD	FF	FR	TD	YDS	TK	S	Α	FF	FR	S	Α
2021	Steelers	1	0	2	0	2	0	0	0.0	0.0	0	0	0	0	0	2	0	0	0	0	0	0	0	0	0	0	0
NFL TO	TALS	1	0	2	0	2	0	0	0.0	0.0	0	0	0	0	0	2	0	0	0	0	0	0	0	0	0	0	0

### SINGLE-GAME HIGHS: DEFENSIVE

Tackles For Loss Total Tackles 7 vs. New York Jets, Oct 02, 2022 2 vs. New York Jets, Oct 02, 2022 7 at Los Angeles Chargers, Nov 21, 2021 1 at Cincinnati Bengals, Nov 28, 2021 Solo Tackles 6 at Los Angeles Chargers, Nov 21, 2021 ...1 more at 1. 5 vs. Tampa Bay Buccaneers, Oct 16, 2022 Interceptions 1 at Baltimore Ravens, Jan 09, 2022 ...1 more at 5. Special Teams Tackles Passes Defensed 2 vs. Detroit Lions, Nov 14, 2021

1 vs. Cleveland Browns, Jan 03, 2022

...1 more at 1.

### 1 vs. Cleveland Browns, Jan 03, 2022

1 vs. Baltimore Ravens, Dec 05, 2021

...1 more at 1.

### SINGLE-GAME HIGHS - POSTSEASON: DEFENSIVE

Total Tackles 2 at Kansas City Chiefs, Jan 16, 2022 Passes Defensed 2 at Kansas City Chiefs, Jan 16, 2022

						T.A	CKLE	S			- 10	TERC	EPTI	ONS			0. F	UMB				ST			MISC			
DATE	OPPONENT	P/S	TK	S	Α	SK	YDS	TFL	YDS	QBH	NO	YDS	LG	TD	PD	FF	FR	TD	YDS	TK	S	Α	FF	FR	S	Α	W/L	SCORE
09/11	at Bengals	S	1	0	1	0.0	0.0	0	0	0	0	0	0	0	0	0	0	0	0	0	0	0	0	0	0	0	W	23-20+
09/18	Patriots	P	1	1	0	0.0	0.0	0	0	0	0	0	0	0	0	0	0	0	0	0	0	0	0	0	0	0	L	14-17
09/22	at Browns	P	0	0	0	0.0	0.0	0	0	0	0	0	0	0	0	0	0	0	0	0	0	0	0	0	0	0	L	17-29
10/02	Jets	P	7	5	2	0.0	0.0	2	3	0	0	0	0	0	0	0	0	0	0	0	0	0	0	0	0	0	L	20-24
10/09	at Bills	S	2	2	0	0.0	0.0	0	0	0	0	0	0	0	0	0	0	0	0	1	1	0	0	0	0	0	L	3-38
10/16	Buccaneers	S	5	5	0	0.0	0.0	0	0	0	0	0	0	0	0	0	0	0	0	0	0	0	0	0	0	0	W	20-18
10/23	at Dolphins	P	2	2	0	0.0	0.0	0	0	0	0	0	0	0	0	0	0	0	0	0	0	0	0	0	0	0	L	10-16
10/30	at Eagles	P	0	0	0	0.0	0.0	0	0	0	0	0	0	0	0	0	0	0	0	0	0	0	0	0	0	0	L	13-35
11/13	Saints	P	1	1	0	0.0	0.0	0	0	0	0	0	0	0	0	0	0	0	0	1	0	1	0	0	0	0	W	20-10
11/20	Bengals	P	0	0	0	0.0	0.0	0	0	0	0	0	0	0	0	0	0	0	0	0	0	0	0	0	0	0	L	30-37
11/28	at Colts	P	0	0	0	0.0	0.0	0	0	0	0	0	0	0	0	0	0	0	0	0	0	0	0	0	0	0	W	24-17
12/04	at Falcons	P	0	0	0	0.0	0.0	0	0	0	0	0	0	0	0	0	0	0	0	0	0	0	0	0	0	0	W	19-16
12/11	Ravens	P	0	0	0	0.0	0.0	0	0	0	0	0	0	0	0	0	0	0	0	0	0	0	0	0	0	0	L	14-16
12/18	at Panthers	Р	0	0	0	0.0	0.0	0	0	0	0	0	0	0	0	0	0	0	0	1	0	1	0	0	0	0	W	24-16
2022 TO	TALC	1/1-2	10	16	2	0.0	0.0	2	2	n	n	0	n	n	n	n	n	n	n	2	1	2	n	n	n	n	6-8	1

						T#	CKLE	S			- IN	TERC	EPTI	ONS			0. F	UMB				ST			MISC	;		
DATE	OPPONENT	P/S	TK	S	Α	SK	YDS	TFL	YDS	QBH	NO	YDS	LG	TD	PD	FF	FR	TD	YDS	TK	S	Α	FF	FR	S	Α	W/L	SCORE
09/12	at Bills	S	5	4	1	0.0	0.0	0	0	0	0	0	0	0	0	0	0	0	0	1	1	0	0	0	0	0	W	23-16
09/19	Raiders	P	1	1	0	0.0	0.0	0	0	0	0	0	0	0	0	0	0	0	0	0	0	0	0	0	0	0	L	17-26
09/26	Bengals	P	3	3	0	0.0	0.0	0	0	0	0	0	0	0	0	0	0	0	0	0	0	0	0	0	0	0	L	10-24
10/03	at Packers	P	0	0	0	0.0	0.0	0	0	0	0	0	0	0	0	0	0	0	0	0	0	0	0	0	0	0	L	17-27
10/10	Broncos	P	2	2	0	0.0	0.0	0	0	0	0	0	0	0	0	0	0	0	0	0	0	0	0	0	0	0	W	27-19
10/17	Seahawks	P	3	3	0	0.0	0.0	1	4	0	0	0	0	0	1	0	0	0	0	0	0	0	0	0	0	0	W	23-20+
10/31	at Browns	P	2	2	0	0.0	0.0	0	0	0	0	0	0	0	0	0	0	0	0	0	0	0	0	0	0	0	W	15-10
11/08	Bears	P	1	1	0	0.0	0.0	0	0	0	0	0	0	0	0	0	0	0	0	0	0	0	0	0	0	0	W	29-27
11/14	Lions	S	1	1	0	0.0	0.0	0	0	0	0	0	0	0	2	0	0	0	0	0	0	0	0	0	0	0	T	16-16
11/21	at Chargers	S	7	6	1	0.0	0.0	0	0	0	0	0	0	0	0	0	0	0	0	0	0	0	0	0	0	0	L	37-41
11/28	at Bengals	P	1	1	0	0.0	0.0	1	0	0	0	0	0	0	0	0	0	0	0	0	0	0	0	0	0	0	L	10-41
12/05	Ravens	P	3	1	2	0.0	0.0	0	0	0	0	0	0	0	0	0	0	0	0	1	0	1	0	0	0	0	W	20-19
12/09	at Vikings	P	1	1	0	0.0	0.0	0	0	0	0	0	0	0	0	0	0	0	0	0	0	0	0	0	0	0	L	28-36
12/19	Titans	P	1	1	0	0.0	0.0	0	0	0	0	0	0	0	0	0	0	0	0	0	0	0	0	0	0	0	W	19-13
12/26	at Chiefs	P	1	1	0	0.0	0.0	0	0	0	0	0	0	0	0	0	0	0	0	0	0	0	0	0	0	0	L	10-36
01/03	Browns	P	3	2	1	0.0	0.0	0	0	0	1	0	0	0	1	0	0	0	0	0	0	0	0	0	0	0	W	26-14
01/09	at Ravens	P	0	0	0	0.0	0.0	0	0	0	0	0	0	0	0	0	0	0	0	1	1	0	0	0	0	0	W	16-13+
2021 TO	TALS	17-3	35	30	5	0.0	0.0	2	4	0	1	0	0	0	4	n	0	0	0	3	2	1	0	n	Ω	n	9-7-1	

<sup>2021</sup> TOTALS + - Overtime



### COMMUNITY

- NFL Waterboys Unites professional athletes and fans in support of a single shared cause: providing clean, accessible drinking water to communities in need.
- ♦ In March 2020, donated 100,00 meals to Greater Cleveland Food Bank
- ♦ 2018 and 2019 hosted Christmas shopping for youth
- Participated in Thanksgiving drives
- ★ Lighthouse Youth Services System of care for 0-24 to guide and trace progress over time (mental health service, youth housing, emergency shelter, community juvenile justice services, residential treatment and foster care and adoption)
- Freestore Foodbank Provides meals to hungry children and families
- Hosts a youth football camp at former school Ragsdale High School
- ◆ Children's Camp in Guam in 2018 and 2020 with Zach Banner

### REGULAR SEASON COMPARISON: DEFENSIVE - LAS VEGAS RAIDERS

			1	ACKLES									MISC	
DATE OPP	W/L	GP/GS	TOT	SOLO	ASST	SACK	YDS.	INT	TFL	PD	QBH	TD	FF	FR
9/30/18 CLV @ OAK	L	S	3	3	0	0.0	0.0	0	1	0	2	0	0	0
11/1/20 CLV vs. LV	L	S	4	2	2	0.0	0.0	0	0	0	0	0	0	0
11/21/21 CIN @ LV	W	S	2	0	2	0.0	0.0	0	0	0	1	0	0	0
TOTALS	1/2	3/3	9	5	4	0.0	0.0	0	1	0	3	0	0	0

### POSTSEASON COMPARISON: DEFENSIVE - LAS VEGAS RAIDERS

				1	ACKLES									MISC	
DATE	OPP	W/L	GP/GS	TOT	SOLO	ASST	SACK	YDS.	INT	TFL	PD	QBH	TD	FF	FR
1/15/22	CIN vs. LV	W	S	0	0	0	0.0	0.0	0	0	0	0	0	0	1
TOTALS		1/0	1/1	0	0	0	0.0	0.0	0	0	0	0	0	0	1

			Ī	ARRY	' OGI	JNJO	BI'S I	NFL R	EGUL	AR SEA	SON I	)EFE	NSIVE	ST/	ITIS	TICS											
							TAC	CKLES				IN	ITERC	EPTI	ONS			0. F	UMB				ST			MIS	C
DATE	TEAM	GP	GS	TK	S	Α	TFL	YDS	SK	YDS	QBH	NO	YDS	LG	TD	PD	FF	FR	TD	YDS	TK	S	Α	FF	FR	S	Α
2017	Browns	14	1	32	17	15	4	21	1.0	7.0	3	0	0	0	0	0	0	0	0	0	0	0	0	0	0	0	0
2018	Browns	16	16	52	33	19	10	53	5.5	51.5	15	0	0	0	0	0	1	0	0	0	0	0	0	0	0	0	0
2019	Browns	15	15	50	35	15	10	55	5.5	40.0	13	0	0	0	0	1	0	0	0	0	0	0	0	0	0	0	0
2020	Browns	15	15	46	23	23	5	15	2.5	18.0	6	0	0	0	0	0	1	0	0	0	0	0	0	0	0	0	0
2021	Bengals	16	16	49	29	20	12	55	7.0	51.5	16	0	0	0	0	0	0	0	0	0	0	0	0	0	0	0	0
2022	Steelers	13	13	39	20	19	5	5	0.5	4.0	9	0	0	0	0	0	0	0	0	0	0	0	0	0	0	0	0
NFL TO	TALS	89	76	268	157	111	46	204	22.0	172.0	62	0	0	0	0	1	2	0	0	0	0	0	0	0	0	0	0

				LA	RR۱	/ 00	LNU	OBI'S	NFL	POSTS	SEASO	N DE	FENS	IVE S	TATI	STIC	S										
							T.	ACKLE	S				NTERC	EPTI	ONS			0. F	UMB				ST			MI	SC
DATE	TEAM	GP	GS	TK	S	Α	TFL	YDS	SK	YDS	QBH	NO	YDS	LG	TD	PD	FF	FR	TD	YDS	TK	S	Α	FF	FR	S	Α
2020	Browns	2	2	4	1	3	0	0	0.0	0.0	0	0	0	0	0	0	0	0	0	0	0	0	0	0	0	0	0
2021	Bengals	1	1	0	0	0	0	0	0.0	0.0	0	0	0	0	0	0	0	1	0	11	0	0	0	0	0	0	0
NFL TO	TALS	3	3	4	1	3	0	0	0.0	0.0	0	0	0	0	0	0	0	1	0	11	0	0	0	0	0	0	0

### SINGLE-GAME HIGHS: DEFENSIVE

<b>Total Tackles</b>	9 vs. Cincinnati Bengals, Dec 08, 2019	Passes Defensed	1 at Denver Broncos, Nov 03, 2019
	8 vs. New York Jets, Sep 20, 2018	Forced Fumbles	1 at Baltimore Ravens, Sep 13, 2020
Solo Tackles	5 at Baltimore Ravens, Oct 24, 2021		1 at Baltimore Ravens, Dec 30, 2018
	5 at Cincinnati Bengals, Dec 29, 2019	Tackles For Loss	2 at Carolina Panthers, Dec 18, 2022
Sacks	2.0 at New Orleans Saints, Sep 16, 2018		2 vs. San Francisco 49ers, Dec 12, 2021
	1.5 at Denver Broncos, Dec 19, 2021		8 more at 2.
	1 more at 1.5.		

### SINGIF-GAME HIGHS - POSTSFASON: DEFENSIVE

Total Tackles	3 at Pittsburgh Steelers, Jan 10, 2021	Fumble Recoveries 1 vs. Las Vegas Raiders, Jan 15, 2022
	1 at Kansas City Chiefs, Jan 17, 2021	Longest Opponent's Fumble Return 11 vs. Las Vegas Raiders, Jan 15, 2022
Solo Tackles	1 at Kaneae City Chiefe Jan 17 2021	

																			-									
						TA	CKLE	S			IN	TERC	EPTI	ONS			0. F	UMB				ST			MIS	C		
DATE	OPPONENT	P/S	TK	S	Α	SK	YDS	TFL	YDS	QBH	NO	YDS	LG	TD	PD	FF	FR	TD	YDS	TK	S	Α	FF	FR	S	Α	W/L	SCORE
09/11	at Bengals	S	4	3	1	0.0	0.0	1	0	1	0	0	0	0	0	0	0	0	0	0	0	0	0	0	0	0	W	23-20+
09/18	Patriots	S	3	0	3	0.0	0.0	0	0	0	0	0	0	0	0	0	0	0	0	0	0	0	0	0	0	0	L	14-17
09/22	at Browns	S	2	0	2	0.5	4.0	0	0	2	0	0	0	0	0	0	0	0	0	0	0	0	0	0	0	0	L	17-29
10/02	Jets	S	3	1	2	0.0	0.0	0	0	2	0	0	0	0	0	0	0	0	0	0	0	0	0	0	0	0	L	20-24
10/09	at Bills	S	0	0	0	0.0	0.0	0	0	0	0	0	0	0	0	0	0	0	0	0	0	0	0	0	0	0	L	3-38
10/16	Buccaneers	S	4	3	1	0.0	0.0	1	0	2	0	0	0	0	0	0	0	0	0	0	0	0	0	0	0	0	W	20-18
10/23	at Dolphins	S	3	2	1	0.0	0.0	0	0	0	0	0	0	0	0	0	0	0	0	0	0	0	0	0	0	0	L	10-16
10/30	at Eagles											ON IN	ACT	IVE L	IST												L	13-35
11/13	Saints	S	3	1	2	0.0	0.0	0	0	0	0	0	0	0	0	0	0	0	0	0	0	0	0	0	0	0	W	20-10
11/20	Bengals	S	1	0	1	0.0	0.0	0	0	1	0	0	0	0	0	0	0	0	0	0	0	0	0	0	0	0	L	30-37
11/28	at Colts	S	5	3	2	0.0	0.0	0	0	0	0	0	0	0	0	0	0	0	0	0	0	0	0	0	0	0	W	24-17
12/04	at Falcons	S	4	4	0	0.0	0.0	1	3	0	0	0	0	0	0	0	0	0	0	0	0	0	0	0	0	0	W	19-16
12/11	Ravens	S	2	0	2	0.0	0.0	0	0	0	0	0	0	0	0	0	0	0	0	0	0	0	0	0	0	0	L	14-16
12/18	at Panthers	S	5	3	2	0.0	0.0	2	2	1	0	0	0	0	0	0	0	0	0	0	0	0	0	0	0	0	W	24-16
2022 TC	TALS	13-13	39	20	19	0.5	4.0	5	5	9	0	0	0	0	0	0	0	0	0	0	0	0	0	0	0	0	6-8	

<sup>+ -</sup> Overtime

### 2021 GAME-BY-GAME REGULAR-SEASON STATISTICS (BENGALS)

								_							_		`		-,			_		_		_		
						I A	CKLES	i .			IN	ITERC	EP II	UNS			0. F	UMB				ST			MIS	C		
DATE	OPPONENT	P/S	TK	S	Α	SK	YDS	TFL	YDS	QBH	NO	YDS	LG	TD	PD	FF	FR	TD	YDS	TK	S	Α	FF	FR	S	Α	W/L	SCORE
09/12	Vikings	S	6	4	2	1.0	9.0	2	12	1	0	0	0	0	0	0	0	0	0	0	0	0	0	0	0	0	W	27-24+
09/19	at Bears	S	4	1	3	0.0	0.0	1	5	0	0	0	0	0	0	0	0	0	0	0	0	0	0	0	0	0	L	17-20
09/26	at Steelers	S	3	2	1	0.0	0.0	1	0	0	0	0	0	0	0	0	0	0	0	0	0	0	0	0	0	0	W	24-10
09/30	Jaguars	S	3	2	1	0.0	0.0	0	0	0	0	0	0	0	0	0	0	0	0	0	0	0	0	0	0	0	W	24-21
10/10	Packers	S	0	0	0	0.0	0.0	0	0	0	0	0	0	0	0	0	0	0	0	0	0	0	0	0	0	0	L	22-25+
10/17	at Lions	S	3	2	1	0.0	0.0	0	0	0	0	0	0	0	0	0	0	0	0	0	0	0	0	0	0	0	W	34-11
10/24	at Ravens	S	6	5	1	1.5	5.5	2	5	2	0	0	0	0	0	0	0	0	0	0	0	0	0	0	0	0	W	41-17
10/31	at Jets	S	5	3	2	1.0	5.0	1	5	2	0	0	0	0	0	0	0	0	0	0	0	0	0	0	0	0	L	31-34
11/07	Browns	S	2	1	1	0.0	0.0	0	0	0	0	0	0	0	0	0	0	0	0	0	0	0	0	0	0	0	L	16-41
11/21	at Raiders	S	2	0	2	0.0	0.0	0	0	1	0	0	0	0	0	0	0	0	0	0	0	0	0	0	0	0	W	32-13
11/28	Steelers	S	1	1	0	0.0	0.0	0	0	1	0	0	0	0	0	0	0	0	0	0	0	0	0	0	0	0	W	41-10
12/05	Chargers	S	2	1	1	1.0	9.0	1	9	2	0	0	0	0	0	0	0	0	0	0	0	0	0	0	0	0	L	22-41
12/12	49ers	S	4	3	1	1.0	9.0	2	10	1	0	0	0	0	0	0	0	0	0	0	0	0	0	0	0	0	L	23-26+
12/19	at Broncos	S	4	1	3	1.5	14.0	1	9	3	0	0	0	0	0	0	0	0	0	0	0	0	0	0	0	0	W	15-10
12/26	Ravens	S	0	0	0	0.0	0.0	0	0	1	0	0	0	0	0	0	0	0	0	0	0	0	0	0	0	0	W	41-21
01/02	Chiefs	S	4	3	1	0.0	0.0	1	0	2	0	0	0	0	0	0	0	0	0	0	0	0	0	0	0	0	W	34-31
01/09	at Browns											DID	NOT	PLA'	Y												L	16-21
2021 TO	TALS	16-16	49	29	20	7.0	51.5	12	55	16	0	0	0	0	0	0	0	0	0	0	0	0	0	0	0	0	10-7	
+ - Overtin	ne																											

### 2020 GAME-BY-GAME REGULAR-SEASON STATISTICS (BROWNS)

																	<u>.                                      </u>											
						TA	CKLES	S			IN	ITERC	EPTI	ONS			0. F	UMB				ST			MIS	C		
DATE	OPPONENT	P/S	TK	S	Α	SK	YDS	TFL	YDS	QBH	NO	YDS	LG	TD	PD	FF	FR	TD	YDS	TK	S	Α	FF	FR	S	Α	W/L	SCORE
09/13	at Ravens	S	3	3	0	0.0	0.0	1	2	0	0	0	0	0	0	1	0	0	0	0	0	0	0	0	0	0	L	6-38
09/17	Bengals	S	1	0	- 1	0.0	0.0	0	0	0	0	0	0	0	0	0	0	0	0	0	0	0	0	0	0	0	W	35-30
09/27	Football Team	S	4	2	2	0.0	0.0	1	0	0	0	0	0	0	0	0	0	0	0	0	0	0	0	0	0	0	W	34-20
10/04	at Cowboys	S	2	0	2	0.0	0.0	0	0	0	0	0	0	0	0	0	0	0	0	0	0	0	0	0	0	0	W	49-38
10/11	Colts											IN.	IACT	IVE												- 1	W	32-23
10/18	at Steelers	S	5	4	1	0.0	0.0	1	3	0	0	0	0	0	0	0	0	0	0	0	0	0	0	0	0	0	L	7-38
10/25	at Bengals	S	4	2	2	0.0	0.0	0	0	0	0	0	0	0	0	0	0	0	0	0	0	0	0	0	0	0	W	37-34
11/01	Raiders	S	4	2	2	0.0	0.0	0	0	0	0	0	0	0	0	0	0	0	0	0	0	0	0	0	0	0	L	6-16
11/15	Texans	S	2	- 1	1	0.5	2.5	0	0	1	0	0	0	0	0	0	0	0	0	0	0	0	0	0	0	0	W	10-7
11/22	Eagles	S	3	0	3	0.5	5.0	0	0	1	0	0	0	0	0	0	0	0	0	0	0	0	0	0	0	0	W	22-17
11/29	at Jaguars	S	3	2	1	0.0	0.0	0	0	0	0	0	0	0	0	0	0	0	0	0	0	0	0	0	0	0	W	27-25
12/06	at Titans	S	2	- 1	1	1.0	7.0	1	7	1	0	0	0	0	0	0	0	0	0	0	0	0	0	0	0	0	W	41-35
12/14	Ravens	S	4	2	2	0.0	0.0	0	0	0	0	0	0	0	0	0	0	0	0	0	0	0	0	0	0	0	L	42-47
12/20	at Giants	S	3	- 1	2	0.5	3.5	1	3	2	0	0	0	0	0	0	0	0	0	0	0	0	0	0	0	0	W	20-6
12/27	at Jets	S	4	2	2	0.0	0.0	0	0	0	0	0	0	0	0	0	0	0	0	0	0	0	0	0	0	0	L	16-23
01/03	Steelers	S	2	- 1	1	0.0	0.0	0	0	1	0	0	0	0	0	0	0	0	0	0	0	0	0	0	0	0	W	24-22
2020 TO	TALS	15-15	46	23	23	2.5	18.0	5	15	6	0	0	0	0	0	1	0	0	0	0	0	0	0	0	0	0	11-5	

### 2019 GAME-BY-GAME REGULAR-SEASON STATISTICS (BROWNS)

						TA	CKLES				- 11	ITERC	EPTI	ONS			0. Fl	JMB				ST			MIS	C		
DATE	OPPONENT	P/S	TK	S	Α	SK	YDS	TFL	YDS	QBH	NO	YDS	LG	TD	PD	FF	FR	TD	YDS	TK	S	Α	FF	FR	S	Α	W/L	SCORE
09/08	Titans	S	4	3	1	1.0	10.0	1	10	1	0	0	0	0	0	0	0	0	0	0	0	0	0	0	0	0	L	13-43
09/16	at Jets	S	4	2	2	0.0	0.0	0	0	1	0	0	0	0	0	0	0	0	0	0	0	0	0	0	0	0	W	23-3
09/22	Rams	S	3	2	1	1.0	9.0	1	9	1	0	0	0	0	0	0	0	0	0	0	0	0	0	0	0	0	L	13-20
09/29	at Ravens	S	4	4	0	1.0	0.0	1	2	1	0	0	0	0	0	0	0	0	0	0	0	0	0	0	0	0	W	40-25
10/07	at 49ers	S	3	3	0	0.0	0.0	2	8	1	0	0	0	0	0	0	0	0	0	0	0	0	0	0	0	0	L	3-31
10/13	Seahawks	S	1	1	0	0.0	0.0	0	0	1	0	0	0	0	0	0	0	0	0	0	0	0	0	0	0	0	L	28-32
10/27	at Patriots	S	3	3	0	0.0	0.0	0	0	0	0	0	0	0	0	0	0	0	0	0	0	0	0	0	0	0	L	13-27
11/03	at Broncos	S	3	3	0	1.0	7.0	1	7	1	0	0	0	0	1	0	0	0	0	0	0	0	0	0	0	0	L	19-24
11/10	Bills	S	2	1	1	0.0	0.0	0	0	1	0	0	0	0	0	0	0	0	0	0	0	0	0	0	0	0	W	19-16
11/14	Steelers	S	1	1	0	1.0	10.0	1	10	2	0	0	0	0	0	0	0	0	0	0	0	0	0	0	0	0	W	21-7
11/24	Dolphins											DID	NOT	PLA'	Y												W	41-24
12/01	at Steelers	S	3	1	2	0.0	0.0	0	0	0	0	0	0	0	0	0	0	0	0	0	0	0	0	0	0	0	L	13-20
12/08	Bengals	S	9	4	5	0.5	4.0	0	0	3	0	0	0	0	0	0	0	0	0	0	0	0	0	0	0	0	W	27-19
12/15	at Cardinals	S	4	2	2	0.0	0.0	1	3	0	0	0	0	0	0	0	0	0	0	0	0	0	0	0	0	0	L	24-38
12/22	Ravens	S	0	0	0	0.0	0.0	0	0	0	0	0	0	0	0	0	0	0	0	0	0	0	0	0	0	0	L	15-31
12/29	at Bengals	S	6	5	1	0.0	0.0	2	6	0	0	0	0	0	0	0	0	0	0	0	0	0	0	0	0	0	L	23-33
2019 TO	TALS	15-15	50	35	15	5.5	40.0	10	55	13	0	0	0	0	1	0	0	0	0	0	0	0	0	0	0	0	6-10	

### 2018 GAME-BY-GAME REGULAR-SEASON STATISTICS (BROWNS)

						T/	CKLES	•			IN	ITERCI	EPTI	ONS		-	0. Fl	JMB				ST			MIS	C		
DATE	OPPONENT	P/S	TK	S	Α	SK	YDS	TFL	YDS	QBH	NO	YDS	LG	TD	PD	FF	FR	TD	YDS	TK	S	Α	FF	FR	S	Α	W/L	SCORE
09/09	Steelers	S	7	3	4	1.0	10.0	1	10	1	0	0	0	0	0	0	0	0	0	0	0	0	0	0	0	0	T	21-21
09/16	at Saints	S	3	3	0	2.0	21.0	2	21	2	0	0	0	0	0	0	0	0	0	0	0	0	0	0	0	0	L	18-21
09/20	Jets	S	8	4	4	0.0	0.0	2	5	0	0	0	0	0	0	0	0	0	0	0	0	0	0	0	0	0	W	21-17
09/30	at Raiders	S	3	3	0	0.0	0.0	1	0	2	0	0	0	0	0	0	0	0	0	0	0	0	0	0	0	0	L	42-45+
10/07	Ravens	S	0	0	0	0.0	0.0	0	0	3	0	0	0	0	0	0	0	0	0	0	0	0	0	0	0	0	W	12-9+
10/14	Chargers	S	4	3	1	0.5	6.0	0	0	1	0	0	0	0	0	0	0	0	0	0	0	0	0	0	0	0	L	14-38
10/21	at Buccaneers	S	2	1	1	0.5	3.5	0	0	1	0	0	0	0	0	0	0	0	0	0	0	0	0	0	0	0	L	23-26+
10/28	at Steelers	S	2	2	0	0.0	0.0	0	0	0	0	0	0	0	0	0	0	0	0	0	0	0	0	0	0	0	L	18-33
11/04	Chiefs	S	2	2	0	0.0	0.0	1	1	1	0	0	0	0	0	0	0	0	0	0	0	0	0	0	0	0	L	21-37
11/11	Falcons	S	4	2	2	0.5	3.0	0	0	2	0	0	0	0	0	0	0	0	0	0	0	0	0	0	0	0	W	28-16
11/25	at Bengals	S	3	2	1	0.0	0.0	1	4	0	0	0	0	0	0	0	0	0	0	0	0	0	0	0	0	0	W	35-20
12/02	at Texans	S	0	0	0	0.0	0.0	0	0	0	0	0	0	0	0	0	0	0	0	0	0	0	0	0	0	0	L	13-29
12/09	Panthers	S	4	0	4	0.0	0.0	0	0	0	0	0	0	0	0	0	0	0	0	0	0	0	0	0	0	0	W	26-20
12/15	at Broncos	S	3	3	0	0.0	0.0	0	0	1	0	0	0	0	0	0	0	0	0	0	0	0	0	0	0	0	W	17-16
12/23	Bengals	S	4	4	0	1.0	8.0	2	12	1	0	0	0	0	0	0	0	0	0	0	0	0	0	0	0	0	W	26-18
12/30	at Ravens	S	3	1	2	0.0	0.0	0	0	0	0	0	0	0	0	1	0	0	0	0	0	0	0	0	0	0	L	24-26
2018 TO	TALS	16-16	52	33	19	5.5	51.5	10	53	15	0	0	0	0	0	1	0	0	0	0	0	0	0	0	0	0	7-8-1	

<sup>+ -</sup> Overtime

### 2017 GAME-BY-GAME REGULAR-SEASON STATISTICS (BROWNS)

																	•		•									
						TA	CKLE	S			IN	TERC	EPTI	ONS			0. F	UMB				ST			MIS	C		
DATE	OPPONENT	P/S	TK	S	Α	SK	YDS	TFL	YDS	QBH	NO	YDS	LG	TD	PD	FF	FR	TD	YDS	TK	S	Α	FF	FR	S	Α	W/L	SCORE
09/10	Steelers	Р	4	2	2	0.0	0.0	0	0	0	0	0	0	0	0	0	0	0	0	0	0	0	0	0	0	0	L	18-21
09/17	at Ravens	P	0	0	0	0.0	0.0	0	0	1	0	0	0	0	0	0	0	0	0	0	0	0	0	0	0	0	L	10-24
09/24	at Colts	P	2	0	2	0.0	0.0	0	0	0	0	0	0	0	0	0	0	0	0	0	0	0	0	0	0	0	L	28-31
10/01	Bengals	Р	3	1	2	0.0	0.0	1	5	0	0	0	0	0	0	0	0	0	0	0	0	0	0	0	0	0	L	7-31
10/08	Jets	Р	1	1	0	0.0	0.0	0	0	1	0	0	0	0	0	0	0	0	0	0	0	0	0	0	0	0	L	14-17
10/15	at Texans	Р	1	1	0	0.0	0.0	0	0	0	0	0	0	0	0	0	0	0	0	0	0	0	0	0	0	0	L	17-33
10/22	Titans	Р	1	0	1	0.0	0.0	0	0	0	0	0	0	0	0	0	0	0	0	0	0	0	0	0	0	0	L	9-12+
10/29	Vikings		l									IN.	IAC1	IVE	. '											- 1	L	16-33
11/12	at Lions											ON IN	ACT	IVE L	IST											- 1	L	24-38
11/19	Jaguars	Р	5	2	3	0.0	0.0	0	0	0	0	0	0	0	0	0	0	0	0	0	0	0	0	0	0	0	L	7-19
11/26	at Bengals	Р	0	0	0	0.0	0.0	0	0	0	0	0	0	0	0	0	0	0	0	0	0	0	0	0	0	0	L	16-30
12/03	at Chargers	Р	3	2	1	0.0	0.0	1	4	0	0	0	0	0	0	0	0	0	0	0	0	0	0	0	0	0	L	10-19
12/10	Packers	S	2	1	1	0.0	0.0	0	0	0	0	0	0	0	0	0	0	0	0	0	0	0	0	0	0	0	L	21-27+
12/17	Ravens	Р	4	3	1	0.0	0.0	0	0	0	0	0	0	0	0	0	0	0	0	0	0	0	0	0	0	0	L	10-27
12/24	at Bears	Р	4	3	1	1.0	7.0	2	12	1	0	0	0	0	0	0	0	0	0	0	0	0	0	0	0	0	L	3-20
12/31	at Steelers	Р	2	1	1	0.0	0.0	0	0	0	0	0	0	0	0	0	0	0	0	0	0	0	0	0	0	0	L	24-28
2017 TO	TALS	14-1	32	17	15	1.0	7.0	4	21	3	0	0	0	0	0	0	0	0	0	0	0	0	0	0	0	0	0-16	

<sup>+ -</sup> Overtime





HEIGHT: 6-6 WEIGHT: 320

COLLEGE: Western Michigan BORN: August 8, 1997 BIRTHPLACE Southfield, MI HOW ACQUIRED: 03b 18 NFL EXPERIENCE: 5th year



### CHUKWUMA OKORAFOR'S NFL REGULAR SEASON STATISTICS TEAM 2018 Steelers 13 3 2019 Steelers 2020 Steelers 16 15 2021 Steelers 16 16 14 2022 Steelers 14 **NFL TOTALS** 49

				CHUKWUMA OKORAFOR'S NFL POSTSEASON STATISTICS
DATE	TEAM	GP	GS	
2020 2021	Steelers	1	1	
2021	Steelers	1	1	
NFL TO	TALS	2	2	

OPPONENT	ľ	P/S	L
at Bend		S	V
Patriots		ŝ	1 .
at Bro		s	;
Jets		s	1 :
	ills	s	1 :
		s	l w
	uccaneers		1 .
	t Dolphins	S	-
	t Eagles	S	l L
	Saints	S	W
	Bengals	S	L
	at Colts	S	W
ć	at Falcons	S	W
B	Ravens	S	L
ć	at Panthers	S	W
TA	ALS	14-14	6-8

<sup>+ -</sup> Overtime





HEIGHT: 6-0 WEIGHT: 190 COLLEGE: Bemidji State BORN: November 26, 1996

BIRTHPLACE Alvin, TX HOW ACQUIRED: UFA '22 NFL EXPERIENCE: 4th year



		G	UNNER O	LSZEWSKI	'S NFL REG	ULAR SEASO	N RUSHIN	G/RECEIV	ING STATIS	TICS			
					REC	CEIVING				RU:	SHING		
DATE	TEAM	GP	GS	NO.	YDS.	AVG.	LG	TD	NO.	YDS.	AVG.	LG	TD
2019	Patriots	8	0	2	34	17.0	29	0	0	0	0.0	0	0
2020	Patriots	13	2	5	62	12.4	38t	1	5	23	4.6	12	0
2021	Patriots	16	0	2	31	15.5	22	0	1	9	9.0	9	0
2022	Steelers	13	2	5	53	10.6	31	0	5	29	5.8	18	0
NFL TO	TALS	50	4	14	180	12.9	38T	1	11	61	5.5	18	0

			GUNNEI	R OLSZEWS	KI'S NFL PO	STSEASON	RUSHING,	/RECEIVIN	IG STATISTI	CS			
					REC	EIVING				RU:	SHING		
DATE	TEAM	GP	GS	NO.	YDS.	AVG.	LG	TD	NO.	YDS.	AVG.	LG	TD
2019	Patriots	0	0	0	0	0.0	0	0	0	0	0.0	0	0
2021	Patriots	1	0	0	0	0.0	0	0	0	0	0.0	0	0
NFL TO	TALS	1	0	0	0	0.0	0	0	0	0	0.0	0	0

			GUNNER (	OLSZEWSKI'S	NFL REGI	ILAR SEAS	ON RETURN	STATISTIC	S			
			KICKOFF	RETURNS					PUNT RETU	RNS		
DATE	TEAM	RET.	YDS.	AVG.	LG	TD	NO.	FC	YDS.	AVG.	LG	TD
2019	Patriots	0	0	0.0	0	0	20	16	179	9.0	22	0
2020	Patriots	18	418	23.2	33	0	20	11	346	17.3	70t	1
2021	Patriots	18	416	23.1	37	0	26	10	309	11.9	27	0
2022	Steelers	3	46	15.3	27	0	8	5	55	6.9	20	0
NFL TO	TALS	39	880	22.6	37	0	74	42	889	12.0	70T	1

			GUNNER	OLSZEWSK	'S NFL PO	STSEASON	RETURN ST	ATISTICS				
			KICKOFF	RETURNS					PUNT RETUR	RNS		
DATE	TEAM	RET.	YDS.	AVG.	LG	TD	NO.	FC	YDS.	AVG.	LG	TD
2019	Patriots	0	0	0.0	0	0	0	0	0	0.0	0	0
2021	Patriots	5	103	20.6	26	0	0	0	0	0.0	0	0
NFL TO	TALS	5	103	20.6	26	0	0	0	0	0.0	0	0

### SINGLE-GAME HIGHS: RUSHING/RECEIVING

Rush Attempts	3 at New York Jets, Nov 09, 2020
	2 at Atlanta Falcons, Dec 04, 2022
Rushing Yards	18 vs. New England Patriots, Sep 18, 2022
	16 at New York Jets, Nov 09, 2020
Longest Runs	18 vs. New England Patriots, Sep 18, 2022
	12 at New York Jets, Nov 09, 2020
Receptions	2 vs. Cincinnati Bengals, Nov 20, 2022
	2 vs. New York Jets, Jan 03, 2021
	1 more at 2.
Receiving Yards	39 vs. Cincinnati Bengals, Nov 20, 2022
	38 at Los Angeles Chargers, Dec 06, 2020
Longest Receptions	38t at Los Angeles Chargers, Dec 06, 2020
	31 vs. Cincinnati Bengals, Nov 20, 2022
Receiving TDs	1 at Los Angeles Chargers, Dec 06, 2020
All-Purpose Yards	183 at Los Angeles Chargers, Dec 06, 2020
	155 vs. San Francisco 49ers, Oct 25, 2020
Kickoff Returns	6 vs. San Francisco 49ers, Oct 25, 2020
	4 at New York Jets, Nov 09, 2020
Kickoff Return Yards	155 vs. San Francisco 49ers, Oct 25, 2020
	100 at New York Jets, Nov 09, 2020

Longest Kickoff Return 37 vs. Tennessee Titans, Nov 28, 2021 33 vs. San Francisco 49ers, Oct 25, 2020 Fair Catches 5 at Washington Redskins, Oct 06, 2019 4 vs. Jacksonville Jaguars, Jan 02, 2022 145 at Los Angeles Chargers, Dec 06, 2020 Punt Return Yards 80 at Los Angeles Chargers, Oct 31, 2021 Longest Punt Return 70t at Los Angeles Chargers, Dec 06, 2020 61 at Los Angeles Chargers, Dec 06, 2020 Punt Returns 8 vs. New York Jets, Sep 22, 2019 5 at Los Angeles Rams, Dec 10, 2020 Punt Return TDs 1 at Los Angeles Chargers, Dec 06, 2020 Punt Return Average 48.3 at Los Angeles Chargers, Dec 06, 2020 20.0 at Los Angeles Chargers, Oct 31, 2021 Kickoff Return Average 28.0 vs. Tennessee Titans, Nov 28, 2021 25.8 vs. San Francisco 49ers. Oct 25, 2020 Special Teams Tackles 3 vs. Jacksonville Jaguars, Jan 02, 2022 2 at Atlanta Falcons, Nov 18, 2021

### SINGLE-GAME HIGHS - POSTSEASON: RUSHING/RECEIVING

 All-Purpose Yards
 103 at Buffalo Bills, Jan 15, 2022

 Kickoff Returns
 5 at Buffalo Bills, Jan 15, 2022

 Kickoff Return Yards
 103 at Buffalo Bills, Jan 15, 2022

Longest Kickoff Return 26 at Buffalo Bills, Jan 15, 2022 25 at Buffalo Bills, Jan 15, 2022 21 at Buffalo Bills, Jan 15, 2022 16 at Buffalo Bills, Jan 15, 2022

Kickoff Return Average 20.6 at Buffalo Bills, Jan 15, 2022 Special Teams Tackles 1 at Buffalo Bills, Jan 15, 2022

15 at Buffalo Bills, Jan 15, 2022

### 2022 GAME-BY-GAME REGULAR-SEASON STATISTICS (STEELERS)

				REC	EIVING				RU:	SHING				
DATE	OPPONENT	P/S	NO.	YDS.	AVG.	LG	TD	NO.	YDS.	AVG.	LG	TD	W/L	SCORE
09/11	at Bengals	P	0	0	0.0	0	0	0	0	0.0	0	0	W	23-20+
09/18	Patriots	P	0	0	0.0	0	0	1	18	18.0	18	0	L	14-17
09/22	at Browns	Р	0	0	0.0	0	0	0	0	0.0	0	0	L	17-29
10/02	Jets	Р	0	0	0.0	0	0	1	0	0.0	0	0	L	20-24
10/09	at Bills					0	N INACTIV	E LIST					L	3-38
10/16	Buccaneers	Р	0	0	0.0	0	0	0	0	0.0	0	0	W	20-18
10/23	at Dolphins	Р	0	0	0.0	0	0	0	0	0.0	0	0	L	10-16
10/30	at Eagles	P	0	0	0.0	0	0	0	0	0.0	0	0	L	13-35
11/13	Saints	Р	1	4	4.0	4	0	0	0	0.0	0	0	W	20-10
11/20	Bengals	P	2	39	19.5	31	0	0	0	0.0	0	0	L	30-37
11/28	at Colts	S	0	0	0.0	0	0	1	9	9.0	9	0	W	24-17
12/04	at Falcons	Р	0	0	0.0	0	0	2	2	1.0	2	0	W	19-16
12/11	Ravens	P	1	7	7.0	7	0	0	0	0.0	0	0	L	14-16
12/18	at Panthers	S	1	3	3.0	3	0	0	0	0.0	0	0	W	24-16
2022 TO	TALS	13-2	5	53	10.6	31	0	5	29	5.8	18	0	6-8	
+ - Overtin	ne													

### 2021 GAME-BY-GAME REGULAR-SEASON STATISTICS (PATRIOTS)

				REC	EIVING				RUS	HING				
DATE	OPPONENT	P/S	NO.	YDS.	AVG.	LG	TD	NO.	YDS.	AVG.	LG	TD	W/L	SCORE
09/12	Dolphins	Р	0	0	0.0	0	0	0	0	0.0	0	0	L	16-17
09/19	at Jets	Р	0	0	0.0	0	0	0	0	0.0	0	0	W	25-6
09/26	Saints	P	0	0	0.0	0	0	0	0	0.0	0	0	L	13-28
10/03	Buccaneers	Р	0	0	0.0	0	0	0	0	0.0	0	0	L	17-19
10/10	at Texans	Р	0	0	0.0	0	0	0	0	0.0	0	0	W	25-22
10/17	Cowboys	Р	0	0	0.0	0	0	0	0	0.0	0	0	L	29-35+
10/24	Jets	Р	1	22	22.0	22	0	0	0	0.0	0	0	W	54-13
10/31	at Chargers	Р	0	0	0.0	0	0	0	0	0.0	0	0	W	27-24
11/07	at Panthers	Р	0	0	0.0	0	0	0	0	0.0	0	0	W	24-6
11/14	Browns					10	NINACTIV	'E LIST					W	45-7
11/18	at Falcons	Р	0	0	0.0	0	0	0	0	0.0	0	0	W	25-0
11/28	Titans	P	0	0	0.0	0	0	0	0	0.0	0	0	W	36-13
12/06	at Bills	Р	0	0	0.0	0	0	0	0	0.0	0	0	W	14-10
12/18	at Colts	Р	0	0	0.0	0	0	0	0	0.0	0	0	L	17-27
12/26	Bills	Р	0	0	0.0	0	0	1	9	9.0	9	0	L	21-33
01/02	Jaguars	P	1	9	9.0	9	0	0	0	0.0	0	0	W	50-10
01/09	at Dolphins	Р	0	0	0.0	0	0	0	0	0.0	0	0	L	24-33
2021 TO	TALS	16-0	2	31	15.5	22	0	1	9	9.0	9	0	10-7	

<sup>+ -</sup> Overtime

### 2020 GAME-BY-GAME REGULAR-SEASON STATISTICS (PATRIOTS)

				REC	EIVING				RUS	HING				
DATE	OPPONENT	P/S	NO.	YDS.	AVG.	LG	TD	NO.	YDS.	AVG.	LG	TD	W/L	SCORE
09/13	Dolphins					INJ	URED RES	SERVE					W	21-11
09/20	at Seahawks					INJ	URED RES	SERVE					L	30-35
09/27	Raiders					INJ	URED RES	SERVE					W	36-20
10/05	at Chiefs					INJ	URED RES	SERVE					L	10-26
10/18	Broncos					INJ	URED RES	SERVE					L	12-18
10/25	49ers					INJ	URED RES	SERVE					L	6-33
11/01	at Bills					INJ	URED RES	SERVE					L	21-24
11/09	at Jets					INJ	URED RES	SERVE					W	30-27
11/15	Ravens					INJ	URED RES	SERVE					W	23-17
11/22	at Texans	Р	0	0	0.0	0	0	0	0	0.0	0	0	L	20-27
11/29	Cardinals	P	0	0	0.0	0	0	1	1	1.0	1	0	W	20-17
12/06	at Chargers	Р	1	38	38.0	38t	1	0	0	0.0	0	0	W	45-0
12/10	at Rams	P	0	0	0.0	0	0	0	0	0.0	0	0	L	3-24
12/20	at Dolphins	Р	0	0	0.0	0	0	0	0	0.0	0	0	L	12-22
12/28	Bills	Р	0	0	0.0	0	0	0	0	0.0	0	0	L	9-38
01/03	Jets	Р	2	14	7.0	12	0	0	0	0.0	0	0	W	28-14
2020 TO	TALS	7-0	3	52	17.3	38T	1	1	1	1.0	1	0	7-9	

### 2019 GAME-BY-GAME REGULAR-SEASON STATISTICS (PATRIOTS)

				REC	EIVING				RUS	SHING				
DATE	OPPONENT	P/S	NO.	YDS.	AVG.	LG	TD	NO.	YDS.	AVG.	LG	TD	W/L	SCORE
09/08	Steelers	Р	0	0	0.0	0	0	0	0	0.0	0	0	W	33-3
09/15	at Dolphins	P	0	0	0.0	0	0	0	0	0.0	0	0	W	43-0
09/22	Jets	P	0	0	0.0	0	0	0	0	0.0	0	0	W	30-14
09/29	at Bills	P	0	0	0.0	0	0	0	0	0.0	0	0	W	16-10
10/06	at Redskins	P	0	0	0.0	0	0	0	0	0.0	0	0	W	33-7
10/10	Giants	P	2	34	17.0	29	0	0	0	0.0	0	0	W	35-14
10/21	at Jets	P	0	0	0.0	0	0	0	0	0.0	0	0	W	33-0
10/27	Browns	P	0	0	0.0	0	0	0	0	0.0	0	0	W	27-13
11/03	at Ravens						INACTIV	Έ					L	20-37
11/17	at Eagles						INACTIV	Έ					W	17-10
11/24	Cowboys					IN	JURED RES	SERVE					W	13-9
12/01	at Texans					IN	JURED RES	SERVE					L	22-28
12/08	Chiefs					IN	JURED RES	SERVE					L	16-23
12/15	at Bengals					IN	JURED RES	SERVE					W	34-13
12/21	Bills					IN	JURED RES	SERVE					W	24-17
12/29	Dolphins					IN	JURED RES	SERVE					L	24-27
2019 TO	TALS	8-0	2	34	17.0	29	0	0	0	0.0	0	0	12-4	

### 2021 GAME-BY-GAME REGULAR-SEASON STATISTICS (PATRIOTS)

				KICKOF	F RETURNS					PUNT RET	JRNS				
DATE	OPPONENT	P/S	RET	YDS	AVG	LG	TD	NO	FC	YDS	AVG	LG	TD	W/L	SCORE
09/12	Dolphins	Р	1	17	17.0	17	0	3	0	20	6.7	14	0	L	16-17
09/19	at Jets	Р	0	0	0.0	0	0	0	1	0	0.0	0	0	W	25-6
09/26	Saints	Р	0	0	0.0	0	0	3	1	30	10.0	18	0	L	13-28
10/03	Buccaneers	Р	0	0	0.0	0	0	2	0	17	8.5	11	0	L	17-19
10/10	at Texans	P	3	65	21.7	26	0	1	1	13	13.0	13	0	W	25-22
10/17	Cowboys	P	2	47	23.5	24	0	1	0	23	23.0	23	0	L	29-35+
10/24	Jets	Р	2	57	28.5	31	0	2	0	30	15.0	17	0	W	54-13
10/31	at Chargers	P	1	26	26.0	26	0	4	0	80	20.0	27	0	W	27-24
11/07	at Panthers	P	1	30	30.0	30	0	2	0	35	17.5	18	0	W	24-6
11/14	Browns						ON INA	CTIVE LIST						W	45-7
11/18	at Falcons	P	0	0	0.0	0	0	3	1	17	5.7	17	0	W	25-0
11/28	Titans	P	3	84	28.0	37	0	2	0	23	11.5	15	0	W	36-13
12/06	at Bills	P	0	0	0.0	0	0	0	1	0	0.0	0	0	W	14-10
12/18	at Colts	P	1	20	20.0	20	0	1	1	1	1.0	1	0	L	17-27
12/26	Bills	P	2	19	9.5	17	0	0	0	0	0.0	0	0	L	21-33
01/02	Jaguars	P	1	27	27.0	27	0	0	4	0	0.0	0	0	W	50-10
01/09	at Dolphins	P	1	24	24.0	24	0	2	0	20	10.0	11	0	L	24-33
2021 TO	TALS	16-0	18	416	23.1	37	0	26	10	309	11.9	27	0	10-7	

### 2020 GAME-BY-GAME REGULAR-SEASON STATISTICS (PATRIOTS)

				KICKOFI	F RETURNS					PUNT RET	URNS				
DATE	OPPONENT	P/S	RET	YDS	AVG	LG	TD	NO	FC	YDS	AVG	LG	TD	W/L	SCORE
09/13	Dolphins						INJUR	ED RESERVE					_	W	21-11
09/20	at Seahawks						INJUR	ED RESERVE						L	30-35
09/27	Raiders						INJUR	ED RESERVE						W	36-20
10/05	at Chiefs						INJUR	ED RESERVE						L	10-26
10/18	Broncos						INJUR	ED RESERVE						L	12-18
10/25	49ers						INJUR	ED RESERVE						L	6-33
11/01	at Bills						INJUR	ED RESERVE						L	21-24
11/09	at Jets						INJUR	ED RESERVE						W	30-27
11/15	Ravens						INJUR	ED RESERVE						W	23-17
11/22	at Texans	P	1	12	12.0	12	0	2	2	3	1.5	3	0	L	20-27
11/29	Cardinals	P	0	0	0.0	0	0	2	1	67	33.5	58	0	W	20-17
12/06	at Chargers	P	0	0	0.0	0	0	3	1	145	48.3	70t	1	W	45-0
12/10	at Rams	P	0	0	0.0	0	0	5	1	47	9.4	21	0	L	3-24
12/20	at Dolphins	P	0	0	0.0	0	0	2	0	16	8.0	13	0	L	12-22
12/28	Bills	P	0	0	0.0	0	0	1	0	5	5.0	5	0	L	9-38
01/03	Jets	Р	1	21	21.0	21	0	3	0	36	12.0	17	0	W	28-14
2020 TO	PIATO	7-0	2	33	16.5	21	n	18	5	310	17.7	70T	1	7-9	

### 2019 GAME-BY-GAME REGULAR-SEASON STATISTICS (PATRIOTS)

				KICKOFF	RETURNS					<b>PUNT RET</b>	JRNS				
DATE	OPPONENT	P/S	RET	YDS	AVG	LG	TD	NO	FC	YDS	AVG	LG	TD	W/L	SCORE
09/08	Steelers	P	0	0	0.0	0	0	2	3	35	17.5	20	0	W	33-3
09/15	at Dolphins	P	0	0	0.0	0	0	3	3	9	3.0	6	0	W	43-0
09/22	Jets	P	0	0	0.0	0	0	8	1	44	5.5	13	0	W	30-14
09/29	at Bills	P	0	0	0.0	0	0	0	1	0	0.0	0	0	W	16-10
10/06	at Redskins	P	0	0	0.0	0	0	3	5	49	16.3	19	0	W	33-7
10/10	Giants	P	0	0	0.0	0	0	1	1	10	10.0	10	0	W	35-14
10/21	at Jets	P	0	0	0.0	0	0	2	1	24	12.0	22	0	W	33-0
10/27	Browns	P	0	0	0.0	0	0	1	1	8	8.0	8	0	W	27-13
11/03	at Ravens						İN/	ACTIVE						L	20-37
11/17	at Eagles						INA	ACTIVE						W	17-10
11/24	Cowboys						INJURE	D RESERVE						W	13-9
12/01	at Texans						INJURE	D RESERVE						L	22-28
12/08	Chiefs						INJURE	D RESERVE						L	16-23
12/15	at Bengals						INJURE	D RESERVE						W	34-13
12/21	Bills						INJURE	D RESERVE						W	24-17
12/29	Dolphins						INJURE	D RESERVE						L	24-27
2019 TO	TALS	8-0	0	0	0.0	0	0	20	16	179	9.0	22	0	12-4	



# **GEORGE PICKENS**

HEIGHT: 6-3 WEIGHT: 200 COLLEGE: Georgia BORN: March 4, 2001

BIRTHPLACE Hoover, AL HOW ACQUIRED: D2 22 NFL EXPERIENCE: R

	GEORGE PICKENS' NFL REGULAR SEASON RUSHING/RECEIVING STATISTICS												
					REC	EIVING				RUS	SHING		
DATE	TEAM	GP	GS	NO.	YDS.	AVG.	LG	TD	NO.	YDS.	AVG.	LG	TD
2022	Steelers	14	9	42	643	15.3	42	2	3	24	8.0	22	1
NFL TO	TALS	14	9	42	643	15.3	42	2	3	24	8.0	22	1

	GEORGE PICKENS' NFL REGULAR SEASON RETURN STATISTICS											
			KICKOFF	RETURNS					PUNT RETU	RNS		
DATE	TEAM	RET.	YDS.	AVG.	LG	TD	NO.	FC	YDS.	AVG.	LG	TD
2022	Steelers	0	0	0.0	0	0	0	0	0	0.0	0	0
NFL TO	TALS	0	0	0.0	0	0	0	0	0	0.0	0	0

### SINGLE-GAME HIGHS: RUSHING/RECEIVING

Rush Attempts 2 vs. New Orleans Saints, Nov 13, 2022

1 vs. Tampa Bay Buccaneers, Oct 16, 2022 23 vs. New Orleans Saints, Nov 13, 2022

1 vs. Tampa Bay Buccaneers, Oct 16, 2022 Longest Runs 22 vs. New Orleans Saints, Nov 13, 2022

> 1t vs. New Orleans Saints, Nov 13, 2022 ...1 more at 1.

Receptions 6 at Miami Dolphins, Oct 23, 2022

Rushing Yards

6 at Buffalo Bills, Oct 09, 2022 1 more at 6

Receiving Yards 102 vs. New York Jets, Oct 02, 2022

83 vs. Cincinnati Bengals, Nov 20, 2022

...1 more at 83.

Receiving Average 26.0 vs. Baltimore Ravens, Dec 11, 2022

20.8 vs. Cincinnati Bengals, Nov 20, 2022

Longest Receptions 42 vs. Baltimore Ravens, Dec 11, 2022 38 at Carolina Panthers, Dec 18, 2022

Receiving TDs 1 vs. Cincinnati Bengals, Nov 20, 2022 1 at Miami Dolphins, Oct 23, 2022

All-Purpose Yards 102 vs. New York Jets, Oct 02, 2022

83 vs. Cincinnati Bengals, Nov 20, 2022

...1 more at 83.

1 vs. Cincinnati Bengals, Nov 20, 2022

1 vs. New Orleans Saints, Nov 13, 2022

...1 more at 1.

### 100-YARD RECEIVING GAMES (1): REGULAR SEASON

Most TDs

DATE	TEAM	NO.	YDS.	AVG.	LG	TD
10/02/22	JETS	6	102	17.0	27	0

	RECEIVING RUSHING													
DATE	OPPONENT	P/S	NO.	YDS.	AVG.	LG	TD	NO.	YDS.	AVG.	LG	TD	W/L	SCORE
09/11	at Bengals	S	1	3	3.0	3	0	0	0	0.0	0	0	W	23-20+
09/18	Patriots	P	1	23	23.0	23	0	0	0	0.0	0	0	L	14-17
09/22	at Browns	P	3	39	13.0	36	0	0	0	0.0	0	0	L	17-29
10/02	Jets	S	6	102	17.0	27	0	0	0	0.0	0	0	L	20-24
10/09	at Bills	P	6	83	13.8	29	0	0	0	0.0	0	0	L	3-38
10/16	Buccaneers	S	3	27	9.0	14	0	1	1	1.0	1	0	W	20-18
10/23	at Dolphins	P	6	61	10.2	30	1	0	0	0.0	0	0	L	10-16
10/30	at Eagles	S	0	0	0.0	0	0	0	0	0.0	0	0	L	13-35
11/13	Saints	S	3	32	10.7	14	0	2	23	11.5	22	1	W	20-10
11/20	Bengals	S	4	83	20.8	33	1	0	0	0.0	0	0	L	30-37
11/28	at Colts	P	3	57	19.0	35	0	0	0	0.0	0	0	W	24-17
12/04	at Falcons	S	1	2	2.0	2	0	0	0	0.0	0	0	W	19-16
12/11	Ravens	S	3	78	26.0	42	0	0	0	0.0	0	0	L	14-16
12/18	at Panthers	S	2	53	26.5	38	0	0	0	0.0	0	0	W	24-16
2022 TO	TALS	14-9	42	643	15.3	42	2	3	24	8.0	22	1	6-8	
+ - Overtin	ne													



# RENNY PICKETT

HEIGHT: 6-3 WEIGHT: 220 COLLEGE: Pittsburgh BORN: June 6, 1998 BIRTHPLACE Oakhurst, NJ HOW ACQUIRED: 01'22 NFL EXPERIENCE: R



				KENNY PIC	KETT'S NFL	. REGULAR	SEASON P	ASSING ST	ATISTICS					
DATE	TEAM	GP	GS	ATT.	CMP.	PCT.	YDS	AVG.	TD	INT.	LG	SK	LST	RATE
2022	Steelers	10	9	294	191	65.0	1,797	6.1	4	8	57	24	161	74.9
TOTALS	3	10	9	294	191	65.0	1,797	6.1	4	8	57	24	161	74.9

	KENNY PICKETT'S NFL REGULAR SEASON RUSHING STATISTICS									
DATE	TEAM	NO.	YDS.	AVG.	LG	TD				
2022	Steelers	44	225	5.1	23	3				
TOTALS	3	44	225	5.1	23	3				

	KENNY PICKETI'S NFL REGULAR SEASON PASSING/RUSHING STATISTICS																		
								PASSI	NG							RUS	SHING		
DATE	TEAM	GP	GS	ATT.	CMP.	PCT.	YDS	AVG.	TD	INT.	LG	SK	LST	RATE	NO.	YDS.	AVG.	LG	TD
2022	Steelers	10	9	294	191	65.0	1,797	6.1	4	8	57	24	161	74.9	44	225	5.1	23	3
TOTALS	3	10	9	294	191	65.0	1,797	6.1	4	8	57	24	161	74.9	44	225	5.1	23	3

### SINGLE-GAME HIGHS: QUARTERBACK

Pass Attempts	52 at Buffalo Bills, Oct 09, 2022 44 at Miami Dolphins, Oct 23, 2022	Passer Rating	90.9 at Atlanta Falcons, Dec 04, 2022 87.5 at Indianapolis Colts, Nov 28, 2022
Pass Completions	34 at Buffalo Bills, Oct 09, 2022	Rush Attempts	8 vs. New Orleans Saints, Nov 13, 2022
	32 at Miami Dolphins, Oct 23, 2022		7 at Atlanta Falcons, Dec 04, 2022
Yards Passing	327 at Buffalo Bills, Oct 09, 2022		1 more at 7.
	265 vs. Cincinnati Bengals, Nov 20, 2022	Rushing Yards	51 vs. New Orleans Saints, Nov 13, 2022
TD Passes	1 at Atlanta Falcons, Dec 04, 2022		37 at Philadelphia Eagles, Oct 30, 2022
	1 vs. Cincinnati Bengals, Nov 20, 2022	Rushing Average	6.4 vs. New Orleans Saints, Nov 13, 2022
	2 more at 1.		5.3 at Philadelphia Eagles, Oct 30, 2022
Long Passes	57 at Atlanta Falcons, Dec 04, 2022	Longest Runs	23 vs. New Orleans Saints, Nov 13, 2022
	36 vs. New Orleans Saints, Nov 13, 2022		16 at Miami Dolphins, Oct 23, 2022
Completion Percentage	72.7 at Miami Dolphins, Oct 23, 2022	Rushing TDs	2 vs. New York Jets, Oct 02, 2022
	71.4 at Indianapolis Colts, Nov 28, 2022		1 vs. New Orleans Saints, Nov 13, 2022

### 300-YARD PASSING GAMES (1): REGULAR SEASON

DATE	TEAM	NO.	YDS.	AVG.	LG	TD
10/09/22	at Bills	34	327	9.6	29	0

							P/	ASSING							RUSHIN	lG .			
DATE	OPPONENT	P/S	ATT	CMP	YDS	PCT	Y/A	Y/C	TD	INT	LG	SK/YD	RATE	ATT	YDS	LG	TD	W/L	SCORE
09/11	at Bengals							DID NO	T PLA	Y (NO	N-INJl	JRY)						W	23-20+
09/18	Patriots							DID NO	T PLA	Y (NO	N-INJ	JRY)						L	14-17
09/22	at Browns							DID NO	T PLA	Y (NO	N-INJU	JRY)						L	17-29
10/02	Jets	P	13	10	120	76.9	9.2	12.0	0	3	27	0/0	65.1	6	15	7	2	L	20-24
10/09	at Bills	S	52	34	327	65.4	6.3	9.6	0	1	29	3/17	74.8	1	10	10	0	L	3-38
10/16	Buccaneers	S	18	11	67	61.1	3.7	6.1	1	0	14	1/12	87.0	2	16	10	0	W	20-18
10/23	at Dolphins	S	44	32	257	72.7	5.8	8.0	1	3	30	2/11	66.2	3	20	16	0	L	10-16
10/30	at Eagles	S	38	25	191	65.8	5.0	7.6	0	1	25	6/38	66.9	7	37	11	0	L	13-35
11/13	Saints	S	30	18	199	60.0	6.6	11.1	0	0	36	6/37	79.7	8	51	23	1	W	20-10
11/20	Bengals	S	42	25	265	59.5	6.3	10.6	1	0	33	2/16	85.9	2	14	14	0	L	30-37
11/28	at Colts	S	28	20	174	71.4	6.2	8.7	0	0	35	3/23	87.5	6	32	9	0	W	24-17
12/04	at Falcons	S	28	16	197	57.1	7.0	12.3	1	0	57	0/0	90.9	7	14	9	0	W	19-16
12/11	Ravens	S	1	0	0	0.0	0.0	0.0	0	0	0	1/7	39.6	2	16	13	0	L	14-16
12/18	at Panthers							(	N INA	CTIVE	LIST							W	24-16
2022 TO	OTALS	10-9	294	191	1.797	65.0	6.1	9.4	4	8	57	24/161	74.9	44	225	23	3	6-8	



6 vs. Denver Broncos, Oct 10, 2021



### REGULAR SEASON COMPARISON: DEFENSIVE - LAS VEGAS RAIDERS

				T	ACKLES									MISC	
DATE	OPP	W/L	GP/GS	TOT	SOLO	ASST	SACK	YDS.	INT	TFL	PD	QBH	TD	FF	FR
9/19/21	PIT vs. LV	L	S	6	6	0	0.0	0.0	0	0	0	0	0	0	0
TOTALS		0/1	1/1	6	6	0	0.0	0.0	0	0	0	0	0	0	0

				JAN	IES I	PIE	RRE'S	S NFL	REG	ULAR	SEAS	ON D	EFENS	SIVE	STA	IISTI	CS										
							TA	CKLES	,			l l	NTERC	EPTI	ONS			0. F	UMB				ST			MIS	sc
DATE	TEAM	GP	GS	TK	S	Α	TFL	YDS	SK	YDS	QBH	NO	YDS	LG	TD	PD	FF	FR	TD	YDS	TK	S	Α	FF	FR	S	Α
2020	Steelers	16	0	1	1	0	1	1	0.0	0.0	0	0	0	0	0	0	0	0	0	0	9	6	3	0	0	0	0
2021	Steelers	17	4	37	34	3	0	0	0.0	0.0	0	1	0	0	0	4	1	0	0	0	10	3	7	2	0	0	0
2022	Steelers	14	2	18	15	3	0	0	0.0	0.0	0	1	0	0	0	3	0	0	0	0	6	4	2	0	1	0	0
NFL TO	TALS	47	6	56	50	6	1	1	0.0	0.0	0	2	0	0	0	7	1	0	0	0	25	13	12	2	1	0	0

				J	AM	ES I	PIERF	RE'S N	IFL P	OSTSE	ASON	DEF	ENSIV	E ST	ATIS	TICS											
							T/	ACKLE	S				NTERO	EPTI	ONS			0. F	UMB				ST			MIS	C
DATE	TEAM	GP	GS	TK	S	Α	TFL	YDS	SK	YDS	QBH	NO	YDS	LG	TD	PD	FF	FR	TD	YDS	TK	S	Α	FF	FR	S	A
2020	Steelers	1	0	0	0	0	0	0	0.0	0.0	0	0	0	0	0	1	0	0	0	0	2	2	0	0	0	0	0
2021	Steelers	0	0	0	0	0	0	0	0.0	0.0	0	0	0	0	0	0	0	0	0	0	0	0	0	0	0	0	0
NFL TO	TALS	1	0	0	0	0	0	0	0.0	0.0	0	0	0	0	0	1	0	0	0	0	2	2	0	0	0	0	0

### SINGLE-GAME HIGHS: DEFENSIVE

Tackles For Loss

1 at Jacksonville Jaguars, Nov 22, 2020

	6 vs. Las Vegas Raiders, Sep 19, 2021	Interceptions	1 vs. Denver Broncos, Oct 10, 2021
	1 more at 6.	Special Teams Tackles	2 at Cleveland Browns, Sep 22, 2022
Solo Tackles	6 vs. Denver Broncos, Oct 10, 2021		2 vs. Detroit Lions, Nov 14, 2021
	6 vs. Las Vegas Raiders, Sep 19, 2021		1 more at 2.
	1 more at 6.	Special Teams Forced Fumbles	1 vs. Tennessee Titans, Dec 19, 2021
Passes Defensed	2 vs. Denver Broncos, Oct 10, 2021		1 vs. Chicago Bears, Nov 08, 2021
	1 at Philadelphia Eagles, Oct 30, 2022		
	3 more at 1.		
Forced Fumbles	1 vs. Seattle Seahawks, Oct 17, 2021		
	SINGLE-GAME HIGHS -	POSTSFASON: DEFFNSIVE	

Passes Defensed 1 vs. Cleveland Browns, Jan 10, 2021 Special Teams Tackles 2 vs. Cleveland Browns, Jan 10, 2021

### 2022 GAME-BY-GAME REGULAR-SEASON STATISTICS (STEELERS)

						T.A	ACKLE	S			- 10	ITERC	EPTI	ONS			0. F	UMB				ST			MIS	C		
DATE	OPPONENT	P/S	TK	S	Α	SK	YDS	TFL	YDS	QBH	NO	YDS	LG	TD	PD	FF	FR	TD	YDS	TK	S	Α	FF	FR	S	Α	W/L/T	SCORE
09/11	at Bengals	Р	0	0	0	0.0	0.0	0	0	0	0	0	0	0	0	0	0	0	0	0	0	0	0	0	0	0	W	23-20+
09/18	Patriots	P	0	0	0	0.0	0.0	0	0	0	0	0	0	0	0	0	0	0	0	1	1	0	0	0	0	0	L	14-17
09/22	at Browns	P	0	0	0	0.0	0.0	0	0	0	0	0	0	0	0	0	0	0	0	2	2	0	0	0	0	0	L	17-29
10/02	Jets	P	0	0	0	0.0	0.0	0	0	0	0	0	0	0	0	0	0	0	0	0	0	0	0	1	0	0	L	20-24
10/09	at Bills	P	5	5	0	0.0	0.0	0	0	0	0	0	0	0	1	0	0	0	0	0	0	0	0	0	0	0	L	3-38
10/16	Buccaneers	S	3	2	1	0.0	0.0	0	0	0	0	0	0	0	0	0	0	0	0	0	0	0	0	0	0	0	W	20-18
10/23	at Dolphins	S	3	3	0	0.0	0.0	0	0	0	0	0	0	0	0	0	0	0	0	0	0	0	0	0	0	0	L	10-16
10/30	at Eagles	P	2	2	0	0.0	0.0	0	0	0	0	0	0	0	1	0	0	0	0	0	0	0	0	0	0	0	L	13-35
11/13	Saints	P	0	0	0	0.0	0.0	0	0	0	0	0	0	0	0	0	0	0	0	1	0	1	0	0	0	0	W	20-10
11/20	Bengals	P	0	0	0	0.0	0.0	0	0	0	0	0	0	0	0	0	0	0	0	1	1	0	0	0	0	0	L	30-37
11/28	at Colts	P	0	0	0	0.0	0.0	0	0	0	1	0	0	0	1	0	0	0	0	0	0	0	0	0	0	0	W	24-17
12/04	at Falcons	P	1	1	0	0.0	0.0	0	0	0	0	0	0	0	0	0	0	0	0	0	0	0	0	0	0	0	W	19-16
12/11	Ravens	P	2	1	1	0.0	0.0	0	0	0	0	0	0	0	0	0	0	0	0	0	0	0	0	0	0	0	L	14-16
12/18	at Panthers	P	2	1	1	0.0	0.0	0	0	0	0	0	0	0	0	0	0	0	0	1	0	1	0	0	0	0	W	24-16
2022 TO	TALS	14-2	18	15	3	0.0	0.0	0	0	0	1	0	0	0	3	0	0	0	0	6	4	2	0	1	0	0	6-8	

<sup>+ -</sup> Overtime

Total Tackles

						T#	CKLE	S			II.	TERC	EPTI	ONS			0. FI	UMB				ST			MIS	C		
DATE	OPPONENT	P/S	TK	S	Α	SK	YDS	TFL	YDS	QBH	NO	YDS	LG	TD	PD	FF	FR	TD	YDS	TK	S	Α	FF	FR	S	Α	W/L	SCORE
09/12	at Bills	P	6	6	0	0.0	0.0	0	0	0	0	0	0	0	1	0	0	0	0	1	0	1	0	0	0	0	W	23-16
09/19	Raiders	S	6	6	0	0.0	0.0	0	0	0	0	0	0	0	0	0	0	0	0	1	0	1	0	0	0	0	L	17-26
09/26	Bengals	P	0	0	0	0.0	0.0	0	0	0	0	0	0	0	1	0	0	0	0	1	1	0	0	0	0	0	L	10-24
10/03	at Packers	P	1	1	0	0.0	0.0	0	0	0	0	0	0	0	0	0	0	0	0	0	0	0	0	0	0	0	L	17-27
10/10	Broncos	S	6	6	0	0.0	0.0	0	0	0	1	0	0	0	2	0	0	0	0	0	0	0	0	0	0	0	W	27-19
10/17	Seahawks	P	3	2	1	0.0	0.0	0	0	0	0	0	0	0	0	1	0	0	0	1	0	1	0	0	0	0	W	23-20+
10/31	at Browns	P	0	0	0	0.0	0.0	0	0	0	0	0	0	0	0	0	0	0	0	0	0	0	0	0	0	0	W	15-10
11/08	Bears	P	1	1	0	0.0	0.0	0	0	0	0	0	0	0	0	0	0	0	0	- 1	1	0	1	0	0	0	W	29-27
11/14	Lions	P	5	4	1	0.0	0.0	0	0	0	0	0	0	0	0	0	0	0	0	2	0	2	0	0	0	0	T	16-16
11/21	at Chargers	S	5	5	0	0.0	0.0	0	0	0	0	0	0	0	0	0	0	0	0	0	0	0	0	0	0	0	L	37-41
11/28	at Bengals	S	4	3	1	0.0	0.0	0	0	0	0	0	0	0	0	0	0	0	0	0	0	0	0	0	0	0	L	10-41
12/05	Ravens	P	0	0	0	0.0	0.0	0	0	0	0	0	0	0	0	0	0	0	0	- 1	0	1	0	0	0	0	W	20-19
12/09	at Vikings	P	0	0	0	0.0	0.0	0	0	0	0	0	0	0	0	0	0	0	0	0	0	0	0	0	0	0	L	28-36
12/19	Titans	P	0	0	0	0.0	0.0	0	0	0	0	0	0	0	0	0	0	0	0	- 1	1	0	1	0	0	0	W	19-13
12/26	at Chiefs	P	0	0	0	0.0	0.0	0	0	0	0	0	0	0	0	0	0	0	0	0	0	0	0	0	0	0	L	10-36
01/03	Browns	P	0	0	0	0.0	0.0	0	0	0	0	0	0	0	0	0	0	0	0	0	0	0	0	0	0	0	W	26-14
01/09	at Ravens	P	0	0	0	0.0	0.0	0	0	0	0	0	0	0	0	0	0	0	0	1	0	1	0	0	0	0	W	16-13+
2021 TO	TALS	17-4	37	34	3	0.0	0.0	0	0	0	1	0	0	0	4	1	0	0	0	10	3	7	2	0	0	0	9-7-1	

+ - Overtime

						T	ACKL	ES			l)	ITERC	EPTI	ONS			0. F	UMB				ST			MIS	C		
DATE	OPPONENT	P/S	TK	S	Α	SK	YDS	TFL	YDS	QBH	NO	YDS	LG	TD	PD	FF	FR	TD	YDS	TK	S	Α	FF	FR	S	Α	W/L	SCORE
09/14	at Giants	Р	0	0	0	0.0	0.0	0	0	0	0	0	0	0	0	0	0	0	0	0	0	0	0	0	0	0	W	26-16
09/20	Broncos	P	0	0	0	0.0	0.0	0	0	0	0	0	0	0	0	0	0	0	0	0	0	0	0	0	0	0	W	26-21
09/27	Texans	P	0	0	0	0.0	0.0	0	0	0	0	0	0	0	0	0	0	0	0	0	0	0	0	0	0	0	W	28-21
10/11	Eagles	P	0	0	0	0.0	0.0	0	0	0	0	0	0	0	0	0	0	0	0	1	1	0	0	0	0	0	W	38-29
10/18	Browns	P	0	0	0	0.0	0.0	0	0	0	0	0	0	0	0	0	0	0	0	1	1	0	0	0	0	0	W	38-7
10/25	at Titans	P	0	0	0	0.0	0.0	0	0	0	0	0	0	0	0	0	0	0	0	2	2	0	0	0	0	0	W	27-24
11/01	at Ravens	P	0	0	0	0.0	0.0	0	0	0	0	0	0	0	0	0	0	0	0	0	0	0	0	0	0	0	W	28-24
11/08	at Cowboys	P	0	0	0	0.0	0.0	0	0	0	0	0	0	0	0	0	0	0	0	1	1	0	0	0	0	0	W	24-19
11/15	Bengals	P	0	0	0	0.0	0.0	0	0	0	0	0	0	0	0	0	0	0	0	0	0	0	0	0	0	0	W	36-10
11/22	at Jaguars	P	1	1	0	0.0	0.0	1	1	0	0	0	0	0	0	0	0	0	0	1	1	0	0	0	0	0	W	27-3
12/02	Ravens	P	0	0	0	0.0	0.0	0	0	0	0	0	0	0	0	0	0	0	0	1	0	1	0	0	0	0	W	19-14
12/07	Football Team	P	0	0	0	0.0	0.0	0	0	0	0	0	0	0	0	0	0	0	0	0	0	0	0	0	0	0	L	17-23
12/13	at Bills	P	0	0	0	0.0	0.0	0	0	0	0	0	0	0	0	0	0	0	0	0	0	0	0	0	0	0	L	15-26
12/21	at Bengals	P	0	0	0	0.0	0.0	0	0	0	0	0	0	0	0	0	0	0	0	0	0	0	0	0	0	0	L	17-27
12/27	Colts	P	0	0	0	0.0	0.0	0	0	0	0	0	0	0	0	0	0	0	0	1	0	1	0	0	0	0	W	28-24
01/03	at Browns	P	0	0	0	0.0	0.0	0	0	0	0	0	0	0	0	0	0	0	0	1	0	1	0	0	0	0	L	22-24
2020 TO	OTALS	16-0	1	1	0	0.0	0.0	1	1	0	0	0	0	0	0	0	0	0	0	9	6	3	0	0	0	0	12-4	



### REGULAR SEASON COMPARISON: DEFENSIVE - LAS VEGAS RAIDERS

			1	<b>TACKLES</b>									MISC	
DATE OPP	W/L	GP/GS	TOT	SOLO	ASST	SACK	YDS.	INT	TFL	PD	QBH	TD	FF	FR
9/9/19 DEN @ OAK	L	Р	1	1	0	0.0	0.0	0	0	0	0	0	0	0
11/15/20 DEN @ LV	L	S	3	1	2	0.0	0.0	0	0	0	0	0	0	0
1/3/21 DEN vs. LV	L	S	1	0	1	0.5	3.0	0	0	0	2	0	0	0
10/17/21 DEN vs. LV	L	S	1	1	0	0.0	0.0	0	0	0	0	0	0	0
12/26/21 DEN @ LV	L	S	4	3	1	0.0	0.0	0	0	0	0	0	0	0
TOTALS	0/5	5/4	10	6	4	0.5	3.0	0	0	0	2	0	0	0

				MA	LIK	REE	D'S N	IFL RI	EGULA	R SEAS	ON D	EFEN	SIVE	STA	IISTI	cs											
							T/	ACKLE	S			- 1	NTERC	EPT	IONS			O. Fl	JMB				ST			MIS	C
DATE	TEAM	GP	GS	TK	S	Α	TFL	YDS	SK	YDS	QBH	NO	YDS	LG	TD	PD	FF	FR	TD	YDS	TK	S	Α	FF	FR	S	Α
2019	Broncos	15	8	24	15	9	4	13	2.0	11.0	5	0	0	0	0	1	0	1	0	0	3	1	2	0	0	0	0
2020	Broncos	16	13	51	32	19	8	37	8.0	61.5	17	0	0	0	0	1	1	0	0	0	2	2	0	0	0	0	0
2021	Broncos	14	13	44	23	21	3	14	5.5	37.5	9	0	0	0	0	2	2	1	0	0	0	0	0	0	0	0	0
2022	Broncos	0	0	0	0	0	0	0	0.0	0.0	0	0	0	0	0	0	0	0	0	0	0	0	0	0	0	0	0
							j	Went	rom D	enver to	Pittsh	urgh															
2022	Steelers	12	2	24	8	16	1	5	1.0	5.0	4	0	0	0	0	2	0	0	0	0	0	0	0	0	0	0	0
2022	TOTAL	12	2	24	8	16	1	5	1.0	5.0	4	0	0	0	0	2	0	0	0	0	0	0	0	0	0	0	0
NFL TO	TALS	57	36	143	78	65	16	69	16.5	115.0	35	0	0	0	0	6	3	2	0	0	5	3	2	0	0	0	0

### SINGLE-GAME HIGHS: DEFENSIVE

Total Tackles	9 vs. Philadelphia Eagles, Nov 14, 2021	Forced Fumbles	1 vs. Washington Football Team, Oct 31, 2021
	7 at Pittsburgh Steelers, Oct 10, 2021		1 at Pittsburgh Steelers, Oct 10, 2021
	1 more at 7.		1 more at 1.
Solo Tackles	5 vs. Philadelphia Eagles, Nov 14, 2021	Fumble Recoveries	1 at New York Giants, Sep 12, 2021
	5 vs. New Orleans Saints, Nov 29, 2020		1 at Indianapolis Colts, Oct 27, 2019
Sacks	2.0 vs. Washington Football Team, Oct 31, 2021	Tackles For Loss	2 vs. Miami Dolphins, Nov 22, 2020
	2.0 vs. Kansas City Chiefs, Oct 25, 2020		2 vs. Kansas City Chiefs, Oct 25, 2020
Passes Defensed	1 at Philadelphia Eagles, Oct 30, 2022	Special Teams Tackles	1 at New York Jets, Oct 01, 2020
	1 vs. Tampa Bay Buccaneers, Oct 16, 2022		1 vs. Tennessee Titans, Sep 14, 2020
	4 more at 1.		3 more at 1.

						I A	CKLE	5			IN	LEKC	EPII	UNS			U. FL	IMR				51			MIS			
DATE	OPPONENT	P/S	TK	S	Α	SK	YDS	TFL	YDS	QBH	NO	YDS	LG	TD	PD	FF	FR	TD	YDS	TK	S	Α	FF	FR	S	Α	W/L	SCORE
09/12	at Seahawks											DID	NOT	PLA	Υ												L	16-17
										1	Went f	rom B	ronc	os to	Ste	eler	S.											
09/18	Patriots	P	4	2	2	0.0	0.0	0	0	1	0	0	0	0	0	0	0	0	0	0	0	0	0	0	0	0	L	14-17
09/22	at Browns	S	2	1	1	0.0	0.0	0	0	0	0	0	0	0	0	0	0	0	0	0	0	0	0	0	0	0	L	17-29
10/02	Jets	S	1	0	1	0.0	0.0	0	0	1	0	0	0	0	0	0	0	0	0	0	0	0	0	0	0	0	L	20-24
10/09	at Bills	P	1	0	1	0.0	0.0	0	0	0	0	0	0	0	0	0	0	0	0	0	0	0	0	0	0	0	L	3-38
10/16	Buccaneers	P	5	2	3	0.0	0.0	0	0	0	0	0	0	0	1	0	0	0	0	0	0	0	0	0	0	0	W	20-18
10/23	at Dolphins	P	0	0	0	0.0	0.0	0	0	1	0	0	0	0	0	0	0	0	0	0	0	0	0	0	0	0	L	10-16
10/30	at Eagles	P	4	2	2	1.0	5.0	1	5	1	0	0	0	0	1	0	0	0	0	0	0	0	0	0	0	0	L	13-35
11/13	Saints	P	0	0	0	0.0	0.0	0	0	0	0	0	0	0	0	0	0	0	0	0	0	0	0	0	0	0	W	20-10
11/20	Bengals	P	1	0	1	0.0	0.0	0	0	0	0	0	0	0	0	0	0	0	0	0	0	0	0	0	0	0	L	30-37
11/28	at Colts	P	4	0	4	0.0	0.0	0	0	0	0	0	0	0	0	0	0	0	0	0	0	0	0	0	0	0	W	24-17
12/04	at Falcons	P	1	1	0	0.0	0.0	0	0	0	0	0	0	0	0	0	0	0	0	0	0	0	0	0	0	0	W	19-16
12/11	Ravens		l									ON IN	IACT	IVE L	IST				·								L	14-16
12/18	at Panthers	P	0	0	0	0.0	0.0	0	0	0	0	0	0	0	0	0	0	0	0	0	0	0	0	0	0	0	W	24-16
2022 TO	TALS	12-2	23	8	15	1.0	5.0	1	5	4	0	0	0	0	2	0	0	0	0	0	0	0	0	0	0	0	5-9	

### 2021 GAME-BY-GAME REGULAR-SEASON STATISTICS (BRONCOS)

																	•		•									
						TA	CKLE	S			IN	ITERC	EPTI	ONS			0. F	UMB				ST			MIS	C		
DATE	OPPONENT	P/S	TK	S	Α	SK	YDS	TFL	YDS	QBH	NO	YDS	LG	TD	PD	FF	FR	TD	YDS	TK	S	Α	FF	FR	S	Α	W/L	SCORE
09/12	at Giants	S	1	0	1	0.0	0.0	0	0	0	0	0	0	0	0	0	1	0	0	0	0	0	0	0	0	0	W	27-13
09/19	at Jaguars	P	2	0	2	0.0	0.0	0	0	0	0	0	0	0	0	0	0	0	0	0	0	0	0	0	0	0	W	23-13
09/26	Jets	S	4	2	2	1.0	6.0	1	6	2	0	0	0	0	0	0	0	0	0	0	0	0	0	0	0	0	W	26-0
10/03	Ravens	S	0	0	0	0.0	0.0	0	0	1	0	0	0	0	0	0	0	0	0	0	0	0	0	0	0	0	L	7-23
10/10	at Steelers	S	7	4	3	1.0	9.0	0	0	1	0	0	0	0	0	1	0	0	0	0	0	0	0	0	0	0	L	19-27
10/17	Raiders	S	1	1	0	0.0	0.0	0	0	0	0	0	0	0	0	0	0	0	0	0	0	0	0	0	0	0	L	24-34
10/21	at Browns	S	4	1	3	0.0	0.0	0	0	0	0	0	0	0	0	0	0	0	0	0	0	0	0	0	0	0	L	14-17
10/31	Football Team	S	3	3	0	2.0	19.0	1	6	2	0	0	0	0	1	1	0	0	0	0	0	0	0	0	0	0	W	17-10
11/07	at Cowboys											ON IN	ACTI	VE L	ST												W	30-16
11/14	Eagles	S	9	5	4	1.0	2.0	1	2	1	0	0	0	0	0	0	0	0	0	0	0	0	0	0	0	0	L	13-30
11/28	Chargers	S	2	0	2	0.5	1.5	0	0	2	0	0	0	0	0	0	0	0	0	0	0	0	0	0	0	0	W	28-13
12/05	at Chiefs	S	4	2	2	0.0	0.0	0	0	0	0	0	0	0	0	0	0	0	0	0	0	0	0	0	0	0	L	9-22
12/12	Lions											DID	NOT	PLA'	Y												W	38-10
12/19	Bengals										F	RESER	VE/C	OVID	)-19												L	10-15
12/26	at Raiders										F	RESER	VE/C	OVID	)-19												L	13-17
01/02	at Chargers										F	RESER	VE/C	OVID	)-19												L	13-34
01/08	Chiefs										F	RESER	VE/C	OVID	)-19												L	24-28
2021 TO	TALS	11-10	37	18	19	5.5	37.5	3	14	9	0	0	0	0	1	2	1	0	0	0	0	0	0	0	0	0	7-10	

### 2020 GAME-BY-GAME REGULAR-SEASON STATISTICS (BRONCOS)

																	•		•									
						T/	CKLES	S			- II	ITERC	EPTI	ONS			0. F	UMB				ST			MIS	C		
DATE	OPPONENT	P/S	TK	S	Α	SK	YDS	TFL	YDS	QBH	NO	YDS	LG	TD	PD	FF	FR	TD	YDS	TK	S	Α	FF	FR	S	Α	W/L	SCORE
09/14	Titans	Р	2	1	1	0.0	0.0	0	0	0	0	0	0	0	0	0	0	0	0	1	1	0	0	0	0	0	L	14-16
09/20	at Steelers	P	2	2	0	0.0	0.0	0	0	0	0	0	0	0	1	0	0	0	0	0	0	0	0	0	0	0	L	21-26
09/27	Buccaneers	P	2	1	1	0.0	0.0	0	0	0	0	0	0	0	0	0	0	0	0	0	0	0	0	0	0	0	L	10-28
10/01	at Jets	S	4	2	2	0.0	0.0	1	0	0	0	0	0	0	0	0	0	0	0	1	1	0	0	0	0	0	W	37-28
10/18	at Patriots	S	5	3	2	2.0	11.0	2	11	3	0	0	0	0	0	0	0	0	0	0	0	0	0	0	0	0	W	18-12
10/25	Chiefs	S	5	4	1	2.0	12.0	2	12	2	0	0	0	0	0	0	0	0	0	0	0	0	0	0	0	0	L	16-43
11/01	Chargers	S	3	2	1	1.0	3.0	1	3	1	0	0	0	0	0	0	0	0	0	0	0	0	0	0	0	0	W	31-30
11/08	at Falcons	S	1	1	0	0.0	0.0	0	0	3	0	0	0	0	0	0	0	0	0	0	0	0	0	0	0	0	L	27-34
11/15	at Raiders	S	3	1	2	0.0	0.0	0	0	0	0	0	0	0	0	0	0	0	0	0	0	0	0	0	0	0	L	12-37
11/22	Dolphins	S	6	4	2	1.5	12.5	2	11	3	0	0	0	0	0	0	0	0	0	0	0	0	0	0	0	0	W	20-13
11/29	Saints	S	7	5	2	0.0	0.0	0	0	0	0	0	0	0	0	0	0	0	0	0	0	0	0	0	0	0	L	3-31
12/06	at Chiefs	S	2	2	0	0.0	0.0	0	0	0	0	0	0	0	0	0	0	0	0	0	0	0	0	0	0	0	L	16-22
12/13	at Panthers	S	2	0	2	0.0	0.0	0	0	0	0	0	0	0	0	0	0	0	0	0	0	0	0	0	0	0	W	32-27
12/19	Bills	S	1	1	0	0.0	0.0	0	0	1	0	0	0	0	0	0	0	0	0	0	0	0	0	0	0	0	L	19-48
12/27	at Chargers	S	5	3	2	1.0	20.0	0	0	2	0	0	0	0	0	1	0	0	0	0	0	0	0	0	0	0	L	16-19
01/03	Raiders	S	1	0	1	0.5	3.0	0	0	2	0	0	0	0	0	0	0	0	0	0	0	0	0	0	0	0	L	31-32
2020 TO	TALS	16-13	51	32	19	8.0	61.5	8	37	17	0	0	0	0	1	1	0	0	0	2	2	0	0	0	0	0	5-11	

### 2019 GAME-BY-GAME REGULAR-SEASON STATISTICS (BRONCOS)

						L	ACKLE	S			IN	TERC	EPTI	ONS			0. Fl	JMB				ST			MIS	C		
DATE	OPPONENT	P/S	TK	S	Α	SK	YDS	TFL	YDS	QBH	NO	YDS	LG	TD	PD	FF	FR	TD	YDS	TK	S	Α	FF	FR	S	Α	W/L	SCORE
09/09	at Raiders	Р	1	1	0	0.0	0.0	0	0	0	0	0	0	0	0	0	0	0	0	0	0	0	0	0	0	0	L	16-24
09/15	Bears	P	0	0	0	0.0	0.0	0	0	0	0	0	0	0	0	0	0	0	0	1	1	0	0	0	0	0	L	14-16
09/22	at Packers	P	0	0	0	0.0	0.0	0	0	0	0	0	0	0	0	0	0	0	0	0	0	0	0	0	0	0	L	16-27
09/29	Jaguars	P	2	2	0	1.0	7.0	1	7	1	0	0	0	0	0	0	0	0	0	0	0	0	0	0	0	0	L	24-26
10/06	at Chargers	S	2	2	0	0.0	0.0	0	0	2	0	0	0	0	0	0	0	0	0	0	0	0	0	0	0	0	W	20-13
10/13	Titans	S	2	1	1	0.0	0.0	0	0	0	0	0	0	0	0	0	0	0	0	1	0	1	0	0	0	0	W	16-0
10/17	Chiefs	S	4	3	1	0.0	0.0	1	2	0	0	0	0	0	0	0	0	0	0	0	0	0	0	0	0	0	L	6-30
10/27	at Colts	S	3	2	1	0.0	0.0	0	0	1	0	0	0	0	0	0	1	0	0	0	0	0	0	0	0	0	L	13-15
11/03	Browns	S	3	3	0	0.0	0.0	1	0	0	0	0	0	0	1	0	0	0	0	0	0	0	0	0	0	0	W	24-19
11/17	at Vikings	S	1	0	1	0.0	0.0	0	0	0	0	0	0	0	0	0	0	0	0	0	0	0	0	0	0	0	L	23-27
11/24	at Bills	S	2	0	2	0.0	0.0	0	0	0	0	0	0	0	0	0	0	0	0	0	0	0	0	0	0	0	L	3-20
12/01	Chargers	S	2	0	2	0.0	0.0	0	0	0	0	0	0	0	0	0	0	0	0	0	0	0	0	0	0	0	W	23-20
12/08	at Texans											- 1	NAC <sup>*</sup>	ΓΙΥΕ													W	38-24
12/15	at Chiefs	P	1	0	1	0.0	0.0	0	0	0	0	0	0	0	0	0	0	0	0	0	0	0	0	0	0	0	L	3-23
12/22	Lions	P	1	1	0	1.0	4.0	1	4	1	0	0	0	0	0	0	0	0	0	0	0	0	0	0	0	0	W	27-17
12/29	Raiders	P	0	0	0	0.0	0.0	0	0	0	0	0	0	0	0	0	0	0	0	1	0	1	0	0	0	0	W	16-15
2019 TO	TALS	15-8	24	15	9	2.0	11.0	4	13	5	0	0	0	0	1	0	1	0	0	3	1	2	0	0	0	0	7-9	



# ବୁନ୍ତ MARK ROBINSON

LINEBACKER

HEIGHT: 5-11 WEIGHT: 235 COLLEGE: Mississippi BORN: August 14, 1999 BIRTHPLACE Leesburg, GA HOW ACQUIRED: 07a°22 NFL EXPERIENCE: R

X

# | MARK ROBINSON'S NFL REGULAR SEASON DEFENSIVE STATISTICS | | STATISTICS | STATISTI

						T.	ACKL	ES				INTER	EPTI	ONS		(	). FL	IMB				ST			MIS	C		
DATE	OPPONENT	P/S	TK	S	Α	SK	YDS	TFL	YDS	QBH	NC	YDS	LG	TD P	D	FF	FR	TD	YDS	TK	S	Α	FF	FR	S	Α	W/L	SCORE
09/11	at Bengals											ON	INAC	TIVE LIS	ŝΤ												W	23-20+
09/18	Patriots											ON	INAC'	TIVE LIS	T												L	14-17
09/22	at Browns												INAC	TIVE													L	17-29
10/02	Jets											ON	INAC'	TIVE LIS	T												L	20-24
10/09	at Bills											ON	INAC'	TIVE LIS	T												L	3-38
10/16	Buccaneers	P	0	0	0	0.0	0.0	0	0	0		0 (	0	0	0	0	0	0	0	0	0	0	0	0	0	0	W	20-18
10/23	at Dolphins											ON	INAC	TIVE LIS	Τ												L	10-16
10/30	at Eagles											ON	INAC'	TIVE LIS	Τ												L	13-35
11/13	Saints											ON	INAC'	TIVE LIS	Τ												W	20-10
11/20	Bengals													TIVE LIS													L	30-37
11/28	at Colts										DII	TON C	PLAY	(NON-I	NJ	URY)											W	24-17
12/04	at Falcons											ON	INAC'	TIVE LIS	Τ												W	19-16
12/11	Ravens											ON	INAC	TIVE LIS	Ţ												L	14-16
12/18	at Panthers	P	0	0	0	0.0	0.0	0	0	0	(	0 (	0	0	0	0	0	0	0	0	0	0	0	0	0	0	W	24-16
2022 TO	OTALS	2-0	0	0	0	0.0	0.0	0	0	0	(	0 (	0	0	0	0	0	0	0	0	0	0	0	0	0	0	6-8	

<sup>+ -</sup> Overtime





HEIGHT: 6-5 WEIGHT: 235 COLLEGE: Oklahoma State BORN: June 17, 1995 BIRTHPLACE Rock Hill, SC HOW ACQUIRED: D3a'18 NFL EXPERIENCE: 5th year



			M	ASON RUD	OLPH'S NI	FL REGULA	R SEASON	PASSING :	STATISTIC	S				
DATE	TEAM	GP	GS	ATT.	CMP.	PCT.	YDS	AVG.	TD	INT.	LG	SK	LST	RATE
2018	Steelers	0	0	0	0	0.0	0	0.0	0	0	0	0	0	0.0
2019	Steelers	10	8	283	176	62.2	1,765	6.2	13	9	76t	15	124	82.0
2020	Steelers	5	1	43	25	58.1	324	7.5	2	1	47	1	8	87.7
2021	Steelers	2	1	58	35	60.3	277	4.8	1	1	36	0	0	70.8
2022	Steelers	0	0	0	0	0.0	0	0.0	0	0	0	0	0	0.0
TOTALS	3	17	10	384	236	61.5	2,366	6.2	16	11	76T	16	132	80.9

				MASON R	UDOLPH'S	NFL POSTS	EASON PA	SSING ST	ATISTICS					
DATE	TEAM	GP	GS	ATT.	CMP.	PCT.	YDS	AVG.	TD	INT.	LG	SK	LST	RATE
2020	Steelers	0	0	0	0	0.0	0	0.0	0	0	0	0	0	0.0
2021	Steelers	0	0	0	0	0.0	0	0.0	0	0	0	0	0	0.0
TOTALS	S	0	0	0	0	0.0	0	0.0	0	0	0	0	0	0.0

			MAS	SON RUDOLPH'S NFL REGULAR SEASON RUSHING	STATISTICS	
DATE	TEAM	NO.	YDS.	AVG.	LG	TD
2018	Steelers	0	0	0.0	0	0
2019	Steelers	21	42	2.0	13	0
2020	Steelers	7	-6	-0.9	1	0
2021	Steelers	5	53	10.6	26	0
2022	Steelers	0	0	0.0	0	0
TOTALS	6	33	89	2.7	26	0

				MASON RUDOLPH'S NFL POSTSEASON	N RUSHING STATISTICS	
DATE	TEAM	NO.	YDS.	AVG.	LG	TD
2020	Steelers	0	0	0.0	0	0
2021	Steelers	0	0	0.0	0	0
TOTALS	S	0	0	0.0	0	0

			MASO	N RUD(	)LPH'S	NFL RE	GULAR S	EASON	PASS	ING/R	USHIN	G STA	ITISTIC	S					
								PASS	ING							RU:	SHING		
DATE	TEAM	GP	GS	ATT.	CMP.	PCT.	YDS	AVG.	TD	INT.	LG	SK	LST	RATE	NO.	YDS.	AVG.	LG	TD
2018	Steelers	0	0	0	0	0.0	0	0.0	0	0	0	0	0	0.0	0	0	0.0	0	0
2019	Steelers	10	8	283	176	62.2	1,765	6.2	13	9	76t	15	124	82.0	21	42	2.0	13	0
2020	Steelers	5	1	43	25	58.1	324	7.5	2	1	47	1	8	87.7	7	-6	-0.9	1	0
2021	Steelers	2	1	58	35	60.3	277	4.8	1	1	36	0	0	70.8	5	53	10.6	26	0
2022	Steelers	0	0	0	0	0.0	0	0.0	0	0	0	0	0	0.0	0	0	0.0	0	0
TOTALS	3	17	10	384	236	61.5	2,366	6.2	16	11	76T	16	132	80.9	33	89	2.7	26	0

			MA	SON RU	DOLPH'	S NFL P	OSTSE	ASON P	ASSIN	IG/RUS	HING	STAT	ISTICS						
								PASS	ING							RUS	SHING		
DATE	TEAM	GP	GS	ATT.	CMP.	PCT.	YDS	AVG.	TD	INT.	LG	SK	LST	RATE	NO.	YDS.	AVG.	LG	TD
2020	Steelers	0	0	0	0	0.0	0	0.0	0	0	0	0	0	0.0	0	0	0.0	0	0
2021	Steelers	0	0	0	0	0.0	0	0.0	0	0	0	0	0	0.0	0	0	0.0	0	0
TOTALS	3	0	0	0	0	0.0	0	0.0	0	0	0	0	0	0.0	0	0	0.0	0	0

47 at Cleveland Browns, Jan 03, 2021

17 at Kansas City Chiefs, Dec 26, 2021

### SINGLE-GAME HIGHS: QUARTERBACK

Pass Attempts 50 vs. Detroit Lions, Nov 14, 2021 Completion Percentage 85.7 vs. Cincinnati Bengals, Sep 30, 2019 44 at Cleveland Browns, Nov 14, 2019 74.3 vs. Indianapolis Colts. Nov 03, 2019 Passer Rating Pass Completions 30 vs. Detroit Lions, Nov 14, 2021 124.6 vs. Cincinnati Bengals, Sep 30, 2019 26 vs. Indianapolis Colts, Nov 03, 2019 104.0 at New York Jets, Dec 22, 2019 Yards Passing 315 at Cleveland Browns, Jan 03, 2021 Rush Attempts 4 vs. Detroit Lions, Nov 14, 2021 251 vs. Miami Dolphins, Oct 28, 2019 4 at Cincinnati Bengals, Nov 24, 2019 TD Passes 2 at Cleveland Browns, Jan 03, 2021 ...1 more at 4. 2 vs. Miami Dolphins, Oct 28, 2019 Rushing Yards 36 vs. Detroit Lions, Nov 14, 2021 ...3 more at 2. 17 at Kansas City Chiefs, Dec 26, 2021 76t at San Francisco 49ers, Sep 22, 2019 26 vs. Detroit Lions, Nov 14, 2021 Long Passes Longest Runs

### 300-YARD PASSING GAMES (1): REGULAR SEASON

DATE	TEAM	NO.	YDS.	AVG.	LG	TD
01/03/21	at Browns	22	315	14.3	47	2

### 2022 GAME-BY-GAME REGULAR-SEASON STATISTICS (STEELERS)

							PA	SSING						RUSHIN	1G			
DATE	OPPONENT	P/S	ATT	CMP	YDS	PCT	Y/A	Y/C	TD IN	r LG	SK/YD	RATE	ATT	YDS	LG	TD	W/L	SCORE
09/11	at Bengals							0	N INACTI	VE LIST							W	23-20+
09/18	Patriots							0	N INACTI	VE LIST							L	14-17
09/22	at Browns								INACT	VE							L	17-29
10/02	Jets							0	N INACTI	VE LIST							L	20-24
10/09	at Bills							0	N INACTI	VE LIST							L	3-38
10/16	Buccaneers							0	N INACTI	VE LIST							W	20-18
10/23	at Dolphins								N INACTI								L	10-16
10/30	at Eagles							0	N INACTI	VE LIST							L	13-35
11/13	Saints							0	N INACTI	VE LIST							W	20-10
11/20	Bengals							0	N INACTI	VE LIST							L	30-37
11/28	at Colts							0	N INACTI	VE LIST							W	24-17
12/04	at Falcons							0	N INACTI	VE LIST							W	19-16
12/11	Ravens							0	N INACTI	VE LIST							L	14-16
12/18	at Panthers							DID NO	T PLAY (I	ION-INJI	JRY)						W	24-16
2022 TO	TALS	0-0	0	0	0	0.0	0.0	0.0	0	0 0	0/0	0.0	0	0	0	0	6-8	

<sup>+ -</sup> Overtime

### 2021 GAME-BY-GAME REGULAR-SEASON STATISTICS (STEELERS)

							P.A	ASSING						RUSHIN	IG			
DATE	OPPONENT	P/S	ATT	CMP	YDS	PCT	Y/A	Y/C 1	D I	NT LG	SK/YD	RATE	ATT	YDS	LG	TD	W/L/T	SCORE
09/12	at Bills							DID NOT	PLAY	(NON-INJI	JRY)						W	23-16
09/19	Raiders							DID NOT	PLAY	(NON-INJI	JRY)						L	17-26
09/26	Bengals							DID NOT	PLAY	(NON-INJI	JRY)						L	10-24
10/03	at Packers							DID NOT	PLAY	(NON-INJI	JRY)						L	17-27
10/10	Broncos							DID NOT	PLAY	(NON-INJI	JRY)						W	27-19
10/17	Seahawks							DID NOT	PLAY	(NON-INJI	JRY)						W	23-20+
10/31	at Browns							DID NOT	PLAY	(NON-INJI	JRY)						W	15-10
11/08	Bears							DID NOT	PLAY	(NON-INJI	JRY)						W	29-27
11/14	Lions	S	50	30	242	60.0	4.8	8.1	1	1 36	0/0	70.6	4	36	26	0	T	16-16
11/21	at Chargers							DID NOT	PLAY	(NON-INJI	JRY)						L	37-41
11/28	at Bengals							DID NOT	PLAY	(NON-INJI	JRY)						L	10-41
12/05	Ravens							DID NOT	PLAY	(NON-INJI	JRY)						W	20-19
12/09	at Vikings							DID NOT	PLAY	(NON-INJI	JRY)						L	28-36
12/19	Titans							DID NOT	PLAY	(NON-INJI	JRY)						W	19-13
12/26	at Chiefs	P	8	5	35	62.5	4.4	7.0	0	0 12	0/0	72.4	1	17	17	0	L	10-36
01/03	Browns							DID NOT	PLAY	(NON-INJI	JRY)						W	26-14
01/09	at Ravens							DID NOT	PLAY	(NON-INJI	JRY)						W	16-13+
2021 TO + - Overtin		2-1	58	35	277	60.3	4.8	7.9	1	1 36	0/0	70.8	5	53	26	0	9-7-1	

							P/	ASSING							Rushin	G			
DATE	OPPONENT	P/S	ATT	CMP	YDS	PCT	Y/A	Y/C	TD	INT	LG	SK/YD	RATE	ATT	YDS	LG	TD	W/L	SCORE
09/14	at Giants							DID NO	T PLA	Y (NON	-INJURY	<b>(</b> )						W	26-16
09/20	Broncos							DID NO	T PLA	Y (NON	-INJURY	<b>(</b> )						W	26-21
09/27	Texans							DID NO	T PLA	Y (NON	-INJURY	<b>(</b> )						W	28-21
10/11	Eagles							DID NO	T PLA	Y (NON	-INJURY	<i>(</i> )						W	38-29
10/18	Browns	Р	1	1	6	100.0	6.0	6.0	0	0	6	0/0	91.7	3	-3	-1	0	W	38-7
10/25	at Titans							DID NO	T PLA	Y (NON	-INJURY	<b>(</b> )						W	27-24
11/01	at Ravens							DID NO	T PLA	Y (NON	-INJURY	<i>(</i> )						W	28-24
11/08	at Cowboys	Р	3	2	3	66.7	1.0	1.5	0	0	2	0/0	70.1	0	0	0	0	W	24-19
11/15	Bengals	Р	0	0	0	0.0	0.0	0.0	0	0	0	0/0	0.0	0	0	0	0	W	36-10
11/22	at Jaguars	P	0	0	0	0.0	0.0	0.0	0	0	0	0/0	0.0	3	-4	-1	0	W	27-3
12/02	Ravens							DID NO	T PLA	Y (NON	-INJURY	<b>(</b> )						W	19-14
12/07	Football Team							DID NO	T PLA	Y (NON	-INJURY	<b>(</b> )						L	17-23
12/13	at Bills							DID NO	T PLA	Y (NON	-INJURY	<b>(</b> )						L	15-26
12/21	at Bengals							DID NO	T PLA	Y (NON	-INJURY	<b>(</b> )						L	17-27
12/27	Colts							DID NO	T PLA	Y (NON	-INJURY	<b>(</b> )						W	28-24
01/03	at Browns	S	39	22	315	56.4	8.1	14.3	2	1	47	1/8	89.2	1	1	1	0	L	22-24
2020 TO	TALS	5-1	43	25	324	58.1	7.5	13.0	2	1	47	1/8	87.7	7	-6	1	0	12-4	

							P/	ASSING							RUSHIN	lG			
DATE	OPPONENT	P/S	ATT	CMP	YDS	PCT	Y/A	Y/C	TD	INT	LG	SK/YD	RATE	ATT	YDS	LG	TD	W/L	SCORE
09/08	at Patriots							DID N	OT PLA	Y (NO	N-INJU	RY)						L	3-33
09/15	Seahawks	P	19	12	112	63.2	5.9	9.3	2	1	45	0/0	92.4	1	7	7	0	L	26-28
09/22	at 49ers	S	27	14	174	51.9	6.4	12.4	2	1	76t	2/14	81.4	4	15	7	0	L	20-24
09/30	Bengals	S	28	24	229	85.7	8.2	9.5	2	0	43t	0/0	124.6	3	-3	-1	0	W	27-3
10/06	Ravens	S	20	13	131	65.0	6.6	10.1	1	0	35t	1/11	100.2	0	0	0	0	L	23-26+
10/13	at Chargers								INA	CTIVE								W	24-17
10/28	Dolphins	S	36	20	251	55.6	7.0	12.6	2	1	45t	2/15	84.4	0	0	0	0	W	27-14
11/03	Colts	S	35	26	191	74.3	5.5	7.3	1	1	40	1/8	84.3	3	5	7	0	W	26-24
11/10	Rams	S	38	22	242	57.9	6.4	11.0	1	0	34	3/11	85.6	2	-1	0	0	W	17-12
11/14	at Browns	S	44	23	221	52.3	5.0	9.6	1	4	22	4/43	36.3	2	15	13	0	L	7-21
11/24	at Bengals	S	16	8	85	50.0	5.3	10.6	0	1	35	1/13	39.8	4	4	2	0	W	16-10
12/01	Browns							DID N	OT PLA	Y (NO	N-INJU	RY)						W	20-13
12/08	at Cardinals							DID N	OT PLA	Y (NO	N-INJU	RY)						W	23-17
12/15	Bills							DID N	OT PLA	Y (NO	N-INJU	RY)						L	10-17
12/22	at Jets	P	20	14	129	70.0	6.5	9.2	1	0	29t	1/9	104.0	2	0	5	0	L	10-16
12/29	at Ravens								DID N	OT PL	ΑY							L	10-28
2019 TO	TALS	10-8	283	176	1,765	62.2	6.2	10.0	13	9	76T	15/124	82.0	21	42	13	0	8-8	
+ - Overtin	ne																		

							PA	SSING						RUSHIN	IG			
DATE	OPPONENT	P/S	ATT	CMP	YDS	PCT	Y/A	Y/C	TD	INT LG	SK/YD	RATE	ATT	YDS	LG	TD	W/L/T	SCORE
09/09	at Browns								INA	CTIVE							T	21-21
09/16	Chiefs								INA	CTIVE							L	37-42
09/24	at Buccaneers								INA	CTIVE							W	30-27
09/30	Ravens								INA	CTIVE							L	14-26
10/07	Falcons								INA	CTIVE							W	41-17
10/14	at Bengals								INA	CTIVE							W	28-21
10/28	Browns								INA	CTIVE							W	33-18
11/04	at Ravens								INA	CTIVE							W	23-16
11/08	Panthers								INA	CTIVE							W	52-21
11/18	at Jaguars								INA	CTIVE							W	20-16
11/25	at Broncos								INA	CTIVE							L	17-24
12/02	Chargers								INA	CTIVE							L	30-33
12/09	at Raiders								INA	CTIVE							L	21-24
12/16	Patriots								INA	CTIVE							W	17-10
12/23	at Saints								INA	CTIVE							L	28-31
12/30	Bengals								ON INA	CTIVE LIST							W	16-13
2018 TO	TALS	0-0	0	0	0	0.0	0.0	0.0	0	0 0	0/0	0.0	0	0	0	0	9-6-1	



				TRENT SCOTT'S NFL REGULAR SEASON STATISTICS
DATE	TEAM	GP	GS	
2018	Chargers	9	1	
2019	Chargers	16	9	
2020	Panthers	14	4	
2021	Panthers	14	5	
2022	Steelers	6	0	
NFL TO	TALS	59	19	

				TRENT SCOTT'S NFL POSTSEASON STATISTICS
DATE	TEAM	GP	GS	
2018	Chargers	2	0	
NFL TO	TALS	2	0	

DATE	OPPONENT	P/S		W/L	SCORE
09/11	at Bengals	P		W	23-20+
09/18	Patriots		DID NOT PLAY (NON-INJURY)	L	14-17
09/22	at Browns		DID NOT PLAY (NON-INJURY)	L	17-29
10/02	Jets		DID NOT PLAY (NON-INJURY)	L	20-24
10/09	at Bills		DID NOT PLAY (NON-INJURY)	L	3-38
10/16	Buccaneers	P		w	20-18
10/23	at Dolphins		DID NOT PLAY (NON-INJURY)	L	10-16
10/30	at Eagles	P		L	13-35
11/13	Saints	P		w	20-10
11/20	Bengals		DID NOT PLAY (NON-INJURY)	L	30-37
11/28	at Colts		DID NOT PLAY (NON-INJURY)	w	24-17
12/04	at Falcons	P		w	19-16
12/11	Ravens		DID NOT PLAY (NON-INJURY)	L	14-16
12/18	at Panthers	P		w	24-16
2022 TO	TALS	6-0		6-8	

<sup>+ -</sup> Overtime

ts ints Texans Cowboys gles kings Giants	P P P	ON INACTIVE LIST	W W L L	19-14 26-7 24-9 28-36 18-21
Texans Cowboys Igles kings Giants	P P P	ON INACTIVE LIST		24-9 28-36
Cowboys gles kings Giants	P P P		L L	28-36
gles kings Giants	P P		L	
kings Giants	P		L	18-21
Giants				
			L	28-34+
	P		L	3-25
Falcons	S		W	19-13
itriots	S		L	6-24
Cardinals	S		W	34-10
otball Team	P		L	21-27
Dolphins	S		L	10-33
lcons		RESERVE/COVID-19	L	21-29
Bills		ON INACTIVE LIST	L	14-31
iccaneers	P		L	6-32
Saints	P		L	10-18
Buccaneers	S		L	17-41
S	14-5		5-12	
E S	otball Team dolphins cons dills ccaneers daints duccaneers	tball Team P lolphins S cons cons citils ccaneers P laints P luccaneers S	tball Team         P           olphins         S           sons         RESERVE/COVID-19           iills         ON INACTIVE LIST           caneers         P           uuccaneers         S	tball Team         P           olphins         S           cons         RESERVE/COVID-19           tills         ON INACTIVE LIST           caneers         P           aints         P           uccaneers         S

DATE	OPPONENT	P/S		W/L	SCORE
09/13	Raiders		DID NOT PLAY (NON-INJURY)	L	30-34
09/20	at Buccaneers	P		L	17-31
09/27	at Chargers		INJURED RESERVE	W	21-16
10/04	Cardinals	Р		W	31-21
10/11	at Falcons	Р		W	23-16
10/18	Bears	P		L	16-23
10/25	at Saints	P		L	24-27
10/29	Falcons	P		L	17-25
11/08	at Chiefs	P		L	31-33
11/15	Buccaneers	S		L	23-46
11/22	Lions	S		w	20-0
11/29	at Vikings	P		L	27-28
12/13	Broncos	P		L	27-32
12/19	at Packers	S		L	16-24
12/27	at Football	S		w	20-13
	Team				
01/03	Saints		INJURED RESERVE	L	7-33
2020 TO	TALS	13-4		5-11	

### 2019 GAME-BY-GAME REGULAR-SEASON STATISTICS (CHARGERS)

OPPONE	NT	P/S	W/L	SCO
Colts		S	W	30-2
at Lions		S	L	10-
Texans		S	L	20
at Dolphins		S	w	30
Broncos		S	L	13
Steele	rs	S	L	1
at Ti	tans	S	L	2
at Bea	rs	Р	w	1
Packers		Р	w	2
at Raiders	;	S	L	2
Chiefs		S	L	1
at Bı	roncos	Р	L	2
at Jag	uars	Р	w	4
Viking	S	P	L	1
Raide	rs	P	L	1
at	Chiefs	P	L	2
TAL	.S	16-9	5-11	

### 2018 GAME-BY-GAME REGULAR-SEASON STATISTICS (CHARGERS)

DATE	OPPONENT	P/S		W/L	SCORE
09/09	Chiefs		PRACTICE SQUAD	L	28-38
09/16	at Bills		DID NOT PLAY (NON-INJURY)	W	31-20
09/23	at Rams	P		L	23-35
09/30	49ers	P		w	29-27
10/07	Raiders	S		w	26-10
10/14	at Browns	P		w	38-14
10/21	Titans		INACTIVE	w	20-19
11/04	at Seahawks		INACTIVE	w	25-17
11/11	at Raiders		INACTIVE	w	20-6
11/18	Broncos		INACTIVE	L	22-23
11/25	Cardinals		INACTIVE	w	45-10
12/02	at Steelers	P		w	33-30
12/09	Bengals	P		w	26-21
12/13	at Chiefs	P		w	29-28
12/22	Ravens	P		L	10-22
12/30	at Broncos	P		w	23-9
2018 TC	TALS	9-1		12-4	

### 2018 GAME-BY-GAME POSTSEASON STATISTICS (CHARGERS)

OPPONENT		P/S	W/L	SCORE
at Ra	vens	Р	W	23-17
at Patriots		P	L	28-41
2 IAT		2-0	1-1	



# രള STEVEN SIMS

HEIGHT: 5-10 WEIGHT: 176 COLLEGE: Kansas BORN: March 31, 1997 BIRTHPLACE Houston, TX HOW ACQUIRED: FA '21 NFL EXPERIENCE: 3rd year



			STEVE	N SIMS' N	FL REGULAF	R SEASON R	USHING/I	RECEIVING	STATISTIC	S					
	RECEIVING RUSHING														
DATE	TEAM	GP	GS	NO.	YDS.	AVG.	LG	TD	NO.	YDS.	AVG.	LG	TD		
2019	019 Redskins 16		2	34	310	9.1	65	4	9	85	9.4	65t	1		
2020	Football Team	12	2	27	265	9.8	30	1	1	18	18.0	18	0		
2021	Steelers	1	0	0	0	0.0	0	0	0	0	0.0	0	0		
2022	Steelers	9	1	10	63	6.3	15	0	12	54	4.5	22	0		
NFL TO	IFL TOTALS 38			71	638	9.0	65	5	22	157	7.1	65T	1		

			STE	VEN SIMS'	NFL POSTS	EASON RUS	HING/REC	EIVING S	TATISTICS						
	RECEIVING RUSHING ATE TEAM GP GS NO. YDS. AVG. LG TD NO. YDS. AVG. LG TD														
DATE	TEAM	YDS.	AVG.	LG	TD										
2020	Football Team	1	0	3	33	11.0	12	1	1	4	4.0	4	0		
2021	Steelers	0	0	0	0	0.0	0	0	0	0	0.0	0	0		
NFL TO	TALS	1	0	3	33	11.0	12	1	1	4	4.0	4	0		

			STEVE	N SIMS' NFL	REGULAR S	SEASON R	ETURN STATI	STICS						
	KICKOFF RETURNS PUNT RETURNS													
DATE	TEAM	RET.	YDS.	AVG.	TD	NO.	FC	YDS.	AVG.	LG	TD			
2019	Redskins	32	819	25.6	91t	1	6	4	26	4.3	11	0		
2020	Football Team	3	42	14.0	20	0	24	19	160	6.7	22	0		
2021	Steelers	0	0	0.0	0	0	0	0	0	0.0	0	0		
2022	Steelers	16	405	25.3	89	0	15	8	76	5.1	24	0		
NFL TO	TALS	51	1,266	24.8	91T	1	45	31	262	5.8	24	0		

			STE	VEN SIMS' N	IFL POSTSE	ASON RET	URN STATIS	TICS							
	KICKOFF RETURNS PUNT RETURNS														
DATE	TEAM	RET.	YDS.	AVG.	TD	NO.	FC	YDS.	AVG.	LG	TD				
2020	Football Team	0	0	0.0	0	0	0	1	0	0.0	0	0			
2021	Steelers	0	0	0.0	0	0	0	0	0	0.0	0	0			
NFL TO	FL TOTALS		0	0.0	0	0	0	1	0	0.0	0	0			

### SINGLE-GAME HIGHS: RUSHING/RECEIVING

Rush Attempts	3 at Atlanta Falcons, Dec 04, 2022	Kickoff Return Yards	154 vs. Cincinnati Bengals, Nov 20, 2022
	3 vs. Dallas Cowboys, Sep 15, 2019		143 vs. New York Jets, Nov 17, 2019
Rushing Yards	65 vs. New England Patriots, Oct 06, 2019	Longest Kickoff Return	91t vs. Detroit Lions, Nov 24, 2019
	21 at Philadelphia Eagles, Oct 30, 2022		89 vs. Tampa Bay Buccaneers, Oct 16, 2022
Longest Runs	65t vs. New England Patriots, Oct 06, 2019	Kickoff Return TDs	1 vs. Detroit Lions, Nov 24, 2019
	22 at Carolina Panthers, Dec 18, 2022	Fair Catches	5 at San Francisco 49ers, Dec 13, 2020
Rushing TDs	1 vs. New England Patriots, Oct 06, 2019		4 at Pittsburgh Steelers, Dec 07, 2020
Receptions	6 vs. New York Giants, Dec 22, 2019	Punt Return Yards	36 at San Francisco 49ers, Dec 13, 2020
	5 at Detroit Lions, Nov 15, 2020		23 vs. Tampa Bay Buccaneers, Oct 16, 2022
	2 more at 5.		1 more at 23.
Receiving Yards	81 at Dallas Cowboys, Dec 29, 2019	Longest Punt Return	24 vs. Tampa Bay Buccaneers, Oct 16, 2022
	64 vs. New York Giants, Dec 22, 2019		22 at San Francisco 49ers, Dec 13, 2020
Receiving Average	17.7 at Arizona Cardinals, Sep 20, 2020	Punt Returns	5 vs. Philadelphia Eagles, Sep 13, 2020
	16.7 vs. Philadelphia Eagles, Sep 13, 2020		3 at Indianapolis Colts, Nov 28, 2022
Longest Receptions	65 at Dallas Cowboys, Dec 29, 2019		3 more at 3.
	32 vs. New York Giants, Dec 22, 2019	Punt Return Average	7.7 vs. Tampa Bay Buccaneers, Oct 16, 2022
Receiving TDs	2 vs. New York Giants, Dec 22, 2019		7.7 at Cleveland Browns, Sep 27, 2020
	1 vs. Cincinnati Bengals, Nov 22, 2020	Kickoff Return Average	37.3 vs. Tampa Bay Buccaneers, Oct 16, 2022
	2 more at 1.		34.0 vs. Chicago Bears, Sep 23, 2019
All-Purpose Yards	167 vs. Cincinnati Bengals, Nov 20, 2022	Most TDs	2 vs. New York Giants, Dec 22, 2019
	149 vs. New York Jets, Nov 17, 2019		1 vs. Cincinnati Bengals, Nov 22, 2020
Kickoff Returns	7 vs. Cincinnati Bengals, Nov 20, 2022		4 more at 1.
	6 vs. New York Jets, Nov 17, 2019	Miscellaneous Tackles	1 vs. Carolina Panthers, Dec 27, 2020

### SINGLE-GAME HIGHS - POSTSEASON: RUSHING/RECEIVING

Receiving TDs

Fair Catches

Most TDs

Rush Attempts 1 vs. Tampa Bay Buccaneers, Jan 09, 2021 4 vs. Tampa Bay Buccaneers, Jan 09, 2021 Rushing Yards Longest Runs 4 vs. Tampa Bay Buccaneers, Jan 09, 2021 Receptions 3 vs. Tampa Bay Buccaneers, Jan 09, 2021 Receiving Yards 33 vs. Tampa Bay Buccaneers, Jan 09, 2021 Receiving Average 11.0 vs. Tampa Bay Buccaneers, Jan 09, 2021 Longest Receptions 12 vs. Tampa Bay Buccaneers, Jan 09, 2021 11t vs. Tampa Bay Buccaneers, Jan 09, 2021 10 vs. Tampa Bay Buccaneers, Jan 09, 2021 1 vs. Tampa Bay Buccaneers, Jan 09, 2021 37 vs. Tampa Bay Buccaneers, Jan 09, 2021 All-Purpose Yards 1 vs. Tampa Bay Buccaneers, Jan 09, 2021 1 vs. Tampa Bay Buccaneers, Jan 09, 2021

### 2022 GAME-BY-GAME REGULAR-SEASON STATISTICS (STEELERS)

				REC	EIVING				RU:	SHING				
DATE	OPPONENT	P/S	NO.	YDS.	AVG.	LG	TD	NO.	YDS.	AVG.	LG	TD	W/L	SCORE
09/11	at Bengals					0	N INACTIV	E LIST					W	23-20+
09/18	Patriots					0	N INACTIV	E LIST					L	14-17
09/22	at Browns						INACTIV	/E					L	17-29
10/02	Jets					0	N INACTIV	E LIST					L	20-24
10/09	at Bills	P	0	0	0.0	0	0	0	0	0.0	0	0	L	3-38
10/16	Buccaneers	P	0	0	0.0	0	0	1	-5	-5.0	-5	0	W	20-18
10/23	at Dolphins					0	N INACTIV	E LIST					L	10-16
10/30	at Eagles	P	2	-1	-0.5	2	0	2	21	10.5	11	0	L	13-35
11/13	Saints	S	1	15	15.0	15	0	2	2	1.0	3	0	W	20-10
11/20	Bengals	Р	0	0	0.0	0	0	1	-3	-3.0	-3	0	L	30-37
11/28	at Colts	P	2	9	4.5	6	0	0	0	0.0	0	0	W	24-17
12/04	at Falcons	Р	0	0	0.0	0	0	3	19	6.3	10	0	W	19-16
12/11	Ravens	Р	4	30	7.5	11	0	1	1	1.0	1	0	L	14-16
12/18			1	10	10.0	10	0	2	19	9.5	22	0	W	24-16
2022 TO		9-1	10	63	6.3	15	0	12	54	4.5	22	0	6-8	
+ - Overting	ne													

### 2021 GAME-BY-GAME REGULAR-SEASON STATISTICS (STEELERS)

				REC	EIVING				RU	SHING				
DATE	OPPONENT	P/S	NO.	YDS.	AVG.	LG	TD	NO.	YDS.	AVG.	LG	TD	W/L/T	SCORE
09/12	at Bills					P	RACTICE S	SQUAD					W	23-16
09/19	Raiders					P	RACTICE S	SQUAD					L	17-26
09/26	Bengals					P	RACTICE S	SQUAD					L	10-24
10/03	at Packers					P	RACTICE S	SQUAD					L	17-27
10/10	Broncos					F	RACTICE S	SQUAD					W	27-19
10/17	Seahawks					P	RACTICE S	SQUAD					W	23-20+
10/31	at Browns			PRACTICE SQUAD										15-10
11/08	Bears			PRACTICE SQUAD										
11/14	Lions					P	RACTICE S	SQUAD					T	16-16
11/21	at Chargers					P	RACTICE S	SQUAD					L	37-41
11/28	at Bengals					F	RACTICE S	SQUAD					L	10-41
12/05	Ravens					P	RACTICE S	SQUAD					W	20-19
12/09	at Vikings					F	RACTICE S	SQUAD					L	28-36
12/19	Titans					P	RACTICE S	SQUAD					w	19-13
12/26	at Chiefs					PRACT	TICE SQUA	D/COVID-19					L	10-36
01/03	Browns			PRACTICE SQUAD/COVID-19										26-14
01/09	at Ravens					P	RACTICE S	SQUAD					w	16-13+
2021 TO	TALS	0-0	0	0	0.0	0	0	0	0	0.0	0	0	9-7-1	
+ - Overtime														

### 2020 GAME-BY-GAME REGULAR-SEASON STATISTICS (FOOTBALL TEAM)

				REC	EIVING				RU:	SHING				
DATE	OPPONENT	P/S	NO.	YDS.	AVG.	LG	TD	NO.	YDS.	AVG.	LG	TD	W/L	SCORE
09/13	Eagles					1	NOT ON ROS	TER					W	27-17
09/20	at Cardinals	S	3	53	17.7	30	0	0	0	0.0	0	0	L	15-30
09/27	at Browns	P	0	0	0.0	0	0	0	0	0.0	0	0	L	20-34
10/04	Ravens					0	N INACTIVE	LIST					L	17-31
10/11	Rams						DID NOT PI	AY.					L	10-30
10/18	at Giants						DID NOT PI	AY.					L	19-20
10/25	Cowboys						DID NOT PI	AY.					W	25-3
11/08	Giants	Р	1	4	4.0	4	0	0	0	0.0	0	0	L	20-23
11/15	at Lions	P	5	46	9.2	23	0	0	0	0.0	0	0	L	27-30
11/22	Bengals	Р	3	13	4.3	7	1	0	0	0.0	0	0	W	20-9
11/26	at Cowboys	Р	1	8	8.0	8	0	0	0	0.0	0	0	W	41-16
12/07	at Steelers	P	4	17	4.3	9	0	0	0	0.0	0	0	W	23-17
12/13	at 49ers	Р	1	5	5.0	5	0	0	0	0.0	0	0	W	23-15
12/20	Seahawks	P	1	11	11.0	11	0	0	0	0.0	0	0	L	15-20
12/27	Panthers	P	4	52	13.0	23	0	0	0	0.0	0	0	L	13-20
01/03	at Eagles	P	1	6	6.0	6	0	1	18	18.0	18	0	W	20-14
2020 TO	TALS	11-1	24	215	9.0	30	1	1	18	18.0	18	0	7-9	

### 2019 GAME-BY-GAME REGULAR-SEASON STATISTICS (REDSKINS)

				REC	EIVING				RU	SHING				
DATE	OPPONENT	P/S	NO.	YDS.	AVG.	LG	TD	NO.	YDS.	AVG.	LG	TD	W/L	SCORE
09/08	at Eagles	Р	0	0	0.0	0	0	0	0	0.0	0	0	L	27-32
09/15	Cowboys	P	1	3	3.0	3	0	3	16	5.3	8	0	L	21-31
09/23	Bears	P	2	24	12.0	13	0	0	0	0.0	0	0	L	15-31
09/29	at Giants	Р	0	0	0.0	0	0	0	0	0.0	0	0	L	3-24
10/06	Patriots	P	2	1	0.5	5	0	1	65	65.0	65t	1	L	7-33
10/13	at Dolphins	P	0	0	0.0	0	0	1	1	1.0	1	0	W	17-16
10/20	49ers	Р	3	5	1.7	6	0	1	0	0.0	0	0	L	0-9
10/24	at Vikings	P	0	0	0.0	0	0	0	0	0.0	0	0	L	9-19
11/03	at Bills	Р	1	12	12.0	12	0	0	0	0.0	0	0	L	9-24
11/17	Jets	Р	2	6	3.0	9	0	0	0	0.0	0	0	L	17-34
11/24	Lions	P	0	0	0.0	0	0	0	0	0.0	0	0	W	19-16
12/01	at Panthers	Р	3	29	9.7	14	0	0	0	0.0	0	0	W	29-21
12/08	at Packers	Р	4	40	10.0	13	0	0	0	0.0	0	0	L	15-20
12/15	Eagles	S	5	45	9.0	19	1	0	0	0.0	0	0	L	27-37
12/22	Giants	Р	6	64	10.7	32	2	2	9	4.5	14	0	L	35-41+
12/29	at Cowboys					1	NOT ON RO	STER					L	16-47
2019 TO + - Overtin		15-1	29	229	7.9	32	3	8	91	11.4	65T	1	3-13	

## 2021 GAME-BY-GAME REGULAR-SEASON STATISTICS (STEELERS)

			_						(						
				KICKOFF	RETURNS					PUNT RETU	IRNS				
DATE	OPPONENT	P/S	RET	YDS	AVG	LG	TD	NO	FC	YDS	AVG	LG	TD	W/L	SCORE
09/12	at Bills						PRACTI	CE SQUAD						W	23-16
09/19	Raiders						PRACTI	CE SQUAD						L	17-26
09/26	Bengals						PRACTI	CE SQUAD						L	10-24
10/03	at Packers						PRACTI	CE SQUAD						L	17-27
10/10	Broncos						PRACTI	CE SQUAD						W	27-19
10/17	Seahawks						PRACTI	CE SQUAD						W	23-20+
10/31	at Browns						PRACTI	CE SQUAD						W	15-10
11/08	Bears													W	29-27
11/14	Lions						PRACTI	CE SQUAD						T	16-16
11/21	at Chargers						PRACTI	CE SQUAD						L	37-41
11/28	at Bengals						PRACTI	CE SQUAD						L	10-41
12/05	Ravens						PRACTI	CE SQUAD						W	20-19
12/09	at Vikings						PRACTI	CE SQUAD						L	28-36
12/19	Titans						PRACTI	CE SQUAD						W	19-13
12/26	at Chiefs					PI	RACTICE SO	UAD/COVI	D-19					L	10-36
01/03 Browns PRACTICE SQUAD/COVID-19											W	26-14			
01/09	at Ravens						PRACTI	CE SQUAD						W	16-13+
2021 TO	TALS	0-0	0	0	0.0	0	0	0	0	0	0.0	0	0	9-7	
+ - Overtin	ne														

### 2020 GAME-BY-GAME REGULAR-SEASON STATISTICS (FOOTBALL TEAM)

				KICKOFI	F RETURNS					<b>PUNT RET</b>	URNS				
DATE	OPPONENT	P/S	RET	YDS	AVG	LG	TD	NO	FC	YDS	AVG	LG	TD	W/L	SCORE
09/13	Eagles						NOT OI	N ROSTER					_	W	27-17
09/20	at Cardinals	S	3	42	14.0	20	0	2	1	16	8.0	12	0	L	15-30
09/27	at Browns	P	0	0	0.0	0	0	3	1	23	7.7	19	0	L	20-34
10/04	Ravens						ON INA	CTIVE LIST						L	17-31
10/11	Rams						DID N	OT PLAY						L	10-30
10/18	at Giants						DID N	OT PLAY						L	19-20
10/25	Cowboys						DID N	OT PLAY						W	25-3
11/08	Giants	P	0	0	0.0	0	0	1	1	12	12.0	12	0	L	20-23
11/15	at Lions	P	0	0	0.0	0	0	1	3	0	0.0	0	0	L	27-30
11/22	Bengals	P	0	0	0.0	0	0	2	1	13	6.5	10	0	W	20-9
11/26	at Cowboys	P	0	0	0.0	0	0	2	0	15	7.5	10	0	W	41-16
12/07	at Steelers	P	0	0	0.0	0	0	1	4	9	9.0	9	0	W	23-17
12/13	at 49ers	P	0	0	0.0	0	0	2	5	36	18.0	22	0	W	23-15
12/20	Seahawks	P	0	0	0.0	0	0	2	0	-1	-0.5	0	0	L	15-20
12/27	Panthers	P	0	0	0.0	0	0	1	2	0	0.0	0	0	L	13-20
01/03	at Eagles	P	0	0	0.0	0	0	2	1	20	10.0	20	0	W	20-14
2020 TO	TALS	11-1	3	42	14.0	20	0	19	19	143	7.5	22	0	7-9	

### 2019 GAME-BY-GAME REGULAR-SEASON STATISTICS (REDSKINS)

			KICKOFF RETURNS					PUNT RETURNS							
DATE	OPPONENT	P/S	RET	YDS	AVG	LG	TD	NO	FC	YDS	AVG	LG	TD	W/L	SCORE
09/08	at Eagles	Р	3	46	15.3	19	0	0	0	0	0.0	0	0	L	27-32
09/15	Cowboys	Р	1	20	20.0	20	0	0	0	0	0.0	0	0	L	21-31
09/23	Bears	Р	3	102	34.0	45	0	0	0	0	0.0	0	0	L	15-31
09/29	at Giants	Р	2	37	18.5	19	0	0	0	0	0.0	0	0	L	3-24
10/06	Patriots	Р	0	0	0.0	0	0	0	0	0	0.0	0	0	L	7-33
10/13	at Dolphins	Р	1	21	21.0	21	0	0	0	0	0.0	0	0	W	17-16
10/20	49ers	P	3	63	21.0	24	0	0	0	0	0.0	0	0	L	0-9
10/24	at Vikings	P	2	54	27.0	31	0	0	0	0	0.0	0	0	L	9-19
11/03	at Bills	Р	3	56	18.7	22	0	0	0	0	0.0	0	0	L	9-24
11/17	Jets	P	6	143	23.8	30	0	0	0	0	0.0	0	0	L	17-34
11/24	Lions	P	2	124	62.0	91t	1	0	0	0	0.0	0	0	W	19-16
12/01	at Panthers	Р	0	0	0.0	0	0	3	0	12	4.0	6	0	W	29-21
12/08	at Packers	Р	1	19	19.0	19	0	1	1	6	6.0	6	0	L	15-20
12/15	Eagles	S	3	89	29.7	41	0	2	1	8	4.0	11	0	L	27-37
12/22	Giants	P	1	25	25.0	25	0	0	1	0	0.0	0	0	L	35-41+
12/29	at Cowboys		NOT ON ROSTER L										16-47		
2019 TOTALS		15-1	31	799	25.8	91T	1	6	3	26	4.3	11	0	3-13	

<sup>+ -</sup> Uvertime





HEIGHT: 5-10 WEIGHT: 224 COLLEGE: Kentucky BORN: February 26, 1998 BIRTHPLACE Columbus, 0H HOW ACQUIRED: 04'19 NFL EXPERIENCE: 4th year



# COMMUNITY

- ◆ Participates in Salvation Army Project Bundle Up
- Served as a co-chair for the Salvation Army 2022 Topgolf Classic to benefit Salvation Army Project Bundle Up

			BENNY S	NELL JR.'S	NFL REGUI	AR SEASON	RUSHING	/RECEIVI	NG STATIST	ICS			
					RU	SHING				REC	EIVING		
DATE	TEAM	GP	GS	NO.	YDS.	AVG.	LG	TD	NO.	YDS.	AVG.	LG	TD
2019	Steelers	13	2	108	426	3.9	23	2	3	23	7.7	14	0
2020	Steelers	16	3	111	368	3.3	30	4	10	61	6.1	14	0
2021	Steelers	17	0	36	98	2.7	9	0	2	13	6.5	7	0
2022	Steelers	14	0	20	90	4.5	16	1	2	17	8.5	11	0
NFL TO	TALS	60	5	275	982	3.6	30	7	17	114	6.7	14	0

			BENNY	' SNELL JR	.'S NFL POS	TSEASON R	USHING/F	RECEIVING	STATISTIC	S			
					RU:	SHING				REC	EIVING		
DATE	TEAM	GP	GS	NO.	YDS.	AVG.	LG	TD	NO.	YDS.	AVG.	LG	TD
2020	Steelers	1	0	2	13	6.5	11	0	1	4	4.0	4	0
2021	Steelers	1	0	2	15	7.5	8	0	2	16	8.0	11	0
NFL TO	20 Steelers	2	0	4	28	7.0	11	0	3	20	6.7	11	0

			BENNY S	NELL JR.'S N	IFL REGUL	AR SEASON	I RETURN S	TATISTICS				
	019 Steelers 020 Steelers 021 Steelers		KICKOFF	RETURNS					PUNT RETUR	RNS		
DATE	TEAM	RET.	YDS.	AVG.	LG	TD	NO.	FC	YDS.	AVG.	LG	TD
2019	2019 Steelers 2020 Steelers 2021 Steelers	1	8	8.0	8	0	0	0	0	0.0	0	0
2020	019 Steelers 020 Steelers 021 Steelers 022 Steelers	0	0	0.0	0	0	0	0	0	0.0	0	0
2021	019 Steelers 020 Steelers 021 Steelers 022 Steelers	0	0	0.0	0	0	0	0	0	0.0	0	0
2022	Steelers	2	15	7.5	8	0	0	0	0	0.0	0	0
NFL TO	TALS	3	23	7.7	8	0	0	0	0	0.0	0	0

			BENNY	SNELL JR.'	S NFL POST	SEASON I	RETURN STAT	TISTICS				
			KICKOFF	RETURNS					PUNT RETU	RNS		
DATE	TEAM	RET.	YDS.	AVG.	LG	TD	NO.	FC	YDS.	AVG.	LG	TD
2020	Steelers	0	0	0.0	0	0	0	0	0	0.0	0	0
2021	Steelers	0	0	0.0	0	0	0	0	0	0.0	0	0
NFL TO	TALS	0	0	0.0	0	0	0	0	0	0.0	0	0

# SINGLE-GAME HIGHS: RUSHING/RECEIVING

Rush Attempts	21 at Cincinnati Bengals, Nov 24, 2019 19 at New York Giants, Sep 14, 2020	Longest Receptions	14 at Cincinnati Bengals, Dec 21, 2020 14 at Los Angeles Chargers, Oct 13, 2019
Rushing Yards	113 at New York Giants, Sep 14, 2020	All-Purpose Yards	113 at New York Giants, Sep 14, 2020
Rushing Average	98 at Cincinnati Bengals, Nov 24, 2019 6.0 at New York Giants, Sep 14, 2020	Kickoff Returns	107 at Cincinnati Bengals, Dec 21, 2020 1 at Baltimore Ravens, Dec 29, 2019
	5.2 at Indianapolis Colts, Nov 28, 2022	Kickoff Return Yards	8 at Baltimore Ravens, Dec 29, 2019
Longest Runs	30 at New York Giants, Sep 14, 2020	Longest Kickoff Return	8 at Miami Dolphins, Oct 23, 2022
	29 at Cincinnati Bengals, Dec 21, 2020		8 at Baltimore Ravens, Dec 29, 2019
Rushing TDs	1 at Indianapolis Colts, Nov 28, 2022	Special Teams Tackles	2 vs. New Orleans Saints, Nov 13, 2022
	1 at Cincinnati Bengals, Dec 21, 2020		2 at Cincinnati Bengals, Sep 11, 2022
	5 more at 1.		2 more at 2.
Receptions	3 at Cincinnati Bengals, Dec 21, 2020	Most TDs	1 at Indianapolis Colts, Nov 28, 2022
	3 vs. Baltimore Ravens, Dec 02, 2020		1 at Cincinnati Bengals, Dec 21, 2020
Receiving Yards	33 vs. Baltimore Ravens, Dec 02, 2020		5 more at 1.
	23 at Cincinnati Bengals, Dec 21, 2020	Miscellaneous Tackles	1 at Cleveland Browns, Jan 03, 2021
Receiving Average	11.0 vs. Baltimore Ravens, Dec 02, 2020		
	7.7 at Cincinnati Bengals, Dec 21, 2020		

### SINGLE-GAME HIGHS - POSTSEASON: RUSHING/RECEIVING

Rush Attempts 2 at Kansas City Chiefs, Jan 16, 2022 Receiving Yards 16 at Kansas City Chiefs, Jan 16, 2022 4 vs. Cleveland Browns, Jan 10, 2021 4 vs. Cleveland Browns, Jan 10, 2021 15 at Kansas City Chiefs, Jan 16, 2022 13 vs. Cleveland Browns, Jan 10, 2021 5 at Kansas City Chiefs, Jan 16, 2022 5 at Kansas City Chiefs, Jan 16, 2022

 Longest Runs
 11 vs. Cleveland Browns, Jan 10, 2021
 4 vs. Cleveland Browns, Jan 10, 2021

 8 at Kansas City Chiefs, Jan 16, 2022
 All-Purpose Yards
 31 at Kansas City Chiefs, Jan 16, 2022

 7 at Kansas City Chiefs, Jan 16, 2022
 17 vs. Cleveland Browns, Jan 10, 2021

2 vs. Cleveland Browns, Jan 10, 2021 Longest Own Fumble Return 9 at Kansas City Chiefs, Jan 16, 2022

Receptions 2 at Kansas City Chiefs, Jan 16, 2022

100-YARD RUSHING GAMES (1): REGULAR SEASON

1 vs. Cleveland Browns, Jan 10, 2021

DATE	TEAM	ATT.	YDS.	AVG.	LG	TD
09/14/20	at Giante	10	113	5.9	30	n

### 2022 GAME-BY-GAME REGULAR-SEASON STATISTICS (STEELERS)

				RU:	SHING				REC	EIVING				
DATE	OPPONENT	P/S	NO.	YDS.	AVG.	LG	TD	NO.	YDS.	AVG.	LG	TD	W/L	SCORE
09/11	at Bengals	P	0	0	0.0	0	0	0	0	0.0	0	0	W	23-20+
09/18	Patriots	P	0	0	0.0	0	0	0	0	0.0	0	0	L	14-17
09/22	at Browns	P	0	0	0.0	0	0	0	0	0.0	0	0	L	17-29
10/02	Jets	P	0	0	0.0	0	0	0	0	0.0	0	0	L	20-24
10/09	at Bills	Р	0	0	0.0	0	0	0	0	0.0	0	0	L	3-38
10/16	Buccaneers	P	0	0	0.0	0	0	0	0	0.0	0	0	W	20-18
10/23	at Dolphins	P	0	0	0.0	0	0	0	0	0.0	0	0	L	10-16
10/30	at Eagles	Р	0	0	0.0	0	0	0	0	0.0	0	0	L	13-35
11/13	Saints	P	0	0	0.0	0	0	0	0	0.0	0	0	W	20-10
11/20	Bengals	P	0	0	0.0	0	0	0	0	0.0	0	0	L	30-37
11/28	at Colts	Р	12	62	5.2	16	1	1	6	6.0	6	0	W	24-17
12/04	at Falcons	P	6	24	4.0	6	0	1	11	11.0	11	0	W	19-16
12/11	Ravens	P	2	4	2.0	3	0	0	0	0.0	0	0	L	14-16
12/18	at Panthers	P	0	0	0.0	0	0	0	0	0.0	0	0	W	24-16
2022 TO	TALS	14-0	20	90	4.5	16	1	2	17	8.5	11	0	6-8	

<sup>+ -</sup> Overtime

				RUS	HING				REC	EIVING				
DATE	OPPONENT	P/S	NO.	YDS.	AVG.	LG	TD	NO.	YDS.	AVG.	LG	TD	W/L/T	SCORE
09/12	at Bills	Р	0	0	0.0	0	0	0	0	0.0	0	0	W	23-16
09/19	Raiders	P	2	1	0.5	1	0	0	0	0.0	0	0	L	17-26
09/26	Bengals	Р	0	0	0.0	0	0	0	0	0.0	0	0	L	10-24
10/03	at Packers	P	1	0	0.0	0	0	0	0	0.0	0	0	L	17-27
10/10	Broncos	P	5	20	4.0	9	0	0	0	0.0	0	0	W	27-19
10/17	Seahawks	Р	0	0	0.0	0	0	0	0	0.0	0	0	W	23-20+
10/31	at Browns	P	0	0	0.0	0	0	1	7	7.0	7	0	W	15-10
11/08	Bears	Р	2	6	3.0	5	0	0	0	0.0	0	0	W	29-27
11/14	Lions	Р	1	4	4.0	4	0	0	0	0.0	0	0	T	16-16
11/21	at Chargers	Р	2	7	3.5	4	0	0	0	0.0	0	0	L	37-41
11/28	at Bengals	Р	2	5	2.5	4	0	0	0	0.0	0	0	L	10-41
12/05	Ravens	Р	2	13	6.5	8	0	0	0	0.0	0	0	W	20-19
12/09	at Vikings	Р	1	-2	-2.0	-2	0	0	0	0.0	0	0	L	28-36
12/19	Titans	Р	0	0	0.0	0	0	0	0	0.0	0	0	W	19-13
12/26	at Chiefs	P	5	20	4.0	8	0	1	6	6.0	6	0	L	10-36
01/03	Browns	Р	1	2	2.0	2	0	0	0	0.0	0	0	W	26-14
01/09	at Ravens	Р	12	22	1.8	9	0	0	0	0.0	0	0	W	16-13+
2021 TO	TALS	17-0	36	98	2.7	9	0	2	13	6.5	7	0	9-7-1	

<sup>+ -</sup> Overtime

				RU:	SHING				REC	EIVING				
DATE	OPPONENT	P/S	NO.	YDS.	AVG.	LG	TD	NO.	YDS.	AVG.	LG	TD	W/L	SCORE
09/14	at Giants	Р	19	113	5.9	30	0	0	0	0.0	0	0	W	26-16
09/20	Broncos	P	3	5	1.7	3	0	1	-4	-4.0	-4	0	W	26-21
09/27	Texans	Р	7	11	1.6	4	0	0	0	0.0	0	0	W	28-21
10/11	Eagles	Р	7	19	2.7	8	0	0	0	0.0	0	0	W	38-29
10/18	Browns	P	6	17	2.8	5	1	1	4	4.0	4	0	W	38-7
10/25	at Titans	Р	2	2	1.0	1t	1	0	0	0.0	0	0	W	27-24
11/01	at Ravens	Р	0	0	0.0	0	0	0	0	0.0	0	0	W	28-24
11/08	at Cowboys	P	3	1	0.3	3	0	0	0	0.0	0	0	W	24-19
11/15	Bengals	Р	3	12	4.0	8	0	0	0	0.0	0	0	W	36-10
11/22	at Jaguars	Р	7	15	2.1	5	1	0	0	0.0	0	0	W	27-3
12/02	Ravens	S	16	60	3.8	13	0	3	33	11.0	13	0	W	19-14
12/07	Football Team	S	8	5	0.6	4	0	2	5	2.5	4	0	L	17-23
12/13	at Bills	Р	3	14	4.7	7	0	0	0	0.0	0	0	L	15-26
12/21	at Bengals	S	18	84	4.7	29	1	3	23	7.7	14	0	L	17-27
12/27	Colts	Р	6	0	0.0	2	0	0	0	0.0	0	0	W	28-24
01/03	at Browns	Р	3	10	3.3	6	0	0	0	0.0	0	0	L	22-24
2020 TO	TALS	16-3	111	368	3.3	30	4	10	61	6.1	14	0	12-4	

				RU:	SHING				REC	EIVING				
DATE	OPPONENT	P/S	NO.	YDS.	AVG.	LG	TD	NO.	YDS.	AVG.	LG	TD	W/L	SCORE
09/08	at Patriots	P	0	0	0.0	0	0	0	0	0.0	0	0	L	3-33
09/15	Seahawks	P	1	23	23.0	23	0	0	0	0.0	0	0	L	26-28
09/22	at 49ers	P	3	6	2.0	4	0	0	0	0.0	0	0	L	20-24
09/30	Bengals	P	2	1	0.5	1	0	0	0	0.0	0	0	W	27-3
10/06	Ravens	P	0	0	0.0	0	0	0	0	0.0	0	0	L	23-26+
10/13	at Chargers	P	17	75	4.4	20	0	1	14	14.0	14	0	W	24-17
10/28	Dolphins	P	5	13	2.6	5	0	0	0	0.0	0	0	W	27-14
11/03	Colts						INACTIV	/E					W	26-24
11/10	Rams						INACTIV	/E					W	17-12
11/14	at Browns						INACTIV	/E					L	7-21
11/24	at Bengals	S	21	98	4.7	21	0	1	5	5.0	5	0	W	16-10
12/01	Browns	P	16	63	3.9	14	1	1	4	4.0	4	0	W	20-13
12/08	at Cardinals	P	16	41	2.6	9	0	0	0	0.0	0	0	W	23-17
12/15	Bills	P	2	1	0.5	2	0	0	0	0.0	0	0	L	10-17
12/22	at Jets	P	7	14	2.0	6	0	0	0	0.0	0	0	L	10-16
12/29	at Ravens	S	18	91	5.1	19	1	0	0	0.0	0	0	L	10-28
2019 TO	TALS	13-2	108	426	3.9	23	2	3	23	7.7	14	0	8-8	



### REGULAR SEASON COMPARISON: DEFENSIVE - LAS VEGAS RAIDERS

				T	ACKLES									MISC	
DATE	OPP	W/L	GP/GS	TOT	SOLO	ASST	SACK	YDS.	INT	TFL	PD	QBH	TD	FF	FR
9/19/21	PIT vs. LV	L	S	10	7	3	0.0	0.0	0	1	0	0	0	0	0
TOTALS		0/1	1/1	10	7	3	0.0	0.0	0	1	0	0	0	0	0

ROBERT SPILLANE'S NFL REGULAR SEASON DEFENSIVE STATISTICS																											
TACKLES   INTERCEPTIONS   O. FUMB   ST   MISC																											
DATE	TEAM	GP	GS	TK	S	Α	TFL	YDS	SK	YDS	QBH	NO	YDS	LG	TD	PD	FF	FR	TD	YDS	TK	S	Α	FF	FR	S	A
2018	Titans	2	0	0	0	0	0	0	0.0	0.0	0	0	0	0	0	0	0	0	0	0	0	0	0	0	0	0	0
2019	Titans	0	0	0	0	0	0	0	0.0	0.0	0	0	0	0	0	0	0	0	0	0	0	0	0	0	0	0	0
							We	ent fro	m Te	nnesse	e to P	ittsb	ırgh.														
2019	Steelers	8	0	1	1	0	0	0	0.0	0.0	0	0	0	0	0	0	0	0	0	0	10	7	3	0	0	0	0
2019	TOTAL	8	0	1	1	0	0	0	0.0	0.0	0	0	0	0	0	0	0	0	0	0	10	7	3	0	0	0	0
2020	Steelers	12	7	43	37	6	4	21	2.0	15.0	3	1	33	33t	1	4	0	1	0	0	2	2	0	0	0	0	0
2021	Steelers	14	4	45	23	22	2	4	0.0	0.0	0	0	0	0	0	0	0	0	0	0	11	6	5	0	0	0	0
2022	Steelers	13	2	48	30	18		3				0	0	0	0	4	0	0	0	0	2	2	0	0	0	0	(
NFL TO	TALS	49	13	137	91	46	9	28	3.0	15.0	5	1	33	33T	1	8	0	1	0	0	25	17	8	0	0	0	C

	ROBERT SPILLANE'S NFL POSTSEASON DEFENSIVE STATISTICS																										
							TA	CKLES	3				NTERC	EPTI	ONS			0. F	UMB				ST			MIS	C
DATE	TEAM	GP	GS	TK	S	Α	TFL	YDS	SK	YDS	QBH	NO	YDS	LG	TD	PD	FF	FR	TD	YDS	TK	S	Α	FF	FR	S	Α
2020	Steelers	1	1	9	6	3	0	0	0.0	0.0	0	0	0	0	0	0	0	0	0	0	0	0	0	0	0	0	0
2021	Steelers	1	1	5	5	0	0	0	0.0	0.0	0	0	0	0	0	0	0	0	0	0	0	0	0	0	0	0	0
NFL TO	TALS	2	2	14	11	3	0	0	0.0	0.0	0	0	0	0	0	0	0	0	0	0	0	0	0	0	0	0	0

### SINGLE-CAME HIGHS: DEFENSIVE

	SINGLE-GAME	HIGHS. DEFENSIVE	
Total Tackles	13 at Kansas City Chiefs, Dec 26, 2021	Tackles For Loss	1 at Carolina Panthers, Dec 18, 2022
	11 at Baltimore Ravens, Nov 01, 2020		1 vs. Cincinnati Bengals, Nov 20, 2022
Solo Tackles	10 at Baltimore Ravens, Nov 01, 2020		7 more at 1.
	7 vs. Las Vegas Raiders, Sep 19, 2021	Interceptions	1 at Baltimore Ravens, Nov 01, 2020
Sacks	1.0 at Cincinnati Bengals, Sep 11, 2022	Interception Return Yards	33 at Baltimore Ravens, Nov 01, 2020
	1.0 vs. Washington Football Team, Dec 07, 2020	Special Teams Tackles	4 at Cincinnati Bengals, Nov 24, 2019
	1 more at 1.0.		2 at Los Angeles Chargers, Nov 21, 2021
Passes Defensed	2 at Buffalo Bills, Oct 09, 2022		4 more at 2.
	2 vs. Washington Football Team, Dec 07, 2020		
	1 more at 2.		

# SINGLE-GAME HIGHS - POSTSEASON: DEFENSIVE

Total Tackles 9 vs. Cleveland Browns, Jan 10, 2021 Solo Tackles 6 vs. Cleveland Browns, Jan 10, 2021 5 at Kansas City Chiefs, Jan 16, 2022 5 at Kansas City Chiefs, Jan 16, 2022

## 2022 GAME-BY-GAME REGULAR-SEASON STATISTICS (STEELERS)

						TA	CKLES	3			IN	TERC	EPTI	DNS		-	O. Fl	JMB				ST			MIS	C		
DATE	OPPONENT	P/S	TK	S	Α	SK	YDS	TFL	YDS	QBH	NO	YDS	LG	TD	PD	FF	FR	TD	YDS	TK	S	Α	FF	FR	S	Α	W/L	SCORE
09/11	at Bengals	Р	5	3	2	1.0	0.0	0	0	1	0	0	0	0	0	0	0	0	0	0	0	0	0	0	0	0	W	23-20+
09/18	Patriots	P	6	3	3	0.0	0.0	0	0	0	0	0	0	0	0	0	0	0	0	1	1	0	0	0	0	0	L	14-17
09/22	at Browns	P	2	2	0	0.0	0.0	0	0	0	0	0	0	0	0	0	0	0	0	0	0	0	0	0	0	0	L	17-29
10/02	Jets	P	1	0	1	0.0	0.0	0	0	0	0	0	0	0	0	0	0	0	0	0	0	0	0	0	0	0	L	20-24
10/09	at Bills	P	0	0	0	0.0	0.0	0	0	0	0	0	0	0	2	0	0	0	0	0	0	0	0	0	0	0	L	3-38
10/16	Buccaneers	P	5	3	2	0.0	0.0	0	0	0	0	0	0	0	1	0	0	0	0	0	0	0	0	0	0	0	W	20-18
10/23	at Dolphins	Р	3	0	3	0.0	0.0	0	0	0	0	0	0	0	0	0	0	0	0	0	0	0	0	0	0	0	L	10-16
10/30	at Eagles	Р	4	3	1	0.0	0.0	0	0	0	0	0	0	0	0	0	0	0	0	0	0	0	0	0	0	0	L	13-35
11/13	Saints	S	7	5	2	0.0	0.0	1	0	0	0	0	0	0	0	0	0	0	0	0	0	0	0	0	0	0	W	20-10
11/20	Bengals	Р	5	2	3	0.0	0.0	1	1	0	0	0	0	0	1	0	0	0	0	1	1	0	0	0	0	0	L	30-37
11/28	at Colts											ON IN	ACTI	VE L	ST.												W	24-17
12/04	at Falcons	Р	1	1	0	0.0	0.0	0	0	1	0	0	0	0	0	0	0	0	0	0	0	0	0	0	0	0	W	19-16
12/11	Ravens	Р	2	2	0	0.0	0.0	0	0	0	0	0	0	0	0	0	0	0	0	0	0	0	0	0	0	0	L	14-16
12/18	at Panthers	S	7	6	1	0.0	0.0	1	2	0	0	0	0	0	0	0	0	0	0	0	0	0	0	0	0	0	W	24-16
2022 TO	TALS	13-2	48	30	18	1.0	0.0	3	3	2	0	0	0	0	4	0	0	0	0	2	2	0	0	0	0	0	6-8	

Fumble Recoveries 1 at Baltimore Ravens, Nov 01, 2020

						TA	CKLE	S			IN'	TERC	ЕРТІ	ONS			0. Fl	UMB				ST			MIS	C		
DATE	OPPONENT	P/S	TK	S	Α	SK	YDS	TFL	YDS	QBH	NO	YDS	LG	TD	PD	FF	FR	TD	YDS	TK	S	Α	FF	FR	S	Α	W/L	SCORE
09/12	at Bills										(	NI NC	ACT	VE L	IST												W	23-16
09/19	Raiders	S	10	7	3	0.0	0.0	1	2	0	0	0	0	0	0	0	0	0	0	2	0	2	0	0	0	0	L	17-26
09/26	Bengals	P	0	0	0	0.0	0.0	0	0	0	0	0	0	0	0	0	0	0	0	0	0	0	0	0	0	0	L	10-24
10/03	at Packers	P	0	0	0	0.0	0.0	0	0	0	0	0	0	0	0	0	0	0	0	1	1	0	0	0	0	0	L	17-27
10/10	Broncos	Р	2	1	1	0.0	0.0	0	0	0	0	0	0	0	0	0	0	0	0	0	0	0	0	0	0	0	W	27-19
10/17	Seahawks	Р	2	0	2	0.0	0.0	0	0	0	0	0	0	0	0	0	0	0	0	1	1	0	0	0	0	0	W	23-20+
10/31	at Browns	Р	1	0	1	0.0	0.0	0	0	0	0	0	0	0	0	0	0	0	0	1	1	0	0	0	0	0	W	15-10
11/08	Bears	Р	0	0	0	0.0	0.0	0	0	0	0	0	0	0	0	0	0	0	0	0	0	0	0	0	0	0	W	29-27
11/14	Lions	Р	0	0	0	0.0	0.0	0	0	0	0	0	0	0	0	0	0	0	0	2	1	1	0	0	0	0	T	16-16
11/21	at Chargers	Р	1	1	0	0.0	0.0	0	0	0	0	0	0	0	0	0	0	0	0	2	1	1	0	0	0	0	L	37-41
11/28	at Bengals	Р	1	1	0	0.0	0.0	0	0	0	0	0	0	0	0	0	0	0	0	0	0	0	0	0	0	0	L	10-41
12/05	Ravens										R	ESER	VE/C	OVID	)-19												W	20-19
12/09	at Vikings											- IN	IACT	IVE													L	28-36
12/19	Titans	Р	3	1	2	0.0	0.0	0	0	0	0	0	0	0	0	0	0	0	0	1	0	1	0	0	0	0	W	19-13
12/26	at Chiefs	S	13	5	8	0.0	0.0	0	0	0	0	0	0	0	0	0	0	0	0	0	0	0	0	0	0	0	L	10-36
01/03	Browns	S	8	4	4	0.0	0.0	1	2	0	0	0	0	0	0	0	0	0	0	0	0	0	0	0	0	0	W	26-14
01/09	at Ravens	S	4	3	1	0.0	0.0	0	0	0	0	0	0	0	0	0	0	0	0	1	1	0	0	0	0	0	W	16-13+
2021 TO	TALS	14-4	45	23	22	0.0	0.0	2	4	0	0	0	0	0	0	0	0	0	0	11	6	5	0	0	0	0	9-7-1	

### 2020 GAME-BY-GAME REGULAR-SEASON STATISTICS (STEELERS)

														•			(		,									
						T/	ACKLE	S			- 11	NTERC	EPTI	ONS			0. F	UMB			- 3	ST			MIS	C		
DATE	OPPONENT	P/S	TK	S	Α	SK	YDS	TFL	YDS	QBH	NO	YDS	LG	TD	PD	FF	FR	TD	YDS	TK	S	Α	FF	FR	S	Α	W/L	SCORE
09/14	at Giants	Р	0	0	0	0.0	0.0	0	0	0	0	0	0	0	0	0	0	0	0	1	1	0	0	0	0	0	W	26-16
09/20	Broncos	P	0	0	0	0.0	0.0	0	0	0	0	0	0	0	0	0	0	0	0	0	0	0	0	0	0	0	W	26-21
09/27	Texans	P	0	0	0	0.0	0.0	0	0	0	0	0	0	0	0	0	0	0	0	0	0	0	0	0	0	0	W	28-21
10/11	Eagles	P	0	0	0	0.0	0.0	0	0	0	0	0	0	0	0	0	0	0	0	0	0	0	0	0	0	0	W	38-29
10/18	Browns	P	5	4	1	0.0	0.0	1	6	0	0	0	0	0	0	0	0	0	0	1	1	0	0	0	0	0	W	38-7
10/25	at Titans	S	3	2	1	0.0	0.0	0	0	0	0	0	0	0	0	0	0	0	0	0	0	0	0	0	0	0	W	27-24
11/01	at Ravens	S	11	10	1	0.0	0.0	1	0	0	1	33	33	1	2	0	1	0	0	0	0	0	0	0	0	0	W	28-24
11/08	at Cowboys	S	6	6	0	0.0	0.0	0	0	0	0	0	0	0	0	0	0	0	0	0	0	0	0	0	0	0	W	24-19
11/15	Bengals	S	5	4	1	1.0	6.0	1	6	1	0	0	0	0	0	0	0	0	0	0	0	0	0	0	0	0	W	36-10
11/22	at Jaguars	S	4	3	1	0.0	0.0	0	0	0	0	0	0	0	0	0	0	0	0	0	0	0	0	0	0	0	W	27-3
12/02	Ravens	S	6	6	0	0.0	0.0	0	0	0	0	0	0	0	0	0	0	0	0	0	0	0	0	0	0	0	W	19-14
12/07	Football Team	S	3	2	1	1.0	9.0	1	9	2	0	0	0	0	2	0	0	0	0	0	0	0	0	0	0	0	L	17-23
12/13	at Bills											DID	NOT	PLAY	1												L	15-26
12/21	at Bengals											DID	NOT	PLAY	1												L	17-27
12/27	Colts											DID	NOT	PLAY	1												W	28-24
01/03	at Browns											DID	NOT	PLA\	1												L	22-24
2020 TO	TALS	12-7	43	37	6	2.0	15.0	4	21	3	1	33	33T	1	4	0	1	0	0	2	2	0	0	0	0	0	12-4	

# 2019 GAME-BY-GAME REGULAR-SEASON STATISTICS (TITANS/STEELERS)

							ACKLE				- 10	ITERC	EDTI	OMC	_	÷	0. Fl	IMD		÷		ST		_	MIS	r I		
				_	_													_							_			
DATE	OPPONENT	P/S	TK	S	Α	SK	YDS	TFL	YDS	QBH	NO		LG		PD	FF	FR	TD	YDS	TK	S	Α	FF	FR	S	Α	W/L	SCORE
09/08	at Browns											NOT	ΓON	ROST	ER												W	43-13
09/15	Colts											NOT	ΓOΝ	ROST	ER												L	17-19
09/19	at Jaquars											NOT	ГОΝ	ROST	ER												L	7-20
09/29	at Falcons											NOT	ΓON	ROST	ER											- 1	W	24-10
10/06	Bills											NOT	ΓON	ROST	ER											- 1	L	7-14
10/13	at Broncos											NOT	ГОМ	ROST	ER											- 1	L	0-16
10/20	Chargers											NOT	ΓON	ROST	FR											- 1	W	23-20
10/27	Buccaneers													ROST												- 1	W	27-23
											Wer	t from	Tita	ns to	Stee	elers										- 1		
11/03	Colts											PRA	CTIC	E SQL	JAD											- 1	W	26-24
11/10	Rams	P	0	0	0	0.0	0.0	0	0	ol	0	0	0	0	ol	0	0	0	0	2	2	0	0	ol	0	ol	W	17-12
11/14	at Browns	Р	0	0	0	0.0	0.0	0	0	ol	0	0	0	0	0	0	0	0	0	1	1	0	0	ol	0	ol	L	7-21
11/24	at Bengals	Р	0	0	0	0.0	0.0	0	0	ol	0	0	0	0	0	0	0	0	0	4	1	3	0	0	0	0	W	16-10
12/01	Browns	Р	0	0	0	0.0	0.0	0	0	ol	0	0	0	0	0	0	0	0	0	0	0	0	0	0	0	0	W	20-13
12/08	at Cardinals	P	0	0	0	0.0	0.0	0	0	ol	0	0	0	0	0	0	0	0	0	2	2	0	0	0	0	0	W	23-17
12/15	Bills	P	0	0	0	0.0	0.0	0	ō	ōl	n	0	n	n	n	n	n	0	0	0	0	0	0	0	0	0	ï	10-17
12/22	at Jets	P	ľ	n	n	0.0	0.0	0	0	اه	n	0	n	n	n	n	n	0	ő	n	n	0	n	0	n	n	ī	10-16
12/29	at Ravens	P	1 1	1	n	0.0	0.0	0	0	ől	n	0	n	n	n	0	n	0	ő	1	1	n	n	0	n	n	ĩ	10-28
2019 TO		8-0	1	1	0	0.0	0.0	0	0	0	0	0	0	0	0	0	0	0	0	10	7	3	0	0	0	0	9-8	.0 20
2019 10	IALS	3-0			U	0.0	0.0	U	U	U	U	U	U	U	اه	0	U	J	U	10	,	3	0	اه	U	اه	2-0	I

# 2018 GAME-BY-GAME REGULAR-SEASON STATISTICS (TITANS)

						T	ACKLE	S				INTERC	EPTIC	DNS			0. Fl	JMB				ST			MIS	C		
DATE	OPPONENT	P/S	TK	S	Α	SK	YDS	TFL	YDS	QBH	NC	YDS	LG	TD F	PD	FF	FR	TD	YDS	TK	S	Α	FF	FR	S	Α	W/L	SCORE
09/16	Texans											PRA	CTICE	SQU	ΑD												W	20-17
09/23	at Jaguars											PRA	CTICE	SQU	ΑD												W	9-6
09/30	Eagles											PRA	CTICE	SQU	ΑD												W	26-23+
10/07	at Bills											PRA	CTICE	SQU	ΑD												L	12-13
10/14	Ravens	Р	0	0	0	0.0	0.0	0	0	0	(	0 (	0	0	0	0	0	0	0	0	0	0	0	0	0	0	L	0-21
10/21	at Chargers	P	0	0	0	0.0	0.0	0	0	0	(	0 (	0	0	0	0	0	0	0	0	0	0	0	0	0	0	L	19-20
11/05	at Cowboys											PRA	CTICE	SQU	ΑD												W	28-14
11/11	Patriots											PRA	CTICE	SQU	ΑD												W	34-10
11/18	at Colts											NOT	ON	ROST	ER												L	10-38
11/26	at Texans											NOT	ON	ROST	ER												L	17-34
12/02	Jets											NOT	ON	ROST	ER												W	26-22
12/06	Jaguars											NOT	ON	ROST	ER												W	30-9
12/16	at Giants											NOT	ON	ROST	ER												W	17-0
12/22	Redskins											NOT	ON	ROST	ER												W	25-16
12/30	Colts											NOT	ON	ROST	ER												L	17-33
2018 TO	TALS	2-0	0	0	0	0.0	0.0	0	0	0	(	0	0	0	0	0	0	0	0	0	0	0	0	0	0	0	9-6	





### REGULAR SEASON COMPARISON: DEFENSIVE - LAS VEGAS RAIDERS

				Т	ACKLES									MISC	
DATE	OPP	W/L	GP/GS	TOT	SOLO	ASST	SACK	YDS.	INT	TFL	PD	QBH	TD	FF	FR
9/19/21	PIT vs. LV	L	S	3	2	1	0.0	0.0	0	0	0	0	0	0	0
TOTALS		0/1	1/1	3	2	1	0.0	0.0	0	0	0	0	0	0	0

	CAMERON SUTTON'S NFL REGULAR SEASON DEFENSIVE STATISTICS																										
							TAC	KLES				l II	NTERC	EPT	IONS			O. Fl	JMB				ST			MIS	SC
DATE	TEAM	GP	GS	TK	S	Α	TFL	YDS	SK	YDS	QBH	NO	YDS	LG	TD	PD	FF	FR	TD	YDS	TK	S	Α	FF	FR	S	Α
2017	Steelers	5	1	5	4	1	0	0	0.0	0.0	0	0	0	0	0	1	0	0	0	0	0	0	0	0	0	0	0
2018	Steelers	15	1	19	18	1	0	0	0.0	0.0	2	1	0	0	0	3	0	0	0	0	3	2	1	1	0	0	0
2019	Steelers	16	0	16	13	3	2	2	1.0	1.0	1	1	26	26	0	5	0	0	0	0	0	0	0	0	0	0	0
2020	Steelers	16	6	29	26	3	1	4	1.0	0.0	0	1	0	0	0	8	3	1	0	0	1	1	0	0	0	0	0
2021	Steelers	16	16	52	44	8	4	13	0.0	0.0	0	2	4	4	0	6	1	0	0	0	0	0	0	0	0	0	0
2022	Steelers	13	12	35	32	3	1	1	0.0	0.0	0	2	26	26	0	12	0	0	0	0	0	0	0	0	0	0	0
NFL TO	TALS	81	36	156	137	19	8	20	2.0	1.0	3	7	56	26	0	35	4	1	0	0	4	3	1	1	0	0	0

				CAI	MEI	RON	I SUT	TON'S	NFL	POST	SEASO	N DI	EFENS	IVE :	STAT	ISTIC	S										
							T/	ACKLE	S				NTERO	EPTI	ONS			0. F	UMB				ST			MIS	SC
DATE	TEAM	GP	GS	TK	S	Α	TFL	YDS	SK	YDS	QBH	NO	YDS	LG	TD	PD	FF	FR	TD	YDS	TK	S	Α	FF	FR	S	Α
2017	Steelers	1	0	0	0	0	0	0	0.0	0.0	0	0	0	0	0	0	0	0	0	0	0	0	0	0	0	0	0
2020	Steelers	1	1	2	2	0	0	0	0.0	0.0	0	0	0	0	0	1	0	0	0	0	0	0	0	0	0	0	0
2021	Steelers	1	1	5	5	0	1	4	0.0	0.0	0	0	0	0	0	0	0	0	0	0	0	0	0	0	0	0	0
NFL TO	TALS	3	2	7	7	0	1	4	0.0	0.0	0	0	0	0	0	1	0	0	0	0	0	0	0	0	0	0	0

### SINGLE-GAME HIGHS: DEFENSIVE

Total Tackles	10 at Los Angeles Chargers, Nov 21, 2021	Tackles For Loss	2 at Buffalo Bills, Sep 12, 2021
	5 at Cleveland Browns, Sep 22, 2022		1 at Buffalo Bills, Oct 09, 2022
	3 more at 5.		5 more at 1.
Solo Tackles	7 at Los Angeles Chargers, Nov 21, 2021	Interceptions	1 vs. New York Jets, Oct 02, 2022
	5 at Cleveland Browns, Sep 22, 2022		1 at Cincinnati Bengals, Sep 11, 2022
	3 more at 5.		5 more at 1.
Sacks	1.0 vs. Cleveland Browns, Oct 18, 2020	Interception Return Yards	26 at Los Angeles Chargers, Oct 13, 2019
	1.0 vs. Cleveland Browns, Dec 01, 2019		4 at Los Angeles Chargers, Nov 21, 2021
Passes Defensed	3 at Los Angeles Chargers, Oct 13, 2019	Special Teams Tackles	1 at Dallas Cowboys, Nov 08, 2020
	2 at Philadelphia Eagles, Oct 30, 2022		1 vs. Cincinnati Bengals, Dec 30, 2018
	5 more at 2.		2 more at 1.
Forced Fumbles	1 vs. Tennessee Titans, Dec 19, 2021	Special Teams Forced Fumbles	1 vs. Kansas City Chiefs, Sep 16, 2018
	1 vs. Cincinnati Bengals, Nov 15, 2020		

# SINGLE-GAME HIGHS - POSTSEASON: DEFENSIVE

...2 more at 1.

Fumble Recoveries 1 at Buffalo Bills, Dec 13, 2020

2 vs. Cleveland Browns, Jan 10, 2021

Total Tackles	5 at Kansas City Chiefs, Jan 16, 2022	Passes Defensed	1 vs. Cleveland Browns, Jan 10, 2021
Total Tackies			
	2 vs. Cleveland Browns, Jan 10, 2021	Tackles For Loss	1 at Kansas City Chiefs, Jan 16, 2022
Solo Tackles	5 at Kansas City Chiefs, Jan 16, 2022		

						T/	ACKLE	S			- 11	ITERC	EPTI	ONS			0. F	UMB				ST			MIS	C		
DATE	OPPONENT	P/S	TK	S	Α	SK	YDS	TFL	YDS	QBH	NO	YDS	LG	TD	PD	FF	FR	TD	YDS	TK	S	Α	FF	FR	S	Α	W/L	SCORE
09/11	at Bengals	S	3	2	1	0.0	0.0	0	0	0	1	0	0	0	2	0	0	0	0	0	0	0	0	0	0	0	W	23-20+
09/18	Patriots	S	3	3	0	0.0	0.0	0	0	0	0	0	0	0	1	0	0	0	0	0	0	0	0	0	0	0	L	14-17
09/22	at Browns	S	5	5	0	0.0	0.0	0	0	0	0	0	0	0	1	0	0	0	0	0	0	0	0	0	0	0	L	17-29
10/02	Jets	S	1	1	0	0.0	0.0	0	0	0	1	26	26	0	1	0	0	0	0	0	0	0	0	0	0	0	L	20-24
10/09	at Bills	S	4	4	0	0.0	0.0	1	1	0	0	0	0	0	0	0	0	0	0	0	0	0	0	0	0	0	L	3-38
10/16	Buccaneers											II NO	NACT	IVE L	IST												W	20-18
10/23	at Dolphins	P	1	1	0	0.0	0.0	0	0	0	0	0	0	0	1	0	0	0	0	0	0	0	0	0	0	0	L	10-16
10/30	at Eagles	S	4	4	0	0.0	0.0	0	0	0	0	0	0	0	2	0	0	0	0	0	0	0	0	0	0	0	L	13-35
11/13	Saints	S	2	2	0	0.0	0.0	0	0	0	0	0	0	0	0	0	0	0	0	0	0	0	0	0	0	0	W	20-10
11/20	Bengals	S	3	3	0	0.0	0.0	0	0	0	0	0	0	0	0	0	0	0	0	0	0	0	0	0	0	0	L	30-37
11/28	at Colts	S	1	1	0	0.0	0.0	0	0	0	0	0	0	0	1	0	0	0	0	0	0	0	0	0	0	0	W	24-17
12/04	at Falcons	S	4	3	1	0.0	0.0	0	0	0	0	0	0	0	1	0	0	0	0	0	0	0	0	0	0	0	W	19-16
12/11	Ravens	S	2	2	0	0.0	0.0	0	0	0	0	0	0	0	1	0	0	0	0	0	0	0	0	0	0	0	L	14-16
12/18	at Panthers	S	2	1	1	0.0	0.0	0	0	0	0	0	0	0	1	0	0	0	0	0	0	0	0	0	0	0	W	24-16
2022 TO	PIATO	13-12	35	32	3	0.0	0.0	1	1	n	2	26	26	n	12	n	Λ	n	U	n	n	n	n	n	n	n	6-8	

<sup>+ -</sup> Overtime

### 2021 GAME-BY-GAME REGULAR-SEASON STATISTICS (STEELERS)

						2021	univ	וע בו	unii	IL ILL	JULN	IL OLI	JUI	JII	IIIJ	1100	(31		.noj									
						T/	ACKLE	S			- IN	ITERC	EPTI	ONS			0. F	UMB				ST			MIS	C		
DATE	OPPONENT	P/S	TK	S	Α	SK	YDS	TFL	YDS	QBH	NO	YDS	LG	TD	PD	FF	FR	TD	YDS	TK	S	Α	FF	FR	S	Α	W/L	SCORE
09/12	at Bills	S	5	5	0	0.0	0.0	2	9	0	0	0	0	0	2	0	0	0	0	0	0	0	0	0	0	0	W	23-16
09/19	Raiders	S	3	2	1	0.0	0.0	0	0	0	0	0	0	0	0	0	0	0	0	0	0	0	0	0	0	0	L	17-26
09/26	Bengals	S	2	2	0	0.0	0.0	0	0	0	0	0	0	0	0	0	0	0	0	0	0	0	0	0	0	0	L	10-24
10/03	at Packers	S	1	1	0	0.0	0.0	0	0	0	0	0	0	0	1	0	0	0	0	0	0	0	0	0	0	0	L	17-27
10/10	Broncos											ONIN	IACT	IVE L	IST												W	27-19
10/17	Seahawks	S	3	2	1	0.0	0.0	0	0	0	0	0	0	0	0	0	0	0	0	0	0	0	0	0	0	0	W	23-20+
10/31	at Browns	S	3	3	0	0.0	0.0	1	2	0	0	0	0	0	0	0	0	0	0	0	0	0	0	0	0	0	W	15-10
11/08	Bears	S	3	3	0	0.0	0.0	0	0	0	0	0	0	0	0	0	0	0	0	0	0	0	0	0	0	0	W	29-27
11/14	Lions	S	0	0	0	0.0	0.0	0	0	0	0	0	0	0	0	0	0	0	0	0	0	0	0	0	0	0	T	16-16
11/21	at Chargers	S	10	7	3	0.0	0.0	1	2	0	1	4	4	0	1	0	0	0	0	0	0	0	0	0	0	0	L	37-41
11/28	at Bengals	S	4	3	1	0.0	0.0	0	0	0	0	0	0	0	0	0	0	0	0	0	0	0	0	0	0	0	L	10-41
12/05	Ravens	S	4	4	0	0.0	0.0	0	0	0	0	0	0	0	0	0	0	0	0	0	0	0	0	0	0	0	W	20-19
12/09	at Vikings	S	4	4	0	0.0	0.0	0	0	0	0	0	0	0	1	0	0	0	0	0	0	0	0	0	0	0	L	28-36
12/19	Titans	S	3	2	1	0.0	0.0	0	0	0	0	0	0	0	0	1	0	0	0	0	0	0	0	0	0	0	W	19-13
12/26	at Chiefs	S	0	0	0	0.0	0.0	0	0	0	0	0	0	0	0	0	0	0	0	0	0	0	0	0	0	0	L	10-36
01/03	Browns	S	2	1	1	0.0	0.0	0	0	0	0	0	0	0	0	0	0	0	0	0	0	0	0	0	0	0	W	26-14
01/09	at Ravens	S	5	5	0	0.0	0.0	0	0	0	1	0	0	0	1	0	0	0	0	0	0	0	0	0	0	0	W	16-13+
2021 TC	TALS	16-16	52	44	8	0.0	0.0	4	13	0	2	4	4	0	6	1	0	0	0	0	0	0	0	0	0	0	9-7-1	

<sup>+ -</sup> Overtime

## 2020 GAME-BY-GAME REGULAR-SEASON STATISTICS (STEELERS)

						T/	CKLE	S			IN	TERC	EPTI	ONS			0. F	JMB				ST			MIS	C		
DATE	OPPONENT	P/S	TK	S	Α	SK	YDS	TFL	YDS	QBH	NO	YDS	LG	TD	PD	FF	FR	TD	YDS	TK	S	Α	FF	FR	S	Α	W/L	SCORE
09/14	at Giants	Р	1	0	1	0.0	0.0	0	0	0	0	0	0	0	0	0	0	0	0	0	0	0	0	0	0	0	W	26-16
09/20	Broncos	P	1	0	1	0.0	0.0	0	0	0	0	0	0	0	0	0	0	0	0	0	0	0	0	0	0	0	W	26-21
09/27	Texans	P	0	0	0	0.0	0.0	0	0	0	0	0	0	0	0	0	0	0	0	0	0	0	0	0	0	0	W	28-21
10/11	Eagles	P	0	0	0	0.0	0.0	0	0	0	0	0	0	0	0	0	0	0	0	0	0	0	0	0	0	0	W	38-29
10/18	Browns	P	2	2	0	1.0	0.0	0	0	0	1	0	0	0	1	0	0	0	0	0	0	0	0	0	0	0	W	38-7
10/25	at Titans	P	4	4	0	0.0	0.0	0	0	0	0	0	0	0	2	0	0	0	0	0	0	0	0	0	0	0	W	27-24
11/01	at Ravens	P	2	2	0	0.0	0.0	0	0	0	0	0	0	0	0	1	0	0	0	0	0	0	0	0	0	0	W	28-24
11/08	at Cowboys	S	3	3	0	0.0	0.0	0	0	0	0	0	0	0	0	1	0	0	0	1	1	0	0	0	0	0	W	24-19
11/15	Bengals	S	4	4	0	0.0	0.0	1	4	0	0	0	0	0	0	1	0	0	0	0	0	0	0	0	0	0	W	36-10
11/22	at Jaguars	P	3	2	1	0.0	0.0	0	0	0	0	0	0	0	1	0	0	0	0	0	0	0	0	0	0	0	W	27-3
12/02	Ravens	P	1	1	0	0.0	0.0	0	0	0	0	0	0	0	0	0	0	0	0	0	0	0	0	0	0	0	W	19-14
12/07	Football Team	S	3	3	0	0.0	0.0	0	0	0	0	0	0	0	1	0	0	0	0	0	0	0	0	0	0	0	L	17-23
12/13	at Bills	S	2	2	0	0.0	0.0	0	0	0	0	0	0	0	2	0	1	0	0	0	0	0	0	0	0	0	L	15-26
12/21	at Bengals	P	0	0	0	0.0	0.0	0	0	0	0	0	0	0	1	0	0	0	0	0	0	0	0	0	0	0	L	17-27
12/27	Colts	S	1	1	0	0.0	0.0	0	0	0	0	0	0	0	0	0	0	0	0	0	0	0	0	0	0	0	W	28-24
01/03	at Browns	S	2	2	0	0.0	0.0	0	0	0	0	0	0	0	0	0	0	0	0	0	0	0	0	0	0	0	L	22-24
2020 TO	TALS	16-6	29	26	3	1.0	0.0	1	4	0	1	0	0	0	8	3	1	0	0	1	1	0	0	0	0	0	12-4	

						TA	CKLE	S			IN	TERC	EPTI	ONS		- 1	0. F	UMB				ST			MIS	C		
DATE	OPPONENT	P/S	TK	S	Α	SK	YDS	TFL	YDS	QBH	NO	YDS	LG	TD	PD	FF	FR	TD	YDS	TK	S	Α	FF	FR	S	Α	W/L	SCORE
09/08	at Patriots	P	1	1	0	0.0	0.0	0	0	0	0	0	0	0	0	0	0	0	0	0	0	0	0	0	0	0	L	3-33
09/15	Seahawks	P	3	3	0	0.0	0.0	1	1	0	0	0	0	0	0	0	0	0	0	0	0	0	0	0	0	0	L	26-28
09/22	at 49ers	P	0	0	0	0.0	0.0	0	0	0	0	0	0	0	0	0	0	0	0	0	0	0	0	0	0	0	L	20-24
09/30	Bengals	P	2	1	1	0.0	0.0	0	0	0	0	0	0	0	1	0	0	0	0	0	0	0	0	0	0	0	W	27-3
10/06	Ravens	P	0	0	0	0.0	0.0	0	0	0	0	0	0	0	1	0	0	0	0	0	0	0	0	0	0	0	L	23-26+
10/13	at Chargers	P	1	1	0	0.0	0.0	0	0	0	1	26	26	0	3	0	0	0	0	0	0	0	0	0	0	0	W	24-17
10/28	Dolphins	P	0	0	0	0.0	0.0	0	0	0	0	0	0	0	0	0	0	0	0	0	0	0	0	0	0	0	W	27-14
11/03	Colts	P	1	1	0	0.0	0.0	0	0	0	0	0	0	0	0	0	0	0	0	0	0	0	0	0	0	0	W	26-24
11/10	Rams	P	2	1	1	0.0	0.0	0	0	0	0	0	0	0	0	0	0	0	0	0	0	0	0	0	0	0	W	17-12
11/14	at Browns	P	1	1	0	0.0	0.0	0	0	0	0	0	0	0	0	0	0	0	0	0	0	0	0	0	0	0	L	7-21
11/24	at Bengals	P	1	0	1	0.0	0.0	0	0	0	0	0	0	0	0	0	0	0	0	0	0	0	0	0	0	0	W	16-10
12/01	Browns	P	1	1	0	1.0	1.0	1	1	1	0	0	0	0	0	0	0	0	0	0	0	0	0	0	0	0	W	20-13
12/08	at Cardinals	P	1	1	0	0.0	0.0	0	0	0	0	0	0	0	0	0	0	0	0	0	0	0	0	0	0	0	W	23-17
12/15	Bills	P	1	1	0	0.0	0.0	0	0	0	0	0	0	0	0	0	0	0	0	0	0	0	0	0	0	0	L	10-17
12/22	at Jets	P	0	0	0	0.0	0.0	0	0	0	0	0	0	0	0	0	0	0	0	0	0	0	0	0	0	0	L	10-16
12/29	at Ravens	P	1	1	0	0.0	0.0	0	0	0	0	0	0	0	0	0	0	0	0	0	0	0	0	0	0	0	L	10-28
2019 TO	TALS	16-0	16	13	3	1.0	1.0	2	2	1	1	26	26	0	5	0	0	0	0	0	0	0	0	0	0	0	8-8	

<sup>+ -</sup> Overtime

						T/	ACKLE	S			- IN	TERC	EPTI	ONS			0. Fl	UMB				ST			MIS	C		
DATE	OPPONENT	P/S	TK	S	Α	SK	YDS	TFL	YDS	QBH	NO	YDS	LG	TD	PD	FF	FR	TD	YDS	TK	S	Α	FF	FR	S	Α	W/L	SCORE
09/09	at Browns	Р	2	2	0	0.0	0.0	0	0	0	1	0	0	0	2	0	0	0	0	0	0	0	0	0	0	0	T	21-21
09/16	Chiefs	S	2	2	0	0.0	0.0	0	0	0	0	0	0	0	0	0	0	0	0	1	1	0	1	0	0	0	L	37-42
09/24	at Buccaneers	P	0	0	0	0.0	0.0	0	0	0	0	0	0	0	0	0	0	0	0	0	0	0	0	0	0	0	W	30-27
09/30	Ravens	P	3	3	0	0.0	0.0	0	0	0	0	0	0	0	0	0	0	0	0	0	0	0	0	0	0	0	L	14-26
10/07	Falcons	P	4	4	0	0.0	0.0	0	0	0	0	0	0	0	0	0	0	0	0	1	1	0	0	0	0	0	W	41-17
10/14	at Bengals	P	5	5	0	0.0	0.0	0	0	0	0	0	0	0	1	0	0	0	0	0	0	0	0	0	0	0	W	28-21
10/28	Browns	P	0	0	0	0.0	0.0	0	0	0	0	0	0	0	0	0	0	0	0	0	0	0	0	0	0	0	W	33-18
11/04	at Ravens	P	0	0	0	0.0	0.0	0	0	0	0	0	0	0	0	0	0	0	0	0	0	0	0	0	0	0	W	23-16
11/08	Panthers	P	0	0	0	0.0	0.0	0	0	0	0	0	0	0	0	0	0	0	0	0	0	0	0	0	0	0	W	52-21
11/18	at Jaguars	P	0	0	0	0.0	0.0	0	0	0	0	0	0	0	0	0	0	0	0	0	0	0	0	0	0	0	W	20-16
11/25	at Broncos	P	0	0	0	0.0	0.0	0	0	0	0	0	0	0	0	0	0	0	0	0	0	0	0	0	0	0	L	17-24
12/02	Chargers											- 1	NAC'	ΓΙΥΕ													L	30-33
12/09	at Raiders	P	0	0	0	0.0	0.0	0	0	0	0	0	0	0	0	0	0	0	0	0	0	0	0	0	0	0	L	21-24
12/16	Patriots	P	2	1	1	0.0	0.0	0	0	0	0	0	0	0	0	0	0	0	0	0	0	0	0	0	0	0	W	17-10
12/23	at Saints	Р	0	0	0	0.0	0.0	0	0	0	0	0	0	0	0	0	0	0	0	0	0	0	0	0	0	0	L	28-31
12/30	Bengals	Р	1	1	0	0.0	0.0	0	0	2	0	0	0	0	0	0	0	0	0	1	0	1	0	0	0	0	W	16-13
2018 TO	TALS	15-1	19	18	1	0.0	0.0	0	0	2	1	0	0	0	3	0	0	0	0	3	2	1	1	0	0	0	9-6-1	

						Ţ	ACKL	ES			ll ll	NTERC	EPTI	ONS			0. F	UMB				ST			MIS	C		i
DATE	OPPONENT	P/S	TK	S	Α	SK	YDS	TFL	YDS	QBH	NO	YDS	LG	TD	PD	FF	FR	TD	YDS	TK	S	Α	FF	FR	S	Α	W/L	SCORE
11/26	Packers										DID	NOT	PLAY	(NOI	N-IN	JURY	)										W	31-28
12/04	at Bengals	P	0	0	0	0.0	0.0	0	0	0	0	0	0	0	1	0	0	0	0	0	0	0	0	0	0	0	W	23-20
12/10	Ravens	P	2	2	0	0.0	0.0	0	0	0	0	0	0	0	0	0	0	0	0	0	0	0	0	0	0	0	W	39-38
12/17	Patriots	S	3	2	1	0.0	0.0	0	0	0	0	0	0	0	0	0	0	0	0	0	0	0	0	0	0	0	L	24-27
12/25	at Texans	P	0	0	0	0.0	0.0	0	0	0	0	0	0	0	0	0	0	0	0	0	0	0	0	0	0	0	W	34-6
12/31	Browns	P	0	0	0	0.0	0.0	0	0	0	0	0	0	0	0	0	0	0	0	0	0	0	0	0	0	0	W	28-24
2017 TC	TALS	5-1	5	4	1	0.0	0.0	0	0	0	0	0	0	0	1	0	0	0	0	0	0	0	0	0	0	0	5-1	





HEIGHT: 6-2 WEIGHT: 220 COLLEGE: North Carolina BORN: August 20, 1994

BIRTHPLACE Mentor, OH HOW ACQUIRED: UFA 22



# COMMUNITY

- Pledged \$10,000 to Allen Robinson's Within Reach Foundation
   Serves on the Pittsburgh Steelers Social Justice Committee

			N	IITCH TRUE	SISKY'S NF	L REGULA	R SEASON P	ASSING S	TATISTIC	S				
DATE	TEAM	GP	GS	ATT.	CMP.	PCT.	YDS	AVG.	TD	INT.	LG	SK	LST	RATE
2017	Bears	12	12	330	196	59.4	2,193	6.6	7	7	70	31	196	77.5
2018	Bears	14	14	434	289	66.6	3,223	7.4	24	12	70t	24	143	95.4
2019	Bears	15	15	516	326	63.2	3,138	6.1	17	10	53	38	234	83.0
2020	Bears	10	9	297	199	67.0	2,055	6.9	16	8	53	18	125	93.5
2021	Bills	6	0	8	6	75.0	43	5.4	0	1	15	0	0	47.4
2022	Steelers	7	5	180	117	65.0	1,252	7.0	4	5	45	11	68	81.1
TOTALS	;	64	55	1,765	1,133	64.2	11,904	6.7	68	43	70T	122	766	86.4

				MITCH 1	RUBISKY'S	NFL POST	SEASON P	ASSING ST	ATISTICS					
DATE	TEAM	GF	GS	ATT.	CMP.	PCT.	YDS	AVG.	TD	INT.	LG	SK	LST	RATE
2018	Bears	1	1	43	26	60.5	303	7.0	1	0	45	2	12	89.6
2020	Bears	1	1	29	19	65.5	199	6.9	1	0	28	1	8	96.8
2021	Bills	1	0	0	0	0.0	0	0.0	0	0	0	0	0	0.0
TOTALS	S	3	2	72	45	62.5	502	7.0	2	0	45	3	20	92.5

			MI	TCH TRUBISKY'S NFL REGULAR SEASON RUSHING	STATISTICS	
DATE	TEAM	NO.	YDS.	AVG.	LG	TD
2017	Bears	41	248	6.0	46	2
2018	Bears	68	421	6.2	39	3
2019	Bears	48	193	4.0	23t	2
2020	Bears	33	195	5.9	45	1
2021	Bills	13	24	1.8	22	1
2022	Steelers	19	38	2.0	9	2
TOTALS	;	222	1,119	5.0	46	11

				MITCH TRUBISKY'S NFL POSTSEASON RUSHING	STATISTICS	
DATE	TEAM	NO.	YDS.	AVG.	LG	TD
2018	Bears	3	9	3.0	6	0
2020	Bears	3	10	3.3	7	0
2021	Bills	3	-2	-0.7	0	0
TOTALS	S	9	17	1.9	7	0

			MITC	H TRUBI	SKY'S N	IFL REG	IULAR SE	ASON I	PASSI	NG/RU	JSHIN	G STAI	ISTICS	6					
								PASSI	NG							RU:	SHING		
DATE	TEAM	GP	GS	ATT.	CMP.	PCT.	YDS	AVG.	TD	INT.	LG	SK	LST	RATE	NO.	YDS.	AVG.	LG	TD
2017	Bears	12	12	330	196	59.4	2,193	6.6	7	7	70	31	196	77.5	41	248	6.0	46	2
2018	Bears	14	14	434	289	66.6	3,223	7.4	24	12	70t	24	143	95.4	68	421	6.2	39	3
2019	Bears	15	15	516	326	63.2	3,138	6.1	17	10	53	38	234	83.0	48	193	4.0	23t	2
2020	Bears	10	9	297	199	67.0	2,055	6.9	16	8	53	18	125	93.5	33	195	5.9	45	1
2021	Bills	6	0	8	6	75.0	43	5.4	0	1	15	0	0	47.4	13	24	1.8	22	1
2022	Steelers	7	5	180	117	65.0	1,252	7.0	4	5	45	11	68	81.1	19	38	2.0	9	2
TOTALS		64	55	1,765	1,133	64.2	11,904	6.7	68	43	70T	122	766	86.4	222	1,119	5.0	46	11

			MI	TCH TRU	IBISKY'S	S NFL P	OSTSE/	ISON PA	ISSIN	G/RUS	HING	STATI	STICS						
								PASS	ING							RUS	SHING		
DATE	TEAM	GP	GS	ATT.	CMP.	PCT.	YDS	AVG.	TD	INT.	LG	SK	LST	RATE	NO.	YDS.	AVG.	LG	TD
2018	Bears	1	1	43	26	60.5	303	7.0	1	0	45	2	12	89.6	3	9	3.0	6	0
2020	Bears	1	1	29	19	65.5	199	6.9	1	0	28	1	8	96.8	3	10	3.3	7	0
2021	Bills	1	0	0	0	0.0	0	0.0	0	0	0	0	0	0.0	3	-2	-0.7	0	0
TOTALS	;	3	2	72	45	62.5	502	7.0	2	0	45	3	20	92.5	9	17	1.9	7	0

### SINGLE-GAME HIGHS: OUARTERBACK

Pass Attempts 54 vs. New Orleans Saints, Oct 20, 2019 Passer Rating 154.6 vs. Tampa Bay Buccaneers, Sep 30, 2018 53 at Green Bay Packers, Dec 15, 2019 148.6 vs. Detroit Lions, Nov 11, 2018 Pass Completions 34 vs. New Orleans Saints, Oct 20, 2019 Rush Attempts 10 vs. Dallas Cowboys, Dec 05, 2019 33 vs. Green Bay Packers, Jan 03, 2021 10 vs. Minnesota Vikings, Nov 18, 2018 Yards Passing 355 vs. Detroit Lions, Nov 11, 2018 Rushing Yards 81 vs. New England Patriots, Oct 21, 2018 354 vs. Tampa Bay Buccaneers, Sep 30, 2018 63 vs. Dallas Cowboys, Dec 05, 2019 TD Passes 6 vs. Tamna Bay Buccaneers, Sen 30, 2018. Rushing Average 6.3 vs. Dallas Cowboys, Dec 05, 2019 3 vs. Houston Texans, Dec 13, 2020 6.3 vs. Cleveland Browns, Dec 24, 2017 ...8 more at 3. Longest Runs 46 at New Orleans Saints, Oct 29, 2017 Long Passes 70t vs. New York Jets, Oct 28, 2018 45 at Atlanta Falcons, Sep 27, 2020 70 vs. Carolina Panthers, Oct 22, 2017 Rushing TDs 1 at Carolina Panthers, Dec 18, 2022 Completion Percentage 86.2 at San Francisco 49ers, Dec 23, 2018 1 at Cleveland Browns, Sep 22, 2022 80.6 at Washington Redskins, Sep 23, 2019 ...9 more at 1.

### SINGLE-GAME HIGHS - POSTSEASON: OUARTERBACK

43 vs. Philadelphia Eagles, Jan 06, 2019 Pass Attempts Completion Percentage 65.5 at New Orleans Saints, Jan 10, 2021 29 at New Orleans Saints, Jan 10, 2021 60.5 vs. Philadelphia Eagles, Jan 06, 2019 Pass Completions 26 vs. Philadelphia Eagles, Jan 06, 2019 Passer Rating 96.8 at New Orleans Saints, Jan 10, 2021 19 at New Orleans Saints, Jan 10, 2021 89.6 vs. Philadelphia Eagles, Jan 06, 2019 Yards Passing 303 vs. Philadelphia Eagles, Jan 06, 2019 Rush Attempts 3 vs. New England Patriots, Jan 15, 2022 199 at New Orleans Saints, Jan 10, 2021 3 at New Orleans Saints, Jan 10, 2021 TD Passas 1 at New Orleans Saints, Jan 10, 2021 3 vs. Philadelphia Eagles, Jan 06, 2019 1 vs. Philadelphia Eagles, Jan 06, 2019 Rushing Yards 10 at New Orleans Saints, Jan 10, 2021 Long Passes 45 vs. Philadelphia Eagles, Jan 06, 2019 9 vs. Philadelphia Eagles, Jan 06, 2019 34 vs. Philadelphia Eagles, Jan 06, 2019 Longest Runs 7 at New Orleans Saints, Jan 10, 2021 31 vs. Philadelphia Eagles, Jan 06, 2019 6 vs. Philadelphia Eagles, Jan 06, 2019 28 at New Orleans Saints, Jan 10, 2021 4 vs. Philadelphia Eagles, Jan 06, 2019 27 vs. Philadelphia Eagles, Jan 06, 2019 2 at New Orleans Saints, Jan 10, 2021 1 at New Orleans Saints Ian 10 2021

### 300-YARD PASSING GAMES (7): REGULAR SEASON

DATE	TEAM	NO.	YDS.	AVG.	LG	TD
12/16/17	at Lions	31	314	10.1	22	1
09/30/18	BUCCANEERS	19	354	18.6	47	6
10/14/18	at Dolphins	22	316	14.4	54	3
10/21/18	PATRIOTS	26	333	12.8	54	2
11/11/18	LIONS	23	355	15.4	55	3
11/28/19	at Lions	29	338	11.7	35	3
12/15/19	at Packers	29	334	11.5	34	1
		3UU-AYBU D	ASSING CAMES (1). DO	NOSARSTS		

#### 300-YAKD PASSING GAMES (1): PUSISEASUN

DATE	TEAM	NO.	YDS.	AVG.	LG	TD
01/06/19	EAGLES	26	303	11.7	45	1

### 2022 GAME-BY-GAME REGULAR-SEASON STATISTICS (STEELERS)

							FA	331140							KUSIIIIN	U			
DATE	OPPONENT	P/S	ATT	CMP	YDS	PCT	Y/A	Y/C	TD	INT	LG	SK/YD	RATE	ATT	YDS	LG	TD	W/L	SCORE
09/11	at Bengals	S	38	21	194	55.3	5.1	9.2	1	0	32	1/2	78.2	3	9	6	0	W	23-20+
09/18	Patriots	S	33	21	168	63.6	5.1	8.0	1	1	23	3/16	73.8	1	7	7	0	L	14-17
09/22	at Browns	S	32	20	207	62.5	6.5	10.4	0	0	36	1/3	81.1	2	7	6	1	L	17-29
10/02	Jets	S	13	7	84	53.8	6.5	12.0	0	1	26	3/26	41.8	1	1	1	0	L	20-24
10/09	at Bills							DID NO	T PLA	Y (NON	-INJUF	RY)						L	3-38
10/16	Buccaneers	P	12	9	144	75.0	12.0	16.0	1	0	45	1/6	142.4	6	5	9	0	W	20-18
10/23	at Dolphins							DID NO	T PLA	Y (NON	-INJUF	RY)						L	10-16
10/30	at Eagles							DID NO	T PLA	Y (NON	-INJUF	RY)						L	13-35
11/13	Saints							DID NO	T PLA	Y (NON	-INJUF	RY)						W	20-10
11/20	Bengals							DID NO	T PLA	Y (NON	-INJUF	RY)						L	30-37
11/28	at Colts							DID NO	T PLA	Y (NON	-INJUF	RY)						W	24-17
12/04	at Falcons							DID NO	T PLA	Y (NON	-INJUF	RY)						W	19-16
12/11	Ravens	P	30	22	276	73.3	9.2	12.5	1	3	42	1/5	73.1	0	0	0	0	L	14-16
12/18	at Panthers	S	22	17	179	77.3	8.1	10.5	0	0	38	1/10	100.4	6	9	4	1	W	24-16
2022 TO	TALS	7-5	180	117	1,252	65.0	7.0	10.7	4	5	45	11/68	81.1	19	38	9	2	6-8	

+ - Overtime

	PA														RUSHIN	IG			
DATE	OPPONENT	P/S	ATT	CMP	YDS	PCT	Y/A	Y/C	TD	INT	LG	SK/YD	RATE	ATT	YDS	LG	TD	W/L	SCORE
09/12	Steelers							DID NO	T PLA	Y (NON	-INJUR	Y)						L	16-23
09/19	at Dolphins	P	0	0	0	0.0	0.0	0.0	0	0	0	0/0	0.0	2	-2	-1	0	W	35-0
09/26	Football Team	P	1	1	1	100.0	1.0	1.0	0	0	1	0/0	79.2	4	19	22	0	W	43-21
10/03	Texans	P	1	1	8	100.0	8.0	8.0	0	0	8	0/0	100.0	4	10	8	1	W	40-0
10/10	at Chiefs							DID NO	T PLA	Y (NON	-INJUR	Y)						W	38-20
10/18	at Titans							DID NO	T PLA	Y (NON	-INJUR	Y)						L	31-34
10/31	Dolphins							DID NO	T PLA	Y (NON	-INJUR	Y)						W	26-11
11/07	at Jaguars								DID N	OT PLA	Y							L	6-9
11/14	at Jets								DID N	OT PLA	Y							W	45-17
11/21	Colts	P	5	3	19	60.0	3.8	6.3	0	1	8	0/0	28.3	0	0	0	0	L	15-41
11/25	at Saints	P	0	0	0	0.0	0.0	0.0	0	0	0	0/0	0.0	0	0	0	0	W	31-6
12/06	Patriots							DID NO	T PLA	Y (NON	-INJUR	Y)						L	10-14
12/12	at Buccaneers							DID NO	T PLA	Y (NON	-INJUR	Y)						L	27-33+
12/19	Panthers							DID NO	T PLA	Y (NON	-INJUR	Y)						W	31-14
12/26	at Patriots							DID NO	T PLA	Y (NON	-INJUR	Y)						W	33-21
01/02	Falcons							DID NO	T PLA	Y (NON	-INJUR	Y)						W	29-15
01/09	Jets	Р	1	1	15	100.0	15.0	15.0	0	0	15	0/0	118.8	3	-3	-1	0	W	27-10
2021 TO	TALS	6-0	8	6	43	75.0	5.4	7.2	0	1	15	0/0	47.4	13	24	22	1	11-6	

## 2020 GAME-BY-GAME REGULAR-SEASON STATISTICS (BEARS)

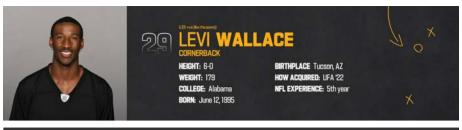
							P/	ASSING							RUSHII	IG			
DATE	OPPONENT	P/S	ATT	CMP	YDS	PCT	Y/A	Y/C	TD	INT	LG	SK/YD	RATE	ATT	YDS	LG	TD	W/L	SCORE
09/13	at Lions	S	36	20	242	55.6	6.7	12.1	3	0	27t	1/28	104.2	3	26	20	0	W	27-23
09/20	Giants	S	28	18	190	64.3	6.8	10.6	2	2	28t	4/21	78.0	4	16	12	0	W	17-13
09/27	at Falcons	S	22	13	128	59.1	5.8	9.8	1	1	19	2/9	71.8	1	45	45	0	W	30-26
10/04	Colts							DID NO	OT PLA	AY (NO	N-INJL	IRY)						L	11-19
10/08	Buccaneers							DID NO	OT PLA	AY (NO	N-INJL	IRY)						W	20-19
10/18	at Panthers							DID NO	OT PLA	AY (NO	N-INJL	IRY)						W	23-16
10/26	at Rams							DID NO	OT PLA	AY (NO	N-INJL	IRY)						L	10-24
11/01	Saints	P	0	0	0	0.0	0.0	0.0	0	0	0	0/0	0.0	1	3	3	0	L	23-26+
11/08	at Titans							(	ON INA	CTIVE	LIST							L	17-24
11/16	Vikings							(	ON INA	CTIVE	LIST							L	13-19
11/29	at Packers	S	46	26	242	56.5	5.3	9.3	3	2	20	3/13	74.7	3	10	11	0	L	25-41
12/06	Lions	S	34	26	267	76.5	7.9	10.3	1	0	21	2/18	108.3	3	6	3	0	L	30-34
12/13	Texans	S	33	24	267	72.7	8.1	11.1	3	0	35	3/26	126.7	4	23	9	0	W	36-7
12/20	at Vikings	S	21	15	202	71.4	9.6	13.5	1	1	35	1/4	97.7	8	34	8	0	W	33-27
12/27	at Jaguars	S	35	24	265	68.6	7.6	11.0	2	1	30	1/2	97.9	2	10	6t	1	W	41-17
01/03	Packers	S	42	33	252	78.6	6.0	7.6	0	1	53	1/4	81.7	4	22	13	0	L	16-35
2020 TO	TALS	10-9	297	199	2,055	67.0	6.9	10.3	16	8	53	18/125	93.5	33	195	45	1	8-8	
+ - Overtin	me																		

# 2019 GAME-BY-GAME REGULAR-SEASON STATISTICS (BEARS)

							P/	ASSING							RUSHII	NG			
DATE	OPPONENT	P/S	ATT	CMP	YDS	PCT	Y/A	Y/C	TD	INT	LG	SK/YD	RATE	ATT	YDS	LG	TD	W/L	SCORE
09/05	Packers	S	45	26	228	57.8	5.1	8.8	0	1	27	5/20	62.1	3	11	7	0	L	3-10
09/15	at Broncos	S	27	16	120	59.3	4.4	7.5	0	0	25	0/0	70.0	1	8	8	0	W	16-14
09/23	at Redskins	S	31	25	231	80.6	7.5	9.2	3	1	36t	3/23	116.5	1	2	2	0	W	31-15
09/29	Vikings	S	3	2	9	66.7	3.0	4.5	0	0	6	0/0	70.1	0	0	0	0	W	16-6
10/06	at Raiders								IN	ACTIVI	E							L	21-24
10/20	Saints	S	54	34	251	63.0	4.6	7.4	2	0	28	2/16	86.3	0	0	0	0	L	25-36
10/27	Chargers	S	35	23	253	65.7	7.2	11.0	0	1	35	4/27	75.1	4	10	11	0	L	16-17
11/03	at Eagles	S	21	10	125	47.6	6.0	12.5	0	0	53	3/23	66.6	2	15	8	0	L	14-22
11/10	Lions	S	23	16	173	69.6	7.5	10.8	3	0	33	5/28	131.0	3	8	3	0	W	20-13
11/17	at Rams	S	43	24	190	55.8	4.4	7.9	1	1	19	1/2	65.1	1	4	4	0	L	7-17
11/24	Giants	S	41	25	278	61.0	6.8	11.1	1	2	49	2/8	69.0	7	18	12	1	W	19-14
11/28	at Lions	S	38	29	338	76.3	8.9	11.7	3	1	35	1/7	118.1	4	4	2	0	W	24-20
12/05	Cowboys	S	31	23	244	74.2	7.9	10.6	3	1	33	2/13	115.5	10	63	23t	1	W	31-24
12/15	at Packers	S	53	29	334	54.7	6.3	11.5	1	2	34	3/15	64.5	4	29	9	0	L	13-21
12/22	Chiefs	S	34	18	157	52.9	4.6	8.7	0	0	20	3/24	65.4	6	20	8	0	L	3-26
12/29	at Vikings	S	37	26	207	70.3	5.6	8.0	0	0	32	4/28	84.0	2	1	1	0	W	21-19
2019 TO	OTALS	15-15	516	326	3.138	63.2	6.1	9.6	17	10	53	38/234	83.0	48	193	23T	2	8-8	

							P#	ASSING							RUSHIN	1G			
DATE	OPPONENT	P/S	ATT	CMP	YDS	PCT	Y/A	Y/C	TD	INT	LG	SK/YD	RATE	ATT	YDS	LG	TD	W/L	SCORE
09/09	at Packers	S	35	23	171	65.7	4.9	7.4	0	0	33	4/16	77.2	7	32	9	1	L	23-24
09/17	Seahawks	S	34	25	200	73.5	5.9	8.0	2	2	18	2/15	83.0	5	24	17	0	W	24-17
09/23	at Cardinals	S	35	24	220	68.6	6.3	9.2	0	1	39	3/26	73.5	2	8	7	0	W	16-14
09/30	Buccaneers	S	26	19	354	73.1	13.6	18.6	6	0	47	1/10	154.6	3	53	26	0	W	48-10
10/14	at Dolphins	S	31	22	316	71.0	10.2	14.4	3	1	54	2/13	122.5	8	47	28	0	L	28-31+
10/21	Patriots	S	50	26	333	52.0	6.7	12.8	2	2	54	2/14	69.8	6	81	39	1	L	31-38
10/28	Jets	S	29	16	220	55.2	7.6	13.8	2	0	70t	2/4	102.7	6	51	13	0	W	24-10
11/04	at Bills	S	20	12	135	60.0	6.8	11.3	1	1	26	1/9	76.0	1	6	6	0	W	41-9
11/11	Lions	S	30	23	355	76.7	11.8	15.4	3	0	55	1/7	148.6	3	18	8	1	W	34-22
11/18	Vikings	S	31	20	165	64.5	5.3	8.3	1	2	18t	1/5	61.9	10	43	13	0	W	25-20
11/22	at Lions								IN	ACTIVE								W	23-16
12/02	at Giants								IN	ACTIVE								L	27-30+
12/09	Rams	S	30	16	110	53.3	3.7	6.9	1	3	17	1/10	33.3	6	23	13	0	W	15-6
12/16	Packers	S	28	20	235	71.4	8.4	11.8	2	0	30	1/3	120.4	3	16	14	0	W	24-17
12/23	at 49ers	S	29	25	246	86.2	8.5	9.8	1	0	43	3/11	113.5	5	3	3	0	W	14-9
12/30	at Vikings	S	26	18	163	69.2	6.3	9.1	0	0	40	0/0	85.9	3	16	12	0	W	24-10
2018 TC	TALS	14-14	434	289	3,223	66.6	7.4	11.2	24	12	70T	24/143	95.4	68	421	39	3	12-4	

						PA	SSING							RUSHIN	lG			
OPPONENT	P/S	ATT	CMP	YDS	PCT	Y/A	Y/C	TD	INT	LG	SK/YD	RATE	ATT	YDS	LG	TD	W/L	SCORE
Falcons							DID NO	T PLA	10N) Y	N-INJU	IRY)						L	17-23
at Buccaneers							DID NO	T PLAY	10N) Y	N-INJU	IRY)						L	7-29
Steelers							DID NO	T PLAY	10N) Y	N-INJU	IRY)						W	23-17+
at Packers							DID NO	T PLA	10N) Y	N-INJU	IRY)						L	14-35
Vikings	S	25	12	128	48.0	5.1	10.7	1	1	20t	1/7	60.1	3	22	13	0	L	17-20
at Ravens	S	16	8	113	50.0	7.1	14.1	1	0	27t	4/23	94.0	4	32	19	0	W	27-24+
Panthers	S	7	4	107	57.1	15.3	26.8	0	0	70	4/22	101.8	5	3	7	0	W	17-3
at Saints	S	32	14	164	43.8	5.1	11.7	0	1	45	2/14	46.9	3	53	46	0	L	12-20
Packers	S	35	21	297	60.0	8.5	14.1	1	0	46t	5/29	97.0	0	0	0	0	L	16-23
Lions	S	30	18	179	60.0	6.0	9.9	1	0	22	1/3	88.1	6	53	19	0	L	24-27
at Eagles	S	33	17	147	51.5	4.5	8.6	0	2	19	2/13	38.3	4	12	11	0	L	3-31
49ers	S	15	12	102	80.0	6.8	8.5	1	0	21	2/17	117.2	4	19	9	0	L	14-15
at Bengals	S	32	25	271	78.1	8.5	10.8	1	0	36	2/21	112.4	2	5	4t	1	W	33-7
at Lions	S	46	31	314	67.4	6.8	10.1	1	3	22	2/8	66.8	2	3	5	0	L	10-20
Browns	S	23	14	193	60.9	8.4	13.8	0	0	40	5/32	87.8	7	44	14	1	W	20-3
at Vikings	S	36	20	178	55.6	4.9	8.9	0	0	30	1/7	69.0	1	2	2	0	L	10-23
TALS	12-12	330	196	2,193	59.4	6.6	11.2	7	7	70	31/196	77.5	41	248	46	2	5-11	
	Falcons at Buccaneers Steelers at Packers Vikings at Ravens Panthers at Saints Packers Lions at Eagles 49ers at Bengals at Lions Browns at Vikings	Falcons at Buccaneers Steelers at Packers Vikings st Ravens Panthers st Sait Saints Packers Lions Fackers St Lions st Eagles st Lions st Browns st Wikings St Sait Saints st Saints st Saints st Eagles st Lions st Browns st Vikings Steelers st Sait Saints st Sait Saints st Sait Saints st	Falcons at Buccaneers Steelers at Packers Vikings \$ 25 at Ravens \$ 16 Panthers \$ 7 at Saints \$ 32 Packers \$ 35 Lions \$ 30 at Eagles \$ 33 49ers \$ 15 at Bengals \$ 32 at Lions \$ 46 Browns \$ 23 at Vikings \$ 36	Falcons at Buccaneers Steelers at Packers Vikings S 25 12 at Ravens S 7 4 at Saints S 30 18 at Eagles S 31 17 49ers S 15 12 at Bengals S 32 25 at Lions S 46 31 Browns S 23 14 at Vikings S 36 20	Falcons at Buccaneers Steelers at Packers Vikings S 25 12 128 at Ravens S 16 8 113 Panthers S 7 4 107 at Saints S 32 14 164 Packers S 35 21 297 Lions S 30 18 179 at Eagles S 33 17 147 49ers S 15 12 102 at Bengals S 32 25 271 at Lions S 46 31 314 Browns S 23 14 193 at Vikings S 36 20 178	Falcons at Buccaners Steelers at Packers Vikings S 25 12 128 48.0 at Ravens S 7 4 107 57.1 at Saints S 23 14 147 51.5 49ers S 15 12 102 80.0 at Bengals S 24 14 193 60.9 at Lions S 30 18 179 60.0 at Eagles S 31 17 147 51.5 49ers S 15 12 102 80.0 at Bengals S 32 25 271 78.1 at Lions S 46 31 314 67.4 Browns S 23 14 193 60.9 at Vikings S 36 20 178 55.6	Property   Property	Falcons at Buccaneers Steelers at Packers Vikings S 25 12 128 48.0 5.1 10.7 at Ravens S 7 4 107 57.1 15.3 26.8 at Saint S 5 21 297 60.0 8.5 14.1 Lions S 30 18 179 60.0 6.8 8.5 14.1 Lions S 30 18 179 60.0 6.0 9.9 at Eagles S 30 17 147 51.5 4.5 8.6 49ers S 15 12 102 80.0 6.8 8.5 at Lions S 30 22 14 179 60.0 6.8 8.5 at Lions S 30 18 179 60.0 6.0 6.0 9.9 at Eagles S 30 317 147 51.5 4.5 8.6 49ers S 15 12 102 80.0 6.8 8.5 at Lions S 30 22 25 271 78.1 8.5 10.8 at Lions S 46 31 314 67.4 6.8 10.1 Browns S 23 14 193 60.9 8.4 13.8 at Vikings S 36 20 178 55.6 4.9 8.9	Packers   Pack	Part	Perponent	Perform   Perf	Part	PRINCE   P	Perform   Perf	Palcons	Part	Part



## COMMUNITY

Hosts a golf tournament to raise funds for his foundation

10 at San Francisco 49ers, Dec 07, 2020

10 at Miami Dolphins, Sep 20, 2020

- ♦ Volunteered at Buffalo City Mission, a shelter that provides shelter, hot meals, counseling and recuperative care to the homeless by serving meals.
- ♦ Reads to children at daycares and centers
- Levi Wallace Foundation: Helping to bridge the gap in marginalized communities by providing the youth with impactful opportunities, resources, and
  programs that will not only maximize their potential, but directly highlight their growth.

### REGULAR SEASON COMPARISON: DEFENSIVE - LAS VEGAS RAIDERS

				1	ACKLES									MISC	
DATE	OPP	W/L	GP/GS	TOT	SOLO	ASST	SACK	YDS.	INT	TFL	PD	QBH	TD	FF	FR
10/4/20	BUF @ LV	W	S	1	0	1	0.0	0.0	0	0	0	0	0	0	0
TOTALS		1/0	1/1	1	0	1	0.0	0.0	0	0	0	0	0	0	0

				LEVI	WAL	LACE	e'S N	FL RE	GULA	IR SE	ASON	DEFI	NSIV	E ST	ATIS	TICS											
							TAC	KLES					NTERC	EPTI	ONS			0. F	UMB				ST			MIS	C
DATE	TEAM	GP	GS	TK	S	Α	TFL	YDS	SK	YDS	QBH	NO	YDS	LG	TD	PD	FF	FR	TD	YDS	TK	S	Α	FF	FR	S	Α
2018	Bills	7	7	37	24	13	1	1	0.0	0.0	- 1	0	0	0	0	3	0	0	0	0	0	0	0	0	0	0	0
2019	Bills	16	16	76	66	10	4	4	0.0	0.0	0	2	2	2	0	9	0	0	0	0	0	0	0	0	0	0	0
2020	Bills	12	12	48	34	14	1	2	0.0	0.0	1	2	0	0	0	8	0	0	ol	0	0	0	0	0	0	0	0
2021	Bills	17	17	58	47	11	1	4	0.0	0.0	0	2	29	15	0	10	0	1	ol	0	0	0	0	0	0	0	0
2022	Steelers	12	7	41	29	12	0	0	0.0	0.0	0	3	3	3	0	11	0	0	ol	0	0	0	0	0	0	0	0
NFL TO	TALS	64	59	260	200	60	7	11	0.0	0.0	2	9	34	15	0	41	0	1	0	0	0	0	0	0	0	0	0

				١	LEVI	WA	LLACI	E'S NF	L PO	STSEA	SON I	DEFE	NSIVE	STA	TIST	ICS											
							TA	CKLES	S			I	NTERO	EPTI	ONS			0. F	UMB				ST			MI:	SC
DATE	TEAM	GP	GS	TK	S	Α	TFL	YDS	SK	YDS	QBH	NO	YDS	LG	TD	PD	FF	FR	TD	YDS	TK	S	Α	FF	FR	S	Α
2019	Bills	0	0	0	0	0	0	0	0.0	0.0	0	0	0	0	0	0	0	0	0	0	0	0	0	0	0	0	0
2020	Bills	3	3	12	8	4	2	11	1.0	11.0	1	0	0	0	0	0	1	0	0	0	0	0	0	0	0	0	0
2021	Bills	2	2	11	8	3	1	2	0.0	0.0	0	1	0	0	0	1	0	0	0	0	0	0	0	ol	0	0	0
NFL TO	TALS	5	5	23	16	7	3	13	1.0	11.0	1	1	0	0	0	1	1	0	0	0	0	0	0	0	0	0	0

## SINGLE-GAME HIGHS: DEFENSIVE

Tackles For Loss

Solo Tackles	8 at New York Giants, Sep 15, 2019		5 more at 1.
	7 at San Francisco 49ers, Dec 07, 2020	Interceptions	1 vs. Cincinnati Bengals, Nov 20, 2022
	3 more at 7.		1 vs. New Orleans Saints, Nov 13, 2022
Passes Defensed	3 vs. New Orleans Saints, Nov 13, 2022		7 more at 1.
	3 vs. Pittsburgh Steelers, Dec 13, 2020	Interception Return	1 Yards 15 at New York Jets, Nov 14, 2021
Fumble Recoveries	s 1 at Jacksonville Jaguars, Nov 07, 2021		14 at Miami Dolphins, Sep 19, 2021
	SINGLE-GAME HI	GHS - POSTSEASON: DEFEN	ISIVE
Total Tackles	6 at Kansas City Chiefs, Jan 23, 2022	Forced Fumbles	1 vs. Indianapolis Colts, Jan 09, 2021
	6 vs. Baltimore Ravens, Jan 16, 2021	Tackles For Loss	1 at Kansas City Chiefs, Jan 23, 2022
	5 vs. New England Patriots, Jan 15, 2022		1 vs. Baltimore Ravens, Jan 16, 2021
	3 at Kansas City Chiefs, Jan 24, 2021		1 vs. Indianapolis Colts, Jan 09, 2021
	3 vs. Indianapolis Colts, Jan 09, 2021	Interceptions	1 vs. New England Patriots, Jan 15, 2022
Solo Tackles	4 at Kansas City Chiefs, Jan 23, 2022		
	4 vs. New England Patriots, Jan 15, 2022		
	3 vs. Baltimore Ravens, Jan 16, 2021		
	3 vs. Indianapolis Colts, Jan 09, 2021		
	2 at Kansas City Chiefs, Jan 24, 2021		
Sacks	1.0 vs. Baltimore Ravens, Jan 16, 2021		

Passes Defensed 1 vs. New England Patriots, Jan 15, 2022

Total Tackles

1 at Jacksonville Jaguars, Nov 07, 2021

1 vs. New York Jets, Sep 13, 2020

																			-									
						TA	CKLE	S			IN	TERC	EPT	IONS			0. F	UMB				ST			MIS	C		
DATE	OPPONENT	P/S	TK	S	Α	SK	YDS	TFL	YDS	QBH	NO	YDS	LG	TD	PD	FF	FR	TD	YDS	TK	S	Α	FF	FR	S	Α	W/L	SCORE
09/11	at Bengals	Р	3	2	1	0.0	0.0	0	0	0	0	0	0	0	1	0	0	0	0	0	0	0	0	0	0	0	W	23-20+
09/18	Patriots	P	1	1	0	0.0	0.0	0	0	0	0	0	0	0	0	0	0	0	0	0	0	0	0	0	0	0	L	14-17
09/22	at Browns	P	3	2	1	0.0	0.0	0	0	0	0	0	0	0	1	0	0	0	0	0	0	0	0	0	0	0	L	17-29
10/02	Jets	S	3	1	2	0.0	0.0	0	0	0	0	0	0	0	0	0	0	0	0	0	0	0	0	0	0	0	L	20-24
10/09	at Bills	S	3	2	1	0.0	0.0	0	0	0	1	0	0	0	2	0	0	0	0	0	0	0	0	0	0	0	L	3-38
10/16	Buccaneers											ON IN	IACT	IVE L	IST												W	20-18
10/23	at Dolphins	S	3	2	1	0.0	0.0	0	0	0	0	0	0	0	0	0	0	0	0	0	0	0	0	0	0	0	L	10-16
10/30	at Eagles											ON IN	IACT	IVE L	IST												L	13-35
11/13	Saints	S	5	5	0	0.0	0.0	0	0	0	1	0	0	0	3	0	0	0	0	0	0	0	0	0	0	0	W	20-10
11/20	Bengals	S	4	3	1	0.0	0.0	0	0	0	1	3	3	0	2	0	0	0	0	0	0	0	0	0	0	0	L	30-37
11/28	at Colts	S	5	3	2	0.0	0.0	0	0	0	0	0	0	0	2	0	0	0	0	0	0	0	0	0	0	0	W	24-17
12/04	at Falcons	P	6	3	3	0.0	0.0	0	0	0	0	0	0	0	0	0	0	0	0	0	0	0	0	0	0	0	W	19-16
12/11	Ravens	P	3	3	0	0.0	0.0	0	0	0	0	0	0	0	0	0	0	0	0	0	0	0	0	0	0	0	L	14-16
12/18	at Panthers	S	2	2	0	0.0	0.0	0	0	0	0	0	0	0	0	0	0	0	0	0	0	0	0	0	0	0	W	24-16
2022 TO	DTALS	12-7	41	29	12	0.0	0.0	0	0	0	3	3	3	0	11	0	0	0	0	0	0	0	0	0	0	0	6-8	

<sup>+ -</sup> Overtime

## 2021 GAME-BY-GAME REGULAR-SEASON STATISTICS (BILLS)

																	- 1-		,									
						TA	CKLE	S			IN	ITERC	EPTI	ONS			0. F	JMB				ST			MIS	C		
DATE	OPPONENT	P/S	TK	S	Α	SK	YDS	TFL	YDS	QBH	NO	YDS	LG	TD	PD	FF	FR	TD	YDS	TK	S	Α	FF	FR	S	Α	W/L	SCORE
09/12	Steelers	S	4	4	0	0.0	0.0	0	0	0	0	0	0	0	1	0	0	0	0	0	0	0	0	0	0	0	L	16-23
09/19	at Dolphins	S	2	2	0	0.0	0.0	0	0	0	1	14	14	0	2	0	0	0	0	0	0	0	0	0	0	0	W	35-0
09/26	Football Team	S	2	2	0	0.0	0.0	0	0	0	0	0	0	0	0	0	0	0	0	0	0	0	0	0	0	0	W	43-21
10/03	Texans	S	2	2	0	0.0	0.0	0	0	0	0	0	0	0	1	0	0	0	0	0	0	0	0	0	0	0	W	40-0
10/10	at Chiefs	S	6	5	1	0.0	0.0	0	0	0	0	0	0	0	0	0	0	0	0	0	0	0	0	0	0	0	W	38-20
10/18	at Titans	S	3	3	0	0.0	0.0	0	0	0	0	0	0	0	1	0	0	0	0	0	0	0	0	0	0	0	L	31-34
10/31	Dolphins	S	5	5	0	0.0	0.0	0	0	0	0	0	0	0	1	0	0	0	0	0	0	0	0	0	0	0	W	26-11
11/07	at Jaguars	S	7	6	1	0.0	0.0	1	4	0	0	0	0	0	1	0	1	0	0	0	0	0	0	0	0	0	L	6-9
11/14	at Jets	S	2	2	0	0.0	0.0	0	0	0	1	15	15	0	1	0	0	0	0	0	0	0	0	0	0	0	W	45-17
11/21	Colts	S	4	3	1	0.0	0.0	0	0	0	0	0	0	0	0	0	0	0	0	0	0	0	0	0	0	0	L	15-41
11/25	at Saints	S	3	1	2	0.0	0.0	0	0	0	0	0	0	0	0	0	0	0	0	0	0	0	0	0	0	0	W	31-6
12/06	Patriots	S	3	1	2	0.0	0.0	0	0	0	0	0	0	0	0	0	0	0	0	0	0	0	0	0	0	0	L	10-14
12/12	at Buccaneers	S	2	1	1	0.0	0.0	0	0	0	0	0	0	0	0	0	0	0	0	0	0	0	0	0	0	0	L	27-33+
12/19	Panthers	S	4	4	0	0.0	0.0	0	0	0	0	0	0	0	1	0	0	0	0	0	0	0	0	0	0	0	W	31-14
12/26	at Patriots	S	1	1	0	0.0	0.0	0	0	0	0	0	0	0	0	0	0	0	0	0	0	0	0	0	0	0	W	33-21
01/02	Falcons	S	5	3	2	0.0	0.0	0	0	0	0	0	0	0	1	0	0	0	0	0	0	0	0	0	0	0	W	29-15
01/09	Jets	S	3	2	1	0.0	0.0	0	0	0	0	0	0	0	0	0	0	0	0	0	0	0	0	0	0	0	W	27-10
2021 TC	TALS	17-17	58	47	11	0.0	0.0	1	4	0	2	29	15	0	10	0	1	0	0	0	0	0	0	0	0	0	11-6	

<sup>+ -</sup> Overtime

## 2020 GAME-BY-GAME REGULAR-SEASON STATISTICS (BILLS)

														•	•••••		- 1-		-,									
						TA	CKLE	S			- 11	ITERC	EPTI	ONS		- 1	0. Fl	UMB				ST			MIS	C		í
DATE	OPPONENT	P/S	TK	S	Α	SK	YDS	TFL	YDS	QBH	NO	YDS	LG	TD	PD	FF	FR	TD	YDS	TK	S	Α	FF	FR	S	Α	W/L	SCORE
09/13	Jets	S	2	2	0	0.0	0.0	1	2	0	0	0	0	0	0	0	0	0	0	0	0	0	0	0	0	0	W	27-17
09/20	at Dolphins	S	10	7	3	0.0	0.0	0	0	0	0	0	0	0	1	0	0	0	0	0	0	0	0	0	0	0	W	31-28
09/27	Rams	S	9	6	3	0.0	0.0	0	0	0	1	0	0	0	1	0	0	0	0	0	0	0	0	0	0	0	W	35-32
10/04	at Raiders	S	1	0	1	0.0	0.0	0	0	0	0	0	0	0	0	0	0	0	0	0	0	0	0	0	0	0	W	30-23
10/13	at Titans											DID	NOT	PLA	Υ												L	16-42
10/19	Chiefs											DID	NOT	PLA	Υ												L	17-26
10/25	at Jets											DID	NOT	PLA	Υ												W	18-10
11/01	Patriots	S	2	2	0	0.0	0.0	0	0	0	0	0	0	0	0	0	0	0	0	0	0	0	0	0	0	0	W	24-21
11/08	Seahawks	S	0	0	0	0.0	0.0	0	0	0	0	0	0	0	1	0	0	0	0	0	0	0	0	0	0	0	W	44-34
11/15	at Cardinals											DID	NOT	PLA	Υ												L	30-32
11/29	Chargers	S	7	3	4	0.0	0.0	0	0	0	0	0	0	0	0	0	0	0	0	0	0	0	0	0	0	0	W	27-17
12/07	at 49ers	S	10	7	3	0.0	0.0	0	0	1	0	0	0	0	0	0	0	0	0	0	0	0	0	0	0	0	W	34-24
12/13	Steelers	S	1	1	0	0.0	0.0	0	0	0	1	0	0	0	3	0	0	0	0	0	0	0	0	0	0	0	W	26-15
12/19	at Broncos	S	2	2	0	0.0	0.0	0	0	0	0	0	0	0	1	0	0	0	0	0	0	0	0	0	0	0	W	48-19
12/28	at Patriots	S	1	1	0	0.0	0.0	0	0	0	0	0	0	0	1	0	0	0	0	0	0	0	0	0	0	0	W	38-9
01/03	Dolphins	S	3	3	0	0.0	0.0	0	0	0	0	0	0	0	0	0	0	0	0	0	0	0	0	0	0	0	W	56-26
2020 TO	OTALS	12-12	48	34	14	0.0	0.0	1	2	1	2	0	0	0	8	0	0	0	0	0	0	0	0	0	0	0	13-3	

						TA	CKLES	3			IN	TERC	EPTI	ONS			0. FI	UMB				ST			MIS	C		
DATE	OPPONENT	P/S	TK	S	Α	SK	YDS	TFL	YDS	QBH	NO	YDS	LG	TD	PD	FF	FR	TD	YDS	TK	S	Α	FF	FR	S	Α	W/L	SCORE
09/08	at Jets	S	5	4	1	0.0	0.0	0	0	0	0	0	0	0	2	0	0	0	0	0	0	0	0	0	0	0	W	17-16
09/15	at Giants	S	8	8	0	0.0	0.0	0	0	0	0	0	0	0	1	0	0	0	0	0	0	0	0	0	0	0	W	28-14
09/22	Bengals	S	2	2	0	0.0	0.0	0	0	0	0	0	0	0	0	0	0	0	0	0	0	0	0	0	0	0	W	21-17
09/29	Patriots	S	6	4	2	0.0	0.0	0	0	0	0	0	0	0	1	0	0	0	0	0	0	0	0	0	0	0	L	10-16
10/06	at Titans	S	3	2	1	0.0	0.0	0	0	0	0	0	0	0	0	0	0	0	0	0	0	0	0	0	0	0	W	14-7
10/20	Dolphins	S	7	7	0	0.0	0.0	0	0	0	0	0	0	0	1	0	0	0	0	0	0	0	0	0	0	0	W	31-21
10/27	Eagles	S	4	4	0	0.0	0.0	1	1	0	0	0	0	0	1	0	0	0	0	0	0	0	0	0	0	0	L	13-31
11/03	Redskins	S	4	3	1	0.0	0.0	0	0	0	0	0	0	0	0	0	0	0	0	0	0	0	0	0	0	0	W	24-9
11/10	at Browns	S	8	7	1	0.0	0.0	1	3	0	0	0	0	0	0	0	0	0	0	0	0	0	0	0	0	0	L	16-19
11/17	at Dolphins	S	4	3	1	0.0	0.0	0	0	0	0	0	0	0	0	0	0	0	0	0	0	0	0	0	0	0	W	37-20
11/24	Broncos	S	4	4	0	0.0	0.0	1	0	0	0	0	0	0	0	0	0	0	0	0	0	0	0	0	0	0	W	20-3
11/28	at Cowboys	S	6	5	1	0.0	0.0	0	0	0	0	0	0	0	1	0	0	0	0	0	0	0	0	0	0	0	W	26-15
12/08	Ravens	S	4	4	0	0.0	0.0	0	0	0	0	0	0	0	0	0	0	0	0	0	0	0	0	0	0	0	L	17-24
12/15	at Steelers	S	6	5	1	0.0	0.0	0	0	0	1	0	0	0	1	0	0	0	0	0	0	0	0	0	0	0	W	17-10
12/21	at Patriots	S	3	2	1	0.0	0.0	1	0	0	0	0	0	0	0	0	0	0	0	0	0	0	0	0	0	0	L	17-24
12/29	Jets	S	2	2	0	0.0	0.0	0	0	0	1	2	2	0	1	0	0	0	0	0	0	0	0	0	0	0	L	6-13
2019 TO	TALS	16-16	76	66	10	0.0	0.0	4	4	0	2	2	2	0	9	0	0	0	0	0	0	0	0	0	0	0	10-6	i

						TA	CKLE	S			IN.	TERCI	EPTI	DNS			O. FL	IMB				ST			MIS	C		
DATE	OPPONENT	P/S	TK	S	Α	SK	YDS	TFL	YDS	QBH	NO	YDS	LG	TD	PD	FF	FR	TD	YDS	TK	S	Α	FF	FR	S	Α	W/L	SCORE
09/09	at Ravens											PRAC	TICE	SQU	AD												L	3-47
09/16	Chargers										- 1	PRAC	TICE	SQUA	ΑD												L	20-31
09/23	at Vikings										- 1	PRAC	TICE	SQUA	ΑD												W	27-6
09/30	at Packers										- 1	PRAC	TICE	SQUA	ΑD												L	0-22
10/07	Titans										- 1	PRAC	TICE	SQUA	ΑD												W	13-12
10/14	at Texans										- 1	PRAC	TICE	SQU	ΑD												L	13-20
10/21	at Colts											PRAC															L	5-37
10/29	Patriots											PRAC															L	6-25
11/04	Bears										- 1	PRAC	TICE	SQU	AD .												L	9-41
11/11	at Jets	S	1	0	1	0.0	0.0	0	0	0	0	0	0	0	1	0	0	0	0	0	0	0	0	0	0	0	W	41-10
11/25	Jaguars	S	5	4	1	0.0	0.0	0	0	0	0	0	0	0	0	0	0	0	0	0	0	0	0	0	0	0	W	24-21
12/02	at Dolphins	S	4	2	2	0.0	0.0	0	0	0	0	0	0	0	0	0	0	0	0	0	0	0	0	0	0	0	L	17-21
12/09	Jets	S	6	5	1	0.0	0.0	0	0	0	0	0	0	0	1	0	0	0	0	0	0	0	0	0	0	0	L	23-27
12/16	Lions	S	6	3	3	0.0	0.0	1	1	0	0	0	0	0	0	0	0	0	0	0	0	0	0	0	0	0	W	14-13
12/23	at Patriots	S	8	4	4	0.0	0.0	0	0	0	0	0	0	0	0	0	0	0	0	0	0	0	0	0	0	0	L	12-24
12/30	Dolphins	S	7	6	1	0.0	0.0	0	0	1	0	0	0	0	1	0	0	0	0	0	0	0	0	0	0	0	W	42-17
2018 TC	TALS	7-7	37	24	13	0.0	0.0	1	1	1	0	0	0	0	3	0	0	0	0	0	0	0	0	0	0	0	6-10	



# JAYLEN WARREN

HEIGHT: 5-8

WEIGHT: 215 COLLEGE: Oklahoma State BORN: November 1, 1998

BIRTHPLACE Cottonwoods Heights, UT HOW ACQUIRED: UDFA '22 NFL EXPERIENCE: R



#### JAYLEN WARREN'S NFL REGULAR SEASON RUSHING/RECEIVING STATISTICS Steelers 13 53 244 4.6 21 21 178 8.5 26 NFL TOTALS 13 0 53 244 4.6 21 21 178 8.5 26 0

			JAYLEN \	WARREN'S N	FL REGULA	IR SEASOI	N RETURN ST	ATISTICS				
			KICKOFF	RETURNS					PUNT RETU	RNS		
DATE	TEAM	RET.	YDS.	AVG.	LG	TD	NO.	FC	YDS.	AVG.	LG	TD
2022	Steelers	0	0	0.0	0	0	0	0	0	0.0	0	0
NFL TO	TALS	0	0	0.0	0	0	0	0	0	0.0	0	0

### SINGLE-GAME HIGHS: RUSHING/RECEIVING

Rush Attempts 11 at Carolina Panthers, Dec 18, 2022 9 vs. New Orleans Saints, Nov 13, 2022

50 at Philadelphia Eagles, Oct 30, 2022 38 at Carolina Panthers, Dec 18, 2022

Rushing Average 4.1 vs. New Orleans Saints, Nov 13, 2022

3.5 at Carolina Panthers, Dec 18, 2022 Longest Runs 21 vs. New Orleans Saints, Nov 13, 2022

19 at Philadelphia Eagles, Oct 30, 2022 Rushing TDs 1 at Carolina Panthers, Dec 18, 2022

4 at Buffalo Bills, Oct 09, 2022 Receptions 3 vs. New Orleans Saints, Nov 13, 2022

...1 more at 3.

Receiving Yards 40 vs. New Orleans Saints, Nov 13, 2022

39 at Buffalo Bills, Oct 09, 2022

Receiving Average 13.3 vs. New Orleans Saints, Nov 13, 2022 9.8 at Buffalo Bills, Oct 09, 2022

Longest Receptions 26 vs. New Orleans Saints, Nov 13, 2022 15 at Philadelphia Eagles, Oct 30, 2022

All-Purpose Yards 77 vs. New Orleans Saints, Nov 13, 2022 75 at Philadelphia Eagles, Oct 30, 2022

Most TDs 1 at Carolina Panthers, Dec 18, 2022

### 2022 GAME-BY-GAME REGULAR-SEASON STATISTICS (STEELERS)

				RU	SHING				REC	EIVING				
DATE	OPPONENT	P/S	NO.	YDS.	AVG.	LG	TD	NO.	YDS.	AVG.	LG	TD	W/L	SCORE
09/11	at Bengals	P	3	7	2.3	3	0	0	0	0.0	0	0	W	23-20+
09/18	Patriots	P	4	15	3.8	6	0	1	0	0.0	0	0	L	14-17
09/22	at Browns	P	4	30	7.5	10	0	1	3	3.0	3	0	L	17-29
10/02	Jets	P	3	18	6.0	14	0	1	4	4.0	4	0	L	20-24
10/09	at Bills	P	5	24	4.8	12	0	4	39	9.8	13	0	L	3-38
10/16	Buccaneers	P	2	2	1.0	1	0	0	0	0.0	0	0	W	20-18
10/23	at Dolphins	P	2	7	3.5	4	0	2	17	8.5	10	0	L	10-16
10/30	at Eagles	P	6	50	8.3	19	0	3	25	8.3	15	0	L	13-35
11/13	Saints	P	9	37	4.1	21	0	3	40	13.3	26	0	W	20-10
11/20	Bengals	P	0	0	0.0	0	0	1	9	9.0	9	0	L	30-37
11/28	at Colts					0	N INACTIV	E LIST					W	24-17
12/04	at Falcons	P	1	5	5.0	5	0	2	14	7.0	7	0	W	19-16
12/11	Ravens	P	3	11	3.7	8	0	2	16	8.0	14	0	L	14-16
12/18	at Panthers	P	11	38	3.5	9	1	1	11	11.0	11	0	W	24-16
2022 TO	TALS	13-0	53	244	4.6	21	1	21	178	8.5	26	0	6-8	

Rushing Yards





### REGULAR SEASON COMPARISON: RECEIVING - LAS VEGAS RAIDERS

DATE OPP	W/L	GP/GS	REC	YDS.	AVG.	TD	LG	TGTS	YAC
11/7/19 LAC @ 0/	K L	Р	0	0	0	0	0	1	0
TOTALS	0/1	1/0	0	0	0	0	0	1	0

			DEREI	K WATT'S N	FL REGULAR	SEASON R	USHING/R	ECEIVING	STATISTICS	5			
					RU:	SHING				REC	EIVING		
DATE	TEAM	GP	GS	NO.	YDS.	AVG.	LG	TD	NO.	YDS.	AVG.	LG	TD
2016	Chargers	16	2	2	4	2.0	2	0	4	83	20.8	53	0
2017	Chargers	16	4	6	24	4.0	17	0	2	35	17.5	23	0
2018	Chargers	16	5	4	11	2.8	8	0	1	2	2.0	2	0
2019	Chargers	16	2	7	10	1.4	3	1	3	32	10.7	21	0
2020	Steelers	12	0	0	0	0.0	0	0	0	0	0.0	0	0
2021	Steelers	17	4	1	1	1.0	1	0	3	15	5.0	9	0
2022	Steelers	14	3	6	17	2.8	4	0	5	11	2.2	5	1
NFL TO	TALS	107	20	26	67	2.6	17	1	18	178	9.9	53	1

			DER	EK WATT'S	NFL POSTS	EASON RUS	HING/REC	EIVING S	TATISTICS				
					RU:	SHING				REC	EIVING		
DATE	TEAM	GP	GS	NO.	YDS.	AVG.	LG	TD	NO.	YDS.	AVG.	LG	TD
2018	Chargers	2	0	0	0	0.0	0	0	1	1	1.0	1	0
2020	Steelers	1	0	2	2	1.0	2	0	0	0	0.0	0	0
2021	Steelers	1	0	0	0	0.0	0	0	0	0	0.0	0	0
NFL TO	TALS	4	0	2	2	1.0	2	0	1	1	1.0	1	0

			DERE	( WATT'S NFL	REGULAR	SEASON R	ETURN STAT	ISTICS				
			KICKOFF	RETURNS					PUNT RETU	RNS		
DATE	TEAM	RET.	YDS.	AVG.	LG	TD	NO.	FC	YDS.	AVG.	LG	TD
2016	Chargers	0	0	0.0	0	0	0	0	0	0.0	0	0
2017	Chargers	0	0	0.0	0	0	0	0	0	0.0	0	0
2018	Chargers	0	0	0.0	0	0	0	0	0	0.0	0	0
2019	Chargers	0	0	0.0	0	0	0	0	0	0.0	0	0
2020	Steelers	0	0	0.0	0	0	0	0	0	0.0	0	0
2021	Steelers	0	0	0.0	0	0	0	0	0	0.0	0	0
2022	Steelers	0	0	0.0	0	0	0	0	0	0.0	0	0
NFL TO	TALS	0	0	0.0	0	0	0	0	0	0.0	0	0

			DER	REK WATT'S N	IFL POSTSI	ASON RET	URN STATIS	TICS				
			KICKOFF	RETURNS					PUNT RETU	RNS		
DATE	TEAM	RET.	YDS.	AVG.	LG	TD	NO.	FC	YDS.	AVG.	LG	TD
2018	Chargers	0	0	0.0	0	0	0	0	0	0.0	0	0
2020	Steelers	0	0	0.0	0	0	0	0	0	0.0	0	0
2021	Steelers	0	0	0.0	0	0	0	0	0	0.0	0	0
NFL TO	TALS	0	0	0.0	0	0	0	0	0	0.0	0	0

## SINGLE-GAME HIGHS: RUSHING/RECEIVING

	******		
Rush Attempts	2 vs. New Orleans Saints, Nov 13, 2022 2 at Jacksonville Jaguars, Dec 08, 2019	Longest Receptions	53 at Denver Broncos, Oct 30, 2016 23 at New York Jets, Dec 24, 2017
	3 more at 2.	Receiving TDs	1 at Philadelphia Eagles, Oct 30, 2022
Rushing Yards	17 vs. Buffalo Bills, Nov 19, 2017	All-Purpose Yards	53 at Denver Broncos, Oct 30, 2016
	8 at Denver Broncos, Dec 30, 2018		26 at New York Jets, Dec 24, 2017
Longest Runs	17 vs. Buffalo Bills, Nov 19, 2017	Special Teams Tackles	5 at Oakland Raiders, Nov 07, 2019
	8 at Denver Broncos, Dec 30, 2018		3 vs. Cleveland Browns, Jan 03, 2022
Rushing TDs	1 at Jacksonville Jaguars, Dec 08, 2019	Most TDs	1 at Philadelphia Eagles, Oct 30, 2022
Receptions	2 at Philadelphia Eagles, Oct 30, 2022		1 at Jacksonville Jaguars, Dec 08, 2019
	1 at Buffalo Bills, Oct 09, 2022 13 more at 1.	Miscellaneous Tackles	1 at Oakland Raiders, Oct 09, 2016
Receiving Varde	53 at Denver Broncos, Oct 30, 2016		

23 at New York Jets, Dec 24, 2017

## SINGLE-GAME HIGHS - POSTSEASON: RUSHING/RECEIVING

Rush Attempts 2 vs. Cleveland Browns, Jan 10, 2021 Rushing Yards 2 vs. Cleveland Browns, Jan 10, 2021 Longest Runs 2 vs. Cleveland Browns, Jan 10, 2021 Receptions 1 at Baltimore Ravens, Jan 06, 2019 Receiving Yards Longest Receptions All-Purpose Yards

1 at Baltimore Ravens, Jan 06, 2019 1 at Baltimore Ravens, Jan 06, 2019 2 vs. Cleveland Browns, Jan 10, 2021 1 at Baltimore Ravens, Jan 06, 2019

Special Teams Tackles 2 at Kansas City Chiefs, Jan 16, 2022 1 vs. Cleveland Browns, Jan 10, 2021

## 2022 GAME-BY-GAME REGULAR-SEASON STATISTICS (STEELERS)

				RUS	SHING			REC	EIVING					
DATE	OPPONENT	P/S	NO.	YDS.	AVG.	LG	TD	NO.	YDS.	AVG.	LG	TD	W/L	SCORE
09/11	at Bengals	P	0	0	0.0	0	0	0	0	0.0	0	0	W	23-20+
09/18	Patriots	Р	1	2	2.0	2	0	0	0	0.0	0	0	L	14-17
09/22	at Browns	Р	0	0	0.0	0	0	0	0	0.0	0	0	L	17-29
10/02	Jets	P	0	0	0.0	0	0	0	0	0.0	0	0	L	20-24
10/09	at Bills	S	0	0	0.0	0	0	1	1	1.0	1	0	L	3-38
10/16	Buccaneers	Р	0	0	0.0	0	0	0	0	0.0	0	0	W	20-18
10/23	at Dolphins	S	0	0	0.0	0	0	0	0	0.0	0	0	L	10-16
10/30	at Eagles	Р	0	0	0.0	0	0	2	6	3.0	5	1	L	13-35
11/13	Saints	Р	2	5	2.5	3	0	0	0	0.0	0	0	W	20-10
11/20	Bengals	S	0	0	0.0	0	0	0	0	0.0	0	0	L	30-37
11/28	at Colts	Р	1	4	4.0	4	0	1	1	1.0	1	0	W	24-17
12/04	at Falcons	Р	1	4	4.0	4	0	1	3	3.0	3	0	W	19-16
12/11	Ravens	Р	0	0	0.0	0	0	0	0	0.0	0	0	L	14-16
12/18	at Panthers	Р	1	2	2.0	2	0	0	0	0.0	0	0	W	24-16
2022 TC	TALS	14-3	6	17	2.8	4	0	5	11	2.2	5	1	6-8	

<sup>+ -</sup> Overtime

### 2021 GAME-BY-GAME REGULAR-SEASON STATISTICS (STEELERS)

				RU:	SHING				REC	EIVING				
DATE	OPPONENT	P/S	NO.	YDS.	AVG.	LG	TD	NO.	YDS.	AVG.	LG	TD	W/L/T	SCORE
09/12	at Bills	Р	0	0	0.0	0	0	0	0	0.0	0	0	W	23-16
09/19	Raiders	P	0	0	0.0	0	0	0	0	0.0	0	0	L	17-26
09/26	Bengals	P	0	0	0.0	0	0	1	3	3.0	3	0	L	10-24
10/03	at Packers	Р	0	0	0.0	0	0	0	0	0.0	0	0	L	17-27
10/10	Broncos	Р	0	0	0.0	0	0	0	0	0.0	0	0	W	27-19
10/17	Seahawks	S	0	0	0.0	0	0	0	0	0.0	0	0	W	23-20+
10/31	at Browns	Р	0	0	0.0	0	0	0	0	0.0	0	0	W	15-10
11/08	Bears	S	0	0	0.0	0	0	1	3	3.0	3	0	W	29-27
11/14	Lions	Р	0	0	0.0	0	0	1	9	9.0	9	0	T	16-16
11/21	at Chargers	Р	0	0	0.0	0	0	0	0	0.0	0	0	L	37-41
11/28	at Bengals	Р	0	0	0.0	0	0	0	0	0.0	0	0	L	10-41
12/05	Ravens	S	0	0	0.0	0	0	0	0	0.0	0	0	W	20-19
12/09	at Vikings	Р	0	0	0.0	0	0	0	0	0.0	0	0	L	28-36
12/19	Titans	P	0	0	0.0	0	0	0	0	0.0	0	0	W	19-13
12/26	at Chiefs	Р	0	0	0.0	0	0	0	0	0.0	0	0	L	10-36
01/03	Browns	Р	1	1	1.0	1	0	0	0	0.0	0	0	w	26-14
01/09	at Ravens	S	0	0	0.0	0	0	0	0	0.0	0	0	w	16-13+
2021 TO	TALS	17-4	1	1	1.0	1	0	3	15	5.0	9	0	9-7-1	

<sup>+ -</sup> Overtime

				RU:	SHING				REC	EIVING				
DATE	OPPONENT	P/S	NO.	YDS.	AVG.	LG	TD	NO.	YDS.	AVG.	LG	TD	W/L	SCORE
09/14	at Giants	Р	0	0	0.0	0	0	0	0	0.0	0	0	W	26-16
09/20	Broncos	P	0	0	0.0	0	0	0	0	0.0	0	0	W	26-21
09/27	Texans	P	0	0	0.0	0	0	0	0	0.0	0	0	W	28-21
10/11	Eagles						INACT	IVE					W	38-29
10/18	Browns	P	0	0	0.0	0	0	0	0	0.0	0	0	W	38-7
10/25	at Titans					0	N INACTI	VE LIST					W	27-24
11/01	at Ravens					DID NO	T PLAY (N	NON-INJURY)					W	28-24
11/08	at Cowboys			ON INACTIVE LIST									W	24-19
11/15	Bengals	P	0	0	0.0	0	0	0	0	0.0	0	0	W	36-10
11/22	at Jaguars	P	0	0	0.0	0	0	0	0	0.0	0	0	W	27-3
12/02	Ravens	P	0	0	0.0	0	0	0	0	0.0	0	0	W	19-14
12/07	Football Team	P	0	0	0.0	0	0	0	0	0.0	0	0	L	17-23
12/13	at Bills	P	0	0	0.0	0	0	0	0	0.0	0	0	L	15-26
12/21	at Bengals	Р	0	0	0.0	0	0	0	0	0.0	0	0	L	17-27
12/27	Colts	P	0	0	0.0	0	0	0	0	0.0	0	0	W	28-24
01/03	at Browns	Р	0	0	0.0	0	0	0	0	0.0	0	0	L	22-24
2020 TO	TALS	12-0	0	0	0.0	0	0	0 0 0 0.0 0					12-4	

# 2019 GAME-BY-GAME REGULAR-SEASON STATISTICS (CHARGERS)

				RU:	SHING				REC	EIVING				
DATE	OPPONENT	P/S	NO.	YDS.	AVG.	LG	TD	NO.	YDS.	AVG.	LG	TD	W/L	SCORE
09/08	Colts	Р	2	4	2.0	2	0	0	0	0.0	0	0	W	30-24+
09/15	at Lions	P	0	0	0.0	0	0	1	3	3.0	3	0	L	10-13
09/22	Texans	P	1	-1	-1.0	-1	0	0	0	0.0	0	0	L	20-27
09/29	at Dolphins	P	0	0	0.0	0	0	1	21	21.0	21	0	W	30-10
10/06	Broncos	P	0	0	0.0	0	0	1	8	8.0	8	0	L	13-20
10/13	Steelers	P	0	0	0.0	0	0	0	0	0.0	0	0	L	17-24
10/20	at Titans	P	0	0	0.0	0	0	0	0	0.0	0	0	L	20-23
10/27	at Bears	P	1	2	2.0	2	0	0	0	0.0	0	0	W	17-16
11/03	Packers	P	0	0	0.0	0	0	0	0	0.0	0	0	W	26-11
11/07	at Raiders	P	1	1	1.0	1	0	0	0	0.0	0	0	L	24-26
11/18	Chiefs	S	0	0	0.0	0	0	0	0	0.0	0	0	L	17-24
12/01	at Broncos	P	0	0	0.0	0	0	0	0	0.0	0	0	L	20-23
12/08	at Jaguars	P	2	4	2.0	3	1	0	0	0.0	0	0	W	45-10
12/15	Vikings	S	0	0	0.0	0	0	0	0	0.0	0	0	L	10-39
12/22	Raiders	P	0	0	0.0	0	0	0	0	0.0	0	0	L	17-24
12/29	at Chiefs	P	0	0	0.0	0	0	0	0	0.0	0	0	L	21-31
2019 TC	TALS	16-2	7	10	1.4	3	1	3	32	10.7	21	0	5-11	

<sup>+ -</sup> Overtime

## 2018 GAME-BY-GAME REGULAR-SEASON STATISTICS (CHARGERS)

				RUS	SHING				REC	EIVING				
DATE	OPPONENT	P/S	NO.	YDS.	AVG.	LG	TD	NO.	YDS.	AVG.	LG	TD	W/L	SCORE
09/09	Chiefs	Р	1	1	1.0	1	0	0	0	0.0	0	0	L	28-38
09/16	at Bills	P	0	0	0.0	0	0	0	0	0.0	0	0	W	31-20
09/23	at Rams	Р	0	0	0.0	0	0	0	0	0.0	0	0	L	23-35
09/30	49ers	P	0	0	0.0	0	0	0	0	0.0	0	0	W	29-27
10/07	Raiders	Р	0	0	0.0	0	0	0	0	0.0	0	0	W	26-10
10/14	at Browns	P	0	0	0.0	0	0	0	0	0.0	0	0	W	38-14
10/21	Titans	P	0	0	0.0	0	0	0	0	0.0	0	0	W	20-19
11/04	at Seahawks	S	0	0	0.0	0	0	0	0	0.0	0	0	W	25-17
11/11	at Raiders	S	2	2	1.0	2	0	0	0	0.0	0	0	W	20-6
11/18	Broncos	P	0	0	0.0	0	0	0	0	0.0	0	0	L	22-23
11/25	Cardinals	S	0	0	0.0	0	0	0	0	0.0	0	0	W	45-10
12/02	at Steelers	Р	0	0	0.0	0	0	0	0	0.0	0	0	W	33-30
12/09	Bengals	P	0	0	0.0	0	0	1	2	2.0	2	0	W	26-21
12/13	at Chiefs	S	0	0	0.0	0	0	0	0	0.0	0	0	W	29-28
12/22	Ravens	S	0	0	0.0	0	0	0	0	0.0	0	0	L	10-22
12/30	at Broncos	Р	1	8	8.0	8	0	0	0	0.0	0	0	W	23-9
2018 TO	TALS	16-5	4	11	2.8	8	0	1	2	2.0	2	0	12-4	

# 2017 GAME-BY-GAME REGULAR-SEASON STATISTICS (CHARGERS)

				RU:	SHING				REC	EIVING				
DATE	OPPONENT	P/S	NO.	YDS.	AVG.	LG	TD	NO.	YDS.	AVG.	LG	TD	W/L	SCORE
09/11	at Broncos	S	0	0	0.0	0	0	0	0	0.0	0	0	L	21-24
09/17	Dolphins	S	1	0	0.0	0	0	0	0	0.0	0	0	L	17-19
09/24	Chiefs	P	0	0	0.0	0	0	0	0	0.0	0	0	L	10-24
10/01	Eagles	P	0	0	0.0	0	0	0	0	0.0	0	0	L	24-26
10/08	at Giants	P	0	0	0.0	0	0	0	0	0.0	0	0	W	27-22
10/15	at Raiders	P	0	0	0.0	0	0	0	0	0.0	0	0	W	17-16
10/22	Broncos	P	0	0	0.0	0	0	0	0	0.0	0	0	W	21-0
10/29	at Patriots	S	0	0	0.0	0	0	0	0	0.0	0	0	L	13-21
11/12	at Jaguars	P	0	0	0.0	0	0	1	12	12.0	12	0	L	17-20+
11/19	Bills	P	2	17	8.5	17	0	0	0	0.0	0	0	W	54-24
11/23	at Cowboys	P	0	0	0.0	0	0	0	0	0.0	0	0	W	28-6
12/03	Browns	P	0	0	0.0	0	0	0	0	0.0	0	0	W	19-10
12/10	Redskins	P	1	2	2.0	2	0	0	0	0.0	0	0	W	30-13
12/16	at Chiefs	P	0	0	0.0	0	0	0	0	0.0	0	0	L	13-30
12/24	at Jets	S	1	3	3.0	3	0	1	23	23.0	23	0	W	14-7
12/31	Raiders	P	1	2	2.0	2	0	0	0	0.0	0	0	W	30-10
2017 TO	TALS	16-4	6	24	4.0	17	0	2	35	17.5	23	0	9-7	

<sup>+ -</sup> Overtime

# 2016 GAME-BY-GAME REGULAR-SEASON STATISTICS (CHARGERS)

				RU:	SHING				REC	EIVING				
DATE	OPPONENT	P/S	NO.	YDS.	AVG.	LG	TD	NO.	YDS.	AVG.	LG	TD	W/L	SCORE
09/11	at Chiefs	P	0	0	0.0	0	0	0	0	0.0	0	0	L	27-33+
09/18	Jaguars	S	0	0	0.0	0	0	0	0	0.0	0	0	W	38-14
09/25	at Colts	P	0	0	0.0	0	0	1	6	6.0	6	0	L	22-26
10/02	Saints	P	0	0	0.0	0	0	0	0	0.0	0	0	L	34-35
10/09	at Raiders	P	1	2	2.0	2	0	0	0	0.0	0	0	L	31-34
10/13	Broncos	P	0	0	0.0	0	0	1	8	8.0	8	0	W	21-13
10/23	at Falcons	P	0	0	0.0	0	0	0	0	0.0	0	0	W	33-30+
10/30	at Broncos	P	0	0	0.0	0	0	1	53	53.0	53	0	L	19-27
11/06	Titans	P	0	0	0.0	0	0	0	0	0.0	0	0	W	43-35
11/13	Dolphins	P	0	0	0.0	0	0	0	0	0.0	0	0	L	24-31
11/27	at Texans	S	0	0	0.0	0	0	0	0	0.0	0	0	W	21-13
12/04	Buccaneers	P	1	2	2.0	2	0	0	0	0.0	0	0	L	21-28
12/11	at Panthers	P	0	0	0.0	0	0	0	0	0.0	0	0	L	16-28
12/18	Raiders	P	0	0	0.0	0	0	0	0	0.0	0	0	L	16-19
12/24	at Browns	P	0	0	0.0	0	0	1	16	16.0	16	0	L	17-20
01/01	Chiefs	P	0	0	0.0	0	0	0	0	0.0	0	0	L	27-37
2016 TC	TALS	16-2	2	4	2.0	2	0	4	83	20.8	53	0	5-11	

<sup>+ -</sup> Overtime



# COMMUNITY

- Participates in Salvation Army Project Bundle Up
- Continuously works with 412 Food Rescue to help deliver food to members of the community.
- Partners with UPMC Children's Hospital to raise money from a designed beanie.
- Donated blankets and books during the holidays to children staying at Children's Hospital

### REGULAR SEASON COMPARISON: DEFENSIVE - LAS VEGAS RAIDERS

				Т	ACKLES									MISC	
DATE	OPP	W/L	GP/GS	TOT	SOLO	ASST	SACK	YDS.	INT	TFL	PD	QBH	TD	FF	FR
12/9/18	PIT @ OAK	L	S	4	2	2	0.0	0.0	0	0	1	0	0	0	0
9/19/21	PIT vs. LV	L	S	4	3	1	1.0	1.0	0	0	0	1	0	1	0
TOTALS		0/2	2/2	8	5	3	1.0	1.0	0	0	1	1	0	1	0

				Ī.	J. W	\TT'S	NFL	REG	ULAR :	SEASOI	N DEF	ENSI	VE ST	ATIS	TICS	;											
							TA	CKLE	S				NTERC	:EPTI	ONS			0. F	UMB				ST			MIS	C
DATE	TEAM	GP	GS	TK	S	Α	TFL	YDS	SK	YDS	QBH	NO	YDS	LG	TD	PD	FF	FR	TD	YDS	TK	S	Α	FF	FR	S	Α
2017	Steelers	15	15	52	39	13	10	42	7.0	36.0	13	1	17	17	0	7	1	0	0	0	2	1	1	0	0	0	0
2018	Steelers	16	16	68	50	18	12	63	13.0	87.0	21	0	0	0	0	3	6	0	0	0	0	0	0	0	0	0	0
2019	Steelers	16	16	55	35	20	14	56	14.5	104.0	36	2	7	7	0	8	8	4	0	0	0	0	0	0	0	0	0
2020	Steelers	15	15	53	43	10	23	119	15.0	112.5	41	1	0	0	0	7	2	0	0	0	0	0	0	0	0	0	0
2021	Steelers	15	15	64	48	16	21	100	22.5	111.5	39	0	0	0	0	7	5	3	0	0	0	0	0	0	0	0	0
2022	Steelers	7	7	29	19	10	5	21	4.0	25.0	7	2	0	0	0	4	1	0	0	0	0	0	0	0	0	0	0
NFL TO	TALS	84	84	321	234	87	85	401	76.0	476.0	157	6	24	17	0	36	23	7	0	0	2	1	1	0	0	0	0

					Ī.	J. \	VATT':	S NFL	POS	TSEAS	ON DE	FEN	SIVE S	TATI	STIC	S											
							T/	ACKLE	S				NTERO	EPTI	ONS			0. F	UMB				ST			MIS	C
DATE	TEAM	GP	GS	TK	S	Α	TFL	YDS	SK	YDS	QBH	NO	YDS	LG	TD	PD	FF	FR	TD	YDS	TK	S	Α	FF	FR	S	Α
2017	Steelers	1	1	2	1	1	0	0	0.0	0.0	2	0	0	0	0	1	0	0	0	0	0	0	0	0	0	0	0
2020	Steelers	1	1	3	2	1	1	1	0.0	0.0	0	0	0	0	0	1	0	0	0	0	0	0	0	0	0	0	0
2021	Steelers	1	1	3	3	0	2	16	1.0	14.0	3	0	0	0	0	1	0	1	1	26	0	0	0	0	0	0	0
NFL TO	TALS	3	3	8	6	2	3	17	1.0	14.0	5	0	0	0	0	3	0	1	1	26	0	0	0	0	0	0	0

### SINGLE-GAME HIGHS: DEFENSIVE

Total Tackles	10 at Cleveland Browns, Sep 09, 2018 8 vs. Atlanta Falcons, Oct 07, 2018 1 more at 8.	Fumble Recoveries	1 vs. Tennessee Titans, Dec 19, 2021 1 at Cleveland Browns, Oct 31, 2021 5 more at 1.								
Solo Tackles	7 at Cleveland Browns, Sep 09, 2018 6 at Cincinnati Bengals, Sep 11, 2022 4 more at 6.	Tackles For Loss	4 at Cleveland Browns, Sep 09, 2018 3 at Cincinnati Bengals, Sep 11, 2022 10 more at 3.								
Sacks	4.0 vs. Cleveland Browns, Jan 03, 2022 3.5 vs. Baltimore Ravens, Dec 05, 2021	Interceptions	1 vs. Cincinnati Bengals, Nov 20, 2022 1 at Cincinnati Bengals, Sep 11, 2022								
Passes Defensed	3 vs. Seattle Seahawks, Oct 17, 2021 3 at Dallas Cowboys, Nov 08, 2020	Interception Return Yards	4 more at 1. 17 at Cleveland Browns, Sep 10, 2017								
Forced Fumbles	2 vs. Miami Dolphins, Oct 28, 2019	interception return rains	7 at San Francisco 49ers, Sep 22, 2019								
	2 vs. Cincinnati Bengals, Dec 30, 2018	Special Teams Tackles	1 vs. Tennessee Titans, Nov 16, 2017								
	1 more at 2. 1 at Cleveland Browns, Sep 10, 2017  CINCIF. CAMF HIGHS . DOCTOFASON: DEFENSIVE										

	JI	INGLE-GAME IIIGII3 - FC	JOIOLAGUN. DLI LINGIAL	
Total Tackles	3 at Kansas City Chiefs, Jan 16, 20	022	Fumble Recoveries	1 at Kansas City Chiefs, Jan 16, 2022
	3 vs. Cleveland Browns, Jan 10, 20	021	Tackles For Loss	2 at Kansas City Chiefs, Jan 16, 2022
	2 vs. Jacksonville Jaguars, Jan 14, 2	2018		1 vs. Cleveland Browns, Jan 10, 2021
Solo Tackles	3 at Kansas City Chiefs, Jan 16, 20	022	Longest Opponent's Fumble Return	26 at Kansas City Chiefs, Jan 16, 2022
	2 vs. Cleveland Browns, Jan 10, 20	021		
	1 vs. Jacksonville Jaguars, Jan 14, 2	2018		
Sacks	1.0 at Kansas City Chiefs, Jan 16, 2	2022		
Passes Defensed	1 at Kansas City Chiefs, Jan 16, 20	022		

1 vs. Cleveland Browns, Jan 10, 2021 1 vs. Jacksonville Jaguars, Jan 14, 2018

						T/	CKLE	S			- II	ITERC	EPTI	ONS			0. FI	JMB				ST			MIS	C		
DATE	OPPONENT	P/S	TK	S	Α	SK	YDS	TFL	YDS	QBH	NO	YDS	LG	TD	PD	FF	FR	TD	YDS	TK	S	Α	FF	FR	S	Α	W/L	SCORE
09/11	at Bengals	S	6	6	0	1.0	4.0	3	8	1	1	0	0	0	2	0	0	0	0	0	0	0	0	0	0	0	W	23-20+
09/18	Patriots											INJUF	RED F	RESE	RVE												L	14-17
09/22	at Browns											INJUF	RED F	RESER	RVE												L	17-29
10/02	Jets											INJUF	RED F	RESE	RVE												L	20-24
10/09	at Bills											INJUF	RED F	RESE	RVE												L	3-38
10/16	Buccaneers											INJUF	RED F	RESE	RVE												W	20-18
10/23	at Dolphins											INJUF	RED F	RESE	RVE												L	10-16
10/30	at Eagles											INJUF	RED F	RESE	RVE												L	13-35
11/13	Saints											INJUF	RED F	RESE	RVE												W	20-10
11/20	Bengals	S	6	2	4	0.5	3.0	0	0	1	1	0	0	0	2	0	0	0	0	0	0	0	0	0	0	0	L	30-37
11/28	at Colts	S	3	2	1	0.0	0.0	0	0	1	0	0	0	0	0	1	0	0	0	0	0	0	0	0	0	0	W	24-17
12/04	at Falcons	S	3	3	0	0.0	0.0	0	0	0	0	0	0	0	0	0	0	0	0	0	0	0	0	0	0	0	W	19-16
12/11	Ravens	S	5	3	2	1.0	4.0	1	4	1	0	0	0	0	0	0	0	0	0	0	0	0	0	0	0	0	L	14-16
12/18	at Panthers	S	2	1	1	1.5	14.0	1	9	2	0	0	0	0	0	0	0	0	0	0	0	0	0	0	0	0	W	24-16
2022 TC	TALS	6-6	25	17	8	4.0	25.0	5	21	6	2	0	0	0	4	1	0	0	0	0	0	0	0	0	0	0	6-8	

<sup>+ -</sup> Overtime

## 2021 GAME-BY-GAME REGULAR-SEASON STATISTICS (STEELERS)

													• • • •	• • • • • • • • • • • • • • • • • • • •	• • • •	٠- (			,									
						T/	CKLES				IN	ITERC	EPT	IONS			0. F	UMB	1			šΤ			MIS	C		
DATE	OPPONENT	P/S	TK	S	Α	SK	YDS	TFL	YDS	QBH	NO	YDS	LG	TD	PD	FF	FR	TD	YDS	TK	S	Α	FF	FR	S	Α	W/L	SCORE
09/12	at Bills	S	3	3	0	2.0	10.0	1	5	5	0	0	0	0	0	1	0	0	0	0	0	0	0	0	0	0	W	23-16
09/19	Raiders	S	4	3	1	1.0	1.0	0	0	1	0	0	0	0	0	1	0	0	0	0	0	0	0	0	0	0	L	17-26
09/26	Bengals										0	N INA	CTIV	E LIS	T												L	10-24
10/03	at Packers	S	4	3	- 1	2.0	6.0	2	6	2	0	0	0	0	0	0	1	0	0	0	0	0	0	0	0	0	L	17-27
10/10	Broncos	S	3	3	0	0.0	0.0	1	4	2	0	0	0	0	0	0	0	0	0	0	0	0	0	0	0	0	W	27-19
10/17	Seahawks	S	7	6	1	2.0	13.0	3	14	2	0	0	0	0	3	1	0	0	0	0	0	0	0	0	0	0	W	23-20+
10/31	at Browns	S	6	4	2	1.5	7.5	1	5	3	0	0	0	0	0	0	1	0	0	0	0	0	0	0	0	0	W	15-10
11/08	Bears	S	7	4	3	3.0	13.0	3	13	3	0	0	0	0	1	0	0	0	0	0	0	0	0	0	0	0	W	29-27
11/14	Lions	S	5	3	2	1.0	6.0	2	7	2	0	0	0	0	0	0	0	0	0	0	0	0	0	0	0	0	T	16-16
11/21	at Chargers										0	N INA	CTIV	E LIS	Т												L	37-41
11/28	at Bengals	S	2	1	1	0.0	0.0	0	0	0	0	0	0	0	0	0	0	0	0	0	0	0	0	0	0	0	L	10-41
12/05	Ravens	S	6	5	1	3.5	12.0	3	8	6	0	0	0	0	0	1	0	0	0	0	0	0	0	0	0	0	W	20-19
12/09	at Vikings	S	1	0	1	0.0	0.0	0	0	1	0	0	0	0	0	0	0	0	0	0	0	0	0	0	0	0	L	28-36
12/19	Titans	S	5	4	1	1.5	15.0	1	10	4	0	0	0	0	0	0	1	0	0	0	0	0	0	0	0	0	W	19-13
12/26	at Chiefs	S	1	1	0	0.0	0.0	0	0	0	0	0	0	0	0	0	0	0	0	0	0	0	0	0	0	0	L	10-36
01/03	Browns	S	5	5	0	4.0	25.0	3	25	5	0	0	0	0	2	0	0	0	0	0	0	0	0	0	0	0	W	26-14
01/09	at Ravens	S	5	3	2	1.0	3.0	- 1	3	3	0	0	0	0	1	1	0	0	0	0	0	0	0	0	0	0	W	16-13+
2021 TC	TALS	15-15	64	48	16	22.5	111.5	21	100	39	0	0	0	0	7	5	3	0	0	0	0	0	0	0	0	0	9-7-1	

<sup>+ -</sup> Overtime

# 2020 GAME-BY-GAME REGULAR-SEASON STATISTICS (STEELERS)

						TA	CKLES				IN	TERCI	EPTI	IONS			0. F	UMB				Τ			MIS	C		
DATE	OPPONENT	P/S	TK	S	Α	SK	YDS	TFL	YDS	QBH	NO	YDS	LG	TD	PD	FF	FR	TD	YDS	TK	S	Α	FF	FR	S	Α	W/L	SCORE
09/14	at Giants	S	1	1	0	0.0	0.0	1	1	2	1	0	0	0	2	0	0	0	0	0	0	0	0	0	0	0	W	26-16
09/20	Broncos	S	4	3	1	2.5	20.0	2	16	4	0	0	0	0	0	0	0	0	0	0	0	0	0	0	0	0	W	26-21
09/27	Texans	S	4	4	0	1.0	11.0	2	16	4	0	0	0	0	0	0	0	0	0	0	0	0	0	0	0	0	W	28-21
10/11	Eagles	S	3	3	0	1.0	8.0	3	13	3	0	0	0	0	0	0	0	0	0	0	0	0	0	0	0	0	W	38-29
10/18	Browns	S	3	2	1	0.0	0.0	1	1	1	0	0	0	0	0	0	0	0	0	0	0	0	0	0	0	0	W	38-7
10/25	at Titans	S	5	4	1	1.0	7.0	3	13	2	0	0	0	0	1	0	0	0	0	0	0	0	0	0	0	0	W	27-24
11/01	at Ravens	S	5	3	2	1.0	0.0	0	0	5	0	0	0	0	0	0	0	0	0	0	0	0	0	0	0	0	W	28-24
11/08	at Cowboys	S	1	0	1	0.5	8.5	0	0	3	0	0	0	0	3	0	0	0	0	0	0	0	0	0	0	0	W	24-19
11/15	Bengals	S	4	4	0	2.0	15.0	2	15	4	0	0	0	0	0	0	0	0	0	0	0	0	0	0	0	0	W	36-10
11/22	at Jaguars	S	2	2	0	0.0	0.0	0	0	2	0	0	0	0	0	0	0	0	0	0	0	0	0	0	0	0	W	27-3
12/02	Ravens	S	6	4	2	2.0	12.0	3	14	3	0	0	0	0	0	0	0	0	0	0	0	0	0	0	0	0	W	19-14
12/07	Football Team	S	6	5	1	1.0	7.0	2	9	4	0	0	0	0	0	1	0	0	0	0	0	0	0	0	0	0	L	17-23
12/13	at Bills	S	2	1	1	0.0	0.0	0	0	2	0	0	0	0	1	0	0	0	0	0	0	0	0	0	0	0	L	15-26
12/21	at Bengals	S	4	4	0	1.0	11.0	3	17	1	0	0	0	0	0	0	0	0	0	0	0	0	0	0	0	0	L	17-27
12/27	Colts	S	3	3	0	2.0	13.0	1	4	1	0	0	0	0	0	1	0	0	0	0	0	0	0	0	0	0	W	28-24
01/03	at Browns										0	N INA	CTIV	E LIS	T												L	22-24
2020 TO	TALS	15-15	53	43	10	15.0	112.5	23	119	41	1	0	0	0	7	2	0	0	0	0	0	0	0	0	0	0	12-4	

						TA	CKLES				IN	ITERCI	EPTI	ONS			0. F	UMB			S	T			MIS	C		
DATE	OPPONENT	P/S	TK	S	Α	SK	YDS	TFL	YDS	QBH	NO	YDS	LG	TD	PD	FF	FR	TD	YDS	TK	S	A F	F	FR	S	Α	W/L	SCORE
09/08	at Patriots	S	2	1	1	0.0	0.0	1	3	3	0	0	0	0	0	0	0	0	0	0	0	0	0	0	0	0	L	3-33
09/15	Seahawks	S	6	3	3	1.0	8.0	1	8	1	0	0	0	0	0	1	0	0	0	0	0	0	0	0	0	0	L	26-28
09/22	at 49ers	S	2	2	0	0.0	0.0	0	0	2	1	7	7	0	2	0	1	0	0	0	0	0	0	0	0	0	L	20-24
09/30	Bengals	S	2	1	1	1.5	9.0	1	5	3	0	0	0	0	0	0	1	0	0	0	0	0	0	0	0	0	W	27-3
10/06	Ravens	S	5	4	1	1.0	6.0	3	8	1	0	0	0	0	0	0	0	0	0	0	0	0	0	0	0	0	L	23-26+
10/13	at Chargers	S	3	0	3	0.5	2.0	0	0	4	0	0	0	0	1	0	0	0	0	0	0	0	0	0	0	0	W	24-17
10/28	Dolphins	S	3	3	0	2.0	16.0	0	0	3	0	0	0	0	0	2	1	0	0	0	0	0	0	0	0	0	W	27-14
11/03	Colts	S	3	2	1	1.5	13.0	1	9	3	0	0	0	0	0	0	0	0	0	0	0	0	0	0	0	0	W	26-24
11/10	Rams	S	5	4	1	2.0	15.0	1	8	2	0	0	0	0	0	1	0	0	0	0	0	0	0	0	0	0	W	17-12
11/14	at Browns	S	4	2	2	1.0	4.0	1	4	2	0	0	0	0	1	0	0	0	0	0	0	0	0	0	0	0	L	7-21
11/24	at Bengals	S	2	2	0	1.0	9.0	1	1	1	0	0	0	0	1	1	0	0	0	0	0	0	0	0	0	0	W	16-10
12/01	Browns	S	2	1	1	1.0	6.0	1	6	3	0	0	0	0	0	0	0	0	0	0	0	0	0	0	0	0	W	20-13
12/08	at Cardinals	S	2	1	1	0.0	0.0	1	1	1	1	0	0	0	1	0	0	0	0	0	0	0	0	0	0	0	W	23-17
12/15	Bills	S	4	3	1	0.5	4.0	2	3	2	0	0	0	0	1	1	0	0	0	0	0	0	0	0	0	0	L	10-17
12/22	at Jets	S	5	2	3	1.0	8.0	0	0	3	0	0	0	0	0	1	1	0	0	0	0	0	0	0	0	0	L	10-16
12/29	at Ravens	S	5	4	1	0.5	4.0	0	0	2	0	0	0	0	1	1	0	0	0	0	0	0	0	0	0	0	L	10-28
2019 TO	TALS	16-16	55	35	20	14.5	104.0	14	56	36	2	7	7	0	8	8	4	0	0	0	0	0	0	0	0	0	8-8	

<sup>+ -</sup> Overtime

						TA	CKLES				- IN	ITERC	EPTI	ONS			0. Fl	JMB				ST			MIS	C		
DATE	OPPONENT	P/S	TK	S	Α	SK	YDS	TFL	YDS	QBH	NO	YDS	LG	TD	PD	FF	FR	TD	YDS	TK	S	Α	FF	FR	S	Α	W/L	SCORE
09/09	at Browns	S	10	7	3	3.0	16.0	4	19	3	0	0	0	0	0	0	0	0	0	0	0	0	0	0	0	0	T	21-21
09/16	Chiefs	S	2	1	1	0.0	0.0	0	0	1	0	0	0	0	0	0	0	0	0	0	0	0	0	0	0	0	L	37-42
09/24	at Buccaneers	S	4	2	2	0.0	0.0	0	0	2	0	0	0	0	0	0	0	0	0	0	0	0	0	0	0	0	W	30-27
09/30	Ravens	S	4	3	1	0.0	0.0	0	0	0	0	0	0	0	0	0	0	0	0	0	0	0	0	0	0	0	L	14-26
10/07	Falcons	S	8	6	2	3.0	25.0	3	14	6	0	0	0	0	0	1	0	0	0	0	0	0	0	0	0	0	W	41-17
10/14	at Bengals	S	2	1	1	0.0	0.0	0	0	0	0	0	0	0	1	0	0	0	0	0	0	0	0	0	0	0	W	28-21
10/28	Browns	S	7	5	2	1.0	4.0	2	6	1	0	0	0	0	0	0	0	0	0	0	0	0	0	0	0	0	W	33-18
11/04	at Ravens	S	5	4	1	0.0	0.0	0	0	0	0	0	0	0	0	0	0	0	0	0	0	0	0	0	0	0	W	23-16
11/08	Panthers	S	1	1	0	1.0	12.0	0	0	2	0	0	0	0	0	1	0	0	0	0	0	0	0	0	0	0	W	52-21
11/18	at Jaguars	S	6	6	0	2.0	11.0	1	11	1	0	0	0	0	0	2	0	0	0	0	0	0	0	0	0	0	W	20-16
11/25	at Broncos	S	1	1	0	0.0	0.0	0	0	0	0	0	0	0	0	0	0	0	0	0	0	0	0	0	0	0	L	17-24
12/02	Chargers	S	1	1	0	0.0	0.0	0	0	1	0	0	0	0	0	0	0	0	0	0	0	0	0	0	0	0	L	30-33
12/09	at Raiders	S	4	2	2	0.0	0.0	0	0	0	0	0	0	0	1	0	0	0	0	0	0	0	0	0	0	0	L	21-24
12/16	Patriots	S	3	3	0	1.0	7.0	1	7	3	0	0	0	0	0	0	0	0	0	0	0	0	0	0	0	0	W	17-10
12/23	at Saints	S	3	3	0	1.0	6.0	1	6	1	0	0	0	0	1	0	0	0	0	0	0	0	0	0	0	0	L	28-31
12/30	Bengals	S	7	4	3	1.0	6.0	0	0	0	0	0	0	0	0	2	0	0	0	0	0	0	0	0	0	0	W	16-13
2018 TO	TALS	16-16	68	50	18	13.0	87.0	12	63	21	0	0	0	0	3	6	0	0	0	0	0	0	0	0	0	0	9-6-1	

																	•		•									
						TA	CKLES	8			IN	TERC	EPTI	ONS			0. F	UMB				ST			MIS	C		
DATE	OPPONENT	P/S	TK	S	Α	SK	YDS	TFL	YDS	QBH	NO	YDS	LG	TD	PD	FF	FR	TD	YDS	TK	S	Α	FF	FR	S	Α	W/L	SCORE
09/10	at Browns	S	6	5	1	2.0	11.0	2	11	2	1	17	17	0	1	0	0	0	0	1	1	0	0	0	0	0	W	21-18
09/17	Vikings	S	2	0	2	0.0	0.0	0	0	0	0	0	0	0	1	0	0	0	0	0	0	0	0	0	0	0	W	26-9
09/24	at Bears		l									11	IACT	IVE												- 1	L	17-23+
10/01	at Ravens	S	4	4	0	0.0	0.0	1	3	0	0	0	0	0	1	0	0	0	0	0	0	0	0	0	0	0	W	26-9
10/08	Jaguars	S	6	5	1	1.0	3.0	2	5	1	0	0	0	0	0	0	0	0	0	0	0	0	0	0	0	0	L	9-30
10/15	at Chiefs	S	1	1	0	0.0	0.0	0	0	0	0	0	0	0	0	0	0	0	0	0	0	0	0	0	0	0	W	19-13
10/22	Bengals	S	6	5	1	1.0	7.0	- 1	7	3	0	0	0	0	0	0	0	0	0	0	0	0	0	0	0	0	W	29-14
10/29	at Lions	S	2	1	1	0.0	0.0	0	0	0	0	0	0	0	1	0	0	0	0	0	0	0	0	0	0	0	W	20-15
11/12	at Colts	S	3	3	0	0.0	0.0	0	0	0	0	0	0	0	0	0	0	0	0	0	0	0	0	0	0	0	W	20-17
11/16	Titans	S	1	0	1	0.0	0.0	0	0	0	0	0	0	0	1	0	0	0	0	1	0	1	0	0	0	0	W	40-17
11/26	Packers	S	4	3	1	1.0	6.0	1	6	1	0	0	0	0	1	0	0	0	0	0	0	0	0	0	0	0	W	31-28
12/04	at Bengals	S	1	0	1	0.0	0.0	0	0	0	0	0	0	0	0	0	0	0	0	0	0	0	0	0	0	0	W	23-20
12/10	Ravens	S	4	4	0	1.0	8.0	1	4	3	0	0	0	0	0	1	0	0	0	0	0	0	0	0	0	0	W	39-38
12/17	Patriots	S	2	2	0	0.0	0.0	0	0	0	0	0	0	0	0	0	0	0	0	0	0	0	0	0	0	0	L	24-27
12/25	at Texans	S	2	0	2	0.0	0.0	0	0	0	0	0	0	0	1	0	0	0	0	0	0	0	0	0	0	0	W	34-6
12/31	Browns	S	8	6	2	1.0	1.0	2	6	3	0	0	0	0	0	0	0	0	0	0	0	0	0	0	0	0	W	28-24
2017 TC	TALS	15-15	52	39	13	7.0	36.0	10	42	13	1	17	17	0	7	1	0	0	0	2	1	1	0	0	0	0	13-3	

<sup>+ -</sup> Overtime

ITTSBURGH STE	LENU/	UULA	OLMO	ON HELEN I				* RUSHING	NO.	YDS		LONG	
ON 6, LOST 8					MI	KE TOMLIN	(14 GAMES)	N. Harris	NU. 211	790	AVG 3.7	36	i
/11	W 2	3-20 (OT)		at Cincinnati			65,841	J. Warren	53	244	4.6	21	
		4-17		New England			67,307	K. Pickett	44	225	5.1	23	
	L 1	7-29		at Cleveland			67,431	B. Snell Jr.	20	90	4.5	16	
		0-24		N.Y. Jets			66,578	C. Claypool	8	55	6.9	15	
	L 3	1-38		at Buffalo			70,764	S. Sims	12	54	4.5	22	
		0-18		Tampa Bay			67,307	M. Trubisky	19	38	2.0	9	
	L 1	0-16		at Miami			66,224	A. McFarland Jr.	6	30	5.0	14	
		3-35		at Philadelph	iia		69,879	G. Olszewski	5	29	5.8	18	
		0-10		New Orleans			66,544	D. Johnson	7	25	3.6	8	
		0-37		Cincinnati			66,401	G. Pickens	3	24	8.0	22	
		4-17		at Indianapo	lis		65,982	D. Watt	6	17	2.8	4	
		9-16		at Atlanta			70,325	M. Allen	1	4	4.0	4	
		4-16		Baltimore			66,326	TEAM	395	1,625	4.1	36	
/18	W 2	4-16		at Carolina			73,548	OPPONENTS	373	1,526	4.1	44	
		202	2 TEAM S	TATISTICS				* RECEIVING	TAR	NO.	YDS	AVG I	ONG
ST DOWNS						281	OPP. 268	D. Johnson	123	77	<b>YDS</b> 745	9.7	37
Rushin	_					100	2 <b>08</b> 80	P. Freiermuth	82	53	630		57
Passin	9					157	168	G. Pickens	69	42	643	15.3	42
Penalt	y					24	20	C. Claypool	50	32	311	9.7	26
Third C	r Iown-Mad	le/Δtt				82/191	69/180	N. Harris	40	32	165	5.2	14
Third C	own Effic	ciency				42.9%	38.3%	J. Warren	24	21	178	8.5	26
	Down-Ma					9/13	12/19	Z. Gentry	21	17	108	6.4	32
	Down Eff					69.2%	63.2%	S. Sims	18	10	63	6.3	15
TAL NET YARDS	- 5 211					4,450	4.869	C. Heyward	10	9	106		45
	er Game					317.9	347.8	G. Olszewski	7 5	5 5	53 11	10.6 2.2	31 5
Total F	lavs					906	864	D. Watt	5	5	11	2.2 5.5	5 11
Avg. P						4.9	5.6	M. Boykin B. Snell Jr.	2	2	17	5.5 8.5	11
T YARDS RUSHING						1,625	1,526	B. Snell Jr. A. McFarland Jr.	2	2	11	5.5	12
Avg. P	er Game					116.1	109.0	C. White	1	1	2	2.0	2
Total F	tushes					395	373	TEAM	457	310	3.054	9.9	57
	er Rush					4.1	4.1	OPPONENTS	446	283	3,532	12.5	98t
T YARDS PASSING						2,825	3,343		440	203	3,332	12.3	701
	er Game					201.8	238.8	* INTERCEPTIONS	NO.	YDS	AVG 23.5	LONG	3
	i/Yards L	ost				35/229	29/189	M. Fitzpatrick	4	94		34	
Gross '						3,054	3,532	L. Wallace	3	3	1.0	3	
	ts/Comp					476/310	462/283	C. Sutton	2	26	13.0	26	
Pct. of	Completi	ion				65.1%	61.3%	T. Watt	2	0	0.0	0	
	tercepted					13	14	D. Kazee	1	2	2.0	2	
INTS/AVERAGE						61/44.1	55/46.7	A. Witherspoon	1	0	0.0	0	
Net Pu	nting Ave	rage				40.5	41.7	J. Pierre	1	0	0.0	0	
INT RETURN/AVG.						23/5.7	21/5.6	TEAM	14	125	8.9	34	
CKOFF RETURN/AVG TERCEPTION RETUR						22/21.2 14/8.9	37/25.0 13/7.2	OPPONENTS	13	94	7.2	33	
NALTIES/YARDS	N/AVG.					81/613	81/602	* FUMBLES	FIIM	LST	FF	REC	
MBLES/BALL LOST						13/4	13/3	G. Olszewski	2	1	Ö	0	
UCHDOWNS						24	33	N. Harris	2	1	0	0	
Rushin						14	33 7	K. Pickett	3	1	0	0	
Passin	9					9	25	J. Pierre	1	1	0	1	
Return						1	1	D. Johnson	1	0	0	1	
TRA POINTS/ATTEM						22/22	28/30	M. Cole	1	0	0	0	
O POINT CONVERSI	ON/ATT					2/2	1/2	C. Okorafor	0	0	0	1	
LD GOALS/ATTEMP						27/34	27/31	J. Warren	1	0	0	1	
G. TIME OF POSSES						31:02	28:58	S. Sims	2	0	0	2	
CORE BY PERIODS		01	02	03	04	OT	PTS	M. Trubisky	0	0	0	1	
AM		<b>Q1</b> 57	Q2 99	<b>Q3</b> 29	63	3		TEAM	13	4	0	7	
NM PONENTS		69	103	29 59	78	0	309	OPPONENTS	13	3	0	3	
ORING	TD	RU		RT K-PAT	FG	2PT S	PTS	* PUNTING	NO.	YDS AVG	NET	TB IN	LG
Boswell	0	0		0 14/14	13/18	0 0	53	P. Harvin III	61 61	2,689 44.1 2,689 44.1	40.5 40.5	5 17 5 17	69 69
Harris	8	6	2	0 0/0	0/0	0 0	48	TEAM					
Wright	ő	0		0 7/7	12/14	0 0	43	OPPONENTS	55	2,567 46.7	41.7	7 21	65
Pickens	3	1		0 0/0	0/0	1 0	20	* PUNT RETURNS	RET	FC	YDS		ONG
Pickett	3	3	0	0 0/0	0/0	0 0	18	S. Sims	15	8	76	5.1	24
Freiermuth	2	0	2	0 0/0	0/0	0 0	12	G. Olszewski	8	5	55	6.9	20
Trubisky	2	2	0	0 0/0	0/0	0 0	12	TEAM	23	13	131	5.7	24
Sciba	0	0	0	0 1/1	2/2	0 0	7	OPPONENTS	21	21	117	5.6	16
Claypool	1	0		0 0/0	0/0	0 0	6	* KICKOFF RETURNS	NO.	1/04			
Fitzpatrick	1	0		1 0/0	0/0	0 0	6		NO. 16	YDS 405	AVG 25.3	LONG 89	
Heyward	1	0		0 0/0	0/0	0 0	6	S. Sims G. Olszewski	3	405	15.3	27	
Snell Jr.	1	1		0 0/0	0/0	0 0	6		2	46 15	7.5	8	
Warren	1	1	0	0 0/0	0/0	0 0	6	B. Snell Jr. J. Pierre	1	15	0.0	0	
Watt	1	0		0 0/0	0/0	0 0	6	J. Pierre TEAM	22	466	21.2	89	
Johnson	0	0		0 0/0	0/0	1 0	2						
AM	24	14	9	1 22/22	27/34	2 0	251	OPPONENTS	37	926	25.0	89	
PONENTS	33	7	25	1 28/30	27/31	1 0	309	* FIELD GOALS	1-19	20-29	30-39	9 40-49	)
								C. Boswell	0/0	3/3	2/3	2/5	•
								N. Sciba	0/0	1/1	1/1	0/0	
								M. Wright	0/0	1/1	5/6	5/6	
								TEAM	0/0 0/0	5/5 7/8	8/10 7/7	7/11 6/7	

) OPP: (59G, 26G, 29WL) (28G, 52WR) (34G) (38G) (49B, 35G) (30G, 27G, 54G, 24G) (24G, 42G, 47G) (44G) (45G, 54G, 44G) (51G, 59B) (50G, 51G, 28G) (42G, 35G, 30G) (29G, 32G, 52G)

2-Pt Conv: G. Pickens 1, D. Johnson 1, TM 2-2, OPP 1-2

SACKS: A. Highsmith 11.0, C. Heyward 6.5, T. Watt 4.0, A. Maulet 2.0, C. Davis 1.0, T. Edmunds 1.0, M. Reed 1.0, R. Spillane 1.0, T. Alualu 0.5, L. Ogunjobi 0.5, C. Wormley 0.5, TM 29.0, OPP 35.0 FUM/LOST: K. Pickett 3/1, N. Harris 2/1, G. Olszewski 2/1, S. Sims 2/0, J. Pierre 1/1, J. Warren 1/0, D. Johnson 1/0, M. Cole 1/0, TM 13/4, OPP 13/3

* PASSING	ATT	CMP	YDS	CMP%	YDS/ATT	TD	TD%	INT	INT%	LONG	SACK	LOST	RATING
K. Pickett	294	191	1,797	65.0	6.1	4	1.4	8	2.7	57	24	161	74.9
M. Trubisky	180	117	1,252	65.0	7.0	4	2.2	5	2.8	45	11	68	81.1
N. Harris	1	1	4	100.0	4.0	0	0.0	0	0.0	4	0	0	83.3
C. Claypool	1	1	1	100.0	1.0	1	100.0	0	0.0	1t	0	0	118.8
TEAM	476	310	3,054	65.1	6.4	9	1.9	13	2.7	57	35	229	78.0
OPPONENTS	462	283	3.532	61.3	7.6	25	5.4	14	3.0	98t	29	189	90.4

		2022 RE	GULAR SE		BURGH S	TEELERS DEFENS	IVE STAT	rs			
POS.	PLAYER	TKL.	AST.	TOTAL	TFL	SACKS/YDS.	PR	FR	FF	INT./YDS.	PD
LB	M. Jack	59	41	100	3	0.0/0.0	1	0	0	0/0	3
LB	D. Bush	42	34	76	2	0.0/0.0	2	0	0	0/0	2
S	M. Fitzpatrick	45	29	74	1	0.0/0.0	1	0	0	4/94	9
S	T. Edmunds	34	26	60	2	1.0/7.0	1	0	0	0/0	3
DT	C. Heyward	30	25	55	8	6.5/40.0	16	1	1	0/0	3
LB	A. Highsmith	31	20	51	9	11.0/82.0	16	0	5	0/0	1
LB	R. Spillane	30	18	48	3	1.0/0.0	2	0	0	0/0	4
CB	A. Maulet	27	15	42	2	2.0/12.0	2	0	1	0/0	2
CB	L. Wallace	29	12	41	0	0.0/0.0	0	0	0	3/3	11
DT	L. Ogunjobi	20	19	39	5	0.5/4.0	9	0	0	0/0	0
CB	C. Sutton	32	3	35	1	0.0/0.0	0	0	0	2/26	12
LB	T. Watt	19	10	29	5	4.0/25.0	7	0	1	2/0	4
DL	C. Wormley	13	16	29	3	0.5/3.0	1	1	1	0/0	0
OLB	M. Reed	8	16	24	1	1.0/5.0	4	0	0	0/0	2
CB	A. Witherspoon	17	3	20	0	0.0/0.0	0	0	0	1/0	2
DT	M. Adams Sr.	9	11	20	1	0.0/0.0	0	0	0	0/0	1
DB	T. Norwood	16	3	19	2	0.0/0.0	0	0	0	0/0	0
CB	J. Pierre	15	3	18	0	0.0/0.0	0	0	0	1/0	3
DE	T. Alualu	5	7	12	0	0.5/3.0	2	0	0	0/0	1
S	D. Kazee	7	4	11	0	0.0/0.0	0	0	0	1/2	1
DE	D. Leal	5	4	9	1	0.0/0.0	0	0	0	0/0	3
DB	J. Jackson	5	1	6	0	0.0/0.0	0	1	0	0/0	0
DT	I. Loudermilk	3	3	6	1	0.0/0.0	0	0	0	0/0	0
LB	J. Jones	3	2	5	0	0.0/0.0	0	0	0	0/0	1
LB	R. Anderson	1	0	1	1	0.0/0.0	0	0	0	0/0	0
DT	C. Davis	1	0	1	1	1.0/8.0	1	0	0	0/0	0
S	E. Riley	1	0	1	0	0.0/0.0	0	0	0	0/0	0
	STEELERS TOTALS	507	325	832	52	29.0/189.0	65	3	9	14/125	68
Δet = Δe	OPP. TOTALS sist, TFL=Tackle for a Loss, PR=Pressure	567	368	935	62	35.0/229.0	71	2	5	13/94	65

2022 STEELERS SPECIAL TEAMS

POS.	PLAYER	TKL.	AST.	COMB.
CB	Maulet, Arthur	7	4	11
LB	Allen, Marcus	7	3	10
WR	Boykin, Miles	8	0	8
RB	Snell Jr., Benny	4	3	7
TE/FB	Heyward, Connor	2	5	7
CB	Pierre, James	4	2	6
LB	Jones, Jamir	3	0	3
FB	Watt, Derek	3	0	3
S	Killebrew, Miles	1	2	3
DB	Norwood, Tre	1	2	3
LB	Spillane, Robert	2	0	2
K	Wright, Matthew	2	0	2
WR	Olszewski, Gunner	1	1	2
RB	Warren, Jaylen	1	1	2
S	Kazee, Damontae	0	1	1
	TOTALS	46	24	70

			DEFE	NSIVE STATS	BY R	ANK			
SACKS		INTERCEPTIO	NS	TACKLES FOR	LOSS	PASSES DEFENS	SED	PRESSURE	S
PLAYER	NO.	PLAYER	NO.	PLAYER	NO.	PLAYER	NO.	PLAYER	NO.
A. Highsmith		M. Fitzpatrick	4	A. Highsmith	9	C. Sutton	12	C. Heyward	16
C. Heyward	6.5	L. Wallace	3	C. Heyward	8	L. Wallace	11	A. Highsmith	16
T. Watt	4.0	C. Sutton	2	L. Ogunjobi	5	M. Fitzpatrick	9	L. Ogunjobi	9
A. Maulet	2.0	T. Watt	2	T. Watt	5	R. Spillane	4	T. Watt	7
C. Davis	1.0	D. Kazee	1	M. Jack	3	T. Watt	4	M. Reed	4
T. Edmunds	1.0	J. Pierre	1	R. Spillane	3	T. Edmunds	3	T. Alualu	2
M. Reed	1.0	A. Witherspoon	1	C. Wormley	3	C. Heyward	3	D. Bush	2
R. Spillane	1.0			D. Bush	2	M. Jack	3	A. Maulet	2
T. Alualu	0.5			T. Edmunds	2	D. Leal	3	R. Spillane	2
L. Ogunjobi	0.5			A. Maulet	2	J. Pierre	3	C. Davis	1
C. Wormley	0.5			T. Norwood	2	D. Bush	2	T. Edmunds	1
				M. Adams Sr.	1	A. Maulet	2	M. Fitzpatrick	1
				R. Anderson	1	M. Reed	2	M. Jack	1
				C. Davis	1	A. Witherspoon	2	C. Wormley	1
				M. Fitzpatrick	1	M. Adams Sr.	1		
				D. Leal	1	T. Alualu	1		
				I. Loudermilk	1	A. Highsmith	1		
				M. Reed	1	J. Jones	1		
				C. Sutton	1	D. Kazee	1		

		()	AS OF DEC 20,	2022, 4:15 AM PST)			2022 : R	EGULAR SEASON
PLAYER	TACKLES	SOLO	ASSISTS	FOR FUMBLES	FUMBLE REC	BLKD FG	BLKD PAT	BLKD PUNT
Arthur Maulet	11	7	4	0	0	0	0	0
Marcus Allen	10	7	3	0	0	0	0	0
Miles Boykin	8	8	0	0	0	0	0	0
Connor Heyward	7	2	5	0	0	0	0	0
Benny Snell Jr.	7	4	3	0	0	0	0	0
James Pierre	6	4	2	0	1	0	0	0
Jamir Jones	3	3	0	0	0	0	0	0
Miles Killebrew	3	1	2	0	0	0	0	0
Tre Norwood	3	1	2	0	0	0	0	0
Derek Watt	3	3	0	0	0	0	0	0
Gunner Olszewski	2	1	1	0	0	0	0	0
Robert Spillane	2	2	0	0	0	0	0	0
Jaylen Warren	2	1	1	0	0	0	0	0
Matthew Wright	2	2	0	0	0	0	0	0
Damontae Kazee	1	0	1	0	0	0	0	0
Minkah Fitzpatrick	0	0	0	0	0	0	1	0
DeMarvin Leal	0	0	0	0	0	1	0	0
Isaiahh Loudermilk	0	0	0	0	0	1	0	0
Steven Sims	0	0	0	0	2	0	0	0
2022 TOTALS	70	46	24	0	3	2	1	0

						21	D22 REGULAR S	EASON						
							OFFENSE							
DATE	OPPONENT	WR				RG	RT		RB	QB	WR	WR		FB
9/11	at Cincinnati	G. Pickens	D. Moore Jr.	K. Dotson	M. Cole	J. Daniels	C. Okorafor	P. Freiermuth	N. Harris	M. Trubisky	C. Claypool	D. Johnson		-
9/18	New England	-	D. Moore Jr.	K. Dotson	M. Cole	J. Daniels	C. Okorafor	P. Freiermuth	N. Harris	M. Trubisky	C. Claypool	D. Johnson	Z. Gentry	-
9/22	at Cleveland		D. Moore Jr.	K. Dotson	M. Cole	J. Daniels	C. Okorafor	P. Freiermuth	N. Harris	M. Trubisky	C. Claypool	D. Johnson	Z. Gentry	
10/2	N.Y. Jets	G. Pickens	D. Moore Jr.	K. Dotson	M. Cole	J. Daniels	C. Okorafor	P. Freiermuth	N. Harris	M. Trubisky	C. Claypool	D. Johnson	-	-
10/9	at Buffalo	-	D. Moore Jr.	K. Dotson	M. Cole	J. Daniels	C. Okorafor	Z. Gentry	N. Harris	K. Pickett	C. Claypool	D. Johnson		D. Watt
10/16	Tampa Bay	G. Pickens	D. Moore Jr.	K. Dotson	M. Cole	J. Daniels	C. Okorafor	Z. Gentry	N. Harris	K. Pickett	C. Claypool	D. Johnson		
10/23	at Miami		D. Moore Jr.	K. Dotson	M. Cole	J. Daniels	C. Okorafor	Z. Gentry	N. Harris	K. Pickett	C. Claypool	D. Johnson	-	D. Watt
10/30	at Philadelphia	G. Pickens	D. Moore Jr.	K. Dotson	M. Cole	J. Daniels	C. Okorafor	Z. Gentry	N. Harris	K. Pickett	C. Claypool	D. Johnson		-
11/13	New Orleans	G. Pickens	D. Moore Jr.	K. Dotson	M. Cole	J. Daniels	C. Okorafor	P. Freiermuth	N. Harris	K. Pickett	S. Sims	D. Johnson	-	-
11/20	Cincinnati	G. Pickens	D. Moore Jr.	K. Dotson	M. Cole	J. Daniels	C. Okorafor	Z. Gentry	N. Harris	K. Pickett	-	D. Johnson		D. Watt
11/28	at Indianapolis	C. White	D. Moore Jr.	K. Dotson	M. Cole	J. Daniels	C. Okorafor	Z. Gentry	N. Harris	K. Pickett	G. Olszewski	D. Johnson	-	-
12/4	at Atlanta	G. Pickens	D. Moore Jr.	K. Dotson	M. Cole	J. Daniels	C. Okorafor	P. Freiermuth	N. Harris	K. Pickett	-	D. Johnson	-	Z. Gentry
12/11	Baltimore	G. Pickens	D. Moore Jr.	K. Dotson	M. Cole	J. Daniels	C. Okorafor	P. Freiermuth	N. Harris	K. Pickett	-	D. Johnson		Z. Gentry
12/18	at Carolina	G. Pickens	D. Moore Jr.	K. Dotson	M. Cole	J. Daniels	C. Okorafor	Z. Gentry	N. Harris	M. Trubisky	G. Olszewski	D. Johnson	-	-
12/24	Las Vegas	-	-	-	-	-	-	-	-	-	-	-		-
1/1	at Baltimore		-	-		-	-	-	-		-	-		
1/8	Cleveland	-	-	-	-	-	-	-	-	-	-	-	-	-

							2022 REGULA							
D A W.E.	annaugus.				LOLD		DEFE		1.00			202	Menter	
DATE	OPPONENT	DT	NT	DL	LOLB	LILB	RILB	ROLB	LCB	FS	SS	RCB	NICKEL	S
9/11	at Cincinnati	C. Heyward	-	L. Ogunjobi	T. Watt	D. Bush	M. Jack	A. Highsmith	A. Witherspoon	M. Fitzpatrick	T. Edmunds	C. Sutton	T. Norwood	-
9/18	New England	C. Heyward	T. Alualu	L. Ogunjobi	-	D. Bush	M. Jack	A. Highsmith	A. Witherspoon	M. Fitzpatrick	T. Edmunds	C. Sutton	A. Maulet	
9/22	at Cleveland	C. Heyward	T. Alualu	L. Ogunjobi	M. Reed	D. Bush	M. Jack	A. Highsmith	A. Witherspoon	M. Fitzpatrick	T. Edmunds	C. Sutton	-	-
10/2	N.Y. Jets	C. Heyward	M. Adams Sr.	L. Ogunjobi	M. Reed	D. Bush	M. Jack	A. Highsmith	L. Wallace	M. Fitzpatrick	T. Edmunds	C. Sutton		
10/9	at Buffalo	C. Heyward	-	L. Ogunjobi	D. Leal	D. Bush	M. Jack	A. Highsmith	L. Wallace	M. Fitzpatrick	T. Norwood	C. Sutton	A. Maulet	
10/16	Tampa Bay	C. Heyward	I. Loudermilk	L. Ogunjobi	-	D. Bush	M. Jack	A. Highsmith	J. Pierre	T. Norwood	T. Edmunds	J. Jackson	A. Maulet	-
10/23	at Miami	C. Heyward	I. Loudermilk	L. Ogunjobi	-	D. Bush	M. Jack	A. Highsmith	L. Wallace	M. Fitzpatrick	T. Edmunds	J. Pierre	A. Maulet	-
10/30	at Philadelphia	C. Heyward	I. Loudermilk	C. Wormley	-	D. Bush	M. Jack	A. Highsmith	A. Witherspoon	M. Fitzpatrick	T. Edmunds	C. Sutton	A. Maulet	-
11/13	New Orleans	C. Heyward	M. Adams Sr.	L. Ogunjobi	T. Watt	D. Bush	R. Spillane	A. Highsmith	L. Wallace	D. Kazee	T. Edmunds	C. Sutton	-	-
11/20	Cincinnati	C. Heyward	-	L. Ogunjobi	T. Watt	D. Bush	M. Jack	A. Highsmith	L. Wallace	M. Fitzpatrick	T. Edmunds	C. Sutton	A. Maulet	-
11/28	at Indianapolis	C. Heyward	M. Adams Sr.	L. Ogunjobi	T. Watt	D. Bush	M. Jack	A. Highsmith	L. Wallace	M. Fitzpatrick	T. Edmunds	C. Sutton	A. Maulet	-
12/4	at Atlanta	C. Heyward	M. Adams Sr.	L. Ogunjobi	T. Watt	D. Bush	M. Jack	A. Highsmith	-	M. Fitzpatrick	T. Edmunds	C. Sutton	D. Kazee	-
12/11	Baltimore	C. Heyward	M. Adams Sr.	L. Ogunjobi	T. Watt	D. Bush	M. Jack	A. Highsmith	-	M. Fitzpatrick	T. Edmunds	C. Sutton	-	D. Kazee
12/18	at Carolina	C. Heyward	M. Adams Sr.	L. Ogunjobi	T. Watt	D. Bush	R. Spillane	A. Highsmith	L. Wallace	M. Fitzpatrick	T. Edmunds	C. Sutton	-	-
12/24	Las Vegas	_	-	-	-		-	-	-	-	-	-	-	-
1/1	at Baltimore	-	-	-	-	-	-	-	-	-	-	-	-	-
1/8	Cleveland	-	-	-	-	-	-	-	-	-	-	-	-	-

Rookies underlined

Image Epulor					2022	DECIII	AD CEA	CON DI	TTODIII	оси ст	EEI ED:	C DI AV	ED DAD	TICIDA	TION							_
Authors		@ CIN	NF	@ CLF												ΙV	@ B∆I	CLE				
Johnson Adames St. P P P P N NT P P P P P P P P P P P P P	PLAYERS			6 0	****	6		_	_			_	_		_			_	GP	GS	DNP	IN
Alfaerus Allem	Montravius Adams Sr															12/24			14/69	6/13	0	0
year Alaulu P P MT NT P P P P P P P P P P P P P P P P P P				<u> </u>	_			_										-				
James   Jame			NT	NT	P	P	-	P	-	P	P	P	P	P	P						_	
Deem Boardel P P P P P P P P P P P P P P P P P P P			_	_		Active	PS	PS		_		PS		_	_						_	
Miles Boykin P P P P P P P P P P P P P P P P P P P		P	Р																		-	
New		P	P					P						P								
Alson Colde C. C		LILB	-	-			-	-		LILB	-			-							-	_
James Danneles R. G. R.																_	_	_				
Sambas   PS   PS   PS   PS   PS   PS   PS   P									_		_						_	_			-	
Part																		-			-	
Gerein Definition   G.   G.   G.   G.   G.   G.   G.   G						_			P									-				
William Dunkle		1G																-				
Ferrell Edmunds																		-				
make Epplue																		-				1
Minkah Firtgartrick																		-			-	-
Part Freiemunth   TE   TE   TE   TE   TE   TE   TE   T		FS	FS	FS	FS	FS	SI	FS	FS	SI	FS	FS	FS					-			-	-
Tach Gentry																		_				
Gendrick Green																		_			_	
Valgee Harnis		_			_	_	_		_		_				_	_		-			-	14
Persengence of the property of																-		-				
I.C. Hassenauer																-		-				
Cameron Heyward																		-				
Common Heyward   P															_	_	_				-	
New Highsmith			_	_												_		-			-	
Jason Huntley			-																			
Myels Jack		A A					KOLD A															
Dish Jackson   PS   PS   PS   PS   P   DB   P   SI   X   SI   SI   SI   SI   SI   SI		DILD					DII D			_					_						-	_
Diantae Johnson   WR   WR   WR   WR   WR   WR   WR   W																-	-	-			_	
Carl Joseph   IR   IR   IR   IR   IR   IR   IR   I									-			_				-	-	-			_	
Damontale Kazee																-	-	-				
Allies Killebrew P P P P P P P P P P P P P P P P P P P			""	""	""	""			***	""	""	***								0, 1,	-	
Christian Kuntz							***									_					-	
Debard   P																	<u> </u>					
Dote   Legiue				<u> </u>	<u> </u>									<u> </u>		_	<u> </u>					
Salahh Loudermilk  SI  SI  SI  SI  SI  SI  SI  SI  SI  S					-		_							<u> </u>	<u> </u>		_				-	-
Arthur Maulet P LB P P LB LB LB LB LB LB P P B P P P P		_		-		-					-					-	-	-				
Inthony McFarland Jr. PS		-	-	-		-	_						-			-	-	-			-	
Anthony Miller    IR   IR   IR   IR   IR   IR   IR   I				<u> </u>	<u> </u>											i i	<u> </u>	-				
Dan Moore Jr.   LT   LT   LT   LT   LT   LT   LT   L		_	-	-	_		-	_	-	_	-		-	_					-		-	-
Free Norwood   FS   P   P   P   P   FS   FS   P   P   P   P   P   P   P   P   P																					-	
Carry Ogunjobi   DE   DE   DE   DE   DE   DE   DE   D					_		_							_	_						_	
Chukwuma Okorafor   RT   RT   RT   RT   RT   RT   RT   R		_		· ·		_	_							-		_					_	-
Sunner Olszewski P P P P P P P P P P P P P P P P P P P					_		_	_						_	_	i i	<u> </u>				-	-
Seorge Pickens		_	_	_		_		_								i i	<u> </u>	-			_	_
Cemy Pickett			-	-	_		_	-	-	_				_	_	i i	<u> </u>	-			-	
Pames Pierre   P   P   P   P   P   P   LCB   LCB   P   P   P   P   P   P   P   P   P		_		_	_	_	_	_						_	_	-	<u> </u>	-			-	-
Carlins Platel   IR   IR   IR   IR   IR   IR   IR   I		_	_			<u> </u>	<u> </u>	<u> </u>						<del></del>		-		-			-	_
Malik Reed         ^         P         LOLB         LOLB         P			-	_		-	_				-	-	-			_	_				_	
Part				_			***			_						i.	i i	_			-	-
Mark Robinson   S    S    S    S    S    S    S								_		-						<u> </u>	i i	_				
Mason Rudolph   SI   SI   SI   SI   SI   SI   SI   S		_	_	-	_		-		_		_	_	_	_		<u> </u>	i i				-	
French Scott   P							_									· ·	i i	-				
Steven Sims   SI   SI   SI   SI   P   P   SI   P   WR   P   P   P   P   P   P   P   P   P																· ·	i i	-				
Parmy Snell Jr.   P   P   P   P   P   P   P   P   P																· ·	i i	-				
Robert Spillane         P         LILB         P         P         LILB         -         -         -         -         13/49         2/13         0         1           Jameron Sutton         RCB							-			_			-	-			_	_			-	
Cameron Sutton   RCB   RCB   RCB   RCB   RCB   RCB   RCB   S/I   P   RCB   R			_	<u> </u>			-			_						_		_				
ditch Trubisky         QB         QB         QB         QB         QB         X         Y         X         X         X         X         X         P         QB         -         -         -         -         7/64         5/55         7         0           ewi Wallace         P         P         P         P         RCB         SI         RCB         RCB         RCB         RCB         P         P         LCB         -         -         -         12/64         7/59         0         0         1           Jaylen Warren         P <td< td=""><td></td><td></td><td></td><td></td><td></td><td></td><td></td><td></td><td></td><td></td><td></td><td></td><td></td><td></td><td></td><td><u> </u></td><td><u> </u></td><td>_</td><td></td><td></td><td></td><td></td></td<>																<u> </u>	<u> </u>	_				
Levi Wallace P P P RCB RCB SJ RCB SJ RCB SJ RCB RCB RCB RCB P P LCB 12/64 7/59 0 2 2 laylen Warren P P P P P P P P P P P P P P P P P P SJ P P P P																<u> </u>	<u> </u>	_			_	
Algorithm   Algo							-		_							_					-	
Perek Watt P P P P P FB P FB P FB P FB P P FB P P P P				<u> </u>												<u> </u>	<u> </u>	-				
F.J. Watt LOLB   IR   IR   IR   IR   IR   IR   IR   I																<u> </u>	<u> </u>	-				
Cody White         PS																-		-				
Ankello Witherspoon   LCB   LCB   LCB   S1   S1   S1   S2   S3   S3   S3   S3   S3   S3   S3							_	_			_	-					<u> </u>	-			-	-
Chris Wormley P P P P P P P P P DE P P P P P P P P P											_		-								-	
Renell Wren A PS																-						
																-		-				
	Renell Wren	^	PS	PS	PS	PS	PS	PS	PS	PS	PS	^	PS	PS	PS	-		-	0/12	0/2	0	0

LEGEND:

CAPS-Starter, P=Player was a substitution, SI=On Inactive List, X=Did Not Play (Non-injury), IR=Injured Reserve, PS=Practice Squad, NOT=Not on Roster, \*=With Other Team

CAPS-Starter, P=Player was a substitution, SI=On Inactive List, X=Did Not Play (Non-injury), IR=Injured Reserve, PS=Practice Squad, NOT=Not on Roster, \*=With Other Team

Teachdown Passes	INDIVIDUAL SINGLE-GAM	E HIGHS		OPPONENT	DAT
Salandy American         2.1         Mayer brown         of Penthers         1.70           Record Vision         2.1         Major brown         1.70 </th <th>RUSHING Rushing Yards</th> <th>99</th> <th>Naige Harris</th> <th>vs Saints</th> <th>11/1</th>	RUSHING Rushing Yards	99	Naige Harris	vs Saints	11/1
TRANSPORT OF THE PROPERTY OF T	Rushing Attempts	24	Najee Harris	at Panthers	12/1
Receive					11/1
Pas Receptions 10 Courte Marcel 11 Courte Marcel 12 Courte Marcel 12 Courte Marcel 13 Courte Marcel 14 Courte Marcel 15 Courte Marcel 16 Courte Marcel 16 Courte Marcel 17 Courte Marcel 18 Courte Marcel 18 Courte Marcel 19 Court			Kenny Pickett	vs. Jets	10/0
Baseding 749   192		10	Diontae Johnson	at Panthers	12/1
Control Hyperis   Control Hy	Receiving Yards	102	George Pickens	vs. Jets	10/0
Comparison	Touchdown Receptions	1	Pat Freiermuth Connor Heyward		
Compress			George Pickens	vs. Bengals	11/2
Chas Cappoid vs. Biocamens 100  PASSING  Niger Forms  S Exemp Potest  S Exemp			Derek Watt George Pickens		
Part			Chase Claypool	vs. Buccaneers	10/1
PARSANCE PRIESS AMERICAN PARSA SERVICE PARSA				vs. Buccaneers vs. Patriots	10/1
Passes Attempted   32   Kemy Picket   st   1816   100   10	DACCINC		Najee Harris	at Bengals	09/1
Completine Preventage   72		52	Kenny Pickett	at Bills	10/0
Parting Yards 12 Kerry Picket 12 Mills	Passes Completed		Kenny Pickett	at Bills	10/0
Var De Pot Attompt         1.0         Moch Tudnsky         v. Receivers         107           Techdedom Passes         1         Moch Tudnsky         v. Revers         127           Techdedom Passes         1         Moch Tudnsky         v. Revers         127           Cheek Depoil         4         Leggels         117           Cheek Depoil         4         Eagles         117           Moch Tudnsky         v. Secures         117           Moch Tudnsky         v. Secures         107           PUINT RETURNS         Secure Secure         4         20           Purp Returnsky         23         Steven Smr         4         20         107           KICKOPF RTURNS         23         Seven Smr         v. Becarders         107           KICKOPF RTURNS         <					
Many	Yards Per Attempt		Mitch Trubisky	vs. Buccaneers	10/1
Mean Probable   V. Bengale   11/2	Touchdown Passes	1			
Mem Probert			Kenny Pickett	vs. Bengals	11/2
Memory Pickett   Ys. Becamers   100					
Moto Trobbity   st Pepting   OP/			Kenny Pickett	vs. Buccaneers	10/1
Mon.   Trubbery   st Benguls   597					
Interception Theorem   3			Mitch Trubisky	at Bengals	09/1
Purk Returns   3	Interceptions Thrown	3	Mitch Trubisky	vs. Ravens	12/1
Part Returns   3   Seven Sins   at Colts   11/2				at Dolphins vs. Jets	10/2
Seven Simes   100   10		,	Stavan Sime	at Colte	11/0
Steren Sims   Vs. Boccaners   10/11   Park Return Yards   23 Steren Sims   Vs. Boccaners   10/11   KUKKOFF RETURNS	r unt neturns	3			10/2
Pure Return Varde			Steven Sims	vs. Buccaneers	10/1
Michael Returns	Punt Return Yards	23	Gunner Olszewski Steven Sims		
Kickerf Return varies   154   Steven Sims   v. Bengals   11/2					
Part   8	Kickoff Returns	7	Steven Sims	vs. Bengals	11/2
Peats Inside the 20   2   Peassley Harvini III   vs. Bengals   11/2	Kickoff Return Yards	154	Steven Sims	vs. Bengals	11/2
Peats Inside the 20   2   Peassley Harvini III   vs. Bengals   11/2	PUNTS	<u> </u>			
Pressley Harvin III			Pressley Harvin III Pressley Harvin III		
Pressly Harvin III			Pressley Harvin III	vs. Bengals	11/2
Pressky Harvin III					
Pauling Average   5.5   Pressey Harvin III   vs. Patriots   09/1			Pressley Harvin III	vs. Buccaneers	10/1
Interceptions Made	Dunting Average	51.5	Pressley Harvin III		
Interceptions Marker   1		31.3	Tressiey Harviii III	13. I BUIDES	09/1
Levi Wallace   vs. Bengals   11/2		1	Minkah Fitzpatrick	at Falcons	
T.J. Watt				at Colts	
Damontae Kazee   vs. Saints   11/1				vs. Bengals	
Levi Wallace				vs. Saints	11/1
Minkah Fitzpatrick   vs. Jets   10/0					
Minkah Fitzpatrick   vs. Patriots   0971			Minkah Fitzpatrick		10/0
Minkah Fitzpatrick   at Bengals   09/1					
T.J. Watt   at Bengals   09/1			Minkah Fitzpatrick	at Bengals	09/1
Ahkello Witherspoon   at Bengals   09/1			Cameron Sutton	at Bengals	
Tackles			Ahkello Witherspoon	at Bengals	09/1
Tackles		34	Minkah Fitzpatrick	vs. Jets	10/0
Sacks   3.0	Tackles	14	Minkah Fitzpatrick	at Bengals	09/1
Touchdowns		3.0			09/1
Kenny Pickett   Vs. Jets   10/0	SCORING Touchdowns	2	Naige Harris	ve Rennale	11/2
Matthew Wright			Kenny Pickett	vs. Jets	10/0
Chris Boswell   at Bengals   09/7	Field Goals Attempted	4	Matthew Wright		
Field Gask Made					
Yards From Scrimmage         116         Najee Harris         vs. Bengals         11/2           Combined Net Yards         170         Steven Sims         vs. Bengals         11/2           LONGEST PLAYS         OPPONENT         DATI           RUSHING           Run From Scrimmage         36         Najee Harris         vs. Saints         11/17           RECEIVING           Pass Reception         57         Pat Freiermuth         at Falcons         12/20           Count-down Reception         24         George Pickens         vs. Bengals         11/2           PASSING           PASSING           Passing Long         57         Kenny Pickett         at Falcons         1.2/20           Touchdown Pass Long         57         Kenny Pickett         vs. Bengals         11/2           RE IURNS           Put Return         24         Steven Sims         vs. Buccaneers         10/1           Kickoff Return         89         Steven Sims         vs. Buccaneers         10/1           Interception Return         34         Minkah Fitzpatrick         vs. Jets         10/2	Field Goals Made	4	Matthew Wright		
Combined Net Yards   170   Steven Sims   Vs. Bengals   11/2					
LONGEST PLAYS         OPPONENT         DATI           RUSHING           Run From Scrimmage         36         Najee Harris         vs. Saints         11/17           Touchdown Run         19         Najee Harris         vs. Bengals         11/2           RECEIVING         Pass Reception         57         Pat Freiermuth         at Falcons         12/0           PASSING         Passing Long         57         Kenny Pickett         at Falcons         12/0           Touchdown Pass Long         57         Kenny Pickett         vs. Bengals         11/2           RETURNS         Put Return         24         Steven Sims         vs. Buccaneers         10/1           Kickoff Return         89         Steven Sims         vs. Buccaneers         10/1           Interception Return         34         Minkah Fitzpatrick         vs. Jets         10/0	Yards From Scrimmage Combined Net Yards	116 170		vs. Bengals vs. Bengals	11/2
Run From Serimange   36 Najee Harris   vs. Saints   11/1					
Run From Scrimmage   36   Najee Harris   Vs. Saints   11/1				OPPONENT	DATE
Touchdow Run   19   Najee Harris   vs. Bengals   11/2		26	Najaa Harrie	Ne Cainta	4.4.74
RECEIVIG           Pass Reception         57         Pat Freiemuth         at Falcons         12/0           Touchdown Reception         24         George Pickens         vs. Bengals         11/2           PASSING           Fassing Long         57         Kenny Pickett         at Falcons         12/0           Touchdown Pass Long         24         Kenny Pickett         vs. Bengals         11/2           RETURNS           Punt Return         24         Steven Sims         vs. Buccaneers         10/1           Kickoff Return         89         Steven Sims         vs. Jests         10/0           Interception Return         34         Minkah Fitzpatrick         vs. Jets         10/0	Touchdown Run	19	Najee Harris	vs. Saints vs. Bengals	11/1
Pass Reception         57         Pat Freiemuth         at Falcons         12/0           PASSING           Passing Long         57         Kenny Pickett         at Falcons         12/0           Touchdown Pass Long         24         Kenny Pickett         vs. Bengals         11/2           RETURNS           Unit Return         24         Steven Sims         vs. Buccaneers         10/1           Kickoff Return         89         Steven Sims         vs. Buccaneers         10/1           Interception Return         34         Minkah Fitzpatrick         vs. Jets         10/0	RECEIVING				
PASSING	Pass Reception		Pat Freiermuth		12/0
Passing Long         57         Kenny Pickett         at Falcons         12/0           Touchdown Pass Long         24         Kenny Pickett         vs. Bengals         11/2           REFULINS           Punt Return         24         Steven Sims         vs. Buccaneers         10/1           Klokoff Return         89         Steven Sims         vs. Buccaneers         10/1           Interception Return         34         Minkah Fitzpatrick         vs. Jets         10/0		24	George Pickens	vs. Bengals	11/2
Touchdown Pass Long         24         Kenny Pickett         vs. Bengals         11/2           RETURNS           Punt Return         24         Steven Sims         vs. Buccaneers         10/1           Kickoff Return         89         Steven Sims         vs. Buccaneers         10/1           Interception Return         34         Minkah Fitzpatrick         vs. Jets         10/0	Passing Long	57	Kenny Pickett	at Falcone	12/0
RETURNS           Punt Beturn         24         Steven Sims         vs. Buccaneers         10/1           Kickoff Return         89         Steven Sims         vs. Buccaneers         10/1           Interception Return         34         Minkah Fitzpatrick         vs. Jets         10/0	Touchdown Pass Long		Kenny Pickett		
Punt Return         24         Steven Sims         vs. Buccaneers         10/1           Klickoff Return         89         Steven Sims         vs. Buccaneers         10/1           Interception Return         34         Minkah Fitzpatrick         vs. Jets         10/0	RETURNS				
Interception Return 34 Minkah Fitzpatrick vs. Jets 10/0	Punt Return				
	Interception Return		Minkah Fitzpatrick	vs. buccaneers vs. Jets	
	Longest INT Return for TD				

KICKING				_
Punt	69	Pressley Harvin III	at Bills	10/09
		Pressley Harvin III	vs. Patriots	09/18
Field Goal	59	Chris Boswell	vs. Jets	10/02
Field Goal Attempt	59	Chris Boswell	vs. Jets	10/02
OPPONENT SINGLE-GAME	HIGHS		OPPONENT	DATE
RUSHING Rushing Yards	120	J.K. Dohhins	vs. Ravens	12/11
Rushing Attempts	27	Joe Mixon	vs. Ravens at Bengals	09/11
Rushing Average	8.7	Miles Sanders	at Eagles	10/30
Rushing Touchdowns	1	J.K. Dobbins	vs. Ravens	12/11
		Jonathan Taylor	at Colts	11/28
		Miles Sanders James Cook	at Eagles at Bills	10/30 10/09
		Breece Hall	vs. Jets	10/09
		Nick Chubb	at Browns	09/22
		Damien Harris	vs. Patriots	09/18
RECEIVING				
Pass Receptions	10 171	Ja'Marr Chase Gabe Davis	at Bengals at Bills	09/11 10/09
Receiving Yards Touchdown Receptions	3	Samaje Perine	vs. Bengals	11/20
Touchuown Receptions		A.J. Brown	at Eagles	10/30
PASSING				
Passes Attempted	53	Joe Burrow	at Bengals	09/11
Passes Completed	33	Joe Burrow	at Bengals	09/11
Completion Percentage	67.8	Jalen Hurts	at Eagles	10/30
Passing Yards Yards Per Attempt	424 13.7	Josh Allen Josh Allen	at Bills at Bills	10/09 10/09
Touchdown Passes	4	Josh Allen Joe Burrow	at Bills vs. Bengals	11/20
	· · · · · · · · · · · · · · · · · · ·	Jalen Hurts	at Eagles	10/30
		Josh Allen	at Bills	10/09
Interceptions Thrown	4	Joe Burrow	at Bengals	09/11
PUNT RETURNS				
Punt Returns	5	Trent Taylor	at Bengals	09/11
Punt Return Yards	31	Trent Taylor	at Bengals	09/11
KICKOFF RETURNS				
Kickoff Returns	5	Trayveon Williams	vs. Bengals	11/20
Kickoff Return Yards	124	Trayveon Williams	vs. Bengals	11/20
PUNTS				
Punts Punts Inside the 20	6	Thomas Morstead Thomas Morstead	at Dolphins at Dolphins	10/23 10/23
Punting Average	55.0	Sam Martin	at Bills	10/23
INTERCEPTIONS				,
Interceptions Made	2	Lamarcus Joyner	vs. Jets	10/02
INT Return Yards	33	Jevon Holland	at Dolphins	10/23
TACKLES				
Tackles	15	Rashaan Evans	at Falcons	12/04
Sacks	2.0	Yannick Ngakoue	at Colts	11/28
		Trey Hendrickson	vs. Bengals	11/20
		Javon Hargrave	at Eagles	10/30
SCORING				
Touchdowns	3	Samaje Perine A.J. Brown	vs. Bengals at Eagles	11/20 10/30
Field Goals Attempted	4	Ryan Succop	vs. Buccaneers	10/16
Field Goals Made	4	Ryan Succop	vs. Buccaneers	10/16
MISC. YARDS				
Yards From Scrimmage	171	Gabe Davis	at Bills	10/09
Combined Net Yards	171	Gabe Davis	at Bills	10/09
ODDONENTO I ONOFOT DI	AVO		ORDONENT	DATE
OPPONENTS LONGEST PL	AYS		OPPONENT	DATE
RUSHING				
Run From Scrimmage	44	J.K. Dobbins	vs. Ravens	12/11
Touchdown Run	24	James Cook	at Bills	10/09
RECEIVING				
Pass Reception	98	Gabe Davis	at Bills	10/09
Touchdown Reception	98	Gabe Davis	at Bills	10/09
PASSING				
Passing Long Touchdown Pass Long	98 98	Josh Allen Josh Allen	at Bills at Bills	10/09 10/09
DETUDNIC	98	JOSTI ATIETI	at bills	10/09
RETURNS				
Longest Opponent's Fumble Return Punt Return	10 16	Avonte Maddox	at Eagles vs. Patriots	10/30 09/18
Kickoff Return	89	Myles Bryant Dallis Flowers	vs. Patriots at Colts	11/28
Interception Return	33	Jevon Holland	at Dolphins	10/23
KICKING				
Punt	65	Drue Chrisman	vs. Bengals	11/20
Field Goal	59	Evan McPherson	at Bengals	09/11
Field Goal Attempt	59	Chase McLaughlin	at Colts	11/28
		Evan McPherson	at Bengals	09/11

		2022 REGULAR SEASON BIG		ES			
DATE	OPPONENT	100-YARD PASS RE					
DATE	OPPONENT	PLAYER	REC.	YDS.	AVG.	LG	TD
10/2	vs. Jets	George Pickens	6	102	17.0	27	0
		300-YARD PASS					
DATE	OPPONENT	PLAYER	ATT.	YDS.	COMP.	LG	TD
10/9	at Bills	Kenny Pickett	52	327	34	29	0
		2022 OPPONENTS BIG YA					
DATE	ODDONENT	100-YARD PASS RE Player		WD 0	****		
DATE	OPPONENT		<b>REC.</b> 10	YDS. 129	AVG. 12.9	<b>LG</b> 24	<b>TD</b> 1
9/11	at Bengals	Ja'Marr Chase					1
9/18	vs. Patriots	Nelson Agholor	6	110	18.3	44T	1
9/22	at Browns	Amari Cooper	7	101	14.4	32	1
10/9	at Bills	Gabe Davis	3	171	57.0	98T	2
10/9	at Bills	Stefon Diggs	8	102	12.8	41	1
10/30	at Eagles	A.J. Brown	6	156	26.0	43	3
11/20	vs. Bengals	Tee Higgins	9	148	16.4	33	0
		100-YARD RUSH	HERS				
DATE	OPPONENT	PLAYER	ATT.	YDS.	AVG.	LG	TD
9/22	at Browns	Nick Chubb	23	113	4.9	36	1
12/11	vs. Ravens	J.K. Dobbins	15	120	8.0	44	1
		300-YARD PASS	SERS				
DATE	OPPONENT	PLAYER	ATT.	YDS.	COMP.	LG	TD
9/11	at Bengals	Joe Burrow	53	338	33	24	2
10/9	at Bills	Josh Allen	31	424	20	98T	4
11/20	vs. Bengals	Joe Burrow	39	355	24	33	4

			20	22 REGULAF	SEASON - B	IG PASS PLA	YS (20	)+ YARDS)			
DATE	OPPONENT	QTR	STEELERS PLAYER	YDS.	DOWN	RESULT	QTR	OPP. PLAYER	YDS.	DOWN	RESULT
09/11	at Cincinnati	1	M. Trubisky -> P. Freiermuth	31	1-10-CIN 34	Field Goal	2	J. Burrow -> J. Chase	21	1-10-CIN 35	Field Goal
		2	M. Trubisky -> Z. Gentry	32	1-10-CIN 41	Touchdown	3	J. Burrow -> J. Chase	24	2-14-PIT 28	Touchdown
		5	M. Trubisky -> D. Johnson	25	1-10-PIT 20	Missed FG	4	J. Burrow -> T. Boyd	22	2-8-CIN 38	Interception
		5	M. Trubisky -> P. Freiermuth	26	3-1-PIT 29	Field Goal	5	J. Burrow -> H. Hurst	20	3-3-PIT 33	Missed FG
09/18	New England	2	M. Trubisky -> G. Pickens	23	1-10-PIT 25	End Half	2	M. Jones -> J. Meyers	24	3-26-NE 18	Punt
							2	M. Jones -> N. Agholor	44T	3-3-PIT 44	Touchdown
							3	M. Jones -> N. Agholor	25	1-10-NE 17	Punt
09/22	at Cleveland	1	M. Trubisky -> G. Pickens	36	2-3-PIT 46	Touchdown	3	J. Brissett -> A. Cooper	28	2-9-CLE 15	Field Goal
		2	M. Trubisky -> C. Claypool	20	1-10-PIT 37	End Half	4	J. Brissett -> A. Cooper	32	3-1-CLE 29	Touchdown
		4	M. Trubisky -> P. Freiermuth	26	1-10-PIT 33	Field Goal					
10/02	N.Y. Jets	2	M. Trubisky -> G. Pickens	26	2-16-PIT 19	Field Goal	1	Z. Wilson -> E. Moore	20	3-7-NYJ 33	Touchdown
		2	M. Trubisky -> P. Freiermuth	24	1-10-PIT 15	Punt	2	Z. Wilson -> E. Moore	28	2-7-PIT 44	Touchdown
		4	K. Pickett -> G. Pickens	26	3-3-PIT 43	Interception	2	Z. Wilson -> T. Conklin	26	2-10-NYJ 9	Punt
		4	K. Pickett -> G. Pickens	27	1-10-PIT 25	Interception	4	Z. Wilson -> G. Wilson Z. Wilson -> C. Davis	35 22	3-6-NYJ 23 4-7-PIT 39	Touchdown Touchdown
		_				11: 150					
10/09	at Buffalo	2	K. Pickett -> G. Pickens	29	3-5-BUF 49	Missed FG Downs	1	J. Allen -> G. Davis	98T	3-10-BUF 2	Touchdown Field Goal
		3	K. Pickett -> D. Johnson	23 20	1-10-PIT 25 3-8-PIT 42	Missed FG	2	J. Allen -> K. Shakir	31 26	2-10-BUF 35	Interception
		3	K. Pickett -> C. Claypool	20	3-8-PIT 42	MISSEU FG	2	J. Allen -> I. Hodgins J. Allen -> Q. Morris	26 26	3-4-BUF 8 3-11-BUF 33	Interception
							2	J. Allen -> G. Davis	62T	1-10-BUF 38	Touchdown
							2	J. Allen -> K. Shakir	20	2-7-BUF 26	Touchdown
							2	J. Allen -> K. Shakir	24T	3-5-PIT 24	Touchdown
							4	J. Allen -> S. Diggs	41	1-10-BUF 35	Touchdown
10/16	Tampa Bay	4	M. Trubisky -> C. Heyward	45	3-6-PIT 44	Touchdown	1	T. Brady -> M. Evans	20	2-10-TB 41	Field Goal
10/10	rampa bay	4	M. Trubisky -> C. Claypool	26	3-11-PIT 36	End Game	1	T. Brady -> C. Godwin	22	2-15-TB 41	Field Goal
			iii. Trabiony - o. olaypoor	20	0 1111100		3	T. Brady -> C. Godwin	28	2-7-TB 42	Field Goal
10/23	at Miami	2	K. Pickett -> G. Pickens	30	2-14-PIT 10	Touchdown	1	T. Tagovailoa -> J. Waddle	20	2-19-MIA 20	Touchdown
10/20	at iviiaiiii	4	K. Pickett -> P. Freiermuth	21	4-6-PIT 32	Interception	1	T. Tagovailoa -> J. Waddle	25	2-5-MIA 40	Field Goal
			Te Floriett - F. Freienmeth	2.			2	T. Tagovailoa -> T. Sherfield	32	1-10-MIA 15	Field Goal
							2	T. Tagovailoa -> T. Hill	21	3-6-PIT 49	Field Goal
							3	T. Tagovailoa -> J. Waddle	25	3-2-MIA 36	Downs
10/30	at Philadelphia	1	K. Pickett -> P. Freiermuth	21	2-7-PHI 39	Touchdown	1	J. Hurts -> A. Brown	39T	2-10-PIT 39	Touchdown
		3	K. Pickett -> C. Claypool	25	1-20-PIT 27	Field Goal	2	J. Hurts -> A. Brown	27T	3-8-PIT 27	Touchdown
							2	J. Hurts -> A. Brown	29T	1-10-PIT 29	Touchdown
							3	J. Hurts -> Z. Pascal	34T	1-10-PIT 34	Touchdown
							4	J. Hurts -> A. Brown	43	1-10-PHI 46	Touchdown
							4	G. Minshew -> Z. Pascal	23	3-3-PHI 19	End Game
11/13	New Orleans	3	K. Pickett -> D. Johnson	36	1-10-PIT 44	Field Goal		NONE			
		4	K. Pickett -> J. Warren	26	2-8-NO 42	Touchdown					
11/20	Cincinnati	1	K. Pickett -> G. Pickens	22	2-5-PIT 40	Field Goal	1	J. Burrow -> H. Hurst	21	1-10-CIN 43	Field Goal
		2	K. Pickett -> G. Pickens	24T	3-9-CIN 24	Touchdown	1	J. Burrow -> J. Mixon	24	2-9-CIN 46	Touchdown
		2	K. Pickett -> P. Freiermuth	27	1-10-CIN 41	Field Goal	1	J. Burrow -> S. Perine	29T	2-9-PIT 29	Touchdown
		4	K. Pickett -> G. Pickens	33	3-4-PIT 28	Punt	2	J. Burrow -> T. Higgins	24	3-4-CIN 14	Touchdown Touchdown
		4	K. Pickett -> G. Olszewski	31	1-10-CIN 40	Touchdown	4	J. Burrow -> T. Higgins	33 27	2-2-PIT 39	Touchdown
							4	J. Burrow -> T. Boyd J. Burrow -> T. Irwin	32	1-10-CIN 7 1-10-CIN 34	Touchdown
44/00		_	W 8' L 1' 10 8' L		4 40 517 04	Touchdown					
11/28	at Indianapolis	2	K. Pickett -> G. Pickens	35	1-10-PIT 21	Louchdown	3 4	M. Ryan -> J. Woods	28	3-6-PIT 35	Touchdown Downs
		_				Touchdown		M. Ryan -> M. Pittman Jr.	28	1-10-IND 7	
12/04	at Atlanta	2	K. Pickett -> P. Freiermuth	57	3-4-PIT 31	Field Goal	2	M. Mariota -> D. London	37	1-10-ATL 25	Field Goal
			K. Pickett -> D. Johnson	20	1-10-PIT 25						F: 110 :
12/11	Baltimore	1 2	M. Trubisky -> G. Pickens	42	1-10-BAL 49	Touchdown	1	T. Huntley -> D. Robinson	23	1-10-BAL 49	Field Goal
		4	M. Trubisky -> G. Pickens	25	1-10-PIT 36	Interception Touchdown	2	T. Huntley -> D. Jackson	25	3-7-BAL 32	Field Goal
			M. Trubisky -> D. Johnson	37	2-10-PIT 25		-				Touchdo
12/18	at Carolina	2	M. Trubisky -> G. Pickens	38	3-4-PIT 44	Touchdown	1	S. Darnold -> T. Marshall Jr.	40	3-13-PIT 47	Touchdown Field Goal
							4	S. Darnold -> C. Hubbard	45	2-12-CAR 23	Field Goal
							4	S. Darnold -> S. Smith S. Darnold -> D. Moore	24 26	1-10-CAR 45 3-7-CAR 40	Field Goal
4010:	,							S. Darnoid -> D. Moore			rieiu Goai
12/24	Las Vegas			-	-						
01/01	at Baltimore	-		-	-	-		-			-
01/08	Cleveland	-	-	-	-	-	-			-	-

TOTALS 35 - 1,015 (29.0), 1 TDS 52 - 1,553 (29.9), 9 TDS

			2	022 REG	ULAR SEASON - E	BIG RUN PLAYS	(10+ Y/	ARDS)			
DATE	OPPONENT	QTR	STEELERS PLAYER	YDS.	DOWN	RESULT	QTR	OPP. PLAYER	YDS.	DOWN	RESULT
09/11	at Cincinnati	2	Chase Claypool	15	2-7-PIT 44	Touchdown	2	Joe Mixon	31	4-1-PIT 35	Field Goal
		4	Najee Harris	11	1-10-PIT 23	Punt	4	Joe Burrow	23	1-10-CIN 48	Downs
		5	Chase Claypool	12	1-10-PIT 45	Missed FG					
09/18	New England	3	Gunner Olszewski	18	2-10-PIT 39	Touchdown	4	Damien Harris	16	1-10-PIT 43	End Game
09/22	at Cleveland	1	Najee Harris	10	1-10-CLE 48	Missed FG	1	Nick Chubb	13	2-9-CLE 26	Punt
		2	Jaylen Warren	10	2-6-CLE 44	Touchdown	1	Nick Chubb	36	1-10-PIT 48	Touchdown
		2	Chase Claypool	11	2-9-CLE 26	Touchdown Touchdown	2	Kareem Hunt	11	2-7- 50	Downs
			Najee Harris	10	1-10-CLE 15		4	Nick Chubb	16	1-10-PIT 39	Touchdown
10/02	N.Y. Jets	2 2	Jaylen Warren	14 13	2-7-PIT 48	Field Goal Field Goal	2	Breece Hall Breece Hall	16 16	2-10-PIT 44	Interception Touchdown
		3	Najee Harris Najee Harris	16	1-10-NYJ 38 1-10-PIT 32	Touchdown	4	вгеесе нап	10	1-10-PIT 17	Touchdown
10/09	at Buffalo	3	Kenny Pickett	10	2-10-BUF 24	Missed FG	1	Josh Allen	16	1-10-PIT 34	Field Goal
10/09	ат виттато	4	Jaylen Warren	10	2-10-BUF 24 2-9-PIT 36	Downs	2	Josn Allen Devin Singletary	23	1-10-PH 34 1-10-BUF 47	Touchdown
		4	Jaylen Warren	12	2-9-PIT 30 2-2-PIT 40	Downs	3	Josh Allen	23	3-4-BUF 45	Fumble
			odyicii waiicii	12	2 2 1 11 40		4	James Cook	24T	1-10-PIT 24	Touchdown
10/16	Tampa Bay	1	Kenny Pickett	10	3-11-TB 21	Touchdown	1	Leonard Fournette	13	1-10-TB 28	Field Goal
10,10	rumpa bay	2	Najee Harris	14	2-4-PIT 25	Field Goal		Leonard Foamette			
10/23	at Miami	2	Kenny Pickett	16	3-12-MIA 38	Touchdown	1	Raheem Mostert	12	1-10-PIT 35	Field Goal
10,20	at mann	2	Naiee Harris	12	1-10-MIA 22	Touchdown	1	Raheem Mostert	11	1-10-PIT 23	Field Goal
		3	Najee Harris	16	1-10-PIT 18	Punt	4	Raheem Mostert	12	2-1-MIA 24	Punt
10/30	at Philadelphia	1	Jaylen Warren	12	2-13-PIT 44	Touchdown	3	Miles Sanders	21	2-10-PHI 25	Touchdown
		1	Kenny Pickett	11	1-10-PHI 18	Touchdown	3	Miles Sanders	10	1-10-PIT 44	Touchdown
		2	Steven Sims	10	1-20-PIT 25	Field Goal	3	Miles Sanders	14	3-24-PHI 39	Punt
		3	Jaylen Warren	10	2-5-PHI 27	Field Goal	4	Miles Sanders	11T	1-10-PIT 11	Touchdown
		3 4	Najee Harris	18	1-10-PIT 24	Fumble Fumble					
		4	Steven Sims	11 19	2-9-PHI 47	Interception					
11/10	N 0.1		Jaylen Warren		2-16-PHI 42	Field Goal	2	A1.1-1/		1 10 110 04	Field Goal
11/13	New Orleans	1 2	Najee Harris Kenny Pickett	36 12	2-3-PIT 44 1-10-PIT 29	End Half	2	Alvin Kamara	14	1-10-NO 34	Field Goal
		3	Kenny Pickett	23	1-10-PIT 29	Missed FG					
		3	George Pickens	22	1-10-NO 43	Missed FG					
		3	Najee Harris	10	1-10-PIT 34	Field Goal					
		4	Jaylen Warren	21	3-8-PIT 39	End Game					
11/20	Cincinnati	2	Kenny Pickett	14	3-3-CIN 33	Touchdown		NONE			
		2	Najee Harris	19T	2-10-CIN 19	Touchdown					
		4	Najee Harris	13	1-10-CIN 47	Punt					
11/28	at Indianapolis	1	Anthony McFarland	14	2-10- 50	Field Goal	2	Jonathan Taylor	10	1-10-IND 25	Field Goal
		2	Jr.	16	1-10-IND 49	Field Goal	3	Jonathan Taylor	13	1-10-IND 43	Fumble
		4	Benny Snell Jr.	13	2-1-IND 37	Touchdown	4	Matt Ryan	14	2-17-PIT 40	Downs
			Benny Snell Jr.								
12/04	at Atlanta	1	Steven Sims	10	2-7-PIT 31	Field Goal	2	Tyler Allgeier	20	1-10-ATL 26	Field Goal
		2	Najee Harris	13	2-4-ATL 40	Field Goal	3	Cordarrelle	11	1-10-ATL 41	Touchdown
		3	Najee Harris	14	1-10-PIT 45	Field Goal	3	Patterson Cordarrelle	22	1-10-PIT 48	Touchdown
								Patterson			
10/11	Dalkinson	1	Vanau Dialest	13	2-7-PIT 26	Punt	1	J.K. Dobbins	44	1 10 DIT 40	Touchdown
12/11	Baltimore		Kenny Pickett	13	2-7-P11 20	ruit	2	Gus Edwards	44 16	1-10-PIT 48 1-10-BAL 41	Downs
							2	Tyler Huntley	11	2-16-PIT 49	Downs
							3	J.K. Dobbins	11	2-7-BAL 4	Punt
							4	J.K. Dobbins	14	1-10-PIT 46	Field Goal
12/18	at Carolina	1	Najee Harris	10	2-7-PIT 48	Touchdown		NONE			
, -5		3	Steven Sims	22	3-1-PIT 40	Touchdown					
12/24	Las Vegas	-	-	-	-	-	-	-	_	-	-
01/01	at Baltimore		-						_		
01/08	Cleveland	-	-		-	-	-	-			
TOTALS	S.C. / Ciuliu	44 -	626 (14.2), 1 TDS				33 - 5	i66 (17.2), 2 TDS			
OIALS		44.	020 (14.2), 1 103				33 - 3	100 (11.2), 2 103			

			RUSHES				RECEPTIO	NS			RETURNS		
DATE	OPPONENT	GAIN	PLAYER	QTR	RESULT	GAIN	PLAYER	QTR	RESULT	GAIN	PLAYER	QTR	RESUL
09/11	at Cincinnati	15	Chase Claypool	2	TD	31	Pat Freiermuth	1	FG	31t	Minkah Fitzpatrick (INT)	1	INT
		11	Najee Harris	4	Punt	32	Zach Gentry	2	TD				
		12	Chase Claypool	5	Miss FG	25	Diontae Johnson	5	Miss FG				
						26	Pat Freiermuth	5	FG				
09/18	New England	18	Gunner Olszewski	3	TD	23	George Pickens	2	Half				
09/22	at Cleveland	10	Najee Harris	1	Miss FG	36	George Pickens	1	TD				
		10	Jaylen Warren	2'	TD	20	Chase Claypool	2	Half				
		11	Chase Claypool	2'	TD	26	Pat Freiermuth	4	FG				
		10	Najee Harris	2	TD								
10/02	N.Y. Jets	14	Jaylen Warren	2'	FG	26	George Pickens	2	FG	34	Minkah Fitzpatrick (INT)	3	INT
		13	Najee Harris	2'	FG	24	Pat Freiermuth	2	Punt				
		16	Najee Harris	3	TD	26	George Pickens	4	INT				
			· ·			27	George Pickens	4	INT				
10/09	at Buffalo	10	Kenny Pickett	3	Miss FG	29	George Pickens	2	Miss FG				
		10	Jaylen Warren	4	Downs	23	Diontae Johnson	3	Downs				
		12	Jaylen Warren	4	Downs	20	Chase Claypool	3	Miss FG				
10/16	Tampa Bay	10	Kenny Pickett	1	TD	45	Connor Heyward	4	TD	89	Steven Sims (KR)	3	FG
		14	Najee Harris	2	FG	26	Chase Claypool	4	Game		,		
10/23	at Miami	16	Kenny Pickett	2'	TD	30	George Pickens	2	TD				
		12	Najee Harris	2'	TD	21	Pat Freiermuth	4	INT				
		16	Najee Harris	3	Punt								
10/30	at Philadelphia	12	Jaylen Warren	1'	TD	21	Pat Freiermuth	1	TD				
		11	Kenny Pickett	1'	TD	25	Chase Claypool	3	FG				
		10	Steven Sims	2	FG								
		10	Jaylen Warren	3	FG								
		18	Najee Harris	3'	Fumble								
		11	Steven Sims	4'	Fumble								
		19	Jaylen Warren	4	INT								
11/13	New Orleans	36	Najee Harris	1	FG	36	Diontae Johnson	3	FG				
, .0	Trem officiallo	12	Kenny Pickett	2	Half	26	Jaylen Warren	4	TD				
		23	Kenny Pickett	3'	Miss FG		oujien manen	1					
		22	George Pickens	3'	Miss FG								
		10	Najee Harris	3	FG								
		21	Jaylen Warren	4	Game								
11/20	Cincinnati	14	Kenny Pickett	2'	TD	22	George Pickens	1	FG	37	Steven Sims (KR)	1	TD
11/20	Omemnati	19t	Najee Harris	2'	TD	24t	George Pickens	2	TD	"	oteven onnis (rut)	'	
		13	Najee Harris	4	Punt	27	Pat Freiermuth	2	FG				
			Najee Hailis	١.		33	George Pickens	4	Punt				
						31	Gunner Olszewski	4	TD				
11/28	at Indianapolis	14	Anthony McFarland Jr.	1	FG	35	George Pickens	2	TD				
11/20	at ilialaliapolis	16	Benny Snell Jr.	2	FG	"	ocorge i ickens	-	"				
		13	Benny Snell Jr.	4	TD								
12/04	at Atlanta	10	Steven Sims	1'	FG	57	Pat Freiermuth	2	TD				
12/04	at Atlanta	13	Najee Harris	2'	FG	20	Diontae Johnson	2	FG				
		14	Najee Harris	3	FG		Diolitae Jolilison	1					
12/11	Baltimore	13	Kenny Pickett	1	Punt	42	George Pickens	1	TD				
14/11	Daitiiiitie	10	Renny Fickett	Ι.	l unit	25	George Pickens	2	INT				
						37	Diontae Johnson	4	TD				
12/18	at Carolina	10	Najee Harris	1	TD	38	George Pickens	2	TD				
12/10	at Carollila	22	Steven Sims	3	TD	30	George Fickens	4	۵, ا				
12/24	Los Vo		otevell ollis			-		-	-			-	
	Las Vegas			_				_	_	_	-	_	
01/01	at Baltimore	-	-		-		-	-	-		-		
1/08	Cleveland		-					-			-		

<sup>&#</sup>x27; - result within the same drive

			STEELERS OPPONENTS RUSHES	2022	REGULAR	SERS	RECEPTION		RECEPTIO	113 201	RETURNS 30+		
DATE	OPPONENT	CAIN	PLAYER	QTR	RESULT	CAIN	PLAYER		RESULT	CAIN		ОТР	RESULT
09/11	at Cincinnati	31	Joe Mixon	2	FG	21	Ja'Marr Chase	2	FG	OAIIV	FLATER	QII	RESUL
,,,,,,	at officialitati	23	Joe Burrow	4	Downs	24	Ja'Marr Chase	3	TD				
						22	Tyler Boyd	4	INT				
						20	Hayden Hurst	5	Miss FG				
09/18	New England	16	Damien Harris	4	Game	24	Jakobi Meyers	2	Punt	37	Kyle Dugger (KR)	2	Punt
	•					44t	Nelson Agholor	2	TD		, , ,		
						25	Nelson Agholor	3	Punt				
09/22	at Cleveland	13	Nick Chubb	1	Punt	28	Amari Cooper	3	FG				
		36	Nick Chubb	1	TD	32	Amari Cooper	4	TD				
		11	Kareem Hunt	2	Downs								
		16	Nick Chubb	4	TD								
10/02	N.Y. Jets	16	Breece Hall	2	INT	20	Elijah Moore	1'	TD				
		16	Breece Hall	4	TD	28	Elijah Moore	2'	TD				
						26	Tyler Conklin	2	Punt				
						35	Garrett Wilson	4'	TD				
						22	Corey Davis	4	TD				
10/09	at Buffalo	16	Josh Allen	1	FG	98t	Gabe Davis	1	TD	34	Khalil Shakir (KR)	1	FG
		23	Devin Singletary	2	TD	31	Khalil Shakir	1	FG				
		21	Josh Allen	3	Fumble	26	Isaiah Hodgins	2'	INT				
		24t	James Cook	4	TD	26	Quintin Morris	2'	INT				
						62t	Gabe Davis	2	TD				
						20 24t	Khalil Shakir	2' 2'	TD TD				
						41	Khalil Shakir	4	TD				
		10		1	FG	20	Stefon Diggs	1	FG				
10/16	Tampa Bay	13	Leonard Fournette	'	16	20	Mike Evans	1	FG				
						28	Chris Godwin	3	FG				
10/00		12	Raheem Mostert	1'	FG	20	Chris Godwin	1	TD	33	L I (III . I (INIT)	4	INT
10/23	at Miami	11		1'	FG	25	Jaylen Waddle Jaylen Waddle	1	FG	33	Jevon Holland (INT)	4	INT
		12	Raheem Mostert Raheem Mostert	4	Punt	32	Trent Sherfield	2'	FG				
		12	Raneem Mostert	4	Fullt	21	Tyreek Hill	2'	FG				
						25	Jaylen Waddle	3	Downs				
10/30	at Philadelphia	21	Miles Sanders	3'	TD	39t	A.J. Brown	1	TD			+	_
10/30	at Filliaueipilia	10	Miles Sanders	3'	TD	27t	A.J. Brown	2	TD				
		14	Miles Sanders	3	Punt	29t	A.J. Brown	2	TD				
		11t	Miles Sanders	4	TD	34t	Zach Pascal	3	TD				
			Willes Saliders	-	10	43	A.J. Brown	4	TD				
						23	Zach Pascal	4	Game				
11/13	New Orleans	14	Alvin Kamara	2	FG		Zucii i uscui	i i	Cume	31	Rashid Shaheed (KR)	2	Punt
11/20	Cincinnati		Aiviii Kuillala			21	Hayden Hurst	1	FG	42	Trayveon Williams (KR)	3	FG
, 20	omonina.					24	Joe Mixon	1'	TD		Tray reen rimanio (rin)	-	
						29t	Samaje Perine	1'	TD				
						24	Tee Higgins	2	TD				
						33	Tee Higgins	3	TD				
						27	Tyler Boyd	4'	TD				
						32	Trenton Irwin	4	TD				
11/28	at Indianapolis	10	Jonathan Taylor	2	FG	28	Jelani Woods	3	TD	33	Isaiah Rodgers Sr. (KR)	1	INT
		13	Jonathan Taylor	3	Fumble	28	Michael Pittman Jr.	4	Downs	45	Isaiah Rodgers Sr. (KR)	2	Miss FG
		14	Matt Ryan	4	Downs					89	Dallis Flowers (KR)	3	TD
12/04	at Atlanta	20	Tyler Allgeier	2	FG	37	Drake London	2	FG				
		11	Cordarrelle Patterson	3'	TD								
		22	Cordarrelle Patterson	3	TD								
12/11	Baltimore	44	J.K. Dobbins	1	TD	23	Demarcus Robinson	1	FG				
		16	Gus Edwards	2'	Downs	25	DeSean Jackson	2	FG				
		11	Tyler Huntley	2'	Downs								
		11	J.K. Dobbins	3	Punt								
		14	J.K. Dobbins	4	FG	L		L					
12/18	at Carolina					40	Terrace Marshall Jr.	1	TD	37	Raheem Blackshear (KR)	4	FG
						45	Chuba Hubbard	3	FG				
						24	Shi Smith	4	FG				
						26	DJ Moore	4	FG				
12/24	Las Vegas				-		-		-				-
01/01	at Baltimore				-	-	-		-		-	-	-
01/08	Cleveland		-		-		-		-				-

<sup>01/08</sup> Cleveland

' - result within the same drive

	2022 REGULAR S	SEASON	I - 30+ \	ARD KICKOFF/10+ YA	ARD PU	NT/10+ YARD B	LOCKED KIC	K RET	TURNS/2	0+ YARD INTERCEPTI	ON/10+	YARD FUMBL	E
DATE	OPPONENT	QTR F	RETURN	STEELERS PLAYER	YDS.	DOWN	RESULT	QTR	RETURN	OPP. PLAYER	YDS.	DOWN	RESULT
09/11	at Cincinnati	1	INT	Minkah Fitzpatrick	31T	PIT 35	Field Goal	3	Punt	Trent Taylor	10	PIT 46	Touchdowr
		4	Punt	Gunner Olszewski	20	CIN 45	Field Goal						
09/18	New England			NONE				2	KO	Kyle Dugger	37	PIT 20	Punt
								2	Punt	Myles Bryant	16	NE 26	Touchdown
09/22	at Cleveland			NONE						NONE			
10/02	N.Y. Jets	2	INT	Cameron Sutton	26	PIT 30	Field Goal			NONE			
		3	INT	Minkah Fitzpatrick	34	NYJ 4	Touchdown						
		3	Punt	Gunner Olszewski	10	PIT 18	Touchdown						
10/09	at Buffalo			NONE				1	KO	Khalil Shakir	34	BUF 35	Punt
10/16	Tampa Bay	3	KO	Steven Sims	89	PIT 35	Field Goal			NONE			
		3	Punt	Steven Sims	24	PIT 48	Punt						
10/23	at Miami	4	Punt	Gunner Olszewski	10	PIT 23	Punt	4	INT	Jevon Holland	33	PIT 49	Punt
10/30	at Philadelphia	2	Punt	Steven Sims	10	PIT 22	Punt	4	FUM	Avonte Maddox	10	PHI 46	Touchdown
11/13	New Orleans			NONE				2	KO	Rashid Shaheed	31	PIT 11	Punt
11/20	Cincinnati	1	Punt	Steven Sims	10	PIT 5	Punt	1	Punt	Trent Taylor	11	CIN 43	Field Goal
		2	KO	Steven Sims	37	PIT 35	Touchdown	3	KO	Trayveon Williams	42	CIN 35	Punt
11/28	at Indianapolis	1	Punt	Steven Sims	18	PIT 39	Field Goal	1	KO	Isaiah Rodgers Sr.	33	IND 38	Punt
								3	KO	Isaiah Rodgers Sr.	45	PIT 35	Touchdown
								3	KO	Dallis Flowers	89	IND 35	Punt
12/04	at Atlanta			NONE						NONE			
12/11	Baltimore			NONE						NONE			
12/18	at Carolina			NONE				1	KO	Raheem Blackshear	37	50	End Game
12/24	Las Vegas					-		-				-	-
01/01	at Baltimore	-			-	-	-	-	-		-	-	-
01/08	Cleveland			-	-	-	-	-	-	-	-	-	-
TOTALS	3	12 - :	319 (26	.6), 1 TDS				13 -	428 (32	.9), 0 TDS			

		2022 REGULAF EK 1: STEELERS 23, BENGALS 20																							
٧	VEEK 1	: STI	EELE	RS 23, BEI	NGALS	S 20																SE	PTE	MBER	11, 2022
П	<b>ॐ 5</b> 7	BELE	RS										1	ier 📙	NGAL	.\$									
#	RECD	LOST	POSS	OBTAINED	BEGAN	PLAYS	YDS	PEN	NET	1ST	ENDED	GIVEN UP		RECD	LOST	POSS	OBTAINED	BEGAN	PLAYS	YDS	PEN	NET	1ST	ENDED	GIVEN UP
1	15:00	13:31	1:29	Kickoff	PIT 25	3	9	0	9	0	PIT 34	Punt	1	13:31	12:43	0:48	Punt	CIN 22	2	-5	0	-5	0	CIN 17	Interception
2	07:17																Kickoff	CIN 25	10	34	0	34	3	PIT 41	Field Goal
3	04:22	4:22 02:25 1:57 Fumble CIN 34 5 32 0 32 1 CIN 2 Field Goal 3 0															Punt	CIN 35	3	1	-2	-1	1	CIN 43	Fumble
4	13:08																Kickoff	CIN 25	9	36	0	36	3	PIT 39	Interception
5		04:01	1:23	Interception	PIT 8	3	6	0	6	0	PIT 14	Punt	5	08:46	05:24	3:22	Kickoff	CIN 25	6	32	0	32	2	PIT 43	Interception
6	00:14	00:00	0:14	Kickoff	PIT 25	1	-1	0	-1	0	PIT 25	End Half	6	04:01	00:14	3:47	Punt	CIN 35	9	62	-5	57	2	PIT 8	Field Goal
7	12:57	10:25	2:32	Punt	PIT 9	6	7	0	7	1	PIT 16	Punt	7	15:00	12:57	2:03	Kickoff	CIN 25	3	8	0	8	0	CIN 33	Punt
8	04:41	00:21	4:20	Kickoff	PIT 25	6	23	-10	13	1	PIT 38	Punt	8	10:25	04:41	5:44	Punt	PIT 46	9	46	0	46	4	PIT 2	Touchdown
9	13:21	11:13	2:08	Punt	CIN 45	7	15	0	15	1	CIN 30	Field Goal	9	00:21	13:21	2:00	Punt	CIN 9	3	6	0	6	0	CIN 15	Punt
10	08:16	06:05	2:11	Interception	PIT 23	4	17	0	17	1	PIT 40	Punt	10	11:13	08:16	2:57	Kickoff	CIN 25	8	39	0	39	2	PIT 36	Interception
11	1 01:51	01:27	0:24	Downs	PIT 17	3	2	0	2	0	PIT 19	Punt	11	06:05	01:51	4:14	Punt	CIN 30	12	62	6	68	5	PIT 2	Downs
12	2 00:02	00:00	0:02	Kickoff		0	0	0	0	0		End Half	12	01:27	00:02	1:25	Punt	CIN 40	9	49	11	60	5	PIT 6	Touchdown
13	3 10:00	08:21	1:39	Kickoff	PIT 25	3	7	0	7	0	PIT 32	Punt	13	08:21	03:33	4:48	Punt	CIN 25	9	52	12	64	4	PIT 11	Missed FG
14	4 03:33	02:22	1:11	Missed FG	PIT 20	6	43	0	43	2	CIN 37	Missed FG	14	02:22	00:56	1:26	Missed FG	CIN 45	5	5	0	5	1		Punt
15	5 00:56	00:00	0:56	Punt	PIT 20	8	45	0	45	2	CIN 35	Field Goal													

١	VEEK	2: ST	EELE	RS 14, P <i>A</i>	TRIOT	TS 17																SEF	TEI	MBER	18, 2022
п													-	🤜 <mark>P/</mark> A											
	RECD			OBTAINED	BEGAN		YDS	PEN	NET	1ST	ENDED	GIVEN UP	#	RECD			OBTAINED	BEGAN	PLAYS	YDS	PEN	NET	1ST	ENDED	GIVEN UP
1	15:00	13:27	1:33	Kickoff	PIT 25	3	6	0	6	0	PIT 31	Punt	1	13:27	06:42	6:45	Punt	NE 20	13	76	-5	71	4	PIT 9	Field Goal
2	06:42	01:38	5:04	Kickoff	PIT 25	9	33	0	33	3	NE 42	Interception	2	01:38	00:42	0:56	Interception	NE 39	3	5	0	5	0	NE 44	Interception
3	00:42	08:35	7:07	Interception	PIT 34	16	53	-5	48	4	NE 18	Field Goal	3	08:35	06:25	2:10	Kickoff	NE 34	3	28	-20	8	0	NE 42	Punt
4	06:25	03:08	3:17	Punt	PIT 20	6	20	-5	15	1	PIT 35	Punt	4	03:08	00:22	2:46	Punt	NE 26	8	74	0	74	3	PIT 44	Touchdown
5	00:22	00:00	0:22	Kickoff	PIT 25	4	19	0	19	1	PIT 44	End Half	5	15:00	09:17	5:43	Kickoff	NE 25	11	46	-5	41	3	PIT 34	Missed FG
6	09:17	05:44	3:33	Missed FG	PIT 42	7	25	0	25	2	NE 33	Field Goal	6	05:44	03:58	1:46	Kickoff	NE 17	4	31	-5	26	1	NE 43	Punt
7	02:47	14:58	2:49	Kickoff	PIT 25	9	75	0	75	5	NE 8	Touchdown	7	03:58	02:47	1:11	Muffed Punt	PIT 10	3	10	0	10	1	PIT 2	Touchdown
8	10:49	09:40	1:09	Punt	PIT 11	3	4	0	4	0	PIT 15	Punt	8	14:58	10:49	4:09	Kickoff	NE 28	7	42	-10	32	2	PIT 40	Punt
9	08:03	06:33	1:30	Punt	PIT 20	3	8	0	8	0	PIT 28	Punt	9	09:40	08:03	1:37	Punt		3	8	0	8	0	PIT 42	Punt
Т													10	06:33	00:00	6:33	Punt	NE 30	13	56	-10	46	4	PIT 21	End Game

٧	WEEK 3: STEELERS 17, BROWNS 29  → STEELERS																					SEF	PTE	MBER	22, 2022
														🎉 📙 🥂											
#	# RECD LOST POSS OBTAINED BEGAN PLAYS YDS PEN NET 1ST ENDED GIVEN UP # 1 13:00   11:04   1:56   Punt   PIT 20   4   18   0   18   1   PIT 38   Punt   1																OBTAINED	BEGAN	PLAYS	YDS	PEN	NET	1ST	ENDED	GIVEN UP
1	13:00   11:04   1:56   Punt   PIT 20   4   18   0   18   1   PIT 38   Punt   1															2:00	Kickoff	CLE 25	5	14	0	14	1	CLE 39	Punt
2	08:37   05:55   2:42   Punt															2:27	Punt	CLE 23	3	-5	5	0	0	CLE 23	Punt
3	02:54	14:55	2:59	Kickoff	PIT 25	7	75	0	75	4	CLE 5	Touchdown	3	05:55	02:54	3:01	Missed FG	CLE 40	7	60	0	60	3	PIT 11	Touchdown
4	08:58	03:50	5:08	Kickoff	PIT 25	10	75	0	75	6	CLE 1	Touchdown	4	14:55	08:58	5:57	Kickoff	CLE 21	12	79	0	79	6	PIT 7	Touchdown
5	00:30	00:00	0:30	Downs	PIT 32	4	20	5	25	2	CLE 43	End Half	5	03:50	00:30	3:20	Kickoff	CLE 12	9	57	0	57	3	PIT 31	Downs
6	15:00	09:33	5:27	Kickoff	PIT 16	10	43	-5	38	3	CLE 46	Punt	6	09:33	02:31	7:02	Punt	CLE 14	14	80	-10	70	4	PIT 16	Field Goal
7	02:31	01:04	1:27	Kickoff	PIT 25	3	7	0	7	0	PIT 32	Punt	7	01:04	09:29	6:35	Punt	CLE 20	11	80	0	80	4	PIT 1	Touchdown
8	09:29	08:32	0:57	Kickoff	PIT 25	3	0	-5	-5	0	PIT 20	Punt	8	08:32	05:29	3:03	Punt	CLE 39	5	9	0	9	1	CLE 48	Punt
9	09:29   08:32   0:57   Kickoff   PIT 25   3   0   -5   -5   0   PIT 20   Punt   05:29   04:18   1:11   Punt   PIT 6   3   4   0   4   0   PIT 10   Punt														03:13	1:05	Punt	CLE 49	3	-7	0	-7	0	CLE 42	Punt
10	03:13	01:48	1:25	Punt	PIT 20	7	59	4	63	3	CLE 17	Field Goal	10	01:48	00:09	1:39	Kickoff	PIT 46	3	9	0	9	0	PIT 37	Punt
11	00:09	00:00	0:09	Punt	PIT 4	1	-2	0	-2	0	PIT 4	Fumble	Г												

W	EEK 4	1: ST	EELE	RS 20, JE1	TS 24																		OC	TOBEF	R 2, 2022
													•	<b>O</b>											
#	RECD	LOST	<b>POSS</b>	OBTAINED	BEGAN	PLAYS	YDS	PEN	NET	1ST	ENDED	GIVEN UP		RECD	LOST	POSS	OBTAINED	BEGAN	PLAYS	YDS	PEN	NET	1ST	ENDED	GIVEN UP
1	15:00	09:57	5:03	Kickoff	PIT 25	8	35	-5	30	2	NYJ 45	Punt	1	09:57	07:41	2:16	Punt	NYJ 9	3	9	0	9	0	NYJ 18	Punt
2	07:41	07:35	0:06	Punt	PIT 23	1	0	0	0	0	PIT 23	Interception	2	07:35	04:03	3:32	Interception	PIT 36	7	16	0	16	1	PIT 20	Field Goal
3	04:03	02:05	1:58	Kickoff	PIT 25	3	9	0	9	0	PIT 34	Punt	3	02:05	12:37	4:28	Punt	NYJ 30	9	70	0	70	4	PIT 2	Touchdown
4	12:37	08:30	4:07	Kickoff	PIT 25	10	52	-10	42	3	NYJ 33	Field Goal	4	08:30	07:33	0:57	Kickoff	NYJ 40	3	2	0	2	0	NYJ 42	Punt
5	07:33	05:22	2:11	Punt	PIT 15	4	21	-5	16	1	PIT 31	Punt	5	05:22	03:43	1:39	Punt	NYJ 9	5	22	0	22	1	NYJ 31	Punt
6	03:43	02:32	1:11	Punt	PIT 34	3	-10	-5	-15	0	PIT 19	Punt	6	02:32	00:20	2:12	Punt	NYJ 46	7	20	5	25	2	PIT 29	Interception
7	00:20	00:00	0:20	Interception	PIT 30	3	14	15	29	2	NYJ 41	Field Goal	7	15:00	13:53	1:07	Kickoff	NYJ 25	3	1	0	1	0	NYJ 26	Punt
8	13:53	10:59	2:54	Punt	PIT 22	6	14	15	29	2	NYJ 49	Interception	8	10:59	08:45	2:14	Interception	NYJ 11	4	19	0	19	1	NYJ 30	Interception
9	08:45	07:18	1:27	Interception	NYJ 4	3	4	0	4	1	NYJ 1	Touchdown	9	07:18	05:07	2:11	Kickoff	NYJ 25	6	28	-5	23	1	NYJ 48	Punt
10	05:07	13:36	6:31	Punt	PIT 18	12	87	-5	82	6	NYJ 2	Touchdown	10	13:36	07:31	6:05	Kickoff	NYJ 19	11	91	-10	81	4	PIT 5	Touchdown
11	07:31	03:34	3:57	Kickoff	PIT 25	7	39	0	39	2	NYJ 36	Interception	11	03:34	00:16	3:18	Interception	NYJ 35	10	70	-5	65	5	PIT 2	Touchdown
12	00:16	00:00	0:16	Kickoff	PIT 25	2	27	0	27	1	NYJ 48	Interception													

W	EEK !	5: ST	EELE	RS 3, BILL	S 38																		OC	TOBEF	R 9, 2022
	<b>≫ 5</b> T	EELE	RS											<b>≈</b> 311	LS										
#	RECD	LOST	POSS	OBTAINED	BEGAN	PLAYS	YDS	PEN	NET	1ST	ENDED	GIVEN UP	#	RECD	LOST	POSS	OBTAINED	BEGAN	PLAYS	YDS	PEN	NET	1ST	ENDED	<b>GIVEN UP</b>
1	11:56	05:38	6:18	Missed FG	PIT 39	12	50	0	50	4	BUF 11	Field Goal	1	15:00	13:56	1:04	Kickoff	BUF 2	3	98	0	98	1	BUF 2	Touchdow
2	02:41	00:34	2:07	Kickoff	PIT 25	3	14	-10	4	0	PIT 29	Punt	2	13:56	11:56	2:00	Muffed Kickoff	PIT 21	4	0	-10	-10	0	PIT 31	Missed FG
3	11:25	09:39	1:46	Interception	PIT 20	3	8	0	8	0	PIT 28	Punt	3	05:38	02:41	2:57	Kickoff	BUF 35	7	48	0	48	2	PIT 17	Field Goal
4	09:29	07:53	1:36	Kickoff	PIT 25	3	2	0	2	0	PIT 27	Punt	4	00:34	11:25	4:09	Punt		9	78	-1	77	3	PIT 21	Interception
5	07:20	03:39	3:41	Kickoff	PIT 25	9	60	0	60	3	BUF 15	Missed FG	5	09:39	09:29	0:10	Punt	BUF 38	1	62	0	62	1	BUF 38	Touchdow
6	01:02	00:15	0:47	Kickoff	PIT 27	2	5	5	10	1	PIT 37	Interception	6	07:53	07:20	0:33	Punt	BUF 47	2	38	15	53	3	PIT 15	Touchdow
7	15:00	10:38	4:22	Kickoff	PIT 25	8	48	7	55	3	BUF 20	Downs	7	03:39	01:02	2:37	Missed FG	BUF 23	8	77	0	77	4	PIT 24	Touchdow
8	05:19	00:00	5:19	Fumble	PIT 20	10	73	-20	53	4	BUF 27	Missed FG	8	00:15	00:00	0:15	Interception	BUF 38	2	-1	-5	-6	0	BUF 33	End Half
9	14:03	4:03 10:16 3:47 Kickoff PIT 25 10 45 0 45 4 BUF 30 Downs 9														5:19	Downs	BUF 20	10	75	4	79	5	PIT 1	Fumble
10	08:26	07:27	0:59	Punt	PIT 20	3	0	0	0	0	PIT 20	Punt	10	15:00	14:03	0:57	Missed FG	BUF 35	2	65	0	65	2	PIT 24	Touchdow
11	06:26	01:00	5:26	Punt	PIT 20	12	59	-5	54	4	BUF 26	Downs	ı.	10:16			Downs	BUF 30	3	9	0	9	0	BUF 39	Punt
														07:27			Punt	BUF 46		5	0	5	0	PIT 49	

I	WEEK	6: ST	EELEI	RS 20, BU	ICCAN	EERS '	18															(	СТ	OBER	16, 2022
ı														<b>9</b> 🕕											
1	# RECI	LOST	POSS	OBTAINED	BEGAN	PLAYS	YDS	PEN	NET	1ST	ENDED	GIVEN UP	#		LOST	POSS	OBTAINED	BEGAN	PLAYS	YDS	PEN	NET	1ST	ENDED	GIVEN UP
Γ	1  14:0:	14:02 07:38 6:24 Punt PIT 34 11 56 10 66 5 TB 6 Touchdown 1															Kickoff	TB 25	3	1	0	1	0	TB 26	Punt
ı	2 02:5	01:25	1:25		PIT 13		-9	0	-9	0	PIT 4	Punt		07:38			Kickoff	TB 28	12	55	5	60	4	PIT 12	Field Goal
Γ	3 11:0	04:07	6:54		PIT 19		54	-10	44	3	TB 37	Field Goal	3	01:25	11:01		Punt	TB 46	11	50	-5	45	4	PIT 9	Field Goal
-	4 02:4	02:02	0:40	Punt	PIT 26	3	2	0	2	0	PIT 28	Punt	4	04:07	02:42	1:25	Kickoff	TB 25	3	8	0	8	0	TB 33	Punt
	5 00:4	00:23	0:23	Punt	PIT 14	3	1	0	1	0	PIT 15	Punt	5	02:02	00:46	1:16	Punt	TB 25	5	9	0	9	1	TB 34	Punt
ľ	6 15:0	13:55	1:05	Kickoff	TB 12	4	5	0	5	0	TB 7	Field Goal	6	00:23	00:00	0:23	Punt	TB 49	4	15	0	15	1	PIT 36	Field Goal
	7 07:2	04:14	3:10	Kickoff	PIT 25	6	26	-10	16	1	PIT 41	Punt	7	13:55	07:24	6:31	Kickoff	TB 25	14	64	5	69	5	PIT 6	Field Goal
-	8 02:0	02:07 00:30 1:37 Punt PIT 48 3 5 0 5 0 TB 47 Punt													02:07	2:07	Punt	TB 15	3	16	-7	9	0	TB 24	Punt
Γ	9 13:3	09:55	3:43	Punt	PIT 29	8	71	0	71	3	TB 6	Touchdown	9	00:30	13:38	1:52	Punt	TB 17	3	8	0	8	0	TB 25	Punt
ı	10 04:3	00:00	4:38	Kickoff	PIT 25	10	46	0	46	3	TB 27	End Game	10	09:55	04:38	5:17	Kickoff	TB 27	14	78	-5	73	5	PIT 11	Touchdown

٧	VEEK	7: ST	EELEI	RS 10, DC	LPHIN	IS 16																C	СТ	OBER:	23, 2022
П	* STEELERS																								
#	RECD LOST POSS OBTAINED BEGAN PLAYS YDS PEN NET 1ST ENDED GIVEN UP #														LOST		OBTAINED	BEGAN	PLAYS	YDS	PEN	NET	1ST	ENDED	GIVEN UP
1	10:45   09:31   1:14   Kickoff   PIT 25   3   7   0   7   0   PIT 32   Punt   1															4:15	Kickoff	MIA 29	9	76	-5	71	5	PIT 8	Touchdown
2	05:32	04:39	0:53	Kickoff	PIT 25	2	6	0	6	0	PIT 31	Interception	2	09:31	05:32	3:59	Punt	MIA 35	8	59	0	59	3	PIT 6	Field Goal
3	02:27	11:44	5:43	Kickoff	PIT 25	12	48	0	48	3	MIA 27	Field Goal	3	04:39	02:27	2:12	Interception	MIA 47	7	30	0	30	2	PIT 23	Field Goal
4	09:19	01:50	7:29	Punt	PIT 14	13	96	-10	86	6	MIA 7	Touchdown	4	11:44	09:19	2:25	Kickoff	MIA 25	6	15	0	15	1	MIA 40	Punt
5	00:02	00:00	0:02	Kickoff		0	0	0	0	0		End Half	5	01:50	00:02	1:48	Kickoff	MIA 15	8	66	-10	56	2	PIT 29	Field Goal
6	15:00	12:48	2:12	Kickoff	PIT 27	3	-2	0	-2	0	PIT 25	Punt	6	12:48	08:37	4:11	Punt	MIA 28	8	58	0	58	2	PIT 14	Downs
7	7 08:37 06:18 2:19 Downs PIT 15 5 21 0 21 1 PIT 36 Punt													06:18	04:48	1:30	Punt	MIA 21	3	3	0	3	0	MIA 24	Punt
8	04:48	01:57	2:51	Punt	PIT 39	3	10	-15	-5	0	PIT 34	Punt	8	01:57	00:37	1:20	Punt	MIA 30	3	9	0	9	0	MIA 39	Punt
9	00:37	13:54	1:43	Punt	PIT 18	4	25	0	25	1	PIT 43	Punt	9	13:54	11:53	2:01	Punt	MIA 12	4	22	0	22	1	MIA 34	Punt
10															07:56	2:19	Punt	MIA 15	5	28	0	28	1	MIA 43	Punt
11	07:56	02:57	4:59	Punt	PIT 18	12	62	-10	52	5	MIA 30	Interception	11	02:57	02:31	0:26	Interception	PIT 49	3	7	0	7	0	PIT 42	Punt
13	02:31	00:18	2:13	Punt	PIT 13	10	62	0	62	3	MIA 25	Interception	12	00:18	00:00	0:18	Interception	MIA 20	1	-1	0	-1	0	MIA 20	End Game

	WE	EK 8	: STI	ELE	RS 13, E <i>A</i>	AGLES	35																(	CT	OBER:	30, 2022
п	٠													6	Ø 🔣											
I	ŧ R	ECD	LOST	POSS	OBTAINED	BEGAN	PLAYS	YDS	PEN	NET	1ST	ENDED	GIVEN UP		RECD	LOST	POSS	OBTAINED	BEGAN	PLAYS	YDS	PEN	NET	1ST	ENDED	GIVEN UP
Г	1 1	5:00	13:09	1:51	Kickoff	PIT 25	3	-7	0	-7	0	PIT 18	Punt	1	13:09	09:23	3:46	Punt	PHI 32	9	68	0	68	3	PIT 39	Touchdown
2	2 0	9:23	01:57	7:26	Kickoff	PIT 25		84	-9	75	6		Touchdown	2	01:57	12:48	4:09	Kickoff	PHI 21	11	74	5	79	4	PIT 27	Touchdown
[3	3 1	2:48	10:02	2:46	Kickoff	PIT 17		6	-5	1		PIT 18		3	10:02	07:47	2:15	Punt	PHI 39	3	0	0	0	0	PHI 39	Punt
4	1 0	7:47	07:22	0:25	Punt	PIT 22	3	0	0	0	0	PIT 22	Punt	4	07:22	06:13	1:09	Punt	PHI 40	3	60	0	60	3	PIT 29	Touchdown
1	5 0	6:13	01:02	5:11	Kickoff	PIT 35	12	55	-10	45	3	PHI 20	Field Goal	5	01:02	00:25	0:37	Kickoff	PHI 35	4	-1	0	-1	1	PHI 34	Punt
6	5 0	0:25	00:00	0:25	Punt	PIT 22	2	-9	0	-9	0	PIT 24	End Half	6	15:00	12:53	2:07	Kickoff	PHI 25	5	75	0	75	4	PIT 34	Touchdown
Ī			05:55		Kickoff	PIT 25	15			64			Field Goal	7	05:55	01:47	4:08	Kickoff	PHI 40	6	28	-15	13	1	PIT 47	Punt
8	3 0	1:47	13:30	3:17	Punt	PIT 1	8	49	14	63	4	PHI 36	Fumble	8	13:30	12:35	0:55	Fumble	PHI 46	2	54	0	54	2	PIT 11	Touchdown
9	1	2:35	09:24	3:11	Kickoff	PIT 25	7	19	5	24	2	PIT 49	Punt	9	09:24	07:06	2:18	Punt	PHI 10	3	2	-5	-3	0	PHI 7	Punt
1	10 0	7:06	04:18	2:48	Punt	PIT 49	6	31	0	31	2	PHI 20	Interception	10	04:18	00:00	4:18	Interception	PHI 12	7	41	0	41	2	PIT 46	End Game

W	EEK	10: S	TEELI	ERS 20, S	AINTS	10																NO	OVE	MBER	13, 2022
	<b>ॐ 5</b> T													♦ \$/4											
#	RECD	LOST	POSS	OBTAINED	BEGAN	PLAYS	YDS	PEN	NET	1ST	ENDED	GIVEN UP		RECD	LOST	POSS	OBTAINED	BEGAN	PLAYS	YDS	PEN	NET	1ST	ENDED	GIVEN UP
1	15:00	13:04	1:56	Kickoff	PIT 25	6	21	0	21	1	PIT 46	Punt	1	13:04	10:59	2:05	Punt	NO 9	3	4	-4	0	0	NO 9	Punt
2	10:59	05:06	5:53	Punt	PIT 43	12	46	11	57	5	NO 1	Touchdown	2	05:06	02:11	2:55	Kickoff	NO 10	5	28	0	28	1	NO 38	Punt
3	02:11	14:17	2:54	Punt	PIT 20	8	50	15	65	2	NO 15	Field Goal	3	14:17	12:38	1:39	Kickoff	NO 28	4	15	0	15	1	NO 43	Punt
4	12:38				PIT 11		7	0	7	0	PIT 18	Punt		10:44			Punt	NO 34	9	40	0	40			Field Goal
5	06:40	01:53	4:47	Kickoff	PIT 25	9	26	5	31	3	NO 44	Punt	5	01:53	00:19	1:34	Punt	NO 29	6	56	15	71	4	PIT 15	Touchdown
6	00:19	00:00	0:19	Kickoff	PIT 29	2	5	0	5	1	PIT 41	End Half	6	15:00	13:34	1:26	Kickoff	NO 35	3	8	-10	-2	0	NO 33	Punt
7	13:34	08:55	4:39	Punt	PIT 15	10	59	5	64	4	NO 21	Missed FG	7	08:55	05:05	3:50	Missed FG	NO 29	6	16	-5	11	1	NO 40	Punt
8	05:05	13:43	6:22	Punt	PIT 2	11	78	5	83	5	NO 15	Field Goal	8	13:43	12:16	1:27	Kickoff	NO 25	3	5	0	5	0	NO 30	Interception
9	12:16	08:38	3:38	Interception	NO 44	8	40	4	44	4	NO 1	Touchdown	9	08:38	07:44	0:54	Kickoff	NO 25	4	9	0	9	0	NO 34	Downs
10	07:44	05:33	2:11	Downs	NO 34	4	4	0	4	0	NO 30	Missed FG	10	05:33	04:23	1:10	Missed FG	NO 38	3	1	0	1	0	NO 39	Interception
11	04:23	00:00	4.23	Interception	PIT 26	10	43	0	43	3	NO 29	Fnd Game													

W	WEEK 11: STEELERS 30, BENGALS 37																					NO	OVE	MBER	20, 2022
	<b>ॐ 5</b> ₹	EELE	RS											er BE											
#	# RECD LOST POSS OBTAINED BEGAN PLAYS YDS PEN NET 1ST ENDED GIVEN UP # 1														LOST	POSS	OBTAINED	BEGAN	PLAYS	YDS	PEN	NET	1ST	ENDED	GIVEN UP
1	1   12:57   11:03   1:54   Punt   PIT 5   3   7   0   7   0   PIT 12   Punt   1														12:57	2:03	Kickoff	CIN 38	3	7	-5	2	0	CIN 40	Punt
2	08:54	04:37	4:17	Kickoff	PIT 35	9	41	0	41	2	CIN 24	Field Goal	2	11:03	08:54	2:09	Punt	CIN 43	5	30	0	30	1	PIT 27	Field Goal
3	00:39	12:58	2:41	Kickoff	PIT 44	8	56	0	56	3	CIN 19	Touchdown	3	04:37	00:39	3:58	Kickoff	CIN 21	6	64	15	79	3	PIT 29	Touchdown
4	06:38	01:47	4:51	Kickoff	PIT 35	10	59	6	65	4	CIN 24	Touchdown	4	12:58	06:38	6:20	Kickoff	CIN 8	10	92	0	92	5	PIT 11	Touchdown
5	00:31	00:00	0:31	Interception	PIT 44	5	49	-5	44	2	CIN 12	Field Goal	5	01:47	00:31	1:16	Kickoff	CIN 24	6	29	0	29	2	PIT 47	Interception
6	15:00	13:27	1:33	Kickoff	PIT 25	3	1	0	1	0	PIT 26	Punt	6	13:27	11:44	1:43	Punt	CIN 30	4	10	0	10	1	CIN 40	Punt
7	11:44	10:07	1:37	Punt	PIT 9	3	6	0	6	0	PIT 15	Punt	7	10:07	07:02	3:05	Punt	CIN 41	7	59	0	59	3	PIT 1	Touchdown
8	07:02	05:27	1:35	Kickoff	PIT 24	3	6	0	6	0	PIT 30	Punt	8	05:27	05:23	0:04	Punt	CIN 23	1	0	0	0	0	CIN 23	Interception
9	05:23	04:28	0:55	Interception	CIN 21	4	6	0	6	0	CIN 15	Field Goal	9	04:28	00:31	3:57	Kickoff	CIN 42	9	22	0	22	2	PIT 36	Field Goal
10	00:31	12:31	3:00	Kickoff	PIT 22	6	27	0	27	1	PIT 49	Punt	10	12:31	11:35	0:56	Punt	CIN 10	3	2	-5	-3	0	CIN 7	Punt
11	11:35	09:33	2:02	Punt	CIN 47	4	20	-15	5	1	CIN 42	Punt	11	09:33	04:30	5:03	Punt	CIN 7	8	93	0	93	5	PIT 6	Touchdown
12	04:30	03:35	0:55	Kickoff	PIT 27	4	1	0	1	0	PIT 28	Downs	12	03:35	03:18	0:17	Downs	PIT 28	4	2	0	2	0	PIT 26	Field Goal
13	03:18	00:45	2:33	Kickoff	PIT 28	9	72	0	72	4	CIN 1	Touchdown	13	00:45	00:00	0:45	Kickoff	PIT 38	2	-2	0	-2	0	PIT 39	End Game

٧	VEEK	12: S	TEEL	ERS 24, C	OLTS '	17																NO	OVE	MBER	28, 2022
П														<b>ひ co</b>											
#	# RECD LOST POSS OBTAINED BEGAN PLAYS YDS PEN NET 1ST ENDED GIVEN UP #														LOST	POSS	OBTAINED	BEGAN	PLAYS	YDS	PEN	NET	1ST	ENDED	GIVEN UP
1	15:00 09:27 5:33 Kickoff PIT 25 10 58 -10 48 3 IND 27 Field Goal 1														09:09	0:18	Kickoff	IND 34	2	0	0	0	0	IND 34	Interception
2	09:09	04:58	4:11	Interception	IND 38	6	0	0	0	1	IND 38	Punt	2	04:58	03:00	1:58	Punt	IND 20	3	0	0	0	0	IND 20	Punt
3	03:00	14:09	3:51	Punt	PIT 39	8	27	0	27	2	IND 34	Field Goal	3	14:09	13:17	0:52	Kickoff	IND 30		6	0	6	0	IND 36	Punt
4	13:17	07:46	5:31	Punt	PIT 21	10	79	0	79	5	IND 6	Touchdown	4	07:46	03:48	3:58	Kickoff	IND 25	10	42	0	42	3	PIT 33	Field Goal
5	03:48	00:56	2:52	Kickoff	PIT 25	12	68	0	68	5	IND 7	Field Goal	5	00:56	00:00	0:56	Kickoff	IND 41	6	23	-5	18	1	PIT 41	Missed FG
6	13:04	11:55	1:09	Kickoff	PIT 25	3	9	0	9	0	PIT 34	Punt	6	15:00	13:04	1:56	Kickoff	PIT 19	4	19	0	19	2	PIT 2	Touchdown
7	04:29	02:57	1:32	Fumble	PIT 7	3	8	0	8	0	PIT 15	Punt	7	11:55	04:29	7:26	Punt	IND 12	16	72	9	81	7	PIT 1	Fumble
8	00:16	09:55	5:21	Kickoff	PIT 25	11	60	15	75	5	IND 2	Touchdown	8	02:57	00:16	2:41	Punt	IND 45	6	55	0	55	3	PIT 6	Touchdown
9	07:50	03:52	3:58	Punt	PIT 27	6	16	0	16	1	PIT 43	Punt	9	09:55	07:50	2:05	Kickoff	IND 25	3	0	0	0	0	IND 25	Punt
10	00:24	00:00	0:24	Downs	PIT 27	1	-2	0	-2	0	PIT 27	End Game	10	03:52	00:24	3:28	Punt	IND 7	11	67	0	67	3	PIT 26	Downs

٧	VEEK	13: S	TEEL	ERS 19, F	ALCO	NS 16																	DEC	EMBE	R 4, 2022
														F											
	FRECD LOST POSS OBTAINED BEGAN PLAYS YDS PEN NET 1ST ENDED GIVEN UP #													RECD	LOST	POSS	OBTAINED	BEGAN	PLAYS	YDS	PEN	NET	1ST	ENDED	GIVEN UP
1	15:00   07:33   7:27   Kickoff   PIT 25   16														03:57	3:36	Kickoff	ATL 21	7	38	-15	23	2	ATL 44	Punt
2	03:57	03:57   13:34   5:23   Punt   PIT 14   12   58   0   58   4   ATL 28   Field Goal   2														4:19	Kickoff	ATL 26	8	42	0	42	3	PIT 32	Field Goal
3	09:15	07:06	2:09	Kickoff	PIT 25	4	80	-5	75	2	ATL 17	Touchdown	3	07:06	05:05	2:01	Kickoff	ATL 25	5	42	0	42	1	PIT 33	Field Goal
4	05:05	01:29	3:36	Kickoff	PIT 25	9	45	0	45	3	ATL 30	Field Goal	4	01:29	00:29	1:00	Kickoff	ATL 25	5	21	0	21	2	ATL 46	Punt
5														15:00	12:22	2:38	Kickoff	ATL 26	6	15	-5	10	1	ATL 36	Punt
6	12:22	04:46	7:36	Punt	PIT 10	14	71	4	75	6	ATL 15	Field Goal	6	04:46	00:43	4:03	Kickoff	ATL 25	8	70	5	75	5	PIT 7	Touchdown
7	00:43	14:48	0:55	Kickoff	PIT 25	3	2	0	2	0	PIT 27	Punt	7	14:48	05:27	9:21	Punt	ATL 26	16	78	-14	64	4	PIT 10	Field Goal
8	05:27	00:42	4:45	Kickoff	PIT 25	9	40	-5	35	3	ATL 40	Punt	8	00:42	00:35	0:07	Punt	ATL 2	1	0	0	0	0	ATL 2	Interception
9	00:35	00:00	0:35	Interception	ATL 4	1	-1	0	-1	0	ATL 4	End Game	г												

٧	VEEK	14: S	TEEL	ERS 14, I	RAVEN	IS 16																DE	CEI	MBER	11, 2022
	<b>ॐ  5</b> 1	EELI	RS											« RA	VENS										
#	RECD	LOST	POSS	OBTAINED	BEGAN	PLAYS	YDS	PEN	NET	1ST	ENDED	GIVEN UP		RECD	LOST	POSS	OBTAINED	BEGAN	PLAYS	YDS	PEN	NET	1ST	ENDED	GIVEN UP
1	13:31	10:24	3:07	Punt	PIT 23	5	15	0	15	1	PIT 38	Punt	1	15:00	13:31	1:29	Kickoff	BAL 25	3	9	0	9	0	BAL 34	Punt
2	04:46	03:16	1:30	Kickoff	PIT 25	3	6	0	6	0	PIT 31	Punt	2	10:24	04:46	5:38	Punt	BAL 25	11	51	0	51	3	PIT 24	Field Goal
3	02:31	00:13	2:18	Kickoff	PIT 36	5	58	6	64	4	BAL 1	Touchdown	3	03:16	02:31	0:45	Punt	PIT 48	2	48	0	48	2	PIT 4	Touchdown
4	11:37	05:35	6:02	Downs	PIT 36	9	37	10	47	3	BAL 17	Interception	4	00:13	11:37	3:36	Kickoff	BAL 23	7	41	0	41	2	PIT 34	Downs
5	01:03	00:21	0:42	Kickoff	PIT 25	5	52	0	52	3	BAL 23	Interception	5	05:35	01:03	4:32	Interception	BAL 29	10	49	5	54	3	PIT 17	Field Goal
6	15:00	10:49	4:11	Kickoff	PIT 25	6	27	0	27	1	BAL 48	Punt	6	00:21	00:00	0:21	Interception	BAL 8	1	-1	0	-1	0	BAL 8	End Half
7	07:18	03:03	4:15	Punt	PIT 11	7	43	0	43	4	BAL 46	Interception	7	10:49	07:18	3:31	Punt	BAL 20	6	34	0	34	2	PIT 46	Punt
8	00:21	11:14	4:07	Punt	PIT 32	9	31	15	46	3	BAL 22	Missed FG	8	03:03	00:21	2:42	Interception	BAL 1	5	11	0	11	1	BAL 12	Punt
9	03:19	02:30	0:49	Kickoff	PIT 25	5	60	15	75	4	BAL 10	Touchdown	9	11:14	03:19	7:55	Missed FG	BAL 30	13	57	0	57	4	PIT 13	Field Goal
П													10	02:30	00:00	2:30	Kickoff	BAL 21	6	8	0	8	1	BAL 30	End Game

١	/EEK	15: S	TEEL	ERS 24, I	PANTH	HERS 1	6															D	ECE	MBER	18, 2022
п														<b>∢</b> ₽/											
				OBTAINED	BEGAN	PLAYS	YDS	PEN	NET	1ST	ENDED	GIVEN UP	#	RECD	LOST	POSS	OBTAINED	BEGAN	PLAYS	YDS	PEN	NET	1ST	ENDED	GIVEN UP
1	12:54	05:48	7:06	Punt	PIT 33	12	67	0	67	6	CAR 7	Touchdown	1	15:00	12:54	2:06	Kickoff	CAR 25	3	8	0	8	0	CAR 33	Punt
2	14:12	08:20	5:52	Kickoff	PIT 25	10	75	0	75	4	CAR 2	Touchdown	2	05:48	14:12	6:36	Kickoff	CAR 15	11	90	-5	85	5	PIT 5	Touchdown
3	06:20	04:42	1:38	Punt	PIT 30	3	5	0	5	0	PIT 35	Punt	3	08:20	06:20	2:00	Kickoff	CAR 25	3	7	-5	2	0	CAR 27	Punt
4	03:36	01:27	2:09	Punt	PIT 33	5	23	0	23	1	CAR 44	Punt	4	04:42	03:36	1:06	Punt	CAR 27	3	-9	0	-9	0	CAR 18	Punt
5	00:42	00:00	0:42	Punt	PIT 9	1	8	0	8	0	PIT 9	End Half	5	01:27	00:42	0:45	Punt	CAR 20	3	8	0	8	0	CAR 28	Punt
6	15:00	03:17	11:43	Kickoff	PIT 9	21	106	-15	91	8	CAR 1	Touchdown	6	03:17	11:52	6:25	Kickoff	CAR 25	11	49	15	64	3	PIT 11	Field Goal
7	11:52	10:21	1:31	Kickoff	PIT 25	3	-6	0	-6	0	PIT 19	Punt	7	10:21	06:15	4:06	Punt	CAR 27	7	27	32	59	3	PIT 14	Field Goal
8	06:15	01:04	5:11	Kickoff	PIT 25	13	48	-5	43	3	CAR 32	Field Goal	8	01:04	00:19	0:45	Kickoff	CAR 37	5	29	0	29	1	PIT 34	Field Goal
9	00:19	00:00	0:19	Kickoff	CAR 43	1	-1	0	-1	0	CAR 43	End Game	Т												

							2022	REGULAF	R SEASO	N							
					STEE	LERS							OPPO	NENT			
			FIRS	ST HALF			SECO	ND HALF			FIR	ST HALF			SECO	ND HALF	:
DATE	OPPONENT	PLAYS	YDS	TIME	RESULT	PLAYS	YDS	TIME	RESULT	PLAYS	YDS	TIME	RESULT	PLAYS	YDS	TIME	RESULT
09/11	at Bengals	3	9	1:29	Punt	6	7	2:32	Punt	2	-5	0:48	INT	3	8	2:03	Punt
09/18	Patriots	3	6	1:33	Punt	7	25	3:33	FG	13	71	6:45	FG	11	41	5:43	Miss FG
09/22	at Browns	4	18	1:56	Punt	10	38	5:27	Punt	5	14	2:00	Punt	14	70	7:02	FG
10/02	Jets	8	30	5:03	Punt	6	29	2:54	INT	3	9	2:16	Punt	3	1	1:07	Punt
10/09	at Bills	12	50	6:18	FG	8	55	4:22	Downs	3	98	1:04	TD	10	79	5:19	FUM
10/16	Buccaneers	11	66	6:24	TD	4	5	1:05	FG	3	1	0:58	Punt	14	69	6:31	FG
10/23	at Dolphins	3	7	1:14	Punt	3	-2	2:12	Punt	9	71	4:15	TD	8	58	4:11	Downs
10/30	at Eagles	3	-7	1:51	Punt	15	64	6:58	FG	9	68	3:46	TD	5	75	2:07	TD
11/13	Saints	6	21	1:56	Punt	10	64	4:39	Miss FG	3	0	2:05	Punt	3	-2	1:26	Punt
11/20	Bengals	3	7	1:54	Punt	3	1	1:33	Punt	3	2	2:03	Punt	4	10	1:43	Punt
11/28	at Colts	10	48	5:33	FG	3	9	1:09	Punt	2	0	0:18	INT	4	19	1:56	TD
12/04	at Falcons	16	47	7:27	FG	14	75	7:36	FG	7	23	3:36	Punt	6	10	2:38	Punt
12/11	Ravens	5	15	3:07	Punt	6	27	4:11	Punt	3	9	1:29	Punt	6	34	3:31	Punt
12/18	at Panthers	12	67	7:06	TD	21	91	11:43	TD	3	8	2:06	Punt	11	64	6:25	FG

STEELERS																					
	STARTING	L		L			L.	L	L		L				L				L		
DATE OPPONENT	QB	POSS	TD		2-PT			FGA	MFG	<u> </u>			FUM	SAF	-	HF	<u> </u>				PTS/POSS
9/11 at Cincinnati	Trubisky	15	1	2	0	0	3	4	1	0	8	0	0	0	0	2	0	16	6.7	26.7	1.07
9/18 New England	Trubisky	9	1	1	1	1	2	2	0	0	4	1	1	0	0	1	0	14	11.1	33.3	1.56
9/22 at Cleveland	Trubisky	11	2	2	0	0	1	2	1	0	5	0	1	0	0	1	0	17	18.2	27.3	1.55
10/2 N.Y. Jets	Trubisky	12	2	2	0	0	2	2	0	0	4	4	0	0	0	0	0	20	16.7	33.3	1.67
10/9 at Buffalo	Pickett	11	0	0	0	0	1	3	2	0	4	1	1	0	3	0	0	3	0.0	9.1	0.27
10/16 Tampa Bay	Pickett	10	2	2	0	0	2	2	0	0	5	0	0	0	0	0	1	20	20.0	40.0	2.00
10/23 at Miami	Pickett	12	1	1	0	0	1	1	0	0	6	3	0	0	0	1	0	10	8.3	16.7	0.83
10/30 at Philadelphia	Pickett	10	1	1	0	0	2	2	0	0	4	1	1	0	0	1	0	13	10.0	30.0	1.30
11/13 New Orleans	Pickett	11	2	2	0	0	2	4	2	0	3	0	0	0	0	1	1	20	18.2	36.4	1.82
11/20 Cincinnati	Pickett	13	3	3	0	0	3	3	0	0	6	0	0	0	1	0	0	30	23.1	46.2	2.31
11/28 at Indianapolis	Pickett	10	2	2	1	1	3	3	0	0	4	0	0	0	0	0	1	24	20.0	50.0	2.40
12/4 at Atlanta	Pickett	9	1	1	0	0	4	4	0	0	2	0	0	0	0	1	1	19	11.1	55.6	2.11
12/11 Baltimore	Pickett	9	2	2	0	0	0	1	1	1	3	3	0	0	0	0	0	14	22.2	22.2	1.56
12/18 at Carolina	Trubisky	9	3	3	0	0	1	1	0	0	3	0	0	0	0	1	1	24	33.3	44.4	2.67
12/24 Las Vegas		-						-								-		-		-	
1/1 at Baltimore		-						-		-						-		-			
1/8 Cleveland		-						-	-	-	-				-	-		-		-	
2022 TOTALS		151	23	24	2	2	27	34	7	1	61	13	4	0	4	9	5	244	15.2	33.1	1.62

OPPOI	NENT			(AS	OF I	DEC 2	0, 2022	, 4:	15 A	M PS	T)									2022	: REGULA	AR SEASON
OPPOI	NENTS																					
		STARTING																				
	OPPONENT	QB			PAT	2-PT	M-2PT			MFG	BK-FG		INT	FUM		DWNS						PTS/POSS
9/11	at Cincinnati	J. Burrow	14	2	1	1	1	2	3	1	0	3	4	1	0	1	0	0	20	14.3	28.6	1.43
9/18	New England	M. Jones	10	2	2	0	0	1	2	1	0	4	1	0	0	0	0	1	17	20.0	30.0	1.70
9/22	at Cleveland	J. Brissett	10	3	2	0	0	1	1	0	0	5	0	0	0	1	0	0	23	30.0	40.0	2.30
10/2	N.Y. Jets	Z. Wilson	11	3	3	0	0	1	1	0	0	5	2	0	0	0	0	0	24	27.3	36.4	2.18
10/9	at Buffalo	J. Allen	13	5	5	0	0	1	2	1	1	2	1	1	0	0	1	1	38	38.5	46.2	2.92
10/16	Tampa Bay	T. Brady	10	1	0	1	0	4	4	0	0	5	0	0	0	0	0	0	18	10.0	50.0	1.80
10/23	at Miami	T.	12	1	1	0	0	3	3	0	0	6	0	0	0	1	0	1	16	8.3	33.3	1.33
		Tagovailoa																				
10/30	at Philadelphia	J. Hurts	10	5	5	0	0	0	0	0	0	4	0	0	0	0	0	1	35	50.0	50.0	3.50
11/13	New Orleans	A. Dalton	10	1	1	0	0	1	1	0	0	5	2	0	0	1	0	0	10	10.0	20.0	1.00
11/20	Cincinnati	J. Burrow	13	4	4	0	0	3	3	0	0	3	2	0	0	0	0	1	37	30.8	53.8	2.85
11/28	at Indianapolis	M. Ryan	10	2	2	0	0	1	2	1	1	3	1	1	0	1	0	0	17	20.0	30.0	1.70
12/4	at Atlanta	M. Mariota	8	1	1	0	0	3	3	0	0	3	1	0	0	0	0	0	16	12.5	50.0	2.00
12/11	Baltimore	T. Huntley	10	1	1	0	0	3	3	0	0	3	0	0	0	1	1	1	16	10.0	40.0	1.60
12/18	at Carolina	S. Darnold	8	1	1	0	0	3	3	0	0	4	0	0	0	0	0	0	16	12.5	50.0	2.00
12/24	Las Vegas	-	-																-		-	
1/1	at Baltimore	-	-																-		-	
1/8	Cleveland	-	-																		-	
	2022 TOTALS		149	32	29	2	1	27	31	4	2	55	14	3	0	6	2	6	303	21.5	39.6	2.03

				STEE	LERS 20	22 REGULAR	SEASON S	CORING DRIVES		
DATE	OPPONENT	ACOUIRED	DRIVE START	PLAYS	VADDO	OITIME	FIRST DOWNS	SCORING PLAY	PIT	OPP
09/11	at Cincinnati	Fumble	CIN 34	5	32	01 1:57	1	C. Boswell: 20-vard FG	10	3
03/11	at officialitati	Interception	PIT 41	7	59	0214:22	4	N. Harris: 1-yard pass from M. Trubisky	17	3
		Punt	CIN 45	7	15	Q4 2:08	i	C. Boswell: 48-yard FG	20	14
		Punt	PIT 20	8	45	OTI0:56	2	C. Boswell: 53-yard FG	23	20
09/18	New England	Interception	PIT 34	16	48	Q1 7:07	4	Q2: C. Boswell: 36-yard FG	3	3
03,10	rten England	Missed FG	PIT 42	7	25	Q3 3:33	2	C. Boswell: 52-yard FG	6	10
		Kickoff	PIT 25	9	75	Q3 2:49	5	Q4: P. Freiermuth: 8-yard pass from M. Trubisky	14	17
09/22	at Cleveland	Kickoff	PIT 25	7	75	0112:59	4	Q2: N. Harris: 5-yard run	7	7
03,22	at oleveland	Kickoff	PIT 25	10	75	Q2 5:08	6	M. Trubisky: 1-yard run	14	13
		Punt	PIT 20	7	63	Q4 1:25	3	C. Boswell: 34-yard FG	17	23
10/02	N.Y. Jets	Kickoff	PIT 25	10	42	Q2 4:07	3	C. Boswell: 51-yard FG	3	10
10,02	11.1.0010	Interception	PIT 30	3	29	Q2 0:20	2	C. Boswell: 59-yard FG	6	10
		Interception	NYJ 4	3	4	Q3 1:27	1	K. Pickett: 1-yard run	13	10
		Punt	PIT 18	12	82	Q3 6:31	6	Q4: K. Pickett: 2-yard run	20	10
10/09	at Buffalo	Missed FG	PIT 39	12	50	Q1 6:18	4	C. Boswell: 29-yard FG	3	7
10/16	Tampa Bay	Punt	PIT 34	11	66	0116:24	5	N. Harris: 6-yard pass from K. Pickett	7	0
10/10	таптра вау	Kickoff	PIT 19	12	44	0216:54	3	C. Boswell: 55-yard FG	10	6
		Kickoff	TB 12	4	5	03 1:05	0	C. Boswell: 25-yard FG	13	9
		Punt	PIT 29	8	71	Q4 3:43	3	C. Claypool: 6-yard pass from M. Trubisky	20	12
10/23	at Miami	Kickoff	PIT 25	12	48	Q1 5:43	3	Q2: C. Boswell: 45-yard FG	3	13
10,20	ut mium	Punt	PIT 14	13	86	Q2 7:29	6	G. Pickens: 7-yard pass from K. Pickett	10	13
10/30	at Philadelphia	Kickoff	PIT 25	13	75	0117:26	6	D. Watt: 1-yard pass from C. Claypool	7	7
10,00	at i illiaacipilla	Kickoff	PIT 35	12	45	Q2 5:11	3	N. Sciba: 38-yard FG	10	21
		Kickoff	PIT 25	15	64	Q3 6:58	4	N. Sciba: 29-yard FG	13	28
11/13	New Orleans	Punt	PIT 43	12	57	Q1 5:53	5	G. Pickens: 1-yard run	7	0
11,10	New Oricans	Punt	PIT 20	8	65	Q1 2:54	2	Q2: M. Wright: 33-yard FG	10	0
		Punt	PIT 2	11	83	0316:22	5	Q4: M. Wright: 33-yard FG	13	10
		Interception	NO 44	8	44	Q4 3:38	4	K. Pickett: 1-yard run	20	10
11/20	Cincinnati	Kickoff	PIT 35	9	41	Q1 4:17	2	M. Wright: 42-yard FG	3	3
,==		Kickoff	PIT 44	8	56	Q1 2:41	3	Q2: N. Harris: 19-yard run	10	10
		Kickoff	PIT 35	10	65	Q2 4:51	4	G. Pickens: 24-yard pass from K. Pickett	17	17
		Interception	PIT 44	5	44	Q2 0:31	2	M. Wright: 30-yard FG	20	17
		Interception	CIN 21	4	6	Q3 0:55	0	M. Wright: 34-yard FG	23	24
		Kickoff	PIT 28	9	72	Q4 2:33	4	N. Harris: 1-yard run	30	37
11/28	at Indianapolis	Kickoff	PIT 25	10	48	Q1 5:33	3	M. Wright: 45-yard FG	3	0
		Punt	PIT 39	8	27	Q1 3:51	2	Q2: M. Wright: 52-yard FG	6	0
		Punt	PIT 21	10	79	Q2 5:31	5	N. Harris: 6-yard run	13	0
		Kickoff	PIT 25	12	68	Q2 2:52	5	M. Wright: 25-yard FG	16	3
		Kickoff	PIT 25	11	75	Q3 5:21	5	Q4: B. Snell Jr.: 2-yard run	24	17
12/04	at Atlanta	Kickoff	PIT 25	16	47	Q1 7:27	4	M. Wright: 46-yard FG	3	0
		Punt	PIT 14	12	58	Q1 5:23	4	Q2: M. Wright: 46-yard FG	6	0
		Kickoff	PIT 25	4	75	Q2 2:09	2	C. Heyward: 17-yard pass from K. Pickett	13	3
		Kickoff	PIT 25	9	45	Q2 3:36	3	M. Wright: 48-yard FG	16	6
		Punt	PIT 10	14	75	Q3 7:36	6	M. Wright: 33-yard FG	19	6
12/11	Baltimore	Kickoff	PIT 36	5	64	Q1 2:18	4	N. Harris: 1-yard run	7	10
		Kickoff	PIT 25	5	75	Q4 0:49	4	P. Freiermuth: 10-yard pass from M. Trubisky	14	16
12/18	at Carolina	Punt	PIT 33	12	67	Q1 7:06	6	N. Harris: 7-yard run	7	0
		Kickoff	PIT 25	10	75	Q2 5:52	4	J. Warren: 2-yard run	14	7
		Kickoff	PIT 9	21	91	Q3 11:43	8	M. Trubisky: 1-yard run	21	7
		Kickoff	PIT 25	13	43	Q4 5:11	3	C. Boswell: 50-yard FG	24	13
	AVG			9.6	55.4	4:22	3.6			

			;	STEELERS (	PPONEN'	TS 2022 RE	GULAR SEA	SON SCORING DRIVES		
DATE	OPPONENT	ACQUIRED	DRIVE Start	PLAYS	YARDS	QITIME	FIRST Downs	SCORING PLAY	PIT	OPP
09/11	at Cincinnati	Kickoff	CIN 25	10	34	Q1 5:26	3	E. McPherson: 59-yard FG	7	3
		Punt	CIN 35	9	57	Q2 3:47	2	E. McPherson: 26-yard FG	17	6
		Punt	PIT 46	9	46	Q3 5:44	4	T. Boyd: 2-yard pass from J. Burrow	17	14
		Punt	CIN 40	9	60	Q4 1:25	5	J. Chase: 6-yard pass from J. Burrow	20	20
09/18	New England	Punt	NE 20	13	71	Q1 6:45	4	N. Folk: 28-yard FG	0	3
		Punt	NE 26	8	74	Q2 2:46	3	N. Agholor: 44-yard pass from M. Jones	3	10
		Muffed Punt	PIT 10	3	10	Q3 1:11	1	D. Harris: 2-yard run	6	17
09/22	at Cleveland	Missed FG	CLE 40	7	60	Q1 3:01	3	A. Cooper: 11-yard pass from J. Brissett	0	7
		Kickoff	CLE 21	12	79	Q2 5:57	6	D. Njoku: 7-yard pass from J. Brissett	7	13
		Punt	CLE 14	14	70	Q3 7:02	4	C. York: 34-yard FG	14	16
		Punt	CLE 20	11	80	Q3 6:35	4	Q4: N. Chubb: 1-yard run	14	23
10/02	N.Y. Jets	Interception	PIT 36	7	16	Q1 3:32	1	G. Zuerlein: 38-yard FG	0	3
		Punt	NYJ 30	9	70	Q1 4:28	4	Q2: Z. Wilson: 2-yard pass from B. Berrios	0	10
		Kickoff	NYJ 19	11	81	Q4 6:05	4	C. Davis: 5-yard pass from Z. Wilson	20	17
		Interception	NYJ 35	10	65	Q4 3:18	5	B. Hall: 2-yard run	20	24
10/09	at Buffalo	Kickoff	BUF 2	3	98	Q1 1:04	1	G. Davis: 98-yard pass from J. Allen	0	7
		Kickoff	BUF 35	7	48	Q1 2:57	2	T. Bass: 35-yard FG	3	10
		Punt	BUF 38	1	62	Q2 0:10	1	G. Davis: 62-yard pass from J. Allen	3	17
		Punt	BUF 47	2	53	Q2 0:33	3	S. Diggs: 15-yard pass from J. Allen	3	24
		Missed FG	BUF 23	8	77	Q2 2:37	4	K. Shakir: 24-yard pass from J. Allen	3	31
		Missed FG	BUF 35	2	65	Q4 0:57	2	J. Cook: 24-yard run	3	38
10/16	Tampa Bay	Kickoff	TB 28	12	60	Q1 4:48	4	R. Succop: 30-yard FG	7	3
		Punt	TB 46	11	45	Q1 5:24	4	Q2: R. Succop: 27-yard FG	7	6
		Punt	TB 49	4	15	Q2 0:23	1	R. Succop: 54-yard FG	10	9
		Kickoff	TB 25	14	69	Q3 6:31	5	R. Succop: 24-yard FG	13	12
		Kickoff	TB 27	14	73	Q4 5:17	5	L. Fournette: 11-yard pass from T. Brady	20	18
10/23	at Miami	Kickoff	MIA 29	9	71	Q1 4:15	5	R. Mostert: 8-yard pass from T. Tagovailoa	0	7
		Punt	MIA 35	8	59	Q1 3:59	3	J. Sanders: 24-yard FG	0	10
		Interception	MIA 47	7	30	Q1 2:12	2	J. Sanders: 42-yard FG	0	13
		Kickoff	MIA 15	8	56	Q2 1:48	2	J. Sanders: 47-yard FG	10	16

10/30	at Philadelphia	Punt	PHI 32	9	68	Q1 3:46	3	A. Brown: 39-yard pass from J. Hurts	0	7
		Kickoff	PHI 21	11	79	Q1 4:09	4	Q2: A. Brown: 27-yard pass from J. Hurts	7	14
		Punt	PHI 40	3	60	Q2 1:09	3	A. Brown: 29-yard pass from J. Hurts	7	21
		Kickoff	PHI 25	5	75	Q3 2:07	4	Z. Pascal: 34-yard pass from J. Hurts	10	28
		Fumble	PHI 46	2	54	Q4 0:55	2	M. Sanders: 11-yard run	13	35
11/13	New Orleans	Punt	NO 34	9	40	Q2 4:04	3	W. Lutz: 44-yard FG	10	3
		Punt	NO 29	6	71	Q2 1:34	4	J. Johnson: 15-yard pass from A. Dalton	10	10
11/20	Cincinnati	Punt	CIN 43	5	30	Q1 2:09	1	E. McPherson: 45-yard FG	0	3
		Kickoff	CIN 21	6	79	Q1 3:58	3	S. Perine: 29-yard pass from J. Burrow	3	10
		Kickoff	CIN 8	10	92	Q2 6:20	5	S. Perine: 11-yard pass from J. Burrow	10	17
		Punt	CIN 41	7	59	Q3 3:05	3	T. Irwin: 1-yard pass from J. Burrow	20	24
		Kickoff	CIN 42	9	22	Q3 3:57	2	E. McPherson: 54-yard FG	23	27
		Punt	CIN 7	8	93	Q4 5:03	5	S. Perine: 6-yard pass from J. Burrow	23	34
		Downs	PIT 28	4	2	Q4 0:17	0	E. McPherson: 44-yard FG	23	37
11/28	at Indianapolis	Kickoff	IND 25	10	42	Q2 3:58	3	C. McLaughlin: 51-yard FG	13	3
		Kickoff	PIT 19	4	19	Q3 1:56	2	J. Taylor: 2-yard run	16	10
		Punt	IND 45	6	55	Q3 2:41	3	M. Pittman Jr.: 6-yard pass from M. Ryan	16	17
12/04	at Atlanta	Kickoff	ATL 26	8	42	Q2 4:19	3	Y. Koo: 50-yard FG	6	3
		Kickoff	ATL 25	5	42	Q2 2:01	1	Y. Koo: 51-yard FG	13	6
		Kickoff	ATL 25	8	75	Q3 4:03	5	M. Pruitt: 7-yard pass from M. Mariota	19	13
		Punt	ATL 26	16	64	Q4 9:21	4	Y. Koo: 28-yard FG	19	16
12/11	Baltimore	Punt	BAL 25	11	51	Q1 5:38	3	J. Tucker: 42-yard FG	0	3
		Punt	PIT 48	2	48	Q1 0:45	2	J. Dobbins: 4-yard run	0	10
		Interception	BAL 29	10	54	Q2 4:32	3	J. Tucker: 35-yard FG	7	13
		Missed FG	BAL 30	13	57	Q4 7:55	4	J. Tucker: 30-yard FG	7	16
12/18	at Carolina	Kickoff	CAR 15	11	85	Q1 6:36	5	Q2: D. Moore: 5-yard pass from S. Darnold	7	7
		Kickoff	CAR 25	11	64	Q3 6:25	3	Q4: E. Piñeiro: 29-yard FG	21	10
		Punt	CAR 27	7	59	Q4 4:06	3	E. Piñeiro: 32-yard FG	21	13
		Kickoff	CAR 37	5	29	Q4 0:45	1	E. Piñeiro: 52-yard FG	24	16
	AVG			8.0	57.0	3:41	3.1			

			S	STEELERS (	PPONE	NTS 2022 REC	GULAR SEA	SON SCORING DRIVES		
DATE	OPPONENT	ACOUIRED	DRIVE	PLAYS	YARDS	Q TIME	FIRST	SCORING PLAY	PIT	OPP
09/11	at Cincinnati	Kickoff	CIN 25	10	34	Q1 5:26	3	E. McPherson: 59-yard FG	7	3
03/11	at omenman	Punt	CIN 35	9	57	Q2 3:47	2	E. McPherson: 26-yard FG	17	6
		Punt	PIT 46	9	46	Q3 5:44	4	T. Boyd: 2-yard pass from J. Burrow	17	14
		Punt	CIN 40	9	60	Q4 1:25	5	J. Chase: 6-yard pass from J. Burrow	20	20
09/18	New England	Punt	NE 20	13	71	Q1 6:45	4	N. Folk: 28-yard FG	0	3
		Punt	NE 26	8	74	Q2 2:46	3	N. Agholor: 44-yard pass from M. Jones	3	10
		Muffed Punt	PIT 10	3	10	Q3 1:11	1	D. Harris: 2-yard run	6	17
09/22	at Cleveland	Missed FG	CLE 40	7	60	Q1 3:01	3	A. Cooper: 11-yard pass from J. Brissett	0	7
		Kickoff	CLE 21	12	79	Q2 5:57	6	D. Njoku: 7-yard pass from J. Brissett	7	13
		Punt Punt	CLE 14 CLE 20	14 11	70 80	Q3 7:02 Q3 6:35	4	C. York: 34-yard FG Q4: N. Chubb: 1-yard run	14 14	16 23
10/02	N.Y. Jets	Interception	PIT 36	7	16	Q1 3:32	1	G. Zuerlein: 38-yard FG	0	3
10/02	N.T. Jets	Punt	NYJ 30	9	70	Q1 4:28	4	Q2: Z. Wilson: 2-yard pass from B. Berrios	0	10
		Kickoff	NYJ 19	11	81	Q4 6:05	4	C. Davis: 5-yard pass from Z. Wilson	20	17
		Interception	NYJ 35	10	65	Q4 3:18	5	B. Hall: 2-yard run	20	24
10/09	at Buffalo	Kickoff	BUF 2	3	98	Q1 1:04	1	G. Davis: 98-yard pass from J. Allen	0	7
		Kickoff	BUF 35	7	48	Q1 2:57	2	T. Bass: 35-yard FG	3	10
		Punt	BUF 38	1	62	Q2 0:10	1	G. Davis: 62-yard pass from J. Allen	3	17
		Punt	BUF 47	2	53	Q2 0:33	3	S. Diggs: 15-yard pass from J. Allen	3	24
		Missed FG	BUF 23	8	77	Q2 2:37	4 2	K. Shakir: 24-yard pass from J. Allen	3	31
		Missed FG	BUF 35	2	65	Q4 0:57		J. Cook: 24-yard run	3	38
10/16	Tampa Bay	Kickoff	TB 28	12	60	Q1 4:48	4	R. Succop: 30-yard FG	7 7	3
		Punt Punt	TB 46 TB 49	11 4	45 15	Q1 5:24 Q2 0:23	4 1	Q2: R. Succop: 27-yard FG R. Succop: 54-yard FG	10	6 9
		Kickoff	TB 25	14	69	Q3 6:31	5	R. Succop: 24-yard FG	13	12
		Kickoff	TB 27	14	73	Q4 5:17	5	L. Fournette: 11-yard pass from T. Brady	20	18
10/23	at Miami	Kickoff	MIA 29	9	71	0114:15	5	R. Mostert: 8-yard pass from T. Tagovailoa	0	7
		Punt	MIA 35	8	59	Q1 3:59	3	J. Sanders: 24-yard FG	0	10
		Interception	MIA 47	7	30	Q1 2:12	2	J. Sanders: 42-yard FG	0	13
		Kickoff	MIA 15	8	56	Q2 1:48	2	J. Sanders: 47-yard FG	10	16
10/30	at Philadelphia	Punt	PHI 32	9	68	Q1 3:46	3	A. Brown: 39-yard pass from J. Hurts	0	7
		Kickoff	PHI 21	11	79	Q1 4:09	4	Q2: A. Brown: 27-yard pass from J. Hurts	7	14
		Punt	PHI 40 PHI 25	3 5	60	Q2 1:09	3	A. Brown: 29-yard pass from J. Hurts	7	21
		Kickoff Fumble	PHI 25 PHI 46	2	75 54	Q3 2:07 Q4 0:55	4 2	Z. Pascal: 34-yard pass from J. Hurts M. Sanders: 11-yard run	10 13	28 35
11/13	New Orleans	Punt	NO 34	9	40	0214:04	3	W. Lutz: 44-vard FG	10	33
11/13	New Offeatis	Punt	NO 34 NO 29	6	71	Q2 4.04 Q2 1:34	4	J. Johnson: 15-yard pass from A. Dalton	10	10
11/20	Cincinnati	Punt	CIN 43	5	30	Q1 2:09	1	E. McPherson: 45-yard FG	0	3
11/20	Cilicililati	Kickoff	CIN 43	6	79	Q1 2:09 Q1 3:58	3	S. Perine: 29-yard pass from J. Burrow	3	10
		Kickoff	CIN 8	10	92	Q2 6:20	5	S. Perine: 11-yard pass from J. Burrow	10	17
		Punt	CIN 41	7	59	Q3 3:05	3	T. Irwin: 1-yard pass from J. Burrow	20	24
		Kickoff	CIN 42	9	22	Q3 3:57	2	E. McPherson: 54-yard FG	23	27
		Punt	CIN 7	8	93	Q4 5:03	5	S. Perine: 6-yard pass from J. Burrow	23	34
		Downs	PIT 28	4	2	Q4 0:17	0	E. McPherson: 44-yard FG	23	37
11/28	at Indianapolis	Kickoff	IND 25	10	42	Q2 3:58	3	C. McLaughlin: 51-yard FG	13	3
		Kickoff	PIT 19	4	19	Q3 1:56	2	J. Taylor: 2-yard run	16	10
		Punt	IND 45	6	55	Q3 2:41	3	M. Pittman Jr.: 6-yard pass from M. Ryan	16	17
12/04	at Atlanta	Kickoff	ATL 26	8 5	42 42	Q2 4:19	3	Y. Koo: 50-yard FG	6	3
		Kickoff Kickoff	ATL 25 ATL 25	8	75	Q2 2:01 Q3 4:03	1 5	Y. Koo: 51-yard FG M. Pruitt: 7-yard pass from M. Mariota	13 19	6 13
		Punt	ATL 26	16	64	Q4 9:21	4	Y. Koo: 28-yard FG	19	16
12/11	Baltimore	Punt	BAL 25	11	51	Q1 5:38	3	J. Tucker: 42-yard FG	0	3
	Dantimore	Punt	PIT 48	2	48	Q1 0:45	2	J. Dobbins: 4-yard run	0	10
		Interception	BAL 29	10	54	Q2 4:32	3	J. Tucker: 35-yard FG	7	13
		Missed FG	BAL 30	13	57	Q4 7:55	4	J. Tucker: 30-yard FG	7	16
12/18	at Carolina	Kickoff	CAR 15	11	85	Q1 6:36	5	Q2: D. Moore: 5-yard pass from S. Darnold	7	7
		Kickoff	CAR 25	11	64	Q3 6:25	3	Q4: E. Piñeiro: 29-yard FG	21	10
		Punt	CAR 27	7	59	Q4 4:06	3	E. Piñeiro: 32-yard FG	21	13
		Kickoff	CAR 37	5	29	Q4 0:45	1	E. Piñeiro: 52-yard FG	24	16
12/24	Las Vegas	-	-	-	-	-	-		-	-
01/01	at Baltimore	-	-	-	-	-	-		-	-
01/08	Cleveland	-	-	-	-	-	-	-	-	-
	AVG			8.0	57.0	3:41	3.1			
	TOTALS			473		217:31	184			

STEEL	ERS				(AS OF DEC 20, 2022, 4:15 AM PST)		2022 :	<b>REGULAR SEASON</b>
PLAYS	3		NET Y	ARDS		TIME		
DATE	OPPONENT	PLAYS	DATE	OPPONENT	NET YARDS	DATE	OPPONENT	TIME
12/18	at Carolina	21 (touchdown)	12/18	at Carolina	91 (touchdown) [PEN: -15, GROSS: 106]	12/18	at Carolina	11:43 (touchdown)
12/4	at Atlanta	16 (field goal)	10/23	at Miami	86 (touchdown) [PEN: -10, GROSS: 96]	12/4	at Atlanta	7:36 (field goal)
9/18	New England	16 (field goal)	11/13	New Orleans	83 (field goal) [PEN: 5, GROSS: 78]	10/23	at Miami	7:29 (touchdown)
10/30	at Philadelphia	15 (field goal)	10/2	N.Y. Jets	82 (touchdown) [PEN: -5, GROSS: 87]	10/30	at Philadelphia	7:26 (touchdown)
10/23	at Miami	13 (touchdown)	11/28	at Indianapolis	79 (touchdown) [PEN: 0, GROSS: 79]	9/18	New England	7:07 (field goal)
10/9	at Buffalo	12 (field goal)	12/4	at Atlanta	75 (touchdown) [PEN: -5, GROSS: 80]	10/16	Tampa Bay	6:54 (field goal)
10/2	N.Y. Jets	12 (touchdown)	12/4	at Atlanta	75 (field goal) [PEN: 4, GROSS: 71]	10/2	N.Y. Jets	6:31 (touchdown)
11/28	at Indianapolis	12 (field goal)	9/18	New England	75 (touchdown) [PEN: 0, GROSS: 75]	11/13	New Orleans	6:22 (field goal)
10/9	at Buffalo	12 (downs)	10/30	at Philadelphia	75 (touchdown) [PEN: -9, GROSS: 84]	10/9	at Buffalo	6:18 (field goal)
11/13	New Orleans	12 (touchdown)	12/11	Baltimore	75 (touchdown) [PEN: 15, GROSS: 60]	12/11	Baltimore	6:02 (interception)
10/16	Tampa Bay	12 (field goal)	9/22	at Cleveland	75 (touchdown) [PEN: 0, GROSS: 75]	11/28	at Indianapolis	5:33 (field goal)
11/20	Cincinnati	10 (touchdown)	9/22	at Cleveland	75 (touchdown) [PEN: 0, GROSS: 75]	9/22	at Cleveland	5:27 (punt)
9/22	at Cleveland	10 (touchdown)	11/20	Cincinnati	72 (touchdown) [PEN: 0, GROSS: 72]	11/20	Cincinnati	4:51 (touchdown)
9/22	at Cleveland	10 (punt)	10/16	Tampa Bay	71 (touchdown) [PEN: 0, GROSS: 71]	9/11	at Cincinnati	4:22 (touchdown)
12/11	Baltimore	9 (missed fg)	10/9	at Buffalo	60 (missed fg) [PEN: 0, GROSS: 60]	12/24	Las Vegas	
12/11	Baltimore	9 (interception)	9/11	at Cincinnati	59 (touchdown) [PEN: 2, GROSS: 57]	1/1	at Baltimore	
9/11	at Cincinnati	8 (field goal)	12/24	Las Vegas		1/8	Cleveland	
	Las Vegas		1/1	at Baltimore	-		-	
1/1	at Baltimore	-	1/8	Cleveland	-		-	-
1/8	Cleveland	-	-	-			-	

OPPOI	NENT						(AS OF DEC 20, 2022, 4:15 AM PST)		2021 :	REGULAR SEASON
PLAYS	3			NET Y	ARDS			TIME		
DATE	OPPONENT	PLA	YS	DATE	OPPONENT	NE	T YARDS	DATE	OPPONENT	TIME
12/19	Tennessee	19 (	field goal)	12/5	Baltimore	99	(touchdown) [PEN: 5, GROSS: 94]	12/5	Baltimore	10:27 (touchdown)
1/3	Cleveland	17 (	touchdown)	11/21	at L.A. Chargers	98	(touchdown) [PEN: 0, GROSS: 98]	12/19	Tennessee	10:17 (field goal)
12/5	Baltimore	16 (	touchdown)	9/12	at Buffalo	91	(touchdown) [PEN: -5, GROSS: 96]	12/26	at Kansas City	8:10 (touchdown)
12/26	at Kansas City	14 (	touchdown)	11/8	Chicago	89	(field goal) [PEN: -15, GROSS: 104]	11/28	at Cincinnati	7:35 (touchdown)
11/28	at Cincinnati	14 (	touchdown)	10/31	at Cleveland	86	(touchdown) [PEN: 5, GROSS: 81]	10/10	Denver	7:26 (touchdown)
10/10	Denver	14 (	touchdown)	11/14	Detroit	85	(touchdown) [PEN: 0, GROSS: 85]	11/21	at L.A. Chargers	6:54 (touchdown)
10/3	at Green Bay	13 (	field goal)	11/28	at Cincinnati	84	(touchdown) [PEN: 6, GROSS: 78]	10/31	at Cleveland	6:51 (field goal)
10/3	at Green Bay	13 (	touchdown)	9/19	Las Vegas	82	(touchdown) [PEN: 0, GROSS: 82]	9/19	Las Vegas	6:23 (field goal)
9/19	Las Vegas	13 (	field goal)	12/9	at Minnesota	78	(touchdown) [PEN: -10, GROSS: 88]	9/26	Cincinnati	6:13 (field goal)
10/31	at Cleveland	13 (	field goal)	10/3	at Green Bay	76	(field goal) [PEN: 5, GROSS: 71]	10/3	at Green Bay	5:54 (punt)
9/12	at Buffalo	13 (	touchdown)	1/3	Cleveland	76	(touchdown) [PEN: 26, GROSS: 50]	9/12	at Buffalo	5:39 (touchdown)
11/14	Detroit	12 (	field goal)	10/10	Denver	75	(touchdown) [PEN: -10, GROSS: 85]	12/9	at Minnesota	5:19 (touchdown)
12/9	at Minnesota	12 (	touchdown)	10/17	Seattle	75	(touchdown) [PEN: 3, GROSS: 72]	10/17	Seattle	5:05 (touchdown)
11/21	at L.A. Chargers	12 (	touchdown)	9/26	Cincinnati	75	(touchdown) [PEN: 15, GROSS: 60]	11/8	Chicago	4:59 (field goal)
11/8	Chicago	12 (	field goal)	12/26	at Kansas City	74	(touchdown) [PEN: 0, GROSS: 74]	1/3	Cleveland	4:38 (touchdown)
11/21	at L.A. Chargers	12 (	touchdown)	1/9	at Baltimore	68	(touchdown) [PEN: 0, GROSS: 68]	11/14	Detroit	4:22 (punt)
10/17	Seattle	10 (	touchdown)	12/19	Tennessee	65	(downs) [PEN: 0, GROSS: 65]	1/9	at Baltimore	4:13 (interception)
9/26	Cincinnati	10 (	field goal)		-				-	
1/9	at Baltimore	8 (ir	nterception)		-				-	
1/9	at Baltimore	8 (fi	ield goal)		-				-	

DATE	OPPONENT	OFFENSE	DEFENSE
09/11	at Cincinnati	FG - 20 yards	FG - 26 yards
		TD - Pass	TD - Pass
			Downs
			TD - Pass Missed FG
09/18	New England	FG - 36 yards	FG - 28 yards
09/18	New England	TD - Pass	TD - Run
		ID-Fass	End of Game
09/22	at Cleveland	TD - Run	TD - Pass
05,22	at oleveland	TD - Run	TD - Pass
		FG - 34 yards	FG - 34 yards
		· ·	TD - Run
10/02	N.Y. Jets	TD - Run	TD - Pass
		TD - Run	TD - Pass
			TD - Run
10/09	at Buffalo	FG - 29 yards	Missed FG
		Missed FG Downs	FG - 35 yards TD - Pass
		Downs	Fumble
10/16	Tampa Bay	TD - Pass	FG - 30 yards
10/10	тапіра вау	FG - 25 yards	FG - 27 yards
		TD - Pass	FG - 24 yards
		12 1 222	TD - Pass
10/23	at Miami	TD - Pass	TD - Pass
		Interception	FG - 24 yards
			Downs
10/30	at Philadelphia	TD - Pass	TD - Run
		FG - 38 yards	
		FG - 29 yards	
11/13	New Orleans	TD - Run	TD - Pass
		FG - 33 yards Missed FG	
		FG - 33 yards	
		TD - Run	
11/20	Cincinnati	TD - Run	TD - Pass
' '		TD - Pass	TD - Pass
		FG - 30 yards	TD - Pass
		FG - 34 yards	
		TD - Run	
11/28	at Indianapolis	TD - Run	TD - Run Fumble
		FG - 25 yards TD - Run	TD - Pass
12/04	at Atlanta	TD - Pass	TD - Pass
12/04	at Atlanta	FG - 33 yards	FG - 28 yards
		End of Game	10 20 yards
12/11	Baltimore	TD - Run	TD - Run
		Interception	FG - 35 yards
		Missed FG	FG - 30 yards
		TD - Pass	
12/18	at Carolina	TD - Run	TD - Pass
		TD - Run	FG - 29 yards
		TD - Run	FG - 32 yards
12/24	Las Vegas	-	-
01/01	at Baltimore	-	-
01/08	Cleveland	-	-

	OFFENSE	DEFENSE
Inside the 20	44	42
Scores	36	35
Touchdowns	23	22
Field Goals	13	13
Total Points in 20	202	191
Fumbles	0	2
Interceptions	2	0
Missed Field Goals	3	2
Lost on Downs	2	2
End of Half/Game	1	1
TDs Outside	0	10
Red-Zone Percentage	52.3	52.4

					STEE	LERS 20	22 REG	ULAR S	EASON I	NSIDE 2	20 EFFI	CIENCY						
								STE	ELERS									
						Miss			Blk/					rive End	ls		Score	
Date	Opponent	Pos	TD	PAT	2-Pt.	PAT	FG	FGA	MFG	INT	Fum	Dwns	Half	Game	Pts	TD%	Pct.	Pts/Poss
09/11	at Cincinnati	2	1	1	0	0	1	1	0	0	0	0	0	0	10	50.0	100.0	5.0
09/18	New England	2	1	0	1	0	1	1	0	0	0	0	0	0	11	50.0	100.0	5.5
09/22	at Cleveland	3	2	2	0	0	1	1	0	0	0	0	0	0	17	66.7	100.0	5.7
10/02	N.Y. Jets	2	2	2	0	0	0	0	0	0	0	0	0	0	14	100.0	100.0	7.0
10/09	at Buffalo	4	0	0	0	0	1	2	1	0	0	2	0	0	3	0.0	25.0	0.8
10/16	Tampa Bay	3	2	2	0	0	1	1	0	0	0	0	0	0	17	66.7	100.0	5.7
10/23	at Miami	2	1	1	0	0	0	0	0	1	0	0	0	0	7	50.0	50.0	3.5
10/30	at Philadelphia	3	1	1	0	0	2	2	0	0	0	0	0	0	13	33.3	100.0	4.3
11/13	New Orleans	5	2	2	0	0	2	3	1	0	0	0	0	0	20	40.0	80.0	4.0
11/20	Cincinnati	5	3	3	0	0	2	2	0	0	0	0	0	0	27	60.0	100.0	5.4
11/28	at Indianapolis	3	2	1	1	0	1	1	0	0	0	0	0	0	18	66.7	100.0	6.0
12/04	at Atlanta	3	1	1	0	0	1	1	0	0	0	0	0	1	10	33.3	66.7	3.3
12/11	Baltimore	4	2	2	0	0	0	1	1	1	0	0	0	0	14	50.0	50.0	3.5
12/18	at Carolina	3	3	3	0	0	0	0	0	0	0	0	0	0	21	100.0	100.0	7.0
12/24	Las Vegas		-	-	-	-		-	-	-		-	-	-	-	-	-	-
01/01	at Baltimore			-	-	-							-	-				
01/08	Cleveland			-	-	-			-			-	-	-		-		
	TOTALS	44	23	21	2	0	13	16	3	2	0	2	0	1	202	52.3	81.8	4.6


			0	PPON	ENT 2	022 R	EGUL	AR SE	ASON	INSIE	)E 20	<b>EFFIC</b>	IENC	1				
							(	OPPO										
						Miss			Blk/				Di	rive En	ds		Score	
Date	Opponent	Pos	TD	PAT	2-Pt.	PAT	FG	FGA	MFG	INT	Fum	Dwns	Half	Game	Pts	TD%	Pct.	Pts/Poss
09/11	at Cincinnati	5	2	0	1	1	1	2	1	0	0	1	0	0	17	40.0	60.0	3.4
09/18	New England	3	1	1	0	0	1	1	0	0	0	0	0	1	10	33.3	66.7	3.3
09/22	at Cleveland	4	3	2	0	1	1	1	0	0	0	0	0	0	23	75.0	100.0	5.8
10/02	N.Y. Jets	3	3	3	0	0	0	0	0	0	0	0	0	0	21	100.0	100.0	7.0
10/09	at Buffalo	4	1	1	0	0	1	2	1	0	1	0	0	0	10	25.0	50.0	2.5
10/16	Tampa Bay	4	1	0	0	0	3	3	0	0	0	0	0	0	15	25.0	100.0	3.8
10/23	at Miami	3	1	1	0	0	1	1	0	0	0	1	0	0	10	33.3	66.7	3.3
10/30	at Philadelphia	1	1	1	0	0	0	0	0	0	0	0	0	0	7	100.0	100.0	7.0
11/13	New Orleans	1	1	1	0	0	0	0	0	0	0	0	0	0	7	100.0	100.0	7.0
11/20	Cincinnati	3	3	3	0	0	0	0	0	0	0	0	0	0	21	100.0	100.0	7.0
11/28	at Indianapolis	3	2	2	0	0	0	0	0	0	1	0	0	0	14	66.7	66.7	4.7
12/04	at Atlanta	2	1	1	0	0	1	1	0	0	0	0	0	0	10	50.0	100.0	5.0
12/11	Baltimore	3	1	1	0	0	2	2	0	0	0	0	0	0	13	33.3	100.0	4.3
12/18	at Carolina	3	1	1	0	0	2	2	0	0	0	0	0	0	13	33.3	100.0	4.3
12/24	Las Vegas																	
01/01	at Baltimore							-										-
01/08	Cleveland																	-
	TOTALS	42	22	18	1	2	13	15	2	0	2	2	0	1	191	52.4	83.3	4.5

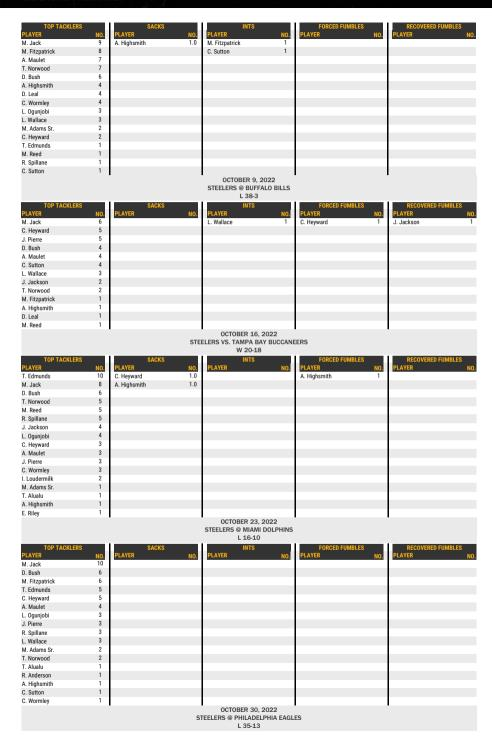
									22 RE	GULA	R SEA	ASON	YARDS	GAIN	IED BY	DOWN									
						9	STEELE	RS											OPPO	NENT					
		- 1	ST DOV	VN	2	ND DO	VN	3F	ED DO	WN	41	TH DO	WN	- 1	ST DOV	M	2	ND DO	WN	3	RD DOV	M	4	TH DO	WN
Date	Opponent	Att	Yds	Avg	Att	Yds	Avg	Att	Yds	Avg	Att	Yds	Avg	Att	Yds	Avg	Att	Yds	Avg	Att	Yds	Avg	Att	Yds	Avg
09/11	at Cincinnati	26	123	4.7	20	85	4.3	15	59	3.9	0	0	0.0	43	166	3.9	32	146	4.6	16	89	5.6	3	31	10.3
09/18	New England	24	107	4.5	19	84	4.4	15	52	3.5	0	0	0.0	26	131	5.0	23	107	4.7	17	138	8.1	0	0	0.0
09/22	at Cleveland	28	177	6.3	18	116	6.4	9	15	1.7	0	0	0.0	29	174	6.0	22	119	5.4	16	70	4.4	4	13	3.3
10/02	N.Y. Jets	29	162	5.6	18	77	4.3	12	59	4.9	1	2	2.0	27	91	3.4	24	126	5.3	15	109	7.3	1	22	22.0
10/09	at Buffalo	34	201	5.9	20	84	4.2	15	79	5.3	3	0	0.0	27	243	9.0	18	111	6.2	9	198	22.0	0	0	0.0
10/16	Tampa Bay	23	69	3.0	22	64	2.9	15	136	9.1	1	1	1.0	29	115	4.0	23	143	6.2	14	37	2.6	2	9	4.5
10/23	at Miami	29	139	4.8	24	115	4.8	14	62	4.4	2	25	12.5	28	204	7.3	19	93	4.9	14	75	5.4	1	0	0.0
10/30	at Philadelphia	30	134	4.5	24	151	6.3	12	0	0.0	3	13	4.3	25	197	7.9	15	86	5.7	12	113	9.4	1	5	5.0
11/13	New Orleans	37	158	4.3	24	128	5.3	17	86	5.1	1	7	7.0	19	87	4.6	13	47	3.6	12	52	4.3	1	0	0.0
11/20	Cincinnati	27	136	5.0	23	91	4.0	17	124	7.3	1	0	0.0	31	166	5.4	25	206	8.2	9	36	4.0	0	0	0.0
11/28	at Indianapolis	29	139	4.8	24	136	5.7	14	48	3.4	0	0	0.0	27	125	4.6	20	101	5.1	12	58	4.8	3	6	2.0
12/04	at Atlanta	29	140	4.8	24	121	5.0	12	90	7.5	0	0	0.0	25	182	7.3	17	86	5.1	10	39	3.9	1	2	2.0
12/11	Baltimore	28	176	6.3	17	109	6.4	8	44	5.5	0	0	0.0	27	173	6.4	19	82	4.3	13	52	4.0	2	2	1.0
12/18	at Carolina	28	93	3.3	24	112	4.7	16	120	7.5	0	0	0.0	18	64	3.6	14	84	6.0	11	61	5.5	0	0	0.0
12/24	Las Vegas											-									-			-	
01/01	at Baltimore											-									-				
01/08	Cleveland											-									-				
	TOTALS	401	1,954	4.9	301	1,473	4.9	191	974	5.1	12	48	4.0	381	2,118	5.6	284	1,537	5.4	180	1,127	6.3	19	90	4.7

			ST	<b>TEELERS 202</b>	2 REGULAR	SEASON THIE	RD DOWN EFI	FICIENCY				
					S	TEELERS						
Date	Opponent	3rd & 1	3rd & 2	3rd & 3	3rd & 4	3rd & 5	3rd & 6	3rd & 7	3rd & 8	3rd & 9	3rd & 10+	Total
09/11	at Cincinnati	1/1	2/4	0 / 1	0/2	1 / 2	0/0	0/0	0/1	0/0	0 / 4	4 / 15
09/18	New England	3/3	0 / 1	2/2	1/3	0/0	0/0	0/1	0/2	0/0	2/3	8 / 15
09/22	at Cleveland	0/0	0/0	0/2	0/0	0/3	0/0	0/0	0/1	1/1	0/2	1/9
10/02	N.Y. Jets	1/2	0/0	1/1	2/3	0 / 1	1/1	0/0	1/2	0/0	0/2	6 / 12
10/09	at Buffalo	0/0	0/0	1/1	1/2	1/1	0/3	0/0	1/3	0/1	1/4	5 / 15
10/16	Tampa Bay	0/0	0/0	0/0	1/1	0/3	2/2	0/1	0/1	0/0	4/7	7 / 15
10/23	at Miami	0 / 1	2/2	0/3	0/2	0/0	0/0	0/0	0/0	0/0	2/6	4 / 14
10/30	at Philadelphia	1/1	0/2	0 / 1	0/1	0 / 1	0/0	0/2	0/0	0/1	0/3	1 / 12
11/13	New Orleans	4/4	1/2	1/1	0/0	0 / 1	2/2	0/1	1/1	0/1	0 / 4	9 / 17
11/20	Cincinnati	2/2	0/0	1/1	1/3	0/0	0/0	2/4	1/1	1/3	0/3	8 / 17
11/28	at Indianapolis	1/2	3/5	0/0	0/0	1/1	1/1	0/1	0/0	1/1	0/3	7 / 14
12/04	at Atlanta	3/3	0/0	1/1	1/1	0 / 1	0/0	0/1	1/2	0/0	0/3	6 / 12
12/11	Baltimore	1/1	0/0	0/0	1/3	0 / 1	0/0	0/0	0/0	2/2	0/1	4/8
12/18	at Carolina	5/5	1/1	0/1	1/1	0 / 1	3 / 5	0/0	0/0	0/0	2/2	12 / 16
12/24	Las Vegas	-	-	-	-	-	-		-	-	-	-
01/01	at Baltimore	-	-	-	-	-	-	-	-	-	-	-
01/08	Cleveland	-	-	-	-	-	-		-		-	-
	TOTALS	22 / 25	9 / 17	7 / 15	9 / 22	3 / 16	9 / 14	2/11	5 / 14	5 / 10	11 / 47	82 / 191
		88.0%	52.9%	46.7%	40.9%	18.8%	64.3%	18.2%	35.7%	50.0%	23.4%	42.9%
		3RD & 1	1-3: 38 / 57 =	66.7%	3RD &	4-6: 21 / 52 =	40.4%	31	RD & 7-10+: 2	23 / 82 = 28.	0%	

			OF-	PONENT 202		SEASON THI	RD DOWN EF	FICIENCY				
Date	Opponent	3rd & 1	3rd & 2	3rd & 3	3rd & 4	3rd & 5	3rd & 6	3rd & 7	3rd & 8	3rd & 9	3rd & 10+	Total
		*****									**********	
09/11	at Cincinnati	1/1	2/2	1/2	1/2	2/2	0/2	1/1	0/2	0/0	0/2	8 / 16
09/18	New England	1/1	2/3	2/2	1/1	0/2	0/0	2/2	0/1	1/2	0/3	9 / 17
09/22	at Cleveland	3 / 5	0 / 1	1/2	1/1	0/0	0/0	0/0	0/1	1/2	0 / 4	6 / 16
10/02	N.Y. Jets	0/0	0/0	0/0	0/0	3/3	2/3	1/2	0 / 1	0 / 1	0/5	6 / 15
10/09	at Buffalo	0/0	0/0	0/0	2/3	1/2	0/0	0/0	0/0	0/1	2/3	5/9
10/16	Tampa Bay	1/3	2/3	0/0	1/2	0/0	0/0	0/1	0/0	0/1	0 / 4	4 / 14
10/23	at Miami	0/0	1/2	2/4	0 / 1	0/0	1/1	0/1	0/2	0/0	0/3	4 / 14
10/30	at Philadelphia	2/2	1/1	1/1	1/1	0/0	1/1	0/0	1/1	0/1	0 / 4	7 / 12
11/13	New Orleans	0/1	0/0	0/0	1/1	0/1	0/0	1/2	0/0	0/2	1/5	3 / 12
11/20	Cincinnati	1/1	0/0	0/0	1/1	1/1	0/0	0/1	0/1	0/1	0/3	3/9
11/28	at Indianapolis	2/3	0/0	0/2	0/2	0/0	1/2	0/1	0/0	0/0	0/2	3 / 12
12/04	at Atlanta	2/2	1/1	0 / 1	0/0	0/0	0/0	0/0	0/0	0/0	0/6	3 / 10
12/11	Baltimore	1/1	0/1	1/1	1/3	0/1	0/1	1/2	0/0	0 / 1	0/2	4 / 13
12/18	at Carolina	0/0	0 / 1	0/0	0 / 1	1/1	0/0	1/1	0/3	0/0	2/4	4 / 11
12/24	Las Vegas	-	-	-		-		-		-	-	-
01/01	at Baltimore	-	-	-	-	-	-	-	-		-	
01/08	Cleveland	-	-	-	-	-	-	-	-		-	
	TOTALS	14 / 20	9 / 15	8 / 15	10 / 19	8 / 13	5 / 10	7 / 14	1 / 12	2 / 12	5 / 50	69 / 180
		70.0%	60.0%	53.3%	52.6%	61.5%	50.0%	50.0%	8.3%	16.7%	10.0%	38.3%
		3RD &	1-3: 31 / 50 :	62.0%	3RD &	4-6: 23 / 42 :	54.8%	3	RD & 7-10+: 1	15 / 88 = 17.	0%	

				2022	REGULAR	EASON FOU	IRTH DOWN	<b>EFFICIENCY</b>	1				
				STEE	LERS					OPPO	NENT		
Date	Opponent	4th & 1	4th & 2	4th & 3	4th & 4	4th & 5+	Total	4th & 1	4th & 2	4th & 3	4th & 4	4th & 5+	Total
09/11	at Cincinnati	0/0	0/0	0/0	0/0	0/0	0/0	1/1	0 / 1	0/0	0/0	0 / 1	1/3
09/18	New England	0/0	0/0	0/0	0/0	0/0	0/0	0/0	0/0	0/0	0/0	0/0	0/0
09/22	at Cleveland	0/0	0/0	0/0	0/0	0/0	0/0	3/3	0/1	0/0	0/0	0/0	3 / 4
10/02	N.Y. Jets	1/1	0/0	0/0	0/0	0/0	1/1	0/0	0/0	0/0	0/0	1/1	1/1
10/09	at Buffalo	0/0	0/0	0/0	0/0	0/3	0/3	0/0	0/0	0/0	0/0	0/0	0/0
10/16	Tampa Bay	1/1	0/0	0/0	0/0	0/0	1/1	2/2	0/0	0/0	0/0	0/0	2/2
10/23	at Miami	1/1	0/0	0/0	0/0	1/1	2/2	0/0	0/0	0/1	0/0	0/0	0/1
10/30	at Philadelphia	2/2	1/1	1/1	0/0	0/0	4/4	0/0	1/1	0/0	0/0	0/0	1/1
11/13	New Orleans	0/0	1/1	0/0	0/0	0/0	1/1	0 / 1	0/0	0/0	0/0	0/0	0 / 1
11/20	Cincinnati	0/0	0/0	0/0	0/0	0/1	0/1	0/0	0/0	0/0	0/0	0/0	0/0
11/28	at Indianapolis	0/0	0/0	0/0	0/0	0/0	0/0	1/1	0/0	1/2	0/0	0/0	2/3
12/04	at Atlanta	0/0	0/0	0/0	0/0	0/0	0/0	1/1	0/0	0/0	0/0	0/0	1/1
12/11	Baltimore	0/0	0/0	0/0	0/0	0/0	0/0	1/2	0/0	0/0	0/0	0/0	1/2
12/18	at Carolina	0/0	0/0	0/0	0/0	0/0	0/0	0/0	0/0	0/0	0/0	0/0	0/0
12/24	Las Vegas	-	-	-	-	-	-	-	-	-	-	-	
01/01	at Baltimore	-	-	-	-	-	-	-	-	-	-	-	-
01/08	Cleveland	-	-	-	-	-	-	-	-	-	-	-	
	TOTALS	5/5	2/2	1/1	0/0	1 / 5	9 / 13	9 / 11	1/3	1/3	0/0	1/2	12 / 19
		100.0%	100.0%	100.0%	0.0%	20.0%	69.2%	81.8%	33.3%	33.3%	0.0%	50.0%	63.2%









			(/	AS OF DE	C 20, 2022	, 4:15 AM PST	)					2022	: REGUL	AR SE	ASON
DATE	OPPONENT	TT	SOLO	ASST	SACKS	SACK YDS	INTS	INT YDS	PD	DTD	DS	TFL	QBH	FF	FR
9/11	at Cincinnati	87	58	29	7	39.0	4	31.0	9	1	0	9	11	2	1
9/18	New England	65	34	31	0	0.0	1	13.0	5	0	0	1	3	0	0
9/22	at Cleveland	75	48	27	2	15.0	0	0.0	4	0	0	3	4	0	0
10/2	N.Y. Jets	63	35	28	1	4.0	2	60.0	4	0	0	5	6	0	0
10/9	at Buffalo	39	27	12	0	0.0	1	0.0	8	0	0	2	1	1	1
10/16	Tampa Bay	65	45	20	2	14.0	0	0.0	4	0	0	4	5	1	0
10/23	at Miami	57	37	20	0	0.0	0	0.0	5	0	0	4	1	0	0
10/30	at Philadelphia	47	32	15	3	18.0	0	0.0	5	0	0	4	4	0	0
11/13	New Orleans	44	28	16	2	17.0	2	2.0	5	0	0	2	2	1	0
11/20	Cincinnati	61	32	29	2	9.0	2	3.0	8	0	0	4	7	0	0
11/28	at Indianapolis	65	35	30	3	19.0	1	0.0	5	0	0	2	8	2	1
12/4	at Atlanta	52	33	19	1	7.0	1	16.0	3	0	0	3	3	0	0
12/11	Baltimore	70	38	32	2	10.0	0	0.0	1	0	0	3	4	1	0
12/18	at Carolina	42	25	17	4	37.0	0	0.0	2	0	0	6	6	1	0
12/24	Las Vegas		-	-	-	-		-				-			
1/1	at Baltimore		-	-	-	-		-				-			
1/8	Cleveland		-	-	-	-		-				-			
	2022 TOTALS	832	507	325	29	189.0	14	125.0	68	1	0	52	65	9	3

	AMERICAN FO	OOTBALL CONFERENC	Ε			
		OFFENSE			DEFENSE	
Dalkim are Daviene	TOTAL	RUSH	PASS	TOTAL	RUSH	PASS
Baltimore Ravens	4 3	2 5	6 5	13 *1	*1 6	16 *1
Buffalo Bills	6	11	4	9	3	13
Cleveland Browns	10	3	15	3	5	3
Denver Broncos	11	7	10	4	8	4
Houston Texans	16	16	16	15	15	11
Indianapolis Colts	8	*1	14	8	4	10
Jacksonville Jaguars	15	10	12	10	12	9
Kansas City Chiefs	*1	8	2	14	10	14
Las Vegas Raiders		13	3	6	9	7
Los Angeles Chargers		9	*1	11	14	6
Miami Dolphins		15 6	9 7	7 2	7 11	8 2
New England Patriots	14	12	11	16	13	15
New York Jets  Pittsburgh Steelers	12	14	8	12	16	5
Tennessee Titans	9	4	13	5	2	12
	NATIONAL FO	OOTBALL CONFERENC				
		OFFENSE			DEFENSE	
	TOTAL	RUSH	PASS	TOTAL	RUSH	PASS
Arizona Cardinals	4	4	5	7	11	4
Atlanta Falcons	14	16	8	13	15	9
Carolina Panthers	15	12	13	*1	10	2
Chicago Bears	12 *1	7	14 2	3 10	12 8	*1 10
Dallas Cowboys	-	3 11	9	15	8 16	13
Green Bay Packers		10	4	5	7	5
Los Angeles Rams	5	14	3	9	3	12
Minnesota Vikings	7	9	6	16	14	14
New Orleans Saints		8	16	4	2	7
New York Giants	16	13	15	11	13	8
Philadelphia Eagles	8	*1	12	6	6	6
San Francisco 49ers	3	2	7	2	4	3
Seattle Seahawks	9	5	11	14	9	16
Tampa Bay Buccaneers	2	15	*1	8	*1	11
W. D. A.	10	,	10	10	-	4.5
Washington Commanders	10	6 FOOTRALL LEAGUE	10	12	5	15
Washington Commanders		FOOTBALL LEAGUE	10	12	5 DEFENSE	15
Washington Commanders		•	10 PASS	12 TOTAL		15 PASS
Washington Commanders	NATIONAL	FOOTBALL LEAGUE				
Arizona Cardinals	NATIONAL  TOTAL  8 29	FOOTBALL LEAGUE OFFENSE RUSH 10 31	PASS 10 16	<b>TOTAL</b> 11 26	DEFENSE RUSH 20 27	PASS 7 18
Arizona Cardinals	NATIONAL  8 29 6	FOOTBALL LEAGUE OFFENSE RUSH 10 31 3	PASS 10 16 13	TOTAL 11 26 25	DEFENSE RUSH 20 27 *1	PASS 7 18 32
Arizona Cardinals	NATIONAL  8 29 6 5	FOOTBALL LEAGUE OFFENSE RUSH 10 31 3 6	PASS 10 16 13 9	TOTAL 11 26 25 *1	DEFENSE RUSH 20 27 *1 13	PASS 7 18 32 *1
Arizona Cardinals	NATIONAL  8 29 6 5 30	FOOTBALL LEAGUE OFFENSE RUSH 10 31 3 6 20	PASS 10 16 13 9	TOTAL 11 26 25 *1 2	DEFENSE RUSH 20 27 *1 13	PASS 7 18 32 *1 4
Arizona Cardinals Atlanta Falcons Baltimore Ravens Buffalo Bills Carolina Panthers Chicago Bears	NATIONAL  8 29 6 5 30 24	FOOTBALL LEAGUE OFFENSE RUSH 10 31 3 6 20 14	PASS 10 16 13 9 29 30	TOTAL 11 26 25 *1 2 6	DEFENSE RUSH 20 27 *1 13 18 23	PASS 7 18 32 *1 4
Arizona Cardinals Atlanta Falcons Baltimore Ravens Buffalo Bills Carolina Panthers Chicago Bears Cincinnati Bengals	NATIONAL  8 29 6 5 30 24 13	FOOTBALL LEAGUE OFFENSE RUSH 10 31 3 6 20	PASS 10 16 13 9 29 30 7	TOTAL 11 26 25 *1 2 6 18	DEFENSE RUSH 20 27 *1 13 18 23	PASS 7 18 32 *1 4 1 3 26
Arizona Cardinals	NATIONAL  8 29 6 5 30 24	FOOTBALL LEAGUE OFFENSE RUSH 10 31 3 6 20 14 23	PASS 10 16 13 9 29 30	TOTAL 11 26 25 *1 2 6	DEFENSE RUSH 20 27 *1 13 18 23	PASS 7 18 32 *1 4
Arizona Cardinals Atlanta Falcons Baltimore Ravens Buffalo Bills Carolina Panthers Chicago Bears Cincinnati Bengals Cleveland Browns Dallas Cowboys	NATIONAL  8 29 6 5 30 24 13 18	FOOTBALL LEAGUE OFFENSE RUSH 10 31 3 6 20 14 23 4	PASS 10 16 13 9 29 30 7 27	TOTAL 11 26 25 *1 2 6 18	DEFENSE RUSH 20 27 *1 13 18 23 5	PASS 7 18 32 *1 4 1 3 26 5
Arizona Cardinals	NATIONAL  8 29 6 5 30 24 13 18 *1	FOOTBALL LEAGUE OFFENSE RUSH 110 31 3 6 6 220 14 23 4	PASS 10 16 13 9 29 30 7 27	TOTAL 11 26 25 *1 2 6 18 5 T 19	DEFENSE RUSH 20 27 *1 13 18 23 5 12	PASS 7 18 32 *1 4 1 3 26 5 20
Arizona Cardinals Atlanta Falcons Baltimore Ravens Buffalo Bills Carolina Panthers Chicago Bears Cincinnati Bengals Cleveland Browns Dallas Cowboys Denver Broncos Detroit Lions Green Bay Packers	NATIONAL  8 29 6 5 30 24 13 18 *1 19 22 10	FOOTBALL LEAGUE OFFENSE RUSH 10 31 3 6 20 14 23 4 9 13 19 18	PASS 10 16 13 9 29 30 7 27 2 19 18 8	TOTAL  11  26  25  *1  2  6  18  5  T 19  8  29  9	DEFENSE RUSH 20 27 *1 13 18 23 5 12 16 15 28	PASS 7 18 32 *1 4 1 3 26 5 20 8 24 10
Arizona Cardinals Atlanta Falcons Baltimore Ravens Buffalo Bills Carolina Panthers Chicago Bears Cincinnati Bengals Cleveland Browns Dallas Cowboys Denver Broncos Detroit Lions Green Bay Packers Houston Texans	NATIONAL  8 29 6 5 30 24 13 18 *1 19 22 10 32	FOOTBALL LEAGUE OFFENSE RUSH 10 31 3 6 20 14 23 4 9 13 19 18	PASS 10 16 13 9 29 30 7 27 2 19 18 8 28	TOTAL  11 26 25 *1 2 6 18 5 T 19 8 29 9 31	DEFENSE RUSH 20 27 *1 13 18 23 5 12 16 15 28 11	PASS 7 18 32 *1 4 1 3 26 5 20 8 24 10 23
Arizona Cardinals Atlanta Falcons Baltimore Ravens Buffalo Bills Carolina Panthers Chicago Bears Cincinnati Bengals Cleveland Browns Dallas Cowboys Denver Broncos Detroit Lions Green Bay Packers Indianapolis Colts Indianapolis Colts	NATIONAL  8 29 6 5 30 24 13 18 *1 19 22 10 32 16	FOOTBALL LEAGUE OFFENSE RUSH 10 31 3 6 20 14 23 4 9 13 19 18 32 2	PASS 10 16 13 9 29 30 7 27 2 19 18 8 28 26	TOTAL  11 26 25 *1 2 6 18 5 T 19 8 29 9 31 16	DEFENSE RUSH 20 27 *1 13 18 23 5 12 16 15 28 11 31 10	PASS 7 18 32 *1 4 1 3 26 5 20 8 24 10 23 19
Arizona Cardinals Atlanta Falcons Baltimore Ravens Buffalo Bills Carolina Panthers Chicago Bears Cincinnati Bengals Cleveland Browns Dallas Cowboys Denver Broncos Detroit Lions Green Bay Packers Houston Texans Indianapolis Colts Jacksonville Jaguars	NATIONAL  8 29 6 5 30 24 13 18 *1 19 22 10 32 16 27	FOOTBALL LEAGUE OFFENSE RUSH 10 31 3 6 6 20 14 23 4 9 13 19 18 32 2 2 22	PASS 10 16 13 9 29 30 7 27 2 19 18 8 8 28 26 22	TOTAL  11  26  25  *1  2  6  18  5  T 19  8  29  9  31  16  20	DEFENSE RUSH 20 27 +1 13 18 23 12 16 16 15 28 11 31 10 23 1	PASS 7 18 32 *1 4 1 3 26 5 20 8 24 10 23 19 1 17
Arizona Cardinals Atlanta Falcons Baltimore Ravens Buffalo Bills Carolina Panthers Chicago Bears Cincinnati Bengals Cleveland Browns Dallas Cowboys Denver Broncos Detroit Lions Green Bay Packers Houston Texans Indianapolis Colts Jacksonville Jaguars Kansas City Chiefs	NATIONAL  8 29 6 5 30 24 13 18 *1 19 22 10 32 16 27 3	FOOTBALL LEAGUE OFFENSE RUSH 10 31 3 6 20 14 23 4 9 13 19 18 32 2 2 2 2	PASS 10 16 13 9 29 30 7 7 27 2 19 18 8 28 26 22 4	TOTAL  11 26 25 *1 2 6 18 5 T 19 8 29 9 31 16 20 27	DEFENSE RUSH 20 27 41 13 18 25 5 12 16 15 28 111 10 23 21	PASS 7 18 32 *1 1 3 26 5 20 8 24 10 23 19 1 17 27
Arizona Cardinals Atlanta Falcons Baltimore Ravens Buffalo Bills Carolina Panthers Chicago Bears Cincinnati Bengals Cleveland Browns Dallas Cowboys Denver Broncos Detroit Lions Green Bay Packers Houston Texans Indianapolis Colts Jacksonville Jaguars Kansas City Chiefs Las Vegas Raiders	NATIONAL  8 29 6 5 30 24 13 18 *1 19 22 10 22 16 27 3 11	FOOTBALL LEAGUE OFFENSE RUSH 10 31 3 6 20 14 23 4 9 13 19 18 32 2 22 22 22 16 28	PASS 10 16 13 9 29 30 7 27 2 19 18 8 28 26 22 4	TOTAL  11  26  25  *1  2  6  18  5  T 19  8  29  9  31  16  20  27  14	DEFENSE RUSH 20 27 **1 13 18 23 7 12 16 15 28 11 10 23 7 21 11 19	PASS 7 18 32 *1 4 4 5 5 20 8 24 10 23 19 17 27 13
Arizona Cardinals Atlanta Falcons Baltimore Ravens Buffalo Bills Carolina Panthers Chicago Bears Cincinnati Bengals Cleveland Browns Dallas Cowboys Denver Broncos Detroit Lions Green Bay Packers Houston Texans Indianapolis Colts Jacksonville Jaguars Kansas City Chiefs Las Vegas Raiders Los Angeles Chargers	NATIONAL  8 29 6 5 30 24 13 18 *1 19 22 10 32 16 27 3 11 4	FOOTBALL LEAGUE OFFENSE RUSH 10 31 3 6 20 14 23 4 9 13 19 18 32 2 2 2 2	PASS 10 16 13 9 29 30 7 27 2 19 18 8 28 26 22 4 6 2	TOTAL  11 26 25 *1 2 6 18 5 T 19 8 29 9 31 16 20 27 14 T 23	DEFENSE RUSH 20 27 *1 1 13 18 23 1 12 16 15 28 11 1 10 23 1 21 1 19 30 30 30	PASS 7 18 32 *1 4 1 3 26 5 20 8 24 10 23 19 1 17 27 13 12
Arizona Cardinals Atlanta Falcons Baltimore Ravens Buffalo Bills Carolina Panthers Chicago Bears Cincinnati Bengals Cleveland Browns Dallas Cowboys Denver Broncos Detroit Lions Green Bay Packers Houston Texans Indianapolis Colts Jacksonville Jaguars Kansas City Chiefs Las Vegas Raiders Los Angeles Chargers Los Angeles Chargers	NATIONAL  8 29 6 5 30 24 13 18 *1 19 22 10 32 16 27 3 11 4 9	FOOTBALL LEAGUE OFFENSE RUSH 10 31 3 6 20 14 23 4 9 13 19 18 32 2 2 2 2 2 2 16 28 21 16 28	PASS 10 16 13 9 29 30 7 27 2 19 18 8 28 26 22 4 6 6 2 5	TOTAL  11  26  25  *1  2  6  18  5  T 19  8  29  9  31  16  20  27  14	DEFENSE RUSH 20 27 11 13 18 25 5 12 16 15 28 11 10 23 11 19 30 6	PASS 7 18 32 *1 4 4 5 5 20 8 24 10 23 19 17 27 13
Arizona Cardinals Atlanta Falcons Baltimore Ravens Buffalo Bills Carolina Panthers Chicago Bears Cincinnati Bengals Cleveland Browns Dallas Cowboys Denver Broncos Detroit Lions Green Bay Packers Houston Texans Indianapolis Colts Jacksonville Jaguars Kanass City Chiefs Las Vegas Raiders Los Angeles Chargers Los Angeles Chargers Los Angeles Chargers Los Angeles Rams Miami Dolphins	NATIONAL  8 29 6 5 30 24 13 18 *1 19 22 10 32 16 27 3 11 4 9	FOOTBALL LEAGUE OFFENSE RUSH 10 31 3 6 6 20 14 23 4 9 13 19 18 32 2 22 16 28 21	PASS 10 16 13 9 29 30 7 27 2 19 18 8 28 26 22 4 6 2	TOTAL  11 26 25 *1 2 6 18 5 T 19 8 29 9 31 16 20 27 14 T 23	DEFENSE RUSH 20 27 *1 1 13 18 23 1 12 16 15 28 11 1 10 23 1 21 1 19 30 30 30	PASS 7 18 32 *1 4 1 3 26 5 20 8 24 10 23 10 27 13 12 22
Arizona Cardinals Atlanta Falcons Baltimore Ravens Buffalo Bills Carolina Panthers Chicago Bears Cincinnati Bengals Cleveland Browns Dallas Cowboys Denver Broncos Detroit Lions Green Bay Packers Houston Texans Indianapolis Colts Jacksonville Jaguars Kansas City Chiefs Las Vegas Raiders Los Angeles Chargers Los Angeles Chargers	NATIONAL  8 29 6 5 30 24 13 18 *1 19 22 10 32 27 3 11 4 9 25 12	FOOTBALL LEAGUE OFFENSE RUSH 10 31 3 6 20 14 9 13 13 19 18 32 2 22 22 16 28 21 25 30	PASS 10 16 13 9 29 30 7 27 2 19 18 8 28 26 22 4 6 2 2 5 17	TOTAL  11  26  25  *1  2  6  18  5  T 19  8  29  9  31  16  20  27  14  T 23  17	DEFENSE RUSH 20 27 11 13 18 23 17 12 16 15 28 11 10 23 17 19 30 6 6 14	PASS 7 18 32 *1 4 13 26 5 20 8 24 10 23 19 17 27 13 12 22 21 16
Arizona Cardinals Atlanta Falcons Baltimore Ravens Buffalo Bills Carolina Panthers Chicago Bears Cincinnati Bengals Cleveland Browns Dallas Cowboys Denver Broncos Detroit Lions Green Bay Packers Houston Texans Indianapolis Colts Jacksonville Jaguars Kanass City Chiefs Las Vegas Raiders Los Angeles Chargers Los Angeles Rams Miami Dolphins Minnesota Vikings New England Patriots New Orleans Saints	NATIONAL  8 29 6 5 30 24 13 18 *1 19 22 10 32 16 27 3 11 4 9 25 12 15 28	FOOTBALL LEAGUE OFFENSE RUSH 10 31 3 6 20 14 23 4 9 13 13 32 2 22 22 22 16 28 21 25 30 17 8 8 15	PASS 10 16 13 9 29 30 7 27 2 19 18 8 8 28 26 22 4 6 22 5 17 11 14 32	TOTAL  11 26 25 *1 2 6 18 5 T 19 8 29 9 31 16 20 27 14 T 23 17 15 30 4 7	DEFENSE RUSH 20 27 11 11 13 18 23 17 12 16 16 15 28 11 11 10 23 17 19 30 6 6 6 6 6 6 6 6 6 6 6 6 6 6 6 6 6 6	PASS 7 18 32 *1 4 13 26 5 20 8 24 10 23 19 17 27 13 12 22 16 28 2 14
Arizona Cardinals Atlanta Falcons Baltimore Ravens Buffalo Bills Carolina Panthers Chicago Bears Cincinnati Bengals Cleveland Browns Dallas Cowboys Denver Broncos Detroit Lions Green Bay Packers Houston Texans Indianapolis Colts Jacksonville Jaguars Kansas City Chiefs Las Vegas Raiders Los Angeles Chargers Los Angeles Rams Miami Dolphins Minnesota Vikings New Grleans Saints New Orleans Saints	NATIONAL  8 29 6 5 30 24 13 18 *1 19 22 10 32 16 27 3 11 4 9 25 12 15 28 31	FOOTBALL LEAGUE OFFENSE RUSH 10 31 3 6 20 14 23 4 9 13 19 18 32 2 22 26 16 28 21 25 30 17 8 15	PASS 10 16 13 9 29 30 7 27 2 19 18 8 28 26 22 4 6 2 5 17 11 14 32 31	TOTAL  11 26 25 *1 2 6 18 5 T 19 8 29 9 31 16 20 27 14 T 23 17 15 30 4 7	DEFENSE RUSH 20 27 **1 13 18 23 5 12 16 15 5 28 11 10 23 21 19 30 6 14 26 22 24 4 4	PASS 7 18 32 *1 4 7 26 5 20 8 24 10 23 19 17 17 27 13 12 22 14 16 28 2 14
Arizona Cardinals Atlanta Falcons Baltimore Ravens Buffalo Bills Carolina Panthers Chicago Bears Cincinnati Bengals Cleveland Browns Dallas Cowboys Denver Broncos Detroit Lions Green Bay Packers Houston Texans Indianapolis Colts Jacksorville Jaguars Kansas City Chiefs Las Vegas Raiders Los Angeles Chargers Los Angeles Chargers Los Angeles Rams Miami Dolphins Minnesota Vikings New Orleans Saints New Orleans Saints New Orleans Saints New Ork Glants New York Glants	NATIONAL  8 29 6 5 30 24 13 18 19 22 10 32 16 27 3 11 4 9 25 12 15 28 31 26	FOOTBALL LEAGUE OFFENSE RUSH 10 31 3 6 20 14 23 4 9 13 19 18 32 2 2 22 16 28 21 17 8 15 30 17	PASS 10 16 13 9 29 30 7 27 21 19 18 8 28 26 22 4 6 2 5 17 11 14 32 31	TOTAL  11 26 25 *1 2 6 18 5 T 19 8 29 9 31 16 20 27 14 T 23 17 15 30 4 7 21	DEFENSE RUSH 20 27 1 13 18 23 5 12 16 15 28 11 11 31 10 23 21 19 30 6 14 26 22 4 25 29	PASS 7 18 32 *1 4 1 3 26 5 20 8 24 100 23 19 7 17 27 13 12 22 16 28 2 2 14 15 30
Arizona Cardinals Atlanta Falcons Baltimore Ravens Buffalo Bills Carolina Panthers Chicago Bears Cincinnati Bengals Cleveland Browns Dallas Cowboys Denver Broncos Detroit Lions Green Bay Packers Houston Texans Indianapolis Colts Jacksonville Jaguars Kanass City Chiefs Las Vegas Raiders Los Angeles Chargers Los Angeles Rams Miami Dolphins Minnesota Vikings New Orlans Saints New Orleans Saints New Ork Giants New Ork Jesses	NATIONAL  8 29 6 5 30 24 13 18 *1 19 22 10 32 16 27 3 11 4 9 25 12 15 28 31 26 14	FOOTBALL LEAGUE OFFENSE RUSH 10 31 3 6 20 14 23 4 9 13 19 18 32 2 22 22 16 28 21 16 28 21 17 25 30 17 8 15 24 27 *1	PASS 10 16 13 9 29 30 7 27 2 19 18 8 28 26 22 4 6 2 2 5 17 11 14 32 31 20 25	TOTAL  11 26 25 *1 2 6 18 5 T 19 8 29 9 31 16 20 27 14 T 23 17 15 30 4 7 21 32	DEFENSE RUSH 20 27 11 13 18 23 17 21 16 15 28 11 11 10 23 17 21 11 19 30 6 6 6 6 14 26 22 4 25 29 9	PASS 7 18 32 *1 4 13 26 5 20 8 24 10 23 19 17 27 13 12 22 16 28 2 14 15 30 11
Arizona Cardinals Atlanta Falcons Baltimore Ravens Buffalo Bills Carolina Panthers Chicago Bears Cincinnati Bengals Cleveland Browns Dallas Cowboys Denver Broncos Detroit Lions Green Bay Packers Houston Texans Indianapolis Colts Jacksonville Jaguars Kansas City Chief's Las Vegas Raiders Los Angeles Rams Miami Dolphins Minnesota Vikings New England Patriots New Orleans Saints New Orleans Saints New York Giants New York Giants New York Giants New Philadelphia Eagles Philadelphia Eagles Philadelphia Eagles Phitaburgh Steelers	NATIONAL  8 29 6 5 30 24 13 18 *1 19 22 10 32 16 27 3 11 4 9 25 12 15 28 31 26 14 23	FOOTBALL LEAGUE OFFENSE RUSH 10 31 3 6 20 14 23 4 9 13 31 9 18 32 2 22 22 16 28 21 25 30 17 8 15 24 27 *1	PASS 10 16 13 9 29 30 7 27 27 29 18 8 28 26 22 4 6 22 5 17 11 14 32 31 20 25 15	TOTAL  11 26 25 *1 2 6 18 5 T 19 8 29 9 31 16 20 27 14 T 23 17 15 30 4 7 21 32 10 24	DEFENSE RUSH 20 27 **1 13 18 23 5 12 16 15 28 11 10 23 21 19 30 6 14 26 22 4 4 25 29 9 32	PASS 7 18 32 *1 4 13 26 5 20 8 24 10 23 19 17 7 7 13 12 22 16 28 2 14 15 30 11 9
Arizona Cardinals Atlanta Falcons Baltimore Ravens Buffalo Bills Carolina Panthers Chicago Bears Cincinnati Bengals Cleveland Browns Dallas Cowboys Denver Broncos Detroit Lions Green Bay Packers Houston Texans Indianapolis Colts Jacksorville Jaguars Kansas City Chiefs Las Vegas Raiders Los Angeles Chargers Los Angeles Chargers Los Angeles Rams Miami Dolphins Minnesota Vikings New Orleans Saints New Orleans Saints New Orleans Saints New York Jets Philadelphia Eagles Phitsburgh Steelers San Francisco 49ers	NATIONAL  8 29 6 5 30 24 13 18 **1 19 22 10 32 16 27 3 11 4 9 25 12 28 31 26 14 23 7	FOOTBALL LEAGUE OFFENSE RUSH 10 31 3 6 20 14 23 4 9 13 19 18 32 2 2 22 26 16 28 21 25 30 17 8 15 24 27 *11 29 7	PASS 10 16 13 9 29 30 7 27 2 19 18 8 28 26 6 22 4 6 2 5 17 11 14 32 21 20 25 15 12	TOTAL  11 26 25 *1 2 6 18 5 T 19 8 29 9 31 16 20 27 14 T 23 17 15 30 4 7 21 32 10 24 3	DEFENSE RUSH 20 27 1 11 13 18 23 5 12 16 16 15 28 11 10 23 11 19 30 6 14 26 22 4 25 29 9 9 37	PASS 7 18 32 *1 4 1 3 26 5 20 8 24 100 23 19 17 27 13 12 22 16 28 2 2 14 15 30 11 9 6
Arizona Cardinals Atlanta Falcons Baltimore Ravens Buffalo Bills Carolina Panthers Chicago Bears Cincinnati Bengals Cleveland Browns Dallas Cowboys Denver Broncos Detroit Lions Green Bay Packers Houston Texans Indianapolis Colts Jacksonville Jaguars Kansas City Chiefs Las Vegas Raiders Los Angeles Chargers Los Angeles Rams Miami Dolphins Minnesota Vikings New England Patriotts New Orleans Saints New Orleans Saints New Orleans Saints New Orleans Saints New York Glants New York Glants New York Glants New Orkels Philadelphia Eagles Pittsburgh Steelers San Francisco 49ers Seattle Seehawks	NATIONAL  8 29 6 5 30 24 13 18 *1 19 22 10 32 16 27 3 11 4 9 25 12 15 28 31 26 14 23 7	FOOTBALL LEAGUE OFFENSE RUSH 10 31 3 6 20 14 23 4 9 13 19 18 32 2 2 22 16 28 21 16 28 21 17 25 30 17 8 8 15 24 27 *1 29 7 11	PASS 10 16 13 9 29 30 7 27 2 19 18 8 28 26 22 4 6 22 5 17 11 14 32 31 20 25 15 12	TOTAL  11 26 25 +1 2 6 18 5 T 19 8 29 9 31 16 20 27 14 T 23 17 15 30 4 7 21 32 10 24 3	DEFENSE RUSH 20 27 1 11 13 18 23 5 12 16 15 28 11 10 23 19 30 6 14 26 22 4 25 29 9 32 7 7 17	PASS 7 18 32 *1 4 1 3 26 5 20 8 24 10 23 19 17 27 13 12 22 16 28 2 14 15 30 11 9 6 31
Arizona Cardinals Atlanta Falcons Baltimore Ravens Buffalo Bills Carolina Panthers Chicago Bears Cincinnati Bengals Cleveland Browns Dallas Cowboys Denver Broncos Detroit Lions Green Bay Packers Houston Texans Indianapolis Colts Jacksonville Jaguars Kansas City Chief's Las Vegas Raiders Los Angeles Rams Miami Dolphins Minnesota Vikings New England Patriots New Orleans Saints New Orleans Saints New York Giants New York Giants New Pork Jets Phitabelphia Eagles Pittsburgh Steelers San Francisco 49ers Seattle Seahawks Tampa Bay Buccaneers	NATIONAL  8 29 6 5 30 24 13 18 *1 19 22 10 32 16 27 3 11 4 9 25 12 15 28 31 26 14 23 7 20 2	FOOTBALL LEAGUE OFFENSE RUSH 10 31 3 6 20 14 23 4 9 13 13 19 18 32 2 22 22 16 28 21 25 30 17 8 15 24 27 *1 29 7 111	PASS 10 16 13 9 29 30 7 27 2 19 18 8 28 26 6 22 4 6 2 5 17 11 14 32 21 20 25 15 12	TOTAL  11 26 25 *1 2 6 18 5 T 19 8 29 9 31 16 20 27 14 T 23 17 15 30 4 7 21 32 10 24 3 28 13	DEFENSE RUSH 20 27 **1 13 18 23 5 12 16 15 28 11 10 23 21 11 23 21 14 26 22 4 4 25 29 9 9 32 7 17 3	PASS 7 18 32 *1 4 13 26 5 20 8 24 10 23 19 17 27 13 12 22 21 16 28 2 14 15 30 11 9 6 31 21
Arizona Cardinals Atlanta Falcons Baltimore Ravens Buffalo Bills Carolina Panthers Chicago Bears Cincinnati Bengals Cleveland Browns Dallas Cowboys Denver Broncos Detroit Lions Green Bay Packers Houston Texans Indianapolis Colts Jacksonville Jaguars Kansas City Chiefs Las Vegas Raiders Los Angeles Chargers Los Angeles Rams Miami Dolphins Minnesota Vikings New England Patriotts New Orleans Saints New Orleans Saints New Orleans Saints New Orleans Saints New York Glants New York Glants New York Glants New Orkels Philadelphia Eagles Pittsburgh Steelers San Francisco 49ers Seattle Seehawks	NATIONAL  8 29 6 5 30 24 13 18 *1 19 22 10 32 16 27 3 11 4 9 25 12 15 28 31 26 14 23 7	FOOTBALL LEAGUE OFFENSE RUSH 10 31 3 6 20 14 23 4 9 13 19 18 32 2 2 22 16 28 21 16 28 21 17 25 30 17 8 8 15 24 27 *1 29 7 11	PASS 10 16 13 9 29 30 7 27 27 29 18 8 28 26 22 4 6 2 5 17 11 14 32 31 20 25 15 12 23 *1	TOTAL  11 26 25 +1 2 6 18 5 T 19 8 29 9 31 16 20 27 14 T 23 17 15 30 4 7 21 32 10 24 3	DEFENSE RUSH 20 27 1 11 13 18 23 5 12 16 15 28 11 10 23 19 30 6 14 26 22 4 25 29 9 32 7 7 17	PASS 7 18 32 *1 4 13 26 5 20 8 24 10 23 19 17 27 13 12 22 16 28 2 14 15 30 11 9 6 31

								2	022 REGU	LAR SEASON									
		NFL										AFC							
			OF	ENSE			DEI	FENSE					OF	FENSE			DEI	ENSE	
					*POINTS				*POINTS						*POINTS				*POINTS
DATE	OPPONENT	TOTAL	RUSH	PASS	SCORED					DATE	OPPONENT	TOTAL			SCORED	TOTAL	RUSH	PASS	
09/11	at Cincinnati	27	26	24	T-12	28	23	28	T-12	09/11	at Cincinnati	16	13	15	6	15	14	14	T-6
09/18	New England	30	26	28	T-19	T-25	22	30	T-12	09/18	New England	16	12	16	T-10	T-13	14	15	6
09/22	at Cleveland	31	23	28	19	24	28	22	18	09/22	at Cleveland	16	11	16	10	12	14	12	9
10/02	N.Y. Jets	30	23	28	T-23	24	24	21	15	10/02	N.Y. Jets	16	10	16	T-12	12	14	11	6
10/09	at Buffalo	28	29	23	30	30	23	T-30	T-25	10/09	at Buffalo	14	15	13	14	16	13	T-14	13
10/16	Tampa Bay	29	28	25	30	29	18	30	T-23	10/16	Tampa Bay	14	14	14	15	15	11	15	11
10/23	at Miami	30	27	24	31	28	18	29	22	10/23	at Miami	15	13	13	15	15	10	14	11
10/30	at Philadelphia	28	25	24	32	29	16	31	24	10/30	at Philadelphia	14	11	13	16	15	9	16	13
[bye]	-	28	27	23	31	29	16	31	23	[bye]	-	14	13	12	15	15	10	16	12
11/13	New Orleans	28	22	T-24	31	27	6	30	T-20	11/13	New Orleans	14	9	T-13	15	14	4	15	T-11
11/20	Cincinnati	27	22	23	28	28	7	32	26	11/20	Cincinnati	13	9	11	13	15	4	16	14
11/28	at Indianapolis	28	21	25	28	25	6	30	24	11/28	at Indianapolis	14	9	13	13	13	4	15	13
12/04	at Atlanta	26	16	24	28	24	7	28	19	12/04	at Atlanta	13	7	13	13	12	5	13	11
12/11	Baltimore	26	19	24	27	22	15	24	14	12/11	Baltimore	13	8	13	13	11	11	12	8
12/18	at Carolina	26	18	24	27	19	7	24	13	12/18	at Carolina	13	8	13	13	10	5	11	8
12/24	Las Vegas	-	-	-	-	-				12/24	Las Vegas	-	-	-	-		-		
01/01	@ Baltimore	-	-	-	-				-	01/01	@ Baltimore	-	-	-	-				
01/08	Cleveland	-	-	-	-					01/08	Cleveland		-	-					

<sup>01/08</sup> Clevel \*Points per game

			0.0	naa proi	II AD CI	TACON C	TEEL EDG	CAME	V CARE	OFFEN	CF.							
	09/11	09/18	09/22	10/02	10/09	10/16	TEELERS 10/23	10/30	11/13	11/20	11/28	12/04	12/11	12/18	12/24	01/01	01/08	
	@	03,10	@	10/02	@	10,10	@	@	11,10	11,20	@	@	12,	@	12/24	@	01,00	
	CIN	NE	CLE	NYJ	BUF	TB	MIA	PHI	NO	CIN	IND	ATL	BAL	CAR	LV	BAL	CLE	Totals
FIRST DOWNS																		
Total	13	16	20	20	23	15	19	21	28	17	22	22	23	22				281
Rushing	4	5	9	7	2	3	4	10	13	5	11	11	3	13				100
Passing	8 1	11 0	10	11 2	19 2	11	14	9	9	10 2	10	10	16	9				157 24
Penalty	- 1	U	1	2		1	1		6		1	1	4	U				
THIRD DOWNS			•	10	4.5	4.5		10	47			10						
Attempts	15 4	15 8	9 1	12 6	15 5	15 7	14 4	12 1	17 9	17 8	14 7	12 6	8 4	16 12				191 82
Converted	26.7%		11.1%	50.0%	33.3%	46.7%	28.6%	8.3%	52.9%	47.1%	50.0%	50.0%		75.0%				42.9%
Percentage	20.7%	33.3 %	11.1/6	30.0%	33.3%	40.7 %	20.0%	0.3 /0	32.9%	47.1%	30.0%	30.0%	30.0%	73.0%				42.9%
FOURTH DOWNS	0	0	0	1	3	1	2	4	1	1	0	0	0	0				13
Attempts Converted	0	0	0	i	0	i	2	4	i	0	0	0	0	0				9
Percentage	0	0	0	100.0%	0.0%	100.0%	100.0%	100.0%	100.0%	0.0%	0	0	0	0				69.2%
				100.0%	0.0%	100.0%	100.0%	100.0%	100.0%	0.070								07.2.0
TOT. OFFENSE Net Yards	267	243	308	297	364	270	341	302	379	351	323	351	329	325				4,450
Plays	61	58	55	60	72	61	69	70	79	68	67	65	53	68				906
Avg./Play	4.4	4.2	5.6	5.0	5.1	4.4	4.9	4.3	4.8	5.2	4.8	5.4	6.2	4.8				4.9
RUSHING																		
Net Yards	75	91	104	119	54	77	95	144	217	102	172	154	65	156				1.625
Rush. Att.	22	22	22	31	17	29	23	24	43	24	36	37	20	45				395
Avg./Att.	3.4	4.1	4.7	3.8	3.2	2.7	4.1	6.0	5.0	4.3	4.8	4.2	3.3	3.5				4.1
PASSING											_							
Net Yards	192	152	204	178	310	193	246	158	162	249	151	197	264	169				2,825
Attempts	38	33	32	26	52	30	44	40	30	42	28	28	31	22				476
Completions	21	21	20	17	34	20	32	27	18	25	20	16	22	17				310
Intercepted	0	1	0	4	1	0	3	1	0	0	0	0	3	0				13
Gross Yards	194	168	207	204	327	211	257	196	199	265	174	197	276	179				3,054
Sacked	1.0	3.0	1.0	3.0	3.0	2.0	2.0	6.0	6.0	2.0	3.0	0.0	2.0	1.0				35.0
Yards Lost	2	16	3	26	17	18	11	38	37	16	23	0	12	10				229
ADVANCES																		
Rushes	22	22	22	31	17	29	23	24	43	24	36	37	20	45				395
Completions	21	21	20	17	34	20	32	27	18	25	20	16	22	17				310
Totals	43	43	42	48	51	49	55	51	61	49	56	53	42	62				705
Total Drives	15	9	11	12	11	10	12	10	11	13	10	9	9	9				151
PENALTIES	_	_	_			_	_					_		_				
Number	8	3	5	8	6	7	5	9	3	8	3	7	2	7				81
Yards	59	20	25	55	54	45	40	60	40	70	19	30	15	81				613
FUMBLES																		
Number	1	1	2	2	1	1	0	2	1	1	0	1	0	0				13
Lost	0	1	1	0	1	0	0	1	0	0	0	0	0	0				4
PUNTING																		
Yards	388	206	212	158	163	221	251	180	123	273	182	85	111	136				2,689
Punts	8 42.1	4 41.3	5 40.2	4 39.5	4 40.8	5 41.4	6 41.7	4 43.0	3 41.0	6 41.8	4 40.5	2 42.5	3 27.3	3 38.7				61 40.5
Net Avg.	42.1	51.5	40.2	39.5	40.8	41.4	41.7	43.0 45.0	41.0	45.5	45.5	42.5	37.0	38.7 45.3				40.5 44.1
Gross Avg.	40.0	J1.J	44.4	37.3	40.0	44.2	41.0	40.0	41.0	40.0	+0.0	42.3	37.0	40.0				
SCORING Points	23	14	17	20	3	20	10	13	20	30	24	19	14	24				251
Q1	10	0	0	0	3	7	0	7	7	3	3	3	7	7				57
Q2	7	3	14	6	0	3	10	3	3	17	13	13	ó	7				99
Q3	0	3	0	7	Ô	3	0	3	Ö	3	0	3	0	7				29
04	3	8	3	7	Ō	7	Ō	Ō	10	7	8	Ō	7	3				63
OT .	3	0	0	0	0	0	0	0	0	0	0	0	0	0				3
TD Rushing	0	0	2	2	0	0	0	0	2	2	2	0	1	3				14
TD Passing	1	1	0	0	0	2	1	1	0	1	0	1	1	0				9
TD KO Returns	0	0	0	0	0	0	0	0	0	0	0	0	0	0				0
TD Punt Returns	0	0	0	0	0	0	0	0	0	0	0	0	0	0				0
TD Sp. Teams	0	0	0	0	0	0	0	0	0	0	0	0	0	0				0
TD Def. Returns	1	0	0	0	0	0	0	0	0	0	0	0	0	0				1
FG Attempts	4	2	2	2	3	2	1	2	4	3	3	4	1	1				34
FG Made	3	2	1	2	1	2	1	2	2	3	3	4	0	1				27
Safety	0	0 1	0	0	0	0	0	0	0	0	0 1	0	0	0				0 2
2-Pt Attempts	0	1	0	0	0	0	0	0	0	0	1	0	0	0				2
2-Pt Made Time of Possession	26:18	26:24	23:51	30:01	36:08	29:59	33:16	34:18	38:56	28:24	34:22	32:55		36:11				438:04
TITLE UI FUSSESSIUII	20.10	20.24	20.01	00.01	00.00	27.07	00.10	07.10	50.50	20.24	J7.44	02.00	27.01	50.11				.00.04

			20	naa DECI	II AD CE	A CON C	TEEL ED	CAME	DV CAL	AE DEEL	ENCE							
	09/11	09/18	09/22	10/02	10/09	10/16	10/23	10/30	11/13	11/20	11/28	12/04	12/11	12/18	12/24	01/01	01/08	
	@	03,10	@	10/02	@	10,10	@	@	,.0	11,20	@	@	,	@	12/2-1	@	01,00	
	CIN	NE	CLE	NYJ	BUF	TB	MIA	PHI	NO	CIN	IND	ATL	BAL	CAR	LV	BAL	CLE	Totals
FIRST DOWNS																		
Total	32	18	22	19	21	20	17	20	10	22	19	18	18	12				268
Rushing	5	8	10	5	4	7	5	6	1	3	6	8	12	0				80
Passing	22	10	12	12	15	11	12	13	8	18	11	9	5	10				168
Penalty	5	0	0	2	2	2	0	1	1	1	2	1	1	2				20
THIRD DOWNS																		
Attempts	16	17	16	15	9	14	14	12	12	9	12	10	13	11				180
Converted	8	9	6	6	5	4	4	7	3	3	3	3	4	4				69
Percentage	50.0%	52.9%	37.5%	40.0%	55.6%	28.6%	28.6%	58.3%	25.0%	33.3%	25.0%	30.0%	30.8%	36.4%				38.3%
FOURTH DOWNS					_						_							
Attempts	3	0	4	1	0	2	1	1	1	0	3	1	2	0				19
Converted	1	0	3	1	0	2	0	1	0	0	2	1	1	0				12
Percentage	33.3%	0	75.0%	100.0%	0	100.0%	0.0%	100.0%	0.0%	0	66.7%	100.0%	50.0%	0				63.2%
TOT. OFFENSE																		
Net Yards	432	376	376	348	552	304	372	401	186	408	290	306	309	209				4,869
Plays	94	66	71	67	54	68	62	53	45	65	62	53	61	43				864
Avg./Play	4.6	5.7	5.3	5.2	10.2	4.5	6.0	7.6	4.1	6.3	4.7	5.8	5.1	4.9				5.6
RUSHING	100	10/	474		100	75			-00		110	146	015	0.1				4 500
Net Yards	133	124	171	98	120	75	111	111	29	62	110	146	215	21				1,526
Rush. Att.	34 3.9	31 4.0	38 4.5	29 3.4	18 6.7	26 2.9	27 4.1	20 5.6	15 1.9	24 2.6	25	28 5.2	42	16 1.3				373 4.1
Avg./Att.	3.9	4.0	4.5	3.4	6./	2.9	4.1	5.6	1.9	2.6	4.4	5.2	5.1	1.3				4.1
PASSING																		
Net Yards	299	252	205	250	432	229	261	290	157	346	180	160	94	188				3,343
Attempts	53	35	31	37	36	40	35	30	28	39	34	24	17	23				462
Completions	33	21	21	19	22	25	21	20	17	24	22	13	11	14				283
Intercepted	4	1	0 220	2 254	1 432	0 243	0	0 308	2 174	2	1 199	1	0	0 225				14
Gross Yards	338	252	2.0		0.0	2.0	261			355	3.0	167	104					3,532 29.0
Sacked	7.0 39	0.0	15	1.0 4	0.0	14	0.0	3.0 18	2.0 17	2.0	3.0 19	1.0 7	2.0 10	4.0 37				189
Yards Lost	39	U	15	4	U	14	- 0	18	- 17	9	19		10	3/				189
ADVANCES	24	21	20	20	10	26	27	20	15	24	25	20	42	16				272
Rushes	34	31	38	29 19	18	26 25	21		15	24	25	28		16 14				373 283
Completions Totals	33 67	21 52	21 59	48	22 40	25 51	48	20 40	17 32	24 48	22 47	13 41	11 53	30				656
Total Drives	14	10	10	11	13	10	12	10	10	13	10	8	10	8				149
	17	- 10	10	- "	10	- 10	12	- 10	10	10	10		10					147
PENALTIES	4	7	5	7	5	6	5	8	10	6	2	6	5	5				81
Number Yards	27	55	24	64	28	42	30	60	74	44	20	48	46	40				602
	21	- 55	24		20	42	30	- 00	-/4		20	40	40	40				002
FUMBLES	2	0	0	1	1	1	0	0	2	0	3	0	2	1				13
Number Lost	1	0	0	0	i	0	0	0	0	0	1	0	0	0				3
	- '		U			- 0	- 0	U				U	- 0	U				٠
PUNTING	158	166	203	235	110	230	256	183	259	162	150	137	124	194				2,567
Yards	3	4	203 5	235 5	2	230 5	250 6	4	259 5	3	3	3	3	4				2,567 55
Punts Net Avg.	39.3	31.5	36.6	43.8	35.0	41.4	39.5	43.3	47.2	48.7	44.0	45.3	41.3	47.3				41.7
Gross Avg.	52.7	41.5	40.6	47.0	55.0	46.0	42.7	45.8	51.8	54.0	50.0	45.7	41.3	48.5				46.7
	02.7	41.0	40.0	47.0	00.0	40.0	72.7	40.0	01.0	54.0	50.0	40.7	41.0	40.0				40.7
SCORING Points	20	17	29	24	38	18	16	35	10	37	17	16	16	16				309
Q1	3	3	7	3	10	3	13	7	0	10	0	0	10	0				69
Q2	3	7	6	7	21	6	3	14	10	7	3	6	3	7				103
Q3	8	7	3	ó	0	3	0	7	0	10	14	7	0	Ó				59
Q4	6	0	13	14	7	6	Õ	7	0	10	0	3	3	9				78
OT	Ö	0	0	0	0	Ö	Õ	Ó	0	0	Õ	Ö	Ô	Ó				0
TD Rushing	Ō	1	1	1	1	Ō	Ō	1	0	Ō	1	ō	1	Ō				7
TD Passing	2	1	2	2	4	1	1	4	1	4	1	1	0	1				25
TD KO Returns	0	0	0	0	0	0	0	0	0	0	0	0	0	0				0
TD Punt Returns	0	0	0	0	0	0	0	0	0	0	0	0	0	0				0
TD Sp. Teams	0	0	0	0	0	0	0	0	0	0	0	0	0	0				0
TD Def. Returns	0	0	1	0	0	0	0	0	0	0	0	0	0	0				1
FG Attempts	3	2	1	1	2	4	3	0	1	3	2	3	3	3				31
FG Made	2	1	1	1	1	4	3	0	1	3	1	3	3	3				27
Safety	0	0	0	0	0	0	0	0	0	0	0	0	0	0				0
2-Pt Attempts	1	0	0	0	0	1	0	0	0	0	0	0	0	0				2
2-Pt Made	1	0	0	0	0	0	0	0	0	0	0	0	0	0				1
Time of Possession	43:42	33:36	36:09	29:59	23:52	30:01	26:44	25:42	21:04	31:36	25:38	27:05	32:59	23:49				411:56

		2022 REGULAR SEASON - DEFENSIVE TAKEAWAYS				
DATE	OPPONENT	TAKEAWAY	QTR.	SCORE	YD-LINE	RESULT
09/11	at Cincinnati	M. Fitzpatrick INT (J. Burrow)	1	7-0	CIN-31	TD
		C. Heyward FR (A. Highsmith FF)	1	7-3	CIN-34	FG
		T. Watt INT (J. Burrow)	2	10-3	PIT-41	TD
		C. Sutton INT (J. Burrow)	2	17-3	PIT-15	Punt
		A. Witherspoon INT (J. Burrow)	4	20-14	PIT-23	Punt
09/18	New England	M. Fitzpatrick INT (M. Jones)	1	0-3	PIT-21	FG
09/22	at Cleveland	None				
10/02	N.Y. Jets	C. Sutton INT (Z. Wilson)	2	3-10	PIT-4	FG
		M. Fitzpatrick INT (Z. Wilson)	3	6-10	NYJ-38	TD
10/09	at Buffalo	L. Wallace INT (J. Allen: touchback)	2	3-10	PIT-(-2)	Punt
		J. Jackson FR (C. Heyward FF: touchback)	3	3-31	PIT-(-5)	Missed FG
10/16	Tampa Bay	None				
10/23	at Miami	None				
10/30	at Philadelphia	None				
11/13	New Orleans	D. Kazee INT (A. Dalton)	4	13-10	NO-46	TD
		L. Wallace INT (A. Dalton)	4	20-10	PIT-26	EOG
11/20	Cincinnati	L. Wallace INT (J. Burrow)	2	17-17	PIT-41	FG
		T. Watt INT (J. Burrow)	3	20-24	CIN-21	FG
11/28	at Indianapolis	J. Pierre INT (M. Ryan)	1	3-0	IND-38	Punt
		C. Wormley FR (M. Ryan fumble)	3	16-10	PIT-7	Punt
12/04	at Atlanta	M. Fitzpatrick INT (M. Mariota)	4	19-16	ATL-20	EOG
12/11	Baltimore	None				
12/18	at Carolina	None				
12/24	Las Vegas		-		-	-
01/01	at Baltimore	-	-	-	-	-
01/08	Cleveland		-	-	-	-

		2022 REGULAR SEASON - OFFENSIVE GIVEAWAYS				
DATE	OPPONENT	TAKEAWAY	QTR.	SCORE	YD-LINE	RESULT
09/11	at Cincinnati	None				
09/18	New England	M. Trubisky INT (J. Mills)	1	0-3	NE-26	INT
09/22	at Cleveland	N. Harris fumble (D. Ward FR)	4	17-29	PIT-(-1)	TD
10/02	N.Y. Jets	M. Trubisky INT (L. Joyner)	1	0-0	PIT-40	FG
		K. Pickett INT (J. Whitehead)	3	6-10	NYJ-11	INT
		K. Pickett INT (M. Carter II)	4	20-17	NYJ-35	TD
		K. Pickett INT (L. Joyner)	4	20-24	End Zone	EOG
10/09	at Buffalo	K. Pickett INT (K. Elam)	2	3-31	BUF-38	End of Half
10/16	Tampa Bay	None				
10/23	at Miami	K. Pickett INT (J. Bethel)	1	0-10	MIA-36	FG
		K. Pickett INT (J. Holland)	4	10-16	MIA-18	Punt
		K. Pickett INT (N. Igbinoghene: touchback)	4	10-16	MIA-(-1)	EOG
10/30	at Philadelphia	K. Pickett fumble (J. Hargrave FF; A. Maddox FR)	4	13-28	PHI-36	TD
		K. Pickett INT (C. Gardner-Johnson)	4	13-35	PHI-(-2)	EOG
11/13	New Orleans	None				
11/20	Cincinnati	None				
11/28	at Indianapolis	None				
12/04	at Atlanta	None				
12/11	Baltimore	M. Trubisky INT (R. Smith)	2	7-10	BLT-10	FG
		M. Trubisky INT (P. Queen)	2	7-13	BLT-8	End of Half
		M. Trubisky INT (M. Williams: touchback)	3	7-13	BLT-1	Punt
12/18	at Carolina	None				
12/24	Las Vegas	-	-	-	-	-
01/01	at Baltimore	-	-	-	-	-
01/08	Cleveland		-		-	-

		2022 REGULAR SEASON - SPECIAL TEAMS/MISC GIVEAWA	YS			
DATE	OPPONENT	TAKEAWAY	QTR.	SCORE	YD-LINE	RESULT
09/18	New England	G. Olszewski; B. Schooler FR	3	6-10	PIT-20	TD

	2022 REGULAR SEA	ISON - TURNOVERS
Offense:	15 Giveaways 29 Points (3 TD, 3 FG)	Ratio
Defense:	17 Takeaways 43 Points (4 TD, 5 FG)	+1 (17 takes, 16 gives)
Special	1 Giveaway	
Teams:	7 Points (1 TD, 0 FG)	Points Off Turnovers Ratio
	0 Takeaways	+7 (43 scored, 36 allowed)

		FOR	CED TURNO	/ERS		TURN	IOVERS CON	VERTED		OUTO	COME
DATE	OPPONENT	FUM	INTS	TOTAL	TD	FG	PTS.	PTS. PCT.	TD PCT.	NET DIFF.	RESULT
0.711	Pittsburgh	1	4	5	2	1	17	60.0	66.7	+5	W
9/11	at Cincinnati	0	0	0	0	0	0	0.0	0.0	-5	L
20/10	Pittsburgh	0	1	1	0	1	3	100.0	0.0	-1	L
09/18	New England	1	1	2	1	0	7	50.0	100.0	+1	W
09/22	Pittsburgh	0	0	0	0	0	0	0.0	0.0	-1	L
19/22	at Cleveland	1	0	1	1	0	6	100.0	100.0	+1	W
10/00	Pittsburgh	0	2	2	1	1	10	100.0	50.0	-2	L
10/02	N.Y. Jets	0	4	4	1	1	10	50.0	50.0	+2	W
10/00	Pittsburgh	1	1	2	0	0	0	0.0	0.0	0	L
0/09	at Buffalo	1	1	2	0	0	0	0.0	0.0	0	W
10/16	Pittsburgh	0	0	0	0	0	0	0.0	0.0	0	W
0/16	Tampa Bay	0	0	0	0	0	0	0.0	0.0	0	L
	Pittsburgh	0	0	0	0	0	0	0.0	0.0	-3	L
0/23	at Miami	0	3	3	0	1	3	33.3	0.0	+3	W
0.400	Pittsburgh	0	0	0	0	0	0	0.0	0.0	-2	L
0/30	at Philadelphia	1	1	2	1	0	7	50.0	100.0	+2	W
1./10	Pittsburgh	0	2	2	1	0	7	50.0	100.0	+2	W
11/13	New Orleans	0	0	0	0	0	0	0.0	0.0	-2	L
11/00	Pittsburgh	0	2	2	0	2	6	100.0	0.0	+2	L
11/20	Cincinnati	0	0	0	0	0	0	0.0	0.0	-2	W
11/28	Pittsburgh	1	1	2	0	0	0	0.0	0.0	+2	W
11/28	at Indianapolis	0	0	0	0	0	0	0.0	0.0	-2	L
0/04	Pittsburgh	0	1	1	0	0	0	0.0	0.0	+1	W
2/04	at Atlanta	0	0	0	0	0	0	0.0	0.0	-1	L
12/11	Pittsburgh	0	0	0	0	0	0	0.0	0.0	-3	L
12/11	Baltimore	0	3	3	0	1	3	33.3	0.0	+3	W
0/10	Pittsburgh	0	0	0	0	0	0	0.0	0.0	0	W
2/18	at Carolina	0	0	0	0	0	0	0.0	0.0	0	L
2/24	Las Vegas	-	-	-	-		-	-	-	-	
01/01	at Baltimore	-	-	-	-	-	-	-	-	-	-
01/08	Cleveland	-	-	-	-	-	-	-	-	-	-
	STEELERS	3	14	17	4	5	43	52.9	44.4	0	6-8
	OPPONENTS	4	13	17	4	3	36	41.2	57.1	0	8-6

PASSING:			2022 R	EGULAR SEA	ISON INDI	IVIDUAL GA CHA	ME-BY-GA ASE CLAYE	POOL					
DATE OPP.	ATT	СМР	YDS	CMP%	Y/A	Y/C	TD	TD%	INT	INT%	LG	SK/YD	RATE
09/11 at Cincinnati	0	0	0	0.0%	0.0	0.0	0	0.0%	0	0.0%	0	0/0	0.0
09/18 New England 09/22 at Cleveland	0	0	0	0.0%	0.0	0.0	0	0.0%	0	0.0%	0	0/0	0.0
10/02 N.Y. Jets	0	0	0	0.0%	0.0	0.0	0	0.0%	0	0.0%	0	0/0	0.0
10/02 N.T. Sets 10/09 at Buffalo	0	0	0	0.0%	0.0	0.0	0	0.0%	0	0.0%	0	0/0	0.0
10/16 Tampa Bay	0	0	0	0.0%	0.0	0.0	0	0.0%	0	0.0%	0	0/0	0.0
10/23 at Miami	0	0	0	0.0%	0.0	0.0	0	0.0%	0	0.0%	0	0/0	0.0
10/30 at Philadelphia	1	1	1	100.0%	1.0	1.0	1	100.0%	0	0.0%	1t	0/0	118.8
11/13 New Orleans							Bears						
11/20 Cincinnati							Bears Bears						
11/28 at Indianapolis 12/04 at Atlanta							Bears						
12/11 Baltimore							Bears						
12/18 at Carolina							Bears						
12/24 Las Vegas													
01/01 at Baltimore													
01/08 Cleveland													
TOTALS	1	1	1	100.0%	1.0	1.0	1	100.0%	0	0.0%	1T	0/0	118.8
PASSING:						N/	AJEE HAR	RIS					
DATE OPP.	ATT	CMP	YDS	CMP%	Y/A	Y/C	TD	TD%	INT	INT%	LG	SK/YD	RATE
09/11 at Cincinnati	0	0	0	0.0%	0.0	0.0	0	0.0%	0	0.0%	0	0/0	0.0
09/18 New England	0	0	0	0.0%	0.0	0.0	0	0.0%	0	0.0%	0	0/0	0.0
09/22 at Cleveland 10/02 N.Y. Jets	0	0	0	0.0%	0.0	0.0	0	0.0%	0	0.0%	0	0/0	0.0
10/02 N.T. Sets 10/09 at Buffalo	0	0	0	0.0%	0.0	0.0	0	0.0%	0	0.0%	0	0/0	0.0
10/16 Tampa Bay	0	0	0	0.0%	0.0	0.0	0	0.0%	0	0.0%	0	0/0	0.0
10/23 at Miami	0	0	0	0.0%	0.0	0.0	0	0.0%	0	0.0%	0	0/0	0.0
10/30 at Philadelphia	1	1	4	100.0%	4.0	4.0	0	0.0%	0	0.0%	4	0/0	83.3
11/13 New Orleans	0	0	0	0.0%	0.0	0.0	0	0.0%	0	0.0%	0	0/0	0.0
11/20 Cincinnati	0	0	0	0.0%	0.0	0.0	0	0.0%	0	0.0%	0	0/0	0.0
11/28 at Indianapolis	0	0	0	0.0%	0.0	0.0	0	0.0%	0	0.0%	0	0/0	0.0
12/04 at Atlanta 12/11 Baltimore	0	0	0	0.0%	0.0	0.0	0	0.0%	0	0.0%	0	0/0	0.0
12/18 at Carolina	0	0	0	0.0%	0.0	0.0	0	0.0%	0	0.0%	0	0/0	0.0
12/24 Las Vegas													
01/01 at Baltimore													
01/08 Cleveland													
TOTALS	1	1	4	100.0%	4.0	4.0	0	0.0%	0	0.0%	4	0/0	83.3
PASSING:						KE	NNY PICK	EII					
DATE OPP.	ATT	CMP	YDS	CMP%	Y/A	Y/C	TD	TD%	INT	INT%	LG	SK/YD	RATE
09/11 at Cincinnati							PLAY (NO PLAY (NO						
09/18 New England 09/22 at Cleveland	_						PLAY (NO						
10/02 N.Y. Jets	13	10	120	76.9%	9.2	12.0	0	0.0%	3	23.1%	27	0/0	65.1
10/09 at Buffalo	52	34	327	65.4%	6.3	9.6	0	0.0%	1	1.9%	29	3/17	74.8
10/16 Tampa Bay	18	11	67	61.1%	3.7	6.1	1	5.6%	0	0.0%	14	1/12	87.0
10/23 at Miami	44	32	257	72.7%	5.8	8.0	1	2.3%	3	6.8%	30	2/11	66.2
10/30 at Philadelphia	38	25	191	65.8%	5.0	7.6	0	0.0%	1	2.6%	25	6/38	66.9
11/13 New Orleans	30	18	199	60.0%	6.6	11.1	0	0.0%	0	0.0%	36	6/37	79.7
11/20 Cincinnati	42	25	265 174	59.5%	6.3	10.6	1 0	2.4%	0	0.0%	33	2/16	85.9
11/28 at Indianapolis	28	20	197	71.4% 57.1%	7.0	8.7		0.0% 3.6%	0	0.0%	35	3/23	87.5
12/04 at Atlanta 12/11 Baltimore	28	16 0	0	0.0%	0.0	12.3	0	0.0%	0	0.0%	57 0	0/0 1/7	90.9 39.6
12/18 at Carolina		-		0.070	0.0		INACTIVE			0.0%	-	1,,,	37.0
12/24 Las Vegas													
01/01 at Baltimore													
01/08 Cleveland													
TOTALS	294	191	1,797	65.0%	6.1	9.4	4	1.4%	8	2.7%	57	24/161	74.9
PASSING:							MASON RI	UDOLPH		_			
DATE OPP.		ATT C	MP Y	DS CMP	% <b>Y</b> /	A Y/C	TD	TD%	INT	INT%	LG	SK/YD	RATE
09/11 at Cincinnati 09/18 New England							ON INACT						
09/22 at Cleveland							INACT	TIVE					
10/02 N.Y. Jets							ON INACT						
10/09 at Buffalo							ON INACT	IVE LIST					

PASSING:							MIT	CH TRUB	<u>SKY</u>						
DATE OPP.		ATT	CMP	YDS	CMP%	Y/A	Y/C	TD	TD%	INT	INT%	LG	SK/YD	RATE	
09/11 at Cincir	nati	38	21	194	55.3%	5.1	9.2	1	2.6%	0	0.0%	32	1/2	78.2	
09/18 New Eng	land	33	21	168	63.6%	5.1	8.0	1	3.0%	1	3.0%	23	3/16	73.8	
09/22 at Cleve	and	32	20	207	62.5%	6.5	10.4	0	0.0%	0	0.0%	36	1/3	81.1	
10/02 N.Y. Jet:	;	13	7	84	53.8%	6.5	12.0	0	0.0%	1	7.7%	26	3/26	41.8	
10/09 at Buffa	0						DID NOT	PLAY (NO	V-INJURY)						
10/16 Tampa E	ay	12	9	144	75.0%	12.0	16.0	1	8.3%	0	0.0%	45	1/6	142.4	
10/23 at Miam							DID NOT	PLAY (NO	V-INJURY)						
10/30 at Philad	elphia		DID NOT PLAY (NON-INJURY)												
11/13 New Orle	ans		DID NOT PLAY (NON-INJURY)												
11/20 Cincinna	ti						DID NOT	PLAY (NO	V-INJURY)						
11/28 at Indian	apolis						DID NOT	PLAY (NO	V-INJURY)						
12/04 at Atlant	а						DID NOT	PLAY (NO	V-INJURY)						
12/11 Baltimor	2	30	22	276	73.3%	9.2	12.5	1	3.3%	3	10.0%	42	1/5	73.1	
12/18 at Caroli	na	22	17	179	77.3%	8.1	10.5	0	0.0%	0	0.0%	38	1/10	100.4	
12/24 Las Veg	ıs														
01/01 at Baltin	ore														
01/08 Clevelan	d														
TOTALS		180	117	1,252	65.0%	7.0	10.7	4	2.2%	5	2.8%	45	11/68	81.1	

	2022 REGULAR SEASON INDIVIDUAL GAME-BY-GAME STATS														
RUSHING:		MA	RCUS AL	LEN			CHA	SE CLAYE	POOL			NA.	JEE HAR	RIS	
DATE OPP.	NO.	YDS	AVG	LG	TD	NO.	YDS	AVG	LG	TD	NO.	YDS	AVG	LG	TD
09/11 at Cincinnati	0	0	0.0		0	6	36	6.0	15	0	10	23	2.3	11	0
09/18 New England	0	0	0.0		0	0	0	0.0		0	15	49	3.3	8	0
09/22 at Cleveland	0	0	0.0		0	1	11	11.0	11	0	15	56	3.7	10	1
10/02 N.Y. Jets	0	0	0.0		0	0	0	0.0		0	18	74	4.1	16	0
10/09 at Buffalo	0	0	0.0		0	0	0	0.0		0	11	20	1.8	6	0
10/16 Tampa Bay	0	0	0.0		0	1	8	8.0	8	0	14	42	3.0	14	0
10/23 at Miami	0	0	0.0		0	0	0	0.0		0	17	65	3.8	16	0
10/30 at Philadelphia	1	4	4.0	4	0	0	0	0.0		0	8	32	4.0	18	0
11/13 New Orleans	0	0	0.0		0			Bears			20	99	5.0	36	0
11/20 Cincinnati	0	0	0.0		0			Bears			20	90	4.5	19t	2
11/28 at Indianapolis	0	0	0.0		0			Bears			10	35	3.5	8	1
12/04 at Atlanta	0	0	0.0		0			Bears			17	86	5.1	14	0
12/11 Baltimore	0	0	0.0		0			Bears			12	33	2.8	8	1
12/18 at Carolina	0	0	0.0	-	0			Bears			24	86	3.6	10	1
12/24 Las Vegas															
01/01 at Baltimore															
01/08 Cleveland															
TOTALS	1	4	4.0	4	0	8	55	6.9	15	0	211	790	3.7	36	6

RUSHING:		DION.	TAE JOHI	NSON			GUNN	ER OLSZ	EWSKI			GEO	RGE PICK	ENS	
DATE OPP.	NO.	YDS	AVG	LG	TD	NO.	YDS	AVG	LG	TD	NO.	YDS	AVG	LG	TD
09/11 at Cincinnati	0	0	0.0		0	0	0	0.0		0	0	0	0.0		0
09/18 New England	0	0	0.0	-	0	1	18	18.0	18	0	0	0	0.0		0
09/22 at Cleveland	0	0	0.0		0	0	0	0.0		0	0	0	0.0		0
10/02 N.Y. Jets	2	11	5.5	8	0	1	0	0.0		0	0	0	0.0		0
10/09 at Buffalo	0	0	0.0	-	0		ON I	NACTIVE	LIST		0	0	0.0	-	0
10/16 Tampa Bay	2	8	4.0	5	0	0	0	0.0		0	1	1	1.0	1	0
10/23 at Miami	1	3	3.0	3	0	0	0	0.0		0	0	0	0.0		0
10/30 at Philadelphia	0	0	0.0	-	0	0	0	0.0		0	0	0	0.0		0
11/13 New Orleans	0	0	0.0		0	0	0	0.0		0	2	23	11.5	22	1
11/20 Cincinnati	1	1	1.0	1	0	0	0	0.0		0	0	0	0.0	-	0
11/28 at Indianapolis	0	0	0.0	-	0	1	9	9.0	9	0	0	0	0.0		0
12/04 at Atlanta	0	0	0.0		0	2	2	1.0	2	0	0	0	0.0		0
12/11 Baltimore	0	0	0.0	-	0	0	0	0.0	-	0	0	0	0.0		0
12/18 at Carolina	1	2	2.0	2	0	0	0	0.0		0	0	0	0.0		0
12/24 Las Vegas															
01/01 at Baltimore															
01/08 Cleveland															
TOTALS	7	25	3.6	8	0	5	29	5.8	18	0	3	24	8.0	22	1

RUSHING:		KEN	NNY PICK	<u>ETT</u>			ST	EVEN SI	MS			BENI	IY SNELI	L JR.	
DATE OPP.	NO.	YDS	AVG	LG	TD	NO.	YDS	AVG	LG	TD	NO.	YDS	AVG	LG	TD
09/11 at Cincinnati		DID NOT	PLAY (NOI	N-INJURY,	)		ON	INACTIVE	LIST		0	0	0.0	-	0
09/18 New England		DID NOT	PLAY (NOI	N-INJURY,	)		ON	INACTIVE	LIST		0	0	0.0	-	0
09/22 at Cleveland		DID NOT	PLAY (NOI	N-INJURY,	)			INACTIVE			0	0	0.0	-	0
10/02 N.Y. Jets	6	15	2.5	7	2		ON	INACTIVE	LIST		0	0	0.0		0
10/09 at Buffalo	1	10	10.0	10	0	0	0	0.0	-	0	0	0	0.0	-	0
10/16 Tampa Bay	2	16	8.0	10	0	1	-5	-5.0	-5	0	0	0	0.0	-	0
10/23 at Miami	3	20	6.7	16	0		ON	INACTIVE	LIST		0	0	0.0		0
10/30 at Philadelphia	7	37	5.3	11	0	2	21	10.5	11	0	0	0	0.0	-	0
11/13 New Orleans	8	51	6.4	23	1	2	2	1.0	3	0	0	0	0.0		0
11/20 Cincinnati	2	14	7.0	14	0	1	-3	-3.0	-3	0	0	0	0.0	-	0
11/28 at Indianapolis	6	32	5.3	9	0	0	0	0.0		0	12	62	5.2	16	1
12/04 at Atlanta	7	14	2.0	9	0	3	19	6.3	10	0	6	24	4.0	6	0
12/11 Baltimore	2	16	8.0	13	0	1	1	1.0	1	0	2	4	2.0	3	0
12/18 at Carolina		ON	INACTIVE	LIST		2	19	9.5	22	0	0	0	0.0		0
12/24 Las Vegas															
01/01 at Baltimore															
01/08 Cleveland															
TOTALS	44	225	5.1	23	3	12	54	4.5	22	0	20	90	4.5	16	1

RUSHING:		MIT	<u>CH TRUB</u>	<u>ISKY</u>			JAY	LEN WAR	REN			<u>DE</u>	REK WAT	П	
DATE OPP.	NO.	YDS	AVG	LG	TD	NO.	YDS	AVG	LG	TD	NO.	YDS	AVG	LG	TD
09/11 at Cincinnati	3	9	3.0	6	0	3	7	2.3	3	0	0	0	0.0		0
09/18 New England	1	7	7.0	7	0	4	15	3.8	6	0	1	2	2.0	2	0
09/22 at Cleveland	2	7	3.5	6	1	4	30	7.5	10	0	0	0	0.0		0
10/02 N.Y. Jets	1	1	1.0	1	0	3	18	6.0	14	0	0	0	0.0		0
10/09 at Buffalo		DID NOT	PLAY (NO	N-INJURY)		5	24	4.8	12	0	0	0	0.0		0
10/16 Tampa Bay	6	5	0.8	9	0	2	2	1.0	1	0	0	0	0.0		0
10/23 at Miami				N-INJURY)		2	7	3.5	4	0	0	0	0.0		0
10/30 at Philadelphia		DID NOT	PLAY (NO	N-INJURY)		6	50	8.3	19	0	0	0	0.0		0
11/13 New Orleans		DID NOT	PLAY (NO	N-INJURY)		9	37	4.1	21	0	2	5	2.5	3	0
11/20 Cincinnati		DID NOT	PLAY (NO	N-INJURY)		0	0	0.0		0	0	0	0.0		0
11/28 at Indianapolis		DID NOT	PLAY (NO	N-INJURY)			ONI	NACTIVE	LIST		1	4	4.0	4	0
12/04 at Atlanta		DID NOT	PLAY (NO	N-INJURY)		1	5	5.0	5	0	1	4	4.0	4	0
12/11 Baltimore	0	0	0.0		0	3	11	3.7	8	0	0	0	0.0		0
12/18 at Carolina	6	9	1.5	4	1	11	38	3.5	9	1	1	2	2.0	2	0
12/24 Las Vegas															
01/01 at Baltimore															
01/08 Cleveland															
TOTALS	19	38	2.0	9	2	53	244	4.6	21	1	6	17	2.8	4	0

			2022	REGULA	R SEASO	N INDIVI	DUAL GA	ME-BY-0	SAME S	TATS					
RECEIVING:		MI	LES BOY	KIN			CHA	SE CLAY	POOL			PAT	FREIERM	UTH	
DATE OPP.	NO.	YDS	AVG	LG	TD	NO.	YDS	AVG	LG	TD	NO.	YDS	AVG	LG	TD
09/11 at Cincinnati	0	0	0.0		0	4	18	4.5	6	0	5	75	15.0	31	0
09/18 New England	0	0	0.0		0	4	26	6.5	11	0	4	22	5.5	8t	1
09/22 at Cleveland	0	0	0.0		0	3	35	11.7	20	0	2	41	20.5	26	0
10/02 N.Y. Jets	0	0	0.0		0	0	0	0.0		0	7	85	12.1	24	0
10/09 at Buffalo	1	11	11.0	11	0	5	50	10.0	20	0	2	12	6.0	8	0
10/16 Tampa Bay	0	0	0.0		0	7	96	13.7	26	1		ON I	NACTIVE	LIST	
10/23 at Miami	0	0	0.0		0	5	41	8.2	12	0	8	75	9.4	21	0
10/30 at Philadelphia	0	0	0.0		0	4	45	11.3	25	0	4	57	14.3	21	0
11/13 New Orleans	0	0	0.0		0			Bears			4	36	9.0	12	0
11/20 Cincinnati	0	0	0.0		0			Bears			8	79	9.9	27	0
11/28 at Indianapolis		ON	NACTIVE	LIST				Bears			3	39	13.0	17	0
12/04 at Atlanta	0	0	0.0		0			Bears			3	76	25.3	57	0
12/11 Baltimore	0	0	0.0		0			Bears			3	33	11.0	14	1
12/18 at Carolina	1	0	0.0	-	0			Bears			0	0	0.0		0
12/24 Las Vegas															
01/01 at Baltimore															
01/08 Cleveland															
TOTALS	2	11	5.5	11	0	32	311	9.7	26	1	53	630	11.9	57	2

RECEIVING:		ZA	CH GENT	<u>RY</u>			NA	JEE HAR	RIS			CONN	IOR HEY	VARD	
DATE OPP.	NO.	YDS	AVG	LG	TD	NO.	YDS	AVG	LG	TD	NO.	YDS	AVG	LG	TD
09/11 at Cincinnati	2	40	20.0	32	0	2	3	1.5	2	1	0	0	0.0		0
09/18 New England	0	0	0.0		0	5	40	8.0	14	0	0	0	0.0		0
09/22 at Cleveland	0	0	0.0		0	3	5	1.7	9	0	0	0	0.0		0
10/02 N.Y. Jets	1	2	2.0	2	0	0	0	0.0		0	0	0	0.0		0
10/09 at Buffalo	5	43	8.6	11	0	3	16	5.3	9	0	2	12	6.0	7	0
10/16 Tampa Bay	1	4	4.0	4	0	2	7	3.5	6t	1	2	49	24.5	45	0
10/23 at Miami	2	0	0.0	4	0	3	15	5.0	12	0	1	6	6.0	6	0
10/30 at Philadelphia	1	3	3.0	3	0	6	26	4.3	9	0	0	0	0.0		0
11/13 New Orleans	0	0	0.0	-	0	0	0	0.0	-	0	2	9	4.5	8	0
11/20 Cincinnati	2	8	4.0	9	0	4	26	6.5	12	0	0	0	0.0		0
11/28 at Indianapolis	1	-4	-4.0	-4	0	1	4	4.0	4	0	0	0	0.0		0
12/04 at Atlanta	1	8	8.0	8	0	1	6	6.0	6	0	1	17	17.0	17t	1
12/11 Baltimore	0	0	0.0		0	2	17	8.5	10	0	1	13	13.0	13	0
12/18 at Carolina	1	4	4.0	4	0	0	0	0.0		0	0	0	0.0		0
12/24 Las Vegas															
01/01 at Baltimore															
01/08 Cleveland															
TOTALS	17	108	6.4	32	0	32	165	5.2	14	2	9	106	11.8	45	1

RECEIVING:		DION.	TAE JOH	NSON			GUNN	ER OLSZ	EWSKI			GEO	RGE PICK	ENS	
DATE OPP.	NO.	YDS	AVG	LG	TD	NO.	YDS	AVG	LG	TD	NO.	YDS	AVG	LG	TD
09/11 at Cincinnati	7	55	7.9	25	0	0	0	0.0		0	1	3	3.0	3	0
09/18 New England	6	57	9.5	17	0	0	0	0.0		0	1	23	23.0	23	0
09/22 at Cleveland	8	84	10.5	16	0	0	0	0.0		0	3	39	13.0	36	0
10/02 N.Y. Jets	2	11	5.5	6	0	0	0	0.0	-	0	6	102	17.0	27	0
10/09 at Buffalo	5	60	12.0	23	0		ON I	NACTIVE	LIST		6	83	13.8	29	0
10/16 Tampa Bay	5	28	5.6	9	0	0	0	0.0		0	3	27	9.0	14	0
10/23 at Miami	5	42	8.4	14	0	0	0	0.0		0	6	61	10.2	30	1
10/30 at Philadelphia	5	35	7.0	14	0	0	0	0.0	-	0	0	0	0.0		0
11/13 New Orleans	4	63	15.8	36	0	1	4	4.0	4	0	3	32	10.7	14	0
11/20 Cincinnati	4	21	5.3	8	0	2	39	19.5	31	0	4	83	20.8	33	1
11/28 at Indianapolis	5	49	9.8	11	0	0	0	0.0		0	3	57	19.0	35	0
12/04 at Atlanta	5	60	12.0	20	0	0	0	0.0		0	1	2	2.0	2	0
12/11 Baltimore	6	82	13.7	37	0	1	7	7.0	7	0	3	78	26.0	42	0
12/18 at Carolina	10	98	9.8	19	0	1	3	3.0	3	0	2	53	26.5	38	0
12/24 Las Vegas															
01/01 at Baltimore															
01/08 Cleveland															
TOTALS	77	745	9.7	37	0	5	53	10.6	31	0	42	643	15.3	42	2

RECEIVING:		<u>\$1</u>	TEVEN SI	MS			BEN	NY SNEL	L JR.			JAY	LEN WAR	REN	
DATE OPP.	NO.	YDS	AVG	LG	TD	NO.	YDS	AVG		TD	NO.	YDS	AVG	LG	TD
09/11 at Cincinnati		ON	INACTIVE	LIST		0	0	0.0		0	0	0	0.0		0
09/18 New England		ON	INACTIVE	LIST		0	0	0.0		0	1	0	0.0		0
09/22 at Cleveland			INACTIVE			0	0	0.0		0	1	3	3.0	3	0
10/02 N.Y. Jets		ON	INACTIVE	LIST		0	0	0.0		0	1	4	4.0	4	0
10/09 at Buffalo	0	0	0.0		0	0	0	0.0		0	4	39	9.8	13	0
10/16 Tampa Bay	0	0	0.0		0	0	0	0.0		0	0	0	0.0		0
10/23 at Miami		ON	INACTIVE	LIST		0	0	0.0		0	2	17	8.5	10	0
10/30 at Philadelphia	2	-1	-0.5	2	0	0	0	0.0		0	3	25	8.3	15	0
11/13 New Orleans	1	15	15.0	15	0	0	0	0.0		0	3	40	13.3	26	0
11/20 Cincinnati	0	0	0.0		0	0	0	0.0		0	1	9	9.0	9	0
11/28 at Indianapolis	2	9	4.5	6	0	1	6	6.0	6	0		ON	NACTIVE	LIST	
12/04 at Atlanta	0	0	0.0		0	1	11	11.0	11	0	2	14	7.0	7	0
12/11 Baltimore	4	30	7.5	11	0	0	0	0.0		0	2	16	8.0	14	0
12/18 at Carolina	1	10	10.0	10	0	0	0	0.0		0	1	11	11.0	11	0
12/24 Las Vegas															
01/01 at Baltimore															
01/08 Cleveland															
TOTALS	10	63	6.3	15	0	2	17	8.5	11	0	21	178	8.5	26	0

RECEIV	<u>ING:</u>		<u>DE</u>	REK WAT	TT T	
DATE	OPP.	NO.	YDS	AVG	LG	TD
09/11	at Cincinnati	0	0	0.0	-	0
09/18	New England	0	0	0.0	-	0
09/22	at Cleveland	0	0	0.0	-	0
10/02	N.Y. Jets	0	0	0.0	-	0
10/09	at Buffalo	1	1	1.0	1	0
10/16	Tampa Bay	0	0	0.0	-	0
10/23	at Miami	0	0	0.0	-	0
10/30	at Philadelphia	2	6	3.0	5	1
11/13	New Orleans	0	0	0.0	-	0
11/20	Cincinnati	0	0	0.0	-	0
11/28	at Indianapolis	1	1	1.0	1	0
12/04	at Atlanta	1	3	3.0	3	0
12/11	Baltimore	0	0	0.0		0
12/18	at Carolina	0	0	0.0	-	0
12/24	Las Vegas					
01/01	at Baltimore					
01/08	Cleveland					
TOTAL	S	5	11	2.2	5	1

						2022	REG	UL	AR S	SEA	SON	I IN	DIV	IDU	AL I	DEFE	ENSI	/E G/	<b>AME</b>	-BY	-GA	ME	ST	ATS												
						VIUS												ON A													IDER					
DATE OPP.	S	A	TK	TFL	TFL	/ SK :		INT	FR	FF	PR	PD	S	A	TK	TFL	TFLY			INT	FR	FF			S	A	TK	TFL	TFLY	SK	SKY	INT	FR	FF	PR	PD
09/11 at Cincinnati	1	0	1	0	0	0.0	0.0	0	0	0	0	0	0	1	1	0	0	0.0	0.0	0	0	0	0	0												
09/18 New England	0	1	1	0	0	0.0	0.0	0	0	0	0	0	0	2	2	0	0	0.0	0.0	0	0	0	1	0					PRA	CTIC	E SQL	IAD				
09/22 at Cleveland	0	0	0	0	0	0.0	0.0	0	0	0	0	1	3	0	3	0	0	0.0	0.0	0	0	0	0	0					PRA	CTIC	E SQL	IAD				
10/02 N.Y. Jets	2	0	2	0	0	0.0	0.0	0	0	0	0	0	0	0	0	0	0	0.0	0.0	0	0	0	0	0					PRA	CTIC	E SQL	IAD				
10/09 at Buffalo	0	0	0	0	0	0.0	0.0	0	0	0	0	0	0	0	0	0	0	0.0	0.0	0	0	0	0	0	0	0	0	0	0	0.0	0.0	0	0	0	0	0
10/16 Tampa Bay	0	1	1	0	0	0.0	0.0	0	0	0	0	0	1	0	1	0	0	0.0	0.0	0	0	0	0	0	0	0	0	0	0	0.0	0.0	0	0	0	0	0
10/23 at Miami	1	1	2	0	0	0.0	0.0	0	0	0	0	0	0	1	1	0	0	0.0	0.0	0	0	0	0	0	1	0	1	1	1	0.0	0.0	0	0	0	0	0
10/30 at Philadelphia	0	0	0	0	0	0.0	0.0	0	0	0	0	0	0	0	0	0	0	0.0	0.0	0	0	0	0	0	0	0	0	0	0	0.0	0.0	0	0	0	0	0
11/13 New Orleans	1	1	2	0	0	0.0	0.0	0	0	0	0	0	0	0	0	0	0	0.0	0.0	0	0	0	0	0												
11/20 Cincinnati	1	1	2	1	2	0.0	0.0	0	0	0	0	0	1	0	1	0	0	0.0	0.0	0	0	0	0	1												
11/28 at Indianapolis	1	2	3	0	0	0.0	0.0	0	0	0	0	0	0	0	0	0	0	0.0	0.0	0	0	0	0	0												
12/04 at Atlanta	0	3	3	0	0	0.0	0.0	0	0	0	0	0	0	1	1	0	0	0.0	0.0	0	0	0	0	0												
12/11 Baltimore	2	1	3	0	0	0.0	0.0	0	0	0	0	0	0	1	1	0	0	0.5	3.0	0	0	0	1	0												
12/18 at Carolina	0	0	0	0	0	0.0	0.0	0	0	0	0	0	0	1	1	0	0	0.0	0.0	0	0	0	0	0												
12/24 Las Vegas																																				
01/01 at Baltimore																																				
01/08 Cleveland																																				
TOTALS	9	11	20	1	2	0.0	0.0	0	0	0	0	1	5	7	12	0	0	0.5	3.0	0	0	0	2	1	1	0	1	1	1	0.0	0.0	0	0	0	0	0

					DE	VIN	BUSI	1									TERRE	LL EDM	UND	S							MI	NKAH	I FITZ	PAT	TRIC	CK			
DATE OPP.	S	A	TK	TFL	TFLY	SK	SKY	INT	FR	FF	PR	PD	S	A	TK	TF	L TFLY	SK SKY	INT	FR	FF	PR	PD	S	Α	ΤK	TFL	TFLY	SK S	(Y	INT	FR	FF	PR	PD
09/11 at Cincinnati	2	3	5	0	0	0.0	0.0	0	0	0	0	0	5	1	6	0	0	0.0 0.0	0	0	0	0	0	10	4	14	0	0	0.0 0	.0	1	0	0	0	1
09/18 New England	2	2	4	0	0	0.0	0.0	0	0	0	0	0	3	1	4	0	0	0.0 0.0	0	0	0	0	1	2	4	6	0	0	0.0 0	.0	1	0	0	0	1
09/22 at Cleveland	6	5	11	0	0	0.0	0.0	0	0	0	0	0	1	1	2	0	0	0.0 0.0	0	0	0	0	0	2	2	4	0	0	0.0 0	.0	0	0	0	0	0
10/02 N.Y. Jets	5	1	6	0	0	0.0	0.0	0	0	0	1	0	0	1	1	0	0	0.0 0.0	0	0	0	0	0	5	3	8	0	0	0.0 0	.0	1	0	0	0	2
10/09 at Buffalo	3	1	4	0	0	0.0	0.0	0	0	0	0	0					ON II	VACTIVE	LIST					0	1	1	0	0	0.0 0	.0	0	0	0	1	0
10/16 Tampa Bay	4	2	6	0	0	0.0	0.0	0	0	0	0	0	6	4	10	1	2	0.0 0.0	0	0	0	0	0					ON II	VACTIV	E LI	IST			_	
10/23 at Miami	5	1	6	1	0	0.0	0.0	0	0	0	0	1	2	3	5	0	0	0.0 0.0	0	0	0	0	2	4	2	6	0	0	0.0 0	.0	0	0	0	0	1
10/30 at Philadelphia	0	2	2	0	0	0.0	0.0	0	0	0	0	0	2	2	4	0	0	0.0 0.0	0	0	0	0	0	5	1	6	0	0	0.0 0	.0	0	0	0	0	1
11/13 New Orleans	2	1	3	0	0	0.0	0.0	0	0	0	0	0	0	2	2	0	0	0.0 0.0	0	0	0	0	0					ON II	VACTIV	E LI	IST				
11/20 Cincinnati	2	5	7	0	0	0.0	0.0	0	0	0	0	0	2	0	2	0	0	0.0 0.0	0	0	0	0	0	1	2	3	0	0	0.0 0	.0	0	0	0	0	1
11/28 at Indianapolis	2	6	8	0	0	0.0	0.0	0	0	0	0	1	4	2	6	1	7	1.0 7.0	0	0	0	1	0	5	2	7	0	0	0.0 0	.0	0	0	0	0	0
12/04 at Atlanta	3	1	4	0	0	0.0	0.0	0	0	0	1	0	2	2	4	0	0	0.0 0.0	0	0	0	0	0	5	2	7	1	4	0.0 0	.0	1	0	0	0	1
12/11 Baltimore	4	2	6	1	0	0.0	0.0	0	0	0	0	0	3	6	9	0	0	0.0 0.0	0	0	0	0	0	6	5	11	0	0	0.0 0	.0	0	0	0	0	0
12/18 at Carolina	2	2	4	0	0	0.0	0.0	0	0	0	0	0	4	1	5	0	0	0.0 0.0	0	0	0	0	0	0	1	1	0	0	0.0 0	.0	0	0	0	0	1
12/24 Las Vegas											_																							_	$\neg$
01/01 at Baltimore																																			$\neg$
01/08 Cleveland																																			$\neg$
TOTALS	42	34	76	2	0	0.0	0.0	0	0	0	2	2	34	26	60	2	9	1.0 7.0	0	0	0	1	3	45	29	74	1	4	0.0 0	.0	4	0	0	1	9

				<u>C</u> A	ME	RON	HEY\	WAR	D								ALE)	( HIG	HSM	IΤΗ									MY	LES	JACI	ζ				
					TFL												TFL												TFL							
DATE OPP.				TFL			SKY	_		_		_			_				SKY				-		-			TFL	Y		SKY	_		•••	-	-
09/11 at Cincinnati	2	0	2	1			5.0	0	1	0	3	0	6	3	9	2	14	3.0	23. 0	0	0	1	4	0	6		10	1	3	0.0	0.0	0	0	0	0	1
09/18 New England	3	2	5	0	0	0.0	0.0	0	0	0	0	1	2	1	3	0	0	0.0	0.0	0	0	0	1	0	6	7	13	1	0	0.0	0.0	0	0	0	0	0
09/22 at Cleveland	4	3	7	1	2	0.0	0.0	0	0	0	0	0	6	2	8	2	12	1.5	11. 0	0	0	0	2	0	7	5	12	0	0	0.0	0.0	0	0	0	0	0
10/02 N.Y. Jets	0	2	2	0	0	0.0	0.0	0	0	0	0	0	1	3	4	1	4	1.0	4.0	0	0	0	1	0	5	4	9	0	0	0.0	0.0	0	0	0	1	0
10/09 at Buffalo	1	4	5	0	0	0.0	0.0	0	0	1	0	1	1	0	1	1	4	0.0	0.0	0	0	0	0	0	4	2	6	0	0	0.0	0.0	0	0	0	0	0
10/16 Tampa Bay	2	1	3	1	5	1.0	5.0	0	0	0	2	0	1	0	1	0	0	1.0	9.0	0	0	1	1	1	6	2	8	0	0	0.0	0.0	0	0	0	0	1
10/23 at Miami	4	1	5	1	1	0.0	0.0	0	0	0	0	0	0	1	1	0	0	0.0	0.0	0	0	0	0	0	7	3	10	0	0	0.0	0.0	0	0	0	0	0
10/30 at Philadelphia	2	0	2	1	5	1.0	5.0	0	0	0	2	0	2	2	4	1	10	0.0	0.0	0	0	0	0	0	2	2	4	0	0	0.0	0.0	0	0	0	0	0
11/13 New Orleans	2	1	3	0	0	0.0	0.0	0	0	0	0	0	3	2	5	1	8	2.0	17. 0	0	0	1	1	0			E	DID N	OT PI	LAY	(NON-	INJU	JRY)			
11/20 Cincinnati	4	3	7	2	5	1.0	3.0	0	0	0	2	0	0	1	1	0	0	0.5	3.0	0	0	0	3	0	5	4	9	0	0	0.0	0.0	0	0	0	0	1
11/28 at Indianapolis	0	1	1	0	0	0.0	0.0	0	0	0	3	0	4	2	6	0	0	1.0	7.0	0	0	1	2	0	5	2	7	0	0	0.0	0.0	0	0	0	0	0
12/04 at Atlanta	2	2	4	1	7	1.0	7.0	0	0	0	1	1	1	0	1	0	0	0.0	0.0	0	0	0	0	0	2	3	5	0	0	0.0	0.0	0	0	0	0	0
12/11 Baltimore	3	3	6	0	0	0.0	0.0	0	0	0	1	0	1	2	3	0	0	0.0	0.0	0	0	0	0	0	4	3	7	1			0.0	0	0	0	0	0
12/18 at Carolina	1	2	3	0	0	1.5	15. 0	0	0	0	2	0	3	1	4	1	8	1.0	8.0	0	0	1	1	0					ON IN	IAC1	IVE LI	ST				٦
12/24 Las Vegas																																				П
01/01 at Baltimore																																				
01/08 Cleveland																																				
TOTALS	30	25	55	8	30	6.5	40.0	0	1	1	16	3	31	20	51	9	60	11.0	82.0	0	0	5	16	1	59	41	100	3	5	0.0	0.0	0	0	0	1	3

						JOS	H J	ACKS	<u>ON</u>									DAM	<u>ON</u> T	ΓΑΙ	E KA	ZEE									DEN	/AR	<u>/IN</u>	LE/	<u>AL</u>				
DAT	OPP	s	Δ	TK	TEI	TFI Y	SK	SKY	IN	T F	R FF	.    -	R PI	s	Δ	TK	TFI	TELV	, sı	κ :	SKY	INT	FR	FF	PR	PD	s	Δ	TK	TFI	TELV	' sk	SK	v	INT	FR	FF	PR	PD
09/ 11	at Ci ncin nati																	INJ	JREI	D R	ESER	VE							1	0	0						0	0	
09/ 18	New Engl and					PRA	CTIC	CE SQI	JAD									INJ	JREI	D R	ESER	VE					1	1	2	0	0	0.0	0.	0	0	0	0	0	1
09/ 22	at CI evel and					PRA	СТІС	CE SQI	JAD													-					1	0	1	0	0	0.0	0.	0	0	0	0	0	0
10/ 02	N.Y. Jets	0	0	0	0	0	0.0	0.0	0	) (	0	0	0					INJ	JREI	D R	ESER	VE					2	2	4	1	0	0.0	0.	0	0	0	0	0	0
10/ 09	at B uffal o	1	1	2	0	0	0.0	0.0	0	1	0	0	0					INJ	JREI	D R	ESER	VE					1	0	1	0	0	0.0	0.	0	0	0	0	0	2
10/ 16	Tam pa Bay	4	0	4	0	0	0.0	0.0	0	) (	0	0	0					INJ	JREI	D R	ESER	VE									INJU	JRED	RES	ERV	/E				
10/ 23	at M iami	0	0	0	0	0	0.0	0.0	0	) (	0 (	0	0	T				INJ	JREI	D R	ESER	VE									INJ	JRED	RES	ERV	VΕ				$\neg$
10/ 30	at P hilad elphi a				PRACTICE SQUAD														/E																				
11/ 13	New Orle ans		A TK TELTEL SK SKY INT FE FF PR PD S A TK TELTELY SK SKY INT FE FF PR PD S A TK TELTELY SK SKY INT FE PRACTICE SQUAD    PRACTICE SQUAD																																				
11/ 20	Cinc inna ti					ON I	NAC	TIVE	IST					0	1	1	0	0	0.	0	0.0	0	0	0	0	0					INJU	JRED	RES	ERV	VΕ				
11/ 28	at In dian apoli s		PRACTICE SQUAD  INJURED RESERVE  1 1 2 0 0 0.0 0.0 0.0 0.0 0.0 0.0 0.0 0.0 0														/E																						
12/ 04	at At lant a					ON I	NAC	TIVE	IST					1	0	1	0	0	0.	0	0.0	0	0	0	0	0	0	0	0	0	0	0.0	0.	0	0	0	0	0	0
12/ 11	Balti mor e					ON I	NAC	TIVE	IST					2	1	3	0	0	0.	0	0.0	0	0	0	0	0	0	0	0	0	0	0.0	0.	0	0	0	0	0	0
12/ 18	at C aroli na					ON I	NAC	TIVE	.IST					0	1	1	0	0	0.	0	0.0	0	0	0	0	0	0	0	0	0	0	0.0	0.	0	0	0	0	0	0
12/ 24	Las Veg as																																						
01/ 01	at B alti mor e																																						
01/ 08	Clev elan d																																						
TOT	ALS	5	1	6	0	0	0.0	0.0	0	1	0	0	0	4	3	7	0	0	0.	0	0.0	0	0	0	0	0	5	4	9	1	0	0.0	0.	0	0	0	0	0	3

	ON INACTIVE LIST																ART	HUR	MAL	ILET									TRE	NOF	RWOO	<u>00</u>				
DATE OPP.	S		TK	TFL					FR		PR	PD	S		TK	TFL	TFLY	/ SK	SKY	INT	FR		PR	PD	S		TK	TFL	TFLY	SK	SKY	INT	FR	FF	PR	PD
09/11 at Cincinnati					ON I	NACTI	VE L	IST					3	0	3	0	0	1.0	7.0	0	0	1	1	0	0	1	1	0	0	0.0	0.0	0	0	0	0	0
09/18 New England	П				ON I	NACTI	VE L	IST					1	1	2	0	0	0.0	0.0	0	0	0	0	0	1	0	1	0	0	0.0	0.0	0	0	0	0	0
09/22 at Cleveland						INACT	IVE						0	1	1	0	0	0.0	0.0	0	0	0	0	0	0	0	0	0	0	0.0	0.0	0	0	0	0	0
10/02 N.Y. Jets					ON I	NACTI	VE L	IST					5	2	7	0	0	0.0	0.0	0	0	0	0	1	5	2	7	2	3	0.0	0.0	0	0	0	0	0
10/09 at Buffalo																0	0	0.0	0.0	0	0	0	0	0	2	0	2	0	0	0.0	0.0	0	0	0	0	0
10/16 Tampa Bay	1	1	2	0	0	0.0	0.0	0	0	0	0	0	2	1	3	0	0	0.0	0.0	0	0	0	0	0	5	0	5	0	0	0.0	0.0	0	0	0	0	0
10/23 at Miami	0	0	0	0	0	0.0	0.0	0	0	0	0	0	2	2	4	1	4	0.0	0.0	0	0	0	0	0	2	0	2	0	0	0.0	0.0	0	0	0	0	0
10/30 at Philadelphia	1	2	3	0	0	0.0	0.0	0	0	0	0	0	1	1	2	0	0	0.0	0.0	0	0	0	0	0	0	0	0	0	0	0.0	0.0	0	0	0	0	0
11/13 New Orleans	0	0	0	0	0	0.0	0.0	0	0	0	0	0	0	1	1	0	0	0.0	0.0	0	0	0	0	1	1	0	1	0	0	0.0	0.0	0	0	0	0	0
11/20 Cincinnati	0	0	0	0	0	0.0	0.0	0	0	0	0	0	5	1	6	0	0	0.0	0.0	0	0	0	0	0	0	0	0	0	0	0.0	0.0	0	0	0	0	0
11/28 at Indianapolis	0	0	0	0	-				0	0	0	0	4	2	6	1	5	1.0	5.0	0	0	0	1	0	0	0	0	0	0	0.0	0.0	0	0	0	0	0
12/04 at Atlanta					ON I	NACTI	VE L	IST					0	0	0	0	0	0.0	0.0	0	0	0	0	0	0	0	0	0	0	0.0	0.0	0	0	0	0	0
12/11 Baltimore	0	0	0	0	0	0.0	0.0	0	0	0	0	0	1	0	1	0	0	0.0	0.0	0	0	0	0	0	0	0	0	0	0	0.0	0.0	0	0	0	0	0
12/18 at Carolina	1	0	1	1	1	0.0	0.0	0	0	0	0	0	0	2	2	0	0	0.0	0.0	0	0	0	0	0	0	0	0	0	0	0.0	0.0	0	0	0	0	0
12/24 Las Vegas	П																																			П
01/01 at Baltimore																																				
01/08 Cleveland																																				
TOTALS	3	3	6	1	1	0.0	0.0	0	0	0	0	0	27	15	42	2	9	2.0	12.0	0	0	1	2	2	16	3	19	2	3	0.0	0.0	0	0	0	0	0

					LARE	RY OGUN	JO	BI									JAN	/ES I	PIER	RE									М	ALI	( REE	D				
DATE OPP.	S	Α	TK	TFL	TFL	SK SK	/  I	NT F	R	FF	PR	PD	S	A	TK	TFL	TFLY	SK	SKY	INT	FR	FF	PR	PD	S	Α	ΤK	TFL	TFL	/ SK	SKY	INT	FR	FF	PR	PD
09/11 at Cincinnati	3	1	4	1	0	0.0 0.0	П	0	0	0	1	0	0	0	0	0	0	0.0	0.0	0	0	0	0	0	П					Bror	ncos					
09/18 New England	0	3	3	0	0	0.0 0.0	П	0	0	0	0	0	0	0	0	0	0	0.0	0.0	0	0	0	0	0	2	2	4	0	0	0.0	0.0	0	0	0	1	0
09/22 at Cleveland	0	2	2	0	0	0.5 4.0	ī	0	0	0	2	0	0	0	0	0	0	0.0	0.0	0	0	0	0	0	1	1	2	0	0	0.0	0.0	0	0	0	0	0
10/02 N.Y. Jets	1	2	3	0	0	0.0 0.0	1	0	0	0	2	0	0	0	0	0	0	0.0	0.0	0	0	0	0	0	0	1	1	0	0	0.0	0.0	0	0	0	1	0
10/09 at Buffalo	0	0	0	0	0	0.0 0.0	1	0	0	0	0	0	5	0	5	0	0	0.0	0.0	0	0	0	0	1	0	1	1	0	0	0.0	0.0	0	0	0	0	0
10/16 Tampa Bay	3	1	4	1	0	0.0 0.0	١	0	0	0	2	0	2	1	3	0	0	0.0	0.0	0	0	0	0	0	2	3	5	0	0	0.0	0.0	0	0	0	0	1
10/23 at Miami	2	1	3	0	0	0.0 0.0	ı	0	0	0	0	0	3	0	3	0	0	0.0	0.0	0	0	0	0	0	0	0	0	0	0	0.0	0.0	0	0	0	1	0
10/30 at Philadelphia					ON I	NACTIVE	LIS	ST					2	0	2	0	0	0.0	0.0	0	0	0	0	1	2	2	4	1	5	1.0	5.0	0	0	0	1	1
11/13 New Orleans	1	2	3	0	0	0.0 0.0	ı	0	0	0	0	0	0	0	0	0	0	0.0	0.0	0	0	0	0	0	0	0	0	0	0	0.0	0.0	0	0	0	0	0
11/20 Cincinnati	0	1	1	0	0	0.0 0.0	١	0	0	0	1	0	0	0	0	0	0	0.0	0.0	0	0	0	0	0	0	1	1	0	0	0.0	0.0	0	0	0	0	0
11/28 at Indianapolis	3	2	5	0	0	0.0 0.0	ī	0	0	0	0	0	0	0	0	0	0	0.0	0.0	1	0	0	0	1	0	4	4	0	0	0.0	0.0	0	0	0	0	0
12/04 at Atlanta	4	0	4	1	3	0.0 0.0	1	0	0	0	0	0	1	0	1	0	0	0.0	0.0	0	0	0	0	0	1	0	1	0	0	0.0	0.0	0	0	0	0	0
12/11 Baltimore	0	2	2	0	0	0.0 0.0	1	0	0	0	0	0	1	1	2	0	0	0.0	0.0	0	0	0	0	0					ON I	NAC	TIVE L	İST				
12/18 at Carolina	3	2	5	2	2	0.0 0.0	1	0	0	0	1	0	1	1	2	0	0	0.0	0.0	0	0	0	0	0	0	0	0	0	0	0.0	0.0	0	0	0	0	0
12/24 Las Vegas																												-				_				
01/01 at Baltimore																																				
01/08 Cleveland																																				
TOTALS	20	19	39	5	5	0.5 4.0	1	0	0	0	9	0	15	3	18	0	0	0.0	0.0	1	0	0	0	3	8	15	23	1	5	1.0	5.0	0	0	0	4	2

				F	ROBE	RT S	PILL	ANI								(	CAME	RON SU	TTO	N								LEV	/I WA	LLA	CE				
DATE OPP.	S	Α	TK	TFL	TFLY	SK	SKY	INT	FR	FF	PR	PD	S	A	TK	TFL	TFLY	SK SK	( INT	FR	FF	PR	PD	S	A	ΤK	TFL	TFLY	/ SK	SKY	INT	FR	FF	PR I	PD
09/11 at Cincinnati	3	2	5	0	0	1.0	0.0	0	0	0	1	0	2	1	3	0	0	0.0 0.0	1	0	0	0	2	2	1	3	0	0	0.0	0.0	0	0	0	0	1
09/18 New England	3	3	6	0	0	0.0	0.0	0	0	0	0	0	3	0	3	0	0	0.0 0.0	0	0	0	0	1	1	0	1	0	0	0.0	0.0	0	0	0	0	0
09/22 at Cleveland	2	0	2	0	0	0.0	0.0	0	0	0	0	0	5	0	5	0	0	0.0 0.0	0	0	0	0	1	2	1	3	0	0	0.0	0.0	0	0	0	0	1
10/02 N.Y. Jets	0	1	1	0	0	0.0	0.0	0	0	0	0	0	1	0	1	0	0	0.0 0.0	1	0	0	0	1	1	2	3	0	0	0.0	0.0	0	0	0	0	0
10/09 at Buffalo	0	0	0	0	0	0.0	0.0	0	0	0	0	2	4	0	4	1	1	0.0 0.0	0	0	0	0	0	2	1	3	0	0	0.0	0.0	1	0	0	0	2
10/16 Tampa Bay	3	2	5	0	0	0.0	0.0	0	0	0	0	1					ON II	IACTIVE	LIST									ON I	NACT	IVE L	IST				
10/23 at Miami	0	3	3	0	0	0.0	0.0	0	0	0	0	0	1	0	1	0	0	0.0 0.0	0	0	0	0	1	2	1	3	0	0		0.0	0	0	0	0	0
10/30 at Philadelphia	3	1	4	0	0	0.0	0.0	0	0	0	0	0	4	0	4	0	0	0.0 0.0	0	0	0	0	2					ON I	NACT	IVE L	IST				П
11/13 New Orleans	5	2	7	1	0	0.0	0.0	0	0	0	0	0	2	0	2	0	0	0.0 0.0	0	0	0	0	0	5	0	5	0	0	0.0	0.0	1	0	0	0	3
11/20 Cincinnati	2	3	5	1	1	0.0	0.0	0	0	0	0	1	3	0	3	0	0	0.0 0.0	0	0	0	0	0	3	1	4	0	0	0.0	0.0	1	0	0	0	2
11/28 at Indianapolis					ON I	NACT	IVE L	IST					1	0	1	0	0	0.0 0.0	0	0	0	0	1	3	2	5	0	0	0.0	0.0	0	0	0	0	2
12/04 at Atlanta	1	0	1	0	0	0.0	0.0	0	0	0	1	0	3	1	4	0	0	0.0 0.0	0	0	0	0	1	3	3	6	0	0	0.0	0.0	0	0	0	0	0
12/11 Baltimore	2	0	2	0	0	0.0	0.0	0	0	0	0	0	2	0	2	0	0	0.0 0.0	0	0	0	0	1	3	0	3	0	0	0.0	0.0	0	0	0	0	0
12/18 at Carolina	6	1	7	1	2	0.0	0.0	0	0	0	0	0	1	1	2	0	0	0.0 0.0	0	0	0	0	1	2	0	2	0	0	0.0	0.0	0	0	0	0	0
12/24 Las Vegas																_																			П
01/01 at Baltimore																																			П
01/08 Cleveland																																			
TOTALS	30	18	48	3	3	1.0	0.0	0	0	0	2	4	32	3	35	1	1	0.0 0.0	2	0	0	0	12	29	12	41	0	0	0.0	0.0	3	0	0	0	11

						T.J	W	ATT									Al	HKE	LLO	WI	THEF	RSPI	100	1							CHR	s v	VORN	LE)	1			
DATE OPP.	S	Α	TK	TFL	TFL	YS	K S	KY	INT	FR	FF	PR	PD	S	Α	TK	T	FL T	FLY	SK	SKY	INT	FR	FF	PR	PD	S	Α	TK	TFL	TFLY	S	K SKY	IN	T FR	FF	PR	PD
09/11 at Cincinnati	6	0	6	3	8		.0		1	0	0	1	2	6	2	8	(	0	0	0.0	0.0	1	0	0	0	1	1	2	3	1	1	0.	0.0	0	0	0	0	0
09/18 New England					INJ	URE	D R	ESER	VΕ					2	0	2	(	0	0	0.0	0.0	0	0	0	0	0	1	1	2	0	0	0.	0.0	0	0	0	0	0
09/22 at Cleveland					INJ	URE	D R	ESER	ΥE					4	1	5	(	0	0	0.0	0.0	0	0	0	0	1	2	3	5	0	0	0.	0.0	0	0	0	0	0
10/02 N.Y. Jets					INJ	URE	D R	ESER	VΕ					Т				(	ON IN	IAC	IVE I	IST					2	2	4	1	3	0.	0.0	0	0	0	0	0
10/09 at Buffalo					INJ	URE	D R	ESER	VΕ									(	ON IN	IAC	IVE I	IST					0	0	0	0	0	0.	0.0	0	0	0	0	0
10/16 Tampa Bay					INJ	URE	D R	ESER	VΕ									(	ON IN	IAC	IVE I	IST					2	1	3	1	0	0.	0.0	0	0	0	0	0
10/23 at Miami					INJ	URE	D R	ESER	VΕ									(	ON IN	IAC	IVE I	IST					1	0	1	0	0	0.	0.0	0	0	0	0	0
10/30 at Philadelphia		INJURED RESERVE INJURED RESERVE														5	1	0	0	0.0	0.0	0	0	0	0	0	0	0	0	0	0	0.	0.0	0	0	0	0	0
11/13 New Orleans																		(	ON IN	IAC	IVE I	IST					1	1	2	0	0	0.	0.0	0	0	0	0	0
11/20 Cincinnati	2	4	6	0	0	0	.5 :	3.0	1	0	0	1	2					(	ON IN	IAC	IVE I	IST					1	1	2	0	0	0.	0.0	0	0	0	0	0
11/28 at Indianapolis	2	1	3	0	0	0	.0 (	0.0	0	0	1	1	0					(	ON IN	IAC	IVE I	IST					0	2	2	0	0	0.	0.0	0	1	0	0	0
12/04 at Atlanta	3	0	3	0	0	0	.0 (	0.0	0	0	0	0	0					I	NJUI	RED	RESE	RVE					1	1	2	0	0	0.	0.0	0	0	0	0	0
12/11 Baltimore	3	2	5	1	4	1	.0	4.0	0	0	0	1	0					I	NJUI	RED	RESE	RVE					1	2	3	0	0	0.	5 3.0	0	0	1	1	0
12/18 at Carolina	1	1	2	1	9	1	.51	4.0	0	0	0	2	0					I	NJU	RED	RESE	RVE					Г				INJU	REL	RESE	RVE			_	
12/24 Las Vegas																																						
01/01 at Baltimore																																						
01/08 Cleveland																											Г											
TOTALS	17	8	25	5	21	4	.0 2	5.0	2	0	1	6	4	17	3	20	1	0	0	0.0	0.0	1	0	0	0	2	13	16	29	3	4	0.	5 3.0	0	1	1	1	0

2022 REGULAR SEASON INDIVIDUAL GAME-BY-GAME STATS															
FUMBLE RETURNS:	CAMERON HEYWARD					JOSH JACKSON					CHRIS WORMLEY				
DATE OPP.	NO.	YDS	AVG	LG	TD	NO.	YDS	AVG	LG	TD	NO.	YDS	AVG	LG	TD
09/11 at Cincinnati	1	0	0.0		0		PRA	CTICE SQ	UAD		0	0	0.0	-	0
09/18 New England	0	0	0.0		0	PRACTICE SQUAD				0	0	0.0		0	
09/22 at Cleveland	0	0	0.0		0	PRACTICE SQUAD				0	0	0.0		0	
10/02 N.Y. Jets	0	0	0.0		0	0	0	0.0		0	0	0	0.0		0
10/09 at Buffalo	0	0	0.0		0	1	0	0.0	-	0	0	0	0.0	-	0
10/16 Tampa Bay	0	0	0.0		0	0	0	0.0	-	0	0	0	0.0	-	0
10/23 at Miami	0	0	0.0		0	0	0	0.0	-	0	0	0	0.0		0
10/30 at Philadelphia	0	0	0.0		0		ON I	NACTIVE	LIST		0	0	0.0		0
11/13 New Orleans	0	0	0.0		0		DID NOT F				0	0	0.0		0
11/20 Cincinnati	0	0	0.0		0		ON I	NACTIVE	LIST		0	0	0.0		0
11/28 at Indianapolis	0	0	0.0		0		ON I	NACTIVE	LIST		1	0	0.0		0
12/04 at Atlanta	0	0	0.0		0		ON I	NACTIVE	LIST		0	0	0.0		0
12/11 Baltimore	0	0	0.0		0		ON I	NACTIVE	LIST		0	0	0.0		0
12/18 at Carolina	0	0	0.0	-	0	ON INACTIVE LIST				INJURED RESERVE					
12/24 Las Vegas															
01/01 at Baltimore															
01/08 Cleveland															
TOTALS	1	0	0.0		0	1	0	0.0		0	1	0	0.0		0

		2022 REGULAR SEASON INDIVIDUAL GAME-BY-GAME STATS																			
INTERCE	EPTION RETURNS:	M	INKAL	I FITZP	ATRIC	K		JAM	IES PIE	RRE			CAME	RON SI	<u> JTTON</u>			LEV	WALL	ACE	
DATE (	OPP.	NO.	YDS	AVG	LG	TD	NO.	YDS	AVG	LG	TD	NO.	YDS	AVG	LG	TD	NO.	YDS	AVG	LG	TD
09/11 a	at Cincinnati	1	31	31.0	31t	1	0	0	0.0		0	1	0	0.0	-	0	0	0	0.0	-	0
09/18 N	New England	1	13	13.0	13	0	0	0	0.0		0	0	0	0.0	-	0	0	0	0.0		0
09/22 a	at Cleveland	0	0	0.0		0	0	0	0.0		0	0	0	0.0	-	0	0	0	0.0		0
10/02 N	N.Y. Jets	1	34	34.0	34	0	0	0	0.0		0	1	26	26.0	26	0	0	0	0.0		0
10/09 a	at Buffalo	0	0	0.0		0	0	0	0.0		0	0	0	0.0	-	0	1	0	0.0		0
10/16	Tampa Bay		ON II	VACTIVE	LIST		0	0	0.0		0		ON IN	IACTIVE	LIST			ON IN	IACTIVE	LIST	
10/23 a	at Miami	0	0	0.0	-	0	0	0	0.0		0	0	0	0.0	-	0	0	0	0.0	-	0
10/30 a	at Philadelphia	0	0	0.0		0	0	0	0.0		0	0	0	0.0	-	0		ON IN	IACTIVE	LIST	
11/13 N	New Orleans		ON II	VACTIVE	LIST		0	0	0.0	-	0	0	0	0.0	-	0	1	0	0.0		0
11/20 (	Cincinnati	0	0	0.0		0	0	0	0.0		0	0	0	0.0	-	0	1	3	3.0	3	0
11/28 a	at Indianapolis	0	0	0.0	-	0	1	0	0.0		0	0	0	0.0	-	0	0	0	0.0	-	0
12/04 a	at Atlanta	1	16	16.0	16	0	0	0	0.0		0	0	0	0.0	-	0	0	0	0.0		0
12/11 E	Baltimore	0	0	0.0		0	0	0	0.0		0	0	0	0.0		0	0	0	0.0		0
12/18 a	at Carolina	0	0	0.0	-	0	0	0	0.0		0	0	0	0.0	-	0	0	0	0.0		0
12/24 L	Las Vegas																				
01/01 a	at Baltimore																				
01/08 0	Cleveland																				
TOTALS		4	94	23.5	34	1	1	0	0.0		0	2	26	13.0	26	0	3	3	1.0	3	0

INTERCEP	TION										
RETURNS:			L	J. WAT	ш		AH	<b>KELLO</b>	WITH	ERSPO	ON
DATE OF	PP.	NO.	YDS	AVG	LG	TD	NO.	YDS	AVG	LG	TD
09/11 at	Cincinnati	1	0	0.0	-	0	1	0	0.0		0
09/18 Ne	ew England		INJU	RED RES	ERVE		0	0	0.0		0
09/22 at	Cleveland		INJU	RED RES	ERVE		0	0	0.0		0
10/02 N.	Y. Jets		INJU	RED RES	ERVE			ON IN	IACTIVE	LIST	
10/09 at	Buffalo		INJU	RED RES	ERVE			ON IN	IACTIVE	LIST	
10/16 Ta	mpa Bay		INJU	RED RES	ERVE			ON IN	IACTIVE	LIST	
10/23 at	Miami		INJU	RED RES	ERVE			ON IN	IACTIVE	LIST	
10/30 at	Philadelphia		INJU	RED RES	ERVE		0	0	0.0		0
11/13 Ne	ew Orleans		INJU	RED RES	ERVE			ON IN	IACTIVE	LIST	
11/20 Cir	ncinnati	1	0	0.0		0		ON IN	IACTIVE	LIST	
11/28 at	Indianapolis	0	0	0.0	-	0		ON IN	IACTIVE	LIST	
12/04 at	Atlanta	0	0	0.0		0		INJU	RED RES	ERVE	
12/11 Ba	ltimore	0	0	0.0		0		INJU	RED RES	ERVE	
12/18 at	Carolina	0	0	0.0	-	0		INJU	RED RES	ERVE	
12/24 La	s Vegas										
01/01 at	Baltimore										
01/08 Cle	eveland										
TOTALS		2	0	0.0		0	1	0	0.0		0

			2022 R	EGULAR SEA	ASON INDI	VIDUAL SPECIA	AL TEAMS	GAME-BY-0	SAME STAT	S			
		M	ARCUS ALLI	<u>EN</u>	<u>(</u>	GENARD AVERY		<u>M</u>	IILES BOYKI	<u>N</u>	MINK	AH FITZPA	<u> </u>
DATE	OPP.	TKL	AST	TOT	TKL	AST	TOT	TKL	AST	TOT	TKL	AST	TOT
09/11	at Cincinnati	0	0	0		-		2	0	2	0	0	0
09/18	New England	1	0	1		Buccaneers		2	0	2	0	0	0
09/22	at Cleveland	0	0	0		Buccaneers		1	0	1	0	0	0
10/02	N.Y. Jets	0	0	0		Buccaneers		0	0	0	0	0	0
10/09	at Buffalo	0	0	0		Buccaneers		0	0	0	0	0	0
10/16	Tampa Bay	0	1	1	1	0	1	1 1 0 1			ON	INACTIVE L	IST
10/23	at Miami	0	0	0		Buccaneers		0	0	0	0	0	0
10/30	at Philadelphia	2	0	2		Buccaneers		1	0	1	0	0	0
11/13	New Orleans	0	0	0		Buccaneers		0	0	0	ON	INACTIVE L	IST
11/20	Cincinnati	2	1	3		Buccaneers		0	0	0	0	0	0
11/28	at Indianapolis	0	1	1		Buccaneers		ON	INACTIVE L	IST	0	0	0
12/04	at Atlanta	1	0	1		Buccaneers		0	0	0	0	0	0
12/11	Baltimore	1	0	1		Buccaneers		1	0	1	0	0	0
12/18	at Carolina	0	0	0		Buccaneers		0	0	0	0	0	0
12/24	Las Vegas												
01/01	at Baltimore												
01/08	Cleveland												
TOTALS		7	3	10	1	0	1	8	0	8	0	0	0

		CAM	<b>ERON HEYV</b>	VARD	<u>CO1</u>	INOR HEYW	<u>ARD</u>	اِ	<b>AMIR JONE</b>	<u>s</u>	DAI	MONTAE KA	ZEE
DATE	OPP.	TKL	AST	TOT	TKL	AST	TOT	TKL	AST	TOT	TKL	AST	TOT
09/11	at Cincinnati	0	0	0	0	1	1				INJ	URED RESE	₹VE
09/18	New England	0	0	0	0	1	1				INJ	URED RESE	₹VE
09/22	at Cleveland	0	0	0	0	0	0				INJ	URED RESE	₹VE
10/02	N.Y. Jets	0	0	0	0	0	0				INJ	URED RESE	RVE
10/09	at Buffalo	0	0	0	0	0	0				INJ	URED RESE	₹VE
10/16	Tampa Bay	0	0	0	0	0	0				INJ	URED RESE	₹VE
10/23	at Miami	0	0	0	0	0	0				INJ	URED RESE	₹VE
10/30	at Philadelphia	0	0	0	1	1	2				INJ	URED RESE	₹VE
11/13	New Orleans	0	0	0	0	0	0				INJ	URED RESE	RVE
11/20	Cincinnati	0	0	0	0	1	1	1	0	1	0	0	0
11/28	at Indianapolis	0	0	0	1	0	1				0	0	0
12/04	at Atlanta	0	0	0	0	0	0				0	0	0
12/11	Baltimore	0	0	0	0	0	0				0	1	1
12/18	at Carolina	0	0	0	0	1	1				0	0	0
12/24	Las Vegas												
01/01	at Baltimore												
01/08	Cleveland												
TOTAL	S	0	0	0	2	5	7	1	0	1	0	1	1

		MIL	ES KILLEBR	REW	ISAIA	HH LOUDER	RMILK	AR	THUR MAU	L <u>ET</u>	I	RE NORWOO	<u>ID</u>
DATE OP	PP.	TKL	AST	TOT	TKL	AST	TOT	TKL	AST	TOT	TKL	AST	TOT
09/11 at	Cincinnati	0	0	0		INACTIVE L		0	0	0	0	0	0
09/18 Ne	ew England	0	0	0	ON	INACTIVE L	.IST	0	0	0	0	0	0
09/22 at	Cleveland	1	0	1		INACTIVE		0	0	0	0	0	0
10/02 N.Y	.Y. Jets	0	0	0	ON	INACTIVE L	IST	0	0	0	0	0	0
10/09 at	Buffalo	0	0	0	ON	INACTIVE L	.IST	1	0	1	1	0	1
10/16 Ta	ampa Bay	0	1	1	0	0	0	0	0	0	0	0	0
10/23 at	Miami	0	1	1	0	0	0	0	0	0	0	0	0
10/30 at	Philadelphia	0	0	0	0	0	0	0	0	0	0	0	0
11/13 Ne	ew Orleans	0	0	0	0	0	0	2	0	2	0	1	1
11/20 Cir	incinnati	0	0	0	0	0	0	1	0	1	0	0	0
11/28 at	Indianapolis	0	0	0	0	0	0	1	3	4	0	0	0
12/04 at	: Atlanta	0	0	0	ON	INACTIVE L	.IST	0	0	0	0	0	0
12/11 Ba	altimore	0	0	0	0	0	0	2	0	2	0	0	0
12/18 at	Carolina	0	0	0	0	0	0	0	1	1	0	1	1
12/24 Las	as Vegas												
01/01 at	Baltimore												
01/08 Cle	leveland												
TOTALS		1	2	3	0	0	0	7	4	11	1	2	3

			INER OLSZE			AMES PIERI			TEVEN SIN			NNY SNELL	
DATE	OPP.	TKL	AST	TOT	TKL	AST	TOT	TKL	AST	TOT	TKL	AST	TOT
09/11	at Cincinnati	0	0	0	0	0	0		INACTIVE I		2	0	2
09/18	New England	0	0	0	1	0	1	ON	INACTIVE I	LIST	0	0	0
09/22	at Cleveland	0	0	0	2	0	2		INACTIVE		0	0	0
10/02	N.Y. Jets	0	0	0	0	0	0	ON	INACTIVE I	LIST	0	0	0
10/09	at Buffalo	01	I INACTIVE L	IST	0	0	0	0	0	0	0	0	0
10/16	Tampa Bay	1	0	1	0	0	0	0 0 0			0	0	0
10/23	at Miami	0	0	0	0	0	0	ON INACTIVE LIST			0	1	1
10/30	at Philadelphia	0	1	1	0	0	0	0 0 0		0	0	0	0
11/13	New Orleans	0	0	0	0	1	1	0	0	0	1	1	2
11/20	Cincinnati	0	0	0	1	0	1	0	0	0	0	0	0
11/28	at Indianapolis	0	0	0	0	0	0	0	0	0	0	1	1
12/04	at Atlanta	0	0	0	0	0	0	0	0	0	1	0	1
12/11	Baltimore	0	0	0	0	0	0	0	0	0	0	0	0
12/18	at Carolina	0	0	0	0	1	1	0	0	0	0	0	0
12/24	Las Vegas												
01/01	at Baltimore												
01/08	Cleveland												
TOTAL	S	1	1	2	4	2	6	0	0	0	4	3	7

		ROE	BERT SPILL	ANE	JA	YLEN WARF	<u>ren</u>		DEREK WAT	[	MAT	THEW WRIG	HT.
DATE	OPP.	TKL	AST	TOT	TKL	AST	TOT	TKL	AST	TOT	TKL	AST	TOT
09/11	at Cincinnati	0	0	0	0	0	0	0	0	0	NC	T ON ROST	R
09/18	New England	1	0	1	0	1	1	0	0	0	NC	T ON ROST	R
09/22	at Cleveland	0	0	0	0	0	0	0	0	0	NC	T ON ROST	R
10/02	N.Y. Jets	0	0	0	0	0	0	0	0	0		Chiefs	
10/09	at Buffalo	0	0	0	0	0	0	0	0	0		Chiefs	
10/16	Tampa Bay	0	0	0	1	0	1	1	0	1		Chiefs	
10/23	at Miami	0	0	0	0	0	0	1	0	1		Chiefs	
10/30	at Philadelphia	0	0	0	0	0	0	0	0	0		Chiefs	
11/13	New Orleans	0	0	0	0	0	0	0	0	0	0	0	0
11/20	Cincinnati	1	0	1	0	0	0	0	0	0	1	0	1
11/28	at Indianapolis	ON	INACTIVE L	IST	ON	INACTIVE L	IST	0	0	0	1	0	1
12/04	at Atlanta	0	0	0	0	0	0	1	0	1	0	0	0
12/11	Baltimore	0	0	0	0	0	0	0	0	0	NC	T ON ROST	R
12/18	at Carolina	0	0	0	0	0	0	0	0	0			
12/24	Las Vegas												
01/01	at Baltimore												
01/08	Cleveland												
TOTALS	3	2	0	2	1	1	2	3	0	3	2	0	2

		2022 REGUL	AR SEASON IND	IVIDUAL GAME-	BY-GAME STAT	S		
PUNTING:				PRESSLEY	HARVIN III			
DATE OPP.	NO.	YDS	AVG	ТВ	IN 20	LG	NET	BLK
09/11 at Cincinnati	8	388	48.5	1	1	60	42.1	0
09/18 New England	4	206	51.5	1	0	69	41.3	0
09/22 at Cleveland	5	212	42.4	0	1	48	40.2	0
10/02 N.Y. Jets	4	158	39.5	0	2	51	39.5	0
10/09 at Buffalo	4	163	40.8	0	1	69	40.8	0
10/16 Tampa Bay	5	221	44.2	0	2	53	41.4	0
10/23 at Miami	6	251	41.8	0	2	57	41.7	0
10/30 at Philadelphia	4	180	45.0	0	1	55	43.0	0
11/13 New Orleans	3	123	41.0	0	2	48	41.0	0
11/20 Cincinnati	6	273	45.5	0	2	56	41.8	0
11/28 at Indianapolis	4	182	45.5	1	2	54	40.5	0
12/04 at Atlanta	2	85	42.5	0	1	47	42.5	0
12/11 Baltimore	3	111	37.0	1	0	48	27.3	0
12/18 at Carolina	3	136	45.3	1	0	54	38.7	0
12/24 Las Vegas								
01/01 at Baltimore								
01/08 Cleveland								
TOTALS	61	2,689	44.1	5	17	69	40.5	0

			202	2 REGULAR SI	EASON INDIVID	UAL GAME-E	BY-GAME STAT	rs .			
FIELD G	OALS:					CHRIS E	BOSWELL				
DATE	OPP.	0-19	20-29	30-39	40-49	50+	TOTAL	FGM	FGA	PCT	LG
09/11	at Cincinnati	0/0	1/1	0/0	1/1	1/2	3/4	3	4	75.0%	53
09/18	New England	0/0	0/0	1/1	0/0	1/1	2/2	2	2	100.0%	52
09/22	at Cleveland	0/0	0/0	1/1	0/1	0/0	1/2	1	2	50.0%	34
10/02	N.Y. Jets	0/0	0/0	0/0	0/0	2/2	2/2	2	2	100.0%	59
10/09	at Buffalo	0/0	1/1	0/1	0/1	0/0	1/3	1	3	33.3%	29
10/16	Tampa Bay	0/0	1/1	0/0	0/0	1/1	2/2	2	2	100.0%	55
10/23	at Miami	0/0	0/0	0/0	1/1	0/0	1/1	1	1	100.0%	45
10/30	at Philadelphia					ON INAC	TIVE LIST				
11/13	New Orleans					DID NO	OT PLAY				
11/20	Cincinnati					INJURED	RESERVE				
11/28	at Indianapolis					INJURED	RESERVE				
12/04	at Atlanta					INJURED	RESERVE				
12/11	Baltimore	0/0	0/0	0/0	0/1	0/0	0/1	0	1	0.0%	0
12/18	at Carolina	0/0	0/0	0/0	0/0	1/1	1/1	1	1	100.0%	50
12/24	Las Vegas										
01/01	at Baltimore										
01/08	Cleveland										
TOTALS	S	0/0	3/3	2/3	2/5	6/7	13/18	13	18	72.2%	59

FIELD G	OALS:					MATTHE	W WRIGHT						
DATE	OPP.	0-19	20-29	30-39	40-49	50+	TOTAL	FGM	FGA	PCT	LG		
09/11	at Cincinnati						ROSTER						
09/18	New England						ROSTER						
	at Cleveland						ROSTER						
10/02	N.Y. Jets						iefs						
10/09	at Buffalo						iefs						
	Tampa Bay		Chiefs Chiefs										
10/23	at Miami												
10/30	at Philadelphia					Ch	iefs						
11/13	New Orleans	0/0	0/0	2/3	0/1	0/0	2/4	2	4	50.0%	33		
11/20	Cincinnati	0/0	0/0	2/2	1/1	0/0	3/3	3	3	100.0%	42		
11/28	at Indianapolis	0/0	1/1	0/0	1/1	1/1	3/3	3	3	100.0%	52		
12/04	at Atlanta	0/0	0/0	1/1	3/3	0/0	4/4	4	4	100.0%	48		
12/11	Baltimore					NOT ON	ROSTER						
12/18	at Carolina												
12/24	Las Vegas												
01/01	at Baltimore												
01/08	Cleveland												
TOTALS		0/0	1/1	5/6	5/6	1/1	12/14	12	14	85.7%	52		

					2022 F	REGULA	R SEAS	N INDIN	/IDUAL (	GAME-B	Y-GAMI	STATS							
<b>KICKOF</b>	F RETURNS:		GL	JNNER O	LSZEW:	<u>SKI</u>				<b>JAMES</b>	<u>PIERRE</u>					STEVE	N SIMS		
DATE	OPP.	NO.	YDS	AVG	LG	FC	TD	NO.	YDS	AVG	LG	FC	TD	NO.	YDS	AVG	LG	FC	TD
09/11	at Cincinnati	1	1	1.0	1	0	0	0	0	0.0	0	0	0			ON INACT			
09/18	New England	0	0	0.0	0	0	0	0	0	0.0	0	0	0		(	ON INACT		Г	
09/22	at Cleveland	1	18	18.0	18	0	0	0	0	0.0	0	0	0			INAC	TIVE		
10/02	N.Y. Jets	0	0	0.0	0	0	0	0	0	0.0	0	0	0		(	ON INACT	TIVE LIST	Г	
10/09	at Buffalo		(	ON INAC	TIVE LIS	T		1	0	0.0	0	0	0	1	19	19.0	19	0	0
10/16	Tampa Bay	0	0	0.0	0	0	0	0	0	0.0	0	0	0	3	112	37.3	89	0	0
10/23	at Miami	1	27	27.0	27	0	0	0	0	0.0	0	0	0		(	ON INACT	TIVE LIST	r	
10/30	at Philadelphia	0	0	0.0	0	0	0	0	0	0.0	0	0	0	2	47	23.5	27	0	0
11/13	New Orleans	0	0	0.0	0	0	0	0	0	0.0	0	0	0	1	27	27.0	27	0	0
11/20	Cincinnati	0	0	0.0	0	0	0	0	0	0.0	0	0	0	7	154	22.0	37	0	0
11/28	at Indianapolis	0	0	0.0	0	0	0	0	0	0.0	0	0	0	0	0	0.0	0	0	0
12/04	at Atlanta	0	0	0.0	0	0	0	0	0	0.0	0	0	0	0	0	0.0	0	0	0
12/11	Baltimore	0	0	0.0	0	0	0	0	0	0.0	0	0	0	1	29	29.0	29	0	0
12/18	at Carolina	0	0	0.0	0	0	0	0	0	0.0	0	0	0	1	17	17.0	17	0	0
12/24	Las Vegas																		
01/01	at Baltimore																		
01/08	Cleveland																		
TOTALS		3	46	15.3	27	0	0	1	0	0.0	0	0	0	16	405	25.3	89	0	0

<b>KICKOF</b>	F RETURNS:		В	ENNY S	NELL JR	l.	
DATE	OPP.	NO.	YDS	AVG	LG	FC	TD
09/11	at Cincinnati	0	0	0.0	0	0	0
09/18	New England	0	0	0.0	0	0	0
09/22	at Cleveland	0	0	0.0	0	0	0
10/02	N.Y. Jets	1	7	7.0	7	0	0
10/09	at Buffalo	0	0	0.0	0	0	0
10/16	Tampa Bay	0	0	0.0	0	0	0
10/23	at Miami	1	8	8.0	8	0	0
10/30	at Philadelphia	0	0	0.0	0	0	0
11/13	New Orleans	0	0	0.0	0	0	0
11/20	Cincinnati	0	0	0.0	0	0	0
11/28	at Indianapolis	0	0	0.0	0	0	0
12/04	at Atlanta	0	0	0.0	0	0	0
12/11	Baltimore	0	0	0.0	0	0	0
12/18	at Carolina	0	0	0.0	0	0	0
12/24	Las Vegas						
01/01	at Baltimore						
01/08	Cleveland						
TOTAL	S	2	15	7.5	8	0	0

2022 REGULAR SEASON INDIVIDUAL GAME-BY-GAME STATS														
<b>PUNT F</b>	RETURNS:			<b>GUNNER O</b>	<u>LSZEWSKI</u>					STEVE	I SIMS			
DATE	OPP.	NO.	YDS	AVG	LG	FC	TD	NO.	YDS	AVG	LG	FC	TD	
09/11	at Cincinnati	1	20	20.0	20	1	0			ON INACT				
09/18	New England	1	0	0.0	0	0	0	ON INACTIVE LIST						
09/22	at Cleveland	0	0	0.0	0	0	0			INAC	TIVE			
10/02	N.Y. Jets	3	16	5.3	10	1	0			ON INACT	TIVE LIST			
10/09	at Buffalo			ON INAC	TIVE LIST			0	0	0.0	0	0	0	
10/16	Tampa Bay	0	0	0.0	0	0	0	3	23	7.7	24	1	0	
10/23	at Miami	3	19	6.3	10	3	0							
10/30	at Philadelphia	0	0	0.0	0	0	0	1	10	10.0	10	1	0	
11/13	New Orleans	0	0	0.0	0	0	0	1	3	3.0	3	2	0	
11/20	Cincinnati	0	0	0.0	0	0	0	2	16	8.0	10	1	0	
11/28	at Indianapolis	0	0	0.0	0	0	0	3	18	6.0	18	0	0	
12/04	at Atlanta	0	0	0.0	0	0	0	2	1	0.5	1	1	0	
12/11	Baltimore	0	0	0.0	0	0	0	2	0	0.0	0	1	0	
12/18	at Carolina	0	0	0.0	0	0	0	1	5	5.0	5	1	0	
12/24	Las Vegas													
01/01	at Baltimore													
01/08	Cleveland													
TOTAL	S	8	55	6.9	20	5	0	15	76	5.1	24	8	0	



Pittsburgh Steelers 24, Carolina Panthers 16 73,548 ③ Bank of America Stadium ③ Dec 18, 2022



Pittsburgh Steelers 7	7	7	7 :	3 —	24
Carolina Panthers	) 7	7	0 9	9 —	16

Card	olina	Pantl	hers					0	7	0		9	_	:	16		
							SCOR	ING DRIVES									
TEAM	QTR	TIME	SCORIN	G PLAY												PIT	CAR
Steelers	1	05:48	N.Harris	s 7 vd. r	un (C	.Boswell	kick) (12	2-67, 7:06)								7	0
Panthers	2	14:12						Pineiro kick) (11-8	5. 6:36)							7	7
Steelers	2	08:20						0-75, 5:52)	.,,							14	7
Steelers	3	03:17						(21-91,11:43)								21	7
Panthers	4	11:52				Goal (1										21	10
Panthers	4	06:15				Goal (7										21	13
Steelers	4	01:04				ld Goal (:										24	13
Panthers	4	00:19				d Goal (5										24	16
		PITTSBUR	GH STEE	LERS						CAROL	INA	PANTI	<b>HERS</b>				
PASSING		ATT C	P YDS	SK/YD	TD	LG INT	RTG	PASSING		ATT	СР	YDS	SK/YD	TD	LG	INT	RTG
Mitch Trubisky			7 179	1/10		38 0		Sam Darnold	4	23	14	225	4/37	1	45	0	108.1
TOTAL			7 179	1/10		38 0	100.4	TOTAL	,		14		4/37	1	45	0	108.1
TOTAL		22 1	.1 119	1/10	U	30 0	100.4	TOTAL		23	14	225	4/31		40	U	100.1
RUSHING		AT			AVG	LG	TD	RUSHING			ATT	YI		AVG		LG	TD
Najee Harris		24		6	3.6	10	1	Chuba Hubb			4	- :	10	2.5		3	0
Jaylen Warren		1:		8	3.5	9	1	D'Onta Forei			10		9	0.9		5	0
Steven Sims				.9	9.5	22	0	Sam Darnold	i		2		2	1.0		3	0
Mitch Trubisky				9	1.5	4	1	TOTAL			16	:	21	1.3		5	0
Diontae Johnson	on			2	2.0	2	0										
Derek Watt				2	2.0	2	0										
TOTAL		4	5 15	6	3.5	22	3										
RECEIVING		NO	YD:	S	AVG	LG	TD	RECEIVING			NO	YD	S	AVG		LG	TD
Diontae Johnson	n	10	9	8	9.8	19	0	DJ Moore			5	7	3	14.6		26	1
George Pickens	3	2	5	3 2	26.5	38	0	Chuba Hubb	ard		3	5	7	19.0		45	0
Jaylen Warren		1	. 1:	1 :	11.0	11	0	Terrace Mars	shall Jr.		3	5	1	17.0		40	0
Steven Sims		1	. 10	o :	10.0	10	0	Tommy Trem	ble		2	2	0	10.0		17	0
Zach Gentry		1		4	4.0	4	0	Shi Smith			1	2	4	24.0		24	0
Gunner Olszews	ski	1		3	3.0	3	0	TOTAL			14	22	5	16.1		45	1
Miles Boykin		1	. (	0	0.0	0	0										
TOTAL		17	179	9 :	10.5	38	0										
TOP DEFENSE		тот	SOLO	AST	SC	K YDS	S INT	TOP DEFENS	E	TO	T	SOLO	AST	S	CK	YDS	INT
Robert Spillane		7	6	1	0.			Jeremy Chin			4	11	3	C	1.0	0.0	
Terrell Edmund		5	4	1	0.						2	7	5		0.0	0.0	
Larry Ogunjobi	-	5	3	2	0.			Keith Taylor			8	6	2	-	.0	0.0	-
FIELD GOALS		E	M/FGA	DE	RCEN'	т с	ESULTS	FIELD GOALS	:	E	GM/F	G A	PERCE	NIT		D	ESULTS
Chris Boswell		FC	1-1		100.0		50G	Eddy Piñeiro	,	F		3-3	100		204		G, 52G
TOTAL			1-1		100.0		50G	TOTAL				3-3 3-3	100		29	3, 32	u, 526
TOTAL			1-1		T00.0	U		IOIAL				3-3	100	).0			

Team Statistics	Steelers	<b>Panthers</b>
First Downs	22	12
3rd-Down Eff. (Made/Att/Pct)	12/16/75%	4/11/36%
4th-Down Eff. (Made/Att/Pct)	0/0/0%	0/0/0%
Total Net Yards	325	209
Total Plays	68	43
Yards Per Play	4.8	4.9
Rushes/Net Yards	45/156	16/21
Net Passing	169	188
Pass Attempts/Completions	22/17	23/14
Had Intercepted	0	0
Sacked/Yards Lost	1/10	4/37
Punts/Average	3/45.3	4/48.5
Penalties/Yards	7/81	5/40
Fumbles/Lost	0/0	1/0
Possession Time	36:11	23:49



Baltimore Ravens 16, Pittsburgh Steelers 14 66,326 ③ Acrisure Stadium ③ Dec 11, 2022



Baltimore Ravens ...... 10 0 0 Pittsburgh Steelers ...... 7 0

SCORING DRIVES													
TEAM	QTR	TIME	SCORING PLAY		BAL	PIT							
Ravens	1	04:46	J.Tucker 42 yd. Field Goal (11-51, 5:38)		3	0							
Ravens	1	02:31	J.Dobbins 4 yd. run (J.Tucker kick) (2-48	, 0:45)	10	0							
Steelers	1	00:13	N.Harris 1 yd. run (C.Boswell kick) (5-64	, 2:18)	10	7							
Ravens	2	01:03	J.Tucker 35 yd. Field Goal (10-54, 4:32)		13	7							
Ravens	4	03:19	J.Tucker 30 yd. Field Goal (13-57, 7:55)		16	7							
Steelers	4	02:30	P.Freiermuth 10 yd. pass from M.Trubisl	y (C.Boswell kick) (5-75, 0:49)	16	14							
		DAITH	MODE DAVENS	DITTODIDOU CTEELEDS									

	BALTIMO	RE RAV	ENS			PITTSBURGH STEELERS							
PASSING	ATT C	YDS	SK/YD	TD	LG	INT	RTG	PASSING ATT CP YDS	SK/YD TD	LG	INT	RTG	
Tyler Huntley	12	88	1/6	0	25	0	88.2	Mitch Trubisky 30 22 276	1/5 1	42	3	73.1	
Anthony Brown	5 :	3 16	1/4	0	7	0	65.4	Kenny Pickett 1 0 0	1/7 0	0	0	39.6	
TOTAL	17 1	L 104	2/10	0	25	0	81.5	TOTAL 31 22 276	2/12 1	42	3	69.5	
RUSHING	ATT	YI	DS	AVG		LG	TD	RUSHING ATT YDS	AVG		LG	TD	
J.K. Dobbins	15 1		20	8.0		44	1	Najee Harris 12 33	2.8		8	1	
Gus Edwards	13	(	66	5.1		16	0	Kenny Pickett 2 16	8.0		13	0	
Tyler Huntley	9	:	31	3.4		11	0	Jaylen Warren 3 11			8	0	
Patrick Ricard	1		2	2.0		2	0	Benny Snell Jr. 2			3	0	
Kenyan Drake	1		1	1.0		1	0	Steven Sims 1 1			1	0	
Anthony Brown	3		-5	-1.7		-1	0	TOTAL 20 65	3.3		13	1	
TOTAL	42	2:	15	5.1		44	1						
RECEIVING	NO	YD	S	AVG		LG	TD	RECEIVING NO YDS	AVG		LG	TD	
Demarcus Robinson	5	5	2 1	L0.4		23	0	Diontae Johnson 6 82	13.7		37	0	
DeSean Jackson	2	3	4 1	L7.0		25	0	Steven Sims 4 30	7.5		11	0	
Mark Andrews	2	1	.7	8.5		10	0	George Pickens 3 78	26.0		42	0	
Kenyan Drake	2		1	0.5		1	0	Pat Freiermuth 3 33	11.0		14	1	
TOTAL	11	10	14	9.5		25	0	Najee Harris 2 17	8.5		10	0	
								Jaylen Warren 2 16	8.0		14	0	
								Connor Heyward 1 13	13.0		13	0	
								Gunner Olszewski 1 7	7.0		7	0	
								TOTAL 22 276	12.5		42	1	
TOP DEFENSE	TOT	SOLO	AST	SC	K	YDS	INT	TOP DEFENSE TOT SOLO	AST S	CK	YDS	INT	
Marlon Humphrey	6	5	1	0.	0	0.0	0	Minkah Fitzpatrick 11 6	5 0	.0	0.0	0	
Chuck Clark	6	4	2	0.	0	0.0	0	Terrell Edmunds 9 3	6 0	.0	0.0	0	
Patrick Queen	6	4	2	0.	0	0.0	1	Myles Jack 7 4	3 0	.0	0.0	0	
FIELD GOALS	FGM/	FGA	PERCEN	ΙT		RE	SULTS	FIELD GOALS FGM/FGA	PERCEN	IT	RE	SULTS	
Justin Tucker	,	3-3	100	0.0 42G, 35G, 30G			a, 30G	Chris Boswell 0-1	0	.0		40B	
TOTAL		3-3	100	.0				TOTAL 0-1	0	.0			

Team Statistics	Ravens	Steelers
First Downs	18	23
3rd-Down Eff. (Made/Att/Pct)	4/13/31%	4/8/50%
4th-Down Eff. (Made/Att/Pct)	1/2/50%	0/0/0%
Total Net Yards	309	329
Total Plays	61	53
Yards Per Play	5.1	6.2
Rushes/Net Yards	42/215	20/65
Net Passing	94	264
Pass Attempts/Completions	17/11	31/22
Had Intercepted	0	3
Sacked/Yards Lost	2/10	2/12
Punts/Average	3/41.3	3/37.0
Penalties/Yards	5/46	2/15
Fumbles/Lost	2/0	0/0
Possession Time	32:59	27:01



Pittsburgh Steelers 19, Atlanta Falcons 16 70,325 
Mercedes-Benz Stadium Dec 4, 2022



Pittsburgh Steelers ...... 3 13 3 7 16 Atlanta Falcons ...... 0 6

			SCORING DRIVES		
TEAM	QTR	TIME	SCORING PLAY	PIT	ATL
Steelers	1	07:33	M.Wright 46 yd. Field Goal (16-47, 7:27)	3	0
Steelers	2	13:34	M.Wright 46 yd. Field Goal (12-58, 5:23)	6	0
Falcons	2	09:15	Y.Koo 50 yd. Field Goal (8-42, 4:19)	6	3
Steelers	2	07:06	Co.Heyward 17 yd. pass from K.Pickett (M.Wright kick) (4-75, 2:09)	13	3
Falcons	2	05:05	Y.Koo 51 yd. Field Goal (5-42, 2:01)	13	6
Steelers	2	01:29	M.Wright 48 yd. Field Goal (9-45, 3:36)	16	6
Steelers	3	04:46	M.Wright 33 yd. Field Goal (14-75, 7:36)	19	6
Falcons	3	00:43	M.Pruitt 7 yd. pass from M.Mariota (Y.Koo kick) (8-75, 4:03)	19	13
Falcons	4	05:27	Y.Koo 28 yd. Field Goal (16-64, 9:21)	19	16

	PITTSBUR	GH STE	ELERS				ATLANTA FALCONS									
PASSING	ATT C	P YDS	SK/YD	TD	LG I	NT	RTG	PASSING	ATT	CP	YDS	SK/YD	TD	LG	INT	RTG
Kenny Pickett	28 1	6 197	0/0	1	57	0	90.9	Marcus Mariota	24	13	167	1/7	1	37	1	72.7
TOTAL	28 1	6 197	0/0	1	57	0	90.9	TOTAL	24	24 13 1		1/7	1	37	1	72.7
RUSHING	AT	· Y	os i	AVG	L	à	TD	RUSHING		ATT	YD	S .	AVG		LG	TD
Najee Harris	17		36	5.1	14	1	0	Cordarrelle Patterson		11	6	0	5.5		22	0
Benny Snell Jr.	6	;	24	4.0	(	3	0	Tyler Allgeier		10	5	2	5.2		20	0
Steven Sims	3		19	6.3	10	)	0	Caleb Huntley		4	1	7	4.3		6	0
Kenny Pickett	7		14	2.0	9	9	0	Marcus Mariota		3	1	7	5.7		9	0
Jaylen Warren	1		5	5.0		5	0	TOTAL		28	14	6	5.2		22	0
Derek Watt	1		4	4.0	4	1	0									
Gunner Olszewski	2		2	1.0	- :	2	0									
TOTAL	37	1	54	4.2	14	1	0									
RECEIVING	NO	YD	S A	lVG	L	G	TD	RECEIVING		NO	YD:	6 .	AVG		LG	TD
Diontae Johnson	5	6	0 1	2.0	2	)	0	Drake London		6	95	5 1	5.8		37	0
Pat Freiermuth	3	7	6 2	5.3	5	7	0	Anthony Firkser		2	24	1 1	2.0		15	0
Jaylen Warren	2	1	4	7.0		7	0	Olamide Zaccheaus		2	13	3	6.5		10	0
Connor Heyward	1	1	7 1	7.0	17	t	1	Parker Hesse		1	16	3 1	6.0		16	0
Benny Snell Jr.	1	1	1 1	1.0	1:	1	0	Damiere Byrd		1	12	2 1	2.0		12	0
Zach Gentry	1		8	8.0		3	0	MyCole Pruitt		1	7		7.0		7t	1
Najee Harris	1		6	6.0	(	3	0	TOTAL		13	16	7 1	L2.8		37	1
Derek Watt	1			3.0		3	0									
George Pickens	1			2.0		2	0									
TOTAL	16	19	7 1	2.3	5	7	1									
TOP DEFENSE	TOT	SOL0	AST	SCK		DS	INT	TOP DEFENSE	TC		SOL0	AST	SCI		YDS	INT
Minkah Fitzpatrick	7	5	2	0.0		0.0	1			.5	5	10	0.0		0.0	0
Levi Wallace	6	3	3	0.0		0.0	0	Richie Grant		9	4	5	0.0		0.0	0
Myles Jack	Jack 5 2 3		0.0	) (	0.0	0	Mykal Walker		8	2	6	0.0	О	0.0	0	
FIELD GOALS	FGM/FG/						ULTS	FIELD GOALS	F	FGM/FGA		PERCEN				SULTS
Matthew Wright	4-4			46G,	46G,	48G,	, 33G	Younghoe Koo			3-3	100.		500	i, 510	a, 28G
TOTAL	4-4	100	.0					TOTAL		;	3-3	100.	.0			

Team Statistics	Steelers	Falcons
First Downs	22	18
3rd-Down Eff. (Made/Att/Pct)	6/12/50%	3/10/30%
4th-Down Eff. (Made/Att/Pct)	0/0/0%	1/1/100%
Total Net Yards	351	306
Total Plays	65	53
Yards Per Play	5.4	5.8
Rushes/Net Yards	37/154	28/146
Net Passing	197	160
Pass Attempts/Completions	28/16	24/13
Had Intercepted	0	1
Sacked/Yards Lost	0/0	1/7
Punts/Average	2/42.5	3/45.7
Penalties/Yards	7/30	6/48
Fumbles/Lost	1/0	0/0
Possession Time	32:55	27:05



# WEEK 12

Pittsburgh Steelers 24, Indianapolis Colts 17 65,982 💿 Lucas Oil Stadium 🕞 Nov 28, 2022



Pittsburgh Steelers ...... 3 13 0 8 Indianapolis Colts ..... 0 3 14 0 17

	SCORING DRIVES													
TEAM	QTR	TIME	SCORING PLAY	PIT	IND									
Steelers	1	09:27	M.Wright 45 yd. Field Goal (10-48, 5:33)	3	0									
Steelers	2	14:09	M.Wright 52 yd. Field Goal (8-27, 3:51)	6	0									
Steelers	2	07:46	N.Harris 6 yd. run (M.Wright kick) (10-79, 5:31)	13	0									
Colts	2	03:48	C.McLaughlin 51 yd. Field Goal (10-42, 3:58)	13	3									
Steelers	2	00:56	M.Wright 25 yd. Field Goal (12-68, 2:52)	16	3									
Colts	3	13:04	J.Taylor 2 yd. run (C.McLaughlin kick) (4-19, 1:56)	16	10									
Colts	3	00:16	M.Pittman 6 yd. pass from M.Ryan (C.McLaughlin kick) (6-55, 2:41)	16	17									
Steelers	4	09:55	B.Snell 2 yd. run (K.Pickett-G.Pickens pass) (11-75, 5:21)	24	17									

Steelers 4	09.55	В.3	oneli 2	ya. run	(N.PI	скеп-	G.PICI	kens pa	ass) (11-75, 5:21)							24	11
	PITTSBU	JRGH	I STEE	LERS						INDIA	NAPO	DLIS C	OLTS				
PASSING	ATT	СР	YDS	SK/YD	TD	LG	INT	RTG	PASSING	ATT	CP	YDS	SK/YD	TD	LG	INT	RTG
Kenny Pickett	28	20	174	3/23	0	35	0	87.5	Matt Ryan	34	22	199	3/19	1	28	1	77.9
TOTAL	28	20	174	3/23	0	35	0	87.5	TOTAL	34	22	199	3/19	1	28	1	77.9
RUSHING		ATT	YD		AVG		LG	TD	RUSHING		ATT	YD		AVG		LG	TD
Benny Snell Jr.		12		2	5.2		16	1			20		6	4.3		13	1
Najee Harris		10		5	3.5		8	1			4	2	2	5.5		14	0
Kenny Pickett		6		2	5.3		9	0			1		2	2.0		2	0
Anthony McFarland Jr.		6	3	0	5.0		14	0	TOTAL		25	11	.0	4.4		14	1
Gunner Olszewski		1		9	9.0		9	0									
Derek Watt		1		4	4.0		4	0									
TOTAL		36	17	2	4.8		16	2									
RECEIVING		NO	YD:	•	AVG		LG	TD	RECEIVING		NO	YD:	•	AVG		LG	TD
Diontae Johnson	ı						11									28	
		5	49 5		9.8		35	0			8 7	98		2.3 8.7		28 28	0
George Pickens					19.0			0									
Pat Freiermuth		3	39		13.0		17	0			2	1:		4.0		9	0
Anthony McFarland Jr. Steven Sims		2	1:	9 T	5.5 4.5		12	0			2	14		7.0			0
		1		9 6	6.0		6	0			22	19		9.0		8 28	1
Benny Snell Jr.		_		o 4	4.0		4	0			22	19:	9	9.0		20	
Najee Harris Cody White		1		<del>1</del> 2	2.0		2	0									
Derek Watt		1		2 1	1.0		1	0									
Zach Gentry		1			-4.0		-4	0									
TOTAL		20	17		8.7		35	0									
TOTAL		20	Τ1.	*	0.1		33	U									
TOP DEFENSE	TO	Т	SOLO	AST	SC	K	YDS	INT	TOP DEFENSE	TC	T	SOLO	AST	SC	K	YDS	INT
Devin Bush	8	3	2	6	0.	.0	0.0	0	Zaire Franklin	1	1	5	6	0.	0	0.0	0
Minkah Fitzpatrick		7	5	2	0.	.0	0.0	0	Kenny Moore II	1	.0	7	3	0.	0	0.0	0
Myles Jack	-	7	5	2	0.	.0	0.0	0	Stephon Gilmore		7	4	3	0.	0	0.0	0
FIELD GOALS	FC	M/F	~ A	PERCEN	JT.		DE	SULTS	FIELD GOALS		FGM	/ECA	DEE	CENT		DE	SULTS
	FU		зA 3-3	100		450		3, 25G			r'GIVI)	1-2	FER	50.0			3, 59B
Matthew Wright TOTAL			s-3 3-3	100		450	ı, 520	a, ∠5G	TOTAL			1-2		50.0		SIC	a, 59B
TOTAL		- 3	5-3	100	.0				IUIAL			1-2		50.0			

Team Statistics	Steelers	Colts
First Downs	22	19
3rd-Down Eff. (Made/Att/Pct)	7/14/50%	3/12/25%
4th-Down Eff. (Made/Att/Pct)	0/0/0%	2/3/67%
Total Net Yards	323	290
Total Plays	67	62
Yards Per Play	4.8	4.7
Rushes/Net Yards	36/172	25/110
Net Passing	151	180
Pass Attempts/Completions	28/20	34/22
Had Intercepted	0	1
Sacked/Yards Lost	3/23	3/19
Punts/Average	4/45.5	3/50.0
Penalties/Yards	3/19	2/20
Fumbles/Lost	0/0	3/1
Possession Time	34:22	25:38



PASSING

**CINCINNATI BENGALS** 

ATT CP YDS SK/YD TD LG INT RTG

# WEEK 11

Cincinnati Bengals 37, Pittsburgh Steelers 30 66,401 ③ Acrisure Stadium ③ Nov 20, 2022



PITTSBURGH STEELERS

ATT CP YDS SK/YD TD LG INT

RTG

Cincinnati Bengals	. 10	7	10	10 -	_	37
Pittsburgh Steelers	3	17	3	7 -	—	30

			SCORING DRIVES		
TEAM	QTR	TIME	SCORING PLAY	CIN	PIT
Bengals	1	08:54	E.McPherson 45 yd. Field Goal (5-30, 2:09)	3	0
Steelers	1	04:37	M.Wright 42 yd. Field Goal (9-41, 4:17)	3	3
Bengals	1	00:39	S.Perine 29 yd. pass from J.Burrow (E.McPherson kick) (6-79, 3:58)	10	3
Steelers	2	12:58	N.Harris 19 yd. run (M.Wright kick) (8-56, 2:41)	10	10
Bengals	2	06:38	S.Perine 11 yd. pass from J.Burrow (E.McPherson kick) (10-92, 6:20)	17	10
Steelers	2	01:47	G.Pickens 24 yd. pass from K.Pickett (M.Wright kick) (10-65, 4:51)	17	16
Steelers	2	00:00	M.Wright 30 yd. Field Goal (5-44, 0:31)	17	20
Bengals	3	07:02	T.Irwin 1 yd. pass from J.Burrow (E.McPherson kick) (7-59, 3:05)	24	20
Steelers	3	04:28	M.Wright 34 yd. Field Goal (4-6, 0:55)	24	23
Bengals	3	00:31	E.McPherson 54 yd. Field Goal (9-22, 3:57)	27	23
Bengals	4	04:30	S.Perine 6 yd. pass from J.Burrow (E.McPherson kick) (8-93, 5:03)	34	23
Bengals	4	03:18	E.McPherson 44 yd. Field Goal (4-2, 0:17)	37	23
Steelers	4	00:45	N.Harris 1 yd. run (M.Wright kick) (9-72, 2:33)	37	30

PASSING

PASSING	AII	טר זענ	SN/Y	טו כ	LG	IIVI	RIG	PASSING	AII	CP	าบร	SN/ YD	Iυ	LG	IINI	RIG
Joe Burrow	39	24 355	2/	9 4	33	2	104.1	Kenny Pickett	42	25	265	2/16	1	33	0	85.9
TOTAL	39	24 355	2/	9 4	33	2	104.1	TOTAL	42	25	265	2/16	1	33	0	85.9
RUSHING	A <sup>-</sup>	П	YDS	AVG	i	LG	TD	RUSHING		ATT	YD	S A	lVG		LG	TD
Samaje Perine	1	.1	30	2.7		8	0	Najee Harris		20	9	0	4.5		19t	2
Joe Mixon		7	20	2.9	1	7	0	Kenny Pickett		2	1	4	7.0		14	0
Trayveon Williams		2	7	3.5		8	0	Diontae Johnson		1		1	1.0		1	0
Joe Burrow		4	5	1.3		5	0	Steven Sims		1		3 -	3.0		-3	0
TOTAL	2	4	62	2.6	,	8	0	TOTAL		24	10	2	4.3		19T	2
RECEIVING	N	) Y	DS	AVG		LG	TD	RECEIVING		NO	YD	S .	AVG		LG	TD
Tee Higgins		9 1	48	16.4		33	0	Pat Freiermuth		8	7	9	9.9		27	0
Samaje Perine		4	52	13.0		29t	3	George Pickens		4	8	3 2	8.0		33	1
Trenton Irwin	;	3	42	14.0		32	1	Najee Harris		4	2	6	6.5		12	0
Joe Mixon	;	3	42	14.0		24	0	Diontae Johnson		4	2	1	5.3		8	0
Tyler Boyd		2	42	21.0		27	0	Gunner Olszewski		2	3	9 1	9.5		31	0
Hayden Hurst	:	2	28	14.0		21	0	Zach Gentry		2		8	4.0		9	0
Trent Taylor		1	1	1.0		1	0	Jaylen Warren		1		9	9.0		9	0
TOTAL	2	4 3	55	14.8		33	4	TOTAL		25	26	5 1	10.6		33	1
TOP DEFENSE	TOT	SOL	) AS	ΓS	CK	YDS	INT	TOP DEFENSE	TO	T	SOLO	AST	SC	K	YDS	INT
Cam Taylor-Britt	12		9 3	3 (	0.0	0.0	0	Myles Jack		9	5	4	0.	0	0.0	0
Germaine Pratt	8	(	3 2	2 (	0.0	0.0	0 (	Cameron Heyward		7	4	3	1.	0	3.0	0
Logan Wilson	8		5 3	3 (	0.0	0.0	0	Devin Bush		7	2	5	0.	0	0.0	0
FIELD GOALS	FGI	//FGA	PERC	ENT		R	ESULTS	FIELD GOALS	F	GM/F	GA	PERCEN	IT		RE	SULTS
Evan McPherson		3-3	10	0.0	45	G, 54	IG, 44G	Matthew Wright		. ;	3-3	100.	0	420	G, 300	G, 34G
TOTAL		3-3	10	0.00				TOTAL		;	3-3	100.	0			

Team Statistics	Bengals	Steelers
First Downs	22	17
3rd-Down Eff. (Made/Att/Pct)	3/9/33%	8/17/47%
4th-Down Eff. (Made/Att/Pct)	0/0/0%	0/1/0%
Total Net Yards	408	351
Total Plays	65	68
Yards Per Play	6.3	5.2
Rushes/Net Yards	24/62	24/102
Net Passing	346	249
Pass Attempts/Completions	39/24	42/25
Had Intercepted	2	0
Sacked/Yards Lost	2/9	2/16
Punts/Average	3/54.0	6/45.5
Penalties/Yards	6/44	8/70
Fumbles/Lost	0/0	1/0
Possession Time	31:36	28:24



New Orleans Saints 10, Pittsburgh Steelers 20 66,544 ③ Acrisure Stadium ③ Nov 13, 2022



New Orleans Saints	0	10	0	0	_	10
Pittsburgh Steelers	7	3	0	10	_	20

									SCORI	NG DRIVES								
TEAM	QTR	TIME		SCORIN	G PLAY												NO	PIT
Steelers	1	05:06		G.Picke	ns 1 yd.	. run	(M.W	right	kick) (1	2-57, 5:53)							0	7
Steelers	2	14:17		M.Wrigh	nt 33 yd	. Fiel	d Goa	al (8-6	55, 2:54	1)							0	10
Saints	2	06:40			44 yd. F												3	10
Saints	2	00:19		J.Johns	on 15 y	d. pa	ss fro	om A.	Dalton (	(W.Lutz kick) (6-71, 1:34)							10	10
Steelers	4	13:43		M.Wrigh	nt 33 yd	. Fiel	d Goa	al (11	-83, 6:2	22)							10	13
Steelers	4	08:38	}	K.Picket	tt 1 yd.	run (l	M.Wr	ight k	ick) (8-4	14, 3:38)							10	20
		NEW O	RLEA	INS SA	INTS						PITTSBU	JRGI	I STEE	LERS				
PASSING		ATT	СР	YDS	SK/YD	TD	LG	INT	RTG	PASSING	ATT	СР	YDS	SK/YD	TD	LG	INT	RTG
Andy Dalton		27	17	174	2/17	1	18	2	62.9	Kenny Pickett	30	18	199	6/37	0	36	0	79.7
Taysom Hill		1	0	0	0/0	0	0	0	39.6	TOTAL	30	18	199	6/37	0	36	0	79.7
TOTAL		28	17	174	2/17	1	18	2	60.7									
RUSHING		-	ATT	YD:	S .	AVG		LG	TD	RUSHING	,	ATT	YD	S	AVG		LG	TD
Alvin Kamara			8	26	6	3.3		14	0	Najee Harris		20	9	9	5.0		36	0
Andy Dalton			3		1	0.3		1	0	Kenny Pickett		8	5:	1	6.4		23	1
Taysom Hill			3	:	1	0.3		1	0	Jaylen Warren		9	3	7	4.1		21	0
Jordan Howard			1	:	1	1.0		1	0	George Pickens		2	2	3	11.5		22	1
TOTAL			15	29	9	1.9		14	0	Derek Watt		2		5	2.5		3	0
										Steven Sims		2	:	2	1.0		3	0
										TOTAL		43	21	7	5.0		36	2
RECEIVING		1	NO	YDS	i A	AVG		LG	TD	RECEIVING	-	NO	YDS	6	AVG		LG	TD
Juwan Johnson			5	44		8.8		15t	1	Diontae Johnson		4	63	3	15.8		36	0
Chris Olave			3	40	1	3.3		14	0	Pat Freiermuth		4	36	3	9.0		12	0
Jarvis Landry			3	37		2.3		17	0	Jaylen Warren		3	40		13.3		26	0
Alvin Kamara			3	19		6.3		10	0	George Pickens		3	32		10.7		14	0
Adam Trautman			2	22		1.0		18	0	Connor Heyward		2	ç		4.5		8	0
Rashid Shaheed	i		1	12		2.0		12	0	Steven Sims		1	15	5	15.0		15	0
TOTAL		:	17	174	1	.0.2		18	1	Gunner Olszewski		1	4		4.0		4	0
										TOTAL		18	199	9	11.1		36	0
TOP DEFENSE		TO	Т	SOLO	AST	SC	K	YDS	INT	TOP DEFENSE	TO		SOL0	AST	SCH	(	YDS	INT
P.J. Williams		1:		9	2	0.	-	0.0	0	Robert Spillane		7	5	2	0.0		0.0	0
Demario Davis			3	3	5	0.		0.0	0	Levi Wallace		5	5	0	0.0		0.0	1
Tyrann Mathieu			7	5	2	0.	.0	0.0	0	Alex Highsmith		5	3	2	2.0	)	17.0	0
FIELD GOALS			FGM,	/FGA	PEF	RCEN	Т	RE	SULTS	FIELD GOALS	FGM/F	GA P	ERCEN	Т			RE	SULTS
Wil Lutz				1-1		100.0	0		44G	Matthew Wright		2-4	50.0	3:	3G, 39	WL,	33G,	48WL
TOTAL				11		100	n			TOTAL		2.4	50.0	1				

Team Statistics	Saints	Steelers
First Downs	10	28
3rd-Down Eff. (Made/Att/Pct)	3/12/25%	9/17/53%
4th-Down Eff. (Made/Att/Pct)	0/1/0%	1/1/100%
Total Net Yards	186	379
Total Plays	45	79
Yards Per Play	4.1	4.8
Rushes/Net Yards	15/29	43/217
Net Passing	157	162
Pass Attempts/Completions	28/17	30/18
Had Intercepted	2	0
Sacked/Yards Lost	2/17	6/37
Punts/Average	5/51.8	3/41.0
Penalties/Yards	10/74	3/40
Fumbles/Lost	2/0	1/0

21:04

2-4

38:56

100.0

Possession Time

TOTAL



Pittsburgh Steelers 13, Philadelphia Eagles 35 69,879 ③ Lincoln Financial Field ③ Oct 30, 2022



Pittsburgh Steelers ...... 7 0 Philadelphia Eagles ...... 7 14 7 35

	SCORING DRIVES									
TEAM	QTR	TIME	SCORING PLAY	PIT	PHI					
Eagles	1	09:23	A.Brown 39 yd. pass from J.Hurts (J.Elliott kick) (9-68, 3:46)	0	7					
Steelers	1	01:57	D.Watt 1 yd. pass from C.Claypool (N.Sciba kick) (13-75, 7:26)	7	7					
Eagles	2	12:48	A.Brown 27 yd. pass from J.Hurts (J.Elliott kick) (11-79, 4:09)	7	14					
Eagles	2	06:13	A.Brown 29 yd. pass from J.Hurts (J.Elliott kick) (3-60, 1:09)	7	21					
Steelers	2	01:02	N.Sciba 38 yd. Field Goal (12-45, 5:11)	10	21					
Eagles	3	12:53	Z.Pascal 34 yd. pass from J.Hurts (J.Elliott kick) (5-75, 2:07)	10	28					
Steelers	3	05:55	N.Sciba 29 yd. Field Goal (15-64, 6:58)	13	28					
Eagles	4	12:35	M.Sanders 11 yd. run (J.Elliott kick) (2-54, 0:55)	13	35					

12.55	IVI	.Sande	rs II y	a. run	(J.E	IIIOLL K	ick) (2
PITTSBI	URG	H STEI	ELERS				
ATT	СР	YDS	SK/YD	TD	LG	INT	RTG
38	25	191	6/38	0	25	1	66.9
1	1	4	0/0	0	4	0	83.3
1	1	1	0/0	1	1t	0	118.8
40	27	196	6/38	1	25	1	76.7
	ATT	YE	S	AVG		LG	TC
	6	5	50	8.3		19	C
	7	3	37	5.3		11	C
	8	3	32	4.0		18	(
	2	2	21	10.5		11	(
			4			4	(
	24	14	14	6.0		19	(
I	NO	YD	S	AVG		LG	TE
	6			4.3		9	(
							(
							C
							C
							C
			-				1
							(
							C
	27	19	6	7.3		25	1
		SOLO	AST			YDS	
							•
	4	4	0	0	.0	0.0	C
	FGM		PE				ESULTS
						38	G, 290
		2-2		100.0	)		
	PITISB ATT 38 1 1 40	PITTSBURG  ATT CP 38 25 1 1 1 40 27  ATT 6 7 8 2 2 1 1 24  NO 6 5 4 4 4 3 2 2 2 1 27  TOT TOT 6 6 5 4	PITISBURGH STE  ATT CP YDS 38 25 191 1 1 4 1 1 1 1 40 27 196  ATT CP YDS 38 25 191 40 27 196  ATT CP YDS 6 5 5 5 5 5 5 5 5	PITTSBURGH STEFLERS  ATT CP YDS SK/YD 38 25 191 6/38 1 1 1 4 0/0 1 1 1 1 1 0/0 40 27 196 6/38  ATT YDS 6 50 7 37 8 32 2 21 1 4 4 24 144  NO YDS 6 26 5 35 4 57 4 45 3 25 2 6 2 1 1 1 3 27 196  TOT SOLO AST 15 5 0 4 4 0  FGM/FGA PE	PITISBURGH STELLERS  ATT CP YDS SK/YD TD 38 25 191 6/38 0 1 1 4 0/0 0 1 1 1 4 0/0 0 1 1 1 1 0/0 1 40 27 196 6/38 1  ATT YDS AVG 6 50 8.3 7 37 5.3 8 32 4.0 2 21 10.5 1 4 4.0 24 144 6.0  NO YDS AVG 6 26 4.3 5 35 7.0 4 57 14.3 4 45 11.3 3 2 6 3.0 2 1 1 0.5 1 3 3.0 2 1 7 3 3 3.0 2 1 7 3 3 3.0 2 1 7 3 3 3.0 2 1 7 3 3 3.0 2 7 196 7.3  TOT SOLO AST SCOLO 6 5 5 1 0 5 5 5 0 0 4 4 0 0  FGM/FGA PERCEN 2-2 100.0	PITISBURGH STEELERS  ATT CP YDS SK/YD TD LG 38 25 191 6/38 0 25 1 1 4 0/0 0 4 1 1 1 1 0/0 1 1t 40 27 196 6/38 1 25  ATT YDS AVG 6 50 8.3 7 37 5.3 8 32 4.0 2 21 10.5 1 4 4.0 24 144 6.0  NO YDS AVG 6 26 4.3 5 35 7.0 4 57 14.3 4 45 11.3 3 25 8.3 2 6 3.0 2 1 1 0.5 1 3 3.0 2 1 1 0.5 1 3 3.0 2 1 1 0.5 1 3 3.0 2 1 5 8.3 2 6 0 3.0 2 1 5 8.3 2 6 0 3.0 2 1 5 8.3 2 6 0 3.0 2 1 5 8.3 2 6 0 3.0 2 1 5 8.3 3 25 8.3 3 25 8.3 3 25 8.3 3 25 8.3 5 8.3 5 8.3 5 8.3 6 5 5 1 0.0 6 5 5 1 0.0 7 10T SOLO AST SCK 6 5 5 1 0.0 7 10T 5 0.0 7 10T	PITISBURGH STELLERS  ATT CP YDS SK/YD TD LG INT 38 25 191 6/38 0 25 1 1 1 1 4 0/0 0 4 0 1 1 1 1 0/0 1 1 tt 0 40 27 196 6/38 1 25 1 1

ı	PHILAD	ELP	HIA E	AGI	LES				
PASSING	ATT	CP	YDS	Sk	(/YD	TD	LG	INT	RTG
Jalen Hurts	28	19	285	3	3/18	4	43	0	140.6
Gardner Minshew	2	1	23		0/0	0	23	0	91.7
TOTAL	30	20	308	3	3/18	4	43	0	140.0
RUSHING		ATT	Y	DS		AVG		LG	TD
Miles Sanders		9		78		8.7		21	1
Boston Scott		7		21		3.0		8	0
Jalen Hurts		2		10		5.0		8	0
Kenneth Gainwell		1		3		3.0		3	0
Gardner Minshew		1		-1		-1.0		-1	0
TOTAL		20	1	11		5.6		21	1
RECEIVING		NO	ΥĽ	)S		AVG		LG	TD
A. J. Brown		6	15	-		26.0		43	3
Dallas Goedert		6		34		10.7		17	0
DeVonta Smith		5		3		4.6		14	Ö
Zach Pascal		2		57		28.5		34t	1
Kenneth Gainwell		1		8		8.0		8	0
TOTAL		20	30	8		15.4		43	4
TOP DEFENSE	TO	Т	SOLO		AST	SC	K	YDS	INT
T.J. Edwards	1	2	8		4	0.	.0	0.0	0
Kyzir White	1	1	5		6	0.	.0	0.0	0
C.J. Gardner-Johnson		8	7		1	1.	.0	11.0	1
FIELD GOALS	No		I/FGA Id Goal	s	PE	RCEN	IT	R	ESULTS

Team Statistics	Steelers	Eagles
First Downs	21	20
3rd-Down Eff. (Made/Att/Pct)	1/12/8%	7/12/58%
4th-Down Eff. (Made/Att/Pct)	4/4/100%	1/1/100%
Total Net Yards	302	401
Total Plays	70	53
Yards Per Play	4.3	7.6
Rushes/Net Yards	24/144	20/111
Net Passing	158	290
Pass Attempts/Completions	40/27	30/20
Had Intercepted	1	0
Sacked/Yards Lost	6/38	3/18
Punts/Average	4/45.0	4/45.8
Penalties/Yards	9/60	8/60
Fumbles/Lost	2/1	0/0
Possession Time	34:18	25:42



Pittsburgh Steelers 10, Miami Dolphins 16 66,224 ③ Hard Rock Stadium ③ Oct 23, 2022



Pittsburgh Steelers	0	10	0	0 —	10
Miami Dolphins 1	L3	3	0	0 —	16

									2COKI	NP NKIAF2							
TEAM	QTR	TIME	S	CORING	PLAY											PIT	MIA
Dolphins	1	10:45	R	.Mosteri	t 8 yd.	pass	from	T.Tag	ovailoa	(J.Sanders kick) (9-71, 4:15)						0	7
Dolphins	1	05:32	J.	Sanders	24 yo	I. Field	d Goa	ıl (8-5	9, 3:59	)						0	10
Dolphins	1	02:27	J.	Sanders	42 yc	l. Field	d Goa	ıl (7-3	0, 2:12	)						0	13
Steelers	2	11:44	С	.Boswel	1 45 yc	l. Field	d Goa	II (12-	48, 5:4	3)						3	13
Steelers	2	01:50								Boswell kick) (13-86, 7:29)						10	13
Dolphins	2	00:02	J.	Sanders	47 yo	I. Field	d Goa	ıl (8-5	6, 1:48							10	16
		PITTSBI	URGI	H STEEI	LERS						MIAN	AI D	OLPHIN	S			
PASSING		ATT	CP	YDS	SK/YD	TD	LG	INT	RTG	PASSING	ATT	CP	YDS	SK/YD	TD	LG INT	RTG
Kenny Pickett		44	32	257	2/11		30	3	66.2	Tua Tagovailoa	35	21	261	0/0	1	32 0	
TOTAL		44	32	257	2/11	. 1	30	3	66.2	TOTAL	35	21	261	0/0	1	32 0	92.7
RUSHING			ATT	YDS	S	AVG		LG	TD	RUSHING		ATT	YDS	6	AVG	LG	TD
Najee Harris			17	65	5	3.8		16	0	Raheem Mostert		16	79	9	4.9	12	0
Kenny Pickett			3	20	)	6.7		16	0	Chase Edmonds		7	17	7	2.4	9	0
Jaylen Warren			2		7	3.5		4	0	Tua Tagovailoa		4	15	5	3.8	7	0
Diontae Johnson	1		1		3	3.0		3	0	TOTAL		27	11:	L	4.1	12	0
TOTAL			23	95	5	4.1		16	0								
RECEIVING		- 1	NO	YDS		AVG		LG	TD	RECEIVING	- 1	NO	YDS		AVG	LG	TD
Pat Freiermuth			8	75		9.4		21	0	Tyreek Hill		7	72		10.3	21	0
George Pickens			6	61		10.2		30	1	Jaylen Waddle		4	88		22.0	25	0
Diontae Johnson	1		5	42		8.4		14	0	Raheem Mostert		4	30		7.5	18	1
Chase Claypool			5	41		8.2		12	0	Trent Sherfield		3	44		14.7	32	0
Najee Harris			3	15		5.0		12	0	Mike Gesicki		3	27		9.0	18	0
Jaylen Warren			2	17		8.5		10	0	TOTAL		21	261		12.4	32	1
Zach Gentry			2	0		0.0		4	0								
Connor Heyward			1	6		6.0		6	0								
TOTAL			32	257		8.0		30	1								
TOP DEFENSE		TO		SOL0	AST	SC		YDS	INT	TOP DEFENSE	TO		S0L0	AST	SCF		
Myles Jack		10		7	3	0.		0.0	0	Andrew Van Ginkel		3	5	3	0.0		_
Devin Bush			6	5	1	0.		0.0	0	Jaelan Phillips		3	4	4	1.5		
Minkah Fitzpatri	ck	•	6	4	2	0.	.0	0.0	0	Justin Bethel		7	6	1	0.0	0.0	1
FIELD GOALS			FGM,	/FGA	PE	RCEN		RE	SULTS	FIELD GOALS	FC	SM/F		PERCE			ESULTS
Chris Boswell				1-1		100.	-		45G	Jason Sanders			3-3	100		24G, 42	G, 47G
TOTAL				1-1		100.	0			TOTAL			3-3	100	.0		

Team Statistics	Steelers	Dolphins
First Downs	19	17
3rd-Down Eff. (Made/Att/Pct)	4/14/29%	4/14/29%
4th-Down Eff. (Made/Att/Pct)	2/2/100%	0/1/0%
Total Net Yards	341	372
Total Plays	69	62
Yards Per Play	4.9	6.0
Rushes/Net Yards	23/95	27/111
Net Passing	246	261
Pass Attempts/Completions	44/32	35/21
Had Intercepted	3	0
Sacked/Yards Lost	2/11	0/0
Punts/Average	6/41.8	6/42.7
Penalties/Yards	5/40	5/30
Fumbles/Lost	0/0	0/0
Possession Time	33:16	26:44



Tampa Bay Buccaneers 18, Pittsburgh Steelers 20 67,307 ( Acrisure Stadium ( Oct 16, 2022



Tampa Bay Buccaneers ...... 3 3 6 20 3 3 Pittsburgh Steelers ...... 7

									SCORII	IG DRIVES								
TEAM	QTR	TIN		SCOR	ING PLA	Y											ТВ	
Steelers	1	07:								.Boswell kick) (11-66, 6:24)							0	
Buccaneers	1	02:			cop 30												3	
Buccaneers	2	11:			cop 27												6	
Steelers	2	04:			well 55												6	
Buccaneers	2	00:			cop 54												9	
Steelers	3	13:			well 25												9	
Buccaneers	3	07:				24 yd. Field Goal (14-69, 6:31) 12 13												
Steelers	4	09:				ol 6 yd. pass from M.Trubisky (C.Boswell kick) (8-71, 3:43) 12 20												
Buccaneers	4	04:	:38	L.Fou	rnette 1	1 yd.	pass	fron	T.Brad	y (pass failed) (14-73, 5:17)							18	3 20
	TAN	IPA B	AY B	BUCCAN	IEERS					Pľ	TTSBI	JRGI	H STEI	ELERS				
PASSING		ATT	СР	YDS	SK/YD	TD	LG	INT	RTG	PASSING	ATT	СР	YDS	SK/YD	TD	LG	INT	RTG
Tom Brady		40	25	243	2/14	1	28	0	87.8	Mitch Trubisky	12	9	144	1/6	1	45	0	142.4
TOTAL		40	25	243	2/14	1	28	0	87.8	Kenny Pickett	18	11	67	1/12	1	14	0	87.0
										TOTAL	30	20	211	2/18	2	45	0	109.2
RUSHING			ATT	YD		AVG		LG	TD	RUSHING		ATT		DS	AVG		LG	TD
Leonard Fournette			21	63		3.0				Najee Harris		14		42	3.0		14	0
Rachaad White			4	1:	2	3.0	.0 8 0.		0	Kenny Pickett		2		16	8.0		10	0
Tom Brady			1			0.0		0	0	Diontae Johnson		2		8	4.0		5	0
TOTAL			26	7	5	2.9		13	0	Chase Claypool		1		8	8.0		8	0
										Mitch Trubisky		6		5	0.8		9	0
										Jaylen Warren		2		2	1.0		1	0
										George Pickens		1		1	1.0		1	0
										Steven Sims		1		-5	-5.0		-5	0
										TOTAL		29		77	2.7		14	0
RECEIVING		N	10	YDS		VG		LG	TD	RECEIVING		NO	YD	-	AVG		LG	TD
Chris Godwin			6	95		5.8		28	0	Chase Claypool		7			13.7		26	1
Leonard Fournette			6	38	. (	6.3		L1t	1	Diontae Johnson		5	2	8	5.6		9	0
Mike Evans			4	42		0.5		20	0	George Pickens		3		7	9.0		14	0
Rachaad White			3	11		3.7		6	0	Connor Heyward		2			24.5		45	0
Cade Otton			2	23		1.5		17	0	Najee Harris		2		7	3.5		6t	1
Russell Gage Jr.			2	20		0.0		11	0	Zach Gentry		1		4	4.0		4	0
Cameron Brate			2	14								2						
TOTAL		2	25	243	: !	9.7		28	1									
TOP DEFENSE		TO	-	SOL0	AST	SC		YDS	INT	TOP DEFENSE	TO		SOLO	AST	_	CK	YDS	
Lavonte David		12		7	5	0.		0.0	0	Terrell Edmunds	1		6	4		0.0	0.0	
Devin White		8		4	4	0.		0.0	0	Myles Jack	8 6		2		0.0	0.0		
Jamel Dean			5	5	0	0.		0.0	0	Devin Bush		6	4	2		0.0	0.0	0

Team Statistics	Buccaneers	Steelers
First Downs	20	15
3rd-Down Eff. (Made/Att/Pct)	4/14/29%	7/15/47%
4th-Down Eff. (Made/Att/Pct)	2/2/100%	1/1/100%
Total Net Yards	304	270
Total Plays	68	61
Yards Per Play	4.5	4.4
Rushes/Net Yards	26/75	29/77
Net Passing	229	193
Pass Attempts/Completions	40/25	30/20
Had Intercepted	0	0
Sacked/Yards Lost	2/14	2/18
Punts/Average	5/46.0	5/44.2
Penalties/Yards	6/42	7/45
Fumbles/Lost	1/0	1/0
Possession Time	30:01	29:59

FIELD GOALS

Chris Boswell TOTAL

FGM/FGA

2-2

PERCENT

100.0 100.0

RESULTS

55G, 25G

RESULTS

30G, 27G, 54G, 24G

FIELD GOALS

Ryan Succop TOTAL

FGM/FGA PERCENT

4-4 100.0 4-4 100.0



Pittsburgh Steelers 3, Buffalo Bills 38 70,764 ③ Highmark Stadium ③ Oct 9, 2022



Pittsburgh Steelers 3	0	0	0 —	3
Buffalo Bills 10	21	0	7 <del>-</del>	38

			SCORIN	IG DRIVES		
TEAM	QTR	TIME	SCORING PLAY		PIT	BUF
Bills	1	13:56	G.Davis 98 yd. pass from J.Allen (T.Bass	kick) (3-98, 1:04)	0	7
Steelers	1	05:38	C.Boswell 29 yd. Field Goal (12-50, 6:18)	)	3	7
Bills	1	02:41	T.Bass 35 yd. Field Goal (7-48, 2:57)		3	10
Bills	2	09:29	G.Davis 62 yd. pass from J.Allen (T.Bass	kick) (1-62, 0:10)	3	17
Bills	2	07:20	S.Diggs 15 yd. pass from J.Allen (T.Bass	kick) (2-53, 0:33)	3	24
Bills	2	01:02	K.Shakir 24 yd. pass from J.Allen (T.Bass	s kick) (8-77, 2:37)	3	31
Bills	4	14:03	J.Cook 24 yd. run (T.Bass kick) (2-65, 0:5	57)	3	38
		PITTSB	URGH STEELERS	BUFFALC	) BILLS	

	PITTSBU	RGI	I STEE	LERS						BU	FFAI	.O BILI	S				
PASSING	ATT	CP	YDS	SK/YD	TD	LG	INT	RTG	PASSING	ATT	CP	YDS	SK/YD	TD	LG	INT	RTG
Kenny Pickett	52	34	327	3/17	0	29	1	74.8	Josh Allen	31	20	424	0/0	4	98t	1	134.1
TOTAL	52	34	327	3/17	0	29	1	74.8	Case Keenum	5	2	8	0/0	0	5	0	47.9
									TOTAL	36	22	432	0/0	4	98T	1	128.5
RUSHING	A'	TT	YD:	6	AVG		LG	TD	RUSHING		ATT	YE	S	AVG		LG	TD
Jaylen Warren		5	24	1	4.8		12	0	Devin Singletary		6	4	2	7.0		23	0
Najee Harris	1	L1	20	)	1.8		6	0	Josh Allen		5	4	2	8.4		21	0
Kenny Pickett		1	10	)	10.0		10	0	James Cook		4	3	1	7.8		24t	1
TOTAL	1	L7	54	1	3.2		12	0	Zack Moss		1		7	7.0		7	0
									Case Keenum		2		-2	-1.0		-1	0
									TOTAL		18	12	:0	6.7		24T	1
RECEIVING	N	0	YDS	:	AVG		LG	TD	RECEIVING		NO	YD	\$	AVG		LG	TD
George Pickens		6	83		13.8		29	0	Stefon Diggs		8	10	-	12.8		41	1
Diontae Johnson		5	60		12.0		23	0	Isaiah Hodgins		4	4		10.3		26	0
Chase Claypool		5	50		10.0		20	0	Gabe Davis		3	17		57.0		98t	2
Zach Gentry		5	43		8.6		11	0	Khalil Shakir		3	7		25.0		31	1
Javlen Warren		4	39		9.8		13	0	Ouintin Morris		3	3		13.0		26	ō
Najee Harris		3	16		5.3		9	0	Devin Singletary		1		4	4.0		4	0
Pat Freiermuth		2	12		6.0		8	0	TOTAL		22	43		19.6		98T	4
Connor Heyward		2	12		6.0		7	0					_				
Miles Boykin		1	11		11.0		11	0									
Derek Watt		1	1		1.0		1	0									
TOTAL	3		327		9.6		29	0									
TOP DEFENSE	тот		SOL0	AST	SC	K	YDS	INT	TOP DEFENSE	TO	TC	SOLO	AST	S	CK	YDS	INT
Myles Jack	6		4	2	0.	.0	0.0	0	Tyrel Dodson	1	1	7	4		1.0	3.0	0
James Pierre	5		5	0	0.	.0	0.0	0	Kaiir Elam	1	LO	7	3	(	0.0	0.0	
Cameron Heyward	5		1	4	0.	.0	0.0	0	Damar Hamlin		8	6	2	(	0.0	0.0	0
FIELD GOALS	FGM/F	GA P	ERCEN'	Г			RE	SULTS	FIELD GOALS		FGIV	/FGA	PE	RCEN	ΝT	R	ESULTS
Chris Boswell		-3	33.3		29	9G. 3	33WL.	45WL	Tyler Bass			1-2		50	.0	49	B. 35G
TOTAL	1	-3	33.0			, -	,		TOTAL			1-2		50			, , , , ,
			00.0											00	-		

Team Statistics	Steelers	Bills
First Downs	23	21
3rd-Down Eff. (Made/Att/Pct)	5/15/33%	5/9/56%
4th-Down Eff. (Made/Att/Pct)	0/3/0%	0/0/0%
Total Net Yards	364	552
Total Plays	72	54
Yards Per Play	5.1	10.2
Rushes/Net Yards	17/54	18/120
Net Passing	310	432
Pass Attempts/Completions	52/34	36/22
Had Intercepted	1	1
Sacked/Yards Lost	3/17	0/0
Punts/Average	4/40.8	2/55.0
Penalties/Yards	6/54	5/28
Fumbles/Lost	1/1	1/1
Possession Time	36:08	23:52



# WEEK 4 New York Jets 24, Pittsburgh Steelers 20 66,578 Acrisure Stadium Oct 2, 2022



20

New York Jets ...... 3 0 14

Pittsburgh Steelers ..... 0

			SCORING DRIVES		
TEAM	QTR	TIME	SCORING PLAY	NYJ	PIT
Jets	1	04:03	G.Zuerlein 38 yd. Field Goal (7-16, 3:32)	3	0
Jets	2	12:37	Z.Wilson 2 yd. pass from B.Berrios (G.Zuerlein kick) (9-70, 4:28)	10	0
Steelers	2	08:30	C.Boswell 51 yd. Field Goal (10-42, 4:07)	10	3
Steelers	2	00:00	C.Boswell 59 yd. Field Goal (3-29, 0:20)	10	6
Steelers	3	07:18	K.Pickett 1 yd. run (C.Boswell kick) (3-4, 1:27)	10	13
Steelers	4	13:36	K.Pickett 2 yd. run (C.Boswell kick) (12-82, 6:31)	10	20
Jets	4	07:31	C.Davis 5 yd. pass from Z.Wilson (G.Zuerlein kick) (11-81, 6:05)	17	20
1-4-		00.40	B II II 0 1 (0.7 1: 1: 1) (10.05 0.10)	0.4	20

Jets 4		):16		.Hall 2					) (10-6
		NEV	V YO	RK JE	IS .				
PASSING		ATT	СР	YDS	SK/YD	TD	LG	INT	RTG
Zach Wilson		36	18	252	1/4	- 1	35	2	59.0
Braxton Berrios		1	1	2	0/0	1	2t	0	118.8
TOTAL		37	19	254	1/4	2	35	2	69.0
RUSHING		-	ATT	YI	S	AVG		LG	TD
Breece Hall			17		66	3.9		16	1
Michael Carter			9		L5	1.7		5	0
Zach Wilson			2	- 1	L5	7.5		9	0
Elijah Moore			1		2	2.0		2	0
TOTAL			29	9	98	3.4		16	1
RECEIVING			NO	YD	s	AVG		LG	TD
Corey Davis			5		4	14.8		22	1
Elijah Moore			3		3	17.7		28	0
Tyler Conklin			3		2	17.3		26	0
Garrett Wilson			2	4	1	20.5		35	0
Michael Carter			2	1	4	7.0		11	0
Breece Hall			2	1	2	6.0		6	0
Braxton Berrios			1		6	6.0		6	0
Zach Wilson			1		2	2.0		2t	1
TOTAL			19	25	4	13.4		35	2
TOP DEFENSE		TO		SOLO	AST			YDS	
C.J. Mosley		1:		5	6		.0	0.0	
John Franklin-Mye	rs		7	3	4	-	.0	0.0	
Kwon Alexander			7	2	5	0	.0	0.0	0
FIELD GOALS			FGM	/FGA	P	ERCEN		RI	ESULTS
Greg Zuerlein				1-1		100.			38G
TOTAL				1-1		100	.0		

	PITTSBU	JRGI	I STEI	LERS				
PASSING	ATT	CP	YDS	SK/YE	TD	LG	INT	RTG
Kenny Pickett	13	10	120	0/0	0	27	3	65.1
Mitch Trubisky	13	7	84	3/26	0	26	1	41.8
TOTAL	26	17	204	3/26	0	27	4	49.7
RUSHING		ATT		)S	AVG		LG	TD
Najee Harris		18		74	4.1		16	(
Jaylen Warren		3		L8	6.0		14	(
Kenny Pickett		6		L5	2.5		7	2
Diontae Johnson		2	- 1	L1	5.5		8	C
Mitch Trubisky		1		1	1.0		1	(
Gunner Olszewski		1		0	0.0		0	(
TOTAL		31	1:	L9	3.8		16	2
RECEIVING	- 1	NO	YD		AVG		LG	TE
Pat Freiermuth		7		5	12.1		24	(
George Pickens		6	10		17.0		27	(
Diontae Johnson		2		1	5.5		6	(
Jaylen Warren		1		4	4.0		4	(
Zach Gentry		1		2	2.0		2	(
TOTAL		17	20	4	12.0		27	(
TOP DEFENSE	то	-	SOLO	AST	SC	V	YDS	IN'
Myles Jack		9	5010	A51	0.		0.0	
Minkah Fitzpatrick		9 8	5	3	0.		0.0	1
Arthur Maulet		7	5	2	0.		0.0	(
FIELD GOALS		FGM,	/FGA	PE	RCENT		RE	SULTS

2-2 2-2

100.0

100.0

51G, 59G

7

7

Team Statistics	Jets	Steelers
First Downs	19	20
3rd-Down Eff. (Made/Att/Pct)	6/15/40%	6/12/50%
4th-Down Eff. (Made/Att/Pct)	1/1/100%	1/1/100%
Total Net Yards	348	297
Total Plays	67	60
Yards Per Play	5.2	5.0
Rushes/Net Yards	29/98	31/119
Net Passing	250	178
Pass Attempts/Completions	37/19	26/17
Had Intercepted	2	4
Sacked/Yards Lost	1/4	3/26
Punts/Average	5/47.0	4/39.5
Penalties/Yards	7/64	8/55
Fumbles/Lost	1/0	2/0
Possession Time	29:59	30:01

Chris Boswell TOTAL

RTG 109.6

0

0 6 36

1

0

0 109.6 LG TD

3.0 0.0 0



PITTSBURGH STEELERS

# WEEK 3

Pittsburgh Steelers 17, Cleveland Browns 29 67,431 ③ FirstEnergy Stadium ③ Sep 22, 2022



**CLEVELAND BROWNS** 

Pittsburgh Steelers ..... 0 17 14 0 3 29 3 Cleveland Browns ...... 7 6 13

SCORING DRIVES									
TEAM	QTR	TIME	SCORING PLAY	PIT	CLE				
Browns	1	02:54	A.Cooper 11 yd. pass from J.Brissett (C.York kick) (7-60, 3:01)	0	7				
Steelers	2	14:55	N.Harris 5 yd. run (C.Boswell kick) (7-75, 2:59)	7	7				
Browns	2	08:58	D.Njoku 7 yd. pass from J.Brissett (kick failed, hru) (12-79, 5:57)	7	13				
Steelers	2	03:50	M.Trubisky 1 yd. run (C.Boswell kick) (10-75, 5:08)	14	13				
Browns	3	02:31	C.York 34 yd. Field Goal (14-70, 7:02)	14	16				
Browns	4	09:29	N.Chubb 1 yd. run (C.York kick) (11-80, 6:35)	14	23				
Steelers	4	01:48	C.Boswell 34 yd. Field Goal (7-63, 1:25)	17	23				
Browns	4	00:00	D.Ward fumble recovery in end zone	17	29				

PASSING	ATT	CP	YDS	SK/YD	TD	LG	INT	RTG	PASSING	ATT	CP	YDS	SK/YD	TD	LG	INT
Mitch Trubisky	32	20	207	1/3	0	36	0	81.1	Jacoby Brissett	31	21	220	2/15	2	32	0
TOTAL	32	20	207	1/3	0	36	0	81.1	TOTAL	31	21	220	2/15	2	32	0
RUSHING	1	ATT	YD	S	AVG		LG	TD	RUSHING		ATT	Y	os	AVG		LG
Najee Harris		15	5	6	3.7		10	1	Nick Chubb		23	1:	13	4.9		36
Jaylen Warren		4	3	0	7.5		10	0	Kareem Hunt		12		47	3.9		11
Chase Claypool		1	1	1 :	11.0		11	0	Jacoby Brissett		3		11	3.7		6
Mitch Trubisky		2		7	3.5		6	1	TOTAL		38	1	71	4.5		36
TOTAL		22	10	4	4.7		11	2								
RECEIVING	1	NO	YD:		AVG		LG	TD	RECEIVING		NO	YD		AVG		LG
Diontae Johnson		8	8	4 1	.0.5		16	0	David Njoku		9	8	9	9.9		19
George Pickens		3	39	9 1	13.0		36	0	Amari Cooper		7	10	1	14.4		32
Chase Claypool		3	3	5 1	1.7		20	0	Kareem Hunt		3	1	.4	4.7		11
Najee Harris		3	!	5	1.7		9	0	Donovan Peoples-Jones		1	1	.0	10.0		10
Pat Freiermuth		2	4:	1 2	20.5		26	0	David Bell		1		6	6.0		6
Jaylen Warren		1	;	3	3.0		3	0	TOTAL		21	22	0	10.5		32
TOTAL		20	20	7 1	L0.4		36	0								
TOP DEFENSE	TO	T	SOL0	AST	SCI	K	YDS	INT	TOP DEFENSE	TO	T	SOLO	AST	S	CK	YDS
Myles Jack	1	2	7	5	0.0	О	0.0	0	Jacob Phillips		7	2	5	1	0	3.0
Devin Bush	1	1	6	5	0.0	0	0.0	0	Grant Delpit		6	4	2	0	0.0	0.0
Alex Highsmith		8	6	2	1.	5	11.0	0	Anthony Walker Jr.		6	2	4	0	0.0	0.0
FIELD GOALS	- 1	GM/	FGA	PERC	ENT		RE	SULTS	FIELD GOALS		FGM	/FGA	PE	RCEN	VT	R
Chris Boswell			1-2		50.0		49WF	R, 34G	Cade York			1-1		100	.0	
TOTAL			1-2		50.0				TOTAL			1-1		100	.0	

Team Statistics	Steelers	<b>Browns</b>
First Downs	20	22
3rd-Down Eff. (Made/Att/Pct)	1/9/11%	6/16/38%
4th-Down Eff. (Made/Att/Pct)	0/0/0%	3/4/75%
Total Net Yards	308	376
Total Plays	55	71
Yards Per Play	5.6	5.3
Rushes/Net Yards	22/104	38/171
Net Passing	204	205
Pass Attempts/Completions	32/20	31/21
Had Intercepted	0	0
Sacked/Yards Lost	1/3	2/15
Punts/Average	5/42.4	5/40.6
Penalties/Yards	5/25	5/24
Fumbles/Lost	2/1	0/0
Possession Time	23:51	36:09



New England Patriots 17, Pittsburgh Steelers 14 67,307 ③ Acrisure Stadium ③ Sep 18, 2022



New England Patriots	3	7	7	0 —	17
Pittsburgh Steelers	0 :	3	3	8 —	14

TEAM	QTR	TIME	S	CORI	NG PLA	ΑY													NE	PIT
Patriots	1	06:42	2 N	.Folk	28 yd.	Field 0	aoal (	13-71	, 6:4	5)									3	0
Steelers	2	08:35	5 C	.Bosv	well 36	yd. Fie	ld Go	al (16	3-48,	7:07)									3	3
Patriots	2	00:22	2 N	.Agh	olor 44	yd. pa:	ss fro	m M.	Jones	(N.Fol	k kicl	() (8-74, 2:46)							10	3
Steelers	3	05:44	1 C	.Bos	well 52	yd. Fie	ld Go	al (7-	25, 3	:33)									10	6
Patriots	3	02:47	7 D	.Harr	is 2 yd	. run (N	I.Folk	kick)	(3-10	, 1:11	)								17	6
Steelers	4	14:58	3 P	.Freie	rmuth	8 yd. p	ass f	rom N	1.Trub	isky (N	1.Trut	oisky-D.Johnson pass) (9	9-75, 2:49	)					17	14
		NEW	ENG	ilan	D PAT	RIOTS							PITTSBI	JRGH	1 STEE	LERS				
PASSING			ATT	CP	YDS	SK/YD	TD	LG	INT	RTG		PASSING	ATT	СР	YDS	SK/YD	TD	LG	INT	RTG
Mac Jones			35	21	252	0/0	1	44t	1	79.7		Mitch Trubisky	33	21	168	3/16	1	23	1	73.8
TOTAL			35		252	0/0	1	44T	1	79.7		TOTAL	33	21	168	3/16	1	23	1	73.8
RUSHING			А	TT	YD	S	AVG		LG	TD		RUSHING		ATT	YD:	S	AVG		LG	TD
Damien Har	ris			15	7	1	4.7		16	1		Najee Harris		15	4	9	3.3		8	0
Rhamondre	Stevens	on		9	4	7	5.2		8	0		Gunner Olszewski		1	18	3 :	18.0		18	0
Mac Jones				7		6	0.9		5	0		Jaylen Warren		4	1	5	3.8		6	0
TOTAL				31	12	4	4.0		16	1		Mitch Trubisky		1		7	7.0		7	0
												Derek Watt		1		2	2.0		2	0
												TOTAL		22	9:	1	4.1		18	0
RECEIVING			N	0	YDS		AVG		LG	TD		RECEIVING		NO	YDS		AVG		LG	TD
Jakobi Meye	ers			9	95	1	0.6		24	0		Diontae Johnson		6	57	,	9.5		17	0
Nelson Agho	olor			6	110	1	.8.3	4	14t	1		Najee Harris		5	40	)	8.0		14	0
Kendrick Bo	urne			2	16		8.0		10	0		Chase Claypool		4	26		6.5		11	0
Damien Har	ris			2	16		8.0		11	0		Pat Freiermuth		4	22		5.5		8t	1
Lil'Jordan H				1	11		1.0		11	0		George Pickens		1	23		23.0		23	0
Rhamondre	Stevens	on		1	4		4.0		4	0		Jaylen Warren		1	(		0.0		0	0
TOTAL			2	1	252	1	L2.0	4	4T	1		TOTAL		21	168	3	8.0		23	1
TOP DEFENS	SE		TOT		SOLO	AST	SO	CK	YDS	INT		TOP DEFENSE	то	Т	SOLO	AST	SC	K	YDS	INT
Myles Bryan	nt		9	)	5	4	0	.0	0.0	0		Myles Jack	1	3	6	7	0.	0	0.0	0
Jalen Mills			6	;	4	2	0	.0	0.0	1		Robert Spillane		6	3	3	0.	0	0.0	0
Ja'Whaun B	entley		5	,	1	4	0	.0	0.0	0		Minkah Fitzpatrick		6	2	4	0.	0	0.0	1
FIELD GOAL	s		F	GM/F	GΔ	PER	CENT		RF	SULTS		FIELD GOALS		FGM/	FGΔ	PFR	CENT		RES	SULTS
Nick Folk	-				1-2		50.0			52WR		Chris Boswell			2-2		00.0			. 52G
TOTAL					1-2		50.0					TOTAL			2-2		100.0			

Team Statistics	<b>Patriots</b>	Steelers
First Downs	18	16
3rd-Down Eff. (Made/Att/Pct)	9/17/53%	8/15/53%
4th-Down Eff. (Made/Att/Pct)	0/0/0%	0/0/0%
Total Net Yards	376	243
Total Plays	66	58
Yards Per Play	5.7	4.2
Rushes/Net Yards	31/124	22/91
Net Passing	252	152
Pass Attempts/Completions	35/21	33/21
Had Intercepted	1	1
Sacked/Yards Lost	0/0	3/16
Punts/Average	4/41.5	4/51.5
Penalties/Yards	7/55	3/20
Fumbles/Lost	0/0	1/1
Possession Time	33:36	26:24



Pittsburgh Steelers 23, Cincinnati Bengals 20 (OT) 65,841 ③ Paycor Stadium ③ Sep 11, 2022



Pittsburgh Steelers ...... 10 7 3 23 6 Cincinnati Bengals ...... 3 3 8 20

		_																
									SCORI	ING DRIVES								
TEAM	OTR	TIME	SCO	ORING I	PLAY												PIT	CIN
Steelers	1	12:43	M.F	itzpatri	itzpatrick 31 yd. interception return (C.Boswell kick)										7	0		
Bengals	1	07:17			on 59 y												7	3
Steelers	1	02:25			20 yd. I												10	3
Steelers	2	08:46								Boswell kick) (7-59, 4:22)							17	3
Bengals	2	00:14			on 26 y												17	6
Bengals	3	04:41								w-Mi.Thomas pass) (9-46, 5:44)							17	14
Steelers	4	11:13			48 yd. I												20	14
Bengals	4	00:02								locked) (9-60, 1:25)							20	20
Steelers	OT	00:00			53 yd. I												23	20
							,	,										
		PITTSBI	JRG	H STEE	LERS					CI	NCIN	NAT	BENG	ALS				
PASSING		ATT	CP	YDS	SK/YD	TD	LG	INT	RTG	PASSING	ATT	CP	YDS	SK/YD	TD	LG	INT	RTG
Mitch Trubisk	y	38	21	194	1/2	1	32	0	78.2	Joe Burrow	53	33	338	7/39	2	24	4	61.7
TOTAL		38	21	194	1/2	1	32	0	78.2	TOTAL	53	33	338	7/39	2	24	4	61.7
RUSHING			ATT	YE		AVG		LG	TD			ATT	YD		AVG		LG	TD
Chase Claypo	ol		6		36	6.0		15	0			27	8	2	3.0		31	0
Najee Harris			10	2	23	2.3		11	0			6		7	7.8		23	0
Mitch Trubisky	y		3		9	3.0		6	0			1		4	4.0		4	0
Jaylen Warren			3		7	2.3		3	0	TOTAL		34	13	3	3.9		31	0
TOTAL			22	7	75	3.4		15	0									
RECEIVING			NO	YD	S	AVG		LG	TD	RECEIVING	1	OV	YD:	S .	AVG		LG	TD
Diontae Johns	son		7	5	5	7.9		25	0	Ja'Marr Chase		10	129	9 1	2.9		24	1
Pat Freiermuth	h		5	7	5	15.0		31	0	Joe Mixon		7	63	3	9.0		18	0
Chase Claypo	ol		4	1	8	4.5		6	0	Hayden Hurst		5	46	3	9.2		20	0
Zach Gentry			2	4	0	20.0		32	0	Tyler Boyd		4	33	3	8.3		22	1
Najee Harris			2		3	1.5		2	1	Samaje Perine		3	33	3 1	1.0		14	0
George Picker	ıs		1		3	3.0		3	0	Tee Higgins		2	2	7 1	3.5		18	0
TOTAL			21	19	4	9.2		32	1	Mike D. Thomas		1		5	5.0		5	0
										Drew Sample		1	- :	2	2.0		2	0
										TOTAL	:	33	338	3 1	L0.2		24	2
TOP DEFENSE		то	Т	SOLO	AST	SCI	K	YDS	INT	TOP DEFENSE	TO	Т	SOLO	AST	SC	K	YDS	INT
Minkah Fitzpa	trick	1	4	10	4	0.0	0	0.0	1	Logan Wilson		9	6	3	0.	0	0.0	0
Myles Jack		1	)	6	4	0.0	0	0.0	0			3	4	4	0.	0	0.0	0
Alex Highsmit	h		9	6	3	3.0	0 :	23.0	ō			7	7	0	0.	0	0.0	Ō

Team Statistics	Steelers	Bengals
First Downs	13	32
3rd-Down Eff. (Made/Att/Pct)	4/15/27%	8/16/50%
4th-Down Eff. (Made/Att/Pct)	0/0/0%	1/3/33%
Total Net Yards	267	432
Total Plays	61	94
Yards Per Play	4.4	4.6
Rushes/Net Yards	22/75	34/133
Net Passing	192	299
Pass Attempts/Completions	38/21	53/33
Had Intercepted	0	4
Sacked/Yards Lost	1/2	7/39
Punts/Average	8/48.5	3/52.7
Penalties/Yards	8/59	4/27
Fumbles/Lost	1/0	2/1
Possession Time	26:18	43:42

RESULTS

20G, 48G, 55LU, 53G

FIELD GOALS

TOTAL

Evan McPherson

FGM/FGA PERCENT

66.0

2-3 66.7

2-3

FIELD GOALS

Chris Boswell

TOTAL

FGM/FGA PERCENT

75.0

3-4 75.0

3-4

RESULTS

59G, 26G, 29WL

### THE LAST TIME THE STEELERS/OPPONENT

#### **Overtime Game Won**

By Steelers - Pittsburgh 23, Cincinnati 20, 9/11/22 By Opponent - Chicago 23, Pittsburgh 17, 9/24/17

Home - Pittsburgh 16, Detroit 16, 11/14/21 Away - Pittsburgh 21, at Cleveland 21, 9/9/18

By Steelers - Pittsburgh 27, St. Louis 0, 12/24/11 By Opponent - Jacksonville 9, Pittsburgh 0, 9/18/06

## **Kickoff Returned for a TD**

By Steelers – JuJu Smith Schuster (96 yards) vs. Cleveland, 12/31/17 By Opponent – Jacoby Jones (108 yards) vs. Baltimore, 11/2/14

#### **Punt Returned for a TD**

By Steelers - Diontae Johnson (85 yards) vs. Arizona, 12/8/19 By Opponent - Desmond King II vs. L.A. Chargers, 12/12/18

#### **Intercepted Pass Returned for a TD**

By Steelers - Minkah Fitzpatrick (31 yards) at Cincinnati, 9/11/22 By Opponent – Mike Hilton (24 yards) at Cincinnati, 11/28/21

#### **Fumble Returned for a TD**

By Steelers - Minkah Fitzpatrick (43 yards) vs. L.A. Rams, 11/10/19 By Opponent - Denzel Ward (0 yards) at Cleveland, 9/22/22

By Steelers - Miles Killebrew at L.A. Chargers, 11/21/21 By Opponent - Javorius Allen at Baltimore, 11/6/16

# **Blocked Punt for a TD**

By Steelers – Ulysees Gilbert III (8 yards) at Buffalo, 9/12/21 By Opponent – Chris Moore (14 yards) at Baltimore, 11/6/16

# **Blocked Field Goal**

By Steelers - Cam Heyward at Buffalo, 10/09/22 By Opponent - Calais Campbell vs. Baltimore, 12/11/22

# **Blocked Field Goal for a TD**

By Steelers — Bob O'Neill (73 yards) vs. Chicago Cardinals, 10/13/57 By Opponent - Chris Moore (14 yards) at Baltimore, 11/6/16

By Steelers - Minkah Fitzpatrick at Cincinnati, 9/11/22 By Opponent - Tyrone Crawford at Dallas, 11/8/20



Minkah Fitzpatrick Intercepted Pass for a TD 10/7/18 vs. Atlanta

#### Safety Scored

By Steelers - vs. Denver (Sam Martin tackled in endzone by Derek Watt), 9/20/20

By Opponent — at Baltimore Rayens (Devlin Hodges called for intentional grounding in the endzone), 12/29/19

## Two 100-Yard Rushers in Same Game

By Steelers - at Carolina (Le'Veon Bell 147, LeGarrette Blount 118),

By Opponent - None

# 200 Yards Rushing

By Steelers - Le'Veon Bell (236 yards) at Buffalo, 12/11/16 By Opponent - Dalvin Cook (205 yards) at Minnesota, 12/9/21

By Steelers – Ben Roethlisberger (308 yards) at Minnesota, 12/9/21 By Opponent – Joe Burrow (355 yards) vs. Cincinnati, 11/20/22

#### 400 Yards Passing

By Steelers – Ben Roethlisberger (402 yards) at Denver, 11/25/18 By Opponent – Josh Allen (424 yards) at Buffalo, 10/09/22

#### 500 Yards Passing

By Steelers – Ben Roethlisberger (506 yards) vs. Baltimore, 12/10/17 By Opponent - None

### 200 Yards Receiving

By Steelers - Markus Wheaton [201 yards] at Seattle, 11/29/15 By Opponent – A.J. Green (224 yards) at Cincinnati, 12/7/14

### **Four TD Passes**

By Steelers – Ben Roethlisberger vs. Cincinnati, 11/15/20 By Opponent - Joe Burrow vs. Cincinnati, 11/20/22

### Five TD Passes

By Steelers – Ben Roethlisberger vs. Carolina, 11/8/18 By Opponent - Russell Wilson at Seattle, 11/29/15

By Steelers - Ben Roethlisberger vs. Baltimore, 11/2/14 By Opponent - Patrick Mahomes vs. Kansas City, 9/16/18

# Three TD Receptions

By Steelers - Chase Claypool vs. Philadelphia, 10/11/20 By Opponent – Samajie Perine vs. Cincinnati, 11/20/22

### Four TD Receptions

By Steelers - Roy Jefferson vs. Atlanta, 11/3/68 By Opponent - Don Beebe at Buffalo, 9/8/91

### Three TDs Rushing

By Steelers - Le'Veon Bell at Buffalo, 12/11/16 By Opponent - Arlen Harris vs. St. Louis, 10/26/03

## **Four Field Goals**

By Steelers – Matthew Wright at Atlanta, 12/4/22 By Opponent - Justin Tucker vs. Baltimore, 9/30/18

#### **Five Field Goals**

By Steelers – Chris Boswell at Cincinnati, 10/22/17 By Opponent - Matt Prater at Detroit, 10/29/17

### THE LAST TIME THE STEELERS/OPPONENT

## Six Field Goals

By Steelers - Chris Boswell at Cincinnati, 12/18/16 By Opponent - Todd Peterson vs. Seattle, 9/26/99

#### Three Interceptions

By Steelers - Darren Perry at Cleveland, 9/11/94 By Opponent – Dick Anderson (4) at Miami, 12/3/73

### **Four Interceptions**

By Steelers - Jack Butler vs. Washington, 12/13/53 By Opponent – Dick Anderson at Miami, 12/3/73

#### **Three Sacks**

By Steelers - Alex Highsmith at Cincinnati, 9/11/22 By Opponent – Terrell Suggs at Baltimore, 9/11/11

#### **Four Sacks**

By Steelers - T.J. Watt vs. Cleveland, 1/3/22

By Opponent - Alfred Williams vs. Cincinnati, 10/16/94

By Steelers - Joe Greene at Houston, 12/10/72

By Opponent - None

#### **Gained 500 Yards of Total Offense**

By Steelers - 527 (75 rush, 452 pass) at Denver, 11/25/18

By Opponent - 552 (120 rush, 432 pass) at Buffalo, 10/09/22

#### Limited Team to Under 100 Yards of Total Offense

By Steelers - 98 (81 rush, 17 pass), 10/29/06 at Oakland By Opponent - 53 (36 rush, 17 pass), 9/10/89 vs. Cleveland

## Three Interceptions (TEAM)

By Steelers - at Arizona, 12/8/19

By Opponent – vs. Baltimore, 12/11/22

#### Four Interceptions (TEAM)

By Steelers – at Cincinnati, 9/11/22

By Opponent - vs. N.Y. Jets, 10/2/22

# **Five Interceptions (TEAM)**

By Steelers: 12/5/93 vs. New England By Opponent: 10/8/17 vs. Jacksonville

## Five Takeaways (TEAM)

By Steelers - (5) at Cincinnati (4 INT, 1 FUM), 9/11/22

By Opponent - (5) vs. Buffalo (4 INT, 1 FUM), 12/15/19

#### Six Takeaways (TEAM)

By Steelers - (7) at Tennessee (3 INT, 4 FUM), 9/19/10

By Opponent - (6) at Cleveland (4 INT, 2 FUM), 9/9/18

### **Two 100-Yard Receivers in Same Game**

By Steelers – at New Orleans (Brown 185, Smith-Schuster 115),

By Opponent – at Buffalo (Davis 171, Diggs 102), 10/09/22

#### **100 Yards Rushing**

By Steelers - at Atlanta (37-154), 12/4/22

By Opponent – at Atlanta (28-146), 12/4/22

#### 200 Yards Rushing

By Steelers: vs. New Orleans (43-217), 11/13/22

By Opponent: vs. Baltimore (42-215), 12/11/22

#### 100-Yard Rusher and 100-Yard Receiver

By Steelers - vs. Denver (Harris 122, Claypool 130), 11/28/19

By Opponent – at Cleveland (Chubb 113, Cooper 101), 9/22/22

# 100-Yard Rusher and Two 100-Yard Receivers

By Steelers – at Cincinnati (Conner 111, Smith-Schuster 111, Brown 105), 10/7/18

By Opponent – at New England (Ridley 115, Gronkowski 143, Dobson 130), 11/3/13

#### 100-Yard Rusher, 300-Yard Passer and 100-Yard Receiver

By Steelers – at Cleveland (Conner 135, Roethlisberger 335, Smith-Schuster 119), 9/9/18

By Opponent – vs. Dallas (Elliott 114, Prescott 319, Bryant 116), 1/13/16

### 100-Yard Rusher, 300-Yard Passer and Two 100-Yard Receivers

By Steelers – at Cincinnati (Conner 111, Smith-Schuster 111, Brown 105, Roethlisberger 369), 10/14/18

By Opponent – at New England (Ridley 115, Brady 432, Gronkowski 143, Dobson 130), 11/3/13

#### 100-Yard Rusher and 300-Yard Passer

By Steelers - vs. Indianapolis (D. Williams 134, Roethlisberger 364),

By Opponent – at New England (Ridley 115, Brady 432), 11/3/13

# 100-Yard Receiver and 300-Yard Passe

By Steelers – vs. Cincinnati (Harris 116, Roethlisberger 318), 9/26/21 By Opponent – vs. Cincinnati (Higgins 148, Burrow 355), 11/20/22

#### Two 100-Yard Receivers and 300-Yard Passer

By Steelers - at New Orleans (Brown 185, Smith-Schuster 115, Roethlisberger 462), 12/23/18

By Opponent – at Buffalo (Davis 171, Diggs 102, Allen 424), 10/09/22

#### 100-Yard Rusher, 100-Yard Receiver,

# 200-Yard Receiver and 400-Yard Passer

By Steelers: vs. Atlanta (Zereoue 123, Burress 253, Ward 139, Maddox 473), 11/10/02

By Opponent - None

# 100-Yard Rusher, Two 100-Yard Receivers and 400-Yard Passer

By Steelers: vs. Atlanta (Zereoue 123, Burress 253, Ward 139, Maddox 473), 11/10/02

By Opponent: at New England (Ridley 115, Gronkowski 143, Dobson 130, Brady 432), 11/3/13

# Three 100-Yard Receivers and 300-Yard Passer

By Steelers: vs. Chicago Cardinals (Orr 205, McClairen 139, Tracy 106, Layne 409), 12/13/58

By Opponent – at St. Louis (D. Williams 114, Conrad 133, Smith 105, Hart 353), 11/10/68

## **Three Rushing Touchdowns**

By Steelers – vs. Cleveland (Connor 1, Claypool 1, Snell 1), 10/18/20 By Opponent – at Cincinnati (Mixon 2, Burrow 1), 11/28/21

#### **Four Rushing Touchdowns**

By Steelers - Detroit (Bettis 3, Roethlisberger 1), 1/1/06

By Opponent – at San Diego (McGee 2, Anderson 1, Spencer 1), 12/8/85

# THE LAST TIME THE STEELERS/OPPONENT.

## **Five Rushing Touchdowns**

By Steelers – at Kansas City (Bettis 2, Stewart 2, Pegram 1), 11/3/96 By Opponent – at Cleveland (Hanulak 3, Morrison 1, Reynolds 1), 12/12/54

#### **Three Touchdown Passes**

By Steelers - at L.A. Chargers (Roethlisberger 3), 11/21/21 By Opponent – at L.A. Chargers (Herbert 3), 11/21/21

#### **Four Touchdown Passes**

By Steelers - vs. Cincinnati (Roethlisberger 4), 11/15/20 By Opponent - vs. Cincinnati (Burrow 4), 11/20/22

#### **Five Touchdown Passes**

By Steelers - vs. Carolina (Roethlisberger 5), 11/8/18 By Opponent – at Seattle (Wilson 5), 11/29/15

#### Six Touchdown Passes

By Steelers - vs. Baltimore (Roethlisberger 6), 11/2/14 By Opponent – vs. Kansas City (Mahomes 6), 9/16/18

By Steelers - at Jacksonville (6-40), 11/18/18 By Opponent - vs. New Orleans (6-37), 11/13/22

By Steelers - at Cincinnati (7-39), 9/11/22 By Opponent - at Cleveland (8-60), 12/20/09

### **Eight or more Sacks**

By Steelers - vs. Cleveland (9-46), 1/3/22 By Opponent - at Cleveland (8-60), 12/20/09

#### Two Opponent Fumble Recoveries

By Steelers - vs. Cincinnati (Snell 1, Nelson 1), 11/15/20 By Opponent - at New Orleans (Okafor 1, Davis 1), 12/23/18

# **Three Opponent Fumble Recoveries**

By Steelers – vs. Tennessee (Fitzpatrick 1, Watt 1, Haden 1), 12/19/21 By Opponent – at Cleveland (Schobert 2, Peppers 1), 9/9/18

#### **Shutout on Road**

By Steelers - at Cleveland (41-0), 12/24/05 By Opponent - at Baltimore (0-27), 11/26/06

#### **Shutout at Home**

By Steelers - vs. St. Louis (27-0), 12/24/11 By Opponent - vs. Baltimore (0-16), 9/3/00

## **Overtime Win away from Pittsburgh**

By Steelers - at Cincinnati (23-20), 9/11/22 By Opponent - at Dallas (27-24), 12/16/12

#### Overtime Win in Pittsburgh

By Steelers - vs. Seattle (23-20), 10/17/21 By Opponent – vs. Baltimore (23-20), 10/1/15

By Steelers - vs. Atlanta (41-17), 10/17/18 By Opponent – at Cincinnati (41-10), 11/28/21

By Steelers - vs. Carolina (52-21), 11/8/18 By Opponent – at New England (55-31), 11/3/13

### Two-Point Conversion

By Steelers – at Indianapolis (Pickett - Pickens pass), 11/28/22 By Opponent – vs. Denver (Driskel-Fant pass), 9/20/20

### Missed Point-After-Touchdown Attempt

By Steelers – vs. Chicago (Chris Boswell missed kick), 11/8/21 By Opponent – at Cleveland (Cade York hit right upright), 9/22/22