







Steelers at Eagles

Sunday, Oct. 30 1 p.m. ET Philadelphia, PA Lincoln Financial Field TABLE OF CONTENTS Steelers

PITTSBURGH STEELERS COMMUNICATIONS

Burt Lauten - Senior Director of Communications Michael Bertsch - Communications Manager Angela Tegnelia - Communications Coordinator MacKaiya Cherry - Communications Assistant/Social Media Emily Mears - Communications Intern



UPMC ROONEY SPORTS COMPLEX

PITTSBURGH STEELERS

3400 South Water Street • Pittsburgh, PA 15203 412-432-7820

PIT"	rsbi	URGH ST	ГЕЕ	LERS G	AMI	E RELEAS	SE WEEK 8			PHII	.ADELPH	IIA EAGLES
		G.A	ME	INFORM	ATI	ON		20	22 REGUI	LAR SEASON	SCHEDUL	E (2-5)
السال	Sunda	y, October 30)		Linco	oln Financial Fiel	ld	Day	Date	Opponent	TV	Time/Result
	1 p.m.	.ET			Phila	adelphia, PA		Sun.	Sept. 11	at Cincinnati	•	W, 23-20 (ot)
					Capa	ncity 67,594 // N	atural Grass	Sun.	Sept. 18	New England	•	L, 14-17
	CBS					Nantz (play-by-p		Thur.	Sept. 22	at Cleveland	-	L, 17-29
	Locally KDKA-TV				r Romo (analysis		Sun.	0ct. 2	N.Y. Jets	•	L, 20-24	
	Stoolers Dadio Notwork (49 affiliates)		_ /	y Wolfson (sideli	,	Sun.	0ct. 9	at Buffalo*	00	L, 3-38		
			Hillgrove (play-b		Sun.	Oct. 16	Tampa Bay*	FOX	W, 20-18			
102.5 WDVE-FM (Pittsburgh) 970 WBGG-AM (Pittsburgh)				g Wolfley (analysis) i Matthews (sideline)		Sun.	Oct. 23	at Miami*	12	L, 10-16		
	9/0 W	BGG-AM (PIT	tsburg	n)		Starks (sideline)	. ,	Sun.	Oct. 30	at Philadelphia*	•	1 p.m.
				onn		Starks (Sideline)				BYE WEEK		•
			TI	HE SERIE	:5			Sun.	Nov. 13	New Orleans*	FOX	1 p.m.
All-Tim	e Ea	gles lead, 48-	-29-3	Last: Steele	ers Win	n, 38-29 (Oct. 11	, 2020)	Sun.	Nov. 20	Cincinnati*	12	8:20 p.m.
Home	_	ries tied, 19-				n, 38-29 (Oct. 11		Mon.	Nov. 28	at Indianapolis	ESPIT	8:15 p.m.
Away		gles lead, 27-			_	34-3 (Sept. 25,		Sun.	Dec. 4	at Atlanta*	•	1 p.m.
Neutra	l Ea	gles lead, 2-1	l	Last: Eagles	s Win,	14-7 (Nov. 20, 1	938)	Sun.	Dec. 11	Baltimore*	•	1 p.m.
			TH	E COACH	ES			Sun.	Dec. 18	at Carolina*	0	1 p.m.
		Head Coac	_	At Franchise		verall	vs. Opp	Sat.	Dec. 24	Las Vegas	NETWONIC	8:15 p.m.
Steele	rs	Mike Tomlir	1	156-90-2 (16)) 15	56-90-2 (16)	2-2	Sun.	Jan. 1	at Baltimore*	•	1 p.m.
Eagles		Nick Siriann	_	15-8 (2)	_	5-8 (2)	0-0	TBD	TBD	Cleveland*		TBD
				ICATION		. ,		* *Times an	d TV network	may change due t	o flexible sch	eduling
	-							NOTE: All tin	nes are Eastern			
Senior			Burt I	Lauten		enb@steelers.nfl	.com	Home game	s in BOLD			
Commi						432-7821			2022	POSTSEASON	SCHEDIII	Æ
Commi		ions	Micha	el Bertsch		schm@steelers.r	ntl.com	Dav	Date	Game		_
Manag						432-7822		SatMon.	Jan. 14-16	Wildcard Playoff G	amor	
Commi		ions	Ange	la Tegnelia		eliaa@steelers.n	ntl.com	Sun.	Jan. 22	Divisional Playoff (
Coordi						432-7820		Sun.	Jan. 22	Conference Champ		
Commi			MacK	aiya Cherry		rym@steelers.nf	1.com	Sun.	Feb. 12	Super Bowl LVII (G		
	,	cial Media				432-7893		Juli.	rev. 12	Super DOWI LVII (G	ienuaie, AZ)	
Commi	unicat	ions	Emily	Mears	_	rse@steelers.nfl.						
Intern					412-	432-7800 x6019		LINCIDE				

	WHAT'S INSIDE							
3	Covering The Steelers	44	Steelers Record When	186	Big Plays (GBG)	207	Weekly Team Rankings	
4	Connections	45	Alphabetical Roster	187	Opp. Big Plays (GBG)	208	Offense (GBG)	
5	Countdown To Kickoff	46	Numerical Roster	188	Big Returns/Opp. Big Returns	209	Defense (GBG)	
6-9	Series History vs. Eagles	47	Roster by Position	189-90	Drive Charts	210-11	Turnover Chart	
10	Steelers vs. Undefeated Teams	48	Roster by Experience	191	Opening Drives	212	Ind. GBG (Passing)	
10-11	Steelers vs. Opp. after Bye	49	How the Steelers Were Built	192	Drive Production (GBG)	213	Ind. GBG (Rushing)	
11	Steelers Entering Bye	50	Depth Chart	193	Opp. Drive Production (GBG)	214	Ind. GBG (Receiving)	
12-15	Team Notes	51-52	Transactions	194	Scoring Drives	215-16	Ind. GBG (Defense)	
16-19	Rookie QB/First Time Starter	53-175	Updated Player Bios	195	Opp. Scoring Drives	217	Ind. GBG (Fumble Returns)	
19-21	Franchise Notes	176	Results/Team Statistics	196	Longest Drives	218	Ind. GBG (Int. Returns)	
22	Mike Tomlin's Record When	177	Defensive Statistics	197	Opp. Longest Drives	219	Ind. GBG (Special Teams)	
23-26	Mike Tomlin Notes	178	Special Teams Tackles	198-99	Red-Zone Efficiency	220	Ind. GBG (Punting)	
26	Team Offense Notes	179	Game-by-Game Starters	200	Yards Gained by Down	221	Ind. GBG (Field Goals)	
27-33	Individual Offense Notes	180	Participation	201	Third Down Eff./Opp.	222	Ind. GBG (Kickoff Returns)	
33-37	Team Defense Notes	181-82	Individual Game Highs	202	Fourth Down Eff./Opp.	223	Ind. GBG (Punt Returns)	
37-39	Individual Defense Notes	183	Big Yardage Games	203-04	Defensive Summaries	224-30	Game Summaries	
40-42	Special Teams Notes	184	Big Pass Plays (20+)	205	Defensive Stats (GBG)	231-33	The Last Time	
43	NFL Standings	185	Big Run Plays (10+)	206	Team Rankings			

COVERING THE STEELERS

WEEKLY MEDIA SCHEDULE

The Steelers will make head coach Mike Tomlin available for a press conference at Noon on Tuesday, Oct. 25. Tomlin will be available in the new media work room at the UPMC Rooney Sports Complex.

Tuesday, Oct. 25

- · Mike Tomlin press conference: Noon
- No player availability: day off

Wednesday, Oct. 26

- Pre-practice open locker room: 10:45 11 a.m.
- Practice: 12:15 2:15 p.m.
- Mike Tomlin available upon request after practice on the field
- Post-practice open locker room: 2:15 2:45 p.m.

Thursday, Oct. 27

- Pre-practice open locker room: 10:45 11 a.m.
- Matt Canada, Teryl Austin available after walk thru on the field: approx. 11:45 a m FT
- Practice: 12:15 2:15 p.m.
- Post-practice open locker room: 2:15 2:45 p.m.

Friday, Oct. 28

- Practice: 10:30 a.m. 12:30 p.m.
- Mike Tomlin available upon request after practice on the field
- Post-practice open locker room: 12:30 1:15 p.m.

Saturday, Oct. 29

· No media availability: day before game

Sunday, Oct. 30

Pittsburgh Steelers at Philadelphia Eagles: 1 p.m. (CBS, locally KDKA-TV)

*Schedule subject to change

PITTSBURGH STEELERS ON OMG

- · The Steelers media website is www.NFLOMG.com. Please follow the link and click on the Steelers logo to access the team's page.
- · For general access to the NFL OMG site, use the following user name (steelersmedia) and password (steelersmedia).
- · For customized access to the NFL OMG site, please email Michael Bertsch at BertschM@steelers.nfl.com, Angela Tegnelia at TegneliaA@steelers.nfl.com and/or Emily Mears at MearsE@steelers.nfl.com. An account will be setup that utilizes your email address as your username and "SteelersMedia" as your
- The Steelers interactive site will contain the complete 2022 Media Guide, all weekly game releases, player bios and rosters, Steelers staff information and bios, weekly flip cards, a game tracker, all Steelers team and individual records and statistics, Steelers historical information, daily press releases and transcripts
- · The game releases and media guide are updated weekly during the season and available in a PDF format. Team notes, player bios, team and individual records. miscellaneous stats and game summaries are updated following each game and
- On gamedays, the site will host live statistics, updated player notes, postgame quotes and more. It is an easy-to use, one-stop shop for all media needs and information regarding the Steelers.
- Starting in 2022, the Steelers Communications department will accept credential requests through https://www.nflomg.com/members/main/credentialing for all home games. The credential site will be available 24 hours a day, seven days a week. The site serves as the team's only media credentialing system. A credential must be requested by an editor through the website in order to cover Steelers' home games. Emailed requests will not be accepted.

STEELERS RADIO COVERAGE

Steelers

For the 24th consecutive year, WDVE-FM (102.5) and WBGG-AM (970) are carrving all Steelers games.

Additionally, Steelers games can be heard on a 48-station network spanning Pennsylvania, West Virginia, Ohio, Maryland, New York and South Carolina. All Steelers games will be broadcast in both English and Spanish on Steelers.com.

For the 29th straight season, Bill Hillgrove serves as the "Voice of the Steelers" and handles play-by-play duties for the broadcast. Joining Hillgrove for his 21st season is former Steelers offensive lineman Craig Wolfley, who provides analysis. In her fourth year, Missi Matthews will be on the sideline throughout the regular season. Former Steelers offensive lineman Max Starks will provide sideline analysis.

Fans in Mexico can also listen to Steelers broadcasts on Grupo Imagen and games are heard on www.steelers.com/espanol. Stations on the Steelers Radio Network include:

MARYLAND

OHIO

VIRGINIA

Cumberland-WR0E (106.1)

Hagerstown-WHAG (1410)

Fremont-WOHF (92.1)

Marietta-WJAW (630)

Vienna-WDMX (100.1)

Fairmont-WRLF (94.3)

Fairmont-WMMN (920)

New Martinsville-WXCR (92.3)

WEST VIRGINIA

Youngstown-WNIO (1390)

FLAGSHIP STATIONS

WDVE-FM (102.5), WBGG-AM (970)

AFFILIATES

PENNSYLVANIA

Altoona-WVAM (1430) Altoona-WRKY (104.9)

Beaver Falls-WBVP (1230)

Beaver Falls-WMBA (1460)

Bedford-WBVE (107.5)

Butler-WISR (680) Chambersburg-WCHA (800)

Clarendon-WKNB (104.3)

Clarion-WCCR (92.7)

Cooperstown-WUUZ (107.7)

DuBois-WIFT (102.1)

DuBois-WKFT (101.3)

Erie-WRKT (104.9) Johnstown-WNTJ (1490)

Johnstown-WRKW (99.1)

Latrobe-WCNS (1480) Milton-WVLY (100.9)

Saegertown-WUZZ (94.3)

Somerset-WNTI (990)

Starview-WONN (92.7)

State College-WQWK (1450)

Uniontown-WMBS (590)

Washington-WJPA (1450)

Williamsport-WCXR (99.3)

Williamsport-WZXR (103.7)

· Journalists worldwide have access to the dedicated media website featuring news from the NFL and its teams. Daily releases, statistics, domestic and international NFL updates and other information about the NFL are available.

NFLCOMMUNICATIONS.COM

OFFICIAL STEELERS WEBSITE Media and fans can read about the latest Steelers news on the official Steelers website. The site, www.steelers.com, features breaking news statistics, player

biographies and much more. STEELERS NATION HD RADIO

- Steelers Nation Radio is a 24-hour/day HD radio station dedicated specifically to the Pittsburgh Steelers. It can be heard on www.steelers.com, the official Steelers app or the iheart app on your smartphone, and at 102.5 WDVE HD2.
- · A daily schedule of what is on Steelers Nation HD Radio is available at www. facebook.com/steelersnationradio.

@STEELERSPRDEPT

The Steelers Communications Department has created a Twitter account for media to follow for news and information. The department's Twitter account is the primary platform for how the team disseminates news and information including press releases, media advisories, practice and media availability times and more.

CONNECTIONS Steelers

AREA CONNECTIONS

- Eagles RB Miles Sanders is from Pittsburgh and attended Woodland Hills High School
- Philadelphia CB Avonte Maddox played at the University of Pittsburgh from 2014-17
- Eagles head coach Nick Sirianni coached wide receivers at Indiana University of Pennsylvania from 2006-08, an hour outside of Pittsburgh.

FORMER STEELERS/EAGLES

- · Eagles DT Javon Hargrave was drafted by the Steelers in 2016 and spent four seasons with the team.
- · Pittsburgh special teams coordinator Danny Smith began his NFL coaching career as the defensive backs and special teams coach for Philadelphia from
- Steelers DT Renell Wren spent the beginning of the 2022 season with the •
- Pittsburgh S **Elijah Riley** played for the Eagles from 2020-21.
- Pittsburgh RB Jason Huntley spent the 2020 and 2021 seasons with the Eagles.

NFL CONNECTIONS

- Pittsburgh DT Montravius Adams Sr. and Philadelphia S C.J. Gardner-Johnson and QB Ian Book played together at the New Orleans Saints in 2021.
- Steelers LB Rvan Anderson and Eagles CB James Bradberry were teammates on the New York Giants in 2021.
- Steelers LB Robert Spillane and Eagles WR A.J. Brown played together for the Tennessee Titans in 2019.
- Pittsburgh LB Myles Jack and Philadelphia CB Josiah Scott and OB Gardner Minshew were all teammates at the Jacksonville Jaguars in 2020.
- Steelers CB Arthur Maulet and Philadelphia WR Zach Pascal played together for the Indianapolis Colts in 2018.
- Steelers C Mason Cole and Eagles LB Haason Reddick spent three seasons together at the Arizona Cardinals from 2018-20.
- Pittsburgh OL Trent Scott and Philadelphia LB Haason Reddick were teammates at the Carolina Panthers in 2021.
- Pittsburgh S Miles Killebrew and Philadelphia CB Darius Slav spent four seasons together at the Detroit Lions from 2016-19.
- Pittsburgh FB Derek Watt and OL Trent Scott and Philadelphia LB Kyzir White all player together for the L.A. Chargers from 2018-19.

COLLEGE CONNECTIONS

- Pittsburgh WRs Chase Claypool and Miles Boykin caught passes from Philadelphia OB Ian Book at Notre Dame from 2016-18.
- Pittsburgh WR George Pickens and Philadelphia DT Jordan Davis and LB Nakobe Dean were teammates at Georgia from 2019-21. They won a national championship together in 2021.
- · Steelers RB Najee Harris and Eagles QB Jalen Hurts and WR Devonta Smith manned the Alabama offense together from 2017-18.
- Steelers RB Naiee Harris and Eagles G Landon Dickerson and CB Josh Jobe were teammates at Alabama from 2019-20.
- · Pittsburgh LB T.J. Watt and FB Derek Watt played with Philadelphia LB T.J. Edwards at Wisconsin in 2015.
- Steelers DE Isaiahh Loudermilk played with Eagles LB T.J. Edwards from 2017-
- Pittsburgh WR Calvin Austin III manned the Memphis offense with Philadelphia RB Kenneth Gainwell from 2018-19.
- Pittsburgh CB Arthur Maulet played with Philadelphia K Jake Elliott at Memphis from 2015-16.
- Steelers DB Tre Norwood played with Eagles OB Jalen Hurts in 2019 at Oklahoma
- Pittsburgh WR Steven Sims and Eagles LB Kyron Johnson were teammates at Kansas from 2017-18.
- Steelers QB Kenny Pickett and Eagles CB Avonte Maddox both played for the University of Pittsburgh in 2017.
- Steelers LB Marcus Allen played with Eagles RB Miles Sanders from 2016-17 at Penn State.
- Steelers TE Pat Freiermuth played with Eagles RB Miles Sanders in 2018 at Penn State
- Pittsburgh TE/FB Connor Heyward was teammates with Philadelphia CB Josiah Scott from 2017-19 at Michigan State.
- Eagles G Josh Sills manned the offensive line for Steelers RB Jaylen Warren in 2021 at Oklahoma State.

	COUNTDOWN TO KICKOFF		COUNTDOWN TO KICKOFF
1000	The Steelers have either led the NFL or tied for the League lead in sacks		Pittsburgh's 17 victories in one-score games are the most in the NFL
1989	dating back to the start of every season since 1989 (except 2021).	17	since the start of the 2020 season. The Steelers' .700 (17-7-1) winning
	RB Najee Harris opened his NFL career with 430 scrimmage touches (347	11	percentage in one-score games is the second-highest in the NFL (min. 15
430	rushes and 83 receptions) without a fumble, which was the seventh-most		games) since the start of the 2020 season.
""	scrimmage touches (sixth among running backs) without a fumble to	13	K Chris Boswell has made 13 field goals of 50+ yards since the start of the 2021 season, which is tied for the most in the NFL over the span.
	open a career in NFL history. RB Najee Harris has 407 career rushes without a fumble, which is the		Pittsburgh limited Tampa Bay QB Tom Brady to just 25 of 40 (62.5%) for
407	fifth-most rushes (fourth among running backs) without a fumble to open		243 yards and an 87.8 passer rating. In his 16 career meetings vs. the
101	a career in NFL history.	TB 12	Steelers, Brady's 62.5% completion percentage was his second-lowest,
	QB Kenny Pickett's 327 passing yards in Week 5 at Buffalo are the		243 yards passing was his third-lowest and 87.3 passer rating was his
327	eighth-most by a rookie quarterback in their first career start since the		third-lowest.
	1970 NFL-AFL merger.		QB Kenny Pickett snapped Tom Brady's 12-game winning streak when
	The Steelers have played 13 games in their franchise history against teams	12	starting against rookie QBs. The last rookie to beat Brady was Geno Smith in Week 7, 2013. The first rookie to beat Brady was the last QB the Steelers
5	undefeated through six games or more and own a 5-8 (.385) record. Pittsburgh's five victories against teams undefeated through six games or		drafted in the 1st round, Ben Roethlisberger in Week 8, 2004.
	more is the most since the 1970 AFL-NFL merger.	10	K Chris Boswell has made 12 of 15 career field goals (80.0%) in the final
	The Steelers' .556 winning percentage against teams undefeated through	12	two minutes of regulation and overtime.
.556	six games or more is the highest since the 1970 AFL-NFL merger (min.	10+	The Steelers have won four games when trailing at halftime by 10+ points
	10 games).	10.	since the start of the 2020 season, which is the most in the NFL.
	Pittsburgh held Tampa Bay to just 304 yards of total offense in Week 6.	10	K Chris Boswell has registered 10 career game-winning field goals
311	The Steelers have held 24 opponents to 311 total yards or less since the	10	(last five min. of the fourth quarter or overtimes), which ranks second in
	start of the 2019 season, which is tied for the fifth-most in the NFL over the span		franchise history. LB Alex Highsmith has recorded 9.5 sacks in his last 10 games, which
	Pittsburgh has allowed 300+ passing yards in a game just five times since	9.5	dates back to Week 16 of the 2021 season. His 9.5 sacks are the third-most
300+	the start of the 2019 season, which is the fewest in the NFL over the span.	5.5	in the NFL over the span.
	WR Diontae Johnson has played in 54 career games for the Steelers. He	9	Pittsburgh's current nine-game losing streak at Philadelphia is tied for the
282	has registered 292 catches for 3,101 yards and 20 TDs. His 292 receptions	3	fourth-longest vs. any opponent on the road in franchise history.
202	are the most by a player in franchise history and the 10th-most in NFL	8	The Steelers have won eight games when trailing at the end of the third
	history over their first 54 career games played.		quarter since the start of 2020, which is the most in the NFL. TE Pat Freiermuth's eight TD receptions are tied for the fifth-most
197	Pittsburgh has scored 197 points in the fourth quarter since the start of the 2021 season, which is the third-most in the NFL.	8	among tight ends since the start of the 2021 season.
	Pittsburgh has registered 97 takeaways in the regular season since the		DT Cameron Heyward has registered at least 7.0 sacks in a season
97	start of the 2019 campaign, which is the second-most in the NFL in that	7.0+	six different times in his career, which is tied for the eighth-most by a
	span.		defensive tackle since 1982.
	WR Steven Sims registered an 89-yard kickoff return and 24-yard punt		Pittsburgh has won seven games when trailing at halftime since the start
00 20	return in Week 6 vs. Tampa Bay. He is the second player in franchise	7	of the 2020 season, which is tied for the second-most in the NFL over the
80-50	history and first since Antonio Brown (vs. Tennessee, Sept. 19, 2010) to have an 80+ yard kickoff return and 20+ yard punt return in the same		span. QB Kenny Pickett became the sixth rookie signal caller to lead their team
	game.	6	to a victory over a Tom Brady-led team (Geno Smith, 2013; Russell Wilson,
	TE Pat Freiermuth's 88 career receptions are the most by a tight end in		2012; Colt McCoy, 2010; Mark Sanchez, 2009; Ben Roethlisberger, 2004).
88	franchise history and tied for the eighth-most in NFL history over their first		Pittsburgh led the NFL with 55.0 sacks in 2021. The Steelers have led the
	22 career games played.	5	League in sacks in each of the last five seasons (2017-21). The Steelers
70.0	DT Cameron Heyward's 70.0 career sacks are the most by a Steelers		are the first team in NFL history to lead the NFL in sacks in four straight
70.0	defensive lineman since 1982, third-most by an active defensive tackle, fifth-most in franchise history and fourth-most by a Steeler since 1982.		seasons, let alone five. DT Cameron Heyward was selected as a defensive captain for the eighth
	WR Diontae Johnson eclipsed 3,000 career receiving yards in Week 5 at		consecutive year (2015-22). Only four players in franchise history have
52	Buffalo his 52nd game in the NFL, which was tied for the sixth-fewest	4	been selected captain more than Heyward Ben Roethlisberger (13),
	games needed to reach 3,000 yards in franchise history.		Sam Davis (11), Andy Russell (10) and Mike Webster (nine).
	LB Myles Jack leads the Steelers and ranks seventh in the NFL with	4	S Minkah Fitzpatrick became the fourth player in NFL history with an
68	68 tackles. His 68 tackles are the second-most through seven games in	4TH	interception return for TD in four of his first five seasons, joining Nate
	franchise history. QB Kenny Pickett's 34 completions in Week 5 at Buffalo are the most		Clements, Pro Football Hall of Famer Ken Houston and Deion Jones. S Minkah Fitzpatrick's five defensive TDs rank tied for third in the NFL
34	by a rookie quarterback in their first career start since the 1970 NFL-AFL	3RD	among active players.
0.1	merger.		Since joining the Steelers in 2015, K Chris Boswell is 194-of-222 field
	Pittsburgh is 26-12 (.684) in the regular season when starting a rookie	3RD	goal attempts (87.4%). He ranks third in field goal percentage among all
26-12	quarterback since the 1970 AFL-NFL merger. The Steelers' 26 regular-		NFL kickers with at least 200 field goal attempts since 2015.
20 10	season victories when starting a rookie quarterback are tied for the fifth-		LB T.J. Watt registered six tackles (all solo), three for loss, two passes
	most since the 1970 AFL-NFL merger. K Chris Boswell has made 22 of 27 field goal attempts (81.5%) in his NFL	1ST	defensed, one interception, one quarterback hit and 1.0 sack at Cincinnati in Week 1. He is the first player since 1982 with 70.0+ sacks and five+
	career from 50+ yards. His 22 field goals made from 50+ yards are the		interceptions in his first six NFL seasons.
55	most in franchise history. He ranks second in 50-yard field goal percentage		LB T.J. Watt has missed 10 games in his career due to injury. The Steelers
	among all NFL kickers in the Super Bowl era.	n	have dropped nine of those 10 games without Watt (lone victory came
19	S Minkah Fitzpatrick's 19 takeaways (14 INT, five FR) are the second-	0	in Week 6 vs. Tampa Bay). Pittsburgh is 52-24-2 (.679) when Watt plays
12	most in the NFL since the start of the 2019 season.		since entering the League in 2017.

STEELERS-EAGLES SERIES HISTORY

- Sunday's game will mark the 81st overall and 80th regular-season meeting between Pittsburgh and Philadelphia.
- The Eagles own a 19-game advantage in the overall series (48-29-3) and 18game advantage in the regular-season series (47-29-3).
- Philadelphia captured the only meeting in the postseason (21-0 in Pittsburgh on Dec. 21, 1947). Sunday's game will be the 41st overall and 41st regular-season meeting
- between the two teams in Philadelphia.
- The Eagles own an 18-game advantage in the overall and regular-season series in Philadelphia (28-10-2).
- . The Steelers (497) and Eagles (421) rank first and 10th, respectively, in the most regular-season victories in the League since the 1970 AFL-NFL merger.
- · Pittsburgh (.612) and Philadelphia (.522) rank first and 11th, respectively, in the highest regular-season winning percentage in the League since the 1970
- Pittsburgh's .382 winning percentage against Philadelphia is the third-lowest vs. an opponent (min. 20 games) in franchise history.
- The Steelers' .263 winning percentage against the Eagles in Philadelphia is the third-lowest vs. an opponent on the road (min. 10 games) in franchise history.
- Pittsburgh enters Sunday's game riding an nine-game losing streak to the Eagles in Philadelphia. The Steelers have not beaten the Eagles in Philadelphia since Oct. 24, 1965 when Pittsburgh won, 20-14.
- Pittsburgh's current nine-game losing streak at Philadelphia is tied for the fourth-longest vs. any opponent on the road in franchise history.

LONGEST ROAD LOSING STREAK VS. ANY OPPONENT IN FRANCHISE HISTORY

RANK	OPPONENT	STK	START	END
1.	vs. Washington	14	10/14/1934	11/06/1949
2.	vs. Rams	11	10/29/1939	09/12/1993
3.	vs. Bears	10	10/18/1936	12/13/1992
4.	vs. Eagles		12/04/1966	Active
	vs. Browns	9	10/09/1965	11/25/1973

2022 STATS COMPARISON

	STEELERS	EAGLES
Total Games	7	6
Total Drives	80	65
Total Drives per Game	11.4	10.8
First downs	126	144
Rushing 1st downs	34	61
Passing 1st downs	84	70
1st downs from penalties	8	13
3rd down eff. (Made-Att-Pct)	35-95-37%	38-87-44%
4th down eff. (Made-Att-Pct)	4-7-57%	9-13-69%
Total Net Yards	2,090	2,367
Avg. Yards per Game	298.6	394.5
Total Plays	436	424
Yards per play	4.8	5.6
Net Yards Rushing	615	936
Rush Attempts	166	225
Yards per rush	3.70	4.16
Net Yards Passing	1475	1431
Sacks-Yards lost	15-93	15-83
Gross Yards	1568	1514
Comp-Att-Pct	165-255-65%	123-184-67%
Yards per pass	5.78	7.78
Interceptions thrown	9	2
Punts (Num-Yds)	36-1599	24-1102
Punts blocked	0	0
Net Punting Avg Yds	41.1	38.8
Gross Punting Avg Yds	44.4	45.9

 Pittsburgh's current nine-game losing streak at Philadelphia is tied for the sixthlongest active streak vs. any opponent on the road.

LONGEST ACTIVE ROAD LOSING STREAK VS. ANY OPPONENT

RANK	TEAM AT OPP	STK	START	END
1.	Cleveland at Pittsburgh	18	10/10/2004	Active
2.	N.Y. Jets at New England	13	11/22/2009	Active
3.	Detroit at San Francisco	12	10/23/1977	Active
4.	Detroit at Pittsburgh	11	11/08/1959	Active
	Minnesota at Indianapolis	11	10/01/1961	Active
6.	Pittsburgh at Philadelphia		12/04/1966	Active
	Arizona at Minnesota	9	10/13/1991	Active
	Arizona at Atlanta	9	12/24/1994	Active

· Pittsburgh and Philadelphia have met 29 times in the month of October. The Eagles have captured 15 of those 29 meetings, including eight of the 12 matchups in Philadelphia.

INSIDE THE SERIES

CATEGORY	RECORD
Series History	Started in 1933
Overall	Eagles lead, 48-29-3
In Pittsburgh	Eagles lead, 19-19-1
At Philadelphia	Eagles lead, 27-9-2
Neutral	Eagles lead, 2-1
Overall Regular Season	Eagles lead, 47-29-3
In Pittsburgh	Eagles lead, 19-18-1
At Philadelphia	Eagles lead, 28-10-2
Neutral	Eagles lead, 2-1
Streak	Steelers won the last meeting
Last Regular-Season Game	W, 38-29 (Oct. 11, 2020 in Pittsburgh)
Postseason Series	Eagles lead, 1-0
In Pittsburgh	Eagles lead, 1-0
At Philadelphia	n/a
Last Postseason Game	L, 21-0 (Dec. 21, 1947 in Pittsburgh)

L, 21-0 (Dec. 21, 194)	/ III PILLSDUIGII)
STEELERS	
182	177
11-78	16-111
10-192	8-120
8-104	9-66
42-298	31-233
12	2
3	0
9	2
2,090	2,367
10	20
4	13
5	6
1	1
0	0
0	0
0	0
1	1
10-10	17-20
9-9	17-18
1-1	0-2
0	0
27-18-13	33-28-23
12-16	8-9
0-0	1-0
7-8-88%	12-14-86%
9-18-50%	16-25-64%
	STEELERS 182 11-78 10-192 8-104 42-298 12 3 9 2,090 10 4 5 1 0 0 1 10-10 9-9 1-1 0 27-18-13 12-16 0-0 7-8-88%

	ALL-TIME SERIES RESULTS								
Ea	Eagles lead, 48-29-3 (H: 19-19-1, A: 9-27-2, N: 1-2)								
Date	Site	Week	Result						
10/11/2020	Н	5	W, 38-29						
09/25/2016	A	3	L, 3-34						
10/07/2012	Н	5	W, 16-14						
09/21/2008	A	3	L, 6-15						
11/07/2004	Н	9	W, 27-3						
11/12/2000	Н	11	L, 23-26						
11/23/1997	A	13	L, 20-23						
12/11/1994	Н	15	W, 14-3						
09/22/1991	A	4	L, 14-23						
11/13/1988	Н	11	L, 26-27						
09/30/1979	A	5	L, 14-17						
11/03/1974	Н	8	W, 27-0						
12/20/1970	A	14	L, 20-30						
09/28/1969	A	0	L, 27-41						
10/27/1968	Н	0	W, 6-3						
10/27/1908	A	0	L, 24-34						
12/04/1966	A	0	L, 23-27						
10/16/1966	Н	0	L, 14-31						
	Н	0	L, 13-47						
12/12/1965	A	0	W, 20-14						
	Н	0							
10/25/1964	A	0	L, 10-34						
10/04/1964		-	L,7-21						
12/01/1963	Н	0	T, 20-20						
09/15/1963	A	0	T, 21-21						
12/09/1962	A	0	W, 26-17						
10/06/1962	Н	0	W, 13-7						
12/03/1961	H	0	L, 24-35						
10/08/1961	A	0	L, 16-21						
12/11/1960	Н	0	W, 27-21						
11/06/1960	A	0	L,7-34						
11/29/1959	H	0	W, 31-0						
10/11/1959	A	0	L, 24-28						
11/09/1958	A	0	W, 31-24						
10/12/1958	H	0	W, 24-3						
12/01/1957	A	0	L, 6-7						
10/27/1957	H	0	W, 6-0						
11/11/1956	A	0	L, 7-14						
10/14/1956	Н	0	L, 21-35						
10/30/1955	A	0	L, 0-24						
10/15/1955	Н	0	W, 13-7						
10/23/1954	Н	0	W, 17-7						

	ALL-TIME SERIES RESULTS							
Eac			, A: 9-27-2, N: 1-2)					
Date	Site	Week	Result					
10/09/1954	A	0	L, 22-24					
11/01/1953	Н	0	L,7-35					
10/17/1953	Α	0	L,7-23					
10/12/1952	Α	0	L, 21-26					
09/28/1952	Н	0	L, 25-31					
11/25/1951	Α	0	W, 17-13					
11/04/1951	Н	0	L, 13-34					
11/05/1950	Α	0	W, 9-7					
10/22/1950	Н	0	L, 10-17					
11/27/1949	Α	0	L, 17-34					
10/30/1949	Н	0	L,7-38					
11/28/1948	Α	0	L, 0-17					
10/31/1948	Н	0	L,7-34					
12/21/1947	Н	DIV	L, 0-21					
11/30/1947	Α	0	L, 0-21					
10/19/1947	Н	0	W, 35-24					
12/01/1946	Α	0	L,7-10					
11/17/1946	Н	0	W, 10-7					
11/18/1945	Α	0	L, 6-30					
11/04/1945	Н	0	L, 3-45					
10/18/1942	Α	0	W, 14-0					
09/13/1942	Н	0	L, 14-24					
11/09/1941	A	0	T, 7-7					
09/21/1941	Н	0	L, 7-10					
11/28/1940	A	0	L, 0-7					
11/10/1940	Н	0	W, 7-3					
11/26/1939	Н	0	W, 24-12					
11/23/1939	A	0	L, 14-17					
11/20/1938	N	0	L, 7-14					
09/16/1938	N	0	L,7-27					
10/31/1937	A	0	W, 16-7					
09/05/1937	Н	0	W, 27-14					
11/05/1936	N	0	W, 6-0					
10/14/1936	Н	0	W, 17-0					
10/09/1935	Н	0	L, 6-17					
09/13/1935	A	0	W, 17-7					
10/07/1934	A	0	W, 9-7					
09/26/1934	Н	0	L, 0-17					
11/19/1933	A	0	L, 6-25					
indicates nue	tral site game							

	STEELERS VS.		ERLAT	TIVES	
	Name	assing Yards Date	Site	Wk	Result
294	Kordell Stewart	11/23/1997	A	13	L, 20-23
278			Н	13	
276	Tommy Wade Ted Marchibroda	12/12/1965 10/14/1956	Н	3	L, 13-47
2/0		s Completions	П	12	L, 21-35
27	T	10/11/2020	Н	I.	W 20 20
24	Ben Roethlisberger	09/25/2016	A	3	W, 38-29 L, 3-34
	Ben Roethlisberger			+-	+-
22	Ben Roethlisberger	10/07/2012	Н	5	W, 16-14
	Tommy Wade	12/12/1965	Н	13	L, 13-47
44	1	11/01/1953	T.,	1,	1.7.25
44	Jim Finks	1.1, 1.1, 1.11	Н	6	L, 7-35
	Ben Roethlisberger	09/25/2016	A	3	L, 3-34
43	Kordell Stewart	11/23/1997	A	13	L, 20-23
		ng Touchdowns	_	T	1
4	Bobby Layne	11/29/1959	Н	10	W, 31-0
_	Bobby Layne	11/09/1958	A	7	W, 31-24
3	Ben Roethlisberger	10/11/2020	Н	5	W, 38-29
	Bobby Layne	12/03/1961	Н	12	L, 24-35
	Ted Marchibroda	10/14/1956	Н	3	L, 21-35
		Long Pass			,
89	Bubby Brister	11/13/1988	Н	11	L, 26-27
65	Tom Tracy	11/09/1958	Α	-	W, 31-24
64	Joe Geri	10/22/1950	Н	-	L, 10-17
	Ted Marchibroda	10/14/1956	Н	-	L, 21-35
	Earl Morrall	10/27/1957	Н	-	W, 6-0
	Completion Per	centage (min. 1	4 pass	att.)	
79.4	Ben Roethlisberger	10/11/2020	Н	5	W, 38-29
61.1	Ben Roethlisberger	11/07/2004	Н	9	W, 27-3
57.9	Ben Roethlisberger	10/07/2012	Н	5	W, 16-14
	Passer Rati	ing (min. 14 pas	s att.)		
125.4	Ben Roethlisberger	10/11/2020	Н	5	W, 38-29
109.3	Ben Roethlisberger	11/07/2004	Н	9	W, 27-3
90.3	Terry Bradshaw	11/03/1974	Н	8	W, 27-0
		ushing Yards			
218	John Fugua	12/20/1970	A	14	L, 20-30
182	John Henry Johnson	12/11/1960	Н	12	W, 27-21
142	Jerome Bettis	11/7/2004	Н.	9	W, 27-3
112	1	hing Attempts	1	1-	11,2,3
33	Jerome Bettis	11/7/2004	Н	9	W, 27-3
30	Jerome Bettis	11/12/2004	Н	11	L, 23-26
27	John Henry Johnson	12/9/1962	A	13	W, 26-17
21		ing Touchdown	1	13	W, 20-17
2	Four times	ing rouchdown	<u> </u>		_
		2/20/1070	Α	1.4	1 20 20
	Last: John Fuqua	2/20/1970	Α	14	L, 20-30
07	_	Long Rush	lu		W 27.24
87	John Henry Johnson	12/11/1960	Н	-	W, 27-21
85	John Fuqua	12/20/1970	A	14	L, 20-30
79	Whizzer White	11/20/1938	Α	-	L, 7-14
	1	Receptions	1.		1
12	Antonio Brown	9/25/2016	Α	3	L, 3-34
9	Gary Ballman	12/12/1965	Н	13	L, 13-47
8	Eric Green	9/22/1991	Α	4	L, 14-23
	Elbie Nickel	11/1/1953	Н	6	L, 7-35
	Re	ceiving Yards			
171	Louis Lipps	11/13/1988	Н	11	L, 26-27
163	Gary Ballman	12/12/1965	Н	13	L, 13-47
158	Eric Green	9/22/1991	Α	4	L, 14-23

	STEELERS VS.			TIVES	
		ring Touchdown	$\overline{}$		
3	Tom Tracy	11/9/1958	Α	7	W, 31-2
2	Gary Ballman	12/1/1963	Н	12	T, 20-20
	Ray Mathews	10/14/1956	Н	3	L, 21-35
	1	ng Reception			
89	Louis Lipps	11/13/1988	Н	11	L, 26-27
65	Ray Mathews	11/09/1958	Α	-	W, 31-2
64	Ray Mathews	10/14/1956	Н	-	L, 21-35
	Ray Mathews	10/27/1957	Н	-	W, 6-0
		immage Yards			
256	John Fuqua	12/20/1970	Α	14	L, 20-30
189	John Henry Johnson	12/11/1960	Н	12	W, 27-2
182	Louis Lipps	11/13/1988	Н	11	L, 26-27
	All-	Purpose Yards			
256	John Fuqua	12/20/1970	Α	14	L, 20-30
232	Gary Ballman	12/1/1963	Н	12	T, 20-20
202	Gary Ballman	12/4/1966	Α	13	L, 23-27
		Tackles			
8	Lawrence Timmons	10/7/2012	Н	5	W, 16-1
7	James Farrior	9/21/2008	Α	3	L, 6-15
	Keenan Lewis	10/7/2012	Н	5	W, 16-1
		Sacks			
1.5	Larry Foote	9/21/2008	Α	3	L, 6-15
	In	terceptions			•
3	Jim Bradshaw	10/24/1965	Α	6	W, 20-1
	Johnny Sample	10/8/1961	Α	4	L, 16-21
2	Three times				
	Last: Lee Calland	12/20/1970	Α	14	L, 20-30
	Pe	oints Scored			
35	10/19/1947		Н	5	W, 35-2
31	11/29/1959		Н	10	W, 31-0
	11/9/1958		Α	7	W, 31-2
	Fewe	st Points Scored			
0	10/30/1955		Α	-	L, 0-24
	11/28/1948		A	-	L, 0-17
	11/30/1947		A	-	L, 0-21
	11/28/1940		Α	-	L, 0-7
	09/26/1934		Н	-	L, 0-17
		Points Allowed	1		12,017
47	12/12/1965		Н	T-	L, 13-47
45	110/04/1945		Н.	-	L, 3-45
41	09/28/1969		A	-	L, 27-21
		t Points Allowe			12,2, 2.
0	11/3/1974	- Controller	H	8	W, 27-0
	10/18/1942		Α	5	W, 14-0
	11/29/1959		Н	10	W, 31-0
	10/28/1957		Н	5	W, 6-0
		rgin of Victory	111	12	¥¥, U-U
31	11/29/1959	gill of victory	Н	10	W, 31-0
27			Н	8	W, 27-0
24	11/3/1974		Н	_	
24	11/7/2004	unin of Defect	П	9	W, 27-3
42		rgin of Defeat	111	1	1 45 3
42	11/4/1945		Н	6	L, 45-3
34	12/12/1965		Н	13	L, 13-47
31	9/25/2016		A	3	L, 3-34
	10/30/1949		H	6	L, 7-38



2020 WEEK 5

Philadelphia Eagles 29, Pittsburgh Steelers 38 4,708 ③ Heinz Field ③ Oct 11, 2020



Philadelphia Eagles 7	7	8	7 —	29
Pittsburgh Steelers 7	10	14	7 —	38

										SCOR	NG	DRIVES								
TEAM	OTR	TIME	S	COR	ING PLA	Υ													PH	l PIT
Steelers	1	01:04	С	.Cla	ypool 2	yd. run	(C.B	losw	ell kic	k) (14-6	2, 7:	07)							0	7
Eagles	1	00:07	M	l.Sar	nders 7	4 yd. ru	n (J.	Elliot	tt kick) (3-75,	0:5	7)							7	7
Steelers	2	11:49	С	.Clay	ypool 32	2 yd. pa	ss fi	rom l	B.Roe	thlisben	ger (C.Boswell kick) (7-75, 3:18)							7	14
Eagles	2	06:17	M	l.Sar	nders 1	yd. run	(J.E	lliott	kick)	(10-76,	5:32	2)							14	14
Steelers	2	01:57	С	.Bos	well 41	yd. Fie	ld Go	oal (8	8-52,	4:20)									14	17
Steelers	3	13:01	C	.Clay	pool 5	yd. pas	s fro	m B	.Roeth	nlisberge	er (C	.Boswell kick) (6-75, 1:59)							14	24
Steelers	3	10:32	J.	Con	ner 1 yo	i. run (C	.Bos	swell	kick)	(4-23, 2	2:12)							14	31
Eagles	3	05:58	G	.War	rd 8 yd.	pass fr	om (C.We	entz (C	.Wentz-	J.Hig	htower pass) (7-75, 4:34)							22	31
Eagles	4	11:27	Τ.	Fulg	ham 4	yd. pas	s fro	m C.	Wentz	(J.Ellio	tt kid	ck) (10-80, 5:27)							29	31
Steelers	4	02:59	C	.Clay	ypool 35	5 yd. pa	ss fi	rom l	B.Roe	thlisber	ger (C.Boswell kick) (4-53, 0:19)							29	37
		PHII	ADI	ELPI	HIA EA	GLES						P	ITTSB	URG	H STE	ELERS				
PASSING		А	TT	СР	YDS :	SK/YD	TD	LG	INT	RTG		PASSING	ATT	СР	YDS	SK/YD	TD	LG	INT	RTG
Carson Went	tz	:	35	20	258	5/34	2	37	2	75.7		Ben Roethlisberger	34	27	239	1/8	3	35t	0	125.4
Jalen Hurts			1	1	18	0/0	0	18	0	118.8		TOTAL	34	27	239	1/8	3	35T	0	125.4
TOTAL		:	36	21	276	5/34	2	37	2	78.0										
RUSHING			A	П	YDS	5 /	AVG		LG	TD		RUSHING		ATT	YI	os	AV	a	LG	TD
Miles Sande	rs		:	11	80)	7.3		74t	2		Ray-Ray McCloud		2	(33	31.	5	58	0
Carson Went	z			4	11	L	2.8		4	0		James Conner		15	4	14	2.5	9	25	1
Boston Scott	t			1	3	3	3.0		3	0		Benny Snell Jr.		7	:	19	2.	7	8	0
TOTAL			- :	16	94	1	5.9		74T	2		Chase Claypool		3		6	2.0	0	3	1
												Anthony McFarland Jr.		3		6	2.0	0	4	0
												Ben Roethlisberger		2		-2	-1.0	0	-1	0
												TOTAL		32	13	36	4.3	3	58	2
RECEIVING			N	10	YDS	6	AVG		LG	TD		RECEIVING		NO	YD	s	AVG		LG	TD
Travis Fulgha	am		1	.0	152	2 :	L5.2		31	1		Chase Claypool		7	11	.0	15.7		35t	3
Greg Ward				4	26		6.5		11	1		Eric Ebron		5		3	8.6		17	0
Miles Sande	rs			2	19	9	9.5		11	0		JuJu Smith-Schuster		4	2	8	7.0		14	0
John Hightov	ver			2	18	3	9.0		9	0		James Washington		3	2	5	8.3		12	0
J.J. Arcega-W	/hitesid	e		1	37		37.0		37	0		James Conner		3	1	-	6.3		11	0
Richard Rodg	gers			1	18		L8.0		18	0		Ray-Ray McCloud		3		2	4.0		8	0
Zach Ertz				1	6		6.0		6	0		Vance McDonald		1		4	4.0		4	0
TOTAL			2	21	276	6	13.1		37	2		Diontae Johnson		1		2	-2.0		-2	0
												TOTAL		27	23	9	8.9		35T	3
TOP DEFENS	E		TOT		SOL0	AST	_	CK	YDS			TOP DEFENSE	TO		SOLO	AST		CK	YDS	
Duke Riley			12		7	5	_	0.0	0.0	_		Mike Hilton		8	8	0		1.0	8.0	_
Darius Slay			8		7	1	-	0.0	0.0	-		Steven Nelson		6	5	1		0.0	0.0	
Jalen Mills			7		5	2	0	0.0	0.0	0		Terrell Edmunds		5	5	0		0.0	0.0	0
FIELD GOALS	6		F	FGM.	/FGA	PE	RCEN	NT	R	ESULTS		FIELD GOALS		FGN	I/FGA	P	ERCE	NT	R	ESULTS
Jake Elliott				7	0-1			.0		(57)		Chris Boswell			1-1		100			(41)
TOTAL					0-1			.0		()		TOTAL			1-1		100			` -

Team Statistics	Eagles	Steelers
First Downs	20	25
3rd-Down Eff. (Made/Att/Pct)	10/14/71%	11/15/73%
4th-Down Eff. (Made/Att/Pct)	0/1/0%	0/0/0%
Total Net Yards	336	367
Total Plays	57	67
Yards Per Play	5.9	5.5
Rushes/Net Yards	16/94	32/136
Net Passing	242	231
Pass Attempts/Completions	36/21	34/27
Had Intercepted	2	0
Sacked/Yards Lost	5/34	1/8
Punts/Average	2/50.0	2/41.5
Penalties/Yards	9/84	8/86
Fumbles/Lost	0/0	1/1
Possession Time	25:17	34:43

STEELERS VS. UNDEFEATED TEAMS THROUGH SIX OR MORE GAMES

	Total: 5-8 • Home: 3-3 • Away: 2-5									
Date	Opp.	Opp. Record	Week	Result						
11/10/2015	Cincinnati Bengals	6-0	8	L, 10-16						
10/25/2009	Minnesota Vikings	6-0	7	W, 27-17						
12/09/2007	New England Patriots	12-0	14	L, 13-34						
11/28/2005	Indianapolis Colts	10-0	12	L, 7-26						
11/07/2004	Philadelphia Eagles	7-0		W, 27-3						
10/31/2004	New England Patriots	6-0	8	W, 34-20						
11/17/1991	Washington Redskins	10-0	12	L, 14-41						
10/14/1984	San Francisco 49ers	6-0	7	W, 20-17						
11/02/1975	Cincinnati Bengals	6-0	7	W, 30-24						
11/22/1953	Cleveland Browns	8-0	9	L, 16-20						
11/08/1953	Cleveland Browns	6-0	7	L, 16-34						
11/03/1940	Washington Redskins	6-0	9	L, 10-37						
11/04/1934	Detroit Lions	7-0	9	L, 7-40						

STEELERS VS. UNDEFEATED TEAMS

- The Steelers have played 13 games in their franchise history against teams undefeated through six games or more and own a 5-8 (.385) record in these matchups.
- Pittsburgh's five victories in franchise history against teams undefeated through six games or more ranks tied for third in NFL history.

MOST VICTORIES VS. UNDEFEATED TEAM THROUGH SIX+ GAMES IN NFL HISTORY

RANK	TEAM	VICTORIES
1.	N.Y. Giants	6
	Chicago Bears	6
3	Pittsburgh Steelers	5
	Washington Commanders	5
	Green Bay Packers	5
6.	Philadelphia Eagles	
	Dallas Cowboys	4
	Arizona Cardinals	4
	Indianapolis Colts	4
	New Orleans Saints	4
	Denver Broncos	4
	Minnesota Vikings	4

 The Steelers' .385 winning percentage in franchise history against teams undefeated through six games or more ranks third in NFL history (min. 10 games).

HIGHEST WINNING PERCENTAGE VS. UNDEFEATED TEAM THROUGH SIX+ GAMES IN NFL HISTORY (MIN. 10 GAMES)

RANK	TEAM	W	L	T	WIN PCT.
1.	Chicago Bears	6	8	1	.429
2.	Philadelphia Eagles				.400
3.	Pittsburgh Steelers	5	8	0	.385
4.	Dallas Cowboys	4	7	0	.364
5.	Washington Commanders	5	9	0	.357
6.	Indianapolis Colts	4	8	0	.333
	N.Y. Giants	6	12	0	.333
8.	Green Bay Packers	5	11	0	.313
9.	N.Y. Jets	3	7	0	.300
	New England Patriots	3	7	0	.300

 Pittsburgh's five victories against teams undefeated through six games or more is the most since the 1970 AFL-NFL merger.

MOST VICTORIES VS. UNDEFEATED TEAM THROUGH SIX+ GAMES SINCE 1970 AFL-NFL MERGER

RANK	TEAM	VICTORIES
1.	Pittsburgh Steelers	5
2.	Dallas Cowboys	4
	New Orleans Saints	4
	Denver Broncos	4
5.	N.Y. Jets	3
	Indianapolis Colts	3
	Las Vegas Vikings	3
	Minnesota Vikings	3

 The Steelers' .556 winning percentage against teams undefeated through six games or more is the highest since the 1970 AFL-NFL merger (min. 10 games).

HIGHEST WINNING PERCENTAGE VS. UNDEFEATED TEAM THROUGH SIX+ GAMES (MIN. 8 GAMES)

RANK	TEAM	W	L	T	WIN PCT.
1.	Pittsburgh Steelers	5	4	0	.556
2.	Dallas Cowboys	4	5	0	.444
3.	Indianapolis Colts	3	6	0	.333
4.	Washington Commanders	2	6	0	.250
	Atlanta Falcons	2	6	0	.250

STEELERS VS. OPPONENT COMING OFF BYE

Total: 17-12-1 • Home: 9-3-1 • Away: 8-9							
Date	Opponent	Week	Result				
11/14/2021	Detroit Lions	10	T, 16-16				
11/15/2020	Cincinnati Bengals	10	W, 36-10				
11/01/2020	at Baltimore Ravens	8	W, 28-24				
11/10/2019	L.A. Rams	10	W, 17-12				
10/29/2017	Detroit Lions	8	W, 20-15				
10/22/2017	Cincinnati Bengals	7	W, 29-14				
11/06/2016	at Baltimore Ravens	9	L, 14-21				
11/01/2015	Cincinnati Bengals	8	L, 10-16				
10/27/2013	at Oakland Raiders	8	L, 18-21				
10/30/2011	New England Patriots	8	W, 25-17				
10/23/2011	at Arizona Cardinals	7	W, 32-20				
11/21/2010	Oakland Raiders	11	W, 35-3				
11/18/2007	at N.Y. Jets	11	L, 16-19				
11/05/2007	Baltimore Ravens	9	W, 38-7				
10/21/2007	at Denver Broncos	7	L, 28-31				
11/17/2003	at San Francisco 49ers	11	L, 14-30				
12/16/2001	at Baltimore Ravens	14	W, 26-21				
10/08/2000	at N.Y. Jets	6	W, 20-3				
09/24/2000	Tennessee Titans	4	L, 20-23				
11/07/1999	at San Francisco 49ers	9	W, 27-6				
10/26/1998	at Kansas City Chiefs	8	W, 20-13				
10/11/1998	at Cincinnati Bengals	6	L, 20-25				
09/22/1997	at Jacksonville Jaguars	4	L, 21-30				
09/29/1996	Houston Oilers	5	W, 30-16				
10/19/1995	Cincinnati Bengals	8	L, 9-27				
10/16/1994	Cincinnati Bengals	7	W, 14-10				
11/07/1993	at Cincinnati Bengals	10	W, 24-16				
10/17/1993	New Orleans Saints	7	W, 37-14				
10/11/1992	at Cleveland Browns	6	L, 9-17				
11/18/1990	at Cincinnati Bengals	11	L, 3-27				

STEELERS VS. OPPONENT COMING OF A BYE

- Since the bye week returned to the NFL in 1990, the Steelers have played in 30 contests against an opponent coming off a bye week and hold a 17-12-1 (.583)
- Pittsburgh's 17 victories over an opponent coming off a bye week ranks tied for 10th in the NFL.

MOST VICTORIES VS. OPPONENT COMING OFF A BYE SINCE 1990

RANK	TEAM	VICTORIES
1.	Green Bay Packers	23
	Dallas Cowboys	23
3.	Denver Broncos	22
4.	Miami Dolphins	21
	Indianapolis Colts	21
6.	New England Patriots	20
7.	Chicago Bears	18
	Tennessee Titans	18
	Atlanta Falcons	18
10.	Pittsburgh Steelers	17
	Buffalo Bills	17
	Seattle Seahawks	17
	N.Y. Giants	17

· Pittsburgh's .583 winning percentage against an opponent coming off a bye week ranks fifth in the NFL.

HIGHEST WINNING PERCENTAGE VS. OPPONENT COMING OFF A BYE **SINCE 1990**

RANK	TEAM	W	L	T	WIN PCT.
1.	Dallas Cowboys	23	10	0	.697
2.	Indianapolis Colts	21	14	0	.600
3.	Green Bay Packers	23	16	0	.590
4.	New England Patriots	20	14	0	.588
5.	Pittsburgh Steelers	17	12	1	.583
6.	Tennessee Titans	18	13	0	.581
7.	Denver Broncos	22	16	0	.579
8.	Kansas City Chiefs	16	13	0	.552
9.	Chicago Bears	18	15	0	.545
10.	New Orleans Saints	15	13	0	.536

- Mike Tomlin has guided the Steelers to a 9-5-1 (.633) record in games against an opponent coming off a bye week.
- Tomlin's .633 winning percentage and nine victories in games against an opponent coming off a bye week rank fourth and tied for ninth, respectfully, in the NFL since 2007.

HIGHEST WINNING PERCENTAGE VS. OPPONENT COMING OFF A BYE SINCE 2007 (MIN. 15 GAMES)

RANK	TEAM	W	L	T	WIN PCT.
1.	New England Patriots	11	4	0	.733
2.	Tennessee Titans	11	5	0	.688
3.	Indianapolis Colts	13	6	0	.684
4.	Pittsburgh Steelers	9	5	1	.633
5.	New Orleans Saints	10	6	0	.625
	Baltimore Ravens	10	6	0	.625
7.	Atlanta Falcons	11	7	0	.611
8.	Green Bay Packers	12	9	0	.571
9.	Denver Broncos	10	8	0	.556
10.	Seattle Seahawks	9	9	0	.500

MOST VICTORIES VS. OPPONENT COMING OFF A BYE SINCE 2007

RANK	TEAM	VICTORIES
1.	Indianapolis Colts	13
2.	Green Bay Packers	12
3.	New England Patriots	11
	Tennessee Titans	11
	Atlanta Falcons	11
6.	New Orleans Saints	10
	Denver Broncos	10
	Baltimore Ravens	10
9.	Pittsburgh Steelers	9
	Seattle Seahawks	9
	N.Y. Giants	9
	Dallas Cowboys	9

· Pittsburgh is unbeaten in its last six games against an an opponent coming off a bye week (5-0-1, .917). The Steelers are 8-3-1 (.708) in their last 12 such games.

STEELERS ENTERING A BYE

- Since the bye week returned to the NFL in 1990, the Steelers have played in 31 contests entering its bye week and hold a 19-12 (.613) record. Pittsburgh has won five straight and seven of its last eight games entering its bye week.
- · The Steelers have won four consecutive road games entering the bye week and hold an 8-6 (.571) record in such games.
- Head coach Mike Tomlin has guided the Steelers to an 11-4 (.733) record in games entering the bye week, including a 6-2 (.750) mark on the road.

STEELERS ENTERING A BYE Total: 19-12 • Home: 11-6 • Away: 8-6				
Date	Opponent	Week	Result	
10/17/2021	Seattle Seahawks	6	W, 23-20 (ot)	
09/27/2020	Houston Texans	3	W. 28-21	
10/13/2019	at L.A. Chargers	6	W, 24-17	
10/14/2018	at Cincinnati Bengals	6	W, 28-21	
10/29/2017	at Detroit Lions	8	W, 20-15	
10/23/2016	New England Patriots	7	L, 16-27	
11/15/2015	Cleveland Browns	10	W, 30-9	
11/17/2014	at Tennessee Titans	11	W, 27-24	
09/29/2013	at Minnesota Vikings	4	L, 27-34	
09/23/2012	at Oakland Raiders	3	L, 31-34	
11/13/2011	at Cincinnati Bengals	10	W, 24-17	
10/03/2010	Baltimore Ravens	4	L, 14-17	
10/25/2009	Minnesota Vikings	7	W, 27-17	
10/05/2008	at Jacksonville Jaguars	5	W, 26-21	
10/07/2007	Seattle Seahawks	5	W, 21-0	
09/24/2006	Cincinnati Bengals	3	L, 20-28	
09/25/2005	New England Patriots	3	L, 20-23	
10/17/2004	at Dallas Cowboys	6	W, 24-20	
10/12/2003	at Denver Broncos	6	L, 14-17	
09/15/2002	Oakland Raiders	2	L, 17-30	
09/03/2000	Baltimore Ravens	1	L, 0-16	
10/25/1999	Atlanta Falcons	7	W, 13-9	
09/27/1998	Seattle Seahawks	4	W, 13-10	
09/07/1997	Washington Commanders	2	W, 14-13	
09/16/1996	Buffalo Bills	3	W, 24-6	
10/08/1995	at Jacksonville Jaguars	6	L, 16-20	
10/03/1994	Houston Oilers	5	W, 30-14	
09/27/1993	at Atlanta Falcons	4	W, 45-17	
09/27/1992	at Green Bay Packers	4	L, 3-17	
09/22/1991	at Philadelphia Eagles	4	L, 14-23	
11/04/1990	Atlanta Falcons	9	W, 21-9	

NEXT MAN UP

- In Week 6's 20-18 victory over Tampa Bay, Pittsburgh played without the
 following starters on defense: LB T.J. Watt, CB Cam Sutton, CB Ahkello
 Witherspoon and S Minkah Fitzpatrick. The Steelers were also without the
 services of CB Levi Wallace, who has started multiple games in 2022.
- LB Malik Reed, S Tre Norwood, CB Josh Jackson, CB James Pierre, S Elijah Riley and CB Arthur Maulet (in those six players absences) combined for 21 tackles and one pass defensed.
- Reed, Jackson and Riley all opened the 2022 season on another NFL roster.
- Reed was acquired, via trade with Denver, along with the Broncos seventh-round selection in the 2023 draft in exchange for the Steelers' sixth-round selection in the 2023 draft.
- Jackson and Riley were both promoted from the Pittsburgh practice squad in the last two weeks
- · Jackson and Pierre each made their first start of the 2022 season.
- Jackson had not started an NFL game since Nov. 15, 2020 vs. Jacksonville (as a member of Green Bay).
- Pierre, who has started just five career games, had not started an NFL game since Nov. 28. 2021 at Cincinnati.
- Pierre was one of six outside cornerbacks that played at least 25 coverage snaps in Week 6 and allowed only one reception as the nearest defender.

STEELERS CIRCLE THE WAGONS

- Prior to Pittsburgh's, 20-18, victory over Tampa Bay in Week 6, Tom Brady was 15-0 in his career against opponents that entered the game with one or fewer wins and four or more losses.
- Prior to Pittsburgh's, 20-18, victory over Tampa Bay in Week 6, the Steelers were
 0-6 in the Super Bowl era in the ensuing game after a loss by 35 or more points.
 The last time Pittsburgh rebounded from a 35 or more-point loss with a win in
 its next game was in Week 2 of 1962. The Steelers lost the season opener that
 season to Detroit, 45-7, only to knock off Dallas a week later, 30-28.
- Pittsburgh is 5-5 (.500) when entering a regular-season game with an singleseason four-game losing streak since the 1970 AFL-NFL merger.
- Pittsburgh has entered 10 regular-season games with an in-season four-game losing streak since the 1970 AFL-NFL merger, which is tied for the second-fewest in the League over the span.

FEWEST REGULAR-SEASON GAMES WITH IN-SEASON FOUR-GAME LOSING STREAK SINCE 1970 AFL-NFL MERGER

RANK	TEAM	GAMES
1.	Baltimore Ravens	6
2.	Pittsburgh Steelers	10
	Miami Dolphins	10
4.	Houston Texans	12
5.	Minnesota Vikings	13
	Dallas Cowboys	13

 Pittsburgh is 3-1 (.667) in the regular season when entering a game with an in-season four-game losing streak since 2007, Mike Tomlin's first year as Pittsburgh head coach, which is the fifth-highest in the League over the span.

BEST REGULAR-SEASON WIN PERCENTAGE WITH IN-SEASON FOUR-GAME LOSING STREAK SINCE 2007

RANK	TEAM	RECORD	WIN PCT.
1.	New England Patriots	1-0	1.000
2.	Pittsburgh Steelers	3-1	.750
	Minnesota Vikings	3-1	.750
	New Orleans Saints	3-1	.750
5.	Denver Broncos	5-2	.714

NO T.J. WATT

 LB T.J. Watt has missed 10 games in his career due to injury. The Steelers have dropped nine of those 10 games without Watt (lone victory came in Week 6 vs. Tampa Bay).

10 GAMES WITHOUT T.I. WATT

DATE	OPP. (SCORE)	SACKS	QBH	TFL	PA
10/23/2022	at Miami (L, 10-16)	0.0	1	4	16
10/16/2022	vs. Tampa Bay (W, 20-18)	2.0	5	4	18
10/09/2022	at Buffalo (L, 3-38)	0.0	2	1	38
10/02/2022	vs. N.Y. Jets (L, 20-24)	1.0	6	5	24
09/22/2022	at Cleveland (L, 17-29)	2.0	4	3	29
09/18/2022	New England (L, 14-17)	0.0	3	1	17
11/21/2021	at L.A. Chargers (L, 37-41)	2.0	5	2	41
09/26/2021	vs. Cincinnati (L, 10-24)	0.0	0	2	24
01/03/2021	at Cleveland (L, 22-24)	4.0	4	6	24
09/24/2017	at Chicago (L, 17-23)	2.0	3	7	23
Steelers without Watt (1-9)		1.3	3.3	3.5	25.4
Steelers with \	Watt (52-24-2)	3.5	7.1	5.9	20.4

DATE	OPP. (SCORE)	TOT. DEF.	RUSH DEF.
10/23/2022	at Miami (L, 10-16)	62-372-6.0	27-111-4.1
10/16/2022	vs. Tampa Bay (W, 20-18)	68-304-4.5	26-75-2.9
10/09/2022	at Buffalo (L, 3-38)	54-552-10.2	18-120-6.7
10/02/2022	vs. N.Y. Jets (L, 20-24)	67-348-5.2	29-98-3.4
09/22/2022	at Cleveland (L, 17-29)	71-376-5.3	38-171-4.5
09/18/2022	New England (L, 14-17)	66-376-5.7	31-124-4.0
11/21/2021	at L.A. Chargers (L, 37-41)	69-533-7.7	26-159-6.1
09/26/2021	vs. Cincinnati (L, 10-24)	42-268-6.4	24-96-4.0
01/03/2021	at Cleveland (L, 22-24)	62-358-5.8	31-192-6.2
09/24/2017	at Chicago (L, 17-23)	62-306-4.9	38-222-4.9
Steelers witho	ut Watt (1-9)	62.3-379.3-6.1	28.8-136.8-4.8
Steelers with \	Watt (52-24-2)	63.2-230.6-5.1	26.2-111.7-4.3

STARTING 2-5

- Pittsburgh has opened four seasons in franchise history with a 2-5 record.
- Pittsburgh has finished with a .500 record in each of the last two seasons in which it opened with a 2-5 record (2013 and 2006).

FOUR TIMES STEELERS STARTED 2-5 SINCE 1970 AFL-NFL MERGER

YEAR	W	L	T	PCT.	PLAYOFF RESULT
2022	-	-	-	-	-
2013	8	8	0	.500	-
2006	8	8	0	.500	-
2003	6	10	0	.375	-

 Nine teams that opened the season with a 2-5 record have reached the playoffs since the 1970 AFL-NFL merger.

NINE TIMES NFL TEAM STARTED 2-5 AND REACHED PLAYOFFS

YEAR	TEAM	REC.	PLAYOFF RESULT
2021	Philadelphia Eagles	9-8	Lost WC
2020	Washington Commanders	7-9	Lost WC
2018	Indianapolis Colts	10-6	Lost Div
2015	Houston Texans	9-7	Lost WC
2015	Kansas City Chiefs	11-5	Lost Div
2011	Denver Broncos	8-8	Lost Div
2002	N.Y. Jets	9-7	Lost Div
1995	Detroit Lions	10-6	Lost WC
1990	New Orleans Saints	8-8	Lost WC

OCTOBER REIGN

- Since 1995, Pittsburgh owns the NFL's best record in the month of October with a 75-32 (.701) mark.
- Since 1995, Pittsburgh has been undefeated in October seven times (1997, 2000, 2001, 2004, 2009, 2018, 2020).

BEST OCTOBER WIN PERCENTAGE SINCE 1995

RANK	TEAM	W	L	T	WIN PCT.
1.	Pittsburgh Steelers	75	32	0	.701
2.	New England Patriots	80	36	0	.690
3.	Green Bay Packers	65	36	0	.644
4.	New Orleans Saints	67	43	0	.609
5.	Kansas City Chiefs	64	44	0	.593

• Since 1995, Pittsburgh is 33-20 (.623) in road games in the month of October.

BEST OCTOBER ROAD WIN PERCENTAGE SINCE 1995

RANK	TEAM	W	L	T	WIN PCT.
1.	New England Patriots	37	20	0	.649
2.	Pittsburgh Steelers	33	20	0	.623
3.	New Orleans Saints	30	20	0	.600
4.	Kansas City Chiefs	28	22	0	.560
5.	Green Bay Packers	28	23	0	.549

• Since 1995, Pittsburgh is 42-12 (.778) in home games in the month of October.

BEST OCTOBER HOME WIN PERCENTAGE SINCE 1995

RANK	TEAM	W	L	T	WIN PCT.
1.	Pittsburgh Steelers	42	12	0	.778
2.	Green Bay Packers	37	13	0	.740
3.	New England Patriots	43	16	0	.729
4.	Indianapolis Colts	35	16	0	.686
	Philadelphia Eagles	36			.667

- Pittsburgh owns a 42-18 (.700) record in the month of October since 2007.
- The Steelers' 42 victories in the month of October since 2007 are tied for the third-most in the NFL over the span.

MOST OCTOBER VICTORIES SINCE 2007

RANK	TEAM	WINS
1.	New England Patriots	52
2.	New Orleans Saints	45
3.	Pittsburgh Steelers	42
	Green Bay Packers	42
5.	N.Y. Giants	36

• Pittsburgh's .700 winning percentage in the month of October since 2007 is the fourth-highest in the NFL over the span.

BEST OCTOBER WIN PERCENTAGE SINCE 2007

RANK	TEAM	W	L	T	WIN PCT.
1.	New England Patriots	52	14	0	.788
2.	New Orleans Saints	45	16	0	.738
3.	Green Bay Packers	42	17	0	.712
4.	Pittsburgh Steelers	42	18	0	.700
5.	N.Y. Giants	36	27	0	.571

• Pittsburgh's 17 road victories in the month of October since 2007 are tied for the MOST ONE-SCORE GAMES IN 2022 fifth-most in the NFL over the span.

MOST OCTOBER ROAD VICTORIES SINCE 2007

RANK	TEAM	WINS
1.	New England Patriots	24
2.	New Orleans Saints	20
	Seattle Seahawks	20
4.	Green Bay Packers	19
5.	Pittsburgh Steelers	17
	Philadelphia Eagles	17
	Kansas City Chiefs	17
	Buffalo Bills	17

• Pittsburgh is 17-11 (.607) in road games in the month of October, which is the fourth-highest in the NFL since 2007.

HIGHEST OCTOBER ROAD WINNING PERCENTAGE SINCE 2007

RANK	TEAM	RECORD	WIN PCT.
1.	New England Patriots	24-8	.750
2.	New Orleans Saints	20-10	.667
3.	Green Bay Packers	19-10	.655
4.	Pittsburgh Steelers	17-11	.607
5.	Kansas City Chiefs	17-12	.586

 Pittsburgh's 25 home victories in the month of October since 2007 are tied for the second-most in the NFL over the span.

MOST OCTOBER HOME VICTORIES SINCE 2007

RANK	TEAM	WINS
1.	New England Patriots	28
2.	Pittsburgh Steelers	25
	New Orleans Saints	25
4.	Green Bay Packers	23
5.	Houston Texans	21

• Pittsburgh is 25-7 (.781) in home games in the month of October, which is the third-highest in the NFL since 2007.

HIGHEST OCTOBER HOME WINNING PERCENTAGE SINCE 2007

RANK	TEAM	RECORD	WIN PCT.
1.	New England Patriots	28-6	.824
2.	New Orleans Saints	25-6	.806
3.	Pittsburgh Steelers	25-7	.781
4.	Green Bay Packers	23-7	.767
5.	Indianapolis Colts	19-7	.731

DON'T LEAVE EARLY

- The Steelers have already played five games decided by one score (eight points or less) this season.
- · Pittsburgh edged Cincinnati, 23-20, in overtime in Week 1, lost to New England, 17-14, in Week 2, lost to N.Y. Jets, 24-20, in Week 4, beat Tampa Bay, 20-18, in Week 6 and lost at Miami, 16-10, in Week 7.
- The five one-score games are tied for the fourth-most in the NFL this season.

RANK	TEAM	GAMES
1.	N.Y. Giants	7
2.	New Orleans Saints	6
	Denver Broncos	6
4.	Pittsburgh Steelers	5
	Five teams tied with	5

• Pittsburgh's 16 one-score games are tied for the third-most in the NFL since the • Pittsburgh's 58 one-score games are the most in the NFL since the start of the start of the 2021 season.

MOST ONE-SCORE GAMES SINCE 2021

RANK	TEAM	GAMES
1.	Minnesota Vikings	18
2.	Baltimore Ravens	17
3.	Pittsburgh Steelers	16
	Cleveland Browns	16
5.	Atlanta Falcons	14
	L.A. Chargers	14

- The Steelers own a 10-5-1 (.656) record in one-score games since the start of the 2021 season
- Pittsburgh's 10 victories in one-score games are tied for the most in the NFL since the start of the 2021 season.

MOST VICTORIES IN ONE-SCORE GAMES SINCE 2021

RANK	TEAM	WINS
1.	Pittsburgh Steelers	10
	Minnesota Vikings	10
3.	Atlanta Falcons	9
	Tennessee Titans	9
	N.Y. Giants	9

• The Steelers' .656 winning percentage in one-score games is the fourth-highest in the NFL (min. 10 games) since the start of the 2021 season.

HIGHEST WIN PERCENTAGE IN ONE-SCORE GAMES SINCE 2021 (MIN. 10 GAMES)

RANK	TEAM	RECORD	WIN PCT.
1.	Tennessee Titans	9-3	.750
2.	Dallas Cowboys	7-3	.700
3.	N.Y. Giants	9-4	.692
4.	Pittsburgh Steelers	10-5-1	.656
5.	Atlanta Falcons	9-5	.643

• Pittsburgh's 17 victories in one-score games are the most in the NFL since the start of the 2020 season.

MOST VICTORIES IN ONE-SCORE GAMES SINCE 2020

RANK	TEAM	WINS
1.	Pittsburgh Steelers	17
2.	Tennessee Titans	16
	Minnesota Vikings	16
4.	Kansas City Chiefs	15
5.	N.Y. Giants	14

• The Steelers' .700 winning percentage in one-score games is the third-highest in the NFL (min. 15 games) since the start of the 2020 season.

HIGHEST WIN PERCENTAGE IN ONE-SCORE GAMES SINCE 2020 (MIN. 15 GAMES)

RANK	TEAM	RECORD	WIN PCT.
1.	Tennessee Titans	16-5	.762
2.	Kansas City Chiefs	15-6	.714
3.	Pittsburgh Steelers	17-7-1	.700
4.	Tampa Bay Buccaneers	10-5	.667
5.	Green Bay Packers	12-7	.632

2017 season.

MOST ONE-SCORE GAMES SINCE 2017

RANK	TEAM	GAMES
1.	Pittsburgh Steelers	58
2.	Seattle Seahawks	56
3.	L.A. Chargers	52
4.	Chicago Bears	50
5.	Atlanta Falcons	49
	N.Y. Giants	49
	Carolina Panthers	49

· Pittsburgh's 37 victories in one-score games are the most in the NFL since the start of the 2017 season.

MOST VICTORIES IN ONE-SCORE GAMES SINCE 2017

RANK	TEAM	WINS
1.	Pittsburgh Steelers	37
2.	Seattle Seahawks	32
3.	Green Bay Packers	29
	Tennessee Titans	29
5.	Kansas City Chiefs	28

• The Steelers' .655 winning percentage in one-score games is the highest in the NFL (min. 45 games) since the start of the 2017 season.

HIGHEST WIN PERCENTAGE IN ONE-SCORE GAMES SINCE 2017 (MIN. 45 GAMES)

RANK	TEAM	RECORD	WIN PCT.
1.	Pittsburgh Steelers	37-19-2	.655
2.	Green Bay Packers	29-16-1	.641
3.	Kansas City Chiefs	28-19	.596
4.	Las Vegas Raiders	26-19	.578
5.	Seattle Seahawks	32-24	.571

HALFTIME GOT YOU DOWN

· Pittsburgh has won seven games when trailing at halftime since the start of the 2020 season, which is tied for the second-most in the NFL over the span.

MOST VICTORIES WHEN TRAILING AT HALFTIME SINCE 2020

RANK	TEAM	WINS
1.	Kansas City Chiefs	10
2.	Pittsburgh Steelers	7
	Tampa Bay Buccaneers	7
4.	Tennessee Titans	6
	Arizona Cardinals	6
	Indianapolis Colts	6
	L.A. Chargers	6

· Pittsburgh has won four games in which it trailed by 10 or more points at halftime since the start of the 2020 season, which is the most in the League.

MOST VICTORIES WHEN TRAILING BY 10+ POINTS AT HALFTIME SINCE 2020

RANK	TEAM	WINS
1.	Pittsburgh Steelers	4
2.	Tampa Bay Buccaneers	3
3.	Six teams tied with	2

points at halftime is the highest in the NFL since the start of the 2020 season.

BEST WIN PERCENTAGE WHEN TRAILING BY 10+ POINTS AT HALFTIME **SINCE 2020**

RANK	TEAM	RECORD	WIN PCT.
1.	Pittsburgh Steelers	4-5	.444
2.	Kansas City Chiefs	2-4	.333
	Tampa Bay Buccaneers	3-6	.333
	Arizona Cardinals	2-4	.333
5.	Seattle Seahawks	1-3	.250
	Buffalo Bills	1-3	.250

• Pittsburgh has won five games in which it trailed by 10 or more points in the MOST FOURTH-QUARTER POINTS SINCE 2021 second half since the start of the 2020 season, which is the most in the League.

MOST VICTORIES WHEN TRAILING BY 10+ POINTS IN SECOND HALF **SINCE 2020**

RANK	TEAM	WINS
1.	Pittsburgh Steelers	5
2.	Six teams tied with	4

· Pittsburgh's .313 winning percentage in games in which it trailed by 10 or more points in the highest in the NFL since the start of the 2020 season (min. 10 games).

BEST WIN PERCENTAGE WHEN TRAILING BY 10+ POINTS IN SECOND HALF SINCE 2020 (MIN. 10 GAMES)

RANK	TEAM	RECORD	WIN PCT.
1.	Pittsburgh Steelers	5-11	.313
2.	Tampa Bay Buccaneers	4-9	.308
	Tennessee Titans	4-9	.308
4.	Baltimore Ravens	3-8	.273
5.	Minnesota Vikings	4-12	.250

• The Steelers have won six games in which they trailed by 10 or more points since the start of the 2020 season, which is tied for the second-most in the NFL over the span.

MOST VICTORIES WHEN TRAILING BY 10+ POINTS SINCE 2020

RANK	TEAM	WINS
1.	Kansas City Chiefs	7
2.	Pittsburgh Steelers	6
	Tampa Bay Buccaneers	6
4.	Six teams tied with	5

FOURTH QUARTER IS WINNING TIME

• The Steelers have won eight games when trailing at the end of the third guarter since the start of the 2020 season, which is the most in the NFL over the span.

MOST VICTORIES WHEN TRAILING AFTER 3RD QUARTER SINCE 2020

RANK	TEAM	WINS
1.	Pittsburgh Steelers	8
2.	Chicago Bears	6
	L.A. Chargers	6
4.	Five teams tied with	5

· Pittsburgh's .370 winning percentage when trailing at the end of the third quarter is the highest in the NFL since the start of the 2020 season (min. 10 games).

Pittsburgh's .444 winning percentage in games in which it trailed by 10 or more BEST WIN PERCENTAGE WHEN TRAILING AT HALFTIME SINCE 2020 (MIN. 10 GAMES)

RANK	TEAM	RECORD	WIN PCT.
1.	Pittsburgh Steelers	8-14-1	.370
2.	Tennessee Titans	5-10	.333
	L.A. Chargers	6-12	.333
4	Indianapolis Colts	5-11-1	.324
5.	Baltimore Ravens	4-9	.308

FOURTH QUARTER EXPLOSION

 Pittsburgh has scored 197 points in the fourth guarter since the start of the 2021 season, which is the third-most in the NFL.

RANK	TEAM	PTS
1.	New Orleans Saints	239
2.	L.A. Chargers	210
3.	Pittsburgh Steelers	197
4.	New England Patriots	195
5.	Dallas Cowboys	192

 Pittsburgh owns a 42-point scoring margin (197-155) in the fourth guarter since the start of the 2021 season, which is the seventh-best in the NFL.

LARGEST FOURTH-QUARTER SCORING MARGIN SINCE 2021

RANK	TEAM	MARGIN
1.	New England Patriots	+94
2.	New Orleans Saints	+83
3.	Buffalo Bills	+80
4.	Dallas Cowboys	+71
5.	Tampa Bay Buccaneers	+52
7.	Pittsburgh Steelers	+42

- · The franchise record for points in any quarter is 28, accomplished five times in Steelers' history. The Steelers' 27 fourth-quarter points vs. Los Angeles in Week 11 are tied for the sixth-most in any quarter in franchise history.
- Pittsburgh's 27 fourth-guarter points vs. Los Angeles in Week 11 are the secondmost in the fourth guarter of a road game and second-most in any guarter of a road game in franchise history.

MOST POINTS IN 4TH QUARTER IN FRANCHISE HISTORY

RANK	OPP. DATE	PTS
1.	at N.Y. Jets, 12/13/1986	28
	vs. N.Y. Giants, 11/30/1952	28
3.	at L.A. Chargers, 11/21/2021	27
4.	at Cincinnati, 12/7/2014	25
5.	vs. Tennessee, 11/1/1998	24

MOST POINTS IN ANY QUARTER IN FRANCHISE HISTORY

RANK	OPP. DATE (QUARTER)	PTS
1.	vs. Indianapolis, 10/26/2014 (2nd)	28
	vs. Cincinnati, 12/4/2011 (2nd)	28
	at N.Y. Jets, 12/13/1986 (4th)	28
	vs. Chicago Cardinals, 12/13/1959 (2nd)	28
	vs. N.Y. Giants, 11/30/1952 (4th)	28
6.	at L.A. Chargers, 11/21/2021 (4th)	27
	vs. Cleveland, 10/17/1954 (2nd)	27

	STEEL	ERS, QB ST.	ATS IN FIR	ST START	WITH TEAN	A (SINCE 19	52)	
Player	Date	Opponent	Result	Comp-Att	Comp. Pct.	Yards	TD	INT
Kenny Pickett	10/09/2022	at Bills	L, 3-38	34-52	65.4	327	0	1
Mitch Trubisky	09/11/2022	at Bengals	W, 23-20 (ot)	21-38	55.3	194	1	0
Devlin Hodges	10/13/2019	at Chargers	W, 24-17	15-20	75.0	132	1	1
Mason Rudolph	09/22/2019	at 49ers	L, 20-24	14-27	51.9	174	2	1
Landry Jones	10/25/2015	at Chiefs	L, 13-23	16-29	55.2	209	1	2
Mike Vick	10/01/2015	vs. Ravens	L, 20-23	19-26	73.1	124	1	0
Byron Leftwich	11/18/2012	vs. Ravens	L, 10-13	18-39	46.2	199	0	1
Dennis Dixon	11/29/2009	at Ravens	L, 17-20	12-26	46.2	145	1	1
Charlie Batch	11/06/2005	at Packers	W, 20-10	9-16	56.3	65	0	1
Ben Roethlisberger	09/26/2004	at Dolphins	W, 13-3	12-22	54.5	163	1	1
Tommy Maddox	10/06/2002	at Saints	L, 29-32	22-38	57.9	268	3	1
Kent Graham	09/03/2000	vs. Ravens	L, 0-16	17-38	44.7	199	0	0
Kordell Stewart	08/31/1997	vs. Cowboys	L, 7-37	13-28	46.4	104	1	1
Jim Miller	09/01/1996	at Jaguars	L, 9-24	9-17	52.9	83	0	0
Mike Tomczak	09/05/1993	vs. 49ers	L, 13-24	4-11	36.4	46	0	2
Neil O'Donnell	10/20/1991	vs. Seahawks	L, 7-27	14-22	63.6	184	1	1
Todd Blackledge	10/09/1988	at Cardinals	L, 14-31	8-20	40.0	114	0	0
Steve Bono	10/04/1987	at Falcons	W, 28-12	12-23	52.2	164	1	1
Bubby Brister	10/13/1986	at Bengals	L, 22-24	12-33	36.4	191	0	0
Scott Campbell	11/24/1985	vs. Redskins	L, 23-30	15-35	42.9	224	2	3
David Woodley	09/02/1984	vs. Chiefs	L, 27-37	11-17	64.7	225	2	1
Mark Malone	12/13/1981	vs. Bengals	L, 10-17	15-30	50.0	137	1	2
Cliff Stoudt	10/26/1980	at Browns	L, 26-27	18-37	48.6	310	0	1
Mike Kruczek	10/17/1976	vs. Bengals	W, 23-6	5-12	41.7	58	0	1
Joe Gilliam	12/03/1973	at Dolphins	L, 26-30	0-7	0	0	0	3
Terry Bradshaw	09/20/1970	vs. Oilers	L, 7-19	4-16	25.0	70	0	1
Terry Hanratty	10/26/1969	vs. Redskins	L, 7-14	11-28	39.3	156	1	2
Dick Shiner	10/05/1968	at Browns	L, 24-31	11-24	45.8	141	2	1
Kent Nix	10/01/1967	at Eagles	L, 24-34	12-26	46.2	159	1	3
George Izo	10/16/1966	vs. Eagles	L, 14-31	10-28	35.7	105		2
Ron Smith	09/25/1966	vs. Redskins	L, 27-33	12-24	50.0	276	2	3
Tom Wade	11/21/1965	vs. Redskins	L, 3-31	1-7	14.3	15	0	2
Bill Nelsen	11/15/1964	vs. Redskins	L, 0-30	4-15	26.7	69	0	1
Ed Brown	09/16/1962	at Lions	L, 7-45	4-12	33.3	83	1	1
Rudy Bukich	10/23/1960	at Redskins	T, 27-27	14-28	50.0	265	2	0
Bobby Lavne	10/12/1958	vs. Eagles	W. 24-3	10-20	50.0	81	0	1
Len Dawson	12/01/1957	at Eagles	L, 6-7	2-4	50.0	25	0	0
Earl Morrall	09/29/1957	vs. Redskins	W, 28-7	15-32	46.9	249	3	0
Jack Scarbath	12/02/1956	vs. Rams	W, 30-13	6-14	42.9	117	2	1
Ted Marchibroda	09/30/1956	vs. Redskins	W, 30-13	6-10	60.0	83	1	0
Bill Mackrides	11/29/1953	vs. Redskins	L, 9-17	23-43	53.5	238	0	3
Jim Finks	09/28/1952	vs. Redskills vs. Eagles	L, 25-31	13-24	54.2	235	1	2
indicatos Stoolors via		vs. Lagics	L, 23 31	13 27	J 1.2	233		-

indicates Steelers victory

WHEN QB MAKING FIRST START FOR STEELERS

- Pittsburgh owns a 10-31-1 (.250) record since 1952 when its quarterback makes his Steelers starting debut, including 5-14-1 (.275) mark on the road.
- The 10 signal callers to pick up victories in their first career start with the franchise include: Mitch Trubisky (2022), Devlin Hodges (2019), Charlie Batch (2005), Ben Roethlisberger (2004), Steve Bono (1987), Mike Kruczek (1976), Bobby Layne (1958), Earl Morrall (1957), Jack Scarbath (1956) and Ted Marchibroda (1956).
- The five signal callers to pick up road victories in their first career start with the franchise include: Mitch Trubisky (2022), Devlin Hodges (2019), Charlie Batch (2005), Ben Roethlisberger (2004) and Steve Bono (1987).
- QB Kenny Pickett completed 34-of-52 passes (65.4 percent) for 327 yards, one interception and a 74.8 rating in Week 5 at Buffalo.
- Pickett set franchise records for pass completions, pass attempts and passing yards by quarterbacks in Steelers starting debut.

FRANCHISE QB RECORDS IN TEAM STARTING DEBUT

CATEGORY	NAME	STAT
Completions	Kenny Pickett	34
Attempts	Kenny Pickett	52
Completion Percentage	Devlin Hodges	75.0%
Passing Yards	Kenny Pickett	327
Passing TDs	Tommy Maddox	3
	Earl Morrall	3
Quarterback Rating	Ted Marchibroda	120.0
Passing Yards/Attempt	Ron Smith	11.50

STEELERS WITH A FIRST-TIME STARTING QB (SINCE 1952)								
Player	Date	Opponent	Result	Comp-Att	Comp. Pct.	Yards	TD	INT
Kenny Pickett	10/09/2022	at Bills	L, 3-38	34-52	65.4	327	0	1
Devlin Hodges	10/13/2019	at Chargers	W, 24-17	15-20	75.0	132	1	1
Mason Rudolph	09/22/2019	at 49ers	L, 20-24	14-27	51.9	174	2	1
Landry Jones	10/25/2015	at Chiefs	L, 13-23	16-29	55.2	209	1	2
Dennis Dixon	11/29/2009	at Ravens	L, 17-20	12-26	46.2	145	1	1
Ben Roethlisberger	09/26/2004	at Dolphins	W, 13-3	12-22	54.5	163	1	1
Kordell Stewart	08/31/1997	vs. Cowboys	L, 7-37	13-28	46.4	104	1	1
Jim Miller	09/01/1996	at Jaguars	L, 9-24	9-17	52.9	83	0	0
Neil O'Donnell	10/20/1991	vs. Seahawks	L, 7-27	14-22	63.6	184	1	1
Steve Bono	10/04/1987	at Falcons	W, 28-12	12-23	52.2	164	1	1
Bubby Brister	10/13/1986	at Bengals	L, 22-24	12-33	36.4	191	0	0
Scott Campbell	11/24/1985	vs. Redskins	L, 23-30	15-35	42.9	224	2	3
Mark Malone	12/13/1981	vs. Bengals	L, 10-17	15-30	50.0	137	1	2
Cliff Stoudt	10/26/1980	at Browns	L, 26-27	18-37	48.6	310	0	1
Mike Kruczek	10/17/1976	vs. Bengals	W, 23-6	5-12	41.7	58	0	1
Joe Gilliam	12/03/1973	at Dolphins	L, 26-30	0-7	0	0	0	3
Terry Bradshaw	09/20/1970	vs. Oilers	L, 7-19	4-16	25.0	70	0	1
Terry Hanratty	10/26/1969	vs. Redskins	L, 7-14	11-28	39.3	156	1	2
Kent Nix	10/01/1967	at Eagles	L, 24-34	12-26	46.2	159		
Ron Smith	09/25/1966	vs. Redskins	L, 27-33	12-24	50.0	276	2	3
Tom Wade	11/21/1965	vs. Redskins	L, 3-31	1-7	14.3	15	0	2
Bill Nelsen	11/15/1964	vs. Redskins	L, 0-30	4-15	26.7	69	0	1
Rudy Bukich	10/23/1960	at Redskins	T, 27-27	14-28	50.0	265	2	0
Len Dawson	12/01/1957	at Eagles	L, 6-7	2-4	50.0	25	0	0
Ted Marchibroda	09/30/1956	vs. Redskins	W, 30-13	6-10	60.0	83	1	0
Bill Mackrides	11/29/1953	vs. Redskins	L, 9-17	23-43	53.5	238	0	3
Jim Finks	09/28/1952	vs. Eagles	L, 25-31	13-24	54.2	235	1	2
indicates Steelers victo	ry							

STEELERS WITH A FIRST-TIME STARTING OB

- Pittsburgh owns a 5-21-1 (.204) all-time record with a first-time starting quarterback. The five signal callers to register victories in their first career starts include: Devlin Hodges (2019), Ben Roethlisberger (2004), Steve Bono (1987), Mike Kruczek (1976) and Ted Marchibroda (1956).
- QB Kenny Pickett completed 34-of-52 passes (65.4 percent) for 327 yards, one interception and a 74.8 rating in Week 5 at Buffalo.
- Pickett set franchise records for pass completions, pass attempts and passing yards in first career start.

FRANCHISE QB RECORDS IN CAREER STARTING DEBUT

CATEGORY	NAME	STAT
Completions	Kenny Pickett	34
Attempts	Kenny Pickett	52
Completion Percentage	Devlin Hodges	75.0%
Passing Yards	Kenny Pickett	327
Passing TDs	Mason Rudolph	2
	Ron Smith	2
	Rudy Bukich	2
	Scott Campbell	2
Quarterback Rating	Ted Marchibroda	120.0
Passing Yards/Attempt	Ron Smith	11.50

- Pickett's 34 completions are the most by a rookie guarterback in their first career start since the 1970 NFL-AFL merger (previous record was 32, Sam Bradford, St. Louis Rams, vs. Arizona Cardinals in 2010).
- · Pickett's 52 pass attempts are tied for the third-most by a rookie quarterback in their first career start since the 1970 NFL-AFL merger (record is 55, Sam Bradford, St. Louis Rams, vs. Arizona Cardinals in 2010).

· Pickett's 327 passing yards are the eighth-most by a rookie quarterback in their first career start since the 1970 NFL-AFL merger (record is 422, Cam Newton, Carolina Panthers, at Arizona Cardinals in 2011).

NFL ROOKIE OB RECORDS IN CAREER STARTING DEBUT

CATEGORY	NAME	STAT
Completions	Kenny Pickett, 2022	34
Attempts	Sam Bradford, 2010	55
Completion Percentage	Marcus Mariota, 2015	86.7%
Passing Yards	Cam Newton, 2011	422
Passing TDs	Marcus Mariota, 2015	4
	Todd Bouman, 2001	4
Quarterback Rating	Marcus Mariota, 2015	158.3
Passing Yards/Attempt	Dennis Shaw	15.10

KENNY PICKETT RANKS IN NFL ROOKIE OB CAREER STARTING DEBUT

CATEGORY	STAT	RANK
Completions	34	1st
Attempts	52	2nd
Passing Yards	327	8th

STEELERS WITH A STARTING ROOKIE QUARTERBACK

- Pittsburgh is 26-12 (.684) in the regular season when starting a rookie quarterback since the 1970 AFL-NFL merger.
- · The Steelers' 26 regular-season victories when starting a rookie quarterback are tied for the fifth-most since the 1970 AFL-NFL merger.

MOST REGULAR-SEASON WINS WITH ROOKIE STARTING OB SINCE 1970 OTHER NOTABLE ROOKIE STARTING OB AT PHILADELPHIA AFL-NFL MERGER

RANK	TEAM	WINS
1.	Indianapolis Colts	29
2.	Chicago Bears	28
	New England Patriots	28
4.	Buffalo Bills	27
5.	Pittsburgh Steelers	26
	Miami Dolphins	26
	N.Y. Jets	26
8.	Arizona Cardinals	25
9.	Tampa Bay Buccaneers	24
10.	Cleveland Browns	23
	Baltimore Ravens	23

- Pittsburgh's .684 regular-season winning percentage when starting a rookie quarterback is the highest since the 1970 AFL-NFL merger.
- Only four franchises have a winning record when starting a rookie guarterback since the 1970 AFL-NFL merger.

BEST REGULAR-SEASON WIN PERCENTAGE WITH ROOKIE STARTING OB SINCE 1970 AFL-NFL MERGER

RANK	TEAM	RECORD	WIN PCT.
1.	Pittsburgh Steelers	26-12	.684
2.	Baltimore Ravens	23-11	.676
3.	Seattle Seahawks	19-15	.559
4.	Miami Dolphins	26-25	.510
5.	Green Bay Packers	9-10-2	.475

- · NFL starting rookie quarterbacks are just 14-31-1 (.315) against Philadelphia since the 1970 AFL-NFL merger, including 4-18-1 (.196) in the City of Brotherly Love
- The Eagles have an eight-game unbeaten streak (7-0-1) against a rookie starting quarterback. The last rookie signal caller to defeat Philadelphia on the road is Dak Prescott (Dallas, Week 17, 2016).
- The Eagles are unbeaten in their last five home games (4-0-1) against a rookie starting quarterback. The last rookie signal caller to defeat Philadelphia on the road is Jameis Winston (Tampa Bay, Week 11, 2015).
- The other three rookie signal callers to defeat the Eagles in Phildelphia since the 1970 AFL-NFL merger: Robert Griffin (Washington, Week 16, 2012), Joe Webb (Minnesota, Week 16, 2010) and Vince Young (Tennessee, Week 11, 2006).

NFL ROOKIE QB RECORDS AT PHILADELPHIA

CATEGORY	NAME	STAT
Completions	Joe Burrow, 2020	31
Attempts	Daniel Jones, 2019	47
Completion Percentage	Robert Griffin, 2012	93.3%
Passing Yards	Zach Mettenberger, 2014	345
Passing TDs	Jameis Winston, 2015	5
Quarterback Rating	Robert Griffin, 2012	158.3
Passing Yards/Attempt	Robert Griffin, 2012	13.3

ROOKIE STARTING QB TO WIN AT PHILADELPHIA

PLAYER	DATE	RESULT	C-A-Y	TD-INT	RTG
Jameis Winston	11/22/2015	W, 45-17	19-29-246	5-0	131.6
Robert Griffin	12/23/2012	W, 27-20	16-24-198	2-1	102.4
Joe Webb	12/28/2010	W, 24-14	17-26-195	0-0	87.8
Vince Young	11/19/2006	W, 31-13	8-22-101	1-0	66.7

PLAYER	DATE	RESULT	C-A-Y	TD-INT	RTG
Joe Burrow	09/27/2020	T, 23-23	31-44-312	2-0	105.5
Matt Ryan	10/26/2008	L, 14-27	23-44-277	2-2	68.1
Troy Aikman	12/10/1989	L, 10-20	17-30-152	1-0	87.8
Neil Lomax	12/20/1981	L, 0-38	11-26-129	0-3	18.4

- · Pittsburgh is 15-3 (.833) in regular-season home games when starting a rookie quarterback since the 1970 AFL-NFL merger.
- The Steelers' .833 regular-season home winning percentage when starting a rookie guarterback is the highest since the 1970 AFL-NFL merger.

BEST REGULAR-SEASON HOME WIN PERCENTAGE WITH ROOKIE STARTING OR SINCE 1970 AFL-NFL MERGER

RANK	TEAM	RECORD	WIN PCT.
1.	Pittsburgh Steelers	15-3	.833
2.	Baltimore Ravens	14-3	.824
3.	Seattle Seahawks	13-4	.765
4.	Miami Dolphins	16-9	.640
5.	Atlanta Falcons	13-8	.619

- · QB Kenny Pickett became the fourth rookie quarterback to pick up a victory in their first start at home since the 1970 AFL-NFL merger.
- Pittsburgh improved to 4-2 (.667) in franchise history when a rookie guarterback made their first start at home since the 1970 AFL-NFL merger.
- The Steelers have started a rookie guarterback in 38 games since the 1970 AFL-NFL merger, which is the 10th-fewest in the League over the span.

FEWEST REGULAR-SEASON GAMES WITH ROOKIE STARTING OB SINCE 1970 AFL-NFL MERGER

RANK	TEAM	GAMES
1.	Kansas City Chiefs	16
2.	Green Bay Packers	21
3.	Las Vegas Raiders	25
4.	Minnesota Vikings	30
5.	Denver Broncos	32
6.	New Orleans Saints	33
7.	Seattle Seahawks	34
	Baltimore Ravens	34
9.	San Francisco 49ers	35
10.	Pittsburgh Steelers	38

· The Steelers have started a rookie quarterback in just nine games since 2007, Mike Tomlin's first year as Pittsburgh head coach, which is the fourth-fewest in the League over the span.

FEWEST REGULAR-SEASON GAMES WITH ROOKIE STARTING QB SINCE 2007

RANK	TEAM	GAMES
1.	Kansas City Chiefs	1
	New Orleans Saints	1
3.	San Francisco 49ers	7
4.	Pittsburgh Steelers	9
5.	Denver Broncos	10

WHEN FACING TOM BRADY WITH A ROOKIE OB

- Rookie quarterbacks have started 29 games vs. Tom Brady over his 23-year NFL career and own a 6-23 (.207) record.
- The six rookie signal callers to lead their teams to victories over a Tom Brady-led team include Kenny Pickett (2022), Geno Smith (2013), Russell Wilson (2012), Colt McCoy (2010), Mark Sanchez (2009) and Ben Roethlisberger (2004).

- Pickett snapped Brady's 12-game winning streak when starting against a rookie
 HIGHEST OVERTIME WIN PERCENTAGE SINCE 2021 (MIN. TWO GAMES) QBs. The last rookie to ever beat Brady was Geno Smith in Week 7, 2013. The first rookie to ever beat Brady was the last OB the Steelers drafted in the 1st round. Ben Roethlisberger in Week 8, 2004.
- Brady is 10-3 in his career against guarterbacks making their 1st or 2nd career start. The losses include today vs. Pittsburgh (Kenny Pickett), Week 2, 2009 at N.Y. Jets (Mark Sanchez) and Week 12, 2015 at Denver Broncos (Brock Osweiler). Ironically, all three signal callers were making their 2nd career start.

WINNING ROOKIE OB VS. TOM BRADY

PLAYER	DATE	RESULT	C-A-YDS-TD- Int
Kenny Pickett	11/16/2022	vs. TB (W, 20-18)	11-18-67-1-0
Geno Smith, NYJ	10/20/2013	vs. NE (W, 30-27)	17-33-233-1-1
Russell Wilson, SEA	10/14/2012	vs. NE (W, 24-23)	16-27-293-3-0
Colt McCoy, CLE	11/07/2010	vs. NE (W, 34-14)	14-19-174-0-0
Mark Sanchez, NYJ	09/20/2009	vs. NE (W, 16-9)	14-22-163-1-0
Ben Roethlisberger	10/31/2004	vs. NE (W, 34-20)	18-24-196-2-0

STEELERS SCHEDULE

- Pittsburgh is 292-173-2 (.627) in regular-season games against the opponents on its 2022 schedule.
- The Steelers have a winning record against 11 of their 14 opponents.

STEELERS VS. 2022 REGULAR-SEASON FOES

TEAM	RECORD	LAST TIME	DATE
Cincinnati Bengals	66-38	W, 23-20 (ot)	09/11/2022
New England Patriots	15-14	L, 14-17	09/18/2022
Cleveland Browns	68-30-1	L, 17-29	09/22/2022
N.Y. Jets	18-7	L, 20-24	10/02/2022
Buffalo Bills	15-11	L, 3-38	10/09/2022
Tampa Bay Buccaneers	10-2	W, 20-18	10/16/2022
Miami Dolphins	13-12	L, 10-16	10/23/2022
Philadelphia Eagles	5-8	W, 38-29	10/11/2020
New Orleans Saints	6-6	L, 28-31	12/23/2018
Indianapolis Colts	19-5	W, 28-24	12/27/2020
Atlanta Falcons	12-2-1	W, 41-17	10/07/2018
Baltimore Ravens	29-23	W, 16-13 (ot)	01/09/2022
Carolina Panthers	6-1	W, 52-21	11/08/2018
Las Vegas Raiders	10-14	L, 17-26	09/19/2021
Total	292-173-2	L, 10-16 (at Miami)	10/23/2022

WALKOFF WIN

- Pittsburgh defeated Cincinnati in Week 1 after K Chris Boswell connected on a 53-yard field goal in overtime to win the game, 23-20.
- The Steelers played in three overtime games in 2021. Pittsburgh went 2-0-1 in those games.
- The Steelers four overtime games are tied for the second-most in the NFL since the start of the 2021 season.

MOST OVERTIME GAMES SINCE 2021

RANK	TEAM	GAMES
1.	Las Vegas Raiders	5
2.	Pittsburgh Steelers	4
	Baltimore Ravens	4
	Cincinnati Bengals	4
	Indianapolis Colts	4

· Pittsburgh's .875 winning percentage in overtime games is the third-highest in the NFL (min. two games) since the start of the 2021 season.

RANK	TEAM	RECORD	WIN PCT.
1.	San Francisco 49ers	2-0	1.000
	Green Bay Packers	2-0	1.000
3.	Pittsburgh Steelers	3-0-1	.875
4.	Las Vegas Raiders	4-1	.800
5.	Tennessee Titans	2-1	.667

 The Steelers are 26-21-4 (.541) in overtime games in franchise history (14-4-2, .750, at home) and to 8-4-2 (.682) at Acrisure Stadium.

STEELERS 2022 TEAM CAPTAINS

- The Steelers selected five players to serve as team captains for the 2022 season. determined by a vote of their teammates.
- · QB Mitch Trubisky and RB Najee Harris were selected to serve as offensive captains, DT Cameron Heyward and LB T.J. Watt were picked to serve as defensive captains and S Miles Killebrew was chosen to serve as the special teams captain.
- · Heyward was selected as a defensive captain for the eighth consecutive year (2015-22).
- Only four players in franchise history have been selected captain more than Heyward -- Ben Roethlisberger (13), Sam Davis (11), Andy Russell (10) and Mike Webster (nine).
- · Watt was named captain for the second time in his career.
- · Harris, Killebrew and Trubisky were each named captain for the first time.

OUT OF THE GATES

- The Steelers first TD of the 2022 season was a S Minkah Fitzpatrick 31-yard interception return. It was the first non-offensive TD to open the regular season since Sept. 10, 2017 at Cleveland when Anthony Chickillo recovered a blocked punt for a TD.
- It was the first defensive TD to open the regular season since Sept. 13, 1987 vs. San Francisco when Delton Hall returned a fumble 50 yards for a TD.
- The Steelers had never previously opened the regular season with an interception return for TD in franchise history.

KINGS OF THE NFC

- · Pittsburgh is 119-73-2 (.619) in regular-season games against the NFC since the 1970 AFL-NFL merger.
- · The Steelers' 119 regular-season victories against the NFC since the 1970 AFL-NFL merger rank first among AFC teams.

MOST REGULAR-SEASON WINS BY AFC TEAM VS. NFC SINCE 1970 AFL-NFL MERGER

RANK	TEAM	WINS
1.	Pittsburgh Steelers	119
2.	Miami Dolphins	117
3.	Denver Broncos	112
4.	New England Patriots	107
5.	Kansas City Chiefs	106

· Pittsburgh's .619 regular-season winning percentage against the NFC since the 1970 AFL-NFL merger rank first among AFC teams.

BEST REGULAR-SEASON WIN PERCENTAGE BY AFC TEAM VS. NFC SINCE 1970 AFL-NFL MERGER

RANK	TEAM	RECORD	WIN PCT.
1.	Pittsburgh Steelers	119-73-2	.619
2.	Miami Dolphins	117-78	.600
3.	Baltimore Ravens	61-42-1	.591
4.	Kansas City Chiefs	106-78-2	.576
5.	Denver Broncos	112-87-2	.562

- Pittsburgh is 47-48 (.495) in regular-season road games against the NFC since the 1970 AFL-NFL merger.
- The Steelers' 47 regular-season road victories against the NFC since the 1970 AFL-NFL merger rank fourth among AFC teams.

MOST REGULAR-SEASON ROAD WINS BY AFC TEAM VS. NFC SINCE 1970 AFL-NFL MERGER

RANK	TEAM	WINS
1.	Miami Dolphins	52
2.	Tennessee Titans	51
	New England Patriots	51
4.	Pittsburgh Steelers	47
5.	Las Vegas Raiders	46

• Pittsburgh's .495 regular-season road winning percentage against the NFC since BEST REGULAR-SEASON WIN PERCENTAGE IN THE FREE AGENCY ERA the 1970 AFL-NFL merger ranks fourth among AFC teams (min. 75 games).

BEST REGULAR-SEASON ROAD WIN PERCENTAGE BY AFC TEAM VS. NFC SINCE 1970 AFL-NFL MERGER (MIN. 75 GAMES)

RANK	TEAM	RECORD	WIN PCT.
1.	New England Patriots	51-45	.531
	Miami Dolphins	52-46	.531
3.	Tennessee Titans	51-48	.515
4.	Pittsburgh Steelers	47-48	.495
5.	Kansas City Chiefs	45-48-1	.484

- Pittsburgh is 72-25-2 (.737) in regular-season home games against the NFC since the 1970 AFL-NFL merger.
- The Steelers' 72 regular-season home victories against the NFC since the 1970 AFL-NFL merger rank first among AFC teams.

MOST REGULAR-SEASON HOME WINS BY AFC TEAM VS. NFC SINCE 1970 AFL-NFL MERGER

RANK	TEAM	WINS
1.	Pittsburgh Steelers	72
2.	Denver Broncos	69
3.	Miami Dolphins	65
4.	Kansas City Chiefs	61
5.	Buffalo Bills	60
	Cincinnati Bengals	60

· Pittsburgh's .737 regular-season home winning percentage against the NFC since the 1970 AFL-NFL merger ranks first among AFC teams (min. 75 games).

BEST REGULAR-SEASON HOME WIN PERCENTAGE BY AFC TEAM VS. NFC SINCE 1970 AFL-NFL MERGER (MIN. 75 GAMES)

RANK	TEAM	RECORD	WIN PCT.
1.	Pittsburgh Steelers	72-25-2	.737
2.	Denver Broncos	69-33	.676
3.	Kansas City Chiefs	61-30-1	.670
	Miami Dolphins	65-32	.670
5.	Buffalo Bills	60-35-1	.630

WINNING ERA OF FREE AGENCY

- Pittsburgh has the third-best regular-season record in the NFL during the free agency era (since 1993) with a 294-175-3 (.626) mark.
- The Steelers are one of three teams (New England, 316; Green Bay, 300) with at least 275 regular-season wins since 1993.

MOST REGULAR-SEASON WINS IN THE FREE AGENCY ERA

RANK	TEAM	WINS
1.	New England Patriots	316
2.	Green Bay Packers	300
3.	Pittsburgh Steelers	294
4.	Indianapolis Colts	269
5.	Kansas City Chiefs	268

RANK	TEAM	RECORD	WIN PCT.
1.	New England Patriots	316-155	.671
2.	Green Bay Packers	300-170-2	.638
3.	Pittsburgh Steelers	294-175-3	.626
4.	Indianapolis Colts	269-202-1	.571
5.	Kansas City Chiefs	268-204	.568

 Pittsburgh's 127 regular-season road victories during the free agency era (since 1993) are the second-most in the League.

MOST REGULAR-SEASON ROAD WINS IN THE FREE AGENCY FRA

RANK	TEAM	WINS
1.	New England Patriots	142
2.	Pittsburgh Steelers	127
3.	Green Bay Packers	121
4.	New Orleans Saints	120
	Philadelphia Eagles	120

· Pittsburgh's .543 regular-season road winning percentage during the free agency era (since 1993) is the second-highest in the League.

BEST REGULAR-SEASON ROAD RECORD IN THE FREE AGENCY ERA

RANK	TEAM	RECORD	WIN PCT.
1.	New England Patriots	142-94	.602
2.	Pittsburgh Steelers	127-108-1	.540
3.	Philadelphia Eagles	120-114-2	.513
	Green Bay Packers	121-115	.513
5.	New Orleans Saints	120-116	.508

· Pittsburgh's 167 regular-season home victories during the free agency era (since 1993) are the third-most in the League.

MOST REGULAR-SEASON HOME WINS IN THE FREE AGENCY ERA

RANK	TEAM	WINS
1.	Green Bay Packers	179
2.	New England Patriots	174
3.	Pittsburgh Steelers	167
4.	Minnesota Vikings	157
5.	Denver Broncos	155

 Pittsburgh's 712 regular-season home winning percentage during the free
 BEST REGULAR-SEASON ROAD WIN PERCENTAGE SINCE 1970 AFL-NFL agency era (since 1993) is the third-highest in the League.

BEST REGULAR-SEASON HOME RECORD IN THE FREE AGENCY ERA

RANK	TEAM	RECORD	WIN PCT.
1.	Green Bay Packers	179-55-2	.763
2.	New England Patriots	174-61	.740
3.	Pittsburgh Steelers	167-67-2	.712
4.	Baltimore Ravens	145-67-1	.683
5.	Minnesota Vikings	157-78	.668

SINCE THE 1970 AFL-NFL MERGER

- Pittsburgh recorded its 497th regular-season win since the 1970 AFL-NFL merger in Week 6 vs. Tampa Bay.
- The Steelers are 497-315-4 (.612) during the regular season since 1970.
- The Steelers are the only team with at least 480 regular-season wins since the 1970 AFL-NFL merger.
- · Pittsburgh's 497 victories since the 1970 AFL-NFL merger are the most in the League.

MOST REGULAR-SEASON WINS SINCE 1970 AFL-NFL MERGER

RANK	TEAM	WINS
1.	Pittsburgh Steelers	497
2.	Dallas Cowboys	476
3.	New England Patriots	469
4.	Miami Dolphins	465
5.	Denver Broncos	458

• Pittsburgh's .612 winning percentage since the 1970 AFL-NFL merger is the highest in the League.

BEST REGULAR-SEASON WIN PERCENTAGE SINCE 1970 AFL-NFL MERGER

RANK	TEAM	RECORD	WIN PCT.
1.	Pittsburgh Steelers	497-315-4	.612
2.	Dallas Cowboys	476-340	.583
3.	New England Patriots	469-346	.575
4.	Miami Dolphins	465-349-2	.571
5.	Denver Broncos	458-352-6	.565

- The Steelers own the second-best regular-season road record in the NFL with a 205-201-2 mark (.505) since the 1970 AFL-NFL merger.
- The Steelers are one of four teams (Dallas, 211; New England, 204; San Francisco 203) with at least 200 regular-season road wins since the 1970 AFL-NFL merger.
- · Pittsburgh's 205 regular-season road victories since the 1970 AFL-NFL merger are the second-most in the League.

MOST REGULAR-SEASON ROAD WINS SINCE 1970 AFL-NFL MERGER

RANK	TEAM	WINS
1.	Dallas Cowboys	211
2.	Pittsburgh Steelers	205
3.	New England Patriots	204
4.	San Francisco 49ers	203
5.	Miami Dolphins	198

 Pittsburgh's .505 regular-season road winning percentage since the 1970 AFL-NFL merger is the second-highest in the League.

MERGER

RANK	TEAM	RECORD	WIN PCT.
1.	Dallas Cowboys	211-197	.517
2.	Pittsburgh Steelers	205-201-2	.505
3.	New England Patriots	204-204	.500
4.	San Francisco 49ers	203-205-1	.498
5.	Miami Dolphins	198-209-1	.486

- · The Steelers own the best regular-season home record in the NFL with a 292-114-2 mark (.718) since 1970.
- The Steelers are the only team with at least 275 regular-season home wins since the 1970 AFL-NFL merger.
- Pittsburgh's 292 regular-season home victories since the 1970 AFL-NFL merger are the most in the League.

MOST REGULAR-SEASON HOME WINS SINCE 1970 AFL-NFL MERGER

RANK	TEAM	WINS
1.	Pittsburgh Steelers	292
2.	Denver Broncos	274
3.	Minnesota Vikings	272
4.	Miami Dolphins	267
5.	New England Patriots	265
	Dallas Cowboys	265

 Pittsburgh's .718 regular-season home winning percentage since the 1970 AFL-NFL merger is the highest in the League.

BEST REGULAR-SEASON HOME WIN PERCENTAGE SINCE 1970 AFL-NFL MERGER

RANK	TEAM	RECORD	WIN PCT.
1.	Pittsburgh Steelers	292-114-2	.718
2.	Baltimore Ravens	145-67-1	.683
3.	Denver Broncos	274-132-4	.674
4.	Minnesota Vikings	272-135-1	.668
5.	Miami Dolphins	267-140-1	.656

THE STANDARD IS THE STANDARD

· Pittsburgh has recorded 18 consecutive seasons with a .500 record or better, which is the longest active streak in the NFL and the longest streak in team history (previous record was 13, 1972-1984).

MOST ACTIVE CONSECUTIVE NON-LOSING SEASONS

RANK	TEAM	SEASONS	YEARS
1.	Pittsburgh Steelers	18	2004-21
2.	Kansas City Chiefs	9	2013-21
3.	Tennessee Titans	6	2016-21
4.	L.A. Rams	5	2017-21

MOST CONSECUTIVE NON-LOSING SEASONS SINCE 1970 AFL-NFL MERGER

RANK	TEAM	SEASONS	YEARS
1.	New England Patriots	19	2001-19
2.	Pittsburgh Steelers	18	2004-21
3.	San Francisco 49ers	16	1983-98
	Dallas Cowboys	16	1970-85
5.	Miami Dolphins	15	1989-2003
6.	Pittsburgh Steelers	13	1972-84
	Green Bay Packers	13	1992-2004

TOMLIN'S RECOR	_	_	
Overall	156	90	2
Home	89	34	1
Away	67	56	1
In overtime	9	7	2
Grass	124	65	2
Turf	32	25	0
Indoors	11	6	0
Outdoors	145	84	2
AFC	116	69	1
AFC North	63	28	1
AFC East	15	19	0
AFC South	23	7	0
AFC West	15	15	0
NFC	40	21	1
NFC North	9	6	1
NFC East	10	6	0
NFC South	9	4	0
NFC West	12	5	0
Playoffs	8	9	0
Wild Card	2	5	0
Divisional	3	2	0
Title Game	2	1	0
Super Bowl	1	1	0
On Sunday Night Football	18	14	0
On Monday Night Football	18	3	0
On Thursday Night Football	8	9	0
On Saturday	1	0	0
On Sunday at 1 pm ET	83	37	2
On Sunday at 4:25 pm ET	26	26	1
In September	28	25	1
In October	41	18	0
In November	39	21	1
In December	41	25	0
	7	1	0
In January			٠
Coming off a loss	54	32	0
Coming off a win	92	51	1
Coming off a tie	0	2	0
Opponent Coming off a loss	68	47	1
Opponent Coming off a win	77	38	0
Opponent Coming off a tie	1	0	0
Coming off a Bye	11	4	0
Opponent coming off a Bye	9	5	1
Scoring first	95	34	2
Opponent scores first	61	56	0
Leading at any point	154	54	2
Trailing at any point	91	89	1
Leading at halftime	110	21	1
Tied at halftime	12	9	1
Trailing at halftime	33	60	0
Decided by 3 points or fewer	34	28	2
Decided by 7 points or fewer	77	56	2
Decided by 8 pts or fewer	84	57	2
*Opp. Missed Playoffs	92	51	2
*Opp. Lost Wild Card	23	13	0
*Opp. Lost Divisional Playoff	27	11	0
*Opp. Lost Title Game	8	7	0
*Opp. Lost Super Bowl	4	2	0
*Opp. Won Super Bowl	2	6	0

TOMLIN'S RECOR	D WI	IEN	
Leading after three quarters	120	17	1
Tied after three quarters	10	8	0
Trailing after three quarters	26	65	1
Scoring 40+ points	11	0	0
Scoring 30-39 points	37	8	0
Scoring 20-29 points	80	28	1
Scoring 0-19 points	28	54	1
Allowing 40+ points	0	5	0
Allowing 30-39 points	5	23	0
Allowing 20-29 points	46	46	1
Allowing 0-19 Points	106	15	1
3 days rest	7	8	0
4 days rest	1	1	0
5 days rest	12	8	1
6 days rest	87	57	0
7 days rest	15	2	0
9 days rest	12	4	0
10 days rest	1	1	0
12 days rest	0	1	0
13 days rest	9	3	0
14 days rest	2	0	0
Opp. 3 days rest	7	8	0
Opp. 5 days rest	8	8	0
Opp. 6 days rest	98	55	0
Opp. 7 days rest	15	3	0
Opp. 8 days rest	1	0	0
Opp. 9 days rest	6	5	0
Opp. 10 days rest	2	1	0
Opp. 13 days rest	8	5	1
Opp. 14 days rest	1	0	0
Outrushing opponent	108	23	0
Getting outrushed	47	67	2
Rushing Yards tied	1	0	0
Passing for more yards	47	36	0
Passing for fewer yards	109	54	2
Outgaining opponent	119	40	2
Outgained by opponent	37	50	0
Clear	134	80	1
Rain	19	7	1
Snow	3	3	0
Below 32-degrees	14	6	0
Above 32-degrees	142	84	2
Winning time of possession	116	39	2
Losing time of possession	40	51	0
Scoring a defensive TD	29	2	0
Allowing a defensive TD	7	13	0
Scoring a special teams TD	11	0	0
Allowing a special teams TD	6	7	0
Fewer penalty yards	83	52	1
More penalty yards	73	38	1
Winning turnover battle	87	13	0
Losing turnover battle	26	58	2
Tied turnover battled	43	19	0
-1 Turnovers	20	25	0
-2 Turnovers	3	13	0
-3 Turnovers	3	9	1
-4 Turnovers	0	8	0

TOMLIN'S RECORD	WE	IEN	
-7 Turnovers	0	2	0
+1 Turnovers	39	11	0
+2 Turnovers	29	1	0
+3 Turnovers	11	1	0
+4 Turnovers	6	0	0
+5 Turnovers	1	0	0
+6 Turnovers	1	0	0
100-yard rusher	53	8	2
100-yard receiver	62	41	1
200-yard passer	119	66	2
200-yard rusher	2	0	0
200-yard receiver	2	1	0
300-yard passer	38	27	1
400-yard passer	4	7	0
500-yard passer	3	0	0
Opp. 100-yard rusher	13	23	2
Opp. 100-yard receiver	42	32	1
Opp. 200-yard passer	91	58	0
Opp. 200-yard rusher	0	2	0
Opp. 200-yard receiver	21	20	0
Opp. 300-yard passer	4	1	-
Opp. 400-yard passer Opp. 500-yard passer	0	0	0
Rookie Starting QB	3	4	0
Vs. Rookie Starting QB	23	4	0
Arizona Cardinals	3	1	0
Atlanta Falcons	3	0	0
Baltimore Ravens	16	14	0
Buffalo Bills	5	3	0
Carolina Panthers	3	0	0
Chicago Bears	1	3	0
Cincinnati Bengals	23	8	0
Cleveland Browns	24	5	1
Dallas Cowboys	2	2	0
Denver Broncos	4	3	0
Detroit Lions	3	0	1
Green Bay Packers	3	1	0
Houston Texans	4	1	0
Indianapolis Colts	7	1	0
Jacksonville Jaguars	5	2	0
Kansas City Chiefs	5	4	0
Las Vegas Raiders	2	5	0
L.A. Chargers	4	3	0
L.A. Rams	4	0	0
Miami Dolphins	4	3	0
Minnesota Vikings	2	2	0
New England Patriots	3	8	0
New Orleans Saints	0	3	0
N.Y. Giants	3	1	0
N.Y. Jets	3	5	0
Philadelphia Eagles	2	2	0
San Francisco 49ers	2	2	0
Seattle Seahawks	3	1	0
Tampa Bay Buccaneers	7	3	0
Tennessee Titans Washington Football Team	3	1	0
washington rootball realli	ر		U

TOMLIN AMONG THE BEST

- Mike Tomlin has led Pittsburgh to a 156-90-2 (.633) record in the regular season since becoming the team's head coach in 2007.
- Tomlin ranks 12th in NFL history with a regular-season record of 66 games over .500.

MOST GAMES ABOVE .500 BY HEAD COACH IN NFL HISTORY

RANK	COACH	GAMES > .500
8.	Marty Schottenheimer, 1984-2006	74
9.	John Madden, 1969-1978	71
10.	Tony Dungy, 1996-2008	70
11.	George Allen, 1966-1977	69
12.	Mike Tomlin, 2007-2022	66

- · Tomlin, Bill Belichick, Andy Reid and Marty Schottenheimer are the only coaches in NFL history with career records of 60 or more games over .500 not in the Pro Football Hall of Fame.
- · Tomlin's 156 regular-season victories are the third-most in the NFL since 2007.

NFL HEAD COACH RECORDS SINCE 2007

RANK	COACH	RECORD		SUPER BOWL APPS.
1.	Bill Belichick	182-65	13	6
2.	Andy Reid	158-89-1	11	2
3.	Mike Tomlin	156-90-2	10	2
4.	John Harbaugh	141-91	9	1
5.	Mike McCarthy	140-86-2	10	1

• His 156 regular-season victories are tied for the third-most among active coaches in the NFL.

MOST REGULAR-SEASON WINS BY AN ACTIVE NEL HEAD COACH

RANK	COACH	WINS
1.	Bill Belichick	293
2.	Andy Reid	238
3.	Mike Tomlin	156
	Pete Carroll	156
5.	Mike McCarthy	148

· Tomlin's 156 regular-season victories are tied for the 18th-most in NFL history.

MOST REGULAR-SEASON WINS BY HEAD COACH IN NFL HISTORY

RANK	COACH	WINS
16.	Mike Holmgren	161
17.	Bud Grant	158
18.	Mike Tomlin	156
	Pete Carroll	156
20.	Joe Gibbs	154

• Tomlin's .633 regular-season win percentage is the 10th-highest in NFL history (minimum 100 games).

HEAD COACH WIN PERCENTAGE IN NFL HISTORY (MIN. 100 GAMES)

RANK	COACH	W	L	Т	WIN PCT.
1.	John Madden	103	32	7	.759
2.	Vince Lombardi	96	34	6	.738
3.	George Allen	116	47	5	.712
4.	Blanton Collier	76	34	2	.691
5.	George Halas	318	148	31	.682
6.	Don Shula	328	156	6	.677
7.	Tony Dungy	139	69	0	.668
8.	Bill Belichick	293	146	0	.667
9.	George Seifert	114	62	0	.648
10.	Mike Tomlin	156	90	2	.633

 Tomlin's .636 regular-season win percentage is the third-highest among active NFL head coaches (minimum 100 games).

ACTIVE HEAD COACH WINNING PERCENTAGE (MIN. 100 GAMES)

RANK	COACH	W	L	T	WIN PCT.
1.	Bill Belichick	293	146	0	.667
2.	Andy Reid	238	137	1	.634
3.	Mike Tomlin	156	90	2	.633
4.	Mike McCarthy	148	94	2	.611
5.	John Harbaugh	141	91	0	.608

TOMLIN VS. NFC

- During his career, Mike Tomlin's regular-season record against the NFC is 40-
- Tomlin's 40 regular-season victories against the NFC are the sixth-most by an AFC coach in NFL history.

MOST REGULAR-SEASON WINS VS. NFC BY AFC HEAD COACH IN NFL HISTORY

RANK	COACH	WINS
1.	Bill Belichick	74
2.	Don Shula	67
3.	Marty Schottenheimer	52
4.	Chuck Noll	45
5.	Jeff Fisher	44
6.	Mike Tomlin	40
7.	Marvin Lewis	37
8.	John Harbaugh	36
	Mike Shanahan	36
10	Bill Cowher	34

• Tomlin's .653 regular-season winning percentage against the NFC is the fifthhighest by an AFC head coach in NFL history (min. 50 games).

BEST REGULAR-SEASON WIN PERCENTAGE VS. NFC BY AFC HEAD COACH IN NFL HISTORY (MIN. 50 GAMES)

RANK	COACH	W	L	T	WIN PCT.
1.	Don Shula	67	22	0	.753
2.	Marty Schottenheimer	52	25	0	.675
3.	Bill Belichick	74	37	0	.667
	Jeff Fisher	44	22	0	.667
5.	Mike Tomlin	40	21	1	.653
6.	John Harbaugh	36	22	0	.621
7.	Bill Cowher	34	22	1	.605
8.	Marvin Lewis	37	24	3	.602
9.	Chuck Noll	45	30	0	.600
	Mike Shanahan	36	24	0	.600

- Tomlin's regular-season road record against the NFC is 16-14 (.533).
- Tomlin's 16 regular-season road victories against the NFC are tied for the sixthmost by an AFC head coach in NFL history.

MOST REGILI AR-SEASON ROAD WINS VS. NEC BY AFC HEAD COACH IN NEI HISTORY

RANK	COACH	WINS
1.	Bill Belichick	36
2.	Don Shula	31
3.	Marty Schottenheimer	24
4.	Jeff Fisher	22
5.	Chuck Noll	18
6.	Mike Tomlin	16
	Marvin Lewis	16
8.	Mike Shanahan	15
9.	John Harbaugh	14
10.	Bill Cowher	13
	Tom Flores	13
	Andy Reid	13

• Tomlin's .533 regular-season road winning percentage against the NFC is the fifth-highest by an AFC head coach in NFL history (min. 25 games).

BEST REGULAR-SEASON ROAD WIN PERCENTAGE VS. NFC BY AFC HEAD COACH IN NFL HISTORY (MIN. 25 GAMES)

RANK	COACH	W	L	T	WIN PCT.
1.	Jeff Fisher	22	10	0	.688
2.	Don Shula	31	15	0	.674
3.	Bill Belichick	36	19	0	.655
4.	Marty Schottenheimer	24	14	0	.632
5.	Mike Tomlin	16	14	0	.533
6.	Mike Shanahan	15	15	0	.500
	Marvin Lewis	16	16	0	.500
8.	John Harbaugh	14	15	0	.483
9.	Bill Cowher	13	14	0	.481
10.	Chuck Noll	18	20	0	.474

- Tomlin's regular-season home record against the NFC is 24-7-1 (.766).
- Tomlin's 24 regular-season home victories against the NFC are the fifth-most by an AFC head coach in NFL history.

MOST REGULAR-SEASON HOME WINS VS. NFC BY AFC HEAD COACH IN NFL HISTORY

RANK	COACH	WINS
1.	Bill Belichick	38
2.	Don Shula	36
3.	Marty Schottenheimer	28
4.	Chuck Noll	27
5.	Mike Tomlin	24
6.	John Harbaugh	22
	Jeff Fisher	22
8.	Bill Cowher	21
	Marvin Lewis	21
	Mike Shanahan	21

• Tomlin's .766 regular-season home winning percentage against the NFC is the second-highest by an AFC coach in NFL history (min. 25 games).

BEST REGULAR-SEASON HOME WIN PERCENTAGE VS. AFC BY HEAD **COACH IN NFL HISTORY (MIN. 25 GAMES)**

RANK	COACH	W	L	T	WIN PCT.
1.	Don Shula	36	7	0	.837
2.	Mike Tomlin	24	7	1	.766
3.	John Harbaugh	22	7	0	.759
4.	Chuck Noll	27	10	0	.730
5.	Marty Schottenheimer	28	11	0	.718
6.	Bill Cowher	21	8	1	.717
7.	Marvin Lewis	21	8	3	.703
8.	Mike Shanahan	21	9	0	.700
9.	Bill Belichick	38	18	0	.679
	Marv Levy	19	9	0	.679

• Tomlin's 40 regular-season victories against the NFC are the second-most by an AFC head coach since 2007.

MOST REGILI AR-SEASON WINS VS. NEC BY AFC HEAD COACH SINCE 2007

RANK	COACH	WINS
1.	Bill Belichick	45
2.	Mike Tomlin	40
3.	John Harbaugh	36
4.	Andy Reid	29
5.	Marvin Lewis	25

· Pittsburgh's 40 regular-season victories against the NFC under Tomlin are tied for the second-most among AFC teams since 2007.

MOST REGULAR-SEASON WINS VS. NFC BY AFC TEAM SINCE 2007

RANK	TEAM	WINS
1.	New England Patriots	45
2.	Pittsburgh Steelers	40
	Kansas City Chiefs	40
4.	Baltimore Ravens	39
5.	Tennessee Titans	38

· Tomlin's .653 regular-season winning percentage against the NFC is the thirdhighest by an AFC head coach since 2007 (min. 25 games).

BEST REGULAR-SEASON WIN PERCENTAGE VS. NFC BY AFC COACH SINCE 2007 (MIN. 25 GAMES)

RANK	COACH	W	L	T	WIN PCT.
1.	Andy Reid	29	11	0	.725
2.	Bill Belichick	45	18	0	.714
3.	Mike Tomlin	40	21	1	.653
4.	John Harbaugh	36	22	0	.621
5.	Gary Kubiak	21	15	0	.583

· Pittsburgh's .653 regular-season winning percentage against the AFC under Tomlin is the second-highest among AFC teams since 2007.

BEST REGULAR-SEASON WIN PERCENTAGE VS. NFC SINCE 2007

RANK	TEAM	W	L	T	WIN PCT.
1.	New England Patriots	45	18	0	.714
2.	Pittsburgh Steelers	40	21	1	.653
3.	Baltimore Ravens	39	23	0	.629
4.	Kansas City Chiefs	40	24	0	.625
5.	Tennessee Titans	38	25	0	.603

by an AFC head coach since 2007.

MOST REGULAR-SEASON ROAD WINS VS. NEC BY AFC COACH SINCE 2007

RANK	COACH	WINS
1.	Bill Belichick	23
2.	Mike Tomlin	16
3.	John Harbaugh	14
4.	Andy Reid	13
5.	Marvin Lewis	11
	Gary Kubiak	11

 Pittsburgh's 16 regular-season road victories against the NFC under Tomlin are the fifth-most among AFC teams since 2007.

MOST REGILI AR-SEASON ROAD WINS VS. NEC BY AFC TEAM SINCE 2007

RANK	TEAM	WINS
1.	New England Patriots	23
2.	Tennessee Titans	20
3.	Kansas City Chiefs	18
4.	Indianapolis Colts	17
5.	Pittsburgh Steelers	16

• Tomlin's .533 regular-season road winning percentage against the NFC is the third-highest by an AFC head coach since 2007 (min. 20 games).

BEST REGULAR-SEASON ROAD WIN PERCENTAGE VS. NEC BY AFC COACH SINCE 2007 (MIN. 20 GAMES)

RANK	COACH	W	L	T	WIN PCT.
1.	Bill Belichick	23	8	0	.742
2.	Andy Reid	13	8	0	.619
3.	Mike Tomlin	16	14	0	.533
4.	John Harbaugh	14	15	0	.483
5.	Marvin Lewis	11	13	0	.458

• Pittsburgh's .533 regular-season road winning percentage against the NFC under Tomlin is the fifth-highest among AFC teams since 2007.

BEST REGULAR-SEASON ROAD WIN PERCENTAGE VS. AFC SINCE 2007

RANK	TEAM	W	L	T	WIN PCT.
1.	New England Patriots	23	8	0	.742
2.	Tennessee Titans	20	11	0	.645
3.	Indianapolis Colts	17	13	0	.567
4.	Kansas City Chiefs	18	15	0	.545
5.	Pittsburgh Steelers	16	14	0	.533

· Tomlin's 24 regular-season home victories against the NFC is the highest by an AFC head coach since 2007.

MOST REGULAR-SEASON HOME WINS VS. NFC BY AFC COACH SINCE 2007

RANK	COACH	WINS
1.	Mike Tomlin	24
2.	Bill Belichick	22
	John Harbaugh	22
4.	Andy Reid	16
5.	Marvin Lewis	14

• Tomlin's 16 regular-season road victories against the NFC is the second-highest • Pittsburgh's 24 regular-season home victories against the AFC under Tomlin are tied for the most among AFC teams since 2007.

MOST REGULAR-SEASON HOME WINS VS. NEC BY AFC TEAM SINCE 2007

RANK	TEAM	WINS
1.	Pittsburgh Steelers	24
	Baltimore Ravens	24
3.	New England Patriots	22
	Kansas City Chiefs	22
	Denver Broncos	22

 Tomlin's .766 regular-season home winning percentage against the NFC is the second-highest by an AFC head coach since 2007 (min. 15 games).

BEST REGULAR-SEASON HOME WIN PERCENTAGE VS. NFC BY AFC COACH SINCE 2007 (MIN. 15 GAMES)

RANK	COACH	W	L	T	WIN PCT.
1.	Andy Reid	16	3	0	.842
2.	Mike Tomlin	24	7	1	.766
3.	John Harbaugh	22	7	0	.759
4.	Bill Belichick	22	10	0	.688
5.	Marvin Lewis	14	7	3	.646

 Pittsburgh's .766 regular-season home winning percentage against the NFC under Tomlin is the second-highest among AFC teams since 2007.

BEST REGULAR-SEASON HOME WIN PERCENTAGE VS. NFC BY AFC TEAM **SINCE 2007**

RANK	TEAM	W	L	T	WIN PCT.
1.	Baltimore Ravens	24	7	0	.774
2.	Pittsburgh Steelers	24	7	1	.766
3.	Kansas City Chiefs	22	9	0	.710
4.	Denver Broncos	22	10	0	.688
	New England Patriots	22	10	0	.688

 Including the postseason, Tomlin has a .648 winning percentage (41-22-1) against the NFC during his 16 years.

TOMLIN T-150 COACH

- Mike Tomlin is the 20th head coach in NFL history to reach 150 career wins.
- · Tomlin registered 150 career victories in the fourth-fewest game in League history.

FEWEST GAMES COACHED TO 150 CAREER VICTORIES

RANK	PLAYER	GAMES
1.	Don Shula	204
2.	George Halas	223
3.	Curly Lambeau	228
4.	Mike Tomlin	232
5.	Bud Grant	239

TOMLIN IN 15

- In his first 15 seasons as the head coach of the Steelers, Mike Tomlin has an extensive list of accomplishments.
 - · Tomlin's 154 regular-season wins in his first 15 seasons rank as the most wins in team history for any coach in his first 15 campaigns, and his two Super Bowl appearances rank second in the franchise for a coach in his first 15 seasons.
 - Tomlin's 10 postseason berths rank tied for first in a coach's first 15 seasons with the Steelers and his seven division titles rank tied for second.

STEELERS HEAD COACHES RECORD THROUGH 15 SEASONS

RANK	COACH	RECORD	YEARS
1.	Mike Tomlin	154-85-1 (.643)	2007-21
2.	Bill Cowher	149-90-1 (.623)	1992-2006
3.	Chuck Noll	133-81-1 (.621)	1969-1983
RANK	COACH	SUPER BOWL APP.	SUPER BOWL WINS
1.	Chuck Noll	4 (1974, '75, '78, '79)	4 (1974, '75, '78, '79)
2.	Mike Tomlin	2 (2008, '10)	1 (2008)
	Bill Cowher	2 (1995, 2006)	1 (2006)
RANK	COACH	PLAYOFF APP.	YEARS
1.	Mike Tomlin	10	2007-08, '10-11, '14-17, '20-'21
	Bill Cowher	10	1992-97, 2001-02, '04-'05
	Chuck Noll	10	1972-79, 1982-83
RANK	COACH	DIVISION TITLES	YEARS
1.	Bill Cowher	8 (AFC Central/North)	1992, '94-97, 2001, '02, '04
2.	Mike Tomlin	7 (AFC North)	2007-08, '10, '14, '16-17, '20
	Chuck Noll	7 (AFC Central)	1972, '74-79

AMONG COACHES IN FIRST 15 YEARS

- Mike Tomlin earned his 154th regular-season victory in Week 18 of 2021 at Baltimore, and has accumulated a 154-85-2 regular-season record in his first 15 seasons as a head coach in the NFL (2007-21).
- · Tomlin's 154 career regular-season victories are tied Pro Football Hall of Famer Don Shula (1963-77) for the most in a coach's first 15 career seasons.

MOST WINS AMONG NFL HEAD COACHES DURING FIRST 15 SEASONS

RANK	COACH	YEARS	WINS		
1.	Mike Tomlin	2007-21	154		
	Don Shula	1963-77	154		
3.	Sean Payton	2006-21	152*		
4.	Bill Cowher	1992-2006	149		
5.	Bill Belichick	1991-95, 2000-09	148		
*Does not i	*Does not include 2012 suspended season in 15 seasons count				

• Tomlin's .643 career regular-season winning percentage is the seventh-highest by a head coach in his first 15 career seasons.

BEST WIN PERCENTAGE AMONG NFL HEAD COACHES DURING FIRST 15 SEASONS

RANK	COACH	YEARS	WIN PCT.		
1.	George Halas	1920-29, 1933-37	.762		
2.	Don Shula	1963-77	.751		
3.	Curly Lambeau	1921-35	.693		
4.	Steve Owen	1930-44	.667		
5.	Paul Brown	1946-60	.648		
6.	Bud Grant	1967-81	.647		
7.	Mike Tomlin	2007-21	.643		
8.	Sean Payton	2006-21	.631*		
9.	Marty Schottenheimer	1984-98	.630		
10.	Chuck Knox	1973-87	.628		
*Does not in	*Does not include 2012 suspended season in 15 seasons count				

WIN NO. 140

- Mike Tomlin earned his 140th regular-season win with the Steelers in the 28-24 victory at Baltimore in Week 8 of 2020.
- The game was Tomlin's 215th of his regular-season tenure, tying him with Curly Lambeau for the third-fewest games by an NFL head coach to secure 140 wins.

FEWEST NFL GAMES COACHED TO 140 WINS

RANK	HEAD COACH	TEAMS	GAMES
1.	Don Shula	Baltimore-Miami	185
2.	George Halas	Chicago	210
3.	Mike Tomlin	Pittsburgh	215
	Curly Lambeau	Green Bay	215
5.	Joe Gibbs	Washington	216

LIMITING SACKS

 Since the start of the 2019 season, Pittsburgh ranks third in sacks allowed per pass attempt (4.5%).

NFL FEWEST SACKS ALLOWED PER PASS ATTEMPT SINCE 2019

RANK	TEAM	SACKS ALLOWED PCT.
1.	Kansas City Chiefs	4.0
2.	Tampa Bay Buccaneers	4.3
3.	Pittsburgh Steelers	4.5
4.	L.A. Rams	4.6
5.	L.A. Chargers	4.7

· Pittsburgh has allowed 99 sacks since the start of the 2019 season, which is the second-fewest in the NFL over the span.

NFL FEWEST SACKS ALLOWED SINCE 2019

RANK	TEAM	SACKS ALLOWED
1.	Kansas City Chiefs	89
2.	Pittsburgh Steelers	99
3.	L.A. Rams	100
4.	Tampa Bay Buccaneers	102
5.	Buffalo Bills	103

 The Steelers rank tied for fifth in the NFL in most games without allowing a sack (seven).

NFL MOST GAMES WITHOUT ALLOWING A SACK SINCE 2020

RANK	TEAM	GAMES
1.	Tampa Bay Buccaneers	12
2.	Buffalo Bills	9
3.	Kansas City Chiefs	8
	Cleveland Browns	8
5.	Pittsburgh Steelers	7
	San Francisco 49ers	7
	Green Bay Packers	7

PICKETT NO LONGER ON THE FENCE

- QB Kenny Pickett completed 34-of-52 passes (65.4 percent) for 327 yards, one interception and a 74.8 rating in first career start (Week 5 at Buffalo).
- Pickett set franchise records for pass completions, pass attempts and passing yards in first career start.

FRANCHISE QB RECORDS IN TEAM STARTING DEBUT

CATEGORY	NAME	STAT
Completions	Kenny Pickett	34
Attempts	Kenny Pickett	52
Completion Percentage	Devlin Hodges	75.0%
Passing Yards	Kenny Pickett	327
Passing TDs	Tommy Maddox	3
	Earl Morrall	3
Quarterback Rating	Ted Marchibroda	120.0
Passing Yards/Attempt	Ron Smith	11.50

FRANCHISE OB RECORDS IN CAREER STARTING DEBUT

CATEGORY	NAME	STAT
Completions	Kenny Pickett	34
Attempts	Kenny Pickett	52
Completion Percentage	Devlin Hodges	75.0%
Passing Yards	Kenny Pickett	327
Passing TDs	Mason Rudolph	2
	Ron Smith	2
	Rudy Bukich	2
	Scott Campbell	2
Quarterback Rating	Ted Marchibroda	120.0
Passing Yards/Attempt	Ron Smith	11.50

- Pickett's 34 completions are the most by a rookie guarterback in their first career start since the 1970 NFL-AFL merger (previous record was 32, Sam Bradford, St. Louis Rams, vs. Arizona Cardinals in 2010).
- Pickett's 52 pass attempts are tied for the third-most by a rookie quarterback in their first career start since the 1970 NFL-AFL merger (record is 55, Sam Bradford, St. Louis Rams, vs. Arizona Cardinals in 2010).
- Pickett's 327 passing yards are the eighth-most by a rookie guarterback in their first career start since the 1970 NFL-AFL merger (record is 422, Cam Newton, Carolina Panthers, at Arizona Cardinals in 2011).

NFL ROOKIE QB RECORDS IN CAREER STARTING DEBUT

CATEGORY	NAME	STAT
Completions	Kenny Pickett, 2022	34
Attempts	Sam Bradford, 2010	55
Completion Percentage	Marcus Mariota, 2015	86.7%
Passing Yards	Cam Newton, 2011	422
Passing TDs	Marcus Mariota, 2015	4
	Todd Bouman, 2001	4
Quarterback Rating	Marcus Mariota, 2015	158.3
Passing Yards/Attempt	Dennis Shaw	15.10

KENNY PICKETT RANKS IN NFL ROOKIE OB CAREER STARTING DEBUT

CATEGORY	STAT	RANK
Completions	34	1st
Attempts	52	2nd
Passing Yards	327	8th

- Pickett completed 11-of-18 passes (61.1 percent) for 67 yards, one TD and an 87.0 rating in Week 6 vs. Tampa Bay prior to leaving the game with an injury in the third quarter.
- Pickett threw a six-yard TD pass to RB Najee Harris on the Steelers opening drive of the game to give Pittsburgh a 7-0 lead with 7:38 remaining in the first
- Pickett was the 29th rookie quarterback to start vs. Tom Brady over his 23-year NFL career and rookie signal callers are 6-23 (.207) record vs. Bradv.
- The six rookie signal callers to lead their teams to victories over a Tom Bradv-led team include Kenny Pickett (2022), Geno Smith (2013), Russell Wilson (2012). Colt McCov (2010). Mark Sanchez (2009) and Ben Roethlisberger (2004).
- Pickett snapped Brady's 12-game winning streak when starting against a rookie quarterback. The last rookie quarterback to ever beat Brady was Geno Smith in Week 7, 2013. The first rookie to ever beat Brady was the last quarterback the Steelers drafted in the 1st round. Ben Roethlisberger in Week 8, 2004.
- · Brady is 10-3 in his career against quarterbacks making their first or second career start. The losses include today vs. Pittsburgh (Kenny Pickett), Week 2, 2009 at N.Y. Jets (Mark Sanchez) and Week 12, 2015 at Denver Broncos (Brock Osweiler), Ironically, all three signal callers were making their second career start
- Pickett completed 32-of-44 passes (72.7 percent) for 257 yards, one TD, three interceptions and a 66.2 rating in Week 7 at Miami. He threw a seven-yard TD pass to WR George Pickens that cut Miami's lead to 13-10 with 1:50 left in the second quarter. The TD pass was the second of his career (and second in as many weeks).
- Pickett completed all eight of his pass attempts for 64 yards on the scoring drive.
- Pickett pompleted 10-of-11 for 80 yards and a TD in the second guarter against the Dolphins.

PICKETT RY HAIF VS. MIAMI IN WEEK 7

CATEGORY	FIRST HALF	SECOND HALF
Completions	13	19
Attempts	16	28
Completion Percentage	81.3	67.9%
Passing Yards	98	159
Passing TDs	1	0
Passing Yards/Attempt	6.1	8.4

- Pickett made his NFL debut in Week 4 vs. N.Y. Jets. He entered the game following halftime and completed 10-of-13 passes (76.9 percent) for 120 yards and a 65.1 rating.
- Pickett registered a one-yard TD run (the first of his career) with 7:22 remaining in the third guarter that gave the Steelers a 13-10 lead.
- · Pickett became the first quarterback since the 1970 AFL-NFL merger to have multiple rushing TDs in his first career game
- · Pickett registered a two-yard TD run (the second of his career) with 13:41 remaining in the fourth quarter that gave the Steelers a 20-10 lead.
- · Pickett is the first rookie quarterback in franchise history with multiple rushing TDs in a single game.
- · Pickett is the fifth quarterback in franchise history with multiple rushing TDs in a single game and first since Kordell Stewart at San Diego Chargers (12/24/2000).
- Pickett joins Kordell Stewart (six times), Bubby Brister (once), Mark Malone (once) and Terry Bradshaw (three times) as quarterbacks in franchise history with multiple rushing TDs in a single game.

MITCH TRUBISKY

- QB Mitch Trubisky completed 9-of-12 passes (75.0 percent) for 144 yards, one
 TD and a 142.4 rating in Week 6 vs. Tampa Bay after entering the game following
 a third-quarter injury to Kenny Pickett.
- Trubisky threw a six-yard TD pass to WR Chase Claypool to give Pittsburgh a 20-12 lead with 9:55 remaining in the fourth quarter.
- Trubisky was lights out on third down against the Buccaneers. He completed 5-of-7 passes (71.4 percent) for 118 yards on third down, including five completions that netted a first down.

TRUBISKY ON THIRD DOWN VS. TAMPA BAY

QTR	LOS	DIST	PLAY
3	PIT 20	3rd-15	Pass to Chase Claypool to PIT 36 for 16 yards
3	PIT 41	3rd-5	Pass incomplete to Diontae Johnson
3	TB 47	3rd-5	Pass incomplete to Jaylen Warren
4	PIT 26	3rd-13	Pass to George Pickens to PIT 40 for 14 yards
4	PIT 44	3rd-6	Pass to Co. Heyward to TB 11 for 45 yards
4	PIT 20	3rd-15	Pass to Chase Claypool to PIT 37 for 17 yards
4	PIT 36	3rd-11	Pass to Chase Claypool to TB 38 for 26 yards

- Trubisky converted a quartet of third down plays of longer than 11 yards in the second half vs. Tampa Bay in Week 6.
- The four such third-down conversions (11+ yards) are the most by a Steelers quarterback since Ben Roethlisberger had four at Denver in Week 1 of 2012.

MOST THIRD-DOWN PASS CONVERSIONS OF 11+ YARDS BY STEELERS QB SINCE 2000

RK	PLAYER, OPP.	YEAR	3RD 11+ YDS
1.	Mitch Trubisky vs. Tampa Bay	2022, Wk 6	4
	Ben Roethlisberger at Denver	2012, Wk 1	4
3.	Ben Roethlisberger vs. Tennessee	2020, Wk 7	3
	Mason Rudolph vs. Miami	2019, Wk 8	3
	Ben Roethlisberger vs. New England	2011, Wk 8	3
	Tommy Maddox vs. Cincinnati	2003, Wk 13	3

- Trubisky is 30-24 (.556) in his career as a starter, including a 26-16 (.619) mark since the start of 2018.
- His .556 career winning percentage is the ninth-highest by an active QB in the League with a minimum of 50 starts.

HIGHEST CAREER WIN PERCENTAGE (ACTIVE QB, MIN. 50 STARTS)

RANK	PLAYER	W	L	T	WIN PCT.
1.	Patrick Mahomes	55	15	0	.786
2.	Tom Brady	246	77	0	.762
3.	Lamar Jackson	41	15	0	.732
4.	Jimmy Garoppolo	35	17	0	.673
5.	Aaron Rodgers	142	70	1	.669
6.	Josh Allen	44	22	0	.667
7.	Russell Wilson	106	57	1	.649
8.	Dak Prescott	54	33	0	.621
9.	Mitch Trubisky	30	24	0	.556
10.	Ryan Tannehill	76	61	0	.555

- Pittsburgh owns an 10-30-1 (.256) record since 1952 when its quarterback makes his Steelers starting debut, including 5-13-1 (.289) mark on the road.
- The 10 signal callers to pick up victories in their first career start with the franchise include: Trubisky (2022), Devlin Hodges (2019), Charlie Batch (2005), Ben Roethlisberger (2004), Steve Bono (1987), Mike Kruczek (1976), Bobby Layne (1958), Earl Morrall (1957), Jack Scarbath (1956) and Ted Marchibroda (1956).
- The five signal callers to pick up road victories in their first career start with the franchise include: Trubisky (2022), Devlin Hodges (2019), Charlie Batch (2005), Ben Roethlisberger (2004) and Steve Bono (1987).

- The Steelers are 3-8 (.273) in season openers when its quarterback makes his Steelers starting debut.
- The three signal callers to pick up season-opening victories in their first career start with the franchise include: Trubisky (2022), Earl Morrall (1957) and Ted Marchibroda (1956).
- Pittsburgh is 2-2 (.500) against Cincinnati when its quarterback makes his Steelers starting debut.
- The two signal callers to pick up season-opening victories in their first career start with the franchise include against Cincinnati: Trubisky (2022) and Mike Kruczek (1976)
- Trubisky is the first quarterback to not throw an interception in his Steelers starting debut since Michael Vick vs. Baltimore on Oct. 1, 2015.
- Trubisky is the first quarterback to not throw an interception in his Steelers starting debut (on the road) since Jim Miller at Jacksonville on Sept. 1, 1996.

PICK(ENS) OF THE LITTER

WR George Pickens has caught 26 passes for 338 yards and one TD in 2022. His
26 receptions and 338 yards rank second and sixth, respectively, by a player in
franchise history over their first seven career games played.

MOST RECEPTIONS BY STEELERS PLAYER IN FIRST SEVEN GAMES

RANK	PLAYER	REC.
1.	Najee Harris	37
2.	George Pickens	26
3.	Diontae Johnson	25
	Troy Edwards	25
5.	Le'Veon Bell	24
6.	Chase Claypool	23
7.	Dennis Hughes	22
	Pat Freiermuth	22
9.	Louis Lipps	21
	Martavis Bryant	21

MOST RECEIVING YARDS BY STEELERS PLAYER IN FIRST SEVEN GAMES

RANK	PLAYER	YDS
1.	Louis Lipps	463
2.	Ron Shanklin	459
3.	Martavis Bryant	453
4.	Chase Claypool	375
5.	Mike Wallace	368
6.	George Pickens	338
7.	Dennis Hughes	313
8.	Diontae Johnson	296
9.	Troy Edwards	285
10.	Najee Harris	273

 Pickens needs five receptions this week to move into a tie for the second-most catches through eight games in franchise history.

MOST RECEPTIONS BY STEELERS PLAYER IN FIRST EIGHT GAMES

RANK	PLAYER	REC.
1.	Najee Harris	40
2.	Chase Claypool	31
	Troy Edwards	31
4.	Pat Freiermuth	27
5.	George Pickens	26
	Diontae Johnson	26
	Le'Veon Bell	26
8.	Mike Wallace	25
9.	Martavis Bryant	24
	Antwaan Randle El	24

• Pickens needs 100 receiving yards this week to move into the fourth-most yards through eight games in franchise history.

MOST RECEIVING YARDS BY STEELERS PLAYER IN FIRST EIGHT GAMES

RANK	PLAYER	YDS
1.	Ron Shanklin	508
2.	Martavis Bryant	484
3.	Louis Lipps	471
4.	Chase Claypool	444
5.	Mike Wallace	437
6.	JuJu Smith-Schuster	424
7.	Troy Edwards	361
8.	George Pickens	338
9.	Santonio Holmes	323
10.	Dennis Hughes	313

- · Pickens caught six passes for a team-high 83 yards, including a 29-yard reception, in Week 5 at Buffalo.
- Pickens caught six passes for 102 yards in Week 4 vs. N.Y. Jets. He set singlegame career highs in both receptions and receiving yards.
- Pickens recorded the first 100-yard receiving game by a Steelers wideout since Diontae Johnson in 2021 vs. Baltimore (12/05/21).
- Pickens registered the first 100-yard receiving game by a Steelers rookie since Naiee Harris in 2021 vs. Cincinnati (09/26/21).
- Pickens recorded the first 100-yard receiving game by a Steelers rookie wideout since Chase Claypool in 2020 at Cleveland (01/03/21).
- Pickens is the sixth player (fifth wideout) in franchise history to register a 100yard receiving game prior to Week 5 of his rookie season.

STEELERS WITH 100-YD REC. GAME BEFORE WEEK 5 OF ROOKIE SEASON

YEAR	PLAYER, OPP.	REC	YDS	TD
2022, Week 4	George Pickens vs. N.Y. Jets	6	102	0
2021, Week 3	Najee Harris vs. Cincinnati Bengals	14	102	0
2009, Week 3	Mike Wallace at Cincinnati Bengals	7	102	0
1987, Week 3	Joey Clinkscales at Atlanta Falcons	6	150	1
1984, Week 1	Louis Lipps vs. Kansas City Chiefs	6	183	2
1970, Week 2	Ron Shanklin at Denver Broncos	6	123	0

 Pickens is the third rookie wide receiver to register a 100-yard receiving game this season.

ROOKIE WIDE RECEIVERS WITH 100-YD REC. GAME

WEEK	PLAYER, OPP.	REC	YDS	TD
Week 7	Chris Olave at Arizona Cardinals	7	106	0
Week 4	George Pickens vs. N.Y. Jets	6	102	0
Week 3	Chris Olave at Carolina Panthers	9	147	0
Week 2	Garrett Wilson at Cleveland Browns	8	102	2

NAJEE HARRIS (ING) OPPOSING DEFENSES

- RB Najee Harris connected with QB Kenny Pickett for a six-yard TD pass that gave the Steelers a 7-0 lead with 7:38 left in the first quarter in Week 6 vs. Tampa Bay. He registered his third scrimmage TD of the season and 13th of his career. Harris recorded his second TD catch of the season and fifth of his career. He has registered 418 scrimmage yards (104.5 per game) in his past four home games.
- Harris went 430 scrimmage touches (347 rushes and 83 receptions) to open his career without a fumble, which was tied for the seventh-most scrimmage touches (sixth among running backs) without a fumble to open a career in NFL history.
- · Harris' only career fumble came when the Steelers were attempting multiple laterals on the final play of the Week 3 loss at Cleveland.

MOST CONSECUTIVE SCRIMMAGE TOUCHES TO BEGIN CAREER WITHOUT FUMBLE (SINCE 1991)

RANK	PLAYER	TOUCHES	START	END
1.	Jamaal Williams	747	09/10/2017	12/05/2021
2.	Phillip Lindsay	723	09/09/2018	Active
3.	James White	631	09/29/2014	11/09/2020
4.	BenJarvus Green-Ellis	590	10/12/2008	09/23/2012
5.	Marvin Jones Jr.	537	09/30/2012	Active
6.	Jerick McKinnon	433	09/07/2014	10/01/2017
7.	Najee Harris	430	09/12/2021	09/22/2022
	Darnay Scott	430	09/04/1994	12/29/2002
9.	Deion Branch	409	09/09/2002	09/26/2010
10.	Cordarrelle Patterson	401	09/08/2013	09/19/2021

· Harris has 407 career rushes without a fumble, which is the fifth-most rushes without a fumble to open a career in NFL history.

MOST CONSECUTIVE RUSHES TO REGIN CAREER WITHOUT FUMBLE (SINCE 1991)

RANK	PLAYER	TOUCHES	START	END
1.	Phillip Lindsay	636	09/09/2018	Active
2.	Saquon Barkley	606	09/09/2018	12/19/2021
3.	Jamaal Williams	603	09/10/2017	12/05/2021
4.	BenJarvus Green-Ellis	560	10/20/2008	09/23/2012
5.	Najee Harris	407	09/12/2021	Active
6.	Scottie Graham	364	12/20/1992	11/16/1997
7.	Darrell Henderson Jr.	372	09/08/2019	Active
8.	Jerick McKinnon	334	09/07/2014	10/01/2017
9.	Jackie Battle	326	12/23/2007	12/28/2014
10.	C.J. Anderson	320	10/27/2013	12/28/2015

· Harris is the only player in the NFL with 1,500 or more rushing yards and 500 or more receiving yards since the start of the 2021 season.

PLAYERS WITH 1,500+ RUSH YARDS, 500+ REC. YARDS SINCE 2021

PLAYER, TEAM	RUSH YDS	REC YDS
Najee Harris, Pittsburgh Steelers	1,529	553

PLAYERS WITH 1,200+ RUSH YARDS, 500+ REC. YARDS SINCE 2021

PLAYER, TEAM	RUSH YDS	REC YDS
Najee Harris, Pittsburgh Steelers	1,529	553
Austin Ekeler, L.A. Chargers	1,291	1,004
Aaron Jones, Green Bay	1,231	567
Alvin Kamara, New Orleans Saints	1,249	630

 Harris' 2.082 scrimmage vards are the fifth-most by a running back in the NFL since the start of the 2021 season.

MOST SCRIMMAGE YARDS SINCE 2021

RANK	PLAYER, TEAM	YDS
1.	Jonathan Taylor, Indianapolis Colts	2,628
2.	Austin Ekeler, L.A. Chargers	2,295
3.	Nick Chubb, Cleveland Browns	2,240
4.	Joe Mixon, Cincinnati Bengals	2,106
5.	Najee Harris, Pittsburgh Steelers	2,082
6.	Josh Jacobs, Las Vegas Raiders	1,994
7.	Dalvin Cook, Minnesota Vikings	1,913
8.	Alvin Kamara, New Orleans Saints	1,879
9.	Leonard Fournette, Tampa Bay Buccaneers	1,867
10.	Aaron Jones, Green Bay Packers	1,798

- Harris rushed for a career-high 188 yards on 28 carries, including a 37-yard TD.
 MOST RECEIVING YARDS BY RUNNING BACK IN SINGLE-GAME run with 0:51 remaining in the fourth guarter that extended the Steelers lead, FRANCHISE HISTORY 26-14, in Week 17 of 2021 vs. Cleveland.
- · Harris caught 14 passes for 102 yards and rushed for 40 yards on 14 carries vs. Cincinnati in Week 3 of 2021.
- His 14 receptions are the most in franchise history by a running back and tied for the third-most in Steelers history by any player.

MOST RECEPTIONS BY RUNNING BACK IN SINGLE-GAME FRANCHISE HISTORY

RANK	PLAYER	REC.
1.	Najee Harris vs. Cincinnati, 9/26/2021	14
2.	Jaylen Samuels vs. Indianapolis, 11/3/2019	13
3.	Le'Veon Bell vs. Green Bay, 11/26/2017	12
4.	Franco Harris vs. Cincinnati, 9/19/1982	11
5.	Le'Veon Bell vs. New England, 10/23/2016	10
	Le'Veon Bell vs. Jacksonville, 10/8/2017	10

MOST RECEPTIONS IN SINGLE-GAME FRANCHISE HISTORY

RANK	PLAYER	REC.
1.	Antonio Brown vs. Oakland, 11/8/2015	17
2.	Antonio Brown vs. Denver, 12/20/2015	16
3.	Najee Harris vs. Cincinnati, 9/26/2021	14
	Antonio Brown vs. Dallas, 11/13/2016	14
	Antonio Brown at New Orleans, 12/23/2018	14
	Courtney Hawkins vs. Tennessee, 11/1/1998	14

• His 14 receptions are tied for the seventh-most in League history by a running • His 88 receptions are the most by a tight end in franchise history over their first back.

MOST RECEPTIONS IN SINGLE-GAME NFL HISTORY

RANK	PLAYER	REC.
1.	Clark Gaines vs. San Francisco, 9/21/1980	17
2.	William Andrews vs. Pittsburgh, 11/15/1981	15
	Austin Ekeler vs. Denver, 10/6/2019	15
	Alvin Kamara at Atlanta, 9/23/2018	15
	Christian McCaffrey at Indianapolis, 12/22/2019	15
	Ricky Young vs. New England, 12/16/1979	15
t-7.	Najee Harris vs. Cincinnati, 9/26/2021	14

· Harris' 14 catches are tied with Saguon Barkley (September 16, 2018) and Roy Helu (November 6, 2011) for the most receptions by a rookie running back in single-game NFL history.

MOST RECEPTIONS BY ROOKIE RUNNING BACK IN SINGLE-GAME NFL HISTORY

RANK	PLAYER	REC.
1.	Najee Harris vs. Cincinnati, 9/26/2021	14
	Saquon Barkley at Dallas, 9/16/2018	14
	Roy Helu vs. San Francisco, 9/26/2011	14
4.	LaDainian Tomlinson vs. Arizona, 11/25/2001	13
5	Four players tied with	12

- · Harris registered the sixth 100-yard receiving game by a running back in franchise history. It marked the first 100-yard receiving game by a running back since Le'Veon Bell vs. Cincinnati on Dec. 4, 2017.
- · Harris is the fourth running back in franchise history to post a 100-yard receiving game.

RANK	PLAYER	YDS
1.	Le'Veon Bell vs. New Orleans, 11/30/2014	159
2.	French Fuqua vs. Cleveland, 11/29/1970	116
3.	Le'Veon Bell at Cincinnati, 12/4/2017	106
4.	Isaac Redman at Tennessee, 10/11/2012	105
5.	Najee Harris vs. Cincinnati, 9/26/2021	102

FREIERMUTH, FLYING HIGH

- TE Pat Freiermuth recorded a team-high eight receptions for a team-high 75 vards, including a 21-vard reception on fourth down in the fourth quarter at Miami in Week 7.
- Freiermuth is one of three tight ends in the League this season with at least three games of at least 75 yards receiving (Mark Andrews and Travis Kelce.
- · Freiermuth has registered three games of 75 or more receiving yards, which ranks third among NFL tight ends this season.

MOST 75-YARD RECEIVING GAMES BY TE IN 2022

RANK	PLAYER	TDS
1.	Mark Andrews, Baltimore Ravens	4
	Travis Kelce, Kansas City Chiefs	4
3.	Pat Freiermuth, Pittsburgh Steelers	3
4.	David Njoku, Cleveland Browns	2
	Dallas Goedert, Philadelphia Eagles	
	George Kittle, San Francisco 49ers	2

22 career games played.

MOST RECEPTIONS BY STEELERS TIGHT END IN FIRST 22 GAMES

PLAYER	REC.
Pat Freiermuth	88
Eric Green	65
Heath Miller	51
Jesse James	41
Mark Bruener	33
	Pat Freiermuth Eric Green Heath Miller Jesse James

 His 88 receptions are the eighth-most by a tight end in NFL history over their first 22 career games played.

MOST RECEPTIONS BY NFL TIGHT END IN FIRST 22 GAMES

RANK	PLAYER	REC.
1.	Kellen Winslow, Cleveland Browns	114
2.	Jeremy Shockey, N.Y. Giants	111
3.	Keith Jackson, Philadelphia Eagles	108
	Jordan Reed, Washington Commanders	108
5.	Kellen Winslow, San Diego Chargers	104
6.	Jordan Matthews, Philadelphia Eagles	103
7.	Travis Kelce, Kansas City Chiefs	91
8.	Pat Freiermuth, Pittsburgh Steelers	88
9.	Evan Engram, N.Y. Giants	87
10.	Aaron Hernandez, New England Patriots	86

• His 807 receiving yards are the second-most by a tight end in franchise history over their first 22 career games played.

MOST RECEIVING YARDS BY STEELERS TIGHT END IN FIRST 22 GAMES

RANK	PLAYER	TDS
1.	Eric Green	846
2.	Pat Freiermuth	807
3.	Heath Miller	647
4.	John McMakin	360
5.	Dennis Hughes	332

- · Freiermuth caught an eight-vard TD pass from OB Mitch Trubisky on the first play of the fourth guarter that cut the Patriots lead to 17-12 in Week 2. The TD catch was his first of the season and eighth of his career.
- · His eight TD receptions are tied for the fifth-most among tight ends since the start of the 2021 season.

MOST TO RECEPTIONS BY TIGHT FND SINCE 2021

RANK	PLAYER	TDS
1.	Travis Kelce, Kansas City Chiefs	16
2.	Mark Andrews, Baltimore Ravens	14
3.	Dawson Knox, Buffalo Bills	10
	Hunter Henry, Cincinnati Bengals	10
5.	Pat Freiermuth, Pittsburgh Steelers	8
	Dalton Schultz, Dallas Cowboys	8

· His eight TD catches are tied for the second-most by a tight end in franchise history over their first 22 career games played.

MOST TO RECEPTIONS BY STEELERS TIGHT END IN FIRST 22 GAMES

RANK	PLAYER	TDS
1.	Eric Green	12
2.	Pat Freiermuth	8
	Heath Miller	8
4.	Jesse James	4
	Adrian Cooper	4

· His eight TD catches are tied for the 17th-most by a tight end in NFL history over their first 22 career games played.

MOST TD RECEPTIONS BY NEL TIGHT END IN FIRST 22 GAMES

RANK	PLAYER	TDS
1.	Rob Gronkowski, New England Patriots	15
2.	Eric Green, Pittsburgh Steelers	12
	Julius Thomas, Denver Broncos	12
4.	Kellen Winslow, San Diego Chargers	11
	Raymond Chester, Las Vegas Raiders	11
	Aaron Hernandez, New England Patriots	11
	O.J. Howard, Tampa Bay Buccaneers	11
8.	Six players tied with	10
14.	Three players tied with	9
t-17.	Pat Freiermuth, Pittsburgh Steelers	8

- In Week 1 at Cincinnati, Freiermuth had five catches for a career-high 75 yards, including a career-best 31-yard grab. His 15.0 yards/catch was also a career high.
- Freiermuth was the first Steelers tight end to average at least 15 yards/reception with five catches since Jesse James on Sept. 16, 2018 vs. Kansas City. James caught five passes for 138 yards.

JOHNSON LEADS WIDE RECEIVER CORP

- WR **Diontae Johnson** recorded five or more catches in 15 straight games, which was the longest active streak in the NFL, before it ended in Week 4 vs. N.Y. Jets.
- The 15-game streak was the second-longest streak in franchise history.

LONGEST STREAK WITH 5+ RECEPTIONS IN FRANCHISE HISTORY

RANK	PLAYER	GAMES
1.	Antonio Brown, 2013-15	36
2.	Diontae Johnson, 2021-22	15
3.	Antonio Brown, 2018	13
4.	Antonio Brown, 2015-16	11
5.	Hines Ward, 2002	8

• The 15-game streak was the tied for the 14th-longest streak in NFL history.

LONGEST NEL STREAK WITH 5+ RECEPTIONS

RANK	PLAYER	GAMES
1.	Antonio Brown	36
2.	Cooper Kupp	23
	DeAndre Hopkins	23
4.	Michael Thomas	20
	Jarvis Landry	20
6.	Laveranues Coles	19
7.	Jimmy Smith	18
	Sterling Sharpe	18
9.	Davante Adams	17
	Pierre Garcon	17
	Herman Moore	17
	Jerry Rice	17
t-14.	Diontae Johnson, Pittsburgh Steelers	15

- · Johnson has now played in 54 career games for the Steelers. He has registered 292 catches for 3,101 yards and 20 TDs.
- · His eclipsed 3,000 career receiving yards in his 52nd game in the NFL, which was tied for the sixth-fewest games needed to reach 3,000 yards in franchise history.

FEWEST GAMES TO 3,000 RECEIVING YARDS IN FRANCHISE HISTORY

RANK	PLAYER	GP
1.	JuJu Smith-Schuster	44
2.	Mike Wallace	45
3.	Antonio Brown	48
4.	Plaxico Burris	50
5.	Santonio Holmes	51
6.	Diontae Johnson	52
	Louis Lipps	52
8.	Ron Shanklin	64
9.	Lynn Swann	65
10.	Charles Johnson	69

· Johnson's 3,101 receiving yards are the seventh-most by a player in franchise history over their first 54 career games played.

MOST RECEIVING VARDS IN FIRST 54 GAMES FRANCHISE HISTORY

RANK	PLAYER	YDS
1.	Mike Wallace	3,603
2.	Antonio Brown	3,561
3.	JuJu Smith-Schuster	3,495
4.	Santonio Holmes	3,351
5.	Plaxico Burress	3,225
6.	Louis Lipps	3,162
7.	Diontae Johnson	3,101
8.	Ron Shanklin	2,706
9.	Eric Green	2,379
10.	Lynn Swann	2,370

 Johnson's 292 receptions are the most by a player in franchise history over their first 54 career games played.

MOST RECEPTIONS IN FIRST 54 GAMES FRANCHISE HISTORY

RANK	PLAYER	REC.
1.	Diontae Johnson	292
2.	JuJu Smith-Schuster	284
3.	Antonio Brown	261
4.	Le'Veon Bell	260
5.	Plaxico Burress	208

· Johnson's 292 receptions are the 10th-most by a player in NFL history over their first 54 career games played.

MOST RECEPTIONS IN FIRST 54 GAMES IN NFL HISTORY

RANK	PLAYER	REC.
1.	Michael Thomas	383
2.	Odell Beckham Jr.	366
3.	Christian McCaffrey	336
4.	Anquan Boldin	334
5.	Jarvis Landry	333
6.	Keenan Allen	323
7.	Julio Jones	321
8.	Alvin Kamara	310
9.	Stefon Diggs	294
10.	Diontae Johnson	292

- In 2021 Johnson registered the ninth 100-reception season in franchise history.
- Johnson was the fourth wide receiver in franchise history with 100 receptions in a season
- Johnson's 107 receptions were the sixth-most in single-season franchise history.

MOST RECEPTIONS IN SINGLE-SEASON IN FRANCHISE HISTORY

RANK	PLAYER, YEAR	REC.
1.	Antonio Brown, 2015	136
2.	Antonio Brown, 2014	129
3.	Hines Ward, 2002	112
4.	JuJu Smith-Schuster, 2018	111
5.	Diontae Johnson, 2021	107
6.	Antonio Brown, 2013	110
7.	Antonio Brown, 2016	106
8.	Antonio Brown, 2018	104
9.	Antonio Brown, 2017	101
10.	JuJu Smith-Schuster, 2020	97

· Johnson registered his first career 1,000-yard receiving season in 2021. He recorded the 31st 1,000-yard receiving season in franchise history. Johnson is the 13th player in franchise history to register a 1,000-yard receiving season.

 Johnson was the fourth Steelers' wideout with multiple TD grabs in the fourth guarter of a game in franchise history and first since Antonio Brown in Week 13 of 2014 vs. New Orleans.

MOST FOURTH-OUARTER TD RECEPTIONS IN SINGLE-GAME FRANCHISE HISTORY

RANK	PLAYER	TDS
1.	Diontae Johnson vs. Baltimore, 12/5/2021	2
	Vance McDonald vs. Seattle, 9/15/2019	2
	Antonio Brown vs. New Orleans, 11/30/2014	2
	Mike Wallace vs. New England, 11/14/2010	2

CLAYPOOL COMES UP BIG ON THIRD DOWN

· WR Chase Claypool has nine receptions on third down this season that has given Pittsburgh a first down. His nine third-down conversions are tied for the fourth-most in the NFL this season.

MOST THIRD-DOWN CONVERSIONS BY RECEPTION IN 2022

RANK	PLAYER	3RD DOWN CONVERSIONS
1.	Travis Kelce	12
	J'Marr Chase	12
3.	Chris Olave	10
4.	Chase Claypool	9
	Cooper Kupp	9
	Courtland Sutton	9

 Remarkably, nine of Claypool's 10 catches on third down have resulted in a first down. His 90% conversion rate is the highest in the NFL this season (min. eight third-down conversions).

HIGHEST THIRD-DOWN CONVERSION RATE BY RECEPTION IN 2022 (MIN. EIGHT THIRD-DOWN CONVERSIONS)

RANK	PLAYER	3RD DOWN CONVERSIONS
1.	Chase Claypool	90.0% (9 of 10)
2.	JuJu Smith-Schuster	88.9% (8 of 9)
	Tyler Lockett	88.9% (8 of 9)
	Zay Jones	88.9% (8 of 9)
	Zay Jones	88.9% (8 of 9)

- In the 20-18 victory over Tampa Bay in Week 6, WR Chase Claypool caught seven passes for 96 yards (13.7 avg.), including a 26-yard reception and a sixyard TD grab with 9:55 left in the fourth quarter that extended the Steelers' lead to 20-12.
- Claypool's seven receptions and 96 yards were both season highs.
- His TD reception was his first of the season (first by a Pittsburgh wideout in 2022) and 12th of his career.
- · Six of Claypool's seven receptions garnered a Steelers' first down, including a trio of third-down conversions.
- Claypool converted a pair of third down and 15-yard plays as well as a third down and 11-yard play. All three conversions came in the second half, including two in the fourth quarter.

CLAYPOOL ON THIRD DOWN VS. TAMPA BAY

QTR	LOS	DIST	PLAY
3	PIT 20	3rd-15	Pass to Chase Claypool to PIT 36 for 16 yards
4	PIT 20	3rd-15	Pass to Chase Claypool to PIT 37 for 17 yards
4	PIT 36	3rd-11	Pass to Chase Claypool to TB 38 for 26 yards

 The three such third-down conversions (11+ yards) are the most by a Steelers' wide receiver in a single game since 2000.

MOST THIRD-DOWN CONVERSIONS OF 11+ YARDS BY STEELERS WR IN A SINGLE GAME SINCE 2000

RK	PLAYER, OPP.	YEAR	3RD 11+ YDS
1.	Chase Claypool vs. Tampa Bay	2022, Wk 6	3
2.	Diontae Johnson vs. Miami	2019, Wk 8	2
	Plaxico Burress vs. Carolina	2002, Wk 15	2
	Santonio Holmes vs. Dallas	2019, Wk 8	2
	Cedrick Holmes vs. Seattle	2011, Wk 8	2

• The three such third-down conversions (11+ yards) are tied for the most by an NFL wide receiver in a single game since 2000 (last accomplished by Malcolm Flovd in Week 3 of 2010).

MOST THIRD-DOWN CONVERSIONS OF 11+ YARDS BY NFL WR IN A **SINGLE GAME SINCE 2000**

RK	PLAYER, OPP.	YEAR	3RD 11+ YDS
1.	Chase Claypool vs. Tampa Bay	2022, Wk 6	3
	Malcolm Floyd, San Diego Chargers	2010, Wk 3	3
	Randy Moss, Oakland Raiders	2006, Wk 7	3
	Cole Beasley, Buffalo Bills	2021, Wk 8	3

· Claypool has five career such third-down conversions (11+ yards), which are the sixth-most Steelers' wide receiver since 2000.

MOST CAREER THIRD-DOWN CONVERSIONS OF 11+ YARDS BY **STEELERS OB SINCE 2000**

RANK	PLAYER	3RD 11+ YDS
1.	Antonio Brown	17
2.	Hines Ward	16
3.	Plaxico Burress	11
4.	Santonio Holmes	10
5.	Diontae Johnson	6
6.	Chase Claypool	5
7.	JuJu Smith-Schuster	3
	Antwaan Randle El	3
	Mike Wallace	3

SIMS SETS UP STEELERS

- In the 20-18 victory over Tampa Bay in Week 6, WR Steven Sims returned three kickoffs for 112 yards (37.3 avg.), including an 89-yard return on the opening kick of the second half.
- Sims returned three punts for 23 yards (7.7 avg.), including a 24-yard return.
- · Sims is the second player in franchise history and first since Antonio Brown (vs. Tennessee, Sept. 19, 2010) to have an 80+ yard kickoff return and 20+ yard punt return in the same game.

STEELERS WITH 80+YD KR, 20+YD PR IN SINGLE GAME

PLAYER
Steven Sims vs. Tampa Bay (Oct. 16, 2022)
Antonio Brown vs. Tennessee (Sept. 19, 2010)

STACKING UP SACKS

- The Steelers have registered a sack in 93 of their last 98 games, dating back to Nov. 6, 2016 at Baltimore (LB T.J. Watt did not play in four of the five games without a sack).
- Pittsburgh has recorded a sack in 224 of Mike Tomlin's 248 career games as
- · The Steelers' 7.0 sacks vs. Cincinnati in Week 1 are tied for the most by the franchise in a season opener. The Steelers also registered 7.0 in 2018 (at Cleveland), 2017 (at Cleveland), 1990 (at Cleveland) and 1983 (vs. Denver).

 Pittsburgh has registered 25 strip sacks since the start of the 2019 season, which is tied for the third-most in the NFL over the span.

MOST STRIP SACKS SINCE 2019

R	ANK	TEAM	STRIP SACKS
1.		Arizona Cardinals	30
2.		Tampa Bay Buccaneers	28
3.		Pittsburgh Steelers	25
		Philadelphia Eagles	25
5.		Dallas Cowboys	23

 Pittsburgh has registered at least 3.0 sacks in 22 games since the start of the 2020 season, which is tied for the second-most in the NFL over the span.

MOST GAMES WITH 3.0 SACKS SINCE 2020

RANK	TEAM	GAMES
1.	L.A. Rams	23
2.	Pittsburgh Steelers	22
	Tampa Bay Buccaneers	22
	New Orleans Saints	22
5.	Washington Commanders	21

 The Steelers have registered at least 3.0 sacks in 32 games since the start of the 2019 season, which is the second-most in the NFL over the span.

MOST GAMES WITH 3.0 SACKS SINCE 2019

RANK	TEAM	GAMES
1.	L.A. Rams	33
2.	Pittsburgh Steelers	32
3.	Tampa Bay Buccaneers	30
	New Orleans Saints	30
5.	Washington Commanders	29

· Pittsburgh has recorded at least 4.0 sacks in 15 games since the start of the 2020 season, which is the most in the NFL over the span.

MOST GAMES WITH 4.0 SACKS SINCE 2020

RANK	TEAM	GAMES
1.	Pittsburgh Steelers	15
2.	Tampa Bay Buccaneers	13
3.	L.A. Rams	12
	Washington Commanders	12
5.	Dallas Cowboys	11

· Pittsburgh has recorded at least 4.0 sacks in 24 games since the start of the 2019, which is the most in the NFL over the span.

MOST GAMES WITH 4.0 SACKS SINCE 2019

RANK	TEAM	GAMES
1.	Pittsburgh Steelers	24
2.	Tampa Bay Buccaneers	18
3.	L.A. Rams	17
	Washington Commanders	17
5.	San Francisco 49ers	15
	Minnesota Vikings	15

· Pittsburgh has registered at least 5.0 sacks in eight games since the start of the 2020 season, which is the second-most in the NFL over the span.

MOST GAMES WITH 5.0 SACKS SINCE 2020

RANK	TEAM	GAMES
1.	Tampa Bay Buccaneers	9
2.	Pittsburgh Steelers	8
3.	L.A. Rams	7
	Dallas Cowboys	7
5.	Four teams tied with	6

• The Steelers have also registered 5.0 or more sacks in 13 games since the start of the 2019 season, which is the second-most in the NFL over the span.

MOST GAMES WITH 5.0 SACKS SINCE 2019

RANK	TEAM	GAMES
1.	Tampa Bay Buccaneers	14
2.	Pittsburgh Steelers	13
3.	L.A. Rams	12
4.	Dallas Cowboys	9
5.	Six teams tied with	8

- · Pittsburgh's NFL record streak of 75 consecutive regular-season games with a sack came to an end in Week 3 of 2021 vs. Cincinnati.
- The Steelers' streak started on Nov. 6, 2016 at Baltimore.
- Pittsburgh's previous game that did not include a defensive sack came on Oct. 23, 2016 vs. New England.

STEELERS LONGEST STREAK OF CONSECUTIVE GAMES WITH AT LEAST 1 SACK

RANK	DATES	STRK
1.	Nov. 6, 2016 - Sept. 19, 2021 75	
2.	Nov. 3, 2008 - Nov. 8, 2010	33
3.	Jan. 2, 2005 - Nov. 19, 2006	27
4.	Dec. 21, 1997 - Nov. 14, 1999	26
	Sept. 13, 1992 - Nov. 28, 1993	26

· The previous NFL record for consecutive games with at least 1.0 sack was 69 games by Tampa Bay (Oct. 10, 1999 to Nov. 9, 2003). Head coach Mike Tomlin was on the Buccaneers staff during the final three seasons of the streak.

LONGEST STREAK OF CONSECUTIVE GAMES WITH AT LEAST 1 SACK IN NFL HISTORY

RANK TEAM (YEARS)		GAMES
1.	Pittsburgh Steelers (2016-2021)	75
2.	Tampa Bay Buccaneers (1999-2003)	69
3.	New Orleans Saints (1994-98)	60
	Washington Commanders (1984-87)	60
5.	Arizona Cardinals (2015-19)	59

BLITZBURGH

- In the Week 1 victory at Cincinnati, Pittsburgh became the first team with four or more interceptions, five or more takeaways, 7.0 or more sacks and an interception return for TD in the same game since Atlanta in Week 12 of 2002.
- The Steelers had not previously accomplished this feat in franchise history and no team in the NFL has done it Week 1 since 1967 (Detroit).
- The Steelers either lead the NFL or tied for the League lead in sacks dating back to the start of every season since 1989 (except 2021).

MOST SACKS DATING RACK

YEAR	SACKS	NFL RANK	SECOND IN NFL
2020-	123	1st	Tampa Bay, 117
2019-	177	1st	L.A. Rams, 165
2018-	229	1st	New Orleans/L.A. Rams, 206
2017-	285	1st	L.A. Rams, 254
2016-	323	1st	L.A. Rams, 285
2015-	371	1st	L.A. Rams, 326
2014-	404	1st	L.A. Rams, 366
2013-	438	1st	L.A. Rams, 419
2012-	475	1st	L.A. Rams, 471
2011-	510	t-1st	L.A. Rams, 510
2010-	558	1st	L.A. Rams, 553
2009-	605	1st	L.A. Rams, 578
2008-	656	1st	Minnesota, 610
2007-	692	1st	Minnesota, 648
2006-	731	1st	Minnesota, 678
2005-	778	1st	L.A. Rams, 714
2004-	819	1st	Minnesota, 751
2003-	854	1st	L.A. Rams, 790
2002-	904	1st	Philadelphia, 835
2001-	959	1st	Philadelphia, 880
2000-	998	1st	Philadelphia, 930
1999-	1,037	1st	L.A. Rams, 980
1998-	1,078	1st	L.A. Rams, 1,030
1997-	1,127	1st	L.A. Rams, 1,068
1996-	1,177	1st	L.A. Rams, 1,100
1995-	1,219	1st	Philadelphia, 1,140
1994-	1,274	1st	Philadelphia, 1,182
1993-	1,316	1st	Philadelphia, 1,218
1992-	1,352	1st	Philadelphia, 1,273
1991-	1,390	1st	Philadelphia, 1,328
1990-	1,424	1st	Philadelphia, 1,373
1989-	1,455	1st	Philadelphia, 1,435

- · The Steelers are the first team in the NFL to record 50 or more sacks in five consecutive seasons since Washington, Chicago and Dallas (1983-87).
- · Pittsburgh is the fourth team to accomplish the feat since sacks became an official statistic in 1982.
- The five-year streak with 50 or more sacks is tied for the longest in NFL history.

NFL MOST CONSECUTIVE 50-SACK SEASONS SINCE 1982

RANK	TEAM	SEASONS
1.	Pittsburgh Steelers (2017-21)	5
	Washington (1983-87)	5
	Chicago Bears (1983-87)	5
	Dallas Cowboys (1983-87)	5
5.	N.Y. Giants (1985-88)	4
	Philadelphia Eagles (1984-87)	
	San Francisco 49ers (1983-86)	4
	L.A. Raiders (1983-86)	4

• The Steelers have eclipsed the 50-sack plateau 11 times since sacks became an official statistic in 1982. No NFL team has registered more 50-sack seasons over that span.

NFL MOST 50-SACK SEASONS SINCE 1982

RANK	TEAM	SEASONS
1.	Pittsburgh Steelers	11
2.	Philadelphia Eagles	10
3.	New Orleans Saints	9
	L.A. Rams	9
5.	N.Y. Giants	7

- Pittsburgh led the NFL with 55.0 sacks in 2021. The Steelers have led the League in sacks in each of the previous five seasons (2017-21). The Steelers are the first team in NFL history to lead the NFL in sacks in four straight seasons, let alone five
- Pittsburgh registered 9.0 sacks in Week 17 of 2021 vs. Cleveland, which is the most since Oct. 21, 2001 at Tampa Bay when the Steelers had a franchise-tying record 10 and tied for the fifth-most in franchise history.

MOST STEELERS SACKS IN SINGLE-GAME SINCE 1982

RANK	OPP., DATE	SACKS
1.	at Cincinnati, 11/29/1992	10.0
	at Tampa Bay, 10/21/2001	10.0
	at Arizona, 11/30/1997	10.0
	vs. Cincinnati, 10/13/1996	10.0
5.	vs. Cleveland, 1/3/2022	9.0
	at Cincinnati, 10/13/1996	9.0

STEELERS GROUND THE PASSING GAME

Miami OB Tua Tagovailoa completed just 60.0% of his passes (21-of-35) in Week 7. Pittsburgh has limited 21 opponents at or below a 60.0 completion percentage since the start of the 2020 season, which leads the NFL over the span.

MOST GAMES WITH 60.0 OR LESS OPPONENT COMPLETION PERCENTAGE SINCE 2020

RANK	TEAM	GAMES
1.	Pittsburgh Steelers	21
2.	Buffalo Bills	19
3.	New Orleans Saints	18
4.	Cincinnati Bengals	15
	Cleveland Browns	15

• Pittsburgh has limited 29 opponents at or below a 60.0 completion percentage since the start of the 2019 season, which leads the NFL over the span.

MOST GAMES WITH 60.0 OR LESS OPPONENT COMPLETION **PERCENTAGE SINCE 2019**

RANK	TEAM	GAMES
1.	Pittsburgh Steelers	29
2.	New Orleans Saints	25
3.	Buffalo Bills	24
	New England Patriots	24
5.	Cincinnati Bengals	23
	Cleveland Browns	23

· Baltimore QB Tyler Huntley threw for just 141 yards in Week 18 of 2021. Pittsburgh has limited 25 opponents to 200 passing yards or less since the start of the 2019 season, which is tied for the fifth-most in the NFL over the span.

MOST GAMES OF 200 PASSING VARDS ALLOWED OR LESS SINCE 2019

RANK	TEAM	GAMES
1.	Buffalo Bills	32
2.	San Francisco 49ers	31
3.	New England Patriots	29
4.	Denver Broncos	27
5.	L.A. Chargers	26
6.	Pittsburgh Steelers	25
	Carolina Panthers	25

• Pittsburgh has allowed 300 or more passing yards in a game just three times since the start of the 2020 season, which is tied for the second-fewest in the NFL over the span. The teams to throw for 300 yards against the Steelers over the last 34 games, include Buffalo (2022), L.A. Chargers (2021) and Las Vegas Raiders (2021).

FEWEST 300-YARD+ PASSING YARDS ALLOWED SINCE 2020

RANK	TEAM	GAMES
1.	Green Bay Packers	2
2.	Pittsburgh Steelers	3
	New Orleans Saints	3
4.	Five teams with	4

· Pittsburgh has allowed 300 or more passing yards in a game just five times since the start of the 2019 season, which is tied for the fewest in the NFL over the span. The teams to throw for 300 yards against the Steelers over their last 54 games, include Buffalo (2022), L.A. Chargers (2021), Las Vegas Raiders (2021), New England (2019) and L.A. Chargers (2019).

FEWEST 300-YARD+ PASSING YARDS ALLOWED SINCE 2019

RANK	TEAM	GAMES
1.	Pittsburgh Steelers	5
	Green Bay Packers	5
	New England Patriots	5
	New Orleans Saints	5
5.	Four teams with	6

STEELERS TAKEAWAYS

- · Pittsburgh forced five turnovers at Cincinnati in Week 1, which is the most turnovers forced by the Steelers since Sept. 22, 2019 at San Francisco.
- · The five takeaways are tied for the most by the franchise in a season opener. The Steelers also registered five in 2007 (at Cleveland), 1992 (at Houston Oilers) and 1980 (vs. Houston Oilers).
- Pittsburgh has registered 97 takeaways since the start of the 2019 season, which is the most in the NFL over the span.

NFL MOST TAKEAWAYS SINCE 2019

RANK	TEAM	TAKEAWAYS
1.	New England Patriots	100
2.	Pittsburgh Steelers	97
3.	Buffalo Bills	92
4.	Tampa Bay Buccaneers	91
5.	Indianapolis Colts	88

 Pittsburgh has registered 299 points off turnovers since the start of the 2019
 MOST GAMES WITH FOUR TAKEAWAYS SINCE 2019 season, which is the third-most in the NFL over the span.

NEL MOST POINTS OFF TURNOVERS SINCE 2019

RANK	TEAM	PTS OFF TO
1.	Tampa Bay Buccaneers	361
2.	New England Patriots	322
3.	Pittsburgh Steelers	299
	Dallas Cowboys	299
5.	Baltimore Ravens	291

 The Steelers have forced a turnover in 44 games since the start of the 2019 season, which is tied for the sixth-most in the NFL over the span.

NFL MOST GAMES WITH AT LEAST ONE TAKEAWAY SINCE 2019

RANK	TEAM	GAMES
1.	Tampa Bay Buccaneers	47
	Minnesota Vikings	47
3.	Seattle Seahawks	46
	Baltimore Ravens	46
5.	New England Patriots	45
	Indianapolis Colts	45
6.	Pittsburgh Steelers	44
	Buffalo Bills	44
	Kansas City Chiefs	44

· The Steelers have forced multiple turnovers in 32 games since the start of the 2019 season, which leads the NFL over the span.

NFL MOST GAMES WITH MULTIPLE TAKEAWAYS SINCE 2019

RANK	TEAM	GAMES
1.	Pittsburgh Steelers	32
2.	Indianapolis Colts	29
3.	New England Patriots	28
4.	Tampa Bay Buccaneers	26
	Buffalo Bills	26
	Dallas Cowboys	26

· Pittsburgh has forced three or more turnovers in 12 different games since the start of the 2019 season, which is tied for the fourth-most in the NFL over the

MOST GAMES WITH THREE TAKEAWAYS SINCE 2019

RANK	TEAM	GAMES
1.	New England Patriots	15
2.	New Orleans Saints	13
	Dallas Cowboys	13
4.	Pittsburgh Steelers	12
	Tennessee Titans	12
	Arizona Cardinals	12

· Pittsburgh has forced four or more turnovers in seven different games since the start of the 2019 season, which is tied for the fourth-most in the NFL over the span.

RANK	TEAM	GAMES
1.	New England Patriots	9
2.	Buffalo Bills	8
	Dallas Cowboys	8
4.	Pittsburgh Steelers	7
5.	Tampa Bay Buccaneers	6

- · Pittsburgh picked off Cincinnati QB Joe Burrow four times in Week 1. The four interceptions are tied for the second-most by the franchise in a season opener. The Steelers registered five in 1992 (at Houston Oilers) and 1980 (vs. Houston Oilers).
- Pittsburgh registered four interceptions in a game for the first time since Nov. 22, 2020 (at Jacksonville).
- S Minkah Fitzpatrick, LB T.J. Watt, CB Ahkello Witherspoon and CB Cam **Sutton** all registered interceptions against the Bengals.
- · The Steelers had not had four different players registered interceptions in the same game since Nov. 16, 2017, at Tennessee (Robert Golden, Mike Hilton, Sean Davis and Coty Sensabaugh).
- Pittsburgh has recorded 59 interceptions since the start of the 2019 season, which is the second-most in the NFL over the span.

NFL MOST INTERCEPTIONS SINCE 2019

RANK	TEAM	INT
1.	New England Patriots	72
2.	Pittsburgh Steelers	59
3.	Buffalo Bills	58
4.	Minnesota Vikings	53
5.	Indianapolis Colts	52

 Pittsburgh has recovered 35 opponent fumbles since the start of the 2019 season, which is tied for third-most in the NFL over the span.

NFL MOST FUMBLE RECOVERIES SINCE 2019

RANK	TEAM	FR
1.	Tampa Bay Buccaneers	40
2.	Baltimore Ravens	36
3.	Pittsburgh Steelers	35
	Arizona Cardinals	35
	Dallas Cowboys	35

· Pittsburgh has registered 51 forced fumbles since the start of the 2019 season, which is the fifth-most in the NFL over the span.

NFL MOST FORCED FUMBLES SINCE 2019

RANK	TEAM	FF
1.	Arizona Cardinals	58
2.	San Francisco 49ers	57
3.	Tampa Bay Buccaneers	56
4.	Baltimore Ravens	54
5	Pittshurgh Steelers	51

PITTSBURGH 311

Pittsburgh limited Tampa Bay to just 304 yards of total offense in Week 6. The Steelers have held 24 opponents to 311 total yards or less since the start of the ACTIVE NFL TACKLE LEADERS BY DEFENSIVE TACKLES 2019 season, which is tied for the fifth-most in the NFL over the span.

MOST GAMES OF 311 VARDS ALLOWED OR LESS SINCE 2019

RANK	TEAM	GAMES
1.	San Francisco 49ers	35
2.	Buffalo Bills	31
3.	New England Patriots	26
4.	Baltimore Ravens	25
5.	Pittsburgh Steelers	24
	New Orleans Saints	24
	Philadelphia Eagles	24
	Tampa Bay Buccaneers	24
	L.A. Rams	24

LET MY CAMERON GO

• DT Cameron Heyward's 70.0 career sacks are the most by a Steelers' defensive lineman since 1982, third-most by an active NFL defensive tackle, fifth-most in franchise history and fourth-most by a Steeler since 1982.

STEELERS DEFENSIVE LINEMAN CAREER SACK LEADERS SINCE 1982

RANK	PLAYER, YEARS	SACKS
1.	Cameron Heyward, 2011-22	70.0
2.	Keith Willis, 1982-91	59.0
3.	Aaron Smith, 1999-2011	44.0
4.	Stephon Tuitt, 2014-20	34.5
5.	Brett Keisel, 2002-14	30.0

STEELERS CAREER SACK LEADERS

RANK	PLAYER, YEARS	SACKS
1.	James Harrison, 2002, 2004-12, 2014-17	80.5
2.	Jason Gildon, 1994-2003	77.0
3.	L.C. Greenwood, 1969-81	73.5
4.	T.J. Watt, 2017-22	73.0
5.	Cameron Heyward, 2011-22	70.0
6.	Joe Greene, 1969-81	66.0
7.	Joey Porter, 1999-2006	60.0
8.	Keith Willis, 1982-91	59.0
9.	LaMarr Woodley, 2007-13	57.0
10.	Greg Lloyd, 1998-97	53.5

ACTIVE NFL SACK LEADERS BY DEFENSIVE TACKLES

RANK	PLAYER	SACKS
1.	Aaron Donald	102.0
2.	Calais Campbell	96.5
3.	Cameron Heyward	70.0
4.	Fletcher Cox	61.0
5.	Chris Jones	54.5

· Heyward's 102 tackles for loss are the third-most by an active NFL defensive tackle.

ACTIVE NFL TFL LEADERS BY DEFENSIVE TACKLES

RANK	PLAYER	TFL
1.	Calais Campbell	163
2.	Aaron Donald	156
3.	Cameron Heyward	102
4.	Fletcher Cox	79
5.	Akiem Hicks	73

Heyward's 569 tackles are the second-most by an active NFL defensive tackle.

RANK	PLAYER	TACKLES
1.	Calais Campbell	785
2.	Cameron Heyward	569
3.	Aaron Donald	466
4.	Fletcher Cox	456
5.	DeForest Buckner	416

Heyward's 43 passes defended rank second among active NFL defensive tackles.

ACTIVE NFL PASSES DEFENDED LEADERS BY DEFENSIVE TACKLES

RANK	PLAYER	PDS
1.	Calais Campbell	56
2.	Cameron Heyward	43
3.	Chris Jones	32
4.	DeForest Buckner	18
5.	Jordan Phillips	17
	A'Shawn Robinson	17
	Aaron Donald	17

Heyward's 255 tackles lead the NFL among defensive tackles since the start of the 2019 season.

NEL TACKLE LEADERS BY DEFENSIVE TACKLES SINCE 2019

RANK	PLAYER	TACKLES
1.	Cameron Heyward	255
2.	Christian Wilkins	230
3.	Jonathan Allen	216
4.	DeForest Buckner	215
5.	Grady Jarrett	205

· Heyward's 19 passes defended lead all defensive tackles in the NFL since the start of the 2019 season.

NFL PASSES DEFENDED LEADERS BY DEFENSIVE TACKLES SINCE 2019

RANK	PLAYER	PDS
1.	Cameron Heyward	19
2.	Chris Jones	16
3.	Jeffrey Simmons	15
4.	Derrick Brown	14
5.	Christian Wilkins	12

· Heyward's 25.0 sacks are the fourth-most among defensive tackles in the NFL since the start of the 2019 season.

NFL SACK LEADERS BY DEFENSIVE TACKLES SINCE 2019

	RANK	PLAYER	SACKS
J	1.	Aaron Donald	42.5
	2.	Chris Jones	30.5
	3.	DeForest Buckner	27.0
	4.	Cameron Heyward	25.0
	5.	Arik Armstead	20.5
		Jonathan Allen	20.5

· Heyward's 37 tackles for loss are the second-most among defensive tackles in the NFL since the start of the 2019 season.

NEL TACKLES FOR LOSS LEADERS BY DEFENSIVE TACKLES SINCE 2019

RANK	PLAYER	TFLS
1.	Aaron Donald	59
2.	Cameron Heyward	37
3.	DeForest Buckner	32
4.	Larry Ogunjobi	29
	Grady Jarrett	29

- · Heyward registered his 10th sack of the season in Week 18 at Baltimore, which secured his second career (had 12.0 in 2017) double-digit sack season.
- Heyward is the only defensive lineman in franchise history with 9.0 or more sacks in at least four seasons.

STEFLERS DEFENSIVE LINEMAN SINGLE-SEASON SACK LEADERS

RANK	PLAYER. YEAR	SACKS
1.	Keith Willis, 1983	14.0
2.	Cameron Heyward, 2017	12.0
	Keith Willis, 1986	12.0
4.	Stephon Tuitt, 2020	11.0
5.	Cameron Heyward, 2021	10.0
6.	Cameron Heyward, 2019	9.0
7.	Ray Seals, 1995	8.5
8.	Cameron Heyward, 2018	8.0
	Aaron Smith, 2004	8.0
	Kimo von Oelhoffen, 2003	8.0
	Aaron Smith, 2001	8.0

· Heyward's six seasons of 7.0 or more sacks are tied for the eighth-most by a defensive tackle since 1982.

MOST 7.0+ SACK SEASONS BY DEFENSIVE TACKLE SINCE 1982

RANK	PLAYER, YEARS	SEASONS
1.	John Randle	12
2.	Steve McMichael	9
3.	Aaron Donald	8
4.	Calais Campbell	7
	Warren Sapp	7
	Henry Thomas	7
	Trevor Pryce	7
8.	Cameron Heyward	6
	Geno Atkins	6
	Ray Childress	6
	Justin Smith	6

FITZPATRICK DOES IT AGAIN

- S Minkah Fitzpatrick registered eight tackles (five solo), two passes defensed and one interception in Week 4 vs. N.Y. Jets. He intercepted OB Zach Wilson at the Jets' 38-vard line and returned it to the four-vard line (Steelers scored three plays later to take a 13-10 lead in the third quarter).
- Fitzpatrick registered his third interception of the season and 16th of his career.
- · Fitzpatrick posted his third season for the Steelers with at least three interceptions.
- · Fitzpatrick's 14 interceptions are tied for the fourth-most in the NFL since the start of the 2019 season.

NEL INTERCEPTION LEADERS SINCE 2019

RANK	PLAYER	INTS
1.	J.C. Jackson	22
2.	Trevon Diggs	17
3.	Xavien Howard	16
4.	Minkah Fitzpatrick	14
	Justin Simmons	14
	Tyrann Mathieu	14

· Fitzpatrick's 19 total takeaways (14 interceptions and five fumble recoveries) are the second-most in the NFL since the start of the 2019 season.

NFL TAKEAWAY (INT AND FR) LEADERS SINCE 2019

RANK	PLAYER	INT.	FR	TOT.
1.	J.C. Jackson	22	2	24
2.	Minkah Fitzpatrick	14	5	19
3.	Xavien Howard	16	2	18
	Tyrann Mathieu	14	4	18
5.	Trevon Diggs	17	0	17

· Fitzpatrick's 23 combined interceptions (14), forced fumbles (four) and fumble recoveries (five) are the fourth-most in the NFL since the start of the 2019 season.

NFL COMBINED (INT. FF. FR) LEADERS SINCE 2019

RANK	PLAYER	INT.	FF	FR	TOT.
1.	Shaquille Leonard	9	13	5	27
2.	T.J. Watt	4	15	7	26
3.	J.C. Jackson	22	1	2	25
4.	Minkah Fitzpatrick	14	4	5	23
5.	Xavien Howard	16	3	2	21

- · Fitzpatrick recorded six tackles (two solo), one pass defensed and one interception in Week 2 vs. New England. He intercepted a pass from Patriots' QB Mac Jones at the Steelers' 21-yard line and returned it 13 yards.
- · Fitzpatrick was the first Steelers player with an interception in each of the first two games of the season since Troy Polamalu in 2010.
- Fitzpatrick is the 10th player in franchise history to pick off passes in each of the Steelers first two games.

STEELERS WITH INTERCEPTIONS IN FIRST TWO GAMES OF SEASON

PLAYER, SPAN
Minkah Fitzpatrick, 09/11/2022 - 09/18/2022
Troy Polamalu, 09/12/2010 - 09/19/2010
Troy Polamalu, 09/07/2018 - 09/14/2008
Rod Woodson, 09/01/1996 - 09/08/1996
Darren Perry, 09/04/1994 - 09/11/1994
Rod Woodson, 09/05/1993 - 09/12/1993
Darren Perry, 09/06/1992 - 09/13/1992
Larry Griffin, 09/06/1992 - 09/13/1992
Dwayne Woodruff, 09/08/1985 - 09/16/1985
Donnie Shell, 09/07/1980 - 09/14/1980
Jack Lambert, 09/03/1979 - 09/09/1979
Glen Edwards, 09/16/1973 - 09/23/1973
Jack Ham, 09/17/1972 - 09/24/1972

- · Fitzpatrick recorded 14 tackles (10 solo), one interception return for TD, one pass defensed and blocked the Bengals game-wining PAT to send the game into overtime in Week 1.
- Fitzpatrick intercepted a pass from Cincinnati QB Joe Burrow at the Bengals' 31yard line and returned it for a TD that gave the Steelers a 7-0 first-quarter lead.

- He became the fourth player in NFL history with an interception return for TD in four of his first five seasons, joining Nate Clements, Pro Football Hall of Famer Ken Houston and Deion Jones.
- players.

NEL ACTIVE DEFENSIVE TOUCHDOWN LEADERS

RANK	PLAYER	TDS
1.	Marcus Peters	7
2.	Eddie Jackson	6
3.	Minkah Fitzpatrick	5
	Deion Jones	5
5.	Eight players tied with	4

• Fitzpatrick's five defensive TDs lead the NFL since he entered the League in 2018. MOST TACKLES THROUGH SEVEN GAMES IN FRANCHISE HISTORY

NFL DEFENSIVE TOUCHDOWN LEADERS SINCE 2018

RANK	PLAYER	TDS
1.	Minkah Fitzpatrick	5
2.	Eddie Jackson	4
	Marcus Peters	4
	Darius Slay	4
5.	Seven players tied with	3

• Fitzpatrick has two career multi-interception games (2018-22).

ALEX(ANDER) THE GREAT

• LB **Alex Highsmith** ranks third in the NFL with 6.5 sacks.

NFL SACK LEADERS IN 2022

RANK	PLAYER	SACKS
1.	Nick Bosa	7.0
	Micah Parsons	7.0
3.	Alex Highsmith	6.5
4.	Seven players tied with	6.0

- · Highsmith has recorded 9.5 sacks in his last 10 games, which dates back to Week 16 of the 2021 season.
- · His 9.5 sacks are the third-most in the NFL over the span.

NFL SACK LEADERS SINCE WEEK 16 OF 2021

RANK	PLAYER	SACKS
1.	Cameron Jordan	11.0
2.	Von Miller	10.0
3.	Alex Highsmith	9.5
4.	Rashan Gary	9.0
	Maxx Crosby	9.0

- Highsmith has also recorded three strip sacks in his last 10 games, which dates Jack is the first player in franchise history with 10 or more tackles in the first back to Week 16 of the 2021 season.
- His three strip sacks are tied for the most in the NFL over the span.

NFL STRIP SACK LEADERS SINCE WEEK 16 OF 2021

RANK	PLAYER	STRIP SACKS
1.	Alex Highsmith	3
	Trevis Gipson	3
	Jadeveon Clowney	3
	Hasson Reddick	3
5.	10 players tied with	2

- Highsmith recorded nine tackles (six solo), 3.0 sacks, four OB hits, two tackles for loss and one forced fumble in the Week 1 victory at Cincinnati.
- His 3.0 sacks and four OB hits were both career highs.
- Fitzpatrick's five defensive TDs rank tied for third in the NFL among active Highsmith registered 2.0 sacks, tackle for loss, three QB hits and forced fumble in the first half against the Bengals, including a forced fumble that led to a DT Cam Heyward fumble recovery.
 - · Highsmith recorded eight tackles (six solo), 1.5 sacks, two QB hits and two tackles for loss in the Week 3 loss at Cleveland.
 - · Highsmith recorded his second multi-sack game of the season and fifth of his career (last came at Cincinnati in Week 1).

NEW JACK CITY

- LB Myles Jack leads the Steelers and ranks seventh in the NFL with 68 tackles.
- · His 68 tackles are the second-most through seven games in franchise history.

RANK	PLAYER. YEAR	TACKLES
1.	Lawrence Timmons, 2010	72
2.	Myles Jack, 2022	68
3.	James Farrior, 2005	63
4.	Lawrence Timmons, 2014	62
5.	Devin Bush, 2019	59
	Lawrence Timmons, 2013	59

• Jack needs nine stops this week to equal Lawrence Timmons' total of 76 (2010) for the most tackles through eight games in franchise history.

MOST TACKLES THROUGH EIGHT GAMES IN FRANCHISE HISTORY

RANK	PLAYER. YEAR	TACKLES
1.	Lawrence Timmons, 2010	76
2.	Lawrence Timmons, 2013	70
3.	James Farrior, 2005	69
4.	Myles Jack, 2022	68
5.	Lawrence Timmons, 2014	66
	Devin Bush, 2019	66

· Jack has registered 10 or more tackles in four of the first seven games this season (Bengals, 10; Patriots, 13; Browns, 12; Dolphins 10).

MOST DOUBLE DIGIT TACKLE GAMES IN SINGLE-SEASON FRANCHISE HISTORY

RANK	PLAYER, YEAR	TACKLES
1.	Lawrence Timmons, 2014	7
2.	James Farrior, 2008	7
	James Farrior, 2003	7
4.	Lawrence Timmons, 2010	6
5.	Three players tied with	5
t-8.	Myles Jack, 2022	4

- three games of a season.
- Jack is the first Steelers player with 10 or more tackles in three consecutive games since James Farrior in 2008.
- · Jack is the third player in franchise history with 10 or more tackles in three consecutive games (Earl Holmes, 2001, and James Farrior, 2006, 2008, 2008).
- · Jack and Jonathan Owens (Houston) are the only players in the NFL with 10 or more tackles in each of the first three games this season.

BOZ IN THE CLUTCH

K Chris Boswell has registered 10 career game-winning field goals (last five min. of the fourth quarter or overtimes), which ranks second in franchise history.

MOST GAME-WINNING FG IN LAST 5 MINUTES OF 4TH QUARTER OR **OVERTIME (REGULAR AND POSTSEASON) IN FRANCHISE HISTORY**

RANK	KICKER. YEARS	FGM
1.	Jeff Reed, 2002-10	11
2.	Chris Boswell, 2015-current	10
3.	Gary Anderson, 1982-94	9
4.	Shaun Suisham, 2010-14	7
5.	Norm Johnson, 1995-98	4

ROSWELL GAME-WINNING EG IN LAST 5 MINUTES OF 4TH OUARTER OR OVERTIME (REGULAR AND POSTSEASON)

YD	DATE	OPP	Q	TIME	PRE	POST	FINAL
18	11/8/2015	vs Oak	4	0:02	35-35	38-35	W, 38-35
35	1/9/2016	at Cin	4	0:14	15-16	18-16	W, 18-16
33	11/12/2017	at Ind	4	0:00	17-17	20-17	W, 20-17
53	11/26/2017	vs GB	4	0:00	28-28	31-28	W, 31-28
38	12/4/2017	at Cin	4	0:00	20-20	23-20	W, 23-20
46	12/10/2017	vs Bal	4	0:42	36-38	39-38	W, 39-38
35	12/30/2018	vs Cin	4	1:56	13-13	16-13	W, 16-13
37	10/17/2021	vs Sea	0T		20-20	23-20	W, 23-20 (ot)
40	11/8/2021	vs Chi	4	0:26	26-27	29-27	W, 29-27
36	12/9/2021	at Bal	0T	1:56	13-13	16-13	W, 16-13
53	9/11/2022	at Cin	OT	0:00	20-20	23-20	W, 23-20

- Boswell has made 12 of 15 career field goals (80.0%) in the final two minutes of regulation and overtime.
- Boswell was one of two kickers in the NFL in 2021 with three or more field goals made in a single guarter (and both came in the fourth guarter, Week 9 vs. Chicago, and Week 15 vs. Tennessee).
- Boswell was the first kicker in the NFL with three or more field goals made in multiple fourth quarters in the same season since Cairo Santos (Kansas City) in Week 2 and Week of 2016.

WIZARD OF BOZ

- K Chris Boswell connected on field goals of 55 and 25-yards in Week 6 vs. Tampa Bay.
- · Since joining the Steelers in 2015, Boswell is 194-of-222 field goal attempts (87.4%), including 85-of-106 (80.2%) on attempts of 40 yards or longer.
- Boswell ranks third in field goal percentage (87.4%) among all NFL kickers with at least 200 field goal attempts since the start of the 2015 season.

FG PERCENTAGE LEADERS SINCE 2015 (MIN. 200 ATTEMPTS)

RANK	KICKER	M-A	FG%
1.	Justin Tucker	243-265	91.7
2.	Graham Gano	178-202	88.1
3.	Chris Boswell	194-222	87.4
4.	Robbie Gould	186-213	87.3
5.	Jason Myers	176-206	85.4

- · Boswell connected on field goals of 51 and 59-yards in Week 4 vs. N.Y. Jets. He registered the second game of his career with multiple field goals of 50 yards or longer (Nov. 8, 2021 vs. Chicago).
- Boswell is one of five kickers in the NFL with multiple field goals of 50 yards or longer in a single game since the start of the 2021 season.

- Boswell connected on three field goals (20, 48 and 53 yards) at Cincinnati in Week 1, including the 53-yarder with 0:00 remaining in overtime that gave the Steelers a 23-20 victory.
- · Boswell's 87.4 field goal percentage is the second-highest in Steelers history among kickers with at least 100 field goal attempts.

STEELERS ALL-TIME FG PERCENTAGE LEADERS (MIN. 100 ATTEMPTS)

RANK	KICKER, YEARS	FGM-FGA	FG%
1.	Shaun Suisham, 2010-14	124-141	87.9
2.	Chris Boswell, 2015-current	194-222	87.4
3.	Norm Johnson, 1995-98	105-127	82.7
4.	Jeff Reed, 2002-10	204-249	81.9
5.	Gary Anderson, 1982-94	309-395	78.2

· Boswell became the third player in team history with at least 150 field goals made in Week 2 of 2021.

STEFLERS ALL-TIME EG MADE LEADERS

RANK	KICKER, YEARS	FGM
1.	Gary Anderson, 1982-94	309
2.	Jeff Reed, 2002-10	204
3.	Chris Boswell, 2015-current	194
4.	Roy Gerela, 1971-78	146
5.	Shaun Suisham, 2010-14	124

- · Boswell has registered 32 career games with three or more field goals made.
- Boswell has connected on four or more field goals in a single game 12 times in his career
- Boswell made a franchise record 25 consecutive field goals, which was the longest active streak in the NFL when it ended in Week 11 of 2020 at Jacksonville.
- Boswell's streak of 20 consecutive field goals made was snapped in Week 14 at Minnesota. His 20 consecutive field goals made is the fourth-longest in franchise

MOST CONSECUTIVE FG IN STEELERS HISTORY

RANK	KICKER. YEARS	CONSECUTIVE FGS
1.	Chris Boswell, 2019-20	25
2.	Shaun Suisham, 2013-14	24
3.	Jeff Reed, 2004-05	22
4.	Chris Boswell, 2021	20
5.	Gary Anderson, 1994	19
	Jeff Reed, 2007-08	19
7.	Gary Anderson, 1985	18
8.	Chris Boswell, 2016-17	17
	Norm Johnson, 1997	17
10.	Chris Boswell, 2017	16
	Shaun Suisham, 2012-13	16

BOZ FROM 50-PLUS

- K Chris Boswell connected on a 55-yard field goal with 4:12 remaining in the second quarter that gave the Steelers a 10-6 lead in Week 6 vs. Tampa Bay.
- Boswell connected on field goals of 51 and 59-yards in Week 4 vs. N.Y. Jets. He registered the second game of his career with multiple field goals of 50 yards or longer (Nov. 8, 2021 vs. Chicago).
- Boswell is one of five kickers in the NFL with multiple field goals of 50 yards or longer in a single game since the start of the 2021 season.
- Boswell has connected on 20 of his last 23 field goals of 50+ yards, including 15 of his last 17.

longest such streak in franchise history.

MOST CONSECUTIVE FG MADE FROM 50+ YARDS IN STEELERS HISTORY

RANK	KICKER. SPAN	STREAK
1.	Chris Boswell, 11/03/2019 - 12/5/2021	9
2.	Chris Boswell, 11/16/2017 - 11/08/2018	5
3.	Jeff Reed, 12/01/2002 - 10/17/2004	4
4.	Kris Brown, 11/12/2000 - 10/14/2001	3

· Boswell's nine straight made field goals of 50+ yards was tied for the 10thlongest such streak in the NFL since the start of the 1983 season.

MOST CONSECUTIVE FG MADE FROM 50+ YARDS SINCE 1983

RANK	KICKER, TEAM (SPAN)	STREAK
1.	Stephen Hauschka, Sea-Buf (9/20/2015-11/19/2017)	13
2.	Robbie Gould, Chi (11/18/2010 - 10/10/2013)	12
	Blair Walsh, Min (09/09/2012 - 09/29/2013)	12
	Justin Tucker, Bal (12/27/2015 - 12/18/2016)	12
	Matt Prater, Det (01/03/2016 - 09/24/2017)	12
5.	Younghoe Koo, Atl (12/08/2019 - 10/31/2021)	11
	Tony Zendejas, Hou-LAN (11/13/1988 - 10/31/1993)	11
7.	Jason Hanson, Det (11/22/2007 - 11/08/2009)	10
	Jason Sanders, Mia (10 12/01/2019 - 11/29/2020)	10
	Ryan Longwell, Min (09/14/2008 - 10/23/2011)	10
10.	Chris Boswell, Pit (11/03/2019 - 12/5/2021)	9
	Adam Vinatieri, Ind (10/04/2015 - 10/09/2016)	9
	Justin Tucker, Bal (10/15/2017 - 11/18/2018)	9
	Matt Bryant, Atl (11/11/2010 - 11/10/2013)	9
	Matt Bryant, Atl (11/05/2017 - 11/18/2018)	9
15.	Morten Andersen, Atl (10/01/1995 - 10/20/1996)	8
	Phil Dawson, SF (11/10/2013 - 10/13/2014)	8
	Robbie Gould, Chi-SF (12/20/2015 - 11/12/2018)	8
	Harrison Butker, KC (12/01/2019 - 10/17/2021)	8
	Brandon McManus, Den (09/27/2020 - 12/06/2020)	8
	Stephen Gostkowski, NE (12/01/2013 - 11/15/2015)	8

- · Boswell has made 22-of-27 (81.5%) field goal attempts in his NFL career from 50 yards or further, including franchise-best 59-yards in Week 9 of 2020 at AT&T Stadium against Dallas and Week 4 of 2022 at Acrisure Stadium against N.Y. Jets.
- No kicker made a field goal of at least 50 yards in the first nine seasons of Acrisure Stadium (2001-09). Prior to Boswell joining the Steelers in 2015, Acrisure Stadium witnessed just four field goals of at least 50 yards.
- Boswell has 18 field goals of at least 50 yards at Acrisure Stadium in his career.
- Boswell's 22 field goals made from 50-plus yards are the most in Steelers history (Gary Anderson and Jeff Reed shared the previous franchise record with eight).

HIGHEST 50+ YARD FG PERCENTAGE FRANCHISE HISTORY (MIN. 15 50+ FGA)

RANK	PLAYER	FG-FGA	PCT.
1.	Chris Boswell	22-27	81.5
2.	Jeff Reed	8-17	47.1
3.	Gary Anderson	8-27	29.6

Boswell's recent streak of nine straight made field goals of 50+ yards was the HIGHEST 50+ YARD FG PERCENTAGE DURING SUPER BOWL ERA (MIN. 20 50+ FGA)

RANK	PLAYER	FG-FGA	PCT.
1.	Jeff Wilkins	20-24	83.3
2.	Chris Boswell	22-27	81.5
3.	Stephen Gostkowski	32-43	74.4
4.	Matt Prater	66-89	74.2
5.	Justin Tucker	51-69	73.9

LONGEST EG IN FRANCHISE HISTORY

RANK	PLAYER (DATE, OPP.)	FG
1.	Chris Boswell (10/2/22 vs. N.Y. Jets)	59
	Chris Boswell (11/8/20 at Dallas)	59
3.	Chris Boswell (9/19/21 vs. Las Vegas)	56
4.	Chris Boswell (10/16/22 vs. Tampa Bay)	55
	Gary Anderson (11/25/84 vs. San Diego)	55
	Kris Brown (10/14/01 at Kansas City)	55
7.	Chris Boswell (11/8/21 vs. Chicago)	54
	Gary Anderson (12/8/91 at Houston)	54
9.	Chris Boswell (9/1/22 at Cincinnati)	53
	Chris Boswell (12/5/21 vs. Baltimore)	53
	Chris Boswell (11/26/17 vs. Green Bay)	53
	Gary Anderson (10/21/84 at Indianapolis)	53
	Jeff Reed (11/8/10 at Cincinnati)	53
	Jeff Reed (9/21/08 at Philadelphia)	53
	Shaun Suisham (11/9/14 at N.Y. Jets)	53

LONGEST FG IN ACRISURE STADIUM HISTORY

RANK	PLAYER, TEAM (DATE, OPP.)	FG
1.	Chris Boswell, Pittsburgh (10/2/22 vs. N.Y. Jets)	59
2.	Chris Boswell, Pittsburgh (9/19/21 vs. Las Vegas)	56
3.	Chris Boswell (10/16/22 vs. Tampa Bay)	55
4.	Chris Boswell, Pittsburgh (11/8/21 vs. Chicago)	54
5.	Chris Boswell, Pittsburgh (12/5/21 vs. Baltimore)	53
	Chris Boswell, Pittsburgh (11/26/17 vs. Green Bay)	53
	Dan Bailey, Dallas (11/13/16 at Pittsburgh)	53
8.	Chris Boswell, Pittsburgh (9/18/22 vs. New England)	52
	Chris Boswell, Pittsburgh (11/8/21 vs. Chicago)	52
	Chris Boswell, Pittsburgh (10/17/21 vs. Seattle)	52
	Chris Boswell, Pittsburgh (12/10/17 vs. Baltimore)	52
	Jeff Reed, Pittsburgh (9/12/10 vs. Atlanta)	52
	Justin Tucker, Baltimore (10/1/15 at Pittsburgh)	52

• Boswell has made five field goals of 50 yards or longer in 2022 (on six attempts), which is tied for the most in the NFL this season.

MOST 50+ YARD FIELD GOALS IN 2022

RANK	KICKER	FGM
1.	Chris Boswell	5
	Justin Tucker	5
	Daniel Carlson	5
4.	Brett Maher	4
	Graham Gano	4
	Evan McPherson	4
	Chase McLaughlin	4

 Boswell has made 13 field goals of 50 yards or longer since the start of the 2021 season, which is tied for the most in the NFL over the span.

MOST 50+ YARD FIELD GOALS SINCE 2021

RANK	KICKER	FGM
1.	Chris Boswell	13
	Evan McPherson	13
3.	Graham Gano	11
	Justin Tucker	11
	Daniel Carlson	11

 Boswell made eight field goals of 50 yards or longer in 2021 – the most by a Steelers kicker in a single season and second-most in the NFL.

MOST 50+ YARD FIELD GOALS IN SINGLE-SEASON STEELERS HISTORY

RANK	KICKER. YEAR	FGM
1.	Chris Boswell, 2021	8
2.	Chris Boswell, 2022	4
	Chris Boswell, 2017	4
4.	Chris Boswell, 2015	2
	Kris Brown, 2001	2
	Jeff Reed, 2010	2
	Jeff Reed, 2004	2

 His eight 50+-yard field goals in 2021 were tied for the fifth-most in an NFL single season since 2000.

MOST 50+ YARD FIELD GOALS SINCE 2000

RANK	KICKER, YEAR	FGM
1.	Brandon McManus, 2020	10
	Justin Tucker, 2016	10
	Blaire Walsh, 2012	10
4.	Evan McPherson, 2021	9
t-5.	Chris Boswell, 2021	8

				<u>.</u>	MERICAN	FOOTBALL	CONFEREN	CF				
EAST DIVISION					EIIIOAII	OOTBALL	COM ENEM	-				
TEAM	W	L	Т	PCT	PF	PA	NET PTS	HOME	AWAY	CONF	DIV	STREAK
Buffalo Bills	5	1	0	.833	176	81	95	2-0-0	3-1-0	4-1-0	0-1-0	Won 3
New York Jets	5	2	0	.714	159	137	22	1-2-0	4-0-0	4-2-0	1-0-0	Won 4
Miami Dolphins	4	3	0	.571	147	165	-18	3-1-0	1-2-0	4-2-0	2-1-0	Won 1
New England Patriots	3	4	0	.429	155	146	9	1-2-0	2-2-0	2-2-0	0-1-0	Lost 1
NORTH DIVISION												
TEAM	W	L	Т	PCT	PF	PA	NET PTS	HOME	AWAY	CONF	DIV	STREAK
Baltimore Ravens	4	3	0	.571	181	161	20	2-2-0	2-1-0	4-2-0	2-0-0	Won 1
Cincinnati Bengals	4	3	0	.571	173	132	41	2-1-0	2-2-0	2-2-0	0-2-0	Won 2
Cleveland Browns	2	5	0	.286	168	186	-18	1-3-0	1-2-0	1-4-0	1-1-0	Lost 4
Pittsburgh Steelers	2	5	0	.286	107	162	-55	1-2-0	1-3-0	1-5-0	1-1-0	Lost 1
SOUTH DIVISION												
TEAM	w	L	т	PCT	PF	PA	NET PTS	HOME	AWAY	CONF	DIV	STREAK
Tennessee Titans	4	2	0	.667	115	128	-13	2-1-0	2-1-0	3-1-0	2-0-0	Won 4
Indianapolis Colts	3	3	1	.500	113	140	-27	2-1-0	1-2-1	3-3-1	1-3-1	Lost 1
Jacksonville Jaquars	2	5	0	.286	155	137	18	1-2-0	1-3-0	2-2-0	1-2-0	Lost 4
Houston Texans	1	4	1	.250	106	137	-31	0-1-1	1-3-0	1-3-1	1-0-1	Lost 1
WEST DIVISION												
TEAM	W	L	Т	PCT	PF	PA	NET PTS	HOME	AWAY	CONF	DIV	STREAK
Kansas City Chiefs	5	2	0	.714	223	172	51	2-1-0	3-1-0	2-2-0	2-0-0	Won 1
Los Angeles Chargers	4	3	0	.571	164	189	-25	2-2-0	2-1-0	4-2-0	2-1-0	Lost 1
Las Vegas Raiders	2	4	0	.333	163	150	13	2-1-0	0-3-0	2-3-0	1-2-0	Won 1
Denver Broncos	2	5	0	.286	100	115	-15	2-2-0	0-3-0	1-4-0	0-2-0	Lost 4
				1	IATIONAL I	FOOTBALL	CONFEREN	CE				
EAST DIVISION												
TEAM	W	L	Т	PCT	PF	PA	NET PTS	HOME	AWAY	CONF	DIV	STREAK
Philadelphia Eagles	6	0	0	1.000	161	105	56	3-0-0	3-0-0	5-0-0	2-0-0	Won 6
New York Giants	6	1	0	.857	150	130	20	3-1-0	3-0-0	3-1-0	0-1-0	Won 4
Dallas Cowboys	5	2	0	.714	134	104	30	3-1-0	2-1-0	4-2-0	2-1-0	Won 1
Washington Commanders	3	4	0	.429	125	156	-31	2-2-0	1-2-0	2-3-0	0-2-0	Won 2
NORTH DIVISION												
TEAM	W	L	Т	PCT	PF	PA	NET PTS	HOME	AWAY	CONF	DIV	STREAK
Minnesota Vikings	5	1	0	.833	139	118	21	3-0-0	2-1-0	4-1-0	3-0-0	Won 4
Green Bay Packers	3	4	0	.429	128	146	-18	2-2-0	1-2-0	2-3-0	1-1-0	Lost 3
Chicago Bears	3	4	0	.429	126	132	-6	2-1-0	1-3-0	1-4-0	0-2-0	Won 1
Detroit Lions	1	5	0	.167	146	194	-48	1-2-0	0-3-0	1-4-0	0-1-0	Lost 4
SOUTH DIVISION												
TEAM	W	L	Т	PCT	PF	PA	NET PTS	HOME	AWAY	CONF	DIV	STREAK
Tampa Bay Buccaneers	3	4	0	.429	124	124	0	1-2-0	2-2-0	3-2-0	2-1-0	Lost 2
Atlanta Falcons	3	4	0	.429	163	171	-8	2-1-0	1-3-0	2-3-0	0-2-0	Lost 1
Carolina Panthers	2	5	0	.286	124	149	-25	2-3-0	0-2-0	2-4-0	2-0-0	Won 1
New Orleans Saints	2	5	0	.286	175	200	-25	1-3-0	1-2-0	2-4-0	1-2-0	Lost 2
WEST DIVISION												
TEAM	W	L	Т	PCT	PF	PA	NET PTS	HOME	AWAY	CONF	DIV	STREAK
Seattle Seahawks	4	3	0	.571	183	186	-3	2-1-0	2-2-0	2-3-0	1-1-0	Won 2
Los Angeles Rams	3	3	0	.500	104	126	-22	2-2-0	1-1-0	3-2-0	1-1-0	Won 1
San Francisco 49ers	3	4	0	.429	145	133	12	2-1-0	1-3-0	3-2-0	2-0-0	Lost 2
Arizona Cardinals	3	4	0	.429	156	176	-20	1-3-0	2-1-0	2-3-0	0-2-0	Won 1

STEELERS 2	2022 REGULAR SEA	SON RECORD WHEN	
	2022 SEASON		2022 SEASON
CATEGORY	W-L	CATEGORY	W-L
STEELERS AT ACRISURE STADIUM	1-2	IN SEPTEMBER	1-2
STEELERS ON THE ROAD	1-3	IN OCTOBER	1-3
STEELERS ON GRASS	1-4	IN NOVEMBER	0-0
STEELERS ON ARTIFICIAL TURF	1-1	IN DECEMBER	0-0
STEELERS IN DOMES	0-0	IN JANUARY	0-0
STEELERS IN RETRACTABLE ROOF STADIUMS	0-0		
STEELERS OUTDOORS	0-0	ON SUNDAY NIGHT	0-1
STEELERS INDOORS	0-0	ON THURSDAY NIGHT	0-1
ACRISURE STADIUM ROOF OPEN	0-0	ON MONDAY NIGHT	0-0
ACRISURE STADIUM ROOF CLOSED	0-0	ON SATURDAY	0-0
STEELERS SCORE FIRST	1-0	DAY GAMES	2-3
OPPONENT SCORES FIRST	1-5	KICKOFF AT 12:00 EDT	0-0
STEELERS SCORE ON FIRST POSSESSION	1-0	KICKOFF AT 3:00/3:05/3:15/3:35 EDT	0-0
STEELERS SCORE 20 OR MORE POINTS	2-1	NIGHT GAMES	0-2
STEELERS SCORE 19 OR LESS POINTS	0-4		
STEELERS ALLOW 20 OR MORE	1-3	VS. AFC NORTH OVERALL	1-1
STEELERS ALLOW 19 OR LESS POINTS	1-2	VS. AFC NORTH AT HOME	0-0
		VS. AFC NORTH ON THE ROAD	1-1
STEELERS LEAD AFTER 1ST QUARTER	2-0		
STEELERS TRAIL AFTER 1ST QUARTER	0-5	VS. AFC	1-5
SCORE TIED AFTER 1ST QUARTER	0-0	VS. AFC EAST	0-4
STEELERS LEAD AT HALFTIME	2-1	VS. AFC SOUTH	0-0
STEELERS TRAIL AT HALFTIME	0-4	VS. AFC WEST	0-0
SCORE TIED AT HALFTIME	0-0		
STEELERS LEAD AFTER 3RD QUARTER	2-1	VS. NFC	1-0
STEELERS TRAIL AFTER 3RD QUARTER	0-4	VS. NFC EAST	0-0
SCORE TIED AFTER 3RD QUARTER	0-0	VS. NFC SOUTH	1-0
GAME GOES TO OVERTIME	1-0	VS. NFC NORTH	0-0
		VS. NFC WEST	0-0
STEELERS HAVE + TURNOVER RATIO	1-0		
STEELERS HAVE - TURNOVER RATIO	0-4		
TURNOVER RATIO EVEN	1-1		
0TEEL EDG HAVE 00.00 TOD	0-3		
STEELERS HAVE 30:00+TOP			
STEELERS HAVE LESS THAN 30:00 TOP	2-2		
STEELERS HAVE 100-YARD RUSHER	0-0		
STEELERS HAVE 300 NET PASSING YARDS	0-1		
STEELERS HAVE 1 100-YARD RECEIVER	0-1		
STEELERS HAVE 2 100-YARD RECEIVERS	0-0		
STEELERS WIN COIN TOSS	1-2		
STEELERS LOSE COIN TOSS	1-3		

NO.	NAME	POS			DOB	EXP	COLLEGE	HOMETOWN	HOW AC
i7	Adams Sr., Montravius	DT	6-4	304	7/24/1995	6	Auburn	Vienna, GA	FA '21
27 14	Allen, Marcus Alualu, Tyson	LB DE	6-2 6-3	215 304	8/7/1996 5/12/1987	4 13	Penn State California	Silver Spring, MD Honolulu, HI	D5a '18 UFA '17
i4	Anderson, Ryan	LB	6-2	255	8/12/1994	4	Alabama	Daphne, Ala.	FA '22
1	Boswell, Chris	K	6-2	185	3/16/1991	8	Rice	Fort Worth, TX	FA '15
3	Boykin, Miles	WR	6-4	220	10/12/1996	4	Notre Dame	New Lenox, IL	W '22 (BAL
5	Bush, Devin	LB	5-11		7/18/1998	4	Michigan	Pembroke Pines, FL	D1 '19
1	Claypool, Chase	WR	6-4	238	7/7/1998	3	Notre Dame	Abbotsford, British Columbia, Canada	D2 '20
1	Cole, Mason	OL	6-5	298	3/28/1996	5	Michigan	Tarpon Springs, FL	UFA '22
8	Daniels, James	0L	6-4	327	9/13/1997	5	lowa	Warren, OH	UFA '22
7	Davis, Jesse	0L	6-6	318	9/15/1991	6	Idaho	Asotin, WA	TR '22 (MIN
9	Dotson, Kevin	0L	6-4	321	9/18/1996	3	Louisiana	Plaquemine, LA	D4b '20
14	Edmunds, Terrell	S	6-1	217	1/20/1997	5	Virginia Tech	Danville, VA	D1 '18
19	Fitzpatrick, Minkah	S	6-1	207	11/17/1996	5	Alabama	Old Bridge, NJ	TR '19 (MIA
8	Freiermuth, Pat	TE	6-5	258	10/25/1998	2	Penn State	Merrimac, MA	D2 '21
11	Gentry, Zach	TE	6-8	265	9/10/1996	4	Michigan	Albuquerque, NM	D5 '19
i3	Green, Kendrick	G	6-4	315	12/22/1998	2	Illinois	Peoria, IL	D3 '21
2	Harris, Najee	RB	6-1	242	3/9/1998	2	Alabama	Antioch, CA	D1 '21
•	Harvin III, Pressley	P	6-0	255	9/17/1998	2	Georgia Tech	Alcolu, SC	D7b '21
i0 17	Hassenauer, J.C.	C DT	6-2	295 295	9/15/1995 5/6/1989	3 12	Alabama	Woodbury, MN	FA '19 D1 '11
3	Heyward, Cameron	TE/FB		295	1/22/1999	12 R	Ohio State	Pittsburgh, PA	D6 '22
6	Heyward, Connor Highsmith, Alex	LB	6-4	242	8/7/1997	3	Michigan State Charlotte	Duluth, GA Wilmington, NC	D6 22 D3 '20
0 1	Jack, Myles	LB	6-1	255	9/3/1995	7	UCLA	Scottsdale, AZ	FA '22
6	Jackson, Josh	DB	6-0	196	4/3/1996	4	lowa	Corinth, Texas	FA-21
8	Johnson, Diontae	WR	5-10		7/5/1996	4	Toledo	Ruskin, FL	D3a '19
o 8	Jones, Jamir	LB		255	6/14/1998	2	Notre Dame	Rochester, NY	W '22 (JAX
8	Killebrew, Miles	S		222	5/10/1993	7	Southern Utah	Henderson, NV	D4'16
6	Kuntz, Christian	LS	6-1	228	4/13/1994	2	Duquesne	Pittsburgh, PA	FA '20
2	Loudermilk, Isaiahh	DT	6-7	293	10/10/1997	2	Wisconsin	Howard, KS	D5 '21
5	Maulet, Arthur	CB	5-10	190	7/13/1993	6	Memphis	New Orleans, LA	FA '21
5	Moore Jr., Dan	OT	6-5	315	9/28/1998	2	Texas A&M	Beaumont, TX	D4a '21
1	Norwood, Tre	DB	6-0		4/19/1999	2	Oklahoma	Fort Smith, AR	D7a '21
9	Ogunjobi, Larry	DT		305	6/3/1994	6	Charlotte	Greensboro, NC	FA '22
6	Okorafor, Chukwuma	OL	6-6	320	8/8/1997	5	Western Michigan	Southfield, MI	D3b '18
9	Olszewski, Gunner	WR	6-0	190	11/26/1996	4	Bemidji State	Alvin, TX	UFA '22
4	Pickens, George	WR		200	3/4/2001	R	Georgia	Hoover, AL	D2 '22
_	Pickett, Kenny	QB		220	6/6/1998	R	Pittsburgh	Oakhurst, NJ	D1 '22
2	Pierre, James	CB		185	9/16/1996	3	Florida Atlantic	Deerfield Beach, FL	UDFA '20
0	Reed, Malik	OLB	6-2		8/5/1996	4	Nevada	Dothan, AL	TR '22 (DEN
3	Robinson, Mark	LB		235	8/14/1999	R	Mississippi	Leesburg, GA	D7a '22
•	Rudolph, Mason	QB		235	6/17/1995	5	Oklahoma State	Rock Hill, SC	D3a '18
2	Scott, Trent Sims. Steven	OL.	6-5		1/25/1994 3/31/1997	5	Grambling State	Huntsville, AL	FA '22
2	Sims, Steven Snell Jr., Benny	WR		176		3	Kansas	Houston, TX	FA '21
1	Spillane, Robert	RB LB	6-1	224	2/26/1998 12/14/1995	4	Kentucky Western Michigan	Columbus, OH Oak Park, IL	D4 '19 FA '19
20	Sutton, Cameron	CB		188	2/27/1995	6	Tennessee	Jonesboro, GA	D3a '17
0	Trubisky, Mitch	QB		220	8/20/1994	6	North Carolina	Mentor, OH	UFA '22
29	Wallace, Levi	CB		179	6/12/1995	5	Alabama	Tucson, AZ	UFA '22
10	Warren, Jaylen	RB	5-8		11/1/1998	Ř	Oklahoma State	Cottonwoods Heights, UT	UDFA '22
14	Watt, Derek	FB	6-2		11/7/1992	7	Wisconsin	Pewaukee, WI	UFA '20
25	Witherspoon, Ahkello	CB	6-2		3/21/1995	6	Colorado	Sacramento, CA	TR '21 (SEA
5	Wormley, Chris	DL	6-5	300	10/25/1993	6	Michigan	Toledo, OH	TR '20 (BAL
	eserve (8)					_			
9	Austin III, Calvin	WR		162	3/24/1999	R	Memphis	Memphis, TN	D4 '22
8	Joseph, Karl	S		200	9/8/1993	7	West Virginia	Orlando, FL	FA '21
3	Kazee, Damontae	S		174	6/5/1993	6	San Diego State	San Bernardino, CA	FA '22
8	Leal, DeMarvin	DE	6-4		7/1/2000	R	Texas A&M	San Antonio, TX	D3 '22
3	McNichols, Jeremy	RB WR	5-9	205	12/26/1995	2	Boise State	Santa Margarita, Calif.	FA '20
7	Miller, Anthony	WR DB	5-11 6-1	199 205	10/9/1994	5 D	Memphis	Memphis, TN	FA '21 UDFA '22
0	Platel, Carlins Watt, T.J.	LB	6-4	252	8/15/1999 10/11/1994	R 6	South Carolina Wisconsin	Everett, MA Pewaukee, WI	D1 '17
ractice !	Squad (16)						•		
6	Anenih, David	LB	6-2	245	8/15/1999	R	Houston	Arlington, Texas	FA '22
3	Davis, Carlos	DT	6-2	320	8/22/1996	3	Nebraska	Blue Springs, MO	D7 '20
3	Dawson, Duke	CB	5-10	198	10/13/1995	4	Florida	Cross City, FL	FA '22
8	Dunkle, William	G		330	12/30/1999	R	San Diego State	Chula Vista, CA	FA '22
0	Gilbert, Mark	CB	6-1	192	6/1/1997	2	Duke	Fayetteville, NC	FA '22
3	Huntley, Jason	RB	5-9	195	4/20/1998	2	New Mexico State	Arlington, Texas	D5 '20
4	Leglue, John	OL	6-7		4/17/1996	2	Tulane	Alexandria, LA	FA '20
0	Malone, Josh	WR	6-3	205	3/21/1996	3	Tennessee	Gallatin, TN	FA '22
2	McCollum, Ryan	С	6-5	300	3/4/1998	2	Texas A&M	Spring, TX	W '22 (DET)
6	McFarland Jr., Anthony	RB	5-8	193	3/4/1999	3	Maryland	Hyattsville, MD	D4a '20
7	Riley, Elijah	S	6-0	205	6/12/1998	3	Army	Port Jefferson, NY	W '22 (NYJ
9	Russell, Chapelle	MLB	6-1	230	1/20/1997	3	Temple	Lakewood, NJ	FA '22
5	White, Cody	WR	6-3	215	11/28/1998	2	Michigan State	Novi, MI	FA '20
7	Williams, Rodney	TE	6-4	235	4/10/2000	R	UT Martin	Memphis, TN	FA '22
1	Wilson, Quincy	CB	6-2	193	8/16/1996	6	Florida	Fort Lauderdale, FL	FA '22
9	Wren, Renell	DT	6-5	315	10/23/1995	3	Arizona State	St. Louis, MO	FA '22
							-		
Practice S	Squad Injured (1)								
15	Squad Injured (1) Rashed, Hamilcar	LB	6-2	251	1/2/1998	2	Oregon State	Phoenix, AZ	W '22 (NYJ

EQUACHING 518-F
HEAD COACH: Mile Tomlin
HEAD COACH: Mile Tomlin
ASSISTANTS: John Mitchell (Asst. Head Coach); Teryl Austin (Defensive Coordinator); Matt Canada (Offensive Coordinator); Danny Smith (Special Teams Coordinator); Brian Flores (Senior Defensive Assistant);
Graph Grown (Scooldary); Korl Dumba (Defensive Lind); Eddie Faukine (Numing Backs); Firsman Jackson (Wide Receivers); Pat Meyer (Offensive Lind); Jerry Glasrsky (Inside Lindbackers), Alfredo Roberts
Graph Grown (Senior Defensive Lind); Eddie Faukine (Numing Backs); Firsman Jackson (Wide Receivers); Pat Meyer (Offensive Lind); Jerry Glasrsky (Inside Lindbackers), Alfredo Roberts
Graph Grown (Senior Defensive Lind); Eddie Faukine (Numing Backs); Firsman Jackson (Wide Receivers); Pat Meyer (Offensive Lind); Jerry Glasrsky (Inside Lindbackers), Alfredo Roberts
Graph Grown (Senior Defensive Lind); Eddie Faukine (Numing Backs); Firsman Jackson (Wide Receivers); Pat Meyer (Offensive Lind); Jerry Glasrsky (Inside Lindbackers), Alfredo Roberts
Graph Grown (Senior Defensive Lind); Eddie Faukine (Numing Backs); Firsman Jackson (Wide Receivers); Pat Meyer (Offensive Lind); Jerry Glasrsky (Inside Lindbackers), Alfredo Roberts
Graph Grown (Senior Defensive Lind); Eddie Faukine (Numing Backs); Firsman Jackson (Wide Receivers); Pat Meyer (Offensive Lind); Jerry Glasrsky (Inside Lindbackers), Alfredo Roberts
Graph Grown (Senior Defensive Lind); Eddie Faukine (Numing Backs); Firsman Jackson (Wide Receivers); Pat Meyer (Offensive Lind); Jerry Glasrsky (Inside Lindbackers); Jerry Graph Grown (Senior Defensive Lind); Jerry Graph Graph Grown (Senior Defensive Lind); Jerry Graph Gr

HOW ACQ

HOMETOWN

COLLEGE

	NAME	POS	HT	WT	DOB	EXP	COLLEGE	HOMETOWN	HOW AC
	Rudolph, Mason	QB	6-5	235	6/17/1995	5	Oklahoma State	Rock Hill, SC	D3a '18
	Harvin III, Pressley	P		255	9/17/1998	2	Georgia Tech	Alcolu, SC	D7b '21
	Pickett, Kenny	QB	6-3	220	6/6/1998	R	Pittsburgh	Oakhurst, NJ	D1 '22
	Boswell, Chris	K	6-2	185	3/16/1991	8	Rice	Fort Worth, TX	FA '15
	Trubisky, Mitch	QB	6-2	220	8/20/1994	6	North Carolina	Mentor, OH	UFA '22
	Claypool, Chase	WR	6-4	238	7/7/1998	3	Notre Dame	Abbotsford, British Columbia, Canada	D2 '20
	Boykin, Miles	WR	6-4	220	10/12/1996	4	Notre Dame	New Lenox, IL	W '22 (BAL
	Pickens, George	WR	6-3	200	3/4/2001	R	Georgia	Hoover, AL	D2 '22
		DB	6-0	196		4	lowa		FA-21
	Jackson, Josh				4/3/1996			Corinth, Texas	
	Johnson, Diontae	WR	5-10		7/5/1996	4	Toledo	Ruskin, FL	D3a '19
	Sutton, Cameron	CB	5-11		2/27/1995	6	Tennessee	Jonesboro, GA	D3a '17
	Norwood, Tre	DB	6-0	194	4/19/1999	2	Oklahoma	Fort Smith, AR	D7a '21
2	Harris, Najee	RB	6-1	242	3/9/1998	2	Alabama	Antioch, CA	D1 '21
	Snell Jr., Benny	RB	5-10		2/26/1998	4	Kentucky	Columbus, OH	D4 '19
	Witherspoon, Ahkello	CB	6-2	195	3/21/1995	6	Colorado	Sacramento, CA	TR '21 (SE
	Allen, Marcus	LB	6-2	215			Penn State		D5a '18
					8/7/1996	4		Silver Spring, MD	
В	Killebrew, Miles	S	6-2	222	5/10/1993	7	Southern Utah	Henderson, NV	D4 '16
9	Wallace, Levi	CB	6-0	179	6/12/1995	5	Alabama	Tucson, AZ	UFA '22
0	Warren, Jaylen	RB	5-8	215	11/1/1998	R	Oklahoma State	Cottonwoods Heights, UT	UDFA '22
1	Edmunds, Terrell	S	6-1	217	1/20/1997	5	Virginia Tech	Danville, VA	D1 '18
5	Maulet, Arthur	CB	5-10	190	7/13/1993	6	Memphis	New Orleans, LA	FA '21
9	Fitzpatrick, Minkah	S	6-1	207	11/17/1996	5	Alabama	Old Bridge, NJ	TR '19 (MI
1	Spillane, Robert	LB	6-1	229	12/14/1995	4	Western Michigan	Oak Park, IL	FA '19
2	Pierre, James	CB	6-2	185	9/16/1996	3	Florida Atlantic	Deerfield Beach, FL	UDFA '20
1	Watt, Derek	FB	6-2	234	11/7/1992	7	Wisconsin	Pewaukee, WI	UFA '20
б	Kuntz, Christian	LS	6-1	228	4/13/1994	2	Duquesne	Pittsburgh, PA	FA '20
3	Jones, Jamir	LB	6-3		6/14/1998	2	Notre Dame	Rochester, NY	W '22 (JAX
,	Reed, Malik	OLB	6-2		8/5/1996	4	Nevada	Dothan, AL	TR '22 (DE
	Jack, Myles	LB	6-1	255	9/3/1995	7	UCLA	Scottsdale, AZ	FA '22
3	Green, Kendrick	G	6-4	315	12/22/1998	2	Illinois	Peoria, IL	D3 '21
1	Anderson, Ryan	LB	6-2	255	8/12/1994	4	Alabama	Daphne, Ala.	FA '22
5	Bush, Devin	LB	5-11	234	7/18/1998	4	Michigan	Pembroke Pines, FL	D1 '19
	Highsmith, Alex	LB	6-4		8/7/1997	3	Charlotte	Wilmington, NC	D3 '20
	Adams Sr., Montravius	DT	6-4	304	7/24/1995	6	Auburn	Vienna, GA	FA '21
	Hassenauer, J.C.	С	6-2	295	9/15/1995	3	Alabama	Woodbury, MN	FA '19
	Cole, Mason	0L	6-5	298	3/28/1996	5	Michigan	Tarpon Springs, FL	UFA '22
5	Moore Jr., Dan	OT		315	9/28/1998	2	Texas A&M	Beaumont, TX	D4a '21
9	Dotson, Kevin	0L	6-4	321	9/18/1996	3	Louisiana	Plaquemine, LA	D4b '20
	Scott, Trent	OL	6-5		1/25/1994	5	Grambling State	Huntsville, AL	FA '22
	Okorafor, Chukwuma	OL	6-6	320	8/8/1997	5	Western Michigan	Southfield, MI	D3b '18
		OL.	6-6	318					
	Davis, Jesse				9/15/1991	6	Idaho	Asotin, WA	TR '22 (MII
В	Daniels, James	OL	6-4		9/13/1997	5	lowa	Warren, OH	UFA '22
1	Gentry, Zach	TE		265	9/10/1996	4	Michigan	Albuquerque, NM	D5 '19
2	Sims, Steven	WR	5-10	176	3/31/1997	3	Kansas	Houston, TX	FA '21
	Heyward, Connor	TE/FB			1/22/1999	R	Michigan State	Duluth, GA	D6 '22
	Freiermuth, Pat	TE	6-5		10/25/1998	2	Penn State	Merrimac, MA	D2 '21
	Olszewski, Gunner	WR		190	11/26/1996	4	Bemidji State		UFA '22
								Alvin, TX	
	Loudermilk, Isaiahh	DT	6-7		10/10/1997	2	Wisconsin	Howard, KS	D5 '21
	Robinson, Mark	LB		235	8/14/1999	R	Mississippi	Leesburg, GA	D7a '22
4	Alualu, Tyson	DE	6-3	304	5/12/1987	13	California	Honolulu, HI	UFA '17
5	Wormley, Chris	DL	6-5	300	10/25/1993	6	Michigan	Toledo, OH	TR '20 (BA
7	Heyward, Cameron	DT	6-5	295	5/6/1989	12	Ohio State	Pittsburgh, PA	D1 '11
9	Ogunjobi, Larry	DT	6-3	305	6/3/1994	6	Charlotte	Greensboro, NC	FA '22
,	Ogunjobi, Larry	DI	0-3	303	0/3/1774	U	Gilariotte	Greensboro, NC	1 A 22
							-		
jured Res	corvo (9)								
		WD	E 11	100	10/0/1004	-	Manadia	Manadia TN	EA 101
7	Miller, Anthony	WR	5-11		10/9/1994	5	Memphis	Memphis, TN	FA '21
9	Austin III, Calvin	WR	5-9	162	3/24/1999	R	Memphis	Memphis, TN	D4 '22
3	Kazee, Damontae	S	5-11		6/5/1993	6	San Diego State	San Bernardino, CA	FA '22
0	Platel, Carlins	DB	6-1	205	8/15/1999	R	South Carolina	Everett, MA	UDFA '22
3	McNichols, Jeremy	RB	5-9	205	12/26/1995	2	Boise State	Santa Margarita, Calif.	FA '20
В	Joseph, Karl	S	5-10		9/8/1993	7	West Virginia	Orlando, FL	FA '21
0	Watt, T.J.	LB	6-4	252	10/11/1994	6	Wisconsin	Pewaukee, WI	D1 '17
В	Leal, DeMarvin	DE	6-4	290	7/1/2000	R	Texas A&M	San Antonio, TX	D3 '22
							_		
ractice So	muad (16)						•		
		WR		015	11/00/1000	•	Mishing Or 1	New M	FA '20
5	White, Cody			215	11/28/1998	2	Michigan State	Novi, MI	
6	McFarland Jr., Anthony	RB	5-8	193	3/4/1999	3	Maryland	Hyattsville, MD	D4a '20
1	Wilson, Quincy	CB	6-2		8/16/1996	6	Florida	Fort Lauderdale, FL	FA '22
3	Huntley, Jason	RB		195	4/20/1998	2	New Mexico State	Arlington, Texas	D5 '20
3	Dawson, Duke	CB		198	10/13/1995	4	Florida	Cross City, FL	FA '22
7	Riley, Elijah	S		205	6/12/1998	3	Army	Port Jefferson, NY	W '22 (NYJ
	Gilbert, Mark	CB	6-1		6/1/1997	2	Duke		
0								Fayetteville, NC	FA '22
9	Russell, Chapelle	MLB	6-1	230	1/20/1997	3	Temple	Lakewood, NJ	FA '22
2	McCollum, Ryan	С	6-5	300	3/4/1998	2	Texas A&M	Spring, TX	W '22 (DET
1	Dunkle, William	G	6-5	330	12/30/1999	R	San Diego State	Chula Vista, CA	FA '22
3	Davis, Carlos	DT	6-2	320	8/22/1996	3	Nebraska	Blue Springs, MO	D7 '20
	Leglue, John	OL	6-7	310	4/17/1996	2	Tulane	Alexandria, LA	FA '20
9	Wren, Renell	DT	6-5	315	10/23/1995	3	Arizona State	St. Louis, MO	FA '22
0	Malone, Josh	WR	6-3	205	3/21/1996	3	Tennessee	Gallatin, TN	FA '22
7	Williams, Rodney	TE	6-4	235	4/10/2000	R	UT Martin	Memphis, TN	FA '22
	Anenih, David	LB	6-2	245	8/15/1999	R	Houston	Arlington, Texas	FA '22
<u> </u>	,, Duriu	20	0-2	240	J, 10, 1777	11		, annyton, rexus	17. 44
б									
5									
	quad Injured (1)								
ractice Sq	quad Injured (1) Rashed, Hamilcar	LB	6-2	251	1/2/1998	2	Oregon State	Phoenix, AZ	W '22 (NYJ

(Tight Ends); Mike Sullivian (Quarterbacks); David Corley (Assistant Quarterbacks); Denzel Martin (Assistant Outside Linebackers); Isaac Williams (Assistant Offensive Line); Blaine Stewart (Assistant Wide Receivers), Mart Tomsho (Quality Control); Garrett Giemont (Senior Conditioning), Good); Rodoin Delus (Strength & Conditioning) Assistant)

QUARTERBACKS (3)		
2 Mason Rudolph C 10 Mitch Trubisky C		8 Kenny PickettQB
RUNNING BACKS (4)		
22 Najee Harris F 30 Jaylen Warren F		24 Benny Snell Jr. RB 44 Derek Watt FB
WIDE RECEIVERS (6)		
11 Chase Claypool W 14 George Pickens W 82 Steven Sims W	۷R	13 Miles Boykin
TIGHT ENDS (3)		
81 Zach Gentry		83 Connor Heyward TE/FB
OFFENSIVE LINE (9)		
53 Kendrick Green 61 Mason Cole 6 61 Mevin Dotson 6 62 Kevin Dotson 6 76 Chukwuma Okorafor 6 78 James Daniels 6	OL OL	60 J.C. Hassenauer C 65 Dan Moore Jr. OT 72 Trent Scott OL 77 Jesse Davis OL
LINEBACKERS (9)		
27 Marcus Allen I 48 Jamir Jones I 51 Myles Jack I 55 Devin Bush I 93 Mark Robinson I	LB LB LB	41 Robert Spillane LB 50 Malik Reed OLB 54 Ryan Anderson LB 56 Alex Highsmith LB
DEFENSIVE BACKS (10)		
16 Josh Jackson	OB S S	20 Cameron Sutton CB 25 Ahkello Witherspoon CB 29 Levi Wallace CB 35 Arthur Maulet CB 42 James Pierre CB
DEFENSIVE LINE (6)		
57 Montravius Adams Sr.	DE	92 Isaiahh Loudermilk DT 95 Chris Wormley DL 99 Larry Ogunjobi DT
SPECIALISTS (3)		
6 Pressley Harvin III		9 Chris Boswell K

			20	22 PI	TTSBURGI	1 STE	ELER	S EXPERIENCE (AS	OF OCTOBER 30, 2022)				
NO	NAME	POS	HT	WT	DOB	AGE	EXP	COLLEGE	HOMETOWN	HOW ACQ	GP	GS	DPN	INA
94	Tyson Alualu	DE	6-3	304	05/12/87	35		RTEENTH SEASON (1) California	Honolulu, HI	UFA '17	7	2	0	0
							T	WELFTH SEASON (1)						
97	Cameron Heyward	DT	6-5	295	05/06/89	33	12	Ohio State EIGHTH SEASON (1)	Pittsburgh, PA	D1 '11	7	7	0	0
9	Chris Boswell	K	6-2	185	03/16/91	31	8	Rice	Fort Worth, TX	FA '15	7	0	0	0
44	Derek Watt	FB	6-2	234	11/07/92	29	7	Wisconsin (4)	Pewaukee, WI	UFA '20	7	2	0	0
	Karl Joseph	S	5-10	200	09/08/93	29	7	West Virginia	Orlando, FL	FA '21	0	0	0	0
28	Miles Killebrew Myles Jack	S LB	6-2	222	05/10/93 09/03/95	29 27	7	Southern Utah UCLA	Henderson, NV Scottsdale, AZ	D4 '16 FA '22	7	7	0	0
	* *	LB	0-1	255	09/03/93	21		SIXTH SEASON (11)	Scottsuale, AZ	FA 22		/	U	10
	Ahkello Witherspoon	CB	6-2	195	03/21/95	27	6	Colorado	Sacramento, CA	TR '21 (SEA)	3	3	0	4
	Arthur Maulet Cameron Sutton	CB	5-10 5-11	190	07/13/93	29 27	6	Memphis Tennessee	New Orleans, LA Jonesboro, GA	FA '21 D3a '17	7	4	0	0
95	Chris Wormley	DL	6-5	300	10/25/93	29	6	Michigan	Toledo, OH	TR '20 (BAL)	7	0	0	0
	Damontae Kazee	S	5-11	174	06/05/93	29	6	San Diego State	San Bernardino, CA	FA '22	0	0	0	0
77 99	Jesse Davis Larry Ogunjobi	OL DT	6-6	318	09/15/91	31 28	6	Idaho Charlotte	Asotin, WA Greensboro, NC	TR '22 (MIN) FA '22	7	7	0	0
10	Mitch Trubisky	QB	6-2	220	08/20/94	28	6	North Carolina	Mentor, OH	UFA '22	5	4	2	0
57	Montravius Adams Sr.	DT	6-4	304	07/24/95	27	6	Auburn	Vienna, GA	FA '21	7	1	0	0
31 90	Quincy Wilson T.J. Watt	CB LB	6-2	193 252	08/16/96 10/11/94	26 28	6	Florida Wisconsin	Fort Lauderdale, FL Pewaukee, WI	FA '22 D1 '17	1	0	0	0
								FIFTH SEASON (9)						
17 76	Anthony Miller	WR OI	5-11	199 320	10/09/94	28	5	Memphis Western Michigan	Memphis, TN	FA '21	7	0	0	0
78	Chukwuma Okorafor James Daniels	OL OL	6-6	320	08/08/97 09/13/97	25 25	5	lowa	Southfield, MI Warren, OH	D3b '18 UFA '22	7	7	0	0
29	Levi Wallace	CB	6-0	179	06/12/95	27	5	Alabama	Tucson, AZ	UFA '22	6	3	0	1
61	Mason Cole	OL.	6-5	298	03/28/96	26	5	Michigan	Tarpon Springs, FL	UFA '22	7	7	0	0
39	Mason Rudolph Minkah Fitzpatrick	QB S	6-5	235	06/17/95 11/17/96	27	5	Oklahoma State Alabama	Rock Hill, SC Old Bridge, NJ	D3a '18 TR '19 (MIA)	6	6	0	7
34	Terrell Edmunds	S	6-1	217	01/20/97	25	5	Virginia Tech	Danville, VA	D1 '18	6	6	0	1
72	Trent Scott	0L	6-5	320	01/25/94	28	5	Grambling State	Huntsville, AL	FA '22	2	0	5	0
24	Benny Snell Jr.	RB	5-10	224	02/26/98	24	4	VENTUCKY (12)	Columbus, OH	D4 '19	7	0	0	0
55	Devin Bush	LB	5-11	234	07/18/98	24	4	Michigan	Pembroke Pines, FL	D1 '19	7	7	0	0
18	Diontae Johnson	WR	5-10	183	07/05/96	26	4	Toledo	Ruskin, FL	D3a '19	7	7	0	0
33 89	Duke Dawson Gunner Olszewski	CB WR	5-10 6-0	198 190	10/13/95 11/26/96	27 25	4	Florida Bemidji State	Cross City, FL Alvin, TX	FA '22 UFA '22	6	0	0	0
16	Josh Jackson	DB	6-0	196	04/03/96	26	4	lowa	Corinth, Texas	FA-21	0	0	0	0
50	Malik Reed	OLB	6-2	235	08/05/96	26	4	Nevada	Dothan, AL	TR '22 (DEN)	6	2	0	0
27 13	Marcus Allen Miles Boykin	LB WR	6-2	215	08/07/96 10/12/96	26 26	4	Penn State Notre Dame	Silver Spring, MD New Lenox, IL	D5a '18 W '22 (BAL)	7	0	0	0
41	Robert Spillane	LB	6-1	229	12/14/95	26	4	Western Michigan	Oak Park, IL	FA '19	7	0	0	0
54	Ryan Anderson	LB	6-2	255	08/12/94	28	4	Alabama	Daphne, Ala.	FA '22	4	0	0	0
81	Zach Gentry	TE	6-8	265	09/10/96	26	4	Michigan THIRD SEASON (12)	Albuquerque, NM	D5 '19	7	5	0	0
	Alex Highsmith	LB	6-4	242	08/07/97	25	3	Charlotte	Wilmington, NC	D3 '20	7	7	0	0
26	Anthony McFarland Jr.	RB	5-8	193	03/04/99	23	3	Maryland	Hyattsville, MD	D4a '20	0	0	0	0
73 49	Carlos Davis Chapelle Russell	DT MLB	6-2	320 230	08/22/96 01/20/97	26 25	3	Nebraska Temple	Blue Springs, MO Lakewood, NJ	D7 '20 FA '22	0	0	0	0
11	Chase Claypool	WR	6-4	238	07/07/98	24	3	Notre Dame	Abbotsford, British	D2 '20	7	7	0	0
37	Elijah Riley	S	6-0	205	06/12/98	24	3	Army	Columbia, Canada Port Jefferson, NY	W '22 (NYJ)	1	0	1	0
60	J.C. Hassenauer	C	6-2	295	09/15/95	27	3	Alabama	Woodbury, MN	FA '19	7	0	0	0
42	James Pierre	CB	6-2	185	09/16/96	26	3	Florida Atlantic	Deerfield Beach, FL	UDFA '20	7	2	0	0
80 69	Josh Malone Kevin Dotson	WR OI	6-3	205 321	03/21/96	26 26	3	Tennessee Louisiana	Gallatin, TN Plaguemine, LA	FA '22 D4b '20	7	7	0	0
79	Renell Wren	DT	6-5	315	10/23/95	27	3	Arizona State	St. Louis, MO	FA '22	0	0	0	0
82	Steven Sims	WR	5-10	176	03/31/97	25	3	Kansas	Houston, TX	FA '21	2	0	0	5
46	Christian Kuntz	LS	6-1	228	04/13/94	28	2	Duquesne (16)	Pittsburgh, PA	FA '20	7	0	0	0
15	Cody White	WR	6-3	215	11/28/98	23	2	Michigan State	Novi, MI	FA '20	0	0	0	0
65	Dan Moore Jr.	OT	6-5	315	09/28/98	24	2	Texas A&M	Beaumont, TX	D4a '21	7	7	0	0
45 92	Hamilcar Rashed Isaiahh Loudermilk	LB DT	6-2	251 293	01/02/98 10/10/97	24 25	2	Oregon State Wisconsin	Phoenix, AZ Howard, KS	W '22 (NYJ) D5 '21	2	0	0	5
48	Jamir Jones	LB	6-3	255	06/14/98	24	2	Notre Dame	Rochester, NY	W '22 (JAX)	0	0	0	0
33	Jason Huntley	RB	5-9	195	04/20/98	24	2	New Mexico State	Arlington, Texas	D5 '20	0	0	0	0
74	Jeremy McNichols John Leglue	RB OL	5-9 6-7	205 310	12/26/95 04/17/96	26 26	2	Boise State Tulane	Santa Margarita, Calif. Alexandria, LA	FA '20 FA '20	0	0	0	0
53	Kendrick Green	G	6-4	310	12/22/98	23	2	Illinois	Peoria, IL	D3 '21	0	0	0	7
40	Mark Gilbert	CB	6-1	192	06/01/97	25	2	Duke	Fayetteville, NC	FA '22	0	0	0	0
22 88	Najee Harris	RB	6-1	242	03/09/98	24	2	Alabama Penn State	Antioch, CA	D1 '21 D2 '21	7	7	0	0
6	Pat Freiermuth Pressley Harvin III	TE P	6-5	258 255	10/25/98 09/17/98	24	2	Georgia Tech	Merrimac, MA Alcolu, SC	D7b '21	7	0	0	0
62	Ryan McCollum	C	6-5	300	03/04/98	24	2	Texas A&M	Spring, TX	W '22 (DET)	0	0	0	0
21	Tre Norwood	DB	6-0	194	04/19/99	23	2	Oklahoma ROOKIE (11)	Fort Smith, AR	D7a '21	7	3	0	0
	Calvin Austin III	WR	5-9	162	03/24/99	23	R	Memphis	Memphis, TN	D4 '22	0	0	0	0
30	Carlins Platel	DB	6-1	205	08/15/99	23	R	South Carolina	Everett, MA	UDFA '22	0	0	0	0
	Connor Heyward	TE/FB	6-0	230	01/22/99	23	R	Michigan State	Duluth, GA	D6 '22	7	0	0	0
	David Anenih DeMarvin Leal	LB DE	6-2	245	08/15/99 07/01/00	23	R	Houston Texas A&M	Arlington, Texas San Antonio, TX	FA '22 D3 '22	5	1	0	0
14	George Pickens	WR	6-3	200	03/04/01	21	R	Georgia	Hoover, AL	D2 '22	7	3	0	0
	Jaylen Warren	RB	5-8	215	11/01/98	23	R	Oklahoma State	Cottonwoods Heights, UT	UDFA '22	7	0	0	0
93	Kenny Pickett Mark Robinson	QB LB	6-3 5-11	220	06/06/98 08/14/99	24	R	Pittsburgh Mississippi	Oakhurst, NJ Leesburg, GA	D1 '22 D7a '22	1	3	0	6
	Rodney Williams	TE	6-4	235	08/14/99	22	R	UT Martin	Memphis, TN	FA '22	0	0	0	0
	William Dunkle	G	6-5	330	12/30/99	22	R	San Diego State	Chula Vista, CA	FA '22	0	0	0	0

ROSTER/HOW BUILT

YEAR	DRAFTEES (25)	FREE AGENTS (18)	COLLEGE FREE AGENTS (2)	TRADES/WAIVERS (6)
2022	QB Kenny Pickett (1) WR George Pickens (2) TE/FB Connor Heyward (6) LB Mark Robinson (7a)	LB Ryan Anderson (FA '22) OL Mason Cole (UFA '22) OL James Daniels (UFA '22) LB Myles Jack (FA '22) DT Larry Ogunjobi (FA '22) WR Gunner '0lszewski (UFA '22) OL Trent Scott (FA '22) QB Mitch Trubisky (UFA '22) CB Levi Wallace (UFA '22)	RB Jaylen Warren (UDFA '22)	WR Miles Boykin (W '22 BAL) LB Jamir Jones (W '22 JAX) OLB Malik Reed (TR '22 DEN)
2021	RB Najee Harris (1) TE Pajer Freiermuth (2) G Kendrick Green (3) OT Dan Moore Jr. (4a) DT Isaiahh Loudermilk (5) DB Tre Norwood (7a) P Pressley Harvin III (7b)	DT Montravius Adams Sr. (FA '21) CB Arthur Maulet (FA '21) WR Steven Sims (FA '21)		CB Ahkello Witherspoon (TR '21 SEA)
2020	WR Chase Claypool (2) LB Alex Highsmith (3) OL Kevin Dotson (4)	LS Christian Kuntz (FA '20) FB Derek Watt (UFA '20)	CB James Pierre (UDFA '20)	DL Chris Wormley (TR '20 BAL)
2019	LB Devin Bush (1) WR Diontae Johnson (3) RB Benny Snell Jr. (4) TE Zach Gentry (5)	C J.C. Hassenauer (FA '19) LB Robert Spillane (FA '19)		S Minkah Fitzpatrick (TR '19 MIA)
2018	S Terrell Edmunds (1) OL Chukwuma Okorafor (3) QB Mason Rudolph (3) LB Marcus Allen (5)			
2017	CB Cameron Sutton (3)	DE Tyson Alualu (UFA '17)		
2016	S Miles Killebrew (4)			
2015		K Chris Boswell (FA '15)		
2011	DT Cameron Heyward (1)			

		(As of Ostahan OF	2022)	
		(As of October 25,	2022)	
WR	14 George Pickens	89 Gunner Olszewsk	i	
WR	18 Diontae Johnson	82 Steven Sims		
WR	11 Chase Claypool	13 Miles Boykin		
LT	65 Dan Moore Jr.	72 Trent Scott		
LG	69 Kevin Dotson	53 Kendrick Green		
С	61 Mason Cole	60 J.C. Hassenauer		
RG	78 James Daniels			
RT	76 Chukwuma Okorafor	77 Jesse Davis		
TE	88 Pat Freiermuth	81 Zach Gentry		83 Connor Heyward
QB	8 Kenny Pickett	10 Mitch Trubisky		2 Mason Rudolph
RB	22 Najee Harris	30 Jaylen Warren		24 Benny Snell Jr.
FB	44 Derek Watt			
		DEFENSE		
DE	99 Larry Ogunjobi	95 Chris Wormley		
DT	97 Cameron Heyward	92 Isaiahh Loudermi	lk	
NT	57 Montravius Adams Sr.	94 Tyson Alualu	IK .	
LOLB	50 Malik Reed	54 Ryan Anderson		
LILB	55 Devin Bush	41 Robert Spillane		
RILB	51 Myles Jack	93 Mark Robinson		27 Marcus Allen
ROLB	56 Alex Highsmith	48 Jamir Jones		27 Walcus Alleli
LCB	25 Ahkello Witherspoon	42 James Pierre		
RCB	20 Cameron Sutton	29 Levi Wallace		16 Josh Jackson
SS	34 Terrell Edmunds	28 Miles Killebrew		10 30311 340K3011
FS	39 Minkah Fitzpatrick	21 Tre Norwood		
NB	35 Arthur Maulet	ZT TIE NOTWOOD		
	oo maaa			
		SPECIALISTS	S	
K	9 Chris Boswell			
Н	6 Pressley Harvin III			
P	6 Pressley Harvin III			
LS	46 Christian Kuntz			
PR	82 Steven Sims	89 Gunner Olszewski		
KR	82 Steven Sims	89 Gunner Olszewski		
		PRONUNCIATION	GUIDE	
	lualu			0-sheh-ski
	ermuth			Spuh-LANE
	arris			truh-BISS-kee
	illebrew			LEE-vye (like the jeans)
	Maulet		Alikello Witnerspoon .	uh-KELL-oh

Arthur Maulet mah-LETT
Chukwuma Okorafor Chuck-WOO-muh oh-KOR-uh-for

DATE	DOC	DIAVED	TRANCACTION	DOC	DI AVED	TRANCACTION
10/18		PLAYER Jason Huntley	TRANSACTION Signed to Practice Squad	POS.	PLAYER Scott Nelson	TRANSACTION Released from Practice Squad
10/10	WR	Josh Malone	Signed to Practice Squad	3	Scott Neison	Released Horri Fractice Squad
10/16		Elijah Riley	Restored to Practice Squad	CB	Quincy Wilson	Restored to Practice Squad
10/15		DeMarvin Leal	Placed on Reserve/Injured List	CB	Josh Jackson	Promoted to 53-man Roster
	CB	Quincy Wilson	Elevated to Active/Inactive Roster	S	Elijah Riley	Elevated to Active/Inactive Roster
10/12		Duke Dawson Jr.	Signed to Practice Squad	RB	Jason Huntley	Released from Practice Squad
10/11		David Anenih	Signed to Practice Squad			
10/9	CB	Josh Jackson	Restored to Practice Squad	CB	Elijah Riley	Restored to Practice Squad
10/8		Ryan Anderson	Signed to 53-man roster	CB LB	Josh Jackson David Anenih	Elevated to Active/Inactive Roster
10/5	S	Elijah Riley Jordan Berry	Elevated to Active/Inactive Roster Released from Practice Squad	WR	Jaquarii Roberson	Released from Practice Squad
10/4		Ryan McCollum	Signed to Practice Squad	S	Scott Nelson	Signed to Practice Squad
10/2		Ryan Anderson	Restored to Practice Squad	СВ	Josh Jackson	Restored to Practice Squad
10/1		Ryan Anderson	Elevated to Active/Inactive Roster	CB	Josh Jackson	Elevated to Active/Inactive Roster
9/30		Mark Gilbert	Signed to Practice Squad	C	Ryan McCollum	Released from Practice Squad
9/27		Jordan Berry	Signed to Practice Squad	LB	Delontae Scott	Released from Practice Squad
9/23		Delontae Scott	Restored to Practice Squad			
9/22	LB	Delontae Scott	Elevated to Active/Inactive Roster			
9/21		Quincy Wilson	Signed to Practice Squad			
9/20		Jaquarii Roberson	Signed to Practice Squad	CB	Mark Gilbert	Released from Practice Squad
9/18		Delontae Scott	Restored to Practice Squad			
9/17		Delontae Scott	Elevated to Active/Inactive Roster			
9/15	LB	David Anenih	Signed to 53-man roster (off Tennessee Practice	LB	T.J. Watt	Placed on Reserve/Injured List
0/12	I D	Duan Andorson	Squad)	WD	Inguarii Daharaan	Released from Practice Council
9/13	TE	Ryan Anderson Justin Rigg	Signed to Practice Squad Released from Practice Squad	WR	Jaquarii Roberson	Released from Practice Squad
9/7	WR	Jaquarii Roberson	Signed to Practice Squad	LB	Hamilcar Rashed	Placed on Practice Squad/Injured List
9/5	S	Andrew Adams	Signed to Practice Squad	CB	Josh Jackson	Signed to Practice Squad Injured List
3, 3	LB	Delontae Scott	Signed to Practice Squad	OD	Joon Juonatin	Signed to Fractice Squau
9/2	RB	Jason Huntley	Signed to Practice Squad	DT	Renell Wren	Signed to Practice Squad
9/1	LB	Marcus Allen	Signed to 53-man roster	T	Trent Scott	Signed to 53-man roster
, -	WR	Calvin Austin	Placed on Reserve/Injured List	S	Damontae Kazee	Placed on Reserve/Injured List
	CB	Mark Gilbert	Signed to Practice Squad	LB	Chapelle Russell	Signed to Practice Squad
	TE	Justin Rigg	Signed to Practice Squad			
8/31	RB	Anthony McFarland Jr	. Signed to Practice Squad	WR	Cody White	Signed to Practice Squad
	G	William Dunkle	Signed to Practice Squad	OL	John Leglue	Signed to Practice Squad
	С	Ryan McCollum	Signed to Practice Squad	DT	Carlos Davis	Signed to Practice Squad
	LB	Hamilcar Rashed	Signed to Practice Squad	S	Elijah Riley	Signed to Practice Squad
8/30		Trent Scott	Released	RB	Anthony McFarland Jr.	
	S	Elijah Riley	Released	CB	Chris Steele	Released
	DB	Linden Stephens	Released	DT	Carlos Davis	Released
	DT	Khalil Davis	Released	NT	Donovan Jeter	Released
	DE	Henry Mondeaux	Released	LB	Ron'Dell Carter	Released
	LB LB	Buddy Johnson Delontae Scott	Released Released	LB LB	Hamilcar Rashed James Vaughters	Released Released
	G	William Dunkle	Released	T	Adrian Ealy	Released
	T	Chaz Green	Released	OL	John Leglue	Released
	Ċ	Ryan McCollum	Released	RB	Max Borghi	Released
	TE	Kevin Rader	Released	TE	Jace Sternberger	Released
	WR	Tyler Snead	Released	WR	Tyler Vaughns	Released
	WR	Cody White	Released	DB	Carlins Platel	Waived/Injured
	T	Jesse Davis	Acquired via Trade (MIN)	LB	Marcus Allen	Released
	CB	Justin Layne	Released	T	Joe Haeg	Released
	LB	Malik Reed	Acquired via Trade (DEN)		-	
8/23	LB	Genard Avery	Released	WR	Christian Blake	Released
	RB	Mataeo Durant	Released	QB	Chris Oladokun	Released
	K	Nick Sciba	Released			
8/22		Adrian Ealy	Signed to one-year contract	T	Jordan Tucker	Waived
8/18		Max Borghi	Signed to one-year contract	RB	Master Teague	Waived/Injured
8/16		Ryan McCollum	Claimed off waivers (DET)	G	Nate Gilliam	Waived
	G	William Dunkle	Signed to one-year contract	S	Karl Joseph	Placed on Reserve/Injured List
0/45	WR	Anthony Miller	Placed on Reserve/Injured List	LP	James Vaughters	Sidned to one year
8/15		Tuzar Skipper Hamilcar Rashed	Waived/Injured Claimed off waivers (NYJ)	LB LB	Ulysees Gilbert III	Signed to one-year contract Waived/Injured
8/11	WR	Javon McKinley	Waived/Injured	WR	Christian Blake	Signed to one-year contract
8/8	DE	Tyson Alualu	Activated from Active/PUP List	LB	T.D. Moultry	Waived/Injured
٥, ٥	LB	Ron'Dell Carter	Signed to one-year contract	-23		
8/4	S	Minkah Fitzpatrick	Activated from Active/NFI List	WR	Diontae Johnson	Signed to three-year contract
8/3	RB	Master Teague	Signed to one-year contract	RB	Jeremy McNichols	Placed on Reserve/Injured List
8/1	WR	Javon McKinley	Signed to one-year contract	LB	Tyree Johnson	Waived
7/26		Tyson Alualu	Placed on Active/PUP List	S	Minkah Fitzpatrick	Placed on Active/NFI List
	RB	Jeremy McNichols	Signed to one-year contract	RB	Trey Edmunds	Released
7/19		Doug Costin	Signed to one-year contract			
6/23		Kenny Pickett	Signed to four-year contract			
6/21		Larry Ogunjobi	Signed to one-year contract			
6/15		Minkah Fitzpatrick	Signed to five-year contract			
6/6		Calvin Austin	Signed to four-year contract			
	LB	Tuzar Skipper	Signed to one-year contract			
6/1	DE	Stephon Tuitt	Retired			
5/31		Trevon Mason	Waived			
5/20		DeMarvin Leal	Signed to one year contract	DB	Carline Plate!	Signed to one year contract
5/16		Trevon Mason	Signed to one-year contract Signed to one-year contract	DB	Carlins Platel	Signed to one-year contract
	K K	Nick Sciba Sam Sloman	Waived	WR WR	Tyler Snead Rico Bussey	Signed to one-year contract Waived
5/14		Connor Heyward	Signed to four-year contract	LB	Mark Robinson	Signed to four-year contract
J/ 14	QB	Chris Oladokun	Signed to four-year contract Signed to four-year contract	LD	INIGIN NUDITISUIT	organica to rour-year contract
5/13		George Pickens	Signed to four-year contract Signed to four-year contract	OL	Trent Scott	Signed to one-year contract
5/13	G	Malcolm Pridgeon	Waived	OL	Home Good	oigned to one year contract
		Rex Sunahara	Waived	LB	Tegray Scales	Waived
5/10	LS					
5/10	LS CB	Isaiah Johnson	Waived/Injured			

ROSTER/TRANSACTIONS

F /4	OL	Jake Dixon	A consider to the consideration of the consideratio	RB	Mataeo Durant	Advantable towns
5/1	DL	Donovan Jeter	Agreed to terms Agreed to terms	LB	Tyree Johnson	Agreed to terms Agreed to terms
	LB	T.D. Moultry	Agreed to terms	C	Chris Owens	Agreed to terms
	CB	Chris Steele	Agreed to terms	OL	Jordan Tucker	Agreed to terms
	RB	Jaylen Warren	Agreed to terms	CB	Bryce Watts	Agreed to terms
4/30		Calvin Austin	Drafted in 4th round of 2022 NFL Draft (138th overall)		3 Connor Heyward	Drafted in 6th round of 2022 NFL Draft (208th overall)
	LB	Mark Robinson	Drafted in 7th round of 2022 NFL Draft (225th overall)	QB	Chris Oladokun	Drafted in 7th round of 2022 NFL Draft (241st overall)
4/29	WR	George Pickens	Drafted in 2nd round of 2022 NFL Draft (52nd overall)	DL	DeMarvin Leal	Drafted in 3rd round of 2022 NFL Draft (84th overall)
4/28	QB	Kenny Pickett	Drafted in 1st round of 2022 NFL Draft (20th overall)			
4/25		Terrell Edmunds	Signed to one-year contract			
4/19		Marcus Allen	Signed to one-year exclusive rights tender	WR	Miles Boykin	Claimed off waivers (BAL)
4/12		J.C. Hassenauer	Signed to one-year exclusive rights tender			
4/8	LB	Robert Spillane	Signed to one-year restricted free agent tender		Keel Jasseh	Circulta and an anatomit
3/31 3/25		Genard Avery Ahkello Witherspoon	Signed to one-year contract	S	Karl Joseph	Signed to one-year contract
3/25		Montravius Adams	Signed to two-year contract Signed to two-year contract			
3/21		Gunner Olszewski	Signed to two-year contract			
3/17		Mitchell Trubisky	Signed to two-year contract	G	James Daniels	Signed to three-year contract
0, 1.	OL	Mason Cole	Signed to three-year contract	LB	Joe Schobert	Released
	СВ	Levi Wallace	Signed to two-year contract			
3/16		Dwayne Haskins Jr.	Signed to one-year restricted free agent tender	T	Zach Banner	Released
3/15		Miles Killebrew	Signed to two-year contract			
3/14	T	Chukwuma Okorafor	Signed to three-year contract	CB	Arthur Maulet	Signed to two-year contract
1/27	LB	John Simon	Signed Reserve/Future Contract			
1/26		Cameron Nizialek	Signed Reserve/Future Contract			
1/24		Anthony Miller	Signed Reserve/Future Contract			
1/21		Chaz Green	Signed Reserve/Future Contract	RB	Trey Edmunds	Signed Reserve/Future Contract
1/19		Christian Kuntz	Signed to one-year contract	DB	Isaiah Johnson	Signed Reserve/Future Contract
4 /40	WR	Steven Sims Sr.	Signed Reserve/Future Contract	14/15	D: D	0:: 15 /5: 0 : 1
1/18	DE	Daniel Archibong	Signed Reserve/Future Contract	WR G	Rico Bussey	Signed Reserve/Future Contract
	G	Khalil Davis Malcolm Pridgeon	Signed Reserve/Future Contract Signed Reserve/Future Contract	LB	Nate Gilliam Delontae Scott	Signed Reserve/Future Contract Signed Reserve/Future Contract
	K	Sam Sloman	Signed Reserve/Future Contract	DB	Linden Stephens	Signed Reserve/Future Contract
	TE	Jace Sternberger	Signed Reserve/Future Contract	S	Donovan Stiner	Signed Reserve/Future Contract
	LS	Rex Sunahara	Signed Reserve/Future Contract	WR	Tyler Vaughns	Signed Reserve/Future Contract
1/15	WR	JuJu Smith-Schuster	Activated from Reserve/Injured List	Р	Corliss Waitman	Released
1/14	K	Sam Sloman	Signed to Practice Squad	WR	Tyler Vaughns	Released from Practice Squad
	CB	James Pierre	Placed on Reserve/COVID 19 List			
1/13		James Washington	Activated from the Reserve/COVID List	LB	Buddy Johnson	Placed on Practice Squad/COVID 19 List
1/10 1/8	WR CB	Tyler Vaughns Joe Haden	Signed to Practice Squad Activated from the Reserve/COVID List	K WR	Sam Sloman Diontae Johnson	Released from Practice Squad Activated from the Reserve/COVID List
	WR	James Washington	Placed on Reserve/COVID 19 List	G	Rashaad Coward	Elevated to the Active/Inactive Roster
	DL	Isaiah Buggs	Released	WR	Tyler Vaughns	Released from Practice Squad
	K	Sam Sloman	Signed to Practice Squad		Tylor Taugillo	Troibadea Heili Fraetice Equad
1/7	WR	Diontae Johnson	Activated from the Reserve/COVID List	G	Nate Gilliam	Signed to Practice Squad
	LB	Buddy Johnson	Placed on Reserve/Injured List	WR	Rico Bussey	Released from Practice Squad
	WR	Damion Willis	Released from Practice Squad			
1/6	DL	Daniel Archibong	Restored to Practice Squad	WR	Diontae Johnson	Placed on Reserve/COVID 19 List
	С	Kendrick Green	Placed on Reserve/COVID 19 List			
1/5	CB	Joe Haden	Placed on Reserve/COVID 19 List	LB	Joe Schobert	Activated from the Reserve/COVID List
	DL	Chris Wormley	Activated from the Reserve/COVID List	Т	Zach Banner	Activated from the Reserve/COVID List
	LB	Devin Bush	Activated from the Reserve/COVID List	DB	Arthur Maulet	Activated from the Reserve/COVID List
	RB		. Activated from the Reserve/COVID List			
1/4	WR	Anthony Miller	Restored to Practice Squad	WR	Steven Sims Sr.	Restored to Practice Squad
	WR	Tyler Vaughns	Restored to Practice Squad	P LB	Cameron Nizialek	Released from Practice Squad
	K	Sam Sloman	Released from Practice Squad		Jacob Tuioti-Mariner	Terminated his own Practice Squad contract
1/3	G	Rashaad Coward	Elevated to the Active/Inactive Roster as a COVID-19 Replacement	RB	Trey Edmunds	Elevated to Active/Inactive Roster as COVID-19 Replacement
	K	Sam Sloman	Signed to Practice Squad	WR	Damion Willis	Placed on Practice Squad/COVID 19 List
4 /4	WR	Darrius Shepherd	Released from Practice Squad		Karl Issaah	Destroyed to the Desetion Con. 1
1/1	DL LB	Isaiah Buggs Tegray Scales	Activated from the Reserve/COVID List Signed from Cincinnati Practice Squad	S	Karl Joseph	Restored to the Practice Squad
		- · · · · · · · ·	<u>-</u>			



57 MONTRAVIUS ADAMS SR.

DEFENSIVE TACKLE

HEIGHT: 6-4 WEIGHT: 304 COLLEGE: Auburn BORN: July 24, 1995 BIRTHPLACE Vienna, GA HOW ACQUIRED: FA '21 NFL EXPERIENCE: 6th year



MONTRAVIUS ADAMS SR.'S NFL REGULAR SEASON DEFENSIVE STATISTICS 2 1 20 11 11 15 0 1 2 0 0 0.0 0 0 2017 Packers 0 0 0.0 0 0 0 0 0 0 0 0 0 0 0 0 0 0 0 0 0 0 1 9 7 5 0 0 0 0 0 0 0 0 0 0 0 0 0 2018 Packers 16 1 2 1.5 3.5 0 2 0 0 0 0 0 0 0 0 1 0 0 0 0 0 0 0.0 2010 Packers 14 0 0.0 0 0 0 0 0 11 6 2 0 0 0 0 2020 Packers 8 nη nη 0 0 0 0 0 0 0 0.0 0 ol 0.0 O 2021 Patriots Went from New ngla 2021 Saints 5 1 7 1 6 1 2 0.0 0.0 0 0 0 0 0 1 0 0 0 0 0 0 0 0 0 0 0 Went from Ne 1 3 0.0 2 5 0.0 to Pitte Orles 2021 Steelers 0.0 0 2021 10 15 0.0 0 0 0 0 0 0 0 0 2022 Steelers 3 0 0.0 0.0 0 0 0 0 0 0 **NFL TOTALS** 1.5 0 0

			M	DNTI	RAV	IUS	ADA	MS SI	R.'S	NFL PO	OSTSE	ASON	l DEFI	ENSI	VE S	TATIS	TICS										
							T.	ACKLE	S				NTERO	EPTI	ONS			0. F	UMB				ST			MIS	SC
DATE	TEAM	GP	GS	TK	S	Α	TFL	YDS	SK	YDS	QBH	NO	YDS	LG	TD	PD	FF	FR	TD	YDS	TK	S	Α	FF	FR	S	Α
2019	Packers	2	0	0	0	0	0	0	0.0	0.0	1	0	0	0	0	0	0	0	0	0	0	0	0	0	0	0	0
2020	Packers	0	0	0	0	0	0	0	0.0	0.0	0	0	0	0	0	0	0	0	0	0	0	0	0	0	0	0	0
2021	Steelers	1	0	2	2	0	1	10	1.0	10.0	1	0	0	0	0	0	0	0	0	0	0	0	0	0	0	0	0
NFL TO	TALS	3	0	2	2	0	1	10	1.0	10.0	2	0	0	0	0	0	0	0	0	0	0	0	0	0	0	0	0

SINGLE-GAME HIGHS: DEFENSIVE

Forced Fumbles

Tackles For Loss

Fumble Recoveries

1 at Chicago Bears, Dec 16, 2018

2 at New York Jets, Dec 23, 2018

2 at Chicago Bears, Dec 16, 2018

1 vs. Carolina Panthers, Nov 10, 2019

 Sacks
 1.0 vs. Miami Dolphins, Nov 11, 2018

 0.5 at Chicago Bears, Dec 16, 2018

 Passes Defensed
 1 vs. Baltimore Ravens, Dec 05, 2021

 1 at Washington Football Team, Oct 10, 2021

...3 more at 1.

...3 more at 1

SINGLE-GAME HIGHS - POSTSEASON: DEFENSIVE

 Total Tackles
 2 at Kansas City Chiefs, Jan 16, 2022
 Sacks
 1.0 at Kansas City Chiefs, Jan 16, 2022

 Solo Tackles
 2 at Kansas City Chiefs, Jan 16, 2022
 Tackles For Loss
 1 at Kansas City Chiefs, Jan 16, 2022

2022 GAME-BY-GAME REGULAR-SEASON STATISTICS (STEELERS)

						T	ACKL	ES			ll.	ITERC	EPT	ONS			0. F	UMB				ST			MIS	C		
DATE	OPPONENT	P/S	TK	S	Α	SK	YDS	TFL	YDS	QBH	NO	YDS	LG	TD	PD	FF	FR	TD	YDS	TK	S	Α	FF	FR	S	Α	W/L	SCORE
09/11	at Bengals	Р	1	1	0	0.0	0.0	0	0	0	0	0	0	0	0	0	0	0	0	0	0	0	0	0	0	0	W	23-20+
09/18	Patriots	P	1	0	1	0.0	0.0	0	0	0	0	0	0	0	0	0	0	0	0	0	0	0	0	0	0	0	L	14-17
09/22	at Browns	P	0	0	0	0.0	0.0	0	0	0	0	0	0	0	1	0	0	0	0	0	0	0	0	0	0	0	L	17-29
10/02	Jets	S	2	2	0	0.0	0.0	0	0	0	0	0	0	0	0	0	0	0	0	0	0	0	0	0	0	0	L	20-24
10/09	at Bills	P	0	0	0	0.0	0.0	0	0	0	0	0	0	0	0	0	0	0	0	0	0	0	0	0	0	0	L	3-38
10/16	Buccaneers	P	1	0	1	0.0	0.0	0	0	0	0	0	0	0	0	0	0	0	0	0	0	0	0	0	0	0	W	20-18
10/23	at Dolphins	P	2	1	1	0.0	0.0	0	0	0	0	0	0	0	0	0	0	0	0	0	0	0	0	0	0	0	L	10-16
2022 TO	TALC	7.1	7	A	2	0.0	0.0	0	0	0	0	0	0	0	1	0	0	0	0	0	0	0	0	n	0	n	2 5	

+ - Overtime

2021 GAME-BY-GAME REGULAR-SEASON STATISTICS (PATRIOTS/SAINTS/STEELERS)

						T.	ACKLI	ES			IN	ITERC	EPTI	ONS		-	0. FI	JMB				ST			MIS	C		
DATE	OPPONENT	P/S	TK	S	Α	SK	YDS	TFL	YDS	QBH	NO	YDS	LG	TD	PD	FF	FR	TD	YDS	TK	S	Α	FF	FR	S	Α	W/L	SCORE
09/12	Dolphins													T PLA													L	16-17
00/10											Wen	t from				ints.												7.06
09/19	at Panthers		١.							ام				LIVE I					ام					ام			L	7-26
09/26	at Patriots	Р	1	0	1	0.0	0.0	0	0	0	0	0	0	0	0	0	0	0	0	0	0	U	0	0	0	0	W	28-13
10/03	Giants													LIVE I	ISI.												L	21-27+
10/10	at Football Team	Р	3	1	2	0.0	0.0	1	2	0	0	0	0	0	1	0	0	0	0	0	0	0	0	0	0	0	W	33-22
10/25	at Seahawks	s	2	0	2	0.0	0.0	0	0	ol	0	0	0	0	0	0	0	0	0	0	0	0	0	0	0	o	W	13-10
10/31	Buccaneers	P	1	0	1	0.0	0.0	0	0	ol	0	0	0	0	0	0	0	0	o	0	0	0	0	ol	0	0	W	36-27
11/07	Falcons		l									ONI	NACT	TIVE L	IST				- 1					- 1			L	25-27
11/14	at Titans	Р	0	0	0	0.0	0.0	0	0	0	0	0	0	0	0	0	0	0	0	0	0	0	0	0	0	0	L	21-23
11/21	at Eagles									- 1		PRA	CTIC	E SOL	JAD				- 1					- 1			L	29-40
11/25	Bills		l									PRA	CTIC	E SOL	JAD											- 1	L	6-31
			l								Wen	t from	Sain	ts to	Stee	elers										- 1		
12/05	Ravens	S	2	1	1	0.0	0.0	0	0	0	0	0	0	0	1	0	0	0	0	0	0	0	0	0	0	0	W	20-19
12/09	at Vikings	Р	2	1	1	0.0	0.0	1	3	2	0	0	0	0	0	0	0	0	0	0	0	0	0	0	0	0	L	28-36
12/19	Titans											RESE	RVE/	COVI	D-19	1											W	19-13
12/26	at Chiefs	Р	2	2	0	0.0	0.0	0	0	1	0	0	0	0	0	0	0	0	0	0	0	0	0	0	0	0	L	10-36
01/03	Browns	S	0	0	0	0.0	0.0	0	0	0	0	0	0	0	0	0	0	0	0	0	0	0	0	0	0	0	W	26-14
01/09	at Ravens	S	2	2	0	0.0	0.0	0	0	0	0	0	0	0	0	0	0	0	0	0	0	0	0	0	0	0	W	16-13+
2021 TO	TALS	10-4	15	7	8	0.0	0.0	2	5	3	0	0	0	0	2	0	0	0	0	0	0	0	0	0	0	0	8-9	
+ - Overtin	ne		-																									

2020 GAME-BY-GAME REGULAR-SEASON STATISTICS (PACKERS)

						T.	ACKLE	S			IN	TERC	EPTI	DNS			0. F	UMB				ST			MIS	C		
DATE	OPPONENT	P/S	TK	S	Α	SK	YDS	TFL	YDS	QBH	NO	YDS	LG	TD	PD	FF	FR	TD	YDS	TK	S	Α	FF	FR	S	Α	W/L	SCORE
09/13	at Vikings										G/	ME II	NACT	IVE/	INJL	JRY											W	43-34
09/20	Lions	P	1	0	1	0.0	0.0	0	0	0	0	0	0	0	0	0	0	0	0	0	0	0	0	0	0	0	W	42-21
09/27	at Saints	P	1	0	1	0.0	0.0	0	0	0	0	0	0	0	0	0	0	0	0	0	0	0	0	0	0	0	W	37-30
10/05	Falcons	P	1	0	1	0.0	0.0	0	0	0	0	0	0	0	0	0	0	0	0	0	0	0	0	0	0	0	W	30-16
10/18	at Buccaneers	P	4	3	1	0.0	0.0	1	0	0	0	0	0	0	0	0	0	0	0	0	0	0	0	0	0	0	L	10-38
10/25	at Texans	P	1	0	1	0.0	0.0	0	0	0	0	0	0	0	0	0	0	0	0	0	0	0	0	0	0	0	W	35-20
11/01	Vikings	P	0	0	0	0.0	0.0	0	0	0	0	0	0	0	0	0	0	0	0	0	0	0	0	0	0	0	L	22-28
11/05	at 49ers	P	2	2	0	0.0	0.0	1	1	0	0	0	0	0	0	0	0	0	0	0	0	0	0	0	0	0	W	34-17
11/15	Jaguars	P	1	1	0	0.0	0.0	0	0	0	0	0	0	0	0	0	0	0	0	0	0	0	0	0	0	0	W	24-20
11/22	at Colts										G/	ME II	NACT	IVE/	INJĹ	IRY											L	31-34+
11/29	Bears		l									INJU	RED	RESE	RVE											- 1	W	41-25
12/06	Eagles		l									INJU	RED	RESE	RVE											- 1	W	30-16
12/13	at Lions		l									INJU	RED	RESE	RVE											- 1	W	31-24
12/19	Panthers		l									INJU	RED	RESE	RVE											- 1	W	24-16
12/27	Titans		l									INJU	RED	RESE	RVE											- 1	W	40-14
01/03	at Bears											INJU	RED	RESE	RVE											- 1	W	35-16
2020 TO	TALS	8-0	11	6	5	0.0	0.0	2	1	0	0	0	0	0	0	0	0	0	0	0	0	0	0	0	0	0	13-3	
+ - Overtin	ne																											

2019 GAME-BY-GAME REGULAR-SEASON STATISTICS (PACKERS)

																			-									
						T.	ACKLI	S			IN	ITERC	EPTI	ONS			0. F	UMB				ST			MIS	C		
DATE	OPPONENT	P/S	TK	S	Α	SK	YDS	TFL	YDS	QBH	NO	YDS	LG	TD	PD	FF	FR	TD	YDS	TK	S	Α	FF	FR	S	Α	W/L	SCORE
09/05	at Bears	S	1	1	0	0.0	0.0	0	0	0	0	0	0	0	0	0	0	0	0	0	0	0	0	0	0	0	W	10-3
09/15	Vikings	S	1	0	1	0.0	0.0	0	0	0	0	0	0	0	0	0	0	0	0	0	0	0	0	0	0	0	W	21-16
09/22	Broncos										G	AME I	NACT	TIVE/	INJÜ	RY											W	27-16
09/26	Eagles										G	AME I	NACT	TIVE/	INJU	RY											L	27-34
10/06	at Cowboys	P	0	0	0	0.0	0.0	0	0	0	0	0	0	0	0	0	0	0	0	0	0	0	0	0	0	0	W	34-24
10/14	Lions	P	0	0	0	0.0	0.0	0	0	0	0	0	0	0	1	0	0	0	0	0	0	0	0	0	0	0	W	23-22
10/20	Raiders	P	2	1	1	0.0	0.0	0	0	0	0	0	0	0	0	0	0	0	0	0	0	0	0	0	0	0	W	42-24
10/27	at Chiefs	P	0	0	0	0.0	0.0	0	0	0	0	0	0	0	1	0	0	0	0	0	0	0	0	0	0	0	W	31-24
11/03	at Chargers	P	3	1	2	0.0	0.0	0	0	0	0	0	0	0	0	0	0	0	0	0	0	0	0	0	0	0	L	11-26
11/10	Panthers	P	2	1	1	0.0	0.0	0	0	0	0	0	0	0	1	0	1	0	0	0	0	0	0	0	0	0	W	24-16
11/24	at 49ers	P	1	0	1	0.0	0.0	0	0	0	0	0	0	0	0	0	0	0	0	0	0	0	0	0	0	0	L	8-37
12/01	at Giants	P	1	0	1	0.0	0.0	0	0	0	0	0	0	0	0	0	0	0	0	0	0	0	0	0	0	0	W	31-13
12/08	Redskins	P	0	0	0	0.0	0.0	0	0	0	0	0	0	0	0	0	0	0	0	0	0	0	0	0	0	0	W	20-15
12/15	Bears	P	0	0	0	0.0	0.0	0	0	0	0	0	0	0	0	0	0	0	0	0	0	0	0	0	0	0	W	21-13
12/23	at Vikings	P	0	0	0	0.0	0.0	0	0	0	0	0	0	0	0	0	0	0	0	0	0	0	0	0	0	0	W	23-10
12/29	at Lions	P	0	0	0	0.0	0.0	0	0	0	0	0	0	0	0	0	0	0	0	0	0	0	0	0	0	0	W	23-20
2019 TO	DTALS	14-2	11	4	7	0.0	0.0	0	0	0	0	0	0	n	3	Ω	1	0	0	0	n	n	n	n	n	n	13-3	

2018 GAME-BY-GAME REGULAR-SEASON STATISTICS (PACKERS)

						T/	CKLE	S			IN	TERC	EPTI	ONS			0. F	UMB				ST			MIS	C		
DATE	OPPONENT	P/S	TK	S	Α	SK	YDS	TFL	YDS	QBH	NO	YDS	LG	TD	PD	FF	FR	TD	YDS	TK	S	Α	FF	FR	S	Α	W/L	SCORE
09/09	Bears	Р	1	1	0	0.0	0.0	0	0	0	0	0	0	0	0	0	0	0	0	0	0	0	0	0	0	0	W	24-23
09/16	Vikings	P	0	0	0	0.0	0.0	0	0	0	0	0	0	0	0	0	0	0	0	0	0	0	0	0	0	0	T	29-29
09/23	at Redskins	P	0	0	0	0.0	0.0	0	0	0	0	0	0	0	0	0	0	0	0	0	0	0	0	0	0	0	L	17-31
09/30	Bills	P	0	0	0	0.0	0.0	0	0	0	0	0	0	0	0	0	0	0	0	0	0	0	0	0	0	0	W	22-0
10/07	at Lions	P	0	0	0	0.0	0.0	0	0	0	0	0	0	0	0	0	0	0	0	0	0	0	0	0	0	0	L	23-31
10/15	49ers	P	0	0	0	0.0	0.0	0	0	0	0	0	0	0	0	0	0	0	0	0	0	0	0	0	0	0	W	33-30
10/28	at Rams	P	1	0	1	0.0	0.0	0	0	0	0	0	0	0	0	0	0	0	0	0	0	0	0	0	0	0	L	27-29
11/04	at Patriots	P	0	0	0	0.0	0.0	0	0	0	0	0	0	0	0	0	0	0	0	0	0	0	0	0	0	0	L	17-31
11/11	Dolphins	P	1	1	0	1.0	2.0	1	2	1	0	0	0	0	0	0	0	0	0	0	0	0	0	0	0	0	W	31-12
11/15	at Seahawks	P	0	0	0	0.0	0.0	0	0	0	0	0	0	0	0	0	0	0	0	0	0	0	0	0	0	0	L	24-27
11/25	at Vikings	P	3	2	1	0.0	0.0	0	0	0	0	0	0	0	0	0	0	0	0	0	0	0	0	0	0	0	L	17-24
12/02	Cardinals	P	1	1	0	0.0	0.0	0	0	0	0	0	0	0	0	0	0	0	0	0	0	0	0	0	0	0	L	17-20
12/09	Falcons	P	1	1	0	0.0	0.0	0	0	0	0	0	0	0	0	0	0	0	0	0	0	0	0	0	0	0	W	34-20
12/16	at Bears	P	3	2	1	0.5	1.5	0	0	1	0	0	0	0	0	1	0	0	0	0	0	0	0	0	0	0	L	17-24
12/23	at Jets	S	2	0	2	0.0	0.0	0	0	0	0	0	0	0	0	0	0	0	0	0	0	0	0	0	0	0	W	44-38+
12/30	Lions	Р	7	3	4	0.0	0.0	0	0	0	0	0	0	0	0	0	0	0	0	0	0	0	0	0	0	0	L	0-31
2018 TO	TALS	16-1	20	11	9	1.5	3.5	1	2	2	0	0	0	0	0	1	0	0	0	0	0	0	0	0	0	0	6-9-1	

⁺ Overtime

2017 GAME-BY-GAME REGULAR-SEASON STATISTICS (PACKERS)

						T	ACKLI	ES			II	ITERC	EPTI	ONS			0. F	UMB				ST			MIS	C		
DATE	OPPONENT	P/S	TK	S	Α	SK	YDS	TFL	YDS	QBH	NO	YDS	LG	TD	PD	FF	FR	TD	YDS	TK	S	Α	FF	FR	S	Α	W/L	SCORE
09/10	Seahawks												INAC	TIVE													W	17-9
09/17	at Falcons												INAC	TIVE													L	23-34
09/24	Bengals	P	0	0	0	0.0	0.0	0	0	0	0	0	0	0	0	0	0	0	0	0	0	0	0	0	0	0	W	27-24+
09/28	Bears												INAC	TIVE													W	35-14
10/08	at Cowboys												INAC	TIVE													W	35-31
10/15	at Vikings												INAC	TIVE													L	10-23
10/22	Saints												INAC	TIVE													L	17-26
11/06	Lions	Р	0	0	0	0.0	0.0	0	0	0	0	0	0	0	0	0	0	0	0	0	0	0	0	0	0	0	L	17-30
11/12	at Bears	Р	0	0	0	0.0	0.0	0	0	1	0	0	0	0	0	0	0	0	0	0	0	0	0	0	0	0	W	23-16
11/19	Ravens												INAC	TIVE													L	0-23
11/26	at Steelers	P	1	0	1	0.0	0.0	0	0	0	0	0	0	0	0	0	0	0	0	0	0	0	0	0	0	0	L	28-31
12/03	Buccaneers												INAC	TIVE													W	26-20+
12/10	at Browns	P	1	1	0	0.0	0.0	0	0	0	0	0	0	0	0	0	0	0	0	0	0	0	0	0	0	0	W	27-21+
12/17	at Panthers												INAC	TIVE												- 1	L	24-31
12/23	Vikings	P	0	0	0	0.0	0.0	0	0	0	0	0	0	0	0	0	0	0	0	0	0	0	0	0	0	0	L	0-16
12/31	at Lions	Р	0	0	0	0.0	0.0	0	0	0	0	0	0	0	0	0	0	0	0	0	0	0	0	0	0	0	L	11-35
2017 TO	TALS	7-0	2	1	1	0.0	0.0	0	0	1	0	0	0	0	0	0	0	0	0	0	0	0	0	0	0	0	7-9	

^{+ -} Overtime



IARCUS ALLEN

HEIGHT: 6-2 WEIGHT: 215 COLLEGE: Penn State BORN: August 7, 1996 BIRTHPLACE Silver Spring, MD HOW ACQUIRED: 05a'18 NFL EXPERIENCE: 4th year



MARCUS ALLEN'S NFL REGULAR SEASON DEFENSIVE STATISTICS 0 0 0 0 0 0 0 0 0 0 2 1 1 0 0 0 24 14 10 7 3 4 0 0 0 0 0.0 0 0 0 0 2018 Steelers 2 0 0 0.0 0 0 0 0 0 0 0 0 0 0 0 0 0 0 0 0 6 6 2 0 0 5 3 1 0 0 1 3 1 00000 0 0 0 0 0 0 0 0 00000 0 0 0 0 0 0.0 2019 Steelers 0 2 1 0 0 2 0 0 0 3 0 0 0.0 0 2 0 0 0 0 0 2020 Steelers 14 0.0 4 0 2021 Stoolors 0.0 0.0 0 16 0.0 2022 Steelers NFL TOTALS 40 3 33 18 0.0 0.0

				M	IAR	CUS	ALLI	EN'S I	NFL P	OSTS	EASON	DEF	ENSI	/E SI	ATIS	TICS											
							T	ACKLE	S				NTERO	EPTI	IONS			0. F	UMB				ST			MI	SC
DATE	TEAM	GP	GS	TK	S	Α	TFL	YDS	SK	YDS	QBH	NO	YDS	LG	TD	PD	FF	FR	TD	YDS	TK	S	Α	FF	FR	S	Α
2020	Steelers	1	0	0	0	0	0	0	0.0	0.0	0	0	0	0	0	0	0	0	0	0	0	0	0	0	0	0	0
2021	Steelers	1	0	1	0	1	0	0	0.0	0.0	0	0	0	0	0	0	0	0	0	0	1	0	1	0	0	0	0
NFL TO	TALS	2	0	1	0	1	0	0	0.0	0.0	0	0	0	0	0	0	0	0	0	0	1	0	1	0	0	0	0

SINGLE-GAME HIGHS: DEFENSIVE

Total Tackles 8 at Buffalo Bills, Dec 13, 2020 Tackles For Loss 1 at Cleveland Browns, Jan 03, 2021 1 at Buffalo Bills, Dec 13, 2020 7 at Cleveland Browns, Jan 03, 2021 3 at Baltimore Ravens, Jan 09, 2022 Solo Tackles 6 at Cleveland Browns, Jan 03, 2021 Special Teams Tackles 5 at Buffalo Bills, Dec 13, 2020 2 vs. Houston Texans, Sep 27, 2020

SINGLE-GAME HIGHS - POSTSEASON: DEFENSIVE

Total Tackles 1 at Kansas City Chiefs, Jan 16, 2022 Special Teams Tackles 1 at Kansas City Chiefs, Jan 16, 2022

2022 GAME-BY-GAME REGULAR-SEASON STATISTICS (STEELERS)

						T.	ACKLE	ES			l II	NTERC	EPTI	ONS			0. F	UMB				ST			MIS	C		
DATE	OPPONENT	P/S	TK	S	Α	SK	YDS	TFL	YDS	QBH	NO	YDS	LG	TD	PD	FF	FR	TD	YDS	TK	S	Α	FF	FR	S	Α	W/L	SCORE
09/11	at Bengals	Р	0	0	0	0.0	0.0	0	0	0	0	0	0	0	0	0	0	0	0	0	0	0	0	0	0	0	W	23-20+
09/18	Patriots	P	0	0	0	0.0	0.0	0	0	0	0	0	0	0	0	0	0	0	0	1	1	0	0	0	0	0	L	14-17
09/22	at Browns	P	0	0	0	0.0	0.0	0	0	0	0	0	0	0	0	0	0	0	0	0	0	0	0	0	0	0	L	17-29
10/02	Jets	P	0	0	0	0.0	0.0	0	0	0	0	0	0	0	0	0	0	0	0	0	0	0	0	0	0	0	L	20-24
10/09	at Bills	P	0	0	0	0.0	0.0	0	0	0	0	0	0	0	0	0	0	0	0	0	0	0	0	0	0	0	L	3-38
10/16	Buccaneers	P	0	0	0	0.0	0.0	0	0	0	0	0	0	0	0	0	0	0	0	- 1	0	1	0	0	0	0	W	20-18
10/23	at Dolphins	P	0	0	0	0.0	0.0	0	0	0	0	0	0	0	0	0	0	0	0	0	0	0	0	0	0	0	L	10-16
2022 TO	TALS	7-0	0	0	0	0.0	0.0	0	0	0	0	0	0	0	0	0	0	0	0	2	1	1	0	0	0	0	2-5	

^{+ -} Overtime

2021 GAME-BY-GAME REGULAR-SEASON STATISTICS (STEELERS)

							ACKLI	ES			ll II	ITERC	EPTI	ONS			0. F	JMB				ST			MIS			
DATE	OPPONENT	P/S	TK	S	Α	SK	YDS	TFL	YDS	QBH	NO	YDS	LG	TD	PD	FF	FR	TD	YDS	TK	S	Α	FF	FR	S	Α	W/L	SCORE
09/12	at Bills	Р	0	0	0	0.0	0.0	0	0	0	0	0	0	0	0	0	0	0	0	0	0	0	0	0	0	0	W	23-16
09/19	Raiders	P	0	0	0	0.0	0.0	0	0	0	0	0	0	0	0	0	0	0	0	0	0	0	0	0	0	0	L	17-26
09/26	Bengals	P	0	0	0	0.0	0.0	0	0	0	0	0	0	0	0	0	0	0	0	0	0	0	0	0	0	0	L	10-24
10/03	at Packers	P	0	0	0	0.0	0.0	0	0	0	0	0	0	0	0	0	0	0	0	0	0	0	0	0	0	0	L	17-27
10/10	Broncos	P	0	0	0	0.0	0.0	0	0	0	0	0	0	0	0	0	0	0	0	0	0	0	0	0	0	0	W	27-19
10/17	Seahawks	P	0	0	0	0.0	0.0	0	0	0	0	0	0	0	0	0	0	0	0	0	0	0	0	0	0	0	W	23-20+
10/31	at Browns	P	0	0	0	0.0	0.0	0	0	0	0	0	0	0	0	0	0	0	0	0	0	0	0	0	0	0	W	15-10
11/08	Bears	P	0	0	0	0.0	0.0	0	0	0	0	0	0	0	0	0	0	0	0	0	0	0	0	0	0	0	W	29-27
11/14	Lions	P	0	0	0	0.0	0.0	0	0	0	0	0	0	0	0	0	0	0	0	1	1	0	0	0	0	0	T	16-16
11/21	at Chargers	P	0	0	0	0.0	0.0	0	0	0	0	0	0	0	0	0	0	0	0	1	1	0	0	0	0	0	L	37-41
11/28	at Bengals	P	0	0	0	0.0	0.0	0	0	0	0	0	0	0	0	0	0	0	0	0	0	0	0	0	0	0	L	10-41
12/05	Ravens	P	0	0	0	0.0	0.0	0	0	0	0	0	0	0	0	0	0	0	0	0	0	0	0	0	0	0	W	20-19
12/09	at Vikings	P	1	0	1	0.0	0.0	0	0	0	0	0	0	0	0	0	0	0	0	0	0	0	0	0	0	0	L	28-36
12/19	Titans	P	1	1	0	0.0	0.0	0	0	0	0	0	0	0	0	0	0	0	0	0	0	0	0	0	0	0	W	19-13
12/26	at Chiefs											RESE	RVE/	COV	D-1	9											L	10-36
01/03	Browns	S	4	2	2	0.0	0.0	0	0	0	0	0	0	0	0	0	0	0	0	1	0	1	0	0	0	0	W	26-14
01/09	at Ravens	Р	1	0	1	0.0	0.0	0	0	0	0	0	0	0	0	0	0	0	0	3	1	2	0	0	0	0	W	16-13+
2021 TO	TALS	16-1	7	3	4	0.0	0.0	0	0	0	0	0	0	0	0	0	0	0	0	6	3	3	0	0	0	0	9-7-1	

2021 GAME-BY-GAME POSTSEASON STATISTICS (STEELERS)

						T	ACKL	S			ll ll	NTERC	EPT	ONS			0. F	UMB				ST			MIS	C		
DATE	OPPONENT	P/S	TK	S	Α	SK	YDS	TFL	YDS	QBH	NO	YDS	LG	TD	PD	FF	FR	TD	YDS	TK	S	Α	FF	FR	S	Α	W/L	SCORE
01/16	at Chiefs	P	1	0	1	0.0	0.0	0	0	0	0	0	0	0	0	0	0	0	0	1	0	1	0	0	0	0	L	21-42
2021 TC	TALS	1-0	1	0	1	0.0	0.0	0	0	0	0	0	0	0	0	0	0	0	0	1	0	1	0	0	0	0	0-1	

2020 GAME-BY-GAME POSTSEASON STATISTICS (STEELERS)

						T	ACKL	ES			- 1	ITERC	EPT	IONS			0. F	UMB				ST			MIS	C		
DATE	OPPONENT	P/S	TK	S	Α	SK	YDS	TFL	YDS	QBH	NO	YDS	LG	TD	PD	FF	FR	TD	YDS	TK	S	Α	FF	FR	S	Α	W/L	SCORE
01/10	Browns	P	0	0	0	0.0	0.0	0	0	0	0	0	0	0	0	0	0	0	0	0	0	0	0	0	0	0	L	37-48
2020 TO	TALS	1-0	0	0	0	0.0	0.0	0	0	0	0	0	0	0	0	0	0	0	0	0	0	0	0	0	0	0	0-1	1



SON ALUALU

HEIGHT: 6-3 WEIGHT: 304 COLLEGE: California BORN: May 12, 1987

BIRTHPLACE Honolulu, HI HOW ACQUIRED: UFA '17 NFL EXPERIENCE: 13th year

REGULAR SEASON COMPARISON: DEFENSIVE - PHILADELPHIA EAGLES

			T.	ACKLES									MISC	
DATE OPP	W/L	GP/GS	TOT	SOLO	ASST	SACK	YDS.	INT	TFL	PD	QBH	TD	FF	FR
9/26/10 JAX vs. PHI	Ĺ	S	3	2	1	0.5	3.5	0	0	0	3	0	0	0
9/7/14 JAX @ PHI	L	P	1	1	0	0.0	0.0	0	0	0	0	0	0	0
10/11/20 PIT vs. PHI	W	S	2	0	2	0.0	0.0	0	0	0	0	0	0	0
TOTALS	1/2	3/2	6	3	3	0.5	3.5	0	0	0	3	0	0	0

				TYSO	N AL	UALU	'S N	FL RE	GULAI	R SEAS	ON DI	FEN	SIVE	STAT	ISTI	CS										
							TA	CKLES				- IN	ITERC	EPTI	ONS			0. F	UMB			ST			MIS	C
DATE	TEAM	GP	GS	TK	S	Α	TFL	YDS	SK	YDS	QBH	NO	YDS	LG	TD	PD	FF	FR	TD	YDS	TK :	S A	FF	FR	S	Α
2010	Jaguars	16	16	38	29	9	7	0	3.5	24.5	9	0	0	0	0	1	0	0	0	0	0	0	0	0	0	0
2011	Jaguars	16	16	40	21	19	3	0	2.5	8.5	8	0	0	0	0	1	1	1	0	7	0	0 (0	0	0	0	0
2012	Jaguars	16	16	45	34	11	3	0	3.5	21.5	4	0	0	0	0	1	0	1	0	0	0	0 (0	0	0	0	0
2013	Jaguars	16	16	42	33	9	3	12	1.5	12.5	9	0	0	0	0	1	0	0	0	0	0	0 (0	0	0	0	0
2014	Jaguars	16	0	30	13	17	2	3	2.0	3.0	5	0	0	0	0	0	0	0	0	0	0	0 (0	0	0	0	0
2015	Jaguars	16	13	26	18	8	6	27	2.0	17.0	10	0	0	0	0	2	0	1	0	0	0	0 (0	0	0	0	0
2016	Jaguars	14	10	36	28	8	6	31	2.5	14.0	6	0	0	0	0	0	1	0	0	0	1	1 0	0	0	0	0
2017	Steelers	16	5	39	25	14	6	27	4.0	27.0	6	0	0	0	0	1	0	0	0	0	0	0 (0	0	0	0	0
2018	Steelers	15	2	22	12	10	1	1	0.0	0.0	1	ol	0	0	ol	0	ol	ol	0	ol	0	o lo	0	ol	0	0
2019	Steelers	16	5	41	21	20	4	15	1.0	8.0	3	0	0	0	0	2	1	0	0	0	0	0 (0	0	0	0	0
2020	Steelers	15	10	38	17	21	4	16	2.0	18.0	5	ol	0	0	ol	5	1	ol	0	ol	0	o lo	0	ol	0	0
2021	Steelers	2	2	5	2	3	0	0	0.0	0.0	1	0	0	0	0	0	0	0	0	0	0	0 0	0	0	0	0
2022	Steelers	7	2	8	4	4	0	0	0.0	0.0	1	0	0	0	0	0	0	0	0	0	0	0 0	0	0	0	0
NFL TO	TALS	181	113	410	257	153	45	132	24.5	154.0	68	0	0	0	0	14	4	3	0	7	1	0	0	0	0	0

				ľ	YSO	N A	ALUAI	U'S N	FL P	OSTSE	ASON	DEF	ENSIV	E ST	ATIS	TICS											
							T	ACKLE	S				NTERO	EPTI	ONS			0. F	UMB				ST			MIS	SC
DATE	TEAM	GP	GS	TK	S	Α	TFL	YDS	SK	YDS	QBH	NO	YDS	LG	TD	PD	FF	FR	TD	YDS	TK	S	Α	FF	FR	S	Α
2017	Steelers	1	0	1	1	0	0	0	0.0	0.0	0	0	0	0	0	0	0	0	0	0	0	0	0	0	0	0	0
2020	Steelers	1	1	3	2	1	0	0	0.0	0.0	0	0	0	0	0	0	0	0	0	0	0	0	0	0	0	0	0
2021	Steelers	0	0	0	0	0	0	0	0.0	0.0	0	0	0	0	0	0	0	0	0	0	0	0	0	0	0	0	0
NFL TO	TALS	2	1	4	3	1	0	0	0.0	0.0	0	0	0	0	0	0	0	0	0	0	0	0	0	0	0	0	0

SINGLE-GAME HIGHS: DEFENSIVE

Fumble Recoveries

Tackles For Loss

Special Teams Tackles

Total Tackles	8 vs. Cleveland Browns, Dec 31, 2017
	7 at Jacksonville Jaguars, Nov 18, 2018
	1 more at 7.

Solo Tackles 6 vs. Cleveland Browns, Dec 31, 2017 6 vs. San Diego Chargers, Oct 20, 2013

...1 more at 6.

2.0 vs. Cleveland Browns, Dec 31, 2017 1.0 at Buffalo Bills, Dec 13, 2020

...19 more at 1.0.

Passes Defensed 1 at Cleveland Browns, Jan 03, 2021

1 at Jacksonville Jaguars, Nov 22, 2020

1 at Buffalo Bills, Dec 13, 2020

Forced Fumbles 1 vs. Buffalo Bills, Dec 15, 2019

...2 more at 1.

SINGLE-GAME HIGHS - POSTSEASON: DEFENSIVE

58

Total Tackles 3 vs. Cleveland Browns, Jan 10, 2021

1 vs. Jacksonville Jaguars, Jan 14, 2018

Solo Tackles 2 vs. Cleveland Browns, Jan 10, 2021

1 vs. Jacksonville Jaguars, Jan 14, 2018

1 at Baltimore Ravens, Nov 15, 2015 1 at Miami Dolphins, Dec 16, 2012

4 vs. Cleveland Browns, Dec 31, 2017

1 vs. Baltimore Ravens, Sep 25, 2016

2 at New York Giants, Sep 14, 2020

1 more at 1

...3 more at 2.

Longest Opponent's Fumble Return 7 at Indianapolis Colts, Nov 13, 2011

Receiving Yards

SINGLE-GAME HIGHS: RUSHING/RECEIVING

Rush Attempts 1 vs. Buffalo Bills, Oct 25, 2015
Receptions 1 at Tennessee Titans, Dec 06, 2015

1 vs. Miami Dolphins, Sep 20, 2015 16 at Tennessee Titans, Dec 06, 2015 3 vs. Miami Dolphins, Sep 20, 2015

Longest Receptions 16 at Tennessee Titans, Dec 06, 2015 3 vs. Miami Dolphins, Sep 20, 2015 16 at Tennessee Titans, Dec 06, 2015 2 at Baltimore Ravens, Dec 14, 2014

Kickoff Return 1 at Baltimore Ravens, Dec 14, 2014
Kickoff Return Yards 12 at Baltimore Ravens, Dec 14, 2014
Longest Kickoff Return 12 at Baltimore Ravens, Dec 14, 2014
Special Teams Tackles 1 vs. Baltimore Ravens, Sep 25, 2016

2022 GAME-BY-GAME REGULAR-SEASON STATISTICS (STEELERS)

						T.	ACKLE	ES			ll ll	ITERC	EPTI	ONS			0. F	UMB				ST			MIS	C		
DATE	OPPONENT	P/S	TK	S	Α	SK	YDS	TFL	YDS	QBH	NO	YDS	LG	TD	PD	FF	FR	TD	YDS	TK	S	Α	FF	FR	S	Α	W/L	SCORE
09/11	at Bengals	P	1	0	1	0.0	0.0	0	0	0	0	0	0	0	0	0	0	0	0	0	0	0	0	0	0	0	W	23-20+
09/18	Patriots	S	2	0	2	0.0	0.0	0	0	1	0	0	0	0	0	0	0	0	0	0	0	0	0	0	0	0	L	14-17
09/22	at Browns	S	3	3	0	0.0	0.0	0	0	0	0	0	0	0	0	0	0	0	0	0	0	0	0	0	0	0	L	17-29
10/02	Jets	P	0	0	0	0.0	0.0	0	0	0	0	0	0	0	0	0	0	0	0	0	0	0	0	0	0	0	L	20-24
10/09	at Bills	P	0	0	0	0.0	0.0	0	0	0	0	0	0	0	0	0	0	0	0	0	0	0	0	0	0	0	L	3-38
10/16	Buccaneers	P	1	1	0	0.0	0.0	0	0	0	0	0	0	0	0	0	0	0	0	0	0	0	0	0	0	0	W	20-18
10/23	at Dolphins	P	1	0	1	0.0	0.0	0	0	0	0	0	0	0	0	0	0	0	0	0	0	0	0	0	0	0	L	10-16
2022 TO	TALS	7-2	8	4	4	0.0	0.0	0	0	1	0	0	0	0	0	0	0	0	0	0	0	0	0	0	0	0	2-5	
+ - Overtin	ne																											

2021 GAME-BY-GAME REGULAR-SEASON STATISTICS (STEELERS)

						T	ACKLE	S			- II	ITERC	EPTIC	INS		0. F	UMB				ST			MIS	C		
DATE	OPPONENT	P/S	TK	S	Α	SK	YDS	TFL	YDS	QBH	NO	YDS	LG	TD PI) F	F FR	TD	YDS	TK	S	Α	FF	FR	S	Α	W/L	SCORE
09/12	at Bills	S	5	2	3	0.0	0.0	0	0	1	0	0	0	0 ()	0 0	0	0	0	0	0	0	0	0	0	W	23-16
09/19	Raiders											INJU	JRED F	RESER\	Έ											L	17-26
09/26	Bengals											INJU	JRED F	RESER\	ľΕ											L	10-24
10/03	at Packers											INJU	JRED F	RESER\	ľΕ											L	17-27
10/10	Broncos											INJU	JRED F	RESER\	ľΕ											W	27-19
10/17	Seahawks											INJU	JRED F	RESER\	ľΕ											W	23-20+
10/31	at Browns											INJU	JRED F	RESER\	ľΕ											W	15-10
11/08	Bears											INJU	JRED F	RESER\	ľΕ											W	29-27
11/14	Lions											INJU	JRED F	RESER\	ľΕ											T	16-16
11/21	at Chargers											INJU	JRED F	RESER\	ľΕ											L	37-41
11/28	at Bengals											INJU	JRED F	RESER\	ľΕ											L	10-41
12/05	Ravens											INJU	JRED F	RESER\	ľΕ											W	20-19
12/09	at Vikings											INJU	JRED F	RESER\	ľΕ											L	28-36
12/19	Titans											INJU	JRED F	RESER\	ľΕ											W	19-13
12/26	at Chiefs											INJU	JRED F	RESER\	ľΕ											L	10-36
01/03	Browns											INJU	JRED F	RESER\	ľΕ											W	26-14
01/09	at Ravens											INJU	JRED F	RESER\	Έ											W	16-13+
2021 TO + - Overtim		1-1	5	2	3	0.0	0.0	0	0	1	0	0	0	0 ()	0 0	0	0	0	0	0	0	0	0	0	9-7-1	

2020 GAME-BY-GAME REGULAR-SEASON STATISTICS (STEELERS)

						T#	CKLES	S			- IN	ITERC	EPTI	ONS			0. F	UMB				ST			MIS	C		
DATE	OPPONENT	P/S	TK	S	Α	SK	YDS	TFL	YDS	QBH	NO	YDS	LG	TD	PD	FF	FR	TD	YDS	TK	S	Α	FF	FR	S	Α	W/L	SCORE
09/14	at Giants	S	4	3	1	0.0	0.0	2	4	1	0	0	0	0	0	0	0	0	0	0	0	0	0	0	0	0	W	26-16
09/20	Broncos	Р	5	3	2	1.0	10.0	1	10	2	0	0	0	0	1	0	0	0	0	0	0	0	0	0	0	0	W	26-21
09/27	Texans	Р	1	1	0	0.0	0.0	0	0	0	0	0	0	0	1	0	0	0	0	0	0	0	0	0	0	0	W	28-21
10/11	Eagles	S	2	0	2	0.0	0.0	0	0	0	0	0	0	0	0	0	0	0	0	0	0	0	0	0	0	0	W	38-29
10/18	Browns	S	2	1	1	0.0	0.0	0	0	0	0	0	0	0	1	0	0	0	0	0	0	0	0	0	0	0	W	38-7
10/25	at Titans	S	2	1	1	0.0	0.0	0	0	0	0	0	0	0	0	0	0	0	0	0	0	0	0	0	0	0	W	27-24
11/01	at Ravens	S	0	0	0	0.0	0.0	0	0	0	0	0	0	0	0	0	0	0	0	0	0	0	0	0	0	0	W	28-24
11/08	at Cowboys											ON IN	ACT	VE LI	ST												W	24-19
11/15	Bengals	P	3	1	2	0.0	0.0	0	0	0	0	0	0	0	0	0	0	0	0	0	0	0	0	0	0	0	W	36-10
11/22	at Jaguars	S	0	0	0	0.0	0.0	0	0	0	0	0	0	0	1	0	0	0	0	0	0	0	0	0	0	0	W	27-3
12/02	Ravens	S	1	1	0	0.0	0.0	0	0	1	0	0	0	0	0	0	0	0	0	0	0	0	0	0	0	0	W	19-14
12/07	Football Team	P	4	0	4	0.0	0.0	0	0	0	0	0	0	0	0	0	0	0	0	0	0	0	0	0	0	0	L	17-23
12/13	at Bills	P	4	2	2	1.0	8.0	0	0	1	0	0	0	0	0	1	0	0	0	0	0	0	0	0	0	0	L	15-26
12/21	at Bengals	S	5	2	3	0.0	0.0	0	0	0	0	0	0	0	0	0	0	0	0	0	0	0	0	0	0	0	L	17-27
12/27	Colts	S	3	2	1	0.0	0.0	1	2	0	0	0	0	0	0	0	0	0	0	0	0	0	0	0	0	0	W	28-24
01/03	at Browns	S	2	0	2	0.0	0.0	0	0	0	0	0	0	0	1	0	0	0	0	0	0	0	0	0	0	0	L	22-24
2020 TO	TALS	15-10	38	17	21	2.0	18.0	4	16	5	0	0	0	0	5	1	0	0	0	0	0	0	0	0	0	0	12-4	

2019 GAME-BY-GAME REGULAR-SEASON STATISTICS (STEELERS)

						TA	CKLE	S			IN	TERC	EPTI	ONS			0. F	UMB				ST			MIS	0		
DATE	OPPONENT	P/S	TK	S	Α	SK	YDS	TFL	YDS	QBH	NO	YDS	LG	TD	PD	FF	FR	TD	YDS	TK	S	Α	FF	FR	S	Α	W/L	SCORE
09/08	at Patriots	Р	3	2	1	0.0	0.0	0	0	0	0	0	0	0	0	0	0	0	0	0	0	0	0	0	0	0	L	3-33
09/15	Seahawks	P	2	2	0	0.0	0.0	0	0	0	0	0	0	0	0	0	0	0	0	0	0	0	0	0	0	0	L	26-28
09/22	at 49ers	P	2	1	1	0.0	0.0	0	0	0	0	0	0	0	0	0	0	0	0	0	0	0	0	0	0	0	L	20-24
09/30	Bengals	P	1	1	0	1.0	8.0	1	8	1	0	0	0	0	0	0	0	0	0	0	0	0	0	0	0	0	W	27-3
10/06	Ravens	P	1	0	1	0.0	0.0	0	0	0	0	0	0	0	0	0	0	0	0	0	0	0	0	0	0	0	L	23-26+
10/13	at Chargers	Р	3	1	2	0.0	0.0	0	0	0	0	0	0	0	1	0	0	0	0	0	0	0	0	0	0	0	W	24-17
10/28	Dolphins	S	2	1	1	0.0	0.0	0	0	1	0	0	0	0	0	0	0	0	0	0	0	0	0	0	0	0	W	27-14
11/03	Colts	Р	1	1	0	0.0	0.0	0	0	0	0	0	0	0	0	0	0	0	0	0	0	0	0	0	0	0	W	26-24
11/10	Rams	Р	4	1	3	0.0	0.0	0	0	0	0	0	0	0	0	0	0	0	0	0	0	0	0	0	0	0	W	17-12
11/14	at Browns	S	4	2	2	0.0	0.0	2	4	0	0	0	0	0	0	0	0	0	0	0	0	0	0	0	0	0	L	7-21
11/24	at Bengals	P	0	0	0	0.0	0.0	0	0	0	0	0	0	0	0	0	0	0	0	0	0	0	0	0	0	0	W	16-10
12/01	Browns	S	4	2	2	0.0	0.0	0	0	0	0	0	0	0	0	0	0	0	0	0	0	0	0	0	0	0	W	20-13
12/08	at Cardinals	S	1	1	0	0.0	0.0	0	0	1	0	0	0	0	0	0	0	0	0	0	0	0	0	0	0	0	W	23-17
12/15	Bills	S	4	2	2	0.0	0.0	0	0	0	0	0	0	0	1	1	0	0	0	0	0	0	0	0	0	0	L	10-17
12/22	at Jets	P	5	1	4	0.0	0.0	1	3	0	0	0	0	0	0	0	0	0	0	0	0	0	0	0	0	0	L	10-16
12/29	at Ravens	Р	4	3	1	0.0	0.0	0	0	0	0	0	0	0	0	0	0	0	0	0	0	0	0	0	0	0	L	10-28
2019 TO	TALS	16-5	41	21	20	1.0	8.0	4	15	3	0	0	0	0	2	1	0	0	0	0	0	0	0	0	0	0	8-8	

^{+ -} Overtime

2018 GAME-BY-GAME REGULAR-SEASON STATISTICS (STEELERS)

																			.,									
						TA	CKLES	S			- 11	ITERC	EPTI	ONS			0. F	UMB				ST			MIS	C		
DATE	OPPONENT	P/S	TK	S	Α	SK	YDS	TFL	YDS	QBH	NO	YDS	LG	TD	PD	FF	FR	TD	YDS	TK	S	Α	FF	FR	S	Α	W/L	SCORE
09/09	at Browns	Р	1	0	1	0.0	0.0	0	0	0	0	0	0	0	0	0	0	0	0	0	0	0	0	0	0	0	T	21-21
09/16	Chiefs											- 11	IAC1	IVE													L	37-42
09/24	at Buccaneers	Р	2	1	1	0.0	0.0	0	0	0	0	0	0	0	0	0	0	0	0	0	0	0	0	0	0	0	W	30-27
09/30	Ravens	Р	1	0	1	0.0	0.0	0	0	0	0	0	0	0	0	0	0	0	0	0	0	0	0	0	0	0	L	14-26
10/07	Falcons	Р	0	0	0	0.0	0.0	0	0	0	0	0	0	0	0	0	0	0	0	0	0	0	0	0	0	0	W	41-17
10/14	at Bengals	Р	1	0	1	0.0	0.0	0	0	0	0	0	0	0	0	0	0	0	0	0	0	0	0	0	0	0	W	28-21
10/28	Browns	Р	1	1	0	0.0	0.0	- 1	1	0	0	0	0	0	0	0	0	0	0	0	0	0	0	0	0	0	W	33-18
11/04	at Ravens	Р	0	0	0	0.0	0.0	0	0	0	0	0	0	0	0	0	0	0	0	0	0	0	0	0	0	0	W	23-16
11/08	Panthers	Р	1	1	0	0.0	0.0	0	0	0	0	0	0	0	0	0	0	0	0	0	0	0	0	0	0	0	W	52-21
11/18	at Jaguars	S	7	5	2	0.0	0.0	0	0	0	0	0	0	0	0	0	0	0	0	0	0	0	0	0	0	0	W	20-16
11/25	at Broncos	S	2	1	1	0.0	0.0	0	0	0	0	0	0	0	0	0	0	0	0	0	0	0	0	0	0	0	L	17-24
12/02	Chargers	Р	0	0	0	0.0	0.0	0	0	0	0	0	0	0	0	0	0	0	0	0	0	0	0	0	0	0	L	30-33
12/09	at Raiders	Р	1	1	0	0.0	0.0	0	0	1	0	0	0	0	0	0	0	0	0	0	0	0	0	0	0	0	L	21-24
12/16	Patriots	Р	2	1	1	0.0	0.0	0	0	0	0	0	0	0	0	0	0	0	0	0	0	0	0	0	0	0	W	17-10
12/23	at Saints	Р	1	1	0	0.0	0.0	0	0	0	0	0	0	0	0	0	0	0	0	0	0	0	0	0	0	0	L	28-31
12/30	Bengals	Р	2	0	2	0.0	0.0	0	0	0	0	0	0	0	0	0	0	0	0	0	0	0	0	0	0	0	W	16-13
2018 TO	TALS	15-2	22	12	10	0.0	0.0	1	1	1	0	0	0	0	0	0	0	0	0	0	0	0	0	0	0	0	9-6-1	

2017 GAME-BY-GAME REGULAR-SEASON STATISTICS (STEELERS)

						T/	CKLES	3			IN	TERC	EPTI	ONS			0. F	JMB				ST			MIS	C		
DATE	OPPONENT	P/S	TK	S	Α	SK	YDS	TFL	YDS	QBH	NO	YDS	LG	TD	PD	FF	FR	TD	YDS	TK	S	Α	FF	FR	S	Α	W/L	SCORE
09/10	at Browns	Р	5	2	3	0.0	0.0	0	0	0	0	0	0	0	0	0	0	0	0	0	0	0	0	0	0	0	W	21-18
09/17	Vikings	S	3	1	2	0.0	0.0	0	0	1	0	0	0	0	0	0	0	0	0	0	0	0	0	0	0	0	W	26-9
09/24	at Bears	S	3	2	1	0.0	0.0	0	0	0	0	0	0	0	0	0	0	0	0	0	0	0	0	0	0	0	L	17-23+
10/01	at Ravens	Р	1	- 1	0	0.0	0.0	0	0	0	0	0	0	0	0	0	0	0	0	0	0	0	0	0	0	0	W	26-9
10/08	Jaguars	Р	4	2	2	0.0	0.0	0	0	0	0	0	0	0	0	0	0	0	0	0	0	0	0	0	0	0	L	9-30
10/15	at Chiefs	Р	0	0	0	0.0	0.0	0	0	0	0	0	0	0	0	0	0	0	0	0	0	0	0	0	0	0	W	19-13
10/22	Bengals	S	4	4	0	1.0	11.0	1	11	1	0	0	0	0	0	0	0	0	0	0	0	0	0	0	0	0	W	29-14
10/29	at Lions	S	3	2	1	1.0	1.0	1	1	1	0	0	0	0	1	0	0	0	0	0	0	0	0	0	0	0	W	20-15
11/12	at Colts	P	1	0	1	0.0	0.0	0	0	0	0	0	0	0	0	0	0	0	0	0	0	0	0	0	0	0	W	20-17
11/16	Titans	Р	0	0	0	0.0	0.0	0	0	0	0	0	0	0	0	0	0	0	0	0	0	0	0	0	0	0	W	40-17
11/26	Packers	Р	1	0	1	0.0	0.0	0	0	0	0	0	0	0	0	0	0	0	0	0	0	0	0	0	0	0	W	31-28
12/04	at Bengals	Р	0	0	0	0.0	0.0	0	0	0	0	0	0	0	0	0	0	0	0	0	0	0	0	0	0	0	W	23-20
12/10	Ravens	P	2	2	0	0.0	0.0	0	0	0	0	0	0	0	0	0	0	0	0	0	0	0	0	0	0	0	W	39-38
12/17	Patriots	Р	2	2	0	0.0	0.0	0	0	1	0	0	0	0	0	0	0	0	0	0	0	0	0	0	0	0	L	24-27
12/25	at Texans	Р	2	1	1	0.0	0.0	0	0	0	0	0	0	0	0	0	0	0	0	0	0	0	0	0	0	0	W	34-6
12/31	Browns	S	8	6	2	2.0	15.0	4	15	2	0	0	0	0	0	0	0	0	0	0	0	0	0	0	0	0	W	28-24
2017 TO	DTALS	16-5	39	25	14	4.0	27.0	6	27	6	0	0	0	0	1	0	0	0	0	0	0	0	0	0	0	0	13-3	
+ - Overtin	me																											

^{+ -} Overtime

2016 GAME-BY-GAME REGULAR-SEASON STATISTICS (JAGUARS)

						T/	ACKLE	S			IN	TERC	EPTI	ONS			0. FI	JMB				ST			MIS	C		
DATE	OPPONENT	P/S	TK	S	Α	SK	YDS	TFL	YDS	QBH	NO	YDS	LG	TD	PD	FF	FR	TD	YDS	TK	S	Α	FF	FR	S	Α	W/L	SCORE
09/11	Packers											- 11	NACT	IVE													L	23-27
09/18	at Chargers											- 11	NACT	IVE													L	14-38
09/25	Ravens	S	2	1	1	0.0	0.0	0	0	0	0	0	0	0	0	0	0	0	0	1	1	0	0	0	0	0	L	17-19
10/02	Colts	S	2	1	1	1.0	8.0	1	8	1	0	0	0	0	0	0	0	0	0	0	0	0	0	0	0	0	W	30-27
10/16	at Bears	P	2	2	0	0.0	0.0	0	0	1	0	0	0	0	0	0	0	0	0	0	0	0	0	0	0	0	W	17-16
10/23	Raiders	P	2	2	0	0.0	0.0	0	0	0	0	0	0	0	0	0	0	0	0	0	0	0	0	0	0	0	L	16-33
10/27	at Titans	S	3	1	2	0.0	0.0	1	12	0	0	0	0	0	0	0	0	0	0	0	0	0	0	0	0	0	L	22-36
11/06	at Chiefs	S	1	1	0	0.0	0.0	1	1	0	0	0	0	0	0	0	0	0	0	0	0	0	0	0	0	0	L	14-19
11/13	Texans	P	4	4	0	0.0	0.0	0	0	0	0	0	0	0	0	0	0	0	0	0	0	0	0	0	0	0	L	21-24
11/20	at Lions	P	2	1	1	1.0	6.0	1	6	1	0	0	0	0	0	0	0	0	0	0	0	0	0	0	0	0	L	19-26
11/27	at Bills	S	5	4	1	0.5	0.0	1	2	1	0	0	0	0	0	0	0	0	0	0	0	0	0	0	0	0	L	21-28
12/04	Broncos	S	3	3	0	0.0	0.0	1	2	0	0	0	0	0	0	0	0	0	0	0	0	0	0	0	0	0	L	10-20
12/11	Vikings	S	3	3	0	0.0	0.0	0	0	0	0	0	0	0	0	0	0	0	0	0	0	0	0	0	0	0	L	16-25
12/18	at Texans	S	4	3	1	0.0	0.0	0	0	1	0	0	0	0	0	1	0	0	0	0	0	0	0	0	0	0	L	20-21
12/24	Titans	S	2	1	1	0.0	0.0	0	0	0	0	0	0	0	0	0	0	0	0	0	0	0	0	0	0	0	W	38-17
01/01	at Colts	S	1	1	0	0.0	0.0	0	0	1	0	0	0	0	0	0	0	0	0	0	0	0	0	0	0	0	L	20-24
2016 TO	TALS	14-10	36	28	8	2.5	14.0	6	31	6	0	0	0	0	0	1	0	0	0	1	1	0	0	0	0	0	3-13	

2015 GAME-BY-GAME REGULAR-SEASON STATISTICS (JAGUARS)

						T/	CKLE	S			- II	ITERC	EPTI	ONS			0. F	JMB				ST			MIS	C		
DATE	OPPONENT	P/S	TK	S	Α	SK	YDS	TFL	YDS	QBH	NO	YDS	LG	TD	PD	FF	FR	TD	YDS	TK	S	Α	FF	FR	S	Α	W/L	SCORE
09/13	Panthers	S	2	2	0	0.0	0.0	0	0	0	0	0	0	0	0	0	0	0	0	0	0	0	0	0	0	0	L	9-20
09/20	Dolphins	S	1	1	0	0.0	0.0	0	0	1	0	0	0	0	0	0	0	0	0	0	0	0	0	0	0	0	W	23-20
09/27	at Patriots	S	1	0	1	0.0	0.0	0	0	0	0	0	0	0	0	0	0	0	0	0	0	0	0	0	0	0	L	17-51
10/04	at Colts	S	2	1	1	0.0	0.0	0	0	0	0	0	0	0	0	0	0	0	0	0	0	0	0	0	0	0	L	13-16+
10/11	at Buccaneers	S	4	4	0	0.0	0.0	1	0	1	0	0	0	0	0	0	0	0	0	0	0	0	0	0	0	0	L	31-38
10/18	Texans	S	1	1	0	0.0	0.0	0	0	0	0	0	0	0	0	0	0	0	0	0	0	0	0	0	0	0	L	20-31
10/25	Bills	S	1	1	0	1.0	9.0	1	9	1	0	0	0	0	0	0	0	0	0	0	0	0	0	0	0	0	W	34-31
11/08	at Jets	P	3	0	3	0.0	0.0	0	0	0	0	0	0	0	0	0	0	0	0	0	0	0	0	0	0	0	L	23-28
11/15	at Ravens	P	2	1	1	0.0	0.0	0	0	0	0	0	0	0	0	0	1	0	0	0	0	0	0	0	0	0	W	22-20
11/19	Titans	S	1	1	0	0.0	0.0	1	3	0	0	0	0	0	0	0	0	0	0	0	0	0	0	0	0	0	W	19-13
11/29	Chargers	P	0	0	0	0.0	0.0	0	0	1	0	0	0	0	0	0	0	0	0	0	0	0	0	0	0	0	L	25-31
12/06	at Titans	S	2	2	0	1.0	8.0	2	9	1	0	0	0	0	0	0	0	0	0	0	0	0	0	0	0	0	L	39-42
12/13	Colts	S	1	1	0	0.0	0.0	0	0	0	0	0	0	0	1	0	0	0	0	0	0	0	0	0	0	0	W	51-16
12/20	Falcons	S	0	0	0	0.0	0.0	0	0	2	0	0	0	0	1	0	0	0	0	0	0	0	0	0	0	0	L	17-23
12/27	at Saints	S	2	2	0	0.0	0.0	1	6	3	0	0	0	0	0	0	0	0	0	0	0	0	0	0	0	0	L	27-38
01/03	at Texans	S	3	1	2	0.0	0.0	0	0	0	0	0	0	0	0	0	0	0	0	0	0	0	0	0	0	0	L	6-30
2015 TC	TALS	16-13	26	18	8	2.0	17.0	6	27	10	0	0	0	0	2	0	1	0	0	0	0	0	0	0	0	0	5-11	

⁺ Overtime

2014 GAME-BY-GAME REGULAR-SEASON STATISTICS (JAGUARS)

																			.,									
						TA	CKLE	S			- II	ITERC	EPTI	ONS			0. F	UMB				T			MIS	C		
DATE	OPPONENT	P/S	TK	S	Α	SK	YDS	TFL	YDS	QBH	NO	YDS	LG	TD	PD	FF	FR	TD	YDS	TK	S	Α	FF	FR	S	Α	W/L	SCORE
09/07	at Eagles	Р	1	1	0	0.0	0.0	0	0	0	0	0	0	0	0	0	0	0	0	0	0	0	0	0	0	0	L	17-34
09/14	at Redskins	P	7	3	4	0.0	0.0	0	0	0	0	0	0	0	0	0	0	0	0	0	0	0	0	0	0	0	L	10-41
09/21	Colts	P	1	1	0	0.0	0.0	0	0	0	0	0	0	0	0	0	0	0	0	0	0	0	0	0	0	0	L	17-44
09/28	at Chargers	P	0	0	0	0.0	0.0	0	0	1	0	0	0	0	0	0	0	0	0	0	0	0	0	0	0	0	L	14-33
10/05	Steelers	P	2	0	2	0.0	0.0	0	0	0	0	0	0	0	0	0	0	0	0	0	0	0	0	0	0	0	L	9-17
10/12	at Titans	P	0	0	0	0.0	0.0	0	0	0	0	0	0	0	0	0	0	0	0	0	0	0	0	0	0	0	L	14-16
10/19	Browns	P	0	0	0	0.0	0.0	0	0	0	0	0	0	0	0	0	0	0	0	0	0	0	0	0	0	0	W	24-6
10/26	Dolphins	P	3	2	1	0.0	0.0	0	0	1	0	0	0	0	0	0	0	0	0	0	0	0	0	0	0	0	L	13-27
11/02	at Bengals	P	4	0	4	0.0	0.0	0	0	0	0	0	0	0	0	0	0	0	0	0	0	0	0	0	0	0	L	23-33
11/09	Cowboys	P	1	1	0	0.0	0.0	0	0	0	0	0	0	0	0	0	0	0	0	0	0	0	0	0	0	0	L	17-31
11/23	at Colts	P	1	1	0	0.0	0.0	0	0	0	0	0	0	0	0	0	0	0	0	0	0	0	0	0	0	0	L	3-23
11/30	Giants	P	1	1	0	1.0	1.0	1	1	2	0	0	0	0	0	0	0	0	0	0	0	0	0	0	0	0	W	25-24
12/07	Texans	P	0	0	0	0.0	0.0	0	0	0	0	0	0	0	0	0	0	0	0	0	0	0	0	0	0	0	L	13-27
12/14	at Ravens	P	4	1	3	0.0	0.0	0	0	0	0	0	0	0	0	0	0	0	0	0	0	0	0	0	0	0	L	12-20
12/18	Titans	P	1	0	1	0.0	0.0	0	0	0	0	0	0	0	0	0	0	0	0	0	0	0	0	0	0	0	W	21-13
12/28	at Texans	P	4	2	2	1.0	2.0	1	2	1	0	0	0	0	0	0	0	0	0	0	0	0	0	0	0	0	L	17-23
2014 TC	TALS	16-0	30	13	17	2.0	3.0	2	3	5	0	0	0	0	0	0	0	0	0	0	0	0	0	0	0	0	3-13	

2013 GAME-BY-GAME REGULAR-SEASON STATISTICS (JAGUARS)

						T/	ACKLE	S			IN	ITERC	EPTI	ONS			0. Fl	JMB				ST			MIS	C		
DATE	OPPONENT	P/S	TK	S	Α	SK	YDS	TFL	YDS	QBH	NO	YDS	LG	TD	PD	FF	FR	TD	YDS	TK	S	Α	FF	FR	S	Α	W/L	SCORE
09/08	Chiefs	S	0	0	0	0.0	0.0	0	0	0	0	0	0	0	0	0	0	0	0	0	0	0	0	0	0	0	L	2-28
09/15	at Raiders	S	3	2	1	0.5	2.5	0	0	0	0	0	0	0	0	0	0	0	0	0	0	0	0	0	0	0	L	9-19
09/22	at Seahawks	S	5	2	3	0.0	0.0	0	0	0	0	0	0	0	0	0	0	0	0	0	0	0	0	0	0	0	L	17-45
09/29	Colts	S	1	1	0	1.0	10.0	1	10	2	0	0	0	0	0	0	0	0	0	0	0	0	0	0	0	0	L	3-37
10/06	at Rams	S	3	3	0	0.0	0.0	0	0	0	0	0	0	0	0	0	0	0	0	0	0	0	0	0	0	0	L	20-34
10/13	at Broncos	S	1	1	0	0.0	0.0	0	0	1	0	0	0	0	0	0	0	0	0	0	0	0	0	0	0	0	L	19-35
10/20	Chargers	S	6	6	0	0.0	0.0	0	0	0	0	0	0	0	0	0	0	0	0	0	0	0	0	0	0	0	L	6-24
10/27	49ers	S	3	3	0	0.0	0.0	0	0	0	0	0	0	0	1	0	0	0	0	0	0	0	0	0	0	0	L	10-42
11/10	at Titans	S	3	2	1	0.0	0.0	0	0	0	0	0	0	0	0	0	0	0	0	0	0	0	0	0	0	0	W	29-27
11/17	Cardinals	S	1	1	0	0.0	0.0	0	0	0	0	0	0	0	0	0	0	0	0	0	0	0	0	0	0	0	L	14-27
11/24	at Texans	S	3	3	0	0.0	0.0	0	0	1	0	0	0	0	0	0	0	0	0	0	0	0	0	0	0	0	W	13-6
12/01	at Browns	S	1	1	0	0.0	0.0	1	1	1	0	0	0	0	0	0	0	0	0	0	0	0	0	0	0	0	W	32-28
12/05	Texans	S	3	3	0	0.0	0.0	0	0	2	0	0	0	0	0	0	0	0	0	0	0	0	0	0	0	0	W	27-20
12/15	Bills	S	6	4	2	0.0	0.0	1	1	1	0	0	0	0	0	0	0	0	0	0	0	0	0	0	0	0	L	20-27
12/22	Titans	S	1	1	0	0.0	0.0	0	0	1	0	0	0	0	0	0	0	0	0	0	0	0	0	0	0	0	L	16-20
12/29	at Colts	S	2	0	2	0.0	0.0	0	0	0	0	0	0	0	0	0	0	0	0	0	0	0	0	0	0	0	L	10-30
2013 TO	TALS	16-16	42	33	9	1.5	12.5	3	12	9	0	0	0	0	1	0	0	0	0	0	0	0	0	0	0	0	4-12	

2012 GAME-BY-GAME REGULAR-SEASON STATISTICS (JAGUARS)

						TA	CKLES	3			IN	ITERCI	EPTI	ONS		1	0. FL	JMB				ST			MIS	C		
DATE	OPPONENT	P/S	TK	S	Α	SK	YDS	TFL	YDS	QBH	NO	YDS	LG	TD	PD	FF	FR	TD	YDS	TK	S	Α	FF	FR	S	Α	W/L	SCORE
09/09	at Vikings	S	4	3	1	1.0	0.0	0	0	1	0	0	0	0	0	0	0	0	0	0	0	0	0	0	0	0	L	23-26+
09/16	Texans	S	6	6	0	0.0	0.0	1	0	0	0	0	0	0	0	0	0	0	0	0	0	0	0	0	0	0	L	7-27
09/23	at Colts	S	2	1	1	0.0	0.0	0	0	0	0	0	0	0	0	0	0	0	0	0	0	0	0	0	0	0	W	22-17
09/30	Bengals	S	3	1	2	0.0	0.0	0	0	0	0	0	0	0	0	0	0	0	0	0	0	0	0	0	0	0	L	10-27
10/07	Bears	S	2	2	0	0.0	0.0	0	0	0	0	0	0	0	0	0	0	0	0	0	0	0	0	0	0	0	L	3-41
10/21	at Raiders	S	1	1	0	0.0	0.0	0	0	0	0	0	0	0	0	0	0	0	0	0	0	0	0	0	0	0	L	23-26+
10/28	at Packers	S	1	1	0	0.0	0.0	0	0	0	0	0	0	0	0	0	0	0	0	0	0	0	0	0	0	0	L	15-24
11/04	Lions	S	3	3	0	0.0	0.0	0	0	0	0	0	0	0	0	0	0	0	0	0	0	0	0	0	0	0	L	14-31
11/08	Colts	S	5	5	0	1.0	6.0	1	0	1	0	0	0	0	1	0	0	0	0	0	0	0	0	0	0	0	L	10-27
11/18	at Texans	S	2	2	0	0.0	0.0	0	0	1	0	0	0	0	0	0	0	0	0	0	0	0	0	0	0	0	L	37-43+
11/25	Titans	S	1	1	0	0.0	0.0	0	0	0	0	0	0	0	0	0	0	0	0	0	0	0	0	0	0	0	W	24-19
12/02	at Bills	S	6	1	5	0.0	0.0	0	0	0	0	0	0	0	0	0	0	0	0	0	0	0	0	0	0	0	L	18-34
12/09	Jets	S	3	3	0	0.0	0.0	0	0	0	0	0	0	0	0	0	0	0	0	0	0	0	0	0	0	0	L	10-17
12/16	at Dolphins	S	2	1	1	0.5	5.5	0	0	0	0	0	0	0	0	0	1	0	0	0	0	0	0	0	0	0	L	3-24
12/23	Patriots	S	2	2	0	1.0	10.0	1	0	1	0	0	0	0	0	0	0	0	0	0	0	0	0	0	0	0	L	16-23
12/30	at Titans	S	2	1	1	0.0	0.0	0	0	0	0	0	0	0	0	0	0	0	0	0	0	0	0	0	0	0	L	20-38
2012 TO	TALS	16-16	45	34	11	3.5	21.5	3	0	4	0	0	0	0	1	0	1	0	0	0	0	0	0	0	0	0	2-14	

2011 GAME-BY-GAME REGULAR-SEASON STATISTICS (JAGUARS)

						TA	CKLE	S			IN	TERC	EPTI	ONS			0. F	UMB				ST			MIS	C		
DATE	OPPONENT	P/S	TK	S	Α	SK	YDS	TFL	YDS	QBH	NO	YDS	LG	TD	PD	FF	FR	TD	YDS	TK	S	Α	FF	FR	S	Α	W/L	SCORE
09/11	Titans	S	2	1	1	0.0	0.0	0	0	0	0	0	0	0	1	0	0	0	0	0	0	0	0	0	0	0	W	16-14
09/18	at Jets	S	4	4	0	0.0	0.0	0	0	1	0	0	0	0	0	0	0	0	0	0	0	0	0	0	0	0	L	3-32
09/25	at Panthers	S	3	1	2	0.0	0.0	1	0	0	0	0	0	0	0	0	0	0	0	0	0	0	0	0	0	0	L	10-16
10/02	Saints	S	2	2	0	0.0	0.0	0	0	0	0	0	0	0	0	0	0	0	0	0	0	0	0	0	0	0	L	10-23
10/09	Bengals	S	4	0	4	0.0	0.0	0	0	1	0	0	0	0	0	0	0	0	0	0	0	0	0	0	0	0	L	20-30
10/16	at Steelers	S	3	3	0	1.0	3.0	1	0	1	0	0	0	0	0	0	0	0	0	0	0	0	0	0	0	0	L	13-17
10/24	Ravens	S	0	0	0	0.0	0.0	0	0	0	0	0	0	0	0	0	0	0	0	0	0	0	0	0	0	0	W	12-7
10/30	at Texans	S	4	4	0	0.0	0.0	0	0	1	0	0	0	0	0	0	0	0	0	0	0	0	0	0	0	0	L	14-24
11/13	at Colts	S	3	0	3	0.0	0.0	0	0	0	0	0	0	0	0	0	1	0	7	0	0	0	0	0	0	0	W	17-3
11/20	at Browns	S	3	1	2	0.5	3.5	0	0	1	0	0	0	0	0	0	0	0	0	0	0	0	0	0	0	0	L	10-14
11/27	Texans	S	4	1	3	0.0	0.0	0	0	0	0	0	0	0	0	0	0	0	0	0	0	0	0	0	0	0	L	13-20
12/05	Chargers	S	2	2	0	0.0	0.0	0	0	2	0	0	0	0	0	0	0	0	0	0	0	0	0	0	0	0	L	14-38
12/11	Buccaneers	S	3	2	1	1.0	2.0	1	0	1	0	0	0	0	0	1	0	0	0	0	0	0	0	0	0	0	W	41-14
12/15	at Falcons	S	2	0	2	0.0	0.0	0	0	0	0	0	0	0	0	0	0	0	0	0	0	0	0	0	0	0	L	14-41
12/24	at Titans	S	0	0	0	0.0	0.0	0	0	0	0	0	0	0	0	0	0	0	0	0	0	0	0	0	0	0	L	17-23
01/01	Colts	S	1	0	1	0.0	0.0	0	0	0	0	0	0	0	0	0	0	0	0	0	0	0	0	0	0	0	W	19-13
2011 TO	TALS	16-16	40	21	19	2.5	8.5	3	0	8	0	0	0	0	1	1	1	0	7	0	0	0	0	0	0	0	5-11	

2010 GAME-BY-GAME REGULAR-SEASON STATISTICS (JAGUARS)

																	•		•									
						T/	ACKLE	S			- II	ITERC	EPTI	ONS			0. F	UMB				ST			MISC	;		
DATE	OPPONENT	P/S	TK	S	Α	SK	YDS	TFL	YDS	QBH	NO	YDS	LG	TD	PD	FF	FR	TD	YDS	TK	S	Α	FF	FR	S	Α	W/L	SCORE
09/12	Broncos	S	3	3	0	1.0	6.0	1	0	1	0	0	0	0	0	0	0	0	0	0	0	0	0	0	0	0	W	24-17
09/19	at Chargers	S	3	2	1	0.0	0.0	0	0	0	0	0	0	0	0	0	0	0	0	0	0	0	0	0	0	0	L	13-38
09/26	Eagles	S	3	2	1	0.5	3.5	0	0	3	0	0	0	0	0	0	0	0	0	0	0	0	0	0	0	0	L	3-28
10/03	Colts	S	0	0	0	0.0	0.0	0	0	0	0	0	0	0	0	0	0	0	0	0	0	0	0	0	0	0	W	31-28
10/10	at Bills	S	3	3	0	0.0	0.0	1	0	0	0	0	0	0	0	0	0	0	0	0	0	0	0	0	0	0	W	36-26
10/18	Titans	S	5	4	1	0.0	0.0	0	0	1	0	0	0	0	0	0	0	0	0	0	0	0	0	0	0	0	L	3-30
10/24	at Chiefs	S	4	1	3	0.0	0.0	0	0	0	0	0	0	0	0	0	0	0	0	0	0	0	0	0	0	0	L	20-42
10/31	at Cowboys	S	2	2	0	1.0	8.0	2	0	1	0	0	0	0	0	0	0	0	0	0	0	0	0	0	0	0	W	35-17
11/14	Texans	S	1	1	0	0.0	0.0	0	0	0	0	0	0	0	0	0	0	0	0	0	0	0	0	0	0	0	W	31-24
11/21	Browns	S	2	2	0	1.0	7.0	1	0	1	0	0	0	0	1	0	0	0	0	0	0	0	0	0	0	0	W	24-20
11/28	at Giants	S	3	1	2	0.0	0.0	1	0	0	0	0	0	0	0	0	0	0	0	0	0	0	0	0	0	0	L	20-24
12/05	at Titans	S	1	1	0	0.0	0.0	0	0	1	0	0	0	0	0	0	0	0	0	0	0	0	0	0	0	0	W	17-6
12/12	Raiders	S	1	1	0	0.0	0.0	0	0	0	0	0	0	0	0	0	0	0	0	0	0	0	0	0	0	0	W	38-31
12/19	at Colts	S	2	2	0	0.0	0.0	0	0	1	0	0	0	0	0	0	0	0	0	0	0	0	0	0	0	0	L	24-34
12/26	Redskins	S	2	2	0	0.0	0.0	1	0	0	0	0	0	0	0	0	0	0	0	0	0	0	0	0	0	0	L	17-20+
01/02	at Texans	S	3	2	1	0.0	0.0	0	0	0	0	0	0	0	0	0	0	0	0	0	0	0	0	0	0	0	L	17-34
2010 TO	DTALS	16-16	38	29	9	3.5	24.5	7	0	9	0	0	0	0	1	0	0	0	0	0	0	0	0	0	0	0	8-8	

^{+ -} Overtime





REGULAR SEASON COMPARISON: DEFENSIVE - PHILADELPHIA EAGLES

BORN: August 12, 1994

			T	ACKLES									MISC	
DATE OPP	W/L	GP/GS	TOT	SOLO	ASST	SACK	YDS.	INT	TFL	PD	QBH	TD	FF	FR
12/3/18 WAS @ PHI	L	Р	1	1	0	0.0	0.0	0	0	0	0	0	0	0
12/15/19 WAS vs. PHI	L	S	5	4	1	2.0	8.0	0	1	0	2	0	3	0
9/13/20 WAS vs. PHI	W	P	1	0	1	0.0	0.0	0	0	0	0	0	0	0
TOTALS	1/2	3/1	7	5	2	2.0	8.0	0	1	0	2	0	3	0

				RYAN	I AN	DER	SON'	S NFL	REG	ULAR	SEASO	N DI	EFENS	SIVE	STAT	ISTI	CS										
							TA	CKLES				II.	NTERC	EPTI	ONS			0. F	JMB				ST			MIS	C
DATE	TEAM	GP	GS	TK	S	Α	TFL	YDS	SK	YDS	QBH	NO	YDS	LG	TD	PD	FF	FR	TD	YDS	TK	S	Α	FF	FR	S	Α
2017	Redskins	14	0	14	11	3	1	1	0.0	0.0	2	0	0	0	0	0	0	0	0	0	1	1	0	0	0	0	0
2018	Redskins	13	0	14	5	9	1	4	2.0	4.0	4	0	0	0	0	0	0	0	0	0	4	2	2	0	0	0	0
2019	Redskins	16	4	43	29	14	4	13	4.0	22.0	9	0	0	0	0	- 1	4	2	0	0	1	1	0	1	0	0	0
2020	Football Team	9	0	7	4	3	1	11	0.0	0.0	0	0	0	0	0	0	0	0	0	0	2	2	0	0	0	0	0
2021	Giants	0	0	0	0	0	0	0	0.0	0.0	0	0	0	0	0	0	0	0	0	0	0	0	0	0	0	0	0
2022	Steelers	4	0	1	1	0	1	1	0.0	0.0	0	0	0	0	0	0	0	0	0	0	0	0	0	0	0	0	0
NFL TO	TALS	56	4	79	50	29	8	30	6.0	26.0	15	0	0	0	0	1	4	2	0	0	8	6	2	1	0	0	0

				RY	AN	AN	DERS	ON'S	NFL	POSTS	SEASO	N DE	FENS	IVE S	TATI	STIC	S										
							T.	ACKLE	S				NTERO	CEPT	ONS			0. F	UMB				ST			MIS	SC
DATE	TEAM	GP	GS	TK	S	Α	TFL	YDS	SK	YDS	QBH	NO	YDS	LG	TD	PD	FF	FR	TD	YDS	TK	S	Α	FF	FR	S	Α
2020	Football Team	0	0	0	0	0	0	0	0.0	0.0	0	0	0	0	0	0	0	0	0	0	0	0	0	0	0	0	0
NFL TO	TALS	0	0	0	0	0	0	0	0.0	0.0	0	0	0	0	0	0	0	0	0	0	0	0	0	0	0	0	0

SINGLE-GAME HIGHS: DEFENSIVE

Total Tackles	6 at Carolina Panthers, Dec 01, 2019	Fumble Recoveries	1 at Green Bay Packers, Dec 08, 2019
	6 vs. Detroit Lions, Nov 24, 2019		1 at Minnesota Vikings, Oct 24, 2019
Solo Tackles	6 vs. Detroit Lions, Nov 24, 2019	Tackles For Loss	1 vs. Baltimore Ravens, Oct 04, 2020
	5 at Los Angeles Chargers, Dec 10, 2017		1 vs. Philadelphia Eagles, Dec 15, 2019
Sacks	2.0 vs. Philadelphia Eagles, Dec 15, 2019		5 more at 1.
	1.0 at Green Bay Packers, Dec 08, 2019	Special Teams Tackles	1 at Detroit Lions, Nov 15, 2020
	3 more at 1.0.		1 at Cleveland Browns, Sep 27, 2020
Passes Defensed	1 vs. San Francisco 49ers, Oct 20, 2019		6 more at 1.
Forced Fumbles	3 vs. Philadelphia Eagles, Dec 15, 2019	Special Teams Forced Fumbles	1 vs. New York Jets, Nov 17, 2019
	1 at Green Bay Packers, Dec 08, 2019		

2022 GAME-BY-GAME REGULAR-SEASON STATISTICS (STEELERS)

							ACKL	ES			l II	NTERC	EPTI	ONS			0. F	UMB				ST			MIS			
DATE	OPPONENT	P/S	TK	S	Α	SK	YDS	TFL	YDS	QBH	NO	YDS	LG	TD	PD	FF	FR	TD	YDS	TK	S	Α	FF	FR	S	Α	W/L	SCORE
09/18	Patriots											PRA	CTIC	E SQ	UAD												L	14-17
09/22	at Browns											PRA	CTIC	E SQ	UAD												L	17-29
10/02	Jets											PRA	CTIC	E SQ	UAD												L	20-24
10/09	at Bills	P	0	0	0	0.0	0.0	0	0	0	0	0	0	0	0	0	0	0	0	0	0	0	0	0	0	0	L	3-38
10/16	Buccaneers	P	0	0	0	0.0	0.0	0	0	0	0	0	0	0	0	0	0	0	0	0	0	0	0	0	0	0	W	20-18
10/23	at Dolphins	P	1	1	0	0.0	0.0	1	1	0	0	0	0	0	0	0	0	0	0	0	0	0	0	0	0	0	L	10-16
2022 TO	TALS	3-0	1	1	0	0.0	0.0	1	1	0	0	0	0	0	0	0	0	0	0	0	0	0	0	0	0	0	1-5	

2021 GAME-BY-GAME REGULAR-SEASON STATISTICS (GIANTS)

						T	ACKL	ES			- 1	NTERC	EPT	IONS	3		0. F	UMB				ST			MISC	١,		
DATE	OPPONENT	P/S	TK	S	Α	SK	YDS	TFL	YDS	QBH	NO	YDS	LG	TD	PD	FF	FR	TD	YDS	TK	S	Α	FF	FR	S	Α	W/L	SCORE
09/12	Broncos											DI	D NC	T PI	_AY				·							П	L	13-27
2021 TO	TALS		0	n	n	0.0	0.0	0	0	0	0	0	0	0	0	n	n	n	0	n	n	n	n	0	0	n	0-1	

2020 GAME-BY-GAME REGULAR-SEASON STATISTICS (FOOTBALL TEAM)

						T	ACKL	ES			ll.	ITERC	EPTI	ONS			0. F	UMB				ST			MIS	C		
DATE	OPPONENT	P/S	TK	S	Α	SK	YDS	TFL	YDS	QBH	NO	YDS	LG	TD	PD	FF	FR	TD	YDS	TK	S	Α	FF	FR	S	Α	W/L	SCORE
09/13	Eagles	P	1	0	1	0.0	0.0	0	0	0	0	0	0	0	0	0	0	0	0	0	0	0	0	0	0	0	W	27-17
09/20	at Cardinals	P	0	0	0	0.0	0.0	0	0	0	0	0	0	0	0	0	0	0	0	0	0	0	0	0	0	0	L	15-30
09/27	at Browns	P	3	1	2	0.0	0.0	0	0	0	0	0	0	0	0	0	0	0	0	1	1	0	0	0	0	0	L	20-34
10/04	Ravens	P	1	1	0	0.0	0.0	1	11	0	0	0	0	0	0	0	0	0	0	0	0	0	0	0	0	0	L	17-31
10/11	Rams	P	0	0	0	0.0	0.0	0	0	0	0	0	0	0	0	0	0	0	0	0	0	0	0	0	0	0	L	10-30
10/18	at Giants	P	0	0	0	0.0	0.0	0	0	0	0	0	0	0	0	0	0	0	0	0	0	0	0	0	0	0	L	19-20
10/25	Cowboys	P	1	1	0	0.0	0.0	0	0	0	0	0	0	0	0	0	0	0	0	0	0	0	0	0	0	0	W	25-3
11/08	Giants	P	1	1	0	0.0	0.0	0	0	0	0	0	0	0	0	0	0	0	0	0	0	0	0	0	0	0	L	20-23
11/15	at Lions	P	0	0	0	0.0	0.0	0	0	0	0	0	0	0	0	0	0	0	0	1	1	0	0	0	0	0	L	27-30
11/22	Bengals											ONI	NAC'	ΓIVE	LIST												W	20-9
11/26	at Cowboys												INAC	TIVE													W	41-16
12/07	at Steelers											ONI	NAC'	ΓIVE	LIST												W	23-17
12/13	at 49ers											DI	D NO	T PL	ΑY												W	23-15
12/20	Seahawks											DI	D NO	T PL	ΑY												L	15-20
12/27	Panthers											DI	D NO	T PL	ΑY												L	13-20
01/03	at Eagles		ĺ									DI	D NO	T PL	ΑY											- 1	W	20-14
2020 TC	TALS	9-0	7	4	3	0.0	0.0	1	11	0	0	0	0	0	0	0	0	0	0	2	2	0	0	0	0	0	7-9	

2019 GAME-BY-GAME REGULAR-SEASON STATISTICS (REDSKINS)

																	•		•									
						TA	CKLES				- 16	ITERC	EPTI	ONS			0. F	UMB				ST			MIS	C		
DATE	OPPONENT	P/S	TK	S	Α	SK	YDS	TFL	YDS	QBH	NO	YDS	LG	TD	PD	FF	FR	TD	YDS	TK	S	Α	FF	FR	S	Α	W/L	SCORE
09/08	at Eagles	Р	0	0	0	0.0	0.0	0	0	0	0	0	0	0	0	0	0	0	0	0	0	0	0	0	0	0	L	27-32
09/15	Cowboys	P	3	2	1	0.0	0.0	0	0	0	0	0	0	0	0	0	0	0	0	0	0	0	0	0	0	0	L	21-31
09/23	Bears	P	2	2	0	0.0	0.0	0	0	0	0	0	0	0	0	0	0	0	0	0	0	0	0	0	0	0	L	15-31
09/29	at Giants	P	2	1	1	0.0	0.0	0	0	0	0	0	0	0	0	0	0	0	0	0	0	0	0	0	0	0	L	3-24
10/06	Patriots	P	1	1	0	0.0	0.0	0	0	1	0	0	0	0	0	0	0	0	0	0	0	0	0	0	0	0	L	7-33
10/13	at Dolphins	P	2	1	1	0.0	0.0	0	0	1	0	0	0	0	0	0	0	0	0	0	0	0	0	0	0	0	W	17-16
10/20	49ers	P	3	2	1	0.0	0.0	0	0	0	0	0	0	0	1	0	0	0	0	0	0	0	0	0	0	0	L	0-9
10/24	at Vikings	P	2	0	2	0.0	0.0	0	0	0	0	0	0	0	0	0	1	0	0	0	0	0	0	0	0	0	L	9-19
11/03	at Bills	P	2	1	1	0.0	0.0	1	8	0	0	0	0	0	0	0	0	0	0	0	0	0	0	0	0	0	L	9-24
11/17	Jets	P	2	0	2	0.0	0.0	0	0	0	0	0	0	0	0	0	0	0	0	1	1	0	1	0	0	0	L	17-34
11/24	Lions	P	6	6	0	1.0	1.0	1	1	1	0	0	0	0	0	0	0	0	0	0	0	0	0	0	0	0	W	19-16
12/01	at Panthers	S	6	2	4	0.0	0.0	1	2	1	0	0	0	0	0	0	0	0	0	0	0	0	0	0	0	0	W	29-21
12/08	at Packers	P	2	2	0	1.0	13.0	0	0	1	0	0	0	0	0	1	1	0	0	0	0	0	0	0	0	0	L	15-20
12/15	Eagles	S	5	4	1	2.0	8.0	1	2	2	0	0	0	0	0	3	0	0	0	0	0	0	0	0	0	0	L	27-37
12/22	Giants	S	1	1	0	0.0	0.0	0	0	1	0	0	0	0	0	0	0	0	0	0	0	0	0	0	0	0	L	35-41+
12/29	at Cowboys	S	4	4	0	0.0	0.0	0	0	1	0	0	0	0	0	0	0	0	0	0	0	0	0	0	0	0	L	16-47
2019 TO	TALS	16-4	43	29	14	4.0	22.0	4	13	9	0	0	0	0	1	4	2	0	0	1	1	0	1	0	0	0	3-13	

^{+ -} Overtime

2018 GAME-BY-GAME REGULAR-SEASON STATISTICS (REDSKINS)

																			,									
						T.	ACKLE	ES			ll ll	ITERC	EPTI	ONS			0. F	UMB				ST			MIS	C		
DATE	OPPONENT	P/S	TK	S	Α	SK	YDS	TFL	YDS	QBH	NO	YDS	LG	TD	PD	FF	FR	TD	YDS	TK	S	Α	FF	FR	S	Α	W/L	SCORE
09/09	at Cardinals	Р	- 1	1	0	1.0	4.0	1	4	1	0	0	0	0	0	0	0	0	0	0	0	0	0	0	0	0	W	24-6
09/16	Colts	Р	0	0	0	0.0	0.0	0	0	0	0	0	0	0	0	0	0	0	0	0	0	0	0	0	0	0	L	9-21
09/23	Packers	Р	1	0	1	0.0	0.0	0	0	1	0	0	0	0	0	0	0	0	0	0	0	0	0	0	0	0	W	31-17
10/08	at Saints	Р	2	1	1	0.0	0.0	0	0	0	0	0	0	0	0	0	0	0	0	- 1	0	1	0	0	0	0	L	19-43
10/14	Panthers	Р	1	0	1	0.0	0.0	0	0	0	0	0	0	0	0	0	0	0	0	0	0	0	0	0	0	0	W	23-17
10/21	Cowboys	Р	1	1	0	1.0	0.0	0	0	2	0	0	0	0	0	0	0	0	0	- 1	0	1	0	0	0	0	W	20-17
10/28	at Giants	Р	1	0	1	0.0	0.0	0	0	0	0	0	0	0	0	0	0	0	0	0	0	0	0	0	0	0	W	20-13
11/04	Falcons	Р	1	1	0	0.0	0.0	0	0	0	0	0	0	0	0	0	0	0	0	0	0	0	0	0	0	0	L	14-38
11/11	at Buccaneers	Р	0	0	0	0.0	0.0	0	0	0	0	0	0	0	0	0	0	0	0	- 1	1	0	0	0	0	0	W	16-3
11/18	Texans	Р	4	0	4	0.0	0.0	0	0	0	0	0	0	0	0	0	0	0	0	0	0	0	0	0	0	0	L	21-23
11/22	at Cowboys	Р	0	0	0	0.0	0.0	0	0	0	0	0	0	0	0	0	0	0	0	- 1	1	0	0	0	0	0	L	23-31
12/03	at Eagles	Р	1	1	0	0.0	0.0	0	0	0	0	0	0	0	0	0	0	0	0	0	0	0	0	0	0	0	L	13-28
12/09	Giants		l										INAC	TIVE												- 1	L	16-40
12/16	at Jaguars		l										INAC	TIVE												- 1	W	16-13
12/22	at Titans	P	1	0	1	0.0	0.0	0	0	0	0	0	0	0	0	0	0	0	0	0	0	0	0	0	0	0	L	16-25
12/30	Eagles											ONI	NACT	TIVE I	LIST												L	0-24
2018 TO	TALS	13-0	14	5	9	2.0	4.0	1	4	4	0	0	0	0	0	0	0	0	0	4	2	2	0	0	0	0	7-9	

2017 GAME-BY-GAME REGULAR-SEASON STATISTICS (REDSKINS)

						T/	CKLE	S			IN	TERC	EPTI	ONS			0. FI	UMB				ST			MIS	C		
DATE	OPPONENT	P/S	TK	S	Α	SK	YDS	TFL	YDS	QBH	NO	YDS	LG	TD	PD	FF	FR	TD	YDS	TK	S	Α	FF	FR	S	Α	W/L	SCORE
09/10	Eagles	Р	0	0	0	0.0	0.0	0	0	0	0	0	0	0	0	0	0	0	0	0	0	0	0	0	0	0	L	17-30
09/17	at Rams	P	0	0	0	0.0	0.0	0	0	0	0	0	0	0	0	0	0	0	0	0	0	0	0	0	0	0	W	27-20
09/24	Raiders	P	2	2	0	0.0	0.0	1	1	0	0	0	0	0	0	0	0	0	0	0	0	0	0	0	0	0	W	27-10
10/02	at Chiefs	P	0	0	0	0.0	0.0	0	0	0	0	0	0	0	0	0	0	0	0	0	0	0	0	0	0	0	L	20-29
10/15	49ers	P	0	0	0	0.0	0.0	0	0	0	0	0	0	0	0	0	0	0	0	0	0	0	0	0	0	0	W	26-24
10/23	at Eagles	Р	0	0	0	0.0	0.0	0	0	0	0	0	0	0	0	0	0	0	0	0	0	0	0	0	0	0	L	24-34
10/29	Cowboys	P	0	0	0	0.0	0.0	0	0	0	0	0	0	0	0	0	0	0	0	0	0	0	0	0	0	0	L	19-33
11/05	at Seahawks	Р	1	0	1	0.0	0.0	0	0	1	0	0	0	0	0	0	0	0	0	0	0	0	0	0	0	0	W	17-14
11/12	Vikings	Р	1	0	1	0.0	0.0	0	0	0	0	0	0	0	0	0	0	0	0	0	0	0	0	0	0	0	L	30-38
11/19	at Saints	Р	1	1	0	0.0	0.0	0	0	0	0	0	0	0	0	0	0	0	0	0	0	0	0	0	0	0	L	31-34+
11/23	Giants	P	1	1	0	0.0	0.0	0	0	0	0	0	0	0	0	0	0	0	0	0	0	0	0	0	0	0	W	20-10
11/30	at Cowboys	Р	1	0	1	0.0	0.0	0	0	0	0	0	0	0	0	0	0	0	0	1	1	0	0	0	0	0	L	14-38
12/10	at Chargers	Р	5	5	0	0.0	0.0	0	0	1	0	0	0	0	0	0	0	0	0	0	0	0	0	0	0	0	L	13-30
12/17	Cardinals	Р	2	2	0	0.0	0.0	0	0	0	0	0	0	0	0	0	0	0	0	0	0	0	0	0	0	0	W	20-15
12/24	Broncos											- 1	NAC ¹	TIVE													W	27-11
12/31	at Giants											- 1	NAC ¹	TIVE													L	10-18
2017 TO	TALS	14-0	14	11	3	0.0	0.0	1	1	2	0	0	0	0	0	0	0	0	0	1	1	0	0	0	0	0	7-9	
+ - Overtim	ne																											

2020 GAME-BY-GAME POSTSEASON STATISTICS (FOOTBALL TEAM)

						T.	ACKL	ES			I	NTERC	EPT	IONS			0. F	UMB				ST			MIS	C		
DATE	OPPONENT	P/S	TK	S	Α	SK	YDS	TFL	YDS	QBH	NO	YDS	LG	TD	PD	FF	FR	TD	YDS	TK	S	Α	FF	FR	S	Α	W/L	SCORE
01/09	Buccaneers											DI	D NO	T PL	AY .												L	23-31
2020 TO	OTALS		0	0	0	0.0	0.0	0	0	0	0	0	0	0	0	0	0	0	0	0	0	0	0	0	0	0	0-1	





HEIGHT: 6-2 WEIGHT: 185 COLLEGE: Rice BORN: March 16, 1991 BIRTHPLACE Fort Worth, TX HOW ACQUIRED: FA 15 NFL EXPERIENCE: 8th year



REGULAR SEASON COMPARISON: KICKING - PHILADELPHIA EAGLES

DATE OPP	W/L	GP/GS	FGM	FGA	PCT	LONG	XPM	XPA	PTS	1-19	20-29	30-39	40-49	50÷	KO	TB
9/25/16 PIT @ PHI	L	Р	1	2	50%	40	0	0	0	0-0	0-0	0-1	0-0	0-0	2	1
10/11/20 PIT vs. PHI	W	P	1	1	100%	41	5	5	8	0-0	0-0	0-0	1-1	0-0	7	4
TOTALS	1/1	2/0	2	3	66.7%	41	5	5	8	0-0	0-0	0-1	1-1	0-0	9	5

			CHRIS	BOSWELL'S I	NFL REGULAR	SEASON KI	CKING STATIS	STICS			
DATE	TEAM	GP	FGM	FGA	PCT.	LG	ХР	XPA	PCT.	BLK	PTS
2015	Steelers	12	29	32	90.6	51	26	27	96.3	0	113
2016	Steelers	15	21	25	84.0	49	36	36	100.0	1	99
2017	Steelers	16	35	38	92.1	53	37	39	94.9	1	142
2018	Steelers	15	13	20	65.0	50	43	48	89.6	1	82
2019	Steelers	16	29	31	93.5	51	28	28	100.0	0	115
2020	Steelers	13	19	20	95.0	59	34	38	89.5	0	91
2021	Steelers	17	36	40	90.0	56	27	29	93.1	0	135
2022	Steelers	7	12	16	75.0	59	9	9	100.0	0	45
NFL TO	TALS	111	194	222	87.4	59	240	254	94.5	3	822

			CHR	IS BOSWELL'	S NFL POSTSE	ASON KICKI	NG STATISTI	CS			
DATE	TEAM	GP	FGM	FGA	PCT.	LG	ХP	XPA	PCT.	BLK	PTS
2015	Steelers	2	7	7	100.0	47	1	1	100.0	0	22
2016	Steelers	3	8	8	100.0	45	3	5	60.0	0	27
2017	Steelers	1	0	0	0.0	0	6	6	100.0	0	6
2020	Steelers	1	1	1	100.0	49	2	2	100.0	0	5
2021	Steelers	1	0	0	0.0	0	3	3	100.0	0	3
NFL TO	TALS	8	16	16	100.0	49	15	17	88.2	0	63

		СН	RIS BOSWEL	L'S NFL REGI	JLAR SEASON	I FIELD-GOAI	L ACCURACY	STATISTICS			
DATE	TEAM	1-19	PCT.	20-29	PCT.	30-39	PCT.	40-49	PCT.	50+	PCT.
2015	Steelers	1-1	100.0	9-9	100.0	8-8	100.0	9-12	75.0	2-2	100.0
2016	Steelers	0-0	0.0	2-2	100.0	8-9	88.9	11-12	91.7	0-2	0.0
2017	Steelers	0-0	0.0	10-10	100.0	12-14	85.7	9-10	90.0	4-4	100.0
2018	Steelers	0-0	0.0	3-3	100.0	4-6	66.7	5-10	50.0	1-1	100.0
2019	Steelers	1-1	100.0	11-11	100.0	7-7	100.0	9-10	90.0	1-2	50.0
2020	Steelers	0-0	0.0	5-5	100.0	6-6	100.0	7-8	87.5	1-1	100.0
2021	Steelers	0-0	0.0	9-9	100.0	8-9	88.9	11-13	84.6	8-9	88.9
2022	Steelers	0-0	0.0	3-3	100.0	2-3	66.7	2-4	50.0	5-6	83.3
NFL TO	TALS	2-2	100.0	52-52	100.0	55-62	88.7	63-79	79.7	22-27	81.5

		C	HRIS BOSW	ELL'S NFL PO	STSEASON F	ELD-GOAL AC	CURACY STA	TISTICS			
DATE	TEAM	1-19	PCT.	20-29	PCT.	30-39	PCT.	40-49	PCT.	50+	PCT.
2015	Steelers	0-0	0.0	1-1	100.0	4-4	100.0	2-2	100.0	0-0	0.0
2016	Steelers	0-0	0.0	2-2	100.0	3-3	100.0	3-3	100.0	0-0	0.0
2017	Steelers	0-0	0.0	0-0	0.0	0-0	0.0	0-0	0.0	0-0	0.0
2020	Steelers	0-0	0.0	0-0	0.0	0-0	0.0	1-1	100.0	0-0	0.0
2021	Steelers	0-0	0.0	0-0	0.0	0-0	0.0	0-0	0.0	0-0	0.0
NFL TO	ΓALS	0-0	0.0	3-3	100.0	7-7	100.0	6-6	100.0	0-0	0.0

66

SINGLE-GAME HIGHS: KICKER

Field Goals Made 6 at Cincinnati Bengals, Dec 18, 2016 Points 18 at Cincinnati Bengals, Dec 18, 2016 5 vs. Cincinnati Bengals, Oct 22, 2017 17 vs. Cincinnati Bengals, Oct 22, 2017 Field Goal Attempts 6 at Cincinnati Bengals, Dec 18, 2016 Special Teams Tackles 1 vs. Baltimore Ravens, Oct 06, 2019 5 vs. Tennessee Titans, Dec 19, 2021 1 vs. Cleveland Browns, Oct 28, 2018 ...2 more at 5. ...5 more at 1. Longest Field Goals Made 59 vs. New York Jets. Oct 02, 2022 Kickoff Average 68.0 vs. Kansas City Chiefs, Oct 02, 2016 59 at Dallas Cowboys, Nov 08, 2020 67.4 vs. Minnesota Vikings, Sep 17, 2017 Longest Field Goals Attempt 59 vs. New York Jets, Oct 02, 2022 ..1 more at 67.4. 59 at Dallas Cowboys, Nov 08, 2020 Extra Point Attempt Percentage 100.0 vs. Cleveland Browns, Oct 18, 2020 PATs Made 7 vs. Carolina Panthers, Nov 08, 2018 100.0 vs. Philadelphia Eagles, Oct 11, 2020 5 vs. Cleveland Browns, Oct 18, 2020 ...3 more at 100.0. Field Goal Percentage 100.0 vs. Cleveland Browns, Jan 03, 2022 4 more at 5

7 vs. Carolina Panthers, Nov 08, 2018 PAT Attempts 100.0 vs. Indianapolis Colts, Nov 03, 2019 6 vs. Atlanta Falcons, Oct 07, 2018 ...7 more at 100.0. SINGLE-GAME HIGHS - POSTSEASON: KICKER 6 at Kansas City Chiefs, Jan 15, 2017 Field Goals Made PAT Attemnts 6 vs. Jacksonville Jaguars, Jan 14, 2018 4 at Cincinnati Bengals, Jan 09, 2016 4 vs. Miami Dolphins, Jan 08, 2017 3 at Denver Broncos, Jan 17, 2016 3 at Kansas City Chiefs, Jan 16, 2022 1 vs. Cleveland Browns, Jan 10, 2021 2 vs. Cleveland Browns, Jan 10, 2021 1 at New England Patriots, Jan 22, 2017 1 at New England Patriots, Jan 22, 2017 1 more at 1 1 more at 1 Field Goal Attempts 6 at Kansas City Chiefs, Jan 15, 2017 Points 18 at Kansas City Chiefs, Jan 15, 2017 4 at Cincinnati Bengals, Jan 09, 2016 12 at Cincinnati Bengals, Jan 09, 2016 3 at Denver Broncos, Jan 17, 2016 10 at Denver Broncos, Jan 17, 2016 1 vs. Cleveland Browns, Jan 10, 2021 6 vs. Jacksonville Jaguars, Jan 14, 2018 1 at New England Patriots, Jan 22, 2017 6 vs. Miami Dolphins, Jan 08, 2017 1 more at 1 Kickoff Average 66.3 at Cincinnati Bengals, Jan 09, 2016 Longest Field Goals Made 49 vs. Cleveland Browns, Jan 10, 2021 62.0 at Kansas City Chiefs, Jan 15, 2017 47 at Denver Broncos, Jan 17, 2016 60.2 vs. Miami Dolphins, Jan 08, 2017 45 at Kansas City Chiefs, Jan 15, 2017 57.2 at Denver Broncos, Jan 17, 2016 39 at Cincinnati Bengals, Jan 09, 2016 54.2 vs. Cleveland Browns, Jan 10, 2021 34 vs. Miami Dolphins, Jan 08, 2017 Extra Point Attempt Percentage 100.0 vs. Jacksonville Jaguars, Jan 14, 2018 Longest Field Goals Attempt 49 vs. Cleveland Browns, Jan 10, 2021 Field Goal Percentage 100.0 at Kansas City Chiefs, Jan 15, 2017 47 at Denver Broncos, Jan 17, 2016 100.0 at Cincinnati Bengals, Jan 09, 2016 45 at Kansas City Chiefs, Jan 15, 2017 43 at Kansas City Chiefs, Jan 15, 2017 43 at Kansas City Chiefs, Jan 15, 2017 ...1 more at 43. 6 vs. Jacksonville Jaguars, Jan 14, 2018 PATs Made 3 at Kansas City Chiefs, Jan 16, 2022 3 vs. Miami Dolphins, Jan 08, 2017 2 vs. Cleveland Browns, Jan 10, 2021

2022 GAME-BY-GAME REGULAR-SEASON STATISTICS (STEELERS)

1 at Denver Broncos, Jan 17, 2016

				FIELD GOA	LS			EXT	RA POINTS				í
DATE	OPPONENT		FGM	FGA	PCT	LG	XР	XPA	PCT	BLK	PTS	W/L	SCORE
09/11	at Bengals	Р	3	4	75.0	53	2	2	100.0	0	11	W	23-20+
09/18	Patriots	P	2	2	100.0	52	0	0	0.0	0	6	L	14-17
09/22	at Browns	P	1	2	50.0	34	2	2	100.0	0	5	L	17-29
10/02	Jets	P	2	2	100.0	59	2	2	100.0	0	8	L	20-24
10/09	at Bills	P	1	3	33.3	29	0	0	0.0	0	3	L	3-38
10/16	Buccaneers	P	2	2	100.0	55	2	2	100.0	0	8	W	20-18
10/23	at Dolphins	P	1	1	100.0	45	1	1	100.0	0	4	L	10-16
2022 TO	TALC	7	12	16	75.0	EO	0	0	100.0	0	AE	2 5	

+ - Overtime

2021 GAME-BY-GAME REGULAR-SEASON STATISTICS (STEELERS)

				FIELD GOA	LS			EXT	RA POINTS				
DATE	OPPONENT		FGM	FGA	PCT	LG	XP	XPA	PCT	BLK	PTS	W/L/T	SCORE
09/12	at Bills	P	3	3	100.0	45	2	2	100.0	0	11	W	23-16
09/19	Raiders	P	1	1	100.0	56	2	2	100.0	0	5	L	17-26
09/26	Bengals	P	1	2	50.0	26	1	1	100.0	0	4	L	10-24
10/03	at Packers	P	1	1	100.0	52	2	2	100.0	0	5	L	17-27
10/10	Broncos	P	2	2	100.0	48	3	3	100.0	0	9	W	27-19
10/17	Seahawks	P	3	3	100.0	52	2	2	100.0	0	11	W	23-20+
10/31	at Browns	P	1	1	100.0	31	0	0	0.0	0	3	W	15-10
11/08	Bears	P	3	3	100.0	54	2	3	66.7	0	11	W	29-27
11/14	Lions	P	3	3	100.0	51	1	1	100.0	0	10	T	16-16
11/21	at Chargers	P	3	3	100.0	45	4	4	100.0	0	13	L	37-41
11/28	at Bengals	P	1	1	100.0	40	1	1	100.0	0	4	L	10-41
12/05	Ravens	Р	2	2	100.0	53	0	1	0.0	0	6	W	20-19
12/09	at Vikings	Р	0	1	0.0	0	2	2	100.0	0	2	L	28-36
12/19	Titans	P	4	5	80.0	48	1	1	100.0	0	13	W	19-13
12/26	at Chiefs	P	1	2	50.0	34	1	1	100.0	0	4	L	10-36
01/03	Browns	P	4	4	100.0	50	2	2	100.0	0	14	W	26-14
01/09	at Ravens	Р	3	3	100.0	40	1	1	100.0	0	10	W	16-13+
2021 TO		17	36	40	90.0	56	27	29	93.1	0	135	9-7-1	

2020 GAME-BY-GAME REGULAR-SEASON STATISTICS (STEELERS)

				FIELD GOA	LS			EXT	RA POINTS				
DATE	OPPONENT		FGM	FGA	PCT	LG	XP	XPA	PCT	BLK	PTS	W/L	SCORE
09/14	at Giants	Р	2	2	100.0	41	2	3	66.7	0	8	W	26-16
09/20	Broncos	P	1	1	100.0	21	3	3	100.0	0	6	W	26-21
09/27	Texans	Р	2	2	100.0	33	2	2	100.0	0	8	W	28-21
10/11	Eagles	P	1	1	100.0	41	5	5	100.0	0	8	W	38-29
10/18	Browns	P	1	1	100.0	35	5	5	100.0	0	8	W	38-7
10/25	at Titans	P	2	2	100.0	38	3	3	100.0	0	9	W	27-24
11/01	at Ravens	P	0	0	0.0	0	4	4	100.0	0	4	W	28-24
11/08	at Cowboys	P	2	2	100.0	59	0	2	0.0	1	6	W	24-19
11/15	Bengals	P	3	3	100.0	45	3	3	100.0	0	12	W	36-10
11/22	at Jaguars	P	2	3	66.7	47	3	3	100.0	0	9	W	27-3
12/02	Ravens	P	2	2	100.0	27	1	2	50.0	0	7	W	19-14
12/07	Football Team					II NO	NACTIVE LIST					L	17-23
12/13	at Bills	P	0	0	0.0	0	1	1	100.0	0	1	L	15-26
12/21	at Bengals	P	1	1	100.0	25	2	2	100.0	0	5	L	17-27
12/27								W	28-24				
01/03	at Browns					II NO	NACTIVE LIST					L	22-24
2020 TO	TALS	13	19	20	95.0	59	34	38	89.5	1	91	12-4	

2019 GAME-BY-GAME REGULAR-SEASON STATISTICS (STEELERS)

				FIELD GOA	LS			EXT	RA POINTS				
DATE	OPPONENT		FGM	FGA	PCT	LG	XP	XPA	PCT	BLK	PTS	W/L	SCORE
09/08	at Patriots	Р	1	1	100.0	19	0	0	0.0	0	3	L	3-33
09/15	Seahawks	P	2	2	100.0	41	2	2	100.0	0	8	L	26-28
09/22	at 49ers	Р	2	2	100.0	46	2	2	100.0	0	8	L	20-24
09/30	Bengals	Р	2	2	100.0	49	3	3	100.0	0	9	W	27-3
10/06	Ravens	Р	3	3	100.0	41	2	2	100.0	0	11	L	23-26+
10/13	at Chargers	Р	1	1	100.0	20	3	3	100.0	0	6	W	24-17
10/28	Dolphins	Р	2	3	66.7	42	3	3	100.0	0	9	W	27-14
11/03	Colts	Р	4	4	100.0	51	2	2	100.0	0	14	W	26-24
11/10	Rams	Р	1	1	100.0	33	2	2	100.0	0	5	W	17-12
11/14	at Browns	Р	0	1	0.0	0	1	1	100.0	0	1	L	7-21
11/24	at Bengals	Р	3	3	100.0	47	1	1	100.0	0	10	W	16-10
12/01	Browns	Р	2	2	100.0	39	2	2	100.0	0	8	W	20-13
12/08	at Cardinals	Р	3	3	100.0	37	2	2	100.0	0	11	W	23-17
12/15	Bills	Р	1	1	100.0	49	1	1	100.0	0	4	L	10-17
12/22	at Jets	Р	1	1	100.0	49	1	1	100.0	0	4	L	10-16
12/29	at Ravens	Р	1	1	100.0	26	1	1	100.0	0	4	L	10-28
2019 TO	TALS	16	29	31	93.5	51	28	28	100.0	0	115	8-8	

2018 GAME-BY-GAME REGULAR-SEASON STATISTICS (STEELERS)

				FIELD GOA	LS			EXT	RA POINTS				
DATE	OPPONENT		FGM	FGA	PCT	LG	XP	XPA	PCT	BLK	PTS	W/L/T	SCORE
09/09	at Browns	Р	0	1	0.0	0	3	3	100.0	0	3	T	21-21
09/16	Chiefs	P	0	1	0.0	0	3	4	75.0	0	3	L	37-42
09/24	at Buccaneers	P	1	2	50.0	38	3	4	75.0	0	6	W	30-27
09/30	Ravens	P	2	2	100.0	39	0	0	0.0	0	6	L	14-26
10/07	Falcons	P	0	0	0.0	0	5	6	83.3	0	5	W	41-17
10/14	at Bengals	P	2	2	100.0	24	2	2	100.0	0	8	W	28-21
10/28	Browns	P	1	1	100.0	42	4	4	100.0	0	7	W	33-18
11/04	at Ravens	P	1	1	100.0	29	2	3	66.7	0	5	W	23-16
11/08	Panthers	P	1	1	100.0	50	7	7	100.0	0	10	W	52-21
11/18	at Jaguars	P	0	0	0.0	0	2	2	100.0	0	2	W	20-16
11/25	at Broncos	P	1	2	50.0	41	2	2	100.0	0	5	L	17-24
12/02	Chargers	P	1	1	100.0	48	3	4	75.0	0	6	L	30-33
12/09	at Raiders	P	0	2	0.0	0	3	3	100.0	0	3	L	21-24
12/16	Patriots	P	1	2	50.0	48	2	2	100.0	0	5	W	17-10
12/23	at Saints	P	2	2	100.0	49	2	2	100.0	0	8	L	28-31
12/30	Bengals					DID	NOT PLAY					W	16-13
2018 TO	TALS	15	13	20	65.0	50	43	48	89.6	0	82	9-6-1	

2017 GAME-BY-GAME REGULAR-SEASON STATISTICS (STEELERS)

				FIELD GOA	LS			EXT	RA POINTS				
DATE	OPPONENT		FGM	FGA	PCT	LG	XР	XPA	PCT	BLK	PTS	W/L	SCORE
09/10	at Browns	P	0	0	0.0	0	3	3	100.0	0	3	W	21-18
09/17	Vikings	P	4	4	100.0	46	2	2	100.0	0	14	W	26-9
09/24	at Bears	P	1	2	50.0	32	2	2	100.0	0	5	L	17-23+
10/01	at Ravens	P	2	3	66.7	49	2	2	100.0	0	8	W	26-9
10/08	Jaguars	P	3	3	100.0	34	0	0	0.0	0	9	L	9-30
10/15	at Chiefs	Р	1	1	100.0	24	2	2	100.0	0	5	W	19-13
10/22	Bengals	P	5	5	100.0	49	2	2	100.0	0	17	W	29-14
10/29	at Lions	P	2	2	100.0	38	2	2	100.0	0	8	W	20-15
11/12	at Colts	P	2	3	66.7	41	0	1	0.0	1	6	W	20-17
11/16	Titans	P	4	4	100.0	50	4	4	100.0	0	16	W	40-17
11/26	Packers	P	1	1	100.0	53	2	3	66.7	0	5	W	31-28
12/04	at Bengals	P	3	3	100.0	38	2	2	100.0	0	11	W	23-20
12/10	Ravens	P	4	4	100.0	52	3	3	100.0	0	15	W	39-38
12/17	Patriots	P	1	1	100.0	51	3	3	100.0	0	6	L	24-27
12/25	at Texans	Р	2	2	100.0	36	4	4	100.0	0	10	W	34-6
12/31	Browns	Р	0	0	0.0	0	4	4	100.0	0	4	W	28-24
2017 TC	TALS	16	35	38	92.1	53	37	39	94.9	1	142	13-3	

^{+ -} Overtime

2016 GAME-BY-GAME REGULAR-SEASON STATISTICS (STEELERS)

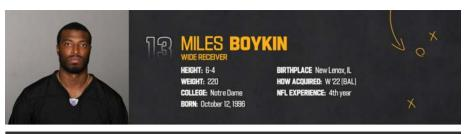
				FIELD GOA	LS			EXT	RA POINTS				
DATE	OPPONENT		FGM	FGA	PCT	LG	XP	XPA	PCT	BLK	PTS	W/L	SCORE
09/12	at Redskins	Р	1	1	100.0	46	5	5	100.0	0	8	W	38-16
09/18	Bengals	P	1	1	100.0	49	3	3	100.0	0	6	W	24-16
09/25	at Eagles	P	1	2	50.0	40	0	0	0.0	0	3	L	3-34
10/02	Chiefs	P	0	0	0.0	0	5	5	100.0	0	5	W	43-14
10/09	Jets	P	1	1	100.0	47	4	4	100.0	0	7	W	31-13
10/16	at Dolphins	P	0	0	0.0	0	1	1	100.0	0	1	L	15-30
10/23	Patriots	P	3	5	60.0	46	1	1	100.0	0	10	L	16-27
11/06	at Ravens	P	0	0	0.0	0	2	2	100.0	0	2	L	14-21
11/13	Cowboys	P	2	3	66.7	39	0	0	0.0	0	6	L	30-35
11/20	at Browns	P	3	3	100.0	33	1	1	100.0	0	10	W	24-9
11/24	at Colts	P	0	0	0.0	0	4	4	100.0	0	4	W	28-7
12/04	Giants						INACTIVE					W	24-14
12/11	at Bills	P	2	2	100.0	39	3	3	100.0	0	9	W	27-20
12/18	at Bengals	P	6	6	100.0	49	0	0	0.0	0	18	W	24-20
12/25	Ravens	P	1	1	100.0	36	4	4	100.0	0	7	W	31-27
01/01	Browns	P	0	0	0.0	0	3	3	100.0	0	3	W	27-24+
2016 TO	TALS	15	21	25	84.0	49	36	36	100.0	0	99	11-5	

^{+ -} Overtime

2015 GAME-BY-GAME REGULAR-SEASON STATISTICS (STEELERS)

				FIELD GOA	LS			EXT	RA POINTS				
DATE	OPPONENT		FGM	FGA	PCT	LG	XP	XPA	PCT	BLK	PTS	W/L	SCORE
09/10	at Patriots					NOT	ON ROSTER					L	21-28
09/20	49ers					NOT	ON ROSTER					W	43-18
09/27	at Rams					NOT	ON ROSTER					W	12-6
10/01	Ravens					NOT	ON ROSTER					L	20-23+
10/12	at Chargers	P	1	1	100.0	47	3	3	100.0	0	6	W	24-20
10/18	Cardinals	P	4	4	100.0	51	1	1	100.0	0	13	W	25-13
10/25	at Chiefs	P	2	2	100.0	36	1	1	100.0	0	7	L	13-23
11/01	Bengals	P	1	1	4	L	10-16						
11/08	Raiders	P	3	4	75.0	38	3	3	100.0	0	12	W	38-35
11/15	Browns	P	3	3	100.0	34	1	2	50.0	0	10	W	30-9
11/29	at Seahawks	P	3	3	100.0	44	1	1	100.0	0	10	L	30-39
12/06	Colts	P	3	4	75.0	51	4	4	100.0	0	13	W	45-10
12/13	at Bengals	P	4	4	100.0	47	3	3	100.0	0	15	W	33-20
12/20	Broncos	P	2	2	100.0	41	4	4	100.0	0	10	W	34-27
12/27	at Ravens	Р	1	1	100.0	34	2	2	100.0	0	5	L	17-20
01/03											W	28-12	
2015 TO	TALS	12	29	32	90.6	51	26	27	96.3	0	113	10-6	

^{+ -} Overtime



COMMUNITY SERVICE

- ♦ Participated in Crucial Catch PSA to encourage fans to get early detection cancer screenings (2020)
- Joined teammates to converse and play games (virtually) during the Ravens' A Purple Evening, the team's annual event dedicated to female fans (2020)
- ♦ Hosted virtual meet & greets with fans to raise money for the United Way's COVID-19 Relief Fund (2020)
- Attended the Ravens' annual Holiday Helpers event at Target to shop for gifts with Baltimore youth in need (2019)
- Supported teammates Willie Snead IV and former teammate Seth Roberts at their Turkey Giveaway at Zion Baptist Church for Baltimore City residents during Thanksgiving (2019)
- ♦ Supported children of service members at Fort Meade by participating in the Ravens' Salute to Service Military Kids Clinic (2019)
- Alongside teammates, participated in the St. John Baptist 5K Run, Walk and Roll/Walk for Bobbi Engram Foundation, hosted by tight ends coach Bobby Engram (2019)
- Signed autographs and played games at the Ravens' A Purple Evening, the team's annual event dedicated to female fans (2019)
- Participated as a celebrity bowler in Anthony Levine Sr.'s Celebrity Bowling Night to benefit his 4every1 Foundation (2019)
- Participated in the organization-wide day of service, Caw to Action a celebration of the NFL's Huddle for 100 initiative (2019)
 Participated in Anthony Levine Sr.'s 10th Annual Home Run Derby & Softball Game with Ravens teammates (2019)
- Participated in the Ravens' Signature Project with M&T Bank to renovate the facility and visit with children at the Webster Kendrick Boys & Girls Club
 in Baltimore (2019)

REGULAR SEASON COMPARISON: RECEIVING - PHILADELPHIA EAGLES

DATE OPP	W/L	GP/GS	REC	YDS.	AVG.	TD	LG	TGTS	YAC
10/18/20 BLT @ PHI	W	S	1	11	11.0	0	11	2	0
TOTALS	1/0	1/1	1	11	11.0	0	11	2	0

			MILES	BOYKIN'S I	NFL REGULA	IR SEASON I	RUSHING/	RECEIVIN	G STATISTIC	S			
					REC	EIVING				RU:	SHING		
DATE	TEAM	GP	GS	NO.	YDS.	AVG.	LG	TD	NO.	YDS.	AVG.	LG	TD
2019	Ravens	16	11	13	198	15.2	50	3	0	0	0.0	0	0
2020	Ravens	16	13	19	266	14.0	43t	4	0	0	0.0	0	0
2021	Ravens	8	0	1	6	6.0	6	0	0	0	0.0	0	0
2022	Steelers	7	0	1	11	11.0	11	0	0	0	0.0	0	0
NFL TO	TALS	47	24	34	481	14.1	50	7	0	0	0.0	0	0

			MILE	S BOYKIN'	S NFL POST	SEASON RU	SHING/RE	CEIVING	STATISTICS						
	RECEIVING RUSHING														
DATE	TEAM	GP	GS	NO.	YDS.	AVG.	LG	TD	NO.	YDS.	AVG.	LG	TD		
2019	Ravens	1	0	3	26	8.7	13	0	0	0	0.0	0	0		
2020	Ravens	2	2	3	20	6.7	11	0	0	0	0.0	0	0		
NFL TO	TALS	3	2	6	46	7.7	13	0	0	0	0.0	0	0		

			MILES	BOYKIN'S NF	L REGULAI	R SEASON	RETURN STA	ATISTICS				
			KICKOFF	RETURNS					PUNT RETU	RNS		
DATE	TEAM	RET.	YDS.	AVG.	LG	TD	NO.	FC	YDS.	AVG.	LG	TD
2019	Ravens	0	0	0.0	0	0	0	0	0	0.0	0	0
2020	Ravens	0	0	0.0	0	0	0	0	0	0.0	0	0
2021	Ravens	0	0	0.0	0	0	0	0	0	0.0	0	0
2022	Steelers	0	0	0.0	0	0	0	0	0	0.0	0	0
NFL TO	TALS	0	0	0.0	0	0	0	0	0	0.0	0	0

			MILE	S BOYKIN'S	NFL POSTS	EASON RE	TURN STATI	STICS						
KICKOFF RETURNS								PUNT RETURNS						
DATE	TEAM	RET.	YDS.	AVG.	LG	TD	NO.	FC	YDS.	AVG.	LG	TD		
2019	Ravens	0	0	0.0	0	0	0	0	0	0.0	0	0		
2020	Ravens	0	0	0.0	0	0	0	0	0	0.0	0	0		
NFL TOTALS		0	0	0.0	0	0	0	0	0	0.0	0	0		

SINGLE-GAME HIGHS: RECEIVING

All-Purpose Yards

Most TDs

Receptions 4 at Houston Texans, Sep 20, 2020

3 vs. Cleveland Browns, Sep 13, 2020

...1 more at 3.

Receiving Yards 55 at Seattle Seahawks, Oct 20, 2019 54 at Los Angeles Rams, Nov 25, 2019

Receiving Average 12.3 vs. Cleveland Browns, Sep 13, 2020 10.7 vs. Cleveland Browns, Sep 29, 2019

Longest Receptions 50 at Seattle Seahawks, Oct 20, 2019 43t at Cincinnati Bengals, Jan 03, 2021

Receiving TDs 1 at Cincinnati Bengals, Jan 03, 2021

1 vs. Jacksonville Jaguars, Dec 20, 2020 ...5 more at 1.

SINGLE-GAME HIGHS - POSTSEASON: RECEIVING

Receptions 3 at Buffalo Bills, Jan 16, 2021

Receiving Yards

3 vs. Tennessee Titans, Jan 11, 2020 26 vs. Tennessee Titans, Jan 11, 2020 20 at Buffalo Bills, Jan 16, 2021

Receiving Average 8.7 vs. Tennessee Titans, Jan 11, 2020 6.7 at Buffalo Bills, Jan 16, 2021

Longest Receptions

13 vs. Tennessee Titans, Jan 11, 2020 11 at Buffalo Bills, Jan 16, 2021 9 vs. Tennessee Titans, Jan 11, 2020 5 at Buffalo Bills, Jan 16, 2021 4 at Buffalo Bills, Jan 16, 2021

55 at Seattle Seahawks, Oct 20, 2019

54 at Los Angeles Rams, Nov 25, 2019

2 at Cincinnati Bengals, Sep 11, 2022

1 at Cincinnati Bengals, Jan 03, 2021

1 vs. Jacksonville Jaguars, Dec 20, 2020

Special Teams Tackles 2 vs. New England Patriots, Sep 18, 2022

5 more at 1

Miscellaneous Tackles 1 at Washington Football Team, Oct 04, 2020

...1 more at 4.

All-Purpose Yards 26 vs. Tennessee Titans, Jan 11, 2020 20 at Buffalo Bills, Jan 16, 2021

Miscellaneous Tackles 1 at Tennessee Titans, Jan 10, 2021 1 vs. Tennessee Titans, Jan 11, 2020

2022 GAME-BY-GAME REGULAR-SEASON STATISTICS (STEELERS)

				REC	EIVING		RUSHING							
DATE	OPPONENT	P/S	NO.	YDS.	AVG.	LG	TD	NO.	YDS.	AVG.	LG	TD	W/L	SCORE
09/11	at Bengals	Р	0	0	0.0	0	0	0	0	0.0	0	0	W	23-20+
09/18	Patriots	P	0	0	0.0	0	0	0	0	0.0	0	0	L	14-17
09/22	at Browns	Р	0	0	0.0	0	0	0	0	0.0	0	0	L	17-29
10/02	Jets	Р	0	0	0.0	0	0	0	0	0.0	0	0	L	20-24
10/09	at Bills	P	1	11	11.0	11	0	0	0	0.0	0	0	L	3-38
10/16	Buccaneers	Р	0	0	0.0	0	0	0	0	0.0	0	0	W	20-18
10/23	at Dolphins	Р	0	0	0.0	0	0	0	0	0.0	0	0	L	10-16
2022 TOTALS		7-0	1	11	11.0	11	0	0	0	0.0	0	0	2-5	
+ - Overtin	ne													

2021 GAME-BY-GAME REGULAR-SEASON STATISTICS (RAVENS)

				REC	EIVING			RUSHING						
DATE	OPPONENT	P/S	NO.	YDS.	AVG.	LG	TD	NO.	YDS.	AVG.	LG	TD	W/L	SCORE
09/13	at Raiders					IN.	JURED RES	ERVE					L	27-33+
09/19	Chiefs			INJURED RESERVE										
09/26	at Lions			INJURED RESERVE										
10/03	at Broncos				INJUR	ED RESERV	/E - DESIGN	IATED FOR	RETURN				W	23-7
10/11	Colts	P	0	0	0.0	0	0	0	0	0.0	0	0	W	31-25+
10/17	Chargers	P	1	6	6.0	6	0	0	0	0.0	0	0	W	34-6
10/24	Bengals	P	0	0	0.0	0	0	0	0	0.0	0	0	L	17-41
11/07	Vikings	P	0	0	0.0	0	0	0	0	0.0	0	0	W	34-31+
11/11	at Dolphins	P	0	0	0.0	0	0	0	0	0.0	0	0	L	10-22
11/21	at Bears					10	NINACTIVE	LIST					W	16-13
11/28	Browns					10	NINACTIVE	LIST					W	16-10
12/05	at Steelers					10	NINACTIVE	LIST					L	19-20
12/12	at Browns					10	NINACTIVE	LIST					L	22-24
12/19	Packers	P	0	0	0.0	0	0	0	0	0.0	0	0	L	30-31
12/26	at Bengals	P	0	0	0.0	0	0	0	0	0.0	0	0	L	21-41
01/02	Rams		ON INACTIVE LIST									L	19-20	
01/09	Steelers	Р	0	0	0.0	0	0	0	0	0.0	0	0	L	13-16+
2021 TOTALS		8-0	1	6	6.0	6	0	0	0	0.0	0	0	8-9	

2020 GAME-BY-GAME REGULAR-SEASON STATISTICS (RAVENS)

			RECEIVING											
DATE	OPPONENT	P/S	NO.	YDS.	AVG.	LG	TD	NO.	YDS.	AVG.	LG	TD	W/L	SCORE
09/13	Browns	S	3	37	12.3	25	0	0	0	0.0	0	0	W	38-6
09/20	at Texans	S	4	38	9.5	14	0	0	0	0.0	0	0	W	33-16
09/28	Chiefs	P	1	8	8.0	8	0	0	0	0.0	0	0	L	20-34
10/04	at Football Team	S	2	28	14.0	15	0	0	0	0.0	0	0	W	31-17
10/11	Bengals	P	0	0	0.0	0	0	0	0	0.0	0	0	W	27-3
10/18	at Eagles	S	1	11	11.0	11	0	0	0	0.0	0	0	W	30-28
11/01	Steelers	S	2	20	10.0	14	1	0	0	0.0	0	0	L	24-28
11/08	at Colts	S	1	11	11.0	11	0	0	0	0.0	0	0	W	24-10
11/15	at Patriots	S	0	0	0.0	0	0	0	0	0.0	0	0	L	17-23
11/22	Titans	Р	0	0	0.0	0	0	0	0	0.0	0	0	L	24-30+
12/02	at Steelers	S	0	0	0.0	0	0	0	0	0.0	0	0	L	14-19
12/08	Cowboys	S	1	38	38.0	38t	1	0	0	0.0	0	0	W	34-17
12/14	at Browns	S	1	15	15.0	15	0	0	0	0.0	0	0	W	47-42
12/20	Jaguars	S	1	4	4.0	4t	1	0	0	0.0	0	0	W	40-14
12/27	Giants	s	1	13	13.0	13	0	0	0	0.0	0	0	W	27-13
01/03	at Bengals	s	1	43	43.0	43t	1	0	0	0.0	0	0	W	38-3
2020 TO		16-13	19	266	14.0	43T	4	0	0	0.0	0	0	11-5	

2019 GAME-BY-GAME REGULAR-SEASON STATISTICS (RAVENS)

			RECEIVING					RUSHING						
DATE	OPPONENT	P/S	NO.	YDS.	AVG.	LG	TD	NO.	YDS.	AVG.	LG	TD	W/L	SCORE
09/08	at Dolphins	S	1	5	5.0	5t	1	0	0	0.0	0	0	W	59-10
09/15	Cardinals	S	1	11	11.0	11	0	0	0	0.0	0	0	W	23-17
09/22	at Chiefs	S	0	0	0.0	0	0	0	0	0.0	0	0	L	28-33
09/29	Browns	S	3	32	10.7	18	1	0	0	0.0	0	0	L	25-40
10/06	at Steelers	S	0	0	0.0	0	0	0	0	0.0	0	0	W	26-23+
10/13	Bengals	S	2	28	14.0	18	0	0	0	0.0	0	0	W	23-17
10/20	at Seahawks	Р	2	55	27.5	50	0	0	0	0.0	0	0	W	30-16
11/03	Patriots	S	0	0	0.0	0	0	0	0	0.0	0	0	W	37-20
11/10	at Bengals	Р	0	0	0.0	0	0	0	0	0.0	0	0	W	49-13
11/17	Texans	S	0	0	0.0	0	0	0	0	0.0	0	0	W	41-7
11/25	at Rams	S	2	54	27.0	39	0	0	0	0.0	0	0	W	45-6
12/01	49ers	Р	0	0	0.0	0	0	0	0	0.0	0	0	W	20-17
12/08	at Bills	S	0	0	0.0	0	0	0	0	0.0	0	0	W	24-17
12/12	Jets	P	1	5	5.0	5t	1	0	0	0.0	0	0	W	42-21
12/22	at Browns	P	1	8	8.0	8	0	0	0	0.0	0	0	W	31-15
12/29	Steelers	S	0	0	0.0	0	0	0	0	0.0	0	0	W	28-10
2019 TOTALS		16-11	13	198	15.2	50	3	0	0	0.0	0	0	14-2	

^{+ -} Overtime



COMMUNITY

- ♦ Serves on the Steelers Social Justice Committee
- ♦ Was honored as the Steelers recipient of the 2021 Ed Block Courage Award

REGULAR SEASON COMPARISON: DEFENSIVE - PHILADELPHIA EAGLES

			1	TACKLES									MISC	
DATE OPP	W/L	GP/GS	TOT	SOLO	ASST	SACK	YDS.	INT	TFL	PD	QBH	TD	FF	FR
10/11/20 PIT vs. PHI	Ŵ	S	3	1	2	0.0	0.0	0	0	0	0	0	0	0
TOTALS	1/0	1/1	3	1	2	0.0	0.0	0	0	0	0	0	0	0

				DE\	/IN B	USH	'S NF	L REC	GULA	R SEA	SON [)EFE	NSIVE	STA	TIST	ICS											
							TAC	KLES				- 1	NTERC	EPT	IONS			0. F	UMB				ST			MIS	C
DATE	TEAM	GP	GS	TK	S	Α	TFL	YDS	SK	YDS	QBH	NO	YDS	LG	TD	PD	FF	FR	TD	YDS	TK	S	Α	FF	FR	S	Α
2019	Steelers	16	15	109	72	37	9	17	1.0	9.0	2	2	6	6	0	4	1	4	1	20	0	0	0	0	0	0	0
2020	Steelers	5	5	26	16	10	0	0	1.0	6.5	2	0	0	0	0	3	0	0	0	0	0	0	0	0	0	0	0
2021	Steelers	14	14	70	41	29	2	18	2.0	18.0	4	0	0	0	0	4	1	1	0	0	0	0	0	0	0	0	0
2022	Steelers	7	7	42	27	15	1	0	0.0	0.0	1	0	0	0	0	1	0	0	0	0	0	0	0	0	0	0	0
NFL TO	TALS	42	41	247	156	91	12	35	4.0	33.5	9	2	6	6	0	12	2	5	1	20	0	0	0	0	0	0	0

					DEV	VIN	BUSH	I'S NE	L PO	STSE	SON	DEFE	NSIVE	STA	TIST	ICS											
							T/	CKLE	S				NTERO	EPTI	ONS			0. F	UMB				ST			MIS	C
DATE	TEAM	GP	GS	TK	S	Α	TFL	YDS	SK	YDS	QBH	NO	YDS	LG	TD	PD	FF	FR	TD	YDS	TK	S	Α	FF	FR	S	A
2020	Steelers	0	0	0	0	0	0	0	0.0	0.0	0	0	0	0	0	0	0	0	0	0	0	0	0	0	0	0	0
2021	Steelers	1	1	1	1	0	0	0	0.0	0.0	0	1	10	10	0	1	0	0	0	0	0	0	0	0	0	0	0
NFL TO	TALS	1	1	1	1	0	0	0	0.0	0.0	0	1	10	10	0	1	0	0	0	0	0	0	0	0	0	0	0

SINGLE-GAME HIGHS: DEFENSIVE

Total Tackles	12 at Baltimore Ravens, Dec 29, 2019	Fumble Recoveries	2 at San Francisco 49ers, Sep 22, 2019
	11 at Cleveland Browns, Sep 22, 2022		1 vs. Seattle Seahawks, Oct 17, 2021
	1 more at 11.		2 more at 1.
Solo Tackles	11 at Baltimore Ravens, Dec 29, 2019	Tackles For Loss	3 vs. Cincinnati Bengals, Sep 30, 2019
	7 at San Francisco 49ers, Sep 22, 2019		2 vs. Buffalo Bills, Dec 15, 2019
	1 more at 7.	Interceptions	1 at Los Angeles Chargers, Oct 13, 2019
Sacks	1.0 vs. Denver Broncos, Oct 10, 2021		1 vs. Baltimore Ravens, Oct 06, 2019
	1.0 at Green Bay Packers, Oct 03, 2021	Interception Return Yards	6 at Los Angeles Chargers, Oct 13, 2019
	1 more at 1.0.	Longest Opponent's Fumble Re	eturn 11 vs. Seattle Seahawks, Sep 15, 2019
Passes Defensed	2 at Minnesota Vikings, Dec 09, 2021		9 at Los Angeles Chargers, Oct 13, 2019
	2 vs. Denver Broncos, Sen 20, 2020		

SINGLE-GAME HIGHS - POSTSEASON: DEFENSIVE

Total Tackles	1 at Kansas City Chiefs, Jan 16, 2022	Interceptions	1 at Kansas City Chiefs, Jan 16, 2022
Solo Tackles	1 at Kansas City Chiefs, Jan 16, 2022	Interception Return Yards	10 at Kansas City Chiefs, Jan 16, 2022
Passes Defensed	1 at Kansas City Chiefs, Jan 16, 2022		

2022 GAME-BY-GAME REGULAR-SEASON STATISTICS (STEELERS)

						TA	CKLE	S			- 11	ITERC	EPTI	ONS			0. F	UMB				ST			MIS	C		
DATE	OPPONENT	P/S	TK	S	Α	SK	YDS	TFL	YDS	QBH	NO	YDS	LG	TD	PD	FF	FR	TD	YDS	TK	S	Α	FF	FR	S	Α	W/L	SCORE
09/11	at Bengals	S	5	2	3	0.0	0.0	0	0	0	0	0	0	0	0	0	0	0	0	0	0	0	0	0	0	0	W	23-20+
09/18	Patriots	S	4	2	2	0.0	0.0	0	0	0	0	0	0	0	0	0	0	0	0	0	0	0	0	0	0	0	L	14-17
09/22	at Browns	S	11	6	5	0.0	0.0	0	0	0	0	0	0	0	0	0	0	0	0	0	0	0	0	0	0	0	L	17-29
10/02	Jets	S	6	5	1	0.0	0.0	0	0	1	0	0	0	0	0	0	0	0	0	0	0	0	0	0	0	0	L	20-24
10/09	at Bills	S	4	3	1	0.0	0.0	0	0	0	0	0	0	0	0	0	0	0	0	0	0	0	0	0	0	0	L	3-38
10/16	Buccaneers	S	6	4	2	0.0	0.0	0	0	0	0	0	0	0	0	0	0	0	0	0	0	0	0	0	0	0	W	20-18
10/23	at Dolphins	S	6	5	1	0.0	0.0	1	0	0	0	0	0	0	1	0	0	0	0	0	0	0	0	0	0	0	L	10-16
2022 TO	TALS	7-7	42	27	15	0.0	0.0	1	0	1	0	0	0	0	1	0	0	0	0	0	0	0	0	0	0	0	2-5	ĺ

+ - Overtime

Forced Fumbles 1 at Buffalo Bills, Sep 12, 2021

1 at Cincinnati Bengals, Nov 24, 2019

						TA	CKLES				IN	TERC	PTI	ONS			0. Fl	JMB				ST.			MIS	C		
DATE	OPPONENT	P/S	TK	S	Α	SK	YDS	TFL	YDS	QBH	NO	YDS	LG	TD	PD	FF	FR	TD	YDS	TK	S	Α	FF	FR	S	Α	W/L	SCORE
09/12	at Bills	S	10	6	4	0.0	0.0	0	0	0	0	0	0	0	0	1	0	0	0	0	0	0	0	0	0	0	W	23-16
09/19	Raiders										(N IN	ACTI	VE L	ST												L	17-26
09/26	Bengals	S	2	0	2	0.0	0.0	0	0	0	0	0	0	0	0	0	0	0	0	0	0	0	0	0	0	0	L	10-24
10/03	at Packers	S	6	5	1	1.0	6.0	1	6	2	0	0	0	0	0	0	0	0	0	0	0	0	0	0	0	0	L	17-27
10/10	Broncos	S	1	1	0	1.0	12.0	1	12	2	0	0	0	0	0	0	0	0	0	0	0	0	0	0	0	0	W	27-19
10/17	Seahawks	S	6	3	3	0.0	0.0	0	0	0	0	0	0	0	0	0	1	0	0	0	0	0	0	0	0	0	W	23-20+
10/31	at Browns	S	5	3	2	0.0	0.0	0	0	0	0	0	0	0	0	0	0	0	0	0	0	0	0	0	0	0	W	15-10
11/08	Bears	S	3	2	1	0.0	0.0	0	0	0	0	0	0	0	1	0	0	0	0	0	0	0	0	0	0	0	W	29-27
11/14	Lions	S	9	5	4	0.0	0.0	0	0	0	0	0	0	0	0	0	0	0	0	0	0	0	0	0	0	0	T	16-16
11/21	at Chargers	S	4	4	0	0.0	0.0	0	0	0	0	0	0	0	0	0	0	0	0	0	0	0	0	0	0	0	L	37-41
11/28	at Bengals	S	5	2	3	0.0	0.0	0	0	0	0	0	0	0	0	0	0	0	0	0	0	0	0	0	0	0	L	10-41
12/05	Ravens	S	2	2	0	0.0	0.0	0	0	0	0	0	0	0	0	0	0	0	0	0	0	0	0	0	0	0	W	20-19
12/09	at Vikings	S	8	3	5	0.0	0.0	0	0	0	0	0	0	0	2	0	0	0	0	0	0	0	0	0	0	0	L	28-36
12/19	Titans	S	5	3	2	0.0	0.0	0	0	0	0	0	0	0	1	0	0	0	0	0	0	0	0	0	0	0	W	19-13
12/26	at Chiefs										R	ESER\	/E/C	OVID)-19												L	10-36
01/03	Browns										R	ESER\	/E/C	OVID)-19												W	26-14
01/09	at Ravens	S	4	2	2	0.0	0.0	0	0	0	0	0	0	0	0	0	0	0	0	0	0	0	0	0	0	0	W	16-13+
2021 TO	TALS	14-14	70	41	29	2.0	18.0	2	18	4	0	0	0	0	4	1	1	0	0	0	0	0	0	0	0	0	9-7-1	

2020 GAME-BY-GAME REGULAR-SEASON STATISTICS (STEELERS)

						TA	CKLE	S			- II	ITERC	EPTI	ONS			0. F	UMB				šΤ			MIS	C		
DATE	OPPONENT	P/S	TK	S	Α	SK	YDS	TFL	YDS	QBH	NO	YDS	LG	TD	PD	FF	FR	TD	YDS	TK	S	Α	FF	FR	S	Α	W/L	SCORE
09/14	at Giants	S	7	5	2	0.0	0.0	0	0	0	0	0	0	0	0	0	0	0	0	0	0	0	0	0	0	0	W	26-16
09/20	Broncos	S	7	6	1	0.0	0.0	0	0	0	0	0	0	0	2	0	0	0	0	0	0	0	0	0	0	0	W	26-21
09/27	Texans	S	4	2	2	0.5	3.0	0	0	1	0	0	0	0	1	0	0	0	0	0	0	0	0	0	0	0	W	28-21
10/11	Eagles	S	3	1	2	0.0	0.0	0	0	0	0	0	0	0	0	0	0	0	0	0	0	0	0	0	0	0	W	38-29
10/18	Browns	S	5	2	3	0.5	3.5	0	0	1	0	0	0	0	0	0	0	0	0	0	0	0	0	0	0	0	W	38-7
10/25	at Titans											DID	NOT	PLA'	Υ												W	27-24
11/01	at Ravens											DID	NOT	PLA'	Υ												W	28-24
11/08	at Cowboys											DID	NOT	PLA'	Υ												W	24-19
11/15	Bengals											DID	NOT	PLA'	Υ												W	36-10
11/22	at Jaguars											DID	NOT	PLA'	Υ												W	27-3
12/02	Ravens											DID	NOT	PLA'	Υ												W	19-14
12/07	Football Team											DID	NOT	PLA'	Υ												L	17-23
12/13	at Bills											DID	NOT	PLA'	Υ												L	15-26
12/21	at Bengals											DID	NOT	PLA'	Υ												L	17-27
12/27	Colts											DID	NOT	PLA'	Υ												W	28-24
01/03	at Browns											DID	NOT	PLA'	Y												L	22-24
2020 TO	TALS	5-5	26	16	10	1.0	6.5	0	0	2	0	0	0	0	3	0	0	0	0	0	0	0	0	0	0	0	12-4	

						TA	CKLES				l)	ITERC	EPTI	ONS			0. F	UMB				ST			MIS	C		
DATE	OPPONENT	P/S	TK	S	Α	SK	YDS	TFL	YDS	QBH	NO	YDS	LG	TD	PD	FF	FR	TD	YDS	TK	S	Α	FF	FR	S	Α	W/L	SCORE
09/08	at Patriots	S	11	7	4	0.0	0.0	0	0	0	0	0	0	0	0	0	0	0	0	0	0	0	0	0	0	0	L	3-33
09/15	Seahawks	P	7	3	4	0.0	0.0	0	0	0	0	0	0	0	0	0	1	0	11	0	0	0	0	0	0	0	L	26-28
09/22	at 49ers	S	10	7	3	0.0	0.0	0	0	0	0	0	0	0	0	0	2	0	0	0	0	0	0	0	0	0	L	20-24
09/30	Bengals	S	9	6	3	1.0	9.0	3	13	1	0	0	0	0	1	0	0	0	0	0	0	0	0	0	0	0	W	27-3
10/06	Ravens	S	8	5	3	0.0	0.0	0	0	0	1	0	0	0	1	0	0	0	0	0	0	0	0	0	0	0	L	23-26+
10/13	at Chargers	S	7	4	3	0.0	0.0	0	0	0	1	6	6	0	1	0	1	1	9	0	0	0	0	0	0	0	W	24-17
10/28	Dolphins	S	7	6	1	0.0	0.0	0	0	0	0	0	0	0	0	0	0	0	0	0	0	0	0	0	0	0	W	27-14
11/03	Colts	S	7	4	3	0.0	0.0	1	0	0	0	0	0	0	1	0	0	0	0	0	0	0	0	0	0	0	W	26-24
11/10	Rams	S	3	2	1	0.0	0.0	0	0	0	0	0	0	0	0	0	0	0	0	0	0	0	0	0	0	0	W	17-12
11/14	at Browns	S	6	2	4	0.0	0.0	1	1	0	0	0	0	0	0	0	0	0	0	0	0	0	0	0	0	0	L	7-21
11/24	at Bengals	S	4	3	1	0.0	0.0	0	0	1	0	0	0	0	0	1	0	0	0	0	0	0	0	0	0	0	W	16-10
12/01	Browns	S	7	5	2	0.0	0.0	1	0	0	0	0	0	0	0	0	0	0	0	0	0	0	0	0	0	0	W	20-13
12/08	at Cardinals	S	2	0	2	0.0	0.0	0	0	0	0	0	0	0	0	0	0	0	0	0	0	0	0	0	0	0	W	23-17
12/15	Bills	S	4	4	0	0.0	0.0	2	2	0	0	0	0	0	0	0	0	0	0	0	0	0	0	0	0	0	L	10-17
12/22	at Jets	S	5	3	2	0.0	0.0	1	1	0	0	0	0	0	0	0	0	0	0	0	0	0	0	0	0	0	L	10-16
12/29	at Ravens	S	12	11	1	0.0	0.0	0	0	0	0	0	0	0	0	0	0	0	0	0	0	0	0	0	0	0	L	10-28
2019 TO + - Overtin		16-15	109	72	37	1.0	9.0	9	17	2	2	6	6	0	4	1	4	1	20	0	0	0	0	0	0	0	8-8	



าก CHASE CLAYPOOL

HEIGHT: 6-4 WEIGHT: 238 COLLEGE: Notre Dame BORN: July 7, 1998 BIRTHPLACE Abbotsford, British Columbia, Canada HOW ACQUIRED: 02'20 NFL EXPERIENCE: 3rd year

REGULAR SEASON COMPARISON: RECEIVING - PHILADELPHIA EAGLES

DATE OPP	W/L	GP/GS	REC	YDS.	AVG.	TD	LG	TGTS	YAC
10/11/20 PIT vs. PHI	W	S	7	110	15.7	3	35t	11	42
TOTALS	1/0	1/1	7	110	15.7	3	35t	11	42

			CHASE C	LAYPOOL'S	NFL REGUL	AR SEASON	RUSHING/	RECEIVII	NG STATISTI	cs					
	RECEIVING RUSHING TE TEAM GP GS NO. YDS. AVG. LG TD NO. YDS. AVG. LG TD														
DATE	TEAM	GP	GS	NO.	YDS.	AVG.	LG	TD	NO.	YDS.	AVG.	LG	TD		
2020	Steelers	16	6	62	873	14.1	84t	9	10	16	1.6	8	2		
2021	Steelers	15	13	59	860	14.6	59	2	14	96	6.9	25	0		
2022	Steelers	7	7	28	266	9.5	26	1	8	55	6.9	15	0		
NFL TO	TALS	38	26	149	1,999	13.4	84T	12	32	167	5.2	25	2		

			CHASE	CLAYPOO	L'S NFL POS	STSEASON R	USHING/R	ECEIVING	STATISTICS	;					
	RECEIVING RUSHING														
DATE	ATE TEAM GP GS NO. YDS. AVG. LG TD NO. YDS. AVG. LG TD														
2020	Steelers	1	1	5	59	11.8	29t	2	0	0	0.0	0	0		
2021	Steelers	1	1	3	25	8.3	16	0	0	0	0.0	0	0		
NFL TO	TALS	2	2	8	84	10.5	29T	2	0	0	0.0	0	0		

	CHASE CLAYPOOL'S NFL REGULAR SEASON RETURN STATISTICS												
	KICKOFF RETURNS PUNT RETURNS												
DATE	TEAM	RET.	YDS.	AVG.	LG	TD	NO.	FC	YDS.	AVG.	LG	TD	
2020	Steelers	0	0	0.0	0	0	0	0	0	0.0	0	0	
2021	Steelers	0	0	0.0	0	0	0	0	0	0.0	0	0	
2022	Steelers	0	0	0.0	0	0	0	0	0	0.0	0	0	
NFL TO	TALS	0	0	0.0	0	0	0	0	0	0.0	0	0	

	CHASE CLAYPOOL'S NFL POSTSEASON RETURN STATISTICS												
KICKOFF RETURNS PUNT RETURNS													
DATE	TEAM	RET.	YDS.	AVG.	LG	TD	NO.	FC	YDS.	AVG.	LG	TD	
2020	Steelers	0	0	0.0	0	0	0	0	0	0.0	0	0	
2021	Steelers	0	0	0.0	0	0	0	0	0	0.0	0	0	
NFL TO	TALS	0	0	0.0	0	0	0	0	0	0.0	0	0	

SINGLE-GAME HIGHS: RUSHING/RECEIVING

Rush Attempts	6 at Cincinnati Bengals, Sep 11, 2022 3 at Baltimore Ravens, Jan 09, 2022	Receiving Average	29.3 vs. Denver Broncos, Sep 20, 2020 27.3 at Cincinnati Bengals, Nov 28, 2021
	1 more at 3.	Longest Receptions	84t vs. Denver Broncos, Sep 20, 2020
Rushing Yards	36 at Cincinnati Bengals, Sep 11, 2022		59 vs. Denver Broncos, Oct 10, 2021
	33 at Baltimore Ravens, Jan 09, 2022	Receiving TDs	3 vs. Philadelphia Eagles, Oct 11, 2020
Longest Runs	25 at Buffalo Bills, Sep 12, 2021		2 vs. Cincinnati Bengals, Nov 15, 2020
	17 at Baltimore Ravens, Jan 09, 2022	All-Purpose Yards	130 vs. Denver Broncos, Oct 10, 2021
Rushing TDs	1 vs. Cleveland Browns, Oct 18, 2020		116 vs. Philadelphia Eagles, Oct 11, 2020
	1 vs. Philadelphia Eagles, Oct 11, 2020	Special Teams Tackles	3 vs. Denver Broncos, Sep 20, 2020
Receptions	9 vs. Cincinnati Bengals, Sep 26, 2021		1 at Cleveland Browns, Jan 03, 2021
	8 at Minnesota Vikings, Dec 09, 2021		2 more at 1.
	1 more at 8.	Most TDs	4 vs. Philadelphia Eagles, Oct 11, 2020
Receiving Yards	130 vs. Denver Broncos, Oct 10, 2021		2 vs. Cincinnati Bengals, Nov 15, 2020
	110 vs. Philadelphia Eagles, Oct 11, 2020		

SINGLE-GAME HIGHS - POSTSEASON: RECEIVING

Receptions 5 vs. Cleveland Browns, Jan 10, 2021 3 at Kansas City Chiefs, Jan 16, 2022

Receiving Yards 59 vs. Cleveland Browns, Jan 10, 2021
25 at Kansas City Chiefs, Jan 16, 2022
Receiving Average 11.8 vs. Cleveland Browns, Jan 10, 2021

8.3 at Kansas City Chiefs, Jan 16, 2022 Longest Receptions 29t vs. Cleveland Browns, Jan 10, 2021

16 at Kansas City Chiefs, Jan 16, 2022 15 vs. Cleveland Browns, Jan 10, 2021 7t vs. Cleveland Browns, Jan 10, 2021 7 vs. Cleveland Browns, Jan 10, 2021 Receiving TDs 2 v All-Purpose Yards 59

2 vs. Cleveland Browns, Jan 10, 2021 59 vs. Cleveland Browns, Jan 10, 2021 25 at Kansas City Chiefs, Jan 16, 2022 2 vs. Cleveland Browns, Jan 10, 2021

Most TDs

100-YARD RECEIVING GAMES (3): REGULAR SEASON

DATE	TEAM	NO.	YDS.	AVG.	LG	TD
10/11/20	EAGLES	7	110	15.7	35t	3
01/03/21	at Browns	5	101	20.2	41	1
10/10/21	RRONCOS	5	130	26.0	50	1

2022 GAME-BY-GAME REGULAR-SEASON STATISTICS (STEELERS)

				RECEIVING				RUSHING						
DATE	OPPONENT	P/S	NO.	YDS.	AVG.	LG	TD	NO.	YDS.	AVG.	LG	TD	W/L	SCORE
09/11	at Bengals	S	4	18	4.5	6	0	6	36	6.0	15	0	W	23-20+
09/18	Patriots	S	4	26	6.5	11	0	0	0	0.0	0	0	L	14-17
09/22	at Browns	S	3	35	11.7	20	0	1	11	11.0	11	0	L	17-29
10/02	Jets	S	0	0	0.0	0	0	0	0	0.0	0	0	L	20-24
10/09	at Bills	S	5	50	10.0	20	0	0	0	0.0	0	0	L	3-38
10/16	Buccaneers	S	7	96	13.7	26	1	1	8	8.0	8	0	W	20-18
10/23	at Dolphins	S	5	41	8.2	12	0	0	0	0.0	0	0	L	10-16
2022 TO	2022 TOTALS 7-7		28	266	9.5	26	1	8	55	6.9	15	0	2-5	

^{+ -} Overtime

2021 GAME-BY-GAME REGULAR-SEASON STATISTICS (STEELERS)

			RECEIVING RUSHING											
DATE	OPPONENT	P/S	NO.	YDS.	AVG.	LG	TD	NO.	YDS.	AVG.	LG	TD	W/L/T	SCORE
09/12	at Bills	Р	3	45	15.0	22	0	1	25	25.0	25	0	W	23-16
09/19	Raiders	S	3	70	23.3	52	0	1	-3	-3.0	-3	0	L	17-26
09/26	Bengals	S	9	96	10.7	29	0	0	0	0.0	0	0	L	10-24
10/03	at Packers					01	N INACTIV	E LIST					L	17-27
10/10	Broncos	S	5	130	26.0	59	1	0	0	0.0	0	0	W	27-19
10/17	Seahawks	S	2	17	8.5	12	0	0	0	0.0	0	0	W	23-20+
10/31	at Browns	S	4	45	11.3	16	0	2	16	8.0	16	0	W	15-10
11/08	Bears	S	3	30	10.0	26	0	2	13	6.5	11	0	W	29-27
11/14	Lions					01	N INACTIV	E LIST					T	16-16
11/21	at Chargers	S	5	93	18.6	37	0	2	1	0.5	3	0	L	37-41
11/28	at Bengals	S	3	82	27.3	41	0	0	0	0.0	0	0	L	10-41
12/05	Ravens	Р	2	52	26.0	40	0	1	2	2.0	2	0	W	20-19
12/09	at Vikings	S	8	93	11.6	38	0	1	2	2.0	2	0	L	28-36
12/19	Titans	S	0	12	0.0	12	0	1	7	7.0	7	0	W	19-13
12/26	at Chiefs	S	4	41	10.3	24	0	0	0	0.0	0	0	L	10-36
01/03	Browns	S	3	17	5.7	8	0	0	0	0.0	0	0	W	26-14
01/09	at Ravens	S	5	37	7.4	10	1	3	33	11.0	17	0	w	16-13+
2021 TO	2021 TOTALS		59	860	14.6	59	2	14	96	6.9	25	0	9-7-1	

^{+ -} Overtime

				REC	CEIVING				RU:	SHING				
DATE	OPPONENT	P/S	NO.	YDS.	AVG.	LG	TD	NO.	YDS.	AVG.	LG	TD	W/L	SCORE
09/14	at Giants	Р	2	39	19.5	28	0	1	8	8.0	8	0	W	26-16
09/20	Broncos	P	3	88	29.3	84t	1	0	0	0.0	0	0	W	26-21
09/27	Texans	P	1	24	24.0	24	0	0	0	0.0	0	0	W	28-21
10/11	Eagles	S	7	110	15.7	35t	3	3	6	2.0	3	1	W	38-29
10/18	Browns	P	4	74	18.5	36	0	2	7	3.5	4	1	W	38-7
10/25	at Titans	S	1	-2	-2.0	-2	0	0	0	0.0	0	0	W	27-24
11/01	at Ravens	P	5	42	8.4	10	1	0	0	0.0	0	0	W	28-24
11/08	at Cowboys	P	8	69	8.6	14	0	1	4	4.0	4	0	W	24-19
11/15	Bengals	P	4	56	14.0	15	2	2	-3	-1.5	0	0	W	36-10
11/22	at Jaguars	P	4	59	14.8	31t	1	0	0	0.0	0	0	W	27-3
12/02	Ravens	P	6	52	8.7	22	0	0	0	0.0	0	0	W	19-14
12/07	Football Team	S	2	38	19.0	30	0	0	0	0.0	0	0	L	17-23
12/13	at Bills	S	3	15	5.0	6	0	0	0	0.0	0	0	L	15-26
12/21	at Bengals	Р	3	54	18.0	37	0	1	-6	-6.0	-6	0	L	17-27
12/27	Colts	S	4	54	13.5	34	0	0	0	0.0	0	0	W	28-24
01/03	at Browns	S	5	101	20.2	41	1	0	0	0.0	0	0	L	22-24
2020 TO	2020 TOTALS		62	873	14.1	84T	9	10	16	1.6	8	2	12-4	



RT MASON COLE

HEIGHT: 6-5 WEIGHT: 298 COLLEGE: Michigan BORN: March 28, 1996 BIRTHPLACE Tarpon Springs, FL HOW ACQUIRED: UFA '22 NFL EXPERIENCE: 5th year



MASON COLE'S NFL REGULAR SEASON STATISTICS **DATE** 2018 TEAM 16 2 14 7 Cardinals 16 2019 Cardinals 16 2020 Cardinals 14 2021 Vikings 14 2022 Steelers **NFL TOTALS** 46

	OPPONENT	P/S	W/L	SC
	at Bengals	S	W	23-
8	Patriots	S	L	14-
2	at Browns	S	L	17-
02	Jets	S	L	20-
09	at Bills	S	L	3-3
16	Buccaneers	S	W	20-
23	at Dolphins	S	L	10-
22 TO	TALS	7-7	2-5	
vertin	ne			



70 JAMES DANIELS

HEIGHT: 6-4

BORN: September 13, 1997

WEIGHT: 327 HOW ACC

BIRTHPLACE Warren, OH HOW ACQUIRED: UFA '22

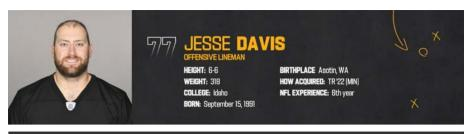
X

JAMES DANIELS' NFL REGULAR SEASON STATISTICS **DATE** 2018 TEAM Bears 16 10 2019 Bears 16 16 2020 Bears 2021 Bears 17 17 2022 Steelers **NFL TOTALS** 55

	JAMES DANIELS' NFL POSTSEASON STATISTICS											
DATE	TEAM	GP	GS									
2018	Bears	1	1									
2020	Bears	0	0									
NFL TO	TALS	1	1									

			· · · · · · · · · · · · · · · · · · ·		
E	OPPONENT	P/S		W/L	S
11	at Bengals	S		W	23
9/18	Patriots	S		L	1.
9/22	at Browns	S		L	10
0/02	Jets	S		L	20
0/09	at Bills	S		L	3
0/16	Buccaneers	S		W	20
0/23	at Dolphins	S		L	10
2022 TC	TALS	7-7		2-5	

^{+ -} Overtime



COMMUNITY SERVICE

- ♦ Rode the 14-mile Dolphins Ride in the 2020 Dolphins Cancer Challenge
- Annually participated in the AARP Foundation Million Meal Pack to pack more than one million meals in a single day for older adults in the South Florida community
- In 2019, packed meals with the Parkland community following the shooting at Marjory Stoneman Douglas High School
- ◆ Participated in the 2019 DCC 5K
- Participated in the 2018 Dolphins Cancer Challenge Golf Tournament
- Fished in the 2017 Fins Weekend Fishing Tournament

	JESSE DAVIS' NFL REGULAR SEASON STATISTICS										
DATE	TEAM	GP	GS								
2017	Dolphins	16	10								
2018	Dolphins	16	16								
2019	Dolphins	15	15								
2020	Dolphins	15	14								
2021	Dolphins	17	16								
2022	Vikings	0	0								
	•			Went from Minnesota to Pittsburgh.							
2022	Steelers	4	0	•							
2022	TOTAL	4	0								
NFL TO	TALS	83	71								

			, , ,		
DATE	OPPONENT	P/S		W/L	SCORE
09/11	Packers		DID NOT PLAY	W	23-7
			Went from Vikings to Steelers.		
09/18	Patriots		DID NOT PLAY (NON-INJURY)	L	14-17
09/22	at Browns		DID NOT PLAY (NON-INJURY)	L	17-29
10/02	Jets	Р		L	20-24
10/09	at Bills	Р		L	3-38
10/16	Buccaneers	Р		w	20-18
10/23	at Dolphins	Р		L	10-16
2022 TC	OTALS	4-0		2-5	





				KEVIN DOTSON'S NFL REGULAR SEASON STATISTICS
DATE	TEAM	GP	GS	
2020	Steelers	13	4	
2021	Steelers	9	9	
2022	Steelers	7	7	
NFL TO	TALS	29	20	

				KEVIN DOTSON'S NFL POSTSEASON STATISTICS
DATE	TEAM	GP	GS	
2020	Steelers	1	0	
2021	Steelers	0	0	
NFL TO	TALS	1	0	

			· · · ·		
DATE	OPPONENT	P/S		W/L	
09/11	at Bengals	S		W	
09/18	Patriots	S		L	
09/22	at Browns	S		L	
10/02	Jets	S		L	
10/09	at Bills	S		L	
10/16	Buccaneers	S		W	ı
10/23	at Dolphins	S		L	
2022 TO	TALS	7-7		2-5	



TERRELL EDMUNDS

HEIGHT: 6-1 WEIGHT: 217 COLLEGE: Virginia Tech BORN: January 20, 1997 BIRTHPLACE Danville, VA HOW ACQUIRED: 01'18 NFL EXPERIENCE: 5th year

X

COMMUNITY

Helped My Brother's Keeper Outreach Center pack a truck for Texas relief full of water and non-perishables. Co-authored a children's book with his brothers called My Brother's Keeper

REGULAR SEASON COMPARISON: DEFENSIVE - PHILADELPHIA EAGLES

			1	ACKLES									MISC	
DATE OPP	W/L	GP/GS	TOT	SOLO	ASST	SACK	YDS.	INT	TFL	PD	QBH	TD	FF	FR
10/11/20 PIT vs. PHI	W	P	5	5	0	0.0	0.0	0	0	1	0	0	0	0
TOTALS	1/0	1/0	5	5	0	0.0	0.0	0	0	1	0	0	0	0

			Ī	ERRE	LL EC	MUN	DS' I	VFL R	EGUI	LAR SI	EASON	DEI	ENSI	VE S	TATI	STIC	S										
							TAC	KLES				ll ll	NTERC	EPT	IONS			0. F	JMB				ST			MIS	SC
DATE																Α											
2018	2018 Steelers 16 15 73 52 21 1 9 1.0 9.0 3 1 35 35 0 4 0 1 0 0 5 3 2 0 0 0															0											
2019	Steelers	16	16	105	71	34	2	7	0.0	0.0	2	0	0	0	0	3	0	0	0	0	0	0	0	0	0	0	0
2020	Steelers	15	12	68	46	22	1	11	1.0	11.0	1	2	11	7	0	8	0	0	0	0	0	0	0	0	0	0	0
2021	Steelers	17	17	89	63	26	8	29	1.0	13.0	1	2	15	15	0	6	0	0	0	0	0	0	0	0	0	0	0
2022	Steelers	6	6	28	17	11	1	2	0.0	0.0	0	0	0	0	0	3	0	0	0	0	0	0	0	0	0	0	0
NFL TO	TALS	70	66	363	249	114	13	58	3.0	33.0	7	5	61	35	0	24	0	1	0	0	5	3	2	0	0	0	0

				TEF	RRE	Ш	EDML	INDS'	NFL	POST	SEASO	N DI	FENS	IVE S	TAT	ISTIC	S										
	TACKLES INTERCEPTIONS O. FUMB ST MISC															C											
DATE	TEAM	GP	GS	TK	S	Α	TFL	YDS	SK	YDS	QBH	NO	YDS	LG	TD	PD	FF	FR	TD	YDS	TK	S	Α	FF	FR	S	Α
2020	Steelers	1	1	6	3	3	1	1	0.0	0.0	0	0	0	0	0	1	0	0	0	0	0	0	0	0	0	0	0
2021	Steelers	1	1	6	6	0	0	0	0.0	0.0	0	0	0	0	0	0	0	0	0	0	0	0	0	0	0	0	0
NFL TO	TALS	2	2	12	9	3	1	1	0.0	0.0	0	0	0	0	0	1	0	0	0	0	0	0	0	0	0	0	0

SINGLE-GAME HIGHS: DEFENSIVE

Total Tackles	11 vs. Buffalo Bills, Dec 15, 2019	Tackles For Loss	2 vs. Tennessee Titans, Dec 19, 2021
	11 vs. Seattle Seahawks, Sep 15, 2019		2 vs. Detroit Lions, Nov 14, 2021
Solo Tackles	10 vs. Buffalo Bills, Dec 15, 2019		1 more at 2.
	8 vs. Seattle Seahawks, Sep 15, 2019	Interceptions	2 at Jacksonville Jaguars, Nov 22, 2020
	1 more at 8.		1 at Baltimore Ravens, Jan 09, 2022
Sacks	1.0 vs. Detroit Lions, Nov 14, 2021		2 more at 1.
	1.0 vs. Denver Broncos, Sep 20, 2020	Interception Return Yards	35 at Tampa Bay Buccaneers, Sep 24, 2018
	1 more at 1.0.		15 vs. Cincinnati Bengals, Sep 26, 2021
Passes Defensed	3 at Baltimore Ravens, Jan 09, 2022	Special Teams Tackles	1 vs. Cincinnati Bengals, Dec 30, 2018
	2 at Miami Dolphins, Oct 23, 2022		1 vs. Los Angeles Chargers, Dec 02, 2018
	2 more at 2.		3 more at 1.
Fumble Recoveries	1 vs. Baltimore Ravens, Sep 30, 2018		

SINGLE-GAME HIGHS - POSTSEASON: DEFENSIVE

Total Tackles	6 at Kansas City Chiefs, Jan 16, 2022	Passes Defensed	1 vs. Cleveland Browns, Jan 10, 2021
	6 vs. Cleveland Browns, Jan 10, 2021	Tackles For Loss	1 vs. Cleveland Browns, Jan 10, 2021
Solo Tackles	6 at Kansas City Chiefs, Jan 16, 2022		

2022 GAME-BY-GAME REGULAR-SEASON STATISTICS (STEELERS)

				TACKLES								ITERC	EPTI	ONS			0. F	UMB				ST			MIS			
DATE	OPPONENT	P/S	TK	S	Α	SK	YDS	TFL	YDS	QBH	NO	YDS	LG	TD	PD	FF	FR	TD	YDS	TK	S	Α	FF	FR	S	Α	W/L	SCORE
09/11	at Bengals	S	6	5	1	0.0	0.0	0	0	0	0	0	0	0	0	0	0	0	0	0	0	0	0	0	0	0	W	23-20+
09/18	Patriots	S	4	3	1	0.0	0.0	0	0	0	0	0	0	0	1	0	0	0	0	0	0	0	0	0	0	0	L	14-17
09/22	at Browns	S	2	1	1	0.0	0.0	0	0	0	0	0	0	0	0	0	0	0	0	0	0	0	0	0	0	0	L	17-29
10/02	Jets	S	1	0	1	0.0	0.0	0	0	0	0	0	0	0	0	0	0	0	0	0	0	0	0	0	0	0	L	20-24
10/09	at Bills											ON IN	ACT	IVE L	IST												L	3-38
10/16	Buccaneers	S	10	6	4	0.0	0.0	1	2	0	0	0	0	0	0	0	0	0	0	0	0	0	0	0	0	0	W	20-18
10/23	at Dolphins	S	5	2	3	0.0	0.0	0	0	0	0	0	0	0	2	0	0	0	0	0	0	0	0	0	0	0	L	10-16
2022 TO	TALS	6-6	28	17	11	0.0	0.0	1	2	0	0	0	0	0	3	0	0	0	0	0	0	0	0	0	0	0	2-5	

^{+ -} Overtime

3 vs. Cleveland Browns, Jan 10, 2021

						TA	CKLES				IN	ITERC	EPTI	ONS			0. Fl	JMB				ST			MIS	C		
DATE	OPPONENT	P/S	TK	S	Α	SK	YDS	TFL	YDS	QBH	NO	YDS	LG	TD	PD	FF	FR	TD	YDS	TK	S	Α	FF	FR	S	Α	W/L	SCORE
09/12	at Bills	S	5	4	1	0.0	0.0	0	0	0	0	0	0	0	0	0	0	0	0	0	0	0	0	0	0	0	W	23-16
09/19	Raiders	S	6	5	1	0.0	0.0	2	2	0	0	0	0	0	0	0	0	0	0	0	0	0	0	0	0	0	L	17-26
09/26	Bengals	S	5	2	3	0.0	0.0	1	0	0	1	15	15	0	1	0	0	0	0	0	0	0	0	0	0	0	L	10-24
10/03	at Packers	S	7	6	1	0.0	0.0	0	0	0	0	0	0	0	0	0	0	0	0	0	0	0	0	0	0	0	L	17-27
10/10	Broncos	S	7	4	3	0.0	0.0	0	0	0	0	0	0	0	0	0	0	0	0	0	0	0	0	0	0	0	W	27-19
10/17	Seahawks	S	3	2	1	0.0	0.0	0	0	0	0	0	0	0	0	0	0	0	0	0	0	0	0	0	0	0	W	23-20+
10/31	at Browns	S	5	4	1	0.0	0.0	0	0	0	0	0	0	0	0	0	0	0	0	0	0	0	0	0	0	0	W	15-10
11/08	Bears	S	4	4	0	0.0	0.0	0	0	0	0	0	0	0	0	0	0	0	0	0	0	0	0	0	0	0	W	29-27
11/14	Lions	S	5	4	1	1.0	13.0	2	16	1	0	0	0	0	1	0	0	0	0	0	0	0	0	0	0	0	T	16-16
11/21	at Chargers	S	4	3	1	0.0	0.0	0	0	0	0	0	0	0	0	0	0	0	0	0	0	0	0	0	0	0	L	37-41
11/28	at Bengals	S	6	5	1	0.0	0.0	- 1	4	0	0	0	0	0	0	0	0	0	0	0	0	0	0	0	0	0	L	10-41
12/05	Ravens	S	4	3	1	0.0	0.0	0	0	0	0	0	0	0	0	0	0	0	0	0	0	0	0	0	0	0	W	20-19
12/09	at Vikings	S	5	4	1	0.0	0.0	0	0	0	0	0	0	0	1	0	0	0	0	0	0	0	0	0	0	0	L	28-36
12/19	Titans	S	10	7	3	0.0	0.0	2	7	0	0	0	0	0	0	0	0	0	0	0	0	0	0	0	0	0	W	19-13
12/26	at Chiefs	S	5	2	3	0.0	0.0	0	0	0	0	0	0	0	0	0	0	0	0	0	0	0	0	0	0	0	L	10-36
01/03	Browns	S	5	1	4	0.0	0.0	0	0	0	0	0	0	0	0	0	0	0	0	0	0	0	0	0	0	0	W	26-14
01/09	at Ravens	S	3	3	0	0.0	0.0	0	0	0	1	0	0	0	3	0	0	0	0	0	0	0	0	0	0	0	W	16-13+
2021 TO	TALS	17-17	89	63	26	1.0	13.0	8	29	1	2	15	15	0	6	0	0	0	0	0	0	0	0	0	0	0	9-7-1	

2020 GAME-BY-GAME REGULAR-SEASON STATISTICS (STEELERS)

																	,		,									
						TA	CKLES	8			- IN	ITERC	EPTI	ONS			0. F	UMB				ST			MIS	C		
DATE	OPPONENT	P/S	TK	S	Α	SK	YDS	TFL	YDS	QBH	NO	YDS	LG	TD	PD	FF	FR	TD	YDS	TK	S	Α	FF	FR	S	Α	W/L	SCORE
09/14	at Giants	S	8	7	1	0.0	0.0	0	0	0	0	0	0	0	0	0	0	0	0	0	0	0	0	0	0	0	W	26-16
09/20	Broncos	S	4	2	2	1.0	11.0	1	11	1	0	0	0	0	1	0	0	0	0	0	0	0	0	0	0	0	W	26-21
09/27	Texans	S	4	4	0	0.0	0.0	0	0	0	0	0	0	0	0	0	0	0	0	0	0	0	0	0	0	0	W	28-21
10/11	Eagles	P	5	5	0	0.0	0.0	0	0	0	0	0	0	0	1	0	0	0	0	0	0	0	0	0	0	0	W	38-29
10/18	Browns	S	2	- 1	1	0.0	0.0	0	0	0	0	0	0	0	1	0	0	0	0	0	0	0	0	0	0	0	W	38-7
10/25	at Titans	S	2	2	0	0.0	0.0	0	0	0	0	0	0	0	2	0	0	0	0	0	0	0	0	0	0	0	W	27-24
11/01	at Ravens	S	2	2	0	0.0	0.0	0	0	0	0	0	0	0	0	0	0	0	0	0	0	0	0	0	0	0	W	28-24
11/08	at Cowboys	P	5	3	2	0.0	0.0	0	0	0	0	0	0	0	0	0	0	0	0	0	0	0	0	0	0	0	W	24-19
11/15	Bengals	S	8	5	3	0.0	0.0	0	0	0	0	0	0	0	0	0	0	0	0	0	0	0	0	0	0	0	W	36-10
11/22	at Jaguars	S	4	2	2	0.0	0.0	0	0	0	2	11	7	0	2	0	0	0	0	0	0	0	0	0	0	0	W	27-3
12/02	Ravens	S	4	3	1	0.0	0.0	0	0	0	0	0	0	0	0	0	0	0	0	0	0	0	0	0	0	0	W	19-14
12/07	Football Team	S	5	3	2	0.0	0.0	0	0	0	0	0	0	0	1	0	0	0	0	0	0	0	0	0	0	0	L	17-23
12/13	at Bills	S	8	3	5	0.0	0.0	0	0	0	0	0	0	0	0	0	0	0	0	0	0	0	0	0	0	0	L	15-26
12/21	at Bengals	S	3	2	1	0.0	0.0	0	0	0	0	0	0	0	0	0	0	0	0	0	0	0	0	0	0	0	L	17-27
12/27	Colts	P	4	2	2	0.0	0.0	0	0	0	0	0	0	0	0	0	0	0	0	0	0	0	0	0	0	0	W	28-24
01/03	at Browns											ON IN	ACTI	VE LI	ST												L	22-24
2020 TO	TALS	15-12	68	46	22	1.0	11.0	1	11	1	2	11	7	0	8	0	0	0	0	0	0	0	0	0	0	0	12-4	

2019 GAME-BY-GAME REGULAR-SEASON STATISTICS (STEELERS)

																	•											
						TA	CKLES	•			- 11	ITERC	EPTI	ONS			0. F	UMB			- 1	ST			MIS	С		
DATE	OPPONENT	P/S	TK	S	Α	SK	YDS	TFL	YDS	QBH	NO	YDS	LG	TD	PD	FF	FR	TD	YDS	TK	S	Α	FF	FR	S	Α	W/L	SCORE
09/08	at Patriots	S	7	5	2	0.0	0.0	0	0	0	0	0	0	0	0	0	0	0	0	0	0	0	0	0	0	0	L	3-33
09/15	Seahawks	S	11	8	3	0.0	0.0	0	0	0	0	0	0	0	1	0	0	0	0	0	0	0	0	0	0	0	L	26-28
09/22	at 49ers	S	10	7	3	0.0	0.0	0	0	2	0	0	0	0	0	0	0	0	0	0	0	0	0	0	0	0	L	20-24
09/30	Bengals	S	4	1	3	0.0	0.0	0	0	0	0	0	0	0	0	0	0	0	0	0	0	0	0	0	0	0	W	27-3
10/06	Ravens	S	5	4	1	0.0	0.0	0	0	0	0	0	0	0	0	0	0	0	0	0	0	0	0	0	0	0	L	23-26+
10/13	at Chargers	S	5	3	2	0.0	0.0	0	0	0	0	0	0	0	1	0	0	0	0	0	0	0	0	0	0	0	W	24-17
10/28	Dolphins	S	4	3	1	0.0	0.0	0	0	0	0	0	0	0	0	0	0	0	0	0	0	0	0	0	0	0	W	27-14
11/03	Colts	S	8	4	4	0.0	0.0	0	0	0	0	0	0	0	0	0	0	0	0	0	0	0	0	0	0	0	W	26-24
11/10	Rams	S	8	4	4	0.0	0.0	1	0	0	0	0	0	0	1	0	0	0	0	0	0	0	0	0	0	0	W	17-12
11/14	at Browns	S	3	3	0	0.0	0.0	0	0	0	0	0	0	0	0	0	0	0	0	0	0	0	0	0	0	0	L	7-21
11/24	at Bengals	S	5	3	2	0.0	0.0	0	0	0	0	0	0	0	0	0	0	0	0	0	0	0	0	0	0	0	W	16-10
12/01	Browns	S	6	4	2	0.0	0.0	0	0	0	0	0	0	0	0	0	0	0	0	0	0	0	0	0	0	0	W	20-13
12/08	at Cardinals	S	7	6	1	0.0	0.0	1	7	0	0	0	0	0	0	0	0	0	0	0	0	0	0	0	0	0	W	23-17
12/15	Bills	S	11	10	1	0.0	0.0	0	0	0	0	0	0	0	0	0	0	0	0	0	0	0	0	0	0	0	L	10-17
12/22	at Jets	S	4	1	3	0.0	0.0	0	0	0	0	0	0	0	0	0	0	0	0	0	0	0	0	0	0	0	L	10-16
12/29	at Ravens	S	7	5	2	0.0	0.0	0	0	0	0	0	0	0	0	0	0	0	0	0	0	0	0	0	0	0	L	10-28
2019 TO	TALS	16-16	105	71	34	0.0	0.0	2	7	2	0	0	0	0	3	0	0	0	0	0	0	0	0	0	0	0	8-8	

+ - Overtime

						TA	CKLE	S			IN	TERC	EPTI	ONS			0. F	UMB				ST			MISC	;		
DATE	OPPONENT	P/S	TK	S	Α	SK	YDS	TFL	YDS	QBH	NO	YDS	LG	TD	PD	FF	FR	TD	YDS	TK	S	Α	FF	FR	S	Α	W/L	SCORE
09/09	at Browns	S	0	0	0	0.0	0.0	0	0	1	0	0	0	0	1	0	0	0	0	0	0	0	0	0	0	0	T	21-21
09/16	Chiefs	P	3	3	0	0.0	0.0	0	0	0	0	0	0	0	0	0	0	0	0	1	1	0	0	0	0	0	L	37-42
09/24	at Buccaneers	S	1	1	0	0.0	0.0	0	0	0	1	35	35	0	1	0	0	0	0	0	0	0	0	0	0	0	W	30-27
09/30	Ravens	S	7	4	3	0.0	0.0	0	0	0	0	0	0	0	0	0	1	0	0	0	0	0	0	0	0	0	L	14-26
10/07	Falcons	S	7	5	2	0.0	0.0	0	0	0	0	0	0	0	0	0	0	0	0	0	0	0	0	0	0	0	W	41-17
10/14	at Bengals	S	3	3	0	0.0	0.0	0	0	0	0	0	0	0	0	0	0	0	0	0	0	0	0	0	0	0	W	28-21
10/28	Browns	S	3	2	1	0.0	0.0	0	0	0	0	0	0	0	0	0	0	0	0	1	1	0	0	0	0	0	W	33-18
11/04	at Ravens	S	4	2	2	0.0	0.0	0	0	0	0	0	0	0	1	0	0	0	0	0	0	0	0	0	0	0	W	23-16
11/08	Panthers	S	4	3	1	0.0	0.0	0	0	0	0	0	0	0	0	0	0	0	0	0	0	0	0	0	0	0	W	52-21
11/18	at Jaguars	S	4	3	1	0.0	0.0	0	0	1	0	0	0	0	0	0	0	0	0	0	0	0	0	0	0	0	W	20-16
11/25	at Broncos	S	8	8	0	0.0	0.0	0	0	0	0	0	0	0	0	0	0	0	0	1	0	1	0	0	0	0	L	17-24
12/02	Chargers	S	7	5	2	1.0	9.0	1	9	1	0	0	0	0	1	0	0	0	0	1	0	1	0	0	0	0	L	30-33
12/09	at Raiders	S	7	4	3	0.0	0.0	0	0	0	0	0	0	0	0	0	0	0	0	0	0	0	0	0	0	0	L	21-24
12/16	Patriots	S	7	2	5	0.0	0.0	0	0	0	0	0	0	0	0	0	0	0	0	0	0	0	0	0	0	0	W	17-10
12/23	at Saints	S	4	4	0	0.0	0.0	0	0	0	0	0	0	0	0	0	0	0	0	0	0	0	0	0	0	0	L	28-31
12/30	Bengals	S	4	3	1	0.0	0.0	0	0	0	0	0	0	0	0	0	0	0	0	1	1	0	0	0	0	0	W	16-13
2018 TO	TALS	16-15	73	52	21	1.0	9.0	1	9	3	1	35	35	0	4	0	1	0	0	5	3	2	0	0	0	0	9-6-1	





COMMUNITY

- Raised \$59,000 for KidsVoice last season through his Unshackled Foundation tackle campaign
- Worked with UPMC Children's Hospital of Pittsburgh Family Connection Center to have a holiday cookie decorating party. Also partnered with Giant Eagle to provide the families who attend groceries and gift cards
- + Hosted a bike giveaway, providing 35 bikes to youth serviced by KidsVoice. In addition to the bikes, the youth also received helmets and shoes.

REGULAR SEASON COMPARISON: DEFENSIVE - PHILADELPHIA EAGLES

				T	ACKLES									MISC	
DATE	OPP	W/L	GP/GS	TOT	SOLO	ASST	SACK	YDS.	INT	TFL	PD	QBH	TD	FF	FR
10/11/20	PIT vs. PHI	W	S	4	3	1	0.0	0.0	0	0	0	0	0	0	0
PIATOT		1/0	1/1	4	2	1	0.0	0.0	n	0	n	0	0	n	0

			MI	NKAH	FIIZ	PATR	ICK'S	NFL	REG	ULAR	SEAS	ON E	EFEN	SIVE	STAT	ISTI	CS										
							TAC	(LES					NTERO	CEPTI	ONS			0. FI	JMB				ST		=	MIS	sc
DATE TEAM GP GS TK S A ITFL YDS SK YDS QBH NO YDS LG TD PD FF FR TD YDS TK S A FF FR S A 2018 Dolphins 16 11 79 50 29 2 5 0.0 0 0 64 50t 1 9 0																											
2018	Dolphins	16	11	79	50	29	2	5	0.0	0.0	0	2	64	50t	1	9	0	0	0	0	1	1	0	0	0	0	0
2019	Dolphins	2	2	11	7	4	0	0	0.0	0.0	0	0	0	0	0	0	1	1	0	0	1	1	0	0	0	0	0
2018 Dolphins 16 11 79 50 29 2 5 0.0 0.0 0 2 64 50t 1 9 0 0 0 0 1 1 0 0 0 0 0 0 0 2 0 0 0 0 0 0																											
2018 Dolphins 16 11 79 50 29 2 5 0.0 0.0 0 2 64 50t 1 9 0 0 0 0 1 1 0 0 0 0 0 0 0 2 0 0 0 0 0 0																											
2019	TOTAL	16	16	68	43	25	1	1	0.0	0.0	1	5	130	96t	1	9	2	3	1	79	1	1	0	0	0	0	0
2020	Steelers	16	16	79	60	19	1	1	0.0	0.0	0	4	77	37	1	11	1	1	0	-1	0	0	0	0	0	0	0
2021	Steelers	16	16	124	84	40	1	1	0.0	0.0	0	2	18	18	0	7	1	1	0	-1	0	0	0	0	0	0	0
2022	Steelers	6	6	39	23	16	0	0	0.0	0.0	1	3	78	34	1	5	0	0	0	0	0	0	0	0	0	0	0
NFL TO	TALS	70	65	389	260	129	5	8	0.0	0.0	2	16	367	96T	4	41	4	5	1	77	2	2	0	0	0	0	0

			ا	MIN	KAI	ł Fl	TZPAI	RICK'	S NF	L POS	TSEAS	ON I	DEFEN	ISIVE	STA	TISTI	CS										
							T	ACKLE	S			- 1	NTERO	CEPT	IONS			0. F	UMB				ST			MI	SC
DATE	TEAM	GP	GS	TK	S	Α	TFL	YDS	SK	YDS	QBH	NO	YDS	LG	TD	PD	FF	FR	TD	YDS	TK	S	Α	FF	FR	S	Α
2020	Steelers	1	1	6	4	2	0	0	0.0	0.0	0	0	0	0	0	0	0	0	0	0	0	0	0	0	0	0	0
2021	Steelers	1	1	6	5	1	0	0	0.0	0.0	0	0	0	0	0	0	0	0	0	0	0	0	0	0	0	0	0
NFL TO	TALS	2	2	12	9	3	0	0	0.0	0.0	0	0	0	0	0	0	0	0	0	0	0	0	0	0	0	0	0

SINGLE-GAME HIGHS: DEFENSIVE

Total Tackles	14 at Cincinnati Bengals, Sep 11, 2022	Tackles For Loss	1 vs. Denver Broncos, Oct 10, 2021
	14 vs. Tennessee Titans, Dec 19, 2021		1 at Cincinnati Bengals, Dec 21, 2020
Solo Tackles	12 vs. Tennessee Titans, Dec 19, 2021		3 more at 1.
	10 at Cincinnati Bengals, Sep 11, 2022	Interceptions	2 at Jacksonville Jaguars, Nov 22, 2020
Passes Defensed	2 vs. New York Jets, Oct 02, 2022		2 vs. Miami Dolphins, Oct 28, 2019
	2 vs. Baltimore Ravens, Dec 02, 2020	Interception Return Yards	96 vs. Indianapolis Colts, Nov 03, 2019
	7 more at 2.		50 at Minnesota Vikings, Dec 16, 2018
Forced Fumbles	1 vs. Seattle Seahawks, Oct 17, 2021	Special Teams Tackles	1 vs. Baltimore Ravens, Sep 08, 2019
	1 at Baltimore Ravens, Nov 01, 2020		1 vs. Detroit Lions, Oct 21, 2018
	2 more at 1.	Longest Opponent's Fumble Re	eturn 43 vs. Los Angeles Rams, Nov 10, 2019
Fumble Recoveries	1 vs. Tennessee Titans, Dec 19, 2021		36 at Cincinnati Bengals, Nov 24, 2019
	1 at Dallas Cowboys, Nov 08, 2020		
	3 more at 1.		

SINGLE-GAME HIGHS - POSTSEASON: DEFENSIVE

Total Tackles	6 at Kansas City Chiefs, Jan 16, 2022	Solo Tackles	5 at Kansas City Chiefs, Jan 16, 2022
	6 vs. Cleveland Browns, Jan 10, 2021		4 vs. Cleveland Browns, Jan 10, 2021

						TA	CKLE	S			II.	TERC	EPT	ONS			0. F	JMB				ST			MIS	C		
DATE	OPPONENT	P/S	TK	S	Α	SK	YDS	TFL	YDS	QBH	NO	YDS	LG	TD	PD	FF	FR	TD	YDS	TK	S	Α	FF	FR	S	Α	W/L	SCORE
09/11	at Bengals	S	14	10	4	0.0	0.0	0	0	0	1	31	31	1	1	0	0	0	0	0	0	0	0	0	0	0	W	23-20+
09/18	Patriots	S	6	2	4	0.0	0.0	0	0	0	1	13	13	0	1	0	0	0	0	0	0	0	0	0	0	0	L	14-17
09/22	at Browns	S	4	2	2	0.0	0.0	0	0	0	0	0	0	0	0	0	0	0	0	0	0	0	0	0	0	0	L	17-29
10/02	Jets	S	8	5	3	0.0	0.0	0	0	0	1	34	34	0	2	0	0	0	0	0	0	0	0	0	0	0	L	20-24
10/09	at Bills	S	1	0	1	0.0	0.0	0	0	1	0	0	0	0	0	0	0	0	0	0	0	0	0	0	0	0	L	3-38
10/16	Buccaneers											ON IN	IACT	IVE L	IST												W	20-18
10/23	at Dolphins	S	6	4	2	0.0	0.0	0	0	0	0	0	0	0	1	0	0	0	0	0	0	0	0	0	0	0	L	10-16
2022 TO	TALC	6-6	30	23	16	0.0	0.0	n	n	1	2	79	2/	1	5	n	n	n	n	0	Λ	n	n	n	n	n	2-5	

^{+ -} Overtime

2021 GAME-BY-GAME REGULAR-SEASON STATISTICS (STEELERS)

																	,		,									
						TA	CKLES	3			- 11	ITERC	EPT	IONS			0. F	UMB				ST			MIS	С		
DATE	OPPONENT	P/S	TK	S	Α	SK	YDS	TFL	YDS	QBH	NO	YDS	LG	TD	PD	FF	FR	TD	YDS	TK	S	Α	FF	FR	S	Α	W/L	SCORE
09/12	at Bills	S	10	6	4	0.0	0.0	0	0	0	0	0	0	0	0	0	0	0	0	0	0	0	0	0	0	0	W	23-16
09/19	Raiders	S	6	4	2	0.0	0.0	0	0	0	0	0	0	0	0	0	0	0	0	0	0	0	0	0	0	0	L	17-26
09/26	Bengals	S	4	3	1	0.0	0.0	0	0	0	0	0	0	0	0	0	0	0	0	0	0	0	0	0	0	0	L	10-24
10/03	at Packers	S	8	6	2	0.0	0.0	0	0	0	0	0	0	0	0	0	0	0	0	0	0	0	0	0	0	0	L	17-27
10/10	Broncos	S	10	5	5	0.0	0.0	1	1	0	0	0	0	0	0	0	0	0	0	0	0	0	0	0	0	0	W	27-19
10/17	Seahawks	S	9	7	2	0.0	0.0	0	0	0	0	0	0	0	0	1	0	0	0	0	0	0	0	0	0	0	W	23-20+
10/31	at Browns	S	4	3	1	0.0	0.0	0	0	0	0	0	0	0	1	0	0	0	0	0	0	0	0	0	0	0	W	15-10
11/08	Bears	S	8	8	0	0.0	0.0	0	0	0	0	0	0	0	0	0	0	0	0	0	0	0	0	0	0	0	W	29-27
11/14	Lions	S	5	2	3	0.0	0.0	0	0	0	0	0	0	0	0	0	0	0	0	0	0	0	0	0	0	0	T	16-16
11/21	at Chargers										F	ESER'	VE/C	OVID)-19												L	37-41
11/28	at Bengals	S	9	5	4	0.0	0.0	0	0	0	1	18	18	0	1	0	0	0	0	0	0	0	0	0	0	0	L	10-41
12/05	Ravens	S	9	7	2	0.0	0.0	0	0	0	1	0	0	0	1	0	0	0	0	0	0	0	0	0	0	0	W	20-19
12/09	at Vikings	S	6	3	3	0.0	0.0	0	0	0	0	0	0	0	1	0	0	0	0	0	0	0	0	0	0	0	L	28-36
12/19	Titans	S	14	12	2	0.0	0.0	0	0	0	0	0	0	0	0	0	1	0	-1	0	0	0	0	0	0	0	W	19-13
12/26	at Chiefs	S	12	5	7	0.0	0.0	0	0	0	0	0	0	0	1	0	0	0	0	0	0	0	0	0	0	0	L	10-36
01/03	Browns	S	4	3	1	0.0	0.0	0	0	0	0	0	0	0	1	0	0	0	0	0	0	0	0	0	0	0	W	26-14
01/09	at Ravens	S	6	5	1	0.0	0.0	0	0	0	0	0	0	0	1	0	0	0	0	0	0	0	0	0	0	0	W	16-13+
2021 TO	OTALS	16-16	124	84	40	0.0	0.0	1	1	0	2	18	18	0	7	1	1	0	-1	0	0	0	0	0	0	0	9-7-1	

+ - Overtime

2020 GAME-BY-GAME REGULAR-SEASON STATISTICS (STEELERS)

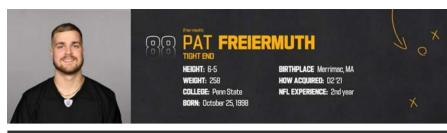
																	•											
						TA	CKLE	S			IN	TERC	EPTI	ons			0. F	UMB				ST			MIS	C		
DATE	OPPONENT	P/S	TK	S	Α	SK	YDS	TFL	YDS	QBH	NO	YDS	LG	TD	PD	FF	FR	TD	YDS	TK	S	Α	FF	FR	S	Α	W/L	SCORE
09/14	at Giants	S	2	2	0	0.0	0.0	0	0	0	0	0	0	0	0	0	0	0	0	0	0	0	0	0	0	0	W	26-16
09/20	Broncos	S	6	4	2	0.0	0.0	0	0	0	0	0	0	0	0	0	0	0	0	0	0	0	0	0	0	0	W	26-21
09/27	Texans	S	5	5	0	0.0	0.0	0	0	0	0	0	0	0	0	0	0	0	0	0	0	0	0	0	0	0	W	28-21
10/11	Eagles	S	4	3	- 1	0.0	0.0	0	0	0	0	0	0	0	0	0	0	0	0	0	0	0	0	0	0	0	W	38-29
10/18	Browns	S	1	0	1	0.0	0.0	0	0	0	1	33	33	1	1	0	0	0	0	0	0	0	0	0	0	0	W	38-7
10/25	at Titans	S	5	3	2	0.0	0.0	0	0	0	0	0	0	0	0	0	0	0	0	0	0	0	0	0	0	0	W	27-24
11/01	at Ravens	S	7	4	3	0.0	0.0	0	0	0	0	0	0	0	1	1	0	0	0	0	0	0	0	0	0	0	W	28-24
11/08	at Cowboys	S	6	5	1	0.0	0.0	0	0	0	1	7	7	0	2	0	1	0	-1	0	0	0	0	0	0	0	W	24-19
11/15	Bengals	S	6	6	0	0.0	0.0	0	0	0	0	0	0	0	0	0	0	0	0	0	0	0	0	0	0	0	W	36-10
11/22	at Jaguars	S	5	3	2	0.0	0.0	0	0	0	2	37	37	0	2	0	0	0	0	0	0	0	0	0	0	0	W	27-3
12/02	Ravens	S	3	3	0	0.0	0.0	0	0	0	0	0	0	0	2	0	0	0	0	0	0	0	0	0	0	0	W	19-14
12/07	Football Team	S	3	2	1	0.0	0.0	0	0	0	0	0	0	0	1	0	0	0	0	0	0	0	0	0	0	0	L	17-23
12/13	at Bills	S	6	4	2	0.0	0.0	0	0	0	0	0	0	0	0	0	0	0	0	0	0	0	0	0	0	0	L	15-26
12/21	at Bengals	S	7	6	1	0.0	0.0	1	1	0	0	0	0	0	0	0	0	0	0	0	0	0	0	0	0	0	L	17-27
12/27	Colts	S	8	6	2	0.0	0.0	0	0	0	0	0	0	0	1	0	0	0	0	0	0	0	0	0	0	0	W	28-24
01/03	at Browns	S	5	4	1	0.0	0.0	0	0	0	0	0	0	0	1	0	0	0	0	0	0	0	0	0	0	0	L	22-24
2020 TO	TALS	16-16	79	60	19	0.0	0.0	1	1	0	4	77	37	1	11	1	1	0	-1	0	0	0	0	0	0	0	12-4	

						TA	CKLE	S			ll ll	ITERC	EPTIC	ONS			0. F	UMB			- 1	ST			MIS	C		
DATE	OPPONENT	P/S	TK	S	Α	SK	YDS	TFL	YDS	QBH	NO	YDS	LG	TD	PD	FF	FR	TD	YDS	TK	S	Α	FF	FR	S	Α	W/L	SCORE
09/08	Ravens	S	5	3	2	0.0	0.0	0	0	0	0	0	0	0	0	0	0	0	0	1	1	0	0	0	0	0	L	10-59
09/15	Patriots	S	6	4	2	0.0	0.0	0	0	0	0	0	0	0	0	1	1	0	0	0	0	0	0	0	0	0	L	0-43
09/22	at Cowboys											DID	NOT	PLAY	′												L	6-31
										V	Vent f	rom D	olphir		Ste	elers												
09/30	Bengals	S	4	2	2	0.0	0.0	0	0	0	0	0	0	0	0	0	0	0	0	0	0	0	0	0	0	0	W	27-3
10/06	Ravens	S	7	6	1	0.0	0.0	0	0	0	0	0	0	0	1	0	0	0	0	0	0	0	0	0	0	0	L	23-26+
10/13	at Chargers	S	5	5	0	0.0	0.0	0	0	0	0	0	0	0	1	0	0	0	0	0	0	0	0	0	0	0	W	24-17
10/28	Dolphins	S	2	1	1	0.0	0.0	0	0	0	2	6	6	0	2	0	0	0	0	0	0	0	0	0	0	0	W	27-14
11/03	Colts	S	7	4	3	0.0	0.0	0	0	0	1	96	96	1	1	0	0	0	0	0	0	0	0	0	0	0	W	26-24
11/10	Rams	S	4	3	1	0.0	0.0	0	0	0	1	14	14	0	2	0	1	1	43	0	0	0	0	0	0	0	W	17-12
11/14	at Browns	S	2	0	2	0.0	0.0	0	0	0	0	0	0	0	0	0	0	0	0	0	0	0	0	0	0	0	L	7-21
11/24	at Bengals	S	6	- 1	5	0.0	0.0	0	0	0	0	0	0	0	0	0	1	0	36	0	0	0	0	0	0	0	W	16-10
12/01	Browns	S	3	2	1	0.0	0.0	0	0	0	0	0	0	0	1	0	0	0	0	0	0	0	0	0	0	0	W	20-13
12/08	at Cardinals	S	1	- 1	0	0.0	0.0	1	1	0	0	0	0	0	0	0	0	0	0	0	0	0	0	0	0	0	W	23-17
12/15	Bills	S	2	2	0	0.0	0.0	0	0	0	0	0	0	0	0	0	0	0	0	0	0	0	0	0	0	0	L	10-17
12/22	at Jets	S	5	2	3	0.0	0.0	0	0	0	0	0	0	0	0	0	0	0	0	0	0	0	0	0	0	0	L	10-16
12/29	at Ravens	S	4	3	1	0.0	0.0	0	0	0	0	0	0	0	0	0	0	0	0	0	0	0	0	0	0	0	L	10-28
2019 TO	TALS	15-15	63	39	24	0.0	0.0	1	1	0	4	116	96T	1	8	1	3	1	79	1	1	0	0	0	0	0	8-8	
+ - Overtim	ne																											•

2018 GAME-BY-GAME REGULAR-SEASON STATISTICS (DOLPHINS)

						TA	CKLE	S			ll II	ITERO	CEPTIO	ONS			0. Fl	JMB				ST			MIS	C		
DATE	OPPONENT	P/S	TK	S	Α	SK	YDS	TFL	YDS	QBH	NO	YDS	LG	TD	PD	FF	FR	TD	YDS	TK	S	Α	FF	FR	S	Α	W/L	SCORE
09/09	Titans	P	6	3	3	0.0	0.0	0	0	0	0	0	0	0	1	0	0	0	0	0	0	0	0	0	0	0	W	27-20
09/16	at Jets	P	3	2	1	0.0	0.0	0	0	0	0	0	0	0	0	0	0	0	0	0	0	0	0	0	0	0	W	20-12
09/23	Raiders	S	10	2	8	0.0	0.0	0	0	0	0	0	0	0	0	0	0	0	0	0	0	0	0	0	0	0	W	28-20
09/30	at Patriots	S	10	4	6	0.0	0.0	0	0	0	1	14	14	0	2	0	0	0	0	0	0	0	0	0	0	0	L	7-38
10/07	at Bengals	P	5	4	1	0.0	0.0	1	4	0	0	0	0	0	0	0	0	0	0	0	0	0	0	0	0	0	L	17-27
10/14	Bears	S	3	2	1	0.0	0.0	0	0	0	0	0	0	0	1	0	0	0	0	0	0	0	0	0	0	0	W	31-28+
10/21	Lions	P	2	2	0	0.0	0.0	0	0	0	0	0	0	0	0	0	0	0	0	1	1	0	0	0	0	0	L	21-32
10/25	at Texans	P	4	2	2	0.0	0.0	0	0	0	0	0	0	0	0	0	0	0	0	0	0	0	0	0	0	0	L	23-42
11/04	Jets	S	6	3	3	0.0	0.0	0	0	0	0	0	0	0	0	0	0	0	0	0	0	0	0	0	0	0	W	13-6
11/11	at Packers	S	2	1	1	0.0	0.0	0	0	0	0	0	0	0	1	0	0	0	0	0	0	0	0	0	0	0	L	12-31
11/25	at Colts	S	3	3	0	0.0	0.0	0	0	0	0	0	0	0	0	0	0	0	0	0	0	0	0	0	0	0	L	24-27
12/02	Bills	S	5	4	1	0.0	0.0	0	0	0	0	0	0	0	2	0	0	0	0	0	0	0	0	0	0	0	W	21-17
12/09	Patriots	S	7	6	1	0.0	0.0	0	0	0	0	0	0	0	0	0	0	0	0	0	0	0	0	0	0	0	W	34-33
12/16	at Vikings	S	6	6	0	0.0	0.0	0	0	0	1	50	50	1	2	0	0	0	0	0	0	0	0	0	0	0	L	17-41
12/23	Jaguars	S	5	5	0	0.0	0.0	1	1	0	0	0	0	0	0	0	0	0	0	0	0	0	0	0	0	0	L	7-17
12/30	at Bills	S	2	1	1	0.0	0.0	0	0	0	0	0	0	0	0	0	0	0	0	0	0	0	0	0	0	0	L	17-42
2018 TO	TALS	16-11	79	50	29	0.0	0.0	2	5	0	2	64	50T	1	9	0	0	0	0	1	1	0	0	0	0	0	7-9	

^{+ -} Overtime



COMMUNITY SERVICE

- Provided a holiday shopping trip for kids from the North Hills area
- As a rookie, helped with Tomlins Thanksgiving distribution, distributed backpacks for a back to school event with the Charlie Batch Foundation, and packed nonperishables for Greater Pittsburgh Community Food Bank
- Served as the keynote speaker for the Brockway Youth Sports Luncheon

PAT FREIERMUTH'S NFL REGULAR SEASON RUSHING/RECEIVING STATISTICS TEAM 2021 Steelers 16 60 497 8.3 24 0 0 0.0 0 0 2022 Steelers 28 310 11.1 31 0 0 0.0 0 0 NFL TOTALS 0.0

			PAT F	REIERMUTH	I'S NFL POS	TSEASON R	USHING/R	ECEIVING	G STATISTICS						
	RECEIVING RUSHING														
DATE	TEAM	GP	GS	NO.	YDS.	AVG.	LG	TD	NO.	YDS.	AVG.	LG	TD		
2021	Steelers	1	1	4	25	6.3	9	0	0	0	0.0	0	0		
NFL TO	TALS	1	1	4	25	6.3	9	0	0	0	0.0	0	0		

	PAT FREIERMUTH'S NFL REGULAR SEASON RETURN STATISTICS											
			KICKOFF	RETURNS					PUNT RETUR	RNS		
DATE	TEAM	RET.	YDS.	AVG.	LG	TD	NO.	FC	YDS.	AVG.	LG	TD
2021	Steelers	0	0	0.0	0	0	0	0	0	0.0	0	0
2022	Steelers	0	0	0.0	0	0	0	0	0	0.0	0	0
NFL TO	IFL TOTALS 0 0 0.0 0						0	0	0	0.0	0	0

	PAT FREIERMUTH'S NFL POSTSEASON RETURN STATISTICS											
				PUNT RETURNS								
DATE	TEAM	RET.	YDS.	AVG.	LG	TD	NO.	FC	YDS.	AVG.	LG	TD
2021	Steelers	0	0	0.0	0	0	0	0	0	0.0	0	0
NFL TO	NFL TOTALS 0 0 0.0 0 0						0	0	0	0.0	0	0

SINGLE-GAME HIGHS: RECEIVING

Receptions	8 at Miami Dolphins, Oct 23, 2022	Receiving TDs	2 vs. Chicago Bears, Nov 08, 2021
	7 vs. New York Jets, Oct 02, 2022		1 vs. New England Patriots, Sep 18, 2022
	1 more at 7.		5 more at 1.
Receiving Yards	85 vs. New York Jets, Oct 02, 2022	All-Purpose Yards	85 vs. New York Jets, Oct 02, 2022
	75 at Miami Dolphins, Oct 23, 2022		75 at Miami Dolphins, Oct 23, 2022
	1 more at 75.		1 more at 75.
Receiving Average	15.0 at Cincinnati Bengals, Sep 11, 2022	Most TDs	2 vs. Chicago Bears, Nov 08, 2021
	12.1 vs. New York Jets, Oct 02, 2022		1 vs. New England Patriots, Sep 18, 2022
Longest Receptions	31 at Cincinnati Bengals, Sep 11, 2022		5 more at 1.
	26 at Cleveland Browns, Sep 22, 2022	Miscellaneous Tackles	1 vs. Cleveland Browns, Jan 03, 2022
	1 more at 26.		

SINGLE-GAME HIGHS - POSTSEASON: RECEIVING								
Receptions	4 at Kansas City Chiefs, Jan 16, 2022	Longest Receptions	9 at Kansas City Chiefs, Jan 16, 2022					
Receiving Yards	25 at Kansas City Chiefs, Jan 16, 2022		8 at Kansas City Chiefs, Jan 16, 2022					
Receiving Average	6.3 at Kansas City Chiefs, Jan 16, 2022		5 at Kansas City Chiefs, Jan 16, 2022					
			3 at Kansas City Chiefs, Jan 16, 2022					
		All-Purpose Yards	25 at Kansas City Chiefs, Jan 16, 2022					

86

				REC	EIVING				RU:	HING				
DATE	OPPONENT	P/S	NO.	YDS.	AVG.	LG	TD	NO.	YDS.	AVG.	LG	TD	W/L	SCORE
09/11	at Bengals	S	5	75	15.0	31	0	0	0	0.0	0	0	W	23-20+
09/18	Patriots	S	4	22	5.5	8t	1	0	0	0.0	0	0	L	14-17
09/22	at Browns	S	2	41	20.5	26	0	0	0	0.0	0	0	L	17-29
10/02	Jets	S	7	85	12.1	24	0	0	0	0.0	0	0	L	20-24
10/09	at Bills	P	2	12	6.0	8	0	0	0	0.0	0	0	L	3-38
10/16	Buccaneers					10	INACTIV	E LIST					W	20-18
10/23	at Dolphins	Р	8	75	9.4	21	0	0	0	0.0	0	0	L	10-16
2022 TO + - Overtin		6-4	28	310	11.1	31	1	0	0	0.0	0	0	2-5	

				REC	EIVING				RUS	HING				
DATE	OPPONENT	P/S	NO.	YDS.	AVG.	LG	TD	NO.	YDS.	AVG.	LG	TD	W/L/T	SCORE
09/12	at Bills	S	1	24	24.0	24	0	0	0	0.0	0	0	W	23-16
09/19	Raiders	S	4	36	9.0	14	0	0	0	0.0	0	0	L	17-26
09/26	Bengals	P	3	22	7.3	15	1	0	0	0.0	0	0	L	10-24
10/03	at Packers	S	1	11	11.0	11	0	0	0	0.0	0	0	L	17-27
10/10	Broncos	P	2	7	3.5	4	0	0	0	0.0	0	0	W	27-19
10/17	Seahawks	P	7	58	8.3	12	0	0	0	0.0	0	0	W	23-20+
10/31	at Browns	P	4	44	11.0	22	1	0	0	0.0	0	0	W	15-10
11/08	Bears	S	5	43	8.6	13	2	0	0	0.0	0	0	W	29-27
11/14	Lions	S	5	31	6.2	10	0	0	0	0.0	0	0	T	16-16
11/21	at Chargers	S	4	11	2.8	5t	1	0	0	0.0	0	0	L	37-41
11/28	at Bengals	S	4	40	10.0	15t	1	0	0	0.0	0	0	L	10-41
12/05	Ravens	S	3	26	8.7	17	0	0	0	0.0	0	0	W	20-19
12/09	at Vikings	P	2	32	16.0	17	1	0	0	0.0	0	0	L	28-36
12/19	Titans	S	4	37	9.3	14	0	0	0	0.0	0	0	W	19-13
12/26	at Chiefs					10	NINACTIV	E LIST					L	10-36
01/03	Browns	Р	5	22	4.4	12	0	0	0	0.0	0	0	W	26-14
01/09	at Ravens	P	6	53	8.8	14	0	0	0	0.0	0	0	W	16-13+
2021 TO	TALS	16-9	60	497	8.3	24	7	0	0	0.0	0	0	9-7-1	

^{+ -} Overtime



ূল ZACH GENTRY

HEIGHT: 6-8
WEIGHT: 265
COLLEGE: Michigan
BORN: September 10, 1996

BIRTHPLACE Albuquerque, NM HOW ACQUIRED: D5 19 NFL EXPERIENCE: 4th year



	ZACH GENTRY'S NFL REGULAR SEASON RUSHING/RECEIVING STATISTICS												
					REC	EIVING				RU:	SHING		
DATE	TEAM	GP	GS	NO.	YDS.	AVG.	LG	TD	NO.	YDS.	AVG.	LG	TD
2019	Steelers	4	0	1	4	4.0	4	0	0	0	0.0	0	0
2020	Steelers	2	1	0	0	0.0	0	0	0	0	0.0	0	0
2021	Steelers	17	12	19	167	8.8	25	0	0	0	0.0	0	0
2022	Steelers	7	5	11	89	8.1	32	0	0	0	0.0	0	0
NFL TO	TALS	30	18	31	260	8.4	32	0	0	0	0.0	0	0

	ZACH GENTRY'S NFL POSTSEASON RUSHING/RECEIVING STATISTICS												
	RECEIVING RUSHING												
DATE	TEAM	GP	GS	NO.	YDS.	AVG.	LG	TD	NO.	YDS.	AVG.	LG	TD
2020	Steelers	0	0	0	0	0.0	0	0	0	0	0.0	0	0
2021	Steelers	1	0	4	33	8.3	11	0	0	0	0.0	0	0
NFL TO	TALS	1	0	4	33	8.3	11	0	0	0	0.0	0	0

	ZACH GENTRY'S NFL REGULAR SEASON RETURN STATISTICS											
			KICKOFF	RETURNS					PUNT RETUR	RNS		
DATE	TEAM	RET.	YDS.	AVG.	LG	TD	NO.	FC	YDS.	AVG.	LG	TD
2019	Steelers	0	0	0.0	0	0	0	0	0	0.0	0	0
2020	Steelers	0	0	0.0	0	0	0	0	0	0.0	0	0
2021	Steelers	0	0	0.0	0	0	0	0	0	0.0	0	0
2022	Steelers	0	0	0.0	0	0	0	0	0	0.0	0	0
NFL TO	TALS	0	0	0.0	0	0	0	0	0	0.0	0	0

	ZACH GENTRY'S NFL POSTSEASON RETURN STATISTICS											
			KICKOFF	RETURNS					PUNT RETUR	RNS		
DATE	TEAM	RET.	YDS.	AVG.	LG	TD	NO.	FC	YDS.	AVG.	LG	TD
2020	Steelers	0	0	0.0	0	0	0	0	0	0.0	0	0
2021	Steelers	0	0	0.0	0	0	0	0	0	0.0	0	0
NFL TOTALS 0 0 0.0 0 0 0 0								0	0.0	0	0	

SINGLE-GAME HIGHS: RECEIVING

Receptions	5 at Buffalo Bills, Oct 09, 2022 4 at Baltimore Ravens, Jan 09, 2022	Longest Receptions	32 at Cincinnati Bengals, Sep 11, 2022 25 at Baltimore Ravens, Jan 09, 2022
	1 more at 4.	All-Purpose Yards	43 at Buffalo Bills, Oct 09, 2022
Receiving Yards	43 at Buffalo Bills, Oct 09, 2022		40 at Cincinnati Bengals, Sep 11, 2022
	40 at Cincinnati Bengals, Sep 11, 2022	Miscellaneous Tackles	1 at Kansas City Chiefs, Dec 26, 2021
Receiving Average	13.0 at Cleveland Browns, Oct 31, 2021 9.8 at Baltimore Ravens, Jan 09, 2022		1 at San Francisco 49ers, Sep 22, 2019

SINGLE-GAME HIGHS - POSTSEASON: RECEIVING

Receptions Receiving Yards	4 at Kansas City Chiefs, Jan 16, 2022 33 at Kansas City Chiefs, Jan 16, 2022	Longest Receptions	11 at Kansas City Chiefs, Jan 16, 2022 10 at Kansas City Chiefs, Jan 16, 2022
Receiving Average	8.3 at Kansas City Chiefs, Jan 16, 2022		7 at Kansas City Chiefs, Jan 16, 2022
			5 at Kansas City Chiefs, Jan 16, 2022
		All-Purpose Yards	33 at Kansas City Chiefs, Jan 16, 2022

				RECEIVING					RUSHING					
DATE	OPPONENT	P/S	NO.	YDS.	AVG.	LG	TD	NO.	YDS.	AVG.	LG	TD	W/L	SCORE
09/11	at Bengals	Р	2	40	20.0	32	0	0	0	0.0	0	0	W	23-20+
09/18	Patriots	S	0	0	0.0	0	0	0	0	0.0	0	0	L	14-17
09/22	at Browns	S	0	0	0.0	0	0	0	0	0.0	0	0	L	17-29
10/02	Jets	Р	1	2	2.0	2	0	0	0	0.0	0	0	L	20-24
10/09	at Bills	S	5	43	8.6	11	0	0	0	0.0	0	0	L	3-38
10/16	Buccaneers	S	1	4	4.0	4	0	0	0	0.0	0	0	W	20-18
10/23	at Dolphins	S	2	0	0.0	4	0	0	0	0.0	0	0	L	10-16
2022 TC	TALS	7-5	11	89	8.1	32	0	0	0	0.0	0	0	2-5	

^{+ -} Overtime

2021 GAME-BY-GAME REGULAR-SEASON STATISTICS (STEELERS)

				RECEIVING				RUSHING						
DATE	OPPONENT	P/S	NO.	YDS.	AVG.	LG	TD	NO.	YDS.	AVG.	LG	TD	W/L/T	SCORE
09/12	at Bills	P	1	-2	-2.0	-2	0	0	0	0.0	0	0	W	23-16
09/19	Raiders	P	0	0	0.0	0	0	0	0	0.0	0	0	L	17-26
09/26	Bengals	S	0	0	0.0	0	0	0	0	0.0	0	0	L	10-24
10/03	at Packers	P	1	10	10.0	10	0	0	0	0.0	0	0	L	17-27
10/10	Broncos	S	1	13	13.0	13	0	0	0	0.0	0	0	W	27-19
10/17	Seahawks	S	0	0	0.0	0	0	0	0	0.0	0	0	W	23-20+
10/31	at Browns	S	3	39	13.0	24	0	0	0	0.0	0	0	W	15-10
11/08	Bears	S	0	0	0.0	0	0	0	0	0.0	0	0	W	29-27
11/14	Lions	P	0	0	0.0	0	0	0	0	0.0	0	0	T	16-16
11/21	at Chargers	P	0	0	0.0	0	0	0	0	0.0	0	0	L	37-41
11/28	at Bengals	S	1	10	10.0	10	0	0	0	0.0	0	0	L	10-41
12/05	Ravens	S	2	10	5.0	5	0	0	0	0.0	0	0	W	20-19
12/09	at Vikings	S	0	0	0.0	0	0	0	0	0.0	0	0	L	28-36
12/19	Titans	S	1	17	17.0	17	0	0	0	0.0	0	0	W	19-13
12/26	at Chiefs	S	4	31	7.8	12	0	0	0	0.0	0	0	L	10-36
01/03	Browns	S	1	0	0.0	0	0	0	0	0.0	0	0	W	26-14
01/09	at Ravens	S	4	39	9.8	25	0	0	0	0.0	0	0	W	16-13+
2021 TO	TALS	17-12	19	167	8.8	25	0	0	0	0.0	0	0	9-7-1	

^{+ -} Overtime

				REC	EIVING				RUS	HING				
DATE	OPPONENT	P/S	NO.	YDS.	AVG.	LG	TD	NO.	YDS.	AVG.	LG	TD	W/L	SCORE
09/14	at Giants					01	NINACTIVE	LIST					W	26-16
09/20	Broncos					01	NINACTIVE	LIST					W	26-21
09/27	Texans					01	NINACTIVE	LIST					W	28-21
10/11	Eagles						INACTIVE						W	38-29
10/18	Browns					01	NINACTIVE	LIST					W	38-7
10/25	at Titans					01	NINACTIVE	LIST					W	27-24
11/01	at Ravens					01	NINACTIVE	LIST					W	28-24
11/08	at Cowboys					01	NINACTIVE	LIST					W	24-19
11/15	Bengals	Р	0	0	0.0	0	0	0	0	0.0	0	0	W	36-10
11/22	at Jaguars	s	0	0	0.0	0	0	0	0	0.0	0	0	W	27-3
12/02	Ravens						DID NOT PL	AY					W	19-14
12/07	Football Team						DID NOT PL	AY					L	17-23
12/13	at Bills						DID NOT PL	AY					L	15-26
12/21	at Bengals						DID NOT PL	AY					L	17-27
12/27	Colts						DID NOT PL	AY					W	28-24
01/03	at Browns						DID NOT PL	AY					L	22-24
2020 TO	TALS	2-1	0	0	0.0	0	0	0	0	0.0	0	0	12-4	

				REC	EIVING				RUS	SHING				
DATE	OPPONENT	P/S	NO.	YDS.	AVG.	LG	TD	NO.	YDS.	AVG.	LG	TD	W/L	SCORE
09/08	at Patriots					0	N INACTIVE	LIST					L	3-33
09/15	Seahawks						INACTIVE						L	26-28
09/22	at 49ers	P	0	0	0.0	0	0	0	0	0.0	0	0	L	20-24
09/30	Bengals	P	0	0	0.0	0	0	0	0	0.0	0	0	W	27-3
10/06	Ravens						INACTIVE						L	23-26+
10/13	at Chargers	Р	0	0	0.0	0	0	0	0	0.0	0	0	W	24-17
10/28	Dolphins						INACTIVE						W	27-14
11/03	Colts						INACTIVE						W	26-24
11/10	Rams						INACTIVE						W	17-12
11/14	at Browns						INACTIVE						L	7-21
11/24	at Bengals						INACTIVE						W	16-10
12/01	Browns						INACTIVE						W	20-13
12/08	at Cardinals						INACTIVE						W	23-17
12/15	Bills	P	1	4	4.0	4	0	0	0	0.0	0	0	L	10-17
12/22	at Jets						INACTIVE						L	10-16
12/29	at Ravens					0	N INACTIVE	LIST					L	10-28
2019 TO	TALS	4-0	1	4	4.0	4	0	0	0	0.0	0	0	8-8	

^{. 0.........}



	KENDRICK GREEN'S NFL REGULAR SEASON STATISTICS										
DATE	TEAM	GP	GS								
2021	Steelers	15	15								
2022	Steelers	0	0								
NFL TO	TALS	15	15								

				KENDRICK GREEN'S NFL POSTSEASON STATISTICS
DATE	TEAM	GP	GS	
2021	Steelers	0	0	
NFL TO	TALS	0	0	

DATE	OPPONENT	P/S		W/L	SCORE
09/11	at Bengals		ON INACTIVE LIST	W	23-20+
09/18	Patriots		ON INACTIVE LIST	L	14-17
09/22	at Browns		INACTIVE	L	17-29
10/02	Jets		ON INACTIVE LIST	L	20-24
10/09	at Bills		ON INACTIVE LIST	L	3-38
10/16	Buccaneers		ON INACTIVE LIST	W	20-18
10/23	at Dolphins		ON INACTIVE LIST	L	10-16
2022 TO	DTALS	0-0		2-5	



COMMUNITY

- His foundation partnered with Lowes to help renovate his childhood shelter Helped installed new appliances in the facility
- Helped pack and sort food for North Texas Food Bank
- Recorded videos to sick children staying at the Children's Hospital of Mobile, Alabama
- ◆ Da' Bigger Picture Foundation supports underserved families with areas of focus in education, homelessness, addressing hunger and utilizing sports a platform to develop life skills.

NAJEE HARRIS' NFL REGULAR SEASON RUSHING/RECEIVING STATISTICS 2021 Steelers 307 1,200 3.9 37t 6.3 25t 467 2022 Steelers 100 329 3.3 16 18 86 4.8 14 NFL TOTALS 24 37T 407 1.529 3.8 92 553 6.0 25T

	NAJEE HARRIS' NFL POSTSEASON RUSHING/RECEIVING STATISTICS													
					RU:	SHING				REC	EIVING			
DATE	TEAM	GP	GS	NO.	YDS.	AVG.	LG	TD	NO.	YDS.	AVG.	LG	TD	
2021	Steelers	1	1	12	29	2.4	8	0	2	-1	-0.5	0	0	
NFL TO	TALS	1	12	29	2.4	8	0	2	-1	-0.5	0	0		

	NAJEE HARRIS' NFL REGULAR SEASON RETURN STATISTICS												
			KICKOFF	RETURNS			PUNT RETUR	RNS					
DATE	TEAM	RET.	YDS.	AVG.	LG	TD	NO.	FC	YDS.	AVG.	LG	TD	
2021	Steelers	0	0	0.0	0	0	0	0	0	0.0	0	0	
2022	Steelers	0	0	0.0	0	0	0	0	0	0.0	0	0	
NFL TO	TALS	0	0	0.0	0	0	0	0	0	0.0	0	0	

	NAJEE HARRIS' NFL POSTSEASON RETURN STATISTICS												
			KICKOFF	RETURNS		PUNT RETURNS							
DATE	TEAM	RET.	YDS.	AVG.	LG	TD	NO.	FC	YDS.	AVG.	LG	TD	
2021	Steelers	0	0	0.0	0	0	0	0	0	0.0	0	0	
NFL TO	TALS	0	0	0.0	0	0	0	0	0	0.0	0	0	

SINGLE-GAME HIGHS: RUSHING/RECEIVING

Rush Attempts	28 vs. Cleveland Browns, Jan 03, 2022	Receiving Average	9.7 at Cleveland Browns, Oct 31, 2021
	26 vs. Detroit Lions, Nov 14, 2021		8.6 vs. Las Vegas Raiders, Sep 19, 2021
	1 more at 26.	Longest Receptions	25t vs. Las Vegas Raiders, Sep 19, 2021
Rushing Yards	188 vs. Cleveland Browns, Jan 03, 2022		21 vs. Cincinnati Bengals, Sep 26, 2021
	122 vs. Denver Broncos, Oct 10, 2021	Receiving TDs	1 at Minnesota Vikings, Dec 09, 2021
Rushing Average	6.7 vs. Cleveland Browns, Jan 03, 2022		1 vs. Seattle Seahawks, Oct 17, 2021
	5.3 vs. Denver Broncos, Oct 10, 2021		1 more at 1.
Longest Runs	37t vs. Cleveland Browns, Jan 03, 2022	All-Purpose Yards	206 vs. Cleveland Browns, Jan 03, 2022
	30 vs. Cleveland Browns, Jan 03, 2022		142 vs. Denver Broncos, Oct 10, 2021
Rushing TDs	1 at Cleveland Browns, Sep 22, 2022		1 more at 142.
	1 vs. Cleveland Browns, Jan 03, 2022	Most TDs	2 at Minnesota Vikings, Dec 09, 2021
	6 more at 1.		1 vs. Tampa Bay Buccaneers, Oct 16, 2022
Receptions	14 vs. Cincinnati Bengals, Sep 26, 2021		10 more at 1.
	6 vs. Seattle Seahawks, Oct 17, 2021	Miscellaneous Tackles	1 at Minnesota Vikings, Dec 09, 2021
	1 more at 6.		1 at Cincinnati Bengals, Nov 28, 2021
Receiving Yards	102 vs. Cincinnati Bengals, Sep 26, 2021		1 more at 1.
	46 vs. Seattle Seahawks, Oct 17, 2021		

SINGLE-GAME HIGHS - POSTSEASON: RUSHING/RECEIVING

Rush Attempts 12 at Kansas City Chiefs, Jan 16, 2022
Rushing Yards 29 at Kansas City Chiefs, Jan 16, 2022
Rushing Average 2.4 at Kansas City Chiefs, Jan 16, 2022

Longest Runs 8 at Kansas City Chiefs, Jan 16, 2022 4 at Kansas City Chiefs, Jan 16, 2022

4 at Kansas City Chiefs, Jan 16, 2022 4 at Kansas City Chiefs, Jan 16, 2022

...1 more at 4.

Receptions 2 at Kansas City Chiefs, Jan 16, 2022 All-Purpose Yards 28 at Kansas City Chiefs, Jan 16, 2022

100-YARD RECEIVING GAMES (1): REGULAR SEASON

DATE	TEAM	NO.	YDS.	AVG.	LG	TD						
09/26/21	BENGALS	14	102	7.3	21	0						
	100-YARD RUSHING GAMES (3): REGULAR SEASON											
DATE	TEAM	ATT.	YDS.	AVG.	LG	TD						
10/10/21	BRONCOS	23	122	5.3	20	1						
11/14/21	LIONS	26	105	4.0	12	0						
01/03/22	BROWNS	28	188	6.7	37t	1						

2022 GAME-BY-GAME REGULAR-SEASON STATISTICS (STEELERS)

				RU	SHING				REC	EIVING				
DATE	OPPONENT	P/S	NO.	YDS.	AVG.	LG	TD	NO.	YDS.	AVG.	LG	TD	W/L	SCORE
09/11	at Bengals	S	10	23	2.3	11	0	2	3	1.5	2	1	W	23-20+
09/18	Patriots	S	15	49	3.3	8	0	5	40	8.0	14	0	L	14-17
09/22	at Browns	S	15	56	3.7	10	1	3	5	1.7	9	0	L	17-29
10/02	Jets	S	18	74	4.1	16	0	0	0	0.0	0	0	L	20-24
10/09	at Bills	S	11	20	1.8	6	0	3	16	5.3	9	0	L	3-38
10/16	Buccaneers	S	14	42	3.0	14	0	2	7	3.5	6t	1	W	20-18
10/23	at Dolphins	S	17	65	3.8	16	0	3	15	5.0	12	0	L	10-16
2022 TO	TALS	7-7	100	329	3.3	16	1	18	86	4.8	14	2	2-5	
+ - Overtin	ne													

				RU:	SHING				REC	EIVING				
DATE	OPPONENT	P/S	NO.	YDS.	AVG.	LG	TD	NO.	YDS.	AVG.	LG	TD	W/L/T	SCORE
09/12	at Bills	S	16	45	2.8	18	0	1	4	4.0	4	0	W	23-16
09/19	Raiders	S	10	38	3.8	14	0	5	43	8.6	25t	1	L	17-26
09/26	Bengals	S	14	40	2.9	20	0	14	102	7.3	21	0	L	10-24
10/03	at Packers	S	15	62	4.1	11	1	6	29	4.8	9	0	L	17-27
10/10	Broncos	S	23	122	5.3	20	1	2	20	10.0	14	0	W	27-19
10/17	Seahawks	S	24	81	3.4	10	0	6	46	7.7	12	1	W	23-20+
10/31	at Browns	S	26	91	3.5	11	1	3	29	9.7	20	0	W	15-10
11/08	Bears	S	22	62	2.8	13	1	3	16	5.3	9	0	W	29-27
11/14	Lions	S	26	105	4.0	12	0	4	28	7.0	10	0	T	16-16
11/21	at Chargers	S	12	39	3.3	12	1	5	20	4.0	7	0	L	37-41
11/28	at Bengals	S	8	23	2.9	5	0	3	14	4.7	12	0	L	10-41
12/05	Ravens	S	21	71	3.4	13	0	5	36	7.2	18	0	W	20-19
12/09	at Vikings	S	20	94	4.7	23	1	3	10	3.3	6	1	L	28-36
12/19	Titans	S	12	18	1.5	7	0	2	8	4.0	5	0	W	19-13
12/26	at Chiefs	S	19	93	4.9	21	0	5	17	3.4	6	0	L	10-36
01/03	Browns	S	28	188	6.7	37t	1	3	18	6.0	13	0	W	26-14
01/09	at Ravens	S	11	28	2.5	15	0	4	27	6.8	11	0	W	16-13+
2021 TO	TALS	17-17	307	1,200	3.9	37T	7	74	467	6.3	25T	3	9-7-1	



PRESSLEY HARVIN III

HEIGHT: 6-0 WEIGHT: 255 COLLEGE: Georgia Tech BORN: September 17, 1998

BIRTHPLACE Alcolu, SC HOW ACQUIRED: 076 21 NFL EXPERIENCE: 2nd year



PRESSLEY HARVIN III'S NFL REGULAR SEASON PUNTING STATISTICS TEAM GP vns ΔVG vns ΔVG ТВ ıc RET VDS RK 70 2,982 1.599 2021 Steelers 15 42.6 27 261 2,661 38.0 3 25 64 0 2022 Steelers 36 11 1 14 78 1.481 *A*1 1 2 69 0 NFL TOTALS 34 22 106 4.581 43 2 41 330 4.142 39 1 69 n

				PRESSLEY	HARVIN III'	S NFL POST	SEASON PU	NTING STATI	STICS				
DATE	TEAM	GP	NO.	YDS.	AVG.	OPP. RET.	YDS.	NET YDS.	AVG.	ТВ	IN20	LG	вк
2021	Steelers	1	7	348	49.7	4	62	286	40.9	0	1	56	0
NFL TO	TALS	1	7	348	49.7	4	62	286	40.9	0	1	56	0

SINGLE-GAME HIGHS: PUNTER

Punts 8 at Cincinnati Bengals, Sep 11, 2022 8 at Baltimore Ravens, Jan 09, 2022 Gross Punting Yards 388 at Cincinnati Bengals, Sep 11, 2022

335 vs. Seattle Seahawks, Oct 17, 2021 Gross Punting Avg 59.5 vs. Denver Broncos, Oct 10, 2021 51.5 vs. New England Patriots, Sep 18, 2022

Net Punting Yards 337 at Cincinnati Bengals, Sep 11, 2022

298 at Baltimore Ravens, Jan 09, 2022

Net Punting Avg 47.0 at Los Angeles Chargers, Nov 21, 2021 46.5 vs. Denver Broncos, Oct 10, 2021

> 69 at Buffalo Bills, Oct 09, 2022 69 vs. New England Patriots, Sep 18, 2022 4 vs. Seattle Seahawks, Oct 17, 2021 3 at Baltimore Ravens, Jan 09, 2022

...2 more at 3.

Special Teams Tackles 1 vs. Detroit Lions, Nov 14, 2021

SINGLE-GAME HIGHS - POSTSEASON: PUNTER

Punts **Gross Punting Yards** Gross Punting Avg Net Punting Yards

7 at Kansas City Chiefs, Jan 16, 2022 348 at Kansas City Chiefs, Jan 16, 2022 49.7 at Kansas City Chiefs, Jan 16, 2022 286 at Kansas City Chiefs, Jan 16, 2022

Net Punting Avg Longest Punts Inside the 20

Longest Punts

Incide the 20

40.9 at Kansas City Chiefs, Jan 16, 2022 56 at Kansas City Chiefs, Jan 16, 2022 1 at Kansas City Chiefs, Jan 16, 2022

2022 GAME-BY-GAME REGULAR-SEASON STATISTICS (STEELERS)

						OPP.		NET							
DATE	OPPONENT		NO.	YDS.	AVG.	RET.	YDS.	YDS.	AVG	TB	IN20	LG	BK	W/L	SCORE
09/11	at Bengals	Р	8	388	48.5	5	31	337	42.1	1	1	60	0	W	23-20+
09/18	Patriots	P	4	206	51.5	3	21	165	41.3	1	0	69	0	L	14-17
09/22	at Browns	P	5	212	42.4	2	11	201	40.2	0	1	48	0	L	17-29
10/02	Jets	P	4	158	39.5	0	0	158	39.5	0	2	51	0	L	20-24
10/09	at Bills	P	4	163	40.8	0	0	163	40.8	0	1	69	0	L	3-38
10/16	Buccaneers	P	5	221	44.2	3	14	207	41.4	0	2	53	0	W	20-18
10/23	at Dolphins	Р	6	251	41.8	1	1	250	41.7	0	2	57	0	L	10-16
2022 TO	TALS	7	36	1,599	44.4	14	78	1,481	41.1	2	9	69	0	2-5	

^{+ -} Overtime

						OPP.		NET							
DATE	OPPONENT		NO.	YDS.	AVG.	RET.	YDS.	YDS.	AVG	TB	IN20	LG	BK	W/L/T	SCORE
09/12	at Bills	P	5	207	41.4	1	1	206	41.2	0	2	51	0	W	23-16
09/19	Raiders	P	4	197	49.3	2	26	171	42.8	0	3	59	0	L	17-26
09/26	Bengals	P	4	162	40.5	2	9	153	38.3	0	1	50	0	L	10-24
10/03	at Packers	P	3	102	34.0	1	0	102	34.0	0	1	45	0	L	17-27
10/10	Broncos	P	2	119	59.5	2	26	93	46.5	0	0	63	0	W	27-19
10/17	Seahawks	P	7	335	47.9	3	20	295	42.1	1	4	58	0	W	23-20+
10/31	at Browns	P	4	176	44.0	2	1	175	43.8	0	1	56	0	W	15-10
11/08	Bears	P	5	196	39.2	0	0	176	35.2	1	2	46	0	W	29-27
11/14	Lions	P	6	280	46.7	3	71	189	31.5	1	3	61	0	T	16-16
11/21	at Chargers	P	1	46	46.0	1	-1	47	47.0	0	0	46	0	L	37-41
11/28	at Bengals	P	5	190	38.0	2	17	173	34.6	0	2	42	0	L	10-41
12/05	Ravens	P	5	217	43.4	2	12	205	41.0	0	1	64	0	W	20-19
12/09	at Vikings	P	6	258	43.0	3	31	227	37.8	0	1	49	0	L	28-36
12/19	Titans	P	5	199	39.8	2	48	151	30.2	0	1	51	0	W	19-13
12/26	at Chiefs						ON INACT	IVE LIST						L	10-36
01/03	Browns						ON INACT	IVE LIST						W	26-14
01/09	at Ravens	P	8	298	37.3	1	0	298	37.3	0	3	49	0	W	16-13+
2021 TO	TALS	15	70	2,982	42.6	27	261	2,661	38.0	3	25	64	0	9-7-1	
+ - Overtin	ne												- 1		





HEIGHT: 6-2 WEIGHT: 295 COLLEGE: Alabama BORN: September 15, 1995 BIRTHPLACE Woodbury, MN HOW ACQUIRED: FA '19 NFL EXPERIENCE: 3rd year



J.C. HASSENAUER'S NFL REGULAR SEASON STATISTICS **GS** 0 0 **DATE** 2018 TEAM Falcons 0 2019 Steelers 0 2020 Steelers 15 4 2021 Steelers 13 2022 Steelers 0 **NFL TOTALS**

				J.C. HASSENAUER'S NFL POSTSEASON STATISTICS
DATE	TEAM	GP	GS	
2020 2021	Steelers	1	0	
2021	Steelers	1	1	
NFL TO	TALS	2	1	

DATE	OPPONENT	P/S	W/L	SCOR
09/11	at Bengals	Р	W	23-20
09/18	Patriots	P	L	14-17
09/22	at Browns	P	L	17-29
10/02	Jets	P	L	20-24
10/09	at Bills	P	L	3-38
10/16	Buccaneers	P	w	20-18
10/23	at Dolphins	P	L	10-16
2022 TO	TALS	7-0	2-5	



COMMUNITY

- → Three-time Steelers Walter Payton Man of the Year (2015, 2018, 2021)
- ◆ Created his foundation, The Heyward House, in 2015, which supports Pittsburghers in need through a variety of programs and partnerships.
- Began the Rufus and Judy Jordan Literacy Program in 2020, and as part of the program, built Little Free Libraries where he stocks books in underserved communities.
- → Built the Heyward Performance Center field house for his high school, Peachtree Ridge, in 2020.
- Created a birthday club, Cam's Birthday Bash, where every year on his birthday, he throws a birthday party at Dave and Buster's complete with food, games and gifts, for children who often don't get the opportunity to celebrate their birthdays.
- Through Craig's Closet, a program he named after his father, high school boys in the Pittsburgh area with free dress clothes for interviews, internships, banquets, and more.
- + Partners with Blessings in a Backpack to provide backpacks of food for students to take home over the weekend.
- Began Voices of Hope Scholarship to provide brain tumor patients, or the family members of those affected by a brain tumor diagnosis, the
 opportunity to pursue a post-secondary education.
- Annually treats 200 families per year to Thanksgiving dinner through his food distribution with Greater Pittsburgh Food Bank.
- → Has donated \$150,000 over the last two seasons to the Steelers Social Justice Fund.
- ♦ Serves on the Steelers Social Justice Committee and led one of the Social Justice Film Series nights.

REGULAR SEASON COMPARISON: DEFENSIVE - PHILADELPHIA EAGLES

			1	ACKLES									MISC	
DATE OPP	W/L	GP/GS	TOT	SOLO	ASST	SACK	YDS.	INT	TFL	PD	QBH	TD	FF	FR
9/25/16 PIT @ PHI	L	S	5	4	1	0.0	0.0	0	0	0	0	0	0	0
10/11/20 PIT vs. PHI	W	S	2	2	0	1.0	5.0	0	1	0	1	0	0	0
TOTALS	1/1	2/2	7	6	1	1.0	5.0	0	1	0	1	0	0	0

			CA	MER	ON H	EYWA	RD'S	NFL	REGU	LAR SE	ASON	DEF	ENSI	VE S	TATI	STIC	S										
							TA	CKLES				II.	ITERC	EPTI	ONS			0. F	JMB				ST			MIS	C
DATE	TEAM	GP	GS	TK	S	Α	TFL	YDS	SK	YDS	QBH	NO	YDS	LG	TD	PD	FF	FR	TD	YDS	TK	S	Α	FF	FR	S	A
2011	Steelers	16	0	11	10	1	0	0	1.0	8.0	3	0	0	0	0	1	1	0	0	0	0	0	0	0	0	0	0
2012	Steelers	16	0	20	13	7	2	0	1.5	5.0	3	0	0	0	0	0	0	0	0	0	0	0	0	0	0	0	0
2013	Steelers	16	13	59	35	24	7	51	5.0	41.0	10	0	0	0	0	7	0	1	0	8	0	0	0	0	0	0	0
2014	Steelers	16	16	53	33	20	11	54	7.5	47.0	16	0	0	0	0	4	0	0	0	0	0	0	0	0	0	0	0
2015	Steelers	16	16	54	39	15	15	69	7.0	35.0	13	0	0	0	0	2	1	0	0	0	0	0	0	0	0	0	0
2016	Steelers	7	7	21	17	4	4	18	3.0	16.0	5	0	0	0	0	4	0	1	0	1	0	0	0	0	0	0	0
2017	Steelers	15	15	45	30	15	16	78	12.0	71.0	22	0	0	0	0	3	2	1	0	0	0	0	0	0	0	0	0
2018	Steelers	16	16	51	29	22	10	55	8.0	60.0	18	0	0	0	0	3	1	1	0	0	0	0	0	0	0	0	0
2019	Steelers	16	16	83	51	32	11	53	9.0	61.0	23	0	0	0	0	6	1	1	0	0	0	0	0	0	0	0	0
2020	Steelers	15	15	54	30	24	7	20	4.0	28.5	19	1	0	0	0	3	0	0	0	0	0	0	0	0	0	0	0
2021	Steelers	17	17	89	53	36	15	58	10.0	55.5	17	1	0	0	0	9	1	1	0	0	0	0	0	0	0	0	0
2022	Steelers	7	7	29	16	13	4	13	2.0	10.0	5	0	0	0	0	2	1	1	0	0	0	0	0	0	0	0	0
NFL TO	TALS	173	138	569	356	213	102	469	70.0	438.0	154	2	0	0	0	44	8	7	0	9	0	0	0	0	0	0	0

				CAM	ERO	N F	łEYW	ARD'S	NFL	POST	SEASO	N DI	EFENS	IVE	STAT	ISTIC	CS										
							T/	CKLES	3			l I	NTERO	EPT	IONS			0. FI	JMB				ST			MIS	C
DATE	TEAM	GP	GS	TK	S	Α	TFL	YDS	SK	YDS	QBH	NO	YDS	LG	TD	PD	FF	FR	TD	YDS	TK	S	Α	FF	FR	S	Α
2011	Steelers	1	0	4	3	1	0	0	0.0	0.0	0	0	0	0	0	0	0	0	0	0	0	0	0	0	0	0	0
2014	Steelers	1	1	2	2	0	0	ol	0.0	0.0	2	0	0	0	0	0	0	0	0	0	0	0	0	0	0	0	0
2015	Steelers	2	2	1	1	0	0	0	1.0	11.0	4	0	0	0	0	0	1	0	0	0	0	0	0	0	o	0	0
2017	Steelers	1	1	1	1	0	1	2	0.0	0.0	0	0	0	0	0	0	0	0	0	0	0	0	0	0	ol	0	0
2020	Steelers	1	1	1	1	ol	0	0	0.0	0.0	0	0	0	ol	0	1	ol	0	0	ol	0	ol	ol	ol	ol	0	0
2021	Steelers	1	1	4	2	2	0	0	0.0	0.0	0	0	0	ol	0	0	1	0	0	ol	0	ol	0	ol	ol	0	0
NFL TO	TALS	7	6	13	10	3	1	2	1.0	11.0	6	0	0	0	0	1	2	0	0	0	0	0	0	0	0	0	0

96

SINGLE-GAME HIGHS: DEFENSIVE

Total Tackles 10 vs. Miami Dolphins, Dec 08, 2013

9 vs. Seattle Seahawks, Oct 17, 2021

...1 more at 9.

Solo Tackles 7 vs. Kansas City Chiefs, Oct 02, 2016

7 vs. Baltimore Ravens, Oct 01, 2015

Sacks 3.0 vs. Kansas City Chiefs, Oct 02, 2016

2.5 vs. Cincinnati Bengals, Sep 30, 2019 2 vs. Cleveland Browns, Jan 03, 2022 Passes Defensed

2 vs. Denver Broncos, Oct 10, 2021

...5 more at 2.

Forced Fumbles 1 at Buffalo Bills, Oct 09, 2022

1 at Buffalo Bills, Sep 12, 2021

...6 more at 1.

Fumble Recoveries

1 at Cincinnati Bengals, Sep 11, 2022

1 at Buffalo Bills, Sep 12, 2021

...5 more at 1.

Tackles For Loss 3 vs. Kansas City Chiefs, Oct 02, 2016

2 at Baltimore Ravens, Jan 09, 2022

...19 more at 2.

Intercentions 1 vs. Chicago Bears, Nov 08, 2021 1 at New York Giants, Sep 14, 2020

Longest Opponent's Fumble Return 8 at Cleveland Browns, Nov 24, 2013

1 vs. Cincinnati Bengals, Sep 18, 2016

SINGLE-GAME HIGHS - POSTSEASON: DEFENSIVE

Total Tackles 4 at Kansas City Chiefs, Jan 16, 2022

4 at Denver Broncos, Jan 08, 2012 2 vs. Baltimore Ravens, Jan 03, 2015 1 vs. Cleveland Browns, Jan 10, 2021 1 vs. Jacksonville Jaguars, Jan 14, 2018

...1 more at 1.

Solo Tackles 3 at Denver Broncos, Jan 08, 2012

2 at Kansas City Chiefs, Jan 16, 2022 2 vs. Baltimore Ravens, Jan 03, 2015 1 vs. Cleveland Browns, Jan 10, 2021 1 vs. Jacksonville Jaguars, Jan 14, 2018

...1 more at 1.

Sacks 1.0 at Cincinnati Rengals, Jan 09, 2016 Paccas Dafancad

1 vs. Cleveland Browns, Jan 10, 2021 1 at Kansas City Chiefs, Jan 16, 2022 Forced Fumbles

1 at Cincinnati Bengals, Jan 09, 2016 Tackles For Loss 1 vs. Jacksonville Jaguars, Jan 14, 2018

SINGLE-GAME HIGHS: RUSHING/RECEIVING

All-Purpose Yards 11 vs. Baltimore Ravens, Oct 20, 2013 8 at Cleveland Browns, Nov 24, 2013

Kickoff Return Yards Longest Kickoff Return 11 vs. Baltimore Ravens, Oct 20, 2013 11 vs. Baltimore Ravens, Oct 20, 2013

Kickoff Returns 1 vs. Baltimore Ravens, Oct 20, 2013

2022 GAME-BY-GAME REGULAR-SEASON STATISTICS (STEELERS)

						TA	CKLE	S			- 15	ITERC	EPTI	ONS			0. F	UMB				ST			MIS			
DATE	OPPONENT	P/S	TK	S	Α	SK	YDS	TFL	YDS	QBH	NO	YDS	LG	TD	PD	FF	FR	TD	YDS	TK	S	Α	FF	FR	S	Α	W/L	SCORE
09/11	at Bengals	S	2	2	0	1.0	5.0	1	5	3	0	0	0	0	0	0	1	0	0	0	0	0	0	0	0	0	W	23-20+
09/18	Patriots	S	5	3	2	0.0	0.0	0	0	0	0	0	0	0	1	0	0	0	0	0	0	0	0	0	0	0	L	14-17
09/22	at Browns	S	7	4	3	0.0	0.0	1	2	0	0	0	0	0	0	0	0	0	0	0	0	0	0	0	0	0	L	17-29
10/02	Jets	S	2	0	2	0.0	0.0	0	0	0	0	0	0	0	0	0	0	0	0	0	0	0	0	0	0	0	L	20-24
10/09	at Bills	S	5	1	4	0.0	0.0	0	0	0	0	0	0	0	1	1	0	0	0	0	0	0	0	0	0	0	L	3-38
10/16	Buccaneers	S	3	2	1	1.0	5.0	1	5	2	0	0	0	0	0	0	0	0	0	0	0	0	0	0	0	0	W	20-18
10/23	at Dolphins	S	5	4	1	0.0	0.0	1	1	0	0	0	0	0	0	0	0	0	0	0	0	0	0	0	0	0	L	10-16
2022 TO	TALS	7-7	29	16	13	2.0	10.0	4	13	5	0	0	0	0	2	1	1	0	0	0	0	0	0	0	0	0	2-5	

^{10/23} 2022 TOTALS + - Overtime

2021 GAME-BY-GAME REGULAR-SEASON STATISTICS (STEELERS)

						IA	CKLES	5			II.	HERC	EPI	IONS			O. F	UMB				SI			MIS			
DATE	OPPONENT	P/S	TK	S	Α	SK	YDS	TFL	YDS	QBH	NO	YDS	LG	TD	PD	FF	FR	TD	YDS	TK	S	Α	FF	FR	S	Α	W/L	SCORE
09/12	at Bills	S	4	2	2	1.0	6.0	1	6	1	0	0	0	0	2	1	1	0	0	0	0	0	0	0	0	0	W	23-16
09/19	Raiders	S	7	4	3	0.0	0.0	1	0	0	0	0	0	0	1	0	0	0	0	0	0	0	0	0	0	0	L	17-26
09/26	Bengals	S	5	1	4	0.0	0.0	0	0	0	0	0	0	0	0	0	0	0	0	0	0	0	0	0	0	0	L	10-24
10/03	at Packers	S	8	5	3	0.0	0.0	1	1	1	0	0	0	0	0	0	0	0	0	0	0	0	0	0	0	0	L	17-27
10/10	Broncos	S	3	2	1	0.0	0.0	0	0	0	0	0	0	0	2	0	0	0	0	0	0	0	0	0	0	0	W	27-19
10/17	Seahawks	S	9	6	3	1.0	8.0	2	12	1	0	0	0	0	0	0	0	0	0	0	0	0	0	0	0	0	W	23-20+
10/31	at Browns	S	4	3	1	0.5	2.5	0	0	2	0	0	0	0	0	0	0	0	0	0	0	0	0	0	0	0	W	15-10
11/08	Bears	S	2	2	0	0.0	0.0	0	0	3	1	0	0	0	1	0	0	0	0	0	0	0	0	0	0	0	W	29-27
11/14	Lions	S	5	3	2	2.0	18.0	2	18	2	0	0	0	0	0	0	0	0	0	0	0	0	0	0	0	0	T	16-16
11/21	at Chargers	S	2	2	0	0.0	0.0	0	0	0	0	0	0	0	1	0	0	0	0	0	0	0	0	0	0	0	L	37-41
11/28	at Bengals	S	8	3	5	1.0	6.0	1	6	1	0	0	0	0	0	0	0	0	0	0	0	0	0	0	0	0	L	10-41
12/05	Ravens	S	4	3	1	1.0	3.0	2	5	1	0	0	0	0	0	0	0	0	0	0	0	0	0	0	0	0	W	20-19
12/09	at Vikings	S	6	3	3	0.0	0.0	1	2	0	0	0	0	0	0	0	0	0	0	0	0	0	0	0	0	0	L	28-36
12/19	Titans	S	6	2	4	0.5	5.0	0	0	1	0	0	0	0	0	0	0	0	0	0	0	0	0	0	0	0	W	19-13
12/26	at Chiefs	S	6	3	3	1.0	4.0	1	4	1	0	0	0	0	0	0	0	0	0	0	0	0	0	0	0	0	L	10-36
01/03	Browns	S	4	4	0	1.0	1.0	1	1	2	0	0	0	0	2	0	0	0	0	-	0	0	0	0	0	0	W	26-14
01/09	at Ravens	S	6	5	1	1.0	2.0	2	3	1	0	0	0	0	0	0	0	0	0	0	0	0	0	0	0	0	W	16-13+
2021 TO	TALS	17-17	89	53	36	10.0	55.5	15	58	17	1	0	0	0	9	1	1	0	0	0	0	0	0	0	0	0	9-7-1	

																			-									
						TA	CKLE	S			IN	ITERC	EPT	ONS			0. F	UMB			- 1	ST			MIS	C		
DATE	OPPONENT	P/S	TK	S	Α	SK	YDS	TFL	YDS	QBH	NO	YDS	LG	TD	PD	FF	FR	TD	YDS	TK	S	Α	FF	FR	S	Α	W/L	SCORE
09/08	at Patriots	S	7	3	4	0.0	0.0	0	0	0	0	0	0	0	0	0	0	0	0	0	0	0	0	0	0	0	L	3-33
09/15	Seahawks	S	3	3	0	0.0	0.0	1	0	0	0	0	0	0	1	0	0	0	0	0	0	0	0	0	0	0	L	26-28
09/22	at 49ers	S	5	4	1	0.0	0.0	1	1	0	0	0	0	0	0	0	0	0	0	0	0	0	0	0	0	0	L	20-24
09/30	Bengals	S	6	4	2	2.5	23.0	1	11	3	0	0	0	0	0	1	0	0	0	0	0	0	0	0	0	0	W	27-3
10/06	Ravens	S	4	4	0	1.0	3.0	1	3	2	0	0	0	0	0	0	0	0	0	0	0	0	0	0	0	0	L	23-26+
10/13	at Chargers	S	3	2	1	0.0	0.0	0	0	0	0	0	0	0	0	0	0	0	0	0	0	0	0	0	0	0	W	24-17
10/28	Dolphins	S	6	3	3	1.0	4.0	- 1	4	2	0	0	0	0	1	0	0	0	0	0	0	0	0	0	0	0	W	27-14
11/03	Colts	S	6	4	2	0.0	0.0	0	0	1	0	0	0	0	0	0	0	0	0	0	0	0	0	0	0	0	W	26-24
11/10	Rams	S	3	2	1	1.0	10.0	1	10	3	0	0	0	0	2	0	0	0	0	0	0	0	0	0	0	0	W	17-12
11/14	at Browns	S	6	5	1	0.0	0.0	1	1	1	0	0	0	0	0	0	0	0	0	0	0	0	0	0	0	0	L	7-21
11/24	at Bengals	S	6	2	4	1.0	8.0	1	8	5	0	0	0	0	0	0	0	0	0	0	0	0	0	0	0	0	W	16-10
12/01	Browns	S	6	3	3	0.5	1.0	1	3	1	0	0	0	0	0	0	1	0	0	0	0	0	0	0	0	0	W	20-13
12/08	at Cardinals	S	3	2	1	1.0	5.0	1	5	1	0	0	0	0	0	0	0	0	0	0	0	0	0	0	0	0	W	23-17
12/15	Bills	S	9	5	4	0.0	0.0	0	0	1	0	0	0	0	1	0	0	0	0	0	0	0	0	0	0	0	L	10-17
12/22	at Jets	S	6	2	4	0.0	0.0	0	0	1	0	0	0	0	0	0	0	0	0	0	0	0	0	0	0	0	L	10-16
12/29	at Ravens	S	4	3	1	1.0	7.0	1	7	2	0	0	0	0	1	0	0	0	0	0	0	0	0	0	0	0	L	10-28
2019 TO	PIATO	16-16	83	51	32	9.0	61 0	11	53	23	n	Λ	n	n	6	1	1	n	U	n	n	n	n	U	n	n	8-8	1

^{+ -} Overtime

2018 GAME-BY-GAME REGULAR-SEASON STATISTICS (STEELERS)

																			.,									
						TA	CKLES	3			- II	ITERC	EPTI	ONS			0. F	UMB				ST			MIS	C		
DATE	OPPONENT	P/S	TK	S	Α	SK	YDS	TFL	YDS	QBH	NO	YDS	LG	TD	PD	FF	FR	TD	YDS	TK	S	Α	FF	FR	S	Α	W/L	SCORE
09/09	at Browns	S	7	5	2	1.0	11.0	- 1	11	1	0	0	0	0	0	0	0	0	0	0	0	0	0	0	0	0	T	21-21
09/16	Chiefs	S	3	3	0	0.0	0.0	0	0	2	0	0	0	0	0	1	0	0	0	0	0	0	0	0	0	0	L	37-42
09/24	at Buccaneers	S	1	1	0	0.0	0.0	1	0	1	0	0	0	0	0	0	0	0	0	0	0	0	0	0	0	0	W	30-27
09/30	Ravens	S	5	2	3	0.0	0.0	0	0	0	0	0	0	0	0	0	0	0	0	0	0	0	0	0	0	0	L	14-26
10/07	Falcons	S	3	2	1	1.5	8.5	1	6	2	0	0	0	0	0	0	0	0	0	0	0	0	0	0	0	0	W	41-17
10/14	at Bengals	S	0	0	0	0.0	0.0	0	0	0	0	0	0	0	0	0	0	0	0	0	0	0	0	0	0	0	W	28-21
10/28	Browns	S	1	0	1	0.0	0.0	0	0	0	0	0	0	0	0	0	0	0	0	0	0	0	0	0	0	0	W	33-18
11/04	at Ravens	S	1	0	1	0.0	0.0	0	0	2	0	0	0	0	0	0	0	0	0	0	0	0	0	0	0	0	W	23-16
11/08	Panthers	S	3	2	1	2.0	15.0	2	15	2	0	0	0	0	0	0	0	0	0	0	0	0	0	0	0	0	W	52-21
11/18	at Jaguars	S	5	4	1	1.0	7.0	2	8	1	0	0	0	0	0	0	1	0	0	0	0	0	0	0	0	0	W	20-16
11/25	at Broncos	S	3	2	1	0.5	3.5	0	0	1	0	0	0	0	1	0	0	0	0	0	0	0	0	0	0	0	L	17-24
12/02	Chargers	S	4	1	3	0.0	0.0	1	0	2	0	0	0	0	1	0	0	0	0	0	0	0	0	0	0	0	L	30-33
12/09	at Raiders	S	6	4	2	0.0	0.0	0	0	0	0	0	0	0	0	0	0	0	0	0	0	0	0	0	0	0	L	21-24
12/16	Patriots	S	4	1	3	0.0	0.0	0	0	2	0	0	0	0	0	0	0	0	0	0	0	0	0	0	0	0	W	17-10
12/23	at Saints	S	3	0	3	0.0	0.0	0	0	0	0	0	0	0	1	0	0	0	0	0	0	0	0	0	0	0	L	28-31
12/30	Bengals	S	2	2	0	2.0	15.0	2	15	2	0	0	0	0	0	0	0	0	0	0	0	0	0	0	0	0	W	16-13
2018 TO	TALS	16-16	51	29	22	8.0	60.0	10	55	18	0	0	0	0	3	1	1	0	0	0	0	0	0	0	0	0	9-6-1	

2017 GAME-BY-GAME REGULAR-SEASON STATISTICS (STEELERS)

																			-									
						TA	CKLES				- II	ITERC	EPTI	ONS			0. F	UMB				ST			MIS	C		
DATE	OPPONENT	P/S	TK	S	Α	SK	YDS	TFL	YDS	QBH	NO	YDS	LG	TD	PD	FF	FR	TD	YDS	TK	S	Α	FF	FR	S	Α	W/L	SCORE
09/10	at Browns	S	3	1	2	1.0	4.0	1	4	1	0	0	0	0	0	0	0	0	0	0	0	0	0	0	0	0	W	21-18
09/17	Vikings	S	6	2	4	0.0	0.0	1	0	2	0	0	0	0	0	0	0	0	0	0	0	0	0	0	0	0	W	26-9
09/24	at Bears	S	3	3	0	0.0	0.0	0	0	0	0	0	0	0	0	0	0	0	0	0	0	0	0	0	0	0	L	17-23+
10/01	at Ravens	S	4	3	1	2.0	14.0	2	14	2	0	0	0	0	0	1	1	0	0	0	0	0	0	0	0	0	W	26-9
10/08	Jaguars	S	2	1	1	0.0	0.0	0	0	1	0	0	0	0	0	0	0	0	0	0	0	0	0	0	0	0	L	9-30
10/15	at Chiefs	S	2	2	0	0.0	0.0	0	0	1	0	0	0	0	0	0	0	0	0	0	0	0	0	0	0	0	W	19-13
10/22	Bengals	S	4	4	0	1.0	1.0	2	1	1	0	0	0	0	0	0	0	0	0	0	0	0	0	0	0	0	W	29-14
10/29	at Lions	S	3	3	0	1.0	11.0	2	12	2	0	0	0	0	0	0	0	0	0	0	0	0	0	0	0	0	W	20-15
11/12	at Colts	S	2	1	1	0.0	0.0	0	0	2	0	0	0	0	0	0	0	0	0	0	0	0	0	0	0	0	W	20-17
11/16	Titans	S	3	2	1	2.0	23.0	2	23	3	0	0	0	0	0	0	0	0	0	0	0	0	0	0	0	0	W	40-17
11/26	Packers	S	6	3	3	2.0	7.0	2	7	3	0	0	0	0	0	0	0	0	0	0	0	0	0	0	0	0	W	31-28
12/04	at Bengals	S	1	1	0	0.0	0.0	1	1	0	0	0	0	0	1	0	0	0	0	0	0	0	0	0	0	0	W	23-20
12/10	Ravens	S	1	0	1	0.0	0.0	0	0	0	0	0	0	0	1	0	0	0	0	0	0	0	0	0	0	0	W	39-38
12/17	Patriots	S	1	1	0	1.0	8.0	1	8	2	0	0	0	0	1	0	0	0	0	0	0	0	0	0	0	0	L	24-27
12/25	at Texans	S	4	3	1	2.0	3.0	2	8	2	0	0	0	0	0	1	0	0	0	0	0	0	0	0	0	0	W	34-6
12/31	Browns											IN	ACT	ΙVΕ													W	28-24
2017 TO	TALS	15-15	45	30	15	12 0	71 0	16	78	22	0	0	n	0	3	2	1	U	0	0	n	n	n	U	n	n	13-3	

^{+ -} Overtime

						T/	ACKLE	S			- II	ITERC	EPTI	ONS			0. F	UMB				ST			MIS	0		
DATE	OPPONENT	P/S	TK	S	Α	SK	YDS	TFL	YDS	QBH	NO	YDS	LG	TD	PD	FF	FR	TD	YDS	TK	S	Α	FF	FR	S	Α	W/L	SCORE
09/12	at Redskins	S	2	1	1	0.0	0.0	0	0	0	0	0	0	0	0	0	0	0	0	0	0	0	0	0	0	0	W	38-16
09/18	Bengals	S	2	2	0	0.0	0.0	0	0	0	0	0	0	0	2	0	1	0	1	0	0	0	0	0	0	0	W	24-16
09/25	at Eagles	S	5	4	1	0.0	0.0	0	0	0	0	0	0	0	0	0	0	0	0	0	0	0	0	0	0	0	L	3-34
10/02	Chiefs	S	7	7	0	3.0	16.0	3	16	3	0	0	0	0	2	0	0	0	0	0	0	0	0	0	0	0	W	43-14
10/09	Jets	S	1	1	0	0.0	0.0	0	0	1	0	0	0	0	0	0	0	0	0	0	0	0	0	0	0	0	W	31-13
10/16	at Dolphins											ONIN	IACT	IVE L	IST												L	15-30
10/23	Patriots											- 1	NAC [*]	IVE													L	16-27
11/06	at Ravens	S	2	1	1	0.0	0.0	1	2	1	0	0	0	0	0	0	0	0	0	0	0	0	0	0	0	0	L	14-21
11/13	Cowboys	S	2	1	1	0.0	0.0	0	0	0	0	0	0	0	0	0	0	0	0	0	0	0	0	0	0	0	L	30-35
2016 TC	TALS	7-7	21	17	4	3.0	16.0	4	18	5	0	0	0	0	4	0	1	0	1	0	0	0	0	0	0	0	4-5	

						TA	CKLES	3			IN	TERC	EPTI	ONS			0. FI	JMB				ST			MIS	C		
DATE	OPPONENT	P/S	TK	S	Α	SK	YDS	TFL	YDS	QBH	NO	YDS	LG	TD	PD	FF	FR	TD	YDS	TK	S	Α	FF	FR	S	Α	W/L	SCORE
09/10	at Patriots	S	4	1	3	0.0	0.0	0	0	0	0	0	0	0	0	0	0	0	0	0	0	0	0	0	0	0	L	21-28
09/20	49ers	S	5	5	0	1.0	7.0	2	11	1	0	0	0	0	0	0	0	0	0	0	0	0	0	0	0	0	W	43-18
09/27	at Rams	S	1	0	1	0.0	0.0	0	0	0	0	0	0	0	0	0	0	0	0	0	0	0	0	0	0	0	W	12-6
10/01	Ravens	S	7	7	0	1.0	0.0	2	15	1	0	0	0	0	0	1	0	0	0	0	0	0	0	0	0	0	L	20-23+
10/12	at Chargers	S	1	1	0	0.0	0.0	0	0	2	0	0	0	0	0	0	0	0	0	0	0	0	0	0	0	0	W	24-20
10/18	Cardinals	S	2	2	0	0.0	0.0	2	5	2	0	0	0	0	0	0	0	0	0	0	0	0	0	0	0	0	W	25-13
10/25	at Chiefs	S	4	3	1	1.0	5.0	- 1	5	1	0	0	0	0	0	0	0	0	0	0	0	0	0	0	0	0	L	13-23
11/01	Bengals	S	3	1	2	0.0	0.0	1	1	0	0	0	0	0	1	0	0	0	0	0	0	0	0	0	0	0	L	10-16
11/08	Raiders	S	8	6	2	0.0	0.0	1	0	0	0	0	0	0	0	0	0	0	0	0	0	0	0	0	0	0	W	38-35
11/15	Browns	S	3	2	1	1.0	3.0	2	8	1	0	0	0	0	0	0	0	0	0	0	0	0	0	0	0	0	W	30-9
11/29	at Seahawks	S	3	1	2	1.0	8.0	1	8	2	0	0	0	0	0	0	0	0	0	0	0	0	0	0	0	0	L	30-39
12/06	Colts	S	2	1	1	0.0	0.0	0	0	0	0	0	0	0	0	0	0	0	0	0	0	0	0	0	0	0	W	45-10
12/13	at Bengals	S	2	2	0	1.0	4.0	1	4	1	0	0	0	0	1	0	0	0	0	0	0	0	0	0	0	0	W	33-20
12/20	Broncos	S	2	1	1	1.0	8.0	1	8	2	0	0	0	0	0	0	0	0	0	0	0	0	0	0	0	0	W	34-27
12/27	at Ravens	S	6	5	1	0.0	0.0	1	4	0	0	0	0	0	0	0	0	0	0	0	0	0	0	0	0	0	L	17-20
01/03	at Browns	S	1	1	0	0.0	0.0	0	0	0	0	0	0	0	0	0	0	0	0	0	0	0	0	0	0	0	W	28-12
2015 TO	TALS	16-16	54	39	15	7.0	35.0	15	69	13	0	0	0	0	2	1	0	0	0	0	0	0	0	0	0	0	10-6	

⁺ Overtime

2014 GAME-BY-GAME REGULAR-SEASON STATISTICS (STEELERS)

																	•		•									
						T#	CKLES	\$			- II	ITERC	EPTI	ONS			0. F	UMB				ST			MIS	C		
DATE	OPPONENT	P/S	TK	S	Α	SK	YDS	TFL	YDS	QBH	NO	YDS	LG	TD	PD	FF	FR	TD	YDS	TK	S	Α	FF	FR	S	Α	W/L	SCORE
09/07	Browns	S	4	3	1	1.0	6.0	2	8	1	0	0	0	0	0	0	0	0	0	0	0	0	0	0	0	0	W	30-27
09/11	at Ravens	S	7	2	5	0.0	0.0	0	0	0	0	0	0	0	0	0	0	0	0	0	0	0	0	0	0	0	L	6-26
09/21	at Panthers	S	1	1	0	0.0	0.0	0	0	2	0	0	0	0	0	0	0	0	0	0	0	0	0	0	0	0	W	37-19
09/28	Buccaneers	S	2	2	0	1.0	15.0	2	19	1	0	0	0	0	0	0	0	0	0	0	0	0	0	0	0	0	L	24-27
10/05	at Jaguars	S	1	0	1	0.0	0.0	0	0	0	0	0	0	0	0	0	0	0	0	0	0	0	0	0	0	0	W	17-9
10/12	at Browns	S	4	2	2	1.0	7.0	1	7	1	0	0	0	0	0	0	0	0	0	0	0	0	0	0	0	0	L	10-31
10/20	Texans	S	3	3	0	0.0	0.0	0	0	0	0	0	0	0	0	0	0	0	0	0	0	0	0	0	0	0	W	30-23
10/26	Colts	S	0	0	0	0.0	0.0	0	0	0	0	0	0	0	1	0	0	0	0	0	0	0	0	0	0	0	W	51-34
11/02	Ravens	S	2	2	0	0.0	0.0	1	2	1	0	0	0	0	0	0	0	0	0	0	0	0	0	0	0	0	W	43-23
11/09	at Jets	S	6	4	2	1.0	0.0	1	0	2	0	0	0	0	0	0	0	0	0	0	0	0	0	0	0	0	L	13-20
11/17	at Titans	S	2	1	1	0.0	0.0	0	0	1	0	0	0	0	0	0	0	0	0	0	0	0	0	0	0	0	W	27-24
11/30	Saints	S	4	3	1	0.0	0.0	1	4	1	0	0	0	0	1	0	0	0	0	0	0	0	0	0	0	0	L	32-35
12/07	at Bengals	S	4	1	3	1.0	2.0	1	0	1	0	0	0	0	0	0	0	0	0	0	0	0	0	0	0	0	W	42-21
12/14	at Falcons	S	2	1	1	0.0	0.0	0	0	1	0	0	0	0	1	0	0	0	0	0	0	0	0	0	0	0	W	27-20
12/21	Chiefs	S	4	2	2	1.5	10.0	1	7	3	0	0	0	0	0	0	0	0	0	0	0	0	0	0	0	0	W	20-12
12/28	Bengals	S	7	6	1	1.0	7.0	1	7	1	0	0	0	0	1	0	0	0	0	0	0	0	0	0	0	0	W	27-17
2014 TC	TALS	16-16	53	33	20	7.5	47.0	11	54	16	0	0	0	0	4	0	0	0	0	0	0	0	0	0	0	0	11-5	

2013 GAME-BY-GAME REGULAR-SEASON STATISTICS (STEELERS)

						T/	CKLES	S			- II	ITERC	EPT	ONS			0. FI	JMB				ŝΤ			MIS	C		
DATE	OPPONENT	P/S	TK	S	Α	SK	YDS	TFL	YDS	QBH	NO	YDS	LG	TD	PD	FF	FR	TD	YDS	TK	S	Α	FF	FR	S	Α	W/L	SCORE
09/08	Titans	P	1	1	0	0.0	0.0	0	0	0	0	0	0	0	0	0	0	0	0	0	0	0	0	0	0	0	L	9-16
09/16	at Bengals	P	0	0	0	0.0	0.0	0	0	2	0	0	0	0	1	0	0	0	0	0	0	0	0	0	0	0	L	10-20
09/22	Bears	S	1	1	0	0.0	0.0	0	0	0	0	0	0	0	0	0	0	0	0	0	0	0	0	0	0	0	L	23-40
09/29	at Vikings	P	0	0	0	0.0	0.0	0	0	0	0	0	0	0	1	0	0	0	0	0	0	0	0	0	0	0	L	27-34
10/13	at Jets	S	2	1	1	0.0	0.0	0	0	1	0	0	0	0	0	0	0	0	0	0	0	0	0	0	0	0	W	19-6
10/20	Ravens	S	1	1	0	0.0	0.0	0	0	0	0	0	0	0	0	0	0	0	0	0	0	0	0	0	0	0	W	19-16
10/27	at Raiders	S	6	3	3	0.0	0.0	0	0	0	0	0	0	0	1	0	0	0	0	0	0	0	0	0	0	0	L	18-21
11/03	at Patriots	S	5	2	3	1.0	8.0	1	8	2	0	0	0	0	0	0	0	0	0	0	0	0	0	0	0	0	L	31-55
11/10	Bills	S	6	5	1	1.0	11.0	1	11	1	0	0	0	0	0	0	0	0	0	0	0	0	0	0	0	0	W	23-10
11/17	Lions	S	6	5	1	0.0	0.0	0	0	0	0	0	0	0	2	0	0	0	0	0	0	0	0	0	0	0	W	37-27
11/24	at Browns	S	2	1	1	1.0	7.0	1	7	1	0	0	0	0	0	0	1	0	8	0	0	0	0	0	0	0	W	27-11
11/28	at Ravens	S	7	2	5	0.0	0.0	1	8	0	0	0	0	0	0	0	0	0	0	0	0	0	0	0	0	0	L	20-22
12/08	Dolphins	S	10	7	3	1.0	8.0	1	8	1	0	0	0	0	1	0	0	0	0	0	0	0	0	0	0	0	L	28-34
12/15	Bengals	S	3	1	2	0.0	0.0	0	0	0	0	0	0	0	0	0	0	0	0	0	0	0	0	0	0	0	W	30-20
12/22	at Packers	S	6	3	3	0.0	0.0	0	0	0	0	0	0	0	1	0	0	0	0	0	0	0	0	0	0	0	W	38-31
12/29	Browns	S	3	2	1	1.0	7.0	2	9	2	0	0	0	0	0	0	0	0	0	0	0	0	0	0	0	0	W	20-7
2013 TO	TALS	16-13	59	35	24	5.0	41.0	7	51	10	0	0	0	0	7	0	1	0	8	0	0	0	0	0	0	0	8-8	

| | | | | | TA | CKLE | S

 | | | IN
 | TERC | EPTI | ONS | | | 0. Fl | UMB | | | | ST
 |
 | | MIS
 | C | | |
|------------|---|---|---|---|--|----------
--
--
--|--|--|---|--|--|---|--
---|--|---|---|--|---

--|---
--|--|---
---|
| OPPONENT | P/S | TK | S | Α | SK | YDS | TFL

 | YDS | QBH | NO
 | YDS | LG | TD | PD | FF | FR | TD | YDS | TK | S | Α
 | FF
 | FR | S
 | Α | W/L | SCORE |
| at Broncos | Р | 3 | 2 | 1 | 0.0 | 0.0 | 0

 | 0 | 0 | 0
 | 0 | 0 | 0 | 0 | 0 | 0 | 0 | 0 | 0 | 0 | 0
 | 0
 | 0 | 0
 | 0 | L | 19-31 |
| Jets | P | 1 | 1 | 0 | 1.0 | 3.0 | 1

 | 0 | 1 | 0
 | 0 | 0 | 0 | 0 | 0 | 0 | 0 | 0 | 0 | 0 | 0
 | 0
 | 0 | 0
 | 0 | W | 27-10 |
| at Raiders | P | 0 | 0 | 0 | 0.0 | 0.0 | 0

 | 0 | 0 | 0
 | 0 | 0 | 0 | 0 | 0 | 0 | 0 | 0 | 0 | 0 | 0
 | 0
 | 0 | 0
 | 0 | L | 31-34 |
| Eagles | P | 0 | 0 | 0 | 0.0 | 0.0 | 0

 | 0 | 0 | 0
 | 0 | 0 | 0 | 0 | 0 | 0 | 0 | 0 | 0 | 0 | 0
 | 0
 | 0 | 0
 | 0 | W | 16-14 |
| at Titans | P | 1 | 0 | 1 | 0.0 | 0.0 | 0

 | 0 | 0 | 0
 | 0 | 0 | 0 | 0 | 0 | 0 | 0 | 0 | 0 | 0 | 0
 | 0
 | 0 | 0
 | 0 | L | 23-26 |
| at Bengals | Р | 1 | 1 | 0 | 0.0 | 0.0 | 0

 | 0 | 0 | 0
 | 0 | 0 | 0 | 0 | 0 | 0 | 0 | 0 | 0 | 0 | 0
 | 0
 | 0 | 0
 | 0 | W | 24-17 |
| Redskins | P | 3 | 2 | 1 | 0.0 | 0.0 | 0

 | 0 | 0 | 0
 | 0 | 0 | 0 | 0 | 0 | 0 | 0 | 0 | 0 | 0 | 0
 | 0
 | 0 | 0
 | 0 | W | 27-12 |
| at Giants | P | 0 | 0 | 0 | 0.0 | 0.0 | 0

 | 0 | 0 | 0
 | 0 | 0 | 0 | 0 | 0 | 0 | 0 | 0 | 0 | 0 | 0
 | 0
 | 0 | 0
 | 0 | W | 24-20 |
| Chiefs | P | 0 | 0 | 0 | 0.0 | 0.0 | 0

 | 0 | 0 | 0
 | 0 | 0 | 0 | 0 | 0 | 0 | 0 | 0 | 0 | 0 | 0
 | 0
 | 0 | 0
 | 0 | W | 16-13+ |
| Ravens | Р | 2 | 2 | 0 | 0.0 | 0.0 | 0

 | 0 | 0 | 0
 | 0 | 0 | 0 | 0 | 0 | 0 | 0 | 0 | 0 | 0 | 0
 | 0
 | 0 | 0
 | 0 | L | 10-13 |
| at Browns | Р | 1 | 1 | 0 | 0.0 | 0.0 | 0

 | 0 | 0 | 0
 | 0 | 0 | 0 | 0 | 0 | 0 | 0 | 0 | 0 | 0 | 0
 | 0
 | 0 | 0
 | 0 | L | 14-20 |
| at Ravens | Р | 0 | 0 | 0 | 0.0 | 0.0 | 0

 | 0 | 0 | 0
 | 0 | 0 | 0 | 0 | 0 | 0 | 0 | 0 | 0 | 0 | 0
 | 0
 | 0 | 0
 | 0 | W | 23-20 |
| Chargers | Р | 1 | 1 | 0 | 0.0 | 0.0 | 0

 | 0 | 1 | 0
 | 0 | 0 | 0 | 0 | 0 | 0 | 0 | 0 | 0 | 0 | 0
 | 0
 | 0 | 0
 | 0 | L | 24-34 |
| at Cowboys | Р | 1 | 1 | 0 | 0.0 | 0.0 | 0

 | 0 | 0 | 0
 | 0 | 0 | 0 | 0 | 0 | 0 | 0 | 0 | 0 | 0 | 0
 | 0
 | 0 | 0
 | 0 | L | 24-27+ |
| Bengals | P | 2 | 1 | 1 | 0.0 | 0.0 | 1

 | 0 | 0 | 0
 | 0 | 0 | 0 | 0 | 0 | 0 | 0 | 0 | 0 | 0 | 0
 | 0
 | 0 | 0
 | 0 | L | 10-13 |
| Browns | P | 4 | 1 | 3 | 0.5 | 2.0 | 0

 | 0 | 1 | 0
 | 0 | 0 | 0 | 0 | 0 | 0 | 0 | 0 | 0 | 0 | 0
 | 0
 | 0 | 0
 | 0 | W | 24-10 |
| TALS | 16-0 | 20 | 13 | 7 | 1.5 | 5.0 | 2

 | 0 | 3 | 0
 | 0 | 0 | 0 | 0 | 0 | 0 | 0 | 0 | 0 | 0 | 0
 | 0
 | 0 | 0
 | 0 | 8-8 | |
| | at Broncos Jets Jets at Raiders Eagles at Titans at Bengals Redskins at Giants Chiefs Ravens at Browns at Ravens Chargers at Cowboys Bengals Browns | at Broncos P Jets p Jets at Raiders P Eagles P at Titans P at Bengals P Redskins P at Giants P Chiefs P at Browns P at Browns P at Ravens P chargers P at Cowboys P Bengals P Browns P Browns P | at Broncos P 3 Jets P 1 at Raiders P 0 Eagles P 0 at Titans P 1 at Bengals P 1 at Bengals P 0 Chiefs P 0 Chiefs P 0 Cthefs P 1 at Ravens P 1 bengals P 1 Bengals P 2 Browns | at Broncos P 3 2 2 Jets P 1 1 at Raiders P 0 0 Eagles P 0 0 at Titans P 1 0 at Titans P 1 0 at Bengals P 1 1 at Glants P 0 0 Chiefs P 0 0 0 Ravens P 2 2 at Glants P 0 0 0 Chiefs P 0 0 0 Chargers P 1 1 at Ravens P 1 1 at Ravens P 1 1 at Ravens P 1 1 Bengals P 1 1 Bengals P 2 1 Browns P 2 1 Browns P 2 1 Browns P 4 1 Browns P 2 1 Browns P 4 1 Browns P 4 1 Browns P 4 1 | at Broncos P 3 2 1 1 Jets P 1 1 0 at Raiders P 0 0 0 0 Eagles P 0 0 0 0 Eagles P 1 0 1 1 0 at Titans P 1 1 1 0 at Bengals P 3 2 1 at Giants P 3 2 1 at Giants P 0 0 0 0 Chiefs P 0 0 0 0 Ravens P 2 2 0 at Browns P 1 1 0 Chargers P 1 1 1 Chargers P 1 1 Chargers P 1 1 Chargers P 1 1 1 Chargers P 1 1 Chargers P 1 1 Chargers P 1 1 Ch | OPPONENT | OPPONENT P/S TK S A SK VDS at Broncos P 3 2 1 0.0 0.0 Jets P 1 1 0 1 0.0 0.0 at Raiders P 0 <td>at Broncos P 3 2 1 0.0 0.0 0 Jets P 1 1 0 1.0 3.0 1 at Raiders P 0 0 0.0 0.0 0.0 0</td> <td>OPPONENT P/S TK S A SK VDS TFIL VDS at Broncos P 3 2 1 0.0 0.0 <</td> <td>OPPONENT P/S TK S A SK VDS TFL VDS QBH at Broncos P 3 2 1 0.0 0.0 0</td> <td>OPPONENT P/S TK S A SK VDS TFL VDS QBH NO at Broncos P 3 2 1 0.0 <</td> <td>OPPONENT P/S TK S A SK VDS TFL VDS QBH NO VDS at Broncos P 3 2 1 0.0 0.0 0</td> <td>OPPONENT P/S TK S A SK VDS TFL VDS QBH NO VDS LG at Broncos P 3 2 1 0.0 0.0 0</td> <td>OPPONENT P/S TK S A SK VDS TFL VDS QBH NO VDS LG TD Jets P 3 2 1 0.0 0.0 <</td> <td>OPPONENT P/S TK S A SK YDS TFL VDS QBH NO
 VDS LG TD PD at Broncos P 3 2 1 0.0 0.0 0</td> <td>OPPONENT P/S TK S A SK VDS TFL VDS QBH NO VDS LG TD PD FF at Broncos P 3 2 1 0.0 0</td> <td>OPPONENT P/S TK S A SK VDS TFL VDS QBH NO VDS LG TD PD FF FR at Broncos P 3 2 1 0.0 0</td> <td>OPPONENT P/S TK S A SK VDS TFL VDS QBH NO VDS LG TD PD FF R TD Jets P 3 2 1 0.0 0</td> <td>OPPONENT P/S TK S A SK VDS TFL VDS QBH NO VDS LG TD PD FF FR TD VDS at Broncos P 3 2 1 0.0 0</td> <td>OPPONENT P/S TK S. A. SK. VDS. TFL. VDS. QBH. NO. VDS. LG. TD. PD. FF. FR. TD. VDS. TK. at Broncos. P 3.2 1.0.0.0.0.0.0.0.0.0.0.0.0.0.0.0.0.0.0.0</td> <td>OPPONENT P/S TK S A SK VDS TFL VDS LG TD PD FF FR TD VDS TK S A SK VDS TFL VDS LG TD PD FF FR TD VDS TK S A SK VDS TFL VDS LG TD PD FF FR TD VDS TK S a SK VDS TW 0<td>OPPONENT P/S TK S A SK VDS TFL VDS QBH NO VDS LG TD PD FF FR TD VDS TK S A SK VDS TFL VDS QBH NO VDS LG TD PD FF FR TD VDS TK S A at Broncos P 1 0<td>OPPONENT P/S TK S A SK VDS TFL VDS QBH NO VDS LG TD PD FF R TD VDS TK S A SK VDS TFL VDS QBH NO VDS LG TD PD FF R TD VDS TK S A FF Jets P 1 0 1 0</td><td>OPPONENT P/S TK S. A SK VDS TFL VDS QBH NO VDS LG TD PD FF R TD VDS TK S. A FF FR A FF R TD VDS TK S. A FF FR A FF R TD VDS TK S. A FF FR A FF R TD VD O 0<td>OPPONENT P/S TK S. A SK VDS TF VDS QBH NO VDS LG
 TD PD FF R TD VDS TK S. A FF FR S at Broncos P 3 2 1 0.0 <td< td=""><td>OPPONENT P/S TK S. A. SK VDS. TFL. YDS. QBH NO. YDS. LG TD. PD. FF. FR. TD. YDS. TK. S. A. FF. FR. S. A. at Broncos P. 3. 2. 1 0.0<</td><td>OPPONENT P/S TK S. A SK VDS TFL VDS QBH NO VDS LG TD PD FF R TD VDS TK S. A FF FR NO VDS TL TD VDS LG TD PD FF R TD VDS TK S. A FF FR NO 00 0</td></td<></td></td></td></td> | at Broncos P 3 2 1 0.0 0.0 0 Jets P 1 1 0 1.0 3.0 1 at Raiders P 0 0 0.0 0.0 0.0 0 | OPPONENT P/S TK S A SK VDS TFIL VDS at Broncos P 3 2 1 0.0 0.0 < | OPPONENT P/S TK S A SK VDS TFL VDS QBH at Broncos P 3 2 1 0.0 0.0 0 | OPPONENT P/S TK S A SK VDS TFL VDS QBH NO at Broncos P 3 2 1 0.0 < | OPPONENT P/S TK S A SK VDS TFL VDS QBH NO VDS at Broncos P 3 2 1 0.0 0.0 0 | OPPONENT P/S TK S A SK VDS TFL VDS QBH NO VDS LG at Broncos P 3 2 1 0.0 0.0 0 | OPPONENT P/S TK S A SK VDS TFL VDS QBH NO VDS LG TD Jets P 3 2 1 0.0 0.0 0 0 0 0 0
 0 < | OPPONENT P/S TK S A SK YDS TFL VDS QBH NO VDS LG TD PD at Broncos P 3 2 1 0.0 0.0 0 | OPPONENT P/S TK S A SK VDS TFL VDS QBH NO VDS LG TD PD FF at Broncos P 3 2 1 0.0 0 | OPPONENT P/S TK S A SK VDS TFL VDS QBH NO VDS LG TD PD FF FR at Broncos P 3 2 1 0.0 0 | OPPONENT P/S TK S A SK VDS TFL VDS QBH NO VDS LG TD PD FF R TD Jets P 3 2 1 0.0 0 | OPPONENT P/S TK S A SK VDS TFL VDS QBH NO VDS LG TD PD FF FR TD VDS at Broncos P 3 2 1 0.0 0 | OPPONENT P/S TK S. A. SK. VDS. TFL. VDS. QBH. NO. VDS. LG. TD. PD. FF. FR. TD. VDS. TK. at Broncos. P 3.2 1.0.0.0.0.0.0.0.0.0.0.0.0.0.0.0.0.0.0.0 | OPPONENT P/S TK S A SK VDS TFL VDS LG TD PD FF FR TD VDS TK S A SK VDS TFL VDS LG TD PD FF FR TD VDS TK S A SK VDS TFL VDS LG TD PD FF FR TD VDS TK S a SK VDS TW 0 <td>OPPONENT P/S TK S A SK VDS TFL VDS QBH NO VDS LG TD PD FF FR TD VDS TK S A SK VDS TFL VDS QBH NO VDS LG TD PD FF FR TD VDS TK S A at Broncos P 1 0<td>OPPONENT P/S TK S A SK VDS TFL VDS QBH NO VDS LG TD PD FF R TD VDS TK S A SK VDS TFL VDS QBH NO VDS LG TD PD FF R TD VDS TK S A FF Jets P 1 0 1 0</td><td>OPPONENT P/S TK S. A SK VDS TFL VDS QBH NO VDS LG TD PD FF R TD VDS TK S. A FF FR A FF R TD VDS TK S. A FF FR
A FF R TD VDS TK S. A FF FR A FF R TD VD O 0<td>OPPONENT P/S TK S. A SK VDS TF VDS QBH NO VDS LG TD PD FF R TD VDS TK S. A FF FR S at Broncos P 3 2 1 0.0 <td< td=""><td>OPPONENT P/S TK S. A. SK VDS. TFL. YDS. QBH NO. YDS. LG TD. PD. FF. FR. TD. YDS. TK. S. A. FF. FR. S. A. at Broncos P. 3. 2. 1 0.0<</td><td>OPPONENT P/S TK S. A SK VDS TFL VDS QBH NO VDS LG TD PD FF R TD VDS TK S. A FF FR NO VDS TL TD VDS LG TD PD FF R TD VDS TK S. A FF FR NO 00 0</td></td<></td></td></td> | OPPONENT P/S TK S A SK VDS TFL VDS QBH NO VDS LG TD PD FF FR TD VDS TK S A SK VDS TFL VDS QBH NO VDS LG TD PD FF FR TD VDS TK S A at Broncos P 1 0 <td>OPPONENT P/S TK S A SK VDS TFL VDS QBH NO VDS LG TD PD FF R TD VDS TK S A SK VDS TFL VDS QBH NO VDS LG TD PD FF R TD VDS TK S A FF Jets P 1 0 1 0</td> <td>OPPONENT P/S TK S. A SK VDS TFL VDS QBH NO VDS LG TD PD FF R TD VDS TK S. A FF FR A FF R TD VDS TK S. A FF FR A FF R TD VDS TK S. A FF FR A FF R TD VD O 0<td>OPPONENT P/S TK S. A SK VDS TF VDS QBH NO VDS LG TD PD FF R TD VDS TK S. A FF FR S at Broncos P 3 2 1 0.0 <td< td=""><td>OPPONENT P/S TK S. A. SK VDS. TFL. YDS. QBH NO. YDS. LG TD. PD. FF. FR. TD. YDS. TK. S. A. FF. FR. S. A. at Broncos P. 3. 2. 1 0.0<</td><td>OPPONENT P/S TK S. A SK VDS TFL VDS QBH NO VDS LG TD PD FF R TD VDS TK S. A FF FR
NO VDS TL TD VDS LG TD PD FF R TD VDS TK S. A FF FR NO 00 0</td></td<></td></td> | OPPONENT P/S TK S A SK VDS TFL VDS QBH NO VDS LG TD PD FF R TD VDS TK S A SK VDS TFL VDS QBH NO VDS LG TD PD FF R TD VDS TK S A FF Jets P 1 0 1 0 | OPPONENT P/S TK S. A SK VDS TFL VDS QBH NO VDS LG TD PD FF R TD VDS TK S. A FF FR A FF R TD VDS TK S. A FF FR A FF R TD VDS TK S. A FF FR A FF R TD VD O 0 <td>OPPONENT P/S TK S. A SK VDS TF VDS QBH NO VDS LG TD PD FF R TD VDS TK S. A FF FR S at Broncos P 3 2 1 0.0 <td< td=""><td>OPPONENT P/S TK S. A. SK VDS. TFL. YDS. QBH NO. YDS. LG TD. PD. FF. FR. TD. YDS. TK. S. A. FF. FR. S. A. at Broncos P. 3. 2. 1 0.0<</td><td>OPPONENT P/S TK S. A SK VDS TFL VDS QBH NO VDS LG TD PD FF R TD VDS TK S. A FF FR NO VDS TL TD VDS LG TD PD FF R TD VDS TK S. A FF FR NO 00 0</td></td<></td> | OPPONENT P/S TK S. A SK VDS TF VDS QBH NO VDS LG TD PD FF R TD VDS TK S. A FF FR S at Broncos P 3 2 1 0.0 0 <td< td=""><td>OPPONENT P/S TK S. A. SK VDS. TFL. YDS. QBH NO. YDS. LG TD. PD. FF. FR. TD. YDS. TK. S. A. FF. FR. S. A. at Broncos P. 3. 2. 1 0.0<</td><td>OPPONENT P/S TK S. A SK VDS TFL VDS QBH NO VDS LG TD PD FF R TD VDS TK S. A FF FR NO VDS TL TD VDS LG TD PD FF R TD VDS TK S. A FF FR NO 00 0</td></td<> | OPPONENT P/S TK S. A. SK VDS. TFL. YDS. QBH NO. YDS. LG TD. PD. FF. FR. TD. YDS. TK. S. A. FF. FR.
S. A. at Broncos P. 3. 2. 1 0.0< | OPPONENT P/S TK S. A SK VDS TFL VDS QBH NO VDS LG TD PD FF R TD VDS TK S. A FF FR NO VDS TL TD VDS LG TD PD FF R TD VDS TK S. A FF FR NO 00 0 |

																			-									
						T/	ACKLE	S			- 11	ITERC	EPTI	ONS			0. F	UMB				ST			MIS	0		
DATE	OPPONENT	P/S	TK	S	Α	SK	YDS	TFL	YDS	QBH	NO	YDS	LG	TD	PD	FF	FR	TD	YDS	TK	S	Α	FF	FR	S	Α	W/L	SCORE
09/11	at Ravens	Р	1	1	0	0.0	0.0	0	0	0	0	0	0	0	0	0	0	0	0	0	0	0	0	0	0	0	L	7-35
09/18	Seahawks	P	0	0	0	0.0	0.0	0	0	0	0	0	0	0	0	0	0	0	0	0	0	0	0	0	0	0	W	24-0
09/25	at Colts	P	0	0	0	0.0	0.0	0	0	0	0	0	0	0	0	0	0	0	0	0	0	0	0	0	0	0	W	23-20
10/02	at Texans	P	2	2	0	0.0	0.0	0	0	1	0	0	0	0	0	0	0	0	0	0	0	0	0	0	0	0	L	10-17
10/09	Titans	P	2	2	0	1.0	8.0	0	0	1	0	0	0	0	0	1	0	0	0	0	0	0	0	0	0	0	W	38-17
10/16	Jaguars	P	0	0	0	0.0	0.0	0	0	0	0	0	0	0	0	0	0	0	0	0	0	0	0	0	0	0	W	17-13
10/23	at Cardinals	P	0	0	0	0.0	0.0	0	0	0	0	0	0	0	0	0	0	0	0	0	0	0	0	0	0	0	W	32-20
10/30	Patriots	P	0	0	0	0.0	0.0	0	0	0	0	0	0	0	0	0	0	0	0	0	0	0	0	0	0	0	W	25-17
11/06	Ravens	P	0	0	0	0.0	0.0	0	0	0	0	0	0	0	0	0	0	0	0	0	0	0	0	0	0	0	L	20-23
11/13	at Bengals	P	0	0	0	0.0	0.0	0	0	0	0	0	0	0	0	0	0	0	0	0	0	0	0	0	0	0	W	24-17
11/27	at Chiefs	P	2	2	0	0.0	0.0	0	0	0	0	0	0	0	0	0	0	0	0	0	0	0	0	0	0	0	W	13-9
12/04	Bengals	Р	1	0	1	0.0	0.0	0	0	0	0	0	0	0	0	0	0	0	0	0	0	0	0	0	0	0	W	35-7
12/08	Browns	Р	0	0	0	0.0	0.0	0	0	1	0	0	0	0	0	0	0	0	0	0	0	0	0	0	0	0	W	14-3
12/19	at 49ers	Р	0	0	0	0.0	0.0	0	0	0	0	0	0	0	1	0	0	0	0	0	0	0	0	0	0	0	L	3-20
12/24	Rams	Р	3	3	0	0.0	0.0	0	0	0	0	0	0	0	0	0	0	0	0	0	0	0	0	0	0	0	W	27-0
01/01	at Browns	Р	0	0	0	0.0	0.0	0	0	0	0	0	0	0	0	0	0	0	0	0	0	0	0	0	0	0	W	13-9
2011 TO	PIATO	16-0	11	10	1	1 0	8 0	n	n	3	n	n	n	n	1	1	n	n	n	n	n	n	n	n	n	n	12-4	



CONNOR HEYWARD

HEIGHT: 6-0 WEIGHT: 230 COLLEGE: Michigan State BORN: January 22, 1999

BIRTHPLACE Duluth, GA HOW ACQUIRED: D6 22 NFL EXPERIENCE: R



		(CONNOR	HEYWARD':	S NFL REGU	LAR SEASOI	N RUSHIN	G/RECEIV	ING STATIS	TICS			
					REC	EIVING				RU:	SHING		
DATE	TEAM	GP	GS	NO.	YDS.	AVG.	LG	TD	NO.	YDS.	AVG.	LG	TD
2022	Steelers	7	0	5	67	13.4	45	0	0	0	0.0	0	0
NFL TO	TALS	7	0	5	67	13.4	45	0	0	0	0.0	0	0

			CONNOR	HEYWARD'S	NFL REGUI	LAR SEAS(ON RETURN S	STATISTICS				
			KICKOFF	RETURNS					PUNT RETU	RNS		
DATE	TEAM	RET.	YDS.	AVG.	LG	TD	NO.	FC	YDS.	AVG.	LG	TD
2022	Steelers	0	0	0.0	0	0	0	0	0	0.0	0	0
NFL TO	TALS	0	0	0.0	0	0	0	0	0	0.0	0	0

SINGLE-GAME HIGHS: RECEIVING

Receptions 2 vs. Tampa Bay Buccaneers, Oct 16, 2022

2 at Buffalo Bills, Oct 09, 2022

49 vs. Tampa Bay Buccaneers, Oct 16, 2022 12 at Buffalo Bills, Oct 09, 2022

Longest Receptions 45 vs. Tampa Bay Buccaneers, Oct 16, 2022

7 at Buffalo Bills, Oct 09, 2022

49 vs. Tampa Bay Buccaneers, Oct 16, 2022

12 at Buffalo Bills, Oct 09, 2022

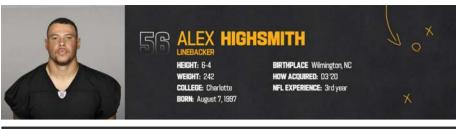
2022 GAME-BY-GAME REGULAR-SEASON STATISTICS (STEELERS)

All-Purpose Yards

				REC	EIVING				RUS	HING				
DATE	OPPONENT	P/S	NO.	YDS.	AVG.	LG	TD	NO.	YDS.	AVG.	LG	TD	W/L	SCORE
09/11	at Bengals	Р	0	0	0.0	0	0	0	0	0.0	0	0	W	23-20+
09/18	Patriots	P	0	0	0.0	0	0	0	0	0.0	0	0	L	14-17
09/22	at Browns	P	0	0	0.0	0	0	0	0	0.0	0	0	L	17-29
10/02	Jets	P	0	0	0.0	0	0	0	0	0.0	0	0	L	20-24
10/09	at Bills	Р	2	12	6.0	7	0	0	0	0.0	0	0	L	3-38
10/16	Buccaneers	P	2	49	24.5	45	0	0	0	0.0	0	0	W	20-18
10/23	at Dolphins	P	1	6	6.0	6	0	0	0	0.0	0	0	L	10-16
2022 TO	TALS	7-0	5	67	13.4	45	0	0	0	0.0	0	0	2-5	

^{+ -} Overtime

Receiving Yards



COMMUNITY

Foundation supports development in physical and family involvement, athletic participation, academic support, social/emotional support, and family involvement

Has hosted youth football camps during the past two off-season's

Donated backpacks and school supplies to Clairton Elementary school last season.

Sames on the Steelers Social Justice Committee and led one of the Social Justice Film Series nights

REGULAR SEASON COMPARISON: DEFENSIVE - PHILADELPHIA EAGLES

			1	ACKLES									MISC	
DATE OPP	W/L	GP/GS	TOT	SOLO	ASST	SACK	YDS.	INT	TFL	PD	QBH	TD	FF	FR
10/11/20 PIT vs. PHI	W	Р	1	1	0	0.0	0.0	0	0	0	0	0	0	0
TOTALS	1/0	1/0	1	1	0	0.0	0.0	0	0	0	0	0	0	0

			ı	ALEX	HIGI	HSM	ITH'S	NFL	REGU	LAR S	EASON	I DE	FENSI	VE S	TATI	STIC	S										
	TACKLES INTERCEPTIONS O. FUMB ST MISC F TEAM GP GS TK S A TEL VIS SK VIS ORN NO VIS LG TO PD FE FR TO VIS TK S A FE FR S A																										
DATE	E TEAM GP GS TK S A TFL YDS SK YDS QBH NO YDS LG TD PD FF FR TD YDS TK S A FF FR S A																										
2020	Steelers	16	5	42	26	16	5	22	2.0	16.0	6	1	2	2	0	1	0	0	0	0	6	4	2	0	0	0	0
2021	Steelers	16	16	74	46	28	15	54	6.0	35.5	15	0	0	0	0	0	1	0	0	0	0	0	0	0	0	0	0
2022	Steelers	7	7	26	17	9	6	34	6.5	47.0	9	0	0	0	0	1	2	0	0	0	0	0	0	0	0	0	0
NFL TO	TALS	39	28	142	89	53	26	110	14.5	98.5	30	1	2	2	0	2	3	0	0	0	6	4	2	0	0	0	0

				AL	EX	HIG	HSM	ITH'S	NFL	POSTS	EASOI	N DE	FENSI	VE S	TATI	STICS	;										
							T.	ACKLE	S				NTERC	EPT	ONS			0. F	UMB				ST			MIS	SC
DATE	TEAM	GP	GS	TK	S	Α	TFL	YDS	SK	YDS	QBH	NO	YDS	LG	TD	PD	FF	FR	TD	YDS	TK	S	Α	FF	FR	S	Α
2020	Steelers	1	1	2	1	1	0	0	0.0	0.0	0	0	0	0	0	0	0	0	0	0	0	0	0	0	0	0	0
2021	Steelers	1	1	3	2	1	1	10	1.0	10.0	1	0	0	0	0	0	0	0	0	0	0	0	0	0	0	0	0
NFL TO	TALS	2	2	5	3	2	1	10	1.0	10.0	1	0	0	0	0	0	0	0	0	0	0	0	0	0	0	0	0

SINGLE-GAME HIGHS: DEFENSIVE

Tackles For Loss

Interceptions

Interception Return Yards

Special Teams Tackles

11 vs. Detroit Lions, Nov 14, 2021 Total Tackles

9 at Cincinnati Bengals, Sep 11, 2022

...1 more at 9.

8 vs. Detroit Lions, Nov 14, 2021 Solo Tackles

7 vs. Cleveland Browns, Jan 03, 2022

Sacks 3.0 at Cincinnati Bengals, Sep 11, 2022 2.0 vs. Cleveland Browns, Jan 03, 2022

Passes Defensed 1 at Baltimore Ravens, Nov 01, 2020

Forced Fumbles 1 vs. Tampa Bay Buccaneers, Oct 16, 2022

1 at Cincinnati Bengals, Sep 11, 2022

...1 more at 1.

SINGLE-GAME HIGHS - POSTSEASON: DEFENSIVE

Total Tackles 3 at Kansas City Chiefs, Jan 16, 2022 Sacks 1.0 at Kansas City Chiefs, Jan 16, 2022 2 vs. Cleveland Browns, Jan 10, 2021 Tackles For Loss 1 at Kansas City Chiefs, Jan 16, 2022

Solo Tackles 2 at Kansas City Chiefs, Jan 16, 2022

1 vs. Cleveland Browns, Jan 10, 2021

2022 GAME-BY-GAME REGULAR-SEASON STATISTICS (STEELERS)

						T.	ACKLE	S			- II	ITERC	EPTI	ONS			0. F	UMB				ST			MIS	C		
DATE	OPPONENT	P/S	TK	S	Α	SK	YDS	TFL	YDS	QBH	NO	YDS	LG	TD	PD	FF	FR	TD	YDS	TK	S	Α	FF	FR	S	Α	W/L	SCORE
09/11	at Bengals	S	9	6	3	3.0	23.0	2	14	4	0	0	0	0	0	1	0	0	0	0	0	0	0	0	0	0	W	23-20+
09/18	Patriots	S	3	2	1	0.0	0.0	0	0	1	0	0	0	0	0	0	0	0	0	0	0	0	0	0	0	0	L	14-17
09/22	at Browns	S	8	6	2	1.5	11.0	2	12	2	0	0	0	0	0	0	0	0	0	0	0	0	0	0	0	0	L	17-29
10/02	Jets	S	4	1	3	1.0	4.0	1	4	1	0	0	0	0	0	0	0	0	0	0	0	0	0	0	0	0	L	20-24
10/09	at Bills	S	1	1	0	0.0	0.0	1	4	0	0	0	0	0	0	0	0	0	0	0	0	0	0	0	0	0	L	3-38
10/16	Buccaneers	S	1	1	0	1.0	9.0	0	0	1	0	0	0	0	1	1	0	0	0	0	0	0	0	0	0	0	W	20-18
10/23	at Dolphins	S	0	0	0	0.0	0.0	0	0	0	0	0	0	0	0	0	0	0	0	0	0	0	0	0	0	0	L	10-16
2022 TC	TALS	7-7	26	17	9	6.5	47.0	6	34	9	0	0	0	0	1	2	0	0	0	0	0	0	0	0	0	0	2-5	

+ - Overtime

3 vs. Cleveland Browns, Jan 03, 2022

2 at Cleveland Browns, Sep 22, 2022

1 at Baltimore Ravens, Nov 01, 2020

2 at Baltimore Ravens, Nov 01, 2020

3 vs. Cleveland Browns, Oct 18, 2020

1 vs. Indianapolis Colts, Dec 27, 2020

...5 more at 2.

...2 more at 1.

						T/	CKLES	3			IN	TERC	EPTI	ONS		-	0. Fl	JMB				ST			MIS	C		
DATE	OPPONENT	P/S	TK	S	Α	SK	YDS	TFL	YDS	QBH	NO	YDS	LG	TD	PD	FF	FR	TD	YDS	TK	S	Α	FF	FR	S	Α	W/L	SCORE
09/12	at Bills	S	4	3	1	0.0	0.0	0	0	0	0	0	0	0	0	0	0	0	0	0	0	0	0	0	0	0	W	23-16
09/19	Raiders	S	4	3	1	0.0	0.0	1	4	0	0	0	0	0	0	0	0	0	0	0	0	0	0	0	0	0	L	17-26
09/26	Bengals										(NI NC	ACTI	VE L	ST												L	10-24
10/03	at Packers	S	5	2	3	0.0	0.0	0	0	0	0	0	0	0	0	0	0	0	0	0	0	0	0	0	0	0	L	17-27
10/10	Broncos	S	1	1	0	0.0	0.0	0	0	0	0	0	0	0	0	0	0	0	0	0	0	0	0	0	0	0	W	27-19
10/17	Seahawks	S	7	2	5	1.5	15.5	2	9	4	0	0	0	0	0	0	0	0	0	0	0	0	0	0	0	0	W	23-20+
10/31	at Browns	S	4	1	3	0.0	0.0	1	1	0	0	0	0	0	0	0	0	0	0	0	0	0	0	0	0	0	W	15-10
11/08	Bears	S	3	0	3	0.0	0.0	0	0	2	0	0	0	0	0	0	0	0	0	0	0	0	0	0	0	0	W	29-27
11/14	Lions	S	11	8	3	0.0	0.0	2	9	1	0	0	0	0	0	0	0	0	0	0	0	0	0	0	0	0	T	16-16
11/21	at Chargers	S	6	3	3	1.5	6.0	- 1	4	3	0	0	0	0	0	0	0	0	0	0	0	0	0	0	0	0	L	37-41
11/28	at Bengals	S	5	3	2	0.0	0.0	2	8	0	0	0	0	0	0	0	0	0	0	0	0	0	0	0	0	0	L	10-41
12/05	Ravens	S	3	3	0	0.0	0.0	2	3	0	0	0	0	0	0	0	0	0	0	0	0	0	0	0	0	0	W	20-19
12/09	at Vikings	S	1	- 1	0	0.0	0.0	- 1	0	0	0	0	0	0	0	0	0	0	0	0	0	0	0	0	0	0	L	28-36
12/19	Titans	S	4	4	0	0.0	0.0	0	0	1	0	0	0	0	0	0	0	0	0	0	0	0	0	0	0	0	W	19-13
12/26	at Chiefs	S	5	2	3	1.0	0.0	0	0	1	0	0	0	0	0	1	0	0	0	0	0	0	0	0	0	0	L	10-36
01/03	Browns	S	7	7	0	2.0	14.0	3	16	2	0	0	0	0	0	0	0	0	0	0	0	0	0	0	0	0	W	26-14
01/09	at Ravens	S	4	3	1	0.0	0.0	0	0	1	0	0	0	0	0	0	0	0	0	0	0	0	0	0	0	0	W	16-13+
2021 TO	OTALS	16-16	74	46	28	6.0	35.5	15	54	15	0	0	0	0	0	1	0	0	0	0	0	0	0	0	0	0	9-7-1	

+ - Overtime

						т,	CKLES				II.	TEDC	HOTE	ONE			0 E	UMB	_			ет		_	MIS			
						1 8	UNLE				III	TERC				_	_	_				ST			_	-		
DATE	OPPONENT	P/S	TK	S	Α	SK	YDS	TFL	YDS	QBH	NO	YDS	LG	TD	PD	FF	FR	TD	YDS	TK	S	Α	FF	FR	S	Α	W/L	SCORE
09/14	at Giants	P	1	1	0	0.0	0.0	0	0	0	0	0	0	0	0	0	0	0	0	0	0	0	0	0	0	0	W	26-16
09/20	Broncos	P	0	0	0	0.0	0.0	0	0	0	0	0	0	0	0	0	0	0	0	0	0	0	0	0	0	0	W	26-21
09/27	Texans	P	1	1	0	0.0	0.0	1	1	0	0	0	0	0	0	0	0	0	0	0	0	0	0	0	0	0	W	28-21
10/11	Eagles	P	1	1	0	0.0	0.0	0	0	0	0	0	0	0	0	0	0	0	0	0	0	0	0	0	0	0	W	38-29
10/18	Browns	P	0	0	0	0.0	0.0	0	0	0	0	0	0	0	0	0	0	0	0	3	2	1	0	0	0	0	W	38-7
10/25	at Titans	P	4	3	1	0.0	0.0	0	0	0	0	0	0	0	0	0	0	0	0	0	0	0	0	0	0	0	W	27-24
11/01	at Ravens	P	2	0	2	0.0	0.0	0	0	0	1	2	2	0	1	0	0	0	0	0	0	0	0	0	0	0	W	28-24
11/08	at Cowboys	P	2	2	0	1.0	6.0	1	6	1	0	0	0	0	0	0	0	0	0	1	1	0	0	0	0	0	W	24-19
11/15	Bengals	P	1	1	0	0.0	0.0	1	1	0	0	0	0	0	0	0	0	0	0	0	0	0	0	0	0	0	W	36-10
11/22	at Jaguars	P	2	2	0	0.0	0.0	0	0	0	0	0	0	0	0	0	0	0	0	0	0	0	0	0	0	0	W	27-3
12/02	Ravens	P	1	0	1	0.0	0.0	0	0	0	0	0	0	0	0	0	0	0	0	1	0	1	0	0	0	0	W	19-14
12/07	Football Team	S	5	2	3	0.0	0.0	0	0	0	0	0	0	0	0	0	0	0	0	0	0	0	0	0	0	0	L	17-23
12/13	at Bills	S	1	1	0	0.0	0.0	1	4	1	0	0	0	0	0	0	0	0	0	0	0	0	0	0	0	0	L	15-26
12/21	at Bengals	S	5	3	2	0.0	0.0	0	0	1	0	0	0	0	0	0	0	0	0	0	0	0	0	0	0	0	L	17-27
12/27	Colts	S	7	3	4	0.0	0.0	0	0	2	0	0	0	0	0	0	0	0	0	1	1	0	0	0	0	0	W	28-24
01/03	at Browns	S	9	6	3	1.0	10.0	1	10	1	0	0	0	0	0	0	0	0	0	0	0	0	0	0	0	0	L	22-24
2020 TO	OTALS	16-5	42	26	16	2.0	16.0	5	22	6	1	2	2	0	1	0	0	0	0	6	4	2	0	0	0	0	12-4	





REGULAR SEASON COMPARISON: DEFENSIVE - PHILADELPHIA EAGLES

			1	TACKLES									MISC	
DATE OPP	W/L	GP/GS	TOT	SOLO	ASST	SACK	YDS.	INT	TFL	PD	QBH	TD	FF	FR
10/28/18 JAX vs. PHI	L	S	5	2	3	1.0	11.0	0	1	0	1	0	0	0
TOTALS	0/1	1/1	5	2	3	1.0	11.0	0	1	0	1	0	0	0

				MY	LES J	ACK'	S NFL	. REG	ULAF	R SEAS	SON D	EFEN	ISIVE	STAT	ISTIC	CS											
							TAC	KLES				- 1	NTER	CEPTI	ONS			0. FI	JMB				ST			MIS	SC
DATE	TEAM	GP	GS	TK	S	Α	TFL	YDS	SK	YDS	QBH	NO	YDS	LG	TD	PD	FF	FR	TD	YDS	TK	S	Α	FF	FR	S	Α
2016	16 Jaguars 16 10 22 16 6 1 1 0.5 0.0 2 0 0 0 0 2 0 0 0 0 2 2 0 0 0 0 0 2 2 0															0											
2017	Jaguars	16	16	90	66	24	5	11	2.0	11.5	5	0	0	0	0	3	0	1	1	81	0	0	0	0	0	0	0
2018	Jaguars	16	16	107	75	32	1	11	2.5	15.0	4	1	32	32t	1	1	1	1	0	0	0	0	0	0	0	0	0
2019	Jaguars	11	11	66	42	24	3	13	0.5	4.0	2	1	14	14	0	4	0	0	0	0	0	0	0	0	0	0	0
2020	Jaguars	14	14	118	72	46	6	11	1.0	6.0	2	1	0	0	0	5	1	2	0	16	0	0	0	0	0	0	0
2021	Jaguars	16	16	108	62	46	3	5	0.0	0.0	2	0	0	0	0	0	0	0	0	0	0	0	0	0	0	0	0
2022	Steelers	7	7	68	42	26	2	3	0.0	0.0	1	0	0	0	0	2	0	0	0	0	0	0	0	0	0	0	0
NFL TO	TALS	96	90	579	375	204	21	55	6.5	36.5	18	3	46	32T	1	17	2	4	1	97	2	2	0	0	0	0	0

					MYL	ES	JACK	'S NFI	L POS	STSEA	SON D	EFEN	ISIVE	STAT	ISTI	CS											
							TA	CKLES	S				NTERC	EPT	ONS			0. F	UMB				ST			MI	SC
DATE	TEAM	GP	GS	TK	S	Α	TFL	YDS	SK	YDS	QBH	NO	YDS	LG	TD	PD	FF	FR	TD	YDS	TK	S	Α	FF	FR	S	Α
2017	Jaguars	3	3	19	16	3	2	8	1.0	7.0	2	1	0	0	0	3	1	1	0	0	0	0	0	0	0	0	0
NFL TO	TALS	3	3	19	16	3	2	8	1.0	7.0	2	1	0	0	0	3	1	1	0	0	0	0	0	0	0	0	0

SINGLE-GAME HIGHS: DEFENSIVE

	DOCTORIOGNI DEFENDINE	
ers, Nov 15, 2020		
ngs, Dec 06, 2020		
ov 25, 2018		
ns, Nov 08, 2020		16 at Green Bay Packers, Nov 15, 2020
ers, Oct 06, 2019	Longest Opponent's Fumble Return	n 81 at New York Jets, Oct 01, 2017
als, Oct 20, 2019		1 at Chicago Bears, Oct 16, 2016
	Special Teams Tackles	1 vs. Houston Texans, Nov 13, 2016
tans, Dec 06, 2018		14 at Cincinnati Bengals, Oct 20, 2019
Colts, Sep 13, 2020	Interception Return Yards	32 at New York Giants, Sep 09, 2018
		1 more at 1.
olts, Sep 13, 2020		1 at Cincinnati Bengals, Oct 20, 2019
, Oct 23, 2022	Interceptions	1 at Cincinnati Bengals, Oct 04, 2020
		19 more at 1.
Patriots, Sep 18, 2022		1 at Cincinnati Bengals, Sep 11, 2022
ns, Sep 10, 2017	Tackles For Loss	1 vs. New England Patriots, Sep 18, 2022

SINGLE-GAME HIGHS - POSTSEASON: DEFENSIVE

Total Tackles	7 at New England Patriots, Jan 21, 2018	Forced Fumbles	1 at New England Patriots, Jan 21, 2018
	6 at Pittsburgh Steelers, Jan 14, 2018	Fumble Recoveries	1 at New England Patriots, Jan 21, 2018
	6 vs. Buffalo Bills, Jan 07, 2018	Tackles For Loss	1 at Pittsburgh Steelers, Jan 14, 2018
Solo Tackles	6 at New England Patriots, Jan 21, 2018		1 vs. Buffalo Bills, Jan 07, 2018
	5 at Pittsburgh Steelers, Jan 14, 2018	Interceptions	1 at Pittsburgh Steelers, Jan 14, 2018
	5 vs. Buffalo Bills, Jan 07, 2018		
Sacks	1.0 vs. Buffalo Bills, Jan 07, 2018		
Passes Defensed	2 vs. Buffalo Bills, Jan 07, 2018		
	1 at Pittsburgh Steelers, Jan 14, 2018		

						ТΔ	CKLE:	ç			- IN	TERC	FPTI	ONS			0. F	IIMR				ST			MIS	•		
DATE	OPPONENT	P/S	TK	_	٠.			-	WDO	OBU					PD			-	YDS	71/			FF	FR	11110		W/L	SCORE
	OPPONENT	P/5	I I K	9	А	SK	YDS	TFL	YDS	QBH	NO	YDS	LG	TD	עץ	FF	FR	TD	the	TK	S	Α	FF	rĸ	5	A		
09/11	at Bengals	S	10	6	4	0.0	0.0	1	3	0	0	0	0	0	1	0	0	0	0	0	0	0	0	0	0	0	W	23-20+
09/18	Patriots	S	13	6	7	0.0	0.0	1	0	0	0	0	0	0	0	0	0	0	0	0	0	0	0	0	0	0	L	14-17
09/22	at Browns	S	12	7	5	0.0	0.0	0	0	0	0	0	0	0	0	0	0	0	0	0	0	0	0	0	0	0	L	17-29
10/02	Jets	S	9	5	4	0.0	0.0	0	0	1	0	0	0	0	0	0	0	0	0	0	0	0	0	0	0	0	L	20-24
10/09	at Bills	S	6	4	2	0.0	0.0	0	0	0	0	0	0	0	0	0	0	0	0	0	0	0	0	0	0	0	L	3-38
10/16	Buccaneers	S	8	6	2	0.0	0.0	0	0	0	0	0	0	0	1	0	0	0	0	0	0	0	0	0	0	0	W	20-18
10/23	at Dolphins	S	10	8	2	0.0	0.0	0	0	0	0	0	0	0	0	0	0	0	0	0	0	0	0	0	0	0	L	10-16
2022 TO	TALS	7-7	68	42	26	0.0	0.0	2	3	1	0	0	0	0	2	U	U	U	0	U	U	U	U	U	0	n	2-5	

^{+ -} Overtime

2021 GAME-BY-GAME REGULAR-SEASON STATISTICS (JAGUARS)

						TA	CKLES	3			IN	ITERC	EPT	ONS			0. F	UMB				ST			MIS	C		
DATE	OPPONENT	P/S	TK	S	Α	SK	YDS	TFL	YDS	QBH	NO	YDS	LG	TD	PD	FF	FR	TD	YDS	TK	S	Α	FF	FR	S	Α	W/L	SCORE
09/12	at Texans	S	9	6	3	0.0	0.0	1	4	0	0	0	0	0	0	0	0	0	0	0	0	0	0	0	0	0	L	21-37
09/19	Broncos	S	6	3	3	0.0	0.0	0	0	0	0	0	0	0	0	0	0	0	0	0	0	0	0	0	0	0	L	13-23
09/26	Cardinals	S	10	6	4	0.0	0.0	0	0	0	0	0	0	0	0	0	0	0	0	0	0	0	0	0	0	0	L	19-31
09/30	at Bengals	S	7	2	5	0.0	0.0	0	0	0	0	0	0	0	0	0	0	0	0	0	0	0	0	0	0	0	L	21-24
10/10	Titans	S	4	2	2	0.0	0.0	0	0	0	0	0	0	0	0	0	0	0	0	0	0	0	0	0	0	0	L	19-37
10/17	Dolphins											IN	ACT	IVE													W	23-20
10/31	at Seahawks	S	8	5	3	0.0	0.0	1	0	0	0	0	0	0	0	0	0	0	0	0	0	0	0	0	0	0	L	7-31
11/07	Bills	S	7	5	2	0.0	0.0	1	1	1	0	0	0	0	0	0	0	0	0	0	0	0	0	0	0	0	W	9-6
11/14	at Colts	S	4	4	0	0.0	0.0	0	0	1	0	0	0	0	0	0	0	0	0	0	0	0	0	0	0	0	L	17-23
11/21	49ers	S	12	5	7	0.0	0.0	0	0	0	0	0	0	0	0	0	0	0	0	0	0	0	0	0	0	0	L	10-30
11/28	Falcons	S	8	4	4	0.0	0.0	0	0	0	0	0	0	0	0	0	0	0	0	0	0	0	0	0	0	0	L	14-21
12/05	at Rams	S	7	3	4	0.0	0.0	0	0	0	0	0	0	0	0	0	0	0	0	0	0	0	0	0	0	0	L	7-37
12/12	at Titans	S	9	6	3	0.0	0.0	0	0	0	0	0	0	0	0	0	0	0	0	0	0	0	0	0	0	0	L	0-20
12/19	Texans	S	6	5	1	0.0	0.0	0	0	0	0	0	0	0	0	0	0	0	0	0	0	0	0	0	0	0	L	16-30
01/02	at Patriots	S	6	4	2	0.0	0.0	0	0	0	0	0	0	0	0	0	0	0	0	0	0	0	0	0	0	0	L	10-50
01/09	Colts	S	5	2	3	0.0	0.0	0	0	0	0	0	0	0	0	0	0	0	0	0	0	0	0	0	0	0	W	26-11
2021 TO	OTALS	15-15	108	62	46	0.0	0.0	3	5	2	0	0	0	0	0	0	0	0	0	0	0	0	0	0	0	0	3-13	

2020 GAME-BY-GAME REGULAR-SEASON STATISTICS (JAGUARS)

						TA	CKLES				II.	ITERCI	EPTI	ONS			0. F	JMB				ST			MIS	C		
DATE	OPPONENT	P/S	TK	S	Α	SK	YDS	TFL	YDS	QBH	NO	YDS	LG	TD	PD	FF	FR	TD	YDS	TK	S	Α	FF	FR	S	Α	W/L	SCORE
09/13	Colts	S	11	8	3	1.0	6.0	1	6	2	0	0	0	0	0	0	0	0	0	0	0	0	0	0	0	0	W	27-20
09/20	at Titans	S	11	5	6	0.0	0.0	0	0	0	0	0	0	0	1	0	0	0	0	0	0	0	0	0	0	0	L	30-33
09/24	Dolphins	S	11	7	4	0.0	0.0	0	0	0	0	0	0	0	0	0	0	0	0	0	0	0	0	0	0	0	L	13-31
10/04	at Bengals	S	4	3	1	0.0	0.0	0	0	0	1	0	0	0	1	0	0	0	0	0	0	0	0	0	0	0	L	25-33
10/11	at Texans											IN.	ACT	IVE													L	14-30
10/18	Lions	S	4	3	1	0.0	0.0	1	1	0	0	0	0	0	0	0	0	0	0	0	0	0	0	0	0	0	L	16-34
10/25	at Chargers											IN.	ACT	IVE													L	29-39
11/08	Texans	S	11	6	5	0.0	0.0	1	2	0	0	0	0	0	1	1	0	0	0	0	0	0	0	0	0	0	L	25-27
11/15	at Packers	S	8	3	5	0.0	0.0	0	0	0	0	0	0	0	0	0	1	0	16	0	0	0	0	0	0	0	L	20-24
11/22	Steelers	S	5	3	2	0.0	0.0	1	0	0	0	0	0	0	0	0	0	0	0	0	0	0	0	0	0	0	L	3-27
11/29	Browns	S	9	3	6	0.0	0.0	1	1	0	0	0	0	0	0	0	0	0	0	0	0	0	0	0	0	0	L	25-27
12/06	at Vikings	S	11	6	5	0.0	0.0	0	0	0	0	0	0	0	0	0	1	0	0	0	0	0	0	0	0	0	L	24-27+
12/13	Titans	S	10	7	3	0.0	0.0	1	1	0	0	0	0	0	0	0	0	0	0	0	0	0	0	0	0	0	L	10-31
12/20	at Ravens	S	10	7	3	0.0	0.0	0	0	0	0	0	0	0	1	0	0	0	0	0	0	0	0	0	0	0	L	14-40
12/27	Bears	S	8	6	2	0.0	0.0	0	0	0	0	0	0	0	0	0	0	0	0	0	0	0	0	0	0	0	L	17-41
01/03	at Colts	S	5	5	0	0.0	0.0	0	0	0	0	0	0	0	1	0	0	0	0	0	0	0	0	0	0	0	L	14-28
2020 TO	TALS	14-14	118	72	46	1.0	6.0	6	11	2	1	0	0	0	5	1	2	0	16	0	0	0	0	0	0	0	1-15	

^{+ -} Overtime

2019 GAME-BY-GAME REGULAR-SEASON STATISTICS (JAGUARS)

						TA	CKLES	8			IN	TERC	EPTI	ONS			0. F	UMB				ST			MIS			
DATE	OPPONENT	P/S	TK	S	Α	SK	YDS	TFL	YDS	QBH	NO	YDS	LG	TD	PD	FF	FR	TD	YDS	TK	S	Α	FF	FR	S	Α	W/L	SCORE
09/08	Chiefs	S	2	2	0	0.0	0.0	0	0	0	0	0	0	0	0	0	0	0	0	0	0	0	0	0	0	0	L	26-40
09/15	at Texans	S	7	4	3	0.5	4.0	0	0	1	0	0	0	0	0	0	0	0	0	0	0	0	0	0	0	0	L	12-13
09/19	Titans	S	2	2	0	0.0	0.0	1	1	0	0	0	0	0	0	0	0	0	0	0	0	0	0	0	0	0	W	20-7
09/29	at Broncos	S	6	3	3	0.0	0.0	0	0	0	0	0	0	0	0	0	0	0	0	0	0	0	0	0	0	0	W	26-24
10/06	at Panthers	S	9	3	6	0.0	0.0	1	12	0	0	0	0	0	2	0	0	0	0	0	0	0	0	0	0	0	L	27-34
10/13	Saints	S	8	3	5	0.0	0.0	0	0	0	0	0	0	0	0	0	0	0	0	0	0	0	0	0	0	0	L	6-13
10/20	at Bengals	S	5	3	2	0.0	0.0	0	0	0	1	14	14	0	2	0	0	0	0	0	0	0	0	0	0	0	W	27-17
10/27	Jets	S	4	3	1	0.0	0.0	0	0	0	0	0	0	0	0	0	0	0	0	0	0	0	0	0	0	0	W	29-15
11/03	Texans	S	7	6	1	0.0	0.0	0	0	0	0	0	0	0	0	0	0	0	0	0	0	0	0	0	0	0	L	3-26
11/17	at Colts	S	9	7	2	0.0	0.0	0	0	1	0	0	0	0	0	0	0	0	0	0	0	0	0	0	0	0	L	13-33
11/24	at Titans	S	7	6	1	0.0	0.0	1	0	0	0	0	0	0	0	0	0	0	0	0	0	0	0	0	0	0	L	20-42
12/01	Buccaneers											11	NAC1	IVE													L	11-28
12/08	Chargers											DID	NOT	PLA	Υ												L	10-45
12/15	at Raiders											DID	NOT	PLA	Υ												W	20-16
12/22	at Falcons											INJUF	RED F	RESER	RVE												L	12-24
12/29	Colts											INJUF	RED F	RESER	RVE												W	38-20
2019 TC	TALS	11-11	66	42	24	0.5	4.0	3	13	2	1	14	14	0	4	0	0	0	0	0	0	0	0	0	0	0	6-10	

2018 GAME-BY-GAME REGULAR-SEASON STATISTICS (JAGUARS)

						TA	CKLES				- II	NTERO	EPTI	ONS			0. F	UMB				ST			MIS	C		
DATE	OPPONENT	P/S	TK	S	Α	SK	YDS	TFL	YDS	QBH	NO	YDS	LG	TD	PD	FF	FR	TD	YDS	TK	S	Α	FF	FR	S	Α	W/L	SCORE
09/09	at Giants	S	10	7	3	0.0	0.0	0	0	0	1	32	32	1	1	0	0	0	0	0	0	0	0	0	0	0	W	20-15
09/16	Patriots	S	8	7	1	0.0	0.0	0	0	0	0	0	0	0	0	0	0	0	0	0	0	0	0	0	0	0	W	31-20
09/23	Titans	S	3	2	1	0.0	0.0	0	0	0	0	0	0	0	0	0	0	0	0	0	0	0	0	0	0	0	L	6-9
09/30	Jets	S	5	4	1	0.0	0.0	0	0	0	0	0	0	0	0	0	0	0	0	0	0	0	0	0	0	0	W	31-12
10/07	at Chiefs	S	10	5	5	0.0	0.0	0	0	0	0	0	0	0	0	0	0	0	0	0	0	0	0	0	0	0	L	14-30
10/14	at Cowboys	S	5	3	2	0.0	0.0	0	0	0	0	0	0	0	0	0	0	0	0	0	0	0	0	0	0	0	L	7-40
10/21	Texans	S	6	5	1	0.0	0.0	0	0	0	0	0	0	0	0	0	0	0	0	0	0	0	0	0	0	0	L	7-20
10/28	Eagles	S	5	2	3	1.0	11.0	1	11	1	0	0	0	0	0	0	0	0	0	0	0	0	0	0	0	0	L	18-24
11/11	at Colts	S	3	3	0	0.0	0.0	0	0	0	0	0	0	0	0	0	0	0	0	0	0	0	0	0	0	0	L	26-29
11/18	Steelers	S	1	1	0	0.0	0.0	0	0	0	0	0	0	0	0	0	0	0	0	0	0	0	0	0	0	0	L	16-20
11/25	at Bills	S	4	3	1	0.0	0.0	0	0	1	0	0	0	0	0	1	0	0	0	0	0	0	0	0	0	0	L	21-24
12/02	Colts	S	10	7	3	0.0	0.0	0	0	0	0	0	0	0	0	0	1	0	0	0	0	0	0	0	0	0	W	6-0
12/06	at Titans	S	13	8	5	1.0	0.0	0	0	1	0	0	0	0	0	0	0	0	0	0	0	0	0	0	0	0	L	9-30
12/16	Redskins	S	6	5	1	0.0	0.0	0	0	0	0	0	0	0	0	0	0	0	0	0	0	0	0	0	0	0	L	13-16
12/23	at Dolphins	S	8	7	1	0.0	0.0	0	0	0	0	0	0	0	0	0	0	0	0	0	0	0	0	0	0	0	W	17-7
12/30	at Texans	S	10	6	4	0.5	4.0	0	0	1	0	0	0	0	0	0	0	0	0	0	0	0	0	0	0	0	L	3-20
2018 TO	TALS	16-16	107	75	32	2.5	15.0	1	11	4	1	32	32T	1	1	1	1	0	0	0	0	0	0	0	0	0	5-11	

2017 GAME-BY-GAME REGULAR-SEASON STATISTICS (JAGUARS)

																	•		•									
						TA	CKLES	3			IN	TERC	EPTI	ONS			0. F	UMB				ST			MIS	C		
DATE	OPPONENT	P/S	TK	S	Α	SK	YDS	TFL	YDS	QBH	NO	YDS	LG	TD	PD	FF	FR	TD	YDS	TK	S	Α	FF	FR	S	Α	W/L	SCORE
09/10	at Texans	S	14	8	6	0.0	0.0	1	1	0	0	0	0	0	0	0	0	0	0	0	0	0	0	0	0	0	W	29-7
09/17	Titans	S	6	5	1	1.0	4.0	1	4	1	0	0	0	0	0	0	0	0	0	0	0	0	0	0	0	0	L	16-37
09/24	Ravens	S	4	4	0	0.0	0.0	0	0	0	0	0	0	0	0	0	0	0	0	0	0	0	0	0	0	0	W	44-7
10/01	at Jets	S	9	8	1	0.0	0.0	1	4	1	0	0	0	0	0	0	1	1	81	0	0	0	0	0	0	0	L	20-23+
10/08	at Steelers	S	9	5	4	0.0	0.0	0	0	0	0	0	0	0	0	0	0	0	0	0	0	0	0	0	0	0	W	30-9
10/15	Rams	S	6	5	1	0.0	0.0	1	1	0	0	0	0	0	0	0	0	0	0	0	0	0	0	0	0	0	L	17-27
10/22	at Colts	S	8	4	4	1.0	7.5	0	0	2	0	0	0	0	1	0	0	0	0	0	0	0	0	0	0	0	W	27-0
11/05	Bengals	S	1	1	0	0.0	0.0	0	0	0	0	0	0	0	0	0	0	0	0	0	0	0	0	0	0	0	W	23-7
11/12	Chargers	S	9	8	1	0.0	0.0	1	1	0	0	0	0	0	0	0	0	0	0	0	0	0	0	0	0	0	W	20-17+
11/19	at Browns	S	2	1	1	0.0	0.0	0	0	0	0	0	0	0	1	0	0	0	0	0	0	0	0	0	0	0	W	19-7
11/26	at Cardinals	S	3	3	0	0.0	0.0	0	0	0	0	0	0	0	0	0	0	0	0	0	0	0	0	0	0	0	L	24-27
12/03	Colts	S	5	3	2	0.0	0.0	0	0	0	0	0	0	0	0	0	0	0	0	0	0	0	0	0	0	0	W	30-10
12/10	Seahawks	S	6	5	1	0.0	0.0	0	0	0	0	0	0	0	0	0	0	0	0	0	0	0	0	0	0	0	W	30-24
12/17	Texans	S	2	1	1	0.0	0.0	0	0	0	0	0	0	0	1	0	0	0	0	0	0	0	0	0	0	0	W	45-7
12/24	at 49ers	S	3	3	0	0.0	0.0	0	0	0	0	0	0	0	0	0	0	0	0	0	0	0	0	0	0	0	L	33-44
12/31	at Titans	S	3	2	1	0.0	0.0	0	0	1	0	0	0	0	0	0	0	0	0	0	0	0	0	0	0	0	L	10-15
2017 TC	TALS	16-16	90	66	24	2.0	11.5	5	11	5	0	0	0	0	3	0	1	1	81	0	0	0	0	0	0	0	10-6	

^{+ -} Overtime

2016 GAME-BY-GAME REGULAR-SEASON STATISTICS (JAGUARS)

						T/	CKLE	S			- IN	TERC	EPTI	ONS			0. F	JMB				ST			MIS	:		
DATE	OPPONENT	P/S	TK	S	Α	SK	YDS	TFL	YDS	QBH	NO	YDS	LG	TD	PD	FF	FR	TD	YDS	TK	S	Α	FF	FR	S	Α	W/L	SCORE
09/11	Packers	P	0	0	0	0.0	0.0	0	0	0	0	0	0	0	0	0	0	0	0	0	0	0	0	0	0	0	L	23-27
09/18	at Chargers	P	2	2	0	0.0	0.0	0	0	0	0	0	0	0	0	0	0	0	0	0	0	0	0	0	0	0	L	14-38
09/25	Ravens	P	0	0	0	0.0	0.0	0	0	0	0	0	0	0	0	0	0	0	0	0	0	0	0	0	0	0	L	17-19
10/02	Colts	S	4	3	1	0.0	0.0	0	0	0	0	0	0	0	1	0	0	0	0	0	0	0	0	0	0	0	W	30-27
10/16	at Bears	S	1	1	0	0.0	0.0	0	0	0	0	0	0	0	0	0	0	0	0	1	1	0	0	0	0	0	W	17-16
10/23	Raiders	S	1	1	0	0.0	0.0	0	0	0	0	0	0	0	0	0	0	0	0	0	0	0	0	0	0	0	L	16-33
10/27	at Titans	S	0	0	0	0.0	0.0	0	0	0	0	0	0	0	0	0	0	0	0	0	0	0	0	0	0	0	L	22-36
11/06	at Chiefs	S	1	1	0	0.0	0.0	0	0	0	0	0	0	0	0	0	0	0	0	0	0	0	0	0	0	0	L	14-19
11/13	Texans	S	2	2	0	0.0	0.0	0	0	1	0	0	0	0	0	0	0	0	0	1	1	0	0	0	0	0	L	21-24
11/20	at Lions	P	3	2	1	0.0	0.0	1	1	0	0	0	0	0	0	0	0	0	0	0	0	0	0	0	0	0	L	19-26
11/27	at Bills	S	5	2	3	0.5	0.0	0	0	1	0	0	0	0	0	0	0	0	0	0	0	0	0	0	0	0	L	21-28
12/04	Broncos	S	1	1	0	0.0	0.0	0	0	0	0	0	0	0	0	0	0	0	0	0	0	0	0	0	0	0	L	10-20
12/11	Vikings	P	1	0	1	0.0	0.0	0	0	0	0	0	0	0	0	0	0	0	0	0	0	0	0	0	0	0	L	16-25
12/18	at Texans	P	1	1	0	0.0	0.0	0	0	0	0	0	0	0	0	0	0	0	0	0	0	0	0	0	0	0	L	20-21
12/24	Titans	S	0	0	0	0.0	0.0	0	0	0	0	0	0	0	0	0	0	0	0	0	0	0	0	0	0	0	W	38-17
01/01	at Colts	S	0	0	0	0.0	0.0	0	0	0	0	0	0	0	1	0	0	0	0	0	0	0	0	0	0	0	L	20-24
2016 TO	PIATO	16-10	22	16	6	0 5	0.0	- 1	- 1	2	0	0	0	0	2	0	0	0	0	2	2	0	0	0	0	n	2 12	



				JOS	H JA	CKS	ON'S	NFL I	REGU	LAR S	EASO	N DE	FENS	IVE S	TATI	STIC	S										
							TA	CKLES				l l	NTERC	EPTI	ONS			O. Fl	IMB				ST			MIS	C
DATE	TEAM	GP	GS	TK	S	Α	TFL	YDS	SK	YDS	QBH	NO	YDS	LG	TD	PD	FF	FR	TD	YDS	TK	S	Α	FF	FR	S	Α
2018	Packers	16	10	45	35	10	1	1	0.0	0.0	0	0	0	0	0	10	0	0	0	0	4	4	0	0	1	0	0
2019	Packers	14	0	6	6	0	0	0	0.0	0.0	0	0	0	0	0	0	0	0	0	0	5	5	0	0	0	0	0
2020	Packers	12	5	24	21	3	1	1	0.0	0.0	0	0	0	0	0	2	0	0	0	0	2	0	2	0	0	0	0
2021	Packers	0	0	0	0	0	0	0	0.0	0.0	0	0	0	0	0	0	0	0	0	0	0	0	0	0	0	0	0
			- 1	- 1		- 1	W	ent fro			y to Ka	insas	City.	- 1	- 1	- 1	- 1	- 1	- 1	- 1	- 1	- 1	- 1	- 1			
2021	Chiefs	2	0	3	1	2	0	0	0.0	0.0	0	0	0	0	0	0	0	0	0	0	1	0	1	0	0	0	0
2021	TOTAL	2	0	3	1	2	0	0	0.0	0.0	0	0	0	0	0	0	0	0	0	0	1	0	1	0	0	0	0
2022	Cardinals	0	0	0	0	0	0	0	0.0	0.0	0	0	0	0	0	0	0	0	0	0	0	0	0	0	0	0	0
NFL TO	TALS	44	15	78	63	15	2	2	0.0	0.0	0	0	0	0	0	12	0	0	0	0	12	9	3	0	1	0	0

				J	DSł	l JA	CKSO	N'S N	IFL P	OSTSE	ASON	DEF	ENSIN	E ST	ATIS	TICS											
							T/	ACKLE	S				NTERO	EPTI	ONS			0. F	UMB				ST			MIS	SC
DATE	TEAM	GP	GS	TK	S	Α	TFL	YDS	SK	YDS	QBH	NO	YDS	LG	TD	PD	FF	FR	TD	YDS	TK	S	Α	FF	FR	S	Α
2019	Packers	1	0	0	0	0	0	0	0.0	0.0	0	0	0	0	0	0	0	0	0	0	1	1	0	0	0	0	0
2020	Packers	0	0	0	0	0	0	0	0.0	0.0	0	0	0	0	0	0	0	0	0	0	0	0	0	0	0	0	0
2021	Chiefs	0	0	0	0	0	0	0	0.0	0.0	0	0	0	0	0	0	0	0	0	0	0	0	0	0	0	0	0
NFL TO	TALS	1	0	0	0	0	0	0	0.0	0.0	0	0	0	0	0	0	0	0	0	0	1	1	0	0	0	0	0

SINGLE-GAME HIGHS: DEFENSIVE

Total Tackles 9 at Minnesota Vikings, Nov 25, 2018 Tackles For Loss 1 at Houston Texans, Oct 25, 2020
7 vs. Buffalo Bills, Sep 30, 2018 1 vs. Chicago Bears, Sep 09, 2018
Solo Tackles 7 at Minnesota Vikings, Nov 25, 2018 Special Teams Tackles 2 at San Francisco 49ers, Nov 24, 2019
5 at Tampa Bay Buccaneers, Oct 18, 2020 1 vs. Pittsburgh Steelers, Dec 26, 2021
Passes Defensed 2 vs. Atlanta Falcons, Dec 09, 2018 ...9 more at 1.

2 at New England Patriots, Nov 04, 2018

...2 more at 2.

Special Teams Fumble Recoveries 1 at Chicago Bears, Dec 16, 2018

Fumble Recoveries 1 at Buffalo Bills, Oct 09, 2022

.....

SINGLE-GAME HIGHS - POSTSEASON: DEFENSIVE

Special Teams Tackles 1 at San Francisco 49ers, Jan 19, 2020

2022 GAME-BY-GAME REGULAR-SEASON STATISTICS (CARDINALS)

						T	ACKLE	S			I	NTERC	EPTI	ONS		(0. Fl	JMB			5	T			MIS	C		
DATE	OPPONENT	P/S	TK	S	Α	SK	YDS	TFL	YDS	QBH	NO	YDS	LG	TD	PD	FF	FR	TD Y	os i	ΓK	S	Α	FF	FR	S	Α	W/L	SCORE
09/11	Chiefs											NO.	ГОΝ	ROST	ER												L	21-44
09/18	at Raiders											NO.	ГОΝ	ROST	ER												W	29-23+
09/25	Rams											NO.	ГОΝ	ROST	ER												L	12-20
10/02	at Panthers											NO.	ГОΝ	ROST	ER												W	26-16
10/09	Eagles											NO.	ГОΝ	ROST	ER												L	17-20
10/16	at Seahawks											NO.	ГОΝ	ROST	ER												L	9-19
10/20	Saints											NO.	ГОΝ	ROST	ER											- 1	W	42-34
2022 TO	TALS		0	0	0	0.0	0.0	0	0	0	0	0	0	0	0	0	0	0	0	0	0	0	0	0	0	0	3-4	

+ - Overtime

2021 GAME-BY-GAME REGULAR-SEASON STATISTICS (PACKERS/CHIEFS)

						T.	ACKLI	ES			ll.	NTERC	EPTI	ONS		C). FL	IMB				ST			MIS	C		
DATE	OPPONENT	P/S	TK	S	Α	SK	YDS	TFL	YDS	QBH	NO	YDS	LG	TD P	DI	FF I	FR	TD \	/DS	TK	S	Α	FF	FR	S	Α	W/L	SCORE
09/12	at Saints											NO.	T ON	ROSTE	R												L	3-38
09/20	Lions											NO.	T ON	ROSTE	R												W	35-17
09/26	at 49ers											NO.	T ON	ROSTE	R												W	30-28
10/03	Steelers											NO.	T ON	ROSTE	R												W	27-17
10/10	at Bengals											NO.	T ON	ROSTE	R												W	25-22+
10/17	at Bears											NO.	T ON	ROSTE	R												W	24-14
10/24	Football Team											NO.	T ON	ROSTE	R												W	24-10
											Wer	nt from				efs.												
11/01	Giants											PRA	CTIC	E SQUA	۸D												W	20-17
11/07	Packers											PRA	CTIC	SQUA	۸D												W	13-7
11/14	at Raiders											PRA	CTIC	SQUA	۸D												W	41-14
11/21	Cowboys											PRA	CTIC	SQUA	۸D												W	19-9
12/05	Broncos											PRA	CTIC	SQUA	۸D												W	22-9
12/12	Raiders	P	1	0	1	0.0	0.0	0	0	0	0	0	0	0	0	0	0	0	0	0	0	0	0	0	0	0	W	48-9
12/16	at Chargers											PRA	CTIC	SQUA	۸D												W	34-28+
12/26	Steelers	Р	2	1	1	0.0	0.0	0	0	0	0	0	0	0	0	0	0	0	0	1	0	1	0	0	0	0	W	36-10
01/02	at Bengals											PRA	CTIC	SQUA	۸Ď											- 1	L	31-34
01/08	at Broncos											PRA	CTIC	SQUA	۸D											- 1	W	28-24
2021 TO	TALS	2-0	3	1	2	0.0	0.0	0	0	0	0	0	0	0	0	0	0	0	0	1	0	1	0	0	0	0	15-2	
+ - Overtin	ne																											

2020 GAME-BY-GAME REGULAR-SEASON STATISTICS (PACKERS)

																	١		,									
						T/	ACKLE	S			- IN	ITERC	EPTI	ONS			0. F	UMB				ST			MIS	C		
DATE	OPPONENT	P/S	TK	S	Α	SK	YDS	TFL	YDS	QBH	NO	YDS	LG	TD	PD	FF	FR	TD	YDS	TK	S	Α	FF	FR	S	Α	W/L	SCORE
09/13	at Vikings	Р	0	0	0	0.0	0.0	0	0	0	0	0	0	0	0	0	0	0	0	0	0	0	0	0	0	0	W	43-34
09/20	Lions	P	0	0	0	0.0	0.0	0	0	0	0	0	0	0	1	0	0	0	0	0	0	0	0	0	0	0	W	42-21
09/27	at Saints	P	0	0	0	0.0	0.0	0	0	0	0	0	0	0	0	0	0	0	0	0	0	0	0	0	0	0	W	37-30
10/05	Falcons	P	2	2	0	0.0	0.0	0	0	0	0	0	0	0	0	0	0	0	0	0	0	0	0	0	0	0	W	30-16
10/18	at Buccaneers	S	6	5	1	0.0	0.0	0	0	0	0	0	0	0	0	0	0	0	0	0	0	0	0	0	0	0	L	10-38
10/25	at Texans	S	4	4	0	0.0	0.0	1	1	0	0	0	0	0	0	0	0	0	0	0	0	0	0	0	0	0	W	35-20
11/01	Vikings	S	5	4	1	0.0	0.0	0	0	0	0	0	0	0	0	0	0	0	0	0	0	0	0	0	0	0	L	22-28
11/05	at 49ers	S	4	4	0	0.0	0.0	0	0	0	0	0	0	0	1	0	0	0	0	0	0	0	0	0	0	0	W	34-17
11/15	Jaguars	S	3	2	1	0.0	0.0	0	0	0	0	0	0	0	0	0	0	0	0	0	0	0	0	0	0	0	W	24-20
11/22	at Colts	P	0	0	0	0.0	0.0	0	0	0	0	0	0	0	0	0	0	0	0	1	0	1	0	0	0	0	L	31-34+
11/29	Bears										G/	ME IN	NACT	IVE/I	NJU	RY											W	41-25
12/06	Eagles										G/	ME IN	NACT	IVE/I	NJU	RY											W	30-16
12/13	at Lions	Р	0	0	0	0.0	0.0	0	0	0	0	0	0	0	0	0	0	0	0	0	0	0	0	0	0	0	W	31-24
12/19	Panthers											- 1	NAC'	TIVE													W	24-16
12/27	Titans	Р	0	0	0	0.0	0.0	0	0	0	0	0	0	0	0	0	0	0	0	- 1	0	1	0	0	0	0	W	40-14
01/03	at Bears											- 1	NAC'	TIVE													W	35-16
2020 TO	TALS	12-5	24	21	3	0.0	0.0	1	1	0	0	0	0	0	2	0	0	0	0	2	0	2	0	0	0	0	13-3	
+ - Overtin	ne																											

						T.	ACKLE	S			- IN	ITERC	EPTI	DNS			0. F	JMB				ST			MIS	:		
DATE	OPPONENT	P/S	TK	S	Α	SK	YDS	TFL	YDS	QBH	NO	YDS	LG	TD	PD	FF	FR	TD	YDS	TK	S	Α	FF	FR	S	Α	W/L	SCORE
09/05	at Bears	P	0	0	0	0.0	0.0	0	0	0	0	0	0	0	0	0	0	0	0	0	0	0	0	0	0	0	W	10-3
09/15	Vikings	P	0	0	0	0.0	0.0	0	0	0	0	0	0	0	0	0	0	0	0	0	0	0	0	0	0	0	W	21-16
09/22	Broncos	P	1	1	0	0.0	0.0	0	0	0	0	0	0	0	0	0	0	0	0	0	0	0	0	0	0	0	W	27-16
09/26	Eagles	P	0	0	0	0.0	0.0	0	0	0	0	0	0	0	0	0	0	0	0	0	0	0	0	0	0	0	L	27-34
10/06	at Cowboys	P	2	2	0	0.0	0.0	0	0	0	0	0	0	0	0	0	0	0	0	0	0	0	0	0	0	0	W	34-24
10/14	Lions	P	0	0	0	0.0	0.0	0	0	0	0	0	0	0	0	0	0	0	0	0	0	0	0	0	0	0	W	23-22
10/20	Raiders	P	1	1	0	0.0	0.0	0	0	0	0	0	0	0	0	0	0	0	0	0	0	0	0	0	0	0	W	42-24
10/27	at Chiefs	P	0	0	0	0.0	0.0	0	0	0	0	0	0	0	0	0	0	0	0	0	0	0	0	0	0	0	W	31-24
11/03	at Chargers												INAC	TIVE													L	11-26
11/10	Panthers												INAC	TIVE													W	24-16
11/24	at 49ers	P	0	0	0	0.0	0.0	0	0	0	0	0	0	0	0	0	0	0	0	2	2	0	0	0	0	0	L	8-37
12/01	at Giants	P	1	1	0	0.0	0.0	0	0	0	0	0	0	0	0	0	0	0	0	- 1	1	0	0	0	0	0	W	31-13
12/08	Redskins	P	1	1	0	0.0	0.0	0	0	0	0	0	0	0	0	0	0	0	0	0	0	0	0	0	0	0	W	20-15
12/15	Bears	P	0	0	0	0.0	0.0	0	0	0	0	0	0	0	0	0	0	0	0	- 1	1	0	0	0	0	0	W	21-13
12/23	at Vikings	P	0	0	0	0.0	0.0	0	0	0	0	0	0	0	0	0	0	0	0	- 1	1	0	0	0	0	0	W	23-10
12/29	at Lions	P	0	0	0	0.0	0.0	0	0	0	0	0	0	0	0	0	0	0	0	0	0	0	0	0	0	0	W	23-20
2019 TO	TALS	14-0	6	6	0	0.0	0.0	0	0	0	0	0	0	0	0	0	0	0	0	5	5	0	0	0	0	0	13-3	

						TA	CKLE	S			IN	TERC	EPTI	ONS			0. Fl	JMB				ST			MIS	C		
DATE	OPPONENT	P/S	TK	S	Α	SK	YDS	TFL	YDS	QBH	NO	YDS	LG	TD	PD	FF	FR	TD	YDS	TK	S	Α	FF	FR	S	Α	W/L/T	SCORE
09/09	Bears	S	3	3	0	0.0	0.0	1	1	0	0	0	0	0	0	0	0	0	0	0	0	0	0	0	0	0	W	24-23
09/16	Vikings	P	3	3	0	0.0	0.0	0	0	0	0	0	0	0	0	0	0	0	0	1	1	0	0	0	0	0	T	29-29
09/23	at Redskins	P	3	2	1	0.0	0.0	0	0	0	0	0	0	0	0	0	0	0	0	0	0	0	0	0	0	0	L	17-31
09/30	Bills	S	5	4	1	0.0	0.0	0	0	0	0	0	0	0	2	0	0	0	0	0	0	0	0	0	0	0	W	22-0
10/07	at Lions	S	2	2	0	0.0	0.0	0	0	0	0	0	0	0	1	0	0	0	0	0	0	0	0	0	0	0	L	23-31
10/15	49ers	P	1	1	0	0.0	0.0	0	0	0	0	0	0	0	0	0	0	0	0	1	1	0	0	0	0	0	W	33-30
10/28	at Rams	P	0	0	0	0.0	0.0	0	0	0	0	0	0	0	0	0	0	0	0	0	0	0	0	0	0	0	L	27-29
11/04	at Patriots	P	2	0	2	0.0	0.0	0	0	0	0	0	0	0	2	0	0	0	0	0	0	0	0	0	0	0	L	17-31
11/11	Dolphins	S	6	5	1	0.0	0.0	0	0	0	0	0	0	0	0	0	0	0	0	1	1	0	0	0	0	0	W	31-12
11/15	at Seahawks	S	2	2	0	0.0	0.0	0	0	0	0	0	0	0	0	0	0	0	0	0	0	0	0	0	0	0	L	24-27
11/25	at Vikings	S	8	5	3	0.0	0.0	0	0	0	0	0	0	0	0	0	0	0	0	0	0	0	0	0	0	0	L	17-24
12/02	Cardinals	S	2	2	0	0.0	0.0	0	0	0	0	0	0	0	1	0	0	0	0	0	0	0	0	0	0	0	L	17-20
12/09	Falcons	S	2	2	0	0.0	0.0	0	0	0	0	0	0	0	2	0	0	0	0	1	1	0	0	0	0	0	W	34-20
12/16	at Bears	S	5	3	2	0.0	0.0	0	0	0	0	0	0	0	0	0	0	0	0	0	0	0	0	1	0	0	L	17-24
12/23	at Jets	P	0	0	0	0.0	0.0	0	0	0	0	0	0	0	1	0	0	0	0	0	0	0	0	0	0	0	W	44-38+
12/30	Lions	S	1	1	0	0.0	0.0	0	0	0	0	0	0	0	1	0	0	0	0	0	0	0	0	0	0	0	L	0-31
2018 TO	TALS	16-10	45	35	10	0.0	0.0	1	1	0	0	0	0	0	10	0	0	0	0	4	4	0	0	1	0	0	6-9-1	

^{+ -} Overtime

2021 GAME-BY-GAME POSTSEASON STATISTICS (CHIEFS)

						T	ACKL	ES			II.	NTERC	EPT	ONS	;		0. F	UMB				ST			MIS	C		
DATE	OPPONENT	P/S	TK	S	Α	SK	YDS	TFL	YDS	QBH	NO	YDS	LG	TD	PD	FF	FR	TD	YDS	TK	S	Α	FF	FR	S	Α	W/L	SCORE
01/16	Steelers											PRA	CTIC	E SC	(UAD												W	42-21
01/23	Bills											NO	T ON	ROS	TER												W	42-36+
2021 TO	ZIAT		n	n	n	0.0	0.0	n	n	n	n	n	n	Λ	n	Λ	n	n	n	n	n	n	n	n	Λ	n	2-0	

2021 TOTALS + - Overtime

2020 GAME-BY-GAME POSTSEASON STATISTICS (PACKERS)

						T.	ACKLI	ES			- 1	NTERC	EPT	ions			0. F	UMB				ST			MISC			
DATE	OPPONENT	P/S	TK	S	Α	SK	YDS	TFL	YDS	QBH	NO	YDS	LG	TD	PD	FF	FR	TD	YDS	TK	S	Α	FF	FR	S	Α	W/L	SCORE
01/16	Rams												INAC	CTIVE													W	32-18
01/24	Buccaneers												INAC	CTIVE													L	26-31
2020 TO	TALS		0	0	0	0.0	0.0	0	0	0	0	0	0	0	0	0	0	0	0	0	0	0	0	0	0	0	1-1	

2019 GAME-BY-GAME POSTSEASON STATISTICS (PACKERS)

						T	ACKLE	S			ı	NTERC	EPTI	ONS			0. F	UMB				ST			MIS	C		
DATE	OPPONENT	P/S	TK	S	Α	SK	YDS	TFL	YDS	QBH	NO	YDS	LG	TD	PD	FF	FR	TD	YDS	TK	S	Α	FF	FR	S	Α	W/L	SCORE
01/12	Seahawks				GAME INACTIVE/INJURY													W	28-23									
01/19	at 49ers	P	0	0	0	0.0	0.0	0	0	0	0	0	0	0	0	0	0	0	0	1	1	0	0	0	0	0	L	20-37
2019 TO	2 IATO	1-0	n	n	n	0.0	0.0	n	n	n	n	n	n	Λ	n	n	n	n	n	1	1	n	n	n	n	n	1-1	



TO DIONTAE JOHNSON

HEIGHT: 5-10 WEIGHT: 183 COLLEGE: Toledo BORN: July 5, 1996 BIRTHPLACE Ruskin, FL HOW ACQUIRED: 03a 19 NFL EXPERIENCE: 4th year



REGULAR SEASON COMPARISON: RECEIVING - PHILADELPHIA EAGLES

DATE OPP	W/L	GP/GS	REC	YDS.	AVG.	TD	LG	TGTS	YAC
10/11/20 PIT vs. PHI	W	S	1	-2	-2.0	0	-2	1	-1
TOTALS	1/0	1/1	1	-2	-2.0	0	0	1	-1

			DIONTAE .	JOHNSON'	S NFL REGU	LAR SEASON	I RUSHING	/RECEIVI	NG STATIST	ICS			
					REC	EIVING				RU	SHING		
DATE	TEAM	GP	GS	NO.	YDS.	AVG.	LG	TD	NO.	YDS.	AVG.	LG	TD
2019	Steelers	16	12	59	680	11.5	45t	5	4	41	10.3	17	0
2020	Steelers	15	13	88	923	10.5	47	7	3	15	5.0	9	0
2021	Steelers	16	14	107	1,161	10.9	50t	8	5	53	10.6	25	0
2022	Steelers	7	7	38	337	8.9	25	0	5	22	4.4	8	0
NFL TO	TALS	54	46	292	3,101	10.6	50T	20	17	131	7.7	25	0

			DIONTA	NE JOHNSO	N'S NFL PO	STSEASON F	RUSHING/	RECEIVIN	G STATISTIC	S			
					REC	EIVING				RUS	SHING		
DATE	TEAM	GP	GS	NO.	YDS.	AVG.	LG	TD	NO.	YDS.	AVG.	LG	TD
2020	Steelers	1	1	11	117	10.6	19	0	0	0	0.0	0	0
2021	Steelers	1	1	5	34	6.8	13t	1	0	0	0.0	0	0
NFL TO	TALS	2	2	16	151	9.4	19	1	0	0	0.0	0	0

			DIONTAE	JOHNSON'S	NFL REGU	LAR SEAS(N RETURN	STATISTICS	5			
			KICKOFF	RETURNS					PUNT RETU	RNS		
DATE	TEAM	RET.	YDS.	AVG.	LG	TD	NO.	FC	YDS.	AVG.	LG	TD
2019	Steelers	0	0	0.0	0	0	20	7	248	12.4	85t	1
2020	Steelers	1	24	24.0	24	ol	8	2	58	7.3	18	0
2021	Steelers	0	0	0.0	0	0	0	0	0	0.0	0	0
2022	Steelers	0	0	0.0	0	0	0	0	0	0.0	0	0
NFL TO	TALS	1	24	24.0	24	0	28	9	306	10.9	85T	1

			DIONTA	E JOHNSON	'S NFL POS	TSEASON	N RETURN STA	TISTICS				
			KICKOFF	RETURNS					PUNT RETUR	RNS		
DATE	TEAM	RET.	YDS.	AVG.	LG	TD	NO.	FC	YDS.	AVG.	LG	TD
2020	Steelers	0	0	0.0	0	0	0	0	0	0.0	0	0
2021	Steelers	0	0	0.0	0	0	0	0	0	0.0	0	0
NFL TO	TALS	0	0	0.0	0	0	0	0	0	0.0	0	0

SINGLE-GAME HIGHS: RUSHING/RECEIVING

Rush Attempts 2 vs. Tampa Bay Buccaneers, Oct 16, 2022

2 vs. New York Jets, Oct 02, 2022

...1 more at 2.

Rushing Yards 25 vs. Seattle Seahawks, Oct 17, 2021 17 vs. Cleveland Browns, Dec 01, 2019

Longest Runs 25 vs. Seattle Seahawks, Oct 17, 2021 17 vs. Cleveland Browns, Dec 01, 2019 Receptions 12 at Jacksonville Jaguars, Nov 22, 2020

9 at Cincinnati Bengals, Nov 28, 2021

...4 more at 9.

Receiving Yards 116 vs. Cincinnati Bengals, Nov 15, 2020 111 at Jacksonville Jaguars, Nov 22, 2020

Receiving Average 32.0 at Cleveland Browns, Jan 03, 2021 19.3 vs. Cincinnati Bengals, Nov 15, 2020

Longest Receptions 50 at Cleveland Browns, Oct 31, 2021

50t vs. Denver Broncos, Oct 10, 2021
Receiving TDs 2 vs. Baltimore Ravens, Dec 05, 2021

2 at Tennessee Titans, Oct 25, 2020 All-Purpose Yards 162 at Arizona Cardinals, Dec 08, 2019

 Kickoff Returns
 141 vs. Denver Broncos, Sep 20, 2020

 Kickoff Return Yards
 1 vs. Denver Broncos, Sep 20, 2020

 Kickoff Return Yards
 24 vs. Denver Broncos, Sep 20, 2020

ROOMING RECEIVING

Punt Return Yards

Longest Punt Return

Punt Returns

Longest Kickoff Return 24 vs. Denver Broncos, Sep 20, 2020 Fair Catches 3 vs. Buffalo Bills, Dec 15, 2019

2 at Cincinnati Bengals, Nov 24, 2019 86 at Arizona Cardinals, Dec 08, 2019 40 at New York Jets, Dec 22, 2019

85t at Arizona Cardinals, Dec 08, 2019 18 vs. Denver Broncos, Sep 20, 2020 4 at Cincinnati Bengals, Nov 24, 2019 3 at New York Giants, Sep 14, 2020

2 at Tennessee Titans, Oct 25, 2020

...2 more at 3.

 Punt Return TDs
 1 at Arizona Cardinals, Dec 08, 2019

 Punt Return Average
 13.3 at New York Jets, Dec 22, 2019

 7.3 vs. Los Angeles Rams, Nov 10, 2019

 Most TDs
 2 vs. Baltimore Ravens, Dec 05, 2021

...1 more at 2.

Miscellaneous Tackles 1 at Green Bay Packers, Oct 03, 2021 1 at Cincinnati Bengals, Dec 21, 2020

...2 more at 1.

Longest Own Fumble Return 4 vs. Indianapolis Colts, Dec 27, 2020

SINGLE-GAME HIGHS - POSTSEASON: RECEIVING

Most TDs

Receptions 11 vs. Cleveland Browns, Jan 10, 2021

5 at Kansas City Chiefs, Jan 16, 2022

Receiving Yards 117 vs. Cleveland Browns, Jan 10, 2021

34 at Kansas City Chiefs, Jan 16, 2022

Receiving Average 10.6 vs. Cleveland Browns, Jan 10, 2021 6.8 at Kansas City Chiefs, Jan 16, 2022

Longest Receptions

19 vs. Cleveland Browns, Jan 10, 2021 15 vs. Cleveland Browns, Jan 10, 2021 15 vs. Cleveland Browns, Jan 10, 2021 15 vs. Cleveland Browns, Jan 10, 2021 13t at Kansas City Chiefs, Jan 16, 2022 Receiving TDs 1 at Kansas City Chiefs, Jan 16, 2022 All-Purpose Yards 117 vs. Cleveland Browns, Jan 10, 2021

> 34 at Kansas City Chiefs, Jan 16, 2022 1 at Kansas City Chiefs, Jan 16, 2022

100-YARD RECEIVING GAMES (5): REGULAR SEASON

TD
1
0
0
1
2

100-YARD RECEIVING GAMES (1): POSTSEASON

DATE	TEAM	NO.	YDS.	AVG.	LG	TD
01/10/21	BROWNS	11	117	10.6	19	0

				REC	EIVING				RUS	SHING				
DATE	OPPONENT	P/S	NO.	YDS.	AVG.	LG	TD	NO.	YDS.	AVG.	LG	TD	W/L	SCORE
09/11	at Bengals	S	7	55	7.9	25	0	0	0	0.0	0	0	W	23-20+
09/18	Patriots	S	6	57	9.5	17	0	0	0	0.0	0	0	L	14-17
09/22	at Browns	S	8	84	10.5	16	0	0	0	0.0	0	0	L	17-29
10/02	Jets	S	2	11	5.5	6	0	2	11	5.5	8	0	L	20-24
10/09	at Bills	S	5	60	12.0	23	0	0	0	0.0	0	0	L	3-38
10/16	Buccaneers	S	5	28	5.6	9	0	2	8	4.0	5	0	W	20-18
10/23	at Dolphins	S	5	42	8.4	14	0	1	3	3.0	3	0	L	10-16
2022 TO	TALS	7-7	38	337	8.9	25	0	5	22	4.4	8	0	2-5	

^{+ -} Overtime

				REC	EIVING				RU:	SHING				
DATE	OPPONENT	P/S	NO.	YDS.	AVG.	LG	TD	NO.	YDS.	AVG.	LG	TD	W/L/T	SCORE
09/12	at Bills	S	5	36	7.2	14	1	0	0	0.0	0	0	W	23-16
09/19	Raiders	S	9	105	11.7	41	0	0	0	0.0	0	0	L	17-26
09/26	Bengals					ON	INACTIV	E LIST					L	10-24
10/03	at Packers	S	9	92	10.2	45t	1	0	0	0.0	0	0	L	17-27
10/10	Broncos	s	2	72	36.0	50t	1	0	0	0.0	0	0	W	27-19
10/17	Seahawks	S	9	71	7.9	23	0	1	25	25.0	25	0	W	23-20+
10/31	at Browns	s	6	98	16.3	50	0	0	0	0.0	0	0	W	15-10
11/08	Bears	Р	5	56	11.2	22	0	2	11	5.5	11	0	W	29-27
11/14	Lions	s	7	83	11.9	36	0	0	0	0.0	0	0	T	16-16
11/21	at Chargers	s	7	101	14.4	32	1	0	0	0.0	0	0	L	37-41
11/28	at Bengals	S	9	95	10.6	16	0	0	0	0.0	0	0	L	10-41
12/05	Ravens	S	8	105	13.1	29t	2	0	0	0.0	0	0	W	20-19
12/09	at Vikings	s	5	76	15.2	37	0	1	7	7.0	7	0	L	28-36
12/19	Titans	S	5	38	7.6	16	0	1	10	10.0	10	0	W	19-13
12/26	at Chiefs	s	6	51	8.5	18	1	0	0	0.0	0	0	L	10-36
01/03	Browns	s	8	31	3.9	10	1	0	0	0.0	0	0	W	26-14
01/09	at Ravens	Р	7	51	7.3	16	0	0	0	0.0	0	0	W	16-13+
2021 TO	DTALS	16-14	107	1,161	10.9	50T	8	5	53	10.6	25	0	9-7-1	
+ - Overtin	me													

2020 GAME-BY-GAME REGULAR-SEASON STATISTICS (STEELERS)

				REC	EIVING				RUS	SHING				
DATE	OPPONENT	P/S	NO.	YDS.	AVG.	LG	TD	NO.	YDS.	AVG.	LG	TD	W/L	SCORE
09/14	at Giants	S	6	57	9.5	18	0	0	0	0.0	0	0	W	26-16
09/20	Broncos	S	8	92	11.5	28t	1	0	0	0.0	0	0	W	26-21
09/27	Texans	S	0	0	0.0	0	0	1	9	9.0	9	0	W	28-21
10/11	Eagles	S	1	-2	-2.0	-2	0	0	0	0.0	0	0	W	38-29
10/18	Browns					40	INACTIV	/E LIST					W	38-7
10/25	at Titans	S	9	80	8.9	14	2	0	0	0.0	0	0	W	27-24
11/01	at Ravens	S	1	6	6.0	6	0	0	0	0.0	0	0	W	28-24
11/08	at Cowboys	S	6	77	12.8	42	0	1	4	4.0	4	0	W	24-19
11/15	Bengals	S	6	116	19.3	46	1	0	0	0.0	0	0	W	36-10
11/22	at Jaguars	S	12	111	9.3	23	0	0	0	0.0	0	0	W	27-3
12/02	Ravens	S	8	46	5.8	11	0	0	0	0.0	0	0	W	19-14
12/07	Football Team	P	8	71	8.9	17	1	0	0	0.0	0	0	L	17-23
12/13	at Bills	S	4	40	10.0	17	0	0	0	0.0	0	0	L	15-26
12/21	at Bengals	S	8	59	7.4	23t	1	0	0	0.0	0	0	L	17-27
12/27	Colts	S	8	74	9.3	39t	1	1	2	2.0	2	0	W	28-24
01/03	at Browns	P	3	96	32.0	47	0	0	0	0.0	0	0	L	22-24
2020 TO	TALS	15-13	88	923	10.5	47	7	3	15	5.0	9	0	12-4	

				REC	EIVING				RUS	SHING				
DATE	OPPONENT	P/S	NO.	YDS.	AVG.	LG	TD	NO.	YDS.	AVG.	LG	TD	W/L	SCORE
09/08	at Patriots	Р	3	25	8.3	9	0	0	0	0.0	0	0	L	3-33
09/15	Seahawks	P	1	17	17.0	17	0	0	0	0.0	0	0	L	26-28
09/22	at 49ers	S	3	52	17.3	39t	1	1	6	6.0	6	0	L	20-24
09/30	Bengals	S	6	77	12.8	43t	1	0	0	0.0	0	0	W	27-3
10/06	Ravens	S	5	27	5.4	13	0	0	0	0.0	0	0	L	23-26+
10/13	at Chargers	S	2	14	7.0	7	0	0	0	0.0	0	0	W	24-17
10/28	Dolphins	S	5	84	16.8	45t	1	0	0	0.0	0	0	W	27-14
11/03	Colts	S	1	3	3.0	3	0	1	2	2.0	2	0	W	26-24
11/10	Rams	S	4	64	16.0	30	0	0	0	0.0	0	0	W	17-12
11/14	at Browns	S	2	17	8.5	13	0	0	0	0.0	0	0	L	7-21
11/24	at Bengals	P	3	29	9.7	14	0	0	0	0.0	0	0	W	16-10
12/01	Browns	S	1	14	14.0	14	0	1	17	17.0	17	0	W	20-13
12/08	at Cardinals	S	6	60	10.0	18	1	1	16	16.0	16	0	W	23-17
12/15	Bills	P	5	62	12.4	29	0	0	0	0.0	0	0	L	10-17
12/22	at Jets	S	8	81	10.1	29t	1	0	0	0.0	0	0	L	10-16
12/29	at Ravens	S	4	54	13.5	21	0	0	0	0.0	0	0	L	10-28
2019 TO	TALS	16-12	59	680	11.5	45T	5	4	41	10.3	17	0	8-8	

				KICKOFF	RETURNS				I	PUNT RETU	IRNS				
DATE	OPPONENT	P/S	RET	YDS	AVG	LG	TD	NO	FC	YDS	AVG	LG	TD	W/L	SCORE
09/12	at Bills	S	0	0	0.0	0	0	0	0	0	0.0	0	0	W	23-16
09/19	Raiders	S	0	0	0.0	0	0	0	0	0	0.0	0	0	L	17-26
09/26	Bengals						ON INA	CTIVE LIST						L	10-24
10/03	at Packers	S	0	0	0.0	0	0	0	0	0	0.0	0	0	L	17-27
10/10	Broncos	S	0	0	0.0	0	0	0	0	0	0.0	0	0	W	27-19
10/17	Seahawks	S	0	0	0.0	0	0	0	0	0	0.0	0	0	W	23-20+
10/31	at Browns	S	0	0	0.0	0	0	0	0	0	0.0	0	0	W	15-10
11/08	Bears	P	0	0	0.0	0	0	0	0	0	0.0	0	0	W	29-27
11/14	Lions	S	0	0	0.0	0	0	0	0	0	0.0	0	0	T	16-16
11/21	at Chargers	S	0	0	0.0	0	0	0	0	0	0.0	0	0	L	37-41
11/28	at Bengals	S	0	0	0.0	0	0	0	0	0	0.0	0	0	L	10-41
12/05	Ravens	S	0	0	0.0	0	0	0	0	0	0.0	0	0	W	20-19
12/09	at Vikings	S	0	0	0.0	0	0	0	0	0	0.0	0	0	L	28-36
12/19	Titans	S	0	0	0.0	0	0	0	0	0	0.0	0	0	W	19-13
12/26	at Chiefs	S	0	0	0.0	0	0	0	0	0	0.0	0	0	L	10-36
01/03	Browns	S	0	0	0.0	0	0	0	0	0	0.0	0	0	W	26-14
01/09	at Ravens	P	0	0	0.0	0	0	0	0	0	0.0	0	0	W	16-13+
2021 TC	TALS	16-14	0	0	0.0	0	0	0	0	0	0.0	0	0	9-7	

+ - Overtime

2020 GAME-BY-GAME REGULAR-SEASON STATISTICS (STEELERS)

				KICKOFI	RETURNS					PUNT RET	JRNS				
DATE	OPPONENT	P/S	RET	YDS	AVG	LG	TD	NO	FC	YDS	AVG	LG	TD	W/L	SCORE
09/14	at Giants	S	0	0	0.0	0	0	3	1	13	4.3	12	0	W	26-16
09/20	Broncos	S	1	24	24.0	24	0	2	0	25	12.5	18	0	W	26-21
09/27	Texans	S	0	0	0.0	0	0	0	1	0	0.0	0	0	W	28-21
10/11	Eagles	S	0	0	0.0	0	0	2	0	12	6.0	6	0	W	38-29
10/18	Browns						ON INA	CTIVE LIST						W	38-7
10/25	at Titans	S	0	0	0.0	0	0	0	0	0	0.0	0	0	W	27-24
11/01	at Ravens	S	0	0	0.0	0	0	0	0	0	0.0	0	0	W	28-24
11/08	at Cowboys	S	0	0	0.0	0	0	0	0	0	0.0	0	0	W	24-19
11/15	Bengals	S	0	0	0.0	0	0	0	0	0	0.0	0	0	W	36-10
11/22	at Jaguars	S	0	0	0.0	0	0	0	0	0	0.0	0	0	W	27-3
12/02	Ravens	S	0	0	0.0	0	0	0	0	0	0.0	0	0	W	19-14
12/07	Football Team	P	0	0	0.0	0	0	0	0	0	0.0	0	0	L	17-23
12/13	at Bills	S	0	0	0.0	0	0	0	0	0	0.0	0	0	L	15-26
12/21	at Bengals	S	0	0	0.0	0	0	0	0	0	0.0	0	0	L	17-27
12/27	Colts	S	0	0	0.0	0	0	1	0	8	8.0	8	0	W	28-24
01/03	at Browns	P	0	0	0.0	0	0	0	0	0	0.0	0	0	L	22-24
2020 TO	TALS	15-13	1	24	24.0	24	0	8	2	58	7.3	18	0	12-4	

2019 GAME-BY-GAME REGULAR-SEASON STATISTICS (STEELERS)

				KICKOF	RETURNS					PUNT RET	URNS				
DATE	OPPONENT	P/S	RET	YDS	AVG	LG	TD	NO	FC	YDS	AVG	LG	TD	W/L	SCORE
09/08	at Patriots	Р	0	0	0.0	0	0	0	0	0	0.0	0	0	L	3-33
09/15	Seahawks	P	0	0	0.0	0	0	1	0	11	11.0	11	0	L	26-28
09/22	at 49ers	S	0	0	0.0	0	0	0	0	0	0.0	0	0	L	20-24
09/30	Bengals	S	0	0	0.0	0	0	0	0	0	0.0	0	0	W	27-3
10/06	Ravens	S	0	0	0.0	0	0	0	0	0	0.0	0	0	L	23-26+
10/13	at Chargers	S	0	0	0.0	0	0	0	0	0	0.0	0	0	W	24-17
10/28	Dolphins	S	0	0	0.0	0	0	0	0	0	0.0	0	0	W	27-14
11/03	Colts	S	0	0	0.0	0	0	0	0	0	0.0	0	0	W	26-24
11/10	Rams	S	0	0	0.0	0	0	3	0	22	7.3	14	0	W	17-12
11/14	at Browns	S	0	0	0.0	0	0	1	1	10	10.0	10	0	L	7-21
11/24	at Bengals	P	0	0	0.0	0	0	4	2	21	5.3	7	0	W	16-10
12/01	Browns	S	0	0	0.0	0	0	2	0	14	7.0	13	0	W	20-13
12/08	at Cardinals	S	0	0	0.0	0	0	2	1	86	43.0	85t	1	W	23-17
12/15	Bills	P	0	0	0.0	0	0	2	3	20	10.0	13	0	L	10-17
12/22	at Jets	S	0	0	0.0	0	0	3	0	40	13.3	17	0	L	10-16
12/29	at Ravens	S	0	0	0.0	0	0	2	0	24	12.0	13	0	L	10-28
2019 TC	TALS	16-12	0	0	0.0	0	0	20	7	248	12.4	85T	1	8-8	

+ - Overtime



				JA	MIR	JO	NES'	NFL I	REGL	ILAR S	EASO	N DE	FENSI	VE S	TATIS	STICS	6										
							TA	CKLE	S			I	NTERC	EPTI	ONS			0. F	UMB				ST			MIS	C
DATE	TEAM	GP	GS	TK	S	Α	TFL	YDS	SK	YDS	QBH	NO	YDS	LG	TD	PD	FF	FR	TD	YDS	TK	S	Α	FF	FR	S	Α
2020	Texans	0	0	0	0	0	0	0	0.0	0.0	0	0	0	0	0	0	0	0	0	0	0	0	0	0	0	0	0
2021	Steelers	3	1	1	1	0	0	0	0.0	0.0	1	0	0	0	0	0	0	0	0	0	2	2	0	0	0	0	0
							,	Nent i	from	Pittsbi	rgh to	L.A.	Rams.														
2021	Rams	10	0	3	1	2	0	0	0.0	0.0	1	0	0	0	0	0	0	0	0	0	2	2	0	0	0	0	0
							Ŵ	ent fr	om L	A. Rai	ns to Ĵ	acks	onville														
2021	Jaguars	2	0	2	1	1	0	0	0.0	0.0	0	0	0	0	0	0	0	0	0	0	0	0	0	0	0	0	0
2021	TOTAL	15	1	6	3	3	0	0	0.0	0.0	2	0	0	0	0	0	0	0	0	0	4	4	0	0	0	0	0
2022	Jaguars	0	0	0	0	0	0	0	0.0	0.0	0	0	0	0	0	0	0	0	0	0	0	0	0	0	0	0	0
NFL TO	TALS	15	1	6	3	3	0	0	0.0	0.0	2	0	0	0	0	0	0	0	0	0	4	4	0	0	0	0	0

SINGLE-GAME HIGHS: DEFENSIVE

2 at Cleveland Browns, Sep 22, 2022

2 at New England Patriots, Jan 02, 2022

Solo Tackles 2 at Cleveland Browns, Sep 22, 2022 1 at Pittsburgh Steelers, Sep 18, 2022

...3 more at 1.

Passes Defensed 1 at Cincinnati Bengals, Sep 11, 2022 Special Teams Tackles

1 at Cincinnati Bengals, Sep 11, 2022

1 vs. Tennessee Titans, Nov 07, 2021

...3 more at 1.

2021 GAME-BY-GAME REGULAR-SEASON STATISTICS (STEELERS/RAMS/JAGUARS)

						T	ACKL	ES			II.	ITERC	EPTI	ONS		-	0. FI	UMB				ST			MIS	C		
DATE	OPPONENT	P/S	TK	S	Α	SK	YDS	TFL	YDS	QBH	NO	YDS	LG	TD	PD	FF	FR	TD	YDS	TK	S	Α	FF	FR	S	Α	W/L	SCORE
09/12	at Bills	Р	0	0	0	0.0	0.0	0	0	0	0	0	0	0	0	0	0	0	0	0	0	0	0	0	0	0	W	23-16
09/19	Raiders	P	1	1	0	0.0	0.0	0	0	1	0	0	0	0	0	0	0	0	0	- 1	1	0	0	0	0	0	L	17-26
09/26	Bengals	S	0	0	0	0.0	0.0	0	0	0	0	0	0	0	0	0	0	0	0	1	1	0	0	0	0	0	L	10-24
											We	nt from				lams.												ĺ
10/03	Cardinals											ONI		TIVE													L	20-37
10/07	at Seahawks	P	0	0	0	0.0	0.0	0	0	0	0	0	0	0	0	0	0	0	0	0	0	0	0	0	0	0	W	26-17
10/17	at Giants	P	1	0	1	0.0	0.0	0	0	1	0	0	0	0	0	0	0	0	0	1	1	0	0	0	0	0	W	38-11
10/24	Lions	P	1	1	0	0.0	0.0	0	0	0	0	0	0	0	0	0	0	0	0	0	0	0	0	0	0	0	W	28-19
10/31	at Texans	P	0	0	0	0.0	0.0	0	0	0	0	0	0	0	0	0	0	0	0	0	0	0	0	0	0	0	W	38-22
11/07	Titans	P	0	0	0	0.0	0.0	0	0	0	0	0	0	0	0	0	0	0	0	1	1	0	0	0	0	0	L	16-28
11/15	at 49ers	P	0	0	0	0.0	0.0	0	0	0	0	0	0	0	0	0	0	0	0	0	0	0	0	0	0	0	L	10-31
11/28	at Packers	P	0	0	0	0.0	0.0	0	0	0	0	0	0	0	0	0	0	0	0	0	0	0	0	0	0	0	L	28-36
12/05	Jaguars	P	1	0	1	0.0	0.0	0	0	0	0	0	0	0	0	0	0	0	0	0	0	0	0	0	0	0	W	37-7
12/13	at Cardinals	P	0	0	0	0.0	0.0	0	0	0	0	0	0	0	0	0	0	0	0	0	0	0	0	0	0	0	W	30-23
12/21	Seahawks	P	0	0	0	0.0	0.0	0	0	0	0	0	0	0	0	0	0	0	0	0	0	0	0	0	0	0	W	20-10
12/26	at Vikings											DII	D NO	T PL/	٩Yં												W	30-23
											We	nt fron	Ran	ns to		uars.												ĺ
01/02	at Patriots	P	2	1	1	0.0	0.0	0	0	0	0	0	0	0	0	0	0	0	0	0	0	0	0	0	0	0	L	10-50
01/09	Colts	P	0	0	0	0.0	0.0	0	0	0	0	0	0	0	0	0	0	0	0	0	0	0	0	0	0	0	W	26-11
2021 TO	TALS	15-1	6	3	3	0.0	0.0	0	0	2	0	0	0	0	0	0	0	0	0	4	4	0	0	0	0	0	10-7	





HEIGHT: 6-2 WEIGHT: 222 COLLEGE: Southern Utah BORN: May 10, 1993

BIRTHPLACE Henderson, NV HOW ACQUIRED: D4'16 NFL EXPERIENCE: 7th year

			N	IILE	S KI	LLEB	REW	'S NF	L RE	GULAI	R SEAS	SON	DEFE	NSIVE	STA	TIST	ICS										
							TA	CKLES					INTER	CEPTI	ONS			0. F	UMB				ST			MIS	C
DATE	TEAM	GP	GS	TK	S	Α	TFL	YDS	SK	YDS	QBH	NO	YDS	LG	TD	PD	FF	FR	TD	YDS	TK	S	Α	FF	FR	S	A
2016	Lions	16	0	20	15	5	0	0	0.0	0.0	0	- 1	7	7	0	1	0	0	0	0	8	8	0	0	0	0	0
2017	Lions	16	3	31	25	6	1	4	0.0	0.0	1	- 1	35	35t	1	5	1	0	0	0	7	7	0	0	0	0	0
2018	Lions	16	0	0	0	0	0	0	0.0	0.0	0	0	0	0	0	0	0	0	0	0	7	5	2	0	0	0	0
2019	Lions	15	1	5	5	0	0	0	0.0	0.0	0	0	0	0	0	0	0	0	0	0	15	13	2	0	0	0	0
2020	Lions	15	0	0	0	0	0	0	0.0	0.0	0	0	0	0	0	0	0	0	0	0	12	10	2	0	0	0	0
2021	Steelers	17	0	6	5	1	1	0	0.0	0.0	0	0	0	0	0	0	0	0	0	0	7	4	3	0	0	0	0
2022	Steelers	7	0	0	0	0	0	0	0.0	0.0	0	0	0	0	0	0	0	0	0	0	3	1	2	0	0	0	0
NFL TO	TALS	102	4	62	50	12	2	4	0.0	0.0	1	2	42	35T	1	6	1	0	0	0	59	48	11	0	0	0	0

				MI	LES	KII	LLEBR	REW'S	NFL	POST	SEASO	N DE	FENS	IVE S	STATI	ISTIC	S										
							T/	ACKLE	S				NTERO	EPT	IONS			0. F	UMB				ST			MIS	SC
DATE	TEAM	GP	GS	TK	S	Α	TFL	YDS	SK	YDS	QBH	NO	YDS	LG	TD	PD	FF	FR	TD	YDS	TK	S	Α	FF	FR	S	Α
2016	Lions	1	0	1	1	0	0	0	0.0	0.0	0	0	0	0	0	0	0	0	0	0	0	0	0	0	0	0	0
2021	Steelers	1	0	1	0	1	0	0	0.0	0.0	0	0	0	0	0	0	0	0	0	0	2	1	1	0	0	0	0
NFL TO	TALS	2	0	2	1	1	0	0	0.0	0.0	0	0	0	0	0	0	0	0	0	0	2	1	1	0	0	0	0

SINGLE-GAME HIGHS: DEFENSIVE

Total Tackles	8 vs. Atlanta Falcons, Sep 24, 2017	Tackles For Loss	1 at Minnesota Vikings, Dec 09, 2021
	5 vs. Jacksonville Jaguars, Nov 20, 2016		1 vs. Arizona Cardinals, Sep 10, 2017
Solo Tackles	7 vs. Atlanta Falcons, Sep 24, 2017	Interceptions	1 vs. Arizona Cardinals, Sep 10, 2017
	4 vs. Minnesota Vikings, Nov 24, 2016		1 at New Orleans Saints, Dec 04, 2016
	1 more at 4.	Interception Return Yards	35 vs. Arizona Cardinals, Sep 10, 2017
Passes Defensed	2 at Minnesota Vikings, Oct 01, 2017		7 at New Orleans Saints, Dec 04, 2016
	2 vs. Arizona Cardinals, Sep 10, 2017	Special Teams Tackles	2 at Cleveland Browns, Oct 31, 2021
Forced Fumbles	1 at New Orleans Saints, Oct 15, 2017		2 at Green Bay Packers, Oct 03, 2021
			11 more at 2.

SINGLE-GAME HIGHS - POSTSEASON: DEFENSIVE

1 at Kansas City Chiefs, Jan 16, 2022 Special Teams Tackles 2 at Kansas City Chiefs, Jan 16, 2022 Total Tackles

1 at Seattle Seahawks, Jan 07, 2017 1 at Seattle Seahawks, Jan 07, 2017

Solo Tackles

						T	ACKL	ES			ll ll	NTERC	EPTI	IONS			0. F	UMB				ST			MIS			
DATE	OPPONENT	P/S	TK	S	Α	SK	YDS	TFL	YDS	QBH	NO	YDS	LG	TD	PD	FF	FR	TD	YDS	TK	S	Α	FF	FR	S	Α	W/L	SCORE
09/11	at Bengals	P	0	0	0	0.0	0.0	0	0	0	0	0	0	0	0	0	0	0	0	0	0	0	0	0	0	0	W	23-20+
09/18	Patriots	P	0	0	0	0.0	0.0	0	0	0	0	0	0	0	0	0	0	0	0	0	0	0	0	0	0	0	L	14-17
09/22	at Browns	Р	0	0	0	0.0	0.0	0	0	0	0	0	0	0	0	0	0	0	0	1	1	0	0	0	0	0	L	17-29
10/02	Jets	P	0	0	0	0.0	0.0	0	0	0	0	0	0	0	0	0	0	0	0	0	0	0	0	0	0	0	L	20-24
10/09	at Bills	P	0	0	0	0.0	0.0	0	0	0	0	0	0	0	0	0	0	0	0	0	0	0	0	0	0	0	L	3-38
10/16	Buccaneers	P	0	0	0	0.0	0.0	0	0	0	0	0	0	0	0	0	0	0	0	1	0	1	0	0	0	0	W	20-18
10/23	at Dolphins	P	0	0	0	0.0	0.0	0	0	0	0	0	0	0	0	0	0	0	0	1	0	1	0	0	0	0	L	10-16
2022 TO	TALS	7-0	0	0	0	0.0	0.0	0	0	0	0	0	0	0	0	0	0	0	0	3	1	2	0	0	0	0	2-5	

						T.	ACKLE	S			l)	ITERC	EPTI	ONS			0. FI	JMB				ST			MIS	C		
DATE	OPPONENT	P/S	TK	S	Α	SK	YDS	TFL	YDS	QBH	NO	YDS	LG	TD	PD	FF	FR	TD	YDS	TK	S	Α	FF	FR	S	Α	W/L	SCORE
09/12	at Bills	Р	0	0	0	0.0	0.0	0	0	0	0	0	0	0	0	0	0	0	0	0	0	0	0	0	0	0	W	23-16
09/19	Raiders	P	0	0	0	0.0	0.0	0	0	0	0	0	0	0	0	0	0	0	0	0	0	0	0	0	0	0	L	17-26
09/26	Bengals	P	0	0	0	0.0	0.0	0	0	0	0	0	0	0	0	0	0	0	0	0	0	0	0	0	0	0	L	10-24
10/03	at Packers	P	0	0	0	0.0	0.0	0	0	0	0	0	0	0	0	0	0	0	0	2	1	1	0	0	0	0	L	17-27
10/10	Broncos	P	0	0	0	0.0	0.0	0	0	0	0	0	0	0	0	0	0	0	0	0	0	0	0	0	0	0	W	27-19
10/17	Seahawks	P	0	0	0	0.0	0.0	0	0	0	0	0	0	0	0	0	0	0	0	1	0	1	0	0	0	0	W	23-20+
10/31	at Browns	P	0	0	0	0.0	0.0	0	0	0	0	0	0	0	0	0	0	0	0	2	2	0	0	0	0	0	W	15-10
11/08	Bears	P	0	0	0	0.0	0.0	0	0	0	0	0	0	0	0	0	0	0	0	0	0	0	0	0	0	0	W	29-27
11/14	Lions	P	1	1	0	0.0	0.0	0	0	0	0	0	0	0	0	0	0	0	0	0	0	0	0	0	0	0	T	16-16
11/21	at Chargers	P	0	0	0	0.0	0.0	0	0	0	0	0	0	0	0	0	0	0	0	- 1	1	0	0	0	0	0	L	37-41
11/28	at Bengals	P	0	0	0	0.0	0.0	0	0	0	0	0	0	0	0	0	0	0	0	0	0	0	0	0	0	0	L	10-41
12/05	Ravens	P	0	0	0	0.0	0.0	0	0	0	0	0	0	0	0	0	0	0	0	- 1	0	1	0	0	0	0	W	20-19
12/09	at Vikings	P	2	2	0	0.0	0.0	1	0	0	0	0	0	0	0	0	0	0	0	0	0	0	0	0	0	0	L	28-36
12/19	Titans	P	1	1	0	0.0	0.0	0	0	0	0	0	0	0	0	0	0	0	0	0	0	0	0	0	0	0	W	19-13
12/26	at Chiefs	P	0	0	0	0.0	0.0	0	0	0	0	0	0	0	0	0	0	0	0	0	0	0	0	0	0	0	L	10-36
01/03	Browns	P	0	0	0	0.0	0.0	0	0	0	0	0	0	0	0	0	0	0	0	0	0	0	0	0	0	0	W	26-14
01/09	at Ravens	P	2	1	1	0.0	0.0	0	0	0	0	0	0	0	0	0	0	0	0	0	0	0	0	0	0	0	W	16-13+
2021 TO	TALS	17-0	6	5	1	0.0	0.0	1	0	0	0	0	0	0	0	0	0	0	0	7	4	3	0	0	0	0	9-7-1	

+ - Overtime

2020 GAME-BY-GAME REGULAR-SEASON STATISTICS (LIONS)

																	(,									
							ACKLI	ES			ll ll	NTERC	EPTI	ONS			0. Fl	JMB				ST.			MIS	C		
DATE	OPPONENT	P/S	TK	S	Α	SK	YDS	TFL	YDS	QBH	NO	YDS	LG	TD	PD	FF	FR	TD	YDS	TK	S	Α	FF	FR	S	Α	W/L	SCORE
09/13	Bears	Р	0	0	0	0.0	0.0	0	0	0	0	0	0	0	0	0	0	0	0	0	0	0	0	0	0	0	L	23-27
09/20	at Packers	Р	0	0	0	0.0	0.0	0	0	0	0	0	0	0	0	0	0	0	0	0	0	0	0	0	0	0	L	21-42
09/27	at Cardinals	Р	0	0	0	0.0	0.0	0	0	0	0	0	0	0	0	0	0	0	0	1	1	0	0	0	0	0	W	26-23
10/04	Saints	Р	0	0	0	0.0	0.0	0	0	0	0	0	0	0	0	0	0	0	0	2	2	0	0	0	0	0	L	29-35
10/18	at Jaguars	Р	0	0	0	0.0	0.0	0	0	0	0	0	0	0	0	0	0	0	0	2	0	2	0	0	0	0	W	34-16
10/25	at Falcons											ON	INAC	TIVE	LIST	Γ											W	23-22
11/01	Colts	P	0	0	0	0.0	0.0	0	0	0	0	0	0	0	0	0	0	0	0	1	1	0	0	0	0	0	L	21-41
11/08	at Vikings	P	0	0	0	0.0	0.0	0	0	0	0	0	0	0	0	0	0	0	0	1	1	0	0	0	0	0	L	20-34
11/15	Football Team	P	0	0	0	0.0	0.0	0	0	0	0	0	0	0	0	0	0	0	0	1	1	0	0	0	0	0	W	30-27
11/22	at Panthers	P	0	0	0	0.0	0.0	0	0	0	0	0	0	0	0	0	0	0	0	1	1	0	0	0	0	0	L	0-20
11/26	Texans	P	0	0	0	0.0	0.0	0	0	0	0	0	0	0	0	0	0	0	0	0	0	0	0	0	0	0	L	25-41
12/06	at Bears	P	0	0	0	0.0	0.0	0	0	0	0	0	0	0	0	0	0	0	0	1	1	0	0	0	0	0	W	34-30
12/13	Packers	P	0	0	0	0.0	0.0	0	0	0	0	0	0	0	0	0	0	0	0	0	0	0	0	0	0	0	L	24-31
12/20	at Titans	P	0	0	0	0.0	0.0	0	0	0	0	0	0	0	0	0	0	0	0	1	1	0	0	0	0	0	L	25-46
12/26	Buccaneers	P	0	0	0	0.0	0.0	0	0	0	0	0	0	0	0	0	0	0	0	1	1	0	0	0	0	0	L	7-47
01/03	Vikings	P	0	0	0	0.0	0.0	0	0	0	0	0	0	0	0	0	0	0	0	0	0	0	0	0	0	0	L	35-37
2020 TO	TALS	15-0	0	0	0	0.0	0.0	0	0	0	0	0	0	0	0	0	0	0	0	12	10	2	0	0	0	0	5-11	

2019 GAME-BY-GAME REGULAR-SEASON STATISTICS (LIONS)

						T	ACKL	ES			- II	ITERC	EPTI	ONS			O. Fl	JMB				ST			MIS	0		
DATE	OPPONENT	P/S	TK	S	Α	SK	YDS	TFL	YDS	QBH	NO	YDS	LG	TD	PD	FF	FR	TD	YDS	TK	S	Α	FF	FR	S	Α	W/L	SCORE
09/08	at Cardinals	P	0	0	0	0.0	0.0	0	0	0	0	0	0	0	0	0	0	0	0	2	2	0	0	0	0	0	T	27-27+
09/15	Chargers	P	0	0	0	0.0	0.0	0	0	0	0	0	0	0	0	0	0	0	0	0	0	0	0	0	0	0	W	13-10
09/22	at Eagles	Р	0	0	0	0.0	0.0	0	0	0	0	0	0	0	0	0	0	0	0	2	2	0	0	0	0	0	W	27-24
09/29	Chiefs	Р	0	0	0	0.0	0.0	0	0	0	0	0	0	0	0	0	0	0	0	0	0	0	0	0	0	0	L	30-34
10/14	at Packers	P	0	0	0	0.0	0.0	0	0	0	0	0	0	0	0	0	0	0	0	1	1	0	0	0	0	0	L	22-23
10/20	Vikings	P	0	0	0	0.0	0.0	0	0	0	0	0	0	0	0	0	0	0	0	2	2	0	0	0	0	0	L	30-42
10/27	Giants	P	2	2	0	0.0	0.0	0	0	0	0	0	0	0	0	0	0	0	0	2	1	1	0	0	0	0	W	31-26
11/03	at Raiders	P	0	0	0	0.0	0.0	0	0	0	0	0	0	0	0	0	0	0	0	1	1	0	0	0	0	0	L	24-31
11/10	at Bears												INA	CTIV	E												L	13-20
11/17	Cowboys	P	0	0	0	0.0	0.0	0	0	0	0	0	0	0	0	0	0	0	0	1	1	0	0	0	0	0	L	27-35
11/24	at Redskins	P	0	0	0	0.0	0.0	0	0	0	0	0	0	0	0	0	0	0	0	0	0	0	0	0	0	0	L	16-19
11/28	Bears	P	0	0	0	0.0	0.0	0	0	0	0	0	0	0	0	0	0	0	0	1	1	0	0	0	0	0	L	20-24
12/08	at Vikings	P	0	0	0	0.0	0.0	0	0	0	0	0	0	0	0	0	0	0	0	0	0	0	0	0	0	0	L	7-20
12/15	Buccaneers	Р	0	0	0	0.0	0.0	0	0	0	0	0	0	0	0	0	0	0	0	1	1	0	0	0	0	0	L	17-38
12/22	at Broncos	Р	0	0	0	0.0	0.0	0	0	0	0	0	0	0	0	0	0	0	0	1	0	1	0	0	0	0	L	17-27
12/29	Packers	S	3	3	0	0.0	0.0	0	0	0	0	0	0	0	0	0	0	0	0	1	1	0	0	0	0	0	L	20-23
2019 TO	TALS	15-1	5	5	0	0.0	0.0	0	0	0	0	0	0	0	0	0	0	0	0	15	13	2	0	0	0	0	3-12-1	

+ - Overtime

						T/	ACKLE	S			ll ll	ITERC	EPTI	ONS			0. F	UMB				ST			MIS	;		
DATE	OPPONENT	P/S	TK	S	Α	SK	YDS	TFL	YDS	QBH	NO	YDS	LG	TD	PD	FF	FR	TD	YDS	TK	S	Α	FF	FR	S	Α	W/L	SCORE
09/10	Jets	Р	0	0	0	0.0	0.0	0	0	0	0	0	0	0	0	0	0	0	0	0	0	0	0	0	0	0	L	17-48
09/16	at 49ers	P	0	0	0	0.0	0.0	0	0	0	0	0	0	0	0	0	0	0	0	0	0	0	0	0	0	0	L	27-30
09/23	Patriots	P	0	0	0	0.0	0.0	0	0	0	0	0	0	0	0	0	0	0	0	1	1	0	0	0	0	0	W	26-10
09/30	at Cowboys	P	0	0	0	0.0	0.0	0	0	0	0	0	0	0	0	0	0	0	0	0	0	0	0	0	0	0	L	24-26
10/07	Packers	P	0	0	0	0.0	0.0	0	0	0	0	0	0	0	0	0	0	0	0	0	0	0	0	0	0	0	W	31-23
10/21	at Dolphins	P	0	0	0	0.0	0.0	0	0	0	0	0	0	0	0	0	0	0	0	1	0	1	0	0	0	0	W	32-21
10/28	Seahawks	P	0	0	0	0.0	0.0	0	0	0	0	0	0	0	0	0	0	0	0	0	0	0	0	0	0	0	L	14-28
11/04	at Vikings	P	0	0	0	0.0	0.0	0	0	0	0	0	0	0	0	0	0	0	0	1	0	1	0	0	0	0	L	9-24
11/11	at Bears	P	0	0	0	0.0	0.0	0	0	0	0	0	0	0	0	0	0	0	0	0	0	0	0	0	0	0	L	22-34
11/18	Panthers	P	0	0	0	0.0	0.0	0	0	0	0	0	0	0	0	0	0	0	0	0	0	0	0	0	0	0	W	20-19
11/22	Bears	P	0	0	0	0.0	0.0	0	0	0	0	0	0	0	0	0	0	0	0	0	0	0	0	0	0	0	L	16-23
12/02	Rams	P	0	0	0	0.0	0.0	0	0	0	0	0	0	0	0	0	0	0	0	2	2	0	0	0	0	0	L	16-30
12/09	at Cardinals	P	0	0	0	0.0	0.0	0	0	0	0	0	0	0	0	0	0	0	0	0	0	0	0	0	0	0	W	17-3
12/16	at Bills	P	0	0	0	0.0	0.0	0	0	0	0	0	0	0	0	0	0	0	0	0	0	0	0	0	0	0	L	13-14
12/23	Vikings	P	0	0	0	0.0	0.0	0	0	0	0	0	0	0	0	0	0	0	0	0	0	0	0	0	0	0	L	9-27
12/30	at Packers	P	0	0	0	0.0	0.0	0	0	0	0	0	0	0	0	0	0	0	0	2	2	0	0	0	0	0	W	31-0
2018 TO	TALS	16-0	0	0	0	0.0	0.0	0	0	0	0	0	0	0	0	0	0	0	0	7	5	2	0	0	0	0	6-10	

						T/	CKLE	S			l I	NTERO	EPTI	DNS			0. F	UMB				ST			MIS	C		
DATE	OPPONENT	P/S	TK	S	Α	SK	YDS	TFL	YDS	QBH	NO	YDS	LG	TD	PD	FF	FR	TD	YDS	TK	S	Α	FF	FR	S	Α	W/L	SCORE
09/10	Cardinals	Р	2	2	0	0.0	0.0	1	4	0	1	35	35	1	2	0	0	0	0	1	1	0	0	0	0	0	W	35-23
09/18	at Giants	P	4	3	1	0.0	0.0	0	0	0	0	0	0	0	1	0	0	0	0	0	0	0	0	0	0	0	W	24-10
09/24	Falcons	S	8	7	1	0.0	0.0	0	0	0	0	0	0	0	0	0	0	0	0	1	1	0	0	0	0	0	L	26-30
10/01	at Vikings	S	3	3	0	0.0	0.0	0	0	0	0	0	0	0	2	0	0	0	0	0	0	0	0	0	0	0	W	14-7
10/08	Panthers	S	2	1	1	0.0	0.0	0	0	0	0	0	0	0	0	0	0	0	0	0	0	0	0	0	0	0	L	24-27
10/15	at Saints	P	2	1	1	0.0	0.0	0	0	0	0	0	0	0	0	1	0	0	0	0	0	0	0	0	0	0	L	38-52
10/29	Steelers	P	2	2	0	0.0	0.0	0	0	0	0	0	0	0	0	0	0	0	0	0	0	0	0	0	0	0	L	15-20
11/06	at Packers	P	1	1	0	0.0	0.0	0	0	0	0	0	0	0	0	0	0	0	0	1	1	0	0	0	0	0	W	30-17
11/12	Browns	P	1	1	0	0.0	0.0	0	0	0	0	0	0	0	0	0	0	0	0	0	0	0	0	0	0	0	W	38-24
11/19	at Bears	P	1	1	0	0.0	0.0	0	0	0	0	0	0	0	0	0	0	0	0	0	0	0	0	0	0	0	W	27-24
11/23	Vikings	P	2	2	0	0.0	0.0	0	0	1	0	0	0	0	0	0	0	0	0	1	1	0	0	0	0	0	L	23-30
12/03	at Ravens	P	3	1	2	0.0	0.0	0	0	0	0	0	0	0	0	0	0	0	0	0	0	0	0	0	0	0	L	20-44
12/10	at Buccaneers	P	0	0	0	0.0	0.0	0	0	0	0	0	0	0	0	0	0	0	0	1	1	0	0	0	0	0	W	24-21
12/16	Bears	P	0	0	0	0.0	0.0	0	0	0	0	0	0	0	0	0	0	0	0	0	0	0	0	0	0	0	W	20-10
12/24	at Bengals	Р	0	0	0	0.0	0.0	0	0	0	0	0	0	0	0	0	0	0	0	0	0	0	0	0	0	0	L	17-26
12/31	Packers	Р	0	0	0	0.0	0.0	0	0	0	0	0	0	0	0	0	0	0	0	2	2	0	0	0	0	0	W	35-11
2017 TO	TALS	16-3	31	25	6	0.0	0.0	1	4	1	1	35	35T	1	5	1	0	0	0	7	7	0	0	0	0	0	9-7	

																	•		•									
						T/	CKLE	S			- IN	ITERC	EPTI	ONS			0. F	UMB				ST			MIS	0		
DATE	OPPONENT	P/S	TK	S	Α	SK	YDS	TFL	YDS	QBH	NO	YDS	LG	TD	PD	FF	FR	TD	YDS	TK	S	Α	FF	FR	S	Α	W/L	SCORE
09/11	at Colts	P	0	0	0	0.0	0.0	0	0	0	0	0	0	0	0	0	0	0	0	0	0	0	0	0	0	0	W	39-35
09/18	Titans	P	0	0	0	0.0	0.0	0	0	0	0	0	0	0	0	0	0	0	0	0	0	0	0	0	0	0	L	15-16
09/25	at Packers	P	0	0	0	0.0	0.0	0	0	0	0	0	0	0	0	0	0	0	0	0	0	0	0	0	0	0	L	27-34
10/02	at Bears	P	1	1	0	0.0	0.0	0	0	0	0	0	0	0	0	0	0	0	0	0	0	0	0	0	0	0	L	14-17
10/09	Eagles	P	0	0	0	0.0	0.0	0	0	0	0	0	0	0	0	0	0	0	0	0	0	0	0	0	0	0	W	24-23
10/16	Rams	P	0	0	0	0.0	0.0	0	0	0	0	0	0	0	0	0	0	0	0	0	0	0	0	0	0	0	W	31-28
10/23	Redskins	P	1	0	1	0.0	0.0	0	0	0	0	0	0	0	0	0	0	0	0	0	0	0	0	0	0	0	W	20-17
10/30	at Texans	P	2	1	1	0.0	0.0	0	0	0	0	0	0	0	0	0	0	0	0	2	2	0	0	0	0	0	L	13-20
11/06	at Vikings	P	0	0	0	0.0	0.0	0	0	0	0	0	0	0	0	0	0	0	0	2	2	0	0	0	0	0	W	22-16+
11/20	Jaguars	P	5	4	1	0.0	0.0	0	0	0	0	0	0	0	0	0	0	0	0	0	0	0	0	0	0	0	W	26-19
11/24	Vikings	P	4	4	0	0.0	0.0	0	0	0	0	0	0	0	0	0	0	0	0	1	1	0	0	0	0	0	W	16-13
12/04	at Saints	P	2	2	0	0.0	0.0	0	0	0	1	7	7	0	1	0	0	0	0	1	1	0	0	0	0	0	W	28-13
12/11	Bears	P	0	0	0	0.0	0.0	0	0	0	0	0	0	0	0	0	0	0	0	0	0	0	0	0	0	0	W	20-17
12/18	at Giants	P	1	0	1	0.0	0.0	0	0	0	0	0	0	0	0	0	0	0	0	1	1	0	0	0	0	0	L	6-17
12/26	at Cowboys	P	0	0	0	0.0	0.0	0	0	0	0	0	0	0	0	0	0	0	0	1	1	0	0	0	0	0	L	21-42
01/01	Packers	Р	4	3	1	0.0	0.0	0	0	0	0	0	0	0	0	0	0	0	0	0	0	0	0	0	0	0	L	24-31
2016 TO	TALS	16-0	20	15	5	0.0	0.0	0	0	0	1	7	7	0	1	0	0	0	0	8	8	0	0	0	0	0	9-7	

⁻ Overtime



			CHRISTIAN KUNTZ'S NFL REGULAR SEASON STATISTICS
DATE	TEAM	GP	
2021 2022	Steelers	17	
2022	Steelers	7	
NFL TO	TALS	24	

			CHRISTIAN KUNTZ'S NFL POSTSEASON STATISTICS
DATE	TEAM	GP	
2021	Steelers	1	
NFL TO	TALS	1	

			C	HRI	STI	AN I	KUNT	Z'S N	FL RE	GULA	R SEA	SON	DEFE	NSIV	E ST	ATIST	ICS										
							T	ACKLE	S				NTERO	EPT	IONS			0. F	UMB				ST			MIS	SC
DATE	TEAM	GP	GS	TK	S	Α	TFL	YDS	SK	YDS	QBH	NO	YDS	LG	TD	PD	FF	FR	TD	YDS	TK	S	Α	FF	FR	S	Α
2021	Steelers	17	0	0	0	0	0	0	0.0	0.0	0	0	0	0	0	0	0	0	0	0	2	2	0	0	0	0	0
2022	Steelers	7	0	0	0	0	0	0	0.0	0.0	0	0	0	0	0	0	0	0	0	0	0	0	0	0	0	0	0
NFL TO	TALS	24	0	0	0	0	0	0	0.0	0.0	0	0	0	0	0	0	0	0	0	0	2	2	0	0	0	0	0

				CH	IRIS	TIA	N KU	NTZ'S	NFL	POST	SEASO	N DI	FENS	IVE S	STAT	ISTIC	S										
							T.	ACKLE	S				NTER	CEPT	IONS			0. F	UMB				ST			MI	SC
DATE	TEAM	GP	GS	TK	S	Α	TFL	YDS	SK	YDS	QBH	NO	YDS	LG	TD	PD	FF	FR	TD	YDS	TK	S	Α	FF	FR	S	Α
2021	Steelers	1	0	0	0	0	0	0	0.0	0.0	0	0	0	0	0	0	0	0	0	0	0	0	0	0	0	0	0
NFL TO	TALS	1	0	0	0	0	0	0	0.0	0.0	0	0	0	0	0	0	0	0	0	0	0	0	0	0	0	0	0

SINGLE-GAME HIGHS: DEFENSIVE

Special Teams Tackles

1 vs. Denver Broncos, Oct 10, 2021 1 at Green Bay Packers, Oct 03, 2021

2022 GAME-BY-GAME REGULAR-SEASON STATISTICS (STEELERS)

DATE	OPPONENT		W/L	SCORI
09/11	at Bengals	P	W	23-20-
09/18	Patriots	P	L	14-17
09/22	at Browns	P	L	17-29
10/02	Jets	P	L	20-24
10/09	at Bills	P	L	3-38
10/16	Buccaneers	P	W	20-18
10/23	at Dolphins	P	L	10-16
2022 TO	TALS	7	2-5	
+ - Overtin	ne			

						T.	ACKLI	S			l II	ITERC	EPTI	ONS			0. F	UMB			1	ST			MISC	;		
DATE	OPPONENT	P/S	TK	S	Α	SK	YDS	TFL	YDS	QBH	NO	YDS	LG	TD	PD	FF	FR	TD	YDS	TK	S	Α	FF	FR	S	Α	W/L	SCORE
09/11	at Bengals	Р	0	0	0	0.0	0.0	0	0	0	0	0	0	0	0	0	0	0	0	0	0	0	0	0	0	0	W	23-20+
09/18	Patriots	Р	0	0	0	0.0	0.0	0	0	0	0	0	0	0	0	0	0	0	0	0	0	0	0	0	0	0	L	14-17
09/22	at Browns	Р	0	0	0	0.0	0.0	0	0	0	0	0	0	0	0	0	0	0	0	0	0	0	0	0	0	0	L	17-29
10/02	Jets	Р	0	0	0	0.0	0.0	0	0	0	0	0	0	0	0	0	0	0	0	0	0	0	0	0	0	0	L	20-24
10/09	at Bills	P	0	0	0	0.0	0.0	0	0	0	0	0	0	0	0	0	0	0	0	0	0	0	0	0	0	0	L	3-38
10/16	Buccaneers	P	0	0	0	0.0	0.0	0	0	0	0	0	0	0	0	0	0	0	0	0	0	0	0	0	0	0	W	20-18
10/23	at Dolphins	Р	0	0	0	0.0	0.0	0	0	0	0	0	0	0	0	0	0	0	0	0	0	0	0	0	0	0	L	10-16
2022 TO	TALS	7-0	0	0	0	0.0	0.0	0	0	0	0	0	0	0	0	0	0	0	0	0	0	0	0	0	0	0	2-5	

^{+ -} Overtime

						T	ACKL	S			ll ll	ITERC	EPTI	ONS			0. F	UMB				ST			MIS	C		
DATE	OPPONENT	P/S	TK	S	Α	SK	YDS	TFL	YDS	QBH	NO	YDS	LG	TD	PD	FF	FR	TD	YDS	TK	S	Α	FF	FR	S	Α	W/L	SCORE
09/12	at Bills	P	0	0	0	0.0	0.0	0	0	0	0	0	0	0	0	0	0	0	0	0	0	0	0	0	0	0	W	23-16
09/19	Raiders	P	0	0	0	0.0	0.0	0	0	0	0	0	0	0	0	0	0	0	0	0	0	0	0	0	0	0	L	17-26
09/26	Bengals	P	0	0	0	0.0	0.0	0	0	0	0	0	0	0	0	0	0	0	0	0	0	0	0	0	0	0	L	10-24
10/03	at Packers	P	0	0	0	0.0	0.0	0	0	0	0	0	0	0	0	0	0	0	0	1	1	0	0	0	0	0	L	17-27
10/10	Broncos	P	0	0	0	0.0	0.0	0	0	0	0	0	0	0	0	0	0	0	0	1	1	0	0	0	0	0	W	27-19
10/17	Seahawks	P	0	0	0	0.0	0.0	0	0	0	0	0	0	0	0	0	0	0	0	0	0	0	0	0	0	0	W	23-20+
10/31	at Browns	P	0	0	0	0.0	0.0	0	0	0	0	0	0	0	0	0	0	0	0	0	0	0	0	0	0	0	W	15-10
11/08	Bears	P	0	0	0	0.0	0.0	0	0	0	0	0	0	0	0	0	0	0	0	0	0	0	0	0	0	0	W	29-27
11/14	Lions	P	0	0	0	0.0	0.0	0	0	0	0	0	0	0	0	0	0	0	0	0	0	0	0	0	0	0	T	16-16
11/21	at Chargers	P	0	0	0	0.0	0.0	0	0	0	0	0	0	0	0	0	0	0	0	0	0	0	0	0	0	0	L	37-41
11/28	at Bengals	P	0	0	0	0.0	0.0	0	0	0	0	0	0	0	0	0	0	0	0	0	0	0	0	0	0	0	L	10-41
12/05	Ravens	P	0	0	0	0.0	0.0	0	0	0	0	0	0	0	0	0	0	0	0	0	0	0	0	0	0	0	W	20-19
12/09	at Vikings	P	0	0	0	0.0	0.0	0	0	0	0	0	0	0	0	0	0	0	0	0	0	0	0	0	0	0	L	28-36
12/19	Titans	P	0	0	0	0.0	0.0	0	0	0	0	0	0	0	0	0	0	0	0	0	0	0	0	0	0	0	W	19-13
12/26	at Chiefs	P	0	0	0	0.0	0.0	0	0	0	0	0	0	0	0	0	0	0	0	0	0	0	0	0	0	0	L	10-36
01/03	Browns	P	0	0	0	0.0	0.0	0	0	0	0	0	0	0	0	0	0	0	0	0	0	0	0	0	0	0	W	26-14
01/09	at Ravens	P	0	0	0	0.0	0.0	0	0	0	0	0	0	0	0	0	0	0	0	0	0	0	0	0	0	0	W	16-13+
2021 TC	TALS	17-0	0	0	0	0.0	0.0	0	0	0	0	0	0	0	0	0	0	0	0	2	2	0	0	0	0	0	9-7-1	

+ - Overtime

2021 GAME-BY-GAME POSTSEASON STATISTICS (STEELERS)

						T	ACKL	ES			I	NTERC	EPT	IONS			0. F	UMB				ST			MIS	C		
DATE	OPPONENT	P/S	TK	S	Α	SK	YDS	TFL	YDS	QBH	NO	YDS	LG	TD	PD	FF	FR	TD	YDS	TK	S	Α	FF	FR	S	Α	W/L	SCORE
01/16	at Chiefs	Р	0	0	0	0.0	0.0	0	0	0	0	0	0	0	0	0	0	0	0	0	0	0	0	0	0	0	L	21-42
2021 TO	OTALS	1-0	0	0	0	0.0	0.0	0	0	0	0	0	0	0	0	0	0	0	0	0	0	0	0	0	0	0	0-1	





HEIGHT: 6-7 WEIGHT: 293 COLLEGE: Wisconsin BORN: October 10, 1997

BIRTHPLACE Howard, KS HOW ACQUIRED: 05'21 NFL EXPERIENCE: 2nd year



			I	ISAI	۱HH	LO	UDEF	RMILK	'S NI	L POS	STSEA	SON	DEFE	ISIVI	E ST/	ATIST	ICS										
							T	ACKLE	S				NTERO	EPTI	ONS			0. F	UMB				ST			MIS	SC
DATE	TEAM	GP	GS	TK	S	Α	TFL	YDS	SK	YDS	QBH	NO	YDS	LG	TD	PD	FF	FR	TD	YDS	TK	S	Α	FF	FR	S	Α
2021	Steelers	1	0	3	1	2	0	0	0.0	0.0	0	0	0	0	0	0	0	0	0	0	0	0	0	0	0	0	0
NFL TO	TALS	1	0	3	1	2	0	0	0.0	0.0	0	0	0	0	0	0	0	0	0	0	0	0	0	0	0	0	0

SINGLE-GAME HIGHS: DEFENSIVE

Total Tackles 6 at Kansas City Chiefs, Dec 26, 2021 Sacks 1.0 at Cleveland Browns, Oct 31, 2021 Passes Defensed 1 vs. Cleveland Browns, Jan 03, 2022 4 vs. Tennessee Titans, Dec 19, 2021 Solo Tackles 4 vs. Tennessee Titans, Dec 19, 2021 1 at Cincinnati Bengals, Nov 28, 2021 3 at Kansas City Chiefs, Dec 26, 2021 ...1 more at 1.

SINGLE-GAME HIGHS - POSTSEASON: DEFENSIVE

Total Tackles 3 at Kansas City Chiefs, Jan 16, 2022 Solo Tackles 1 at Kansas City Chiefs, Jan 16, 2022

2022 GAME-BY-GAME REGULAR-SEASON STATISTICS (STEELERS)

																			•											
							T.	ACKLI	ES				INTER	CEP	PTIO	NS			0. FI	UMB				ST			MI	SC		
DATE	OPPONENT	P/S	Т	K	S	Α	SK	YDS	TFL	YDS	QBH	NC	YDS	L	G 1	D	PD	FF	FR	TD	YDS	TK	S	Α	FF	FR	S	Α	W/L	SCORE
09/11	at Bengals												ON	INA	ACTI	VE L	IST												W	23-20+
09/18	Patriots												ON	INA	ACTI	VE L	IST												L	14-17
09/22	at Browns													IN	ACT	IVE													L	17-29
10/02	Jets												ON	INA	ACTI	VE L	IST												L	20-24
10/09	at Bills												ON	INA	ACTI	VE L	IST												L	3-38
10/16	Buccaneers	S		2	1	1	0.0	0.0	0	0	0	() (1	0	0	0	0	0	0	0	0	0	0	0	0	0	0	W	20-18
10/23	at Dolphins	S		0	0	0	0.0	0.0	0	0	0	() (1	0	0	0	0	0	0	0	0	0	0	0	0	0	0	L	10-16
2022 TO	TALS	2-2		2	1	1	0.0	0.0	0	0	0	() (n	n	0	n	n	0	0	n	n	n	n	0	0	0	2-5	

^{+ -} Overtime

2021

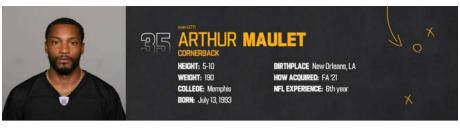
2022

Steelers

Steelers NFL TOTALS

15

						- 17	ACKLE	S			IN	LEKC	EPII	ONS			0. F	NWR				SI			MIS			
DATE	OPPONENT	P/S	TK	S	Α	SK	YDS	TFL	YDS	QBH	NO	YDS	LG	TD	PD	FF	FR	TD	YDS	TK	S	Α	FF	FR	S	Α	W/L	SCORE
09/12	at Bills											ON IN	ACT	IVE L	IST												W	23-16
09/19	Raiders	P	1	0	1	0.0	0.0	0	0	0	0	0	0	0	0	0	0	0	0	0	0	0	0	0	0	0	L	17-26
09/26	Bengals	P	1	1	0	0.0	0.0	0	0	0	0	0	0	0	0	0	0	0	0	0	0	0	0	0	0	0	L	10-24
10/03	at Packers	P	0	0	0	0.0	0.0	0	0	0	0	0	0	0	1	0	0	0	0	0	0	0	0	0	0	0	L	17-27
10/10	Broncos	P	0	0	0	0.0	0.0	0	0	0	0	0	0	0	0	0	0	0	0	0	0	0	0	0	0	0	W	27-19
10/17	Seahawks	P	1	1	0	0.0	0.0	0	0	0	0	0	0	0	0	0	0	0	0	0	0	0	0	0	0	0	W	23-20+
10/31	at Browns	Р	2	2	0	1.0	0.0	0	0	0	0	0	0	0	0	0	0	0	0	0	0	0	0	0	0	0	W	15-10
11/08	Bears	Р	0	0	0	0.0	0.0	0	0	0	0	0	0	0	0	0	0	0	0	0	0	0	0	0	0	0	W	29-27
11/14	Lions	P	2	2	0	0.0	0.0	0	0	0	0	0	0	0	0	0	0	0	0	0	0	0	0	0	0	0	T	16-16
11/21	at Chargers											ONIN	ACT	IVE L	IST												L	37-41
11/28	at Bengals	P	1	0	1	0.0	0.0	0	0	0	0	0	0	0	1	0	0	0	0	0	0	0	0	0	0	0	L	10-41
12/05	Ravens	P	1	1	0	0.0	0.0	0	0	0	0	0	0	0	0	0	0	0	0	0	0	0	0	0	0	0	W	20-19
12/09	at Vikings	P	2	1	1	0.0	0.0	0	0	0	0	0	0	0	0	0	0	0	0	0	0	0	0	0	0	0	L	28-36
12/19	Titans	P	4	4	0	0.0	0.0	0	0	0	0	0	0	0	0	0	0	0	0	0	0	0	0	0	0	0	W	19-13
12/26	at Chiefs	S	6	3	3	0.0	0.0	0	0	0	0	0	0	0	0	0	0	0	0	0	0	0	0	0	0	0	L	10-36
01/03	Browns	S	1	0	1	0.0	0.0	0	0	0	0	0	0	0	1	0	0	0	0	0	0	0	0	0	0	0	W	26-14
01/09	at Ravens	P	1	1	0	0.0	0.0	0	0	0	0	0	0	0	0	0	0	0	0	0	0	0	0	0	0	0	W	16-13+
2021 TO	TALS	15-2	23	16	7	1.0	0.0	0	0	0	0	0	0	0	3	0	0	0	0	0	0	0	0	0	0	0	9-7-1	



	ARTHUR MAULET'S NFL REGULAR SEASON DEFENSIVE STATISTICS																										
							TAC	KLES				l I	NTERO	EPT	IONS			0. F	UMB				ST			MIS	C
DATE	TEAM	GP	GS	TK	S	Α	TFL	YDS	SK	YDS	QBH	NO	YDS	LG	TD	PD	FF	FR	TD	YDS	TK	S	Α	FF	FR	S	Α
2017	Saints	6	0	0	0	0	0	0	0.0	0.0	0	0	0	0	0	0	0	0	0	0	1	1	0	0	0	0	0
2018	2017 Saints 6 0 0 0 0 0 0 0 0 0 0 0 0 0 0 0 0 0 0															0	0										
2019	Jets	12	6	37	25	12	5	11	0.0	0.0	0	1	13	13	0	2	0	0	1	0	1	1	0	0	1	0	0
2020	Jets	11	5	23	19	4	0	0	1.0	3.0	1	1	20	20	0	5	0	0	0	0	6	4	2	0	0	0	0
2021	Steelers	16	2	46	37	9	5	15	0.0	0.0	2	0	0	0	0	1	1	0	0	0	1	1	0	0	0	0	0
2022	Steelers	7	4	24	16	8	1	4	1.0	7.0	1	0	0	0	0	1	1	0	0	0	1	1	0	0	0	0	0
NFL TO	TALS	57	18	139	103	36	11	30	2.0	10.0	4	2	33	20	0	9	2	0	1	0	10	8	2	0	1	0	0

	ARTHUR MAULET'S NFL POSTSEASON DEFENSIVE STATISTICS																										
							T.	ACKLE	S			- 1	NTERO	CEPT	IONS			0. F	UMB				ST			MIS	SC
DATE	TEAM	GP	GS	TK	S	Α	TFL	YDS	SK	YDS	QBH	NO	YDS	LG	TD	PD	FF	FR	TD	YDS	TK	S	Α	FF	FR	S	Α
2017	Saints	2	0	0	0	0	0	0	0.0	0.0	0	0	0	0	0	0	0	0	0	0	0	0	0	0	0	0	0
2021	Steelers	1	0	0	0	0	0	0	0.0	0.0	0	0	0	0	0	0	0	0	0	0	1	0	1	0	0	0	0
NFL TO	TALS	3	0	0	0	0	0	0	0.0	0.0	0	0	0	0	0	0	0	0	0	0	1	0	1	0	0	0	0

SINGLE-GAME HIGHS: DEFENSIVE

Total Tackles	8 vs. Pittsburgh Steelers, Dec 22, 2019	Tackles For Loss	3 vs. Oakland Raiders, Nov 24, 2019
	7 vs. New York Jets, Oct 02, 2022 2 more at 7.		2 at Green Bay Packers, Oct 03, 2021 1 more at 2.
Solo Tackles	6 at Buffalo Bills, Dec 29, 2019	Interceptions	1 vs. Las Vegas Raiders, Dec 06, 2020
	5 vs. New York Jets, Oct 02, 2022		1 at Buffalo Bills, Dec 29, 2019
	3 more at 5.	Interception Return Yards	20 vs. Las Vegas Raiders, Dec 06, 2020
Sacks	1.0 at Cincinnati Bengals, Sep 11, 2022		13 at Buffalo Bills, Dec 29, 2019
Passes Defensed	3 vs. Cleveland Browns, Dec 27, 2020	Special Teams Tackles	2 at Seattle Seahawks, Dec 13, 2020
	1 vs. New York Jets, Oct 02, 2022		1 at Buffalo Bills, Oct 09, 2022
	5 more at 1.		7 more at 1.
Forced Fumbles	1 at Cincinnati Bengals, Sep 11, 2022	Special Teams Fumble Recover	ies 1 at New England Patriots, Sep 22, 2019
	1 vs. Tennessee Titans, Dec 19, 2021		

SINGLE-GAME HIGHS - POSTSEASON: DEFENSIVE

Special Teams Tackles

1 at Kansas City Chiefs, Jan 16, 2022

2022 GAME-BY-GAME REGULAR-SEASON STATISTICS (STEELERS)

				TACKLES								TERC	EPTI	ONS			0. F	UMB				ST			MIS	0		
DATE	OPPONENT	P/S	TK	S	Α	SK	YDS	TFL	YDS	QBH	NO	YDS	LG	TD	PD	FF	FR	TD	YDS	TK	S	Α	FF	FR	S	Α	W/L	SCORE
09/11	at Bengals	Р	3	3	0	1.0	7.0	0	0	1	0	0	0	0	0	1	0	0	0	0	0	0	0	0	0	0	W	23-20+
09/18	Patriots	S	2	1	1	0.0	0.0	0	0	0	0	0	0	0	0	0	0	0	0	0	0	0	0	0	0	0	L	14-17
09/22	at Browns	P	1	0	1	0.0	0.0	0	0	0	0	0	0	0	0	0	0	0	0	0	0	0	0	0	0	0	L	17-29
10/02	Jets	P	7	5	2	0.0	0.0	0	0	0	0	0	0	0	1	0	0	0	0	0	0	0	0	0	0	0	L	20-24
10/09	at Bills	S	4	3	1	0.0	0.0	0	0	0	0	0	0	0	0	0	0	0	0	1	1	0	0	0	0	0	L	3-38
10/16	Buccaneers	S	3	2	1	0.0	0.0	0	0	0	0	0	0	0	0	0	0	0	0	0	0	0	0	0	0	0	W	20-18
10/23	at Dolphins	S	4	2	2	0.0	0.0	1	4	0	0	0	0	0	0	0	0	0	0	0	0	0	0	0	0	0	L	10-16
2022 TO	OTALS	7-4	24	16	8	1.0	7.0	1	4	1	0	0	0	0	1	1	0	0	0	1	1	0	0	0	0	0	2-5	

∠UZZ TOTAL + - Overtime

						T/	CKLE	S			- IN	TERC	EPTI	ONS			0. F	UMB				ST			MIS	C		
DATE	OPPONENT	P/S	TK	S	Α	SK	YDS	TFL	YDS	QBH	NO	YDS	LG	TD	PD	FF	FR	TD	YDS	TK	S	Α	FF	FR	S	Α	W/L	SCORE
09/12	at Bills	P	2	1	1	0.0	0.0	0	0	0	0	0	0	0	0	0	0	0	0	1	1	0	0	0	0	0	W	23-16
09/19	Raiders	P	0	0	0	0.0	0.0	0	0	0	0	0	0	0	0	0	0	0	0	0	0	0	0	0	0	0	L	17-26
09/26	Bengals	P	2	2	0	0.0	0.0	1	2	0	0	0	0	0	0	0	0	0	0	0	0	0	0	0	0	0	L	10-24
10/03	at Packers	P	4	3	1	0.0	0.0	2	5	0	0	0	0	0	0	0	0	0	0	0	0	0	0	0	0	0	L	17-27
10/10	Broncos	S	2	1	1	0.0	0.0	0	0	0	0	0	0	0	1	0	0	0	0	0	0	0	0	0	0	0	W	27-19
10/17	Seahawks	P	3	3	0	0.0	0.0	1	3	0	0	0	0	0	0	0	0	0	0	0	0	0	0	0	0	0	W	23-20+
10/31	at Browns	P	4	3	1	0.0	0.0	0	0	0	0	0	0	0	0	0	0	0	0	0	0	0	0	0	0	0	W	15-10
11/08	Bears	P	4	4	0	0.0	0.0	0	0	0	0	0	0	0	0	0	0	0	0	0	0	0	0	0	0	0	W	29-27
11/14	Lions	P	0	0	0	0.0	0.0	0	0	0	0	0	0	0	0	0	0	0	0	0	0	0	0	0	0	0	T	16-16
11/21	at Chargers	P	3	3	0	0.0	0.0	0	0	1	0	0	0	0	0	0	0	0	0	0	0	0	0	0	0	0	L	37-41
11/28	at Bengals	P	6	3	3	0.0	0.0	0	0	0	0	0	0	0	0	0	0	0	0	0	0	0	0	0	0	0	L	10-41
12/05	Ravens	P	2	1	1	0.0	0.0	0	0	0	0	0	0	0	0	0	0	0	0	0	0	0	0	0	0	0	W	20-19
12/09	at Vikings	P	1	1	0	0.0	0.0	0	0	0	0	0	0	0	0	0	0	0	0	0	0	0	0	0	0	0	L	28-36
12/19	Titans	P	5	5	0	0.0	0.0	0	0	0	0	0	0	0	0	1	0	0	0	0	0	0	0	0	0	0	W	19-13
12/26	at Chiefs	S	4	3	1	0.0	0.0	0	0	0	0	0	0	0	0	0	0	0	0	0	0	0	0	0	0	0	L	10-36
01/03	Browns											RESEF	RVE/0	COVII	D-19												W	26-14
01/09	at Ravens	P	4	4	0	0.0	0.0	1	5	1	0	0	0	0	0	0	0	0	0	0	0	0	0	0	0	0	W	16-13+
2021 TO	TALS	16-2	46	37	9	0.0	0.0	5	15	2	0	0	0	0	1	1	0	0	0	1	1	0	0	0	0	0	9-7-1	

^{+ -} Overtime

2020 GAME-BY-GAME REGULAR-SEASON STATISTICS (JETS)

																	•		•									
						T/	CKLE	S			IN	TERC	EPTI	ONS			O. Fl	UMB				ST			MIS	C		
DATE	OPPONENT	P/S	TK	S	Α	SK	YDS	TFL	YDS	QBH	NO	YDS	LG	TD	PD	FF	FR	TD	YDS	TK	S	Α	FF	FR	S	Α	W/L	SCORE
09/13	at Bills	Р	0	0	0	0.0	0.0	0	0	0	0	0	0	0	0	0	0	0	0	0	0	0	0	0	0	0	L	17-27
09/20	49ers	Р	0	0	0	0.0	0.0	0	0	0	0	0	0	0	0	0	0	0	0	1	0	1	0	0	0	0	L	13-31
09/27	at Colts											INJU	RED F	RESE	RVE												L	7-36
10/01	Broncos											INJU	RED F	RESE	RVE												L	28-37
10/11	Cardinals											NOT	ONI	ROST	ER												L	10-30
11/22	at Chargers											INJU	RED F	RESE	RVE												L	28-34
10/25	Bills											NOT	ONI	ROST	ER												L	10-18
11/01	at Chiefs											INJU	RED F	RESE	RVE												L	9-35
11/09	Patriots											INJU	RED F	RESE	RVE												L	27-30
11/29	Dolphins	S	5	4	1	0.0	0.0	0	0	0	0	0	0	0	1	0	0	0	0	0	0	0	0	0	0	0	L	3-20
12/06	Raiders	S	0	0	0	0.0	0.0	0	0	0	1	20	20	0	1	0	0	0	0	1	1	0	0	0	0	0	L	28-31
12/13	at Seahawks	Р	3	3	0	0.0	0.0	0	0	0	0	0	0	0	0	0	0	0	0	2	1	1	0	0	0	0	L	3-40
12/20	at Rams	S	2	2	0	0.0	0.0	0	0	0	0	0	0	0	0	0	0	0	0	0	0	0	0	0	0	0	W	23-20
12/27	Browns	S	5	4	1	0.0	0.0	0	0	0	0	0	0	0	3	0	0	0	0	0	0	0	0	0	0	0	W	23-16
01/03	at Patriots	S	2	1	1	0.0	0.0	0	0	0	0	0	0	0	0	0	0	0	0	0	0	0	0	0	0	0	L	14-28
2020 TO	TALS	8-5	17	14	3	0.0	0.0	0	0	0	1	20	20	0	5	0	0	0	0	4	2	2	0	0	0	0	2-13	

2019 GAME-BY-GAME REGULAR-SEASON STATISTICS (JETS)

						TA	CKLE	S			- IN	ITERC	EPTI	ONS			0. F	UMB				ST			MIS	C		
DATE	OPPONENT	P/S	TK	S	Α	SK	YDS	TFL	YDS	QBH	NO	YDS	LG	TD	PD	FF	FR	TD	YDS	TK	S	Α	FF	FR	S	Α	W/L/T	SCORE
09/08	Bills	Р	0	0	0	0.0	0.0	0	0	0	0	0	0	0	0	0	0	0	0	0	0	0	0	0	0	0	L	16-17
09/16	Browns	Р	0	0	0	0.0	0.0	0	0	0	0	0	0	0	0	0	0	0	0	0	0	0	0	0	0	0	L	3-23
09/22	at Patriots	Р	1	1	0	0.0	0.0	0	0	0	0	0	0	0	0	0	0	1	0	0	0	0	0	1	0	0	L	14-30
10/06	at Eagles	P	0	0	0	0.0	0.0	0	0	0	0	0	0	0	0	0	0	0	0	1	1	0	0	0	0	0	L	6-31
10/13	Cowboys	P	0	0	0	0.0	0.0	0	0	0	0	0	0	0	0	0	0	0	0	0	0	0	0	0	0	0	W	24-22
10/21	Patriots											DID	NOT	PLA	Υ												L	0-33
10/27	at Jaguars											DID	NOT	PLA	Y .												L	15-29
11/03	at Dolphins	P	1	1	0	0.0	0.0	0	0	0	0	0	0	0	0	0	0	0	0	0	0	0	0	0	0	0	L	18-26
11/10	Giants	S	5	3	2	0.0	0.0	0	0	0	0	0	0	0	0	0	0	0	0	0	0	0	0	0	0	0	W	34-27
11/17	at Redskins	S	2	0	2	0.0	0.0	0	0	0	0	0	0	0	0	0	0	0	0	0	0	0	0	0	0	0	W	34-17
11/24	Raiders	S	7	5	2	0.0	0.0	3	5	0	0	0	0	0	0	0	0	0	0	0	0	0	0	0	0	0	W	34-3
12/01	at Bengals	S	6	5	1	0.0	0.0	0	0	0	0	0	0	0	1	0	0	0	0	0	0	0	0	0	0	0	L	6-22
12/08	Dolphins											11	NACT	IVE													W	22-21
12/12	at Ravens											11	NACT	IVE													L	21-42
12/22	Steelers	S	8	4	4	0.0	0.0	0	0	0	0	0	0	0	0	0	0	0	0	0	0	0	0	0	0	0	W	16-10
12/29	at Bills	S	7	6	1	0.0	0.0	2	6	0	1	13	13	0	1	0	0	0	0	0	0	0	0	0	0	0	W	13-6
2019 TO	TALS	12-6	37	25	12	0.0	0.0	5	11	0	1	13	13	0	2	0	0	1	0	1	1	0	0	1	0	0	7-9	

						T.	ACKLE	S			- II	ITERC	EPTIC	ONS	П	-	D. FL	JMB				ST			MIS	C		
DATE	OPPONENT	P/S	TK	S	Α	SK	YDS	TFL	YDS	QBH	NO	YDS	LG	TD F	D	FF	FR	TD	YDS	TK	S	Α	FF	FR	S	Α	W/L	SCORE
09/09	Bengals											NOT	ON	ROSTI	ER												L	23-34
09/16	at Redskins											NOT	ON	ROSTI	ΕR												W	21-9
09/23	at Eagles											NOT	ON	ROSTI	ER.												L	16-20
09/30	Texans	P	0	0	0	0.0	0.0	0	0	0	0	0	0	0	0	0	0	0	0	0	0	0	0	0	0	0	L	34-37+
10/04	at Patriots	S	5	2	3	0.0	0.0	0	0	0	0	0	0	0	0	0	0	0	0	0	0	0	0	0	0	0	L	24-38
10/14	at Jets											- 1	NAC'	TIVE													L	34-42
10/21	Bills											- 1	NAC'	TIVE													W	37-5
10/28	at Raiders	P	3	3	0	0.0	0.0	0	0	0	0	0	0	0	0	0	0	0	0	0	0	0	0	0	0	0	W	42-28
11/11	Jaguars	P	1	1	0	0.0	0.0	0	0	0	0	0	0	0	0	0	0	0	0	0	0	0	0	0	0	0	W	29-26
11/18	Titans	P	0	0	0	0.0	0.0	0	0	0	0	0	0	0	0	0	0	0	0	0	0	0	0	0	0	0	W	38-10
11/25	Dolphins											NOT	ON	ROSTI	ER												W	27-24
12/02	at Jaguars											NOT	ON	ROSTI	ΕR												L	0-6
12/09	at Texans											NOT	ON	ROSTI	ΕR												W	24-21
12/16	Cowboys											NOT	ON	ROSTI	ΕR												W	23-0
12/23	Giants											NOT	ON	ROSTI	ER												W	28-27
12/30	at Titans											NOT	ON	ROSTI	ER												W	33-17
2018 TO	TALS	5-1	9	6	3	0.0	0.0	0	0	0	0	0	0	0	0	0	0	0	0	0	0	0	0	0	0	0	10-6	

^{+ -} Overtime

						T.	ACKL	ES			ll.	NTERC	EPTI	DNS		-	0. F	UMB				ST			MIS	C		
DATE	OPPONENT	P/S	TK	S	Α	SK	YDS	TFL	YDS	QBH	NO	YDS	LG	TD	PD	FF	FR	TD	YDS	TK	S	Α	FF	FR	S	Α	W/L	SCORE
09/24	at Panthers	P	0	0	0	0.0	0.0	0	0	0	0	0	0	0	0	0	0	0	0	0	0	0	0	0	0	0	W	34-13
10/15	Lions											DII	ON C	Γ PL	ΑY												W	52-38
10/22	at Packers											DII	ON C	Γ PL	٩Y												W	26-17
10/29	Bears											DII	ON C	Γ PL	٩Y												W	20-12
11/05	Buccaneers											DII	ON C	Γ PL	٩Y												W	30-10
11/12	at Bills											PRA	CTIC	E SQ	JAD												W	47-10
11/19	Redskins											PRA	CTIC	E SQ	JAD												W	34-31+
11/26	at Rams											PRA	CTIC	E SQ	JAD												L	20-26
12/03	Panthers	P	0	0	0	0.0	0.0	0	0	0	0	0	0	0	0	0	0	0	0	0	0	0	0	0	0	0	W	31-21
12/07	at Falcons	P	0	0	0	0.0	0.0	0	0	0	0	0	0	0	0	0	0	0	0	1	1	0	0	0	0	0	L	17-20
12/17	Jets	P	0	0	0	0.0	0.0	0	0	0	0	0	0	0	0	0	0	0	0	0	0	0	0	0	0	0	W	31-19
12/24	Falcons	P	0	0	0	0.0	0.0	0	0	0	0	0	0	0	0	0	0	0	0	0	0	0	0	0	0	0	W	23-13
12/31	at Buccaneers	P	0	0	0	0.0	0.0	0	0	0	0	0	0	0	0	0	0	0	0	0	0	0	0	0	0	0	L	24-31
2017 TO	TALS	6-0	0	0	0	0.0	0.0	0	0	0	0	0	0	0	0	0	0	0	0	1	1	0	0	0	0	0	10-3	

^{+ -} Overtime



RE DAN MOORE JR.

HEIGHT: 6-5

WEIGHT: 315
COLLEGE: Texas AGM
BORN: September 28, 1998

BIRTHPLACE Beaumont, TX HOW ACQUIRED: D4a 21 NFL EXPERIENCE: 2nd year



DAN MOORE JR.'S NFL REGULAR SEASON STATISTICS

DATE	TEAM	GP	GS
2021	Steelers	16	16
2022	Steelers	7	7
NFL TO	TALS	23	23

DAN MOORE JR.'S NFL POSTSEASON STATISTICS

DATE	TEAM	GP	GS
2021	Steelers	1	1
NFL TO	TALS	1	1

2022 GAME-BY-GAME REGULAR-SEASON STATISTICS (STEELERS)

																	-		-									
						T	ACKL	ES			l)	ITERC	EPTI	ONS			0. F	UMB				ST			MIS			
DATE	OPPONENT	P/S	TK	S	Α	SK	YDS	TFL	YDS	QBH	NO	YDS	LG	TD	PD	FF	FR	TD	YDS	TK	S	Α	FF	FR	S	Α	W/L	SCORE
09/11	at Bengals	S	0	0	0	0.0	0.0	0	0	0	0	0	0	0	0	0	0	0	0	0	0	0	0	0	0	0	W	23-20+
09/18	Patriots	S	0	0	0	0.0	0.0	0	0	0	0	0	0	0	0	0	0	0	0	0	0	0	0	0	0	0	L	14-17
09/22	at Browns	S	0	0	0	0.0	0.0	0	0	0	0	0	0	0	0	0	0	0	0	0	0	0	0	0	0	0	L	17-29
10/02	Jets	S	0	0	0	0.0	0.0	0	0	0	0	0	0	0	0	0	0	0	0	0	0	0	0	0	0	0	L	20-24
10/09	at Bills	S	0	0	0	0.0	0.0	0	0	0	0	0	0	0	0	0	0	0	0	0	0	0	0	0	0	0	L	3-38
10/16	Buccaneers	S	0	0	0	0.0	0.0	0	0	0	0	0	0	0	0	0	0	0	0	0	0	0	0	0	0	0	W	20-18
10/23	at Dolphins	S	0	0	0	0.0	0.0	0	0	0	0	0	0	0	0	0	0	0	0	0	0	0	0	0	0	0	L	10-16
2022 TC	TALS	7-7	0	0	0	0.0	0.0	0	0	0	0	0	0	0	0	0	0	0	0	0	0	0	0	0	0	0	2-5	

^{+ -} Overtime

	OPPONENT	P/S	W/L	S
	at Bengals	S	W	
	Patriots	S	L	
2	at Browns	S	L	
02	Jets	S	L	
/09	at Bills	S	L	
/16	Buccaneers	S	W	1
/23	at Dolphins	S	L	
22 TO	TALS	7-7	2-5	

^{+ -} Overtime



HEIGHT: 6-0 WEIGHT: 194 COLLEGE: Oklahoma BORN: April 19, 1999

BIRTHPLACE Fort Smith, AR HOW ACQUIRED: D7a 21 NFL EXPERIENCE: 2nd year

THE MODWOOD'S NEI DECILIAD SEASON DEFENSIVE STATISTICS

				IIVL	NU		עטט .	NIL	KLU	U LAIN	JLNJU	עאי	LI LIVO	IVL	JINI	ıJII('n										
							T/	CKLE	S				NTERC	EPT	IONS			0. F	UMB				ST			MIS	SC
DATE	TEAM	GP	GS	TK	S	Α	TFL	YDS	SK	YDS	QBH	NO	YDS	LG	TD	PD	FF	FR	TD	YDS	TK	S	Α	FF	FR	S	Α
2021	Steelers	17	3	35	30	5	2	4	0.0	0.0	0	1	0	0	0	4	0	0	0	0	3	2	1	0	0	0	0
2022	Steelers	7	3	18	15	3	2	3	0.0	0.0	0	0	0	0	0	0	0	0	0	0	1	1	0	0	0	0	0
NFL TO	TALS	24	6	53	45	8	4	7	0.0	0.0	0	1	0	0	0	4	0	0	0	0	4	3	1	0	0	0	0

				I	RE I	NOI	RWOC	D'S N	IFL P	OSTSI	EASON	l DEF	ENSIN	IE SI	ATIS	TICS											
							T.	ACKLE	S				NTER	EPT	IONS			0. F	UMB				ST			MIS	SC
DATE	TEAM	GP	GS	TK	S	Α	TFL	YDS	SK	YDS	QBH	NO	YDS	LG	TD	PD	FF	FR	TD	YDS	TK	S	Α	FF	FR	S	Α
2021	Steelers	1	0	2	0	2	0	0	0.0	0.0	0	0	0	0	0	2	0	0	0	0	0	0	0	0	0	0	0
NFL TO	TALS	1	0	2	0	2	0	0	0.0	0.0	0	0	0	0	0	2	0	0	0	0	0	0	0	0	0	0	0

SINGLE-GAME HIGHS: DEFENSIVE

Total Tackles 7 vs. New York Jets, Oct 02, 2022

7 at Los Angeles Chargers, Nov 21, 2021 6 at Los Angeles Chargers, Nov 21, 2021

5 vs. Tampa Bay Buccaneers, Oct 16, 2022 ...1 more at 5.

Passes Defensed 2 vs. Detroit Lions, Nov 14, 2021

1 vs. Cleveland Browns, Jan 03, 2022

...1 more at 1.

Tackles For Loss 2 vs. New York Jets, Oct 02, 2022

1 at Cincinnati Bengals, Nov 28, 2021

...1 more at 1.

Interceptions 1 vs. Cleveland Browns, Jan 03, 2022 1 at Baltimore Ravens, Jan 09, 2022 Special Teams Tackles

1 vs. Baltimore Ravens, Dec 05, 2021

...1 more at 1.

SINGLE-GAME HIGHS - POSTSEASON: DEFENSIVE

Total Tackles 2 at Kansas City Chiefs, Jan 16, 2022 Passes Defensed 2 at Kansas City Chiefs, Jan 16, 2022

2022 GAME-BY-GAME REGULAR-SEASON STATISTICS (STEELERS)

						T/	CKLE	S			- 11	ITERC	EPTI	ONS			0. F	UMB				ST			MISC	;		
DATE	OPPONENT	P/S	TK	S	Α	SK	YDS	TFL	YDS	QBH	NO	YDS	LG	TD	PD	FF	FR	TD	YDS	TK	S	Α	FF	FR	S	Α	W/L	SCORE
09/11	at Bengals	S	1	0	1	0.0	0.0	0	0	0	0	0	0	0	0	0	0	0	0	0	0	0	0	0	0	0	W	23-20+
09/18	Patriots	Р	1	1	0	0.0	0.0	0	0	0	0	0	0	0	0	0	0	0	0	0	0	0	0	0	0	0	L	14-17
09/22	at Browns	P	0	0	0	0.0	0.0	0	0	0	0	0	0	0	0	0	0	0	0	0	0	0	0	0	0	0	L	17-29
10/02	Jets	P	7	5	2	0.0	0.0	2	3	0	0	0	0	0	0	0	0	0	0	0	0	0	0	0	0	0	L	20-24
10/09	at Bills	S	2	2	0	0.0	0.0	0	0	0	0	0	0	0	0	0	0	0	0	1	1	0	0	0	0	0	L	3-38
10/16	Buccaneers	S	5	5	0	0.0	0.0	0	0	0	0	0	0	0	0	0	0	0	0	0	0	0	0	0	0	0	W	20-18
10/23	at Dolphins	P	2	2	0	0.0	0.0	0	0	0	0	0	0	0	0	0	0	0	0	0	0	0	0	0	0	0	L	10-16
2022 TO	TALS	7-3	18	15	3	0.0	0.0	2	3	0	0	0	0	0	0	0	0	0	0	1	1	0	0	0	0	0	2-5	

^{+ -} Overtime

Solo Tackles

						I A	CKLE	S			IN	HERC	EPII	ONS			0. F	UMB				SI			MIS			
DATE	OPPONENT	P/S	TK	S	Α	SK	YDS	TFL	YDS	QBH	NO	YDS	LG	TD	PD	FF	FR	TD	YDS	TK	S	Α	FF	FR	S	Α	W/L	SCORE
09/12	at Bills	S	5	4	1	0.0	0.0	0	0	0	0	0	0	0	0	0	0	0	0	1	1	0	0	0	0	0	W	23-16
09/19	Raiders	P	1	1	0	0.0	0.0	0	0	0	0	0	0	0	0	0	0	0	0	0	0	0	0	0	0	0	L	17-26
09/26	Bengals	P	3	3	0	0.0	0.0	0	0	0	0	0	0	0	0	0	0	0	0	0	0	0	0	0	0	0	L	10-24
10/03	at Packers	P	0	0	0	0.0	0.0	0	0	0	0	0	0	0	0	0	0	0	0	0	0	0	0	0	0	0	L	17-27
10/10	Broncos	P	2	2	0	0.0	0.0	0	0	0	0	0	0	0	0	0	0	0	0	0	0	0	0	0	0	0	W	27-19
10/17	Seahawks	P	3	3	0	0.0	0.0	1	4	0	0	0	0	0	1	0	0	0	0	0	0	0	0	0	0	0	W	23-20+
10/31	at Browns	P	2	2	0	0.0	0.0	0	0	0	0	0	0	0	0	0	0	0	0	0	0	0	0	0	0	0	W	15-10
11/08	Bears	P	1	1	0	0.0	0.0	0	0	0	0	0	0	0	0	0	0	0	0	0	0	0	0	0	0	0	W	29-27
11/14	Lions	S	1	1	0	0.0	0.0	0	0	0	0	0	0	0	2	0	0	0	0	0	0	0	0	0	0	0	T	16-16
11/21	at Chargers	S	7	6	1	0.0	0.0	0	0	0	0	0	0	0	0	0	0	0	0	0	0	0	0	0	0	0	L	37-41
11/28	at Bengals	P	1	1	0	0.0	0.0	1	0	0	0	0	0	0	0	0	0	0	0	0	0	0	0	0	0	0	L	10-41
12/05	Ravens	P	3	1	2	0.0	0.0	0	0	0	0	0	0	0	0	0	0	0	0	1	0	1	0	0	0	0	W	20-19
12/09	at Vikings	P	1	1	0	0.0	0.0	0	0	0	0	0	0	0	0	0	0	0	0	0	0	0	0	0	0	0	L	28-36
12/19	Titans	P	1	1	0	0.0	0.0	0	0	0	0	0	0	0	0	0	0	0	0	0	0	0	0	0	0	0	W	19-13
12/26	at Chiefs	P	1	1	0	0.0	0.0	0	0	0	0	0	0	0	0	0	0	0	0	0	0	0	0	0	0	0	L	10-36
01/03	Browns	P	3	2	1	0.0	0.0	0	0	0	1	0	0	0	1	0	0	0	0	0	0	0	0	0	0	0	W	26-14
01/09	at Ravens	Р	0	0	0	0.0	0.0	0	0	0	0	0	0	0	0	0	0	0	0	1	1	0	0	0	0	0	W	16-13+
2021 TO	OTALS	17-3	35	30	5	0.0	0.0	2	4	0	1	0	0	0	4	0	0	0	0	3	2	1	0	0	0	0	9-7-1	



COMMUNITY

- NFL Waterboys Unites professional athletes and fans in support of a single shared cause: providing clean, accessible drinking water to communities in need.
- ♦ In March 2020, donated 100,00 meals to Greater Cleveland Food Bank
- ♦ 2018 and 2019 hosted Christmas shopping for youth
- ◆ Participated in Thanksgiving drives
- ★ Lighthouse Youth Services System of care for 0-24 to guide and trace progress over time (mental health service, youth housing, emergency shelter, community juvenile justice services, residential treatment and foster care and adoption)
- Freestore Foodbank Provides meals to hungry children and families
- Hosts a youth football camp at former school Ragsdale High School
- ♦ Children's Camp in Guam in 2018 and 2020 with Zach Banner

REGULAR SEASON COMPARISON: DEFENSIVE - PHILADELPHIA EAGLES

			1	ACKLES									MISC	
DATE OPP	W/L	GP/GS	TOT	SOLO	ASST	SACK	YDS.	INT	TFL	PD	QBH	TD	FF	FR
11/22/20 CLV vs. PHI	W	S	3	0	3	0.5	5.0	0	0	0	1	0	0	0
TOTALS	1/0	1/1	3	0	3	0.5	5.0	0	0	0	1	0	0	0

			L	ARR'	/ OGI	INJOI	BI'S I	NFL R	EGUL	AR SEA	SON I	DEFE	NSIVE	STA	ATISI	ICS											
							TA	CKLES				ll ll	NTERC	EPTI	ONS			0. F	UMB				ST			MIS	C
DATE	TEAM	GP	GS	TK	S	Α	TFL	YDS	SK	YDS	QBH	NO	YDS	LG	TD	PD	FF	FR	TD	YDS	TK	S	Α	FF	FR	S	Α
2017	Browns	14	1	32	17	15	4	21	1.0	7.0	3	0	0	0	0	0	0	0	0	0	0	0	0	0	0	0	0
2018	Browns	16	16	52	33	19	10	53	5.5	51.5	15	0	0	0	0	0	1	0	0	0	0	0	0	0	0	0	0
2019	Browns	15	15	50	35	15	10	55	5.5	40.0	13	0	0	0	0	1	0	0	0	0	0	0	0	0	0	0	0
2020	Browns	15	15	46	23	23	5	15	2.5	18.0	6	0	0	0	0	0	1	0	0	0	0	0	0	0	0	0	0
2021	Bengals	16	16	49	29	20	12	55	7.0	51.5	16	0	0	0	0	0	0	0	0	0	0	0	0	0	0	0	0
2022	Steelers	7	7	19	9	10	2	0	0.5	4.0	7	0	0	0	0	0	0	0	0	0	0	0	0	0	0	0	0
NFL TO	TALS	83	70	248	146	102	43	199	22.0	172.0	60	0	0	0	0	1	2	0	0	0	0	0	0	0	0	0	0

				LA	RR۱	00	GUNJ	OBI'S	NFL	POSTS	SEASO	N DE	FENS	IVE S	TATI	STIC	S										
							T	ACKLE	S			I	NTER	EPTI	ONS			0. F	UMB				ST			MIS	C
DATE	TEAM	GP	GS	TK	S	Α	TFL	YDS	SK	YDS	QBH	NO	YDS	LG	TD	PD	FF	FR	TD	YDS	TK	S	Α	FF	FR	S	Α
2020	Browns	2	2	4	1	3	0	0	0.0	0.0	0	0	0	0	0	0	0	0	0	0	0	0	0	0	0	0	0
2021	Bengals	1	1	0	0	0	0	0	0.0	0.0	0	0	0	0	0	0	0	1	0	11	0	0	0	0	0	0	0
NFL TO	TALS	3	3	4	1	3	0	0	0.0	0.0	0	0	0	0	0	0	0	1	0	11	0	0	0	0	0	0	0

SINGLE-GAME HIGHS: DEFENSIVE

Total Tac	kles 9 vs. Cincinnati Bengals, Dec 08, 2019	Passes Defensed	1 at Denver Broncos, Nov 03, 2019
	8 vs. New York Jets, Sep 20, 2018	Forced Fumbles	1 at Baltimore Ravens, Sep 13, 2020
Solo Tack	des 5 at Baltimore Ravens, Oct 24, 2021		1 at Baltimore Ravens, Dec 30, 2018
	5 at Cincinnati Bengals, Dec 29, 2019	Tackles For Loss	2 vs. San Francisco 49ers, Dec 12, 2021
Sacks	2.0 at New Orleans Saints, Sep 16, 2018		2 at Baltimore Ravens, Oct 24, 2021
	1.5 at Denver Broncos, Dec 19, 2021		7 more at 2.
	1 more at 1.5		

SINGLE-GAME HIGHS - POSTSEASON: DEFENSIVE

Total Tackles	3 at Pittsburgh Steelers, Jan 10, 2021	Fumble Recoveries	1 vs. Las Vegas Raiders, Jan 15, 2022
	1 at Kansas City Chiefs, Jan 17, 2021	Longest Opponent's Fumble Retu	rn 11 vs. Las Vegas Raiders, Jan 15, 2022
Solo Tackles	1 at Kansas City Chiefs, Jan 17, 2021		

						T	ACKLE	e			- 10	ITERC	EDTI	ONE			n E	UMB				ST			MIS	^		
					-				MBA									-							IVIIO			
DATE	OPPONENT	P/S	TK	S	Α	SK	YDS	TFL	YDS	QBH	NO	YDS	LG	TD	PD	FF	FR	TD	YDS	TK	S	Α	FF	FR	S	A	W/L	SCORE
09/11	at Bengals	S	4	3	1	0.0	0.0	1	0	1	0	0	0	0	0	0	0	0	0	0	0	0	0	0	0	0	W	23-20+
09/18	Patriots	S	3	0	3	0.0	0.0	0	0	0	0	0	0	0	0	0	0	0	0	0	0	0	0	0	0	0	L	14-17
09/22	at Browns	S	2	0	2	0.5	4.0	0	0	2	0	0	0	0	0	0	0	0	0	0	0	0	0	0	0	0	L	17-29
10/02	Jets	S	3	1	2	0.0	0.0	0	0	2	0	0	0	0	0	0	0	0	0	0	0	0	0	0	0	0	L	20-24
10/09	at Bills	S	0	0	0	0.0	0.0	0	0	0	0	0	0	0	0	0	0	0	0	0	0	0	0	0	0	0	L	3-38
10/16	Buccaneers	S	4	3	1	0.0	0.0	1	0	2	0	0	0	0	0	0	0	0	0	0	0	0	0	0	0	0	W	20-18
10/23	at Dolphins	S	3	2	1	0.0	0.0	0	0	0	0	0	0	0	0	0	0	0	0	0	0	0	0	0	0	0	L	10-16
2022 TO	TALS	7-7	19	9	10	0.5	4.0	2	0	7	0	0	0	0	U	U	n	n	0	0	n	U	U	n	n	n	2-5	

^{+ -} Overtime

2021 GAME-BY-GAME REGULAR-SEASON STATISTICS (BENGALS)

_						т,	OVLE			_	- 10	TERR	3.03	ONC			, , ,	шив	_			cт		_	MIC	_		
							CKLES	,				ITERC						UMB				ST			MIS	ւ		
DATE	OPPONENT	P/S	TK	S	Α	SK	YDS	TFL	YDS	QBH	NO	YDS	LG	TD	PD	FF	FR	TD	YDS	TK	S	Α	FF	FR	S	Α	W/L	SCORE
09/12	Vikings	S	6	4	2	1.0	9.0	2	12	1	0	0	0	0	0	0	0	0	0	0	0	0	0	0	0	0	W	27-24+
09/19	at Bears	S	4	- 1	3	0.0	0.0	- 1	5	0	0	0	0	0	0	0	0	0	0	0	0	0	0	0	0	0	L	17-20
09/26	at Steelers	S	3	2	1	0.0	0.0	- 1	0	0	0	0	0	0	0	0	0	0	0	0	0	0	0	0	0	0	W	24-10
09/30	Jaguars	S	3	2	1	0.0	0.0	0	0	0	0	0	0	0	0	0	0	0	0	0	0	0	0	0	0	0	W	24-21
10/10	Packers	S	0	0	0	0.0	0.0	0	0	0	0	0	0	0	0	0	0	0	0	0	0	0	0	0	0	0	L	22-25+
10/17	at Lions	S	3	2	1	0.0	0.0	0	0	0	0	0	0	0	0	0	0	0	0	0	0	0	0	0	0	0	W	34-11
10/24	at Ravens	S	6	5	1	1.5	5.5	2	5	2	0	0	0	0	0	0	0	0	0	0	0	0	0	0	0	0	W	41-17
10/31	at Jets	S	5	3	2	1.0	5.0	1	5	2	0	0	0	0	0	0	0	0	0	0	0	0	0	0	0	0	L	31-34
11/07	Browns	S	2	1	1	0.0	0.0	0	0	0	0	0	0	0	0	0	0	0	0	0	0	0	0	0	0	0	L	16-41
11/21	at Raiders	S	2	0	2	0.0	0.0	0	0	1	0	0	0	0	0	0	0	0	0	0	0	0	0	0	0	0	W	32-13
11/28	Steelers	S	1	1	0	0.0	0.0	0	0	1	0	0	0	0	0	0	0	0	0	0	0	0	0	0	0	0	W	41-10
12/05	Chargers	S	2	1	1	1.0	9.0	1	9	2	0	0	0	0	0	0	0	0	0	0	0	0	0	0	0	0	L	22-41
12/12	49ers	S	4	3	1	1.0	9.0	2	10	1	0	0	0	0	0	0	0	0	0	0	0	0	0	0	0	0	L	23-26+
12/19	at Broncos	S	4	1	3	1.5	14.0	1	9	3	0	0	0	0	0	0	0	0	0	0	0	0	0	0	0	0	W	15-10
12/26	Ravens	S	0	0	0	0.0	0.0	0	0	1	0	0	0	0	0	0	0	0	0	0	0	0	0	0	0	0	W	41-21
01/02	Chiefs	S	4	3	1	0.0	0.0	1	0	2	0	0	0	0	0	0	0	0	0	0	0	0	0	0	0	0	W	34-31
01/09	at Browns											DID	NOT	PLA'	Y												L	16-21
2021 TO	TALS	16-16	49	29	20	7.0	51.5	12	55	16	0	0	0	0	0	0	0	0	0	0	0	0	0	0	0	0	10-7	
+ - Overtin	ne																											

2020 GAME-BY-GAME REGULAR-SEASON STATISTICS (BROWNS)

														• • • • • • • • • • • • • • • • • • • •			,		,									
						TA	CKLES				- IN	ITERC	EPTI	ONS			0. F	UMB				ST			MIS	C		
DATE	OPPONENT	P/S	TK	S	Α	SK	YDS	TFL	YDS	QBH	NO	YDS	LG	TD	PD	FF	FR	TD	YDS	TK	S	Α	FF	FR	S	Α	W/L	SCORE
09/13	at Ravens	S	3	3	0	0.0	0.0	1	2	0	0	0	0	0	0	1	0	0	0	0	0	0	0	0	0	0	L	6-38
09/17	Bengals	S	1	0	1	0.0	0.0	0	0	0	0	0	0	0	0	0	0	0	0	0	0	0	0	0	0	0	W	35-30
09/27	Football Team	S	4	2	2	0.0	0.0	- 1	0	0	0	0	0	0	0	0	0	0	0	0	0	0	0	0	0	0	W	34-20
10/04	at Cowboys	S	2	0	2	0.0	0.0	0	0	0	0	0	0	0	0	0	0	0	0	0	0	0	0	0	0	0	W	49-38
10/11	Colts											IN	IACT	IVE													W	32-23
10/18	at Steelers	S	5	4	1	0.0	0.0	- 1	3	0	0	0	0	0	0	0	0	0	0	0	0	0	0	0	0	0	L	7-38
10/25	at Bengals	S	4	2	2	0.0	0.0	0	0	0	0	0	0	0	0	0	0	0	0	0	0	0	0	0	0	0	W	37-34
11/01	Raiders	S	4	2	2	0.0	0.0	0	0	0	0	0	0	0	0	0	0	0	0	0	0	0	0	0	0	0	L	6-16
11/15	Texans	S	2	1	1	0.5	2.5	0	0	1	0	0	0	0	0	0	0	0	0	0	0	0	0	0	0	0	W	10-7
11/22	Eagles	S	3	0	3	0.5	5.0	0	0	1	0	0	0	0	0	0	0	0	0	0	0	0	0	0	0	0	W	22-17
11/29	at Jaguars	S	3	2	1	0.0	0.0	0	0	0	0	0	0	0	0	0	0	0	0	0	0	0	0	0	0	0	W	27-25
12/06	at Titans	S	2	1	1	1.0	7.0	- 1	7	1	0	0	0	0	0	0	0	0	0	0	0	0	0	0	0	0	W	41-35
12/14	Ravens	S	4	2	2	0.0	0.0	0	0	0	0	0	0	0	0	0	0	0	0	0	0	0	0	0	0	0	L	42-47
12/20	at Giants	S	3	1	2	0.5	3.5	- 1	3	2	0	0	0	0	0	0	0	0	0	0	0	0	0	0	0	0	W	20-6
12/27	at Jets	S	4	2	2	0.0	0.0	0	0	0	0	0	0	0	0	0	0	0	0	0	0	0	0	0	0	0	L	16-23
01/03	Steelers	S	2	1	1	0.0	0.0	0	0	1	0	0	0	0	0	0	0	0	0	0	0	0	0	0	0	0	W	24-22
2020 TO	TALS	15-15	46	23	23	2.5	18.0	5	15	6	0	0	0	0	0	1	0	0	0	0	0	0	0	0	0	0	11-5	

2019 GAME-BY-GAME REGULAR-SEASON STATISTICS (BROWNS)

						T#	CKLES	3			- II	ITERC	EPTI	ONS			0. F	UMB				ST			MIS	C		
DATE	OPPONENT	P/S	TK	S	Α	SK	YDS	TFL	YDS	QBH	NO	YDS	LG	TD	PD	FF	FR	TD	YDS	TK	S	Α	FF	FR	S	Α	W/L	SCORE
09/08	Titans	S	4	3	1	1.0	10.0	1	10	1	0	0	0	0	0	0	0	0	0	0	0	0	0	0	0	0	L	13-43
09/16	at Jets	S	4	2	2	0.0	0.0	0	0	1	0	0	0	0	0	0	0	0	0	0	0	0	0	0	0	0	W	23-3
09/22	Rams	S	3	2	1	1.0	9.0	1	9	1	0	0	0	0	0	0	0	0	0	0	0	0	0	0	0	0	L	13-20
09/29	at Ravens	S	4	4	0	1.0	0.0	1	2	1	0	0	0	0	0	0	0	0	0	0	0	0	0	0	0	0	W	40-25
10/07	at 49ers	S	3	3	0	0.0	0.0	2	8	1	0	0	0	0	0	0	0	0	0	0	0	0	0	0	0	0	L	3-31
10/13	Seahawks	S	1	1	0	0.0	0.0	0	0	1	0	0	0	0	0	0	0	0	0	0	0	0	0	0	0	0	L	28-32
10/27	at Patriots	S	3	3	0	0.0	0.0	0	0	0	0	0	0	0	0	0	0	0	0	0	0	0	0	0	0	0	L	13-27
11/03	at Broncos	S	3	3	0	1.0	7.0	1	7	1	0	0	0	0	1	0	0	0	0	0	0	0	0	0	0	0	L	19-24
11/10	Bills	S	2	1	1	0.0	0.0	0	0	1	0	0	0	0	0	0	0	0	0	0	0	0	0	0	0	0	W	19-16
11/14	Steelers	S	1	1	0	1.0	10.0	1	10	2	0	0	0	0	0	0	0	0	0	0	0	0	0	0	0	0	W	21-7
11/24	Dolphins											DID	NOT	PLA'	Y												W	41-24
12/01	at Steelers	S	3	1	2	0.0	0.0	0	0	0	0	0	0	0	0	0	0	0	0	0	0	0	0	0	0	0	L	13-20
12/08	Bengals	S	9	4	5	0.5	4.0	0	0	3	0	0	0	0	0	0	0	0	0	0	0	0	0	0	0	0	W	27-19
12/15	at Cardinals	S	4	2	2	0.0	0.0	1	3	0	0	0	0	0	0	0	0	0	0	0	0	0	0	0	0	0	L	24-38
12/22	Ravens	S	0	0	0	0.0	0.0	0	0	0	0	0	0	0	0	0	0	0	0	0	0	0	0	0	0	0	L	15-31
12/29	at Bengals	S	6	5	1	0.0	0.0	2	6	0	0	0	0	0	0	0	0	0	0	0	0	0	0	0	0	0	L	23-33
2019 TC	TALS	15-15	50	35	15	5.5	40.0	10	55	13	0	0	0	0	1	0	0	0	0	0	0	0	0	0	0	0	6-10	

2018 GAME-BY-GAME REGULAR-SEASON STATISTICS (BROWNS)

						T/	ACKLES	3			- IN	ITERC	EPTI	ONS		1	0. FL	JMB				ST			MIS	C		
DATE	OPPONENT	P/S	TK	S	Α	SK	YDS	TFL	YDS	QBH	NO	YDS	LG	TD	PD	FF	FR	TD	YDS	TK	S	Α	FF	FR	S	Α	W/L	SCORE
09/09	Steelers	S	7	3	4	1.0	10.0	1	10	1	0	0	0	0	0	0	0	0	0	0	0	0	0	0	0	0	T	21-21
09/16	at Saints	S	3	3	0	2.0	21.0	2	21	2	0	0	0	0	0	0	0	0	0	0	0	0	0	0	0	0	L	18-21
09/20	Jets	S	8	4	4	0.0	0.0	2	5	0	0	0	0	0	0	0	0	0	0	0	0	0	0	0	0	0	W	21-17
09/30	at Raiders	S	3	3	0	0.0	0.0	1	0	2	0	0	0	0	0	0	0	0	0	0	0	0	0	0	0	0	L	42-45+
10/07	Ravens	S	0	0	0	0.0	0.0	0	0	3	0	0	0	0	0	0	0	0	0	0	0	0	0	0	0	0	W	12-9+
10/14	Chargers	S	4	3	1	0.5	6.0	0	0	1	0	0	0	0	0	0	0	0	0	0	0	0	0	0	0	0	L	14-38
10/21	at Buccaneers	S	2	1	1	0.5	3.5	0	0	1	0	0	0	0	0	0	0	0	0	0	0	0	0	0	0	0	L	23-26+
10/28	at Steelers	S	2	2	0	0.0	0.0	0	0	0	0	0	0	0	0	0	0	0	0	0	0	0	0	0	0	0	L	18-33
11/04	Chiefs	S	2	2	0	0.0	0.0	1	1	1	0	0	0	0	0	0	0	0	0	0	0	0	0	0	0	0	L	21-37
11/11	Falcons	S	4	2	2	0.5	3.0	0	0	2	0	0	0	0	0	0	0	0	0	0	0	0	0	0	0	0	W	28-16
11/25	at Bengals	S	3	2	1	0.0	0.0	1	4	0	0	0	0	0	0	0	0	0	0	0	0	0	0	0	0	0	W	35-20
12/02	at Texans	S	0	0	0	0.0	0.0	0	0	0	0	0	0	0	0	0	0	0	0	0	0	0	0	0	0	0	L	13-29
12/09	Panthers	S	4	0	4	0.0	0.0	0	0	0	0	0	0	0	0	0	0	0	0	0	0	0	0	0	0	0	W	26-20
12/15	at Broncos	S	3	3	0	0.0	0.0	0	0	1	0	0	0	0	0	0	0	0	0	0	0	0	0	0	0	0	W	17-16
12/23	Bengals	S	4	4	0	1.0	8.0	2	12	1	0	0	0	0	0	0	0	0	0	0	0	0	0	0	0	0	W	26-18
12/30	at Ravens	S	3	1	2	0.0	0.0	0	0	0	0	0	0	0	0	1	0	0	0	0	0	0	0	0	0	0	L	24-26
2018 TO	TALS	16-16	52	33	19	5.5	51.5	10	53	15	0	0	0	0	0	1	0	0	0	0	0	0	0	0	0	0	7-8-1	

^{+ -} Overtime

2017 GAME-BY-GAME REGULAR-SEASON STATISTICS (BROWNS)

																	•											
						TA	CKLE	S			IN	TERC	EPTI	ONS			0. F	UMB				ST			MIS	C		
DATE	OPPONENT	P/S	TK	S	Α	SK	YDS	TFL	YDS	QBH	NO	YDS	LG	TD	PD	FF	FR	TD	YDS	TK	S	Α	FF	FR	S	Α	W/L	SCORE
09/10	Steelers	Р	4	2	2	0.0	0.0	0	0	0	0	0	0	0	0	0	0	0	0	0	0	0	0	0	0	0	L	18-21
09/17	at Ravens	P	0	0	0	0.0	0.0	0	0	1	0	0	0	0	0	0	0	0	0	0	0	0	0	0	0	0	L	10-24
09/24	at Colts	P	2	0	2	0.0	0.0	0	0	0	0	0	0	0	0	0	0	0	0	0	0	0	0	0	0	0	L	28-31
10/01	Bengals	P	3	1	2	0.0	0.0	- 1	5	0	0	0	0	0	0	0	0	0	0	0	0	0	0	0	0	0	L	7-31
10/08	Jets	P	1	1	0	0.0	0.0	0	0	1	0	0	0	0	0	0	0	0	0	0	0	0	0	0	0	0	L	14-17
10/15	at Texans	P	1	1	0	0.0	0.0	0	0	0	0	0	0	0	0	0	0	0	0	0	0	0	0	0	0	0	L	17-33
10/22	Titans	P	1	0	1	0.0	0.0	0	0	0	0	0	0	0	0	0	0	0	0	0	0	0	0	0	0	0	L	9-12+
10/29	Vikings		l									11	IACT	IVE	. '											- 1	L	16-33
11/12	at Lions		l									ON IN	ACT	VE L	IST											- 1	L	24-38
11/19	Jaguars	P	5	2	3	0.0	0.0	0	0	0	0	0	0	0	0	0	0	0	0	0	0	0	0	0	0	0	L	7-19
11/26	at Bengals	P	0	0	0	0.0	0.0	0	0	0	0	0	0	0	0	0	0	0	0	0	0	0	0	0	0	0	L	16-30
12/03	at Chargers	P	3	2	1	0.0	0.0	1	4	0	0	0	0	0	0	0	0	0	0	0	0	0	0	0	0	0	L	10-19
12/10	Packers	S	2	1	1	0.0	0.0	0	0	0	0	0	0	0	0	0	0	0	0	0	0	0	0	0	0	0	L	21-27+
12/17	Ravens	P	4	3	1	0.0	0.0	0	0	0	0	0	0	0	ol	0	0	0	ol	0	0	0	0	ol	0	ol	L	10-27
12/24	at Bears	P	4	3	1	1.0	7.0	2	12	1	0	0	0	0	ol	0	0	0	ol	0	0	0	0	ol	0	ol	L	3-20
12/31	at Steelers	P	2	1	1	0.0	0.0	0	0	0	0	0	0	0	ol	0	0	0	ol	0	0	0	0	ol	0	ol	L	24-28
2017 TO	TALS	14-1	32	17	15	1.0	7.0	4	21	3	0	0	0	0	0	0	0	0	0	0	0	0	0	0	0	0	0-16	

^{+ -} Overtime





HEIGHT: 6-6 WEIGHT: 320

COLLEGE: Western Michigan BORN: August 8, 1997

BIRTHPLACE Southfield, MI HOW ACQUIRED: 036'18 NFL EXPERIENCE: 5th year



CHUKWUMA OKORAFOR'S NFL REGULAR SEASON STATISTICS TEAM 2018 Steelers 13 3 2019 Steelers 2020 Steelers 16 15 2021 Steelers 16 16 2022 Steelers **NFL TOTALS** 42

				CHUKWUMA OKORAFOR'S NFL POSTSEASON STATISTICS
DATE	TEAM	GP	GS	
2020 2021	Steelers	1	1	
2021	Steelers	1	1	
NFL TO	TALS	2	2	

			· · · · · · · · · · · · · · · · · · ·		
E	OPPONENT	P/S		W/L	S
11	at Bengals	S		W	23
9/18	Patriots	S		L	1.
9/22	at Browns	S		L	10
0/02	Jets	S		L	20
0/09	at Bills	S		L	3
0/16	Buccaneers	S		W	20
0/23	at Dolphins	S		L	10
2022 TC	TALS	7-7		2-5	

²⁰²² TOTALS + - Overtime



INER OLSZEWSKI

HEIGHT: 6-0 WEIGHT: 190 COLLEGE: Bemidji State **BORN:** November 26, 1996 BIRTHPLACE Alvin, TX HOW ACQUIRED: UFA 22 NFL EXPERIENCE: 4th year



		G	UNNER O	LSZEWSKI	'S NFL REG	ULAR SEASO	N RUSHIN	G/RECEIV	ING STATIS	TICS			
					REC	CEIVING				RU:	SHING		
DATE	TEAM	GP	GS	NO.	YDS.	AVG.	LG	TD	NO.	YDS.	AVG.	LG	TD
2019	Patriots	8	0	2	34	17.0	29	0	0	0	0.0	0	0
2020	Patriots	13	2	5	62	12.4	38t	1	5	23	4.6	12	0
2021	Patriots	16	0	2	31	15.5	22	0	1	9	9.0	9	0
2022	Steelers	6	0	0	0	0.0	0	0	2	18	9.0	18	0
NFL TO	TALS	43	2	9	127	14.1	38T	1	8	50	6.3	18	0

			GUNNEI	R OLSZEWS	KI'S NFL PO	STSEASON	RUSHING,	/RECEIVIN	IG STATISTI	CS					
	RECEIVING RUSHING														
DATE	TEAM	GP	GS	NO.	YDS.	AVG.	LG	TD	NO.	YDS.	AVG.	LG	TD		
2019	Patriots	0	0	0	0	0.0	0	0	0	0	0.0	0	0		
2021	Patriots	1	0	0	0	0.0	0	0	0	0	0.0	0	0		
NFL TO	TALS	1	0	0	0	0.0	0	0	0	0	0.0	0	0		

			GUNNER (OLSZEWSKI'S	NFL REGI	ILAR SEAS	ON RETURN	STATISTIC	S			
			KICKOFF	RETURNS					PUNT RETU	RNS		
DATE	TEAM	RET.	YDS.	AVG.	LG	TD	NO.	FC	YDS.	AVG.	LG	TD
2019	Patriots	0	0	0.0	0	0	20	16	179	9.0	22	0
2020	Patriots	18	418	23.2	33	0	20	11	346	17.3	70t	1
2021	Patriots	18	416	23.1	37	0	26	10	309	11.9	27	0
2022	Steelers	3	46	15.3	27	0	8	5	55	6.9	20	0
NFL TO	TALS	39	880	22.6	37	0	74	42	889	12.0	70T	1

			GUNNER	OLSZEWSK	'S NFL PO	STSEASON	RETURN ST	ATISTICS				
			KICKOFF	RETURNS					PUNT RETUR	RNS		
DATE	TEAM	RET.	YDS.	AVG.	LG	TD	NO.	FC	YDS.	AVG.	LG	TD
2019	Patriots	0	0	0.0	0	0	0	0	0	0.0	0	0
2021	Patriots	5	103	20.6	26	0	0	0	0	0.0	0	0
NFL TO	TALS	5	103	20.6	26	0	0	0	0	0.0	0	0

SINGLE-GAME HIGHS. BIISHING/DECEIVING

	SINGLE-GAME HIGH	2: KOSHING/KECEIVING	
Rush Attempts	3 at New York Jets, Nov 09, 2020	Longest Kickoff Return	37 vs. Tennessee Titans, Nov 28, 2021
	1 vs. Buffalo Bills, Dec 26, 2021		33 vs. San Francisco 49ers, Oct 25, 2020
	2 more at 1.	Fair Catches	5 at Washington Redskins, Oct 06, 2019
Rushing Yards	16 at New York Jets, Nov 09, 2020		4 vs. Jacksonville Jaguars, Jan 02, 2022
	9 vs. Buffalo Bills, Dec 26, 2021	Punt Return Yards	145 at Los Angeles Chargers, Dec 06, 2020
Longest Runs	18 vs. New England Patriots, Sep 18, 2022		80 at Los Angeles Chargers, Oct 31, 2021
	12 at New York Jets, Nov 09, 2020	Longest Punt Return	70t at Los Angeles Chargers, Dec 06, 2020
Receptions	2 vs. New York Jets, Jan 03, 2021		61 at Los Angeles Chargers, Dec 06, 2020
	2 vs. New York Giants, Oct 10, 2019	Punt Returns	8 vs. New York Jets, Sep 22, 2019
Receiving Yards	38 at Los Angeles Chargers, Dec 06, 2020		5 at Los Angeles Rams, Dec 10, 2020
	34 vs. New York Giants, Oct 10, 2019	Punt Return TDs	1 at Los Angeles Chargers, Dec 06, 2020
Longest Receptions	38t at Los Angeles Chargers, Dec 06, 2020	Punt Return Average	48.3 at Los Angeles Chargers, Dec 06, 2020
	29 vs. New York Giants, Oct 10, 2019		20.0 at Los Angeles Chargers, Oct 31, 2021
Receiving TDs	1 at Los Angeles Chargers, Dec 06, 2020	Kickoff Return Average	28.0 vs. Tennessee Titans, Nov 28, 2021
All-Purpose Yards	183 at Los Angeles Chargers, Dec 06, 2020		25.8 vs. San Francisco 49ers, Oct 25, 2020
	155 vs. San Francisco 49ers, Oct 25, 2020	Special Teams Tackles	3 vs. Jacksonville Jaguars, Jan 02, 2022
Kickoff Returns	6 vs. San Francisco 49ers, Oct 25, 2020		2 at Atlanta Falcons, Nov 18, 2021
	4 at New York Jets, Nov 09, 2020	Most TDs	2 at Los Angeles Chargers, Dec 06, 2020
Kickoff Return Yards	155 vs. San Francisco 49ers, Oct 25, 2020		
	100 at New York Jets, Nov 09, 2020		

SINGLE-GAME HIGHS - POSTSEASON: RUSHING/RECEIVING

All-Purpose Yards Kickoff Returns Kickoff Return Yards 103 at Buffalo Bills, Jan 15, 2022 5 at Buffalo Bills, Jan 15, 2022 103 at Buffalo Bills, Jan 15, 2022 Longest Kickoff Return

26 at Buffalo Bills, Jan 15, 2022 25 at Buffalo Bills, Jan 15, 2022 21 at Buffalo Bills, Jan 15, 2022 16 at Buffalo Bills, Jan 15, 2022

Kickoff Return Average Special Teams Tackles 15 at Buffalo Bills, Jan 15, 2022 20.6 at Buffalo Bills, Jan 15, 2022 1 at Buffalo Bills, Jan 15, 2022

2022 GAME-BY-GAME REGULAR-SEASON STATISTICS (STEELERS)

				REC	EIVING				RU:	SHING				
DATE	OPPONENT	P/S	NO.	YDS.	AVG.	LG	TD	NO.	YDS.	AVG.	LG	TD	W/L	SCORE
09/11	at Bengals	Р	0	0	0.0	0	0	0	0	0.0	0	0	W	23-20+
09/18	Patriots	P	0	0	0.0	0	0	1	18	18.0	18	0	L	14-17
09/22	at Browns	Р	0	0	0.0	0	0	0	0	0.0	0	0	L	17-29
10/02	Jets	Р	0	0	0.0	0	0	1	0	0.0	0	0	L	20-24
10/09	at Bills					0	N INACTIV	E LIST					L	3-38
10/16	Buccaneers	P	0	0	0.0	0	0	0	0	0.0	0	0	W	20-18
10/23	at Dolphins	Р	0	0	0.0	0	0	0	0	0.0	0	0	L	10-16
2022 TO)TALS	6-0	0	0	0.0	0	0	2	18	9.0	18	0	2-5	

^{+ -} Overtime

2021 GAME-BY-GAME REGULAR-SEASON STATISTICS (PATRIOTS)

				REC	EIVING				RUS	HING				
DATE	OPPONENT	P/S	NO.	YDS.	AVG.	LG	TD	NO.	YDS.	AVG.	LG	TD	W/L	SCORE
09/12	Dolphins	P	0	0	0.0	0	0	0	0	0.0	0	0	L	16-17
09/19	at Jets	P	0	0	0.0	0	0	0	0	0.0	0	0	W	25-6
09/26	Saints	Р	0	0	0.0	0	0	0	0	0.0	0	0	L	13-28
10/03	Buccaneers	P	0	0	0.0	0	0	0	0	0.0	0	0	L	17-19
10/10	at Texans	P	0	0	0.0	0	0	0	0	0.0	0	0	W	25-22
10/17	Cowboys	Р	0	0	0.0	0	0	0	0	0.0	0	0	L	29-35+
10/24	Jets	P	1	22	22.0	22	0	0	0	0.0	0	0	W	54-13
10/31	at Chargers	Р	0	0	0.0	0	0	0	0	0.0	0	0	W	27-24
11/07	at Panthers	Р	0	0	0.0	0	0	0	0	0.0	0	0	W	24-6
11/14	Browns					01	N INACTIV	'E LIST					W	45-7
11/18	at Falcons	Р	0	0	0.0	0	0	0	0	0.0	0	0	W	25-0
11/28	Titans	Р	0	0	0.0	0	0	0	0	0.0	0	0	W	36-13
12/06	at Bills	Р	0	0	0.0	0	0	0	0	0.0	0	0	W	14-10
12/18	at Colts	Р	0	0	0.0	0	0	0	0	0.0	0	0	L	17-27
12/26	Bills	Р	0	0	0.0	0	0	1	9	9.0	9	0	L	21-33
01/02	Jaguars	Р	1	9	9.0	9	0	0	0	0.0	0	0	W	50-10
01/09	at Dolphins	Р	0	0	0.0	0	0	0	0	0.0	0	0	L	24-33
2021 TO	TALS	16-0	2	31	15.5	22	0	1	9	9.0	9	0	10-7	

^{+ -} Overtime

2020 GAME-BY-GAME REGULAR-SEASON STATISTICS (PATRIOTS)

				REC	EIVING				RUS	SHING				
DATE	OPPONENT	P/S	NO.	YDS.	AVG.	LG	TD	NO.	YDS.	AVG.	LG	TD	W/L	SCORE
09/13	Dolphins					IN	JURED RE	SERVE					W	21-11
09/20	at Seahawks					IN	JURED RE	SERVE					L	30-35
09/27	Raiders					IN.	JURED RE	SERVE					W	36-20
10/05	at Chiefs					IN.	JURED RE	ESERVE					L	10-26
10/18	Broncos					IN	JURED RE	SERVE					L	12-18
10/25	49ers					IN.	JURED RE	SERVE					L	6-33
11/01	at Bills					IN.	JURED RE	ESERVE					L	21-24
11/09	at Jets			INJURED RESERVE										
11/15	Ravens			INJURED RESERVE L INJURED RESERVE W INJURED RESERVE W										
11/22	at Texans	Р	0	0	0.0	0	0	0	0	0.0	0	0	L	20-27
11/29	Cardinals	Р	0	0	0.0	0	0	1	1	1.0	1	0	W	20-17
12/06	at Chargers	Р	1	38	38.0	38t	1	0	0	0.0	0	0	W	45-0
12/10	at Rams	P	0	0	0.0	0	0	0	0	0.0	0	0	L	3-24
12/20	at Dolphins	Р	0	0	0.0	0	0	0	0	0.0	0	0	L	12-22
12/28	Bills	P	0	0	0.0	0	0	0	0	0.0	0	0	L	9-38
01/03	Jets	P	2	14	7.0	12	0	0	0	0.0	0	0	W	28-14
2020 TO	TALS	7-0	3	52	17.3	38T	1	1	1	1.0	1	0	7-9	

2019 GAME-BY-GAME REGULAR-SEASON STATISTICS (PATRIOTS)

				REC	EIVING				RUS	SHING				
DATE	OPPONENT	P/S	NO.	YDS.	AVG.	LG	TD	NO.	YDS.	AVG.	LG	TD	W/L	SCORE
09/08	Steelers	Р	0	0	0.0	0	0	0	0	0.0	0	0	W	33-3
09/15	at Dolphins	P	0	0	0.0	0	0	0	0	0.0	0	0	W	43-0
09/22	Jets	P	0	0	0.0	0	0	0	0	0.0	0	0	W	30-14
09/29	at Bills	P	0	0	0.0	0	0	0	0	0.0	0	0	W	16-10
10/06	at Redskins	P	0	0	0.0	0	0	0	0	0.0	0	0	W	33-7
10/10	Giants	P	2	34	17.0	29	0	0	0	0.0	0	0	W	35-14
10/21	at Jets	P	0	0	0.0	0	0	0	0	0.0	0	0	W	33-0
10/27	Browns	P	0	0 0 0.0 0 0 0 0 0.0 0										27-13
11/03	at Ravens						INACTIV	Έ					L	20-37
11/17	at Eagles						INACTIV	Έ					W	17-10
11/24	Cowboys					IN	JURED RES	SERVE					W	13-9
12/01	at Texans					IN	JURED RES	SERVE					L	22-28
12/08	Chiefs					IN	JURED RES	SERVE					L	16-23
12/15	at Bengals					IN	JURED RES	SERVE					W	34-13
12/21	Bills			INJURED RESERVE										24-17
12/29	Dolphins			INJURED RESERVE										24-27
2019 TO	TALS	8-0	2	34	17.0	29	0	0	0	0.0	0	0	12-4	

2021 GAME-BY-GAME REGULAR-SEASON STATISTICS (PATRIOTS)

	KICKOFF RETURNS PUNT RETURNS														
				KICKOF	F RETURNS					PUNT RET	JRNS				
DATE	OPPONENT	P/S	RET	YDS	AVG	LG	TD	NO	FC	YDS	AVG	LG	TD	W/L	SCORE
09/12	Dolphins	Р	1	17	17.0	17	0	3	0	20	6.7	14	0	L	16-17
09/19	at Jets	Р	0	0	0.0	0	0	0	1	0	0.0	0	0	W	25-6
09/26	Saints	Р	0	0	0.0	0	0	3	1	30	10.0	18	0	L	13-28
10/03	Buccaneers	Р	0	0	0.0	0	0	2	0	17	8.5	11	0	L	17-19
10/10	at Texans	Р	3	65	21.7	26	0	1	1	13	13.0	13	0	W	25-22
10/17	Cowboys	Р	2	47	23.5	24	0	1	0	23	23.0	23	0	L	29-35+
10/24	Jets	Р	2	57	28.5	31	0	2	0	30	15.0	17	0	W	54-13
10/31	at Chargers	P	1	26	26.0	26	0	4	0	80	20.0	27	0	W	27-24
11/07	at Panthers	P	1	30	30.0	30	0	2	0	35	17.5	18	0	W	24-6
11/14	Browns						ON INA	CTIVE LIST						W	45-7
11/18	at Falcons	P	0	0	0.0	0	0	3	1	17	5.7	17	0	W	25-0
11/28	Titans	P	3	84	28.0	37	0	2	0	23	11.5	15	0	W	36-13
12/06	at Bills	P	0	0	0.0	0	0	0	1	0	0.0	0	0	W	14-10
12/18	at Colts	P	1	20	20.0	20	0	1	1	1	1.0	1	0	L	17-27
12/26	Bills	P	2	19	9.5	17	0	0	0	0	0.0	0	0	L	21-33
01/02	Jaguars	P	1	27	27.0	27	0	0	4	0	0.0	0	0	W	50-10
01/09	at Dolphins	P	1	24	24.0	24	0	2	0	20	10.0	11	0	L	24-33
2021 TO	TALS	16-0	18	416	23.1	37	0	26	10	309	11.9	27	0	10-7	

+ - Uvertime

2020 GAME-BY-GAME REGULAR-SEASON STATISTICS (PATRIOTS)

				KICKOF	F RETURNS					PUNT RET	URNS				
DATE	OPPONENT	P/S	RET	YDS	AVG	LG	TD	NO	FC	YDS	AVG	LG	TD	W/L	SCORE
09/13	Dolphins						INJURE	D RESERVE						W	21-11
09/20	at Seahawks						INJURE	D RESERVE						L	30-35
09/27	Raiders						INJURE	D RESERVE						W	36-20
10/05	at Chiefs						INJURE	D RESERVE						L	10-26
10/18	Broncos						INJURE	D RESERVE						L	12-18
10/25	49ers						INJURE	D RESERVE						L	6-33
11/01	at Bills						INJURE	D RESERVE						L	21-24
11/09	at Jets						INJURE	D RESERVE						W	30-27
11/15	Ravens						INJURE	D RESERVE						W	23-17
11/22	at Texans	P	1	12	12.0	12	0	2	2	3	1.5	3	0	L	20-27
11/29	Cardinals	P	0	0	0.0	0	0	2	1	67	33.5	58	0	W	20-17
12/06	at Chargers	P	0	0	0.0	0	0	3	1	145	48.3	70t	1	W	45-0
12/10	at Rams	P	0	0	0.0	0	0	5	1	47	9.4	21	0	L	3-24
12/20	at Dolphins	P	0	0	0.0	0	0	2	0	16	8.0	13	0	L	12-22
12/28	Bills	P	0	0	0.0	0	0	1	0	5	5.0	5	0	L	9-38
01/03	Jets	P	1	21	21.0	21	0	3	0	36	12.0	17	0	W	28-14
2020 TO	OTALS	7-0	2	33	16.5	21	0	18	5	319	17.7	70T	1	7-9	

2019 GAME-BY-GAME REGULAR-SEASON STATISTICS (PATRIOTS)

				KICKOFF	RETURNS					PUNT RET	JRNS				
DATE	OPPONENT	P/S	RET	YDS	AVG	LG	TD	NO	FC	YDS	AVG	LG	TD	W/L	SCORE
09/08	Steelers	P	0	0	0.0	0	0	2	3	35	17.5	20	0	W	33-3
09/15	at Dolphins	P	0	0	0.0	0	0	3	3	9	3.0	6	0	W	43-0
09/22	Jets	P	0	0	0.0	0	0	8	1	44	5.5	13	0	W	30-14
09/29	at Bills	P	0	0	0.0	0	0	0	1	0	0.0	0	0	W	16-10
10/06	at Redskins	P	0	0	0.0	0	0	3	5	49	16.3	19	0	W	33-7
10/10	Giants	P	0	0	0.0	0	0	1	1	10	10.0	10	0	W	35-14
10/21	at Jets	P	0	0	0.0	0	0	2	1	24	12.0	22	0	W	33-0
10/27	Browns	P	0	0	0.0	0	0	1	1	8	8.0	8	0	W	27-13
11/03	at Ravens						İN/	ACTIVE						L	20-37
11/17	at Eagles						INA	ACTIVE						W	17-10
11/24	Cowboys						INJURE	D RESERVE						W	13-9
12/01	at Texans						INJURE	D RESERVE						L	22-28
12/08	Chiefs						INJURE	D RESERVE						L	16-23
12/15	at Bengals						INJURE	D RESERVE						W	34-13
12/21	Bills						INJURE	D RESERVE						W	24-17
12/29	Dolphins						INJURE	D RESERVE						L	24-27
2019 TO	TALS	8-0	0	0	0.0	0	0	20	16	179	9.0	22	0	12-4	



7/1 GEORGE PICKENS

HEIGHT: 6-3 WEIGHT: 200 COLLEGE: Georgia BORN: March 4, 2001 BIRTHPLACE Hoover, AL HOW ACQUIRED: 02'22 NFL EXPERIENCE: R

			GEORGE	PICKENS'	NFL REGUL	AR SEASON	RUSHING	/RECEIVII	NG STATISTI	CS			
					REC	EIVING				RU:	SHING		
DATE	TEAM	GP	GS	NO.	YDS.	AVG.	LG	TD	NO.	YDS.	AVG.	LG	TD
2022	Steelers	7	3	26	1	1	1	1.0	1	0			
NFL TO	TALS	7	3	26	338	13.0	36	1	1	1	1.0	1	0

			GEORGE	PICKENS' N	FL REGULA	AR SEASON	I RETURN ST	ATISTICS				
			KICKOFF	RETURNS					PUNT RETU	RNS		
DATE	TEAM	RET.	YDS.	AVG.	LG	TD	NO.	FC	YDS.	AVG.	LG	TD
2022	Steelers	0	0	0.0	0	0	0	0	0	0.0	0	0
NFL TO	TALS	0	0	0.0	0	0	0	0	0	0.0	0	0

SINGLE-GAME HIGHS: RUSHING/RECEIVING

Longest Runs Receptions 1 vs. Tampa Bay Buccaneers, Oct 16, 2022 6 at Miami Dolphins, Oct 23, 2022

6 at Buffalo Bills, Oct 09, 2022

...1 more at 6.

Receiving Yards 102 vs. New York Jets, Oct 02, 2022

83 at Buffalo Bills, Oct 09, 2022 Receiving Average 17.0 vs. New York Jets, Oct 02, 2022

17.0 vs. New York Jets, Oct 02, 202 13.8 at Buffalo Bills, Oct 09, 2022 Longest Receptions

Receiving TDs All-Purpose Yards

Most TDs

36 at Cleveland Browns, Sep 22, 2022 30 at Miami Dolphins, Oct 23, 2022

1 at Miami Dolphins, Oct 23, 2022 102 vs. New York Jets, Oct 02, 2022 83 at Buffalo Bills, Oct 09, 2022

1 at Miami Dolphins, Oct 23, 2022

100-YARD RECEIVING GAMES (1): REGULAR SEASON

DATE	TEAM	NO.	YDS.	AVG.	LG	TD
10/02/22	JETS	6	102	17.0	27	0

				REC	EIVING				RUS	SHING				
DATE	OPPONENT	P/S	NO.	YDS.	AVG.	LG	TD	NO.	YDS.	AVG.	LG	TD	W/L	SCORE
09/11	at Bengals	S	1	3	3.0	3	0	0	0	0.0	0	0	W	23-20+
09/18	Patriots	P	1	23	23.0	23	0	0	0	0.0	0	0	L	14-17
09/22	at Browns	P	3	39	13.0	36	0	0	0	0.0	0	0	L	17-29
10/02	Jets	S	6	102	17.0	27	0	0	0	0.0	0	0	L	20-24
10/09	at Bills	P	6	83	13.8	29	0	0	0	0.0	0	0	L	3-38
10/16	Buccaneers	S	3	27	9.0	14	0	1	1	1.0	1	0	W	20-18
10/23	at Dolphins	P	6	61	10.2	30	1	0	0	0.0	0	0	L	10-16
2022 TO	TALS	7-3	26	338	13.0	36	1	1	1	1.0	1	0	2-5	



RENNY PICKETT

HEIGHT: 6-3 WEIGHT: 220 COLLEGE: Pittsburgh BORN: June 6, 1998 BIRTHPLACE Oakhurst, NJ HOW ACQUIRED: 01'22 NFL EXPERIENCE: R



			ı	KENNY PIC	KETT'S NFL	REGULAR	SEASON I	PASSING S	ATISTICS	S				
DATE	TEAM	GP	GS	ATT.	CMP.	PCT.	YDS	AVG.	TD	INT.	LG	SK	LST	RATE
2022	Steelers	4	3	127	87	68.5	771	6.1	2	7	30	6	40	66.7
TOTALS	S	4	3	127	87	68.5	771	6.1	2	7	30	6	40	66.7

	KENNY PICKETT'S NFL REGULAR SEASON RUSHING STATISTICS										
DATE	TEAM	NO.	YDS.	AVG.	LG	TD					
2022	Steelers	12	61	5.1	16	2					
TOTALS	3	12	61	5.1	16	2					

			KENI	NY PICK	ETT'S N	FL REGI	JLAR S	EASON I	PASSI	NG/RU	SHIN	G STA	TISTIC	S					
								PASS	ING							RU:	SHING		
DATE	TEAM	GP	GS	ATT.	CMP.	PCT.	YDS	AVG.	TD	INT.	LG	SK	LST	RATE	NO.	YDS.	AVG.	LG	TD
2022	Steelers	4	3	127	87	68.5	771	6.1	2	7	30	6	40	66.7	12	61	5.1	16	2
TOTALS	3	4	3	127	87	68.5	771	6.1	2	7	30	6	40	66.7	12	61	5.1	16	2

SINGLE-GAME HIGHS: QUARTERBACK

Pass Attempts 52 at Buffalo Bills, Oct 09, 2022 Passer Rating 87.0 vs. Tampa Bay Buccaneers, Oct 16, 2022 44 at Miami Dolphins, Oct 23, 2022 74.8 at Buffalo Bills, Oct 09, 2022 Pass Completions Rush Attempts 6 vs. New York Jets. Oct 02, 2022 34 at Buffalo Bills, Oct 09, 2022 32 at Miami Dolphins, Oct 23, 2022 3 at Miami Dolphins, Oct 23, 2022 Yards Passing 327 at Buffalo Bills, Oct 09, 2022 Rushing Yards 20 at Miami Dolphins, Oct 23, 2022 120 vs. New York Jets, Oct 02, 2022 16 vs. Tampa Bay Buccaneers, Oct 16, 2022 TD Passes 1 at Miami Dolphins, Oct 23, 2022 Longest Runs 16 at Miami Dolphins, Oct 23, 2022 1 vs. Tampa Bay Buccaneers, Oct 16, 2022 10 vs. Tampa Bay Buccaneers, Oct 16, 2022 30 at Miami Dolphins, Oct 23, 2022 ...1 more at 10. Long Passes 29 at Buffalo Bills, Oct 09, 2022 Rushing TDs 2 vs. New York Jets, Oct 02, 2022 Completion Percentage 72.7 at Miami Dolphins, Oct 23, 2022

65.4 at Buffalo Bills, Oct 09, 2022

300-YARD PASSING GAMES (1): REGULAR SEASON

DATE	TEAM	NO.	YDS.	AVG.	LG	TD
10/09/22	at Bills	34	327	9.6	29	0

							P/	ASSING							RUSHII	IG			
DATE	OPPONENT	P/S	ATT	CMP	YDS	PCT	Y/A	Y/C	TD	INT	LG	SK/YD	RATE	ATT	YDS	LG	TD	W/L	SCORE
09/11	at Bengals							DID N	OT PLA	Y (NO	N-INJL	IRY)						W	23-20+
09/18	Patriots							DID N	OT PLA	Y (NO	N-INJL	IRY)						L	14-17
09/22	at Browns							DID N	OT PLA	Y (NO	N-INJL	IRY)						L	17-29
10/02	Jets	P	13	10	120	76.9	9.2	12.0	0	3	27	0/0	65.1	6	15	7	2	L	20-24
10/09	at Bills	S	52	34	327	65.4	6.3	9.6	0	1	29	3/17	74.8	1	10	10	0	L	3-38
10/16	Buccaneers	S	18	11	67	61.1	3.7	6.1	1	0	14	1/12	87.0	2	16	10	0	W	20-18
10/23	at Dolphins	S	44	32	257	72.7	5.8	8.0	1	3	30	2/11	66.2	3	20	16	0	L	10-16
2022 TO	TALS	4-3	127	87	771	68.5	6.1	8.9	2	7	30	6/40	66.7	12	61	16	2	2-5	
+ - Overtin	ne																		





HEIGHT: 6-2 WEIGHT: 18S COLLEGE: Florida Atlantic BORN: September 16, 1996 BIRTHPLACE Deerfield Beach, FL HOW ACQUIRED: UDFA 20 NFL EXPERIENCE: 3rd year

				JAN	IES I	PIE	RRE'	S NFL	REG	ULAR	SEAS	DN D	EFEN:	SIVE	STA	TISTI	CS										
							T/	CKLES					NTERC	EPT	IONS			0. F	UMB				ST			MIS	C
DATE	TEAM	GP	GS	TK	S	Α	TFL	YDS	SK	YDS	QBH	NO	YDS	LG	TD	PD	FF	FR	TD	YDS	TK	S	Α	FF	FR	S	Α
2020	Steelers	16	0	1	1	0	1	1	0.0	0.0	0	0	0	0	0	0	0	0	0	0	9	6	3	0	0	0	0
2021	Steelers	17	4	37	34	3	0	0	0.0	0.0	0	- 1	0	0	0	4	1	0	0	0	10	3	7	2	0	0	0
2022	Steelers	7	2	11	10	1	0	0	0.0	0.0	0	0	0	0	0	1	0	0	0	0	3	3	0	0	1	0	0
NFL TO	TALS	40	6	49	45	4	1	1	0.0	0.0	0	1	0	0	0	5	1	0	0	0	22	12	10	2	1	0	0

				J	AM	ES	PIERF	RE'S N	IFL P	OSTSE	ASON	DEF	ENSIV	E ST	ATIS	TICS											
							T	ACKLE	S				NTERO	EPTI	ONS			0. F	UMB				ST			MIS	SC
DATE	TEAM	GP	GS	TK	S	Α	TFL	YDS	SK	YDS	QBH	NO	YDS	LG	TD	PD	FF	FR	TD	YDS	TK	S	Α	FF	FR	S	Α
2020	Steelers	1	0	0	0	0	0	0	0.0	0.0	0	0	0	0	0	1	0	0	0	0	2	2	0	0	0	0	0
2021	Steelers	0	0	0	0	0	0	0	0.0	0.0	0	0	0	0	0	0	0	0	0	0	0	0	0	0	0	0	0
NFL TO	TALS	1	0	0	0	0	0	0	0.0	0.0	0	0	0	0	0	1	0	0	0	0	2	2	0	0	0	0	0

SINGLE-GAME HIGHS: DEFENSIVE

Total Tackles	6 vs. Denver Broncos, Oct 10, 2021	Tackles For Loss	1 at Jacksonville Jaguars, Nov 22, 2020
	6 vs. Las Vegas Raiders, Sep 19, 2021	Interceptions	1 vs. Denver Broncos, Oct 10, 2021
	1 more at 6.	Special Teams Tackles	2 vs. Detroit Lions, Nov 14, 2021
Solo Tackles	6 vs. Denver Broncos, Oct 10, 2021		2 at Tennessee Titans, Oct 25, 2020
	6 vs. Las Vegas Raiders, Sep 19, 2021	Special Teams Forced Fumbles	1 vs. Tennessee Titans, Dec 19, 2021
	1 more at 6.		1 vs. Chicago Bears, Nov 08, 2021
Passes Defensed	2 vs. Denver Broncos, Oct 10, 2021		
	1 at Buffalo Bills, Oct 09, 2022		
	2 more at 1.		
Forced Fumbles	1 vs. Seattle Seahawks, Oct 17, 2021		

SINGLE-GAME HIGHS - POSTSEASON: DEFENSIVE

Passes Defensed 1 vs. Cleveland Browns, Jan 10, 2021 Special Teams Tackles 2 vs. Cleveland Browns, Jan 10, 2021

2022 GAME-BY-GAME REGULAR-SEASON STATISTICS (STEELERS)

						T/	ACKLE	S			- 11	ITERC	EPTI	IONS			0. F	UMB				ST			MIS	C		
DATE	OPPONENT	P/S	TK	S	Α	SK	YDS	TFL	YDS	QBH	NO	YDS	LG	TD	PD	FF	FR	TD	YDS	TK	S	Α	FF	FR	S	Α	W/L/T	SCORE
09/11	at Bengals	P	0	0	0	0.0	0.0	0	0	0	0	0	0	0	0	0	0	0	0	0	0	0	0	0	0	0	W	23-20+
09/18	Patriots	P	0	0	0	0.0	0.0	0	0	0	0	0	0	0	0	0	0	0	0	1	1	0	0	0	0	0	L	14-17
09/22	at Browns	P	0	0	0	0.0	0.0	0	0	0	0	0	0	0	0	0	0	0	0	2	2	0	0	0	0	0	L	17-29
10/02	Jets	P	0	0	0	0.0	0.0	0	0	0	0	0	0	0	0	0	0	0	0	0	0	0	0	1	0	0	L	20-24
10/09	at Bills	P	5	5	0	0.0	0.0	0	0	0	0	0	0	0	1	0	0	0	0	0	0	0	0	0	0	0	L	3-38
10/16	Buccaneers	S	3	2	1	0.0	0.0	0	0	0	0	0	0	0	0	0	0	0	0	0	0	0	0	0	0	0	W	20-18
10/23	at Dolphins	S	3	3	0	0.0	0.0	0	0	0	0	0	0	0	0	0	0	0	0	0	0	0	0	0	0	0	L	10-16
2022 TO	PIATO	7-2	11	10	1	0.0	0.0	n	Λ	U	n	n	n	n	1	n	n	n	n	3	3	U	Λ	1	n	U	2-5	

+ - Overtime

						T/	CKLE	S			IN	TERC	EPTI	ONS			0. Fl	JMB				ST			MISC	;		
DATE	OPPONENT	P/S	TK	S	Α	SK	YDS	TFL	YDS	QBH	NO	YDS	LG	TD	PD	FF	FR	TD	YDS	TK	S	Α	FF	FR	S	Α	W/L	SCORE
09/12	at Bills	P	6	6	0	0.0	0.0	0	0	0	0	0	0	0	1	0	0	0	0	1	0	1	0	0	0	0	W	23-16
09/19	Raiders	S	6	6	0	0.0	0.0	0	0	0	0	0	0	0	0	0	0	0	0	1	0	1	0	0	0	0	L	17-26
09/26	Bengals	P	0	0	0	0.0	0.0	0	0	0	0	0	0	0	1	0	0	0	0	1	1	0	0	0	0	0	L	10-24
10/03	at Packers	P	1	1	0	0.0	0.0	0	0	0	0	0	0	0	0	0	0	0	0	0	0	0	0	0	0	0	L	17-27
10/10	Broncos	S	6	6	0	0.0	0.0	0	0	0	1	0	0	0	2	0	0	0	0	0	0	0	0	0	0	0	W	27-19
10/17	Seahawks	P	3	2	1	0.0	0.0	0	0	0	0	0	0	0	0	1	0	0	0	1	0	1	0	0	0	0	W	23-20+
10/31	at Browns	P	0	0	0	0.0	0.0	0	0	0	0	0	0	0	0	0	0	0	0	0	0	0	0	0	0	0	W	15-10
11/08	Bears	P	1	1	0	0.0	0.0	0	0	0	0	0	0	0	0	0	0	0	0	1	1	0	1	0	0	0	W	29-27
11/14	Lions	P	5	4	1	0.0	0.0	0	0	0	0	0	0	0	0	0	0	0	0	2	0	2	0	0	0	0	T	16-16
11/21	at Chargers	S	5	5	0	0.0	0.0	0	0	0	0	0	0	0	0	0	0	0	0	0	0	0	0	0	0	0	L	37-41
11/28	at Bengals	S	4	3	1	0.0	0.0	0	0	0	0	0	0	0	0	0	0	0	0	0	0	0	0	0	0	0	L	10-41
12/05	Ravens	P	0	0	0	0.0	0.0	0	0	0	0	0	0	0	0	0	0	0	0	1	0	1	0	0	0	0	W	20-19
12/09	at Vikings	P	0	0	0	0.0	0.0	0	0	0	0	0	0	0	0	0	0	0	0	0	0	0	0	0	0	0	L	28-36
12/19	Titans	P	0	0	0	0.0	0.0	0	0	0	0	0	0	0	0	0	0	0	0	1	1	0	1	0	0	0	W	19-13
12/26	at Chiefs	P	0	0	0	0.0	0.0	0	0	0	0	0	0	0	0	0	0	0	0	0	0	0	0	0	0	0	L	10-36
01/03	Browns	P	0	0	0	0.0	0.0	0	0	0	0	0	0	0	0	0	0	0	0	0	0	0	0	0	0	0	W	26-14
01/09	at Ravens	P	0	0	0	0.0	0.0	0	0	0	0	0	0	0	0	0	0	0	0	1	0	1	0	0	0	0	W	16-13+
2021 TO	TALS	17-4	37	34	3	0.0	0.0	0	0	0	1	0	0	0	4	1	0	0	0	10	3	7	2	0	0	0	9-7-1	

+ - Overtime

						T.	ACKL	S			ll ll	ITERC	EPTI	ONS			0. F	UMB				ST			MIS	C		
DATE	OPPONENT	P/S	TK	S	Α	SK	YDS	TFL	YDS	QBH	NO	YDS	LG	TD	PD	FF	FR	TD	YDS	TK	S	Α	FF	FR	S	Α	W/L	SCORE
09/14	at Giants	P	0	0	0	0.0	0.0	0	0	0	0	0	0	0	0	0	0	0	0	0	0	0	0	0	0	0	W	26-16
09/20	Broncos	P	0	0	0	0.0	0.0	0	0	0	0	0	0	0	0	0	0	0	0	0	0	0	0	0	0	0	W	26-21
09/27	Texans	P	0	0	0	0.0	0.0	0	0	0	0	0	0	0	0	0	0	0	0	0	0	0	0	0	0	0	W	28-21
10/11	Eagles	P	0	0	0	0.0	0.0	0	0	0	0	0	0	0	0	0	0	0	0	1	1	0	0	0	0	0	W	38-29
10/18	Browns	Р	0	0	0	0.0	0.0	0	0	0	0	0	0	0	0	0	0	0	0	- 1	1	0	0	0	0	0	W	38-7
10/25	at Titans	Р	0	0	0	0.0	0.0	0	0	0	0	0	0	0	0	0	0	0	0	2	2	0	0	0	0	0	W	27-24
11/01	at Ravens	P	0	0	0	0.0	0.0	0	0	0	0	0	0	0	0	0	0	0	0	0	0	0	0	0	0	0	W	28-24
11/08	at Cowboys	P	0	0	0	0.0	0.0	0	0	0	0	0	0	0	0	0	0	0	0	1	1	0	0	0	0	0	W	24-19
11/15	Bengals	P	0	0	0	0.0	0.0	0	0	0	0	0	0	0	0	0	0	0	0	0	0	0	0	0	0	0	W	36-10
11/22	at Jaguars	P	1	1	0	0.0	0.0	1	1	0	0	0	0	0	0	0	0	0	0	1	1	0	0	0	0	0	W	27-3
12/02	Ravens	P	0	0	0	0.0	0.0	0	0	0	0	0	0	0	0	0	0	0	0	1	0	1	0	0	0	0	W	19-14
12/07	Football Team	P	0	0	0	0.0	0.0	0	0	0	0	0	0	0	0	0	0	0	0	0	0	0	0	0	0	0	L	17-23
12/13	at Bills	P	0	0	0	0.0	0.0	0	0	0	0	0	0	0	0	0	0	0	0	0	0	0	0	0	0	0	L	15-26
12/21	at Bengals	P	0	0	0	0.0	0.0	0	0	0	0	0	0	0	0	0	0	0	0	0	0	0	0	0	0	0	L	17-27
12/27	Colts	P	0	0	0	0.0	0.0	0	0	0	0	0	0	0	0	0	0	0	0	1	0	1	0	0	0	0	W	28-24
01/03	at Browns	P	0	0	0	0.0	0.0	0	0	0	0	0	0	0	0	0	0	0	0	1	0	1	0	0	0	0	L	22-24
2020 TO	TALS	16-0	1	1	0	0.0	0.0	1	1	0	0	0	0	0	0	0	0	0	0	9	6	3	0	0	0	0	12-4	



REGULAR SEASON COMPARISON: DEFENSIVE - PHILADELPHIA EAGLES

			1	ACKLES									MISC	
DATE OPP	W/L	GP/GS	TOT	SOLO	ASST	SACK	YDS.	INT	TFL	PD	QBH	TD	FF	FR
11/14/21 DEN vs. PHI	L	S	9	5	4	1.0	2.0	0	1	0	1	0	0	0
TOTALS	0/1	1/1	9	5	4	1.0	2.0	0	1	0	1	0	0	0

				MA	LIK	REEI	D'S N	IFL RE	GULA	R SEAS	ON D	EFEN	SIVE	STAT	ISTI	CS											
							T/	ACKLE	S			II.	ITERC	EPTI	ONS			O. FL	ІМВ				ST			MIS	C
DATE	TEAM	GP	GS	TK	S	Α	TFL	YDS	SK	YDS	QBH	NO	YDS	LG	TD	PD	FF	FR	TD	YDS	TK	S	Α	FF	FR	S	Α
2019	Broncos	15	8	24	15	9	4	13	2.0	11.0	5	0	0	0	0	1	0	1	0	0	3	1	2	0	0	0	0
2020	Broncos	16	13	51	32	19	8	37	8.0	61.5	17	0	0	0	0	1	1	0	0	0	2	2	0	0	0	0	0
2021	Broncos	14	13	44	23	21	3	14	5.5	37.5	9	0	0	0	0	2	2	1	0	0	0	0	0	0	0	0	0
2022	Broncos	0	0	0	0	0	0	0	0.0	0.0	0	0	0	0	0	0	0	0	0	0	0	0	0	0	0	0	0
							j	Went f	rom De	enver to	Pittsb	urgh.															
2022	Steelers	6	2	14	5	9	0	0	0.0	0.0	3	0	0	0	0	1	0	0	0	0	0	0	0	0	0	0	0
2022	TOTAL	6	2	14	5	9	0	0	0.0	0.0	3	0	0	0	0	1	0	0	0	0	0	0	0	0	0	0	0
NFL TO	TALS	51	36	133	75	58	15	64	15.5	110.0	34	0	0	0	0	5	3	2	0	0	5	3	2	0	0	0	0

SINGLE-GAME HIGHS: DEFENSIVE

Total Tackles	9 vs. Philadelphia Eagles, Nov 14, 2021 7 at Pittsburgh Steelers, Oct 10, 2021 1 more at 7.	Forced Fumbles	1 vs. Washington Football Team, Oct 31, 2021 1 at Pittsburgh Steelers, Oct 10, 2021 1 more at 1.
Solo Tackles	5 vs. Philadelphia Eagles, Nov 14, 2021 5 vs. New Orleans Saints, Nov 29, 2020	Fumble Recoveries	1 at New York Giants, Sep 12, 2021 1 at Indianapolis Colts, Oct 27, 2019
Sacks	2.0 vs. Washington Football Team, Oct 31, 2021 2.0 vs. Kansas City Chiefs, Oct 25, 2020	Tackles For Loss	2 vs. Miami Dolphins, Nov 22, 2020 2 vs. Kansas City Chiefs, Oct 25, 2020
Passes Defensed	1 vs. Tampa Bay Buccaneers, Oct 16, 2022 1 at Los Angeles Chargers, Jan 02, 2022 3 more at 1.	Special Teams Tackles	1 at New York Jets, Oct 01, 2020 1 vs. Tennessee Titans, Sep 14, 2020 3 more at 1.

2022 GAME-BY-GAME REGULAR-SEASON STATISTICS (BRONCOS/STEELERS)

						T	ACKL	ES			IN	TERC	EPTI	DNS			0. F	UMB				ST			MIS	C		
DATE	OPPONENT	P/S	TK	S	Α	SK	YDS	TFL	YDS	QBH	NO	YDS	LG	TD	PD	FF	FR	TD	YDS	TK	S	Α	FF	FR	S	Α	W/L	SCORE
09/12	at Seahawks											DIE	NO.	T PLA	·Υ												L	16-17
										V	Vent	from I	3ron	cos to	Ste	eler	S.											
09/18	Patriots	P	4	2	2	0.0	0.0	0	0	1	0	0	0	0	0	0	0	0	0	0	0	0	0	0	0	0	L	14-17
09/22	at Browns	S	2	1	1	0.0	0.0	0	0	0	0	0	0	0	0	0	0	0	0	0	0	0	0	0	0	0	L	17-29
10/02	Jets	S	1	0	1	0.0	0.0	0	0	1	0	0	0	0	0	0	0	0	0	0	0	0	0	0	0	0	L	20-24
10/09	at Bills	Р	1	0	1	0.0	0.0	0	0	0	0	0	0	0	0	0	0	0	0	0	0	0	0	0	0	0	L	3-38
10/16	Buccaneers	Р	5	2	3	0.0	0.0	0	0	0	0	0	0	0	1	0	0	0	0	0	0	0	0	0	0	0	W	20-18
10/23	at Dolphins	Р	0	0	0	0.0	0.0	0	0	1	0	0	0	0	0	0	0	0	0	0	0	0	0	0	0	0	L	10-16
2022 TO	TALS	6-2	13	5	8	0.0	0.0	0	0	3	0	0	0	0	1	0	0	0	0	0	0	0	0	0	0	0	1-6	

2021 GAME-BY-GAME REGULAR-SEASON STATISTICS (BRONCOS)

						TA	CKLES	3			IN	TERC	EPT	IONS			0. F	UMB				ST			MIS	C		
DATE	OPPONENT	P/S	TK	S	Α	SK	YDS	TFL	YDS	QBH	NO	YDS	LG	TD	PD	FF	FR	TD	YDS	TK	S	Α	FF	FR	S	Α	W/L	SCORE
09/12	at Giants	S	1	0	1	0.0	0.0	0	0	0	0	0	0	0	0	0	1	0	0	0	0	0	0	0	0	0	W	27-13
09/19	at Jaguars	Р	2	0	2	0.0	0.0	0	0	0	0	0	0	0	0	0	0	0	0	0	0	0	0	0	0	0	W	23-13
09/26	Jets	S	4	2	2	1.0	6.0	- 1	6	2	0	0	0	0	0	0	0	0	0	0	0	0	0	0	0	0	W	26-0
10/03	Ravens	S	0	0	0	0.0	0.0	0	0	1	0	0	0	0	0	0	0	0	0	0	0	0	0	0	0	0	L	7-23
10/10	at Steelers	S	7	4	3	1.0	9.0	0	0	1	0	0	0	0	0	1	0	0	0	0	0	0	0	0	0	0	L	19-27
10/17	Raiders	S	1	1	0	0.0	0.0	0	0	0	0	0	0	0	0	0	0	0	0	0	0	0	0	0	0	0	L	24-34
10/21	at Browns	S	4	1	3	0.0	0.0	0	0	0	0	0	0	0	0	0	0	0	0	0	0	0	0	0	0	0	L	14-17
10/31	Football Team	S	3	3	0	2.0	19.0	- 1	6	2	0	0	0	0	1	1	0	0	0	0	0	0	0	0	0	0	W	17-10
11/07	at Cowboys											NI NO	ACT	IVE L	IST												W	30-16
11/14	Eagles	S	9	5	4	1.0	2.0	- 1	2	1	0	0	0	0	0	0	0	0	0	0	0	0	0	0	0	0	L	13-30
11/28	Chargers	S	2	0	2	0.5	1.5	0	0	2	0	0	0	0	0	0	0	0	0	0	0	0	0	0	0	0	W	28-13
12/05	at Chiefs	S	4	2	2	0.0	0.0	0	0	0	0	0	0	0	0	0	0	0	0	0	0	0	0	0	0	0	L	9-22
12/12	Lions											DID	NOT	PLA	Ϋ́												W	38-10
12/19	Bengals										F	ESER	VE/C	OVIE)-19												L	10-15
12/26	at Raiders										F	ESER	VE/C	OVIE)-19												L	13-17
01/02	at Chargers										F	ESER	VE/C	OVIE)-19												L	13-34
01/08	Chiefs										F	ESER	VE/C	OVIE)-19												L	24-28
2021 TO	TALS	11-10	37	18	19	5.5	37.5	3	14	9	0	0	0	0	1	2	1	0	0	0	0	0	0	0	0	0	7-10	

2020 GAME-BY-GAME REGULAR-SEASON STATISTICS (BRONCOS)

						T/	CKLES	S			IN	TERC	EPTI	ONS			0. F	UMB				ST			MIS	C		
DATE	OPPONENT	P/S	TK	S	Α	SK	YDS	TFL	YDS	QBH	NO	YDS	LG		PD	FF	FR		YDS	TK	S	Α	FF	FR	S	Α	W/L	SCORE
09/14	Titans	Р	2	1	1	0.0	0.0	0	0	0	0	0	0	0	0	0	0	0	0	1	1	0	0	0	0	0	L	14-16
09/20	at Steelers	Р	2	2	0	0.0	0.0	0	0	0	0	0	0	0	1	0	0	0	0	0	0	0	0	0	0	0	L	21-26
09/27	Buccaneers	Р	2	1	1	0.0	0.0	0	0	0	0	0	0	0	0	0	0	0	0	0	0	0	0	0	0	0	L	10-28
10/01	at Jets	S	4	2	2	0.0	0.0	- 1	0	0	0	0	0	0	0	0	0	0	0	1	1	0	0	0	0	0	W	37-28
10/18	at Patriots	S	5	3	2	2.0	11.0	2	11	3	0	0	0	0	0	0	0	0	0	0	0	0	0	0	0	0	W	18-12
10/25	Chiefs	S	5	4	1	2.0	12.0	2	12	2	0	0	0	0	0	0	0	0	0	0	0	0	0	0	0	0	L	16-43
11/01	Chargers	S	3	2	1	1.0	3.0	1	3	1	0	0	0	0	0	0	0	0	0	0	0	0	0	0	0	0	W	31-30
11/08	at Falcons	S	1	1	0	0.0	0.0	0	0	3	0	0	0	0	0	0	0	0	0	0	0	0	0	0	0	0	L	27-34
11/15	at Raiders	S	3	1	2	0.0	0.0	0	0	0	0	0	0	0	0	0	0	0	0	0	0	0	0	0	0	0	L	12-37
11/22	Dolphins	S	6	4	2	1.5	12.5	2	11	3	0	0	0	0	0	0	0	0	0	0	0	0	0	0	0	0	W	20-13
11/29	Saints	S	7	5	2	0.0	0.0	0	0	0	0	0	0	0	0	0	0	0	0	0	0	0	0	0	0	0	L	3-31
12/06	at Chiefs	S	2	2	0	0.0	0.0	0	0	0	0	0	0	0	0	0	0	0	0	0	0	0	0	0	0	0	L	16-22
12/13	at Panthers	S	2	0	2	0.0	0.0	0	0	0	0	0	0	0	0	0	0	0	0	0	0	0	0	0	0	0	W	32-27
12/19	Bills	S	1	1	0	0.0	0.0	0	0	1	0	0	0	0	0	0	0	0	0	0	0	0	0	0	0	0	L	19-48
12/27	at Chargers	S	5	3	2	1.0	20.0	0	0	2	0	0	0	0	0	1	0	0	0	0	0	0	0	0	0	0	L	16-19
01/03	Raiders	S	1	0	1	0.5	3.0	0	0	2	0	0	0	0	0	0	0	0	0	0	0	0	0	0	0	0	L	31-32
2020 TO	TALS	16-13	51	32	19	8.0	61.5	8	37	17	0	0	0	0	1	1	0	0	0	2	2	0	0	0	0	0	5-11	

2019 GAME-BY-GAME REGULAR-SEASON STATISTICS (BRONCOS)

																	•		•									
						T/	ACKLE	S			IN	TERC	EPTI	ONS			0. F	UMB				ST			MIS	C		
DATE	OPPONENT	P/S	TK	S	Α	SK	YDS	TFL	YDS	QBH	NO	YDS	LG	TD	PD	FF	FR	TD	YDS	TK	S	Α	FF	FR	S	Α	W/L	SCORE
09/09	at Raiders	Р	1	1	0	0.0	0.0	0	0	0	0	0	0	0	0	0	0	0	0	0	0	0	0	0	0	0	L	16-24
09/15	Bears	P	0	0	0	0.0	0.0	0	0	0	0	0	0	0	0	0	0	0	0	1	1	0	0	0	0	0	L	14-16
09/22	at Packers	Р	0	0	0	0.0	0.0	0	0	0	0	0	0	0	0	0	0	0	0	0	0	0	0	0	0	0	L	16-27
09/29	Jaguars	Р	2	2	0	1.0	7.0	1	7	1	0	0	0	0	0	0	0	0	0	0	0	0	0	0	0	0	L	24-26
10/06	at Chargers	S	2	2	0	0.0	0.0	0	0	2	0	0	0	0	0	0	0	0	0	0	0	0	0	0	0	0	W	20-13
10/13	Titans	S	2	1	1	0.0	0.0	0	0	0	0	0	0	0	0	0	0	0	0	1	0	1	0	0	0	0	W	16-0
10/17	Chiefs	S	4	3	1	0.0	0.0	1	2	0	0	0	0	0	0	0	0	0	0	0	0	0	0	0	0	0	L	6-30
10/27	at Colts	S	3	2	1	0.0	0.0	0	0	1	0	0	0	0	0	0	1	0	0	0	0	0	0	0	0	0	L	13-15
11/03	Browns	S	3	3	0	0.0	0.0	1	0	0	0	0	0	0	1	0	0	0	0	0	0	0	0	0	0	0	W	24-19
11/17	at Vikings	S	1	0	1	0.0	0.0	0	0	0	0	0	0	0	0	0	0	0	0	0	0	0	0	0	0	0	L	23-27
11/24	at Bills	S	2	0	2	0.0	0.0	0	0	0	0	0	0	0	0	0	0	0	0	0	0	0	0	0	0	0	L	3-20
12/01	Chargers	S	2	0	2	0.0	0.0	0	0	0	0	0	0	0	0	0	0	0	0	0	0	0	0	0	0	0	W	23-20
12/08	at Texans											- 1	NAC ¹	ΓΙΥΕ												- 1	W	38-24
12/15	at Chiefs	Р	1	0	1	0.0	0.0	0	0	0	0	0	0	0	0	0	0	0	0	0	0	0	0	0	0	0	L	3-23
12/22	Lions	Р	1	1	0	1.0	4.0	1	4	1	0	0	0	0	0	0	0	0	0	0	0	0	0	0	0	0	W	27-17
12/29	Raiders	Р	0	0	0	0.0	0.0	0	0	0	0	0	0	0	0	0	0	0	0	1	0	1	0	0	0	0	W	16-15
2019 TO	TALS	15-8	24	15	9	2.0	11.0	4	13	5	0	0	0	0	1	0	1	0	0	3	1	2	0	0	0	0	7-9	





LINEBACKER

HEIGHT: 5-11 WEIGHT: 235 COLLEGE: Mississippi BORN: August 14, 1999 BIRTHPLACE Leesburg GA HOW ACQUIRED: 07a 22 NFL EXPERIENCE: R

X

MARK ROBINSON'S NFL REGULAR SEASON DEFENSIVE STATISTICS

							T	ACKLE	S	_			NTFR	:FPTI	ONS			0 6	HMR				ST			MIS	SC.
DATE	TEAM	GP	GS	TK	S	Α	TFL		SK	YDS	QBH	NO	YDS	LG	TD	PD	FF	FR	TD	YDS	TK	S	Α	FF	FR	S	Α
2022	Steelers	1	0	0	0	0	0	0	0.0	0.0	0	0	0	0	0	0	0	0	0	0	0	0	0	0	0	0	0
NFL TO	TALS	1	0	0	0	0	0	0	0.0	0.0	0	0	0	0	0	0	0	0	0	0	0	0	0	0	0	0	0

						T	ACKL	ES			I	NTER	EPT	IONS	\$		0. F	UMB				ST			MIS	C		
DATE	OPPONENT	P/S	TK		a A	SK	YDS	TFL	YDS	QBH	NO	YDS	LG	TD	PD	FF	FR	TD	YDS	TK	S	Α	FF	FR	S	Α	W/L	SCORE
09/11	at Bengals											ON	INAC	TIVE	LIST												W	23-20+
09/18	Patriots											ON	INAC	TIVE	LIST												L	14-17
09/22	at Browns												INA	CTIV	E												L	17-29
10/02	Jets											ON	INAC	TIVE	E LIST												L	20-24
10/09	at Bills											ON	INAC	TIVE	LIST												L	3-38
10/16	Buccaneers	P	0) (0 (0.0	0.0	0	0	0	0	0	0	0	0	0	0	0	0	0	0	0	0	0	0	0	W	20-18
10/23	at Dolphins											ON	INAC	TIVE	LIST												L	10-16
2022 TO	TALS	1-0	0	(0 (0.0	0.0	0	0	0	0	0	0	0	0	0	0	0	0	0	0	0	0	0	0	0	2-5	

^{+ -} Overtime





HEIGHT: 6-5 WEIGHT: 235 COLLEGE: Oklahoma State BORN: June 17, 1995 BIRTHPLACE Rock Hill, SC HOW ACQUIRED: 03a 18 NFL EXPERIENCE: 5th year



			M	ASON RUD	OLPH'S N	FL REGULA	R SEASON	PASSING :	STATISTIC	CS					
DATE															
2018	Steelers	0	0	0	0	0.0	0	0.0	0	0	0	0	0	0.0	
2019	Steelers	10	8	283	176	62.2	1,765	6.2	13	9	76t	15	124	82.0	
2020	Steelers	5	1	43	25	58.1	324	7.5	2	1	47	1	8	87.7	
2021	Steelers	2	1	58	35	60.3	277	4.8	1	1	36	0	0	70.8	
2022	Steelers	0	0	0	0	0.0	0	0.0	0	0	0	0	0	0.0	
TOTALS	;	17	10	384	236	61.5	2,366	6.2	16	11	76T	16	132	80.9	

				MASON R	UDOLPH'S	NFL POSTS	EASON PA	SSING ST	ATISTICS					
DATE	TEAM	GP	GS	ATT.	CMP.	PCT.	YDS	AVG.	TD	INT.	LG	SK	LST	RATE
2020	Steelers	0	0	0	0	0.0	0	0.0	0	0	0	0	0	0.0
2021	Steelers	0	0	0	0	0.0	0	0.0	0	0	0	0	0	0.0
TOTALS	S	0	0	0	0	0.0	0	0.0	0	0	0	0	0	0.0

			MASO	ON RUDOLPH'S NFL REGULAR SEASON RUSHING	STATISTICS	
DATE	TEAM	NO.	YDS.	AVG.	LG	TD
2018	Steelers	0	0	0.0	0	0
2019	Steelers	21	42	2.0	13	0
2020	Steelers	7	-6	-0.9	1	0
2021	Steelers	5	53	10.6	26	0
2022	Steelers	0	0	0.0	0	0
TOTALS	3	33	89	2.7	26	0

				MASON RUDOLPH'S NFL POSTSEASON	N RUSHING STATISTICS	
DATE	TEAM	NO.	YDS.	AVG.	LG	TD
2020	Steelers	0	0	0.0	0	0
2021	Steelers	0	0	0.0	0	0
TOTALS	S	0	0	0.0	0	0

			MASO	N RUD()LPH'S	NFL RE	GULAR S	EASON	PASS	ING/R	USHIN	G STA	ITISTIC	S					
								PASS	ING							RU:	SHING		
DATE	TEAM	GP	GS	ATT.	CMP.	PCT.	YDS	AVG.	TD	INT.	LG	SK	LST	RATE	NO.	YDS.	AVG.	LG	TD
2018	Steelers	0	0	0	0	0.0	0	0.0	0	0	0	0	0	0.0	0	0	0.0	0	0
2019	Steelers	10	8	283	176	62.2	1,765	6.2	13	9	76t	15	124	82.0	21	42	2.0	13	0
2020	Steelers	5	1	43	25	58.1	324	7.5	2	1	47	1	8	87.7	7	-6	-0.9	1	0
2021	Steelers	2	1	58	35	60.3	277	4.8	1	1	36	0	0	70.8	5	53	10.6	26	0
2022	Steelers	0	0	0	0	0.0	0	0.0	0	0	0	0	0	0.0	0	0	0.0	0	0
TOTALS	3	17	10	384	236	61.5	2,366	6.2	16	11	76T	16	132	80.9	33	89	2.7	26	0

			MA	SON RU	DOLPH'	S NFL P	OSTSE	ASON P	ASSIN	IG/RUS	HING	STAT	ISTICS						
								PASS	ING							RUS	SHING		
DATE	TEAM	GP	GS	ATT.	CMP.	PCT.	YDS	AVG.	TD	INT.	LG	SK	LST	RATE	NO.	YDS.	AVG.	LG	TD
2020	Steelers	0	0	0	0	0.0	0	0.0	0	0	0	0	0	0.0	0	0	0.0	0	0
2021	Steelers	0	0	0	0	0.0	0	0.0	0	0	0	0	0	0.0	0	0	0.0	0	0
TOTALS	3	0	0	0	0	0.0	0	0.0	0	0	0	0	0	0.0	0	0	0.0	0	0

47 at Cleveland Browns, Jan 03, 2021

17 at Kansas City Chiefs, Dec 26, 2021

SINGLE-GAME HIGHS: QUARTERBACK

Pass Attempts 50 vs. Detroit Lions, Nov 14, 2021 Completion Percentage 85.7 vs. Cincinnati Bengals, Sep 30, 2019 44 at Cleveland Browns, Nov 14, 2019 74.3 vs. Indianapolis Colts. Nov 03, 2019 Passer Rating Pass Completions 30 vs. Detroit Lions, Nov 14, 2021 124.6 vs. Cincinnati Bengals, Sep 30, 2019 26 vs. Indianapolis Colts, Nov 03, 2019 104.0 at New York Jets, Dec 22, 2019 Yards Passing 315 at Cleveland Browns, Jan 03, 2021 Rush Attempts 4 vs. Detroit Lions, Nov 14, 2021 251 vs. Miami Dolphins, Oct 28, 2019 4 at Cincinnati Bengals, Nov 24, 2019 TD Passes 2 at Cleveland Browns, Jan 03, 2021 ...1 more at 4. 2 vs. Miami Dolphins, Oct 28, 2019 Rushing Yards 36 vs. Detroit Lions, Nov 14, 2021 ...3 more at 2. 17 at Kansas City Chiefs, Dec 26, 2021 76t at San Francisco 49ers, Sep 22, 2019 26 vs. Detroit Lions, Nov 14, 2021 Long Passes Longest Runs

300-YARD PASSING GAMES (1): REGULAR SEASON

DATE	TEAM	NO.	YDS.	AVG.	LG	TD
01/03/21	at Browns	22	315	14.3	47	2

2022 GAME-BY-GAME REGULAR-SEASON STATISTICS (STEELERS)

							PA	SSING							RUSHII	1G			1
DATE	OPPONENT	P/S	ATT	CMP	YDS	PCT	Y/A	Y/C	TD	INT	LG	SK/YD	RATE	ATT	YDS	LG	TD	W/L	SCORE
09/11	at Bengals								ON INA	CTIVE	LIST							W	23-20+
09/18	Patriots								ON INA	CTIVE	LIST							L	14-17
09/22	at Browns								IN	ACTIVE								L	17-29
10/02	Jets								ON INA	CTIVE	LIST							L	20-24
10/09	at Bills								ON INA	CTIVE	LIST							L	3-38
10/16	Buccaneers								ON INA	CTIVE	LIST							W	20-18
10/23	at Dolphins								ON INA	CTIVE	LIST							L	10-16
2022 TO	TALS	0-0	0	0	0	0.0	0.0	0.0	0	0	0	0/0	0.0	0	0	0	0	2-5	
+ - Overtir	ne																		

2021 GAME-BY-GAME REGULAR-SEASON STATISTICS (STEELERS)

							P/	ASSING						RUSHIN	IG			
DATE	OPPONENT	P/S	ATT	CMP	YDS	PCT	Y/A	Y/C TD	INT	LG	SK/YD	RATE	ATT	YDS	LG	TD	W/L/T	SCORE
09/12	at Bills							DID NOT P	LAY (NO	N-INJUF	RY)						W	23-16
09/19	Raiders							DID NOT P	LAY (NO	N-INJUF	RY)						L	17-26
09/26	Bengals							DID NOT P	LAY (NO	N-INJUF	RY)						L	10-24
10/03	at Packers							DID NOT P	LAY (NO	N-INJUF	RY)						L	17-27
10/10	Broncos							DID NOT P	LAY (NO	N-INJUF	RY)						W	27-19
10/17	Seahawks							DID NOT P	LAY (NO	N-INJUF	RY)						W	23-20+
10/31	at Browns							DID NOT P	LAY (NO	N-INJUF	RY)						W	15-10
11/08	Bears							DID NOT P	LAY (NO	N-INJUF	RY)						W	29-27
11/14	Lions	S	50	30	242	60.0	4.8	8.1 1	1	36	0/0	70.6	4	36	26	0	T	16-16
11/21	at Chargers							DID NOT P	LAY (NO	N-INJUF	RY)						L	37-41
11/28	at Bengals							DID NOT P	LAY (NO	N-INJUF	RY)						L	10-41
12/05	Ravens							DID NOT P	LAY (NO	N-INJUF	RY)						W	20-19
12/09	at Vikings							DID NOT P	LAY (NO	N-INJUF	RY)						L	28-36
12/19	Titans							DID NOT P	LAY (NO	N-INJUF	RY)						W	19-13
12/26	at Chiefs	P	8	5	35	62.5	4.4	7.0 0	0	12	0/0	72.4	1	17	17	0	L	10-36
01/03	Browns							DID NOT P	LAY (NO	N-INJUF	RY)						W	26-14
01/09	at Ravens							DID NOT P	LAY (NO	N-INJUF	RY)						W	16-13+
2021 TC + - Overtin		2-1	58	35	277	60.3	4.8	7.9 1	1	36	0/0	70.8	5	53	26	0	9-7-1	

							P/	ASSING							RUSHIN	IG			
DATE	OPPONENT	P/S	ATT	CMP	YDS	PCT	Y/A	Y/C	TD	INT	LG	SK/YD	RATE	ATT	YDS	LG	TD	W/L	SCORE
09/14	at Giants							DID NO.	T PLAY	(NON	INJURY	')						W	26-16
09/20	Broncos							DID NO	T PLAY	(NON	INJURY	')						W	26-21
09/27	Texans							DID NO	T PLAY	(NON	INJURY	')						W	28-21
10/11	Eagles							DID NO	T PLAY	(NON	INJURY	')						W	38-29
10/18	Browns	P	1	1	6	100.0	6.0	6.0	0	0	6	0/0	91.7	3	-3	-1	0	W	38-7
10/25	at Titans							DID NO	T PLAY	(NON	INJURY)						W	27-24
11/01	at Ravens							DID NO	T PLAY	(NON	INJURY	')						W	28-24
11/08	at Cowboys	P	3	2	3	66.7	1.0	1.5	0	0	2	0/0	70.1	0	0	0	0	W	24-19
11/15	Bengals	P	0	0	0	0.0	0.0	0.0	0	0	0	0/0	0.0	0	0	0	0	W	36-10
11/22	at Jaguars	P	0	0	0	0.0	0.0	0.0	0	0	0	0/0	0.0	3	-4	-1	0	W	27-3
12/02	Ravens							DID NO	T PLAY	(NON	INJURY)						W	19-14
12/07	Football Team							DID NO	T PLAY	(NON	INJURY	')						L	17-23
12/13	at Bills							DID NO	T PLAY	(NON	INJURY	')						L	15-26
12/21	at Bengals							DID NO	T PLAY	(NON	INJURY	r)						L	17-27
12/27	Colts							DID NO	T PLAY	(NON	INJURY)						W	28-24
01/03	at Browns	S	39	22	315	56.4	8.1	14.3	2	1	47	1/8	89.2	1	1	1	0	L	22-24
2020 TO	OTALS	5-1	43	25	324	58.1	7.5	13.0	2	1	47	1/8	87.7	7	-6	1	0	12-4	

							P/	ASSING							RUSHIN	IG			
DATE	OPPONENT	P/S	ATT	CMP	YDS	PCT	Y/A	Y/C	TD	INT	LG	SK/YD	RATE	ATT	YDS	LG	TD	W/L	SCORE
09/08	at Patriots							DID N	OT PLA	Y (NO	N-INJU	RY)						L	3-33
09/15	Seahawks	P	19	12	112	63.2	5.9	9.3	2	1	45	0/0	92.4	1	7	7	0	L	26-28
09/22	at 49ers	S	27	14	174	51.9	6.4	12.4	2	1	76t	2/14	81.4	4	15	7	0	L	20-24
09/30	Bengals	S	28	24	229	85.7	8.2	9.5	2	0	43t	0/0	124.6	3	-3	-1	0	W	27-3
10/06	Ravens	S	20	13	131	65.0	6.6	10.1	1	0	35t	1/11	100.2	0	0	0	0	L	23-26+
10/13	at Chargers								INA	CTIVE								W	24-17
10/28	Dolphins	S	36	20	251	55.6	7.0	12.6	2	1	45t	2/15	84.4	0	0	0	0	W	27-14
11/03	Colts	S	35	26	191	74.3	5.5	7.3	1	1	40	1/8	84.3	3	5	7	0	W	26-24
11/10	Rams	S	38	22	242	57.9	6.4	11.0	1	0	34	3/11	85.6	2	-1	0	0	W	17-12
11/14	at Browns	S	44	23	221	52.3	5.0	9.6	1	4	22	4/43	36.3	2	15	13	0	L	7-21
11/24	at Bengals	S	16	8	85	50.0	5.3	10.6	0	1	35	1/13	39.8	4	4	2	0	W	16-10
12/01	Browns							DID N	OT PLA	Y (NO	N-INJU	RY)						W	20-13
12/08	at Cardinals							DID N	OT PLA	Y (NO	N-INJU	RY)						W	23-17
12/15	Bills							DID N	OT PLA	Y (NO	N-INJU	RY)						L	10-17
12/22	at Jets	P	20	14	129	70.0	6.5	9.2	1	0	29t	1/9	104.0	2	0	5	0	L	10-16
12/29	at Ravens								DID N	OT PL	AY							L	10-28
2019 TO	TALS	10-8	283	176	1,765	62.2	6.2	10.0	13	9	76T	15/124	82.0	21	42	13	0	8-8	
+ - Overtin	ne																		

											•							
							PA	SSING						RUSHIN	IG			
DATE	OPPONENT	P/S	ATT	CMP	YDS	PCT	Y/A	Y/C	TD	NT LG	SK/YD	RATE	ATT	YDS	LG	TD	W/L/T	SCORE
09/09	at Browns								INA	TIVE							T	21-21
09/16	Chiefs								INA	TIVE							L	37-42
09/24	at Buccaneers								INA	TIVE							W	30-27
09/30	Ravens								INA	TIVE							L	14-26
10/07	Falcons								INA	TIVE							W	41-17
10/14	at Bengals								INA	TIVE							W	28-21
10/28	Browns								INA	TIVE							W	33-18
11/04	at Ravens								INA	TIVE							W	23-16
11/08	Panthers								INA	TIVE							W	52-21
11/18	at Jaguars								INA	TIVE							W	20-16
11/25	at Broncos								INA	TIVE							L	17-24
12/02	Chargers								INA	TIVE							L	30-33
12/09	at Raiders								INA	TIVE							L	21-24
12/16	Patriots								INA	TIVE							W	17-10
12/23	at Saints								INA	TIVE							L	28-31
12/30	Bengals								ON INAC	TIVE LIST							W	16-13
2018 TO	TALS	0-0	0	0	0	0.0	0.0	0.0	0	0 0	0/0	0.0	0	0	0	0	9-6-1	



TRENT SCOTT'S NFL REGULAR SEASON STATISTICS				
DATE	TEAM	GP	GS	
2018	Chargers	9	1	
2019	Chargers	16	9	
2020	Panthers	14	4	
2021	Panthers	14	5	
2022	Steelers	2	0	
NFL TOTALS 55		55	19	

	TRENT SCOTT'S NFL POSTSEASON STATISTICS						
DATE	TEAM	GP	GS				
2018	Chargers	2	0				
NFL TO	NFL TOTALS		0				

			· · · · · · · · · · · · · · · · · · ·		
DATE	OPPONENT	P/S		W/L	SCORE
09/11	at Bengals	Р		W	23-20+
09/18	Patriots		DID NOT PLAY (NON-INJURY)	L	14-17
09/22	at Browns		DID NOT PLAY (NON-INJURY)	L	17-29
10/02	Jets		DID NOT PLAY (NON-INJURY)	L	20-24
10/09	at Bills		DID NOT PLAY (NON-INJURY)	L	3-38
10/16	Buccaneers	P		W	20-18
10/23	at Dolphins		DID NOT PLAY (NON-INJURY)	L	10-16
2022 TOTALS		2-0		2-5	
+ - Overtime					

DATE	OPPONENT	P/S		W/L	SCORE
09/12	Jets	Р		W	19-14
09/19	Saints		ON INACTIVE LIST	w	26-7
09/23	at Texans	Р		w	24-9
10/03	at Cowboys	Р		L	28-36
10/10	Eagles	Р		L	18-21
10/17	Vikings	Р		L	28-34+
10/24	at Giants	Р		L	3-25
10/31	at Falcons	S		w	19-13
11/07	Patriots	S		L	6-24
11/14	at Cardinals	S		w	34-10
11/21	Football Team	P		L	21-27
11/28	at Dolphins	S		L	10-33
12/12	Falcons		RESERVE/COVID-19	L	21-29
12/19	at Bills		ON INACTIVE LIST	L	14-31
12/26	Buccaneers	P		L	6-32
01/02	at Saints	P		L	10-18
01/09	at Buccaneers	S		L	17-41
2021 TOTALS		14-5		5-12	
+ - Overtin	ne		•		

DATE	OPPONENT	P/S		W/L	SCORE
09/13	Raiders		DID NOT PLAY (NON-INJURY)	L	30-34
09/20	at Buccaneers	P		L	17-31
09/27	at Chargers		INJURED RESERVE	W	21-16
10/04	Cardinals	Р		W	31-21
10/11	at Falcons	Р		W	23-16
10/18	Bears	P		L	16-23
10/25	at Saints	P		L	24-27
10/29	Falcons	P		L	17-25
11/08	at Chiefs	P		L	31-33
11/15	Buccaneers	S		L	23-46
11/22	Lions	S		w	20-0
11/29	at Vikings	P		L	27-28
12/13	Broncos	P		L	27-32
12/19	at Packers	S		L	16-24
12/27	at Football	S		w	20-13
	Team				
01/03	Saints		INJURED RESERVE	L	7-33
2020 TO	TALS	13-4		5-11	

2019 GAME-BY-GAME REGULAR-SEASON STATISTICS (CHARGERS)

OPP	ONENT	P/S	W/L	SCO
Colts		S	W	30-2
at Lions		S	L	10-
Texans		S	L	20
at Dolg	ohins	S	w	30
Brono	os	S	L	13
Ste	elers	S	L	10
a	t Titans	S	L	2
at	Bears	Р	w	- 1
Pack	cers	Р	w	2
at R	aiders	S	L	2
Ch	iefs	S	L	1
at I	Broncos	Р	L	2
at .	Jaguars	Р	w	4
Vil	cings	Р	L	1
Ra	iders	P	L	1
а	t Chiefs	P	L	2
Γ/	ALS	16-9	5-11	

2018 GAME-BY-GAME REGULAR-SEASON STATISTICS (CHARGERS)

DATE	OPPONENT	P/S		W/L	SCORE
09/09	Chiefs		PRACTICE SQUAD	L	28-38
09/16	at Bills		DID NOT PLAY (NON-INJURY)	W	31-20
09/23	at Rams	Р		L	23-35
09/30	49ers	Р		w	29-27
10/07	Raiders	S		w	26-10
10/14	at Browns	Р		w	38-14
10/21	Titans		INACTIVE	w	20-19
11/04	at Seahawks		INACTIVE	w	25-17
11/11	at Raiders		INACTIVE	w	20-6
11/18	Broncos		INACTIVE	L	22-23
11/25	Cardinals		INACTIVE	w	45-10
12/02	at Steelers	P		w	33-30
12/09	Bengals	P		w	26-21
12/13	at Chiefs	P		w	29-28
12/22	Ravens	P		L	10-22
12/30	at Broncos	Р		w	23-9
2018 TO	TALS	9-1		12-4	

2018 GAME-BY-GAME POSTSEASON STATISTICS (CHARGERS)

OPPONENT		P/S	W/L	SCORE
	at Ravens	Р	W	23-17
at	Patriots	Р	L	28-41
ΤΔΙ	2	2-0	1-1	





REGULAR SEASON COMPARISON: RECEIVING - PHILADELPHIA EAGLES

DATE OPP	W/L	GP/GS	REC	YDS.	AVG.	TD	LG	TGTS	YAC
12/15/19 WAS vs. PHI	L	S	5	45	9.0	1	19	11	16
9/13/20 WAS vs. PHI	W	S	3	50	16.7	0	19	3	34
1/3/21 WAS @ PHI	W	P	1	6	6.0	0	6	1	1
TOTALS	2/1	3/2	9	101	11.2	1	19	15	51

			STEVE	N SIMS' N	FL REGULAR	SEASON R	USHING/I	RECEIVING	STATISTIC	S				
	RECEIVING RUSHING													
DATE	TEAM	GP	GS	NO.	YDS.	AVG.	LG	TD	NO.	YDS.	AVG.	LG	TD	
2019	Redskins	16	2	34	310	9.1	65	4	9	85	9.4	65t	1	
2020	Football Team	12	2	27	265	9.8	30	1	1	18	18.0	18	0	
2021	Steelers	1	0	0	0	0.0	0	0	0	0	0.0	0	0	
2022	Steelers	2	0	0	0	0.0	0	0	1	-5	-5.0	-5	0	
NFL TO	NFL TOTALS 31 4 61				575	9.4	65	5	11	98	8.9	65T	1	

			STE	VEN SIMS'	NFL POSTS	EASON RUS	HING/REC	EIVING S	TATISTICS				
					REC	EIVING				RU:	SHING		
DATE	TEAM	GP	GS	NO.	YDS.	AVG.	LG	TD	NO.	YDS.	AVG.	LG	TD
2020	Football Team	1	0	3	33	11.0	12	1	1	4	4.0	4	0
2021	Steelers	0	0	0	0	0.0	0	0	0	0	0.0	0	0
NFL TO	TALS	1	0	3	33	11.0	12	1	1	4	4.0	4	0

			STEVE	N SIMS' NFL	. REGULAR	SEASON R	ETURN STAT	ISTICS				
			KICKOF	F RETURNS					PUNT RETU	RNS		
DATE	TEAM	RET.	YDS.	AVG.	LG	TD	NO.	FC	YDS.	AVG.	LG	TD
2019	Redskins	32	819	25.6	91t	1	6	4	26	4.3	11	0
2020	Football Team	3	42	14.0	20	0	24	19	160	6.7	22	0
2021	Steelers	0	0	0.0	0	0	0	0	0	0.0	0	0
2022	Steelers	4	131	32.8	89	0	3	1	23	7.7	24	0
NFL TO	TALS	25.4	91T	1	33	24	209	6.3	24	0		

			STE	VEN SIMS' N	IFL POSTSE	ASON RE	TURN STATIS	TICS				
			KICKOFF	RETURNS		PUNT RETURNS						
DATE	TEAM	RET.	YDS.	AVG.	LG	TD	NO.	FC	YDS.	AVG.	LG	TD
2020	Football Team	0	0	0.0	0	0	0	1	0	0.0	0	0
2021	Steelers	0	0	0.0	0	0	0	0	0	0.0	0	0
NFL TO	FL TOTALS 0 0				0	0	0	1	0	0.0	0	0

SINGLE-GAME HIGHS: RUSHING/RECEIVING

Rush Attempts	3 vs. Dallas Cowboys, Sep 15, 2019	Kickoff Return Yards	143 vs. New York Jets, Nov 17, 2019
	2 vs. New York Giants, Dec 22, 2019		124 vs. Detroit Lions, Nov 24, 2019
Rushing Yards	65 vs. New England Patriots, Oct 06, 2019	Longest Kickoff Return	91t vs. Detroit Lions, Nov 24, 2019
	18 at Philadelphia Eagles, Jan 03, 2021		89 vs. Tampa Bay Buccaneers, Oct 16, 2022
Longest Runs	65t vs. New England Patriots, Oct 06, 2019	Kickoff Return TDs	1 vs. Detroit Lions, Nov 24, 2019
	18 at Philadelphia Eagles, Jan 03, 2021	Fair Catches	5 at San Francisco 49ers, Dec 13, 2020
Rushing TDs	1 vs. New England Patriots, Oct 06, 2019		4 at Pittsburgh Steelers, Dec 07, 2020
Receptions	6 vs. New York Giants, Dec 22, 2019	Punt Return Yards	36 at San Francisco 49ers, Dec 13, 2020
	5 at Detroit Lions, Nov 15, 2020		23 vs. Tampa Bay Buccaneers, Oct 16, 2022
	2 more at 5.		1 more at 23.
Receiving Yards	81 at Dallas Cowboys, Dec 29, 2019	Longest Punt Return	24 vs. Tampa Bay Buccaneers, Oct 16, 2022
	64 vs. New York Giants, Dec 22, 2019		22 at San Francisco 49ers, Dec 13, 2020
Receiving Average	17.7 at Arizona Cardinals, Sep 20, 2020	Punt Returns	5 vs. Philadelphia Eagles, Sep 13, 2020
	16.7 vs. Philadelphia Eagles, Sep 13, 2020		3 vs. Tampa Bay Buccaneers, Oct 16, 2022
Longest Receptions	65 at Dallas Cowboys, Dec 29, 2019		2 more at 3.
	32 vs. New York Giants, Dec 22, 2019	Punt Return Average	7.7 vs. Tampa Bay Buccaneers, Oct 16, 2022
Receiving TDs	2 vs. New York Giants, Dec 22, 2019		7.7 at Cleveland Browns, Sep 27, 2020
	1 vs. Cincinnati Bengals, Nov 22, 2020	Kickoff Return Average	37.3 vs. Tampa Bay Buccaneers, Oct 16, 2022
	2 more at 1.		34.0 vs. Chicago Bears, Sep 23, 2019
All-Purpose Yards	149 vs. New York Jets, Nov 17, 2019	Most TDs	2 vs. New York Giants, Dec 22, 2019
	142 vs. Philadelphia Eagles, Dec 15, 2019		1 vs. Cincinnati Bengals, Nov 22, 2020
Kickoff Returns	6 vs. New York Jets, Nov 17, 2019		4 more at 1.
	3 vs. Tampa Bay Buccaneers, Oct 16, 2022	Miscellaneous Tackles	1 vs. Carolina Panthers, Dec 27, 2020
	6 more at 3.		

SINGLE-GAME HIGHS - POSTSEASON: RUSHING/RECEIVING

Rush Attempts	1 vs. Tampa Bay Buccaneers, Jan 09, 2021	Longest Receptions	12 vs. Tampa Bay Buccaneers, Jan 09, 2021
Rushing Yards	4 vs. Tampa Bay Buccaneers, Jan 09, 2021		11t vs. Tampa Bay Buccaneers, Jan 09, 2021
Longest Runs	4 vs. Tampa Bay Buccaneers, Jan 09, 2021		10 vs. Tampa Bay Buccaneers, Jan 09, 2021
Receptions	3 vs. Tampa Bay Buccaneers, Jan 09, 2021	Receiving TDs	1 vs. Tampa Bay Buccaneers, Jan 09, 2021
Receiving Yards	33 vs. Tampa Bay Buccaneers, Jan 09, 2021	All-Purpose Yards	37 vs. Tampa Bay Buccaneers, Jan 09, 2021
Receiving Average	11.0 vs. Tampa Bay Buccaneers, Jan 09, 2021	Fair Catches	1 vs. Tampa Bay Buccaneers, Jan 09, 2021
		Most TDs	1 vs. Tampa Bay Buccaneers, Jan 09, 2021

2022 GAME-RY-GAME REGULAR-SEASON STATISTICS (STEELERS)

		2022 UNINE DI UNINE REGUENT SENSON SINIISTICS (SILLERS)												
			RECEIVING RUSHING											
OPPONENT	P/S	NO.	YDS.	AVG.	LG	TD	NO.	YDS.	AVG.	LG	TD	W/L	SCORE	
at Bengals					0	N INACTIVI	E LIST					W	23-20+	
Patriots					0	N INACTIVE	E LIST					L	14-17	
at Browns			INACTIVE									L	17-29	
Jets					0	N INACTIVE	E LIST					L	20-24	
at Bills	Р	0	0	0.0	0	0	0	0	0.0	0	0	L	3-38	
Buccaneers	Р	0	0	0.0	0	0	1	-5	-5.0	-5	0	W	20-18	
10/23 at Dolphins ON INACTIVE LIST							L	10-16						
2022 TOTALS 2-0 + - Overtime		0	0	0.0	0	0	1	-5	-5.0	-5	0	2-5		
	at Bengals Patriots at Browns Jets at Bills Buccaneers at Dolphins	at Bengals Patriots at Browns Jets at Bills Buccaneers P at Dolphins	at Bengals Patriots at Browns Jets Jets at Bills P 0 Buccaneers p 0 bucling buch	at Bengals Patriots at Browns Jets at Bills P 0 0 Buccaneers P 0 0	at Bengals Patriots at Browns Jets Jets at Bills P 0 0 0.0 Buccaneers P 0 0 0.0	at Bengals 0 Patriots 0 at Browns Jets 0 at Bills P 0 0 0.0 0 at Bills P 0 0 0.0 0 at Diphins 0	at Bengals ON INACTIVI Patriots ON INACTIVI Lets INACTIS ON INACTIVI Lets ON INACTIVI Lets ON INACTIVI Lets ON INACTIVI Lets ON O O O O O O Let Dolphins ON INACTIVI Let ON INACTIV Let ON INACTIV Let ON INAC	at Bengals ON INACTIVE LIST Patriots ON INACTIVE LIST ON INACTIVE LIST INACTIVE JETS ON INACTIVE LIST at Bills P 0 0 0.0 0 0 0 0 0 Buccaneers P 0 0 0.0 0 0 0 1 at Dolphins ON INACTIVE LIST	at Bengals ON INACTIVE LIST Patriots ON INACTIVE LIST At Browns INACTIVE Jets ON INACTIVE LIST at Bills P 0 0 0.0 0 0 0 0 0 Buccaneers P 0 0 0.0 0 0 0 1 1 -5 at Dolphins ON INACTIVE LIST	at Bengals Patriots At Browns Jets Do N INACTIVE LIST ON INACTIVE LIST INACTIVE ON INACTIVE ON INACTIVE LIST ON INACTIVE LIST At Bills P 0 0 0 0 0 0 0 1 -5 -5.0 At Dolphins ON INACTIVE LIST	at Bengals Patriots At Browns Jets Dets ON INACTIVE LIST ON INACTIVE INACTIVE ON INACTIVE ON INACTIVE LIST ON INACTIVE ON INACTIVE LIST At Bills P 0 0 0 0 0 0 0 1 -5 -5 -5 ON INACTIVE LIST	at Bengals ON INACTIVE LIST Patriots ON INACTIVE LIST INACTIVE Jets ON INACTIVE LIST at Bills P 0 0 0.0 0 0 0 0 0.0 0 0 0 at Bills P 0 0 0.0 0 0 1 .5 .5.0 .5 0 at Dolphins ON INACTIVE LIST	At Bengals ON INACTIVE LIST Wath of the part of	

				REC	EIVING				RUS	SHING				
DATE	OPPONENT	P/S	NO.	YDS.	AVG.	LG	TD	NO.	YDS.	AVG.	LG	TD	W/L/T	SCORE
09/12	at Bills					PI	RACTICE S	QUAD					W	23-16
09/19	Raiders					PI	RACTICE S	QUAD					L	17-26
09/26	Bengals					PI	RACTICE S	QUAD					L	10-24
10/03	at Packers					PI	RACTICE S	QUAD					L	17-27
10/10	Broncos					PI	RACTICE S	QUAD					W	27-19
10/17	Seahawks					PI	RACTICE S	QUAD					W	23-20+
10/31	at Browns					PI	RACTICE S	QUAD					W	15-10
11/08	Bears			PRACTICE SQUAD								W	29-27	
11/14	Lions			PRACTICE SQUAD									T	16-16
11/21	at Chargers			PRACTICE SQUAD PRACTICE SQUAD									L	37-41
11/28	at Bengals					PI	RACTICE S	QUAD					L	10-41
12/05	Ravens					PI	RACTICE S	QUAD					W	20-19
12/09	at Vikings					PI	RACTICE S	QUAD					L	28-36
12/19	Titans					PI	RACTICE S	QUAD					W	19-13
12/26	at Chiefs					PRACT	ICE SQUAD	O/COVID-19					L	10-36
01/03	Browns			PRACTICE SQUAD/COVID-19							W	26-14		
01/09	at Ravens			PRACTICE SQUAD								W	16-13+	
2021 TO		0-0	0	0	0.0	0	0	0	0	0.0	0	0	9-7-1	

2020 GAME-BY-GAME REGULAR-SEASON STATISTICS (FOOTBALL TEAM)

				REC	EIVING				RUS	SHING				
DATE	OPPONENT	P/S	NO.	YDS.	AVG.	LG	TD	NO.	YDS.	AVG.	LG	TD	W/L	SCORE
09/13	Eagles					1	NOT ON ROS	TER					W	27-17
09/20	at Cardinals	S	3	53	17.7	30	0	0	0	0.0	0	0	L	15-30
09/27	at Browns	P	0	0	0.0	0	0	0	0	0.0	0	0	L	20-34
10/04	Ravens					0	N INACTIVE	LIST					L	17-31
10/11	Rams						DID NOT PL	AY					L	10-30
10/18	at Giants						DID NOT PL	AY					L	19-20
10/25	Cowboys						DID NOT PL	AY					W	25-3
11/08	Giants	P	1	4	4.0	4	0	0	0	0.0	0	0	L	20-23
11/15	at Lions	P	5	46	9.2	23	0	0	0	0.0	0	0	L	27-30
11/22	Bengals	P	3	13	4.3	7	1	0	0	0.0	0	0	W	20-9
11/26	at Cowboys	P	1	8	8.0	8	0	0	0	0.0	0	0	W	41-16
12/07	at Steelers	P	4	17	4.3	9	0	0	0	0.0	0	0	W	23-17
12/13	at 49ers	P	1	5	5.0	5	0	0	0	0.0	0	0	W	23-15
12/20	Seahawks	P	1	11	11.0	11	0	0	0	0.0	0	0	L	15-20
12/27	Panthers	P	4	52	13.0	23	0	0	0	0.0	0	0	L	13-20
01/03	at Eagles	P	1	6	6.0	6	0	1	18	18.0	18	0	W	20-14
2020 TO	TALS	11-1	24	215	9.0	30	1	1	18	18.0	18	0	7-9	

2019 GAME-BY-GAME REGULAR-SEASON STATISTICS (REDSKINS)

				REC	EIVING				RU	SHING				
DATE	OPPONENT	P/S	NO.	YDS.	AVG.	LG	TD	NO.	YDS.	AVG.	LG	TD	W/L	SCORE
09/08	at Eagles	Р	0	0	0.0	0	0	0	0	0.0	0	0	L	27-32
09/15	Cowboys	Р	1	3	3.0	3	0	3	16	5.3	8	0	L	21-31
09/23	Bears	Р	2	24	12.0	13	0	0	0	0.0	0	0	L	15-31
09/29	at Giants	Р	0	0	0.0	0	0	0	0	0.0	0	0	L	3-24
10/06	Patriots	Р	2	1	0.5	5	0	1	65	65.0	65t	1	L	7-33
10/13	at Dolphins	Р	0	0	0.0	0	0	1	1	1.0	1	0	W	17-16
10/20	49ers	Р	3	5	1.7	6	0	1	0	0.0	0	0	L	0-9
10/24	at Vikings	Р	0	0	0.0	0	0	0	0	0.0	0	0	L	9-19
11/03	at Bills	Р	1	12	12.0	12	0	0	0	0.0	0	0	L	9-24
11/17	Jets	Р	2	6	3.0	9	0	0	0	0.0	0	0	L	17-34
11/24	Lions	Р	0	0	0.0	0	0	0	0	0.0	0	0	W	19-16
12/01	at Panthers	Р	3	29	9.7	14	0	0	0	0.0	0	0	W	29-21
12/08	at Packers	P	4	40	10.0	13	0	0	0	0.0	0	0	L	15-20
12/15	Eagles	S	5	45	9.0	19	1	0	0	0.0	0	0	L	27-37
12/22	Giants	P	6	64	10.7	32	2	2	9	4.5	14	0	L	35-41+
12/29	at Cowboys					1	OT ON RO	OSTER					L	16-47
2019 TC + - Overtin		15-1	29	229	7.9	32	3	8	91	11.4	65T	1	3-13	

				KICKOFF	RETURNS					PUNT RETU	JRNS				
DATE	OPPONENT	P/S	RET	YDS	AVG	LG	TD	NO	FC	YDS	AVG	LG	TD	W/L	SCORE
09/12	at Bills						PRACTI	CE SQUAD						W	23-16
09/19	Raiders						PRACTI	CE SQUAD						L	17-26
09/26	Bengals						PRACTI	CE SQUAD						L	10-24
10/03	at Packers						PRACTI	CE SQUAD						L	17-27
10/10	Broncos						PRACTI	CE SQUAD						W	27-19
10/17	Seahawks						PRACTI	CE SQUAD						W	23-20+
10/31	at Browns						PRACTI	CE SQUAD						W	15-10
11/08	Bears						PRACTI	CE SQUAD						W	29-27
11/14	Lions						PRACTI	CE SQUAD						T	16-16
11/21	at Chargers						PRACTI	CE SQUAD						L	37-41
11/28	at Bengals						PRACTI	CE SQUAD						L	10-41
12/05	Ravens						PRACTI	CE SQUAD						W	20-19
12/09	at Vikings						PRACTI	CE SQUAD						L	28-36
12/19	Titans						PRACTI	CE SQUAD						W	19-13
12/26	at Chiefs					PF	RACTICE SO	QUAD/COVID)-19					L	10-36
01/03	Browns					PF	RACTICE SO	UAD/COVII)-19					W	26-14
01/09	at Ravens		PRACTICE SQUAD							W	16-13+				
2021 TO	TALS	0-0	0	0	0.0	0	0	0	0	0	0.0	0	0	9-7	

2020 GAME-BY-GAME REGULAR-SEASON STATISTICS (FOOTBALL TEAM)

				KICKOF	F RETURNS					PUNT RET	URNS				
DATE	OPPONENT	P/S	RET	YDS	AVG	LG	TD	NO	FC	YDS	AVG	LG	TD	W/L	SCORE
09/13	Eagles						NOT OI	N ROSTER						W	27-17
09/20	at Cardinals	S	3	42	14.0	20	0	2	1	16	8.0	12	0	L	15-30
09/27	at Browns	P	0	0	0.0	0	0	3	1	23	7.7	19	0	L	20-34
10/04	Ravens						ON INA	CTIVE LIST						L	17-31
10/11	Rams						DID N	OT PLAY						L	10-30
10/18	at Giants						DID N	OT PLAY						L	19-20
10/25	Cowboys						DID N	OT PLAY						W	25-3
11/08	Giants	P	0	0	0.0	0	0	1	1	12	12.0	12	0	L	20-23
11/15	at Lions	P	0	0	0.0	0	0	1	3	0	0.0	0	0	L	27-30
11/22	Bengals	P	0	0	0.0	0	0	2	1	13	6.5	10	0	W	20-9
11/26	at Cowboys	P	0	0	0.0	0	0	2	0	15	7.5	10	0	W	41-16
12/07	at Steelers	P	0	0	0.0	0	0	1	4	9	9.0	9	0	W	23-17
12/13	at 49ers	P	0	0	0.0	0	0	2	5	36	18.0	22	0	W	23-15
12/20	Seahawks	P	0	0	0.0	0	0	2	0	-1	-0.5	0	0	L	15-20
12/27	Panthers	P	0	0	0.0	0	0	1	2	0	0.0	0	0	L	13-20
01/03	at Eagles	P	0	0	0.0	0	0	2	1	20	10.0	20	0	W	20-14
2020 TO	TALS	11-1	3	42	14.0	20	0	19	19	143	7.5	22	0	7-9	

2019 GAME-BY-GAME REGULAR-SEASON STATISTICS (REDSKINS)

				KICKOF	F RETURNS					PUNT RETU	JRNS				
DATE	OPPONENT	P/S	RET	YDS	AVG	LG	TD	NO	FC	YDS	AVG	LG	TD	W/L	SCORE
09/08	at Eagles	Р	3	46	15.3	19	0	0	0	0	0.0	0	0	L	27-32
09/15	Cowboys	Р	1	20	20.0	20	0	0	0	0	0.0	0	0	L	21-31
09/23	Bears	Р	3	102	34.0	45	0	0	0	0	0.0	0	0	L	15-31
09/29	at Giants	Р	2	37	18.5	19	0	0	0	0	0.0	0	0	L	3-24
10/06	Patriots	Р	0	0	0.0	0	0	0	0	0	0.0	0	0	L	7-33
10/13	at Dolphins	Р	1	21	21.0	21	0	0	0	0	0.0	0	0	W	17-16
10/20	49ers	Р	3	63	21.0	24	0	0	0	0	0.0	0	0	L	0-9
10/24	at Vikings	Р	2	54	27.0	31	0	0	0	0	0.0	0	0	L	9-19
11/03	at Bills	Р	3	56	18.7	22	0	0	0	0	0.0	0	0	L	9-24
11/17	Jets	Р	6	143	23.8	30	0	0	0	0	0.0	0	0	L	17-34
11/24	Lions	Р	2	124	62.0	91t	1	0	0	0	0.0	0	0	W	19-16
12/01	at Panthers	Р	0	0	0.0	0	0	3	0	12	4.0	6	0	W	29-21
12/08	at Packers	Р	1	19	19.0	19	0	1	1	6	6.0	6	0	L	15-20
12/15	Eagles	S	3	89	29.7	41	0	2	1	8	4.0	11	0	L	27-37
12/22	Giants	Р	1	25	25.0	25	0	0	1	0	0.0	0	0	L	35-41+
12/29	at Cowboys						NOT 0	N ROSTER						L	16-47
2019 TO	TALS	15-1	31	799	25.8	91T	1	6	3	26	4.3	11	0	3-13	

^{+ -} Overtime





HEIGHT: 5-10 WEIGHT: 224 COLLEGE: Kentucky BORN: February 26, 1998 BIRTHPLACE Columbus, 0H HOW ACQUIRED: D4'19 NFL EXPERIENCE: 4th year



COMMUNITY

- Participates in Salvation Army Project Bundle Up
 Served as a comboir for the - Served as a co-chair for the Salvation Army 2022 Topgolf Classic to benefit Salvation Army Project Bundle Up

			BENNY S	NELL JR.'S	NFL REGUI	AR SEASON	RUSHING	A/RECEIVI	NG STATIST	ICS				
	RUSHING RECEIVING													
DATE	TEAM	GP	GS	NO.	YDS.	AVG.	LG	TD	NO.	YDS.	AVG.	LG	TD	
2019	Steelers	13	2	108	426	3.9	23	2	3	23	7.7	14	0	
2020	Steelers	16	3	111	368	3.3	30	4	10	61	6.1	14	0	
2021	Steelers	17	0	36	98	2.7	9	0	2	13	6.5	7	0	
2022	Steelers	7	0	0	0	0.0	0	0	0	0	0.0	0	0	
NEL TO	TALS	53	5	255	892	3.5	30	6	15	97	6.5	14	0	

			BENNY	' SNELL JR	.'S NFL POS	TSEASON R	USHING/F	RECEIVING	STATISTIC	S			
					RU:	SHING				REC	EIVING		
DATE	TEAM	GP	GS	NO.	YDS.	AVG.	LG	TD	NO.	YDS.	AVG.	LG	TD
2020	Steelers	1	0	2	13	6.5	11	0	1	4	4.0	4	0
2021	Steelers	1	0	2	15	7.5	8	0	2	16	8.0	11	0
NFL TO	IFL TOTALS 2 0			4	28	7.0	11	0	3	20	6.7	11	0

			BENNY S	NELL JR.'S N	IFL REGUL	AR SEASON	I RETURN S	TATISTICS				
			KICKOFF	RETURNS					PUNT RETUR	RNS		
DATE												
2019	Steelers	1	8	8.0	8	0	0	0	0	0.0	0	0
2020	Steelers	0	0	0.0	0	0	0	0	0	0.0	0	0
2021	Steelers	0	0	0.0	0	0	0	0	0	0.0	0	0
2022	Steelers	2	15	7.5	8	0	0	0	0	0.0	0	0
NFL TO	TALS	3	23	7.7	8	0	0	0	0	0.0	0	0

			BENNY	SNELL JR.'	S NFL POST	SEASON I	RETURN STAT	TISTICS				
			KICKOFF	RETURNS					PUNT RETU	RNS		
DATE	TEAM	RET.	YDS.	AVG.	LG	TD	NO.	FC	YDS.	AVG.	LG	TD
2020	Steelers	0	0	0.0	0	0	0	0	0	0.0	0	0
2021	Steelers	0	0	0.0	0	0	0	0	0	0.0	0	0
NFL TO	IFL TOTALS 0			0.0	0	0	0	0	0	0.0	0	0

SINGLE-GAME HIGHS: RUSHING/RECEIVING

Rush Attempts	21 at Cincinnati Bengals, Nov 24, 2019	Longest Receptions	14 at Cincinnati Bengals, Dec 21, 2020
	19 at New York Giants, Sep 14, 2020		14 at Los Angeles Chargers, Oct 13, 2019
Rushing Yards	113 at New York Giants, Sep 14, 2020	All-Purpose Yards	113 at New York Giants, Sep 14, 2020
	98 at Cincinnati Bengals, Nov 24, 2019		107 at Cincinnati Bengals, Dec 21, 2020
Rushing Average	6.0 at New York Giants, Sep 14, 2020	Kickoff Returns	1 at Baltimore Ravens, Dec 29, 2019
	5.1 at Baltimore Ravens, Dec 29, 2019	Kickoff Return Yards	8 at Baltimore Ravens, Dec 29, 2019
Longest Runs	30 at New York Giants, Sep 14, 2020	Longest Kickoff Return	8 at Miami Dolphins, Oct 23, 2022
	29 at Cincinnati Bengals, Dec 21, 2020		8 at Baltimore Ravens, Dec 29, 2019
Rushing TDs	1 at Cincinnati Bengals, Dec 21, 2020	Special Teams Tackles	2 at Cincinnati Bengals, Sep 11, 2022
	1 at Jacksonville Jaguars, Nov 22, 2020		2 vs. Cleveland Browns, Jan 03, 2022
	4 more at 1.		1 more at 2.
Receptions	3 at Cincinnati Bengals, Dec 21, 2020	Most TDs	1 at Cincinnati Bengals, Dec 21, 2020
	3 vs. Baltimore Ravens, Dec 02, 2020		1 at Jacksonville Jaguars, Nov 22, 2020
Receiving Yards	33 vs. Baltimore Ravens, Dec 02, 2020		4 more at 1.
	23 at Cincinnati Bengals, Dec 21, 2020	Miscellaneous Tackles	1 at Cleveland Browns, Jan 03, 2021
Receiving Average	11.0 vs. Baltimore Ravens, Dec 02, 2020		
	7.7 at Cincinnati Bengals, Dec 21, 2020		

SINGLE-GAME HIGHS - POSTSEASON: RUSHING/RECEIVING

Rush Attempts 2 at Kansas City Chiefs, Jan 16, 2022 Receiving Yards 16 at Kansas City Chiefs, Jan 16, 2022 4 vs. Cleveland Browns, Jan 10, 2021 4 vs. Cleveland Browns, Jan 10, 2021 13 t Kansas City Chiefs, Jan 16, 2022 Longest Receptions 11 at Kansas City Chiefs, Jan 16, 2022 5 at Kansas City Chiefs, Jan 16, 2022

 Longest Runs
 11 vs. Cleveland Browns, Jan 10, 2021
 4 vs. Cleveland Browns, Jan 10, 2021

 8 at Kansas City Chiefs, Jan 16, 2022
 All-Purpose Yards
 31 at Kansas City Chiefs, Jan 16, 2022

 7 at Kansas City Chiefs, Jan 16, 2022
 17 vs. Cleveland Browns, Jan 10, 2021

2 vs. Cleveland Browns, Jan 10, 2021 Longest Own Fumble Return 9 at Kansas City Chiefs, Jan 16, 2022

Receptions 2 at Kansas City Chiefs, Jan 16, 2022

100-YARD RUSHING GAMES (1): REGULAR SEASON

1 vs. Cleveland Browns, Jan 10, 2021

DATE	TEAM	ATT.	YDS.	AVG.	LG	TD
09/14/20	at Giants	19	113	5.9	30	0

2022 GAME-BY-GAME REGULAR-SEASON STATISTICS (STEELERS)

				RUS	SHING				REC	EIVING				
DATE	OPPONENT	P/S	NO.	YDS.	AVG.	LG	TD	NO.	YDS.	AVG.	LG	TD	W/L	SCORE
09/11	at Bengals	Р	0	0	0.0	0	0	0	0	0.0	0	0	W	23-20+
09/18	Patriots	P	0	0	0.0	0	0	0	0	0.0	0	0	L	14-17
09/22	at Browns	P	0	0	0.0	0	0	0	0	0.0	0	0	L	17-29
10/02	Jets	P	0	0	0.0	0	0	0	0	0.0	0	0	L	20-24
10/09	at Bills	P	0	0	0.0	0	0	0	0	0.0	0	0	L	3-38
10/16	Buccaneers	P	0	0	0.0	0	0	0	0	0.0	0	0	W	20-18
10/23	at Dolphins	P	0	0	0.0	0	0	0	0	0.0	0	0	L	10-16
2022 TC	TALS	7-0	0	0	0.0	0	0	0	0	0.0	0	0	2-5	

^{+ -} Overtime

2021 GAME-BY-GAME REGULAR-SEASON STATISTICS (STEELERS)

				RUS	SHING				RECI	EIVING				
DATE	OPPONENT	P/S	NO.	YDS.	AVG.	LG	TD	NO.	YDS.	AVG.	LG	TD	W/L/T	SCORE
09/12	at Bills	Р	0	0	0.0	0	0	0	0	0.0	0	0	W	23-16
09/19	Raiders	P	2	1	0.5	1	0	0	0	0.0	0	0	L	17-26
09/26	Bengals	Р	0	0	0.0	0	0	0	0	0.0	0	0	L	10-24
10/03	at Packers	Р	1	0	0.0	0	0	0	0	0.0	0	0	L	17-27
10/10	Broncos	Р	5	20	4.0	9	0	0	0	0.0	0	0	W	27-19
10/17	Seahawks	Р	0	0	0.0	0	0	0	0	0.0	0	0	W	23-20+
10/31	at Browns	Р	0	0	0.0	0	0	1	7	7.0	7	0	W	15-10
11/08	Bears	Р	2	6	3.0	5	0	0	0	0.0	0	0	W	29-27
11/14	Lions	Р	1	4	4.0	4	0	0	0	0.0	0	0	T	16-16
11/21	at Chargers	Р	2	7	3.5	4	0	0	0	0.0	0	0	L	37-41
11/28	at Bengals	Р	2	5	2.5	4	0	0	0	0.0	0	0	L	10-41
12/05	Ravens	Р	2	13	6.5	8	0	0	0	0.0	0	0	W	20-19
12/09	at Vikings	Р	1	-2	-2.0	-2	0	0	0	0.0	0	0	L	28-36
12/19	Titans	Р	0	0	0.0	0	0	0	0	0.0	0	0	W	19-13
12/26	at Chiefs	Р	5	20	4.0	8	0	1	6	6.0	6	0	L	10-36
01/03	Browns	Р	1	2	2.0	2	0	0	0	0.0	0	0	W	26-14
01/09	at Ravens	P	12	22	1.8	9	0	0	0	0.0	0	0	W	16-13+
2021 TC	TALS	17-0	36	98	2.7	9	0	2	13	6.5	7	0	9-7-1	

^{+ -} Overtime

				RU	SHING				REC	EIVING				
DATE	OPPONENT	P/S	NO.	YDS.	AVG.	LG	TD	NO.	YDS.	AVG.	LG	TD	W/L	SCORE
09/14	at Giants	Р	19	113	5.9	30	0	0	0	0.0	0	0	W	26-16
09/20	Broncos	Р	3	5	1.7	3	0	1	-4	-4.0	-4	0	W	26-21
09/27	Texans	P	7	11	1.6	4	0	0	0	0.0	0	0	W	28-21
10/11	Eagles	Р	7	19	2.7	8	0	0	0	0.0	0	0	W	38-29
10/18	Browns	Р	6	17	2.8	5	1	1	4	4.0	4	0	W	38-7
10/25	at Titans	P	2	2	1.0	1t	1	0	0	0.0	0	0	W	27-24
11/01	at Ravens	Р	0	0	0.0	0	0	0	0	0.0	0	0	W	28-24
11/08	at Cowboys	Р	3	1	0.3	3	0	0	0	0.0	0	0	W	24-19
11/15	Bengals	P	3	12	4.0	8	0	0	0	0.0	0	0	W	36-10
11/22	at Jaguars	Р	7	15	2.1	5	1	0	0	0.0	0	0	W	27-3
12/02	Ravens	S	16	60	3.8	13	0	3	33	11.0	13	0	W	19-14
12/07	Football Team	S	8	5	0.6	4	0	2	5	2.5	4	0	L	17-23
12/13	at Bills	Р	3	14	4.7	7	0	0	0	0.0	0	0	L	15-26
12/21	at Bengals	S	18	84	4.7	29	1	3	23	7.7	14	0	L	17-27
12/27	Colts	Р	6	0	0.0	2	0	0	0	0.0	0	0	W	28-24
01/03	at Browns	Р	3	10	3.3	6	0	0	0	0.0	0	0	L	22-24
2020 TO	TALS	16-3	111	368	3.3	30	4	10	61	6.1	14	0	12-4	

				RU:	SHING				REC	EIVING				
DATE	OPPONENT	P/S	NO.	YDS.	AVG.	LG	TD	NO.	YDS.	AVG.	LG	TD	W/L	SCORE
09/08	at Patriots	Р	0	0	0.0	0	0	0	0	0.0	0	0	L	3-33
09/15	Seahawks	P	1	23	23.0	23	0	0	0	0.0	0	0	L	26-28
09/22	at 49ers	P	3	6	2.0	4	0	0	0	0.0	0	0	L	20-24
09/30	Bengals	P	2	1	0.5	1	0	0	0	0.0	0	0	W	27-3
10/06	Ravens	P	0	0	0.0	0	0	0	0	0.0	0	0	L	23-26+
10/13	at Chargers	Р	17	75	4.4	20	0	1	14	14.0	14	0	W	24-17
10/28	Dolphins	P	5	13	2.6	5	0	0	0	0.0	0	0	W	27-14
11/03	Colts						INACTIV	Έ					W	26-24
11/10	Rams						INACTIV	Έ					W	17-12
11/14	at Browns						INACTIV	Έ					L	7-21
11/24	at Bengals	S	21	98	4.7	21	0	1	5	5.0	5	0	W	16-10
12/01	Browns	P	16	63	3.9	14	1	1	4	4.0	4	0	W	20-13
12/08	at Cardinals	P	16	41	2.6	9	0	0	0	0.0	0	0	W	23-17
12/15	Bills	P	2	1	0.5	2	0	0	0	0.0	0	0	L	10-17
12/22	at Jets	Р	7	14	2.0	6	0	0	0	0.0	0	0	L	10-16
12/29	at Ravens	S	18	91	5.1	19	1	0	0	0.0	0	0	L	10-28
2019 TO	TALS	13-2	108	426	3.9	23	2	3	23	7.7	14	0	8-8	



ROBERT SPILLANE

HEIGHT: 6-1 WEIGHT: 229

COLLEGE: Western Michigan BORN: December 14, 1995 BIRTHPLACE Oak Park, IL HOW ACQUIRED: FA '19 NFL EXPERIENCE: 4th year

EXPERIENCE: 4th year

1 vs. Cleveland Browns, Jan 03, 2022

1 at Baltimore Ravens, Nov 01, 2020

4 at Cincinnati Bengals, Nov 24, 2019

2 at Los Angeles Chargers, Nov 21, 2021

...4 more at 1.

...4 more at 2.

Interception Return Yards 33 at Baltimore Ravens, Nov 01, 2020

1 vs. Las Vegas Raiders, Sep 19, 2021

			R	OBE	RT S	PILL	ANES	S NFL	REG	ULAR	SEAS	ON D	EFEN	SIVE	STAT	ISTIC	:S										
							TAC	CKLES				ı	NTER	CEPTIC	ONS			0. FI	JMB				ST.		ī	MIS	C
DATE	TEAM	GP	GS	TK	S	Α	TFL	YDS	SK	YDS	QBH	NO	YDS	LG	TD	PD	FF	FR	TD	YDS	TK	S	Α	FF	FR	S	Α
2018	Titans	2	0	0	0	0	0	0	0.0	0.0	0	0	0	0	0	0	0	0	0	0	0	0	0	0	0	0	0
2019	Titans	0	0	0	0	0	0	0	0.0		0	0	0	0	0	0	0	0	0	0	0	0	0	0	0	0	0
							We	ent fro	m Te	nness	e to P	ittsb	ırgh.														
2019	Steelers	8	0	1	1	0	0	0	0.0	0.0	0	0	0	0	0	0	0	0	0	0	10	7	3	0	0	0	0
2019	TOTAL	8	0	1	1	0	0	0	0.0	0.0	0	0	0	0	0	0	0	0	0	0	10	7	3	0	0	0	0
2020	Steelers	12	7	43	37	6	4	21	2.0	15.0	3	1	33	33t	1	4	0	1	0	0	2	2	0	0	0	0	0
2021	Steelers	14	4	45	23	22	2	4	0.0	0.0	0	0	0	0	0	0	0	0	0	0	11	6	5	0	0	0	0
2022	Steelers	7	0	23	11	12	0	0	1.0		1	0	0	0	0	3	0	0	0	0	1	1	0	0	0	0	0
NFL TO	TALS	43	11	112	72	40	6	25	3.0		4	1	33	33T	1	7	0	1	0	0	24	16	8	0	0	0	0

				RO	BER	T SI	PILLA	NE'S	NFL I	POSTS	EASOI	N DE	FENSI	VE S	TATI	STIC	S										
							TA	CKLES	3				NTERC	EPT	ONS			0. F	имв				ST			MI:	SC
DATE	TEAM	GP	GS	TK	S	Α	TFL	YDS	SK	YDS	QBH	NO	YDS	LG	TD	PD	FF	FR	TD	YDS	TK	S	Α	FF	FR	S	Α
2020	Steelers	1	1	9	6	3	0	0	0.0	0.0	0	0	0	0	0	0	0	0	0	0	0	0	0	0	0	0	0
2021	Steelers	1	1	5	5	0	0	0	0.0	0.0	0	0	0	0	0	0	0	0	0	0	0	0	0	0	0	0	0
NFL TO	TALS	2	2	14	11	3	0	0	0.0	0.0	0	0	0	0	0	0	0	0	0	0	0	0	0	0	0	0	0

SINGLE-GAME HIGHS: DEFENSIVE

Tackles For Loss

Interceptions

Special Teams Tackles

Total Tackles 13 at Kansas City Chiefs, Dec 26, 2021 11 at Baltimore Rayens, Nov 01, 2020

Solo Tackles 10 at Baltimore Ravens, Nov 01, 2020 7 vs. Las Vegas Raiders, Sep 19, 2021 Sacks 1.0 at Cincinnati Bengals, Sep 11, 2022

1.0 vs. Washington Football Team, Dec 07, 2020

...1 more at 1.0.

Passes Defensed 2 at Buffalo Bills, Oct 09, 2022

2 vs. Washington Football Team, Dec 07, 2020

...1 more at 2.

Fumble Recoveries 1 at Baltimore Ravens, Nov 01, 2020

SINGLE-GAME HIGHS - POSTSEASON: DEFENSIVE

Total Tackles 9 vs. Cleveland Browns, Jan 10, 2021 Solo Tackles 6 vs. Cleveland Browns, Jan 10, 2021

5 at Kansas City Chiefs, Jan 16, 2022 5 at Kansas City Chiefs, Jan 16, 2022

2022 GAME-BY-GAME REGULAR-SEASON STATISTICS (STEELERS)

						TA	CKLE	S			- II	TERC	EPTI	ONS			0. F	UMB				ST			MIS	;		
DATE	OPPONENT	P/S	TK	S	Α	SK	YDS	TFL	YDS	QBH	NO	YDS	LG	TD	PD	FF	FR	TD	YDS	TK	S	Α	FF	FR	S	Α	W/L	SCORE
09/11	at Bengals	P	5	3	2	1.0	0.0	0	0	1	0	0	0	0	0	0	0	0	0	0	0	0	0	0	0	0	W	23-20+
09/18	Patriots	Р	6	3	3	0.0	0.0	0	0	0	0	0	0	0	0	0	0	0	0	1	1	0	0	0	0	0	L	14-17
09/22	at Browns	P	2	2	0	0.0	0.0	0	0	0	0	0	0	0	0	0	0	0	0	0	0	0	0	0	0	0	L	17-29
10/02	Jets	P	1	0	1	0.0	0.0	0	0	0	0	0	0	0	0	0	0	0	0	0	0	0	0	0	0	0	L	20-24
10/09	at Bills	P	0	0	0	0.0	0.0	0	0	0	0	0	0	0	2	0	0	0	0	0	0	0	0	0	0	0	L	3-38
10/16	Buccaneers	P	5	3	2	0.0	0.0	0	0	0	0	0	0	0	1	0	0	0	0	0	0	0	0	0	0	0	W	20-18
10/23	at Dolphins	P	4	0	4	0.0	0.0	0	0	0	0	0	0	0	0	0	0	0	0	0	0	0	0	0	0	0	L	10-16
2022 TO	TALS	7-0	23	11	12	1.0	0.0	0	0	1	0	0	0	0	3	0	0	0	0	1	1	0	0	0	0	0	2-5	

+ - Overtime

						TA	CKLES	3			IN'	TERCI	EPTI	ONS		-	0. Fl	JMB				ST			MIS	C		
DATE	OPPONENT	P/S	TK	S	Α	SK	YDS	TFL	YDS	QBH	NO	YDS	LG	TD	PD	FF	FR	TD	YDS	TK	S	Α	FF	FR	S	Α	W/L	SCORE
09/12	at Bills										(NI NO	ACTI	VE L	ST												W	23-16
09/19	Raiders	S	10	7	3	0.0	0.0	1	2	0	0	0	0	0	0	0	0	0	0	2	0	2	0	0	0	0	L	17-26
09/26	Bengals	P	0	0	0	0.0	0.0	0	0	0	0	0	0	0	0	0	0	0	0	0	0	0	0	0	0	0	L	10-24
10/03	at Packers	Р	0	0	0	0.0	0.0	0	0	0	0	0	0	0	0	0	0	0	0	1	1	0	0	0	0	0	L	17-27
10/10	Broncos	Р	2	1	1	0.0	0.0	0	0	0	0	0	0	0	0	0	0	0	0	0	0	0	0	0	0	0	W	27-19
10/17	Seahawks	Р	2	0	2	0.0	0.0	0	0	0	0	0	0	0	0	0	0	0	0	1	1	0	0	0	0	0	W	23-20+
10/31	at Browns	Р	1	0	1	0.0	0.0	0	0	0	0	0	0	0	0	0	0	0	0	1	1	0	0	0	0	0	W	15-10
11/08	Bears	Р	0	0	0	0.0	0.0	0	0	0	0	0	0	0	0	0	0	0	0	0	0	0	0	0	0	0	W	29-27
11/14	Lions	P	0	0	0	0.0	0.0	0	0	0	0	0	0	0	0	0	0	0	ol	2	1	1	0	0	0	0	T	16-16
11/21	at Chargers	Р	1	1	0	0.0	0.0	0	0	0	0	0	0	0	0	0	0	0	0	2	1	1	0	0	0	0	L	37-41
11/28	at Bengals	Р	1	1	0	0.0	0.0	0	0	0	0	0	0	0	0	0	0	0	0	0	0	0	0	0	0	0	L	10-41
12/05	Ravens										R	ESER'	VE/C	OVID	19												W	20-19
12/09	at Vikings											IN	ACT	IVE													L	28-36
12/19	Titans	Р	3	1	2	0.0	0.0	0	0	0	0	0	0	0	0	0	0	0	0	1	0	1	0	0	0	0	W	19-13
12/26	at Chiefs	S	13	5	8	0.0	0.0	0	0	0	0	0	0	0	0	0	0	0	0	0	0	0	0	0	0	0	L	10-36
01/03	Browns	S	8	4	4	0.0	0.0	1	2	0	0	0	0	0	0	0	0	0	0	0	0	0	0	0	0	0	W	26-14
01/09	at Ravens	S	4	3	1	0.0	0.0	0	0	0	0	0	0	0	0	0	0	0	0	1	1	0	0	0	0	0	W	16-13+
2021 TO	TALS	14-4	45	23	22	0.0	0.0	2	4	0	0	0	0	0	0	0	0	0	0	11	6	5	0	0	0	0	9-7-1	

+ - Overtime

2020 GAME-BY-GAME REGULAR-SEASON STATISTICS (STEELERS)

																	,		,									
						T#	CKLE	S			- 11	NTERC	EPTI	ONS			0. F	UMB				ST			MIS	C		
DATE	OPPONENT	P/S	TK	S	Α	SK	YDS	TFL	YDS	QBH	NO	YDS	LG	TD	PD	FF	FR	TD	YDS	TK	S	Α	FF	FR	S	Α	W/L	SCORE
09/14	at Giants	Р	0	0	0	0.0	0.0	0	0	0	0	0	0	0	0	0	0	0	0	1	1	0	0	0	0	0	W	26-16
09/20	Broncos	Р	0	0	0	0.0	0.0	0	0	0	0	0	0	0	0	0	0	0	0	0	0	0	0	0	0	0	W	26-21
09/27	Texans	Р	0	0	0	0.0	0.0	0	0	0	0	0	0	0	0	0	0	0	0	0	0	0	0	0	0	0	W	28-21
10/11	Eagles	Р	0	0	0	0.0	0.0	0	0	0	0	0	0	0	0	0	0	0	0	0	0	0	0	0	0	0	W	38-29
10/18	Browns	Р	5	4	1	0.0	0.0	1	6	0	0	0	0	0	0	0	0	0	0	1	1	0	0	0	0	0	W	38-7
10/25	at Titans	S	3	2	1	0.0	0.0	0	0	0	0	0	0	0	0	0	0	0	0	0	0	0	0	0	0	0	W	27-24
11/01	at Ravens	S	11	10	1	0.0	0.0	1	0	0	1	33	33	1	2	0	1	0	0	0	0	0	0	0	0	0	W	28-24
11/08	at Cowboys	S	6	6	0	0.0	0.0	0	0	0	0	0	0	0	0	0	0	0	0	0	0	0	0	0	0	0	W	24-19
11/15	Bengals	S	5	4	1	1.0	6.0	1	6	1	0	0	0	0	0	0	0	0	0	0	0	0	0	0	0	0	W	36-10
11/22	at Jaguars	S	4	3	1	0.0	0.0	0	0	0	0	0	0	0	0	0	0	0	0	0	0	0	0	0	0	0	W	27-3
12/02	Ravens	S	6	6	0	0.0	0.0	0	0	0	0	0	0	0	0	0	0	0	0	0	0	0	0	0	0	0	W	19-14
12/07	Football Team	S	3	2	1	1.0	9.0	1	9	2	0	0	0	0	2	0	0	0	0	0	0	0	0	0	0	0	L	17-23
12/13	at Bills											DID	NOT	PLAY	1												L	15-26
12/21	at Bengals											DID	NOT	PLAY	1												L	17-27
12/27	Colts											DID	NOT	PLAY	1												W	28-24
01/03	at Browns											DID	NOT	PLAY	1												L	22-24
2020 TO	TALS	12-7	43	37	6	2.0	15.0	4	21	3	1	33	33T	1	4	0	1	0	0	2	2	0	0	0	0	0	12-4	

2019 GAME-BY-GAME REGULAR-SEASON STATISTICS (TITANS/STEELERS)

					201	.J ur	VIVI L-I)I-ur	VIVIE IV	LUUL	un-S	LAJU	II JI	MIIJ	1163	(111)	mina	JIL	LLLI	w								
						T/	ACKLI	ES			l II	ITERC	EPTI	ONS		1	O. FU	MB				ST			MIS	C		
DATE	OPPONENT	P/S	TK	S	Α	SK	YDS	TFL	YDS	QBH	NO	YDS	LG	TD	PD	FF	FR T	TD Y	YDS	TK	S	Α	FF	FR	S	Α	W/L	SCORE
09/08	at Browns											NO.	T ON	ROST	ER												W	43-13
09/15	Colts											NO.	T ON	ROST	ER												L	17-19
09/19	at Jaguars											NO.	T ON	ROST	ER												L	7-20
09/29	at Falcons											NO.	T ON	ROST	ER												W	24-10
10/06	Bills											NO.	T ON	ROST	ER												L	7-14
10/13	at Broncos											NO.	T ON	ROST	ER												L	0-16
10/20	Chargers											NO.	T ON	ROST	ER												W	23-20
10/27	Buccaneers											NO.	T ON	ROST	ER												W	27-23
											Wer	t from																
11/03	Colts											PRA	CTIC	E SQL	JAD												W	26-24
11/10	Rams	Р	0	0	0	0.0	0.0	0	0	0	0	0	0	0	0	0	0	0	0	2	2	0	0	0	0	0	W	17-12
11/14	at Browns	Р	0	0	0	0.0	0.0	0	0	0	0	0	0	0	0	0	0	0	0	1	1	0	0	0	0	0	L	7-21
11/24	at Bengals	P	0	0	0	0.0	0.0	0	0	0	0	0	0	0	0	0	0	0	0	4	1	3	0	0	0	0	W	16-10
12/01	Browns	P	0	0	0	0.0	0.0	0	0	0	0	0	0	0	0	0	0	0	0	0	0	0	0	0	0	0	W	20-13
12/08	at Cardinals	P	0	0	0	0.0	0.0	0	0	0	0	0	0	0	0	0	0	0	0	2	2	0	0	0	0	0	W	23-17
12/15	Bills	P	0	0	0	0.0	0.0	0	0	0	0	0	0	0	0	0	0	0	0	0	0	0	0	0	0	0	L	10-17
12/22	at Jets	P	0	0	0	0.0	0.0	0	0	0	0	0	0	0	0	0	0	0	0	0	0	0	0	0	0	0	L	10-16
12/29	at Ravens	P	1	1	0	0.0	0.0	0	0	0	0	0	0	0	0	0	0	0	0	1	1	0	0	0	0	0	L	10-28
2019 TO	TALS	8-0	1	1	0	0.0	0.0	0	0	0	0	0	0	0	0	0	0	0	0	10	7	3	0	0	0	0	9-8	

2018 GAME-BY-GAME REGULAR-SEASON STATISTICS (TITANS)

						T.	ACKLE	S				INTERC	EPTIC	DNS		-	0. Fl	JMB				ST			MIS	C		
DATE	OPPONENT	P/S	TK	S	Α	SK	YDS	TFL	YDS	QBH	NC	YDS	LG	TD F	D	FF	FR	TD	YDS	TK	S	Α	FF	FR	S	Α	W/L	SCORE
09/16	Texans											PRA	CTICE	SQU	ΑD												W	20-17
09/23	at Jaguars											PRA	CTICE	SQU	ΑD												W	9-6
09/30	Eagles											PRA	CTICE	SQU	ΑD												W	26-23+
10/07	at Bills											PRA	CTICE	SQU	ΑD												L	12-13
10/14	Ravens	Р	0	0	0	0.0	0.0	0	0	0	(0 (0	0	0	0	0	0	0	0	0	0	0	0	0	0	L	0-21
10/21	at Chargers	P	0	0	0	0.0	0.0	0	0	0	(0 (0	0	0	0	0	0	0	0	0	0	0	0	0	0	L	19-20
11/05	at Cowboys											PRA	CTICE	SQU	ΑD												W	28-14
11/11	Patriots											PRA	CTICE	SQU	ΑD												W	34-10
11/18	at Colts											NOT	ON	ROSTI	ΕR												L	10-38
11/26	at Texans											NOT	ON	ROSTI	ΕR												L	17-34
12/02	Jets											NOT	ON I	ROSTI	ER												W	26-22
12/06	Jaguars											NOT	ON	ROSTI	ΕR												W	30-9
12/16	at Giants											NOT	ON	ROSTI	ΕR												W	17-0
12/22	Redskins											NOT	ONI	ROSTI	ER												W	25-16
12/30	Colts											NOT	ONI	ROSTI	ER												L	17-33
2018 TO	TALS	2-0	0	0	0	0.0	0.0	0	0	0	(0	0	0	0	0	0	0	0	0	0	0	0	0	0	0	9-6	



90 CAMERON SUTTON

HEIGHT: 5-11 WEIGHT: 188 COLLEGE: Tennessee BORN: February 27, 1995 BIRTHPLACE Jonesboro, GA HOW ACQUIRED: 03a 17 NFL EXPERIENCE: 6th year



							TAC	KLES				ı	NTERC	EPT	ONS			0. F	UMB				ST			MI	sc
DATE	TEAM	GP	GS	TK	S	Α	TFL	YDS	SK	YDS	QBH	NO	YDS	LG	TD	PD	FF	FR	TD	YDS	TK	S	Α	FF	FR	S	Α
2017	Steelers	5	1	5	4	1	0	0	0.0	0.0	0	0	0	0	0	1	0	0	0	0	0	0	0	0	0	0	0
2018	Steelers	15	1	19	18	1	0	0	0.0	0.0	2	1	0	0	0	3	0	0	0	0	3	2	1	1	0	0	0
2019	Steelers	16	0	16	13	3	2	2	1.0	1.0	1	1	26	26	0	5	0	0	0	0	0	0	0	0	0	0	0
2020	Steelers	16	6	29	26	3	1	4	1.0	0.0	0	1	0	0	0	8	3	1	0	0	1	1	0	0	0	0	0
2021	Steelers	16	16	52	44	8	4	13	0.0	0.0	0	2	4	4	0	6	1	0	0	0	0	0	0	0	0	0	0
2022	Steelers	6	5	17	16	1	1	1	0.0	0.0	0	2	26	26	0	6	0	0	0	0	0	0	0	0	0	0	0
NFL TO	TALS	74	29	138	121	17	8	20	2.0	1.0	3	7	56	26	0	29	4	1	0	0	4	3	1	1	0	0	0

CAMERON SUTTON'S NFL POSTSEASON DEFENSIVE STATISTICS

																									٠.,		
							T/	ACKLE	S			I	NTERO	EPT	IONS			0. F	UMB				ST			MIS	C
DATE	TEAM	GP	GS	TK	S	Α	TFL	YDS	SK	YDS	QBH	NO	YDS	LG	TD	PD	FF	FR	TD	YDS	TK	S	Α	FF	FR	S	A
2017	Steelers	1	0	0	0	0	0	0	0.0	0.0	0	0	0	0	0	0	0	0	0	0	0	0	0	0	0	0	0
2020	Steelers	1	1	2	2	0	0	0	0.0	0.0	0	0	0	0	0	1	0	0	0	0	0	0	0	0	0	0	0
2021	Steelers	1	1	5	5	0	1	4	0.0	0.0	0	0	0	0	0	0	0	0	0	0	0	0	0	0	0	0	0
NFL TO	TALS	3	2	7	7	0	1	4	0.0	0.0	0	0	0	0	0	1	0	0	0	0	0	0	0	0	0	0	0

SINGLE-GAME HIGHS: DEFENSIVE

Total Tackles 10 at Los Angeles Chargers, Nov 21, 2021 Tackles For Loss 2 at Buffalo Bills, Sep 12, 2021 5 at Cleveland Browns, Sep 22, 2022 1 at Buffalo Bills, Oct 09, 2022

...3 more at 5.5 more at 1.

Solo Tackles 7 at Los Angeles Chargers, Nov 21, 2021 Interceptions 1 vs. New York Jets, Oct 02, 2022 5 at Cleveland Browns, Sep 22, 2022 1 at Cincinnati Bengals, Sep 11, 2022

...3 more at 5. ...5 more at 1.

Sacks 1.0 vs. Cleveland Browns, Oct 18, 2020 Interception Return Yards 26 at Los Angeles Chargers, Oct 13, 2019 4 at Los Angeles Chargers, Nov 21, 2021

 Passes Defensed
 3 at Los Angeles Chargers, Oct 13, 2019
 Special Teams Tackles
 1 at Dallas Cowboys, Nov 08, 2020

 2 at Cincinnati Bengals, Sep 11, 2022
 1 vs. Cincinnati Bengals, Dec 30, 2018

 ...4 more at 2.
 2 more at 1.

1 vs. Tennessee Titans, Dec 19, 2021 Special Teams Forced Fumbles 1 vs. Kansas City Chiefs, Sep 16, 2018

1 vs. Cincinnati Bengals, Nov 15, 2020

...2 more at 1.

Fumble Recoveries 1 at Buffalo Bills, Dec 13, 2020

SINGLE-GAME HIGHS - POSTSEASON: DEFENSIVE

Total Tackles 5 at Kansas City Chiefs, Jan 16, 2022 Passes Defensed 1 vs. Cleveland Browns, Jan 10, 2021
2 vs. Cleveland Browns, Jan 10, 2021 Tackles For Loss 1 at Kansas City Chiefs, Jan 16, 2022

2 vs. Cleveland Browns, Jan 10, 2021 Tackles For Loss 1 at Kansas City Chiefs, Jan 16, 20
Solo Tackles 5 at Kansas City Chiefs, Jan 16, 202

2 vs. Cleveland Browns, Jan 10, 2021

2022 GAME-BY-GAME REGULAR-SEASON STATISTICS (STEELERS)

						T/	ACKLE	S			- 10	ITERC	EPTI	ONS			0. F	UMB				ST			MIS	0		
DATE	OPPONENT	P/S	TK	S	Α	SK	YDS	TFL	YDS	QBH	NO	YDS	LG	TD	PD	FF	FR	TD	YDS	TK	S	Α	FF	FR	S	Α	W/L	SCORE
09/11	at Bengals	S	3	2	1	0.0	0.0	0	0	0	1	0	0	0	2	0	0	0	0	0	0	0	0	0	0	0	W	23-20+
09/18	Patriots	S	3	3	0	0.0	0.0	0	0	0	0	0	0	0	1	0	0	0	0	0	0	0	0	0	0	0	L	14-17
09/22	at Browns	S	5	5	0	0.0	0.0	0	0	0	0	0	0	0	1	0	0	0	0	0	0	0	0	0	0	0	L	17-29
10/02	Jets	S	1	1	0	0.0	0.0	0	0	0	1	26	26	0	1	0	0	0	0	0	0	0	0	0	0	0	L	20-24
10/09	at Bills	S	4	4	0	0.0	0.0	1	1	0	0	0	0	0	0	0	0	0	0	0	0	0	0	0	0	0	L	3-38
10/16	Buccaneers											ON IN	NACT	IVE I	IST												W	20-18
10/23	at Dolphins	Р	1	1	0	0.0	0.0	0	0	0	0	0	0	0	1	0	0	0	0	0	0	0	0	0	0	0	L	10-16
2022 TO	PIATO	6-5	17	16	1	0.0	0.0	1	1	n	2	26	26	n	6	n	n	n	n	n	n	Λ	n	n	n	n	2-5	

+ - Overtim

Forced Fumbles

						TA	CKLE	S			- IN	TERC	EPTI	ONS			0. Fl	UMB				ST			MIS	C		
DATE	OPPONENT	P/S	TK	S	Α	SK	YDS	TFL	YDS	QBH	NO	YDS	LG	TD	PD	FF	FR	TD	YDS	TK	S	Α	FF	FR	S	Α	W/L	SCORE
09/12	at Bills	S	5	5	0	0.0	0.0	2	9	0	0	0	0	0	2	0	0	0	0	0	0	0	0	0	0	0	W	23-16
09/19	Raiders	S	3	2	1	0.0	0.0	0	0	0	0	0	0	0	0	0	0	0	0	0	0	0	0	0	0	0	L	17-26
09/26	Bengals	S	2	2	0	0.0	0.0	0	0	0	0	0	0	0	0	0	0	0	0	0	0	0	0	0	0	0	L	10-24
10/03	at Packers	S	1	1	0	0.0	0.0	0	0	0	0	0	0	0	1	0	0	0	0	0	0	0	0	0	0	0	L	17-27
10/10	Broncos											ONIN	NACT	IVE L	.IST												W	27-19
10/17	Seahawks	S	3	2	1	0.0	0.0	0	0	0	0	0	0	0	0	0	0	0	0	0	0	0	0	0	0	0	W	23-20+
10/31	at Browns	S	3	3	0	0.0	0.0	1	2	0	0	0	0	0	0	0	0	0	0	0	0	0	0	0	0	0	W	15-10
11/08	Bears	S	3	3	0	0.0	0.0	0	0	0	0	0	0	0	0	0	0	0	0	0	0	0	0	0	0	0	W	29-27
11/14	Lions	S	0	0	0	0.0	0.0	0	0	0	0	0	0	0	0	0	0	0	0	0	0	0	0	0	0	0	T	16-16
11/21	at Chargers	S	10	7	3	0.0	0.0	1	2	0	1	4	4	0	1	0	0	0	0	0	0	0	0	0	0	0	L	37-41
11/28	at Bengals	S	4	3	1	0.0	0.0	0	0	0	0	0	0	0	0	0	0	0	0	0	0	0	0	0	0	0	L	10-41
12/05	Ravens	S	4	4	0	0.0	0.0	0	0	0	0	0	0	0	0	0	0	0	0	0	0	0	0	0	0	0	W	20-19
12/09	at Vikings	S	4	4	0	0.0	0.0	0	0	0	0	0	0	0	1	0	0	0	0	0	0	0	0	0	0	0	L	28-36
12/19	Titans	S	3	2	1	0.0	0.0	0	0	0	0	0	0	0	0	1	0	0	0	0	0	0	0	0	0	0	W	19-13
12/26	at Chiefs	S	0	0	0	0.0	0.0	0	0	0	0	0	0	0	0	0	0	0	0	0	0	0	0	0	0	0	L	10-36
01/03	Browns	S	2	1	1	0.0	0.0	0	0	0	0	0	0	0	0	0	0	0	0	0	0	0	0	0	0	0	W	26-14
01/09	at Ravens	S	5	5	0	0.0	0.0	0	0	0	1	0	0	0	1	0	0	0	0	0	0	0	0	0	0	0	W	16-13+
2021 TO	TALS	16-16	52	44	8	0.0	0.0	4	13	0	2	4	4	0	6	1	0	0	0	0	0	0	0	0	0	0	9-7-1	

2020 GAME-BY-GAME REGULAR-SEASON STATISTICS (STEELERS)

						T/	CKLE	S			- II	ITERC	EPTI	ONS			0. F	UMB				ST			MIS	C		
DATE	OPPONENT	P/S	TK	S	Α	SK	YDS	TFL	YDS	QBH	NO	YDS	LG	TD	PD	FF	FR	TD	YDS	TK	S	Α	FF	FR	S	Α	W/L	SCORE
09/14	at Giants	P	1	0	1	0.0	0.0	0	0	0	0	0	0	0	0	0	0	0	0	0	0	0	0	0	0	0	W	26-16
09/20	Broncos	P	1	0	1	0.0	0.0	0	0	0	0	0	0	0	0	0	0	0	0	0	0	0	0	0	0	0	W	26-21
09/27	Texans	P	0	0	0	0.0	0.0	0	0	0	0	0	0	0	0	0	0	0	0	0	0	0	0	0	0	0	W	28-21
10/11	Eagles	P	0	0	0	0.0	0.0	0	0	0	0	0	0	0	0	0	0	0	0	0	0	0	0	0	0	0	W	38-29
10/18	Browns	P	2	2	0	1.0	0.0	0	0	0	1	0	0	0	1	0	0	0	0	0	0	0	0	0	0	0	W	38-7
10/25	at Titans	P	4	4	0	0.0	0.0	0	0	0	0	0	0	0	2	0	0	0	0	0	0	0	0	0	0	0	W	27-24
11/01	at Ravens	P	2	2	0	0.0	0.0	0	0	0	0	0	0	0	0	1	0	0	0	0	0	0	0	0	0	0	W	28-24
11/08	at Cowboys	S	3	3	0	0.0	0.0	0	0	0	0	0	0	0	0	1	0	0	0	1	1	0	0	0	0	0	W	24-19
11/15	Bengals	S	4	4	0	0.0	0.0	1	4	0	0	0	0	0	0	1	0	0	0	0	0	0	0	0	0	0	W	36-10
11/22	at Jaguars	P	3	2	1	0.0	0.0	0	0	0	0	0	0	0	1	0	0	0	0	0	0	0	0	0	0	0	W	27-3
12/02	Ravens	P	1	1	0	0.0	0.0	0	0	0	0	0	0	0	0	0	0	0	0	0	0	0	0	0	0	0	W	19-14
12/07	Football Team	S	3	3	0	0.0	0.0	0	0	0	0	0	0	0	1	0	0	0	0	0	0	0	0	0	0	0	L	17-23
12/13	at Bills	S	2	2	0	0.0	0.0	0	0	0	0	0	0	0	2	0	1	0	0	0	0	0	0	0	0	0	L	15-26
12/21	at Bengals	P	0	0	0	0.0	0.0	0	0	0	0	0	0	0	1	0	0	0	0	0	0	0	0	0	0	0	L	17-27
12/27	Colts	S	1	1	0	0.0	0.0	0	0	0	0	0	0	0	0	0	0	0	0	0	0	0	0	0	0	0	W	28-24
01/03	at Browns	S	2	2	0	0.0	0.0	0	0	0	0	0	0	0	0	0	0	0	0	0	0	0	0	0	0	0	L	22-24
2020 TO	TALS	16-6	29	26	3	1.0	0.0	1	4	0	1	0	0	0	8	3	1	0	0	1	1	0	0	0	0	0	12-4	

2019 GAME-BY-GAME REGULAR-SEASON STATISTICS (STEELERS)


																	•		•									
						T/	CKLE	S			IN	TERC	EPTI	ONS			0. F	UMB				ST			MIS	C		
DATE	OPPONENT	P/S	TK	S	Α	SK	YDS	TFL	YDS	QBH	NO	YDS	LG	TD	PD	FF	FR	TD	YDS	TK	S	Α	FF	FR	S	Α	W/L	SCORE
09/08	at Patriots	P	1	1	0	0.0	0.0	0	0	0	0	0	0	0	0	0	0	0	0	0	0	0	0	0	0	0	L	3-33
09/15	Seahawks	P	3	3	0	0.0	0.0	1	1	0	0	0	0	0	0	0	0	0	0	0	0	0	0	0	0	0	L	26-28
09/22	at 49ers	P	0	0	0	0.0	0.0	0	0	0	0	0	0	0	0	0	0	0	0	0	0	0	0	0	0	0	L	20-24
09/30	Bengals	P	2	1	1	0.0	0.0	0	0	0	0	0	0	0	1	0	0	0	0	0	0	0	0	0	0	0	W	27-3
10/06	Ravens	P	0	0	0	0.0	0.0	0	0	0	0	0	0	0	1	0	0	0	0	0	0	0	0	0	0	0	L	23-26+
10/13	at Chargers	P	1	1	0	0.0	0.0	0	0	0	1	26	26	0	3	0	0	0	0	0	0	0	0	0	0	0	W	24-17
10/28	Dolphins	P	0	0	0	0.0	0.0	0	0	0	0	0	0	0	0	0	0	0	0	0	0	0	0	0	0	0	W	27-14
11/03	Colts	P	1	1	0	0.0	0.0	0	0	0	0	0	0	0	0	0	0	0	0	0	0	0	0	0	0	0	W	26-24
11/10	Rams	P	2	1	1	0.0	0.0	0	0	0	0	0	0	0	0	0	0	0	0	0	0	0	0	0	0	0	W	17-12
11/14	at Browns	P	1	1	0	0.0	0.0	0	0	0	0	0	0	0	0	0	0	0	0	0	0	0	0	0	0	0	L	7-21
11/24	at Bengals	P	1	0	1	0.0	0.0	0	0	0	0	0	0	0	0	0	0	0	0	0	0	0	0	0	0	0	W	16-10
12/01	Browns	P	1	1	0	1.0	1.0	1	1	1	0	0	0	0	0	0	0	0	0	0	0	0	0	0	0	0	W	20-13
12/08	at Cardinals	P	1	1	0	0.0	0.0	0	0	0	0	0	0	0	0	0	0	0	0	0	0	0	0	0	0	0	W	23-17
12/15	Bills	P	1	1	0	0.0	0.0	0	0	0	0	0	0	0	0	0	0	0	0	0	0	0	0	0	0	0	L	10-17
12/22	at Jets	P	0	0	0	0.0	0.0	0	0	0	0	0	0	0	0	0	0	0	0	0	0	0	0	0	0	0	L	10-16
12/29	at Ravens	Р	1	1	0	0.0	0.0	0	0	0	0	0	0	0	0	0	0	0	0	0	0	0	0	0	0	0	L	10-28
2019 TO	TALS	16-0	16	13	3	1.0	1.0	2	2	1	1	26	26	0	5	0	0	0	0	0	0	0	0	0	0	0	8-8	

+ - Overtime

						I A	CKLE	5			IN	IEKC	EPII	UNS			U. FI	NMR				51			MIS	U		
DATE	OPPONENT	P/S	TK	S	Α	SK	YDS	TFL	YDS	QBH	NO	YDS	LG	TD	PD	FF	FR	TD	YDS	TK	S	Α	FF	FR	S	Α	W/L	SCORE
09/09	at Browns	Р	2	2	0	0.0	0.0	0	0	0	1	0	0	0	2	0	0	0	0	0	0	0	0	0	0	0	T	21-21
09/16	Chiefs	S	2	2	0	0.0	0.0	0	0	0	0	0	0	0	0	0	0	0	0	1	1	0	1	0	0	0	L	37-42
09/24	at Buccaneers	P	0	0	0	0.0	0.0	0	0	0	0	0	0	0	0	0	0	0	0	0	0	0	0	0	0	0	W	30-27
09/30	Ravens	P	3	3	0	0.0	0.0	0	0	0	0	0	0	0	0	0	0	0	0	0	0	0	0	0	0	0	L	14-26
10/07	Falcons	P	4	4	0	0.0	0.0	0	0	0	0	0	0	0	0	0	0	0	0	1	1	0	0	0	0	0	W	41-17
10/14	at Bengals	P	5	5	0	0.0	0.0	0	0	0	0	0	0	0	1	0	0	0	0	0	0	0	0	0	0	0	W	28-21
10/28	Browns	P	0	0	0	0.0	0.0	0	0	0	0	0	0	0	0	0	0	0	0	0	0	0	0	0	0	0	W	33-18
11/04	at Ravens	P	0	0	0	0.0	0.0	0	0	0	0	0	0	0	0	0	0	0	0	0	0	0	0	0	0	0	W	23-16
11/08	Panthers	P	0	0	0	0.0	0.0	0	0	0	0	0	0	0	0	0	0	0	0	0	0	0	0	0	0	0	W	52-21
11/18	at Jaguars	P	0	0	0	0.0	0.0	0	0	0	0	0	0	0	0	0	0	0	0	0	0	0	0	0	0	0	W	20-16
11/25	at Broncos	P	0	0	0	0.0	0.0	0	0	0	0	0	0	0	0	0	0	0	0	0	0	0	0	0	0	0	L	17-24
12/02	Chargers											- 1	NAC'	TIVE													L	30-33
12/09	at Raiders	P	0	0	0	0.0	0.0	0	0	0	0	0	0	0	0	0	0	0	0	0	0	0	0	0	0	0	L	21-24
12/16	Patriots	P	2	1	1	0.0	0.0	0	0	0	0	0	0	0	0	0	0	0	0	0	0	0	0	0	0	0	W	17-10
12/23	at Saints	P	0	0	0	0.0	0.0	0	0	0	0	0	0	0	0	0	0	0	0	0	0	0	0	0	0	0	L	28-31
12/30	Bengals	Р	1	1	0	0.0	0.0	0	0	2	0	0	0	0	0	0	0	0	0	1	0	1	0	0	0	0	W	16-13
2018 TO	TALS	15-1	19	18	1	0.0	0.0	0	0	2	1	0	0	0	3	0	0	0	0	3	2	1	1	0	0	0	9-6-1	

						T	ACKL	ES			ı	NTERC	EPT	ONS			0. F	UMB				ST			MIS	C		
DATE	OPPONENT	P/S	TK	S	Α	SK	YDS	TFL	YDS	QBH	NO	YDS	LG	TD	PD	FF	FR	TD	YDS	TK	S	Α	FF	FR	S	Α	W/L	SCORE
11/26	Packers										DID	NOT	PLAY	(NOI	N-IN	JURY)										W	31-28
12/04	at Bengals	P	(0	0	0.0	0.0	0	0	0	0	0	0	0	1	0	0	0	0	0	0	0	0	0	0	0	W	23-20
12/10	Ravens	P	2	2	0	0.0	0.0	0	0	0	0	0	0	0	0	0	0	0	0	0	0	0	0	0	0	0	W	39-38
12/17	Patriots	S	3	2	. 1	0.0	0.0	0	0	0	0	0	0	0	0	0	0	0	0	0	0	0	0	0	0	0	L	24-27
12/25	at Texans	P	(0	0	0.0	0.0	0	0	0	0	0	0	0	0	0	0	0	0	0	0	0	0	0	0	0	W	34-6
12/31	Browns	P	0	0	0	0.0	0.0	0	0	0	0	0	0	0	0	0	0	0	0	0	0	0	0	0	0	0	W	28-24
2017 TO	TALS	5-1	5	4	- 1	0.0	0.0	0	0	0	0	0	0	0	1	0	0	0	0	0	0	0	0	0	0	0	5-1	





HEIGHT: 6-2 WEIGHT: 220 COLLEGE: North Carolina BORN: August 20, 1994

BIRTHPLACE Mentor, OH HOW ACQUIRED: UFA '22



COMMUNITY

- Pledged \$10,000 to Allen Robinson's Within Reach Foundation
 Serves on the Pittsburgh Steelers Social Justice Committee

REGULAR SEASON COMPARISON: PASSING - PHILADELPHIA EAGLES

DATE OPP	W/L	GP/GS	С	ATT	YDS.	AVG.	TD	LG	INT	SK	SKYD	RTG
11/26/17 CHI @ PHI	L	S	17	33	147	4.5	0	19	2	2	13	38.3
11/3/19 CHI @ PHI	L	S	10	21	125	6.0	0	53	0	3	23	66.6
TOTALS	0/2	2/2	27	54	272	5.0	0	53	2	5	36	

POSTSEASON COMPARISON: PASSING - PHILADELPHIA EAGLES

DATE	OPP	W/L	GP/GS	С	ATT	YDS.	AVG.	TD	LG	INT	SK	SKYD	RTG
1/6/19	CHI vs. PHI	L	S	26	43	303	7.0	1	45	0	2	12	89.6
TOTALS		0/1	1/1	26	43	303	7.0	1	45	0	2	12	

			N	IITCH TRUE	SISKY'S NF	L REGULA	R SEASON P	PASSING S	TATISTIC	S				
DATE	TEAM	GP	GS	ATT.	CMP.	PCT.	YDS	AVG.	TD	INT.	LG	SK	LST	RATE
2017	Bears	12	12	330	196	59.4	2,193	6.6	7	7	70	31	196	77.5
2018	Bears	14	14	434	289	66.6	3,223	7.4	24	12	70t	24	143	95.4
2019	Bears	15	15	516	326	63.2	3,138	6.1	17	10	53	38	234	83.0
2020	Bears	10	9	297	199	67.0	2.055	6.9	16	8	53	18	125	93.5
2021	Bills	6	0	8	6	75.0	43	5.4	0	1	15	0	0	47.4
2022	Steelers	5	4	128	78	60.9	797	6.2	3	2	45	9	53	80.1
TOTALS	3	62	54	1,713	1,094	63.9	11,449	6.7	67	40	70T	120	751	86.5

				MITCH TR	UBISKY'S I	NFL POSTS	EASON PA	ASSING STA	TISTICS					
DATE	TEAM	GP	GS	ATT.	CMP.	PCT.	YDS	AVG.	TD	INT.	LG	SK	LST	RATE
2018	Bears	1	1	43	26	60.5	303	7.0	1	0	45	2	12	89.6
2020	Bears	1	1	29	19	65.5	199	6.9	1	0	28	1	8	96.8
2021	Bills	1	0	0	0	0.0	0	0.0	0	0	0	0	0	0.0
TOTALS	3	3	2	72	45	62.5	502	7.0	2	0	45	3	20	92.5

			N	MITCH TRUBISKY'S NFL REGULAR SEASON RUSHING	STATISTICS	
DATE	TEAM	NO.	YDS.	AVG.	LG	TD
2017	Bears	41	248	6.0	46	2
2018	Bears	68	421	6.2	39	3
2019	Bears	48	193	4.0	23t	2
2020	Bears	33	195	5.9	45	1
2021	Bills	13	24	1.8	22	1
2022	Steelers	13	29	2.2	9	1
TOTALS	3	216	1,110	5.1	46	10

				MITCH TRUBISKY'S NFL POSTSEASON RUSHING S	TATISTICS	
DATE	TEAM	NO.	YDS.	AVG.	LG	TD
2018	Bears	3	9	3.0	6	0
2020	Bears	3	10	3.3	7	0
2021	Bills	3	-2	-0.7	0	0
TOTALS	S	9	17	1.9	7	0

			MITC	H TRUBI	SKY'S N	IFL REG	ULAR SE	ASON I	PASSI	NG/Rl	JSHIN	G STAI	ISTIC	5					
								PASSI	NG							RU:	SHING		
DATE																YDS.	AVG.	LG	TD
2017	Bears	12	12	330	196	59.4	2,193	6.6	7	7	70	31	196	77.5	41	248	6.0	46	2
2018	Bears	14	14	434	289	66.6	3,223	7.4	24	12	70t	24	143	95.4	68	421	6.2	39	3
2019	Bears	15	15	516	326	63.2	3,138	6.1	17	10	53	38	234	83.0	48	193	4.0	23t	2
2020	Bears	10	9	297	199	67.0	2,055	6.9	16	8	53	18	125	93.5	33	195	5.9	45	1
2021	Bills	6	0	8	6	75.0	43	5.4	0	1	15	0	0	47.4	13	24	1.8	22	1
2022	Steelers	5	4	128	78	60.9	797	6.2	3	2	45	9	53	80.1	13	29	2.2	9	1
TOTALS	3	62	54	1,713	1,094	63.9	11,449	6.7	67	40	70T	120	751	86.5	216	1,110	5.1	46	10

			MI	ITCH TRU	IBISKY'S	S NFL P	OSTSEA	SON PA	ISSIN	G/RUS	HING	STATI	STICS						
	PASSING RUSHING DATE TEAM GP GS ATT. CMP. PCT. YDS AVG. TD INT. LG SK LST RATE NO. YDS. AVG. LG TD																		
DATE	TEAM	GP	GS	ATT.	CMP.	PCT.	YDS	AVG.	TD	INT.	LG	SK	LST	RATE	NO.	YDS.	AVG.	LG	TD
2018	Bears	1	1	43	26	60.5	303	7.0	1	0	45	2	12	89.6	3	9	3.0	6	0
2020	Bears	1	1	29	19	65.5	199	6.9	1	0	28	1	8	96.8	3	10	3.3	7	0
2021	Bills	1	0	0	0	0.0	0	0.0	0	0	0	0	0	0.0	3	-2	-0.7	0	0
TOTALS	3	3	2	72	45	62.5	502	7.0	2	0	45	3	20	92.5	9	17	1.9	7	0

SINGLE-GAME HIGHS: QUARTERBACK

		•	
Pass Attempts	54 vs. New Orleans Saints, Oct 20, 2019	Passer Rating	154.6 vs. Tampa Bay Buccaneers, Sep 30, 2018
	53 at Green Bay Packers, Dec 15, 2019		148.6 vs. Detroit Lions, Nov 11, 2018
Pass Completions	34 vs. New Orleans Saints, Oct 20, 2019	Rush Attempts	10 vs. Dallas Cowboys, Dec 05, 2019
	33 vs. Green Bay Packers, Jan 03, 2021		10 vs. Minnesota Vikings, Nov 18, 2018
Yards Passing	355 vs. Detroit Lions, Nov 11, 2018	Rushing Yards	81 vs. New England Patriots, Oct 21, 2018
	354 vs. Tampa Bay Buccaneers, Sep 30, 2018		63 vs. Dallas Cowboys, Dec 05, 2019
TD Passes	6 vs. Tampa Bay Buccaneers, Sep 30, 2018	Rushing Average	6.3 vs. Dallas Cowboys, Dec 05, 2019
	3 vs. Houston Texans, Dec 13, 2020		6.3 vs. Cleveland Browns, Dec 24, 2017
	8 more at 3.	Longest Runs	46 at New Orleans Saints, Oct 29, 2017
Long Passes	70t vs. New York Jets, Oct 28, 2018		45 at Atlanta Falcons, Sep 27, 2020
	70 vs. Carolina Panthers, Oct 22, 2017	Rushing TDs	1 vs. Houston Texans, Oct 03, 2021
Completion Percentage	86.2 at San Francisco 49ers, Dec 23, 2018		1 at Jacksonville Jaguars, Dec 27, 2020
	80.6 at Washington Redskins, Sep 23, 2019		7 more at 1.

SINGLE-GAME HIGHS - POSTSEASON: QUARTERBACK

Pass Attempts	43 vs. Philadelphia Eagles, Jan 06, 2019	Completion Percentage	65.5 at New Orleans Saints, Jan 10, 2021
	29 at New Orleans Saints, Jan 10, 2021		60.5 vs. Philadelphia Eagles, Jan 06, 2019
Pass Completions	26 vs. Philadelphia Eagles, Jan 06, 2019	Passer Rating	96.8 at New Orleans Saints, Jan 10, 2021
	19 at New Orleans Saints, Jan 10, 2021		89.6 vs. Philadelphia Eagles, Jan 06, 2019
Yards Passing	303 vs. Philadelphia Eagles, Jan 06, 2019	Rush Attempts	3 vs. New England Patriots, Jan 15, 2022
	199 at New Orleans Saints, Jan 10, 2021		3 at New Orleans Saints, Jan 10, 2021
TD Passes	1 at New Orleans Saints, Jan 10, 2021		3 vs. Philadelphia Eagles, Jan 06, 2019
	1 vs. Philadelphia Eagles, Jan 06, 2019	Rushing Yards	10 at New Orleans Saints, Jan 10, 2021
Long Passes	45 vs. Philadelphia Eagles, Jan 06, 2019		9 vs. Philadelphia Eagles, Jan 06, 2019
	34 vs. Philadelphia Eagles, Jan 06, 2019	Longest Runs	7 at New Orleans Saints, Jan 10, 2021
	31 vs. Philadelphia Eagles, Jan 06, 2019		6 vs. Philadelphia Eagles, Jan 06, 2019
	28 at New Orleans Saints, Jan 10, 2021		4 vs. Philadelphia Eagles, Jan 06, 2019
	27 vs. Philadelphia Eagles, Jan 06, 2019		2 at New Orleans Saints, Jan 10, 2021
			1 at New Orleans Saints, Jan 10, 2021

300-YARD PASSING GAMES (7): REGULAR SEASON

DATE	TEAM	NO.	YDS.	AVG.	LG	TD
12/16/17	at Lions	31	314	10.1	22	1
09/30/18	BUCCANEERS	19	354	18.6	47	6
10/14/18	at Dolphins	22	316	14.4	54	3
10/21/18	PATRIOTS	26	333	12.8	54	2
11/11/18	LIONS	23	355	15.4	55	3
11/28/19	at Lions	29	338	11.7	35	3
12/15/19	at Packers	29	334	11.5	34	1
		3UU-AVBU 1	DASSING CAMES (1) - PO	UN2V4515		

300-YARD PASSING GAMES (1): PUSISEASON

DATE	TEAM	NO.	YDS.	AVG.	LG	TD
01/06/19	EAGLES	26	303	11.7	45	1

							P#	ASSING							RUSHIN	IG			
DATE	OPPONENT	P/S	ATT	CMP	YDS	PCT	Y/A	Y/C	TD	INT	LG	SK/YD	RATE	ATT	YDS	LG	TD	W/L	SCORE
09/11	at Bengals	S	38	21	194	55.3	5.1	9.2	1	0	32	1/2	78.2	3	9	6	0	W	23-20+
09/18	Patriots	S	33	21	168	63.6	5.1	8.0	1	1	23	3/16	73.8	1	7	7	0	L	14-17
09/22	at Browns	S	32	20	207	62.5	6.5	10.4	0	0	36	1/3	81.1	2	7	6	1	L	17-29
10/02	Jets	S	13	7	84	53.8	6.5	12.0	0	1	26	3/26	41.8	1	1	1	0	L	20-24
10/09	at Bills							DID NO	T PLA	ION) Y	N-INJU	RY)						L	3-38
10/16	Buccaneers	P	12	9	144	75.0	12.0	16.0	1	0	45	1/6	142.4	6	5	9	0	W	20-18
10/23	at Dolphins							DID NO	T PLA	ION) Y	N-INJU	RY)						L	10-16
2022 TC	TALS	5-4	128	78	797	60.9	6.2	10.2	3	2	45	9/53	80.1	13	29	9	1	2-5	

							PA	SSING							RUSHIN	IG			
DATE	OPPONENT	P/S	ATT	CMP	YDS	PCT	Y/A	Y/C	TD	INT		SK/YD	RATE	ATT	YDS	LG	TD	W/L	SCORE
09/12	Steelers							DID NO	T PLA	Y (NON	-INJUR	Y)						L	16-23
09/19	at Dolphins	P	0	0	0	0.0	0.0	0.0	0	0	0	0/0	0.0	2	-2	-1	0	W	35-0
09/26	Football Team	P	1	1	1	100.0	1.0	1.0	0	0	1	0/0	79.2	4	19	22	0	W	43-21
10/03	Texans	P	1	1	8	100.0	8.0	8.0	0	0	8	0/0	100.0	4	10	8	1	W	40-0
10/10	at Chiefs							DID NO	T PLA	Y (NON	-INJUR	Y)						W	38-20
10/18	at Titans							DID NO	T PLA	Y (NON	-INJUR	Y)						L	31-34
10/31	Dolphins							DID NO	T PLA	Y (NON	-INJUR	Y)						W	26-11
11/07	at Jaguars								DID N	OT PLA	Y							L	6-9
11/14	at Jets								DID N	OT PLA	Y							W	45-17
11/21	Colts	P	5	3	19	60.0	3.8	6.3	0	1	8	0/0	28.3	0	0	0	0	L	15-41
11/25	at Saints	P	0	0	0	0.0	0.0	0.0	0	0	0	0/0	0.0	0	0	0	0	W	31-6
12/06	Patriots							DID NO	T PLA	Y (NON	-INJUR	Y)						L	10-14
12/12	at Buccaneers							DID NO	T PLA	Y (NON	-INJUR	Y)						L	27-33+
12/19	Panthers							DID NO	T PLA	Y (NON	-INJUR	Y)						W	31-14
12/26	at Patriots							DID NO	T PLA	Y (NON	-INJUR	Y)						W	33-21
01/02	Falcons							DID NO	T PLA	Y (NON	-INJUR	Y)						W	29-15
01/09	Jets	Р	1	1	15	100.0	15.0	15.0	0	0	15	0/0	118.8	3	-3	-1	0	W	27-10
2021 TO	TALS	6-0	8	6	43	75.0	5.4	7.2	0	1	15	0/0	47.4	13	24	22	1	11-6	

^{+ -} Overtime

2020 GAME-BY-GAME REGULAR-SEASON STATISTICS (BEARS)

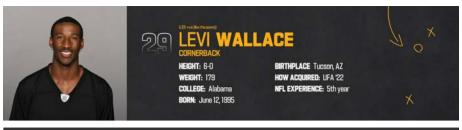
							P/	ASSING							RUSHII	٧G			
DATE	OPPONENT	P/S	ATT	CMP	YDS	PCT	Y/A	Y/C	TD	INT	LG	SK/YD	RATE	ATT	YDS	LG	TD	W/L	SCORE
09/13	at Lions	S	36	20	242	55.6	6.7	12.1	3	0	27t	1/28	104.2	3	26	20	0	W	27-23
09/20	Giants	S	28	18	190	64.3	6.8	10.6	2	2	28t	4/21	78.0	4	16	12	0	W	17-13
09/27	at Falcons	S	22	13	128	59.1	5.8	9.8	1	1	19	2/9	71.8	1	45	45	0	W	30-26
10/04	Colts							DID NO	OT PLA	Y (NO	N-INJL	JRY)						L	11-19
10/08	Buccaneers							DID NO	OT PLA	Y (NO	N-INJL	JRY)						W	20-19
10/18	at Panthers							DID NO	OT PLA	Y (NO	N-INJL	JRY)						W	23-16
10/26	at Rams							DID NO	OT PLA	Y (NO	N-INJL	JRY)						L	10-24
11/01	Saints	P	0	0	0	0.0	0.0	0.0	0	0	0	0/0	0.0	1	3	3	0	L	23-26+
11/08	at Titans							(ANI NC	CTIVE	LIST							L	17-24
11/16	Vikings							(ANI NC	CTIVE	LIST							L	13-19
11/29	at Packers	S	46	26	242	56.5	5.3	9.3	3	2	20	3/13	74.7	3	10	11	0	L	25-41
12/06	Lions	S	34	26	267	76.5	7.9	10.3	1	0	21	2/18	108.3	3	6	3	0	L	30-34
12/13	Texans	S	33	24	267	72.7	8.1	11.1	3	0	35	3/26	126.7	4	23	9	0	W	36-7
12/20	at Vikings	S	21	15	202	71.4	9.6	13.5	1	1	35	1/4	97.7	8	34	8	0	W	33-27
12/27	at Jaguars	S	35	24	265	68.6	7.6	11.0	2	1	30	1/2	97.9	2	10	6t	1	W	41-17
01/03	Packers	S	42	33	252	78.6	6.0	7.6	0	1	53	1/4	81.7	4	22	13	0	L	16-35
2020 TC	TALS	10-9	297	199	2,055	67.0	6.9	10.3	16	8	53	18/125	93.5	33	195	45	1	8-8	
	200																		

2019 GAME-BY-GAME REGULAR-SEASON STATISTICS (BEARS)

							P.A	SSING							RUSHII	NG			
DATE	OPPONENT	P/S	ATT	CMP	YDS	PCT	Y/A	Y/C	TD	INT	LG	SK/YD	RATE	ATT	YDS	LG	TD	W/L	SCORE
09/05	Packers	S	45	26	228	57.8	5.1	8.8	0	1	27	5/20	62.1	3	11	7	0	L	3-10
09/15	at Broncos	S	27	16	120	59.3	4.4	7.5	0	0	25	0/0	70.0	1	8	8	0	W	16-14
09/23	at Redskins	S	31	25	231	80.6	7.5	9.2	3	1	36t	3/23	116.5	1	2	2	0	W	31-15
09/29	Vikings	S	3	2	9	66.7	3.0	4.5	0	0	6	0/0	70.1	0	0	0	0	W	16-6
10/06	at Raiders								IN	ACTIVI	Ε							L	21-24
10/20	Saints	S	54	34	251	63.0	4.6	7.4	2	0	28	2/16	86.3	0	0	0	0	L	25-36
10/27	Chargers	S	35	23	253	65.7	7.2	11.0	0	1	35	4/27	75.1	4	10	11	0	L	16-17
11/03	at Eagles	S	21	10	125	47.6	6.0	12.5	0	0	53	3/23	66.6	2	15	8	0	L	14-22
11/10	Lions	S	23	16	173	69.6	7.5	10.8	3	0	33	5/28	131.0	3	8	3	0	W	20-13
11/17	at Rams	S	43	24	190	55.8	4.4	7.9	1	1	19	1/2	65.1	1	4	4	0	L	7-17
11/24	Giants	S	41	25	278	61.0	6.8	11.1	1	2	49	2/8	69.0	7	18	12	1	W	19-14
11/28	at Lions	S	38	29	338	76.3	8.9	11.7	3	1	35	1/7	118.1	4	4	2	0	W	24-20
12/05	Cowboys	S	31	23	244	74.2	7.9	10.6	3	1	33	2/13	115.5	10	63	23t	1	W	31-24
12/15	at Packers	S	53	29	334	54.7	6.3	11.5	1	2	34	3/15	64.5	4	29	9	0	L	13-21
12/22	Chiefs	S	34	18	157	52.9	4.6	8.7	0	0	20	3/24	65.4	6	20	8	0	L	3-26
12/29	at Vikings	S	37	26	207	70.3	5.6	8.0	0	0	32	4/28	84.0	2	1	1	0	W	21-19
2019 TO	TALS	15-15	516	326	3,138	63.2	6.1	9.6	17	10	53	38/234	83.0	48	193	23T	2	8-8	

								1001110							KOO! III	••			
DATE	OPPONENT	P/S	ATT	CMP	YDS	PCT	Y/A	Y/C	TD	INT	LG	SK/YD	RATE	ATT	YDS	LG	TD	W/L	SCORE
09/09	at Packers	S	35	23	171	65.7	4.9	7.4	0	0	33	4/16	77.2	7	32	9	1	L	23-24
09/17	Seahawks	S	34	25	200	73.5	5.9	8.0	2	2	18	2/15	83.0	5	24	17	0	W	24-17
09/23	at Cardinals	S	35	24	220	68.6	6.3	9.2	0	1	39	3/26	73.5	2	8	7	0	W	16-14
09/30	Buccaneers	S	26	19	354	73.1	13.6	18.6	6	0	47	1/10	154.6	3	53	26	0	W	48-10
10/14	at Dolphins	S	31	22	316	71.0	10.2	14.4	3	1	54	2/13	122.5	8	47	28	0	L	28-31+
10/21	Patriots	S	50	26	333	52.0	6.7	12.8	2	2	54	2/14	69.8	6	81	39	1	L	31-38
10/28	Jets	S	29	16	220	55.2	7.6	13.8	2	0	70t	2/4	102.7	6	51	13	0	W	24-10
11/04	at Bills	S	20	12	135	60.0	6.8	11.3	1	1	26	1/9	76.0	1	6	6	0	W	41-9
11/11	Lions	S	30	23	355	76.7	11.8	15.4	3	0	55	1/7	148.6	3	18	8	1	W	34-22
11/18	Vikings	S	31	20	165	64.5	5.3	8.3	1	2	18t	1/5	61.9	10	43	13	0	W	25-20
11/22	at Lions									ACTIVE								W	23-16
12/02	at Giants								IN	ACTIVE								L	27-30+
12/09	Rams	S	30	16	110	53.3	3.7	6.9	1	3	17	1/10	33.3	6	23	13	0	W	15-6
12/16	Packers	S	28	20	235	71.4	8.4	11.8	2	0	30	1/3	120.4	3	16	14	0	W	24-17
12/23	at 49ers	S	29	25	246	86.2	8.5	9.8	1	0	43	3/11	113.5	5	3	3	0	W	14-9
12/30	at Vikings	S	26	18	163	69.2	6.3	9.1	0	0	40	0/0	85.9	3	16	12	0	W	24-10
2018 TO	TALS	14-14	434	289	3,223	66.6	7.4	11.2	24	12	70T	24/143	95.4	68	421	39	3	12-4	
+ - Overtin	ne																		

							P.A			RUSHII	NG								
DATE	OPPONENT	P/S	ATT	CMP	YDS	PCT	Y/A	Y/C	TD	INT	LG	SK/YD	RATE	ATT	YDS	LG	TD	W/L	SCORE
09/10	Falcons							DID NO	T PLA	Y (NO	N-INJU	RY)						L	17-23
09/17	at Buccaneers							DID NO	T PLA	Y (NO	N-INJU	RY)						L	7-29
09/24	Steelers							DID NO	T PLA	Y (NO	N-INJU	RY)						W	23-17+
09/28	at Packers							DID NO	T PLA	Y (NO	N-INJU	RY)						L	14-35
10/09	Vikings	S	25	12	128	48.0	5.1	10.7	1	1	20t	1/7	60.1	3	22	13	0	L	17-20
10/15	at Ravens	S	16	8	113	50.0	7.1	14.1	1	0	27t	4/23	94.0	4	32	19	0	W	27-24+
10/22	Panthers	S	7	4	107	57.1	15.3	26.8	0	0	70	4/22	101.8	5	3	7	0	W	17-3
10/29	at Saints	S	32	14	164	43.8	5.1	11.7	0	- 1	45	2/14	46.9	3	53	46	0	L	12-20
11/12	Packers	S	35	21	297	60.0	8.5	14.1	1	0	46t	5/29	97.0	0	0	0	0	L	16-23
11/19	Lions	S	30	18	179	60.0	6.0	9.9	1	0	22	1/3	88.1	6	53	19	0	L	24-27
11/26	at Eagles	S	33	17	147	51.5	4.5	8.6	0	2	19	2/13	38.3	4	12	11	0	L	3-31
12/03	49ers	S	15	12	102	80.0	6.8	8.5	1	0	21	2/17	117.2	4	19	9	0	L	14-15
12/10	at Bengals	S	32	25	271	78.1	8.5	10.8	1	0	36	2/21	112.4	2	5	4t	1	W	33-7
12/16	at Lions	S	46	31	314	67.4	6.8	10.1	1	3	22	2/8	66.8	2	3	5	0	L	10-20
12/24	Browns	S	23	14	193	60.9	8.4	13.8	0	0	40	5/32	87.8	7	44	14	1	W	20-3
12/31	at Vikings	S	36	20	178	55.6	4.9	8.9	0	0	30	1/7	69.0	1	2	2	0	L	10-23
2017 TO	OTALS	12-12	330	196	2.193	59.4	6.6	11.2	7	7	70	31/196	77.5	41	248	46	2	5-11	



COMMUNITY

- ♦ Hosts a golf tournament to raise funds for his foundation
- ◆ Volunteered at Buffalo City Mission, a shelter that provides shelter, hot meals, counseling and recuperative care to the homeless by serving meals.
- Reads to children at daycares and centers
- Levi Wallace Foundation: Helping to bridge the gap in marginalized communities by providing the youth with impactful opportunities, resources, and
 programs that will not only maximize their potential, but directly highlight their growth.

REGULAR SEASON COMPARISON: DEFENSIVE - PHILADELPHIA EAGLES

			1	TACKLES									MISC	
DATE OPP	W/L	GP/GS	TOT	SOLO	ASST	SACK	YDS.	INT	TFL	PD	QBH	TD	FF	FR
10/27/19 BUF vs. PHI	L	S	4	4	0	0.0	0.0	0	1	1	0	0	0	0
TOTALS	0/1	1/1	4	4	0	0.0	0.0	0	1	1	0	0	0	0

				LEVI	WAL	LACI	E'S N	FL RE	GULA	IR SE	ASON	DEFE	NSIV	E ST	ATIS	TICS											
							TAC	KLES				ll ll	NTERC	EPTI	ONS			0. F	JMB				ST			MIS	SC
DATE TEAM GP GS TK S A IFFL YDS SK YDS QBH NO YDS LG TD PD FF FR TD YDS TK S A FF FR S 2018 Bills 7 7 37 24 13 1 1 0.0 0.0 1 0 0 0 0 3 0 0 0 0 0 0 0 0 0 0 0															Α												
2018	Bills	7	7	37	24	13	1	1	0.0	0.0	1	0	0	0	0	3	0	0	0	0	0	0	0	0	0	0	0
2019	Bills	16	16	76	66	10	4	4	0.0	0.0	0	2	2	2	0	9	0	0	0	0	0	0	0	0	0	0	0
2020	Bills	12	12	48	34	14	1	2	0.0	0.0	1	2	0	0	0	8	0	0	0	0	0	0	0	0	0	0	0
2021	Bills	17	17	58	47	11	1	4	0.0	0.0	0	2	29	15	0	10	0	1	0	0	0	0	0	0	0	0	0
2022	Steelers	6	3	16	10	6	0	0	0.0	0.0	0	1	0	0	0	4	0	0	0	0	0	0	0	0	0	0	0
NFL TO	TALS	58	55	235	181	54	7	11	0.0	0.0	2	7	31	15	0	34	0	1	0	0	0	0	0	0	0	0	0

				١	LEVI	WA	LLACI	E'S NF	L PO	STSEA	SON I	DEFE	NSIVE	STA	TIST	ICS											
							TA	CKLES	S			I	NTERO	EPTI	ONS			0. F	UMB				ST			MI:	SC
DATE	TEAM	GP	GS	TK	S	Α	TFL	YDS	SK	YDS	QBH	NO	YDS	LG	TD	PD	FF	FR	TD	YDS	TK	S	Α	FF	FR	S	Α
2019	Bills	0	0	0	0	0	0	0	0.0	0.0	0	0	0	0	0	0	0	0	0	0	0	0	0	0	0	0	0
2020	Bills	3	3	12	8	4	2	11	1.0	11.0	1	0	0	0	0	0	1	0	0	0	0	0	0	0	0	0	0
2021	Bills	2	2	11	8	3	1	2	0.0	0.0	0	1	0	0	0	1	0	0	0	0	0	0	0	ol	0	0	0
NFL TO	TALS	5	5	23	16	7	3	13	1.0	11.0	1	1	0	0	0	1	1	0	0	0	0	0	0	0	0	0	0

SINGLE-GAME HIGHS: DEFENSIVE

Total Tackles	10 at San Francisco 49ers, Dec 07, 2020	Tackles For Loss	1 at Jacksonville Jaguars, Nov 07, 2021
	10 at Miami Dolphins, Sep 20, 2020		1 vs. New York Jets, Sep 13, 2020
Solo Tackles	8 at New York Giants, Sep 15, 2019		5 more at 1.
	7 at San Francisco 49ers, Dec 07, 2020	Interceptions	1 at Buffalo Bills, Oct 09, 2022
	3 more at 7.		1 at New York Jets, Nov 14, 2021
Passes Defensed	3 vs. Pittsburgh Steelers, Dec 13, 2020		5 more at 1.
	2 at Buffalo Bills, Oct 09, 2022	Interception Return Yards	15 at New York Jets, Nov 14, 2021
	2 more at 2.		14 at Miami Dolphins, Sep 19, 2021
Fumble Recoveries	1 at Jacksonville Jaguars, Nov 07, 2021		

SINGLE-GAME HIGHS - POSTSEASON: DEFENSIVE

Total Tackles	6 at Kansas City Chiefs, Jan 23, 2022	Forced Fumbles	1 vs. Indianapolis Colts, Jan 09, 2021
	6 vs. Baltimore Ravens, Jan 16, 2021	Tackles For Loss	1 at Kansas City Chiefs, Jan 23, 2022
	5 vs. New England Patriots, Jan 15, 2022		1 vs. Baltimore Ravens, Jan 16, 2021
	3 at Kansas City Chiefs, Jan 24, 2021		1 vs. Indianapolis Colts, Jan 09, 2021
	3 vs. Indianapolis Colts, Jan 09, 2021	Interceptions	1 vs. New England Patriots, Jan 15, 2022
Solo Tackles	4 at Kansas City Chiefs, Jan 23, 2022		
	4 vs. New England Patriots, Jan 15, 2022		
	3 vs. Baltimore Ravens, Jan 16, 2021		
	3 vs. Indianapolis Colts, Jan 09, 2021		
	2 at Kansas City Chiefs, Jan 24, 2021		
Sacks	1.0 vs. Baltimore Ravens, Jan 16, 2021		
Passes Defensed	1 vs. New England Patriots, Jan 15, 2022		

	TACKLES										- 11	ITERC	EPTI	ONS			0. F	UMB				ST			MIS	C		
DATE	OPPONENT	P/S	TK	S	Α	SK	YDS	TFL	YDS	QBH	NO	YDS	LG	TD	PD	FF	FR	TD	YDS	TK	S	Α	FF	FR	S	Α	W/L	SCORE
09/11	at Bengals	P	3	2	1	0.0	0.0	0	0	0	0	0	0	0	1	0	0	0	0	0	0	0	0	0	0	0	W	23-20+
09/18	Patriots	P	1	1	0	0.0	0.0	0	0	0	0	0	0	0	0	0	0	0	0	0	0	0	0	0	0	0	L	14-17
09/22	at Browns	P	3	2	1	0.0	0.0	0	0	0	0	0	0	0	1	0	0	0	0	0	0	0	0	0	0	0	L	17-29
10/02	Jets	S	3	1	2	0.0	0.0	0	0	0	0	0	0	0	0	0	0	0	0	0	0	0	0	0	0	0	L	20-24
10/09	at Bills	S	3	2	1	0.0	0.0	0	0	0	1	0	0	0	2	0	0	0	0	0	0	0	0	0	0	0	L	3-38
10/16	Buccaneers											II NO	IAC1	IVE I	LIST												W	20-18
10/23	at Dolphins	S	3	2	1	0.0	0.0	0	0	0	0	0	0	0	0	0	0	0	0	0	0	0	0	0	0	0	L	10-16
2022 TO	TALC	6-2	16	10	6	0.0	0.0	n	0	n	1	0	n	n	4	n	0	0	n	0	n	n	n	n	n	n l	2-5	

^{+ -} Overtime

2021 GAME-BY-GAME REGULAR-SEASON STATISTICS (BILLS)

						TA	CKLE	S			IN	TERC	EPT	ONS			0. F	UMB				ST			MISC	;		
DATE	OPPONENT	P/S	TK	S	Α	SK	YDS	TFL	YDS	QBH	NO	YDS	LG	TD	PD	FF	FR	TD	YDS	TK	S	Α	FF	FR	S	Α	W/L	SCORE
09/12	Steelers	S	4	4	0	0.0	0.0	0	0	0	0	0	0	0	1	0	0	0	0	0	0	0	0	0	0	0	L	16-23
09/19	at Dolphins	S	2	2	0	0.0	0.0	0	0	0	1	14	14	0	2	0	0	0	0	0	0	0	0	0	0	0	W	35-0
09/26	Football Team	S	2	2	0	0.0	0.0	0	0	0	0	0	0	0	0	0	0	0	0	0	0	0	0	0	0	0	W	43-21
10/03	Texans	S	2	2	0	0.0	0.0	0	0	0	0	0	0	0	1	0	0	0	0	0	0	0	0	0	0	0	W	40-0
10/10	at Chiefs	S	6	5	- 1	0.0	0.0	0	0	0	0	0	0	0	0	0	0	0	0	0	0	0	0	0	0	0	W	38-20
10/18	at Titans	S	3	3	0	0.0	0.0	0	0	0	0	0	0	0	1	0	0	0	0	0	0	0	0	0	0	0	L	31-34
10/31	Dolphins	S	5	5	0	0.0	0.0	0	0	0	0	0	0	0	1	0	0	0	0	0	0	0	0	0	0	0	W	26-11
11/07	at Jaguars	S	7	6	1	0.0	0.0	1	4	0	0	0	0	0	1	0	1	0	0	0	0	0	0	0	0	0	L	6-9
11/14	at Jets	S	2	2	0	0.0	0.0	0	0	0	1	15	15	0	1	0	0	0	0	0	0	0	0	0	0	0	W	45-17
11/21	Colts	S	4	3	1	0.0	0.0	0	0	0	0	0	0	0	0	0	0	0	0	0	0	0	0	0	0	0	L	15-41
11/25	at Saints	S	3	1	2	0.0	0.0	0	0	0	0	0	0	0	0	0	0	0	0	0	0	0	0	0	0	0	W	31-6
12/06	Patriots	S	3	1	2	0.0	0.0	0	0	0	0	0	0	0	0	0	0	0	0	0	0	0	0	0	0	0	L	10-14
12/12	at Buccaneers	S	2	1	1	0.0	0.0	0	0	0	0	0	0	0	0	0	0	0	0	0	0	0	0	0	0	0	L	27-33+
12/19	Panthers	S	4	4	0	0.0	0.0	0	0	0	0	0	0	0	1	0	0	0	0	0	0	0	0	0	0	0	W	31-14
12/26	at Patriots	S	1	1	0	0.0	0.0	0	0	0	0	0	0	0	0	0	0	0	0	0	0	0	0	0	0	0	W	33-21
01/02	Falcons	S	5	3	2	0.0	0.0	0	0	0	0	0	0	0	1	0	0	0	0	0	0	0	0	0	0	0	W	29-15
01/09	Jets	S	3	2	1	0.0	0.0	0	0	0	0	0	0	0	0	0	0	0	0	0	0	0	0	0	0	0	W	27-10
2021 TC	TALS	17-17	58	47	11	0.0	0.0	1	4	0	2	29	15	0	10	0	1	0	0	0	0	0	0	0	0	0	11-6	

+ - Overtime

2020 GAME-BY-GAME REGULAR-SEASON STATISTICS (BILLS)

						TA	CKLE	S			- IN	ITERC	EPTI	ONS			0. F	UMB				ST			MIS	C		
DATE	OPPONENT	P/S	TK	S	Α	SK	YDS	TFL	YDS	QBH	NO	YDS	LG	TD	PD	FF	FR	TD	YDS	TK	S	Α	FF	FR	S	Α	W/L	SCORE
09/13	Jets	S	2	2	0	0.0	0.0	1	2	0	0	0	0	0	0	0	0	0	0	0	0	0	0	0	0	0	W	27-17
09/20	at Dolphins	S	10	7	3	0.0	0.0	0	0	0	0	0	0	0	1	0	0	0	0	0	0	0	0	0	0	0	W	31-28
09/27	Rams	S	9	6	3	0.0	0.0	0	0	0	1	0	0	0	1	0	0	0	0	0	0	0	0	0	0	0	W	35-32
10/04	at Raiders	S	1	0	1	0.0	0.0	0	0	0	0	0	0	0	0	0	0	0	0	0	0	0	0	0	0	0	W	30-23
10/13	at Titans											DID	NOT	PLA	·Υ												L	16-42
10/19	Chiefs											DID	NOT	PLA	·Υ												L	17-26
10/25	at Jets											DID	NOT	PLA	·Υ												W	18-10
11/01	Patriots	S	2	2	0	0.0	0.0	0	0	0	0	0	0	0	0	0	0	0	0	0	0	0	0	0	0	0	W	24-21
11/08	Seahawks	S	0	0	0	0.0	0.0	0	0	0	0	0	0	0	1	0	0	0	0	0	0	0	0	0	0	0	W	44-34
11/15	at Cardinals											DID	NOT	PLA	·Υ												L	30-32
11/29	Chargers	S	7	3	4	0.0	0.0	0	0	0	0	0	0	0	0	0	0	0	0	0	0	0	0	0	0	0	W	27-17
12/07	at 49ers	S	10	7	3	0.0	0.0	0	0	1	0	0	0	0	0	0	0	0	0	0	0	0	0	0	0	0	W	34-24
12/13	Steelers	S	1	1	0	0.0	0.0	0	0	0	1	0	0	0	3	0	0	0	0	0	0	0	0	0	0	0	W	26-15
12/19	at Broncos	S	2	2	0	0.0	0.0	0	0	0	0	0	0	0	1	0	0	0	0	0	0	0	0	0	0	0	W	48-19
12/28	at Patriots	S	1	1	0	0.0	0.0	0	0	0	0	0	0	0	1	0	0	0	0	0	0	0	0	0	0	0	W	38-9
01/03	Dolphins	S	3	3	0	0.0	0.0	0	0	0	0	0	0	0	0	0	0	0	0	0	0	0	0	0	0	0	W	56-26
2020 TO	TALS	12-12	48	34	14	0.0	0.0	1	2	1	2	0	0	0	8	0	0	0	0	0	0	0	0	0	0	0	13-3	

						TA	CKLES				IN.	TERC	EPTI	ONS			O. Fl	UMB				ST			MISC			
DATE	OPPONENT	P/S	TK	S	Α	SK	YDS	TFL	YDS	QBH	NO	YDS	LG	TD	PD	FF	FR	TD	YDS	TK	S	Α	FF	FR	S	Α	W/L	SCORE
09/08	at Jets	S	5	4	1	0.0	0.0	0	0	0	0	0	0	0	2	0	0	0	0	0	0	0	0	0	0	0	W	17-16
09/15	at Giants	S	8	8	0	0.0	0.0	0	0	0	0	0	0	0	1	0	0	0	0	0	0	0	0	0	0	0	W	28-14
09/22	Bengals	S	2	2	0	0.0	0.0	0	0	0	0	0	0	0	0	0	0	0	0	0	0	0	0	0	0	0	W	21-17
09/29	Patriots	S	6	4	2	0.0	0.0	0	0	0	0	0	0	0	1	0	0	0	0	0	0	0	0	0	0	0	L	10-16
10/06	at Titans	S	3	2	- 1	0.0	0.0	0	0	0	0	0	0	0	0	0	0	0	0	0	0	0	0	0	0	0	W	14-7
10/20	Dolphins	S	7	7	0	0.0	0.0	0	0	0	0	0	0	0	1	0	0	0	0	0	0	0	0	0	0	0	W	31-21
10/27	Eagles	S	4	4	0	0.0	0.0	1	1	0	0	0	0	0	1	0	0	0	0	0	0	0	0	0	0	0	L	13-31
11/03	Redskins	S	4	3	1	0.0	0.0	0	0	0	0	0	0	0	0	0	0	0	0	0	0	0	0	0	0	0	W	24-9
11/10	at Browns	S	8	7	1	0.0	0.0	1	3	0	0	0	0	0	0	0	0	0	0	0	0	0	0	0	0	0	L	16-19
11/17	at Dolphins	S	4	3	1	0.0	0.0	0	0	0	0	0	0	0	0	0	0	0	0	0	0	0	0	0	0	0	W	37-20
11/24	Broncos	S	4	4	0	0.0	0.0	1	0	0	0	0	0	0	0	0	0	0	0	0	0	0	0	0	0	0	W	20-3
11/28	at Cowboys	S	6	5	1	0.0	0.0	0	0	0	0	0	0	0	1	0	0	0	0	0	0	0	0	0	0	0	W	26-15
12/08	Ravens	S	4	4	0	0.0	0.0	0	0	0	0	0	0	0	0	0	0	0	0	0	0	0	0	0	0	0	L	17-24
12/15	at Steelers	S	6	5	- 1	0.0	0.0	0	0	0	1	0	0	0	1	0	0	0	0	0	0	0	0	0	0	0	W	17-10
12/21	at Patriots	S	3	2	1	0.0	0.0	1	0	0	0	0	0	0	0	0	0	0	0	0	0	0	0	0	0	0	L	17-24
12/29	Jets	S	2	2	0	0.0	0.0	0	0	0	1	2	2	0	1	0	0	0	0	0	0	0	0	0	0	0	L	6-13
2019 TO	TALS	16-16	76	66	10	0.0	0.0	4	4	0	2	2	2	0	9	0	0	0	0	0	0	0	0	0	0	0	10-6	

						TA	CKLES	3			IN.	TERCI	EPTI	DNS		(). FU	MB				ST			MIS	C		
DATE	OPPONENT	P/S	TK	S	Α	SK	YDS	TFL	YDS	QBH	NO	YDS	LG	TD I	PD	FF	FR	TD '	YDS	TK	S	Α	FF	FR	S	Α	W/L	SCORE
09/09	at Ravens											PRAC	TICE	SQUA	٩D												L	3-47
09/16	Chargers										- 1	PRAC	TICE	SQUA	٩D												L	20-31
09/23	at Vikings										- 1	PRAC	TICE	SQUA	٩D												W	27-6
09/30	at Packers										- 1	PRAC	TICE	SQUA	٩D												L	0-22
10/07	Titans										- 1	PRAC	TICE	SQUA	٩D												W	13-12
10/14	at Texans										- 1	PRAC	TICE	SQUA	٩D												L	13-20
10/21	at Colts										- 1	PRAC	TICE	SQUA	٩D												L	5-37
10/29	Patriots										- 1	PRAC	TICE	SQUA	٩D												L	6-25
11/04	Bears										- 1	PRAC	TICE	SQUA	٩D												L	9-41
11/11	at Jets	S	1	0	1	0.0	0.0	0	0	0	0	0	0	0	1	0	0	0	0	0	0	0	0	0	0	0	W	41-10
11/25	Jaguars	S	5	4	1	0.0	0.0	0	0	0	0	0	0	0	0	0	0	0	0	0	0	0	0	0	0	0	W	24-21
12/02	at Dolphins	S	4	2	2	0.0	0.0	0	0	0	0	0	0	0	0	0	0	0	0	0	0	0	0	0	0	0	L	17-21
12/09	Jets	S	6	5	1	0.0	0.0	0	0	0	0	0	0	0	1	0	0	0	0	0	0	0	0	0	0	0	L	23-27
12/16	Lions	S	6	3	3	0.0	0.0	1	1	0	0	0	0	0	0	0	0	0	0	0	0	0	0	0	0	0	W	14-13
12/23	at Patriots	S	8	4	4	0.0	0.0	0	0	0	0	0	0	0	0	0	0	0	0	0	0	0	0	0	0	0	L	12-24
12/30	Dolphins	S	7	6	1	0.0	0.0	0	0	1	0	0	0	0	1	0	0	0	0	0	0	0	0	0	0	0	W	42-17
2018 TC	TALS	7-7	37	24	13	0.0	0.0	1	1	1	0	0	0	0	3	0	0	0	0	0	0	0	0	0	0	0	6-10	



JAYLEN WARREN

HEIGHT: 5-8 WEIGHT: 215 COLLEGE: Oklahoma State BORN: November 1, 1998

BIRTHPLACE Cottonwoods Heights, UT HOW ACQUIRED: UDFA '22 NFL EXPERIENCE: R

JAYLEN WARREN'S NFL REGULAR SEASON RUSHING/RECEIVING STATISTICS Steelers 7.0 23 103 4.5 13 NFL TOTALS 23 103 4.5 14 63 7.0 13

			JAYLEN \	WARREN'S N	FL REGULA	IR SEASOI	N RETURN SI	ATISTICS				
			KICKOFF	RETURNS					PUNT RETUR	RNS		
DATE	TEAM	RET.	YDS.	AVG.	LG	TD	NO.	FC	YDS.	AVG.	LG	TD
2022	Steelers	0	0	0.0	0	0	0	0	0	0.0	0	0
NFL TO	TALS	0	0	0.0	0	0	0	0	0	0.0	0	0

SINGLE-GAME HIGHS: RUSHING/RECEIVING

Rush Attempts 5 at Buffalo Bills, Oct 09, 2022

4 at Cleveland Browns, Sep 22, 2022

...1 more at 4.

30 at Cleveland Browns, Sep 22, 2022 Rushing Yards 24 at Buffalo Bills, Oct 09, 2022

14 vs. New York Jets, Oct 02, 2022

Longest Runs 12 at Buffalo Bills, Oct 09, 2022

Receptions 4 at Buffalo Bills, Oct 09, 2022

2 at Miami Dolphins, Oct 23, 2022

Receiving Yards 39 at Buffalo Bills, Oct 09, 2022

17 at Miami Dolphins, Oct 23, 2022

Receiving Average 9.8 at Buffalo Bills, Oct 09, 2022 13 at Buffalo Bills, Oct 09, 2022 Longest Receptions

12 at Buffalo Bills, Oct 09, 2022

All-Purpose Yards 63 at Buffalo Bills, Oct 09, 2022 33 at Cleveland Browns, Sep 22, 2022

				RU:	SHING				REC	EIVING				
DATE	OPPONENT	P/S	NO.	YDS.	AVG.	LG	TD	NO.	YDS.	AVG.	LG	TD	W/L	SCORE
09/11	at Bengals	Р	3	7	2.3	3	0	0	0	0.0	0	0	W	23-20+
09/18	Patriots	P	4	15	3.8	6	0	1	0	0.0	0	0	L	14-17
09/22	at Browns	P	4	30	7.5	10	0	1	3	3.0	3	0	L	17-29
10/02	Jets	P	3	18	6.0	14	0	1	4	4.0	4	0	L	20-24
10/09	at Bills	P	5	24	4.8	12	0	4	39	9.8	13	0	L	3-38
10/16	Buccaneers	P	2	2	1.0	1	0	0	0	0.0	0	0	W	20-18
10/23	at Dolphins	P	2	7	3.5	4	0	2	17	8.5	10	0	L	10-16
2022 TO	TALS	7-0	23	103	4.5	14	0	9	63	7.0	13	0	2-5	





HEIGHT: 6-2 WEIGHT: 234 COLLEGE: Wisconsin BORN: November 7, 1992 BIRTHPLACE Pewaukee, WI HOW ACQUIRED: UFA 20 NFL EXPERIENCE: 7th year



			DEREK	WATT'S N	FL REGULAR	SEASON R	USHING/R	ECEIVING	STATISTICS	;			
					RU:	SHING				REC	EIVING		
DATE	TEAM	GP	GS	NO.	YDS.	AVG.	LG	TD	NO.	YDS.	AVG.	LG	TD
2016	Chargers	16	2	2	4	2.0	2	0	4	83	20.8	53	0
2017	Chargers	16	4	6	24	4.0	17	0	2	35	17.5	23	0
2018	Chargers	16	5	4	11	2.8	8	0	1	2	2.0	2	0
2019	Chargers	16	2	7	10	1.4	3	1	3	32	10.7	21	0
2020	Steelers	12	0	0	0	0.0	0	0	0	0	0.0	0	0
2021	Steelers	17	4	1	1	1.0	1	0	3	15	5.0	9	0
2022	Steelers	7	2	1	2	2.0	2	0	1	1	1.0	1	0
NFL TO	TALS	100	19	21	52	2.5	17	1	14	168	12.0	53	0

			DER	REK WATT'S	NFL POSTS	EASON RUS	HING/REC	EIVING S	TATISTICS				
					RU:	SHING				REC	EIVING		
DATE	TEAM	GP	GS	NO.	YDS.	AVG.	LG	TD	NO.	YDS.	AVG.	LG	TD
2018	Chargers	2	0	0	0	0.0	0	0	1	1	1.0	1	0
2020	Steelers	1	0	2	2	1.0	2	0	0	0	0.0	0	0
2021	Steelers	1	0	0	0	0.0	0	0	0	0	0.0	0	0
NFL TO	TALS	4	0	2	2	1.0	2	0	1	1	1.0	1	0

			DEREK	WATT'S NFL	REGULAR	SEASON R	ETURN STAT	TISTICS				
			KICKOFF	RETURNS					PUNT RETUR	RNS		
DATE	TEAM	RET.	YDS.	AVG.	LG	TD	NO.	FC	YDS.	AVG.	LG	TD
2016	Chargers	0	0	0.0	0	0	0	0	0	0.0	0	0
2017	Chargers	0	0	0.0	0	0	0	0	0	0.0	0	0
2018	Chargers	0	0	0.0	0	ol	0	0	0	0.0	0	0
2019	Chargers	0	0	0.0	0	0	0	0	0	0.0	0	0
2020	Steelers	0	0	0.0	0	0	0	0	0	0.0	0	0
2021	Steelers	0	0	0.0	0	0	0	0	0	0.0	0	0
2022	Steelers	0	0	0.0	0	0	0	0	0	0.0	0	0
NFL TO	TALS	0	0	0.0	0	0	0	0	0	0.0	0	0

			DER	EK WATT'S N	IFL POSTSE	ASON RET	URN STATIS	TICS				
			KICKOFF	RETURNS					PUNT RETUR	RNS		
DATE	TEAM	RET.	YDS.	AVG.	LG	TD	NO.	FC	YDS.	AVG.	LG	TD
2018	Chargers	0	0	0.0	0	0	0	0	0	0.0	0	0
2020	Steelers	0	0	0.0	0	0	0	0	0	0.0	0	0
2021	Steelers	0	0	0.0	0	0	0	0	0	0.0	0	0
NFL TO	TALS	0	0	0.0	0	0	0	0	0	0.0	0	0

SINGLE-GAME HIGHS: RUSHING/RECEIVING

All-Purpose Yards

Rush Attempts	2 at Jacksonville Jaguars, Dec 08, 2019
	2 ve Indiananolie Colte Son 09 2010

2 more at 2

Rushing Yards 17 vs. Buffalo Bills, Nov 19, 2017 8 at Denver Broncos, Dec 30, 2018 Longest Runs 17 vs. Buffalo Bills, Nov 19, 2017 8 at Denver Broncos, Dec 30, 2018

Rushing TDs 1 at Jacksonville Jaguars, Dec 08, 2019 1 vs. Detroit Lions, Nov 14, 2021 Receptions 1 vs. Chicago Bears, Nov 08, 2021

...11 more at 1.

Receiving Yards 53 at Denver Broncos, Oct 30, 2016

23 at New York Jets, Dec 24, 2017

Longest Receptions 53 at Denver Broncos, Oct 30, 2016

23 at New York Jets, Dec 24, 2017 53 at Denver Broncos, Oct 30, 2016 26 at New York Jets, Dec 24, 2017

Special Teams Tackles 5 at Oakland Raiders, Nov 07, 2019 3 vs. Cleveland Browns, Jan 03, 2022

Most TDs 1 at Jacksonville Jaguars, Dec 08, 2019 Miscellaneous Tackles 1 at Oakland Raiders, Oct 09, 2016

SINGLE-GAME HIGHS - POSTSEASON: RUSHING/RECEIVING

Rush Attempts 2 vs. Cleveland Browns, Jan 10, 2021 Rushing Yards 2 vs. Cleveland Browns, Jan 10, 2021 Longest Runs 2 vs. Cleveland Browns, Jan 10, 2021 Receptions 1 at Baltimore Ravens, Jan 06, 2019 Receiving Yards Longest Receptions All-Purpose Yards

Special Teams Tackles

1 at Baltimore Ravens, Jan 06, 2019 1 at Baltimore Ravens, Jan 06, 2019 2 vs. Cleveland Browns, Jan 10, 2021 1 at Baltimore Ravens, Jan 06, 2019

2 at Kansas City Chiefs, Jan 16, 2022 1 vs. Cleveland Browns, Jan 10, 2021

2022 GAME-BY-GAME REGULAR-SEASON STATISTICS (STEELERS)

				RUS	SHING				REC	EIVING				
DATE	OPPONENT	P/S	NO.	YDS.	AVG.	LG	TD	NO.	YDS.	AVG.	LG	TD	W/L	SCORE
09/11	at Bengals	P	0	0	0.0	0	0	0	0	0.0	0	0	W	23-20+
09/18	Patriots	Р	1	2	2.0	2	0	0	0	0.0	0	0	L	14-17
09/22	at Browns	Р	0	0	0.0	0	0	0	0	0.0	0	0	L	17-29
10/02	Jets	Р	0	0	0.0	0	0	0	0	0.0	0	0	L	20-24
10/09	at Bills	S	0	0	0.0	0	0	1	1	1.0	1	0	L	3-38
10/16	Buccaneers	Р	0	0	0.0	0	0	0	0	0.0	0	0	W	20-18
10/23	at Dolphins	S	0	0	0.0	0	0	0	0	0.0	0	0	L	10-16
2022 TO	TALS	7-2	1	2	2.0	2	0	1	1	1.0	1	0	2-5	

^{+ -} Overtime

2021 GAME-BY-GAME REGULAR-SEASON STATISTICS (STEELERS)

									(
				RUS	SHING				REC	EIVING				
DATE	OPPONENT	P/S	NO.	YDS.	AVG.	LG	TD	NO.	YDS.	AVG.	LG	TD	W/L/T	SCORE
09/12	at Bills	Р	0	0	0.0	0	0	0	0	0.0	0	0	W	23-16
09/19	Raiders	P	0	0	0.0	0	0	0	0	0.0	0	0	L	17-26
09/26	Bengals	P	0	0	0.0	0	0	1	3	3.0	3	0	L	10-24
10/03	at Packers	Р	0	0	0.0	0	0	0	0	0.0	0	0	L	17-27
10/10	Broncos	P	0	0	0.0	0	0	0	0	0.0	0	0	W	27-19
10/17	Seahawks	S	0	0	0.0	0	0	0	0	0.0	0	0	W	23-20+
10/31	at Browns	Р	0	0	0.0	0	0	0	0	0.0	0	0	W	15-10
11/08	Bears	S	0	0	0.0	0	0	1	3	3.0	3	0	W	29-27
11/14	Lions	Р	0	0	0.0	0	0	1	9	9.0	9	0	Т	16-16
11/21	at Chargers	Р	0	0	0.0	0	0	0	0	0.0	0	0	L	37-41
11/28	at Bengals	P	0	0	0.0	0	0	0	0	0.0	0	0	L	10-41
12/05	Ravens	S	0	0	0.0	0	0	0	0	0.0	0	0	W	20-19
12/09	at Vikings	P	0	0	0.0	0	0	0	0	0.0	0	0	L	28-36
12/19	Titans	P	0	0	0.0	0	0	0	0	0.0	0	0	W	19-13
12/26	at Chiefs	P	0	0	0.0	0	0	0	0	0.0	0	0	L	10-36
01/03	Browns	P	1	1	1.0	1	0	0	0	0.0	0	0	W	26-14
01/09	at Ravens	S	0	0	0.0	0	0	0	0	0.0	0	0	W	16-13+
2021 TO	TALS	17-4	1	1	1.0	1	0	3	15	5.0	9	0	9-7-1	

^{+ -} Overtime

				RUS	SHING				REC	EIVING				
DATE	OPPONENT	P/S	NO.	YDS.	AVG.	LG	TD	NO.	YDS.	AVG.	LG	TD	W/L	SCORE
09/14	at Giants	P	0	0	0.0	0	0	0	0	0.0	0	0	W	26-16
09/20	Broncos	P	0	0	0.0	0	0	0	0	0.0	0	0	W	26-21
09/27	Texans	P	0	0	0.0	0	0	0	0	0.0	0	0	W	28-21
10/11	Eagles						INACTI	VE					W	38-29
10/18	Browns	Р	0	0	0.0	0	0	0	0	0.0	0	0	W	38-7
10/25	at Titans					0	N INACTIV	/E LIST					W	27-24
11/01	at Ravens			DID NOT PLAY									W	28-24
11/08	at Cowboys					0	N INACTIV	/E LIST					W	24-19
11/15	Bengals	P	0	0	0.0	0	0	0	0	0.0	0	0	W	36-10
11/22	at Jaguars	Р	0	0	0.0	0	0	0	0	0.0	0	0	W	27-3
12/02	Ravens	Р	0	0	0.0	0	0	0	0	0.0	0	0	W	19-14
12/07	Football Team	Р	0	0	0.0	0	0	0	0	0.0	0	0	L	17-23
12/13	at Bills	Р	0	0	0.0	0	0	0	0	0.0	0	0	L	15-26
12/21	at Bengals	Р	0	0	0.0	0	0	0	0	0.0	0	0	L	17-27
12/27	Colts	Р	0	0	0.0	0	0	0	0	0.0	0	0	W	28-24
01/03	at Browns	Р	0	0	0.0	0	0	0	0	0.0	0	0	L	22-24
2020 TO	TALS	12-0	0	0	0.0	0	0	0	0	0.0	0	0	12-4	

2019 GAME-BY-GAME REGULAR-SEASON STATISTICS (CHARGERS)

				RUS	SHING				REC	EIVING				
DATE	OPPONENT	P/S	NO.	YDS.	AVG.	LG	TD	NO.	YDS.	AVG.	LG	TD	W/L	SCORE
09/08	Colts	Р	2	4	2.0	2	0	0	0	0.0	0	0	W	30-24+
09/15	at Lions	Р	0	0	0.0	0	0	1	3	3.0	3	0	L	10-13
09/22	Texans	P	1	-1	-1.0	-1	0	0	0	0.0	0	0	L	20-27
09/29	at Dolphins	P	0	0	0.0	0	0	1	21	21.0	21	0	W	30-10
10/06	Broncos	Р	0	0	0.0	0	0	1	8	8.0	8	0	L	13-20
10/13	Steelers	P	0	0	0.0	0	0	0	0	0.0	0	0	L	17-24
10/20	at Titans	Р	0	0	0.0	0	0	0	0	0.0	0	0	L	20-23
10/27	at Bears	Р	1	2	2.0	2	0	0	0	0.0	0	0	W	17-16
11/03	Packers	P	0	0	0.0	0	0	0	0	0.0	0	0	W	26-11
11/07	at Raiders	Р	1	1	1.0	1	0	0	0	0.0	0	0	L	24-26
11/18	Chiefs	S	0	0	0.0	0	0	0	0	0.0	0	0	L	17-24
12/01	at Broncos	P	0	0	0.0	0	0	0	0	0.0	0	0	L	20-23
12/08	at Jaguars	Р	2	4	2.0	3	1	0	0	0.0	0	0	W	45-10
12/15	Vikings	S	0	0	0.0	0	0	0	0	0.0	0	0	L	10-39
12/22	Raiders	Р	0	0	0.0	0	0	0	0	0.0	0	0	L	17-24
12/29	at Chiefs	Р	0	0	0.0	0	0	0	0	0.0	0	0	L	21-31
2019 TO	TALS	16-2	7	10	1.4	3	1	3	32	10.7	21	0	5-11	

^{+ -} Overtime

2018 GAME-BY-GAME REGULAR-SEASON STATISTICS (CHARGERS)

										,				
				RUS	SHING				REC	EIVING				
DATE	OPPONENT	P/S	NO.	YDS.	AVG.	LG	TD	NO.	YDS.	AVG.	LG	TD	W/L	SCORE
09/09	Chiefs	Р	1	1	1.0	1	0	0	0	0.0	0	0	L	28-38
09/16	at Bills	Р	0	0	0.0	0	0	0	0	0.0	0	0	W	31-20
09/23	at Rams	Р	0	0	0.0	0	0	0	0	0.0	0	0	L	23-35
09/30	49ers	P	0	0	0.0	0	0	0	0	0.0	0	0	W	29-27
10/07	Raiders	Р	0	0	0.0	0	0	0	0	0.0	0	0	W	26-10
10/14	at Browns	Р	0	0	0.0	0	0	0	0	0.0	0	0	W	38-14
10/21	Titans	Р	0	0	0.0	0	0	0	0	0.0	0	0	W	20-19
11/04	at Seahawks	S	0	0	0.0	0	0	0	0	0.0	0	0	W	25-17
11/11	at Raiders	S	2	2	1.0	2	0	0	0	0.0	0	0	W	20-6
11/18	Broncos	Р	0	0	0.0	0	0	0	0	0.0	0	0	L	22-23
11/25	Cardinals	S	0	0	0.0	0	0	0	0	0.0	0	0	W	45-10
12/02	at Steelers	Р	0	0	0.0	0	0	0	0	0.0	0	0	W	33-30
12/09	Bengals	P	0	0	0.0	0	0	1	2	2.0	2	0	W	26-21
12/13	at Chiefs	S	0	0	0.0	0	0	0	0	0.0	0	0	W	29-28
12/22	Ravens	S	0	0	0.0	0	0	0	0	0.0	0	0	L	10-22
12/30	at Broncos	P	1	8	8.0	8	0	0	0	0.0	0	0	W	23-9
2018 TO	TALS	16-5	4	11	2.8	8	0	1	2	2.0	2	0	12-4	

2017 GAME-BY-GAME REGULAR-SEASON STATISTICS (CHARGERS)

				RU:	SHING				REC	EIVING				
DATE	OPPONENT	P/S	NO.	YDS.	AVG.	LG	TD	NO.	YDS.	AVG.	LG	TD	W/L	SCORE
09/11	at Broncos	S	0	0	0.0	0	0	0	0	0.0	0	0	L	21-24
09/17	Dolphins	S	1	0	0.0	0	0	0	0	0.0	0	0	L	17-19
09/24	Chiefs	P	0	0	0.0	0	0	0	0	0.0	0	0	L	10-24
10/01	Eagles	P	0	0	0.0	0	0	0	0	0.0	0	0	L	24-26
10/08	at Giants	P	0	0	0.0	0	0	0	0	0.0	0	0	W	27-22
10/15	at Raiders	P	0	0	0.0	0	0	0	0	0.0	0	0	W	17-16
10/22	Broncos	P	0	0	0.0	0	0	0	0	0.0	0	0	W	21-0
10/29	at Patriots	S	0	0	0.0	0	0	0	0	0.0	0	0	L	13-21
11/12	at Jaguars	P	0	0	0.0	0	0	1	12	12.0	12	0	L	17-20+
11/19	Bills	P	2	17	8.5	17	0	0	0	0.0	0	0	W	54-24
11/23	at Cowboys	P	0	0	0.0	0	0	0	0	0.0	0	0	W	28-6
12/03	Browns	P	0	0	0.0	0	0	0	0	0.0	0	0	W	19-10
12/10	Redskins	P	1	2	2.0	2	0	0	0	0.0	0	0	W	30-13
12/16	at Chiefs	Р	0	0	0.0	0	0	0	0	0.0	0	0	L	13-30
12/24	at Jets	S	1	3	3.0	3	0	1	23	23.0	23	0	W	14-7
12/31	Raiders	P	1	2	2.0	2	0	0	0	0.0	0	0	W	30-10
2017 TO	TALS	16-4	6	24	4.0	17	0	2	35	17.5	23	0	9-7	

²⁰¹⁷ TOTALS + - Overtime

2016 GAME-BY-GAME REGULAR-SEASON STATISTICS (CHARGERS)

				RUS	SHING				REC	EIVING				
DATE	OPPONENT	P/S	NO.	YDS.	AVG.	LG	TD	NO.	YDS.	AVG.	LG	TD	W/L	SCORE
09/11	at Chiefs	P	0	0	0.0	0	0	0	0	0.0	0	0	L	27-33+
09/18	Jaguars	S	0	0	0.0	0	0	0	0	0.0	0	0	W	38-14
09/25	at Colts	P	0	0	0.0	0	0	1	6	6.0	6	0	L	22-26
10/02	Saints	P	0	0	0.0	0	0	0	0	0.0	0	0	L	34-35
10/09	at Raiders	P	1	2	2.0	2	0	0	0	0.0	0	0	L	31-34
10/13	Broncos	P	0	0	0.0	0	0	1	8	8.0	8	0	W	21-13
10/23	at Falcons	P	0	0	0.0	0	0	0	0	0.0	0	0	W	33-30+
10/30	at Broncos	P	0	0	0.0	0	0	1	53	53.0	53	0	L	19-27
11/06	Titans	P	0	0	0.0	0	0	0	0	0.0	0	0	W	43-35
11/13	Dolphins	P	0	0	0.0	0	0	0	0	0.0	0	0	L	24-31
11/27	at Texans	S	0	0	0.0	0	0	0	0	0.0	0	0	W	21-13
12/04	Buccaneers	P	1	2	2.0	2	0	0	0	0.0	0	0	L	21-28
12/11	at Panthers	P	0	0	0.0	0	0	0	0	0.0	0	0	L	16-28
12/18	Raiders	P	0	0	0.0	0	0	0	0	0.0	0	0	L	16-19
12/24	at Browns	P	0	0	0.0	0	0	1	16	16.0	16	0	L	17-20
01/01	Chiefs	P	0	0	0.0	0	0	0	0	0.0	0	0	L	27-37
2016 TO	TALS	16-2	2	4	2.0	2	0	4	83	20.8	53	0	5-11	

^{+ -} Overtime



(ELLO **WITHERSPOON**

HEIGHT: 6-2

WEIGHT: 195 COLLEGE: Colorado BORN: March 21, 1995

BIRTHPLACE Sacramento, CA HOW ACQUIRED: TR'21 (SEA) NFL EXPERIENCE: 6th year



REGULAR SEASON COMPARISON: DEFENSIVE - PHILADELPHIA EAGLES

			1	ACKLES									MISC	
DATE OPP	W/L	GP/GS	TOT	SOLO	ASST	SACK	YDS.	INT	TFL	PD	QBH	TD	FF	FR
10/29/17 SF @ PHI	L	S	3	3	0	0.0	0.0	1	0	1	0	0	0	0
TOTALS	0/1	1/1	3	3	0	0.0	0.0	1	0	1	0	0	0	0

			AHK	ELLO	WITH	ERS	POON	V'S N	FL RI	GULA	AR SEA	SON	DEF	ENSI	VE S	ATIS	TIC	5									
							TAC	KLES				I	NTER	CEPT	ONS			O. FL	МВ				ST			MIS	C
DATE	TEAM	GP	GS	TK	S	Α	TFL	YDS	SK	YDS	QBH	NO	YDS	LG	TD	PD	FF	FR	TD	YDS	TK	S	Α	FF	FR	S	A
2017	49ers	12	9	32	28	4	0	0	0.0	0.0	0	2	42	23	0	7	1	0	0	0	0	0	0	0	0	0	0
2018	49ers	14	12	37	30	7	0	0	0.0	0.0	0	0	0	0	0	4	0	0	0	0	0	0	0	0	1	0	0
2019	49ers	10	8	28	24	4	1	2	0.0	0.0	0	1	25	25t	1	9	0	0	0	0	0	0	0	0	0	0	0
2020	49ers	11	4	19	16	3	1	1	0.0	0.0	0	1	0	0	0	4	0	0	0	0	1	1	0	0	0	0	0
2021	Steelers	9	2	15	14	1	1	1	0.0	0.0	0	3	45	41	0	9	0	0	0	0	0	0	0	0	0	0	0
2022	Steelers	3	3	15	12	3	0	0	0.0	0.0	0	1	0	0	0	2	0	0	0	0	0	0	0	0	0	0	0
NFL TO	TALS	59	38	146	124	22	3	4	0.0	0.0	0	8	112	41	1	35	1	0	0	0	1	1	0	0	1	0	0

			Al	HKEL	LLO	WII	HER!	POOP	I'S N	IFL PO	STSEA	SON	DEFE	NSIN	IE SI	ATIS	TICS										
							T/	CKLE	S			I	NTERO	EPTI	ONS			0. F	UMB				ST			MIS	C
DATE	TEAM	GP	GS	TK	S	Α	TFL	YDS	SK	YDS	QBH	NO	YDS	LG	TD	PD	FF	FR	TD	YDS	TK	S	Α	FF	FR	S	Α
2019	49ers	3	1	1	1	0	0	0	0.0	0.0	0	0	0	0	0	0	0	0	0	0	3	1	2	0	0	0	0
2021	Steelers	1	1	2	2	0	0	0	0.0	0.0	0	0	0	0	0	0	0	0	0	0	0	0	0	0	0	0	0
NFL TO	TALS	4	2	3	3	0	0	0	0.0	0.0	0	0	0	0	0	0	0	0	0	0	3	1	2	0	0	0	0

SINGLE-GAME HIGHS: DEFENSIVE

Total Tackles 8 at Cincinnati Bengals, Sep 11, 2022 7 at Arizona Cardinals, Dec 26, 2020 Solo Tackles 7 at Arizona Cardinals, Dec 26, 2020 6 at Cincinnati Bengals, Sep 11, 2022 Passes Defensed 3 vs. Cleveland Browns, Jan 03, 2022 3 at Minnesota Vikings, Dec 09, 2021 ...1 more at 3. Forced Fumbles 1 at Los Angeles Rams, Dec 31, 2017 Tackles For Loss 1 at Cincinnati Bengals, Nov 28, 2021 1 at Arizona Cardinals, Dec 26, 2020

Interceptions 2 at Minnesota Vikings, Dec 09, 2021 1 at Cincinnati Bengals, Sep 11, 2022 ...5 more at 1.

45 at Minnesota Vikings, Dec 09, 2021 Interception Return Yards 25 at Tampa Bay Buccaneers, Sep 08, 2019 Special Teams Tackles 1 at New England Patriots, Oct 25, 2020

Special Teams Fumble Recoveries 1 at Minnesota Vikings, Sep 09, 2018

...1 more at 1.

SINGLE-GAME HIGHS - POSTSEASON: DEFENSIVE

2 at Kansas City Chiefs, Jan 16, 2022 **Total Tackles** 1 vs. Minnesota Vikings, Jan 11, 2020 Solo Tackles 2 at Kansas City Chiefs, Jan 16, 2022

2 vs. Green Bay Packers, Jan 19, 2020 Special Teams Tackles

1 at Kansas City Chiefs, Feb 02, 2020

1 vs. Minnesota Vikings, Jan 11, 2020

2022 GAME-BY-GAME REGULAR-SEASON STATISTICS (STEELERS)

						T/	ACKLE	S			- 11	ITERC	EPTI	ONS			0. F	UMB				ST			MIS	C		
DATE	OPPONENT	P/S	TK	S	Α	SK	YDS	TFL	YDS	QBH	NO	YDS	LG	TD	PD	FF	FR	TD	YDS	TK	S	Α	FF	FR	S	Α	W/L	SCORE
09/11	at Bengals	S	8	6	2	0.0	0.0	0	0	0	1	0	0	0	1	0	0	0	0	0	0	0	0	0	0	0	W	23-20+
09/18	Patriots	S	2	2	0	0.0	0.0	0	0	0	0	0	0	0	0	0	0	0	0	0	0	0	0	0	0	0	L	14-17
09/22	at Browns	S	5	4	1	0.0	0.0	0	0	0	0	0	0	0	1	0	0	0	0	0	0	0	0	0	0	0	L	17-29
10/02	Jets											ONIN	NACT	IVE I	LIST												L	20-24
10/09	at Bills											ONIN	NACT	IVE I	LIST												L	3-38
10/16	Buccaneers											ONIN	NACT	IVE I	LIST												W	20-18
10/23	at Dolphins											ONIN	NACT	IVE I	LIST												L	10-16
2022 TO	TALC	2.2	15	12	2	0.0	0.0	0	0	0	- 1	n	0	0	2	0	0	0	0	0	0	0	0	0	0	n	2 5	

2022 TOTALS + - Overtime

						TA	CKLE	S			IN	TERC	EPTI	ONS			O. Fl	JMB				ST			MIS	C		
DATE	OPPONENT	P/S	TK	S	Α	SK	YDS	TFL	YDS	QBH	NO	YDS	LG	TD	PD	FF	FR	TD	YDS	TK	S	Α	FF	FR	S	Α	W/L	SCORE
09/12	at Bills											II NO	NACT	IVE L	IST												W	23-16
09/19	Raiders	P	0	0	0	0.0	0.0	0	0	0	0	0	0	0	0	0	0	0	0	0	0	0	0	0	0	0	L	17-26
09/26	Bengals											II NO	NACT	IVE L	IST												L	10-24
10/03	at Packers											II NO	NACT	IVE L	IST												L	17-27
10/10	Broncos											II NO	NACT	IVE L	IST												W	27-19
10/17	Seahawks											II NO	NACT	IVE L	IST												W	23-20+
10/31	at Browns											II NO	NACT	IVE L	IST												W	15-10
11/08	Bears											II NO	NACT	IVE L	IST												W	29-27
11/14	Lions											II NO	NACT	IVE L	IST												T	16-16
11/21	at Chargers	P	2	2	0	0.0	0.0	0	0	0	0	0	0	0	0	0	0	0	0	0	0	0	0	0	0	0	L	37-41
11/28	at Bengals	P	1	1	0	0.0	0.0	1	1	0	0	0	0	0	1	0	0	0	0	0	0	0	0	0	0	0	L	10-41
12/05	Ravens	P	5	5	0	0.0	0.0	0	0	0	0	0	0	0	1	0	0	0	0	0	0	0	0	0	0	0	W	20-19
12/09	at Vikings	P	4	4	0	0.0	0.0	0	0	0	2	45	41	0	3	0	0	0	0	0	0	0	0	0	0	0	L	28-36
12/19	Titans	S	2	2	0	0.0	0.0	0	0	0	0	0	0	0	0	0	0	0	0	0	0	0	0	0	0	0	W	19-13
12/26	at Chiefs	P	0	0	0	0.0	0.0	0	0	0	0	0	0	0	1	0	0	0	0	0	0	0	0	0	0	0	L	10-36
01/03	Browns	Р	0	0	0	0.0	0.0	0	0	0	1	0	0	0	3	0	0	0	0	0	0	0	0	0	0	0	W	26-14
01/09	at Ravens	S	1	0	1	0.0	0.0	0	0	0	0	0	0	0	0	0	0	0	0	0	0	0	0	0	0	0	W	16-13+
2021 TO	TALS	9-2	15	14	1	0.0	0.0	1	1	0	3	45	41	0	9	0	0	0	0	0	0	0	0	0	0	0	9-7-1	

2020 GAME-BY-GAME REGULAR-SEASON STATISTICS (49ERS)


																	- (,									
						TA	CKLE	S			- IN	TERC	EPTI	ONS			0. F	UMB				ST			MIS	C		
DATE	OPPONENT	P/S	TK	S	Α	SK	YDS	TFL	YDS	QBH	NO	YDS	LG	TD	PD	FF	FR	TD	YDS	TK	S	Α	FF	FR	S	Α	W/L	SCORE
09/13	Cardinals	Р	1	1	0	0.0	0.0	0	0	0	0	0	0	0	0	0	0	0	0	0	0	0	0	0	0	0	L	20-24
09/20	at Jets	S	5	3	2	0.0	0.0	0	0	0	0	0	0	0	0	0	0	0	0	0	0	0	0	0	0	0	W	31-13
09/27	at Giants											ONIN	NACT	IVE L	IST												W	36-9
10/04	Eagles											ONIN	NACT	IVE L	IST												L	20-25
10/11	Dolphins	P	3	2	1	0.0	0.0	0	0	0	0	0	0	0	0	0	0	0	0	0	0	0	0	0	0	0	L	17-43
10/18	Rams	P	0	0	0	0.0	0.0	0	0	0	0	0	0	0	0	0	0	0	0	0	0	0	0	0	0	0	W	24-16
10/25	at Patriots	P	0	0	0	0.0	0.0	0	0	0	0	0	0	0	0	0	0	0	0	1	1	0	0	0	0	0	W	33-6
11/01	at Seahawks	P	0	0	0	0.0	0.0	0	0	0	0	0	0	0	0	0	0	0	0	0	0	0	0	0	0	0	L	27-37
11/05	Packers												NAC ¹														L	17-34
11/15	at Saints											ONIN	VACT	IVE L	IST												L	13-27
11/29	at Rams											- 1	NAC [*]	ΓΙΥΕ													W	23-20
12/07	Bills	Р	0	0	0	0.0	0.0	0	0	0	0	0	0	0	0	0	0	0	0	0	0	0	0	0	0	0	L	24-34
12/13	Football Team	Р	1	1	0	0.0	0.0	0	0	0	0	0	0	0	0	0	0	0	0	0	0	0	0	0	0	0	L	15-23
12/20	at Cowboys	S	1	1	0	0.0	0.0	0	0	0	0	0	0	0	2	0	0	0	0	0	0	0	0	0	0	0	L	33-41
12/26	at Cardinals	S	7	7	0	0.0	0.0	1	1	0	1	0	0	0	1	0	0	0	0	0	0	0	0	0	0	0	W	20-12
01/03	Seahawks	S	1	1	0	0.0	0.0	0	0	0	0	0	0	0	1	0	0	0	0	0	0	0	0	0	0	0	L	23-26
2020 TO	TALS	11-4	19	16	3	0.0	0.0	1	1	0	1	0	0	0	4	0	0	0	0	1	1	0	0	0	0	0	6-10	

2019 GAME-BY-GAME REGULAR-SEASON STATISTICS (49ERS)

																	•		•									
						T/	CKLE	S			ll.	NTERC	EPTI	DNS			0. F	UMB				ST			MIS	C		
DATE	OPPONENT	P/S	TK	S	Α	SK	YDS	TFL	YDS	QBH	NO	YDS	LG	TD	PD	FF	FR	TD	YDS	TK	S	Α	FF	FR	S	Α	W/L	SCORE
09/08	at Buccaneers	S	2	2	0	0.0	0.0	0	0	0	1	25	25	1	3	0	0	0	0	0	0	0	0	0	0	0	W	31-17
09/15	at Bengals	S	5	3	2	0.0	0.0	0	0	0	0	0	0	0	2	0	0	0	0	0	0	0	0	0	0	0	W	41-17
09/22	Steelers	S	2	2	0	0.0	0.0	1	2	0	0	0	0	0	0	0	0	0	0	0	0	0	0	0	0	0	W	24-20
10/07	Browns											- 1	NACT	IVE													W	31-3
10/13	at Rams											- 1	NACT	IVE													W	20-7
10/20	at Redskins											- 1	NACT	IVE													W	9-0
10/27	Panthers											- 1	NACT	IVE													W	51-13
10/31	at Cardinals											- 1	NACT	IVE													W	28-25
11/11	Seahawks											- 1	NACT	IVE													L	24-27+
11/17	Cardinals	Р	0	0	0	0.0	0.0	0	0	0	0	0	0	0	0	0	0	0	0	0	0	0	0	0	0	0	W	36-26
11/24	Packers	Р	0	0	0	0.0	0.0	0	0	0	0	0	0	0	0	0	0	0	0	0	0	0	0	0	0	0	W	37-8
12/01	at Ravens	S	3	3	0	0.0	0.0	0	0	0	0	0	0	0	0	0	0	0	0	0	0	0	0	0	0	0	L	17-20
12/08	at Saints	S	5	4	1	0.0	0.0	0	0	0	0	0	0	0	1	0	0	0	0	0	0	0	0	0	0	0	W	48-46
12/15	Falcons	S	4	3	1	0.0	0.0	0	0	0	0	0	0	0	0	0	0	0	0	0	0	0	0	0	0	0	L	22-29
12/21	Rams	S	2	2	0	0.0	0.0	0	0	0	0	0	0	0	1	0	0	0	0	0	0	0	0	0	0	0	W	34-31
12/29	at Seahawks	S	5	5	0	0.0	0.0	0	0	0	0	0	0	0	2	0	0	0	0	0	0	0	0	0	0	0	W	26-21
2019 TO	TALS	10-8	28	24	4	0.0	0.0	1	2	0	1	25	25T	1	9	0	0	0	0	0	0	0	0	0	0	0	13-3	

								_							_							_				_		
						T A	CKLE	S			IN	ITERC	EPT	ONS				UMB				ST			MIS	C		
DATE	OPPONENT	P/S	TK	S	Α	SK	YDS	TFL	YDS	QBH	NO	YDS	LG	TD	PD	FF	FR	TD	YDS	TK	S	Α	FF	FR	S	Α	W/L/T	SCORE
09/09	at Vikings	S	1	0	1	0.0	0.0	0	0	0	0	0	0	0	1	0	0	0	0	0	0	0	0	1	0	0	L	16-24
09/16	Lions	S	4	3	1	0.0	0.0	0	0	0	0	0	0	0	0	0	0	0	0	0	0	0	0	0	0	0	W	30-27
09/23	at Chiefs	P	5	5	0	0.0	0.0	0	0	0	0	0	0	0	0	0	0	0	0	0	0	0	0	0	0	0	L	27-38
09/30	at Chargers	S	4	4	0	0.0	0.0	0	0	0	0	0	0	0	0	0	0	0	0	0	0	0	0	0	0	0	L	27-29
10/07	Cardinals	S	3	3	0	0.0	0.0	0	0	0	0	0	0	0	0	0	0	0	0	0	0	0	0	0	0	0	L	18-28
10/15	at Packers	P	0	0	0	0.0	0.0	0	0	0	0	0	0	0	0	0	0	0	0	0	0	0	0	0	0	0	L	30-33
10/21	Rams	S	2	2	0	0.0	0.0	0	0	0	0	0	0	0	1	0	0	0	0	0	0	0	0	0	0	0	L	10-39
10/28	at Cardinals	S	1	1	0	0.0	0.0	0	0	0	0	0	0	0	0	0	0	0	0	0	0	0	0	0	0	0	L	15-18
11/01	Raiders	S	1	1	0	0.0	0.0	0	0	0	0	0	0	0	0	0	0	0	0	0	0	0	0	0	0	0	W	34-3
11/12	Giants	S	3	2	1	0.0	0.0	0	0	0	0	0	0	0	1	0	0	0	0	0	0	0	0	0	0	0	L	23-27
11/25	at Buccaneers	S	4	4	0	0.0	0.0	0	0	0	0	0	0	0	0	0	0	0	0	0	0	0	0	0	0	0	L	9-27
12/02	at Seahawks	S	4	4	0	0.0	0.0	0	0	0	0	0	0	0	1	0	0	0	0	0	0	0	0	0	0	0	L	16-43
12/09	Broncos	S	4	1	3	0.0	0.0	0	0	0	0	0	0	0	0	0	0	0	0	0	0	0	0	0	0	0	W	20-14
12/16	Seahawks	S	1	0	1	0.0	0.0	0	0	0	0	0	0	0	0	0	0	0	0	0	0	0	0	0	0	0	W	26-23+
12/23	Bears											DID	NO.	r PLA	AΥ ΄				,								L	9-14
12/30	at Rams											DID	NO.	r PLA	λY												L	32-48
2018 TO	TALS	14-12	37	30	7	0.0	0.0	0	0	0	0	0	0	0	4	0	0	0	0	0	0	0	0	1	0	0	4-12	
+ - Overtim	ne									- '									- '									

						TA	CKLE	S			- IN	ITERC	EPTI	ONS			0. F	UMB				ST			MIS	C		
DATE	OPPONENT	P/S	TK	S	Α	SK	YDS	TFL	YDS	QBH	NO	YDS	LG	TD	PD	FF	FR	TD	YDS	TK	S	Α	FF	FR	S	Α	W/L	SCORE
09/10	Panthers											- 1	NAC [*]	ΊVΕ													L	3-23
09/17	at Seahawks											II NO	NACT	IVE L	IST												L	9-12
09/21	Rams											II NO	NACT	IVE L	IST												L	39-41
10/01	at Cardinals											- 1	NAC ¹	IVE													L	15-18+
10/08	at Colts	P	1	1	0	0.0	0.0	0	0	0	0	0	0	0	0	0	0	0	0	0	0	0	0	0	0	0	L	23-26+
10/15	at Redskins	Р	2	1	1	0.0	0.0	0	0	0	0	0	0	0	0	0	0	0	0	0	0	0	0	0	0	0	L	24-26
10/22	Cowboys	Р	3	3	0	0.0	0.0	0	0	0	0	0	0	0	0	0	0	0	0	0	0	0	0	0	0	0	L	10-40
10/29	at Eagles	S	3	3	0	0.0	0.0	0	0	0	1	19	19	0	1	0	0	0	0	0	0	0	0	0	0	0	L	10-33
11/05	Cardinals	S	4	3	1	0.0	0.0	0	0	0	0	0	0	0	0	0	0	0	0	0	0	0	0	0	0	0	L	10-20
11/12	Giants	S	3	3	0	0.0	0.0	0	0	0	0	0	0	0	1	0	0	0	0	0	0	0	0	0	0	0	W	31-21
11/26	Seahawks	S	1	1	0	0.0	0.0	0	0	0	0	0	0	0	1	0	0	0	0	0	0	0	0	0	0	0	L	13-24
12/03	at Bears	S	1	1	0	0.0	0.0	0	0	0	0	0	0	0	0	0	0	0	0	0	0	0	0	0	0	0	W	15-14
12/10	at Texans	S	3	2	1	0.0	0.0	0	0	0	0	0	0	0	0	0	0	0	0	0	0	0	0	0	0	0	W	26-16
12/17	Titans	S	4	4	0	0.0	0.0	0	0	0	0	0	0	0	1	0	0	0	0	0	0	0	0	0	0	0	W	25-23
12/24	Jaguars	S	3	2	1	0.0	0.0	0	0	0	1	23	23	0	2	0	0	0	0	0	0	0	0	0	0	0	W	44-33
12/31	at Rams	S	4	4	0	0.0	0.0	0	0	0	0	0	0	0	1	1	0	0	0	0	0	0	0	0	0	0	W	34-13
2017 TO	TALS	12-9	32	28	4	0.0	0.0	0	0	0	2	42	23	0	7	1	0	0	0	0	0	0	0	0	0	0	6-10	
+ - Overtin	ne																											



COMMUNITY

- Partnered with the Educational Partnership to provide school supplies to Pittsburgh Mifflin Elementary
 Promotes the importance of reading by going to schools (physically and virtually) to read to them.

			(CHRIS	S WC	ORM	LEY'S	NFL	REGU	LAR S	EASOI	l DEI	FENSI	VE S	TATE	STIC	S										
							TA	CKLES	S			II.	NTERC	EPT	IONS			0. F	UMB				ST			MIS	C
DATE	TEAM	GP	GS	TK	S	Α	TFL	YDS	SK	YDS	QBH	NO	YDS	LG	TD	PD	FF	FR	TD	YDS	TK	S	Α	FF	FR	S	Α
2017	Ravens	7	2	5	5	0	0	0	0.0	0.0	1	0	0	0	0	0	0	0	0	0	0	0	0	0	0	0	0
2018	Ravens	16	6	16	13	3	2	7	1.0	6.0	2	0	0	0	0	5	0	0	0	0	0	0	0	0	0	0	0
2019	Ravens	16	7	33	17	16	2	9	1.5	7.0	6	0	0	0	0	2	0	0	0	0	0	0	0	0	0	0	0
2020	Steelers	13	1	8	3	5	1	9	1.0	9.0	3	0	0	0	0	0	0	0	0	0	0	0	0	0	0	0	0
2021	Steelers	15	14	51	29	22	6	47	7.0	55.5	10	0	0	0	0	3	1	0	0	0	0	0	0	0	0	0	0
2022	Steelers	7	0	18	9	9	3	4	0.0	0.0	0	0	0	0	0	0	0	0	0	0	0	0	0	0	0	0	0
NFL TO	TALS	74	30	131	76	55	14	76	10.5	77.5	22	0	0	0	0	10	1	0	0	0	0	0	0	0	0	0	0

				Cł	IRIS	S W	ORM	LEY'S	NFL	POSTS	EASO	N DE	FENSI	VE S	TATI	STIC	S										
							T/	ACKLE	S				NTERO	EPTI	ONS			0. F	UMB				ST			MIS	SC
DATE	TEAM	GP	GS	TK	S	Α	TFL	YDS	SK	YDS	QBH	NO	YDS	LG	TD	PD	FF	FR	TD	YDS	TK	S	Α	FF	FR	S	Α
2018	Ravens	1	0	2	2	0	0	0	0.0	0.0	0	0	0	0	0	0	0	0	0	0	0	0	0	0	0	0	0
2019	Ravens	1	1	3	2	1	0	0	0.0	0.0	0	0	0	0	0	0	0	0	0	0	0	0	0	0	0	0	0
2020	Steelers	1	0	0	0	0	0	0	0.0	0.0	0	0	0	0	0	0	0	0	0	0	0	0	0	0	0	0	0
2021	Steelers	1	1	2	2	0	1	1	0.0	0.0	1	0	0	0	0	0	0	0	0	0	0	0	0	0	0	0	0
NFL TO	TALS	4	2	7	6	1	1	1	0.0	0.0	1	0	0	0	0	0	0	0	0	0	0	0	0	0	0	0	0

CINCLE-CAME HIGHS. DEFENSIVE

		JINULL-UNWIL IIIUIIJ. DEI ENJIYE	
Total Tackles	7 at Baltimore Ravens, Jan 09, 2022	Passes Defensed	2 vs. Buffalo Bills, Sep 09, 2018
	5 at Cleveland Browns, Sep 22, 20223 more at 5.		1 at Baltimore Ravens, Jan 09, 2022 7 more at 1.
Solo Tackles	4 vs. Tennessee Titans, Dec 19, 2021	Forced Fumbles	1 at Green Bay Packers, Oct 03, 2021
	3 at Baltimore Ravens, Jan 09, 2022	Tackles For Loss	2 vs. Baltimore Ravens, Dec 05, 2021
	7 more at 3.		2 at Cincinnati Bengals, Nov 10, 2019
Sacks	2.5 vs. Baltimore Ravens, Dec 05, 2021		
	1.0 at Baltimore Ravens, Jan 09, 2022		
	6 more at 1.0.		

SINGLE-GAME HIGHS - POSTSEASON: DEFENSIVE

Total Tackles	3 vs. Tennessee Titans, Jan 11, 2020	Tackles For Loss	1 at Kansas City Chiefs, Jan 16, 2022
	2 at Kansas City Chiefs, Jan 16, 2022		
	2 vs. Los Angeles Chargers, Jan 06, 2019		
Solo Tackles	2 at Kansas City Chiefs, Jan 16, 2022		
	2 vs. Tennessee Titans, Jan 11, 2020		
	2 vs. Los Angeles Chargers, Jan 06, 2019		

						T	ACKL	ES			- 1	NTERC	EPTI	ONS			0. F	UMB				ST			MIS	:		
DATE	OPPONENT	P/S	TK	S	Α	SK	YDS	TFL	YDS	QBH	NO	YDS	LG	TD	PD	FF	FR	TD	YDS	TK	S	Α	FF	FR	S	Α	W/L	SCORE
09/11	at Bengals	Р	3	1	2	0.0	0.0	1	1	0	0	0	0	0	0	0	0	0	0	0	0	0	0	0	0	0	W	23-20+
09/18	Patriots	P	2	1	1	0.0	0.0	0	0	0	0	0	0	0	0	0	0	0	0	0	0	0	0	0	0	0	L	14-17
09/22	at Browns	P	5	2	3	0.0	0.0	0	0	0	0	0	0	0	0	0	0	0	0	0	0	0	0	0	0	0	L	17-29
10/02	Jets	P	4	2	2	0.0	0.0	1	3	0	0	0	0	0	0	0	0	0	0	0	0	0	0	0	0	0	L	20-24
10/09	at Bills	P	0	0	0	0.0	0.0	0	0	0	0	0	0	0	0	0	0	0	0	0	0	0	0	0	0	0	L	3-38
10/16	Buccaneers	P	3	2	1	0.0	0.0	1	0	0	0	0	0	0	0	0	0	0	0	0	0	0	0	0	0	0	W	20-18
10/23	at Dolphins	Р	1	1	0	0.0	0.0	0	0	0	0	0	0	0	0	0	0	0	0	0	0	0	0	0	0	0	L	10-16
2022 TO	TALS	7-0	18	9	9	0.0	0.0	3	4	0	0	0	0	0	0	0	0	0	0	0	0	0	0	0	0	0	2-5	

^{+ -} Overtime

						TA	CKLES	•			- II	ITERC	EPTI	ONS			0. F	JMB				ST			MIS	C		
DATE	OPPONENT	P/S	TK	S	Α	SK	YDS	TFL	YDS	QBH	NO	YDS	LG	TD	PD	FF	FR	TD	YDS	TK	S	Α	FF	FR	S	Α	W/L	SCORE
09/12	at Bills	Р	1	0	1	0.0	0.0	0	0	0	0	0	0	0	0	0	0	0	0	0	0	0	0	0	0	0	W	23-16
09/19	Raiders	S	1	1	0	0.0	0.0	0	0	0	0	0	0	0	1	0	0	0	0	0	0	0	0	0	0	0	L	17-26
09/26	Bengals	S	4	2	2	0.0	0.0	0	0	0	0	0	0	0	0	0	0	0	0	0	0	0	0	0	0	0	L	10-24
10/03	at Packers	S	4	3	1	0.0	0.0	0	0	0	0	0	0	0	0	1	0	0	0	0	0	0	0	0	0	0	L	17-27
10/10	Broncos	S	1	1	0	0.0	0.0	0	0	0	0	0	0	0	0	0	0	0	0	0	0	0	0	0	0	0	W	27-19
10/17	Seahawks	S	5	2	3	0.5	7.5	0	0	1	0	0	0	0	1	0	0	0	0	0	0	0	0	0	0	0	W	23-20+
10/31	at Browns	S	4	2	2	1.0	5.0	1	5	1	0	0	0	0	0	0	0	0	0	0	0	0	0	0	0	0	W	15-10
11/08	Bears	S	1	0	1	0.0	0.0	0	0	0	0	0	0	0	0	0	0	0	0	0	0	0	0	0	0	0	W	29-27
11/14	Lions	S	3	2	1	0.0	0.0	0	0	0	0	0	0	0	0	0	0	0	0	0	0	0	0	0	0	0	T	16-16
11/21	at Chargers	S	4	3	1	0.0	0.0	0	0	0	0	0	0	0	0	0	0	0	0	0	0	0	0	0	0	0	L	37-41
11/28	at Bengals	S	4	2	2	1.0	12.0	1	12	1	0	0	0	0	0	0	0	0	0	0	0	0	0	0	0	0	L	10-41
12/05	Ravens	S	5	3	2	2.5	19.0	2	18	3	0	0	0	0	0	0	0	0	0	0	0	0	0	0	0	0	W	20-19
12/09	at Vikings	S	2	1	1	0.0	0.0	0	0	2	0	0	0	0	0	0	0	0	0	0	0	0	0	0	0	0	L	28-36
12/19	Titans	S	5	4	1	1.0	8.0	1	8	1	0	0	0	0	0	0	0	0	0	0	0	0	0	0	0	0	W	19-13
12/26	at Chiefs										DID N	OT PL	AY (NON-	INJ	URY)											L	10-36
01/03	Browns										F	RESER'	VE/C	OVID	-19												W	26-14
01/09	at Ravens	S	7	3	4	1.0	4.0	1	4	1	0	0	0	0	1	0	0	0	0	0	0	0	0	0	0	0	W	16-13+
2021 TO	TALS	15-14	51	29	22	7.0	55.5	6	47	10	0	0	0	0	3	1	0	0	0	0	0	0	0	0	0	0	9-7-1	

2020 GAME-BY-GAME REGULAR-SEASON STATISTICS (STEELERS)

																	,		,									
						T	ACKL	ES			l)	ITERC	EPTI	ONS			0. FI	UMB				ST			MIS			
DATE	OPPONENT	P/S	TK	S	Α	SK	YDS	TFL	YDS	QBH	NO	YDS	LG	TD	PD	FF	FR	TD	YDS	TK	S	Α	FF	FR	S	Α	W/L	SCORE
09/14	at Giants	Р	0	0	0	0.0	0.0	0	0	0	0	0	0	0	0	0	0	0	0	0	0	0	0	0	0	0	W	26-16
09/20	Broncos	Р	1	1	0	0.0	0.0	0	0	0	0	0	0	0	0	0	0	0	0	0	0	0	0	0	0	0	W	26-21
09/27	Texans	Р	1	0	1	0.0	0.0	0	0	0	0	0	0	0	0	0	0	0	0	0	0	0	0	0	0	0	W	28-21
10/11	Eagles	Р	0	0	0	0.0	0.0	0	0	0	0	0	0	0	0	0	0	0	0	0	0	0	0	0	0	0	W	38-29
10/18	Browns	P	1	0	1	0.0	0.0	0	0	1	0	0	0	0	0	0	0	0	0	0	0	0	0	0	0	0	W	38-7
10/25	at Titans	P	0	0	0	0.0	0.0	0	0	1	0	0	0	0	0	0	0	0	0	0	0	0	0	0	0	0	W	27-24
11/01	at Ravens											DI	D NO	T PL	٩Y												W	28-24
11/08	at Cowboys											DI	D NO	T PL	٩Y												W	24-19
11/15	Bengals											DI	D NO	T PL	AY.												W	36-10
11/22	at Jaguars	P	0	0	0	0.0	0.0	0	0	0	0	0	0	0	0	0	0	0	0	0	0	0	0	0	0	0	W	27-3
12/02	Ravens	P	2	1	1	0.0	0.0	0	0	0	0	0	0	0	0	0	0	0	0	0	0	0	0	0	0	0	W	19-14
12/07	Football Team	P	1	0	1	0.0	0.0	0	0	0	0	0	0	0	0	0	0	0	0	0	0	0	0	0	0	0	L	17-23
12/13	at Bills	P	0	0	0	0.0	0.0	0	0	0	0	0	0	0	0	0	0	0	0	0	0	0	0	0	0	0	L	15-26
12/21	at Bengals	P	0	0	0	0.0	0.0	0	0	0	0	0	0	0	0	0	0	0	0	0	0	0	0	0	0	0	L	17-27
12/27	Colts	P	0	0	0	0.0	0.0	0	0	0	0	0	0	0	0	0	0	0	0	0	0	0	0	0	0	0	W	28-24
01/03	at Browns	S	2	1	1	1.0	9.0	1	9	1	0	0	0	0	0	0	0	0	0	0	0	0	0	0	0	0	L	22-24
2020 TC	TALS	13-1	8	3	5	1.0	9.0	1	9	3	0	0	0	0	0	0	0	0	0	0	0	0	0	0	0	0	12-4	

2019 GAME-BY-GAME REGULAR-SEASON STATISTICS (RAVENS)

																	•		.,									
						TA	CKLE	S			IN	TERC	EPTI	ONS		- 1	0. F	UMB				ST			MIS	C		
DATE	OPPONENT	P/S	TK	S	Α	SK	YDS	TFL	YDS	QBH	NO	YDS	LG	TD	PD	FF	FR	TD	YDS	TK	S	Α	FF	FR	S	Α	W/L	SCORE
09/08	at Dolphins	S	0	0	0	0.0	0.0	0	0	1	0	0	0	0	0	0	0	0	0	0	0	0	0	0	0	0	W	59-10
09/15	Cardinals	P	0	0	0	0.0	0.0	0	0	0	0	0	0	0	0	0	0	0	0	0	0	0	0	0	0	0	W	23-17
09/22	at Chiefs	P	0	0	0	0.0	0.0	0	0	1	0	0	0	0	0	0	0	0	0	0	0	0	0	0	0	0	L	28-33
09/29	Browns	S	1	1	0	0.0	0.0	0	0	0	0	0	0	0	1	0	0	0	0	0	0	0	0	0	0	0	L	25-40
10/06	at Steelers	P	1	0	1	0.0	0.0	0	0	0	0	0	0	0	0	0	0	0	0	0	0	0	0	0	0	0	W	26-23+
10/13	Bengals	S	2	1	1	0.0	0.0	0	0	0	0	0	0	0	0	0	0	0	0	0	0	0	0	0	0	0	W	23-17
10/20	at Seahawks	P	2	1	1	0.0	0.0	0	0	1	0	0	0	0	0	0	0	0	0	0	0	0	0	0	0	0	W	30-16
11/03	Patriots	P	2	0	2	0.0	0.0	0	0	0	0	0	0	0	0	0	0	0	0	0	0	0	0	0	0	0	W	37-20
11/10	at Bengals	S	4	3	1	1.0	7.0	2	9	2	0	0	0	0	0	0	0	0	0	0	0	0	0	0	0	0	W	49-13
11/17	Texans	P	2	1	1	0.0	0.0	0	0	0	0	0	0	0	0	0	0	0	0	0	0	0	0	0	0	0	W	41-7
11/25	at Rams	P	2	1	1	0.0	0.0	0	0	0	0	0	0	0	0	0	0	0	0	0	0	0	0	0	0	0	W	45-6
12/01	49ers	S	4	2	2	0.5	0.0	0	0	1	0	0	0	0	1	0	0	0	0	0	0	0	0	0	0	0	W	20-17
12/08	at Bills	P	2	0	2	0.0	0.0	0	0	0	0	0	0	0	0	0	0	0	0	0	0	0	0	0	0	0	W	24-17
12/12	Jets	S	3	3	0	0.0	0.0	0	0	0	0	0	0	0	0	0	0	0	0	0	0	0	0	0	0	0	W	42-21
12/22	at Browns	P	4	3	1	0.0	0.0	0	0	0	0	0	0	0	0	0	0	0	0	0	0	0	0	0	0	0	W	31-15
12/29	Steelers	S	4	1	3	0.0	0.0	0	0	0	0	0	0	0	0	0	0	0	0	0	0	0	0	0	0	0	W	28-10
2019 TO	TALS	16-7	33	17	16	1.5	7.0	2	9	6	0	0	0	0	2	0	0	0	0	0	0	0	0	0	0	0	14-2	
4 Overtin																												

^{+ -} Overtime

2018 GAME-BY-GAME REGULAR-SEASON STATISTICS (RAVENS)

						- 17	ACKLE	S			IN	IERC	EPII	ONS			0. H	UMB				51			MIS	C		
DATE	OPPONENT	P/S	TK	S	Α	SK	YDS	TFL	YDS	QBH	NO	YDS	LG	TD	PD	FF	FR	TD	YDS	TK	S	Α	FF	FR	S	Α	W/L	SCORE
09/09	Bills	Р	1	1	0	0.0	0.0	0	0	0	0	0	0	0	2	0	0	0	0	0	0	0	0	0	0	0	W	47-3
09/13	at Bengals	S	2	2	0	0.0	0.0	1	1	0	0	0	0	0	0	0	0	0	0	0	0	0	0	0	0	0	L	23-34
09/23	Broncos	S	1	1	0	0.0	0.0	0	0	0	0	0	0	0	0	0	0	0	0	0	0	0	0	0	0	0	W	27-14
09/30	at Steelers	P	0	0	0	0.0	0.0	0	0	0	0	0	0	0	1	0	0	0	0	0	0	0	0	0	0	0	W	26-14
10/07	at Browns	S	1	1	0	0.0	0.0	0	0	0	0	0	0	0	0	0	0	0	0	0	0	0	0	0	0	0	L	9-12+
10/14	at Titans	S	1	1	0	1.0	6.0	1	6	1	0	0	0	0	0	0	0	0	0	0	0	0	0	0	0	0	W	21-0
10/21	Saints	S	3	3	0	0.0	0.0	0	0	0	0	0	0	0	0	0	0	0	0	0	0	0	0	0	0	0	L	23-24
10/28	at Panthers	S	1	0	1	0.0	0.0	0	0	0	0	0	0	0	0	0	0	0	0	0	0	0	0	0	0	0	L	21-36
11/04	Steelers	P	1	0	1	0.0	0.0	0	0	0	0	0	0	0	1	0	0	0	0	0	0	0	0	0	0	0	L	16-23
11/18	Bengals	P	1	1	0	0.0	0.0	0	0	0	0	0	0	0	0	0	0	0	0	0	0	0	0	0	0	0	W	24-21
11/25	Raiders	Р	1	1	0	0.0	0.0	0	0	0	0	0	0	0	1	0	0	0	0	0	0	0	0	0	0	0	W	34-17
12/02	at Falcons	Р	0	0	0	0.0	0.0	0	0	0	0	0	0	0	0	0	0	0	0	0	0	0	0	0	0	0	W	26-16
12/09	at Chiefs	Р	0	0	0	0.0	0.0	0	0	0	0	0	0	0	0	0	0	0	0	0	0	0	0	0	0	0	L	24-27+
12/16	Buccaneers	P	2	1	1	0.0	0.0	0	0	0	0	0	0	0	0	0	0	0	0	0	0	0	0	0	0	0	W	20-12
12/22	at Chargers	P	0	0	0	0.0	0.0	0	0	0	0	0	0	0	0	0	0	0	0	0	0	0	0	0	0	0	W	22-10
12/30	Browns	Р	1	1	0	0.0	0.0	0	0	1	0	0	0	0	0	0	0	0	0	0	0	0	0	0	0	0	W	26-24
2018 TO	TALS	16-6	16	13	3	1.0	6.0	2	7	2	0	0	0	0	5	0	0	0	0	0	0	0	0	0	0	0	10-6	

2017 GAME-BY-GAME REGULAR-SEASON STATISTICS (RAVENS)

						T.	ACKL	ES			- II	NTERC	EPTI	ONS		-	0. FL	JMB				ST			MIS	C		
DATE	OPPONENT	P/S	TK	S	Α	SK	YDS	TFL	YDS	QBH	NO	YDS	LG	TD	PD	FF	FR	TD	YDS	TK	S	Α	FF	FR	S	Α	W/L	SCORE
09/10	at Bengals												INAC	TIVE													W	20-0
09/17	Browns												INAC	TIVE													W	24-10
09/24	at Jaguars												INAC	TIVE													L	7-44
10/01	Steelers												INAC	TIVE													L	9-26
10/08	at Raiders	P	1	1	0	0.0	0.0	0	0	0	0	0	0	0	0	0	0	0	0	0	0	0	0	0	0	0	W	30-17
10/15	Bears	S	2	2	0	0.0	0.0	0	0	1	0	0	0	0	0	0	0	0	0	0	0	0	0	0	0	0	L	24-27+
10/22	at Vikings	S	1	1	0	0.0	0.0	0	0	0	0	0	0	0	0	0	0	0	0	0	0	0	0	0	0	0	L	16-24
10/26	Dolphins	P	1	1	0	0.0	0.0	0	0	0	0	0	0	0	0	0	0	0	0	0	0	0	0	0	0	0	W	40-0
11/05	at Titans	P	0	0	0	0.0	0.0	0	0	0	0	0	0	0	0	0	0	0	0	0	0	0	0	0	0	0	L	20-23
11/19	at Packers											ONI	NAC'	TIVE I	IST												W	23-0
11/27	Texans												INAC	TIVE													W	23-16
12/03	Lions												INAC	TIVE													W	44-20
12/10	at Steelers	P	0	0	0	0.0	0.0	0	0	0	0	0	0	0	0	0	0	0	0	0	0	0	0	0	0	0	L	38-39
12/17	at Browns												INAC	TIVE													W	27-10
12/23	Colts												INAC	TIVE													W	23-16
12/31	Bengals	Р	0	0	0	0.0	0.0	0	0	0	0	0	0	0	0	0	0	0	0	0	0	0	0	0	0	0	L	27-31
2017 TC	TALS	7-2	5	5	0	0.0	0.0	0	0	1	0	0	0	0	0	0	0	0	0	0	0	0	0	0	0	0	9-7	

^{+ -} Overtime

			_						DAY, JANUA	* RUSHING	NO	VDC	4710	LON		-
/ON 2, LOST 5							MIKE TO	MLIN	(7 GAMES)	N. Harris	NO. 100	YDS 329	AVG 3.3	16		
9/11	W	23-20	(OT)	-	at Cincinna	ti			65,841	J. Warren	23	103	4.5	14		
9/18	L	14-17	. ,	i	New Englar	nd			67,307	K. Pickett	12	61	5.1	16		
9/22	L	17-29		á	at Clevelan	d			67,431	C. Claypool	8	55	6.9	15		
0/02	L	20-24			N.Y. Jets				66,578	M. Trubisky	13	29	2.2	9		
0/09	L	3-38		á	at Buffalo				70,764	D. Johnson	5	22	4.4	8		
0/16	W	20-18		1	Tampa Bay				67,307	G. Olszewski	2	18	9.0	18		
0/23	L	10-16		á	at Miami				66,224	D. Watt	ī	2	2.0	2		
			0000 7	EAM STAT	TIOTIOO				_	G. Pickens	i	ī	1.0	ĩ		
			2022 1	EAM STA	HSTICS			D.L.W.		S. Sims	i	-5	-5.0	-5		
RST DOWNS								126	0PP. 149	TEAM	166	615	3.7	18		
	Durching							34	44	OPPONENTS	203	832	4.1	36		
	Rushing Passing							84	94		203	032	4.1	30		
								8	11	* RECEIVING	TAR	NO.	YDS	AVG	LONG	
	Penalty Third Down-N	4-4-7844					25	5/95	42/101	D. Johnson	67	38	337	8.0	25	
	Third Down-N							.8%	42/101	C. Claypool	44	28	266	9.0	26	
	Fourth Down							4/7	7/11	P. Freiermuth	41	28	310	11.0	31	
	Fourth Down							1.1%	63.6%	G. Pickens	40	26	338	13.0	36	
		Efficienc	f							N. Harris	22	18	86	4.0	14	
OTAL NET YAR								090 98.6	2,760 394.3	Z. Gentry	12	11	89	8.0	32	
	Avg. Per Gan Total Plays	ie					25	436	394.3 482	J. Warren	11	9	63	7.0	13	
	Avg. Per Play							4.8	482 5.7	C. Heyward	6	5	67	13.0	45	
ET YARDS RUS		'						4.8 615	5.7 832	M. Boykin	2	1	11	11.0	11	
								615 37.9	118.9	D. Watt	1	1	1	1.0	1	
	Avg. Per Gan								203	TEAM	246	165	1,568	9.5	45	
	Total Rushes Avg. Per Rus							166 3.7	4.1	OPPONENTS	259	162	2,000	12.3	98t	
ET YARDS PAS		п						475	1.928	* INTERCEPTIONS						
	Avg. Per Gan							10.7	275.4	M. Fitzpatrick	NO. 3	7DS 78	AVG 26.0	LON 34	G	
								6/93	12/72		2	26	13.0	26		
	Sacked/Yard Gross Yards	s Lost						568	2.000	C. Sutton	1	0	0.0	0		
	Attempts/Co						255/		267/162	L. Wallace	i	0	0.0	0		
			i						60.7%	A. Witherspoon	1	0	0.0	0		
	Pct. of Comp						04	1.7%		T. Watt	8	104	13.0	34		
	Had Intercep	tea						9	8	TEAM	9			34		
UNTS/AVERAG							36/4	11.1	30/45.3 38.7	OPPONENTS	9	61	6.8	33		
JNT RETURN/A	Net Punting A	Average								* FUMBLES	FUM	LST	FF	RE	e i	
								7.1	14/5.6	N. Harris	1	1	Ö	0		
CKOFF RETUR							10/1		12/20.3	G. Olszewski	2	1	0	0		
TERCEPTION I								13.0	9/6.8	J. Pierre	1	1	0	1		
NALTIES/YAR								298	39/270	K. Pickett	1	0	ō	0		
IMBLES/BALL	LUSI							8/3	5/2	M. Cole	1	ō	ō	ō		
DUCHDOWNS								10	18	D. Johnson	1	ō	ō	i		
	Rushing							4	4	M. Trubisky	ò	ō	ō	1		
	Passing							5	13	J. Warren	i	ō	0	1		
	Returns							1	1	TEAM	8	3	0	4		
XTRA POINTS/		-						9/9	13/15	OPPONENTS	5	2	0	0		
WO POINT COM		I.						1/1	1/2				-			
ELD GOALS/AT								/16	13/16	* PUNTING	NO.	YDS AVG	NET	TB IN	LG	,
VG. TIME OF P	OSSESSION						28	3:54	31:06	P. Harvin III	36	1,599 44.4	41.1	2 9	69	
SCORE BY PER	NODS	0		Q2	03	0-	4	OT	PTS	TEAM		1,599 44.4	41.1	2 9	69	
AM		21)	43	13	2	R	3	107	OPPONENTS	30	1,358 45.3	38.7	6 11	61	
PONENTS		4:	2	53	21	4	6	0	162	* PUNT RETURNS	DET	F0.	VDC	AVIO	LONG	
ORING								_	PTS	G. Olszewski	RET 8	FC 5	YDS 55	AVG 6.9	20	
	Ţ				K-PAT	FG	2PT	0			3	3 1	23	7.7	24	
Boswell	(9/9	12/16	0		45	S. Sims	11	6	78	7.1	24	
Harris	3				0/0	0/0	0	0	18	TEAM	11	12	78	7.1 5.6	16	
					0/0	0/0	0	0	12	OPPONENTS	14	12	/8	3.0	10	
Pickett	1				0/0	0/0	0		6	* KICKOFF RETURNS	NO.	YDS	AVG	LON	G	
Pickett Claypool					0/0	0/0	0	0	6	S. Sims	4	131	32.8	89		
Pickett Claypool Fitzpatrick					0/0	0/0		0	6	G. Olszewski	3	46	15.3	27		
Pickett Claypool Fitzpatrick Freiermuth	1	. 0			0/0	0/0	0		6	B. Snell Jr.	2	15	7.5	8		
Pickett Claypool Fitzpatrick Freiermuth Pickens	1		0		0/0	0/0	0	0	6	J. Pierre	ī	0	0.0	0		
Pickett Claypool Fitzpatrick Freiermuth Pickens Trubisky	1				0/0	0/0	1	0	2	TEAM	10	192	19.2	89		
Pickett Claypool Fitzpatrick Freiermuth Pickens Trubisky Johnson	1	0 0					1	0		· LAIM						
Pickett Claypool Fitzpatrick Freiermuth Pickens Trubisky Johnson	1	0 4	5	5 1	9/9	12/16			107	ODDONENTO	12	244	20.2	97		
Pickett Claypool Fitzpatrick Freiermuth Pickens Trubisky Johnson	1	0 4	5	5 1	9/9 13/15	12/16 13/16	1	0	162	OPPONENTS	12	244	20.3	37		
Pickett Claypool Fitzpatrick Freiermuth Pickens Trubisky Johnson	1	0 4	5	5 1						OPPONENTS * FIELD GOALS	1-19	244 20-29	20.3			
Pickett Claypool Fitzpatrick Freiermuth Pickens Trubisky Johnson	1	0 4	5	5 1											49	
Polickett Claypool Fitzpatrick Freiermuth Pickens Trubisky Johnson FAM PPONENTS	1	0 4	5	5 1						* FIELD GOALS	1-19	20-29	30-39	40-	49 4	ţ

C. Boswell: (20G, 48G, 55LU, 53G) (36G, 52G) (49WR, 34G) (51G, 59G) (29G, 33WL, 45WL) (55G, 25G) (45G)
ØPP: (59G, 26G, 29WL) (28G, 52WR) (34G) (38G) (49B, 35G) (30G, 27G, 54G, 24G) (24G, 42G, 47G) 2-Pt Conv: D. Johnson 1, TM 1-1, OPP 1-2

SACKS: A. Highsmith 6.5, C. Heyward 2.0, A. Maulet 1.0, R. Spillane 1.0, T. Watt 1.0, L. Ogunjobi 0.5, TM 12.0, OPP 15.0 FUM/LOST: G. Olszewski 2/1, N. Harris 1/1, J. Pierre 1/1, D. Johnson 1/0, M. Cole 1/0, K. Pickett 1/0, J. Warren 1/0, TM 6/3, OPP 5/2

* PASSING	ATT	CMP	YDS	CMP%	YDS/ATT	TD	TD%	INT	INT%	LONG	SACK	LOST	RATING
M. Trubisky	128	78	797	60.9	6.2	3	2.3	2	1.6	45	9	53	80.1
K. Pickett	127	87	771	68.5	6.1	2	1.6	7	5.5	30	6	40	66.7
TEAM	255	165	1,568	64.7	6.1	5	2.0	9	3.5	45	15	93	73.5
OPPONENTS	267	162	2,000	60.7	7.5	13	4.9	8	3.0	98t	12	72	87.6

Steelers

		2022 RE	GULAR SE		BURGH S UGH WEE	TEELERS DEFENS K 7)	IVE STA	rs			
POS.	PLAYER	TKL.	AST.	TOTAL	TFL	SACKS/YDS.	PR	FR	FF	INT./YDS.	PD
LB	M. Jack	42	26	68	2	0.0/0.0	1	0	0	0/0	2
LB	D. Bush	27	15	42	1	0.0/0.0	1	0	0	0/0	1
S	M. Fitzpatrick	23	16	39	0	0.0/0.0	1	0	0	3/78	5
DT	C. Heyward	16	13	29	4	2.0/10.0	5	1	1	0/0	2
S	T. Edmunds	17	11	28	1	0.0/0.0	0	0	0	0/0	3
LB	A. Highsmith	17	9	26	6	6.5/47.0	9	0	2	0/0	1
CB	A. Maulet	16	8	24	1	1.0/7.0	1	0	1	0/0	1
LB	R. Spillane	11	12	23	0	1.0/0.0	1	0	0	0/0	3
DT	L. Ogunjobi	9	10	19	2	0.5/4.0	7	0	0	0/0	0
DB	T. Norwood	15	3	18	2	0.0/0.0	0	0	0	0/0	0
DL	C. Wormley	9	9	18	3	0.0/0.0	0	0	0	0/0	0
CB	C. Sutton	16	1	17	1	0.0/0.0	0	0	0	2/26	6
CB	L. Wallace	10	6	16	0	0.0/0.0	0	0	0	1/0	4
CB	A. Witherspoon	12	3	15	0	0.0/0.0	0	0	0	1/0	2
OLB	M. Reed	5	9	14	0	0.0/0.0	3	0	0	0/0	1
CB	J. Pierre	10	1	11	0	0.0/0.0	0	0	0	0/0	1
DE	D. Leal	5	4	9	1	0.0/0.0	0	0	0	0/0	3
DE	T. Alualu	4	4	8	0	0.0/0.0	1	0	0	0/0	0
DT	M. Adams Sr.	4	3	7	0	0.0/0.0	0	0	0	0/0	1
LB	T. Watt	6	0	6	3	1.0/4.0	1	0	0	1/0	2
DB	J. Jackson	5	1	6	0	0.0/0.0	0	1	0	0/0	0
LB	J. Jones	3	1	4	0	0.0/0.0	0	0	0	0/0	1
DT	I. Loudermilk	1	1	2	0	0.0/0.0	0	0	0	0/0	0
LB	R. Anderson	1	0	1	1	0.0/0.0	0	0	0	0/0	0
S	E. Riley	1	0	1	0	0.0/0.0	0	0	0	0/0	0
	STEELERS TOTALS	285	166	451	28	12.0/72.0	31	2	4	8/104	39
	OPP. TOTALS	270	168	438	28	15.0/93.0	32	1	2	9/61	40

Ast.=Assist, TFL=Tackle for a Loss, PR=Pressures, Int.=Interception, FR=Fumble Recovery, FF=Forced Fumble, PD=Pass Defense

20	22 STEELERS SP	ECIA	L TE/	MS
POS.	PLAYER	TKL.	AST.	COMB.
WR	Boykin, Miles	6	0	6
CB	Pierre, James	3	0	3
RB	Snell Jr., Benny	2	1	3
S	Killebrew, Miles	1	2	3
LB	Jones, Jamir	2	0	2
FB	Watt, Derek	2	0	2
LB	Allen, Marcus	1	1	2
RB	Warren, Jaylen	1	1	2
TE/FB	Heyward, Connor	0	2	2
CB	Maulet, Arthur	1	0	1
DB	Norwood, Tre	1	0	1
WR	Olszewski, Gunner	1	0	1
LB	Spillane, Robert	1	0	1
	TOTALS	22	7	29

II, FR-FUIIIDIE RECOVEI	у, гг-г	nceu runnie, ru-rasi	belens	e					
			DEFE	NSIVE STATS	BY R	ANK			
SACKS		INTERCEPTIO	NS	TACKLES FOR	LOSS	PASSES DEFENS	SED	PRESSURES	
PLAYER NO.		PLAYER	NO.	PLAYER	NO.	PLAYER	NO.	PLAYER	NO.
A. Highsmith	6.5	M. Fitzpatrick	3	A. Highsmith	6	C. Sutton	6	A. Highsmith	9
C. Heyward	2.0	C. Sutton	2	C. Heyward	4	M. Fitzpatrick	5	L. Ogunjobi	7
A. Maulet	1.0	L. Wallace	1	T. Watt	3	L. Wallace	4	C. Heyward	5
R. Spillane	1.0	T. Watt	1	C. Wormley	3	T. Edmunds	3	M. Reed	3
T. Watt	1.0	A. Witherspoon	1	M. Jack	2	D. Leal	3	T. Alualu	1
L. Ogunjobi	0.5			T. Norwood	2	R. Spillane	3	D. Bush	1
				L. Ogunjobi	2	C. Heyward	2	M. Fitzpatrick	1
				R. Anderson	1	M. Jack	2	M. Jack	1
				D. Bush	1	T. Watt	2	A. Maulet	1
				T. Edmunds	1	A. Witherspoon	2	R. Spillane	1
				D. Leal	1	M. Adams Sr.	1	T. Watt	1
				A. Maulet	1	D. Bush	1		
				C. Sutton	1	A. Highsmith	1		
						J. Jones	1		
						A. Maulet	1		
						J. Pierre	1		
						M Reed	1		

(AS OF OCT 25, 2022, 4:14 AM EDT) 2022 : REGULAR SEASO														
PLAYER	TACKLES	SOLO	ASSISTS	FOR FUMBLES	FUMBLE REC	BLKD FG	BLKD PAT	BLKD PUNT						
Miles Boykin	6	6	0	0	0	0	0	0						
Miles Killebrew	3	1	2	0	0	0	0	0						
James Pierre	3	3	0	0	1	0	0	0						
Benny Snell Jr.	3	2	1	0	0	0	0	0						
Marcus Allen	2	1	1	0	0	0	0	0						
Connor Heyward	2	0	2	0	0	0	0	0						
Jamir Jones	2	2	0	0	0	0	0	0						
Jaylen Warren	2	1	1	0	0	0	0	0						
Derek Watt	2	2	0	0	0	0	0	0						
Arthur Maulet	1	1	0	0	0	0	0	0						
Tre Norwood	1	1	0	0	0	0	0	0						
Gunner Olszewski	1	1	0	0	0	0	0	0						
Robert Spillane	1	1	0	0	0	0	0	0						
Minkah Fitzpatrick	0	0	0	0	0	0	1	0						
DeMarvin Leal	0	0	0	0	0	1	0	0						
2022 TOTALS	29	22	7	0	1	1	1	0						

	2022 REGULAR SEASON													
							OFFENSE							
DATE	OPPONENT	WR				RG	RT		RB	QB	WR	WR		FB
9/11	at Cincinnati	G. Pickens	D. Moore Jr.	K. Dotson	M. Cole	J. Daniels	C. Okorafor	P. Freiermuth	N. Harris	M. Trubisky	C. Claypool	D. Johnson	-	
9/18	New England	-	D. Moore Jr.	K. Dotson	M. Cole	J. Daniels	C. Okorafor	P. Freiermuth	N. Harris	M. Trubisky	C. Claypool	D. Johnson	Z. Gentry	-
9/22	at Cleveland	-	D. Moore Jr.	K. Dotson	M. Cole	J. Daniels	C. Okorafor	P. Freiermuth	N. Harris	M. Trubisky	C. Claypool	D. Johnson	Z. Gentry	
10/2	N.Y. Jets	G. Pickens	D. Moore Jr.	K. Dotson	M. Cole	J. Daniels	C. Okorafor	Okorafor P. Freiermuth N. Harris		M. Trubisky	C. Claypool	D. Johnson	-	-
10/9	at Buffalo	-	D. Moore Jr.	K. Dotson	M. Cole	J. Daniels	C. Okorafor	for Z. Gentry N. Har		K. Pickett	C. Claypool	D. Johnson	-	D. Watt
10/16	Tampa Bay	G. Pickens	D. Moore Jr.	K. Dotson	M. Cole	J. Daniels	C. Okorafor	Z. Gentry N. Harri:		K. Pickett	C. Claypool	D. Johnson	-	-
10/23	at Miami	-	D. Moore Jr.	K. Dotson	M. Cole	J. Daniels	C. Okorafor	Z. Gentry	N. Harris	K. Pickett	C. Claypool	D. Johnson	-	D. Watt
10/30	at Philadelphia		-	-		-	-	-	-	-	-	-	-	-
11/13	New Orleans	-	-	-		-	-	-	-	-	-	-	-	
11/20	Cincinnati	-	-	-		-	-	-	-		-	-	-	
11/28	at Indianapolis		-	-		-	-	-	-	-	-	-		-
12/4	at Atlanta	-	-	-		-	-	-	-	-	-	-	-	
12/11	Baltimore		-	-		-	-	-	-	-	-	-		
12/18	at Carolina	-	-	-		-	-	-	-		-	-	-	
12/24	Las Vegas	-	-	-	-	-	-	-	-	-	-	-	-	
1/1	at Baltimore	-	-	-		-	-	-	-	-	-	-	-	
1/8	Cleveland	-	-	-	-	-	-	-	-	-	-	-	-	

	2022 REGULAR SEASON														
							DEFENSE								
DATE	OPPONENT				LOLB	LILB	RILB	ROLB	LCB			RCB	NICKEL		
9/11	at Cincinnati	C. Heyward	-	L. Ogunjobi	T. Watt	D. Bush	M. Jack	A. Highsmith	A. Witherspoon	M. Fitzpatrick	T. Edmunds	C. Sutton	T. Norwood		
9/18	New England	C. Heyward	T. Alualu	L. Ogunjobi	-	D. Bush	M. Jack	A. Highsmith	A. Witherspoon	M. Fitzpatrick	T. Edmunds	C. Sutton	A. Maulet		
9/22	at Cleveland	C. Heyward	T. Alualu	L. Ogunjobi	M. Reed	D. Bush	M. Jack	A. Highsmith	A. Witherspoon	M. Fitzpatrick	T. Edmunds	C. Sutton	-		
10/2	N.Y. Jets	C. Heyward	M. Adams Sr.	L. Ogunjobi	M. Reed	D. Bush	M. Jack	A. Highsmith	L. Wallace	M. Fitzpatrick	T. Edmunds	C. Sutton	-		
10/9	at Buffalo	C. Heyward	-	L. Ogunjobi	D. Leal	D. Bush	M. Jack	A. Highsmith	L. Wallace	M. Fitzpatrick	T. Norwood	C. Sutton	A. Maulet		
10/16	Tampa Bay	C. Heyward	I. Loudermilk	L. Ogunjobi	-	D. Bush	M. Jack	A. Highsmith	J. Pierre	T. Norwood	T. Edmunds	J. Jackson	A. Maulet		
10/23	at Miami	C. Heyward	I. Loudermilk	L. Ogunjobi	-	D. Bush	M. Jack	A. Highsmith	L. Wallace	M. Fitzpatrick	T. Edmunds	J. Pierre	A. Maulet		
10/30	at Philadelphia	-	-	-	-	-	-	-	-	-	-	-	-		
11/13	New Orleans	-	-	-	-		-	-	-	-	-	-	-		
11/20	Cincinnati	-	-	-	-	-	-	-	-	-	-	-	-		
11/28	at Indianapolis	-	-	-	-	-	-	-	-	-	-	-	-		
12/4	at Atlanta	-	-	-	-	-	-	-	-	-	-	-	-		
12/11	Baltimore	-	-	-	-	-	-	-	-	-	-	-	-		
12/18	at Carolina	-	-	-	-	-	-	-	-	-	-	-	-		
12/24	Las Vegas	-	-	-	-	-	-	-	-	-	-	-	-		
1/1	at Baltimore	-	-	-	-	-	-	-	-	-	-	-	-		
1/8	Cleveland	-	-	-	-	-	-	-	-	-	-	-			

Rookies underlined

							SON PIT														
	@ CIN	NE	@ CLE	_	@ BUF	TB	@ MIA	0	NO		_	@ ATL		@ CAR		@ BAL	CLE				
PLAYERS	9/11	9/18	9/22	10/2	10/9	10/16	10/23	10/30	11/13	11/20	11/28	12/4	12/11	12/18	12/24	1/1	1/8	GP	GS	DNP	IN
Montravius Adams Sr.	P	P	P	NT	P	P	P	-	-	-	-	-	-	-	-	-	-	7/62	1/8	0	0
Marcus Allen	P	P	P	P	P	Р	P	-	-	-	-	-	-	-	-	-	-	7/40	0/3	0	0
Tyson Alualu	P	NT	NT	P	Р	Р	P	-	-	-	-	-	-	-	-	-	-	7/181	2/113	0	0
Ryan Anderson	Α	PS	PS	P	P	P	P	-	-	-	-	-	-	-	-	-	-	4/56	0/4	0	0
David Anenih	Α	٨	SI	SI	Active	PS	PS	-			-	-	-	-		-	-	0/0	0/0	0	2
Chris Boswell	P	Р	Р	Р	P	Р	Р		-	-		-	-	-		-	-	7/111	0/0	0	0
Miles Boykin	P	Р	P	Р	P	Р	Р		-	-	-	-		-	-	-	-	7/47	0/24	0	0
Devin Bush	LILB	LILB	LILB	LILB	LILB	LILB	LILB			-		-	-	-		-	-	7/42	7/41	0	0
Chase Claypool	WR	WR	WR	WR	WR	WR	WR					-				-	-	7/38	7/26	0	0
Mason Cole	С	С	С	С	С	С	С					-				-	-	7/67	7/46	0	0
James Daniels	RG	RG	RG	RG	RG	RG	RG			-	-		-				-	7/61	7/55	0	0
Carlos Davis	PS	PS	PS	PS	PS	PS	PS			-					-			0/11	0/0	0	0
Jesse Davis	Α.	X	X	P	P	P	P			-							-	4/83	0/71	2	0
Kevin Dotson	LG	LG	LG	LG	LG	LG	LG			-							-	7/29	7/20	0	0
William Dunkle	PS	PS	PS	PS	PS	PS	PS	-	-			-						0/0	0/0	0	0
Terrell Edmunds	SS	SS	SS	SS	SI	SS	SS	i i	-		-	<u> </u>	i i	<u> </u>		<u> </u>	÷	6/70	6/66	0	1
	FS	FS	FS	FS	FS	SI	FS	-	-	-	-	i i	-			-	÷	6/70		0	1
Minkah Fitzpatrick				-	P									-		_	-		6/65	-	
Pat Freiermuth	TE	TE	TE	TE		SI	P	-	-	-	-		-	-	-		_	6/22	4/13	0	1
Zach Gentry	P	TE	TE	Р	TE	TE	TE	-	-	-	-		-	-	-	-	-	7/30	5/18	0	0
Kendrick Green	SI	SI	SI	SI	SI	SI	SI	-	-	-	-		-	-	-		-	0/15	0/15	0	7
Najee Harris	RB	RB	RB	RB	RB	RB	RB	-	-	-	-		-	-	-	-	-	7/24	7/24	0	0
Pressley Harvin III	P	P	P	Р	P	Р	P	-	-	-	-	-	-		-	-	-	7/22	0/0	0	0
J.C. Hassenauer	Р	Р	P	Р	Р	Р	Р	-	-	-	-	-	-	-	-	-	-	7/35	0/7	0	0
Cameron Heyward	DT	DT	DT	DT	DT	DT	DT		-	-		-		-		-	-	7/173	7/138	0	0
Connor Heyward	Р	Р	Р	Р	Р	Р	Р	-			-	-	-	-		-	-	7/7	0/0	0	0
Alex Highsmith	ROLB	ROLB	ROLB	ROLB	ROLB	ROLB	ROLB		-	-		-		-		-	-	7/39	7/28	0	0
Jason Huntley	Α	PS	PS	PS	PS	٨	PS	-			-	-	-			-	-	0/1	0/0	0	0
Myles Jack	RILB	RILB	RILB	RILB	RILB	RILB	RILB	-			-	-	-	-		-	-	7/96	7/90	0	0
Diontae Johnson	WR	WR	WR	WR	WR	WR	WR	-			-		-			-		7/54	7/46	0	0
Karl Joseph	IR	IR	IR	IR	IR	IR	IR			-								0/65	0/49	0	0
Damontae Kazee	IR	IR	IR	IR	IR	IR	IR				-				-		-	0/69	0/49	0	0
Miles Killebrew	P	P	P	P	P	P	P	-	-	-	-	i i	<u> </u>	· -	-	<u> </u>	-	7/102	0/49	0	0
	P	P	P	P	P	P	P	-	-		-	· ·	-							0	
Christian Kuntz									-	-	-		-	•	-		-	7/24	0/0	_	0
DeMarvin Leal	Р	P	Р	Р	DT	IR	IR		•			-		· -		-	-	5/5	1/1	0	0
John Leglue	PS	PS	PS	PS	PS	PS	PS	-	-	-	-	-	-	-	-	-	-	0/6	0/5	0	0
Isaiahh Loudermilk	SI	SI	SI	SI	SI	DT	DT	-	-		-	-	-	-		-	-	2/17	2/4	0	5
Josh Malone	Α	٨	^	٨	^	٨	PS	-	-	-	-	-	-	-	-	-	-	0/26	0/7	0	0
Arthur Maulet	P	LB	P	P	LB	LB	LB	-	-	-	-	-	-	-	-	-	-	7/57	4/18	0	0
Anthony McFarland Jr.	PS	PS	PS	PS	PS	PS	PS	-			-	-	-	-		-	-	0/13	0/0	0	0
Anthony Miller	IR	IR	IR	IR	IR	IR	IR	-			-	-	-	-		-	-	0/49	0/17	0	0
Dan Moore Jr.	LT	LT	LT	LT	LT	LT	LT	-			-	-	-	-		-	-	7/23	7/23	0	0
Tre Norwood	FS	Р	Р	Р	FS	FS	Р					-				-	-	7/24	3/6	0	0
Larry Ogunjobi	DE	DE	DE	DE	DE	DE	DE			-						-		7/83	7/70	0	0
Chukwuma Okorafor	RT	RT	RT	RT	RT	RT	RT			-	-				-			7/53	7/42	0	0
Gunner Olszewski	P	P	P	P	SI	P	P			-	-							6/43	0/2	0	1
George Pickens	WR	P	P	WR	P	WR	P	-	-			-	-	-	_		-	7/7	3/3	0	0
	X	X	X	P			_	-	-	-	-	<u> </u>	-			-	÷			-	0
Kenny Pickett	P	P	P	P	QB	QB	QB	-	-	-	-	<u> </u>	-	-	-	-	÷	4/4	3/3	3	
James Pierre					-	LCB	LCB	-	-	-	-	<u> </u>	-	-	-	-	÷	7/40	2/6	0	0
Carlins Platel	IR	IR	IR	IR	IR	IR	IR						_					0/0	0/0	0	0
Hamilcar Rashed	PSI	PSI	PSI	PSI	PSI	PSI	PSI	-	-	-	-	· ·	-		-		-	0/1	0/0	0	0
Malik Reed	^	P	LOLB	LOLB	P	P	P	-	-	-	-		-		-	-	-	6/51	2/36	0	0
Elijah Riley	PS	PS	PS	PS	X	P	PS	-			-	-	-	-		-	-	1/14	0/7	1	0
Mark Robinson	SI	SI	SI	SI	SI	P	SI	-	-	-	-	-	-	-	-	-	-	1/1	0/0	0	6
Mason Rudolph	SI	SI	SI	SI	SI	SI	SI	-	-	-	-	-	-	-	-	-	-	0/17	0/10	0	7
Trent Scott	P	Х	X	Х	X	P	X	-			-	-	-	-		-	-	2/55	0/19	5	0
Steven Sims	SI	SI	SI	SI	P	P	SI	-	-	-	-	-	-	-	-	-	-	2/31	0/4	0	5
Benny Snell Jr.	P	Р	Р	Р	Р	Р	Р	-			-	-	-	-		-	-	7/53	0/5	0	0
Robert Spillane	P	P	P	P	P	P	P	-	-	-	-		-	-	-	-	-	7/43	0/11	0	0
Cameron Sutton	RCB	RCB	RCB	RCB	RCB	SI	P		-	-	-			-	-		-	6/74	5/29	0	1
Mitch Trubisky	QB	QB	QB	QB	X	P	X		-	-	-			-	-		-	5/62	4/54	2	0
Levi Wallace	P	P	P	RCB	RCB	SI	RCB		-	-	-	· ·		H	-			6/58	3/55	0	1
Jaylen Warren	P	P	P	P	P	P	P	-		-				\vdash			-	7/7	0/0	0	0
	P	P	P	P	FB	P	FB	i i	-	-	-	<u> </u>	H.	HH	-	i i	-	7/100	2/19	0	0
Derek Watt								-	-	-	-	<u> </u>	<u> </u>		-	<u> </u>	_		-	-	
T.J. Watt	LOLB	IR	IR	IR	IR	IR	IR	-	-	-	-	<u> </u>	-		-			1/78	1/78	0	0
Cody White	PS	PS	PS	PS	PS	PS	PS		-	-	-		-	•	-		-	0/15	0/0	0	0
Quincy Wilson	٨	٨	PS	PS	PS	P	PS	-	-	-	-		-	-	-		-	1/33	0/11	0	0
Abkalla Witherencen	LCB	LCB	LCB	SI	SI	SI	SI	-	-	-	-		-		-		-	3/59	3/38	0	4
Ahkello Witherspoon	_																				10
Chris Wormley Renell Wren	Р	P PS	P PS	P PS	P PS	P PS	P PS	-		-	-	-	-	-	-	-	-	7/74	0/30	0	0

LEGEND:

CAPS-Starter, P=Player was a substitution, SI=On Inactive List, X=Did Not Play (Non-injury), IR=Injured Reserve, PS=Practice Squad, PSI=Practice Squad Injured, NOT=Not on Roster, *=With Other Team

INDIVIDUAL SINGLE-GAME H	IIGHS		OPPONENT	DATE
RUSHING				
Rushing Yards	74	Najee Harris	vs. Jets	10/02
Rushing Attempts	18	Najee Harris	vs. Jets	10/02
Rushing Average	4.1	Najee Harris	vs. Jets	10/02
Rushing Touchdowns	2	Kenny Pickett	vs. Jets	10/02
RECEIVING				
Pass Receptions	8	Pat Freiermuth	at Dolphins	10/23 09/22
		Diontae Johnson	at Browns	
Receiving Yards	102	George Pickens	vs. Jets	10/02
Touchdown Receptions	1	George Pickens Chase Claypool	at Dolphins vs. Buccaneers	10/23 10/16
		Najee Harris	vs. Buccaneers	10/16
-		Pat Freiermuth	vs. Patriots	09/18
		Najee Harris	at Bengals	09/11
PASSING				
Passes Attempted	52	Kenny Pickett	at Bills	10/09
Passes Completed	34	Kenny Pickett	at Bills	10/09
Completion Percentage	72.7	Kenny Pickett	at Dolphins	10/23
Passing Yards	327	Kenny Pickett	at Bills	10/09
Yards Per Attempt	12.0	Mitch Trubisky	vs. Buccaneers	10/16
Touchdown Passes	1	Kenny Pickett	at Dolphins	10/23 10/16
		Kenny Pickett	vs. Buccaneers	
		Mitch Trubisky Mitch Trubisky	vs. Buccaneers vs. Patriots	10/16 09/18
		Mitch Trubisky	at Bengals	09/11
Interceptions Thrown	3	Kenny Pickett	at Dolphins	10/23
		Kenny Pickett	vs. Jets	10/02
PUNT RETURNS				
Punt Returns	3	Gunner Olszewski	at Dolphins	10/23
		Steven Sims	vs. Buccaneers	10/16
		Gunner Olszewski	vs. Jets	10/02
Punt Return Yards	23	Steven Sims	vs. Buccaneers	10/16
KICKOFF RETURNS				
Kickoff Returns	3	Steven Sims	vs. Buccaneers	10/16
Kickoff Return Yards	112	Steven Sims	vs. Buccaneers	10/16
PUNTS				
Punts	8	Pressley Harvin III	at Bengals	09/11
Punts Inside the 20	2	Pressley Harvin III	at Dolphins	10/23
		Pressley Harvin III	vs. Buccaneers	10/16
		Pressley Harvin III	vs. Jets	10/02
Punting Average	51.5	Pressley Harvin III	vs. Patriots	09/18
INTERCEPTIONS				
Interceptions Made	1	Levi Wallace	at Bills	10/09
		Minkah Fitzpatrick	vs. Jets	10/02
		Cameron Sutton	vs. Jets	10/02 09/18
		Minkah Fitzpatrick	vs. Patriots	09/18
		Minkah Fitzpatrick Cameron Sutton	at Bengals at Bengals	09/11
		T.J. Watt	at Bengals	09/11
		Ahkello Witherspoon	at Bengals	09/11
INT Return Yards	34	Minkah Fitzpatrick	vs. Jets	10/02
TACKLES				
Tackles	14	Minkah Fitzpatrick	at Bengals	
				09/11
Sacks	3.0	Alex Highsmith	at Bengals	09/11 09/11
	3.0	Alex Highsmith	at Bengals	09/11 09/11
SCORING		Alex Highsmith	at Bengals	
SCORING Touchdowns	3.0 2 4	Alex Highsmith Kenny Pickett Chris Boswell	at Bengals vs. Jets	10/02
SCORING	2	Alex Highsmith	at Bengals	
SCORING Touchdowns Field Goals Attempted Field Goals Made	2 4	Alex Highsmith Kenny Pickett Chris Boswell	at Bengals vs. Jets at Bengals	10/02 09/11
SCORING Touchdowns Field Goals Attempted Field Goals Made MISC. YARDS	2 4 3	Alex Highsmith Kenny Pickett Chris Boswell Chris Boswell	at Bengals vs. Jets at Bengals at Bengals	10/02 09/11 09/11
SCORING Touchdowns Field Goals Attempted Field Goals Made	2 4	Alex Highsmith Kenny Pickett Chris Boswell Chris Boswell Chase Claypool	at Bengals vs. Jets at Bengals	10/02 09/11
SCORING Touchdowns Field Goals Attempted Field Goals Made MISC. YARDS Yards From Scrimmage	2 4 3	Alex Highsmith Kenny Pickett Chris Boswell Chris Boswell	at Bengals vs. Jets at Bengals at Bengals vs. Buccaneers	10/02 09/11 09/11
SCORING Touchdowns Field Goals Attempted Field Goals Made MISC. YARDS Yards From Scrimmage	2 4 3	Alex Highsmith Kenny Pickett Chris Boswell Chris Boswell Chase Claypool	at Bengals vs. Jets at Bengals at Bengals vs. Buccaneers	10/02 09/11 09/11
SCORING Touchdowns Field Goals Attempted Field Goals Made MISC. YARDS Yards From Scrimmage Combined Net Yards LONGEST PLAYS	2 4 3	Alex Highsmith Kenny Pickett Chris Boswell Chris Boswell Chase Claypool	at Bengals vs. Jets at Bengals at Bengals vs. Buccaneers vs. Buccaneers	10/02 09/11 09/11 10/16 10/16
SCORING Touchdown Field Goals Attempted Field Goals Made MISC. YARDS Yards From Scrimmage Combined Net Yards LONGEST PLAYS RUSHING	2 4 3 104 135	Alex Highsmith Kenny Pickett Chris Boswell Chris Boswell Chase Claypool Steven Sims	at Bengals vs. Jets at Bengals at Bengals vs. Buccaneers vs. Buccaneers OPPONENT	10/02 09/11 09/11 10/16 10/16
SCORING Touchdowns Field Goals Attempted Field Goals Made MISC. YARDS Yards From Serimmage Combined Net Yards LONGEST PLAYS RUBHING RUF From Scrimmage	2 4 3 104 135	Alex Highsmith Kenny Pickett Chris Boswell Chris Boswell Chase Claypool Steven Sims	at Bengals vs. Jets at Bengals at Bengals vs. Buccaneers vs. Buccaneers vs. Buccaneers vs. Popponent	19/02 09/11 09/11 10/16 10/16
SCORING Touchdowns Field Gaals Attempted Field Gaals Made MISC. YARDS Yards From Scrimmage Combined Net Yards LONGEST PLAYS RUSHING Run From Scrimmage Touchdown Run	2 4 3 104 135	Alex Highsmith Kenny Pickett Chris Boswell Chris Boswell Chase Claypool Steven Sims	at Bengals vs. Jets at Bengals at Bengals vs. Buccaneers vs. Buccaneers OPPONENT	10/02 09/11 09/11 10/16 10/16
SCORING Touchdows Field Coals Attempted Field Coals Made MISC. YARDS Yards From Scrimmage Combined Net Yards LONGEST PLAYS RUSHING Run From Scrimmage Touchdown Run RECELIVING	2 4 3 104 135	Alex Highsmith Kenny Pickett Chris Bosweil Chris Bosweil Chris Bosweil Chase Claypool Steven Sims Gunner Olszewski Najee Harris	at Bengals vs. Jets at Bengals at Bengals vs. Buccaneers vs. Buccaneers vs. Duccaneers vs. Patriots at Browns	10/02 09/11 09/11 10/16 10/16 DATE 09/18
SCORING Touchdowns Field Goals Attempted Field Goals Made MISC. YARDS Yards From Scrimmage Combined Net Yards LONGEST PLAYS RUSHING RUF From Scrimmage Touchdown Bun RECEIVING Pass Reception	2 4 3 3 104 135 18 5 45	Alex Highsmith Kenny Pickett Chris Boswell Chris Boswell Chris Boswell Steven Sims Gunner Olszewski Najee Harris Connor Heyward	at Bengals vs. Jets at Bengals at Bengals vs. Buccaneers vs. Buccaneers vs. Buccaneers at Browns vs. Patriots at Browns vs. Buccaneers	10/02 09/11 09/11 10/16 10/16 DATE 09/18 09/22
SCORING Touchdowns Field Goals Attempted Field Goals Made MISC. YARDS Yards From Scrimmage Combined Net Yards LONGEST PLAYS RUSHING Run From Scrimmage Touchdown Run RECEIVING Pass Reception Touchdown Reception	2 4 3 104 135	Alex Highsmith Kenny Pickett Chris Bosweil Chris Bosweil Chris Bosweil Chase Claypool Steven Sims Gunner Olszewski Najee Harris	at Bengals vs. Jets at Bengals at Bengals vs. Buccaneers vs. Buccaneers vs. Duccaneers vs. Patriots at Browns	10/02 09/11 09/11 10/16 10/16 DATE 09/18
SCORING Touchdowns Field Goals Attempted Field Goals Made MISC. YARDS Yards From Scrimmage Combined Net Yards LONGEST PLAYS RUSHING Run From Scrimmage Touchdown Run RECETIVING Pass Reception Touchdown Reception PASSING	2 4 3 104 135 18 5 45 8	Alex Highsmith Kenny Pickett Chris Boswell Chris Boswell Chase Claypool Steven Sims Gunner Olszewski Najee Harris Connor Heyward Pat Freiermuth	at Bengals vs. Jets at Bengals at Bengals vs. Buccaneers vs. Buccaneers vs. Patriots at Browns vs. Buccaneers vs. Patriots	10/02 09/11 09/11 10/16 10/16 DATE 09/18 09/22
SCORING Touchdown Field Goals Attempted Field Goals Made MISC. YARDS Vards From Scrimmage Combined Net Yards LONGEST PLAYS RUSHING Run From Scrimmage Touchdown Run RECELVING Pass Reception Touchdown Reception PASSING PASSING PASSING	2 4 3 104 135 18 5 5	Alex Highsmith Kenny Pickett Chris Boswell Chris Boswell Chris Boswell Chase Claypool Steven Sims Gunner Olszewski Najee Harris Connor Heyward Pat Freiermuth Mitch Trubisky	at Bengals vs. Jets at Bengals at Bengals at Bengals vs. Buccaneers vs. Buccaneers OPPONENT vs. Patriots at Browns vs. Buccaneers vs. Patriots	10/02 09/11 09/11 10/16 10/16 DATE 09/18 09/22 10/16 09/18
SCORING Touchdowns Field Coals Attempted Field Coals Made MISC. YARDS Yards From Scrimmage Combined Net Yards LONGEST PLAYS RUSHING Run From Scrimmage Touchdown Run RECELIVING Pass Reception Touchdown Reception PASSING Passing Long Touchdown Pass Long	2 4 3 104 135 18 5 45 8	Alex Highsmith Kenny Pickett Chris Boswell Chris Boswell Chase Claypool Steven Sims Gunner Olszewski Najee Harris Connor Heyward Pat Freiermuth	at Bengals vs. Jets at Bengals at Bengals vs. Buccaneers vs. Buccaneers vs. Patriots at Browns vs. Buccaneers vs. Patriots	10/02 09/11 09/11 10/16 10/16 DATE 09/18 09/22
SCORING Touchdown Field Goals Attempted Field Goals Made MISC. YARDS Vards From Scrimmage Combined Net Yards LONGEST PLAYS RUSHING Run From Scrimmage Touchdown Run RECELVING Pass Reception Touchdown Reception PASSING PASSING PASSING	2 4 3 104 135 18 5 5	Alex Highsmith Kenny Pickett Chris Boswell Chris Boswell Chris Boswell Chase Claypool Steven Sims Gunner Olszewski Najee Harris Connor Heyward Pat Freiermuth Mitch Trubisky	at Bengals vs. Jets at Bengals at Bengals at Bengals vs. Buccaneers vs. Buccaneers OPPONENT vs. Patriots at Browns vs. Buccaneers vs. Patriots	10/02 09/11 09/11 10/16 10/16 DATE 09/18 09/22 10/16 09/18
SCORING Touchdowns Field Coals Attempted Field Coals Made MISC. YARDS Yards From Scrimmage Combined Net Yards LONGEST PLAYS RUSHING Run From Scrimmage Touchdown Run RECEIVING Pass Reception Touchdown Reception PASSING PASSING RETURNS PUR Return PARSING RETURNS	2 4 3 104 135 18 5 5	Alex Highsmith Kenny Pickett Chris Boswell Chris Boswell Chris Boswell Chase Claypool Steven Sims Gunner Olszewski Najee Harris Connor Heyward Pat Freiermuth Mitch Trubisky Mitch Trubisky	at Bengals vs. Jets at Bengals at Bengals at Bengals vs. Buccaneers vs. Buccaneers vs. Patriots at Browns vs. Patriots vs. Patriots vs. Patriots	10/02 09/11 09/11 10/16 10/16 DATE 09/18 09/22 10/16 09/18
SCORING Touchdowns Field Coals Attempted Field Coals Made MISC. YARDS Yards From Scrimmage Combined Net Yards LONGEST PLAYS RUSHING Run From Scrimmage Touchdown Run RECELIVING Pass Reception Touchdown Reception PASSING Passing Long Touchdown Pass Long RETURNS Part URNS Punt Return Kickoff Return	2 4 3 3 104 135 18 5 5 45 8 8 45 8 8 9 9 9 9	Alex Highsmith Kenny Pickett Chris Boswell Chris Boswell Chris Boswell Chris Boswell Chris Boswell Steven Sims Gunner Olszewski Najee Harris Connor Heyward Pat Freiermuth Mitch Trubisky Mtch Trubisky Steven Sims Steven Sims	at Bengals vs. Jets at Bengals at Bengals at Bengals vs. Buccaneers vs. Buccaneers vs. Patriots at Browns vs. Patriots at Browns vs. Patriots vs. Patriots vs. Patriots vs. Patriots vs. Buccaneers vs. Patriots vs. Buccaneers vs. Patriots vs. Buccaneers vs. Patriots	10/02 09/11 09/11 10/16 10/16 DATE 09/18 09/22 10/16 09/18
SCORING Touchdown Field Coals Attempted Field Coals Made MISC, YARDS Vards From Scrimmage Combined Net Yards LONGEST PLAYS RUSHING Bus From Scrimmage Touchdown Run RECEIVING Pass Reception Touchdown Reception PASSING RETURNS Put Return Kickoff Return Kickoff Return Kickoff Return Kickoff Return	2 4 3 104 135 18 5 45 8 45 8 45 8	Alex Highsmith Kenty Pickett Chris Bosweil Chris Bosweil Chris Bosweil Chase Claypool Steven Sims Gunner Oliszewski Najee Harris Connor Heyward Pat Freiermuth Mitch Trubisky Mitch Trubisky Steven Sims Steven Sims Steven Sims Minakh Fitzpatrick	at Bengals vs. Jets at Bengals at Bengals at Bengals vs. Buccaneers vs. Buccaneers vs. Patriots at Browns vs. Patriots at Browns vs. Buccaneers vs. Patriots vs. Buccaneers vs. Patriots vs. Buccaneers vs. Patriots vs. Buccaneers	10/02 09/11 09/11 10/16 10/16 DATE 09/18 09/22 10/16 09/18 10/16 10/16
SCORING Touchdowns Field Goals Attempted Field Goals Made MISC, YARDS Yards From Scrimmage Combined Net Yards LONGEST PLAYS RUSHING RUSHING Run From Scrimmage Touchdown Run RECELVING Pass Reception Touchdown Repetion PASSING Passing Long Touchdown Pass Long RETURNS Pum Return Interception Return for TD	2 4 3 3 104 135 18 5 5 45 8 8 45 8 8 9 9 9 9	Alex Highsmith Kenny Pickett Chris Boswell Chris Boswell Chris Boswell Chris Boswell Chris Boswell Steven Sims Gunner Olszewski Najee Harris Connor Heyward Pat Freiermuth Mitch Trubisky Mtch Trubisky Steven Sims Steven Sims	at Bengals vs. Jets at Bengals at Bengals at Bengals vs. Buccaneers vs. Buccaneers vs. Patriots at Browns vs. Patriots at Browns vs. Patriots vs. Patriots vs. Patriots vs. Patriots vs. Buccaneers vs. Patriots vs. Buccaneers vs. Patriots vs. Buccaneers vs. Patriots	10/02 09/11 09/11 10/16 10/16 DATE 09/18 09/22 10/16 09/18
SCORING Touchdown Field Goals Attempted Field Goals Made MISC. YARDS Yards From Scrimmage Combined Net Yards LONGEST PLAYS RUSHING Run From Scrimmage Touchdown Run RECELVING Pass Reception Touchdown Reception PASSING PASSI	2 4 3 104 135 18 5 5 45 8 45 8	Alex Highsmith Kenny Pickett Chris Boswell Chris Boswell Chris Boswell Chris Boswell Chris Boswell Steven Sims Gunner Oliszewski Najee Harris Connor Heyward Pat Freiermuth Mitch Trubisky Mitch Trubisky Steven Sims Steven Sims Steven Sims Steven Sims Steven Sims Minkah Fitzpatrick Minkah Fitzpatrick	at Bengals vs. Jets at Bengals at Bengals at Bengals vs. Buccaneers vs. Buccaneers vs. Patriots at Browns vs. Patriots at Browns vs. Buccaneers vs. Patriots vs. Buccaneers vs. Patriots vs. Buccaneers vs. Patriots vs. Buccaneers	10/02 10/01 10/16 10
SCORING Touchdowns Field Goals Attempted Field Goals Made MISC, YARDS Yards From Scrimmage Combined Net Yards LONGEST PLAYS RUSHING RUSHING Run From Scrimmage Touchdown Run RECELVING Pass Reception Touchdown Repetion PASSING Passing Long Touchdown Pass Long RETURNS Pum Return Interception Return for TD	2 4 3 104 135 18 5 45 8 45 8 45 8	Alex Highsmith Kenny Pickett Chris Boswell Chris Boswell Chris Boswell Chase Claypool Steven Sims Gunner Oliszewski Najee Harris Connor Heyward Pat Freiermuth Mitch Trubisky Mitch Tr	at Bengals vs. Jets at Bengals at Bengals at Bengals vs. Buccaneers vs. Buccaneers vs. Patriots at Browns vs. Buccaneers vs. Patriots vs. Buccaneers vs. Lets at Bengals at Bills	10/02 09/11 09/11 10/16 10/16 DATE 09/18 09/22 10/16 09/18 10/16 09/18
SCORING Touchdown Field Goals Attempted Field Goals Made MISC. YARDS Yards From Scrimmage Combined Net Yards LONGEST PLAYS RUSHING Run From Scrimmage Touchdown Run RECELVING Pass Reception Touchdown Reception PASSING PASSI	2 4 3 104 135 18 5 5 45 8 45 8 45 8 8	Alex Highsmith Kenny Pickett Chris Boswell Chris Boswell Chris Boswell Chris Boswell Chris Boswell Chris Boswell Steven Sims Gunner Olszewski Najee Harris Connor Heyward Pat Freiermuth Mitch Trubisky Mitch Trubisky Mitch Trubisky Steven Sims Steven Sims Steven Sims Minkah Fitzpatrick Minkah Fitzpatrick Minkah Fitzpatrick Pressley Harvin III	at Bengals vs. Jets at Bengals at Bengals at Bengals vs. Buccaneers vs. Buccaneers vs. Buccaneers vs. Patriots at Browns vs. Buccaneers vs. Patriots vs. Buccaneers vs. Patriots vs. Buccaneers vs. Patriots vs. Buccaneers vs. Patriots vs. Buccaneers vs. Jeticots vs. Buccaneers vs. Jeticots vs. Buccaneers vs. Jeticots vs. Buccaneers vs. Jeticots vs. Jeticots vs. Jeticots vs. Jeticots vs. Jeticots vs. Jeticots	10/02 09/11 09/11 10/16 10/16 10/16 09/18 09/18 10/16 09/18 10/16 10
SCORING Touchdowns Field Goals Attempted Field Goals Made MISC. YARDS Vards From Scrimmage Combined Net Yards LONGEST PLAYS RUSHING Run From Scrimmage Touchdown Run RECELVING Pass Reception Touchdown Reception PASSING PASS	2 4 3 104 135 18 5 5 45 8 45 8	Alex Highsmith Kenny Pickett Chris Boswell Chris Boswell Chris Boswell Chase Claypool Steven Sims Gunner Oliszewski Najee Harris Connor Heyward Pat Freiermuth Mitch Trubisky Mitch Tr	at Bengals vs. Jets at Bengals at Bengals at Bengals vs. Buccaneers vs. Buccaneers vs. Patriots at Browns vs. Buccaneers vs. Patriots vs. Buccaneers vs. Lets at Bengals at Bills	10/02 09/11 09/11 10/16 10/16 10/16 DATE 09/18 09/18 10/16 09/18 10/16 10/

OPPONENT SINGLE-GAME HIGHS			OPPONENT	DATE
RUSHING				
Rushing Yards	113	Nick Chubb	at Browns	09/22
Rushing Attempts	27	Joe Mixon	at Bengals	09/11
Rushing Average	5.2	Rhamondre Stevenson	vs. Patriots	09/18
Rushing Touchdowns	1	James Cook	at Bills	10/09
		Breece Hall	vs. Jets	10/02
		Nick Chubb	at Browns	09/22
		Damien Harris	vs. Patriots	09/18
RECEIVING				
Pass Receptions	10	Ja'Marr Chase	at Bengals	09/11
Receiving Yards	171	Gabe Davis	at Bills	10/09
Touchdown Receptions	2	Gabe Davis	at Bills	10/09
PASSING				
Passes Attempted	53	Joe Burrow	at Bengals	09/11
Passes Completed	33	Joe Burrow	at Bengals	09/11
Completion Percentage	67.7	Jacoby Brissett	at Browns	09/22
Passing Yards	424	Josh Allen	at Bills	10/09
Yards Per Attempt	13.7	Josh Allen	at Bills	10/09
Touchdown Passes	4	Josh Allen	at Bills	10/09
Interceptions Thrown	4	Joe Burrow	at Bengals	09/11
PUNT RETURNS				
Punt Returns	5	Trent Taylor	at Bengals	09/11
Punt Return Yards	31	Trent Taylor	at Bengals	09/11
KICKOFF RETURNS				
Kickoff Returns	2	Raheem Mostert	at Dolphins	10/23
RICKOTI RETUITIS		Rachaad White	vs. Buccaneers	10/16
		Pierre Strong Jr.	vs. Patriots	09/18
Kickoff Return Yards	54	Rachaad White	vs. Buccaneers	10/16
PUNTS				
Punts	6	Thomas Morstead	at Dolphins	10/23
Punts Inside the 20	4	Thomas Morstead	at Dolphins	10/23
Punting Average	55.0	Sam Martin	at Bills	10/23
	00.0	out marin	at billo	10/07
INTERCEPTIONS				
Interceptions Made INT Return Yards	33	Lamarcus Joyner Jevon Holland	vs. Jets	10/02 10/23
	33	Jevon Holland	at Dolphins	10/23
TACKLES				
Tackles	12	Lavonte David	vs. Buccaneers	10/16
Sacks	1.5	Jaelan Phillips	at Dolphins	10/23
SCORING				
Touchdowns	2	Gabe Davis	at Bills	10/09
Field Goals Attempted	4	Ryan Succop	vs. Buccaneers	10/16
Field Goals Made	4	Ryan Succop	vs. Buccaneers	10/16
MISC. YARDS				
Yards From Scrimmage	171	Gabe Davis	at Bills	10/09
Combined Net Yards	171	Gabe Davis	at Bills	10/09
OPPONENTS LONGEST PLAYS			OPPONENT	DATE
RUSHING				
Run From Scrimmage	26	Niel Objekt	at Danisa	09/22
	36 24	Nick Chubb James Cook	at Browns	10/09
Touchdown Run	24	Janles Cook	at Bills	10/09
RECEIVING				
Pass Reception	98	Gabe Davis	at Bills	10/09
Touchdown Reception	98	Gabe Davis	at Bills	10/09
PASSING				
Passing Long	98	Josh Allen	at Bills	10/09
Touchdown Pass Long	98	Josh Allen	at Bills	10/09
RETURNS				
Punt Return	16	Myles Bryant	vs. Patriots	09/18
Kickoff Return	37	Kyle Dugger	vs. Patriots	09/18
Interception Return	33	Jevon Holland	at Dolphins	10/23
KICKING				
Punt	61	Sam Martin	at Bills	10/09
ruiit	01	Corey Bojorquez	at Browns	10/09
Field Goal	59	Evan McPherson	at Bengals	09/22
Field Goal Attempt	59	Evan McPherson	at Bengals	09/11
				0,711

		2022 REGULAR SEASON BIG	THE PROPERTY OF THE	ES			
		100-YARD PASS RE	CEIVERS				
DATE	OPPONENT	PLAYER	REC.	YDS.	AVG.	LG	TD
10/2	vs. Jets	George Pickens	6	102	17.0	27	0
		300-YARD PASS					
DATE	OPPONENT	PLAYER	ATT.	YDS.	COMP.	LG	TD
10/9	at Bills	Kenny Pickett	52	327	34	29	0
		2022 OPPONENTS BIG YA					
		100-YARD PASS RE					
DATE	OPPONENT	PLAYER	REC.	YDS.	AVG.	LG	TD
9/11	at Bengals	Ja'Marr Chase	10	129	12.9	24	1
9/18	vs. Patriots	Nelson Agholor	6	110	18.3	44T	1
9/22	at Browns	Amari Cooper	7	101	14.4	32	1
10/9	at Bills	Gabe Davis	3	171	57.0	98T	2
10/9	at Bills	Stefon Diggs	8	102	12.8	41	1
		100-YARD RUSH	HERS				
DATE	OPPONENT	PLAYER	ATT.	YDS.	AVG.	LG	TD
9/22	at Browns	Nick Chubb	23	113	4.9	36	1
		300-YARD PASS	SERS				
DATE	OPPONENT	PLAYER	ATT.	YDS.	COMP.	LG	TD
9/11	at Bengals	Joe Burrow	53	338	33	24	2
10/9	at Bills	Josh Allen	31	424	20	98T	4

			2022	REGULA	SEASON - B	IG PASS PLA	YS (20)+ YARDS)			
DATE	OPPONENT	QTR	STEELERS PLAYER	YDS.	DOWN	RESULT	QTR	OPP. PLAYER	YDS.	DOWN	RESULT
09/11	at Cincinnati	1	M. Trubisky -> P. Freiermuth	31	1-10-CIN 34	Field Goal	2	J. Burrow -> J. Chase	21	1-10-CIN 35	Field Goal
		2	M. Trubisky -> Z. Gentry	32	1-10-CIN 41	Touchdown	3	J. Burrow -> J. Chase	24	2-14-PIT 28	Touchdown
		5	M. Trubisky -> D. Johnson	25	1-10-PIT 20	Missed FG	4	J. Burrow -> T. Boyd	22	2-8-CIN 38	Interception
		5	M. Trubisky -> P. Freiermuth	26	3-1-PIT 29	Field Goal	5	J. Burrow -> H. Hurst	20	3-3-PIT 33	Missed FG
09/18	New England	2	M. Trubisky -> G. Pickens	23	1-10-PIT 25	End Half	2	M. Jones -> J. Meyers	24	3-26-NE 18	Punt
							2	M. Jones -> N. Agholor	44T	3-3-PIT 44	Touchdown
							3	M. Jones -> N. Agholor	25	1-10-NE 17	Punt
09/22	at Cleveland	1	M. Trubisky -> G. Pickens	36	2-3-PIT 46	Touchdown	3	J. Brissett -> A. Cooper	28	2-9-CLE 15	Field Goal
		2	M. Trubisky -> C. Claypool	20	1-10-PIT 37	End Half	4	J. Brissett -> A. Cooper	32	3-1-CLE 29	Touchdown
		4	M. Trubisky -> P. Freiermuth	26	1-10-PIT 33	Field Goal					
10/02	N.Y. Jets	2	M. Trubisky -> G. Pickens	26	2-16-PIT 19	Field Goal	1	Z. Wilson -> E. Moore	20	3-7-NYJ 33	Touchdown
		2	M. Trubisky -> P. Freiermuth	24	1-10-PIT 15	Punt	2	Z. Wilson -> E. Moore	28	2-7-PIT 44	Touchdown
		4	K. Pickett -> G. Pickens	26	3-3-PIT 43	Interception	2	Z. Wilson -> T. Conklin	26	2-10-NYJ 9	Punt
		4	K. Pickett -> G. Pickens	27	1-10-PIT 25	Interception	4	Z. Wilson -> G. Wilson	35	3-6-NYJ 23	Touchdown
							4	Z. Wilson -> C. Davis	22	4-7-PIT 39	Touchdown
10/09	at Buffalo	2	K. Pickett -> G. Pickens	29	3-5-BUF 49	Missed FG	1	J. Allen -> G. Davis	98T	3-10-BUF 2	Touchdown
		3	K. Pickett -> D. Johnson	23	1-10-PIT 25	Downs	1	J. Allen -> K. Shakir	31	2-10-BUF 35	Field Goal
		3	K. Pickett -> C. Claypool	20	3-8-PIT 42	Missed FG	2	J. Allen -> I. Hodgins	26	3-4-BUF 8	Interception
							2	J. Allen -> Q. Morris	26	3-11-BUF 33	Interception
							2	J. Allen -> G. Davis	62T	1-10-BUF 38	Touchdown
							2	J. Allen -> K. Shakir	20	2-7-BUF 26 3-5-PIT 24	Touchdown Touchdown
							4	J. Allen -> K. Shakir J. Allen -> S. Diggs	24T 41	3-5-PIT 24 1-10-BUF 35	Touchdown
40/46		4			0 (DIT 44	Touchdown	1				Field Goal
10/16	Tampa Bay	4	M. Trubisky -> C. Heyward	45	3-6-PIT 44	End Game	1	T. Brady -> M. Evans	20	2-10-TB 41	Field Goal
		4	M. Trubisky -> C. Claypool	26	3-11-PIT 36	Ellu Gallie	3	T. Brady -> C. Godwin	22	2-15-TB 41	Field Goal
		- 0				Touchdown		T. Brady -> C. Godwin	28	2-7-TB 42	Touchdown
10/23	at Miami	2	K. Pickett -> G. Pickens	30	2-14-PIT 10		1	T. Tagovailoa -> J. Waddle	20	2-19-MIA 20	Field Goal
		4	K. Pickett -> P. Freiermuth	21	4-6-PIT 32	Interception	2	T. Tagovailoa -> J. Waddle	25	2-5-MIA 40	Field Goal
							2	T. Tagovailoa -> T. Sherfield T. Tagovailoa -> T. Hill	32 21	1-10-MIA 15 3-6-PIT 49	Field Goal
							3	T. Tagovailoa -> T. Hill T. Tagovailoa -> J. Waddle	25	3-6-P11 49 3-2-MIA 36	Downs
10/30	at Philadelphia							1. Tagovalioa -> J. Wadule		3-2-IVIA 30	DOWIIS
11/13	New Orleans		-								
11/20	Cincinnati		-								
			-								
11/28	at Indianapolis at Atlanta										
12/04	Baltimore										
_											
12/18	at Carolina		-								
12/24	Las Vegas										
01/01	at Baltimore	-	-	-			-				
01/08	Cleveland			-						-	
TOTALS		19 -	516 (27.2), 0 TDS				30 -	892 (29.7), 4 TDS			

184

			2	022 REGI	JLAR SEASON - E	IG RUN PLAYS	(10+ Y	ARDS)			
DATE	OPPONENT	QTR	STEELERS PLAYER	YDS.	DOWN	RESULT	QTR	OPP. PLAYER	YDS.	DOWN	RESULT
09/11	at Cincinnati	2	Chase Claypool	15	2-7-PIT 44	Touchdown	2	Joe Mixon	31	4-1-PIT 35	Field Goal
		4	Najee Harris	11	1-10-PIT 23	Punt	4	Joe Burrow	23	1-10-CIN 48	Downs
		5	Chase Claypool	12	1-10-PIT 45	Missed FG					
09/18	New England	3	Gunner Olszewski	18	2-10-PIT 39	Touchdown	4	Damien Harris	16	1-10-PIT 43	End Game
09/22	at Cleveland	1	Najee Harris	10	1-10-CLE 48	Missed FG	1	Nick Chubb	13	2-9-CLE 26	Punt
		2	Jaylen Warren	10	2-6-CLE 44	Touchdown	1	Nick Chubb	36	1-10-PIT 48	Touchdown
		2	Chase Claypool	11	2-9-CLE 26	Touchdown	2	Kareem Hunt	11	2-7- 50	Downs
		2	Najee Harris	10	1-10-CLE 15	Touchdown	4	Nick Chubb	16	1-10-PIT 39	Touchdown
10/02	N.Y. Jets	2	Jaylen Warren	14	2-7-PIT 48	Field Goal	2	Breece Hall	16	2-10-PIT 44	Interception
		2	Najee Harris	13	1-10-NYJ 38	Field Goal	4	Breece Hall	16	1-10-PIT 17	Touchdown
		3	Najee Harris	16	1-10-PIT 32	Touchdown					
10/09	at Buffalo	3	Kenny Pickett	10	2-10-BUF 24	Missed FG	1	Josh Allen	16	1-10-PIT 34	Field Goal
		4	Jaylen Warren	10	2-9-PIT 36	Downs	2	Devin Singletary	23	1-10-BUF 47	Touchdown
		4	Jaylen Warren	12	2-2-PIT 40	Downs	3	Josh Allen	21	3-4-BUF 45	Fumble
							4	James Cook	24T	1-10-PIT 24	Touchdown
10/16	Tampa Bay	1	Kenny Pickett	10	3-11-TB 21	Touchdown	1	Leonard Fournette	13	1-10-TB 28	Field Goal
		2	Najee Harris	14	2-4-PIT 25	Field Goal					
10/23	at Miami	2	Kenny Pickett	16	3-12-MIA 38	Touchdown	1	Raheem Mostert	12	1-10-PIT 35	Field Goal
		2	Najee Harris	12	1-10-MIA 22	Touchdown	1	Raheem Mostert	11	1-10-PIT 23	Field Goal
		3	Najee Harris	16	1-10-PIT 18	Punt	4	Raheem Mostert	12	2-1-MIA 24	Punt
10/30	at Philadelphia		-		-		-	-	-	-	-
11/13	New Orleans		-		-		-	-	-	-	-
11/20	Cincinnati		-		-		-	-	-	-	-
11/28	at Indianapolis		-		-		-	-	-	-	-
12/04	at Atlanta		-		-		-	-	-	-	-
12/11	Baltimore		-		-	-	-	-	-	-	-
12/18	at Carolina		-		-	-	-	-	-	-	-
12/24	Las Vegas		-		-	-	-	-	-	-	-
01/01	at Baltimore		-		-	-	-	-	-	-	-
01/08	Cleveland		-		-	-	-	-	-	-	-

TOTALS 19 - 240 (12.6), 0 TDS 17 - 310 (18.2), 1 TDS

			RUSHES				RECEPTIO	NS			RETURNS		
DATE	OPPONENT	GAIN	PLAYER	QTR	RESULT	GAIN	PLAYER	QTR	RESULT	GAIN	PLAYER	QTR	RESULT
09/11	at Cincinnati	15	Chase Claypool	2	TD	31	Pat Freiermuth	1	FG	31t	Minkah Fitzpatrick (INT)	1	INT
		11	Najee Harris	4	Punt	32	Zach Gentry	2	TD				
		12	Chase Claypool	5	Miss FG	25	Diontae Johnson	5	Miss FG				
						26	Pat Freiermuth	5	FG				
09/18	New England	18	Gunner Olszewski	3	TD	23	George Pickens	2	Half				
09/22	at Cleveland	10	Najee Harris	1	Miss FG	36	George Pickens	1	TD				
		10	Jaylen Warren	2'	TD	20	Chase Claypool	2	Half				
		11	Chase Claypool	2'	TD	26	Pat Freiermuth	4	FG				
		10	Najee Harris	2	TD								
10/02	N.Y. Jets	14	Jaylen Warren	2'	FG	26	George Pickens	2	FG	34	Minkah Fitzpatrick (INT)	3	INT
		13	Najee Harris	2'	FG	24	Pat Freiermuth	2	Punt				
		16	Najee Harris	3	TD	26	George Pickens	4	INT				
						27	George Pickens	4	INT				
10/09	at Buffalo	10	Kenny Pickett	3	Miss FG	29	George Pickens	2	Miss FG				
		10	Jaylen Warren	4	Downs	23	Diontae Johnson	3	Downs				
		12	Jaylen Warren	4	Downs	20	Chase Claypool	3	Miss FG				
10/16	Tampa Bay	10	Kenny Pickett	1	TD	45	Connor Heyward	4	TD	89	Steven Sims (KR)	3	FG
		14	Najee Harris	2	FG	26	Chase Claypool	4	Game				
10/23	at Miami	16	Kenny Pickett	2'	TD	30	George Pickens	2	TD				
		12	Najee Harris	2'	TD	21	Pat Freiermuth	4	INT				
		16	Najee Harris	3	Punt								
10/30	at Philadelphia		-						-		-		
11/13	New Orleans		-	-	-			-	-	-	-		-
11/20	Cincinnati		-		-				-		-		-
11/28	at Indianapolis		-	-	-		-	-	-	-	-	-	-
12/04	at Atlanta		-		-			-	-			-	
12/11	Baltimore		-		-			-	-	-		-	
12/18	at Carolina		-		-			-	-		-	-	
12/24	Las Vegas		-		-		-	-	-		-	-	
01/01	at Baltimore		-		-	-	-	-	-	-	-	-	
01/08	Cleveland		-	-	-			-	-		-	-	
		_	-	_		_		_			-	_	

⁻ result within the same drive

			RUSHES				RECEPTIO	INS			RETURNS		
DATE	OPPONENT	GAIN	PLAYER	QTR	RESULT	GAIN	PLAYER	QTR	RESULT	GAIN	PLAYER	QTR	RESULT
09/11	at Cincinnati	31	Joe Mixon	2	FG	21	Ja'Marr Chase	2	FG				
		23	Joe Burrow	4	Downs	24	Ja'Marr Chase	3	TD				
						22	Tyler Boyd	4	INT				
						20	Hayden Hurst	5	Miss FG				
09/18	New England	16	Damien Harris	4	Game	24	Jakobi Meyers	2	Punt	37	Kyle Dugger (KR)	2	Punt
	•					44t	Nelson Agholor	2	TD		, , ,		
						25	Nelson Agholor	3	Punt				
09/22	at Cleveland	13	Nick Chubb	1	Punt	28	Amari Cooper	3	FG				
		36	Nick Chubb	1	TD	32	Amari Cooper	4	TD				
		11	Kareem Hunt	2	Downs								
		16	Nick Chubb	4	TD								
10/02	N.Y. Jets	16	Breece Hall	2	INT	20	Elijah Moore	1'	TD				
		16	Breece Hall	4	TD	28	Elijah Moore	2'	TD				
						26	Tyler Conklin	2	Punt				
						35	Garrett Wilson	4'	TD				
						22	Corey Davis	4	TD				
10/09	at Buffalo	16	Josh Allen	1	FG	98t	Gabe Davis	1	TD	34	Khalil Shakir (KR)	1	FG
		23	Devin Singletary	2	TD	31	Khalil Shakir	1	FG				
		21	Josh Allen	3	Fumble	26	Isaiah Hodgins	2'	INT				
		24t	James Cook	4	TD	26	Quintin Morris	2'	INT				
						62t	Gabe Davis	2	TD				
						20	Khalil Shakir	2'	TD				
						24t	Khalil Shakir	2'	TD				
						41	Stefon Diggs	4	TD				
10/16	Tampa Bay	13	Leonard Fournette	1	FG	20	Mike Evans	1	FG				
						22	Chris Godwin	1	FG				
						28	Chris Godwin	3	FG				
10/23	at Miami	12	Raheem Mostert	1'	FG	20	Jaylen Waddle	1	TD	33	Jevon Holland (INT)	4	INT
		11	Raheem Mostert	1'	FG	25	Jaylen Waddle	1	FG				
		12	Raheem Mostert	4	Punt	32	Trent Sherfield	2'	FG				
						21	Tyreek Hill	2'	FG				
						25	Jaylen Waddle	3	Downs				
10/30	at Philadelphia										-	-	-
11/13	New Orleans										-		-
11/20	Cincinnati										-		
11/28	at Indianapolis										-		-
12/04	at Atlanta										-		-
12/11	Baltimore										-		
12/18	at Carolina												-
12/24	Las Vegas			-			-				-		-
01/01	at Baltimore		-	-			-	-	-		-		-
01/08	Cleveland							-					-

^{&#}x27; - result within the same drive

	2022 REGIII AR S	FASON	- 30+ V	ARD KICKOFF/10+ YA	ADD DIIN	IT/10+ VARD I	SI UCKED KICK	(RFT	TIIRNS/2	0+ YARD INTERCER	TION/10+	VARD FIIMRI	F
DATE	OPPONENT			STEELERS PLAYER	YDS.	DOWN		QTR	RETURN	OPP. PLAYER	YDS.	DOWN	RESULT
09/11	at Cincinnati	1	INT	Minkah Fitzpatrick	31T	PIT 35	Field Goal	3	Punt	Trent Taylor	10	PIT 46	Touchdown
		4	Punt	Gunner Olszewski	20	CIN 45	Field Goal			•			
09/18	New England			NONE				2	KO	Kyle Dugger	37	PIT 20	Punt
								2	Punt	Myles Bryant	16	NE 26	Touchdown
09/22	at Cleveland			NONE						NONE			
10/02	N.Y. Jets	2	INT	Cameron Sutton	26	PIT 30	Field Goal			NONE			
		3	INT	Minkah Fitzpatrick	34	NYJ 4	Touchdown						
		3	Punt	Gunner Olszewski	10	PIT 18	Touchdown						
10/09	at Buffalo			NONE				1	KO	Khalil Shakir	34	BUF 35	Punt
10/16	Tampa Bay	3	KO	Steven Sims	89	PIT 35	Field Goal			NONE			
		3	Punt	Steven Sims	24	PIT 48	Punt						
10/23	at Miami	4	Punt	Gunner Olszewski	10	PIT 23	Punt	4	INT	Jevon Holland	33	PIT 49	Punt
10/30	at Philadelphia			-		-	-			-		-	-
11/13	New Orleans	-		-		-	-			-			-
11/20	Cincinnati			-		-	-			-			-
11/28	at Indianapolis			-			-						-
12/04	at Atlanta			-		-	-			-			-
12/11	Baltimore	-	-	-	-	-	-	-	-	-			-
12/18	at Carolina			-		-	-			-		-	-
12/24	Las Vegas	-		-		-	-			-			-
01/01	at Baltimore	-		-	-		-		-	-	-	-	-
01/08	Cleveland			-		-	-			-			
TOTALS	S	8 - 24	14 (30.5	5), 1 TDS				5 - 1	130 (26.0	0), 0 TDS			

											2022	REGUL	.A	R SE	AS	NC									
V	VEEK 1	I: ST	EELE	RS 23, BEI	NGAL	S 20																SEI	PTE	MBER	11, 2022
П	ॐ \$ ₹	EELE	RS											er BE	NGAL										
#	RECD	LOST	POSS		BEGAN	PLAYS	YDS	PEN	NET	1ST	ENDED	GIVEN UP		RECD	LOST	POSS	OBTAINED	BEGAN	PLAYS	YDS	PEN	NET	1ST	ENDED	GIVEN UP
1	15:00	13:31	1:29	Kickoff	PIT 25	3	9	0	9	0	PIT 34	Punt	1	13:31	12:43	0:48	Punt	CIN 22	2	-5	0	-5	0	CIN 17	Interception
2	07:17	05:47	1:30	Kickoff	PIT 25	3	5	0	5	0	PIT 30	Punt	2	12:43	07:17	5:26	Kickoff	CIN 25	10	34	0	34	3	PIT 41	Field Goal
3	04:22	02:25	1:57		CIN 34		32	0	32	1	CIN 2	Field Goal			04:22		Punt	CIN 35	3	1	-2	-1	1	CIN 43	Fumble
4	13:08	08:46	4:22	Interception	PIT 41	7	57	2	59	4	CIN 1	Touchdown	4	02:25	13:08	4:17	Kickoff	CIN 25	9	36	0	36	3	PIT 39	Interception
5	05:24	04:01	1:23		PIT 8	3	PIT 14	Punt	5	08:46	05:24	3:22	Kickoff	CIN 25	6	32	0	32	2	PIT 43	Interception				
6	00:14	00:00	0:14	Kickoff	PIT 25	1	PIT 25	End Half	6	04:01	00:14	3:47	Punt	CIN 35	9	62	-5	57	2	PIT 8	Field Goal				
7	12:57	10:25	2:32	Punt	PIT 9	6	7	0	7	1	PIT 16	Punt	7	15:00	12:57	2:03	Kickoff	CIN 25	3	8	0	8	0	CIN 33	Punt
8	04:41	00:21	4:20	Kickoff	PIT 25	6	23	-10	13	1	PIT 38	Punt	8	10:25	04:41	5:44	Punt	PIT 46	9	46	0	46	4	PIT 2	Touchdown
9	13:21	11:13	2:08	Punt	CIN 45	7	15	0	15	1	CIN 30	Field Goal	9	00:21	13:21	2:00	Punt	CIN 9	3	6	0	6	0	CIN 15	Punt
10	08:16	06:05	2:11	Interception	PIT 23	4	17	0	17	1	PIT 40	Punt	10	11:13	08:16	2:57	Kickoff	CIN 25	8	39	0	39	2	PIT 36	Interception
11	01:51	01:27	0:24	Downs	PIT 17	3	2	0	2	0	PIT 19	Punt	11	06:05	01:51	4:14	Punt	CIN 30	12	62	6	68	5	PIT 2	Downs
12	00:02	00:00	0:02	Kickoff		0	0	0	0	0		End Half	12	01:27	00:02	1:25	Punt	CIN 40	9	49	11	60	5	PIT 6	Touchdown
13	10:00	08:21	1:39	Kickoff	PIT 25	3	7	0	7	0	PIT 32	Punt	13	08:21	03:33	4:48	Punt	CIN 25	9	52	12	64	4	PIT 11	Missed FG
14	1 03:33	02:22	1:11	Missed FG	PIT 20	6	43	0	43	2	CIN 37	Missed FG	14	02:22	00:56	1:26	Missed FG	CIN 45	5	5	0	5	1		Punt
15	00:56	00:00	0:56	Punt	PIT 20	8	45	0	45	2	CIN 35	Field Goal													
													•												

١	VEEK	2: \$1	EELE	RS 14, P	TRIO	TS 17																SEP	TE	MBER	18, 2022
п														🤜 PA											
				OBTAINED		PLAYS	YDS	PEN	NET	1ST	ENDED	GIVEN UP	#				OBTAINED		PLAYS	YDS	PEN	NET	1ST	ENDED	GIVEN UP
1	15:00	13:27	1:33	Kickoff	PIT 25			0	6	0	PIT 31	Punt	1	13:27	06:42	6:45	Punt	NE 20	13	76	-5	71	4	PIT 9	Field Goal
2	06:42	01:38	5:04	Kickoff	PIT 25	9	33	0	33	3	NE 42	Interception	2	01:38	00:42	0:56	Interception	NE 39	3	5	0	5	0	NE 44	Interception
3	00:42	08:35	7:07	Interception	PIT 34		53	-5	48	4	NE 18	Field Goal	3	08:35	06:25	2:10	Kickoff	NE 34		28	-20		0	NE 42	Punt
4	06:25	03:08	3:17	Punt	PIT 20	6	20	-5	15	1	PIT 35	Punt	4	03:08	00:22	2:46	Punt	NE 26	8	74	0	74	3	PIT 44	Touchdown
5	00:22	00:00	0:22	Kickoff	PIT 25	4	19	0	19	1	PIT 44	End Half	5	15:00	09:17	5:43	Kickoff	NE 25	11	46	-5	41	3	PIT 34	Missed FG
6	09:17	05:44	3:33	Missed FG	PIT 42	7	25	0	25	2	NE 33	Field Goal	6	05:44	03:58	1:46	Kickoff	NE 17	4	31	-5	26	1	NE 43	Punt
7	02:47	14:58	2:49	Kickoff	PIT 25	9	75	0	75	5	NE 8	Touchdown	7	03:58	02:47	1:11	Muffed Punt	PIT 10	3	10	0	10	1	PIT 2	Touchdown
8	10:49	09:40	1:09	Punt	PIT 11	3	4	0	4	0	PIT 15	Punt	8	14:58	10:49	4:09	Kickoff	NE 28	7	42	-10	32	2	PIT 40	Punt
9	08:03	:03 06:33 1:30 Punt PIT 20 3 8 0 8 0 PIT 28 Punt												09:40	08:03	1:37	Punt		3	8	0	8	0	PIT 42	Punt
													10	06:33	00:00	6:33	Punt	NE 30	13	56	-10	46	4	PIT 21	End Game

١	VEEK 3	: STI	EELEI	RS 17, BR	OWNS	29																SEF	PTE	MBER:	22, 2022
	ॐ 5 ∏	BELE												i B											
#	RECD	LOST	POSS	OBTAINED	BEGAN			PEN	NET	1ST	ENDED	GIVEN UP	#	RECD	LOST	POSS	OBTAINED	BEGAN	PLAYS	YDS	PEN	NET	1ST	ENDED	GIVEN UP
1	13:00	11:04	1:56	Punt	PIT 20	4	18	0	18	1	PIT 38	Punt	1	15:00	13:00	2:00	Kickoff	CLE 25	5	14	0	14	1	CLE 39	Punt
2	08:37	05:55	2:42	Punt	CLE 48	5	16	0	16	1	CLE 32	Missed FG	2	11:04	08:37	2:27	Punt	CLE 23	3	-5	5	0	0	CLE 23	Punt
3												Touchdown	3	05:55	02:54	3:01	Missed FG	CLE 40	7	60	0	60	3	PIT 11	Touchdown
4	08:58	03:50	5:08	Kickoff	PIT 25	10	75	0	75	6	CLE 1	Touchdown	4	14:55	08:58	5:57	Kickoff	CLE 21	12	79	0	79	6	PIT 7	Touchdown
5	00:30	00:00	0:30	Downs	PIT 32	4	20	5	25	2	CLE 43	End Half	5	03:50	00:30	3:20	Kickoff	CLE 12	9	57	0	57	3	PIT 31	Downs
6	15:00	09:33	5:27	Kickoff	PIT 16	10	43	-5	38	3	CLE 46	Punt	6	09:33	02:31	7:02	Punt	CLE 14	14	80	-10	70	4	PIT 16	Field Goal
7	02:31	01:04	1:27	Kickoff	PIT 25	3	7	0	7	0	PIT 32	Punt	7	01:04	09:29	6:35	Punt	CLE 20	11	80	0	80	4	PIT 1	Touchdown
8	09:29	08:32	0:57	Kickoff	PIT 25	3	0	-5	-5	0	PIT 20	Punt	8	08:32	05:29	3:03	Punt	CLE 39	5	9	0	9	1	CLE 48	Punt
9	05:29	04:18	1:11	Punt	PIT 6	3	4	0	4	0	PIT 10	Punt	9	04:18	03:13	1:05	Punt	CLE 49	3	-7	0	-7	0	CLE 42	Punt
1	0 03:13	01:48	1:25	Punt	PIT 20	7	59	4	63	3	CLE 17	Field Goal	10	01:48	00:09	1:39	Kickoff	PIT 46	3	9	0	9	0	PIT 37	Punt
1	1 00:09	00:00	0:09	Punt	PIT 4	1	-2	0	-2	0	PIT 4	Fumble	г												

W	/EEK	4: ST	EELE	RS 20, JE	TS 24																		OC.	TOBER	2, 2022
	3													စ္စာ 🧦											
#	REC	LOST	POSS	OBTAINED	BEGAN	PLAYS	YDS	PEN	NET	1ST	ENDED	GIVEN UP		RECD	LOST	POSS	OBTAINED	BEGAN	PLAYS	YDS	PEN	NET	1ST	ENDED	GIVEN UP
1	15:0	09:57	5:03	Kickoff	PIT 25	8	35	-5	30	2	NYJ 45	Punt	1	09:57	07:41	2:16	Punt	NYJ 9	3	9	0	9	0	NYJ 18	Punt
2	07:4	1 07:35	0:06	Punt	PIT 23	1	0	0	0	0	PIT 23	Interception	2	07:35	04:03	3:32	Interception	PIT 36	7	16	0	16	1	PIT 20	Field Goal
3	04:0	3 02:05	1:58	Kickoff	PIT 25	3	9	0	9	0	PIT 34	Punt	3	02:05	12:37	4:28	Punt	NYJ 30	9	70	0	70	4	PIT 2	Touchdown
4	12:3	7 08:30	4:07	Kickoff	PIT 25	10	52	-10	42	3	NYJ 33	Field Goal	4	08:30	07:33	0:57	Kickoff	NYJ 40	3	2	0	2	0	NYJ 42	Punt
5	07:3	3 05:22	2:11	Punt	PIT 15	4	21	-5	16	1	PIT 31	Punt	5	05:22	03:43	1:39	Punt	NYJ 9	5	22	0	22	1	NYJ 31	Punt
6	03:4	3 02:32	1:11	Punt	PIT 34	3	-10	-5	-15	0	PIT 19	Punt	6	02:32	00:20	2:12	Punt	NYJ 46	7	20	5	25	2	PIT 29	Interception
7	00:2	00:00	0:20	Interception	PIT 30	3	14	15	29	2	NYJ 41	Field Goal	7	15:00	13:53	1:07	Kickoff	NYJ 25	3	1	0	1	0	NYJ 26	Punt
8	13:5	3 10:59	2:54	Punt	PIT 22	6	14	15	29	2	NYJ 49	Interception	8	10:59	08:45	2:14	Interception	NYJ 11	4	19	0	19	1	NYJ 30	Interception
9	08:4	5 07:18	1:27	Interception	NYJ 4	3	4	0	4	1	NYJ 1	Touchdown	9	07:18	05:07	2:11	Kickoff	NYJ 25	6	28	-5	23	1	NYJ 48	Punt
10	05:0	7 13:36	6:31	Punt	PIT 18	12	87	-5	82	6	NYJ 2	Touchdown	10	13:36	07:31	6:05	Kickoff	NYJ 19	11	91	-10	81	4	PIT 5	Touchdown
11	07:3	1 03:34	3:57	Kickoff	PIT 25	7	39	0	39	2	NYJ 36	Interception	11	03:34	00:16	3:18	Interception	NYJ 35	10	70	-5	65	5	PIT 2	Touchdown
12	00:1	5 00:00	0:16	Kickoff	PIT 25	2	27	0	27	1	NYJ 48	Interception								-		-			

W	EEK !	5: ST	EELEI	RS 3, BILL	S 38																		OC	TOBE	R 9, 2022
	ॐ 5 Ţ		RS											≁ 											
	RECD	LOST	POSS	OBTAINED	BEGAN	PLAYS	YDS	PEN	NET	1ST	ENDED	GIVEN UP		RECD	LOST	POSS	OBTAINED	BEGAN	PLAYS	YDS	PEN	NET	1ST	ENDED	GIVEN UP
1	11:56	05:38	6:18	Missed FG	PIT 39	12	50	0	50	4	BUF 11	Field Goal	1	15:00	13:56	1:04	Kickoff	BUF 2	3	98	0	98	1	BUF 2	Touchdown
2	02:41	00:34	2:07	Kickoff	PIT 25	3	14	-10	4	0	PIT 29	Punt	2	13:56	11:56	2:00	Muffed Kickoff	PIT 21	4	0	-10	-10	0	PIT 31	Missed FG
3	11:25	09:39	1:46	Interception	PIT 20	3	8	0	8	0	PIT 28	Punt	3	05:38	02:41	2:57	Kickoff	BUF 35	7	48	0	48	2	PIT 17	Field Goal
4	09:29	07:53	1:36	Kickoff	PIT 25	3	2	0	2	0	PIT 27	Punt	4	00:34	11:25	4:09	Punt	BUF 2	9	78	-1	77	3	PIT 21	Interception
5	07:20	03:39	3:41	Kickoff	PIT 25	9	60	0	60	3	BUF 15	Missed FG	5	09:39	09:29	0:10	Punt	BUF 38	1	62	0	62	1	BUF 38	Touchdown
6	01:02	00:15	0:47	Kickoff	PIT 27	2	5	5	10	1	PIT 37	Interception	6	07:53	07:20	0:33	Punt	BUF 47	2	38	15	53	3	PIT 15	Touchdown
7	15:00	10:38	4:22	Kickoff	PIT 25	8	48	7	55	3	BUF 20	Downs	7	03:39	01:02	2:37	Missed FG	BUF 23	8	77	0	77	4	PIT 24	Touchdown
8	05:19	00:00	5:19	Fumble	PIT 20	10	73	-20	53	4	BUF 27	Missed FG	8	00:15	00:00	0:15	Interception	BUF 38	2	-1	-5	-6	0	BUF 33	End Half
9	14:03	10:16	3:47	Kickoff	PIT 25	10	45	0	45	4	BUF 30	Downs	9	10:38	05:19	5:19	Downs	BUF 20	10	75	4	79	5	PIT 1	Fumble
10	08:26	07:27	0:59	Punt	PIT 20	3	0	0	0	0	PIT 20	Punt	10	15:00	14:03	0:57	Missed FG	BUF 35	2	65	0	65	2	PIT 24	Touchdown
11	06:26	01:00	5:26	Punt	PIT 20	12	59	-5	54	4	BUF 26	Downs	11	10:16	08:26	1:50	Downs	BUF 30	3	9	0	9	0	BUF 39	Punt
													12	07:27	06:26	1:01	Punt	BUF 46	3	5	0	5	0	PIT 49	Punt
													13	01:00	00:00	1:00	Downs	BUF 26	2	-2	0	-2	0	BUF 25	End Game

W	ΙEΕ	K 6	: STI	ELE	RS 20, BL	ICCAN	EERS '	18															(OCT	OBER	16, 2022
															9 <mark>III</mark>											
#	RE	CD	LOST	POSS	OBTAINED	BEGAN	PLAYS	YDS	PEN	NET	1ST	ENDED	GIVEN UP	#	RECD	LOST	POSS	OBTAINED	BEGAN	PLAYS	YDS	PEN	NET	1ST	ENDED	GIVEN UP
1	14	:02	07:38	6:24	Punt	PIT 34	11	56	10	66	5	TB 6	Touchdown	1	15:00	14:02	0:58	Kickoff	TB 25	3	1	0	1	0	TB 26	Punt
2	02	:50	01:25	1:25	Kickoff	PIT 13	3	-9	0	-9	0	PIT 4	Punt	2	07:38	02:50	4:48	Kickoff	TB 28	12	55	5	60	4	PIT 12	Field Goal
3	11	:01	04:07	6:54	Kickoff	PIT 19	12	54	-10	44	3	TB 37	Field Goal	3	01:25	11:01	5:24	Punt	TB 46	11	50	-5	45	4	PIT 9	Field Goal
4	02	:42	02:02	0:40	Punt	PIT 26	3	2	0	2	0	PIT 28	Punt	4	04:07	02:42	1:25	Kickoff	TB 25	3	8	0	8	0	TB 33	Punt
5	00	:46	00:23	0:23	Punt	PIT 14	3	1	0	1	0	PIT 15	Punt	5	02:02	00:46	1:16	Punt	TB 25	5	9	0	9	1	TB 34	Punt
6	15	:00	13:55	1:05	Kickoff	TB 12	4	5	0	5	0	TB 7	Field Goal	6	00:23	00:00	0:23	Punt	TB 49	4	15	0	15	1	PIT 36	Field Goal
7	07	:24	04:14	3:10	Kickoff	PIT 25	6	26	-10	16	1	PIT 41	Punt	7	13:55	07:24	6:31	Kickoff	TB 25	14	64	5	69	5	PIT 6	Field Goal
8	02	:07	00:30	1:37	Punt	PIT 48	3	5	0	5	0	TB 47	Punt	8	04:14	02:07	2:07	Punt	TB 15	3	16	-7	9	0	TB 24	Punt
9	13	:38	09:55	3:43	Punt	PIT 29	8	71	0	71	3	TB 6	Touchdown	9	00:30	13:38	1:52	Punt	TB 17	3	8	0	8	0	TB 25	Punt
10	04	:38	00:00	4:38	Kickoff	PIT 25	10	46	0	46	3	TB 27	End Game	10	09:55	04:38	5:17	Kickoff	TB 27	14	78	-5	73	5	PIT 11	Touchdown

W	EEK 7	7: ST	EELEI	RS 10, DO	LPHII	NS 16																(CT	OBER :	23, 2022
	🧇 🚮													<u>ا ا</u> پ											
#	RECD	LOST	POSS	OBTAINED	BEGAN	PLAYS	YDS	PEN	NET	1ST	ENDED	GIVEN UP	#	RECD	LOST	POSS	OBTAINED	BEGAN	PLAYS	YDS	PEN	NET	1ST	ENDED	GIVEN UP
1	10:45	09:31	1:14	Kickoff	PIT 25	3	7	0	7	0	PIT 32	Punt	1	15:00	10:45	4:15	Kickoff	MIA 29	9	76	-5	71	5	PIT 8	Touchdown
2	05:32	04:39	0:53	Kickoff	PIT 25	2	6	0	6	0	PIT 31	Interception	2	09:31	05:32	3:59	Punt	MIA 35	8	59	0	59	3	PIT 6	Field Goal
3	02:27	11:44	5:43	Kickoff	PIT 25	12	48	0	48	3	MIA 27	Field Goal	3	04:39	02:27	2:12	Interception	MIA 47	7	30	0	30	2	PIT 23	Field Goal
4	09:19	01:50	7:29	Punt	PIT 14	13	96	-10	86	6	MIA 7	Touchdown	4	11:44	09:19	2:25	Kickoff	MIA 25	6	15	0	15	1	MIA 40	Punt
5	00:02	00:00	0:02	Kickoff		0	0	0	0	0		End Half	5	01:50	00:02	1:48	Kickoff	MIA 15	8	66	-10	56	2	PIT 29	Field Goal
6	15:00	12:48	2:12	Kickoff	PIT 27	3	-2	0	-2	0	PIT 25	Punt	6	12:48	08:37	4:11	Punt	MIA 28	8	58	0	58	2	PIT 14	Downs
7	08:37	06:18	2:19	Downs	PIT 15	5	21	0	21	1	PIT 36	Punt	7	06:18	04:48	1:30	Punt	MIA 21	3	3	0	3	0	MIA 24	Punt
8	04:48	01:57	2:51	Punt	PIT 39	3	10	-15	-5	0	PIT 34	Punt	8	01:57	00:37	1:20	Punt	MIA 30	3	9	0	9	0	MIA 39	Punt
9	00:37	13:54	1:43	Punt	PIT 18	4	25	0	25	1	PIT 43	Punt	9	13:54	11:53	2:01	Punt	MIA 12	4	22	0	22	1	MIA 34	Punt
10	11:53	10:15	1:38	Punt	PIT 23	3	6	0	6	0	PIT 29	Punt	10	10:15	07:56	2:19	Punt	MIA 15	5	28	0	28	1	MIA 43	Punt
11	07:56	02:57	4:59	Punt	PIT 18	12	62	-10	52	5	MIA 30	Interception	11	02:57	02:31	0:26	Interception	PIT 49	3	7	0	7		PIT 42	
12	02:31	00:18	2:13	Punt	PIT 13	10	62	0	62	3	MIA 25	Interception	12	00:18	00:00	0:18	Interception	MIA 20	1	-1	0	-1	0	MIA 20	End Game

							2022	REGULAR	SEASO	N							
					STEE	LERS							OPPO	NENT			
			FIRS	T HALF			SECO	ND HALF			FIRS	T HALF			SECO	ND HALF	
DATE	OPPONENT	PLAYS	YDS	TIME	RESULT	PLAYS	YDS	TIME	RESULT	PLAYS	YDS	TIME	RESULT	PLAYS	YDS	TIME	RESULT
09/11	at Bengals	3	9	1:29	Punt	6	7	2:32	Punt	2	-5	0:48	INT	3	8	2:03	Punt
09/18	Patriots	3	6	1:33	Punt	7	25	3:33	FG	13	71	6:45	FG	11	41	5:43	Miss FG
09/22	at Browns	4	18	1:56	Punt	10	38	5:27	Punt	5	14	2:00	Punt	14	70	7:02	FG
10/02	Jets	8	30	5:03	Punt	6	29	2:54	INT	3	9	2:16	Punt	3	1	1:07	Punt
10/09	at Bills	12	50	6:18	FG	8	55	4:22	Downs	3	98	1:04	TD	10	79	5:19	FUM
10/16	Buccaneers	11	66	6:24	TD	4	5	1:05	FG	3	1	0:58	Punt	14	69	6:31	FG
10/23	at Dolphins	3	7	1:14	Punt	3	-2	2:12	Punt	9	71	4:15	TD	8	58	4:11	Downs

STEEL	ERS																					
	OPPONENT	STARTING		L							DV 50					D.11110					000050	DT0/D000
	OPPONENT	QB	POSS	עוו	PAI	2-P I	M-2PT		FGA	MFG					SAF		HF		PIS			PTS/POSS
	at Cincinnati	Trubisky	15	1	2	0	0	3	4	1	0	8	0	0	0	0	2	0	16	6.7	26.7	1.07
9/18	New England	Trubisky	9	1	1	1	1	2	2	0	0	4	1	1	0	0	1	0	14	11.1	33.3	1.56
	at Cleveland	Trubisky	11	2	2	0	0	1	2	1	0	5	0	1	0	0	1	0	17	18.2	27.3	1.55
	N.Y. Jets	Trubisky	12	2	2	0	0	2	2	0	0	4	4	0	0	0	0	0	20	16.7	33.3	1.67
10/9	at Buffalo	Pickett	11	0	0	0	0	1	3	2	0	4	1	1	0	3	0	0	3	0.0	9.1	0.27
	Tampa Bay	Pickett	10	2	2	0	0	2	2	0	0	5	0	0	0	0	0	1	20	20.0	40.0	2.00
	at Miami	Pickett	12	1	1	0	0	1	1	0	0	6	3	0	0	0	1	0	10	8.3	16.7	0.83
	at Philadelphia					-										-						
	New Orleans			-		-	-							-	-	-						-
	Cincinnati																					
	at Indianapolis					-										-						
	at Atlanta		-		-	-	-					-		-	-	-						
	Baltimore																					
12/18	at Carolina			-	-	-	-		-		-		-	-	-	-						-
12/24	Las Vegas		-		-	-	-					-		-	-	-						
	at Baltimore																					
1/8	Cleveland	-				-	-				-				-	-						-
	2022 TOTALS		80	9	10	1	1	12	16	4	0	36	9	3	0	3	5	1	100	11.3	26.3	1.25

OPPONENT (AS OF OCT 25, 2022, 4:14 AM EDT) 2022 : REGULAR S											R SEASON											
OPPOI	NENTS																					
		STARTING																				
	OPPONENT	QB			PAT	2-PT	M-2PT			MFG	BK-FG		INT	FUM		DWNS		GM				PTS/POSS
9/11	at Cincinnati	J. Burrow	14	2	1	1	1	2	3	1	0	3	4	1	0	1	0	0	20	14.3	28.6	1.43
9/18	New England	M. Jones	10	2	2	0	0	1	2	1	0	4	1	0	0	0	0	1	17	20.0	30.0	1.70
9/22	at Cleveland	J. Brissett	10	3	2	0	0	1	1	0	0	5	0	0	0	1	0	0	23	30.0	40.0	2.30
10/2	N.Y. Jets	Z. Wilson	11	3	3	0	0	1	1	0	0	5	2	0	0	0	0	0	24	27.3	36.4	2.18
10/9	at Buffalo	J. Allen	13	5	5	0	0	1	2	1	1	2	1	1	0	0	1	1	38	38.5	46.2	2.92
10/16	Tampa Bay	T. Brady	10	1	0	1	0	4	4	0	0	5	0	0	0	0	0	0	18	10.0	50.0	1.80
10/23	at Miami	T.	12	1	1	0	0	3	3	0	0	6	0	0	0	1	0	1	16	8.3	33.3	1.33
		Tagovailoa																				
10/30	at Philadelphia	-	-																		-	
11/13	New Orleans	-			-				-										-		-	
11/20	Cincinnati	-	-		-		-		-				-							-	-	
11/28	at Indianapolis	-	-		-		-		-				-							-	-	
12/4	at Atlanta	-	-		-		-		-				-							-	-	
12/11	Baltimore	-	-		-		-		-				-							-	-	
12/18	at Carolina	-			-				-												-	
12/24	Las Vegas	-	-		-				-				-		-		-		-		-	
1/1	at Baltimore	-	-		-				-				-		-		-		-		-	
1/8	Cleveland	-	-		-				-				-		-		-		-		-	
	2022 TOTALS		80	17	14	2	1	13	16	3	1	30	8	2	0	3	1	3	156	21.3	37.5	1.95

	STEELERS 2022 REGULAR SEASON SCORING DRIVES													
			DRIVE				FIRST							
DATE	OPPONENT	ACQUIRED	START	PLAYS	YARDS	Q TIME	DOWNS	SCORING PLAY	PIT	OPP				
09/11	at Cincinnati	Fumble	CIN 34	5	32	Q1 1:57	1	C. Boswell: 20-yard FG	10	3				
		Interception	PIT 41	7	59	Q2 4:22	4	N. Harris: 1-yard pass from M. Trubisky	17	3				
		Punt	CIN 45	7	15	Q4 2:08	1	C. Boswell: 48-yard FG	20	14				
		Punt	PIT 20	8	45	OTI0:56	2	C. Boswell: 53-yard FG	23	20				
09/18	New England	Interception	PIT 34	16	48	Q1 7:07	4	Q2: C. Boswell: 36-yard FG	3	3				
		Missed FG	PIT 42	7	25	Q3 3:33	2	C. Boswell: 52-yard FG	6	10				
		Kickoff	PIT 25	9	75	Q3 2:49	5	Q4: P. Freiermuth: 8-yard pass from M. Trubisky	14	17				
09/22	at Cleveland	Kickoff	PIT 25	7	75	Q1 2:59	4	Q2: N. Harris: 5-yard run	7	7				
		Kickoff	PIT 25	10	75	Q2 5:08	6	M. Trubisky: 1-yard run	14	13				
		Punt	PIT 20	7	63	Q4 1:25	3	C. Boswell: 34-yard FG	17	23				
10/02	N.Y. Jets	Kickoff	PIT 25	10	42	Q2 4:07	3	C. Boswell: 51-yard FG	3	10				
		Interception	PIT 30	3	29	Q2 0:20	2	C. Boswell: 59-yard FG	6	10				
		Interception	NYJ 4	3	4	Q3 1:27	1	K. Pickett: 1-yard run	13	10				
		Punt	PIT 18	12	82	Q3 6:31	6	Q4: K. Pickett: 2-yard run	20	10				
10/09	at Buffalo	Missed FG	PIT 39	12	50	Q1 6:18	4	C. Boswell: 29-yard FG	3	7				
10/16	Tampa Bay	Punt	PIT 34	11	66	Q1 6:24	5	N. Harris: 6-yard pass from K. Pickett	7	0				
		Kickoff	PIT 19	12	44	Q2 6:54	3	C. Boswell: 55-yard FG	10	6				
		Kickoff	TB 12	4	5	Q3 1:05	0	C. Boswell: 25-yard FG	13	9				
		Punt	PIT 29	8	71	Q4 3:43	3	C. Claypool: 6-yard pass from M. Trubisky	20	12				
10/23	at Miami	Kickoff	PIT 25	12	48	Q1 5:43	3	Q2: C. Boswell: 45-yard FG	3	13				
		Punt	PIT 14	13	86	Q2 7:29	6	G. Pickens: 7-yard pass from K. Pickett	10	13				
	AVG			8.7	49.5	3:55	3.2	·						

				STEELERS O	PPONE	NTS 2022 RE	GULAR SEA	SON SCORING DRIVES		
DATE	OPPONENT	ACQUIRED	DRIVE Start	PLAYS	YARDS	Q TIME	FIRST Downs	SCORING PLAY	PIT	OPP
09/11	at Cincinnati	Kickoff	CIN 25	10	34	Q1 5:26	3	E. McPherson: 59-yard FG	7	3
		Punt	CIN 35	9	57	Q2 3:47	2	E. McPherson: 26-yard FG	17	6
		Punt	PIT 46	9	46	Q3 5:44	4	T. Boyd: 2-yard pass from J. Burrow	17	14
		Punt	CIN 40	9	60	Q4 1:25	5	J. Chase: 6-yard pass from J. Burrow	20	20
09/18	New England	Punt	NE 20	13	71	Q1 6:45	4	N. Folk: 28-yard FG	0	3
	-	Punt	NE 26	8	74	Q2 2:46	3	N. Agholor: 44-yard pass from M. Jones	3	10
		Muffed Punt	PIT 10	3	10	Q3 1:11	1	D. Harris: 2-yard run	6	17
09/22	at Cleveland	Missed FG	CLE 40	7	60	Q1 3:01	3	A. Cooper: 11-yard pass from J. Brissett	0	7
		Kickoff	CLE 21	12	79	Q2 5:57	6	D. Njoku: 7-yard pass from J. Brissett	7	13
		Punt	CLE 14	14	70	Q3 7:02	4	C. York: 34-yard FG	14	16
		Punt	CLE 20	11	80	Q3 6:35	4	Q4: N. Chubb: 1-yard run	14	23
10/02	N.Y. Jets	Interception	PIT 36	7	16	Q1 3:32	1	G. Zuerlein: 38-yard FG	0	3
		Punt	NYJ 30	9	70	Q1 4:28	4	Q2: Z. Wilson: 2-yard pass from B. Berrios	0	10
		Kickoff	NYJ 19	11	81	Q4 6:05	4	C. Davis: 5-yard pass from Z. Wilson	20	17
		Interception	NYJ 35	10	65	Q4 3:18	5	B. Hall: 2-yard run	20	24
10/09	at Buffalo	Kickoff	BUF 2	3	98	Q1 1:04	1	G. Davis: 98-yard pass from J. Allen	0	7
		Kickoff	BUF 35	7	48	Q1 2:57	2	T. Bass: 35-yard FG	3	10
		Punt	BUF 38	1	62	Q2 0:10	1	G. Davis: 62-yard pass from J. Allen	3	17
		Punt	BUF 47	2	53	Q2 0:33	3	S. Diggs: 15-yard pass from J. Allen	3	24
		Missed FG	BUF 23	8	77	Q2 2:37	4	K. Shakir: 24-yard pass from J. Allen	3	31
		Missed FG	BUF 35	2	65	Q4 0:57	2	J. Cook: 24-yard run	3	38
10/16	Tampa Bay	Kickoff	TB 28	12	60	Q1 4:48	4	R. Succop: 30-yard FG	7	3
	-	Punt	TB 46	11	45	Q1 5:24	4	Q2: R. Succop: 27-yard FG	7	6
		Punt	TB 49	4	15	Q2 0:23	1	R. Succop: 54-yard FG	10	9
		Kickoff	TB 25	14	69	Q3 6:31	5	R. Succop: 24-yard FG	13	12
		Kickoff	TB 27	14	73	Q4 5:17	5	L. Fournette: 11-yard pass from T. Brady	20	18
10/23	at Miami	Kickoff	MIA 29	9	71	Q1 4:15	5	R. Mostert: 8-yard pass from T. Tagovailoa	0	7
		Punt	MIA 35	8	59	Q1 3:59	3	J. Sanders: 24-yard FG	0	10
		Interception	MIA 47	7	30	Q1 2:12	2	J. Sanders: 42-yard FG	0	13
		Kickoff	MIA 15	8	56	Q2 1:48	2	J. Sanders: 47-yard FG	10	16
	AVG			8.4	58.5	3:39	3.2			

				STEELERS (PPONE	NTS 2022 RE	GULAR SEA	SON SCORING DRIVES		
DATE	OPPONENT	ACQUIRED	DRIVE START	PLAYS	YARDS	QITIME	FIRST Downs	SCORING PLAY	PIT	OPP
09/11	at Cincinnati	Kickoff	CIN 25	10	34	Q1 5:26	3	E. McPherson: 59-yard FG	7	3
		Punt	CIN 35	9	57	Q2 3:47	2	E. McPherson: 26-yard FG	17	6
		Punt	PIT 46	9	46	Q3 5:44	4	T. Boyd: 2-yard pass from J. Burrow	17	14
		Punt	CIN 40	9	60	Q4 1:25	5	J. Chase: 6-yard pass from J. Burrow	20	20
09/18	New England	Punt	NE 20	13	71	Q1 6:45	4	N. Folk: 28-yard FG	0	3
		Punt	NE 26	8	74	Q2 2:46	3	N. Agholor: 44-yard pass from M. Jones	3	10
		Muffed Punt	PIT 10	3	10	Q3 1:11	1	D. Harris: 2-yard run	6	17
09/22	at Cleveland	Missed FG	CLE 40	7	60	Q1 3:01	3	A. Cooper: 11-yard pass from J. Brissett	0	7
		Kickoff	CLE 21	12	79	Q2 5:57	6	D. Njoku: 7-yard pass from J. Brissett	7	13
		Punt	CLE 14	14	70	Q3 7:02	4	C. York: 34-yard FG	14	16
		Punt	CLE 20	11	80	Q3 6:35	4	Q4: N. Chubb: 1-yard run	14	23
10/02	N.Y. Jets	Interception	PIT 36	7	16	Q1 3:32	1	G. Zuerlein: 38-yard FG	0	3
		Punt Kickoff	NYJ 30 NYJ 19	9 11	70 81	Q1 4:28 Q4 6:05	4 4	Q2: Z. Wilson: 2-yard pass from B. Berrios C. Davis: 5-yard pass from Z. Wilson	0 20	10 17
		Interception	NYJ 35	10	65	Q4 3:18	5	B. Hall: 2-yard run	20	24
10/09	at Buffalo	Kickoff	BUF 2	3	98	01 1:04	1	G. Davis: 98-yard pass from J. Allen	0	7
10/09	at Dullaio	Kickoff	BUF 35	7	48	01 2:57	2	T. Bass: 35-yard FG	3	10
		Punt	BUF 38	1	62	Q2 0:10	1	G. Davis: 62-yard pass from J. Allen	3	17
		Punt	BUF 47	2	53	0210:33	3	S. Diggs: 15-yard pass from J. Allen	3	24
		Missed FG	BUF 23	8	77	0212:37	4	K. Shakir: 24-yard pass from J. Allen	3	31
		Missed FG	BUF 35	2	65	Q4 0:57	2	J. Cook: 24-yard run	3	38
10/16	Tampa Bay	Kickoff	TB 28	12	60	Q1 4:48	4	R. Succop: 30-yard FG	7	3
		Punt	TB 46	11	45	Q1 5:24	4	Q2: R. Succop: 27-yard FG	7	6
		Punt	TB 49	4	15	Q2 0:23	1	R. Succop: 54-yard FG	10	9
		Kickoff	TB 25	14	69	Q3 6:31	5	R. Succop: 24-yard FG	13	12
		Kickoff	TB 27	14	73	Q4 5:17	5	L. Fournette: 11-yard pass from T. Brady	20	18
10/23	at Miami	Kickoff	MIA 29	9	71	Q1 4:15	5	R. Mostert: 8-yard pass from T. Tagovailoa	0	7
		Punt	MIA 35	8	59	Q1 3:59	3	J. Sanders: 24-yard FG	0	10
		Interception	MIA 47	7	30	Q1 2:12	2	J. Sanders: 42-yard FG	0	13
		Kickoff	MIA 15	8	56	Q2 1:48	2	J. Sanders: 47-yard FG	10	16
10/30	at Philadelphia		-	-	-	-	-		-	
11/13	New Orleans		-	-	-	-	-	**		
11/20	Cincinnati	-	-	-	-		-	**		
11/28	at Indianapolis		-	-	-	-	-		-	
12/04	at Atlanta			-		-		-	-	
12/11	Baltimore		-	-	-	-	-	-	-	
12/18	at Carolina	-	-	-			-			
12/24	Las Vegas	-	-	-	-	-	-	**	-	-
01/01	at Baltimore		-	-		-	-	-	_	
01/08	Cleveland	-	_	-	-	-	-	-		
	AVG			8.4	58.5	3:39	3.2			
	TOTALS			252	1,754	109:57	97			
							-			

STEEL	ERS				(AS OF OCT 25, 2022, 4:14 AM EDT)		2022:	REGULAR SEASON
PLAYS	3		NET Y	ARDS		TIME		
DATE	OPPONENT	PLAYS	DATE	OPPONENT	NET YARDS	DATE	OPPONENT	TIME
9/18	New England	16 (field goal)	10/23	at Miami	86 (touchdown) [PEN: -10, GROSS: 96]	10/23	at Miami	7:29 (touchdown)
10/23	at Miami	13 (touchdown)	10/2	N.Y. Jets	82 (touchdown) [PEN: -5, GROSS: 87]	9/18	New England	7:07 (field goal)
10/9	at Buffalo	12 (field goal)	9/18	New England	75 (touchdown) [PEN: 0, GROSS: 75]	10/16	Tampa Bay	6:54 (field goal)
10/2	N.Y. Jets	12 (touchdown)	9/22	at Cleveland	75 (touchdown) [PEN: 0, GROSS: 75]	10/2	N.Y. Jets	6:31 (touchdown)
10/9	at Buffalo	12 (downs)	9/22	at Cleveland	75 (touchdown) [PEN: 0, GROSS: 75]	10/9	at Buffalo	6:18 (field goal)
10/16	Tampa Bay	12 (field goal)	10/16	Tampa Bay	71 (touchdown) [PEN: 0, GROSS: 71]	9/22	at Cleveland	5:27 (punt)
9/22	at Cleveland	10 (punt)	10/9	at Buffalo	60 (missed fg) [PEN: 0, GROSS: 60]	9/11	at Cincinnati	4:22 (touchdown)
9/22	at Cleveland	10 (touchdown)	9/11	at Cincinnati	59 (touchdown) [PEN: 2, GROSS: 57]	10/30	at Philadelphia	-
9/11	at Cincinnati	8 (field goal)	10/30	at Philadelphia	-	11/13	New Orleans	-
10/30	at Philadelphia		11/13	New Orleans	-	11/20	Cincinnati	-
11/13	New Orleans		11/20	Cincinnati	-	11/28	at Indianapolis	-
11/20	Cincinnati		11/28	at Indianapolis	-	12/4	at Atlanta	-
11/28	at Indianapolis		12/4	at Atlanta	-	12/11	Baltimore	-
12/4	at Atlanta		12/11	Baltimore	-	12/18	at Carolina	-
12/11	Baltimore		12/18	at Carolina	-	12/24	Las Vegas	-
12/18	at Carolina		12/24	Las Vegas	-	1/1	at Baltimore	-
12/24	Las Vegas	-	1/1	at Baltimore	-	1/8	Cleveland	-
1/1	at Baltimore	-	1/8	Cleveland			-	-
1/8	Cleveland	-	-	-	-	-	-	-

OPPOI	NENT				(AS OF OCT 25, 2022, 4:14 AM EDT)		2021	REGULAR SEASON
PLAYS	3		NET Y	ARDS		TIME		
DATE	OPPONENT	PLAYS	DATE	OPPONENT	NET YARDS	DATE	OPPONENT	TIME
12/19	Tennessee	19 (field goal)	12/5	Baltimore	99 (touchdown) [PEN: 5, GROSS: 94]	12/5	Baltimore	10:27 (touchdown)
1/3	Cleveland	17 (touchdown)	11/21	at L.A. Chargers	98 (touchdown) [PEN: 0, GROSS: 98]	12/19	Tennessee	10:17 (field goal)
12/5	Baltimore	16 (touchdown)	9/12	at Buffalo	91 (touchdown) [PEN: -5, GROSS: 96]	12/26	at Kansas City	8:10 (touchdown)
12/26	at Kansas City	14 (touchdown)	11/8	Chicago	89 (field goal) [PEN: -15, GROSS: 104]	11/28	at Cincinnati	7:35 (touchdown)
11/28	at Cincinnati	14 (touchdown)	10/31	at Cleveland	86 (touchdown) [PEN: 5, GROSS: 81]	10/10	Denver	7:26 (touchdown)
10/10	Denver	14 (touchdown)	11/14	Detroit	85 (touchdown) [PEN: 0, GROSS: 85]	11/21	at L.A. Chargers	6:54 (touchdown)
10/3	at Green Bay	13 (field goal)	11/28	at Cincinnati	84 (touchdown) [PEN: 6, GROSS: 78]	10/31	at Cleveland	6:51 (field goal)
10/3	at Green Bay	13 (touchdown)	9/19	Las Vegas	82 (touchdown) [PEN: 0, GROSS: 82]	9/19	Las Vegas	6:23 (field goal)
9/19	Las Vegas	13 (field goal)	12/9	at Minnesota	78 (touchdown) [PEN: -10, GROSS: 88]	9/26	Cincinnati	6:13 (field goal)
10/31	at Cleveland	13 (field goal)	10/3	at Green Bay		10/3	at Green Bay	5:54 (punt)
9/12	at Buffalo	13 (touchdown)	1/3	Cleveland	76 (touchdown) [PEN: 26, GROSS: 50]	9/12	at Buffalo	5:39 (touchdown)
11/14	Detroit	12 (field goal)	10/10	Denver	75 (touchdown) [PEN: -10, GROSS: 85]	12/9	at Minnesota	5:19 (touchdown)
12/9	at Minnesota	12 (touchdown)	10/17	Seattle	75 (touchdown) [PEN: 3, GROSS: 72]	10/17	Seattle	5:05 (touchdown)
11/21	at L.A. Chargers	12 (touchdown)	9/26	Cincinnati	75 (touchdown) [PEN: 15, GROSS: 60]	11/8	Chicago	4:59 (field goal)
11/8	Chicago	12 (field goal)	12/26	at Kansas City	74 (touchdown) [PEN: 0, GROSS: 74]	1/3	Cleveland	4:38 (touchdown)
11/21	at L.A. Chargers	12 (touchdown)	1/9	at Baltimore	68 (touchdown) [PEN: 0, GROSS: 68]	11/14	Detroit	4:22 (punt)
10/17	Seattle	10 (touchdown)	12/19	Tennessee	65 (downs) [PEN: 0, GROSS: 65]	1/9	at Baltimore	4:13 (interception)
9/26	Cincinnati	10 (field goal)		-	-		-	
1/9	at Baltimore	8 (interception)		-	-		-	
1/9	at Baltimore	8 (field goal)			-		-	

DATE	OPPONENT	OFFENSE	DEFENSE
09/11	at Cincinnati	FG - 20 yards	FG - 26 yards
		TD - Pass	TD - Pass
			Downs
			TD - Pass
			Missed FG
09/18	New England	FG - 36 yards	FG - 28 yards
		TD - Pass	TD - Run
			End of Game
09/22	at Cleveland	TD - Run	TD - Pass
		TD - Run	TD - Pass
		FG - 34 yards	FG - 34 yards TD - Run
10/00	N.V. I.	TD - Run	TD - Pass
10/02	N.Y. Jets	TD - Run	TD - Pass TD - Pass
		ID-Kull	TD - Run
10/09	at Buffalo	FG - 29 yards	Missed FG
10/09	at bullato	Missed FG	FG - 35 yards
		Downs	TD - Pass
		Downs	Fumble
10/16	Tampa Bay	TD - Pass	FG - 30 yards
	,	FG - 25 yards	FG - 27 yards
		TD - Pass	FG - 24 yards
			TD - Pass
10/23	at Miami	TD - Pass	TD - Pass
		Interception	FG - 24 yards
			Downs
10/30	at Philadelphia	-	-
11/13	New Orleans	-	-
11/20	Cincinnati	-	-
11/28	at Indianapolis	=	=
12/04	at Atlanta	=	=
12/11	Baltimore	=	=
12/18	at Carolina	-	-
12/24	Las Vegas	-	-
01/01	at Baltimore	-	-
01/08	Cleveland	-	-

	OFFENSE	DEFENSE
Inside the 20	18	26
Scores	14	20
Touchdowns	9	12
Field Goals	5	8
Total Points in 20	79	106
Fumbles	0	1
Interceptions	1	0
Missed Field Goals	1	2
Lost on Downs	2	2
End of Half/Game	0	1
TDs Outside	0	5
Red-Zone Percentage	50.0	46.2

					STEE	LERS 20	22 REG	ULAR SI	EASON I	NSIDE 2	20 EFFI	CIENCY						
								STEE	ELERS									
						Miss			Blk/				D	rive End	ls		Score	
Date	Opponent	Pos	TD	PAT	2-Pt.	PAT	FG	FGA	MFG	INT	Fum	Dwns	Half	Game	Pts	TD%	Pct.	Pts/Poss
09/11	at Cincinnati	2	1	1	0	0	1	1	0	0	0	0	0	0	10	50.0	100.0	5.0
09/18	New England	2	1	0	1	0	1	1	0	0	0	0	0	0	11	50.0	100.0	5.5
09/22	at Cleveland	3	2	2	0	0	1	1	0	0	0	0	0	0	17	66.7	100.0	5.7
10/02	N.Y. Jets	2	2	2	0	0	0	0	0	0	0	0	0	0	14	100.0	100.0	7.0
10/09	at Buffalo	4	0	0	0	0	1	2	1	0	0	2	0	0	3	0.0	25.0	0.8
10/16	Tampa Bay	3	2	2	0	0	1	1	0	0	0	0	0	0	17	66.7	100.0	5.7
10/23	at Miami	2	1	1	0	0	0	0	0	1	0	0	0	0	7	50.0	50.0	3.5
10/30	at Philadelphia			-	-	-			-			-	-	-		-		
11/13	New Orleans		-	-	-	-	-	-	-		-	-	-	-	-	-	-	
11/20	Cincinnati			-	-	-			-			-	-	-				
11/28	at Indianapolis		-	-	-	-	-	-	-		-	-	-	-	-	-	-	
12/04	at Atlanta		-	-	-	-	-	-	-			-	-	-		-	-	
12/11	Baltimore		-	-	-	-		-	-			-	-	-		-	-	
12/18	at Carolina		-	-	-	-	-	-	-		-	-	-	-	-	-	-	-
12/24	Las Vegas			-	-				-			-		-		-		
01/01	at Baltimore			-	-	-			-			-	-	-		-	-	
01/08	Cleveland			-	-				-			-		-		-		
	TOTALS	18	9	8	1	0	5	6	1	1	0	2	0	0	79	50.0	77.8	4.4


			0	PPON	ENT 2	022 R	EGUL	AR SE	ASON	INSI	DE 20	EFFIC	IENC\	1				
							(OPPO										
						Miss			Blk/				Dı	rive En	ds		Score	
Date	Opponent	Pos	TD	PAT	2-Pt.	PAT	FG	FGA	MFG	INT	Fum	Dwns	Half	Game	Pts	TD%	Pct.	Pts/Poss
09/11	at Cincinnati	5	2	0	1	1	1	2	1	0	0	1	0	0	17	40.0	60.0	3.4
09/18	New England	3	1	1	0	0	1	1	0	0	0	0	0	1	10	33.3	66.7	3.3
09/22	at Cleveland	4	3	2	0	1	1	1	0	0	0	0	0	0	23	75.0	100.0	5.8
10/02	N.Y. Jets	3	3	3	0	0	0	0	0	0	0	0	0	0	21	100.0	100.0	7.0
10/09	at Buffalo	4	1	1	0	0	1	2	1	0	1	0	0	0	10	25.0	50.0	2.5
10/16	Tampa Bay	4	1	0	0	0	3	3	0	0	0	0	0	0	15	25.0	100.0	3.8
10/23	at Miami	3	1	1	0	0	1	1	0	0	0	1	0	0	10	33.3	66.7	3.3
10/30	at Philadelphia			-											-	-	-	-
11/13	New Orleans			-	-										-	-	-	-
11/20	Cincinnati			-												-		-
11/28	at Indianapolis			-												-		-
12/04	at Atlanta															-		-
12/11	Baltimore															-		-
12/18	at Carolina															-		-
12/24	Las Vegas															-		-
01/01	at Baltimore	-						-	-									-
01/08	Cleveland	-							-						-	-		-
	TOTALS	26	12	8	1	2	8	10	2	0	1	2	0	1	106	46.2	76.9	4.1

									2022 R	EGUL	AR SE	ASON	I YARD	S GAIN	IED BY	DOWN			ODDO	HENT					
		- 10	ST DO	WNI	21	ND DO	STEE	_	RD DO	MAI	-	TH DO	anta i	- 1	ST DOV	75.1	21	ID DO	OPPO		RD DO	UIN	-	TH DO	MAN
Date	Opponent	Att		Avg	Att	Yds	Ava	Att		Avg		Yds	Ava	Att	Yds	Ava	Att		Avg	Att		Ava	Att		
09/11	at Cincinnati	26	123	4.7	20	85	4.3	15	59	3.9	0	nus	0.0	43	166	3.9	32	146	4.6	16	89	5.6	3	31	10.3
09/18	New England	24	107	4.5	19	84	4.4	15	52	3.5	0	0	0.0	26	131	5.0	23	107	4.7	17	138	8.1	0	n	0.0
09/18	at Cleveland	28	177	6.3	18			9	15	1.7	0		0.0	29	174	6.0	-	119	5.4		70		<u> </u>	13	3.3
						116	6.4	-			1	0					22			16		4.4	1		
10/02	N.Y. Jets	29	162	5.6	18	77	4.3	12	59	4.9		2	2.0	27	91	3.4	24	126	5.3	15	109	7.3		22	22.0
10/09	at Buffalo	34	201	5.9	20	84	4.2	15	79	5.3	3	0	0.0	27	243	9.0	18	111	6.2	9	198	22.0	0	0	0.0
10/16	Tampa Bay	23	69	3.0	22	64	2.9	15	136	9.1	1	1	1.0	29	115	4.0	23	143	6.2	14	37	2.6	2	9	4.5
10/23	at Miami	29	139	4.8	24	115	4.8	14	62	4.4	2	25	12.5	28	204	7.3	19	93	4.9	14	75	5.4	1	0	0.0
10/30	at Philadelphia		-			-			-						-			-			-			-	
11/13	New Orleans								-						-						-				
11/20	Cincinnati														-										
11/28	at Indianapolis		-			-			-			-			-			-			-			-	
12/04	at Atlanta								-						-										
12/11	Baltimore		-			-			-						-			-			-				
12/18	at Carolina		-			-			-						-						-			-	
12/24	Las Vegas								-						-										
01/01	at Baltimore														-										
01/08	Cleveland								-						-										
	TOTALS	193	978	5.1	141	625	4.4	95	462	4.9	7	28	4.0	209	1,124	5.4	161	845	5.2	101	716	7.1	11	75	6.8

			ST	EELERS 2022	REGULAR S	EASON THIR	D DOWN EFF	ICIENCY				
					ST	EELERS						
Date	Opponent	3rd & 1	3rd & 2	3rd & 3	3rd & 4	3rd & 5	3rd & 6	3rd & 7	3rd & 8	3rd & 9	3rd & 10+	Total
09/11	at Cincinnati	1/1	2/4	0 / 1	0/2	1/2	0/0	0/0	0/1	0/0	0/4	4 / 15
09/18	New England	3/3	0/1	2/2	1/3	0/0	0/0	0/1	0/2	0/0	2/3	8 / 15
09/22	at Cleveland	0/0	0/0	0/2	0/0	0/3	0/0	0/0	0/1	1/1	0/2	1/9
10/02	N.Y. Jets	1/2	0/0	1/1	2/3	0/1	1/1	0/0	1/2	0/0	0/2	6 / 12
10/09	at Buffalo	0/0	0/0	1/1	1/2	1/1	0/3	0/0	1/3	0 / 1	1/4	5 / 15
10/16	Tampa Bay	0/0	0/0	0/0	1/1	0/3	2/2	0/1	0/1	0/0	4/7	7 / 15
10/23	at Miami	0/1	2/2	0/3	0/2	0/0	0/0	0/0	0/0	0/0	2/6	4 / 14
10/30	at Philadelphia	-	-	-	-	-	-	-		-	-	-
11/13	New Orleans	-	-	-	-	-	-	-	-	-	-	
11/20	Cincinnati	-	-	-	-	-	-	-		-	-	-
11/28	at Indianapolis	-	-	-	-	-	-	-	-	-		
12/04	at Atlanta	-	-	-	-	-	-	-		-		-
12/11	Baltimore	-	-	-	-	-	-	-		-	-	-
12/18	at Carolina	-	-	-	-	-	-	-		-		
12/24	Las Vegas	-	-	-	-	-	-	-		-		-
01/01	at Baltimore	-	-	-	-	-	-	-	-	-	-	-
01/08	Cleveland	-	-	-	-	-	-	-	-	-		
	TOTALS	5/7	4/7	4 / 10	5 / 13	2 / 10	3/6	0/2	2 / 10	1/2	9 / 28	35 / 95
		71.4%	57.1%	40.0%	38.5%	20.0%	50.0%	0.0%	20.0%	50.0%	32.1%	36.8%
		3RD &	1-3: 13 / 24 :	54.2%	3RD &	4-6: 10 / 29 :	34.5%	31	RD & 7-10+:	12 / 42 = 28.	6%	

			ODI	ONENT 202	O DECILI AD O	SEACON TIME	D DOWN FFI	TOTEMOV				
			UPI	PONENT 202		PONENT	(D DOWN EF	-ICIENCY				
Date	Opponent	3rd & 1	3rd & 2	3rd & 3	3rd & 4	3rd & 5	3rd & 6	3rd & 7	3rd & 8	3rd & 9	3rd & 10+	Total
09/11	at Cincinnati	1/1	2/2	1/2	1/2	2/2	0/2	1/1	0/2	0/0	0/2	8 / 16
09/18	New England	1/1	2/3	2/2	1/1	0/2	0/0	2/2	0/1	1/2	0/3	9 / 17
09/22	at Cleveland	3/5	0/1	1/2	1/1	0/0	0/0	0/0	0/1	1/2	0/4	6 / 16
10/02	N.Y. Jets	0/0	0/0	0/0	0/0	3/3	2/3	1/2	0/1	0/1	0/5	6 / 15
10/09	at Buffalo	0/0	0/0	0/0	2/3	1/2	0/0	0/0	0/0	0/1	2/3	5/9
10/16	Tampa Bay	1/3	2/3	0/0	1/2	0/0	0/0	0/1	0/0	0/1	0 / 4	4 / 14
10/23	at Miami	0/0	1/2	2/4	0/1	0/0	1/1	0/1	0/2	0/0	0/3	4 / 14
10/30	at Philadelphia	-	-	-	-	-		-	-	-	-	
11/13	New Orleans	-	-	-	-		-	-	-			
11/20	Cincinnati	-	-	-	-	-	-	-	-	-	-	-
11/28	at Indianapolis	-	-	-		-	-	-	-		-	
12/04	at Atlanta	-	-	-	-	-	-	-	-	-	-	
12/11	Baltimore	-						-	-			
12/18	at Carolina	-	-	-	-	-	-	-	-			
12/24	Las Vegas	-	-	-	-	-	-	-	-	-	-	
01/01	at Baltimore	-						-	-			
01/08	Cleveland	-	-	-	-	-	-	-	-	-	-	-
	TOTALS	6 / 10	7 / 11	6/10	6 / 10	6/9	3/6	4/7	0/7	2/7	2 / 24	42 / 101
		60.0%	63.6%	60.0%	60.0%	66.7%	50.0%	57.1%	0.0%	28.6%	8.3%	41.6%
		3RD &	1-3: 19 / 31 :	= 61.3%	3RD &	4-6: 15 / 25 =	60.0%	3	RD & 7-10+:	8 / 45 = 17.8	3%	

				2022	REGULAR S	EASON FOU	RTH DOWN	EFFICIENCY					
				STEE	LERS					OPPO	NENT		
Date	Opponent	4th & 1	4th & 2	4th & 3	4th & 4	4th & 5+	Total	4th & 1	4th & 2	4th & 3	4th & 4	4th & 5+	Total
09/11	at Cincinnati	0/0	0/0	0/0	0/0	0/0	0/0	1/1	0 / 1	0/0	0/0	0 / 1	1/3
09/18	New England	0/0	0/0	0/0	0/0	0/0	0/0	0/0	0/0	0/0	0/0	0/0	0/0
09/22	at Cleveland	0/0	0/0	0/0	0/0	0/0	0/0	3/3	0 / 1	0/0	0/0	0/0	3 / 4
10/02	N.Y. Jets	1/1	0/0	0/0	0/0	0/0	1/1	0/0	0/0	0/0	0/0	1/1	1/1
10/09	at Buffalo	0/0	0/0	0/0	0/0	0/3	0/3	0/0	0/0	0/0	0/0	0/0	0/0
10/16	Tampa Bay	1/1	0/0	0/0	0/0	0/0	1/1	2/2	0/0	0/0	0/0	0/0	2/2
10/23	at Miami	1/1	0/0	0/0	0/0	1/1	2/2	0/0	0/0	0 / 1	0/0	0/0	0 / 1
10/30	at Philadelphia		-	-	-				-	-		-	
11/13	New Orleans	-	-	-	-	-	-	-	-	-	-	-	-
11/20	Cincinnati	-	-	-	-				-	-	-	-	
11/28	at Indianapolis		-	-	-				-	-		-	
12/04	at Atlanta	-	-	-	-	-	-	-	-	-	-	-	-
12/11	Baltimore	-	-	-	-				-	-	-	-	
12/18	at Carolina		-	-	-				-	-		-	
12/24	Las Vegas	-	-	-	-	-	-	-	-	-	-	-	-
01/01	at Baltimore	-	-	-	-	-	-		-	-	-	-	
01/08	Cleveland			-	-		-	-	-	-		-	
	TOTALS	3/3	0/0	0/0	0/0	1 / 4	4/7	6/6	0/2	0 / 1	0/0	1/2	7 / 11
		100.0%	0.0%	0.0%	0.0%	25.0%	57.1%	100.0%	0.0%	0.0%	0.0%	50.0%	63.6%





					(AS O	F OCT 25, 2022, 4:14 AM EDT)			202	2 : F	REG	ULA	R SE	AS	DN
DATE	OPPONENT	TT	SOLO	ASST	SACKS	SACK YDS	INTS	INT YDS	PD	DTD	DS	TFL	QBH	FF	FR
9/11	at Cincinnati	87	58	29	7	39.0	4	31.0	9	1	0	9	11	2	1
9/18	New England	65	34	31	0	0.0	1	13.0	5	0	0	1	3	0	0
9/22	at Cleveland	75	48	27	2	15.0	0	0.0	4	0	0	3	4	0	
	N.Y. Jets	63	35	28	1	4.0	2	60.0	4	0	0	5	6	0	0
10/9	at Buffalo	39	27	12	0	0.0	1	0.0	8	0	0	2	1	1	1
10/16	Tampa Bay	65	45	20	2	14.0	0	0.0	4	0	0	4	5	1	0
10/23	at Miami	57	38	19	0	0.0	0	0.0	5	0	0	4	1	0	0
10/30	at Philadelphia		-		-	-						-			-
11/13	New Orleans		-		-	-						-			-
11/20	Cincinnati		-		-	-						-			-
11/28	at Indianapolis		-		-	-						-			-
12/4	at Atlanta		-		-	-						-			-
12/11	Baltimore				-	-						-			-
12/18	at Carolina				-	-						-			-
12/24	Las Vegas		-	-	-	-						-		-	-
1/1	at Baltimore		-		-	-						-		-	-
1/8	Cleveland		-		-	-						-		-	-
	2022 TOTALS	451	285	166	12	72.0	8	104.0	39	1	0	28	31	4	2

	AMERICAN FO	OTBALL CONFERENCE	E			
	TOTAL	OFFENSE	DAGO	TOTAL	DEFENSE	DAGO
Baltimore Ravens	TOTAL 4	RUSH 2	PASS 6	TOTAL 13	RUSH *1	PASS 16
Buffalo Bills		5	5	*1	6	*1
Cincinnati Bengals	6	11	4	9	3	13
Cleveland Browns	10	3	15	3	5	3
Denver Broncos	11	7	10	4	8	4
Houston Texans	16	16	16	15	15	11
Indianapolis Colts		*1	14	8	4	10
Jacksonville Jaguars		10	12	10	12	9
Kansas City Chiefs		8	2	14	10	14
Las Vegas Raiders		13 9	3 *1	6 11	9 14	7 6
Los Angeles Chargers		15	9	7	7	8
New England Patriots		6	7	2	11	2
New York Jets		12	11	16	13	15
Pittsburgh Steelers	12	14	8	12	16	5
Tennessee Titans	9	4	13	5	2	12
	NATIONAL FO	OTBALL CONFERENC	Ε			
	TOTAL	OFFENSE	D400	T0T41	DEFENSE	D. 4.00
Arizona Cardinala	TOTAL 4	RUSH 4	PASS	TOTAL	RUSH	PASS
Arizona Cardinals		4 16	5 8	7 13	11 15	4 9
Carolina Panthers	15	12	13	*1	10	2
Chicago Bears		7	14	3	12	*1
Dallas Cowboys		3	2	10	8	10
Detroit Lions	11	11	9	15	16	13
Green Bay Packers		10	4	5	7	5
Los Angeles Rams		14	3	9	3	12
Minnesota Vikings		9	6	16	14	14
New Orleans Saints		8	16	4	2	7
New York Giants		13 *1	15 12	11 6	13 6	8 6
San Francisco 49ers		2	7	2	4	3
Seattle Seahawks	9	5	11	14	9	16
Tampa Bay Buccaneers		15	*1	8	*1	11
Washington Commanders		6	10	12	5	15
Washington Commanders		FOOTBALL LEAGUE	10	12		
Washington Commanders	NATIONAL	6 FOOTBALL LEAGUE OFFENSE			DEFENSE	15
	NATIONAL TOTAL	FOOTBALL LEAGUE OFFENSE RUSH	PASS	TOTAL	DEFENSE RUSH	15 PASS
Arizona Cardinals	NATIONAL TOTAL 8	FOOTBALL LEAGUE OFFENSE RUSH 10	PASS 10	TOTAL 11	DEFENSE RUSH 20	15 PASS 7
Arizona Cardinals	NATIONAL TOTAL 8 29	FOOTBALL LEAGUE OFFENSE RUSH	PASS 10 16	TOTAL 11 26	DEFENSE RUSH	15 PASS 7 18
Arizona Cardinals	NATIONAL TOTAL 8 29 6	FOOTBALL LEAGUE OFFENSE RUSH 10 31	PASS 10	TOTAL 11	DEFENSE RUSH 20 27	15 PASS 7
Arizona Cardinals	NATIONAL 8 29 6 5	FOOTBALL LEAGUE OFFENSE RUSH 10 31	PASS 10 16 13	TOTAL 11 26 25	DEFENSE RUSH 20 27 *1	15 PASS 7 18 32
Arizona Cardinals	NATIONAL 8 29 6 5 30	FOOTBALL LEAGUE OFFENSE RUSH 10 31 3 6	PASS 10 16 13	TOTAL 11 26 25 *1	DEFENSE RUSH 20 27 *1 13	15 PASS 7 18 32 *1 4
Arizona Cardinals Atlanta Falcons Baltimore Ravens Buffalo Bills Carolina Panthers Chicago Bears Clicinantal Bengals	NATIONAL 8 29 6 5 30 24 13	6 FOOTBALL LEAGUE OFFENSE RUSH 10 31 3 6 20 14 23	PASS 10 16 13 9 29 30 7	TOTAL 11 26 25 *1 2 6 18	DEFENSE RUSH 20 27 *1 13 18 23	PASS 7 18 32 *1 4 F 3 26
Arizona Cardinals	NATIONAL 8 29 6 5 30 24 13 18	6 FOOTBALL LEAGUE OFFENSE RUSH 10 31 3 6 20 14 23 4	PASS 10 16 13 9 29 30 7 27	TOTAL 11 26 25 *1 2 6 18 5	DEFENSE RUSH 20 27 *1 13 18 23 5	PASS 7 18 32 *1 4 F 3 26 5
Arizona Cardinals	NATIONAL 8 29 6 5 30 24 13 18 *1	6 FOOTBALL LEAGUE OFFENSE RUSH 10 31 3 6 20 14 23 4 9	PASS 10 16 13 9 29 30 7 27 2	TOTAL 11 26 25 *1 2 6 18 5 T 19	DEFENSE RUSH 20 27 *1 13 18 23 5 12	PASS 7 18 32 *1 4 4 5 5 20
Arizona Cardinals Atlanta Falcons Baltimore Ravens Buffalo Bills Carolina Panthers Chicago Bears Cincinnati Bengals Cleveland Browns Dallas Cowboys Denver Broncos	NATIONAL 8 29 6 5 30 24 13 18 *1 19	6 FOOTBALL LEAGUE OFFENSE RUSH 10 31 3 6 6 20 14 23 4 9	PASS 10 16 13 9 29 30 7 27 2 19	TOTAL 11 26 25 *1 2 6 18 5 T 19 8	DEFENSE RUSH 20 27 *1 13 18 23 5 12 16 15	PASS 7 18 32 *1 4 7 3 26 5 20 8
Arizona Cardinals	NATIONAL 8 29 6 5 30 24 13 18 *1 19 22	6 FOOTBALL LEAGUE OFFENSE RUSH 10 31 3 6 20 14 23 4 9 13 19	PASS 10 16 13 9 29 30 7 27 2 19 18	TOTAL 11 26 25 *1 2 6 18 5 T 19 8 29	DEFENSE RUSH 20 27 *1 13 18 23 5 12 16 15 28	PASS 7 18 32 *1 4 1 3 26 5 20 8 24
Arizona Cardinals	NATIONAL 8 29 6 5 30 24 13 18 *1 19 22 10	6 FOOTBALL LEAGUE OFFENSE RUSH 10 31 3 6 6 20 14 23 4 9	PASS 10 16 13 9 29 30 7 27 2 19	TOTAL 11 26 25 *1 2 6 18 5 T 19 8	DEFENSE RUSH 20 27 *1 13 18 23 5 12 16 15	PASS 7 18 32 *1 4 7 3 26 5 20 8
Arizona Cardinals	NATIONAL 8 29 6 5 30 24 13 18 *1 19 22 10 32	66 FOOTBALL LEAGUE OFFENSE RUSH 10 31 3 6 20 14 23 4 9 13 19 18	PASS 10 16 13 9 29 30 7 27 2 19 18 8	TOTAL 11 26 25 *1 2 6 18 5 T 19 8 29 9	DEFENSE RUSH 20 27 *1 13 18 23 5 12 16 15 28	PASS 7 18 32 *1 4 4 5 5 20 8 24 10
Arizona Cardinals Arizona Cardinals Atlanta Falcons Baltimore Ravens Buffalo Bills Carolina Panthers Chicago Bears Cincinnati Bengals Cieveland Browns Dallas Cowboys Denver Broncos Detroit Lions Green Bay Packers Houston Texans	NATIONAL 8 29 6 5 30 24 13 18 *1 19 22 10 32 16	6 FOOTBALL LEAGUE OFFENSE RUSH 10 31 3 6 6 20 14 23 4 9 9 13 19 18	PASS 10 16 13 9 29 30 7 27 2 19 18 8 28	TOTAL 11 26 25 *1 2 6 18 5 T 19 8 29 9 31	DEFENSE RUSH 20 27 *1 13 18 23 5 12 16 15 28 11 31	PASS 7 18 32 *1 4 1 3 26 5 20 8 24 10 23 19
Arizona Cardinals Arizona Cardinals Atlanta Falcons Buffalo Bills Carolina Panthers Chicago Bears Cincinnati Bengals Cleveland Browns Dallas Cowboys Denver Broncos Detroit Lions Green Bay Packers Houston Texans Indianapolis Colts Jacksonville Jaguars Kansas City Chiefs	NATIONAL 8 29 6 5 30 24 13 18 *1 19 22 10 32 16 27 3	6 FOOTBALL LEAGUE OFFENSE RUSH 10 31 3 6 220 14 23 4 9 13 19 18 32 2	PASS 10 16 13 9 29 30 7 27 2 19 18 8 28 26	TOTAL 11 26 25 *1 2 6 18 5 T 19 8 29 9 31	DEFENSE RUSH 20 27 *1 13 18 23 15 12 16 15 28 11 31 10	PASS 7 18 32 *1 4 1 3 26 5 20 8 24 10 23 19
Arizona Cardinals Altanta Falcons Baltimore Ravens Buffalo Bills Carolina Panthers Chicago Bears Chicago Bears Cliceland Browns Dallas Cowboys Denver Broncos Detroit Lions Green Bay Packers Houston Texans Indianapolis Colts Jacksonville Jaguars Kanasa City Chiefs Las Vegas Raiders	NATIONAL 8 29 6 5 30 24 13 18 *1 19 22 10 22 16 27 3 11	6 FOOTBALL LEAGUE RUSH 10 31 3 6 20 14 23 4 9 9 13 19 18 32 2 2 2 2 2 2 2 2	PASS 10 16 13 9 29 30 7 27 2 19 18 8 28 26 22 4 6	TOTAL 11 26 25 *1 2 6 18 5 T 19 8 29 9 31 16 20	DEFENSE RUSH 20 27 *1 13 18 23 5 12 16 15 28 11 31 10 23 21	PASS 7 18 32 *1 4 4 5 5 20 8 24 10 23 19 17 27 13
Arizona Cardinals Altanta Faicons Baltimore Ravens Buffalo Bills Carolina Panthers Chicago Bears Chicago Bears Cleveland Browns Dallas Cowboys Demer Broncos Detroit Lions Green Bay Packers Houston Texans Indianapolis Cotts Jacksonville Jaguars Kansas City Chiefs Las Vegas Raiders Las Vagas Raiders Las Angeles Chargers	NATIONAL 8 29 6 5 30 24 13 18 *1 19 22 10 32 16 27 3 11 4	66 FOOTBALL LEAGUE OFFENSE RUSH 100 311 3 6 220 14 233 4 9 113 319 18 322 22 22 16 28 21	PASS 10 16 13 9 30 7 27 2 19 18 8 8 28 26 22 4 6 2	TOTAL 11 26 25 *1 2 6 18 5 T 19 8 29 9 31 16 20 27 14 T 23	DEFENSE RUSH 20 27 *11 13 18 23 5 12 16 15 28 11 31 10 23 7 11 31 30 30	PASS 7 18 32 *1 4 5 26 5 20 8 24 10 23 19 17 27 13 12
Arizona Cardinals Atlanta Falcons Buffalo Bills Carolina Panthers Chicago Bears Cincinnati Bengals Cleveland Browns Dallas Cowboys Denver Broncos Detroit Lions Green Bay Packers Houston Texans Indianapolis Colts Jacksonville Jaguars Kansas City Chiefs Las Vegas Raiders Los Angeles Chargers Los Angeles Chargers Los Angeles Rams	NATIONAL 8 29 6 5 30 24 13 18 **1 19 22 10 32 16 27 3 11 4 9	66 FOOTBALL LEADY OFFENSE RUSH 10 31 3 6 20 114 223 4 9 13 19 18 32 2 2 2 2 2 2 2 2 16 28 21 25	PASS 10 16 13 9 29 30 7 27 19 18 8 28 26 22 4 6 6 2 5	TOTAL 11 26 25 *1 2 6 18 5 T 19 8 29 9 31 16 20 27 14 T 23 17	DEFENSE RUSH 20 27 *1 13 18 23 5 12 16 15 28 11 31 10 23 21 19 30 6	PASS 7 18 32 *1 4 4 5 5 20 8 24 10 23 17 27 13 12 22
Arizona Cardinals Arlanta Falcons Baltimore Ravens Buffalo Bills Carolina Panthers Chicago Bears Chicago Bears Cliceland Browns Dallas Cowboys Denver Broncos Detroit Lions Green Bay Packers Houston Texans Indianapolis Colts Jacksonville Jaguars Kansas City Chiefs Las Vegas Raiders Los Angeles Chargers Los Angeles Rams Miami Dolphins	NATIONAL 8 29 6 5 30 24 13 18 *1 19 22 10 27 32 16 27 3 11 4 9 25	66 FOOTBALL LEAGUE OFFENSE RUSH 10 31 3 6 20 14 23 4 9 13 19 18 32 2 2 2 2 2 2 2 2 2 16 28 21 25 30	PASS 10 16 13 9 29 30 7 27 2 19 18 8 28 26 22 4 6 2 5 17	TOTAL 11 26 25 *1 2 6 18 5 T 19 8 29 9 31 16 20 27 14 T 23 17	DEFENSE RUSH 20 27 *1 13 18 23 5 12 16 15 28 11 31 10 23 21 19 30 6	PASS 7 18 32 *1 1 3 26 5 20 8 24 10 23 19 17 27 13 12 22 21 16
Arizona Cardinals Altanta Falcons Baltimore Ravens Buffalo Bills Carolina Panthers Chicago Bears Chicago Bears Cliceland Browns Dallas Cowboys Denver Broncos Detroit Lions Green Bay Packers Houston Texans Indianapolis Cotts Jacksonville Jaguars Kansas City Chiefs Las Vegas Raiders Los Angeles Rams Miami Dolphins Minnesota Vikings	NATIONAL 8 29 6 5 30 24 13 18 *1 19 22 10 32 16 27 3 11 4 9 25 12	66 FOOTBALL LEAGUE OFFENSE RUSH 100 311 3 6 220 14 23 3 4 9 13 19 18 32 2 22 16 28 21 25 30 17	PASS 10 16 13 9 29 30 7 27 27 29 19 18 8 28 26 22 4 6 2 5 17 11	TOTAL 11 26 25 *1 2 6 18 5 T 19 8 29 9 31 16 20 27 14 T 23 17 15 30	DEFENSE RUSH 20 27 *1 13 18 23 5 12 16 15 28 11 31 10 23 21 19 30 6 14	PASS 7 18 32 *1 4 7 3 26 5 20 8 24 10 23 17 27 13 12 22 16 28
Arizona Cardinals Arlanta Falcons Baltimore Ravens Buffalo Bills Carolina Panthers Chicago Bears Chicago Bears Cliceland Browns Dallas Cowboys Denver Broncos Detroit Lions Green Bay Packers Houston Texans Indianapolis Colts Jacksonville Jaguars Kansas City Chiefs Las Vegas Raiders Los Angeles Chargers Los Angeles Rams Miami Dolphins	NATIONAL 8 29 6 5 30 24 13 18 8 19 22 10 32 16 27 3 11 4 9 25 12 15	66 FOOTBALL LEAGUE OFFENSE RUSH 10 31 3 6 20 14 23 4 9 13 19 18 32 2 2 2 2 2 2 2 2 2 16 28 21 25 30	PASS 10 16 13 9 29 30 7 27 2 19 18 8 28 26 22 4 6 6 2 5 17 11 14	TOTAL 11 26 25 *1 2 6 18 5 T 19 8 29 9 31 16 20 27 14 T 23 17	DEFENSE RUSH 20 27 *1 13 18 23 5 12 16 15 28 11 31 10 23 21 19 30 6	7 18 32 *1 4
Arizona Cardinals Arlanta Falcons Buffalo Bills Carolina Panthers Chicago Bears Clincianat Bengals Cleveland Browns Dallas Cowboys Denver Broncos Detroit Lions Green Bay Packers Houston Texans Indianapolis Colts Jacksonville Jaguars Kansas City Chiefs Las Vegas Raiders Los Angeles Chargers Los Angeles Rams Miami Dolphins Minnesota Vikings New Orleans Saints New Orleans Saints New Orleans Saints	NATIONAL 8 29 6 5 30 24 13 18 *1 19 22 10 32 16 27 3 11 4 9 25 12 12 15 28	66 FOOTBALL LEAGUE OFFENSE RUSH 10 31 3 6 20 114 23 4 9 13 19 18 32 2 2 2 2 2 2 16 28 211 25 30 17 8 8	PASS 10 16 13 9 29 30 7 27 22 19 18 8 8 26 22 4 6 22 5 17 11 14 32	TOTAL 11 26 25 *1 2 6 18 5 T 19 8 29 9 31 16 20 27 14 T 23 17 15 30 4 7	DEFENSE RUSH 20 27 11 13 18 23 16 15 28 11 10 23 11 19 30 6 14 26 22 4	PASS 7 18 32 *1 4 1 3 26 5 20 8 24 10 23 19 17 27 13 12 22 16 28 2 14
Arizona Cardinals Altanta Falcons Buffalo Bills Carolina Panthers Chicago Bears Chicago Bears Cliceland Browns Dallas Cowboys Denver Broncos Detroit Lions Green Bay Packers Houston Texans Indianapolis Colts Jacksonville Jaguars Kansas City Chiefs Las Vegas Raiders Los Angeles Chargers Los Angeles Rams Miami Dolphins Minnesota Vikings New Orleans Saints New Work Glants	NATIONAL 8 29 6 5 30 24 13 18 *1 19 22 10 32 16 27 3 11 4 9 25 12 15 28 31	66 FOOTBALL LEAGUE OFFENSE RUSH 100 311 3 6 220 14 23 3 4 9 13 19 18 32 2 22 16 28 21 25 30 17	PASS 10 16 13 9 29 30 7 27 2 19 18 8 28 26 22 4 6 6 2 5 17 11 14	TOTAL 11 26 25 *1 2 6 18 5 T 19 8 29 9 31 16 20 27 14 T 23 17 15 30	DEFENSE RUSH 20 27 *1 13 18 23 5 12 16 15 28 11 31 10 23 21 19 30 6 14	7 18 32 *1 4
Arizona Cardinals Arlanta Falcons Buffalo Bills Carolina Panthers Chicago Bears Clincianat Bengals Cleveland Browns Dallas Cowboys Denver Broncos Detroit Lions Green Bay Packers Houston Texans Indianapolis Colts Jacksonville Jaguars Kansas City Chiefs Las Vegas Raiders Los Angeles Chargers Los Angeles Rams Miami Dolphins Minnesota Vikings New Orleans Saints New Orleans Saints New Orleans Saints	NATIONAL 8 29 6 5 30 24 13 18 *1 19 22 10 32 16 27 3 11 4 9 25 12 15 28 31 26	66 FOOTBALL LEAGUE OFFENSE RUSH 10 31 3 6 20 14 23 4 9 13 31 19 18 32 2 2 22 16 28 21 25 30 17 8 15 24	PASS 10 16 13 9 29 30 7 27 2 19 18 8 28 26 22 4 6 2 5 17 11 14 32 31	TOTAL 11 26 25 *1 2 6 18 5 T 19 8 29 9 31 16 20 27 14 T 23 17 15 30 4 7	DEFENSE RUSH 20 27 *1 13 18 23 5 12 16 15 28 11 31 10 23 21 19 30 6 14 26 22 4	PASS 7 18 32 *1 4 7 3 26 5 20 8 24 10 23 19 7 17 27 13 12 22 16 28 2 14 15
Arizona Cardinals Arizona Cardinals Atlanta Falcons Buffalo Bills Carolina Panthers Chicago Bears Cincinnati Bengals Cleveland Browns Dallas Cowboys Denver Broncos Detroit Lions Green Bay Packers Houston Texans Indianapolis Colts Jacksonville Jaguars Kansas City Chiefs Las Vegas Raiders Los Angeles Chargers Los Angeles Rams Miami Dolphins Minnesota Vikings New England Patriots New Orleans Saints New York Giants New York Giants	NATIONAL 8 29 6 5 30 24 13 18 *1 19 22 10 32 16 27 3 11 4 9 25 12 12 28 31 26 14	66 FOOTBALL LEADER OFFENSE RUSH 10 31 3 6 20 14 23 4 9 13 19 18 32 2 2 22 22 26 16 28 21 25 30 17 8 15 24 27	PASS 10 16 13 9 29 30 7 27 19 18 8 28 26 22 4 6 2 5 17 11 14 32 31	TOTAL 11 26 25 *1 2 6 18 5 T 19 8 29 31 16 20 27 14 T 23 17 15 30 4 7 21	DEFENSE RUSH 20 27 11 13 18 23 5 12 16 15 28 11 31 10 23 21 19 30 6 14 26 22 4 25 29	PASS 7 18 32 *1 1 3 26 5 20 8 24 10 23 11 7 27 13 12 22 16 28 2 14 15 30
Arizona Cardinals Arizona Cardinals Atlanta Falcons Buffalo Bills Carolina Panthers Chicago Bears Cincinnati Bengals Cleveland Browns Dallas Cowboys Denver Broncos Detroit Lions Green Bay Packers Houston Texans Indianapolis Colts Jacksonville Jaguars Kansas City Chiefs Las Vegas Raiders Los Angeles Chargers Los Angeles Rams Miami Dolphins Minnesota Vikings New England Patriots New Orleans Saints New York Giants New York Giants New York Gets Pittsburgh Steelers Button Greens Buffan Delicon Buffan	NATIONAL 8 29 6 5 30 24 13 18 8 *1 19 22 16 27 3 11 4 9 25 12 15 28 31 26 14 23 7	FOOTBALL LEAGUE OFFENSE RUSH 10 31 3 6 20 14 23 4 9 9 13 19 18 32 2 2 22 22 22 22 26 21 16 28 21 16 28 21 17 8 15 24 27 *1	PASS 10 16 13 9 29 30 7 27 29 18 8 8 26 22 4 6 22 5 17 11 14 32 31 20 25	TOTAL 11 26 25 *1 2 6 18 5 T 19 8 29 9 31 16 20 27 14 T 23 17 15 30 4 7 21 32	DEFENSE RUSH 20 27 11 13 18 23 16 15 28 11 10 23 11 19 30 6 14 26 22 4 25 29	PASS 7 18 32 *1 4 1 3 26 5 20 8 24 10 23 19 17 27 13 12 22 16 28 24 15 30 11
Arizona Cardinals Arlanta Falcons Buffalo Bills Carolina Panthers Chicago Bears Cincinnati Bengals Cleveland Browns Dallas Cowboys Denver Broncos Detroit Lions Green Bay Packers Houston Texans Indianapolis Colts Jacksonville Jaguars Kansas City Chiefs Las Vegas Raiders Los Angeles Chargers Los Angeles Rams Miami Dolphins Minnesota Vikings New England Patriots New Orleans Saints New Ork Giants New York Giants New York Giants New York Giants New York Gists Philadelphia Eagles Pittsburgh Steelers San Francisco 49ers Seattle Seahawks	NATIONAL 8 29 6 5 30 24 13 18 *1 19 22 10 32 16 27 3 11 4 9 25 12 12 12 13 14 23 7 7	66 FOOTBALL LEADY OFFENSE RUSH 10 31 3 6 20 21 4 23 4 9 13 19 18 32 2 2 22 22 22 22 22 22 22 22 22 22 22	PASS 10 16 13 9 29 30 7 27 2 19 18 8 8 26 22 4 6 2 2 5 17 11 14 32 31 20 25 15 12	TOTAL 11 26 25 *1 2 6 18 5 T 19 8 29 9 31 16 20 27 14 T 23 17 15 30 4 7 21 32 10 24 3	DEFENSE RUSH 20 27 11 13 18 23 16 15 28 11 10 23 11 19 30 6 14 26 22 4 25 29 9 32 7 17	PASS 7 18 32 *1 4 1 3 26 5 20 8 24 10 23 19 17 27 13 12 22 16 28 2 14 15 30 11 9 6 31
Arizona Cardinals Arlanta Falcons Baltimore Ravens Buffalo Bills Carolina Panthers Chicago Bears Chicago Bears Cliceland Browns Dallas Cowboys Denver Broncos Detroit Lions Green Bay Packers Houston Texans Indianapolis Colts Jacksonville Jaguars Kansas City Chiefs Las Vegas Raiders Los Angeles Chargers Los Angeles Chargers Los Angeles Rams Minimol Dolphins Minnesota Vikings New England Partiots New Orleans Saints New York Jets Philadelphia Eagles Pitsburgh Steelers San Francisco 49ers Saettle Seabawks Tampa Bay Buccaneers	NATIONAL 8 29 6 5 30 24 13 18 *1 19 22 10 27 3 31 11 4 9 25 12 15 28 31 26 6 14 23 7	66 FOOTBALL LEAGUE OFFENSE RUSH 100 311 3 6 200 14 233 4 4 9 9 13 3 19 9 18 322 2 22 166 2 28 21 25 30 0 17 8 15 24 27 *1 29 7 111 26	PASS 10 16 13 9 29 30 7 27 27 29 18 8 28 26 22 4 6 2 5 17 11 14 32 31 20 25 15 12 23 *1	TOTAL 11 26 25 *1 2 6 18 5 T 19 8 29 9 31 16 20 27 14 T 23 17 15 30 4 7 21 32 10 24 3 28	DEFENSE RUSH 20 27 *1 13 18 23 16 15 28 11 10 23 19 30 6 14 26 22 4 25 29 32 7 17	7 18 32 14 4 5 5 20 8 8 24 10 23 19 17 27 13 12 22 16 28 2 14 15 30 11 9 6 31 12 11 21
Arizona Cardinals Arizona Cardinals Atlanta Falcons Baltimore Ravens Buffalo Bills Carolina Panthers Chicago Bears Cincinnati Bengals Cleveland Browns Dallas Cowboys Denver Broncos Detroit Lions Green Bay Packers Houston Texans Indianapolis Colts Jacksonville Jaguars Kansas City Chiefs Las Vegas Raiders Los Angeles Chargers Los Angeles Chargers Los Angeles Rams Miami Dolphins Minnesota Vikings New England Patriots New Orleans Saints New York Giants New York Giants New York Giants New York Giants New York Ges Sant Francisco 49ers Seattle Seahawks Tampa Bay Buccaneers Tennessee Titans	NATIONAL 8 29 6 5 30 24 13 18 8 19 22 10 32 16 27 3 11 4 9 25 12 15 28 31 26 14 23 7 20 2 17	66 FOOTBALL LEADER OFFENSE RUSH 100 31 3 6 20 14 23 4 9 13 19 18 32 2 2 22 16 28 21 25 30 17 8 15 24 27 *11 29 7 111 26 5	PASS 10 16 13 9 29 30 7 27 19 18 8 28 26 22 4 6 2 5 17 11 14 32 25 15 12 23 112	TOTAL 11 26 25 *1 2 6 18 5 T 19 8 29 31 16 20 27 14 T 23 17 15 30 4 7 21 32 10 24 3 28 13	DEFENSE RUSH 20 27 11 13 18 23 5 12 16 15 28 11 31 10 23 21 19 30 6 14 26 22 4 25 29 9 32 7 17 3	PASS 7 18 32 *1 4 4 7 3 26 5 20 8 8 24 10 23 11 7 27 13 12 22 16 8 2 14 15 30 11 9 6 31 21 25
Arizona Cardinals Arlanta Falcons Buffalo Bills Carolina Panthers Chicago Bears Cincinnati Bengals Cleveland Browns Dallas Cowboys Denver Broncos Detroit Lions Green Bay Packers Houston Texans Indianapolis Colts Jacksonville Jaguars Kansas City Chiefs Las Vegas Raiders Los Angeles Chargers Los Angeles Rams Miami Dolphins Minnesota Vikings New England Patriots New Orleans Saints New York Giants San Francisco 49ers Seattle Seahawks Tampa Bay Buccaneers Tennessee Titans Washington Commanders	NATIONAL 8 29 6 5 30 24 13 18 *1 19 22 10 32 16 27 3 11 4 9 25 12 15 28 31 26 14 23 7 20 2 17 21	66 FOOTBALL LEAGUE OFFENSE RUSH 100 311 3 6 200 14 233 4 4 9 9 13 3 19 9 18 322 2 22 166 2 28 21 25 30 0 17 8 15 24 27 *1 29 7 111 26	PASS 10 16 13 9 29 30 7 27 29 18 8 8 26 22 4 6 22 5 17 11 14 32 31 20 25 15 12 23 *1	TOTAL 11 26 25 *1 2 6 18 5 T 19 8 29 9 31 16 20 27 14 T 23 17 15 30 4 7 21 32 10 24 3 28	DEFENSE RUSH 20 27 *1 13 18 23 16 15 28 11 10 23 19 30 6 14 26 22 4 25 29 32 7 17	PASS 7 18 32 *1 1 3 26 5 20 8 24 10 23 19 17 27 13 12 22 14 15 30 11 9 6 31 21

								2	022 REGU	LAR SEASON									
		NFL										AFC							
			OFF	ENSE			DEI	FENSE					OFI	ENSE			DEI	ENSE	
DATE	OPPONENT	TOTAL	DITCH	DACC	*POINTS		DITCH	DAC	*POINTS	DATE	OPPONENT	TOTAL	DHEL	DACC	*POINTS		nueu	DACC	*POINTS
09/11	at Cincinnati	27	26	24	T-12	28	23	28	T-12	09/11	at Cincinnati	16	13	15	6	15	14	14	T-6
09/18	New England	30	26	28	T-19	T-25	22	30	T-12	09/18	New England	16	12	16	T-10	T-13	14	15	6
09/22	at Cleveland	31	23	28	19	24	28	22	18	09/22	at Cleveland	16	11	16	10	12	14	12	9
10/02	N.Y. Jets	30	23	28	T-23	24	24	21	15	10/02	N.Y. Jets	16	10	16	T-12	12	14	11	6
10/09	at Buffalo	28	29	23	30	30	23	T-30	T-25	10/09	at Buffalo	14	15	13	14	16	13	T-14	13
10/16	Tampa Bay	29	28	25	30	29	18	30	T-23	10/16	Tampa Bay	14	14	14	15	15	11	15	11
10/23	at Miami	30	27	24	31	28	18	29	22	10/23	at Miami	15	13	13	15	15	10	14	11
10/30	@ Philadelphia	-	-	-	-					10/30	@ Philadelphia		-	-			-		
[bye]		-	-	-	-				-	[bye]	-		-	-					
11/20	Cincinnati	-	-	-						11/20	Cincinnati		-	-					
11/28	@ Indianapolis	-	-	-	-				-	11/28	@ Indianapolis		-	-					
12/04	@ Atlanta	-	-	-	-					12/04	@ Atlanta		-	-					
12/11	Baltimore	-	-	-	-				-	12/11	Baltimore		-	-					
12/18	@ Carolina	-	-	-	-					12/18	@ Carolina		-	-					
12/24	Las Vegas	-	-	-						12/24	Las Vegas		-	-					
01/01	@ Baltimore	-	-	-	-					01/01	@ Baltimore		-	-					
01/08	Cleveland	-	-	-	-				-	01/08	Cleveland		-	-					

^{*}Points per game

			000	O DEOU	4D 0F4	DOM OTER	1 FD0 04	AF DV	04445	OFFEN	0.5							
	09/11	09/18	09/22	2 REGUL 10/02	AR SEA: 10/09	10/16	10/23	ME-BY 10/30	-GAME 11/13		SE 11/28	12/04	12/11	12/18	12/24	01/01	01/08	
	@	09/18	@	10/02	@	10/10	@	@	11/13	11/20	@	@	12/11	@	12/24	@	01/08	
	CIN	NE	CLE	NYJ	BUF	TB	MIA	PHI	NO	CIN	IND	ATL	BAL	CAR	LV	BAL	CLE	Totals
FIRST DOWNS																		
Total	13	16	20	20	23	15	19											126
Rushing	4	5	9	7	2	3	4											34
Passing	8	11	10	11	19	11	14											84
Penalty	1	0	1	2	2	1	1											8
THIRD DOWNS																		
Attempts	15	15	9	12	15	15	14											95
Converted	4	8	1	6	5	7	4											35
Percentage	26.7%	53.3%	11.1%	50.0%	33.3%	46.7%	28.6%											36.8%
FOURTH DOWNS																		
Attempts	0	0	0	1	3	1	2											7
Converted	0	0	0	1	0	1	2											4
Percentage	0	0	0	100.0%	0.0%	100.0%	100.0%											57.1%
TOT. OFFENSE																		
Net Yards	267	243	308	297	364	270	341											2,090
Plays	61	58	55	60	72	61	69											436
Avg./Play	4.4	4.2	5.6	5.0	5.1	4.4	4.9											4.8
RUSHING																		
Net Yards	75	91	104	119	54	77	95											615
Rush. Att.	22	22	22	31	17	29	23											166
Avg./Att.	3.4	4.1	4.7	3.8	3.2	2.7	4.1											3.7
PASSING																		
Net Yards	192	152	204	178	310	193	246											1,475
Attempts	38	33	32	26	52	30	44											255
Completions	21	21	20	17	34	20	32											165
Intercepted	0	1	0	4	1	0	3											9
Gross Yards	194	168	207	204	327	211	257											1,568
Sacked	1.0	3.0	1.0	3.0	3.0	2.0	2.0											15.0
Yards Lost	2	16	3	26	17	18	11											93
<u>ADVANCES</u>																		
Rushes	22	22	22	31	17	29	23											166
Completions	21	21	20	17	34	20	32											165
Totals	43	43	42	48	51	49	55											331
Total Drives	15	9	11	12	11	10	12											80
PENALTIES			_			_	_											
Number	8	3	5	8	6	7	5											42
Yards	59	20	25	55	54	45	40											298
FUMBLES																		
Number	1	1	2	2	1	1	0											8
Lost	0	1	1	0	1	0	0											3
PUNTING						_												
Yards	388	206	212	158	163	221	251											1,599
Punts	8	4	5	4	4	5	6											36
Net Avg.	42.1	41.3	40.2	39.5	40.8	41.4	41.7											41.1
Gross Avg.	48.5	51.5	42.4	39.5	40.8	44.2	41.8											44.4
SCORING																		
Points	23	14	17	20	3	20	10											107
Q1	10	0	0	0	3	7	0											20
Q2	7	3	14	6	0	3	10											43
Q3	0	3	0	7	0	3	0											13
Q4	3	8	3	7	0	7	0											28
OT	3	0	0	0	0	0	0											3
TD Rushing	0	-	2	2	0		1											4 5
TD Passing	1	1	0		0	2												
TD KO Returns	0	0	0	0	0	0	0											0
TD Punt Returns	0	0	0	0	0	0	0											0
TD Sp. Teams	1	0	0	0	0	0	0											1
TD Def. Returns	4	2	2	2	3	2	1											1 16
FG Attempts	3	2	1	2	1	2	1											12
FG Made	0	0	0	0	0	0	0											0
Safety 2-Dt Attempts	0	1	0	0	0	0	0											1
2-Pt Attempts	0	1	0	0	0	0	0											i
2-Pt Made Time of Possession	26:18	26:24	23:51	30:01	36:08	29:59	33:16											205:57
Time of Possession	20.10	20.24	20.01	00.01	50.00	27.07	00.10											200.07

			202	a DECIII	AD CEAC	ON CTEE	I EDC O	ME DV		DEFEN	ICE							
	09/11	09/18	09/22	10/02	10/09	ON STEE 10/16	10/23	10/30	11/13		11/28	12/04	12/11	12/18	12/24	01/01	01/08	
	(a)	U9/10	09/22 @	10/02	(a)	10/10	(a)	@	11/13	11/20	@	(0)	14/11	(a)	12/24	@	01/08	
	CIN	NE	CLE	NYJ	BUF	TB	MIA	PHI	NO	CIN	IND	ATL	BAL	CAR	LV	BAL	CLE	Totals
FIRST DOWNS	0		OLL	1110	- 501					0		7112	- D71L	07111		D/1L	OLL	rotuio
Total	32	18	22	19	21	20	17											149
Rushing	5	8	10	5	4	7	5											44
Passing	22	10	12	12	15	11	12											94
Penalty	5	0	0	2	2	2	0											11
THIRD DOWNS																		
Attempts	16	17	16	15	9	14	14											101
Converted	8	9	6	6	5	4	4											42
Percentage	50.0%	52.9%	37.5%	40.0%	55.6%	28.6%	28.6%											41.6%
FOURTH DOWNS																		
Attempts	3	0	4	1	0	2	1											11
Converted	1	0	3	1	0	2	0											7
Percentage	33.3%	0	75.0%	100.0%	0	100.0%	0.0%											63.6%
TOT. OFFENSE																		
Net Yards	432	376	376	348	552	304	372											2,760
Plays	94	66	71	67	54	68	62											482
Avg./Play	4.6	5.7	5.3	5.2	10.2	4.5	6.0											5.7
RUSHING																		
Net Yards	133	124	171	98	120	75	111											832
Rush. Att.	34	31	38	29	18	26	27											203
Avg./Att.	3.9	4.0	4.5	3.4	6.7	2.9	4.1											4.1
PASSING																		
Net Yards	299	252	205	250	432	229	261											1.928
Attempts	53	35	31	37	36	40	35											267
Completions	33	21	21	19	22	25	21											162
Intercepted	4	1	0	2	1	0	0											8
Gross Yards	338	252	220	254	432	243	261											2,000
Sacked	7.0	0.0	2.0	1.0	0.0	2.0	0.0											12.0
Yards Lost	39	0	15	4	0	14	0											72
ADVANCES																		
Rushes	34	31	38	29	18	26	27											203
Completions	33	21	21	19	22	25	21											162
Totals	67	52	59	48	40	51	48											365
Total Drives	14	10	10	11	13	10	12											80
PENALTIES																		
Number	4	7	5	7	5	6	5											39
Yards	27	55	24	64	28	42	30											270
FUMBLES																		
Number	2	0	0	1	1	1	0											5
Lost	1	0	0	0	1	0	0											2
PUNTING																		
Yards	158	166	203	235	110	230	256											1,358
Punts	3	4	5	5	2	5	6											30
Net Avg.	39.3	31.5	36.6	43.8	35.0	41.4	39.5											38.7
Gross Avg.	52.7	41.5	40.6	47.0	55.0	46.0	42.7											45.3
SCORING																		T
Points	20	17	29	24	38	18	16											162
Q1	3	3	7	3	10	3	13											42
Q2	3	7	6	7	21	6	3											53
Q3	8	7	3	0	0	3	0											21
Q4	6	0	13	14	7	6	0											46
OT TO D. I.	0	0 1	0 1	0 1	0	0	0											0
TD Rushing	2		2	2	4	-	1											13
TD Passing	0	1 0	0	0	0	1 0	0											0
TD KO Returns	0	0	0	0	0	0	0											0
TD Punt Returns	0	0	0	0	0	0	0											0
TD Sp. Teams	0	0	1	0	0	0	0											1
TD Def. Returns	3	2	1	1	2	4	3											16
FG Attempts FG Made	2	1	1	1	1	4	3											13
Safety	0	0	0	Ö	Ó	0	0											0
2-Pt Attempts	1	0	0	0	0	1	0											2
2-Pt Made	i	0	0	0	0	Ö	0											1
Time of Possession	43:42	33:36	36:09	29:59	23:52	30:01	26:44											224:03

		2022 REGULAR SEASON - DEFENSIVE TAKEAWAYS				
DATE	OPPONENT	TAKEAWAY	QTR.	SCORE	YD-LINE	RESULT
09/11	at Cincinnati	M. Fitzpatrick INT (J. Burrow)	1	7-0	CIN-31	TD
		C. Heyward FR (A. Highsmith FF)	1	7-3	CIN-34	FG
		T. Watt INT (J. Burrow)	2	10-3	PIT-41	TD
		C. Sutton INT (J. Burrow)	2	17-3	PIT-15	Punt
		A. Witherspoon INT (J. Burrow)	4	20-14	PIT-23	Punt
09/18	New England	M. Fitzpatrick INT (M. Jones)	1	0-3	PIT-21	FG
09/22	at Cleveland	None				
10/02	N.Y. Jets	C. Sutton INT (Z. Wilson)	2	3-10	PIT-4	FG
		M. Fitzpatrick INT (Z. Wilson)	3	6-10	NYJ-38	TD
10/09	at Buffalo	L. Wallace INT (J. Allen: touchback)	2	3-10	PIT-(-2)	Punt
		J. Jackson FR (C. Heyward FF: touchback)	3	3-31	PIT-(-5)	Missed FG
10/16	Tampa Bay	None				
10/23	at Miami	None				
10/30	at Philadelphia	-	-			-
11/13	New Orleans	-	-	-		-
11/20	Cincinnati	-	-	-	-	-
11/28	at Indianapolis	-	-			-
12/04	at Atlanta	-	-	-		-
12/11	Baltimore	-	-	-	-	-
12/18	at Carolina	-	-			-
12/24	Las Vegas	-	-			-
01/01	at Baltimore	-	-		-	-
01/08	Cleveland	-	-	-	-	-

		2022 REGULAR SEASON - OFFENSIVE GIVEAWAYS				
DATE	OPPONENT	TAKEAWAY	QTR.	SCORE	YD-LINE	RESULT
09/11	at Cincinnati	None				
09/18	New England	M. Trubisky INT (J. Mills)	1	0-3	NE-26	INT
09/22	at Cleveland	N. Harris fumble (D. Ward FR)	4	17-29	PIT-(-1)	TD
10/02	N.Y. Jets	M. Trubisky INT (L. Joyner)	1	0-0	PIT-40	FG
		K. Pickett INT (J. Whitehead)	3	6-10	NYJ-11	INT
		K. Pickett INT (M. Carter II)	4	20-17	NYJ-35	TD
		K. Pickett INT (L. Joyner)	4	20-24	End Zone	EOG
10/09	at Buffalo	K. Pickett INT (K. Elam)	2	3-31	BUF-38	End of Half
10/16	Tampa Bay	None				
10/23	at Miami	K. Pickett INT (J. Bethel)	1	0-10	MIA-36	FG
		K. Pickett INT (J. Holland)	4	10-16	MIA-18	Punt
		K. Pickett INT (N. Igbinoghene: touchback)	4	10-16	MIA-(-1)	EOG
10/30	at Philadelphia	-	-	-		-
11/13	New Orleans		-	-		-
11/20	Cincinnati		-	-		-
11/28	at Indianapolis	-	-	-		-
12/04	at Atlanta		-	-		-
12/11	Baltimore		-	-		-
12/18	at Carolina		-		-	-
12/24	Las Vegas	-	-		-	-
01/01	at Baltimore	-		-		-
01/08	Cleveland	-				-

	2022 REGULAR SEASON - SPECIAL TEAMS/MISC GIV	EAWAYS			
DATE OPPONENT	TAKEAWAY	QTR.	SCORE	YD-LINE	RESULT
09/18 New England	G. Olszewski: B. Schooler FR	3	6-10	PIT-20	TD

	2022 REGULAR SEA	SON - TURNOVERS
Offense:	10 Giveaways 19 Points (2 TD, 2 FG)	Ratio
Defense:	10 Takeaways 30 Points (3 TD, 3 FG)	-1 (10 takes, 11 gives)
Special Teams:	1 Giveaway 7 Points (1 TD, 0 FG)	Points Off Turnovers Ratio
	0 Takeaways	+4 (30 scored, 26 allowed)

		FOR	CED TURNO	/ERS		TURN	OVERS CON	/ERTED		OUT	COME
DATE	OPPONENT	FUM	INTS	TOTAL	TD	FG	PTS.	PTS. PCT.	TD PCT.	NET DIFF.	RESULT
00/11	Pittsburgh	1	4	5	2	1	17	60.0	66.7	+5	W
09/11	at Cincinnati	0	0	0	0	0	0	0.0	0.0	-5	L
09/18	Pittsburgh	0	1	1	0	1	3	100.0	0.0	-1	L
09/18	New England	1	1	2	1	0	7	50.0	100.0	+1	W
09/22	Pittsburgh	0	0	0	0	0	0	0.0	0.0	-1	L
09/22	at Cleveland	1	0	1	1	0	6	100.0	100.0	+1	W
10/00	Pittsburgh	0	2	2	1	1	10	100.0	50.0	-2	L
10/02	N.Y. Jets	0	4	4	1	1	10	50.0	50.0	+2	W
10/09	Pittsburgh	1	1	2	0	0	0	0.0	0.0	0	L
10/09	at Buffalo	1	1	2	0	0	0	0.0	0.0	0	W
10/16	Pittsburgh	0	0	0	0	0	0	0.0	0.0	0	W
10/16	Tampa Bay	0	0	0	0	0	0	0.0	0.0	0	L
	Pittsburgh	0	0	0	0	0	0	0.0	0.0	-3	L
10/23	at Miami	0	3	3	0	1	3	33.3	0.0	+3	W
10/30	at Philadelphia	-			-	-	-	-	-	-	
11/13	New Orleans	-	-		-	-	-	-	-	-	-
11/20	Cincinnati	-			-	-			-		
11/28	at Indianapolis	-		-	-	-	-	-	-	-	-
12/04	at Atlanta	-			-	-	-	-	-	-	
12/11	Baltimore	-			-	-			-		
12/18	at Carolina	-			-	-	-	-	-	-	
12/24	Las Vegas	-	-		-	-	-	-	-	-	
01/01	at Baltimore	-	-		-	-	-	-	-	-	-
01/08	Cleveland	-			-	-	-	-	-	-	-
	STEELERS	2	8	10	3	3	30	60.0	50.0	-2	2-5
	OPPONENTS	3	9	12	3	2	26	41.7	60.0	+2	5-2

				2022 R	EGULAR SEA	SON IND	IVIDUAL GAI	ME-BY-GA	AME STATS					
PASSIN	IG:						KE	INY PICK	ETT					
DATE	OPP.	ATT	CMP	YDS	CMP%	Y/A	Y/C	TD	TD%	INT	INT%	LG	SK/YD	RATE
09/11	at Cincinnati								N-INJURY)					
09/18	New England								N-INJURY)					
09/22	at Cleveland						DID NOT I	PLAY (NOI	N-INJURY)					
10/02	N.Y. Jets	13	10	120	76.9%	9.2	12.0	0	0.0%	3	23.1%	27	0/0	65.1
10/09	at Buffalo	52	34	327	65.4%	6.3	9.6	0	0.0%	1	1.9%	29	3/17	74.8
10/16	Tampa Bay	18	11	67	61.1%	3.7	6.1	1	5.6%	0	0.0%	14	1/12	87.0
10/23	at Miami	44	32	257	72.7%	5.8	8.0	1	2.3%	3	6.8%	30	2/11	66.2
10/30	at Philadelphia													
11/13	New Orleans													
11/20	Cincinnati													
11/28	at Indianapolis													
12/04	at Atlanta													
12/11	Baltimore													
12/18	at Carolina													
12/24	Las Vegas													
01/01	at Baltimore													
01/08	Cleveland													
TOTAL	S	127	87	771	68.5%	6.1	8.9	2	1.6%	7	5.5%	30	6/40	66.7

PASSIN	IG·						МА	SON RUDO	NI PH					
DATE		ATT	CMP	YDS	CMP%	Y/A	Y/C	TD	TD%	INT	INT%	LG	SK/YD	RATE
09/11	at Cincinnati						ON I	INACTIVE	LIST					
09/18	New England						ONI	INACTIVE	LIST					
09/22	at Cleveland							INACTIVE						
10/02	N.Y. Jets						ONI	INACTIVE	LIST					
10/09	at Buffalo						ONI	INACTIVE	LIST					
10/16	Tampa Bay						ONI	INACTIVE	LIST					
10/23	at Miami						ONI	INACTIVE	LIST					
10/30	at Philadelphia													
11/13	New Orleans													
11/20	Cincinnati													
11/28	at Indianapolis													
12/04	at Atlanta													
12/11	Baltimore													
12/18	at Carolina													
12/24	Las Vegas													
01/01	at Baltimore													
01/08	Cleveland													
TOTAL	S	0	0	0	0.0%	0.0	0.0	0	0.0%	0	0.0%		0/0	0.0

PASSIN	<u>IG:</u>						MIT	CH TRUBI	ISKY					
DATE	OPP.	ATT	CMP	YDS	CMP%	Y/A	Y/C	TD	TD%	INT	INT%	LG	SK/YD	RATE
09/11	at Cincinnati	38	21	194	55.3%	5.1	9.2	1	2.6%	0	0.0%	32	1/2	78.2
09/18	New England	33	21	168	63.6%	5.1	8.0	1	3.0%	1	3.0%	23	3/16	73.8
09/22	at Cleveland	32	20	207	62.5%	6.5	10.4	0	0.0%	0	0.0%	36	1/3	81.1
10/02	N.Y. Jets	13	7	84	53.8%	6.5	12.0	0	0.0%	1	7.7%	26	3/26	41.8
10/09	at Buffalo						DID NOT F	PLAY (NOI	N-INJURY)					
10/16	Tampa Bay	12	9	144	75.0%	12.0	16.0	1	8.3%	0	0.0%	45	1/6	142.4
10/23	at Miami						DID NOT F	PLAY (NOI	N-INJURY)					
10/30	at Philadelphia													
11/13	New Orleans													
11/20	Cincinnati													
11/28	at Indianapolis													
12/04	at Atlanta													
12/11	Baltimore													
12/18	at Carolina													
12/24	Las Vegas													
01/01	at Baltimore													
01/08	Cleveland													
TOTAL	S	128	78	797	60.9%	6.2	10.2	3	2.3%	2	1.6%	45	9/53	80.1

			2022	REGULA	R SEASO	N INDIVI	DUAL GA	ME-BY-	GAME ST	TATS					
RUSHING:		CHA:	SE CLAY	200L			NA	JEE HAR	RIS			DION.	TAE JOH	NSON	
DATE OPP.	NO.	YDS	AVG	LG	TD	NO.	YDS	AVG	LG	TD	NO.	YDS	AVG	LG	TD
09/11 at Cincinnati	6	36	6.0	15	0	10	23	2.3	11	0	0	0	0.0	-	0
09/18 New England	0	0	0.0		0	15	49	3.3	8	0	0	0	0.0	-	0
09/22 at Cleveland	1	11	11.0	11	0	15	56	3.7	10	1	0	0	0.0		0
10/02 N.Y. Jets	0	0	0.0		0	18	74	4.1	16	0	2	11	5.5	8	0
10/09 at Buffalo	0	0	0.0	-	0	11	20	1.8	6	0	0	0	0.0		0
10/16 Tampa Bay	1	8	8.0	8	0	14	42	3.0	14	0	2	8	4.0	5	0
10/23 at Miami	0	0	0.0		0	17	65	3.8	16	0	1	3	3.0	3	0
10/30 at Philadelphia															
11/13 New Orleans															
11/20 Cincinnati															
11/28 at Indianapolis															
12/04 at Atlanta															
12/11 Baltimore															
12/18 at Carolina															
12/24 Las Vegas															
01/01 at Baltimore															
01/08 Cleveland															
TOTALS	8	55	6.9	15	0	100	329	3.3	16	1	5	22	4.4	8	0

RUSHING	<u>i:</u>		<u>GUNN</u>	<u>er olszi</u>	<u>WSKI</u>			<u>GEO</u>	RGE PICK	(ENS			KEN	INY PICK	ETT	
DATE 0	OPP.	NO.	YDS	AVG	LG	TD	NO.	YDS	AVG	LG	TD	NO.	YDS	AVG	LG	TD
09/11 at	rt Cincinnati	0	0	0.0		0	0	0	0.0		0			PLAY (NON		
09/18 N	New England	1	18	18.0	18	0	0	0	0.0	-	0			PLAY (NON		
09/22 at	it Cleveland	0	0	0.0		0	0	0	0.0		0		DID NOT I	PLAY (NON	I-INJURY)	
10/02 N	I.Y. Jets	1	0	0.0	-	0	0	0	0.0	-	0	6	15	2.5	7	2
10/09 at	it Buffalo		ON I	NACTIVE	IST		0	0	0.0		0	1	10	10.0	10	0
10/16 Ta	Tampa Bay	0	0	0.0		0	1	1	1.0	1	0	2	16	8.0	10	0
10/23 at	rt Miami	0	0	0.0		0	0	0	0.0	-	0	3	20	6.7	16	0
10/30 at	rt Philadelphia															
11/13 N	New Orleans															
11/20 C	Cincinnati															
11/28 at	rt Indianapolis															
12/04 at	it Atlanta															
12/11 B	Baltimore															
12/18 at	nt Carolina															
12/24 La	as Vegas															
01/01 at	t Baltimore															
01/08 C	Cleveland															
TOTALS		2	18	9.0	18	0	1	1	1.0	1	0	12	61	5.1	16	2

RUSHING:		ST	EVEN SI	MS			MIT	CH TRUB	ISKY			JAY	LEN WAR	REN	
DATE OPP.	NO.	YDS	AVG	LG	TD	NO.	YDS	AVG	LG	TD	NO.	YDS	AVG	LG	TD
09/11 at Cincinnati		ON I	NACTIVE I	LIST		3	9	3.0	6	0	3	7	2.3	3	0
09/18 New England		ON I	NACTIVE I	LIST		1	7	7.0	7	0	4	15	3.8	6	0
09/22 at Cleveland			INACTIVE			2	7	3.5	6	1	4	30	7.5	10	0
10/02 N.Y. Jets		ON I	NACTIVE I	LIST		1	1	1.0	1	0	3	18	6.0	14	0
10/09 at Buffalo	0	0	0.0	-	0		DID NOT	PLAY (NOI	N-INJURY)		5	24	4.8	12	0
10/16 Tampa Bay	1	-5	-5.0	-5	0	6	5	0.8	9	0	2	2	1.0	1	0
10/23 at Miami		ON I	NACTIVE I	LIST			DID NOT	PLAY (NOI	N-INJURY)		2	7	3.5	4	0
10/30 at Philadelphia															
11/13 New Orleans															
11/20 Cincinnati															
11/28 at Indianapolis															
12/04 at Atlanta															
12/11 Baltimore															
12/18 at Carolina															
12/24 Las Vegas															
01/01 at Baltimore															
01/08 Cleveland															
TOTALS	1	-5	-5.0	-5	0	13	29	2.2	9	1	23	103	4.5	14	0

RUSHIP	IG:		DE	REK WA	П	
DATE	OPP.	NO.	YDS	AVG	LG	TD
09/11	at Cincinnati	0	0	0.0		0
09/18	New England	1	2	2.0	2	0
09/22	at Cleveland	0	0	0.0		0
10/02	N.Y. Jets	0	0	0.0		0
10/09	at Buffalo	0	0	0.0		0
10/16	Tampa Bay	0	0	0.0		0
10/23	at Miami	0	0	0.0		0
10/30	at Philadelphia					
11/13	New Orleans					
11/20	Cincinnati					
11/28	at Indianapolis					
12/04	at Atlanta					
12/11	Baltimore					
12/18	at Carolina					
12/24	Las Vegas					
01/01	at Baltimore					
01/08	Cleveland					
TOTAL	S	1	2	2.0	2	0

			2022	REGULA	R SEASO	N INDIVI	DUAL GA	ME-BY-0	SAME ST	TATS					
RECEIVING:		MI	LES BOY	KIN			CHA	SE CLAY	POOL			PAT	FREIERM	UTH	
DATE OPP.	NO.	YDS	AVG	LG	TD	NO.	YDS	AVG	LG	TD	NO.	YDS	AVG	LG	TD
09/11 at Cincinnati	0	0	0.0		0	4	18	4.5	6	0	5	75	15.0	31	0
09/18 New England	0	0	0.0		0	4	26	6.5	11	0	4	22	5.5	8t	1
09/22 at Cleveland	0	0	0.0		0	3	35	11.7	20	0	2	41	20.5	26	0
10/02 N.Y. Jets	0	0	0.0		0	0	0	0.0		0	7	85	12.1	24	0
10/09 at Buffalo	1	11	11.0	11	0	5	50	10.0	20	0	2	12	6.0	8	0
10/16 Tampa Bay	0	0	0.0		0	7	96	13.7	26	1		ON	INACTIVE	LIST	
10/23 at Miami	0	0	0.0		0	5	41	8.2	12	0	8	75	9.4	21	0
10/30 at Philadelphia															
11/13 New Orleans															
11/20 Cincinnati															
11/28 at Indianapolis															
12/04 at Atlanta															
12/11 Baltimore															
12/18 at Carolina															
12/24 Las Vegas															
01/01 at Baltimore															
01/08 Cleveland															
TOTALS	1	11	11.0	11	0	28	266	9.5	26	1	28	310	11.1	31	1

RECEIVING:			71	CH GENT	DV			NA	JEE HAR	DIC			CONF	IOR HEYN	WADD	
DATE OPP.		NO.	YDS	AVG	LG	TD	NO.	YDS	AVG	LG	TD	NO.	YDS	AVG	LG	TD
09/11 at Cin	cinnati	2	40	20.0	32	0	2	3	1.5	2	1	0	0	0.0		0
09/18 New E	ngland	0	0	0.0		0	5	40	8.0	14	0	0	0	0.0		0
09/22 at Cle	/eland	0	0	0.0		0	3	5	1.7	9	0	0	0	0.0		0
10/02 N.Y. J	ets	1	2	2.0	2	0	0	0	0.0		0	0	0	0.0		0
10/09 at Buf	falo	5	43	8.6	11	0	3	16	5.3	9	0	2	12	6.0	7	0
10/16 Tampa	a Bay	1	4	4.0	4	0	2	7	3.5	6t	1	2	49	24.5	45	0
10/23 at Mia	mi	2	0	0.0	4	0	3	15	5.0	12	0	1	6	6.0	6	0
10/30 at Phil	adelphia															
11/13 New C	rleans															
11/20 Cincin	nati															
11/28 at Indi	anapolis															
12/04 at Atla	nta															
12/11 Baltim	ore															
12/18 at Car	olina															
12/24 Las Ve	egas															
01/01 at Balt	imore															
01/08 Clevel	and															
TOTALS		11	89	8.1	32	0	18	86	4.8	14	2	5	67	13.4	45	0

RECEI	VING:		DION	TAE JOH	NSON			GEO	RGE PICK	(ENS			JAY	LEN WAR	REN	
DATE	OPP.	NO.	YDS	AVG	LG	TD	NO.	YDS	AVG	LG	TD	NO.	YDS	AVG	LG	TD
09/11	at Cincinnati	7	55	7.9	25	0	1	3	3.0	3	0	0	0	0.0		0
09/18	New England	6	57	9.5	17	0	1	23	23.0	23	0	1	0	0.0		0
09/22	at Cleveland	8	84	10.5	16	0	3	39	13.0	36	0	1	3	3.0	3	0
10/02	N.Y. Jets	2	11	5.5	6	0	6	102	17.0	27	0	1	4	4.0	4	0
10/09	at Buffalo	5	60	12.0	23	0	6	83	13.8	29	0	4	39	9.8	13	0
10/16	Tampa Bay	5	28	5.6	9	0	3	27	9.0	14	0	0	0	0.0	-	0
10/23	at Miami	5	42	8.4	14	0	6	61	10.2	30	1	2	17	8.5	10	0
10/30	at Philadelphia															
11/13	New Orleans															
11/20	Cincinnati															
11/28	at Indianapolis															
12/04	at Atlanta															
12/11	Baltimore															
12/18	at Carolina															
12/24	Las Vegas															
01/01	at Baltimore															
01/08	Cleveland															
TOTA	LS	38	337	8.9	25	0	26	338	13.0	36	1	9	63	7.0	13	0

RECEIV	<u>ING:</u>		DE	REK WA	П	
DATE	OPP.	NO.	YDS	AVG	LG	TD
09/11	at Cincinnati	0	0	0.0		0
09/18	New England	0	0	0.0		0
09/22	at Cleveland	0	0	0.0		0
10/02	N.Y. Jets	0	0	0.0		0
10/09	at Buffalo	1	1	1.0	1	0
10/16	Tampa Bay	0	0	0.0		0
10/23	at Miami	0	0	0.0		0
10/30	at Philadelphia					
11/13	New Orleans					
11/20	Cincinnati					
11/28	at Indianapolis					
12/04	at Atlanta					
12/11	Baltimore					
12/18	at Carolina					
12/24	Las Vegas					
01/01	at Baltimore					
01/08	Cleveland					
TOTAL	S	1	1	1.0	1	0

						2022	REG	UL/	AR S	SEA	102	I IN	DIV	IDU.	AL [DEFE	NSI	/E G	AME	-BY	-GA	ME	ST	ATS												
						VIUS											TYS														DERS					
DATE OPP.			TK	TFL	TFLY	SK S		INT	FR	FF	PR	PD	S	A	TK	TFL'	TFLY				FR	FF			S	Α	TK	TFL	TFLY	SK	SKY	INT	FR	FF	PR	PD
09/11 at Cincinnati	1	0	1	0	0	0.0	0.0	0	0	0	0	0	0	1	1	0	0	0.0	0.0	0	0	0	0	0												
09/18 New England	0	1	1	0	0	0.0	0.0	0	0	0	0	0	0	2	2	0	0	0.0	0.0	0	0	0	1	0					PRAC	TICE	SQU	IAD				
09/22 at Cleveland	0	0	0	0	0	0.0	0.0	0	0	0	0	1	3	0	3	0	0	0.0	0.0	0	0	0	0	0					PRAC	TICE	SQU	IAD				
10/02 N.Y. Jets	2	0	2	0	0	0.0	0.0	0	0	0	0	0	0	0	0	0	0	0.0	0.0	0	0	0	0	0					PRAC	CTICE	SQU	IAD				
10/09 at Buffalo	0	0	0	0	0	0.0	0.0	0	0	0	0	0	0	0	0	0	0	0.0	0.0	0	0	0	0	0	0	0	0	0	0	0.0	0.0	0	0	0	0	0
10/16 Tampa Bay	0	1	1	0	0	0.0	0.0	0	0	0	0	0	1	0	1	0	0	0.0	0.0	0	0	0	0	0	0	0	0	0	0	0.0	0.0	0	0	0	0	0
10/23 at Miami	1	1	2	0	0	0.0	0.0	0	0	0	0	0	0	1	1	0	0	0.0	0.0	0	0	0	0	0	1	0	1	1	1	0.0	0.0	0	0	0	0	0
10/30 at Philadelphia																																				
11/13 New Orleans																																				
11/20 Cincinnati																																				
11/28 at Indianapolis																																				
12/04 at Atlanta																																				
12/11 Baltimore																																				
12/18 at Carolina																																				
12/24 Las Vegas																																				
01/01 at Baltimore																																				
01/08 Cleveland																																				\neg
TOTALS	4	3	7	0	0	0.0	0.0	0	0	0	0	1	4	4	8	0	0	0.0	0.0	0	0	0	1	0	1	0	1	1	1	0.0	0.0	0	0	0	0	0

					DE	VIN E	SUSI	1								Ī	ERRE	LL	DMI	JND	S							MI	NKA	H E	TZP.	ATR	ICK			
DATE OPP.	S	Α	TK	TFL	TFLY	SK S	SKY	INT	FR	FF	PR	PD	S	A	TK	TFL	TFLY	SK	SKY	INT	FR	FF	PR	PD	S	Α	TK	TFL	TFL	/ SI	(SK)	IN	FR	FF	PR	PD
09/11 at Cincinnati	2	3	5	0	0	0.0	0.0	0	0	0	0	0	5	1	6	0	0	0.0	0.0	0	0	0	0	0	10	4	14	0	0	0.0	0.0	1	0	0	0	1
09/18 New England	2	2	4	0	0	0.0	0.0	0	0	0	0	0	3	1	4	0	0	0.0	0.0	0	0	0	0	1	2	4	6	0	0	0.0	0.0	1	0	0	0	1
09/22 at Cleveland	6	5	11	0	0	0.0	0.0	0	0	0	0	0	1	1	2	0	0	0.0	0.0	0	0	0	0	0	2	2	4	0	0	0.0	0.0	0	0	0	0	0
10/02 N.Y. Jets	5	1	6	0	0	0.0	0.0	0	0	0	1	0	0	1	1	0	0	0.0	0.0	0	0	0	0	0	5	3	8	0	0	0.0	0.0	1	0	0	0	2
10/09 at Buffalo	3	1	4	0	0	0.0	0.0	0	0	0	0	0					ON II	VAC	TIVE L	IST					0	1	1	0	0	0.0	0.0	0	0	0	1	0
10/16 Tampa Bay	4	2	6	0	0	0.0	0.0	0	0	0	0	0	6	4	10	1	2	0.0	0.0	0	0	0	0	0					ON I	NAC	TIVE	LIST				
10/23 at Miami	5	1	6	1	0	0.0	0.0	0	0	0	0	1	2	3	5	0	0	0.0	0.0	0	0	0	0	2	4	2	6	0	0	0.0	0.0	0	0	0	0	1
10/30 at Philadelphia																																_				
11/13 New Orleans																																				
11/20 Cincinnati																																				\neg
11/28 at Indianapolis																																				\neg
12/04 at Atlanta																																				
12/11 Baltimore																																				
12/18 at Carolina																																				\neg
12/24 Las Vegas																																_		_		\neg
01/01 at Baltimore																																				\neg
01/08 Cleveland																																				\neg
TOTALS	27	15	42	1	0	0.0	0.0	0	0	0	1	1	17	11	28	1	2	0.0	0.0	0	0	0	0	3	23	16	39	0	0	0.0	0.0	3	0	0	1	5

				C	AME	RON	HEY	WAR	D								ALEX	HIG	HSM	ITH									M'	YLES	JAC	CK				
DATE OPP.	S	Α	TK	TFL	TFLY	SK	SKY	INT	FR	FF	PR	PD	S	A	TK	TFL	TFLY	SK	SKY	INT	FR	FF	PR	PD	S	Α	TK	TFL	TFL	/ SK	SKY	INT	FR	FF	PR F	D
09/11 at Cincinnati	2	0	2	1	5	1.0	5.0	0	1	0	3	0	6	3	9	2	14	3.0	23.0	0	0	1	4	0	6	4	10	1	3	0.0	0.0	0	0	0	0	1
09/18 New England	3	2	5	0	0	0.0	0.0	0	0	0	0	1	2	1	3	0	0	0.0	0.0	0	0	0	1	0	6	7	13	1	0	0.0	0.0	0	0	0	0	0
09/22 at Cleveland	4	3	7	1	2	0.0	0.0	0	0	0	0	0	6	2	8	2	12	1.5	11.0	0	0	0	2	0	7	5	12	0	0	0.0	0.0	0	0	0	0	0
10/02 N.Y. Jets	0	2	2	0	0	0.0	0.0	0	0	0	0	0	1	3	4	1	4	1.0	4.0	0	0	0	1	0	5	4	9	0	0	0.0	0.0	0	0	0	1	0
10/09 at Buffalo	1	4	5	0	0	0.0	0.0	0	0	1	0	1	1	0	1	1	4	0.0	0.0	0	0	0	0	0	4	2	6	0	0	0.0	0.0	0	0	0	0	0
10/16 Tampa Bay	2	1	3	1	5	1.0	5.0	0	0	0	2	0	1	0	1	0	0	1.0	9.0	0	0	1	1	1	6	2	8	0	0	0.0	0.0	0	0	0	0	1
10/23 at Miami	4	1	5	1	1	0.0	0.0	0	0	0	0	0	0	0	0	0	0	0.0	0.0	0	0	0	0	0	8	2	10	0	0	0.0	0.0	0	0	0	0	0
10/30 at Philadelphia																_												-								П
11/13 New Orleans																																				
11/20 Cincinnati																																				П
11/28 at Indianapolis																																				П
12/04 at Atlanta																																				
12/11 Baltimore																																				
12/18 at Carolina																																				П
12/24 Las Vegas																																				П
01/01 at Baltimore																																				П
01/08 Cleveland																																				П
TOTALS	16	13	29	4	13	2.0	10.0	0	1	1	5	2	17	9	26	6	34	6.5	47.0	0	0	2	9	1	42	26	68	2	3	0.0	0.0	0	0	0	1	2

					DEM	ARV	IN LE	AL								IS	AIAH	H L	DUD	ERM	ILK								ARTH	IUR	MAL	LET				
DATE OPP.			TK	TFL	TFLY	SK	SKY	INT	FR		PR	PD	S		TK	TF							PR	PD			ΤK	TFL	TFLY				FR	FF	PR	PD
09/11 at Cincinnati	0	1	1	0	0	0.0	0.0	0	0	0	0	0						NAC							3	0	3	0	0	1.0	7.0	0	0	1	1	0
09/18 New England	1	1	2	0	0	0.0	0.0	0	0	0	0	1						NAC							1	1	2	0	0	0.0	0.0	0	0	0	0	0
09/22 at Cleveland	1	0	1	0	0	0.0	0.0	0	0	0	0	0						INAC	TIVI	=					0	1	1	0	0	0.0	0.0	0	0	0	0	0
10/02 N.Y. Jets	2	2	4	1	0	0.0	0.0	0	0	0	0	0					ON.	NAC	TIVE	LIST					5	2	7	0	0	0.0	0.0	0	0	0	0	1
10/09 at Buffalo	1	0	1	0	0	0.0	0.0	0	0	0	0	2					ON	INAC	TIVE	LIST					3	1	4	0	0	0.0	0.0	0	0	0	0	0
10/16 Tampa Bay					INJU	RED I	RESE	RVE					1	1	2	0	0	0.0	0.0	0 0	0	0	0	0	2	1	3	0	0	0.0	0.0	0	0	0	0	0
10/23 at Miami					INJU	RED I	RESE	RVE					0	0	0	0	0	0.0	0.0	0 0	0	0	0	0	2	2	4	1	4	0.0	0.0	0	0	0	0	0
10/30 at Philadelphia																																				П
11/13 New Orleans																																				
11/20 Cincinnati																																				
11/28 at Indianapolis																																				П
12/04 at Atlanta																																				\neg
12/11 Baltimore																																				
12/18 at Carolina																																				
12/24 Las Vegas																																				
01/01 at Baltimore																																				
01/08 Cleveland																																				
TOTALS	5	4	9	1	0	0.0	0.0	0	0	0	0	3	1	1	2	0	0	0.0	0.0	0 (0	0	0	0	16	8	24	1	4	1.0	7.0	0	0	1	1	1

					TR	E N	orwo	OD									LARF	Y O	GUN.	JOB									JA	MES	PIE	RRE				
DATE OPP.	S	A	TK	TFL	.TFL	Y S	K SKY	INT	FR	FF	PR	PD	S	A	TK	TFL	TFLY	SK	SKY	INT	FR	FF	PR	PD	S	Α	TK	TFL	TFL	/ SI	K SK	/ INT	Γ FR	FF	PR	PD
09/11 at Cincinnati	0	1	1	0	0	0.	.0 0.0	0	0	0	0	0	3	1	4	1	0	0.0	0.0	0	0	0	1	0	0	0	0	0	0	0.	0.0	0	0	0	0	0
09/18 New England	1	0	1	0	0	0.	.0 0.0	0	0	0	0	0	0	3	3	0	0	0.0	0.0	0	0	0	0	0	0	0	0	0	0	0.	0.0	0	0	0	0	0
09/22 at Cleveland	0	0	0	0	0	0.	.0 0.0	0	0	0	0	0	0	2	2	0	0	0.5	4.0	0	0	0	2	0	0	0	0	0	0	0.	0.0	0	0	0	0	0
10/02 N.Y. Jets	5	2	7	2	3	0.	.0 0.0	0	0	0	0	0	1	2	3	0	0	0.0	0.0	0	0	0	2	0	0	0	0	0	0	0.	0.0	0	0	0	0	0
10/09 at Buffalo	2	0	2	0	0	0.	.0 0.0	0	0	0	0	0	0	0	0	0	0	0.0	0.0	0	0	0	0	0	5	0	5	0	0	0.	0.0	0	0	0	0	1
10/16 Tampa Bay	5	0	5	0	0	0.	.0 0.0	0	0	0	0	0	3	1	4	1	0	0.0	0.0	0	0	0	2	0	2	1	3	0	0	0.	0.0	0	0	0	0	0
10/23 at Miami	2	0	2	0	0	0.	.0 0.0	0	0	0	0	0	2	1	3	0	0	0.0	0.0	0	0	0	0	0	3	0	3	0	0	0.	0.0	0	0	0	0	0
10/30 at Philadelphia																																				
11/13 New Orleans																																				
11/20 Cincinnati																																				
11/28 at Indianapolis																																				
12/04 at Atlanta																																				
12/11 Baltimore																																				
12/18 at Carolina																																				
12/24 Las Vegas																																				
01/01 at Baltimore																																				
01/08 Cleveland																																				
TOTALS	15	3	18	2	3	0.	.0 0.0	0	0	0	0	0	9	10	19	2	0	0.5	4.0	0	0	0	7	0	10	1	11	0	0	0.	0.0	0	0	0	0	1

					M	ALIK	REE	D								R	OBE	RT SF	ILL	ANE								C	AME	RON	SUT	TOI	N			
DATE OPP.	S	A	TK	TFL	TFL'	/ SK	SKY	INT	FR	FF	PR	PD	S	Α	TK	TFL	TFLY	SK S	KY	INT	FR	FF	PR	PD	S	Α	TK	TFL	TFLY	SK	SKY	INT	FR	FF	PR	PD
09/11 at Cincinnati						Bror	icos						3	2	5	0	0	1.0 (0.0	0	0	0	1	0	2	1	3	0	0	0.0	0.0	1	0	0	0	2
09/18 New England	2	2	4	0	0	0.0	0.0	0	0	0	1	0	3	3	6	0	0	0.0	0.0	0	0	0	0	0	3	0	3	0	0	0.0	0.0	0	0	0	0	1
09/22 at Cleveland	1	1	2	0	0	0.0	0.0	0	0	0	0	0	2	0	2	0	0	0.0	0.0	0	0	0	0	0	5	0	5	0	0	0.0	0.0	0	0	0	0	1
10/02 N.Y. Jets	0	1	1	0	0	0.0	0.0	0	0	0	1	0	0	1	1	0	0	0.0	0.0	0	0	0	0	0	1	0	1	0	0	0.0	0.0	1	0	0	0	1
10/09 at Buffalo	0	1	1	0	0	0.0	0.0	0	0	0	0	0	0	0	0	0	0	0.0	0.0	0	0	0	0	2	4	0	4	1	1	0.0	0.0	0	0	0	0	0
10/16 Tampa Bay	2	3	5	0	0	0.0	0.0	0	0	0	0	1	3	2	5	0	0	0.0	0.0	0	0	0	0	1					ON I	NAC	IVE L	IST				
10/23 at Miami	0	0	0	0	0	0.0	0.0	0	0	0	1	0	0	4	4	0	0	0.0	0.0	0	0	0	0	0	1	0	1	0	0	0.0	0.0	0	0	0	0	1
10/30 at Philadelphia				_							_																								_	\neg
11/13 New Orleans																																				П
11/20 Cincinnati																																				
11/28 at Indianapolis																																				П
12/04 at Atlanta																																				П
12/11 Baltimore																																				
12/18 at Carolina																																				
12/24 Las Vegas																																				П
01/01 at Baltimore																																				\neg
01/08 Cleveland																																				
TOTALS	5	8	13	0	0	0.0	0.0	0	0	0	3	1	11	12	23	0	0	1.0	0.0	0	0	0	1	3	16	1	17	1	1	0.0	0.0	2	0	0	0	6

					LEV	I WA	LLA	CE									Т	.J. V	VAT'	г								AHK	ELL	o W	/ITH	ERS	SPO	NC		
DATE OPP.	S	A	TK	TFL	TFLY	SK	SKY	INT	FR	FF	PR	PD	S	Α	TK	TFL	TFLY	SK	SKY	INT	FR	FF	PR	PD	S	Α	TK	TFL	TFL	YS	K SI	ΥI	NT F	R F	F P	R PD
09/11 at Cincinnati	2	1	3	0	0	0.0	0.0	0	0	0	0	1	6	0	6	3	8		4.0			0	1	2	6	2	8	0	0	0	.0 0.	0	1	0 0) (1
09/18 New England	1	0	1	0	0	0.0	0.0	0	0	0	0	0					INJU	RED	RESE	RVE					2	0	2	0	0	0	.0 0.	0	0	0 0) (0 0
09/22 at Cleveland	2	1	3	0	0	0.0	0.0	0	0	0	0	1					INJU	RED	RESE	RVE					4	1	5	0	0	0	.0 0.	0	0	0 0) (1
10/02 N.Y. Jets	1	2	3	0	0	0.0	0.0	0	0	0	0	0					INJU	RED	RESE	RVE									ON I	ΝA	CTIV	E LIS	ST			
10/09 at Buffalo	2	1	3	0	0	0.0	0.0	1	0	0	0	2					INJU	RED	RESE	RVE									ON I	NA	CTIV	E LIS	ST			
10/16 Tampa Bay					ON II	VACT	IVE L	IST									INJU	RED	RESE	RVE									ON I	NA	CTIV	E LIS	ST			
10/23 at Miami	2	1	3	0	0	0.0	0.0	0	0	0	0	0					INJU	RED	RESE	RVE									ON I	NA	CTIV	E LIS	ST			
10/30 at Philadelphia																																				
11/13 New Orleans																																				
11/20 Cincinnati																																				
11/28 at Indianapolis																																				
12/04 at Atlanta																																				
12/11 Baltimore																																				
12/18 at Carolina																																				
12/24 Las Vegas																																				
01/01 at Baltimore																																				
01/08 Cleveland																																				
TOTALS	10	6	16	0	0	0.0	0.0	1	0	0	0	4	6	0	6	3	8	1.0	4.0	1	0	0	1	2	12	3	15	0	0	0	.0 0.	0	1	0 0	0 (0 2

					CHRI	S WORM	LEY				
DATE OPP.	S	A	TK	TFL	TFLY	SK SKY	INT	FR	FF	PR	PD
09/11 at Cincinnati	1	2	3	1	1	0.0 0.0	0	0	0	0	0
09/18 New England	1	1	2	0	0	0.0 0.0	0	0	0	0	0
09/22 at Cleveland	2	3	5	0	0	0.0 0.0	0	0	0	0	0
10/02 N.Y. Jets	2	2	4	1	3	0.0 0.0	0	0	0	0	0
10/09 at Buffalo	0	0	0	0	0	0.0 0.0	0	0	0	0	0
10/16 Tampa Bay	2	1	3	1	0	0.0 0.0	0	0	0	0	0
10/23 at Miami	1	0	1	0	0	0.0 0.0	0	0	0	0	0
10/30 at Philadelphia											
11/13 New Orleans											
11/20 Cincinnati											
11/28 at Indianapolis											
12/04 at Atlanta											
12/11 Baltimore											
12/18 at Carolina											
12/24 Las Vegas											
01/01 at Baltimore											
01/08 Cleveland											
TOTALS	9	9	18	3	4	0.0 0.0	0	0	0	0	0

	2022	REGULAR SEASON INDIVID	UAL GAME-BY-GAME S	TATS	
FUMBLE RETURNS:			CAMERON HEYWARD		
DATE OPP.	NO.	YDS	AVG	LG	TD
09/11 at Cincinnati	1	0	0.0	-	0
09/18 New England	0	0	0.0	-	0
09/22 at Cleveland	0	0	0.0	-	0
10/02 N.Y. Jets	0	0	0.0	-	0
10/09 at Buffalo	0	0	0.0	-	0
10/16 Tampa Bay	0	0	0.0	-	0
10/23 at Miami	0	0	0.0	-	0
10/30 at Philadelphia					
11/13 New Orleans					
11/20 Cincinnati					
11/28 at Indianapolis					
12/04 at Atlanta					
12/11 Baltimore					
12/18 at Carolina					
12/24 Las Vegas					
01/01 at Baltimore					
01/08 Cleveland					
TOTALS	1	0	0.0		0

2022 REGULAR SEASON INDIVIDUAL GAME-BY-GAME STATS																				
INTERCEPTION RETURNS	<u>:</u> N	IINKAI	I FITZP	ATRIC	<u>:K</u>		CAME	RON SI	JTTON			LEV	WALL	ACE			<u>I.</u>	J. WAT	I	
DATE OPP.	NO.	YDS	AVG	LG	TD	NO.	YDS	AVG	LG	TD	NO.	YDS	AVG	LG	TD	NO.	YDS	AVG	LG	TD
09/11 at Cincinnati	1	31	31.0	31t	1	1	0	0.0		0	0	0	0.0	-	0	1	0	0.0	-	0
09/18 New England	1	13	13.0	13	0	0	0	0.0		0	0	0	0.0	-	0			RED RES		
09/22 at Cleveland	0	0	0.0		0	0	0	0.0		0	0	0	0.0		0			RED RES		
10/02 N.Y. Jets	1	34	34.0	34	0	1	26	26.0	26	0	0	0	0.0	-	0			RED RES		
10/09 at Buffalo	0	0	0.0	-	0	0	0	0.0		0	1	0	0.0	-	0			RED RES		
10/16 Tampa Bay		ON II	VACTIVE	LIST			ON II	VACTIVE	LIST			ON IN	IACTIVE	LIST			INJU	RED RES	ERVE	
10/23 at Miami	0	0	0.0	-	0	0	0	0.0		0	0	0	0.0	-	0		INJU	RED RES	ERVE	
10/30 at Philadelphia																				
11/13 New Orleans																				
11/20 Cincinnati																				
11/28 at Indianapolis																				
12/04 at Atlanta																				
12/11 Baltimore																				
12/18 at Carolina																				
12/24 Las Vegas																				
01/01 at Baltimore																				
01/08 Cleveland																				
TOTALS	3	78	26.0	34	1	2	26	13.0	26	0	1	0	0.0		0	1	0	0.0		0

INTER	CEPTION					
RETUR		AH	KELLO	WITH	ERSPO	ON
DATE	OPP.	NO.	YDS	AVG	LG	TD
09/11	at Cincinnati	1	0	0.0	-	0
09/18	New England	0	0	0.0	-	0
09/22	at Cleveland	0	0	0.0		0
10/02	N.Y. Jets			IACTIVE		
10/09	at Buffalo			IACTIVE		
10/16	Tampa Bay		ON IN	IACTIVE	LIST	
10/23	at Miami		ON IN	IACTIVE	LIST	
10/30	at Philadelphia					
11/13	New Orleans					
11/20	Cincinnati					
11/28	at Indianapolis					
12/04	at Atlanta					
12/11	Baltimore					
12/18	at Carolina					
12/24	Las Vegas					
01/01	at Baltimore					
01/08	Cleveland					
TOTAL	.S	1	0	0.0		0

	2022 REGULAR SEASON INDIVIDUAL SPECIAL TEAMS GAME-BY-GAME STATS													
		M	ARCUS ALL	<u>EN</u>	GI	ENARD AVE	RY	<u> </u>	IILES BOYKI	N	MINK	AH FITZPA	<u> </u>	
DATE	OPP.	TKL	AST	TOT	TKL	AST	TOT	TKL	AST	TOT	TKL	AST	TOT	
09/11	at Cincinnati	0	0	0				2	0	2	0	0	0	
09/18	New England	1	0	1				2	0	2	0	0	0	
09/22	at Cleveland	0	0	0				1	0	1	0	0	0	
10/02	N.Y. Jets	0	0	0				0	0	0	0	0	0	
10/09	at Buffalo	0	0	0				0	0	0	0	0	0	
10/16	Tampa Bay	0	1	1	1	0	1	1	0	1	ON	.IST		
10/23	at Miami	0	0	0				0	0	0	0	0	0	
10/30	at Philadelphia													
11/13	New Orleans													
11/20	Cincinnati													
11/28	at Indianapolis													
12/04	at Atlanta													
12/11	Baltimore													
12/18	at Carolina													
12/24	Las Vegas													
01/01	at Baltimore													
01/08	Cleveland													
TOTAL	S	1	1	2	1	0	1	6	0	6	0	0	0	

			ERON HEYV			INOR HEYW			ES KILLEBR			THUR MAU	
DATE OPP	Ρ.	TKL	AST	TOT	TKL	AST	TOT	TKL	AST	TOT	TKL	AST	TOT
09/11 at Ci	Cincinnati	0	0	0	0	1	1	0	0	0	0	0	0
09/18 New	v England	0	0	0	0	1	1	0	0	0	0	0	0
09/22 at CI	Cleveland	0	0	0	0	0	0	1	0	1	0	0	0
10/02 N.Y.	. Jets	0	0	0	0	0	0	0	0	0	0	0	0
10/09 at Bu	luffalo	0	0	0	0	0	0	0	0	0	1	0	1
10/16 Tam	npa Bay	0	0	0	0	0	0	0	1	1	0	0	0
10/23 at M	/liami	0	0	0	0	0	0	0	1	1	0	0	0
10/30 at Pi	hiladelphia												
11/13 New	v Orleans												
11/20 Cinc	cinnati												
11/28 at In	ndianapolis												
12/04 at At	ıtlanta												
12/11 Balti	timore												
12/18 at Ca	Carolina												
12/24 Las	Vegas												
01/01 at Ba	altimore												
01/08 Clev	veland												
TOTALS		0	0	0	0	2	2	1	2	3	1	0	1

		TRE NORWOOD			GUN	NER OLSZE	WSKI	J	AMES PIER	RE	BE	NNY SNELL	JR.
DATE	OPP.	TKL	AST	TOT	TKL	AST	TOT	TKL	AST	TOT	TKL	AST	TOT
09/11	at Cincinnati	0	0	0	0	0	0	0	0	0	2	0	2
09/18	New England	0	0	0	0	0	0	1	0	1	0	0	0
09/22	at Cleveland	0	0	0	0	0	0	2	0	2	0	0	0
10/02	N.Y. Jets	0	0	0	0	0	0	0	0	0	0	0	0
10/09	at Buffalo	1	0	1	ON	INACTIVE L	.IST	0	0	0	0	0	0
10/16	Tampa Bay	0	0	0	1	0	1	0	0	0	0	0	0
10/23	at Miami	0	0	0	0	0	0	0	0	0	0	1	1
10/30	at Philadelphia												
11/13	New Orleans												
11/20	Cincinnati												
11/28	at Indianapolis												
12/04	at Atlanta												
12/11	Baltimore												
12/18	at Carolina												
12/24	Las Vegas												
01/01	at Baltimore												
01/08	Cleveland												
TOTALS	S	1	0	1	1	0	1	3	0	3	2	1	3

	RO	BERT SPILL	ANE	JA	YLEN WARE	EN		DEREK WAT	Ť
DATE OPP.	TKL	AST	TOT	TKL	AST	TOT	TKL	AST	тот
09/11 at Cincinnati	0	0	0	0	0	0	0	0	0
09/18 New England	1	0	1	0	1	1	0	0	0
09/22 at Cleveland	0	0	0	0	0	0	0	0	0
10/02 N.Y. Jets	0	0	0	0	0	0	0	0	0
10/09 at Buffalo	0	0	0	0	0	0	0	0	0
10/16 Tampa Bay	0	0	0	1	0	1	1	0	1
10/23 at Miami	0	0	0	0	0	0	1	0	1
10/30 at Philadelphia									
11/13 New Orleans									
11/20 Cincinnati									
11/28 at Indianapolis									
12/04 at Atlanta									
12/11 Baltimore									
12/18 at Carolina									
12/24 Las Vegas									
01/01 at Baltimore									
01/08 Cleveland									
TOTALS	1	0	1	1	1	2	2	0	2

	2022 REGULAR SEASON INDIVIDUAL GAME-BY-GAME STATS											
PUNTING:				PRESSLEY	HARVIN III							
DATE OPP.	NO.	YDS	AVG	TB	IN 20	LG	NET	BLK				
09/11 at Cincinnati	8	388	48.5	1	1	60	42.1	0				
09/18 New England	4	206	51.5	1	0	69	41.3	0				
09/22 at Cleveland	5	212	42.4	0	1	48	40.2	0				
10/02 N.Y. Jets	4	158	39.5	0	2	51	39.5	0				
10/09 at Buffalo	4	163	40.8	0	1	69	40.8	0				
10/16 Tampa Bay	5	221	44.2	0	2	53	41.4	0				
10/23 at Miami	6	251	41.8	0	2	57	41.7	0				
10/30 at Philadelphia												
11/13 New Orleans												
11/20 Cincinnati												
11/28 at Indianapolis												
12/04 at Atlanta												
12/11 Baltimore												
12/18 at Carolina												
12/24 Las Vegas												
01/01 at Baltimore												
01/08 Cleveland												
TOTALS	36	1,599	44.4	2	9	69	41.1	0				

			202	22 REGULAR SI	EASON INDIVID	UAL GAME-E	BY-GAME STAT	S			
FIELD G	OALS:					CHRIS E	BOSWELL				
DATE	OPP.	0-19	20-29	30-39	40-49	50+	TOTAL	FGM	FGA	PCT	LG
09/11	at Cincinnati	0/0	1/1	0/0	1/1	1/2	3/4	3	4	75.0%	53
09/18	New England	0/0	0/0	1/1	0/0	1/1	2/2	2	2	100.0%	52
09/22	at Cleveland	0/0	0/0	1/1	0/1	0/0	1/2	1	2	50.0%	34
10/02	N.Y. Jets	0/0	0/0	0/0	0/0	2/2	2/2	2	2	100.0%	59
10/09	at Buffalo	0/0	1/1	0/1	0/1	0/0	1/3	1	3	33.3%	29
10/16	Tampa Bay	0/0	1/1	0/0	0/0	1/1	2/2	2	2	100.0%	55
10/23	at Miami	0/0	0/0	0/0	1/1	0/0	1/1	1	1	100.0%	45
10/30	at Philadelphia										
11/13	New Orleans										
11/20	Cincinnati										
11/28	at Indianapolis										
12/04	at Atlanta										
12/11	Baltimore										
12/18	at Carolina										
12/24	Las Vegas										
01/01	at Baltimore										
01/08	Cleveland										
TOTAL	S	0/0	3/3	2/3	2/4	5/6	12/16	12	16	75.0%	59

					2022 F	REGULA	R SEAS	N INDIN	/IDUAL (GAME-B	Y-GAM	E STATS							
KICKOF	F RETURNS:		<u>GL</u>	JNNER O	LSZEWS	<u>ski</u>				JAMES	PIERRE					STEVE	N SIMS		
DATE	OPP.	NO.	YDS	AVG	LG	FC	TD	NO.	YDS	AVG	LG	FC	TD	NO.	YDS	AVG	LG	FC	TD
09/11	at Cincinnati	1	1	1.0	1	0	0	0	0	0.0	0	0	0			ON INACT			
09/18	New England	0	0	0.0	0	0	0	0	0	0.0	0	0	0		(ON INACT		Г	
09/22	at Cleveland	1	18	18.0	18	0	0	0	0	0.0	0	0	0			INAC	TIVE		
10/02	N.Y. Jets	0	0	0.0	0	0	0	0	0	0.0	0	0	0		(ON INACT	TIVE LIST	Г	
10/09	at Buffalo		(ON INAC	TIVE LIS	T		1	0	0.0	0	0	0	1	19	19.0	19	0	0
10/16	Tampa Bay	0	0	0.0	0	0	0	0	0	0.0	0	0	0	3	112	37.3	89	0	0
10/23	at Miami	1	27	27.0	27	0	0	0	0	0.0	0	0	0	ON INACTIVE LIST					
10/30	at Philadelphia																		
11/13	New Orleans																		
11/20	Cincinnati																		
11/28	at Indianapolis																		
12/04	at Atlanta																		
12/11	Baltimore																		
12/18	at Carolina																		
12/24	Las Vegas																		
01/01	at Baltimore																		
01/08	Cleveland																		
TOTALS	3	3	46	15.3	27	0	0	1	0	0.0	0	0	0	4	131	32.8	89	0	0

KICKOF	F RETURNS:		E	ENNY S	NELL JE	₹.	
DATE	OPP.	NO.	YDS	AVG	LG	FC	TD
09/11	at Cincinnati	0	0	0.0	0	0	0
09/18	New England	0	0	0.0	0	0	0
09/22	at Cleveland	0	0	0.0	0	0	0
10/02	N.Y. Jets	1	7	7.0	7	0	0
10/09	at Buffalo	0	0	0.0	0	0	0
10/16	Tampa Bay	0	0	0.0	0	0	0
10/23	at Miami	1	8	8.0	8	0	0
10/30	at Philadelphia						
11/13	New Orleans						
11/20	Cincinnati						
11/28	at Indianapolis						
12/04	at Atlanta						
12/11	Baltimore						
12/18	at Carolina						
12/24	Las Vegas						
01/01	at Baltimore						
01/08	Cleveland						
TOTAL	S	2	15	7.5	8	0	0

				2022 REGI	JLAR SEASO	JAL GAME-E	SY-GAME ST	ATS					
PUNT RETU	<u>URNS:</u>			GUNNER O	LSZEWSKI					STEVE	N SIMS		
DATE OF	PP.	NO.	YDS	AVG	LG	FC	TD	NO.	YDS	AVG	LG	FC	TD
09/11 at	Cincinnati	1	20	20.0	20	1	0				TIVE LIST		
09/18 Ne	ew England	1	0	0.0	0	0	0				TIVE LIST		
09/22 at	Cleveland	0	0	0.0	0	0	0			INAC	TIVE		
10/02 N.	Y. Jets	3	16	5.3	10	1	0			ON INAC	TIVE LIST		
10/09 at	Buffalo			ON INAC	TIVE LIST			0	0	0.0	0	0	0
10/16 Ta	ampa Bay	0	0	0.0	0	0	0	3	23	7.7	24	1	0
10/23 at	Miami	3	19	6.3	10	3	0	ON INACTIVE LIST					
10/30 at	Philadelphia												
11/13 Ne	ew Orleans												
11/20 Cir	ncinnati												
11/28 at	Indianapolis												
12/04 at	Atlanta												
12/11 Ba	altimore												
12/18 at	Carolina												
12/24 La	is Vegas												
01/01 at	Baltimore												
01/08 Cle	eveland												
TOTALS		8	55	6.9	20	5	0	3	23	7.7	24	1	0



Pittsburgh Steelers 10, Miami Dolphins 16 66,224 ③ Hard Rock Stadium ③ Oct 23, 2022



Pittsburgh Steelers 0	10	0	0 —	10
Miami Dolphins 13	3	0	0 —	16

									JUUKI	NG DRIVES							
TEAM	QTR	TIME	S	CORING	PLAY											PIT	MIA
Dolphins	1	10:45	R.	Moster	8 yd.	pass	from	T.Tag	ovailoa	(J.Sanders kick) (9-71, 4:15)						0	7
Dolphins	1	05:32		Sanders												0	10
Dolphins	1	02:27		Sanders												0	13
Steelers	2	11:44		Boswel												3	13
Steelers	2	01:50								Boswell kick) (13-86, 7:29)						10	13
Dolphins	2	00:02	J.	Sanders	47 yd	. Field	d Goa	I (8-5	6, 1:48	3)						10	16
		PITTSBU	JRGI	I STEEI	ERS						MIAN	AI D	OLPHIN	IS			
PASSING		ATT	CP		SK/YD		LG	INT	RTG	PASSING	ATT	CP	YDS		TD	LG IN	
Kenny Pickett		44	32	257	2/11	1	30	3	66.2	Tua Tagovailoa	35	21	261	0/0	1	32 (
TOTAL		44	32	257	2/11	1	30	3	66.2	TOTAL	35	21	261	0/0	1	32 (92.7
RUSHING		-	ATT	YDS	6	AVG		LG	TD	RUSHING		ATT	YD	S	AVG	LG	TD
Najee Harris			17	65	5	3.8		16	0	Raheem Mostert		16	7	9	4.9	12	0
Kenny Pickett			3	20)	6.7		16	0	Chase Edmonds		7	1	7	2.4	9	0
Jaylen Warren			2	7		3.5		4	0	Tua Tagovailoa		4	1	5	3.8	7	0
Diontae Johnson	n		1	3	3	3.0		3	0	TOTAL		27	11	1	4.1	12	0
TOTAL			23	95	5	4.1		16	0								
RECEIVING		1	OV	YDS		AVG		LG	TD	RECEIVING	- 1	NO	YDS		AVG	LG	TD
Pat Freiermuth			8	75		9.4		21	0	Tyreek Hill		7	72		10.3	21	0
George Pickens			6	61		10.2		30	1	Jaylen Waddle		4	88		22.0	25	0
Diontae Johnson	n		5	42		8.4		14	0	Raheem Mostert		4	30		7.5	18	1
Chase Claypool			5	41		8.2		12	0	Trent Sherfield		3	44	_	4.7	32	0
Najee Harris			3	15		5.0		12	0	Mike Gesicki		3	27		9.0	18	0
Jaylen Warren			2	17		8.5		10	0	TOTAL		21	261	. :	L2.4	32	1
Zach Gentry			2	0		0.0		4	0								
Connor Heyward	i		1	6		6.0		6	0								
TOTAL			32	257		8.0		30	1								
TOP DEFENSE		TO		SOL0	AST	SC		YDS	INT	TOP DEFENSE	TO		SOL0	AST	SCF		
Myles Jack		10		8	2	0.		0.0	0	Andrew Van Ginkel		3	5	3	0.0		
Devin Bush			3	5	1	0.		0.0	0	Jaelan Phillips		3	4	4	1.5		
Minkah Fitzpatri	ck	(3	4	2	0.	0	0.0	0	Justin Bethel		7	6	1	0.0	0.0) 1
FIELD GOALS			FGM,		PE	RCEN		RE	SULTS	FIELD GOALS	FC	M/F		PERCEN			RESULTS
Chris Boswell				1-1		100.0			45G	Jason Sanders			3-3	100		24G, 4	2G, 47G
TOTAL				1-1		100.0	0			TOTAL		;	3-3	100	.0		

Team Statistics	Steelers	Dolphins
First Downs	19	17
3rd-Down Eff. (Made/Att/Pct)	4/14/29%	4/14/29%
4th-Down Eff. (Made/Att/Pct)	2/2/100%	0/1/0%
Total Net Yards	341	372
Total Plays	69	62
Yards Per Play	4.9	6.0
Rushes/Net Yards	23/95	27/111
Net Passing	246	261
Pass Attempts/Completions	44/32	35/21
Had Intercepted	3	0
Sacked/Yards Lost	2/11	0/0
Punts/Average	6/41.8	6/42.7
Penalties/Yards	5/40	5/30
Fumbles/Lost	0/0	0/0
Possession Time	33:16	26:44



Tampa Bay Buccaneers 18, Pittsburgh Steelers 20 67,307 (Acrisure Stadium (Oct 16, 2022



Tampa Bay Buccaneers 3 18 6 3 6 20 Pittsburgh Steelers 7 3 3

									SCORI	NG D	RIVES								
TEAM	QTR	TIT			ING PLA													ТВ	
Steelers	1		:38								well kick) (11-66, 6:24)							0	7
Buccaneers	1		:50		cop 30													3	7
Buccaneers	2		:01		cop 27													6	7
Steelers	2	04			swell 55)							6	10
Buccaneers	2		:00		cop 54													9	10
Steelers	3		:55		swell 25													9	13
Buccaneers	3		:24		cop 24													12	
Steelers	4		:55								.Boswell kick) (8-71, 3:43)							12	
Buccaneers	4	04	:38	L.Fou	rnette 1	1 yd.	pass	from	1.Brad	dy (pa	ss failed) (14-73, 5:17)							18	20
	TAN	MPA B	BAY E	UCCAI	VEERS						Pl	ITSBI	JRGI	H STEI	ELERS				
PASSING		ATT	CP	YDS	SK/YD	TD	LG	INT	RTG		PASSING	ATT	CP	YDS	SK/YD	TD	LG	INT	RTG
Tom Brady		40	25	243	2/14	1	28	0	87.8		Mitch Trubisky	12	9	144	1/6	1	45	0	142.4
TOTAL		40	25	243	2/14	1	28	0	87.8		Kenny Pickett	18	11	67	1/12	1	14	0	87.0
											TOTAL	30	20	211	2/18	2	45	0	109.2
RUSHING		,	ATT	YD	S A	AVG		LG	TD		RUSHING		ATT	Y	DS	AVG		LG	TD
Leonard Fournette			21	6		3.0		13	0		Najee Harris		14		42	3.0		14	0
Rachaad White			4	1		3.0		8	0		Kenny Pickett		2		16	8.0		10	0
Tom Brady			1			0.0		0	0		Diontae Johnson		2		8	4.0		5	0
TOTAL			26	7	5	2.9		13	0		Chase Claypool		1		8	8.0		8	0
											Mitch Trubisky		6		5	0.8		9	0
											Jaylen Warren		2		2	1.0		1	0
											George Pickens		1		1	1.0		1	0
											Steven Sims		1		-5	-5.0		-5	0
											TOTAL		29		77	2.7		14	0
RECEIVING		1	NO	YDS	6 A	VG		LG	TD		RECEIVING		NO	YE	S	AVG		LG	TD
Chris Godwin			6	95	5 1	5.8		28	0		Chase Claypool		7	9	96	13.7		26	1
Leonard Fournette			6	38	3 (3.3	:	L1t	1		Diontae Johnson		5	2	28	5.6		9	0
Mike Evans			4	42	2 10	0.5		20	0		George Pickens		3	2	27	9.0		14	0
Rachaad White			3	11	. ;	3.7		6	0		Connor Heyward		2	4	19	24.5		45	0
Cade Otton			2	23	3 1:	1.5		17	0		Najee Harris		2		7	3.5		6t	1
Russell Gage Jr.			2	20) 10	0.0		11	0		Zach Gentry		1		4	4.0		4	0
Cameron Brate			2	14		7.0		8	0		TOTAL		20	21	1	10.6		45	2
TOTAL		:	25	243	3 !	9.7		28	1										
TOP DEFENSE		TO	Т	SOLO	AST	SC	K	YDS	INT		TOP DEFENSE	TO	Т	SOLO	AST	S	CK	YDS	INT
Lavonte David		1:		7	5	0.		0.0	0		Terrell Edmunds	1		6	4		0.0	0.0	
Devin White		1	8	4	4	0.	0	0.0	0		Myles Jack		8	6	2	C	0.0	0.0	0
Jamel Dean			5	5	0	0.	0	0.0	0		Devin Bush		6	4	2	C	0.0	0.0	0

Team Statistics	Buccaneers	Steelers
First Downs	20	15
3rd-Down Eff. (Made/Att/Pct)	4/14/29%	7/15/47%
4th-Down Eff. (Made/Att/Pct)	2/2/100%	1/1/100%
Total Net Yards	304	270
Total Plays	68	61
Yards Per Play	4.5	4.4
Rushes/Net Yards	26/75	29/77
Net Passing	229	193
Pass Attempts/Completions	40/25	30/20
Had Intercepted	0	0
Sacked/Yards Lost	2/14	2/18
Punts/Average	5/46.0	5/44.2
Penalties/Yards	6/42	7/45
Fumbles/Lost	1/0	1/0
Possession Time	30:01	29:59

FIELD GOALS

Chris Boswell

TOTAL

FGM/FGA

2-2

PERCENT

100.0 100.0

RESULTS

55G, 25G

RESULTS

30G, 27G, 54G, 24G

FIELD GOALS

Ryan Succop TOTAL

FGM/FGA PERCENT

4-4 100.0

100.0 4-4



WEEK 5

Pittsburgh Steelers 3, Buffalo Bills 38 70,764 ③ Highmark Stadium ③ Oct 9, 2022



Pittsburgh Steelers 3	0	0	0 —	3
Buffalo Bills 10	21	0	7 -	38

			SCORIN	IG DRIVES			
TEAM	QTR	TIME	SCORING PLAY			PIT	BUF
Bills	1	13:56	G.Davis 98 yd. pass from J.Allen (T.Bass	kick) (3-98, 1:04)		0	7
Steelers	1	05:38	C.Boswell 29 yd. Field Goal (12-50, 6:18)			3	7
Bills	1	02:41	T.Bass 35 yd. Field Goal (7-48, 2:57)			3	10
Bills	2	09:29	G.Davis 62 yd. pass from J.Allen (T.Bass	kick) (1-62, 0:10)		3	17
Bills	2	07:20	S.Diggs 15 yd. pass from J.Allen (T.Bass	kick) (2-53, 0:33)		3	24
Bills	2	01:02	K.Shakir 24 yd. pass from J.Allen (T.Bass	kick) (8-77, 2:37)		3	31
Bills	4	14:03	J.Cook 24 yd. run (T.Bass kick) (2-65, 0:5	57)		3	38
		DITTER	IDCU STEELEDS		DITECTION DITTE		

	PITTSBU	RGI	I STEEI	LERS						BU	IFFAI	LO BILI	S				
PASSING	ATT	CP	YDS	SK/YD	TD	LG	INT	RTG	PASSING	ATT	CP	YDS	SK/YD	TD	LG	INT	RTG
Kenny Pickett	52	34	327	3/17	0	29	1	74.8	Josh Allen	31	20	424	0/0	4	98t	1	134.1
TOTAL	52	34	327	3/17	0	29	1	74.8	Case Keenum	5	2	8	0/0	0	5	0	47.9
									TOTAL	36	22	432	0/0	4	98T	1	128.5
RUSHING	А	TT	YDS	6	AVG		LG	TD	RUSHING		ATT	YE	S	AVG		LG	TD
Jaylen Warren		5	24	1	4.8		12	0	Devin Singletary		6	4	2	7.0		23	0
Najee Harris		11	20)	1.8		6	0	Josh Allen		5	4	2	8.4		21	0
Kenny Pickett		1	10) :	L0.0		10	0	James Cook		4	3	31	7.8		24t	1
TOTAL		17	54	1	3.2		12	0	Zack Moss		1		7	7.0		7	0
									Case Keenum		2		-2	-1.0		-1	0
									TOTAL		18	12	20	6.7		24T	1
RECEIVING	N	10	YDS		AVG		LG	TD	RECEIVING		NO	YD	S	AVG		LG	TD
George Pickens		6	83	: 1	3.8		29	0	Stefon Diggs		8	10	2	12.8		41	1
Diontae Johnson		5	60) 1	2.0		23	0	Isaiah Hodgins		4	4	1	10.3		26	0
Chase Claypool		5	50) 1	0.0		20	0	Gabe Davis		3	17	1	57.0		98t	2
Zach Gentry		5	43		8.6		11	0	Khalil Shakir		3	7	5	25.0		31	1
Jaylen Warren		4	39)	9.8		13	0	Quintin Morris		3	3	9	13.0		26	0
Najee Harris		3	16		5.3		9	0	Devin Singletary		1		4	4.0		4	0
Pat Freiermuth		2	12		6.0		8	0	TOTAL		22	43	2	19.6		98T	4
Connor Heyward		2	12		6.0		7	0									
Miles Boykin		1	11	. 1	1.0		11	0									
Derek Watt		1	1		1.0		1	0									
TOTAL	3	34	327		9.6		29	0									
TOP DEFENSE	T01	ī :	SOLO	AST	SC	K	YDS	INT	TOP DEFENSE	T	OT	SOLO	AST	S	CK	YDS	INT
Myles Jack	6	5	4	2	0.	0	0.0	0	Tyrel Dodson		11	7	4	- :	L.O	3.0	0
James Pierre	5	,	5	0	0.	0	0.0	0	Kaiir Elam	:	10	7	3	(0.0	0.0) 1
Cameron Heyward	5	,	1	4	0.	0	0.0	0	Damar Hamlin		8	6	2	(0.0	0.0	0
•																	
FIELD GOALS	FGM/F	GA P	ERCENT	Γ			RE	SULTS	FIELD GOALS		FGIV	1/FGA	PE	RCEN	IT	R	ESULTS
Chris Boswell		1-3	33.3		29	9G, 3	3WL,	45WL	Tyler Bass			1-2		50	.0	49	B, 35G
TOTAL	:	1-3	33.0)					TOTAL			1-2		50	.0		

Team Statistics	Steelers	Bills
First Downs	23	21
3rd-Down Eff. (Made/Att/Pct)	5/15/33%	5/9/56%
4th-Down Eff. (Made/Att/Pct)	0/3/0%	0/0/0%
Total Net Yards	364	552
Total Plays	72	54
Yards Per Play	5.1	10.2
Rushes/Net Yards	17/54	18/120
Net Passing	310	432
Pass Attempts/Completions	52/34	36/22
Had Intercepted	1	1
Sacked/Yards Lost	3/17	0/0
Punts/Average	4/40.8	2/55.0
Penalties/Yards	6/54	5/28
Fumbles/Lost	1/1	1/1
Possession Time	36:08	23:52



New York Jets 24, Pittsburgh Steelers 20 66,578
 Acrisure Stadium Oct 2, 2022



New York Jets 3 0 14 Pittsburgh Steelers 0 7 7 20

			SCORING DRIVES		
TEAM	QTR	TIME	SCORING PLAY	NYJ	PIT
Jets	1	04:03	G.Zuerlein 38 yd. Field Goal (7-16, 3:32)	3	0
Jets	2	12:37	Z.Wilson 2 yd. pass from B.Berrios (G.Zuerlein kick) (9-70, 4:28)	10	0
Steelers	2	08:30	C.Boswell 51 yd. Field Goal (10-42, 4:07)	10	3
Steelers	2	00:00	C.Boswell 59 yd. Field Goal (3-29, 0:20)	10	6
Steelers	3	07:18	K.Pickett 1 yd. run (C.Boswell kick) (3-4, 1:27)	10	13
Steelers	4	13:36	K.Pickett 2 yd. run (C.Boswell kick) (12-82, 6:31)	10	20
Jets	4	07:31	C.Davis 5 yd. pass from Z.Wilson (G.Zuerlein kick) (11-81, 6:05)	17	20
Jets	4	00:16	Br.Hall 2 yd. run (G.Zuerlein kick) (10-65, 3:18)	24	20

Jets	4 (00:16	Br	.Hall 2	yd. run	(G.Zu	erlei	n kick	() (10-65	i, 3:18)	(,,
		NEV	V YO	RK JE	rs -						
PASSING		ATT	СР	YDS	SK/YD	TD	LG	INT	RTG	PAS	SSING
Zach Wilson		36	18	252	1/4	1	35	2	59.0	Ker	nny Pickett
Braxton Berrios		1	1	2	0/0	1	2t	0	118.8	Mit	ch Trubisky
TOTAL		37	19	254	1/4	2	35	2	69.0	тот	AL
RUSHING			ATT	YE	S	AVG		LG	TD	RUS	SHING
Breece Hall			17	6	66	3.9		16	1	Naj	ee Harris
Michael Carter			9	1	L5	1.7		5	0	Jayl	len Warren
Zach Wilson			2	1	L5	7.5		9	0	Ker	nny Pickett
Elijah Moore			1		2	2.0		2	0	Dio	ntae Johnso
TOTAL			29	ç	98	3.4		16	1	Mite	ch Trubisky
										Gur	ner Olszew
										тот	AL
RECEIVING			NO	YD	S	AVG		LG	TD	REC	CEIVING
Corey Davis			5	7	4	14.8		22	1	Pat	Freiermuth
Elijah Moore			3	5	3	17.7		28	0	Geo	orge Pickens
Tyler Conklin			3	5	2	17.3		26	0	Dio	ntae Johnso
Garrett Wilson			2	4	1	20.5		35	0	Jayl	len Warren
Michael Carter			2	1	4	7.0		11	0	Zac	h Gentry
Breece Hall			2	1	2	6.0		6	0	TOT	AL
Braxton Berrios			1		6	6.0		6	0		
Zach Wilson			1		2	2.0		2t	1		
TOTAL			19	25	4	13.4		35	2		
TOP DEFENSE		TO	Т	SOLO	AST	S	CK	YDS	INT	TOF	DEFENSE
C.J. Mosley		1		5	6	0	.0	0.0		Myl	es Jack
John Franklin-My	ers		7	3	4	0	.0	0.0	0	Min	kah Fitzpati
Kwon Alexander			7	2	5	0	.0	0.0	0	Arth	nur Maulet
FIELD GOALS			FGM	/FGA	PI	ERCEN		R	ESULTS		LD GOALS
Greg Zuerlein				1-1		100.			38G		is Boswell
TOTAL				1-1		100.	.0			TOT	AL

	PITTSBU	IRGI	ł STEE	LERS				
PASSING	ATT	СР	YDS	SK/YD	TD	LG	INT	RTG
Kenny Pickett	13	10	120	0/0	0	27	3	65.1
Mitch Trubisky	13	7	84	3/26	0	26	1	41.8
TOTAL	26	17	204	3/26	0	27	4	49.7
RUSHING	A	ATT	YE	S	AVG		LG	TE
Najee Harris		18	7	'4	4.1		16	(
Jaylen Warren		3	1	.8	6.0		14	(
Kenny Pickett		6	1	.5	2.5		7	2
Diontae Johnson		2	1	1	5.5		8	(
Mitch Trubisky		1		1	1.0		1	(
Gunner Olszewski		1		0	0.0		0	(
TOTAL		31	11	L9	3.8		16	:
RECEIVING	1	NO	YD		AVG		LG	TE
Pat Freiermuth		7	8	5	12.1		24	(
George Pickens		6	10	2	17.0		27	(
Diontae Johnson		2	1		5.5		6	(
Jaylen Warren		1		4	4.0		4	(
Zach Gentry		1		2	2.0		2	(
TOTAL	:	17	20	4	12.0		27	(
TOP DEFENSE	TO [*]	Г	SOLO	AST	SC	K	YDS	IN
Myles Jack	9	9	5	4	0.	0	0.0	(
Minkah Fitzpatrick	8	3	5	3	0.	0	0.0	1
Arthur Maulet		7	5	2	0.	0	0.0	(
FIELD GOALS	1	FGM,	/FGA	PEI	RCENT	1	RE	SULTS

2-2 2-2

100.0

100.0

51G, 59G

Team Statistics	Jets	Steelers
First Downs	19	20
3rd-Down Eff. (Made/Att/Pct)	6/15/40%	6/12/50%
4th-Down Eff. (Made/Att/Pct)	1/1/100%	1/1/100%
Total Net Yards	348	297
Total Plays	67	60
Yards Per Play	5.2	5.0
Rushes/Net Yards	29/98	31/119
Net Passing	250	178
Pass Attempts/Completions	37/19	26/17
Had Intercepted	2	4
Sacked/Yards Lost	1/4	3/26
Punts/Average	5/47.0	4/39.5
Penalties/Yards	7/64	8/55
Fumbles/Lost	1/0	2/0
Possession Time	29:59	30:01



WEEK 3

Pittsburgh Steelers 17, Cleveland Browns 29 67,431 ③ FirstEnergy Stadium ③ Sep 22, 2022



Pittsburgh Steelers 0 17 14 0 3 13 29 3 Cleveland Browns 7 6

SCORING DRIVES										
TEAM	QTR	TIME	SCORING PLAY	PIT	CLE					
Browns	1	02:54	A.Cooper 11 yd. pass from J.Brissett (C.York kick) (7-60, 3:01)	0	7					
Steelers	2	14:55	N.Harris 5 yd. run (C.Boswell kick) (7-75, 2:59)	7	7					
Browns	2	08:58	D.Njoku 7 yd. pass from J.Brissett (kick failed, hru) (12-79, 5:57)	7	13					
Steelers	2	03:50	M.Trubisky 1 yd. run (C.Boswell kick) (10-75, 5:08)	14	13					
Browns	3	02:31	C.York 34 yd. Field Goal (14-70, 7:02)	14	16					
Browns	4	09:29	N.Chubb 1 yd. run (C.York kick) (11-80, 6:35)	14	23					
Steelers	4	01:48	C.Boswell 34 yd. Field Goal (7-63, 1:25)	17	23					
Browns	4	00:00	D.Ward fumble recovery in end zone	17	29					

	LIII9RI	JKGI	1 91ff	LEK9						LLEVE	LANI	N RKA	MN2				
PASSING	ATT	CP	YDS	SK/YD	TD	LG	INT	RTG	PASSING	ATT	CP	YDS	SK/YD	TD	LG	INT	RTG
Mitch Trubisky	32	20	207	1/3	0	36	0	81.1	Jacoby Brissett	31	21	220	2/15	2	32	0	109.6
TOTAL	32	20	207	1/3	0	36	0	81.1	TOTAL	31	21	220	2/15	2	32	0	109.6
RUSHING	1	ATT	YD		AVG		LG	TD	RUSHING		ATT		DS	AVG		LG	TD
Najee Harris		15	5		3.7		10	1	Nick Chubb		23		13	4.9		36	1
Jaylen Warren		4	3		7.5		10	0	Kareem Hunt		12		47	3.9		11	0
Chase Claypool		1	1		L1.0		11	0	Jacoby Brissett		3		11	3.7		6	0
Mitch Trubisky		2		7	3.5		6	1	TOTAL		38	1	71	4.5		36	1
TOTAL		22	10	4	4.7		11	2									
RECEIVING		NO	YD:	S	AVG		LG	TD	RECEIVING		NO	ΥĽ)S	AVG		LG	TD
Diontae Johnson		8	84		10.5		16	.0	David Njoku		9		39	9.9		19	1
George Pickens		3	39	9 1	13.0		36	0	Amari Cooper		7	10)1	14.4		32	1
Chase Claypool		3	35	5 1	1.7		20	0	Kareem Hunt		3	1	4	4.7		11	0
Najee Harris		3		5	1.7		9	0	Donovan Peoples-Jones		1	1	LO	10.0		10	0
Pat Freiermuth		2	4:	1 2	20.5		26	0	David Bell		1		6	6.0		6	0
Jaylen Warren		1		3	3.0		3	0	TOTAL		21	22	20	10.5		32	2
TOTAL		20	20	7 1	L0.4		36	0									
TOP DEFENSE	TO	Т :	SOLO	AST	SCI	K	YDS	INT	TOP DEFENSE	TC	T	SOLO	AST	S	CK	YDS	int.
Myles Jack	13	2	7	5	0.0	0	0.0	0	Jacob Phillips		7	2	5	1	.0	3.0	0 (
Devin Bush	1:	1	6	5	0.0	О	0.0	0	Grant Delpit		6	4	2	0	0.0	0.0	0
Alex Highsmith		3	6	2	1.	5	11.0	0	Anthony Walker Jr.		6	2	4	0	0.0	0.0) 0
FIELD GOALS	F	GM/	FGA	PERC	ENT		RE	SULTS	FIELD GOALS		FGM	/FGA	PE	RCEN	νT	R	ESULTS
Chris Boswell		,	1-2	Ę	50.0		49WF	R, 34G	Cade York			1-1		100	.0		34G
TOTAL			1-2		50.0				TOTAL			1-1		100	.0		

Team Statistics	Steelers	Browns
First Downs	20	22
3rd-Down Eff. (Made/Att/Pct)	1/9/11%	6/16/38%
4th-Down Eff. (Made/Att/Pct)	0/0/0%	3/4/75%
Total Net Yards	308	376
Total Plays	55	71
Yards Per Play	5.6	5.3
Rushes/Net Yards	22/104	38/171
Net Passing	204	205
Pass Attempts/Completions	32/20	31/21
Had Intercepted	0	0
Sacked/Yards Lost	1/3	2/15
Punts/Average	5/42.4	5/40.6
Penalties/Yards	5/25	5/24
Fumbles/Lost	2/1	0/0
Possession Time	23:51	36:09



New England Patriots 17, Pittsburgh Steelers 14 67,307 ③ Acrisure Stadium ③ Sep 18, 2022



New England Patriots 3 7 3 Pittsburgh Steelers 0 3 14

SCORING DRIVES																				
TEAM	QTR	TIME	5	SCOR	ING PLA	ΑY													NE	PIT
Patriots	1	06:42		N.Foll	olk 28 yd. Field Goal (13-71, 6:45)											3	0			
Steelers	2	08:35	(C.Bos	oswell 36 yd. Field Goal (16-48, 7:07)											3	3			
Patriots	2	00:22		N.Agh	Agholor 44 yd. pass from M.Jones (N.Folk kick) (8-74, 2:46)											10	3			
Steelers	3	05:44												10	6					
Patriots	3	02:47	. [D.Har	ris 2 yd	l. run (l	N.Folk	kick	(3-10), 1:11)								17	6
Steelers	4	14:58										oisky-D.Johnson pass) (9	9-75, 2:49	9)					17	14
		NEW	EN	GLAI	ND PAT	RIOTS							PITTSB	URGI	I STEE	LERS				
PASSING			ATT	СР	YDS			1.0	INT	RTG		PASSING	ATT	СР	YDS	SK/YD	TD	LG	INT	RTG
Mac Jones			35	21	252	0/0		44t				Mitch Trubisky	33	21	168	3/16	1	23	1	73.8
TOTAL			35		252	0/0						TOTAL	33		168	3/16	1	23	1	73.8
TOTAL			33	21	252	0/0		441		13.1		TOTAL	33	21	100	3/ 10		23		13.0
RUSHING			- 1	ATT	YD		AVG		LG	TD		RUSHING		ATT	YD		AVG		LG	TD
Damien Hari	ris			15	7		4.7		16	1		Najee Harris		15	4		3.3		8	0
Rhamondre	Stevens	son		9	4		5.2		8	0		Gunner Olszewski		1	1		18.0		18	0
Mac Jones				7		6	0.9		5	0		Jaylen Warren		4	1		3.8		6	0
TOTAL				31	12	4	4.0		16	1		Mitch Trubisky		1		7	7.0		7	0
												Derek Watt		1		2	2.0		2	0
												TOTAL		22	9	1	4.1		18	0
RECEIVING			1	NO	YDS		AVG		LG	TD		RECEIVING		NO	YD	S .	AVG		LG	TD
Jakobi Meye	rs			9	95		10.6		24	0		Diontae Johnson		6	5	7	9.5		17	0
Nelson Agho				6	110) :	18.3		44t	1		Najee Harris		5	40	0	8.0		14	0
Kendrick Bo	urne			2	16		8.0		10	0		Chase Claypool		4	2	6	6.5		11	0
Damien Harr	ris			2	16		8.0		11	0		Pat Freiermuth		4	2:	2	5.5		8t	1
Lil'Jordan Hi	umphrev	/		1	11		11.0		11	0		George Pickens		1	2:	3 2	23.0		23	0
Rhamondre				1	4		4.0		4	0		Javlen Warren		1	(0	0.0		0	0
TOTAL			:	21	252		12.0		44T	1		TOTAL		21	16	8	8.0		23	1
TOP DEFENS	Ε		TO	T	SOLO	AST	S	CK	YDS	INT		TOP DEFENSE	TO	T	SOLO	AST	SC	K	YDS	INT
Myles Bryan	-			9	5	4	_	.0	0.0			Myles Jack		3	6	7	0.		0.0	0
Jalen Mills				6	4	2		.0	0.0	1		Robert Spillane		6	3	3	0.		0.0	0
Ja'Whaun Be	entlev			5	1	4		.0	0.0	0		Minkah Fitzpatrick		6	2	4	0.		0.0	1
				-	-	_			0.0	0		arr racpatrion		-	-	,	٥.	-	5.0	_

Team Statistics	Patriots	Steelers
First Downs	18	16
3rd-Down Eff. (Made/Att/Pct)	9/17/53%	8/15/53%
4th-Down Eff. (Made/Att/Pct)	0/0/0%	0/0/0%
Total Net Yards	376	243
Total Plays	66	58
Yards Per Play	5.7	4.2
Rushes/Net Yards	31/124	22/91
Net Passing	252	152
Pass Attempts/Completions	35/21	33/21
Had Intercepted	1	1
Sacked/Yards Lost	0/0	3/16
Punts/Average	4/41.5	4/51.5
Penalties/Yards	7/55	3/20
Fumbles/Lost	0/0	1/1
Possession Time	33:36	26:24

FIELD GOALS

Chris Boswell

TOTAL

FGM/FGA

2-2

PERCENT

100.0

100.0

RESULTS

36G, 52G

RESULTS

28G, 52WR

FIELD GOALS

Nick Folk

TOTAL

FGM/FGA

1-2

PERCENT

50.0



Pittsburgh Steelers 23, Cincinnati Bengals 20 (OT) 65,841 ③ Paycor Stadium ③ Sep 11, 2022



Pittsburgh Steelers	10	7	0	3	3 —	23
Cincinnati Bengals	3	3	8	6	0 —	20

									SCORI	NG DRIVES								
TEAM	OTR	TIME	SCC	ORING P	ΙΔΥ												PIT	CIN
Steelers	1	12:43				l. inte	ercen	tion re	eturn (C	.Boswell kick)							7	0
Bengals	1	07:17		lcPherso													7	3
Steelers	1	02:25		oswell 2						,							10	3
Steelers	2	08:46								oswell kick) (7-59, 4:22)							17	3
Bengals	2	00:14	E.M	lcPherso	n 26 y	d. Fie	ld G	oal (9-	57, 3:4	7)							17	6
Bengals	3	04:41	T.B	oyd 2 yc	l. pass	from	J.Bu	rrow (.	J.Burrov	/-Mi.Thomas pass) (9-46, 5:44)							17	14
Steelers	4	11:13	C.B	oswell 4	18 yd. F	ield (Goal	(7-15,	2:08)								20	14
Bengals	4	00:02	J.Cl	hase 6 y	d. pas	fron	n J.B	urrow	(kick bl	ocked) (9-60, 1:25)							20	20
Steelers	OT	00:00	C.B	oswell 5	53 yd. F	ield (Goal	(8-45,	0:56)								23	20
		PITTSBU	JRGI	H STEEI	LERS					C	INCIN	INAT	I BENG	ALS				
PASSING		ATT	СР	YDS	SK/YD	TD	LG	INT	RTG	PASSING	ATT	СР	YDS	SK/YD	TD	LG	INT	RTG
Mitch Trubisl	kv	38	21	194	1/2	1	32	0	78.2	Joe Burrow	53	33	338	7/39	2	24	4	61.7
TOTAL	.,	38	21	194	1/2	1	32	0	78.2	TOTAL	53	33	338	7/39	2	24	4	61.7
RUSHING		-	ATT	YD:	S	AVG		LG	TD	RUSHING		ATT	YD	S	AVG		LG	TD
Chase Claype	ool		6	36	3	6.0		15	0	Joe Mixon		27	8	2	3.0		31	0
Najee Harris			10	23	3	2.3		11	0	Joe Burrow		6	4	7	7.8		23	0
Mitch Trubisl	ky		3		9	3.0		6	0	Samaje Perine		1		4	4.0		4	0
Jaylen Warre	n		3		7	2.3		3	0	TOTAL		34	13	3	3.9		31	0
TOTAL			22	7	5	3.4		15	0									
RECEIVING		1	NO	YDS	;	AVG		LG	TD	RECEIVING		NO	YDS	6	AVG		LG	TD
Diontae John	ison		7	55	i	7.9		25	0	Ja'Marr Chase		10	129) :	12.9		24	1
Pat Freiermu	th		5	75	. :	L5.0		31	0	Joe Mixon		7	63	3	9.0		18	0
Chase Claypo	ool		4	18	1	4.5		6	0	Hayden Hurst		5	46	3	9.2		20	0
Zach Gentry			2	40) :	20.0		32	0	Tyler Boyd		4	33	3	8.3		22	1
Najee Harris			2	3		1.5		2	1	Samaje Perine		3	33		L1.0		14	0
George Picke	ens		1	3		3.0		3	0	Tee Higgins		2	27	7 :	L3.5		18	0
TOTAL		:	21	194		9.2		32	1	Mike D. Thomas		1	5		5.0		5	0
										Drew Sample		1	2		2.0		2	0
										TOTAL		33	338	3 :	10.2		24	2
TOP DEFENS	_	TO [*]		S0L0	AST	SCI		YDS	INT	TOP DEFENSE	TO		SOLO	AST	SC		YDS	INT
Minkah Fitzpa	atrick	14		10	4	0.0		0.0	1	Logan Wilson		9	6	3	0.		0.0	0
Myles Jack		10		6	4	0.0		0.0	0	Germaine Pratt		8	4	4	0.		0.0	0
Alex Highsmi	th	9	9	6	3	3.0	0	23.0	0	Mike Hilton		7	7	0	0.	0	0.0	0
FIELD GOALS	;	FGM/F	GA F	PERCENT	г			RE	SULTS	FIELD GOALS	FGM/I	FGA P	ERCEN	Т			RE	SULTS
Obside Deserved			2.4	75.0		200	400	EEL!	L F20	C M-Dh		0.0	00.	7		-00	000	OOM

Team Statistics	Steelers	Bengals
First Downs	13	32
3rd-Down Eff. (Made/Att/Pct)	4/15/27%	8/16/50%
4th-Down Eff. (Made/Att/Pct)	0/0/0%	1/3/33%
Total Net Yards	267	432
Total Plays	61	94
Yards Per Play	4.4	4.6
Rushes/Net Yards	22/75	34/133
Net Passing	192	299
Pass Attempts/Completions	38/21	53/33
Had Intercepted	0	4
Sacked/Yards Lost	1/2	7/39
Punts/Average	8/48.5	3/52.7
Penalties/Yards	8/59	4/27
Fumbles/Lost	1/0	2/1
Possession Time	26:18	43:42

Evan McPherson

TOTAL

2-3

2-3

66.0

20G, 48G, 55LU, 53G

Chris Boswell

TOTAL

3-4 75.0

3-4 75.0 59G, 26G, 29WL

THE LAST TIME THE STEELERS/OPPONENT

Overtime Game Won

By Steelers - Pittsburgh 23, Cincinnati 20, 9/11/22 By Opponent - Chicago 23, Pittsburgh 17, 9/24/17

Home - Pittsburgh 16, Detroit 16, 11/14/21 Away - Pittsburgh 21, at Cleveland 21, 9/9/18

By Steelers - Pittsburgh 27, St. Louis 0, 12/24/11 By Opponent - Jacksonville 9, Pittsburgh 0, 9/18/06

Kickoff Returned for a TD

By Steelers – JuJu Smith Schuster (96 yards) vs. Cleveland, 12/31/17 By Opponent – Jacoby Jones (108 yards) vs. Baltimore, 11/2/14

Punt Returned for a TD

By Steelers - Diontae Johnson (85 yards) vs. Arizona, 12/8/19 By Opponent - Desmond King II vs. L.A. Chargers, 12/12/18

Intercepted Pass Returned for a TD

By Steelers - Minkah Fitzpatrick (31 yards) at Cincinnati, 9/11/22 By Opponent – Mike Hilton (24 yards) at Cincinnati, 11/28/21

Fumble Returned for a TD

By Steelers - Minkah Fitzpatrick (43 yards) vs. L.A. Rams, 11/10/19 By Opponent - Denzel Ward (0 yards) at Cleveland, 9/22/22

By Steelers - Miles Killebrew at L.A. Chargers, 11/21/21 By Opponent - Javorius Allen at Baltimore, 11/6/16

Blocked Punt for a TD

By Steelers – Ulysees Gilbert III (8 yards) at Buffalo, 9/12/21 By Opponent – Chris Moore (14 yards) at Baltimore, 11/6/16

Blocked Field Goal

By Steelers - Cam Heyward at Buffalo, 10/09/22 By Opponent – Justin Simmons at Denver, 11/25/18

Blocked Field Goal for a TD

By Steelers — Bob O'Neill (73 yards) vs. Chicago Cardinals, 10/13/57 By Opponent - Chris Moore (14 yards) at Baltimore, 11/6/16

By Steelers - Minkah Fitzpatrick at Cincinnati, 9/11/22 By Opponent - Tyrone Crawford at Dallas, 11/8/20



Minkah Fitzpatrick Intercepted Pass for a TD 10/7/18 vs. Atlanta

Safety Scored

By Steelers - vs. Denver (Sam Martin tackled in endzone by Derek Watt), 9/20/20

By Opponent — at Baltimore Rayens (Devlin Hodges called for intentional grounding in the endzone), 12/29/19

Two 100-Yard Rushers in Same Game

By Steelers - at Carolina (Le'Veon Bell 147, LeGarrette Blount 118),

By Opponent - None

200 Yards Rushing

By Steelers - Le'Veon Bell (236 yards) at Buffalo, 12/11/16 By Opponent - Dalvin Cook (205 yards) at Minnesota, 12/9/21

By Steelers – Ben Roethlisberger (308 yards) at Minnesota, 12/9/21 By Opponent – Joe Burrow (338 yards) at Cincinnati, 9/11/22

400 Yards Passing

By Steelers – Ben Roethlisberger (402 yards) at Denver, 11/25/18 By Opponent – Josh Allen (424 yards) at Buffalo, 10/09/22

500 Yards Passing

By Steelers – Ben Roethlisberger (506 yards) vs. Baltimore, 12/10/17 By Opponent - None

200 Yards Receiving

By Steelers - Markus Wheaton [201 yards] at Seattle, 11/29/15 By Opponent – A.J. Green (224 yards) at Cincinnati, 12/7/14

Four TD Passes

By Steelers – Ben Roethlisberger vs. Cincinnati, 11/15/20 By Opponent - Josh Allen at Buffalo, 10/09/22

Five TD Passes

By Steelers – Ben Roethlisberger vs. Carolina, 11/8/18 By Opponent - Russell Wilson at Seattle, 11/29/15

By Steelers - Ben Roethlisberger vs. Baltimore, 11/2/14 By Opponent – Patrick Mahomes vs. Kansas City, 9/16/18

Three TD Receptions

By Steelers - Chase Claypool vs. Philadelphia, 10/11/20 By Opponent - Doug Baldwin at Seattle, 11/29/15

Four TD Receptions

By Steelers - Roy Jefferson vs. Atlanta, 11/3/68 By Opponent - Don Beebe at Buffalo, 9/8/91

Three TDs Rushing

By Steelers - Le'Veon Bell at Buffalo, 12/11/16 By Opponent - Arlen Harris vs. St. Louis, 10/26/03

Four Field Goals

By Steelers - Chris Boswell vs. Cleveland, 1/3/22 By Opponent - Justin Tucker vs. Baltimore, 9/30/18

Five Field Goals

By Steelers – Chris Boswell at Cincinnati, 10/22/17 By Opponent - Matt Prater at Detroit, 10/29/17

THE LAST TIME THE STEELERS/OPPONENT

Six Field Goals

By Steelers - Chris Boswell at Cincinnati, 12/18/16 By Opponent - Todd Peterson vs. Seattle, 9/26/99

Three Interceptions

By Steelers - Darren Perry at Cleveland, 9/11/94 By Opponent – Dick Anderson (4) at Miami, 12/3/73

Four Interceptions

By Steelers - Jack Butler vs. Washington, 12/13/53 By Opponent – Dick Anderson at Miami, 12/3/73

Three Sacks

By Steelers - Alex Highsmith at Cincinnati, 9/11/22 By Opponent – Terrell Suggs at Baltimore, 9/11/11

Four Sacks

By Steelers - T.J. Watt vs. Cleveland, 1/3/22

By Opponent - Alfred Williams vs. Cincinnati, 10/16/94

By Steelers - Joe Greene at Houston, 12/10/72

By Opponent - None

Gained 500 Yards of Total Offense

By Steelers - 527 (75 rush, 452 pass) at Denver, 11/25/18

By Opponent - 552 (120 rush, 432 pass) at Buffalo, 10/09/22

Limited Team to Under 100 Yards of Total Offense

By Steelers - 98 (81 rush, 17 pass), 10/29/06 at Oakland

By Opponent - 53 (36 rush, 17 pass), 9/10/89 vs. Cleveland

Three Interceptions (TEAM)

By Steelers - at Arizona, 12/8/19

By Opponent – at Tennessee, 10/25/20

Four Interceptions (TEAM)

By Steelers – at Cincinnati, 9/11/22

By Opponent - vs. N.Y. Jets, 10/2/22

Five Interceptions (TEAM)

By Steelers: 12/5/93 vs. New England By Opponent: 10/8/17 vs. Jacksonville

Five Takeaways (TEAM)

By Steelers - (5) at Cincinnati (4 INT, 1 FUM), 9/11/22

By Opponent - (5) vs. Buffalo (4 INT, 1 FUM), 12/15/19

Six Takeaways (TEAM)

By Steelers - (7) at Tennessee (3 INT, 4 FUM), 9/19/10

By Opponent - (6) at Cleveland (4 INT, 2 FUM), 9/9/18

Two 100-Yard Receivers in Same Game

By Steelers – at New Orleans (Brown 185, Smith-Schuster 115),

By Opponent – at Buffalo (Davis 171, Diggs 102), 10/09/22

100 Yards Rushing

By Steelers - vs. N.Y. Jets (31-119), 10/2/22

By Opponent – at Miami (27-111), 10/23/22

200 Yards Rushing

By Steelers: at Buffalo (42-240), 12/11/16

By Opponent: at Baltimore (36-249), 1/9/22

100-Yard Rusher and 100-Yard Receiver

By Steelers - vs. Denver (Harris 122, Claypool 130), 11/28/19

By Opponent – at Cleveland (Chubb 113, Cooper 101), 9/22/22

100-Yard Rusher and Two 100-Yard Receivers

By Steelers – at Cincinnati (Conner 111, Smith-Schuster 111, Brown 105), 10/7/18

By Opponent – at New England (Ridley 115, Gronkowski 143, Dobson 130), 11/3/13

100-Yard Rusher, 300-Yard Passer and 100-Yard Receiver

By Steelers – at Cleveland (Conner 135, Roethlisberger 335, Smith-Schuster 119), 9/9/18

By Opponent – vs. Dallas (Elliott 114, Prescott 319, Bryant 116), 1/13/16

100-Yard Rusher, 300-Yard Passer and Two 100-Yard Receivers

By Steelers – at Cincinnati (Conner 111, Smith-Schuster 111, Brown 105, Roethlisberger 369), 10/14/18

By Opponent – at New England (Ridley 115, Brady 432, Gronkowski 143, Dobson 130), 11/3/13

100-Yard Rusher and 300-Yard Passer

By Steelers - vs. Indianapolis (D. Williams 134, Roethlisberger 364),

By Opponent – at New England (Ridley 115, Brady 432), 11/3/13

100-Yard Receiver and 300-Yard Passe

By Steelers – vs. Cincinnati (Harris 116, Roethlisberger 318), 9/26/21 By Opponent – at L.A. Chargers (Allen 112, Herbert 382), 11/21/21

Two 100-Yard Receivers and 300-Yard Passer

By Steelers - at New Orleans (Brown 185, Smith-Schuster 115, Roethlisberger 462), 12/23/18

By Opponent – at Buffalo (Davis 171, Diggs 102, Allen 424), 10/09/22

100-Yard Rusher, 100-Yard Receiver,

200-Yard Receiver and 400-Yard Passer

By Steelers: vs. Atlanta (Zereoue 123, Burress 253, Ward 139, Maddox 473), 11/10/02

By Opponent - None

100-Yard Rusher, Two 100-Yard Receivers and 400-Yard Passer

By Steelers: vs. Atlanta (Zereoue 123, Burress 253, Ward 139, Maddox 473), 11/10/02

By Opponent: at New England (Ridley 115, Gronkowski 143, Dobson 130, Brady 432), 11/3/13

Three 100-Yard Receivers and 300-Yard Passer

By Steelers: vs. Chicago Cardinals (Orr 205, McClairen 139, Tracy 106, Layne 409), 12/13/58

By Opponent – at St. Louis (D. Williams 114, Conrad 133, Smith 105, Hart 353), 11/10/68

Three Rushing Touchdowns

By Steelers – vs. Cleveland (Connor 1, Claypool 1, Snell 1), 10/18/20 By Opponent – at Cincinnati (Mixon 2, Burrow 1), 11/28/21

Four Rushing Touchdowns

By Steelers - Detroit (Bettis 3, Roethlisberger 1), 1/1/06

By Opponent – at San Diego (McGee 2, Anderson 1, Spencer 1), 12/8/85

THE LAST TIME THE STEELERS/OPPONENT.

Five Rushing Touchdowns

By Steelers – at Kansas City (Bettis 2, Stewart 2, Pegram 1), 11/3/96 By Opponent – at Cleveland (Hanulak 3, Morrison 1, Reynolds 1), 12/12/54

Three Touchdown Passes

By Steelers - at L.A. Chargers (Roethlisberger 3), 11/21/21 By Opponent – at L.A. Chargers (Herbert 3), 11/21/21

Four Touchdown Passes

By Steelers - vs. Cincinnati (Roethlisberger 4), 11/15/20 By Opponent – at Buffalo (Allen 4), 10/09/22

Five Touchdown Passes

By Steelers - vs. Carolina (Roethlisberger 5), 11/8/18 By Opponent – at Seattle (Wilson 5), 11/29/15

Six Touchdown Passes

By Steelers - vs. Baltimore (Roethlisberger 6), 11/2/14 By Opponent – vs. Kansas City (Mahomes 6), 9/16/18

By Steelers - at Jacksonville (6-40), 11/18/18 By Opponent – vs. Baltimore (6-34), 11/20/05

By Steelers - at Cincinnati (7-39), 9/11/22 By Opponent – at Cleveland (8-60), 12/20/09

Eight or more Sacks

By Steelers - vs. Cleveland (9-46), 1/3/22 By Opponent – at Cleveland (8-60), 12/20/09

Two Opponent Fumble Recoveries

By Steelers - vs. Cincinnati (Snell 1, Nelson 1), 11/15/20 By Opponent - at New Orleans (Okafor 1, Davis 1), 12/23/18

Three Opponent Fumble Recoveries

By Steelers – vs. Tennessee (Fitzpatrick 1, Watt 1, Haden 1), 12/19/21 By Opponent – at Cleveland (Schobert 2, Peppers 1), 9/9/18

Shutout on Road

By Steelers - at Cleveland (41-0), 12/24/05 By Opponent - at Baltimore (0-27), 11/26/06

Shutout at Home

By Steelers - vs. St. Louis (27-0), 12/24/11 By Opponent - vs. Baltimore (0-16), 9/3/00

Overtime Win away from Pittsburgh

By Steelers - at Cincinnati (23-20), 9/11/22 By Opponent - at Dallas (27-24), 12/16/12

Overtime Win in Pittsburgh

By Steelers - vs. Seattle (23-20), 10/17/21 By Opponent – vs. Baltimore (23-20), 10/1/15

By Steelers - vs. Atlanta (41-17), 10/17/18 By Opponent – at Cincinnati (41-10), 11/28/21

By Steelers - vs. Carolina (52-21), 11/8/18 By Opponent – at New England (55-31), 11/3/13

By Steelers - vs. New England (Trubisky - Johnson pass), 9/18/22 By Opponent – vs. Denver (Driskel-Fant pass), 9/20/20

Missed Point-After-Touchdown Attempt

By Steelers – vs. Chicago (Chris Boswell missed kick), 11/8/21 By Opponent – at Cleveland (Cade York hit right upright), 9/22/22