







# Steelers vs. Jets

Sunday, Oct. 1 1 p.m. ET Pittsburgh, PA Acrisure Stadium TABLE OF CONTENTS Steelers

# PITTSBURGH STEELERS COMMUNICATIONS

Burt Lauten - Senior Director of Communications Michael Bertsch - Communications Manager Angela Tegnelia - Communications Coordinator MacKaiya Cherry - Communications Assistant/Social Media Emily Mears - Communications Intern



# UPMC ROONEY SPORTS COMPLEX

SEASON

onent

incinnati v England

leveland

Jets

uffalo\*

1iami\*

npa Bay\*

hiladelphia\*

cinnati\*

tlanta\*

timoro\*

Wildcard Playoff Games

**Divisional Playoff Games** 

Conference Championships

Super Bowl LVII (Glendale, AZ)

ndianapolis

**BYE WEEK** v Orleans\*

#### PITTSBURGH STEELERS

3400 South Water Street • Pittsburgh, PA 15203 412-432-7820

> SCHEDULE (1-2) TV

# PITTSBURGH STEELERS GAME RELEASE WEEK 4

N.Y. JETS

Time/Result

W. 23-20 (ot)

L, 17-14

L, 29-17

1 p.m.

1 p.m.

1 p.m.

1 p.m.

1 p.m.

8:20 p.m.

8:15 p.m.

1 p.m.

1 p.m. 1 p.m. 8:15 p.m.

8:20 p.m.

	GAM	E INFORI	ΜA	TION		i	2022 REGU	ILAR
-11-	Sunday, October 2		1.	Acrisure Stadium		Day	Date	Орр
	1 p.m. ET			Pittsburgh, PA Capacity 68,400 // N	Jatural Grace	Sun.	Sept. 11	at Ciı
	CDC	_	-	. , ,		Sun.	Sept. 18	New
	CBS Locally KDKA-TV			Greg Gumbel (play- Adam Archuleta (ar		Thur.	Sept. 22	at Cle
	Locally Notal 11			AJ Ross (field report		Sun.	0ct. 2	N.Y.
	Steelers Radio Netwo	rk (48 affiliates	) E	Bill Hillgrove (play-	by-play)	Sun.	0ct. 9	at Bu
	102.5 WDVE-FM (Pitt		Craig Wolfley (analy	, , l	Sun.	Oct. 16	Tam	
	970 WBGG-AM (Pittsburgh)			Missi Matthews (sic Max Starks (sideline		Sun.	0ct. 23	at M
			•	,	Sun.	0ct. 30	at Ph	
		THE SER	IES			Sun.	Nov. 13	New
All-Tim	e Steelers lead, 20-	5 Last: St	eele	rs Loss, 16-10 (Dec.	. 22, 2019)	Sun.	Nov. 20	Cinc
Home	Steelers lead, 10-	Last: St	eele	rs Win, 31-13 (Oct.	9, 2016)	Mon.	Nov. 28	at In
Away	Steelers lead, 10-	Last: St	Sun.	Dec. 4	at At			
	7	THE COAC	HE	S		Sun.	Dec. 11	Balt
	Head Coach	At Franchis		Overall	vs. Opp	Sun.	Dec. 18	at Ca
Steeler			_	155-87-2 (16)	3-4	Sat.	Dec. 24	Las
<b>Steelers</b>   Mike Tomlin   155-87-2 (16)   155-87-2 (16)   3-4								_

5-15 (2)

412-432-7821

412-432-7822

412-432-7820

412-432-7893

lautenb@steelers.nfl.com

bertschm@steelers.nfl.com

tegneliaa@steelers.nfl.com

cherrym@steelers.nfl.com

mearse@steelers.nfl.com

412-432-7800 x6019

0-0

	Sun.	Dec. 11	Daitilliore"		ı p.m.							
	Sun.	Dec. 18	at Carolina*	•	1 p.m.							
	Sat.	Dec. 24	Las Vegas	<b>NETWONIC</b>	8:15 p.							
	Sun.	Jan. 1	at Baltimore*	•	1 p.m.							
	TBD	TBD	Cleveland*		TBD							
	**Times and TV network may change due to flexible scheduling											
$\dashv$	NOTE: All tin	nes are Eastern										
$\dashv$	Home game	s in <b>BOLD</b>										
-		3035 E	POSTSEASON	SCHEDUL	.E							
-	Day	Date	Game									
- 1												

Jan. 14-16

Jan. 22

Jan. 29

Feb. 12

WHAT'S INSIDE												
3	Covering The Steelers	49	How the Steelers Were Built	181	Opening Drives	201	Ind. GBG (Passing)					
4	Countdown To Kickoff	50-52	Depth Chart/Transactions	182-183	Drive Production/Opp. (GBG)	202	Ind. GBG (Rushing)					
5-8	N.Y. Jets Series History	53-166	Updated Player Bios	184-185	Scoring Drives/Opp.	203	Ind. GBG (Receiving)					
9	Steelers on Nine-Day Rest	167-169	Results/Individual Statistics	186-187	Longest Drives	204-205	Ind. GBG (Defense)					
9-17	Team Notes	170	Game-by-Game Starters	188-189	Red-Zone Efficiency	206	Ind. GBG (Fumble Returns)					
18	Mike Tomlin's Record When	171	Participation	190	Yards Gained by Down	207	Ind. GBG (Int. Returns)					
19-22	Mike Tomlin Notes	172-173	Individual Game Highs	191	Third Down Efficiency/Opp.	208	Ind. GBG (Special Teams)					
22-27	Offense Notes	174	Big Yardage Games	192	Fourth Down Efficiency/Opp.	209	Ind. GBG (Punting)					
27-39	Defense Notes	175	Big Pass Plays (20+)	193	Defensive Summaries	210	Ind. GBG (Field Goals)					
39-42	Special Teams Notes	176	Big Run Plays (10+)	194	Defensive Stats (GBG)	211	Ind. GBG (Kickoff Returns)					
43	NFL Standings	177-178	Big Plays/Opp. (GBG)	195-196	Team Rankings	212	Ind. GBG (Punt Returns)					
44	Steelers Record When	179	Big Returns/Opp. Big Returns	197-198	Offense/Defense (GBG)	213-215	Game Summaries					
45-48	Roster Information	180	Drive Charts	199-200	Turnover Chart	216-218	The Last Time					

Sat.-Mon.

Sun.

Sun.

Sun.

Robert Saleh

lets

Senior Director of

Communications

Communications

Communications

Communications

Communications

Intern

Assistant/Social Media

Coordinator

Manager

5-15 (2)

Burt Lauten

Michael Bertsch

Angela Tegnelia

MacKaiya Cherry

**Emily Mears** 

COMMUNICATIONS STAFF

COVERING THE STEELERS

#### **WEEKLY MEDIA SCHEDULE**

 The Steelers will make head coach Mike Tomlin available for a press conference at Noon on Tuesday, Sept. 27. Tomlin will be available in the new media work room at the UPMC Rooney Sports Complex.

### Tuesday, Sept. 27

- Mike Tomlin press conference: Noon
- · No player availability: day off

#### Wednesday, Sept. 28

- Pre-practice open locker room: 10:45 11 a.m.
- Practice: 12:15 2:15 p.m.
- Mike Tomlin available upon request after practice on the field
- Post-practice open locker room: 2:15 2:45 p.m.

#### Thursday, Sept. 29

- Pre-practice open locker room: 10:45 11 a.m.
- Matt Canada, Teryl Austin available after walk thru on the field: approx. 11:45 a.m. ET
- Practice: 12:15 2:15 p.m.
- Post-practice open locker room: 2:15 2:45 p.m.

#### Friday, Sept. 30

- Practice: 10:30 a.m. 12:30 p.m.
- · Mike Tomlin available upon request after practice on the field
- Post-practice open locker room: 12:30 1:15 p.m.

#### Saturday, Oct. 1

· No media availability: day before game

### Sunday, Oct. 2

• Pittsburgh Steelers vs. N.Y. Jets: 1 p.m. (CBS, locally KDKA-TV)

\*Schedule subject to change

#### PITTSBURGH STEELERS ON OMG

- The Steelers media website is www.NFLOMG.com. Please follow the link and click on the Steelers logo to access the team's page.
- For general access to the NFL OMG site, use the following user name (steelersmedia) and password (steelersmedia).
- For customized access to the NFL OMG site, please email Michael Bertsch at BertschM@steelers.nfl.com, Angela Tegnelia at TegneliaA@steelers.nfl.com and/or Emily Mears at MearsE@steelers.nfl.com. An account will be setup that utilizes your email address as your username and "SteelersMedia" as your password.
- The Steelers interactive site will contain the complete 2022 Media Guide, all
  weekly game releases, player bios and rosters, Steelers staff information and
  bios, weekly flip cards, a game tracker, all Steelers team and individual records
  and statistics, Steelers historical information, daily press releases and transcripts
  and much more.
- The game releases and media guide are updated weekly during the season and available in a PDF format. Team notes, player bios, team and individual records, miscellaneous stats and game summaries are updated following each game and posted on the site.
- On gamedays, the site will host live statistics, updated player notes, postgame quotes and more. It is an easy-to use, one-stop shop for all media needs and information regarding the Steelers.
- Starting in 2022, the Steelers Communications department will accept credential
  requests through https://www.nflomg.com/members/main/credentialing for
  all home games. The credential site will be available 24 hours a day, seven days a
  week. The site serves as the team's only media credentialing system. A credential
  must be requested by an editor through the website in order to cover Steelers'
  home games. Emailed requests will not be accepted.

# STEELERS RADIO COVERAGE

Steelers

For the 24th consecutive year, WDVE-FM (102.5) and WBGG-AM (970) are carrying all Steelers games.

Additionally, Steelers games can be heard on a 48-station network spanning Pennsylvania, West Virginia, Ohio, Maryland, New York and South Carolina. All Steelers games will be broadcast in both English and Spanish on Steelers.com.

For the 29th straight season, Bill Hillgrove serves as the "Voice of the Steelers" and handles play-by-play duties for the broadcast. Joining Hillgrove for his 21st season is former Steelers offensive lineman Craig Wolfley, who provides analysis. In her fourth year, Missi Matthews will be on the sideline throughout the regular season. Former Steelers offensive lineman Max Starks will provide sideline analysis.

Fans in Mexico can also listen to Steelers broadcasts on Grupo Imagen and games are heard on www.steelers.com/espanol. Stations on the Steelers Radio Network include:

#### **FLAGSHIP STATIONS**

WDVE-FM (102.5), WBGG-AM (970)

#### AFFILIATES

#### PENNSYLVANIA

Altoona-WVAM (1430) Altoona-WRKY (104.9)

Beaver Falls-WBVP (1230)

Beaver Falls-WMBA (1460)

Bedford-WBVE (107.5)

Butler-WISR (680)

Chambersburg-WCHA (800) Clarendon-WKNB (104.3)

Clarion-WCCR (92.7)

Cooperstown-WUUZ (107.7)

DuBois-WIFT (102.1)

DuBois-WKFT (101.3)

Erie-WRKT (104.9) Johnstown-WNTJ (1490)

Johnstown-WRKW (99.1)

Latrobe-WCNS (1480)

Milton-WVLY (100.9) Saegertown-WUZZ (94.3)

Somerset-WNTI (990)

Starview-WONN (92.7)

State College-WQWK (1450)

Uniontown-WMBS (590)

Washington-WJPA (1450)

Williamsport-WCXR (99.3)

Williamsport-WZXR (103.7)

# MARYLAND

Cumberland-WRQE (106.1) Hagerstown-WHAG (1410)

#### OHIO

Fremont-WOHF (92.1) Marietta-WJAW (630) Youngstown-WNIO (1390)

#### VIRGINIA

Vienna-WDMX (100.1)

# **WEST VIRGINIA**

Fairmont-WRLF (94.3)
Fairmont-WMMN (920)
New Martinsville-WXCR (92.3)

#### NFLCOMMUNICATIONS.COM

 Journalists worldwide have access to the dedicated media website featuring news from the NFL and its teams. Daily releases, statistics, domestic and international NFL updates and other information about the NFL are available.

# OFFICIAL STEELERS WEBSITE

 Media and fans can read about the latest Steelers news on the official Steelers website. The site, www.steelers.com, features breaking news statistics, player biographies and much more.

#### STEELERS NATION HD RADIO

- Steelers Nation Radio is a 24-hour/day HD radio station dedicated specifically to the Pittsburgh Steelers. It can be heard on www.steelers.com, the official Steelers app or the iheart app on your smartphone, and at 102.5 WDVE HD2.
- A daily schedule of what is on Steelers Nation HD Radio is available at www. facebook.com/steelersnationradio.

# @STEELERSPRDEPT

The Steelers Communications Department has created a Twitter account for media to follow for news and information. The department's Twitter account is the primary platform for how the team disseminates news and information including press releases, media advisories, practice and media availability times and more.

UU	ON LDO MIN TO KICKOLL		atguera
	COUNTDOWN TO KICKOFF		COUNTDOWN TO KICKOFF
	The Steelers have either led the NFL or tied for the League lead in sacks		K Chris Boswell has registered 10 career game-winning field goals
1989	dating back to the start of every season since 1989.	10	(last five min. of the fourth quarter or overtimes), which ranks second
1.000	RB <b>Najee Harris'</b> 1,667 yards from scrimmage in 2021 were the most by		in franchise history.
1,667	a rookie running back in franchise history.		Pittsburgh registered nine TFL at Cincinnati in Week 1. The nine TFL
	RB Najee Harris opened his NFL career with 430 scrimmage touches	9	are tied for the third-most by the franchise in a season opener since
430	(347 rushes and 83 receptions) without a fumble, which was the	3	2003. The Steelers registered 11 in 2020 (at N.Y. Giants), 10 in 2018 (at
430	seventh-most scrimmage touches (sixth among running backs) without		Cleveland) and nine in 2008 (vs. Houston).
	a fumble to open a career in NFL history.		The Steelers have won eight games when trailing at the end of the third
0.45	RB Najee Harris has 347 career rushes without a fumble, which is the	8	quarter since the start of 2020, which is the most in the NFL. Pittsburgh's
347	sixth-most rushes (fifth among running backs) without a fumble to		.405 winning percentage when trailing at the end of the third quarter is the highest in the NFL (min. 10 games) since the start of 2020.
	open a career in NFL history.		TE <b>Pat Freiermuth's</b> eight TD receptions are tied for the fifth-most
	Pittsburgh has allowed 300 or more passing yards in a game just four times since the start of the 2019 season, which is the fewest in the NFL	8	among tight ends since the start of the 2021 season.
300+	over the span. The teams to throw for 300 yards against the Steelers		DT <b>Cameron Heyward</b> has registered at least 7.0 sacks in a season
300	over their last 51 games, include include L.A. Chargers (2021), Las Vegas	7.0+	six different times in his career, which is tied for the eighth-most by a
	Raiders (2021), New England (2019) and L.A. Chargers (2019).		defensive tackle since 1982.
	WR <b>Diontae Johnson</b> has now played in 50 career games for the Steel-		Pittsburgh has won seven games when trailing at halftime since the
275	ers. He has registered 275 catches for 2,960 yards and 20 TDs. His 275	7	start of the 2020 season, which is the second-most in the NFL over the
613	receptions are the most by a player in franchise history over their first		span.
	50 career games played.	_	Pittsburgh forced five turnovers at Cincinnati in Week 1, which is the
275	WR <b>Diontae Johnson's</b> 275 receptions are the 10th-most by a player in	5	most forced by the Steelers since Sept. 22, 2019 at San Francisco. The
	NFL history over their first 50 career games played.		five takeaways are tied for the most by the franchise in a season opener.
	Baltimore QB Tyler Huntley threw for just 141 yards in Week 18 of 2021.		Pittsburgh led the NFL with 55.0 sacks in 2021. The Steelers have led the League in sacks in each of the last five seasons (2017-21). The Steelers
500+	Pittsburgh has limited 25 opponents to 200 passing yards or less in the regular season since the start of the 2019 campaign, which is tied for the	5	are the first team in NFL history to lead the NFL in sacks in four straight
	fourth-most in the NFL over the span.		seasons, let alone five.
	Pittsburgh has scored 183 points in the fourth quarter since the start of		WR <b>Diontae Johnson</b> has recorded five or more catches in 15 straight
100	the 2021 season, which is the third-most in the NFL. The Steelers owns	5+	games, which is the longest active streak in the NFL. His streak of 15 con-
183	a 55-point scoring margin (183-128) in the fourth quarter since the start	3+	secutive games with five or more catches is the second-longest streak
	of the 2021 season, which is the fifth-best in the NFL.		in franchise history.
93	Pittsburgh has registered 93 takeaways in the regular season since the		QB <b>Mitch Trubisky</b> is 30-23 (.566) in his career as a starter, including
33	start of the 2019 campaign, which is the most in the NFL in that span.	0.001	26-15 (.634) since the start of the 2018 season only five quarterbacks
74	RB <b>Najee Harris'</b> 74 receptions in 2021 were the most by a rookie in	6TH	with 40 or more starts have a higher win percentage than Trubisky over
	franchise history.		that span Patrick Mahomes (.785), Lamar Jackson (.750), Tom Brady
69.0	DT Cameron Heyward's 69.0 career sacks are the most by a Steelers		(.721), Aaron Rodgers (.709) and Josh Allen (.651).  LB <b>Alex Highsmith</b> leads the NFL in sacks with 4.5, which are the
05.0	defensive lineman since 1982, third-most by an active defensive tackle, lifth-most in franchise history and fourth-most by a Steeler since 1982.	4.5	second-most through three games in franchise history.
	TE <b>Pat Freiermuth's</b> 60 receptions in 2021 were the most by a rookie		DT <b>Cameron Heyward</b> was selected as a defensive captain for the
60	tight end in franchise history and fifth-most by a rookie tight end in NFL		eighth consecutive year (2015-22). Only four players in franchise history
	history.	4	have been selected captain more than Heyward Ben Roethlisberger
	Pittsburgh has played 30 games on franchise history on nine days rest,		(13), Sam Davis (11), Andy Russell (10) and Mike Webster (nine).
20-10	which is the fourth-most in the NFL. The Steelers are 20-10 (.667) in		Pittsburgh picked off Cincinnati QB Joe Burrow four times in Week 1.
חבוח	franchise history on nine days rest, which is the highest in League	4	The four interceptions are tied for the second-most by the franchise in a
	history.	1	season opener. The Steelers registered five in 1992 (at Houston Oilers)
	K <b>Chris Boswell</b> has made 19 of 24 field goal attempts (79.2%) in his		and 1980 (vs. Houston Oilers).
19	NFL career from 50 yards or further. His 19 field goals made from 50+	4711	S Minkah Fitzpatrick became the fourth player in NFL history with an
	yards are the most in franchise history. He ranks second in 50-yard field	4TH	interception return for TD in four of his first five seasons, joining Nate Clements, Pro Football Hall of Famer Ken Houston and Deion Jones.
	goal percentage among all NFL kickers in the Super Bowl era.		With the 29-27 victory over Chicago in Week 9 of 2021, head coach <b>Mike</b>
18	S Minkah Fitzpatrick's 18 takeaways (13 interceptions, five fumble recoveries) are tied for the second-most in the NFL since the start of the		<b>Tomlin</b> became the 20th head coach in NFL history to reach 150 career
10	2019 season.	4TH	wins. He reached the 150-win plateau in the fourth-fewest games (232
	Pittsburgh's 16 victories in one-score games are the most in the NFL		games) in League history.
10	since the start of the 2020 season. The Steelers' .750 (16-5-1) winning	200	S Minkah Fitzpatrick's five defensive TDs rank tied for third in the NFL
16	percentage in one-score games also is the highest in the NFL (min. 14	3RD	among active players.
	games) since the start of the 2020 season.		Since joining the Steelers in 2015, K <b>Chris Boswell</b> is 188-of-214 field
12	K Chris Boswell has made 12 of 15 career field goals (80.0%) in the	SND	goal attempts (87.9%). He ranks tied for second in field goal percentage
1E	final two minutes of regulation and overtime.		among all NFL kickers with at least 200 field goal attempts since 2015.
	QB <b>Mitch Trubisky</b> is the 10th quarterback to pick up a victory in their		LB <b>T.J. Watt</b> registered six tackles (all solo), three for loss, two passes
10	first career start with the franchise. He joins Devlin Hodges (2019),	1ST	defensed, one interception, one quarterback hit and 1.0 sack at
10	Charlie Batch (2005), Ben Roethlisger (2004), Steve Bono (1987), Mike		Cincinnati in Week 1. He is the first player since 1982 with 70.0 or more sacks and five or more interceptions in his first six NFL seasons.
	Kruczek (1976), Bobby Layne (1958), Earl Morrall (1957), Jack Scarbath	$\vdash$	LB <b>T.J. Watt</b> has missed six games in his career due to injury. The
	(1956) and Ted Marchibroda (1956).  The Steelers have won four games when trailing at halftime by 10+	0	Steelers have lost all six of those games. Pittsburgh is 52-24 (.684) when
10+	points since the start of the 2020 season, which is the most in the NFL.		Watt plays since entering the League in 2017.
	points since the start of the 2020 season, which is the most in the NFL.		Truck plays since entering the League III 2017.

**Steelers** 

SERIES HISTORY Steelers

#### STEELERS-JETS SERIES HISTORY

- Sunday's game will mark the 27th overall and 25th regular-season meeting between the Steelers and Jets.
- Pittsburgh owns a 14-game advantage in the overall series (20-6) and a 12game lead in the regular-season series (18-6).
- Sunday's game will be the 10th regular-season meeting between the two teams in Pittsburgh where the Steelers lead the series, 8-1 (.889).
- Pittsburgh has also captured both playoff meetings with the Jets in Pittsburgh.
- Pittsburgh's .889 home regular-season winning percentage against the Jets is tied for the fourth-highest at home against any League opponent (minimum of nine meetings) in League history.
- Pittsburgh's .909 home overall winning percentage against the Jets is the fourthhighest at home against any League opponent (minimum of 10 meetings) in League history.
- · Pittsburgh's .750 winning percentage against the Jets is tied for the highest against any League opponent (minimum of 20 meetings) in franchise history. Pittsburgh has an .750 winning percentage (27-9) against the Indianapolis Colts.
- The Jets .250 winning percentage against the Steelers is the worst against any League opponent (minimum 15 games) in their franchise history.
- The Steelers and New York have met six times in the month of October. Pittsburgh has captured five of those meetings (5-1), including three at home (3-1).

#### INSIDE THE SERIES

CATEGORY	RECORD
Series History	Started in 1970
Overall	Steelers lead, 20-6
In Pittsburgh	Steelers lead, 10-1
At New York	Steelers lead, 10-5
Neutral	n/a
Overall Regular Season	Steelers lead 18-6
In Pittsburgh	Steelers lead, 8-1
At New York	Steelers lead, 10-5
Neutral	n/a
Streak	Jets won the last meeting
Last Regular-Season Game	L, 16-10 (Dec. 29, 2019 in New York)
Postseason Series	Steelers lead, 2-0
In Pittsburgh	Steelers lead, 2-0
At New York	n/a
Last Postseason Game	W, 24-19 (Jan. 23, 2010 in Pittsburgh)

#### 2022 STATS COMPARISON

	STEELERS	JETS
Total Games	3	3
Total Drives	35	35
Total Drives per Game	11.7	11.7
First downs	49	63
Rushing 1st downs	18	10
Passing 1st downs	29	47
1st downs from penalties	2	6
3rd down eff. (Made-Att-Pct)	13-39-33%	17-47-36%
4th down eff. (Made-Att-Pct)	0-0-0%	4-8-50%
Total Net Yards	818	1,110
Avg. Yards per Game	272.7	370.0
Total Plays	174	222
Yards per play	4.7	5.0
Net Yards Rushing	270	252
Rush Attempts	66	57
Yards per rush	4.09	4.42
Net Yards Passing	548	858
Sacks-Yards lost	5-21	9-60
Gross Yards	569	918
Comp-Att-Pct	62-103-60%	92-156-59%
Yards per pass	5.32	5.50
Interceptions thrown	1	3
Punts (Num-Yds)	17-806	13-588
Punts blocked	0	0
Net Punting Avg Yds	43.9	40.9
Gross Punting Avg Yds	47.4	45.2

	STEELERS	JETS
Total Return Yds (no Kickoffs)	64	70
Punt Returns (Num-Yds)	2-20	4-56
Kickoff Returns (Num-Yds)	2-19	6-143
Int. Returns (Num-Yds)	5-44	2-14
Penalties-Yards	16-104	18-193
Turnovers	3	7
Fumbles lost	2	4
Interceptions thrown	1	3
Total Net Yards	818	1,110
Touchdowns	5	5
Rushing	2	0
Passing	2	5
Interceptions	1	0
Kickoff Returns	0	0
Fumble Returns	0	0
Punt Returns	0	0
Defensive/Special Teams TDs	1	0
Extra Points (Made-Att)	5-5	4-5
Kicking (Made-Att)	4-4	4-5
2Pt Conversions (Made-Att)	1-1	0-0
Safeties	0	0
Kickoffs (Num-EZ-TB)	13-10-7	13-11-9
Field Goals (Made-Att)	6-8	6-7
FGs Blocked - PATs Blocked	0-0	0-0
Goal to Go (Made-Att-Pct)	3-4-75%	3-4-75%
Red Zone (Made-Att-Pct)	4-7-57%	4-8-50%

ALL-TIME SERIES RESULTS													
	Steelers lead series, 20-6-0 (H: 10-1, A: 10-5)												
Date	Site	Week	Game #	Day	Result								
2019-12-29	Α	16	15	Sun	L, 16-10								
2016-10-09	Н	5	5	Sun	W, 31-13								
2014-11-09	Α	10	10	Sun	L, 20-13								
2013-10-13	A	6	5	Sun	W, 19-6								
2012-09-16	Н	2	2	Sun	W, 27-10								
2011-01-23	Н	20	18	Sun	W, 24-19								
2010-12-19	Н	15	14	Sun	L, 22-17								
2007-11-18	Α	11	10	Sun	L, 19-16 (ot)								
2005-01-15	Н	19	17	Sat	W, 20-17 (ot)								
2004-12-12	Н	14	13	Sun	W, 17-6								
2003-12-14	Α	15	14	Sun	L, 6-0								
2001-12-09	Н	13	12	Sun	W, 18-7								
2000-10-08	Α	6	5	Sun	W, 20-3								
1992-09-13	Н	2	2	Sun	W, 27-10								
1990-11-25	Α	12	11	Sun	W, 24-7								
1989-12-10	Α	14	14	Sun	W, 13-0								
1988-10-30	Α	9	9	Sun	L, 24-20								
1986-12-13	Α	15	15	Sat	W, 45-24								
1984-09-06	Α	2	2	Thu	W, 23-17								
1983-12-10	Α	15	15	Sat	W, 34-7								
1981-09-20	Н	3	3	Sun	W, 38-10								
1978-10-01	A	5	5	Sun	W, 28-17								
1977-11-27	A	11	11	Sun	W, 23-20								
1975-11-30	A	11	11	Sun	W, 20-7								
1973-10-21	Н	6	6	Sun	W, 26-14								
1970-11-08	Н	8	8	Sun	W, 21-17								
Indicates play	Indicates playoff game												

	STEELERS VS.	JETS SUPER	RLATI	VES	
		ssing Yards			
	Name	Date	Site	Wk	Result
380	Ben Roethlisberger	10/09/2016	Н	5	W, 31-13
343	Ben Roethlisberger	11/09/2014	Α	10	L, 13-20
275	Ben Roethlisberger	09/16/2012	Н	2	W, 27-10
	Pass	Completions			
34	Ben Roethlisberger	10/09/2016	Н	5	W, 31-13
30	Ben Roethlisberger	11/09/2014	Α	10	L, 13-20
24	Ben Roethlisberger	09/16/2012	Н	2	W, 27-10
	Pas	s Attempts			
47	Ben Roethlisberger	10/09/2016	Н	5	W, 31-13
44	Ben Roethlisberger	12/19/2010	Н	15	L, 17-22
43	Ben Roethlisberger	11/09/2014	Α	10	L, 13-20
	Passin	g Touchdowns			
4	Ben Roethlisberger	10/09/2016	Н	5	W, 31-13
3	Terry Bradshaw	10/01/1978	Α	5	W, 28-17
2	Eight games				
	Last: Ben Roethlisberger	09/16/2012	Н	2	W, 27-10
	L	ong Pass			
80	Ben Roethlisberger	11/09/2014	Α	10	L, 13-20
72	Ben Roethlisberger	10/09/2016	Н	5	W, 31-13
55	Ben Roethlisberger	10/13/2013	Α	6	W, 19-6
	Completion Perce	ntage (min. 14	4 pass	att.)	
77.4	Ben Roethlisberger	09/16/2012	Н	2	W, 27-10
76.7	Ben Roethlisberger	10/13/2013	Α	6	W, 19-6
75.0	Bubby Brister	11/25/1990	Α	12	W, 24-7
	Passer Ratin	g (min. 14 pas	s att.)		
125.1	Ben Roethlisberger	09/16/2012	Н	2	W, 27-1
124.4	Ben Roethlisberger	10/09/2016	Н	5	W, 31-1
113.8	Ben Roethlisberger	10/13/2013	Α	6	W, 19-6
	Rus	hing Yards			
190	Barry Foster	09/13/1992	Н	2	W, 27-10
121	Rashard Mendenhall	01/23/2011	Н	LC	W, 24-19
107	Jerome Bettis	10/09/2000	Α	6	W, 20-3
	Rushi	ng Attempts			
33	Barry Foster	09/13/1992	Н	2	W, 27-10
27	Jerome Bettis	01/15/2005	Н	DIV	W, 20-17
	Rashard Mendenhall	01/23/2011	Н	LC	W, 24-19
	Rushin	g Touchdowns			,
2	Frank Pollard	09/20/1981	Н	3	W, 38-10
	Walter Abercrombie	12/13/1986	Α	15	W, 45-24
	Barry Foster	09/13/1992	Н	2	W, 27-10
	L	ong Rush			
35	Rashard Mendenhall	01/23/2011	Н	LC	W, 24-19
22	Chris Fuamatu-Ma'afala	10/08/2000	Α	6	W, 20-3
	Willie Parker	12/19/2010	Н	15	L, 17-22
	Re	eceptions			
10	Hines Ward	12/09/2001	Н	13	W, 18-7
	Hines Ward	01/15/2005	Н	DIV	W, 20-1
9	Antonio Brown	10/13/2013	Α	6	W, 19-6
	Antonio Brown	10/09/2016	Н	5	W, 31-13
	Le'Veon Bell	10/09/2016	Н	5	W, 31-13
		eiving Yards	···	1-	1.,511.
146	Jeff Graham	09/13/1992	Н	2	W, 27-10
	Martavis Bryant	11/09/2014	A	10	L, 13-20
143					

	STEELERS VS	. JETS SUPER	RLAT	TVE5	
	Recei	ving Touchdown	s		
2	Lynn Swann	10/01/1978	Α	5	W, 28-17
	Calvin Sweeney	12/10/1983	Α	15	W, 34-7
	Sammie Coates	10/09/2016	Н	5	W, 31-13
	Lo	ng Reception			
80	Martavis Bryant	11/09/2014	Α	10	L, 13-20
72	Sammie Coates	10/09/2016	Н	5	W, 31-13
55	Emmnauel Sanders	10/13/2013	Α	6	W, 19-6
	Scr	immage Yards			
190	Barry Foster	09/13/1992	Н	2	W, 27-10
154	Le'Veon Bell	10/09/2016	Н	5	W, 31-13
153	Rashard Mendenhall	01/23/2011	Н	LC	W, 24-19
		Tackles			
13	Lawrence Timmons	12/19/2010	Н	15	L, 17-22
12	Lawrence Timmons	11/09/2014	Α	10	L, 13-20
	Levon Kirkland	10/08/2000	Α	6	W, 20-3
		Sacks	-		, ,
2.0	Tim Johnson	10/30/1988	A	9	L, 20-24
1.5	Jason Worilds	11/09/2014	Α	10	L, 13-20
		nterceptions	1	1	1 - 7 - 1 - 1
2	Six games		Т	Т	
	Last: D.J. Johnson	09/13/1992	Н	2	W, 27-10
		oints Scored	1	1-	11,2,10
45	12/13/1986	omes stored	A	15	W, 45-24
38	09/20/1981		Н	3	W, 38-10
34	12/10/1983		A	15	W, 34-7
J.		st Points Scored	1	113	11,517
0	12/14/2003	st i omts storeu	A	15	L, 0-6
10	12/22/2019		A	16	L, 10-16
13	12/10/1989		A	14	W, 13-0
15	11/09/2014		A	10	L, 13-20
		Points Allowed	ΙΛ.	110	L, 13-20
24	12/13/1986	r ollits Allowed	A	15	W, 45-24
24	10/30/1988		A	9	L, 22-24
22			Н	15	
22	12/19/2010	st Points Allowe	1	15	L, 17-22
^	T	St Points Allowed	_	14	W 12.0
0	12/10/1989		A		W, 13-0 W, 20-3
6	10/08/2000		A	15	W, 20-3 L, 0-6
U	12/14/2003		H		
	12/12/2004		_	14	W, 17-6
	10/13/2013	unin of Victoria	Α	6	W, 19-6
20	1	rgin of Victory	l p	2	W 20 11
28 27	09/20/1981		Н	3	W, 38-10
	12/10/1983		A	15	W, 34-7
21	12/13/1986		Α	15	W, 45-24
_	1	rgin of Defeat		140	1. 42
7	11/09/2014		A	10	L, 13-20
6	12/14/2003		Α	15	L, 0-6
	12/22/2019		l A	16	L, 10-16



# 2019 WEEK 16

Pittsburgh Steelers 10, New York Jets 16 78,523 
MetLife Stadium Dec 22, 2019



Pittsburgh Steelers ..... 0 10 0 New York Jets ...... 7 16 3 3

									SCORI	NG DRIVES							
TEAM	QTR	TIME	SCC	RING I	PLAY					_						PIT	NYJ
Jets	1	10:27	Ro.	Anderson 23 yd. pass from S.Darnold (S.Ficken kick) (11-75, 4:33)								0	7				
Jets	2	14:15	S.Fi	icken 54 yd. Field Goal (7-23, 2:37)								0	10				
Steelers	2	01:18	C.B	oswell	49 yd.	Field	Goal	(10-5	5, 2:24)							3	10
Steelers	2	00:09	D.Jo	ohnson	29 yd	. pass	fron	M.Ru	ıdolph (	C.Boswell kick) (3-41, 0:24)						10	10
Jets	3	06:30	S.Fi	icken 3	7 yd. F	ield (	Goal (	10-62	, 5:09)							10	13
Jets	4	03:11	S.Fi	icken 4	2 yd. F	ield (	Goal (	9-54,	5:27)							10	16
		PITTSB	URG	H STEI	ELERS						NEV	V YO	RK JET	S			
PASSING		ATT	СР	YDS	SK/YD	TD	LG	INT	RTG	PASSING	ATT	СР	YDS	SK/YD	TD	LG IN	T RTO
Mason Rudo	lph	20	14	129	1/9	1	29t	0	104.0	Sam Darnold	26	16	183	2/9	1	32 (	95.5
Devlin Hodge	es	17	11	84	3/19	0	18	2	37.0	TOTAL	26	16	183	2/9	1	32	95.5
TOTAL		37	25	213	4/28	1	29T	2	68.9								
RUSHING			ATT	YI	os	AVO	à	LG	TD	RUSHING		ATT	YD	S	AVG	LG	TI
James Conne	er		6	:	32	5.3	3	15	0	Le'Veon Bell		25	7	2	2.9	11	
Kerrith Whyte	e Jr.		6		22	3.7	7	7	0	Ty Montgomery		2		7	3.5	7	
Benny Snell .	Jr.		7		14	2.0	)	6	0	Sam Darnold		4		3	0.8	4	
Jaylen Samu	els		3		7	2.3	3	6	0	Bilal Powell		1		3	3.0	3	
Mason Rudo	lph		2		0	0.0	)	5	0	TOTAL		32	8	5	2.7	11	
Devlin Hodge	es		1		0	0.0	)	0	0								
TOTAL			25		75	3.0	)	15	0								
RECEIVING			NO	YD	S	AVG		LG	TD	RECEIVING	1	OV	YDS		AVG	LG	TI
Diontae John	ison		8	8	1	10.1		29t	1	Jamison Crowder		4	60	1	5.0	20	(
James Wash	ington		5	4	1	8.2		13	0	Le'Veon Bell		4	21		5.3	12	(
Jaylen Samu	els		4	3	2	8.0		27	0	Vyncint Smith		3	32	1	.0.7	14	(
Vance McDo	nald		3		9	3.0		9	0	Robby Anderson		2	32	1	.6.0	23t	
JuJu Smith-S	chuster		2	2	2	11.0		14	0	Trevon Wesco		1	32	3	32.0	32	(
Deon Cain			2	1	-	5.0		6	0	Bilal Powell		1	5		5.0	5	(
Nick Vannett			1	1		18.0		18	0	Ty Montgomery		1	1		1.0	1	(
TOTAL			25	21	3	8.5		29T	1	TOTAL	:	16	183	1	L1.4	32	:
TOP DEFENS	E	TO		SOLO	AS1		CK	YDS		TOP DEFENSE	TO		SOLO	AST	SCI		
Mark Barron			8	5	3		0.0	0.0		James Burgess		9	4	5	0.0	0.0	
Mike Hilton			8	5	3		0.0	0.0		Jamal Adams		8	6	2	0.0		
Bud Dupree			6	2	4	1	1.0	1.0	0	Arthur Maulet		8	4	4	0.0	0.0	) (
FIELD GOALS	;		FGM	I/FGA	Р	ERCE	NT	R	ESULTS	FIELD GOALS	F	GM/	FGA	PERC	ENT	F	RESULT
Chris Boswel	I			1-1		100	0.0		(49)	Sam Ficken			3-3	10	0.0	(54,	37, 42
TOTAL				1-1		100	0.0			TOTAL			3-3	10	0.00		

Team Statistics	Steelers	Jets
First Downs	16	14
3rd-Down Eff. (Made/Att/Pct)	3/14/21%	4/15/27%
4th-Down Eff. (Made/Att/Pct)	0/1/0%	1/1/100%
Total Net Yards	260	259
Total Plays	66	60
Yards Per Play	3.9	4.3
Rushes/Net Yards	25/75	32/85
Net Passing	185	174
Pass Attempts/Completions	37/25	26/16
Had Intercepted	2	0
Sacked/Yards Lost	4/28	2/9
Punts/Average	7/39.9	6/45.8
Penalties/Yards	4/34	3/30
Fumbles/Lost	2/0	3/1
Possession Time	31:32	28:28

#### STEELERS ON NINE-DAY REST (20-10) Home: 11-7 • Away: 9-3 Date Opponent Site Wk Result 12/29/2021 Tennessee Titans Н 15 W. 19-13 12/02/2020 Baltimore Ravens Н 12 W, 19-14 Cincinnati Bengals 11/24/2019 Α 12 W. 16-10 11/18/2018 Jacksonville Jaguars Α 11 W, 20-16 11/26/2017 Green Bay Packers Н 12 W. 31-28 12/04/2016 N.Y. Giants Н 13 W. 24-14 09/20/2015 San Francisco 49ers Н 2 W. 43-18 09/21/2014 Carolina Panthers Α 3 W. 37-19 12/08/2013 Miami Dolphins Н 14 L. 28-34 10/21/2012 Cincinnati Bengals 7 W. 24-17 Α 01/02/2011 Cleveland Browns Α 17 W. 41-9 12/20/2009 Green Bay Packers Н 15 W. 37-36 09/20/2009 Chicago Bears Α 2 L. 14-17 11/30/2008 **New England Patriots** Α 13 W. 33-10 L. 21-27 12/30/2007 Baltimore Ravens Α 17 12/17/2006 Carolina Panthers 15 Α W. 37-3 12/12/1999 Baltimore Ravens Н 14 L. 24-31 **New England Patriots** 12/06/1998 Н 14 L. 9-23 10/29/1995 Jacksonville Jaquars Н 9 W. 24-7 12/08/1991 Houston Oilers Α 15 L, 6-31 09/16/1984 I A Rams Α 3 W. 24-14 Н 12/04/1983 Cincinnati Bengals 14 L, 10-23 09/20/1981 N.Y. Jets Н W, 38-10 12/14/1980 Kansas City Chiefs Н 15 W, 21-16 L, 7-24 Н 12 12/03/1950 Washington Commanders 09/24/1939 Chicago Cardinals Н 3 L, 0-10 10/03/1938 N.Y. Giants Α 4 W, 13-10 09/23/1936 **Brooklyn Dodgers** A 2 W, 10-6 10/14/1936 Philadelphia Eagles Н 5 W, 17-0 09/26/1934 Philadelphia Eagles Н 3 L, 0-17

#### STEELERS ON NINE DAYS REST

- Pittsburgh has played 30 games on franchise history on nine days rest, which is the fourth-most in the NFL.
- · The Steelers are 20-10 (.667) in franchise history on nine days rest.

#### MOST GAMES ON NINE DAYS REST IN NFL HISTORY

RANK	TEAM	GAMES
1.	Detroit Lions	84
2.	Dallas Cowboys	48
3.	Green Bay Packers	36
4.	Pittsburgh Steelers	30
5.	Indianapolis Colts	25
	Chicago Bears	25

· Pittsburgh's 20 victories in franchise history on nine days rest are the fourthmost in NFL history.

#### MOST VICTORIES ON NINE DAVS REST IN NEI HISTORY

RANK	TEAM	WINS
1.	Detroit Lions	33
2.	Dallas Cowboys	30
3.	Green Bay Packers	24
4.	Pittsburgh Steelers	20
5.	Chicago Bears	15

• The Steelers' .667 winning percentage in franchise history on nine days rest is tied for the highest in NFL history (min. 20 games played).

#### HIGHEST WINNING PERCENTAGE ON NINE DAYS REST IN NFL HISTORY (MIN. 20 GAMES)

RANK	TEAM	RECORD	WIN PCT.
1.	Pittsburgh Steelers	20-10	.667
	Green Bay Packers	24-12	.667
3.	Arizona Cardinals	13-7	.650
4.	Dallas Cowboys	30-18	.625
5.	N.Y. Jets	13-8	.619
	L.A. Rams	13-8	.619

- · Since Thursday Night Football debuted in 1980, the Steelers have played in 24 contests on nine days rest, which is the third-most in the League.
- Pittsburgh is 17-7 (.708) in on nine days rest since 1980.

#### MOST GAMES ON NINE DAYS REST SINCE 1980

RANK	TEAM	GAMES
1.	Detroit Lions	42
2.	Dallas Cowboys	37
3.	Pittsburgh Steelers	24
4.	Green Bay Packers	22
5.	Minnesota Vikings	21

· The Steelers' 17 victories on nine days rest since 1980 are the second-most in the NFL.

#### MOST VICTORIES ON NINE DAYS REST SINCE 1980

RANK	TEAM	WINS
1.	Dallas Cowboys	21
2.	Pittsburgh Steelers	17
3.	Green Bay Packers	16
4.	Chicago Bears	12
	New England Patriots	12
	Minnesota Vikings	12

· Pittsburgh's .708 winning percentage on nine days rest since 1980 is the secondhighest in the NFL.

# HIGHEST WINNING PERCENTAGE ON NINE DAYS REST SINCE 1980

RANK	TEAM	RECORD	WIN PCT.
1.	Green Bay Packers	16-6	.727
2.	Pittsburgh Steelers	17-7	.708
3.	New Orleans Saints	9-4	.692
4.	Baltimore Ravens	10-5	.667
	New England Patriots	12-6	.667

- Mike Tomlin has guided the Steelers to a 12-3 (.800) record on nine days rest, MOST OCTOBER VICTORIES SINCE 2007 including 6-1 (.857) at home and 6-2 (.750) on the road.
- Pittsburgh's .800 winning percentage under Tomlin on nine days rest is the second-highest in the NFL since 2007.

#### HIGHEST WINNING PERCENTAGE ON NINE DAYS REST SINCE 2007

RANK	TEAM	RECORD	WIN PCT.
1.	New England Patriots	10-2	.833
2.	Pittsburgh Steelers	12-3	.800
3.	Green Bay Packers	11-3	.786
4.	Baltimore Ravens	9-4	.692
	Denver Broncos	9-4	.692
	Dallas Cowboys	9-4	.692
	Tennessee Titans	9-4	.692

· Tomlin's .800 winning percentage on nine days rest is third-highest in NFL history (min. 10 games).

#### HIGHEST WINNING PERCENTAGE ON NINE DAYS REST IN NFL HISTORY (MIN. 10 GAMES)

RANK	COACH	RECORD	WIN PCT.
1.	Mike McCarthy	11-2	.846
2.	Bill Belichick	13-3	.813
3.	Mike Tomlin	12-3	.800
4.	Sean Payton	8-3	.727
5.	Tom Landry	14-6	.700

Pittsburgh's .857 home winning percentage under Tomlin on nine days rest is tied for the second-highest in the NFL since 2007 (min. six games played).

# HIGHEST HOME WINNING PERCENTAGE ON NINE DAYS REST SINCE 2007 (MIN. SIX GAMES)

RANK	TEAM	RECORD	WIN PCT.
1.	Green Bay Packers	6-0	1.000
2.	Pittsburgh Steelers	6-1	.857
3.	New England Patriots	5-1	.833
4.	Indianapolis Colts	6-3	.667
	Tampa Bay Buccaneers	4-2	.667

#### OCTOBER REIGN

- · Since 1995, Pittsburgh owns the NFL's best record in the month of October with a 73-29 (.718) mark.
- Since 1995, Pittsburgh has been undefeated in October seven times (1997, 2000, 2001, 2004, 2009, 2018, 2020).

#### **BEST REGULAR-SEASON OCTOBER WIN PERCENTAGE SINCE 1995**

RANK	TEAM	W	L	T	WIN PCT.
1.	Pittsburgh Steelers	74	29	0	.718
2.	New England Patriots	78	35	0	.690
3.	Green Bay Packers	64	33	0	.660
4.	New Orleans Saints	66	40	0	.623
5.	Kansas City Chiefs	61	43	0	.587

- Pittsburgh owns a 41-15 (.732) record in the month of October since 2007. including 24-6 (.800) at home.
- The Steelers' 41 victories in the month of October since 2007 are tied for the third-most in the NFL over the span.

RANK	TEAM	WINS
1.	New England Patriots	50
2.	New Orleans Saints	44
3.	Pittsburgh Steelers	41
	Green Bay Packers	41
5.	Indianapolis Colts	33

· Pittsburgh's 24 home victories in the month of October since 2007 are tied for the second-most in the NFL over the span.

#### MOST OCTOBER HOME VICTORIES SINCE 2007

RANK	TEAM	WINS
1.	New England Patriots	27
2.	Pittsburgh Steelers	24
	New Orleans Saints	24
4.	Green Bay Packers	22
5.	Houston Texans	21

• Since 2007, Pittsburgh is 24-6 (.800) in home games in the month of October.

#### HIGHEST OCTOBER HOME WINNING PERCENTAGE SINCE 2007

RANK	TEAM	RECORD	WIN PCT.
1.	New Orleans Saints	24-4	.857
2.	New England Patriots	27-6	.818
3.	Green Bay Packers	22-5	.815
4.	Pittsburgh Steelers	24-6	.800
5.	Indianapolis Colts	18-6	.750

## **ACRISURE ADVANTAGE**

- Pittsburgh owns a 130-52-2 (.712) overall record at Acrisure Stadium.
- The Steelers are 122-46-2 (.724) in regular-season games at Acrisure Stadium since the stadium opened in 2001.
- · Pittsburgh's 122 regular-season victories at Acrisure Stadium are tied for the third-most in the NFL since 2001.

#### MOST REGULAR-SEASON HOME WINS SINCE 2001

RANK	TEAM	WINS
1.	New England Patriots	136
2.	Green Bay Packers	124
3.	Pittsburgh Steelers	122
	Baltimore Ravens	122
5.	Seattle Seahawks	116

· Pittsburgh's .724 regular-season winning percentage at Acrisure Stadium is the third-highest in the NFL since 2001.

# HIGHEST REGULAR-SEASON HOME WINNING PERCENTAGE SINCE 2001

RANK	TEAM	W	L	T	WIN PCT.
1.	New England Patriots	136	34	0	.800
2.	Green Bay Packers	124	43	2	.740
3.	Pittsburgh Steelers	122	46	2	.724
4.	Baltimore Ravens	122	48	0	.718
5.	Seattle Seahawks	116	54	0	.682

 Pittsburgh's .724 regular-season winning percentage at Acrisure Stadium is the
 MOST REGULAR-SEASON WINS VS. AFC SINCE 1970 AFL-NFL MERGER second-highest of any NFL franchise in its current stadium (minimum of 100 games).

### BEST ALL-TIME RECORD IN CURRENT STADIUM (MIN. 100 GAMES)

RANK	STADIUM	RECORD	WIN PCT.
1.	Gillette Stadium	130-32	.802
2.	Acrisure Stadium	122-46-2	.724
3.	M&T Bank Stadium	136-58	.701
4.	Lumen Field	110-52	.679
5.	Lambeau Field	215-109-4	.662
6.	Lucas Oil Stadium	73-41	.640
7.	Empower Field at Mile High	107-64	.626
8.	Arrowhead Stadium	234-155-1	.601
9.	Hard Rock Stadium	165-114	.591
10.	Lincoln Financial Field	88-64-1	.578

- Pittsburgh is 97-44 (.688) overall against the AFC at Acrisure Stadium.
- The Steelers are 89-38 (.701) in the regular season against the AFC at Acrisure
- · Pittsburgh's 89 regular-season victories against the AFC at Acrisure Stadium are tied for the second-most in the AFC since 2001.

#### MOST REGULAR-SEASON HOME WINS SINCE 2001

RANK	TEAM	WINS
1.	New England Patriots	105
2.	Pittsburgh Steelers	89
	Baltimore Ravens	89
4.	Indianapolis Colts	86
5.	Denver Broncos	78

 Pittsburgh's .701 regular-season winning percentage against the AFC at Acrisure Stadium is tied for the second-highest in the AFC since 2001.

## HIGHEST REGULAR-SEASON HOME WINNING PERCENTAGE SINCE 2001

RANK	TEAM	W	L	T	WIN PCT.
1.	New England Patriots	105	22	0	.827
2.	Pittsburgh Steelers	89	38	0	.701
	Baltimore Ravens	89	38	0	.701
4.	Indianapolis Colts	86	41	0	.677
5.	Denver Broncos	78	49	0	.614

#### KINGS OF THE AFC

- · Pittsburgh is 408-263-2 (.608) overall against the AFC since the 1970 AFL-NFL merger.
- The Steelers are 378-239-2 (.612) in the regular-season against the AFC since the 1970 AFL-NFL merger.
- · The Steelers' 378 regular-season victories against the AFC since the 1970 AFL-NFL merger are the most among AFC teams.
- Pittsburgh is the only team with at least 370 regular-season victories against the AFC since the 1970 AFL-NFL merger.

RANK	TEAM	WINS
1.	Pittsburgh Steelers	378
2.	New England Patriots	361
3.	Miami Dolphins	347
4.	Denver Broncos	346
5.	Indianapolis Colts	318
	Kansas City Chiefs	318

• The Steelers' .612 regular-season winning percentage against the AFC since the 1970 AFL-NFL merger is the highest among AFC teams.

#### BEST REGULAR-SEASON WIN PERCENTAGE VS. AFC SINCE 1970 AFL-NFL MERGER

RANK	TEAM	RECORD	WIN PCT.
1.	Pittsburgh Steelers	378-239-2	.612
2.	New England Patriots	361-260	.581
3.	Denver Broncos	346-261-4	.570
4.	Miami Dolphins	347-269-2	.563
5.	Baltimore Ravens	174-143	.549

- · Pittsburgh is 220-88 (.714) in regular-season home games against the AFC since the 1970 AFL-NFL merger.
- The Steelers' 220 regular-season home victories against the AFC since the 1970 AFL-NFL merger are the most among AFC teams.

### MOST REGULAR-SEASON HOME WINS VS. AFC SINCE 1970 AFL-NFL MERGER

RANK	TEAM	WINS
1.	Pittsburgh Steelers	220
2.	New England Patriots	209
3.	Denver Broncos	205
4.	Miami Dolphins	201
5.	Kansas City Chiefs	185

· Pittsburgh's .714 regular-season home winning percentage against the AFC since the 1970 AFL-NFL merger is the highest among AFC teams.

#### **BEST REGULAR-SEASON HOME WIN PERCENTAGE VS. AFC SINCE 1970** AFL-NFL MERGER

RANK	TEAM	RECORD	WIN PCT.
1.	Pittsburgh Steelers	220-88	.714
2.	Denver Broncos	205-97-4	.678
3.	New England Patriots	209-101	.674
4.	Baltimore Ravens	105-54	.660
5.	Miami Dolphins	201-108-1	.650

- · Pittsburgh is 158-151-2 (.511) in regular-season road games against the AFC since the 1970 AFL-NFL merger.
- The Steelers' 158 regular-season road victories against the AFC since the 1970 AFL-NFL merger are the most among AFC teams.

#### MOST REGILIAR-SEASON ROAD WINS VS. AEC SINCE 1970 AFI-NEI MFRGFR

RANK	TEAM	WINS
1.	Pittsburgh Steelers	158
2.	New England Patriots	152
3.	Indianapolis Colts	146
	Miami Dolphins	146
5.	Denver Broncos	141

• Pittsburgh's .511 regular-season road winning percentage against the AFC since the 1970 AFL-NFL merger is the highest among AFC teams.

### **BEST REGULAR-SEASON ROAD WIN PERCENTAGE VS. AFC SINCE 1970** AFL-NFL MERGER

RANK	TEAM	RECORD	WIN PCT.
1.	Pittsburgh Steelers	158-151-2	.511
2.	New England Patriots	152-159	.489
3.	Miami Dolphins	146-161-1	.476
4.	Indianapolis Colts	146-166	.468
5.	Denver Broncos	141-164	.462

#### STEELERS 2022 TEAM CAPTAINS

- The Steelers selected five players to serve as team captains for the 2022 season determined by a vote of their teammates.
- QB Mitch Trubisky and RB Najee Harris were selected to serve as offensive captains, DT Cameron Heyward and LB T.J. Watt were picked to serve as defensive captains and S Miles Killebrew was chosen to serve as the special teams captain.
- · Heyward was selected as a defensive captain for the eighth consecutive year (2015-22).
- Only four players in franchise history have been selected captain more than Heyward -- Ben Roethlisberger (13), Sam Davis (11), Andy Russell (10) and Mike Webster (nine).
- · Watt was named captain for the second time in his career.
- · Harris, Killebrew and Trubisky were each named captain for the first time.

#### **DON'T LEAVE EARLY**

- Pittsburgh played 11 games in 2021 decided by one score (eight points or less), which was tied for the third-most in the NFL.
- The Steelers opened 2022 with two games decided by one score (eight points or less). Pittsburgh edged Cincinnati, 23-20, in overtime in Week 1 and lost to New England, 17-14, in Week 2.
- Pittsburgh's 13 one-score games are tied for the second-most in the NFL since the start of the 2021 season.

#### MOST ONE-SCORE GAMES SINCE 2021

RANK	TEAM	GAMES
1.	Minnesota Vikings	15
2.	Pittsburgh Steelers	13
	Cleveland Browns	13
	Baltimore Ravens	13
5.	Three teams tied with	12

- · The Steelers now own a 9-3-1 (.731) record in one-score games since the start of the 2021 season.
- Pittsburgh's nine victories in one-score games are the most in the NFL since the start of the 2021 season.

#### MOST VICTORIES IN ONE-SCORE GAMES SINCE 2021

RANK	TEAM	WINS
1.	Pittsburgh Steelers	9
2.	Atlanta Falcons	8
3.	Las Vegas Raiders	7
	Green Bay Packers	7
	Tennessee Titans	7
	Minnesota Vikings	7

• The Steelers' .731 winning percentage in one-score games is the third-highest in the NFL (min. seven games) since the start of the 2021 season.

# HIGHEST WIN PERCENTAGE IN ONE-SCORE GAMES SINCE 2021 (MIN. SEVEN GAMES)

RANK	TEAM	RECORD	WIN PCT.
1.	Tampa Bay Buccaneers	6-1	.857
2.	L.A. Rams	6-2	.750
3.	Pittsburgh Steelers	9-3-1	.731
4.	Green Bay Packers	7-3	.700
	Tennessee Titans	7-3	.700

· Pittsburgh's 16 victories in one-score games are the most in the NFL since the start of the 2020 season.

#### MOST VICTORIES IN ONE-SCORE GAMES SINCE 2020

RANK	TEAM	WINS
1.	Pittsburgh Steelers	16
2.	Kansas City Chiefs	14
	Tennessee Titans	14
4.	Cleveland Browns	13
	Minnesota Vikings	13

• The Steelers' .750 winning percentage in one-score games is the highest in the NFL (min. 14 games) since the start of the 2020 season.

### HIGHEST WIN PERCENTAGE IN ONE-SCORE GAMES SINCE 2020 (MIN. 14 GAMES)

RANK	TEAM	RECORD	WIN PCT.
1.	Pittsburgh Steelers	16-5-1	.750
2.	Kansas City Chiefs	14-5	.737
	Tennessee Titans	14-5	.737
4.	Green Bay Packers	11-5	.688
5.	L.A. Rams	10-6	.625

#### **OUT OF THE GATES**

- The Steelers first TD of the 2022 season was a S Minkah Fitzpatrick 31-yard interception return. It was the first non-offensive TD to open the regular season since Sept. 10, 2017 at Cleveland when Anthony Chickillo recovered a blocked punt for a TD.
- It was the first defensive TD to open the regular season since Sept. 13, 1987 vs. San Francisco when Delton Hall returned a fumble 50 yards for a TD.
- The Steelers had never previously opened the regular season with an interception return for TD in franchise history.

#### NO T.J. WATT

 LB T.J. Watt has missed six games in his career due to injury. The Steelers have lost all six of those games.

#### SIX GAMES WITHOUT T. I. WATT

DATE	OPP. (SCORE)	SACKS	QBH	TFL	PA
09/22/2022	at Cleveland (L, 17-29)	2.0	4	3	29
09/18/2022	New England (L, 14-17)	0.0	3	1	17
11/21/2021	at L.A. Chargers (L, 37-41)	2.0	5	2	41
09/26/2021	vs. Cincinnati (L, 10-24)	0.0	0	2	24
01/03/2021	at Cleveland (L, 22-24)	4.0	4	6	24
09/24/2017	at Chicago (L, 17-23)	2.0	3	7	23
Steelers with	out Watt (0-6)	1.7	3.2	3.5	26.3
Steelers with	Watt (52-24)	3.6	7.3	6.1	20.9

# **WALKOFF WIN**

- Pittsburgh defeated Cincinnati in Week 1 after K Chris Boswell connected on a 53-vard field goal in overtime to win the game, 23-20.
- The Steelers played in three overtime games in 2021. Pittsburgh went 2-0-1 in those games.
- The Steelers four overtime games are tied for the second-most in the NFL since the start of the 2021 season.

#### MOST OVERTIME GAMES SINCE 2021

RANK	TEAM	GAMES
1.	Las Vegas Raiders	5
1.	Pittsburgh Steelers	4
	Baltimore Ravens	4
	Cincinnati Bengals	4
5.	Three different teams with	3

 Pittsburgh's .875 winning percentage in overtime games is the second-highest in the NFL (min. two games) since the start of the 2021 season.

### HIGHEST WIN PERCENTAGE IN OT GAMES SINCE 2021 (MIN. 2 GAMES)

RANK	TEAM	RECORD	WIN PCT.
1.	San Francisco 49ers	2-0-0	1.000
2.	Pittsburgh Steelers	3-0-1	.875
3.	Las Vegas Raiders	4-1-0	.800
4.	Tennessee Titans	2-1-0	.667
5.	Baltimore Ravens	2-2-0	.500
	Dallas Cowboys	1-1-0	.500

 The Steelers improved to 26-21-4 (.541) in overtime games in franchise history (14-4-2, .750, at home) and to 8-4-2 (.682) at Acrisure Stadium.

#### HALFTIME GOT YOU DOWN

 Pittsburgh has won seven games when trailing at halftime since the start of the 2020 season, which is the second-most in the NFL over the span.

#### MOST VICTORIES WHEN TRAILING AT HALFTIME SINCE 2020

RANK	TEAM	WINS
1.	Kansas City Chiefs	9
2.	Pittsburgh Steelers	7
	Tampa Bay Buccaneers	7
4.	Tennessee Titans	6
5	Three teams tied with	5

 Pittsburgh's .389 winning percentage when trailing at halftime is the fourthhighest in the NFL since the start of the 2020 season.

#### **BEST WIN PERCENTAGE WHEN TRAILING AT HALFTIME SINCE 2020**

RANK	TEAM	RECORD	WIN PCT.
1.	Kansas City Chiefs	9-4	.692
2.	Tennessee Titans	6-8	.429
3.	Tampa Bay Buccaneers	7-10	.412
4.	Pittsburgh Steelers	7-11	.389
5.	Baltimore Ravens	4-7	.364

 Pittsburgh has won four games in which it trailed by 10 or more points at halftime since the start of the 2020 season, which is the most in the League.

# MOST VICTORIES WHEN TRAILING BY 10+ POINTS AT HALFTIME SINCE 2020

RANK	TEAM	WINS
1.	Pittsburgh Steelers	4
2.	Tampa Bay Buccaneers	3
3.	Washington Commanders	2
	Tennessee Titans	2
	Cincinnati Bengals	2
	Arizona Cardinals	2

 Pittsburgh's .500 winning percentage in games in which it trailed by 10 or more points at halftime is the highest in the NFL since the start of the 2020 season.

# BEST WIN PERCENTAGE WHEN TRAILING BY 10+ POINTS AT HALFTIME SINCE 2020

RANK	TEAM	RECORD	WIN PCT.
1.	Pittsburgh Steelers	4-4	.500
2.	Tampa Bay Buccaneers	3-5	.375
3.	Arizona Cardinals	2-4	.333
4.	Seattle Seahawks	1-3	.250
5.	Tennessee Titans	2-7	.222

 Pittsburgh has won five games in which it trailed by 10 or more points in the second half since the start of the 2020 season, which is the most in the League.

# MOST VICTORIES WHEN TRAILING BY 10+ POINTS IN SECOND HALF SINCE 2020

RANK	TEAM	WINS
1.	Pittsburgh Steelers	5
2.	Tennessee Titans	4
	Tampa Bay Buccaneers	4
	Chicago Bears	4
	Minnesota Vikings	4

Pittsburgh's .333 winning percentage in games in which it trailed by 10 or more
points in the second half is tied for the third-highest in the NFL since the start
of the 2020 season.

#### REST WIN PERCENTAGE WHEN TRAILING BY 10+ POINTS IN SECOND HALF SINCE 2020

RANK	TEAM	RECORD	WIN PCT.
1.	Kansas City Chiefs	3-5	.375
2.	Tampa Bay Buccaneers	4-7	.364
3.	Pittsburgh Steelers	5-10	.333
4.	Tennessee Titans	4-9	.308
5.	Baltimore Ravens	3-8	.273

• The Steelers have won six games in which they trailed by 10 or more points since the start of the 2020 season, which is tied for the most in the NFL over the span.

#### MOST VICTORIES WHEN TRAILING BY 10+ POINTS SINCE 2020

RANK	TEAM	WINS
1.	Pittsburgh Steelers	6
	Tampa Bay Buccaneers	6
3.	Five teams tied with	5

# **FOURTH QUARTER IS WINNING TIME**

· The Steelers have won eight games when trailing at the end of the third guarter since the start of the 2020 season, which is the most in the NFL over the span.

#### MOST VICTORIES WHEN TRAILING AFTER 3RD QUARTER SINCE 2020

RANK	TEAM	WINS
1.	Pittsburgh Steelers	8
2.	Chicago Bears	6
3.	Tennessee Titans	5
	L.A. Chargers	5
	Kansas City Chiefs	5
	Miami Dolphins	5

• Pittsburgh's .405 winning percentage when trailing at the end of the third guarter is the second-highest in the NFL since the start of the 2020 season.

#### **BEST WIN PERCENTAGE WHEN TRAILING AT HALFTIME SINCE 2020**

RANK	TEAM	RECORD	WIN PCT.
1.	Kansas City Chiefs	5-3	.625
2.	Pittsburgh Steelers	8-12-1	.405
3.	Tennessee Titans	5-10	.333
4.	L.A. Chargers	5-11	.313
5.	Tampa Bay Buccaneers	4-9	.308

#### KINGS OF THE NORTH

- Pittsburgh captured the 2020 AFC North title, which marked the franchise's 24th overall division title, ninth since 2002.
- The Steelers earned a division title for the 24th time since the 1970 AFL-NFL merger – the most division crowns by an NFL team in that span.
- Pittsburgh reached the playoffs in 2021, which marked the 32nd time since the 1970 AFL-NFL merger — the most playoff berths by an NFL team in that span.
- Since the AFC North was adopted after the restructuring of the 2002 NFL season when the League realigned divisions after expanding to 32 teams, Mike Tomlin has won the division seven times (2007, 2008, 2010, 2014, 2016, 2017 and 2020).
- · No other head coach has won the AFC North more than four times (John Harbaugh and Marvin Lewis).
- Pittsburgh's nine AFC North titles nearly equal the combined total from the rest of the division since 2002.

#### AFC NORTH TITLES

TEAM	TITLES
Baltimore Ravens/Cincinnati Bengals/Cleveland Browns	11
Pittsburgh Steelers	9

#### **AFC NORTH TITLES**

RANK	TEAM	TITLES
1.	Pittsburgh Steelers	9
2.	Baltimore Ravens	6
3.	Cincinnati Bengals	5
4.	Cleveland Browns	0

#### STEELERS DOMINATE THE AFC NORTH

- Pittsburgh has either won or shared the AFC North Title 10 times (2002, 2004. 2007, 2008, 2010, 2011, 2014, 2016, 2017 and 2020) and finished second on seven other occasions (2005, 2006, 2009, 2013, 2015, 2018 and 2021).
- Pittsburgh owns an overall record of 89-39-1 (.694) against the AFC North.
- The Steelers' 89 all-time victories against the AFC North are the most of any divisional team
- Pittsburgh's .694 all-time winning percentage against the AFC North is the highest of any divisional team.
- Pittsburgh owns a regular-season record of 84-37-1 (.693) vs. AFC North.
- · The Steelers' 84 regular-season victories against the AFC North are the most of any divisional team.
- · Pittsburgh's .693 regular-season winning percentage against the AFC North is the highest of any divisional team.
- The Steelers' 84 regular-season wins and .693 regular-season winning percentage against division opponents are the second-most and second highest among all NFL teams in divisional games (New England, 91 and .752).

#### REGULAR-SEASON AFC NORTH INTER-DIVISION RECORD

RANK	TEAM	W	L	T	WIN PCT.
1.	Pittsburgh Steelers	84	37	1	.693
2.	Baltimore Ravens	68	52	0	.567
3.	Cincinnati Bengals	55	66	0	.455
4.	Cleveland Browns	34	86	1	.285

- · The Steelers own an overall home record of 48-17 (.738) vs. AFC North.
- Pittsburgh owns a regular-season home record of 45-15 (.750) vs. AFC North.
- · The Steelers 45 regular-season home victories vs. AFC North foes are the most of any divisional team.
- Pittsburgh's .750 regular-season home winning percentage vs. AFC North is the highest of any divisional team.
- Pittsburgh's 45 regular-season home wins and .750 regular-season home winning percentage against division opponents are the third-most and thirdhighest among all NFL teams in divisional games (New England, 49 and .817; Indianapolis, 46 and .767).

# REGULAR-SEASON AFC NORTH INTER-DIVISION HOME RECORD

RANK	TEAM	W	L	T	WIN PCT.
1.	Pittsburgh Steelers	45	15	0	.750
2.	Baltimore Ravens	40	20	0	.667
3.	Cincinnati Bengals	30	31	0	.492
4.	Cleveland Browns	22	38	1	.369

- The Steelers own an overall road record of 41-22-1 (.648) vs. AFC North.
- Pittsburgh owns a regular-season road record of 39-22-1 (.637) vs. AFC North.
- The Steelers' 39 regular-season road victories against the AFC North are the most of any divisional team.

- Pittsburgh's .637 regular-season road winning percentage against the AFC North
   BEST REGULAR-SEASON HOME RECORD IN THE FREE AGENCY ERA is the highest of any divisional team.
- Pittsburgh's 39 regular-season road wins and .637 regular-season road winning percentage against division opponents are the second-most and second-highest among all NFL teams in divisional games (New England, 42 and .689).

#### REGULAR-SEASON AFC NORTH INTER-DIVISION ROAD RECORD

RANK	TEAM	W	L	T	WIN PCT.
1.	Pittsburgh Steelers	39	22	1	.637
2.	Baltimore Ravens	28	32	0	.467
3.	Cincinnati Bengals	25	35	0	.417
4.	Cleveland Browns	12	48	0	.200

# WINNING ERA OF FREE AGENCY

- · Pittsburgh has the third-best regular-season record in the NFL during the free agency era (since 1993) with a 293-172-3 (.629) mark.
- The Steelers are one of three teams (New England, 314; Green Bay, 299) with at least 275 regular-season wins since 1993.

#### MOST REGULAR-SEASON WINS IN THE FREE AGENCY ERA

RANK	TEAM	WINS
1.	New England Patriots	314
2.	Green Bay Packers	299
3.	Pittsburgh Steelers	293
4.	Indianapolis Colts	267
5.	Kansas City Chiefs	265

#### BEST REGULAR-SEASON WIN PERCENTAGE IN THE FREE AGENCY ERA

RANK	TEAM	RECORD	WIN PCT.
1.	New England Patriots	314-154	.671
2.	Green Bay Packers	299-167-2	.641
3.	Pittsburgh Steelers	293-172-3	.629
4.	Indianapolis Colts	267-200-1	.572
5.	Kansas City Chiefs	265-203	.566
	Denver Broncos	265-203	.566

• Pittsburgh's 166 regular-season home victories during the free agency era (since • 1993) are the third-most in the League.

#### MOST REGULAR-SEASON HOME WINS IN THE FREE AGENCY ERA

RANK	TEAM	WINS
1.	Green Bay Packers	178
2.	New England Patriots	173
3.	Pittsburgh Steelers	166
4.	Minnesota Vikings	156
5.	Denver Broncos	155

· Pittsburgh's .714 regular-season home winning percentage during the free · Pittsburgh's .613 winning percentage since the 1970 AFL-NFL merger is the agency era (since 1993) is the third-highest in the League.

RANK	TEAM	RECORD	WIN PCT.
1.	Green Bay Packers	178-53-2	.768
2.	New England Patriots	173-61	.739
3.	Pittsburgh Steelers	166-66-2	.714
4.	Baltimore Ravens	143-66-1	.683
5.	Minnesota Vikings	156-78	.667

· Pittsburgh's 127 regular-season road victories during the free agency era (since 1993) are the second-most in the League.

#### MOST REGULAR-SEASON ROAD WINS IN THE FREE AGENCY ERA

RANK	TEAM	WINS
1.	New England Patriots	141
2.	Pittsburgh Steelers	127
3.	Green Bay Packers	121
4.	New Orleans Saints	120
5.	Philadelphia Eagles	119

· Pittsburgh's .545 regular-season road winning percentage during the free agency era (since 1993) is the second-highest in the League.

#### BEST REGULAR-SEASON ROAD RECORD IN THE FREE AGENCY ERA

RANK	TEAM	RECORD	WIN PCT.
1.	New England Patriots	141-93	.603
2.	Pittsburgh Steelers	127-106-1	.545
3.	Green Bay Packers	121-114	.515
4.	New Orleans Saints	120-115	.511
	Philadelphia Eagles	119-114-2	.511

#### SINCE THE 1970 AFL-NFL MERGER

- Pittsburgh recorded its 496th regular-season win since the 1970 AFL-NFL merger in Week 1 at Cincinnati.
- The Steelers are 496-312-4 (.613) during the regular season since 1970.
- The Steelers are the only team with at least 475 regular-season wins since the 1970 AFL-NFL merger.
- Pittsburgh's 496 victories since the 1970 AFL-NFL merger are the most in the League.

#### MOST REGULAR-SEASON WINS SINCE 1970 AFL-NFL MERGER

RANK	TEAM	WINS
1.	Pittsburgh Steelers	496
2.	Dallas Cowboys	472
3.	New England Patriots	467
4.	Miami Dolphins	464
5.	Denver Broncos	458

highest in the League.

#### REST REGULAR-SEASON WIN PERCENTAGE SINCE 1970 AFL-NEL MFRGFR

RANK	TEAM	RECORD	WIN PCT.
1.	Pittsburgh Steelers	496-312-4	.613
2.	Dallas Cowboys	472-339	.582
3.	New England Patriots	467-345	.575
4.	Miami Dolphins	464-346-2	.573
5.	Denver Broncos	458-348-6	.568

- The Steelers own the best regular-season home record in the NFL with a 291
  THE STANDARD IS THE STANDARD 113-2 mark (.719) since 1970.
- The Steelers are the only team with at least 275 regular-season home wins since the 1970 AFL-NFL merger.
- Pittsburgh's 291 regular-season home victories since the 1970 AFL-NFL merger are the most in the League.

#### MOST REGILI AR-SEASON HOME WINS SINCE 1970 AFI-NEI MERGER

RANK	TEAM	WINS
1.	Pittsburgh Steelers	291
2.	Denver Broncos	274
3.	Minnesota Vikings	271
4.	Miami Dolphins	266
5.	New England Patriots	264

• Pittsburgh's .719 regular-season home winning percentage since the 1970 AFL-NFL merger is the highest in the League.

#### **BEST REGULAR-SEASON HOME WIN PERCENTAGE SINCE 1970 AFL-NFL** MFRGFR

RANK	TEAM	RECORD	WIN PCT.
1.	Pittsburgh Steelers	291-113-2	.719
2.	Baltimore Ravens	143-66-1	.683
3.	Denver Broncos	274-130-4	.677
4.	Minnesota Vikings	271-135-1	.667
5.	Green Bay Packers	262-136-7	.656
	Miami Dolphins	266-139-1	.656

- · The Steelers own the second-best regular-season road record in the NFL with a 205-199-2 mark (.507) since 1970.
- The Steelers are one of four teams (Dallas, 209; New England, 203; San Francisco 202) with at least 200 regular-season road wins since the 1970 AFL-NFL merger.
- · Pittsburgh's 205 regular-season road victories since the 1970 AFL-NFL merger are the second-most in the League.

#### MOST REGULAR-SEASON ROAD WINS SINCE 1970 AFL-NFL MERGER

RANK	TEAM	WINS
1.	Dallas Cowboys	209
2.	Pittsburgh Steelers	205
3.	New England Patriots	203
4.	San Francisco 49ers	202
5.	Miami Dolphins	198

• Pittsburgh's .507 regular-season road winning percentage since the 1970 AFL-NFL merger is the second-highest in the League.

#### REST REGILIAR-SEASON ROAD WIN PERCENTAGE SINCE 1970 AFI-NEI MERGER

RANK	TEAM	RECORD	WIN PCT.
1.	Dallas Cowboys	209-196	.516
2.	Pittsburgh Steelers	205-199-2	.507
3.	New England Patriots	203-203	.500
4.	San Francisco 49ers	202-204-1	.498
5.	Miami Dolphins	198-207-1	.489

 Pittsburgh has recorded 18 consecutive seasons with a .500 record or better. which is the longest active streak in the NFL and the longest streak in team history (previous record was 13, 1972-1984).

#### MOST ACTIVE CONSECUTIVE NON-LOSING SEASONS

RANK	TEAM	SEASONS	YEARS
1.	Pittsburgh Steelers	18	2004-21
2.	Kansas City Chiefs	9	2013-21
3.	Tennessee Titans	6	2016-21
4.	L.A. Rams	5	2017-21

#### MOST CONSECUTIVE NON-LOSING SEASONS SINCE 1970 AFL-NFL MERGER

RANK	TEAM	SEASONS	YEARS
1.	New England Patriots	19	2001-19
2.	Pittsburgh Steelers	18	2004-21
3.	San Francisco 49ers	16	1983-98
	Dallas Cowboys	16	1970-85
5.	Miami Dolphins	15	1989-2003
6.	Pittsburgh Steelers	13	1972-84
	Green Bay Packers	13	1992-2004

#### **FOURTH QUARTER EXPLOSION**

· Pittsburgh has scored 183 points in the fourth quarter since the start of the 2021 season, which is the third-most in the NFL.

#### MOST FOURTH-QUARTER POINTS SINCE 2021

RANK	TEAM	PTS
1.	New Orleans Saints	200
2.	L.A. Chargers	188
3.	Pittsburgh Steelers	183
4.	New England Patriots	171
5.	Buffalo Bills	167

 Pittsburgh owns a 55-point scoring margin (183-128) in the fourth guarter since the start of the 2021 season, which is the fifth-best in the NFL.

# LARGEST FOURTH-QUARTER SCORING MARGIN SINCE 2021

RANK	TEAM	MARGIN
1.	New England Patriots	+86
2.	New Orleans Saints	+85
3.	Tampa Bay Buccaneers	+68
4.	Buffalo Bills	+66
5.	Pittsburgh Steelers	+55

• Pittsburgh scored 169 points in the fourth quarter in 2021, which was the MOST FOURTH QUARTERS WITH 17+ POINTS IN 2021 second-most in the NFL.

#### MOST FOURTH-OUARTER POINTS IN 2021

RANK	TEAM	PTS
1.	L.A. Chargers	181
2.	Pittsburgh Steelers	169
3.	New England Patriots	165
4.	New Orleans Saints	162
5.	Buffalo Bills	151

· Pittsburgh's 169 points in the fourth guarter in 2021 are the most fourth-quarter points in franchise history.

### MOST FOURTH-QUARTER POINTS IN FRANCHISE HISTORY

RANK	YEAR	PTS
1.	2021	169
2.	2014	152
3.	2014	145
	2016	145
5.	2020	132

• Pittsburgh owned a 60-point scoring margin (169-109) in the fourth quarter in 2021, which was the third-best in the NFL.

#### **LARGEST FOURTH-QUARTER SCORING MARGIN IN 2021**

RANK	TEAM	MARGIN
1.	New England Patriots	+94
2.	New Orleans Saints	+76
3.	Pittsburgh Steelers	+60
4.	Buffalo Bills	+57
5.	Tampa Bay Buccaneers	+52

• The Steelers' 60-point scoring margin (169-109) in the fourth guarter in 2021 is the second-largest by the franchise since 2000.

#### LARGEST STEELERS FOURTH-QUARTER SCORING MARGIN SINCE 2000

RANK	TEAM	MARGIN
1.	2007	+70
2.	2021	+60
3.	2020	+55
4.	2014	+53
5.	2004	+48

- Fifteen teams scored 17 or more points in the fourth quarter on 27 different occasions in 2021.
- Pittsburgh scored 17 or more points in the fourth quarter in four different games in 2021 (Week 1 at Buffalo, Week 11 at L.A. Chargers, Week 13 vs. Baltimore and Week 14 at Minnesota).
- The Steelers did not score 17 or more points in a single fourth over the previous three seasons (2018-20).

RANK	TEAM	GAMES
1.	Pittsburgh Steelers	4
2.	New Orleans Saints	3
	Tampa Bay Buccaneers	3
4.	L.A. Chargers	2
	Buffalo Bills	2
	Dallas Cowboys	2
	Houston Texans	2
	New England Patriots	2

- Pittsburgh has scored 17 or more points in the fourth guarter against Baltimore four times in franchise history (Week 13, 2021; Week 14, 2017; Week 16, 2016; Week 9, 2014).
- · Pittsburgh's 27 fourth-quarter points vs. Los Angeles in Week 11 are the thirdmost in the fourth quarter in franchise history. The record for most fourthquarter points is 28, set on two occasions (Week 10 of 1952 vs. N.Y. Giants; Week 15 of 1986 at N.Y. Jets).

#### MOST FOURTH-OUARTER POINTS IN THE NFL IN 2021

RANK	TEAM. OPP. DATE	PTS
1.	Pittsburgh Steelers (at L.A. Chargers, Week 11)	27
2.	L.A. Chargers (Cleveland Browns, Week 5)	
3.	Tampa Bay Buccaneers (Carolina Panthers, Week 18)	24
	Houston Texans (L.A. Chargers, Week 16)	24
5.	New Orleans Saints (Atlanta Falcons, Week 9)	22
	New Orleans Saints (at Philadelphia Eagles, Week 11)	22
	Houston Texans (L.A. Rams, Week 8)	22

- The franchise record for points in any quarter is 28, accomplished five times in Steelers' history. The Steelers' 27 fourth-quarter points vs. Los Angeles in Week 11 are tied for the sixth-most in any quarter in franchise history.
- · Pittsburgh's 27 fourth-quarter points vs. Los Angeles in Week 11 are the secondmost in the fourth quarter of a road game and second-most in any quarter of a road game in franchise history.

#### MOST POINTS IN 4TH QUARTER IN FRANCHISE HISTORY

RANK	OPP. DATE	PTS
1.	at N.Y. Jets, 12/13/1986	28
	vs. N.Y. Giants, 11/30/1952	28
3.	at L.A. Chargers, 11/21/2021	27
4.	at Cincinnati, 12/7/2014	25
5.	vs. Tennessee, 11/1/1998	24

# MOST POINTS IN ANY QUARTER IN FRANCHISE HISTORY

RANK	OPP. DATE (QUARTER)	PTS
1.	vs. Indianapolis, 10/26/2014 (2nd)	28
	vs. Cincinnati, 12/4/2011 (2nd)	28
	at N.Y. Jets, 12/13/1986 (4th)	28
	vs. Chicago Cardinals, 12/13/1959 (2nd)	28
	vs. N.Y. Giants, 11/30/1952 (4th)	28
6.	at L.A. Chargers, 11/21/2021 (4th)	27
	vs. Cleveland, 10/17/1954 (2nd)	27

TOMLIN'S RECOR		_	
Overall	155	87	2
Home	88	33	1
Away	67	54	1
In overtime	9	7	2
Grass	123	63	2
Turf	32	24	0
Indoors	11	6	0
Outdoors	144	81	2
AFC	116	66	1
AFC North	63	28	1
AFC East	15	16	0
AFC South	23	7	0
AFC West	15	15	0
NFC	39	21	1
NFC North	9	6	1
NFC East	10	6	0
NFC South	8	4	0
NFC West	12	5	0
Playoffs	8	9	0
Wild Card	2	5	0
Divisional	3	2	0
Title Game	2	1	0
Super Bowl	1	1	0
On Sunday Night Football	18	13	0
On Monday Night Football	18	3	0
On Thursday Night Football	8	9	0
	1	0	0
On Saturday	+	35	2
On Sunday at 1 pm ET	82	26	1
On Sunday at 4:25 pm ET	_		1
In September	28	25	÷.
In October	40	15	0
In November	39	21	1
In December	41	25	0
In January	7	1	0
Coming off a loss	53	30	0
Coming off a win	92	50	1
Coming off a tie	0	2	0
Opponent Coming off a loss	68	45	1
Opponent Coming off a win	76	37	0
Opponent Coming off a tie	1	0	0
Coming off a Bye	11	4	0
Opponent coming off a Bye	9	5	1
Scoring first	94	34	2
Opponent scores first	61	53	0
Leading at any point	153	53	2
Trailing at any point	91	86	1
Leading at halftime	110	21	1
Tied at halftime	12	9	1
Trailing at halftime	33	57	0
Decided by 3 points or fewer	33	28	2
Decided by 7 points or fewer	76	54	2
Decided by 8 pts or fewer	83	55	2
*Opp. Missed Playoffs	92	49	2
*Opp. Lost Wild Card	23	13	0
*Opp. Lost Divisional Playoff	26	10	0
*Opp. Lost Title Game	8	7	0
*Opp. Lost Super Bowl	4	2	0
*Opp. Won Super Bowl	2	6	0

TOMLIN'S RECORD	WF	IEN	
Leading after three quarters	119	16	1
Tied after three quarters	10	8	0
Trailing after three quarters	26	63	1
Scoring 40+ points	11	0	0
Scoring 30-39 points	37	8	0
Scoring 20-29 points	79	27	1
Scoring 0-19 points	28	52	1
Allowing 40+ points	0	5	0
Allowing 30-39 points	5	22	0
Allowing 20-29 points	45	46	1
Allowing 0-19 Points	105	14	1
3 days rest	7	8	0
4 days rest	1	1	0
5 days rest	12	8	1
6 days rest	86	55	0
7 days rest	15	2	0
9 days rest	12	3	0
10 days rest	1	1	0
12 days rest	0	1	0
13 days rest	9	3	0
14 days rest	2	0	0
Opp. 3 days rest	7	8	0
Opp. 5 days rest	8	8	0
Opp. 6 days rest	97	52	0
Opp. 7 days rest	15	3	0
Opp. 8 days rest	1	0	0
Opp. 9 days rest	6	5	0
Opp. 10 days rest	2	1	0
Opp. 13 days rest	8	5	1
Opp. 14 days rest	1	0	0
Outrushing opponent	107	22	0
Getting outrushed	47	65	2
Rushing Yards tied	1	0	0
Passing for more yards	47	36	0
Passing for fewer yards	108	51	2
Outgaining opponent	119	40	2
Outgained by opponent	36	47	0
Clear	133	77	1
Rain	19	7	1
Snow	3	3	0
Below 32-degrees	14	6	0
Above 32-degrees	141	81	2
Winning time of possession	116	36	2
Losing time of possession	39	51	0
Scoring a defensive TD	29	2	0
Allowing a defensive TD	7	13	0
Scoring a special teams TD	11	0	0
Allowing a special teams TD	6	7	0
Fewer penalty yards	83	51	1
More penalty yards	72	36	1
Winning turnover battle	87	13	0
Losing turnover battle	26	56	2
Tied turnover battled	42	18	0
-1 Turnovers	20	25	0
-2 Turnovers	3	12	0
-3 Turnovers	3	8	1
-4 Turnovers	0	8	0
-5 Turnovers	0	1	1

TOMLIN'S RECORD	WE	IEN	
-7 Turnovers	0	2	0
+1 Turnovers	39	11	0
+2 Turnovers	29	1	0
+3 Turnovers	11	1	0
+4 Turnovers	6	0	0
+5 Turnovers	1	0	0
+6 Turnovers	1	0	0
100-yard rusher	53	8	2
100-yard receiver	62	40	1
200-yard passer	119	64	2
200-yard rusher	2	0	0
200-yard receiver	2	1	0
300-yard passer	38	26	1
400-yard passer	4	7	0
500-yard passer	3	0	0
Opp. 100-yard rusher	13	23	2
Opp. 100-yard receiver	42	31	1
Opp. 200-yard passer	90	55	0
Opp. 200-yard rusher	0	2	0
Opp. 200-yard receiver	2	0	0
Opp. 300-yard passer	21	19	0
Opp. 400-yard passer	4	1	0
Opp. 500-yard passer	0	0	0
Rookie Starting QB	3	3	0
Vs. Rookie Starting QB	23	4	0
Vs. End of Season Winning Record	52	50	0
Vs. End of Season Losing Record	103	36	2
Arizona Cardinals	3	1	0
Atlanta Falcons	3	0	0
Baltimore Ravens	16	14	0
Buffalo Bills	5	2	0
Carolina Panthers	3	0	0
Chicago Bears	1	3	0
Cincinnati Bengals	23	8	0
Cleveland Browns	24	5	1
Dallas Cowboys	2	2	0
Denver Broncos	4	3	0
Detroit Lions	3	0	1
Green Bay Packers	3	1	0
Houston Texans	4	1	0
Indianapolis Colts	7	1	0
Jacksonville Jaguars	5	2	0
Kansas City Chiefs	5	4	0
Las Vegas Raiders	2	5	0
L.A. Chargers	4	3	0
L.A. Rams	4	0	0
Miami Dolphins	4	2	0
Minnesota Vikings	2	2	0
New England Patriots	3	8	0
New Orleans Saints	0	3	0
N.Y. Giants	3	1	0
N.Y. Jets	3	4	0
Philadelphia Eagles	2	2	0
San Francisco 49ers	2	2	0
Seattle Seahawks	3	2	0
Tampa Bay Buccaneers	2	1	0
Tennessee Titans	7	3	0
Tellifessee Halis	,	_	•

#### **TOMLIN AMONG THE BEST**

- Mike Tomlin has led Pittsburgh to a 155-87-2 (.639) record in the regular season since becoming the team's head coach in 2007.
- Tomlin ranks 12th in NFL history with a regular-season record of 68 games over .500.

# MOST GAMES ABOVE .500 BY HEAD COACH IN NEL HISTORY

RANK	COACH	GAMES > .500
8.	Marty Schottenheimer, 1984-2006	74
9.	John Madden, 1969-1978	71
10.	Tony Dungy, 1996-2008	70
11.	George Allen, 1966-1977	69
12.	Mike Tomlin, 2007-2022	68

- Tomlin, Bill Belichick, Andy Reid and Marty Schottenheimer are the only coaches in NFL history with career records of 60 or more games over .500 not in the Pro Football Hall of Fame.
- Tomlin's 155 regular-season victories are the second best in the NFL since 2007.

#### **NFL HEAD COACH RECORDS SINCE 2007**

RANK	COACH	RECORD	PLAYOFF APPS.	SUPER BOWL APPS.
1.	Bill Belichick	180-64	13	6
2.	Mike Tomlin	155-87-2	10	2
3.	Andy Reid	155-88-1	11	2
4.	John Harbaugh	139-89	9	1
5.	Mike McCarthy	136-85-2	10	1

• His 155 regular-season victories are the third-most among active coaches in the NFL.

#### MOST REGULAR-SEASON WINS BY AN ACTIVE NEL HEAD COACH

RANK	COACH	WINS
1.	Bill Belichick	291
2.	Andy Reid	235
3.	Mike Tomlin	155
4.	Pete Carroll	153
5.	Mike McCarthy	144

· Tomlin's 155 regular-season victories are the 18th-most in NFL history.

# MOST REGULAR-SEASON WINS BY HEAD COACH IN NFL HISTORY

RANK	COACH	WINS
16.	Mike Holmgren	161
17.	Bud Grant	158
18.	Mike Tomlin	155
19.	Joe Gibbs	154
20.	Pete Carroll	153

· Tomlin's .639 regular-season win percentage is the 10th-highest in NFL history (minimum 100 games).

#### HEAD COACH WIN PERCENTAGE IN NFL HISTORY (MIN. 100 GAMES)

RANK	COACH	W	L	T	WIN PCT.
1.	John Madden	103	32	7	.759
2.	Vince Lombardi	96	34	6	.738
3.	George Allen	116	47	5	.712
4.	Blanton Collier	76	34	2	.691
5.	George Halas	318	148	31	.682
6.	Don Shula	328	156	6	.677
7.	Tony Dungy	139	69	0	.668
8.	Bill Belichick	291	145	0	.667
9.	George Seifert	114	62	0	.648
10.	Mike Tomlin	155	85	2	.639

 Tomlin's .639 regular-season win percentage is the second-highest among active NFL head coaches (minimum 100 games).

#### **ACTIVE HEAD COACH WINNING PERCENTAGE (MIN. 100 GAMES)**

PCT.
_

#### **TOMLIN IN 15**

- In his first 15 seasons as the head coach of the Steelers, Mike Tomlin has an extensive list of accomplishments.
- Tomlin's 154 regular-season wins in his first 15 seasons rank as the most wins in team history for any coach in his first 15 campaigns, and his two Super Bowl appearances rank second in the franchise for a coach in his first 15 seasons.
- Tomlin's 10 postseason berths rank tied for first in a coach's first 15 seasons with the Steelers and his seven division titles rank tied for second.

VEADO

# STEELERS HEAD COACHES RECORD THROUGH 15 SEASONS

DANY COACH DECORD

RANK	LUALH	RECURD	YEARS
1.	Mike Tomlin	154-85-1 (.643)	2007-21
2.	Bill Cowher	149-90-1 (.623)	1992-2006
3.	Chuck Noll	133-81-1 (.621)	1969-1983
RANK	COACH	SUPER BOWL APP.	SUPER BOWL WINS
1.	Chuck Noll	4 (1974, '75, '78, '79)	4 (1974, '75, '78, '79)
2.	Mike Tomlin	2 (2008, '10)	1 (2008)
	Bill Cowher	2 (1995, 2006)	1 (2006)
RANK	COACH	PLAYOFF APP.	YEARS
1.	Mike Tomlin	10	2007-08, '10-11, '14-17, '20-'21
	Bill Cowher	10	1992-97, 2001-02, '04-'05
	Chuck Noll	10	1972-79, 1982-83
RANK	COACH	DIVISION TITLES	YEARS
1.	Bill Cowher	8 (AFC Central/North)	1992, '94-97, 2001, '02, '04
2.	Mike Tomlin	7 (AFC North)	2007-08, '10, '14, '16-17, '20
	Chuck Noll	7 (AFC Central)	1972, '74-79

#### **AMONG COACHES IN FIRST 15 YEARS**

- Mike Tomlin earned his 154th regular-season victory in Week 18 of 2021 at Baltimore, and has accumulated a 154-85-2 regular-season record in his first 15 seasons as a head coach in the NFL (2007-21).
- Tomlin's 154 career regular-season victories are tied Pro Football Hall of Famer Don Shula (1963-77) for the most in a coach's first 15 career seasons.

### MOST WINS AMONG NFL HEAD COACHES DURING FIRST 15 SEASONS

RANK	COACH	YEARS	WINS		
1.	Mike Tomlin	2007-21	154		
	Don Shula	1963-77	154		
3.	Sean Payton	2006-21	152*		
4.	Bill Cowher	1992-2006	149		
5.	Bill Belichick	1991-95, 2000-09	148		
*Does not in	*Does not include 2012 suspended season in 15 seasons count				

 Tomlin's .643 career regular-season winning percentage is the seventh-highest by a head coach in his first 15 career seasons.

# BEST WIN PERCENTAGE AMONG NFL HEAD COACHES DURING FIRST 15 SEASONS

RANK	COACH	YEARS	WIN PCT.
1.	George Halas	1920-29, 1933-37	.762
2.	Don Shula	1963-77	.751
3.	Curly Lambeau	1921-35	.693
4.	Steve Owen	1930-44	.667
5.	Paul Brown	1946-60	.648
6.	Bud Grant	1967-81	.647
7.	Mike Tomlin	2007-21	.643
8.	Sean Payton	2006-21	.631*
9.	Marty Schottenheimer	1984-98	.630
10.	Chuck Knox	1973-87	.628

# \*Does not include 2012 suspended season in 15 seasons count

#### TOMLIN VS. AFC

- During his career, Mike Tomlin's regular-season record against the AFC is 116-65-1 (.637).
- Tomlin's 116 regular-season victories against the AFC are tied for the fifth-most in NFL history.

# MOST REGULAR-SEASON WINS VS. AFC BY HEAD COACH IN NFL HISTORY

RANK	COACH	WINS
1.	Bill Belichick	218
2.	Don Shula	190
3.	Chuck Noll	147
4.	Marty Schottenheimer	142
5.	Mike Tomlin	116
	Mike Shanahan	116
7.	Bill Cowher	115
8.	Marv Levy	112
9.	Chuck Knox	109
	Andy Reid	109

 Tomlin's .637 regular-season winning percentage against the AFC is the fifthhighest in NFL history (min. 100 games).

# BEST REGULAR-SEASON WIN PERCENTAGE VS. AFC BY HEAD COACH IN NFL HISTORY (MIN. 100 GAMES)

Steelers

RANK	COACH	W	L	T	WIN PCT.
1.	Tony Dungy	79	29	0	.731
2.	John Madden	70	26	5	.724
3.	Bill Belichick	218	109	0	.667
4.	Andy Reid	109	56	1	.660
5.	Mike Tomlin	116	66	1	.637
6.	Don Shula	109	111	2	.631
7.	Bill Cowher	115	68	0	.628
8.	John Harbaugh	103	68	0	.602
9.	Marty Schottenheimer	142	95	1	.599
10.	Chuck Noll	147	105	1	.583

- Tomlin's regular-season home record against the AFC is 65-26 (.714).
- Tomlin's 65 regular-season home victories against the AFC are the seventh-most in NFL history.

# MOST REGULAR-SEASON HOME WINS VS. AFC BY HEAD COACH IN NFL HISTORY

RANK	COACH	WINS
1.	Bill Belichick	122
2.	Don Shula	110
3.	Chuck Noll	91
4.	Marty Schottenheimer	84
5.	Mike Shanahan	68
6.	Chuck Knox	67
7.	Mike Tomlin	65
8.	Bill Cowher	64
	Marv Levy	64
	Dan Reeves	64

 Tomlin's .714 regular-season home winning percentage against the AFC is the sixth-highest in NFL history.

# BEST REGULAR-SEASON HOME WIN PERCENTAGE VS. AFC BY HEAD COACH IN NFL HISTORY (MIN. 50 GAMES)

RANK	COACH	W	L	T	WIN PCT.
1.	John Madden	37	11	2	.765
2.	Tony Dungy	41	13	0	.759
3.	Bill Belichick	122	41	0	.748
4.	Don Shula	110	41	1	.727
5.	Chuck Noll	91	36	0	.717
6.	Mike Tomlin	65	26	0	.714
7.	Chuck Knox	67	27	0	.713
8.	Marty Schottenheimer	84	34	0	.712
9.	Bill Cowher	64	26	0	.711
10.	John Harbaugh	60	25	0	.706

- Tomlin's regular-season road record against the AFC is 51-40-1 (.560).
- Tomlin's 51 regular-season road victories against the AFC are tied for the sixthmost in NFL history.

### MOST REGULAR-SEASON ROAD WINS VS. AFC BY HEAD COACH IN NFL HISTORY

RANK	COACH	WINS
1.	Bill Belichick	96
2.	Don Shula	80
3.	Marty Schottenheimer	58
4.	Chuck Noll	56
5.	Andy Reid	52
6.	Mike Tomlin	51
	Bill Cowher	51
8.	Jeff Fisher	49
9.	Mike Shanahan	48
	Marv Levy	48

• Tomlin's .560 regular-season road winning percentage against the AFC is the fifth-highest in NFL history.

# BEST REGULAR-SEASON ROAD WIN PERCENTAGE VS. AFC BY HEAD COACH IN NFL HISTORY (MIN. 50 GAMES)

RANK	COACH	W	L	T	WIN PCT.
1.	Tony Dungy	38	16	0	.704
2.	John Madden	33	15	3	.684
3.	Andy Reid	52	30	1	.633
4.	Bill Belichick	96	68	0	.585
5.	Mike Tomlin	51	40	1	.560
6.	Bill Cowher	51	42	0	.548
7.	Don Shula	80	70	1	.533
8.	John Harbaugh	43	43	0	.500
	Bill Parcells	32	32	0	.500
10.	Marty Schottenheimer	58	61	1	.487

• Tomlin's 116 regular-season victories against the AFC are the second-most in the NFL since 2007.

#### MOST REGULAR-SEASON WINS VS. AFC SINCE 2007

RANK	COACH	WINS
1.	Bill Belichick	136
2.	Mike Tomlin	116
3.	John Harbaugh	103
4.	Andy Reid	92
5.	Marvin Lewis	71

· Pittsburgh's 116 regular-season victories against the AFC under Tomlin are the second-most among AFC teams since 2007.

### MOST REGULAR-SEASON WINS VS. AFC SINCE 2007

RANK	TEAM	WINS
1.	New England Patriots	136
2.	Pittsburgh Steelers	116
3.	Indianapolis Colts	106
4.	Baltimore Ravens	105
5.	Kansas City Chiefs	96
	L.A. Chargers	96

· Tomlin's .637 regular-season winning percentage against the AFC is the thirdhighest since 2007.

## BEST REGULAR-SEASON WIN PERCENTAGE VS. AFC SINCE 2007 (MIN. 100 GAMES)

RANK	COACH	W	L	T	WIN PCT.
1.	Bill Belichick	136	47	0	.743
2.	Andy Reid	92	41	1	.690
3.	Mike Tomlin	116	66	1	.637
4.	John Harbaugh	103	68	0	.602
5.	Gary Kubiak	55	50	0	.524

• Pittsburgh's .637 regular-season winning percentage against the AFC under Tomlin is the second-highest among AFC teams since 2007.

#### **BEST REGULAR-SEASON WIN PERCENTAGE VS. AFC SINCE 2007**

RANK	TEAM	W	L	T	WIN PCT.
1.	New England Patriots	136	47	0	.743
2.	Pittsburgh Steelers	116	66	1	.637
3.	Indianapolis Colts	106	76	1	.582
4.	Baltimore Ravens	105	78	0	.574
5.	Kansas City Chiefs	96	86	0	.527

· Pittsburgh's 65 regular-season home victories against the AFC under Tomlin are the second-most among AFC teams since 2007.

# MOST REGULAR-SEASON HOME WINS VS. AFC SINCE 2007

RANK	TEAM	WINS
1.	New England Patriots	78
2.	Pittsburgh Steelers	65
3.	Baltimore Ravens	62
4.	Indianapolis Colts	60
5.	Houston Texans	52
	L.A. Chargers	52

· Pittsburgh's .714 regular-season home winning percentage against the AFC under Tomlin is the second-highest among AFC teams since 2007.

# **BEST REGULAR-SEASON HOME WIN PERCENTAGE VS. AFC SINCE 2007**

RANK	TEAM	W	L	T	WIN PCT.
1.	New England Patriots	78	13	0	.857
2.	Pittsburgh Steelers	65	26	0	.714
3.	Baltimore Ravens	62	29	0	.681
4.	Indianapolis Colts	60	31	0	.659
5.	Houston Texans	52	38	1	.577

• Pittsburgh's 51 regular-season road victories against the AFC under Tomlin are the second-most among AFC teams since 2007.

#### MOST REGULAR-SEASON ROAD WINS VS. AFC SINCE 2007

RANK	TEAM	WINS
1.	New England Patriots	58
2.	Pittsburgh Steelers	51
3.	Kansas City Chiefs	48
4.	Indianapolis Colts	46
5.	L.A. Chargers	44

 Pittsburgh's .560 regular-season road winning percentage against the AFC under Tomlin is the second-highest among AFC teams since 2007.

### **BEST REGULAR-SEASON ROAD WIN PERCENTAGE VS. AFC SINCE 2007**

RANK	TEAM	W	L	T	WIN PCT.
1.	New England Patriots	58	34	0	.630
2.	Pittsburgh Steelers	51	40	1	.560
3.	Kansas City Chiefs	48	43	0	.527
4.	Indianapolis Colts	46	45	1	.505
5.	L.A. Chargers	44	47	0	.484

• Including the postseason, Tomlin has a .624 winning percentage (123-74-1) against the AFC during his 16 years.

#### **TOMLIN T-150 COACH**

- Mike Tomlin is the 20th head coach in NFL history to reach 150 career wins.
- Tomlin registered 150 career victories in the fourth-fewest game in League history.

#### **FEWEST GAMES COACHED TO 150 CAREER VICTORIES**

RANK	PLAYER	GAMES
1.	Don Shula	204
2.	George Halas	223
3.	Curly Lambeau	228
4.	Mike Tomlin	232
5.	Bud Grant	239

#### **WIN NO. 140**

- Mike Tomlin earned his 140th regular-season win with the Steelers in the 28-24 victory at Baltimore in Week 8 of 2020.
- · The game was Tomlin's 215th of his regular-season tenure, tying him with Curly Lambeau for the third-fewest games by an NFL head coach to secure 140 wins.

#### **FEWEST NFL GAMES COACHED TO 140 WINS**

RANK	HEAD COACH	TEAMS	GAMES
1.	Don Shula	Baltimore-Miami	185
2.	George Halas	Chicago	210
3.	Mike Tomlin	Pittsburgh	215
	Curly Lambeau	Green Bay	215
5.	Joe Gibbs	Washington	216

#### MITCH TRUBISKY

- OB Mitch Trubisky is 30-23 (.566) in his career as a starter, including a 26-15 (.634) mark since the start of 2018.
- · His .566 career winning percentage is the eighth-highest by an active QB in the League with a minimum of 50 starts.

#### HIGHEST CAREER WIN PERCENTAGE (ACTIVE QB, MIN. 50 STARTS)

PLAYER	W	L	T	WIN PCT.
Patrick Mahomes	52	14	0	.788
Tom Brady	245	74	0	.768
Lamar Jackson	39	13	0	.750
Aaron Rodgers	141	67	1	.677
Russell Wilson	106	54	1	.661
Josh Allen	41	22	0	.651
Dak Prescott	53	33	0	.616
Mitch Trubisky	30	23	0	.566
Joe Flacco	99	80	0	.553
Ryan Tannehill	73	61	0	.545
	Patrick Mahomes  Tom Brady  Lamar Jackson  Aaron Rodgers  Russell Wilson  Josh Allen  Dak Prescott  Mitch Trubisky  Joe Flacco	Patrick Mahomes         52           Tom Brady         245           Lamar Jackson         39           Aaron Rodgers         141           Russell Wilson         106           Josh Allen         41           Dak Prescott         53           Mitch Trubisky         30           Joe Flacco         99	Patrick Mahomes         52         14           Tom Brady         245         74           Lamar Jackson         39         13           Aaron Rodgers         141         67           Russell Wilson         106         54           Josh Allen         41         22           Dak Prescott         53         33           Mitch Trubisky         30         23           Joe Flacco         99         80	Patrick Mahomes         52         14         0           Tom Brady         245         74         0           Lamar Jackson         39         13         0           Aaron Rodgers         141         67         1           Russell Wilson         106         54         1           Josh Allen         41         22         0           Dak Prescott         53         33         0           Mitch Trubisky         30         23         0           Joe Flacco         99         80         0

- · Since 2018, there are only five quarterbacks with 40 or more starts to post a higher win percentage than Trubisky (26-15, .634).
- · Three are Super Bowl champions and four are former NFL MVPs: Patrick Mahomes (.785), Lamar Jackson (.750), Tom Brady (.721), Aaron Rodgers (.709) and Josh Allen (.651).

#### HIGHEST WIN PERCENTAGE SINCE 2018 (ACTIVE QB, MIN. 25 STARTS)

RANK	PLAYER	W	L	T	WIN PCT.
1.	Patrick Mahomes	51	14	0	.785
2.	Lamar Jackson	39	13	0	.750
3.	Tom Brady	49	19	0	.721
4.	Aaron Rodgers	47	19	1	.709
5.	Josh Allen	41	22	0	.651
6.	Mitch Trubisky	26	15	0	.634
	Jimmy Garoppolo	26	15	0	.634

- · Pittsburgh owns an 10-30-1 (.256) record since 1952 when its guarterback makes his Steelers starting debut, including 5-13-1 (.289) mark on the road.
- The 10 signal callers to pick up victories in their first career start with the franchise include: Mitch Trubisky (2022), Devlin Hodges (2019), Charlie Batch (2005), Ben Roethlisberger (2004), Steve Bono (1987), Mike Kruczek (1976), Bobby Layne (1958), Earl Morrall (1957), Jack Scarbath (1956) and Ted Marchibroda (1956).
- The five signal callers to pick up road victories in their first career start with the franchise include: Trubisky (2022), Devlin Hodges (2019), Charlie Batch (2005), Ben Roethlisberger (2004) and Steve Bono (1987).
- The Steelers are 3-8 (.273) in season openers when its quarterback makes his Steelers starting debut.
- · The three signal callers to pick up season-opening victories in their first career start with the franchise include: Trubisky (2022), Earl Morrall (1957) and Ted Marchibroda (1956).
- Pittsburgh is 2-2 (.500) against Cincinnati when its quarterback makes his Steelers starting debut.
- The two signal callers to pick up season-opening victories in their first career start with the franchise include against Cincinnati: Trubisky (2022) and Mike Kruczek (1976).
- · Trubisky is the first quarterback to not throw an interception in his Steelers starting debut since Michael Vick vs. Baltimore on Oct. 1, 2015.
- · Trubisky is the first quarterback to not throw an interception in his Steelers starting debut (on the road) since Jim Miller at Jacksonville on Sept. 1, 1996.

#### **NAJEE HARRIS (ING) OPPOSING DEFENSES**

- RB Najee Harris went 430 scrimmage touches (347 rushes and 83 receptions) to open his career without a fumble, which was tied for the seventh-most scrimmage touches (sixth among running backs) without a fumble to open a career in NFL history.
- · Harris' only career fumble came when the Steelers were attempting multiple laterals on the final play of the Week 3 loss at Cleveland.

# MOST CONSECUTIVE SCRIMMAGE TOUCHES TO BEGIN CAREER WITHOUT FUMBLE (SINCE 1991)

RANK	PLAYER	TOUCHES	START	END
1.	Jamaal Williams	747	09/10/2017	12/05/2021
2.	Phillip Lindsay	703	09/09/2018	Active
3.	James White	631	09/29/2014	11/09/2020
4.	BenJarvus Green-Ellis	590	10/12/2008	09/23/2012
5.	Marvin Jones Jr.	519	09/30/2012	Active
6.	Jerick McKinnon	433	09/07/2014	10/01/2017
7.	Najee Harris	430	09/12/2021	09/22/2022
	Darnay Scott	430	09/04/1994	12/29/2002
9.	Deion Branch	409	09/09/2002	09/26/2010
10.	Cordarrelle Patterson	401	09/08/2013	09/19/2021

• Harris has 347 career rushes without a fumble, which is the sixth-most rushes • without a fumble to open a career in NFL history.

#### MOST CONSECUTIVE RUSHES TO BEGIN CAREER WITHOUT FUMBLE (SINCE 1991)

RANK	PLAYER	TOUCHES	START	END
1.	Phillip Lindsay	622	09/09/2018	Active
2.	Saquon Barkley	606	09/09/2018	12/19/2021
3.	Jamaal Williams	603	09/10/2017	12/05/2021
4.	BenJarvus Green-Ellis	560	10/20/2008	09/23/2012
5.	Scottie Graham	364	12/20/1992	11/16/1997
6.	Najee Harris	347	09/12/2021	Active
7.	Darrell Henderson Jr.	339	09/08/2019	Active
8.	Jerick McKinnon	334	09/07/2014	10/01/2017
9.	Jackie Battle	326	12/23/2007	12/28/2014
10.	C.J. Anderson	320	10/27/2013	12/28/2015

• Harris' 381 touches in 2021 were the most by a running back without a fumble since at least 2000.

#### MOST TOUCHES BY RUNNING BACK WITHOUT A FUMBLE SINCE 2000

RANK	PLAYER. YEAR	TOUCHES
1.	Najee Harris, 2021	381
2.	LaDainian Tomlinson, 2007	375
3.	Le'Veon Bell, 2014	373
4.	Ray Rice, 2010	370
5.	Saquon Barkley, 2018	352
6.	Marshall Faulk, 2000	334
7.	Joe Mixon, 2019	313
8.	Curtis Martin, 2002	310
9.	Joseph Addai, 2007	302
10.	Anthony Thomas, 2001	300

 Harris' 381 touches in 2021 were the most by a rookie running back since Edgerrin James had 431 in 1999 and sixth-most in League history.

#### MOST SINGLE-SEASON TOUCHES BY ROOKIE RUNNING BACK SINCE 1979 AFI-NEI MERGER

RANK	PLAYER, YEAR	TOUCHES
1.	Eric Dickerson, 1983	441
2.	Edgerrin James, 1999	431
3.	Curtis Martin, 1995	398
	LaDainian Tomlinson, 2001	398
5.	George Rogers, 1981	394
6.	Najee Harris, 2021	381
7.	Matt Forte, 2008	379
8.	Curt Warner, 1983	377
9.	Ottis Anderson, 1979	372
10.	Doug Martin, 2012	368

- Harris rushed for a career-high 188 yards on 28 carries, including a 37-yard TD run with 0:51 remaining in the fourth quarter that extended the Steelers lead, 26-14, in Week 17 of 2021 vs. Cleveland.
- · His 188 yards rushing are the most for a rookie this season in the NFL and most by a Steelers rookie in franchise history.
  - His 188 yards rushing are the eighth-most in franchise history and most by a Steelers running back since Le'Veon Bell rushed for a franchise-record 236 yards on Dec. 11, 2016, at Buffalo.

#### MOST RUSH YARDS IN SINGLE-GAME FRANCHISE HISTORY

RANK	PLAYER (DATE, OPP.)	YARDS
1.	Le'Veon Bell (12/11/16 at Buffalo)	236
2.	Willie Parker (12/7/06 vs. Cleveland)	223
3.	John Fuqua (12/20/70 at Philadelphia)	218
4.	Willie Parker (11/12/06 vs. New Orleans)	213
5.	Le'Veon Bell (11/17/14 at Tennessee)	204
6.	John Henry Johnson (10/10/64 at Cleveland)	200
7.	Barry Foster (9/13/92 vs. N.Y. Jets)	190
8.	Najee Harris (1/3/22 vs. Cleveland)	188
9.	Le'Veon Bell (12/7/14 at Cincinnati)	185
10.	John Henry Johnson (12/11/60 vs. Philadelphia)	182

- Harris caught 14 passes for 102 yards and rushed for 40 yards on 14 carries vs. Cincinnati in Week 3 of 2021.
- · His 14 receptions are the most in franchise history by a running back and tied for the third-most in Steelers history by any player.

# MOST RECEPTIONS BY RUNNING BACK IN SINGLE-GAME FRANCHISE HISTORY

RANK	PLAYER	REC.
1.	Najee Harris vs. Cincinnati, 9/26/2021	14
2.	Jaylen Samuels vs. Indianapolis, 11/3/2019	13
3.	Le'Veon Bell vs. Green Bay, 11/26/2017	12
4.	Franco Harris vs. Cincinnati, 9/19/1982	11
5.	Le'Veon Bell vs. New England, 10/23/2016	10
	Le'Veon Bell vs. Jacksonville, 10/8/2017	10

#### MOST RECEPTIONS IN SINGLE-GAME FRANCHISE HISTORY

RANK	PLAYER	REC.
1.	Antonio Brown vs. Oakland, 11/8/2015	17
2.	Antonio Brown vs. Denver, 12/20/2015	16
3.	Najee Harris vs. Cincinnati, 9/26/2021	14
	Antonio Brown vs. Dallas, 11/13/2016	14
	Antonio Brown at New Orleans, 12/23/2018	14
	Courtney Hawkins vs. Tennessee, 11/1/1998	14

• His 14 receptions are tied for the seventh-most in League history by a running

#### MOST RECEPTIONS IN SINGLE-GAME NFL HISTORY

RANK	PLAYER	REC.
1.	Clark Gaines vs. San Francisco, 9/21/1980	17
2.	William Andrews vs. Pittsburgh, 11/15/1981	15
	Austin Ekeler vs. Denver, 10/6/2019	15
	Alvin Kamara at Atlanta, 9/23/2018	15
	Christian McCaffrey at Indianapolis, 12/22/2019	15
	Ricky Young vs. New England, 12/16/1979	15
t-7.	Najee Harris vs. Cincinnati, 9/26/2021	14

· Harris' 14 catches are tied with Saguon Barkley (September 16, 2018) and Roy Helu (November 6, 2011) for the most receptions by a rookie running back in single-game NFL history.

#### MOST RECEPTIONS BY ROOKIE RUNNING BACK IN SINGLE-GAME NEL HISTORY

RANK	PLAYER	REC.
1.	Najee Harris vs. Cincinnati, 9/26/2021	14
	Saquon Barkley at Dallas, 9/16/2018	14
	Roy Helu vs. San Francisco, 9/26/2011	14
4.	LaDainian Tomlinson vs. Arizona, 11/25/2001	13
5.	Four players tied with	12

- · Harris registered the sixth 100-vard receiving game by a running back in franchise history. It marked the first 100-yard receiving game by a running back since Le'Veon Bell vs. Cincinnati on Dec. 4, 2017.
- Harris is the fourth running back in franchise history to post a 100-yard receiving game.

### MOST RECEIVING YARDS BY RUNNING BACK IN SINGLE-GAME FRANCHISE HISTORY

	RANK	PLAYER	YDS
	1.	Le'Veon Bell vs. New Orleans, 11/30/2014	159
ĺ	2.	French Fuqua vs. Cleveland, 11/29/1970	116
	3.	Le'Veon Bell at Cincinnati, 12/4/2017	106
	4.	Isaac Redman at Tennessee, 10/11/2012	105
	5.	Najee Harris vs. Cincinnati, 9/26/2021	102

#### FREIERMUTH, FLYING HIGH

- TE Pat Freiermuth caught an eight-vard TD pass from OB Mitch Trubisky on the first play of the fourth quarter that cut the Patriots lead to 17-12 in Week 2. The TD catch was his first of the season and eighth of his career.
- · His eight TD receptions are tied for the fifth-most among tight ends since the start of the 2021 season.

#### MOST TO RECEPTIONS BY TIGHT FND SINCE 2021

RANK	PLAYER	TDS
1.	Mark Andrews, Baltimore Ravens	12
2.	Travis Kelce, Kansas City Chiefs	11
3.	Dawson Knox, Buffalo Bills	9
	Hunter Henry, Cincinnati Bengals	9
5.	Pat Freiermuth, Pittsburgh Steelers	8
	Dalton Schultz, Dallas Cowboys	8

- In Week 1 at Cincinnati, Freiermuth had five catches for a career-high 75 yards, including a career-best 31-yard grab. His 15.0 yards/catch was also a career high.
- Freiermuth was the first Steelers tight end to average at least 15 yards/reception with five catches since Jesse James on Sept. 16, 2018 vs. Kansas City. James caught five passes for 138 yards.
- · Freiermuth led NFL rookie tight ends in 2021 in TD receptions (seven), and ranked second in targets (79), receptions (60), receiving yards (497), yards after the catch (247) and first downs gained (34).
- His seven TD receptions nearly equalled the rest of the rookie TE class (nine).
- · His seven TD receptions were tied for the fourth-most by a rookie TE in NFL history.

#### MOST TD RECEPTIONS BY ROOKIE TIGHT END IN NEL HISTORY

RANK	PLAYER	TDS
1.	Rob Gronkowski, New England (2010)	10
2.	Junior Miller, Atlanta (1980)	9
3.	Hunter Henry, San Diego (2016)	8
4.	Pat Freiermuth, Pittsburgh (2021)	7
	Heath Miller, Pittsburgh (2005)	7
	Joseph Fauria, Detroit (2013)	7
	Raymond Chester, Oakland (1970)	7

• His 60 receptions were the fourth-most by a rookie in franchise history.

# MOST RECEPTIONS BY ROOKIE IN FRANCHISE HISTORY

RANK	PLAYER	REC.
1.	Najee Harris, 2021	74
2.	Chase Claypool, 2020	62
3.	Troy Edwards, 1999	61
4.	Pat Freiermuth, 2021	60
5.	Diontae Johnson, 2019	59

· His 60 receptions were the fifth-most by a rookie tight end in NFL history.

# MOST RECEPTIONS BY ROOKIE TE IN NFL HISTORY

RANK	PLAYER	REC.
1.	Keith Jackson, Philadelphia (1988)	81
2.	Jeremy Shockey, N.Y. Giants (2002)	74
3.	Kyle Pitts, Atlanta (2021)	68
4.	Evan Engram, N.Y. Giants (2017)	64
5.	Pat Freiermuth, Pittsburgh (2021)	60
6.	Charle Young, Philadelphia (1973)	55
	John Carlson, Seattle (2008)	55
8.	Timothy Wright, Tampa Bay (2013)	54
	Cameron Cleeland, New Orleans (1998)	54
10.	Jermain Gresham, Cincinnati (2010)	52

#### JOHNSON LEADS WIDE RECEIVER CORP

 WR Diontae Johnson has recorded five or more catches in 15 straight games, which is the longest active streak in the NFL.

#### LONGEST ACTIVE NEL STREAK WITH 5+ RECEPTIONS

RANK	PLAYER	GAMES
1.	Diontae Johnson, Pittsburgh Steelers	15
2.	Amon-Ra St. Brown, Detroit Lions	9
3.	Mark Andrews, Baltimore Ravens	8
4.	Stefon Diggs, Buffalo Bills	6
5.	Five players tied with	3

 Johnson has recorded five or more catches in 15 straight games, which is the second-longest streak in franchise history.

## LONGEST STREAK WITH 5+ RECEPTIONS IN FRANCHISE HISTORY

RANK	PLAYER	GAMES
1.	Antonio Brown, 2013-15	36
2.	Diontae Johnson, 2021-22	15
3.	Antonio Brown, 2018	13
4.	Antonio Brown, 2015-16	11
5.	Hines Ward, 2002	8

 Johnson has recorded five or more catches in 15 straight games, which is the 18th-longest streak in NFL history.

#### LONGEST NFL STREAK WITH 5+ RECEPTIONS

RANK	PLAYER	GAMES
1.	Antonio Brown	36
2.	Cooper Kupp	23
	DeAndre Hopkins	23
4.	Michael Thomas	20
	Jarvis Landry	20
6.	Laveranues Coles	19
7.	Jimmy Smith	18
	Sterling Sharpe	18
9.	Davante Adams	17
	Pierre Garcon	17
	Herman Moore	17
	Jerry Rice	17
t-14.	Diontae Johnson, Pittsburgh Steelers	15

- Johnson has now played in 50 career games for the Steelers. He has registered 275 catches for 2,960 yards and 20 TDs.
- Johnson's 275 receptions are the most by a player in franchise history over their first 50 career games played.

# MOST RECEPTIONS IN FIRST 50 GAMES FRANCHISE HISTORY

RANK	PLAYER	REC.
1.	Diontae Johnson	275
2.	JuJu Smith-Schuster	256
3.	Le'Veon Bell	240
4.	Antonio Brown	236
5.	Plaxico Burress	195

 Johnson's 275 receptions are the 10th-most by a player in NFL history over their first 50 career games played.

#### MOST RECEPTIONS IN FIRST 50 GAMES IN NFL HISTORY

RANK	PLAYER	REC.
1.	Michael Thomas	346
2.	Odell Beckham Jr.	337
3.	Anquan Boldin	314
4.	Christian McCaffrey	310
5.	Jarvis Landry	307
6.	Keenan Allen	298
7.	Julio Jones	287
8.	Alvin Kamara	281
9.	Stefon Diggs	279
10.	Diontae Johnson	275

- In 2021 Johnson registered the ninth 100-reception season in franchise history.
- Johnson was the fourth wide receiver in franchise history with 100 receptions in a season.
- Johnson's 107 receptions were the sixth-most in single-season franchise history.

### MOST RECEPTIONS IN SINGLE-SEASON IN FRANCHISE HISTORY

RANK	PLAYER, YEAR	REC.
1.	Antonio Brown, 2015	136
2.	Antonio Brown, 2014	129
3.	Hines Ward, 2002	112
4.	JuJu Smith-Schuster, 2018	111
5.	Diontae Johnson, 2021	107
6.	Antonio Brown, 2013	110
7.	Antonio Brown, 2016	106
8.	Antonio Brown, 2018	104
9.	Antonio Brown, 2017	101
10.	JuJu Smith-Schuster, 2020	97

- Johnson registered his first career 1,000-yard receiving season in 2021. He
  recorded the 31st 1,000-yard receiving season in franchise history. Johnson is
  the 13th player in franchise history to register a 1,000-yard receiving season.
- Johnson was the fourth Steelers' wideout with multiple TD grabs in the fourth quarter of a game in franchise history and first since Antonio Brown in Week 13 of 2014 vs. New Orleans.

# MOST FOURTH-QUARTER TD RECEPTIONS IN SINGLE-GAME FRANCHISE HISTORY

RANK	PLAYER	TDS
1.	Diontae Johnson vs. Baltimore, 12/5/2021	2
	Vance McDonald vs. Seattle, 9/15/2019	2
	Antonio Brown vs. New Orleans, 11/30/2014	2
	Mike Wallace vs. New England, 11/14/2010	2

• Johnson registered 75+ yards receiving in nine games since the start of the 2021 • Pittsburgh has recorded at least 4.0 sacks in 24 games since the start of the 2019. season, which is tied for the fifth-most in the NFL over the span.

#### MOST 75+ YARD RECEIVING GAMES SINCE 2021

RANK	PLAYER	GAMES
1.	Cooper Kupp, L.A. Rams	18
2.	Davante Adams, Green Bay Packers	12
	Justin Jefferson, Minnesota Vikings	12
4.	Tyreek Hill, Kansas City Chiefs 10	
5.	Diontae Johnson, Pittsburgh Steelers	9
	Keenan Allen, L.A. Chargers	9
	Ja'Marr Chase, Cincinnati Bengals	9
	Mark Andrews, Baltimore Ravens	9
	Tyler Lockett, Seattle Seahawks	8

#### STACKING UP SACKS

- The Steelers have registered a sack in 91 of their last 94 games, dating back to Nov. 6, 2016 at Baltimore (LB T.J. Watt did not play in two of the three games without a sack).
- Pittsburgh has recorded a sack in 222 of Mike Tomlin's 244 career games as head coach.
- The Steelers' 7.0 sacks vs. Cincinnati in Week 1 are tied for the most by the franchise in a season opener. The Steelers also registered 7.0 in 2018 (at Cleveland), 2017 (at Cleveland), 1990 (at Cleveland) and 1983 (vs. Denver).
- · Pittsburgh has registered at least 3.0 sacks in 22 games since the start of the 2020 season, which is tied for the most in the NFL over the span.

#### **MOST GAMES WITH 3.0 SACKS SINCE 2020**

RANK	TEAM	GAMES
1.	Pittsburgh Steelers	22
	L.A. Rams	22
3.	Tampa Bay Buccaneers	20
4.	New Orleans Saints	19
	Washington Commanders	19

· The Steelers have registered at least 3.0 sacks in 32 games since the start of the 2019 season, which is tied for the most in the NFL over the span.

#### **MOST GAMES WITH 3.0 SACKS SINCE 2019**

RANK	TEAM	GAMES
1.	Pittsburgh Steelers	32
	L.A. Rams	32
3.	Tampa Bay Buccaneers	28
4.	New Orleans Saints	27
	Washington Commanders	27

· Pittsburgh has recorded at least 4.0 sacks in 15 games since the start of the 2020 season, which is the most in the NFL over the span.

#### **MOST GAMES WITH 4.0 SACKS SINCE 2020**

RANK	TEAM	GAMES
1.	Pittsburgh Steelers	15
2.	L.A. Rams	12
	Tampa Bay Buccaneers	12
4.	Washington Commanders	10
	Chicago Bears	10

which is the most in the NFL over the span.

# MOST GAMES WITH 4.0 SACKS SINCE 2019

RANK	TEAM	GAMES
1.	Pittsburgh Steelers	24
2.	L.A. Rams	17
	Tampa Bay Buccaneers	17
4.	Washington Commanders	15
5.	Three teams tied with	14

 Pittsburgh has registered at least 5.0 sacks in eight games since the start of the 2020 season, which is the most in the NFL over the span.

#### MOST GAMES WITH 5.0 SACKS SINCE 2020

RANK	TEAM	GAMES
1.	Pittsburgh Steelers	8
	Tampa Bay Buccaneers	8
3.	L.A. Rams	7
4.	Miami Dolphins	6
	Buffalo Bills	6

. The Steelers have also registered 5.0 or more sacks in 13 games since the start of the 2019 season, which is tied for the most in the NFL over the span.

#### **MOST GAMES WITH 5.0 SACKS SINCE 2019**

RANK	TEAM	GAMES
1.	Pittsburgh Steelers	13
	Tampa Bay Buccaneers	13
3.	L.A. Rams	12
4.	New Orleans Saints	8
	Buffalo Bills	8

- · Pittsburgh's NFL record streak of 75 consecutive regular-season games with a sack came to an end in Week 3 of 2021 vs. Cincinnati.
- · The Steelers' streak started on Nov. 6, 2016 at Baltimore.
- · Pittsburgh's previous game that did not include a defensive sack came on Oct. 23, 2016 vs. New England.

#### STEELERS LONGEST STREAK OF CONSECUTIVE GAMES WITH AT LEAST 1 SACK

RANK	DATES	STRK
1.	Nov. 6, 2016 - Sept. 19, 2021	75
2.	Nov. 3, 2008 - Nov. 8, 2010	33
3.	Jan. 2, 2005 - Nov. 19, 2006	27
4.	Dec. 21, 1997 - Nov. 14, 1999	26
	Sept. 13, 1992 - Nov. 28, 1993	26

• The previous NFL record for consecutive games with at least 1.0 sack was 69 games by Tampa Bay (Oct. 10, 1999 to Nov. 9, 2003). Head coach Mike Tomlin was on the Buccaneers staff during the final three seasons of the streak.

# LONGEST STREAK OF CONSECUTIVE GAMES WITH AT LEAST 1 SACK IN NEI HISTORY

RANK	TEAM (YEARS)	GAMES
1.	Pittsburgh Steelers (2016-2021)	75
2.	Tampa Bay Buccaneers (1999-2003) 69	
3.	New Orleans Saints (1994-98) 60	
	Washington Commanders (1984-87)	60
5.	Arizona Cardinals (2015-19)	59

#### **BLITZBURGH**

- In the Week 1 victory at Cincinnati, Pittsburgh became the first team with four or more interceptions, five or more takeaways, 7.0 or more sacks and an interception return for TD in the same game since Atlanta in Week 12 of 2002.
- The Steelers had not previously accomplished this feat in franchise history and no team in the NFL has done it Week 1 since 1967 (Detroit).
- The Steelers either lead the NFL or tied for the League lead in sacks dating back to the start of every season since 1989.

#### MOST SACKS DATING BACK TO START OF EVERY SEASON SINCE 1989

YEAR	SACKS	NFL RANK	SECOND IN NFL
2021-	64	1st	Tampa Bay, 58
2020-	120	1st	L.A. Rams, 110
2019-	174	1st	L.A. Rams, 160
2018-	226	1st	L.A. Rams, 201
2017-	282	1st	L.A. Rams, 249
2016-	320	1st	L.A. Rams, 280
2015-	368	1st	L.A. Rams, 321
2014-	401	1st	L.A. Rams, 361
2013-	435	1st	L.A. Rams, 414
2012-	472	1st	L.A. Rams, 466
2011-	507	1st	L.A. Rams, 505
2010-	555	1st	L.A. Rams, 548
2009-	602	1st	L.A. Rams, 573
2008-	653	1st	L.A. Rams, 603
2007-	689	1st	Minnesota, 638
2006-	728	1st	L.A. Rams, 668
2005-	775	1st	L.A. Rams, 709
2004-	816	1st	L.A. Rams, 743
2003-	851	1st	L.A. Rams, 785
2002-	901	1st	Philadelphia, 830
2001-	956	1st	Philadelphia, 875
2000-	995	1st	Philadelphia, 925
1999-	1,034	1st	L.A. Rams, 975
1998-	1,075	1st	L.A. Rams, 1,025
1997-	1,123	1st	L.A. Rams, 1,063
1996-	1,174	1st	L.A. Rams, 1,095
1995-	1,216	1st	Philadelphia, 1,135
1994-	1,271	1st	Philadelphia, 1,177
1993-	1,313	1st	Philadelphia, 1,213
1992-	1,349	1st	Philadelphia, 1,268
1991-	1,387	1st	Philadelphia, 1,323
1990-	1,421	1st	Philadelphia, 1,368
1989-	1,452	1st	Philadelphia, 1,430

- The Steelers are the first team in the NFL to record 50 or more sacks in five consecutive seasons since Washington, Chicago and Dallas (1983-87).
- Pittsburgh is the fourth team to accomplish the feat since sacks became an
  official statistic in 1982.
- The five-year streak with 50 or more sacks is tied for the longest in NFL history.

# **NFL MOST CONSECUTIVE 50-SACK SEASONS SINCE 1982**

RANK	TEAM	SEASONS
1.	Pittsburgh Steelers (2017-21)	5
	Washington (1983-87)	5
	Chicago Bears (1983-87)	5
	Dallas Cowboys (1983-87)	5
5.	N.Y. Giants (1985-88)	4
	Philadelphia Eagles (1984-87)	4
	San Francisco 49ers (1983-86)	4
	L.A. Raiders (1983-86)	4

The Steelers have eclipsed the 50-sack plateau 11 times since sacks became an
official statistic in 1982. No NFL team has registered more 50-sack seasons over
that span.

#### NFL MOST 50-SACK SEASONS SINCE 1982

RANK	TEAM	SEASONS
1.	Pittsburgh Steelers	11
2.	Philadelphia Eagles	10
3.	New Orleans Saints	9
	L.A. Rams	9
5.	N.Y. Giants	7

- Pittsburgh led the NFL with 55.0 sacks in 2021. The Steelers have led the League in sacks in each of the previous five seasons (2017-21). The Steelers are the first team in NFL history to lead the NFL in sacks in four straight seasons, let alone
- Pittsburgh registered 9.0 sacks in Week 17 of 2021 vs. Cleveland, which is the most since Oct. 21, 2001 at Tampa Bay when the Steelers had a franchise-tying record 10 and tied for the fifth-most in franchise history.

# MOST STEELERS SACKS IN SINGLE-GAME SINCE 1982

RANK	OPP., DATE	SACKS
1.	at Cincinnati, 11/29/1992	10.0
	at Tampa Bay, 10/21/2001	10.0
	at Arizona, 11/30/1997	10.0
	vs. Cincinnati, 10/13/1996	10.0
5.	vs. Cleveland, 1/3/2022	9.0
	at Cincinnati, 10/13/1996	9.0

#### STEELERS GROUND THE PASSING GAME

New England QB Mac Jones completed just 60.0% of his passes (21-of-35) in Week 2. The Steelers have limited 19 opponents at or below a 60.0 completion percentage since the start of the 2020 season, which is tied for the most in the NFL over the span.

# MOST GAMES WITH 60.0 OR LESS OPPONENT COMPLETION PERCENTAGE SINCE 2020

RANK	TEAM	GAMES
1.	Pittsburgh Steelers	19
	Buffalo Bills	19
3.	New Orleans Saints	18
4.	Kansas City Chiefs	13
	Cleveland Browns	13

 Pittsburgh has limited 27 opponents at or below a 60.0 completion percentage since the start of the 2019 season, which leads the NFL over the span.

#### MOST GAMES WITH 60.0 OR LESS OPPONENT COMPLETION PERCENTAGE SINCE 2019

RANK	TEAM	GAMES
1.	Pittsburgh Steelers	27
2.	New Orleans Saints	25
3.	Buffalo Bills	23
4.	Cleveland Browns	21
	New England Patriots	21

· Baltimore QB Tyler Huntley threw for just 141 yards in Week 18 of 2021. Pittsburgh has limited 25 opponents to 200 passing yards or less since the start NFL MOST GAMES WITH AT LEAST ONE TAKEAWAY SINCE 2019 of the 2019 season, which is tied for the fourth-most in the NFL over the span.

#### MOST GAMES OF 200 PASSING YARDS ALLOWED OR LESS SINCE 2019

RANK	TEAM	GAMES
1.	San Francisco 49ers	30
	Buffalo Bills	30
3.	New England Patriots	29
4.	Pittsburgh Steelers	25
	Carolina Panthers	25

 Pittsburgh has allowed 300 or more passing yards in a game just twice since the start of the 2020 season, which is tied for the fewest in the NFL over the span. The teams to throw for 300 yards against the Steelers over the last 32 games, include L.A. Chargers (2021) and Las Vegas Raiders (2021).

# FEWEST 300-YARD+ PASSING YARDS ALLOWED SINCE 2020

RANK	TEAM	GAMES
1.	Pittsburgh Steelers	2
	Green Bay Packers	2
3.	New Orleans Saints	3
4.	Six different teams with	4

· Pittsburgh has allowed 300 or more passing yards in a game just four times since the start of the 2019 season, which is the fewest in the NFL over the span. The teams to throw for 300 yards against the Steelers over their last 51 games, include L.A. Chargers (2021), Las Vegas Raiders (2021), New England (2019) and L.A. Chargers (2019).

#### FEWEST 300-YARD+ PASSING YARDS ALLOWED SINCE 2019

RANK	TEAM	GAMES
1.	Pittsburgh Steelers	4
2.	Green Bay Packers	5
	New England Patriots	5
	New Orleans Saints	5
	Chicago Bears	5

#### STEELERS TAKEAWAYS

- · Pittsburgh forced five turnovers at Cincinnati in Week 1, which is the most turnovers forced by the Steelers since Sept. 22, 2019 at San Francisco.
- The five takeaways are tied for the most by the franchise in a season opener. The Steelers also registered five in 2007 (at Cleveland), 1992 (at Houston Oilers) and 1980 (vs. Houston Oilers).
- Pittsburgh has registered 93 takeaways since the start of the 2019 season, which is the most in the NFL over the span.

#### NEL MOST TAKEAWAYS SINCE 2019

RANK	TEAM	TAKEAWAYS
1.	Pittsburgh Steelers	93
2.	New England Patriots	92
3.	Tampa Bay Buccaneers	90
4.	Buffalo Bills	86
5.	Indianapolis Colts	84

 The Steelers have forced a turnover in 42 games since the start of the 2019 season, which is tied for the third-most in the NFL over the span.

RANK	TEAM	GAMES
1.	Tampa Bay Buccaneers	46
2.	Minnesota Vikings	44
3.	Pittsburgh Steelers	42
	Five other teams tied	42

· The Steelers have forced multiple turnovers in 30 games since the start of the 2019 season, which leads the NFL over the span.

# NFL MOST GAMES WITH MULTIPLE TAKEAWAYS SINCE 2019

RANK	TEAM	GAMES
1.	Pittsburgh Steelers	30
2.	Indianapolis Colts	28
3.	Tampa Bay Buccaneers	26
4.	L.A. Rams	25
	New England Patriots	25

· Pittsburgh has forced three or more turnovers in 12 different games since the start of the 2019 season, which is the third-most in the NFL over the span.

# **MOST GAMES WITH THREE TAKEAWAYS SINCE 2019**

RANK	TEAM	GAMES
1.	New England Patriots	14
2.	New Orleans Saints	13
3.	Pittsburgh Steelers	12
4.	Dallas Cowboys	11
	Buffalo Bills	11

 Pittsburgh has forced four or more turnovers in seven different games since the 
 PITTSBURGH 311 start of the 2019 season, which is tied for the third-most in the NFL over the span.

#### MOST GAMES WITH FOUR TAKEAWAYS SINCE 2019

RANK	TEAM	GAMES
1.	New England Patriots	8
	Buffalo Bills	8
3.	Pittsburgh Steelers	7
	Dallas Cowboys	7
5.	Tampa Bay Buccaneers	6

- · Pittsburgh picked off Cincinnati QB Joe Burrow four times in Week 1. The four interceptions are tied for the second-most by the franchise in a season opener. The Steelers registered five in 1992 (at Houston Oilers) and 1980 (vs. Houston
- · Pittsburgh registered four interceptions in a game for the first time since Nov. 22, 2020 (at Jacksonville).
- S Minkah Fitzpatrick, LB T.J. Watt, CB Ahkello Witherspoon and CB Cam Sutton all registered interceptions against the Bengals.
- The Steelers had not had four different players registered interceptions in the same game since Nov. 16, 2017, at Tennessee (Robert Golden, Mike Hilton, Sean Davis and Coty Sensabaugh).
- Pittsburgh has recorded 56 interceptions since the start of the 2019 season. which is the second-most in the NFL over the span.

#### NEL MOST INTERCEPTIONS SINCE 2019

RANK	TEAM	INT
1.	New England Patriots	68
2.	Pittsburgh Steelers	56
3.	Buffalo Bills	53
4.	Minnesota Vikings	51
5.	Indianapolis Colts	50
	L.A. Rams	50

• Pittsburgh has recovered 34 opponent fumbles since the start of the 2019 • The Steelers have recorded at least 10 tackles for loss in six different games since season, which the second-most in the NFL over the span.

# **NFL MOST FUMBLE RECOVERIES SINCE 2019**

RANK	TEAM	FR
1.	Tampa Bay Buccaneers	40
2.	Pittsburgh Steelers	34
3.	Arizona Cardinals	33
4.	Baltimore Ravens	32
5.	Indianapolis Colts	31

Pittsburgh has registered 49 forced fumbles since the start of the 2019 season, which is the fourth-most in the NFL over the span.

#### **NFL MOST FORCED FUMBLES SINCE 2019**

RANK	TEAM	FF
1.	Arizona Cardinals	57
2.	San Francisco 49ers	56
3.	Tampa Bay Buccaneers	55
4.	Pittsburgh Steelers	49
	Baltimore Ravens	49

· Cleveland managed just 232 yards of total offense in Week 17 of 2021. The Steelers have held 23 opponents to 311 total vards or less since the start of the 2019 season, which is tied for the fifth-most in the NFL over the span.

#### MOST GAMES OF 311 VARDS ALLOWED OR LESS SINCE 2019

RANK	TEAM	GAMES
1.	San Francisco 49ers	32
2.	Buffalo Bills	30
3.	New England Patriots	26
4.	New Orleans Saints	24
5.	Pittsburgh Steelers	23
	Baltimore Ravens	23
	Philadelphia Eagles	23

# STEELERS DOMINATE THE LINE OF SCRIMMAGE

- Pittsburgh registered nine tackles for loss at Cincinnati in Week 1. The nine TFL are tied for the third-most by the franchise in a season opener since 2003 (when TFL were first tracked by the NFL). The Steelers registered 11 in 2020 (at N.Y. Giants), 10 in 2018 (at Cleveland) and nine in 2008 (vs. Houston).
- Pittsburgh registered 94 tackles for loss in 2021, which was the second-most in the NFL. This came one season after the Steelers led the League with 103 tackles for loss, which was the most ever by the franchise and tied for the third-most in the League since 2008.
- The Steelers lead the NFL in tackles for loss dating back to the start of every season between 2017-20.

#### MOST TFL DATING BACK TO THE START OF EVERY SEASON (2016-20)

YEAR	TFL	NFL RANK	SECOND IN NFL
2020-	207	1st	Tampa Bay, 182
2019-	299	1st	Tampa Bay, 272
2018-	379	1st	Arizona, 365
2017-	479	1st	Arizona, 456

the start of the 2019 season, which leads the NFL over the span (no other team in the League has more than three).

#### MOST GAMES WITH 10+ TEL SINCE 2019

RANK	TEAM	GAMES
1.	Pittsburgh Steelers	6
2.	N.Y. Jets	
3.	Seven teams tied with	2

· The Steelers have recorded at least nine tackles for loss in 11 different games since the start of the 2019 season, which leads the NFL over the span.

# MOST GAMES WITH 9+ TFL SINCE 2019

RANK	TEAM	GAMES
1.	Pittsburgh Steelers	11
2.	San Francisco 49ers	8
3.	Tampa Bay Buccaneers	7
4.	New Orleans Saints	6
5.	Philadelphia Eagles	5
	N.Y. Jets	5
	Buffalo Bills	5

GAME NOTES

 Pittsburgh has recorded six or more tackles for loss in 28 different games since
 MOST SACKS IN SECOND HALF/OVERTIME SINCE 2000 the start of the 2019 season, which leads the NFL over the span.

#### MOST GAMES WITH 6+ TFL SINCE 2019

RANK	TEAM	GAMES
1.	Pittsburgh Steelers	28
2.	Tampa Bay Buccaneers	25
3.	San Francisco 49ers	24
4.	Buffalo Bills	23
5.	Arizona Cardinals	21
	New Orleans Saints	21

#### TAKE DOWN FOR WATT

- LB T.J. Watt was placed on the Injured/Reserved List on Sept. 15.
- · Watt registered six tackles (all solo), three for loss, two passes defensed, one interception, one quarterback hit and 1.0 sack at Cincinnati in Week 1 before leaving the game with an injury.
- · Watt is the first player since 1982 with 70.0 or more sacks and five or more interceptions in his first six NFL seasons.
- · He joins Pro Football Hall of Famer Lawrence Taylor as the only players to accomplish the feat in their first 100 games since 1982.
- · Watt led the NFL with 22.5 sacks, tied with Pro Football Hall of Famer Michael Strahan (22.5 sacks in 2001) for the most in a season since 1982, when the individual sack became an official statistic
- · Watt became the second player since 1982 with at least 13.0 sacks in four consecutive NFL seasons (2018-21), joining Pro Football Hall of Famer Reggie White (1985-88; 1990-93).
- · Watt also joined White (1987-88) and Mark Gastineau (1983-84) as the only players to lead the NFL in sacks in back-to-back seasons.
- Watt's sack total has increased in each season of his NFL career.

#### **WATT'S SACKS BY SEASON**

YEAR	SACKS
2022	1.0
2021	22.5
2020	15.0
2019	14.5
2018	13.0
2017	7.0

- · Watt had nine games with at least 1.5 sacks in 2021 (most in NFL). He joined White (1987 – NFL Defensive Player of the Year) as the only players to have nine games with 1.5+ sacks in a season.
- Pittsburgh was 8-2-1 in games in which Watt had 1.0+ sack and 1-5 in games he didn't record a sack.
- Watt had 12.5 sacks in the second half and overtime last season (most in NFL).

# MOST SACKS IN SECOND HALF/OVERTIME IN 2021

RANK	PLAYER	SACKS
1.	T.J. Watt	12.5
2.	Trey Hendrickson	10.5
3.	Nick Bosa	10.0
4.	Myles Garrett	9.0
5.	Aaron Donald	8.5

· Since 2000, only four players have more sacks in the second half and overtime than Watt

RANK	PLAYER, YEAR	SACKS
1.	Aaron Donald, 2018	13.5
	J.J. Watt, 2015	13.5
	Von Miller, 2012	13.5
4.	Justin Houston, 2014	13.0
5.	T.J. Watt, 2021	12.5
	Elvis Dumervil, 2009	12.5

· Watt was the fifth player to reach 22.0 sacks in a single season since 1982, when the individual sack became an official NFL statistic.

#### NEL SINGLE-SEASON SACK LEADERS

RANK	PLAYER, YEAR	SACKS
1.	T.J. Watt, 2021	22.5
	Michael Strahan, 2001	22.5
3.	Jared Allen, 2011	22.0
	Mark Gastineau, 1984	22.0
	Justin Houston, 2014	22.0
6.	Chris Doleman, 1989	21.0
	Reggie White, 1987	21.0
8.	Aaron Donald, 2018	20.5
	Lawrence Taylor, 1986	20.5
	J.J. Watt, 2012	20.5
	J.J. Watt, 2014	20.5

- Watt was the 12th player (13th season) to reach 20.0 sacks in a single season since 1982, when the individual sack became an official NFL statistic.
- · Watt's 22.5 sacks lead the NFL in 2021, despite missing two full games and portions of four others.

# NFL SACK LEADERS IN 2021

RANK	PLAYER	SACKS
1.	T.J. Watt	22.5
2.	Robert Quinn	18.5
3.	Myles Garrett	16.0
4.	Nick Bosa	15.5
5.	Trey Hendrickson	14.0

• Watt led the NFL in 2021 with 1.50 sacks per game (min. 12 games).

# SACKS/GAME LEADERS IN 2021 (MIN. 12 GAMES)

RANK	PLAYER	SACKS/GM
1.	T.J. Watt	1.50
2.	Robert Quinn	1.16
3.	Myles Garrett	0.94
	Nick Bosa	0.91
5.	Trey Hendrickson	0.88

· Watt's average of 1.50 sacks per game in 2021 was the second-highest in single season NFL history (min. 12 games).

#### SINGLE-SEASON SACKS/GAME LEADERS NFL HISTORY (MIN. 12 GAMES) FEWEST GAMES TO 70 SACKS IN NFL CAREER - SINCE 1982

RANK	PLAYER, YEAR	SACKS/GM
1.	Reggie White, 1987	1.75
2.	T.J. Watt, 2021	1.50
3.	Shawne Merriman, 2006	1.42
4.	Michael Strahan, 2001	1.41
5.	Justin Houston, 2014	1.38
	Mark Gastineau, 1984	1.38
	Jared Allen, 2011	1.38

- Watt registered 22.5 sacks, 21 tackles for loss and 39 guarterback hits in 2021
- · Watt was the seventh player to lead the NFL in sacks, tackles for loss and quarterback hits in the same season since 2006 when quarterback hits became an officially recognized statistic.
- · Five of the seven players, including Watt, captured NFL Defensive Player of the Year.

#### LED THE NFL IN SACKS, TACKLES FOR LOSS AND QUARTERBACK HITS

YEAR		SACKS	TFL	QB HITS
2021	T.J. Watt	22.5	21	39
2018	Aaron Donald	20.5	25	41
2017	Chandler Jones	17.0	28	33
2015	J.J. Watt	17.5	29	50
2014	J.J. Watt	20.5	29	51
2012	J.J. Watt	20.5	39	43
2008	DeMarcus Ware	20.0	27	30
NFL Defensive Player of the Year				

- Watt has recorded at least 1.5 sacks in 20 career games.
- Watt has registered at least 2.0 sacks in 16 career games.
- Watt has recorded at least 3.0 sacks in five career games.
- · Watt registered five tackles, including a career-high 4.0 sacks, three tackles for loss, two passes defensed and five QB hits in Week 17 vs. Cleveland.

#### MOST SACKS IN SINGLE-GAME FRANCHISE HISTORY

RANK	PLAYER	SACKS
1.	Joe Greene (12/10/72 at Houston)	5.0
2.	Chad Brown (10/13/96 vs. Cincinnati)	4.5
	L.C. Greenwood (11/25/79 vs. Cleveland)	4.5
4.	T.J. Watt (1/3/22 vs. Cleveland)	4.0
	Joey Porter (10/14/01 at Tampa Bay)	4.0
	Jerrol Williams (12/22/91 vs. Cleveland)	4.0
	Edmund Nelson (9/16/84 vs. L.A. Rams)	4.0
8.	T.J. Watt (12/5/21 vs. Baltimore)	3.5
	James Harrison (11/5/07 vs. Baltimore)	3.5
	Keith Willis (10/23/83 at Seattle)	3.5

• Watt reached the 70.0 sack plateau in his 76th career game, which is the thirdfewest games to that total in NFL history.

RANK	PLAYER	GP	DATE
1.	Reggie White	57	12/18/1988 Phi at Dal
2.	J.J. Watt	75	11/29/2015 Hou vs NO
3.	T.J. Watt	76	1/3/2022 Pit vs Cle
4.	Derrick Thomas	82	9/18/1994 KC at Atl
5.	Von Miller	83	11/27/2016 Den vs KC
	Bruce Smith	83	11/26/1990 Buf at Hou
7.	DeMarcus Ware	84	10/10/2010 Dal vs Ten
8.	Richard Dent	86	11/13/1988 Chi at Was
9.	Leslie O'Neal	87	9/12/1993 SD at Den
	Andre Tippett	87	11/13/1988 NE at NYJ

• Watt eclipsed the 60.0 sack plateau in his 69th career game, which is the fourthfewest games to that total in NFL history.

#### FEWEST GAMES TO 60 SACKS IN NFL CAREER - SINCE 1982

RANK	PLAYER	GP	DATE
1.	Reggie White	50	10/30/1988 Phi vs Atl
2.	J.J. Watt	66	9/20/2015 Hou at Car
3.	Derrick Thomas	67	10/3/1993 KC vs Oak
4.	T.J. Watt	69	11/8/2021 Pit vs Chi
5.	Von Miller	72	1/3/2016 Den vs SD
6.	DeMarcus Ware	73	11/15/2009 Dal at GB
	Justin Houston	73	12/4/2016 KC at Atl
8.	Andre Tippett	74	11/15/1987 NE vs Dal
9.	Richard Dent	75	12/27/1987 Chi vs LAR
	Bruce Smith	75	9/24/1990 Buf at NYJ

· Watt eclipsed the 50.0 sack plateau in his 63rd career game, which ranks tied with Bruce Smith for 11th-fastest to 50 or more sacks in the NFL since 1982.

### FEWEST GAMES TO 50 SACKS IN NFL CAREER - SINCE 1982

RANK	PLAYER	GP	DATE
1.	Reggie White	40	12/20/1987 Phi at NYJ
2.	Derrick Thomas	54	10/18/1992 KC at Dal
3.	Myles Garrett	57	10/17/2021 Ari at Cle
4.	Von Miller	58	9/17/2015 Den at KC
5.	Justin Houston	61	9/17/2015 KC vs Den
	J.J. Watt	61	12/7/2014 Hou at Jax
	Dwight Freeney	61	12/18/2005 Ind vs SD
8.	Aldon Smith	62	9/27/2020 Dal at Sea
	DeMarcus Ware	62	12/14/2008 Dal vs NYG
	Tim Harris	62	9/16/1990 GB vs Chi
11.	T.J. Watt	63	9/12/2021 Pit at BUF
	Bruce Smith	63	10/22/1989 Buf vs NYJ

· Watt is off to a record-setting pace for sacks to open his NFL career. He has averaged 0.94 sacks/game since entering the League back in 2017, which is the best in NFL history (min. 75 games played).

# SACKS PER GAME LEADERS IN NFL HISTORY (MIN. 75 GAMES PLAYED)

RANK	PLAYER	SACKS/GM
1.	T.J. Watt	0.94
2.	Reggie White	0.85
3.	Mark Gastineau	0.83
4.	Lawrence Taylor	0.79
5.	DeMarcus Ware	0.78
6.	Aaron Donald	0.77
	Von Miller	0.77
	Dexter Manley	0.77
9.	J.J. Watt	0.76
	Chandler Jones	0.76

- · Watt has sacked QB Baker Mayfield 8.5 times in his career, more than he's sacked any other quarterback. Watt has brought down 34 different passers in his career, including 19 more than once.
- Below is a look at his career regular-season sacks by quarterback:

below is a look at his career regular season sacks by quarterback.				
SACKS	PLAYER	MOST RECENT		
8.5	Baker Mayfield	vs. Cleveland, Jan. 3, 2022		
5.5	Lamar Jackson	vs. Baltimore, Dec. 5, 2021		
3.5	Jeff Driskel	vs. Denver, Sept. 20, 2020		
3.0	Jared Goff	vs. Detroit, Nov. 14, 2021		
3.0	Justin Fields	vs. Chicago, Nov. 8, 2021		
3.0	Philip Rivers	vs. Indianapolis, Dec. 27, 2020		
3.0	Blake Bortles	at Jacksonville, Nov. 18, 2018		
3.0	Matt Ryan	vs. Atlanta, Oct. 7, 2018		
3.0	Tyrod Taylor	at Cleveland, Sept. 9, 2018		
3.0	DeShone Kizer	vs. Cleveland, Dec. 31, 2017		
2.5	Ryan Tannehill	vs. Tennessee. Dec. 19, 2021		
2.5	Robert Griffin III	vs. Baltimore, Dec. 2, 2020		
2.5	Andy Dalton	vs. Cincinnati, Sept. 30, 2019		
2.0	Geno Smith	vs. Seattle, Oct. 17, 2021		
2.0	Aaron Rodgers	at Green Bay, Oct. 3, 2021		
2.0	Ryan Finley	at Cincinnati, Dec. 21, 2020		
2.0	Joe Burrow	vs. Cincinnati, Nov. 15, 2020		
2.0	Ryan Fitzpatrick	vs. Miami, Oct. 28, 2019		
1.5	Brian Hoyer	vs. Indianapolis, Nov. 3, 2019		
1.0	Joe Burrow	at Cincinnati, Sept. 11, 2022		
1.0	Tyler Huntley	at Baltimore, Jan. 9, 2021		
1.0	Derek Carr	vs. Las Vegas, Sept. 19, 2021		
1.0	Alex Smith	vs. Washington, Dec. 7, 2020		
1.0	Carson Wentz	vs. Philadelphia, Oct. 11, 2020		
1.0	Deshaun Watson	vs. Houston, Sept. 27, 2020		
1.0	Sam Darnold	at N.Y. Jets, Dec. 22, 2019		
1.0	Russell Wilson	vs. Seattle, Sept. 15, 2019		
1.0	Drew Brees	at New Orleans, Dec. 23, 2018		
1.0	Tom Brady	vs. New England, Dec. 16, 2018		
1.0	Cam Newton	at Carolina, Nov. 8, 2018		
1.0	Joe Flacco	vs. Baltimore, Dec. 10, 2017		
1.0	Brett Hundley	vs. Green Bay, Nov. 26, 2017		
0.5	Garrett Gilbert	at Dallas, Nov. 8, 2020		
0.5	Josh Allen	vs. Buffalo, Dec. 15, 2019		

· Watt's 73.0 career sacks are the second-most over a player's first 78 career regular-season games in NFL history.

#### MOST SACKS IN NFL HISTORY OVER FIRST 78 REGULAR-SEASON GAMES

RANK	PLAYER	SACKS
1.	Reggie White	88.0
2.	T.J. Watt	73.0
3.	J.J. Watt	70.5
4.	Von Miller	67.5
5.	Derrick Thomas	66.0

· Watt's 73.0 career sacks are the most by a linebacker over his first 78 career regular-season games in NFL history.

### MOST SACKS BY LINEBACKER IN NFL HISTORY OVER FIRST 78 **REGULAR-SEASON GAMES**

RANK	PLAYER	SACKS
1.	T.J. Watt	73.0
2.	Von Miller	67.5
3.	Derrick Thomas	66.0
4.	DeMarcus Ware	64.5
5.	Justin Houston	64.0

· Watt's 23.5 sacks lead the NFL since the start of the 2021 season.

#### **NFL SACK LEADERS SINCE 2021**

RANK	PLAYER	SACKS
1.	T.J. Watt	23.5
2.	Robert Quinn	19.5
	Nick Bosa	19.5
4.	Myles Garrett	19.0
5.	Micah Parsons	17.0

Watt's 38.5 sacks lead the NFL since the start of the 2020 season.

# **NFL SACK LEADERS SINCE 2020**

PLAYER	SACKS
T.J. Watt	38.5
Myles Garrett	31.0
Trey Hendrickson	30.0
Aaron Donald	28.0
Haason Reddick	25.0
	T.J. Watt Myles Garrett Trey Hendrickson Aaron Donald

· Watt's 53.0 sacks lead the NFL since the start of the 2019 season.

### **NFL SACK LEADERS SINCE 2019**

T.J. Watt	53.0
Myles Garrett	41.0
Aaron Donald	40.5
Shaquill Barrett	39.5
Cameron Jordan	36.5
	Myles Garrett Aaron Donald Shaquill Barrett

· Watt's 66.0 sacks lead the NFL since the start of the 2018 season.

#### **NFL SACK LEADERS SINCE 2018**

RANK	PLAYER	SACKS
1.	T.J. Watt	66.0
2.	Aaron Donald	60.0
3.	Myles Garrett	54.5
4.	Cameron Jordan	48.5
5.	Chandler Jones	43.5

Watt's 73.0 career sacks lead the NFL since the start of the 2017 season.

#### **NFL SACK LEADERS SINCE 2017**

RANK	PLAYER	SACKS
1.	T.J. Watt	73.0
2.	Aaron Donald	72.0
3.	Myles Garrett	61.5
	Cameron Jordan	61.5
5.	Chandler Jones	60.5

· Watt ranks in the top 10 for the most sacks over any two, three, four and fiveyear span in NFL history.

YEARS	SACKS	NFL RANK (LEADER)
2020-21 (two-year)	37.5	5th (Mark Gastineau, 41.0)
2019-21 (three-year)	52.0	t-3rd (Reggie White, 57.0)
2018-21 (four-year)	65.0	5th (Reggie White, 70.0)
2017-21 (five-year)	72.0	t-8th (Reggie White, 82.0)

- · Watt is the first player in franchise history with 14.0 or more sacks in three or more seasons.
- Watt is the third player in NFL history with at least 14.5 sacks in three consecutive seasons, joining Jared Allen (2007-09) and Reggie White (1986-88).
- Watt's 22.5 sacks in 2021, not only led the NFL but are the most in single-season franchise history (James Harrison, 16.0, 2008). His previous single-season high in sacks was 15.0 in 2020.
- Watt's 15.0 sacks in 2020 rank tied for third in single-season franchise history. His 14.5 sacks in 2019 rank fifth and his 13.0 sacks in 2018 rank tied for 10th in a season by a Steelers' defender since the statistic became official in 1982.
- · Watt is the only player in franchise history with 13.0 sacks or more in multiple seasons.

#### STEELERS SINGLE-SEASON SACK LEADERS

RANK	PLAYER. YEAR	SACKS
1.	T.J. Watt, 2021	22.5
2.	James Harrison, 2008	16.0
3.	T.J. Watt, 2020	15.0
	Mike Merriweather, 1984	15.0
5.	T.J. Watt, 2019	14.5
6.	Kevin Greene, 1994	14.0
	Keith Willis, 1983	14.0
8.	LaMarr Woodley, 2009	13.5
	Jason Gildon, 2000	13.5
10.	T.J. Watt, 2018	13.0
	Chad Brown, 1996	13.0
NFL Defensive Player of the Year		

· Watt, who has registered at least 13.0 sacks in four of his five seasons in the NFL, is already tied for the fourth-most 13.0 or more sack seasons in League history.

#### MOST SEASONS WITH 13.0+ SACKS IN NFL HISTORY

RANK	PLAYER	SEASONS
1.	Reggie White	9
2.	Bruce Smith	7
3.	Kevin Greene	6
4.	T.J. Watt	4
	Nine other players tied with	4

· Watt's 73.0 sacks are the fourth-most in franchise history.

#### STEELERS CAREER SACK LEADERS

RANK	PLAYER. YEARS	SACKS
1.	James Harrison, 2002, 2004-12, 2014-17	80.5
2.	Jason Gildon, 1994-2003	77.0
3.	L.C. Greenwood, 1969-81	73.5
4.	T.J. Watt, 2017-21	73.0
5.	Cameron Heyward, 2011-21	69.0
6.	Joe Greene, 1969-81	66.0
7.	Joey Porter, 1999-2006	60.0
8.	Keith Willis, 1982-91	59.0
9.	LaMarr Woodley, 2007-13	57.0
10.	Greg Lloyd, 1998-97	53.5
10.	dieg Lioyu, 1770-7/	33.3

· Watt has collected 73.0 sacks over his first six seasons in the NFL, which is the most by a Steelers player in their first six seasons in the League.

#### MOST SACKS BY STEELER IN FIRST SIX NFL SEASONS

RANK	PLAYER, YEARS	SACKS
1.	T.J. Watt, 2017-22	73.0
2.	LaMarr Woodley, 2007-12	54.0
3.	Joey Porter, 1999-2004	42.5
4.	Keith Willis, 1982-87	40.5
5.	Bud Dupree, 2015-20	39.5

· Watt (72.0) is the third player since 1982 to record at least 70 sacks over his first five seasons, joining Reggie White (81) and J.J. Watt (74.5).

### MOST SACKS IN FIRST FIVE SEASONS IN NEL HISTORY

I	RANK	PLAYER, YEARS	SACKS
	1.	Reggie White, 1985-1989	81.0
	2.	J.J. Watt, 2011-15	74.5
	3.	T.J. Watt, 2017-21	72.0
4	4.	Derrick Thomas, 1989-93	66.0
	5.	DeMarcus Ware, 2005-09	64.5

· Watt (73.0) is the seventh player since 1982 to record at least 73.0 sacks over his first six seasons.

#### MOST SACKS IN FIRST SIX SEASONS IN NFL HISTORY

RANK	PLAYER. YEARS	SACKS
1.	Reggie White, 1985-1990	95.0
2.	DeMarcus Ware, 2005-10	80.0
3.	Derrick Thomas, 1989-94	77.0
4.	Bruce Smith, 1985-1990	76.5
5.	J.J. Watt, 2011-15	76.0
6.	Von Miller, 2011-16	73.5
7.	T.J. Watt, 2017-22	73.0
8.	Aaron Donald, 2014-19	72.0
	Richard Dent, 1983-88	72.0
	Jared Allen, 2004-09	72.0

• Watt (four seasons) has joined Pro Football Hall of Famers Reggie White (four) as the only players to record at least 13 sacks in four of their first five seasons since 1982, when the individual sack became an official NFL statistic. Watt recorded 13 sacks in 2018, 14.5 sacks in 2019, 15.0 sacks in 2020 and 16.0 sacks in 2021.

#### NFL PLAYERS WITH FOUR OR MORE 13.0+ SACK SEASONS IN FIRST FIVE VEARS

PLAYER	YEARS
Reggie White	4 (1985-88)
T.J. Watt	4 (2018-21)
NFL Hall of Famer	

• Watt is the only active player in the NFL with at least 13.0 sacks in each of the last four seasons

### NFL PLAYERS WITH FOUR STRAIGHT 13.0+ SACK SEASONS

PLAYER	YEARS
Reggie White	4 (1990-93)
Reggie White	4 (1985-88)
T.J. Watt	4 (2018-21)
NFL Hall of Famer	·

### PLAYERS WITH 4 SACKS, 3 TFL AND 2 PD IN GAME SINCE 2005

PLAYER
T.J. Watt, Pittsburgh vs. Cleveland (Jan. 3, 2022)
Justin Houston, Kansas City at Philadelphia (Sept. 19, 2013)
Shaun Phillips, San Diego vs. Arizona (Oct. 3, 2010)

#### PLAYERS WITH 3 TEL 3 PDS 2.0 SACKS 1 FF IN GAME SINCE 2005

PLAYER
T.J. Watt, Pittsburgh vs. Seattle (Oct. 17, 2021)
Justin Houston, Kansas City at Philadelphia (Sept. 19, 2013)

 Watt is the fourth player in the NFL to register at least three passes defensed, 2.0 sacks and one forced fumble in the same game since 2005.

#### PLAYERS WITH 3 PDS. 2.0 SACKS. 1 FF IN GAME SINCE 2005

PLAYER
T.J. Watt, Pittsburgh vs. Seattle (Oct. 17, 2021)
Anthony Lanier, Washington vs. Arizona (Dec. 17, 2017)
Alex Brown, Chicago at Tampa Bay (Nov. 27, 2005)
Justin Houston, Kansas City at Philadelphia (Sept. 19, 2003)

- · Watt has recorded 50.0 sacks in 40 career games at Acrisure Stadium. He has collected at least half a sack in 27 of the last 30 home games.
- No player (Derrick Thomas had 45.5) has registered more sacks over the first 40 career home games in NFL history.

#### MOST SACKS IN NFL HISTORY OVER FIRST 40 CAREER HOME GAMES

RANK	PLAYER	SACKS
1.	T.J. Watt	50.0
2.	Derrick Thomas	45.5
3.	Reggie White	43.0
4.	J.J. Watt	39.0
5.	Dwight Freeney	36.0

# T.J. (S)WATT THE QUARTERBACK

• LB T.J. Watt's has registered 151 QB hits since entering the NFL in 2017, which is the most in the League over the span.

#### **NFL QUARTERBACK HIT LEADERS SINCE 2017**

RANK	PLAYER	QB HITS
1.	T.J. Watt	151
2.	Aaron Donald	148
3.	Matt Judon	124
4.	Myles Garrett	121
5.	Chandler Jones	114

Watt's 138 OB hits lead the NFL since the start of the 2018 season.

# **NFL QUARTERBACK HIT LEADERS SINCE 2018**

RANK	PLAYER	QB HITS
1.	T.J. Watt	138
2.	Aaron Donald	121
3.	Matt Judon	105
4.	Myles Garrett	103
5.	Chris Jones	97

• Watt's 117 QB hits lead the NFL since the start of the 2019 season.

# **NFL QUARTERBACK HIT LEADERS SINCE 2019**

RANK	PLAYER	QB HITS
1.	T.J. Watt	117
2.	Matt Judon	85
3.	Joey Bosa	82
4.	Aaron Donald	80
5.	Shaquil Barrett	79

Watt's 81 OB hits lead the NFL since the start of the 2020 season.

#### **NFL QUARTERBACK HIT LEADERS SINCE 2020**

RANK	PLAYER	QB HITS
1.	T.J. Watt	81
2.	Trey Hendrickson	58
2.	Myles Garrett	56
	Aaron Donald	56
5.	Matt Judon	52

 Watt's 151 QB hits are the second-most over a player's first 78 career regularseason games in NFL history.

# MOST QB HITS IN NFL HISTORY OVER FIRST 78 REGULAR-SEASON GAMES

RANK	PLAYER	QB HITS
1.	J.J. Watt	202
2.	T.J. Watt	151
3.	Aaron Donald	148
4.	Von Miller	134
5.	Joey Bosa	129

 Watt's 151 QB hits are the most by a linebacker over his first 78 career regularseason games in NFL history.

# MOST QB HITS BY LINEBACKER IN NFL HISTORY OVER FIRST 78 REGULAR-SEASON GAMES

RANK	PLAYER	QB HITS
1.	T.J. Watt	151
2.	Von Miller	134
3.	Cameron Wake	118
4.	Clay Matthews	115
5.	Matt Judon	106

#### T.J. WATT KNOWS THE TFL

 LB T.J. Watt's has registered 84 tackles for loss since entering the NFL in 2017, which is the second-most in the Leaque.

#### **NFL TFL LEADERS SINCE 2017**

RANK	PLAYER	TFLS
1.	Aaron Donald	94
2.	T.J. Watt	84
3.	Cameron Jordan	77
4.	Chandler Jones	67
5.	Matt Judon	66

 Watt's 74 tackles for loss are the second-most in NFL since the start of the 2018 season.

# **NFL TFL LEADERS SINCE 2018**

RANK	PLAYER	TFLS
1.	Aaron Donald	81
2.	T.J. Watt	74
3.	Cameron Jordan	60
4.	Myles Garrett	54
5	Shaquil Barrett	50

Watt's 61 tackles for loss lead the NFL since the start of the 2019 season.

#### **NFL TFL LEADERS SINCE 2019**

RANK	PLAYER	TFLS
1.	T.J. Watt	61
2.	Aaron Donald	56
3.	Maxx Crosby	47
4.	Shaquil Barrett	44
5.	Myles Garrett	42
	Cameron Jordan	42

• Watt's 47 tackles for loss lead the NFL since the start of the 2020 season.

## **NFL TFL LEADERS SINCE 2020**

RANK	PLAYER	TFL
1.	T.J. Watt	47
2.	Aaron Donald	36
3.	Roquan Smith	32
4.	Myles Garrett	31
	Maxx Crosby	31

 Watt's 84 TFL are the fifth-most over a player's first 78 career regular-season games in NFL history.

#### MOST TFL IN NFL HISTORY OVER FIRST 78 REGULAR-SEASON GAMES

RANK	PLAYER	TFL
1.	J.J. Watt	129
2.	Aaron Donald	97
3.	Lavonte David	86
4.	Von Miller	85
5.	T.J. Watt	84

 Watt's 84 TFL are the third-most by a linebacker over his first 78 career regularseason games in NFL history.

#### MOST TFL BY LINEBACKER IN NFL HISTORY OVER FIRST 78 REGULAR-SEASON GAMES

RANK	PLAYER	TFL
1.	Lavonte David	86
2.	Von Miller	85
3.	T.J. Watt	84
4.	Khalil Mack	80
5.	Justin Houston	78

# WATT WRESTLES AWAY THE FOOTBALL

 LB T.J. Watt's has registered 22 forced fumbles since entering the NFL in 2017, which is the most in the League.

# NFL FORCED FUMBLE LEADERS SINCE 2017

PLAYER	FF
T.J. Watt	22
Aaron Donald	19
Chandler Jones	19
Shaquille Leonard	17
Yannick Ngakoue	16
	T.J. Watt  Aaron Donald  Chandler Jones  Shaquille Leonard

• Watt's 22 career forced fumbles are the most by a Steelers player since 1994.

#### STEELERS FORCED FUMBLE LEADERS SINCE 1994

RANK	PLAYER	GP	FF
1.	James Harrison	177	32
2.	T.J. Watt	78	22
3.	Joey Porter	122	18
	Jason Gildon	158	18
5.	Levon Kirkland	144	14

 Watt's 22 career forced fumbles are the fifth-most over a player's first 78 career regular-season games.

### MOST FORCED FUMBLES IN NFL HISTORY OVER FIRST 78 REGULAR-SEASON GAMES

RANK	PLAYER	FF
1.	Dwight Freeney	27
2.	Robert Mathis	25
3.	John Abraham	23
	DeMarcus Ware	23
5.	T.J. Watt	22

 His 22 career forced fumbles are tied for the second-most by a linebacker over his first 78 career regular-season games.

# MOST FORCED FUMBLES BY LINEBACKER IN NFL HISTORY OVER FIRST 78 REGULAR-SEASON GAMES

RANK	PLAYER	FF
1.	Robert Mathis	25
2.	John Abraham	23
	DeMarcus Ware	23
4.	T.J. Watt	22
5.	Robert Quinn	18
	Tamba Hali	18

• Watt's 21 forced fumbles lead the NFL since the start of the 2018 season.

#### **NFL FORCED FUMBLE LEADERS SINCE 2018**

RANK	PLAYER	FF
1.	T.J. Watt	21
2.	Chandler Jones	17
	Shaquille Leonard	17
4.	Khalil Mack	15
5.	Aaron Donald	14

· Watt's 15 forced fumbles lead the NFL since the start of the 2019 season.

# **NFL FORCED FUMBLE LEADERS SINCE 2019**

RANK	PLAYER	FF
1.	T.J. Watt	15
2.	Chandler Jones	14
3.	Shaquille Leonard	13
4.	Shaquil Barrett	12
5.	Marlon Humphrey	11

Watt's seven fumble recoveries are the second-most in the NFL since the start
of the 2019 season.

#### **NFL FUMBLE RECOVERIES LEADERS BY SINCE 2019**

RANK	PLAYER	FR
1.	Vonn Bell	8
2.	T.J. Watt	7
3.	Devin White	6
	Justin Houston	6
	DeForest Buckner	6

 Watt's 26 combined interceptions (four), forced fumbles (15) and fumble recoveries (seven) are the second-most in the NFL since the start of the 2019 season.

#### NFL COMBINED (INT, FF, FR) LEADERS SINCE 2019

RANK	PLAYER	INT.	FF	FR	TOT.
1.	Shaquille Leonard	9	13	5	27
2.	T.J. Watt	4	15	7	26
3.	J.C. Jackson	22	1	2	25
4.	Minkah Fitzpatrick	13	4	5	22
5.	Xavien Howard	16	3	2	21

# **LET MY CAMERON GO**

 DT Cameron Heyward's 69.0 career sacks are the most by a Steelers' defensive lineman since 1982, third-most by an active NFL defensive tackle, fifth-most in franchise history and fourth-most by a Steeler since 1982.

#### STEELERS DEFENSIVE LINEMAN CAREER SACK LEADERS SINCE 1982

RANK	PLAYER, YEARS	SACKS
1.	Cameron Heyward, 2011-22	69.0
2.	Keith Willis, 1982-91	59.0
3.	Aaron Smith, 1999-2011	44.0
4.	Stephon Tuitt, 2014-20	34.5
5.	Brett Keisel, 2002-14	30.0

#### STEELERS CAREER SACK LEADERS

RANK	PLAYER, YEARS	SACKS
1.	James Harrison, 2002, 2004-12, 2014-17	80.5
2.	Jason Gildon, 1994-2003	77.0
3.	L.C. Greenwood, 1969-81	73.5
4.	T.J. Watt, 2017-22	73.0
5.	Cameron Heyward, 2011-22	69.0
6.	Joe Greene, 1969-81	66.0
7.	Joey Porter, 1999-2006	60.0
8.	Keith Willis, 1982-91	59.0
9.	LaMarr Woodley, 2007-13	57.0
10.	Greg Lloyd, 1998-97	53.5

#### **ACTIVE NFL SACK LEADERS BY DEFENSIVE TACKLES**

RANK	PLAYER	SACKS
1.	Aaron Donald	100.0
2.	Calais Campbell	94.5
3.	Cameron Heyward	69.0
4.	Fletcher Cox	61.0
5.	Chris Jones	51.5

tackle.

#### NFL PASSES DEFENDED LEADERS BY DEFENSIVE TACKLES SINCE 2019

RANK	PLAYER	PDS
1.	Cameron Heyward	19
2.	Chris Jones	15
3.	Jeffrey Simmons	14
4.	Derrick Brown	11
	Christian Wilkins	11

• Heyward's 100 tackles for loss are the third-most by an active NFL defensive • Heyward's 24.0 sacks are tied for the third-most among defensive tackles in the NFL since the start of the 2019 season.

#### **ACTIVE NFL TFL LEADERS BY DEFENSIVE TACKLES**

RANK	PLAYER	TFL
1.	Calais Campbell	162
2.	Aaron Donald	153
3.	Cameron Heyward	100
4.	Fletcher Cox	79
5.	Akiem Hicks	73

• Heyward's 547 tackles are the second-most by an active NFL defensive tackle.

#### NFL SACK LEADERS BY DEFENSIVE TACKLES SINCE 2019

RANK	PLAYER	SACKS
1.	Aaron Donald	40.5
2.	Chris Jones	27.5
3.	Cameron Heyward	24.0
	DeForest Buckner	24.0
5.	Arik Armstead	19.5

 Heyward's 35 tackles for loss are the second-most among defensive tackles in the NEL since the start of the 2019 season

#### **ACTIVE NEL TACKLE LEADERS BY DEFENSIVE TACKLES**

RANK	PLAYER	TACKLES
1.	Calais Campbell	774
2.	Cameron Heyward	554
3.	Fletcher Cox	451
	Aaron Donald	451
5.	DeForest Buckner	400

Heyward's 42 passes defended rank second among active NFL defensive tackles.

#### NFL TACKLES FOR LOSS LEADERS BY DEFENSIVE TACKLES SINCE 2019

RANK	PLAYER	TFLS
1.	Aaron Donald	56
2.	Cameron Heyward	35
3.	DeForest Buckner	30
4.	Larry Ogunjobi	28
5.	Grady Jarrett	27

- · Heyward registered his 10th sack of the season in Week 18 at Baltimore, which secured his second career (had 12.0 in 2017) double-digit sack season.
- Heyward is the only defensive lineman in franchise history with 9.0 or more sacks in at least four seasons.

## **ACTIVE NFL PASSES DEFENDED LEADERS BY DEFENSIVE TACKLES**

RANK	PLAYER	PDS
1.	Calais Campbell	55
2.	Cameron Heyward	43
3.	Chris Jones	31
4.	DeForest Buckner	17
	Jordan Phillips	17
	A'Shawn Robinson	17

· Heyward's 240 tackles lead the NFL among defensive tackles since the start of the 2019 season.

## STEELERS DEFENSIVE LINEMAN SINGLE-SEASON SACK LEADERS

RANK	PLAYER. YEAR	SACKS
1.	Keith Willis, 1983	14.0
2.	Cameron Heyward, 2017	12.0
	Keith Willis, 1986	12.0
4.	Stephon Tuitt, 2020	11.0
5.	Cameron Heyward, 2021	10.0
6.	Cameron Heyward, 2019	9.0
7.	Ray Seals, 1995	8.5
8.	Cameron Heyward, 2018	8.0
	Aaron Smith, 2004	8.0
	Kimo von Oelhoffen, 2003	8.0
	Aaron Smith, 2001	8.0

· Heyward's six seasons of 7.0 or more sacks are tied for the eighth-most by a defensive tackle since 1982.

### **NFL TACKLE LEADERS BY DEFENSIVE TACKLES SINCE 2019**

RANK	PLAYER	TACKLES
1.	Cameron Heyward	240
2.	Christian Wilkins	210
3.	Jonathan Allen	202
4.	DeForest Buckner	199
5.	Grady Jarrett	191

· Heyward's 19 passes defended lead all defensive tackles in the NFL since the start of the 2019 season.

#### MOST 7.0+ SACK SEASONS BY DEFENSIVE TACKLE SINCE 1982

RANK	PLAYER, YEARS	SEASONS
1.	John Randle	12
2.	Steve McMichael	9
3.	Aaron Donald	8
4.	Calais Campbell	7
	Warren Sapp	7
	Henry Thomas	7
	Trevor Pryce	7
8.	Cameron Heyward	6
	Geno Atkins	6
	Ray Childress	6
	Justin Smith	6

#### **FITZPATRICK DOES IT AGAIN**

- S Minkah Fitzpatrick recorded six tackles (two solo), one pass defensed and one interception in Week 2 vs. New England. He intercepted a pass from Patriots' QB Mac Jones at the Steelers' 21-yard line and returned it 13 yards.
- · Fitzpatrick registered his second interception of the season and 15th of his
- Fitzpatrick's 13 interceptions are tied for the fifth-most in the NFL since the start of the 2019 season.

#### **NFL INTERCEPTION LEADERS SINCE 2019**

RANK	PLAYER	INTS
1.	J.C. Jackson	22
2.	Xavien Howard	16
3.	Justin Simmons	14
	Trevon Diggs	14
5.	Minkah Fitzpatrick	13
	Tyrann Mathieu	13
	Quandre Diggs	13

• Fitzpatrick's 18 total takeaways (13 interceptions and five fumble recoveries) are tied for the second-most in the NFL since the start of the 2019 season.

#### NEL TAKEAWAY (INT AND FR) LEADERS SINCE 2019

RANK	PLAYER	INT.	FR	TOT.
1.	J.C. Jackson	22	2	24
2.	Minkah Fitzpatrick	13	5	18
	Xavien Howard	16	2	18
4.	Tyrann Mathieu	13	4	17
5.	Justin Simmons	14	2	16

• Fitzpatrick's 22 combined interceptions (13), forced fumbles (four) and fumble recoveries (five) are the fourth-most in the NFL since the start of the 2019 season.

#### NFL COMBINED (INT. FF. FR) LEADERS SINCE 2019

RANK	PLAYER	INT.	FF	FR	TOT.
1.	Shaquille Leonard	9	13	5	27
2.	T.J. Watt	4	15	7	26
3.	J.C. Jackson	22	1	2	25
4.	Minkah Fitzpatrick	13	4	5	22
5.	Xavien Howard	16	3	2	21

- Fitzpatrick was the first Steelers player with an interception in each of the first two games of the season since Troy Polamalu in 2010.
- Fitzpatrick is the 10th player in franchise history to pick off passes in each of the Steelers first two games.

#### STEELERS WITH INTERCEPTIONS IN FIRST TWO GAMES OF SEASON

PLAYER, SPAN
Minkah Fitzpatrick, 09/11/2022 - 09/18/2022
Troy Polamalu, 09/12/2010 - 09/19/2010
Troy Polamalu, 09/07/2018 - 09/14/2008
Rod Woodson, 09/01/1996 - 09/08/1996
Darren Perry, 09/04/1994 - 09/11/1994
Rod Woodson, 09/05/1993 - 09/12/1993
Darren Perry, 09/06/1992 - 09/13/1992
Larry Griffin, 09/06/1992 - 09/13/1992
Dwayne Woodruff, 09/08/1985 - 09/16/1985
Donnie Shell, 09/07/1980 - 09/14/1980
Jack Lambert, 09/03/1979 - 09/09/1979
Glen Edwards, 09/16/1973 - 09/23/1973
Jack Ham, 09/17/1972 - 09/24/1972

- Fitzpatrick recorded 14 tackles (10 solo), one interception return for TD, one pass defensed and blocked the Bengals game-wining PAT to send the game into overtime in Week 1.
- Fitzpatrick intercepted a pass from Cincinnati QB Joe Burrow at the Bengals' 31yard line and returned it for a TD that gave the Steelers a 7-0 first-guarter lead.
- He became the fourth player in NFL history with an interception return for TD in four of his first five seasons, joining Nate Clements, Pro Football Hall of Famer Ken Houston and Deion Jones.
- · Fitzpatrick's five defensive TDs rank tied for third in the NFL among active players.

#### NFL ACTIVE DEFENSIVE TOUCHDOWN LEADERS

RANK	PLAYER	TDS
1.	Marcus Peters	7
2.	Eddie Jackson	6
3.	Minkah Fitzpatrick	5
	Deion Jones	5
5.	Seven different players tied with	4

Fitzpatrick's five defensive TDs lead the NFL since he entered the League in 2018.

#### **NFL DEFENSIVE TOUCHDOWN LEADERS SINCE 2018**

RANK	C PLAYER	TDS
1.	Minkah Fitzpatrick	5
2.	Eddie Jackson	4
	Marcus Peters	4
	Darius Slay	4
5.	Seven different players tied with	3

- Fitzpatrick has two career multi-interception games (2018-22).
- · Fitzpatrick led the Steelers in total tackles (124), solo stops (84) and passes defensed (tied, 9) in 2021.
- His 124 tackles this season are not only a career high but also led all defensive backs in the NFL in 2021.

#### NEL TACKLE LEADERS BY DEFENSIVE BACKS IN 2021

RANK	PLAYER	TACKLES
1.	Minkah Fitzpatrick	124
2.	Jalen Thompson	121
3.	Logan Ryan	117
	Derwin James	117
5.	Johnathan Abram	116

· His 124 tackles are tied for the fifth-most by a defensive back in a single season since 2016.

#### **NFL TACKLE LEADERS BY DEFENSIVE BACKS SINCE 2016**

RANK	PLAYER. YEAR	TACKLES
1.	Budda Baker, 2019	147
2.	Eric Reid, 2019	130
3.	Johnathan Cyprien, 2016	127
4.	Landon Collins, 2016	125
5.	Minkah Fitzpatrick, 2021	124
	Jordan Poyer, 2020	124

• His 124 tackles are the most by a Steelers defensive back in a season since 1987.

#### STEELERS SINGLE-SEASON DEFENSIVE BACK TACKLE LEADERS

RANK	PLAYER, YEAR	TACKLES
1.	Minkah Fitzpatrick, 2021	124
2.	Terrell Edmunds, 2019	105
3.	Ryan Clark, 2013	104
4.	Ryan Clark, 2012	103
5.	Lee Flowers, 1998	101

#### ALEX(ANDER) THE GREAT

• LB Alex Highsmith leads the NFL in sacks with 4.5, and ranks third in both OB hits (seven) and tackles for loss (four).

#### **NFL SACK LEADERS IN 2022**

RANK	PLAYER	SACKS
1.	Alex Highsmith	4.5
2.	Jerry Hughes	4.0
	Khalil Mack	4.0
	Nick Bosa	4.0
	Deatrich Wise	4.0
	Micah Parsons	4.0

· His 4.5 sacks are the second-most in franchise history through the first three games of the season.

#### SACK I FADERS THROUGH THREE GAMES IN FRANCHISE HISTORY

RANK	PLAYER	SACKS
1.	Ed Nelson, 1984	5.0
2.	Alex Highsmith, 2022	4.5
	Chad Brown, 1995	4.5
4.	Keith Gary, 1983	4.0
5.	T.J. Watt, 2020	3.5
	Stephon Tuitt, 2019	3.5
	Keith Willis, 1983	3.5

- Highsmith recorded nine tackles (six solo), 3.0 sacks, four OB hits, two tackles for loss and one forced fumble in the Week 1 victory at Cincinnati.
- · His 3.0 sacks and four OB hits were both career highs.
- · Highsmith registered 2.0 sacks, tackle for loss, three QB hits and forced fumble in the first half against the Bengals, including a forced fumble that led to a DT Cam Heyward fumble recovery.
- · Highsmith recorded eight tackles (six solo), 1.5 sacks, two QB hits and two tackles for loss in the Week 3 loss at Cleveland.
- · Highsmith recorded his second multi-sack game of the season and fifth of his career (last came at Cincinnati in Week 1).

#### **BOZIN THE CLUTCH**

• K Chris Boswell has registered 10 career game-winning field goals (last five min. of the fourth quarter or overtimes), which ranks second in franchise history.

#### MOST GAME-WINNING FG IN LAST 5 MINUTES OF 4TH QUARTER OR **OVERTIME (REGULAR AND POSTSEASON) IN FRANCHISE HISTORY**

RANK	KICKER, YEARS	FGM
1.	Jeff Reed, 2002-10	11
2.	Chris Boswell, 2015-current	10
3.	Gary Anderson, 1982-94	9
4.	Shaun Suisham, 2010-14	7
5.	Norm Johnson, 1995-98	4

#### **BOSWELL GAME-WINNING FG IN LAST 5 MINUTES OF 4TH QUARTER OR** OVERTIME (REGULAR AND POSTSEASON)

YD	DATE	OPP	Q	TIME	PRE	POST	FINAL
18	11/8/2015	vs Oak	4	0:02	35-35	38-35	W, 38-35
35	1/9/2016	at Cin	4	0:14	15-16	18-16	W, 18-16
33	11/12/2017	at Ind	4	0:00	17-17	20-17	W, 20-17
53	11/26/2017	vs GB	4	0:00	28-28	31-28	W, 31-28
38	12/4/2017	at Cin	4	0:00	20-20	23-20	W, 23-20
46	12/10/2017	vs Bal	4	0:42	36-38	39-38	W, 39-38
35	12/30/2018	vs Cin	4	1:56	13-13	16-13	W, 16-13
37	10/17/2021	vs Sea	OT		20-20	23-20	W, 23-20 (ot)
40	11/8/2021	vs Chi	4	0:26	26-27	29-27	W, 29-27
36	12/9/2021	at BAL	OT	1:56	13-13	16-13	W, 16-13
53	9/11/2022	at CIN	0T	0:00	20-20	23-20	W, 23-20

- · Boswell has made 12 of 15 career field goals (80.0%) in the final two minutes of regulation and overtime.
- · Boswell was one of two kickers in the NFL in 2021 with three or more field goals made in a single quarter (and both came in the fourth quarter, Week 9 vs. Chicago, and Week 15 vs. Tennessee).
- Boswell was the first kicker in the NFL with three or more field goals made in multiple fourth quarters in the same season since Cairo Santos (Kansas City) in Week 2 and Week of 2016.

#### WIZARD OF BOZ

- K Chris Boswell connected on three field goals (20, 48 and 53 yards) at Cincinnati in Week 1, including the 53-varder with 0:00 remaining in overtime that gave the Steelers a 23-20 victory.
- Boswell has made 42-of-48 on field goal attempts (87.5%), including 22-of-27 (81.5%) on field goal attempts of 40 yards or longer since the start of the 2021 season.

#### NFL FIELD GOALS MADE LEADERS SINCE 2021

RANK	PLAYER			
1.	Daniel Carlson	48		
2.	Chris Boswell	42		
3.	Nick Folk	39		
4.	Justin Tucker	38		
5.	Greg Joseph	36		

#### FG PERCENTAGE LEADERS SINCE 2021 (MIN. 40 ATTEMPTS)

RANK	KICKER	FGM-FGA	FG%
1.	Justin Tucker	38-40	95.0
2.	Daniel Carlson	48-51	94.1
3.	Nick Folk	39-43	90.7
4.	Chris Boswell	42-48	87.5
5.	Greg Joseph	36-43	83.7

#### MOST FIFI D GOALS MADE IN SINGLE-SEASON STEELERS HISTORY

RANK	PLAYER	FGM
1.	Chris Boswell, 2021	36
2.	Chris Boswell, 2017	35
3.	Norm Johnson, 1995	34
4.	Gary Anderson, 1985	33
5.	Shaun Suisham, 2013	30
	Kris Brown, 2001	30

- Since joining the Steelers in 2015, K Chris Boswell is 188-of-214 field goal attempts (87.9%), including 81-of-101 (80.2%) on attempts of 40 yards or
- Boswell ranks tied for second in field goal percentage (87.9%) among all NFL kickers with at least 200 field goal attempts since the start of the 2015 season.

#### FG PERCENTAGE LEADERS SINCE 2015 (MIN. 200 ATTEMPTS)

RANK	KICKER	M-A	FG%
1.	Justin Tucker	232-253	91.7
2.	Chris Boswell	188-214	87.9
	Robbie Gould	181-206	87.9
4.	Matt Prater	192-227	84.6
5.	Dustin Hopkins	184-218	84.4

- · Boswell has connected on 90-of-99 field goal attempts (90.9%), including 40-of-48 (83.3%) on attempts of 40 yards or longer, since the start of the 2019 season.
- Boswell ranks third in field goal percentage (90.9%) among all NFL kickers with at least 90 field goal attempts.

#### FG PERCENTAGE LEADERS SINCE 2019 (MIN. 90 ATTEMPTS)

RANK	KICKER	FGM-FGA	FG%
1.	Justin Tucker	92-98	93.9
2.	Younghoe Koo	94-103	91.3
3.	Chris Boswell	90-99	90.9
4.	Harrison Butker	85-94	90.4
5.	Daniel Carlson	100-112	89.3

· Boswell's 87.9 field goal percentage is tied for the highest in Steelers history among kickers with at least 100 field goal attempts.

#### STEELERS ALL-TIME FG PERCENTAGE LEADERS (MIN. 100 ATTEMPTS)

RANK	KICKER. YEARS	FGM-FGA	FG%
1.	Chris Boswell, 2015-current	188-214	87.9
	Shaun Suisham, 2010-14	124-141	87.9
3.	Norm Johnson, 1995-98	105-127	82.7
4.	Jeff Reed, 2002-10	204-249	81.9
5.	Gary Anderson, 1982-94	309-395	78.2

· Boswell became the third player in team history with at least 150 field goals made in Week 2 of 2021

#### STEELERS ALL-TIME FG MADE LEADERS

RANK	KICKER. YEARS	FGM
1.	Gary Anderson, 1982-94	309
2.	Jeff Reed, 2002-10	204
3.	Chris Boswell, 2015-current	188
4.	Roy Gerela, 1971-78	146
5.	Shaun Suisham, 2010-14	124

- · Boswell has registered 32 career games with three or more field goals made.
- · Boswell has connected on four or more field goals in a single game 12 times in his career.
- · Boswell made a franchise record 25 consecutive field goals, which was the longest active streak in the NFL when it ended in Week 11 of 2020 at Jacksonville.
- Boswell's streak of 20 consecutive field goals made was snapped in Week 14 at Minnesota. His 20 consecutive field goals made is the fourth-longest in franchise history.

## MOST CONSECUTIVE FG IN STEELERS HISTORY ......

RANK	KICKER, YEARS	CUNSECUTIVE FGS
1.	Chris Boswell, 2019-20	25
2.	Shaun Suisham, 2013-14	24
3.	Jeff Reed, 2004-05	22
4.	Chris Boswell, 2021	20
5.	Gary Anderson, 1994	19
	Jeff Reed, 2007-08	19
7.	Gary Anderson, 1985	18
8.	Chris Boswell, 2016-17	17
	Norm Johnson, 1997	17
10.	Chris Boswell, 2017	16
	Shaun Suisham, 2012-13	16

#### **BOZ FROM 50-PLUS**

- K Chris Boswell connected on a 52-yard field goal in Week 2 vs. New England.
- Boswell has connected on 17 of his last 20 field goals of 50+ yards, including
- Boswell's nine straight made field goals of 50+ yards was the longest such streak in franchise history.

#### MOST CONSECUTIVE FG MADE FROM 50+ YARDS IN STEELERS HISTORY

RANK	KICKER. SPAN	STREAK
1.	Chris Boswell, 11/03/2019 - 12/5/2021	9
2.	Chris Boswell, 11/16/2017 - 11/08/2018	5
3.	Jeff Reed, 12/01/2002 - 10/17/2004	4
4.	Kris Brown, 11/12/2000 - 10/14/2001	3

· Boswell's nine straight made field goals of 50+ yards was tied for the 10thlongest such streak in the NFL since the start of the 1983 season.

#### MOST CONSECUTIVE FG MADE FROM 50+ YARDS SINCE 1983

RANK	KICKER, TEAM (SPAN)	STREAK
1.	Stephen Hauschka, Sea-Buf (9/20/2015-11/19/2017)	13
2.	Robbie Gould, Chi (11/18/2010 - 10/10/2013)	12
	Blair Walsh, Min (09/09/2012 - 09/29/2013)	12
	Justin Tucker, Bal (12/27/2015 - 12/18/2016)	12
	Matt Prater, Det (01/03/2016 - 09/24/2017)	12
5.	Younghoe Koo, Atl (12/08/2019 - 10/31/2021)	11
	Tony Zendejas, Hou-LAN (11/13/1988 - 10/31/1993)	11
7.	Jason Hanson, Det (11/22/2007 - 11/08/2009)	10
	Jason Sanders, Mia (10 12/01/2019 - 11/29/2020)	10
	Ryan Longwell, Min (09/14/2008 - 10/23/2011)	10
10.	Chris Boswell, Pit (11/03/2019 - 12/5/2021)	9
	Adam Vinatieri, Ind (10/04/2015 - 10/09/2016)	9
	Justin Tucker, Bal (10/15/2017 - 11/18/2018)	9
	Matt Bryant, Atl (11/11/2010 - 11/10/2013)	9
	Matt Bryant, Atl (11/05/2017 - 11/18/2018)	9
15.	Morten Andersen, Atl (10/01/1995 - 10/20/1996)	8
	Phil Dawson, SF (11/10/2013 - 10/13/2014)	8
	Robbie Gould, Chi-SF (12/20/2015 - 11/12/2018)	8
	Harrison Butker, KC (12/01/2019 - 10/17/2021)	8
	Brandon McManus, Den (09/27/2020 - 12/06/2020)	8
	Stephen Gostkowski, NE (12/01/2013 - 11/15/2015)	8

- · Boswell has made 19-of-24 (79.2%) field goal attempts in his NFL career from 50 yards or further, including a franchise-best 59-yard try in Week 9 of 2020 at AT&T Stadium against Dallas and a Acrisure Stadium-best 56-yard try in Week 2 of 2021 vs. Las Vegas.
- · No kicker made a field goal of at least 50 yards in the first nine seasons of Acrisure Stadium (2001-09). In fact, prior to Boswell joining the Steelers in 2015, Acrisure Stadium witnessed just four field goals of at least 50 yards.
- Boswell has 15 field goals of at least 50 yards at Acrisure Stadium in his career.
- Boswell's 19 field goals made from 50-plus yards are the most in Steelers history (Gary Anderson and Jeff Reed shared the previous franchise record with eight).

#### HIGHEST 50+ YARD FG PERCENTAGE FRANCHISE HISTORY (MIN. 15 50+ FGA)

RANK	PLAYER	FG-FGA	PCT.
1.	Chris Boswell	19-24	79.2
2.	Jeff Reed	8-17	47.1
3.	Gary Anderson	8-27	29.6

#### HIGHEST 50+ YARD FG PERCENTAGE DURING SUPER BOWL ERA (MIN. 20 50+ FGA)

RANK	PLAYER	FG-FGA	PCT.
1.	Jeff Wilkins	20-24	83.3
2.	Chris Boswell	19-24	79.2
3.	Stephen Gostkowski	32-43	74.4
4.	Matt Prater	66-89	74.2
5.	Justin Tucker	49-67	73.1

#### **LONGEST FG IN FRANCHISE HISTORY**

RANK         PLAYER (DATE, OPP.)         F6           1.         Chris Boswell (11/8/20 at Dallas)         59           2.         Chris Boswell (9/19/21 vs. Las Vegas)         56           3.         Gary Anderson (11/25/84 vs. San Diego)         55           Kris Brown (10/14/01 at Kansas City)         55           5.         Chris Boswell (11/8/21 vs. Chicago)         54           Gary Anderson (12/8/91 at Houston)         54           7.         Chris Boswell (9/1/22 at Cincinnati)         53           Chris Boswell (12/5/21 vs. Baltimore)         53           Chris Boswell (11/26/17 vs. Green Bay)         53           Gary Anderson (10/21/84 at Indianapolis)         53           Jeff Reed (9/21/08 at Philadelphia)         53           Shaun Suisham (11/9/14 at N.Y. Jets)         53			
2.       Chris Boswell (9/19/21 vs. Las Vegas)       56         3.       Gary Anderson (11/25/84 vs. San Diego)       55         Kris Brown (10/14/01 at Kansas City)       55         5.       Chris Boswell (11/8/21 vs. Chicago)       54         Gary Anderson (12/8/91 at Houston)       54         7.       Chris Boswell (9/1/22 at Cincinnati)       53         Chris Boswell (12/5/21 vs. Baltimore)       53         Chris Boswell (11/26/17 vs. Green Bay)       53         Gary Anderson (10/21/84 at Indianapolis)       53         Jeff Reed (11/8/10 at Cincinnati)       53         Jeff Reed (9/21/08 at Philadelphia)       53	RANK	PLAYER (DATE, OPP.)	FG
3.       Gary Anderson (11/25/84 vs. San Diego)       55         Kris Brown (10/14/01 at Kansas City)       55         5.       Chris Boswell (11/8/21 vs. Chicago)       54         Gary Anderson (12/8/91 at Houston)       54         7.       Chris Boswell (9/1/22 at Cincinnati)       53         Chris Boswell (12/5/21 vs. Baltimore)       53         Chris Boswell (11/26/17 vs. Green Bay)       53         Gary Anderson (10/21/84 at Indianapolis)       53         Jeff Reed (11/8/10 at Cincinnati)       53         Jeff Reed (9/21/08 at Philadelphia)       53	1.	Chris Boswell (11/8/20 at Dallas)	59
Kris Brown (10/14/01 at Kansas City)         55           S. Chris Boswell (11/8/21 vs. Chicago)         54           Gary Anderson (12/8/91 at Houston)         54           7. Chris Boswell (9/1/22 at Cincinnati)         53           Chris Boswell (12/5/21 vs. Baltimore)         53           Chris Boswell (11/26/17 vs. Green Bay)         53           Gary Anderson (10/21/84 at Indianapolis)         53           Jeff Reed (11/8/10 at Cincinnati)         53           Jeff Reed (9/21/08 at Philadelphia)         53	2.	Chris Boswell (9/19/21 vs. Las Vegas)	56
5.       Chris Boswell (11/8/21 vs. Chicago)       54         Gary Anderson (12/8/91 at Houston)       54         7.       Chris Boswell (9/1/22 at Cincinnati)       53         Chris Boswell (12/5/21 vs. Baltimore)       53         Chris Boswell (11/26/17 vs. Green Bay)       53         Gary Anderson (10/21/84 at Indianapolis)       53         Jeff Reed (11/8/10 at Cincinnati)       53         Jeff Reed (9/21/08 at Philadelphia)       53	3.	Gary Anderson (11/25/84 vs. San Diego)	55
Gary Anderson (12/8/91 at Houston) 54  7. Chris Boswell (9/1/22 at Cincinnati) 53  Chris Boswell (12/5/21 vs. Baltimore) 53  Chris Boswell (11/26/17 vs. Green Bay) 53  Gary Anderson (10/21/84 at Indianapolis) 53  Jeff Reed (11/8/10 at Cincinnati) 53  Jeff Reed (9/21/08 at Philadelphia) 53		Kris Brown (10/14/01 at Kansas City)	55
7.         Chris Boswell (9/1/22 at Cincinnati)         53           Chris Boswell (12/5/21 vs. Baltimore)         53           Chris Boswell (11/26/17 vs. Green Bay)         53           Gary Anderson (10/21/84 at Indianapolis)         53           Jeff Reed (11/8/10 at Cincinnati)         53           Jeff Reed (9/21/08 at Philadelphia)         53	5.	Chris Boswell (11/8/21 vs. Chicago)	54
Chris Boswell (12/5/21 vs. Baltimore)         53           Chris Boswell (11/26/17 vs. Green Bay)         53           Gary Anderson (10/21/84 at Indianapolis)         53           Jeff Reed (11/8/10 at Cincinnati)         53           Jeff Reed (9/21/08 at Philadelphia)         53		Gary Anderson (12/8/91 at Houston)	54
Chris Boswell (11/26/17 vs. Green Bay)         53           Gary Anderson (10/21/84 at Indianapolis)         53           Jeff Reed (11/8/10 at Cincinnati)         53           Jeff Reed (9/21/08 at Philadelphia)         53	7.	Chris Boswell (9/1/22 at Cincinnati)	53
Gary Anderson (10/21/84 at Indianapolis)         53           Jeff Reed (11/8/10 at Cincinnati)         53           Jeff Reed (9/21/08 at Philadelphia)         53		Chris Boswell (12/5/21 vs. Baltimore)	53
Jeff Reed (11/8/10 at Cincinnati)         53           Jeff Reed (9/21/08 at Philadelphia)         53		Chris Boswell (11/26/17 vs. Green Bay)	53
Jeff Reed (9/21/08 at Philadelphia) 53		Gary Anderson (10/21/84 at Indianapolis)	53
		Jeff Reed (11/8/10 at Cincinnati)	53
Shaun Suisham (11/9/14 at N.Y. Jets) 53		Jeff Reed (9/21/08 at Philadelphia)	53
		Shaun Suisham (11/9/14 at N.Y. Jets)	53

#### LONGEST FG IN ACRISURE STADIUM HISTORY

RANK	PLAYER, TEAM (DATE, OPP.)	FG
1.	Chris Boswell, Pittsburgh (9/19/21 vs. Las Vegas)	56
2.	Chris Boswell, Pittsburgh (11/8/21 vs. Chicago)	54
3.	Chris Boswell, Pittsburgh (12/5/21 vs. Baltimore)	53
	Chris Boswell, Pittsburgh (11/26/17 vs. Green Bay)	53
	Dan Bailey, Dallas (11/13/16 at Pittsburgh)	53
6.	Chris Boswell, Pittsburgh (9/18/22 vs. New England)	52
	Chris Boswell, Pittsburgh (11/8/21 vs. Chicago)	52
	Chris Boswell, Pittsburgh (10/17/21 vs. Seattle)	52
	Chris Boswell, Pittsburgh (12/10/17 vs. Baltimore)	52
	Jeff Reed, Pittsburgh (9/12/10 vs. Atlanta)	52
	Justin Tucker, Baltimore (10/1/15 at Pittsburgh)	52

 Boswell has made 10 field goals of 50 yards or longer since the start of the 2021 season.

#### MOST 50+ YARD FIELD GOALS SINCE 2021

RANK	KICKER	FGM
1.	Evan McPherson	11
2.	Chris Boswell	10
3.	Graham Gano	9
4.	Greg Joseph	8
	Harrison Butker	8
	Justin Tucker	8
	Daniel Carlson	8

 Boswell made eight field goals of 50 yards or longer in 2021 — the most by a Steelers kicker in a single season. His eight 50+-yard field goals are the second most in the NFL this season.

#### MOST 50+ YARD FIELD GOALS IN 2021

RANK	KICKER	FGM
1.	Evan McPherson	9
2.	Chris Boswell	8
3.	Harrison Butker	7
	Greg Joseph	7
	Graham Gano	7
	Matt Prater	7

#### MOST 50+ YARD FIELD GOALS IN SINGLE-SEASON STEELERS HISTORY

RANK	KICKER, YEAR	FGM
1.	Chris Boswell, 2021	8
2.	Chris Boswell, 2017	4
3.	Chris Boswell, 2015	2
	Kris Brown, 2001	2
	Jeff Reed, 2010	2
	Jeff Reed, 2004	2

 His eight 50+-yard field goals are tied for the fifth-most in a single season since 2000

#### MOST 50+ YARD FIELD GOALS SINCE 2000

RANK	KICKER, YEAR	FGM
1.	Brandon McManus, 2020	10
	Justin Tucker, 2016	10
	Blaire Walsh, 2012	10
4.	Evan McPherson	9
t-5.	Chris Boswell	8

 Boswell's 59-yard field goal in Week 9 at Dallas in 2020 was the longest field goal in franchise history. The previous mark was 55 yards by both Kris Brown (10/14/01 at Kansas City) and Gary Anderson (11/25/84 vs. San Diego).

					AMERICAN	FOOTBALL	CONFEREN	CE				
EAST DIVISION												
TEAM	W	L	Т	PCT	PF	PA	NET PTS	HOME	AWAY	CONF	DIV	STREAK
Miami Dolphins	3	0	0	1.000	83	64	19	2-0-0	1-0-0	3-0-0	2-0-0	Won 3
Buffalo Bills	2	1	0	.667	91	38	53	1-0-0	1-1-0	1-1-0	0-1-0	Lost 1
New England Patriots	1	2	0	.333	50	71	-21	0-1-0	1-1-0	1-2-0	0-1-0	Lost 1
New York Jets	1	2	0	.333	52	81	-29	0-2-0	1-0-0	1-2-0	0-0-0	Lost 1
NORTH DIVISION												
TEAM	W	L	Т	PCT	PF	PA	NET PTS	HOME	AWAY	CONF	DIV	STREAK
Cleveland Browns	2	1	0	.667	85	72	13	1-1-0	1-0-0	1-1-0	1-0-0	Won 1
Baltimore Ravens	2	1	0	.667	99	77	22	0-1-0	2-0-0	2-1-0	0-0-0	Won 1
Pittsburgh Steelers	1	2	0	.333	54	66	-12	0-1-0	1-1-0	1-2-0	1-1-0	Lost 2
Cincinnati Bengals	1	2	0	.333	64	55	9	0-1-0	1-1-0	1-1-0	0-1-0	Won 1
SOUTH DIVISION												
TEAM	W	L	Т	PCT	PF	PA	NET PTS	HOME	AWAY	CONF	DIV	STREAK
Jacksonville Jaguars	2	1	0	.667	84	38	46	1-0-0	1-1-0	2-0-0	1-0-0	Won 2
Indianapolis Colts	1	1	1	.500	40	61	-21	1-0-0	0-1-1	1-1-1	0-1-1	Won 1
Tennessee Titans	1	2	0	.333	51	84	-33	1-1-0	0-1-0	1-1-0	0-0-0	Won 1
Houston Texans	0	2	1	.167	49	59	-10	0-0-1	0-2-0	0-1-1	0-0-1	Lost 2
WEST DIVISION												
TEAM	W	L	Т	PCT	PF	PA	NET PTS	HOME	AWAY	CONF	DIV	STREAK
Denver Broncos	2	1	0	.667	43	36	7	2-0-0	0-1-0	1-0-0	0-0-0	Won 2
Kansas City Chiefs	2	1	0	.667	88	65	23	1-0-0	1-1-0	1-1-0	1-0-0	Lost 1
Los Angeles Chargers	1	2	0	.333	58	84	-26	1-1-0	0-1-0	1-2-0	1-1-0	Lost 2
Las Vegas Raiders	0	3	0	.000	64	77	-13	0-1-0	0-2-0	0-2-0	0-1-0	Lost 3
					NATIONAL	FOOTBALL	CONFEREN	CE				
EAST DIVISION												
TEAM	W	L	Т	PCT	PF	PA	NET PTS	HOME	AWAY	CONF	DIV	STREAK
Philadelphia Eagles	3	0	0	1.000	86	50	36	1-0-0	2-0-0	3-0-0	1-0-0	Won 3
Dallas Cowboys	2	1	0	.667	46	52	-6	1-1-0	1-0-0	1-1-0	1-0-0	Won 2
New York Giants	2	1	0	.667	56	59	-3	1-1-0	1-0-0	1-1-0	0-1-0	Lost 1
Washington Commanders	1	2	0	.333	63	82	-19	1-1-0	0-1-0	0-2-0	0-1-0	Lost 2
NORTH DIVISION												
TEAM	W	L	Т	PCT	PF	PA	NET PTS	HOME	AWAY	CONF	DIV	STREAK
Green Bay Packers	2	1	0	.667	48	45	3	1-0-0	1-1-0	2-1-0	1-1-0	Won 2
Minnesota Vikings	2	1	0	.667	58	55	3	2-0-0	0-1-0	2-1-0	2-0-0	Won 1
Chicago Bears	2	1	0	.667	52	57	-5	2-0-0	0-1-0	1-1-0	0-1-0	Won 1
Detroit Lions	1	2	0	.333	95	93	2	1-1-0	0-1-0	1-2-0	0-1-0	Lost 1
SOUTH DIVISION												
TEAM	W	L	Т	PCT	PF	PA	NET PTS	HOME	AWAY	CONF	DIV	STREAK
Tampa Bay Buccaneers	2	1	0	.667	51	27	24	0-1-0	2-0-0	2-1-0	1-0-0	Lost 1
New Orleans Saints	1	2	0	.333	51	68	-17	0-1-0	1-1-0	1-2-0	1-2-0	Lost 2
Carolina Panthers	1	2	0	.333	62	59	3	1-1-0	0-1-0	1-1-0	1-0-0	Won 1
Atlanta Falcons	1	2	0	.333	80	81	-1	0-1-0	1-1-0	1-2-0	0-1-0	Won 1
WEST DIVISION												
TEAM	W	L	Т	PCT	PF	PA	NET PTS	HOME	AWAY	CONF	DIV	STREAK
Los Angeles Rams	2	1	0	.667	61	70	-9	1-1-0	1-0-0	2-0-0	1-0-0	Won 2
Los Angeles Rams San Francisco 49ers			0	.667 .333	61 47	70 37	-9 10	1-1-0 1-0-0	1-0-0 0-2-0	2-0-0 1-1-0	1-0-0 1-0-0	Won 2 Lost 1
_	2	1			-	-						
San Francisco 49ers	2	1 2	0	.333	47	37	10	1-0-0	0-2-0	1-1-0	1-0-0	Lost 1

STEELERS 2	2022 REGULAR SEA	SON RECORD WHEN	
	2022 SEASON		2022 SEASON
CATEGORY	W-L	CATEGORY	W-L
STEELERS AT ACRISURE STADIUM	0-1	IN SEPTEMBER	1-2
STEELERS ON THE ROAD	1-1	IN OCTOBER	0-0
STEELERS ON GRASS	0-2	IN NOVEMBER	0-0
STEELERS ON ARTIFICIAL TURF	1-0	IN DECEMBER	0-0
STEELERS IN DOMES	0-0	IN JANUARY	0-0
STEELERS IN RETRACTABLE ROOF STADIUMS	0-0		
STEELERS OUTDOORS	0-0	ON SUNDAY NIGHT	0-0
STEELERS INDOORS	0-0	ON THURSDAY NIGHT	0-1
ACRISURE STADIUM ROOF OPEN	0-0	ON MONDAY NIGHT	0-0
ACRISURE STADIUM ROOF CLOSED	0-0	ON SATURDAY	0-0
STEELERS SCORE FIRST	0-0	DAY GAMES	1-1
OPPONENT SCORES FIRST	1-2	KICKOFF AT 12:00 EDT	0-0
STEELERS SCORE ON FIRST POSSESSION	0-0	KICKOFF AT 3:00/3:05/3:15/3:35 EDT	0-0
STEELERS SCORE 20 OR MORE POINTS	1-0	NIGHT GAMES	0-1
STEELERS SCORE 19 OR LESS POINTS	0-2		
STEELERS ALLOW 20 OR MORE	1-1	VS. AFC NORTH OVERALL	1-1
STEELERS ALLOW 19 OR LESS POINTS	0-1	VS. AFC NORTH AT HOME	0-0
		VS. AFC NORTH ON THE ROAD	1-1
STEELERS LEAD AFTER 1ST QUARTER	1-0		
STEELERS TRAIL AFTER 1ST QUARTER	0-2	VS. AFC	1-2
SCORE TIED AFTER 1ST QUARTER	0-0	VS. AFC EAST	0-1
STEELERS LEAD AT HALFTIME	1-1	VS. AFC SOUTH	0-0
STEELERS TRAIL AT HALFTIME	0-1	VS. AFC WEST	0-0
SCORE TIED AT HALFTIME	0-0		
STEELERS LEAD AFTER 3RD QUARTER	1-0	VS. NFC	0-0
STEELERS TRAIL AFTER 3RD QUARTER	0-2	VS. NFC EAST	0-0
SCORE TIED AFTER 3RD QUARTER	0-0	VS. NFC SOUTH	0-0
GAME GOES TO OVERTIME	1-0	VS. NFC NORTH	0-0
		VS. NFC WEST	0-0
STEELERS HAVE + TURNOVER RATIO	1-0		
STEELERS HAVE - TURNOVER RATIO	0-2		
TURNOVER RATIO EVEN	0-0		
0TEEL ED0 HAVE 20:00 TOD	0-0		
STEELERS HAVE 30:00+TOP			
STEELERS HAVE LESS THAN 30:00 TOP	1-2		
STEELERS HAVE 100-YARD RUSHER	0-0		
STEELERS HAVE 300 NET PASSING YARDS	0-0		
STEELERS HAVE 1 100-YARD RECEIVER	0-0		
STEELERS HAVE 2 100-YARD RECEIVERS	0-0		
STEELERS WIN COIN TOSS	0-0		
STEELERS LOSE COIN TOSS	1-2		

NO.	NAME	POS			DOB	EXP	COLLEGE	HOMETOWN	HOW ACQ
57	Adams Sr., Montravius	DT	6-4	304	7/24/1995	6	Auburn	Vienna, GA	FA '21
27	Allen, Marcus	LB	6-2	215	8/7/1996	4	Penn State	Silver Spring, MD	D5a '18
94 96	Alualu, Tyson	DE LB	6-3 6-2	304 245	5/12/1987	13 R	California Houston	Honolulu, Hi	UFA '17 FA '22
90	Anenih, David Boswell, Chris	K	6-2	185	8/15/1999 3/16/1991	8	Rice	Arlington, Texas Fort Worth, TX	FA 22 FA '15
13	Boykin, Miles	WR	6-4	220	10/12/1996	4	Notre Dame	New Lenox, IL	W '22 (BAL)
55	Bush, Devin	LB	5-11		7/18/1998	4	Michigan	Pembroke Pines, FL	W 22 (BAL) D1 '19
11	Claypool, Chase	WR	6-4	238	7/7/1998	3	Notre Dame	Abbotsford, British Columbia, Canada	D2 '20
51	Cole, Mason	OL	6-5	298	3/28/1996	5	Michigan	Tarpon Springs, FL	UFA '22
78	Daniels, James	OL.	6-4	327	9/13/1997	5	lowa	Warren, OH	UFA '22
77	Davis, Jesse	OL	6-6	318	9/15/1991	6	Idaho	Asotin, WA	TR '22 (MIN)
69	Dotson, Kevin	OL	6-4	321	9/18/1996	3	Louisiana	Plaquemine, LA	D4b '20
34	Edmunds, Terrell	S	6-1	217	1/20/1997	5	Virginia Tech	Danville, VA	D1 '18
39	Fitzpatrick, Minkah	S	6-1	207	11/17/1996	5	Alabama	Old Bridge, NJ	TR '19 (MIA)
88	Freiermuth, Pat	TE	6-5	258	10/25/1998	2	Penn State	Merrimac, MA	D2 '21
81	Gentry, Zach	TE	6-8	265	9/10/1996	4	Michigan	Albuquerque, NM	D5 '19
53	Green, Kendrick	G	6-4	315	12/22/1998	2	Illinois	Peoria, IL	D3 '21
22	Harris, Najee	RB	6-1	242	3/9/1998	2	Alabama	Antioch, CA	D1 '21
6	Harvin III, Pressley	P	6-0	255	9/17/1998		Georgia Tech	Alcolu, SC	D7b '21
60 97	Hassenauer, J.C.	C DT	6-2	295	9/15/1995	3	Alabama	Woodbury, MN	FA '19 D1 '11
97 83	Heyward, Cameron Heyward, Connor	TE/FB	6-5 6-0	295 230	5/6/1989 1/22/1999	12 R	Ohio State Michigan State	Pittsburgh, PA Duluth, GA	D6 '22
	Highsmith, Alex								
56 51	Jack. Myles	LB LB	6-4 6-1	242 255	8/7/1997 9/3/1995	3 7	Charlotte UCLA	Wilmington, NC Scottsdale, AZ	D3 '20 FA '22
18	Johnson, Diontae	WR	5-10		7/5/1995	4	Toledo	Ruskin, FL	D3a '19
48	Jones, Jamir	LB	6-3	255	6/14/1998	2	Notre Dame	Rochester, NY	W '22 (JAX)
+o 28	Killebrew, Miles	S	6-2	222	5/10/1993	7	Southern Utah	Henderson, NV	D4'16
46	Kuntz, Christian	LS	6-1	228	4/13/1994	2	Duquesne	Pittsburgh, PA	FA '20
98	Leal. DeMarvin	DE	6-4	290	7/1/2000	R	Texas A&M	San Antonio, TX	D3 '22
92	Loudermilk, Isaiahh	DT	6-7	293	10/10/1997	2	Wisconsin	Howard, KS	D5 '21
35	Maulet, Arthur	CB	5-10		7/13/1993	6	Memphis	New Orleans, LA	FA '21
55	Moore Jr., Dan	OT	6-5	315	9/28/1998	2	Texas A&M	Beaumont, TX	D4a '21
21	Norwood, Tre	DB	6-0	194	4/19/1999	2	Oklahoma	Fort Smith, AR	D7a '21
99	Ogunjobi, Larry	DT	6-3	305	6/3/1994	6	Charlotte	Greensboro, NC	FA '22
76	Okorafor, Chukwuma	OL	6-6	320	8/8/1997	5	Western Michigan	Southfield, MI	D3b '18
39	Olszewski, Gunner	WR	6-0	190	11/26/1996	4	Bemidji State	Alvin, TX	UFA '22
14	Pickens, George	WR	6-3	200	3/4/2001	R	Georgia	Hoover, AL	D2 '22
3	Pickett, Kenny	QB	6-3	220	6/6/1998	R	Pittsburgh	Oakhurst, NJ	D1 '22
42	Pierre, James	CB	6-2	185	9/16/1996	3	Florida Atlantic	Deerfield Beach, FL	UDFA '20
50	Reed, Malik	OLB	6-2	235	8/5/1996	4	Nevada	Dothan, AL	TR '22 (DEN)
93	Robinson, Mark	LB	5-11		8/14/1999	R	Mississippi	Leesburg, GA	D7a '22
2	Rudolph, Mason	QB	6-5		6/17/1995	5	Oklahoma State	Rock Hill, SC	D3a '18
72	Scott, Trent	OL	6-5	320	1/25/1994	5	Grambling State	Huntsville, AL	FA '22
82	Sims, Steven	WR	5-10	176	3/31/1997	3	Kansas	Houston, TX	FA '21
24	Snell Jr., Benny	RB	5-10		2/26/1998	4	Kentucky	Columbus, OH	D4 '19
41	Spillane, Robert	LB	6-1	229	12/14/1995	4	Western Michigan	Oak Park, IL	FA '19
20	Sutton, Cameron	CB	5-11		2/27/1995	6	Tennessee	Jonesboro, GA	D3a '17
10	Trubisky, Mitch	QB	6-2 6-0	220	8/20/1994	6	North Carolina Alahama	Mentor, OH	UFA '22 UFA '22
29 30	Wallace, Levi	CB RB	5-8	179 215	6/12/1995 11/1/1998	5 R	Oklahoma State	Tucson, AZ	UDFA '22
44	Warren, Jaylen	FB	6-2	234	11/7/1998			Cottonwoods Heights, UT	UFA '20
44 25	Watt, Derek Witherspoon, Ahkello	CB	6-2	195	3/21/1995	6	Wisconsin Colorado	Pewaukee, WI Sacramento, CA	TR '21 (SEA)
25 95	Witnerspoon, Ankello Wormley, Chris	DI	6-5	300	10/25/1993	6	Michigan	Toledo, OH	TR '20 (BAL)
90	wonney, cins	DL	0-3	300	10/23/1993	U	Michigan	Toledo, On	TR 20 (DAL)
	Reserve (7)								
19	Austin III, Calvin	WR	5-9		3/24/1999	R	Memphis	Memphis, TN	D4 '22
38	Joseph, Karl	S	5-10		9/8/1993	7	West Virginia	Orlando, FL	FA '21
23	Kazee, Damontae	S		174	6/5/1993	6	San Diego State	San Bernardino, CA	FA '22
33	McNichols, Jeremy	RB	5-9	205	12/26/1995	2	Boise State	Santa Margarita, Calif.	FA '20
17	Miller, Anthony	WR	5-11		10/9/1994	5	Memphis	Memphis, TN	FA '21
30	Platel, Carlins	DB	6-1	205	8/15/1999	R	South Carolina	Everett, MA	UDFA '22
90	Watt, T.J.	LB	6-4	252	10/11/1994	6	Wisconsin	Pewaukee, WI	D1 '17
	Squad (16)								
54	Anderson, Ryan	LB	6-2		8/12/1994	4	Alabama	Daphne, Ala.	FA '22
73	Davis, Carlos	DT	6-2	320	8/22/1996	3	Nebraska	Blue Springs, MO	D7 '20
58	Dunkle, William	G	6-5	330	12/30/1999	R	San Diego State	Chula Vista, CA	FA '22
33	Huntley, Jason	RB	5-9	195	4/20/1998	2	New Mexico State	Arlington, Texas	D5 '20
16	Jackson, Josh	DB	6-0	196	4/3/1996	4	lowa	Corinth, Texas	FA-21
74	Leglue, John	OL	6-7	310	4/17/1996	2	Tulane	Alexandria, LA	FA '20
52	McCollum, Ryan	С	6-5	300	3/4/1998	2	Texas A&M	Spring, TX	W '22 (DET)
	McFarland Jr., Anthony	RB	5-8	193	3/4/1999	3	Maryland	Hyattsville, MD	D4a '20
26			6-0	205	6/12/1998	3	Army	Port Jefferson, NY	W '22 (NYJ)
26 37	Riley, Elijah	S				R	Wake Forest	Ahoskie, NC	
26 37 30	Riley, Elijah Roberson, Jaquarii	WR	6-2	190	7/29/1998				FA '22
26 37 30 49	Riley, Elijah Roberson, Jaquarii Russell, Chapelle	WR MLB	6-2 6-1	230	1/20/1997	3	Temple	Lakewood, NJ	FA '22
26 37 30 49 91	Riley, Elijah Roberson, Jaquarii Russell, Chapelle Scott, Delontae	WR MLB LB	6-2 6-1 6-5	230 246	1/20/1997 1/21/1997	3	Temple SMU	Lakewood, NJ Irving, TX	FA '22 FA '20
26 37 80 49 91	Riley, Elijah Roberson, Jaquarii Russell, Chapelle Scott, Delontae White, Cody	MR MLB LB WR	6-2 6-1 6-5 6-3	230 246 215	1/20/1997 1/21/1997 11/28/1998	3 1 2	Temple SMU Michigan State	Lakewood, NJ Irving, TX Novi, MI	FA '22 FA '20 FA '20
26 37 30 49 91 15	Riley, Elijah Roberson, Jaquarii Russell, Chapelle Scott, Delontae White, Cody Williams, Rodney	WR MLB LB WR TE	6-2 6-1 6-5 6-3 6-4	230 246 215 235	1/20/1997 1/21/1997 11/28/1998 4/10/2000	3 1 2 R	Temple SMU Michigan State UT Martin	Lakewood, NJ Irving, TX Novi, MI Memphis, TN	FA '22 FA '20 FA '20 FA '22
26 37 80 49 91 15 87 36	Riley, Elijah Roberson, Jaquarii Russell, Chapelle Scott, Delontae White, Cody	MR MLB LB WR	6-2 6-1 6-5 6-3	230 246 215	1/20/1997 1/21/1997 11/28/1998	3 1 2	Temple SMU Michigan State	Lakewood, NJ Irving, TX Novi, MI	FA '22 FA '20 FA '20

#### Practice Squad Injured (1)

Practices Squan Injured (1)
45 Rashed, Hamilcar LB 6-2 251 1/2/1998 2 Oregon State Phoenix, AZ W '22 (NYJ)

COACHING STAFF

HEAD COACH: Mike Tomlin
ASSISTARTS. John Mitchell (Asst. Head Coach); Teryl Austin (Defensive Coordinator); Mart Canada (Offensive Coordinator); Danny Smith (Special Teams Coordinator); Brian Flores (Senior Defensive Assistant); Grayl Brown (Secondary); Karf Dumbar (Defensive Line); Eddie Faulkner (Running Backs), Firsman Jackson (Wide Receivers); Plat Meyer (Offensive Line); Leryn (Bassysky (Inside Linebackers); Affecto Roberts (Fight Ends); Mike Sullwan (Qualiterbacks); David Corler (Senior Conditioning Assistant) Guste Linebackers); Mart Forest (Senior Defensive Line); Brian Flores (Senior Defensive Line); Assistant Outside Linebackers); Mart Forest (Senior Conditioning Coordinator); Marcel Pastoor (Head Strength & Conditioning Coach); Rodain Delus (Strength & Conditioning Assistant)

NO.	NAME	POS	НТ	WT	DOB	EXP	COLLEGE	HOMETOWN	HOW ACQ
2	Rudolph, Mason	QB	6-5	235	6/17/1995	5	Oklahoma State	Rock Hill, SC	D3a '18
6	Harvin III, Pressley	P	6-0	255	9/17/1998	2	Georgia Tech	Alcolu, SC	D7b '21
8	Pickett, Kenny	QB	6-3	220	6/6/1998	R	Pittsburgh	Oakhurst, NJ	D1 '22
9	Boswell, Chris	K	6-2	185	3/16/1991	8	Rice	Fort Worth, TX	FA '15
10	Trubisky, Mitch	QB	6-2	220	8/20/1994	6	North Carolina	Mentor, OH	UFA '22
11	Claypool, Chase	WR	6-4	238	7/7/1998	3	Notre Dame	Abbotsford, British Columbia, Canada	D2 '20
13	Boykin, Miles	WR	6-4	220	10/12/1996	4	Notre Dame	New Lenox, IL	W '22 (BAL)
14	Pickens, George	WR	6-3	200	3/4/2001	R	Georgia	Hoover, AL	D2 '22
18	Johnson, Diontae	WR	5-10		7/5/1996	4	Toledo	Ruskin, FL	D3a '19
20	Sutton, Cameron	CB DB	5-11 6-0	188 194	2/27/1995	6	Tennessee	Jonesboro, GA	D3a '17 D7a '21
22	Norwood, Tre Harris, Najee	RB	6-1	242	4/19/1999 3/9/1998	2	Oklahoma Alabama	Fort Smith, AR Antioch, CA	D/a 21 D1 '21
24	Snell Jr., Benny	RB	5-10		2/26/1998	4	Kentucky	Columbus, OH	D1 21 D4 '19
25	Witherspoon, Ahkello	CB	6-2	195	3/21/1995	6	Colorado	Sacramento, CA	TR '21 (SEA)
27	Allen, Marcus	LB	6-2	215	8/7/1996	4	Penn State	Silver Spring, MD	D5a '18
28	Killebrew, Miles	S	6-2	222	5/10/1993	7	Southern Utah	Henderson, NV	D4 '16
29	Wallace, Levi	CB	6-0	179	6/12/1995	5	Alabama	Tucson, AZ	UFA '22
30	Warren, Jaylen	RB	5-8	215	11/1/1998	R	Oklahoma State	Cottonwoods Heights, UT	UDFA '22
34	Edmunds, Terrell	S	6-1	217	1/20/1997	5	Virginia Tech	Danville, VA	D1 '18
35	Maulet, Arthur	CB	5-10	190	7/13/1993	6	Memphis	New Orleans, LA	FA '21
39	Fitzpatrick, Minkah	S	6-1	207	11/17/1996	5	Alabama	Old Bridge, NJ	TR '19 (MIA)
41	Spillane, Robert	LB	6-1	229	12/14/1995		Western Michigan	Oak Park, IL	FA '19
42	Pierre, James	CB	6-2	185	9/16/1996	3	Florida Atlantic	Deerfield Beach, FL	UDFA '20
44	Watt, Derek	FB	6-2	234	11/7/1992	7	Wisconsin	Pewaukee, WI	UFA '20
46	Kuntz, Christian	LS	6-1	228	4/13/1994	2	Duquesne	Pittsburgh, PA	FA '20
48	Jones, Jamir	LB	6-3	255	6/14/1998	2	Notre Dame	Rochester, NY	W '22 (JAX)
50	Reed, Malik	OLB	6-2	235	8/5/1996	4	Nevada	Dothan, AL	TR '22 (DEN)
51	Jack, Myles	LB	6-1	255	9/3/1995	7	UCLA	Scottsdale, AZ	FA '22
53	Green, Kendrick	G	6-4	315	12/22/1998	2	Illinois	Peoria, IL	D3 '21
55	Bush, Devin	LB	5-11	234	7/18/1998	4	Michigan	Pembroke Pines, FL	D1 '19 D3 '20
56 57	Highsmith, Alex	LB DT	6-4 6-4	304	8/7/1997 7/24/1995	3	Charlotte Auburn	Wilmington, NC	FA '21
60	Adams Sr., Montravius Hassenauer, J.C.	C	6-2	295	9/15/1995	6 3	Alahama	Vienna, GA Woodbury, MN	FA 21 FA '19
61	Cole, Mason	OL.	6-5	298	3/28/1996	5	Michigan	Tarpon Springs, FL	UFA '22
65	Moore Jr., Dan	OT	6-5	315	9/28/1998	2	Texas A&M	Beaumont, TX	D4a '21
69	Dotson, Kevin	OL.	6-4	321	9/18/1996	3	Louisiana	Plaguemine, LA	D4b '20
72	Scott, Trent	OL.	6-5	320	1/25/1994	5	Grambling State	Huntsville, AL	FA '22
76	Okorafor, Chukwuma	0L	6-6	320	8/8/1997	5	Western Michigan	Southfield, MI	D3b '18
77	Davis, Jesse	0L	6-6	318	9/15/1991	6	Idaho	Asotin. WA	TR '22 (MIN)
78	Daniels, James	OL	6-4	327	9/13/1997	5	lowa	Warren, OH	UFA '22 ´
81	Gentry, Zach	TE	6-8	265	9/10/1996	4	Michigan	Albuquerque, NM	D5 '19
82	Sims, Steven	WR	5-10		3/31/1997	3	Kansas	Houston, TX	FA '21
83	Heyward, Connor	TE/FB		230	1/22/1999	R	Michigan State	Duluth, GA	D6 '22
88	Freiermuth, Pat	TE	6-5	258	10/25/1998	2	Penn State	Merrimac, MA	D2 '21
89	Olszewski, Gunner	WR	6-0	190	11/26/1996	4	Bemidji State	Alvin, TX	UFA '22
92	Loudermilk, Isaiahh	DT	6-7	293	10/10/1997	2	Wisconsin	Howard, KS	D5 '21
93	Robinson, Mark	LB	5-11		8/14/1999	R	Mississippi	Leesburg, GA	D7a '22
94 95	Alualu, Tyson Wormley, Chris	DE DL	6-3 6-5	304 300	5/12/1987 10/25/1993	13 6	California Michigan	Honolulu, HI Toledo. OH	UFA '17 TR '20 (BAL)
95 96	Anenih, David	LB	6-2	245	8/15/1999	R	Houston	Arlington, Texas	FA '22
97	Heyward, Cameron	DT	6-5	295	5/6/1989	12	Ohio State	Pittsburgh, PA	D1 '11
98	Leal. DeMarvin	DE	6-4	290	7/1/2000	R	Texas A&M	San Antonio, TX	D3 '22
99	Ogunjobi, Larry	DT	6-3	305	6/3/1994	6	Charlotte	Greensboro, NC	FA '22
22	Ogulijobi, Laliy	DI	0-3	303	0/3/1994	U	Gilariotte	Greensboro, No	1 A 22
							•		
	Squad (16)								E1.100
15	White, Cody	WR	6-3	215	11/28/1998	2	Michigan State	Novi, MI	FA '20
16 26	Jackson, Josh	DB RB	6-0 5-8	196 193	4/3/1996 3/4/1999	4	lowa Marvland	Corinth, Texas Hvattsville, MD	FA-21 D4a '20
26 33	McFarland Jr., Anthony Huntley, Jason	RB RB	5-8 5-9	193	3/4/1999 4/20/1998	2	Maryland New Mexico State	Hyattsville, MD Arlington, Texas	D4a '20 D5 '20
36	Wilson, Quincy	CB	6-2	193	8/16/1996	6	Florida	Fort Lauderdale, FL	FA '22
37	Riley, Elijah	S	6-0	205	6/12/1998	3	Army	Port Jefferson, NY	W '22 (NYJ)
49	Russell, Chapelle	MLB	6-1	230	1/20/1998	3	Temple	Lakewood, NJ	W 22 (NYJ) FA '22
54	Anderson, Ryan	LB	6-2	255	8/12/1994	4	Alabama	Daphne, Ala.	FA 22 FA '22
62	McCollum, Ryan	C	6-5	300	3/4/1998	2	Texas A&M	Spring, TX	W '22 (DET)
68	Dunkle, William	G	6-5	330	12/30/1999	R	San Diego State	Chula Vista, CA	FA '22
73	Davis, Carlos	DT	6-2	320	8/22/1996	3	Nebraska	Blue Springs, MO	D7 '20
74	Leglue, John	OL.	6-7	310	4/17/1996	2	Tulane	Alexandria, LA	FA '20
79	Wren, Renell	DT	6-5	315	10/23/1995		Arizona State	St. Louis, MO	FA '22
80	Roberson, Jaguarii	WR.	6-2	190	7/29/1998	Ř	Wake Forest	Ahoskie, NC	FA '22
87	Williams, Rodney	TE	6-4	235	4/10/2000	R	UT Martin	Memphis, TN	FA '22
91	Scott, Delontae	LB	6-5	246	1/21/1997	1	SMU	Irving, TX	FA '20
								<b>v</b> .	
Injured	Reserve (7)						•		
17	Miller, Anthony	WR	5-11	199	10/9/1994	5	Memphis	Memphis, TN	FA '21
19	Austin III, Calvin	WR	5-9	162	3/24/1999	R	Memphis	Memphis, TN	D4 '22
23	Kazee, Damontae	S	5-11		6/5/1993	6	San Diego State	San Bernardino, CA	FA '22
30	Platel, Carlins	DB	6-1	205	8/15/1999	R	South Carolina	Everett, MA	UDFA '22
33	McNichols, Jeremy	RB	5-9	205	12/26/1995		Boise State	Santa Margarita, Calif.	FA '20
38	Joseph, Karl	S	5-10		9/8/1993	7	West Virginia	Orlando, FL	FA '21
90	Watt, T.J.	LB		252	10/11/1994	6	Wisconsin	Pewaukee, WI	D1 '17

COACHING STAFF

HEAD COACH: Mike Tomlin

ASSISTANTS: John Mitchell (Asst. Head Coach); Teryl Austin (Defensive Coordinator); Matt Canada (Offensive Coordinator); Danny Smith (Special Teams Coordinator); Brian Flores (Senior Defensive Assistant); Grady Brown (Secondary); Karl Dunbar (Defensive Line); Eddie Faulkner (Running Backs); Frisman Jackson (Wide Receivers); Pat Meyer (Offensive Line); Parry Olsavsky (Rinside Linebackers); Alfredo Roberts (Tight Ends); Mike Sullivan (Quarterbacks); David Corley (Assistant Quarterbacks); Denzel Martin (Assistant Outside Linebackers); Isaac Williams (Assistant Offensive Line); Blaine Stewart (Assistant Wide Receivers); Matt Combining Coordinator); Marcel Pastoor (Head Strength & Conditioning Coach); Rodain Palus (Strangth & Conditioning Assistant) Delus (Strength & Conditioning Assistant)

QUARTERBACKS (3)		
2 Mason Rudolph 10 Mitch Trubisky	QB QB	8 Kenny Pickett QB
RUNNING BACKS (4)		
22 Najee Harris 30 Jaylen Warren		24 Benny Snell Jr. RB 44 Derek Watt FB
WIDE RECEIVERS (6)		
11 Chase Claypool	WR	13 Miles Boykin WR 18 Diontae Johnson WR 89 Gunner Olszewski WR
TIGHT ENDS (3)		
81 Zach Gentry		83 Connor Heyward TE/FB
OFFENSIVE LINE (9)		
53 Kendrick Green	. OL . OL . OL	60 J.C. Hassenauer         C           65 Dan Moore Jr.         OT           72 Trent Scott         OL           77 Jesse Davis         OL
LINEBACKERS (9)		
27 Marcus Allen	. LB . LB . LB	41 Robert Spillane         LB           50 Malik Reed         OLB           55 Devin Bush         LB           93 Mark Robinson         LB
DEFENSIVE BACKS (9)		
20 Cameron Sutton	. CB . CB . CB	21 Tre Norwood         DB           28 Miles Killebrew         S           34 Terrell Edmunds         S           39 Minkah Fitzpatrick         S
DEFENSIVE LINE (7)		
57 Montravius Adams Sr. 94 Tyson Alualu 97 Cameron Heyward 99 Larry Ogunjobi	. DE . DT	92 Isaiahh Loudermilk
SPECIALISTS (3)		
6 Pressley Harvin III		9 Chris Boswell K

									OF OCTOBER 2, 2022)					
NO	NAME	POS	HT	WT	DOB	AGE	EXP	COLLEGE RTEENTH SEASON (1)	HOMETOWN	HOW ACQ	GP	GS	DPN	INA
94	Tyson Alualu	DE	6-3	304	05/12/87	35		California	Honolulu, HI	UFA '17	3	2	0	0
07	Cameron Heyward	DT	6-5	295	05/06/89	33	12	WELFTH SEASON (1)	Pittsburgh, PA	D1 '11	3	3	0	0
9/	Califeron neywaru	וט	0-3	293	03/00/89	33		Ohio State EIGHTH SEASON (1)	Pittsburgii, PA	וווען	3	3	U	0
9	Chris Boswell	K	6-2	185	03/16/91	31	8	Rice EVENTH SEASON (4)	Fort Worth, TX	FA '15	3	0	0	0
44	Derek Watt	FB	6-2	234	11/07/92	29	7	Wisconsin	Pewaukee, WI	UFA '20	3	0	0	0
		S	5-10	200	09/08/93	29	7	West Virginia	Orlando, FL	FA '21	0	0	0	0
28	Miles Killebrew	S	6-2	222	05/10/93	29	7	Southern Utah	Henderson, NV	D4 '16	3	0	0	0
51	Myles Jack	LB	6-1	255	09/03/95	27	7	UCLA SIXTH SEASON (11)	Scottsdale, AZ	FA '22	3	3	0	0
	Ahkello Witherspoon	CB	6-2	195	03/21/95	27	6	Colorado	Sacramento, CA	TR '21 (SEA)	3	3	0	0
	Arthur Maulet	CB	5-10	190	07/13/93	29	6	Memphis	New Orleans, LA	FA '21	3	1	0	0
	Cameron Sutton	CB	5-11	188	02/27/95	27	6	Tennessee	Jonesboro, GA	D3a '17 TR '20 (BAL)	3	3	0	0
95	Chris Wormley Damontae Kazee	DL S	6-5 5-11	300 174	10/25/93	28	6	Michigan San Diego State	Toledo, OH San Bernardino, CA	FA '22	3	0	0	0
77	Jesse Davis	01	6-6	318	09/15/91	31	6	Idaho	Asotin, WA	TR '22 (MIN)	0	0	2	0
99	Larry Ogunjobi	DT	6-3	305	06/03/94	28	6	Charlotte	Greensboro, NC	FA '22	3	3	0	0
10	Mitch Trubisky	QB	6-2	220	08/20/94	28	6	North Carolina	Mentor, OH	UFA '22	3	3	0	0
57	Montravius Adams Sr.	DT	6-4	304	07/24/95	27	6	Auburn	Vienna, GA	FA '21	3	0	0	0
36	Quincy Wilson	CB	6-2	193	08/16/96	26	6	Florida	Fort Lauderdale, FL	FA '22	0	0	0	0
90	T.J. Watt	LB	6-4	252	10/11/94	27	6	Wisconsin FIFTH SEASON (9)	Pewaukee, WI	D1 '17	1	1	0	0
17	Anthony Miller	WR	5-11	199	10/09/94	27	5	Memphis	Memphis, TN	FA '21	0	0	0	0
76	Chukwuma Okorafor	OL	6-6	320	08/08/97	25	5	Western Michigan	Southfield, MI	D3b '18	3	3	0	0
78	James Daniels	OL	6-4	327	09/13/97	25	5	lowa	Warren, OH	UFA '22	3	3	0	0
29	Levi Wallace	CB	6-0	179	06/12/95	27	5	Alabama	Tucson, AZ	UFA '22	3	0	0	0
61	Mason Cole	0L	6-5	298	03/28/96	26	5	Michigan	Tarpon Springs, FL	UFA '22	3	3	0	0
2	Mason Rudolph	QB	6-5	235	06/17/95	27	5	Oklahoma State	Rock Hill, SC	D3a '18	0	0	0	3
	Minkah Fitzpatrick	S	6-1	207	11/17/96	25	5	Alabama	Old Bridge, NJ	TR '19 (MIA)	3	3	0	0
72	Terrell Edmunds Trent Scott	S OL	6-1	217 320	01/20/97 01/25/94	25 28	5	Virginia Tech Grambling State	Danville, VA Huntsville, AL	D1 '18 FA '22	3	3	2	0
12	Trent ocott	- OL	0.5	320	01/23/34	20		OURTH SEASON (11)	Hulloville, AL	1 N 22		-		- 0
24	Benny Snell Jr.	RB	5-10	224	02/26/98	24	4	Kentucky	Columbus, OH	D4 '19	3	0	0	0
55	Devin Bush	LB	5-11	234	07/18/98	24	4	Michigan	Pembroke Pines, FL	D1 '19	3	3	0	0
18	Diontae Johnson	WR	5-10	183	07/05/96	26	4	Toledo	Ruskin, FL	D3a '19	3	3	0	0
89	Gunner Olszewski	WR	6-0	190	11/26/96	25	4	Bemidji State	Alvin, TX	UFA '22	3	0	0	0
16 50	Josh Jackson	DB	6-0	196	04/03/96	26	4	lowa	Corinth, Texas	FA-21 TR '22 (DEN)	0	0	0	0
27	Malik Reed Marcus Allen	OLB LB	6-2	235	08/05/96 08/07/96	26 26	4	Nevada Penn State	Dothan, AL Silver Spring, MD	D5a '18	3	0	0	0
13	Miles Boykin	WR	6-4	220	10/12/96	25	4	Notre Dame	New Lenox, IL	W '22 (BAL)	3	0	0	0
41	Robert Spillane	LB	6-1	229	12/14/95	26	4	Western Michigan	Oak Park, IL	FA '19	3	0	0	0
54	Ryan Anderson	LB	6-2	255	08/12/94	28	4	Alabama	Daphne, Ala.	FA '22	0	0	0	0
81	Zach Gentry	TE	6-8	265	09/10/96	26	4	Michigan	Albuquerque, NM	D5 '19	3	2	0	0
E 6	Alex Highsmith	LB	6.4	242	08/07/97	25		Charlotte	Wilmington MC	D3 '20	1 2	2	0	0
26	Anthony McFarland Jr.	RB	6-4 5-8	193	03/04/99	23	3	Maryland	Wilmington, NC Hyattsville, MD	D3 20 D4a '20	3	0	0	0
73	Carlos Davis	DT	6-2	320	08/22/96	26	3	Nebraska	Blue Springs, MO	D7 '20	0	0	0	0
49	Chapelle Russell	MLB	6-1	230	01/20/97	25	3	Temple	Lakewood, NJ	FA '22	0	0	0	0
11	Chase Claypool	WR	6-4	238	07/07/98	24	3	Notre Dame	Abbotsford, British	D2 '20	3	3	0	0
									Columbia, Canada					
37	Elijah Riley	S	6-0	205	06/12/98	24	3	Army	Port Jefferson, NY	W '22 (NYJ)	0	0	0	0
60	J.C. Hassenauer	C	6-2	295	09/15/95	27	3	Alabama	Woodbury, MN	FA '19	3	0	0	0
42 69	James Pierre Kevin Dotson	CB OL	6-2	185 321	09/16/96 09/18/96	26 26	3	Florida Atlantic Louisiana	Deerfield Beach, FL Plaquemine, LA	UDFA '20 D4b '20	3	0	0	0
79	Renell Wren	DT	6-5	315	10/23/95	26	3	Arizona State	St. Louis, MO	FA '22	0	0	0	0
	Steven Sims	WR	5-10	176	03/31/97	25	3	Kansas	Houston, TX	FA '21	0	0	0	3
								ECOND SEASON (15)	<u> </u>					
	Christian Kuntz	LS	6-1	228	04/13/94	28	2	Duquesne	Pittsburgh, PA	FA '20	3	0	0	0
	Cody White	WR	6-3	215	11/28/98	23	2	Michigan State	Novi, MI	FA '20	0	0	0	0
65 45	Dan Moore Jr.	OT LB	6-5	315 251	09/28/98	23	2	Texas A&M	Beaumont, TX Phoenix, AZ	D4a '21	3	0	0	0
45 92	Hamilcar Rashed Isaiahh Loudermilk	DT	6-7	293	01/02/98 10/10/97	24	2	Oregon State Wisconsin	Howard, KS	W '22 (NYJ) D5 '21	0	0	0	3
48	Jamir Jones	LB	6-3	255	06/14/98	24	2	Notre Dame	Rochester, NY	W '22 (JAX)	0	0	0	0
33	Jason Huntley	RB	5-9	195	04/20/98	24	2	New Mexico State	Arlington, Texas	D5 '20	0	0	0	0
33	Jeremy McNichols	RB	5-9	205	12/26/95	26	2	Boise State	Santa Margarita, Calif.	FA '20	0	0	0	0
74	John Leglue	0L	6-7	310	04/17/96	26	2	Tulane	Alexandria, LA	FA '20	0	0	0	0
53	Kendrick Green	G	6-4	315	12/22/98	23	2	Illinois	Peoria, IL	D3 '21	0	0	0	3
22	Najee Harris	RB	6-1	242	03/09/98	24	2	Alabama	Antioch, CA	D1 '21	3	3	0	0
88	Pat Freiermuth	TE	6-5	258	10/25/98	23	2	Penn State	Merrimac, MA	D2 '21	3	3	0	0
62	Pressley Harvin III Ryan McCollum	C	6-0	255 300	09/17/98	24	2	Georgia Tech Texas A&M	Alcolu, SC Spring, TX	D7b '21 W '22 (DET)	3	0	0	0
	Tre Norwood	DB	6-0	194	04/19/99	23	2	Oklahoma	Fort Smith, AR	D7a '21	3	1	0	0
21		LB	6-5	246		25	1	FIRST SEASON (1)		FA '20	2			0
	Delontae Scott	LD	0-0		03/24/99			ROOKIE (12)	Irving, TX					
91	Delontae Scott	Jun	E 0			23	R	Memphis South Carolina	Memphis, TN Everett, MA	D4 '22 UDFA '22	0	0	0	0
91 19	Calvin Austin III	WR	5-9 6-1	162		23								0
91 19 30	Calvin Austin III Carlins Platel	DB	6-1	205	08/15/99	23		Michigan State						
91 19 30 83	Calvin Austin III Carlins Platel Connor Heyward	DB TE/FB	6-1 6-0	205 230	08/15/99 01/22/99	23	R	Michigan State	Duluth, GA	D6 '22	3	0	0	
91 19 30 83 96	Calvin Austin III Carlins Platel Connor Heyward David Anenih	DB	6-1 6-0 6-2	205 230 245	08/15/99 01/22/99 08/15/99	23 23	R R	Michigan State Houston	Duluth, GA Arlington, Texas	D6 '22 FA '22	3	0	0	1
91 19 30 83 96 98	Calvin Austin III Carlins Platel Connor Heyward David Anenih DeMarvin Leal	DB TE/FB LB	6-1 6-0 6-2 6-4	205 230	08/15/99 01/22/99 08/15/99 07/01/00	23	R	Michigan State Houston Texas A&M	Duluth, GA	D6 '22	3 0 3	0 0	0 0	1 0
91 19 30 83 96 98 14	Calvin Austin III Carlins Platel Connor Heyward David Anenih DeMarvin Leal George Pickens	DB TE/FB LB DE	6-1 6-0 6-2	205 230 245 290	08/15/99 01/22/99 08/15/99 07/01/00 03/04/01	23 23 22	R R R	Michigan State Houston	Duluth, GA Arlington, Texas San Antonio, TX	D6 '22 FA '22 D3 '22	3 0 3 3	0	0	1
91 19 30 83 96 98 14 80	Calvin Austin III Carlins Platel Connor Heyward David Anenih DeMarvin Leal George Pickens Jaquarii Roberson Jaylen Warren	DB TE/FB LB DE WR WR RB	6-1 6-0 6-2 6-4 6-3	205 230 245 290 200 190 215	08/15/99 01/22/99 08/15/99 07/01/00 03/04/01 07/29/98 11/01/98	23 23 22 21 24 23	R R R R	Michigan State Houston Texas A&M Georgia Wake Forest Oklahoma State	Duluth, GA Arlington, Texas San Antonio, TX Hoover, AL Ahoskie, NC Cottonwoods Heights, UT	D6 '22 FA '22 D3 '22 D2 '22 FA '22 UDFA '22	3 0 3 3 0 3	0 0 0 1 0	0 0 0 0 0	1 0 0 0
91 19 30 83 96 98 14 80 30 8	Calvin Austin III Carlins Platel Connor Heyward David Anenih DeMarvin Leal George Pickens Jaquarii Roberson Jaylen Warren Kenny Pickett	DB TE/FB LB DE WR WR RB QB	6-1 6-0 6-2 6-4 6-3 6-2 5-8 6-3	205 230 245 290 200 190 215 220	08/15/99 01/22/99 08/15/99 07/01/00 03/04/01 07/29/98 11/01/98 06/06/98	23 22 21 24 23 24	R R R R R	Michigan State Houston Texas A&M Georgia Wake Forest Oklahoma State Pittsburgh	Duluth, GA Arlington, Texas San Antonio, TX Hoover, AL Ahoskie, NC Cottonwoods Heights, UT Oakhurst, NJ	D6 '22 FA '22 D3 '22 D2 '22 FA '22 UDFA '22 D1 '22	3 0 3 3 0 3 0	0 0 0 1 0 0	0 0 0 0 0 0	1 0 0 0 0
91 19 30 83 96 98 14 80 30 8	Calvin Austin III Carlins Platel Connor Heyward David Anenih DeMarvin Leal George Pickens Jaquarii Roberson Jaylen Warren	DB TE/FB LB DE WR WR RB	6-1 6-0 6-2 6-4 6-3 6-2 5-8	205 230 245 290 200 190 215	08/15/99 01/22/99 08/15/99 07/01/00 03/04/01 07/29/98 11/01/98	23 23 22 21 24 23	R R R R	Michigan State Houston Texas A&M Georgia Wake Forest Oklahoma State	Duluth, GA Arlington, Texas San Antonio, TX Hoover, AL Ahoskie, NC Cottonwoods Heights, UT	D6 '22 FA '22 D3 '22 D2 '22 FA '22 UDFA '22	3 0 3 3 0 3	0 0 0 1 0	0 0 0 0 0	1 0 0 0

48

## ROSTER/HOW BUILT

YEAR	DRAFTEES (26)	FREE AGENTS (17)	COLLEGE FREE AGENTS (2)	TRADES/WAIVERS (6)
2022	QB Kenny Pickett (1) WR George Pickens (2) DE DeMarvin Leal (3) TE/FB Connor Heyward (6) LB Mark Robinson (7a)	OL Mason Cole (UFA '22) OL James Daniels (UFA '22) LB Myles Jack (FA '22) DT Larry Ogunjobi (FA '22) WR Gunner Olszewski (UFA '22) OL Trent Scott (FA '22) QB Mitch Trubisk (UFA '22) CB Levi Wallace (UFA '22)	RB Jaylen Warren (UDFA '22)	WR Miles Boykin (W '22 BAL) LB Jamir Jones (W '22 JAX) OLB Malik Reed (TR '22 DEN)
2021	RB Najee Harris (1) TE Pat Freiermuth (2) G Kendrick Green (3) OT Dan Moore Jr. (4a) DT Isaiahh Loudermilk (5) DB Tre Norwood (7a) P Pressley Harvin III (7b)	DT Montravius Adams Sr. (FA '21) CB Arthur Maulet (FA '21) WR Steven Sims (FA '21)		CB Ahkello Witherspoon (TR '21 SEA)
2020	WR Chase Claypool (2) LB Alex Highsmith (3) OL Kevin Dotson (4)	LS Christian Kuntz (FA '20) FB Derek Watt (UFA '20)	CB James Pierre (UDFA '20)	DL Chris Wormley (TR '20 BAL)
2019	LB Devin Bush (1) WR Diontae Johnson (3) RB Benny Snell Jr. (4) TE Zach Gentry (5)	C J.C. Hassenauer (FA '19) LB Robert Spillane (FA '19)		S Minkah Fitzpatrick (TR '19 MIA)
2018	S Terrell Edmunds (1) OL Chukwuma Okorafor (3) QB Mason Rudolph (3) LB Marcus Allen (5)			
2017	CB Cameron Sutton (3)	DE Tyson Alualu (UFA '17)		
2016	S Miles Killebrew (4)			
2015		K Chris Boswell (FA '15)		
2011	DT Cameron Heyward (1)			

		(1	7,0000
		(As of September 27	, 2022)
WR	14 George Pickens	89 Gunner Olszewsk	
WR	18 Diontae Johnson	82 Steven Sims	I
WR	11 Chase Claypool	13 Miles Boykin	
LT	65 Dan Moore Jr.	72 Trent Scott	
LG	69 Kevin Dotson	53 Kendrick Green	
C	61 Mason Cole	60 J.C. Hassenauer	
RG	78 James Daniels	00 5.0. Hassenader	
RT	76 Chukwuma Okorafor	77 Jesse Davis	
TE	88 Pat Freiermuth	81 Zach Gentry	83 Connor Heyward
OB	10 Mitch Trubisky	8 Kenny Pickett	2 Mason Rudolph
RB	22 Najee Harris	30 Jaylen Warren	24 Benny Snell Jr.
FB	44 Derek Watt	30 Sayleli Walleli	24 Defility Stiell St.
10	44 Delek Watt		
		DEFENSE	
DE	99 Larry Ogunjobi	95 Chris Wormley	
DT	97 Cameron Heyward	92 Isaiahh Loudermi	lk 98 DeMarvin Leal
NT	57 Montravius Adams Sr.	94 Tyson Alualu	···
LOLB	50 Malik Reed	96 David Anenih	
LILB	55 Devin Bush	41 Robert Spillane	
RILB	51 Myles Jack	93 Mark Robinson	27 Marcus Allen
ROLB	56 Alex Highsmith	48 Jamir Jones	
LCB	25 Ahkello Witherspoon	42 James Pierre	
RCB	20 Cameron Sutton	29 Levi Wallace	
SS	34 Terrell Edmunds	28 Miles Killebrew	
FS	39 Minkah Fitzpatrick	21 Tre Norwood	
NB	35 Arthur Maulet		
		CDECIAL ICT	
К	9 Chris Boswell	SPECIALIST	
H	6 Pressley Harvin III		
P	6 Pressley Harvin III		
ĹS	46 Christian Kuntz		
PR	89 Gunner Olszewski	82 Steven Sims	
KR	89 Gunner Olszewski	82 Steven Sims	
N.N.	07 Guiller Olszewski	02 Steven Sims	
		PRONUNCIATION	GUIDE
		AH-loo AH-loo	Gunner Olszewski 0-sheh-ski
		Friar-mooth	Robert Spillane
		NAH-jee	Mitch Trubisky truh-BISS-kee
		KILLA-brew mah-LETT	Levi Wallace LEE-vye (like the jeans) Ahkello Witherspoon uh-KELL-oh
		Chuck-W00-muh oh-K0R-uh-for	Alikello Witherspooli uli-kell-oli
JIIUKWU	0.014101	Gridok WOO mun on Non-un-101	

DATE POS.	PLAYER	TRANSACTION	POS.	PLAYER	TRANSACTION
9/23 LB	Delontae Scott	Reverts to Practice Squad			
9/22 LB	Delontae Scott	Elevated to Active/Inactive Roster			
9/21 DB	Quincy Wilson	Signed to Practice Squad			
9/20 WR	Jaquarii Roberson	Signed to Practice Squad	CB	Mark Gilbert	Released from Practice Squad
9/18 LB	Delontae Scott	Reverts to Practice Squad			
9/17 LB 9/15 LB	Delontae Scott David Anenih	Elevated to Active/Inactive Roster Signed to 53-man roster (off Tennessee Practice	LB	T.J. Watt	Placed on Reserve/Injured List
3/ <b>13</b> LD	David Allellill	Squad)	LD	1.J. Wall	Flaced off Neserve/ Injured List
9/13 LB	Ryan Anderson	Signed to Practice Squad	WR	Jaquarii Roberson	Released from Practice Squad
TE	Justin Rigg	Released from Practice Squad			
9/7 WR	Jaquarii Roberson	Signed to Practice Squad	LB	Hamilcar Rashed	Placed on Practice Squad/Injured List
9/5 S	Andrew Adams	Signed to Practice Squad	CB	Josh Jackson	Signed to Practice Squad
LB	Delontae Scott	Signed to Practice Squad		D 11111	0
9/2 RB 9/1 LB	Jason Huntley Marcus Allen	Signed to Practice Squad Signed to 53-man roster	DT T	Renell Wren Trent Scott	Signed to Practice Squad Signed to 53-man roster
WR	Calvin Austin	Placed on Reserve/Injured List	S	Damontae Kazee	Placed on Reserve/Injured List
CB	Mark Gilbert	Signed to Practice Squad	LB	Chapelle Russell	Signed to Practice Squad
TE	Justin Rigg	Signed to Practice Squad			
8/31 RB		Signed to Practice Squad	WR	Cody White	Signed to Practice Squad
G	William Dunkle	Signed to Practice Squad	OL	John Leglue	Signed to Practice Squad
С	Ryan McCollum	Signed to Practice Squad	DT	Carlos Davis	Signed to Practice Squad
LB	Hamilcar Rashed	Signed to Practice Squad	S	Elijah Riley	Signed to Practice Squad
8/30 T	Trent Scott	Released	RB	Anthony McFarland Jr.	
S DB	Elijah Riley Linden Stephens	Released Released	CB DT	Chris Steele Carlos Davis	Released Released
DT	Khalil Davis	Released	NT	Donovan Jeter	Released
DE	Henry Mondeaux	Released	LB	Ron'Dell Carter	Released
LB	Buddy Johnson	Released	LB	Hamilcar Rashed	Released
LB	Delontae Scott	Released	LB	James Vaughters	Released
G	William Dunkle	Released	T	Adrian Ealy	Released
T	Chaz Green	Released	OL	John Leglue	Released
С	Ryan McCollum	Released	RB	Max Borghi	Released
TE	Kevin Rader	Released	TE	Jace Sternberger	Released
WR	Tyler Snead	Released	WR	Tyler Vaughns	Released Waiwed Universe
WR T	Cody White Jesse Davis	Released Acquired via Trade (MIN)	DB LB	Carlins Platel Marcus Allen	Waived/Injured Released
CB	Justin Layne	Released	T	Joe Haeg	Released
LB	Malik Reed	Acquired via Trade (DEN)		Jue Haeg	Neleaseu
8/23 LB	Genard Avery	Released	WR	Christian Blake	Released
RB	Mataeo Durant	Released	QB	Chris Oladokun	Released
K	Nick Sciba	Released			
8/22 T	Adrian Ealy	Signed to one-year contract	T	Jordan Tucker	Waived
8/18 RB	Max Borghi	Signed to one-year contract	RB	Master Teague	Waived/Injured
8/16 C	Ryan McCollum	Claimed off waivers (DET)	G	Nate Gilliam	Waived
G	William Dunkle	Signed to one-year contract	S	Karl Joseph	Placed on Reserve/Injured List
WR	Anthony Miller	Placed on Reserve/Injured List		1 \/	Circulta and an area
8/15 LB 8/11 LB	Tuzar Skipper	Waived/Injured Claimed off waivers (NYJ)	LB LB	James Vaughters Ulysees Gilbert III	Signed to one-year contract
WR	Hamilcar Rashed Javon McKinley	Waived/Injured	WR	Christian Blake	Waived/Injured Signed to one-year contract
8/8 DE	Tyson Alualu	Activated from Active/PUP List	LB	T.D. Moultry	Waived/Injured
LB	Ron'Dell Carter	Signed to one-year contract		,	,,
8/4 S	Minkah Fitzpatrick	Activated from Active/NFI List	WR	Diontae Johnson	Signed to three-year contract
8/3 RB	Master Teague	Signed to one-year contract	RB	Jeremy McNichols	Placed on Reserve/Injured List
8/1 WR	Javon McKinley	Signed to one-year contract	LB	Tyree Johnson	Waived
7/26 DE	Tyson Alualu	Placed on Active/PUP List	S	Minkah Fitzpatrick	Placed on Active/NFI List
RB	Jeremy McNichols	Signed to one-year contract	RB	Trey Edmunds	Released
7/19 DT	Doug Costin	Signed to one-year contract			
6/23 QB 6/21 DT	Kenny Pickett	Signed to four-year contract			
6/15 S	Larry Ogunjobi Minkah Fitzpatrick	Signed to one-year contract Signed to five-year contract			
6/6 WR	Calvin Austin	Signed to four-year contract			
6/2 LB	Tuzar Skipper	Signed to one-year contract			
6/1 DE	Stephon Tuitt	Retired			
5/31 DT	Trevon Mason	Waived			
5/20 DL	DeMarvin Leal	Signed to four-year contract			
5/16 DT	Trevon Mason	Signed to one-year contract	DB	Carlins Platel	Signed to one-year contract
K	Nick Sciba	Signed to one-year contract	WR	Tyler Snead	Signed to one-year contract
K E/44 TE/EE	Sam Sloman	Waived	WR	Rico Bussey	Waived
	Chris Oladokup	Signed to four-year contract Signed to four-year contract	LB	Mark Robinson	Signed to four-year contract
QB 5/13 WR	Chris Oladokun George Pickens	Signed to four-year contract Signed to four-year contract	OL	Trent Scott	Signed to one-year contract
G G	Malcolm Pridgeon	Waived	OL		organizatio one year contract
5/10 LS	Rex Sunahara	Waived	LB	Tegray Scales	Waived
CB	Isaiah Johnson	Waived/Injured	_	5.,	
<b>5/3</b> S	Damontae Kazee	Signed to one-year contract			
5/1 OL	Jake Dixon	Agreed to terms	RB	Mataeo Durant	Agreed to terms
DL	Donovan Jeter	Agreed to terms	LB	Tyree Johnson	Agreed to terms
LB	T.D. Moultry	Agreed to terms	С	Chris Owens	Agreed to terms
CB	Chris Steele	Agreed to terms	OL OD	Jordan Tucker	Agreed to terms
RB 4/20 WP	Jaylen Warren	Agreed to terms	CB TE/EE	Bryce Watts	Agreed to terms Drafted in 6th round of 2022 NFL
4/30 WR	Calvin Austin	Drafted in 4th round of 2022 NFL Draft (138th overall)	TE/FE	3 Connor Heyward	Draft (208th overall)
LB	Mark Robinson	Drafted in 7th round of 2022 NFL Draft (225th	QB	Chris Oladokun	Drafted in 7th round of 2022 NFL
		overall)	-		Draft (241st overall)
4/29 WR	George Pickens	Drafted in 2nd round of 2022 NFL Draft (52nd	DL	DeMarvin Leal	Drafted in 3rd round of 2022 NFL
4/20 00	Konny Diol:-++	overall)  Profind in 1 at yound of 2022 NEL Droft (20th			Draft (84th overall)
4/28 QB	Kenny Pickett	Drafted in 1st round of 2022 NFL Draft (20th overall)			
4/25 S	Terrell Edmunds	Signed to one-year contract			
4/25 S 4/19 LB	Terrell Edmunds Marcus Allen	Signed to one-year contract Signed to one-year exclusive rights tender	WR	Miles Boykin	Claimed off waivers (BAL)

# ROSTER/TRANSACTIONS

4/8	I D	Robert Spillane	Signed to one-year restricted free agent tender			
3/31		Genard Avery	Signed to one-year contract	S	Karl Joseph	Signed to one-year contract
3/25		Ahkello Witherspoon	Signed to two-year contract	0	ran soseph	Signed to one year contract
3/22		Montravius Adams	Signed to two-year contract			
3/21		Gunner Olszewski	Signed to two-year contract			
3/17		Mitchell Trubisky	Signed to two-year contract	G	James Daniels	Signed to three-year contract
0, 1.	OL	Mason Cole	Signed to three-year contract	LB	Joe Schobert	Released
	CB	Levi Wallace	Signed to two-year contract		300 001100011	Noibabba
3/16		Dwayne Haskins Jr.	Signed to one-year restricted free agent tender	т	Zach Banner	Released
3/15		Miles Killebrew	Signed to two-year contract			
3/14		Chukwuma Okorafor	Signed to three-year contract	CB	Arthur Maulet	Signed to two-year contract
1/27		John Simon	Signed Reserve/Future Contract			
1/26		Cameron Nizialek	Signed Reserve/Future Contract			
1/24		Anthony Miller	Signed Reserve/Future Contract			
1/21		Chaz Green	Signed Reserve/Future Contract	RB	Trev Edmunds	Signed Reserve/Future Contract
1/19		Christian Kuntz	Signed to one-year contract	DB	Isaiah Johnson	Signed Reserve/Future Contract
_,	WR	Steven Sims Sr.	Signed Reserve/Future Contract			
1/18		Daniel Archibong	Signed Reserve/Future Contract	WR	Rico Bussey	Signed Reserve/Future Contract
_,	DT	Khalil Davis	Signed Reserve/Future Contract	G	Nate Gilliam	Signed Reserve/Future Contract
	G	Malcolm Pridgeon	Signed Reserve/Future Contract	LB	Delontae Scott	Signed Reserve/Future Contract
	K	Sam Sloman	Signed Reserve/Future Contract	DB	Linden Stephens	Signed Reserve/Future Contract
	TF	Jace Stemberger	Signed Reserve/Future Contract	S	Donovan Stiner	Signed Reserve/Future Contract
	LS	Rex Sunahara	Signed Reserve/Future Contract	WR	Tyler Vaughns	Signed Reserve/Future Contract
1/15	WR	JuJu Smith-Schuster	Activated from Reserve/Injured List	Р	Corliss Waitman	Released
1/14		Sam Sloman	Signed to Practice Squad	WR	Tyler Vaughns	Released from Practice Squad
_,	CB	James Pierre	Placed on Reserve/COVID 19 List		.,	
1/13		James Washington	Activated from the Reserve/COVID List	LB	Buddy Johnson	Placed on Practice Squad/COVID 19 List
1/10	WR	Tyler Vaughns	Signed to Practice Squad	K	Sam Sloman	Released from Practice Squad
1/10 1/8		Tyler Vaughns Joe Haden	Signed to Practice Squad Activated from the Reserve/COVID List	K WR	Sam Sloman Diontae Johnson	Released from Practice Squad Activated from the Reserve/COVID List
						Activated from the Reserve/COVID
	СВ	Joe Haden	Activated from the Reserve/COVID List	WR	Diontae Johnson	Activated from the Reserve/COVID List
	CB WR	Joe Haden  James Washington	Activated from the Reserve/COVID List Placed on Reserve/COVID 19 List	WR G	Diontae Johnson Rashaad Coward	Activated from the Reserve/COVID List Elevated to the Active/Inactive Roster
	CB WR DL K	Joe Haden  James Washington Isaiah Buggs	Activated from the Reserve/COVID List Placed on Reserve/COVID 19 List Released	WR G	Diontae Johnson Rashaad Coward	Activated from the Reserve/COVID List Elevated to the Active/Inactive Roster
1/8	CB WR DL K	Joe Haden  James Washington Isaiah Buggs Sam Sloman	Activated from the Reserve/COVID List  Placed on Reserve/COVID 19 List Released Signed to Practice Squad	WR G WR	Diontae Johnson Rashaad Coward Tyler Vaughns	Activated from the Reserve/COVID List Elevated to the Active/Inactive Roster Released from Practice Squad
1/8	WR DL K WR	Joe Haden  James Washington Isaiah Buggs Sam Sloman Diontae Johnson	Activated from the Reserve/COVID List  Placed on Reserve/COVID 19 List Released Signed to Practice Squad Activated from the Reserve/COVID List	WR G WR G	Diontae Johnson  Rashaad Coward Tyler Vaughns  Nate Gilliam	Activated from the Reserve/COVID List Elevated to the Active/Inactive Roster Released from Practice Squad Signed to Practice Squad
1/8	WR DL K WR LB	Joe Haden  James Washington Isaiah Buggs Sam Sloman Diontae Johnson Buddy Johnson	Activated from the Reserve/COVID List  Placed on Reserve/COVID 19 List Released Signed to Practice Squad Activated from the Reserve/COVID List Placed on Reserve/Injured List	WR G WR G	Diontae Johnson  Rashaad Coward Tyler Vaughns  Nate Gilliam	Activated from the Reserve/COVID List Elevated to the Active/Inactive Roster Released from Practice Squad Signed to Practice Squad
1/8	WR DL K WR LB	Joe Haden  James Washington Isaiah Buggs Sam Sloman Diontae Johnson Buddy Johnson Damion Willis	Activated from the Reserve/COVID List  Placed on Reserve/COVID 19 List Released Signed to Practice Squad Activated from the Reserve/COVID List Placed on Reserve/Injured List Released from Practice Squad	WR G WR G WR	Diontae Johnson Rashaad Coward Tyler Vaughns Nate Gilliam Rico Bussey	Activated from the Reserve/COVID List Elevated to the Active/Inactive Roster Released from Practice Squad Signed to Practice Squad Released from Practice Squad
1/8	CB WR DL K WR LB WR DL C	Joe Haden  James Washington Isaiah Buggs Sam Sloman Diontae Johnson Buddy Johnson Damion Willis Daniel Archibong	Activated from the Reserve/COVID List  Placed on Reserve/COVID 19 List Released Signed to Practice Squad Activated from the Reserve/COVID List Placed on Reserve/Injured List Released from Practice Squad Restored to Practice Squad	WR G WR G WR LB	Diontae Johnson Rashaad Coward Tyler Vaughns Nate Gilliam Rico Bussey	Activated from the Reserve/COVID List Elevated to the Active/Inactive Roster Released from Practice Squad Signed to Practice Squad Released from Practice Squad
1/8	CB WR DL K WR LB WR DL C	Joe Haden  James Washington Isaiah Buggs Sam Sloman Diontae Johnson Buddy Johnson Damion Willis Daniel Archibong Kendrick Green	Activated from the Reserve/COVID List  Placed on Reserve/COVID 19 List Released Signed to Practice Squad Activated from the Reserve/COVID List Placed on Reserve/Injured List Released from Practice Squad Restored to Practice Squad Placed on Reserve/COVID 19 List	WR G WR G WR	Diontae Johnson Rashaad Coward Tyler Vaughns Nate Gilliam Rico Bussey Diontae Johnson	Activated from the Reserve/COVID List Elevated to the Active/Inactive Roster Released from Practice Squad Signed to Practice Squad Released from Practice Squad Placed on Reserve/COVID 19 List Activated from the Reserve/COVID
1/8	WR DL K WR LB WR DL C CB	Joe Haden  James Washington Isaiah Buggs Sam Sloman Diontae Johnson Buddy Johnson Damion Willis Daniel Archibong Kendrick Green Joe Haden	Activated from the Reserve/COVID List  Placed on Reserve/COVID 19 List Released Signed to Practice Squad Activated from the Reserve/COVID List Placed on Reserve/Injured List Released from Practice Squad Restored to Practice Squad Placed on Reserve/COVID 19 List Placed on Reserve/COVID 19 List	WR G WR G WR LB	Diontae Johnson Rashaad Coward Tyler Vaughns Nate Gilliam Rico Bussey Diontae Johnson Joe Schobert	Activated from the Reserve/COVID List Elevated to the Active/Inactive Roster Released from Practice Squad Signed to Practice Squad Released from Practice Squad Placed on Reserve/COVID 19 List Activated from the Reserve/COVID List Activated from the Reserve/COVID
1/8	WR DL WR DL C CB	Joe Haden James Washington Isalah Buggs Sam Sloman Diontae Johnson Buddy Johnson Damion Willis Daniel Archibong Kendrick Green Joe Haden Chris Wormley Devin Bush	Activated from the Reserve/COVID List Placed on Reserve/COVID 19 List Released Signed to Practice Squad Activated from the Reserve/COVID List Placed on Reserve/Injured List Released from Practice Squad Restored to Practice Squad Placed on Reserve/COVID 19 List Placed on Reserve/COVID 19 List Activated from the Reserve/COVID List	WR G WR WR LB T DB	Diontae Johnson Rashaad Coward Tyler Vaughns Nate Gilliam Rico Bussey Diontae Johnson Joe Schobert Zach Banner Arthur Maulet	Activated from the Reserve/COVID List Elevated to the Active/Inactive Roster Released from Practice Squad Signed to Practice Squad Released from Practice Squad Placed on Reserve/COVID 19 List Activated from the Reserve/COVID List Activated from the Reserve/COVID List Activated from the Reserve/COVID
1/8	WR DL K WR DL C CB DL LB RB WR	Joe Haden James Washington Isalah Buggs Sam Sloman Diontae Johnson Buddy Johnson Damion Willis Daniel Archibong Kendrick Green Joe Haden Chris Wormley Devin Bush Anthony McFarland Jr Anthony Miller	Activated from the Reserve/COVID List Placed on Reserve/COVID 19 List Released Signed to Practice Squad Activated from the Reserve/COVID List Placed on Reserve/Injured List Released from Practice Squad Restored to Practice Squad Placed on Reserve/COVID 19 List Placed on Reserve/COVID 19 List Activated from the Reserve/COVID List Activated from the Reserve/COVID List	WR G WR WR LB T DB	Diontae Johnson Rashaad Coward Tyler Vaughns Nate Gilliam Rico Bussey Diontae Johnson Joe Schobert Zach Banner Arthur Maulet Steven Sims Sr.	Activated from the Reserve/COVID List Elevated to the Active/Inactive Roster Released from Practice Squad Signed to Practice Squad Released from Practice Squad Placed on Reserve/COVID 19 List Activated from the Reserve/COVID List Reserved to Practice Squad
1/8 1/7 1/6 1/5	WR DL K WR LB WR DL C CB DL LB RB WR WR	Joe Haden  James Washington Isalah Buggs Sam Sloman Diontae Johnson Damion Willis Daniel Archibong Kendrick Green Joe Haden  Chris Wormley  Devin Bush  Anthony McFarland Jr Anthony Miller  Tyler Vaughns	Activated from the Reserve/COVID List Placed on Reserve/COVID 19 List Released Signed to Practice Squad Activated from the Reserve/COVID List Placed on Reserve/Index List Released from Practice Squad Restored to Practice Squad Placed on Reserve/COVID 19 List Placed on Reserve/COVID 19 List Placed on Reserve/COVID 19 List Activated from the Reserve/COVID List Activated from the Reserve/COVID List Activated from the Reserve/COVID List Restored to Practice Squad Restored to Practice Squad	WR G WR WR LB T DB	Diontae Johnson Rashaad Coward Tyler Vaughns Nate Gilliam Rico Bussey Diontae Johnson Joe Schobert Zach Banner Arthur Maulet Steven Sims Sr. Cameron Nizialek	Activated from the Reserve/COVID List Elevated to the Active/Inactive Roster Released from Practice Squad Signed to Practice Squad Released from Practice Squad Placed on Reserve/COVID 19 List Activated from the Reserve/COVID List Activated from the Reserve/COVID List Activated from the Reserve/COVID List Restored to Practice Squad Released from Practice Squad Released from Practice Squad Released from Practice Squad
1/8 1/7 1/6 1/5	WR DL K WR DL C CB DL LB RB WR	Joe Haden James Washington Isalah Buggs Sam Sloman Diontae Johnson Buddy Johnson Damion Willis Daniel Archibong Kendrick Green Joe Haden Chris Wormley Devin Bush Anthony McFarland Jr Anthony Miller	Activated from the Reserve/COVID List  Placed on Reserve/COVID 19 List Released Signed to Practice Squad Activated from the Reserve/COVID List Placed on Reserve/Injured List Released from Practice Squad Restored to Practice Squad Restored to Practice Squad Placed on Reserve/COVID 19 List Placed on Reserve/COVID 19 List Activated from the Reserve/COVID List Activated from the Reserve/COVID List Activated from the Reserve/COVID List Restored to Practice Squad	WR G WR WR LB T DB	Diontae Johnson Rashaad Coward Tyler Vaughns Nate Gilliam Rico Bussey Diontae Johnson Joe Schobert Zach Banner Arthur Maulet Steven Sims Sr.	Activated from the Reserve/COVID List Elevated to the Active/Inactive Roster Released from Practice Squad Signed to Practice Squad Released from Practice Squad Placed on Reserve/COVID 19 List Activated from the Reserve/COVID List Reserved to Practice Squad
1/8 1/7 1/6 1/5	WR DL C CB DL LB WR WR WR K	Joe Haden  James Washington Isalah Buggs Sam Sloman Diontae Johnson Damion Willis Daniel Archibong Kendrick Green Joe Haden  Chris Wormley  Devin Bush  Anthony McFarland Jr Anthony Miller  Tyler Vaughns	Activated from the Reserve/COVID List Placed on Reserve/COVID 19 List Released Signed to Practice Squad Activated from the Reserve/COVID List Placed on Reserve/Index List Released from Practice Squad Restored to Practice Squad Placed on Reserve/COVID 19 List Placed on Reserve/COVID 19 List Placed on Reserve/COVID 19 List Activated from the Reserve/COVID List Activated from the Reserve/COVID List Activated from the Reserve/COVID List Restored to Practice Squad Restored to Practice Squad	WR G WR WR LB T DB	Diontae Johnson Rashaad Coward Tyler Vaughns Nate Gilliam Rico Bussey Diontae Johnson Joe Schobert Zach Banner Arthur Maulet Steven Sims Sr. Cameron Nizialek	Activated from the Reserve/COVID List Elevated to the Active/Inactive Roster Released from Practice Squad Signed to Practice Squad Released from Practice Squad Placed on Reserve/COVID 19 List Activated from the Reserve/COVID List Activated from the Reserve/COVID List Restored to Practice Squad Released from Practice Squad Released from Practice Squad Released from Practice Squad Terminated his own Practice Squad
1/8 1/7 1/6 1/5	WR DL C CB DL LB WR WR WR K	Joe Haden  James Washington Isalah Buggs Sam Sloman Diontae Johnson Buddy Johnson Damion Willis Daniel Archibong Kendrick Green Joe Haden  Chris Wormley  Devin Bush  Anthony McFarland Jr Anthony Miller Tyler Vaughns Sam Sloman	Activated from the Reserve/COVID List  Placed on Reserve/COVID 19 List Released Signed to Practice Squad Activated from the Reserve/COVID List Placed on Reserve/Injured List Released from Practice Squad Restored to Practice Squad Restored to Practice Squad Placed on Reserve/COVID 19 List Placed on Reserve/COVID 19 List Placed on Reserve/COVID 19 List Activated from the Reserve/COVID List Activated from the Reserve/COVID List Activated from the Reserve/COVID List Restored to Practice Squad Restored to Practice Squad Released from Practice Squad Released from Practice Squad Elevated to the Active/Inactive Roster as a	WR G WR WR LB T DB WR LB LB LB	Diontae Johnson Rashaad Coward Tyler Vaughns Nate Gilliam Rico Bussey Diontae Johnson Joe Schobert Zach Banner Arthur Maulet Steven Sims Sr. Cameron Nizialek Jacob Tuioti-Mariner	Activated from the Reserve/COVID List Elevated to the Active/Inactive Roster Released from Practice Squad Signed to Practice Squad Released from Practice Squad Placed on Reserve/COVID 19 List Activated from the Reserve/COVID List Activated from the Reserve/COVID List Activated from the Reserve/COVID List Restored to Practice Squad Released from Practice Squad Terminated his own Practice Squad Contract Elevated to Active/Inactive Roster as
1/8 1/7 1/6 1/5	CB WR DL K WR LB WR DL C CB DL LB RB WR WR K G	Joe Haden James Washington Isaiah Buggs Sam Sloman Diontae Johnson Buddy Johnson Damion Willis Daniel Archibong Kendrick Green Joe Haden Chris Wormley Devin Bush Anthony McFarland Jr Anthony McFarland Jr Anthony Miller Tyler Vaughns Sam Sloman Rashaad Coward	Activated from the Reserve/COVID List Placed on Reserve/COVID 19 List Released Signed to Practice Squad Activated from the Reserve/COVID List Placed on Reserve/Injured List Released from Practice Squad Restored to Practice Squad Placed on Reserve/COVID 19 List Placed on Reserve/COVID 19 List Placed on Reserve/COVID 19 List Activated from the Reserve/COVID List Restored to Practice Squad Restored to Practice Squad Released from Practice Squad	WR G WR G WR T DB WR LB T DB	Diontae Johnson Rashaad Coward Tyler Vaughns Nate Gilliam Rico Bussey Diontae Johnson Joe Schobert Zach Banner Arthur Maulet Steven Sims Sr. Cameron Nizialek Jacob Tuioti-Mariner Trey Edmunds	Activated from the Reserve/COVID List Elevated to the Active/Inactive Roster Released from Practice Squad Signed to Practice Squad Released from Practice Squad Placed on Reserve/COVID 19 List Activated from the Reserve/COVID List Activated from the Reserve/COVID List Activated from the Reserve/COVID List Restored to Practice Squad Released from Practice Squad Terminated his own Practice Squad Terminated to Active/Inactive Roster as COVID-19 Replacement Placed on Practice Squad/COVID 19
1/8 1/7 1/6 1/5	CB WR DL K WR LB WR DL C C CB DL LB RB WR WR K G K WR	Joe Haden James Washington Isalah Buggs Sam Sloman Diontae Johnson Buddy Johnson Damion Willis Daniel Archibong Kendrick Green Joe Haden Chris Wormley Devin Bush Anthony McFarland Jr Anthony McFarland Jr Anthony Miller Tyler Vaughns Sam Sloman Rashaad Coward Sam Sloman	Activated from the Reserve/COVID List Placed on Reserve/COVID 19 List Released Signed to Practice Squad Activated from the Reserve/COVID List Placed on Reserve/Injured List Released from Practice Squad Restored to Practice Squad Placed on Reserve/COVID 19 List Placed on Reserve/COVID 19 List Placed on Reserve/COVID 19 List Activated from the Reserve/COVID List Restored to Practice Squad Restored to Practice Squad Released from Practice Squad Elevated to the Active/Inactive Roster as a COVID-19 Replacement Signed to Practice Squad	WR G WR G WR T DB WR LB T DB	Diontae Johnson Rashaad Coward Tyler Vaughns Nate Gilliam Rico Bussey Diontae Johnson Joe Schobert Zach Banner Arthur Maulet Steven Sims Sr. Cameron Nizialek Jacob Tuioti-Mariner Trey Edmunds	Activated from the Reserve/COVID List Elevated to the Active/Inactive Roster Released from Practice Squad Signed to Practice Squad Released from Practice Squad Placed on Reserve/COVID 19 List Activated from the Reserve/COVID List Activated from the Reserve/COVID List Activated from the Reserve/COVID List Restored to Practice Squad Released from Practice Squad Terminated his own Practice Squad Terminated to Active/Inactive Roster as COVID-19 Replacement Placed on Practice Squad/COVID 19



# ONTRAVIUS ADAMS SR.

HEIGHT: 6-4 WEIGHT: 304 COLLEGE: Auburn BORN: July 24, 1995 BIRTHPLACE Vienna, GA HOW ACQUIRED: FA '21 NFL EXPERIENCE: 6th year



			MON	TRA	VIUS	ADA	MS S	SR.'S	NFL	REGU	LAR S	EASO	N DE	ENS	IVE S	STAT	ISTI	CS									
	TACKLES   INTERCEPTIONS   O, FUMB   ST   MISC															C											
DATE	TEAM	GP	GS	TK	S	Α	TFL	YDS	SK	YDS	QBH	NO	YDS	LG	TD	PD	FF	FR	TD	YDS	TK	S	Α	FF	FR	S	Α
2017	Packers	7	0	2	1	1	0	0	0.0	0.0	1	0	0	0	0	0	0	0	0	0	0	0	0	0	0	0	0
2018	Packers	16	1	20	11	9	1	2	1.5	3.5	0	0	0	0	0	0	1	0	0	0	0	0	0	0	0	0	0
2019	Packers	14	2	11	4	7	0	0	0.0	0.0	2	0	0	0	0	3	0	1	0	0	0	0	0	0	0	0	0
2020	Packers	8	0	11	6	5	2	1	0.0	0.0	0	0	0	0	0	0	0	0	0	0	0	0	0	0	0	0	0
2021	Patriots	0	0	0	0	0	0	0	0.0	0.0	0	0	0	0	0	0	0	0	0	0	0	0	0	0	0	0	0
							Wen	t from	New	Engla	nd to N	lew 0	rleans														
2021	Saints	5	1	7	1	6	1	2	0.0		0	0	0	0	0	1	0	0	0	0	0	0	0	0	0	0	0
							We	nt from	n Nev	v Orlea	ins to	Pittsb	urgh.														
2021	Steelers	5	3	8	6	2	1	3	0.0	0.0	3	0	0	0	0	1	0	0	0	0	0	0	0	0	0	0	0
2021	TOTAL	10	4	15	7	8	2	5	0.0	0.0	3	0	0	0	0	2	0	0	0	0	0	0	0	0	0	0	0
2022	Steelers	3	0	2	1	1	0	0	0.0	0.0	0	0	0	0	0	1	0	0	0	0	0	0	0	0	0	0	0
NFL TO	TALS	58	7	61	30	31	5	8	1.5	3.5	6	0	0	0	0	6	1	1	0	0	0	0	0	0	0	0	0

			M	DNTI	RAV	IUS	ADA	MS SI	R.'S	NFL PO	)STSE/	ASON	I DEFI	ENSI	VE SI	IATIS	TICS										
							T.	ACKLE	S				NTERO	EPTI	ONS			0. F	UMB				ST			MIS	C
DATE	TEAM	GP	GS	TK	S	Α	TFL	YDS	SK	YDS	QBH	NO	YDS	LG	TD	PD	FF	FR	TD	YDS	TK	S	Α	FF	FR	S	Α
2019	Packers	2	0	0	0	0	0	0	0.0	0.0	1	0	0	0	0	0	0	0	0	0	0	0	0	0	0	0	0
2020	Packers	0	0	0	0	0	0	0	0.0	0.0	0	0	0	0	0	0	0	0	0	0	0	0	0	0	0	0	0
2021	Steelers	1	0	2	2	0	1	10	1.0	10.0	1	0	0	0	0	0	0	0	0	0	0	0	0	0	0	0	0
NFL TO	TALS	3	0	2	2	0	1	10	1.0	10.0	2	0	0	0	0	0	0	0	0	0	0	0	0	0	0	0	0

#### SINGLE-GAME HIGHS: DEFENSIVE

Forced Fumbles

Fumble Recoveries

Tackles For Loss

Total Tackles 7 vs. Detroit Lions, Dec 30, 2018 5 at Los Angeles Chargers, Nov 03, 2019 5 at Los Angeles Chargers, Nov 03, 2019 Solo Tackles 4 vs. Detroit Lions, Dec 30, 2018 Sacks 1.0 vs. Miami Dolphins, Nov 11, 2018 0.5 at Chicago Bears, Dec 16, 2018

Passes Defensed 1 vs. Baltimore Ravens, Dec 05, 2021 1 at Washington Football Team, Oct 10, 2021

...3 more at 1.

#### SINGLE-GAME HIGHS - POSTSEASON: DEFENSIVE

2 at Kansas City Chiefs, Jan 16, 2022 **Total Tackles** Sacks 1.0 at Kansas City Chiefs, Jan 16, 2022 Solo Tackles 2 at Kansas City Chiefs, Jan 16, 2022 Tackles For Loss 1 at Kansas City Chiefs, Jan 16, 2022

## 2022 GAME-BY-GAME REGULAR-SEASON STATISTICS (STEELERS)

						T.	ACKLI	ES			l I	NTERC	EPT	ONS			0. F	UMB				ST			MISC	;		
DATE	OPPONENT	P/S	TK	S	Α	SK	YDS	TFL	YDS	QBH	NO	YDS	LG	TD	PD	FF	FR	TD	YDS	TK	S	Α	FF	FR	S	Α	W/L	SCORE
09/11	at Bengals	P	1	1	0	0.0	0.0	0	0	0	0	0	0	0	0	0	0	0	0	0	0	0	0	0	0	0	W	23-20+
09/18	Patriots	P	1	0	1	0.0	0.0	0	0	0	0	0	0	0	0	0	0	0	0	0	0	0	0	0	0	0	L	14-17
09/22	at Browns	P	0	0	0	0.0	0.0	0	0	0	0	0	0	0	1	0	0	0	0	0	0	0	0	0	0	0	L	17-29
2022 TO	TALS	3-0	2	1	1	0.0	0.0	0	0	0	0	0	0	0	1	0	0	0	0	0	0	0	0	0	0	0	1-2	

+ - Overtime

1 at Chicago Bears, Dec 16, 2018

2 at New York Jets, Dec 23, 2018

2 at Chicago Bears, Dec 16, 2018

1 vs. Carolina Panthers, Nov 10, 2019

## 2021 GAME-BY-GAME REGULAR-SEASON STATISTICS (PATRIOTS/SAINTS/STEELERS)

DATE	OPPONENT	P/S	TK	S	Α	SK	YDS	TFL	YDS	QBH	NO	YDS	LG	TD	PD	FF	FR	TD	YDS	TK	S	Α	FF	FR	S	Α	W/L	SCORE
09/12	Dolphins																										L	16-17
00/10											Wen					ints.												7.06
			١.							ام									ام					ام				
		Р	1	0	1	0.0	0.0	0	0	0	U					0	U	U	U	0	0	U	U	U	0	U	W	
															ISI.												L	
10/10		Р	3	1	2	0.0	0.0	1	2	0	0	0	0	0	1	0	0	0	0	0	0	0	0	0	0	0	W	33-22
10/25		s	2	0	2	0.0	0.0	0	0	ol	0	0	0	0	0	0	0	0	0	0	0	0	0	0	0	o	W	13-10
10/31	Buccaneers	P	1	0	1	0.0	0.0	0	0	ol	0	0	0	0	0	0	0	0	o	0	0	0	0	ol	0	0	W	36-27
11/07	Falcons		l									ONI	NACT	TIVE L	IST				- 1					- 1			L	25-27
11/14	at Titans	Р	0	0	0	0.0	0.0	0	0	0	0	0	0	0	0	0	0	0	0	0	0	0	0	0	0	0	L	21-23
11/21	at Eagles									- 1		PRA	CTIC	E SOL	JAD				- 1					- 1			L	29-40
11/25			l									PRA	CTIC	E SOL	JAD											- 1	L	6-31
			l								Wen	t from	Sain	ts to	Stee	elers										- 1		
12/05	Ravens	S	2	1	1	0.0	0.0	0	0	0	0	0	0	0	1	0	0	0	0	0	0	0	0	0	0	0	W	20-19
12/09	at Vikings	Р	2	1	1	0.0	0.0	1	3	2	0	0	0	0	0	0	0	0	0	0	0	0	0	0	0	0	L	28-36
12/19	Titans											RESE	RVE/	COVI	D-19	1											W	19-13
12/26	at Chiefs	Р	2	2	0	0.0	0.0	0	0	1	0	0	0	0	0	0	0	0	0	0	0	0	0	0	0	0	L	10-36
01/03	Browns	S	0	0	0	0.0	0.0	0	0	0	0	0	0	0	0	0	0	0	0	0	0	0	0	0	0	0	W	26-14
01/09	at Ravens	S	2	2	0	0.0	0.0	0	0	0	0	0	0	0	0	0	0	0	0	0	0	0	0	0	0	0	W	16-13+
2021 TO	TALS	10-4	15	7	8	0.0	0.0	2	5	3	0	0	0	0	2	0	0	0	0	0	0	0	0	0	0	0	8-9	
+ - Overtin	ne		-																									

## 2020 GAME-BY-GAME REGULAR-SEASON STATISTICS (PACKERS)

						T.	ACKLE	S			IN	TERC	EPTI	DNS			0. F	UMB				ST			MIS	C		
DATE	OPPONENT	P/S	TK	S	Α	SK	YDS	TFL	YDS	QBH	NO	YDS	LG	TD	PD	FF	FR	TD	YDS	TK	S	Α	FF	FR	S	Α	W/L	SCORE
09/13	at Vikings										G/	ME II	NACT	IVE/	INJL	JRY											W	43-34
09/20	Lions	P	1	0	1	0.0	0.0	0	0	0	0	0	0	0	0	0	0	0	0	0	0	0	0	0	0	0	W	42-21
09/27	at Saints	P	1	0	1	0.0	0.0	0	0	0	0	0	0	0	0	0	0	0	0	0	0	0	0	0	0	0	W	37-30
10/05	Falcons	P	1	0	1	0.0	0.0	0	0	0	0	0	0	0	0	0	0	0	0	0	0	0	0	0	0	0	W	30-16
10/18	at Buccaneers	P	4	3	1	0.0	0.0	1	0	0	0	0	0	0	0	0	0	0	0	0	0	0	0	0	0	0	L	10-38
10/25	at Texans	$ \begin{array}{cccccccccccccccccccccccccccccccccccc$														35-20												
11/01	Vikings	P	0	0	0	0.0	0.0	0	0	0	0	0	0	0	0	0	0	0	0	0	0	0	0	0	0	0	L	22-28
11/05	at 49ers	P	1 0 1 0.0 0.0 0 0 0 0 0 0 0 0 0 0 0 0 0														34-17											
11/15	Jaguars	P	1	1	0	0.0	0.0	0	0	0	0	0	0	0	0	0	0	0	0	0	0	0	0	0	0	0	W	24-20
11/22	at Colts										G/	ME II	NACT	IVE/	INJĹ	IRY											L	31-34+
11/29	Bears		l									INJU	RED	RESE	RVE											- 1	W	41-25
12/06	Eagles		l									INJU	RED	RESE	RVE											- 1	W	30-16
12/13	at Lions		l									INJU	RED	RESE	RVE											- 1	W	31-24
12/19	Panthers		l									INJU	RED	RESE	RVE											- 1	W	24-16
12/27	Titans		l									INJU	RED	RESE	RVE											- 1	W	40-14
01/03	at Bears											INJU	RED	RESE	RVE											- 1	W	35-16
2020 TO	TALS	8-0	11	6	5	0.0	0.0	2	1	0	0	0	0	0	0	0	0	0	0	0	0	0	0	0	0	0	13-3	
+ - Overtin	ne																											

																			-									
						T.	ACKLI	S			IN	ITERC	EPTI	ONS			0. F	UMB				ST			MIS	C		
DATE	OPPONENT	P/S	TK	S	Α	SK	YDS	TFL	YDS	QBH	NO	YDS	LG	TD	PD	FF	FR	TD	YDS	TK	S	Α	FF	FR	S	Α	W/L	SCORE
09/05	at Bears	S	1	1	0	0.0	0.0	0	0	0	0	0	0	0	0	0	0	0	0	0	0	0	0	0	0	0	W	10-3
09/15	Vikings	S	1	0	1	0.0	0.0	0	0	0	0	0	0	0	0	0	0	0	0	0	0	0	0	0	0	0	W	21-16
09/22	Broncos										G	AME I	NACT	TIVE/	INJÜ	RY											W	27-16
09/26	Eagles										G	AME I	NACT	TIVE/	INJU	RY											L	27-34
10/06	at Cowboys	P	0	0	0	0.0	0.0	0	0	0	0	0	0	0	0	0	0	0	0	0	0	0	0	0	0	0	W	34-24
10/14	Lions	P	0	0	0	0.0	0.0	0	0	0	0	0	0	0	1	0	0	0	0	0	0	0	0	0	0	0	W	23-22
10/20	Raiders	P	2	1	1	0.0	0.0	0	0	0	0	0	0	0	0	0	0	0	0	0	0	0	0	0	0	0	W	42-24
10/27	at Chiefs	P	0	0	0	0.0	0.0	0	0	0	0	0	0	0	1	0	0	0	0	0	0	0	0	0	0	0	W	31-24
11/03	at Chargers	P	3	1	2	0.0	0.0	0	0	0	0	0	0	0	0	0	0	0	0	0	0	0	0	0	0	0	L	11-26
11/10	Panthers	P	2	1	1	0.0	0.0	0	0	0	0	0	0	0	1	0	1	0	0	0	0	0	0	0	0	0	W	24-16
11/24	at 49ers	P	1	0	1	0.0	0.0	0	0	0	0	0	0	0	0	0	0	0	0	0	0	0	0	0	0	0	L	8-37
12/01	at Giants	P	1	0	1	0.0	0.0	0	0	0	0	0	0	0	0	0	0	0	0	0	0	0	0	0	0	0	W	31-13
12/08	Redskins	P	0	0	0	0.0	0.0	0	0	0	0	0	0	0	0	0	0	0	0	0	0	0	0	0	0	0	W	20-15
12/15	Bears	P	0	0	0	0.0	0.0	0	0	0	0	0	0	0	0	0	0	0	0	0	0	0	0	0	0	0	W	21-13
12/23	at Vikings	P	0	0	0	0.0	0.0	0	0	0	0	0	0	0	0	0	0	0	0	0	0	0	0	0	0	0	W	23-10
12/29	at Lions	P	0	0	0	0.0	0.0	0	0	0	0	0	0	0	0	0	0	0	0	0	0	0	0	0	0	0	W	23-20
2019 TO	DTALS	14-2	11	4	7	0.0	0.0	0	0	0	0	0	0	n	3	Λ	1	0	0	0	n	n	n	n	n	n	13-3	

## 2018 GAME-BY-GAME REGULAR-SEASON STATISTICS (PACKERS)

						T/	CKLE	S			IN	TERC	EPTI	ONS			0. F	UMB				ST			MIS	C		
DATE	OPPONENT	P/S	TK	S	Α	SK	YDS	TFL	YDS	QBH	NO	YDS	LG	TD	PD	FF	FR	TD	YDS	TK	S	Α	FF	FR	S	Α	W/L	SCORE
09/09	Bears	Р	1	1	0	0.0	0.0	0	0	0	0	0	0	0	0	0	0	0	0	0	0	0	0	0	0	0	W	24-23
09/16	Vikings	P	0	0	0	0.0	0.0	0	0	0	0	0	0	0	0	0	0	0	0	0	0	0	0	0	0	0	T	29-29
09/23	at Redskins	P	0	0	0	0.0	0.0	0	0	0	0	0	0	0	0	0	0	0	0	0	0	0	0	0	0	0	L	17-31
09/30	Bills	P	0	0	0	0.0	0.0	0	0	0	0	0	0	0	0	0	0	0	0	0	0	0	0	0	0	0	W	22-0
10/07	at Lions	P	0	0	0	0.0	0.0	0	0	0	0	0	0	0	0	0	0	0	0	0	0	0	0	0	0	0	L	23-31
10/15	49ers	P	0	0	0	0.0	0.0	0	0	0	0	0	0	0	0	0	0	0	0	0	0	0	0	0	0	0	W	33-30
10/28	at Rams	P	1	0	1	0.0	0.0	0	0	0	0	0	0	0	0	0	0	0	0	0	0	0	0	0	0	0	L	27-29
11/04	at Patriots	P	0	0	0	0.0	0.0	0	0	0	0	0	0	0	0	0	0	0	0	0	0	0	0	0	0	0	L	17-31
11/11	Dolphins	P	1	1	0	1.0	2.0	1	2	1	0	0	0	0	0	0	0	0	0	0	0	0	0	0	0	0	W	31-12
11/15	at Seahawks	P	0	0	0	0.0	0.0	0	0	0	0	0	0	0	0	0	0	0	0	0	0	0	0	0	0	0	L	24-27
11/25	at Vikings	P	3	2	1	0.0	0.0	0	0	0	0	0	0	0	0	0	0	0	0	0	0	0	0	0	0	0	L	17-24
12/02	Cardinals	P	1	1	0	0.0	0.0	0	0	0	0	0	0	0	0	0	0	0	0	0	0	0	0	0	0	0	L	17-20
12/09	Falcons	P	1	1	0	0.0	0.0	0	0	0	0	0	0	0	0	0	0	0	0	0	0	0	0	0	0	0	W	34-20
12/16	at Bears	P	3	2	1	0.5	1.5	0	0	1	0	0	0	0	0	1	0	0	0	0	0	0	0	0	0	0	L	17-24
12/23	at Jets	S	2	0	2	0.0	0.0	0	0	0	0	0	0	0	0	0	0	0	0	0	0	0	0	0	0	0	W	44-38+
12/30	Lions	Р	7	3	4	0.0	0.0	0	0	0	0	0	0	0	0	0	0	0	0	0	0	0	0	0	0	0	L	0-31
2018 TO	TALS	16-1	20	11	9	1.5	3.5	1	2	2	0	0	0	0	0	1	0	0	0	0	0	0	0	0	0	0	6-9-1	

<sup>+</sup> Overtime

## 2017 GAME-BY-GAME REGULAR-SEASON STATISTICS (PACKERS)

						T	ACKLE	S			II.	ITERC	EPTI	ONS			0. FI	UMB				ST			MIS	C		
DATE	OPPONENT	P/S	TK	S	Α	SK	YDS	TFL	YDS	QBH	NO	YDS	LG	TD	PD	FF	FR	TD	YDS	TK	S	Α	FF	FR	S	Α	W/L	SCORE
09/10	Seahawks												INAC	TIVE													W	17-9
09/17	at Falcons												INAC	TIVE													L	23-34
09/24	Bengals	P	0	0	0	0.0	0.0	0	0	0	0	0	0	0	0	0	0	0	0	0	0	0	0	0	0	0	W	27-24+
09/28	Bears												INAC	TIVE													W	35-14
10/08	at Cowboys												INAC	TIVE													W	35-31
10/15	at Vikings												INAC	TIVE													L	10-23
10/22	Saints												INAC	TIVE													L	17-26
11/06	Lions	P	0	0	0	0.0	0.0	0	0	0	0	0	0	0	0	0	0	0	0	0	0	0	0	0	0	0	L	17-30
11/12	at Bears	P	0	0	0	0.0	0.0	0	0	1	0	0	0	0	0	0	0	0	0	0	0	0	0	0	0	0	W	23-16
11/19	Ravens												INAC	TIVE													L	0-23
11/26	at Steelers	P	1	0	1	0.0	0.0	0	0	0	0	0	0	0	0	0	0	0	0	0	0	0	0	0	0	0	L	28-31
12/03	Buccaneers												INAC	TIVE													W	26-20+
12/10	at Browns	P	1	1	0	0.0	0.0	0	0	0	0	0	0	0	0	0	0	0	0	0	0	0	0	0	0	0	W	27-21+
12/17	at Panthers												INAC	TIVE													L	24-31
12/23	Vikings	Р	0	0	0	0.0	0.0	0	0	0	0	0	0	0	0	0	0	0	0	0	0	0	0	0	0	0	L	0-16
12/31	at Lions	Р	0	0	0	0.0	0.0	0	0	0	0	0	0	0	0	0	0	0	0	0	0	0	0	0	0	0	L	11-35
2017 TO	TALS	7-0	2	1	1	0.0	0.0	0	0	1	0	0	0	0	0	0	0	0	0	0	0	0	0	0	0	0	7-9	

55

<sup>+ -</sup> Overtime



# 97 MARCUS ALLEN

HEIGHT: 6-2 WEIGHT: 215 COLLEGE: Penn State BORN: August 7, 1996 BIRTHPLACE Silver Spring, MD HOW ACQUIRED: D5a 18 NFL EXPERIENCE: 4th year

# MARCUS ALLEN'S NFL REGULAR SEASON DEFENSIVE STATISTICS

							TA	CKLES				l I	NTERC	EPT	ONS			O. Fl	JMB				ST			MIS	C
DATE	TEAM	GP	GS	TK	S	Α	TFL	YDS	SK	YDS	QBH	NO	YDS	LG	TD	PD	FF	FR	TD	YDS	TK	S	Α	FF	FR	S	Α
2018	Steelers	2	0	2	1	1	0	0	0.0	0.0	0	0	0	0	0	0	0	0	0	0	0	0	0	0	0	0	0
2019	Steelers	1	0	0	0	0	0	0	0.0	0.0	0	0	0	0	0	0	0	0	0	0	0	0	0	0	0	0	0
2020	Steelers	14	2	24	14	10	2	3	0.0	0.0	2	0	0	0	0	0	0	0	0	0	6	5	1	0	0	0	0
2021	Steelers	16	1	7	3	4	0	0	0.0	0.0	0	0	0	0	0	0	0	0	0	0	6	3	3	0	0	0	0
2022	Steelers	3	0	0	0	0	0	0	0.0	0.0	0	0	0	0	0	0	0	0	0	0	1	1	0	0	0	0	0
NFL TO	TALS	36	3	33	18	15	2	3	0.0	0.0	2	0	0	0	0	0	0	0	0	0	13	9	4	0	0	0	0

## MARCUS ALLEN'S NFL POSTSEASON DEFENSIVE STATISTICS

							T/	ACKLE	S			I	NTERC	EPT	IONS			0. F	UMB				ST	MIS	SC		
DATE	TEAM	GP	GS	TK	S	Α	TFL	YDS	SK	YDS	QBH	NO	YDS	LG	TD	PD	FF	FR	TD	YDS	TK	S	Α	FF	FR	S	Α
2020	Steelers	1	0	0	0	0	0	0	0.0	0.0	0	0	0	0	0	0	0	0	0	0	0	0	0	0	0	0	0
2021	Steelers	1	0	1	0	1	0	0	0.0	0.0	0	0	0	0	0	0	0	0	0	0	1	0	1	0	0	0	0
NFL TO	TALS	2	0	1	0	1	0	0	0.0	0.0	0	0	0	0	0	0	0	0	0	0	1	0	1	0	0	0	0

#### SINGLE-GAME HIGHS: DEFENSIVE

Total Tackles 8 at Buffalo Bills, Dec 13, 2020

Tackles For Loss

1 at Cleveland Browns, Jan 03, 2021

7 at Cleveland Browns, Jan 03, 2021 6 at Cleveland Browns, Jan 03, 2021 1 at Buffalo Bills, Dec 13, 2020 Special Teams Tackles 3 at Baltimore Ravens, Jan 09, 2022

6 at Cleveland Browns, Jan 03, 2 5 at Buffalo Bills, Dec 13, 2020

2 vs. Houston Texans, Sep 27, 2020

#### SINGLE-GAME HIGHS - POSTSEASON: DEFENSIVE

Total Tackles 1 at Kansas City Chiefs, Jan 16, 2022

Special Teams Tackles

1 at Kansas City Chiefs, Jan 16, 2022

## 2022 GAME-BY-GAME REGULAR-SEASON STATISTICS (STEELERS)

	DATE OPPONENT P/S TK S A SK YDS TFL YDS QBH												EPTI	ONS			0. F	UMB				ŧΤ			MIS	C		
DATE	OPPONENT	P/S	TK	S	Α	SK	YDS	TFL	YDS	QBH	NO	YDS	LG	TD	PD	FF	FR	TD	YDS	TK	S	Α	FF	FR	S	Α	W/L	SCORE
09/11	at Bengals	P	0	0	0	0.0	0.0	0	0	0	0	0	0	0	0	0	0	0	0	0	0	0	0	0	0	0	W	23-20+
09/18	Patriots	P	0	0	0	0.0	0.0	0	0	0	0	0	0	0	0	0	0	0	0	1	1	0	0	0	0	0	L	14-17
09/22	at Browns	P	0	0	0	0.0	0.0	0	0	0	0	0	0	0	0	0	0	0	0	0	0	0	0	0	0	0	L	17-29
2022 TC	TALS	3-0	0	0	0	0.0	0.0	0	0	0	0	0	0	0	0	0	0	0	0	1	1	0	0	0	0	0	1-2	

<sup>+ -</sup> Overtime

Solo Tackles

#### 2021 GAME-BY-GAME REGULAR-SEASON STATISTICS (STEELERS)

						T	ACKL	S			ll ll	ITERC	EPTI	ONS			0. F	UMB				ST			MIS	C		
DATE	OPPONENT	P/S	TK	S	Α	SK	YDS	TFL	YDS	QBH	NO	YDS	LG	TD	PD	FF	FR	TD	YDS	TK	S	Α	FF	FR	S	Α	W/L	SCORE
09/12	at Bills	P	0	0	0	0.0	0.0	0	0	0	0	0	0	0	0	0	0	0	0	0	0	0	0	0	0	0	W	23-16
09/19	Raiders	P	0	0	0	0.0	0.0	0	0	0	0	0	0	0	0	0	0	0	0	0	0	0	0	0	0	0	L	17-26
09/26	Bengals	P	0	0	0	0.0	0.0	0	0	0	0	0	0	0	0	0	0	0	0	0	0	0	0	0	0	0	L	10-24
10/03	at Packers	P	0	0	0	0.0	0.0	0	0	0	0	0	0	0	0	0	0	0	0	0	0	0	0	0	0	0	L	17-27
10/10	Broncos	P	0	0	0	0.0	0.0	0	0	0	0	0	0	0	0	0	0	0	0	0	0	0	0	0	0	0	W	27-19
10/17	Seahawks	P	0	0	0	0.0	0.0	0	0	0	0	0	0	0	0	0	0	0	0	0	0	0	0	0	0	0	W	23-20+
10/31	at Browns	P	0	0	0	0.0	0.0	0	0	0	0	0	0	0	0	0	0	0	0	0	0	0	0	0	0	0	W	15-10
11/08	Bears	P	0	0	0	0.0	0.0	0	0	0	0	0	0	0	0	0	0	0	0	0	0	0	0	0	0	0	W	29-27
11/14	Lions	P	0	0	0	0.0	0.0	0	0	0	0	0	0	0	0	0	0	0	0	- 1	1	0	0	0	0	0	T	16-16
11/21	at Chargers	P	0	0	0	0.0	0.0	0	0	0	0	0	0	0	0	0	0	0	0	- 1	1	0	0	0	0	0	L	37-41
11/28	at Bengals	P	0	0	0	0.0	0.0	0	0	0	0	0	0	0	0	0	0	0	0	0	0	0	0	0	0	0	L	10-41
12/05	Ravens	P	0	0	0	0.0	0.0	0	0	0	0	0	0	0	0	0	0	0	0	0	0	0	0	0	0	0	W	20-19
12/09	at Vikings	P	1	0	1	0.0	0.0	0	0	0	0	0	0	0	0	0	0	0	0	0	0	0	0	0	0	0	L	28-36
12/19	Titans	P	1	1	0	0.0	0.0	0	0	0	0	0	0	0	0	0	0	0	0	0	0	0	0	0	0	0	W	19-13
12/26	at Chiefs											RESE	RVE/	COV	D-1	9											L	10-36
01/03	Browns	S	4	2	2	0.0	0.0	0	0	0	0	0	0	0	0	0	0	0	0	1	0	1	0	0	0	0	W	26-14
01/09	at Ravens	P	1	0	1	0.0	0.0	0	0	0	0	0	0	0	0	0	0	0	0	3	1	2	0	0	0	0	W	16-13+
2021 TO + - Overtin		16-1	7	3	4	0.0	0.0	0	0	0	0	0	0	0	0	0	0	0	0	6	3	3	0	0	0	0	9-7-1	

#### 2021 GAME-BY-GAME POSTSEASON STATISTICS (STEELERS)

						T	ACKLE	ES			l)	ITERC	EPTI	ONS			0. F	UMB				ST			MIS	C		
DATE	OPPONENT	P/S	TK	S	Α	SK	YDS	TFL	YDS	QBH	NO	YDS	LG	TD	PD	FF	FR	TD	YDS	TK	S	Α	FF	FR	S	Α	W/L	SCORE
01/16	at Chiefs	Р	1	0	1	0.0	0.0	0	0	0	0	0	0	0	0	0	0	0	0	1	0	1	0	0	0	0	L	21-42
2021 TO	TALS	1-0	1	0	1	0.0	0.0	0	0	0	0	0	0	0	0	0	0	0	0	1	0	1	0	0	0	0	0-1	

UPDATED PLAYER BIOS

## 2020 GAME-BY-GAME POSTSEASON STATISTICS (STEELERS)

						T	ACKL	S			ll ll	ITERC	EPT	ONS			0. F	UMB				ST			MIS	C		
DATE	OPPONENT	P/S	TK	S	Α	SK	YDS	TFL	YDS	QBH	NO	YDS	LG	TD	PD	FF	FR	TD	YDS	TK	S	Α	FF	FR	S	Α	W/L	SCORE
01/10	Browns	P	0	0	0	0.0	0.0	0	0	0	0	0	0	0	0	0	0	0	0	0	0	0	0	0	0	0	L	37-48
2020 TO	TALS	1-0	0	0	0	0.0	0.0	0	0	0	0	0	0	0	0	0	0	0	0	0	0	0	0	0	0	0	0-1	



# YSON ALUALU

HEIGHT: 6-3 WEIGHT: 304 COLLEGE: California BORN: May 12, 1987

BIRTHPLACE Honolulu HI HOW ACQUIRED: LIFA '17 NFL EXPERIENCE: 13th year



#### TYSON ALUALU'S NEL REGULAR SEASON DEFENSIVE STATISTICS TΕΔΜ 2010 Jaguars 16 16 38 7 3 3 2 6 6 6 1 4 4 0 3.5 24.5 0 40 45 0 2.5 2011 Jaguars 16 16 21 19 8.5 8 4 9 5 10 6 1 0 0 1 0 0 0 0 0 0 0 34 2012 Jaguars 16 16 11 3.5 21.5 0 0 0 42 12 1.5 0 2013 Jaquars 16 16 9 17 8 8 14 12.5 000000 000000 0 0 1 0 0 0 0 0 13 2014 Jaguars 2.0 0 0 16 3 3.0 13 26 18 27 2.0 17.0 0 0 0 1 0 2015 Jaguars 16 36 31 0 0 1 0 10 28 2.5 2016 Jaguars 14 14.0 2017 Steelers 39 25 27 4.0 27.0 0 0 16 5 2018 Steelers 15 22 12 10 0.0 0.0 0 0 0 0 0 5 41 21 20 15 8.0 3 0 2019 Steelers 16 1.0 10 38 21 2.0 18.0 5 0 0 2020 Steelers 15 17 16 0 0 0.0 0.0 0 0 0 2021 Steelers 2022 Steelers 0 0 0.0 0.0 0 0 0 0 0 0 **NFL TOTALS** 177 152 45 154.0

				Ī	YSO	N A	ALUAI	U'S N	IFL P	OSTSE	ASON	DEF	ENSIV	E ST	ATIS	TICS											
							T	ACKLE	S			- 1	NTERO	EPTI	IONS			0. F	UMB				ST			MIS	SC
DATE	TEAM	GP	GS	TK	S	Α	TFL	YDS	SK	YDS	QBH	NO	YDS	LG	TD	PD	FF	FR	TD	YDS	TK	S	Α	FF	FR	S	Α
2017	Steelers	1	0	1	1	0	0	0	0.0	0.0	0	0	0	0	0	0	0	0	0	0	0	0	0	0	0	0	0
2020	Steelers	1	1	3	2	1	0	0	0.0	0.0	0	0	0	0	0	0	0	0	0	0	0	0	0	0	0	0	0
2021	Steelers	0	0	0	0	0	0	0	0.0	0.0	0	0	0	0	0	0	0	0	0	0	0	0	0	0	0	0	0
NFL TO	TALS	2	1	4	3	1	0	0	0.0	0.0	0	0	0	0	0	0	0	0	0	0	0	0	0	0	0	0	0

## SINGLE-GAME HIGHS: DEFENSIVE

Total Tackles 8 vs. Cleveland Browns, Dec 31, 2017 7 at Jacksonville Jaguars, Nov 18, 2018 ...1 more at 7.

Solo Tackles 6 vs. Cleveland Browns, Dec 31, 2017 6 vs. San Diego Chargers, Oct 20, 2013 ...1 more at 6. Sacks

2.0 vs. Cleveland Browns, Dec 31, 2017

1.0 at Buffalo Bills, Dec 13, 2020

...19 more at 1.0. 1 at Cleveland Browns, Jan 03, 2021

1 at Jacksonville Jaguars, Nov 22, 2020 12 more at 1

Forced Fumbles 1 at Buffalo Bills, Dec 13, 2020 1 vs. Buffalo Bills, Dec 15, 2019

Passes Defensed

...2 more at 1.

Fumble Recoveries 1 at Baltimore Ravens, Nov 15, 2015

1 at Miami Dolphins, Dec 16, 2012 ...1 more at 1.

Tackles For Loss 4 vs. Cleveland Browns, Dec 31, 2017

2 at New York Giants, Sep 14, 2020

...3 more at 2.

Special Teams Tackles 1 vs. Baltimore Ravens, Sep 25, 2016

Longest Opponent's Fumble Return 7 at Indianapolis Colts, Nov 13, 2011

#### SINGLE-GAME HIGHS - POSTSEASON: DEFENSIVE

Total Tackles 3 vs. Cleveland Browns, Jan 10, 2021 Solo Tackles 2 vs. Cleveland Browns, Jan 10, 2021 1 vs. Jacksonville Jaguars, Jan 14, 2018 1 vs. Jacksonville Jaguars, Jan 14, 2018

## SINGLE-GAME HIGHS: RUSHING/RECEIVING

Kickoff Returns

Kickoff Return Yards

Longest Kickoff Return

Special Teams Tackles

Rush Attempts 1 vs. Buffalo Bills, Oct 25, 2015 Receptions 1 at Tennessee Titans, Dec 06, 2015 1 vs. Miami Dolphins, Sep 20, 2015 16 at Tennessee Titans Dec 06 2015 Receiving Yards 3 vs. Miami Dolphins, Sep 20, 2015 Longest Receptions 16 at Tennessee Titans, Dec 06, 2015

3 vs. Miami Dolphins, Sep 20, 2015 All-Purpose Yards 16 at Tennessee Titans, Dec 06, 2015 12 at Baltimore Ravens, Dec 14, 2014

1 at Baltimore Rayens, Dec 14, 2014 12 at Baltimore Ravens, Dec 14, 2014 12 at Baltimore Ravens, Dec 14, 2014 1 vs. Baltimore Ravens, Sen 25, 2016

## 2022 GAME-BY-GAME REGULAR-SEASON STATISTICS (STEELERS)

	DATE OPPONENT P/S TK S A SK YDS TFL YDS QBH											ITERC	EPTI	ONS			0. F	UMB				ST			MISC	: [		
DATE	OPPONENT	P/S	TK	S	Α	SK	YDS	TFL	YDS	QBH	NO	YDS	LG	TD	PD	FF	FR	TD	YDS	TK	S	Α	FF	FR	S	Α	W/L	SCORE
09/11	at Bengals	P	1	0	1	0.0	0.0	0	0	0	0	0	0	0	0	0	0	0	0	0	0	0	0	0	0	0	W	23-20+
09/18	Patriots	S	2	0	2	0.0	0.0	0	0	1	0	0	0	0	0	0	0	0	0	0	0	0	0	0	0	0	L	14-17
09/22	at Browns	S	3	3	0	0.0	0.0	0	0	0	0	0	0	0	0	0	0	0	0	0	0	0	0	0	0	0	L	17-29
2022 TO	TALS	3-2	6	3	3	0.0	0.0	0	0	1	0	0	0	0	0	0	0	0	0	0	0	0	0	0	0	0	1-2	

<sup>+ -</sup> Overtime

+ - Overtime

## 2021 GAME-BY-GAME REGULAR-SEASON STATISTICS (STEELERS)

						T	ACKLE	S			l II	ITERC	EPTI	DNS		0. F	UMB				ST			MIS	C		
DATE	OPPONENT	P/S	TK	S	Α	SK	YDS	TFL	YDS	QBH	NO	YDS	LG	TD PD	FF	FR	TD	YDS	TK	S	Α	FF	FR	S	Α	W/L	SCORE
09/12	at Bills	S	5	2	3	0.0	0.0	0	0	1	0	0	0	0 0	(	0 (	0	0	0	0	0	0	0	0	0	W	23-16
09/19	Raiders											INJU	IRED I	RESERV	Ē											L	17-26
09/26	Bengals											INJU	IRED I	RESERV	Ε											L	10-24
10/03	at Packers											INJU	IRED I	RESERV	Ε											L	17-27
10/10	Broncos											INJU	IRED I	RESERV	Ε											W	27-19
10/17	Seahawks											INJU	IRED I	RESERV	Ε											W	23-20+
10/31	at Browns											INJU	IRED I	RESERV	Ε											W	15-10
11/08	Bears											INJU	IRED I	RESERV	Ε											W	29-27
11/14	Lions											INJU	IRED I	RESERV	Ε											T	16-16
11/21	at Chargers											INJU	IRED I	RESERV	Ε											L	37-41
11/28	at Bengals											INJU	IRED I	RESERV	Ε											L	10-41
12/05	Ravens											INJU	IRED I	RESERV	Ε											W	20-19
12/09	at Vikings											INJU	IRED I	RESERV	Ε											L	28-36
12/19	Titans											INJU	IRED I	RESERV	Ε											W	19-13
12/26	at Chiefs											INJU	IRED I	RESERV	Ε											L	10-36
01/03	Browns		l									INJU	IRED I	RESERV	Ε											W	26-14
01/09	at Ravens											INJU	IRED I	RESERV	Ε											W	16-13+
2021 TO	TALS	1-1	5	2	3	0.0	0.0	0	0	1	0	0	0	0 0	0	0 (	0	0	0	0	0	0	0	0	0	9-7-1	

## 2020 GAME-BY-GAME REGULAR-SEASON STATISTICS (STEELERS)

																	٠.		.,									
						T/	ACKLES	S			IN	ITERC	EPTI	ONS			0. F	UMB				ST			MIS	C		
DATE	OPPONENT	P/S	TK	S	Α	SK	YDS	TFL	YDS	QBH	NO	YDS	LG	TD	PD	FF	FR	TD	YDS	TK	S	Α	FF	FR	S	Α	W/L	SCORE
09/14	at Giants	S	4	3	1	0.0	0.0	2	4	1	0	0	0	0	0	0	0	0	0	0	0	0	0	0	0	0	W	26-16
09/20	Broncos	P	5	3	2	1.0	10.0	1	10	2	0	0	0	0	1	0	0	0	0	0	0	0	0	0	0	0	W	26-21
09/27	Texans	Р	1	- 1	0	0.0	0.0	0	0	0	0	0	0	0	1	0	0	0	0	0	0	0	0	0	0	0	W	28-21
10/11	Eagles	S	2	0	2	0.0	0.0	0	0	0	0	0	0	0	0	0	0	0	0	0	0	0	0	0	0	0	W	38-29
10/18	Browns	S	2	- 1	1	0.0	0.0	0	0	0	0	0	0	0	1	0	0	0	0	0	0	0	0	0	0	0	W	38-7
10/25	at Titans	S	2	- 1	1	0.0	0.0	0	0	0	0	0	0	0	0	0	0	0	0	0	0	0	0	0	0	0	W	27-24
11/01	at Ravens	S	0	0	0	0.0	0.0	0	0	0	0	0	0	0	0	0	0	0	0	0	0	0	0	0	0	0	W	28-24
11/08	at Cowboys		l									ON IN	ACTI	VE L	ST											- 1	W	24-19
11/15	Bengals	Р	3	- 1	2	0.0	0.0	0	0	0	0	0	0	0	0	0	0	0	0	0	0	0	0	0	0	0	W	36-10
11/22	at Jaguars	S	0	0	0	0.0	0.0	0	0	0	0	0	0	0	1	0	0	0	0	0	0	0	0	0	0	0	W	27-3
12/02	Ravens	S	1	- 1	0	0.0	0.0	0	0	1	0	0	0	0	0	0	0	0	0	0	0	0	0	0	0	0	W	19-14
12/07	Football Team	Р	4	0	4	0.0	0.0	0	0	0	0	0	0	0	0	0	0	0	0	0	0	0	0	0	0	0	L	17-23
12/13	at Bills	Р	4	2	2	1.0	8.0	0	0	1	0	0	0	0	0	1	0	0	0	0	0	0	0	0	0	0	L	15-26
12/21	at Bengals	S	5	2	3	0.0	0.0	0	0	0	0	0	0	0	0	0	0	0	0	0	0	0	0	0	0	0	L	17-27
12/27	Colts	S	3	2	- 1	0.0	0.0	1	2	0	0	0	0	0	0	0	0	0	0	0	0	0	0	0	0	0	W	28-24
01/03	at Browns	S	2	0	2	0.0	0.0	0	0	0	0	0	0	0	1	0	0	0	0	0	0	0	0	0	0	0	L	22-24
2020 TO	TALS	15-10	38	17	21	2.0	18.0	4	16	5	0	0	0	0	5	1	0	0	0	0	0	0	0	0	0	0	12-4	

																	•		•									
						TA	CKLE	S			IN	ITERC	EPTI	ONS			0. F	UMB				ST			MIS	0		
DATE	OPPONENT	P/S	TK	S	Α	SK	YDS	TFL	YDS	QBH	NO	YDS	LG	TD	PD	FF	FR	TD	YDS	TK	S	Α	FF	FR	S	Α	W/L	SCORE
09/08	at Patriots	Р	3	2	1	0.0	0.0	0	0	0	0	0	0	0	0	0	0	0	0	0	0	0	0	0	0	0	L	3-33
09/15	Seahawks	P	2	2	0	0.0	0.0	0	0	0	0	0	0	0	0	0	0	0	0	0	0	0	0	0	0	0	L	26-28
09/22	at 49ers	P	2	1	1	0.0	0.0	0	0	0	0	0	0	0	0	0	0	0	0	0	0	0	0	0	0	0	L	20-24
09/30	Bengals	P	1	1	0	1.0	8.0	1	8	1	0	0	0	0	0	0	0	0	0	0	0	0	0	0	0	0	W	27-3
10/06	Ravens	P	1	0	1	0.0	0.0	0	0	0	0	0	0	0	0	0	0	0	0	0	0	0	0	0	0	0	L	23-26+
10/13	at Chargers	Р	3	1	2	0.0	0.0	0	0	0	0	0	0	0	1	0	0	0	0	0	0	0	0	0	0	0	W	24-17
10/28	Dolphins	S	2	1	1	0.0	0.0	0	0	1	0	0	0	0	0	0	0	0	0	0	0	0	0	0	0	0	W	27-14
11/03	Colts	P	1	1	0	0.0	0.0	0	0	0	0	0	0	0	0	0	0	0	0	0	0	0	0	0	0	0	W	26-24
11/10	Rams	P	4	1	3	0.0	0.0	0	0	0	0	0	0	0	0	0	0	0	0	0	0	0	0	0	0	0	W	17-12
11/14	at Browns	S	4	2	2	0.0	0.0	2	4	0	0	0	0	0	0	0	0	0	0	0	0	0	0	0	0	0	L	7-21
11/24	at Bengals	P	0	0	0	0.0	0.0	0	0	0	0	0	0	0	0	0	0	0	0	0	0	0	0	0	0	0	W	16-10
12/01	Browns	S	4	2	2	0.0	0.0	0	0	0	0	0	0	0	0	0	0	0	0	0	0	0	0	0	0	0	W	20-13
12/08	at Cardinals	S	1	1	0	0.0	0.0	0	0	1	0	0	0	0	0	0	0	0	0	0	0	0	0	0	0	0	W	23-17
12/15	Bills	S	4	2	2	0.0	0.0	0	0	0	0	0	0	0	1	1	0	0	0	0	0	0	0	0	0	0	L	10-17
12/22	at Jets	P	5	1	4	0.0	0.0	1	3	0	0	0	0	0	0	0	0	0	0	0	0	0	0	0	0	0	L	10-16
12/29	at Ravens	Р	4	3	1	0.0	0.0	0	0	0	0	0	0	0	0	0	0	0	0	0	0	0	0	0	0	0	L	10-28
2019 TO	TALS	16-5	41	21	20	1.0	8.0	4	15	3	0	0	0	0	2	1	0	0	0	0	0	0	0	0	0	0	8-8	

<sup>+ -</sup> Overtime

## 2018 GAME-BY-GAME REGULAR-SEASON STATISTICS (STEELERS)

						TA	CKLE	\$			IN	ITERCI	EPTI	ONS			0. F	JMB				ST			MIS	C		
DATE	OPPONENT	P/S	TK	S	Α	SK	YDS	TFL	YDS	QBH	NO	YDS	LG	TD	PD	FF	FR	TD	YDS	TK	S	Α	FF	FR	S	Α	W/L	SCORE
09/09	at Browns	Р	1	0	1	0.0	0.0	0	0	0	0	0	0	0	0	0	0	0	0	0	0	0	0	0	0	0	T	21-21
09/16	Chiefs											IN	IACT	IVE													L	37-42
09/24	at Buccaneers	P	2	1	1	0.0	0.0	0	0	0	0	0	0	0	0	0	0	0	0	0	0	0	0	0	0	0	W	30-27
09/30	Ravens	P	1	0	1	0.0	0.0	0	0	0	0	0	0	0	0	0	0	0	0	0	0	0	0	0	0	0	L	14-26
10/07	Falcons	P	0	0	0	0.0	0.0	0	0	0	0	0	0	0	0	0	0	0	0	0	0	0	0	0	0	0	W	41-17
10/14	at Bengals	P	1	0	1	0.0	0.0	0	0	0	0	0	0	0	0	0	0	0	0	0	0	0	0	0	0	0	W	28-21
10/28	Browns	P	1	1	0	0.0	0.0	1	1	0	0	0	0	0	0	0	0	0	0	0	0	0	0	0	0	0	W	33-18
11/04	at Ravens	P	0	0	0	0.0	0.0	0	0	0	0	0	0	0	0	0	0	0	0	0	0	0	0	0	0	0	W	23-16
11/08	Panthers	P	1	1	0	0.0	0.0	0	0	0	0	0	0	0	0	0	0	0	0	0	0	0	0	0	0	0	W	52-21
11/18	at Jaguars	S	7	5	2	0.0	0.0	0	0	0	0	0	0	0	0	0	0	0	0	0	0	0	0	0	0	0	W	20-16
11/25	at Broncos	S	2	1	1	0.0	0.0	0	0	0	0	0	0	0	0	0	0	0	0	0	0	0	0	0	0	0	L	17-24
12/02	Chargers	P	0	0	0	0.0	0.0	0	0	0	0	0	0	0	0	0	0	0	0	0	0	0	0	0	0	0	L	30-33
12/09	at Raiders	P	1	1	0	0.0	0.0	0	0	1	0	0	0	0	0	0	0	0	0	0	0	0	0	0	0	0	L	21-24
12/16	Patriots	P	2	1	1	0.0	0.0	0	0	0	0	0	0	0	0	0	0	0	0	0	0	0	0	0	0	0	W	17-10
12/23	at Saints	P	1	1	0	0.0	0.0	0	0	0	0	0	0	0	0	0	0	0	0	0	0	0	0	0	0	0	L	28-31
12/30	Bengals	Р	2	0	2	0.0	0.0	0	0	0	0	0	0	0	0	0	0	0	0	0	0	0	0	0	0	0	W	16-13
2018 TO	TALS	15-2	22	12	10	0.0	0.0	1	1	1	0	0	0	0	0	0	0	0	0	0	0	0	0	0	0	0	9-6-1	

## 2017 GAME-BY-GAME REGULAR-SEASON STATISTICS (STEELERS)

																	•		•									
						T#	CKLE	8			IN	TERC	EPTI	ONS			0. F	UMB				ST			MIS	C		
DATE	OPPONENT	P/S	TK	S	Α	SK	YDS	TFL	YDS	QBH	NO	YDS	LG	TD	PD	FF	FR	TD	YDS	TK	S	Α	FF	FR	S	Α	W/L	SCORE
09/10	at Browns	Р	5	2	3	0.0	0.0	0	0	0	0	0	0	0	0	0	0	0	0	0	0	0	0	0	0	0	W	21-18
09/17	Vikings	S	3	1	2	0.0	0.0	0	0	1	0	0	0	0	0	0	0	0	0	0	0	0	0	0	0	0	W	26-9
09/24	at Bears	S	3	2	1	0.0	0.0	0	0	0	0	0	0	0	0	0	0	0	0	0	0	0	0	0	0	0	L	17-23+
10/01	at Ravens	Р	1	1	0	0.0	0.0	0	0	0	0	0	0	0	0	0	0	0	0	0	0	0	0	0	0	0	W	26-9
10/08	Jaquars	Р	4	2	2	0.0	0.0	0	0	0	0	0	0	0	0	0	0	0	0	0	0	0	0	0	0	0	L	9-30
10/15	at Chiefs	P	0	0	0	0.0	0.0	0	0	0	0	0	0	0	0	0	0	0	0	0	0	0	0	0	0	0	W	19-13
10/22	Bengals	S	4	4	0	1.0	11.0	- 1	11	1	0	0	0	0	0	0	0	0	0	0	0	0	0	0	0	0	W	29-14
10/29	at Lions	S	3	2	1	1.0	1.0	- 1	1	1	0	0	0	0	1	0	0	0	0	0	0	0	0	0	0	0	W	20-15
11/12	at Colts	P	1	0	1	0.0	0.0	0	0	0	0	0	0	0	0	0	0	0	0	0	0	0	0	0	0	0	W	20-17
11/16	Titans	P	0	0	0	0.0	0.0	0	0	0	0	0	0	0	0	0	0	0	0	0	0	0	0	0	0	0	W	40-17
11/26	Packers	P	1	0	1	0.0	0.0	0	0	0	0	0	0	0	0	0	0	0	0	0	0	0	0	0	0	0	W	31-28
12/04	at Bengals	P	0	0	0	0.0	0.0	0	0	0	0	0	0	0	0	0	0	0	0	0	0	0	0	0	0	0	W	23-20
12/10	Ravens	P	2	2	0	0.0	0.0	0	0	0	0	0	0	0	0	0	0	0	0	0	0	0	0	0	0	0	W	39-38
12/17	Patriots	P	2	2	0	0.0	0.0	0	0	1	0	0	0	0	0	0	0	0	0	0	0	0	0	0	0	0	L	24-27
12/25	at Texans	P	2	1	1	0.0	0.0	0	0	0	0	0	0	0	0	0	0	0	0	0	0	0	0	0	0	0	W	34-6
12/31	Browns	S	8	6	2	2.0	15.0	4	15	2	0	0	0	0	0	0	0	0	0	0	0	0	0	0	0	0	W	28-24
2017 TO	TALS	16-5	39	25	14	4.0	27.0	6	27	6	0	0	0	0	1	0	0	0	0	0	0	0	0	0	0	0	13-3	

<sup>+ -</sup> Overtime

## 2016 GAME-BY-GAME REGULAR-SEASON STATISTICS (JAGUARS)

																	4		,									
						T/	ACKLE	S			IN	TERC	EPTI	ONS		-	0. Fl	JMB				ST			MIS	C		
DATE	OPPONENT	P/S	TK	S	Α	SK	YDS	TFL	YDS	QBH	NO	YDS	LG	TD	PD	FF	FR	TD	YDS	TK	S	Α	FF	FR	S	Α	W/L	SCORE
09/11	Packers											11	NAC1	IVE													L	23-27
09/18	at Chargers											11	NAC1	IVE													L	14-38
09/25	Ravens	S	2	1	1	0.0	0.0	0	0	0	0	0	0	0	0	0	0	0	0	1	1	0	0	0	0	0	L	17-19
10/02	Colts	S	2	1	1	1.0	8.0	1	8	1	0	0	0	0	0	0	0	0	0	0	0	0	0	0	0	0	W	30-27
10/16	at Bears	P	2	2	0	0.0	0.0	0	0	1	0	0	0	0	0	0	0	0	0	0	0	0	0	0	0	0	W	17-16
10/23	Raiders	P	2	2	0	0.0	0.0	0	0	0	0	0	0	0	0	0	0	0	0	0	0	0	0	0	0	0	L	16-33
10/27	at Titans	S	3	1	2	0.0	0.0	1	12	0	0	0	0	0	0	0	0	0	0	0	0	0	0	0	0	0	L	22-36
11/06	at Chiefs	S	1	1	0	0.0	0.0	1	1	0	0	0	0	0	0	0	0	0	0	0	0	0	0	0	0	0	L	14-19
11/13	Texans	P	4	4	0	0.0	0.0	0	0	0	0	0	0	0	0	0	0	0	0	0	0	0	0	0	0	0	L	21-24
11/20	at Lions	P	2	1	1	1.0	6.0	1	6	1	0	0	0	0	0	0	0	0	0	0	0	0	0	0	0	0	L	19-26
11/27	at Bills	S	5	4	1	0.5	0.0	1	2	1	0	0	0	0	0	0	0	0	0	0	0	0	0	0	0	0	L	21-28
12/04	Broncos	S	3	3	0	0.0	0.0	1	2	0	0	0	0	0	0	0	0	0	0	0	0	0	0	0	0	0	L	10-20
12/11	Vikings	S	3	3	0	0.0	0.0	0	0	0	0	0	0	0	0	0	0	0	0	0	0	0	0	0	0	0	L	16-25
12/18	at Texans	S	4	3	1	0.0	0.0	0	0	1	0	0	0	0	0	1	0	0	0	0	0	0	0	0	0	0	L	20-21
12/24	Titans	S	2	1	1	0.0	0.0	0	0	0	0	0	0	0	0	0	0	0	0	0	0	0	0	0	0	0	W	38-17
01/01	at Colts	S	1	1	0	0.0	0.0	0	0	1	0	0	0	0	0	0	0	0	0	0	0	0	0	0	0	0	L	20-24
2016 TC	TALS	14-10	36	28	8	2.5	14.0	6	31	6	0	0	0	0	0	1	0	0	0	1	1	0	0	0	0	0	3-13	

## 2015 GAME-BY-GAME REGULAR-SEASON STATISTICS (JAGUARS)

						T/	CKLE	S			IN	ITERC	EPTI	ONS			0. F	UMB				ST			MISC	;		
DATE	OPPONENT	P/S	TK	S	Α	SK	YDS	TFL	YDS	QBH	NO	YDS	LG	TD	PD	FF	FR	TD	YDS	TK	S	Α	FF	FR	S	Α	W/L	SCORE
09/13	Panthers	S	2	2	0	0.0	0.0	0	0	0	0	0	0	0	0	0	0	0	0	0	0	0	0	0	0	0	L	9-20
09/20	Dolphins	S	1	1	0	0.0	0.0	0	0	1	0	0	0	0	0	0	0	0	0	0	0	0	0	0	0	0	W	23-20
09/27	at Patriots	S	1	0	1	0.0	0.0	0	0	0	0	0	0	0	0	0	0	0	0	0	0	0	0	0	0	0	L	17-51
10/04	at Colts	S	2	1	1	0.0	0.0	0	0	0	0	0	0	0	0	0	0	0	0	0	0	0	0	0	0	0	L	13-16+
10/11	at Buccaneers	S	4	4	0	0.0	0.0	1	0	1	0	0	0	0	0	0	0	0	0	0	0	0	0	0	0	0	L	31-38
10/18	Texans	S	1	1	0	0.0	0.0	0	0	0	0	0	0	0	0	0	0	0	0	0	0	0	0	0	0	0	L	20-31
10/25	Bills	S	1	1	0	1.0	9.0	1	9	1	0	0	0	0	0	0	0	0	0	0	0	0	0	0	0	0	W	34-31
11/08	at Jets	P	3	0	3	0.0	0.0	0	0	0	0	0	0	0	0	0	0	0	0	0	0	0	0	0	0	0	L	23-28
11/15	at Ravens	P	2	1	1	0.0	0.0	0	0	0	0	0	0	0	0	0	1	0	0	0	0	0	0	0	0	0	W	22-20
11/19	Titans	S	1	1	0	0.0	0.0	1	3	0	0	0	0	0	0	0	0	0	0	0	0	0	0	0	0	0	W	19-13
11/29	Chargers	P	0	0	0	0.0	0.0	0	0	1	0	0	0	0	0	0	0	0	0	0	0	0	0	0	0	0	L	25-31
12/06	at Titans	S	2	2	0	1.0	8.0	2	9	1	0	0	0	0	0	0	0	0	0	0	0	0	0	0	0	0	L	39-42
12/13	Colts	S	1	1	0	0.0	0.0	0	0	0	0	0	0	0	1	0	0	0	0	0	0	0	0	0	0	0	W	51-16
12/20	Falcons	S	0	0	0	0.0	0.0	0	0	2	0	0	0	0	1	0	0	0	0	0	0	0	0	0	0	0	L	17-23
12/27	at Saints	S	2	2	0	0.0	0.0	1	6	3	0	0	0	0	0	0	0	0	0	0	0	0	0	0	0	0	L	27-38
01/03	at Texans	S	3	1	2	0.0	0.0	0	0	0	0	0	0	0	0	0	0	0	0	0	0	0	0	0	0	0	L	6-30
2015 TC	TALS	16-13	26	18	8	2.0	17.0	6	27	10	0	0	0	0	2	0	1	0	0	0	0	0	0	0	0	0	5-11	

<sup>+ -</sup> Overtime

## 2014 GAME-BY-GAME REGULAR-SEASON STATISTICS (JAGUARS)

						TA	CKLE	\$			IN	ITERC	EPTI	ONS			0. F	UMB				ST			MIS	C		
DATE	OPPONENT	P/S	TK	S	Α	SK	YDS	TFL	YDS	QBH	NO	YDS	LG	TD	PD	FF	FR	TD	YDS	TK	S	Α	FF	FR	S	Α	W/L	SCORE
09/07	at Eagles	Р	1	1	0	0.0	0.0	0	0	0	0	0	0	0	0	0	0	0	0	0	0	0	0	0	0	0	L	17-34
09/14	at Redskins	P	7	3	4	0.0	0.0	0	0	0	0	0	0	0	0	0	0	0	0	0	0	0	0	0	0	0	L	10-41
09/21	Colts	P	1	1	0	0.0	0.0	0	0	0	0	0	0	0	0	0	0	0	0	0	0	0	0	0	0	0	L	17-44
09/28	at Chargers	P	0	0	0	0.0	0.0	0	0	1	0	0	0	0	0	0	0	0	0	0	0	0	0	0	0	0	L	14-33
10/05	Steelers	P	2	0	2	0.0	0.0	0	0	0	0	0	0	0	0	0	0	0	0	0	0	0	0	0	0	0	L	9-17
10/12	at Titans	P	0	0	0	0.0	0.0	0	0	0	0	0	0	0	0	0	0	0	0	0	0	0	0	0	0	0	L	14-16
10/19	Browns	P	0	0	0	0.0	0.0	0	0	0	0	0	0	0	0	0	0	0	0	0	0	0	0	0	0	0	W	24-6
10/26	Dolphins	P	3	2	1	0.0	0.0	0	0	1	0	0	0	0	0	0	0	0	0	0	0	0	0	0	0	0	L	13-27
11/02	at Bengals	P	4	0	4	0.0	0.0	0	0	0	0	0	0	0	0	0	0	0	0	0	0	0	0	0	0	0	L	23-33
11/09	Cowboys	P	1	1	0	0.0	0.0	0	0	0	0	0	0	0	0	0	0	0	0	0	0	0	0	0	0	0	L	17-31
11/23	at Colts	P	1	1	0	0.0	0.0	0	0	0	0	0	0	0	0	0	0	0	0	0	0	0	0	0	0	0	L	3-23
11/30	Giants	P	1	1	0	1.0	1.0	1	1	2	0	0	0	0	0	0	0	0	0	0	0	0	0	0	0	0	W	25-24
12/07	Texans	P	0	0	0	0.0	0.0	0	0	0	0	0	0	0	0	0	0	0	0	0	0	0	0	0	0	0	L	13-27
12/14	at Ravens	P	4	1	3	0.0	0.0	0	0	0	0	0	0	0	0	0	0	0	0	0	0	0	0	0	0	0	L	12-20
12/18	Titans	P	1	0	1	0.0	0.0	0	0	0	0	0	0	0	0	0	0	0	0	0	0	0	0	0	0	0	W	21-13
12/28	at Texans	P	4	2	2	1.0	2.0	1	2	1	0	0	0	0	0	0	0	0	0	0	0	0	0	0	0	0	L	17-23
2014 TO	TALS	16-0	30	13	17	2.0	3.0	2	3	5	0	0	0	0	0	0	0	0	0	0	0	0	0	0	0	0	3-13	

## 2013 GAME-BY-GAME REGULAR-SEASON STATISTICS (JAGUARS)

																	•		•									
						T/	ACKLE	S			IN	ITERC	EPTI	ONS			0. F	UMB				ST			MIS	C		
DATE	OPPONENT	P/S	TK	S	Α	SK	YDS	TFL	YDS	QBH	NO	YDS	LG	TD	PD	FF	FR	TD	YDS	TK	S	Α	FF	FR	S	Α	W/L	SCORE
09/08	Chiefs	S	0	0	0	0.0	0.0	0	0	0	0	0	0	0	0	0	0	0	0	0	0	0	0	0	0	0	L	2-28
09/15	at Raiders	S	3	2	1	0.5	2.5	0	0	0	0	0	0	0	0	0	0	0	0	0	0	0	0	0	0	0	L	9-19
09/22	at Seahawks	S	5	2	3	0.0	0.0	0	0	0	0	0	0	0	0	0	0	0	0	0	0	0	0	0	0	0	L	17-45
09/29	Colts	S	1	1	0	1.0	10.0	1	10	2	0	0	0	0	0	0	0	0	0	0	0	0	0	0	0	0	L	3-37
10/06	at Rams	S	3	3	0	0.0	0.0	0	0	0	0	0	0	0	0	0	0	0	0	0	0	0	0	0	0	0	L	20-34
10/13	at Broncos	S	1	1	0	0.0	0.0	0	0	1	0	0	0	0	0	0	0	0	0	0	0	0	0	0	0	0	L	19-35
10/20	Chargers	S	6	6	0	0.0	0.0	0	0	0	0	0	0	0	0	0	0	0	0	0	0	0	0	0	0	0	L	6-24
10/27	49ers	S	3	3	0	0.0	0.0	0	0	0	0	0	0	0	1	0	0	0	0	0	0	0	0	0	0	0	L	10-42
11/10	at Titans	S	3	2	1	0.0	0.0	0	0	0	0	0	0	0	0	0	0	0	0	0	0	0	0	0	0	0	W	29-27
11/17	Cardinals	S	1	1	0	0.0	0.0	0	0	0	0	0	0	0	0	0	0	0	0	0	0	0	0	0	0	0	L	14-27
11/24	at Texans	S	3	3	0	0.0	0.0	0	0	1	0	0	0	0	0	0	0	0	0	0	0	0	0	0	0	0	W	13-6
12/01	at Browns	S	1	1	0	0.0	0.0	1	1	1	0	0	0	0	0	0	0	0	0	0	0	0	0	0	0	0	W	32-28
12/05	Texans	S	3	3	0	0.0	0.0	0	0	2	0	0	0	0	0	0	0	0	0	0	0	0	0	0	0	0	W	27-20
12/15	Bills	S	6	4	2	0.0	0.0	1	1	1	0	0	0	0	0	0	0	0	0	0	0	0	0	0	0	0	L	20-27
12/22	Titans	S	1	1	0	0.0	0.0	0	0	1	0	0	0	0	0	0	0	0	0	0	0	0	0	0	0	0	L	16-20
12/29	at Colts	S	2	0	2	0.0	0.0	0	0	0	0	0	0	0	0	0	0	0	0	0	0	0	0	0	0	0	L	10-30
2013 TO	TALS	16-16	42	33	9	1.5	12.5	3	12	9	0	0	0	0	1	0	0	0	0	0	0	0	0	0	0	0	4-12	

## 2012 GAME-BY-GAME REGULAR-SEASON STATISTICS (JAGUARS)

													-				٠.		-,									
						TA	CKLES	3			- 11	ITERC	EPTI	ONS			0. FI	UMB				ST			MIS	C		
DATE	OPPONENT	P/S	TK	S	Α	SK	YDS	TFL	YDS	QBH	NO	YDS	LG	TD	PD	FF	FR	TD	YDS	TK	S	Α	FF	FR	S	Α	W/L	SCORE
09/09	at Vikings	S	4	3	1	1.0	0.0	0	0	1	0	0	0	0	0	0	0	0	0	0	0	0	0	0	0	0	L	23-26+
09/16	Texans	S	6	6	0	0.0	0.0	- 1	0	0	0	0	0	0	0	0	0	0	0	0	0	0	0	0	0	0	L	7-27
09/23	at Colts	S	2	1	1	0.0	0.0	0	0	0	0	0	0	0	0	0	0	0	0	0	0	0	0	0	0	0	W	22-17
09/30	Bengals	S	3	1	2	0.0	0.0	0	0	0	0	0	0	0	0	0	0	0	0	0	0	0	0	0	0	0	L	10-27
10/07	Bears	S	2	2	0	0.0	0.0	0	0	0	0	0	0	0	0	0	0	0	0	0	0	0	0	0	0	0	L	3-41
10/21	at Raiders	S	1	1	0	0.0	0.0	0	0	0	0	0	0	0	0	0	0	0	0	0	0	0	0	0	0	0	L	23-26+
10/28	at Packers	S	1	1	0	0.0	0.0	0	0	0	0	0	0	0	0	0	0	0	0	0	0	0	0	0	0	0	L	15-24
11/04	Lions	S	3	3	0	0.0	0.0	0	0	0	0	0	0	0	0	0	0	0	0	0	0	0	0	0	0	0	L	14-31
11/08	Colts	S	5	5	0	1.0	6.0	1	0	1	0	0	0	0	1	0	0	0	0	0	0	0	0	0	0	0	L	10-27
11/18	at Texans	S	2	2	0	0.0	0.0	0	0	1	0	0	0	0	0	0	0	0	0	0	0	0	0	0	0	0	L	37-43+
11/25	Titans	S	1	1	0	0.0	0.0	0	0	0	0	0	0	0	0	0	0	0	0	0	0	0	0	0	0	0	W	24-19
12/02	at Bills	S	6	1	5	0.0	0.0	0	0	0	0	0	0	0	0	0	0	0	0	0	0	0	0	0	0	0	L	18-34
12/09	Jets	S	3	3	0	0.0	0.0	0	0	0	0	0	0	0	0	0	0	0	0	0	0	0	0	0	0	0	L	10-17
12/16	at Dolphins	S	2	1	1	0.5	5.5	0	0	0	0	0	0	0	0	0	1	0	0	0	0	0	0	0	0	0	L	3-24
12/23	Patriots	S	2	2	0	1.0	10.0	1	0	1	0	0	0	0	0	0	0	0	0	0	0	0	0	0	0	0	L	16-23
12/30	at Titans	S	2	1	1	0.0	0.0	0	0	0	0	0	0	0	0	0	0	0	0	0	0	0	0	0	0	0	L	20-38
2012 TO	TALS	16-16	45	34	11	3.5	21.5	3	0	4	0	0	0	0	1	0	1	0	0	0	0	0	0	0	0	0	2-14	

<sup>+ -</sup> Overtime

## 2011 GAME-BY-GAME REGULAR-SEASON STATISTICS (JAGUARS)

						TA	CKLES	3			IN	TERC	EPTI	ONS			0. Fl	UMB				ST			MIS	C		
DATE	OPPONENT	P/S	TK	S	Α	SK	YDS	TFL	YDS	QBH	NO	YDS	LG	TD	PD	FF	FR	TD	YDS	TK	S	Α	FF	FR	S	Α	W/L	SCORE
09/11	Titans	S	2	1	1	0.0	0.0	0	0	0	0	0	0	0	1	0	0	0	0	0	0	0	0	0	0	0	W	16-14
09/18	at Jets	S	4	4	0	0.0	0.0	0	0	1	0	0	0	0	0	0	0	0	0	0	0	0	0	0	0	0	L	3-32
09/25	at Panthers	S	3	1	2	0.0	0.0	1	0	0	0	0	0	0	0	0	0	0	0	0	0	0	0	0	0	0	L	10-16
10/02	Saints	S	2	2	0	0.0	0.0	0	0	0	0	0	0	0	0	0	0	0	0	0	0	0	0	0	0	0	L	10-23
10/09	Bengals	S	4	0	4	0.0	0.0	0	0	1	0	0	0	0	0	0	0	0	0	0	0	0	0	0	0	0	L	20-30
10/16	at Steelers	S	3	3	0	1.0	3.0	1	0	1	0	0	0	0	0	0	0	0	0	0	0	0	0	0	0	0	L	13-17
10/24	Ravens	S	0	0	0	0.0	0.0	0	0	0	0	0	0	0	0	0	0	0	0	0	0	0	0	0	0	0	W	12-7
10/30	at Texans	S	4	4	0	0.0	0.0	0	0	1	0	0	0	0	0	0	0	0	0	0	0	0	0	0	0	0	L	14-24
11/13	at Colts	S	3	0	3	0.0	0.0	0	0	0	0	0	0	0	0	0	1	0	7	0	0	0	0	0	0	0	W	17-3
11/20	at Browns	S	3	1	2	0.5	3.5	0	0	1	0	0	0	0	0	0	0	0	0	0	0	0	0	0	0	0	L	10-14
11/27	Texans	S	4	1	3	0.0	0.0	0	0	0	0	0	0	0	0	0	0	0	0	0	0	0	0	0	0	0	L	13-20
12/05	Chargers	S	2	2	0	0.0	0.0	0	0	2	0	0	0	0	0	0	0	0	0	0	0	0	0	0	0	0	L	14-38
12/11	Buccaneers	S	3	2	1	1.0	2.0	1	0	1	0	0	0	0	0	1	0	0	0	0	0	0	0	0	0	0	W	41-14
12/15	at Falcons	S	2	0	2	0.0	0.0	0	0	0	0	0	0	0	0	0	0	0	0	0	0	0	0	0	0	0	L	14-41
12/24	at Titans	S	0	0	0	0.0	0.0	0	0	0	0	0	0	0	0	0	0	0	0	0	0	0	0	0	0	0	L	17-23
01/01	Colts	S	1	0	1	0.0	0.0	0	0	0	0	0	0	0	0	0	0	0	0	0	0	0	0	0	0	0	W	19-13
2011 TO	TALS	16-16	40	21	19	2.5	8.5	3	0	8	0	0	0	0	1	1	1	0	7	0	0	0	0	0	0	0	5-11	

## 2010 GAME-BY-GAME REGULAR-SEASON STATISTICS (JAGUARS)

						TA	ACKLE	S			IN	TERC	EPTI	ONS			0. F	UMB				ST			MISC	0		
DATE	OPPONENT	P/S	TK	S	Α	SK	YDS	TFL	YDS	QBH	NO	YDS	LG	TD	PD	FF	FR	TD	YDS	TK	S	Α	FF	FR	S	Α	W/L	SCORE
09/12	Broncos	S	3	3	0	1.0	6.0	1	0	1	0	0	0	0	0	0	0	0	0	0	0	0	0	0	0	0	W	24-17
09/19	at Chargers	S	3	2	1	0.0	0.0	0	0	0	0	0	0	0	0	0	0	0	0	0	0	0	0	0	0	0	L	13-38
09/26	Eagles	S	3	2	1	0.5	3.5	0	0	3	0	0	0	0	0	0	0	0	0	0	0	0	0	0	0	0	L	3-28
10/03	Colts	S	0	0	0	0.0	0.0	0	0	0	0	0	0	0	0	0	0	0	0	0	0	0	0	0	0	0	W	31-28
10/10	at Bills	S	3	3	0	0.0	0.0	1	0	0	0	0	0	0	0	0	0	0	0	0	0	0	0	0	0	0	W	36-26
10/18	Titans	S	5	4	1	0.0	0.0	0	0	1	0	0	0	0	0	0	0	0	0	0	0	0	0	0	0	0	L	3-30
10/24	at Chiefs	S	4	1	3	0.0	0.0	0	0	0	0	0	0	0	0	0	0	0	0	0	0	0	0	0	0	0	L	20-42
10/31	at Cowboys	S	2	2	0	1.0	8.0	2	0	1	0	0	0	0	0	0	0	0	0	0	0	0	0	0	0	0	W	35-17
11/14	Texans	S	1	1	0	0.0	0.0	0	0	0	0	0	0	0	0	0	0	0	0	0	0	0	0	0	0	0	W	31-24
11/21	Browns	S	2	2	0	1.0	7.0	1	0	1	0	0	0	0	1	0	0	0	0	0	0	0	0	0	0	0	W	24-20
11/28	at Giants	S	3	1	2	0.0	0.0	1	0	0	0	0	0	0	0	0	0	0	0	0	0	0	0	0	0	0	L	20-24
12/05	at Titans	S	1	1	0	0.0	0.0	0	0	1	0	0	0	0	0	0	0	0	0	0	0	0	0	0	0	0	W	17-6
12/12	Raiders	S	1	1	0	0.0	0.0	0	0	0	0	0	0	0	0	0	0	0	0	0	0	0	0	0	0	0	W	38-31
12/19	at Colts	S	2	2	0	0.0	0.0	0	0	1	0	0	0	0	0	0	0	0	0	0	0	0	0	0	0	0	L	24-34
12/26	Redskins	S	2	2	0	0.0	0.0	1	0	0	0	0	0	0	0	0	0	0	0	0	0	0	0	0	0	0	L	17-20+
01/02	at Texans	S	3	2	1	0.0	0.0	0	0	0	0	0	0	0	0	0	0	0	0	0	0	0	0	0	0	0	L	17-34
2010 TC	TALS	16-16	38	29	9	3.5	24.5	7	0	9	0	0	0	0	1	0	0	0	0	0	0	0	0	0	0	0	8-8	

<sup>+ -</sup> Overtime





HEIGHT: 6-2 WEIGHT: 245 COLLEGE: Houston BORN: August 15, 1999 BIRTHPLACE Arlington, Texas HOW ACQUIRED: FA '22 NFL EXPERIENCE: R



## DAVID ANENIH'S NFL REGULAR SEASON DEFENSIVE STATISTICS

							T	ACKLE	S				NTERO	EPTI	ONS			0. F	UMB				ST			MIS	sc
DATE	TEAM	GP	GS	TK	S	Α	TFL	YDS	SK	YDS	QBH	NO	YDS	LG	TD	PD	FF	FR	TD	YDS	TK	S	Α	FF	FR	S	Α
2022	Titans	0	0	0	0	0	0	0	0.0	0.0	0	0	0	0	0	0	0	0	0	0	0	0	0	0	0	0	0
								Went f	rom <b>T</b>	ennes	see to	Pitts	burgh.														
2022	Steelers	0	0	0	0	0	0	0		0.0	0	0	0	0	0	0	0	0	0	0	0	0	0	0	0	0	0
2022	TOTAL	0	0	0	0	0	0	0	0.0	0.0	0	0	0	0	0	0	0	0	0	0	0	0	0	0	0	0	(
NFL TO	TALS	0	0	0	0	0	0	0	0.0	0.0	0	0	0	0	0	0	0	0	0	0	0	0	0	0	0	0	0

																•		.,		.,								
						T.	ACKLI	ES			- 1	NTER	CEPT	IONS			0. F	UMB				ST			MI	SC		
DATE	OPPONENT	P/S	TK	S	Α	SK	YDS	TFL	YDS	QBH	NO	YDS	LG	TD	PD	FF	FR	TD	YDS	TK	S	Α	FF	FR	S	Α	W/L	SCORE
09/11	Giants											D	ID NO	T PL	ΑY												L	20-21
09/19	at Bills											PR/	ACTIC	E SQ	UAD												L	7-41
											Wer	nt fror				elers	<b>.</b>											
09/22	at Browns												INAC	CTIVE													L	17-29
2022 TO	TALS		0	0	0	0.0	0.0	0	0	0	0	0	0	0	0	0	0	0	0	0	0	0	0	0	0	0	0-3	





# CHRIS BOSWELL

HEIGHT: 6-2 WEIGHT: 185 COLLEGE: Rice BORN: March 16, 1991

BIRTHPLACE Fort Worth, TX HOW ACQUIRED: FA 15 NFL EXPERIENCE: 8th year



			CHRIS	BOSWELL'S I	NFL REGULAR	SEASON KI	CKING STATIS	STICS			
DATE	TEAM	GP	FGM	FGA	PCT.	LG	XP	XPA	PCT.	BLK	PTS
2015	Steelers	12	29	32	90.6	51	26	27	96.3	0	113
2016	Steelers	15	21	25	84.0	49	36	36	100.0	1	99
2017	Steelers	16	35	38	92.1	53	37	39	94.9	1	142
2018	Steelers	15	13	20	65.0	50	43	48	89.6	1	82
2019	Steelers	16	29	31	93.5	51	28	28	100.0	0	115
2020	Steelers	13	19	20	95.0	59	34	38	89.5	0	91
2021	Steelers	17	36	40	90.0	56	27	29	93.1	0	135
2022	Steelers	3	6	8	75.0	53	4	4	100.0	0	22
NFL TO	TALS	107	188	214	87.9	59	235	249	94.4	3	799

			CHR	IS BOSWELL'	S NFL POSTSE	ASON KICKI	NG STATISTI	CS			
DATE	TEAM	GP	FGM	FGA	PCT.	LG	ХР	XPA	PCT.	BLK	PTS
2015	Steelers	2	7	7	100.0	47	1	1	100.0	0	22
2016	Steelers	3	8	8	100.0	45	3	5	60.0	0	27
2017	Steelers	1	0	0	0.0	0	6	6	100.0	0	6
2020	Steelers	1	1	1	100.0	49	2	2	100.0	0	5
2021	Steelers	1	0	0	0.0	0	3	3	100.0	0	3
NFL TO	TALS	8	16	16	100.0	49	15	17	88.2	0	63

		C	HRIS BOSWE	LL'S NFL REG	ULAR SEASO	N FIELD-GOA	L ACCURACY	STATISTICS			
DATE	TEAM	1-19	PCT.	20-29	PCT.	30-39	PCT.	40-49	PCT.	50÷	PCT.
2015	Steelers	1-1	100.0	9-9	100.0	8-8	100.0	9-12	75.0	2-2	100.0
2016	Steelers	0-0	0.0	2-2	100.0	8-9	88.9	11-12	91.7	0-2	0.0
2017	Steelers	0-0	0.0	10-10	100.0	12-14	85.7	9-10	90.0	4-4	100.0
2018	Steelers	0-0	0.0	3-3	100.0	4-6	66.7	5-10	50.0	1-1	100.0
2019	Steelers	1-1	100.0	11-11	100.0	7-7	100.0	9-10	90.0	1-2	50.0
2020	Steelers	0-0	0.0	5-5	100.0	6-6	100.0	7-8	87.5	1-1	100.0
2021	Steelers	0-0	0.0	9-9	100.0	8-9	88.9	11-13	84.6	8-9	88.9
2022	Steelers	0-0	0.0	1-1	100.0	2-2	100.0	1-2	50.0	2-3	66.7
NFL TO	TALS	2-2	100.0	50-50	100.0	55-61	90.2	62-77	80.5	19-24	79.2

		(	CHRIS BOSW	ELL'S NFL PO	STSEASON F	IELD-GOAL AC	CURACY STA	TISTICS			
DATE	TEAM	1-19	PCT.	20-29	PCT.	30-39	PCT.	40-49	PCT.	50÷	PCT
2015	Steelers	0-0	0.0	1-1	100.0	4-4	100.0	2-2	100.0	0-0	0.0
2016	Steelers	0-0	0.0	2-2	100.0	3-3	100.0	3-3	100.0	0-0	0.0
2017	Steelers	0-0	0.0	0-0	0.0	0-0	0.0	0-0	0.0	0-0	0.0
2020	Steelers	0-0	0.0	0-0	0.0	0-0	0.0	1-1	100.0	0-0	0.0
2021	Steelers	0-0	0.0	0-0	0.0	0-0	0.0	0-0	0.0	0-0	0.0
NFL TO	TALS	0-0	0.0	3-3	100.0	7-7	100.0	6-6	100.0	0-0	0.0

### SINGLE-GAME HIGHS: KICKER

	SINGLE-GAME	HIGHS. KICKEK	
Field Goals Made	6 at Cincinnati Bengals, Dec 18, 2016	Points	18 at Cincinnati Bengals, Dec 18, 2016
	5 vs. Cincinnati Bengals, Oct 22, 2017		17 vs. Cincinnati Bengals, Oct 22, 2017
Field Goal Attempts	6 at Cincinnati Bengals, Dec 18, 2016	Special Teams Tackles	1 vs. Baltimore Ravens, Oct 06, 2019
	5 vs. Tennessee Titans, Dec 19, 2021 2 more at 5.		1 vs. Cleveland Browns, Oct 28, 20185 more at 1.
Longest Field Goals Made	59 at Dallas Cowboys, Nov 08, 2020	Kickoff Average	68.0 vs. Kansas City Chiefs, Oct 02, 2016
	56 vs. Las Vegas Raiders, Sep 19, 2021	-	67.4 vs. Minnesota Vikings, Sep 17, 2017
Longest Field Goals Attempt	56 vs. Tennessee Titans, Dec 19, 2021		1 more at 67.4.
	55 at Cincinnati Bengals, Sep 11, 2022	Extra Point Attempt Percentage	100.0 vs. Cleveland Browns, Oct 18, 2020
	1 more at 55.		100.0 vs. Philadelphia Eagles, Oct 11, 2020
PATs Made	7 vs. Carolina Panthers, Nov 08, 2018		3 more at 100.0.
	5 vs. Cleveland Browns, Oct 18, 2020	Field Goal Percentage	100.0 vs. Cleveland Browns, Jan 03, 2022
	4 more at 5.		100.0 vs. Indianapolis Colts, Nov 03, 2019
PAT Attempts	7 vs. Carolina Panthers, Nov 08, 2018		7 more at 100.0.
	6 vs. Atlanta Falcons, Oct 07, 2018		

#### SINGLE-GAME HIGHS - POSTSFASON: KICKER

Kickoff Average

Field Goals Made 6 at Kansas City Chiefs, Jan 15, 2017 4 at Cincinnati Bengals, Jan 09, 2016

3 at Denver Broncos, Jan 17, 2016 1 vs. Cleveland Browns, Jan 10, 2021 1 at New England Patriots, Jan 22, 2017

...1 more at 1.

Field Goal Attempts 6 at Kansas City Chiefs, Jan 15, 2017 4 at Cincinnati Bengals, Jan 09, 2016

3 at Denver Broncos, Jan 17, 2016 1 vs. Cleveland Browns, Jan 10, 2021 1 at New England Patriots, Jan 22, 2017

...1 more at 1.

Longest Field Goals Made 49 vs. Cleveland Browns, Jan 10, 2021

47 at Denver Broncos, Jan 17, 2016 45 at Kansas City Chiefs, Jan 15, 2017 39 at Cincinnati Bengals, Jan 09, 2016 34 vs. Miami Dolphins, Jan 08, 2017

PATs Made 6 vs. Jacksonville Jaguars, Jan 14, 2018 3 at Kansas City Chiefs, Jan 16, 2022

3 vs. Miami Dolphins, Jan 08, 2017 2 vs. Cleveland Browns, Jan 10, 2021 1 at Denver Broncos, Jan 17, 2016

PAT Attempts 6 vs. Jacksonville Jaguars, Jan 14, 2018 4 vs. Miami Dolphins, Jan 08, 2017

> 3 at Kansas City Chiefs, Jan 16, 2022 2 vs. Cleveland Browns, Jan 10, 2021 1 at New England Patriots, Jan 22, 2017 ...1 more at 1.

Points 18 at Kansas City Chiefs, Jan 15, 2017

> 12 at Cincinnati Bengals, Jan 09, 2016 10 at Denver Broncos, Jan 17, 2016 6 vs. Jacksonville Jaguars, Jan 14, 2018 6 vs. Miami Dolphins, Jan 08, 2017

66.3 at Cincinnati Bengals, Jan 09, 2016 62.0 at Kansas City Chiefs, Jan 15, 2017 60.2 vs. Miami Dolphins, Jan 08, 2017 57.2 at Denver Broncos, Jan 17, 2016

54.2 vs. Cleveland Browns, Jan 10, 2021 Extra Point Attempt Percentage 100.0 vs. Jacksonville Jaguars, Jan 14, 2018 Field Goal Percentage 100.0 at Kansas City Chiefs, Jan 15, 2017

100.0 at Cincinnati Bengals, Jan 09, 2016

#### 2022 GAME-BY-GAME REGULAR-SEASON STATISTICS (STEELERS)

				FIELD GOA	LS			EXT	RA POINTS				
DATE	OPPONENT		FGM	FGA	PCT	LG	XP	XPA	PCT	BLK	PTS	W/L	SCORE
09/11	at Bengals	P	3	4	75.0	53	2	2	100.0	0	11	W	23-20+
09/18	Patriots	P	2	2	100.0	52	0	0	0.0	0	6	L	14-17
09/22	at Browns	Р	1	2	50.0	34	2	2	100.0	0	5	L	17-29
2022 TO	2022 TOTALS		6	8	75.0	53	4	4	100.0	0	22	1-2	
+ - Overtin	ne												

## 2021 GAME-BY-GAME REGULAR-SEASON STATISTICS (STEELERS)

				FIELD GOA	LS			EXT	RA POINTS				
DATE	OPPONENT		FGM	FGA	PCT	LG	XP	XPA	PCT	BLK	PTS	W/L/T	SCORE
09/12	at Bills	Р	3	3	100.0	45	2	2	100.0	0	11	W	23-16
09/19	Raiders	P	1	1	100.0	56	2	2	100.0	0	5	L	17-26
09/26	Bengals	P	1	2	50.0	26	1	1	100.0	0	4	L	10-24
10/03	at Packers	P	1	1	100.0	52	2	2	100.0	0	5	L	17-27
10/10	Broncos	P	2	2	100.0	48	3	3	100.0	0	9	W	27-19
10/17	Seahawks	P	3	3	100.0	52	2	2	100.0	0	11	W	23-20+
10/31	at Browns	Р	1	1	100.0	31	0	0	0.0	0	3	W	15-10
11/08	Bears	Р	3	3	100.0	54	2	3	66.7	0	11	W	29-27
11/14	Lions	Р	3	3	100.0	51	1	1	100.0	0	10	T	16-16
11/21	at Chargers	Р	3	3	100.0	45	4	4	100.0	0	13	L	37-41
11/28	at Bengals	Р	1	1	100.0	40	1	1	100.0	0	4	L	10-41
12/05	Ravens	P	2	2	100.0	53	0	1	0.0	0	6	W	20-19
12/09	at Vikings	P	0	1	0.0	0	2	2	100.0	0	2	L	28-36
12/19	Titans	P	4	5	80.0	48	1	1	100.0	0	13	W	19-13
12/26	at Chiefs	P	1	2	50.0	34	1	1	100.0	0	4	L	10-36
01/03	Browns	P	4	4	100.0	50	2	2	100.0	0	14	W	26-14
01/09	at Ravens	P	3	3	100.0	40	1	1	100.0	0	10	W	16-13+
2021 TO	TALS	17	36	40	90.0	56	27	29	93.1	0	135	9-7-1	

<sup>+ -</sup> Overtime

				FIELD GOA	LS			EXT	RA POINTS				
DATE	OPPONENT		FGM	FGA	PCT	LG	XP	XPA	PCT	BLK	PTS	W/L	SCORE
09/14	at Giants	Р	2	2	100.0	41	2	3	66.7	0	8	W	26-16
09/20	Broncos	P	1	1	100.0	21	3	3	100.0	0	6	W	26-21
09/27	Texans	P	2	2	100.0	33	2	2	100.0	0	8	W	28-21
10/11	Eagles	P	1	1	100.0	41	5	5	100.0	0	8	W	38-29
10/18	Browns	P	1	1	100.0	35	5	5	100.0	0	8	W	38-7
10/25	at Titans	P	2	2	100.0	38	3	3	100.0	0	9	W	27-24
11/01	at Ravens	P	0	0	0.0	0	4	4	100.0	0	4	W	28-24
11/08	at Cowboys	P	2	2	100.0	59	0	2	0.0	1	6	W	24-19
11/15	Bengals	P	3	3	100.0	45	3	3	100.0	0	12	W	36-10
11/22	at Jaguars	P	2	3	66.7	47	3	3	100.0	0	9	W	27-3
12/02	Ravens	P	2	2	100.0	27	1	2	50.0	0	7	W	19-14
12/07	Football Team					ONI	NACTIVE LIST					L	17-23
12/13	at Bills	P	0	0	0.0	0	1	1	100.0	0	1	L	15-26
12/21	at Bengals	P	1	1	100.0	25	2	2	100.0	0	5	L	17-27
12/27	Colts					ONI	NACTIVE LIST					W	28-24
01/03	at Browns					ONI	NACTIVE LIST					L	22-24
2020 TO	TALS	13	19	20	95.0	59	34	38	89.5	1	91	12-4	

## 2019 GAME-BY-GAME REGULAR-SEASON STATISTICS (STEELERS)

				FIELD GOA	LS			EXT	RA POINTS				
DATE	OPPONENT		FGM	FGA	PCT	LG	XP	XPA	PCT	BLK	PTS	W/L	SCORE
09/08	at Patriots	P	1	1	100.0	19	0	0	0.0	0	3	L	3-33
09/15	Seahawks	P	2	2	100.0	41	2	2	100.0	0	8	L	26-28
09/22	at 49ers	P	2	2	100.0	46	2	2	100.0	0	8	L	20-24
09/30	Bengals	P	2	2	100.0	49	3	3	100.0	0	9	W	27-3
10/06	Ravens	P	3	3	100.0	41	2	2	100.0	0	11	L	23-26+
10/13	at Chargers	P	1	1	100.0	20	3	3	100.0	0	6	W	24-17
10/28	Dolphins	P	2	3	66.7	42	3	3	100.0	0	9	W	27-14
11/03	Colts	P	4	4	100.0	51	2	2	100.0	0	14	W	26-24
11/10	Rams	P	1	1	100.0	33	2	2	100.0	0	5	W	17-12
11/14	at Browns	P	0	1	0.0	0	1	1	100.0	0	1	L	7-21
11/24	at Bengals	P	3	3	100.0	47	1	1	100.0	0	10	W	16-10
12/01	Browns	P	2	2	100.0	39	2	2	100.0	0	8	W	20-13
12/08	at Cardinals	P	3	3	100.0	37	2	2	100.0	0	11	W	23-17
12/15	Bills	P	1	1	100.0	49	1	1	100.0	0	4	L	10-17
12/22	at Jets	P	1	1	100.0	49	1	1	100.0	0	4	L	10-16
12/29	at Ravens	P	1	1	100.0	26	1	1	100.0	0	4	L	10-28
2019 TO	TALS	16	29	31	93.5	51	28	28	100.0	0	115	8-8	

<sup>+ -</sup> Overtime

## 2018 GAME-BY-GAME REGULAR-SEASON STATISTICS (STEELERS)

				FIELD GOA	LS			EXT	RA POINTS				
DATE	OPPONENT		FGM	FGA	PCT	LG	XP	XPA	PCT	BLK	PTS	W/L/T	SCORE
09/09	at Browns	P	0	1	0.0	0	3	3	100.0	0	3	T	21-21
09/16	Chiefs	P	0	1	0.0	0	3	4	75.0	0	3	L	37-42
09/24	at Buccaneers	P	1	2	50.0	38	3	4	75.0	0	6	W	30-27
09/30	Ravens	Р	2	2	100.0	39	0	0	0.0	0	6	L	14-26
10/07	Falcons	Р	0	0	0.0	0	5	6	83.3	0	5	w	41-17
10/14	at Bengals	Р	2	2	100.0	24	2	2	100.0	0	8	w	28-21
10/28	Browns	Р	1	1	100.0	42	4	4	100.0	0	7	w	33-18
11/04	at Ravens	Р	1	1	100.0	29	2	3	66.7	0	5	w	23-16
11/08	Panthers	Р	1	1	100.0	50	7	7	100.0	0	10	w	52-21
11/18	at Jaguars	Р	0	0	0.0	0	2	2	100.0	0	2	w	20-16
11/25	at Broncos	P	1	2	50.0	41	2	2	100.0	0	5	L	17-24
12/02	Chargers	P	1	1	100.0	48	3	4	75.0	0	6	L	30-33
12/09	at Raiders	P	0	2	0.0	0	3	3	100.0	0	3	L	21-24
12/16	Patriots	P	1	2	50.0	48	2	2	100.0	0	5	w	17-10
12/23	at Saints	P	2	2	100.0	49	2	2	100.0	0	8	L	28-31
12/30	Bengals					DID	NOT PLAY					w	16-13
2018 TC	TALS	15	13	20	65.0	50	43	48	89.6	0	82	9-6-1	

## 2017 GAME-BY-GAME REGULAR-SEASON STATISTICS (STEELERS)

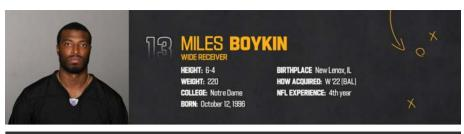
				FIELD GOA	LS			EXT	RA POINTS				
DATE	OPPONENT		FGM	FGA	PCT	LG	ХP	XPA	PCT	BLK	PTS	W/L	SCORE
09/10	at Browns	P	0	0	0.0	0	3	3	100.0	0	3	W	21-18
09/17	Vikings	P	4	4	100.0	46	2	2	100.0	0	14	W	26-9
09/24	at Bears	P	1	2	50.0	32	2	2	100.0	0	5	L	17-23+
10/01	at Ravens	Р	2	3	66.7	49	2	2	100.0	0	8	W	26-9
10/08	Jaguars	P	3	3	100.0	34	0	0	0.0	0	9	L	9-30
10/15	at Chiefs	P	1	1	100.0	24	2	2	100.0	0	5	W	19-13
10/22	Bengals	P	5	5	100.0	49	2	2	100.0	0	17	W	29-14
10/29	at Lions	P	2	2	100.0	38	2	2	100.0	0	8	W	20-15
11/12	at Colts	P	2	3	66.7	41	0	1	0.0	1	6	W	20-17
11/16	Titans	P	4	4	100.0	50	4	4	100.0	0	16	W	40-17
11/26	Packers	P	1	1	100.0	53	2	3	66.7	0	5	W	31-28
12/04	at Bengals	P	3	3	100.0	38	2	2	100.0	0	11	W	23-20
12/10	Ravens	P	4	4	100.0	52	3	3	100.0	0	15	W	39-38
12/17	Patriots	P	1	1	100.0	51	3	3	100.0	0	6	L	24-27
12/25	at Texans	Р	2	2	100.0	36	4	4	100.0	0	10	W	34-6
12/31	Browns	Р	0	0	0.0	0	4	4	100.0	0	4	W	28-24
2017 TO	PIATO	16	35	38	92 1	53	37	30	94.9	1	142	13-3	

<sup>+ -</sup> Overtime

				FIELD GOA	LS			EXT	RA POINTS				
DATE	OPPONENT		FGM	FGA	PCT	LG	XP	XPA	PCT	BLK	PTS	W/L	SCORE
09/12	at Redskins	Р	1	1	100.0	46	5	5	100.0	0	8	W	38-16
09/18	Bengals	Р	1	1	100.0	49	3	3	100.0	0	6	W	24-16
09/25	at Eagles	Р	1	2	50.0	40	0	0	0.0	0	3	L	3-34
10/02	Chiefs	Р	0	0	0.0	0	5	5	100.0	0	5	W	43-14
10/09	Jets	Р	1	1	100.0	47	4	4	100.0	0	7	W	31-13
10/16	at Dolphins	Р	0	0	0.0	0	1	1	100.0	0	1	L	15-30
10/23	Patriots	Р	3	5	60.0	46	1	1	100.0	0	10	L	16-27
11/06	at Ravens	Р	0	0	0.0	0	2	2	100.0	0	2	L	14-21
11/13	Cowboys	Р	2	3	66.7	39	0	0	0.0	0	6	L	30-35
11/20	at Browns	Р	3	3	100.0	33	1	1	100.0	0	10	W	24-9
11/24	at Colts	Р	0	0	0.0	0	4	4	100.0	0	4	W	28-7
12/04	Giants						INACTIVE					W	24-14
12/11	at Bills	Р	2	2	100.0	39	3	3	100.0	0	9	W	27-20
12/18	at Bengals	Р	6	6	100.0	49	0	0	0.0	0	18	W	24-20
12/25	Ravens	Р	1	1	100.0	36	4	4	100.0	0	7	W	31-27
01/01	Browns	Р	0	0	0.0	0	3	3	100.0	0	3	W	27-24+
2016 TO	TALS	15	21	25	84.0	49	36	36	100.0	0	99	11-5	

				FIELD GOA	LS			EXT	RA POINTS				
DATE	OPPONENT		FGM	FGA	PCT	LG	XP	XPA	PCT	BLK	PTS	W/L	SCORE
09/10	at Patriots					NOT	ON ROSTER					L	21-28
09/20	49ers					NOT	ON ROSTER					W	43-18
09/27	at Rams					NOT	ON ROSTER					W	12-6
10/01	Ravens					NOT	ON ROSTER					L	20-23+
10/12	at Chargers	P	1	1	100.0	47	3	3	100.0	0	6	W	24-20
10/18	Cardinals	P	4	4	100.0	51	1	1	100.0	0	13	W	25-13
10/25	at Chiefs	P	2	2	100.0	36	1	1	100.0	0	7	L	13-23
11/01	Bengals	Р	1	1	100.0	32	1	1	100.0	0	4	L	10-16
11/08	Raiders	Р	3	4	75.0	38	3	3	100.0	0	12	W	38-35
11/15	Browns	Р	3	3	100.0	34	1	2	50.0	0	10	W	30-9
11/29	at Seahawks	Р	3	3	100.0	44	1	1	100.0	0	10	L	30-39
12/06	Colts	Р	3	4	75.0	51	4	4	100.0	0	13	W	45-10
12/13	at Bengals	Р	4	4	100.0	47	3	3	100.0	0	15	W	33-20
12/20	Broncos	P	2	2	100.0	41	4	4	100.0	0	10	W	34-27
12/27	at Ravens	P	1	1	100.0	34	2	2	100.0	0	5	L	17-20
01/03	at Browns	Р	2	2 3 66.7 39 2 2 100.0 0 8								W	28-12
2015 TC	TALS	12	29	32	90.6	51	26	27	96.3	0	113	10-6	

<sup>+ -</sup> Uvertime



#### **COMMUNITY SERVICE**

- ♦ Participated in Crucial Catch PSA to encourage fans to get early detection cancer screenings (2020)
- Joined teammates to converse and play games (virtually) during the Ravens' A Purple Evening, the team's annual event dedicated to female fans (2020)
- ♦ Hosted virtual meet & greets with fans to raise money for the United Way's COVID-19 Relief Fund (2020)
- \* Attended the Ravens' annual Holiday Helpers event at Target to shop for gifts with Baltimore youth in need (2019)
- Supported teammates Willie Snead IV and former teammate Seth Roberts at their Turkey Giveaway at Zion Baptist Church for Baltimore City residents during Thanksgiving (2019)
- Supported children of service members at Fort Meade by participating in the Ravens' Salute to Service Military Kids Clinic (2019)
- Alongside teammates, participated in the St. John Baptist 5K Run, Walk and Roll/Walk for Bobbi Engram Foundation, hosted by tight ends coach Bobby Engram (2019)
- Signed autographs and played games at the Ravens' A Purple Evening, the team's annual event dedicated to female fans (2019)
- Participated as a celebrity bowler in Anthony Levine Sr.'s Celebrity Bowling Night to benefit his 4every1 Foundation (2019)
- Participated in the organization-wide day of service, Caw to Action a celebration of the NFL's Huddle for 100 initiative (2019)
   Participated in Anthony Levine Sr.'s 10th Annual Home Run Derby & Softball Game with Ravens teammates (2019)
- Participated in the Ravens' Signature Project with M&T Bank to renovate the facility and visit with children at the Webster Kendrick Boys & Girls Club
  in Baltimore (2019)

			MILES	BOYKIN'S N	NFL REGULA	IR SEASON I	RUSHING/	RECEIVIN	G STATISTIC	:S				
	REGEIVING RUSHING DATE TEAM GP GS NO. YDS. AVG. LG TD NO. YDS. AVG. LG TD													
DATE	TEAM	GP	GS	TD	NO.	YDS.	AVG.	LG	TD					
2019	Ravens	16	11	13	198	15.2	50	3	0	0	0.0	0	0	
2020	Ravens	16	13	19	266	14.0	43t	4	0	0	0.0	0	0	
2021	Ravens	8	0	1	6	6.0	6	0	0	0	0.0	0	0	
2022	Steelers	3	0	0	0	0.0	0	0	0	0	0.0	0	0	
NFL TO	TALS	43	24	33	470	14.2	50	7	0	0	0.0	0	0	

			MILE	S BOYKIN'	S NFL POST	SEASON RUS	SHING/RE	CEIVING	STATISTICS					
	RECEIVING RUSHING													
DATE	TEAM	GP	GS	NO.	YDS.	AVG.	LG	TD	NO.	YDS.	AVG.	LG	TD	
2019	Ravens	1	0	3	26	8.7	13	0	0	0	0.0	0	0	
2020	Ravens	2	2	3	20	6.7	11	0	0	0	0.0	0	0	
NFL TO	TALS	3	2	6	46	7.7	13	0	0	0	0.0	0	0	

			MILES I	BOYKIN'S NF	L REGULA	R SEASON	RETURN STA	ATISTICS							
			KICKOFF	RETURNS					PUNT RETUR	RNS					
DATE	TEAM	RET.	YDS.	AVG.	NO.	FC	YDS.	AVG.	LG	TD					
2019															
2020	Ravens	0	0	0.0	0	0	0	0	0	0.0	0	0			
2021	Ravens	0	0	0.0	0	0	0	0	0	0.0	0	0			
2022	Steelers	0	0	0.0	0	0	0	0	0	0.0	0	0			
NFL TO	TALS	0	0	0.0	0	0	0	0	0	0.0	0	0			

			MILE	S BOYKIN'S	NFL POSTS	SEASON R	ETURN STATI	STICS							
	KICKOFF RETURNS  PUNT RETURNS  ATE TEAM RET. YDS. AVG. LG TD NO. FC YDS. AVG. LG TI														
DATE	MONOT RETORNS														
2019	Ravens	0	0	0.0	0	0	0	0	0	0.0	0	0			
2020	Ravens	0	0	0.0	0	0	0	0	0	0.0	0	0			
NFL TO	TALS	0	0	0.0	0	0	0	0	0	0.0	0	0			

68

#### SINGLE-GAME HIGHS: RECEIVING

Receptions 4 at Houston Texans, Sep 20, 2020

3 vs. Cleveland Browns, Sep 13, 2020

...1 more at 3.

Receiving Yards 55 at Seattle Seahawks, Oct 20, 2019 54 at Los Angeles Rams, Nov 25, 2019

Receiving Average 12.3 vs. Cleveland Browns, Sep 13, 2020

Longest Receptions 50 at Seattle Seahawks, Oct 20, 2019

43t at Cincinnati Bengals, Jan 03, 2021 1 at Cincinnati Bengals, Jan 03, 2021

1 vs. Jacksonville Jaguars, Dec 20, 2020

...5 more at 1.

All-Purpose Yards

Most TDs

55 at Seattle Seahawks, Oct 20, 2019 54 at Los Angeles Rams, Nov 25, 2019

Special Teams Tackles 2 vs. New England Patriots, Sep 18, 2022 2 at Clincinnati Bengals, Sep 11, 2022

1 at Cincinnati Bengals, Jan 03, 2021

1 vs. Jacksonville Jaguars, Dec 20, 2020 5 more at 1

...5 more at 1

Miscellaneous Tackles 1 at Washington Football Team, Oct 04, 2020

#### SINGLE-GAME HIGHS - POSTSEASON: RECEIVING

Receptions 3 at B

Receiving TDs

3 at Buffalo Bills, Jan 16, 2021 3 vs. Tennessee Titans, Jan 11, 2020 26 vs. Tennessee Titans, Jan 11, 2020

Receiving Yards 26 vs. Tennessee Titans, Jan 11, 2020 20 at Buffalo Bills, Jan 16, 2021 Receiving Average 8.7 vs. Tennessee Titans, Jan 11, 2020 6.7 at Buffalo Bills, Jan 16, 2021 Longest Receptions

13 vs. Tennessee Titans, Jan 11, 2020 11 at Buffalo Bills, Jan 16, 2021 9 vs. Tennessee Titans, Jan 11, 2020 5 at Buffalo Bills, Jan 16, 2021 4 at Buffalo Bills. Jan 16, 2021

...1 more at 4.

All-Purpose Yards 26 vs. Tennessee Titans, Jan 11, 2020 20 at Buffalo Bills, Jan 16, 2021

Miscellaneous Tackles 1 at Tennessee Titans, Jan 10, 2021 1 vs. Tennessee Titans, Jan 11, 2020

#### 2022 GAME-BY-GAME REGULAR-SEASON STATISTICS (STEELERS)

				REC	EIVING				RUS	SHING				
DATE	OPPONENT	P/S	NO.	YDS.	AVG.	LG	TD	NO.	YDS.	AVG.	LG	TD	W/L	SCORE
09/11	at Bengals	Р	0	0	0.0	0	0	0	0	0.0	0	0	W	23-20+
09/18	Patriots	P	0	0	0.0	0	0	0	0	0.0	0	0	L	14-17
09/22	at Browns	Р	0	0	0.0	0	0	0	0	0.0	0	0	L	17-29
2022 TO	022 TOTALS		0	0	0.0	0	0	0	0	0.0	0	0	1-2	

<sup>+ -</sup> Overtime

#### 2021 GAME-BY-GAME REGULAR-SEASON STATISTICS (RAVENS)

				REC	EIVING				RUS	HING				
DATE	OPPONENT	P/S	NO.	YDS.	AVG.	LG	TD	NO.	YDS.	AVG.	LG	TD	W/L	SCORE
09/13	at Raiders					II.	JURED RES	ERVE					L	27-33+
09/19	Chiefs					II.	JURED RES	ERVE					W	36-35
09/26	at Lions					II.	JURED RES	ERVE					W	19-17
10/03	at Broncos				INJUR	ED RESER	VE - DESIGN	NATED FOR	RETURN				W	23-7
10/11	Colts	P	0	0	0.0	0	0	0	0	0.0	0	0	W	31-25+
10/17	Chargers	P	1	6	6.0	6	0	0	0	0.0	0	0	W	34-6
10/24	Bengals	P	0	0	0.0	0.0	0	0	L	17-41				
11/07	Vikings	P	0	0	0.0	0	0	0	0	0.0	0	0	W	34-31+
11/11	at Dolphins	P	0	0	0.0	0	0	0	0	0.0	0	0	L	10-22
11/21	at Bears					0	N INACTIVE	LIST					W	16-13
11/28	Browns					0	N INACTIVE	LIST					W	16-10
12/05	at Steelers					0	N INACTIVE	LIST					L	19-20
12/12	at Browns					0	N INACTIVE	LIST					L	22-24
12/19	Packers	P	0	0	0.0	0	0	0	0	0.0	0	0	L	30-31
12/26	at Bengals	Р	0	0	0.0	0	0	0	0	0.0	0	0	L	21-41
01/02	Rams				N INACTIVE	LIST					L	19-20		
01/09	Steelers	P	0	0	0.0	0	0	0	0	0.0	0	0	L	13-16+
2021 TO	TALS	8-0	1	6	6.0	6	0	0	0	0.0	0	0	8-9	

<sup>+ -</sup> Overtime

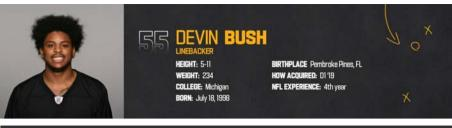
## 2020 GAME-BY-GAME REGULAR-SEASON STATISTICS (RAVENS)

				DEC	EN IINO				DU	allino.				
					EIVING					SHING				
DATE	OPPONENT	P/S	NO.	YDS.	AVG.	LG	TD	NO.	YDS.	AVG.	LG	TD	W/L	SCORE
09/13	Browns	S	3	37	12.3	25	0	0	0	0.0	0	0	W	38-6
09/20	at Texans	S	4	38	9.5	14	0	0	0	0.0	0	0	W	33-16
09/28	Chiefs	Р	1	8	8.0	8	0	0	0	0.0	0	0	L	20-34
10/04	at Football Team	S	2	28	14.0	15	0	0	0	0.0	0	0	W	31-17
10/11	Bengals	P	0	0	0.0	0	0	0	0	0.0	0	0	W	27-3
10/18	at Eagles	s	1	11	11.0	11	0	0	0	0.0	0	0	W	30-28
11/01	Steelers	s	2	20	10.0	14	1	0	0	0.0	0	0	L	24-28
11/08	at Colts	S	1	11	11.0	11	0	0	0	0.0	0	0	W	24-10
11/15	at Patriots	s	0	0	0.0	0	0	0	0	0.0	0	0	L	17-23
11/22	Titans	P	0	0	0.0	0	0	0	0	0.0	0	0	L	24-30+
12/02	at Steelers	S	0	0	0.0	0	0	0	0	0.0	0	0	L	14-19
12/08	Cowboys	s	1	38	38.0	38t	1	0	0	0.0	0	0	W	34-17
12/14	at Browns	s	1	15	15.0	15	0	0	0	0.0	0	0	W	47-42
12/20	Jaguars	s	1	4	4.0	4t	1	0	0	0.0	0	0	W	40-14
12/27	Giants	s	1	13	13.0	13	0	0	0	0.0	0	0	W	27-13
01/03	at Bengals	s	1	43	43.0	43t	1	0	0	0.0	0	0	W	38-3
2020 TO + - Overtin		16-13	19	266	14.0	43T	4	0	0	0.0	0	0	11-5	

## 2019 GAME-BY-GAME REGULAR-SEASON STATISTICS (RAVENS)

				REC	EIVING				RUS	HING				
DATE	OPPONENT	P/S	NO.	YDS.	AVG.	LG	TD	NO.	YDS.	AVG.	LG	TD	W/L	SCORE
09/08	at Dolphins	S	1	5	5.0	5t	1	0	0	0.0	0	0	W	59-10
09/15	Cardinals	S	1	11	11.0	11	0	0	0	0.0	0	0	W	23-17
09/22	at Chiefs	S	0	0	0.0	0	0	0	0	0.0	0	0	L	28-33
09/29	Browns	S	3	32	10.7	18	1	0	0	0.0	0	0	L	25-40
10/06	at Steelers	S	0	0	0.0	0	0	0	0	0.0	0	0	W	26-23+
10/13	Bengals	S	2	28	14.0	18	0	0	0	0.0	0	0	W	23-17
10/20	at Seahawks	P	2	55	27.5	50	0	0	0	0.0	0	0	W	30-16
11/03	Patriots	S	0	0	0.0	0	0	0	0	0.0	0	0	W	37-20
11/10	at Bengals	Р	0	0	0.0	0	0	0	0	0.0	0	0	W	49-13
11/17	Texans	S	0	0	0.0	0	0	0	0	0.0	0	0	W	41-7
11/25	at Rams	S	2	54	27.0	39	0	0	0	0.0	0	0	W	45-6
12/01	49ers	P	0	0	0.0	0	0	0	0	0.0	0	0	W	20-17
12/08	at Bills	S	0	0	0.0	0	0	0	0	0.0	0	0	W	24-17
12/12	Jets	P	1	5	5.0	5t	1	0	0	0.0	0	0	W	42-21
12/22	at Browns	P	1	8	8.0	8	0	0	0	0.0	0	0	W	31-15
12/29	Steelers	S	0	0	0.0	0	0	0	0	0.0	0	0	W	28-10
2019 TO	TALS	16-11	13	198	15.2	50	3	0	0	0.0	0	0	14-2	

<sup>+ -</sup> Overtime



## COMMUNITY

- ♦ Serves on the Steelers Social Justice Committee
- Was honored as the Steelers recipient of the 2021 Ed Block Courage Award

1 at Buffalo Bills, Sep 12, 2021 1 at Cincinnati Bengals, Nov 24, 2019

				DE	/IN B	USH	'S NF	L RE(	GULA	R SEA	SON [	)EFE	NSIVE	STA	TIST	ICS											
							TAC	KLES				l l	NTERC	EPT	IONS			0. F	UMB				ST			MIS	C
DATE	TEAM	GP	GS	TK	S	Α	TFL	YDS	SK	YDS	QBH	NO	YDS	LG	TD	PD	FF	FR	TD	YDS	TK	S	Α	FF	FR	S	Α
2019	Steelers	16	15	109	72	37	9	17	1.0	9.0	2	2	6	6	0	4	1	4	1	20	0	0	0	0	0	0	0
2020	Steelers	5	5	26	16	10	0	0	1.0	6.5	2	0	0	0	0	3	0	0	0	0	0	0	0	0	0	0	0
2021	Steelers	14	14	70	41	29	2	18	2.0	18.0	4	0	0	0	0	4	1	1	0	0	0	0	0	0	0	0	0
2022	Steelers	3	3	20	10	10	0	0	0.0	0.0	0	0	0	0	0	0	0	0	0	0	0	0	0	0	0	0	0
NFL TO	TALS	37	225	139	86	11	35	4.0	33.5	8	2	6	6	0	11	2	5	1	20	0	0	0	0	0	0	0	

					DE۱	/IN	BUSI	ł'S NI	FL PO	STSEA	SON	DEFE	NSIVE	STA	TIST	CS											
	TACKLES INTERCEPTIONS O. FUMB																		ST			MI	SC				
DATE	TEAM	GP	GS	TK	S	Α	TFL	YDS	SK	YDS	QBH	NO	YDS	LG	TD	PD	FF	FR	TD	YDS	TK	S	Α	FF	FR	S	Α
2020	Steelers	0	0	0	0	0	0	0	0.0	0.0	0	0	0	0	0	0	0	0	0	0	0	0	0	0	0	0	0
2021	Steelers	1	1	1	1	0	0	0	0.0	0.0	0	1	10	10	0	1	0	0	0	0	0	0	0	0	0	0	0
NFL TO	21				1	0	0	0	0.0	0.0	0	1	10	10	0	1	0	0	0	0	0	0	0	0	0	0	0

#### SINGLE-GAME HIGHS: DEFENSIVE

Total Tackles	12 at Baltimore Ravens, Dec 29, 2019	Fumble Recoveries	2 at San Francisco 49ers, Sep 22, 2019
	11 at Cleveland Browns, Sep 22, 2022		1 vs. Seattle Seahawks, Oct 17, 2021
	1 more at 11.		2 more at 1.
Solo Tackles	11 at Baltimore Ravens, Dec 29, 2019	Tackles For Loss	3 vs. Cincinnati Bengals, Sep 30, 2019
	7 at San Francisco 49ers, Sep 22, 2019		2 vs. Buffalo Bills, Dec 15, 2019
	1 more at 7.	Interceptions	1 at Los Angeles Chargers, Oct 13, 2019
Sacks	1.0 vs. Denver Broncos, Oct 10, 2021		1 vs. Baltimore Ravens, Oct 06, 2019
	1.0 at Green Bay Packers, Oct 03, 2021	Interception Return Yards	6 at Los Angeles Chargers, Oct 13, 2019
	1 more at 1.0.	Longest Opponent's Fumble Re	turn 11 vs. Seattle Seahawks, Sep 15, 2019
Passes Defensed	2 at Minnesota Vikings, Dec 09, 2021		9 at Los Angeles Chargers, Oct 13, 2019
	2 vs. Denver Broncos, Sep 20, 2020		

## SINGLE-GAME HIGHS - POSTSEASON: DEFENSIVE

Total Tackles	1 at Kansas City Chiefs, Jan 16, 2022	Interceptions	1 at Kansas City Chiefs, Jan 16, 2022
Solo Tackles	1 at Kansas City Chiefs, Jan 16, 2022	Interception Return Yards	10 at Kansas City Chiefs, Jan 16, 2022
Passes Defensed	1 at Kansas City Chiefs, Jan 16, 2022		

## 2022 GAME-BY-GAME REGULAR-SEASON STATISTICS (STEELERS)

						T.	CKLE	S			- 11	ITERC	EPTI	ONS			0. F	UMB				ST			MIS	١,		
DATE	OPPONENT	P/S	TK	S	Α	SK	YDS	TFL	YDS	QBH	NO	YDS	LG	TD	PD	FF	FR	TD	YDS	TK	S	Α	FF	FR	S	Α	W/L	SCORE
09/11	at Bengals	S	5	2	3	0.0	0.0	0	0	0	0	0	0	0	0	0	0	0	0	0	0	0	0	0	0	0	W	23-20+
09/18	Patriots	S	4	2	2	0.0	0.0	0	0	0	0	0	0	0	0	0	0	0	0	0	0	0	0	0	0	0	L	14-17
09/22	at Browns	S	11	6	5	0.0	0.0	0	0	0	0	0	0	0	0	0	0	0	0	0	0	0	0	0	0	0	L	17-29
2022 TO	TALS	3-3	20	10	10	0.0	0.0	0	0	0	0	0	0	0	0	0	0	0	0	0	0	0	0	0	0	0	1-2	

<sup>+ -</sup> Overtime

Forced Fumbles

## 2021 GAME-BY-GAME REGULAR-SEASON STATISTICS (STEELERS)

						TA	CKLES				IN'	TERC	PTI	ONS			0. Fl	JMB				ST			MIS	C		
DATE	OPPONENT	P/S	TK	S	Α	SK	YDS	TFL	YDS	QBH	NO	YDS	LG	TD	PD	FF	FR	TD	YDS	TK	S	Α	FF	FR	S	Α	W/L	SCORE
09/12	at Bills	S	10	6	4	0.0	0.0	0	0	0	0	0	0	0	0	1	0	0	0	0	0	0	0	0	0	0	W	23-16
09/19	Raiders										(	N IN	ACTI	VE LI	ST												L	17-26
09/26	Bengals	S	2	0	2	0.0	0.0	0	0	0	0	0	0	0	0	0	0	0	0	0	0	0	0	0	0	0	L	10-24
10/03	at Packers	S	6	5	1	1.0	6.0	1	6	2	0	0	0	0	0	0	0	0	0	0	0	0	0	0	0	0	L	17-27
10/10	Broncos	S	1	1	0	1.0	12.0	1	12	2	0	0	0	0	0	0	0	0	0	0	0	0	0	0	0	0	W	27-19
10/17	Seahawks	S	6	3	3	0.0	0.0	0	0	0	0	0	0	0	0	0	1	0	0	0	0	0	0	0	0	0	W	23-20+
10/31	at Browns	S	5	3	2	0.0	0.0	0	0	0	0	0	0	0	0	0	0	0	0	0	0	0	0	0	0	0	W	15-10
11/08	Bears	S	3	2	1	0.0	0.0	0	0	0	0	0	0	0	1	0	0	0	0	0	0	0	0	0	0	0	W	29-27
11/14	Lions	S	9	5	4	0.0	0.0	0	0	0	0	0	0	0	0	0	0	0	0	0	0	0	0	0	0	0	T	16-16
11/21	at Chargers	S	4	4	0	0.0	0.0	0	0	0	0	0	0	0	0	0	0	0	0	0	0	0	0	0	0	0	L	37-41
11/28	at Bengals	S	5	2	3	0.0	0.0	0	0	0	0	0	0	0	0	0	0	0	0	0	0	0	0	0	0	0	L	10-41
12/05	Ravens	S	2	2	0	0.0	0.0	0	0	0	0	0	0	0	0	0	0	0	0	0	0	0	0	0	0	0	W	20-19
12/09	at Vikings	S	8	3	5	0.0	0.0	0	0	0	0	0	0	0	2	0	0	0	0	0	0	0	0	0	0	0	L	28-36
12/19	Titans	S	5	3	2	0.0	0.0	0	0	0	0	0	0	0	1	0	0	0	0	0	0	0	0	0	0	0	W	19-13
12/26	at Chiefs										R	ESER\	/E/C	OVID	-19												L	10-36
01/03	Browns										R	ESER\	/E/C	OVID	-19												W	26-14
01/09	at Ravens	S	4	2	2	0.0	0.0	0	0	0	0	0	0	0	0	0	0	0	0	0	0	0	0	0	0	0	W	16-13+
2021 TO	TALS	14-14	70	41	29	2.0	18.0	2	18	4	0	0	0	0	4	1	1	0	0	0	0	0	0	0	0	0	9-7-1	

## 2020 GAME-BY-GAME REGULAR-SEASON STATISTICS (STEELERS)

			TACKLES									INTERCEPTIONS O. FUMB								ST MISC								
DATE	OPPONENT	P/S	TK	S	Α	SK	YDS	TFL	YDS	QBH	NO	YDS	LG	TD	PD	FF	FR	TD	YDS	TK	S	Α	FF	FR	S	Α	W/L	SCORE
09/14	at Giants	S	7	5	2	0.0	0.0	0	0	0	0	0	0	0	0	0	0	0	0	0	0	0	0	0	0	0	W	26-16
09/20	Broncos	S	7	6	1	0.0	0.0	0	0	0	0	0	0	0	2	0	0	0	0	0	0	0	0	0	0	0	W	26-21
09/27	Texans	S	4	2	2	0.5	3.0	0	0	1	0	0	0	0	1	0	0	0	0	0	0	0	0	0	0	0	W	28-21
10/11	Eagles	S	3	1	2	0.0	0.0	0	0	0	0	0	0	0	0	0	0	0	0	0	0	0	0	0	0	0	W	38-29
10/18	Browns	S	5	2	3	0.5	3.5	0	0	1	0	0	0	0	0	0	0	0	0	0	0	0	0	0	0	0	W	38-7
10/25	at Titans		DID NOT PLAY W														27-24											
11/01	at Ravens		DID NOT PLAY W														28-24											
11/08	at Cowboys		DID NOT PLAY W														24-19											
11/15	Bengals		DID NOT PLAY W														36-10											
11/22	at Jaguars											DID	NOT	PLA'	Υ												W	27-3
12/02	Ravens												DID NOT PLAY												W	19-14		
12/07	Football Team											DID	NOT	PLA'	Υ												L	17-23
12/13	at Bills											DID	NOT	PLA'	Υ												L	15-26
12/21	at Bengals											DID	NOT	PLA'	Υ												L	17-27
12/27	Colts											DID	NOT	PLA'	Υ												W	28-24
01/03	at Browns										DID NOT PLAY											L	22-24					
2020 TOTALS		5-5	26	16	10	1.0	6.5	0	0	2	0	0	0	0	3	0	0	0	0	0	0	0	0	0	0	0	12-4	

			TACKLES								l)	ITERC	ЕРТІ	ONS			0. F	ST					MIS	C				
DATE	OPPONENT	P/S	TK	S	Α	SK	YDS	TFL	YDS	QBH	NO	YDS	LG	TD	PD	FF	FR	TD	YDS	TK	S	Α	FF	FR	S	Α	W/L	SCORE
09/08	at Patriots	S	11	7	4	0.0	0.0	0	0	0	0	0	0	0	0	0	0	0	0	0	0	0	0	0	0	0	L	3-33
09/15	Seahawks	P	7	3	4	0.0	0.0	0	0	0	0	0	0	0	0	0	1	0	11	0	0	0	0	0	0	0	L	26-28
09/22	at 49ers	S	10	7	3	0.0	0.0	0	0	0	0	0	0	0	0	0	2	0	0	0	0	0	0	0	0	0	L	20-24
09/30	Bengals	S	9	6	3	1.0	9.0	3	13	1	0	0	0	0	1	0	0	0	0	0	0	0	0	0	0	0	W	27-3
10/06	Ravens	S	8	5	3	0.0	0.0	0	0	0	1	0	0	0	1	0	0	0	0	0	0	0	0	0	0	0	L	23-26+
10/13	at Chargers	S	7	4	3	0.0	0.0	0	0	0	1	6	6	0	1	0	1	1	9	0	0	0	0	0	0	0	W	24-17
10/28	Dolphins	S	7	6	1	0.0	0.0	0	0	0	0	0	0	0	0	0	0	0	0	0	0	0	0	0	0	0	W	27-14
11/03	Colts	S	7	4	3	0.0	0.0	1	0	0	0	0	0	0	1	0	0	0	0	0	0	0	0	0	0	0	W	26-24
11/10	Rams	S	3	2	1	0.0	0.0	0	0	0	0	0	0	0	0	0	0	0	0	0	0	0	0	0	0	0	W	17-12
11/14	at Browns	S	6	2	4	0.0	0.0	1	1	0	0	0	0	0	0	0	0	0	0	0	0	0	0	0	0	0	L	7-21
11/24	at Bengals	S	4	3	1	0.0	0.0	0	0	1	0	0	0	0	0	1	0	0	0	0	0	0	0	0	0	0	W	16-10
12/01	Browns	S	7	5	2	0.0	0.0	1	0	0	0	0	0	0	0	0	0	0	0	0	0	0	0	0	0	0	W	20-13
12/08	at Cardinals	S	2	0	2	0.0	0.0	0	0	0	0	0	0	0	0	0	0	0	0	0	0	0	0	0	0	0	W	23-17
12/15	Bills	S	4	4	0	0.0	0.0	2	2	0	0	0	0	0	0	0	0	0	0	0	0	0	0	0	0	0	L	10-17
12/22	at Jets	S	5	3	2	0.0	0.0	1	1	0	0	0	0	0	0	0	0	0	0	0	0	0	0	0	0	0	L	10-16
12/29	at Ravens	S	12	11	1	0.0	0.0	0	0	0	0	0	0	0	0	0	0	0	0	0	0	0	0	0	0	0	L	10-28
	2019 TOTALS + - Overtime		109	72	37	1.0	9.0	9	17	2	2	6	6	0	4	1	4	1	20	0	0	0	0	0	0	0	8-8	



# **ทฤ CHASE CLAYPOOL**

HEIGHT: 6-4 WEIGHT: 238 COLLEGE: Notre Dame BORN: July 7, 1998 BIRTHPLACE Abbotsford, British Columbia, Canada HOW ACQUIRED: 02'20 NFL EXPERIENCE: 3rd year

			CHASE C	LAYPOOL'S	NFL REGUL	AR SEASON	RUSHING/	RECEIVIN	IG STATISTI	CS			
					REC	EIVING				RU:	SHING		
DATE	TEAM	GP	GS	NO.	YDS.	AVG.	LG	TD	NO.	YDS.	AVG.	LG	TD
2020	Steelers	16	6	62	873	14.1	84t	9	10	16	1.6	8	2
2021	Steelers	15	13	59	860	14.6	59	2	14	96	6.9	25	0
2022	Steelers	3	3	11	79	7.2	20	0	7	47	6.7	15	0
NFL TO	TALS	34	22	132	1,812	13.7	84T	11	31	159	5.1	25	2

			CHASE	CLAYPOO	L'S NFL POS	STSEASON R	USHING/R	ECEIVING	STATISTICS	;			
					REC	EIVING				RU:	SHING		
DATE	TEAM	GP	GS	NO.	YDS.	AVG.	LG	TD	NO.	YDS.	AVG.	LG	TD
2020	Steelers	1	1	5	59	11.8	29t	2	0	0	0.0	0	0
2021	Steelers	1	1	3	25	8.3	16	0	0	0	0.0	0	0
NFL TO	TALS	2	2	8	84	10.5	29T	2	0	0	0.0	0	0

			CHASE C	LAYPOOL'S N	IFL REGUL	AR SEASON	I RETURN S	TATISTICS				
			KICKOFF	RETURNS					PUNT RETUR	RNS		
DATE	TEAM	RET.	YDS.	AVG.	LG	TD	NO.	FC	YDS.	AVG.	LG	TD
2020	Steelers	0	0	0.0	0	0	0	0	0	0.0	0	0
2021	Steelers	0	0	0.0	0	0	0	0	0	0.0	0	0
2022	Steelers	0	0	0.0	0	0	0	0	0	0.0	0	0
NFL TO	TALS	0	0	0.0	0	0	0	0	0	0.0	0	0

			CHASE	CLAYPOOL	S NFL POST	ISEASON I	RETURN STAT	ISTICS				
			KICKOFF	RETURNS					PUNT RETUR	RNS		
DATE	TEAM	RET.	YDS.	AVG.	LG	TD	NO.	FC	YDS.	AVG.	LG	TD
2020	Steelers	0	0	0.0	0	0	0	0	0	0.0	0	0
2021	Steelers	0	0	0.0	0	0	0	0	0	0.0	0	0
NFL TO	TALS	0	0	0.0	0	0	0	0	0	0.0	0	0

### SINGLE-GAME HIGHS: RUSHING/RECEIVING

Rush Attempts	6 at Cincinnati Bengals, Sep 11, 2022 3 at Baltimore Ravens, Jan 09, 2022	Receiving Average	29.3 vs. Denver Broncos, Sep 20, 2020 27.3 at Cincinnati Bengals, Nov 28, 2021
	1 more at 3.	Longest Receptions	84t vs. Denver Broncos, Sep 20, 2020
Rushing Yards	36 at Cincinnati Bengals, Sep 11, 2022		59 vs. Denver Broncos, Oct 10, 2021
	33 at Baltimore Ravens, Jan 09, 2022	Receiving TDs	3 vs. Philadelphia Eagles, Oct 11, 2020
Longest Runs	25 at Buffalo Bills, Sep 12, 2021		2 vs. Cincinnati Bengals, Nov 15, 2020
	17 at Baltimore Ravens, Jan 09, 2022	All-Purpose Yards	130 vs. Denver Broncos, Oct 10, 2021
Rushing TDs	1 vs. Cleveland Browns, Oct 18, 2020		116 vs. Philadelphia Eagles, Oct 11, 2020
	1 vs. Philadelphia Eagles, Oct 11, 2020	Special Teams Tackles	3 vs. Denver Broncos, Sep 20, 2020
Receptions	9 vs. Cincinnati Bengals, Sep 26, 2021		1 at Cleveland Browns, Jan 03, 2021
	8 at Minnesota Vikings, Dec 09, 2021		2 more at 1.
	1 more at 8.	Most TDs	4 vs. Philadelphia Eagles, Oct 11, 2020
Receiving Yards	130 vs. Denver Broncos, Oct 10, 2021		2 vs. Cincinnati Bengals, Nov 15, 2020
	110 vs. Philadelphia Eagles, Oct 11, 2020		

#### SINGLE-GAME HIGHS - POSTSFASON - RECFIVING

	JINULL-UNWL IIIUIIJ	) - FUJIJENJUN. NEGELI	inu
Receptions	5 vs. Cleveland Browns, Jan 10, 2021	Receiving TDs	2 vs. Cleveland Browns, Jan 10, 2021
	3 at Kansas City Chiefs, Jan 16, 2022	All-Purpose Yards	59 vs. Cleveland Browns, Jan 10, 2021
Receiving Yards	59 vs. Cleveland Browns, Jan 10, 2021		25 at Kansas City Chiefs, Jan 16, 2022
	25 at Kansas City Chiefs, Jan 16, 2022	Most TDs	2 vs. Cleveland Browns, Jan 10, 2021
Receiving Average	11.8 vs. Cleveland Browns, Jan 10, 2021		
	8.3 at Kansas City Chiefs, Jan 16, 2022		
Longest Receptions	29t vs. Cleveland Browns, Jan 10, 2021		
	16 at Kansas City Chiefs, Jan 16, 2022		
	15 vs. Cleveland Browns, Jan 10, 2021		
	7t vs. Cleveland Browns, Jan 10, 2021		
	7 vs. Cleveland Browns, Jan 10, 2021		

### 100-YARD RECEIVING GAMES (3): REGULAR SEASON

DATE	TEAM	NO.	YDS.	AVG.	LG	TD
10/11/20	EAGLES	7	110	15.7	35t	3
01/03/21	at Browns	5	101	20.2	41	1
10/10/21	BRONCOS	5	130	26.0	59	1

### 2022 GAME-BY-GAME REGULAR-SEASON STATISTICS (STEELERS)

				REC	EIVING				RU:	SHING				
DATE	OPPONENT	P/S	NO.	YDS.	AVG.	LG	TD	NO.	YDS.	AVG.	LG	TD	W/L	SCORE
09/11	at Bengals	S	4	18	4.5	6	0	6	36	6.0	15	0	W	23-20+
09/18	Patriots	S	4	26	6.5	11	0	0	0	0.0	0	0	L	14-17
09/22	at Browns	S	3	35	11.7	20	0	1	11	11.0	11	0	L	17-29
2022 TO	TALS	3-3	11	79	7.2	20	0	7	47	6.7	15	0	1-2	

<sup>+ -</sup> Overtime

### 2021 GAME-BY-GAME REGULAR-SEASON STATISTICS (STEELERS)

									(0	,				
				REC	EIVING				RUS	SHING				
DATE	OPPONENT	P/S	NO.	YDS.	AVG.	LG	TD	NO.	YDS.	AVG.	LG	TD	W/L/T	SCORE
09/12	at Bills	Р	3	45	15.0	22	0	1	25	25.0	25	0	W	23-16
09/19	Raiders	S	3	70	23.3	52	0	1	-3	-3.0	-3	0	L	17-26
09/26	Bengals	s	9	96	10.7	29	0	0	0	0.0	0	0	L	10-24
10/03	at Packers					01	N INACTIVI	LIST					L	17-27
10/10	Broncos	s	5	130	26.0	59	1	0	0	0.0	0	0	W	27-19
10/17	Seahawks	s	2	17	8.5	12	0	0	0	0.0	0	0	W	23-20+
10/31	at Browns	s	4	45	11.3	16	0	2	16	8.0	16	0	W	15-10
11/08	Bears	s	3	30	10.0	26	0	2	13	6.5	11	0	W	29-27
11/14	Lions					01	N INACTIVI	LIST					T	16-16
11/21	at Chargers	s	5	93	18.6	37	0	2	1	0.5	3	0	L	37-41
11/28	at Bengals	s	3	82	27.3	41	0	0	0	0.0	0	0	L	10-41
12/05	Ravens	P	2	52	26.0	40	0	1	2	2.0	2	0	W	20-19
12/09	at Vikings	S	8	93	11.6	38	0	1	2	2.0	2	0	L	28-36
12/19	Titans	s	0	12	0.0	12	0	1	7	7.0	7	0	W	19-13
12/26	at Chiefs	S	4	41	10.3	24	0	0	0	0.0	0	0	L	10-36
01/03	Browns	s	3	17	5.7	8	0	0	0	0.0	0	0	W	26-14
01/09	at Ravens	s	5	37	7.4	10	1	3	33	11.0	17	0	W	16-13+
2021 TO	TALS	15-13	59	860	14.6	59	2	14	96	6.9	25	0	9-7-1	
+ - Overtin	ne													

				REC	CEIVING				RU:	HING				
DATE	OPPONENT	P/S	NO.	YDS.	AVG.	LG	TD	NO.	YDS.	AVG.	LG	TD	W/L	SCORE
09/14	at Giants	Р	2	39	19.5	28	0	1	8	8.0	8	0	W	26-16
09/20	Broncos	P	3	88	29.3	84t	1	0	0	0.0	0	0	W	26-21
09/27	Texans	P	1	24	24.0	24	0	0	0	0.0	0	0	W	28-21
10/11	Eagles	S	7	110	15.7	35t	3	3	6	2.0	3	1	W	38-29
10/18	Browns	P	4	74	18.5	36	0	2	7	3.5	4	1	W	38-7
10/25	at Titans	S	1	-2	-2.0	-2	0	0	0	0.0	0	0	W	27-24
11/01	at Ravens	P	5	42	8.4	10	1	0	0	0.0	0	0	W	28-24
11/08	at Cowboys	Р	8	69	8.6	14	0	1	4	4.0	4	0	W	24-19
11/15	Bengals	P	4	56	14.0	15	2	2	-3	-1.5	0	0	W	36-10
11/22	at Jaguars	P	4	59	14.8	31t	1	0	0	0.0	0	0	W	27-3
12/02	Ravens	P	6	52	8.7	22	0	0	0	0.0	0	0	W	19-14
12/07	Football Team	S	2	38	19.0	30	0	0	0	0.0	0	0	L	17-23
12/13	at Bills	S	3	15	5.0	6	0	0	0	0.0	0	0	L	15-26
12/21	at Bengals	P	3	54	18.0	37	0	1	-6	-6.0	-6	0	L	17-27
12/27	Colts	S	4	54	13.5	34	0	0	0	0.0	0	0	W	28-24
01/03	at Browns	S	5	101	20.2	41	1	0	0	0.0	0	0	L	22-24
2020 TO	TALS	16-6	62	873	14.1	84T	9	10	16	1.6	8	2	12-4	





HEIGHT: 6-5 WEIGHT: 298 COLLEGE: Michigan BORN: March 28, 1996 BIRTHPLACE Tarpon Springs, FL HOW ACQUIRED: UFA '22 NFL EXPERIENCE: 5th year



				MASON COLE'S NFL REGULAR SEASON STATISTICS
DATE	TEAM	GP	GS	
2018	Cardinals	16	16	
2019	Cardinals	16	2	
2020	Cardinals	14	14	
2021	Vikings	14	7	
2022	Steelers	3	3	
NFL TO	TALS	63	42	

DATE	OPPONENT	P/S	W/L	5
09/11	at Bengals	S	W	2
09/18	Patriots	S	L	
09/22	at Browns	S	L	
2022 TO	TALS	3-3	1-2	

<sup>+ -</sup> Overtime



HEIGHT: 6-4

WEIGHT: 327 COLLEGE: lowa BORN: September 13, 1997 BIRTHPLACE Warren, OH

HOW ACQUIRED: UFA 22

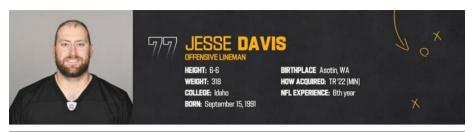
X		

#### JAMES DANIELS' NFL REGULAR SEASON STATISTICS **DATE** 2018 TEAM 10 Bears 16 2019 Bears 16 16 2020 Bears 2021 Bears 17 17 2022 Steelers 3 51 **NFL TOTALS**

				JAMES DANIELS' NFL POSTSEASON STATISTICS
DATE	TEAM	GP	GS	
2018	Bears	1	1	
2020	Bears	0	0	
NFL TO	TALS	1	1	

DATE	OPPONENT	P/S	W/L	SCC
09/11	at Bengals	S	W	23-2
09/18	Patriots	S	L	14
09/22	at Browns	S	L	17-
2022 TO	TALS	3-3	1-2	

<sup>+ -</sup> Overtime



### **COMMUNITY SERVICE**

- ♦ Rode the 14-mile Dolphins Ride in the 2020 Dolphins Cancer Challenge
- Annually participated in the AARP Foundation Million Meal Pack to pack more than one million meals in a single day for older adults in the South Florida community
- In 2019, packed meals with the Parkland community following the shooting at Marjory Stoneman Douglas High School
- ◆ Participated in the 2019 DCC 5K
- Participated in the 2018 Dolphins Cancer Challenge Golf Tournament
- Fished in the 2017 Fins Weekend Fishing Tournament

				JESSE DAVIS' NFL REGULAR SEASON STATISTICS
DATE	TEAM	GP	GS	
2017	Dolphins	16	10	
2018	Dolphins	16	16	
2019	Dolphins	15	15	
2020	Dolphins	15	14	
2021	Dolphins	17	16	
2022	Vikings	0	0	
	3.			Went from Minnesota to Pittsburgh.
2022	Steelers	0	0	-
2022	TOTAL	0	0	
NFL TO	TALS	79	71	

DATE	OPPONENT	P/S		W/L	SCORE
09/11	Packers		DID NOT PLAY	W	23-7
			Went from Vikings to Steelers.		
09/18	Patriots		DID NOT PLAY (NON-INJURY)	L	14-17
09/22	at Browns		DID NOT PLAY (NON-INJURY)	L	17-29
2022 TO	OTALS	0-0	· · ·	1-2	





				KEVIN DOTSON'S NFL REGULAR SEASON STATISTICS
DATE	TEAM	GP	GS	
2020	Steelers	13	4	
2021	Steelers	9	9	
2022	Steelers	3	3	
NFL TO	TALS	25	16	

				KEVIN DOTSON'S NFL POSTSEASON STATISTICS
DATE	TEAM	GP	GS	
2020	Steelers	1	0	
2021	Steelers	0	0	
NFL TO	TALS	1	0	

OPPONENT		P/S	W/L	SCORE
at	Bengals	S	W	23-20+
	Patriots	S	L	14-17
	at Browns	S	L	17-29
į	TALS	3-3	1-2	

+ - Overtime



# 图A TERRELL EDMUNDS

HEIGHT: 6-1 WEIGHT: 217 COLLEGE: Virginia Tech BORN: January 20, 1997 BIRTHPLACE Danville, VA HOW ACQUIRED: 01'18 NFL EXPERIENCE: 5th year



### COMMUNITY

Helped My Brother's Keeper Outreach Center pack a truck for Texas relief full of water and non-perishables. Co-authored a children's book with his brothers called My Brother's Keeper

			I	ERRE	LL EC	MUN	DS' I	IFL R	EGUI	LAR SI	EASON	l DEI	ENSI	VE S	TATI	STIC	S										
	2018         Steelers         16         15         73         52         21           2019         Steelers         16         16         105         71         34           2020         Steelers         15         12         68         46         22											INTERCEPTIONS					O. FUMB					ST	\$T			C	
DATE	TEAM	GP	GS	TK	S	Α	TFL	YDS	SK	YDS	QBH	NO	YDS	LG	TD	PD	FF	FR	TD	YDS	TK	S	Α	FF	FR	S	Α
2018	Steelers	16	15	73	52	21	1	9	1.0	9.0	3	1	35	35	0	4	0	1	0	0	5	3	2	0	0	0	0
2019	Steelers	16	16	105	71	34	2	7	0.0	0.0	2	0	0	0	0	3	0	0	0	0	0	0	0	0	0	0	0
2020	Steelers	15	12	68	46	22	1	11	1.0	11.0	1	2	11	7	0	8	0	0	0	0	0	0	0	0	0	0	0
2021	Steelers	17	17	89	63	26	8	29	1.0	13.0	1	2	15	15	0	6	0	0	0	0	0	0	0	0	0	0	0
2022	Steelers	3	3	12	9	3	0	0	0.0	0.0	0	0	0	0	0	1	0	0	0	0	0	0	0	0	0	0	0
NFL TO	TALS	67	63	347	241	106	12	56	3.0	33.0	7	5	61	35	0	22	0	1	0	0	5	3	2	0	0	0	0

#### 

#### SINGLE-GAME HIGHS: DEFENSIVE

Total Tackles	11 vs. Buffalo Bills, Dec 15, 2019	Tackles For Loss	2 vs. Tennessee Titans, Dec 19, 2021
	11 vs. Seattle Seahawks, Sep 15, 2019		2 vs. Detroit Lions, Nov 14, 2021
Solo Tackles	10 vs. Buffalo Bills, Dec 15, 2019		1 more at 2.
	8 vs. Seattle Seahawks, Sep 15, 2019	Interceptions	2 at Jacksonville Jaguars, Nov 22, 2020
	1 more at 8.		1 at Baltimore Ravens, Jan 09, 2022
Sacks	1.0 vs. Detroit Lions, Nov 14, 2021		2 more at 1.
	1.0 vs. Denver Broncos, Sep 20, 2020	Interception Return Yards	35 at Tampa Bay Buccaneers, Sep 24, 2018
	1 more at 1.0.		15 vs. Cincinnati Bengals, Sep 26, 2021
Passes Defensed	3 at Baltimore Ravens, Jan 09, 2022	Special Teams Tackles	1 vs. Cincinnati Bengals, Dec 30, 2018
	2 at Jacksonville Jaguars, Nov 22, 2020		1 vs. Los Angeles Chargers, Dec 02, 2018
	1 more at 2.		3 more at 1.
Fumble Recoveries	1 vs. Baltimore Ravens, Sep 30, 2018		

### SINGLE-GAME HIGHS - POSTSEASON: DEFENSIVE

Total Tackles	6 at Kansas City Chiefs, Jan 16, 2022	Passes Defensed	1 vs. Cleveland Browns, Jan 10, 2021
	6 vs. Cleveland Browns, Jan 10, 2021	Tackles For Loss	1 vs. Cleveland Browns, Jan 10, 2021
Solo Tackles	6 at Kansas City Chiefs, Jan 16, 2022		

3 vs. Cleveland Browns, Jan 10, 2021

### 2022 GAME-BY-GAME REGULAR-SEASON STATISTICS (STEELERS)

				TACKLES							l II	INTERCEPTIONS							ST			MISC	;					
DATE	OPPONENT	P/S	TK	S	Α	SK	YDS	TFL	YDS	QBH	NO	YDS	LG	TD	PD	FF	FR	TD	YDS	TK	S	Α	FF	FR	S	Α	W/L	SCORE
09/11	at Bengals	S	6	5	1	0.0	0.0	0	0	0	0	0	0	0	0	0	0	0	0	0	0	0	0	0	0	0	W	23-20+
09/18	Patriots	S	4	3	1	0.0	0.0	0	0	0	0	0	0	0	- 1	0	0	0	0	0	0	0	0	0	0	0	L	14-17
09/22	at Browns	S	2	1	1	0.0	0.0	0	0	0	0	0	0	0	0	0	0	0	0	0	0	0	0	0	0	0	L	17-29
2022 TO	2022 TOTALS 3-3		12	q	3	0.0	0.0	n	n	n	n	n	n	n	1	Λ	n	n	n	Λ	n	n	n	n	n	n	1-2	

+ - Overtime

						TA	CKLES	3			IN	TERC	EPTI	ONS		-	0. Fl	JMB				ST.			MIS	C		
DATE	OPPONENT	P/S	TK	S	Α	SK	YDS	TFL	YDS	QBH	NO	YDS	LG	TD	PD	FF	FR	TD	YDS	TK	S	Α	FF	FR	S	Α	W/L	SCORE
09/12	at Bills	S	5	4	1	0.0	0.0	0	0	0	0	0	0	0	0	0	0	0	0	0	0	0	0	0	0	0	W	23-16
09/19	Raiders	S	6	5	1	0.0	0.0	2	2	0	0	0	0	0	0	0	0	0	0	0	0	0	0	0	0	0	L	17-26
09/26	Bengals	S	5	2	3	0.0	0.0	1	0	0	1	15	15	0	1	0	0	0	0	0	0	0	0	0	0	0	L	10-24
10/03	at Packers	S	7	6	1	0.0	0.0	0	0	0	0	0	0	0	0	0	0	0	0	0	0	0	0	0	0	0	L	17-27
10/10	Broncos	S	7	4	3	0.0	0.0	0	0	0	0	0	0	0	0	0	0	0	0	0	0	0	0	0	0	0	W	27-19
10/17	Seahawks	S	3	2	1	0.0	0.0	0	0	0	0	0	0	0	0	0	0	0	0	0	0	0	0	0	0	0	W	23-20+
10/31	at Browns	S	5	4	1	0.0	0.0	0	0	0	0	0	0	0	0	0	0	0	0	0	0	0	0	0	0	0	W	15-10
11/08	Bears	S	4	4	0	0.0	0.0	0	0	0	0	0	0	0	0	0	0	0	0	0	0	0	0	0	0	0	W	29-27
11/14	Lions	S	5	4	1	1.0	13.0	2	16	1	0	0	0	0	1	0	0	0	0	0	0	0	0	0	0	0	T	16-16
11/21	at Chargers	S	4	3	1	0.0	0.0	0	0	0	0	0	0	0	0	0	0	0	0	0	0	0	0	0	0	0	L	37-41
11/28	at Bengals	S	6	5	1	0.0	0.0	1	4	0	0	0	0	0	0	0	0	0	0	0	0	0	0	0	0	0	L	10-41
12/05	Ravens	S	4	3	1	0.0	0.0	0	0	0	0	0	0	0	0	0	0	0	0	0	0	0	0	0	0	0	W	20-19
12/09	at Vikings	S	5	4	1	0.0	0.0	0	0	0	0	0	0	0	1	0	0	0	0	0	0	0	0	0	0	0	L	28-36
12/19	Titans	S	10	7	3	0.0	0.0	2	7	0	0	0	0	0	0	0	0	0	0	0	0	0	0	0	0	0	W	19-13
12/26	at Chiefs	S	5	2	3	0.0	0.0	0	0	0	0	0	0	0	0	0	0	0	0	0	0	0	0	0	0	0	L	10-36
01/03	Browns	S	5	1	4	0.0	0.0	0	0	0	0	0	0	0	0	0	0	0	0	0	0	0	0	0	0	0	W	26-14
01/09	at Ravens	S	3	3	0	0.0	0.0	0	0	0	1	0	0	0	3	0	0	0	0	0	0	0	0	0	0	0	W	16-13+
2021 TO		17-17	89	63	26	1.0	13.0	8	29	1	2	15	15	0	6	0	0	0	0	0	0	0	0	0	0	0	9-7-1	

#### 2020 GAME-BY-GAME REGULAR-SEASON STATISTICS (STEELERS)

														•			,		,									
						T#	CKLES				- II	ITERC	EPTI	ONS			0. FI	UMB				ST			MIS	С		
DATE	OPPONENT	P/S	TK	S	Α	SK	YDS	TFL	YDS	QBH	NO	YDS	LG	TD	PD	FF	FR	TD	YDS	TK	S	Α	FF	FR	S	Α	W/L	SCORE
09/14	at Giants	S	8	7	1	0.0	0.0	0	0	0	0	0	0	0	0	0	0	0	0	0	0	0	0	0	0	0	W	26-16
09/20	Broncos	S	4	2	2	1.0	11.0	1	11	1	0	0	0	0	1	0	0	0	0	0	0	0	0	0	0	0	W	26-21
09/27	Texans	S	4	4	0	0.0	0.0	0	0	0	0	0	0	0	0	0	0	0	0	0	0	0	0	0	0	0	W	28-21
10/11	Eagles	P	5	5	0	0.0	0.0	0	0	0	0	0	0	0	1	0	0	0	0	0	0	0	0	0	0	0	W	38-29
10/18	Browns	S	2	1	1	0.0	0.0	0	0	0	0	0	0	0	1	0	0	0	0	0	0	0	0	0	0	0	W	38-7
10/25	at Titans	S	2	2	0	0.0	0.0	0	0	0	0	0	0	0	2	0	0	0	0	0	0	0	0	0	0	0	W	27-24
11/01	at Ravens	S	2	2	0	0.0	0.0	0	0	0	0	0	0	0	0	0	0	0	0	0	0	0	0	0	0	0	W	28-24
11/08	at Cowboys	P	5	3	2	0.0	0.0	0	0	0	0	0	0	0	0	0	0	0	0	0	0	0	0	0	0	0	W	24-19
11/15	Bengals	S	8	5	3	0.0	0.0	0	0	0	0	0	0	0	0	0	0	0	0	0	0	0	0	0	0	0	W	36-10
11/22	at Jaguars	S	4	2	2	0.0	0.0	0	0	0	2	11	7	0	2	0	0	0	0	0	0	0	0	0	0	0	W	27-3
12/02	Ravens	S	4	3	1	0.0	0.0	0	0	0	0	0	0	0	0	0	0	0	0	0	0	0	0	0	0	0	W	19-14
12/07	Football Team	S	5	3	2	0.0	0.0	0	0	0	0	0	0	0	1	0	0	0	0	0	0	0	0	0	0	0	L	17-23
12/13	at Bills	S	8	3	5	0.0	0.0	0	0	0	0	0	0	0	0	0	0	0	0	0	0	0	0	0	0	0	L	15-26
12/21	at Bengals	S	3	2	1	0.0	0.0	0	0	0	0	0	0	0	0	0	0	0	0	0	0	0	0	0	0	0	L	17-27
12/27	Colts	P	4	2	2	0.0	0.0	0	0	0	0	0	0	0	0	0	0	0	0	0	0	0	0	0	0	0	W	28-24
01/03	at Browns											ON IN	ACTI	VE LI	ST												L	22-24
2020 TO	TALS	15-12	68	46	22	1.0	11.0	1	11	1	2	11	7	0	8	0	0	0	0	0	0	0	0	0	0	0	12-4	

## 2019 GAME-BY-GAME REGULAR-SEASON STATISTICS (STEELERS)

																	•											
						TA	CKLES	•			- 11	ITERC	EPTI	ONS			0. F	UMB			- 1	ST			MIS	С		
DATE	OPPONENT	P/S	TK	S	Α	SK	YDS	TFL	YDS	QBH	NO	YDS	LG	TD	PD	FF	FR	TD	YDS	TK	S	Α	FF	FR	S	Α	W/L	SCORE
09/08	at Patriots	S	7	5	2	0.0	0.0	0	0	0	0	0	0	0	0	0	0	0	0	0	0	0	0	0	0	0	L	3-33
09/15	Seahawks	S	11	8	3	0.0	0.0	0	0	0	0	0	0	0	1	0	0	0	0	0	0	0	0	0	0	0	L	26-28
09/22	at 49ers	S	10	7	3	0.0	0.0	0	0	2	0	0	0	0	0	0	0	0	0	0	0	0	0	0	0	0	L	20-24
09/30	Bengals	S	4	1	3	0.0	0.0	0	0	0	0	0	0	0	0	0	0	0	0	0	0	0	0	0	0	0	W	27-3
10/06	Ravens	S	5	4	1	0.0	0.0	0	0	0	0	0	0	0	0	0	0	0	0	0	0	0	0	0	0	0	L	23-26+
10/13	at Chargers	S	5	3	2	0.0	0.0	0	0	0	0	0	0	0	1	0	0	0	0	0	0	0	0	0	0	0	W	24-17
10/28	Dolphins	S	4	3	1	0.0	0.0	0	0	0	0	0	0	0	0	0	0	0	0	0	0	0	0	0	0	0	W	27-14
11/03	Colts	S	8	4	4	0.0	0.0	0	0	0	0	0	0	0	0	0	0	0	0	0	0	0	0	0	0	0	W	26-24
11/10	Rams	S	8	4	4	0.0	0.0	1	0	0	0	0	0	0	1	0	0	0	0	0	0	0	0	0	0	0	W	17-12
11/14	at Browns	S	3	3	0	0.0	0.0	0	0	0	0	0	0	0	0	0	0	0	0	0	0	0	0	0	0	0	L	7-21
11/24	at Bengals	S	5	3	2	0.0	0.0	0	0	0	0	0	0	0	0	0	0	0	0	0	0	0	0	0	0	0	W	16-10
12/01	Browns	S	6	4	2	0.0	0.0	0	0	0	0	0	0	0	0	0	0	0	0	0	0	0	0	0	0	0	W	20-13
12/08	at Cardinals	S	7	6	1	0.0	0.0	1	7	0	0	0	0	0	0	0	0	0	0	0	0	0	0	0	0	0	W	23-17
12/15	Bills	S	11	10	1	0.0	0.0	0	0	0	0	0	0	0	0	0	0	0	0	0	0	0	0	0	0	0	L	10-17
12/22	at Jets	S	4	1	3	0.0	0.0	0	0	0	0	0	0	0	0	0	0	0	0	0	0	0	0	0	0	0	L	10-16
12/29	at Ravens	S	7	5	2	0.0	0.0	0	0	0	0	0	0	0	0	0	0	0	0	0	0	0	0	0	0	0	L	10-28
2019 TO	TALS	16-16	105	71	34	0.0	0.0	2	7	2	0	0	0	0	3	0	0	0	0	0	0	0	0	0	0	0	8-8	

#### + - Overtime

						TA	CKLE	S			IN	TERC	EPTI	ONS			0. Fl	UMB				ST			MISC	;		
DATE	OPPONENT	P/S	TK	S	Α	SK	YDS	TFL	YDS	QBH	NO	YDS	LG	TD	PD	FF	FR	TD	YDS	TK	S	Α	FF	FR	S	Α	W/L	SCORE
09/09	at Browns	S	0	0	0	0.0	0.0	0	0	1	0	0	0	0	1	0	0	0	0	0	0	0	0	0	0	0	T	21-21
09/16	Chiefs	P	3	3	0	0.0	0.0	0	0	0	0	0	0	0	0	0	0	0	0	1	1	0	0	0	0	0	L	37-42
09/24	at Buccaneers	S	1	1	0	0.0	0.0	0	0	0	1	35	35	0	1	0	0	0	0	0	0	0	0	0	0	0	W	30-27
09/30	Ravens	S	7	4	3	0.0	0.0	0	0	0	0	0	0	0	0	0	1	0	0	0	0	0	0	0	0	0	L	14-26
10/07	Falcons	S	7	5	2	0.0	0.0	0	0	0	0	0	0	0	0	0	0	0	0	0	0	0	0	0	0	0	W	41-17
10/14	at Bengals	S	3	3	0	0.0	0.0	0	0	0	0	0	0	0	0	0	0	0	0	0	0	0	0	0	0	0	W	28-21
10/28	Browns	S	3	2	1	0.0	0.0	0	0	0	0	0	0	0	0	0	0	0	0	1	1	0	0	0	0	0	W	33-18
11/04	at Ravens	S	4	2	2	0.0	0.0	0	0	0	0	0	0	0	1	0	0	0	0	0	0	0	0	0	0	0	W	23-16
11/08	Panthers	S	4	3	1	0.0	0.0	0	0	0	0	0	0	0	0	0	0	0	0	0	0	0	0	0	0	0	W	52-21
11/18	at Jaguars	S	4	3	1	0.0	0.0	0	0	1	0	0	0	0	0	0	0	0	0	0	0	0	0	0	0	0	W	20-16
11/25	at Broncos	S	8	8	0	0.0	0.0	0	0	0	0	0	0	0	0	0	0	0	0	1	0	1	0	0	0	0	L	17-24
12/02	Chargers	S	7	5	2	1.0	9.0	1	9	1	0	0	0	0	1	0	0	0	0	1	0	1	0	0	0	0	L	30-33
12/09	at Raiders	S	7	4	3	0.0	0.0	0	0	0	0	0	0	0	0	0	0	0	0	0	0	0	0	0	0	0	L	21-24
12/16	Patriots	S	7	2	5	0.0	0.0	0	0	0	0	0	0	0	0	0	0	0	0	0	0	0	0	0	0	0	W	17-10
12/23	at Saints	S	4	4	0	0.0	0.0	0	0	0	0	0	0	0	0	0	0	0	0	0	0	0	0	0	0	0	L	28-31
12/30	Bengals	S	4	3	1	0.0	0.0	0	0	0	0	0	0	0	0	0	0	0	0	1	1	0	0	0	0	0	W	16-13
2018 TO	TALS	16-15	73	52	21	1.0	9.0	1	9	3	1	35	35	0	4	0	1	0	0	5	3	2	0	0	0	0	9-6-1	





### COMMUNITY

- Raised \$59,000 for KidsVoice last season through his Unshackled Foundation tackle campaign
- Worked with UPMC Children's Hospital of Pittsburgh Family Connection Center to have a holiday cookie decorating party. Also partnered with Giant Eagle to provide the families who attend groceries and gift cards
- + Hosted a bike giveaway, providing 35 bikes to youth serviced by KidsVoice. In addition to the bikes, the youth also received helmets and shoes.

			MI	NKA	ł FITZ	PATR	ICK'S	NFL	REG	ULAR	SEAS	ON D	EFEN	SIVE	STA	ISTI	CS										
							TAC	(LES					NTERO	CEPTI	ONS			0. F	UMB				ST			MIS	C
DATE	TEAM	GP	GS	TK	S	Α	TFL	YDS	SK	YDS	QBH	NO	YDS	LG	TD	PD	FF	FR	TD	YDS	TK	S	Α	FF	FR	S	Α
2018	Dolphins	16	11	79	50	29	2	5	0.0	0.0	0	2	64	50t	1	9	0	0	0	0	1	1	0	0	0	0	0
2019	Dolphins	2	2	11	7	4	0	0	0.0	0.0	0	0	0	0	0	0	1	1	0	0	1	1	0	0	0	0	0
	2019 Dolphins 2 2 11 7 4 0 0 0.0 0.0 0 0 0 0 0 0 0 1 1 0 0 1 1 0 Went from Miami to Pittsburgh.																										
2019	Steelers	14	14	57	36	21	1	1	0.0	0.0	1	5	130	96t	1	9	1	2	1	79	0	0	0	0	0	0	0
2019	TOTAL	16	16	68	43	25	1	1	0.0	0.0	1	5	130	96t	- 1	9	2	3	1	79	1	1	0	0	0	0	0
2020	Steelers	16	16	79	60	19	1	1	0.0	0.0	0	4	77	37	1	11	1	1	0	-1	0	0	0	0	0	0	0
2021	Steelers	16	16	124	84	40	1	1	0.0	0.0	0	2	18	18	0	7	1	1	0	-1	0	0	0	0	0	0	0
2022	Steelers	3	3	24	14	10	0	0	0.0	0.0	0	2	44	31t	1	2	0	0	0	0	0	0	0	0	0	0	0
NFL TO	TALS	67	62	374	251	123	5	8	0.0	0.0	1	15	333	96T	4	38	4	5	1	77	2	2	0	0	0	0	0

			ا	MIN	KAŀ	l FI	IZPAI	'RICK'	S NF	L POS	TSEAS	ON I	DEFEN	ISIVE	E STA	TISTI	CS										
							T/	ACKLE	S			I	NTER	CEPT	IONS			0. F	UMB				ST			MIS	C
DATE	TEAM	GP	GS	TK	S	Α	TFL	YDS	SK	YDS	QBH	NO	YDS	LG	TD	PD	FF	FR	TD	YDS	TK	S	Α	FF	FR	S	Α
2020	Steelers	1	1	6	4	2	0	0	0.0	0.0	0	0	0	0	0	0	0	0	0	0	0	0	0	0	0	0	0
2021	Steelers	1	1	6	5	1	0	0	0.0	0.0	0	0	0	0	0	0	0	0	0	0	0	0	0	0	0	0	0
NFL TO	TALS	2	2	12	9	3	0	0	0.0	0.0	0	0	0	0	0	0	0	0	0	0	0	0	0	0	0	0	0

### SINGLE-GAME HIGHS: DEFENSIVE

Total Tackles	14 at Cincinnati Bengals, Sep 11, 2022	Tackles For Loss	1 vs. Denver Broncos, Oct 10, 2021
	14 vs. Tennessee Titans, Dec 19, 2021		1 at Cincinnati Bengals, Dec 21, 2020
Solo Tackles	12 vs. Tennessee Titans, Dec 19, 2021		3 more at 1.
	10 at Cincinnati Bengals, Sep 11, 2022	Interceptions	2 at Jacksonville Jaguars, Nov 22, 2020
Passes Defensed	2 vs. Baltimore Ravens, Dec 02, 2020		2 vs. Miami Dolphins, Oct 28, 2019
	2 at Jacksonville Jaguars, Nov 22, 2020	Interception Return Yards	96 vs. Indianapolis Colts, Nov 03, 2019
	6 more at 2.		50 at Minnesota Vikings, Dec 16, 2018
Forced Fumbles	1 vs. Seattle Seahawks, Oct 17, 2021	Special Teams Tackles	1 vs. Baltimore Ravens, Sep 08, 2019
	1 at Baltimore Ravens, Nov 01, 2020		1 vs. Detroit Lions, Oct 21, 2018
	2 more at 1.	Longest Opponent's Fumble Retur	n 43 vs. Los Angeles Rams, Nov 10, 2019
Fumble Recoveries	1 vs. Tennessee Titans, Dec 19, 2021		36 at Cincinnati Bengals, Nov 24, 2019
	1 at Dallas Cowboys, Nov 08, 2020		
	3 more at 1.		

### SINGLE-GAME HIGHS - POSTSEASON: DEFENSIVE

Total Tackles 6 at Kansas City Chiefs, Jan 16, 2022 Solo Tackles 5 at Kansas City Chiefs, Jan 16, 2022 5 at Kansas City Chiefs, Jan 16, 2022 4 vs. Cleveland Browns, Jan 10, 2021

### 2022 GAME-BY-GAME REGULAR-SEASON STATISTICS (STEELERS)

						TA	ACKLE	S				NTERO	EPTI	ONS			0. F	UMB				ST			MISC			
DATE	OPPONENT	P/S	TK	S	Α	SK	YDS	TFL	YDS	QBH	NO	YDS	LG	TD	PD	FF	FR	TD	YDS	TK	S	Α	FF	FR	S	Α	W/L	SCORE
09/11	at Bengals	S	14	10	4	0.0	0.0	0	0	0	1	31	31	1	1	0	0	0	0	0	0	0	0	0	0	0	W	23-20+
09/18	Patriots	S	6	2	4	0.0	0.0	0	0	0	1	13	13	0	1	0	0	0	0	0	0	0	0	0	0	0	L	14-17
09/22	at Browns	S	4	2	2	0.0	0.0	0	0	0	0	0	0	0	0	0	0	0	0	0	0	0	0	0	0	0	L	17-29
2022 TO	TALS	3-3	24	14	10	0.0	0.0	0	0	0	2	44	31T	1	2	0	0	0	0	0	0	0	0	0	0	0	1-2	

+ - Overtime

						TA	CKLES				- IN	ITERC	EPTI	ONS		-	0. Fl	JMB				ST			MIS	C		
DATE	OPPONENT	P/S	TK	S	Α	SK	YDS	TFL	YDS	QBH	NO	YDS	LG	TD	PD	FF	FR	TD	YDS	TK	S	Α	FF	FR	S	Α	W/L	SCORE
09/12	at Bills	S	10	6	4	0.0	0.0	0	0	0	0	0	0	0	0	0	0	0	0	0	0	0	0	0	0	0	W	23-16
09/19	Raiders	S	6	4	2	0.0	0.0	0	0	0	0	0	0	0	0	0	0	0	0	0	0	0	0	0	0	0	L	17-26
09/26	Bengals	S	4	3	1	0.0	0.0	0	0	0	0	0	0	0	0	0	0	0	0	0	0	0	0	0	0	0	L	10-24
10/03	at Packers	S	8	6	2	0.0	0.0	0	0	0	0	0	0	0	0	0	0	0	0	0	0	0	0	0	0	0	L	17-27
10/10	Broncos	S	10	5	5	0.0	0.0	1	1	0	0	0	0	0	0	0	0	0	0	0	0	0	0	0	0	0	W	27-19
10/17	Seahawks	S	9	7	2	0.0	0.0	0	0	0	0	0	0	0	0	1	0	0	0	0	0	0	0	0	0	0	W	23-20+
10/31	at Browns	S	4	3	1	0.0	0.0	0	0	0	0	0	0	0	1	0	0	0	0	0	0	0	0	0	0	0	W	15-10
11/08	Bears	S	8	8	0	0.0	0.0	0	0	0	0	0	0	0	0	0	0	0	0	0	0	0	0	0	0	0	W	29-27
11/14	Lions	S	5	2	3	0.0	0.0	0	0	0	0	0	0	0	0	0	0	0	0	0	0	0	0	0	0	0	Т	16-16
11/21	at Chargers										F	ESER\	/E/C	OVID-	19												L	37-41
11/28	at Bengals	S	9	5	4	0.0	0.0	0	0	0	1	18	18	0	1	0	0	0	0	0	0	0	0	0	0	0	L	10-41
12/05	Ravens	S	9	7	2	0.0	0.0	0	0	0	1	0	0	0	1	0	0	0	0	0	0	0	0	0	0	0	W	20-19
12/09	at Vikings	S	6	3	3	0.0	0.0	0	0	0	0	0	0	0	1	0	0	0	0	0	0	0	0	0	0	0	L	28-36
12/19	Titans	S	14	12	2	0.0	0.0	0	0	0	0	0	0	0	0	0	1	0	-1	0	0	0	0	0	0	0	W	19-13
12/26	at Chiefs	S	12	5	7	0.0	0.0	0	0	0	0	0	0	0	1	0	0	0	0	0	0	0	0	0	0	0	L	10-36
01/03	Browns	S	4	3	1	0.0	0.0	0	0	0	0	0	0	0	1	0	0	0	0	0	0	0	0	0	0	0	W	26-14
01/09	at Ravens	S	6	5	1	0.0	0.0	0	0	0	0	0	0	0	1	0	0	0	0	0	0	0	0	0	0	0	W	16-13+
2021 TO	TALS	16-16	124	84	40	0.0	0.0	1	1	0	2	18	18	0	7	1	1	0	-1	0	0	0	0	0	0	0	9-7-1	

<sup>+ -</sup> Overtime

#### 2020 GAME-BY-GAME REGULAR-SEASON STATISTICS (STEELERS)

														•			,		,									
						TA	CKLES	S			IN	TERC	EPTI	ONS			0. FI	UMB				ST			MISC	;		
DATE	OPPONENT	P/S	TK	S	Α	SK	YDS	TFL	YDS	QBH	NO	YDS	LG	TD	PD	FF	FR	TD	YDS	TK	S	Α	FF	FR	S	Α	W/L	SCORE
09/14	at Giants	S	2	2	0	0.0	0.0	0	0	0	0	0	0	0	0	0	0	0	0	0	0	0	0	0	0	0	W	26-16
09/20	Broncos	S	6	4	2	0.0	0.0	0	0	0	0	0	0	0	0	0	0	0	0	0	0	0	0	0	0	0	W	26-21
09/27	Texans	S	5	5	0	0.0	0.0	0	0	0	0	0	0	0	0	0	0	0	0	0	0	0	0	0	0	0	W	28-21
10/11	Eagles	S	4	3	1	0.0	0.0	0	0	0	0	0	0	0	0	0	0	0	0	0	0	0	0	0	0	0	W	38-29
10/18	Browns	S	1	0	1	0.0	0.0	0	0	0	1	33	33	1	1	0	0	0	0	0	0	0	0	0	0	0	W	38-7
10/25	at Titans	S	5	3	2	0.0	0.0	0	0	0	0	0	0	0	0	0	0	0	0	0	0	0	0	0	0	0	W	27-24
11/01	at Ravens	S	7	4	3	0.0	0.0	0	0	0	0	0	0	0	1	1	0	0	0	0	0	0	0	0	0	0	W	28-24
11/08	at Cowboys	S	6	5	1	0.0	0.0	0	0	0	1	7	7	0	2	0	1	0	-1	0	0	0	0	0	0	0	W	24-19
11/15	Bengals	S	6	6	0	0.0	0.0	0	0	0	0	0	0	0	0	0	0	0	0	0	0	0	0	0	0	0	W	36-10
11/22	at Jaguars	S	5	3	2	0.0	0.0	0	0	0	2	37	37	0	2	0	0	0	0	0	0	0	0	0	0	0	W	27-3
12/02	Ravens	S	3	3	0	0.0	0.0	0	0	0	0	0	0	0	2	0	0	0	0	0	0	0	0	0	0	0	W	19-14
12/07	Football Team	S	3	2	1	0.0	0.0	0	0	0	0	0	0	0	1	0	0	0	0	0	0	0	0	0	0	0	L	17-23
12/13	at Bills	S	6	4	2	0.0	0.0	0	0	0	0	0	0	0	0	0	0	0	0	0	0	0	0	0	0	0	L	15-26
12/21	at Bengals	S	7	6	1	0.0	0.0	1	1	0	0	0	0	0	0	0	0	0	0	0	0	0	0	0	0	0	L	17-27
12/27	Colts	S	8	6	2	0.0	0.0	0	0	0	0	0	0	0	1	0	0	0	0	0	0	0	0	0	0	0	W	28-24
01/03	at Browns	S	5	4	1	0.0	0.0	0	0	0	0	0	0	0	1	0	0	0	0	0	0	0	0	0	0	0	L	22-24
2020 TO	TALS	16-16	79	60	19	0.0	0.0	1	1	0	4	77	37	1	11	1	1	0	-1	0	0	0	0	0	0	0	12-4	

### 2019 GAME-BY-GAME REGULAR-SEASON STATISTICS (DOLPHINS/STEELERS)

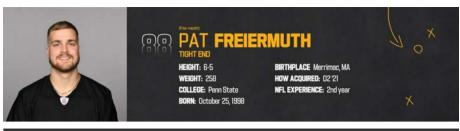
				20	10 (	47 1111 1		M/ LIVIE	. ILLU	OLIN	OLI	3011	01/1111	01100	,,,	OLI		٥, ٥	ILLLL	.ivoj								
						TA	CKLE	S			- II	ITERO	CEPTIO	ONS			0. FI	JMB				šΤ			MIS	C		
DATE	OPPONENT	P/S	TK	S	Α	SK	YDS	TFL	YDS	QBH	NO	YDS	LG	TD	PD	FF	FR	TD	YDS	TK	S	Α	FF	FR	S	Α	W/L	SCORE
09/08	Ravens	S	5	3	2	0.0	0.0	0	0	0	0	0	0	0	0	0	0	0	0	1	1	0	0	0	0	0	L	10-59
09/15	Patriots	S	6	4	2	0.0	0.0	0	0	0	0	0	0	0	0	1	1	0	0	0	0	0	0	0	0	0	L	0-43
										٧	Vent f	rom D	olphir	ıs to	Ste	elers												
09/22	at 49ers	S	5	4	1	0.0	0.0	0	0	1	1	14	14	0	1	1	0	0	0	0	0	0	0	0	0	0	L	20-24
09/30	Bengals	S	4	2	2	0.0	0.0	0	0	0	0	0	0	0	0	0	0	0	0	0	0	0	0	0	0	0	W	27-3
10/06	Ravens	S	7	6	1	0.0	0.0	0	0	0	0	0	0	0	1	0	0	0	0	0	0	0	0	0	0	0	L	23-26+
10/13	at Chargers	S	5	5	0	0.0	0.0	0	0	0	0	0	0	0	1	0	0	0	0	0	0	0	0	0	0	0	W	24-17
10/28	Dolphins	S	2	- 1	1	0.0	0.0	0	0	0	2	6	6	0	2	0	0	0	0	0	0	0	0	0	0	0	W	27-14
11/03	Colts	S	7	4	3	0.0	0.0	0	0	0	1	96	96	1	1	0	0	0	0	0	0	0	0	0	0	0	W	26-24
11/10	Rams	S	4	3	1	0.0	0.0	0	0	0	1	14	14	0	2	0	1	1	43	0	0	0	0	0	0	0	W	17-12
11/14	at Browns	S	2	0	2	0.0	0.0	0	0	0	0	0	0	0	0	0	0	0	0	0	0	0	0	0	0	0	L	7-21
11/24	at Bengals	S	6	1	5	0.0	0.0	0	0	0	0	0	0	0	0	0	1	0	36	0	0	0	0	0	0	0	W	16-10
12/01	Browns	S	3	2	1	0.0	0.0	0	0	0	0	0	0	0	1	0	0	0	0	0	0	0	0	0	0	0	W	20-13
12/08	at Cardinals	S	1	1	0	0.0	0.0	1	1	0	0	0	0	0	0	0	0	0	0	0	0	0	0	0	0	0	W	23-17
12/15	Bills	S	2	2	0	0.0	0.0	0	0	0	0	0	0	0	0	0	0	0	0	0	0	0	0	0	0	0	L	10-17
12/22	at Jets	S	5	2	3	0.0	0.0	0	0	0	0	0	0	0	0	0	0	0	0	0	0	0	0	0	0	0	L	10-16
12/29	at Ravens	S	4	3	1	0.0	0.0	0	0	0	0	0	0	0	0	0	0	0	0	0	0	0	0	0	0	0	L	10-28
2019 TC	TALS	16-16	68	43	25	0.0	0.0	1	1	1	5	130	96T	1	9	2	3	1	79	1	1	0	0	0	0	0	8-8	

<sup>+ -</sup> Overtime

### 2018 GAME-BY-GAME REGULAR-SEASON STATISTICS (DOLPHINS)

						TA	CKLES	3			- 10	NTERC	EPTIC	ONS			0. FL	JMB				ST			MIS	C		
DATE	OPPONENT	P/S	TK	S	Α	SK	YDS	TFL	YDS	QBH	NO	YDS	LG	TD	PD	FF	FR	TD	YDS	TK	S	Α	FF	FR	S	Α	W/L	SCORE
09/09	Titans	Р	6	3	3	0.0	0.0	0	0	0	0	0	0	0	1	0	0	0	0	0	0	0	0	0	0	0	W	27-20
09/16	at Jets	P	3	2	1	0.0	0.0	0	0	0	0	0	0	0	0	0	0	0	0	0	0	0	0	0	0	0	W	20-12
09/23	Raiders	S	10	2	8	0.0	0.0	0	0	0	0	0	0	0	0	0	0	0	0	0	0	0	0	0	0	0	W	28-20
09/30	at Patriots	S	10	4	6	0.0	0.0	0	0	0	1	14	14	0	2	0	0	0	0	0	0	0	0	0	0	0	L	7-38
10/07	at Bengals	P	5	4	1	0.0	0.0	1	4	0	0	0	0	0	0	0	0	0	0	0	0	0	0	0	0	0	L	17-27
10/14	Bears	S	3	2	1	0.0	0.0	0	0	0	0	0	0	0	1	0	0	0	0	0	0	0	0	0	0	0	W	31-28+
10/21	Lions	P	2	2	0	0.0	0.0	0	0	0	0	0	0	0	0	0	0	0	0	1	1	0	0	0	0	0	L	21-32
10/25	at Texans	Р	4	2	2	0.0	0.0	0	0	0	0	0	0	0	0	0	0	0	0	0	0	0	0	0	0	0	L	23-42
11/04	Jets	S	6	3	3	0.0	0.0	0	0	0	0	0	0	0	0	0	0	0	0	0	0	0	0	0	0	0	W	13-6
11/11	at Packers	S	2	1	1	0.0	0.0	0	0	0	0	0	0	0	1	0	0	0	0	0	0	0	0	0	0	0	L	12-31
11/25	at Colts	S	3	3	0	0.0	0.0	0	0	0	0	0	0	0	0	0	0	0	0	0	0	0	0	0	0	0	L	24-27
12/02	Bills	S	5	4	1	0.0	0.0	0	0	0	0	0	0	0	2	0	0	0	0	0	0	0	0	0	0	0	W	21-17
12/09	Patriots	S	7	6	1	0.0	0.0	0	0	0	0	0	0	0	0	0	0	0	0	0	0	0	0	0	0	0	W	34-33
12/16	at Vikings	S	6	6	0	0.0	0.0	0	0	0	1	50	50	1	2	0	0	0	0	0	0	0	0	0	0	0	L	17-41
12/23	Jaguars	S	5	5	0	0.0	0.0	1	1	0	0	0	0	0	0	0	0	0	0	0	0	0	0	0	0	0	L	7-17
12/30	at Bills	S	2	1	1	0.0	0.0	0	0	0	0	0	0	0	0	0	0	0	0	0	0	0	0	0	0	0	L	17-42
2018 TO		16-11	79	50	29	0.0	0.0	2	5	0	2	64	50T	1	9	0	0	0	0	1	1	0	0	0	0	0	7-9	

<sup>+ -</sup> Overtime



### **COMMUNITY SERVICE**

- Provided a holiday shopping trip for kids from the North Hills area
- As a rookie, helped with Tomlins Thanksgiving distribution, distributed backpacks for a back to school event with the Charlie Batch Foundation, and packed nonperishables for Greater Pittsburgh Community Food Bank
- ◆ Served as the keynote speaker for the Brockway Youth Sports Luncheon

#### PAT FREIERMUTH'S NFL REGULAR SEASON RUSHING/RECEIVING STATISTICS TEAM 2021 Steelers 497 8.3 24 0 0.0 0 0 16 60 0 2022 Steelers 138 12.5 31 0 0 0.0 0 0 NFL TOTALS 0.0

	PAT FREIERMUTH'S NFL POSTSEASON RUSHING/RECEIVING STATISTICS												
					REC	EIVING				RUS	SHING		
DATE	TEAM	GP	GS	NO.	YDS.	AVG.	LG	TD	NO.	YDS.	AVG.	LG	TD
2021	Steelers	1	1	4	25	6.3	9	0	0	0	0.0	0	0
NFL TO	TALS	1	1	4	25	6.3	9	0	0	0	0.0	0	0

	PAT FREIERMUTH'S NFL REGULAR SEASON RETURN STATISTICS											
			KICKOFF	RETURNS					PUNT RETU	RNS		
DATE	TEAM	RET.	YDS.	AVG.	LG	TD	NO.	FC	YDS.	AVG.	LG	TD
2021	Steelers	0	0	0.0	0	0	0	0	0	0.0	0	0
2022	Steelers	0	0	0.0	0	0	0	0	0	0.0	0	0
NFL TO	TALS	0	0	0.0	0	0	0	0	0	0.0	0	0

	PAT FREIERMUTH'S NFL POSTSEASON RETURN STATISTICS											
			KICKOFF	RETURNS					PUNT RETU	RNS		
DATE	TEAM	RET.	YDS.	AVG.	LG	TD	NO.	FC	YDS.	AVG.	LG	TD
2021	Steelers	0	0	0.0	0	0	0	0	0	0.0	0	0
NFL TO	TALS	0	0	0.0	0	0	0	0	0	0.0	0	0

### SINGLE-GAME HIGHS: RECEIVING

Receptions	7 vs. Seattle Seahawks, Oct 17, 2021	Receiving TDs	2 vs. Chicago Bears, Nov 08, 2021
	6 at Baltimore Ravens, Jan 09, 2022		1 vs. New England Patriots, Sep 18, 2022
Receiving Yards	75 at Cincinnati Bengals, Sep 11, 2022		5 more at 1.
	58 vs. Seattle Seahawks, Oct 17, 2021	All-Purpose Yards	75 at Cincinnati Bengals, Sep 11, 2022
Receiving Average	15.0 at Cincinnati Bengals, Sep 11, 2022		58 vs. Seattle Seahawks, Oct 17, 2021
	11.0 at Cleveland Browns, Oct 31, 2021	Most TDs	2 vs. Chicago Bears, Nov 08, 2021
Longest Receptions	31 at Cincinnati Bengals, Sep 11, 2022		1 vs. New England Patriots, Sep 18, 2022
	26 at Cleveland Browns, Sep 22, 2022		5 more at 1.
	1 more at 26.	Miscellaneous Tackles	1 vs. Cleveland Browns, Jan 03, 2022

### SINGLE-GAME HIGHS - POSTSEASON: RECEIVING

Receptions	4 at Kansas City Chiefs, Jan 16, 2022	Longest Receptions	9 at Kansas City Chiefs, Jan 16, 2022
Receiving Yards	25 at Kansas City Chiefs, Jan 16, 2022		8 at Kansas City Chiefs, Jan 16, 2022
Receiving Average	6.3 at Kansas City Chiefs, Jan 16, 2022		5 at Kansas City Chiefs, Jan 16, 2022
			3 at Kansas City Chiefs, Jan 16, 2022
		All-Purpose Yards	25 at Kansas City Chiefs, Jan 16, 2022

				REC	EIVING				RU:	SHING				
DATE	OPPONENT	P/S	NO.	YDS.	AVG.	LG	TD	NO.	YDS.	AVG.	LG	TD	W/L	SCORE
09/11	at Bengals	S	5	75	15.0	31	0	0	0	0.0	0	0	W	23-20+
09/18	Patriots	S	4	22	5.5	8t	1	0	0	0.0	0	0	L	14-17
09/22	at Browns	S	2	41	20.5	26	0	0	0	0.0	0	0	L	17-29
2022 TO	TALS	3-3	11	138	12.5	31	1	0	0	0.0	0	0	1-2	

				REC	EIVING				RU:	SHING				
DATE	OPPONENT	P/S	NO.	YDS.	AVG.	LG	TD	NO.	YDS.	AVG.	LG	TD	W/L/T	SCORE
09/12	at Bills	S	1	24	24.0	24	0	0	0	0.0	0	0	W	23-16
09/19	Raiders	S	4	36	9.0	14	0	0	0	0.0	0	0	L	17-26
09/26	Bengals	P	3	22	7.3	15	1	0	0	0.0	0	0	L	10-24
10/03	at Packers	S	1	11	11.0	11	0	0	0	0.0	0	0	L	17-27
10/10	Broncos	P	2	7	3.5	4	0	0	0	0.0	0	0	W	27-19
10/17	Seahawks	P	7	58	8.3	12	0	0	0	0.0	0	0	W	23-20+
10/31	at Browns	Р	4	44	11.0	22	1	0	0	0.0	0	0	W	15-10
11/08	Bears	S	5	43	8.6	13	2	0	0	0.0	0	0	W	29-27
11/14	Lions	S	5	31	6.2	10	0	0	0	0.0	0	0	Т	16-16
11/21	at Chargers	S	4	11	2.8	5t	1	0	0	0.0	0	0	L	37-41
11/28	at Bengals	S	4	40	10.0	15t	1	0	0	0.0	0	0	L	10-41
12/05	Ravens	S	3	26	8.7	17	0	0	0	0.0	0	0	W	20-19
12/09	at Vikings	Р	2	32	16.0	17	1	0	0	0.0	0	0	L	28-36
12/19	Titans	S	4	37	9.3	14	0	0	0	0.0	0	0	W	19-13
12/26	at Chiefs					10	INACTIV	E LIST					L	10-36
01/03	Browns	Р	5	22	4.4	12	0	0	0	0.0	0	0	w	26-14
01/09	at Ravens	P	6	53	8.8	14	0	0	0	0.0	0	0	W	16-13+
2021 TO	OTALS	16-9	60	497	8.3	24	7	0	0	0.0	0	0	9-7-1	

<sup>+ -</sup> Overtime



# ZACH **GENTRY**

HEIGHT: 6-8 WEIGHT: 265 COLLEGE: Michigan BORN: September 10, 1996

BIRTHPLACE Albuquerque, NM HOW ACQUIRED: 05'19 NFL EXPERIENCE: 4th year



			ZACH G	ENTRY'S N	IFL REGULA	R SEASON R	USHING/	RECEIVING	G STATISTIC	S			
					REC	EIVING				RUS	SHING		
DATE	TEAM	GP	GS	NO.	YDS.	AVG.	LG	TD	NO.	YDS.	AVG.	LG	TD
2019	Steelers	4	0	1	4	4.0	4	0	0	0	0.0	0	0
2020	Steelers	2	1	0	0	0.0	0	0	0	0	0.0	0	0
2021	Steelers	17	12	19	167	8.8	25	0	0	0	0.0	0	0
2022	Steelers	3	2	2	40	20.0	32	0	0	0	0.0	0	0
NFL TO	TALS	26	15	22	211	9.6	32	0	0	0	0.0	0	0

	ZACH GENTRY'S NFL POSTSEASON RUSHING/RECEIVING STATISTICS												
					REC	EIVING				RUS	SHING		
DATE	TEAM	GP	GS	NO.	YDS.	AVG.	LG	TD	NO.	YDS.	AVG.	LG	TD
2020	Steelers	0	0	0	0	0.0	0	0	0	0	0.0	0	0
2021	Steelers	1	0	4	33	8.3	11	0	0	0	0.0	0	0
NFL TO	NFL TOTALS 1 0 4 33 8.3 11 0 0 0 0.0 0 0								0				

			ZACH G	ENTRY'S NF	L REGULAR	SEASON I	RETURN STA	TISTICS				
			KICKOFF	RETURNS					PUNT RETU	RNS		
DATE	TEAM	RET.	YDS.	AVG.	LG	TD	NO.	FC	YDS.	AVG.	LG	TD
2019	Steelers	0	0	0.0	0	0	0	0	0	0.0	0	0
2020	Steelers	0	0	0.0	0	0	0	0	0	0.0	0	0
2021	Steelers	0	0	0.0	0	0	0	0	0	0.0	0	0
2022	Steelers	0	0	0.0	0	0	0	0	0	0.0	0	0
NFL TO	TALS	0	0	0.0	0	0	0	0	0	0.0	0	0

	ZACH GENTRY'S NFL POSTSEASON RETURN STATISTICS											
			KICKOFF	RETURNS					PUNT RETUR	RNS		
DATE	TEAM	RET.	YDS.	AVG.	LG	TD	NO.	FC	YDS.	AVG.	LG	TD
2020	Steelers	0	0	0.0	0	0	0	0	0	0.0	0	0
2021	Steelers	0	0	0.0	0	0	0	0	0	0.0	0	0
NFL TO	NFL TOTALS 0 0 0.0 0 0  0 0 0 0.0 0 0									0		

### SINGLE-GAME HIGHS: RECEIVING

Receptions	4 at Baltimore Ravens, Jan 09, 2022 4 at Kansas City Chiefs, Dec 26, 2021	Longest Receptions	32 at Cincinnati Bengals, Sep 11, 2022 25 at Baltimore Ravens, Jan 09, 2022
Receiving Yards	40 at Cincinnati Bengals, Sep 11, 2022 39 at Baltimore Ravens, Jan 09, 2022	All-Purpose Yards	40 at Cincinnati Bengals, Sep 11, 2022 39 at Baltimore Ravens, Jan 09, 2022
	1 more at 39.		1 more at 39.
Receiving Average	13.0 at Cleveland Browns, Oct 31, 2021	Miscellaneous Tackles	1 at Kansas City Chiefs, Dec 26, 2021
	9.8 at Baltimore Ravens, Jan 09, 2022		1 at San Francisco 49ers, Sep 22, 2019

### CINCIE CAME HIGHE DOCTORACON DECEIVING

	SINGLE-GAME HIG	NO - PUSISEASUN. KECEIVII	Vu
Receptions	4 at Kansas City Chiefs, Jan 16, 2022	Longest Receptions	11 at Kansas City Chiefs, Jan 16, 2022
Receiving Yards	33 at Kansas City Chiefs, Jan 16, 2022		10 at Kansas City Chiefs, Jan 16, 2022
Receiving Average	8.3 at Kansas City Chiefs, Jan 16, 2022		7 at Kansas City Chiefs, Jan 16, 2022
			5 at Kansas City Chiefs, Jan 16, 2022
		All-Purpose Yards	33 at Kansas City Chiefs, Jan 16, 2022

				REC	EIVING		RUSHING							
DATE	OPPONENT	P/S	NO.	YDS.	AVG.	LG	TD	NO.	YDS.	AVG.	LG	TD	W/L	SCORE
09/11	at Bengals	Р	2	40	20.0	32	0	0	0	0.0	0	0	W	23-20+
09/18	Patriots	S	0	0	0.0	0	0	0	0	0.0	0	0	L	14-17
09/22	at Browns	S	0	0	0.0	0	0	0	0	0.0	0	0	L	17-29
2022 TO	TALS	3-2	2	40	20.0	32	0	0	0	0.0	0	0	1-2	

				REC	EIVING				RU:	SHING				
DATE	OPPONENT	P/S	NO.	YDS.	AVG.	LG	TD	NO.	YDS.	AVG.	LG	TD	W/L/T	SCORE
09/12	at Bills	Р	1	-2	-2.0	-2	0	0	0	0.0	0	0	W	23-16
09/19	Raiders	P	0	0	0.0	0	0	0	0	0.0	0	0	L	17-26
09/26	Bengals	S	0	0	0.0	0	0	0	0	0.0	0	0	L	10-24
10/03	at Packers	P	1	10	10.0	10	0	0	0	0.0	0	0	L	17-27
10/10	Broncos	S	1	13	13.0	13	0	0	0	0.0	0	0	w	27-19
10/17	Seahawks	S	0	0	0.0	0	0	0	0	0.0	0	0	w	23-20+
10/31	at Browns	s	3	39	13.0	24	0	0	0	0.0	0	0	w	15-10
11/08	Bears	S	0	0	0.0	0	0	0	0	0.0	0	0	w	29-27
11/14	Lions	P	0	0	0.0	0	0	0	0	0.0	0	0	Т	16-16
11/21	at Chargers	P	0	0	0.0	0	0	0	0	0.0	0	0	L	37-41
11/28	at Bengals	S	1	10	10.0	10	0	0	0	0.0	0	0	L	10-41
12/05	Ravens	S	2	10	5.0	5	0	0	0	0.0	0	0	w	20-19
12/09	at Vikings	s	0	0	0.0	0	0	0	0	0.0	0	0	L	28-36
12/19	Titans	s	1	17	17.0	17	0	0	0	0.0	0	0	w	19-13
12/26	at Chiefs	s	4	31	7.8	12	0	0	0	0.0	0	0	L	10-36
01/03	Browns	s	1	0	0.0	0	0	0	0	0.0	0	0	w	26-14
01/09	at Ravens	s	4	39	9.8	25	0	0	0	0.0	0	0	w	16-13+
2021 TC	TALS	17-12	19	167	8.8	25	0	0	0	0.0	0	0	9-7-1	
+ - Overtin	ne													

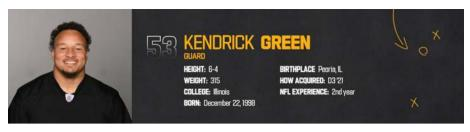
### 2020 GAME-BY-GAME REGULAR-SEASON STATISTICS (STEELERS)

				REC	EIVING				RUS	SHING				
DATE	OPPONENT	P/S	NO.	YDS.	AVG.	LG	TD	NO.	YDS.	AVG.	LG	TD	W/L	SCORE
09/14	at Giants					0	N INACTIVE	LIST					W	26-16
09/20	Broncos					0	N INACTIVE	LIST					W	26-21
09/27	Texans					0	N INACTIVE	LIST					W	28-21
10/11	Eagles						INACTIVE						W	38-29
10/18	Browns					0	N INACTIVE	LIST					W	38-7
10/25	at Titans					0	N INACTIVE	LIST					W	27-24
11/01	at Ravens					0	N INACTIVE	LIST					W	28-24
11/08	at Cowboys					0	N INACTIVE	LIST					W	24-19
11/15	Bengals	P	0	0	0.0	0	0	0	0	0.0	0	0	W	36-10
11/22	at Jaguars	s	0	0	0.0	0	0	0	0	0.0	0	0	W	27-3
12/02	Ravens						DID NOT PL	AY					W	19-14
12/07	Football Team						DID NOT PL	AY					L	17-23
12/13	at Bills						DID NOT PL	AY					L	15-26
12/21	at Bengals						DID NOT PL	AY					L	17-27
12/27	Colts						DID NOT PL	AY					W	28-24
01/03	at Browns						DID NOT PL	AY					L	22-24
2020 TO	TALS	2-1	0	0	0.0	0	0	0	0	0.0	0	0	12-4	

## 2019 GAME-BY-GAME REGULAR-SEASON STATISTICS (STEELERS)

				REC	EIVING				RUS	SHING				
DATE	OPPONENT	P/S	NO.	YDS.	AVG.	LG	TD	NO.	YDS.	AVG.	LG	TD	W/L	SCORE
09/08	at Patriots					0	N INACTIVE	LIST					L	3-33
09/15	Seahawks						INACTIVE						L	26-28
09/22	at 49ers	Р	0	0	0.0	0	0	0	0	0.0	0	0	L	20-24
09/30	Bengals	P	0	0	0.0	0	0	0	0	0.0	0	0	W	27-3
10/06	Ravens						INACTIVE						L	23-26+
10/13	at Chargers	P	0	0	0.0	0	0	0	0	0.0	0	0	W	24-17
10/28	Dolphins						INACTIVE						W	27-14
11/03	Colts						INACTIVE						W	26-24
11/10	Rams						INACTIVE						W	17-12
11/14	at Browns						INACTIVE						L	7-21
11/24	at Bengals						INACTIVE						W	16-10
12/01	Browns						INACTIVE						W	20-13
12/08	at Cardinals						INACTIVE						W	23-17
12/15	Bills	P	1	4	4.0	4	0	0	0	0.0	0	0	L	10-17
12/22	at Jets						INACTIVE						L	10-16
12/29	at Ravens					0	N INACTIVE	LIST					L	10-28
2019 TO	TALS	4-0	1	4	4.0	4	0	0	0	0.0	0	0	8-8	

+ - Overtime



KENDRICK GREEN'S NFL REGULAR SEASON STATISTICS									
DATE	TEAM	GP	GS						
2021	Steelers	15	15						
2022	Steelers	0	0						
NFL TOTALS 15 15									

KENDRICK GREEN'S NFL POSTSEASON STATISTICS									
DATE	TEAM	GP	GS						
2021	Steelers	0	0						
NFL TO	TALS	0	0						

DATE	OPPONENT	P/S		W/L	SCORE
09/11	at Bengals		ON INACTIVE LIST	W	23-20+
09/18	Patriots		ON INACTIVE LIST	L	14-17
09/22	at Browns		INACTIVE	L	17-29
2022 TO	TALS	0-0		1-2	



### COMMUNITY

- His foundation partnered with Lowes to help renovate his childhood shelter Helped installed new appliances in the facility
- Helped pack and sort food for North Texas Food Bank
- ♦ Recorded videos to sick children staying at the Children's Hospital of Mobile, Alabama
- ◆ Da' Bigger Picture Foundation supports underserved families with areas of focus in education, homelessness, addressing hunger and utilizing sports a platform to develop life skills.

#### NAJEE HARRIS' NFL REGULAR SEASON RUSHING/RECEIVING STATISTICS 2021 Steelers 307 1,200 3.9 37t 6.3 25t 467 2022 Steelers 40 128 3.2 10 48 4.8 14 NFL TOTALS 20 347 37T 20 1.328 3.8 84 515 6.1 25T

	NAJEE HARRIS' NFL POSTSEASON RUSHING/RECEIVING STATISTICS												
	RUSHING RECEIVING												
DATE	TEAM	GP	GS	NO.	YDS.	AVG.	LG	TD	NO.	YDS.	AVG.	LG	TD
2021	Steelers	1	1	12	29	2.4	8	0	2	-1	-0.5	0	0
NFL TO	NFL TOTALS 1 1 12 29 2.4 8 0 2 -1 -0.5 0										0		

	NAJEE HARRIS' NFL REGULAR SEASON RETURN STATISTICS											
	KICKOFF RETURNS PUNT RETURNS											
DATE	TEAM	RET.	YDS.	AVG.	LG	TD	NO.	FC	YDS.	AVG.	LG	TD
2021	Steelers	0	0	0.0	0	0	0	0	0	0.0	0	0
2022	Steelers	0	0	0.0	0	0	0	0	0	0.0	0	0
NFL TO	NFL TOTALS 0 0 0.0 0 0 0 0 0 0 0.0 0										0	

	NAJEE HARRIS' NFL POSTSEASON RETURN STATISTICS											
	KICKOFF RETURNS PUNT RETURNS											
DATE	TEAM	RET.	YDS.	AVG.	LG	TD	NO.	FC	YDS.	AVG.	LG	TD
2021	Steelers	0	0	0.0	0	0	0	0	0	0.0	0	0
NFL TO	NFL TOTALS 0 0 0.0 0 0 0 0 0 0 0.0 0									0		

### SINGLE-GAME HIGHS: RUSHING/RECEIVING

Rush Attempts	28 vs. Cleveland Browns, Jan 03, 2022	Receiving Average	9.7 at Cleveland Browns, Oct 31, 2021
	26 vs. Detroit Lions, Nov 14, 2021		8.6 vs. Las Vegas Raiders, Sep 19, 2021
	1 more at 26.	Longest Receptions	25t vs. Las Vegas Raiders, Sep 19, 2021
Rushing Yards	188 vs. Cleveland Browns, Jan 03, 2022		21 vs. Cincinnati Bengals, Sep 26, 2021
	122 vs. Denver Broncos, Oct 10, 2021	Receiving TDs	1 at Minnesota Vikings, Dec 09, 2021
Rushing Average	6.7 vs. Cleveland Browns, Jan 03, 2022		1 vs. Seattle Seahawks, Oct 17, 2021
	5.3 vs. Denver Broncos, Oct 10, 2021		1 more at 1.
Longest Runs	37t vs. Cleveland Browns, Jan 03, 2022	All-Purpose Yards	206 vs. Cleveland Browns, Jan 03, 2022
	30 vs. Cleveland Browns, Jan 03, 2022		142 vs. Denver Broncos, Oct 10, 2021
Rushing TDs	1 at Cleveland Browns, Sep 22, 2022		1 more at 142.
	1 vs. Cleveland Browns, Jan 03, 2022	Most TDs	2 at Minnesota Vikings, Dec 09, 2021
	6 more at 1.		1 at Cleveland Browns, Sep 22, 2022
Receptions	14 vs. Cincinnati Bengals, Sep 26, 2021		9 more at 1.
	6 vs. Seattle Seahawks, Oct 17, 2021	Miscellaneous Tackles	1 at Minnesota Vikings, Dec 09, 2021
	1 more at 6.		1 at Cincinnati Bengals, Nov 28, 2021
Receiving Yards	102 vs. Cincinnati Bengals, Sep 26, 2021		1 more at 1.
	46 vs. Seattle Seahawks, Oct 17, 2021		

88

### SINGLE-GAME HIGHS - POSTSEASON: RUSHING/RECEIVING

Rush Attempts 12 at Kansas City Chiefs, Jan 16, 2022 29 at Kansas City Chiefs, Jan 16, 2022 Rushing Yards Rushing Average

2.4 at Kansas City Chiefs, Jan 16, 2022

Longest Runs 8 at Kansas City Chiefs, Jan 16, 2022

4 at Kansas City Chiefs, Jan 16, 2022 4 at Kansas City Chiefs, Jan 16, 2022 4 at Kansas City Chiefs, Jan 16, 2022

...1 more at 4.

Receptions 2 at Kansas City Chiefs, Jan 16, 2022 All-Purpose Yards 28 at Kansas City Chiefs, Jan 16, 2022

### 100-YARD RECEIVING GAMES (1): REGULAR SEASON

DATE	TEAM	NO.	YDS.	AVG.	LG	TD
09/26/21	BENGALS	14	102	7.3	21	0
		100-YARD RUS	HING GAMES (3): REGUL	AR SEASON		
DATE	TEAM	ATT.	YDS.	AVG.	LG	TD
10/10/21	BRONCOS	23	122	5.3	20	1
11/14/21	LIONS	26	105	4.0	12	0
01/03/22	BROWNS	28	188	6.7	37t	1

### 2022 GAME-BY-GAME REGULAR-SEASON STATISTICS (STEELERS)

				RU:	SHING				REC	EIVING				
DATE	OPPONENT	P/S	NO.	YDS.	AVG.	LG	TD	NO.	YDS.	AVG.	LG	TD	W/L	SCORE
09/11	09/11 at Bengals S		10	23	2.3	11	0	2	3	1.5	2	1	W	23-20+
09/18	Patriots	S	15	49	3.3	8	0	5	40	8.0	14	0	L	14-17
09/22	at Browns	S	15	56	3.7	10	1	3	5	1.7	9	0	L	17-29
2022 TO	TALS	3-3	40	128	3.2	11	1	10	48	4.8	14	1	1-2	

<sup>+ -</sup> Overtime

				RU:	SHING				REC	EIVING				
DATE	OPPONENT	P/S	NO.	YDS.	AVG.	LG	TD	NO.	YDS.	AVG.	LG	TD	W/L/T	SCORE
09/12	at Bills	S	16	45	2.8	18	0	1	4	4.0	4	0	W	23-16
09/19	Raiders	S	10	38	3.8	14	0	5	43	8.6	25t	1	L	17-26
09/26	Bengals	S	14	40	2.9	20	0	14	102	7.3	21	0	L	10-24
10/03	at Packers	S	15	62	4.1	11	1	6	29	4.8	9	0	L	17-27
10/10	Broncos	S	23	122	5.3	20	1	2	20	10.0	14	0	W	27-19
10/17	Seahawks	S	24	81	3.4	10	0	6	46	7.7	12	1	W	23-20+
10/31	at Browns	S	26	91	3.5	11	1	3	29	9.7	20	0	W	15-10
11/08	Bears	S	22	62	2.8	13	1	3	16	5.3	9	0	W	29-27
11/14	Lions	S	26	105	4.0	12	0	4	28	7.0	10	0	T	16-16
11/21	at Chargers	S	12	39	3.3	12	1	5	20	4.0	7	0	L	37-41
11/28	at Bengals	S	8	23	2.9	5	0	3	14	4.7	12	0	L	10-41
12/05	Ravens	S	21	71	3.4	13	0	5	36	7.2	18	0	W	20-19
12/09	at Vikings	S	20	94	4.7	23	1	3	10	3.3	6	1	L	28-36
12/19	Titans	S	12	18	1.5	7	0	2	8	4.0	5	0	W	19-13
12/26	at Chiefs	S	19	93	4.9	21	0	5	17	3.4	6	0	L	10-36
01/03	Browns	S	28	188	6.7	37t	1	3	18	6.0	13	0	W	26-14
01/09	at Ravens	S	11	28	2.5	15	0	4	27	6.8	11	0	W	16-13+
2021 TO	TALS	17-17	307	1,200	3.9	37T	7	74	467	6.3	25T	3	9-7-1	

<sup>+ -</sup> Overtime



# PRESSLEY HARVIN III

HEIGHT: 6-0

WEIGHT: 255 **COLLEGE:** Georgia Tech BORN: September 17, 1998

BIRTHPLACE Alcolu, SC HOW ACQUIRED: D7b 21 NFL EXPERIENCE: 2nd year



			P	RESSLEY HA	RVIN III'S N	IFL REGULA	R SEASON	I PUNTING STA	TISTICS				
DATE	TEAM	GP	NO.	YDS.	AVG.	OPP. RET.	YDS.	NET Yds.	AVG.	ТВ	IN20	LG	вк
2021	Steelers	15	70	2,982	42.6	27	261	2,661	38.0	3	25	64	0
2022	Steelers	3	17	806	47.4	10	63	703	41.4	2	2	69	0
NFL TO	TALS	18	87	3,788	43.5	37	324	3,364	38.7	5	27	69	0

				PRESSLEY	HARVIN III'	S NFL POST	SEASON PU	INTING STATI	STICS				
DATE	TEAM	GP	NO.	YDS.	AVG.	OPP. RET.	YDS.	NET YDS.	AVG.	ТВ	IN20	LG	ВК
2021	Steelers	1	7	348	49.7	4	62	286	40.9	0	1	56	0
NFL TO	TALS	1	7	348	49.7	4	62	286	40.9	0	1	56	0

#### SINGLE-GAME HIGHS: PUNTER

Punts 8 at Cincinnati Bengals, Sep 11, 2022 8 at Baltimore Ravens, Jan 09, 2022 Gross Punting Yards 388 at Cincinnati Bengals, Sep 11, 2022 335 vs. Seattle Seahawks, Oct 17, 2021

Gross Punting Avg 59.5 vs. Denver Broncos, Oct 10, 2021 51.5 vs. New England Patriots, Sep 18, 2022

Net Punting Yards 337 at Cincinnati Bengals, Sep 11, 2022 298 at Baltimore Ravens, Jan 09, 2022

Net Punting Avg 47.0 at Los Angeles Chargers, Nov 21, 2021 46.5 vs. Denver Broncos, Oct 10, 2021

69 vs. New England Patriots, Sep 18, 2022 64 vs. Baltimore Ravens, Dec 05, 2021 4 vs. Seattle Seahawks, Oct 17, 2021 3 at Baltimore Ravens, Jan 09, 2022

...2 more at 3.

Special Teams Tackles 1 vs. Detroit Lions, Nov 14, 2021

### SINGLE-GAME HIGHS - POSTSEASON: PUNTER

Punts 7 at Kansas City Chiefs, Jan 16, 2022 **Gross Punting Yards** 348 at Kansas City Chiefs, Jan 16, 2022 Gross Punting Avg 49.7 at Kansas City Chiefs, Jan 16, 2022 Net Punting Yards 286 at Kansas City Chiefs, Jan 16, 2022

Net Punting Avg Longest Punts Inside the 20

Longest Punts

Incide the 20

40.9 at Kansas City Chiefs, Jan 16, 2022 56 at Kansas City Chiefs, Jan 16, 2022 1 at Kansas City Chiefs, Jan 16, 2022

### 2022 GAME-BY-GAME REGULAR-SEASON STATISTICS (STEELERS)

						OPP.		NET							
DATE	OPPONENT		NO.	YDS.	AVG.	RET.	YDS.	YDS.	AVG	TB	IN20	LG	BK	W/L	SCORE
09/11	at Bengals	P	8	388	48.5	5	31	337	42.1	1	1	60	0	W	23-20+
09/18	Patriots	P	4	206	51.5	3	21	165	41.3	1	0	69	ol	L	14-17
09/22	at Browns	P	5	212	42.4	2	11	201	40.2	0	1	48	ol	L	17-29
2022 TO	TALS	3	17	806	47.4	10	63	703	41.4	2	2	69	0	1-2	
+ - Overtin	ne														

						UPP.		NEI							
DATE	OPPONENT		NO.	YDS.	AVG.	RET.	YDS.	YDS.	AVG	TB	IN20	LG	BK	W/L/T	SCORE
09/12	at Bills	P	5	207	41.4	1	1	206	41.2	0	2	51	0	W	23-16
09/19	Raiders	P	4	197	49.3	2	26	171	42.8	0	3	59	0	L	17-26
09/26	Bengals	P	4	162	40.5	2	9	153	38.3	0	1	50	0	L	10-24
10/03	at Packers	P	3	102	34.0	1	0	102	34.0	0	1	45	0	L	17-27
10/10	Broncos	P	2	119	59.5	2	26	93	46.5	0	0	63	0	W	27-19
10/17	Seahawks	P	7	335	47.9	3	20	295	42.1	1	4	58	0	W	23-20+
10/31	at Browns	P	4	176	44.0	2	1	175	43.8	0	1	56	0	W	15-10
11/08	Bears	P	5	196	39.2	0	0	176	35.2	1	2	46	0	W	29-27
11/14	Lions	P	6	280	46.7	3	71	189	31.5	1	3	61	0	T	16-16
11/21	at Chargers	P	1	46	46.0	1	-1	47	47.0	0	0	46	0	L	37-41
11/28	at Bengals	P	5	190	38.0	2	17	173	34.6	0	2	42	0	L	10-41
12/05	Ravens	P	5	217	43.4	2	12	205	41.0	0	1	64	0	W	20-19
12/09	at Vikings	P	6	258	43.0	3	31	227	37.8	0	1	49	0	L	28-36
12/19	Titans	P	5	199	39.8	2	48	151	30.2	0	1	51	0	W	19-13
12/26	at Chiefs						ON INACT	IVE LIST						L	10-36
01/03	Browns						ON INACT	IVE LIST						W	26-14
01/09	at Ravens	P	8	298	37.3	1	0	298	37.3	0	3	49	0	W	16-13+
2021 TO	TALS	15	70	2,982	42.6	27	261	2,661	38.0	3	25	64	0	9-7-1	
+ Overtin	20														





WEIGHT: 295 COLLEGE: Alabama BORN: September 15, 1995 HOW ACQUIRED: FA '19 NFL EXPERIENCE: 3rd year

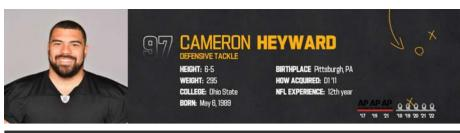


				J.C. HASSENAUER'S NFL REGULAR SEASON STATISTICS
DATE	TEAM	GP	GS	
2018	Falcons	0	0	
2019	Steelers	0	0	
2020	Steelers	15	4	
2021	Steelers	13	3	
2022	Steelers	3	0	
NFL TO	TALS	31	7	

				J.C. HASSENAUER'S NFL POSTSEASON STATISTICS
DATE	TEAM	GP	GS	
2020 2021	Steelers	1	0	
2021	Steelers	1	1	
NFL TO	TALS	2	1	

OPPONENT		P/S	W/L	SCORE
	at Bengals	Р	W	23-20+
	Patriots	P	L	14-17
	at Browns	P	L	17-29
í	TALS	3-0	1-2	

<sup>+ -</sup> Overtime



### COMMUNITY

- Three-time Steelers Walter Payton Man of the Year (2015, 2018, 2021)
- Created his foundation, The Heyward House, in 2015, which supports Pittsburghers in need through a variety of programs and partnerships.
- Began the Rufus and Judy Jordan Literacy Program in 2020, and as part of the program, built Little Free Libraries where he stocks books in underserved communities.
- Built the Heyward Performance Center field house for his high school, Peachtree Ridge, in 2020.
- Created a birthday club, Cam's Birthday Bash, where every year on his birthday, he throws a birthday party at Dave and Buster's complete with food, games and gifts, for children who often don't get the opportunity to celebrate their birthdays.
- Through Craig's Closet, a program he named after his father, high school boys in the Pittsburgh area with free dress clothes for interviews, internships, banquets, and more.
- Partners with Blessings in a Backpack to provide backpacks of food for students to take home over the weekend.
- Began Voices of Hope Scholarship to provide brain tumor patients, or the family members of those affected by a brain tumor diagnosis, the opportunity to pursue a post-secondary education.
- Annually treats 200 families per year to Thanksgiving dinner through his food distribution with Greater Pittsburgh Food Bank.
- Has donated \$150,000 over the last two seasons to the Steelers Social Justice Fund.
- Serves on the Steelers Social Justice Committee and led one of the Social Justice Film Series nights.

			CA	MER	ON H	EYW <i>i</i>	IRD'S	NFL	REGU	LAR SE	ASON	l DEF	ENSI	VE S	TATI	STIC	S									
							TAC	CKLES				11	ITERC	EPTI	ONS			0. F	UMB			ST			MIS	C
DATE	TEAM	GP	GS	TK	S	Α	TFL	YDS	SK	YDS	QBH	NO	YDS	LG	TD	PD	FF	FR	TD	YDS	TK S	A	FF	FR	S	Α
2011	Steelers	16	0	11	10	1	0	0	1.0	8.0	3	0	0	0	0	1	1	0	0	0	0 (	0	0	0	0	0
2012	Steelers	16	0	20	13	7	2	0	1.5	5.0	3	0	0	0	0	0	0	0	0	0	0 0	0 (0	0	0	0	0
2013	Steelers	16	13	59	35	24	7	51	5.0	41.0	10	0	0	0	0	7	0	1	0	8	0 0	0 (0	0	0	0	0
2014	Steelers	16	16	53	33	20	11	54	7.5	47.0	16	0	0	0	0	4	0	0	0	0	0 0	0 (0	0	0	0	0
2015	Steelers	16	16	54	39	15	15	69	7.0	35.0	13	0	0	0	0	2	1	0	0	0	0 0	0 (0	0	0	0	0
2016	Steelers	7	7	21	17	4	4	18	3.0	16.0	5	0	0	0	0	4	0	1	0	1	0 0	0 (0	0	0	0	0
2017	Steelers	15	15	45	30	15	16	78	12.0	71.0	22	0	0	0	0	3	2	1	0	0	0 0	0 (0	0	0	0	0
2018	Steelers	16	16	51	29	22	10	55	8.0	60.0	18	0	0	0	0	3	1	1	0	0	0 0	0 (0	0	0	0	0
2019	Steelers	16	16	83	51	32	11	53	9.0	61.0	23	0	0	0	0	6	1	1	0	0	0 0	0 (0	0	0	0	0
2020	Steelers	15	15	54	30	24	7	20	4.0	28.5	19	1	0	0	0	3	0	0	0	0	0 0	0 (0	0	0	0	0
2021	Steelers	17	17	89	53	36	15	58	10.0	55.5	17	1	0	0	0	9	1	1	0	0	0 0	0	0	0	0	0
2022	Steelers	3	3	14	9	5	2	7	1.0	5.0	3	0	0	0	0	1	0	1	0	0	0 0	0	0	0	0	0
NFL TO	TALS	169	134	554	349	205	100	463	69.0	433.0	152	2	0	0	0	43	7	7	0	9	0 0	0	0	0	0	0

				CAM	ERO	N H	<b>IEYW</b>	ARD'S	NFL	POST	SEASO	)N D	EFENS	IVE	STAT	ISTIC	S										
							T/	ACKLES	}				NTERO	EPTI	ONS			0. F	UMB				ST			MIS	C
DATE	TEAM	GP	GS	TK	S	Α	TFL	YDS	SK	YDS	QBH	NO	YDS	LG	TD	PD	FF	FR	TD	YDS	TK	S	Α	FF	FR	S	Α
2011	Steelers	1	0	4	3	1	0	0	0.0	0.0	0	0	0	0	0	0	0	0	0	0	0	0	0	0	0	0	0
2014	Steelers	1	1	2	2	0	0	0	0.0	0.0	2	0	0	0	0	0	0	0	0	0	0	0	0	0	0	0	0
2015	Steelers	2	2	1	1	0	0	0	1.0	11.0	4	0	0	0	0	0	1	0	0	0	0	0	0	0	0	0	0
2017	Steelers	1	1	1	1	0	1	2	0.0	0.0	0	0	0	0	0	0	0	0	0	0	0	0	0	0	0	0	0
2020	Steelers	1	1	1	1	0	0	0	0.0	0.0	0	0	0	0	0	1	0	0	0	0	0	0	0	0	0	0	0
2021	Steelers	1	1	4	2	2	0	0	0.0	0.0	0	0	0	0	0	0	1	0	0	0	0	0	0	0	0	0	0
NFL TO	TALS	7	6	13	10	3	1	2	1.0	11.0	6	0	0	0	0	1	2	0	0	0	0	0	0	0	0	0	0

#### SINGLE-GAME HIGHS: DEFENSIVE

Total Tackles	10 vs. Miami Dolphins, Dec 08, 2013	Fumble Recoveries	1 at Cincinnati Bengals, Sep 11, 2022
Total Tackics	9 vs. Seattle Seahawks, Oct 17, 2021	Tullible Recoveries	1 at Buffalo Bills. Sep 12, 2021
	1 more at 9.		5 more at 1.
Solo Tackles	7 vs. Kansas City Chiefs, Oct 02, 2016	Tackles For Loss	3 vs. Kansas City Chiefs, Oct 02, 2016
	7 vs. Baltimore Ravens, Oct 01, 2015		2 at Baltimore Ravens, Jan 09, 2022
	1 more at 7.		19 more at 2.
Sacks	3.0 vs. Kansas City Chiefs, Oct 02, 2016	Interceptions	1 vs. Chicago Bears, Nov 08, 2021
	2.5 vs. Cincinnati Bengals, Sep 30, 2019		1 at New York Giants, Sep 14, 2020
Passes Defensed	2 vs. Cleveland Browns, Jan 03, 2022	Longest Opponent's Fumble Return	8 at Cleveland Browns, Nov 24, 2013
	2 vs. Denver Broncos, Oct 10, 2021		1 vs. Cincinnati Bengals, Sep 18, 2016
	5 more at 2.		
Forced Fumbles	1 at Buffalo Bills, Sep 12, 2021		
	1 vs. Cincinnati Bengals, Sep 30, 2019		

...5 more at 1.

#### SINGLE-GAME HIGHS - POSTSFASON: DEFENSIVE

Total Tackles 4 at Kansas City Chiefs, Jan 16, 2022 4 at Denver Broncos, Jan 08, 2012

 $2\ \text{vs.}$  Baltimore Ravens, Jan 03, 2015  $1\ \text{vs.}$  Cleveland Browns, Jan 10, 2021

1 vs. Jacksonville Jaguars, Jan 14, 2018

...1 more at 1.

Solo Tackles 3 at Denver Broncos, Jan 08, 2012

Kickoff Returns

2 at Kansas City Chiefs, Jan 16, 2022

2 vs. Baltimore Ravens, Jan 03, 2015 1 vs. Cleveland Browns, Jan 10, 2021

1 vs. Jacksonville Jaguars, Jan 14, 2018

1 vs. Baltimore Ravens, Oct 20, 2013

...1 more at 1.

Sacks 1.0 at Cincinnati Bengals, Jan 09, 2016

UJIJENJUN. DEI ENJIVE

Tackles For Loss

Passes Defensed 1 vs. Cleveland Browns, Jan 10, 2021 Forced Fumbles 1 at Kansas City Chiefs, Jan 16, 2022

1 at Cincinnati Bengals, Jan 09, 2016

1 vs. Jacksonville Jaguars, Jan 14, 2018

## SINGLE-GAME HIGHS: RUSHING/RECEIVING

All-Purpose Yards 11 vs. Baltimore Ravens, Oct 20, 2013 8 at Cleveland Browns, Nov 24, 2013 Kickoff Return Yards Longest Kickoff Return 11 vs. Baltimore Ravens, Oct 20, 2013

11 vs. Baltimore Ravens, Oct 20, 2013

### 2022 GAME-BY-GAME REGULAR-SEASON STATISTICS (STEELERS)

	TACKLES									Ш	ITERC	EPTI	ONS			0. F	UMB				ST			MIS	C		1	
DATE	OPPONENT	P/S	TK	S	Α	SK	YDS	TFL	YDS	QBH	NO	YDS	LG	TD	PD	FF	FR	TD	YDS	TK	S	Α	FF	FR	S	Α	W/L	SCORE
09/11	at Bengals	S	2	2	0	1.0	5.0	1	5	3	0	0	0	0	0	0	1	0	0	0	0	0	0	0	0	0	W	23-20+
09/18	Patriots	S	5	3	2	0.0	0.0	0	0	0	0	0	0	0	1	0	0	0	0	0	0	0	0	0	0	0	L	14-17
09/22	at Browns	S	7	4	3	0.0	0.0	1	2	0	0	0	0	0	0	0	0	0	0	0	0	0	0	0	0	0	L	17-29
2022 TO	TALS	3-3	14	9	5	1.0	5.0	2	7	3	0	0	0	0	1	0	1	0	0	0	0	0	0	0	0	0	1-2	
+ - Overtin	ne																											

### 2021 GAME-BY-GAME REGULAR-SEASON STATISTICS (STEELERS)

																			,									
						TA	CKLES				- 11	ITERC	EPTI	ONS			0. FI	UMB				ST			MIS	C		
DATE	OPPONENT	P/S	TK	S	Α	SK	YDS	TFL	YDS	QBH	NO	YDS	LG	TD	PD	FF	FR	TD	YDS	TK	S	Α	FF	FR	S	Α	W/L	SCORE
09/12	at Bills	S	4	2	2	1.0	6.0	1	6	1	0	0	0	0	2	1	1	0	0	0	0	0	0	0	0	0	W	23-16
09/19	Raiders	S	7	4	3	0.0	0.0	1	0	0	0	0	0	0	1	0	0	0	0	0	0	0	0	0	0	0	L	17-26
09/26	Bengals	S	5	1	4	0.0	0.0	0	0	0	0	0	0	0	0	0	0	0	0	0	0	0	0	0	0	0	L	10-24
10/03	at Packers	S	8	5	3	0.0	0.0	1	1	1	0	0	0	0	0	0	0	0	0	0	0	0	0	0	0	0	L	17-27
10/10	Broncos	S	3	2	1	0.0	0.0	0	0	0	0	0	0	0	2	0	0	0	0	0	0	0	0	0	0	0	W	27-19
10/17	Seahawks	S	9	6	3	1.0	8.0	2	12	1	0	0	0	0	0	0	0	0	0	0	0	0	0	0	0	0	W	23-20+
10/31	at Browns	S	4	3	1	0.5	2.5	0	0	2	0	0	0	0	0	0	0	0	0	0	0	0	0	0	0	0	W	15-10
11/08	Bears	S	2	2	0	0.0	0.0	0	0	3	1	0	0	0	1	0	0	0	0	0	0	0	0	0	0	0	W	29-27
11/14	Lions	S	5	3	2	2.0	18.0	2	18	2	0	0	0	0	0	0	0	0	0	0	0	0	0	0	0	0	T	16-16
11/21	at Chargers	S	2	2	0	0.0	0.0	0	0	0	0	0	0	0	1	0	0	0	0	0	0	0	0	0	0	0	L	37-41
11/28	at Bengals	S	8	3	5	1.0	6.0	1	6	1	0	0	0	0	0	0	0	0	0	0	0	0	0	0	0	0	L	10-41
12/05	Ravens	S	4	3	1	1.0	3.0	2	5	1	0	0	0	0	0	0	0	0	0	0	0	0	0	0	0	0	W	20-19
12/09	at Vikings	S	6	3	3	0.0	0.0	1	2	0	0	0	0	0	0	0	0	0	0	0	0	0	0	0	0	0	L	28-36
12/19	Titans	S	6	2	4	0.5	5.0	0	0	1	0	0	0	0	0	0	0	0	0	0	0	0	0	0	0	0	W	19-13
12/26	at Chiefs	S	6	3	3	1.0	4.0	1	4	1	0	0	0	0	0	0	0	0	0	0	0	0	0	0	0	0	L	10-36
01/03	Browns	S	4	4	0	1.0	1.0	1	1	2	0	0	0	0	2	0	0	0	0	0	0	0	0	0	0	0	W	26-14
01/09	at Ravens	S	6	5	1	1.0	2.0	2	3	1	0	0	0	0	0	0	0	0	0	0	0	0	0	0	0	0	W	16-13+
2021 TO	TALS	17-17	89	53	36	10.0	55.5	15	58	17	1	0	0	0	9	1	1	0	0	0	0	0	0	0	0	0	9-7-1	

<sup>+ -</sup> Overtime

						T/	ACKLES	5			- IN	TERC	EPTI	ONS			0. FL	JMB				ST			MIS	C		
DATE	OPPONENT	P/S	TK	S	Α	SK	YDS	TFL	YDS	QBH	NO	YDS	LG	TD	PD	FF	FR	TD	YDS	TK	S	Α	FF	FR	S	Α	W/L	SCORE
09/08	at Patriots	S	7	3	4	0.0	0.0	0	0	0	0	0	0	0	0	0	0	0	0	0	0	0	0	0	0	0	L	3-33
09/15	Seahawks	S	3	3	0	0.0	0.0	1	0	0	0	0	0	0	1	0	0	0	0	0	0	0	0	0	0	0	L	26-28
09/22	at 49ers	S	5	4	1	0.0	0.0	1	1	0	0	0	0	0	0	0	0	0	0	0	0	0	0	0	0	0	L	20-24
09/30	Bengals	S	6	4	2	2.5	23.0	1	11	3	0	0	0	0	0	1	0	0	0	0	0	0	0	0	0	0	W	27-3
10/06	Ravens	S	4	4	0	1.0	3.0	1	3	2	0	0	0	0	0	0	0	0	0	0	0	0	0	0	0	0	L	23-26+
10/13	at Chargers	S	3	2	1	0.0	0.0	0	0	0	0	0	0	0	0	0	0	0	0	0	0	0	0	0	0	0	W	24-17
10/28	Dolphins	S	6	3	3	1.0	4.0	1	4	2	0	0	0	0	1	0	0	0	0	0	0	0	0	0	0	0	W	27-14
11/03	Colts	S	6	4	2	0.0	0.0	0	0	1	0	0	0	0	0	0	0	0	0	0	0	0	0	0	0	0	W	26-24
11/10	Rams	S	3	2	1	1.0	10.0	1	10	3	0	0	0	0	2	0	0	0	0	0	0	0	0	0	0	0	W	17-12
11/14	at Browns	S	6	5	1	0.0	0.0	1	1	1	0	0	0	0	0	0	0	0	0	0	0	0	0	0	0	0	L	7-21
11/24	at Bengals	S	6	2	4	1.0	8.0	1	8	5	0	0	0	0	0	0	0	0	0	0	0	0	0	0	0	0	W	16-10
12/01	Browns	S	6	3	3	0.5	1.0	1	3	1	0	0	0	0	0	0	1	0	0	0	0	0	0	0	0	0	W	20-13
12/08	at Cardinals	S	3	2	1	1.0	5.0	1	5	1	0	0	0	0	0	0	0	0	0	0	0	0	0	0	0	0	W	23-17
12/15	Bills	S	9	5	4	0.0	0.0	0	0	1	0	0	0	0	1	0	0	0	0	0	0	0	0	0	0	0	L	10-17
12/22	at Jets	S	6	2	4	0.0	0.0	0	0	1	0	0	0	0	0	0	0	0	0	0	0	0	0	0	0	0	L	10-16
12/29	at Ravens	S	4	3	1	1.0	7.0	1	7	2	0	0	0	0	1	0	0	0	0	0	0	0	0	0	0	0	L	10-28
2019 TC	TALS	16-16	83	51	32	9.0	61.0	11	53	23	0	0	0	0	6	1	1	0	0	0	0	0	0	0	0	0	8-8	

						TA	CKLE	S			IN	TERC	EPTI	ONS			0. F	UMB				ST			MIS	C		
DATE	OPPONENT	P/S	TK	S	Α	SK	YDS	TFL	YDS	QBH	NO	YDS	LG	TD	PD	FF	FR	TD	YDS	TK	S	Α	FF	FR	S	Α	W/L	SCORE
09/09	at Browns	S	7	5	2	1.0	11.0	1	11	1	0	0	0	0	0	0	0	0	0	0	0	0	0	0	0	0	T	21-21
09/16	Chiefs	S	3	3	0	0.0	0.0	0	0	2	0	0	0	0	0	1	0	0	0	0	0	0	0	0	0	0	L	37-42
09/24	at Buccaneers	S	1	1	0	0.0	0.0	1	0	1	0	0	0	0	0	0	0	0	0	0	0	0	0	0	0	0	W	30-27
09/30	Ravens	S	5	2	3	0.0	0.0	0	0	0	0	0	0	0	0	0	0	0	0	0	0	0	0	0	0	0	L	14-26
10/07	Falcons	S	3	2	1	1.5	8.5	1	6	2	0	0	0	0	0	0	0	0	0	0	0	0	0	0	0	0	W	41-17
10/14	at Bengals	S	0	0	0	0.0	0.0	0	0	0	0	0	0	0	0	0	0	0	0	0	0	0	0	0	0	0	W	28-21
10/28	Browns	S	1	0	1	0.0	0.0	0	0	0	0	0	0	0	0	0	0	0	0	0	0	0	0	0	0	0	W	33-18
11/04	at Ravens	S	1	0	1	0.0	0.0	0	0	2	0	0	0	0	0	0	0	0	0	0	0	0	0	0	0	0	W	23-16
11/08	Panthers	S	3	2	1	2.0	15.0	2	15	2	0	0	0	0	0	0	0	0	0	0	0	0	0	0	0	0	W	52-21
11/18	at Jaguars	S	5	4	1	1.0	7.0	2	8	1	0	0	0	0	0	0	1	0	0	0	0	0	0	0	0	0	W	20-16
11/25	at Broncos	S	3	2	1	0.5	3.5	0	0	1	0	0	0	0	1	0	0	0	0	0	0	0	0	0	0	0	L	17-24
12/02	Chargers	S	4	1	3	0.0	0.0	1	0	2	0	0	0	0	1	0	0	0	0	0	0	0	0	0	0	0	L	30-33
12/09	at Raiders	S	6	4	2	0.0	0.0	0	0	0	0	0	0	0	0	0	0	0	0	0	0	0	0	0	0	0	L	21-24
12/16	Patriots	S	4	1	3	0.0	0.0	0	0	2	0	0	0	0	0	0	0	0	0	0	0	0	0	0	0	0	W	17-10
12/23	at Saints	S	3	0	3	0.0	0.0	0	0	0	0	0	0	0	1	0	0	0	0	0	0	0	0	0	0	0	L	28-31
12/30	Bengals	S	2	2	0	2.0	15.0	2	15	2	0	0	0	0	0	0	0	0	0	0	0	0	0	0	0	0	W	16-13
2018 TO	TALS	16-16	51	29	22	8.0	60.0	10	55	18	0	0	0	0	3	1	1	0	0	0	0	0	0	0	0	0	9-6-1	

## 2017 GAME-BY-GAME REGULAR-SEASON STATISTICS (STEELERS)

						TA	CKLES				II.	ITERC	EPTI	ONS			0. F	UMB				Τ			MIS	C		
DATE	OPPONENT	P/S	TK	S	Α	SK	YDS	TFL	YDS	QBH	NO	YDS	LG	TD	PD	FF	FR	TD	YDS	TK	S	Α	FF	FR	S	Α	W/L	SCORE
09/10	at Browns	S	3	1	2	1.0	4.0	1	4	1	0	0	0	0	0	0	0	0	0	0	0	0	0	0	0	0	W	21-18
09/17	Vikings	S	6	2	4	0.0	0.0	1	0	2	0	0	0	0	0	0	0	0	0	0	0	0	0	0	0	0	W	26-9
09/24	at Bears	S	3	3	0	0.0	0.0	0	0	0	0	0	0	0	0	0	0	0	0	0	0	0	0	0	0	0	L	17-23+
10/01	at Ravens	S	4	3	1	2.0	14.0	2	14	2	0	0	0	0	0	1	1	0	0	0	0	0	0	0	0	0	W	26-9
10/08	Jaguars	S	2	1	1	0.0	0.0	0	0	1	0	0	0	0	0	0	0	0	0	0	0	0	0	0	0	0	L	9-30
10/15	at Chiefs	S	2	2	0	0.0	0.0	0	0	1	0	0	0	0	0	0	0	0	0	0	0	0	0	0	0	0	W	19-13
10/22	Bengals	S	4	4	0	1.0	1.0	2	1	1	0	0	0	0	0	0	0	0	0	0	0	0	0	0	0	0	W	29-14
10/29	at Lions	S	3	3	0	1.0	11.0	2	12	2	0	0	0	0	0	0	0	0	0	0	0	0	0	0	0	0	W	20-15
11/12	at Colts	S	2	1	1	0.0	0.0	0	0	2	0	0	0	0	0	0	0	0	0	0	0	0	0	0	0	0	W	20-17
11/16	Titans	S	3	2	1	2.0	23.0	2	23	3	0	0	0	0	0	0	0	0	0	0	0	0	0	0	0	0	W	40-17
11/26	Packers	S	6	3	3	2.0	7.0	2	7	3	0	0	0	0	0	0	0	0	0	0	0	0	0	0	0	0	W	31-28
12/04	at Bengals	S	1	1	0	0.0	0.0	1	1	0	0	0	0	0	1	0	0	0	0	0	0	0	0	0	0	0	W	23-20
12/10	Ravens	S	1	0	1	0.0	0.0	0	0	0	0	0	0	0	1	0	0	0	0	0	0	0	0	0	0	0	W	39-38
12/17	Patriots	S	1	1	0	1.0	8.0	1	8	2	0	0	0	0	1	0	0	0	0	0	0	0	0	0	0	0	L	24-27
12/25	at Texans	S	4	3	1	2.0	3.0	2	8	2	0	0	0	0	0	1	0	0	0	0	0	0	0	0	0	0	W	34-6
12/31	Browns											IN.	ACT	VΕ													W	28-24
2017 TO	TALS	15-15	45	30	15	12.0	71.0	16	78	22	0	0	0	0	3	2	1	0	0	0	0	0	0	0	0	0	13-3	

### 2016 GAME-BY-GAME REGULAR-SEASON STATISTICS (STEELERS)

																	1		,									
						T/	ACKLE	S			II.	ITERC	EPTI	IONS			0. F	UMB				ST			MIS	C		
DATE	OPPONENT	P/S	TK	S	Α	SK	YDS	TFL	YDS	QBH	NO	YDS	LG	TD	PD	FF	FR	TD	YDS	TK	S	Α	FF	FR	S	Α	W/L	SCORE
09/12	at Redskins	S	2	1	1	0.0	0.0	0	0	0	0	0	0	0	0	0	0	0	0	0	0	0	0	0	0	0	W	38-16
09/18	Bengals	S	2	2	0	0.0	0.0	0	0	0	0	0	0	0	2	0	1	0	1	0	0	0	0	0	0	0	W	24-16
09/25	at Eagles	S	5	4	1	0.0	0.0	0	0	0	0	0	0	0	0	0	0	0	0	0	0	0	0	0	0	0	L	3-34
10/02	Chiefs	S	7	7	0	3.0	16.0	3	16	3	0	0	0	0	2	0	0	0	0	0	0	0	0	0	0	0	W	43-14
10/09	Jets	S	1	1	0	0.0	0.0	0	0	1	0	0	0	0	0	0	0	0	0	0	0	0	0	0	0	0	W	31-13
10/16	at Dolphins											ONIN	IACT	IVE I	IST												L	15-30
10/23	Patriots											- 1	NAC.	TIVE													L	16-27
11/06	at Ravens	S	2	1	1	0.0	0.0	1	2	1	0	0	0	0	0	0	0	0	0	0	0	0	0	0	0	0	L	14-21
11/13	Cowboys	S	2	1	1	0.0	0.0	0	0	0	0	0	0	0	0	0	0	0	0	0	0	0	0	0	0	0	L	30-35
2016 TC	TALS	7-7	21	17	4	3.0	16.0	4	18	5	0	0	0	0	4	0	1	0	1	0	0	0	0	0	0	0	4-5	

						T#	CKLES	•			II.	ITERCI	EPTI	ONS		-	0. FL	IMB				ST			MIS	C		
DATE	OPPONENT	P/S	TK	S	Α	SK	YDS	TFL	YDS	QBH	NO	YDS	LG	TD	PD	FF	FR	TD	YDS	TK	S	Α	FF	FR	S	Α	W/L	SCORE
09/10	at Patriots	S	4	1	3	0.0	0.0	0	0	0	0	0	0	0	0	0	0	0	0	0	0	0	0	0	0	0	L	21-28
09/20	49ers	S	5	5	0	1.0	7.0	2	11	1	0	0	0	0	0	0	0	0	0	0	0	0	0	0	0	0	W	43-18
09/27	at Rams	S	1	0	1	0.0	0.0	0	0	0	0	0	0	0	0	0	0	0	0	0	0	0	0	0	0	0	W	12-6
10/01	Ravens	S	7	7	0	1.0	0.0	2	15	1	0	0	0	0	0	1	0	0	0	0	0	0	0	0	0	0	L	20-23+
10/12	at Chargers	S	1	1	0	0.0	0.0	0	0	2	0	0	0	0	0	0	0	0	0	0	0	0	0	0	0	0	W	24-20
10/18	Cardinals	S	2	2	0	0.0	0.0	2	5	2	0	0	0	0	0	0	0	0	0	0	0	0	0	0	0	0	W	25-13
10/25	at Chiefs	S	4	3	1	1.0	5.0	1	5	1	0	0	0	0	0	0	0	0	0	0	0	0	0	0	0	0	L	13-23
11/01	Bengals	S	3	1	2	0.0	0.0	1	1	0	0	0	0	0	1	0	0	0	0	0	0	0	0	0	0	0	L	10-16
11/08	Raiders	S	8	6	2	0.0	0.0	1	0	0	0	0	0	0	0	0	0	0	0	0	0	0	0	0	0	0	W	38-35
11/15	Browns	S	3	2	1	1.0	3.0	2	8	1	0	0	0	0	0	0	0	0	0	0	0	0	0	0	0	0	W	30-9
11/29	at Seahawks	S	3	1	2	1.0	8.0	1	8	2	0	0	0	0	0	0	0	0	0	0	0	0	0	0	0	0	L	30-39
12/06	Colts	S	2	1	1	0.0	0.0	0	0	0	0	0	0	0	0	0	0	0	0	0	0	0	0	0	0	0	W	45-10
12/13	at Bengals	S	2	2	0	1.0	4.0	1	4	1	0	0	0	0	1	0	0	0	0	0	0	0	0	0	0	0	W	33-20
12/20	Broncos	S	2	1	1	1.0	8.0	1	8	2	0	0	0	0	0	0	0	0	0	0	0	0	0	0	0	0	W	34-27
12/27	at Ravens	S	6	5	1	0.0	0.0	1	4	0	0	0	0	0	0	0	0	0	0	0	0	0	0	0	0	0	L	17-20
01/03	at Browns	S	1	1	0	0.0	0.0	0	0	0	0	0	0	0	0	0	0	0	0	0	0	0	0	0	0	0	W	28-12
2015 TO	TALS	16-16	54	39	15	7.0	35.0	15	69	13	0	0	0	0	2	1	0	0	0	0	0	0	0	0	0	0	10-6	

						TA	CKLES	3			IN	TERC	EPTI	ONS			0. FI					ST			MIS	C		
DATE	OPPONENT	P/S	TK	S	Α	SK	YDS	TFL	YDS	QBH	NO	YDS	LG	TD	PD	FF	FR	TD	YDS	TK	S	Α	FF	FR	S	Α	W/L	SCORE
09/07	Browns	S	4	3	1	1.0	6.0	2	8	1	0	0	0	0	0	0	0	0	0	0	0	0	0	0	0	0	W	30-27
09/11	at Ravens	S	7	2	5	0.0	0.0	0	0	0	0	0	0	0	0	0	0	0	0	0	0	0	0	0	0	0	L	6-26
09/21	at Panthers	S	1	1	0	0.0	0.0	0	0	2	0	0	0	0	0	0	0	0	0	0	0	0	0	0	0	0	W	37-19
09/28	Buccaneers	S	2	2	0	1.0	15.0	2	19	1	0	0	0	0	0	0	0	0	0	0	0	0	0	0	0	0	L	24-27
10/05	at Jaguars	S	1	0	1	0.0	0.0	0	0	0	0	0	0	0	0	0	0	0	0	0	0	0	0	0	0	0	W	17-9
10/12	at Browns	S	4	2	2	1.0	7.0	1	7	1	0	0	0	0	0	0	0	0	0	0	0	0	0	0	0	0	L	10-31
10/20	Texans	S	3	3	0	0.0	0.0	0	0	0	0	0	0	0	0	0	0	0	0	0	0	0	0	0	0	0	W	30-23
10/26	Colts	S	0	0	0	0.0	0.0	0	0	0	0	0	0	0	1	0	0	0	0	0	0	0	0	0	0	0	W	51-34
11/02	Ravens	S	2	2	0	0.0	0.0	1	2	1	0	0	0	0	0	0	0	0	0	0	0	0	0	0	0	0	W	43-23
11/09	at Jets	S	6	4	2	1.0	0.0	1	0	2	0	0	0	0	0	0	0	0	0	0	0	0	0	0	0	0	L	13-20
11/17	at Titans	S	2	1	1	0.0	0.0	0	0	1	0	0	0	0	0	0	0	0	0	0	0	0	0	0	0	0	W	27-24
11/30	Saints	S	4	3	1	0.0	0.0	1	4	1	0	0	0	0	1	0	0	0	0	0	0	0	0	0	0	0	L	32-35
12/07	at Bengals	S	4	1	3	1.0	2.0	1	0	1	0	0	0	0	0	0	0	0	0	0	0	0	0	0	0	0	W	42-21
12/14	at Falcons	S	2	1	1	0.0	0.0	0	0	1	0	0	0	0	1	0	0	0	0	0	0	0	0	0	0	0	W	27-20
12/21	Chiefs	S	4	2	2	1.5	10.0	1	7	3	0	0	0	0	0	0	0	0	0	0	0	0	0	0	0	0	W	20-12
12/28	Bengals	S	7	6	1	1.0	7.0	1	7	1	0	0	0	0	1	0	0	0	0	0	0	0	0	0	0	0	W	27-17
2014 TO	TALS	16-16	53	33	20	7.5	47.0	11	54	16	0	0	0	0	4	0	0	0	0	0	0	0	0	0	0	0	11-5	

### 2013 GAME-BY-GAME REGULAR-SEASON STATISTICS (STEELERS)

																			-									
						T/	CKLE	S			- II	ITERC	EPTI	ONS		1	0. F	UMB				ST.			MIS	C		
DATE	OPPONENT	P/S	TK	S	Α	SK	YDS	TFL	YDS	QBH	NO	YDS	LG	TD	PD	FF	FR	TD	YDS	TK	S	Α	FF	FR	S	Α	W/L	SCORE
09/08	Titans	P	1	1	0	0.0	0.0	0	0	0	0	0	0	0	0	0	0	0	0	0	0	0	0	0	0	0	L	9-16
09/16	at Bengals	P	0	0	0	0.0	0.0	0	0	2	0	0	0	0	1	0	0	0	0	0	0	0	0	0	0	0	L	10-20
09/22	Bears	S	1	1	0	0.0	0.0	0	0	0	0	0	0	0	0	0	0	0	0	0	0	0	0	0	0	0	L	23-40
09/29	at Vikings	P	0	0	0	0.0	0.0	0	0	0	0	0	0	0	1	0	0	0	0	0	0	0	0	0	0	0	L	27-34
10/13	at Jets	S	2	1	1	0.0	0.0	0	0	1	0	0	0	0	0	0	0	0	0	0	0	0	0	0	0	0	W	19-6
10/20	Ravens	S	1	1	0	0.0	0.0	0	0	0	0	0	0	0	0	0	0	0	0	0	0	0	0	0	0	0	W	19-16
10/27	at Raiders	S	6	3	3	0.0	0.0	0	0	0	0	0	0	0	1	0	0	0	0	0	0	0	0	0	0	0	L	18-21
11/03	at Patriots	S	5	2	3	1.0	8.0	1	8	2	0	0	0	0	0	0	0	0	0	0	0	0	0	0	0	0	L	31-55
11/10	Bills	S	6	5	1	1.0	11.0	1	11	1	0	0	0	0	0	0	0	0	0	0	0	0	0	0	0	0	W	23-10
11/17	Lions	S	6	5	1	0.0	0.0	0	0	0	0	0	0	0	2	0	0	0	0	0	0	0	0	0	0	0	W	37-27
11/24	at Browns	S	2	1	1	1.0	7.0	1	7	1	0	0	0	0	0	0	1	0	8	0	0	0	0	0	0	0	W	27-11
11/28	at Ravens	S	7	2	5	0.0	0.0	1	8	0	0	0	0	0	0	0	0	0	0	0	0	0	0	0	0	0	L	20-22
12/08	Dolphins	S	10	7	3	1.0	8.0	1	8	1	0	0	0	0	1	0	0	0	0	0	0	0	0	0	0	0	L	28-34
12/15	Bengals	S	3	1	2	0.0	0.0	0	0	0	0	0	0	0	0	0	0	0	0	0	0	0	0	0	0	0	W	30-20
12/22	at Packers	S	6	3	3	0.0	0.0	0	0	0	0	0	0	0	1	0	0	0	0	0	0	0	0	0	0	0	W	38-31
12/29	Browns	S	3	2	1	1.0	7.0	2	9	2	0	0	0	0	0	0	0	0	0	0	0	0	0	0	0	0	W	20-7
2013 TO	TALS	16-13	59	35	24	5.0	41.0	7	51	10	0	0	0	0	7	0	1	0	8	0	0	0	0	0	0	0	8-8	

### 2012 GAME-BY-GAME REGULAR-SEASON STATISTICS (STEELERS)

						T#	CKLE	S			- 11	ITERC	EPTI	ONS			0. F	UMB				ST			MIS	C		
DATE	OPPONENT	P/S	TK	S	Α	SK	YDS	TFL	YDS	QBH	NO	YDS	LG	TD	PD	FF	FR	TD	YDS	TK	S	Α	FF	FR	S	Α	W/L	SCORE
09/09	at Broncos	Р	3	2	1	0.0	0.0	0	0	0	0	0	0	0	0	0	0	0	0	0	0	0	0	0	0	0	L	19-31
09/16	Jets	P	1	1	0	1.0	3.0	1	0	1	0	0	0	0	0	0	0	0	0	0	0	0	0	0	0	0	W	27-10
09/23	at Raiders	P	0	0	0	0.0	0.0	0	0	0	0	0	0	0	0	0	0	0	0	0	0	0	0	0	0	0	L	31-34
10/07	Eagles	P	0	0	0	0.0	0.0	0	0	0	0	0	0	0	0	0	0	0	0	0	0	0	0	0	0	0	W	16-14
10/11	at Titans	P	1	0	1	0.0	0.0	0	0	0	0	0	0	0	0	0	0	0	0	0	0	0	0	0	0	0	L	23-26
10/21	at Bengals	P	1	1	0	0.0	0.0	0	0	0	0	0	0	0	0	0	0	0	0	0	0	0	0	0	0	0	W	24-17
10/28	Redskins	P	3	2	1	0.0	0.0	0	0	0	0	0	0	0	0	0	0	0	0	0	0	0	0	0	0	0	W	27-12
11/04	at Giants	P	0	0	0	0.0	0.0	0	0	0	0	0	0	0	0	0	0	0	0	0	0	0	0	0	0	0	W	24-20
11/12	Chiefs	P	0	0	0	0.0	0.0	0	0	0	0	0	0	0	0	0	0	0	0	0	0	0	0	0	0	0	W	16-13+
11/18	Ravens	Р	2	2	0	0.0	0.0	0	0	0	0	0	0	0	0	0	0	0	0	0	0	0	0	0	0	0	L	10-13
11/25	at Browns	Р	1	1	0	0.0	0.0	0	0	0	0	0	0	0	0	0	0	0	0	0	0	0	0	0	0	0	L	14-20
12/02	at Ravens	P	0	0	0	0.0	0.0	0	0	0	0	0	0	0	0	0	0	0	0	0	0	0	0	0	0	0	W	23-20
12/09	Chargers	P	1	1	0	0.0	0.0	0	0	1	0	0	0	0	0	0	0	0	0	0	0	0	0	0	0	0	L	24-34
12/16	at Cowboys	P	1	1	0	0.0	0.0	0	0	0	0	0	0	0	0	0	0	0	0	0	0	0	0	0	0	0	L	24-27+
12/23	Bengals	Р	2	1	1	0.0	0.0	1	0	0	0	0	0	0	0	0	0	0	0	0	0	0	0	0	0	0	L	10-13
12/30	Browns	Р	4	1	3	0.5	2.0	0	0	1	0	0	0	0	0	0	0	0	0	0	0	0	0	0	0	0	W	24-10
2012 TO	TALS	16-0	20	13	7	1.5	5.0	2	0	3	0	0	0	0	0	0	0	0	0	0	0	0	0	0	0	0	8-8	

<sup>+ -</sup> Overtime

						TA	CKLE	S			IN	TERC	EPTI	ONS			0. FI	JMB				ST			MIS	C		
DATE	OPPONENT	P/S	TK	S	Α	SK	YDS	TFL	YDS	QBH	NO	YDS	LG	TD	PD	FF	FR	TD	YDS	TK	S	Α	FF	FR	S	Α	W/L	SCORE
09/11	at Ravens	P	1	1	0	0.0	0.0	0	0	0	0	0	0	0	0	0	0	0	0	0	0	0	0	0	0	0	L	7-35
09/18	Seahawks	P	0	0	0	0.0	0.0	0	0	0	0	0	0	0	0	0	0	0	0	0	0	0	0	0	0	0	W	24-0
09/25	at Colts	P	0	0	0	0.0	0.0	0	0	0	0	0	0	0	0	0	0	0	0	0	0	0	0	0	0	0	W	23-20
10/02	at Texans	P	2	2	0	0.0	0.0	0	0	1	0	0	0	0	0	0	0	0	0	0	0	0	0	0	0	0	L	10-17
10/09	Titans	P	2	2	0	1.0	8.0	0	0	1	0	0	0	0	0	1	0	0	0	0	0	0	0	0	0	0	W	38-17
10/16	Jaguars	P	0	0	0	0.0	0.0	0	0	0	0	0	0	0	0	0	0	0	0	0	0	0	0	0	0	0	W	17-13
10/23	at Cardinals	P	0	0	0	0.0	0.0	0	0	0	0	0	0	0	0	0	0	0	0	0	0	0	0	0	0	0	W	32-20
10/30	Patriots	P	0	0	0	0.0	0.0	0	0	0	0	0	0	0	0	0	0	0	0	0	0	0	0	0	0	0	W	25-17
11/06	Ravens	P	0	0	0	0.0	0.0	0	0	0	0	0	0	0	0	0	0	0	0	0	0	0	0	0	0	0	L	20-23
11/13	at Bengals	P	0	0	0	0.0	0.0	0	0	0	0	0	0	0	0	0	0	0	0	0	0	0	0	0	0	0	W	24-17
11/27	at Chiefs	P	2	2	0	0.0	0.0	0	0	0	0	0	0	0	0	0	0	0	0	0	0	0	0	0	0	0	W	13-9
12/04	Bengals	P	1	0	1	0.0	0.0	0	0	0	0	0	0	0	0	0	0	0	0	0	0	0	0	0	0	0	W	35-7
12/08	Browns	P	0	0	0	0.0	0.0	0	0	1	0	0	0	0	0	0	0	0	0	0	0	0	0	0	0	0	W	14-3
12/19	at 49ers	P	0	0	0	0.0	0.0	0	0	0	0	0	0	0	1	0	0	0	0	0	0	0	0	0	0	0	L	3-20
12/24	Rams	P	3	3	0	0.0	0.0	0	0	0	0	0	0	0	0	0	0	0	0	0	0	0	0	0	0	0	W	27-0
01/01	at Browns	P	0	0	0	0.0	0.0	0	0	0	0	0	0	0	0	0	0	0	0	0	0	0	0	0	0	0	W	13-9
2011 TO	TALS	16-0	11	10	1	1.0	8.0	0	0	3	0	0	0	0	1	1	0	0	0	0	0	0	0	0	0	0	12-4	



# **CONNOR HEYWARD**

HEIGHT: 6-0 WEIGHT: 230

COLLEGE: Michigan State BORN: January 22, 1999

BIRTHPLACE Duluth, GA HOW ACQUIRED: D6 22 NFL EXPERIENCE: R

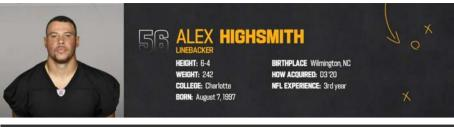


		1	CONNOR	HEYWARD':	S NFL REGU	LAR SEASOI	N RUSHIN	G/RECEIV	ING STATIS	TICS				
	RECEIVING RUSHING													
DATE	TEAM	GP	GS	NO.	YDS.	AVG.	LG	TD	NO.	YDS.	AVG.	LG	TD	
2022	Steelers	3	0	0	0	0.0	0	0	0	0	0.0	0	0	
NFL TO	TALS	3	0	0	0	0.0	0	0	0	0	0.0	0	0	

			CONNOR	HEYWARD'S	NFL REGUI	LAR SEAS(	ON RETURN S	STATISTICS							
	KICKOFF RETURNS  PUNT RETURNS  ATE TEAM DET VISS AVG. 1G. TD. NO. EC. VISS AVG. 1G.														
DATE	TEAM	RET.	YDS.	AVG.	LG	TD	NO.	FC	YDS.	AVG.	LG	TD			
2022	Steelers	0	0	0.0	0	0	0	0	0	0.0	0	0			
NFL TO	TALS	0	0	0.0	0	0	0	0	0	0.0	0	0			

				REC	EIVING				RUS	SHING				
DATE	OPPONENT	P/S	NO.	YDS.	AVG.	LG	TD	NO.	YDS.	AVG.	LG	TD	W/L	SCORE
09/11	at Bengals	Р	0	0	0.0	0	0	0	0	0.0	0	0	W	23-20+
09/18	Patriots	P	0	0	0.0	0	0	0	0	0.0	0	0	L	14-17
09/22	at Browns	P	0	0	0.0	0	0	0	0	0.0	0	0	L	17-29
2022 TOTALS		3-0	0	0	0.0	0	0	0	0	0.0	0	0	1-2	

<sup>+ -</sup> Overtime



### COMMUNITY

Foundation supports development in physical and family involvement, athletic participation, academic support, social/emotional support, and family involvement

Has hosted youth football camps during the past two off-season's

Donated backpacks and school supplies to Clairton Elementary school last season.

Serves on the Steelers Social Justice Committee and led one of the Social Justice Film Series nights.

			ŀ	ALEX	HIG	HSM	IITH'S	NFL	REGU	LAR S	EASOI	I DE	FENSI	VE S	TATI	STIC	S										
																MIS	SC										
DATE	TEAM	GP	GS	TK	S	Α	TFL	YDS	SK	YDS	QBH	NO	YDS	LG	TD	PD	FF	FR	TD	YDS	TK	S	Α	FF	FR	S	Α
2020	Steelers	16	5	42	26	16	5	22	2.0	16.0	6	1	2	2	0	1	0	0	0	0	6	4	2	0	0	0	0
2021	Steelers	16	16	74	46	28	15	54	6.0	35.5	15	0	0	0	0	0	1	0	0	0	0	0	0	0	0	0	0
2022	Steelers	3	3	20	14	6	4	26	4.5	34.0	7	0	0	0	0	0	1	0	0	0	0	0	0	0	0	0	0
NFL TO	TALS	35	24	136	86	50	24	102	12.5	85.5	28	1	2	2	0	1	2	0	0	0	6	4	2	0	0	0	0

				AL	EX	HIG	HSM	ITH'S	NFL	POSTS	EASO	N DE	FENSI	VE S	TATI	STIC	6										
							T.	ACKLE	S			I	NTER	CEPT	IONS			0. F	UMB				ST			MIS	SC
DATE	TEAM	GP	GS	TK	S	Α	TFL	YDS	SK	YDS	QBH	NO	YDS	LG	TD	PD	FF	FR	TD	YDS	TK	S	Α	FF	FR	S	Α
2020	Steelers	1	1	2	1	1	0	0	0.0	0.0	0	0	0	0	0	0	0	0	0	0	0	0	0	0	0	0	0
2021	Steelers	1	1	3	2	1	1	10	1.0	10.0	1	0	0	0	0	0	0	0	0	0	0	0	0	0	0	0	0
NFL TO	TALS	2	2	5	3	2	1	10	1.0	10.0	1	0	0	0	0	0	0	0	0	0	0	0	0	0	0	0	0

### SINGLE-GAME HIGHS: DEFENSIVE

Total Tackles	11 vs. Detroit Lions, Nov 14, 2021 9 at Cincinnati Bengals, Sep 11, 2022 1 more at 9.	Tackles For Loss	3 vs. Cleveland Browns, Jan 03, 2022 2 at Cleveland Browns, Sep 22, 2022 5 more at 2.
Solo Tackles	8 vs. Detroit Lions, Nov 14, 2021 7 vs. Cleveland Browns, Jan 03, 2022	Interceptions Interception Return Yards	1 at Baltimore Ravens, Nov 01, 2020 2 at Baltimore Ravens, Nov 01, 2020
Sacks	3.0 at Cincinnati Bengals, Sep 11, 2022 2.0 vs. Cleveland Browns, Jan 03, 2022	Special Teams Tackles	3 vs. Cleveland Browns, Oct 18, 2020 1 vs. Indianapolis Colts, Dec 27, 2020
Passes Defensed	1 at Baltimore Ravens, Nov 01, 2020		2 more at 1.
Forced Fumbles	1 at Cincinnati Bengals, Sep 11, 2022 1 at Kansas City Chiefs, Dec 26, 2021		

#### SINGLE-GAME HIGHS - POSTSEASON: DEFENSIVE

Total Tackles	3 at Kansas City Chiefs, Jan 16, 2022	Sacks	1.0 at Kansas City Chiefs, Jan 16, 2022
	2 vs. Cleveland Browns, Jan 10, 2021	Tackles For Loss	1 at Kansas City Chiefs, Jan 16, 2022
Colo Tooldoo	0 -+ 1/ 0:+- 0: 1 40, 0000		

1 vs. Cleveland Browns, Jan 10, 2021

### 2022 GAME-BY-GAME REGULAR-SEASON STATISTICS (STEELERS)

						T/	ACKLE	S			- 1	ITERC	EPTI	ONS			0. F	UMB				ST			MIS	;		
DATE	OPPONENT	P/S	TK	S	Α	SK	YDS	TFL	YDS	QBH	NO	YDS	LG	TD	PD	FF	FR	TD	YDS	TK	S	Α	FF	FR	S	Α	W/L	SCORE
09/11	at Bengals	S	9	6	3	3.0	23.0	2	14	4	0	0	0	0	0	1	0	0	0	0	0	0	0	0	0	0	W	23-20+
09/18	Patriots	S	3	2	1	0.0	0.0	0	0	1	0	0	0	0	0	0	0	0	0	0	0	0	0	0	0	0	L	14-17
09/22	at Browns	S	8	6	2	1.5	11.0	2	12	2	0	0	0	0	0	0	0	0	0	0	0	0	0	0	0	0	L	17-29
2022 TC	TALS	3-3	20	14	6	4.5	34.0	4	26	7	0	0	0	0	0	1	0	0	0	0	0	0	0	0	0	0	1-2	

+ - Overtime

						T/	CKLES	\$			IN	TERC	EPTI	ONS			0. Fl	JMB				ST			MIS	C		
DATE	OPPONENT	P/S	TK	S	Α	SK	YDS	TFL	YDS	QBH	NO	YDS	LG	TD	PD	FF	FR	TD	YDS	TK	S	Α	FF	FR	S	Α	W/L	SCORE
09/12	at Bills	S	4	3	1	0.0	0.0	0	0	0	0	0	0	0	0	0	0	0	0	0	0	0	0	0	0	0	W	23-16
09/19	Raiders	S	4	3	1	0.0	0.0	1	4	0	0	0	0	0	0	0	0	0	0	0	0	0	0	0	0	0	L	17-26
09/26	Bengals										(	NI NC	ACTI	VE LI	ST												L	10-24
10/03	at Packers	S	5	2	3	0.0	0.0	0	0	0	0	0	0	0	0	0	0	0	0	0	0	0	0	0	0	0	L	17-27
10/10	Broncos	S	1	1	0	0.0	0.0	0	0	0	0	0	0	0	0	0	0	0	0	0	0	0	0	0	0	0	W	27-19
10/17	Seahawks	S	7	2	5	1.5	15.5	2	9	4	0	0	0	0	0	0	0	0	0	0	0	0	0	0	0	0	W	23-20+
10/31	at Browns	S	4	1	3	0.0	0.0	- 1	1	0	0	0	0	0	0	0	0	0	0	0	0	0	0	0	0	0	W	15-10
11/08	Bears	S	3	0	3	0.0	0.0	0	0	2	0	0	0	0	0	0	0	0	0	0	0	0	0	0	0	0	W	29-27
11/14	Lions	S	11	8	3	0.0	0.0	2	9	1	0	0	0	0	0	0	0	0	0	0	0	0	0	0	0	0	T	16-16
11/21	at Chargers	S	6	3	3	1.5	6.0	- 1	4	3	0	0	0	0	0	0	0	0	0	0	0	0	0	0	0	0	L	37-41
11/28	at Bengals	S	5	3	2	0.0	0.0	2	8	0	0	0	0	0	0	0	0	0	0	0	0	0	0	0	0	0	L	10-41
12/05	Ravens	S	3	3	0	0.0	0.0	2	3	0	0	0	0	0	0	0	0	0	0	0	0	0	0	0	0	0	W	20-19
12/09	at Vikings	S	1	1	0	0.0	0.0	- 1	0	0	0	0	0	0	0	0	0	0	0	0	0	0	0	0	0	0	L	28-36
12/19	Titans	S	4	4	0	0.0	0.0	0	0	1	0	0	0	0	0	0	0	0	0	0	0	0	0	0	0	0	W	19-13
12/26	at Chiefs	S	5	2	3	1.0	0.0	0	0	1	0	0	0	0	0	1	0	0	0	0	0	0	0	0	0	0	L	10-36
01/03	Browns	S	7	7	0	2.0	14.0	3	16	2	0	0	0	0	0	0	0	0	0	0	0	0	0	0	0	0	W	26-14
01/09	at Ravens	S	4	3	1	0.0	0.0	0	0	1	0	0	0	0	0	0	0	0	0	0	0	0	0	0	0	0	W	16-13+
2021 TC	TALS	16-16	74	46	28	6.0	35.5	15	54	15	0	0	0	0	0	1	0	0	0	0	0	0	0	0	0	0	9-7-1	

+ - Overtime

					-	.020	CO CO		ui tiii t		0 2111		00	0			,		,									
						T/	CKLE	S			- II	ITERC	EPT	ONS			0. F	UMB				ST			MIS	:		
DATE	OPPONENT	P/S	TK	S	Α	SK	YDS	TFL	YDS	QBH	NO	YDS	LG	TD	PD	FF	FR	TD	YDS	TK	S	Α	FF	FR	S	Α	W/L	SCORE
09/14	at Giants	Р	1	1	0	0.0	0.0	0	0	0	0	0	0	0	0	0	0	0	0	0	0	0	0	0	0	0	W	26-16
09/20	Broncos	Р	0	0	0	0.0	0.0	0	0	0	0	0	0	0	0	0	0	0	0	0	0	0	0	0	0	0	W	26-21
09/27	Texans	Р	1	1	0	0.0	0.0	1	1	0	0	0	0	0	0	0	0	0	0	0	0	0	0	0	0	0	W	28-21
10/11	Eagles	Р	1	1	0	0.0	0.0	0	0	0	0	0	0	0	0	0	0	0	0	0	0	0	0	0	0	0	W	38-29
10/18	Browns	Р	0	0	0	0.0	0.0	0	0	0	0	0	0	0	0	0	0	0	0	3	2	1	0	0	0	0	W	38-7
10/25	at Titans	P	4	3	1	0.0	0.0	0	0	0	0	0	0	0	0	0	0	0	0	0	0	0	0	0	0	0	W	27-24
11/01	at Ravens	P	2	0	2	0.0	0.0	0	0	0	1	2	2	0	1	0	0	0	0	0	0	0	0	0	0	0	W	28-24
11/08	at Cowboys	P	2	2	0	1.0	6.0	1	6	1	0	0	0	0	0	0	0	0	0	1	1	0	0	0	0	0	W	24-19
11/15	Bengals	P	1	1	0	0.0	0.0	1	1	0	0	0	0	0	0	0	0	0	0	0	0	0	0	0	0	0	W	36-10
11/22	at Jaguars	P	2	2	0	0.0	0.0	0	0	0	0	0	0	0	0	0	0	0	0	0	0	0	0	0	0	0	W	27-3
12/02	Ravens	P	1	0	1	0.0	0.0	0	0	0	0	0	0	0	0	0	0	0	0	1	0	1	0	0	0	0	W	19-14
12/07	Football Team	S	5	2	3	0.0	0.0	0	0	0	0	0	0	0	0	0	0	0	0	0	0	0	0	0	0	0	L	17-23
12/13	at Bills	S	1	1	0	0.0	0.0	1	4	1	0	0	0	0	0	0	0	0	0	0	0	0	0	0	0	0	L	15-26
12/21	at Bengals	S	5	3	2	0.0	0.0	0	0	1	0	0	0	0	0	0	0	0	0	0	0	0	0	0	0	0	L	17-27
12/27	Colts	S	7	3	4	0.0	0.0	0	0	2	0	0	0	0	0	0	0	0	0	1	1	0	0	0	0	0	W	28-24
01/03	at Browns	S	9	6	3	1.0	10.0	1	10	1	0	0	0	0	0	0	0	0	0	0	0	0	0	0	0	0	L	22-24
2020 TO	PIATO	16-5	42	26	16	2 0	16.0	5	22	6	1	2	2	n	1	n	n	n	n	6	Δ	2	Λ	n	n	n	12-4	





				MY	LES J	ACK'	S NFL	. REG	ULAF	SEAS	ON D	EFEN	ISIVE	STAT	ISTI	CS											
							TAC	KLES				- 1	NTER	CEPTI	ONS			0. Fl	JMB				ST			MIS	C
DATE	TEAM	GP	GS	TK	S	Α	TFL	YDS	SK	YDS	QBH	NO	YDS	LG	TD	PD	FF	FR	TD	YDS	TK	S	Α	FF	FR	S	Α
2016	Jaguars	16	10	22	16	6	1	1	0.5	0.0	2	0	0	0	0	2	0	0	0	0	2	2	0	0	0	0	0
2017	Jaguars	16	16	90	66	24	5	11	2.0	11.5	5	0	0	0	0	3	0	1	1	81	0	0	0	0	0	0	0
2018	Jaguars	16	16	107	75	32	1	11	2.5	15.0	4	1	32	32t	- 1	1	1	1	0	0	0	0	0	0	0	0	0
2019	Jaguars	11	11	66	42	24	3	13	0.5	4.0	2	1	14	14	0	4	0	0	0	0	0	0	0	0	0	0	0
2020	Jaguars	14	14	118	72	46	6	11	1.0	6.0	2	1	0	0	0	5	1	2	0	16	0	0	0	0	0	0	0
2021	Jaguars	16	16	108	62	46	3	5	0.0	0.0	2	0	0	0	0	0	0	0	0	0	0	0	0	0	0	0	0
2022	Steelers	3	3	35	19	16	2	3	0.0	0.0	0	0	0	0	0	1	0	0	0	0	0	0	0	0	0	0	0
NFL TO	TALS	92	86	546	352	194	21	55	6.5	36.5	17	3	46	32T	1	16	2	4	1	97	2	2	0	0	0	0	0

					MYL	ES .	JACK'	'S NFL	L POS	STSEAS	SON D	EFE	ISIVE	STAT	ISTI	CS											
							TA	CKLES	}				NTERC	EPTI	ONS			0. F	UMB				ST			MIS	SC
DATE	TEAM	GP	GS	TK	S	Α	TFL	YDS	SK	YDS	QBH	NO	YDS	LG	TD	PD	FF	FR	TD	YDS	TK	S	Α	FF	FR	S	Α
2017	Jaguars	3	3	19	16	3	2	8	1.0	7.0	2	1	0	0	0	3	1	1	0	0	0	0	0	0	0	0	0
NFL TO	TALS	3	3	19	16	3	2	8	1.0	7.0	2	1	0	0	0	3	1	1	0	0	0	0	0	0	0	0	0

### SINGLE-GAME HIGHS: DEFENSIVE

Total Tackles	14 at Houston Texans, Sep 10, 2017	Tackles For Loss	1 vs. New England Patriots, Sep 18, 2022
	13 vs. New England Patriots, Sep 18, 2022		1 at Cincinnati Bengals, Sep 11, 2022
	1 more at 13.		19 more at 1.
Solo Tackles	8 vs. Indianapolis Colts, Sep 13, 2020	Interceptions	1 at Cincinnati Bengals, Oct 04, 2020
	8 at Tennessee Titans, Dec 06, 2018		1 at Cincinnati Bengals, Oct 20, 2019
	3 more at 8.		1 more at 1.
Sacks	1.0 vs. Indianapolis Colts, Sep 13, 2020	Interception Return Yards	32 at New York Giants, Sep 09, 2018
	1.0 at Tennessee Titans, Dec 06, 2018		14 at Cincinnati Bengals, Oct 20, 2019
	3 more at 1.0.	Special Teams Tackles	1 vs. Houston Texans, Nov 13, 2016
Passes Defensed	2 at Cincinnati Bengals, Oct 20, 2019		1 at Chicago Bears, Oct 16, 2016
	2 at Carolina Panthers, Oct 06, 2019	Longest Opponent's Fumble Return	n 81 at New York Jets, Oct 01, 2017
Forced Fumbles	1 vs. Houston Texans, Nov 08, 2020		16 at Green Bay Packers, Nov 15, 2020
	1 at Buffalo Bills, Nov 25, 2018		
Fumble Recoveries	1 at Minnesota Vikings, Dec 06, 2020		
	1 at Green Bay Packers, Nov 15, 2020		
	2 more at 1.		
	CINCLE CAME INCHE	DOCTOTACON DEFENCING	
	SINGLE-GAME HIGHS -	POSTSEASON: DEFENSIVE	
Total Tackles	7 at New England Patriots, Jan 21, 2018	Forced Fumbles 1 at New	England Patriots, Jan 21, 2018
			•

Total Tackles	7 at New England Patriots, Jan 21, 2018 6 at Pittsburgh Steelers, Jan 14, 2018	Forced Fumbles Fumble Recoveries	1 at New England Patriots, Jan 21, 2018 1 at New England Patriots, Jan 21, 2018
Solo Tackles	6 vs. Buffalo Bills, Jan 07, 2018 6 at New England Patriots, Jan 21, 2018	Tackles For Loss	1 at Pittsburgh Steelers, Jan 14, 2018 1 vs. Buffalo Bills, Jan 07, 2018
	5 at Pittsburgh Steelers, Jan 14, 2018	Interceptions	1 at Pittsburgh Steelers, Jan 14, 2018
Sacks	5 vs. Buffalo Bills, Jan 07, 2018 1.0 vs. Buffalo Bills, Jan 07, 2018		
Passes Defensed	2 vs. Buffalo Bills, Jan 07, 2018		

1 at Pittsburgh Steelers, Jan 14, 2018

### 2022 GAME-BY-GAME REGULAR-SEASON STATISTICS (STEELERS)

																	•											
						TA	CKLE	S			- 11	ITERC	EPT	IONS			0. F	UME				ST			MIS	C		
DATE	OPPONENT	P/S	TK	S	Α	SK	YDS	TFL	YDS	QBH	NO	YDS	LG	TD	PD	FF	FR	TD	YDS	TK	S	Α	FF	FR	S	Α	W/L	SCORE
09/11	at Bengals	S	10	6	4	0.0	0.0	1	3	0	0	0	0	0	1	0	0	0	0	0	0	0	0	0	0	0	W	23-20+
09/18	Patriots	S	13	6	7	0.0	0.0	1	0	0	0	0	0	0	0	0	0	0	0	0	0	0	0	0	0	0	L	14-17
09/22	at Browns	S	12	7	5	0.0	0.0	0	0	0	0	0	0	0	0	0	0	0	0	0	0	0	0	0	0	0	L	17-29
2022 TC	TALS	3-3	35	19	16	0.0	0.0	2	3	0	0	0	0	0	1	0	0	0	0	0	0	0	0	0	0	0	1-2	

2022 TOTALS + - Overtime

### 2021 GAME-BY-GAME REGULAR-SEASON STATISTICS (JAGUARS)

						TA	CKLES				IN	ITERC	EPTI	ONS			0. F	UMB				ST			MIS	C		
DATE	OPPONENT	P/S	TK	S	Α	SK	YDS	TFL	YDS	QBH	NO	YDS	LG	TD	PD	FF	FR	TD	YDS	TK	S	Α	FF	FR	S	Α	W/L	SCORE
09/12	at Texans	S	9	6	3	0.0	0.0	1	4	0	0	0	0	0	0	0	0	0	0	0	0	0	0	0	0	0	L	21-37
09/19	Broncos	S	6	3	3	0.0	0.0	0	0	0	0	0	0	0	0	0	0	0	0	0	0	0	0	0	0	0	L	13-23
09/26	Cardinals	S	10	6	4	0.0	0.0	0	0	0	0	0	0	0	0	0	0	0	0	0	0	0	0	0	0	0	L	19-31
09/30	at Bengals	S	7	2	5	0.0	0.0	0	0	0	0	0	0	0	0	0	0	0	0	0	0	0	0	0	0	0	L	21-24
10/10	Titans	S	4	2	2	0.0	0.0	0	0	0	0	0	0	0	0	0	0	0	0	0	0	0	0	0	0	0	L	19-37
10/17	Dolphins											IN	ACT	IVE													W	23-20
10/31	at Seahawks	S	8	5	3	0.0	0.0	1	0	0	0	0	0	0	0	0	0	0	0	0	0	0	0	0	0	0	L	7-31
11/07	Bills	S	7	5	2	0.0	0.0	1	1	1	0	0	0	0	0	0	0	0	0	0	0	0	0	0	0	0	W	9-6
11/14	at Colts	S	4	4	0	0.0	0.0	0	0	1	0	0	0	0	0	0	0	0	0	0	0	0	0	0	0	0	L	17-23
11/21	49ers	S	12	5	7	0.0	0.0	0	0	0	0	0	0	0	0	0	0	0	0	0	0	0	0	0	0	0	L	10-30
11/28	Falcons	S	8	4	4	0.0	0.0	0	0	0	0	0	0	0	0	0	0	0	0	0	0	0	0	0	0	0	L	14-21
12/05	at Rams	S	7	3	4	0.0	0.0	0	0	0	0	0	0	0	0	0	0	0	0	0	0	0	0	0	0	0	L	7-37
12/12	at Titans	S	9	6	3	0.0	0.0	0	0	0	0	0	0	0	0	0	0	0	0	0	0	0	0	0	0	0	L	0-20
12/19	Texans	S	6	5	1	0.0	0.0	0	0	0	0	0	0	0	0	0	0	0	0	0	0	0	0	0	0	0	L	16-30
01/02	at Patriots	S	6	4	2	0.0	0.0	0	0	0	0	0	0	0	0	0	0	0	0	0	0	0	0	0	0	0	L	10-50
01/09	Colts	S	5	2	3	0.0	0.0	0	0	0	0	0	0	0	0	0	0	0	0	0	0	0	0	0	0	0	W	26-11
2021 TO	TALS	15-15	108	62	46	0.0	0.0	3	5	2	0	0	0	0	0	0	0	0	0	0	0	0	0	0	0	0	3-13	

### 2020 GAME-BY-GAME REGULAR-SEASON STATISTICS (JAGUARS)

																			-									
						TA	CKLES	3			IN	ITERC	EPT	IONS			0. F	UMB				ST			MIS	C		
DATE	OPPONENT	P/S	TK	S	Α	SK	YDS	TFL	YDS	QBH	NO	YDS	LG	TD	PD	FF	FR	TD	YDS	TK	S	Α	FF	FR	S	Α	W/L	SCORE
09/13	Colts	S	11	8	3	1.0	6.0	1	6	2	0	0	0	0	0	0	0	0	0	0	0	0	0	0	0	0	W	27-20
09/20	at Titans	S	11	5	6	0.0	0.0	0	0	0	0	0	0	0	1	0	0	0	0	0	0	0	0	0	0	0	L	30-33
09/24	Dolphins	S	11	7	4	0.0	0.0	0	0	0	0	0	0	0	0	0	0	0	0	0	0	0	0	0	0	0	L	13-31
10/04	at Bengals	S	4	3	1	0.0	0.0	0	0	0	1	0	0	0	1	0	0	0	0	0	0	0	0	0	0	0	L	25-33
10/11	at Texans											IN	ACT	IVE													L	14-30
10/18	Lions	S	4	3	1	0.0	0.0	1	1	0	0	0	0	0	0	0	0	0	0	0	0	0	0	0	0	0	L	16-34
10/25	at Chargers											IN	ACT	IVE													L	29-39
11/08	Texans	S	11	6	5	0.0	0.0	1	2	0	0	0	0	0	1	1	0	0	0	0	0	0	0	0	0	0	L	25-27
11/15	at Packers	S	8	3	5	0.0	0.0	0	0	0	0	0	0	0	0	0	1	0	16	0	0	0	0	0	0	0	L	20-24
11/22	Steelers	S	5	3	2	0.0	0.0	1	0	0	0	0	0	0	0	0	0	0	0	0	0	0	0	0	0	0	L	3-27
11/29	Browns	S	9	3	6	0.0	0.0	1	1	0	0	0	0	0	0	0	0	0	0	0	0	0	0	0	0	0	L	25-27
12/06	at Vikings	S	11	6	5	0.0	0.0	0	0	0	0	0	0	0	0	0	1	0	0	0	0	0	0	0	0	0	L	24-27+
12/13	Titans	S	10	7	3	0.0	0.0	1	1	0	0	0	0	0	0	0	0	0	0	0	0	0	0	0	0	0	L	10-31
12/20	at Ravens	S	10	7	3	0.0	0.0	0	0	0	0	0	0	0	1	0	0	0	0	0	0	0	0	0	0	0	L	14-40
12/27	Bears	S	8	6	2	0.0	0.0	0	0	0	0	0	0	0	0	0	0	0	0	0	0	0	0	0	0	0	L	17-41
01/03	at Colts	S	5	5	0	0.0	0.0	0	0	0	0	0	0	0	1	0	0	0	0	0	0	0	0	0	0	0	L	14-28
2020 TO	OTALS	14-14	118	72	46	1.0	6.0	6	11	2	1	0	0	0	5	1	2	0	16	0	0	0	0	0	0	0	1-15	

<sup>+ -</sup> Overtime

### 2019 GAME-BY-GAME REGULAR-SEASON STATISTICS (JAGUARS)

						TA	CKLES	3			- IV	ITERC	EPTI	ONS			0. F	JMB				ST			MIS	C		
DATE	OPPONENT	P/S	TK	S	Α	SK	YDS	TFL	YDS	QBH	NO	YDS	LG	TD	PD	FF	FR	TD	YDS	TK	S	Α	FF	FR	S	Α	W/L	SCORE
09/08	Chiefs	S	2	2	0	0.0	0.0	0	0	0	0	0	0	0	0	0	0	0	0	0	0	0	0	0	0	0	L	26-40
09/15	at Texans	S	7	4	3	0.5	4.0	0	0	1	0	0	0	0	0	0	0	0	0	0	0	0	0	0	0	0	L	12-13
09/19	Titans	S	2	2	0	0.0	0.0	1	1	0	0	0	0	0	0	0	0	0	0	0	0	0	0	0	0	0	W	20-7
09/29	at Broncos	S	6	3	3	0.0	0.0	0	0	0	0	0	0	0	0	0	0	0	0	0	0	0	0	0	0	0	W	26-24
10/06	at Panthers	S	9	3	6	0.0	0.0	1	12	0	0	0	0	0	2	0	0	0	0	0	0	0	0	0	0	0	L	27-34
10/13	Saints	S	8	3	5	0.0	0.0	0	0	0	0	0	0	0	0	0	0	0	0	0	0	0	0	0	0	0	L	6-13
10/20	at Bengals	S	5	3	2	0.0	0.0	0	0	0	1	14	14	0	2	0	0	0	0	0	0	0	0	0	0	0	W	27-17
10/27	Jets	S	4	3	1	0.0	0.0	0	0	0	0	0	0	0	0	0	0	0	0	0	0	0	0	0	0	0	W	29-15
11/03	Texans	S	7	6	1	0.0	0.0	0	0	0	0	0	0	0	0	0	0	0	0	0	0	0	0	0	0	0	L	3-26
11/17	at Colts	S	9	7	2	0.0	0.0	0	0	1	0	0	0	0	0	0	0	0	0	0	0	0	0	0	0	0	L	13-33
11/24	at Titans	S	7	6	1	0.0	0.0	1	0	0	0	0	0	0	0	0	0	0	0	0	0	0	0	0	0	0	L	20-42
12/01	Buccaneers											- 11	NACT	IVE													L	11-28
12/08	Chargers											DID	NOT	PLA	Υ												L	10-45
12/15	at Raiders											DID	NOT	PLA	Υ												W	20-16
12/22	at Falcons		l									INJUR	RED R	ESEF	RVE												L	12-24
12/29	Colts											INJUR	RED R	ESEF	RVE												W	38-20
2019 TO	TALS	11-11	66	42	24	0.5	4.0	3	13	2	1	14	14	0	4	0	0	0	0	0	0	0	0	0	0	0	6-10	

### 2018 GAME-BY-GAME REGULAR-SEASON STATISTICS (JAGUARS)

						TA	CKLES					NTERC	EPTI	ONS			0. Fl	JMB				ST			MIS	C		
DATE	OPPONENT	P/S	TK	S	Α	SK	YDS	TFL	YDS	QBH	NO	YDS	LG	TD	PD	FF	FR	TD	YDS	TK	S	Α	FF	FR	S	Α	W/L	SCORE
09/09	at Giants	S	10	7	3	0.0	0.0	0	0	0	1	32	32	1	1	0	0	0	0	0	0	0	0	0	0	0	W	20-15
09/16	Patriots	S	8	7	1	0.0	0.0	0	0	0	0	0	0	0	0	0	0	0	0	0	0	0	0	0	0	0	W	31-20
09/23	Titans	S	3	2	1	0.0	0.0	0	0	0	0	0	0	0	0	0	0	0	0	0	0	0	0	0	0	0	L	6-9
09/30	Jets	S	5	4	1	0.0	0.0	0	0	0	0	0	0	0	0	0	0	0	0	0	0	0	0	0	0	0	W	31-12
10/07	at Chiefs	S	10	5	5	0.0	0.0	0	0	0	0	0	0	0	0	0	0	0	0	0	0	0	0	0	0	0	L	14-30
10/14	at Cowboys	S	5	3	2	0.0	0.0	0	0	0	0	0	0	0	0	0	0	0	0	0	0	0	0	0	0	0	L	7-40
10/21	Texans	S	6	5	1	0.0	0.0	0	0	0	0	0	0	0	0	0	0	0	0	0	0	0	0	0	0	0	L	7-20
10/28	Eagles	S	5	2	3	1.0	11.0	1	11	1	0	0	0	0	0	0	0	0	0	0	0	0	0	0	0	0	L	18-24
11/11	at Colts	S	3	3	0	0.0	0.0	0	0	0	0	0	0	0	0	0	0	0	0	0	0	0	0	0	0	0	L	26-29
11/18	Steelers	S	1	1	0	0.0	0.0	0	0	0	0	0	0	0	0	0	0	0	0	0	0	0	0	0	0	0	L	16-20
11/25	at Bills	S	4	3	1	0.0	0.0	0	0	1	0	0	0	0	0	1	0	0	0	0	0	0	0	0	0	0	L	21-24
12/02	Colts	S	10	7	3	0.0	0.0	0	0	0	0	0	0	0	0	0	1	0	0	0	0	0	0	0	0	0	W	6-0
12/06	at Titans	S	13	8	5	1.0	0.0	0	0	1	0	0	0	0	0	0	0	0	0	0	0	0	0	0	0	0	L	9-30
12/16	Redskins	S	6	5	1	0.0	0.0	0	0	0	0	0	0	0	0	0	0	0	0	0	0	0	0	0	0	0	L	13-16
12/23	at Dolphins	S	8	7	1	0.0	0.0	0	0	0	0	0	0	0	0	0	0	0	0	0	0	0	0	0	0	0	W	17-7
12/30	at Texans	S	10	6		0.5	4.0	0	0	1	0	0	0	0	0	0	0	0	0	0	0	0	0	0	0	0	L	3-20
2018 TO	TALS	16-16	107	75	32	2.5	15.0	1	11	4	1	32	32T	1	1	1	1	0	0	0	0	0	0	0	0	0	5-11	

### 2017 GAME-BY-GAME REGULAR-SEASON STATISTICS (JAGUARS)

						T/	ACKLES	3			- IN	ITERC	EPTI	ONS		-	0. FL	JMB				ST			MIS	C		
DATE	OPPONENT	P/S	TK	S	Α	SK	YDS	TFL	YDS	QBH	NO	YDS	LG	TD	PD	FF	FR	TD	YDS	TK	S	Α	FF	FR	S	Α	W/L	SCORE
09/10	at Texans	S	14	8	6	0.0	0.0	1	1	0	0	0	0	0	0	0	0	0	0	0	0	0	0	0	0	0	W	29-7
09/17	Titans	S	6	5	1	1.0	4.0	1	4	1	0	0	0	0	0	0	0	0	0	0	0	0	0	0	0	0	L	16-37
09/24	Ravens	S	4	4	0	0.0	0.0	0	0	0	0	0	0	0	0	0	0	0	0	0	0	0	0	0	0	0	W	44-7
10/01	at Jets	S	9	8	1	0.0	0.0	1	4	1	0	0	0	0	0	0	1	1	81	0	0	0	0	0	0	0	L	20-23+
10/08	at Steelers	S	9	5	4	0.0	0.0	0	0	0	0	0	0	0	0	0	0	0	0	0	0	0	0	0	0	0	W	30-9
10/15	Rams	S	6	5	1	0.0	0.0	1	1	0	0	0	0	0	0	0	0	0	0	0	0	0	0	0	0	0	L	17-27
10/22	at Colts	S	8	4	4	1.0	7.5	0	0	2	0	0	0	0	1	0	0	0	0	0	0	0	0	0	0	0	W	27-0
11/05	Bengals	S	1	1	0	0.0	0.0	0	0	0	0	0	0	0	0	0	0	0	0	0	0	0	0	0	0	0	W	23-7
11/12	Chargers	S	9	8	1	0.0	0.0	1	1	0	0	0	0	0	0	0	0	0	0	0	0	0	0	0	0	0	W	20-17+
11/19	at Browns	S	2	1	1	0.0	0.0	0	0	0	0	0	0	0	1	0	0	0	0	0	0	0	0	0	0	0	W	19-7
11/26	at Cardinals	S	3	3	0	0.0	0.0	0	0	0	0	0	0	0	0	0	0	0	0	0	0	0	0	0	0	0	L	24-27
12/03	Colts	S	5	3	2	0.0	0.0	0	0	0	0	0	0	0	0	0	0	0	0	0	0	0	0	0	0	0	W	30-10
12/10	Seahawks	S	6	5	1	0.0	0.0	0	0	0	0	0	0	0	0	0	0	0	0	0	0	0	0	0	0	0	W	30-24
12/17	Texans	S	2	1	1	0.0	0.0	0	0	0	0	0	0	0	1	0	0	0	0	0	0	0	0	0	0	0	W	45-7
12/24	at 49ers	S	3	3	0	0.0	0.0	0	0	0	0	0	0	0	0	0	0	0	0	0	0	0	0	0	0	0	L	33-44
12/31	at Titans	S	3	2	1	0.0	0.0	0	0	1	0	0	0	0	0	0	0	0	0	0	0	0	0	0	0	0	L	10-15
2017 TC	OTALS	16-16	90	66	24	2.0	11.5	5	11	5	0	0	0	0	3	0	1	1	81	0	0	0	0	0	0	0	10-6	

<sup>+ -</sup> Overtime

### 2016 GAME-BY-GAME REGULAR-SEASON STATISTICS (JAGUARS)

						2010	uniii	IL DI	unin	IL ILL	иоы	IL OL	1001	1 01/	1110	1100	(211	uon	iiioj									
						T/	ACKLE	S			- 11	ITERC	EPTI	ONS			0. F	UMB				ST			MIS	C		
DATE	OPPONENT	P/S	TK	S	Α	SK	YDS	TFL	YDS	QBH	NO	YDS	LG	TD	PD	FF	FR	TD	YDS	TK	S	Α	FF	FR	S	Α	W/L	SCORE
09/11	Packers	Р	0	0	0	0.0	0.0	0	0	0	0	0	0	0	0	0	0	0	0	0	0	0	0	0	0	0	L	23-27
09/18	at Chargers	P	2	2	0	0.0	0.0	0	0	0	0	0	0	0	0	0	0	0	0	0	0	0	0	0	0	0	L	14-38
09/25	Ravens	P	0	0	0	0.0	0.0	0	0	0	0	0	0	0	0	0	0	0	0	0	0	0	0	0	0	0	L	17-19
10/02	Colts	S	4	3	1	0.0	0.0	0	0	0	0	0	0	0	1	0	0	0	0	0	0	0	0	0	0	0	W	30-27
10/16	at Bears	S	1	1	0	0.0	0.0	0	0	0	0	0	0	0	0	0	0	0	0	1	1	0	0	0	0	0	W	17-16
10/23	Raiders	S	1	1	0	0.0	0.0	0	0	0	0	0	0	0	0	0	0	0	0	0	0	0	0	0	0	0	L	16-33
10/27	at Titans	S	0	0	0	0.0	0.0	0	0	0	0	0	0	0	0	0	0	0	0	0	0	0	0	0	0	0	L	22-36
11/06	at Chiefs	S	1	1	0	0.0	0.0	0	0	0	0	0	0	0	0	0	0	0	0	0	0	0	0	0	0	0	L	14-19
11/13	Texans	S	2	2	0	0.0	0.0	0	0	1	0	0	0	0	0	0	0	0	0	1	1	0	0	0	0	0	L	21-24
11/20	at Lions	P	3	2	1	0.0	0.0	1	1	0	0	0	0	0	0	0	0	0	0	0	0	0	0	0	0	0	L	19-26
11/27	at Bills	S	5	2	3	0.5	0.0	0	0	1	0	0	0	0	0	0	0	0	0	0	0	0	0	0	0	0	L	21-28
12/04	Broncos	S	1	1	0	0.0	0.0	0	0	0	0	0	0	0	0	0	0	0	0	0	0	0	0	0	0	0	L	10-20
12/11	Vikings	P	1	0	1	0.0	0.0	0	0	0	0	0	0	0	0	0	0	0	0	0	0	0	0	0	0	0	L	16-25
12/18	at Texans	P	1	1	0	0.0	0.0	0	0	0	0	0	0	0	0	0	0	0	0	0	0	0	0	0	0	0	L	20-21
12/24	Titans	S	0	0	0	0.0	0.0	0	0	0	0	0	0	0	0	0	0	0	0	0	0	0	0	0	0	0	W	38-17
01/01	at Colts	S	0	0	0	0.0	0.0	0	0	0	0	0	0	0	1	0	0	0	0	0	0	0	0	0	0	0	L	20-24
2016 TO	TALS.	16-10	22	16	6	0.5	0.0	1	1	2	0	0	0	0	2	n	n	0	0	2	2	U	n	n	0	n	3-13	



# **DIONTAE JOHNSON**

HEIGHT: 5-10 WEIGHT: 183 COLLEGE: Toledo BORN: July 5, 1996 BIRTHPLACE Ruskin, FL HOW ACQUIRED: D3a'19 NFL EXPERIENCE: 4th year



#### DIONTAE JOHNSON'S NFL REGULAR SEASON RUSHING/RECEIVING STATISTICS 2019 Steelers 16 12 59 11.5 45t 41 10.3 0 5 7 8 0 2020 Steelers 15 13 88 923 10.5 47 3 15 5.0 9 0 2021 Steelers 16 14 107 1,161 10.9 50t 53 10.6 25 0 2022 Steelers 3 3 21 196 9.3 25 0 0 0.0 0 0 **NFL TOTALS** 42 275 2,960 10.8 20 12 109 9.1 25

			DIONTA	E JOHNSO	N'S NFL PO	STSEASON F	RUSHING/	RECEIVIN	G STATISTIC	S				
	RECEIVING RUSHING F TEAM GP GS NO YDS AVG 1G TD NO YDS AVG 1G TD													
DATE	TEAM	GP	GS	NO.	YDS.	AVG.	LG	TD	NO.	YDS.	AVG.	LG	TD	
2020	Steelers	1	1	11	117	10.6	19	0	0	0	0.0	0	0	
2021	Steelers	1	1	5	34	6.8	13t	1	0	0	0.0	0	0	
NFL TO	TALS	2	2	16	151	9.4	19	1	0	0	0.0	0	0	

			DIONTAE	JOHNSON'S	NFL REGU	LAR SEASO	N RETURN	STATISTIC	5			
			KICKOFF	RETURNS					PUNT RETU	RNS		
DATE	TEAM	RET.	YDS.	AVG.	LG	TD	NO.	FC	YDS.	AVG.	LG	TD
2019	Steelers	0	0	0.0	0	0	20	7	248	12.4	85t	1
2020	Steelers	1	24	24.0	24	0	8	2	58	7.3	18	0
2021	Steelers	0	0	0.0	0	0	0	0	0	0.0	0	0
2022	Steelers	0	0	0.0	0	0	0	0	0	0.0	0	0
NFL TO	TALS	1	24	24.0	24	0	28	9	306	10.9	85T	1

			DIONTA	E JOHNSON'	S NFL POS	STSEASON	RETURN STA	TISTICS							
	KICKOFF RETURNS PUNT RETURNS TE TEAM RET. YDS. AVG. LG TD NO. FC YDS. AVG. LG TD														
DATE	TEAM	RET.	YDS.	AVG.	LG	TD	NO.	FC	YDS.	AVG.	LG	TD			
2020	Steelers	0	0	0.0	0	0	0	0	0	0.0	0	0			
2021	Steelers	0	0	0.0	0	0	0	0	0	0.0	0	0			
NFL TO	TALS	0	0	0.0	0	0	0	0	0	0.0	0	0			

#### SINGLE-GAME HIGHS: RUSHING/RECEIVING

	***************************************		
Rush Attempts	2 vs. Chicago Bears, Nov 08, 2021	Longest Kickoff Return	24 vs. Denver Broncos, Sep 20, 2020
	1 vs. Tennessee Titans, Dec 19, 2021	Fair Catches	3 vs. Buffalo Bills, Dec 15, 2019
	9 more at 1.		2 at Cincinnati Bengals, Nov 24, 2019
Rushing Yards	25 vs. Seattle Seahawks, Oct 17, 2021	Punt Return Yards	86 at Arizona Cardinals, Dec 08, 2019
	17 vs. Cleveland Browns, Dec 01, 2019		40 at New York Jets, Dec 22, 2019
Longest Runs	25 vs. Seattle Seahawks, Oct 17, 2021	Longest Punt Return	85t at Arizona Cardinals, Dec 08, 2019
	17 vs. Cleveland Browns, Dec 01, 2019		18 vs. Denver Broncos, Sep 20, 2020
Receptions	12 at Jacksonville Jaguars, Nov 22, 2020	Punt Returns	4 at Cincinnati Bengals, Nov 24, 2019
	9 at Cincinnati Bengals, Nov 28, 2021		3 at New York Giants, Sep 14, 2020
	4 more at 9.		2 more at 3.
Receiving Yards	116 vs. Cincinnati Bengals, Nov 15, 2020	Punt Return TDs	1 at Arizona Cardinals, Dec 08, 2019
	111 at Jacksonville Jaguars, Nov 22, 2020	Punt Return Average	13.3 at New York Jets, Dec 22, 2019
Receiving Average	32.0 at Cleveland Browns, Jan 03, 2021		7.3 vs. Los Angeles Rams, Nov 10, 2019
	19.3 vs. Cincinnati Bengals, Nov 15, 2020	Most TDs	2 vs. Baltimore Ravens, Dec 05, 2021
Longest Receptions	50 at Cleveland Browns, Oct 31, 2021		2 at Tennessee Titans, Oct 25, 2020
	50t vs. Denver Broncos, Oct 10, 2021		1 more at 2.
Receiving TDs	2 vs. Baltimore Ravens, Dec 05, 2021	Miscellaneous Tackles	1 at Green Bay Packers, Oct 03, 2021
	2 at Tennessee Titans, Oct 25, 2020		1 at Cincinnati Bengals, Dec 21, 2020
All-Purpose Yards	162 at Arizona Cardinals, Dec 08, 2019		2 more at 1.
	141 vs. Denver Broncos, Sep 20, 2020	Longest Own Fumble Return	4 vs. Indianapolis Colts, Dec 27, 2020
Kickoff Returns	1 vs. Denver Broncos, Sep 20, 2020		

Kickoff Return Yards 24 vs. Denver Broncos, Sep 20, 2020

### SINGLE-GAME HIGHS - POSTSEASON: RECEIVING

Receptions 11 vs. Cleveland Browns, Jan 10, 2021 5 at Kansas City Chiefs, Jan 16, 2022

Receiving Yards 117 vs. Cleveland Browns, Jan 10, 2021 34 at Kansas City Chiefs, Jan 16, 2022

Receiving Average 10.6 vs. Cleveland Browns, Jan 10, 2021 6.8 at Kansas City Chiefs, Jan 16, 2022

Longest Receptions 19 vs. Cleveland Browns, Jan 10, 2021 15 vs. Cleveland Browns, Jan 10, 2021

15 vs. Cleveland Browns, Jan 10, 2021 15 vs. Cleveland Browns, Jan 10, 2021 13t at Kansas City Chiefs, Jan 16, 2022 Receiving TDs All-Purpose Yards

1 at Kansas City Chiefs, Jan 16, 2022 117 vs. Cleveland Browns, Jan 10, 2021

34 at Kansas City Chiefs, Jan 16, 2022 Most TDs 1 at Kansas City Chiefs, Jan 16, 2022

### 100-YARD RECEIVING GAMES (5): REGULAR SEASON

DATE	TEAM	NO.	YDS.	AVG.	LG	TD
11/15/20	BENGALS	6	116	19.3	46	1
11/22/20	at Jaguars	12	111	9.3	23	0
09/19/21	RAIDERS	9	105	11.7	41	0
11/21/21	at Chargers	7	101	14.4	32	1
12/05/21	RAVENS	8	105	13.1	29t	2

### 100-YARD RECEIVING GAMES (1): POSTSEASON

DATE	TEAM	NO.	YDS.	AVG.	LG	TD
01/10/21	BROWNS	11	117	10.6	19	0

### 2022 GAME-BY-GAME REGULAR-SEASON STATISTICS (STEELERS)

				REC	EIVING				RUS	HING				
DATE	OPPONENT	P/S	NO.	YDS.	AVG.	LG	TD	NO.	YDS.	AVG.	LG	TD	W/L	SCORE
09/11	at Bengals	S	7	55	7.9	25	0	0	0	0.0	0	0	W	23-20+
09/18	Patriots	S	6	57	9.5	17	0	0	0	0.0	0	0	L	14-17
09/22	at Browns	S	8	84	10.5	16	0	0	0	0.0	0	0	L	17-29
2022 TO	TALS	3-3	21	196	9.3	25	0	0	0	0.0	0	0	1-2	

<sup>+ -</sup> Overtime

				REC	EIVING				RU:	SHING				
DATE	OPPONENT	P/S	NO.	YDS.	AVG.	LG	TD	NO.	YDS.	AVG.	LG	TD	W/L/T	SCORE
09/12	at Bills	S	5	36	7.2	14	1	0	0	0.0	0	0	W	23-16
09/19	Raiders	S	9	105	11.7	41	0	0	0	0.0	0	0	L	17-26
09/26	Bengals					ON	INACTIV	E LIST					L	10-24
10/03	at Packers	S	9	92	10.2	45t	1	0	0	0.0	0	0	L	17-27
10/10	Broncos	S	2	72	36.0	50t	1	0	0	0.0	0	0	W	27-19
10/17	Seahawks	S	9	71	7.9	23	0	1	25	25.0	25	0	W	23-20+
10/31	at Browns	S	6	98	16.3	50	0	0	0	0.0	0	0	W	15-10
11/08	Bears	Р	5	56	11.2	22	0	2	11	5.5	11	0	W	29-27
11/14	Lions	S	7	83	11.9	36	0	0	0	0.0	0	0	T	16-16
11/21	at Chargers	S	7	101	14.4	32	1	0	0	0.0	0	0	L	37-41
11/28	at Bengals	S	9	95	10.6	16	0	0	0	0.0	0	0	L	10-41
12/05	Ravens	S	8	105	13.1	29t	2	0	0	0.0	0	0	W	20-19
12/09	at Vikings	S	5	76	15.2	37	0	1	7	7.0	7	0	L	28-36
12/19	Titans	S	5	38	7.6	16	0	1	10	10.0	10	0	W	19-13
12/26	at Chiefs	S	6	51	8.5	18	1	0	0	0.0	0	0	L	10-36
01/03	Browns	S	8	31	3.9	10	1	0	0	0.0	0	0	W	26-14
01/09	at Ravens	Р	7	51	7.3	16	0	0	0	0.0	0	0	W	16-13-
2021 TO	TALS	16-14	107	1,161	10.9	50T	8	5	53	10.6	25	0	9-7-1	

				REC	EIVING				RUS	HING				
DATE	OPPONENT	P/S	NO.	YDS.	AVG.	LG	TD	NO.	YDS.	AVG.	LG	TD	W/L	SCORE
09/14	at Giants	S	6	57	9.5	18	0	0	0	0.0	0	0	W	26-16
09/20	Broncos	S	8	92	11.5	28t	1	0	0	0.0	0	0	W	26-21
09/27	Texans	S	0	0	0.0	0	0	1	9	9.0	9	0	W	28-21
10/11	Eagles	S	1	-2	-2.0	-2	0	0	0	0.0	0	0	W	38-29
10/18	Browns					10	INACTIV	VE LIST					W	38-7
10/25	at Titans	S	9	80	8.9	14	2	0	0	0.0	0	0	W	27-24
11/01	at Ravens	S	1	6	6.0	6	0	0	0	0.0	0	0	W	28-24
11/08	at Cowboys	S	6	77	12.8	42	0	1	4	4.0	4	0	W	24-19
11/15	Bengals	S	6	116	19.3	46	1	0	0	0.0	0	0	W	36-10
11/22	at Jaguars	S	12	111	9.3	23	0	0	0	0.0	0	0	W	27-3
12/02	Ravens	S	8	46	5.8	11	0	0	0	0.0	0	0	W	19-14
12/07	Football Team	Р	8	71	8.9	17	1	0	0	0.0	0	0	L	17-23
12/13	at Bills	S	4	40	10.0	17	0	0	0	0.0	0	0	L	15-26
12/21	at Bengals	S	8	59	7.4	23t	1	0	0	0.0	0	0	L	17-27
12/27	Colts	S	8	74	9.3	39t	1	1	2	2.0	2	0	W	28-24
01/03	at Browns	Р	3	96	32.0	47	0	0	0	0.0	0	0	L	22-24
2020 TO	TALS	15-13	88	923	10.5	47	7	3	15	5.0	9	0	12-4	

### 2019 GAME-BY-GAME REGULAR-SEASON STATISTICS (STEELERS)

				REC	EIVING				RUS	SHING				
DATE	OPPONENT	P/S	NO.	YDS.	AVG.	LG	TD	NO.	YDS.	AVG.	LG	TD	W/L	SCORE
09/08	at Patriots	Р	3	25	8.3	9	0	0	0	0.0	0	0	L	3-33
09/15	Seahawks	P	1	17	17.0	17	0	0	0	0.0	0	0	L	26-28
09/22	at 49ers	s	3	52	17.3	39t	1	1	6	6.0	6	0	L	20-24
09/30	Bengals	s	6	77	12.8	43t	1	0	0	0.0	0	0	W	27-3
10/06	Ravens	S	5	27	5.4	13	0	0	0	0.0	0	0	L	23-26+
10/13	at Chargers	s	2	14	7.0	7	0	0	0	0.0	0	0	W	24-17
10/28	Dolphins	s	5	84	16.8	45t	1	0	0	0.0	0	0	W	27-14
11/03	Colts	s	1	3	3.0	3	0	1	2	2.0	2	0	W	26-24
11/10	Rams	s	4	64	16.0	30	0	0	0	0.0	0	0	W	17-12
11/14	at Browns	s	2	17	8.5	13	0	0	0	0.0	0	0	L	7-21
11/24	at Bengals	Р	3	29	9.7	14	0	0	0	0.0	0	0	W	16-10
12/01	Browns	S	1	14	14.0	14	0	1	17	17.0	17	0	W	20-13
12/08	at Cardinals	s	6	60	10.0	18	1	1	16	16.0	16	0	W	23-17
12/15	Bills	Р	5	62	12.4	29	0	0	0	0.0	0	0	L	10-17
12/22	at Jets	s	8	81	10.1	29t	1	0	0	0.0	0	0	L	10-16
12/29	at Ravens	s	4	54	13.5	21	0	0	0	0.0	0	0	L	10-28
<b>2019 TO</b> + - Overtin		16-12	59	680	11.5	45T	5	4	41	10.3	17	0	8-8	

				KICKOFF	FRETURNS					PUNT RETU	IRNS				
DATE	OPPONENT	P/S	RET	YDS	AVG	LG	TD	NO	FC	YDS	AVG	LG	TD	W/L	SCORE
09/12	at Bills	S	0	0	0.0	0	0	0	0	0	0.0	0	0	W	23-16
09/19	Raiders	S	0	0	0.0	0	0	0	0	0	0.0	0	0	L	17-26
09/26	Bengals						ON INA	CTIVE LIST						L	10-24
10/03	at Packers	S	0	0	0.0	0	0	0	0	0	0.0	0	0	L	17-27
10/10	Broncos	S	0	0	0.0	0	0	0	0	0	0.0	0	0	W	27-19
10/17	Seahawks	S	0	0	0.0	0	0	0	0	0	0.0	0	0	W	23-20+
10/31	at Browns	S	0	0	0.0	0	0	0	0	0	0.0	0	0	W	15-10
11/08	Bears	P	0	0	0.0	0	0	0	0	0	0.0	0	0	W	29-27
11/14	Lions	S	0	0	0.0	0	0	0	0	0	0.0	0	0	T	16-16
11/21	at Chargers	S	0	0	0.0	0	0	0	0	0	0.0	0	0	L	37-41
11/28	at Bengals	S	0	0	0.0	0	0	0	0	0	0.0	0	0	L	10-41
12/05	Ravens	S	0	0	0.0	0	0	0	0	0	0.0	0	0	W	20-19
12/09	at Vikings	S	0	0	0.0	0	0	0	0	0	0.0	0	0	L	28-36
12/19	Titans	S	0	0	0.0	0	0	0	0	0	0.0	0	0	W	19-13
12/26	at Chiefs	S	0	0	0.0	0	0	0	0	0	0.0	0	0	L	10-36
01/03	Browns	S	0	0	0.0	0	0	0	0	0	0.0	0	0	W	26-14
01/09	at Ravens	Р	0	0	0.0	0	0	0	0	0	0.0	0	0	W	16-13+
2021 TO	TALS.	16-14	0	0	0.0	0	0	0	0	0	0.0	0	0	9-7	

UPDATED PLAYER BIOS

### 2020 GAME-BY-GAME REGULAR-SEASON STATISTICS (STEELERS)

				KICKOFI	F RETURNS					PUNT RETU	IRNS				
DATE	OPPONENT	P/S	RET	YDS	AVG	LG	TD	NO	FC	YDS	AVG	LG	TD	W/L	SCORE
09/14	at Giants	S	0	0	0.0	0	0	3	1	13	4.3	12	0	W	26-16
09/20	Broncos	S	1	24	24.0	24	0	2	0	25	12.5	18	0	W	26-21
09/27	Texans	S	0	0	0.0	0	0	0	1	0	0.0	0	0	W	28-21
10/11	Eagles	S	0	0	0.0	0	0	2	0	12	6.0	6	0	W	38-29
10/18	Browns						ON INA	CTIVE LIST						W	38-7
10/25	at Titans	S	0	0	0.0	0	0	0	0	0	0.0	0	0	W	27-24
11/01	at Ravens	S	0	0	0.0	0	0	0	0	0	0.0	0	0	W	28-24
11/08	at Cowboys	S	0	0	0.0	0	0	0	0	0	0.0	0	0	W	24-19
11/15	Bengals	S	0	0	0.0	0	0	0	0	0	0.0	0	0	W	36-10
11/22	at Jaguars	S	0	0	0.0	0	0	0	0	0	0.0	0	0	W	27-3
12/02	Ravens	S	0	0	0.0	0	0	0	0	0	0.0	0	0	W	19-14
12/07	Football Team	P	0	0	0.0	0	0	0	0	0	0.0	0	0	L	17-23
12/13	at Bills	S	0	0	0.0	0	0	0	0	0	0.0	0	0	L	15-26
12/21	at Bengals	S	0	0	0.0	0	0	0	0	0	0.0	0	0	L	17-27
12/27	Colts	S	0	0	0.0	0	0	1	0	8	8.0	8	0	W	28-24
01/03	at Browns	P	0	0	0.0	0	0	0	0	0	0.0	0	0	L	22-24
2020 TO	TALS	15-13	1	24	24.0	24	0	8	2	58	7.3	18	0	12-4	

				KICKOFF	RETURNS					<b>PUNT RET</b>	URNS				
DATE	OPPONENT	P/S	RET	YDS	AVG	LG	TD	NO	FC	YDS	AVG	LG	TD	W/L	SCORE
09/08	at Patriots	Р	0	0	0.0	0	0	0	0	0	0.0	0	0	L	3-33
09/15	Seahawks	Р	0	0	0.0	0	0	1	0	11	11.0	11	0	L	26-28
09/22	at 49ers	S	0	0	0.0	0	0	0	0	0	0.0	0	0	L	20-24
09/30	Bengals	S	0	0	0.0	0	0	0	0	0	0.0	0	0	W	27-3
10/06	Ravens	S	0	0	0.0	0	0	0	0	0	0.0	0	0	L	23-26+
10/13	at Chargers	S	0	0	0.0	0	0	0	0	0	0.0	0	0	W	24-17
10/28	Dolphins	S	0	0	0.0	0	0	0	0	0	0.0	0	0	W	27-14
11/03	Colts	S	0	0	0.0	0	0	0	0	0	0.0	0	0	W	26-24
11/10	Rams	S	0	0	0.0	0	0	3	0	22	7.3	14	0	W	17-12
11/14	at Browns	S	0	0	0.0	0	0	1	1	10	10.0	10	0	L	7-21
11/24	at Bengals	Р	0	0	0.0	0	0	4	2	21	5.3	7	0	W	16-10
12/01	Browns	S	0	0	0.0	0	0	2	0	14	7.0	13	0	W	20-13
12/08	at Cardinals	S	0	0	0.0	0	0	2	1	86	43.0	85t	1	W	23-17
12/15	Bills	Р	0	0	0.0	0	0	2	3	20	10.0	13	0	L	10-17
12/22	at Jets	S	0	0	0.0	0	0	3	0	40	13.3	17	0	L	10-16
12/29	at Ravens	S	0	0	0.0	0	0	2	0	24	12.0	13	0	L	10-28
2019 TO	TALS	16-12	0	0	0.0	0	0	20	7	248	12.4	85T	1	8-8	

<sup>+ -</sup> Overtime



				JA	MIR	JO	NES'	NFL I	REGL	ILAR S	EASO	N DE	FENSI	VE S	TATIS	STICS	6										
							TA	CKLE	S			I	NTERC	EPTI	ONS			0. F	UMB				ST			MIS	C
DATE	TEAM	GP	GS	TK	S	Α	TFL	YDS	SK	YDS	QBH	NO	YDS	LG	TD	PD	FF	FR	TD	YDS	TK	S	Α	FF	FR	S	Α
2020	Texans	0	0	0	0	0	0	0	0.0	0.0	0	0	0	0	0	0	0	0	0	0	0	0	0	0	0	0	0
2021	Steelers	3	1	1	1	0	0	0	0.0	0.0	1	0	0	0	0	0	0	0	0	0	2	2	0	0	0	0	0
							,	Nent i	from	Pittsbi	rgh to	L.A.	Rams.														
2021	Rams	10	0	3	1	2	0	0	0.0	0.0	1	0	0	0	0	0	0	0	0	0	2	2	0	0	0	0	0
							Ŵ	ent fr	om L	A. Rai	ns to Ĵ	acks	onville														
2021	Jaguars	2	0	2	1	1	0	0	0.0	0.0	0	0	0	0	0	0	0	0	0	0	0	0	0	0	0	0	0
2021	TOTAL	15	1	6	3	3	0	0	0.0	0.0	2	0	0	0	0	0	0	0	0	0	4	4	0	0	0	0	0
2022	Jaguars	0	0	0	0	0	0	0	0.0	0.0	0	0	0	0	0	0	0	0	0	0	0	0	0	0	0	0	0
NFL TO	TALS	15	1	6	3	3	0	0	0.0	0.0	2	0	0	0	0	0	0	0	0	0	4	4	0	0	0	0	0

### SINGLE-GAME HIGHS: DEFENSIVE

Total Tackles 2 at Cleveland Browns, Sep 22, 2022

2 at New England Patriots, Jan 02, 2022

2 at Cleveland Browns, Sep 22, 2022 1 at Pittsburgh Steelers, Sep 18, 2022

...3 more at 1.

Solo Tackles

Passes Defensed 1 at Cincinnati Bengals, Sep 11, 2022 Special Teams Tackles 1 at Cincinnati Bengals, Sep 11, 2022

1 at Cincinnati Bengals, Sep 11, 2022 1 vs. Tennessee Titans, Nov 07, 2021

...3 more at 1.

### 2021 GAME-BY-GAME REGULAR-SEASON STATISTICS (STEELERS/RAMS/JAGUARS)


							ACKLE	S			- 10	ITERC	EPTI	ONS			0. F	UMB				ST			MIS	C		
DATE	OPPONENT	P/S	TK	S	Α	SK	YDS	TFL	YDS	QBH	NO	YDS	LG	TD	PD	FF	FR	TD	YDS	TK	S	Α	FF	FR	S	Α	W/L	SCORE
09/12	at Bills	Р	0	0	0	0.0	0.0	0	0	0	0	0	0	0	0	0	0	0	0	0	0	0	0	0	0	0	W	23-16
09/19	Raiders	P	1	1	0	0.0	0.0	0	0	1	0	0	0	0	0	0	0	0	0	1	1	0	0	0	0	0	L	17-26
09/26	Bengals	S	0	0	0	0.0	0.0	0	0	0	0	0	0	0	0	0	0	0	0	- 1	1	0	0	0	0	0	L	10-24
											Wer	nt from				lams												
10/03	Cardinals											ONI	NAC	ΓIVE	LIST												L	20-37
10/07	at Seahawks	P	0	0	0	0.0	0.0	0	0	0	0	0	0	0	0	0	0	0	0	0	0	0	0	0	0	0	W	26-17
10/17	at Giants	P	1	0	1	0.0	0.0	0	0	1	0	0	0	0	0	0	0	0	0	1	1	0	0	0	0	0	W	38-11
10/24	Lions	P	1	1	0	0.0	0.0	0	0	0	0	0	0	0	0	0	0	0	0	0	0	0	0	0	0	0	W	28-19
10/31	at Texans	P	0	0	0	0.0	0.0	0	0	0	0	0	0	0	0	0	0	0	0	0	0	0	0	0	0	0	W	38-22
11/07	Titans	P	0	0	0	0.0	0.0	0	0	0	0	0	0	0	0	0	0	0	0	1	1	0	0	0	0	0	L	16-28
11/15	at 49ers	P	0	0	0	0.0	0.0	0	0	0	0	0	0	0	0	0	0	0	0	0	0	0	0	0	0	0	L	10-31
11/28	at Packers	P	0	0	0	0.0	0.0	0	0	0	0	0	0	0	0	0	0	0	0	0	0	0	0	0	0	0	L	28-36
12/05	Jaguars	P	1	0	1	0.0	0.0	0	0	0	0	0	0	0	0	0	0	0	0	0	0	0	0	0	0	0	W	37-7
12/13	at Cardinals	P	0	0	0	0.0	0.0	0	0	0	0	0	0	0	0	0	0	0	0	0	0	0	0	0	0	0	W	30-23
12/21	Seahawks	P	0	0	0	0.0	0.0	0	0	0	0	0	0	0	0	0	0	0	0	0	0	0	0	0	0	0	W	20-10
12/26	at Vikings											DII	D NO	T PL	۱Y												W	30-23
	•										Wer	nt fron	Ran	ns to	Jag	uars												
01/02	at Patriots	P	2	1	1	0.0	0.0	0	0	0	0	0	0	0	0	0	0	0	0	0	0	0	0	0	0	0	L	10-50
01/09	Colts	P	0	0	0	0.0	0.0	0	0	0	0	0	0	0	0	0	0	0	0	0	0	0	0	0	0	0	W	26-11
2021 TO	TALS	15-1	6	3	3	0.0	0.0	0	0	2	0	0	0	0	0	0	0	0	0	4	4	0	0	0	0	0	10-7	





HEIGHT: 6-2 WEIGHT: 222 COLLEGE: Southern Utah BORN: May 10, 1993

BIRTHPLACE Henderson, NV HOW ACQUIRED: D4'16 NFL EXPERIENCE: 7th year



			M	IILE	S KII	LLEB	REW	'S NF	L REC	ULAF	R SEAS	ON	DEFE	ISIVE	STA	TISTI	CS										
							TA	CKLES					INTER	CEPTI	ONS			0. F	UMB				ST			MIS	C
DATE																FR	TD	YDS	TK	S	Α	FF	FR	S	Α		
2016	2016 Lions 16 0 20 15 5 0 0 0.0 0.0 0 1 7 7 0 1 0 0 0 0 8 8 0 0 0															0	0										
2017	2017 Lions 16 3 31 25 6 1 4 0.0 0.0 1 1 35 35t 1 5 1 0 0 0 7 7 0 0 0 0 0															0											
2018	2017 Lions 16 3 31 25 6 1 4 0.0 0.0 1 1 35 35t 1 5 1 0 0 0 7 7 0 0 0 0 0															0	0										
2019	Lions	15	1	5	5	0	0	0	0.0	0.0	0	0	0	0	0	0	0	0	0	0	15	13	2	0	0	0	0
2020	Lions	15	0	0	0	0	0	0	0.0	0.0	0	0	0	0	0	0	0	0	0	0	12	10	2	0	0	0	0
2021	Steelers	17	0	6	5	1	1	0	0.0	0.0	0	0	0	0	0	0	0	0	0	0	7	4	3	0	0	0	0
2022	Steelers	3	0	0	0	0	0	0	0.0	0.0	0	0	0	0	0	0	0	0	0	0	1	1	0	0	0	0	0
NFL TO	TALS	98	4	62	50	12	2	4	0.0	0.0	1	2	42	35T	1	6	1	0	0	0	57	48	9	0	0	0	0

				MI	LES	KII	LEBR	EW'S	NFL	POST	SEASO	N DI	FENS	IVE S	STATI	STIC	S										
							T/	ACKLE	S			I	NTERO	EPTI	ONS			0. F	UMB				ST			MIS	C
DATE	TEAM	GP	GS	TK	S	Α	TFL	YDS	SK	YDS	QBH	NO	YDS	LG	TD	PD	FF	FR	TD	YDS	TK	S	Α	FF	FR	S	A
2016	Lions	1	0	1	1	0	0	0	0.0	0.0	0	0	0	0	0	0	0	0	0	0	0	0	0	0	0	0	0
2021	Steelers	1	0	1	0	1	0	0	0.0	0.0	0	0	0	0	0	0	0	0	0	0	2	1	1	0	0	0	0
NFL TO	TALS	0	2	1	1	0	0	0.0	0.0	0	0	0	0	0	0	0	0	0	0	2	1	1	0	0	0	0	

### SINGLE-GAME HIGHS: DEFENSIVE

Total Tackles	8 vs. Atlanta Falcons, Sep 24, 2017	Tackles For Loss	1 at Minnesota Vikings, Dec 09, 2021
	5 vs. Jacksonville Jaguars, Nov 20, 2016		1 vs. Arizona Cardinals, Sep 10, 2017
Solo Tackles	7 vs. Atlanta Falcons, Sep 24, 2017	Interceptions	1 vs. Arizona Cardinals, Sep 10, 2017
	4 vs. Minnesota Vikings, Nov 24, 2016		1 at New Orleans Saints, Dec 04, 2016
	1 more at 4.	Interception Return Yards	35 vs. Arizona Cardinals, Sep 10, 2017
Passes Defensed	2 at Minnesota Vikings, Oct 01, 2017		7 at New Orleans Saints, Dec 04, 2016
	2 vs. Arizona Cardinals, Sep 10, 2017	Special Teams Tackles	2 at Cleveland Browns, Oct 31, 2021
Forced Fumbles	1 at New Orleans Saints, Oct 15, 2017		2 at Green Bay Packers, Oct 03, 2021
			11 more at 2.

### SINGLE-GAME HIGHS - POSTSEASON: DEFENSIVE

1 at Kansas City Chiefs, Jan 16, 2022 Special Teams Tackles 2 at Kansas City Chiefs, Jan 16, 2022 Total Tackles

1 at Seattle Seahawks, Jan 07, 2017

Solo Tackles 1 at Seattle Seahawks, Jan 07, 2017

						T	ACKL	ES			- 11	ITERC	EPTI	IONS			0. F	UMB				ST			MIS	C		
DATE	OPPONENT	P/S	TK	S	Α	SK	YDS	TFL	YDS	QBH	NO	YDS	LG	TD	PD	FF	FR	TD	YDS	TK	S	Α	FF	FR	S	Α	W/L	SCORE
09/11	at Bengals	Р	0	0	0	0.0	0.0	0	0	0	0	0	0	0	0	0	0	0	0	0	0	0	0	0	0	0	W	23-20+
09/18	Patriots	P	0	0	0	0.0	0.0	0	0	0	0	0	0	0	0	0	0	0	0	0	0	0	0	0	0	0	L	14-17
09/22	at Browns	P	0	0	0	0.0	0.0	0	0	0	0	0	0	0	0	0	0	0	0	1	1	0	0	0	0	0	L	17-29
2022 TO	022 TOTALS 3-0			0	0	0.0	0.0	0	0	0	0	0	0	0	0	0	0	0	0	1	1	0	0	0	0	0	1-2	

				T.	ACKLE			l)	ITERC	EPTI	ONS			0. F	JMB				ST			MISO	C					
DATE	OPPONENT	P/S	TK	S	Α	SK	YDS	TFL	YDS	QBH	NO	YDS	LG	TD	PD	FF	FR	TD	YDS	TK	S	Α	FF	FR	S	Α	W/L	SCORE
09/12	at Bills	Р	0	0	0	0.0	0.0	0	0	0	0	0	0	0	0	0	0	0	0	0	0	0	0	0	0	0	W	23-16
09/19	Raiders	P	0	0	0	0.0	0.0	0	0	0	0	0	0	0	0	0	0	0	0	0	0	0	0	0	0	0	L	17-26
09/26	Bengals	P	0	0	0	0.0	0.0	0	0	0	0	0	0	0	0	0	0	0	0	0	0	0	0	0	0	0	L	10-24
10/03	at Packers	P	0	0	0	0.0	0.0	0	0	0	0	0	0	0	0	0	0	0	0	2	1	1	0	0	0	0	L	17-27
10/10	Broncos	P	0	0	0	0.0	0.0	0	0	0	0	0	0	0	0	0	0	0	0	0	0	0	0	0	0	0	W	27-19
10/17	Seahawks	P	0	0	0	0.0	0.0	0	0	0	0	0	0	0	0	0	0	0	0	1	0	1	0	0	0	0	W	23-20+
10/31	at Browns	P	0	0	0	0.0	0.0	0	0	0	0	0	0	0	0	0	0	0	0	2	2	0	0	0	0	0	W	15-10
11/08	Bears	P	0	0	0	0.0	0.0	0	0	0	0	0	0	0	0	0	0	0	0	0	0	0	0	0	0	0	W	29-27
11/14	Lions	P	1	1	0	0.0	0.0	0	0	0	0	0	0	0	0	0	0	0	0	0	0	0	0	0	0	0	T	16-16
11/21	at Chargers	P	0	0	0	0.0	0.0	0	0	0	0	0	0	0	0	0	0	0	0	- 1	1	0	0	0	0	0	L	37-41
11/28	at Bengals	P	0	0	0	0.0	0.0	0	0	0	0	0	0	0	0	0	0	0	0	0	0	0	0	0	0	0	L	10-41
12/05	Ravens	P	0	0	0	0.0	0.0	0	0	0	0	0	0	0	0	0	0	0	0	- 1	0	1	0	0	0	0	W	20-19
12/09	at Vikings	P	2	2	0	0.0	0.0	1	0	0	0	0	0	0	0	0	0	0	0	0	0	0	0	0	0	0	L	28-36
12/19	Titans	P	1	1	0	0.0	0.0	0	0	0	0	0	0	0	0	0	0	0	0	0	0	0	0	0	0	0	W	19-13
12/26	at Chiefs	P	0	0	0	0.0	0.0	0	0	0	0	0	0	0	0	0	0	0	0	0	0	0	0	0	0	0	L	10-36
01/03	Browns	Р	0	0	0	0.0	0.0	0	0	0	0	0	0	0	0	0	0	0	0	0	0	0	0	0	0	0	W	26-14
01/09	at Ravens	Р	2	1	1	0.0	0.0	0	0	0	0	0	0	0	0	0	0	0	0	0	0	0	0	0	0	0	W	16-13+
2021 TO	TALS	17-0	6	5	1	0.0	0.0	1	0	0	0	0	0	0	0	0	0	0	0	7	4	3	0	0	0	0	9-7-1	

#### + - Overtime

### 2020 GAME-BY-GAME REGULAR-SEASON STATISTICS (LIONS)

						T	ACKL	ES			- 11	ITERC	EPTI	ONS		1	0. Fl	JMB				ST.			MIS	0		
DATE	OPPONENT	P/S	TK	S	Α	SK	YDS	TFL	YDS	QBH	NO	YDS	LG	TD	PD	FF	FR	TD	YDS	TK	S	Α	FF	FR	S	Α	W/L	SCORE
09/13	Bears	P	0	0	0	0.0	0.0	0	0	0	0	0	0	0	0	0	0	0	0	0	0	0	0	0	0	0	L	23-27
09/20	at Packers	P	0	0	0	0.0	0.0	0	0	0	0	0	0	0	0	0	0	0	0	0	0	0	0	0	0	0	L	21-42
09/27	at Cardinals	P	0	0	0	0.0	0.0	0	0	0	0	0	0	0	0	0	0	0	0	1	1	0	0	0	0	0	W	26-23
10/04	Saints	P	0	0	0	0.0	0.0	0	0	0	0	0	0	0	0	0	0	0	0	2	2	0	0	0	0	0	L	29-35
10/18	at Jaguars	P	0	0	0	0.0	0.0	0	0	0	0	0	0	0	0	0	0	0	0	2	0	2	0	0	0	0	W	34-16
10/25	at Falcons											ON	INAC	TIVE	LIST	Γ											W	23-22
11/01	Colts	P	0	0	0	0.0	0.0	0	0	0	0	0	0	0	0	0	0	0	0	1	1	0	0	0	0	0	L	21-41
11/08	at Vikings	P	0	0	0	0.0	0.0	0	0	0	0	0	0	0	0	0	0	0	0	1	1	0	0	0	0	0	L	20-34
11/15	Football Team	P	0	0	0	0.0	0.0	0	0	0	0	0	0	0	0	0	0	0	0	1	1	0	0	0	0	0	W	30-27
11/22	at Panthers	P	0	0	0	0.0	0.0	0	0	0	0	0	0	0	0	0	0	0	0	1	1	0	0	0	0	0	L	0-20
11/26	Texans	P	0	0	0	0.0	0.0	0	0	0	0	0	0	0	0	0	0	0	0	0	0	0	0	0	0	0	L	25-41
12/06	at Bears	P	0	0	0	0.0	0.0	0	0	0	0	0	0	0	0	0	0	0	0	1	1	0	0	0	0	0	W	34-30
12/13	Packers	P	0	0	0	0.0	0.0	0	0	0	0	0	0	0	0	0	0	0	0	0	0	0	0	0	0	0	L	24-31
12/20	at Titans	P	0	0	0	0.0	0.0	0	0	0	0	0	0	0	0	0	0	0	0	1	1	0	0	0	0	0	L	25-46
12/26	Buccaneers	P	0	0	0	0.0	0.0	0	0	0	0	0	0	0	0	0	0	0	0	1	1	0	0	0	0	0	L	7-47
01/03	Vikings	P	0	0	0	0.0	0.0	0	0	0	0	0	0	0	0	0	0	0	0	0	0	0	0	0	0	0	L	35-37
2020 TO	OTALS	15-0	0	0	0	0.0	0.0	0	0	0	0	0	0	0	0	0	0	0	0	12	10	2	0	0	0	0	5-11	

### 2019 GAME-BY-GAME REGULAR-SEASON STATISTICS (LIONS)

						T	ACKL	ES			- II	NTERC	EPTI	ONS			0. FI	JMB				ST			MIS	C		
DATE	OPPONENT	P/S	TK	S	Α	SK	YDS	TFL	YDS	QBH	NO	YDS	LG	TD	PD	FF	FR	TD	YDS	TK	S	Α	FF	FR	S	Α	W/L	SCORE
09/08	at Cardinals	Р	0	0	0	0.0	0.0	0	0	0	0	0	0	0	0	0	0	0	0	2	2	0	0	0	0	0	T	27-27+
09/15	Chargers	P	0	0	0	0.0	0.0	0	0	0	0	0	0	0	0	0	0	0	0	0	0	0	0	0	0	0	W	13-10
09/22	at Eagles	P	0	0	0	0.0	0.0	0	0	0	0	0	0	0	0	0	0	0	0	2	2	0	0	0	0	0	W	27-24
09/29	Chiefs	P	0	0	0	0.0	0.0	0	0	0	0	0	0	0	0	0	0	0	0	0	0	0	0	0	0	0	L	30-34
10/14	at Packers	P	0	0	0	0.0	0.0	0	0	0	0	0	0	0	0	0	0	0	0	1	1	0	0	0	0	0	L	22-23
10/20	Vikings	P	0	0	0	0.0	0.0	0	0	0	0	0	0	0	0	0	0	0	0	2	2	0	0	0	0	0	L	30-42
10/27	Giants	P	2	2	0	0.0	0.0	0	0	0	0	0	0	0	0	0	0	0	0	2	1	1	0	0	0	0	W	31-26
11/03	at Raiders	P	0	0	0	0.0	0.0	0	0	0	0	0	0	0	0	0	0	0	0	1	1	0	0	0	0	0	L	24-31
11/10	at Bears												INA	CTIVE													L	13-20
11/17	Cowboys	P	0	0	0	0.0	0.0	0	0	0	0	0	0	0	0	0	0	0	0	1	1	0	0	0	0	0	L	27-35
11/24	at Redskins	P	0	0	0	0.0	0.0	0	0	0	0	0	0	0	0	0	0	0	0	0	0	0	0	0	0	0	L	16-19
11/28	Bears	P	0	0	0	0.0	0.0	0	0	0	0	0	0	0	0	0	0	0	0	1	1	0	0	0	0	0	L	20-24
12/08	at Vikings	P	0	0	0	0.0	0.0	0	0	0	0	0	0	0	0	0	0	0	0	0	0	0	0	0	0	0	L	7-20
12/15	Buccaneers	Р	0	0	0	0.0	0.0	0	0	0	0	0	0	0	0	0	0	0	0	1	1	0	0	0	0	0	L	17-38
12/22	at Broncos	Р	0	0	0	0.0	0.0	0	0	0	0	0	0	0	0	0	0	0	0	1	0	1	0	0	0	0	L	17-27
12/29	Packers	S	3	3	0	0.0	0.0	0	0	0	0	0	0	0	0	0	0	0	0	1	1	0	0	0	0	0	L	20-23
2019 TC	TALS	15-1	5	5	0	0.0	0.0	0	0	0	0	0	0	0	0	0	0	0	0	15	13	2	0	0	0	0	3-12-1	

### + - Overtime

						T.	ACKLE	S			ll ll	ITERC	EPTI	ONS		1	0. FI	UMB				ST			MIS	;		
DATE	OPPONENT	P/S	TK	S	Α	SK	YDS	TFL	YDS	QBH	NO	YDS	LG	TD	PD	FF	FR	TD	YDS	TK	S	Α	FF	FR	S	Α	W/L	SCORE
09/10	Jets	Р	0	0	0	0.0	0.0	0	0	0	0	0	0	0	0	0	0	0	0	0	0	0	0	0	0	0	L	17-48
09/16	at 49ers	P	0	0	0	0.0	0.0	0	0	0	0	0	0	0	0	0	0	0	0	0	0	0	0	0	0	0	L	27-30
09/23	Patriots	P	0	0	0	0.0	0.0	0	0	0	0	0	0	0	0	0	0	0	0	1	1	0	0	0	0	0	W	26-10
09/30	at Cowboys	P	0	0	0	0.0	0.0	0	0	0	0	0	0	0	0	0	0	0	0	0	0	0	0	0	0	0	L	24-26
10/07	Packers	P	0	0	0	0.0	0.0	0	0	0	0	0	0	0	0	0	0	0	0	0	0	0	0	0	0	0	W	31-23
10/21	at Dolphins	P	0	0	0	0.0	0.0	0	0	0	0	0	0	0	0	0	0	0	0	1	0	1	0	0	0	0	W	32-21
10/28	Seahawks	P	0	0	0	0.0	0.0	0	0	0	0	0	0	0	0	0	0	0	0	0	0	0	0	0	0	0	L	14-28
11/04	at Vikings	P	0	0	0	0.0	0.0	0	0	0	0	0	0	0	0	0	0	0	0	1	0	1	0	0	0	0	L	9-24
11/11	at Bears	P	0	0	0	0.0	0.0	0	0	0	0	0	0	0	0	0	0	0	0	0	0	0	0	0	0	0	L	22-34
11/18	Panthers	P	0	0	0	0.0	0.0	0	0	0	0	0	0	0	0	0	0	0	0	0	0	0	0	0	0	0	W	20-19
11/22	Bears	P	0	0	0	0.0	0.0	0	0	0	0	0	0	0	0	0	0	0	0	0	0	0	0	0	0	0	L	16-23
12/02	Rams	P	0	0	0	0.0	0.0	0	0	0	0	0	0	0	0	0	0	0	0	2	2	0	0	0	0	0	L	16-30
12/09	at Cardinals	P	0	0	0	0.0	0.0	0	0	0	0	0	0	0	0	0	0	0	0	0	0	0	0	0	0	0	W	17-3
12/16	at Bills	P	0	0	0	0.0	0.0	0	0	0	0	0	0	0	0	0	0	0	0	0	0	0	0	0	0	0	L	13-14
12/23	Vikings	P	0	0	0	0.0	0.0	0	0	0	0	0	0	0	0	0	0	0	0	0	0	0	0	0	0	0	L	9-27
12/30	at Packers	P	0	0	0	0.0	0.0	0	0	0	0	0	0	0	0	0	0	0	0	2	2	0	0	0	0	0	W	31-0
2018 TO	TALS	16-0	0	0	0	0.0	0.0	0	0	0	0	0	0	0	0	0	0	0	0	7	5	2	0	0	0	0	6-10	

## 2017 GAME-BY-GAME REGULAR-SEASON STATISTICS (LIONS)

						T/	CKLE	S			l I	NTERO	EPTI	DNS			0. F	UMB				ST			MIS	C		
DATE	OPPONENT	P/S	TK	S	Α	SK	YDS	TFL	YDS	QBH	NO	YDS	LG	TD	PD	FF	FR	TD	YDS	TK	S	Α	FF	FR	S	Α	W/L	SCORE
09/10	Cardinals	Р	2	2	0	0.0	0.0	1	4	0	1	35	35	1	2	0	0	0	0	1	1	0	0	0	0	0	W	35-23
09/18	at Giants	P	4	3	1	0.0	0.0	0	0	0	0	0	0	0	1	0	0	0	0	0	0	0	0	0	0	0	W	24-10
09/24	Falcons	S	8	7	1	0.0	0.0	0	0	0	0	0	0	0	0	0	0	0	0	1	1	0	0	0	0	0	L	26-30
10/01	at Vikings	S	3	3	0	0.0	0.0	0	0	0	0	0	0	0	2	0	0	0	0	0	0	0	0	0	0	0	W	14-7
10/08	Panthers	S	2	1	1	0.0	0.0	0	0	0	0	0	0	0	0	0	0	0	0	0	0	0	0	0	0	0	L	24-27
10/15	at Saints	P	2	1	1	0.0	0.0	0	0	0	0	0	0	0	0	1	0	0	0	0	0	0	0	0	0	0	L	38-52
10/29	Steelers	P	2	2	0	0.0	0.0	0	0	0	0	0	0	0	0	0	0	0	0	0	0	0	0	0	0	0	L	15-20
11/06	at Packers	P	1	1	0	0.0	0.0	0	0	0	0	0	0	0	0	0	0	0	0	1	1	0	0	0	0	0	W	30-17
11/12	Browns	P	1	1	0	0.0	0.0	0	0	0	0	0	0	0	0	0	0	0	0	0	0	0	0	0	0	0	W	38-24
11/19	at Bears	P	1	1	0	0.0	0.0	0	0	0	0	0	0	0	0	0	0	0	0	0	0	0	0	0	0	0	W	27-24
11/23	Vikings	P	2	2	0	0.0	0.0	0	0	1	0	0	0	0	0	0	0	0	0	1	1	0	0	0	0	0	L	23-30
12/03	at Ravens	P	3	1	2	0.0	0.0	0	0	0	0	0	0	0	0	0	0	0	0	0	0	0	0	0	0	0	L	20-44
12/10	at Buccaneers	P	0	0	0	0.0	0.0	0	0	0	0	0	0	0	0	0	0	0	0	1	1	0	0	0	0	0	W	24-21
12/16	Bears	P	0	0	0	0.0	0.0	0	0	0	0	0	0	0	0	0	0	0	0	0	0	0	0	0	0	0	W	20-10
12/24	at Bengals	Р	0	0	0	0.0	0.0	0	0	0	0	0	0	0	0	0	0	0	0	0	0	0	0	0	0	0	L	17-26
12/31	Packers	Р	0	0	0	0.0	0.0	0	0	0	0	0	0	0	0	0	0	0	0	2	2	0	0	0	0	0	W	35-11
2017 TO	TALS	16-3	31	25	6	0.0	0.0	1	4	1	1	35	35T	1	5	1	0	0	0	7	7	0	0	0	0	0	9-7	

																	•		•									
						T/	CKLE	S			- IN	ITERC	EPTI	ONS			0. F	UMB				ST			MIS	0		
DATE	OPPONENT	P/S	TK	S	Α	SK	YDS	TFL	YDS	QBH	NO	YDS	LG	TD	PD	FF	FR	TD	YDS	TK	S	Α	FF	FR	S	Α	W/L	SCORE
09/11	at Colts	P	0	0	0	0.0	0.0	0	0	0	0	0	0	0	0	0	0	0	0	0	0	0	0	0	0	0	W	39-35
09/18	Titans	P	0	0	0	0.0	0.0	0	0	0	0	0	0	0	0	0	0	0	0	0	0	0	0	0	0	0	L	15-16
09/25	at Packers	P	0	0	0	0.0	0.0	0	0	0	0	0	0	0	0	0	0	0	0	0	0	0	0	0	0	0	L	27-34
10/02	at Bears	P	1	1	0	0.0	0.0	0	0	0	0	0	0	0	0	0	0	0	0	0	0	0	0	0	0	0	L	14-17
10/09	Eagles	P	0	0	0	0.0	0.0	0	0	0	0	0	0	0	0	0	0	0	0	0	0	0	0	0	0	0	W	24-23
10/16	Rams	P	0	0	0	0.0	0.0	0	0	0	0	0	0	0	0	0	0	0	0	0	0	0	0	0	0	0	W	31-28
10/23	Redskins	P	1	0	1	0.0	0.0	0	0	0	0	0	0	0	0	0	0	0	0	0	0	0	0	0	0	0	W	20-17
10/30	at Texans	P	2	1	1	0.0	0.0	0	0	0	0	0	0	0	0	0	0	0	0	2	2	0	0	0	0	0	L	13-20
11/06	at Vikings	P	0	0	0	0.0	0.0	0	0	0	0	0	0	0	0	0	0	0	0	2	2	0	0	0	0	0	W	22-16+
11/20	Jaguars	P	5	4	1	0.0	0.0	0	0	0	0	0	0	0	0	0	0	0	0	0	0	0	0	0	0	0	W	26-19
11/24	Vikings	P	4	4	0	0.0	0.0	0	0	0	0	0	0	0	0	0	0	0	0	1	1	0	0	0	0	0	W	16-13
12/04	at Saints	Р	2	2	0	0.0	0.0	0	0	0	1	7	7	0	1	0	0	0	0	1	1	0	0	0	0	0	W	28-13
12/11	Bears	P	0	0	0	0.0	0.0	0	0	0	0	0	0	0	0	0	0	0	0	0	0	0	0	0	0	0	W	20-17
12/18	at Giants	P	1	0	1	0.0	0.0	0	0	0	0	0	0	0	0	0	0	0	0	1	1	0	0	0	0	0	L	6-17
12/26	at Cowboys	Р	0	0	0	0.0	0.0	0	0	0	0	0	0	0	0	0	0	0	0	1	1	0	0	0	0	0	L	21-42
01/01	Packers	Р	4	3	1	0.0	0.0	0	0	0	0	0	0	0	0	0	0	0	0	0	0	0	0	0	0	0	L	24-31
2016 TO	TALS	16-0	20	15	5	0.0	0.0	0	0	0	1	7	7	0	1	0	0	0	0	8	8	0	0	0	0	0	9-7	

<sup>+ -</sup> Overtime



## AR CHRISTIAN KUNTZ

HEIGHT: 6-1 WEIGHT: 228 COLLEGE: Duquesne BORN: April 13, 1994 BIRTHPLACE Pittsburgh, PA HOW ACQUIRED: FA '20 NFL EXPERIENCE: 2nd year



## CHRISTIAN KUNTZ'S NFL REGULAR SEASON STATISTICS

DATE	TEAM	GP
2021	Steelers	17
2022	Steelers	3
NFL TO	TALS	20

## CHRISTIAN KUNTZ'S NFL POSTSEASON STATISTICS

DATE	TEAM	GP
2021	Steelers	1
NFL TO	TALS	1

## CHRISTIAN KUNTZ'S NFL REGULAR SEASON DEFENSIVE STATISTICS

							T/	ACKLE	S			- 1	NTERO	EPTI	ONS			0. F	UMB				ST			MIS	SC
DATE	TEAM	GP	GS	TK	S	Α	TFL	YDS	SK	YDS	QBH	NO	YDS	LG	TD	PD	FF	FR	TD	YDS	TK	S	Α	FF	FR	S	Α
2021	Steelers	17	0	0	0	0	0	0	0.0	0.0	0	0	0	0	0	0	0	0	0	0	2	2	0	0	0	0	0
2022	Steelers	3	0	0	0	0	0	0	0.0	0.0	0	0	0	0	0	0	0	0	0	0	0	0	0	0	0	0	0
NFL TO	TALS	20	0	0	0	0	0	0	0.0	0.0	0	0	0	0	0	0	0	0	0	0	2	2	0	0	0	0	0

## CHRISTIAN KUNTZ'S NFL POSTSEASON DEFENSIVE STATISTICS

_																									_		_
							T/	ACKLE	S				NTERC	EPTI	ons			0. F	UMB				ST			MI	SC
DATE	TEAM	GP	GS	TK	S	Α	TFL	YDS	SK	YDS	QBH	NO	YDS	LG	TD	PD	FF	FR	TD	YDS	TK	S	Α	FF	FR	S	Α
2021	Steelers	1	0	0	0	0	0	0	0.0	0.0	0	0	0	0	0	0	0	0	0	0	0	0	0	0	0	0	0
NFL TO	TALS	1	0	0	0	0	0	0	0.0	0.0	0	0	0	0	0	0	0	0	0	0	0	0	0	0	0	0	0

## SINGLE-GAME HIGHS: DEFENSIVE

Special Teams Tackles

1 vs. Denver Broncos, Oct 10, 2021 1 at Green Bay Packers, Oct 03, 2021

## 2022 GAME-BY-GAME REGULAR-SEASON STATISTICS (STEELERS)

DATE	OPPONENT		W/L	SCO
09/11	at Bengals	P	W	23-2
09/18	Patriots	P	L	14
09/18 09/22	at Browns	P	L	17-
2022 TO	TALC	2	1-2	

<sup>+ -</sup> Overtime

						T	ACKL	ES				NTERC	EPT	IONS			0. F	UMB				ST			MIS	С,		
DATE	OPPONENT	P/S	TK	S	Α	SK	YDS	TFL	YDS	QBH	NO	YDS	LG	TD	PD	FF	FR	TD	YDS	TK	S	Α	FF	FR	S	Α	W/L	SCORE
09/11	at Bengals	Р	0	0	0	0.0	0.0	0	0	0	0	0	0	0	0	0	0	0	0	0	0	0	0	0	0	0	W	23-20+
09/18	Patriots	P	0	0	0	0.0	0.0	0	0	0	0	0	0	0	0	0	0	0	0	0	0	0	0	0	0	0	L	14-17
09/22	at Browns	P	0	0	0	0.0	0.0	0	0	0	0	0	0	0	0	0	0	0	0	0	0	0	0	0	0	0	L	17-29
2022 TC	TALS	3-0	0	0	0	0.0	0.0	0	0	0	0	0	0	0	0	0	0	0	0	0	0	0	0	0	0	0	1-2	

<sup>+ -</sup> Overtime

## 2021 GAME-BY-GAME REGULAR-SEASON STATISTICS (STEELERS)

						T	ACKL	S			ll ll	ITERC	EPTI	ONS			0. F	UMB				ST			MIS	C		
DATE	OPPONENT	P/S	TK	S	Α	SK	YDS	TFL	YDS	QBH	NO	YDS	LG	TD	PD	FF	FR	TD	YDS	TK	S	Α	FF	FR	S	Α	W/L	SCORE
09/12	at Bills	P	0	0	0	0.0	0.0	0	0	0	0	0	0	0	0	0	0	0	0	0	0	0	0	0	0	0	W	23-16
09/19	Raiders	P	0	0	0	0.0	0.0	0	0	0	0	0	0	0	0	0	0	0	0	0	0	0	0	0	0	0	L	17-26
09/26	Bengals	P	0	0	0	0.0	0.0	0	0	0	0	0	0	0	0	0	0	0	0	0	0	0	0	0	0	0	L	10-24
10/03	at Packers	P	0	0	0	0.0	0.0	0	0	0	0	0	0	0	0	0	0	0	0	1	1	0	0	0	0	0	L	17-27
10/10	Broncos	P	0	0	0	0.0	0.0	0	0	0	0	0	0	0	0	0	0	0	0	1	1	0	0	0	0	0	W	27-19
10/17	Seahawks	P	0	0	0	0.0	0.0	0	0	0	0	0	0	0	0	0	0	0	0	0	0	0	0	0	0	0	W	23-20+
10/31	at Browns	P	0	0	0	0.0	0.0	0	0	0	0	0	0	0	0	0	0	0	0	0	0	0	0	0	0	0	W	15-10
11/08	Bears	P	0	0	0	0.0	0.0	0	0	0	0	0	0	0	0	0	0	0	0	0	0	0	0	0	0	0	W	29-27
11/14	Lions	P	0	0	0	0.0	0.0	0	0	0	0	0	0	0	0	0	0	0	0	0	0	0	0	0	0	0	T	16-16
11/21	at Chargers	P	0	0	0	0.0	0.0	0	0	0	0	0	0	0	0	0	0	0	0	0	0	0	0	0	0	0	L	37-41
11/28	at Bengals	P	0	0	0	0.0	0.0	0	0	0	0	0	0	0	0	0	0	0	0	0	0	0	0	0	0	0	L	10-41
12/05	Ravens	P	0	0	0	0.0	0.0	0	0	0	0	0	0	0	0	0	0	0	0	0	0	0	0	0	0	0	W	20-19
12/09	at Vikings	P	0	0	0	0.0	0.0	0	0	0	0	0	0	0	0	0	0	0	0	0	0	0	0	0	0	0	L	28-36
12/19	Titans	P	0	0	0	0.0	0.0	0	0	0	0	0	0	0	0	0	0	0	0	0	0	0	0	0	0	0	W	19-13
12/26	at Chiefs	P	0	0	0	0.0	0.0	0	0	0	0	0	0	0	0	0	0	0	0	0	0	0	0	0	0	0	L	10-36
01/03	Browns	P	0	0	0	0.0	0.0	0	0	0	0	0	0	0	0	0	0	0	0	0	0	0	0	0	0	0	W	26-14
01/09	at Ravens	P	0	0	0	0.0	0.0	0	0	0	0	0	0	0	0	0	0	0	0	0	0	0	0	0	0	0	W	16-13+
2021 TC	TALS	17-0	0	0	0	0.0	0.0	0	0	0	0	0	0	0	0	0	0	0	0	2	2	0	0	0	0	0	9-7-1	

+ - Overtime

## 2021 GAME-BY-GAME POSTSEASON STATISTICS (STEELERS)

						T	ACKL	ES			I	NTERC	EPT	IONS	,		0. F	UMB				ST			MIS	C		
DATE	OPPONENT	P/S	TK	S	Α	SK	YDS	TFL	YDS	QBH	NO	YDS	LG	TD	PD	FF	FR	TD	YDS	TK	S	Α	FF	FR	S	Α	W/L	SCORE
01/16	at Chiefs	Р	0	0	0	0.0	0.0	0	0	0	0	0	0	0	0	0	0	0	0	0	0	0	0	0	0	0	L	21-42
2021 T	OTALS	1-0	0	n	n	0.0	0.0	0	0	0	0	0	n	0	n	n	n	0	0	0	n	n	n	U	0	n	0-1	



## DEMARVIN LEAL

HEIGHT: 6-4 WEIGHT: 290

COLLEGE: Texas A6M BORN: July 1, 2000 BIRTHPLACE San Antonio, TX HOW ACQUIRED: 03°22 NFL EXPERIENCE: R

X

## DEMARVIN LEAL'S NFL REGULAR SEASON DEFENSIVE STATISTICS

				_	-	-		ACVIE	•				MTEDO	EDT	IONE			0 5	HMD			-	ет	-		MI	20
								AUNLE	<u> </u>				NIEKU	EPI	<u>GND</u>	$\overline{}$		U. F	UMB			_	ग		_	WII	<b>5</b> 6
DATE	TEAM	GP	G	S TK	S	A	TFL	YDS	SK	YDS	QBH	NO	YDS	LG	TD	PD	FF	FR	TD	YDS	TK	S	Α	FF	FR	S	Α
2022	Steelers	3		0 4	2	2	0	0	0.0	0.0	0	0	0	0	0	1	0	0	0	0	0	0	0	0	0	0	0
NFL TO	TALS	3		0 4	2	2	0	0	0.0	0.0	0	0	0	0	0	1	0	0	0	0	0	0	0	0	0	0	0

## SINGLE-GAME HIGHS: DEFENSIVE

Total Tackles 2 vs. New England Patriots, Sep 18, 2022 1 at Cleveland Browns, Sep 22, 2022 Solo Tackles 1 at Cleveland Browns, Sep 22, 2022 1 vs. New England Patriots, Sep 18, 2022

...1 more at 1.

						T.	ACKLI	S			ll ll	ITERC	EPTI	ONS			0. F	UMB				ST			MIS	;		
DATE	OPPONENT	P/S	TK	S	Α	SK	YDS	TFL	YDS	QBH	NO	YDS	LG	TD	PD	FF	FR	TD	YDS	TK	S	Α	FF	FR	S	Α	W/L	SCORE
09/11	at Bengals	P	1	0	1	0.0	0.0	0	0	0	0	0	0	0	0	0	0	0	0	0	0	0	0	0	0	0	W	23-20+
09/18	Patriots	P	2	1	1	0.0	0.0	0	0	0	0	0	0	0	1	0	0	0	0	0	0	0	0	0	0	0	L	14-17
09/22	at Browns	P	1	1	0	0.0	0.0	0	0	0	0	0	0	0	0	0	0	0	0	0	0	0	0	0	0	0	L	17-29
2022 TC	TALS	3-0	4	2	2	0.0	0.0	0	0	0	0	0	0	0	1	0	0	0	0	0	0	0	0	0	0	0	1-2	

<sup>+ -</sup> Overtime

0



2021

2022

NFL TOTALS

Steelers

Steelers

15

0

15



HEIGHT: 6-7 WEIGHT: 293 COLLEGE: Wisconsin BORN: October 10, 1997

0

BIRTHPLACE Howard, KS HOW ACQUIRED: 05'21 NFL EXPERIENCE: 2nd year

0



0

			l	SAI	\HH	LO	UDEF	RMILK	'S NI	FL POS	STSEA	SON	DEFE	ISIV	E STA	TIST	ICS										
							T	ACKLE	S				NTERO	EPT	ONS			0. F	UMB				ST			MIS	C
DATE	TEAM	GP	GS	TK	S	Α	TFL	YDS	SK	YDS	QBH	NO	YDS	LG	TD	PD	FF	FR	TD	YDS	TK	S	Α	FF	FR	S	Α
2021	Steelers	1	0	3	1	2	0	0	0.0	0.0	0	0	0	0	0	0	0	0	0	0	0	0	0	0	0	0	0
NEL TO	TALS	1	0	3	1	2	0	0	0.0	0.0	0	n	0	0	0	n	0	n	n	0	0	n	0	0	0	0	0

## SINGLE-GAME HIGHS: DEFENSIVE

**Total Tackles** 6 at Kansas City Chiefs, Dec 26, 2021 Sacks 1.0 at Cleveland Browns, Oct 31, 2021 Passes Defensed 1 vs. Cleveland Browns, Jan 03, 2022 4 vs. Tennessee Titans, Dec 19, 2021 Solo Tackles 4 vs. Tennessee Titans, Dec 19, 2021 1 at Cincinnati Bengals, Nov 28, 2021 3 at Kansas City Chiefs, Dec 26, 2021 ...1 more at 1.

## SINGLE-GAME HIGHS - POSTSEASON: DEFENSIVE

Total Tackles 3 at Kansas City Chiefs, Jan 16, 2022 Solo Tackles 1 at Kansas City Chiefs, Jan 16, 2022

## 2022 GAME-BY-GAME REGULAR-SEASON STATISTICS (STEELERS)

						T	ACKL	ES			ı I	NTERC	EPTI	ONS			0. F	UMB				ST			MIS	C		
DATE	OPPONENT	P/S	TK	S	Α	SK	YDS	TFL	YDS	QBH	NO	YDS	LG	TD	PD	FF	FR	TD	YDS	TK	S	Α	FF	FR	S	Α	W/L	SCORE
09/11	at Bengals											ONI	NAC'	TIVE	LIST												W	23-20+
09/18	Patriots											ONI	NAC	TIVE	LIST												L	14-17
09/22	at Browns												INAC	TIVE													L	17-29
2022 TO	TALS		0	0	0	0.0	0.0	0	0	0	0	0	0	0	0	0	0	0	0	0	0	0	0	0	0	0	1-2	
+ - Overtin	ne																											

						T#	CKLE	S			IN	TERC	EPTI	ONS			0. F	UMB				ST			MIS	0		
DATE	OPPONENT	P/S	TK	S	Α	SK	YDS	TFL	YDS	QBH	NO	YDS	LG	TD	PD	FF	FR	TD	YDS	TK	S	Α	FF	FR	S	Α	W/L	SCORE
09/12	at Bills											ON IN	IACT	IVE L	IST												W	23-16
09/19	Raiders	P	1	0	1	0.0	0.0	0	0	0	0	0	0	0	0	0	0	0	0	0	0	0	0	0	0	0	L	17-26
09/26	Bengals	P	1	1	0	0.0	0.0	0	0	0	0	0	0	0	0	0	0	0	0	0	0	0	0	0	0	0	L	10-24
10/03	at Packers	P	0	0	0	0.0	0.0	0	0	0	0	0	0	0	1	0	0	0	0	0	0	0	0	0	0	0	L	17-27
10/10	Broncos	P	0	0	0	0.0	0.0	0	0	0	0	0	0	0	0	0	0	0	0	0	0	0	0	0	0	0	W	27-19
10/17	Seahawks	P	1	1	0	0.0	0.0	0	0	0	0	0	0	0	0	0	0	0	0	0	0	0	0	0	0	0	W	23-20+
10/31	at Browns	P	2	2	0	1.0	0.0	0	0	0	0	0	0	0	0	0	0	0	0	0	0	0	0	0	0	0	W	15-10
11/08	Bears	P	0	0	0	0.0	0.0	0	0	0	0	0	0	0	0	0	0	0	0	0	0	0	0	0	0	0	W	29-27
11/14	Lions	P	2	2	0	0.0	0.0	0	0	0	0	0	0	0	0	0	0	0	0	0	0	0	0	0	0	0	T	16-16
11/21	at Chargers											ONIN	IACT	IVE L	.IST												L	37-41
11/28	at Bengals	P	1	0	1	0.0	0.0	0	0	0	0	0	0	0	1	0	0	0	0	0	0	0	0	0	0	0	L	10-41
12/05	Ravens	P	1	1	0	0.0	0.0	0	0	0	0	0	0	0	0	0	0	0	0	0	0	0	0	0	0	0	W	20-19
12/09	at Vikings	P	2	1	1	0.0	0.0	0	0	0	0	0	0	0	0	0	0	0	0	0	0	0	0	0	0	0	L	28-36
12/19	Titans	P	4	4	0	0.0	0.0	0	0	0	0	0	0	0	0	0	0	0	0	0	0	0	0	0	0	0	W	19-13
12/26	at Chiefs	S	6	3	3	0.0	0.0	0	0	0	0	0	0	0	0	0	0	0	0	0	0	0	0	0	0	0	L	10-36
01/03	Browns	S	1	0	1	0.0	0.0	0	0	0	0	0	0	0	1	0	0	0	0	0	0	0	0	0	0	0	W	26-14
01/09	at Ravens	Р	1	1	0	0.0	0.0	0	0	0	0	0	0	0	0	0	0	0	0	0	0	0	0	0	0	0	W	16-13+
2021 TO	TALS	15-2	23	16	7	1.0	0.0	0	0	0	0	0	0	0	3	0	0	0	0	0	0	0	0	0	0	0	9-7-1	

3 vs. Oakland Raiders, Nov 24, 2019



				ARTH	UR I	MAU	LET'S	NFL	REGU	ILAR S	EASO	N DE	FENS	IVE S	STATI	STIC	S										
							TAC	CKLES				ll ll	ITERO	EPTI	ONS			0. F	UMB				ST			MIS	C
DATE	TEAM	GP	GS	TK	S	Α	TFL	YDS	SK	YDS	QBH	NO	YDS	LG	TD	PD	FF	FR	TD	YDS	TK	S	Α	FF	FR	S	Α
2017	Saints	6	0	0	0	0	0	0	0.0	0.0	0	0	0	0	0	0	0	0	0	0	1	1	0	0	0	0	0
2018	Colts	5	1	9	6	3	0	0	0.0	0.0	0	0	0	0	0	0	0	0	0	0	0	0	0	0	0	0	0
2019	Jets	12	6	37	25	12	5	11	0.0	0.0	0	1	13	13	0	2	0	0	1	0	1	1	0	0	1	0	0
2020	Jets	11	5	23	19	4	0	0	1.0	3.0	1	1	20	20	0	5	0	0	0	0	6	4	2	0	0	0	0
2021	Steelers	16	2	46	37	9	5	15	0.0	0.0	2	0	0	0	0	1	1	0	0	0	1	1	0	0	0	0	0
2022	Steelers	3	1	6	4	2	0	0	1.0	7.0	1	0	0	0	0	0	1	0	0	0	0	0	0	0	0	0	0
NFL TO	TALS	53	15	121	91	30	10	26	2.0	10.0	4	2	33	20	0	8	2	0	1	0	9	7	2	0	1	0	0

				Al	RTH	UR	MAU	LET'S	NFL	POSTS	EASO	N DE	FENSI	VE S	TATI:	STIC	5										
							T.	ACKLE	S			- 1	NTERO	CEPT	IONS			0. F	UMB				ST			MIS	SC
DATE	TEAM	GP	GS	TK	S	Α	TFL	YDS	SK	YDS	QBH	NO	YDS	LG	TD	PD	FF	FR	TD	YDS	TK	S	Α	FF	FR	S	Α
2017	Saints	2	0	0	0	0	0	0	0.0	0.0	0	0	0	0	0	0	0	0	0	0	0	0	0	0	0	0	0
2021	Steelers	1	0	0	0	0	0	0	0.0	0.0	0	0	0	0	0	0	0	0	0	0	1	0	1	0	0	0	0
NFL TO	TALS	3	0	0	0	0	0	0	0.0	0.0	0	0	0	0	0	0	0	0	0	0	1	0	1	0	0	0	0

## SINGLE-GAME HIGHS: DEFENSIVE

Tackles For Loss

	7 at Buffalo Bills, Dec 29, 2019		2 at Green Bay Packers, Oct 03, 2021
	1 more at 7.		1 more at 2.
Solo Tackles	6 at Buffalo Bills, Dec 29, 2019	Interceptions	1 vs. Las Vegas Raiders, Dec 06, 2020
	5 vs. Tennessee Titans, Dec 19, 2021		1 at Buffalo Bills, Dec 29, 2019
	2 more at 5.	Interception Return Yards	20 vs. Las Vegas Raiders, Dec 06, 2020
Sacks	1.0 at Cincinnati Bengals, Sep 11, 2022		13 at Buffalo Bills, Dec 29, 2019
Passes Defensed	3 vs. Cleveland Browns, Dec 27, 2020	Special Teams Tackles	2 at Seattle Seahawks, Dec 13, 2020
	1 vs. Denver Broncos, Oct 10, 2021		1 at Buffalo Bills, Sep 12, 2021
	4 more at 1.		6 more at 1.
Forced Fumbles	1 at Cincinnati Bengals, Sep 11, 2022	Special Teams Fumble Recove	eries 1 at New England Patriots, Sep 22, 2019
	1 vs. Tennessee Titans, Dec 19, 2021		

## SINGLE-GAME HIGHS - POSTSEASON: DEFENSIVE

Special Teams Tackles

Total Tackles

8 vs. Pittsburgh Steelers, Dec 22, 2019

1 at Kansas City Chiefs, Jan 16, 2022

							ACKL	S			ll ll	ITERC	EPT	ONS			0. F	UMB				ST			MIS	C .		
DATE	OPPONENT	P/S	TK	S	Α	SK	YDS	TFL	YDS	QBH	NO	YDS	LG	TD	PD	FF	FR	TD	YDS	TK	S	Α	FF	FR	S	Α	W/L	SCORE
09/11	at Bengals	Р	3	3	0	1.0	7.0	0	0	1	0	0	0	0	0	1	0	0	0	0	0	0	0	0	0	0	W	23-20+
09/18	Patriots	S	2	1	1	0.0	0.0	0	0	0	0	0	0	0	0	0	0	0	0	0	0	0	0	0	0	0	L	14-17
09/22	at Browns	P	1	0	1	0.0	0.0	0	0	0	0	0	0	0	0	0	0	0	0	0	0	0	0	0	0	0	L	17-29
2022 TO	OTALS	3-1	6	4	2	1.0	7.0	0	0	1	0	0	0	0	0	1	0	0	0	0	0	0	0	0	0	0	1-2	

## 2021 GAME-BY-GAME REGULAR-SEASON STATISTICS (STEELERS)

						T#	CKLE	S			II.	TERC	EPTI	ONS			0. F	UMB				ST			MIS	0		
DATE	OPPONENT	P/S	TK	S	Α	SK	YDS	TFL	YDS	QBH	NO	YDS	LG	TD	PD	FF	FR	TD	YDS	TK	S	Α	FF	FR	S	Α	W/L	SCORE
09/12	at Bills	P	2	1	1	0.0	0.0	0	0	0	0	0	0	0	0	0	0	0	0	1	1	0	0	0	0	0	W	23-16
09/19	Raiders	P	0	0	0	0.0	0.0	0	0	0	0	0	0	0	0	0	0	0	0	0	0	0	0	0	0	0	L	17-26
09/26	Bengals	P	2	2	0	0.0	0.0	1	2	0	0	0	0	0	0	0	0	0	0	0	0	0	0	0	0	0	L	10-24
10/03	at Packers	P	4	3	1	0.0	0.0	2	5	0	0	0	0	0	0	0	0	0	0	0	0	0	0	0	0	0	L	17-27
10/10	Broncos	S	2	1	1	0.0	0.0	0	0	0	0	0	0	0	1	0	0	0	0	0	0	0	0	0	0	0	W	27-19
10/17	Seahawks	P	3	3	0	0.0	0.0	1	3	0	0	0	0	0	0	0	0	0	0	0	0	0	0	0	0	0	W	23-20+
10/31	at Browns	P	4	3	1	0.0	0.0	0	0	0	0	0	0	0	0	0	0	0	0	0	0	0	0	0	0	0	W	15-10
11/08	Bears	P	4	4	0	0.0	0.0	0	0	0	0	0	0	0	0	0	0	0	0	0	0	0	0	0	0	0	W	29-27
11/14	Lions	P	0	0	0	0.0	0.0	0	0	0	0	0	0	0	0	0	0	0	0	0	0	0	0	0	0	0	T	16-16
11/21	at Chargers	P	3	3	0	0.0	0.0	0	0	1	0	0	0	0	0	0	0	0	0	0	0	0	0	0	0	0	L	37-41
11/28	at Bengals	P	6	3	3	0.0	0.0	0	0	0	0	0	0	0	0	0	0	0	0	0	0	0	0	0	0	0	L	10-41
12/05	Ravens	P	2	1	1	0.0	0.0	0	0	0	0	0	0	0	0	0	0	0	0	0	0	0	0	0	0	0	W	20-19
12/09	at Vikings	P	1	1	0	0.0	0.0	0	0	0	0	0	0	0	0	0	0	0	0	0	0	0	0	0	0	0	L	28-36
12/19	Titans	P	5	5	0	0.0	0.0	0	0	0	0	0	0	0	0	1	0	0	0	0	0	0	0	0	0	0	W	19-13
12/26	at Chiefs	S	4	3	1	0.0	0.0	0	0	0	0	0	0	0	0	0	0	0	0	0	0	0	0	0	0	0	L	10-36
01/03	Browns											RESE	RVE/	COVII	D-19												W	26-14
01/09	at Ravens	P	4	4	0	0.0	0.0	1	5	1	0	0	0	0	0	0	0	0	0	0	0	0	0	0	0	0	W	16-13+
2021 TO	TALS	16-2	46	37	9	0.0	0.0	5	15	2	0	0	0	0	1	1	0	0	0	1	1	0	0	0	0	0	9-7-1	

<sup>+ -</sup> Overtime

## 2020 GAME-BY-GAME REGULAR-SEASON STATISTICS (JETS)

																			-									
						T#	ACKLE	S			- 11	ITERC	EPTI	ONS			0. F	UMB				ST			MIS	C		
DATE	OPPONENT	P/S	TK	S	Α	SK	YDS	TFL	YDS	QBH	NO	YDS	LG	TD	PD	FF	FR	TD	YDS	TK	S	Α	FF	FR	S	Α	W/L	SCORE
09/13	at Bills	Р	0	0	0	0.0	0.0	0	0	0	0	0	0	0	0	0	0	0	0	0	0	0	0	0	0	0	L	17-27
09/20	49ers	P	0	0	0	0.0	0.0	0	0	0	0	0	0	0	0	0	0	0	0	1	0	1	0	0	0	0	L	13-31
09/27	at Colts											INJU	RED I	RESE	RVE												L	7-36
10/01	Broncos											INJU	RED I	RESE	RVE												L	28-37
10/11	Cardinals											NOT	ON	ROST	ER												L	10-30
11/22	at Chargers											INJU	RED I	RESE	RVE												L	28-34
10/25	Bills											NOT	ON	ROST	ER												L	10-18
11/01	at Chiefs											INJU	RED I	RESE	RVE												L	9-35
11/09	Patriots											INJU	RED I	RESE	RVE												L	27-30
11/29	Dolphins	S	5	4	1	0.0	0.0	0	0	0	0	0	0	0	1	0	0	0	0	0	0	0	0	0	0	0	L	3-20
12/06	Raiders	S	0	0	0	0.0	0.0	0	0	0	1	20	20	0	1	0	0	0	0	1	1	0	0	0	0	0	L	28-31
12/13	at Seahawks	Р	3	3	0	0.0	0.0	0	0	0	0	0	0	0	0	0	0	0	0	2	1	1	0	0	0	0	L	3-40
12/20	at Rams	S	2	2	0	0.0	0.0	0	0	0	0	0	0	0	0	0	0	0	0	0	0	0	0	0	0	0	W	23-20
12/27	Browns	S	5	4	1	0.0	0.0	0	0	0	0	0	0	0	3	0	0	0	0	0	0	0	0	0	0	0	W	23-16
01/03	at Patriots	S	2	1	1	0.0	0.0	0	0	0	0	0	0	0	0	0	0	0	0	0	0	0	0	0	0	0	L	14-28
2020 TO	TALS	8-5	17	14	3	0.0	0.0	0	0	0	1	20	20	0	5	0	0	0	0	4	2	2	0	0	0	0	2-13	

## 2019 GAME-BY-GAME REGULAR-SEASON STATISTICS (JETS)

						TA	CKLE	S			II.	ITERC	EPTI	ONS			0. F	UMB				ST			MIS	C		
DATE	OPPONENT	P/S	TK	S	Α	SK	YDS	TFL	YDS	QBH	NO	YDS	LG	TD	PD	FF	FR	TD	YDS	TK	S	Α	FF	FR	S	Α	W/L/T	SCORE
09/08	Bills	P	0	0	0	0.0	0.0	0	0	0	0	0	0	0	0	0	0	0	0	0	0	0	0	0	0	0	L	16-17
09/16	Browns	P	0	0	0	0.0	0.0	0	0	0	0	0	0	0	0	0	0	0	0	0	0	0	0	0	0	0	L	3-23
09/22	at Patriots	Р	1	1	0	0.0	0.0	0	0	0	0	0	0	0	0	0	0	1	0	0	0	0	0	1	0	0	L	14-30
10/06	at Eagles	Р	0	0	0	0.0	0.0	0	0	0	0	0	0	0	0	0	0	0	0	1	1	0	0	0	0	0	L	6-31
10/13	Cowboys	Р	0	0	0	0.0	0.0	0	0	0	0	0	0	0	0	0	0	0	0	0	0	0	0	0	0	0	W	24-22
10/21	Patriots											DID	NOT	PLA	Υ												L	0-33
10/27	at Jaguars											DID	NOT	PLA	Υ												L	15-29
11/03	at Dolphins	P	1	1	0	0.0	0.0	0	0	0	0	0	0	0	0	0	0	0	0	0	0	0	0	0	0	0	L	18-26
11/10	Giants	S	5	3	2	0.0	0.0	0	0	0	0	0	0	0	0	0	0	0	0	0	0	0	0	0	0	0	W	34-27
11/17	at Redskins	S	2	0	2	0.0	0.0	0	0	0	0	0	0	0	0	0	0	0	0	0	0	0	0	0	0	0	W	34-17
11/24	Raiders	S	7	5	2	0.0	0.0	3	5	0	0	0	0	0	0	0	0	0	0	0	0	0	0	0	0	0	W	34-3
12/01	at Bengals	S	6	5	1	0.0	0.0	0	0	0	0	0	0	0	1	0	0	0	0	0	0	0	0	0	0	0	L	6-22
12/08	Dolphins											11	NAC1	IVE													W	22-21
12/12	at Ravens											11	NAC1	IVE													L	21-42
12/22	Steelers	S	8	4	4	0.0	0.0	0	0	0	0	0	0	0	0	0	0	0	0	0	0	0	0	0	0	0	W	16-10
12/29	at Bills	S	7	6	1	0.0	0.0	2	6	0	1	13	13	0	1	0	0	0	0	0	0	0	0	0	0	0	W	13-6
2019 TO	TALS	12-6	37	25	12	0.0	0.0	5	11	0	1	13	13	0	2	0	0	1	0	1	1	0	0	1	0	0	7-9	

						T/	ACKLE	S			- IN	ITERCI	EPTIO	ONS			0. Fl	JMB				ST			MIS	C		
DATE	OPPONENT	P/S	TK	S	Α	SK	YDS	TFL	YDS	QBH	NO	YDS	LG	TD	PD	FF	FR	TD	YDS	TK	S	Α	FF	FR	S	Α	W/L	SCORE
09/09	Bengals											NOT	ON	ROST	ER												L	23-34
09/16	at Redskins											NOT	ON	ROST	ER												W	21-9
09/23	at Eagles											NOT	ON	ROST	ER												L	16-20
09/30	Texans	P	0	0	0	0.0	0.0	0	0	0	0	0	0	0	0	0	0	0	0	0	0	0	0	0	0	0	L	34-37+
10/04	at Patriots	S	5	2	3	0.0	0.0	0	0	0	0	0	0	0	0	0	0	0	0	0	0	0	0	0	0	0	L	24-38
10/14	at Jets											- 1	NAC'	TIVE													L	34-42
10/21	Bills											- 1	NAC'	TIVE													W	37-5
10/28	at Raiders	P	3	3	0	0.0	0.0	0	0	0	0	0	0	0	0	0	0	0	0	0	0	0	0	0	0	0	W	42-28
11/11	Jaguars	P	1	1	0	0.0	0.0	0	0	0	0	0	0	0	0	0	0	0	0	0	0	0	0	0	0	0	W	29-26
11/18	Titans	P	0	0	0	0.0	0.0	0	0	0	0	0	0	0	0	0	0	0	0	0	0	0	0	0	0	0	W	38-10
11/25	Dolphins											NOT	ON	ROST	ER												W	27-24
12/02	at Jaguars											NOT	ON	ROST	ER												L	0-6
12/09	at Texans											NOT	ON	ROST	ER												W	24-21
12/16	Cowboys											NOT	ON	ROST	ER												W	23-0
12/23	Giants											NOT	ON	ROST	ER												W	28-27
12/30	at Titans											NOT	ON	ROST	ER												W	33-17
2018 TO	TALS	5-1	9	6	3	0.0	0.0	0	0	0	0	0	0	0	0	0	0	0	0	0	0	0	0	0	0	0	10-6	

<sup>+ -</sup> Overtime

						T.	ACKLE	S			II	ITERC	EPTI	ONS			0. FI	JMB				ST			MISC	;		
DATE	OPPONENT	P/S	TK	S	Α	SK	YDS	TFL	YDS	QBH	NO	YDS	LG	TD	PD	FF	FR	TD	YDS	TK	S	Α	FF	FR	S	Α	W/L	SCORE
09/24	at Panthers	Р	0	0	0	0.0	0.0	0	0	0	0	0	0	0	0	0	0	0	0	0	0	0	0	0	0	0	W	34-13
10/15	Lions											DII	ON C	T PL	٩Y												W	52-38
10/22	at Packers											DII	ON C	T PL	٩Y												W	26-17
10/29	Bears											DII	ON C	T PL	٩Y												W	20-12
11/05	Buccaneers											DII	ON C	T PL	٩Y												W	30-10
11/12	at Bills											PRA	CTIC	E SQ	UAD												W	47-10
11/19	Redskins											PRA	CTIC	E SQ	UAD												W	34-31+
11/26	at Rams											PRA	CTIC	E SQ	UAD												L	20-26
12/03	Panthers	Р	0	0	0	0.0	0.0	0	0	0	0	0	0	0	0	0	0	0	0	0	0	0	0	0	0	0	W	31-21
12/07	at Falcons	Р	0	0	0	0.0	0.0	0	0	0	0	0	0	0	0	0	0	0	0	1	1	0	0	0	0	0	L	17-20
12/17	Jets	Р	0	0	0	0.0	0.0	0	0	0	0	0	0	0	0	0	0	0	0	0	0	0	0	0	0	0	W	31-19
12/24	Falcons	Р	0	0	0	0.0	0.0	0	0	0	0	0	0	0	0	0	0	0	0	0	0	0	0	0	0	0	W	23-13
12/31	at Buccaneers	Р	0	0	0	0.0	0.0	0	0	0	0	0	0	0	0	0	0	0	0	0	0	0	0	0	0	0	L	24-31
2017 TO	TALS	6-0	0	0	0	0.0	0.0	0	0	0	0	0	0	0	0	0	0	0	0	1	1	0	0	0	0	0	10-3	

<sup>+ -</sup> Overtime



## RE DAN MOORE JR.

HEIGHT: 6-5

WEIGHT: 315
COLLEGE: Texas AGM
BORN: September 28, 1998

BIRTHPLACE Beaumont, TX HOW ACQUIRED: D4a 21 NFL EXPERIENCE: 2nd year



## DAN MOORE JR.'S NFL REGULAR SEASON STATISTICS

DATE	TEAM	GP	GS
2021	Steelers	16	16
2022	Steelers	3	3
NFL TO	TALS	19	19

## DAN MOORE JR.'S NFL POSTSEASON STATISTICS

DATE	TEAM	GP	GS
2021	Steelers	1	1
NFL TO	TALS	1	1

## 2022 GAME-BY-GAME REGULAR-SEASON STATISTICS (STEELERS)

						T.	ACKLI	ES			- 1	ITERC	EPTI	ONS			0. F	UMB				ST			MIS	C		
DATE	OPPONENT	P/S	TK	S	Α	SK	YDS	TFL	YDS	QBH	NO	YDS	LG	TD	PD	FF	FR	TD	YDS	TK	S	Α	FF	FR	S	Α	W/L	SCORE
09/11	at Bengals	S	0	0	0	0.0	0.0	0	0	0	0	0	0	0	0	0	0	0	0	0	0	0	0	0	0	0	W	23-20+
09/18	Patriots	S	0	0	0	0.0	0.0	0	0	0	0	0	0	0	0	0	0	0	0	0	0	0	0	0	0	0	L	14-17
09/22	at Browns	S	0	0	0	0.0	0.0	0	0	0	0	0	0	0	0	0	0	0	0	0	0	0	0	0	0	0	L	17-29
2022 TO	TALS	3-3	0	0	0	0.0	0.0	0	0	0	0	0	0	0	0	0	0	0	0	0	0	0	0	0	0	0	1-2	

<sup>+ -</sup> Overtime

DATE	OPPONENT	P/S	W/L	SCORE
09/11	at Bengals	S	W	23-20+
09/18	Patriots	S	L	14-17
09/22	at Browns	S	L	17-29
2022 T	OTALS	3-3	1-2	

<sup>+ -</sup> Overtime



HEIGHT: 6-0 WEIGHT: 194 COLLEGE: Oklahoma BORN: April 19, 1999

BIRTHPLACE Fort Smith, AR HOW ACQUIRED: D7a 21 NFL EXPERIENCE: 2nd year

		TRE	NOF	WO	OD'S	NFL	REGI	JLAR :	SEASC	)N D	EFENS	IVE:	STAT	ISTIC	S							
						CKLES					NTERC						UMB			5	ST.	
GP	GS	TK	S	Α	TFL	YDS	SK	YDS	OBH	NO	YDS	LG	TD	PD	FF	FR	TD	YDS	TK	S	Α	F

						I A	CKLE	5				NIERO	ÆΡΠ	ONS			O. F	·UMB				51			MI	SC
DATE	TEAM	GP G	S TK	S	Α	TFL	YDS	SK	YDS	QBH	NO	YDS	LG	TD	PD	FF	FR	TD	YDS	TK	S	Α	FF	FR	S	Α
2021	Steelers	17	3 35	30	5	2	4	0.0	0.0	0	1	0	0	0	4	0	0	0	0	3	2	1	0	0	0	0
2022	Steelers	3	1 2	1	1	0	0	0.0	0.0	0	0	0	0	0	0	0	0	0	0	0	0	0	0	0	0	0
NFL TO	TALS	20	4 37	31	6	2	4	0.0	0.0	0	1	0	0	0	4	0	0	0	0	3	2	1	0	0	0	0

## TRE NORWOOD'S NFL POSTSEASON DEFENSIVE STATISTICS

							TACK	LES					NTERO	EPTI	ONS			0. F	UMB				ST			MI
DATE	TEAM	GP	GS	TK	S	A T	L YE	S	K Y	DS	QBH	NO	YDS	LG	TD	PD	FF	FR	TD	YDS	TK	S	Α	FF	FR	S
2021	Steelers	1	0	2	0	2	0	0 0.	.0	0.0	0	0	0	0	0	2	0	0	0	0	0	0	0	0	0	0
NFL TO	TALS	1	0	2	0	2	0	0 0.	.0	0.0	0	0	0	0	0	2	0	0	0	0	0	0	0	0	0	0

## SINGLE-GAME HIGHS: DEFENSIVE

**Total Tackles** 7 at Los Angeles Chargers, Nov 21, 2021 5 at Buffalo Bills, Sep 12, 2021 Solo Tackles 6 at Los Angeles Chargers, Nov 21, 2021

4 at Buffalo Bills, Sep 12, 2021

2 vs. Detroit Lions, Nov 14, 2021 Passes Defensed 1 vs. Cleveland Browns, Jan 03, 2022

...1 more at 1.

Tackles For Loss 1 at Cincinnati Bengals, Nov 28, 2021

1 vs. Seattle Seahawks, Oct 17, 2021 Interceptions 1 vs. Cleveland Browns, Jan 03, 2022 Special Teams Tackles

1 at Baltimore Ravens, Jan 09, 2022 1 vs. Baltimore Ravens, Dec 05, 2021

...1 more at 1.

## SINGLE-GAME HIGHS - POSTSEASON: DEFENSIVE

**Total Tackles** 2 at Kansas City Chiefs, Jan 16, 2022 Passes Defensed 2 at Kansas City Chiefs, Jan 16, 2022

## 2022 GAME-BY-GAME REGULAR-SEASON STATISTICS (STEELERS)

						T	ACKLE	S			l II	NTERC	EPT	IONS			0. F	UMB				ST			MISC	;		
DATE	OPPONENT	P/S	TK	S	Α	SK	YDS	TFL	YDS	QBH	NO	YDS	LG	TD	PD	FF	FR	TD	YDS	TK	S	Α	FF	FR	S	Α	W/L	SCORE
09/11	at Bengals	S	1	0	1	0.0	0.0	0	0	0	0	0	0	0	0	0	0	0	0	0	0	0	0	0	0	0	W	23-20+
09/18	Patriots	P	1	1	0	0.0	0.0	0	0	0	0	0	0	0	0	0	0	0	0	0	0	0	0	0	0	0	L	14-17
09/22	at Browns	P	0	0	0	0.0	0.0	0	0	0	0	0	0	0	0	0	0	0	0	0	0	0	0	0	0	0	L	17-29
2022 TO	PIATO	3-1	2	1	1	0.0	0.0	n	n	n	n	n	n	Λ	n	n	Λ	n	n	n	n	n	n	n	n	n	1-2	

<sup>+ -</sup> Overtime

						TA	CKLE	S			IN	ITERC	EPTI	ONS			0. F	UMB				ST			MISC	;		
DATE	OPPONENT	P/S	TK	S	Α	SK	YDS	TFL	YDS	QBH	NO	YDS	LG	TD	PD	FF	FR	TD	YDS	TK	S	Α	FF	FR	S	Α	W/L	SCORE
09/12	at Bills	S	5	4	1	0.0	0.0	0	0	0	0	0	0	0	0	0	0	0	0	- 1	1	0	0	0	0	0	W	23-16
09/19	Raiders	Р	1	1	0	0.0	0.0	0	0	0	0	0	0	0	0	0	0	0	0	0	0	0	0	0	0	0	L	17-26
09/26	Bengals	Р	3	3	0	0.0	0.0	0	0	0	0	0	0	0	0	0	0	0	0	0	0	0	0	0	0	0	L	10-24
10/03	at Packers	Р	0	0	0	0.0	0.0	0	0	0	0	0	0	0	0	0	0	0	0	0	0	0	0	0	0	0	L	17-27
10/10	Broncos	Р	2	2	0	0.0	0.0	0	0	0	0	0	0	0	0	0	0	0	0	0	0	0	0	0	0	0	W	27-19
10/17	Seahawks	Р	3	3	0	0.0	0.0	1	4	0	0	0	0	0	1	0	0	0	0	0	0	0	0	0	0	0	W	23-20+
10/31	at Browns	Р	2	2	0	0.0	0.0	0	0	0	0	0	0	0	0	0	0	0	0	0	0	0	0	0	0	0	W	15-10
11/08	Bears	P	1	1	0	0.0	0.0	0	0	0	0	0	0	0	0	0	0	0	0	0	0	0	0	0	0	0	W	29-27
11/14	Lions	S	1	1	0	0.0	0.0	0	0	0	0	0	0	0	2	0	0	0	0	0	0	0	0	0	0	0	T	16-16
11/21	at Chargers	S	7	6	1	0.0	0.0	0	0	0	0	0	0	0	0	0	0	0	0	0	0	0	0	0	0	0	L	37-41
11/28	at Bengals	P	1	1	0	0.0	0.0	1	0	0	0	0	0	0	0	0	0	0	0	0	0	0	0	0	0	0	L	10-41
12/05	Ravens	P	3	1	2	0.0	0.0	0	0	0	0	0	0	0	0	0	0	0	0	1	0	1	0	0	0	0	W	20-19
12/09	at Vikings	P	1	1	0	0.0	0.0	0	0	0	0	0	0	0	0	0	0	0	0	0	0	0	0	0	0	0	L	28-36
12/19	Titans	P	1	1	0	0.0	0.0	0	0	0	0	0	0	0	0	0	0	0	0	0	0	0	0	0	0	0	W	19-13
12/26	at Chiefs	P	1	1	0	0.0	0.0	0	0	0	0	0	0	0	0	0	0	0	0	0	0	0	0	0	0	0	L	10-36
01/03	Browns	P	3	2	1	0.0	0.0	0	0	0	1	0	0	0	1	0	0	0	0	0	0	0	0	0	0	0	W	26-14
01/09	at Ravens	P	0	0	0	0.0	0.0	0	0	0	0	0	0	0	0	0	0	0	0	1	1	0	0	0	0	0	W	16-13+
2021 TC	TALS	17-3	35	30	5	0.0	0.0	2	4	0	1	0	0	0	4	0	0	0	0	3	2	1	0	0	0	0	9-7-1	

<sup>+ -</sup> Overtime



## COMMUNITY

- NFL Waterboys Unites professional athletes and fans in support of a single shared cause: providing clean, accessible drinking water to communities in need.
- ♦ In March 2020, donated 100,00 meals to Greater Cleveland Food Bank
- ♦ 2018 and 2019 hosted Christmas shopping for youth
- Participated in Thanksgiving drives
- Lighthouse Youth Services System of care for 0-24 to guide and trace progress over time (mental health service, youth housing, emergency shelter, community juvenile justice services, residential treatment and foster care and adoption)
- Freestore Foodbank Provides meals to hungry children and families
- Hosts a youth football camp at former school Ragsdale High School
- Children's Camp in Guam in 2018 and 2020 with Zach Banner

			l	ARRY	/ OGL	JNJO	BI'S	NFL	REGUI	AR SE	ASON	DEF	ENSIV	E ST	ATIS	TICS	;										
							TA	CKLE:	3			ll ll	NTERC	EPT	ONS			0. F	UMB				ST			MIS	SC
DATE	TEAM	GP	GS	TK	S	Α	TFL	YDS	SK	YDS	QBH	NO	YDS	LG	TD	PD	FF	FR	TD	YDS	TK	S	Α	FF	FR	S	Α
2017	Browns	14	1	32	17	15	4	21	1.0	7.0	3	0	0	0	0	0	0	0	0	0	0	0	0	0	0	0	0
2018	Browns	16	16	52	33	19	10	53	5.5	51.5	15	0	0	0	0	0	1	0	0	0	0	0	0	0	0	0	0
2019	Browns	15	15	50	35	15	10	55	5.5	40.0	13	0	0	0	0	- 1	0	0	0	0	0	0	0	0	0	0	0
2020	Browns	15	15	46	23	23	5	15	2.5	18.0	6	0	0	0	0	0	1	0	0	0	0	0	0	0	0	0	0
2021	Bengals	16	16	49	29	20	12	55	7.0	51.5	16	0	0	0	0	0	0	0	0	0	0	0	0	0	0	0	0
2022	Steelers	3	3	9	3	6	1	0	0.5	4.0	3	0	0	0	0	0	0	0	0	0	0	0	0	0	0	0	0
NFL TO	TALS	79	66	238	140	98	42	199	22.0	172.0	56	0	0	0	0	1	2	0	0	0	0	0	0	0	0	0	0

				LAI	RR\	/ 00	GUNJO	DBI'S	NFL	POSTS	EASO	N DE	FENS	IVE S	TATI	STIC	S										
							T/	ACKLE	S			I	NTERO	CEPTI	ONS			0. F	UMB				ST			MIS	C
DATE	TEAM	GP	GS	TK	S	Α	TFL	YDS	SK	YDS	QBH	NO	YDS	LG	TD	PD	FF	FR	TD	YDS	TK	S	Α	FF	FR	S	Α
2020	Browns	2	2	4	1	3	0	0	0.0	0.0	0	0	0	0	0	0	0	0	0	0	0	0	0	0	0	0	0
2021	Bengals	1	1	0	0	0	0	0	0.0	0.0	0	0	0	0	0	0	0	1	0	11	0	0	0	0	0	0	0
NFL TO	TALS	3	3	4	1	3	0	0	0.0	0.0	0	0	0	0	0	0	0	1	0	11	0	0	0	0	0	0	0

## SINGLE-GAME HIGHS: DEFENSIVE

Total Tack	les 9 vs. Cincinnati Bengals, Dec 08, 2019	Passes Defensed	1 at Denver Broncos, Nov 03, 2019
	8 vs. New York Jets, Sep 20, 2018	Forced Fumbles	1 at Baltimore Ravens, Sep 13, 2020
Solo Tackle	es 5 at Baltimore Ravens, Oct 24, 2021		1 at Baltimore Ravens, Dec 30, 2018
	5 at Cincinnati Bengals, Dec 29, 2019	Tackles For Loss	2 vs. San Francisco 49ers, Dec 12, 2021
Sacks	2.0 at New Orleans Saints, Sep 16, 2018		2 at Baltimore Ravens, Oct 24, 2021
	1 F at Danuar Brancos Dec 10, 2021		7 more at 2

1.5 at Denver Broncos, Dec 19, 2021 ...7 more a

...1 more at 1.5.

## SINGLE-GAME HIGHS - POSTSEASON: DEFENSIVE

Total Tackles	3 at Pittsburgh Steelers, Jan 10, 2021	Fumble Recoveries 1 vs. Las Vegas Raiders, Jan 15, 2022
	1 at Kansas City Chiefs, Jan 17, 2021	Longest Opponent's Fumble Return 11 vs. Las Vegas Raiders, Jan 15, 2022
Solo Tackles	1 at Kansas City Chiefs, Jan 17, 2021	

## 2022 GAME-BY-GAME REGULAR-SEASON STATISTICS (STEELERS)

						T	ACKL	ES			- 1	NTERC	EPTI	ONS			0. F	UMB				ST			MIS			
DATE	OPPONENT	P/S	TK	S	Α	SK	YDS	TFL	YDS	QBH	NO	YDS	LG	TD	PD	FF	FR	TD	YDS	TK	S	Α	FF	FR	S	Α	W/L	SCORE
09/11	at Bengals	S	4	3	1	0.0	0.0	1	0	1	0	0	0	0	0	0	0	0	0	0	0	0	0	0	0	0	W	23-20+
09/18	Patriots	S	3	0	3	0.0	0.0	0	0	0	0	0	0	0	0	0	0	0	0	0	0	0	0	0	0	0	L	14-17
09/22	at Browns	S	2	0	2	0.5	4.0	0	0	2	0	0	0	0	0	0	0	0	0	0	0	0	0	0	0	0	L	17-29
2022 TO	TALS	3-3	9	3	6	0.5	4.0	1	0	3	0	0	0	0	U	0	n	0	0	0	U	U	n	U	0	n	1-2	

+ - Overtime

## 2021 GAME-BY-GAME REGULAR-SEASON STATISTICS (BENGALS)

						TA	CKLES	3			IN	TERCI	EPTI	ONS			O. Fl	JMB				ST			MIS	C		
DATE	OPPONENT	P/S	TK	S	Α	SK	YDS	TFL	YDS	QBH	NO	YDS	LG	TD	PD	FF	FR	TD	YDS	TK	S	Α	FF	FR	S	Α	W/L	SCORE
09/12	Vikings	S	6	4	2	1.0	9.0	2	12	1	0	0	0	0	0	0	0	0	0	0	0	0	0	0	0	0	W	27-24+
09/19	at Bears	S	4	1	3	0.0	0.0	1	5	0	0	0	0	0	0	0	0	0	0	0	0	0	0	0	0	0	L	17-20
09/26	at Steelers	S	3	2	1	0.0	0.0	- 1	0	0	0	0	0	0	0	0	0	0	0	0	0	0	0	0	0	0	W	24-10
09/30	Jaguars	S	3	2	1	0.0	0.0	0	0	0	0	0	0	0	0	0	0	0	0	0	0	0	0	0	0	0	W	24-21
10/10	Packers	S	0	0	0	0.0	0.0	0	0	0	0	0	0	0	0	0	0	0	0	0	0	0	0	0	0	0	L	22-25+
10/17	at Lions	S	3	2	1	0.0	0.0	0	0	0	0	0	0	0	0	0	0	0	0	0	0	0	0	0	0	0	W	34-11
10/24	at Ravens	S	6	5	1	1.5	5.5	2	5	2	0	0	0	0	0	0	0	0	0	0	0	0	0	0	0	0	W	41-17
10/31	at Jets	S	5	3	2	1.0	5.0	- 1	5	2	0	0	0	0	0	0	0	0	0	0	0	0	0	0	0	0	L	31-34
11/07	Browns	S	2	1	1	0.0	0.0	0	0	0	0	0	0	0	0	0	0	0	0	0	0	0	0	0	0	0	L	16-41
11/21	at Raiders	S	2	0	2	0.0	0.0	0	0	1	0	0	0	0	0	0	0	0	0	0	0	0	0	0	0	0	W	32-13
11/28	Steelers	S	1	1	0	0.0	0.0	0	0	1	0	0	0	0	0	0	0	0	0	0	0	0	0	0	0	0	W	41-10
12/05	Chargers	S	2	1	1	1.0	9.0	- 1	9	2	0	0	0	0	0	0	0	0	0	0	0	0	0	0	0	0	L	22-41
12/12	49ers	S	4	3	1	1.0	9.0	2	10	1	0	0	0	0	0	0	0	0	0	0	0	0	0	0	0	0	L	23-26+
12/19	at Broncos	S	4	1	3	1.5	14.0	- 1	9	3	0	0	0	0	0	0	0	0	0	0	0	0	0	0	0	0	W	15-10
12/26	Ravens	S	0	0	0	0.0	0.0	0	0	1	0	0	0	0	0	0	0	0	0	0	0	0	0	0	0	0	W	41-21
01/02	Chiefs	S	4	3	1	0.0	0.0	1	0	2	0	0	0	0	0	0	0	0	0	0	0	0	0	0	0	0	W	34-31
01/09	at Browns											DID	NOT	PLA	′ '											- 1	L	16-21
2021 TO	TALS	16-16	49	29	20	7.0	51.5	12	55	16	0	0	0	0	0	0	0	0	0	0	0	0	0	0	0	0	10-7	

## + - Overtime

## 2020 GAME-BY-GAME REGULAR-SEASON STATISTICS (BROWNS)

						TA	CKLE	S			IN	TERC	EPTI	ONS			0. F	UMB				ST			MIS	C		
DATE	OPPONENT	P/S	TK	S	Α	SK	YDS	TFL	YDS	QBH	NO	YDS	LG	TD	PD	FF	FR	TD	YDS	TK	S	Α	FF	FR	S	Α	W/L	SCORE
09/13	at Ravens	S	3	3	0	0.0	0.0	1	2	0	0	0	0	0	0	1	0	0	0	0	0	0	0	0	0	0	L	6-38
09/17	Bengals	S	1	0	1	0.0	0.0	0	0	0	0	0	0	0	0	0	0	0	0	0	0	0	0	0	0	0	W	35-30
09/27	Football Team	S	4	2	2	0.0	0.0	1	0	0	0	0	0	0	0	0	0	0	0	0	0	0	0	0	0	0	W	34-20
10/04	at Cowboys	S	2	0	2	0.0	0.0	0	0	0	0	0	0	0	0	0	0	0	0	0	0	0	0	0	0	0	W	49-38
10/11	Colts											IN.	ACT	IVE													W	32-23
10/18	at Steelers	S	5	4	1	0.0	0.0	1	3	0	0	0	0	0	0	0	0	0	0	0	0	0	0	0	0	0	L	7-38
10/25	at Bengals	S	4	2	2	0.0	0.0	0	0	0	0	0	0	0	0	0	0	0	0	0	0	0	0	0	0	0	W	37-34
11/01	Raiders	S	4	2	2	0.0	0.0	0	0	0	0	0	0	0	0	0	0	0	0	0	0	0	0	0	0	0	L	6-16
11/15	Texans	S	2	1	1	0.5	2.5	0	0	1	0	0	0	0	0	0	0	0	0	0	0	0	0	0	0	0	W	10-7
11/22	Eagles	S	3	0	3	0.5	5.0	0	0	1	0	0	0	0	0	0	0	0	0	0	0	0	0	0	0	0	W	22-17
11/29	at Jaguars	S	3	2	1	0.0	0.0	0	0	0	0	0	0	0	0	0	0	0	0	0	0	0	0	0	0	0	W	27-25
12/06	at Titans	S	2	1	1	1.0	7.0	1	7	1	0	0	0	0	0	0	0	0	0	0	0	0	0	0	0	0	W	41-35
12/14	Ravens	S	4	2	2	0.0	0.0	0	0	0	0	0	0	0	0	0	0	0	0	0	0	0	0	0	0	0	L	42-47
12/20	at Giants	S	3	1	2	0.5	3.5	1	3	2	0	0	0	0	0	0	0	0	0	0	0	0	0	0	0	0	W	20-6
12/27	at Jets	S	4	2	2	0.0	0.0	0	0	0	0	0	0	0	0	0	0	0	0	0	0	0	0	0	0	0	L	16-23
01/03	Steelers	S	2	1	1	0.0	0.0	0	0	1	0	0	0	0	0	0	0	0	0	0	0	0	0	0	0	0	W	24-22
2020 TO	TALS	15-15	46	23	23	2.5	18.0	5	15	6	0	0	0	0	0	1	0	0	0	0	0	0	0	0	0	0	11-5	

## 2019 GAME-BY-GAME REGULAR-SEASON STATISTICS (BROWNS)

																	,		,									
						TA	CKLES	3			- 11	ITERC	EPT	ONS			0. FI	UMB				ST			MIS	C		
DATE	OPPONENT	P/S	TK	S	Α	SK	YDS	TFL	YDS	QBH	NO	YDS	LG	TD	PD	FF	FR	TD	YDS	TK	S	Α	FF	FR	S	Α	W/L	SCORE
09/08	Titans	S	4	3	1	1.0	10.0	1	10	1	0	0	0	0	0	0	0	0	0	0	0	0	0	0	0	0	L	13-43
09/16	at Jets	S	4	2	2	0.0	0.0	0	0	1	0	0	0	0	0	0	0	0	0	0	0	0	0	0	0	0	W	23-3
09/22	Rams	S	3	2	1	1.0	9.0	1	9	1	0	0	0	0	0	0	0	0	0	0	0	0	0	0	0	0	L	13-20
09/29	at Ravens	S	4	4	0	1.0	0.0	1	2	1	0	0	0	0	0	0	0	0	0	0	0	0	0	0	0	0	W	40-25
10/07	at 49ers	S	3	3	0	0.0	0.0	2	8	1	0	0	0	0	0	0	0	0	0	0	0	0	0	0	0	0	L	3-31
10/13	Seahawks	S	1	1	0	0.0	0.0	0	0	1	0	0	0	0	0	0	0	0	0	0	0	0	0	0	0	0	L	28-32
10/27	at Patriots	S	3	3	0	0.0	0.0	0	0	0	0	0	0	0	0	0	0	0	0	0	0	0	0	0	0	0	L	13-27
11/03	at Broncos	S	3	3	0	1.0	7.0	1	7	1	0	0	0	0	1	0	0	0	0	0	0	0	0	0	0	0	L	19-24
11/10	Bills	S	2	1	1	0.0	0.0	0	0	1	0	0	0	0	0	0	0	0	0	0	0	0	0	0	0	0	W	19-16
11/14	Steelers	S	1	1	0	1.0	10.0	1	10	2	0	0	0	0	0	0	0	0	0	0	0	0	0	0	0	0	W	21-7
11/24	Dolphins											DID	NOT	PLA'	1												W	41-24
12/01	at Steelers	S	3	1	2	0.0	0.0	0	0	0	0	0	0	0	0	0	0	0	0	0	0	0	0	0	0	0	L	13-20
12/08	Bengals	S	9	4	5	0.5	4.0	0	0	3	0	0	0	0	0	0	0	0	0	0	0	0	0	0	0	0	W	27-19
12/15	at Cardinals	S	4	2	2	0.0	0.0	1	3	0	0	0	0	0	0	0	0	0	0	0	0	0	0	0	0	0	L	24-38
12/22	Ravens	S	0	0	0	0.0	0.0	0	0	0	0	0	0	0	0	0	0	0	0	0	0	0	0	0	0	0	L	15-31
12/29	at Bengals	S	6	5	1	0.0	0.0	2	6	0	0	0	0	0	0	0	0	0	0	0	0	0	0	0	0	0	L	23-33
2019 TO	OTALS	15-15	50	35	15	5.5	40.0	10	55	13	0	0	0	0	1	0	0	0	0	0	0	0	0	0	0	0	6-10	

## 2018 GAME-BY-GAME REGULAR-SEASON STATISTICS (BROWNS)

						TA	CKLES				- 11	NTERC	EPTI	ONS			O. Fl	JMB				ST			MIS	C		
DATE	OPPONENT	P/S	TK	S	Α	SK	YDS	TFL	YDS	QBH	NO	YDS	LG	TD	PD	FF	FR	TD	YDS	TK	S	Α	FF	FR	S	Α	W/L	SCORE
09/09	Steelers	S	7	3	4	1.0	10.0	1	10	1	0	0	0	0	0	0	0	0	0	0	0	0	0	0	0	0	T	21-21
09/16	at Saints	S	3	3	0	2.0	21.0	2	21	2	0	0	0	0	0	0	0	0	0	0	0	0	0	0	0	0	L	18-21
09/20	Jets	S	8	4	4	0.0	0.0	2	5	0	0	0	0	0	0	0	0	0	0	0	0	0	0	0	0	0	W	21-17
09/30	at Raiders	S	3	3	0	0.0	0.0	1	0	2	0	0	0	0	0	0	0	0	0	0	0	0	0	0	0	0	L	42-45+
10/07	Ravens	S	0	0	0	0.0	0.0	0	0	3	0	0	0	0	0	0	0	0	0	0	0	0	0	0	0	0	W	12-9+
10/14	Chargers	S	4	3	1	0.5	6.0	0	0	1	0	0	0	0	0	0	0	0	0	0	0	0	0	0	0	0	L	14-38
10/21	at Buccaneers	S	2	1	1	0.5	3.5	0	0	1	0	0	0	0	0	0	0	0	0	0	0	0	0	0	0	0	L	23-26+
10/28	at Steelers	S	2	2	0	0.0	0.0	0	0	0	0	0	0	0	0	0	0	0	0	0	0	0	0	0	0	0	L	18-33
11/04	Chiefs	S	2	2	0	0.0	0.0	- 1	1	1	0	0	0	0	0	0	0	0	0	0	0	0	0	0	0	0	L	21-37
11/11	Falcons	S	4	2	2	0.5	3.0	0	0	2	0	0	0	0	0	0	0	0	0	0	0	0	0	0	0	0	W	28-16
11/25	at Bengals	S	3	2	1	0.0	0.0	1	4	0	0	0	0	0	0	0	0	0	0	0	0	0	0	0	0	0	W	35-20
12/02	at Texans	S	0	0	0	0.0	0.0	0	0	0	0	0	0	0	0	0	0	0	0	0	0	0	0	0	0	0	L	13-29
12/09	Panthers	S	4	0	4	0.0	0.0	0	0	0	0	0	0	0	0	0	0	0	0	0	0	0	0	0	0	0	W	26-20
12/15	at Broncos	S	3	3	0	0.0	0.0	0	0	1	0	0	0	0	0	0	0	0	0	0	0	0	0	0	0	0	W	17-16
12/23	Bengals	S	4	4	0	1.0	8.0	2	12	1	0	0	0	0	0	0	0	0	0	0	0	0	0	0	0	0	W	26-18
12/30	at Ravens	S	3	1	2	0.0	0.0	0	0	0	0	0	0	0	0	1	0	0	0	0	0	0	0	0	0	0	L	24-26
2018 TO	TALS	16-16	52	33	19	5.5	51.5	10	53	15	0	0	0	0	0	1	0	0	0	0	0	0	0	0	0	0	7-8-1	

## 2017 GAME-BY-GAME REGULAR-SEASON STATISTICS (BROWNS)

	TACKLES										IN'	TERC	EPTI	ONS		- 1	0. F	UMB				ST			MIS	C		
DATE	OPPONENT	P/S	TK	S	Α	SK	YDS	TFL	YDS	QBH	NO	YDS	LG	TD	PD	FF	FR	TD	YDS	TK	S	Α	FF	FR	S	Α	W/L	SCORE
09/10	Steelers	Р	4	2	2	0.0	0.0	0	0	0	0	0	0	0	0	0	0	0	0	0	0	0	0	0	0	0	L	18-21
09/17	at Ravens	P	0	0	0	0.0	0.0	0	0	1	0	0	0	0	0	0	0	0	0	0	0	0	0	0	0	0	L	10-24
09/24	at Colts	P	2	0	2	0.0	0.0	0	0	0	0	0	0	0	0	0	0	0	0	0	0	0	0	0	0	0	L	28-31
10/01	Bengals	P	3	1	2	0.0	0.0	1	5	0	0	0	0	0	0	0	0	0	0	0	0	0	0	0	0	0	L	7-31
10/08	Jets	P	1	1	0	0.0	0.0	0	0	1	0	0	0	0	0	0	0	0	0	0	0	0	0	0	0	0	L	14-17
10/15	at Texans	P	1	1	0	0.0	0.0	0	0	0	0	0	0	0	0	0	0	0	0	0	0	0	0	0	0	0	L	17-33
10/22	Titans	P	1	0	1	0.0	0.0	0	0	0	0	0	0	0	0	0	0	0	0	0	0	0	0	0	0	0	L	9-12+
10/29	Vikings											- IN	IACT	IVE													L	16-33
11/12	at Lions										(	NI NC	ACTI	VE LI	ST												L	24-38
11/19	Jaguars	P	5	2	3	0.0	0.0	0	0	0	0	0	0	0	0	0	0	0	0	0	0	0	0	0	0	0	L	7-19
11/26	at Bengals	P	0	0	0	0.0	0.0	0	0	0	0	0	0	0	0	0	0	0	0	0	0	0	0	0	0	0	L	16-30
12/03	at Chargers	P	3	2	1	0.0	0.0	1	4	0	0	0	0	0	0	0	0	0	0	0	0	0	0	0	0	0	L	10-19
12/10	Packers	S	2	1	1	0.0	0.0	0	0	0	0	0	0	0	0	0	0	0	0	0	0	0	0	0	0	0	L	21-27+
12/17	Ravens	P	4	3	1	0.0	0.0	0	0	0	0	0	0	0	0	0	0	0	0	0	0	0	0	0	0	0	L	10-27
12/24	at Bears	P	4	3	1	1.0	7.0	2	12	1	0	0	0	0	0	0	0	0	0	0	0	0	0	0	0	0	L	3-20
12/31	at Steelers	Р	2	1	1	0.0	0.0	0	0	0	0	0	0	0	0	0	0	0	0	0	0	0	0	0	0	0	L	24-28
2017 TO	TALS	14-1	32	17	15	1.0	7.0	4	21	3	0	0	0	0	0	0	0	0	0	0	0	0	0	0	0	0	0-16	
+ - Overtin	ne		-																									





HEIGHT: 6-6 WEIGHT: 320

COLLEGE: Western Michigan BORN: August 8, 1997 BIRTHPLACE Southfield, MI HOW ACQUIRED: 03b 18 NFL EXPERIENCE: 5th year



### CHUKWUMA OKORAFOR'S NFL REGULAR SEASON STATISTICS TEAM 2018 Steelers 13 3 2019 Steelers 2020 Steelers 16 15 2021 Steelers 16 16 2022 Steelers 3 **NFL TOTALS** 38

				CHUKWUMA OKORAFOR'S NFL POSTSEASON STATISTICS
DATE	TEAM	GP	GS	
2020	Steelers	1	1	
2021	Steelers	1	1	
NFL TO	TALS	2	2	

OPPONENT		P/S	W/L	SCORE
at I	Bengals	S	W	23-20+
Р	atriots	s	L	14-17
a	t Browns	S	L	17-29
ľ	TALS	3-3	1-2	

<sup>+ -</sup> Overtime



## NNER OLSZEWSKI

HEIGHT: 6-0 WEIGHT: 190 COLLEGE: Bemidji State **BORN:** November 26, 1996 BIRTHPLACE Alvin, TX HOW ACQUIRED: UFA 22 NFL EXPERIENCE: 4th year



		G	UNNER O	LSZEWSKI	'S NFL REG	ULAR SEASO	N RUSHIN	G/RECEIV	ING STATIS	TICS					
					REC	CEIVING				RU:	SHING				
DATE															
2019	Patriots	8	0	2	34	17.0	29	0	0	0	0.0	0	0		
2020	Patriots	13	2	5	62	12.4	38t	1	5	23	4.6	12	0		
2021	Patriots	16	0	2	31	15.5	22	0	1	9	9.0	9	0		
2022	Steelers	3	0	0	0	0.0	0	0	1	18	18.0	18	0		
NFL TO	TALS	40	2	9	127	14.1	38T	1	7	50	7.1	18	0		

			GUNNEI	R OLSZEWS	KI'S NFL PO	STSEASON	RUSHING,	/RECEIVIN	IG STATISTI	CS					
	RECEIVING RUSHING														
DATE	RECEITING														
2019	Patriots	0	0	0	0	0.0	0	0	0	0	0.0	0	0		
2021	Patriots	1	0	0	0	0.0	0	0	0	0	0.0	0	0		
NFL TO	TALS	1	0	0	0	0.0	0	0	0	0	0.0	0	0		

			GUNNER (	ILSZEWSKI'S	NFL REGI	ILAR SEAS	ON RETURN	STATISTIC	S			
			KICKOFF	RETURNS					PUNT RETU	RNS		
DATE	TEAM	RET.	YDS.	AVG.	LG	TD	NO.	FC	YDS.	AVG.	LG	TD
2019	Patriots	0	0	0.0	0	0	20	16	179	9.0	22	0
2020	Patriots	18	418	23.2	33	0	20	11	346	17.3	70t	1
2021	Patriots	18	416	23.1	37	0	26	10	309	11.9	27	0
2022	Steelers	2	19	9.5	18	0	2	1	20	10.0	20	0
NFL TO	TALS	38	853	22.4	37	0	68	38	854	12.6	70T	1

			GUNNER	OLSZEWSK	'S NFL PO	STSEASON	RETURN ST	ATISTICS				
			KICKOFF	RETURNS					PUNT RETUR	RNS		
DATE	TEAM	RET.	YDS.	AVG.	LG	TD	NO.	FC	YDS.	AVG.	LG	TD
2019	Patriots	0	0	0.0	0	0	0	0	0	0.0	0	0
2021	Patriots	5	103	20.6	26	0	0	0	0	0.0	0	0
NFL TO	TALS	5	103	20.6	26	0	0	0	0	0.0	0	0

## CINCLE CAME HIGHS. DISCHING/DECEINING

	SINGLE-GAME HIGHS	: KUSHING/KECEIVING	
Rush Attempts	3 at New York Jets, Nov 09, 2020	Longest Kickoff Return	37 vs. Tennessee Titans, Nov 28, 2021
	1 vs. Buffalo Bills, Dec 26, 2021		33 vs. San Francisco 49ers, Oct 25, 2020
	2 more at 1.	Fair Catches	5 at Washington Redskins, Oct 06, 2019
Rushing Yards	16 at New York Jets, Nov 09, 2020		4 vs. Jacksonville Jaguars, Jan 02, 2022
	9 vs. Buffalo Bills, Dec 26, 2021	Punt Return Yards	145 at Los Angeles Chargers, Dec 06, 2020
Longest Runs	18 vs. New England Patriots, Sep 18, 2022		80 at Los Angeles Chargers, Oct 31, 2021
	12 at New York Jets, Nov 09, 2020	Longest Punt Return	70t at Los Angeles Chargers, Dec 06, 2020
Receptions	2 vs. New York Jets, Jan 03, 2021		61 at Los Angeles Chargers, Dec 06, 2020
	2 vs. New York Giants, Oct 10, 2019	Punt Returns	8 vs. New York Jets, Sep 22, 2019
Receiving Yards	38 at Los Angeles Chargers, Dec 06, 2020		5 at Los Angeles Rams, Dec 10, 2020
	34 vs. New York Giants, Oct 10, 2019	Punt Return TDs	1 at Los Angeles Chargers, Dec 06, 2020
Longest Receptions	38t at Los Angeles Chargers, Dec 06, 2020	Punt Return Average	48.3 at Los Angeles Chargers, Dec 06, 2020
	29 vs. New York Giants, Oct 10, 2019		20.0 at Los Angeles Chargers, Oct 31, 2021
Receiving TDs	1 at Los Angeles Chargers, Dec 06, 2020	Kickoff Return Average	28.0 vs. Tennessee Titans, Nov 28, 2021
All-Purpose Yards	183 at Los Angeles Chargers, Dec 06, 2020		25.8 vs. San Francisco 49ers, Oct 25, 2020
	155 vs. San Francisco 49ers, Oct 25, 2020	Special Teams Tackles	3 vs. Jacksonville Jaguars, Jan 02, 2022
Kickoff Returns	6 vs. San Francisco 49ers, Oct 25, 2020		2 at Atlanta Falcons, Nov 18, 2021
	4 at New York Jets, Nov 09, 2020	Most TDs	2 at Los Angeles Chargers, Dec 06, 2020
Kickoff Return Yards	155 vs. San Francisco 49ers, Oct 25, 2020		
	100 at New York Jets, Nov 09, 2020		

## SINGLE-GAME HIGHS - POSTSEASON: RUSHING/RECEIVING

All-Purpose Yards Kickoff Returns Kickoff Return Yards

103 at Buffalo Bills, Jan 15, 2022 5 at Buffalo Bills, Jan 15, 2022 103 at Buffalo Bills, Jan 15, 2022

Longest Kickoff Return

26 at Buffalo Bills, Jan 15, 2022 25 at Buffalo Bills, Jan 15, 2022 21 at Buffalo Bills, Jan 15, 2022 16 at Buffalo Bills, Jan 15, 2022 15 at Buffalo Bills, Jan 15, 2022

Kickoff Return Average 20.6 at Buffalo Bills, Jan 15, 2022 Special Teams Tackles 1 at Buffalo Bills, Jan 15, 2022

## 2022 GAME-BY-GAME REGULAR-SEASON STATISTICS (STEELERS)

				REC	EIVING				RU:	SHING				
DATE	OPPONENT	P/S	NO.	YDS.	AVG.	LG	TD	NO.	YDS.	AVG.	LG	TD	W/L	SCORE
09/11	at Bengals	Р	0	0	0.0	0	0	0	0	0.0	0	0	W	23-20+
09/18	Patriots	Р	0	0	0.0	0	0	1	18	18.0	18	0	L	14-17
09/22	at Browns	Р	0	0	0.0	0	0	0	0	0.0	0	0	L	17-29
2022 TC	TALS	3-0	0	0	0.0	0	0	1	18	18.0	18	0	1-2	

<sup>+ -</sup> Overtime

## 2021 GAME-BY-GAME REGULAR-SEASON STATISTICS (PATRIOTS)

				REC	EIVING				RUS	SHING				
DATE	OPPONENT	P/S	NO.	YDS.	AVG.	LG	TD	NO.	YDS.	AVG.	LG	TD	W/L	SCORE
09/12	Dolphins	P	0	0	0.0	0	0	0	0	0.0	0	0	L	16-17
09/19	at Jets	P	0	0	0.0	0	0	0	0	0.0	0	0	W	25-6
09/26	Saints	P	0	0	0.0	0	0	0	0	0.0	0	0	L	13-28
10/03	Buccaneers	Р	0	0	0.0	0	0	0	0	0.0	0	0	L	17-19
10/10	at Texans	P	0	0	0.0	0	0	0	0	0.0	0	0	W	25-22
10/17	Cowboys	Р	0	0	0.0	0	0	0	0	0.0	0	0	L	29-35+
10/24	Jets	Р	1	22	22.0	22	0	0	0	0.0	0	0	W	54-13
10/31	at Chargers	P	0	0	0.0	0	0	0	0	0.0	0	0	W	27-24
11/07	at Panthers	Р	0	0	0.0	0	0	0	0	0.0	0	0	W	24-6
11/14	Browns					01	N INACTIV	VE LIST					W	45-7
11/18	at Falcons	P	0	0	0.0	0	0	0	0	0.0	0	0	W	25-0
11/28	Titans	Р	0	0	0.0	0	0	0	0	0.0	0	0	W	36-13
12/06	at Bills	Р	0	0	0.0	0	0	0	0	0.0	0	0	W	14-10
12/18	at Colts	P	0	0	0.0	0	0	0	0	0.0	0	0	L	17-27
12/26	Bills	Р	0	0	0.0	0	0	1	9	9.0	9	0	L	21-33
01/02	Jaguars	P	1	9	9.0	9	0	0	0	0.0	0	0	W	50-10
01/09	at Dolphins	Р	0	0	0.0	0	0	0	0	0.0	0	0	L	24-33
2021 TO	TALS	16-0	2	31	15.5	22	0	1	9	9.0	9	0	10-7	

<sup>+ -</sup> Overtime

## 2020 GAME-BY-GAME REGULAR-SEASON STATISTICS (PATRIOTS)

				REC	EIVING				RUS	HING					
DATE	OPPONENT	P/S	NO.	YDS.	AVG.	LG	TD	NO.	YDS.	AVG.	LG	TD	W/L	SCORE	
09/13	Dolphins					INJ	JURED RES	ERVE					W	21-11	
09/20	at Seahawks					INJ	JURED RES	ERVE					L	30-35	
09/27	Raiders					INJ	JURED RES	ERVE					W	36-20	
10/05	at Chiefs					INJ	JURED RES	SERVE					L	10-26	
10/18	Broncos					INJ	JURED RES	SERVE					L	12-18	
10/25	49ers				L	6-33									
11/01	at Bills			INJURED RESERVE INJURED RESERVE INJURED RESERVE											
11/09	at Jets			INJURED RESERVE											
11/15	Ravens					INJ	JURED RES	ERVE					W	23-17	
11/22	at Texans	Р	0	0	0.0	0	0	0	0	0.0	0	0	L	20-27	
11/29	Cardinals	Р	0	0	0.0	0	0	1	1	1.0	1	0	W	20-17	
12/06	at Chargers	Р	1	38	38.0	38t	1	0	0	0.0	0	0	W	45-0	
12/10	at Rams	Р	0	0	0.0	0	0	0	0	0.0	0	0	L	3-24	
12/20	at Dolphins	Р	0	0	0.0	0	0	0	0	0.0	0	0	L	12-22	
12/28	Bills	Р	0	0	0.0	0	0	0	0	0.0	0	0	L	9-38	
01/03	Jets	Р	2	INJURED RESERVE   W   INJURED RESERVE   L   INJURED RESERVE   W   INJURED RESERVE   W   INJURED RESERVE   W   INJURED RESERVE   W   INJURED RESERVE   U   INJURED RESERVE   U   INJURED RESERVE   U   INJURED RESERVE   U   INJURED RESERVE   W   INJURED RESERVE   W										28-14	
2020 TO	TALS	7-0	3	52	17.3	38T	1	1	1	1.0	1	0	7-9		

## 2019 GAME-BY-GAME REGULAR-SEASON STATISTICS (PATRIOTS)

				REC	EIVING				RUS	SHING				
DATE	OPPONENT	P/S	NO.	YDS.	AVG.	LG	TD	NO.	YDS.	AVG.	LG	TD	W/L	SCORE
09/08	Steelers	Р	0	0	0.0	0	0	0	0	0.0	0	0	W	33-3
09/15	at Dolphins	P	0	0	0.0	0	0	0	0	0.0	0	0	W	43-0
09/22	Jets	P	0	0	0.0	0	0	0	0	0.0	0	0	W	30-14
09/29	at Bills	P	0	0	0.0	0	0	0	0	0.0	0	0	W	16-10
10/06	at Redskins	P	0	0	0.0	0	0	0	0	0.0	0	0	W	33-7
10/10	Giants	P	2	34	17.0	29	0	0	0	0.0	0	0	W	35-14
10/21	at Jets	P	0	0	0.0	0	0	0	0	0.0	0	0	W	33-0
10/27	Browns	P	0	0	0.0	0	0	0	0	0.0	0	0	W	27-13
11/03	at Ravens						INACTIV	Έ					L	20-37
11/17	at Eagles						INACTIV	Έ					W	17-10
11/24	Cowboys					IN	JURED RES	SERVE					W	13-9
12/01	at Texans					IN	JURED RES	SERVE					L	22-28
12/08	Chiefs					IN	JURED RES	SERVE					L	16-23
12/15	at Bengals					IN	JURED RES	SERVE					W	34-13
12/21	Bills					IN	JURED RES	SERVE					W	24-17
12/29	Dolphins					IN	JURED RES	SERVE					L	24-27
2019 TO	TALS	8-0	2	34	17.0	29	0	0	0	0.0	0	0	12-4	

## 2021 GAME-BY-GAME REGULAR-SEASON STATISTICS (PATRIOTS)

				KICKOFI	F RETURNS					PUNT RET	JRNS				
DATE	OPPONENT	P/S	RET	YDS	AVG	LG	TD	NO	FC	YDS	AVG	LG	TD	W/L	SCORE
09/12	Dolphins	Р	1	17	17.0	17	0	3	0	20	6.7	14	0	L	16-17
09/19	at Jets	P	0	0	0.0	0	0	0	1	0	0.0	0	0	W	25-6
09/26	Saints	P	0	0	0.0	0	0	3	1	30	10.0	18	0	L	13-28
10/03	Buccaneers	Р	0	0	0.0	0	0	2	0	17	8.5	11	ol	L	17-19
10/10	at Texans	Р	3	65	21.7	26	0	1	1	13	13.0	13	ol	W	25-22
10/17	Cowboys	Р	2	47	23.5	24	0	1	0	23	23.0	23	ol	L	29-35+
10/24	Jets	P	2	57	28.5	31	0	2	0	30	15.0	17	ol	W	54-13
10/31	at Chargers	P	1	26	26.0	26	0	4	0	80	20.0	27	ol	W	27-24
11/07	at Panthers	P	1	30	30.0	30	0	2	0	35	17.5	18	ol	W	24-6
11/14	Browns						ON INA	CTIVE LIST						W	45-7
11/18	at Falcons	Р	0	0	0.0	0	0	3	1	17	5.7	17	0	W	25-0
11/28	Titans	Р	3	84	28.0	37	0	2	0	23	11.5	15	ol	W	36-13
12/06	at Bills	P	0	0	0.0	0	0	0	1	0	0.0	0	ol	W	14-10
12/18	at Colts	P	1	20	20.0	20	0	1	1	1	1.0	1	ol	L	17-27
12/26	Bills	Р	2	19	9.5	17	0	0	0	0	0.0	0	ol	L	21-33
01/02	Jaquars	Р	1	27	27.0	27	0	0	4	0	0.0	0	ol	W	50-10
01/09	at Dolphins	Р	1	24	24.0	24	0	2	0	20	10.0	11	0	L	24-33
2021 TO	TALS	16-0	18	416	23.1	37	0	26	10	309	11.9	27	0	10-7	

### + - Overtime

## 2020 GAME-BY-GAME REGULAR-SEASON STATISTICS (PATRIOTS)

				KICKOF	F RETURNS					<b>PUNT RET</b>	URNS				
DATE	OPPONENT	P/S	RET	YDS	AVG	LG	TD	NO	FC	YDS	AVG	LG	TD	W/L	SCORE
09/13	Dolphins						INJURE	D RESERVE						W	21-11
09/20	at Seahawks						INJURE	D RESERVE						L	30-35
09/27	Raiders						INJURE	D RESERVE						W	36-20
10/05	at Chiefs						INJURE	D RESERVE						L	10-26
10/18	Broncos						INJURE	D RESERVE						L	12-18
10/25	49ers						INJURE	D RESERVE						L	6-33
11/01	at Bills						INJURE	D RESERVE						L	21-24
11/09	at Jets						INJURE	D RESERVE						W	30-27
11/15	Ravens						INJURE	D RESERVE						W	23-17
11/22	at Texans	P	1	12	12.0	12	0	2	2	3	1.5	3	0	L	20-27
11/29	Cardinals	P	0	0	0.0	0	0	2	1	67	33.5	58	0	W	20-17
12/06	at Chargers	P	0	0	0.0	0	0	3	1	145	48.3	70t	1	W	45-0
12/10	at Rams	P	0	0	0.0	0	0	5	1	47	9.4	21	0	L	3-24
12/20	at Dolphins	P	0	0	0.0	0	0	2	0	16	8.0	13	0	L	12-22
12/28	Bills	P	0	0	0.0	0	0	1	0	5	5.0	5	0	L	9-38
01/03	Jets	P	1	21	21.0	21	0	3	0	36	12.0	17	0	W	28-14
2020 TO	PIATO	7-0	2	33	16.5	21	n	18	5	310	17.7	70T	1	7-9	

## 2019 GAME-BY-GAME REGULAR-SEASON STATISTICS (PATRIOTS)

				KICKOFF	RETURNS					PUNT RETI	JRNS				
DATE	OPPONENT	P/S	RET	YDS	AVG	LG	TD	NO	FC	YDS	AVG	LG	TD	W/L	SCORE
09/08	Steelers	P	0	0	0.0	0	0	2	3	35	17.5	20	0	W	33-3
09/15	at Dolphins	P	0	0	0.0	0	0	3	3	9	3.0	6	0	W	43-0
09/22	Jets	P	0	0	0.0	0	0	8	1	44	5.5	13	0	W	30-14
09/29	at Bills	P	0	0	0.0	0	0	0	1	0	0.0	0	0	W	16-10
10/06	at Redskins	P	0	0	0.0	0	0	3	5	49	16.3	19	0	W	33-7
10/10	Giants	P	0	0	0.0	0	0	1	1	10	10.0	10	0	W	35-14
10/21	at Jets	P	0	0	0.0	0	0	2	1	24	12.0	22	0	W	33-0
10/27	Browns	P	0	0	0.0	0	0	1	1	8	8.0	8	0	W	27-13
11/03	at Ravens						İN	ACTIVE						L	20-37
11/17	at Eagles						IN	ACTIVE						W	17-10
11/24	Cowboys						INJURE	D RESERVE						W	13-9
12/01	at Texans						INJURE	D RESERVE						L	22-28
12/08	Chiefs						INJURE	D RESERVE						L	16-23
12/15	at Bengals						INJURE	D RESERVE						W	34-13
12/21	Bills	I					INJURE	D RESERVE						W	24-17
12/29	Dolphins	I					INJURE	D RESERVE						L	24-27
2019 TO	TALS	8-0	0	0	0.0	0	0	20	16	179	9.0	22	0	12-4	



## **GEORGE PICKENS**

HEIGHT: 6-3 WEIGHT: 200 COLLEGE: Georgia BORN: March 4, 2001 BIRTHPLACE Hoover, AL HOW ACQUIRED: D2 22 NFL EXPERIENCE: R

			GEORG	E PICKENS'	NFL REGUL	AR SEASON	RUSHING	/RECEIVII	NG STATISTI	cs			
					REC	EIVING				RUS	SHING		
DATE	TEAM	GP	GS	NO.	YDS.	AVG.	LG	TD	NO.	YDS.	AVG.	LG	TD
2022	Steelers	3	1	5	65	13.0	36	0	0	0	0.0	0	0
NFL TO	TALS	3	1	5	65	13.0	36	0	0	0	0.0	0	0

			GEORGE	PICKENS' N	FL REGULA	IR SEASOI	N RETURN ST	ATISTICS				
			KICKOFF	RETURNS					PUNT RETU	RNS		
DATE	TEAM	RET.	YDS.	AVG.	LG	TD	NO.	FC	YDS.	AVG.	LG	TD
2022	Steelers	0	0	0.0	0	0	0	0	0	0.0	0	0
NFL TO	TALS	0	0	0.0	0	0	0	0	0	0.0	0	0

## SINGLE-GAME HIGHS: RECEIVING

Receptions 3 at Cleveland Browns, Sep 22, 2022

1 vs. New England Patriots, Sep 18, 2022

...1 more at 1.

39 at Cleveland Browns, Sep 22, 2022 Receiving Yards

23 vs. New England Patriots, Sep 18, 2022 Receiving Average 13.0 at Cleveland Browns, Sep 22, 2022

Longest Receptions 36 at Cleveland Browns, Sep 22, 2022

23 vs. New England Patriots, Sep 18, 2022

All-Purpose Yards 39 at Cleveland Browns, Sep 22, 2022 23 vs. New England Patriots, Sep 18, 2022

				REC	EIVING				RU:	SHING				
DATE	OPPONENT	P/S	NO.	YDS.	AVG.	LG	TD	NO.	YDS.	AVG.	LG	TD	W/L	SCORE
09/11			1	3	3.0	3	0	0	0	0.0	0	0	W	23-20+
09/18	Patriots	Р	1	23	23.0	23	0	0	0	0.0	0	0	L	14-17
09/22	at Browns	Р	3	39	13.0	36	0	0	0	0.0	0	0	L	17-29
2022 TO	TALS	3-1	5	65	13.0	36	0	0	0	0.0	0	0	1-2	

<sup>+ -</sup> Overtime





HEIGHT: 6-3 WEIGHT: 220 COLLEGE: Pittsburgh BORN: June 6, 1998 BIRTHPLACE Oakhurst, NJ HOW ACQUIRED: 01'22 NFL EXPERIENCE: R



				KENNY PI	CKETT'S NF	L REGULAF	R SEASON	PASSING S	STATISTIC	S				
DATE	TEAM	GP	GS	ATT.	CMP.	PCT.	YDS	AVG.	TD	INT.	LG	SK	LST	RATE
2022	Steelers	0	0	0	0	0.0	0	0.0	0	0	0	0	0	0.0
TOTAL	S	0	0	0	0	0.0	0	0.0	0	0	0	0	0	0.0

				KENNY PICKETT'S NFL REGULAR SEASON RUSHING ST	ATISTICS	
DATE	TEAM	NO.	YDS.	AVG.	LG	TD
2022	Steelers	0	0	0.0	0	0
TOTALS	;	0	0	0.0	0	0

			KEN	NY PICK	ETT'S N	FL REGI	JLAR S	EASON	PASSI	NG/RU	SHIN	G STA	TISTIC	S					
								PASS	ING							RU:	SHING		
DATE	TEAM	GP	GS	ATT.	CMP.	PCT.	YDS	AVG.	TD	INT.	LG	SK	LST	RATE	NO.	YDS.	AVG.	LG	TD
2022	Steelers	0	0	0	0	0.0	0	0.0	0	0	0	0	0	0.0	0	0	0.0	0	0
TOTALS	3	0	0	0	0	0.0	0	0.0	0	0	0	0	0	0.0	0	0	0.0	0	0

							P#	SSING							RUSHIN	IG			
DATE	OPPONENT	P/S	ATT	CMP	YDS	PCT	Y/A	Y/C	TD	INT	LG	SK/YD	RATE	ATT	YDS	LG	TD	W/L	SCORE
09/11	at Bengals							DID N	OT PL	AY (NO	N-INJL	JRY)						W	23-20+
09/18	Patriots							DID N	OT PL	AY (NO	N-INJL	JRY)						L	14-17
09/22	at Browns							DID N	OT PL	AY (NO	N-INJL	JRY)						L	17-29
2022 TO	TALS	0-0	0	0	0	0.0	0.0	0.0	0	0	0	0/0	0.0	0	0	0	0	1-2	



HEIGHT: 6-2 WEIGHT: 185 COLLEGE: Florida Atlantic BORN: September 16, 1996

BIRTHPLACE Deerfield Beach, FL HOW ACQUIRED: UDFA '20 NFL EXPERIENCE: 3rd year

JAMES PIERRE'S NEL REGULAR SEASON DEFENSIVE STATISTICS

																										١	
							T/	CKLES					NTERO	EPT	IONS			0. F	UMB				ST			MI	SC
DATE	TEAM	GP	GS	TK	S	Α	TFL	YDS	SK	YDS	QBH	NO	YDS	LG	TD	PD	FF	FR	TD	YDS	TK	S	Α	FF	FR	S	Α
2020	Steelers	16	0	1	1	0	1	1	0.0	0.0	0	0	0	0	0	0	0	0	0	0	9	6	3	0	0	0	0
2021	Steelers	17	4	37	34	3	0	0	0.0	0.0	0	- 1	0	0	0	4	1	0	0	0	10	3	7	2	0	0	0
2022	Steelers	3	0	0	0	0	0	0	0.0	0.0	0	0	0	0	0	0	0	0	0	0	3	3	0	0	0	0	0
NFL TO	TALS	36	4	38	35	3	1	1	0.0	0.0	0	1	0	0	0	4	1	0	0	0	22	12	10	2	0	0	0

## JAMES PIERRE'S NFL POSTSEASON DEFENSIVE STATISTICS

							T	ACKLE	S			- 1	NTERO	EPT	IONS			0. F	UMB				ST			MIS	SC
DATE	TEAM	GP	GS	TK	S	Α	TFL	YDS	SK	YDS	QBH	NO	YDS	LG	TD	PD	FF	FR	TD	YDS	TK	S	Α	FF	FR	S	Α
2020	Steelers	1	0	0	0	0	0	0	0.0	0.0	0	0	0	0	0	1	0	0	0	0	2	2	0	0	0	0	0
2021	Steelers	0	0	0	0	0	0	0	0.0	0.0	0	0	0	0	0	0	0	0	0	0	0	0	0	0	0	0	0
NFL TO	TALS	1	0	0	0	0	0	0	0.0	0.0	0	0	0	0	0	1	0	0	0	0	2	2	0	0	0	0	0

## SINGLE-GAME HIGHS: DEFENSIVE

**Total Tackles** 6 vs. Denver Broncos, Oct 10, 2021 Tackles For Loss 1 at Jacksonville Jaguars, Nov 22, 2020 6 vs. Las Vegas Raiders, Sep 19, 2021 Interceptions 1 vs. Denver Broncos, Oct 10, 2021 ...1 more at 6. Special Teams Tackles 2 at Cleveland Browns, Sep 22, 2022 Solo Tackles 6 vs. Denver Broncos, Oct 10, 2021

6 vs. Las Vegas Raiders, Sep 19, 2021

...1 more at 6.

Passes Defensed 2 vs. Denver Broncos, Oct 10, 2021

1 vs. Cincinnati Bengals, Sep 26, 2021

...1 more at 1. Forced Fumbles

1 vs. Seattle Seahawks, Oct 17, 2021

2 vs. Detroit Lions, Nov 14, 2021 ...1 more at 2.

Special Teams Forced Fumbles 1 vs. Tennessee Titans, Dec 19, 2021

1 vs. Chicago Bears, Nov 08, 2021

SINGLE-GAME HIGHS - POSTSFASON: DEFENSIVE

Passes Defensed 1 vs. Cleveland Browns, Jan 10, 2021 Special Teams Tackles 2 vs. Cleveland Browns, Jan 10, 2021

## 2022 GAME-BY-GAME REGULAR-SEASON STATISTICS (STEELERS)

						T	ACKLI	ES			ll ll	ITERC	EPTI	ONS			0. F	UMB				ST			MIS	C		
DATE	OPPONENT	P/S	TK	S	Α	SK	YDS	TFL	YDS	QBH	NO	YDS	LG	TD	PD	FF	FR	TD	YDS	TK	S	Α	FF	FR	S	Α	W/L	SCORE
09/11	at Bengals	Р	0	0	0	0.0	0.0	0	0	0	0	0	0	0	0	0	0	0	0	0	0	0	0	0	0	0	W	23-20+
09/18	Patriots	P	0	0	0	0.0	0.0	0	0	0	0	0	0	0	0	0	0	0	0	1	1	0	0	0	0	0	L	14-17
09/22	at Browns	Р	0	0	0	0.0	0.0	0	0	0	0	0	0	0	0	0	0	0	0	2	2	0	0	0	0	0	L	17-29
2022 TO	TALS	3-0	0	0	0	0.0	0.0	0	0	0	0	0	0	0	0	0	0	0	0	3	3	0	0	0	0	0	1-2	

<sup>+ -</sup> Overtime

						T#	CKLE	S			IN	TERC	EPTI	ONS			0. F	UMB				ST			MIS	C		
DATE	OPPONENT	P/S	TK	S	Α	SK	YDS	TFL	YDS	QBH	NO	YDS	LG	TD	PD	FF	FR	TD	YDS	TK	S	Α	FF	FR	S	Α	W/L	SCORE
09/12	at Bills	P	6	6	0	0.0	0.0	0	0	0	0	0	0	0	1	0	0	0	0	1	0	1	0	0	0	0	W	23-16
09/19	Raiders	S	6	6	0	0.0	0.0	0	0	0	0	0	0	0	0	0	0	0	0	1	0	1	0	0	0	0	L	17-26
09/26	Bengals	P	0	0	0	0.0	0.0	0	0	0	0	0	0	0	1	0	0	0	0	1	1	0	0	0	0	0	L	10-24
10/03	at Packers	P	1	1	0	0.0	0.0	0	0	0	0	0	0	0	0	0	0	0	0	0	0	0	0	0	0	0	L	17-27
10/10	Broncos	S	6	6	0	0.0	0.0	0	0	0	1	0	0	0	2	0	0	0	0	0	0	0	0	0	0	0	W	27-19
10/17	Seahawks	P	3	2	1	0.0	0.0	0	0	0	0	0	0	0	0	1	0	0	0	1	0	1	0	0	0	0	W	23-20+
10/31	at Browns	P	0	0	0	0.0	0.0	0	0	0	0	0	0	0	0	0	0	0	0	0	0	0	0	0	0	0	W	15-10
11/08	Bears	P	1	1	0	0.0	0.0	0	0	0	0	0	0	0	0	0	0	0	0	- 1	1	0	1	0	0	0	W	29-27
11/14	Lions	P	5	4	1	0.0	0.0	0	0	0	0	0	0	0	0	0	0	0	0	2	0	2	0	0	0	0	T	16-16
11/21	at Chargers	S	5	5	0	0.0	0.0	0	0	0	0	0	0	0	0	0	0	0	0	0	0	0	0	0	0	0	L	37-41
11/28	at Bengals	S	4	3	1	0.0	0.0	0	0	0	0	0	0	0	0	0	0	0	0	0	0	0	0	0	0	0	L	10-41
12/05	Ravens	P	0	0	0	0.0	0.0	0	0	0	0	0	0	0	0	0	0	0	0	1	0	1	0	0	0	0	W	20-19
12/09	at Vikings	P	0	0	0	0.0	0.0	0	0	0	0	0	0	0	0	0	0	0	0	0	0	0	0	0	0	0	L	28-36
12/19	Titans	P	0	0	0	0.0	0.0	0	0	0	0	0	0	0	0	0	0	0	0	1	1	0	1	0	0	0	W	19-13
12/26	at Chiefs	P	0	0	0	0.0	0.0	0	0	0	0	0	0	0	0	0	0	0	0	0	0	0	0	0	0	0	L	10-36
01/03	Browns	P	0	0	0	0.0	0.0	0	0	0	0	0	0	0	0	0	0	0	0	0	0	0	0	0	0	0	W	26-14
01/09	at Ravens	P	0	0	0	0.0	0.0	0	0	0	0	0	0	0	0	0	0	0	0	1	0	1	0	0	0	0	W	16-13+
2021 TO	TALS	17-4	37	34	3	0.0	0.0	0	0	0	1	0	0	0	4	1	0	0	0	10	3	7	2	0	0	0	9-7-1	

																			-									
						T	ACKL	ES			- 1	ITERC	EPTI	ONS			0. F	UMB				ST			MIS	C		
DATE	OPPONENT	P/S	TK	S	Α	SK	YDS	TFL	YDS	QBH	NO	YDS	LG	TD	PD	FF	FR	TD	YDS	TK	S	Α	FF	FR	S	Α	W/L	SCORE
09/14	at Giants	Р	0	0	0	0.0	0.0	0	0	0	0	0	0	0	0	0	0	0	0	0	0	0	0	0	0	0	W	26-16
09/20	Broncos	Р	0	0	0	0.0	0.0	0	0	0	0	0	0	0	0	0	0	0	0	0	0	0	0	0	0	0	W	26-21
09/27	Texans	Р	0	0	0	0.0	0.0	0	0	0	0	0	0	0	0	0	0	0	0	0	0	0	0	0	0	0	W	28-21
10/11	Eagles	Р	0	0	0	0.0	0.0	0	0	0	0	0	0	0	0	0	0	0	0	1	1	0	0	0	0	0	W	38-29
10/18	Browns	Р	0	0	0	0.0	0.0	0	0	0	0	0	0	0	0	0	0	0	0	1	1	0	0	0	0	0	W	38-7
10/25	at Titans	Р	0	0	0	0.0	0.0	0	0	0	0	0	0	0	0	0	0	0	0	2	2	0	0	0	0	0	W	27-24
11/01	at Ravens	Р	0	0	0	0.0	0.0	0	0	0	0	0	0	0	0	0	0	0	0	0	0	0	0	0	0	0	W	28-24
11/08	at Cowboys	Р	0	0	0	0.0	0.0	0	0	0	0	0	0	0	0	0	0	0	0	1	1	0	0	0	0	0	W	24-19
11/15	Bengals	Р	0	0	0	0.0	0.0	0	0	0	0	0	0	0	0	0	0	0	0	0	0	0	0	0	0	0	W	36-10
11/22	at Jaguars	Р	1	1	0	0.0	0.0	1	1	0	0	0	0	0	0	0	0	0	0	1	1	0	0	0	0	0	W	27-3
12/02	Ravens	Р	0	0	0	0.0	0.0	0	0	0	0	0	0	0	0	0	0	0	0	1	0	1	0	0	0	0	W	19-14
12/07	Football Team	Р	0	0	0	0.0	0.0	0	0	0	0	0	0	0	0	0	0	0	0	0	0	0	0	0	0	0	L	17-23
12/13	at Bills	Р	0	0	0	0.0	0.0	0	0	0	0	0	0	0	0	0	0	0	0	0	0	0	0	0	0	0	L	15-26
12/21	at Bengals	Р	0	0	0	0.0	0.0	0	0	0	0	0	0	0	0	0	0	0	0	0	0	0	0	0	0	0	L	17-27
12/27	Colts	Р	0	0	0	0.0	0.0	0	0	0	0	0	0	0	0	0	0	0	0	1	0	1	0	0	0	0	W	28-24
01/03	at Browns	Р	0	0	0	0.0	0.0	0	0	0	0	0	0	0	0	0	0	0	0	1	0	1	0	0	0	0	L	22-24
2020 TO	PIATO	16-0	1	1	n	0.0	0.0	1	- 1	n	n	n	n	n	n	n	n	n	n	q	6	3	n	n	n	n	12-4	



## REGULAR SEASON COMPARISON: DEFENSIVE - NEW YORK JETS

				T	ACKLES									MISC	
DATE	OPP	W/L	GP/GS	TOT	SOLO	ASST	SACK	YDS.	INT	TFL	PD	QBH	TD	FF	FR
10/1/20	DEN @ NYJ	W	S	4	2	2	0.0	0.0	0	1	0	0	0	0	0
9/26/21	DEN vs. NYJ	W	S	4	2	2	1.0	6.0	0	1	0	2	0	0	0
TOTALS	3	2/0	2/2	8	4	4	1.0	6.0	0	2	0	2	0	0	0

				MA	LIK	REEL	)'S N	IFL RI	EGULA	R SEAS	ON D	EFEN	ISIVE	STAI	IISTI	CS											
							TA	CKLE	S			I	NTERC	EPTI	IONS			O. FUI	ИВ			•	ST		П	MIS	sc
DATE	TEAM	GP	GS	TK	S	Α	TFL	YDS	SK	YDS	QBH	NO	YDS	LG	TD	PD	FF	FR 1	D Y	DS	TK	S	Α	FF	FR	S	-
2019	Broncos	15	8	24	15	9	4	13	2.0	11.0	5	0	0	0	0	1	0	1	0	0	3	1	2	0	0	0	(
2020	Broncos	16	13	51	32	19	8	37	8.0	61.5	17	0	0	0	0	1	1	0	0	0	2	2	0	0	0	0	(
2021	Broncos	14	13	44	23	21	3	14	5.5	37.5	9	0	0	0	0	2	2	1	0	0	0	0	0	0	0	0	(
2022	Broncos	0	0	0	0	0	0	0	0.0	0.0	0	0	0	0	0	0	0	0	0	0	0	0	0	0	0	0	(
							į	Went f	rom D	enver to	Pittsb	urgh	. '														
2022	Steelers	2	1	7	3	4	0	0	0.0	0.0	1	0	0	0	0	0	0	0	0	0	0	0	0	0	0	0	(
2022	TOTAL	2	1	7	3	4	0	0	0.0	0.0	1	0	0	0	0	0	0	0	0	0	0	0	0	0	0	0	(
NFL TO	TALS	47	35	126	73	53	15	64	15.5	110.0	32	0	0	0	0	4	3	2	0	0	5	3	2	0	0	0	- (

## SINGLE-GAME HIGHS: DEFENSIVE

Total Tackles	9 vs. Philadelphia Eagles, Nov 14, 2021	Forced Fumbles	1 vs. Washington Football Team, Oct 31, 2021
	7 at Pittsburgh Steelers, Oct 10, 2021		1 at Pittsburgh Steelers, Oct 10, 2021
	1 more at 7.		1 more at 1.
Solo Tackles	5 vs. Philadelphia Eagles, Nov 14, 2021	Fumble Recoveries	1 at New York Giants, Sep 12, 2021
	5 vs. New Orleans Saints, Nov 29, 2020		1 at Indianapolis Colts, Oct 27, 2019
Sacks	2.0 vs. Washington Football Team, Oct 31, 2021	Tackles For Loss	2 vs. Miami Dolphins, Nov 22, 2020
	2.0 vs. Kansas City Chiefs, Oct 25, 2020		2 vs. Kansas City Chiefs, Oct 25, 2020
Passes Defensed	1 at Los Angeles Chargers, Jan 02, 2022	Special Teams Tackles	1 at New York Jets, Oct 01, 2020
	1 vs. Washington Football Team, Oct 31, 2021		1 vs. Tennessee Titans, Sep 14, 2020
	2 more at 1.		3 more at 1.

## 2022 GAME-BY-GAME REGULAR-SEASON STATISTICS (BRONCOS/STEELERS)

						T	ACKL	ES			III	ITERC	EPTI	ONS			0. F	JMB				ST			MIS	C		
DATE	OPPONENT	P/S	TK	S	Α	SK	YDS	TFL	YDS	QBH	NO	YDS	LG	TD	PD	FF	FR	TD	YDS	TK	S	Α	FF	FR	S	Α	W/L	SCORE
09/12	at Seahawks											DI	D NO	T PL/	AY .												L	16-17
											Went	from	Bron	cos t	o Ste	eler	S.											
09/18	Patriots	P	4	2	2	0.0	0.0	0	0	1	0	0	0	0	0	0	0	0	0	0	0	0	0	0	0	0	L	14-17
09/22	at Browns	S	2	1	1	0.0	0.0	0	0	0	0	0	0	0	0	0	0	0	0	0	0	0	0	0	0	0	L	17-29
2022 TC	TALS	2-1	6	3	3	0.0	0.0	0	0	1	0	0	0	0	0	0	0	0	0	0	0	0	0	0	0	0	0-3	

## 2021 GAME-BY-GAME REGULAR-SEASON STATISTICS (BRONCOS)

						TA	CKLES				IN	ITERC	EPTI	ONS			0. Fl	JMB				ST			MIS	C		
DATE	OPPONENT	P/S	TK	S	Α	SK	YDS	TFL	YDS	QBH	NO	YDS	LG	TD	PD	FF	FR	TD	YDS	TK	S	Α	FF	FR	S	Α	W/L	SCORE
09/12	at Giants	S	1	0	1	0.0	0.0	0	0	0	0	0	0	0	0	0	1	0	0	0	0	0	0	0	0	0	W	27-13
09/19	at Jaguars	P	2	0	2	0.0	0.0	0	0	0	0	0	0	0	0	0	0	0	0	0	0	0	0	0	0	0	W	23-13
09/26	Jets	S	4	2	2	1.0	6.0	1	6	2	0	0	0	0	0	0	0	0	0	0	0	0	0	0	0	0	W	26-0
10/03	Ravens	S	0	0	0	0.0	0.0	0	0	1	0	0	0	0	0	0	0	0	0	0	0	0	0	0	0	0	L	7-23
10/10	at Steelers	S	7	4	3	1.0	9.0	0	0	1	0	0	0	0	0	1	0	0	0	0	0	0	0	0	0	0	L	19-27
10/17	Raiders	S	1	1	0	0.0	0.0	0	0	0	0	0	0	0	0	0	0	0	0	0	0	0	0	0	0	0	L	24-34
10/21	at Browns	S	4	1	3	0.0	0.0	0	0	0	0	0	0	0	0	0	0	0	0	0	0	0	0	0	0	0	L	14-17
10/31	Football Team	S	3	3	0	2.0	19.0	1	6	2	0	0	0	0	1	1	0	0	0	0	0	0	0	0	0	0	W	17-10
11/07	at Cowboys											ON IN	ACTI	VE LI	ST												W	30-16
11/14	Eagles	S	9	5	4	1.0	2.0	1	2	1	0	0	0	0	0	0	0	0	0	0	0	0	0	0	0	0	L	13-30
11/28	Chargers	S	2	0	2	0.5	1.5	0	0	2	0	0	0	0	0	0	0	0	0	0	0	0	0	0	0	0	W	28-13
12/05	at Chiefs	S	4	2	2	0.0	0.0	0	0	0	0	0	0	0	0	0	0	0	0	0	0	0	0	0	0	0	L	9-22
12/12	Lions											DID	NOT	PLA'	Υ												W	38-10
12/19	Bengals										F	RESER'	VE/C	OVID	)-19												L	10-15
12/26	at Raiders										F	RESER'	VE/C	OVID	)-19												L	13-17
01/02	at Chargers										F	RESER'	VE/C	OVID	)-19												L	13-34
01/08	Chiefs										F	RESER	VE/C	OVID	)-19												L	24-28
2021 TO	TALS	11-10	37	18	19	5.5	37.5	3	14	9	0	0	0	0	1	2	1	0	0	0	0	0	0	0	0	0	7-10	

## 2020 GAME-BY-GAME REGULAR-SEASON STATISTICS (BRONCOS)

						TA	CKLES	8			IN	TERC	EPTI	ONS			0. FI	UMB				ST			MIS	C		
DATE	OPPONENT	P/S	TK	S	Α	SK	YDS	TFL	YDS	QBH	NO	YDS	LG	TD	PD	FF	FR	TD	YDS	TK	S	Α	FF	FR	S	Α	W/L	SCORE
09/14	Titans	Р	2	1	1	0.0	0.0	0	0	0	0	0	0	0	0	0	0	0	0	1	1	0	0	0	0	0	L	14-16
09/20	at Steelers	P	2	2	0	0.0	0.0	0	0	0	0	0	0	0	1	0	0	0	0	0	0	0	0	0	0	0	L	21-26
09/27	Buccaneers	P	2	1	1	0.0	0.0	0	0	0	0	0	0	0	0	0	0	0	0	0	0	0	0	0	0	0	L	10-28
10/01	at Jets	S	4	2	2	0.0	0.0	1	0	0	0	0	0	0	0	0	0	0	0	1	1	0	0	0	0	0	W	37-28
10/18	at Patriots	S	5	3	2	2.0	11.0	2	11	3	0	0	0	0	0	0	0	0	0	0	0	0	0	0	0	0	W	18-12
10/25	Chiefs	S	5	4	1	2.0	12.0	2	12	2	0	0	0	0	0	0	0	0	0	0	0	0	0	0	0	0	L	16-43
11/01	Chargers	S	3	2	1	1.0	3.0	1	3	1	0	0	0	0	0	0	0	0	0	0	0	0	0	0	0	0	W	31-30
11/08	at Falcons	S	1	1	0	0.0	0.0	0	0	3	0	0	0	0	0	0	0	0	0	0	0	0	0	0	0	0	L	27-34
11/15	at Raiders	S	3	1	2	0.0	0.0	0	0	0	0	0	0	0	0	0	0	0	0	0	0	0	0	0	0	0	L	12-37
11/22	Dolphins	S	6	4	2	1.5	12.5	2	11	3	0	0	0	0	0	0	0	0	0	0	0	0	0	0	0	0	W	20-13
11/29	Saints	S	7	5	2	0.0	0.0	0	0	0	0	0	0	0	0	0	0	0	0	0	0	0	0	0	0	0	L	3-31
12/06	at Chiefs	S	2	2	0	0.0	0.0	0	0	0	0	0	0	0	0	0	0	0	0	0	0	0	0	0	0	0	L	16-22
12/13	at Panthers	S	2	0	2	0.0	0.0	0	0	0	0	0	0	0	0	0	0	0	0	0	0	0	0	0	0	0	W	32-27
12/19	Bills	S	1	1	0	0.0	0.0	0	0	1	0	0	0	0	0	0	0	0	0	0	0	0	0	0	0	0	L	19-48
12/27	at Chargers	S	5	3	2	1.0	20.0	0	0	2	0	0	0	0	0	1	0	0	0	0	0	0	0	0	0	0	L	16-19
01/03	Raiders	S	1	0	1	0.5	3.0	0	0	2	0	0	0	0	0	0	0	0	0	0	0	0	0	0	0	0	L	31-32
2020 TO	TALS	16-13	51	32	19	8.0	61.5	8	37	17	0	0	0	0	1	1	0	0	0	2	2	0	0	0	0	0	5-11	

## 2019 GAME-BY-GAME REGULAR-SEASON STATISTICS (BRONCOS)

																	•		•									
						T/	ACKLE	S			IN	ITERC	EPTI	ONS			0. F	UMB				ST			MIS			
DATE	OPPONENT	P/S	TK	S	Α	SK	YDS	TFL	YDS	QBH	NO	YDS	LG	TD	PD	FF	FR	TD	YDS	TK	S	Α	FF	FR	S	Α	W/L	SCORE
09/09	at Raiders	P	1	1	0	0.0	0.0	0	0	0	0	0	0	0	0	0	0	0	0	0	0	0	0	0	0	0	L	16-24
09/15	Bears	P	0	0	0	0.0	0.0	0	0	0	0	0	0	0	0	0	0	0	0	1	1	0	0	0	0	0	L	14-16
09/22	at Packers	P	0	0	0	0.0	0.0	0	0	0	0	0	0	0	0	0	0	0	0	0	0	0	0	0	0	0	L	16-27
09/29	Jaguars	P	2	2	0	1.0	7.0	1	7	1	0	0	0	0	0	0	0	0	0	0	0	0	0	0	0	0	L	24-26
10/06	at Chargers	S	2	2	0	0.0	0.0	0	0	2	0	0	0	0	0	0	0	0	0	0	0	0	0	0	0	0	W	20-13
10/13	Titans	S	2	1	1	0.0	0.0	0	0	0	0	0	0	0	0	0	0	0	0	1	0	1	0	0	0	0	W	16-0
10/17	Chiefs	S	4	3	1	0.0	0.0	1	2	0	0	0	0	0	0	0	0	0	0	0	0	0	0	0	0	0	L	6-30
10/27	at Colts	S	3	2	1	0.0	0.0	0	0	1	0	0	0	0	0	0	1	0	0	0	0	0	0	0	0	0	L	13-15
11/03	Browns	S	3	3	0	0.0	0.0	1	0	0	0	0	0	0	1	0	0	0	0	0	0	0	0	0	0	0	W	24-19
11/17	at Vikings	S	1	0	1	0.0	0.0	0	0	0	0	0	0	0	0	0	0	0	0	0	0	0	0	0	0	0	L	23-27
11/24	at Bills	S	2	0	2	0.0	0.0	0	0	0	0	0	0	0	0	0	0	0	0	0	0	0	0	0	0	0	L	3-20
12/01	Chargers	S	2	0	2	0.0	0.0	0	0	0	0	0	0	0	0	0	0	0	0	0	0	0	0	0	0	0	W	23-20
12/08	at Texans											- 1	NAC <sup>*</sup>	TIVE													W	38-24
12/15	at Chiefs	Р	1	0	1	0.0	0.0	0	0	0	0	0	0	0	0	0	0	0	0	0	0	0	0	0	0	0	L	3-23
12/22	Lions	Р	1	1	0	1.0	4.0	1	4	1	0	0	0	0	0	0	0	0	0	0	0	0	0	0	0	0	W	27-17
12/29	Raiders	Р	0	0	0	0.0	0.0	0	0	0	0	0	0	0	0	0	0	0	0	1	0	1	0	0	0	0	W	16-15
2019 TO	TALS	15-8	24	15	9	2.0	11.0	4	13	5	0	0	0	0	1	0	1	0	0	3	1	2	0	0	0	0	7-9	



				MAR	K R	OBI	NSO	N'S NI	FL RE	GULA	R SEA	SON	DEFE	NSIV	E ST	ATIST	ICS										
							T	ACKLE	S				NTER	CEPT	IONS			0. F	UMB				ST			MI	SC
DATE	TEAM	GP	GS	TK	S	Α	TFL	YDS	SK	YDS	QBH	NO	YDS	LG	TD	PD	FF	FR	TD	YDS	TK	S	Α	FF	FR	S	Α
2022	Steelers	0	0	0	0	0	0	0	0.0	0.0	0	0	0	0	0	0	0	0	0	0	0	0	0	0	0	0	0
NFL TO	TALS	0	0	0	0	0	0	0	0.0	0.0	0	0	0	0	0	0	0	0	0	0	0	0	0	0	0	0	0

						T.	ACKLI	ES				NTERC	EPT	ONS			0. F	UMB				ST			MIS	SC			
DATE	OPPONENT	P/S	TK	S	Α	SK	YDS	TFL	YDS	QBH	NO	YDS	LG	TD	PD	FF	FR	TD	YDS	TK	S	Α	FF	FR	S	Α	W/	L SO	CORE
09/11	at Bengals											ON	INAC	TIVE	LIST												W	23	3-20+
09/18	Patriots											ON	INAC	TIVE	LIST												L	1	4-17
09/22	at Browns												INAC	CTIVE													L	1	7-29
2022 TO	TALS		0	0	0	0.0	0.0	0	0	0	0	0	0	0	0	0	0	0	0	0	0	0	0	0	0	0	1-2	2	

<sup>+ -</sup> Overtime





HEIGHT: 6-5 WEIGHT: 235 COLLEGE: Oklahoma State BORN: June 17, 1995 BIRTHPLACE Rock Hill, SC HOW ACQUIRED: 03a 18 NFL EXPERIENCE: 5th year



			M	ASON RUD	OLPH'S NI	FL REGULA	R SEASON	PASSING :	STATISTIC	S				
DATE	TEAM	GP	GS	ATT.	CMP.	PCT.	YDS	AVG.	TD	INT.	LG	SK	LST	RATE
2018	Steelers	0	0	0	0	0.0	0	0.0	0	0	0	0	0	0.0
2019	Steelers	10	8	283	176	62.2	1,765	6.2	13	9	76t	15	124	82.0
2020	Steelers	5	1	43	25	58.1	324	7.5	2	1	47	1	8	87.7
2021	Steelers	2	1	58	35	60.3	277	4.8	1	1	36	0	0	70.8
2022	Steelers	0	0	0	0	0.0	0	0.0	0	0	0	0	0	0.0
TOTALS	3	17	10	384	236	61.5	2,366	6.2	16	11	76T	16	132	80.9

				MASON R	UDOLPH'S	NFL POSTS	EASON PA	SSING ST	ATISTICS					
DATE	TEAM	GP	GS	ATT.	CMP.	PCT.	YDS	AVG.	TD	INT.	LG	SK	LST	RATE
2020	Steelers	0	0	0	0	0.0	0	0.0	0	0	0	0	0	0.0
2021	Steelers	0	0	0	0	0.0	0	0.0	0	0	0	0	0	0.0
TOTALS	S	0	0	0	0	0.0	0	0.0	0	0	0	0	0	0.0

			MAS	ON RUDOLPH'S NFL REGULAR SEASON RUSHING	STATISTICS	
DATE	TEAM	NO.	YDS.	AVG.	LG	TD
2018	Steelers	0	0	0.0	0	0
2019	Steelers	21	42	2.0	13	0
2020	Steelers	7	-6	-0.9	1	0
2021	Steelers	5	53	10.6	26	0
2022	Steelers	0	0	0.0	0	0
TOTALS	3	33	89	2.7	26	0

				MASON RUDOLPH'S NFL POSTSEASON RUSHING S	STATISTICS	
DATE	TEAM	NO.	YDS.	AVG.	LG	TD
2020	Steelers	0	0	0.0	0	0
2021	Steelers	0	0	0.0	0	0
TOTALS	S	0	0	0.0	0	0

			MASO	N RUDO	)LPH'S	NFL RE	GULAR S	EASON	PASS	ING/R	USHIN	G STA	ITISTIC	S					
								PASS	ING							RU:	SHING		
DATE	TEAM	GP	GS	ATT.	CMP.	PCT.	YDS	AVG.	TD	INT.	LG	SK	LST	RATE	NO.	YDS.	AVG.	LG	TD
2018	Steelers	0	0	0	0	0.0	0	0.0	0	0	0	0	0	0.0	0	0	0.0	0	0
2019	Steelers	10	8	283	176	62.2	1,765	6.2	13	9	76t	15	124	82.0	21	42	2.0	13	0
2020	Steelers	5	1	43	25	58.1	324	7.5	2	1	47	1	8	87.7	7	-6	-0.9	1	0
2021	Steelers	2	1	58	35	60.3	277	4.8	1	1	36	0	0	70.8	5	53	10.6	26	0
2022	Steelers	0	0	0	0	0.0	0	0.0	0	0	0	0	0	0.0	0	0	0.0	0	0
TOTALS	;	17	10	384	236	61.5	2,366	6.2	16	11	76T	16	132	80.9	33	89	2.7	26	0

			MA	SON RU	DOLPH'	S NFL P	OSTSE	ASON P	ASSIN	IG/RUS	HING	STAT	ISTICS						
								PASS	ING							RUS	SHING		
DATE	TEAM	GP	GS	ATT.	CMP.	PCT.	YDS	AVG.	TD	INT.	LG	SK	LST	RATE	NO.	YDS.	AVG.	LG	TD
2020	Steelers	0	0	0	0	0.0	0	0.0	0	0	0	0	0	0.0	0	0	0.0	0	0
2021	Steelers	0	0	0	0	0.0	0	0.0	0	0	0	0	0	0.0	0	0	0.0	0	0
TOTALS	3	0	0	0	0	0.0	0	0.0	0	0	0	0	0	0.0	0	0	0.0	0	0

47 at Cleveland Browns, Jan 03, 2021

17 at Kansas City Chiefs, Dec 26, 2021

## SINGLE-GAME HIGHS: QUARTERBACK

Pass Attempts 50 vs. Detroit Lions, Nov 14, 2021 Completion Percentage 85.7 vs. Cincinnati Bengals, Sep 30, 2019 44 at Cleveland Browns, Nov 14, 2019 74.3 vs. Indianapolis Colts, Nov 03, 2019 Passer Rating Pass Completions 30 vs. Detroit Lions, Nov 14, 2021 124.6 vs. Cincinnati Bengals, Sep 30, 2019 26 vs. Indianapolis Colts, Nov 03, 2019 104.0 at New York Jets, Dec 22, 2019 Yards Passing 315 at Cleveland Browns, Jan 03, 2021 Rush Attempts 4 vs. Detroit Lions, Nov 14, 2021 251 vs. Miami Dolphins, Oct 28, 2019 4 at Cincinnati Bengals, Nov 24, 2019 TD Passes 2 at Cleveland Browns, Jan 03, 2021 1 more at 4 2 vs. Miami Dolphins, Oct 28, 2019 Rushing Yards 36 vs. Detroit Lions, Nov 14, 2021 ...3 more at 2. 17 at Kansas City Chiefs, Dec 26, 2021 26 vs. Detroit Lions, Nov 14, 2021 Long Passes 76t at San Francisco 49ers, Sep 22, 2019 Longest Runs

## 300-YARD PASSING GAMES (1): REGULAR SEASON

				•		
DATE	TEAM	NO.	YDS.	AVG.	LG	TD
01/03/21	at Browns	22	315	14.3	47	2

## 2022 GAME-BY-GAME REGULAR-SEASON STATISTICS (STEELERS)

							PA	SSING							RUSHIN	IG			
DATE	OPPONENT	P/S	ATT	CMP	YDS	PCT	Y/A	Y/C	TD	INT	LG	SK/YD	RATE	ATT	YDS	LG	TD	W/L	SCORE
09/11	at Bengals								ON INA	ACTIVE	LIST							W	23-20+
09/18	Patriots								ON INA	ACTIVE	LIST							L	14-17
09/22	at Browns								IN	ACTIVE								L	17-29
2022 TO	TALS	0-0	0	0	0	0.0	0.0	0.0	0	0	0	0/0	0.0	0	0	0	0	1-2	
+ - Overtin	ne																		

## 2021 GAME-BY-GAME REGULAR-SEASON STATISTICS (STEELERS)

							P/	SSING						RUSHIN	IG			
DATE	OPPONENT	P/S	ATT	CMP	YDS	PCT	Y/A	Y/C T	D IN	LG	SK/YD	RATE	ATT	YDS	LG	TD	W/L/T	SCORE
09/12	at Bills							DID NOT	PLAY (1	ION-INJ	URY)						W	23-16
09/19	Raiders							DID NOT	PLAY (1	ION-INJ	URY)						L	17-26
09/26	Bengals							DID NOT	PLAY (1	ION-INJ	URY)						L	10-24
10/03	at Packers							DID NOT	PLAY (1	ION-INJ	URY)						L	17-27
10/10	Broncos							DID NOT	PLAY (1	ION-INJ	URY)						W	27-19
10/17	Seahawks							DID NOT	PLAY (1	ION-INJ	URY)						W	23-20+
10/31	at Browns							DID NOT	PLAY (1	ION-INJ	URY)						W	15-10
11/08	Bears							DID NOT	PLAY (1	ION-INJ	URY)						W	29-27
11/14	Lions	S	50	30	242	60.0	4.8	8.1	1 '	36	0/0	70.6	4	36	26	0	T	16-16
11/21	at Chargers							DID NOT	PLAY (1	ION-INJ	URY)						L	37-41
11/28	at Bengals							DID NOT	PLAY (1	ION-INJ	URY)						L	10-41
12/05	Ravens							DID NOT	PLAY (1	ION-INJ	URY)						W	20-19
12/09	at Vikings							DID NOT	PLAY (1	ION-INJ	URY)						L	28-36
12/19	Titans							DID NOT	PLAY (1	ION-INJ	URY)						W	19-13
12/26	at Chiefs	P	8	5	35	62.5	4.4	7.0	0 (	12	0/0	72.4	1	17	17	0	L	10-36
01/03	Browns							DID NOT	PLAY (1	ION-INJ	URY)						W	26-14
01/09	at Ravens							DID NOT	PLAY (1	ION-INJ	URY)						W	16-13+
2021 TO	TALS	2-1	58	35	277	60.3	4.8	7.9	1 1	36	0/0	70.8	5	53	26	0	9-7-1	

							P/	ASSING							Rushin	IG			
DATE	OPPONENT	P/S	ATT	CMP	YDS	PCT	Y/A	Y/C	TD	INT	LG	SK/YD	RATE	ATT	YDS	LG	TD	W/L	SCORE
09/14	at Giants							DID NO	T PLAY	' (NON	-INJUR\	()						W	26-16
09/20	Broncos							DID NO	T PLAY	(NON	-INJURY	()						W	26-21
09/27	Texans							DID NO	T PLAY	(NON	-INJURY	()						W	28-21
10/11	Eagles							DID NO	T PLAY	(NON	-INJURY	()						W	38-29
10/18	Browns	P	1	1	6	100.0	6.0	6.0	0	0	6	0/0	91.7	3	-3	-1	0	W	38-7
10/25	at Titans							DID NO	T PLAY	(NON	-INJURY	()						W	27-24
11/01	at Ravens							DID NO	T PLAY	(NON	-INJURY	()						W	28-24
11/08	at Cowboys	P	3	2	3	66.7	1.0	1.5	0	0	2	0/0	70.1	0	0	0	0	W	24-19
11/15	Bengals	P	0	0	0	0.0	0.0	0.0	0	0	0	0/0	0.0	0	0	0	0	W	36-10
11/22	at Jaguars	P	0	0	0	0.0	0.0	0.0	0	0	0	0/0	0.0	3	-4	-1	0	W	27-3
12/02	Ravens							DID NO	T PLAY	(NON	-INJURY	()						W	19-14
12/07	Football Team							DID NO	T PLAY	(NON	-INJURY	()						L	17-23
12/13	at Bills							DID NO	T PLAY	(NON	-INJURY	()						L	15-26
12/21	at Bengals							DID NO	T PLAY	(NON	-INJURY	()						L	17-27
12/27	Colts							DID NO	T PLAY	(NON	-INJURY	()						W	28-24
01/03	at Browns	S	39	22	315	56.4	8.1	14.3	2	1	47	1/8	89.2	1	1	1	0	L	22-24
2020 TO	TALS.	5-1	43	25	324	58 1	7.5	13.0	2	1	47	1/8	87 7	7	-6	1	0	12-4	

## 2019 GAME-BY-GAME REGULAR-SEASON STATISTICS (STEELERS)

							P/	ASSING							RUSHIN	IG			
DATE	OPPONENT	P/S	ATT	CMP	YDS	PCT	Y/A	Y/C	TD	INT	LG	SK/YD	RATE	ATT	YDS	LG	TD	W/L	SCORE
09/08	at Patriots							DID N	OT PLA	Y (NO	N-INJU	RY)						L	3-33
09/15	Seahawks	P	19	12	112	63.2	5.9	9.3	2	1	45	0/0	92.4	1	7	7	0	L	26-28
09/22	at 49ers	S	27	14	174	51.9	6.4	12.4	2	1	76t	2/14	81.4	4	15	7	0	L	20-24
09/30	Bengals	S	28	24	229	85.7	8.2	9.5	2	0	43t	0/0	124.6	3	-3	-1	0	W	27-3
10/06	Ravens	S	20	13	131	65.0	6.6	10.1	1	0	35t	1/11	100.2	0	0	0	0	L	23-26+
10/13	at Chargers								INA	CTIVE								W	24-17
10/28	Dolphins	S	36	20	251	55.6	7.0	12.6	2	1	45t	2/15	84.4	0	0	0	0	W	27-14
11/03	Colts	S	35	26	191	74.3	5.5	7.3	1	1	40	1/8	84.3	3	5	7	0	W	26-24
11/10	Rams	S	38	22	242	57.9	6.4	11.0	1	0	34	3/11	85.6	2	-1	0	0	W	17-12
11/14	at Browns	S	44	23	221	52.3	5.0	9.6	1	4	22	4/43	36.3	2	15	13	0	L	7-21
11/24	at Bengals	S	16	8	85	50.0	5.3	10.6	0	1	35	1/13	39.8	4	4	2	0	W	16-10
12/01	Browns							DID N	OT PLA	Y (NO	N-INJU	RY)						W	20-13
12/08	at Cardinals							DID N	OT PLA	Y (NO	N-INJU	RY)						W	23-17
12/15	Bills							DID N	OT PLA	Y (NO	N-INJU	RY)						L	10-17
12/22	at Jets	P	20	14	129	70.0	6.5	9.2	1	0	29t	1/9	104.0	2	0	5	0	L	10-16
12/29	at Ravens								DID N	OT PL	AY							L	10-28
2019 TO	TALS	10-8	283	176	1,765	62.2	6.2	10.0	13	9	76T	15/124	82.0	21	42	13	0	8-8	
+ - Overtin	ne																		

							PA	SSING						RUSHIN	IG			
DATE	OPPONENT	P/S	ATT	CMP	YDS	PCT	Y/A	Y/C	TD	INT LG	SK/YD	RATE	ATT	YDS	LG	TD	W/L/T	SCORE
09/09	at Browns								INA	CTIVE							T	21-21
09/16	Chiefs								INA	CTIVE							L	37-42
09/24	at Buccaneers								INA	CTIVE							W	30-27
09/30	Ravens								INA	CTIVE							L	14-26
10/07	Falcons								INA	CTIVE							W	41-17
10/14	at Bengals								INA	CTIVE							W	28-21
10/28	Browns								INA	CTIVE							W	33-18
11/04	at Ravens								INA	CTIVE							W	23-16
11/08	Panthers								INA	CTIVE							W	52-21
11/18	at Jaguars								INA	CTIVE							W	20-16
11/25	at Broncos								INA	CTIVE							L	17-24
12/02	Chargers								INA	CTIVE							L	30-33
12/09	at Raiders								INA	CTIVE							L	21-24
12/16	Patriots								INA	CTIVE							W	17-10
12/23	at Saints								INA	CTIVE							L	28-31
12/30	Bengals								ON INA	CTIVE LIST							W	16-13
2018 TO	TALS	0-0	0	0	0	0.0	0.0	0.0	0	0 0	0/0	0.0	0	0	0	0	9-6-1	



				TRENT SCOTT'S NFL REGULAR SEASON STATISTICS
DATE	TEAM	GP	GS	
2018	Chargers	9	1	
2019	Chargers	16	9	
2020	Panthers	14	4	
2021	Panthers	14	5	
2022	Steelers	1	0	
NFL TO	TALS	54	19	

				TRENT SCOTT'S NFL POSTSEASON STATISTICS
DATE	TEAM	GP	GS	
2018	Chargers	2	0	
NFL TO	TALS	2	0	

## 2022 GAME-BY-GAME REGULAR-SEASON STATISTICS (STEELERS)

OPPONENT	P/S		W/L	
at Bengals	Р		W	
Patriots		DID NOT PLAY (NON-INJURY)	L	
at Browns		DID NOT PLAY (NON-INJURY)	L	
ΓALS	1-0		1-2	
	at Bengals Patriots at Browns	at Bengals P Patriots at Browns	at Bengals P Patriots DID NOT PLAY (NON-INJURY) at Browns DID NOT PLAY (NON-INJURY)	at Bengals P Patriots DID NOT PLAY (NON-INJURY) L at Browns DID NOT PLAY (NON-INJURY) L

## 2021 GAME-BY-GAME REGULAR-SEASON STATISTICS (PANTHERS)

DATE	OPPONENT	P/S		W/L	SCORE
09/12	Jets	Р		W	19-14
09/19	Saints		ON INACTIVE LIST	W	26-7
09/23	at Texans	P		W	24-9
10/03	at Cowboys	P		L	28-36
10/10	Eagles	P		L	18-21
10/17	Vikings	P		L	28-34+
10/24	at Giants	Р		L	3-25
10/31	at Falcons	S		w	19-13
11/07	Patriots	S		L	6-24
11/14	at Cardinals	S		w	34-10
11/21	Football Team	Р		L	21-27
11/28	at Dolphins	S		L	10-33
12/12	Falcons		RESERVE/COVID-19	L	21-29
12/19	at Bills		ON INACTIVE LIST	L	14-31
12/26	Buccaneers	Р		L	6-32
01/02	at Saints	Р		L	10-18
01/09	at Buccaneers	S		L	17-41
2021 TO	TALS	14-5		5-12	
+ - Overtin	ne		•		•

DATE	OPPONENT	P/S		W/L	SCORE
09/13	Raiders		DID NOT PLAY (NON-INJURY)	L	30-34
09/20	at Buccaneers	P		L	17-31
09/27	at Chargers		INJURED RESERVE	W	21-16
10/04	Cardinals	P		W	31-21
10/11	at Falcons	P		W	23-16
10/18	Bears	P		L	16-23
10/25	at Saints	P		L	24-27
10/29	Falcons	P		L	17-25
11/08	at Chiefs	P		L	31-33
11/15	Buccaneers	S		L	23-46
11/22	Lions	S		W	20-0
11/29	at Vikings	P		L	27-28
12/13	Broncos	P		L	27-32
12/19	at Packers	S		L	16-24
12/27	at Football	S		W	20-13
	Team				
01/03	Saints		INJURED RESERVE	L	7-33
2020 TO	TALS	13-4		5-11	

## 2019 GAME-BY-GAME REGULAR-SEASON STATISTICS (CHARGERS)

IENT	P/S	W/L	SCOR
	S	W	30-2
s	S	L	10-1
ins	S	L	20-
t Dolphins	S	W	30-
Broncos	S	L	13-
Steelers	S	L	17-
at Titans	S	L	20-
at Bears	P	W	17-
Packers	P	W	26-
at Raiders	S	L	24-
Chiefs	S	L	17-
at Broncos	P	L	20-
at Jaguars	P	W	45-
Vikings	P	L	10-
Raiders	P	L	17-
at Chiefs	P	L	21-
TOTALS	16-9	5-11	

## 2018 GAME-BY-GAME REGULAR-SEASON STATISTICS (CHARGERS)

DATE	OPPONENT	P/S		W/L	SCORE
09/09	Chiefs		PRACTICE SQUAD	L	28-38
09/16	at Bills		DID NOT PLAY (NON-INJURY)	W	31-20
09/23	at Rams	P		L	23-35
09/30	49ers	P		W	29-27
10/07	Raiders	S		W	26-10
10/14	at Browns	P		W	38-14
10/21	Titans		INACTIVE	W	20-19
11/04	at Seahawks		INACTIVE	W	25-17
11/11	at Raiders		INACTIVE	W	20-6
11/18	Broncos		INACTIVE	L	22-23
11/25	Cardinals		INACTIVE	W	45-10
12/02	at Steelers	P		W	33-30
12/09	Bengals	P		W	26-21
12/13	at Chiefs	P		W	29-28
12/22	Ravens	P		L	10-22
12/30	at Broncos	Р		w	23-9
2018 TO	PIATO	9-1		12-4	

## 2018 GAME-BY-GAME POSTSEASON STATISTICS (CHARGERS)

OPPONENT	P/S	W/I	L SCO
at Ravens	P	W	23-1
at Patriots	P	L	28-
PIATO	2-0	1.1	( T





HEIGHT: 5-10 WEIGHT: 176 COLLEGE: Kansas BORN: March 31, 1997 BIRTHPLACE Houston, TX HOW ACQUIRED: FA '21 NFL EXPERIENCE: 3rd year



			STEVE	N SIMS' N	FL REGULAF	R SEASON R	USHING/I	RECEIVING	STATISTIC	S					
	RECEIVING RUSHING														
DATE															
2019	Redskins	16	2	34	310	9.1	65	4	9	85	9.4	65t	1		
2020	Football Team	12	2	27	265	9.8	30	1	1	18	18.0	18	0		
2021			0	0	0	0.0	0	0	0	0	0.0	0	0		
2022	Steelers	0	0	0	0	0.0	0	0	0	0	0.0	0	0		
NFL TO	NFL TOTALS 29 4 61 575 9.4 65 5 10 103 10.3 65T 1														

	STEVEN SIMS' NFL POSTSEASON RUSHING/RECEIVING STATISTICS														
	RECEIVING RUSHING														
DATE	TEAM	GP	GS	NO.	YDS.	AVG.	LG	TD	NO.	YDS.	AVG.	LG	TD		
2020	Football Team	1	0	3	33	11.0	12	1	1	4	4.0	4	0		
2021	Steelers	0	0	0	0	0.0	0	0	0	0	0.0	0	0		
NFL TO	TALS	1	0	3	33	11.0	12	1	1	4	4.0	4	0		

	STEVEN SIMS' NFL REGULAR SEASON RETURN STATISTICS													
	KICKOFF RETURNS  DATE TEAM RET. YDS. AVG. LG TD NO. FC YDS. AVG. LG TD													
DATE	TEAM	RET.	YDS.	AVG.	NO.	FC	YDS.	AVG.	LG	TD				
2019	Redskins	32	819	25.6	91t	1	6	4	26	4.3	11	0		
2020	Football Team	3	42	14.0	20	0	24	19	160	6.7	22	0		
2021	Steelers	0	0	0.0	0	0	0	0	0	0.0	0	0		
2022	Steelers	0	0	0.0	0	0	0	0	0.0	0	0			
NFL TO	FL TOTALS 35 861 24.6 91T 1 30 23 186 6.2 22 0													

	STEVEN SIMS' NFL POSTSEASON RETURN STATISTICS														
	KICKOFF RETURNS PUNT RETURNS														
DATE	TE TEAM RET. YDS. AVG. LG TD NO. FC YDS. AVG. LG T														
2020	Football Team	0	0	0.0	0	0	0	1	0	0.0	0	0			
2021	Steelers	0	0	0.0	0	0	0	0	0	0.0	0	0			
NFL TO	TALS	0	0	0.0	0	0	0	1	0	0.0	0	0			

## SINGLE-GAME HIGHS: RUSHING/RECEIVING

Rush Attempts	3 vs. Dallas Cowboys, Sep 15, 2019 2 vs. New York Giants, Dec 22, 2019	Kickoff Return Yards	143 vs. New York Jets, Nov 17, 2019 124 vs. Detroit Lions, Nov 24, 2019
Rushing Yards	65 vs. New England Patriots, Oct 06, 2019 18 at Philadelphia Eagles, Jan 03, 2021	Longest Kickoff Return	91t vs. Detroit Lions, Nov 24, 2019 45 vs. Chicago Bears, Sep 23, 2019
Longest Runs	65t vs. New England Patriots, Oct 06, 2019	Kickoff Return TDs	1 vs. Detroit Lions, Nov 24, 2019
	18 at Philadelphia Eagles, Jan 03, 2021	Fair Catches	5 at San Francisco 49ers, Dec 13, 2020
Rushing TDs	1 vs. New England Patriots, Oct 06, 2019		4 at Pittsburgh Steelers, Dec 07, 2020
Receptions	6 vs. New York Giants, Dec 22, 2019	Punt Return Yards	36 at San Francisco 49ers, Dec 13, 2020
	5 at Detroit Lions, Nov 15, 2020		23 at Cleveland Browns, Sep 27, 2020
	2 more at 5.	Longest Punt Return	22 at San Francisco 49ers, Dec 13, 2020
Receiving Yards	81 at Dallas Cowboys, Dec 29, 2019		20 at Philadelphia Eagles, Jan 03, 2021
	64 vs. New York Giants, Dec 22, 2019	Punt Returns	5 vs. Philadelphia Eagles, Sep 13, 2020
Receiving Average	17.7 at Arizona Cardinals, Sep 20, 2020		3 at Cleveland Browns, Sep 27, 2020
	16.7 vs. Philadelphia Eagles, Sep 13, 2020		1 more at 3.
Longest Receptions	65 at Dallas Cowboys, Dec 29, 2019	Punt Return Average	7.7 at Cleveland Browns, Sep 27, 2020
	32 vs. New York Giants, Dec 22, 2019		4.0 at Carolina Panthers, Dec 01, 2019
Receiving TDs	2 vs. New York Giants, Dec 22, 2019	Kickoff Return Average	34.0 vs. Chicago Bears, Sep 23, 2019
	1 vs. Cincinnati Bengals, Nov 22, 2020		29.7 vs. Philadelphia Eagles, Dec 15, 2019
	2 more at 1.	Most TDs	2 vs. New York Giants, Dec 22, 2019
All-Purpose Yards	149 vs. New York Jets, Nov 17, 2019		1 vs. Cincinnati Bengals, Nov 22, 2020
	142 vs. Philadelphia Eagles, Dec 15, 2019		4 more at 1.
Kickoff Returns	6 vs. New York Jets, Nov 17, 2019 3 at Arizona Cardinals, Sep 20, 2020 5 more at 3.	Miscellaneous Tackles	1 vs. Carolina Panthers, Dec 27, 2020

## SINGLE-GAME HIGHS - POSTSEASON: RUSHING/RECEIVING

Rush Attempts 1 vs. Tampa Bay Buccaneers, Jan 09, 2021 Longest Receptions 12 vs. Tampa Bay Buccaneers, Jan 09, 2021 Rushing Yards 4 vs. Tampa Bay Buccaneers, Jan 09, 2021 Longest Runs 4 vs. Tampa Bay Buccaneers, Jan 09, 2021 Receptions 3 vs. Tampa Bay Buccaneers, Jan 09, 2021 Receiving TDs Receiving Yards 33 vs. Tampa Bay Buccaneers, Jan 09, 2021 All-Purpose Yards Receiving Average 11.0 vs. Tampa Bay Buccaneers, Jan 09, 2021 Fair Catches

11t vs. Tampa Bay Buccaneers, Jan 09, 2021 10 vs. Tampa Bay Buccaneers, Jan 09, 2021 1 vs. Tampa Bay Buccaneers, Jan 09, 2021 37 vs. Tampa Bay Buccaneers, Jan 09, 2021 1 vs. Tampa Bay Buccaneers, Jan 09, 2021 1 vs. Tampa Bay Buccaneers, Jan 09, 2021

## 2022 GAME-BY-GAME REGULAR-SEASON STATISTICS (STEELERS)

Most TDs

				REC	EIVING				RUS	HING					
DATE	OPPONENT	P/S	NO.	YDS.	AVG.	LG	TD	NO.	YDS.	AVG.	LG	TD	W/L	SCORE	
09/11	at Bengals			ON INACTIVE LIST											
09/18	Patriots			ON INACTIVE LIST										14-17	
09/22	at Browns			INACTIVE									L	17-29	
2022 TC	TALS	0-0	0	0	0.0	0	0	0	0	0.0	0	0	1-2		

<sup>+ -</sup> Overtime

## 2021 GAME-BY-GAME REGULAR-SEASON STATISTICS (STEELERS)

					RU:	SHING								
DATE	OPPONENT	P/S	NO.	YDS.	AVG.	LG	TD	NO.	YDS.	AVG.	LG	TD	W/L/T	SCORE
09/12	at Bills					PI	RACTICE S	QUAD					W	23-16
09/19	Raiders					PI	RACTICE S	QUAD					L	17-26
09/26	Bengals					PI	RACTICE S	QUAD					L	10-24
10/03	at Packers					PI	RACTICE S	QUAD					L	17-27
10/10	Broncos					PI	RACTICE S	QUAD					W	27-19
10/17	Seahawks					PI	RACTICE S	QUAD					W	23-20+
10/31	at Browns			PRACTICE SQUAD										15-10
11/08	Bears			PRACTICE SQUAD										29-27
11/14	Lions					PI	RACTICE S	QUAD					T	16-16
11/21	at Chargers					PI	RACTICE S	QUAD					L	37-41
11/28	at Bengals					PI	RACTICE S	QUAD					L	10-41
12/05	Ravens					PI	RACTICE S	QUAD					W	20-19
12/09	at Vikings					PI	RACTICE S	QUAD					L	28-36
12/19	Titans			PRACTICE SQUAD								W	19-13	
12/26	at Chiefs					PRACT	ICE SQUAD	COVID-19					L	10-36
01/03	Browns					PRACT	ICE SQUAD	COVID-19					w	26-14
01/09	at Ravens					PI	RACTICE S	QUAD					w	16-13+
2021 TO	TALS	0-0	0	0	0.0	0	0	0	0	0.0	0	0	9-7-1	

<sup>+ -</sup> Overtime

## 2020 GAME-BY-GAME REGULAR-SEASON STATISTICS (FOOTBALL TEAM)

			RECEIVING						RU:	SHING				
DATE	OPPONENT	P/S	NO.	YDS.	AVG.	LG	TD	NO.	YDS.	AVG.	LG	TD	W/L	SCORE
09/13	Eagles					1	NOT ON ROS	STER					W	27-17
09/20	at Cardinals	S	3	53	17.7	30	0	0	0	0.0	0	0	L	15-30
09/27	at Browns	P	0	0	0.0	0	0	0	0	0.0	0	0	L	20-34
10/04	Ravens					0	N INACTIVE	LIST					L	17-31
10/11	Rams						DID NOT PL	.AY					L	10-30
10/18	at Giants						DID NOT PL	_AY					L	19-20
10/25	Cowboys						DID NOT PL	.AY					W	25-3
11/08	Giants	Р	1	4	4.0	4	0	0	0	0.0	0	0	L	20-23
11/15	at Lions	Р	5	46	9.2	23	0	0	0	0.0	0	0	L	27-30
11/22	Bengals	P	3	13	4.3	7	1	0	0	0.0	0	0	W	20-9
11/26	at Cowboys	P	1	8	8.0	8	0	0	0	0.0	0	0	W	41-16
12/07	at Steelers	P	4	17	4.3	9	0	0	0	0.0	0	0	W	23-17
12/13	at 49ers	Р	1	5	5.0	5	0	0	0	0.0	0	0	W	23-15
12/20	Seahawks	P	1	11	11.0	11	0	0	0	0.0	0	0	L	15-20
12/27	Panthers	Р	4	52	13.0	23	0	0	0	0.0	0	0	L	13-20
01/03	at Eagles	at Eagles P 1 6 6.0 6				0	1	18	18.0	18	0	W	20-14	
2020 TO	TALS	11-1	24	215	9.0	30	1	1	18	18.0	18	0	7-9	

## 2019 GAME-BY-GAME REGULAR-SEASON STATISTICS (REDSKINS)

				REC	EIVING			RUSHING						
DATE	OPPONENT	P/S	NO.	YDS.	AVG.	LG	TD	NO.	YDS.	AVG.	LG	TD	W/L	SCORE
09/08	at Eagles	Р	0	0	0.0	0	0	0	0	0.0	0	0	L	27-32
09/15	Cowboys	P	1	3	3.0	3	0	3	16	5.3	8	0	L	21-31
09/23	Bears	P	2	24	12.0	13	0	0	0	0.0	0	0	L	15-31
09/29	at Giants	Р	0	0	0.0	0	0	0	0	0.0	0	0	L	3-24
10/06	Patriots	P	2	1	0.5	5	0	1	65	65.0	65t	1	L	7-33
10/13	at Dolphins	P	0	0	0.0	0	0	1	1	1.0	1	0	W	17-16
10/20	49ers	Р	3	5	1.7	6	0	1	0	0.0	0	0	L	0-9
10/24	at Vikings	P	0	0	0.0	0	0	0	0	0.0	0	0	L	9-19
11/03	at Bills	Р	1	12	12.0	12	0	0	0	0.0	0	0	L	9-24
11/17	Jets	Р	2	6	3.0	9	0	0	0	0.0	0	0	L	17-34
11/24	Lions	P	0	0	0.0	0	0	0	0	0.0	0	0	W	19-16
12/01	at Panthers	Р	3	29	9.7	14	0	0	0	0.0	0	0	W	29-21
12/08	at Packers	Р	4	40	10.0	13	0	0	0	0.0	0	0	L	15-20
12/15	Eagles	S	5	45	9.0	19	1	0	0	0.0	0	0	L	27-37
12/22	Giants	Р	6	64	10.7	32	2	2	9	4.5	14	0	L	35-41+
12/29	at Cowboys					1	NOT ON RO	STER					L	16-47
2019 TO + - Overtin		15-1	29	229	7.9	32	3	8	91	11.4	65T	1	3-13	

## 2021 GAME-BY-GAME REGULAR-SEASON STATISTICS (STEELERS)

		KICKOFF RETURNS PUNT RETURNS													
DATE	OPPONENT	P/S	RET	YDS	AVG	LG	TD	NO	FC	YDS	AVG	LG	TD	W/L	SCORE
09/12	at Bills	F/3	KLI	103	AVO	LU		CE SOUAD	FU	100	AVO	LU	וטו	W	23-16
09/19	Raiders							CE SOUAD						ï	17-26
09/26	Bengals							CE SOUAD						ī	10-24
10/03	at Packers							CE SOUAD						ī	17-27
10/10	Broncos							CE SOUAD						w	27-19
10/17	Seahawks							CE SOUAD						W	23-20+
10/31	at Browns			PRACTICE SQUAD										W	15-10
11/08	Bears			PRACTICE SQUAD											29-27
11/14	Lions						PRACTI	CE SQUAD						T	16-16
11/21	at Chargers						PRACTI	CE SQUAD						L	37-41
11/28	at Bengals						PRACTI	CE SQUAD						L	10-41
12/05	Ravens						PRACTI	CE SQUAD						W	20-19
12/09	at Vikings						PRACTI	CE SQUAD						L	28-36
12/19	Titans						PRACTI	CE SQUAD						W	19-13
12/26	at Chiefs			PRACTICE SQUAD/COVID-19									L	10-36	
01/03	Browns					PI	RACTICE SO	UAD/COVII	D-19					W	26-14
01/09	at Ravens						PRACTI	CE SQUAD						W	16-13+
2021 TC	021 TOTALS 0		0	0	0.0	0	0	0	0	0	0.0	0	0	9-7	
+ - Overtin	ne														

## 2020 GAME-BY-GAME REGULAR-SEASON STATISTICS (FOOTBALL TEAM)

				KICKOFI	F RETURNS					<b>PUNT RET</b>	URNS				
DATE	OPPONENT	P/S	RET	YDS	AVG	LG	TD	NO	FC	YDS	AVG	LG	TD	W/L	SCORE
09/13	Eagles						NOT OI	N ROSTER						W	27-17
09/20	at Cardinals	S	3	42	14.0	20	0	2	1	16	8.0	12	0	L	15-30
09/27	at Browns	P	0	0	0.0	0	0	3	1	23	7.7	19	0	L	20-34
10/04	Ravens						ON INA	CTIVE LIST						L	17-31
10/11	Rams						DID N	OT PLAY						L	10-30
10/18	at Giants						DID N	OT PLAY						L	19-20
10/25	Cowboys						DID N	OT PLAY						W	25-3
11/08	Giants	P	0	0	0.0	0	0	1	1	12	12.0	12	0	L	20-23
11/15	at Lions	P	0	0	0.0	0	0	1	3	0	0.0	0	0	L	27-30
11/22	Bengals	P	0	0	0.0	0	0	2	1	13	6.5	10	0	W	20-9
11/26	at Cowboys	P	0	0	0.0	0	0	2	0	15	7.5	10	0	W	41-16
12/07	at Steelers	P	0	0	0.0	0	0	1	4	9	9.0	9	0	W	23-17
12/13	at 49ers	P	0	0	0.0	0	0	2	5	36	18.0	22	0	W	23-15
12/20	Seahawks	P	0	0	0.0	0	0	2	0	-1	-0.5	0	0	L	15-20
12/27	Panthers	P	0	0	0.0	0	0	1	2	0	0.0	0	0	L	13-20
01/03	at Eagles	P	0	0	0.0	0	0	2	1	20	10.0	20	0	W	20-14
2020 TO	TALS	11-1	3	42	14.0	20	0	19	19	143	7.5	22	0	7-9	

## 2019 GAME-BY-GAME REGULAR-SEASON STATISTICS (REDSKINS)

				KICKOF	F RETURNS			PUNT RETURNS							
DATE	OPPONENT	P/S	RET	YDS	AVG	LG	TD	NO	FC	YDS	AVG	LG	TD	W/L	SCORE
09/08	at Eagles	Р	3	46	15.3	19	0	0	0	0	0.0	0	0	L	27-32
09/15	Cowboys	P	1	20	20.0	20	0	0	0	0	0.0	0	0	L	21-31
09/23	Bears	P	3	102	34.0	45	0	0	0	0	0.0	0	0	L	15-31
09/29	at Giants	P	2	37	18.5	19	0	0	0	0	0.0	0	0	L	3-24
10/06	Patriots	P	0	0	0.0	0	0	0	0	0	0.0	0	0	L	7-33
10/13	at Dolphins	P	1	21	21.0	21	0	0	0	0	0.0	0	0	W	17-16
10/20	49ers	P	3	63	21.0	24	0	0	0	0	0.0	0	0	L	0-9
10/24	at Vikings	P	2	54	27.0	31	0	0	0	0	0.0	0	0	L	9-19
11/03	at Bills	P	3	56	18.7	22	0	0	0	0	0.0	0	0	L	9-24
11/17	Jets	P	6	143	23.8	30	0	0	0	0	0.0	0	0	L	17-34
11/24	Lions	P	2	124	62.0	91t	1	0	0	0	0.0	0	0	W	19-16
12/01	at Panthers	P	0	0	0.0	0	0	3	0	12	4.0	6	0	W	29-21
12/08	at Packers	P	1	19	19.0	19	0	1	1	6	6.0	6	0	L	15-20
12/15	Eagles	S	3	89	29.7	41	0	2	1	8	4.0	11	0	L	27-37
12/22	Giants	P	1	25	25.0	25	0	0	1	0	0.0	0	0	L	35-41+
12/29	2/29 at Cowboys						NOT ON	ROSTER						L	16-47
2019 TC	TALS	15-1	31	799	25.8	91T	1	6	3	26	4.3	11	0	3-13	

<sup>+ -</sup> Overtime



## 9/1 BENNY SNELL JR.

HEIGHT: 5-10 WEIGHT: 224 COLLEGE: Kentucky BORN: February 26, 1998 BIRTHPLACE Columbus, 0H HOW ACQUIRED: 04'19 NFL EXPERIENCE: 4th year

# \*

## COMMUNITY

- ♦ Participates in Salvation Army Project Bundle Up
- ♦ Served as a co-chair for the Salvation Army 2022 Topgolf Classic to benefit Salvation Army Project Bundle Up

BENNY SNELL JR.'S NFL REGULAR SEASON RUSHING/RECEIVING STATISTICS													
					RU	SHING				REC	EIVING		
DATE	TEAM	GP	GS	NO.	YDS.	AVG.	LG	TD	NO.	YDS.	AVG.	LG	TD
2019	Steelers	13	2	108	426	3.9	23	2	3	23	7.7	14	0
2020	Steelers	16	3	111	368	3.3	30	4	10	61	6.1	14	0
2021	Steelers	17	0	36	98	2.7	9	0	2	13	6.5	7	0
2022	Steelers	3	0	0	0	0.0	0	0	0	0	0.0	0	0
NFL TO	TALS	49	5	255	892	3.5	30	6	15	97	6.5	14	0

			BENNY	SNELL JR.	'S NFL POS	TSEASON RI	JSHING/F	RECEIVING	STATISTICS	;			
					RU:	SHING				REC	EIVING		
DATE	TEAM	GP	GS	NO.	YDS.	AVG.	LG	TD	NO.	YDS.	AVG.	LG	TD
2020	Steelers	1	0	2	13	6.5	11	0	1	4	4.0	4	0
2021	Steelers	1	0	2	15	7.5	8	0	2	16	8.0	11	0
NFL TO	TALS	2	0	4	28	7.0	11	0	3	20	6.7	11	0

			BENNY S	NELL JR.'S N	IFL REGUL	AR SEASOI	N RETURN S	TATISTICS				
			KICKOFF	RETURNS					PUNT RETUR	RNS		
DATE	TEAM	RET.	YDS.	AVG.	LG	TD	NO.	FC	YDS.	AVG.	LG	TD
2019	Steelers	1	8	8.0	8	0	0	0	0	0.0	0	0
2020	Steelers	0	0	0.0	0	0	0	0	0	0.0	0	0
2021	Steelers	0	0	0.0	0	0	0	0	0	0.0	0	0
2022	Steelers	0	0	0.0	0	0	0	0	0	0.0	0	0
NFL TO	TALS	1	8	8.0	8	0	0	0	0	0.0	0	0

			BENNY	SNELL JR.'	S NFL POST	SEASON I	RETURN STAT	TISTICS				
			KICKOFF	RETURNS					PUNT RETU	RNS		
DATE	TEAM	RET.	YDS.	AVG.	LG	TD	NO.	FC	YDS.	AVG.	LG	TD
2020	Steelers	0	0	0.0	0	0	0	0	0	0.0	0	0
2021	2021 Steelers 0 0 0.0 0 0 0 0 0 0							0.0	0	0		
NFL TO	TALS	0	0	0.0	0	0	0	0	0.0	0	0	

## SINGLE-GAME HIGHS: RUSHING/RECEIVING

Rush Attempts	21 at Cincinnati Bengals, Nov 24, 2019 19 at New York Giants, Sep 14, 2020	Longest Receptions	14 at Cincinnati Bengals, Dec 21, 2020 14 at Los Angeles Chargers, Oct 13, 2019
Rushing Yards	113 at New York Giants, Sep 14, 2020 98 at Cincinnati Bengals, Nov 24, 2019	All-Purpose Yards	113 at New York Giants, Sep 14, 2020 107 at Cincinnati Bengals, Dec 21, 2020
Rushing Average	6.0 at New York Giants, Sep 14, 2020	Kickoff Returns	1 at Baltimore Ravens, Dec 29, 2019
	5.1 at Baltimore Ravens, Dec 29, 2019	Kickoff Return Yards	8 at Baltimore Ravens, Dec 29, 2019
Longest Runs	30 at New York Giants, Sep 14, 2020	Longest Kickoff Return	8 at Baltimore Ravens, Dec 29, 2019
	29 at Cincinnati Bengals, Dec 21, 2020	Special Teams Tackles	2 at Cincinnati Bengals, Sep 11, 2022
Rushing TDs	1 at Cincinnati Bengals, Dec 21, 2020		2 vs. Cleveland Browns, Jan 03, 2022
	1 at Jacksonville Jaguars, Nov 22, 2020		1 more at 2.
	4 more at 1.	Most TDs	1 at Cincinnati Bengals, Dec 21, 2020
Receptions	3 at Cincinnati Bengals, Dec 21, 2020		1 at Jacksonville Jaguars, Nov 22, 2020
	3 vs. Baltimore Ravens, Dec 02, 2020		4 more at 1.
Receiving Yards	33 vs. Baltimore Ravens, Dec 02, 2020	Miscellaneous Tackles	1 at Cleveland Browns, Jan 03, 2021
	23 at Cincinnati Bengals, Dec 21, 2020		
Receiving Average	11.0 vs. Baltimore Ravens, Dec 02, 2020		

7.7 at Cincinnati Bengals, Dec 21, 2020

1 vs. Cleveland Browns, Jan 10, 2021

## SINGLE-GAME HIGHS - POSTSEASON: RUSHING/RECEIVING

Rush Attempts 2 at Kansas City Chiefs, Jan 16, 2022 Receiving Yards 16 at Kansas City Chiefs, Jan 16, 2022 2 vs. Cleveland Browns, Jan 10, 2021 4 vs. Cleveland Browns, Jan 10, 2021 Rushing Yards 15 at Kansas City Chiefs, Jan 16, 2022 Longest Receptions 11 at Kansas City Chiefs, Jan 16, 2022 13 vs. Cleveland Browns, Jan 10, 2021 5 at Kansas City Chiefs, Jan 16, 2022

Longest Runs 11 vs. Cleveland Browns, Jan 10, 2021 4 vs. Cleveland Browns, Jan 10, 2021 8 at Kansas City Chiefs, Jan 16, 2022 All-Purpose Yards 31 at Kansas City Chiefs, Jan 16, 2022 7 at Kansas City Chiefs, Jan 16, 2022 17 vs. Cleveland Browns, Jan 10, 2021

2 vs. Cleveland Browns, Jan 10, 2021 Longest Own Fumble Return 9 at Kansas City Chiefs, Jan 16, 2022 Receptions 2 at Kansas City Chiefs, Jan 16, 2022

## 100-YARD RUSHING GAMES (1): REGULAR SEASON

DATE	TEAM	ATT.	YDS.	AVG.	LG	TD
09/14/20	at Giants	19	113	5.9	30	0

## 2022 GAME-BY-GAME REGULAR-SEASON STATISTICS (STEELERS)

				RUS	SHING			RECEIVING						
DATE	OPPONENT	P/S	NO.	YDS.	AVG.	LG	TD	NO.	YDS.	AVG.	LG	TD	W/L	SCORE
09/11	at Bengals	Р	0	0	0.0	0	0	0	0	0.0	0	0	W	23-20+
09/18	Patriots	P	0	0	0.0	0	0	0	0	0.0	0	0	L	14-17
09/22	at Browns	P	0	0	0.0	0	0	0	0	0.0	0	0	L	17-29
2022 TO	2022 TOTALS 3-0		0	0	0.0	0	0	0	0	0.0	0	0	1-2	

<sup>+ -</sup> Overtime

## 2021 GAME-BY-GAME REGULAR-SEASON STATISTICS (STEELERS)

			RUSHING						REC	EIVING				
DATE	OPPONENT	P/S	NO.	YDS.	AVG.	LG	TD	NO.	YDS.	AVG.	LG	TD	W/L/T	SCORE
09/12	at Bills	Р	0	0	0.0	0	0	0	0	0.0	0	0	W	23-16
09/19	Raiders	P	2	1	0.5	1	0	0	0	0.0	0	0	L	17-26
09/26	Bengals	P	0	0	0.0	0	0	0	0	0.0	0	0	L	10-24
10/03	at Packers	P	1	0	0.0	0	0	0	0	0.0	0	0	L	17-27
10/10	Broncos	P	5	20	4.0	9	0	0	0	0.0	0	0	W	27-19
10/17	Seahawks	P	0	0	0.0	0	0	0	0	0.0	0	0	W	23-20+
10/31	at Browns	P	0	0	0.0	0	0	1	7	7.0	7	0	W	15-10
11/08	Bears	Р	2	6	3.0	5	0	0	0	0.0	0	0	W	29-27
11/14	Lions	P	1	4	4.0	4	0	0	0	0.0	0	0	T	16-16
11/21	at Chargers	P	2	7	3.5	4	0	0	0	0.0	0	0	L	37-41
11/28	at Bengals	Р	2	5	2.5	4	0	0	0	0.0	0	0	L	10-41
12/05	Ravens	P	2	13	6.5	8	0	0	0	0.0	0	0	W	20-19
12/09	at Vikings	P	1	-2	-2.0	-2	0	0	0	0.0	0	0	L	28-36
12/19	Titans	Р	0	0	0.0	0	0	0	0	0.0	0	0	W	19-13
12/26	at Chiefs	P	5	20	4.0	8	0	1	6	6.0	6	0	L	10-36
01/03	Browns	Р	1	2	2.0	2	0	0	0	0.0	0	0	W	26-14
01/09	at Ravens	Р	12	22	1.8	9	0	0	0	0.0	0	0	W	16-13+
2021 TO	TALS	17-0	36	98	2.7	9	0	2	13	6.5	7	0	9-7-1	

<sup>+ -</sup> Overtime

				RU	SHING				REC	EIVING				
DATE	OPPONENT	P/S	NO.	YDS.	AVG.	LG	TD	NO.	YDS.	AVG.	LG	TD	W/L	SCORE
09/14	at Giants	Р	19	113	5.9	30	0	0	0	0.0	0	0	W	26-16
09/20	Broncos	P	3	5	1.7	3	0	1	-4	-4.0	-4	0	W	26-21
09/27	Texans	P	7	11	1.6	4	0	0	0	0.0	0	0	W	28-21
10/11	Eagles	P	7	19	2.7	8	0	0	0	0.0	0	0	W	38-29
10/18	Browns	P	6	17	2.8	5	1	1	4	4.0	4	0	W	38-7
10/25	at Titans	P	2	2	1.0	1t	1	0	0	0.0	0	0	W	27-24
11/01	at Ravens	P	0	0	0.0	0	0	0	0	0.0	0	0	W	28-24
11/08	at Cowboys	P	3	1	0.3	3	0	0	0	0.0	0	0	W	24-19
11/15	Bengals	P	3	12	4.0	8	0	0	0	0.0	0	0	W	36-10
11/22	at Jaguars	P	7	15	2.1	5	1	0	0	0.0	0	0	W	27-3
12/02	Ravens	S	16	60	3.8	13	0	3	33	11.0	13	0	W	19-14
12/07	Football Team	S	8	5	0.6	4	0	2	5	2.5	4	0	L	17-23
12/13	at Bills	P	3	14	4.7	7	0	0	0	0.0	0	0	L	15-26
12/21	at Bengals	S	18	84	4.7	29	1	3	23	7.7	14	0	L	17-27
12/27	Colts	P	6	0	0.0	2	0	0	0	0.0	0	0	W	28-24
01/03	at Browns	Р	3	10	3.3	6	0	0	0	0.0	0	0	L	22-24
2020 TO	TALS	16-3	111	368	3.3	30	4	10	61	6.1	14	0	12-4	

				RU:	SHING				REC	EIVING				
DATE	OPPONENT	P/S	NO.	YDS.	AVG.	LG	TD	NO.	YDS.	AVG.	LG	TD	W/L	SCORE
09/08	at Patriots	Р	0	0	0.0	0	0	0	0	0.0	0	0	L	3-33
09/15	Seahawks	P	1	23	23.0	23	0	0	0	0.0	0	0	L	26-28
09/22	at 49ers	P	3	6	2.0	4	0	0	0	0.0	0	0	L	20-24
09/30	Bengals	Р	2	1	0.5	1	0	0	0	0.0	0	0	W	27-3
10/06	Ravens	P	0	0	0.0	0	0	0	0	0.0	0	0	L	23-26+
10/13	at Chargers	P	17	75	4.4	20	0	1	14	14.0	14	0	W	24-17
10/28	Dolphins	Р	5	13	2.6	5	0	0	0	0.0	0	0	W	27-14
11/03	Colts						INACTIV	Έ					W	26-24
11/10	Rams						INACTIV	Έ					W	17-12
11/14	at Browns						INACTIV	Έ					L	7-21
11/24	at Bengals	S	21	98	4.7	21	0	1	5	5.0	5	0	W	16-10
12/01	Browns	Р	16	63	3.9	14	1	1	4	4.0	4	0	W	20-13
12/08	at Cardinals	Р	16	41	2.6	9	0	0	0	0.0	0	0	W	23-17
12/15	Bills	Р	2	1	0.5	2	0	0	0	0.0	0	0	L	10-17
12/22	at Jets	Р	7	14	2.0	6	0	0	0	0.0	0	0	L	10-16
12/29	at Ravens	S	18	91	5.1	19	1	0	0	0.0	0	0	L	10-28
2019 TO	TALS	13-2	108	426	3.9	23	2	3	23	7.7	14	0	8-8	



# BERT SPILLANE

HEIGHT: 6-1 WEIGHT: 229

COLLEGE: Western Michigan BORN: December 14, 1995

BIRTHPLACE Oak Park, IL HOW ACQUIRED: FA'19 NFL EXPERIENCE: 4th year

			R	OBEF	RT S	PILL	ANE'	S NFL	REG	ULAR	SEAS	ON D	EFEN	SIVE	STAT	ISTIC	:S										
TACKLES INTERCEPTIONS O. FUMB ST MISC															C												
DATE         TEAM         GP         GS         TK         S         A         TFL         YDS         QBH         NO         YDS         LG         TD         PD         FF         R         TD         VDS         TK         S         A         FF         R         S           2018         Titans         2         0															S	Α											
															0												
2018 Titans 2 0 0 0 0 0 0 0 0.0 0.0 0 0 0 0 0 0 0 0															0	0											
2019 Titans 0 0 0 0 0 0 0 0 0 0 0 0 0 0 0 0 0 0 0																											
2019 Titans 0 0 0 0 0 0 0 0 0 0 0 0 0 0 0 0 0 0 0															0	0											
2019	TOTAL	8	0	1	1	0	0	0	0.0	0.0	0	0	0	0	0	0	0	0	0	0	10	7	3	0	0	0	0
2019 TOTAL 8 0 1 1 0 0 0 0.0 0.0 0 0 0 0 0 0 0 0 0 0															0	0											
2020 Steelers 12 7 43 37 6 4 21 2.0 15.0 3 1 33 33t 1 4 0 1 0 0 2 2 0 0 0															0	0	0										
2022	Steelers	3	0	13	8	5	0	0	1.0	0.0	1	0	0	0	0	0	0	0	0	0	1	1	0	0	0	0	0
NFL TO	TALS	39	11	102	69	33	6	25	3.0	15.0	4	1	33	33T	1	4	0	1	0	0	24	16	8	0	0	0	0

				RO	BER	T S	PILLA	NE'S I	NFL I	POSTS	EASOI	N DE	FENSI	VE S	TATIS	STICS	5										
																SC											
DATE	TEAM	GP	GS	TK	S	Α	TFL	YDS	SK	YDS	QBH	NO	YDS	LG	TD	PD	FF	FR	TD	YDS	TK	S	Α	FF	FR	S	Α
2020	Steelers	1	1	9	6	3	0	0	0.0	0.0	0	0	0	0	0	0	0	0	0	0	0	0	0	0	0	0	0
2021	Steelers	1	1	5	5	0	0	0	0.0	0.0	0	0	0	0	0	0	0	0	0	0	0	0	0	0	0	0	0
NFL TO	TALS	2	2	14	11	3	0	0	0.0	0.0	0	0	0	0	0	0	0	0	0	0	0	0	0	0	0	0	0

#### SINGLE-GAME HIGHS: DEFENSIVE

**Total Tackles** 13 at Kansas City Chiefs, Dec 26, 2021 11 at Baltimore Ravens, Nov 01, 2020 Solo Tackles 10 at Baltimore Ravens, Nov 01, 2020

7 vs. Las Vegas Raiders, Sep 19, 2021 1.0 at Cincinnati Bengals, Sep 11, 2022 Sacks 1.0 vs. Washington Football Team, Dec 07, 2020

...1 more at 1.0.

Passes Defensed 2 vs. Washington Football Team, Dec 07, 2020 2 at Baltimore Ravens, Nov 01, 2020 Fumble Recoveries 1 at Baltimore Ravens, Nov 01, 2020

Tackles For Loss

Interceptions

Special Teams Tackles

...4 more at 1. 1 at Baltimore Ravens, Nov 01, 2020 Interception Return Yards 33 at Baltimore Ravens, Nov 01, 2020 4 at Cincinnati Bengals, Nov 24, 2019 2 at Los Angeles Chargers, Nov 21, 2021

1 vs. Cleveland Browns, Jan 03, 2022

1 vs. Las Vegas Raiders, Sep 19, 2021

...4 more at 2.

#### SINGLE-GAME HIGHS - POSTSEASON: DEFENSIVE

9 vs. Cleveland Browns, Jan 10, 2021 Total Tackles

5 at Kansas City Chiefs, Jan 16, 2022

Solo Tackles

6 vs. Cleveland Browns, Jan 10, 2021 5 at Kansas City Chiefs, Jan 16, 2022

#### 2022 GAME-BY-GAME REGULAR-SEASON STATISTICS (STEELERS)

						T	ACKL	ES			- 1	NTERC	EPT	IONS			0. F	UMB				ST			MIS	C .		
DATE	OPPONENT	P/S	TK	S	Α	SK	YDS	TFL	YDS	QBH	NO	YDS	LG	TD	PD	FF	FR	TD	YDS	TK	S	Α	FF	FR	S	Α	W/L	SCORE
09/11	at Bengals	P	5	3	2	1.0	0.0	0	0	1	0	0	0	0	0	0	0	0	0	0	0	0	0	0	0	0	W	23-20+
09/18	Patriots	P	6	3	3	0.0	0.0	0	0	0	0	0	0	0	0	0	0	0	0	1	1	0	0	0	0	0	L	14-17
09/22	at Browns	P	2	2	0	0.0	0.0	0	0	0	0	0	0	0	0	0	0	0	0	0	0	0	0	0	0	0	L	17-29
2022 TO	TALS	3-0	13	8	5	1.0	0.0	0	0	1	0	0	0	0	0	0	0	0	0	1	1	0	0	0	0	n	1-2	

+ - Overtime

						TA	CKLES	3			IN'	TERCI	EPTI	ONS		-	0. Fl	JMB				ST			MIS	C		
DATE	OPPONENT	P/S	TK	S	Α	SK	YDS	TFL	YDS	QBH	NO	YDS	LG	TD	PD	FF	FR	TD	YDS	TK	S	Α	FF	FR	S	Α	W/L	SCORE
09/12	at Bills										(	NI NC	ACTI	VE L	ST												W	23-16
09/19	Raiders	S	10	7	3	0.0	0.0	1	2	0	0	0	0	0	0	0	0	0	0	2	0	2	0	0	0	0	L	17-26
09/26	Bengals	P	0	0	0	0.0	0.0	0	0	0	0	0	0	0	0	0	0	0	0	0	0	0	0	0	0	0	L	10-24
10/03	at Packers	Р	0	0	0	0.0	0.0	0	0	0	0	0	0	0	0	0	0	0	0	1	1	0	0	0	0	0	L	17-27
10/10	Broncos	Р	2	1	1	0.0	0.0	0	0	0	0	0	0	0	0	0	0	0	0	0	0	0	0	0	0	0	W	27-19
10/17	Seahawks	Р	2	0	2	0.0	0.0	0	0	0	0	0	0	0	0	0	0	0	0	1	1	0	0	0	0	0	W	23-20+
10/31	at Browns	Р	1	0	1	0.0	0.0	0	0	0	0	0	0	0	0	0	0	0	0	1	1	0	0	0	0	0	W	15-10
11/08	Bears	Р	0	0	0	0.0	0.0	0	0	0	0	0	0	0	0	0	0	0	0	0	0	0	0	0	0	0	W	29-27
11/14	Lions	P	0	0	0	0.0	0.0	0	0	0	0	0	0	0	0	0	0	0	ol	2	1	1	0	0	0	0	T	16-16
11/21	at Chargers	Р	1	1	0	0.0	0.0	0	0	0	0	0	0	0	0	0	0	0	0	2	1	1	0	0	0	0	L	37-41
11/28	at Bengals	Р	1	1	0	0.0	0.0	0	0	0	0	0	0	0	0	0	0	0	0	0	0	0	0	0	0	0	L	10-41
12/05	Ravens										R	ESER'	VE/C	OVID	19												W	20-19
12/09	at Vikings											IN	ACT	IVE													L	28-36
12/19	Titans	Р	3	1	2	0.0	0.0	0	0	0	0	0	0	0	0	0	0	0	0	1	0	1	0	0	0	0	W	19-13
12/26	at Chiefs	S	13	5	8	0.0	0.0	0	0	0	0	0	0	0	0	0	0	0	0	0	0	0	0	0	0	0	L	10-36
01/03	Browns	S	8	4	4	0.0	0.0	1	2	0	0	0	0	0	0	0	0	0	0	0	0	0	0	0	0	0	W	26-14
01/09	at Ravens	S	4	3	1	0.0	0.0	0	0	0	0	0	0	0	0	0	0	0	0	1	1	0	0	0	0	0	W	16-13+
2021 TO	TALS	14-4	45	23	22	0.0	0.0	2	4	0	0	0	0	0	0	0	0	0	0	11	6	5	0	0	0	0	9-7-1	

#### + - Overtime

#### 2020 GAME-BY-GAME REGULAR-SEASON STATISTICS (STEELERS)

						_									_		•					_		_				
						- 1/	ACKLE	5				NTERC	EPII	JNS			0. F	UMB				ST			MIS	С		
DATE	OPPONENT	P/S	TK	S	Α	SK	YDS	TFL	YDS	QBH	NO	YDS	LG	TD	PD	FF	FR	TD	YDS	TK	S	Α	FF	FR	S	Α	W/L	SCORE
09/14	at Giants	P	0	0	0	0.0	0.0	0	0	0	0	0	0	0	0	0	0	0	0	1	1	0	0	0	0	0	W	26-16
09/20	Broncos	P	0	0	0	0.0	0.0	0	0	0	0	0	0	0	0	0	0	0	0	0	0	0	0	0	0	0	W	26-21
09/27	Texans	P	0	0	0	0.0	0.0	0	0	0	0	0	0	0	0	0	0	0	0	0	0	0	0	0	0	0	W	28-21
10/11	Eagles	P	0	0	0	0.0	0.0	0	0	0	0	0	0	0	0	0	0	0	0	0	0	0	0	0	0	0	W	38-29
10/18	Browns	P	5	4	1	0.0	0.0	1	6	0	0	0	0	0	0	0	0	0	0	1	1	0	0	0	0	0	W	38-7
10/25	at Titans	S	3	2	1	0.0	0.0	0	0	0	0	0	0	0	0	0	0	0	0	0	0	0	0	0	0	0	W	27-24
11/01	at Ravens	S	11	10	1	0.0	0.0	1	0	0	1	33	33	1	2	0	1	0	0	0	0	0	0	0	0	0	W	28-24
11/08	at Cowboys	S	6	6	0	0.0	0.0	0	0	0	0	0	0	0	0	0	0	0	0	0	0	0	0	0	0	0	W	24-19
11/15	Bengals	S	5	4	1	1.0	6.0	1	6	1	0	0	0	0	0	0	0	0	0	0	0	0	0	0	0	0	W	36-10
11/22	at Jaguars	S	4	3	1	0.0	0.0	0	0	0	0	0	0	0	0	0	0	0	0	0	0	0	0	0	0	0	W	27-3
12/02	Ravens	S	6	6	0	0.0	0.0	0	0	0	0	0	0	0	0	0	0	0	0	0	0	0	0	0	0	0	W	19-14
12/07	Football Team	S	3	2	1	1.0	9.0	1	9	2	0	0	0	0	2	0	0	0	0	0	0	0	0	0	0	0	L	17-23
12/13	at Bills											DID	NOT	PLA\	1												L	15-26
12/21	at Bengals											DID	NOT	PLA\	1												L	17-27
12/27	Colts											DID	NOT	PLA\	1												W	28-24
01/03	at Browns											DID	NOT	PLA	1												L	22-24
2020 TO	TALS	12-7	43	37	6	2.0	15.0	4	21	3	1	33	33T	1	4	0	1	0	0	2	2	0	0	0	0	0	12-4	

#### 2019 GAME-BY-GAME REGULAR-SEASON STATISTICS (TITANS/STEELERS)

							ACKLE									,		,		,								
			- II	ITERC	EPTI	ONS		1	0. FL	JMB				ST			MIS	C										
DATE	OPPONENT	P/S	TK	S	Α	SK	YDS	TFL	YDS	QBH	NO	YDS	LG	TD	PD	FF	FR	TD	YDS	TK	S	Α	FF	FR	S	Α	W/L	SCORE
09/08	at Browns											NO.	T ON	ROST	ΓER												W	43-13
09/15	Colts											NO.	T ON	ROST	ΓER												L	17-19
09/19	at Jaguars											NO.	T ON	ROST	ΓER												L	7-20
09/29	at Falcons											NO.	T ON	ROST	ΓER												W	24-10
10/06	Bills											NO.	T ON	ROST	ΓER												L	7-14
10/13	at Broncos											NO.	T ON	ROST	ΓER												L	0-16
10/20	Chargers											NO.	T ON	ROST	ΓER												W	23-20
10/27	Buccaneers												T ON														W	27-23
											Wer	t from				elers												
11/03	Colts											PRA	CTIC	E SQI	JAD												W	26-24
11/10	Rams	P	0	0	0	0.0	0.0	0	0	0	0	0	0	0	0	0	0	0	0	2	2	0	0	0	0	0	W	17-12
11/14	at Browns	P	0	0	0	0.0	0.0	0	0	0	0	0	0	0	0	0	0	0	0	1	1	0	0	0	0	0	L	7-21
11/24	at Bengals	P	0	0	0	0.0	0.0	0	0	0	0	0	0	0	0	0	0	0	0	4	1	3	0	0	0	0	W	16-10
12/01	Browns	P	0	0	0	0.0	0.0	0	0	0	0	0	0	0	0	0	0	0	0	0	0	0	0	0	0	0	W	20-13
12/08	at Cardinals	P	0	0	0	0.0	0.0	0	0	0	0	0	0	0	0	0	0	0	0	2	2	0	0	0	0	0	W	23-17
12/15	Bills	P	0	0	0	0.0	0.0	0	0	0	0	0	0	0	0	0	0	0	0	0	0	0	0	0	0	0	L	10-17
12/22	at Jets	Р	0	0	0	0.0	0.0	0	0	0	0	0	0	0	0	0	0	0	0	0	0	0	0	0	0	0	L	10-16
12/29	at Ravens	Р	1	1	0	0.0	0.0	0	0	0	0	0	0	0	0	0	0	0	0	1	1	0	0	0	0	0	L	10-28
2019 TO	TALS	8-0	1	1	0	0.0	0.0	0	0	0	0	0	0	0	0	0	0	0	0	10	7	3	0	0	0	0	9-8	

#### 2018 GAME-BY-GAME REGULAR-SEASON STATISTICS (TITANS)

						T	ACKLE	S				INTERC	EPTIC	DNS			0. Fl	JMB				ST			MIS	C		
DATE	OPPONENT	P/S	TK	S	Α	SK	YDS	TFL	YDS	QBH	NC	YDS	LG	TD F	PD	FF	FR	TD	YDS	TK	S	Α	FF	FR	S	Α	W/L	SCORE
09/16	Texans											PRA	CTICE	SQU	ΑD												W	20-17
09/23	at Jaguars											PRA	CTICE	SQU	ΑD												W	9-6
09/30	Eagles											PRA	CTICE	SQU	ΑD												W	26-23+
10/07	at Bills											PRA	CTICE	SQU	ΑD												L	12-13
10/14	Ravens	Р	0	0	0	0.0	0.0	0	0	0	(	0 (	0	0	0	0	0	0	0	0	0	0	0	0	0	0	L	0-21
10/21	at Chargers	P	0	0	0	0.0	0.0	0	0	0	(	0 (	0	0	0	0	0	0	0	0	0	0	0	0	0	0	L	19-20
11/05	at Cowboys											PRA	CTICE	SQU	ΑD												W	28-14
11/11	Patriots											PRA	CTICE	SQU	ΑD												W	34-10
11/18	at Colts											NOT	ON	ROST	ER												L	10-38
11/26	at Texans											NOT	ON	ROST	ER												L	17-34
12/02	Jets											NOT	ON	ROST	ER												W	26-22
12/06	Jaguars											NOT	ON	ROST	ER												W	30-9
12/16	at Giants											NOT	ON	ROST	ER												W	17-0
12/22	Redskins											NOT	ON	ROST	ER												W	25-16
12/30	Colts											NOT	ON	ROST	ER												L	17-33
2018 TO	TALS	2-0	0	0	0	0.0	0.0	0	0	0	(	0	0	0	0	0	0	0	0	0	0	0	0	0	0	0	9-6	



## CAMERON SUTTON

HEIGHT: 5-11 WEIGHT: 188 COLLEGE: Tennessee BORN: February 27, 1995

BIRTHPLACE Jonesboro, GA HOW ACQUIRED: 03a 17 NFL EXPERIENCE: 6th year



#### CAMERON SUTTON'S NFL REGULAR SEASON DEFENSIVE STATISTICS 0 0 0 0 0 A 0 0 0 0 0 0 2017 5 0 0 2 4 13 0 0.0 0 0 0 0 1 0 0 0 2 0 1 0 0 0 1 0 0 0 0 Steelers 5 19 16 29 52 0 0 2 1 4 0 0.0 0 1 1 1 2 0 0 26 0 4 0 0 26 0 4 0 0 0 0 3 1 0 0 0 0 0 0 0 3 0 1 0 0 0 1 0 0 0 0 0 0 0 0 0 0 2 1 0 0 0 3 000000 0.0 1.0 1.0 0.0 2018 Steelers 15 1 0 6 16 3 18 0.0 1.0 0.0 0.0 0.0 0 0 0 0 3 5 8 6 4 2010 Steelers 16 13 3 8 1 2020 Steelers 16 26 44 2021 Steelers 16 2022 10 0.0 Steelers NFL TOTALS 30

				CAI	MEI	ROI	I SUT	TON'S	NFL	POST	SEASO	)N DI	EFENS	IVE S	STAT	ISTIC	S										
	TACKLES INTERCEPTIONS O. FUMB ST															MIS	SC										
DATE	TEAM	GP	GS	TK	S	Α	TFL	YDS	SK	YDS	QBH	NO	YDS	LG	TD	PD	FF	FR	TD	YDS	TK	S	Α	FF	FR	S	Α
2017	Steelers	1	0	0	0	0	0	0	0.0	0.0	0	0	0	0	0	0	0	0	0	0	0	0	0	0	0	0	0
2020	Steelers	1	1	2	2	0	0	0	0.0	0.0	0	0	0	0	0	1	0	0	0	0	0	0	0	0	0	0	0
2021	Steelers	1	1	5	5	0	1	4	0.0	0.0	0	0	0	0	0	0	0	0	0	0	0	0	0	0	0	0	0
NFL TO	TALS	3	2	7	7	0	1	4	0.0	0.0	0	0	0	0	0	1	0	0	0	0	0	0	0	0	0	0	0

#### SINGLE-GAME HIGHS: DEFENSIVE

Total Tackles	10 at Los Angeles Chargers, Nov 21, 2021 5 at Cleveland Browns, Sep 22, 2022 3 more at 5.	Tackles For Loss	2 at Buffalo Bills, Sep 12, 2021 1 at Los Angeles Chargers, Nov 21, 2021 4 more at 1.
Solo Tackles	7 at Los Angeles Chargers, Nov 21, 2021 5 at Baltimore Ravens, Jan 09, 2022 2 more at 5.	Interceptions	1 at Cincinnati Bengals, Sep 11, 2022 1 at Baltimore Ravens, Jan 09, 2022 4 more at 1.
Sacks	1.0 vs. Cleveland Browns, Oct 18, 2020 1.0 vs. Cleveland Browns, Dec 01, 2019	Interception Return Yards	26 at Los Angeles Chargers, Oct 13, 2019 4 at Los Angeles Chargers, Nov 21, 2021
Passes Defensed	3 at Los Angeles Chargers, Oct 13, 2019 2 at Cincinnati Bengals, Sep 11, 2022 4 more at 2.	Special Teams Tackles	1 at Dallas Cowboys, Nov 08, 2020 1 vs. Cincinnati Bengals, Dec 30, 2018 2 more at 1.
Forced Fumbles	1 vs. Tennessee Titans, Dec 19, 2021 1 vs. Cincinnati Bengals, Nov 15, 2020 2 more at 1.	Special Teams Forced Fumbles	1 vs. Kansas City Chiefs, Sep 16, 2018

#### SINGLE-GAME HIGHS - POSTSEASON: DEFENSIVE

Total Tackles	5 at Kansas City Chiefs, Jan 16, 2022	Passes Defensed	1 vs. Cleveland Browns, Jan 10, 2021
	2 vs. Cleveland Browns, Jan 10, 2021	Tackles For Loss	1 at Kansas City Chiefs, Jan 16, 2022
Solo Tackles	5 at Kaneae City Chiefe Jan 16, 2022		

Fumble Recoveries 1 at Buffalo Bills, Dec 13, 2020

2 vs. Cleveland Browns, Jan 10, 2021

## 2022 GAME-BY-GAME REGULAR-SEASON STATISTICS (STEELERS)

						T/	ACKLE				ll ll	NTERC	EPTI	ONS			0. F	UMB				ST			MIS			
DATE	OPPONENT	P/S	TK	S	Α	SK	YDS	TFL	YDS	QBH	NO	YDS	LG	TD	PD	FF	FR	TD	YDS	TK	S	Α	FF	FR	S	Α	W/L	SCORE
09/11	at Bengals	S	3	2	1	0.0	0.0	0	0	0	1	0	0	0	2	0	0	0	0	0	0	0	0	0	0	0	W	23-20+
09/18	Patriots	S	3	3	0	0.0	0.0	0	0	0	0	0	0	0	1	0	0	0	0	0	0	0	0	0	0	0	L	14-17
09/22	at Browns	S	5	5	0	0.0	0.0	0	0	0	0	0	0	0	1	0	0	0	0	0	0	0	0	0	0	0	L	17-29
2022 TO	TALS	3-3	11	10	1	0.0	0.0	0	0	0	1	0	0	n	4	n	n	Ω	0	U	n	n	n	n	n	n	1-2	

+ - Overtime

						TA	CKLE	S			IN	TERC	EPTI	ONS		- 1	0. F	UMB				ST			MIS	C		
DATE	OPPONENT	P/S	TK	S	Α	SK	YDS	TFL	YDS	QBH	NO	YDS	LG	TD	PD	FF	FR	TD	YDS	TK	S	Α	FF	FR	S	Α	W/L	SCORE
09/12	at Bills	S	5	5	0	0.0	0.0	2	9	0	0	0	0	0	2	0	0	0	0	0	0	0	0	0	0	0	W	23-16
09/19	Raiders	S	3	2	1	0.0	0.0	0	0	0	0	0	0	0	0	0	0	0	0	0	0	0	0	0	0	0	L	17-26
09/26	Bengals	S	2	2	0	0.0	0.0	0	0	0	0	0	0	0	0	0	0	0	0	0	0	0	0	0	0	0	L	10-24
10/03	at Packers	S	1	- 1	0	0.0	0.0	0	0	0	0	0	0	0	1	0	0	0	0	0	0	0	0	0	0	0	L	17-27
10/10	Broncos											N IN	NACT	IVE L	IST												W	27-19
10/17	Seahawks	S	3	2	1	0.0	0.0	0	0	0	0	0	0	0	0	0	0	0	0	0	0	0	0	0	0	0	W	23-20+
10/31	at Browns	S	3	3	0	0.0	0.0	1	2	0	0	0	0	0	0	0	0	0	0	0	0	0	0	0	0	0	W	15-10
11/08	Bears	S	3	3	0	0.0	0.0	0	0	0	0	0	0	0	0	0	0	0	0	0	0	0	0	0	0	0	W	29-27
11/14	Lions	S	0	0	0	0.0	0.0	0	0	0	0	0	0	0	0	0	0	0	0	0	0	0	0	0	0	0	T	16-16
11/21	at Chargers	S	10	7	3	0.0	0.0	1	2	0	1	4	4	0	1	0	0	0	0	0	0	0	0	0	0	0	L	37-41
11/28	at Bengals	S	4	3	1	0.0	0.0	0	0	0	0	0	0	0	0	0	0	0	0	0	0	0	0	0	0	0	L	10-41
12/05	Ravens	S	4	4	0	0.0	0.0	0	0	0	0	0	0	0	0	0	0	0	0	0	0	0	0	0	0	0	W	20-19
12/09	at Vikings	S	4	4	0	0.0	0.0	0	0	0	0	0	0	0	1	0	0	0	0	0	0	0	0	0	0	0	L	28-36
12/19	Titans	S	3	2	1	0.0	0.0	0	0	0	0	0	0	0	0	1	0	0	0	0	0	0	0	0	0	0	W	19-13
12/26	at Chiefs	S	0	0	0	0.0	0.0	0	0	0	0	0	0	0	0	0	0	0	0	0	0	0	0	0	0	0	L	10-36
01/03	Browns	S	2	1	1	0.0	0.0	0	0	0	0	0	0	0	0	0	0	0	0	0	0	0	0	0	0	0	W	26-14
01/09	at Ravens	S	5	5	0	0.0	0.0	0	0	0	1	0	0	0	1	0	0	0	0	0	0	0	0	0	0	0	W	16-13+
2021 TO		16-16	52	44	8	0.0	0.0	4	13	0	2	4	4	0	6	1	0	0	0	0	0	0	0	0	0	0	9-7-1	

#### 2020 GAME-BY-GAME REGULAR-SEASON STATISTICS (STEELERS)

						T/	ACKLE	S			- IN	ITERC	EPTI	ONS			0. F	UMB				ST			MIS	C		
DATE	OPPONENT	P/S	TK	S	Α	SK	YDS	TFL	YDS	QBH	NO	YDS	LG	TD	PD	FF	FR	TD	YDS	TK	S	Α	FF	FR	S	Α	W/L	SCORE
09/14	at Giants	Р	1	0	1	0.0	0.0	0	0	0	0	0	0	0	0	0	0	0	0	0	0	0	0	0	0	0	W	26-16
09/20	Broncos	P	1	0	1	0.0	0.0	0	0	0	0	0	0	0	0	0	0	0	0	0	0	0	0	0	0	0	W	26-21
09/27	Texans	P	0	0	0	0.0	0.0	0	0	0	0	0	0	0	0	0	0	0	0	0	0	0	0	0	0	0	W	28-21
10/11	Eagles	P	0	0	0	0.0	0.0	0	0	0	0	0	0	0	0	0	0	0	0	0	0	0	0	0	0	0	W	38-29
10/18	Browns	P	2	2	0	1.0	0.0	0	0	0	1	0	0	0	1	0	0	0	0	0	0	0	0	0	0	0	W	38-7
10/25	at Titans	P	4	4	0	0.0	0.0	0	0	0	0	0	0	0	2	0	0	0	0	0	0	0	0	0	0	0	W	27-24
11/01	at Ravens	P	2	2	0	0.0	0.0	0	0	0	0	0	0	0	0	1	0	0	0	0	0	0	0	0	0	0	W	28-24
11/08	at Cowboys	S	3	3	0	0.0	0.0	0	0	0	0	0	0	0	0	1	0	0	0	1	1	0	0	0	0	0	W	24-19
11/15	Bengals	S	4	4	0	0.0	0.0	1	4	0	0	0	0	0	0	1	0	0	0	0	0	0	0	0	0	0	W	36-10
11/22	at Jaguars	P	3	2	1	0.0	0.0	0	0	0	0	0	0	0	1	0	0	0	0	0	0	0	0	0	0	0	W	27-3
12/02	Ravens	P	1	1	0	0.0	0.0	0	0	0	0	0	0	0	0	0	0	0	0	0	0	0	0	0	0	0	W	19-14
12/07	Football Team	S	3	3	0	0.0	0.0	0	0	0	0	0	0	0	1	0	0	0	0	0	0	0	0	0	0	0	L	17-23
12/13	at Bills	S	2	2	0	0.0	0.0	0	0	0	0	0	0	0	2	0	1	0	0	0	0	0	0	0	0	0	L	15-26
12/21	at Bengals	P	0	0	0	0.0	0.0	0	0	0	0	0	0	0	1	0	0	0	0	0	0	0	0	0	0	0	L	17-27
12/27	Colts	S	1	1	0	0.0	0.0	0	0	0	0	0	0	0	0	0	0	0	0	0	0	0	0	0	0	0	W	28-24
01/03	at Browns	S	2	2	0	0.0	0.0	0	0	0	0	0	0	0	0	0	0	0	0	0	0	0	0	0	0	0	L	22-24
2020 TC	TALS	16-6	29	26	3	1.0	0.0	1	4	0	1	0	0	0	8	3	1	0	0	1	1	0	0	0	0	0	12-4	

### 2019 GAME-BY-GAME REGULAR-SEASON STATISTICS (STEELERS)

																	•		•									
						T/	CKLE	S			IN	TERC	EPTI	ONS			0. F	UMB				ST			MIS	C		
DATE	OPPONENT	P/S	TK	S	Α	SK	YDS	TFL	YDS	QBH	NO	YDS	LG	TD	PD	FF	FR	TD	YDS	TK	S	Α	FF	FR	S	Α	W/L	SCORE
09/08	at Patriots	P	1	1	0	0.0	0.0	0	0	0	0	0	0	0	0	0	0	0	0	0	0	0	0	0	0	0	L	3-33
09/15	Seahawks	P	3	3	0	0.0	0.0	1	1	0	0	0	0	0	0	0	0	0	0	0	0	0	0	0	0	0	L	26-28
09/22	at 49ers	P	0	0	0	0.0	0.0	0	0	0	0	0	0	0	0	0	0	0	0	0	0	0	0	0	0	0	L	20-24
09/30	Bengals	P	2	1	1	0.0	0.0	0	0	0	0	0	0	0	1	0	0	0	0	0	0	0	0	0	0	0	W	27-3
10/06	Ravens	P	0	0	0	0.0	0.0	0	0	0	0	0	0	0	1	0	0	0	0	0	0	0	0	0	0	0	L	23-26+
10/13	at Chargers	P	1	1	0	0.0	0.0	0	0	0	1	26	26	0	3	0	0	0	0	0	0	0	0	0	0	0	W	24-17
10/28	Dolphins	P	0	0	0	0.0	0.0	0	0	0	0	0	0	0	0	0	0	0	0	0	0	0	0	0	0	0	W	27-14
11/03	Colts	P	1	1	0	0.0	0.0	0	0	0	0	0	0	0	0	0	0	0	0	0	0	0	0	0	0	0	W	26-24
11/10	Rams	P	2	1	1	0.0	0.0	0	0	0	0	0	0	0	0	0	0	0	0	0	0	0	0	0	0	0	W	17-12
11/14	at Browns	P	1	1	0	0.0	0.0	0	0	0	0	0	0	0	0	0	0	0	0	0	0	0	0	0	0	0	L	7-21
11/24	at Bengals	P	1	0	1	0.0	0.0	0	0	0	0	0	0	0	0	0	0	0	0	0	0	0	0	0	0	0	W	16-10
12/01	Browns	P	1	1	0	1.0	1.0	1	1	1	0	0	0	0	0	0	0	0	0	0	0	0	0	0	0	0	W	20-13
12/08	at Cardinals	P	1	1	0	0.0	0.0	0	0	0	0	0	0	0	0	0	0	0	0	0	0	0	0	0	0	0	W	23-17
12/15	Bills	P	1	1	0	0.0	0.0	0	0	0	0	0	0	0	0	0	0	0	0	0	0	0	0	0	0	0	L	10-17
12/22	at Jets	P	0	0	0	0.0	0.0	0	0	0	0	0	0	0	0	0	0	0	0	0	0	0	0	0	0	0	L	10-16
12/29	at Ravens	Р	1	1	0	0.0	0.0	0	0	0	0	0	0	0	0	0	0	0	0	0	0	0	0	0	0	0	L	10-28
2019 TO	TALS	16-0	16	13	3	1.0	1.0	2	2	1	1	26	26	0	5	0	0	0	0	0	0	0	0	0	0	0	8-8	

#### + - Overtime

						I A	CKLE	5			IN	IEKC	EPII	UNS			U. FI	NMR				51			MIS	U		
DATE	OPPONENT	P/S	TK	S	Α	SK	YDS	TFL	YDS	QBH	NO	YDS	LG	TD	PD	FF	FR	TD	YDS	TK	S	Α	FF	FR	S	Α	W/L	SCORE
09/09	at Browns	Р	2	2	0	0.0	0.0	0	0	0	1	0	0	0	2	0	0	0	0	0	0	0	0	0	0	0	T	21-21
09/16	Chiefs	S	2	2	0	0.0	0.0	0	0	0	0	0	0	0	0	0	0	0	0	1	1	0	1	0	0	0	L	37-42
09/24	at Buccaneers	P	0	0	0	0.0	0.0	0	0	0	0	0	0	0	0	0	0	0	0	0	0	0	0	0	0	0	W	30-27
09/30	Ravens	P	3	3	0	0.0	0.0	0	0	0	0	0	0	0	0	0	0	0	0	0	0	0	0	0	0	0	L	14-26
10/07	Falcons	P	4	4	0	0.0	0.0	0	0	0	0	0	0	0	0	0	0	0	0	1	1	0	0	0	0	0	W	41-17
10/14	at Bengals	P	5	5	0	0.0	0.0	0	0	0	0	0	0	0	1	0	0	0	0	0	0	0	0	0	0	0	W	28-21
10/28	Browns	P	0	0	0	0.0	0.0	0	0	0	0	0	0	0	0	0	0	0	0	0	0	0	0	0	0	0	W	33-18
11/04	at Ravens	P	0	0	0	0.0	0.0	0	0	0	0	0	0	0	0	0	0	0	0	0	0	0	0	0	0	0	W	23-16
11/08	Panthers	P	0	0	0	0.0	0.0	0	0	0	0	0	0	0	0	0	0	0	0	0	0	0	0	0	0	0	W	52-21
11/18	at Jaguars	P	0	0	0	0.0	0.0	0	0	0	0	0	0	0	0	0	0	0	0	0	0	0	0	0	0	0	W	20-16
11/25	at Broncos	P	0	0	0	0.0	0.0	0	0	0	0	0	0	0	0	0	0	0	0	0	0	0	0	0	0	0	L	17-24
12/02	Chargers											- 1	NAC'	TIVE													L	30-33
12/09	at Raiders	P	0	0	0	0.0	0.0	0	0	0	0	0	0	0	0	0	0	0	0	0	0	0	0	0	0	0	L	21-24
12/16	Patriots	P	2	1	1	0.0	0.0	0	0	0	0	0	0	0	0	0	0	0	0	0	0	0	0	0	0	0	W	17-10
12/23	at Saints	P	0	0	0	0.0	0.0	0	0	0	0	0	0	0	0	0	0	0	0	0	0	0	0	0	0	0	L	28-31
12/30	Bengals	Р	1	1	0	0.0	0.0	0	0	2	0	0	0	0	0	0	0	0	0	1	0	1	0	0	0	0	W	16-13
2018 TO	TALS	15-1	19	18	1	0.0	0.0	0	0	2	1	0	0	0	3	0	0	0	0	3	2	1	1	0	0	0	9-6-1	

						T	ACKL	ES			ı	NTERC	EPT	ONS			0. F	UMB				ST			MIS	C		
DATE	OPPONENT	P/S	TK	S	Α	SK	YDS	TFL	YDS	QBH	NO	YDS	LG	TD	PD	FF	FR	TD	YDS	TK	S	Α	FF	FR	S	Α	W/L	SCORE
11/26	Packers										DID	NOT	PLAY	(NOI	N-IN	JURY	)										W	31-28
12/04	at Bengals	P	(	0	0	0.0	0.0	0	0	0	0	0	0	0	1	0	0	0	0	0	0	0	0	0	0	0	W	23-20
12/10	Ravens	P	2	2	0	0.0	0.0	0	0	0	0	0	0	0	0	0	0	0	0	0	0	0	0	0	0	0	W	39-38
12/17	Patriots	S	3	2	. 1	0.0	0.0	0	0	0	0	0	0	0	0	0	0	0	0	0	0	0	0	0	0	0	L	24-27
12/25	at Texans	P	(	0	0	0.0	0.0	0	0	0	0	0	0	0	0	0	0	0	0	0	0	0	0	0	0	0	W	34-6
12/31	Browns	P	0	0	0	0.0	0.0	0	0	0	0	0	0	0	0	0	0	0	0	0	0	0	0	0	0	0	W	28-24
2017 TO	TALS	5-1	5	4	- 1	0.0	0.0	0	0	0	0	0	0	0	1	0	0	0	0	0	0	0	0	0	0	0	5-1	





HEIGHT: 6-2 WEIGHT: 220 COLLEGE: North Carolina BORN: August 20, 1994

BIRTHPLACE Mentor, OH HOW ACQUIRED: UFA 22



#### COMMUNITY

- Pledged \$10,000 to Allen Robinson's Within Reach Foundation
   Serves on the Pittsburgh Steelers Social Justice Committee

			N	IITCH TRUE	SISKY'S NF	L REGULA	R SEASON P	ASSING S	TATISTIC	S				
DATE	TEAM	GP	GS	ATT.	CMP.	PCT.	YDS	AVG.	TD	INT.	LG	SK	LST	RATE
2017	Bears	12	12	330	196	59.4	2,193	6.6	7	7	70	31	196	77.5
2018	Bears	14	14	434	289	66.6	3,223	7.4	24	12	70t	24	143	95.4
2019	Bears	15	15	516	326	63.2	3,138	6.1	17	10	53	38	234	83.0
2020	Bears	10	9	297	199	67.0	2,055	6.9	16	8	53	18	125	93.5
2021	Bills	6	0	8	6	75.0	43	5.4	0	1	15	0	0	47.4
2022	Steelers	3	3	103	62	60.2	569	5.5	2	1	36	5	21	77.7
TOTALS	S	60	53	1,688	1,078	63.9	11,221	6.6	66	39	70T	116	719	86.4

				MITCH 1	RUBISKY'S	NFL POST	SEASON P	ASSING ST	ATISTICS					
DATE	TEAM	GF	GS	ATT.	CMP.	PCT.	YDS	AVG.	TD	INT.	LG	SK	LST	RATE
2018	Bears	1	1	43	26	60.5	303	7.0	1	0	45	2	12	89.6
2020	Bears	1	1	29	19	65.5	199	6.9	1	0	28	1	8	96.8
2021	Bills	1	0	0	0	0.0	0	0.0	0	0	0	0	0	0.0
TOTALS	S	3	2	72	45	62.5	502	7.0	2	0	45	3	20	92.5

			MI	TCH TRUBISKY'S NFL REGULAR SEASON RUSHING	STATISTICS	
DATE	TEAM	NO.	YDS.	AVG.	LG	TD
2017	Bears	41	248	6.0	46	2
2018	Bears	68	421	6.2	39	3
2019	Bears	48	193	4.0	23t	2
2020	Bears	33	195	5.9	45	1
2021	Bills	13	24	1.8	22	1
2022	Steelers	6	23	3.8	7	1
TOTALS	3	209	1,104	5.3	46	10

				MITCH TRUBISKY'S NFL POSTSEASON RUSHING ST	ATISTICS	
DATE	TEAM	NO.	YDS.	AVG.	LG	TD
2018	Bears	3	9	3.0	6	0
2020	Bears	3	10	3.3	7	0
2021	Bills	3	-2	-0.7	0	0
TOTALS	S	9	17	1.9	7	0

			MITC	H TRUBI	SKY'S N	IFL REG	IULAR SE	ASON I	PASSI	NG/RU	JSHIN	G STAI	ISTICS	6					
								PASSI	NG							RU:	SHING		
DATE	TEAM	GP	GS	ATT.	CMP.	PCT.	YDS	AVG.	TD	INT.	LG	SK	LST	RATE	NO.	YDS.	AVG.	LG	TD
2017	Bears	12	12	330	196	59.4	2,193	6.6	7	7	70	31	196	77.5	41	248	6.0	46	2
2018	Bears	14	14	434	289	66.6	3,223	7.4	24	12	70t	24	143	95.4	68	421	6.2	39	3
2019	Bears	15	15	516	326	63.2	3,138	6.1	17	10	53	38	234	83.0	48	193	4.0	23t	2
2020	Bears	10	9	297	199	67.0	2,055	6.9	16	8	53	18	125	93.5	33	195	5.9	45	1
2021	Bills	6	0	8	6	75.0	43	5.4	0	1	15	0	0	47.4	13	24	1.8	22	1
2022	Steelers	3	3	103	62	60.2	569	5.5	2	1	36	5	21	77.7	6	23	3.8	7	1
TOTALS	3	60	53	1,688	1,078	63.9	11,221	6.6	66	39	70T	116	719	86.4	209	1,104	5.3	46	10

		ا	MITCH TH	RUBISKY	S NFL P	OSTSE/	ASON PA	ASSIN	G/RUS	HING	STATI	STICS						
							PASS	ING							RU:	SHING		
DATE	TEAM	GP G	S ATT.	CMP.	PCT.	YDS	AVG.	TD	INT.	LG	SK	LST	RATE	NO.	YDS.	AVG.	LG	TD
2018	Bears	1	1 43	26	60.5	303	7.0	1	0	45	2	12	89.6	3	9	3.0	6	0
2020	Bears	1	1 29	19	65.5	199	6.9	1	0	28	1	8	96.8	3	10	3.3	7	0
2021	Bills	1	0 0	0	0.0	0	0.0	0	0	0	0	0	0.0	3	-2	-0.7	0	0
TOTALS	3	3	2 72	45	62.5	502	7.0	2	0	45	3	20	92.5	9	17	1.9	7	0

#### SINGLE-GAME HIGHS: QUARTERBACK

Pass Attempts	54 vs. New Orleans Saints, Oct 20, 2019	Passer Rating	154.6 vs. Tampa Bay Buccaneers, Sep 30, 2018
	53 at Green Bay Packers, Dec 15, 2019		148.6 vs. Detroit Lions, Nov 11, 2018
Pass Completions	34 vs. New Orleans Saints, Oct 20, 2019	Rush Attempts	10 vs. Dallas Cowboys, Dec 05, 2019
	33 vs. Green Bay Packers, Jan 03, 2021		10 vs. Minnesota Vikings, Nov 18, 2018
Yards Passing	355 vs. Detroit Lions, Nov 11, 2018	Rushing Yards	81 vs. New England Patriots, Oct 21, 2018
	354 vs. Tampa Bay Buccaneers, Sep 30, 2018		63 vs. Dallas Cowboys, Dec 05, 2019
TD Passes	6 vs. Tampa Bay Buccaneers, Sep 30, 2018	Rushing Average	6.3 vs. Dallas Cowboys, Dec 05, 2019
	3 vs. Houston Texans, Dec 13, 2020		6.3 vs. Cleveland Browns, Dec 24, 2017
	8 more at 3.	Longest Runs	46 at New Orleans Saints, Oct 29, 2017
Long Passes	70t vs. New York Jets, Oct 28, 2018		45 at Atlanta Falcons, Sep 27, 2020
	70 vs. Carolina Panthers, Oct 22, 2017	Rushing TDs	1 vs. Houston Texans, Oct 03, 2021
Completion Percentage	86.2 at San Francisco 49ers, Dec 23, 2018		1 at Jacksonville Jaguars, Dec 27, 2020
	80.6 at Washington Redskins, Sep 23, 2019		7 more at 1.

#### SINGLE-GAME HIGHS - POSTSEASON: QUARTERBACK

Pass Attempts	43 vs. Philadelphia Eagles, Jan 06, 2019	Completion Percentage	65.5 at New Orleans Saints, Jan 10, 2021
	29 at New Orleans Saints, Jan 10, 2021		60.5 vs. Philadelphia Eagles, Jan 06, 2019
Pass Completions	26 vs. Philadelphia Eagles, Jan 06, 2019	Passer Rating	96.8 at New Orleans Saints, Jan 10, 2021
	19 at New Orleans Saints, Jan 10, 2021		89.6 vs. Philadelphia Eagles, Jan 06, 2019
Yards Passing	303 vs. Philadelphia Eagles, Jan 06, 2019	Rush Attempts	3 vs. New England Patriots, Jan 15, 2022
	199 at New Orleans Saints, Jan 10, 2021		3 at New Orleans Saints, Jan 10, 2021
TD Passes	1 at New Orleans Saints, Jan 10, 2021		3 vs. Philadelphia Eagles, Jan 06, 2019
	1 vs. Philadelphia Eagles, Jan 06, 2019	Rushing Yards	10 at New Orleans Saints, Jan 10, 2021
Long Passes	45 vs. Philadelphia Eagles, Jan 06, 2019		9 vs. Philadelphia Eagles, Jan 06, 2019
	34 vs. Philadelphia Eagles, Jan 06, 2019	Longest Runs	7 at New Orleans Saints, Jan 10, 2021
	31 vs. Philadelphia Eagles, Jan 06, 2019		6 vs. Philadelphia Eagles, Jan 06, 2019
	28 at New Orleans Saints, Jan 10, 2021		4 vs. Philadelphia Eagles, Jan 06, 2019
	27 vs. Philadelphia Eagles, Jan 06, 2019		2 at New Orleans Saints, Jan 10, 2021
			1 at New Orleans Saints, Jan 10, 2021

### 300-YARD PASSING GAMES (7): REGULAR SEASON

DATE	TEAM	NO.	YDS.	AVG.	LG	TD
12/16/17	at Lions	31	314	10.1	22	1
09/30/18	BUCCANEERS	19	354	18.6	47	6
10/14/18	at Dolphins	22	316	14.4	54	3
10/21/18	PATRIOTS	26	333	12.8	54	2
11/11/18	LIONS	23	355	15.4	55	3
11/28/19	at Lions	29	338	11.7	35	3
12/15/19	at Packers	29	334	11.5	34	1

#### 300-YARD PASSING GAMES (1): POSTSEASON

DATE	TEAM	NO.	YDS.	AVG.	LG	TD
01/06/19	EAGLES	26	303	11.7	45	1

#### 2022 GAME-BY-GAME REGULAR-SEASON STATISTICS (STEELERS)

							P	ASSING							RUSHIN	IG			
DATE	OPPONENT	P/S	ATT	CMP	YDS	PCT	Y/A	Y/C	TD	INT	LG	SK/YD	RATE	ATT	YDS	LG	TD	W/L	SCORE
09/11	at Bengals	S	38	21	194	55.3	5.1	9.2	1	0	32	1/2	78.2	3	9	6	0	W	23-20+
09/18	Patriots	S	33	21	168	63.6	5.1	8.0	1	1	23	3/16	73.8	1	7	7	0	L	14-17
09/22	at Browns	S	32	20	207	62.5	6.5	10.4	0	0	36	1/3	81.1	2	7	6	1	L	17-29
2022 TO	TALS	3-3	103	62	569	60.2	5.5	9.2	2	1	36	5/21	77.7	6	23	7	1	1-2	

### 2021 GAME-BY-GAME REGULAR-SEASON STATISTICS (BILLS)

							PA	ISSING							KUSHII	16			
DATE	OPPONENT	P/S	ATT	CMP	YDS	PCT	Y/A	Y/C	TD	INT	LG	SK/YD	RATE	ATT	YDS	LG	TD	W/L	SCORE
09/12	Steelers							DID NO	T PLA	10N) Y	I-INJU	RY)	-					L	16-23
09/19	at Dolphins	P	0	0	0	0.0	0.0	0.0	0	0	0	0/0	0.0	2	-2	-1	0	W	35-0
09/26	Football Team	P	1	1	1	100.0	1.0	1.0	0	0	1	0/0	79.2	4	19	22	0	W	43-21
10/03	Texans	P	1	1	8	100.0	8.0	8.0	0	0	8	0/0	100.0	4	10	8	1	W	40-0
10/10	at Chiefs							DID NO	T PLA	Y (NON	I-INJU	RY)						W	38-20
10/18	at Titans							DID NO	T PLA	Y (NON	I-INJU	RY)						L	31-34
10/31	Dolphins							DID NO	T PLA	10N) Y	I-INJU	RY)						W	26-11
11/07	at Jaguars								DID N	OT PL/	١Y							L	6-9
11/14	at Jets								DID N	OT PL/	١Y							W	45-17
11/21	Colts	P	5	3	19	60.0	3.8	6.3	0	1	8	0/0	28.3	0	0	0	0	L	15-41
11/25	at Saints	P	0	0	0	0.0	0.0	0.0	0	0	0	0/0	0.0	0	0	0	0	W	31-6
12/06	Patriots							DID NO	T PLA	10N) Y	I-INJU	RY)						L	10-14
12/12	at Buccaneers							DID NO	T PLA	10N) Y	I-INJU	RY)						L	27-33+
12/19	Panthers							DID NO	T PLA	Y (NON	I-INJU	RY)						W	31-14
12/26	at Patriots							DID NO	T PLA	Y (NON	I-INJU	RY)						W	33-21
01/02	Falcons							DID NO	T PLA	Y (NON	I-INJU	RY)						W	29-15
01/09	Jets	P	1	1	15	100.0	15.0	15.0	0	0	15	0/0	118.8	3	-3	-1	0	W	27-10
2021 TO	TALS	6-0	8	6	43	75.0	5.4	7.2	0	1	15	0/0	47.4	13	24	22	1	11-6	
+ - Overtin	ne																		

+ - Overtime

							P/	ASSING							RUSHII	lG			
DATE	OPPONENT	P/S	ATT	CMP	YDS	PCT	Y/A	Y/C	TD	INT	LG	SK/YD	RATE	ATT	YDS	LG	TD	W/L	SCORE
09/13	at Lions	S	36	20	242	55.6	6.7	12.1	3	0	27t	1/28	104.2	3	26	20	0	W	27-23
09/20	Giants	S	28	18	190	64.3	6.8	10.6	2	2	28t	4/21	78.0	4	16	12	0	W	17-13
09/27	at Falcons	S	22	13	128	59.1	5.8	9.8	1	1	19	2/9	71.8	1	45	45	0	W	30-26
10/04	Colts							DID NO	T PLA	Y (NO	N-INJL	IRY)						L	11-19
10/08	Buccaneers							DID NO	T PLA	Y (NO	N-INJL	IRY)						W	20-19
10/18	at Panthers							DID NO	T PLA	Y (NO	N-INJL	IRY)						W	23-16
10/26	at Rams							DID NO	T PLA	Y (NO	N-INJL	IRY)						L	10-24
11/01	Saints	P	0	0	0	0.0	0.0	0.0	0	0	0	0/0	0.0	1	3	3	0	L	23-26+
11/08	at Titans							(	N INA	CTIVE	LIST							L	17-24
11/16	Vikings							(	N INA	CTIVE	LIST							L	13-19
11/29	at Packers	S	46	26	242	56.5	5.3	9.3	3	2	20	3/13	74.7	3	10	11	0	L	25-41
12/06	Lions	S	34	26	267	76.5	7.9	10.3	1	0	21	2/18	108.3	3	6	3	0	L	30-34
12/13	Texans	S	33	24	267	72.7	8.1	11.1	3	0	35	3/26	126.7	4	23	9	0	W	36-7
12/20	at Vikings	S	21	15	202	71.4	9.6	13.5	1	1	35	1/4	97.7	8	34	8	0	W	33-27
12/27	at Jaguars	S	35	24	265	68.6	7.6	11.0	2	1	30	1/2	97.9	2	10	6t	1	W	41-17
01/03	Packers	S	42	33	252	78.6	6.0	7.6	0	1	53	1/4	81.7	4	22	13	0	L	16-35
2020 TC	TALS	10-9	297	199	2.055	67.0	6.9	10.3	16	8	53	18/125	93.5	33	195	45	1	8-8	

<sup>+ -</sup> Overtime

#### 2019 GAME-BY-GAME REGULAR-SEASON STATISTICS (BEARS)

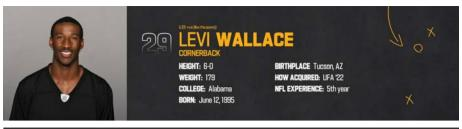
							P.A	SSING							RUSHII	1G			
DATE	OPPONENT	P/S	ATT	CMP	YDS	PCT	Y/A	Y/C	TD	INT	LG	SK/YD	RATE	ATT	YDS	LG	TD	W/L	SCORE
09/05	Packers	S	45	26	228	57.8	5.1	8.8	0	1	27	5/20	62.1	3	11	7	0	L	3-10
09/15	at Broncos	S	27	16	120	59.3	4.4	7.5	0	0	25	0/0	70.0	1	8	8	0	W	16-14
09/23	at Redskins	S	31	25	231	80.6	7.5	9.2	3	1	36t	3/23	116.5	1	2	2	0	W	31-15
09/29	Vikings	S	3	2	9	66.7	3.0	4.5	0	0	6	0/0	70.1	0	0	0	0	W	16-6
10/06	at Raiders								IN.	ACTIVE	E							L	21-24
10/20	Saints	S	54	34	251	63.0	4.6	7.4	2	0	28	2/16	86.3	0	0	0	0	L	25-36
10/27	Chargers	S	35	23	253	65.7	7.2	11.0	0	1	35	4/27	75.1	4	10	11	0	L	16-17
11/03	at Eagles	S	21	10	125	47.6	6.0	12.5	0	0	53	3/23	66.6	2	15	8	0	L	14-22
11/10	Lions	S	23	16	173	69.6	7.5	10.8	3	0	33	5/28	131.0	3	8	3	0	W	20-13
11/17	at Rams	S	43	24	190	55.8	4.4	7.9	1	1	19	1/2	65.1	1	4	4	0	L	7-17
11/24	Giants	S	41	25	278	61.0	6.8	11.1	1	2	49	2/8	69.0	7	18	12	1	W	19-14
11/28	at Lions	S	38	29	338	76.3	8.9	11.7	3	1	35	1/7	118.1	4	4	2	0	W	24-20
12/05	Cowboys	S	31	23	244	74.2	7.9	10.6	3	1	33	2/13	115.5	10	63	23t	1	W	31-24
12/15	at Packers	S	53	29	334	54.7	6.3	11.5	1	2	34	3/15	64.5	4	29	9	0	L	13-21
12/22	Chiefs	S	34	18	157	52.9	4.6	8.7	0	0	20	3/24	65.4	6	20	8	0	L	3-26
12/29	at Vikings	S	37	26	207	70.3	5.6	8.0	0	0	32	4/28	84.0	2	1	1	0	W	21-19
2019 TO	TALS	15-15	516	326	3,138	63.2	6.1	9.6	17	10	53	38/234	83.0	48	193	23T	2	8-8	

### 2018 GAME-BY-GAME REGULAR-SEASON STATISTICS (BEARS)

							P/	ASSING							RUSHII	NG			
DATE	OPPONENT	P/S	ATT	CMP	YDS	PCT	Y/A	Y/C	TD	INT	LG	SK/YD	RATE	ATT	YDS	LG	TD	W/L	SCORE
09/09	at Packers	S	35	23	171	65.7	4.9	7.4	0	0	33	4/16	77.2	7	32	9	1	L	23-24
09/17	Seahawks	S	34	25	200	73.5	5.9	8.0	2	2	18	2/15	83.0	5	24	17	0	W	24-17
09/23	at Cardinals	S	35	24	220	68.6	6.3	9.2	0	1	39	3/26	73.5	2	8	7	0	W	16-14
09/30	Buccaneers	S	26	19	354	73.1	13.6	18.6	6	0	47	1/10	154.6	3	53	26	0	W	48-10
10/14	at Dolphins	S	31	22	316	71.0	10.2	14.4	3	1	54	2/13	122.5	8	47	28	0	L	28-31+
10/21	Patriots	S	50	26	333	52.0	6.7	12.8	2	2	54	2/14	69.8	6	81	39	1	L	31-38
10/28	Jets	S	29	16	220	55.2	7.6	13.8	2	0	70t	2/4	102.7	6	51	13	0	W	24-10
11/04	at Bills	S	20	12	135	60.0	6.8	11.3	1	1	26	1/9	76.0	1	6	6	0	W	41-9
11/11	Lions	S	30	23	355	76.7	11.8	15.4	3	0	55	1/7	148.6	3	18	8	1	W	34-22
11/18	Vikings	S	31	20	165	64.5	5.3	8.3	1	2	18t	1/5	61.9	10	43	13	0	W	25-20
11/22	at Lions								IN	ACTIVE								W	23-16
12/02	at Giants								IN	ACTIVE								L	27-30+
12/09	Rams	S	30	16	110	53.3	3.7	6.9	1	3	17	1/10	33.3	6	23	13	0	W	15-6
12/16	Packers	S	28	20	235	71.4	8.4	11.8	2	0	30	1/3	120.4	3	16	14	0	W	24-17
12/23	at 49ers	S	29	25	246	86.2	8.5	9.8	1	0	43	3/11	113.5	5	3	3	0	W	14-9
12/30	at Vikings	S	26	18	163	69.2	6.3	9.1	0	0	40	0/0	85.9	3	16	12	0	W	24-10
2018 TO	TALS	14-14	434	289	3,223	66.6	7.4	11.2	24	12	70T	24/143	95.4	68	421	39	3	12-4	
± - Overtin	ne .																		

<sup>+ -</sup> Overtime

							P.A	SSING							RUSHIN	IG .			
DATE	OPPONENT	P/S	ATT	CMP	YDS	PCT	Y/A	Y/C	TD	INT	LG	SK/YD	RATE	ATT	YDS	LG	TD	W/L	SCORE
09/10	Falcons							DID NO	T PLA	10N) Y	N-INJU	IRY)	-					L	17-23
09/17	at Buccaneers							DID NO	T PLA	10N) Y	N-INJU	IRY)						L	7-29
09/24	Steelers							DID NO	T PLA	10N) Y	N-INJU	RY)						W	23-17+
09/28	at Packers							DID NO	T PLA	10N) Y	N-INJU	IRY)						L	14-35
10/09	Vikings	S	25	12	128	48.0	5.1	10.7	1	1	20t	1/7	60.1	3	22	13	0	L	17-20
10/15	at Ravens	S	16	8	113	50.0	7.1	14.1	1	0	27t	4/23	94.0	4	32	19	0	W	27-24+
10/22	Panthers	S	7	4	107	57.1	15.3	26.8	0	0	70	4/22	101.8	5	3	7	0	W	17-3
10/29	at Saints	S	32	14	164	43.8	5.1	11.7	0	1	45	2/14	46.9	3	53	46	0	L	12-20
11/12	Packers	S	35	21	297	60.0	8.5	14.1	1	0	46t	5/29	97.0	0	0	0	0	L	16-23
11/19	Lions	S	30	18	179	60.0	6.0	9.9	1	0	22	1/3	88.1	6	53	19	0	L	24-27
11/26	at Eagles	S	33	17	147	51.5	4.5	8.6	0	2	19	2/13	38.3	4	12	11	0	L	3-31
12/03	49ers	S	15	12	102	80.0	6.8	8.5	1	0	21	2/17	117.2	4	19	9	0	L	14-15
12/10	at Bengals	S	32	25	271	78.1	8.5	10.8	1	0	36	2/21	112.4	2	5	4t	1	W	33-7
12/16	at Lions	S	46	31	314	67.4	6.8	10.1	1	3	22	2/8	66.8	2	3	5	0	L	10-20
12/24	Browns	S	23	14	193	60.9	8.4	13.8	0	0	40	5/32	87.8	7	44	14	1	W	20-3
12/31	at Vikings	S	36	20	178	55.6	4.9	8.9	0	0	30	1/7	69.0	1	2	2	0	L	10-23
2017 TO	TALS	12-12	330	196	2,193	59.4	6.6	11.2	7	7	70	31/196	77.5	41	248	46	2	5-11	



#### COMMUNITY

♦ Hosts a golf tournament to raise funds for his foundation

10 at San Francisco 49ers, Dec 07, 2020

- Volunteered at Buffalo City Mission, a shelter that provides shelter, hot meals, counseling and recuperative care to the homeless by serving meals.
- Reads to children at daycares and centers
- Levi Wallace Foundation: Helping to bridge the gap in marginalized communities by providing the youth with impactful opportunities, resources, and
  programs that will not only maximize their potential, but directly highlight their growth.

				LEVI	WAL	LACI	'S N	FL RE	GULA	IR SE	ASON	DEFE	ENSIV	E ST	ATIS	TICS											
							TAC	KLES				ll ll	NTERC	EPT	IONS			0. F	UMB				ST			MIS	C
DATE	TEAM	GP	GS	TK	S	Α	TFL	YDS	SK	YDS	QBH	NO	YDS	LG	TD	PD	FF	FR	TD	YDS	TK	S	Α	FF	FR	S	Α
2018	Bills	7	7	37	24	13	1	1	0.0	0.0	1	0	0	0	0	3	0	0	0	0	0	0	0	0	0	0	0
2019	Bills	16	16	76	66	10	4	4	0.0	0.0	0	2	2	2	0	9	0	0	0	0	0	0	0	0	0	0	0
2020	Bills	12	12	48	34	14	1	2	0.0	0.0	1	2	0	0	0	8	0	0	ol	0	0	0	0	0	0	0	0
2021	Bills	17	17	58	47	11	1	4	0.0	0.0	0	2	29	15	0	10	0	1	ol	0	0	0	0	0	0	0	0
2022	Steelers	3	0	7	5	2	0	0	0.0	0.0	0	0	0	0	0	2	0	0	0	0	0	0	0	0	0	0	0
NFL TO	TALS	55	52	226	176	50	7	11	0.0	0.0	2	6	31	15	0	32	0	1	0	0	0	0	0	0	0	0	0

					EVI	WA	LLACE	'S NF	L PO	STSEA	SON I	DEFE	NSIVE	STA	TIST	ICS											
							TA	CKLES	3				NTERC	EPTI	ONS			0. F	UMB				ST			MIS	SC
DATE	TEAM	GP	GS	TK	S	Α	TFL	YDS	SK	YDS	QBH	NO	YDS	LG	TD	PD	FF	FR	TD	YDS	TK	S	Α	FF	FR	S	Α
2019	Bills	0	0	0	0	0	0	0	0.0	0.0	0	0	0	0	0	0	0	0	0	0	0	0	0	0	0	0	0
2020	Bills	3	3	12	8	4	2	11	1.0	11.0	1	0	0	0	0	0	1	0	0	0	0	0	0	0	0	0	0
2021	Bills	2	2	11	8	3	1	2	0.0	0.0	0	1	0	0	0	1	0	0	0	0	0	0	0	0	0	0	0
NFL TO	TALS	5	5	23	16	7	3	13	1.0	11.0	1	1	0	0	0	1	1	0	0	0	0	0	0	0	0	0	0

#### SINGLE-GAME HIGHS: DEFENSIVE

Tackles For Loss

1 at Jacksonville Jaguars, Nov 07, 2021

Solo Tackles	10 at Miami Dolphins, Sep 20, 2020 8 at New York Giants, Sep 15, 2019	rackies for 2033		1 vs. New York Jets, Sep 13, 2020
Join Tuckies	7 at San Francisco 49ers, Dec 07, 2020 3 more at 7.	Interceptions		1 at New York Jets, Nov 14, 2021 1 at Miami Dolphins, Sep 19, 2021
Passes Defensed	3 vs. Pittsburgh Steelers, Dec 13, 2020			4 more at 1.
	2 at Miami Dolphins, Sep 19, 20211 more at 2.	Interception Return	1 Yards	15 at New York Jets, Nov 14, 2021 14 at Miami Dolphins, Sep 19, 2021
Fumble Recoveries	1 at Jacksonville Jaguars, Nov 07, 2021			
	SINGLE-GAME HIGHS	- POSTSEASON: DEFEN	ISIVE	
Total Tackles	6 at Kansas City Chiefs, Jan 23, 2022	Forced Fumbles	1 vs. li	ndianapolis Colts, Jan 09, 2021
	6 vs. Baltimore Ravens, Jan 16, 2021	Tackles For Loss	1 at Ka	ansas City Chiefs, Jan 23, 2022
	5 vs. New England Patriots, Jan 15, 2022		1 vs. E	Baltimore Ravens, Jan 16, 2021
	3 at Kansas City Chiefs, Jan 24, 2021		1 vs. li	ndianapolis Colts, Jan 09, 2021
	3 vs. Indianapolis Colts, Jan 09, 2021	Interceptions	1 vs. N	New England Patriots, Jan 15, 2022
Solo Tackles	4 at Kansas City Chiefs, Jan 23, 2022			
	4 vs. New England Patriots, Jan 15, 2022			
	3 vs. Baltimore Ravens, Jan 16, 2021			
	3 vs. Indianapolis Colts, Jan 09, 2021			
	2 at Kansas City Chiefs, Jan 24, 2021			
Sacks	1.0 vs. Baltimore Ravens, Jan 16, 2021			
Passes Defensed	1 vs. New England Patriots, Jan 15, 2022			

#### 2022 GAME-BY-GAME REGULAR-SEASON STATISTICS (STEELERS)

						T.	ACKLI	ES			III	ITERC	EPTI	ONS			0. F	UMB				ST			MIS	;		
DATE	OPPONENT	P/S	TK	S	Α	SK	YDS	TFL	YDS	QBH	NO	YDS	LG	TD	PD	FF	FR	TD	YDS	TK	S	Α	FF	FR	S	Α	W/L	SCORE
09/11	at Bengals	Р	3	2	1	0.0	0.0	0	0	0	0	0	0	0	1	0	0	0	0	0	0	0	0	0	0	0	W	23-20+
09/18	Patriots	P	1	1	0	0.0	0.0	0	0	0	0	0	0	0	0	0	0	0	0	0	0	0	0	0	0	0	L	14-17
09/22	at Browns	P	3	2	1	0.0	0.0	0	0	0	0	0	0	0	1	0	0	0	0	0	0	0	0	0	0	0	L	17-29
2022 TO	TALS	3-0	7	5	2	0.0	0.0	0	0	0	0	0	0	0	2	0	0	0	0	0	0	0	0	0	0	0	1-2	

**Total Tackles** 

						TA	CKLES	3			IN	TERC	EPTI	ONS			0. Fl	JMB				ST			MIS	C		
DATE	OPPONENT	P/S	TK	S	Α	SK	YDS	TFL	YDS	QBH	NO	YDS	LG	TD	PD	FF	FR	TD	YDS	TK	S	Α	FF	FR	S	Α	W/L	SCORE
09/12	Steelers	S	4	4	0	0.0	0.0	0	0	0	0	0	0	0	1	0	0	0	0	0	0	0	0	0	0	0	L	16-23
09/19	at Dolphins	S	2	2	0	0.0	0.0	0	0	0	1	14	14	0	2	0	0	0	0	0	0	0	0	0	0	0	W	35-0
09/26	Football Team	S	2	2	0	0.0	0.0	0	0	0	0	0	0	0	0	0	0	0	0	0	0	0	0	0	0	0	W	43-21
10/03	Texans	S	2	2	0	0.0	0.0	0	0	0	0	0	0	0	1	0	0	0	0	0	0	0	0	0	0	0	W	40-0
10/10	at Chiefs	S	6	5	1	0.0	0.0	0	0	0	0	0	0	0	0	0	0	0	0	0	0	0	0	0	0	0	W	38-20
10/18	at Titans	S	3	3	0	0.0	0.0	0	0	0	0	0	0	0	1	0	0	0	0	0	0	0	0	0	0	0	L	31-34
10/31	Dolphins	S	5	5	0	0.0	0.0	0	0	0	0	0	0	0	1	0	0	0	0	0	0	0	0	0	0	0	W	26-11
11/07	at Jaguars	S	7	6	1	0.0	0.0	1	4	0	0	0	0	0	1	0	1	0	0	0	0	0	0	0	0	0	L	6-9
11/14	at Jets	S	2	2	0	0.0	0.0	0	0	0	1	15	15	0	1	0	0	0	0	0	0	0	0	0	0	0	W	45-17
11/21	Colts	S	4	3	1	0.0	0.0	0	0	0	0	0	0	0	0	0	0	0	0	0	0	0	0	0	0	0	L	15-41
11/25	at Saints	S	3	1	2	0.0	0.0	0	0	0	0	0	0	0	0	0	0	0	0	0	0	0	0	0	0	0	W	31-6
12/06	Patriots	S	3	1	2	0.0	0.0	0	0	0	0	0	0	0	0	0	0	0	0	0	0	0	0	0	0	0	L	10-14
12/12	at Buccaneers	S	2	1	1	0.0	0.0	0	0	0	0	0	0	0	0	0	0	0	0	0	0	0	0	0	0	0	L	27-33+
12/19	Panthers	S	4	4	0	0.0	0.0	0	0	0	0	0	0	0	1	0	0	0	0	0	0	0	0	0	0	0	W	31-14
12/26	at Patriots	S	1	1	0	0.0	0.0	0	0	0	0	0	0	0	0	0	0	0	0	0	0	0	0	0	0	0	W	33-21
01/02	Falcons	S	5	3	2	0.0	0.0	0	0	0	0	0	0	0	1	0	0	0	0	0	0	0	0	0	0	0	W	29-15
01/09	Jets	S	3	2	1	0.0	0.0	0	0	0	0	0	0	0	0	0	0	0	0	0	0	0	0	0	0	0	W	27-10
2021 TO	TALS	17-17	58	47	11	0.0	0.0	1	4	0	2	29	15	0	10	0	1	0	0	0	0	0	0	0	0	0	11-6	

#### + - Overtime

#### 2020 GAME-BY-GAME REGULAR-SEASON STATISTICS (BILLS)

																	•		•									
						TA	CKLE	S			IN	TERC	EPTI	ONS			0. F	UMB				ST			MIS	C		
DATE	OPPONENT	P/S	TK	S	Α	SK	YDS	TFL	YDS	QBH	NO	YDS	LG	TD	PD	FF	FR	TD	YDS	TK	S	Α	FF	FR	S	Α	W/L	SCORE
09/13	Jets	S	2	2	0	0.0	0.0	1	2	0	0	0	0	0	0	0	0	0	0	0	0	0	0	0	0	0	W	27-17
09/20	at Dolphins	S	10	7	3	0.0	0.0	0	0	0	0	0	0	0	1	0	0	0	0	0	0	0	0	0	0	0	W	31-28
09/27	Rams	S	9	6	3	0.0	0.0	0	0	0	1	0	0	0	1	0	0	0	0	0	0	0	0	0	0	0	W	35-32
10/04	at Raiders	S	1	0	1	0.0	0.0	0	0	0	0	0	0	0	0	0	0	0	0	0	0	0	0	0	0	0	W	30-23
10/13	at Titans											DID	NOT	PLA'	Υ												L	16-42
10/19	Chiefs											DID	NOT	PLA'	Υ												L	17-26
10/25	at Jets											DID	NOT	PLA'	Υ												W	18-10
11/01	Patriots	S	2	2	0	0.0	0.0	0	0	0	0	0	0	0	0	0	0	0	0	0	0	0	0	0	0	0	W	24-21
11/08	Seahawks	S	0	0	0	0.0	0.0	0	0	0	0	0	0	0	1	0	0	0	0	0	0	0	0	0	0	0	W	44-34
11/15	at Cardinals											DID	NOT	PLA'	Υ												L	30-32
11/29	Chargers	S	7	3	4	0.0	0.0	0	0	0	0	0	0	0	0	0	0	0	0	0	0	0	0	0	0	0	W	27-17
12/07	at 49ers	S	10	7	3	0.0	0.0	0	0	1	0	0	0	0	0	0	0	0	0	0	0	0	0	0	0	0	W	34-24
12/13	Steelers	S	1	1	0	0.0	0.0	0	0	0	1	0	0	0	3	0	0	0	0	0	0	0	0	0	0	0	W	26-15
12/19	at Broncos	S	2	2	0	0.0	0.0	0	0	0	0	0	0	0	1	0	0	0	0	0	0	0	0	0	0	0	W	48-19
12/28	at Patriots	S	1	1	0	0.0	0.0	0	0	0	0	0	0	0	1	0	0	0	0	0	0	0	0	0	0	0	W	38-9
01/03	Dolphins	S	3	3	0	0.0	0.0	0	0	0	0	0	0	0	0	0	0	0	0	0	0	0	0	0	0	0	W	56-26
2020 TC	TALS	12-12	48	34	14	0.0	0.0	1	2	1	2	0	0	0	8	0	0	0	0	0	0	0	0	0	0	0	13-3	

#### 2019 GAME-BY-GAME REGULAR-SEASON STATISTICS (BILLS)

																	٠, ٠		-,									
						TA	CKLE	S			IN	TERC	EPTI	ONS			0. F	UMB				ST			MIS	0		
DATE	OPPONENT	P/S	TK	S	Α	SK	YDS	TFL	YDS	QBH	NO	YDS	LG	TD	PD	FF	FR	TD	YDS	TK	S	Α	FF	FR	S	Α	W/L	SCORE
09/08	at Jets	S	5	4	1	0.0	0.0	0	0	0	0	0	0	0	2	0	0	0	0	0	0	0	0	0	0	0	W	17-16
09/15	at Giants	S	8	8	0	0.0	0.0	0	0	0	0	0	0	0	1	0	0	0	0	0	0	0	0	0	0	0	W	28-14
09/22	Bengals	S	2	2	0	0.0	0.0	0	0	0	0	0	0	0	0	0	0	0	0	0	0	0	0	0	0	0	W	21-17
09/29	Patriots	S	6	4	2	0.0	0.0	0	0	0	0	0	0	0	1	0	0	0	0	0	0	0	0	0	0	0	L	10-16
10/06	at Titans	S	3	2	1	0.0	0.0	0	0	0	0	0	0	0	0	0	0	0	0	0	0	0	0	0	0	0	W	14-7
10/20	Dolphins	S	7	7	0	0.0	0.0	0	0	0	0	0	0	0	1	0	0	0	0	0	0	0	0	0	0	0	W	31-21
10/27	Eagles	S	4	4	0	0.0	0.0	1	1	0	0	0	0	0	1	0	0	0	0	0	0	0	0	0	0	0	L	13-31
11/03	Redskins	S	4	3	1	0.0	0.0	0	0	0	0	0	0	0	0	0	0	0	0	0	0	0	0	0	0	0	W	24-9
11/10	at Browns	S	8	7	1	0.0	0.0	1	3	0	0	0	0	0	0	0	0	0	0	0	0	0	0	0	0	0	L	16-19
11/17	at Dolphins	S	4	3	1	0.0	0.0	0	0	0	0	0	0	0	0	0	0	0	0	0	0	0	0	0	0	0	W	37-20
11/24	Broncos	S	4	4	0	0.0	0.0	1	0	0	0	0	0	0	0	0	0	0	0	0	0	0	0	0	0	0	W	20-3
11/28	at Cowboys	S	6	5	1	0.0	0.0	0	0	0	0	0	0	0	1	0	0	0	0	0	0	0	0	0	0	0	W	26-15
12/08	Ravens	S	4	4	0	0.0	0.0	0	0	0	0	0	0	0	0	0	0	0	0	0	0	0	0	0	0	0	L	17-24
12/15	at Steelers	S	6	5	1	0.0	0.0	0	0	0	1	0	0	0	1	0	0	0	0	0	0	0	0	0	0	0	W	17-10
12/21	at Patriots	S	3	2	1	0.0	0.0	1	0	0	0	0	0	0	0	0	0	0	0	0	0	0	0	0	0	0	L	17-24
12/29	Jets	S	2	2	0	0.0	0.0	0	0	0	1	2	2	0	1	0	0	0	0	0	0	0	0	0	0	0	L	6-13
2019 TO	TALS	16-16	76	66	10	0.0	0.0	4	4	0	2	2	2	0	9	0	0	0	0	0	0	0	0	0	0	0	10-6	

						TA	CKLES	3			IN	TERC	EPTI	ONS			O. FL	IMB				ST			MIS	C		
DATE	OPPONENT	P/S	TK	S	Α	SK	YDS	TFL	YDS	QBH	NO	YDS	LG	TD	PD	FF	FR	TD	YDS	TK	S	Α	FF	FR	S	Α	W/L	SCORE
09/09	at Ravens											PRAC	TICE	SQU	AD												L	3-47
09/16	Chargers											PRAC	TICE	SQU	ΑD												L	20-31
09/23	at Vikings											PRAC	TICE	SQU	ΑD												W	27-6
09/30	at Packers											PRAC	TICE	SQU	ΑD												L	0-22
10/07	Titans											PRAC	TICE	SQU	ΑD												W	13-12
10/14	at Texans											PRAC	TICE	SQU	ΑD												L	13-20
10/21	at Colts											PRAC	TICE	SQU	ΑD												L	5-37
10/29	Patriots											PRAC	TICE	SQU	ΑD												L	6-25
11/04	Bears											PRAC	TICE	SQU	ΑD												L	9-41
11/11	at Jets	S	1	0	1	0.0	0.0	0	0	0	0	0	0	0	1	0	0	0	0	0	0	0	0	0	0	0	W	41-10
11/25	Jaguars	S	5	4	1	0.0	0.0	0	0	0	0	0	0	0	0	0	0	0	0	0	0	0	0	0	0	0	W	24-21
12/02	at Dolphins	S	4	2	2	0.0	0.0	0	0	0	0	0	0	0	0	0	0	0	0	0	0	0	0	0	0	0	L	17-21
12/09	Jets	S	6	5	1	0.0	0.0	0	0	0	0	0	0	0	1	0	0	0	0	0	0	0	0	0	0	0	L	23-27
12/16	Lions	S	6	3	3	0.0	0.0	1	1	0	0	0	0	0	0	0	0	0	0	0	0	0	0	0	0	0	W	14-13
12/23	at Patriots	S	8	4	4	0.0	0.0	0	0	0	0	0	0	0	0	0	0	0	0	0	0	0	0	0	0	0	L	12-24
12/30	Dolphins	S	7	6	1	0.0	0.0	0	0	1	0	0	0	0	1	0	0	0	0	0	0	0	0	0	0	0	W	42-17
2018 TO	TALS	7-7	37	24	13	0.0	0.0	1	1	1	0	0	0	0	3	0	0	0	0	0	0	0	0	0	0	0	6-10	



## JAYLEN WARREN

RUNNING BACK

52

HEIGHT: 5-8
WEIGHT: 215
COLLEGE: Oklahoma State
BORN: November 1, 1998

BIRTHPLACE Cottonwoods Heights, UT HOW ACQUIRED: UDFA 22 NFL EXPERIENCE: R



1.5

# JAYLEN WARREN'S NFL REGULAR SEASON RUSHING/RECEIVING STATISTICS RUSHING TEAM GP GS NO. YDS. AVG. LG TD NO. YDS. AVG. LG T Steelers 3 0 11 52 4.7 10 0 2 3 1.5 3

10

			JAYLEN 1	WARREN'S N	FL REGULA	AR SEASOI	N RETURN SI	ATISTICS				
			KICKOFF	RETURNS					PUNT RETUR	RNS		
DATE	TEAM	RET.	YDS.	AVG.	LG	TD	NO.	FC	YDS.	AVG.	LG	TD
2022	Steelers	0	0	0.0	0	0	0	0	0	0.0	0	0
NFL TO	TALS	0	0	0.0	0	0	0	0	0	0.0	0	0

4.7

#### SINGLE-GAME HIGHS: RUSHING/RECEIVING

Rush Attempts

NFL TOTALS

4 at Cleveland Browns, Sep 22, 2022 4 vs. New England Patriots, Sep 18, 2022

0

Rushing Yards 30 at Cleveland

30 at Cleveland Browns, Sep 22, 2022 15 vs. New England Patriots, Sep 18, 2022 10 at Cleveland Browns, Sep 22, 2022

Longest Runs

7 at Cleveland Browns, Sep 22, 2022

...1 more at 7.

Longest Receptions 3 at Cleveland Browns, Sep 22, 2022
All-Purpose Yards 30 at Cleveland Browns, Sep 22, 2022

2

15 vs. New England Patriots, Sep 18, 2022

				RU:	SHING				REC	EIVING				
DATE	OPPONENT	P/S	NO.	YDS.	AVG.	LG	TD	NO.	YDS.	AVG.	LG	TD	W/L	SCORE
09/11	at Bengals	Р	3	7	2.3	3	0	0	0	0.0	0	0	W	23-20+
09/18	Patriots	P	4	15	3.8	6	0	1	0	0.0	0	0	L	14-17
09/22	at Browns	Р	4	30	7.5	10	0	1	3	3.0	3	0	L	17-29
2022 TO	TALS	3-0	11	52	4.7	10	0	2	3	1.5	3	0	1-2	

<sup>+ -</sup> Overtime





HEIGHT: 6-2 WEIGHT: 234 COLLEGE: Wisconsin BORN: November 7, 1992 BIRTHPLACE Pewaukee, WI HOW ACQUIRED: UFA 20 NFL EXPERIENCE: 7th year



			DEREK	WATT'S N	FL REGULAR	SEASON R	USHING/R	ECEIVING	STATISTICS	;			
					RU:	SHING				REC	EIVING		
DATE	TEAM	GP	GS	NO.	YDS.	AVG.	LG	TD	NO.	YDS.	AVG.	LG	TD
2016	Chargers	16	2	2	4	2.0	2	0	4	83	20.8	53	0
2017	Chargers	16	4	6	24	4.0	17	0	2	35	17.5	23	0
2018	Chargers	16	5	4	11	2.8	8	0	1	2	2.0	2	0
2019	Chargers	16	2	7	10	1.4	3	1	3	32	10.7	21	0
2020	Steelers	12	0	0	0	0.0	0	0	0	0	0.0	0	0
2021	Steelers	17	4	1	1	1.0	1	0	3	15	5.0	9	0
2022	Steelers	3	0	1	2	2.0	2	0	0	0	0.0	0	0
NFL TO	TALS	96	17	21	52	2.5	17	1	13	167	12.8	53	0

			DER	EK WATT'S	NFL POSTS	EASON RUS	HING/REC	EIVING S	TATISTICS				
					RU	SHING				REC	EIVING		
DATE	TEAM	GP	GS	NO.	YDS.	AVG.	LG	TD	NO.	YDS.	AVG.	LG	TD
2018	Chargers	2	0	0	0	0.0	0	0	1	1	1.0	1	0
2020	Steelers	1	0	2	2	1.0	2	0	0	0	0.0	0	0
2021	Steelers	1	0	0	0	0.0	0	0	0	0	0.0	0	0
NFL TO	TALS	4	0	2	2	1.0	2	0	1	1	1.0	1	0

			DEREK	WATT'S NFL	REGULAR	SEASON R	RETURN STAT	TISTICS				
			KICKOFF	RETURNS					PUNT RETUR	RNS		
DATE	TEAM	RET.	YDS.	AVG.	LG	TD	NO.	FC	YDS.	AVG.	LG	TD
2016	Chargers	0	0	0.0	0	0	0	0	0	0.0	0	0
2017	Chargers	0	0	0.0	0	0	0	0	0	0.0	0	0
2018	Chargers	0	0	0.0	0	ol	0	0	0	0.0	0	0
2019	Chargers	0	0	0.0	0	0	0	0	0	0.0	0	0
2020	Steelers	0	0	0.0	0	0	0	0	0	0.0	0	0
2021	Steelers	0	0	0.0	0	0	0	0	0	0.0	0	0
2022	Steelers	0	0	0.0	0	0	0	0	0	0.0	0	0
NFL TO	TALS	0	0	0.0	0	0	0	0	0	0.0	0	0

			DER	EK WATT'S N	IFL POSTSE	ASON RET	URN STATIS	TICS				
			KICKOFF	RETURNS					PUNT RETU	RNS		
DATE	TEAM	RET.	YDS.	AVG.	LG	TD	NO.	FC	YDS.	AVG.	LG	TD
2018	Chargers	0	0	0.0	0	0	0	0	0	0.0	0	0
2020	Steelers	0	0	0.0	0	0	0	0	0	0.0	0	0
2021	Steelers	0	0	0.0	0	0	0	0	0	0.0	0	0
NFL TO	TALS	0	0	0.0	0	0	0	0	0	0.0	0	0

#### SINGLE-GAME HIGHS: RUSHING/RECEIVING

All-Purpose Yards

Rush Attempts	2 at Jacksonville Jaguars, Dec 08, 2019
	2 ve Indiananolie Colte Son 09 2010

2 more at 2

Rushing Yards 17 vs. Buffalo Bills, Nov 19, 2017 8 at Denver Broncos, Dec 30, 2018 Longest Runs 17 vs. Buffalo Bills, Nov 19, 2017

8 at Denver Broncos, Dec 30, 2018 Rushing TDs 1 at Jacksonville Jaguars, Dec 08, 2019 1 vs. Detroit Lions, Nov 14, 2021 Receptions 1 vs. Chicago Bears, Nov 08, 2021

...11 more at 1.

Receiving Yards 53 at Denver Broncos, Oct 30, 2016

23 at New York Jets, Dec 24, 2017

Longest Receptions 53 at Denver Broncos, Oct 30, 2016

23 at New York Jets, Dec 24, 2017 53 at Denver Broncos, Oct 30, 2016

26 at New York Jets, Dec 24, 2017 Special Teams Tackles 5 at Oakland Raiders, Nov 07, 2019

3 vs. Cleveland Browns, Jan 03, 2022 Most TDs 1 at Jacksonville Jaguars, Dec 08, 2019 Miscellaneous Tackles

1 at Oakland Raiders, Oct 09, 2016

#### SINGLE-GAME HIGHS - POSTSEASON: RUSHING/RECEIVING

Rush Attempts 2 vs. Cleveland Browns, Jan 10, 2021 Rushing Yards 2 vs. Cleveland Browns, Jan 10, 2021 Longest Runs 2 vs. Cleveland Browns, Jan 10, 2021 Receptions 1 at Baltimore Ravens, Jan 06, 2019 Receiving Yards Longest Receptions All-Purpose Yards 1 at Baltimore Ravens, Jan 06, 2019 1 at Baltimore Ravens, Jan 06, 2019 2 vs. Cleveland Browns, Jan 10, 2021 1 at Baltimore Ravens, Jan 06, 2019

Special Teams Tackles 2 at Kansas City Chiefs, Jan 16, 2022 1 vs. Cleveland Browns, Jan 10, 2021

#### 2022 GAME-BY-GAME REGULAR-SEASON STATISTICS (STEELERS)

				RU:	SHING				REC	EIVING				
DATE	OPPONENT	P/S	NO.	YDS.	AVG.	LG	TD	NO.	YDS.	AVG.	LG	TD	W/L	SCORE
09/11	at Bengals	Р	0	0	0.0	0	0	0	0	0.0	0	0	W	23-20+
09/18	Patriots	Р	1	2	2.0	2	0	0	0	0.0	0	0	L	14-17
09/22	at Browns	Р	0	0	0.0	0	0	0	0	0.0	0	0	L	17-29
2022 TC	TALS	3-0	1	2	2.0	2	0	0	0	0.0	0	0	1-2	

<sup>+ -</sup> Overtime

#### 2021 GAME-BY-GAME REGULAR-SEASON STATISTICS (STEELERS)

				RUS	SHING				RECI	EIVING				
DATE	OPPONENT	P/S	NO.	YDS.	AVG.	LG	TD	NO.	YDS.	AVG.	LG	TD	W/L/T	SCORE
09/12	at Bills	Р	0	0	0.0	0	0	0	0	0.0	0	0	W	23-16
09/19	Raiders	Р	0	0	0.0	0	0	0	0	0.0	0	0	L	17-26
09/26	Bengals	P	0	0	0.0	0	0	1	3	3.0	3	0	L	10-24
10/03	at Packers	P	0	0	0.0	0	0	0	0	0.0	0	0	L	17-27
10/10	Broncos	Р	0	0	0.0	0	0	0	0	0.0	0	0	W	27-19
10/17	Seahawks	S	0	0	0.0	0	0	0	0	0.0	0	0	W	23-20+
10/31	at Browns	P	0	0	0.0	0	0	0	0	0.0	0	0	w	15-10
11/08	Bears	S	0	0	0.0	0	0	1	3	3.0	3	0	W	29-27
11/14	Lions	Р	0	0	0.0	0	0	1	9	9.0	9	0	Т	16-16
11/21	at Chargers	Р	0	0	0.0	0	0	0	0	0.0	0	0	L	37-41
11/28	at Bengals	Р	0	0	0.0	0	0	0	0	0.0	0	0	L	10-41
12/05	Ravens	S	0	0	0.0	0	0	0	0	0.0	0	0	w	20-19
12/09	at Vikings	Р	0	0	0.0	0	0	0	0	0.0	0	0	L	28-36
12/19	Titans	Р	0	0	0.0	0	0	0	0	0.0	0	0	w	19-13
12/26	at Chiefs	Р	0	0	0.0	0	0	0	0	0.0	0	0	L	10-36
01/03	Browns	Р	1	1	1.0	1	0	0	0	0.0	0	0	w	26-14
01/09	at Ravens	S	0	0	0.0	0	0	0	0	0.0	0	0	w	16-13+
2021 TO	TALS	17-4	1	1	1.0	1	0	3	15	5.0	9	0	9-7-1	

<sup>+ -</sup> Overtime

				RU:	SHING				REC	EIVING				
DATE	OPPONENT	P/S	NO.	YDS.	AVG.	LG	TD	NO.	YDS.	AVG.	LG	TD	W/L	SCORE
09/14	at Giants	Р	0	0	0.0	0	0	0	0	0.0	0	0	W	26-16
09/20	Broncos	P	0	0	0.0	0	0	0	0	0.0	0	0	W	26-21
09/27	Texans	Р	0	0	0.0	0	0	0	0	0.0	0	0	W	28-21
10/11	Eagles						INACTIV	√E					W	38-29
10/18	Browns	P	0	0	0.0	0	0	0	0	0.0	0	0	W	38-7
10/25	at Titans					0	N INACTIV	E LIST					W	27-24
11/01	at Ravens					DID NO	T PLAY (N	ON-INJURY)					W	28-24
11/08	at Cowboys					0	N INACTIV	E LIST					W	24-19
11/15	Bengals	Р	0	0	0.0	0	0	0	0	0.0	0	0	W	36-10
11/22	at Jaguars	P	0	0	0.0	0	0	0	0	0.0	0	0	W	27-3
12/02	Ravens	P	0	0	0.0	0	0	0	0	0.0	0	0	W	19-14
12/07	Football Team	Р	0	0	0.0	0	0	0	0	0.0	0	0	L	17-23
12/13	at Bills	P	0	0	0.0	0	0	0	0	0.0	0	0	L	15-26
12/21	at Bengals	P	0	0	0.0	0	0	0	0	0.0	0	0	L	17-27
12/27	Colts	P	0	0	0.0	0	0	0	0	0.0	0	0	W	28-24
01/03	at Browns	P	0	0	0.0	0	0	0	0	0.0	0	0	L	22-24
2020 TO	TALS	12-0	0	0	0.0	0	0	0	0	0.0	0	0	12-4	

#### 2019 GAME-BY-GAME REGULAR-SEASON STATISTICS (CHARGERS)

				RUS	SHING				REC	EIVING				
DATE	OPPONENT	P/S	NO.	YDS.	AVG.	LG	TD	NO.	YDS.	AVG.	LG	TD	W/L	SCORE
09/08	Colts	Р	2	4	2.0	2	0	0	0	0.0	0	0	W	30-24+
09/15	at Lions	Р	0	0	0.0	0	0	1	3	3.0	3	0	L	10-13
09/22	Texans	Р	1	-1	-1.0	-1	0	0	0	0.0	0	0	L	20-27
09/29	at Dolphins	P	0	0	0.0	0	0	1	21	21.0	21	0	W	30-10
10/06	Broncos	Р	0	0	0.0	0	0	1	8	8.0	8	0	L	13-20
10/13	Steelers	P	0	0	0.0	0	0	0	0	0.0	0	0	L	17-24
10/20	at Titans	Р	0	0	0.0	0	0	0	0	0.0	0	0	L	20-23
10/27	at Bears	Р	1	2	2.0	2	0	0	0	0.0	0	0	W	17-16
11/03	Packers	P	0	0	0.0	0	0	0	0	0.0	0	0	W	26-11
11/07	at Raiders	Р	1	1	1.0	1	0	0	0	0.0	0	0	L	24-26
11/18	Chiefs	S	0	0	0.0	0	0	0	0	0.0	0	0	L	17-24
12/01	at Broncos	P	0	0	0.0	0	0	0	0	0.0	0	0	L	20-23
12/08	at Jaguars	Р	2	4	2.0	3	1	0	0	0.0	0	0	W	45-10
12/15	Vikings	S	0	0	0.0	0	0	0	0	0.0	0	0	L	10-39
12/22	Raiders	Р	0	0	0.0	0	0	0	0	0.0	0	0	L	17-24
12/29	at Chiefs	Р	0	0	0.0	0	0	0	0	0.0	0	0	L	21-31
2019 TO	TALS	16-2	7	10	1.4	3	1	3	32	10.7	21	0	5-11	

<sup>+ -</sup> Overtime

#### 2018 GAME-BY-GAME REGULAR-SEASON STATISTICS (CHARGERS)

										•				
				RUS	SHING				REC	EIVING				
DATE	OPPONENT	P/S	NO.	YDS.	AVG.	LG	TD	NO.	YDS.	AVG.	LG	TD	W/L	SCORE
09/09	Chiefs	Р	1	1	1.0	1	0	0	0	0.0	0	0	L	28-38
09/16	at Bills	Р	0	0	0.0	0	0	0	0	0.0	0	0	W	31-20
09/23	at Rams	Р	0	0	0.0	0	0	0	0	0.0	0	0	L	23-35
09/30	49ers	Р	0	0	0.0	0	0	0	0	0.0	0	0	W	29-27
10/07	Raiders	Р	0	0	0.0	0	0	0	0	0.0	0	0	W	26-10
10/14	at Browns	Р	0	0	0.0	0	0	0	0	0.0	0	0	W	38-14
10/21	Titans	Р	0	0	0.0	0	0	0	0	0.0	0	0	W	20-19
11/04	at Seahawks	S	0	0	0.0	0	0	0	0	0.0	0	0	W	25-17
11/11	at Raiders	S	2	2	1.0	2	0	0	0	0.0	0	0	W	20-6
11/18	Broncos	Р	0	0	0.0	0	0	0	0	0.0	0	0	L	22-23
11/25	Cardinals	S	0	0	0.0	0	0	0	0	0.0	0	0	W	45-10
12/02	at Steelers	Р	0	0	0.0	0	0	0	0	0.0	0	0	W	33-30
12/09	Bengals	P	0	0	0.0	0	0	1	2	2.0	2	0	W	26-21
12/13	at Chiefs	S	0	0	0.0	0	0	0	0	0.0	0	0	W	29-28
12/22	Ravens	S	0	0	0.0	0	0	0	0	0.0	0	0	L	10-22
12/30	at Broncos	Р	1	8	8.0	8	0	0	0	0.0	0	0	W	23-9
2018 TO	TALS	16-5	4	11	2.8	8	0	1	2	2.0	2	0	12-4	

#### 2017 GAME-BY-GAME REGULAR-SEASON STATISTICS (CHARGERS)

				RU	SHING				REC	EIVING				
DATE	OPPONENT	P/S	NO.	YDS.	AVG.	LG	TD	NO.	YDS.	AVG.	LG	TD	W/L	SCORE
09/11	at Broncos	S	0	0	0.0	0	0	0	0	0.0	0	0	L	21-24
09/17	Dolphins	S	1	0	0.0	0	0	0	0	0.0	0	0	L	17-19
09/24	Chiefs	P	0	0	0.0	0	0	0	0	0.0	0	0	L	10-24
10/01	Eagles	P	0	0	0.0	0	0	0	0	0.0	0	0	L	24-26
10/08	at Giants	P	0	0	0.0	0	0	0	0	0.0	0	0	W	27-22
10/15	at Raiders	P	0	0	0.0	0	0	0	0	0.0	0	0	W	17-16
10/22	Broncos	P	0	0	0.0	0	0	0	0	0.0	0	0	W	21-0
10/29	at Patriots	S	0	0	0.0	0	0	0	0	0.0	0	0	L	13-21
11/12	at Jaguars	P	0	0	0.0	0	0	1	12	12.0	12	0	L	17-20+
11/19	Bills	P	2	17	8.5	17	0	0	0	0.0	0	0	W	54-24
11/23	at Cowboys	P	0	0	0.0	0	0	0	0	0.0	0	0	W	28-6
12/03	Browns	P	0	0	0.0	0	0	0	0	0.0	0	0	W	19-10
12/10	Redskins	P	1	2	2.0	2	0	0	0	0.0	0	0	W	30-13
12/16	at Chiefs	P	0	0	0.0	0	0	0	0	0.0	0	0	L	13-30
12/24	at Jets	S	1	3	3.0	3	0	1	23	23.0	23	0	W	14-7
12/31	Raiders	Р	1	2	2.0	2	0	0	0	0.0	0	0	W	30-10
2017 TO	TALS	16-4	6	24	4.0	17	0	2	35	17.5	23	0	9-7	

<sup>+ -</sup> Overtime

### 2016 GAME-BY-GAME REGULAR-SEASON STATISTICS (CHARGERS)

				RU:	SHING				REC	EIVING				
DATE	OPPONENT	P/S	NO.	YDS.	AVG.	LG	TD	NO.	YDS.	AVG.	LG	TD	W/L	SCORE
09/11	at Chiefs	P	0	0	0.0	0	0	0	0	0.0	0	0	L	27-33+
09/18	Jaguars	S	0	0	0.0	0	0	0	0	0.0	0	0	W	38-14
09/25	at Colts	P	0	0	0.0	0	0	1	6	6.0	6	0	L	22-26
10/02	Saints	P	0	0	0.0	0	0	0	0	0.0	0	0	L	34-35
10/09	at Raiders	P	1	2	2.0	2	0	0	0	0.0	0	0	L	31-34
10/13	Broncos	P	0	0	0.0	0	0	1	8	8.0	8	0	W	21-13
10/23	at Falcons	P	0	0	0.0	0	0	0	0	0.0	0	0	W	33-30+
10/30	at Broncos	P	0	0	0.0	0	0	1	53	53.0	53	0	L	19-27
11/06	Titans	P	0	0	0.0	0	0	0	0	0.0	0	0	W	43-35
11/13	Dolphins	P	0	0	0.0	0	0	0	0	0.0	0	0	L	24-31
11/27	at Texans	S	0	0	0.0	0	0	0	0	0.0	0	0	W	21-13
12/04	Buccaneers	P	1	2	2.0	2	0	0	0	0.0	0	0	L	21-28
12/11	at Panthers	Р	0	0	0.0	0	0	0	0	0.0	0	0	L	16-28
12/18	Raiders	P	0	0	0.0	0	0	0	0	0.0	0	0	L	16-19
12/24	at Browns	P	0	0	0.0	0	0	1	16	16.0	16	0	L	17-20
01/01	Chiefs	P	0	0	0.0	0	0	0	0	0.0	0	0	L	27-37
2016 TC	TALS	16-2	2	4	2.0	2	0	4	83	20.8	53	0	5-11	

<sup>+ -</sup> Overtime



## ELLO WITHERSPOON

HEIGHT: 6-2 WEIGHT: 195 COLLEGE: Colorado BORN: March 21, 1995

BIRTHPLACE Sacramento, CA HOW ACQUIRED: TR'21 (SEA) NFL EXPERIENCE: 6th year



			AHK	ELLO	WITH	ERS	POON	I'S N	FL RI	GUL/	R SEA	SON	DEFI	ENSI	VE S	IATIS	TIC	S									
							TAC	KLES					NTERO	EPTI	ONS			0. F	JMB				ST			MIS	C
DATE	TEAM	GP	GS	TK	S	Α	TFL	YDS	SK	YDS	QBH	NO	YDS	LG	TD	PD	FF	FR	TD	YDS	TK	S	Α	FF	FR	S	Α
2017	49ers	12	9	32	28	4	0	0	0.0	0.0	0	2	42	23	0	7	1	0	0	0	0	0	0	0	0	0	0
2018	49ers	14	12	37	30	7	0	0	0.0	0.0	0	0	0	0	0	4	0	0	0	0	0	0	0	0	1	0	0
2019	49ers	10	8	28	24	4	1	2	0.0	0.0	0	1	25	25t	1	9	0	0	0	0	0	0	0	0	0	0	0
2020	49ers	11	4	19	16	3	1	1	0.0	0.0	0	1	0	0	0	4	0	0	0	0	1	1	0	0	0	0	0
2021	Steelers	9	2	15	14	1	1	1	0.0	0.0	0	3	45	41	0	9	0	0	0	0	0	0	0	0	0	0	0
2022	Steelers	3	3	15	12	3	0	0	0.0	0.0	0	1	0	0	0	2	0	0	0	0	0	0	0	0	0	0	0
NFL TO	TALS	59	38	146	124	22	3	4	0.0	0.0	0	8	112	41	1	35	1	0	0	0	1	1	0	0	1	0	0

			Al	HKEI	LLO	WI	THERS	SPOOI	N'S N	IFL PO	)STSE/	ASON	DEFE	NSI	VE S	TATIS	TICS										
							T/	ACKLE	S				NTERO	EPT	IONS			0. F	UMB				ST			MIS	SC
DATE	TEAM	GP	GS	TK	S	Α	TFL	YDS	SK	YDS	QBH	NO	YDS	LG	TD	PD	FF	FR	TD	YDS	TK	S	Α	FF	FR	S	Α
2019	49ers	3	1	1	1	0	0	0	0.0	0.0	0	0	0	0	0	0	0	0	0	0	3	1	2	0	0	0	0
2021	Steelers	1	1	2	2	0	0	0	0.0	0.0	0	0	0	0	0	0	0	0	0	0	0	0	0	0	0	0	0
NFL TO	TALS	4	2	3	3	0	0	0	0.0	0.0	0	0	0	0	0	0	0	0	0	0	3	1	2	0	0	0	0

#### SINGLE-GAME HIGHS: DEFENSIVE

Total Tackles 8 at Cincinnati Bengals, Sep 11, 2022 Intercentions 2 at Minnesota Vikings, Dec 09, 2021 7 at Arizona Cardinals, Dec 26, 2020 1 at Cincinnati Bengals, Sep 11, 2022 Solo Tackles 7 at Arizona Cardinals, Dec 26, 2020 ...5 more at 1. 6 at Cincinnati Bengals, Sep 11, 2022 45 at Minnesota Vikings, Dec 09, 2021 Interception Return Yards Passes Defensed 3 vs. Cleveland Browns, Jan 03, 2022 25 at Tampa Bay Buccaneers, Sep 08, 2019 3 at Minnesota Vikings, Dec 09, 2021 Special Teams Tackles 1 at New England Patriots, Oct 25, 2020 Special Teams Fumble Recoveries 1 at Minnesota Vikings, Sep 09, 2018 ...1 more at 3. Forced Fumbles 1 at Los Angeles Rams, Dec 31, 2017 Tackles For Loss 1 at Cincinnati Bengals, Nov 28, 2021

SINGLE-GAME HIGHS - POSTSEASON: DEFENSIVE

2 at Kansas City Chiefs, Jan 16, 2022 Special Teams Tackles 2 vs. Green Bay Packers, Jan 19, 2020 Total Tackles 1 vs. Minnesota Vikings, Jan 11, 2020 1 at Kansas City Chiefs, Feb 02, 2020

Solo Tackles 2 at Kansas City Chiefs, Jan 16, 2022

...1 more at 1.

1 vs. Minnesota Vikings, Jan 11, 2020

1 at Arizona Cardinals, Dec 26, 2020

#### 2022 GAME-BY-GAME REGULAR-SEASON STATISTICS (STEELERS)

						T/	ACKLE	S			- 11	ITERC	EPTI	ONS			0. F	UMB				ST			MISC	;		
DATE	OPPONENT	P/S	TK	S	Α	SK	YDS	TFL	YDS	QBH	NO	YDS	LG	TD	PD	FF	FR	TD	YDS	TK	S	Α	FF	FR	S	Α	W/L	SCORE
09/11	at Bengals	S	8	6	2	0.0	0.0	0	0	0	1	0	0	0	1	0	0	0	0	0	0	0	0	0	0	0	W	23-20+
09/18	Patriots	S	2	2	0	0.0	0.0	0	0	0	0	0	0	0	0	0	0	0	0	0	0	0	0	0	0	0	L	14-17
09/22	at Browns	S	5	4	1	0.0	0.0	0	0	0	0	0	0	0	1	0	0	0	0	0	0	0	0	0	0	0	L	17-29
2022 TO	TALS	3-3	15	12	3	0.0	0.0	0	0	0	1	0	n	Ω	2	n	Ω	n	0	n	n	n	n	n	0	n	1-2	

+ - Overtime

						TA	CKLE	S			IN	TERC	EPTI	ONS			0. Fl	JMB				ST			MIS	C		
DATE	OPPONENT	P/S	TK	S	Α	SK	YDS	TFL	YDS	QBH	NO	YDS	LG	TD	PD	FF	FR	TD	YDS	TK	S	Α	FF	FR	S	Α	W/L	SCORE
09/12	at Bills											N INO	NACT	IVE L	IST												W	23-16
09/19	Raiders	P	0	0	0	0.0	0.0	0	0	0	0	0	0	0	0	0	0	0	0	0	0	0	0	0	0	0	L	17-26
09/26	Bengals											N IN	NACT	IVE L	IST												L	10-24
10/03	at Packers											N IN	NACT	IVE L	IST												L	17-27
10/10	Broncos											N IN	NACT	IVE L	IST												W	27-19
10/17	Seahawks											N IN	NACT	IVE L	IST												W	23-20+
10/31	at Browns											ONIN	NACT	IVE L	IST												W	15-10
11/08	Bears											ONIN	NACT	IVE L	IST												W	29-27
11/14	Lions											ONIN	NACT	IVE L	IST												T	16-16
11/21	at Chargers	P	2	2	0	0.0	0.0	0	0	0	0	0	0	0	0	0	0	0	0	0	0	0	0	0	0	0	L	37-41
11/28	at Bengals	P	1	1	0	0.0	0.0	1	1	0	0	0	0	0	1	0	0	0	0	0	0	0	0	0	0	0	L	10-41
12/05	Ravens	P	5	5	0	0.0	0.0	0	0	0	0	0	0	0	1	0	0	0	0	0	0	0	0	0	0	0	W	20-19
12/09	at Vikings	P	4	4	0	0.0	0.0	0	0	0	2	45	41	0	3	0	0	0	0	0	0	0	0	0	0	0	L	28-36
12/19	Titans	S	2	2	0	0.0	0.0	0	0	0	0	0	0	0	0	0	0	0	0	0	0	0	0	0	0	0	W	19-13
12/26	at Chiefs	P	0	0	0	0.0	0.0	0	0	0	0	0	0	0	1	0	0	0	0	0	0	0	0	0	0	0	L	10-36
01/03	Browns	P	0	0	0	0.0	0.0	0	0	0	1	0	0	0	3	0	0	0	0	0	0	0	0	0	0	0	W	26-14
01/09	at Ravens	S	1	0	1	0.0	0.0	0	0	0	0	0	0	0	0	0	0	0	0	0	0	0	0	0	0	0	W	16-13+
2021 TO	TALS	9-2	15	14	1	0.0	0.0	1	1	0	3	45	41	0	9	0	0	0	0	0	0	0	0	0	0	0	9-7-1	

<sup>+ -</sup> Overtime

#### 2020 GAME-BY-GAME REGULAR-SEASON STATISTICS (49ERS)

																	٠,		.,									
						T/	ACKLE	S			II.	ITERC	EPTI	ONS		-	0. F	JMB				ST			MIS	C		
DATE	OPPONENT	P/S	TK	S	Α	SK	YDS	TFL	YDS	QBH	NO	YDS	LG	TD	PD	FF	FR	TD	YDS	TK	S	Α	FF	FR	S	Α	W/L	SCORE
09/13	Cardinals	P	1	1	0	0.0	0.0	0	0	0	0	0	0	0	0	0	0	0	0	0	0	0	0	0	0	0	L	20-24
09/20	at Jets	S	5	3	2	0.0	0.0	0	0	0	0	0	0	0	0	0	0	0	0	0	0	0	0	0	0	0	W	31-13
09/27	at Giants											N IN	NACT	IVE L	IST												W	36-9
10/04	Eagles											N IN	NACT	IVE L	IST												L	20-25
10/11	Dolphins	P	3	2	1	0.0	0.0	0	0	0	0	0	0	0	0	0	0	0	0	0	0	0	0	0	0	0	L	17-43
10/18	Rams	P	0	0	0	0.0	0.0	0	0	0	0	0	0	0	0	0	0	0	0	0	0	0	0	0	0	0	W	24-16
10/25	at Patriots	P	0	0	0	0.0	0.0	0	0	0	0	0	0	0	0	0	0	0	0	1	1	0	0	0	0	0	W	33-6
11/01	at Seahawks	P	0	0	0	0.0	0.0	0	0	0	0	0	0	0	0	0	0	0	0	0	0	0	0	0	0	0	L	27-37
11/05	Packers											- 1	NAC <sup>1</sup>	ΓΙΥΕ													L	17-34
11/15	at Saints											ON IN	NACT	IVE L	IST												L	13-27
11/29	at Rams											- 1	NAC <sup>1</sup>	ΓΙΥΕ													W	23-20
12/07	Bills	P	0	0	0	0.0	0.0	0	0	0	0	0	0	0	0	0	0	0	0	0	0	0	0	0	0	0	L	24-34
12/13	Football Team	P	1	1	0	0.0	0.0	0	0	0	0	0	0	0	0	0	0	0	0	0	0	0	0	0	0	0	L	15-23
12/20	at Cowboys	S	1	1	0	0.0	0.0	0	0	0	0	0	0	0	2	0	0	0	0	0	0	0	0	0	0	0	L	33-41
12/26	at Cardinals	S	7	7	0	0.0	0.0	1	1	0	1	0	0	0	1	0	0	0	0	0	0	0	0	0	0	0	W	20-12
01/03	Seahawks	S	1	1	0	0.0	0.0	0	0	0	0	0	0	0	1	0	0	0	0	0	0	0	0	0	0	0	L	23-26
2020 TO	OTALS	11-4	19	16	3	0.0	0.0	1	1	0	1	0	0	0	4	0	0	0	0	1	1	0	0	0	0	0	6-10	


#### 2019 GAME-BY-GAME REGULAR-SEASON STATISTICS (49ERS)

						T/	CKLE	S			ı	NTERO	EPTIC	DNS			0. F	UMB				ST			MIS	C		
DATE	OPPONENT	P/S	TK	S	Α	SK	YDS	TFL	YDS	QBH	NO	YDS	LG	TD	PD	FF	FR	TD	YDS	TK	S	Α	FF	FR	S	Α	W/L	SCORE
09/08	at Buccaneers	S	2	2	0	0.0	0.0	0	0	0	1	25	25	1	3	0	0	0	0	0	0	0	0	0	0	0	W	31-17
09/15	at Bengals	S	5	3	2	0.0	0.0	0	0	0	0	0	0	0	2	0	0	0	0	0	0	0	0	0	0	0	W	41-17
09/22	Steelers	S	2	2	0	0.0	0.0	1	2	0	0	0	0	0	0	0	0	0	0	0	0	0	0	0	0	0	W	24-20
10/07	Browns											- 1	NACT	IVE													W	31-3
10/13	at Rams											- 1	NACT	IVE													W	20-7
10/20	at Redskins											- 1	NACT	IVE													W	9-0
10/27	Panthers											- 1	NACT	IVE													W	51-13
10/31	at Cardinals											- 1	NACT	IVE													W	28-25
11/11	Seahawks											- 1	NACT	IVE													L	24-27+
11/17	Cardinals	P	0	0	0	0.0	0.0	0	0	0	0	0	0	0	0	0	0	0	0	0	0	0	0	0	0	0	W	36-26
11/24	Packers	P	0	0	0	0.0	0.0	0	0	0	0	0	0	0	0	0	0	0	0	0	0	0	0	0	0	0	W	37-8
12/01	at Ravens	S	3	3	0	0.0	0.0	0	0	0	0	0	0	0	0	0	0	0	0	0	0	0	0	0	0	0	L	17-20
12/08	at Saints	S	5	4	1	0.0	0.0	0	0	0	0	0	0	0	1	0	0	0	0	0	0	0	0	0	0	0	W	48-46
12/15	Falcons	S	4	3	1	0.0	0.0	0	0	0	0	0	0	0	0	0	0	0	0	0	0	0	0	0	0	0	L	22-29
12/21	Rams	S	2	2	0	0.0	0.0	0	0	0	0	0	0	0	1	0	0	0	0	0	0	0	0	0	0	0	W	34-31
12/29	at Seahawks	S	5	5	0	0.0	0.0	0	0	0	0	0	0	0	2	0	0	0	0	0	0	0	0	0	0	0	W	26-21
2019 TO		10-8	28	24	4	0.0	0.0	1	2	0	1	25	25T	1	9	0	0	0	0	0	0	0	0	0	0	0	13-3	

<sup>+ -</sup> Overtime

						T.	ACKLE	S			II.	TERC	EPTI	ONS			0. FI	UMB				ST			MIS	C		
DATE	OPPONENT	P/S	TK		S A	SK	YDS	TFL	YDS	QBH	NO	YDS	LG	TD	PD	FF	FR	TD	YDS	TK	S	Α	FF	FR	S	Α	W/L/T	SCORE
09/09	at Vikings	S	1	(	) 1	0.0	0.0	0	0	0	0	0	0	0	1	0	0	0	0	0	0	0	0	1	0	0	L	16-24
09/16	Lions	S	4	3	3 1	0.0	0.0	0	0	0	0	0	0	0	0	0	0	0	0	0	0	0	0	0	0	0	W	30-27
09/23	at Chiefs	P	5		5 (	0.0	0.0	0	0	0	0	0	0	0	0	0	0	0	0	0	0	0	0	0	0	0	L	27-38
09/30	at Chargers	S	4	4	1 (	0.0	0.0	0	0	0	0	0	0	0	0	0	0	0	0	0	0	0	0	0	0	0	L	27-29
10/07	Cardinals	S	3	3	3 (	0.0	0.0	0	0	0	0	0	0	0	0	0	0	0	0	0	0	0	0	0	0	0	L	18-28
10/15	at Packers	Р	0	(	) (	0.0	0.0	0	0	0	0	0	0	0	0	0	0	0	0	0	0	0	0	0	0	0	L	30-33
10/21	Rams	S	2	- 2	2 (	0.0	0.0	0	0	0	0	0	0	0	1	0	0	0	0	0	0	0	0	0	0	0	L	10-39
10/28	at Cardinals	S	1	1	1 (	0.0	0.0	0	0	0	0	0	0	0	0	0	0	0	0	0	0	0	0	0	0	0	L	15-18
11/01	Raiders	S	1	1	1 (	0.0	0.0	0	0	0	0	0	0	0	0	0	0	0	0	0	0	0	0	0	0	0	W	34-3
11/12	Giants	S	3	- 2	2 1	0.0	0.0	0	0	0	0	0	0	0	1	0	0	0	0	0	0	0	0	0	0	0	L	23-27
11/25	at Buccaneers	S	4	4	1 (	0.0	0.0	0	0	0	0	0	0	0	0	0	0	0	0	0	0	0	0	0	0	0	L	9-27
12/02	at Seahawks	S	4	4	1 (	0.0	0.0	0	0	0	0	0	0	0	1	0	0	0	0	0	0	0	0	0	0	0	L	16-43
12/09	Broncos	S	4	1	1 3	0.0	0.0	0	0	0	0	0	0	0	0	0	0	0	0	0	0	0	0	0	0	0	W	20-14
12/16	Seahawks	S	1	(	) 1	0.0	0.0	0	0	0	0	0	0	0	0	0	0	0	0	0	0	0	0	0	0	0	W	26-23+
12/23	Bears											DID	NO1	PLA	Υ .												L	9-14
12/30	at Rams											DID	NO1	PLA	Y												L	32-48
2018 TC	TALS	14-12	37	30	) 7	0.0	0.0	0	0	0	0	0	0	0	4	0	0	0	0	0	0	0	0	1	0	0	4-12	
	ne																											

						TA	CKLE	S			- IN	TERC	EPTI	ONS			0. F	UMB				ST			MIS	C		
DATE	OPPONENT	P/S	TK	S	Α	SK	YDS	TFL	YDS	QBH	NO	YDS	LG	TD	PD	FF	FR	TD	YDS	TK	S	Α	FF	FR	S	Α	W/L	SCORE
09/10	Panthers											- 1	NAC <sup>*</sup>	IVE													L	3-23
09/17	at Seahawks											11 NO	NACT	IVE L	IST												L	9-12
09/21	Rams											11 NO	NACT	IVE L	IST												L	39-41
10/01	at Cardinals											- 1	NAC <sup>1</sup>	IVE													L	15-18+
10/08	at Colts	P	1	1	0	0.0	0.0	0	0	0	0	0	0	0	0	0	0	0	0	0	0	0	0	0	0	0	L	23-26+
10/15	at Redskins	Р	2	1	1	0.0	0.0	0	0	0	0	0	0	0	0	0	0	0	0	0	0	0	0	0	0	0	L	24-26
10/22	Cowboys	Р	3	3	0	0.0	0.0	0	0	0	0	0	0	0	0	0	0	0	0	0	0	0	0	0	0	0	L	10-40
10/29	at Eagles	S	3	3	0	0.0	0.0	0	0	0	1	19	19	0	1	0	0	0	0	0	0	0	0	0	0	0	L	10-33
11/05	Cardinals	S	4	3	1	0.0	0.0	0	0	0	0	0	0	0	0	0	0	0	0	0	0	0	0	0	0	0	L	10-20
11/12	Giants	S	3	3	0	0.0	0.0	0	0	0	0	0	0	0	1	0	0	0	0	0	0	0	0	0	0	0	W	31-21
11/26	Seahawks	S	1	1	0	0.0	0.0	0	0	0	0	0	0	0	1	0	0	0	0	0	0	0	0	0	0	0	L	13-24
12/03	at Bears	S	1	1	0	0.0	0.0	0	0	0	0	0	0	0	0	0	0	0	0	0	0	0	0	0	0	0	W	15-14
12/10	at Texans	S	3	2	1	0.0	0.0	0	0	0	0	0	0	0	0	0	0	0	0	0	0	0	0	0	0	0	W	26-16
12/17	Titans	S	4	4	0	0.0	0.0	0	0	0	0	0	0	0	1	0	0	0	0	0	0	0	0	0	0	0	W	25-23
12/24	Jaguars	S	3	2	1	0.0	0.0	0	0	0	1	23	23	0	2	0	0	0	0	0	0	0	0	0	0	0	W	44-33
12/31	at Rams	S	4	4	0	0.0	0.0	0	0	0	0	0	0	0	1	1	0	0	0	0	0	0	0	0	0	0	W	34-13
2017 TO	TALS	12-9	32	28	4	0.0	0.0	0	0	0	2	42	23	0	7	1	0	0	0	0	0	0	0	0	0	0	6-10	
+ - Overtin	ne																											



#### COMMUNITY

- ♦ Partnered with the Educational Partnership to provide school supplies to Pittsburgh Mifflin Elementary
- ♦ Promotes the importance of reading by going to schools (physically and virtually) to read to them.

			(	CHRIS	5 W(	ORM	LEY'S	NFL	REGU	LAR S	EASO	I DE	FENSI	VE S	STATI	STIC	S										
							TA	CKLES	S			l I	NTERC	EPT	IONS			O. Fl	JMB				ST			MIS	SC
DATE	TEAM	GP	GS	TK	S	Α	TFL	YDS	SK	YDS	QBH	NO	YDS	LG	TD	PD	FF	FR	TD	YDS	TK	S	Α	FF	FR	S	Α
2017	Ravens	7	2	5	5	0	0	0	0.0	0.0	1	0	0	0	0	0	0	0	0	0	0	0	0	0	0	0	0
2018	Ravens	16	6	16	13	3	2	7	1.0	6.0	2	0	0	0	0	5	0	0	0	0	0	0	0	0	0	0	0
2019	Ravens	16	7	33	17	16	2	9	1.5	7.0	6	0	0	0	0	2	0	0	0	0	0	0	0	0	0	0	0
2020	Steelers	13	1	8	3	5	1	9	1.0	9.0	3	0	0	0	0	0	0	0	0	0	0	0	0	0	0	0	0
2021	Steelers	15	14	51	29	22	6	47	7.0	55.5	10	0	0	0	0	3	1	0	0	0	0	0	0	0	0	0	0
2022	Steelers	3	0	10	4	6	1	1	0.0	0.0	0	0	0	0	0	0	0	0	0	0	0	0	0	0	0	0	0
NFL TO	TALS	70	30	123	71	52	12	73	10.5	77.5	22	0	0	0	0	10	1	0	0	0	0	0	0	0	0	0	0

				Cŀ	IRIS	W	ORM	LEY'S	NFL I	POSTS	EASO	N DE	FENSI	VE S	TATI	STIC	5										
							T/	ACKLE	S				NTERO	EPTI	ONS			0. F	UMB				ST			MIS	SC
DATE	TEAM	GP	GS	TK	S	Α	TFL	YDS	SK	YDS	QBH	NO	YDS	LG	TD	PD	FF	FR	TD	YDS	TK	S	Α	FF	FR	S	Α
2018	Ravens	1	0	2	2	0	0	0	0.0	0.0	0	0	0	0	0	0	0	0	0	0	0	0	0	0	0	0	0
2019	Ravens	1	1	3	2	1	0	0	0.0	0.0	0	0	0	0	0	0	0	0	0	0	0	0	0	0	0	0	0
2020	Steelers	1	0	0	0	0	0	0	0.0	0.0	0	0	0	0	0	0	0	0	0	0	0	0	0	0	0	0	0
2021	Steelers	1	1	2	2	0	1	1	0.0	0.0	1	0	0	0	0	0	0	0	0	0	0	0	0	0	0	0	0
NFL TO	TALS	4	2	7	6	1	1	1	0.0	0.0	1	0	0	0	0	0	0	0	0	0	0	0	0	0	0	0	0

#### SINGLE-GAME HIGHS: DEFENSIVE

Total Tackles 7 at Baltimore Ravens, Jan 09, 2022 Passes Defensed 2 vs. Buffalo Bills, Sep 09, 2018 5 at Cleveland Browns, Sep 22, 2022 1 at Baltimore Ravens, Jan 09, 2022 ...3 more at 5. ...7 more at 1. Solo Tackles 4 vs. Tennessee Titans, Dec 19, 2021 Forced Fumbles 1 at Green Bay Packers, Oct 03, 2021 3 at Baltimore Ravens, Jan 09, 2022 Tackles For Loss 2 vs. Baltimore Ravens, Dec 05, 2021 2 at Cincinnati Bengals, Nov 10, 2019 7 more at 3 Sacks 2.5 vs. Baltimore Ravens, Dec 05, 2021 1.0 at Baltimore Ravens, Jan 09, 2022 ...6 more at 1.0.

#### SINGLE-GAME HIGHS - POSTSEASON: DEFENSIVE

Total Tackles 3 vs. Tennessee Titans, Jan 11, 2020 Tackles For Loss 1 at Kansas City Chiefs, Jan 16, 2022
2 at Kansas City Chiefs, Jan 16, 2022
2 vs. Los Angeles Chargers, Jan 06, 2019
Solo Tackles 2 at Kansas City Chiefs, Jan 16, 2022
2 vs. Tennessee Titans, Jan 11, 2020
2 vs. Los Angeles Chargers, Jan 06, 2019

																	- (-		,									
						T	ACKL	S			ll ll	NTERC	EPT	ONS			0. F	UMB				ST			MIS	C .		
DATE	OPPONENT	P/S	TK	S	Α	SK	YDS	TFL	YDS	QBH	NO	YDS	LG	TD	PD	FF	FR	TD	YDS	TK	S	Α	FF	FR	S	Α	W/L	SCORE
09/11	at Bengals	P	3	1	2	0.0	0.0	1	1	0	0	0	0	0	0	0	0	0	0	0	0	0	0	0	0	0	W	23-20+
09/18	Patriots	P	2	1	1	0.0	0.0	0	0	0	0	0	0	0	0	0	0	0	0	0	0	0	0	0	0	0	L	14-17
09/22	at Browns	P	5	2	3	0.0	0.0	0	0	0	0	0	0	0	0	0	0	0	0	0	0	0	0	0	0	0	L	17-29
2022 TO	TALC	2.0	10	A	-	0.0	0.0	- 1	- 1	0	0	0	0	0	0	0	0	0	٥	0	0	0	0	n	0	0	1 2	

<sup>+ -</sup> Overtime

						T#	CKLES	•			- IN	ITERC	EPTI	ONS			O. Fl	JMB				ST			MIS	C		
DATE	OPPONENT	P/S	TK	S	Α	SK	YDS	TFL	YDS	QBH	NO	YDS	LG	TD	PD	FF	FR	TD	YDS	TK	S	Α	FF	FR	S	Α	W/L	SCORE
09/12	at Bills	Р	1	0	1	0.0	0.0	0	0	0	0	0	0	0	0	0	0	0	0	0	0	0	0	0	0	0	W	23-16
09/19	Raiders	S	1	1	0	0.0	0.0	0	0	0	0	0	0	0	1	0	0	0	0	0	0	0	0	0	0	0	L	17-26
09/26	Bengals	S	4	2	2	0.0	0.0	0	0	0	0	0	0	0	0	0	0	0	0	0	0	0	0	0	0	0	L	10-24
10/03	at Packers	S	4	3	1	0.0	0.0	0	0	0	0	0	0	0	0	1	0	0	0	0	0	0	0	0	0	0	L	17-27
10/10	Broncos	S	1	1	0	0.0	0.0	0	0	0	0	0	0	0	0	0	0	0	0	0	0	0	0	0	0	0	W	27-19
10/17	Seahawks	S	5	2	3	0.5	7.5	0	0	1	0	0	0	0	1	0	0	0	0	0	0	0	0	0	0	0	W	23-20+
10/31	at Browns	S	4	2	2	1.0	5.0	1	5	1	0	0	0	0	0	0	0	0	0	0	0	0	0	0	0	0	W	15-10
11/08	Bears	S	1	0	1	0.0	0.0	0	0	0	0	0	0	0	0	0	0	0	0	0	0	0	0	0	0	0	W	29-27
11/14	Lions	S	3	2	1	0.0	0.0	0	0	0	0	0	0	0	0	0	0	0	0	0	0	0	0	0	0	0	T	16-16
11/21	at Chargers	S	4	3	1	0.0	0.0	0	0	0	0	0	0	0	0	0	0	0	0	0	0	0	0	0	0	0	L	37-41
11/28	at Bengals	S	4	2	2	1.0	12.0	1	12	1	0	0	0	0	0	0	0	0	0	0	0	0	0	0	0	0	L	10-41
12/05	Ravens	S	5	3	2	2.5	19.0	2	18	3	0	0	0	0	0	0	0	0	0	0	0	0	0	0	0	0	W	20-19
12/09	at Vikings	S	2	1	1	0.0	0.0	0	0	2	0	0	0	0	0	0	0	0	0	0	0	0	0	0	0	0	L	28-36
12/19	Titans	S	5	4	1	1.0	8.0	1	8	1	0	0	0	0	0	0	0	0	0	0	0	0	0	0	0	0	W	19-13
12/26	at Chiefs									İ	DID N	OT PL	AY (	NON-	INJ	URY)											L	10-36
01/03	Browns										F	RESER'	VE/C	OVIE	)-19												W	26-14
01/09	at Ravens	S	7	3	4	1.0	4.0	1	4	1	0	0	0	0	1	0	0	0	0	0	0	0	0	0	0	0	W	16-13+
2021 TO	TALS	15-14	51	29	22	7.0	55.5	6	47	10	0	0	0	0	3	1	0	0	0	0	0	0	0	0	0	0	9-7-1	

<sup>+ -</sup> Overtime

#### 2020 GAME-BY-GAME REGULAR-SEASON STATISTICS (STEELERS)

																			,									
							ACKLI	ES			- II	ITERC	EPTI	ONS			0. FI	UMB				ST			MIS	C		
DATE	OPPONENT	P/S	TK	S	Α	SK	YDS	TFL	YDS	QBH	NO	YDS	LG	TD	PD	FF	FR	TD	YDS	TK	S	Α	FF	FR	S	Α	W/L	SCORE
09/14	at Giants	Р	0	0	0	0.0	0.0	0	0	0	0	0	0	0	0	0	0	0	0	0	0	0	0	0	0	0	W	26-16
09/20	Broncos	Р	1	1	0	0.0	0.0	0	0	0	0	0	0	0	0	0	0	0	0	0	0	0	0	0	0	0	W	26-21
09/27	Texans	Р	1	0	1	0.0	0.0	0	0	0	0	0	0	0	0	0	0	0	0	0	0	0	0	0	0	0	W	28-21
10/11	Eagles	Р	0	0	0	0.0	0.0	0	0	0	0	0	0	0	0	0	0	0	0	0	0	0	0	0	0	0	W	38-29
10/18	Browns	Р	1	0	1	0.0	0.0	0	0	1	0	0	0	0	0	0	0	0	0	0	0	0	0	0	0	0	W	38-7
10/25	at Titans	P	0	0	0	0.0	0.0	0	0	1	0	0	0	0	0	0	0	0	0	0	0	0	0	0	0	0	W	27-24
11/01	at Ravens											DI	D NO	T PL	٩Y												W	28-24
11/08	at Cowboys											DI	D NO	T PL	٩Y												W	24-19
11/15	Bengals											DI	D NO	T PL	AY.												W	36-10
11/22	at Jaguars	P	0	0	0	0.0	0.0	0	0	0	0	0	0	0	0	0	0	0	0	0	0	0	0	0	0	0	W	27-3
12/02	Ravens	P	2	1	1	0.0	0.0	0	0	0	0	0	0	0	0	0	0	0	0	0	0	0	0	0	0	0	W	19-14
12/07	Football Team	P	1	0	1	0.0	0.0	0	0	0	0	0	0	0	0	0	0	0	0	0	0	0	0	0	0	0	L	17-23
12/13	at Bills	P	0	0	0	0.0	0.0	0	0	0	0	0	0	0	0	0	0	0	0	0	0	0	0	0	0	0	L	15-26
12/21	at Bengals	P	0	0	0	0.0	0.0	0	0	0	0	0	0	0	0	0	0	0	0	0	0	0	0	0	0	0	L	17-27
12/27	Colts	P	0	0	0	0.0	0.0	0	0	0	0	0	0	0	0	0	0	0	0	0	0	0	0	0	0	0	W	28-24
01/03	at Browns	S	2	1	1	1.0	9.0	1	9	1	0	0	0	0	0	0	0	0	0	0	0	0	0	0	0	0	L	22-24
2020 TO	TALS	13-1	8	3	5	1.0	9.0	1	9	3	0	0	0	0	0	0	0	0	0	0	0	0	0	0	0	0	12-4	

#### 2019 GAME-BY-GAME REGULAR-SEASON STATISTICS (RAVENS)

									•								, ,		,									
						TA	CKLE	S			IN	TERC	EPTI	ONS			0. F	UMB				ST			MIS	C		
DATE	OPPONENT	P/S	TK	S	Α	SK	YDS	TFL	YDS	QBH	NO	YDS	LG	TD	PD	FF	FR	TD	YDS	TK	S	Α	FF	FR	S	Α	W/L	SCORE
09/08	at Dolphins	S	0	0	0	0.0	0.0	0	0	1	0	0	0	0	0	0	0	0	0	0	0	0	0	0	0	0	W	59-10
09/15	Cardinals	Р	0	0	0	0.0	0.0	0	0	0	0	0	0	0	0	0	0	0	0	0	0	0	0	0	0	0	W	23-17
09/22	at Chiefs	Р	0	0	0	0.0	0.0	0	0	1	0	0	0	0	0	0	0	0	0	0	0	0	0	0	0	0	L	28-33
09/29	Browns	S	1	1	0	0.0	0.0	0	0	0	0	0	0	0	1	0	0	0	0	0	0	0	0	0	0	0	L	25-40
10/06	at Steelers	P	1	0	1	0.0	0.0	0	0	0	0	0	0	0	0	0	0	0	0	0	0	0	0	0	0	0	W	26-23+
10/13	Bengals	S	2	1	1	0.0	0.0	0	0	0	0	0	0	0	0	0	0	0	0	0	0	0	0	0	0	0	W	23-17
10/20	at Seahawks	P	2	1	1	0.0	0.0	0	0	1	0	0	0	0	0	0	0	0	0	0	0	0	0	0	0	0	W	30-16
11/03	Patriots	P	2	0	2	0.0	0.0	0	0	0	0	0	0	0	0	0	0	0	0	0	0	0	0	0	0	0	W	37-20
11/10	at Bengals	S	4	3	1	1.0	7.0	2	9	2	0	0	0	0	0	0	0	0	0	0	0	0	0	0	0	0	W	49-13
11/17	Texans	P	2	1	1	0.0	0.0	0	0	0	0	0	0	0	0	0	0	0	0	0	0	0	0	0	0	0	W	41-7
11/25	at Rams	P	2	1	1	0.0	0.0	0	0	0	0	0	0	0	0	0	0	0	0	0	0	0	0	0	0	0	W	45-6
12/01	49ers	S	4	2	2	0.5	0.0	0	0	1	0	0	0	0	1	0	0	0	0	0	0	0	0	0	0	0	W	20-17
12/08	at Bills	P	2	0	2	0.0	0.0	0	0	0	0	0	0	0	0	0	0	0	0	0	0	0	0	0	0	0	W	24-17
12/12	Jets	S	3	3	0	0.0	0.0	0	0	0	0	0	0	0	0	0	0	0	0	0	0	0	0	0	0	0	W	42-21
12/22	at Browns	P	4	3	1	0.0	0.0	0	0	0	0	0	0	0	0	0	0	0	0	0	0	0	0	0	0	0	W	31-15
12/29	Steelers	S	4	1	3	0.0	0.0	0	0	0	0	0	0	0	0	0	0	0	0	0	0	0	0	0	0	0	W	28-10
2019 TO	TALS	16-7	33	17	16	1.5	7.0	2	9	6	0	0	0	0	2	0	0	0	0	0	0	0	0	0	0	0	14-2	

<sup>+ -</sup> Overtime

#### 2018 GAME-BY-GAME REGULAR-SEASON STATISTICS (RAVENS)

OPPONENT Bills at Bengals	P/S P	TK	S	-																							
	P			Α	SK	YDS	TFL	YDS	QBH	NO	YDS	LG	TD	PD	FF	FR	TD	YDS	TK	S	Α	FF	FR	S	Α	W/L	SCORE
at Bengals		1	1	0	0.0	0.0	0	0	0	0	0	0	0	2	0	0	0	0	0	0	0	0	0	0	0	W	47-3
	S	2	2	0	0.0	0.0	1	1	0	0	0	0	0	0	0	0	0	0	0	0	0	0	0	0	0	L	23-34
Broncos	S	1	1	0	0.0	0.0	0	0	0	0	0	0	0	0	0	0	0	0	0	0	0	0	0	0	0	W	27-14
at Steelers	P	0	0	0	0.0	0.0	0	0	0	0	0	0	0	1	0	0	0	0	0	0	0	0	0	0	0	W	26-14
at Browns	S	1	1	0	0.0	0.0	0	0	0	0	0	0	0	0	0	0	0	0	0	0	0	0	0	0	0	L	9-12+
at Titans	S	1	1	0	1.0	6.0	1	6	1	0	0	0	0	0	0	0	0	0	0	0	0	0	0	0	0	W	21-0
Saints	S	3	3	0	0.0	0.0	0	0	0	0	0	0	0	0	0	0	0	0	0	0	0	0	0	0	0	L	23-24
at Panthers	S	1	0	1	0.0	0.0	0	0	0	0	0	0	0	0	0	0	0	0	0	0	0	0	0	0	0	L	21-36
Steelers	P	1	0	1	0.0	0.0	0	0	0	0	0	0	0	1	0	0	0	0	0	0	0	0	0	0	0	L	16-23
Bengals	P	1	1	0	0.0	0.0	0	0	0	0	0	0	0	0	0	0	0	0	0	0	0	0	0	0	0	W	24-21
Raiders	P	1	1	0	0.0	0.0	0	0	0	0	0	0	0	1	0	0	0	0	0	0	0	0	0	0	0	W	34-17
at Falcons	P	0	0	0	0.0	0.0	0	0	0	0	0	0	0	0	0	0	0	0	0	0	0	0	0	0	0	W	26-16
at Chiefs	Р	0	0	0	0.0	0.0	0	0	0	0	0	0	0	0	0	0	0	0	0	0	0	0	0	0	0	L	24-27+
Buccaneers	P	2	1	1	0.0	0.0	0	0	0	0	0	0	0	0	0	0	0	0	0	0	0	0	0	0	0	W	20-12
at Chargers	P	0	0	0	0.0	0.0	0	0	0	0	0	0	0	0	0	0	0	0	0	0	0	0	0	0	0	W	22-10
Browns	Р	1	1	0	0.0	0.0	0	0	1	0	0	0	0	0	0	0	0	0	0	0	0	0	0	0	0	W	26-24
ALS	16-6	16	13	3	1.0	6.0	2	7	2	0	0	0	0	5	0	0	0	0	0	0	0	0	0	0	0	10-6	
	Broncos at Steelers at Steelers at Titans saints at Panthers Steelers Bengals Raiders at Falcons at Chiefs Buccaneers at Chargers Browns	Stroncos   Stroncos	3   3   3   3   3   3   3   3   3   3	370ncos   1   1   1   1   1   1   1   1   1	37   37   37   37   37   37   37   37	37   37   37   37   37   37   37   37	Stoncos   S	Stoncos   S	370ncos   1   1   0   0.0   0.0   0   0   0   0   0   0	370ncos     1   1   0   0.0   0.0   0   0   0   0   0   0	Stoncos	Stroncos   S	Stoncos	Stoneos	Stoncos	Stoncos	Stoneos   S oneos   Ston	Stone   Ston	Stoneos   S	Stoncos S							

<sup>+ -</sup> Overtim

#### 2017 GAME-BY-GAME REGULAR-SEASON STATISTICS (RAVENS)

						T.	ACKL	ES			- II	NTERC	EPTI	ONS			0. Fl	JMB				ST			MIS	C		
DATE	OPPONENT	P/S	TK	S	Α	SK	YDS	TFL	YDS	QBH	NO	YDS	LG	TD	PD	FF	FR	TD	YDS	TK	S	Α	FF	FR	S	Α	W/L	SCORE
09/10	at Bengals												INAC	TIVE													W	20-0
09/17	Browns												INAC	TIVE													W	24-10
09/24	at Jaguars												INAC	TIVE													L	7-44
10/01	Steelers												INAC	TIVE													L	9-26
10/08	at Raiders	P	1	1	0	0.0	0.0	0	0	0	0	0	0	0	0	0	0	0	0	0	0	0	0	0	0	0	W	30-17
10/15	Bears	S	2	2	0	0.0	0.0	0	0	1	0	0	0	0	0	0	0	0	0	0	0	0	0	0	0	0	L	24-27+
10/22	at Vikings	S	1	1	0	0.0	0.0	0	0	0	0	0	0	0	0	0	0	0	0	0	0	0	0	0	0	0	L	16-24
10/26	Dolphins	P	1	1	0	0.0	0.0	0	0	0	0	0	0	0	0	0	0	0	0	0	0	0	0	0	0	0	W	40-0
11/05	at Titans	P	0	0	0	0.0	0.0	0	0	0	0	0	0	0	0	0	0	0	0	0	0	0	0	0	0	0	L	20-23
11/19	at Packers											ONI	NAC'	TIVE L	IST												W	23-0
11/27	Texans												INAC	TIVE													W	23-16
12/03	Lions												INAC	TIVE													W	44-20
12/10	at Steelers	P	0	0	0	0.0	0.0	0	0	0	0	0	0	0	0	0	0	0	0	0	0	0	0	0	0	0	L	38-39
12/17	at Browns												INAC	TIVE													W	27-10
12/23	Colts												INAC	TIVE													W	23-16
12/31	Bengals	Р	0	0	0	0.0	0.0	0	0	0	0	0	0	0	0	0	0	0	0	0	0	0	0	0	0	0	L	27-31
2017 TC	TALS	7-2	5	5	0	0.0	0.0	0	0	1	0	0	0	0	0	0	0	0	0	0	0	0	0	0	0	0	9-7	

<sup>+ -</sup> Uvertime

	H STEELER					-,										
VON 1, LOST 2							MIKE TOMLI	N (3 GAMES)	* RUSHING N. Harris		NO. 40	YD:		1 <b>VG</b> 3.2	LONG 11	
9/11	W	23-20 (	OT)	a	t Cincinna	ti		65.841	J. Warren		11	52		4.7	10	
9/18	L	14-17	,	N	ew Englar	d		67,307	C. Claypool		7	47		6.7	15	
9/22	L	17-29		a	t Clevelan	i		67,431	M. Trubisky		6	23		3.8	7	
			2022 TE/	AM STAT	ICTICC				G. Olszewski		1	18	1	8.0	18	
			ZUZZ TEA	MISTAI	151165		DIT	ODD	D. Watt		1	2		2.0	2	
IRST DOWNS							49	72	TEAM		66	27	) .	4.1	18	
IKST DOMAS	Rushina						18	23	OPPONENTS		103	421		4.2	36	
	Passing						29	44								
	Penalty						2	5	* RECEIVING		TAR	NO.	YDS	AVG	LONG	
	Third Down-	Mada/Att					13/39	23/49	D. Johnson		33	21	196	9.0	25	
	Third Down						33.3%	46.9%	P. Freiermuth		21	11	138	12.0	31	
	Fourth Down						0/0	40.9%	C. Claypool		18	11	79	7.0	20	
	Fourth Down						0.0%	57.1%	G. Pickens		12	5	65	13.0	36	
OTAL NET YA		Linciency					818	1.184	N. Harris		11	10	48	4.0	14	
UIAL NEI TA	Avg. Per Gai	me					272.7	394.7	J. Warren		3	2	3	1.0	3	
	Total Plays	ille					174	231	Z. Gentry		2	2	40	20.0	32	
	Avg. Per Pla	w					4.7	5.1	M. Boykin		1	0	0	0.0	0	
ET YARDS RU		y					270	428	TEAM		101	62	569	9.2	36	
LI TARDO KU	Avg. Per Gai	mo					90.0	142.7	OPPONENTS		118	75	810	10.8	44t	
	Total Rushe						90.0	103	* INTERCEPT	ONC	NO	YD:		110	LONG	
	Avg. Per Rus						4.1	4.2	M. Fitzpatrick	UHO	NO. 2	44		2.0	31t	
IET YARDS PA		511					548	756	T. Watt		1	0		0.0	0	
IEI TARDS FA	Avg. Per Gai	ma					182.7	252.0	C. Sutton		i	0		0.0	0	
	Sacked/Yard						5/21	9/54	A. Witherspoo	_	1	0		0.0	0	
	Gross Yards						569	810	TEAM		5	44		8.8	31t	
	Attempts/Co						103/62	119/75			1	13		3.0	13	
	Pct. of Com						60.2%	63.0%	OPPONENTS			13		3.0	13	
	Had Intercet						1	5	* FUMBLES		FUM	LS'		FF	REC	
UNTS/AVERA		pteu					17/47.4	12/43.9	N. Harris		1	1		0	0	
OIT 13/AVERA	Net Punting	Average					41.4	35.6	G. Olszewski		1	1		0	0	
UNT RETURN/		Average					2/10.0	10/6.3	J. Warren		1	0		0	0	
ICKOFF RETURN							2/10.0	5/22.4	D. Johnson		1	0		0	1	
NTERCEPTION		•					2/9.5 5/8.8	1/13.0	TEAM		4	2		0	1	
ENALTIES/YA		<b>6</b> .					16/104	16/106	OPPONENTS		2	- 1		0	0	
UMBLES/BALL												-		-		
	LUSI						4/2	2/1	* PUNTING		NO.		VG NET	TB		LG
OUCHDOWNS							5	8	P. Harvin III		17		7.4 41.4	2	2	69
	Rushing						2	2	TEAM		17		.4 41.4	2		69
	Passing						2	5 1	OPPONENTS		12	527 4	35.6	4	4	61
XTRA POINTS	Returns							4/6	* PUNT RETU	DMC	RET	FC	YDS	AVG	LONG	
							4/4		G. Olszewski	THO .	2	1	20	10.0	20 20	
WO POINT CO		11.					1/1	1/1	TEAM		2	1	20	10.0	20	
IELD GOALS/A							6/8 24:16	4/6 35:44	OPPONENTS		10	3	63	6.3	16	
VG. TIME OF	PUSSESSIUN						24:10	35:44	UPPUNEN 15		10	3	03	0.3	10	
<b>SCORE BY PE</b>	RIODS	Q1		Q2	Q3	Q	4 0		* KICKOFF RE	TURNS	NO.	YD:		\VG	LONG	
EAM		10		24	3		4 :	54	G. Olszewski		2	19		9.5	18	
PPONENTS		13		16	18	1	9 (	1 66	TEAM		2	19		9.5	18	
CORING		TD RU	PA	RT	K-PAT	FG	2PT S	PTS	OPPONENTS		5	113	. 2	2.4	37	
. Boswell		0 0	0	0	4/4	6/8	0 0	22	* FIELD GOAL	c	1-19	20-2	0 0	0-39	40-49	
. Harris		2 1	1	0	0/0	0/0	0 0	12	C. Boswell		0/0	1/1		2/2	1/2	
I. Fitzpatrick		1 0	ò	1	0/0	0/0	0 0	6	TEAM		0/0	1/1		2/2	1/2	
. Freiermuth		1 0	1	ò	0/0	0/0	0 0	6								
1. Trubisky		1 1	ò	0	0/0	0/0	0 0	6	OPPONENTS		0/0	2/3		1/1	0/0	
. Johnson		0 0	Ö	0	0/0	0/0	1 0	2	C. Boswell: (2	DG, 48G. 5	5LU, 53G) (36	G, 52G) (49V	R, 34G)			
EAM		5 2	2	1	4/4	6/8	1 0	54	C. Boswell: (2 OPP: (59G, 26	G, 29WL) (	28G, 52WR)	34G)	, ,			
PPONENTS		8 2	5	1	4/4	4/6	1 0	66	2-Pt Conv: D.							
									.0, OPP 5.0 FUM/L				D. Johnson	1/0. J. Wan	ren 1/0. <b>TM</b> 4/	/2. <b>OPP</b> 2/1
PASSING		.,	ATT	С	MP	YDS	CMP%	YDS	ATT TD	TD%	INT	INT%	LONG	SACK	LOST	RATING
1. Trubisky			103		62	569	60.2	5		1.9	1	1.0	36	5	21	77.7
			103		62	569	60.2	5	.5 2	1.9	1	1.0	36	5	21	77.7
EAM			119		75	810	63.0	6		4.2	5	4.2	44t	9	54	79.5

	2022 REGULAR SEASON PITTSBURGH STEELERS DEFENSIVE STATS (THROUGH WEEK 3)  OC. DIAMED TO TO THE TOTAL STATE OF THE STATE OF												
POS.	PLAYER	TKL.	AST.	TOTAL	TFL	SACKS/YDS.	PR	FR	FF	INT./YDS.	PD		
LB	M. Jack	19	16	35	2	0.0/0.0	0	0	0	0/0	1		
S	M. Fitzpatrick	14	10	24	0	0.0/0.0	0	0	0	2/44	2		
LB	A. Highsmith	14	6	20	4	4.5/34.0	7	0	1	0/0	0		
LB	D. Bush	10	10	20	0	0.0/0.0	0	0	0	0/0	0		
CB	A. Witherspoon	12	3	15	0	0.0/0.0	0	0	0	1/0	2		
DT	C. Heyward	9	5	14	2	1.0/5.0	3	1	0	0/0	1		
LB	R. Spillane	8	5	13	0	1.0/0.0	1	0	0	0/0	0		
S	T. Edmunds	9	3	12	0	0.0/0.0	0	0	0	0/0	1		
CB	C. Sutton	10	1	11	0	0.0/0.0	0	0	0	1/0	4		
DL	C. Wormley	4	6	10	1	0.0/0.0	0	0	0	0/0	0		
DT	L. Ogunjobi	3	6	9	1	0.5/4.0	3	0	0	0/0	0		
CB	L. Wallace	5	2	7	0	0.0/0.0	0	0	0	0/0	2		
OLB	M. Reed	3	4	7	0	0.0/0.0	1	0	0	0/0	0		
LB	T. Watt	6	0	6	3	1.0/4.0	1	0	0	1/0	2		
CB	A. Maulet	4	2	6	0	1.0/7.0	1	0	1	0/0	0		
DE	T. Alualu	3	3	6	0	0.0/0.0	1	0	0	0/0	0		
LB	J. Jones	3	1	4	0	0.0/0.0	0	0	0	0/0	1		
DE	D. Leal	2	2	4	0	0.0/0.0	0	0	0	0/0	1		
DT	M. Adams Sr.	1	1	2	0	0.0/0.0	0	0	0	0/0	1		
DB	T. Norwood	1	1	2	0	0.0/0.0	0	0	0	0/0	0		
	STEELERS TOTALS	140	87	227	13	9.0/54.0	18	1	2	5/44	18		
	OPP. TOTALS	102	62	164	10	5.0/21.0	10	1	2	1/13	15		

Ast.=Assist, TFL=Tackle for a Loss, PR=Pressures, Int.=Interception, FR=Fumble Recovery, FF=Forced Fumble, PD=Pass Defense

202	2 STEELERS SP	ECI/	AL TE	AMS
POS.	PLAYER	TKL.	AST.	COMB
WR	Boykin, Miles	5	0	5
CB	Pierre, James	3	0	3
RB	Snell Jr., Benny	2	0	2
TE/FB	Heyward, Connor	0	2	2
LB	Allen, Marcus	1	0	1
LB	Jones, Jamir	1	0	1
S	Killebrew, Miles	1	0	1
LB	Spillane, Robert	1	0	1
RB	Warren, Jaylen	0	1	1
	TOTALS	14	3	17

			DEFE	NSIVE STAT	S BY R	ANK			
SACKS		INTERCEPTIO	NS	TACKLES FOR	LOSS	PASSES DEFEN	SED	PRESSURES	3
PLAYER	NO.	PLAYER	NO.	PLAYER	NO.	PLAYER	NO.	PLAYER	NO.
A. Highsmith	4.5	M. Fitzpatrick	2	A. Highsmith	4	C. Sutton	4	A. Highsmith	7
C. Heyward	1.0	C. Sutton	1	T. Watt	3	M. Fitzpatrick	2	C. Heyward	3
A. Maulet	1.0	T. Watt	1	C. Heyward	2	L. Wallace	2	L. Ogunjobi	3
R. Spillane	1.0	A. Witherspoon	1	M. Jack	2	T. Watt	2	T. Alualu	1
T. Watt	1.0			L. Ogunjobi	1	A. Witherspoon	2	A. Maulet	1
L. Ogunjobi	0.5			C. Wormley	1	M. Adams Sr.	1	M. Reed	1
						T. Edmunds	1	R. Spillane	1
						C. Heyward	1	T. Watt	1
						M. Jack	1		
						J. Jones	1		
						D Lool	1		

		(1	AS OF SEP 27,	2022, 4:14 AM EDT)			2022 : R	EGULAR SEASON
PLAYER	TACKLES	SOLO	ASSISTS	FOR FUMBLES	FUMBLE REC	BLKD FG	BLKD PAT	BLKD PUNT
Miles Boykin	5	5	0	0	0	0	0	0
James Pierre	3	3	0	0	0	0	0	0
Connor Heyward	2	0	2	0	0	0	0	0
Benny Snell Jr.	2	2	0	0	0	0	0	0
Marcus Allen	1	1	0	0	0	0	0	0
Jamir Jones	1	1	0	0	0	0	0	0
Miles Killebrew	1	1	0	0	0	0	0	0
Robert Spillane	1	1	0	0	0	0	0	0
Jaylen Warren	1	0	1	0	0	0	0	0
Minkah Fitzpatrick	0	0	0	0	0	0	1	0
2022 TOTALS	17	14	3	0	0	0	1	0

	2022 REGULAR SEASON													
	OFFENSE TO DEPOSIT THE PROPERTY OF THE PROPERT													
DATE	OPPONENT	WR				RG	RT		RB	QB	WR	WR		FB
9/11	at Cincinnati	G. Pickens	D. Moore Jr.	K. Dotson	M. Cole	J. Daniels	C. Okorafor					D. Johnson		
9/18	New England		D. Moore Jr.	K. Dotson	M. Cole	J. Daniels	C. Okorafor					D. Johnson	Z. Gentry	
9/22	at Cleveland	D. Johnson	D. Moore Jr.	K. Dotson	M. Cole	J. Daniels	C. Okorafor	P. Freiermuth/ Z. Gentry	N. Harris	M. Trubisky	C. Claypool	-		
10/2	N.Y. Jets		-				-	-			-	-		-
10/9	at Buffalo		-				-	-				-		
10/16	Tampa Bay	-	-	-			-	-	-	-	-	-		
10/23	at Miami	-	-				-	-		-	-	-		
10/30	at Philadelphia		-				-	-				-		
11/13	New Orleans		-				-	-			-	-		
11/20	Cincinnati	-	-	-			-	-	-	-	-	-		
11/28	at Indianapolis	-	-	-			-	-		-	-	-		
12/4	at Atlanta		-				-	-				-		-
12/11	Baltimore		-				-	-				-		
12/18	at Carolina	-	-	-		-	-	-	-	-	-	-		
12/24	Las Vegas	-	-	-			-	-	-	-	-	-		
1/1	at Baltimore	-	-	-			-	-		-	-	-		-
1/8	Cleveland		-				-	-		-		-		

2022 REGULAR SEASON DEFRISE													
DATE	OPPONENT	DT	NT	DL	LOLB	LILB	RILB	ROLB	LCB	FS	SS	RCB	NICKEL
9/11	at Cincinnati	C. Heyward		L. Ogunjobi	T. Watt	D. Bush	M. Jack	A. Highsmith	A. Witherspoon	M. Fitzpatrick	T. Edmunds	C. Sutton	T. Norwood
9/18	New England	C. Heyward	T. Alualu	L. Ogunjobi	-	D. Bush	M. Jack	A. Highsmith	A. Witherspoon	M. Fitzpatrick	T. Edmunds	C. Sutton	A. Maulet
9/22	at Cleveland	C. Heyward	T. Alualu	L. Ogunjobi	M. Reed	D. Bush	M. Jack	A. Highsmith	A. Witherspoon	M. Fitzpatrick	T. Edmunds	C. Sutton	-
10/2	N.Y. Jets	-	-	-	-		-	-	-			-	
10/9	at Buffalo	-	-	-	-	-	-	-	-	-	-	-	-
10/16	Tampa Bay	-	-	-	-	-	-	-	-	-	-	-	-
10/23	at Miami	-	-	-	-	-	-	-	-	-	-	-	-
10/30	at Philadelphia	-		-	-	-	-	-	-	-	-	-	-
11/13	New Orleans	-	-	-	-	-	-	-	-	-	-	-	-
11/20	Cincinnati	-		-	-	-	-	-	-	-	-	-	-
11/28	at Indianapolis	-	-	-	-	-	-	-	-	-	-	-	-
12/4	at Atlanta	-		-	-	-	-	-	-	-	-	-	-
12/11	Baltimore	-	-	-	-	-	-	-	-	-	-	-	-
12/18	at Carolina	-		-	-		-	-	-	-	-	-	-
12/24	Las Vegas	-	-	-	-	-	-	-	-	-	-	-	-
1/1	at Baltimore	-	-	-	-	-	-	-	-	-	-	-	-
1/8	Cleveland	-	-	-	-	-	-	-	-	-	-	-	-

Rookies underlined.

	@ CIN	NE	@ CLE		REGUL	TB	@ MIA	⊕ DL"	NO NO			@ ATL		@ CAR	LV	@ BAL	CLE				
N. AMERICA	@ CIN		_		0					_	0	_		_		-	CLE				
PLAYERS	9/11	9/18	9/22	10/2	10/9	10/16	10/23	10/30	11/13	11/20	11/28	12/4	12/11	12/18	12/24	1/1	1/8	GP	GS	DNP	4
Montravius Adams Sr.	P	P	P		-		-	-			-	-			-	-	-	3/58	0/7	0	(
Marcus Allen	P	Р	P		-		-					-		-		-	-	3/36	0/3	0	(
Tyson Alualu	P	NT	NT	-	-	-	-					-	-	-		-	-	3/177	2/113	0	(
Ryan Anderson	٨	PS	PS	-	-	-	-					-	-	-		-	-	0/52	0/4	0	1
David Anenih	٨	Λ.	SI	-	-	-	-	-		-	-	-	-	-	-	-	-	0/0	0/0	0	ľ
Chris Boswell	P	Р	P	-	-	-	-	-	-	-	-	-	-	-	-	-	-	3/107	0/0	0	(
Miles Boykin	P	P	P	-	-	-	-	-	-	-	-	-	-	-	-	-	-	3/43	0/24	0	1
Devin Bush	LILB	LILB	LILB	-	-		-	-			-	-		-	-	-	-	3/38	3/37	0	T
Chase Claypool	WR	WR	WR	-	-	-	-	-			-	-	-	-	-	-	-	3/34	3/22	0	Т
Mason Cole	С	С	С	-	-	-	-					-	-	-		-	-	3/63	3/42	0	T
James Daniels	RG	RG	RG	-	-		-	-			-	-		-	-	-	-	3/57	3/51	0	T
Carlos Davis	PS	PS	PS	-	-	-	-	-			-	-	-	-	-	-	-	0/11	0/0	0	T
Jesse Davis	Α	Х	Х		-		-	-			-	-			-	-	-	0/79	0/71	2	t
Kevin Dotson	LG	LG	LG	-	-		-	-			-	-			-	-	-	3/25	3/16	0	t
William Dunkle	PS	PS	PS					-	-	-	-	-			-	-	-	0/0	0/0	0	t
Ferrell Edmunds	SS	SS	SS				<b>.</b>					-				-	-	3/67	3/63	0	t
Minkah Fitzpatrick	FS	FS	FS	١.			H .	_	-	-	_	-				-	-	3/67	3/62	0	t
Pat Freiermuth	TE	TE	TE	H.		<u> </u>	H.	-	<u> </u>	<u> </u>	-		<u> </u>	<u> </u>		-	-	3/19	3/12	0	t
Zach Gentry	P	TE	TE	H	<del></del>	<del>-</del>	<del></del>	<u> </u>	<u> </u>	H	<u> </u>	<del>-</del>	<del>-</del>	<del></del>	<del>-</del>	H	1	3/19	2/15	0	t
	SI	SI	SI	÷	<del></del>	<u> </u>	H.		<del>-</del>	-			<u> </u>	<del></del>	<del></del>	<u> </u>	÷	0/15	0/15	0	
Kendrick Green	SI A	SI ^		<u> </u>	<u> </u>	<u> </u>	<u> </u>	-	-	-	-	<u> </u>	<u> </u>	<u> </u>	<u> </u>	<u> </u>	i.				+
Joe Haeg			SI	-	<u> </u>	-	<u> </u>	-	-	-	-	<u> </u>	-	<u> </u>	<u> </u>	<u> </u>	Ŀ.	0/79	0/40	0	
Najee Harris	RB	RB	RB		<u> </u>	_	<u> </u>	-	_		-	<u> </u>	_	<u> </u>	-	-		3/20	3/20	0	1
Pressley Harvin III	P	P	P	-		-	· ·	-	-	-	-	-	-		-	-	-	3/18	0/0	0	1
J.C. Hassenauer	P	P	P	-		-		-	-	-	-	-	-		-			3/31	0/7	0	1
Cameron Heyward	DT	DT	DT	-		-	ļ -	-		-	-		-	-	-	-	-	3/169	3/134	0	1
Connor Heyward	P	P	P	-	-	-	-		-			-	-	-		-	-	3/3	0/0	0	
Alex Highsmith	ROLB	ROLB	ROLB	-	-	-	-	-		-	-	-	-	-	-	-	-	3/35	3/24	0	
Jason Huntley	Α	PS	PS	-	-	-	-	-		-	-	-	-	-	-	-	-	0/1	0/0	0	
Myles Jack	RILB	RILB	RILB	-	-	-	-		-	-		-	-	-	-	-	-	3/92	3/86	0	Τ
Diontae Johnson	WR	WR	WR	-	-	-	-	-			-	-	-	-	-	-	-	3/50	3/42	0	T
(arl Joseph	IR	IR	IR	-	-		-	-			-	-		-	-	-	-	0/65	0/49	0	Ť
Damontae Kazee	IR	IR	IR	-	-	-	-	-			-	-		-	-	-	-	0/69	0/49	0	Ť
Miles Killebrew	Р	Р	Р		-		-					-		-		-	-	3/98	0/4	0	t
Christian Kuntz	P	Р	Р		-		-	-			-	-			-	-	-	3/20	0/0	0	t
DeMarvin Leal	P	P	P				٠.	-			-	-			-	-		3/3	0/0	0	t
John Leglue	PS	PS	PS		-		· -					-				-	-	0/6	0/5	0	t
saiahh Loudermilk	SI	SI	SI				l .		-	-		<b>-</b>				-	-	0/15	0/3	0	†
Arthur Maulet	P	LB	P				· .		-	-		<b>-</b> -				-	-	3/53	1/15	0	t
Anthony McFarland Jr.	PS	PS	PS	-		-			<u> </u>			-	-	-		-		0/13	0/0	0	t
	IR	IR	IR	H:	-	<u> </u>	H:	-	i i	÷	-	÷	<u> </u>	-	-	-	÷	0/13			
Anthony Miller				<u> </u>	-	-	-	-	-	-	-	-	-	-	-	-	-		0/17	0	+
Dan Moore Jr.	LT	LT P	LT				_									-	-	3/19	3/19	0	1
Fre Norwood	FS		P	-		-	-	-	-	-			-		-	-	-	3/20	1/4	0	1
_arry Ogunjobi	DE	DE	DE	-		-	-	-		-	-		-	-	-	-	-	3/79	3/66	0	1
Chukwuma Okorafor	RT	RT	RT	-		-	-	-		-	-		-	-	-	-	-	3/49	3/38	0	L
Gunner Olszewski	P	P	P	-		-	· ·	-	· .	-	-		-		-	-		3/40	0/2	0	1
George Pickens	WR	P	P	-		-	· ·	-	· .	-	-		-		-	-		3/3	1/1	0	1
Kenny Pickett	Χ	Х	Χ	-	-	-	-	-	-	-	-		-	-	-	-	-	0/0	0/0	3	1
James Pierre	P	Р	P	-	-	-		-	-	-	-	-	-	-	-	-	-	3/36	0/4	0	I
Carlins Platel	IR	IR	IR	-	-	-		-	-	-	-	-	-	-	-	-		0/0	0/0	0	I
Hamilcar Rashed	PSI	PSI	PSI	-	-	-	-	-	-	-	-	-	-	-	-	-	-	0/1	0/0	0	Ι
Malik Reed	٨	Р	LOLB	-	-	-		-	-	-	-		-	-	-	-	-	2/47	1/35	0	Ī
Elijah Riley	PS	PS	PS	-		-	-	-	-	-			-		-	-	-	0/13	0/7	0	Ť
Mark Robinson	SI	SI	SI	-		-		-		-	-		-		-	-	-	0/0	0/0	0	Ť
Mason Rudolph	SI	SI	SI	-		-	-	-		-	-		-	-		-	-	0/17	0/10	0	Ť
Delontae Scott	PS	P	P	-		-	-	-	-	-	-		-		-	-		2/3	0/0	0	t
Frent Scott	P	X	X	-		-	-	-	-	-	-	-	-		-	-	-	1/54	0/19	2	t
Steven Sims	SI	SI	SI	-		-		-		-	-		-		-	-	-	0/29	0/4	0	t
Benny Snell Jr.	P	P	P	-		-	-	-	-	-	-	-	-		-	-		3/49	0/5	0	t
Robert Spillane	P	P	P	-		-	١.	-	-		-		-			-	-	3/39	0/11	0	+
Cameron Sutton	RCB	RCB	RCB	-	-	-	-	-	-		-		-	-	-	-	-	3/71	3/27	0	+
Aitch Trubisky	QB	QB	QB		<u> </u>	-	+	-	<u> </u>	÷	-	-	-	<u> </u>	-	-	-	3/60	3/53	0	+
evi Wallace	QB P	QB P	QB P	-	<u> </u>	-	<u> </u>	-	<u> </u>	-	-	<u> </u>	-	<u> </u>	<u> </u>	-	i.	3/55			+
					<u> </u>	_	<u> </u>	-	<u> </u>			<u> </u>	_	<u> </u>	<u> </u>		Ŀ.		0/52	0	4
laylen Warren	P	P	P	-		-	-	-		-	-	-	-			-	-	3/3	0/0	0	4
erek Watt	Р	Р	P	-		-		-		-	-		-		-	-	-	3/96	0/17	0	1
.J. Watt	LOLB	IR	IR	-	-	-	-	-	-	-	-		-	-	-	-	-	1/78	1/78	0	1
Cody White	PS	PS	PS	-	-	-	-	-	-	-	-	-	-	-	-	-		0/15	0/0	0	I
Quincy Wilson	٨	٨	PS	-		-	-	-		-	-		-	-			-	0/32	0/11	0	Ī
Ahkello Witherspoon	LCB	LCB	LCB	-		-	-	-	-	-	-	-	-		-	-	-	3/59	3/38	0	T
		Р	P	-	-		-	-			-	-			-	-	-	3/70	0/30	0	t
Chris Wormley	P	F																			

LEGENU: CAPS-Starter, P-Player was a substitution, SI=On Inactive List, X-Did Not Play (Non-injury), IR=Injured Reserve, PS-Practice Squad, PSI=Practice Squad Injured, NOT=Not on Roster, \*=With Other Team

INDIVIDUAL SINGLE-GAME HI	GHS		OPPONENT	DATE
RUSHING				
Rushing Yards	56	Najee Harris	at Browns	09/22
Rushing Attempts	15	Najee Harris	at Browns	09/22
		Najee Harris	vs. Patriots	09/18
Rushing Average Rushing Touchdowns	3.7	Najee Harris	at Browns	09/22 09/22
Rushing Touchdowns	1	Najee Harris Mitch Trubisky	at Browns at Browns	09/22
DECEMBE		WITCH HUDISKY	at biomis	09/22
RECEIVING			<u> </u>	
Pass Receptions	8	Diontae Johnson	at Browns	09/22 09/22
Receiving Yards Touchdown Receptions	84	Diontae Johnson Pat Freiermuth	at Browns vs. Patriots	09/22
Touchdown Receptions	!	Najee Harris	at Bengals	09/11
DACCING		Najee Hallis	at bengais	09/11
PASSING				
Passes Attempted	38 21	Mitch Trubisky	at Bengals	09/11
Passes Completed	21	Mitch Trubisky Mitch Trubisky	vs. Patriots at Bengals	09/18 09/11
Completion Percentage	63.6	Mitch Trubisky	vs. Patriots	09/18
Passing Yards	207	Mitch Trubisky	at Browns	09/22
Yards Per Attempt	6.5	Mitch Trubisky	at Browns	09/22
Touchdown Passes	1	Mitch Trubisky	vs. Patriots	09/18
		Mitch Trubisky	at Bengals	09/11
Interceptions Thrown	1	Mitch Trubisky	vs. Patriots	09/18
PUNT RETURNS				
Punt Returns	1	Gunner Olszewski	vs. Patriots	09/18
		Gunner Olszewski	at Bengals	09/11
Punt Return Yards	20	Gunner Olszewski	at Bengals	09/11
KICKOFF RETURNS				
Kickoff Returns	1	Gunner Olszewski	at Browns	09/22
RICKOTI RETUITO	· · · · · · · · · · · · · · · · · · ·	Gunner Olszewski	at Bengals	09/11
Kickoff Return Yards	18	Gunner Olszewski	at Browns	09/22
PUNTS				
Punts	8	Pressley Harvin III	at Danasia	09/11
Punts Inside the 20	1	Pressley Harvin III	at Bengals at Browns	09/11
r unto moide die 20	<u>'</u>	Pressley Harvin III	at Bengals	09/11
Punting Average	51.5	Pressley Harvin III	vs. Patriots	09/18
INTERCEPTIONS		40.1.1.00	0.11	00/40
Interceptions Made	1	Minkah Fitzpatrick	vs. Patriots	09/18 09/11
		Minkah Fitzpatrick Cameron Sutton	at Bengals at Bengals	09/11
		T.J. Watt	at Bengals	09/11
		Ahkello Witherspoon	at Bengals	09/11
INT Return Yards	31	Minkah Fitzpatrick	at Bengals	09/11
TACKLES				
Tackles	14	Minkah Fitzpatrick	at Bengals	09/11
Sacks	3.0	Alex Highsmith	at Bengals	09/11
	0.0	ALEX FIIGHTIMEN	at beligato	03/11
SCORING			<u> </u>	
Touchdowns	1	Najee Harris	at Browns	09/22
		Mitch Trubisky Pat Freiermuth	at Browns vs. Patriots	09/22 09/18
		Najee Harris	at Bengals	09/18
Field Goals Attempted	4	Chris Boswell	at Bengals	09/11
Field Goals Made	3	Chris Boswell	at Bengals	09/11
MICC VADDO				
Yards From Scrimmage	89	Najee Harris	vs. Patriots	09/18
Combined Net Yards	89	Najee Harris	vs. Patriots vs. Patriots	09/18
Compilied Net Falus		Najee Hallis	VS. Falliots	09/10
LONGEST PLAYS			OPPONENT	DATE
			OFFUNENT	DATE
RUSHING				
Run From Scrimmage	18	Gunner Olszewski	vs. Patriots	09/18
Touchdown Run	5	Najee Harris	at Browns	09/22
RECEIVING				
Pass Reception	36	George Pickens	at Browns	09/22
Touchdown Reception	8	Pat Freiermuth	vs. Patriots	09/18
PASSING				
Passing Long	36	Mitch Trubisky	at Browns	09/22
Touchdown Pass Long	36 8	Mitch Trubisky Mitch Trubisky	at Browns vs. Patriots	09/22
		mich Hubbary	73. I BUIDES	09/10
RETURNS				
Punt Return	20	Gunner Olszewski	at Bengals	09/11
Kickoff Return	18	Gunner Olszewski	at Browns	09/22
Interception Return	31	Minkah Fitzpatrick	at Bengals	09/11
Longest INT Return for TD	31	Minkah Fitzpatrick	at Bengals	09/11
KICKING				
Punt	69	Pressley Harvin III	vs. Patriots	09/18
	53	Chris Boswell	at Bengals	09/11
Field Goal Field Goal Attempt	55	Chris Boswell	at Bengals	09/11

<b>OPPONENT SINGLE-GAME HIGH</b>	IS		OPPONENT	DATE
RUSHING			0110112111	57112
Rushing Yards	113	Nick Chubb	at Browns	09/22
Rushing Attempts	27	Joe Mixon	at Bengals	09/11
Rushing Average	5.2	Rhamondre Stevenson	vs. Patriots	09/18
Rushing Touchdowns	1	Nick Chubb	at Browns	09/22
		Damien Harris	vs. Patriots	09/18
RECEIVING				
Pass Receptions	10	Ja'Marr Chase	at Bengals	09/11
Receiving Yards	129	Ja'Marr Chase	at Bengals	09/11
Touchdown Receptions	1	Amari Cooper	at Browns	09/22 09/22
		David Njoku Nelson Agholor	at Browns vs. Patriots	09/22
-		Tyler Boyd	at Bengals	09/11
		Ja'Marr Chase	at Bengals	09/11
PASSING				
Passes Attempted	53	Joe Burrow	at Bengals	09/11
Passes Completed	33	Joe Burrow	at Bengals	09/11
Completion Percentage	67.7	Jacoby Brissett	at Browns	09/22
Passing Yards	338	Joe Burrow	at Bengals	09/11
Yards Per Attempt	7.2	Mac Jones	vs. Patriots	09/18 09/22
Touchdown Passes	2	Jacoby Brissett Joe Burrow	at Browns at Bengals	09/22
Interceptions Thrown	4	Joe Burrow	at Bengals	09/11
PUNT RETURNS				53/11
Punt Returns	5	Trant Touler	et Dangele	00/11
Punt Returns Punt Return Yards	31	Trent Taylor Trent Taylor	at Bengals at Bengals	09/11 09/11
		rayioi	as bengalo	05/11
KICKOFF RETURNS	2	Diagra Strong Is	vo Datriota	00/10
Kickoff Returns Kickoff Return Yards	48	Pierre Strong Jr. Pierre Strong Jr.	vs. Patriots vs. Patriots	09/18 09/18
PUNTS	40	Tierre Strong St.	V3. 1 BUIOUS	09/10
Punts Punts Inside the 20	5 2	Corey Bojorquez	at Browns at Browns	09/22 09/22
Punting Average	52.7	Corey Bojorquez Kevin Huber	at Bengals	09/11
INTERCEPTIONS				
Interceptions Made	1	Jalen Mills	vs. Patriots	09/18
INT Return Yards	13	Jalen Mills	vs. Patriots	09/18
TACKLES	15	Jaien wills	vs. 1 atriots	09/10
Tackles	9	Myles Bryant Logan Wilson	vs. Patriots	09/18 09/11
Sacks	1.0	Jacob Phillips	at Bengals at Browns	09/22
Jacks	1.0	Christian Barmore	vs. Patriots	09/18
		Matthew Judon	vs. Patriots	09/18
		Jahlani Tavai	vs. Patriots	09/18
		B.J. Hill	at Bengals	09/11
SCORING				
SCORING Touchdowns	1	Nick Chubb	at Browns	09/22
	1	Amari Cooper	at Browns	09/22
	1	Amari Cooper David Njoku	at Browns at Browns	09/22 09/22
	1	Amari Cooper David Njoku Nelson Agholor	at Browns at Browns vs. Patriots	09/22 09/22 09/18
	1	Amari Cooper David Njoku Nelson Agholor Damien Harris	at Browns at Browns vs. Patriots vs. Patriots	09/22 09/22 09/18 09/18
	1	Amari Cooper David Njoku Nelson Agholor	at Browns at Browns vs. Patriots vs. Patriots at Bengals	09/22 09/22 09/18
Touchdowns  Field Goals Attempted	3	Amari Cooper David Njoku Nelson Agholor Damien Harris Tyler Boyd Ja'Marr Chase Evan McPherson	at Browns at Browns vs. Patriots vs. Patriots at Bengals at Bengals at Bengals	09/22 09/22 09/18 09/18 09/11 09/11 09/11
Touchdowns Field Goals Attempted Field Goals Made		Amari Cooper David Njoku Nelson Agholor Damien Harris Tyler Boyd Ja Marr Chase	at Browns at Browns vs. Patriots vs. Patriots at Bengals at Bengals	09/22 09/22 09/18 09/18 09/11 09/11
Touchdowns  Field Goals Attempted	3	Amari Cooper David Njoku Nelson Agholor Damien Harris Tyler Boyd Ja'Marr Chase Evan McPherson	at Browns at Browns vs. Patriots vs. Patriots at Bengals at Bengals at Bengals	09/22 09/22 09/18 09/18 09/11 09/11 09/11
Touchdowns  Field Goals Attempted Field Goals Made  MISC. 'VARDS  Yards From Scrimmage	3 2 145	Amari Cooper David Njoku Nelson Agholor Damien Harris Tyler Boyd Ja Marr Chase Evan McPherson Evan McPherson Joe Mixon	at Browns at Browns vs. Patriots vs. Patriots at Bengals	09/22 09/22 09/18 09/18 09/11 09/11 09/11
Touchdowns  Field Goals Attempted Field Goals Made MISC. YARDS	3 2	Amari Cooper David Njoku Nelson Agholor Damien Harris Tyler Boyd Ja Marr Chase Evan McPherson Evan McPherson	al Browns al Browns vs. Patriots vs. Patriots al Bengals at Bengals at Bengals at Bengals	09/22 09/22 09/18 09/18 09/11 09/11 09/11
Field Goals Attempted Field Goals Made MISC - VARDS YASF - TON Scrimmage Combined Net Yards	3 2 145	Amari Cooper David Njoku Nelson Agholor Damien Harris Tyler Boyd Ja Marr Chase Evan McPherson Evan McPherson Joe Mixon	at Browns at Browns vs. Patriots vs. Patriots vs. Patriots at Bengals	09/22 09/28 09/18 09/18 09/11 09/11 09/11 09/11 09/11
Touchdowns  Field Goals Attempted Field Goals Made MISC. VARDS Yards From Scrimmage Combined Net Yards  OPPONENTS LONGEST PLAYS	3 2 145	Amari Cooper David Njoku Nelson Agholor Damien Harris Tyler Boyd Ja Marr Chase Evan McPherson Evan McPherson Joe Mixon	at Browns at Browns vs. Patriots vs. Patriots at Bengals	09/22 09/22 09/18 09/18 09/11 09/11 09/11
Field Goals Attempted Field Goals Made MISC - VARDS YASF - TON Scrimmage Combined Net Yards	3 2 145	Amari Cooper David Njoku Nelson Agholor Damien Harris Tyler Boyd Ja Marr Chase Evan McPherson Evan McPherson Joe Mixon	at Browns at Browns vs. Patriots vs. Patriots vs. Patriots at Bengals	09/22 09/28 09/18 09/18 09/11 09/11 09/11 09/11 09/11
Field Goals Attempted Field Goals Made MISC. *VARDS Yards From Scrimmage Combined Net Yards  OPPONENTS LONGEST PLAYS RUSHING RUN From Scrimmage	3 2 145 145	Amari Cooper David Nijoku Nelson Agholor Damien Harris Tyler Boyd Ja Marr Chase Evan McPherson Evan McPherson Joe Mixon Joe Mixon Nijok Chubb	al Browns at Browns vs. Patriots vs. Patriots vs. Patriots at Bengals	09/22 09/22 09/18 09/18 09/11 09/11 09/11 09/11 09/11 09/11
Touchdowns  Field Goals Attempted Field Goals Made MISC. YARDS Yards From Scrimmage Combined Net Yards  OPPONENTS LONGEST PLAYS RUSHING	3 2 145 145	Amari Cooper David Njoku Nelson Agholor Damien Harris Tyler Boyd Ja Marr Chase Evan McPherson Evan McPherson Joe Mixon Joe Mixon	al Browns al Browns vs. Patriots vs. Patriots al Bengals al Bengals at Bengals at Bengals at Bengals at Bengals at Bengals	99/22 99/22 99/18 99/18 99/11 99/11 99/11 09/11 09/11
Field Goals Attempted Field Goals Made MISC. *VARDS Yards From Scrimmage Combined Net Yards  OPPONENTS LONGEST PLAYS RUSHING RUN From Scrimmage	3 2 145 145	Amari Cooper David Nijoku Nelson Agholor Damien Harris Tyler Boyd Ja Marr Chase Evan McPherson Evan McPherson Joe Mixon Joe Mixon Nijok Chubb	al Browns at Browns vs. Patriots vs. Patriots vs. Patriots at Bengals	09/22 09/22 09/18 09/18 09/11 09/11 09/11 09/11 09/11 09/11
Field Goals Attempted Field Goals Made MISC. YARDS Yards From Scrimmage Combined Net Yards  OPPONENTS LONGEST PLAYS RUSHING Run From Scrimmage Touchdown Run RECELIVING	3 2 145 145 2 36 2	Amari Cooper David Njoku Nelson Agholor Damien Harris Tyler Boyd Ja Marr Chase Evan McPherson Evan McPherson Joe Mixon Joe Mixon Joe Mixon Nick Chubb Damien Harris	al Browns at Browns vs. Patriots vs. Patriots vs. Patriots at Bengals	09/22 09/18 09/18 09/18 09/11 09/11 09/11 09/11 09/11 DATE
Touchdowns  Field Goals Attempted Field Goals Made MISC. VARDS Yards From Scrimmage Combined Net Yards  OPPONENTS LONGEST PLAYS RUSHING Run From Scrimmage Touchdown Run	3 2 145 145	Amari Cooper David Nijoku Nelson Agholor Damien Harris Tyler Boyd Ja Marr Chase Evan McPherson Evan McPherson Joe Mixon Joe Mixon Nijok Chubb	al Browns al Browns vs. Patriots vs. Patriots at Bengals	09/22 09/22 09/18 09/18 09/11 09/11 09/11 09/11 09/11 09/11
Touchdowns  Field Goals Attempted Field Goals Made MISC. VARDS Yards From Scrimmage Combined Net Yards  OPPONENTS LONGEST PLAYS RUSHING RUN From Scrimmage Touchdown Run REGEIVING PASS Reception	3 2 145 145 2 36 2	Amari Cooper David Njoku Nelson Agholor Damien Harris Tyler Boyd Ja Marr Chase Evan McPherson Evan McPherson Joe Mixon Joe Mixon Nick Chubb Damien Harris Nelson Agholor	al Browns al Browns vs. Patriots vs. Patriots al Bengals at Bengals at Bengals at Bengals at Bengals at Bengals at Bengals at Bengals at Bengals at Bengals at Bengals vs. Patriots	09/22 09/32 09/18 09/11 09/11 09/11 09/11 09/11 09/11 09/11 09/11 09/11
Field Goals Attempted Field Goals Made MISC. YARDS YARDS YARDS From Scrimmage Combined Net Yards  OPPONENTS LONGEST PLAYS RUSHING RUSHING RUSHING Pass Reception Touchdown Run PASSING	3 2 145 145 145 2 44 44	Amari Cooper David Nijoku Nelson Agholor Damien Harris Tyler Boyd Ja Marr Chase Evan McPherson Evan McPherson Joe Mixon Joe Mixon Nick Chubb Damien Harris Nelson Agholor Nelson Agholor Nelson Agholor	al Browns al Browns ys. Patriots ys. Patriots at Bengals your bengals at Bengals at Bengals at Bengals at Bengals your bengals at Bengals at Bengals your b	09/22 09/32 09/18 09/18 09/11 09/11 09/11 09/11 09/11 09/11 09/11 09/11 09/12 09/18
Touchdowns  Field Goals Attempted Field Goals Made MISC. VARDS  Yards From Scrimmage Combined Net Yards  OPPONENTS LONGEST PLAYS RUSHING RUNG FOR SCRIMMAGE TOUCHOWN RUN RECEIVING PASS Reception Touchdown Reception PASSING PASSING	3 2 145 145 2 36 2	Amari Cooper David Njoku Nelson Agholor Damien Harris Tyler Boyd Ja Marr Chase Evan McPherson Evan McPherson Joe Mixon Joe Mixon Nick Chubb Damien Harris Nelson Agholor	al Browns al Browns vs. Patriots vs. Patriots al Bengals at Bengals at Bengals at Bengals at Bengals at Bengals at Bengals at Bengals at Bengals at Bengals at Bengals vs. Patriots	09/22 09/32 09/18 09/11 09/11 09/11 09/11 09/11 09/11 09/11 09/11 09/11
Field Goals Attempted Field Goals Made MISC. YARDS YARDS YARDS From Scrimmage Combined Net Yards  OPPONENTS LONGEST PLAYS RUSHING RUSHING RUSHING Pass Reception Touchdown Run PASSING	3 2 145 145 2 36 2 44 44	Amari Cooper David Nijoku Nelson Agholor Damien Harris Tyler Boyd JaMarr Chase Evan McPherson Evan McPherson Joe Mixon Joe Mixon Nick Chubb Damien Harris Nelson Agholor Nelson Agholor Nelson Agholor Mac Jones	al Browns al Browns vs. Patriots vs. Patriots al Bengals al Bengals al Bengals at Bengals at Bengals at Bengals at Bengals at Bengals at Bengals vs. Patriots vs. Patriots vs. Patriots vs. Patriots vs. Patriots	09/22 09/18 09/11 09/11 09/11 09/11 09/11 09/11 09/11 09/12 09/18 09/18 09/18
Touchdowns  Field Goals Attempted Field Goals Made MISC. VARDS  Yards From Scrimmage Combined Net Yards  OPPONENTS LONGEST PLAYS RUSHING RUFOM Scrimmage Touchdown Run  RECELVING Pass Reception Touchdown Reception PASSING Passing Long Touchdown Pass Long RETURNS	3 2 145 145 2 36 2 44 44 44	Amari Cooper David Nijoku Nelson Agholor Damien Harris Tyler Boyd Ja Marr Chase Evan McPherson Evan McPherson Joe Mixon Joe Mixon  Nijok Chubb Damien Harris  Nelson Agholor Nelson Agholor Nelson Agholor Mac Jones Mac Jones Mac Jones	al Browns at Browns vs. Patriots vs. Patriots at Bengals vs. Patriots	09/22 09/32 09/18 09/11 09/11 09/11 09/11 09/11 09/11 09/11 09/11 09/11 09/11 09/11 09/11
Field Goals Attempted Field Goals Made MISC. YARDS Yards From Scrimmage Combined Net Yards  OPPONENTS LONGEST PLAYS RUSHING Run From Scrimmage Touchdown Run RECELIVING Pass Reception Touchdown Reception PASSING PASSING RETURNS PUR REUTINS PUR REUTINS PUR PUR PUR PUR PUR PUR PUR PUR PUR PUR	3 2 145 145 2 36 2 44 44	Amari Cooper David Nijoku Nelson Agholor Damien Harris Tyler Boyd Ja Marr Chase Evan McPherson Evan McPherson Joe Mixon Joe Mixon Nick Chubb Damien Harris Nelson Agholor Nelson Agholor Nelson Agholor Mes Jones Mac Jones Mac Jones Mac Jones	al Browns al Browns vs. Patriots vs. Patriots de Bengals  09/22 09/18 09/11 09/11 09/11 09/11 09/11 09/11 09/11 09/11 09/12 09/18 09/18 09/18 09/18	
Touchdowns  Field Goals Attempted Field Goals Made MISC. VARDS  Yards From Scrimmage Combined Net Yards  OPPONENTS LONGEST PLAYS RUSHING RUFOM Scrimmage Touchdown Run  RECELVING Pass Reception Touchdown Reception PASSING Passing Long Touchdown Pass Long RETURNS	3 2 145 145 145 36 2 44 44 44	Amari Cooper David Nijoku Nelson Agholor Damien Harris Tyler Boyd Ja Marr Chase Evan McPherson Evan McPherson Joe Mixon Joe Mixon  Nijok Chubb Damien Harris  Nelson Agholor Nelson Agholor Nelson Agholor Mac Jones Mac Jones Mac Jones	al Browns at Browns vs. Patriots vs. Patriots at Bengals vs. Patriots	99/22 99/32 99/38 99/31 99/31 99/31 99/31 99/31 99/31 99/31 99/32 99/38 99/38 99/38 99/38
Field Goals Attempted Field Goals Attempted Field Goals Made MilSC. YARDS Yards From Scrimmage Combined Net Yards  OPPONENTS LONGEST PLAYS RUSHING Run From Scrimmage Touchdown Reception PASSING PASSING PASSING PASSING PASSING RETURNS Underdown Pass Long RETURNS	3 2 145 145 2 36 2 44 44 44 44 44 44	Amari Cooper David Nijoku Nelson Agholor Damien Harris Tyler Boyd Ja Marr Chase Evan McPherson Evan McPherson Joe Mixon Joe Mixon  Nick Chubb Damien Harris Nelson Agholor Nelson Agholor Mac Jones Mac Jones Mac Jones Mys Byyant Kyle Buyger	al Browns al Browns vs. Patriots vs. Patriots al Bengals at Bengals at Bengals at Bengals at Bengals at Bengals at Bengals at Bengals at Bengals at Bengals at Bengals vs. Patriots	09/22 09/18 09/21 09/18 09/11 09/11 09/11 09/11 09/11 09/11 09/11 09/11 09/11 09/11 09/11 09/11 09/18 09/18 09/18 09/18
Field Goals Attempted Field Goals Made MISC. YARDS Yards From Scrimmage Combined Net Yards  OPPONENTS LONGEST PLAYS RUSHING Run From Scrimmage Touchdown Run RECEIVING Pass Reception Touchdown Reception PASSING Passing Long Touchdown Pass Long RETURNS Punt Return Kickoff Return Interception Return Kickoff Return Interception Return KICKING	3 2 145 145 36 2 44 44 44 44 44 16 37	Amari Cooper David Nijoku Nelson Agholor Damien Harris Tyler Boyd Ja Marr Chase Evan McPherson Evan McPherson Joe Mixon Joe Mixon  Nick Chubb Damien Harris  Nelson Agholor Welson Agholor Mas Jones Mas Jones Mas Jones Myles Bryant Kyle Duger Jalen Mills	al Browns al Browns vs. Patriots vs. Patriots at Bengals vs. Patriots	09/22 09/18 09/21 09/18 09/11 09/11 09/11 09/11 09/11 09/11 09/11 09/11 09/11 09/11 09/11 09/11 09/11 09/11 09/18 09/18 09/18 09/18 09/18 09/18
Field Goals Attempted Field Goals Attempted Field Goals Made MilSC. YARDS Yards From Scrimmage Combined Net Yards  OPPONENTS LONGEST PLAYS RUSHING Run From Scrimmage Touchdown Reception PASSING PASSING PASSING PASSING PASSING RETURNS Underdown Pass Long RETURNS	3 2 145 145 2 36 2 44 44 44 44 44 44	Amari Cooper David Nijoku Nelson Agholor Damien Harris Tyler Boyd Ja Marr Chase Evan McPherson Evan McPherson Joe Mixon Joe Mixon  Nick Chubb Damien Harris Nelson Agholor Nelson Agholor Mac Jones Mac Jones Mac Jones Mys Byyant Kyle Buyger	al Browns al Browns vs. Patriots vs. Patriots al Bengals al Bengals at Bengals at Bengals at Bengals at Bengals at Bengals vs. Patriots	09/22 09/18 09/21 09/18 09/11 09/11 09/11 09/11 09/11 09/11 09/11 09/11 09/11 09/11 09/11 09/11 09/18 09/18 09/18 09/18
Field Goals Attempted Field Goals Made MISC. VARDS Yards From Scrimmage Combined Net Yards  OPPONENTS LONGEST PLAYS RUSHING Run From Scrimmage Touchdown Run  RECEIVING Pass Reception Touchdown Reception PASSINC PASSINC PASSINC PASSING PASSING PASSING RETURNS Punt Return Kickoff Return Interception Return Kickoff Return Interception Return Kickoff Return Interception Return KICKING	3 3 145 145 2 36 2 44 44 44 44 44 16 37 13	Amari Cooper David Nijoku Nelson Agholor Damien Harris Tyler Boyd Ja Marr Chase Evan McPherson Evan McPherson Joe Mixon Joe Mixon Nick Chubb Damien Harris Nelson Agholor Nelson Agholor Mac Jones Mac Jones Mac Jones Myles Bryant Kyle Dugger Jalen Mills Corey Bojorquez	al Browns al Browns vs. Patriots vs. Patriots at Bengals vs. Patriots	09/22 09/18 09/18 09/11 09/11 09/11 09/11 09/11 09/11 09/12 09/18 09/18 09/18 09/18 09/18 09/18

## 2022 REGULAR SEASON BIG YARDAGE GAMES [none]

		2022 OPPONENTS BIG YA	RDAGE GAMES								
100-YARD PASS RECEIVERS											
DATE	OPPONENT	PLAYER	REC.	YDS.	AVG.	LG	TD				
9/11	at Bengals	Ja'Marr Chase	10	129	12.9	24	1				
9/18	vs. Patriots	Nelson Agholor	6	110	18.3	44T	1				
9/22	at Browns	Amari Cooper	7	101	14.4	32	1				
		100-YARD RUSI	HERS								
DATE	OPPONENT	PLAYER	ATT.	YDS.	AVG.	LG	TD				
9/22	at Browns	Nick Chubb	23	113	4.9	36	1				
		300-YARD PAS	SERS								
DATE	OPPONENT	PLAYER	ATT.	YDS.	COMP.	LG	TD				
9/11	at Bengals	Joe Burrow	53	338	33	24	2				

			2022 F	REGULAF	SEASON - B	IG PASS PLA	YS (2	0+ YARDS)			
DATE	OPPONENT	QTR	STEELERS PLAYER	YDS.	DOWN	RESULT	QTR	OPP. PLAYER	YDS.	DOWN	RESULT
09/11	at Cincinnati	1	M. Trubisky -> P. Freiermuth	31	1-10-CIN 34	Field Goal	2	J. Burrow -> J. Chase	21	1-10-CIN 35	Field Goal
		2	M. Trubisky -> Z. Gentry	32	1-10-CIN 41	Touchdown	3	J. Burrow -> J. Chase	24	2-14-PIT 28	Touchdown
		5	M. Trubisky -> D. Johnson	25	1-10-PIT 20	Missed FG	4	J. Burrow -> T. Boyd	22	2-8-CIN 38	Interception
		5	M. Trubisky -> P. Freiermuth	26	3-1-PIT 29	Field Goal	5	J. Burrow -> H. Hurst	20	3-3-PIT 33	Missed FG
09/18	New England	2	M. Trubisky -> G. Pickens	23	1-10-PIT 25	End Half	2	M. Jones -> J. Meyers	24	3-26-NE 18	Punt
							2	M. Jones -> N. Agholor	44T	3-3-PIT 44	Touchdown
							3	M. Jones -> N. Agholor	25	1-10-NE 17	Punt
09/22	at Cleveland	1	M. Trubisky -> G. Pickens	36	2-3-PIT 46	Touchdown	3	J. Brissett -> A. Cooper	28	2-9-CLE 15	Field Goal
		2	M. Trubisky -> C. Claypool	20	1-10-PIT 37	End Half	4	J. Brissett -> A. Cooper	32	3-1-CLE 29	Touchdown
		4	M. Trubisky -> P. Freiermuth	26	1-10-PIT 33	Field Goal					
10/02	N.Y. Jets	-	-			-		-		-	-
10/09	at Buffalo	-				-		-		-	-
10/16	Tampa Bay					-		-		-	-
10/23	at Miami	-	-			-		-		-	-
10/30	at Philadelphia	-	-			-		-		-	-
11/13	New Orleans	-	-			-		-		-	-
11/20	Cincinnati		-	-		-		-		-	
11/28	at Indianapolis		-			-				-	
12/04	at Atlanta	-	-			-		_		-	-
12/11	Baltimore	-	-			-		-		-	-
12/18	at Carolina	-	-			-		-		-	-
12/24	Las Vegas	-				-		-		-	-
01/01	at Baltimore	-				-		-		-	-
01/08	Cleveland	-	-			-		-		-	-

TOTALS 8 - 219 (27.4), 0 TDS 9 - 240 (26.7), 1 TDS

			2	022 REGI	JLAR SEASON - B	IG RUN PLAYS	(10+ YA	(RDS)			
DATE	OPPONENT	QTR	STEELERS PLAYER	YDS.	DOWN	RESULT	QTR	OPP. PLAYER	YDS.	DOWN	RESULT
09/11	at Cincinnati	2	Chase Claypool	15	2-7-PIT 44	Touchdown	2	Joe Mixon	31	4-1-PIT 35	Field Goal
		4	Najee Harris	11	1-10-PIT 23	Punt	4	Joe Burrow	23	1-10-CIN 48	Downs
		5	Chase Claypool	12	1-10-PIT 45	Missed FG					
09/18	New England	3	Gunner Olszewski	18	2-10-PIT 39	Touchdown	4	Damien Harris	16	1-10-PIT 43	End Game
09/22	at Cleveland	1	Najee Harris	10	1-10-CLE 48	Missed FG	1	Nick Chubb	13	2-9-CLE 26	Punt
		2	Jaylen Warren	10	2-6-CLE 44	Touchdown	1	Nick Chubb	36	1-10-PIT 48	Touchdown
		2	Chase Claypool	11	2-9-CLE 26	Touchdown	2	Kareem Hunt	11	2-7- 50	Downs
		2	Najee Harris	10	1-10-CLE 15	Touchdown	4	Nick Chubb	16	1-10-PIT 39	Touchdown
10/02	N.Y. Jets		-		-			-	-	-	
10/09	at Buffalo		-		-			-	-	-	-
10/16	Tampa Bay		-		-			-	-	-	
10/23	at Miami		-		-			-	-	-	
10/30	at Philadelphia		-						-	-	-
11/13	New Orleans		-		-			-	-	-	
11/20	Cincinnati		-		-			-	-		
11/28	at Indianapolis		-		-				-	-	-
12/04	at Atlanta		-		-			-	-	-	
12/11	Baltimore		-		-			-	-	-	
12/18	at Carolina		-		-				-	-	-
12/24	Las Vegas		-		-			-	-		
01/01	at Baltimore		-		-			-	-		
01/08	Cleveland		-		-			-	-	-	

TOTALS 8 - 97 (12.1), 0 TDS 7 - 146 (20.9), 0 TDS

		RUSHES				RECEPTION	IS		RETURNS										
DATE OPPONENT	GAIN	PLAYER	QTR	RESULT	GAIN	PLAYER	QTR	RESULT	GAIN	PLAYER	QTR	RESULT							
09/11 at Cincinnati	15	Chase Claypool	2	TD	31	Pat Freiermuth	1	FG	31t	Minkah Fitzpatrick (INT)	1	INT							
	11	Najee Harris	4	Punt	32	Zach Gentry	2	TD											
	12	Chase Claypool	5	Miss FG	25	Diontae Johnson	5	Miss FG											
					26	Pat Freiermuth	5	FG											
09/18 New England	18	Gunner Olszewski	3	TD	23	George Pickens	2	Half											
09/22 at Cleveland	10	Najee Harris	1	Miss FG	36	George Pickens	1	TD											
	10	Jaylen Warren	2'	TD	20	Chase Claypool	2	Half											
	11	Chase Claypool	2'	TD	26	Pat Freiermuth	4	FG											
	10	Najee Harris	2	TD															
10/02 N.Y. Jets		-				-		-				-							
10/09 at Buffalo		-				-													
10/16 Tampa Bay		-				-		-											
10/23 at Miami		-				-		-	-										
10/30 at Philadelphia		-				-		-	-										
11/13 New Orleans		-				-													
11/20 Cincinnati		-				-		-	-										
11/28 at Indianapolis		-				-		-	-										
12/04 at Atlanta		-				-		-	-										
12/11 Baltimore		-			-	-	-	-	-		-	-							
12/18 at Carolina		-				-		-	-			-							
12/24 Las Vegas		-	-			-	-	-	-			-							
01/01 at Baltimore	-	-	-			-	-	-	-	-		-							
01/08 Cleveland		-				-		-	-	-									

<sup>&#</sup>x27; - result within the same drive

		S1	TEELERS OPPONENTS 2	022 RE	GULAR SE	ASON -	BIG PLAYS: RUSH 10+,	RECEP	TIONS 20+	, RETUR	NS 30+						
			RUSHES				RECEPTIONS	S		RETURNS							
DATE	OPPONENT	GAIN	PLAYER	QTR	RESULT	GAIN	PLAYER	QTR	RESULT	GAIN	PLAYER	QTR	RESULT				
09/11	at Cincinnati	31	Joe Mixon	2	FG	21	Ja'Marr Chase	2	FG								
		23	Joe Burrow	4	Downs	24	Ja'Marr Chase	3	TD								
						22	Tyler Boyd	4	INT								
						20	Hayden Hurst	5	Miss FG								
09/18	New England	16	Damien Harris	4	Game	24	Jakobi Meyers	2	Punt	37	Kyle Dugger (KR)	2	Punt				
	-					44t	Nelson Agholor	2	TD								
						25	Nelson Agholor	3	Punt								
09/22	at Cleveland	13	Nick Chubb	1	Punt	28	Amari Cooper	3	FG								
		36	Nick Chubb	1	TD	32	Amari Cooper	4	TD								
		11	Kareem Hunt	2	Downs												
		16	Nick Chubb	4	TD												
10/02	N.Y. Jets	-	-	-	-		-		-	-	-		-				
10/09	at Buffalo		-				-			-	-						
10/16	Tampa Bay		-				-			-	-						
10/23	at Miami	-	-		-		-		-	-	-						
10/30	at Philadelphia		-				-			-	-						
11/13	New Orleans	-	-	-	-		-		-	-	-						
11/20	Cincinnati	-	-		-		-		-	-	-						
11/28	at Indianapolis		-	-			-			-	-						
12/04	at Atlanta	-	-		-		-		-	-	-						
12/11	Baltimore	-	-		-		-		-	-	-						
12/18	at Carolina		-				-			-	-						
12/24	Las Vegas		-		-		-			-	-						
01/01	at Baltimore		-	-	-		-			-	-						
01/08	Cleveland	-	-	-			-			-	-						

<sup>&#</sup>x27; - result within the same drive

	2022 REGULAR	SEASON	- 30+ Y	ARD KICKOFF/10+ YA	RD PUN	IT/10+ YARD BL	OCKED KI	CK RE	TURNS/	20+ YARD INTERCE	PTION/10+	YARD FUMBL	E
DATE	OPPONENT	QTR F	RETURN	STEELERS PLAYER	YDS.	DOWN	RESULT	QTR	RETURN	OPP. PLAYER	YDS.	DOWN	RESULT
09/11	at Cincinnati	1	INT	Minkah Fitzpatrick	31T	PIT 35	Field	3	Punt	Trent Taylor	10	PIT 46	Touchdown
		4	Punt	Gunner Olszewski	20	CIN 45	Goal						
							Field						
09/18	Nam Fauland			NONE			Goal	2	КО	Kula Dunana	37	PIT 20	Punt
09/18	New England			NUNE				2	Punt	Kyle Dugger Myles Bryant	16	NE 26	Touchdown
09/22	at Cleveland			NONE				-		NONE	10	112.20	- odondown
10/02	N.Y. Jets			NONE -						NONE		-	
10/09	at Buffalo	-	-	-	-	-	-			-		-	
10/16	Tampa Bay	-			-	-			-	-	-	-	
10/23	at Miami			-		-				-			
10/30	at Philadelphia			-	-	-				-			
11/13	New Orleans			-		-				-			-
11/20	Cincinnati			-		-				-			
11/28	at Indianapolis			-		-				-			
12/04	at Atlanta	-	-	-	-	-				-	-	-	-
12/11	Baltimore			-		-				-		-	
12/18	at Carolina	-		-		-				-		-	-
12/24	Las Vegas			-		-				-			-
01/01	at Baltimore	-		-		-				-		-	-
01/08	Cleveland	-		-		-				-		-	-
TOTALS	3	2 - 51	(25.5),	1 TDS				3 - 6	3 (21.0),	, O TDS			

#### 2022 REGULAR SEASON WEEK 1: STEELERS 23, BENGALS 20 **SEPTEMBER 11, 2022** | 1ST | ENDED | GIVEN U | 0 | PIT 34 | Punt | 0 | PIT 30 | Punt | 1 | CIN 2 | Field Go # RECD LOST POSS OBTAIN 1 13:31 12:43 0:48 Punt 2 12:43 07:17 5:26 Kickoff 1 15:00 13:31 1:29 Kickoff 2 07:17 05:47 1:30 Kickoff CIN 22 2 CIN 25 10 PIT 25 3 PIT 25 3 9 0 5 0 -5 0 34 0 04:22 02:25 1:57 Fumble CIN 34 Field Goal 05:47 04:22 1:25 Punt CIN 35 PIT 41 7 PIT 8 3 PIT 25 1 57 02:25 13:08 4:17 36 Interception 05:24 04:01 1:23 Interception 00:14 00:00 0:14 Kickoff PIT 14 Punt PIT 25 End Half 5 08:46 05:24 3:22 6 04:01 00:14 3:47 Kickoff Punt CIN 25 6 CIN 35 9 32 62 PIT 16 Punt PIT 38 Punt CIN 30 Field Goal PIT 40 Punt 12:57 10:25 2:32 Punt 04:41 00:21 4:20 Kickoff 13:21 11:13 2:08 Punt PIT 9 15:00 12:57 2:03 Kickoff Punt CIN 33 Punt PIT 2 Touchdown lo CIN 25 3 CIN 33 Punt PIT 2 Touchdown CIN 15 Punt PIT 36 Interception PIT 2 Downs PIT 6 Touchdown PIT 25 23 15 17 -10 8 10:25 04:41 5:44 9 00:21 13:21 2:00 PIT 46 9 6 0 39 2 68 5 60 5 9 13:21 11:13 2:08 Punt 10 08:16 06:05 2:11 Interception CIN 45 CIN O 0 9 00:21 13:21 2:00 Punt 10 11:13 08:16 2:57 Kickoff 11 06:05 01:51 4:14 Punt 12 01:27 00:02 1:25 Punt 6 0 39 0 62 6 49 11 PIT 23 PIT 17 17 1 CIN 25 8 11 01:51 01:27 0:24 12 00:02 00:00 0:02 Downs PIT 19 Punt End Half CIN 30 12 CIN 40 9 0 PIT 11 Missed FG Punt 13 | 10:00 | 08:21 | 1:39 | Kickoff 14 | 03:33 | 02:22 | 1:11 | Missed FG PIT 25 3 PIT 20 6 0 PIT 32 Punt CIN 37 Missed FG 13 08:21 03:33 4:48 14 02:22 00:56 1:26 Punt Missed FG CIN 25 9 52 5 64 5 4 43 CIN 45 5 Punt 15 00:56 00:00 0:56 PIT 20 CIN 35 Field Goal

V	WEEK 2: STEELERS 14, PATRIOTS 17																					SEF	PTEI	MBER	18, 2022		
																PATRIOTS											
				OBTAINED	BEGAN	PLAYS	YDS	PEN	NET	1ST	ENDED	GIVEN UP		RECD			OBTAINED	BEGAN	PLAYS	YDS	PEN	NET	1ST	ENDED	GIVEN UP		
1	15:00	13:27	1:33	Kickoff	PIT 25	3	6	0	6	0	PIT 31	Punt	1	13:27	06:42	6:45	Punt	NE 20	13	76	-5	71	4	PIT 9	Field Goal		
2	06:42	01:38	5:04	Kickoff	PIT 25	9	33	0	33	3	NE 42	Interception	2	01:38	00:42	0:56	Interception	NE 39	3	5	0	5	0	NE 44	Interception		
3	00:42	08:35	7:07	Interception	PIT 34			-5	48	4	NE 18	Field Goal	3	08:35	06:25	2:10	Kickoff	NE 34	3	28	-20	8	0	NE 42	Punt		
4	06:25	03:08	3:17	Punt	PIT 20	6	20	-5	15	1	PIT 35	Punt	4	03:08	00:22	2:46	Punt	NE 26	8	74	0	74	3	PIT 44	Touchdown		
5	00:22	00:00	0:22	Kickoff	PIT 25	4	19	0	19	1	PIT 44	End Half	5	15:00	09:17	5:43	Kickoff	NE 25	11	46	-5	41	3	PIT 34	Missed FG		
6	09:17	05:44	3:33	Missed FG	PIT 42	7	25	0	25	2	NE 33	Field Goal	6	05:44	03:58	1:46	Kickoff	NE 17	4	31	-5	26	1	NE 43	Punt		
7	02:47	14:58	2:49	Kickoff	PIT 25	9	75	0	75	5	NE 8	Touchdown	7	03:58	02:47	1:11	Muffed Punt	PIT 10	3	10	0	10	1	PIT 2	Touchdown		
8	10:49	09:40	1:09	Punt	PIT 11	3	4	0	4	0	PIT 15	Punt	8	14:58	10:49	4:09	Kickoff	NE 28	7	42	-10	32	2	PIT 40	Punt		
9	08:03	06:33	1:30	Punt	PIT 20	3	8	0	8	0	PIT 28	Punt	9	09:40	08:03	1:37	Punt		3	8	0	8	0	PIT 42	Punt		
Т															00:00	6:33	Punt	NE 30	13	56	-10	46	4	PIT 21	End Game		

W	VEEK 3: STEELERS 17, BROWNS 29															SEPTEMBER 22, 2022											
	<b>≫ 5T</b>												R BROWNS														
#	RECD	LOST	POSS	OBTAINED	BEGAN	PLAYS	YDS	PEN	NET	1ST	ENDED	GIVEN UP	#	RECD	LOST	POSS	OBTAINED	BEGAN	PLAYS	YDS	PEN	NET	1ST	ENDED	GIVEN UP		
1	13:00	11:04	1:56	Punt	PIT 20	4	18	0	18	1	PIT 38	Punt	1	15:00	13:00	2:00	Kickoff	CLE 25	5	14	0	14	1	CLE 39	Punt		
2	08:37	05:55	2:42	Punt	CLE 48	5	16	0	16	1	CLE 32	Missed FG	2	11:04	08:37	2:27	Punt	CLE 23	3	-5	5	0	0	CLE 23	Punt		
3	02:54	14:55	2:59	Kickoff	PIT 25	7	75	0	75	4	CLE 5	Touchdown	3	05:55	02:54	3:01	Missed FG	CLE 40	7	60	0	60	3	PIT 11	Touchdown		
4	08:58	03:50	5:08	Kickoff	PIT 25	10	75	0	75	6	CLE 1	Touchdown	4	14:55	08:58	5:57	Kickoff	CLE 21	12	79	0	79	6	PIT 7	Touchdown		
5	00:30	00:00	0:30	Downs	PIT 32	4	20	5	25	2	CLE 43	End Half	5	03:50	00:30	3:20	Kickoff	CLE 12	9	57	0	57	3	PIT 31	Downs		
6	15:00	09:33	5:27	Kickoff	PIT 16	10	43	-5	38	3	CLE 46	Punt	6	09:33	02:31	7:02	Punt	CLE 14	14	80	-10	70	4	PIT 16	Field Goal		
7	02:31	01:04	1:27	Kickoff	PIT 25	3	7	0	7	0	PIT 32	Punt	7	01:04	09:29	6:35	Punt	CLE 20	11	80	0	80	4	PIT 1	Touchdown		
8	09:29	08:32	0:57	Kickoff	PIT 25	3	0	-5	-5	0	PIT 20	Punt	8	08:32	05:29	3:03	Punt	CLE 39	5	9	0	9	1	CLE 48	Punt		
9	05:29	04:18	1:11	Punt	PIT 6	3	4	0	4	0	PIT 10	Punt	9	04:18	03:13	1:05	Punt	CLE 49	3	-7	0	-7	0	CLE 42	Punt		
10	03:13	01:48	1:25	Punt	PIT 20	7	59	4	63	3	CLE 17	Field Goal	10	01:48	00:09	1:39	Kickoff	PIT 46	3	9	0	9	0	PIT 37	Punt		
11	00:09	00:00	0:09	Punt	PIT 4	1	-2	0	-2	0	PIT 4	Fumble	$\overline{}$														

							2022	REGULAI	R SEASO	ON							
					STE	LERS							OPPO	NENT			
			FIRS	T HALF			SECO	ND HALF			FIRS	T HALF			SECO	ND HALF	
DATE	OPPONENT	PLAYS	YDS	TIME	RESULT	PLAYS	YDS	TIME	RESULT	PLAYS	YDS	TIME	RESULT	PLAYS	YDS	TIME	RESULT
09/11	at Bengals	3	9	1:29	Punt	6	7	2:32	Punt	2	-5	0:48	INT	3	8	2:03	Punt
09/18	Patriots	3	6	1:33	Punt	7	25	3:33	FG	13	71	6:45	FG	11	41	5:43	Miss FG
09/22	at Browns	4	18	1:56	Punt	10	38	5:27	Punt	5	14	2:00	Punt	14	70	7:02	FG

STEEL	ERS																					
		STARTING		L	L			L						L				L.,	L			
	OPPONENT	QB	. 000	TD	PAT	2-P I	M-2PT		FGA	MFG			INT		SAF	DMN2		GM	PIS	ID%		PTS/POSS
	at Cincinnati	Trubisky	15	1	2	0	0	3	4	1	0	8	0	0	0	0	2	0	16	6.7	26.7	1.07
	New England	Trubisky	9	1	1	1	1	2	2	0	0	4	1	1	0	0	1	0	14	11.1	33.3	1.56
	at Cleveland	Trubisky	11	2	2	0	0	1	2	1	0	5	0	1	0	0	1	0	17	18.2	27.3	1.55
	N.Y. Jets		-											-								
	at Buffalo								-													
	Tampa Bay																					
	at Miami																					
	at Philadelphia																					
	New Orleans								-													
	Cincinnati																					
	at Indianapolis		-											-								
	at Atlanta																					
	Baltimore								-													
	at Carolina								-					-								
	Las Vegas																					
	at Baltimore																					
1/8	Cleveland		-		-				-	-				-								
	2022 TOTALS		35	4	5	1	1	6	8	2	0	17	1	2	0	0	4	0	47	11.4	28.6	1.34

OPPO	VENT		(	AS	OF S	EP 27	, 2022	4:	4 Al	M ED	T)									2022	: REGULA	AR SEASON
OPPO	NENTS																					
DATE	OPPONENT	STARTING QB	POSS	TD	PAT	2-PT	M-2PT	FG	FGA	MFG	BK-FG	PUNT	INT	FUM	SAF	DWNS	HF	GM	PTS	TD%	SCORE%	PTS/POSS
9/11	at Cincinnati	J. Burrow	14	2	1	1	1	2	3	1	0	3	4	1	0	1	0	0	20	14.3	28.6	1.43
9/18	New England	M. Jones	10	2	2	0	0	1	2	1	0	4	1	0	0	0	0	1	17	20.0	30.0	1.70
9/22	at Cleveland	J. Brissett	10	3	2	0	0	1	1	0	0	5	0	0	0	1	0	0	23	30.0	40.0	2.30
10/2	N.Y. Jets									-	-	-			-	-		-			-	
10/9	at Buffalo									-	-	-			-	-		-			-	
10/16	Tampa Bay									-	-				-			-			-	
10/23	at Miami					-				-	-				-			-			-	
10/30	at Philadelphia					-				-	-	-			-			-			-	
11/13	New Orleans					-				-	-	-			-						-	
11/20	Cincinnati					-				-	-	-			-			-			-	
11/28	at Indianapolis					-				-	-	-			-	-					-	
12/4	at Atlanta					-				-	-	-			-	-					-	
12/11	Baltimore					-				-	-	-			-	-					-	
12/18	at Carolina					-				-	-	-			-	-					-	
12/24	Las Vegas	-								-	-	-				-					-	
1/1	at Baltimore	-								-	-	-			-	-					-	
1/8	Cleveland									-	-				-						-	
	2022 TOTALS		34	7	5	1	1	4	6	2	0	12	5	1	0	2	0	1	60	20.6	32.4	1.76

				STEE	LERS 20	22 REGULAR	SEASON SO	CORING DRIVES		
DATE	OPPONENT	ACQUIRED	DRIVE START	PLAYS	YARDS	QITIME	FIRST DOWNS	SCORING PLAY	PIT	OPP
09/11	at Cincinnati	Fumble	CIN 34	5	32	Q1 1:57	1	C. Boswell: 20-yard FG	10	3
		Interception	PIT 41	7	59	Q2 4:22	4	N. Harris: 1-yard pass from M. Trubisky	17	3
		Punt	CIN 45	7	15	Q4 2:08	1	C. Boswell: 48-yard FG	20	14
		Punt	PIT 20	8	45	OT 0:56	2	C. Boswell: 53-yard FG	23	20
09/18	New England	Interception	PIT 34	16	48	Q1 7:07	4	Q2: C. Boswell: 36-yard FG	3	3
		Missed FG	PIT 42	7	25	Q3 3:33	2	C. Boswell: 52-yard FG	6	10
		Kickoff	PIT 25	9	75	Q3 2:49	5	Q4: P. Freiermuth: 8-yard pass from M. Trubisky	14	17
09/22	at Cleveland	Kickoff	PIT 25	7	75	Q1 2:59	4	Q2: N. Harris: 5-yard run	7	7
		Kickoff	PIT 25	10	75	Q2 5:08	6	M. Trubisky: 1-yard run	14	13
		Punt	PIT 20	7	63	Q4 1:25	3	C. Boswell: 34-yard FG	17	23
	AVG			8.3	51.2	3:14	3.2			

				STEELERS O	PPONE	NTS 2022 REC	GULAR SEA	SON SCORING DRIVES		
DATE	OPPONENT	ACQUIRED	DRIVE START	PLAYS	YARDS	Q TIME	FIRST Downs	SCORING PLAY	PIT	OPP
09/11	at Cincinnati	Kickoff	CIN 25	10	34	Q1 5:26	3	E. McPherson: 59-yard FG	7	3
		Punt	CIN 35	9	57	Q2 3:47	2	E. McPherson: 26-yard FG	17	6
		Punt	PIT 46	9	46	Q3 5:44	4	T. Boyd: 2-yard pass from J. Burrow	17	14
		Punt	CIN 40	9	60	Q4 1:25	5	J. Chase: 6-yard pass from J. Burrow	20	20
09/18	New England	Punt	NE 20	13	71	Q1 6:45	4	N. Folk: 28-yard FG	0	3
	-	Punt	NE 26	8	74	Q2 2:46	3	N. Agholor: 44-yard pass from M. Jones	3	10
		Muffed Punt	PIT 10	3	10	Q3 1:11	1	D. Harris: 2-yard run	6	17
09/22	at Cleveland	Missed FG	CLE 40	7	60	Q1 3:01	3	A. Cooper: 11-yard pass from J. Brissett	0	7
		Kickoff	CLE 21	12	79	Q2 5:57	6	D. Njoku: 7-yard pass from J. Brissett	7	13
		Punt	CLE 14	14	70	Q3 7:02	4	C. York: 34-yard FG	14	16
		Punt	CLE 20	11	80	Q3 6:35	4	Q4: N. Chubb: 1-yard run	14	23
	AVG			9.5	58.3	4:30	3.5			

			9	TEELERS O	PPONE	NTS 2022 REG	GULAR SEA	SON SCORING DRIVES		
			DRIVE				FIRST			
DATE	OPPONENT	ACQUIRED	START		YARDS	**	DOWNS	SCORING PLAY	PIT	OPP
09/11	at Cincinnati	Kickoff	CIN 25	10	34	Q1 5:26	3	E. McPherson: 59-yard FG	7	3
		Punt	CIN 35	9	57	Q2 3:47	2	E. McPherson: 26-yard FG	17	6
		Punt	PIT 46 CIN 40	9	46 60	Q3 5:44	4 5	T. Boyd: 2-yard pass from J. Burrow	17 20	14
		Punt				Q4 1:25		J. Chase: 6-yard pass from J. Burrow		20
09/18	New England	Punt	NE 20	13	71	Q1 6:45	4	N. Folk: 28-yard FG	0	3
		Punt	NE 26	8	74	Q2 2:46	3	N. Agholor: 44-yard pass from M. Jones	3	10
		Muffed Punt	PIT 10	3	10	Q3 1:11	1	D. Harris: 2-yard run	6	17
09/22	at Cleveland	Missed FG	CLE 40	7	60	Q1 3:01	3	A. Cooper: 11-yard pass from J. Brissett	0	7
		Kickoff	CLE 21	12	79	Q2 5:57	6	D. Njoku: 7-yard pass from J. Brissett	7	13
		Punt	CLE 14	14	70	Q3 7:02	4	C. York: 34-yard FG	14	16
		Punt	CLE 20	11	80	Q3 6:35	4	Q4: N. Chubb: 1-yard run	14	23
10/02	N.Y. Jets	-	-	-	-	-	-	**		
10/09	at Buffalo		-	-		-		-	-	
10/16	Tampa Bay		-	-		-		-	-	
10/23	at Miami	-	-	-	-	-	-	-	-	-
10/30	at Philadelphia	-	-	-	-	-	-	-	-	
11/13	New Orleans		-	-	-	-	-	-	-	
11/20	Cincinnati	-	-	-	-	-	-	-	-	
11/28	at Indianapolis	-	-	-	-	-	-	-	-	
12/04	at Atlanta		-	-	-	-	-	-	-	
12/11	Baltimore	-	-	-	-	-	-	-	-	
12/18	at Carolina	-	-	-	-	-	-	-	-	
12/24	Las Vegas	-	-	-	-	-	-	-	-	-
01/01	at Baltimore		-	-	-	-	-	-	-	
01/08	Cleveland	-	-	-		-		-	-	
	AVG			9.5	58.3	4:30	3.5	·		
	TOTALS			105	641	49:39	39			

STEEL	ERS				(AS OF SEP 27, 2022, 4:14 AM EDT)			2022 : REGULAR SEASON
PLAYS	3		NET Y	ARDS		TIME		
DATE	OPPONENT	PLAYS	DATE	OPPONENT	NET YARDS	DATE		TIME
9/18	New England	16 (field goal)	9/22	at Cleveland	75 (touchdown) [PEN: 0, GROSS: 75]	9/18	New England	7:07 (field goal)
9/22	at Cleveland	10 (punt)	9/18	New England	75 (touchdown) [PEN: 0, GROSS: 75]	9/22		5:27 (punt)
9/22	at Cleveland	10 (touchdown)	9/22		75 (touchdown) [PEN: 0, GROSS: 75]	9/11	at Cincinnati	4:22 (touchdown)
9/11	at Cincinnati	8 (field goal)	9/11	at Cincinnati	59 (touchdown) [PEN: 2, GROSS: 57]	10/2	N.Y. Jets	
10/2	N.Y. Jets		10/2	N.Y. Jets		10/9	at Buffalo	
10/9	at Buffalo			at Buffalo		10/16	Tampa Bay	
10/16	Tampa Bay		10/16	Tampa Bay		10/23	at Miami	
10/23	at Miami		10/23	at Miami		10/30	at Philadelphia	
10/30	at Philadelphia		10/30	at Philadelphia		11/13	New Orleans	
11/13	New Orleans		11/13	New Orleans		11/20	Cincinnati	
11/20	Cincinnati		11/20	Cincinnati		11/28	at Indianapolis	
11/28	at Indianapolis		11/28	at Indianapolis		12/4	at Atlanta	
12/4	at Atlanta		12/4	at Atlanta		12/11	Baltimore	
12/11	Baltimore		12/11	Baltimore		12/18	at Carolina	
12/18	at Carolina		12/18	at Carolina		12/24	Las Vegas	
12/24	Las Vegas		12/24	Las Vegas	-	1/1	at Baltimore	
	at Baltimore		1/1	at Baltimore	-	1/8	Cleveland	
1/8	Cleveland	-	1/8	Cleveland	-	-	-	

# OPPONENT LONGEST DRIVES

OPPOI	NENT				(AS OF SEP 27, 2022, 4:14 AM EDT)		2021 :	REGULAR SEASON
PLAYS	3		NET Y	ARDS		TIME		
DATE	OPPONENT	PLAYS	DATE	OPPONENT	NET YARDS	DATE	OPPONENT	TIME
12/19	Tennessee	19 (field goa	12/5	Baltimore	99 (touchdown) [PEN: 5, GROSS: 94]	12/5	Baltimore	10:27 (touchdown)
1/3	Cleveland	17 (touchdo	n) 11/21	at L.A. Chargers	98 (touchdown) [PEN: 0, GROSS: 98]	12/19	Tennessee	10:17 (field goal)
12/5	Baltimore	16 (touchdo	n) 9/12	at Buffalo	91 (touchdown) [PEN: -5, GROSS: 96]	12/26	at Kansas City	8:10 (touchdown)
12/26	at Kansas City	14 (touchdo	n) 11/8	Chicago	89 (field goal) [PEN: -15, GROSS: 104]	11/28	at Cincinnati	7:35 (touchdown)
11/28	at Cincinnati	14 (touchdo	n) 10/31	at Cleveland	86 (touchdown) [PEN: 5, GROSS: 81]	10/10	Denver	7:26 (touchdown)
10/10	Denver	14 (touchdo	n) 11/14	Detroit	85 (touchdown) [PEN: 0, GROSS: 85]	11/21	at L.A. Chargers	6:54 (touchdown)
10/3	at Green Bay	13 (field goa	11/28	at Cincinnati	84 (touchdown) [PEN: 6, GROSS: 78]	10/31	at Cleveland	6:51 (field goal)
10/3	at Green Bay	13 (touchdo	n) 9/19	Las Vegas	82 (touchdown) [PEN: 0, GROSS: 82]	9/19	Las Vegas	6:23 (field goal)
9/19	Las Vegas	13 (field goa	12/9	at Minnesota	78 (touchdown) [PEN: -10, GROSS: 88]	9/26	Cincinnati	6:13 (field goal)
10/31	at Cleveland	13 (field goa	10/3	at Green Bay	76 (field goal) [PEN: 5, GROSS: 71]	10/3	at Green Bay	5:54 (punt)
9/12	at Buffalo	13 (touchdo	n) 1/3	Cleveland	76 (touchdown) [PEN: 26, GROSS: 50]	9/12	at Buffalo	5:39 (touchdown)
11/14	Detroit	12 (field goa	10/10	Denver	75 (touchdown) [PEN: -10, GROSS: 85]	12/9	at Minnesota	5:19 (touchdown)
12/9	at Minnesota	12 (touchdo	n) 10/17	Seattle	75 (touchdown) [PEN: 3, GROSS: 72]	10/17	Seattle	5:05 (touchdown)
11/21	at L.A. Chargers	12 (touchdo	n) 9/26	Cincinnati	75 (touchdown) [PEN: 15, GROSS: 60]	11/8	Chicago	4:59 (field goal)
11/8	Chicago	12 (field goa	12/26	at Kansas City	74 (touchdown) [PEN: 0, GROSS: 74]	1/3	Cleveland	4:38 (touchdown)
11/21	at L.A. Chargers	12 (touchdo	n) 1/9	at Baltimore	68 (touchdown) [PEN: 0, GROSS: 68]	11/14	Detroit	4:22 (punt)
10/17	Seattle	10 (touchdo	n) 12/19	Tennessee	65 (downs) [PEN: 0, GROSS: 65]	1/9	at Baltimore	4:13 (interception)
9/26	Cincinnati	10 (field goa	)	-				
1/9	at Baltimore	8 (interception	n)	-				
1/9	at Baltimore	8 (field goal)		-			-	-

DATE	OPPONENT	OFFENSE	DEFENSE
09/11	at Cincinnati	FG - 20 yards	FG - 26 yards
		TD - Pass	TD - Pass
			Downs
			TD - Pass
			Missed FG
09/18	New England	FG - 36 yards	FG - 28 yards
		TD - Pass	TD - Run
			End of Game
09/22	at Cleveland	TD - Run	TD - Pass
		TD - Run	TD - Pass
		FG - 34 yards	FG - 34 yards
			TD - Run
10/02	N.Y. Jets	=	=
10/09	at Buffalo	-	-
10/16	Tampa Bay	-	-
10/23	at Miami	-	-
10/30	at Philadelphia	-	-
11/13	New Orleans	-	-
11/20	Cincinnati	-	-
11/28	at Indianapolis	-	-
12/04	at Atlanta	-	-
12/11	Baltimore	-	-
12/18	at Carolina	-	-
12/24	Las Vegas	-	-
01/01	at Baltimore	-	-
01/08	Cleveland	-	-

	OFFENSE	DEFENSE
Inside the 20	7	12
Scores	7	9
Touchdowns	4	6
Field Goals	3	3
Total Points in 20	38	50
Fumbles	0	0
Interceptions	0	0
Missed Field Goals	0	1
Lost on Downs	0	1
End of Half/Game	0	1
TDs Outside	0	1
Red-Zone Percentage	57.1	50.0

					STEE	LERS 20	22 REG			NSIDE 2	20 EFFI	CIENCY						
								STEI	LERS									
						Miss			Blk/					rive End			Score	
Date	Opponent	Pos	TD	PAT	2-Pt.	PAT	FG	FGA	MFG	INT	Fum	Dwns	Half	Game	Pts	TD%	Pct.	Pts/Poss
09/11	at Cincinnati	2	1	1	0	0	1	1	0	0	0	0	0	0	10	50.0	100.0	5.0
09/18	New England	2	1	0	1	0	1	1	0	0	0	0	0	0	11	50.0	100.0	5.5
09/22	at Cleveland	3	2	2	0	0	1	1	0	0	0	0	0	0	17	66.7	100.0	5.7
10/02	N.Y. Jets		-	-	-	-	-	-	-		-	-	-	-		-		
10/09	at Buffalo			-	-	-	-	-	-			-	-	-		-		
10/16	Tampa Bay		-	-	-	-	-	-	-		-	-	-	-	-	-	-	
10/23	at Miami			-	-	-	-	-	-			-	-	-		-		
10/30	at Philadelphia			-	-	-	-	-	-			-	-	-	-	-		
11/13	New Orleans		-	-	-	-	-	-	-		-	-	-	-		-		
11/20	Cincinnati			-	-	-	-	-	-			-	-	-		-		
11/28	at Indianapolis			-	-	-	-	-	-			-		-	-	-		
12/04	at Atlanta			-	-	-	-	-	-			-	-	-		-		
12/11	Baltimore			-	-	-	-	-	-			-	-	-	-	-		
12/18	at Carolina			-	-	-	-	-	-			-		-		-		
12/24	Las Vegas			-	-	-	-	-	-			-	-	-		-		
01/01	at Baltimore			-	-	-	-	-	-			-		-	-	-		
01/08	Cleveland			-	-	-	-	-	-			-		-		-		
	TOTALS	7	4	3	1	0	3	3	0	0	0	0	0	0	38	57.1	100.0	5.4

			0	PPON	ENT 2	022 R	EGUL	AR SE	ASON	INSIE	DE 20	<b>EFFIC</b>	IENC\	1				
							(	OPPO	NENT									
						Miss			Blk/				Dı	rive En	ds		Score	
Date	Opponent	Pos	TD	PAT	2-Pt.	PAT	FG	FGA	MFG	INT	Fum	Dwns	Half	Game	Pts	TD%	Pct.	Pts/Poss
09/11	at Cincinnati	5	2	0	1	1	1	2	1	0	0	1	0	0	17	40.0	60.0	3.4
09/18	New England	3	1	1	0	0	1	1	0	0	0	0	0	1	10	33.3	66.7	3.3
09/22	at Cleveland	4	3	2	0	1	1	1	0	0	0	0	0	0	23	75.0	100.0	5.8
10/02	N.Y. Jets															-	-	
10/09	at Buffalo															-	-	
10/16	Tampa Bay															-	-	
10/23	at Miami															-	-	- 1
10/30	at Philadelphia					-		-	-					-	-	-		
11/13	New Orleans	-														-		
11/20	Cincinnati	-														-		
11/28	at Indianapolis															-		
12/04	at Atlanta																	
12/11	Baltimore																	
12/18	at Carolina																	
12/24	Las Vegas																	
01/01	at Baltimore																	
01/08	Cleveland																	
	TOTALS	12	6	3	1	2	3	4	1	0	0	1	0	1	50	50.0	75.0	4.2

										EGULA	R SEA	SON	YARDS	GAIN	ED BY	DOWN									
							_	LERS											OPPO						
		1	ST DO		21	ND DO	WN	31	RD DO	WN	41	TH DO	WN		ST DO	WN	21	ND DO	WN	31	RD DO	WN	4	TH DO	
Date	Opponent	Att	Yds	Avg	Att	Yds	Avg	Att	Yds	Avg	Att	Yds	Avg	Att	Yds	Avg	Att	Yds	Avg	Att	Yds	Avg	Att	Yds	Avg
09/11	at Cincinnati	26	123	4.7	20	85	4.3	15	59	3.9	0	0	0.0	43	166	3.9	32	146	4.6	16	89	5.6	3	31	10.3
09/18	New England	24	107	4.5	19	84	4.4	15	52	3.5	0	0	0.0	26	131	5.0	23	107	4.7	17	138	8.1	0	0	0.0
09/22	at Cleveland	28	177	6.3	18	116	6.4	9	15	1.7	0	0	0.0	29	174	6.0	22	119	5.4	16	70	4.4	4	13	3.3
10/02	N.Y. Jets					-			-			-			-			-			-				
10/09	at Buffalo																								
10/16	Tampa Bay																								
10/23	at Miami																				-				
10/30	at Philadelphia																								
11/13	New Orleans																								
11/20	Cincinnati																								
11/28	at Indianapolis																								
12/04	at Atlanta																								
12/11	Baltimore																								
12/18	at Carolina																								
12/24	Las Vegas																								
01/01	at Baltimore		-																		-			-	
01/08	Cleveland																								
	TOTALS	78	407	5.2	57	285	5.0	39	126	3.2	0	0	0.0	98	471	4.8	77	372	4.8	49	297	6.1	7	44	6.3

			STE	<b>ELERS 2022</b>	REGULAR SE	ASON THIRI	DOWN EFFI	CIENCY				
					STI	ELERS						
Date	Opponent	3rd & 1	3rd & 2	3rd & 3	3rd & 4	3rd & 5	3rd & 6	3rd & 7	3rd & 8	3rd & 9	3rd & 10+	Total
09/11	at Cincinnati	1/1	2/4	0 / 1	0/2	1/2	0/0	0/0	0/1	0/0	0 / 4	4 / 15
09/18	New England	3/3	0/1	2/2	1/3	0/0	0/0	0/1	0/2	0/0	2/3	8 / 15
09/22	at Cleveland	0/0	0/0	0/2	0/0	0/3	0/0	0/0	0/1	1/1	0/2	1/9
10/02	N.Y. Jets	-	-	-	-	-	-		-	-		-
10/09	at Buffalo	-		-		-				-		-
10/16	Tampa Bay	-	-	-	-	-	-	-	-	-		-
10/23	at Miami	-		-		-				-		-
10/30	at Philadelphia	-		-		-				-		-
11/13	New Orleans	-	-	-	-	-	-	-	-	-		-
11/20	Cincinnati	-		-		-			-	-		-
11/28	at Indianapolis	-	-	-	-	-	-		-	-		-
12/04	at Atlanta	-	-	-	-	-	-	-	-	-	-	-
12/11	Baltimore	-	-	-	-	-	-		-	-		-
12/18	at Carolina	-	-	-	-	-	-		-	-		-
12/24	Las Vegas	-	-	-	-	-	-	-	-	-	-	-
01/01	at Baltimore	-	-	-	-	-	-	-	-	-	-	-
01/08	Cleveland	-	-	-	-	-	-			-		-
	TOTALS	4/4	2/5	2/5	1/5	1/5	0/0	0/1	0 / 4	1/1	2/9	13 / 39
		100.0%	40.0%	40.0%	20.0%	20.0%	0.0%	0.0%	0.0%	100.0%	22.2%	33.3%
		3RD &	1-3: 8 / 14 =	57.1%	3RD &	4-6: 2 / 10 =	20.0%	3	RD & 7-10+:	3 / 15 = 20.0	)%	

			0	0112111 2022	REGULAR S	ONENT						
		3rd & 1	3rd & 2	3rd & 3	3rd & 4	3rd & 5	3rd & 6	3rd & 7	3rd & 8	3rd & 9	3rd & 10+	Total
Date	Opponent	*****	*****				*****				*****	
09/11	at Cincinnati	1/1	2/2	1/2	1/2	2/2	0/2	1/1	0/2	0/0	0/2	8 / 16
09/18	New England	1/1	2/3	2/2	1/1	0/2	0/0	2/2	0/1	1/2	0/3	9 / 17
09/22	at Cleveland	3 / 5	0 / 1	1/2	1/1	0/0	0/0	0/0	0/1	1/2	0 / 4	6 / 16
10/02	N.Y. Jets	-	-	-	-	-	-	-	-	-	-	-
10/09	at Buffalo	-	-		-	-	-		-	-		-
10/16	Tampa Bay	-	-		-	-	-		-			-
10/23	at Miami	-	-	-	-	-	-	-	-	-		-
10/30	at Philadelphia	-	-	-	-	-	-	-	-	-	-	-
11/13	New Orleans	-	-		-	-	-		-			-
11/20	Cincinnati	-	-		-	-	-		-			-
11/28	at Indianapolis	-	-				-					
12/04	at Atlanta	-	-				-		-			-
12/11	Baltimore	-	-			-	-		-			-
12/18	at Carolina	-	-		-	-	-		-	-	-	-
12/24	Las Vegas	-	-			-	-		-	-		
01/01	at Baltimore	-	-		-	-	-		-			-
01/08	Cleveland	-	-	-	-	-	-	-	-	-	-	-
	TOTALS	5/7	4/6	4/6	3 / 4	2 / 4	0/2	3/3	0 / 4	2/4	0/9	23 / 49
		71.4%	66.7%	66.7%	75.0%	50.0%	0.0%	100.0%	0.0%	50.0%	0.0%	46.9%
		3RD &	1-3: 13 / 19 :	68.4%	3RD &	4-6: 5 / 10 =	50.0%	3	RD & 7-10+:	5 / 20 = 25.0	0%	

				2022	REGULAR S	EASON FOU	RTH DOWN	EFFICIENCY					
				STEE	LERS					OPPO	NENT		
Date	Opponent	4th & 1	4th & 2	4th & 3	4th & 4	4th & 5+	Total	4th & 1	4th & 2	4th & 3	4th & 4	4th & 5+	Total
09/11	at Cincinnati	0/0	0/0	0/0	0/0	0/0	0/0	1/1	0/1	0/0	0/0	0 / 1	1/3
09/18	New England	0/0	0/0	0/0	0/0	0/0	0/0	0/0	0/0	0/0	0/0	0/0	0/0
09/22	at Cleveland	0/0	0/0	0/0	0/0	0/0	0/0	3/3	0/1	0/0	0/0	0/0	3 / 4
10/02	N.Y. Jets	-	-	-	-	-			-	-		-	
10/09	at Buffalo	-	-	-	-	-			-	-	-	-	
10/16	Tampa Bay	-	-	-	-	-	-	-	-	-	-	-	
10/23	at Miami	-	-	-	-	-		-	-	-		-	
10/30	at Philadelphia	-	-	-	-	-			-	-	-	-	
11/13	New Orleans	-	-	-	-	-	-	-	-	-	-	-	
11/20	Cincinnati	-	-	-	-	-	-		-	-	-	-	
11/28	at Indianapolis	-	-	-	-	-			-	-	-	-	
12/04	at Atlanta	-	-	-	-	-	-	-	-	-	-	-	
12/11	Baltimore	-	-	-	-	-	-		-	-	-	-	
12/18	at Carolina	-	-	-	-	-			-	-	-	-	
12/24	Las Vegas	-	-	-	-	-	-	-	-	-	-	-	
01/01	at Baltimore	-	-	-	-	-	-	-	-	-	-	-	-
01/08	Cleveland		-		-	-		-	-	-		-	
	TOTALS	0/0	0/0	0/0	0/0	0/0	0/0	4/4	0/2	0/0	0/0	0 / 1	4/7
		0.0%	0.0%	0.0%	0.0%	0.0%	0.0%	100.0%	0.0%	0.0%	0.0%	0.0%	57.1%

A. Maulet

### 2022 REGULAR SEASON PITTSBURGH STEELERS DEFENSIVE SUMMARIES (THROUGH WEEK 3) SEPTEMBER 11, 2022 STEELERS @ CINCINNATI BENGALS W 23-20 (OT) M. Fitzpatrick A. Highsmith 3.0 M. Fitzpatrick A. Highsmith C. Heyward C. Heyward M. Jack 10 1.0 C. Sutton A. Maulet A. Highsmith A Maulat 1.0 T Watt 1.0 A. Witherspoon R. Spillane A. Witherspoon T Edmunde T. Watt 1.0 T. Watt 6 D. Bush R. Spillane L. Ogunjobi A. Maulet 3 C. Sutton 3 3 L. Wallace C. Wormley 3 C. Heyward 2 M. Adams Sr. T. Alualu .l .lones D. Leal T. Norwood M. Reed SEPTEMBER 18, 2022 STEELERS VS. NEW ENGLAND PATRIOTS L 17-14 M. Jack 13 M. Fitznatrick 6 M. Fitzpatrick R. Spillane 6 C. Heyward 5 D. Bush T. Edmunds M Reed 3 A. Highsmith 3 L. Ogunjobi C. Sutton 3 T. Alualu 2 D. Leal 2 A. Maulet A. Witherspoon 2 C. Wormley M. Adams Sr. 1 J. Jones T. Norwood L. Wallace SEPTEMBER 22, 2022 STEELERS @ CLEVELAND BROWNS L 29-17 1.5 M. Jack 12 A. Highsmith D. Bush 11 L. Ogunjobi 0.5 A. Highsmith C. Heyward C. Sutton A. Witherspoon 5 C. Wormley M. Fitzpatrick 4 T. Alualu L. Wallace 3 2 T. Edmunds 2 J. Jones 2 L. Ogunjobi 2 M. Reed R. Spillane 2 D. Leal

					(AS O	F SEP 27, 2022, 4:14 AM EDT)			202	22 : F	REG	ULA	R SE	AS	N
DATE	OPPONENT	TT	SOLO	ASST	SACKS	SACK YDS	INTS	INT YDS	PD	DTD	DS	TFL	QBH	FF	FR
9/11	at Cincinnati	87	58	29	7	39.0	4	31.0	9	1	0	9	11	2	1
9/18	New England	65	34	31	0	0.0	1	13.0	5	0	0	1	3	0	0
9/22	at Cleveland	75	48	27	2	15.0	0	0.0	4	0	0	3	4	0	0
10/2	N.Y. Jets		-		-	-						-			-
10/9	at Buffalo		-		-	-						-			-
10/16	Tampa Bay		-		-	-						-			-
10/23	at Miami				-	-						-			-
10/30	at Philadelphia		-		-	-								-	-
11/13	New Orleans		-		-	-								-	-
11/20	Cincinnati		-		-	-								-	-
11/28	at Indianapolis		-		-	-								-	-
12/4	at Atlanta		-		-	-								-	-
12/11	Baltimore		-		-	-								-	-
12/18	at Carolina		-		-	-								-	-
12/24	Las Vegas		-		-	-								-	-
1/1	at Baltimore	-	-		-	-								-	-
1/8	Cleveland	-	-		-	-						-		-	-
	2022 TOTALS	227	140	87	9	54.0	5	44.0	18	1	0	13	18	2	1

	AMERICAN F	OOTBALL CONFERENC	E			
	TOTAL	OFFENSE RUSH	PASS	TOTAL	DEFENSE	PASS
Baltimore Ravens		2	6	13	*1	16
Buffalo Bills	3	5	5	*1	6	*1
Cincinnati Bengals	6	11	4	9	3	13
Cleveland Browns	10	3	15	3	5	3
Denver Broncos	11	7	10	4	8	4
Houston Texans	16	16	16	15	15	11
Indianapolis Colts	8	*1	14	8	4	10
Jacksonville Jaguars	15 *1	10 8	12 2	10 14	12 10	9
Kansas City Chiefs	5	13	3	6	9	14 7
Los Angeles Chargers	2	9	*1	11	14	6
Miami Dolphins		15	9	7	7	8
New England Patriots		6	7	2	11	2
New York Jets	14	12	11	16	13	15
Pittsburgh Steelers	12	14	8	12	16	5
Tennessee Titans	9	4	13	5	2	12
	NATIONAL F	OOTBALL CONFERENC	E			
	TOTAL	OFFENSE	D	T0741	DEFENSE	D. 4.00
Arizona Cardinale	TOTAL 4	RUSH 4	PASS 5	<b>TOTAL</b> 7	RUSH 11	PASS 4
Arizona Cardinals	4 14	4 16	8	13	15	9
Carolina Panthers	15	12	13	*1	10	2
Chicago Bears	12	7	14	3	12	*1
Dallas Cowboys	*1	3	2	10	8	10
Detroit Lions	11	11	9	15	16	13
Green Bay Packers		10	4	5	7	5
Los Angeles Rams	5	14	3	9	3	12
Minnesota Vikings	7	9	6	16	14	14
New Orleans Saints	13	8	16	4	2	7
New York Giants	16 8	13 *1	15 12	11 6	13 6	8 6
Philadelphia Eagles	3	2	7	2	4	3
Seattle Seahawks	9	5	11	14	9	16
Tampa Bay Buccaneers		15	*1	8	*1	11
Washington Commanders	10	6	10	12	5	15
Washington Commanders		FOOTBALL LEAGUE	10	12		15
Washington Commanders	NATIONAL	FOOTBALL LEAGUE OFFENSE			DEFENSE	
	NATIONAL	FOOTBALL LEAGUE OFFENSE RUSH	PASS	TOTAL	DEFENSE RUSH	PASS
Arizona Cardinals	NATIONAL TOTAL 8	FOOTBALL LEAGUE OFFENSE RUSH 10	PASS 10	TOTAL 11	DEFENSE RUSH 20	PASS 7
Arizona Cardinals Atlanta Falcons	TOTAL 8 29	OFFENSE RUSH 10 31	PASS 10 16	<b>TOTAL</b> 11 26	DEFENSE RUSH 20 27	PASS 7 18
Arizona Cardinals Atlanta Falcons Baltimore Ravens	TOTAL 8 29 6	OFFENSE RUSH 10 31	PASS 10 16 13	<b>TOTAL</b> 11 26 25	DEFENSE RUSH 20 27 *1	PASS 7 18 32
Arizona Cardinals Atlanta Falcons Baltimore Ravens Buffalo Bills	NATIONAL  8 29 6 5	FOOTBALL LEAGUE OFFENSE RUSH 10 31 3 6	PASS 10 16 13	TOTAL 11 26 25 *1	DEFENSE RUSH 20 27	PASS 7 18 32 *1
Arizona Cardinals Atlanta Falcons Baltimore Ravens Buffalo Bills Carolina Panthers	TOTAL 8 29 6	OFFENSE RUSH 10 31	PASS 10 16 13	<b>TOTAL</b> 11 26 25	DEFENSE RUSH 20 27 *1 13	PASS 7 18 32 *1 4
Arizona Cardinals Atlanta Falcons Baltimore Ravens Buffalo Bills	**NATIONAL***  **Reference	FOOTBALL LEAGUE OFFENSE RUSH 10 31 3 6 20	PASS 10 16 13 9 29	TOTAL 11 26 25 *1 2	DEFENSE RUSH 20 27 *1 13	PASS 7 18 32 *1 4
Arizona Cardinals Atlanta Falcons Baltimore Ravens Buffalo Bills Carolina Panthers Chicago Bears	NATIONAL  8 29 6 5 30 24	FOOTBALL LEAGUE OFFENSE RUSH 10 31 3 6 20 14	PASS 10 16 13 9 29 30	TOTAL 11 26 25 *1 2 6	DEFENSE RUSH 20 27 *1 13 18 23	PASS 7 18 32 *1 4
Arizona Cardinals Atlanta Falcons Baltimore Ravens Buffalo Bills Carolina Panthers Chicago Bears Cincinnati Bengals Cleveland Browns Dallas Cowboys	NATIONAL  8 29 6 5 30 24 13 18 *1	. FOOTBALL LEAGUE	PASS 10 16 13 9 29 30 7 27 27	TOTAL 11 26 25 *1 2 6 18 5 T 19	DEFENSE RUSH 20 27 *1 13 18 23 1 5 12	PASS 7 18 32 *1 4 1 3 26 5 20
Arizona Cardinals Atlanta Falcons Baltimore Ravens Buffalo Bills Carolina Panthers Chicago Bears Cincinnati Bengals Cleveland Browns Dallas Cowboys Denver Broncos	NATIONAL  8 29 6 5 30 24 13 18 *1 19	L FOOTBALL LEAGUE OFFENSE RUSH 10 31 3 6 20 14 23 4 9 13	PASS 10 16 13 9 29 30 7 27 27 2	TOTAL 111 26 25 *1 2 6 18 5 T 19 8	DEFENSE RUSH 20 27 *1 13 18 23 1 5 12 16 15	PASS 7 18 32 *1 4 1 3 26 5 20 8
Arizona Cardinals Atlanta Falcons Baltimore Ravens Buffalo Bills Carolina Panthers Chicago Bears Chicago Bears Cleveland Browns Dallas Cowboys Denver Broncos Detroit Lions	NATIONAL  8 29 6 5 30 24 13 18 *1 19 22	FOOTBALL LEAGUE	PASS 10 16 13 9 29 30 7 27 2 19 18	TOTAL  11 26 25 *1 2 6 18 5 T 19 8 29	DEFENSE RUSH 20 27 *1 13 18 23 1 5 12 16 15 28	PASS 7 18 32 *1 4 1 3 26 5 20 8 24
Arizona Cardinals Atlanta Falcons Baltimore Ravens Buffalo Bills Carolina Panthers Chicago Bears Cincinnati Bengals Cleveland Browns Dallas Cowboys Denver Broncos Detroit Lions Green Bay Packers	NATIONAL  8 29 6 5 30 24 13 18 *1 19 22 10	- FOOTBALL LEAGUE OFFENSE RUSH 10 31 3 6 6 20 14 23 4 9 13 19 18	PASS 10 16 13 9 29 30 7 27 2 19 18 8	TOTAL 11 26 25 *1 2 6 18 5 T 19 8 29 9	DEFENSE RUSH 20 27 *1 13 18 23 1 5 12 16 15 28	PASS 7 18 32 *1 4 1 3 26 5 20 8 24 10
Arizona Cardinals Atlanta Falcons Baltimore Ravens Buffalo Bills Carolina Panthers Chicago Bears Cincinnati Bengals Cleveland Browns Dallas Cowboys Denver Broncos Detroit Lions Green Bay Packers Houston Texans	NATIONAL  8 29 6 5 30 24 13 18 *1 19 22 10 32	FOOTBALL LEAGUE OFFENSE RUSH 10 31 3 6 20 14 23 4 9 13 19 18 32	PASS 10 16 13 9 29 30 7 27 2 19 18 8 28	TOTAL  111 26 25 *1 2 6 18 5 T 19 8 29 9 31	DEFENSE RUSH 20 27 *1 13 18 23 1 5 12 16 15 28 11 31	PASS 7 18 32 *1 4 1 3 26 5 20 8 24 10 23
Arizona Cardinals Atlanta Falcons Baltimore Ravens Buffalo Bills Carolina Panthers Chicago Bears Cincinnati Bengals Cleveland Browns Dallas Cowboys Denver Broncos Detroit Lions Green Bay Packers Houston Texans Indianapolis Cotts	NATIONAL  8 29 6 5 30 24 13 18 *1 19 22 10 32 16	FOOTBALL LEAGUE OFFENSE RUSH 10 31 3 6 20 14 9 13 13 19 18 32 2	PASS 10 16 13 9 29 30 7 27 2 19 18 8 8 28	TOTAL  11 26 25 *1 2 6 18 5 T 19 8 29 9 31 16	DEFENSE RUSH 20 27 *1 13 18 23 1 5 12 16 15 28 11 31 10	PASS 7 18 32 *1 4 1 3 26 5 20 8 24 10 23 19
Arizona Cardinals Atlanta Falcons Baltimore Ravens Buffalo Bills Carolina Panthers Chicago Bears Chicago Bears Cleveland Browns Dallas Cowboys Denver Broncos Detroit Lions Green Bay Packers Houston Texans Indianapolis Colts Jacksonville Jaguars	NATIONAL  8 29 6 5 30 24 13 18 *1 19 22 10 32 16 27	FOOTBALL LEAGUE OFFENSE RUSH 10 31 3 6 20 14 23 4 9 13 19 18 32	PASS 10 16 13 9 29 30 7 27 2 19 18 8 28	TOTAL  111 26 25 *1 2 6 18 5 T 19 8 29 9 31	DEFENSE RUSH 20 27 *11 13 18 23 1 5 12 16 15 28 11 31 10 23 1	PASS 7 18 32 *1 4 1 3 26 5 20 8 24 10 23 19 1 17
Arizona Cardinals Atlanta Falcons Baltimore Ravens Buffalo Bills Carolina Panthers Chicago Bears Cincinnati Bengals Clevelland Browns Dallas Cowboys Denver Broncos Detroit Lions Green Bay Packers Houston Texans Indianapolis Colts Jacksonville Jaguars Kansas City Chiefs	NATIONAL  8 29 6 5 30 24 13 18 *1 19 22 10 32 16	FOOTBALL LEAGUE OFFENSE RUSH 10 31 3 6 20 14 23 4 9 13 19 18 32 2 22	PASS 10 16 13 9 29 30 7 27 2 19 18 8 8 28 26 22	TOTAL  11 26 25 *1 2 6 18 5 T 19 8 29 9 31 16 20	DEFENSE RUSH 20 27 *1 13 18 23 1 5 12 16 15 28 11 31 10	PASS 7 18 32 *1 4 1 3 26 5 20 8 24 10 23 19
Arizona Cardinals Atlanta Falcons Baltimore Ravens Buffalo Bills Carolina Panthers Chicago Bears Chicago Bears Cleveland Browns Dallas Cowboys Denver Broncos Detroit Lions Green Bay Packers Houston Texans Indianapolis Colts Jacksonville Jaguars	NATIONAL  8 29 6 5 30 24 13 18 *1 19 22 10 32 16 27 3	FOOTBALL LEAGUE OFFENSE RUSH 10 31 3 6 20 14 23 4 9 13 19 18 32 2 2 2 2 16	PASS 10 16 13 9 29 30 7 27 2 19 18 8 28 26 22 4	TOTAL  111 26 25 *11 2 6 18 5 T 19 8 29 9 31 16 20 27	DEFENSE RUSH 20 27 11 13 18 23 1 16 15 28 11 13 11 23 1 10 23 1 21 21	PASS 7 18 32 *1 1 3 26 5 20 8 24 10 23 19 1 17 27
Arizona Cardinals Atlanta Falcons Baltimore Ravens Buffalo Bills Carolina Panthers Chicago Bears Chicago Bears Cleveland Browns Dallas Cowboys Denver Broncos Detroit Lions Green Bay Packers Houston Texans Indianapolis Colts Jacksonville Jaguars Kansas City Chiefs Las Vegas Raiders	NATIONAL  8 29 6 5 30 24 13 18 *1 19 22 10 32 16 27 3 11	POTBALL LEAGUE OFFENSE RUSH 10 31 3 6 20 14 23 4 9 13 19 18 32 2 22 22 22 16 28	PASS 10 16 13 9 29 30 7 27 2 19 18 8 28 26 22 4 6	TOTAL  11  26  25  *1  2  6  18  5  T 19  8  29  9  31  16  20  27  14	DEFENSE RUSH 20 27 *1 13 18 23 1 5 12 16 15 28 11 31 10 23 1 21 19	PASS 7 18 32 *1 4 1 3 26 5 20 8 24 10 23 19 17 27 13
Arizona Cardinals Atlanta Falcons Baltimore Ravens Buffalo Bills Carolina Panthers Chicago Bears Chicago Bears Cleveland Browns Dallas Cowboys Denver Broncos Detroit Lions Green Bay Packers Houston Texans Indianapolis Colts Jacksonville Jaguars Kanasa City Chiefs Las Vegas Raiders Los Angeles Chargers Los Angeles Chargers Los Angeles Rams Miami Dolphins	NATIONAL  8 29 6 5 30 24 13 18 *1 19 22 10 32 16 27 3 11 4 9 25	POOTBALL LEAGUE OFFENSE RUSH 10 31 3 6 20 14 23 4 9 13 19 18 32 2 22 22 22 22 22 26 28 21 25 30	PASS 10 16 13 9 29 30 7 27 2 19 18 8 28 26 22 4 6 22 5 17	TOTAL  111 26 25 *1 2 6 18 5 T 19 8 29 9 31 16 20 27 14 T 23 17	DEFENSE RUSH 20 27 *1 13 18 23 1 5 12 16 15 28 11 31 10 23 1 19 30 6	PASS 7 18 32 11 4 4 17 3 26 5 20 8 24 10 23 19 17 27 13 12 22 16
Arizona Cardinals Atlanta Falcons Baltimore Ravens Buffalo Bills Carolina Panthers Chicago Bears Chicago Bears Cleveland Browns Dallas Cowboys Detroit Lions Green Bay Packers Houston Texans Indianapolis Colts Jacksonville Jaguars Kansas City Chiefs Las Vegas Raiders Los Angeles Rams Miami Dolphins Minnesota Vikings	NATIONAL  8 29 6 5 30 24 13 18 *1 19 22 10 32 16 27 3 11 4 9 25 12	FOOTBALL LEAGUE OFFENSE RUSH 10 31 3 6 20 14 4 9 13 13 19 18 32 2 22 26 16 28 21 25 30 17	PASS 10 16 13 9 30 7 27 19 18 8 28 26 22 4 6 2 5 17	TOTAL  11 26 25 *1 2 6 18 5 T 19 8 29 9 31 16 20 27 14 T 23 17 15 30	DEFENSE RUSH 20 27 *11 13 18 23 17 16 15 28 11 31 10 23 11 31 21 10 41 24 11 26	PASS 7 18 32 *1 4 1 3 26 5 20 8 24 10 23 19 17 17 27 13 12 22 16 28
Arizona Cardinals Atlanta Falcons Baltimore Ravens Buffalo Bills Carolina Panthers Chicago Bears Cincinnati Bengals Cleveland Browns Dallas Cowboys Denver Broncos Detroit Lions Green Bay Packers Houston Texans Indianapolis Colts Jacksonville Jaguars Kansas City Chiefs Las Vegas Raiders Los Angeles Chargers Los Angeles Rams Miami Dolphins Minnesota Vikings New England Patriots	NATIONAL  8 29 6 5 30 24 13 18 **1 19 22 10 32 16 27 3 11 4 9 25 12 15	FOOTBALL LEAGUE OFFENSE RUSH 10 31 3 6 20 14 23 4 9 13 19 18 32 2 2 22 26 16 28 21 16 28 30 17 8	PASS 10 16 13 3 9 9 29 9 30 7 7 27 7 27 19 18 8 8 28 26 22 2 4 4 6 6 2 5 5 17 11 11 14	TOTAL  111 26 25 *11 2 6 18 5 T 19 8 29 9 31 16 20 27 14 T 23 17 15 30 4	DEFENSE RUSH 20 27 11 13 18 23 16 15 28 11 31 10 23 17 19 30 6 14 26 22	PASS 7 18 32 *1 4 5 5 20 8 24 10 23 19 17 27 13 12 22 16 28 2
Arizona Cardinals Atlanta Falcons Baltimore Ravens Buffalo Bills Carolina Panthers Cincina Panthers Cincinati Bengals Cleveland Browns Dallas Cowboys Denver Broncos Detroit Lions Green Bay Packers Houston Texans Indianapolis Colts Jacksonville Jaguars Kanasa City Chiefs Las Vegas Raiders Los Angeles Chargers Los Angeles Rams Miami Dolphins Minnesota Vikings New Orleans Saints New Orleans Saints	NATIONAL  8 29 6 5 30 24 13 18 *1 19 22 10 32 16 27 3 11 4 9 25 12 15 28	FOOTBALL LEAGUE OFFENSE RUSH 10 31 3 6 20 14 23 4 9 13 19 18 32 2 2 22 16 28 21 16 28 21 25 30 17 8	PASS 10 16 13 3 9 29 30 7 7 27 2 19 9 18 8 28 26 22 4 4 6 6 2 5 5 17 7 11 14 32	TOTAL  111 26 25 *1 2 6 18 5 T 19 8 29 9 31 16 20 27 14 T 23 17 15 30 4 7	DEFENSE RUSH 20 27 *1 13 18 23 16 15 28 11 10 23 1 19 30 6 14 26 22 4	PASS 7 18 32 *1 4 13 26 5 20 8 24 10 23 19 17 27 13 12 22 16 28 24 10 23 19 17 27 13 12 22 16 28 24 10 29 11 20 20 20 21 20 20 21 20 20 20 20 20 20 20 20 20 20 20 20 20
Arizona Cardinals Atlanta Falcons Baltimore Ravens Buffalo Bills Carolina Panthers Chicago Bears Chicago Bears Cleveland Browns Dallas Cowboys Detroit Lions Green Bay Packers Houston Texans Indianapolis Colts Jacksonville Jaguars Kansas City Chiefs Las Vegas Raiders Los Angeles Rams Miami Dolphins Minnesota Vikings New England Patriots New Orleans Saints New York Giants	NATIONAL  8 29 6 5 30 24 13 18 *1 19 22 10 32 16 27 3 11 4 9 25 12 15 28 31	FOOTBALL LEAGUE OFFENSE RUSH 10 31 3 6 20 14 4 9 13 33 4 9 13 39 22 22 26 16 28 21 25 30 17 8 15 24	PASS 10 10 16 13 3 1 16 17 17 17 11 14 4 32 31 31 10 10 16 17 10 17 17 17 17 17 17 17 17 17 17 17 17 17	TOTAL  11 26 25 *1 2 6 18 5 T 19 8 29 9 31 16 20 27 14 T 23 17 15 30 4 7	DEFENSE RUSH 20 27 *11 13 18 23 1 16 15 28 11 31 10 23 1 19 30 6 14 26 22 4 25	PASS 7 18 32 *1 4 1 26 5 20 8 24 10 23 19 17 17 27 13 12 22 24 16 28 2 14 15
Arizona Cardinals Atlanta Falcons Baltimore Ravens Buffalo Bills Carolina Panthers Chicago Bears Cincinnati Bengals Cleveland Browns Dallas Cowboys Denver Broncos Detroit Lions Green Bay Packers Houston Texans Indianapolis Colts Jacksorville Jaguars Kansas City Chiefs Las Vegas Raiders Los Angeles Chargers Los Angeles Chargers Los Angeles Chargers Nimesota Vikings New England Patriots New Orleans Saints New York Glants New York Glants New York Glants	NATIONAL  8 29 6 5 30 24 13 18 **1 19 22 10 32 16 27 3 11 4 9 25 12 15 28 31 26	FOOTBALL LEAGUE OFFENSE RUSH 10 31 3 6 20 14 23 4 9 13 19 18 32 2 2 22 26 16 28 21 25 30 17 8 15 24 27	PASS 10 16 13 3 9 29 30 0 7 27 2 2 19 9 18 8 8 28 22 4 4 6 6 22 2 5 5 17 1 11 14 32 31 1 20	TOTAL  111 26 25 *1 2 6 18 5 T 19 8 29 9 31 16 20 27 14 T 23 17 15 30 4 7 21	DEFENSE RUSH 20 27 13 13 18 23 1 16 15 28 11 13 10 23 1 10 23 1 10 24 25 29 29	PASS 7 18 32 *1 4 1 3 26 5 20 8 24 10 23 19 17 27 13 12 22 16 28 2 14 15 30
Arizona Cardinals Atlanta Falcons Baltimore Ravens Buffalo Bills Carolina Panthers Cincinnati Bengals Cleveland Browns Dallas Cowboys Denver Broncos Detroit Lions Green Bay Packers Houston Texans Indianapolis Colts Jacksonville Jaguars Kanasa City Chiefs Las Vegas Raiders Los Angeles Chargers Los Angeles Rams Miami Dolphins Minnesota Vikings New England Patriots New Orleans Saints New Vork Giants	NATIONAL  8 29 6 5 30 24 13 18 **1 19 22 10 32 16 27 3 11 4 9 25 12 15 28 31 26	FOOTBALL LEAGUE OFFENSE RUSH 10 31 3 6 20 14 23 4 9 13 19 18 32 2 2 22 16 28 21 16 28 21 17 25 30 17 8 15 24 27 *1	PASS 10 10 16 13 3 1 16 17 17 17 11 14 4 32 31 31 10 10 16 17 10 17 17 17 17 17 17 17 17 17 17 17 17 17	TOTAL  11 26 25 *1 2 6 18 5 T 19 8 29 9 31 16 20 27 14 T 23 17 15 30 4 7	DEFENSE RUSH 20 27 *1 13 18 23 16 15 28 11 10 23 1 19 30 6 14 26 22 4 25 9 9	PASS 7 18 32 *1 4 1 26 5 20 8 24 10 23 19 17 17 27 13 12 22 24 16 28 2 14 15
Arizona Cardinals Atlanta Falcons Baltimore Ravens Buffalo Bills Carolina Panthers Chicago Bears Chicago Bears Cleveland Browns Dallas Cowboys Denver Broncos Detroit Lions Green Bay Packers Houston Texans Indianapolis Colts Jacksonville Jaguars Kansas City Chiefs Las Vegas Raiders Los Angeles Chargers Los Angeles Chargers Los Angeles Chargers Miami Dolphins Minnesota Vikings New England Patriots New Orleans Saints New York Giants New York Giants New York Jets Philadelphia Eagles Pittsburgh Steelers	NATIONAL  8 29 6 5 30 24 13 18 *1 19 22 10 32 16 27 3 11 4 9 25 12 15 28 31 26 14	FOOTBALL LEAGUE OFFENSE RUSH 10 31 3 6 20 14 23 4 9 13 19 18 32 2 2 22 26 16 28 21 25 30 17 8 15 24 27	PASS 10 16 13 3 9 9 29 30 0 7 7 27 2 9 11 8 8 28 26 6 22 2 4 4 4 6 2 2 5 17 7 11 1 4 32 31 1 20 0 25	TOTAL  111 26 25 *1 2 6 18 5 T 19 8 29 9 31 16 20 27 14 T 23 17 15 30 4 7 21 32	DEFENSE RUSH 20 27 13 13 18 23 1 16 15 28 11 13 10 23 1 10 23 1 10 24 25 29 29	PASS 7 18 32 *1 4 13 26 5 20 8 24 10 23 19 17 27 13 12 22 16 28 2 14 15 30 11
Arizona Cardinals Atlanta Falcons Baltimore Ravens Buffalo Bills Carolina Panthers Cincinnati Bengals Cleveland Browns Dallas Cowboys Denver Broncos Detroit Lions Green Bay Packers Houston Texans Indianapolis Colts Jacksonville Jaguars Kanasa City Chiefs Las Vegas Raiders Los Angeles Chargers Los Angeles Rams Miami Dolphins Minnesota Vikings New England Patriots New Orleans Saints New Vork Giants	NATIONAL  8 29 6 5 30 24 13 18 *1 19 22 10 32 16 27 3 11 4 9 25 12 15 28 31 26 14 23	FOOTBALL LEAGUE OFFENSE RUSH 10 31 3 6 20 14 9 13 13 19 18 32 2 22 22 16 28 21 25 30 17 8 15 24 27 1	PASS 10 10 16 13 3 7 27 27 27 29 18 8 8 288 26 22 4 4 6 6 2 2 5 5 17 11 14 32 31 20 0 25 5 15 15	TOTAL  11 26 25 *1 2 6 18 5 T 19 8 29 9 31 16 20 27 14 T 23 17 15 30 4 7 21 32 10 24	DEFENSE RUSH 20 27 *11 13 18 23 17 16 15 28 11 31 10 23 17 21 19 30 6 14 26 22 4 25 29 9 9 32	PASS 7 18 32 *1 4 1 3 26 5 20 8 24 10 23 19 17 17 27 13 12 22 14 15 30 11 9
Arizona Cardinals Atlanta Falcons Baltimore Ravens Buffalo Bills Carolina Panthers Chicago Bears Cincinnati Bengals Cleveland Browns Dallas Cowboys Denver Broncos Detroit Lions Green Bay Packers Houston Texans Indianapolis Colts Jacksonville Jaguars Kansas City Chiefs Las Vegas Raiders Los Angeles Chargers Los Angeles Chargers Los Angeles Rams Miami Dolphins Minnesota Vikings New Forlams New Ordeans Saints New York Jets Philadelphia Eagles Phitabelph Steelers San Francisco 49ers	NATIONAL  8 29 6 5 30 24 13 18 **1 19 22 10 32 16 27 3 11 4 9 25 12 28 31 26 14 23 7	FOOTBALL LEAGUE OFFENSE RUSH 10 31 3 6 20 14 23 4 9 13 19 18 32 2 2 22 26 26 27 47 27 *11 29 7	PASS 10 10 16 13 3 9 29 9 30 0 7 7 27 7 2 19 18 8 28 26 6 22 2 4 4 6 6 2 2 2 11 14 32 2 31 12 20 25 5 15 12	TOTAL  111 26 25 *1 2 6 18 5 T 19 8 29 31 16 20 27 14 T 23 17 15 30 4 7 21 32 10 24	DEFENSE RUSH 20 27 11 13 18 23 16 16 15 28 11 31 10 23 17 19 30 6 14 26 22 4 25 29 9 32 7	PASS 7 18 32 *1 4 1 3 26 5 20 8 24 10 23 19 17 27 13 12 22 16 28 2 14 15 30 11 9 6
Arizona Cardinals Atlanta Falcons Baltimore Ravens Buffalo Bills Carolina Panthers Chicago Bears Cincinnati Bengals Cleveland Browns Dallas Cowboys Denver Broncos Detroit Lions Green Bay Packers Houston Texans Indianapolis Colts Jacksonville Jaguars Kanasa City Chiefs Las Vegas Raiders Los Angeles Chargers Los Angeles Chargers Miami Dolphins Minnesota Vikings New Orleans Saints New Orleans Eagles Pittsburgh Steelers Philadelphia Eagles Pittsburgh Steelers San Francisco 49ers Seattle Seathawks	8 29 6 5 30 24 13 18 *1 19 22 10 32 16 27 3 11 4 9 25 12 15 28 31 26 14 23 7 7 20	FOOTBALL LEAGUE OFFENSE RUSH 10 31 3 6 20 14 23 4 9 13 19 18 32 2 2 22 16 28 21 16 28 21 17 25 30 17 8 15 24 27 *1	PASS 10 16 13 3 9 29 30 0 7 7 27 27 19 18 8 28 26 6 22 2 3 31 2 25 15 12 2 3 2	TOTAL  111 26 25 *1 2 6 18 5 T 19 8 29 9 31 16 20 27 14 T 23 17 15 30 4 7 21 32 10 24 3	DEFENSE RUSH 20 27 *1 13 18 23 16 15 28 11 10 23 1 19 30 6 14 26 22 4 25 29 9 32 7 17	PASS 7 18 32 *1 4 13 26 5 20 8 24 10 23 19 17 27 13 12 22 16 28 2 14 15 30 11 9 6 31
Arizona Cardinals Atlanta Falcons Baltimore Ravens Buffalo Bills Carolina Panthers Chicago Bears Chicago Bears Cleveland Browns Dallas Cowboys Denver Broncos Detroit Lions Green Bay Packers Houston Texans Indianapolis Colts Jacksonville Jaguars Kansas City Chiefs Las Vegas Raiders Los Angeles Chargers Los Angeles Chargers New England Patriots New Forland Saints New Forland Saints New York Giants New York Giants New York Giants New York Jeses Pittsburgh Steelers San Francisco 49ers Seattle Seahawks Tampa Bay Buccaneers	**NATIONAL**  8	FOOTBALL LEAGUE OFFENSE RUSH 10 31 3 6 20 14 9 13 13 19 18 32 2 22 22 16 28 21 125 30 17 8 15 24 27 *1 29 7 111 26	PASS 10 16 13 3 9 9 29 30 0 7 7 27 2 1 11 1 1 20 0 25 15 12 23 *1 24 21 1 24 4 1 1 24 4 1 1 1 2 1 1 2 1 1 1 1	TOTAL  11  26  25  *1  2  6  18  5  T 19  8  29  9  31  16  20  27  14  T 23  17  15  30  4  7  21  32  10  24  3  28  13	DEFENSE RUSH 20 27 *1 13 18 23 17 16 15 28 11 31 10 23 17 30 6 14 26 22 29 32 7 17 3	PASS 7 18 32 *1 4 13 26 5 20 8 24 10 23 19 17 27 13 12 22 21 16 28 2 14 15 30 11 9 6 31 21

								2	022 REGU	LAR SEASON									
		NFL										AFC							
			OF	ENSE			DEI	ENSE					OFI	ENSE			DEF	ENSE	
DATE	OPPONENT	TOTAL	DIIGU	DAGG	*POINTS SCORED		DIICL	DACC	*POINTS	DATE	OPPONENT	TOTAL	DITCH	DACC	*POINTS		DIIGU	DAGG	*POINTS
09/11	at Cincinnati	27	26	24	T-12	28	23	28	T-12	09/11	at Cincinnati	16	13	15	6	15	14	14	T-6
09/18	New England	30	26	28	T-19	T-25	22	30	T-12	09/18	New England	16	12	16	T-10	T-13	14	15	6
09/22	at Cleveland	31	23	28	19	24	28	22	18	09/22	at Cleveland	16	11	16	10	12	14	12	9
10/02	N.Y. Jets	-	-	-	-				-	10/02	N.Y. Jets		-	-	-	-		-	
10/09	@ Buffalo	-	-	-	-					10/09	@ Buffalo		-	-	-	-		-	
10/16	Tampa Bay	-	-	-	-				-	10/16	Tampa Bay		-	-	-	-	-		
10/23	@ Miami	-	-	-	-				-	10/23	@ Miami		-	-				-	
10/30	@ Philadelphia	-	-	-	-					10/30	@ Philadelphia		-	-	-				
[bye]		-	-	-	-					[bye]	-								
11/20	Cincinnati	-	-	-						11/20	Cincinnati		-	-					
11/28	@ Indianapolis	-	-	-						11/28	@ Indianapolis		-	-					
12/04	@ Atlanta	-	-	-						12/04	@ Atlanta		-	-					
12/11	Baltimore	-	-	-						12/11	Baltimore		-	-					
12/18	@ Carolina	-	-	-	-					12/18	@ Carolina		-	-					
12/24	Las Vegas	-	-	-						12/24	Las Vegas		-	-					
01/01	@ Baltimore	-	-	-	-					01/01	@ Baltimore		-	-					
01/08	Cleveland	-	-	-	-				-	01/08	Cleveland		-	-					

<sup>\*</sup>Points per game

			2022	DECIII	AD CEA	CONC	TELLED.	COANG	DV CA	ME OF	FENCE							
	09/11	09/18	09/22	10/02	10/09	10/16	10/23	S GAME 10/30	11/13	11/20	11/28	12/04	12/11	12/18	12/24	01/01	01/08	
	@	09/10	@	10/02	@	10/10	@	@	11/13	11/20	@	@	12/11	@	12/24	@	01/00	
	CIN	NE	CLE	NYJ	BUF	TB	MIA	PHI	NO	CIN	IND	ATL	BAL	CAR	LV	BAL	CLE	Totals
FIRST DOWNS																		
Total	13	16	20															49
Rushing	4	5	9															18
Passing	8	11	10															29
Penalty	1	0	1															2
THIRD DOWNS																		
Attempts	15	15	9															39
Converted	4	8	1															13
Percentage	26.7%	53.3%	11.1%															33.3%
FOURTH DOWNS																		
Attempts	0	0	0															0
Converted	0	0	0															0
Percentage	0	0	0															0
TOT. OFFENSE																		
Net Yards	267	243	308															818
Plays	61	58	55															174
Avg./Play	4.4	4.2	5.6															4.7
RUSHING																		
Net Yards	75	91	104															270
Rush. Att.	22	22	22															66
Avg./Att.	3.4	4.1	4.7															4.1
PASSING																		
Net Yards	192	152	204															548
Attempts	38	33	32															103
Completions	21	21	20															62
Intercepted	0	1	0															1
Gross Yards	194	168	207															569
Sacked	1.0 2	3.0 16	1.0 3															5.0 21
Yards Lost		10	- 3															21
ADVANCES	-00	00	00															
Rushes	22 21	22	22 20															66 62
Completions	43	21 43	42															128
Totals	15	9	11															35
Total Drives	10	9	- 11															33
PENALTIES	•		-															
Number	8 59	3 20	5 25															16 104
Yards	59	20	25															104
FUMBLES																		
Number	1	1	2															4
Lost	0	1	1															2
PUNTING																		
Yards	388	206	212															806
Punts	8	4	5															17
Net Avg.	42.1	41.3	40.2															41.4
Gross Avg.	48.5	51.5	42.4															47.4
SCORING			17															
Points	23	14	17															54
Q1	10	0	0															10
Q2	7 0	3	14 0															24 3
Q3	3	8	3															14
Q4 OT	3	0	0															3
TD Rushing	0	0	2															2
TD Passing	1	1	0															2
TD KO Returns	Ö	ò	0															ō
TD Punt Returns	0	0	0															ő
TD Sp. Teams	Ö	Ö	Ö															ő
TD Def. Returns	1	Ō	Ō															1
FG Attempts	4	2	2															8
FG Made	3	2	1															6
Safety	0	0	0															0
2-Pt Attempts	0	1	0															1
2-Pt Made	0	1	0															1
Time of Possession	26:18	26:24	23:51															76:33

	09/11	09/18	2022 09/22	10/02	AR SEA 10/09	10/16	10/23	S GAME 10/30	11/13	11/20	11/28	12/04	12/11	12/18	12/24	01/01	01/08	
	@	U9/18	(a)	10/02	@	10/10	@	@	11/13	11/20	@	@	12/11	@	12/24	@	01/00	
	CIN	NE	CLE	NYJ	BUF	TB	MIA	PHI	NO	CIN	IND	ATL	BAL	CAR	LV	BAL	CLE	Totals
FIRST DOWNS																		
Total	32	18	22															72
Rushing	5	8	10															23
Passing	22	10	12															44
Penalty	5	0	0															5
THIRD DOWNS																		
Attempts	16	17	16															49
Converted	8	9	6															23
Percentage	50.0%	52.9%	37.5%															46.9%
FOURTH DOWNS																		_
Attempts	3	0	4															7 4
Converted	1 33.3%	0	75.0%															57.1%
Percentage	33.3 %	U	73.0%															37.1%
TOT. OFFENSE	432	276	276															1 104
Net Yards	432 94	376 66	376 71															1,184 231
Plays	4.6	5.7	5.3															5.1
Avg./Play	4.0	3.7	3.3															3.1
RUSHING	133	124	171															428
Net Yards	34	31	38															103
Rush. Att.	3.9	4.0	4.5															4.2
Avg./Att.	3.7	4.0	4.0															7.2
PASSING	299	252	205															756
Net Yards	53	252 35	31															756 119
Attempts	33	21	21															75
Completions Intercepted	4	1	0															5
Gross Yards	338	252	220															810
Sacked	7.0	0.0	2.0															9.0
Yards Lost	39	0	15															54
ADVANCES						-		-		-								
Rushes	34	31	38															103
Completions	33	21	21															75
Totals	67	52	59															178
Total Drives	14	10	10															34
PENALTIES																		
Number	4	7	5															16
Yards	27	55	24															106
FUMBLES										-						-		
Number	2	0	0															2
Lost	1	0	0															1
PUNTING						-				-						-		
Yards	158	166	203															527
Punts	3	4	5															12
Net Avg.	39.3	31.5	36.6															35.6
Gross Avg.	52.7	41.5	40.6															43.9
SCORING																		
Points	20	17	29															66
Q1	3	3	7															13
Q2	3	7	6															16
Q3	8	7	3															18
Q4	6	0	13															19
ОТ	0	0	0															0
TD Rushing	0	1	1															2
TD Passing	2	1	2															5
TD KO Returns	0	0	0															0
TD Punt Returns	0	0	0															0
TD Sp. Teams	0	0	0															0
TD Def. Returns	0	0	1															1
FG Attempts	3	2	1															6
FG Made	2	1	1															4
Safety	0	0	0															0
2-Pt Attempts	1 1	0	0															1 1
2-Pt Made	43:42	33:36	36:09															113:27
Time of Possession	40.42	JJ.30	30.09															113.27

		2022 REGULAR SEASON - DEFENSIVE TAKEAWAYS				
DATE	OPPONENT	TAKEAWAY	QTR.	SCORE	YD-LINE	RESULT
09/11	at Cincinnati	M. Fitzpatrick INT (J. Burrow)	1	7-0	CIN-31	TD
		C. Heyward FR (A. Highsmith FF)	1	7-3	CIN-34	FG
		T. Watt INT (J. Burrow)	2	10-3	PIT-41	TD
		C. Sutton INT (J. Burrow)	2	17-3	PIT-15	Punt
		A. Witherspoon INT (J. Burrow)	4	20-14	PIT-23	Punt
09/18	New England	M. Fitzpatrick INT (M. Jones)	1	0-3	PIT-21	FG
09/22	at Cleveland	None				
10/02	N.Y. Jets			-		
10/09	at Buffalo	-				
10/16	Tampa Bay	-	-			-
10/23	at Miami		-	-	-	-
10/30	at Philadelphia	-				
11/13	New Orleans			-		-
11/20	Cincinnati	-		-		
11/28	at Indianapolis					-
12/04	at Atlanta			-		-
12/11	Baltimore		-	-	-	-
12/18	at Carolina			-		
12/24	Las Vegas	-				
01/01	at Baltimore	-	-			-
01/08	Cleveland		-		-	-

		2022 REGULAR SEASON - OFFENSIVE GIVEAWAYS				
DATE	OPPONENT	TAKEAWAY	QTR.	SCORE	YD-LINE	RESULT
09/11	at Cincinnati	None				
09/18	New England	M. Trubisky INT (J. Mills)	1	0-3	NE-26	INT
09/22	at Cleveland	N. Harris fumble (D. Ward FR)	4	17-29	PIT-(-1)	TD
10/02	N.Y. Jets		-	-	-	-
10/09	at Buffalo		-	-	-	-
10/16	Tampa Bay			-	-	-
10/23	at Miami		-	-	-	-
10/30	at Philadelphia	-	-			
11/13	New Orleans			-	-	-
11/20	Cincinnati		-	-	-	-
11/28	at Indianapolis	-	-			
12/04	at Atlanta		-	-	-	-
12/11	Baltimore		-	-	-	-
12/18	at Carolina	**	-	-		-
12/24	Las Vegas	-	-			-
01/01	at Baltimore	**	-			-
01/08	Cleveland	**	-	-	-	-

	2022 REGULAR SEASON - SPECIAL TEAM	S/MISC GIVEAWAYS			
DATE OPPONENT	TAKEAWAY	QTR.	SCORE	YD-LINE	RESULT
09/18 New England	G. Olszewski: B. Schooler FR	3	6-10	PIT-20	TD

	2022 REGULAR SEAS	SON - TURNOVERS
Offense:	2 Giveaways 6 Points (1 TD, 0 FG)	Ratio
Defense:	6 Takeaways 20 Points (2 TD, 2 FG)	+3 (6 takes, 3 gives)
Special Teams:	1 Giveaway 7 Points (1 TD, 0 FG)	Points Off Turnovers Ratio
	0 Takeaways 0 Points (0 TD, 0 FG)	+7 (20 scored, 13 allowed)

		FOF	CED TURNO	/ERS		TURN	OVERS CONV	/ERTED		OUT	COME
DATE	OPPONENT	FUM	INTS	TOTAL	TD	FG	PTS.	PTS. PCT.	TD PCT.	NET DIFF.	RESULT
00/11	Pittsburgh	1	4	5	2	1	17	60.0	66.7	+5	W
09/11	at Cincinnati	0	0	0	0	0	0	0.0	0.0	-5	L
09/18	Pittsburgh	0	1	1	0	1	3	100.0	0.0	-1	L
09/18	New England	1	1	2	1	0	7	50.0	100.0	+1	W
09/22	Pittsburgh	0	0	0	0	0	0	0.0	0.0	-1	L
09/22	at Cleveland	1	0	1	1	0	6	100.0	100.0	+1	W
10/02	N.Y. Jets	-		-	-	-	-	-	-	-	-
10/09	at Buffalo	-				-	-			-	-
10/16	Tampa Bay	-	-	-	-	-	-	-	-	-	-
10/23	at Miami	-	-	-	-	-	-	-	-	-	-
10/30	at Philadelphia	-				-	-			-	-
11/13	New Orleans	-	-	-	-	-	-	-	-	-	-
11/20	Cincinnati	-		-	-	-	-	-	-	-	-
11/28	at Indianapolis	-		-		-	-	-	-	-	-
12/04	at Atlanta	-		-	-	-	-	-	-	-	-
12/11	Baltimore	-	-	-	-	-	-	-	-	-	-
12/18	at Carolina	-		-		-	-	-	-	-	-
12/24	Las Vegas	-		-	-	-	-	-	-	-	-
01/01	at Baltimore	-	-	-	-	-	-	-	-	-	-
01/08	Cleveland	-				-				-	-
	STEELERS	1	5	6	2	2	20	66.7	50.0	+3	1-2
	OPPONENTS	2	1	3	2	0	13	66.7	100.0	-3	2-1

				2022 R	EGULAR SEA	ASON IND	IVIDUAL GA	ME-BY-GA	AME STATS					
<b>PASSIN</b>	IG:						KEI	INY PICK	<del>III</del>					
DATE	OPP.	ATT	CMP	YDS	CMP%	Y/A	Y/C	TD	TD%	INT	INT%	LG	SK/YD	RATE
09/11	at Cincinnati								V-INJURY)					
09/18	New England								V-INJURY)					
09/22	at Cleveland						DID NOT	PLAY (NOI	V-INJURY)					
10/02	N.Y. Jets													
10/09	at Buffalo													
10/16	Tampa Bay													
10/23	at Miami													
10/30	at Philadelphia													
11/13	New Orleans													
11/20	Cincinnati													
11/28	at Indianapolis													
12/04	at Atlanta													
12/11	Baltimore													
12/18	at Carolina													
12/24	Las Vegas													
01/01	at Baltimore													
01/08	Cleveland													
TOTAL	S	0	0	0	0.0%	0.0	0.0	0	0.0%	0	0.0%		0/0	0.0

PASSIN	IG:						MAS	ON RUDO	LPH					
DATE	OPP.	ATT	CMP	YDS	CMP%	Y/A	Y/C	TD	TD%	INT	INT%	LG	SK/YD	RATE
09/11	at Cincinnati						ON I	NACTIVE	LIST					
09/18	New England						ON I	NACTIVE	LIST					
09/22	at Cleveland							INACTIVE						
10/02	N.Y. Jets													
10/09	at Buffalo													
10/16	Tampa Bay													
10/23	at Miami													
10/30	at Philadelphia													
11/13	New Orleans													
11/20	Cincinnati													
11/28	at Indianapolis													
12/04	at Atlanta													
12/11	Baltimore													
12/18	at Carolina													
12/24	Las Vegas													
01/01	at Baltimore													
01/08	Cleveland													
TOTAL	S	0	0	0	0.0%	0.0	0.0	0	0.0%	0	0.0%		0/0	0.0

<b>PASSII</b>	<u>IG:</u>						MIT	CH TRUB	SKY					
DATE	OPP.	ATT	CMP	YDS	CMP%	Y/A	Y/C	TD	TD%	INT	INT%	LG	SK/YD	RATE
09/11	at Cincinnati	38	21	194	55.3%	5.1	9.2	1	2.6%	0	0.0%	32	1/2	78.2
09/18	New England	33	21	168	63.6%	5.1	8.0	1	3.0%	1	3.0%	23	3/16	73.8
09/22	at Cleveland	32	20	207	62.5%	6.5	10.4	0	0.0%	0	0.0%	36	1/3	81.1
10/02	N.Y. Jets													
10/09	at Buffalo													
10/16	Tampa Bay													
10/23	at Miami													
10/30	at Philadelphia													
11/13	New Orleans													
11/20	Cincinnati													
11/28	at Indianapolis													
12/04	at Atlanta													
12/11	Baltimore													
12/18	at Carolina													
12/24	Las Vegas													
01/01	at Baltimore													
01/08	Cleveland													
TOTAL	S	103	62	569	60.2%	5.5	9.2	2	1.9%	1	1.0%	36	5/21	77.7

			2022 I	REGULA	R SEASO	N INDIVI	DUAL GA	ME-BY-0	SAME ST	TATS					
RUSHING:		CHA:	SE CLAYE	200L			GUNN	ER OLSZE	WSKI						
DATE OPP.	NO.	YDS	AVG	LG	TD	NO.	YDS	AVG	LG	TD	NO.	YDS	AVG	LG	TD
09/11 at Cincinnati	6	36	6.0	15	0	10	23	2.3	11	0	0	0	0.0		0
09/18 New England	0	0	0.0		0	15	49	3.3	8	0	1	18	18.0	18	0
09/22 at Cleveland	1	11	11.0	11	0	15	56	3.7	10	1	0	0	0.0		0
10/02 N.Y. Jets															
10/09 at Buffalo															
10/16 Tampa Bay															
10/23 at Miami															
10/30 at Philadelphia															
11/13 New Orleans															
11/20 Cincinnati															
11/28 at Indianapolis															
12/04 at Atlanta															
12/11 Baltimore															
12/18 at Carolina															
12/24 Las Vegas															
01/01 at Baltimore															
01/08 Cleveland															
TOTALS	7	47	6.7	15	0	40	128	3.2	11	1	1	18	18.0	18	0

RUSHING:		MITO	CH TRUB	ISKY			JAY	LEN WAR	REN			DE	REK WAT	П	
DATE OPP.	NO.	YDS	AVG	LG	TD	NO.	YDS	AVG	LG	TD	NO.	YDS	AVG	LG	TD
09/11 at Cincinnati	3	9	3.0	6	0	3	7	2.3	3	0	0	0	0.0	-	0
09/18 New England	1	7	7.0	7	0	4	15	3.8	6	0	1	2	2.0	2	0
09/22 at Cleveland	2	7	3.5	6	1	4	30	7.5	10	0	0	0	0.0		0
10/02 N.Y. Jets															
10/09 at Buffalo															
10/16 Tampa Bay															
10/23 at Miami															
10/30 at Philadelphia															
11/13 New Orleans															
11/20 Cincinnati															
11/28 at Indianapolis															
12/04 at Atlanta															
12/11 Baltimore															
12/18 at Carolina															
12/24 Las Vegas															
01/01 at Baltimore															
01/08 Cleveland															
TOTALS	6	23	3.8	7	1	11	52	4.7	10	0	1	2	2.0	2	0

			2022	REGULA	R SEASO	N INDIVI	DUAL GA	ME-BY-0	SAME ST	TATS					
RECEIVING:		CHA:	SE CLAY	200L			PAT	FREIERN	UTH			ZA	CH GENT	RY	
DATE OPP.	NO.	YDS	AVG	LG	TD	NO.	YDS	AVG	LG	TD	NO.	YDS	AVG	LG	TD
09/11 at Cincinnati	4	18	4.5	6	0	5	75	15.0	31	0	2	40	20.0	32	0
09/18 New England	4	26	6.5	11	0	4	22	5.5	8t	1	0	0	0.0		0
09/22 at Cleveland	3	35	11.7	20	0	2	41	20.5	26	0	0	0	0.0		0
10/02 N.Y. Jets															
10/09 at Buffalo															
10/16 Tampa Bay															
10/23 at Miami															
10/30 at Philadelphia															
11/13 New Orleans															
11/20 Cincinnati															
11/28 at Indianapolis															
12/04 at Atlanta															
12/11 Baltimore															
12/18 at Carolina															
12/24 Las Vegas															
01/01 at Baltimore															
01/08 Cleveland															
TOTALS	11	79	7.2	20	0	11	138	12.5	31	1	2	40	20.0	32	0

RECEIVING:		NA	JEE HARI	RIS			DION'	TAE JOH	NSON			<u>GEO</u>	RGE PICK	<u>ENS</u>	
DATE OPP.	NO.	YDS	AVG	LG	TD	NO.	YDS	AVG	LG	TD	NO.	YDS	AVG	LG	TD
09/11 at Cincinnati	2	3	1.5	2	1	7	55	7.9	25	0	1	3	3.0	3	0
09/18 New England	5	40	8.0	14	0	6	57	9.5	17	0	1	23	23.0	23	0
09/22 at Cleveland	3	5	1.7	9	0	8	84	10.5	16	0	3	39	13.0	36	0
10/02 N.Y. Jets															
10/09 at Buffalo															
10/16 Tampa Bay															
10/23 at Miami															
10/30 at Philadelphia															
11/13 New Orleans															
11/20 Cincinnati															
11/28 at Indianapolis															
12/04 at Atlanta															
12/11 Baltimore															
12/18 at Carolina															
12/24 Las Vegas															
01/01 at Baltimore															
01/08 Cleveland															
TOTALS	10	48	4.8	14	1	21	196	9.3	25	0	5	65	13.0	36	0

<b>RECEIV</b>	<u>'ING:</u>		JAY	LEN WAR	REN	
DATE	OPP.	NO.	YDS	AVG	LG	TD
09/11	at Cincinnati	0	0	0.0		0
09/18	New England	1	0	0.0	-	0
09/22	at Cleveland	1	3	3.0	3	0
10/02	N.Y. Jets					
10/09	at Buffalo					
10/16	Tampa Bay					
10/23	at Miami					
10/30	at Philadelphia					
11/13	New Orleans					
11/20	Cincinnati					
11/28	at Indianapolis					
12/04	at Atlanta					
12/11	Baltimore					
12/18	at Carolina					
12/24	Las Vegas					
01/01	at Baltimore					
01/08	Cleveland					
TOTAL	S	2	3	1.5	3	0

						202	2 REC	GUL	AR :	SEA	SOI	NI I	DIV	IDU	AL I	DEFE	NSI	VE G	AME	-BY	'-G/	ME	ST	ATS												
							S AD												ALU/												BUS					
DATE OPP.			TK	TFL	TFLY		SKY				PR	PD	S	A	TK	TFL	TFLY					FF						TFL	TFLY					FF		
09/11 at Cincinnati	1	0	1	0	0	0.0	0.0	0	0	0	0	0	0	1	1	0	0		0.0		0	0	0	0	2	3	5	0	0		0.0	0	0	0	0	0
09/18 New England	0	1	1	0	0	0.0	0.0	0	0	0	0	0	0	2	2	0	0	0.0	0.0	0	0	0	1	0	2	2	4	0	0	0.0	0.0	0	0	0	0	0
09/22 at Cleveland	0	0	0	0	0	0.0	0.0	0	0	0	0	1	3	0	3	0	0	0.0	0.0	0	0	0	0	0	6	5	11	0	0	0.0	0.0	0	0	0	0	0
10/02 N.Y. Jets																																				
10/09 at Buffalo																																				
10/16 Tampa Bay																																				
10/23 at Miami																																				
10/30 at Philadelphia																																				
11/13 New Orleans																																				
11/20 Cincinnati																																				
11/28 at Indianapolis																																				
12/04 at Atlanta																																				
12/11 Baltimore																																				
12/18 at Carolina																																				
12/24 Las Vegas																																				
01/01 at Baltimore																																				
01/08 Cleveland																																				
TOTALS	1	1	2	0	0	0.0	0.0	0	0	0	0	1	3	3	6	0	0	0.0	0.0	0	0	0	1	0	10	10	20	0	0	0.0	0.0	0	0	0	0	0

				I	ERRE	LLE	DML	IND	S							MII	NKAI	H FIT	ZPA	TRI	CK							C/	AME	RON	HEY	WAI	RD			
DATE OPP.	S	Α	TK	TFL	TFLY	SK	SKY	INT	FR	FF	PR	PD	S	Α	TK	TFL	TFLY	SK	SKY	INT	FR	FF	PR	PD	S	A	ΤK	TFL	TFL	/ Si	SKY	INT	FR	FF	PR I	PD
09/11 at Cincinnati	5	1	6	0	0	0.0	0.0	0	0	0	0	0	10	4	14	0	0	0.0	0.0	1	0	0	0	1	2	0	2	1	5	1.0	5.0	0	1	0	3	0
09/18 New England	3	1	4	0	0	0.0	0.0	0	0	0	0	1	2	4	6	0	0	0.0	0.0	1	0	0	0	1	3	2	5	0	0	0.0	0.0	0	0	0	0	1
09/22 at Cleveland	1	1	2	0	0	0.0	0.0	0	0	0	0	0	2	2	4	0	0	0.0	0.0	0	0	0	0	0	4	3	7	1	2	0.0	0.0	0	0	0	0	0
10/02 N.Y. Jets																																				П
10/09 at Buffalo																																				
10/16 Tampa Bay																																				П
10/23 at Miami																																				П
10/30 at Philadelphia																																				
11/13 New Orleans																																				
11/20 Cincinnati																																				П
11/28 at Indianapolis																																				
12/04 at Atlanta																																				
12/11 Baltimore																																				
12/18 at Carolina																																				
12/24 Las Vegas																																				$\neg$
01/01 at Baltimore																																				
01/08 Cleveland																																				
TOTALS	9	3	12	0	0	0.0	0.0	0	0	0	0	1	14	10	24	0	0	0.0	0.0	2	0	0	0	2	9	5	14	2	7	1.0	5.0	0	1	0	3	1

					ALE)	CHIC	GHSM	ITH									М	YLES	JAC	K									DEN	IAR۱	/IN L	EAL			
DATE OPP.	S	Α	ΤK	TFL	TFLY	SK	SKY	INT	FR	FF	PR	PD	S	Α	TK	TFL	TFL	Y SK	SKY	INT	FR	FF	PR	PD	S	Α	ΤK	TFL	TFL	/ SI	SKY	IN1	FR	FF	PR PD
09/11 at Cincinnati	6	3	9	2	14	3.0	23.0	0	0	1	4	0	6	4	10	1	3	0.0	0.0	0	0	0	0	1	0	1	1	0	0	0.0	0.0	0	0	0	0 0
09/18 New England	2	1	3	0	0	0.0	0.0	0	0	0	1	0	6	7	13	1	0	0.0	0.0	0	0	0	0	0	1	1	2	0	0	0.0	0.0	0	0	0	0 1
09/22 at Cleveland	6	2	8	2	12	1.5	11.0	0	0	0	2	0	7	5	12	0	0	0.0	0.0	0	0	0	0	0	1	0	1	0	0	0.0	0.0	0	0	0	0 0
10/02 N.Y. Jets																																			
10/09 at Buffalo																																			
10/16 Tampa Bay																																			
10/23 at Miami																																			
10/30 at Philadelphia																																			
11/13 New Orleans																																			
11/20 Cincinnati																																			
11/28 at Indianapolis																																			
12/04 at Atlanta																																			
12/11 Baltimore																																			
12/18 at Carolina																																			
12/24 Las Vegas																																			
01/01 at Baltimore																																			
01/08 Cleveland																																			
TOTALS	14	6	20	4	26	4.5	34.0	0	0	1	7	0	19	16	35	2	3	0.0	0.0	0	0	0	0	1	2	2	4	0	0	0.0	0.0	0	0	0	0 1

								<u>aau</u>												RWO										ARE							
DATE OPP.		Α		TF	L TFI						FF	PR		S	A	TK	TFL	TFL			INT	FR	FF			S	A	TK	TFL	TFLY			INT	FR	FF	PR I	PD
09/11 at Cincinnati	3	0	3	0	0	)	1.0	7.0	0	0	1	1	0	0	1	1	0	0		0.0	0	0	0	0	0	3	1	4	1	0	0.0	0.0	0	0	0	1	0
09/18 New England	1	1	2	0	0	)	0.0	0.0	0	0	0	0	0	1	0	1	0	0	0.0	0.0	0	0	0	0	0	0	3	3	0	0	0.0	0.0	0	0	0	0	0
09/22 at Cleveland	0	1	1	0	0	)	0.0	0.0	0	0	0	0	0	0	0	0	0	0	0.0	0.0	0	0	0	0	0	0	2	2	0	0	0.5	4.0	0	0	0	2	0
10/02 N.Y. Jets																																					
10/09 at Buffalo																																					
10/16 Tampa Bay																																					
10/23 at Miami																																					
10/30 at Philadelphia																																					
11/13 New Orleans																																					
11/20 Cincinnati																																					
11/28 at Indianapolis																																					
12/04 at Atlanta																																					
12/11 Baltimore																																					
12/18 at Carolina																																					
12/24 Las Vegas																																					
01/01 at Baltimore																																					
01/08 Cleveland																																					
TOTALS	4	2	6	0	0	)	1.0	7.0	0	0	1	1	0	1	1	2	0	0	0.0	0.0	0	0	0	0	0	3	6	9	1	0	0.5	4.0	0	0	0	3	0

							REE												PILL												SUT				
DATE OPP.	S	Α	TK	TFL				INT	FR	FF	PR	PD	S	Α	TK	TFL	TFL	/ SK	SKY	INT	FR	FF	PR	PD	S	Α	ΤK	TFL	TFL	SK	SKY	INT	FR	FF	PR PD
09/11 at Cincinnati						Bron	cos						3	2	5	0	0	1.0	0.0	0	0	0	1	0	2	1	3	0	0	0.0	0.0	1	0	0	0 2
09/18 New England	2	2	4	0	0	0.0	0.0	0	0	0	1	0	3	3	6	0	0	0.0	0.0	0	0	0	0	0	3	0	3	0	0	0.0	0.0	0	0	0	0 1
09/22 at Cleveland	1	1	2	0	0	0.0	0.0	0	0	0	0	0	2	0	2	0	0	0.0	0.0	0	0	0	0	0	5	0	5	0	0	0.0	0.0	0	0	0	0 1
10/02 N.Y. Jets																																			
10/09 at Buffalo																																			
10/16 Tampa Bay																																			
10/23 at Miami																																			
10/30 at Philadelphia																																			
11/13 New Orleans																																			
11/20 Cincinnati																																			
11/28 at Indianapolis																																			
12/04 at Atlanta																																			
12/11 Baltimore																																			
12/18 at Carolina																																			
12/24 Las Vegas																																			
01/01 at Baltimore																																			
01/08 Cleveland																																			
TOTALS	3	3	6	0	0	0.0	0.0	0	0	0	1	0	8	5	13	0	0	1.0	0.0	0	0	0	1	0	10	1	11	0	0	0.0	0.0	1	0	0	0 4

						1.5	/I W	A 1 1 A	OF									-		/ATT									A I IIV	TI I (	5 W/I	THE	acn/	OOM		
								ALLA						-						ATT					-							THE				
DATE OPP		_			_						_		PU												_			_					INI			PR PD
09/11 at Ci		2	1	3	0	0	0.0	0.0	0	0	0	0	1	6	0	6	3	8		4.0		0	0	1	2	6	2	8	0	0	0.0	0.0	1	0	0	0 1
09/18 New	England	1	0	1	0	0	0.0	0.0	0	0	0	0	0					INJU	RED I	RESEF	RVE					2	0	2	0	0	0.0	0.0	0	0	0	0 0
09/22 at Cl	leveland	2	1	3	0	0	0.0	0.0	0	0	0	0	1					INJU	RED I	RESEF	RVE					4	1	5	0	0	0.0	0.0	0	0	0	0 1
10/02 N.Y.	Jets																																			
10/09 at Bi	uffalo																																			
10/16 Tam	pa Bay																																			
10/23 at M	liami																																			
10/30 at PI	hiladelphia																																			
11/13 New	Orleans																																			
11/20 Cinc	innati																																			
11/28 at In	dianapolis																																			
12/04 at At	tlanta																																			
12/11 Balti	imore																																			
12/18 at Ca	arolina																																			
12/24 Las	Vegas																																			
01/01 at Ba	altimore																																			
01/08 Clev	eland																																			
TOTALS		5	2	7	0	0	0.0	0.0	0	0	0	0	2	6	0	6	3	8	1.0	4.0	1	0	0	1	2	12	3	15	0	0	0.0	0.0	1	0	0	0 2

						CHRI	s W	ORM	LEY				
DATE OPP.			A	TK	TFL	TFLY	SK	SKY	INT	FR	FF	PR	PD
09/11 at Cincinna	ati	1	2	3	1	1	0.0	0.0	0	0	0	0	0
09/18 New Engla	nd	1	1	2	0	0	0.0	0.0	0	0	0	0	0
09/22 at Clevelar	nd	2	3	5	0	0	0.0	0.0	0	0	0	0	0
10/02 N.Y. Jets													
10/09 at Buffalo													
10/16 Tampa Bay	у												
10/23 at Miami													
10/30 at Philadel	phia												
11/13 New Orlea	ns												
11/20 Cincinnati													
11/28 at Indiana	oolis												
12/04 at Atlanta													
12/11 Baltimore													
12/18 at Carolina	1												
12/24 Las Vegas													
01/01 at Baltimo	re												
01/08 Cleveland													
TOTALS		4	6	10	1	1	0.0	0.0	0	0	0	0	0

	2022	REGULAR SEASON INDIVI	DUAL GAME-BY-GAME ST	TATS	
FUMBLE RETURNS:			CAMERON HEYWARD		
DATE OPP.	NO.	YDS	AVG	LG	TD
09/11 at Cincinnati	1	0	0.0	-	0
09/18 New England	0	0	0.0	-	0
09/22 at Cleveland	0	0	0.0	-	0
10/02 N.Y. Jets					
10/09 at Buffalo					
10/16 Tampa Bay					
10/23 at Miami					
10/30 at Philadelphia					
11/13 New Orleans					
11/20 Cincinnati					
11/28 at Indianapolis					
12/04 at Atlanta					
12/11 Baltimore					
12/18 at Carolina					
12/24 Las Vegas					
01/01 at Baltimore					
01/08 Cleveland					
TOTALS	1	0	0.0		0

				2022	REGUL	AR SE	ASON	INDIVII	DUAL (	SAME-	BY-GA	ME ST	TATS							
<b>INTERCEPTION RETURNS:</b>	M	INKAL	I FITZF	ATRIC	K		CAME	RON SL	JTTON			L	J. WA	П		AH	<u>KELLO</u>	WITHE	<b>RSPO</b>	ON
DATE OPP.	NO.	YDS	AVG	LG	TD	NO.	YDS	AVG	LG	TD	NO.	YDS	AVG	LG	TD	NO.	YDS	AVG	LG	TD
09/11 at Cincinnati	1	31	31.0	31t	1	1	0	0.0	-	0	1	0	0.0	-	0	1	0	0.0	-	0
09/18 New England	1	13	13.0	13	0	0	0	0.0		0		INJU	RED RES	SERVE		0	0	0.0	-	0
09/22 at Cleveland	0	0	0.0	-	0	0	0	0.0		0		INJU	RED RES	SERVE		0	0	0.0	-	0
10/02 N.Y. Jets																				
10/09 at Buffalo																				
10/16 Tampa Bay																				
10/23 at Miami																				
10/30 at Philadelphia																				
11/13 New Orleans																				
11/20 Cincinnati																				
11/28 at Indianapolis																				
12/04 at Atlanta																				
12/11 Baltimore																				
12/18 at Carolina																				
12/24 Las Vegas																				
01/01 at Baltimore																				
01/08 Cleveland																				
TOTALS	2	44	22.0	31T	1	1	0	0.0		0	1	0	0.0		0	1	0	0.0		0

		2022 R	EGULAR SE	ASON INDIV	IDUAL SPEC	IAL TEAMS	GAME-BY-	GAME STAT	S			
	<u> </u>	MARCUS ALL	<u>EN</u>	<u>N</u>	IILES BOYKI	N	MINK	AH FITZPAT	TRICK	COL	INOR HEYW	<u>ARD</u>
DATE OPP.	TKL	AST	TOT	TKL	AST	TOT	TKL	AST	TOT	TKL	AST	TOT
09/11 at Cincinnati	0	0	0	2	0	2	0	0	0	0	1	1
09/18 New England	1	0	1	2	0	2	0	0	0	0	1	1
09/22 at Cleveland	0	0	0	1	0	1	0	0	0	0	0	0
10/02 N.Y. Jets												
10/09 at Buffalo												
10/16 Tampa Bay												
10/23 at Miami												
10/30 at Philadelphia												
11/13 New Orleans												
11/20 Cincinnati												
11/28 at Indianapolis												
12/04 at Atlanta												
12/11 Baltimore												
12/18 at Carolina												
12/24 Las Vegas												
01/01 at Baltimore												
01/08 Cleveland												
TOTALS	1	0	1	5	0	5	0	0	0	0	2	2

	MII	ES KILLEBE	REW	<u>J</u>	AMES PIERI	RE	BE	NNY SNELL	JR.	RO	BERT SPILL	ANE
DATE OPP.	TKL	AST	TOT	TKL	AST	TOT	TKL	AST	TOT	TKL	AST	TOT
09/11 at Cincinnati	0	0	0	0	0	0	2	0	2	0	0	0
09/18 New England	0	0	0	1	0	1	0	0	0	1	0	1
09/22 at Cleveland	1	0	1	2	0	2	0	0	0	0	0	0
10/02 N.Y. Jets												
10/09 at Buffalo												
10/16 Tampa Bay												
10/23 at Miami												
10/30 at Philadelphia												
11/13 New Orleans												
11/20 Cincinnati												
11/28 at Indianapolis												
12/04 at Atlanta												
12/11 Baltimore												
12/18 at Carolina												
12/24 Las Vegas												
01/01 at Baltimore												
01/08 Cleveland												
TOTALS	1	0	1	3	0	3	2	0	2	1	0	1

		JA	YLEN WARR	EN
DATE	OPP.	TKL	AST	TOT
09/11	at Cincinnati	0	0	0
09/18	New England	0	1	1
09/22	at Cleveland	0	0	0
10/02	N.Y. Jets			
10/09	at Buffalo			
10/16	Tampa Bay			
10/23	at Miami			
10/30	at Philadelphia			
11/13	New Orleans			
11/20	Cincinnati			
11/28	at Indianapolis			
12/04	at Atlanta			
12/11	Baltimore			
12/18	at Carolina			
12/24	Las Vegas			
01/01	at Baltimore			
01/08	Cleveland			
TOTALS		0	1	1

		2022 REGUL	AR SEASON IND	IVIDUAL GAME	-BY-GAME STAT	S		
PUNTING:				PRESSLEY	HARVIN III			
DATE OPP.	NO.	YDS	AVG	ТВ	IN 20	LG	NET	BLK
09/11 at Cincinnati	8	388	48.5	1	1	60	42.1	0
09/18 New England	4	206	51.5	1	0	69	41.3	0
09/22 at Cleveland	5	212	42.4	0	1	48	40.2	0
10/02 N.Y. Jets								
10/09 at Buffalo								
10/16 Tampa Bay								
10/23 at Miami								
10/30 at Philadelphia								
11/13 New Orleans								
11/20 Cincinnati								
11/28 at Indianapolis								
12/04 at Atlanta								
12/11 Baltimore								
12/18 at Carolina								
12/24 Las Vegas								
01/01 at Baltimore								
01/08 Cleveland								
TOTALS	17	806	47.4	2	2	69	41.4	0

			202	2 REGULAR SI	EASON INDIVID	UAL GAME-I	BY-GAME STAT	S			
FIELD C	OALS:					CHRIS I	BOSWELL				
DATE	OPP.	0-19	20-29	30-39	40-49	50+	TOTAL	FGM	FGA	PCT	LG
09/11	at Cincinnati	0/0	1/1	0/0	1/1	1/2	3/4	3	4	75.0%	53
09/18	New England	0/0	0/0	1/1	0/0	1/1	2/2	2	2	100.0%	52
09/22	at Cleveland	0/0	0/0	1/1	0/1	0/0	1/2	1	2	50.0%	34
10/02	N.Y. Jets										
10/09	at Buffalo										
10/16	Tampa Bay										
10/23	at Miami										
10/30	at Philadelphia										
11/13	New Orleans										
11/20	Cincinnati										
11/28	at Indianapolis										
12/04	at Atlanta										
12/11	Baltimore										
12/18	at Carolina										
12/24	Las Vegas										
01/01	at Baltimore										
01/08	Cleveland										
TOTAL	S	0/0	1/1	2/2	1/2	2/3	6/8	6	8	75.0%	53

2022 REGULAR SEASON INDIVIDUAL GAME-BY-GAME STATS									
KICKOFF RETURNS:			GUNNER O	LSZEWSKI					
DATE OPP.	NO.	YDS	AVG	LG	FC	TD			
09/11 at Cincinnati	1	1	1.0	1	0	0			
09/18 New England	0	0	0.0	0	0	0			
09/22 at Cleveland	1	18	18.0	18	0	0			
10/02 N.Y. Jets									
10/09 at Buffalo									
10/16 Tampa Bay									
10/23 at Miami									
10/30 at Philadelphia									
11/13 New Orleans									
11/20 Cincinnati									
11/28 at Indianapolis									
12/04 at Atlanta									
12/11 Baltimore									
12/18 at Carolina									
12/24 Las Vegas									
01/01 at Baltimore									
01/08 Cleveland									
TOTALS	2	19	9.5	18	0	0			

		2022 REGULAR SEASO	N INDIVIDUAL GAME-B	Y-GAME STATS		
PUNT RETURNS:			GUNNER O	<u>LSZEWSKI</u>		
DATE OPP.	NO.	YDS	AVG	LG	FC	TD
09/11 at Cincinnati	1	20	20.0	20	1	0
09/18 New England	1	0	0.0	0	0	0
09/22 at Cleveland	0	0	0.0	0	0	0
10/02 N.Y. Jets						
10/09 at Buffalo						
10/16 Tampa Bay						
10/23 at Miami						
10/30 at Philadelphia						
11/13 New Orleans						
11/20 Cincinnati						
11/28 at Indianapolis						
12/04 at Atlanta						
12/11 Baltimore						
12/18 at Carolina						
12/24 Las Vegas						
01/01 at Baltimore						
01/08 Cleveland						
TOTALS	2	20	10.0	20	1	0

109.6 0 109.6

0

0 6

1

0

LG TD

0.0 0



PITTSBURGH STEELERS

## WEEK 3

Pittsburgh Steelers 17, Cleveland Browns 29 67,431 ③ FirstEnergy Stadium ③ Sep 22, 2022



**CLEVELAND BROWNS** 

Pittsburgh Steelers ..... 0 17 14 0 3 29 3 Cleveland Browns ...... 7 6 13

	SCORING DRIVES										
TEAM	QTR	TIME	SCORING PLAY	PIT	CLE						
Browns	1	02:54	A.Cooper 11 yd. pass from J.Brissett (C.York kick) (7-60, 3:01)	0	7						
Steelers	2	14:55	N.Harris 5 yd. run (C.Boswell kick) (7-75, 2:59)	7	7						
Browns	2	08:58	D.Njoku 7 yd. pass from J.Brissett (kick failed, hru) (12-79, 5:57)	7	13						
Steelers	2	03:50	M.Trubisky 1 yd. run (C.Boswell kick) (10-75, 5:08)	14	13						
Browns	3	02:31	C.York 34 yd. Field Goal (14-70, 7:02)	14	16						
Browns	4	09:29	N.Chubb 1 yd. run (C.York kick) (11-80, 6:35)	14	23						
Steelers	4	01:48	C.Boswell 34 yd. Field Goal (7-63, 1:25)	17	23						
Browns	4	00:00	D.Ward fumble recovery in end zone	17	29						

PASSING	ATT	CP	YDS	SK/YD	TD	LG	INT	RTG	PASSING	ATT	CP	YDS	SK/YD	TD	LG	INT
Mitch Trubisky	32	20	207	1/3	0	36	0	81.1	Jacoby Brissett	31	21	220	2/15	2	32	0
TOTAL	32	20	207	1/3	0	36	0	81.1	TOTAL	31	21	220	2/15	2	32	0
RUSHING	-	ATT	YD	S	AVG		LG	TD	RUSHING		ATT	YI	os	AVG		LG
Najee Harris		15	5	6	3.7		10	1	Nick Chubb		23	1:	13	4.9		36
Jaylen Warren		4	3	0	7.5		10	0	Kareem Hunt		12	4	47	3.9		11
Chase Claypool		1	1	1 1	1.0		11	0	Jacoby Brissett		3		11	3.7		6
Mitch Trubisky		2		7	3.5		6	1	TOTAL		38	1	71	4.5		36
TOTAL		22	10	4	4.7		11	2								
RECEIVING		NO	YD	S .	AVG		LG	TD	RECEIVING		NO	YD	S	AVG		LG
Diontae Johnson		8	8	4 1	.0.5		16	0	David Njoku		9	8	9	9.9		19
George Pickens		3	3	9 1	3.0		36	0	Amari Cooper		7	10	1	14.4		32
Chase Claypool		3	3	5 1	1.7		20	0	Kareem Hunt		3	1	4	4.7		11
Najee Harris		3		5	1.7		9	0	Donovan Peoples-Jones		1	1	.0	10.0		10
Pat Freiermuth		2	4	1 2	0.5		26	0	David Bell		1		6	6.0		6
Jaylen Warren		1		3	3.0		3	0	TOTAL		21	22	0	10.5		32
TOTAL		20	20	7 1	10.4		36	0								
TOP DEFENSE	TO	Т	SOLO	AST	SCI	K	YDS	INT	TOP DEFENSE	TO	T	SOLO	AST	Sf	CK	YDS
Myles Jack	13	2	7	5	0.0	0	0.0	0	Jacob Phillips		7	2	5	1	.0	3.0
Devin Bush	1:	1	6	5	0.0	С	0.0	0	Grant Delpit		6	4	2	0	.0	0.0
Alex Highsmith		3	6	2	1.	5	11.0	0	Anthony Walker Jr.		6	2	4	0	.0	0.0
FIELD GOALS	F	GM/	FGA	PERC	ENT		RE	SULTS	FIELD GOALS		FGM	/FGA	PE	RCEN	ΙT	R
Chris Boswell			1-2	5	0.0		49WF	R, 34G	Cade York			1-1		100	.0	
TOTAL			1-2		50.0				TOTAL			1-1		100	.0	

Team Statistics	Steelers	<b>Browns</b>
First Downs	20	22
3rd-Down Eff. (Made/Att/Pct)	1/9/11%	6/16/38%
4th-Down Eff. (Made/Att/Pct)	0/0/0%	3/4/75%
Total Net Yards	308	376
Total Plays	55	71
Yards Per Play	5.6	5.3
Rushes/Net Yards	22/104	38/171
Net Passing	204	205
Pass Attempts/Completions	32/20	31/21
Had Intercepted	0	0
Sacked/Yards Lost	1/3	2/15
Punts/Average	5/42.4	5/40.6
Penalties/Yards	5/25	5/24
Fumbles/Lost	2/1	0/0
Possession Time	23.51	36.00



## WEEK 2

New England Patriots 17, Pittsburgh Steelers 14 67,307 ③ Acrisure Stadium ③ Sep 18, 2022



New England Patriots ...... 3 7 0 3 14 Pittsburgh Steelers ..... 0 3

		J										-								
										SCORI	NG I	DRIVES								
TEAM	QTR	TIME			ING PLA														NE	PIT
Patriots	1	06:42			k 28 yd.														3	0
Steelers	2	08:35			well 36														3	3
Patriots	2	00:22									k kick	() (8-74, 2:46)							10	3
Steelers	3	05:44			well 52														10	6
Patriots	3	02:47			ris 2 yd														17	6
Steelers	4	14:58	Р	.Frei	ermuth	8 yd. p	ass 1	from N	Λ.Trub	oisky (N	1.Trul	oisky-D.Johnson pass) (9-	75, 2:49	9)					17	14
NEW ENGLAND PATRIOTS PITTSBURGH STEELERS																				
PASSING		А	TT	CP	YDS	SK/YD	TD	LG	INT	RTG		PASSING	ATT	CP	YDS	SK/YD	TD	LG	INT	RTG
Mac Jones			35	21		0/0	1	44t	1	79.7		Mitch Trubisky	33	21	168	3/16	1	23	1	73.8
TOTAL					252	0/0	1	44T	1			TOTAL	33	21		3/16	1	23	1	73.8
						-,										.,				
RUSHING			Δ	TT	YD	S	AVG		LG	TD		RUSHING		ATT	YD	S	AVG		LG	TD
Damien Har	ris		-	15	7	1	4.7		16	1		Naiee Harris		15	4	9	3.3		8	0
Rhamondre	Stevens	on		9	4	7	5.2		8	0		Gunner Olszewski		1	1	В	18.0		18	0
Mac Jones				7		6	0.9		5	0		Jaylen Warren		4	1	5	3.8		6	0
TOTAL				31	12	4	4.0		16	1		Mitch Trubisky		1		7	7.0		7	0
												Derek Watt		1		2	2.0		2	0
												TOTAL		22	9	1	4.1		18	0
RECEIVING			N	10	YDS		AVG		LG	TD		RECEIVING		NO	YDS	2	AVG		LG	TD
Jakobi Meye	rc		14	9	95		10.6		24	0		Diontae Johnson		6	5		9.5		17	0
Nelson Agho				6	110		18.3		44t	1		Najee Harris		5	4(		8.0		14	0
Kendrick Bo				2	16		8.0		10	0		Chase Claypool		4	26		6.5		11	0
Damien Har				2	16		8.0		11	0		Pat Freiermuth		4	22		5.5		8t	1
Lil'Jordan H		,		1	11		L1.0		11	0		George Pickens		1	23		23.0		23	0
Rhamondre				1	4		4.0		4	0		Javlen Warren		1		)	0.0		0	0
TOTAL	01010110		2	21	252		12.0	4	14T	1		TOTAL		21	168		8.0		23	1
TOP DEFENS	· F		T01	-	SOLO	AST	61	CK	YDS	INT		TOP DEFENSE	то	т	SOLO	AST	SC	17	YDS	INT
Myles Bryan			101		50L0 5	A51		.0	0.0	0		Myles Jack	10	-	50L0 6	A51	0.		0.0	O
Jalen Mills	t		6		4	2		.0	0.0	1		Robert Spillane		3 6	3	3	0.		0.0	0
Ja'Whaun B	ontlov				1	4		.0	0.0	0		Minkah Fitzpatrick		6	2	4	0.		0.0	1
Ja Wilduil B	enuey		5	,	1	4	U	.0	0.0	0		wiiindii FitzpatiitK		U	2	4	U.	·U	0.0	1
FIELD GOAL	S		F	GM/	FGA	PER	CENT		RE	SULTS		FIELD GOALS		FGM.	/FGA	PEF	RCENT	Г	RES	SULTS
Nick Folk				,	1-2		50.0			52WR		Chris Boswell			2-2		100.0			, 52G
TOTAL					1-2		50.0					TOTAL			2-2		100.0	)		

Team Statistics	<b>Patriots</b>	Steelers
First Downs	18	16
3rd-Down Eff. (Made/Att/Pct)	9/17/53%	8/15/53%
4th-Down Eff. (Made/Att/Pct)	0/0/0%	0/0/0%
Total Net Yards	376	243
Total Plays	66	58
Yards Per Play	5.7	4.2
Rushes/Net Yards	31/124	22/91
Net Passing	252	152
Pass Attempts/Completions	35/21	33/21
Had Intercepted	1	1
Sacked/Yards Lost	0/0	3/16
Punts/Average	4/41.5	4/51.5
Penalties/Yards	7/55	3/20
Fumbles/Lost	0/0	1/1
Deceasion Time	22,26	26,24



## WEEK 1

Pittsburgh Steelers 23, Cincinnati Bengals 20 (OT) 65,841 ③ Paycor Stadium ③ Sep 11, 2022



Pittsburgh Steelers	10	7	0	3	3 <b>—</b>	23
Cincinnati Bengals	3	3	8	6	0 —	20

									SCOR	NG DRIVES								
TEAM	OTR	TIME	SCC	DRING P	I AV												PIT	CIN
Steelers	1	12:43				Linto	roon	tion r	atura ((	C.Boswell kick)							7	O
Bengals	1	07:17		1cPhers													7	3
Steelers	1	02:25		oswell						.20)							10	3
Steelers	2	08:46								oswell kick) (7-59, 4:22)							17	3
Bengals	2	00:40		lcPhers													17	6
Bengals	3	04:41								w-Mi.Thomas pass) (9-46, 5:44)							17	14
Steelers	4	11:13		oswell 4						w-wii.111011las pass) (5-40, 5.44)							20	14
Bengals	4	00:02								locked) (9-60, 1:25)							20	20
Steelers	OT	00:02		oswell						(9-00, 1.25)							23	20
Steelers	01	00.00	0.5	osweii .	55 yu. 1	ieiu c	auai i	0-45,	0.50)								20	20
		PITTSB	URGI	H STEE	LERS					CII	NCIN	NAT	I BENO	ALS				
PASSING		ATT	CP	YDS	SK/YD	TD	LG	INT	RTG	PASSING	ATT	СР	YDS	SK/YD	TD	LG	INT	RTG
Mitch Trubis	kv	38	21	194	1/2	1	32	0	78.2	Joe Burrow	53	33	338	7/39	2	24	4	61.7
TOTAL	.,	38	21	194	1/2	1		0	78.2	TOTAL	53	33	338	7/39	2	24	4	61.7
					,									,				
RUSHING			ATT	YD	s	AVG		LG	TD	RUSHING	A	TT	YD	s	AVG		LG	TD
Chase Clayp	ool		6	3		6.0		15	0	Joe Mixon		27		2	3.0		31	0
Najee Harris			10	2	3	2.3		11	0	Joe Burrow		6	4	7	7.8		23	0
Mitch Trubis			3		9	3.0		6	0	Samaie Perine		1		4	4.0		4	0
Jaylen Warre			3		7	2.3		3	0	TOTAL		34	13		3.9		31	0
TOTAL			22	7	5	3.4		15	0									
RECEIVING			NO	YDS	6	AVG		LG	TD	RECEIVING	N	O	YD:	S	AVG		LG	TD
Diontae John	nson		7	55	5	7.9		25	0	Ja'Marr Chase	1	10	12	9 :	12.9		24	1
Pat Freiermu	th		5	75	5 1	15.0		31	0	Joe Mixon		7	6	3	9.0		18	0
Chase Clayp	ool		4	18	3	4.5		6	0	Hayden Hurst		5	4	3	9.2		20	0
Zach Gentry			2	40	) 2	0.0		32	0	Tyler Boyd		4	3:	3	8.3		22	1
Najee Harris			2	3	3	1.5		2	1	Samaje Perine		3	3:	3	11.0		14	0
George Picke			1	3	3	3.0		3	0	Tee Higgins		2	2	7 :	13.5		18	0
TOTAL			21	194	ļ	9.2		32	1	Mike D. Thomas		1		5	5.0		5	0
										Drew Sample		1	:	2	2.0		2	0
										TOTAL	3	33	33	3	10.2		24	2
TOP DEFENS	Ε	TO	Т	SOLO	AST	SCI	K	YDS	INT	TOP DEFENSE	TOT	Г	SOLO	AST	SC	K	YDS	INT
Minkah Fitzp	atrick	1.	4	10	4	0.0	0	0.0	1	Logan Wilson	ç	9	6	3	0.	0	0.0	0
Myles Jack		1	0	6	4	0.0	0	0.0	0	Germaine Pratt	8	3	4	4	0.	0	0.0	0
Alex Highsm	ith		9	6	3	3.0	0	23.0	0	Mike Hilton	7	7	7	0	0.	0	0.0	0
FIELD GOALS	6	FGM/I	FGA F	PERCEN	T			RE	SULTS	FIELD GOALS F	GM/F	GA P	ERCEN	T			RE	SULTS
Chris Boswe	II		3-4	75.0	) :	20G,	48G	55LL	J, 53G	Evan McPherson		2-3	66.	7		59G,	26G,	29WL
TOTAL			3-4	75.0	)					TOTAL		2-3	66.	0				

Team Statistics	Steelers	<b>Bengals</b>
First Downs	13	32
3rd-Down Eff. (Made/Att/Pct)	4/15/27%	8/16/50%
4th-Down Eff. (Made/Att/Pct)	0/0/0%	1/3/33%
Total Net Yards	267	432
Total Plays	61	94
Yards Per Play	4.4	4.6
Rushes/Net Yards	22/75	34/133
Net Passing	192	299
Pass Attempts/Completions	38/21	53/33
Had Intercepted	0	4
Sacked/Yards Lost	1/2	7/39
Punts/Average	8/48.5	3/52.7
Penalties/Yards	8/59	4/27
Fumbles/Lost	1/0	2/1
Possession Time	26:18	43:42

## THE LAST TIME THE STEELERS/OPPONENT

## **Overtime Game Won**

By Steelers - Pittsburgh 23, Cincinnati 20, 9/11/22 By Opponent - Chicago 23, Pittsburgh 17, 9/24/17

Home - Pittsburgh 16, Detroit 16, 11/14/21 Away - Pittsburgh 21, at Cleveland 21, 9/9/18

By Steelers - Pittsburgh 27, St. Louis 0, 12/24/11 By Opponent - Jacksonville 9, Pittsburgh 0, 9/18/06

## **Kickoff Returned for a TD**

By Steelers – JuJu Smith Schuster (96 yards) vs. Cleveland, 12/31/17 By Opponent – Jacoby Jones (108 yards) vs. Baltimore, 11/2/14

## **Punt Returned for a TD**

By Steelers - Diontae Johnson (85 yards) vs. Arizona, 12/8/19 By Opponent - Desmond King II vs. L.A. Chargers, 12/12/18

## **Intercepted Pass Returned for a TD**

By Steelers - Minkah Fitzpatrick (31 yards) at Cincinnati, 9/11/22 By Opponent – Mike Hilton (24 yards) at Cincinnati, 11/28/21

## **Fumble Returned for a TD**

By Steelers - Minkah Fitzpatrick (43 yards) vs. L.A. Rams, 11/10/19 By Opponent - Denzel Ward (0 yards) at Cleveland, 9/22/22

By Steelers - Miles Killebrew at L.A. Chargers, 11/21/21 By Opponent - Javorius Allen at Baltimore, 11/6/16

## **Blocked Punt for a TD**

By Steelers – Ulysees Gilbert III (8 yards) at Buffalo, 9/12/21 By Opponent – Chris Moore (14 yards) at Baltimore, 11/6/16

## **Blocked Field Goal**

By Steelers - J.J. Fort at New Orleans, 12/23/18 By Opponent – Justin Simmons at Denver, 11/25/18

## **Blocked Field Goal for a TD**

By Steelers — Bob O'Neill (73 yards) vs. Chicago Cardinals, 10/13/57 By Opponent - Chris Moore (14 yards) at Baltimore, 11/6/16

By Steelers - Minkah Fitzpatrick at Cincinnati, 9/11/22 By Opponent - Tyrone Crawford at Dallas, 11/8/20



Minkah Fitzpatrick Intercepted Pass for a TD 10/7/18 vs. Atlanta

## Safety Scored

By Steelers - vs. Denver (Sam Martin tackled in endzone by Derek Watt), 9/20/20

By Opponent — at Baltimore Rayens (Devlin Hodges called for intentional grounding in the endzone), 12/29/19

## Two 100-Yard Rushers in Same Game

By Steelers - at Carolina (Le'Veon Bell 147, LeGarrette Blount 118),

By Opponent - None

## 200 Yards Rushing

By Steelers - Le'Veon Bell (236 yards) at Buffalo, 12/11/16 By Opponent - Dalvin Cook (205 yards) at Minnesota, 12/9/21

By Steelers – Ben Roethlisberger (308 yards) at Minnesota, 12/9/21 By Opponent – Joe Burrow (338 yards) at Cincinnati, 9/11/22

### 400 Yards Passing

By Steelers – Ben Roethlisberger (402 yards) at Denver, 11/25/18 By Opponent – Ryan Fitzpatrick (411 yards) at Tampa Bay, 9/24/18

By Steelers – Ben Roethlisberger (506 yards) vs. Baltimore, 12/10/17 By Opponent - None

## 200 Yards Receiving

By Steelers - Markus Wheaton [201 yards] at Seattle, 11/29/15 By Opponent – A.J. Green (224 yards) at Cincinnati, 12/7/14

## **Four TD Passes**

By Steelers – Ben Roethlisberger vs. Cincinnati, 11/15/20 By Opponent - Derek Carr vs. Oakland, 11/8/15

### Five TD Passes

By Steelers – Ben Roethlisberger vs. Carolina, 11/8/18 By Opponent - Russell Wilson at Seattle, 11/29/15

By Steelers - Ben Roethlisberger vs. Baltimore, 11/2/14 By Opponent – Patrick Mahomes vs. Kansas City, 9/16/18

## Three TD Receptions

By Steelers - Chase Claypool vs. Philadelphia, 10/11/20 By Opponent – Doug Baldwin at Seattle, 11/29/15

## Four TD Receptions

By Steelers - Roy Jefferson vs. Atlanta, 11/3/68 By Opponent - Don Beebe at Buffalo, 9/8/91

## Three TDs Rushing

By Steelers - Le'Veon Bell at Buffalo, 12/11/16 By Opponent - Arlen Harris vs. St. Louis, 10/26/03

## **Four Field Goals**

By Steelers – Chris Boswell vs. Cleveland, 1/3/22 By Opponent - Justin Tucker vs. Baltimore, 9/30/18

### **Five Field Goals**

By Steelers – Chris Boswell at Cincinnati, 10/22/17 By Opponent - Matt Prater at Detroit, 10/29/17

## THE LAST TIME THE STEELERS/OPPONENT

## Six Field Goals

By Steelers - Chris Boswell at Cincinnati, 12/18/16 By Opponent - Todd Peterson vs. Seattle, 9/26/99

### Three Interceptions

By Steelers - Darren Perry at Cleveland, 9/11/94 By Opponent – Dick Anderson (4) at Miami, 12/3/73

## **Four Interceptions**

By Steelers - Jack Butler vs. Washington, 12/13/53 By Opponent – Dick Anderson at Miami, 12/3/73

## **Three Sacks**

By Steelers - Alex Highsmith at Cincinnati, 9/11/22 By Opponent – Terrell Suggs at Baltimore, 9/11/11

## **Four Sacks**

By Steelers - T.J. Watt vs. Cleveland, 1/3/22

By Opponent - Alfred Williams vs. Cincinnati, 10/16/94

By Steelers - Joe Greene at Houston, 12/10/72

By Opponent - None

## **Gained 500 Yards of Total Offense**

By Steelers – 527 (75 rush, 452 pass) at Denver, 11/25/18

By Opponent - 533 (159 rush, 374 pass) at L.A. Chargers, 11/21/21

## Limited Team to Under 100 Yards of Total Offense

By Steelers - 98 (81 rush, 17 pass), 10/29/06 at Oakland

By Opponent - 53 (36 rush, 17 pass), 9/10/89 vs. Cleveland

## Three Interceptions (TEAM)

By Steelers - at Arizona, 12/8/19

By Opponent – at Tennessee, 10/25/20

## Four Interceptions (TEAM)

By Steelers – at Cincinnati, 9/11/22

By Opponent - vs. Buffalo, 12/15/19

## **Five Interceptions (TEAM)**

By Steelers: 12/5/93 vs. New England By Opponent: 10/8/17 vs. Jacksonville

## Five Takeaways (TEAM)

By Steelers - (5) at Cincinnati (4 INT, 1 FUM), 9/11/22

By Opponent - (5) vs. Buffalo (4 INT, 1 FUM), 12/15/19

## Six Takeaways (TEAM)

By Steelers - (7) at Tennessee (3 INT, 4 FUM), 9/19/10

By Opponent - (6) at Cleveland (4 INT, 2 FUM), 9/9/18

## **Two 100-Yard Receivers in Same Game**

By Steelers – at New Orleans (Brown 185, Smith-Schuster 115),

By Opponent – vs. Kansas City (Kelce 109, Watkins 100), 9/16/18

## **100 Yards Rushing**

By Steelers - at Cleveland (22-104), 9/22/22

By Opponent – at Cleveland (38-171), 9/22/22

## 200 Yards Rushing

By Steelers: at Buffalo (42-240), 12/11/16

By Opponent: at Baltimore (36-249), 1/9/22

## 100-Yard Rusher and 100-Yard Receiver

By Steelers - vs. Denver (Harris 122, Claypool 130), 11/28/19 By Opponent – at Cleveland (Chubb 113, Cooper 101), 9/22/22

## 100-Yard Rusher and Two 100-Yard Receivers

By Steelers – at Cincinnati (Conner 111, Smith-Schuster 111, Brown 105) 10/7/18

By Opponent – at New England (Ridley 115, Gronkowski 143, Dobson 130), 11/3/13

### 100-Yard Rusher, 300-Yard Passer and 100-Yard Receiver

By Steelers – at Cleveland (Conner 135, Roethlisberger 335, Smith-Schuster 119), 9/9/18

By Opponent – vs. Dallas (Elliott 114, Prescott 319, Bryant 116), 1/13/16

## 100-Yard Rusher, 300-Yard Passer and Two 100-Yard Receivers

By Steelers – at Cincinnati (Conner 111, Smith-Schuster 111, Brown 105, Roethlisberger 369), 10/14/18

By Opponent – at New England (Ridley 115, Brady 432, Gronkowski 143, Dobson 130), 11/3/13

## 100-Yard Rusher and 300-Yard Passer

By Steelers - vs. Indianapolis (D. Williams 134, Roethlisberger 364),

By Opponent – at New England (Ridley 115, Brady 432), 11/3/13

## 100-Yard Receiver and 300-Yard Passe

By Steelers – vs. Cincinnati (Harris 116, Roethlisberger 318), 9/26/21 By Opponent – at L.A. Chargers (Allen 112, Herbert 382), 11/21/21

## Two 100-Yard Receivers and 300-Yard Passer

By Steelers - at New Orleans (Brown 185, Smith-Schuster 115, Roethlisberger 462), 12/23/18

By Opponent – vs. Kansas City (Kelce 109, Watkins 100, Mahomes 326), 9/16/18

## 100-Yard Rusher, 100-Yard Receiver,

## 200-Yard Receiver and 400-Yard Passer

By Steelers: vs. Atlanta (Zereoue 123, Burress 253, Ward 139, Maddox 473), 11/10/02

By Opponent - None

## 100-Yard Rusher, Two 100-Yard Receivers and 400-Yard Passer

By Steelers: vs. Atlanta (Zereoue 123, Burress 253, Ward 139, Maddox 473), 11/10/02

By Opponent: at New England (Ridley 115, Gronkowski 143, Dobson 130, Brady 432), 11/3/13

## Three 100-Yard Receivers and 300-Yard Passer

By Steelers: vs. Chicago Cardinals (Orr 205, McClairen 139, Tracy 106, Layne 409), 12/13/58

By Opponent – at St. Louis (D. Williams 114, Conrad 133, Smith 105, Hart 353), 11/10/68

## **Three Rushing Touchdowns**

By Steelers – vs. Cleveland (Connor 1, Claypool 1, Snell 1), 10/18/20 By Opponent – at Cincinnati (Mixon 2, Burrow 1), 11/28/21

## **Four Rushing Touchdowns**

By Steelers – Detroit (Bettis 3, Roethlisberger 1), 1/1/06

By Opponent – at San Diego (McGee 2, Anderson 1, Spencer 1), 12/8/85

## THE LAST TIME THE STEELERS/OPPONENT.

## **Five Rushing Touchdowns**

By Steelers – at Kansas City (Bettis 2, Stewart 2, Pegram 1), 11/3/96 By Opponent – at Cleveland (Hanulak 3, Morrison 1, Reynolds 1), 12/12/54

## **Three Touchdown Passes**

By Steelers - at L.A. Chargers (Roethlisberger 3), 11/21/21 By Opponent – at L.A. Chargers (Herbert 3), 11/21/21

## **Four Touchdown Passes**

By Steelers - vs. Cincinnati (Roethlisberger 4), 11/15/20 By Opponent – at Oakland (Carr 4), 11/18/15

## **Five Touchdown Passes**

By Steelers - vs. Carolina (Roethlisberger 5), 11/8/18 By Opponent – at Seattle (Wilson 5), 11/29/15

## Six Touchdown Passes

By Steelers - vs. Baltimore (Roethlisberger 6), 11/2/14 By Opponent – vs. Kansas City (Mahomes 6), 9/16/18

By Steelers - at Jacksonville (6-40), 11/18/18 By Opponent – vs. Baltimore (6-34), 11/20/05

By Steelers - at Cincinnati (7-39), 9/11/22 By Opponent – at Cleveland (8-60), 12/20/09

## **Eight or more Sacks**

By Steelers - vs. Cleveland (9-46), 1/3/22 By Opponent – at Cleveland (8-60), 12/20/09

## Two Opponent Fumble Recoveries

By Steelers - vs. Cincinnati (Snell 1, Nelson 1), 11/15/20 By Opponent - at New Orleans (Okafor 1, Davis 1), 12/23/18

## **Three Opponent Fumble Recoveries**

By Steelers – vs. Tennessee (Fitzpatrick 1, Watt 1, Haden 1), 12/19/21 By Opponent – at Cleveland (Schobert 2, Peppers 1), 9/9/18

## **Shutout on Road**

By Steelers - at Cleveland (41-0), 12/24/05 By Opponent - at Baltimore (0-27), 11/26/06

## **Shutout at Home**

By Steelers - vs. St. Louis (27-0), 12/24/11 By Opponent - vs. Baltimore (0-16), 9/3/00

## **Overtime Win away from Pittsburgh**

By Steelers - at Cincinnati (23-20), 9/11/22 By Opponent - at Dallas (27-24), 12/16/12

## Overtime Win in Pittsburgh

By Steelers - vs. Seattle (23-20), 10/17/21 By Opponent – vs. Baltimore (23-20), 10/1/15

By Steelers - vs. Atlanta (41-17), 10/17/18 By Opponent – at Cincinnati (41-10), 11/28/21

By Steelers - vs. Carolina (52-21), 11/8/18 By Opponent – at New England (55-31), 11/3/13

By Steelers – vs. New England (Trubisky - Johnson pass), 9/18/22 By Opponent – vs. Denver (Driskel-Fant pass), 9/20/20

## Missed Point-After-Touchdown Attempt

By Steelers – vs. Chicago (Chris Boswell missed kick), 11/8/21 By Opponent – at Cleveland (Cade York hit right upright), 9/22/22