







Steelers vs. Patriots
Sunday, Sept. 18
1 p.m. ET Pittsburgh, PA Acrisure Stadium

TABLE OF CONTENTS Steelers

PITTSBURGH STEELERS COMMUNICATIONS

Burt Lauten - Senior Director of Communications Michael Bertsch - Communications Manager Angela Tegnelia - Communications Coordinator MacKaiya Cherry - Communications Assistant/Social Media Emily Mears - Communications Intern



UPMC ROONEY SPORTS COMPLEX

PITTSBURGH STEELERS

3400 South Water Street • Pittsburgh, PA 15203 412-432-7820

PITTSBURGH STEELERS GAME RELEASE WEEK 2

NEW ENGLAND PATRIOTS

THE CONTROL OF LEADING OR WILL INCLUDE WEEK E								112 00 1	HOLAND	IMIMIOIS
	G.A	ME I	NFORM.	ATION		50	22 REGU	LAR SEASON	SCHEDUI	.E (1-0)
	Sunday, Septembe	r 18		Acrisure Stadium		Day	Date	Opponent	TV	Time/Result
	1 p.m. ET			Pittsburgh, PA		Sun.	Sept. 11	at Cincinnati	•	W, 23-20 (ot)
	cnc			Capacity 68,400 // N		Sun.	Sept. 18	New England		1 p.m.
	CBS Locally KDKA-TV	(lan Eagle (play-by-p Charles Davis (analy		Thur.	Sept. 22	at Cleveland		8:15 p.m.
	Locally Notice 11	'		Evan Washburn (fie		Sun.	0ct. 2	N.Y. Jets	•	1 p.m.
	Steelers Radio Net	. , .	,	Bill Hillgrove (play-	, i , ,	Sun.	0ct. 9	at Buffalo*	•	1 p.m.
	102.5 WDVE-FM (F 970 WBGG-AM (Pi			Craig Wolfley (analy		Sun.	Oct. 16	Tampa Bay*	FOX	1 p.m.
<u> </u>	970 WBGG-AM (PI	ttsburgn)	Missi Matthews (sideline) Max Starks (sideline)		Sun.	Oct. 23	at Miami*		8:20 p.m.
	ESPN Radio Netwo	rk 🗾	57 11	Chris Carlin (play-by	y-play)	Sun.	0ct. 30	at Philadelphia*	•	1 p.m.
			ADIO))	Sal Paolantonio (an	alysis)			BYE WEEK		
	TBD (sideline)		Sun.	Nov. 13	New Orleans*	FOX	1 p.m.			
	THE SERIES		Sun.	Nov. 20	Cincinnati*		8:20 p.m.			
All-Tim	All-Time Patriots lead, 17-16 Last: Patriots Win, 33-3 (Sept. 8, 20		8, 2019)	Mon.	Nov. 28	at Indianapolis	ESPN	8:15 p.m.		
Home	Steelers lead, 1	2-10	Last: Stee	ers Win, 17-10 (Dec. 16, 2018)		Sun.	Dec. 4	at Atlanta*	•	1 p.m.
Away	Patriots lead, 7	-4	Last: Patri	ots Win, 33-3 (Sept. 8	8, 2019)	Sun.	Dec. 11	Baltimore*	•	1 p.m.
		THE	COACH	ES		Sun.	Dec. 18	at Carolina*	•	1 p.m.
	Head Coach	At	Franchise	Overall	vs. Opp	Sat.	Dec. 24	Las Vegas	👸 NETWORK	8:15 p.m.
Steele	rs Mike Tomlin	15	5-85-2 (16)	155-85-2 (16)	3-7	Sun.	Jan. 1	at Baltimore*	•	1 p.m.
Patriot	s Bill Belichick	25	4-99-0 (24)	291-143-0 (29)	12-11	TBD	TBD	Cleveland*		TBD
	COMI	MUNI	CATION	S STAFF		* *Times ar	nd TV networ	k may change due	to flexible sch	eduling
Senior	Director of	Burt La	uten	lautenb@steelers.ni	fl.com	NOTE: All tir	nes are Easteri	1		
Commi	unications			412-432-7821		Home games in BOLD				
Commi	unications	Michae	el Bertsch	bertschm@steelers.	nfl.com		2022	POSTSEASON	SCHEDUI	.E
Manag	er			412-432-7822		Day	Date	Game		
Commi	unications	Angela	Tegnelia	tegneliaa@steelers.	nfl.com	SatMon.	Jan. 14-16	Wildcard Playoff Games		
Coordi	Coordinator			412-432-7820		Sun.	Jan. 22	Divisional Playoff Games		
Commi	unications	MacKa	iya Cherry	cherrym@steelers.n	ıfl.com	Sun.	Jan. 29	Conference Cham	pionships	
Assista	nt/Social Media			412-432-7893		Sun.	Feb. 12	Super Bowl LVII (0	Glendale, AZ)	
Commi	unications	Emily I	Mears	mearse@steelers.nf	l.com					
Intern		412-432-7800 x6019		9						

412-432-7000 X0013										
	WHAT'S INSIDE									
3	Covering The Steelers	5 53	Depth Chart	186	Opening Drives	206	Ind. GBG (Passing)			
4	Countdown To Kickof	f 54-55	Transactions	187-188	Drive Production/Opp. (GBG)	207	Ind. GBG (Rushing)			
5-8	New England Series	History 56-171	Updated Player Bios	189-190	Scoring Drives/Opp.	208	Ind. GBG (Receiving)			
9-10	Home Openers	172-174	Results/Individual Statistics	191-192	Longest Drives	209-210	Ind. GBG (Defense)			
11-18	Team Notes	175	Game-by-Game Starters	193-194	Red-Zone Efficiency	211	Ind. GBG (Fumble Returns)			
18-21	Mike Tomlin Notes	176	Participation	195	Yards Gained by Down	212	Ind. GBG (Int. Returns)			
22-28	Offense Notes	177-178	Individual Game Highs	196	Third Down Efficiency/Opp.	213	Ind. GBG (Special Teams)			
28-42	Defense Notes	179	Big Yardage Games	197	Fourth Down Efficiency/Opp.	214	Ind. GBG (Punting)			
42-45	Special Teams Notes	180	Big Pass Plays (20+)	198	Defensive Summaries	215	Ind. GBG (Field Goals)			
46	NFL Standings	181	Big Run Plays (10+)	199	Defensive Stats (GBG)	216	Ind. GBG (Kickoff Returns)			
47	Steelers Record Whe	n 182-183	Big Plays/Opp. (GBG)	200-201	Team Rankings	217	Ind. GBG (Punt Returns)			
48-51	Roster Information	184	Big Returns/Opp. Big Returns	202-203	Offense/Defense (GBG)	218	Game Summaries			
52	How the Steelers We	ere Built 185	Drive Charts	204-205	Turnover Chart	219-221	The Last Time			

WEEKLY MEDIA SCHEDULE

 The Steelers will make head coach Mike Tomlin available for a press conference at Noon on Tuesday, Sept. 13. Tomlin will be available in the new media work room at the UPMC Rooney Sports Complex.

Monday, Sept. 12

• Open locker room: 1:15 - 2 p.m.

Tuesday, Sept. 13

- Mike Tomlin press conference: Noon
- · No player availability: day off

Wednesday, Sept. 14

- Pre-practice open locker room: 10:45 11 a.m.
- Practice: 12:15 2:15 p.m.
- Mike Tomlin available upon request after practice on the field
- Post-practice open locker room: 2:15 2:45 p.m.

Thursday, Sept. 15

- Pre-practice open locker room: 10:45 11 a.m.
- Coordinators available after walk thru on the field; approx. 11:45 a.m. ET
- Practice: 12:15 2:15 p.m.
- Post-practice open locker room: 2:15 2:45 p.m.

Friday, Sept. 16

- Practice: 10:30 a.m. 12:30 p.m.
- · Mike Tomlin available upon request after practice on the field
- Post-practice open locker room: 12:30 1:15 p.m.

Saturday, Sept. 17

· No media availability: day before a game

Sunday, Sept. 18

Pittsburgh Steelers vs. New England Patriots: 1 p.m. (CBS, locally KDKA-TV)
 *Schedule subject to change

PITTSBURGH STEELERS ON OMG

- The Steelers media website is www.NFLOMG.com. Please follow the link and click on the Steelers logo to access the team's page.
- For customized access to the NFL OMG site, please email Michael Bertsch at BertschM@steelers.nfl.com, Angela Tegnelia at TegneliaA@steelers.nfl.com and/or Emily Mears at MearsE@steelers.nfl.com. An account will be setup that utilizes your email address as your username and "SteelersMedia" as your password.
- The Steelers interactive site will contain the complete 2022 Media Guide, all
 weekly game releases, player bios and rosters, Steelers staff information and
 bios, weekly flip cards, a game tracker, all Steelers team and individual records
 and statistics, Steelers historical information, daily press releases and transcripts
 and much more.
- The game releases and media guide are updated weekly during the season and available in a PDF format. Team notes, player bios, team and individual records, miscellaneous stats and game summaries are updated following each game and posted on the site.
- On gamedays, the site will host live statistics, updated player notes, postgame quotes and more. It is an easy-to use, one-stop shop for all media needs and information regarding the Steelers.
- Starting in 2022, the Steelers Communications department will accept credential
 requests through https://www.nflomg.com/members/main/credentialing for
 all home games. The credential site will be available 24 hours a day, seven days a
 week. The site serves as the team's only media credentialing system. A credential
 must be requested by an editor through the website in order to cover Steelers'
 home games. Emailed requests will not be accepted.

STEELERS RADIO COVERAGE

For the 24th consecutive year, WDVE-FM (102.5) and WBGG-AM (970) are carrying all Steelers games.

Additionally, Steelers games can be heard on a 48-station network spanning Pennsylvania, West Virginia, Ohio, Maryland, New York and South Carolina. All Steelers games will be broadcast in both English and Spanish on Steelers.com.

For the 29th straight season, Bill Hillgrove serves as the "Voice of the Steelers" and handles play-by-play duties for the broadcast. Joining Hillgrove for his 21st season is former Steelers offensive lineman Craig Wolfley, who provides analysis. In her fourth year, Missi Matthews will be on the sideline throughout the regular season. Former Steelers offensive lineman Max Starks will provide sideline analysis.

Fans in Mexico can also listen to Steelers broadcasts on Grupo Imagen and games are heard on www.steelers.com/espanol. Stations on the Steelers Radio Network include:

FLAGSHIP STATIONS

WDVE-FM (102.5), WBGG-AM (970)

AFFILIATES

PENNSYLVANIA

Altoona-WVAM (1430) Altoona-WRKY (104.9)

Beaver Falls-WBVP (1230) Beaver Falls-WMBA (1460)

Bedford-WBVE (107.5)

Butler-WISR (680)

Chambersburg-WCHA (800)

Clarendon-WKNB (104.3) Clarion-WCCR (92.7)

Cooperstown-WUUZ (107.7)

DuBois-WIFT (102.1)

DuBois-WKFT (101.3)

Erie-WRKT (104.9) Johnstown-WNTJ (1490)

Johnstown-WRKW (99.1)

Latrobe-WCNS (1480) Milton-WVLY (100.9)

Saegertown-WUZZ (94.3)

Somerset-WNTI (990)

Starview-WONN (92.7)

State College-WQWK (1450)

Uniontown-WMBS (590)

Washington-WJPA (1450)

Williamsport-WCXR (99.3)

Williamsport-WZXR (103.7)

MARYLAND

Cumberland-WRQE (106.1) Hagerstown-WHAG (1410)

OHIO

Fremont-WOHF (92.1) Marietta-WJAW (630) Youngstown-WNIO (1390)

VIRGINIA

Vienna-WDMX (100.1)

WEST VIRGINIA

Fairmont-WRLF (94.3)
Fairmont-WMMN (920)
New Martinsville-WXCR (92.3)

NFLCOMMUNICATIONS.COM

 Journalists worldwide have access to the dedicated media website featuring news from the NFL and its teams. Daily releases, statistics, domestic and international NFL updates and other information about the NFL are available.

OFFICIAL STEELERS WEBSITE

 Media and fans can read about the latest Steelers news on the official Steelers website. The site, www.steelers.com, features breaking news statistics, player biographies and much more.

STEELERS NATION HD RADIO

- Steelers Nation Radio is a 24-hour/day HD radio station dedicated specifically to the Pittsburgh Steelers. It can be heard on www.steelers.com, the official Steelers app or the iheart app on your smartphone, and at 102.5 WDVE HD2.
- A daily schedule of what is on Steelers Nation HD Radio is available at www. facebook.com/steelersnationradio.

@STEELERSPRDEPT

The Steelers Communications Department has created a Twitter account for media to follow for news and information. The department's Twitter account is the primary platform for how the team disseminates news and information including press releases, media advisories, practice and media availability times and more.

	COUNTDOWN TO VICKORY		COUNTDOWN TO VICKORY
	COUNTDOWN TO KICKOFF		COUNTDOWN TO KICKOFF
1988	The Steelers have either led the NFL or tied for the League lead in sacks	10	K Chris Boswell has registered 10 career game-winning field goals
	dating back to the start of every season since 1988.	10	(last five min. of the fourth quarter or overtimes), which ranks second
1.667	RB Najee Harris ' 1,667 yards from scrimmage in 2021 are the most by a		in franchise history.
	rookie running back in franchise history.		Pittsburgh registered nine TFL at Cincinnati in Week 1. The nine TFL
	RB Najee Harris has 393 career scrimmage touches (317 rushes and 76 receptions) without a fumble, which ranks tied for the 10th-most	9	are tied for the third-most by the franchise in a season opener since 2003. The Steelers registered 11 in 2020 (at N.Y. Giants), 10 in 2018 (at
393	scrimmage touches (sixth among running backs) without a fumble to		Cleveland) and nine in 2008 (vs. Houston).
	open a career in NFL history.		The Steelers have won eight games when trailing at the end of the third
	Pittsburgh has allowed five 300-yard passers in the regular season since		quarter since the start of 2020, which is the most in the NFL. Pittsburgh's
	the start of the 2019 campaign, which is tied for the fewest in the NFL	8	.447 winning percentage when trailing at the end of the third quarter is
300+	over the span. The guarterbacks to throw for 300 yards against the Steel-		the second-highest in the NFL since the start of 2020.
	ers over their last 49 games, include Joe Burrow (2022), Justin Herbert		DT Cameron Heyward has registered at least 7.0 sacks in a season
	(2021), Derek Carr (2021), Tom Brady (2019) and Philip Rivers (2019).	7.0+	six different times in his career, which is tied for the eighth-most by a
	WR Diontae Johnson has now played in 48 career games for the Steel-		defensive tackle since 1982.
261	ers. He has registered 261 catches for 2,819 yards and 20 TDs. His 261	7	Pittsburgh has won seven games when trailing at halftime since the start
201	receptions are the most by a player in franchise history over their first	1	of the 2020 season, which is the second-most in the NFL over the span.
	50 career games played.		TE Pat Freiermuth's seven TD receptions in 2021 nearly equalled the
	Baltimore QB Tyler Huntley threw for just 141 yards in Week 18 of 2021.	7	rest of the entire rookie TE class (nine) combined and are tied for the
500+	Pittsburgh has limited 25 opponents to 200 passing yards or less in the		most by a rookie tight end in franchise history. His seven TD receptions
	regular season since the start of the 2019 campaign, which is the fourth-		are tied for the fourth-most by a rookie tight end in NFL history.
-	most in the NFL over the span. Pittsburgh scored 169 points in the fourth quarter in 2021, which was		Pittsburgh forced five turnovers at Cincinnati in Week 1, which is the most turnovers forced by the Steelers since Sept. 22, 2019 at San Francis-
	the second-most in the NFL and most in franchise history. The Steelers	5	co. The five takeaways are tied for the most by the franchise in a season
169	owned a 60-point scoring margin (169-109) in the fourth quarter, which	"	opener. The Steelers also registered five in 2007 (at Cleveland), 1992 (at
	was the third-largest in the NFL and second-largest by the franchise		Houston Oilers) and 1980 (vs. Houston Oilers).
	since 2000.		Pittsburgh led the NFL with 55.0 sacks in 2021. The Steelers have led the
92	Pittsburgh has registered 87 takeaways in the regular season since the	5	League in sacks in each of the last five seasons (2017-21). The Steelers
36	start of the 2019 campaign, which is the most in the NFL in that span.	3	are the first team in NFL history to lead the NFL in sacks in four straight
74	RB Najee Harris ' 74 receptions in 2021 are the most by a rookie in		seasons, let alone five.
··-	franchise history.		WR Diontae Johnson has recorded five or more catches in 13 straight
	DT Cameron Heyward's 69.0 career sacks are the most by a Steelers'	5+	games, which is the second-longest active streak in the NFL. His streak
69.0	defensive lineman since 1982, third-most by an active NFL defensive		of 13 consecutive games with five or more catches is tied for the second-
	tackle, fifth-most in franchise history and fourth-most by a Steeler since 1982.		longest streak in franchise history. QB Mitch Trubisky is 30-21 (.588) in his career as a starter, including
	TE Pat Freiermuth's 60 receptions in 2021 are the most by a rookie		26-13 (.667) since the start of the 2018 season only four quarterbacks
60	tight end in franchise history and fifth-most by a rookie tight end in NFL	5TH	with 25 or more starts have a higher win percentage than Trubisky over
	history.		that span (Patrick Mahomes, .794; Lamar Jackson, .760; Tom Brady,
	S Minkah Fitzpatrick's 17 takeaways (12 interceptions, five fumble		.727; Aaron Rodgers, .700).
17	recoveries) are the third-most in the NFL since the start of the 2019		DT Cameron Heyward was selected as a defensive captain for the
	season.	4	eighth consecutive year (2015-22). Only four players in franchise history
	Since Acrisure Stadium opened in 2001, the Steelers are 16-5 (.762) in	-	have been selected captain more than Heyward Ben Roethlisberger
16-5	their first home game of the season. The .762 winning percentage in		(13), Sam Davis (11), Andy Russell (10) and Mike Webster (nine).
	regular-season home openers since 2001 ranks tied for the fourth-best		Pittsburgh picked off Cincinnati QB Joe Burrow four times in Week 1.
	in the NFL. K Chris Boswell has made 18 of 23 field goal attempts in his NFL career	4	The four interceptions are tied for the second-most by the franchise in a season opener. The Steelers registered five in 1992 (at Houston Oilers)
18	from 50 yards or further. His 18 field goals made from 50+ yards are the		and 1980 (vs. Houston Oilers).
10	most in franchise history.		S Minkah Fitzpatrick became the fourth player in NFL history with an
	Pittsburgh's 16 victories in one-score games are the most in the NFL	4TH	interception return for TD in four of his first five seasons, joining Nate
10	since the start of the 2020 season. The Steelers' .786 (16-4-1) winning		Clements, Pro Football Hall of Famer Ken Houston and Deion Jones.
16	percentage in one-score games also is the highest in the NFL (min. 14		With the 29-27 victory over Chicago in Week 9 of 2021, head coach Mike
	games) since the start of the 2020 season.	4TH	Tomlin became the 20th head coach in NFL history to reach 150 career
12	K Chris Boswell has made 12 of 15 career field goals (80.0%) in the final	1	wins. He reached the 150-win plateau in the fourth-fewest games (232
	two minutes of regulation and overtime.		games) in League history.
	QB Mitch Trubisky is the 10th quarterback to pick up a victory in their	3RD	S Minkah Fitzpatrick's five defensive TDs rank tied for third in the NFL
10	first career start with the franchise. He joins Devlin Hodges (2019),		among active players.
10	Charlie Batch (2005), Ben Roethlisger (2004), Steve Bono (1987), Mike	SND	Since joining the Steelers in 2015, K Chris Boswell is 185-of-210 field qoal attempts (88.1%). He ranks tied for second in field qoal percentage
	Kruczek (1976), Bobby Layne (1958), Earl Morrall (1957), Jack Scarbath (1956) and Ted Marchibroda (1956).	CMD	among all NFL kickers with at least 200 field goal attempts since 2015.
	The Steelers have won four games when trailing at halftime by 10 or		LB T.J. Watt registered six tackles (all solo), three for loss, two passes
10+	more points since the start of the 2020 season, which is the most in the		defensed, one interception, one quarterback hit and 1.0 sack at Cincinnati
	NFL.	1ST	in Week 1 before leaving the game with an injury. He is the first player
			since 1982 with 70.0 or more sacks and five or more interceptions in his
		L	first six NFL seasons.

STEELERS-PATRIOTS SERIES HISTORY

- Sunday's game will mark the 34th overall and 29th regular-season meeting between the Steelers and Patriots.
- The Patriots own a one-game advantage in the overall series (17-16) and the Steelers own a two-game lead in the regular-season series (15-13).
- Sunday's game will be the 23rd time the two teams will meet in Pittsburgh.
 The Steelers have won 12 of the previous 22 meetings.
- Sunday's game marks the first time that Pittsburgh plays host to the Patriots in the home opener.

INSIDE THE SERIES

CATEGORY	RECORD
Series History	1972
Overall	Patriots lead, 17-16
In Pittsburgh	Steelers lead, 12-10
At New England	Patriots lead, 7-4
Neutral	n/a
Overall Regular Season	Steelers lead 15-13
In Pittsburgh	Steelers lead, 11-8
At New England	Patriots lead, 5-4
Neutral	n/a
Streak	New England won last meeting
Last Regular-Season Game	L, 33-3 (Sept. 8, 2019 in New England)
Postseason Series	Patriots lead, 4-1
In Pittsburgh	Patriots lead, 2-1
At New England	Patriots lead, 2-0
Last Postseason Game	L, 36-17 (Jan. 22, 2017 at New England)

2022 STATS COMPARISON

	STEELERS	PATRIOTS
Total Games	1	1
Total Drives	15	9
Total Drives per Game	15.0	9.0
First downs	13	17
Rushing 1st downs	4	5
Passing 1st downs	8	10
1st downs from penalties	1	2
3rd down eff. (Made-Att-Pct)	4-15-27%	4-9-44%
4th down eff. (Made-Att-Pct)	0-0-0%	0-1-0%
Total Net Yards	267	271
Avg. Yards per Game	267.0	271.0
Total Plays	61	54
Yards per play	4.4	5.0
Net Yards Rushing	75	78
Rush Attempts	22	22
Yards per rush	3.41	3.55
Net Yards Passing	192	193
Sacks-Yards lost	1-2	2-20
Gross Yards	194	213
Comp-Att-Pct	21-38-55%	21-30-70%
Yards per pass	5.05	6.43
Interceptions thrown	0	1
Punts (Num-Yds)	8-388	3-118
Punts blocked	0	0
Net Punting Avg Yds	43.5	35.3
Gross Punting Avg Yds	48.5	39.3

	STEELERS	PATRIOTS
Total Return Yds (no Kickoffs)	51	12
Punt Returns (Num-Yds)	1-20	2-12
Kickoff Returns (Num-Yds)	1-1	1-28
Int. Returns (Num-Yds)	4-31	0-0
Penalties-Yards	8-59	3-15
Turnovers	0	3
Fumbles lost	0	2
Interceptions thrown	0	1
Total Net Yards	267	271
Touchdowns	2	1
Rushing	0	0
Passing	1	1
Interceptions	1	0
Kickoff Returns	0	0
Fumble Returns	0	0
Punt Returns	0	0
Defensive/Special Teams TDs	1	0
Extra Points (Made-Att)	2-2	1-1
Kicking (Made-Att)	2-2	1-1
2Pt Conversions (Made-Att)	0-0	0-0
Safeties	0	0
Kickoffs (Num-EZ-TB)	5-5-5	2-0-0
Field Goals (Made-Att)	3-4	0-0
FGs Blocked - PATs Blocked	0-0	0-0
Goal to Go (Made-Att-Pct)	1-2-50%	1-1-100%
Red Zone (Made-Att-Pct)	1-2-50%	1-1-100%

ALL-TIME SERIES RESULTS Steelers trail, 17-16 (H: 12-10, A: 4-7)										
Date	Site	Game	Week	Result						
09/08/2019	A	1	1	L, 3-33						
12/16/2018	Н	14	15	W, 17-10						
12/17/2017	Н	14	15	L, 24-27						
01/22/2017	A	3	20	L, 17-36						
10/23/2016	Н	7	7	L, 16-27						
09/10/2015	A	1	1	L, 21-28						
11/03/2013	A	8	9	L, 31-55						
10/30/2011	Н	8	8	W, 25-17						
11/14/2010	Н	9	10	L, 26-39						
11/30/2008	A	12	13	W, 33-10						
12/09/2007	A	13	14	L, 13-34						
09/25/2005	Н	3	3	L, 20-23						
01/23/2005	Н	2	20	L, 27-41						
10/31/2004	Н	7	8	W, 34-20						
09/09/2002	A	1	1	L, 14-30						
01/27/2002	Н	2	20	L, 17-24						
12/06/1998	Н	13	14	L, 9-23						
01/03/1998	Н	1	19	W, 7-6						
12/13/1997	A	15	16	W, 24-21 (0						
01/05/1997	A	2	19	L, 3-28						
12/16/1995	Н	15	16	W, 41-27						
12/05/1993	Н	12	14	W, 17-14						
09/15/1991	Н	3	3	W, 20-6						
12/09/1990	Н	13	14	W, 24-3						
12/17/1989	Н	15	15	W, 28-10						
10/19/1986	Н	7	7	L, 0-34						
09/25/1983	Н	4	4	L, 23-28						
12/26/1982	Н	8	16	W, 37-14						
09/27/1981	Н	4	4	W, 27-21 (0						
09/03/1979	A	1	1	W, 16-13 (01						
09/26/1976	Н	3	3	L, 27-30						
12/08/1974	A	13	13	W, 21-17						
10/22/1972	Н	6	6	W, 33-3						

	STEELERS VS.	PATRIOTS	SUP	ERLAT	IVES
		Passing Yard			
	Name	Date	Site	Week	Result
400	Ben Roethlisberger	11/03/2013	A	9	L, 55-31
387	Ben Roethlisberger	11/14/2010	Н	10	L, 39-26
365	Ben Roethlisberger	10/30/2011	Н	8	W, 25-17
	1	Pass Completio	ns	1	1.7=2
36	Ben Roethlisberger	10/30/2011	Н	8	W, 25-17
30	Ben Roethlisberger	11/14/2010	Н	10	L, 39-26
29	Landry Jones	10/23/2016	Н	7	L, 27-16
		Pass Attempt	S		
50	Ben Roethlisberger	10/30/2011	Н	8	W, 25-17
49	Ben Roethlisberger	11/14/2010	Н	10	L, 39-26
48	Kordell Stewart	12/13/1997	A	16	W, 24-21
	Ben Roethlisberger	11/03/2013	A	9	L, 55-31
		assing Touchdo	wns	1	
4	Ben Roethlisberger	11/03/2013	A	9	L, 55-31
3	Ben Roethlisberger	11/14/2010	Н	10	L, 39-26
2	11 times		ļ		=
	Most recently -	12/16/2018	Н	15	W, 17-10
	Ben Roethlisberger	Laws Dass			
85	Pan Doothlichargar	Long Pass 09/25/2005	Н	3	1 22 20
69	Ben Roethlisberger Ben Roethlisberger	12/08/1974	A	13	L, 23-20 W. 21-17
51	Landry Jones	12/17/2017	Н	15	L, 27-24
JI	Lanury Jones	Rushing Yard	1	113	L, 27-24
142	Jaylen Samuels	12/16/2018	H H	15	W, 17-10
136	Franco Harris	12/08/1974	A	13	W, 21-17
127	DeAngelo Williams	09/10/2015	A	1	L, 28-21
		Rushing Attem	pts	1	1-/
29	Franco Harris	12/08/1974	A	13	W, 21-17
28	Jerome Bettis	12/13/1997	Α	16	W, 24-21
26	Franco Harris	09/09/1979	Α	1	W, 16-13
	Ru	ıshing Touchdo	wns		
2	Franco Harris	09/26/1976	Н	3	L, 30-27
2	Franco Harris	09/27/1981	Н	4	W, 27-21
2	Merril Hoge	12/17/1989	Н	15	W, 28-10
2	Merril Hoge	12/09/1990	Н	14	W, 24-3
		Long Rush		1	
34	Rashard Mendenhall	11/14/2010	Н	10	L, 39-26
31	Willie Park	11/30/2008	A	13	W, 33-10
30	Willie Park	12/09/2017	A	14	L, 34-13
	Jonathan Dwyer	11/03/2013 Receptions	A	9	L, 55-31
10	Le'Veon Bell	10/23/2016	Н	7	L, 27-16
9	Antonio Brown	10/23/2010	H	8	W, 25-17
7	Antonio Brown	09/10/2015	A	1	L, 28-21
	Alitorilo brown	Receiving Yard		1.	L, 20-21
136	Mike Wallace	11/14/2010	H	10	L, 39-26
133	Antonio Brown	09/10/2015	A	1	L, 28-21
114	JuJu Smith-Schuster	12/17/2017	Н	15	L, 27-24
Ė		ceiving Touchd		1	, ,
3	Jerricho Cotchery	11/03/2013	A	9	L, 55-31
2	Merril Hoge	12/05/1993	Н	14	W, 17-14
	Plaxico Burress	10/31/2004	Н	8	W, 34-20
			_		
	Hines Ward	09/25/2005	H	3	L, 23-20

	STEELERS VS.	PATRIOTS	SUPE	RLATI	VES					
		Long Reception								
85	Hines Ward	09/25/2005	Н	3	L, 23-20					
69	JuJu Smith-Schuster	12/08/1974	Α	13	W, 21-17					
51	Antonio Brown	12/17/2017	Н	15	L, 27-24					
Scrimmage Yards										
189	Franco Harris	09/25/1983	Н	4	L, 28-23					
175	Merril Hoge	12/09/1990	Н	14	W, 24-3					
172	Jaylen Samuels	12/16/2018	Н	15	W, 17-10					
Tackles										
15	Ike Taylor	09/25/2005	Н	3	L, 23-20					
	James Farrior	09/25/2005	Н	3	L, 23-20					
12	Clark Haggans	09/25/2005	Н	3	L, 23-20					
	Joe Haden	12/16/2018	Н	15	W, 17-10					
		Sacks								
3.0	Joey Porter	10/31/2014	Н	8	W, 34-20					
2.0	Robin Cole	09/25/1983	Н	4	L, 28-23					
	Gerald Williams	12/09/1990	Н	14	W, 24-3					
	James Harrison	11/30/2008	Α	13	W, 33-10					
	LaMarr Woodley	10/30/2011	Н	8	W, 25-17					
	Jason Worilds	11/03/2013	Α	9	L, 55-31					
		Interceptions								
2	Gary Jones	12/05/1993	Н	14	W, 17-14					
		Points Scored								
41	12/16/1995		Н	16	W, 41-27					
37	12/26/1982		Н	8	W, 37-14					
34	10/31/2004		Н	8	W, 34-20					
	Fe	ewest Points Sco	red							
0	10/19/1986		Н	7	L, 34-0					
3	01/05/1997		Α	DIV	L, 28-3					
	09/08/2019		Α	1	L, 33-3					
	M	lost Points Allow	/ed							
55	11/03/2013		Α	9	L, 55-31					
41	01/23/2005		Н	LC	L, 41-27					
39	11/14/2010		Н	10	L, 39-26					
	Fer	west Points Allo	wed							
3	10/22/1972		Н	6	W, 33-3					
	12/09/1990		Н	14	W, 24-3					
6	09/15/1991		Н	3	W, 20-6					
	01/03/1998		Н	DIV	W, 7-6					
		Margin of Victor	ř							
30	10/22/1972		Н	6	W, 33-3					
23	12/26/1982	1	Н	8	W, 37-14					
	11/30/2008		A	13	W, 33-10					
	1	Margin of Defea								
	10/19/1986		Н	7	L, 34-0					
34										
34 30 25	09/08/2019 01/05/1997		A A	1 DIV	L, 33-3 L, 28-3					



2019 WEEK 1

Pittsburgh Steelers 3, New England Patriots 33 65,878 🚱 Gillette Stadium 🚱 Sep 8, 2019



Pittsburgh Steelers 0 3 0 New England Patriots 7 13 10

	SCORING DRIVES								
TEAM	QTR	TIME	SCORING PLAY	PIT	NE				
Patriots	1	04:46	J.Gordon 20 yd. pass from T.Brady (S.Gostkowski kick) (7-82, 3:08)	0	7				
Patriots	2	11:52	S.Gostkowski 25 yd. Field Goal (12-55, 5:24)	0	10				
Patriots	2	03:49	P.Dorsett 25 yd. pass from T.Brady (S.Gostkowski kick) (6-80, 3:09)	0	17				
Patriots	2	00:17	S.Gostkowski 41 yd. Field Goal (8-30, 1:40)	0	20				
Steelers	3	10:17	C.Boswell 19 yd. Field Goal (11-74, 4:43)	3	20				
Patriots	3	08:05	P.Dorsett 58 yd. pass from T.Brady (S.Gostkowski kick) (4-75, 2:12)	3	27				
Patriots	3	00:13	S.Gostkowski 35 yd. Field Goal (9-73, 5:07)	3	30				
Patriots	4	06:38	S.Gostkowski 39 yd. Field Goal (13-34, 5:48)	3	33				

PASSING

Tom Brady

FIELD GOALS

ΤΟΤΔΙ

Stephen Gostkowski

2/0

27:27

	PITTSBU	IRGI	H STEE	LERS				
PASSING	ATT	CP	YDS	SK/YD) TD	LG	INT	RTG
Ben Roethlisberger	47	27	276	1/0	0	45	1	65.6
TOTAL	47	27	276	1/0	0	45	1	65.6
RUSHING	-	TTA	YE	S	AVG		LG	TD
James Conner		10	2	21	2.1		5	(
Ben Roethlisberger		1		7	7.0		7	(
Jaylen Samuels		2		4	2.0		2	(
TOTAL		13	3	32	2.5		7	(
RECEIVING	ľ	10	YD	S	AVG		LG	TI
JuJu Smith-Schuster		6	7	8	13.0		26	(
Ryan Switzer		6	2	9	4.8		8	(
James Conner		4	4	4	11.0		23	(
Diontae Johnson		3	2	5	8.3		9	(
Donte Moncrief		3		7	2.3		3	(
James Washington		2	5	1	25.5		45	(
Vance McDonald		2	4	0	20.0		21	(
Jaylen Samuels		1		2	2.0		2	C
TOTAL	:	27	27	6	10.2		45	(
TOP DEFENSE	TO	Γ	SOL0	AST	SC	K	YDS	IN

11

7

4 0.0 0.0 0

2 0.0 0.0 0

PERCENT

100.0

100.0

6 1 0.0 0.0 0

FGM/FGA

1-1

Fumbles/Lost

Possession Time

TOTTI DIAUY	30	24	341	1//	3	JOL	U	124.9
Julian Edelman	1	1	32	0/0	0	32	0	118.8
TOTAL	37	25	373	1/7	3	58T	0	127.4
RUSHING		ATT	YD	S	AVG		LG	TD
Rex Burkhead		8	4	4	5.5		11	0
James White		4	2	6	6.5		9	0
Sony Michel		15	1	4	0.9		5	0
Julian Edelman		1		8	8.0		8	0
Brandon Bolden		1		7	7.0		7	0
TOTAL		29	9	9	3.4		11	0
RECEIVING		NO	YDS		AVG		LG	TD
Julian Edelman		6	83		13.8		24	0
James White		5	56		11.2		32	0
Rex Burkhead		5	41		8.2		17	0
Phillip Dorsett II		4	95		23.8		58t	2
Josh Gordon		3	73		24.3		44	1
Jakobi Meyers		1	22		22.0		22	0
Ryan Izzo		1	3		3.0		3	0
TOTAL		25	373		14.9		58T	3
TOP DEFENSE	TO	T	SOLO	AST	S	CK	YDS	INT
Jason McCourty		7	6	1	. (0.0	0.0	0
Jamie Collins Sr.		6	6	0	(0.0	0.0	0
Dont'a Hightower		6	6	0	(0.0	0.0	0

FGM/FGA

0/0

32:33

4-4

PERCENT

100.0

100.0

NEW ENGLAND PATRIOTS

36 24 341

ATT CP YDS SK/YD TD LG INT

1/7 3 58t 0 124.9

RESULTS

(25, 41, 35, 39)

Team Statistics Steelers Patriots First Downs 15 24 3rd-Down Eff. (Made/Att/Pct) 3/12/25% 7/14/50% 4th-Down Eff. (Made/Att/Pct) 1/3/33% 0/0/0% Total Net Yards 308 465 Total Plays 61 67 Yards Per Play 5.0 6.9 Rushes/Net Yards 13/32 29/99 Net Passing 276 366 Pass Attempts/Completions 47/27 37/25 Had Intercepted 0 Sacked/Yards Lost 1/0 1/7 Punts/Average 5/45.6 3/41.0 Penalties/Yards 6/54 7/55

RESULTS

(19)

Devin Bush

Mark Barron

FIELD GOALS

Chris Boswell

ΤΟΤΔΙ

Terrell Edmunds

HOME OPENERS SUPERLATIVES (ACRISURE STADIUM)				
Passing Y	ards			
452	Ben Roethlisberger	2018 vs. KC (L, 37-42)		
369	Ben Roethlisberger	2015 vs. SF (W, 43-18)		
365	Ben Roethlisberger	2014 vs. CLE (W, 30-27)		
Pass Com	pletions			
39	Ben Roethlisberger	2018 vs. KC (L, 37-42)		
33	Ben Roethlisberger	2009 vs. TEN (W, 13-10)		
23	Ben Roethlisberger	2014 vs. CLE (W, 30-27)		
23	Ben Roethlisberger	2017 vs. MIN (W, 26-9)		
Pass Atte	mpts			
60	Ben Roethlisberger	2018 vs. KC (L, 37-42)		
43	Ben Roethlisberger	2009 vs. TEN (W, 13-10)		
40	Ben Roethlisberger	2021 vs. LV (L, 26-17)		
Passing To	ouchdowns			
3	Ben Roethlisberger	2018 vs. KC (L, 37-42)		
3	Ben Roethlisberger	2015 vs. SF (W, 43-18)		
3	Tommy Maddox	2003 vs. BAL (W, 34-15)		
Rushing \	/ards			
161	Willie Parker	2005 vs. TEN (W, 34-7)		
153	Jerome Bettis	2001 vs. CIN (W, 16-7)		
138	Willie Parker	2008 vs. HOU (W, 38-17)		
Rushing 1	Touchdowns			
3	DeAngelo Williams	2015 vs. SF (W, 43-18)		
3	Willie Parker	2008 vs. HOU (W, 38-17)		
3	Jerome Bettis	2004 vs. OAK (W, 24-21)		
Reception	ns			
13	JuJu Smith-Schuster	2018 vs. KC (L, 37-42)		
9	Diontae Johnson	2021 vs. LV (L, 26-17)		
9	Antonio Brown	2018 vs. KC (L, 37-42)		
9	Santonio Holmes	2009 vs. TEN (W, 13-10)		
9	Hines Ward	2003 vs. BAL (W, 34-15)		
HOME OF	ENED			

HOME OPENER

- Pittsburgh owns a 51-35-3 (.590) record in home openers, including an 11-4 (.733) mark under head coach Mike Tomlin.
- The Steelers have not played host to the Patriots for their home opener. • Pittsburgh lost to the Las Vegas Raiders, 26-17, in their 2021 regular-season
- home opener. · The Steelers defeated the Denver Broncos, 26-21, in their 2020 regular-season
- home opener. Since Acrisure Stadium opened in 2001, the Steelers are 16-5 (.762) in their first
- home game of the season.
- The .762 winning percentage in regular-season home openers since 2001 ranks tied for the fourth-best in the NFL.

BEST HOME OPENING RECORD SINCE 2001

RANK	TEAM	RECORD	WIN. PCT.
1.	Denver Broncos	18-3	.857
2.	Seattle Seahawks	17-4	.810
	Baltimore Ravens	17-4	.810
4.	Pittsburgh Steelers	16-5	.762
	New England Patriots	16-5	.762

HUME UPENERS SUPERLATIVES (ACRISURE STADIUM)				
Receiving Ya				
195	Antonio Brown	2015 vs. SF (W, 43-18)		
138	Jesse James	2018 vs. KC (L, 37-42)		
131	Santonio Holmes	2009 vs. TEN (W, 13-10)		
Receiving To	uchdowns			
2	Hines Ward	2008 vs. HOU (W, 38-17)		
2	Hines Ward	2002 vs. OAK (L, 17-30)		
2	Hines Ward	2003 vs. BAL (W, 34-15)		
Yards From S	crimmage			
209	Willie Parker	2005 vs. TEN (W, 34-7)		
197	Le'veon Bell	2014 vs. CLE (W, 30-27)		
195	Antonio Brown	2015 vs. SF (W, 43-18)		
Points Score	d			
43	2015 vs. SF (W, 43-18)			
38	2008 vs. HOU (W, 38-17)			
37	2018 vs. KC (L, 37-42)			
Fewest Point	ts Allowed			
0	2011 vs. SEA (W, 24-0)			
3	2007 vs. BUF (W, 26-3)			
7	2001 vs. CIN (W, 16-7)			
7	2005 vs. TEN (W, 34-7)			
Largest Mari	tin of Victory			
27	2005 vs. TEN (W, 34-7)			
25	2015 vs. SF (W, 43-18)			
24	2011 vs. SEA (W, 24-0)			

HOME ODENEDS SHOED ATIVES

KICKOFF WEEKEND

- Pittsburgh owns a 47-38-5 (.550) all-time record on Kickoff Weekend, including a 16-20-2 (.447) mark on the road.
- The Steelers have opened eight consecutive seasons (2015-22) away from Acrisure Stadium. Pittsburgh is 5-2-1 (.688) in those season openers.
- · Pittsburgh owns an 5-1-1 (.786) record against AFC North foes on Kickoff weekend.
- Pittsburgh's 31 victories on Kickoff Weekend since the NFL-AFL merger in 1970 are the third-most among AFC teams.

MOST KICKOFF WEEKEND WINS SINCE 1970 AFL-NFL MERGER

RANK	TEAM	WINS
1.	Denver Broncos	35
2.	Dallas Cowboys	33
3.	New England Patriots	32
4.	Pittsburgh Steelers	31
	Minnesota Vikings	31

- · In 2021, nine of the 14 teams that reached the playoffs, and four of the eight division winners, were victorious in Week 1.
- · Six of the last seven Super Bowl champions won in Week 1.
- Teams that opened the season with a victory reach the playoffs 53.5% (265/495), win their division 32.3% (160/495) and win the Super Bowl 4.8% (24/495) of the time since 1990.

HOME OPENER RESULTS				
	Overall: 51-35	-3 Acrisure S	stadium: 16-5	
Date	Opponent	Steelers	Opponent	Result
Sept. 19, 2021	Las Vegas	17	26	L
Sept. 20, 2020	Denver	26	21	W
Sept. 15, 2019	Seattle	26	28	L
Sept. 16, 2018	Kansas City	37	42	L
Sept. 17, 2017	Minnesota	26	9	W
Sept. 18, 2016	Cincinnati	24	16	W
Sept. 20, 2015	San Francisco	43	18	W
Sept. 7, 2014	Cleveland	30	27	W
Sept. 8, 2013	Tennessee	9	16	L
Sept. 16, 2012	N.Y. Jets	27	10	W
Sept. 18, 2011	Seattle	24	0	W
Sept. 12, 2010	Atlanta (OT)	15	9	W
Sept. 10, 2009	Tennessee (OT)	13	10	W
Sept. 7, 2008	Houston	38	17	W
Sept. 16, 2007	Buffalo	26	3	W
Sept. 7, 2006	Miami	28	17	W
Sept. 11, 2005	Tennessee	34	7	W
Sept. 12, 2004	Oakland	24	21	W
Sept. 7, 2003	Baltimore	34	15	W
Sept. 15, 2002	Oakland	17	30	L
Oct. 7, 2001	Cincinnati	16	7	W
Sept. 3, 2000	Baltimore	0	16	L
Sept. 26, 1999	Seattle	10	29	L
Sept. 13, 1998	Chicago	17	12	W
Aug. 31, 1997	Dallas	7	37	L
Sept. 8, 1996	Baltimore	31	17	W
Sept. 3, 1995	Detroit	23	20	W
Sept. 4, 1994	Dallas	9	26	L
Sept. 5, 1993	San Francisco	13	24	L
Sept. 13, 1992	N.Y. Jets	27	10	W
Sept. 1, 1991	San Diego	26	20	W
Sept. 16, 1990	Houston	20	9	W
Sept. 10, 1989	Cleveland	0	51	L
Sept. 4, 1988	Dallas	24	21	W
Sept. 13, 1987	San Francisco	30	17	W
Sept. 15, 1986	Denver	10	21	L
Sept. 8, 1985	Indianapolis	45	3	W
Sept. 2, 1984	Kansas City	27	37	L
Sept. 4, 1983	Denver	10	14	L
Sept. 19, 1982	Cincinnati (OT)	26	20	W
Sept. 6, 1981	Kansas City	33	37	L
Sept. 7, 1980	Houston	31	17	W
Sept. 9, 1979	Houston	38	7	W
Sept. 10, 1978	Seattle	21	10	W
Sept. 19, 1977	San Francisco	27	0	W

HOME OPENER RESULTS					
Overall: 51-35-3 Acrisure Stadium: 16-5					
Date	Opponent	Steelers	Opponent	Result	
Sept. 19, 1976	Cleveland	31	14	W	
Sept. 28, 1975	Buffalo	21	30	L	
Sept. 15, 1974	Baltimore	30	0	W	
Sept. 16, 1973	Detroit	24	10	W	
Sept. 17, 1972	Oakland	34	28	W	
Sept. 26, 1971	Cincinnati	21	10	W	
Sept. 20, 1970	Houston	7	19	L	
Sept. 21, 1969	Detroit	16	13	W	
Sept. 15, 1968	N.Y. Giants	20	34	L	
Sept. 17, 1967	Chicago	41	13	W	
Sept. 11, 1966	N.Y. Giants	34	34	T	
Sept. 19, 1965	Green Bay	9	41	L	
Sept. 13, 1964	L.A. Rams	14	26	L	
Sept. 22, 1963	N.Y. Giants	31	0	W	
Sept. 30, 1962	N.Y. Giants	27	31	L	
Sept. 24, 1961	N.Y. Giants	14	17	L	
Oct. 9, 1960	N.Y. Giants	17	19	L	
Sept. 26, 1959	Cleveland	17	7	W	
Oct. 5, 1958	Cleveland	12	45	L	
Sept. 29, 1957	Washington	28	7	W	
Sept. 30, 1956	Washington	30	13	W	
Sept. 26, 1955	Chicago Cards	14	7	W	
Oct. 2, 1954	Washington	37	7	W	
Oct. 3, 1953	New York	24	14	W	
Sept. 28, 1952	Philadelphia	25	31	L	
Oct. 1, 1951	New York	13	13	T	
Sept. 17, 1950	New York	7	18	L	
Sept. 25, 1949	N.Y. Giants	28	7	W	
Oct. 3, 1948	Boston	24	14	W	
Sept. 21, 1947	Detroit	17	10	W	
Sept. 20, 1946	Chicago Cards	14	7	W	
Oct. 7, 1945	New York	6	34	L	
Sept. 24, 1944	Cleveland	28	30	L	
Oct. 2, 1943	Brooklyn o	17	0	W	
Sept. 13, 1942	Philadelphia	14	24	L	
Sept. 21, 1941	Philadelphia	7	10	L	
Sept. 8, 1940	Chicago Cards	7	7	T	
Sept. 24, 1939	Chicago Cards	0	10	L	
Sept. 11, 1938	New York	14	27	L	
Sept. 5, 1937	Philadelphia	27	14	W	
Sept. 13, 1936	Boston	10	0	W	
Sept. 22, 1935	New York	7	42	L	
Sept. 9, 1934	Cincinnati	13	0	W	
Sept. 20, 1933	New York	2	23	L	

	STEELERS, QB STATS IN FIRST START WITH TEAM (SINCE 1952)							
Player	Date	Opponent	Result	Comp-Att	Comp. Pct.	Yards	TD	INT
Mitch Trubisky	09/11/2022	at Bengals	W, 23-20 (ot)	21-28	55.3	194	1	0
Devlin Hodges	10/13/2019	at Chargers	W, 24-17	15-20	75.0	132	1	1
Mason Rudolph	9/22/2019	at 49ers	L, 20-24	14-27	51.9	174	2	1
Landry Jones	10/25/2015	at Chiefs	L, 13-23	16-29	55.2	209	1	2
Mike Vick	10/1/2015	vs. Ravens	L, 20-23	19-26	73.1	124	1	0
Byron Leftwich	11/18/2012	vs. Ravens	L, 10-13	18-39	46.2	199	0	1
Dennis Dixon	11/29/2009	at Ravens	L, 17-20	12-26	46.2	145	1	1
Charlie Batch	11/6/2005	at Packers	W, 20-10	9-16	56.3	65	0	1
Ben Roethlisberger	9/26/2004	at Dolphins	W, 13-3	12-22	54.5	163	1	1
Tommy Maddox	10/6/2002	at Saints	L, 29-32	22-38	57.9	268	3	1
Kent Graham	9/3/2000	vs. Ravens	L, 0-16	17-38	44.7	199	0	0
Kordell Stewart	8/31/1997	vs. Cowboys	L, 7-37	13-28	46.4	104	1	1
Jim Miller	9/1/1996	at Jaguars	L, 9-24	9-17	52.9	83	0	0
Mike Tomczak	9/5/1993	vs. 49ers	L, 13-24	4-11	36.4	46	0	2
Neil O'Donnell	10/20/1991	vs. Seahawks	L, 7-27	14-22	63.6	184	1	1
Todd Blackledge	10/9/1988	at Cardinals	L, 14-31	8-20	40.0	114	0	0
Steve Bono	10/4/1987	at Falcons	W, 28-12	12-23	52.2	164	1	1
Bubby Brister	10/13/1986	at Bengals	L, 22-24	12-33	36.4	191	0	0
Scott Campbell	11/24/1985	vs. Redskins	L, 23-30	15-35	42.9	224	2	3
David Woodley	9/2/1984	vs. Chiefs	L, 27-37	11-17	64.7	225	2	1
Mark Malone	12/13/1981	vs. Bengals	L, 10-17	15-30	50.0	137	1	2
Cliff Stoudt	10/26/1980	at Browns	L, 26-27	18-37	48.6	310	0	1
Mike Kruczek	10/17/1976	vs. Bengals	W, 23-6	5-12	41.7	58	0	1
Joe Gilliam	12/3/1973	at Dolphins	L, 26-30	0-7	0	0	0	3
Terry Bradshaw	9/20/1970	vs. Oilers	L, 7-19	4-16	25.0	70	0	1
Terry Hanratty	10/26/1969	vs. Redskins	L, 7-14	11-28	39.3	156	1	2
Dick Shiner	10/5/1968	at Browns	L, 24-31	11-24	45.8	141	2	1
Kent Nix	10/1/1967	at Eagles	L, 24-34	12-26	46.2	159	1	3
George Izo	10/16/1966	vs. Eagles	L, 14-31	10-28	35.7	105	1	2
Ron Smith	9/25/1966	vs. Redskins	L, 27-33	12-24	50.0	276	2	3
Tom Wade	11/21/1965	vs. Redskins	L, 3-31	1-7	14.3	15	0	2
Bill Nelsen	11/15/1964	vs. Redskins	L, 0-30	4-15	26.7	69	0	1
Ed Brown	9/16/1962	at Lions	L, 7-45	4-12	33.3	83	1	1
Rudy Bukich	10/23/1960	at Redskins	T, 27-27	14-28	50.0	265	2	0
Bobby Layne	10/12/1958	vs. Eagles	W, 24-3	10-20	50.0	81	0	1
Len Dawson	12/1/1957	at Eagles	L, 6-7	2-4	50.0	25	0	0
Earl Morrall	9/29/1957	vs. Redskins	W, 28-7	15-32	46.9	249	3	0
Jack Scarbath	12/2/1956	vs. Rams	W, 30-13	6-14	42.9	117	2	1
Ted Marchibroda	9/30/1956	vs. Redskins	W, 30-13	6-10	60.0	83	1	0
Bill Mackrides	11/29/1953	vs. Redskins	L, 9-17	23-43	53.5	238	0	3
Jim Finks	9/28/1952	vs. Eagles	L, 25-31	13-24	54.2	235	1	2

indicates Steelers victory

WHEN QB MAKING FIRST START FOR STEELERS

- Pittsburgh owns an 10-30-1 (.256) record since 1952 when its quarterback makes his Steelers starting debut, including 5-13-1 (.289) mark on the road.
- The 10 signal callers to pick up victories in their first career start with the franchise include: Mitch Trubisky (2022), Devlin Hodges (2019), Charlie Batch (2005), Ben Roethlisger (2004), Steve Bono (1987), Mike Kruczek (1976), Bobby Layne (1958), Earl Morrall (1957), Jack Scarbath (1956) and Ted Marchibroda (1956)
- The five signal callers to pick up road victories in their first career start with the franchise include: Trubisky (2022), Devlin Hodges (2019), Charlie Batch (2005), Ben Roethlisger (2004) and Steve Bono (1987).
- The Steelers are 3-8 (.273) in season openers when its quarterback makes his Steelers starting debut.
- The three signal callers to pick up season-opening victories in their first career start with the franchise include: Trubisky (2022), Earl Morrall (1957) and Ted Marchibroda (1956).

- Pittsburgh is 2-2 (.500) against Cincinnati when its quarterback makes his Steelers starting debut.
- The two signal callers to pick up season-opening victories in their first career start with the franchise include against Cincinnati: Trubisky (2022) and Mike Kruczek (1976).
- Trubisky is the first quarterback to not throw an interception in his Steelers starting debut since Michael Vick vs. Baltimore on Oct. 1, 2015.
- Trubisky is the first quarterback to not throw an interception in his Steelers starting debut (on the road) since Jim Miller at Jacksonville on Sept. 1, 1996.

STEELERS 2022 TEAM CAPTAINS

- The Steelers selected five players to serve as team captains for the 2022 season determined by a vote of their teammates.
- QB Mitch Trubisky and RB Najee Harris were selected to serve as offensive captains, DT Cameron Heyward and LB T.J. Watt were picked to serve as defensive captains and S Miles Killebrew was chosen to serve as the special teams captain.
- Heyward was selected as a defensive captain for the eighth consecutive year (2015-22).
- Only four players in franchise history have been selected captain more than Heyward -- Ben Roethlisberger (13), Sam Davis (11), Andy Russell (10) and Mike Webster (nine).
- · Watt was named captain for the second time in his career.
- · Harris, Killebrew and Trubisky were each named captain for the first time.

DON'T LEAVE EARLY

- Pittsburgh played 11 games in 2021 decided by one score (eight points or less), which was tied for the third-most in the NFL.
- The Steelers opened 2022 with another game decided by one score (eight points or less). Pittsburgh edged Cincinnati, 23-20, in overtime.
- The Steelers now own a 9-2-1 (.792) record in one-score games since the start of the 2021 season.
- Pittsburgh's nine victories in one-score games are the most in the NFL since the start of the 2021 season.

MOST VICTORIES IN ONE-SCORE GAMES SINCE 2021

RANK	TEAM	WINS
1.	Pittsburgh Steelers	9
2.	Atlanta Falcons	7
	Las Vegas Raiders	7
4.	Eight different teams tied with	6

 The Steelers' .792 winning percentage in one-score games is the highest in the NFL (min. seven games) since the start of the 2021 season.

HIGHEST WIN PERCENTAGE IN ONE-SCORE GAMES SINCE 2021 (MIN. SEVEN GAMES)

RANK	TEAM	RECORD	WIN PCT.
1.	Pittsburgh Steelers	9-2-1	.792
2.	Atlanta Falcons	7-3	.700
	Las Vegas Raiders	7-3	.700
4.	Green Bay Packers	6-3	.667
	Tennessee Titans	6-3	.667

 Pittsburgh's 16 victories in one-score games are the most in the NFL since the start of the 2020 season.

MOST VICTORIES IN ONE-SCORE GAMES SINCE 2020

RANK	TEAM	WINS
1.	Pittsburgh Steelers	16
2.	Kansas City Chiefs	13
	Tennessee Titans	13
	Cleveland Browns	13
5.	Minnesota Vikings	12
	Las Vegas Raiders	12

 The Steelers' .786 winning percentage in one-score games is the highest in the NFL (min. 14 games) since the start of the 2020 season.

HIGHEST WIN PERCENTAGE IN ONE-SCORE GAMES SINCE 2020 (MIN. 14 GAMES)

RANK	TEAM	RECORD	WIN PCT.
1.	Pittsburgh Steelers	16-4-1	.786
2.	Kansas City Chiefs	13-4	.765
3.	Tennessee Titans	13-5	.722
4.	Green Bay Packers	10-5	.667
5.	Las Vegas Raiders	7	.632

OUT OF THE GATES

- The Steelers first TD of the 2022 season was a S Minkah Fitzpatrick 31-yard interception return. It was the first non-offensive TD to open the regular season since Sept. 10, 2017 at Cleveland when Anthony Chickillo recovered a blocked punt for a TD.
- It was the first defensive TD to open the regular season since Sept. 13, 1987 vs.
 San Francisco when Delton Hall returned a fumble 50 vards for a TD.
- The Steelers had never previously opened the regular season with an interception return for TD in franchise history.

WALKOFF WIN

- Pittsburgh defeated Cincinnati in Week 1 after K Chris Boswell connected on a 53-yard field goal in overtime to win the game, 23-20.
- The Steelers played in three overtime games in 2021. Pittsburgh went 2-0-1 in those games.
- The Steelers four overtime games are tied for most in the NFL since the start of the 2021 season.

MOST OVERTIME GAMES SINCE 2021

RANK	TEAM	GAMES
1.	Pittsburgh Steelers	4
	Baltimore Ravens	4
	Las Vegas Raiders	4
	Cincinnati Bengals	4
5.	Three different teams with	3

 Pittsburgh's .875 winning percentage in overtime games is the third-highest in the NFL (min. 2 games) since the start of the 2021 season.

HIGHEST WIN PERCENTAGE IN OT GAMES SINCE 2021 (MIN. 2 GAMES)

RANK	TEAM	RECORD	WIN PCT.
1.	San Francisco 49ers	2-0-0	1.000
2.	Las Vegas Raiders	4-0-0	1.000
3.	Pittsburgh Steelers	3-0-1	.875
4.	Tennessee Titans	2-1-0	.667
5.	Baltimore Ravens	2-2-0	.500
	Dallas Cowboys	1-1-0	.500

 The Steelers improved to 26-21-4 (.541) in overtime games in franchise history (14-4-2, .750, at home) and to 8-4-2 (.682) at Acrisure Stadium.

KINGS OF THE NORTH

- Pittsburgh captured the 2020 AFC North title, which marked the franchise's 24th overall division title, ninth since 2002.
- The Steelers earned a division title for the 24th time since the 1970 AFL-NFL merger – the most division crowns by an NFL team in that span.
- Pittsburgh reached the playoffs in 2021, which marked the 32nd time since the 1970 AFL-NFL merger – the most playoff berths by an NFL team in that span.
- Since the AFC North was adopted after the restructuring of the 2002 NFL season
 when the League realigned divisions after expanding to 32 teams, Mike Tomlin
 has won the division seven times (2007, 2008, 2010, 2014, 2016, 2017 and
 2020).
- No other head coach has won the AFC North more than four times (John Harbaugh and Marvin Lewis).
- Pittsburgh's nine AFC North titles nearly equal the combined total from the rest
 of the division since 2002.

AFC NORTH TITLES

TEAM	TITLES
Baltimore Ravens/Cincinnati Bengals/Cleveland Browns	11
Pittsburgh Steelers	9

AFC NORTH TITLES

RANK	TEAM	TITLES
1.	Pittsburgh Steelers	9
2.	Baltimore Ravens	6
3.	Cincinnati Bengals	5
4.	Cleveland Browns	0

STEELERS DOMINATE THE AFC NORTH

- Pittsburgh has either won or shared the AFC North Title 10 times (2002, 2004, 2007, 2008, 2010, 2011, 2014, 2016, 2017 and 2020) and finished second on seven other occasions (2005, 2006, 2009, 2013, 2015, 2018 and 2021).
- Pittsburgh owns an overall record of 89-38-1 (.699) against the AFC North.
- The Steelers' 89 all-time victories against the AFC North are the most of any divisional team.
- Pittsburgh's .699 all-time winning percentage against the AFC North is the highest of any divisional team.
- Pittsburgh owns a regular-season record of 84-36-1 (.698) vs. AFC North.
- The Steelers' 84 regular-season victories against the AFC North are the most of any divisional team.
- Pittsburgh's .698 regular-season winning percentage against the AFC North is the highest of any divisional team.
- The Steelers' 84 regular-season wins and .696 regular-season winning percentage against division opponents are the second-most and second highest among all NFL teams in divisional games (New England, 91 and .752).

REGULAR-SEASON AFC NORTH INTER-DIVISION RECORD

RANK	TEAM	W	L	T	WIN PCT.
1.	Pittsburgh Steelers	84	36	1	.698
2.	Baltimore Ravens	68	52	0	.567
3.	Cincinnati Bengals	55	66	0	.455
4.	Cleveland Browns	33	86	1	.279

- The Steelers own an overall home record of 48-17 (.738) vs. AFC North.
- Pittsburgh owns a regular-season home record of 45-15 (.750) vs. AFC North.
- The Steelers 45 regular-season home victories vs. AFC North foes are the most of any divisional team.

- Pittsburgh's .750 regular-season home winning percentage vs. AFC North is the highest of any divisional team.
- Pittsburgh's 45 regular-season home wins and .750 regular-season home winning percentage against division opponents are the third-most and thirdhighest among all NFL teams in divisional games (New England, 49 and .817; Indianapolis, 46 and .767).

REGULAR-SEASON AFC NORTH INTER-DIVISION HOME RECORD

RANK	TEAM	W	L	T	WIN PCT.
1.	Pittsburgh Steelers	45	15	0	.750
2.	Baltimore Ravens	40	20	0	.667
3.	Cincinnati Bengals	30	31	0	.492
4.	Cleveland Browns	21	38	1	.358

- The Steelers own an overall road record of 41-21-1 (.659) vs. AFC North.
- Pittsburgh owns a regular-season road record of 39-21-1 (.648) vs. AFC North.
- The Steelers' 39 regular-season road victories against the AFC North are the most
 of any divisional team.
- Pittsburgh's .648 regular-season road winning percentage against the AFC North is the highest of any divisional team.
- Pittsburgh's 39 regular-season road wins and .648 regular-season road winning percentage against division opponents are the second-most and second-highest among all NFL teams in divisional games (New England, 42 and .689).

REGULAR-SEASON AFC NORTH INTER-DIVISION ROAD RECORD

RANK	TEAM	W	L	T	WIN PCT.
1.	Pittsburgh Steelers	39	21	1	.648
2.	Baltimore Ravens	28	32	0	.467
3.	Cincinnati Bengals	25	35	0	.417
4.	Cleveland Browns	12	48	0	.200

HALFTIME GOT YOU DOWN

 Pittsburgh has won seven games when trailing at halftime since the start of the 2020 season, which is the second-most in the NFL over the span.

MOST VICTORIES WHEN TRAILING AT HALFTIME SINCE 2020

RANK	TEAM	WINS
1.	Kansas City Chiefs	8
2.	Pittsburgh Steelers	7
3.	Tennessee Titans	6
	Tampa Bay Buccaneers	6
5.	10 teams tied with	4

 Pittsburgh's .412 winning percentage when trailing at halftime is the thirdhighest in the NFL since the start of the 2020 season.

BEST WIN PERCENTAGE WHEN TRAILING AT HALFTIME SINCE 2020

RANK	TEAM	RECORD	WIN PCT.
1.	Kansas City Chiefs	8-4	.667
2.	Tennessee Titans	6-7	.462
3.	Pittsburgh Steelers	7-10	.412
4.	Tampa Bay Buccaneers	6-9	.400
5.	Baltimore Ravens	4-7	.364

GAME NOTES

halftime since the start of the 2020 season, which is the most in the League.

MOST VICTORIES WHEN TRAILING BY 10+ POINTS AT HALFTIME SINCE 2020

RANK	TEAM	WINS
1.	Pittsburgh Steelers	4
2.	Tampa Bay Buccaneers	3
3.	Washington Commanders	2
	Tennessee Titans	2
	Cincinnati Bengals	2

• Pittsburgh's .500 winning percentage in games in which it trailed by 10 or more points at halftime is the highest in the NFL since the start of the 2020 season.

BEST WIN PERCENTAGE WHEN TRAILING BY 10+ POINTS AT HALFTIME **SINCE 2020**

RANK	TEAM	RECORD	WIN PCT.
1.	Pittsburgh Steelers	4-4	.500
2.	Tampa Bay Buccaneers	3-4	.429
3.	Seattle Seahawks	1-2	.333
4.	Tennessee Titans	2-6	.250

· Pittsburgh has won five games in which it trailed by 10 or more points in the second half since the start of the 2020 season, which is the most in the League.

MOST VICTORIES WHEN TRAILING BY 10+ POINTS IN SECOND HALF **SINCE 2020**

RANK	TEAM	WINS
1.	Pittsburgh Steelers	5
2.	Tennessee Titans	4
	Tampa Bay Buccaneers	4
	Chicago Bears	4
5	Minnesota Vikings	3
	Baltimore Ravens	3

• Pittsburgh's .357 winning percentage in games in which it trailed by 10 or more points in the second half is the second-highest in the NFL since the start of the 2020 season.

BEST WIN PERCENTAGE WHEN TRAILING BY 10+ POINTS IN SECOND HALF SINCE 2020

RANK	TEAM	RECORD	WIN PCT.
1.	Tampa Bay Buccaneers	4-6	.400
2.	Pittsburgh Steelers	5-9	.357
3.	Tennessee Titans	4-8	.333
4.	Kansas City Chiefs	2-5	.286
5.	Baltimore Ravens	3-8	.273

• Pittsburgh has won four games in which it trailed by 10 or more points at • The Steelers have won six games in which they trailed by 10 or more points since the start of the 2020 season, which is tied for the most in the NFL over the span.

MOST VICTORIES WHEN TRAILING BY 10+ POINTS SINCE 2020

RANK	TEAM	WINS
1.	Pittsburgh Steelers	6
	Tampa Bay Buccaneers	6
3.	Tennessee Titans	5
	Chicago Bears	5
	New Orleans Saints	5

FOURTH QUARTER IS WINNING TIME

· The Steelers have won eight games when trailing at the end of the third guarter since the start of the 2020 season, which is the most in the NFL over the span.

MOST VICTORIES WHEN TRAILING AFTER 3RD QUARTER SINCE 2020

RANK	TEAM	WINS
1.	Pittsburgh Steelers	8
2.	Chicago Bears	6
3.	Tennessee Titans	5
	L.A. Chargers	5
5.	Five teams tied with	4

· Pittsburgh's .447 winning percentage when trailing at the end of the third quarter is the second-highest in the NFL since the start of the 2020 season.

BEST WIN PERCENTAGE WHEN TRAILING AT HALFTIME SINCE 2020

RANK	TEAM	RECORD	WIN PCT.
1.	Kansas City Chiefs	4-3	.571
2.	Pittsburgh Steelers	8-10-1	.447
3.	Tennessee Titans	5-9	.357
4.	Tampa Bay Buccaneers	4-8	.333
	L.A. Chargers	5-10	.333

KINGS OF THE AFC

- · With its 23-20 overtime victory at Cincinnati in Week 1, Pittsburgh improved its record in regular-season games against the AFC to 378-237-2 (.614) since the 1970 AFL-NFL merger.
- · The Steelers' 378 regular-season victories against the AFC since the 1970 AFL-NFL merger are the most among AFC teams.
- · Pittsburgh is the only team with at least 370 regular-season victories against the AFC since the 1970 AFL-NFL merger.
- The Steelers' .614 regular-season winning percentage against the AFC since the 1970 AFL-NFL merger is the highest among AFC teams.

MOST REGULAR-SEASON WINS VS. AFC SINCE 1970 AFL-NFL MERGER

RANK	TEAM	WINS
1.	Pittsburgh Steelers	378
2.		
3.	Denver Broncos	345
	Miami Dolphins	345
5.	Indianapolis Colts	317
	Kansas City Chiefs	317

REST REGILIAR-SEASON WIN PERCENTAGE VS. AEC SINCE 1970 AFI-**NFL MERGER**

RANK	TEAM	RECORD	WIN PCT.
1.	Pittsburgh Steelers	378-237-2	.614
2.			
3.	Denver Broncos	345-261-4	.569
4.	Miami Dolphins	345-269-2	.562
5.	Baltimore Ravens	173-142	.549

- Pittsburgh is 220-87 (.717) in regular-season home games against the AFC since
 WINNING ERA OF FREE AGENCY the 1970 AFL-NFL merger.
- The Steelers' 220 regular-season home victories against the AFC since the 1970 AFL-NFL merger are the most among AFC teams.

MOST REGULAR-SEASON HOME WINS VS. AFC SINCE 1970 AFL-NFL MERGER

RANK	TEAM	WINS
1.	Pittsburgh Steelers	220
3.	Denver Broncos	204
4.	Miami Dolphins	200
5.	Kansas City Chiefs	184

• Pittsburgh's .717 regular-season home winning percentage against the AFC BEST REGULAR-SEASON WIN PERCENTAGE IN THE FREE AGENCY ERA since the 1970 AFL-NFL merger is the highest among AFC teams.

BEST REGULAR-SEASON HOME WIN PERCENTAGE VS. AFC SINCE 1970 AFL-NFL MERGER

RANK	TEAM	RECORD	WIN PCT.
1.	Pittsburgh Steelers	220-87	.717
2.	Denver Broncos	204-97-4	.677
3.			
4.	Baltimore Ravens	105-53	.665
5.	Miami Dolphins	200-108-1	.649

- Pittsburgh is 158-150-2 (.513) in regular-season road games against the AFC since the 1970 AFL-NFL merger.
- The Steelers' 158 regular-season road victories against the AFC since the 1970 AFL-NFL merger are the most among AFC teams.
- Pittsburgh's .513 regular-season road winning percentage against the AFC since the 1970 AFL-NFL merger is the highest among AFC teams.

MOST REGULAR-SEASON ROAD WINS VS. AFC SINCE 1970 AFL-NFL MFRGFR

RANK	TEAM	WINS
1.	Pittsburgh Steelers	158
2.		151
3.	Indianapolis Colts	146
4.	Miami Dolphins	145
5.	Denver Broncos	141

REST REGILI AR-SEASON ROAD WIN PERCENTAGE VS. AFC SINCE 1970 AFI-NEI MERGER

RANK	TEAM	RECORD	WIN PCT.
1.	Pittsburgh Steelers	158-150-2	.513
2.			
3.	Miami Dolphins	145-161-1	.474
4.	Indianapolis Colts	146-165-1	.470
5.	Denver Broncos	141-164	.462

- Pittsburgh has the third-best regular-season record in the NFL during the free agency era (since 1993) with a 293-170-3 (.632) mark.
- The Steelers are one of three teams (New England, 313; Green Bay, 297) with at least 275 regular-season wins since 1993.

MOST REGULAR-SEASON WINS IN THE FREE AGENCY ERA

RANK	TEAM	WINS
1.		
2.	Green Bay Packers	297
3.	Pittsburgh Steelers	293
4.	Indianapolis Colts	266
5.	Kansas City Chiefs	264

RANK	TEAM	RECORD	WIN PCT.
1.			
2.	Green Bay Packers	297-167-2	.639
3.	Pittsburgh Steelers	293-170-3	.632
4.	Indianapolis Colts	266-199-1	.572
5.	Kansas City Chiefs	264-202	.567

· Pittsburgh's 166 regular-season home victories during the free agency era (since 1993) are the third-most in the League.

MOST REGULAR-SEASON HOME WINS IN THE FREE AGENCY ERA

RANK	TEAM	WINS
1.	Green Bay Packers	177
3.	Pittsburgh Steelers	166
4.	Minnesota Vikings	155
5.	Denver Broncos	153

· Pittsburgh's .717 regular-season home winning percentage during the free agency era (since 1993) is the third-highest in the League.

BEST REGULAR-SEASON HOME RECORD IN THE FREE AGENCY ERA

RANK	TEAM	RECORD	WIN PCT.
1.	Green Bay Packers	177-53-2	.767
2.			
3.	Pittsburgh Steelers	166-65-2	.717
4.	Baltimore Ravens	143-65-1	.687
5.	Minnesota Vikings	155-78	.665

 Pittsburgh's 127 regular-season road victories during the free agency era (since 1993) are the second-most in the League.

MOST REGULAR-SEASON ROAD WINS IN THE FREE AGENCY ERA

RANK	TEAM	WINS
1.		140
2.	Pittsburgh Steelers	127
3.	Green Bay Packers	120
	New Orleans Saints	120
5.	Philadelphia Eagles	118

 Pittsburgh's .547 regular-season road winning percentage during the free agency era (since 1993) is the second-highest in the League.

BEST REGULAR-SEASON ROAD RECORD IN THE FREE AGENCY ERA

RANK	TEAM	RECORD	WIN PCT.
1.			.601
2.	Pittsburgh Steelers	127-105-1	.547
3.	Green Bay Packers	120-114	.513
	New Orleans Saints	120-114	.513
5.	Philadelphia Eagles	118-114-2	.509

SINCE THE 1970 AFL-NFL MERGER

- Pittsburgh recorded its 496th regular-season win since the 1970 AFL-NFL merger in Week 1 at Cincinnati.
- The Steelers are 496-310-4 (.615) during the regular season since 1970.
- The Steelers are the only team with at least 475 regular-season wins since the 1970 AFL-NFL merger.
- Pittsburgh's 496 victories since the 1970 AFL-NFL merger are the most in the League.

MOST REGULAR-SEASON WINS SINCE 1970 AFL-NFL MERGER

RANK	TEAM	WINS
1.	Pittsburgh Steelers	496
2.	Dallas Cowboys	471
3.		466
4.	Miami Dolphins	462
5.	Denver Broncos	456

 Pittsburgh's .615 winning percentage since the 1970 AFL-NFL merger is the highest in the Leaque.

BEST REGULAR-SEASON WIN PERCENTAGE SINCE 1970 AFL-NFL MERGER

RANK	TEAM	RECORD	WIN PCT.
1.	Pittsburgh Steelers	496-310-4	.615
2.	Dallas Cowboys	471-339	.581
3.			
4.	Miami Dolphins	462-346-2	.572
5.	Denver Broncos	456-347-6	.568

- The Steelers own the best regular-season home record in the NFL with a 291-112-2 mark (.721) since 1970.
- The Steelers are the only team with at least 275 regular-season home wins since the 1970 AFL-NFL merger.

 Pittsburgh's 291 regular-season home victories since the 1970 AFL-NFL merger are the most in the League.

MOST REGULAR-SEASON HOME WINS SINCE 1970 AFL-NFL MERGER

RANK	TEAM	WINS
1.	Pittsburgh Steelers	291
2.	Denver Broncos	272
3.	Minnesota Vikings	270
4.	Miami Dolphins	265
5.		

 Pittsburgh's .721 regular-season home winning percentage since the 1970 AFL-NFL merger is the highest in the League.

BEST REGULAR-SEASON HOME WIN PERCENTAGE SINCE 1970 AFL-NFL MERGER

RANK	TEAM	RECORD	WIN PCT.
1.	Pittsburgh Steelers	291-112-2	.721
2.	Baltimore Ravens	143-65-1	.687
3.	Denver Broncos	272-130-4	.676
4.	Minnesota Vikings	269-135-1	.665
5.	Green Bay Packers	261-16-7	.655

- The Steelers own the second-best regular-season road record in the NFL with a 205-198-2 mark (.509) since 1970.
- The Steelers are one of four teams (Dallas, 209; New England, 202; San Francisco 202) with at least 200 regular-season road wins since the 1970 AFL-NFL merger.
- Pittsburgh's 205 regular-season road victories since the 1970 AFL-NFL merger are the second-most in the Leaque.

MOST REGULAR-SEASON ROAD WINS SINCE 1970 AFL-NFL MERGER

RANK	TEAM	WINS
1.	Dallas Cowboys	209
2.	Pittsburgh Steelers	205
3.		
	San Francisco 49ers	202
5.	Miami Dolphins	197

 Pittsburgh's .509 regular-season road winning percentage since the 1970 AFL-NFL merger is the second-highest in the League.

BEST REGULAR-SEASON ROAD WIN PERCENTAGE SINCE 1970 AFL-NFL MERGER

RANK	TEAM	RECORD	WIN PCT.
1.	Dallas Cowboys	209-196	.516
2.	Pittsburgh Steelers	205-198-2	.509
3.			
	San Francisco 49ers	201-203-1	.499
5.	Miami Dolphins	197-207-1	.488

THE STANDARD IS THE STANDARD

 Pittsburgh has recorded 18 consecutive seasons with a .500 record or better, which is the longest active streak in the NFL and the longest streak in team history (previous record was 13, 1972-1984).

MOST ACTIVE CONSECUTIVE NON-LOSING SEASONS

RANK	TEAM	SEASONS	YEARS
1.	Pittsburgh Steelers	18	2004-21
2.	Kansas City Chiefs	9	2013-21
3.	Tennessee Titans	6	2016-21
4.	L.A. Rams	5	2017-21

MOST CONSECUTIVE NON-LOSING SEASONS SINCE 1970 AFL-NFL MERGER

RANK	TEAM	SEASONS	YEARS
1.			2001-19
2.	Pittsburgh Steelers	18	2004-21
3.	San Francisco 49ers	16	1983-98
	Dallas Cowboys	16	1970-85
5.	Miami Dolphins	15	1989-2003
6.	Pittsburgh Steelers	13	1972-84
	Green Bay Packers	13	1992-2004

FOURTH OUARTER EXPLOSION

· Pittsburgh scored 169 points in the fourth quarter in 2021, which was the second-most in the NFL.

MOST FOURTH-OUARTER POINTS IN 2021

RANK	TEAM	PTS
1.	L.A. Chargers	181
2.	Pittsburgh Steelers	169
3.		
4.	New Orleans Saints	162
5.	Buffalo Bills	151

· Pittsburgh's 169 points in the fourth quarter in 2021 are the most fourth-quarter points in franchise history.

MOST FOURTH-OUARTER POINTS IN FRANCHISE HISTORY

RANK	YEAR	PTS
1.	2021	169
2.	2014	152
3.	2014	145
	2016	145
5.	2020	132

· Pittsburgh owned a 60-point scoring margin (169-109) in the fourth quarter in 2021, which was the third-best in the NFL.

LARGEST FOURTH-OUARTER SCORING MARGIN IN 2021

RANK	TEAM	MARGIN	
1.		+94	
2.	New Orleans Saints	+76	
3.	Pittsburgh Steelers	+60	
4.	Buffalo Bills	+57	
5.	Tampa Bay Buccaneers	+52	

• The Steelers' 60-point scoring margin (169-109) in the fourth guarter in 2021 is the second-largest by the franchise since 2000.

LARGEST STEELERS FOURTH-QUARTER SCORING MARGIN SINCE 2000

RANK	TEAM	MARGIN
1.	2007	+70
2.	2021	+60
3.	2020	+55
4.	2014	+53
5.	2004	+48

- · Fifteen teams scored 17 or more points in the fourth guarter on 27 different occasions in 2021.
- Pittsburgh scored 17 or more points in the fourth guarter in four different games in 2021 (Week 1 at Buffalo, Week 11 at L.A. Chargers, Week 13 vs. Baltimore and Week 14 at Minnesota).
- The Steelers did not score 17 or more points in a single fourth over the previous three seasons (2018-20).

MOST FOURTH QUARTERS WITH 17+ POINTS IN 2021

RANK	TEAM	GAMES
1.	Pittsburgh Steelers	4
2.	New Orleans Saints	3
	Tampa Bay Buccaneers	3
4.	L.A. Chargers	2
	Buffalo Bills	2
	Dallas Cowboys	2
	Houston Texans	2
		2
		_

- Pittsburgh has scored 17 or more points in the fourth quarter against Baltimore four times in franchise history (Week 13, 2021; Week 14, 2017; Week 16, 2016; Week 9, 2014).
- · Pittsburgh's 27 fourth-quarter points vs. Los Angeles in Week 11 are the thirdmost in the fourth quarter in franchise history. The record for most fourthquarter points is 28, set on two occasions (Week 10 of 1952 vs. N.Y. Giants; Week 15 of 1986 at N.Y. Jets).

MOST FOURTH-QUARTER POINTS IN THE NFL IN 2021

RANK	TEAM. OPP. DATE	PTS
1.	Pittsburgh Steelers (at L.A. Chargers, Week 11)	27
2.	L.A. Chargers (Cleveland Browns, Week 5)	26
3.	Tampa Bay Buccaneers (Carolina Panthers, Week 18)	24
	Houston Texans (L.A. Chargers, Week 16)	24
5.	New Orleans Saints (Atlanta Falcons, Week 9)	22
	New Orleans Saints (at Philadelphia Eagles, Week 11)	22
	Houston Texans (L.A. Rams, Week 8)	22

- · The franchise record for points in any quarter is 28, accomplished five times in Steelers' history. The Steelers' 27 fourth-quarter points vs. Los Angeles in Week 11 are tied for the sixth-most in any quarter in franchise history.
- Pittsburgh's 27 fourth-quarter points vs. Los Angeles in Week 11 are the secondmost in the fourth guarter of a road game and second-most in any guarter of a road game in franchise history.

MOST POINTS IN 4TH QUARTER IN FRANCHISE HISTORY

RANK	OPP. DATE	PTS
1.	at N.Y. Jets, 12/13/1986	28
	vs. N.Y. Giants, 11/30/1952	28
3.	at L.A. Chargers, 11/21/2021	27
4.	at Cincinnati, 12/7/2014	25
5.	vs. Tennessee, 11/1/1998	24

MOST POINTS IN ANY QUARTER IN FRANCHISE HISTORY

RANK	OPP. DATE (QUARTER)	PTS
1.	vs. Indianapolis, 10/26/2014 (2nd)	28
	vs. Cincinnati, 12/4/2011 (2nd)	28
	at N.Y. Jets, 12/13/1986 (4th)	28
	vs. Chicago Cardinals, 12/13/1959 (2nd)	28
	vs. N.Y. Giants, 11/30/1952 (4th)	28
6.	at L.A. Chargers, 11/21/2021 (4th)	27
	vs. Cleveland, 10/17/1954 (2nd)	27

TOMLIN AMONG THE BEST

- Mike Tomlin has led Pittsburgh to a 155-85-2 (.645) record in the regular season since becoming the team's head coach in 2007.
- Tomlin ranks tied for 10th in NFL history with a regular-season record of 70 games over .500.

MOST GAMES ABOVE .500 BY HEAD COACH IN NFL HISTORY

RANK	COACH	GAMES > .500
8.	Marty Schottenheimer, 1984-2006	74
9.	John Madden, 1969-1978	71
10.	Mike Tomlin, 2007-2021	70
	Tony Dungy, 1996-2008	70
12.	George Allen, 1966-1977	69

- · Tomlin, Bill Belichick, Andy Reid and Marty Schottenheimer are the only coaches in NFL history with career records of 60 or more games over .500 not in the Pro Football Hall of Fame.
- Tomlin's 155 regular-season victories are the second best in the NFL since 2007.

NFL HEAD COACH RECORDS SINCE 2007

RANK	COACH	RECORD		SUPER BOWL APPS.
1.				6
2.	Mike Tomlin	155-85-2	10	2
3.	Andy Reid	154-87-1	11	2
4.	John Harbaugh	138-88	9	1
5.	Mike McCarthy	135-85-2	10	1

· His 155 regular-season victories are the third-most among active coaches in the

MOST REGULAR-SEASON WINS BY AN ACTIVE NEL HEAD COACH

RANK	COACH	WINS
1.		
2.	Andy Reid	234
3.	Mike Tomlin	155
4.	Pete Carroll	152
5.	Mike McCarthy	143

Tomlin's 155 regular-season victories are the 18th-most in NFL history.

MOST REGULAR-SEASON WINS BY HEAD COACH IN NFL HISTORY

RANK	COACH	WINS
16.	Mike Holmgren	161
17.	Bud Grant	158
18.	Mike Tomlin	155
19.	Joe Gibbs	154
20.	Pete Carroll	152
	Sean Payton	152

 Tomlin's .645 regular-season win percentage is the 10th-highest in NFL history (minimum 100 games).

HEAD COACH WIN PERCENTAGE IN NFL HISTORY (MIN. 100 GAMES)

RANK	COACH	W	L	T	WIN PCT.
1.	John Madden	103	32	7	.759
2.	Vince Lombardi	96	34	6	.738
3.	George Allen	116	47	5	.712
4.	Blanton Collier	76	34	2	.691
5.	George Halas	318	148	31	.682
6.	Don Shula	328	156	6	.677
					.668
	Tony Dungy	139	69	0	.668
9.	George Seifert	114	62	0	.648
10.	Mike Tomlin	155	85	2	.645

· Tomlin's .645 regular-season win percentage is the second-highest among active NFL head coaches (minimum 100 games).

ACTIVE HEAD COACH WINNING PERCENTAGE (MIN. 100 GAMES)

RANK	COACH	W	L	T	WIN PCT.
1.					
2.	Mike Tomlin	155	85	2	.645
3.	Andy Reid	234	135	1	.634
4.	John Harbaugh	138	88	0	.611
5.	Mike McCarthy	143	93	2	.605

TOMLIN IN 15

- In his first 15 seasons as the head coach of the Steelers. Mike Tomlin has an extensive list of accomplishments.
- Tomlin's 154 regular-season wins in his first 15 seasons rank as the most wins in team history for any coach in his first 15 campaigns, and his two Super Bowl appearances rank second in the franchise for a coach in his first 15 seasons.
- Tomlin's 10 postseason berths rank tied for first in a coach's first 15 seasons with the Steelers and his seven division titles rank tied for second.

STEELERS HEAD COACHES RECORD THROUGH 15 SEASONS

RANK	COACH	RECORD	YEARS
1.	Mike Tomlin	154-85-1 (.643)	2007-21
2.	Bill Cowher	149-90-1 (.623)	1992-2006
3.	Chuck Noll	133-81-1 (.621)	1969-1983
RANK	COACH	SUPER BOWL APP.	SUPER BOWL WINS
1.	Chuck Noll	4 (1974, '75, '78, '79)	4 (1974, '75, '78, '79)
2.	Mike Tomlin	2 (2008, '10)	1 (2008)
	Bill Cowher	2 (1995, 2006)	1 (2006)
RANK	COACH	PLAYOFF APP.	YEARS
1.	Mike Tomlin	10	2007-08, '10-11, '14-17, '20-'21
	Bill Cowher	10	1992-97, 2001-02, '04-'05
	Chuck Noll	10	1972-79, 1982-83
RANK	COACH	DIVISION TITLES	YEARS
1.	Bill Cowher	8 (AFC Central/North)	1992, '94-97, 2001, '02, '04
2.	Mike Tomlin	7 (AFC North)	2007-08, '10, '14, '16-17, '20
	Chuck Noll	7 (AFC Central)	1972, '74-79

AMONG COACHES IN FIRST 15 YEARS

- Mike Tomlin earned his 154th regular-season victory in Week 18 of 2021 at Baltimore, and has accumulated a 154-85-2 regular-season record in his first 15 seasons as a head coach in the NFL (2007-21).
- · Tomlin's 154 career regular-season victories are tied Pro Football Hall of Famer Don Shula (1963-77) for the most in a coach's first 15 career seasons.

MOST WINS AMONG NFL HEAD COACHES DURING FIRST 15 SEASONS

RANK	COACH	YEARS	WINS		
1.	Mike Tomlin	2007-21	154		
	Don Shula	1963-77	154		
3.	Sean Payton	2006-21	152*		
4.	Bill Cowher	1992-2006	149		
*Does not include 2012 suspended season in 15 seasons count					

· Tomlin's .643 career regular-season winning percentage is the seventh-highest by a head coach in his first 15 career seasons.

BEST WIN PERCENTAGE AMONG NFL HEAD COACHES DURING FIRST 15 SEASONS

RANK	COACH	YEARS	WIN PCT.			
1.	George Halas	1920-29, 1933-37	.762			
2.	Don Shula	1963-77	.751			
3.	Curly Lambeau	1921-35	.693			
4.	Steve Owen	1930-44	.667			
5.	Paul Brown	1946-60	.648			
6.	Bud Grant	1967-81	.647			
7.	Mike Tomlin	2007-21	.643			
8.	Sean Payton	2006-21	.631*			
9.	Marty Schottenheimer	1984-98	.630			
10.	Chuck Knox	1973-87	.628			
*Does not	*Does not include 2012 suspended season in 15 seasons count					

TOMLIN VS. AFC

- During his career, Mike Tomlin's regular-season record against the AFC is 116-64-1 (.644).
- · Tomlin's 116 regular-season victories against the AFC are tied for the fifth-most in NFL history.

MOST REGULAR-SEASON WINS VS. AFC BY HEAD COACH IN NFL HISTORY

RANK	COACH	WINS
		217
2.	Don Shula	190
3.	Chuck Noll	147
4.	Marty Schottenheimer	142
5.	Mike Tomlin	116
	Mike Shanahan	116
7.	Bill Cowher	115
8.	Marv Levy	112
9.	Chuck Knox	109
10.	Andy Reid	108

· Tomlin's .644 regular-season winning percentage against the AFC is the fifthhighest in NFL history.

BEST REGULAR-SEASON WIN PERCENTAGE VS. AFC BY HEAD COACH IN **NFL HISTORY**

RANK	COACH	W	L	T	WIN PCT.
1.	Tony Dungy	79	29	0	.731
2.	John Madden	70	26	5	.724
3.					
4.	Andy Reid	108	55	1	.662
5.	Mike Tomlin	116	64	1	.644
6.	Don Shula	109	111	2	.631
7.	Bill Cowher	115	68	0	.628
8.	John Harbaugh	101	67	0	04
9.	Marty Schottenheimer	142	95	1	.599
10.	Chuck Noll	147	105	1	.583

- Tomlin's regular-season home record against the AFC is 65-25 (.722).
- Tomlin's 65 regular-season home victories against the AFC are the seventh-most in NFL history.

MOST REGULAR-SEASON HOME WINS VS. AFC BY HEAD COACH IN NFL HISTORY

RANK	COACH	WINS
1.		122
2.	Don Shula	110
3.	Chuck Noll	91
4.	Marty Schottenheimer	84
5.	Mike Shanahan	68
6.	Chuck Knox	67
7.	Mike Tomlin	65
8.	Bill Cowher	64
	Marv Levy	64
	Dan Reeves	64

 Tomlin's .722 regular-season home winning percentage against the AFC is the fifth-highest in NFL history.

BEST REGULAR-SEASON HOME WIN PERCENTAGE VS. AFC BY HEAD COACH IN NEL HISTORY (MIN. 50 GAMES)

RANK	COACH	W	L	T	WIN PCT.
1.	John Madden	37	11	2	.765
2.	Tony Dungy	41	13	0	.759
					.753
4.	Don Shula	110	41	1	.727
5.	Mike Tomlin	65	25	0	.722
6.	Chuck Noll	91	36	0	.717
7.	John Harbaugh	60	24	0	.714
8.	Chuck Knox	67	27	0	.713
9.	Marty Schottenheimer	84	34	0	.712
10.	Bill Cowher	64	26	0	.711

- Tomlin's regular-season road record against the AFC is 51-39-1 (.566).
- Tomlin's 51 regular-season road victories against the AFC are tied for the sixthmost in NFL history.

MOST REGULAR-SEASON ROAD WINS VS. AFC BY HEAD COACH IN NFL HISTORY

RANK	COACH	WINS
		95
2.	Don Shula	80
3.	Marty Schottenheimer	58
4.	Chuck Noll	56
5.	Andy Reid	52
6.	Mike Tomlin	51
	Bill Cowher	51
8.	Jeff Fisher	49
9.	Mike Shanahan	48
	Marv Levy	48

 Tomlin's .566 regular-season road winning percentage against the AFC is the fifth-highest in NFL history.

BEST REGULAR-SEASON ROAD WIN PERCENTAGE VS. AFC BY HEAD COACH IN NFL HISTORY (MIN. 50 GAMES)

RANK	COACH	W	L	T	WIN PCT.
1.	Tony Dungy	38	16	0	.704
2.	John Madden	33	15	3	.684
3.	Andy Reid	52	29	1	.640
4.					
5.	Mike Tomlin	51	39	1	.566
6.	Bill Cowher	51	42	0	.548
7.	Don Shula	80	70	1	.533
8.	Bill Parcells	32	32	0	.500
9.	John Harbaugh	42	43	0	.494
10.	Marty Schottenheimer	58	61	1	.487

 Tomlin's 116 regular-season victories against the AFC are the second-most in the NFL since 2007.

MOST REGILI AR-SEASON WINS VS. AEC SINCE 2007

RANK	COACH	WINS
1.		
2.	Mike Tomlin	116
3.	John Harbaugh	102
4.	Andy Reid	91
5.	Marvin Lewis	71

 Pittsburgh's 116 regular-season victories against the AFC under Tomlin are the second-most among AFC teams since 2007.

MOST REGULAR-SEASON WINS VS. AFC SINCE 2007

RANK	TEAM	WINS
1.		
2.	Pittsburgh Steelers	116
3.	Indianapolis Colts	105
4.	Baltimore Ravens	104
5.	L.A. Chargers	96

 Tomlin's .644 regular-season winning percentage against the AFC is the thirdhighest since 2007.

BEST REGULAR-SEASON WIN PERCENTAGE VS. AFC SINCE 2007 (MIN. 100 GAMES)

RANK	COACH	W	L	T	WIN PCT.
1.					
2.	Andy Reid	77	31	0	.713
3.	Mike Tomlin	116	64	1	.644
4.	John Harbaugh	102	67	0	.604
5.	Gary Kubiak	55	50	0	.524

Tomlin is the second-highest among AFC teams since 2007.

BEST REGULAR-SEASON WIN PERCENTAGE VS. AFC SINCE 2007

RANK	TEAM	W	L	T	WIN PCT.
1.					.746
2.	Pittsburgh Steelers	116	64	1	.644
3.	Indianapolis Colts	105	75	1	.583
4.	Baltimore Ravens	104	77	0	.575
5.	L.A. Chargers	96	85	0	.530

· Pittsburgh's 65 regular-season home victories against the AFC under Tomlin are the second-most among AFC teams since 2007.

MOST REGULAR-SEASON HOME WINS VS. AFC SINCE 2007

RANK	TEAM	WINS
1.		
2.	Pittsburgh Steelers	65
3.	Baltimore Ravens	62
4.	Indianapolis Colts	59
5.	Houston Texans	52
	L.A. Chargers	52

• Pittsburgh's .722 regular-season home winning percentage against the AFC under Tomlin is the second-highest among AFC teams since 2007.

BEST REGULAR-SEASON ROAD WIN PERCENTAGE VS. AFC SINCE 2007

RANK	TEAM	W	L	T	WIN PCT.
1.					
2.	Pittsburgh Steelers	65	25	0	.722
3.	Baltimore Ravens	62	28	0	.689
4.	Indianapolis Colts	59	31	0	.656
5.	Houston Texans	52	38	0	.578

· Pittsburgh's 51 regular-season road victories against the AFC under Tomlin are the second-most among AFC teams since 2007.

MOST REGULAR-SEASON ROAD WINS VS. AFC SINCE 2007

RANK	TEAM	WINS
1.	New England Patriots	57
2.	Pittsburgh Steelers	51
3.	Kansas City Chiefs	48
4.	Indianapolis Colts	46
5.	L.A. Chargers	44

• Pittsburgh's .644 regular-season winning percentage against the AFC under • Pittsburgh's .566 regular-season road winning percentage against the AFC under Tomlin is the second-highest among AFC teams since 2007.

BEST REGULAR-SEASON ROAD WIN PERCENTAGE VS. AFC SINCE 2007

RANK	TEAM	W	L	T	WIN PCT.
1.	New England Patriots	57	34	0	.626
2.	Pittsburgh Steelers	51	39	1	.566
3.	Kansas City Chiefs	48	42	0	.533
4.	Indianapolis Colts	46	44	1	.511
5.	L.A. Chargers	44	46	0	.489

 Including the postseason, Tomlin has a .628 winning percentage (123-72-1) against the AFC during his 15 years.

TOMLIN T-150 COACH

- Mike Tomlin is the 20th head coach in NFL history to reach 150 career wins.
- · Tomlin registered 150 career victories in the fourth-fewest game in League history.

FEWEST GAMES COACHED TO 150 CAREER VICTORIES

RANK	PLAYER	GAMES
1.	Don Shula	204
2.	George Halas	223
3.	Curly Lambeau	228
4.	Mike Tomlin	232
5.	Bud Grant	239

WIN NO. 140

- Mike Tomlin earned his 140th regular-season win with the Steelers in the 28-24 victory at Baltimore in Week 8 of 2020.
- The game was Tomlin's 215th of his regular-season tenure, tying him with Curly Lambeau for the third-fewest games by an NFL head coach to secure 140 wins.

FEWEST NFL GAMES COACHED TO 140 WINS

ı	RANK	HEAD COACH	TEAMS	GAMES
Ţ.	1.	Don Shula	Baltimore-Miami	185
	2.	George Halas	Chicago	210
	3.	Mike Tomlin	Pittsburgh	215
		Curly Lambeau	Green Bay	215
	5.	Joe Gibbs	Washington	216

GAME NOTES Steelers

MITCH TRUBISKY

- QB Mitch Trubisky is 30-21 (.588) in his career as a starter, including a 26-13 (.667) mark since the start of 2018.
- His .588 career winning percentage is the eighth-highest by an active QB in the League with a minimum of 50 starts.

HIGHEST CAREER WIN PERCENTAGE (ACTIVE QB, MIN. 50 STARTS)

RANK	PLAYER	W	L	T	WIN PCT.
1.	Patrick Mahomes	51	13	0	.797
2.	Tom Brady	244	73	0	.770
3.	Lamar Jackson	38	12	0	.760
4.	Aaron Rodgers	139	67	1	.674
5.	Russell Wilson	104	53	1	.661
6.	Josh Allen	40	21	0	.656
7.	Dak Prescott	53	33	0	.616
8.	Mitch Trubisky	30	21	0	.588
9.	Joe Flacco	98	79	0	.554
10.	Ryan Tannehill	72	60	0	.545

- Since 2018, there are only four quarterbacks with 25 or more starts to post a higher win percentage than Trubisky (26-13, .667).
- Three are Super Bowl champions and all four are former NFL MVPs: Patrick Mahomes (.794), Lamar Jackson (.760), Tom Brady (.727) and Aaron Rodgers (.700)

HIGHEST WIN PERCENTAGE SINCE 2018 (ACTIVE QB, MIN. 25 STARTS)

RANK	PLAYER	W	L	T	WIN PCT.
1.	Patrick Mahomes	50	13	0	.794
2.	Lamar Jackson	38	12	0	.760
3.	Tom Brady	48	18	0	.727
4.	Aaron Rodgers	45	19	1	.700
5.	Mitch Trubisky	26	13	0	.667

- Pittsburgh owns an 10-30-1 (.256) record since 1952 when its quarterback makes his Steelers starting debut, including 5-13-1 (.289) mark on the road.
- The 10 signal callers to pick up victories in their first career start with the franchise include: Mitch Trubisky (2022), Devlin Hodges (2019), Charlie Batch (2005), Ben Roethlisger (2004), Steve Bono (1987), Mike Kruczek (1976), Bobby Layne (1958), Earl Morrall (1957), Jack Scarbath (1956) and Ted Marchibroda (1956).
- The five signal callers to pick up road victories in their first career start with the franchise include: Trubisky (2022), Devlin Hodges (2019), Charlie Batch (2005), Ben Roethlisger (2004) and Steve Bono (1987).
- The Steelers are 3-8 (.273) in season openers when its quarterback makes his Steelers starting debut.
- The three signal callers to pick up season-opening victories in their first career start with the franchise include: Trubisky (2022), Earl Morrall (1957) and Ted Marchibroda (1956).
- Pittsburgh is 2-2 (.500) against Cincinnati when its quarterback makes his Steelers starting debut.
- The two signal callers to pick up season-opening victories in their first career start with the franchise include against Cincinnati: Trubisky (2022) and Mike Kruczek (1976).
- Trubisky is the first quarterback to not throw an interception in his Steelers starting debut since Michael Vick vs. Baltimore on Oct. 1, 2015.
- Trubisky is the first quarterback to not throw an interception in his Steelers starting debut (on the road) since Jim Miller at Jacksonville on Sept. 1, 1996.

NAJEE HARRIS (ING) OPPOSING DEFENSES

- RB Najee Harris led NFL rookie running backs in 2021 in carries (307), rushing yards (1,200), rushing TDs (seven), total TDs (10), first downs by rush (62), touches (381), targets (94), receptions (74), receiving yards (467), total first downs gained (84) and yards from scrimmage (1,667).
- Harris has 393 career scrimmage touches (317 rushes and 76 receptions) without
 a fumble, which ranks tied for the 10th-most scrimmage touches (sixth among
 running backs) without a fumble to open a career in NFL history.

MOST CONSECUTIVE SCRIMMAGE TOUCHES TO BEGIN CAREER WITHOUT FUMBLE (SINCE 1991)

RANK	PLAYER	TOUCHES	START	END
1.	Jamaal Williams	747	09/10/2017	12/05/2021
2.	Phillip Lindsay	703	09/09/2018	Active
3.	James White	631	09/29/2014	11/09/2020
4.	BenJarvus Green-Ellis	590	10/12/2008	09/23/2012
5.	Marvin Jones Jr.	519	09/30/2012	Active
6.	Jerick McKinnon	433	09/07/2014	10/01/2017
7.	Darnay Scott	430	09/04/1994	12/29/2002
8.	Deion Branch	409	09/09/2002	09/26/2010
9.	Cordarrelle Patterson	401	09/08/2013	09/19/2021
10.	Najee Harris	393	09/12/2021	Active
	Darrell Henderson Jr.	393	09/08/2019	Active

 Harris has 317 career rushes without a fumble, which ranks 10th-most rushes without a fumble to open a career in NFL history.

MOST CONSECUTIVE RUSHES TO BEGIN CAREER WITHOUT FUMBLE (SINCE 1991)

RANK	PLAYER	TOUCHES	START	END
1.	Phillip Lindsay	622	09/09/2018	Active
2.	Saquon Barkley	606	09/09/2018	12/19/2021
3.	Jamaal Williams	603	09/10/2017	12/05/2021
4.	BenJarvus Green-Ellis	560	10/20/2008	09/23/2012
5.	Scottie Graham	364	12/20/1992	11/16/1997
6.	Darrell Henderson Jr.	339	09/08/2019	Active
7.	Jerick McKinnon	334	09/07/2014	10/01/2017
8.	Jackie Battle	326	12/23/2007	12/28/2014
9.	C.J. Anderson	320	10/27/2013	12/28/2015
10.	Najee Harris	317	09/12/2021	Active

 Harris led the NFL in touches (381), and did not fumble. No player in the League has as many touches without a fumble in 2021.

MOST TOUCHES BY RUNNING BACK WITHOUT A FUMBLE IN 2021

R	ANK	PLAYER	TOUCHES
1.		Najee Harris	381
2.		Alvin Kamara	287
3.		Eli Mitchell	226
4.		Darrel Williams	191
5.		Devontae Booker	185

MOST TOUCHES BY RUNNING BACK WITHOUT A FUMBLE SINCE 2000

RANK	PLAYER. YEAR	TOUCHES
1.	Najee Harris, 2021	381
2.	LaDainian Tomlinson, 2007	375
3.	Le'Veon Bell, 2014	373
4.	Ray Rice, 2010	370
5.	Saquon Barkley, 2018	352
6.	Marshall Faulk, 2000	334
7.	Joe Mixon, 2019	313
8.	Curtis Martin, 2002	310
9.	Joseph Addai, 2007	302
10.	Anthony Thomas, 2001	300

 Harris' 381 touches were the most by a rookie running back since Edgerrin James had 431 in 1999 and sixth-most in League history.

MOST SINGLE-SEASON TOUCHES BY ROOKIE RUNNING BACK SINCE 1979 AFI-NFI MERGER

RANK	PLAYER. YEAR	TOUCHES
1.	Eric Dickerson, 1983	441
2.	Edgerrin James, 1999	431
3.	Curtis Martin, 1995	398
	LaDainian Tomlinson, 2001	398
5.	George Rogers, 1981	394
6.	Najee Harris, 2021	381
7.	Matt Forte, 2008	379
8.	Curt Warner, 1983	377
9.	Ottis Anderson, 1979	372
10.	Doug Martin, 2012	368

- Harris ranked among the top five running backs in carries (second), rushing yards (fourth), first downs by rush (third), touches (first), targets (t-first), receptions (first), receiving yards (third), total first downs gained (t-second) and yards from scrimmage (second).
- · His 1,200 rushing yards are the most by a rookie running back in franchise
- Harris registered the 25th 1,000-yard rushing season in franchise history.
- Harris is the first rookie since Le'Veon Bell in 2017 and second rookie in franchise history to rush for 1,000 yards in a season.
- · Harris is the eighth running back in franchise history to rush for 1,000 yards in a season
- Harris is the 66th rookie in NFL history to rush for 1,000 yards in a season.

MOST RUSHING YARDS BY ROOKIE RUNNING BACK IN FRANCHISE HISTORY

RANK	PLAYER	YDS
1.	Najee Harris, 2021	1,200
2.	Franco Harris, 1972	1,055
3.	Le'Veon Bell, 2013	860
4.	Bam Morris, 1994	836
5.	Tim Worley, 1989	770

• Harris' 381 touches is the most by a running back without a fumble since at least • His 1,667 yards from scrimmage are the most by a rookie running in franchise

MOST YARDS FROM SCRIMMAGE BY ROOKIE RUNNING BACK IN FRANCHISE HISTORY

RANK	PLAYER	YDS
1.	Najee Harris, 2021	1,667
2.	Le'Veon Bell, 2013	1,259
3.	Franco Harris, 1972	1,235
4.	Bam Morris, 1994	1,040
5.	Tim Worley, 1989	883

• His 1,667 yards from scrimmage are the ninth-most in franchise history.

MOST YARDS FROM SCRIMMAGE IN FRANCHISE HISTORY

RANK	PLAYER	YDS
1.	Le'Veon Bell, 2014	2,215
2.	Barry Foster, 1992	2,034
3.	Le'Veon Bell, 2017	1,946
4.	Le'Veon Bell, 2016	1,884
5.	Antonio Brown, 2015	1,862
6.	Jerome Bettis, 1997	1,775
7.	Willie Parker, 2006	1,716
8.	Antonio Brown, 2014	1,711
9.	Najee Harris, 2021	1,667
10.	Jerome Bettis, 1996	1,563

• His 74 receptions were the most by a rookie running back in franchise history.

MOST RECEPTIONS BY ROOKIE RUNNING BACK IN FRANCHISE HISTORY

RANK	PLAYER	REC.
1.	Najee Harris, 2021	74
2.	Le'Veon Bell, 2013	45
3.	Rich Erenberg, 1984	38
4.	Jaylen Samuels, 2018	26
5.	Bam Morris, 1994	22

· His 74 receptions were the most by a rookie in franchise history.

MOST RECEPTIONS BY ROOKIE IN FRANCHISE HISTORY

RANK	PLAYER	REC.
1.	Najee Harris, 2021	74
2.	Chase Claypool, 2020	62
3.	Troy Edwards, 1999	61
4.	Pat Freiermuth, 2021	60
5.	Diontae Johnson, 2019	59

MOST RECEPTIONS BY ROOKIE RUNNING BACK IN NEL HISTORY

RANK	PLAYER	REC.
1.	Saquon Barkley, N.Y. Giants (2018)	91
2.	Reggie Bush, New Orleans Saints (2006)	88
3.	Earl Cooper, San Francisco 49ers (1980)	83
4.	Alvin Kamara, New Orleans Saints (2017)	81
5.	Christian McCaffrey, Carolina Panthers (2017)	80
6.	Terry Kirby, Miami Dolphins (1993)	75
7.	Najee Harris, Pittsburgh Steelers (2021)	74
8.	Mike Alstott, Tampa Bay Buccaneers	65
9.	Nyheim Hines, Indianapolis Colts (2018)	63
	Matt Forte, Chicago Bears (2008)	63

· His 467 receiving yards were the most by a rookie running back in franchise history.

MOST RECEIVING YARDS BY ROOKIE RUNNING IN FRANCHISE HISTORY

RANK	PLAYER	REC. YDS
1.	Najee Harris, 2021	467
2.	Le'Veon Bell, 2013	399
3.	Rich Erenberg, 1984	358
4.	Bam Morris, 1994	204
5.	Jaylen Samuels, 2018	199

• His three receiving TDs were tied for the most by a rookie running back in . Harris was the second rookie in franchise history to register three or more 100franchise history.

MOST RECEIVING TDS BY ROOKIE RUNNING IN FRANCHISE HISTORY

RANK	PLAYER	REC. TDS
1.	Najee Harris, 2021	3
2.	Jaylen Samuels, 2018	3
3.	Eight players tied with	1

- Harris rushed for a career-high 188 vards on 28 carries, including a 37-vard TD run with 0:51 remaining in the fourth quarter that extended the Steelers lead. 26-14. in Week 17 vs. Cleveland.
- His 188 yards rushing are the most for a rookie this season in the NFL and most by a Steelers rookie in franchise history.
- · His 188 yards rushing are the eighth-most in franchise history and most by a Steelers running back since Le'Veon Bell rushed for a franchise-record 236 yards on Dec. 11, 2016, at Buffalo.

MOST RUSH YARDS IN SINGLE-GAME FRANCHISE HISTORY

RANK	PLAYER (DATE, OPP.)	YARDS
1.	Le'Veon Bell (12/11/16 at Buffalo)	236
2.	Willie Parker (12/7/06 vs. Cleveland)	223
3.	John Fuqua (12/20/70 at Philadelphia)	218
4.	Willie Parker (11/12/06 vs. New Orleans)	213
5.	Le'Veon Bell (11/17/14 at Tennessee)	204
6.	John Henry Johnson (10/10/64 at Cleveland)	200
7.	Barry Foster (9/13/92 vs. N.Y. Jets)	190
8.	Najee Harris (1/3/22 vs. Cleveland)	188
9.	Le'Veon Bell (12/7/14 at Cincinnati)	185
10	John Henry Johnson (12/11/60 vs. Philadelphia)	182

- His 74 receptions were the seventh-most by a rookie running back in NFL history. Harris registered three 100-yard rushing games and 100-yard receiving game
 - · Harris was the first NFL rookie running back to register three or more 100yard rushing games, and a 100-yard receiving game, in the same season since Washington's Roy Helu Jr. in 2011.
 - · Harris was the first rookie running back in franchise history and eighth in NFL history to register three or more 100-yard rushing games, and a 100-yard receiving game, in the same season since 1949.
 - Harris joined Helu Jr., Tampa Bay's Warrick Dunn (1997), Indianapolis' Marshall Faulk (1994), Dallas' Emmitt Smith (1990), Kansas City's Joe Delaney (1981), San Diego Chargers' Don Woods (1974) and Chicago's Gale Sayers (1965).

THREE OR MORE 100-YARD RUSHING GAMES AND 100-YARD RECEIVING GAME IN ROOKIE SEASON RV RIINNING RACK SINCE 1949

PLAYER	100-YD RUSH	100-YD REC.	YEAR
Najee Harris, PIT	3	1	2021
Roy Helu Jr., WFT	3	1	2011
Warrick Dunn, TB	5	1	1997
Marshall Faulk, IND	4	1	1994
Emmitt Smith, DAL	3	1	1990
Joe Delaney, KC	5	1	1981
Don Woods, SD	7	1	1974
Gale Sayers, CHI	3	1	1965

- · Harris rushed for 105 yards on 26 carries and added four catches for 28 yards vs. Detroit in Week 10.
- · Harris rushed 23 times for 122 yards (5.3 yards/rush) and one TD vs. Denver in Week 5. His 122 yards rushing were the most by a Steeler since James Conner vs. Miami in Week 8 of 2019 (145).
- yard rushing games in a season and first since Franco Harris had a franchiserecord seven in 1972

MOST 100-YD RUSHING GAMES BY ROOKIE RUNNING BACK IN FRANCHISE HISTORY

RANK	PLAYER. YEAR	GAMES
1.	Franco Harris, 1972	7
2.	Najee Harris, 2021	3
3.	Bam Morris, 1994	2
	Tim Worley, 1989	2
5.	Five players tied with	1

· Harris' seven rushing TDs were tied for the third-most by a rookie running back in franchise history.

MOST RUSH TDS BY ROOKIE RUNNING BACK IN FRANCHISE HISTORY

RANK	PLAYER, YEAR	TDS
1.	Franco Harris, 1972	10
2.	Le'Veon Bell, 2013	8
3.	Najee Harris, 2021	7
	Bam Morris, 1994	7
5.	Tim Worley, 1989	5

• His 10 scrimmage TDs were the second-most by a rookie running back in • His 14 receptions are tied for the seventh-most in League history by a running franchise history.

MOST SCRIMMAGE TDS BY ROOKIE RUNNING BACK IN FRANCHISE HISTORY

RANK	PLAYER, YEAR	TDS
1.	Franco Harris, 1972	11
2.	Najee Harris, 2021	10
3.	Le'Veon Bell, 2013	8
4.	Bam Morris, 1994	7
5.	Tim Worley, 1989	5

• Harris' 10 scrimmage TDs were tied for the third-most by a rookie in franchise history.

MOST SCRIMMAGE TDS BY ROOKIE IN FRANCHISE HISTORY

RANK	PLAYER, YEAR	TDS
1.	Chase Claypool, 2020	11
	Franco Harris, 1972	11
3.	Najee Harris, 2021	10
	Louis Lipps, 1984	10
5.	Le'Veon Bell, 2013	8
	Martavis Bryant, 2014	8

- Harris registered the first 100-vard rushing game for a Steeler since James Conner had 101 vards vs. Cleveland in Week 6 of 2020.
- · Harris caught 14 passes for 102 yards and rushed for 40 yards on 14 carries vs. Cincinnati in Week 3.
- · His 14 receptions are the most in franchise history by a running back and tied for the third-most in Steelers history by any player.

MOST RECEPTIONS BY RUNNING BACK IN SINGLE-GAME FRANCHISE HISTORY

RANK	PLAYER	REC.
1.	Najee Harris vs. Cincinnati, 9/26/2021	14
2.	Jaylen Samuels vs. Indianapolis, 11/3/2019	13
3.	Le'Veon Bell vs. Green Bay, 11/26/2017	12
4.	Franco Harris vs. Cincinnati, 9/19/1982	11
	Le'Veon Bell vs. Jacksonville, 10/8/2017	10

MOST RECEPTIONS IN SINGLE-GAME FRANCHISE HISTORY

RANK	PLAYER	REC.
1.	Antonio Brown vs. Oakland, 11/8/2015	17
2.	Antonio Brown vs. Denver, 12/20/2015	16
3.	Najee Harris vs. Cincinnati, 9/26/2021	14
	Antonio Brown vs. Dallas, 11/13/2016	14
	Antonio Brown at New Orleans, 12/23/2018	14
	Courtney Hawkins vs. Tennessee, 11/1/1998	14

MOST RECEPTIONS IN SINGLE-GAME NEL HISTORY

RANK	PLAYER	REC.
1.	Clark Gaines vs. San Francisco, 9/21/1980	17
2.	William Andrews vs. Pittsburgh, 11/15/1981	15
	Austin Ekeler vs. Denver, 10/6/2019	15
	Alvin Kamara at Atlanta, 9/23/2018	15
	Christian McCaffrey at Indianapolis, 12/22/2019	15
	Ricky Young vs. New England, 12/16/1979	15
t-7.	Najee Harris vs. Cincinnati, 9/26/2021	14

· Harris' 14 catches are tied with Saquon Barkley (September 16, 2018) and Roy Helu (November 6, 2011) for the most receptions by a rookie running back in single-game NFL history.

MOST RECEPTIONS BY ROOKIE RUNNING BACK IN SINGLE-GAME NFL HISTORY

RANK	PLAYER	REC.
1.	Najee Harris vs. Cincinnati, 9/26/2021	14
	Saquon Barkley at Dallas, 9/16/2018	14
	Roy Helu vs. San Francisco, 9/26/2011	14
4.	LaDainian Tomlinson vs. Arizona, 11/25/2001	13
5.	Four players tied with	12

- · Harris registered the sixth 100-yard receiving game by a running back in franchise history. It marked the first 100-yard receiving game by a running back since Le'Veon Bell vs. Cincinnati on Dec. 4, 2017.
- Harris is the fourth running back in franchise history to post a 100-yard receiving game.

MOST RECEIVING YARDS BY RUNNING BACK IN SINGLE-GAME FRANCHISE HISTORY

RANK	PLAYER	YDS
1.	Le'Veon Bell vs. New Orleans, 11/30/2014	159
2.	French Fuqua vs. Cleveland, 11/29/1970	116
3.	Le'Veon Bell at Cincinnati, 12/4/2017	106
4.	Isaac Redman at Tennessee, 10/11/2012	105
5.	Naiee Harris vs. Cincinnati, 9/26/2021	102

FREIERMUTH, FLYING HIGH

- TE Pat Freiermuth opened the 2022 season at Cincinnati with five receptions for a career-high 75 yards, including a career-best 31-yard grab. His 15.0 yards/ reception was also a career high.
- Freiermuth was the first Steelers tight end to average at least 15 vards/reception with five catches since Jesse James on Sept. 16, 2018 vs. Kansas City, James caught five passes for 138 yards.
- · Freiermuth led NFL rookie tight ends in 2021 in TD receptions (seven), and ranked second in targets (79), receptions (60), receiving yards (497), yards after the catch (247) and first downs gained (34).
- · His seven TD receptions nearly exceeded the rest of the entire rookie TE class
- His seven TD receptions were tied for the most by a rookie tight end in franchise history.

MOST TO RECEPTIONS BY ROOKIE TE IN FRANCHISE HISTORY

RANK	PLAYER	TDS
1.	Pat Freiermuth, 2021	7
	Eric Green, 1990	7
3.	Heath Miller, 2005	6
4.	Dennis Hughes, 1970	3
	Matt Spaeth, 2007	3
	Mark Bruener, 1995	3

· His seven TD receptions were tied for the fourth-most by a rookie tight end in NFL history.

MOST TD RECEPTIONS BY ROOKIE TE IN NFL HISTORY

RANK	PLAYER	TDS
1.		10
2.	Junior Miller, Atlanta (1980)	9
3.	Hunter Henry, San Diego (2016)	8
4.	Pat Freiermuth, Pittsburgh (2021)	7
	Heath Miller, Pittsburgh (2005)	7
	Joseph Fauria, Detroit (2013)	7
	Raymond Chester, Oakland (1970)	7

• His 60 receptions were the most by a rookie tight end in franchise history.

MOST RECEPTIONS BY ROOKIE TE IN FRANCHISE HISTORY

RANK	PLAYER	REC.
1.	Pat Freiermuth, 2021	60
2.	Heath Miller, 2005	39
3.	Eric Green, 1990	34
4.	Marc Bruener, 1995	26
5.	Dennis Hughes, 1970	24

• His 60 receptions were the fourth-most by a rookie in franchise history.

MOST RECEPTIONS BY ROOKIE IN FRANCHISE HISTORY

RANK	PLAYER	REC.
1.	Najee Harris, 2021	74
2.	Chase Claypool, 2020	62
3.	Troy Edwards, 1999	61
4.	Pat Freiermuth, 2021	60
5.	Diontae Johnson, 2019	59

- Freiermuth was the fourth rookie in franchise history with 60 or more receptions in a season.
- · Freiermuth was the fifth rookie tight end in NFL history with 60 or more receptions in a season.
- His 60 receptions were the fifth-most by a rookie tight end in NFL history.

MOST RECEPTIONS BY ROOKIE TE IN NEI HISTORY

RANK	PLAYER	REC.
1.	Keith Jackson, Philadelphia (1988)	81
2.	Jeremy Shockey, N.Y. Giants (2002)	74
3.	Kyle Pitts, Atlanta (2021)	68
4.	Evan Engram, N.Y. Giants (2017)	64
5.	Pat Freiermuth, Pittsburgh (2021)	60
6.	Charle Young, Philadelphia (1973)	55
	John Carlson, Seattle (2008)	55
8.	Timothy Wright, Tampa Bay (2013)	54
	Cameron Cleeland, New Orleans (1998)	54
10.	Jermain Gresham, Cincinnati (2010)	52

• His 497 receiving yards were the most by a rookie tight end in franchise history.

MOST RECEIVING YARDS BY ROOKIE TE IN FRANCHISE HISTORY

RANK	PLAYER, YEAR	YDS.
1.	Pat Freiermuth, 2021	497
2.	Heith Miller, 2005	459
3.	Eric Green, 1990	387
4.	Dennis Hughes, 1970	332
5.	John McMakin, 1972	277

- Freiermuth caught a 15-yard TD pass from QB Ben Roethlisberger with 4:14 remaining in the fourth quarter that cut the Steelers' deficit to 36-26 in Week 14 at Minnesota.
- Freiermuth caught five passes for 43 yards, including a pair of TD receptions, in the Week 9 victory over Chicago.
- · Freiermuth was the eighth tight end in the League with two TD catches in a game since 2011.
- · Freiermuth was the first Steelers rookie tight end with two TD catches in a game since Heath Miller vs. Baltimore in Week 8 of 2005.
- · Freiermuth was the fifth Steelers rookie TE with two or more TD catches in a game.

MOST TD RECEPTIONS BY ROOKIE TE IN SINGLE-GAME FRANCHISE HISTORY

RANK	PLAYER	TDS
1.	Eric Green at Denver, 10/14/1990	3
2.	Pat Freiermuth vs. Chicago, 11/8/2021	2
	Dennis Hughes vs. Cincinnati, 11/2/1970	2
	Eric Green vs. San Diego Chargers, 10/7/1990	2
	Heath Miller vs. Baltimore, 10/31/2005	2

JOHNSON LEADS WIDE RECEIVER CORP

- · WR Diontae Johnson paced the Steelers wide receiver corp in Week 1 at Cincinnati with team-high seven receptions for 55 yards, including a spectacular 25-yard catch along the sideline in overtime.
- · Johnson has recorded five or more catches in 13 straight games, which is the second-longest active streak in the NFL.

LONGEST ACTIVE NFL STREAK WITH 5+ RECEPTIONS

RANK	PLAYER	GAMES
1.	Cooper Kupp, L.A. Rams	22
2.	Diontae Johnson, Pittsburgh Steelers	13
3.	Davante Adams, Las Vegas Raiders	11
4.	Amon-Ra St. Brown, Detroit Lions	7
5.	Mark Andrews, Baltimore Ravens	6
	Zay Jones, Jacksonville Jaguars	6

 Johnson has recorded five or more catches in 13 straight games, which is tied for the second-longest streak in franchise history.

LONGEST STREAK WITH 5+ RECEPTIONS IN FRANCHISE HISTORY

RANK	PLAYER	GAMES
1.	Antonio Brown, 2013-15	36
2.	Diontae Johnson, 2021-22	13
	Antonio Brown, 2018	13
4.	Antonio Brown, 2015-16	11
5.	Hines Ward, 2002	8

- Johnson has now played in 48 career games for the Steelers. He has registered 261 catches for 2,819 yards and 20 TDs.
- Johnson's 261 receptions are the most by a player in franchise history over their first 50 career games played.

MOST RECEPTIONS IN FIRST 50 GAMES FRANCHISE HISTORY

RANK	PLAYER	REC.
*1.	Diontae Johnson	261
2.	JuJu Smith-Schuster	256
3.	Le'Veon Bell	240
4.	Antonio Brown	236
5.	Plaxico Burress	195
*Johnson has played in 48 career games		

 Johnson's 261 receptions are the 16th-most by a player in NFL history over their first 50 career games played.

MOST RECEPTIONS IN FIRST 50 GAMES FRANCHISE HISTORY

RANK	PLAYER	REC.
1.	Michael Thomas	346
2.	Odell Beckham Jr.	337
3.	Anquan Boldin	314
4.	Christian McCaffrey	310
5.	Jarvis Landry	307
6.	Keenan Allen	298
7.	Julio Jones	287
8.	Alvin Kamara	281
9.	Stefon Diggs	279
10.	A.J. Green	272
*16.	Diontae Johnson	261
*Johnson has played in 48 career games		

- Johnson led the Steelers in 2021 in targets (169), receptions (107), receiving yards (1,161), yards after the catch (527), TD receptions (eight) and first downs by reception (59).
- Johnson ranked among the top-10 wideouts in the NFL in targets (t-second), receptions (t-fifth), receiving yards (10th) and yards after the catch (eighth).

CATEGORY	STAT	NFL RANK (LEADER)
Targets	169	t-2nd (Cooper Kupp, 191)
Receptions	107	t-5th (Cooper Kupp, 145)
Yards after the catch	527	8th (Cooper Kupp, 846)
Receiving Yards	1,161	10th (Cooper Kupp, 1,947)

- Johnson registered the ninth 100-reception season in franchise history.
- Johnson was the fourth wide receiver in franchise history with 100 receptions in a season.
- Johnson's 107 receptions were the sixth-most in single-season franchise history.

MOST RECEPTIONS IN SINGLE-SEASON IN FRANCHISE HISTORY

RANK	PLAYER, YEAR	REC.
1.	Antonio Brown, 2015	136
2.	Antonio Brown, 2014	129
3.	Hines Ward, 2002	112
4.	JuJu Smith-Schuster, 2018	111
5.	Diontae Johnson, 2021	107
6.	Antonio Brown, 2013	110
7.	Antonio Brown, 2016	106
8.	Antonio Brown, 2018	104
9.	Antonio Brown, 2017	101
10.	JuJu Smith-Schuster, 2020	97

- Johnson registered his first career 1,000-yard receiving season in 2021. He
 recorded the 31st 1,000-yard receiving season in franchise history. Johnson is
 the 13th player in franchise history to register a 1,000-yard receiving season.
- Johnson caught eight passes for 105 yards and two TDs in the Week 13 victory over Baltimore. He hauled in a 29-yard TD pass with 14:08 remaining in the fourth quarter that cut the Steelers' deficit to 10-9. Johnson then added a fiveyard TD pass with 1:48 remaining in the fourth quarter that gave the Steelers a 20-13 lead.
- Johnson was the fourth Steelers' wideout with multiple TD grabs in the fourth quarter of a game in franchise history and first since Antonio Brown in Week 13 of 2014 vs. New Orleans.

MOST FOURTH-QUARTER TD RECEPTIONS IN SINGLE-GAME FRANCHISE HISTORY

RANK	PLAYER	TDS
1.	Diontae Johnson vs. Baltimore, 12/5/2021	2
	Vance McDonald vs. Seattle, 9/15/2019	2
	Antonio Brown vs. New Orleans, 11/30/2014	2
	Mike Wallace vs. New England, 11/14/2010	2

for the fifth-most in the NFL.

MOST 75+ YARD RECEIVING GAMES IN 2021

RANK	PLAYER	GAMES
1.	Cooper Kupp, L.A. Rams	16
2.	Davante Adams, Green Bay Packers 11	
	Justin Jefferson, Minnesota Vikings	11
4.	Keenan Allen, L.A. Chargers	9
5.	Diontae Johnson, Pittsburgh Steelers	8
	Tyreek Hill, Kansas City Chiefs	8
	Ja'Marr Chase, Cincinnati Bengals	8
	Mike Evans, Tampa Bay Buccaneers	8
	Deebo Samuel, San Francisco 49ers	8

STACKING UP SACKS

- The Steelers have registered a sack in 90 of their last 92 games, dating back to Nov. 6, 2016 at Baltimore.
- Pittsburgh has recorded a sack in 221 of Mike Tomlin's 242 career games as head coach.
- The Steelers' 7.0 sacks vs. Cincinnati in Week 1 are tied for the most by the franchise in a season opener. The Steelers also registered 7.0 in 2018 (at Cleveland), 2017 (at Cleveland), 1990 (at Cleveland) and 1983 (vs. Denver).
- Pittsburgh has registered at least 3.0 sacks in 22 games since the start of the 2020 season, which is the most in the NFL over the span.

MOST GAMES WITH 3.0 SACKS SINCE 2020

RANK	TEAM	GAMES
1.	Pittsburgh Steelers	22
2.	L.A. Rams	21
3.	Tampa Bay Buccaneers	19
4.	Arizona Cardinals	18
	New Orleans Saints	18

• The Steelers have registered at least 3.0 sacks in 32 games since the start of the 2019 season, which is the most in the NFL over the span.

MOST GAMES WITH 3.0 SACKS SINCE 2019

RANK	TEAM	GAMES
1.	Pittsburgh Steelers	32
2.	L.A. Rams	31
3.	Tampa Bay Buccaneers	27
4.	New Orleans Saints	26
5.	Washington Commanders	25

• Pittsburgh has recorded at least 4.0 sacks in 15 games since the start of the 2020 season, which is the most in the NFL over the span.

MOST GAMES WITH 4.0 SACKS SINCE 2020

RANK	TEAM	GAMES
1.	Pittsburgh Steelers	15
2.	L.A. Rams	12
3.	Tampa Bay Buccaneers	11
4.	Washington Commanders	10
	Chicago Bears	10

• Johnson registered 75+ yards receiving in eight games in 2021, which was tied • Pittsburgh has recorded at least 4.0 sacks in 24 games since the start of the 2019, which is the most in the NFL over the span.

MOST GAMES WITH 4.0 SACKS SINCE 2019

RANK	TEAM	GAMES
1.	Pittsburgh Steelers	24
2.	L.A. Rams	17
3.	Tampa Bay Buccaneers	16
4.	Washington Commanders	15
5.	Chicago Bears	14
	Buffalo Bills	14

• Pittsburgh has registered at least 5.0 sacks in eight games since the start of the 2020 season, which is the most in the NFL over the span.

MOST GAMES WITH 5.0 SACKS SINCE 2020

RANK	TEAM	GAMES
1.	Pittsburgh Steelers	8
2.	Tampa Bay Buccaneers	7
	L.A. Rams	7
4.	Miami Dolphins	6
	Buffalo Bills	6

· The Steelers have also registered 5.0 or more sacks in 13 games since the start of the 2019 season, which is the most in the NFL over the span.

MOST GAMES WITH 5.0 SACKS SINCE 2019

RANK	TEAM	GAMES
1.	Pittsburgh Steelers	13
2.	Tampa Bay Buccaneers	12
	L.A. Rams	12
4.	New Orleans Saints	8
	Buffalo Bills	8

- Pittsburgh's NFL record streak of 75 consecutive regular-season games with a sack came to an end in Week 3 of 2021 vs. Cincinnati.
- The Steelers' streak started on Nov. 6, 2016 at Baltimore.
- · Pittsburgh's previous game that did not include a defensive sack came on Oct. 23, 2016 vs. New England.

STEELERS LONGEST STREAK OF CONSECUTIVE GAMES WITH AT LEAST 1 SACK

RANK	DATES	STRK
1.	Nov. 6, 2016 - Sept. 19, 2021 75	
2.	Nov. 3, 2008 - Nov. 8, 2010	33
3.	Jan. 2, 2005 - Nov. 19, 2006	27
4.	Dec. 21, 1997 - Nov. 14, 1999	26
	Sept. 13, 1992 - Nov. 28, 1993	26

• The previous NFL record for consecutive games with at least 1.0 sack was 69 games by Tampa Bay (Oct. 10, 1999 to Nov. 9, 2003). Head coach Mike Tomlin was on the Buccaneers staff during the final three seasons of the streak.

LONGEST STREAK OF CONSECUTIVE GAMES WITH AT LEAST 1 SACK IN NFL HISTORY

RANK	TEAM (YEARS) GAMES			
1.	Pittsburgh Steelers (2016-2021)	75		
2.	ampa Bay Buccaneers (1999-2003) 69			
3.	New Orleans Saints (1994–98) 60			
	Washington Commanders (1984-87)	60		
5.	Arizona Cardinals (2015-19)	59		

BLITZBURGH

- Pittsburgh became the first team with four or more interceptions, five or more takeaways, 7.0 or more sacks and an interception return for TD in the same game since Atlanta in Week 12 of 2002.
- The Steelers had not previously accomplished this feat in franchise history and no team in the NFL has done it Week 1 since 1967 (Detroit).
- The Steelers are the first team in the NFL to record 50 or more sacks in five consecutive seasons since Washington, Chicago and Dallas (1983-87).
- Pittsburgh is the fourth team to accomplish the feat since sacks became an
 official statistic in 1982.
- The five-year streak with 50 or more sacks is tied for the longest in NFL history.

NFL MOST CONSECUTIVE 50-SACK SEASONS SINCE 1982

RANK	TEAM	SEASONS
1.	Pittsburgh Steelers (2017-21)	5
	Washington (1983-87)	5
	Chicago Bears (1983-87)	5
	Dallas Cowboys (1983-87)	5
5.	N.Y. Giants (1985-88)	4
	Philadelphia Eagles (1984-87)	4
	San Francisco 49ers (1983-86)	4
	L.A. Raiders (1983-86)	4

The Steelers have eclipsed the 50-sack plateau 11 times since sacks became an
official statistic in 1982. No NFL team has registered more 50-sack seasons over
that span.

NFL MOST 50-SACK SEASONS SINCE 1982

RANK	TEAM	SEASONS
1.	Pittsburgh Steelers	11
2.	Philadelphia Eagles	10
3.	New Orleans Saints	9
	L.A. Rams	9
5.	N.Y. Giants	7

- Pittsburgh led the NFL with 55.0 sacks in 2021. The Steelers have led the League in sacks in each of the previous five seasons (2017-21). The Steelers are the first team in NFL history to lead the NFL in sacks in four straight seasons, let alone five
- The Steelers either lead the NFL or tied for the League lead in sacks dating back to the start of every season since 1988.

MOST SACKS DATING BACK TO START OF EVERY SEASON SINCE 1988

YEAR	SACKS	NFL RANK	SECOND IN NFL
2022	7	t-1st	Buffalo, 7
2021-	62	1st	Minnesota, 55
2020-	118	1st	L.A. Rams, 105
2019-	172	1st	L.A. Rams, 155
2018-	224	1st	L.A. Rams, 196
2017-	280	1st	L.A. Rams, 244
2016-	318	1st	L.A. Rams, 275
2015-	366	1st	L.A. Rams, 316
2014-	399	1st	L.A. Rams, 356
2013-	433	1st	L.A. Rams, 409
2012-	470	1st	L.A. Rams, 461
2011-	505	t-1st	L.A. Rams, 500
2010-	553	1st	L.A. Rams, 543
2009-	600	1st	L.A. Rams, 568
2008-	651	1st	L.A. Rams, 598
2007-	687	1st	Minnesota, 635
2006-	726	1st	Minnesota, 665
2005-	773	1st	L.A. Rams, 704
2004-	814	1st	L.A. Rams, 738
2003-	849	1st	L.A. Rams, 780
2002-	899	1st	Philadelphia, 819
2001-	954	1st	Philadelphia, 864
2000-	993	1st	Philadelphia, 914
1999-	1,032	1st	L.A. Rams, 970
1998-	1,073	1st	L.A. Rams, 1,020
1997-	1,121	1st	L.A. Rams, 1,058
1996-	1,172	1st	L.A. Rams, 1,090
1995-	1,214	1st	L.A. Rams, 1,126
1994-	1,269	1st	Philadelphia, 1,166
1993-	1,311	1st	Philadelphia, 1,202
1992-	1,347	1st	Philadelphia, 1,257
1991-	1,385	1st	Philadelphia, 1,312
1990-	1,419	1st	Philadelphia, 1,357
1989-	1,450	1st	Philadelphia, 1,419
1988-	1,469	1st	Philadelphia, 1,461

 Pittsburgh registered 9.0 sacks in Week 17 of 2021 vs. Cleveland, which is the most since Oct. 21, 2001 at Tampa Bay when the Steelers had a franchise-tying record 10 and tied for the fifth-most in franchise history.

MOST STEELERS SACKS IN SINGLE-GAME SINCE 1982

RANK	OPP., DATE	SACKS
1.	at Cincinnati, 11/29/1992	10.0
	at Tampa Bay, 10/21/2001	10.0
	at Arizona, 11/30/1997	10.0
	vs. Cincinnati, 10/13/1996	10.0
5.	vs. Cleveland, 1/3/2022	9.0
	at Cincinnati, 10/13/1996	9.0

STEELERS GROUND THE PASSING GAME

 Baltimore QB Tyler Huntley completed just 51.6% of his passes (16-of-31) in Week 18 of 2021. The Steelers have limited 18 opponents below a 60.0 completion percentage since the start of the 2020 season, which is tied for the most in the NFL over the span.

MOST GAMES WITH 60.0 OR LESS OPPONENT COMPLETION PERCENTAGE SINCE 2020

RANK	TEAM	GAMES
1.	Pittsburgh Steelers	18
	Buffalo Bills	18
3.	New Orleans Saints	16
4.	Kansas City Chiefs	13
5.	Arizona Cardinals	12
	Cleveland Browns	12
	L.A. Chargers	12

 Pittsburgh has limited 26 opponents below a 60.0 completion percentage since the start of the 2019 season, which leads the NFL over the span.

MOST GAMES WITH 60.0 OR LESS OPPONENT COMPLETION PERCENTAGE SINCE 2019

RANK	TEAM	GAMES
1.	Pittsburgh Steelers	26
2.	New Orleans Saints	23
	Buffalo Bills	23
4.		
5.	Green Bay Packers	20
	Cleveland Browns	20

Baltimore QB Tyler Huntley threw for just 141 yards in Week 18 of 2021.
 Pittsburgh has limited 25 opponents to 200 passing yards or less since the start of the 2019 season, which is the fourth-most in the NFL over the span.

MOST GAMES OF 200 PASSING YARDS ALLOWED OR LESS SINCE 2019

RANK	TEAM	GAMES
	San Francisco 49ers	28
	Buffalo Bills	28
4.	Pittsburgh Steelers	25
5.	L.A. Chargers	24
	Carolina Panthers	24

 Pittsburgh has allowed 300 or more passing yards in a game just three times since the start of the 2020 season, which is tied for the fewest in the NFL over the span. The quarterbacks to throw for 300 yards against the Steelers over the last 30 games, include Joe Burrow (2022), Justin Herbert (2021) and Derek Carr (2021).

FEWEST 300-YARD+ PASSING YARDS ALLOWED SINCE 2020

RANK	TEAM	GAMES
1.	Pittsburgh Steelers	3
	Green Bay Packers	3
	New Orleans Saints	3
4.	Six different teams with	4

 Pittsburgh has allowed just five 300-yard passers since the start of the 2019 season, which is tied for the fewest in the NFL over the span. The quarterbacks to throw for 300 yards against the Steelers over their last 49 games, include Joe Burrow (2022), Justin Herbert (2021), Derek Carr (2021), Tom Brady (2019) and Philip Rivers (2019).

FEWEST 300-YARD+ PASSING YARDS ALLOWED SINCE 2019

RANK	TEAM	GAMES
1.	Pittsburgh Steelers	5
	Green Bay Packers	5
	New England Patriots	5
	New Orleans Saints	5
	Chicago Bears	5

STEELERS TAKEAWAYS

- Pittsburgh forced five turnovers at Cincinnati in Week 1, which is the most turnovers forced by the Steelers since Sept. 22, 2019 at San Francisco.
- The five takeaways are tied for the most by the franchise in a season opener. The Steelers also registered five in 2007 (at Cleveland), 1992 (at Houston Oilers) and 1980 (vs. Houston Oilers).
- Pittsburgh has registered 92 takeaways since the start of the 2019 season, which
 is the most in the NFL over the span.

NFL MOST TAKEAWAYS SINCE 2019

RANK	TEAM	TAKEAWAYS
1.	Pittsburgh Steelers	92
2.	New England Patriots	88
3.	Tampa Bay Buccaneers	83
4.	Indianapolis Colts	82
	Buffalo Bills	82

 Pittsburgh has registered 54 takeaways since the start of the 2020 season, which is the sixth-most in the NFL over the span.

NFL MOST TAKEAWAYS SINCE 2020

RANK	TEAM	TAKEAWAYS
1.	Indianapolis Colts	59
	Buffalo Bills	59
3.	Dallas Cowboys	57
	Miami Dolphins	57
5.	Tampa Bay Buccaneers	55
6.	Pittsburgh Steelers	54
7.	New Orleans Saints	53
8.		52
9.	Kansas City Chiefs	51
	L.A. Rams	51

• The Steelers have forced a turnover in 41 games since the start of the 2019 • S Minkah Fitzpatrick, LB T.J. Watt. CB Ahkello Witherspoon and CB Cam season, which is tied for the third-most in the NFL over the span.

NFL MOST GAMES WITH AT LEAST ONE TAKEAWAY SINCE 2019

RANK	TEAM	GAMES
1.	Tampa Bay Buccaneers	44
2.	Minnesota Vikings	42
3.	Pittsburgh Steelers	41
	Indianapolis Colts	41
	Miami Dolphins	41

• The Steelers have forced multiple turnovers in 30 games since the start of the 2019 season, which leads the NFL over the span.

NFL MOST GAMES WITH MULTIPLE TAKEAWAYS SINCE 2019

RANK	TEAM	GAMES
1.	Pittsburgh Steelers	30
2.	Indianapolis Colts	27
3.	Tampa Bay Buccaneers	24
	L.A. Rams	24
5.	Dallas Cowboys	23
		23
	Minnesota Vikings	23

· Pittsburgh has forced three or more turnovers in 12 different games since the start of the 2019 season, which is the third-most in the NFL over the span.

MOST GAMES WITH THREE TAKEAWAYS SINCE 2019

RANK	TEAM	GAMES
1.		
2.	New Orleans Saints	13
3.	Pittsburgh Steelers	12
4.	Dallas Cowboys	11
5.	Six different teams with	10

· Pittsburgh has forced four or more turnovers in seven different games since the start of the 2019 season, which is tied for the second-most in the NFL over the span.

MOST GAMES WITH FOUR TAKEAWAYS SINCE 2019

RANK	TEAM	GAMES
1.		
2.	Pittsburgh Steelers	7
	Buffalo Bills	7
	Dallas Cowboys	7
5.	San Francisco 49ers	5
	Tampa Bay Buccaneers	5

- · Pittsburgh picked off Cincinnati QB Joe Burrow four times in Week 1. The four interceptions are tied for the second-most by the franchise in a season opener. The Steelers registered five in 1992 (at Houston Oilers) and 1980 (vs. Houston
- Pittsburgh registered four interceptions in a game for the first time since Nov. 22, 2020 (at Jacksonville).

- **Sutton** all registered interceptions against the Bengals.
- The Steelers had not had four different players registered interceptions in the same game since Nov. 16, 2017, at Tennessee (Robert Golden, Mike Hilton, Sean Davis and Coty Sensabaugh).
- Pittsburgh has recorded 35 interceptions since the start of the 2020 season, which is tied for the fifth-most in the NFL over the span.

NEL MOST INTERCEPTIONS SINCE 2020

RANK	TEAM	INT
1.		
2.	Buffalo Bills	37
	Dallas Cowboys	37
4.	New Orleans Saints	36
5.	Pittsburgh Steelers	35
	L.A. Rams	35

· Pittsburgh has recorded 55 interceptions since the start of the 2019 season, which is the second-most in the NFL over the span.

NFL MOST INTERCEPTIONS SINCE 2019

RANK	TEAM	INT
1.		
2.	Pittsburgh Steelers	55
3.	Buffalo Bills	51
4.	Indianapolis Colts	49
	New Orleans Saints	49
	Minnesota Vikings	49

· Pittsburgh has recovered 34 opponent fumbles since the start of the 2019 season, which the second-most in the NFL over the span.

NFL MOST FUMBLE RECOVERIES SINCE 2019

RANK	TEAM	FR
1.	Tampa Bay Buccaneers	37
2.	Pittsburgh Steelers	34
3.	Indianapolis Colts	31
	Baltimore Ravens	31
	Arizona Cardinals	31

· Pittsburgh has registered 49 forced fumbles since the start of the 2019 season, which is the fourth-most in the NFL over the span.

NFL MOST FORCED FUMBLES SINCE 2019

RANK	TEAM	FF
1.	San Francisco 49ers	54
	Arizona Cardinals	54
3.	Tampa Bay Buccaneers	50
4.	Pittsburgh Steelers	49
5.	Baltimore Ravens	47

PITTSBURGH 311

 Cleveland managed just 232 yards of total offense in Week 17 of 2021. The Steelers have held 23 opponents to 311 total yards or less since the start of the 2019 season, which is tied for the fourth-most in the NFL over the span.

MOST GAMES OF 311 VARDS ALLOWED OR LESS SINCE 2019

RANK	TEAM	GAMES
1.	San Francisco 49ers	29
2.	Buffalo Bills	27
3.		
4.	Pittsburgh Steelers	23
	Baltimore Ravens	23

STEELERS DOMINATE THE LINE OF SCRIMMAGE

- Pittsburgh registered nine tackles for loss at Cincinnati in Week 1. The nine TFL
 MOST GAMES WITH 9+ TFL SINCE 2019 are tied for the third-most by the franchise in a season opener since 2003 (when TFL were first tracked by the NFL). The Steelers registered 11 in 2020 (at N.Y. Giants), 10 in 2018 (at Cleveland) and nine in 2008 (vs. Houston).
- Pittsburgh registered 94 tackles for loss in 2021, which was the second-most in the NFL. This came one season after the Steelers led the League with 103 tackles for loss, which was the most ever by the franchise and tied for the third-most in the League since 2008.
- · The Steelers lead the NFL in tackles for loss dating back to the start of every season between 2016-20

MOST TFL DATING BACK TO THE START OF EVERY SEASON (2016-20)

YEAR	TFL	NFL RANK	SECOND IN NFL
2022	9	1st	Buffalo/Tampa Bay, 7
2020-	206	1st	Tampa Bay, 179
2019-	298	1st	Buffalo, 271
2018-	378	1st	Buffalo, 362
2017-	478	1st	Arizona, 452
2016-	563	1st	Arizona, 561

• The Steelers have recorded at least 10 tackles for loss in four different games since the start of the 2020 season, which leads the NFL over the span (no other team in the League has more than two).

MOST GAMES WITH 10+ TEL SINCE 2020

RANK	TEAM	GAMES
1.	Pittsburgh Steelers	4
2.	Tampa Bay Buccaneers	2
3.	10 teams tied with	1

• The Steelers have recorded at least 10 tackles for loss in six different games since the start of the 2019 season, which leads the NFL over the span (no other team in the League has more than three).

MOST GAMES WITH 10+ TFL SINCE 2019

RANK	TEAM	GAMES
1.	Pittsburgh Steelers	6
2.	N.Y. Jets	3
3.	Seven teams tied with	2

 The Steelers have recorded at least nine tackles for loss in seven different games since the start of the 2020 season, which leads the NFL over the span.

MOST GAMES WITH 9+ TFL SINCE 2020

RANK	TEAM	GAMES
1.	Pittsburgh Steelers	7
2.	San Francisco 49ers	5
3.	Tampa Bay Buccaneers	4
	New Orleans Saints	4
5.	Buffalo Bills	3

• The Steelers have recorded at least nine tackles for loss in 11 different games since the start of the 2019 season, which leads the NFL over the span.

RANK	TEAM	GAMES
1.	Pittsburgh Steelers	11
2.	San Francisco 49ers	8
3.	Tampa Bay Buccaneers	7
4.	New Orleans Saints	6
5.	Philadelphia Eagles	5
	N.Y. Jets	5
	Buffalo Bills	5

 The Steelers have recorded at least six tackles for loss in 20 different games since the start of the 2020 season, which leads the NFL over the span.

MOST GAMES WITH 6+ TFL SINCE 2020

RANK	TEAM	GAMES
1.	Pittsburgh Steelers	20
2.	New Orleans Saints	16
	Tampa Bay Buccaneers	16
4.	Seattle Seahawks	15
5.	San Francisco 49ers	14

· Pittsburgh has recorded six or more tackles for loss in 28 different games since the start of the 2019 season, which leads the NFL over the span.

MOST GAMES WITH 6+ TFL SINCE 2019

RANK	TEAM	GAMES
1.	Pittsburgh Steelers	28
2.	Tampa Bay Buccaneers	25
3.	Buffalo Bills	22
	San Francisco 49ers	22
5.	Arizona Cardinals	21
	New Orleans Saints	21

TAKE DOWN FOR WATT

- LB T.J. Watt registered six tackles (all solo), three for loss, two passes defensed, one interception, one quarterback hit and 1.0 sack at Cincinnati in Week 1 before leaving the game with an injury.
- · Watt is the first player since 1982 with 70.0 or more sacks and five or more interceptions in his first six NFL seasons.
- · He joins Pro Football Hall of Famer Lawrence Taylor as the only players to accomplish the feat in their first 100 games since 1982.
- · Watt led the NFL with 22.5 sacks, tied with Pro Football Hall of Famer Michael Strahan (22.5 sacks in 2001) for the most in a season since 1982, when the individual sack became an official statistic.
- · Watt became the second player since 1982 with at least 13.0 sacks in four consecutive NFL seasons (2018-21), joining Pro Football Hall of Famer Reggie White (1985-88; 1990-93).
- · Watt also joined White (1987-88) and Mark Gastineau (1983-84) as the only players to lead the NFL in sacks in back-to-back seasons.
- Watt's sack total has increased in each season of his NFL career.

WATT'S SACKS BY SEASON

YEAR	SACKS
2022	1.0
2021	22.5
2020	15.0
2019	14.5
2018	13.0
2017	7.0

- · Watt had nine games with at least 1.5 sacks in 2021 (most in NFL). He joined White (1987 – NFL Defensive Player of the Year) as the only players to have nine games with 1.5+ sacks in a season.
- Pittsburgh was 8-2-1 in games in which Watt had 1.0+ sack and 1-5 in games he didn't record a sack.
- Watt had 12.5 sacks in the second half and overtime last season (most in NFL).

MOST SACKS IN SECOND HALF/OVERTIME IN 2021

RANK	PLAYER	SACKS
1.	T.J. Watt	12.5
2.	Trey Hendrickson	10.5
3.	Nick Bosa	10.0
4.	Myles Garrett	9.0
5.	Aaron Donald	8.5

· Since 2000, only four players have more sacks in the second half and overtime than Watt.

MOST SACKS IN SECOND HALF/OVERTIME SINCE 2000

RANK	PLAYER, YEAR	SACKS
1.	Aaron Donald, 2018	13.5
	J.J. Watt, 2015	13.5
	Von Miller, 2012	13.5
4.	Justin Houston, 2014	13.0
5.	T.J. Watt, 2021	12.5
	Elvis Dumervil, 2009	12.5

 Watt was the fifth player to reach 22.0 sacks in a single season since 1982, when the individual sack became an official NFL statistic.

NFL SINGLE-SEASON SACK LEADERS

RANK	PLAYER, YEAR	SACKS
1.	T.J. Watt, 2021	22.5
	Michael Strahan, 2001	22.5
3.	Jared Allen, 2011	22.0
	Mark Gastineau, 1984	22.0
	Justin Houston, 2014	22.0
6.	Chris Doleman, 1989	21.0
	Reggie White, 1987	21.0
8.	Aaron Donald, 2018	20.5
	Lawrence Taylor, 1986	20.5
	J.J. Watt, 2012	20.5
	J.J. Watt, 2014	20.5

- Watt was the 12th player (13th season) to reach 20.0 sacks in a single season since 1982, when the individual sack became an official NFL statistic.
- · Watt's 22.5 sacks lead the NFL in 2021, despite missing two full games and portions of four others.

NFL SACK LEADERS IN 2021

RANK	PLAYER	SACKS
1.	T.J. Watt	22.5
2.	Robert Quinn	18.5
3.	Myles Garrett	16.0
4.	Nick Bosa	15.5
5.	Trey Hendrickson	14.0

• Watt led the NFL in 2021 with 1.50 sacks per game (min. 12 games).

SACKS/GAME LEADERS IN 2021 (MIN. 12 GAMES)

RANK	PLAYER	SACKS/GM
1.	T.J. Watt	1.50
2.	Robert Quinn	1.16
3.	Myles Garrett	0.94
	Nick Bosa	0.91
5.	Trey Hendrickson	0.88

· Watt's average of 1.50 sacks per game in 2021 is the second-highest in single season NFL history (min. 12 games).

SINGLE-SEASON SACKS/GAME LEADERS NFL HISTORY (MIN. 12 GAMES)

RANK	PLAYER, YEAR	SACKS/GM
1.	Reggie White, 1987	1.75
2.	T.J. Watt, 2021	1.50
3.	Shawne Merriman, 2006	1.42
4.	Michael Strahan, 2001	1.41
5.	Justin Houston, 2014	1.38
	Mark Gastineau, 1984	1.38
	Jared Allen, 2011	1.38

- Watt registered 22.5 sacks, 21 tackles for loss and 39 guarterback hits in 2021 -- all of which lead the NFL.
- · Watt was the seventh player to lead the NFL in sacks, tackles for loss and quarterback hits in the same season since 2006 when quarterback hits became an officially recognized statistic.
- Four of the previous six players went on to capture NFL Defensive Player of the Year

LED THE NFL IN SACKS, TACKLES FOR LOSS AND QUARTERBACK HITS

YEAR		SACKS	TFL	QB HITS
2021	T.J. Watt	22.5	21	39
2018	Aaron Donald	20.5	25	41
2017	Chandler Jones	17.0	28	33
2015	J.J. Watt	17.5	29	50
2014	J.J. Watt	20.5	29	51
2012	J.J. Watt	20.5	39	43
2008	DeMarcus Ware	20.0	27	30
NFL Defensive Player of the Year				

- Watt has recorded at least 1.5 sacks in 20 career games.
- Watt has registered at least 2.0 sacks in 16 career games.
- Watt has recorded at least 3.0 sacks in five career games.
- · Watt registered five tackles, including a career-high 4.0 sacks, three tackles for loss, two passes defensed and five QB hits in Week 17 vs. Cleveland.

MOST SACKS IN SINGLE-GAME FRANCHISE HISTORY

RANK	PLAYER	SACKS
1.	Joe Greene (12/10/72 at Houston)	5.0
2.	Chad Brown (10/13/96 vs. Cincinnati)	4.5
	L.C. Greenwood (11/25/79 vs. Cleveland)	4.5
4.	T.J. Watt (1/3/22 vs. Cleveland)	4.0
	Joey Porter (10/14/01 at Tampa Bay)	4.0
	Jerrol Williams (12/22/91 vs. Cleveland) 4.0	
	Edmund Nelson (9/16/84 vs. L.A. Rams)	4.0
8.	T.J. Watt (12/5/21 vs. Baltimore)	3.5
	James Harrison (11/5/07 vs. Baltimore)	3.5
	Keith Willis (10/23/83 at Seattle)	3.5

· Watt reached the 70.0 sack plateau in his 76th career game, which is the thirdfewest games to that total in NFL history.

FEWEST GAMES TO 70 SACKS IN NFL CAREER - SINCE 1982

RANK	PLAYER	GP	DATE
1.	Reggie White	57	12/18/1988 Phi at Dal
2.	J.J. Watt	75	11/29/2015 Hou vs NO
3.	T.J. Watt	76	1/3/2022 Pit vs Cle
4.	Derrick Thomas	82	9/18/1994 KC at Atl
5.	Von Miller	83	11/27/2016 Den vs KC
	Bruce Smith	83	11/26/1990 Buf at Hou
7.	DeMarcus Ware	84	10/10/2010 Dal vs Ten
8.	Richard Dent	86	11/13/1988 Chi at Was
9.	Leslie O'Neal	87	9/12/1993 SD at Den
	Andre Tippett	87	11/13/1988 NE at NYJ

• Watt eclipsed the 60.0 sack plateau in his 69th career game, which is the fourthfewest games to that total in NFL history.

FEWEST GAMES TO 60 SACKS IN NFL CAREER - SINCE 1982

RANK	PLAYER	GP	DATE
1.	Reggie White	50	10/30/1988 Phi vs Atl
2.	J.J. Watt	66	9/20/2015 Hou at Car
3.	Derrick Thomas	67	10/3/1993 KC vs Oak
4.	T.J. Watt	69	11/8/2021 Pit vs Chi
5.	Von Miller	72	1/3/2016 Den vs SD
6.	DeMarcus Ware	73	11/15/2009 Dal at GB
	Justin Houston	73	12/4/2016 KC at Atl
8.	Andre Tippett	74	11/15/1987 NE vs Dal
9.	Richard Dent	75	12/27/1987 Chi vs LAR
	Bruce Smith	75	9/24/1990 Buf at NYJ

 Watt eclipsed the 50.0 sack plateau in his 63rd career game, which ranks tied with Bruce Smith for 11th-fastest to 50 or more sacks in the NFL since 1982.

FEWEST GAMES TO SO SACKS IN NEL CAREER - SINCE 1982

RANK	PLAYER	GP	DATE
1.	Reggie White	40	12/20/1987 Phi at NYJ
2.	Derrick Thomas	54	10/18/1992 KC at Dal
3.	Myles Garrett	57	10/17/2021 Ari at Cle
4.	Von Miller	58	9/17/2015 Den at KC
5.	Justin Houston	61	9/17/2015 KC vs Den
	J.J. Watt	61	12/7/2014 Hou at Jax
	Dwight Freeney	61	12/18/2005 Ind vs SD
8.	Aldon Smith	62	9/27/2020 Dal at Sea
	DeMarcus Ware	62	12/14/2008 Dal vs NYG
	Tim Harris	62	9/16/1990 GB vs Chi
11.	T.J. Watt	63	9/12/2021 Pit at BUF
	Bruce Smith	63	10/22/1989 Buf vs NYJ

· Watt is off to a record-setting pace for sacks to open his NFL career. He has averaged 0.94 sacks/game since entering the League back in 2017, which is the best in NFL history (min. 75 games played).

SACKS PER GAME LEADERS IN NFL HISTORY (MIN. 75 GAMES PLAYED)

RANK	PLAYER	SACKS/GM
1.	T.J. Watt	0.94
2.	Reggie White	0.85
3.	Mark Gastineau	0.83
4.	Lawrence Taylor	0.79
5.	Von Miller	0.78
	DeMarcus Ware	0.78
7.	Aaron Donald	0.77
	Chandler Jones	0.77
	Dexter Manley	0.77
10.	J.J. Watt	0.76

Watt has sacked QB Baker Mayfield 8.5 times in his career, more than he's sacked any other quarterback. Watt has brought down 34 different passers in his career, including 19 more than once.

• Below is a look at his career regular-season sacks by quarterback:

SACKS	PLAYER	MOST RECENT
8.5	Baker Mayfield	vs. Cleveland, Jan. 3, 2022
5.5	Lamar Jackson	vs. Baltimore, Dec. 5, 2021
3.5	Jeff Driskel	vs. Denver, Sept. 20, 2020
3.0	Jared Goff	vs. Detroit, Nov. 14, 2021
3.0	Justin Fields	vs. Chicago, Nov. 8, 2021
3.0	Philip Rivers	vs. Indianapolis, Dec. 27, 2020
3.0	Blake Bortles	at Jacksonville, Nov. 18, 2018
3.0	Matt Ryan	vs. Atlanta, Oct. 7, 2018
3.0	Tyrod Taylor	at Cleveland, Sept. 9, 2018
3.0	DeShone Kizer	vs. Cleveland, Dec. 31, 2017
2.5	Ryan Tannehill	vs. Tennessee. Dec. 19, 2021
2.5	Robert Griffin III	vs. Baltimore, Dec. 2, 2020
2.5	Andy Dalton	vs. Cincinnati, Sept. 30, 2019
2.0	Geno Smith	vs. Seattle, Oct. 17, 2021
2.0	Aaron Rodgers	at Green Bay, Oct. 3, 2021
2.0	Ryan Finley	at Cincinnati, Dec. 21, 2020
2.0	Joe Burrow	vs. Cincinnati, Nov. 15, 2020
2.0	Ryan Fitzpatrick	vs. Miami, Oct. 28, 2019
1.5	Brian Hoyer	vs. Indianapolis, Nov. 3, 2019
1.0	Joe Burrow	at Cincinnati, Sept. 11, 2022
1.0	Tyler Huntley	at Baltimore, Jan. 9, 2021
1.0	Derek Carr	vs. Las Vegas, Sept. 19, 2021
1.0	Alex Smith	vs. Washington, Dec. 7, 2020
1.0	Carson Wentz	vs. Philadelphia, Oct. 11, 2020
1.0	Deshaun Watson	vs. Houston, Sept. 27, 2020
1.0	Sam Darnold	at N.Y. Jets, Dec. 22, 2019
1.0	Russell Wilson	vs. Seattle, Sept. 15, 2019
1.0	Drew Brees	at New Orleans, Dec. 23, 2018
1.0	Tom Brady	vs. New England, Dec. 16, 2018
1.0	Cam Newton	at Carolina, Nov. 8, 2018
1.0	Joe Flacco	vs. Baltimore, Dec. 10, 2017
1.0	Brett Hundley	vs. Green Bay, Nov. 26, 2017
0.5	Garrett Gilbert	at Dallas, Nov. 8, 2020
0.5	Josh Allen	vs. Buffalo, Dec. 15, 2019

· Watt's 73.0 career sacks are the second-most over a player's first 78 career regular-season games in NFL history.

MOST SACKS IN NFL HISTORY OVER FIRST 78 REGULAR-SEASON GAMES NFL SACK LEADERS SINCE 2017

RANK	PLAYER	SACKS
1.	Reggie White	88.0
2.	T.J. Watt	73.0
3.	J.J. Watt	70.5
4.	Von Miller	67.5
5.	Derrick Thomas	66.0

· Watt's 73.0 career sacks are the most by a linebacker over his first 78 career regular-season games in NFL history.

MOST SACKS BY LINEBACKER IN NFL HISTORY OVER FIRST 78 **REGULAR-SEASON GAMES**

RANK	PLAYER	SACKS
1.	T.J. Watt	73.0
2.	Von Miller	67.5
3.	Derrick Thomas	66.0
4.	DeMarcus Ware	64.5
5.	Justin Houston	64.0

Watt's 38.5 sacks lead the NFL since the start of the 2020 season.

NFL SACK LEADERS SINCE 2020

RANK	PLAYER	SACKS
1.	T.J. Watt	38.5
2.	Myles Garrett	30.0
3.	Trey Hendrickson	27.5
4.	Aaron Donald	27.0
5.	Haason Reddick	23.5

Watt's 53.0 sacks lead the NFL since the start of the 2019 season.

NFL SACK LEADERS SINCE 2019

RANK	PLAYER	SACKS
1.	T.J. Watt	53.0
2.	Myles Garrett	40.0
3.	Aaron Donald	39.5
4.	Shaquill Barrett	37.5
5.	Cameron Jordan	35.5

· Watt's 66.0 sacks lead the NFL since the start of the 2018 season.

NFL SACK LEADERS SINCE 2018

RANK	PLAYER	SACKS
1.	T.J. Watt	66.0
2.	Aaron Donald	60.0
3.	Myles Garrett	53.5
4.	Cameron Jordan	47.5
5.	Chandler Jones	43.5

Watt's 73.0 career sacks lead the NFL since the start of the 2017 season.

RANK	PLAYER	SACKS
1.	T.J. Watt	73.0
2.	Aaron Donald	71.0
3.	Chandler Jones	60.5
	Cameron Jordan	60.5
	Myles Garrett	60.5

• Watt ranks in the top 10 for the most sacks over any two, three, four and fiveyear span in NFL history.

YEARS	SACKS	NFL RANK (LEADER)
2020-21 (two-year)	37.5	5th (Mark Gastineau, 41.0)
2019-21 (three-year)	52.0	t-3rd (Reggie White, 57.0)
2018-21 (four-year)	65.0	5th (Reggie White, 70.0)
2017-21 (five-year)	72.0	t-8th (Reggie White, 82.0)

- · Watt is the first player in franchise history with 14.0 or more sacks in three or more seasons
- · Watt is the third player in NFL history with at least 14.5 sacks in three consecutive seasons, joining Jared Allen (2007-09) and Reggie White (1986-88).
- Watt's 22.5 sacks in 2021, not only led the NFL but are the most in single-season franchise history (James Harrison, 16.0, 2008). His previous single-season high in sacks was 15.0 in 2020.
- Watt's 15.0 sacks in 2020 rank tied for third in single-season franchise history. His 14.5 sacks in 2019 rank fifth and his 13.0 sacks in 2018 rank tied for 10th in a season by a Steelers' defender since the statistic became official in 1982.
- · Watt is the only player in franchise history with 13.0 sacks or more in multiple seasons.

STEELERS SINGLE-SEASON SACK LEADERS

RANK	PLAYER, YEAR	SACKS
1.	T.J. Watt, 2021	22.5
2.	James Harrison, 2008	16.0
3.	T.J. Watt, 2020	15.0
	Mike Merriweather, 1984	15.0
5.	T.J. Watt, 2019	14.5
6.	Kevin Greene, 1994	14.0
	Keith Willis, 1983	14.0
8.	LaMarr Woodley, 2009	13.5
	Jason Gildon, 2000	13.5
10.	T.J. Watt, 2018	13.0
	Chad Brown, 1996	13.0
NFL Defensive Player of the Year		

• Watt, who has registered at least 13.0 sacks in four of his five seasons in the NFL, • Watt (73.0) is the seventh player since 1982 to record at least 73.0 sacks over is already tied for the fourth-most 13.0 or more sack seasons in League history.

MOST SEASONS WITH 13.0+ SACKS IN NFL HISTORY

RANK	PLAYER	SEASONS
1.	Reggie White	9
2.	Bruce Smith	7
3.	Kevin Greene	6
4.	T.J. Watt	4
	Nine other players tied with	4

· Watt's 73.0 sacks are the fourth-most in franchise history.

RANK	PLAYER. YEARS	SACKS
1.	James Harrison, 2002, 2004-12, 2014-17	80.5
2.	Jason Gildon, 1994-2003	77.0
3.	L.C. Greenwood, 1969-81	73.5
4.	T.J. Watt, 2017-21	73.0
5.	Cameron Heyward, 2011-21	69.0
6.	Joe Greene, 1969-81	66.0
7.	Joey Porter, 1999-2006	60.0
8.	Keith Willis, 1982-91	59.0
9.	LaMarr Woodley, 2007-13	57.0
10.	Greg Lloyd, 1998-97	53.5

· Watt has collected 73.0 sacks over his first six seasons in the NFL, which is the most by a Steelers player in their first six seasons in the League.

MOST SACKS BY STEELER IN FIRST SIX NFL SEASONS

RANK	PLAYER. YEARS	SACKS
1.	T.J. Watt, 2017-22	73.0
2.	LaMarr Woodley, 2007-12	54.0
3.	Joey Porter, 1999-2004	42.5
4.	Keith Willis, 1982-87	40.5
5.	Bud Dupree, 2015-20	39.5

• Watt (72.0) is the third player since 1982 to record at least 70 sacks over his first five seasons, joining Reggie White (81) and J.J. Watt (74.5).

MOST SACKS IN FIRST FIVE SEASONS IN NFL HISTORY

RANK	PLAYER, YEARS	SACKS
1.	Reggie White, 1985-1989	81.0
2.	J.J. Watt, 2011-15	74.5
3.	T.J. Watt, 2017-21	72.0
4.	Derrick Thomas, 1989-93	66.0
5.	DeMarcus Ware, 2005-09	64.5

his first six seasons.

MOST SACKS IN FIRST SIX SEASONS IN NFL HISTORY

RANK	PLAYER, YEARS	SACKS
1.	Reggie White, 1985-1990	95.0
2.	DeMarcus Ware, 2005-10	80.0
3.	Derrick Thomas, 1989-94	77.0
4.	Bruce Smith, 1985-1990	76.5
5.	J.J. Watt, 2011-15	76.0
6.	Von Miller, 2011-16	73.5
7.	T.J. Watt, 2017-22	73.0
8.	Aaron Donald, 2014-19	72.0
	Richard Dent, 1983-88	72.0
	Jared Allen, 2004-09	72.0

 Watt (four seasons) has joined Pro Football Hall of Famers Reggie White (four) as
 T.J. (S)WATT THE QUARTERBACK the only players to record at least 13 sacks in four of their first five seasons since 1982, when the individual sack became an official NFL statistic. Watt recorded 13 sacks in 2018, 14.5 sacks in 2019, 15.0 sacks in 2020 and 16.0 sacks in 2021.

NFL PLAYERS WITH FOUR OR MORE 13.0+ SACK SEASONS IN FIRST FIVE VEARS

PLAYER	YEARS
Reggie White	4 (1985-88)
T.J. Watt	4 (2018-21)
NFL Hall of Famer	

· Watt is the only active player in the NFL with at least 13.0 sacks in each of the last four seasons.

NFL PLAYERS WITH FOUR STRAIGHT 13.0+ SACK SEASONS

PLAYER	YEARS
Reggie White	4 (1990-93)
Reggie White	4 (1985-88)
T.J. Watt	4 (2018-21)
NFL Hall of Famer	

PLAYERS WITH 4 SACKS, 3 TFL AND 2 PD IN GAME SINCE 2005

PLAYER
T.J. Watt, Pittsburgh vs. Cleveland (Jan. 3, 2022)
Justin Houston, Kansas City at Philadelphia (Sept. 19, 2013)
Shaun Phillips, San Diego vs. Arizona (Oct. 3, 2010)

PLAYERS WITH 3 TFL, 3 PDS, 2.0 SACKS, 1 FF IN GAME SINCE 2005

PLAYER
T.J. Watt, Pittsburgh vs. Seattle (Oct. 17, 2021)
Justin Houston, Kansas City at Philadelphia (Sept. 19, 2013)

• Watt is the fourth player in the NFL to register at least three passes defensed, 2.0 sacks and one forced fumble in the same game since 2005.

PLAYERS WITH 3 PDS, 2.0 SACKS, 1 FF IN GAME SINCE 2005

PLAYER
T.J. Watt, Pittsburgh vs. Seattle (Oct. 17, 2021)
Anthony Lanier, Washington Commanders vs. Arizona (Dec. 17, 2017)
Alex Brown, Chicago at Tampa Bay (Nov. 27, 2005)
Justin Houston, Kansas City at Philadelphia (Sept. 19, 2003)

- · Watt has recorded 50.0 sacks in 40 career games at Acrisure Stadium. He has collected at least half a sack in 27 of the last 30 home games.
- No player (Derrick Thomas had 45.5) has registered more sacks over the first 40 career home games in NFL history.

MOST SACKS IN NFL HISTORY OVER FIRST 40 CAREER HOME GAMES

RANK	PLAYER	SACKS
1.	T.J. Watt	50.0
2.	Derrick Thomas	45.5
3.	Reggie White	43.0
4.	J.J. Watt	39.0
5.	Dwight Freeney	36.0

• LB T.J. Watt's has registered 151 QB hits since entering the NFL in 2017, which is the most in the League over the span.

NFL OUARTERBACK HIT LEADERS SINCE 2017

RANK	PLAYER	QB HITS
1.	T.J. Watt	151
2.	Aaron Donald	146
4.	Myles Garrett	118
5.	Cameron Jordan	112

Watt's 40 OB hits lead the NFL since the start of the 2021 season.

NFL QUARTERBACK HIT LEADERS IN 2021

RANK	PLAYER	QB HITS
1.	T.J. Watt	40
2.	Myles Garrett	35
3.	Nick Bosa	34
4.	Micah Parsons	32
	Maxx Crosby	32

Watt's 81 OB hits lead the NFL since the start of the 2020 season.

NFL QUARTERBACK HIT LEADERS SINCE 2020

RANK	PLAYER	QB HITS
1.	T.J. Watt	81
2.	Aaron Donald	54
3.	Trey Hendrickson	53
	Myles Garrett	53
5.	Matt Judon	50

Watt's 117 OB hits lead the NFL since the start of the 2019 season.

NFL QUARTERBACK HIT LEADERS SINCE 2019

RANK	PLAYER	QB HITS
1.	T.J. Watt	117
2.		
3.	Joey Bosa	80
4.	Aaron Donald	78
5.	Shaquil Barrett	76

Watt's 138 OB hits lead the NFL since the start of the 2018 season.

NFL QUARTERBACK HIT LEADERS SINCE 2018

PLAYER	QB HITS
T.J. Watt	138
Aaron Donald	119
Myles Garrett	100
Chris Jones	94
	T.J. Watt Aaron Donald Matt Judon Myles Garrett

· Watt's 151 QB hits are the second-most over a player's first 78 career regularseason games in NFL history.

MOST QB HITS IN NFL HISTORY OVER FIRST 78 REGULAR-SEASON GAMES

RANK	PLAYER	QB HITS
1.	J.J. Watt	202
2.	T.J. Watt	151
3.	Aaron Donald	148
4.	Von Miller	134
5.	Joey Bosa	129

· Watt's 151 QB hits are the most by a linebacker over his first 78 career regularseason games in NFL history.

MOST OB HITS BY LINEBACKER IN NFL HISTORY OVER FIRST 78 REGIII AR-SEASON GAMES

RANK	PLAYER	QB HITS
1.	T.J. Watt	151
2.	Von Miller	134
3.	Cameron Wake	118
4.	Clay Matthews	115

T.J. WATT KNOWS THE TFL

• LB T.J. Watt's has registered 84 tackles for loss since entering the NFL in 2017. which is the second-most in the League.

NFL TFL LEADERS SINCE 2017

RANK	PLAYER	TFLS
1.	Aaron Donald	94
2.	T.J. Watt	84
3.	Cameron Jordan	75
4.	Chandler Jones	67
5.		

· Watt's 21 tackles for loss led the NFL in 2021.

NFL TFL LEADERS IN 2021

RANK	PLAYER	TFL
1.	T.J. Watt	21
	Nick Bosa	21
3.	Micah Parsons	20
4.	Aaron Donald	19
	Von Miller	19

• Watt's 47 tackles for loss lead the NFL since the start of the 2020 season.

NFL TFL LEADERS SINCE 2020

RANK	PLAYER	TFL
1.	T.J. Watt	47
2.	Aaron Donald	34
3.	Myles Garrett	30
	Roquan Smith	30
5.	Haason Reddick	28
	Maxx Crosby	28

Watt's 61 tackles for loss lead the NFL since the start of the 2019 season.

NFL TFL LEADERS SINCE 2019

RANK	PLAYER	TFLS
1.	T.J. Watt	61
2.	Aaron Donald	54
3.	Maxx Crosby	44
4.	Shaquil Barrett	42
5.	Cameron Jordan	41

 Watt's 74 tackles for loss are the second-most in NFL since the start of the 2018 season.

NFL TFL LEADERS SINCE 2018

RANK	PLAYER	TFLS
1.	Aaron Donald	79
2.	T.J. Watt	74
3.	Cameron Jordan	58
4.	Myles Garrett	53
5.	Shaquil Barrett	48

· Watt's 84 TFL are the fifth-most over a player's first 78 career regular-season games in NFL history.

MOST TFL IN NFL HISTORY OVER FIRST 78 REGULAR-SEASON GAMES

RANK	PLAYER	TFL
1.	J.J. Watt	129
2.	Aaron Donald	97
3.	Lavonte David	86
4.	Von Miller	85
5.	T.J. Watt	84

· Watt's 84 TFL are the third-most by a linebacker over his first 78 career regularseason games in NFL history.

MOST TFL BY LINEBACKER IN NFL HISTORY OVER FIRST 78 REGULAR-SEASON GAMES

RANK	PLAYER	TFL
1.	Lavonte David	86
2.	Von Miller	85
3.	T.J. Watt	84
4.	Khalil Mack	80
5.	Justin Houston	78

WATT WRESTLES AWAY THE FOOTBALL

 LB T.J. Watt's has registered 22 forced fumbles since entering the NFL in 2017, which is the most in the League.

NEL FORCED FUMBLE LEADERS SINCE 2017

RANK	PLAYER	FF
1.	T.J. Watt	22
2.	Aaron Donald	19
	Chandler Jones	19
4.	Shaquille Leonard	17
5.	Yannick Ngakoue	16
	Khalil Mack	16

• Watt's 22 career forced fumbles are the most by a Steelers player since 1994.

STEELERS FORCED FUMBLE LEADERS SINCE 1994

RANK	PLAYER	GP	FF
1.	James Harrison	177	32
2.	T.J. Watt	77	22
3.	Joey Porter	122	18
	Jason Gildon	158	18
5.	Levon Kirkland	144	14

• Watt's 22 career forced fumbles are the fifth-most over a player's first 78 career regular-season games.

MOST FORCED FUMBLES IN NFL HISTORY OVER FIRST 78 REGULAR-**SEASON GAMES**

RANK	PLAYER	FF
1.	Dwight Freeney	27
2.	Robert Mathis	25
3.	John Abraham	23
	DeMarcus Ware	23
5.	T.J. Watt	22

• His 22 career forced fumbles are tied for the second-most by a linebacker over his first 78 career regular-season games.

MOST FORCED FUMBLES BY LINEBACKER IN NFL HISTORY OVER FIRST **78 REGULAR-SEASON GAMES**

RANK	PLAYER	FF
1.	Robert Mathis	25
2.	John Abraham	23
	DeMarcus Ware	23
4.	T.J. Watt	22
5.	Robert Quinn	18
	Tamba Hali	18

Watt's 15 forced fumbles lead the NFL since the start of the 2019 season.

NFL FORCED FUMBLE LEADERS SINCE 2019

RANK	PLAYER	FF
1.	T.J. Watt	15
2.	Chandler Jones	14
3.	Shaquille Leonard	13
4.	Marlon Humphrey	11
	Shaquil Barrett	11

· Watt's seven fumble recoveries are the second-most in the NFL since the start of the 2019 season.

NFL FUMBLE RECOVERIES LEADERS BY SINCE 2019

RANK	PLAYER	FR
1.	Vonn Bell	8
2.	T.J. Watt	7
3.	Devin White	6
	Justin Houston	6
	DeForest Buckner	6

· Watt's 26 combined interceptions (four), forced fumbles (15) and fumble recoveries (seven) are tied for the second-most in the NFL since the start of the 2019 season.

NFL COMBINED (INT, FF, FR) LEADERS SINCE 2019

RANK	PLAYER	INT.	FF	FR	TOT.
1.	Shaquille Leonard	9	13	5	27
2.	T.J. Watt	3	15	7	25
	J.C. Jackson	22	1	2	25
4.	Minkah Fitzpatrick	12	4	5	21
	Xavien Howard	16	3	2	21

LET MY CAMERON GO

- DT Cameron Heyward registered two tackles (both solo), one for loss, 1.0 sack, three QB hits and one fumble recovery at Cincinnati in Week 1.
- Heyward's 69.0 career sacks are the most by a Steelers' defensive lineman since 1982, third-most by an active NFL defensive tackle, fifth-most in franchise history and fourth-most by a Steeler since 1982.

STEELERS DEFENSIVE LINEMAN CAREER SACK LEADERS SINCE 1982

RANK	PLAYER, YEARS	SACKS
1.	Cameron Heyward, 2011-22	69.0
2.	Keith Willis, 1982-91	59.0
3.	Aaron Smith, 1999-2011	44.0
4.	Stephon Tuitt, 2014-20	34.5
5.	Brett Keisel, 2002-14	30.0

STEELERS CAREER SACK LEADERS

RANK	PLAYER, YEARS	SACKS
1.	James Harrison, 2002, 2004-12, 2014-17	80.5
2.	Jason Gildon, 1994-2003	77.0
3.	L.C. Greenwood, 1969-81	73.5
4.	T.J. Watt, 2017-22	73.0
5.	Cameron Heyward, 2011-22	69.0
6.	Joe Greene, 1969-81	66.0
7.	Joey Porter, 1999-2006	60.0
8.	Keith Willis, 1982-91	59.0
9.	LaMarr Woodley, 2007-13	57.0
10.	Greg Lloyd, 1998-97	53.5

ACTIVE NFL SACK LEADERS BY DEFENSIVE TACKLES

RANK	PLAYER	SACKS
1.	Aaron Donald	99.0
2.	Calais Campbell	94.5
3.	Cameron Heyward	69.0
4.	Fletcher Cox	58.5
5.	Chris Jones	49.5

 Heyward's 99 tackles for loss are the third-most by an active NFL defensive tackle.

ACTIVE NEL TEL LEADERS BY DEFENSIVE TACKLES

RANK	PLAYER	TFL
1.	Calais Campbell	162
2.	Aaron Donald	151
3.	Cameron Heyward	99
4.	Fletcher Cox	78
5.	Akiem Hicks	73

- Heyward's 542 tackles are the second-most by an active NFL defensive tackle.

ACTIVE NFL TACKLE LEADERS BY DEFENSIVE TACKLES

RANK	PLAYER	TACKLES
1.	Calais Campbell	768
2.	Cameron Heyward	542
3.	Fletcher Cox	445
4.	Aaron Donald	443
5.	DeForest Buckner	392

• Heyward's 42 passes defended rank second among active NFL defensive tackles.

ACTIVE NFL PASSES DEFENDED LEADERS BY DEFENSIVE TACKLES

RANK	PLAYER	PDS
1.	Calais Campbell	55
2.	Cameron Heyward	42
3.	Chris Jones	30
4.	Denico Autry	23
5.	DeForest Buckner	17
	Jordan Phillips	17
	A'Shawn Robinson	17

 Heyward's 228 tackles lead the NFL among defensive tackles since the start of the 2019 season.

NFL TACKLE LEADERS BY DEFENSIVE TACKLES SINCE 2019

RANK	PLAYER	TACKLES
1.	Cameron Heyward	228
2.	Christian Wilkins	197
3.	Jonathan Allen	196
4.	DeForest Buckner	191
5.	Grady Jarrett	185

Heyward's 18 passes defended lead all defensive tackles in the NFL since the start
of the 2019 season.

NFL PASSES DEFENDED LEADERS BY DEFENSIVE TACKLES SINCE 2019

RANK	PLAYER	PDS
1.	Cameron Heyward	18
2.	Chris Jones	14
3.	Jeffrey Simmons	12
4.	Christian Wilkinson	11
5.	Denico Autry	10

 Heyward's 24.0 sacks are tied for the third-most among defensive tackles in the NFL since the start of the 2019 season.

NFL SACK LEADERS BY DEFENSIVE TACKLES SINCE 2019

RANK	PLAYER	SACKS
1.	Aaron Donald	39.5
2.	Chris Jones	25.5
3.	Cameron Heyward	24.0
	DeForest Buckner	24.0
5.	Denico Autry	20.0

 Heyward's 34 tackles for loss are the second-most among defensive tackles in the NFL since the start of the 2019 season.

NFL TACKLES FOR LOSS LEADERS BY DEFENSIVE TACKLES SINCE 2019

RANK	PLAYER	TFLS
RANK		
1.	Aaron Donald	54
2.	Cameron Heyward	34
3.	DeForest Buckner	29
4.	Larry Ogunjobi	28
5	Arik Armstead	25

• Heyward's nine passes defended led all defensive tackles in 2021.

NFL PASSES DEFENDED LEADERS BY DEFENSIVE TACKLES IN 2021

RANK	PLAYER	PDS
1.	Cameron Heyward	9
2.	Jeffrey Simmons	6
	Denico Autry	6
4.	Chris Jones	5
5.	Malik Jackson	4
	Derrick Brown	4
	Aaron Donald	4
	Sheldon Richardson	4
	Christian Wilkins	4

- · Heyward registered his 10th sack of the season in Week 18 at Baltimore, which secured his second career (had 12.0 in 2017) double-digit sack season.
- Heyward is the only defensive lineman in franchise history with 9.0 or more sacks in at least four seasons.

STEELERS DEFENSIVE LINEMAN SINGLE-SEASON SACK LEADERS

RANK	PLAYER, YEAR	SACKS
1.	Keith Willis, 1983	14.0
2.	Cameron Heyward, 2017	12.0
	Keith Willis, 1986	12.0
4.	Stephon Tuitt, 2020	11.0
5.	Cameron Heyward, 2021	10.0
6.	Cameron Heyward, 2019	9.0
7.	Ray Seals, 1995	8.5
8.	Cameron Heyward, 2018	8.0
	Aaron Smith, 2004	8.0
	Kimo von Oelhoffen, 2003	8.0
	Aaron Smith, 2001	8.0

· Heyward's six seasons of 7.0 or more sacks are tied for the eighth-most by a defensive tackle since 1982.

MOST 7.0+ SACK SEASONS BY DEFENSIVE TACKLE SINCE 1982

RANK	PLAYER, YEARS	SEASONS
1.	John Randle	12
2.	Steve McMichael	9
3.	Aaron Donald	8
4.	Calais Campbell	7
	Warren Sapp	7
	Henry Thomas	7
	Trevor Pryce	7
8.	Cameron Heyward	6
	Geno Atkins	6
	Ray Childress	6
	Justin Smith	6

FITZPATRICK DOES IT AGAIN

- S Minkah Fitzpatrick registered 14 tackles (10 solo), one interception return for TD, one pass defensed and blocked the Bengals game-wining PAT to send the game into overtime in Week 1.
- Fitzpatrick intercepted a pass from Cincinnati QB Joe Burrow at the Bengals' 31yard line and returned it for a TD that gave the Steelers a 7-0 first-guarter lead.
- He became the fourth player in NFL history with an interception return for TD in four of his first five seasons, joining Nate Clements, Pro Football Hall of Famer Ken Houston and Deion Jones.
- · Fitzpatrick's five defensive TDs rank tied for third in the NFL among active players.

NFL ACTIVE DEFENSIVE TOUCHDOWN LEADERS

RANK	PLAYER	TDS
1.	Marcus Peters	7
2.	Eddie Jackson	6
3.	Minkah Fitzpatrick	5
	Deion Jones	5
5.	Seven different players tied with	6

• Fitzpatrick's five defensive TDs lead the NFL since he entered the League in 2018.

NFL DEFENSIVE TOUCHDOWN LEADERS SINCE 2018

RANK	PLAYER	TDS
1.	Minkah Fitzpatrick	5
2.	Eddie Jackson	4
	Marcus Peters	4
	Darius Slay	4
5.	Five different players tied with	3

- Fitzpatrick has two career multi-interception games (2018-22).
- · Fitzpatrick's 12 interceptions are tied for the seventh-most in the NFL since the start of the 2019 season.

NFL INTERCEPTION LEADERS SINCE 2019

RANK	PLAYER	INTS
1.	J.C. Jackson	22
2.	Xavien Howard	16
3.	Justin Simmons	14
	Trevon Diggs	14
5.	Tyrann Mathieu	13
	Quandre Diggs	13
7.	Minkah Fitzpatrick	12
8.	Kevin Byard	11
	James Bradberry	11
10.	Six different players tied with	10

 Fitzpatrick's 17 total takeaways (interceptions and fumble recoveries) are the
 STEELERS SINGLE-SEASON DEFENSIVE BACK TACKLE LEADERS third-most in the NFL since the start of the 2019 season.

NEL TAKEAWAY (INT AND FR) LEADERS SINCE 2019

RANK	PLAYER	INT.	FR	TOT.
1.	J.C. Jackson	22	2	24
2.	Xavien Howard	16	2	18
3.	Minkah Fitzpatrick	12	5	17
4.	Tyrann Mathieu	13	3	16
5.	Justin Simmons	14	1	15

· Fitzpatrick's 21 combined interceptions (12), forced fumbles (four) and fumble recoveries (five) are tied for the fourth-most in the NFL since the start of the 2019 season.

NFL COMBINED (INT, FF, FR) LEADERS SINCE 2019

RANK	PLAYER	INT.	FF	FR	TOT.
1.	Shaquille Leonard	9	13	5	27
2.	T.J. Watt	3	15	7	25
	J.C. Jackson	22	1	2	25
4.	Minkah Fitzpatrick	12	4	5	21
	Xavien Howard	16	3	2	21

- Fitzpatrick led the Steelers in total tackles (124), solo stops (84) and passes defensed (tied, 9) in 2021.
- · His 124 tackles this season are not only a career high but also led all defensive backs in the NFL in 2021.

NFL TACKLE LEADERS BY DEFENSIVE BACKS IN 2021

RANK	PLAYER	TACKLES
1.	Minkah Fitzpatrick	124
2.	Jalen Thompson	121
3.	Logan Ryan	117
	Derwin James	117
5.	Johnathan Abram	116

· His 124 tackles are tied for the fifth-most by a defensive back in a single season since 2016.

NFL TACKLE LEADERS BY DEFENSIVE BACKS SINCE 2016

RANK	PLAYER, YEAR	TACKLES
1.	Budda Baker, 2019	147
2.	Eric Reid, 2019	130
3.	Johnathan Cyprien, 2016	127
4.	Landon Collins, 2016	125
5.	Minkah Fitzpatrick, 2021	124
	Jordan Poyer, 2020	124

• His 124 tackles are the most by a Steelers defensive back in a season since 1987.

PLAYER, YEAR	TACKLES
Minkah Fitzpatrick, 2021	124
Terrell Edmunds, 2019	105
Ryan Clark, 2013	104
Ryan Clark, 2012	103
Lee Flowers, 1998	101
	Terrell Edmunds, 2019 Ryan Clark, 2013 Ryan Clark, 2012

WIZARD OF BOZ

- K Chris Boswell connected on three field goals (20, 48 and 53 yards) at Cincinnati in Week 1, including the 53-varder with 0:00 remaining in overtime that gave the Steelers a 23-20 victory.
- Boswell has connected on 36-of-38 field goal attempts in his career vs. Cincinnati, including 23-of-24 at Paycor Stadium.
- Boswell went 36-of-40 on field goal attempts (90.0%), including 19-of-22 (86.4%) on field goal attempts of 40 yards or longer in 2021.
- · His 36 field goals made are not only tied for the second-most in the NFL this season but they are the most in single-season franchise history (bested his previous mark of 35 field goals made in 2017).

NFL FIELD GOALS MADE LEADERS IN 2021

RANK	PLAYER	FGM
1.	Daniel Carlson	40
2.	Chris Boswell	36
	Nick Folk	36
4.	Justin Tucker	35
5.	Greg Joseph	33

MOST FIELD GOALS MADE IN SINGLE-SEASON STEELERS HISTORY

RANK	PLAYER	FGM
1.	Chris Boswell, 2021	36
2.	Chris Boswell, 2017	35
3.	Norm Johnson, 1995	34
4.	Gary Anderson, 1985	33
5.	Shaun Suisham, 2013	30
	Kris Brown, 2001	30

- · Since joining the Steelers in 2015, K Chris Boswell is 185-of-210 field goal attempts (88.1%), including 80-of-99 (80.8%) on attempts of 40 yards or longer.
- · Boswell made a franchise record 25 consecutive field goals, which was the longest active streak in the NFL when it ended in Week 11 of 2020 at Jacksonville.
- · Boswell's streak of 20 consecutive field goals made was snapped in Week 14 at Minnesota. His 20 consecutive field goals made is the fourth-longest in franchise history.

MOST CONSECUTIVE FG IN STEELERS HISTORY

RANK	KICKER, YEARS	CONSECUTIVE FGS
1.	Chris Boswell, 2019-20	25
2.	Shaun Suisham, 2013-14	24
3.	Jeff Reed, 2004-05	22
4.	Chris Boswell, 2021	20
5.	Gary Anderson, 1994	19
	Jeff Reed, 2007-08	19
7.	Gary Anderson, 1985	18
8.	Chris Boswell, 2016-17	17
	Norm Johnson, 1997	17
10.	Chris Boswell, 2017	16
	Shaun Suisham, 2012-13	16

 Boswell ranks second in field goal percentage (88.1%) among all NFL kickers with at least 200 field goal attempts since the start of the 2015 season.

FG PERCENTAGE LEADERS SINCE 2015 (MIN. 200 ATTEMPTS)

RANK	KICKER	M-A	FG%
1.	Justin Tucker	230-251	91.6
2.	Chris Boswell	185-210	88.1
	Robbie Gould	178-202	88.1
4.	Matt Prater	188-223	84.3
	Dustin Hopkins	182-216	84.3

- Boswell has connected on 87-of-95 field goal attempts (91.6%), including 39-of-46 (84.8%) on attempts of 40 yards or longer, since the start of the 2019 season.
- Boswell ranks third in field goal percentage (91.6%) among all NFL kickers with at least 90 field goal attempts.

FG PERCENTAGE LEADERS SINCE 2019 (MIN. 90 ATTEMPTS)

RANK	KICKER	FGM-FGA	FG%
1.	Justin Tucker	90-96	93.8
2.	Younghoe Koo	91-99	91.9
3.	Chris Boswell	87-95	91.6
4.	Harrison Butker	85-94	90.4
5.	Daniel Carlson	94-106	88.7

 Boswell's 88.1 field goal percentage is the highest in Steelers history among kickers with at least 100 field goal attempts.

STEELERS ALL-TIME FG PERCENTAGE LEADERS (MIN. 100 ATTEMPTS)

RANK	KICKER. YEARS	FGM-FGA	FG%
1.	Chris Boswell, 2015-current	185-210	88.1
2.	Shaun Suisham, 2010-14	124-141	87.9
3.	Norm Johnson, 1995-98	105-127	82.7
4.	Jeff Reed, 2002-10	204-249	81.9
5.	Gary Anderson, 1982-94	309-395	78.2

 Boswell became the third player in team history with at least 150 field goals made in Week 2 of 2021.

STEELERS ALL-TIME EG MADE LEADERS

RANK	KICKER, YEARS	FGM
1.	Gary Anderson, 1982-94	309
2.	Jeff Reed, 2002-10	204
3.	Chris Boswell, 2015-current	185
4.	Roy Gerela, 1971-78	146
5.	Shaun Suisham, 2010-14	124

- Boswell has registered 32 career games with three or more field goals made.
- Boswell has connected on four or more field goals in a single game 12 times in his career.

BOZ IN THE CLUTCH

 K Chris Boswell has registered 10 career game-winning field goals (last five min. of the fourth quarter or overtimes), which ranks second in franchise history.

MOST GAME-WINNING FG IN LAST 5 MINUTES OF 4TH QUARTER OR OVERTIME (REGULAR AND POSTSEASON) IN FRANCHISE HISTORY

RANK	KICKER, YEARS	FGM
1.	Jeff Reed, 2002-10	11
2.	Chris Boswell, 2015-current	10
3.	Gary Anderson, 1982-94	9
4.	Shaun Suisham, 2010-14	7
5.	Norm Johnson, 1995-98	4

BOSWELL GAME-WINNING FG IN LAST 5 MINUTES OF 4TH QUARTER OR OVERTIME (REGULAR AND POSTSEASON)

YD	DATE	OPP	Q	TIME	PRE	POST	FINAL
18	11/8/2015	vs Oak	4	0:02	35-35	38-35	W, 38-35
35	1/9/2016	at Cin	4	0:14	15-16	18-16	W, 18-16
33	11/12/2017	at Ind	4	0:00	17-17	20-17	W, 20-17
53	11/26/2017	vs GB	4	0:00	28-28	31-28	W, 31-28
38	12/4/2017	at Cin	4	0:00	20-20	23-20	W, 23-20
46	12/10/2017	vs Bal	4	0:42	36-38	39-38	W, 39-38
35	12/30/2018	vs Cin	4	1:56	13-13	16-13	W, 16-13
37	10/17/2021	vs Sea	OT		20-20	23-20	W, 23-20 (ot)
40	11/8/2021	vs Chi	4	0:26	26-27	29-27	W, 29-27
36	12/9/2021	at BAL	OT	1:56	13-13	16-13	W, 16-13
53	9/11/2022	at CIN	OT	0:00	20-20	23-20	W, 23-20

- Boswell has made 12 of 15 career field goals (80.0%) in the final two minutes of regulation and overtime.
- Boswell was one of two kickers in the NFL in 2021 with three or more field goals made in a single quarter (and both came in the fourth quarter, Week 9 vs. Chicago, and Week 15 vs. Tennessee).
- Boswell was the first kicker in the NFL with three or more field goals made in multiple fourth quarters in the same season since Cairo Santos (Kansas City) in Week 2 and Week of 2016.

BOZ FROM 50-PLUS

- K Chris Boswell has connected on 16 of his last 19 field goals of 50+ yards, including 11 of his last 13.
- Boswell's nine straight made field goals of 50+ yards was the longest such streak in franchise history.

MOST CONSECUTIVE FG MADE FROM 50+ YARDS IN STEELERS HISTORY

RANK	KICKER, SPAN	STREAK
1.	Chris Boswell, 11/03/2019 - 12/5/2021	9
2.	Chris Boswell, 11/16/2017 - 11/08/2018	5
3.	Jeff Reed, 12/01/2002 - 10/17/2004	4
4.	Kris Brown, 11/12/2000 - 10/14/2001	3

 Boswell's nine straight made field goals of 50+ yards was tied for the 10thlongest such streak in the NFL since the start of the 1983 season.

MOST CONSECUTIVE FG MADE FROM 50+ YARDS SINCE 1983

RANK	KICKER. TEAM (SPAN)	STREAK
1.	Stephen Hauschka, Sea-Buf (9/20/2015-11/19/2017)	13
2.	Robbie Gould, Chi (11/18/2010 - 10/10/2013)	12
	Blair Walsh, Min (09/09/2012 - 09/29/2013)	12
	Justin Tucker, Bal (12/27/2015 - 12/18/2016)	12
	Matt Prater, Det (01/03/2016 - 09/24/2017)	12
5.	Younghoe Koo, Atl (12/08/2019 - 10/31/2021)	11
	Tony Zendejas, Hou-LAN (11/13/1988 - 10/31/1993)	11
7.	Jason Hanson, Det (11/22/2007 - 11/08/2009)	10
	Jason Sanders, Mia (10 12/01/2019 - 11/29/2020)	10
	Ryan Longwell, Min (09/14/2008 - 10/23/2011)	10
10.	Chris Boswell, Pit (11/03/2019 - 12/5/2021)	9
	Adam Vinatieri, Ind (10/04/2015 - 10/09/2016)	9
	Justin Tucker, Bal (10/15/2017 - 11/18/2018)	9
	Matt Bryant, Atl (11/11/2010 - 11/10/2013)	9
	Matt Bryant, Atl (11/05/2017 - 11/18/2018)	9
15.	Morten Andersen, Atl (10/01/1995 - 10/20/1996)	8
	Phil Dawson, SF (11/10/2013 - 10/13/2014)	8
	Robbie Gould, Chi-SF (12/20/2015 - 11/12/2018)	8
	Harrison Butker, KC (12/01/2019 - 10/17/2021)	8
	Brandon McManus, Den (09/27/2020 - 12/06/2020)	8
	Stephen Gostkowski, NE (12/01/2013 - 11/15/2015)	8

- Boswell has made 18-of-23 (78.3%) field goal attempts in his NFL career from 50 yards or further, including a franchise-best 59-yard try in Week 9 of 2020 at AT&T Stadium against Dallas and a Acrisure Stadium-best 56-yard try in Week 2 of 2021 vs. Las Vegas.
- No kicker made a field goal of at least 50 yards in the first nine seasons of Acrisure Stadium (2001-09). In fact, prior to Boswell joining the Steelers in 2015, Acrisure Stadium witnessed just four field goals of at least 50 yards.
- Boswell has 14 field goals of at least 50 yards at Acrisure Stadium in his career.
- Boswell's 18 field goals made from 50-plus yards are the most in Steelers history (Gary Anderson and Jeff Reed shared the previous franchise record with eight).

HIGHEST 50+ YARD FG PERCENTAGE FRANCHISE HISTORY (MIN. 15 50+ FGA)

RANK	PLAYER	FG-FGA	PCT.
1.	Chris Boswell	18-23	78.3
2.	Jeff Reed	8-17	47.1
3.	Gary Anderson	8-27	29.6

HIGHEST 50+ YARD FG PERCENTAGE DURING SUPER BOWL ERA (MIN. 20 50+ FGA)

RANK	PLAYER	FG-FGA	PCT.
1.	Jeff Wilkins	20-24	83.3
2.	Chris Boswell	18-23	78.3
3.	Stephen Gostkowski	32-43	74.4
4.	Matt Prater	66-89	74.2
5.	Justin Tucker	48-66	72.7

LONGEST FG IN FRANCHISE HISTORY

RANK	PLAYER (DATE, OPP.)	FG
1.	Chris Boswell (11/8/20 at Dallas)	59
2.	Chris Boswell (9/19/21 vs. Las Vegas)	56
3.	Gary Anderson (11/25/84 vs. San Diego)	55
	Kris Brown (10/14/01 at Kansas City)	55
5.	Chris Boswell (11/8/21 vs. Chicago)	54
	Gary Anderson (12/8/91 at Houston)	54
7.	Chris Boswell (9/1/22 at Cincinnati)	53
	Chris Boswell (12/5/21 vs. Baltimore)	53
	Chris Boswell (11/26/17 vs. Green Bay)	53
	Gary Anderson (10/21/84 at Indianapolis)	53
	Jeff Reed (11/8/10 at Cincinnati)	53
	Jeff Reed (9/21/08 at Philadelphia)	53
	Shaun Suisham (11/9/14 at N.Y. Jets)	53

LONGEST FG IN ACRISURE STADIUM HISTORY

RANK	PLAYER, TEAM (DATE, OPP.)	FG
1.	Chris Boswell, Pittsburgh (9/19/21 vs. Las Vegas)	56
2.	Chris Boswell, Pittsburgh (11/8/21 vs. Chicago)	54
3.	Chris Boswell, Pittsburgh (12/5/21 vs. Baltimore)	53
	Chris Boswell, Pittsburgh (11/26/17 vs. Green Bay)	53
	Dan Bailey, Dallas (11/13/16 at Pittsburgh)	53
6.	Chris Boswell, Pittsburgh (11/8/21 vs. Chicago)	52
	Chris Boswell, Pittsburgh (10/17/21 vs. Seattle)	52
	Chris Boswell, Pittsburgh (12/10/17 vs. Baltimore)	52
	Jeff Reed, Pittsburgh (9/12/10 vs. Atlanta)	52
	Justin Tucker, Baltimore (10/1/15 at Pittsburgh)	52

 Boswell made eight field goals of 50 yards or longer in 2021 — the most by a Steelers kicker in a single season. His eight 50+-yard field goals are the second most in the NFL this season.

MOST 50+ YARD FIELD GOALS IN 2021

RANK	KICKER	FGM
1.	Evan McPherson	9
2.	Chris Boswell	8
3.	Harrison Butker	7
	Greg Joseph	7
	Graham Gano	7
	Matt Prater	7

MOST 50+ YARD FIELD GOALS IN SINGLE-SEASON STEELERS HISTORY

RANK	KICKER, YEAR	FGM
1.	Chris Boswell, 2021	8
2.	Chris Boswell, 2017	4
3.	Chris Boswell, 2015	2
	Kris Brown, 2001	2
	Jeff Reed, 2010	2
	Jeff Reed, 2004	2

 His eight 50+-yard field goals are tied for the fifth-most in a single season since 2000

MOST 50+ YARD FIELD GOALS SINCE 2000

RANK	KICKER, YEAR	FGM
1.	Brandon McManus, 2020	10
	Justin Tucker, 2016	10
	Blaire Walsh, 2012	10
4.	Evan McPherson	9
t-5.	Chris Boswell	8

 Boswell's 59-yard field goal in Week 9 at Dallas in 2020 was the longest field goal in franchise history. The previous mark was 55 yards by both Kris Brown (10/14/01 at Kansas City) and Gary Anderson (11/25/84 vs. San Diego).

					MERICAN	FOOTBALL	CONFEREN	CE				
EAST DIVISION												
TEAM	W	L	Т	PCT	PF	PA	NET PTS	HOME	AWAY	CONF	DIV	STREAK
Miami Dolphins	1	0	0	1.000	20	7	13	1-0-0	0-0-0	1-0-0	1-0-0	Won 1
Buffalo Bills	1	0	0	1.000	31	10	21	0-0-0	1-0-0	0-0-0	0-0-0	Won 1
New England Patriots	0	1	0	.000	7	20	-13	0-0-0	0-1-0	0-1-0	0-1-0	Lost 1
New York Jets	0	1	0	.000	9	24	-15	0-1-0	0-0-0	0-1-0	0-0-0	Lost 1
NORTH DIVISION												
TEAM	W	L	т	PCT	PF	PA	NET PTS	HOME	AWAY	CONF	DIV	STREAK
Pittsburgh Steelers	1	0	0	1.000	23	20	3	0-0-0	1-0-0	1-0-0	1-0-0	Won 1
Baltimore Ravens	1	0	0	1.000	24	9	15	0-0-0	1-0-0	1-0-0	0-0-0	Won 1
Cleveland Browns	1	0	0	1.000	26	24	2	0-0-0	1-0-0	0-0-0	0-0-0	Won 1
Cincinnati Bengals	0	1	0	.000	20	23	-3	0-1-0	0-0-0	0-1-0	0-1-0	Lost 1
SOUTH DIVISION												
TEAM	W	L	т	PCT	PF	PA	NET PTS	HOME	AWAY	CONF	DIV	STREAK
Indianapolis Colts	0	0	1	.500	20	20	0	0-0-0	0-0-1	0-0-1	0-0-1	Tie 1
Houston Texans	0	0	1	.500	20	20	0	0-0-1	0-0-0	0-0-1	0-0-1	Tie 1
Tennessee Titans	0	1	0	.000	20	21	-1	0-1-0	0-0-0	0-0-0	0-0-0	Lost 1
Jacksonville Jaguars	0	1	0	.000	22	28	-6	0-0-0	0-1-0	0-0-0	0-0-0	Lost 1
WEST DIVISION												
TEAM	W	L	Т	PCT	PF	PA	NET PTS	HOME	AWAY	CONF	DIV	STREAK
Los Angeles Chargers	1	0	0	1.000	24	19	5	1-0-0	0-0-0	1-0-0	1-0-0	Won 1
Kansas City Chiefs	1	0	0	1.000	44	21	23	0-0-0	1-0-0	0-0-0	0-0-0	Won 1
Denver Broncos	0	1	0	.000	16	17	-1	0-0-0	0-1-0	0-0-0	0-0-0	Lost 1
Las Vegas Raiders	0	1	0	.000	19	24	-5	0-0-0	0-1-0	0-1-0	0-1-0	Lost 1
				ı	NATIONAL I	FOOTBALL	CONFEREN	CE				
EAST DIVISION												
TEAM	W	L	Т	PCT	PF	PA	NET PTS	HOME	AWAY	CONF	DIV	STREAK
New York Giants	1	0	0	1.000	21	20	1	0-0-0	1-0-0	0-0-0	0-0-0	Won 1
Washington Commanders	1	0	0	1.000	28	22	6	1-0-0	0-0-0	0-0-0	0-0-0	Won 1
Philadelphia Eagles	1	0	0	1.000	38	35	3	0-0-0	1-0-0	1-0-0	0-0-0	Won 1
Dallas Cowboys	0	1	0	.000	3	19	-16	0-1-0	0-0-0	0-1-0	0-0-0	Lost 1
NORTH DIVISION												
TEAM	W	L	Т	PCT	PF	PA	NET PTS	HOME	AWAY	CONF	DIV	STREAK
Chicago Bears	1	0	0	1.000	19	10	9	1-0-0	0-0-0	1-0-0	0-0-0	Won 1
Minnesota Vikings	1	0	0	1.000	23	7	16	1-0-0	0-0-0	1-0-0	1-0-0	Won 1
Green Bay Packers	0	1	0	.000	7	23	-16	0-0-0	0-1-0	0-1-0	0-1-0	Lost 1
Detroit Lions	0	1	0	.000	35	38	-3	0-1-0	0-0-0	0-1-0	0-0-0	Lost 1
SOUTH DIVISION												
TEAM	W	L	Т	PCT	PF	PA	NET PTS	HOME	AWAY	CONF	DIV	STREAK
Tampa Bay Buccaneers	1	0	0	1.000	19	3	16	0-0-0	1-0-0	1-0-0	0-0-0	Won 1
New Orleans Saints	1	0	0	1.000	27	26	1	0-0-0	1-0-0	1-0-0	1-0-0	Won 1
Carolina Panthers	0	1	0	.000	24	26	-2	0-1-0	0-0-0	0-0-0	0-0-0	Lost 1
Atlanta Falcons	0	1	0	.000	26	27	-1	0-1-0	0-0-0	0-1-0	0-1-0	Lost 1
WEST BUILDION												
WEST DIVISION												
TEAM	W	L	Т	PCT	PF	PA	NET PTS	HOME	AWAY	CONF	DIV	STREAK
	W	L	T 0	PCT 1.000	PF 17	PA 16	NET PTS	HOME 1-0-0	AWAY 0-0-0	CONF 0-0-0	DIV 0-0-0	STREAK Won 1
TEAM												
TEAM Seattle Seahawks	1	0	0	1.000	17	16	1	1-0-0	0-0-0	0-0-0	0-0-0	Won 1

STEELERS 2	2022 REGULAR SEA	SON RECORD WHEN	
	2022 SEASON		2022 SEASON
CATEGORY	W-L	CATEGORY	W-L
STEELERS AT ACRISURE STADIUM	0-0	IN SEPTEMBER	1-0
STEELERS ON THE ROAD	1-0	IN OCTOBER	0-0
STEELERS ON GRASS	0-0	IN NOVEMBER	0-0
STEELERS ON ARTIFICIAL TURF	1-0	IN DECEMBER	0-0
STEELERS IN DOMES	0-0	IN JANUARY	0-0
STEELERS IN RETRACTABLE ROOF STADIUMS	0-0		
STEELERS OUTDOORS	0-0	ON SUNDAY NIGHT	0-0
STEELERS INDOORS	0-0	ON THURSDAY NIGHT	0-0
ACRISURE STADIUM ROOF OPEN	0-0	ON MONDAY NIGHT	0-0
ACRISURE STADIUM ROOF CLOSED	0-0	ON SATURDAY	0-0
STEELERS SCORE FIRST	0-0	DAY GAMES	1-0
OPPONENT SCORES FIRST	1-0	KICKOFF AT 12:00 EDT	0-0
STEELERS SCORE ON FIRST POSSESSION	0-0	KICKOFF AT 3:00/3:05/3:15/3:35 EDT	0-0
STEELERS SCORE 20 OR MORE POINTS	1-0	NIGHT GAMES	0-0
STEELERS SCORE 19 OR LESS POINTS	0-0		
STEELERS ALLOW 20 OR MORE	1-0	VS. AFC NORTH OVERALL	1-0
STEELERS ALLOW 19 OR LESS POINTS	0-0	VS. AFC NORTH AT HOME	0-0
		VS. AFC NORTH ON THE ROAD	1-0
STEELERS LEAD AFTER 1ST OUARTER	1-0		
STEELERS TRAIL AFTER 1ST OUARTER	0-0	VS. AFC	1-0
SCORE TIED AFTER 1ST QUARTER	0-0	VS. AFC EAST	0-0
STEELERS LEAD AT HALFTIME	1-0	VS. AFC SOUTH	0-0
STEELERS TRAIL AT HALFTIME	0-0	VS. AFC WEST	0-0
SCORE TIED AT HALFTIME	0-0		
STEELERS LEAD AFTER 3RD OUARTER	1-0	VS. NFC	0-0
STEELERS TRAIL AFTER 3RD QUARTER	0-0	VS. NFC EAST	0-0
SCORE TIED AFTER 3RD QUARTER	0-0	VS. NFC SOUTH	0-0
GAME GOES TO OVERTIME	1-0	VS. NFC NORTH	0-0
		VS. NFC WEST	0-0
STEELERS HAVE + TURNOVER RATIO	1-0		
STEELERS HAVE - TURNOVER RATIO	0-0		
TURNOVER RATIO EVEN	0-0		
STEELERS HAVE 30:00+TOP	0-0		
STEELERS HAVE LESS THAN 30:00 TOP	1-0		
STEELERS HAVE 100-YARD RUSHER	0-0		
STEELERS HAVE 300 NET PASSING YARDS	0-0		
STEELERS HAVE 1 100-YARD RECEIVER	0-0		
STEELERS HAVE 2 100-YARD RECEIVERS	0-0		
STEELERS WIN COIN TOSS	0-0		
STEELERS LOSE COIN TOSS	1-0		

NO.	NAME	POS		WT 304	DOB	EXP	COLLEGE	HOMETOWN	HOW ACQ
57 27	Adams Sr., Montravius Allen, Marcus	LB	6-4 6-2	215	7/24/1995 8/7/1996	6 4	Auburn Penn State	Vienna, GA Silver Spring, MD	FA '21 D5a '18
94	Alualu, Tyson	DE	6-3	304	5/12/1987	13	California	Honolulu. Hi	UFA '17
9	Boswell, Chris	K	6-2	185	3/16/1991	8	Rice	Fort Worth, TX	FA '15
13	Boykin, Miles	WR	6-4	220	10/12/1996	4	Notre Dame	New Lenox, IL	W '22 (BAL)
55	Bush, Devin	LB	5-11		7/18/1998	4	Michigan	Pembroke Pines, FL	D1 '19
11 51	Claypool, Chase Cole, Mason	WR OL	6-4 6-5	238 298	7/7/1998 3/28/1996	3	Notre Dame	Abbotsford, British Columbia, Canada	D2 '20 UFA '22
78	Daniels, James	OL.	6-4	327	9/13/1997	5 5	Michigan Iowa	Tarpon Springs, FL Warren, OH	UFA '22
77	Davis, Jesse	OL	6-6	318	9/15/1991	6	Idaho	Asotin, WA	TR '22 (MIN)
59	Dotson, Kevin	OL	6-4	321	9/18/1996	3	Louisiana	Plaquemine, LA	D4b '20
34	Edmunds, Terrell	S	6-1	217	1/20/1997	5	Virginia Tech	Danville, VA	D1 '18
39	Fitzpatrick, Minkah	S	6-1	207	11/17/1996	5	Alabama	Old Bridge, NJ	TR '19 (MIA)
38	Freiermuth, Pat	TE	6-5	258	10/25/1998	2	Penn State	Merrimac, MA	D2 '21
11	Gentry, Zach	TE	6-8	265	9/10/1996	4	Michigan	Albuquerque, NM	D5 '19
i3 !2	Green, Kendrick Harris, Najee	OL RB	6-4 6-1	315 242	12/22/1998 3/9/1998	2	Illinois Alabama	Peoria, IL Antioch, CA	D3 '21 D1 '21
5	Harvin III, Pressley	P	6-0	255	9/17/1998	2	Georgia Tech	Alcolu. SC	D7b '21
0	Hassenauer, J.C.	Ċ	6-2	295	9/15/1995	3	Alabama	Woodbury, MN	FA '19
7	Heyward, Cameron	DT	6-5	295	5/6/1989	12	Ohio State	Pittsburgh, PA	D1 '11
13	Heyward, Connor	TE/FB		230	1/22/1999	R	Michigan State	Duluth, GA	D6 '22
6	Highsmith, Alex	LB	6-4	242	8/7/1997	3	Charlotte	Wilmington, NC	D3 '20
1	Jack, Myles	LB	6-1	255	9/3/1995	7	UCLA	Scottsdale, AZ	FA '22
8	Johnson, Diontae	WR	5-10		7/5/1996	4	Toledo	Ruskin, FL	D3a '19
8	Jones, Jamir	LB	6-3	255	6/14/1998	7	Notre Dame	Rochester, NY	W '22 (JAX)
8 6	Killebrew, Miles Kuntz, Christian	S LS	6-2 6-1	222	5/10/1993 4/13/1994	2	Southern Utah Duquesne	Henderson, NV Pittsburgh, PA	D4 '16 FA '20
8	Leal. DeMarvin	DF	6-4	228	7/1/2000	R	Texas A&M	San Antonio, TX	D3 '22
12	Loudermilk, Isaiahh	DE	6-7	293	10/10/1997	2	Wisconsin	Howard, KS	D5 '21
5	Maulet, Arthur	CB	5-10		7/13/1993	6	Memphis	New Orleans, LA	FA '21
5	Moore Jr., Dan	OT	6-5	315	9/28/1998	2	Texas A&M	Beaumont, TX	D4a '21
1	Norwood, Tre	DB	6-0	194	4/19/1999	2	Oklahoma	Fort Smith, AR	D7a '21
19	Ogunjobi, Larry	DT	6-3	305	6/3/1994	6	Charlotte	Greensboro, NC	FA '22
6	Okorafor, Chukwuma	OL	6-6	320	8/8/1997	5	Western Michigan	Southfield, MI	D3b '18
9	Olszewski, Gunner	WR	6-0	190	11/26/1996	4	Bemidji State	Alvin, TX	UFA '22
4	Pickens, George Pickett, Kenny	WR QB	6-3 6-3	200 220	3/4/2001 6/6/1998	R R	Georgia Pittsburgh	Hoover, AL Oakhurst, NJ	D2 '22 D1 '22
2	Pierre, James	CB	6-2	185	9/16/1996	3	Florida Atlantic	Deerfield Beach, FL	UDFA '20
0	Reed, Malik	OLB	6-2	235	8/5/1996	4	Nevada	Dothan, AL	TR '22 (DEN)
3	Robinson, Mark	LB	5-11	235	8/14/1999	R	Mississippi	Leesburg, GA	D7a '22
2	Rudolph, Mason	QB	6-5	235	6/17/1995	5	Oklahoma State	Rock Hill, SC	D3a '18
2	Scott, Trent	0L	6-5	320	1/25/1994	5	Grambling State	Huntsville, AL	FA '22
12	Sims, Steven	WR	5-10		3/31/1997	3	Kansas	Houston, TX	FA '21
24	Snell Jr., Benny	RB	5-10	224	2/26/1998	4	Kentucky	Columbus, OH	D4 '19 FA '19
11 20	Spillane, Robert Sutton, Cameron	LB CB	6-1 5-11		12/14/1995 2/27/1995	6	Western Michigan Tennessee	Oak Park, IL Jonesboro, GA	D3a '17
10	Trubisky, Mitch	OB	6-2	220	8/20/1994	6	North Carolina	Mentor, OH	UFA '22
29	Wallace, Levi	CB	6-0	179	6/12/1995	5	Alabama	Tucson, AZ	UFA '22
30	Warren, Jaylen	RB	5-8	215	11/1/1998	Ř	Oklahoma State	Cottonwoods Heights, UT	UDFA '22
14	Watt, Derek	FB	6-2	234	11/7/1992	7	Wisconsin	Pewaukee, WI	UFA '20
90	Watt, T.J.	LB	6-4	252	10/11/1994	6	Wisconsin	Pewaukee, WI	D1 '17
25	Witherspoon, Ahkello	CB	6-2	195	3/21/1995	6	Colorado	Sacramento, CA	TR '21 (SEA)
5	Wormley, Chris	DL	6-5	300	10/25/1993	6	Michigan	Toledo, OH	TR '20 (BAL)
njured F	Reserve (6)						-		
19	Austin III, Calvin	WR	5-9	162	3/24/1999	R	Memphis	Memphis, TN	D4 '22
8	Joseph, Karl	S	5-10		9/8/1993	7	West Virginia	Orlando, FL	FA '21
13	Kazee, Damontae	S	5-11		6/5/1993	6	San Diego State	San Bernardino, CA	FA '22
7	McNichols, Jeremy Miller, Anthony	RB WR	5-9 5-11	205 199	12/26/1995 10/9/1994	2 5	Boise State Memphis	Santa Margarita, Calif. Memphis, TN	FA '20 FA '21
0	Platel, Carlins	DB	6-1	205	8/15/1999	R	South Carolina	Everett, MA	UDFA '22
							-	•	
Practice 10	Squad (16) Adams, Andrew	s	5 11	202	10/28/1992	6	Connecticut	Fayetteville, GA	FA-'21
10 '3	Davis, Carlos	DT	6-2	320	8/22/1996	3	Nebraska	Blue Springs, MO	D7 '20
8	Dunkle, William	G	6-5	330	12/30/1999	R	San Diego State	Chula Vista, CA	FA '22
11	Gilbert, Mark	CB	6-1	192	6/1/1997	2	Duke	Fayetteville, NC	FA '22
3	Huntley, Jason	RB	5-9	195	4/20/1998	2	New Mexico State	Arlington, Texas	D5 '20
6	Jackson, Josh	DB	6-0	196	4/3/1996	4	lowa	Corinth, Texas	FA-21
4	Leglue, John	OL	6-7	310	4/17/1996	2	Tulane	Alexandria, LA	FA '20
2	McCollum, Ryan	С	6-5	300	3/4/1998	2	Texas A&M	Spring, TX	W '22 (DET)
6	McFarland Jr., Anthony	RB	5-8	193	3/4/1999	3	Maryland	Hyattsville, MD	D4a '20
17 17	Rigg, Justin	TE	6-6	263	3/13/1998	R	Kentucky	Springboro, OH	FA '22 W '22 (NYJ)
0	Riley, Elijah Roberson, Jaquarii	S WR	6-0 6-2	205 190	6/12/1998 7/29/1998	3 R	Army Wake Forest	Port Jefferson, NY Ahoskie, NC	W '22 (NYJ) FA '22
.9	Russell, Chapelle	MIB	6-1	230	1/29/1998	3	Temple	Lakewood, NJ	FA 22 FA '22
1	Scott, Delontae	LB	6-5	246	1/21/1997	1	SMU	Irving, TX	FA '20
5	White, Cody	WR	6-3	215	11/28/1998	2	Michigan State	Novi, MI	FA '20
16	Wren, Renell	DT	6-5	315	10/23/1995	3	Arizona State	St. Louis, MO	FA '22
Draatic -	Saund Injured (1)						-		
ractice 5	Squad Injured (1) Rashed, Hamilcar	LB	6-2	251	1/2/1998	2	Oregon State	Phoenix, AZ	W '22 (NYJ)
	ING STAFF								/

COACHING STAFF

HEAD COACH: Mike Tomlin
ASSISTANTS: John Mitchell (Asst. Head Coach); Teryl Austin (Defensive Coordinator); Matt Canada (Offensive Coordinator); Danny Smith (Special Teams Coordinator);
Brian Flores (Senior Defensive Assistant); Grady Brown (Secondary); Karl Dunbar (Defensive Line); Eddie Faulkner (Running Backs); Frisman Jackson (Wide Receivers), Pat
Meyer (Offensive Line); Jerry Olsavsky (Inside Linebackers); Alfredo Roberts (Tight Ends); Mike Sullivan (Quarterbacks); David Corley (Assistant Quarterbacks); Denzel
Martin (Assistant Outside Linebackers); Isaas (Williams (Assistant) Offensive Line); Blaine Stewart (Assistant Outside Linebackers); Horden (Williams (Assistant) Offensive Line); Blaine Stewart (Assistant Outside Linebackers); Horden (Williams (Assistant) Offensive Line); Blaine Stewart (Assistant Outside Linebackers); Horden (Williams (Assistant) Offensive Line); Blaine Stewart (Assistant) (Sterength & Conditioning Assistant)

German (Senior Conditioning Coordinator); Marcel Pastoor (Head Strength & Conditioning Coach); Rodain Delus (Strength & Conditioning Assistant)

NO.	NAME	POS	НТ	WT	DOB	EXP	COLLEGE	HOMETOWN	HOW ACQ
2	Rudolph, Mason	QB	6-5	235	6/17/1995	5	Oklahoma State	Rock Hill, SC	D3a '18
6	Harvin III, Pressley	P	6-0	255	9/17/1998	2	Georgia Tech	Alcolu, SC	D7b '21
8	Pickett, Kenny	QB	6-3	220	6/6/1998	R	Pittsburgh	Oakhurst, NJ	D1 '22
9	Boswell, Chris	K	6-2	185	3/16/1991	8	Rice	Fort Worth, TX	FA '15
10	Trubisky, Mitch	QB	6-2	220	8/20/1994	6	North Carolina	Mentor, OH	UFA '22
11	Claypool, Chase	WR	6-4	238	7/7/1998	3	Notre Dame	Abbotsford, British Columbia, Canada	D2 '20
13	Boykin, Miles	WR	6-4	220	10/12/1996	4	Notre Dame	New Lenox, IL	W '22 (BAL)
14	Pickens, George	WR	6-3	200		R		Hoover, AL	W 22 (BAL) D2 '22
18	Johnson, Diontae	WR	5-10		3/4/2001 7/5/1996	и 4	Georgia Toledo	Ruskin, FL	D2 22 D3a '19
20	Sutton, Cameron	CB	5-11	188	2/27/1995	6	Tennessee	Jonesboro, GA	D3a '17
21	Norwood, Tre	DB	6-0	194	4/19/1999	2	Oklahoma	Fort Smith, AR	D7a '21
22	Harris, Najee	RB	6-1	242	3/9/1998	2	Alabama	Antioch, CA	D1 '21
24	Snell Jr., Benny	RB	5-10		2/26/1998	4	Kentucky	Columbus, OH	D4 '19
25	Witherspoon, Ahkello	CB	6-2	195	3/21/1995	6	Colorado	Sacramento, CA	TR '21 (SEA)
27	Allen, Marcus	LB	6-2	215	8/7/1996	4	Penn State	Silver Spring, MD	D5a '18
28	Killebrew, Miles	S	6-2	222	5/10/1993	7	Southern Utah	Henderson, NV	D4 '16
29	Wallace, Levi	CB	6-0	179	6/12/1995	5	Alabama	Tucson, AZ	UFA '22
30	Warren, Jaylen	RB	5-8	215	11/1/1998	R	Oklahoma State	Cottonwoods Heights, UT	UDFA '22
34	Edmunds, Terrell	S	6-1	217	1/20/1997	5	Virginia Tech	Danville, VA	D1 '18
35	Maulet, Arthur	CB	5-10		7/13/1993	6	Memphis	New Orleans, LA	FA '21
39	Fitzpatrick, Minkah	S	6-1	207	11/17/1996	5	Alabama	Old Bridge, NJ	TR '19 (MIA)
41	Spillane, Robert	LB	6-1	229	12/14/1995	4	Western Michigan	Oak Park, IL	FA '19
42	Pierre, James	CB	6-2	185	9/16/1996	3	Florida Atlantic	Deerfield Beach, FL	UDFA '20
44	Watt, Derek	FB	6-2	234	11/7/1992	7	Wisconsin	Pewaukee, WI	UFA '20
46	Kuntz, Christian	LS	6-1	228	4/13/1994	2	Duquesne	Pittsburgh, PA	FA '20
48	Jones, Jamir	LB	6-3	255	6/14/1998	2	Notre Dame	Rochester, NY	W '22 (JAX)
50	Reed, Malik	OLB	6-2	235	8/5/1996	4	Nevada	Dothan, AL	TR '22 (DEN)
51	Jack, Myles	LB	6-1	255	9/3/1995	7	UCLA	Scottsdale, AZ	FA '22
53	Green, Kendrick	OL	6-4	315	12/22/1998	2	Illinois	Peoria, IL	D3 '21
55	Bush, Devin	LB	5-11	234	7/18/1998	4	Michigan	Pembroke Pines, FL	D1 '19
56	Highsmith, Alex	LB	6-4	242	8/7/1997	3	Charlotte	Wilmington, NC	D3 '20
57	Adams Sr., Montravius	DT	6-4	304	7/24/1995	6	Auburn	Vienna, GA	FA '21
60	Hassenauer, J.C.	C	6-2	295	9/15/1995	3	Alabama	Woodbury, MN	FA '19
61	Cole, Mason	OL.	6-5	298	3/28/1996	5	Michigan	Tarpon Springs, FL	UFA '22
65	Moore Jr., Dan	OT	6-5	315	9/28/1998	2	Texas A&M	Beaumont, TX	D4a '21
69	Dotson, Kevin	OL OI	6-4 6-5	321 320	9/18/1996	3	Louisiana	Plaquemine, LA	D4b '20
72	Scott, Trent				1/25/1994	5	Grambling State	Huntsville, AL	FA '22
76	Okorafor, Chukwuma	0L	6-6	320	8/8/1997	5	Western Michigan	Southfield, MI	D3b '18
77	Davis, Jesse	0L	6-6	318	9/15/1991	6	Idaho	Asotin, WA	TR '22 (MIN)
78	Daniels, James	0L	6-4	327	9/13/1997	5	lowa	Warren, OH	UFA '22
81	Gentry, Zach	TE	6-8	265	9/10/1996	4	Michigan	Albuquerque, NM	D5 '19
82	Sims, Steven	WR	5-10		3/31/1997	3	Kansas	Houston, TX	FA '21
83	Heyward, Connor	TE/FB		230	1/22/1999	R	Michigan State	Duluth, GA	D6 '22
88	Freiermuth, Pat	TE	6-5	258	10/25/1998	2	Penn State	Merrimac, MA	D2 '21
89	Olszewski, Gunner	WR	6-0	190	11/26/1996	4	Bemidji State	Alvin, TX	UFA '22
90	Watt, T.J.	LB	6-4	252	10/11/1994	6	Wisconsin	Pewaukee, WI	D1 '17
92	Loudermilk, Isaiahh	DE	6-7	293	10/10/1997	2	Wisconsin	Howard, KS	D5 '21
93	Robinson, Mark	LB	5-11		8/14/1999	R	Mississippi	Leesburg, GA	D7a '22
94	Alualu, Tyson	DE	6-3	304	5/12/1987	13	California	Honolulu, HI	UFA '17
95	Wormley, Chris	DL	6-5	300	10/25/1993	6	Michigan	Toledo, OH	TR '20 (BAL)
97	Heyward, Cameron	DT	6-5	295	5/6/1989	12	Ohio State	Pittsburgh, PA	D1 '11
98	Leal, DeMarvin	DE	6-4	290	7/1/2000	R	Texas A&M	San Antonio, TX	D3 '22
99	Ogunjobi, Larry	DT	6-3	305	6/3/1994	6	Charlotte	Greensboro, NC	FA '22
	• • • •								
							•		
Practice	Squad (16)	we		015	44 (00 (4600	•	Million On the	N - 2 MI	F4 100
15	White, Cody	WR	6-3		11/28/1998	2	Michigan State	Novi, MI	FA '20
16	Jackson, Josh	DB	6-0	196	4/3/1996	4	lowa	Corinth, Texas	FA-21
26	McFarland Jr., Anthony	RB	5-8	193	3/4/1999	3	Maryland	Hyattsville, MD	D4a '20
31	Gilbert, Mark	CB	6-1	192	6/1/1997	2	Duke	Fayetteville, NC	FA '22
33	Huntley, Jason	RB	5-9	195	4/20/1998	2	New Mexico State	Arlington, Texas	D5 '20
37	Riley, Elijah	S	6-0	205	6/12/1998	3	Army	Port Jefferson, NY	W '22 (NYJ)
40	Adams, Andrew	S	5-11		10/28/1992	6	Connecticut	Fayetteville, GA	FA-'21
49	Russell, Chapelle	MLB	6-1	230	1/20/1997	3	Temple	Lakewood, NJ	FA '22
62	McCollum, Ryan	С	6-5	300	3/4/1998	2	Texas A&M	Spring, TX	W '22 (DET)
68	Dunkle, William	G	6-5	330	12/30/1999	R	San Diego State	Chula Vista, CA	FA '22
73	Davis, Carlos	DT	6-2	320	8/22/1996	3	Nebraska	Blue Springs, MO	D7 '20
74	Leglue, John	OL	6-7	310	4/17/1996	2	Tulane	Alexandria, LA	FA '20
80	Roberson, Jaquarii	WR	6-2	190	7/29/1998	R	Wake Forest	Ahoskie, NC	FA '22
87	Rigg, Justin	TE	6-6	263	3/13/1998	R	Kentucky	Springboro, OH	FA '22
91	Scott, Delontae	LB	6-5	246	1/21/1997	1	SMU	Irving, TX	FA '20
96	Wren, Renell	DT	6-5	315	10/23/1995	3	Arizona State	St. Louis, MO	FA '22
,,	. rren, nenell	01	5 5	510	.0,20,1770	-	zona otate	00.0,0	
							-		
	Reserve (6)								
17	Miller, Anthony	WR		199	10/9/1994	5	Memphis	Memphis, TN	FA '21
19	Austin III, Calvin	WR	5-9	162	3/24/1999	R	Memphis	Memphis, TN	D4 '22
23	Kazee, Damontae	S	5-11		6/5/1993	6	San Diego State	San Bernardino, CA	FA '22
30	Platel, Carlins	DB	6-1	205	8/15/1999	R	South Carolina	Everett, MA	UDFA '22
33	McNichols, Jeremy	RB	5-9	205	12/26/1995	2	Boise State	Santa Margarita, Calif.	FA '20
38	Joseph, Karl	S	5-10		9/8/1993	7	West Virginia	Orlando, FL	FA '21
004011	INO OTAFF			_55	., ., .,,,,	_	gu		= 1

COACHING STAFF

HEAD COACH: Mike Tomlin

ASSISTANTS: John Mitchell (Asst. Head Coach); Teryl Austin (Defensive Coordinator); Matt Canada (Offensive Coordinator); Danny Smith (Special Teams Coordinator); Brian Flores (Senior Defensive Assistant); Grady Brown (Secondary); Karl Dunbar (Defensive Line); Eddie Faulkner (Running Backs); Frisman Jackson (Wide Receivers); Pat Meyer (Offensive Line); Parry Olsavsky (Rinside Linebackers); Alfredo Roberts (Tight Ends); Mike Sullivan (Quarterbacks); David Corley (Assistant Quarterbacks); Denzel Martin (Assistant Outside Linebackers); Isaac Williams (Assistant Offensive Line); Blaine Stewart (Assistant Wide Receivers); Matt Combining Coordinator); Marcel Pastoor (Head Strength & Conditioning Coach); Rodain Palus (Strangth & Conditioning Assistant) Delus (Strength & Conditioning Assistant)

QUARTERBACKS (3)		
2 Mason Rudolph 10 Mitch Trubisky		8 Kenny Pickett QB
RUNNING BACKS (4)		
22 Najee Harris 30 Jaylen Warren	RB . RB	24 Benny Snell Jr. RB 44 Derek Watt FB
WIDE RECEIVERS (6)		
11 Chase Claypool	WR	13 Miles Boykin WR 18 Diontae Johnson WR 89 Gunner Olszewski WR
TIGHT ENDS (3)		
81 Zach Gentry		83 Connor Heyward TE/FB
OFFENSIVE LINE (9)		
53 Kendrick Green 61 Mason Cole 69 Kevin Dotson 76 Chukwuma Okorafor 78 James Daniels	OL OL OL	60 J.C. Hassenauer C 65 Dan Moore Jr. OT 72 Trent Scott OL 77 Jesse Davis OL
LINEBACKERS (9)		
27 Marcus Allen	. LB . LB . LB	41 Robert Spillane LB 50 Malik Reed OLB 55 Devin Bush LB 90 T.J. Watt LB
DEFENSIVE BACKS (9)		
20 Cameron Sutton 25 Ahkello Witherspoon 29 Levi Wallace 35 Arthur Maulet 42 James Pierre	CB CB CB	21 Tre Norwood DB 28 Miles Killebrew S 34 Terrell Edmunds S 39 Minkah Fitzpatrick S
DEFENSIVE LINE (7)		
57 Montravius Adams Sr. 94 Tyson Alualu 97 Cameron Heyward 99 Larry Ogunjobi	. DE DT	92 Isaiahh Loudermilk DE 95 Chris Wormley DL 98 DeMarvin Leal DE
SPECIALISTS (3)		
6 Pressley Harvin III		9 Chris Boswell K

			202	2 PH	TSBURGH	STEE	LERS	EXPERIENCE (AS 0	F SEPTEMBER 18, 202	2)				
NO	NAME	POS	HT	WT	DOB	AGE		COLLEGE	HOMETOWN	HOW ACQ	GP	GS	DPN	INA
94	Tyson Alualu	DE	6-3	304	05/12/87	35		RTEENTH SEASON (1) California	Honolulu, HI	UFA '17	1	0	0	0
	Cameron Heyward	DT	6-5		05/06/89		12	WELFTH SEASON (1)	Pittsburgh, PA	D1 '11			0	0
							E	EIGHTH SEASON (1)						
9	Chris Boswell	K	6-2	185	03/16/91	31	8 SI	Rice EVENTH SEASON (4)	Fort Worth, TX	FA '15	1	0	0	0
	Derek Watt	FB	6-2	234	11/07/92	29 29	7	Wisconsin	Pewaukee, WI	UFA '20	1	0	0	0
28	Karl Joseph Miles Killebrew	S	5-10 6-2	200	09/08/93	29	7	West Virginia Southern Utah	Orlando, FL Henderson, NV	FA '21 D4 '16	1	0	0	0
	Myles Jack	LB	6-1	255	09/03/95	27	7	UCLA	Scottsdale, AZ	FA '22	1	1	0	0
25	Ahkello Witherspoon	CB	6-2	195	03/21/95	27	6	Colorado (11)	Sacramento, CA	TR '21 (SEA)	1	1	0	0
	Andrew Adams	S	5-11	202	10/28/92	29	6	Connecticut	Fayetteville, GA	FA-'21	0	0	0	0
35	Arthur Maulet	CB	5-10	190	07/13/93	29	6	Memphis	New Orleans, LA	FA '21	1	0	0	0
20	Cameron Sutton	CB	5-11	188	02/27/95	27	6	Tennessee	Jonesboro, GA	D3a '17	1	1	0	0
95 23	Chris Wormley Damontae Kazee	DL S	6-5 5-11	300 174	10/25/93	28	6	Michigan San Diego State	Toledo, OH San Bernardino, CA	TR '20 (BAL) FA '22	0	0	0	0
77	Jesse Davis	OL.	6-6	318	09/15/91	30	6	Idaho	Asotin, WA	TR '22 (MIN)	0	0	0	0
99	Larry Ogunjobi	DT	6-3	305	06/03/94	28	6	Charlotte	Greensboro, NC	FA '22	1	1	0	0
10	Mitch Trubisky	QB	6-2	220	08/20/94	28	6	North Carolina	Mentor, OH	UFA '22	1	1	0	0
57 on	Montravius Adams Sr. T.J. Watt	DT LB	6-4	304 252	07/24/95 10/11/94	27	6	Auburn Wisconsin	Vienna, GA Pewaukee, WI	FA '21 D1 '17	1	0	0	0
								FIFTH SEASON (9)						
	Anthony Miller	WR	5-11	199	10/09/94	27	5	Memphis	Memphis, TN	FA '21	0	0	0	0
76 78	Chukwuma Okorafor James Daniels	OL OI	6-6 6-4	320	08/08/97 09/13/97	25 25	5	Western Michigan Iowa	Southfield, MI Warren, OH	D3b '18 UFA '22	1	1	0	0
29	Levi Wallace	CB	6-0	179	06/12/95	27	5	Alabama	Tucson, AZ	UFA '22	1	0	0	0
61	Mason Cole	0L	6-5	298	03/28/96	26	5	Michigan	Tarpon Springs, FL	UFA '22	1	1	0	0
39	Mason Rudolph	QB	6-5	235	06/17/95	27	5	Oklahoma State	Rock Hill, SC	D3a '18	0	0	0	1
34	Minkah Fitzpatrick Terrell Edmunds	S	6-1	207	11/17/96	25 25	5	Alabama Virginia Tech	Old Bridge, NJ Danville, VA	TR '19 (MIA) D1 '18	1	1	0	0
	Trent Scott	OL.	6-5	320	01/25/94	28	5	Grambling State	Huntsville, AL	FA '22	1	0	0	0
	la 0 11 1		5.40		00/06/00		F	OURTH SEASON (10)		In 4 14 0				
	Benny Snell Jr. Devin Bush	RB LB	5-10 5-11	224	02/26/98	24	4	Kentucky Michigan	Columbus, OH Pembroke Pines, FL	D4 '19 D1 '19	1	0	0	0
18	Diontae Johnson	WR	5-10	183	07/16/96	26	4	Toledo	Ruskin, FL	D3a '19	1	1	0	0
89	Gunner Olszewski	WR	6-0	190	11/26/96	25	4	Bemidji State	Alvin, TX	UFA '22	1	0	0	0
16	Josh Jackson	DB	6-0	196	04/03/96	26	4	Iowa	Corinth, Texas	FA-21	0	0	0	0
50 27	Malik Reed Marcus Allen	OLB LB	6-2	235	08/05/96 08/07/96	26 26	4	Nevada Penn State	Dothan, AL Silver Spring, MD	TR '22 (DEN) D5a '18	1	0	0	0
13	Miles Boykin	WR	6-4	220	10/12/96	25	4	Notre Dame	New Lenox, IL	W '22 (BAL)	1	0	0	0
	Robert Spillane	LB	6-1	229	12/14/95	26	4	Western Michigan	Oak Park, IL	FA '19	1	0	0	0
81	Zach Gentry	TE	6-8	265	09/10/96	26	4	Michigan FHIRD SEASON (11)	Albuquerque, NM	D5 '19	1	0	0	0
56	Alex Highsmith	LB	6-4	242	08/07/97	25	3	Charlotte	Wilmington, NC	D3 '20	1	1	0	0
26	Anthony McFarland Jr.	RB	5-8	193	03/04/99	23	3	Maryland	Hyattsville, MD	D4a '20	0	0	0	0
73 49	Carlos Davis Chapelle Russell	DT MLB	6-2	320 230	08/22/96	26 25	3	Nebraska Temple	Blue Springs, MO Lakewood, NJ	D7 '20 FA '22	0	0	0	0
11	Chase Claypool	WR	6-4	238	07/07/98	24	3	Notre Dame	Abbotsford, British	D2 '20	1	1	0	0
			<u> </u>				<u> </u>		Columbia, Canada					<u> </u>
37	Elijah Riley J.C. Hassenauer	S	6-0	205	06/12/98	24 26	3	Army Alabama	Port Jefferson, NY Woodbury, MN	W '22 (NYJ) FA '19	0	0	0	0
42	James Pierre	CB	6-2	185	09/16/96	25	3	Florida Atlantic	Deerfield Beach, FL	UDFA '20	1	0	0	0
69	Kevin Dotson	0L	6-4	321	09/18/96	25	3	Louisiana	Plaquemine, LA	D4b '20	1	1	0	0
96		DT WR	6-5 5-10	315 176	10/23/95	26	3	Arizona State Kansas	St. Louis, MO	FA '22	0		0	1
02	Steven Sims	VVR	3-10	1/0	03/31/97	25	3					0		
	Christian Kuntz						SI	ECOND SEASON (16)	Houston, TX	FA '21	0	0	0	
15		LS	6-1	228	04/13/94	28	2	Duquesne	Pittsburgh, PA	FA '20	0	0	0	0
65	Cody White	WR	6-3	215	11/28/98	23	2	Duquesne Michigan State	Pittsburgh, PA Novi, MI	FA '20 FA '20	1 0	0 0	0	0
65 45	Dan Moore Jr.	WR OT	6-3	215 315	11/28/98 09/28/98	23	2	Duquesne Michigan State Texas A&M	Pittsburgh, PA Novi, MI Beaumont, TX	FA '20 FA '20 D4a '21	0 1 0 1	0 0 0 1	0 0 0	0
45 92	Dan Moore Jr. Hamilcar Rashed Isaiahh Loudermilk	WR OT LB DE	6-3 6-5 6-2 6-7	215 315 251 293	11/28/98 09/28/98 01/02/98 10/10/97	23 23 24 24	2 2 2 2	COND SEASON (16) Duquesne Michigan State Texas A&M Oregon State Wisconsin	Pittsburgh, PA Novi, MI Beaumont, TX Phoenix, AZ Howard, KS	FA '20 FA '20 D4a '21 W '22 (NYJ) D5 '21	0 1 0 1 0 0	0 0 0 1 0	0 0 0 0 0	0 0 0 1
45 92 48	Dan Moore Jr. Hamilcar Rashed Isaiahh Loudermilk Jamir Jones	WR OT LB DE LB	6-3 6-5 6-2 6-7 6-3	215 315 251 293 255	11/28/98 09/28/98 01/02/98 10/10/97 06/14/98	23 23 24 24 24 24	2 2 2 2 2 2	Duquesne Michigan State Texas A&M Oregon State Wisconsin Notre Dame	Pittsburgh, PA Novi, MI Beaumont, TX Phoenix, AZ Howard, KS Rochester, NY	FA '20 FA '20 D4a '21 W '22 (NYJ) D5 '21 W '22 (JAX)	0 1 0 1 0 0	0 0 0 1 0 0	0 0 0 0 0 0 0	0 0 0 1
45 92 48 33	Dan Moore Jr. Hamilcar Rashed Isaiahh Loudermilk Jamir Jones Jason Huntley	WR OT LB DE LB RB	6-3 6-5 6-2 6-7 6-3 5-9	215 315 251 293 255 195	11/28/98 09/28/98 01/02/98 10/10/97 06/14/98 04/20/98	23 23 24 24 24 24 24	2 2 2 2 2 2 2	COND SEASON (16) Duquesne Michigan State Texas A&M Oregon State Wisconsin Notre Dame New Mexico State	Pittsburgh, PA Novi, MI Beaumont, TX Phoenix, AZ Howard, KS Rochester, NY Arlington, Texas	FA '20 FA '20 D4a '21 W '22 (NYJ) D5 '21 W '22 (JAX) D5 '20	0 1 0 1 0 0 0	0 0 0 1 0 0 0	0 0 0 0 0	0 0 0 1 0
45 92 48	Dan Moore Jr. Hamilcar Rashed Isaiahh Loudermilk Jamir Jones Jason Huntley Jeremy McNichols	WR OT LB DE LB	6-3 6-5 6-2 6-7 6-3 5-9 5-9	215 315 251 293 255	11/28/98 09/28/98 01/02/98 10/10/97 06/14/98 04/20/98 12/26/95	23 23 24 24 24 24 24 26	2 2 2 2 2 2 2 2 2 2 2	COND SEASON (16) Duquesne Michigan State Texas A&M Oregon State Wisconsin Notre Dame New Mexico State Boise State	Pittsburgh, PA Novi, MI Beaumont, TX Phoenix, AZ Howard, KS Rochester, NY Arlington, Texas Santa Margarita, Calif.	FA '20 FA '20 D4a '21 W '22 (NYJ) D5 '21 W '22 (JAX) D5 '20 FA '20	0 1 0 1 0 0 0 0	0 0 0 1 0 0 0	0 0 0 0 0 0 0	0 0 0 1 0 0
45 92 48 33 33 74 53	Dan Moore Jr. Hamilcar Rashed Isaiahh Loudermilk Jamir Jones Jason Huntley Jeremy McNichols John Leglue Kendrick Green	WR OT LB DE LB RB RB OL OL	6-3 6-5 6-2 6-7 6-3 5-9 5-9 6-7 6-4	215 315 251 293 255 195 205 310 315	11/28/98 09/28/98 01/02/98 10/10/97 06/14/98 04/20/98 12/26/95 04/17/96 12/22/98	23 23 24 24 24 24 24 26 26 26 23	2 2 2 2 2 2 2 2 2 2 2 2 2	COND SEASON (16) Duquesne Michigan State Texas A&M Oregon State Wisconsin Notre Dame New Mexico State Boise State Tulane Illilinois	Pittsburgh, PA Novi, MI Beaumont, TX Phoenix, AZ Howard, KS Rochester, NY Arlington, Texas Santa Margarita, Calif. Alexandria, LA Peoria, IL	FA '20 FA '20 D4a '21 W '22 (NYJ) D5 '21 W '22 (JAX) D5 '20 FA '20 FA '20 D3 '21	0 1 0 1 0 0 0 0 0	0 0 0 1 0 0 0 0 0	0 0 0 0 0 0 0	0 0 0 1 0 0 0 0
45 92 48 33 33 74 53 31	Dan Moore Jr. Hamilicar Rashed Isaiahh Loudermilk Jamir Jones Jason Huntley Jeremy McNichols John Leglue Kendrick Green Mark Gilbert	WR OT LB DE LB RB RB OL OL CB	6-3 6-5 6-2 6-7 6-3 5-9 5-9 6-7 6-4 6-1	215 315 251 293 255 195 205 310 315	11/28/98 09/28/98 01/02/98 10/10/97 06/14/98 04/20/98 12/26/95 04/17/96 12/22/98 06/01/97	23 23 24 24 24 24 26 26 26 23 25	2 2 2 2 2 2 2 2 2 2 2 2 2 2 2 2 2 2 2	COMD SEASON (16) Duquesne Michigan State Texas A&M Oregon State Wisconsin Notre Dame New Mexico State Boise State Tulane Illinois Duke	Pittsburgh, PA Novi, MI Beaumont, TX Phoenix, AZ Howard, KS Rochester, NY Arlington, Texas Santa Margarita, Calif. Alexandria, LA Peoria, IL Fayetteville, NC	FA '20 FA '20 D4a '21 W '22 (NYJ) D5 '21 W '22 (JAX) D5 '20 FA '20 FA '20 D3 '21 FA '22	0 1 0 0 0 0 0 0 0	0 0 1 0 0 0 0 0 0	0 0 0 0 0 0 0	0 0 0 1 0 0 0 0
45 92 48 33 33 74 53 31 22	Dan Moore Jr. Hamilicar Rashed Isaiahh Loudermilk Jamir Jones Jason Huntley Jeremy McNichols John Leglue Kendrick Green Mark Gilbert Najee Harris	WR OT LB DE LB RB RB OL OL CB RB	6-3 6-5 6-2 6-7 6-3 5-9 5-9 6-7 6-4 6-1 6-1	215 315 251 293 255 195 205 310 315 192 242	11/28/98 09/28/98 01/02/98 10/10/97 06/14/98 04/20/98 12/26/95 04/17/96 12/22/98 06/01/97 03/09/98	23 23 24 24 24 24 26 26 26 23 25 24	2 2 2 2 2 2 2 2 2 2 2 2 2 2 2 2 2 2 2	ECOND SEASON (16) Duquesne Michigan State Texas A&M Oregon State Wisconsin Notre Dame New Mexico State Boise State Tulane Illinois Duke Alabama	Pittsburgh, PA Novi, MI Beaumont, TX Phoenix, AZ Howard, KS Rochester, NY Arlington, Texas Santa Margarita, Calif. Alexandria, LA Peoria, IL Fayetteville, NC Antioch, CA	FA '20 FA '20 D4a '21 W '22 (NYJ) D5 '21 W '22 (JAX) D5 '20 FA '20 FA '20 FA '20 D3 '21 FA '22 D1 '21	1 0 1 0 0 0 0 0 0 0	0 0 1 0 0 0 0 0 0 0	0 0 0 0 0 0 0 0	0 0 0 1 0 0 0 0 0
45 92 48 33 33 74 53 31	Dan Moore Jr. Hamilcar Rashed Isaiahh Loudermilk Jamir Jones Jason Huntley Jeremy McNichols John Leglue Kendrick Green Mark Gilbert Najee Harris	WR OT LB DE LB RB RB OL OL CB	6-3 6-5 6-2 6-7 6-3 5-9 5-9 6-7 6-4 6-1	215 315 251 293 255 195 205 310 315	11/28/98 09/28/98 01/02/98 10/10/97 06/14/98 04/20/98 12/26/95 04/17/96 12/22/98 06/01/97	23 23 24 24 24 24 26 26 26 23 25	2 2 2 2 2 2 2 2 2 2 2 2 2 2 2 2 2 2 2	COND SEASON (16) Duquesne Michigan State Texas A&M Oregon State Wisconsin Notre Dame New Mexico State Boise State Tulane Illinois Duke Alabama Penn State	Pittsburgh, PA Novi, MI Beaumont, TX Phoenix, AZ Howard, KS Rochester, NY Arlington, Texas Santa Margarita, Calif. Alexandria, LA Peoria, IL Fayetteville, NC Antioch, GA Merrimac, MA	FA '20 FA '20 D4a '21 W '22 (NYJ) D5 '21 W '22 (JAX) D5 '20 FA '20 FA '20 D3 '21 FA '22	0 1 0 0 0 0 0 0 0	0 0 1 0 0 0 0 0 0	0 0 0 0 0 0 0	0 0 0 1 0 0 0 0
45 92 48 33 33 74 53 31 22 88 6	Dan Moore Jr. Hamilcar Rashed Isalahh Loudernilk Jamir Jones Jason Huntley Jeremy McNichols John Leglue Kendrick Green Mark Gilbert Najee Harris Pat Freiermuth Pressley Harvin III Ryan McCollum	WR OT LB DE LB RB RB OL OL CB RB TE P C	6-3 6-5 6-2 6-7 6-3 5-9 6-7 6-4 6-1 6-1 6-5 6-0	215 315 251 293 255 195 205 310 315 192 242 258 255 300	11/28/98 09/28/98 01/02/98 10/10/97 06/14/98 04/20/98 12/26/95 04/17/96 12/22/98 06/01/97 03/09/98 10/25/98 09/17/98	23 23 24 24 24 24 26 26 23 25 24 23 23 24	2 2 2 2 2 2 2 2 2 2 2 2 2 2 2 2 2 2 2	COND SEASON (16) Duquesne Michigan State Texas ABM Oregon State Wisconsin Notre Dame New Mexico State Boise State Tulane Illinois Duke Alabama Penn State Georgia Tech Texas ABM	Pittsburgh, PA Novi, MI Beaumont, TX Phoenix, AZ Howard, KS Rochester, NY Arlington, Texas Santa Margarita, Calif. Alexandria, LA Peoria, IL Fayetteville, NC Antioch, GA Merrimae, MA Alcolu, SC Spring, TX	FA '20 FA '20 D4a '21 W '22 (NYJ) D5 '21 W '22 (JAX) D5 '20 FA '20 GA '21 FA '20 D3 '21 FA '20 D1 '21 D2 '21 D7b '21 W '22 (DET)	0 1 0 1 0 0 0 0 0 0 0 0 0 0 0	0 0 0 0 0 0 0 0 0 0 0 0 0 0 0 0 0 0 0	0 0 0 0 0 0 0 0 0 0 0 0	0 0 0 1 0 0 0 0 0 0 0 0 0 0 0
45 92 48 33 33 74 53 31 22 88 6	Dan Moore Jr. Hamilcar Rashed Isaiahh Loudermilk Jamir Jones Jason Huntley Jeremy McNichols John Leglue Kendrick Green Mark Gilbert Najee Harris Pat Freiermuth Pressley Harvin III	WR OT LB DE LB RB RB OL OL CB RB TE	6-3 6-5 6-2 6-7 6-3 5-9 5-9 6-7 6-4 6-1 6-1 6-5	215 315 251 293 255 195 205 310 315 192 242 258 255	11/28/98 09/28/98 01/02/98 10/10/97 06/14/98 04/20/98 12/26/95 04/17/96 12/22/98 06/01/97 03/09/98 10/25/98 09/17/98	23 23 24 24 24 24 26 26 23 25 24 23 23 23	2 2 2 2 2 2 2 2 2 2 2 2 2 2 2 2 2 2 2	COND SEASON (16) Duquesne Michigan State Texas A&M Oregon State Wisconsin Notre Dame New Mexico State Boise State Tulane Illilnois Duke Alabama Penn State Georgia Tech Texas A&M Oklaboma	Pittsburgh, PA Novi, MI Beaumont, TX Phoenix, AZ Howard, KS Rochester, NY Arlington, Texas Santa Margarita, Calif. Alexandria, LA Peoria, IL Fayetteville, NC Antloch, CA Merrimac, MA Alcolu, SC	FA '20 FA '20 D4a '21 W '22 (NYJ) D5 '21 W '22 (JAX) D5 '20 FA '20 D3 '21 FA '20 D3 '21 D2 '21 D2 '21	0 1 0 1 0 0 0 0 0 0 0 0	0 0 0 1 0 0 0 0 0 0 0 0	0 0 0 0 0 0 0 0 0 0 0 0	0 0 0 1 1 0 0 0 0 0
45 92 48 33 33 74 53 31 22 88 6 62 21	Dan Moore Jr. Hamilcar Rashed Isalahh Loudernilk Jamir Jones Jason Huntley Jeremy McNichols John Leglue Kendrick Green Mark Gilbert Najee Harris Pat Freiermuth Pressley Harvin III Ryan McCollum	WR OT LB DE LB RB RB OL OL CB RB TE P C	6-3 6-5 6-2 6-7 6-3 5-9 6-7 6-4 6-1 6-1 6-5 6-0	215 315 251 293 255 195 205 310 315 192 242 258 255 300	11/28/98 09/28/98 01/02/98 10/10/97 06/14/98 04/20/98 12/26/95 04/17/96 12/22/98 06/01/97 03/09/98 10/25/98 09/17/98	23 23 24 24 24 24 26 26 23 25 24 23 23 24	2 2 2 2 2 2 2 2 2 2 2 2 2 2 2 2 2 2 2	COND SEASON (16) Duquesne Michigan State Texas ABM Oregon State Wisconsin Notre Dame New Mexico State Boise State Tulane Illinois Duke Alabama Penn State Georgia Tech Texas ABM	Pittsburgh, PA Novi, MI Beaumont, TX Phoenix, AZ Howard, KS Rochester, NY Arlington, Texas Santa Margarita, Calif. Alexandria, LA Peoria, IL Fayetteville, NC Anthoch, CA Merrimae, MA Alcolu, SC Spring, TX Fort Smith, AR	FA '20 FA '20 D4a '21 W '22 (NYJ) D5 '21 W '22 (JAX) D5 '20 FA '20 GA '21 FA '20 D3 '21 FA '20 D1 '21 D2 '21 D7b '21 W '22 (DET)	0 1 0 1 0 0 0 0 0 0 0 0 0 0 0	0 0 0 0 0 0 0 0 0 0 0 0 0 0 0 0 0 0 0	0 0 0 0 0 0 0 0 0 0 0 0	0 0 0 1 0 0 0 0 0 0 0 0 0 0 0
45 92 48 33 33 74 53 31 22 88 6 6 22 21	Dan Moore Jr. Hamilcar Rashed Isaiahh Loudermilk Jamir Jones Jason Huntley Jeremy McNichols John Leglue Kendrick Green Mark Gilbert Maje Harris Pat Freiermuth Pressley Harvin III Ryan McCollum Tre Norwood	WR OT LB DE LB RB RB RB OL CB RB TE P C DB	6-3 6-5 6-2 6-7 6-3 5-9 5-9 6-7 6-4 6-1 6-1 6-5 6-0 6-5 6-0	215 315 251 293 255 195 205 310 315 192 242 258 255 300 194	11/28/98 09/28/98 09/28/98 10/10/97 06/14/98 04/20/98 12/26/95 04/17/96 12/22/98 06/01/97 03/09/98 10/25/98 04/19/99 04/19/99	23 23 24 24 24 24 26 26 23 25 24 23 23 24 23 24 23	2 2 2 2 2 2 2 2 2 2 2 2 2 2 2 2 2 2 2	COND SEASON (16) Duquesne Michigan State Texas A&M Oregon State Wisconsin Notre Dame New Mexico State Boise State Tulane Illillinois Duke Alabama Penn State Georgia Tech Texas A&M Oklahoma Texas A&M Oklahoma SMU SMU SMU SOURE (11)	Pittsburgh, PA Novi, MI Beaumont, TX Phoenix, AZ Howard, KS Rochester, NY Arlington, Texas Santa Margarita, Calif. Alexandria, LA Peoria, IL Fayetteville, NC Antloch, CA Merrimac, MA Alcolu, SC Spring, TX Fott Smith, AR	FA '20 FA '20 FA '20 D4a '21 W '22 (NVJ) D5 '21 W '22 (JAX) D5 '20 FA '20 FA '20 D3 '21 FA '20 D3 '21 FA '22 D1 '21 D2 '21 D7b '21 W '22 (DET) D7a '21 FA '20	0 1 0 0 0 0 0 0 0 0 0 0 0 1 1 1 0 0 0 0	0 0 0 1 0 0 0 0 0 0 0 0 0 0 1 1 1 0 0 0 0 0 0 0 0 0 0 0 1 1 0	0 0 0 0 0 0 0 0 0 0 0 0 0 0 0 0 0 0 0	0 0 0 0 1 0 0 0 0 0 0 0 0 0 0 0 0 0 0 0
45 92 48 33 33 74 53 31 22 88 6 62 21	Dan Moore Jr. Hamilcar Rashed Isaiahh Loudermilk Jamir Jones Jason Huntley Jasen Huntley Jasen Huntley John Leglue Kendrick Green Mark Gilbert Najee Harris Pat Freiermuth Pressley Harvin III Ryan McCollum Tre Norwood Delontae Scott Calvin Austin III	WR OT LB DE LB RB OL OL CB RB TE P C DB LB WR	6-3 6-5 6-2 6-7 6-3 5-9 5-9 6-7 6-4 6-1 6-1 6-5 6-0 6-5	215 315 251 293 255 195 205 310 315 192 242 258 255 300 194	11/28/98 09/28/98 10/10/97	23 23 24 24 24 24 26 26 26 23 25 24 23 23 24 23 24 23	2 2 2 2 2 2 2 2 2 2 2 2 2 2 2 2 2 2 2	COND SEASON (16) Duquesne Michigan State Texas AAM Oregon State Wisconsin Notre Dame New Mexico State Boise State Tulane Illinois Duke Alabama Penn State Georgia Tech Texas A&M Oklahoma FIRST SEASON (1) SMU ROOKIE (11) Memphis	Pittsburgh, PA Novi, MI Beaumont, TX Phoenix, AZ Howard, KS Rochester, NY Arlington, Texas Santa Margarita, Calif. Alexandria, LA Peoria, IL Fayetteville, NC Antioch, CA Merrimac, MA Alcolu, SC Spring, TX Fort Smith, AR	FA '20 FA '20 D4a '21 W '22 (NVJ) D5 '21 W '22 (NVJ) D5 '21 FA '20 D5 '20 FA '20 D3 '21 FA '20 D1 '21 D2 '21 D7b '21 W '22 (DET) D7a '21 FA '20 D4 '22	0 1 0 1 0 0 0 0 0 0 0 0 0 0 0 0 0 1 1 1 1 0 0 0 0 0 0 0 0 0 0 0 0 0 0 0 0 0 0	0 0 0 0 0 0 0 0 0 0 0 0 0 0 0 0 0 0 0	0 0 0 0 0 0 0 0 0 0 0 0 0 0 0 0 0 0 0	0 0 0 0 1 0 0 0 0 0 0 0 0 0 0 0 0 0 0 0
45 92 48 33 33 74 53 31 22 88 6 6 22 21	Dan Moore Jr. Hamilcar Rashed Isaiahh Loudermilk Jamir Jones Jason Huntley Jeremy McNichols John Leglue Kendrick Green Mark Gilbert Mark Gilbert Mark Gilbert Mark Green Mark Green Mark Green Mark Gilbert Mark Green Mark Gilbert Mark Green Mark Gilbert Mark Gilbert Mark Green Mark Gilbert Mark Green Mar	WR OT LB DE LB RB RB RB OL CB RB TE P C DB	6-3 6-5 6-2 6-7 6-3 5-9 5-9 6-7 6-4 6-1 6-1 6-5 6-0 6-5 6-0	215 315 251 293 255 195 205 310 315 192 242 258 255 300 194	11/28/98 09/28/98 09/28/98 10/10/97 06/14/98 04/20/98 12/26/95 04/17/96 12/22/98 06/01/97 03/09/98 10/25/98 04/19/99 04/19/99	23 23 24 24 24 24 26 26 23 25 24 23 23 24 23 24 23	2 2 2 2 2 2 2 2 2 2 2 2 2 2 2 2 2 2 2	COOND SEASON (16) Duquesne Michigan State Texas A&M Oregon State Wisconsin Notre Dame New Mexico State Boise State Tulane Illinois Duke Alabama Penn State Georgia Tech Texas A&M Oklahoma Michigan SMU SMU Memphis South Carolina	Pittsburgh, PA Novi, MI Beaumont, TX Phoenix, AZ Howard, KS Rochester, NY Arlington, Texas Santa Margarita, Calif. Alexandria, LA Peoria, IL Fayetteville, NC Antioch, CA Merrimac, MA Alcolu, SC Spring, TX Fort Smith, AR	FA '20 FA '20 FA '20 D4a '21 W '22 (NVJ) D5 '21 W '22 (JAX) D5 '20 FA '20 FA '20 D3 '21 FA '20 D3 '21 FA '22 D1 '21 D2 '21 D7b '21 W '22 (DET) D7a '21 FA '20	0 1 0 0 0 0 0 0 0 0 0 0 0 1 1 1 0 0 0 0	0 0 0 1 0 0 0 0 0 0 0 0 0 0 1 1 1 0 0 0 0 0 0 0 0 0 0 0 1 1 0	0 0 0 0 0 0 0 0 0 0 0 0 0 0 0 0 0 0 0	0 0 0 0 1 0 0 0 0 0 0 0 0 0 0 0 0 0 0 0
45 92 48 33 33 74 53 31 22 88 6 62 21 91 19 30 83 98	Dan Moore Jr. Hamilcar Rashed Isaiahh Loudermilk Jamir Jones Jason Huntley Jeremy McNichols John Leglue Kendrick Green Mark Gilbert Najee Harris Pat Freiermuth Pressley Harvin III Ryan McCollum Tre Norwood Delontae Scott Carlins Platel Connor Heyward Connor Hey	WR OT LB DE LB RB OL OL CB TE P C C DB LB TE P TE P C C DB TE DB TE/FB DE	6-3 6-5 6-2 6-7 6-3 5-9 5-9 6-7 6-4 6-1 6-5 6-0 6-5 6-0 6-5 6-0	215 315 2251 293 255 195 310 315 192 242 258 255 300 194 246 258 255 255 259 259 290	11/28/98 99/28/98 10/10/97 10/10/97 06/14/98 10/10/97 06/14/98 12/26/95 04/17/96 12/22/98 06/01/97 03/01/97 03/01/97 03/01/97 03/24/99 08/15/99 01/22/99 07/01/00	23 23 24 24 24 24 26 26 27 25 24 23 23 24 23 23 24 23 23 23 24 23 23 23 24 24 24 24 25 26 26 26 26 26 26 26 26 26 26 26 26 26	2 2 2 2 2 2 2 2 2 2 2 2 2 2 2 2 2 2 2	COOD SEASON (16) Duquesne Michigan State Texas A&M Oregon State Wisconsin Notre Dame New Mexico State Boise State Tulane Illilinois Duke Ceorgia Tech Texas A&M Ocklichia South Carolina Memphis South Carolina Michigan State	Pittsburgh, PA Novi, MI Beaumont, TX Phoenix, AZ Howard, KS Rochester, NY Arlington, Texas Santa Margarita, Calif. Alexandria, LA Peoria, IL Fayetteville, NC Antioch, CA Merrimac, MA Alcolu, SC Spring, TX Fort Smith, AR Irving, TX Everett, MA Duluth, GA San Antonio, TX	FA '20 FA '20 Dda '21 W '22 (NYJ) D5 '21 W '22 (NYJ) D5 '21 FA '20 D5 '20 FA '20 D3 '21 FA '20 D1 '21 D2 '21 D2 '21 D75 '21 W '22 (DET) D7a '20 UDFA '22 UDFA '22 UDFA '22 UDFA '22 U0FA '22	0 1 0 1 0 0 0 0 0 0 0 0 0 0 0 0 0 0 0 0	0 0 0 1 1 0 0 0 0 0 0 0 0 0 0 0 0 0 0 0	0 0 0 0 0 0 0 0 0 0 0 0 0 0 0 0 0 0 0	0 0 0 0 0 1 1 0 0 0 0 0 0 0 0 0 0 0 0 0
45 92 48 33 33 74 53 31 22 88 6 6 62 21 91 19 30 83 98 14	Dan Moore Jr. Hamilicar Rashed Isaiahh Loudermilk Jamir Jones Jason Huntley Jaereny McNichols John Leglue Kendrick Green Mark Gilbert Najee Harris Pat Freiermuth Pressley Harvin III Tre Norwood Delontae Scott Carlins Platel Carlins Platel Connor Heyward DeMarvin Leal George Pickens	WR OT LB DE LB RB OL OL CB RB TE P C DB LB WR DB TE/FB DE WR	6-3 6-5 6-2 6-7 6-3 5-9 5-9 6-7 6-4 6-1 6-5 6-5 6-0 6-5 6-7 6-1 6-5	215 315 251 293 255 205 310 315 205 310 315 192 242 258 255 300 194 246 205 205 205 205 205 205 205 205 205 205	11/28/98 09/28/98 10/10/29/8 10/10/97 06/14/98 10/10/97 06/14/98 12/26/95 04/17/97 03/09/98 10/25/98 09/17/98 04/19/9 04/19/9 04/19/9 04/19/9 04/19/9 04/19/9 04/19/9 04/19/9 04/19/9 04/19/9 03/24/99 04/19/9 03/24/99 03/04/98	23 23 24 24 24 24 26 26 26 23 25 24 23 23 24 23 23 24 23 23 24 23 23 24 24 24 25 26 26 26 26 26 26 26 26 26 26 26 26 26	2 2 2 2 2 2 2 2 2 2 2 2 2 2 2 2 2 2 2	COND SEASON (16) Duquesne Michigan State Texas A&M Oregon State Wisconsin Notre Dame New Mexico State Boise State Tulane Illillinois Duke Alabama Penn State Georgia Tech Texas A&M Oklahoma FIRST SEASON (1) SMU Memphis South Carolina Michigan State	Pittsburgh, PA Novi, MI Beaumont, TX Phoenix, AZ Howard, KS Rochester, NY Arlington, Texas Santa Margarita, Calif. Alexandria, LA Peoria, L Fayetteville, NC Antiloch, CA Merrimae, MA Alcolu, SC Spring, TX Fort Smith, AR Irving, TX Memphis, TN Everett, MA Duluth, GA San Antonio, TX Hoover, AL	FA '20 FA '20 FA '20 D4a '21 W '22 (NYJ) D5 '21 W '22 (NX) D5 '20 FA '20 D3 '21 FA '20 D3 '21 FA '20 D0 '21 FA '20 FA '20 D1 '21 FA '20 FA '20 D1 '21 FA '20 D1 '21 FA '20 D2 '21 D7b '21 D7a '21 FA '20 D4 '22 D6 '22 D6 '22 D3 '22 D6 '22 D3 '22 D6 '22	0 1 0 0 0 0 0 0 0 0 0 0 0 0 0 0 0 0 0 0	0 0 0 0 0 0 0 0 0 0 0 0 0 0 0 0 0 0 0	0 0 0 0 0 0 0 0 0 0 0 0 0 0 0 0 0 0 0	0 0 0 0 0 1 1 0 0 0 0 0 0 0 0 0 0 0 0 0
45 92 48 33 33 74 53 31 22 88 6 62 21 91 19 30 83 98 14 80	Dan Moore Jr. Hamilcar Rashed Isaiahh Loudermilk Jamir Jones Jason Huntley Jarenny McNichols John Leglue Kendrick Green Mark Gilbert Najee Harris Pat Freiermuth Pressley Harvin III Ryan McCollum Tre Norwood Delontae Scott Calvin Austin III Carlins Platel Connor Heyward Dewharvin Leal George Pickens Jaquarii Roberson	WR OT LB DE LB RB RB OL CB RB FF P C DB LB WR DB TE/FB DE WR WR	6-3 6-5 6-2 6-7 6-3 5-9 5-9 6-7 6-4 6-1 6-5 6-0 6-5 6-0 6-5 6-0 6-3 6-3 6-3 6-3 6-3 6-3 6-3 6-3 6-3 6-3	215 315 251 293 255 205 310 315 205 310 315 192 242 242 258 255 300 194 246 205 230 200 290 290 290	11/28/98 99/28/98 10/10/97 10/10/97 06/14/98 12/26/95 04/17/96 12/22/98 06/01/97 03/09/98 03/09/98 04/19/99 03/10/98 03/19/99 03/24/99 03/24/99 03/04/01 03/04/01	23 23 24 24 24 26 26 26 23 25 24 23 23 24 23 23 24 23 23 24 23 23 24 24 24 24 24 24 25 26 26 27 28 28 28 28 28 28 28 28 28 28 28 28 28	2 2 2 2 2 2 2 2 2 2 2 2 2 2 2 2 2 2 2	COOD SEASON (16) Duquesne Michigan State Terasa A&M Oregon State Wisconsin Notre Dame New Mexico State State Tulane Illilinois Duke Georgia Tech Texas A&M Oregon State Tulane Rem Mexico State Tulane Rem State Georgia Tech Texas A&M Okiahoma FREST SEASON (1) SMU Memphis South Carolina Michigan State Texas A&M Georgia Michigan State Texas A&M Georgia	Pittsburgh, PA Novi, MI Beaumont, TX Phoenix, AZ Howard, KS Rochester, NY Arlington, Texas Santa Margarita, Calif. Alexandria, LA Peoria, IL Fayetteville, NC Antioch, CA Merrimac, MA Alcolu, SC Spring, TX Fort Smith, AR Irving, TX Wemphis, TN Everett, MA Duluth, GA San Antonio, TX Hoover, AL Ahoskie, NC	FA '20 FA '20 D4a '21 W '22 (NYJ) D5 '21 W '22 (JAX) D5 '20 FA '20 D3 '21 FA '20 D3 '21 FA '20 D1 '21 D2 '21 D2 '21 D7b '21 W '22 (DET) D7a '21 FA '20 UDFA '22 UDFA '22 UDFA '22 D2 '22 D3 '22 D2 '22 D3 '22	0 1 0 0 0 0 0 0 0 0 0 0 0 0 0 0 0 0 0 0	0 0 0 0 0 0 0 0 0 0 0 0 0 0 0 0 0 0 0	0 0 0 0 0 0 0 0 0 0 0 0 0 0 0 0 0 0 0	0 0 0 0 0 1 1 0 0 0 0 0 0 0 0 0 0 0 0 0
45 92 48 33 33 74 53 31 22 88 6 6 62 21 91 19 30 83 98 14	Dan Moore Jr. Hamilicar Rashed Isaiahh Loudermilk Jamir Jones Jason Huntley Jaereny McNichols John Leglue Kendrick Green Mark Gilbert Najee Harris Pat Freiermuth Pressley Harvin III Tre Norwood Delontae Scott Carlins Piatel Comior Heyward DeMarvin Leal George Pickens Jaquarii Roberson Jaylen Warren	WR OT LB DE LB RB OL OL CB RB TE P C DB LB WR DB TE/FB DE WR	6-3 6-5 6-7 6-3 5-9 5-9 5-9 6-7 6-4 6-1 6-5 6-0 6-5 6-0 6-5 6-0 6-5 6-0 6-5 6-0 6-5 6-0 6-5 6-0 6-5 6-0 6-5 6-0 6-5 6-0 6-0 6-0 6-0 6-0 6-0 6-0 6-0 6-0 6-0	215 315 251 293 293 205 310 315 205 310 315 224 225 255 300 194 246 205 230 290 200 215	11/28/98 09/28/98 10/10/97 10/10/97 10/10/97 10/10/97 10/10/97 10/10/97 10/10/98 10/10/98 10/10/98 10/10/99	23 23 24 24 24 26 26 26 23 25 24 23 23 24 23 23 24 23 22 23 22 23 22 23 22 23 24 24 24 26 26 27 28 29 29 20 20 20 20 20 20 20 20 20 20 20 20 20	2 2 2 2 2 2 2 2 2 2 2 2 2 2 2 2 2 2 2	COND SEASON (16) Duquesne Michigan State Texas A&M Oregon State Wisconsin Notre Dame New Mexico State Boise State Tulane Illilinois Duke Alabama Penn State Georgia Tech Texas A&M Oklahoma FIRST SEASON (1) SMU Memphis South Carolina Michigan State Texas A&M Good Georgia Wake Forest Wake Forest Wake Forest	Pittsburgh, PA Novi, MI Beaumont, TX Phoenix, AZ Howard, KS Rochester, NY Arlington, Texas Santa Margarita, Calif. Alexandria, LA Peoria, IL Fayetteville, NC Anthoch, CA Merrimae, MA Alcolu, SC Spring, TX Fort Smith, AR Ilving, TX Memphis, TN Everett, MA Duluth, GA San Antonio, TX Hoover, AL Ahoskie, NC Cottonwoods Heights, UT	FA '20 FA '20 D4a '21 W '22 (NYJ) D5 '21 W '22 (NYJ) D5 '21 FA '20 D3 '21 FA '20 D3 '21 D1 '21 D2 '21 D7b '21 W '22 (DET) D7a '21 FA '20 D4 '22 D6 '22 D6 '22 D6 '22 D7a '22 D6 '22 D7a '22 D7a '22 D7a '22 D7a '22 D7a '22	0 1 0 0 0 0 0 0 0 0 0 0 0 0 0 0 0 0 0 0	0 0 0 0 0 0 0 0 0 0 0 0 0 0 0 0 0 0 0	0 0 0 0 0 0 0 0 0 0 0 0 0 0 0 0 0 0 0	0 0 0 0 0 0 0 0 0 0 0 0 0 0 0 0 0 0 0
45 92 48 33 33 74 53 31 22 88 6 6 62 21 91 19 30 83 98 14 80 30 30	Dan Moore Jr. Hamilcar Rashed Isaiahh Loudermilk Jamir Jones Jason Huntley Jarenny McNichols John Leglue Kendrick Green Mark Gilbert Najee Harris Pat Freiermuth Pressley Harvin III Ryan McCollum Tre Norwood Delontae Scott Calvin Austin III Carlins Platel Connor Heyward Dewharvin Leal George Pickens Jaquarii Roberson	WR	6-3 6-5 6-2 6-7 6-3 5-9 5-9 6-7 6-4 6-1 6-5 6-0 6-5 6-0 6-5 6-0 6-3 6-3 6-3 6-3 6-3 6-3 6-3 6-3 6-3 6-3	215 315 251 293 255 205 310 315 205 310 315 192 242 242 258 255 300 194 246 205 230 200 290 290 290	11/28/98 99/28/98 10/10/97 10/10/97 06/14/98 12/26/95 04/17/96 12/22/98 06/01/97 03/09/98 03/09/98 04/19/99 03/10/98 03/19/99 03/24/99 03/24/99 03/04/01 03/04/01	23 23 24 24 24 26 26 26 23 25 24 23 23 24 23 23 24 23 23 24 23 23 24 24 24 24 24 24 25 26 26 27 28 28 28 28 28 28 28 28 28 28 28 28 28	2 2 2 2 2 2 2 2 2 2 2 2 2 2 2 2 2 2 2	COOD SEASON (16) Duquesne Michigan State Terasa A&M Oregon State Wisconsin Notre Dame New Mexico State State Tulane Illilinois Duke Georgia Tech Texas A&M Oregon State Tulane Rem Mexico State Tulane Rem State Georgia Tech Texas A&M Okiahoma FREST SEASON (1) SMU Memphis South Carolina Michigan State Texas A&M Georgia Michigan State Texas A&M Georgia	Pittsburgh, PA Novi, MI Beaumont, TX Phoenix, AZ Howard, KS Rochester, NY Arlington, Texas Santa Margarita, Calif. Alexandria, LA Peoria, IL Fayetteville, NC Antioch, CA Merrimac, MA Alcolu, SC Spring, TX Fort Smith, AR Irving, TX Wemphis, TN Everett, MA Duluth, GA San Antonio, TX Hoover, AL Ahoskie, NC	FA '20 FA '20 D4a '21 W '22 (NYJ) D5 '21 W '22 (JAX) D5 '20 FA '20 D3 '21 FA '20 D3 '21 FA '20 D1 '21 D2 '21 D2 '21 D7b '21 W '22 (DET) D7a '21 FA '20 UDFA '22 UDFA '22 UDFA '22 D2 '22 D3 '22 D2 '22 D3 '22	0 1 0 0 0 0 0 0 0 0 0 0 0 0 0 0 0 0 0 0	0 0 0 0 0 0 0 0 0 0 0 0 0 0 0 0 0 0 0	0 0 0 0 0 0 0 0 0 0 0 0 0 0 0 0 0 0 0	0 0 0 0 0 1 1 0 0 0 0 0 0 0 0 0 0 0 0 0
45 92 48 33 33 74 53 31 22 88 6 62 21 91 19 30 83 98 14 80 30 87 8	Dan Moore Jr. Hamilcar Rashed Isaiahh Loudermilk Jamir Jones Jason Huntley Jarenny McNichlos John Leglue Kendrick Green Mark Gilbert Najee Harris Pat Freiermuth Pressley Harvin III Ryan McCollum Tre Norwood Delontae Scott Carlins Platel Carnins Platel George Pickens Jaylen Moberson Jaylen Warren Justin Rigg	WR OT LB DE LB RB RB OL CB RB TE P C DB WR WR WR RB TE FFB DE WR RB	6-3 6-5 6-2 6-7 6-3 5-9 6-7 6-4 6-1 6-5 6-0 6-5 6-0 6-5 6-0 6-5 6-0 6-5 6-0 6-5 6-0 6-5 6-0 6-5 6-0 6-5 6-0 6-0 6-0 6-0 6-0 6-0 6-0 6-0 6-0 6-0	215 315 251 293 293 205 310 315 205 310 315 242 258 255 300 194 246 205 230 290 200 190 215 205 205 205 205 205 205 205 205 205 20	11/28/98 09/28/98 10/10/97 10/10/97 06/14/98 04/20/98 12/26/95 04/17/96 12/22/98 06/21/97 03/09/98 10/25/98 09/17/98 03/04/99 01/21/97 03/24/99 07/04/01 07/29/98 11/01/98 03/13/98	23 23 24 24 24 26 26 26 23 23 23 24 23 23 23 22 23 23 22 23 23 24 23 23 24 24 26 26 26 26 27 28 29 29 20 20 20 20 20 20 20 20 20 20 20 20 20	2 2 2 2 2 2 2 2 2 2 2 2 2 2 2 2 2 2 2	COND SEASON (16) Duquesne Michigan State Michigan State Teras A&M Oregon State Wisconsin Notre Dame New Mexico State Boise State Tulane Illinois Duke Georgia Tech Texas A&M Oregon State Tulane Remontate Georgia Tech Texas A&M Michigan State Texas A&M Michigan State Texas A&M Georgia Texas A&M Georgia Texas A&M Georgia South Carolina Michigan State Texas A&M Georgia Georgia Texas A&M Georgia South Carolina Michigan State Texas A&M Georgia Georgia State Texas A&M Georgia Georgia State Texas A&M Georgia Georgia Georgia State Texas A&M Georgia Georgia Georgia Georgia State Texas A&M Georgia Georgia Georgia Georgia State Texas A&M Georgia	Pittsburgh, PA Novi, MI Beaumont, TX Phoenix, AZ Howard, KS Rochester, NY Arlington, Texas Santa Margarita, Calif. Alexandria, LA Peoria, IL Fayetteville, NC Antioch, CA Merrimae, MA Alcolu, SC Spring, TX Fort Smith, AR Irving, TX Memphis, TN Everett, MA Duluth, GA San Antonio, TX Hoover, AL Ahoskie, NC Cottonwoods Heights, UT Springboro, OH	FA '20 FA '20 Da4a '21 W '22 (NYJ) D5 '21 W '22 (JAX) D5 '20 FA '20 D3 '21 FA '20 D3 '21 FA '20 D1 '21 D2 '21 D2 '21 W '22 (DET) D7b '21 W '22 (DET) D7b '21 FA '20 D4 '22 UDFA '22	1 1 0 0 1 1 1 0 0 0 0 0 1 1 1 1 0 0 1 1 0 0 0 1 1 1 0 0 1 1 0 0 0 1 1 1 1 0 0 1 1 0 0 0 1 1 1 1 0 0 1 1 1 0 0 1 1 1 0 0 0 1 1 1 0 0 1 1 1 0 0 0 1 1 1 0 0 0 1 1 1 1 0 0 0 1 1 1 1 0 0 0 0 1 1 1 1 0 0 0 0 0 1 1 1 1 1 0	0 0 0 0 0 0 0 0 0 0 0 0 0 0 0 0 0 0 0	0 0 0 0 0 0 0 0 0 0 0 0 0 0 0 0 0 0 0	0 0 0 0 0 0 0 0 0 0 0 0 0 0 0 0 0 0 0

ROSTER/HOW BUILT

YEAR	DRAFTEES (27)	FREE AGENTS (17)	COLLEGE FREE AGENTS (2)	TRADES/WAIVERS (6)
2022	QB Kenny Pickett (1) WR George Pickens (2) DE DeMarvin Leal (3) TE/FB Connor Heyward (6) LB Mark Robinson (7a)	OL Mason Cole (UFA '22) OL James Daniels (UFA '22) LB Myles Jack (FA '22) DT Larry Ogunjobi (FA '22) WR Gunner Olszewski (UFA '22) OL Trent Scott (FA '22) OB Mitch Trubisky (UFA '22) CB Levi Wallace (UFA '22)	RB Jaylen Warren (UDFA '22)	WR Miles Boykin (W '22 BAL) LB Jamir Jones (W '22 JAX) OLB Malik Reed (TR '22 DEN)
2021	RB Najee Harris (1) TE Pat Freiermuth (2) OL Kendrick Green (3) OT Dan Moore Jr. (4a) DE Isaiahh Loudermilk (5) DB Tre Norwood (7a) P Pressley Harvin III (7b)	DT Montravius Adams Sr. (FA '21) CB Arthur Maulet (FA '21) WR Steven Sims (FA '21)		CB Ahkello Witherspoon (TR '21 SEA)
2020	WR Chase Claypool (2) LB Alex Highsmith (3) OL Kevin Dotson (4)	LS Christian Kuntz (FA '20) FB Derek Watt (UFA '20)	CB James Pierre (UDFA '20)	DL Chris Wormley (TR '20 BAL)
2019	LB Devin Bush (1) WR Diontae Johnson (3) RB Benny Snell Jr. (4) TE Zach Gentry (5)	C J.C. Hassenauer (FA '19) LB Robert Spillane (FA '19)		S Minkah Fitzpatrick (TR '19 MIA)
2018	S Terrell Edmunds (1) OL Chukwuma Okorafor (3) QB Mason Rudolph (3) LB Marcus Allen (5)			
2017	LB T.J. Watt (1) CB Cameron Sutton (3)	DE Tyson Alualu (UFA '17)		
2016	S Miles Killebrew (4)			
2015		K Chris Boswell (FA '15)		
2011	DT Cameron Heyward (1)			

		(4	
		(As of September 13, 2022) OFFENSE	
WR WR LT LG C RG RT TE QB RB	14 George Pickens 18 Diontae Johnson 11 Chase Claypool 65 Dan Moore Jr. 69 Kevin Dotson 61 Mason Cole 78 James Daniels 76 Chukwuma Okorafor 88 Pat Freiermuth 10 Mitch Trubisky 21 Najee Harris 44 Derek Watt	89 Gunner Olszewski 82 Steven Sims 13 Miles Boykin 72 Trent Scott 53 Kendrick Green 60 J.C. Hassenauer 77 Jesse Davis 81 Zach Gentry 8 Kenny Pickett 30 Jaylen Warren	<u>83. Connor Heyward</u> 2. Mason Rudolph 24. Benny Snell Jr.
DE DT NT LOLB LILB RILB ROLB LCB RCB SS FS	99 Larry Ogunjobi 97 Cameron Heyward 94 Tyson Alualu 90 T.J. Watt 55 Devin Bush 51 Myles Jack 56 Alex Highsmith 25 Ahkello Witherspoon 20 Cameron Sutton 34 Terrell Edmunds 39 Minkah Fitzpatrick 35 Arthur Maulet	95 Chris Wormley 92 Isaiahh Loudermilk 57 Montravius Adams Sr. 50 Malik Reed 41 Robert Spillane 93 Mark Robinson 48 Jamir Jones 42 James Pierre 29 Levi Wallace 28 Miles Killebrew 21 Tre Norwood	98 <u>DeMarvin Leal</u> 27 Marcus Allen
		SPECIALISTS	
K H P LS PR KR	9 Chris Boswell 6 Pressley Harvin III 6 Pressley Harvin III 46 Christian Kuntz 89 Gunner Olszewski 89 Gunner Olszewski	82 Steven Sims 82 Steven Sims	
		PRONUNCIATION GUIDE	
Pat Frei Najee H Miles K Arthur N	Nualu ermuth larris illebrew daulet	Friar-mooth Robert Spill NAH-jee Mitch Trubi KILLA-brew Levi Wallac mah-LETT Ahkello Wit	zewski O-sheh-sk ane Spuh-LANE sky truh-BISS-kee e LEE-vye (like the jeans) herspoon uh-KELL-oh

Arthur Maulet mah-LETT
Chukwuma Okorafor Chuck-WOO-muh oh-KOR-uh-for

	POS.	PLAYER	TRANSACTION	POS.	PLAYER	TRANSACTION
9/7		Jaquarii Roberson	Signed to Practice Squad	LB	Hamilcar Rashed	Placed on Practice Squad/Injured Li
	S	Andrew Adams	Signed to Practice Squad	CB	Josh Jackson	Signed to Practice Squad
	LB	Delontae Scott	Signed to Practice Squad			,
	RB	Jason Huntley	Signed to Practice Squad	DT	Renell Wren	Signed to Practice Squad
/1		Marcus Allen	Signed to 53-man roster	T	Trent Scott	Signed to 53-man roster
	WR	Calvin Austin	Placed on Reserve/Injured List	S	Damontae Kazee	Placed on Reserve/Injured List
	CB	Mark Gilbert	Signed to Practice Squad	LB	Chapelle Russell	Signed to Practice Squad
	TE	Justin Rigg	Signed to Practice Squad			9
/31			. Signed to Practice Squad	WR	Cody White	Signed to Practice Squad
	G	William Dunkle	Signed to Practice Squad	OL	John Leglue	Signed to Practice Squad
	С	Ryan McCollum	Signed to Practice Squad	DT	Carlos Davis	Signed to Practice Squad
	LB	Hamilcar Rashed	Signed to Practice Squad	S	Elijah Riley	Signed to Practice Squad
/30		Trent Scott	Released	RB	Anthony McFarland Jr.	
	S	Elijah Riley	Released	CB	Chris Steele	Released
	DB	Linden Stephens	Released	DT	Carlos Davis	Released
	DT	Khalil Davis	Released	NT	Donovan Jeter	Released
	DE	Henry Mondeaux	Released	LB	Ron'Dell Carter	Released
	LB	Buddy Johnson	Released	LB	Hamilcar Rashed	Released
	LB	Delontae Scott	Released	LB		Released
		William Dunkle			James Vaughters	
	G T		Released	T	Adrian Ealy	Released
		Chaz Green	Released	OL	John Leglue	Released
	C	Ryan McCollum	Released	RB	Max Borghi	Released
	TE	Kevin Rader	Released	TE	Jace Sternberger	Released
		Tyler Snead	Released	WR	Tyler Vaughns	Released
		Cody White	Released	DB	Carlins Platel	Waived/Injured
	T	Jesse Davis	Acquired via Trade (MIN)	LB	Marcus Allen	Released
	CB	Justin Layne	Released	T	Joe Haeg	Released
	LB	Malik Reed	Acquired via Trade (DEN)			
/23		Genard Avery	Released	WR	Christian Blake	Released
	RB	Mataeo Durant	Released	QB	Chris Oladokun	Released
	K	Nick Sciba	Released			
/22	T	Adrian Ealy	Signed to one-year contract	T	Jordan Tucker	Waived
/18	RB	Max Borghi	Signed to one-year contract	RB	Master Teague	Waived/Injured
/16	C	Ryan McCollum	Claimed off waivers (DET)	G	Nate Gilliam	Waived
	G	William Dunkle	Signed to one-year contract	S	Karl Joseph	Placed on Reserve/Injured List
	WR	Anthony Miller	Placed on Reserve/Injured List			
/15		Tuzar Skipper	Waived/Injured	LB	James Vaughters	Signed to one-year contract
/11		Hamilcar Rashed	Claimed off waivers (NYJ)	LB	Ulysees Gilbert III	Waived/Injured
	WR	Javon McKinley	Waived/Injured	WR	Christian Blake	Signed to one-year contract
	DE	Tyson Alualu	Activated from Active/PUP List	LB	T.D. Moultry	Waived/Injured
	LB	Ron'Dell Carter	Signed to one-year contract		T.D. Modity	Trairou, injurou
	S	Minkah Fitzpatrick	Activated from Active/NFI List	WR	Diontae Johnson	Signed to three-year contract
/3		Master Teague	Signed to one-year contract	RB	Jeremy McNichols	Placed on Reserve/Injured List
/1		Javon McKinley	Signed to one-year contract	LB	Tyree Johnson	Waived
/26		Tyson Alualu	Placed on Active/PUP List	S	Minkah Fitzpatrick	Placed on Active/NFI List
		Jeremy McNichols		RB		
	RB		Signed to one-year contract	ND	Trey Edmunds	Released
/19		Doug Costin	Signed to one-year contract			
/23		Kenny Pickett	Signed to four-year contract			
/21		Larry Ogunjobi	Signed to one-year contract			
/15		Minkah Fitzpatrick	Signed to five-year contract			
/6		Calvin Austin	Signed to four-year contract			
/2		Tuzar Skipper	Signed to one-year contract			
/1		Stephon Tuitt	Retired			
/31		Trevon Mason	Waived			
/20		DeMarvin Leal	Signed to four-year contract			
/16	DT	Trevon Mason	Signed to one-year contract	DB	Carlins Platel	Signed to one-year contract
	K	Nick Sciba	Signed to one-year contract	WR	Tyler Snead	Signed to one-year contract
	K	Sam Sloman	Waived	WR	Rico Bussey	Waived
/14	TE/FB	Connor Heyward	Signed to four-year contract	LB	Mark Robinson	Signed to four-year contract
	QB	Chris Oladokun	Signed to four-year contract			
	WR	George Pickens	Signed to four-year contract			0:2
/13				OL	Trent Scott	Signed to one-year contract
	G	Malcolm Pridgeon	Waived	OL	Trent Scott	Signed to one-year contract
				OL LB		Waived
/10	LS	Malcolm Pridgeon	Waived Waived		Trent Scott Tegray Scales	
/10	LS CB	Malcolm Pridgeon Rex Sunahara Isaiah Johnson	Waived Waived/Injured			
/10 /3	LS CB S	Malcolm Pridgeon Rex Sunahara Isaiah Johnson Damontae Kazee	Waived Waived/Waived/Injured Signed to one-year contract	LB	Tegray Scales	Waived
/10 /3 /1	LS CB S OL	Malcolm Pridgeon Rex Sunahara Isaiah Johnson Damontae Kazee Jake Dixon	Waived Waived/Injured Signed to one-year contract Agreed to terms	LB RB	Tegray Scales Mataeo Durant	Waived Agreed to terms
/10 /3 /1	LS CB S OL DL	Malcolm Pridgeon Rex Sunahara Isaiah Johnson Damontae Kazee Jake Dixon Donovan Jeter	Waived Waived Waived/Injured Signed to one-year contract Agreed to terms Agreed to terms	LB RB LB	Tegray Scales Mataeo Durant Tyree Johnson	Waived Agreed to terms Agreed to terms
/10 /3 /1	LS CB S OL DL LB	Malcolm Pridgeon Rex Sunahara Isaiah Johnson Damontae Kazee Jake Dixon Donovan Jeter T.D. Moultry	Waived Waived/Injured Signed to one-year contract Agreed to terms Agreed to terms Agreed to terms	LB RB LB C	Tegray Scales Mataeo Durant Tyree Johnson Chris Owens	Waived Agreed to terms Agreed to terms Agreed to terms
/10 /3 /1	LS CB S OL DL LB CB	Malcolm Pridgeon Rex Sunahara Isaiah Johnson Damontae Kazee Jake Dixon Donovan Jeter T.D. Moultry Chris Steele	Waived Waived Waived/Injured Signed to one-year contract Agreed to terms	LB RB LB C	Tegray Scales Mataeo Durant Tyree Johnson Chris Owens Jordan Tucker	Waived Agreed to terms Agreed to terms Agreed to terms Agreed to terms
/10 /3 /1	LS CB S OL DL LB CB RB	Malcolm Pridgeon Rex Sunahara Isaiah Johnson Damontae Kazee Jake Dixon Donovan Jeter T.D. Moultry Chris Steele Jaylen Warren	Waived Waived Waived/Injured Signed to one-year contract Agreed to terms	LB RB LB C OL CB	Tegray Scales Mataeo Durant Tyree Johnson Chris Owens Jordan Tucker Bryce Watts	Waived Agreed to terms
/10 /3 /1	LS CB S OL DL LB CB RB	Malcolm Pridgeon Rex Sunahara Isaiah Johnson Damontae Kazee Jake Dixon Donovan Jeter T.D. Moultry Chris Steele	Waived Waived Waived/Injured Signed to one-year contract Agreed to terms Agreed in thround of 2022 NFL Draft (138th	LB RB LB C OL CB	Tegray Scales Mataeo Durant Tyree Johnson Chris Owens Jordan Tucker	Waived Agreed to terms
/10 /3 /1	LS CB S OL DL LB CB RB	Malcolm Pridgeon Rex Sunahara Isaiah Johnson Damontae Kazee Jake Dixon Donovan Jeter T.D. Moultry Chris Steele Jaylen Warren	Waived Waived Waived Vaived Waived/Injured Signed to one-year contract Agreed to terms Drafted in 4th round of 2022 NFL Draft (138th overall) Drafted in 7th round of 2022 NFL Draft (225th	LB RB LB C OL CB	Tegray Scales Mataeo Durant Tyree Johnson Chris Owens Jordan Tucker Bryce Watts	Waived Agreed to terms Drafted in 6th round of 2022 NFL Draft (208th overall) Drafted in 7th round of 2022 NFL Drafted in 7th round of 2022 NFL
/10 /3 /1 /30	LS CB S OL DL LB CB RB WR	Malcolm Pridgeon Rex Sunahara Isaiah Johnson Damontae Kazee Jake Dixon Donovan Jeter T.D. Moultry Chris Steele Jaylen Warren Calvin Austin	Waived Waived Waived/Injured Signed to one-year contract Agreed to terms Drafted in 4th round of 2022 NFL Draft (138th overall)	RB LB C OL CB TE/FE	Tegray Scales Mataeo Durant Tyree Johnson Chris Gwens Jordan Tucker Bryce Watts Connor Heyward	Waived Agreed to terms Drafted in 6th round of 2022 NFL Draft (208th overall) Drafted in 7th round of 2022 NFL Draft (241st overall) Drafted in 7d round of 2022 NFL Draft (341st overall) Drafted in 3rd round of 2022 NFL Drafted in 3rd round of 2022 NFL
/10 /3 /1 /30 /29 /28	LS CB S OL DL LB CB RB WR LB UR	Malcolm Pridgeon Rex Sunahara Isalah Johnson Damontae Kazee Jake Dixon Donovan Jeter T.D. Moultry Chris Steele Jaylen Warren Calvin Austin Mark Robinson George Pickens Kenny Pickett	Waived Waived Waived Waived/Injured Signed to one-year contract Agreed to terms Drafted in 4th round of 2022 NFL Draft (138th overall) Drafted in 7th round of 2022 NFL Draft (25th overall) Drafted in 12th round of 2022 NFL Draft (52nd overall) Drafted in 1st round of 2022 NFL Draft (20th overall)	RB LB C OL CB TE/FE	Tegray Scales Mataeo Durant Tyree Johnson Chris Owens Jordan Tucker Bryce Watts 8 Connor Heyward Chris Oladokun	Waived Agreed to terms Drafted in 6th round of 2022 NFL Draft (208th overall) Drafted in 7th round of 2022 NFL Draft (241st overall)
/10 /3 /1 /30 /29 /28	LS CB S OL DL LB CB RB WR LB UR	Malcolm Pridgeon Rex Sunahara Isaiah Johnson Damontae Kazee Jake Dixon Donovan Jeter T.D. Moultry Chris Steele Jaylen Warren Calvin Austin Mark Robinson	Waived Waived Waived // Wa	RB LB C OL CB TE/FE	Tegray Scales Mataeo Durant Tyree Johnson Chris Owens Jordan Tucker Bryce Watts 8 Connor Heyward Chris Oladokun	Waived Agreed to terms Drafted to terms Drafted in 6th round of 2022 NFL Draft (208th overall) Draft (241st overall) Draft (441st overall) Draft (84th overall)
/10 /3 /1 /30 /29 /28 /25	LS CB S OL DL LB CB RB WR UR LB UR S	Malcolm Pridgeon Rex Sunahara Isalah Johnson Damontae Kazee Jake Dixon Donovan Jeter T.D. Moultry Chris Steele Jaylen Warren Calvin Austin Mark Robinson George Pickens Kenny Pickett	Waived Waived Waived Waived/Injured Signed to one-year contract Agreed to terms Drafted in 4th round of 2022 NFL Draft (138th overall) Drafted in 7th round of 2022 NFL Draft (25th overall) Drafted in 12th round of 2022 NFL Draft (52nd overall) Drafted in 1st round of 2022 NFL Draft (20th overall)	RB LB C OL CB TE/FE	Tegray Scales Mataeo Durant Tyree Johnson Chris Owens Jordan Tucker Bryce Watts 8 Connor Heyward Chris Oladokun	Waived Agreed to terms Drafted in 6th round of 2022 NFL Draft (208th overall) Drafted in 7th round of 2022 NFL Draft (241st overall) Drafted in 7d round of 2022 NFL Draft (341st overall) Drafted in 3rd round of 2022 NFL Drafted in 3rd round of 2022 NFL
/10 /3 /1 /30 /29 /28 /19	LS CB S OL DL LB CB RB WR LB WR LB WR	Malcolm Pridgeon Rex Sunahara Isaiah Johnson Damontae Kazee Jake Dixon Donovan Jeter T.D. Moultry Chris Steele Jaylen Warren Calvin Austin Mark Robinson George Pickens Kenny Pickett Terrell Edmunds	Waived Waived Waived Waived/Injured Signed to one-year contract Signed to one-year contract Agreed to terms Agreed to terms Agreed to terms Agreed to terms Drafted in 4th round of 2022 NFL Draft (138th overall) Drafted in 7th round of 2022 NFL Draft (225th overall) Drafted in 2nd round of 2022 NFL Draft (52nd overall) Drafted in 1st round of 2022 NFL Draft (20th overall)	RB LB C OL CB TE/FE QB	Tegray Scales Mataeo Durant Tyree Johnson Chris Owens Jordan Tucker Bryce Watts Connor Heyward Chris Oladokun DeMarvin Leal	Waived Agreed to terms Drafted in 6th round of 2022 NFL Draft (208th overall) Draft (241st overall) Draft (441st overall) Draft (84th overall)
730 730 729 728 725 719	LS CB S OL DL LB CB RB WR LB WR LB CB	Malcolm Pridgeon Rex Sunahara Isaiah Johnson Damontae Kazee Jake Dixon Donovan Jeter T.D. Moultry Chris Steele Jaylen Warren Calvin Austin Mark Robinson George Pickens Kenny Pickett Terrell Edmunds Marcus Allen	Waived Waived Waived Waived/Injured Signed to one-year contract Signed to terms Agreed To Tart (138th overall) Drafted in 7th round of 2022 NFL Draft (225th overall) Drafted in 12nd round of 2022 NFL Draft (20th overall) Signed to one-year exclusive rights tender	RB LB C OL CB TE/FE QB	Tegray Scales Mataeo Durant Tyree Johnson Chris Owens Jordan Tucker Bryce Watts Connor Heyward Chris Oladokun DeMarvin Leal	Waived Agreed to terms Drafted in 6th round of 2022 NFL Draft (208th overall) Draft (241st overall) Draft (241st overall) Draft (84th overall)
710 73 71 730 729 728 725 719 712 78	LS CB S OL DL LB CB RB WR LB WR LB CC LB	Malcolm Pridgeon Rex Sunahara Isaiah Johnson Damontae Kazee Jake Dixon Donovan Jeter T.D. Moultry Chris Steele Jaylen Warren Calvin Austin Mark Robinson George Pickens Kenny Pickett Terrell Edmunds Marcus Allen J.C. Hassenauer Robert Spillane	Waived Waived Waived Waived/Injured Signed to one-year contract Signed to terms Agreed to terms Drafted in 4th round of 2022 NFL Draft (138th overall) Drafted in 7th round of 2022 NFL Draft (225th overall) Drafted in 2nd round of 2022 NFL Draft (52nd overall) Drafted in 1st round of 2022 NFL Draft (20th overall) Signed to one-year exclusive rights tender Signed to one-year exclusive rights tender Signed to one-year resclusive rights tender Signed to one-year resclusive rights tender	RB LB C OL CB TE/FE QB	Tegray Scales Mataeo Durant Tyree Johnson Chris Owens Jordan Tucker Bryce Watts Connor Heyward Chris Oladokun DeMarvin Leal Miles Boykin	Waived Agreed to terms Drafted in 6th round of 2022 NFL Draft (208th overall) Draft(241st overall) Drafted in 7th round of 2022 NFL Draft (84th overall) Claimed off waivers (BAL)
30 329 228 25 19 12 8 31	LS CB S OL DL LB CB RB WR LB UR LB	Malcolm Pridgeon Rex Sunahara Isalah Johnson Damontae Kazee Jake Dixon Donovan Jeter T.D. Moultry Chris Steele Jaylen Warren Calvin Austin Mark Robinson George Pickens Kenny Pickett Terrell Edmunds Marcus Allen J.C. Hassenauer Robert Spillane Genard Avery	Waived Waived Waived Waived/Injured Signed to one-year contract Agreed to terms Drafted in 4th round of 2022 NFL Draft (138th overall) Drafted in 7th round of 2022 NFL Draft (225th overall) Drafted in 1nd round of 2022 NFL Draft (52nd overall) Drafted in 1st round of 2022 NFL Draft (52nd overall) Signed to one-year contract Signed to one-year exclusive rights tender Signed to one-year exclusive rights tender	RB LB C C OL CB TE/FE QB DL	Tegray Scales Mataeo Durant Tyree Johnson Chris Owens Jordan Tucker Bryce Watts Connor Heyward Chris Oladokun DeMarvin Leal	Waived Agreed to terms Drafted in 6th round of 2022 NFL Draft (208th overall) Draft (241st overall) Draft (441st overall) Draft (84th overall)
30 31 30 29 28 25 19 12 8 31 25	LS CCB S OL DL LB CCB RB WR LB WR LB	Malcolm Pridgeon Rex Sunahara Isaiah Johnson Damontae Kazee Jake Dixon Donovan Jeter T.D. Moultry Chris Steele Jaylen Warren Calvin Austin Mark Robinson George Pickens Kenny Pickett Terrell Edmunds Marcus Allen J.C. Hassenauer Robert Spillane Genard Avery Ahkello Witherspoon	Waived Waived Waived Waived/Injured Signed to one-year contract Agreed to terms Drafted in 4th round of 2022 NFL Draft (138th overall) Drafted in 7th round of 2022 NFL Draft (225th overall) Drafted in 2nd round of 2022 NFL Draft (52nd overall) Drafted in 1st round of 2022 NFL Draft (52nd overall) Signed to one-year exclusive rights tender Signed to one-year restricted free agent tender Signed to one-year rountract	RB LB C C OL CB TE/FE QB DL	Tegray Scales Mataeo Durant Tyree Johnson Chris Owens Jordan Tucker Bryce Watts Connor Heyward Chris Oladokun DeMarvin Leal Miles Boykin	Waived Agreed to terms Drafted in 6th round of 2022 NFL Draft (208th overall) Draft(241st overall) Drafted in 7th round of 2022 NFL Draft (84th overall) Claimed off waivers (BAL)
10 3 1 30 29 28 25 19 12 8 31 25 22	LS CCB S OL DL LB CCB RB WR LB CCB LB LCCB LCCB LCCB LCCB LCCB LCC	Malcolm Pridgeon Rex Sunahara Isaiah Johnson Damontae Kazee Jake Dixon Donovan Jeter T.D. Moultry Chris Steele Jaylen Warren Calvin Austin Mark Robinson George Pickens Kenny Pickett Terrell Edmunds Marcus Allen J.C. Hassenauer Robert Spillane Genard Avery Afkello Witherspoon Montravius Adams	Waived Waived Waived Waived/Injured Signed to one-year contract Agreed to terms Agreed in 14th round of 2022 NFL Draft (138th overall) Drafted in 7th round of 2022 NFL Draft (25th overall) Drafted in 2nd round of 2022 NFL Draft (52nd overall) Drafted in 1st round of 2022 NFL Draft (20th overall) Signed to one-year exclusive rights tender Signed to one-year exclusive rights tender Signed to one-year contract Signed to two-year contract	RB LB C C OL CB TE/FE QB DL	Tegray Scales Mataeo Durant Tyree Johnson Chris Owens Jordan Tucker Bryce Watts Connor Heyward Chris Oladokun DeMarvin Leal Miles Boykin	Waived Agreed to terms Drafted in 6th round of 2022 NFL Draft (208th overall) Draft(241st overall) Drafted in 7th round of 2022 NFL Draft (84th overall) Claimed off waivers (BAL)
10 3 1 30 29 28 25 19 12 8 31 25 22 22	LS CCB S OL DL LB CCB RB WR LB WR QB S LB C LB LB CCB DL WR	Malcolm Pridgeon Rex Sunahara Isaiah Johnson Damontae Kazee Jake Dixon Donovan Jeter T.D. Moultry Chris Steele Jaylen Warren Calvin Austin Mark Robinson George Pickens Kenny Pickett Terrell Edmunds Marcus Allen J.C. Hassenauer Robert Spilliane Genard Avery Ahkello Witherspoon Montravius Adams Gunner Olszewski	Waived Waived Waived/Injured Signed to one-year contract Agreed to terms Drafted in 4th round of 2022 NFL Draft (138th overall) Drafted in 7th round of 2022 NFL Draft (225th overall) Drafted in 7th round of 2022 NFL Draft (52nd overall) Drafted in 1st round of 2022 NFL Draft (20th overall) Signed to one-year contract Signed to one-year exclusive rights tender Signed to one-year exclusive rights tender Signed to one-year exclusive rights tender Signed to one-year contract Signed to two-year contract Signed to two-year contract Signed to two-year contract Signed to two-year contract	RB LB C OL CB TE/FE QB DL WR	Tegray Scales Mataeo Durant Tyree Johnson Chris Owens Jordan Tucker Bryce Watts Connor Heyward Chris Oladokun DeMarvin Leal Miles Boykin Karl Joseph	Waived Agreed to terms Drafted to terms Drafted in 6th round of 2022 NFL Draft (208th overall) Drafted in 7th round of 2022 NFL Draft (241st overall) Claimed off waivers (BAL) Signed to one-year contract
10 3 1 30 29 28 25 19 12 8 31 25 22 21 17	LS CB S OL DL LB CB RB WR LB WR QB S LB CC LB LB CB LB CB LB CB	Malcolm Pridgeon Rex Sunahara Isaiah Johnson Damontae Kazee Jake Dixon Donovan Jeter T.D. Moultry Chris Steele Jaylen Warren Calvin Austin Mark Robinson George Pickens Kenny Pickett Terrell Edmunds Marcus Allen J.C. Hassenauer Robert Spillane Genard Avery Ahkello Witherspoon Montravius Adams Gunner Olszewskii Mttchell Trubisky	Waived Waived Waived Waived/Injured Signed to one-year contract Signed to terms Agreed to terms Drafted in 4th round of 2022 NFL Draft (138th overall) Drafted in 7th round of 2022 NFL Draft (225th overall) Drafted in 2nd round of 2022 NFL Draft (52nd overall) Drafted in 1st round of 2022 NFL Draft (20th overall) Signed to one-year exclusive rights tender Signed to one-year rexclusive rights tender Signed to we-year rentract free agent tender Signed to two-year contract Signed to two-year contract Signed to two-year contract Signed to two-year contract	RB LB C OL CB TE/FE QB DL WR	Tegray Scales Mataeo Durant Tyree Johnson Chris Owens Jordan Tucker Bryce Watts Connor Heyward Chris Oladokun DeMarvin Leal Miles Boykin Karl Joseph James Daniels	Waived Agreed to terms Drafted in 6th round of 2022 NFL Draft (208th overall) Drafted in 7th round of 2022 NFL Draft (241st overall) Drafted in 3rd round of 2022 NFL Draft (84th overall) Claimed off waivers (BAL) Signed to one-year contract
710 73 71 730 729 728 725 712 78 731 725 727 717	LS CB S OL DL LB CB RB WR LB WR QB S LB	Malcolm Pridgeon Rex Sunahara Isaiah Johnson Damontae Kazee Jake Dixon Donovan Jeter T.D. Moultry Chris Steele Jaylen Warren Calvin Austin Mark Robinson George Pickens Kenny Pickett Terrell Edmunds Marcus Allen J.C. Hassenauer Robert Spillane Genard Avery Ahkello Witherspoon Montravius Adams Gunner Olszewski Mitchell Trubisky Mason Cole	Waived Waived Waived Waived/Injured Signed to one-year contract Agreed to terms Agreed in 54 Thound of 2022 NFL Draft (138th overall) Drafted in 7th round of 2022 NFL Draft (225th overall) Drafted in 12 Thound of 2022 NFL Draft (20th overall) Drafted in 12 Thound of 2022 NFL Draft (20th overall) Drafted in 12 Thound of 2022 NFL Draft (20th overall) Signed to one-year exclusive rights tender Signed to one-year exclusive rights tender Signed to one-year exclusive rights tender Signed to one-year contract Signed to two-year contract	RB LB C OL CB TE/FE QB DL WR	Tegray Scales Mataeo Durant Tyree Johnson Chris Owens Jordan Tucker Bryce Watts Connor Heyward Chris Oladokun DeMarvin Leal Miles Boykin Karl Joseph	Waived Agreed to terms Drafted to terms Drafted in 6th round of 2022 NFL Draft (208th overall) Drafted in 7th round of 2022 NFL Draft (241st overall) Claimed off waivers (BAL) Signed to one-year contract
/10 /3 /1 /30 /29 /28 /25 /19 /12 /8 /31 /25 /22 /21 /17	LS CB S OL DL LB CB RB WR LB WR QB S LB CC LB LB CB DL WR QB CC CB	Malcolm Pridgeon Rex Sunahara Isaiah Johnson Damontae Kazee Jake Dixon Donovan Jeter T.D. Moultry Chris Steele Jaylen Warren Calvin Austin Mark Robinson George Pickens Kenny Pickett Terrell Edmunds Marcus Allen J.C. Hassenauer Robert Spillane Genard Avery Ahkello Witherspoon Montravius Adams Gunner Olszewskii Mttchell Trubisky	Waived Waived Waived Waived/Injured Signed to one-year contract Signed to terms Agreed to terms Drafted in 4th round of 2022 NFL Draft (138th overall) Drafted in 7th round of 2022 NFL Draft (225th overall) Drafted in 2nd round of 2022 NFL Draft (52nd overall) Drafted in 1st round of 2022 NFL Draft (20th overall) Signed to one-year exclusive rights tender Signed to one-year rexclusive rights tender Signed to we-year rentract free agent tender Signed to two-year contract Signed to two-year contract Signed to two-year contract Signed to two-year contract	RB LB C OL CB TE/FE QB DL WR	Tegray Scales Mataeo Durant Tyree Johnson Chris Owens Jordan Tucker Bryce Watts Connor Heyward Chris Oladokun DeMarvin Leal Miles Boykin Karl Joseph James Daniels	Waived Agreed to terms Drafted in 6th round of 2022 NFL Draft (208th overall) Drafted in 7th round of 2022 NFL Draft (241st overall) Drafted in 3rd round of 2022 NFL Draft (84th overall) Claimed off waivers (BAL) Signed to one-year contract

ROSTER/TRANSACTIONS

3/14		Chukwuma Okorafor	Signed to three-year contract	CB	Arthur Maulet	Signed to two-year contract
1/27		John Simon	Signed Reserve/Future Contract			
1/26		Cameron Nizialek	Signed Reserve/Future Contract			
1/24	WR	Anthony Miller	Signed Reserve/Future Contract			
1/21		Chaz Green	Signed Reserve/Future Contract	RB	Trey Edmunds	Signed Reserve/Future Contract
1/19	LS	Christian Kuntz	Signed to one-year contract	DB	Isaiah Johnson	Signed Reserve/Future Contract
	WR	Steven Sims Sr.	Signed Reserve/Future Contract			
1/18	DE.	Daniel Archibong	Signed Reserve/Future Contract	WR	Rico Bussey	Signed Reserve/Future Contract
	DT	Khalil Davis	Signed Reserve/Future Contract	G	Nate Gilliam	Signed Reserve/Future Contract
	G	Malcolm Pridgeon	Signed Reserve/Future Contract	LB	Delontae Scott	Signed Reserve/Future Contract
	K	Sam Sloman	Signed Reserve/Future Contract	DB	Linden Stephens	Signed Reserve/Future Contract
	TE	Jace Stemberger	Signed Reserve/Future Contract	S	Donovan Stiner	Signed Reserve/Future Contract
	LS	Rex Sunahara	Signed Reserve/Future Contract	WR	Tyler Vaughns	Signed Reserve/Future Contract
1/15		JuJu Smith-Schuster	Activated from Reserve/Injured List	P	Corliss Waitman	Released
1/14	l K	Sam Sloman	Signed to Practice Squad	WR	Tyler Vaughns	Released from Practice Squad
	CB	James Pierre	Placed on Reserve/COVID 19 List			
1/13	WR.	James Washington	Activated from the Reserve/COVID List	LB	Buddy Johnson	Placed on Practice Squad/COVID 19 List
1/10	WR	Tyler Vaughns	Signed to Practice Squad	K	Sam Sloman	Released from Practice Squad
1/8	CB	Joe Haden	Activated from the Reserve/COVID List	WR	Diontae Johnson	Activated from the Reserve/COVID List
	WR	James Washington	Placed on Reserve/COVID 19 List	G	Rashaad Coward	Elevated to the Active/Inactive Roster
	DL	Isaiah Buggs	Released	WR	Tyler Vaughns	Released from Practice Squad
	K	Sam Sloman	Signed to Practice Squad			
1/7	WR	Diontae Johnson	Activated from the Reserve/COVID List	G	Nate Gilliam	Signed to Practice Squad
	LB	Buddy Johnson	Placed on Reserve/Injured List	WR	Rico Bussey	Released from Practice Squad
	WR	Damion Willis	Released from Practice Squad			
1/6	DL	Daniel Archibong	Restored to Practice Squad	WR	Diontae Johnson	Placed on Reserve/COVID 19 List
	С	Kendrick Green	Placed on Reserve/COVID 19 List			
1/5	CB	Joe Haden	Placed on Reserve/COVID 19 List	LB	Joe Schobert	Activated from the Reserve/COVID List
	DL	Chris Wormley	Activated from the Reserve/COVID List	T	Zach Banner	Activated from the Reserve/COVID List
	LB	Devin Bush	Activated from the Reserve/COVID List	DB	Arthur Maulet	Activated from the Reserve/COVID List
	RB	Anthony McFarland Jr	. Activated from the Reserve/COVID List			
1/4	WR	Anthony Miller	Restored to Practice Squad	WR	Steven Sims Sr.	Restored to Practice Squad
	WR	Tyler Vaughns	Restored to Practice Squad	Р	Cameron Nizialek	Released from Practice Squad
	K	Sam Sloman	Released from Practice Squad	LB	Jacob Tuioti-Mariner	Terminated his own Practice Squad contract
1/3	G	Rashaad Coward	Elevated to the Active/Inactive Roster as a COVID-19 Replacement	RB	Trey Edmunds	Elevated to Active/Inactive Roster as COVID-19 Replacement
	K	Sam Sloman	Signed to Practice Squad	WR	Damion Willis	Placed on Practice Squad/COVID 19 List
	WR	Darrius Shepherd	Released from Practice Squad			
1/1	DL	Isaiah Buggs	Activated from the Reserve/COVID List	S	Karl Joseph	Restored to the Practice Squad
	LB	Tegray Scales	Signed from Cincinnati Practice Squad			



57 MONTRAVIUS ADAMS SR.

HEIGHT: 6-4 WEIGHT: 304 COLLEGE: Auburn BORN: July 24, 1995 BIRTHPLACE Vienna, GA HOW ACQUIRED: FA '21 NFL EXPERIENCE: 6th year



MONTRAVIUS ADAMS SR.'S NFL REGULAR SEASON DEFENSIVE STATISTICS 0 1 2 0 0 2 1 20 11 11 4 11 6 0.0 0 0 0 2017 Packers 0 0 0.0 1 9 7 5 0 0 0 0 0 0 0 0 0 0 0 0 2018 Packers 16 1 2 1.5 3.5 0 2 0 0 0 0 0 0 0 0 1 0 0 0 0 0 0 0 0 0 2010 Packers 1/ 0 0.0 0.0 0 0 6 2 0 0 0 0 2020 Packers 8 nη nη 0 0 0 0 0 0 0 0 0.0 0 0.0 O 2021 Patriots Went from New Engla 2021 Saints 5 1 7 1 6 1 2 0.0 0.0 0 0 0 0 0 1 0 0 0 0 0 0 0 0 0 0 0 Went from Ne 1 3 0.0 2 5 0.0 to Pittel Orles 2021 Steelers 0.0 0 2021 10 15 0.0 0 0 2 0 0 0 0 0 0 2022 Steelers 0 0 0.0 0.0 0 0 0 0 0 0 **NFL TOTALS** 56 30 1.5 0

			M	ONTI	RAV	IUS	ADA	MS SI	R.'S	NFL PO	OSTSE	ASON	l DEFI	ENSI	VE S	TATIS	STICS	;									
															MIS	SC											
DATE	TEAM	GP	GS	TK	S	Α	TFL	YDS	SK	YDS	QBH	NO	YDS	LG	TD	PD	FF	FR	TD	YDS	TK	S	Α	FF	FR	S	Α
2019	Packers	2	0	0	0	0	0	0	0.0	0.0	1	0	0	0	0	0	0	0	0	0	0	0	0	0	0	0	0
2020	Packers	0	0	0	0	0	0	0	0.0	0.0	0	0	0	0	0	0	0	0	0	0	0	0	0	0	0	0	0
2021	Steelers	1	0	2	2	0	1	10	1.0	10.0	1	0	0	0	0	0	0	0	0	0	0	0	0	0	0	0	0
NFL TO	TALS	3	0	2	2	0	1	10	1.0	10.0	2	0	0	0	0	0	0	0	0	0	0	0	0	0	0	0	0

SINGLE-GAME HIGHS: DEFENSIVE

Forced Fumbles

Fumble Recoveries

Passes Defensed 1 vs. Baltimore Ravens, Dec 05, 2021 1 at Washington Football Team, Oct 10, 2021

...3 more at 1.

Tackles For Loss 2 at New York Jets, Dec 23, 2018 2 at Chicago Bears, Dec 16, 2018

1 at Chicago Bears, Dec 16, 2018

1 vs. Carolina Panthers, Nov 10, 2019

SINGLE-GAME HIGHS - POSTSEASON: DEFENSIVE

 Total Tackles
 2 at Kansas City Chiefs, Jan 16, 2022
 Sacks
 1.0 at Kansas City Chiefs, Jan 16, 2022

 Solo Tackles
 2 at Kansas City Chiefs, Jan 16, 2022
 Tackles For Loss
 1 at Kansas City Chiefs, Jan 16, 2022

2022 GAME-BY-GAME REGULAR-SEASON STATISTICS (STEELERS)

						T.	ACKLI	S			l II	ITERC	EPT	IONS			0. F	UMB				ST			MIS	C		
DATE	OPPONENT	P/S	TK	S	Α	SK	YDS	TFL	YDS	QBH	NO	YDS	LG	TD	PD	FF	FR	TD	YDS	TK	S	Α	FF	FR	S	Α	W/L	SCORE
09/11	at Bengals	Р	1	1	0	0.0	0.0	0	0	0	0	0	0	0	0	0	0	0	0	0	0	0	0	0	0	0	W	23-20+
2022 TO	TALS	1-0	1	1	0	0.0	0.0	0	0	0	0	0	0	0	0	0	0	0	0	0	0	0	0	0	0	0	1-0	

2022 TOT + - Overtime

2021 GAME-BY-GAME REGULAR-SEASON STATISTICS (PATRIOTS/SAINTS/STEELERS)

						T.	ACKLI	ES			- IN	ITERC	EPTI	DNS		-	0. FI	JMB				ST			MIS	C		
DATE	OPPONENT	P/S	TK	S	Α	SK	YDS	TFL	YDS	QBH	NO	YDS	LG	TD	PD	FF	FR	TD	YDS	TK	S	Α	FF	FR	S	Α	W/L	SCORE
09/12	Dolphins													ΓPLA													L	16-17
00/10											Wer	t from				ints.												7.00
09/19	at Panthers									ام				IVE L					ام					ام			L	7-26
09/26	at Patriots	Р	1	0	1	0.0	0.0	0	0	0	0	0	0	0	0	0	0	0	0	0	0	0	0	0	0	0	W	28-13
10/03	Giants													IVE L	IS I												L	21-27+
10/10	at Football Team	Р	3	1	2	0.0	0.0	1	2	0	0	0	0	0	1	0	0	0	0	0	0	0	0	0	0	0	W	33-22
10/25	at Seahawks	S	2	0	2	0.0	0.0	0	0	0	0	0	0	0	0	0	0	0	0	0	0	0	0	0	0	0	W	13-10
10/31	Buccaneers	P	1	0	1	0.0	0.0	0	0	0	0	0	0	0	0	0	0	0	0	0	0	0	0	0	0	0	W	36-27
11/07	Falcons											ONI	NACT	IVE L	IST												L	25-27
11/14	at Titans	Р	0	0	0	0.0	0.0	0	0	0	0	0	0	0	0	0	0	0	0	0	0	0	0	0	0	0	L	21-23
11/21	at Eagles											PRA	CTIC	E SQL	IAD												L	29-40
11/25	Bills											PRA	CTIC	E SQL	IAD												L	6-31
											Wen	t from	Sain	ts to	Stee	elers										- 1		
12/05	Ravens	S	2	1	1	0.0	0.0	0	0	0	0	0	0	0	1	0	0	0	0	0	0	0	0	0	0	0	W	20-19
12/09	at Vikings	P	2	1	1	0.0	0.0	1	3	2	0	0	0	0	0	0	0	0	0	0	0	0	0	0	0	0	L	28-36
12/19	Titans											RESE	RVE/	COVII	D-19												W	19-13
12/26	at Chiefs	P	2	2	0	0.0	0.0	0	0	1	0	0	0	0	0	0	0	0	0	0	0	0	0	0	0	0	L	10-36
01/03	Browns	S	0	0	0	0.0	0.0	0	0	0	0	0	0	0	0	0	0	0	0	0	0	0	0	0	0	0	W	26-14
01/09	at Ravens	S	2	2	0	0.0	0.0	0	0	0	0	0	0	0	0	0	0	0	0	0	0	0	0	0	0	0	W	16-13+
2021 TO	TALS	10-4	15	7	8	0.0	0.0	2	5	3	0	0	0	0	2	0	0	0	0	0	0	0	0	0	0	0	8-9	
+ - Overtin	ne																											

2020 GAME-BY-GAME REGULAR-SEASON STATISTICS (PACKERS)

						T.	ACKLE	ES			IN	TERC	EPTI	DNS			0. FI	JMB				ST			MIS	C		
DATE	OPPONENT	P/S	TK	S	Α	SK	YDS	TFL	YDS	QBH	NO	YDS	LG	TD	PD	FF	FR	TD	YDS	TK	S	Α	FF	FR	S	Α	W/L	SCORE
09/13	at Vikings										G/	ME II	VACT	IVE/I	INJL	JRY											W	43-34
09/20	Lions	P	1	0	1	0.0	0.0	0	0	0	0	0	0	0	0	0	0	0	0	0	0	0	0	0	0	0	W	42-21
09/27	at Saints	Р	1	0	1	0.0	0.0	0	0	0	0	0	0	0	0	0	0	0	0	0	0	0	0	0	0	0	W	37-30
10/05	Falcons	P	1	0	1	0.0	0.0	0	0	0	0	0	0	0	0	0	0	0	0	0	0	0	0	0	0	0	W	30-16
10/18	at Buccaneers	Р	4	3	1	0.0	0.0	1	0	0	0	0	0	0	0	0	0	0	0	0	0	0	0	0	0	0	L	10-38
10/25	at Texans	Р															0	0	W	35-20								
11/01	Vikings	Р	$ \begin{array}{c ccccccccccccccccccccccccccccccccccc$														0	0	L	22-28								
11/05	at 49ers	Р	$\left \begin{array}{cccccccccccccccccccccccccccccccccccc$														0	0	W	34-17								
11/15	Jaguars	Р	0 0 0 0.0 0.0 0 0 0 0 0 0 0 0 0 0 0 0 0															0	W	24-20								
11/22	at Colts										G/	ME II	VACT	IVE/I	INJĹ	IRY											L	31-34+
11/29	Bears		l									INJU	RED I	RESE	RVE											- 1	W	41-25
12/06	Eagles											INJU	RED I	RESE	RVE												W	30-16
12/13	at Lions		ĺ									INJU	RED	RESE	RVE											- 1	W	31-24
12/19	Panthers		ĺ									INJU	RED	RESE	RVE											- 1	W	24-16
12/27	Titans		l									INJU	RED I	RESE	RVE											- 1	W	40-14
01/03	at Bears		l									INJU	RED	RESE	RVE											- 1	W	35-16
2020 TO	TALS	8-0	11	6	5	0.0	0.0	2	1	0	0	0	0	0	0	0	0	0	0	0	0	0	0	0	0	0	13-3	
+ - Overtim	ne																											

						T.	ACKLE	S			IN	TERC	EPTI	ONS			0. F	UMB				ST			MIS	C		
DATE	OPPONENT	P/S	TK	S	Α	SK	YDS	TFL	YDS	QBH	NO	YDS	LG	TD	PD	FF	FR	TD	YDS	TK	S	Α	FF	FR	S	Α	W/L	SCORE
09/05	at Bears	S	1	1	0	0.0	0.0	0	0	0	0	0	0	0	0	0	0	0	0	0	0	0	0	0	0	0	W	10-3
09/15	Vikings	S	1	0	1	0.0	0.0	0	0	0	0	0	0	0	0	0	0	0	0	0	0	0	0	0	0	0	W	21-16
09/22	Broncos										G/	AME II	NACT	IVE/	INJÜ	JRY											W	27-16
09/26	Eagles										G/	AME II	NACT	IVE/	INJU	JRY											L	27-34
10/06	at Cowboys	P	0	0	0	0.0	0.0	0	0	0	0	0	0	0	0	0	0	0	0	0	0	0	0	0	0	0	W	34-24
10/14	Lions	P	0	0	0	0.0	0.0	0	0	0	0	0	0	0	1	0	0	0	0	0	0	0	0	0	0	0	W	23-22
10/20	Raiders	P	2	1	1	0.0	0.0	0	0	0	0	0	0	0	0	0	0	0	0	0	0	0	0	0	0	0	W	42-24
10/27	at Chiefs	P	0	0	0	0.0	0.0	0	0	0	0	0	0	0	1	0	0	0	0	0	0	0	0	0	0	0	W	31-24
11/03	at Chargers	P	3	1	2	0.0	0.0	0	0	0	0	0	0	0	0	0	0	0	0	0	0	0	0	0	0	0	L	11-26
11/10	Panthers	P	2	1	1	0.0	0.0	0	0	0	0	0	0	0	1	0	1	0	0	0	0	0	0	0	0	0	W	24-16
11/24	at 49ers	P	1	0	1	0.0	0.0	0	0	0	0	0	0	0	0	0	0	0	0	0	0	0	0	0	0	0	L	8-37
12/01	at Giants	P	1	0	1	0.0	0.0	0	0	0	0	0	0	0	0	0	0	0	0	0	0	0	0	0	0	0	W	31-13
12/08	Redskins	P	0	0	0	0.0	0.0	0	0	0	0	0	0	0	0	0	0	0	0	0	0	0	0	0	0	0	W	20-15
12/15	Bears	P	0	0	0	0.0	0.0	0	0	0	0	0	0	0	0	0	0	0	0	0	0	0	0	0	0	0	W	21-13
12/23	at Vikings	P	0	0	0	0.0	0.0	0	0	0	0	0	0	0	0	0	0	0	0	0	0	0	0	0	0	0	W	23-10
12/29	at Lions	P	0	0	0	0.0	0.0	0	0	0	0	0	0	0	0	0	0	0	0	0	0	0	0	0	0	0	W	23-20
2019 TO	TALS	14-2	11	4	7	0.0	0.0	0	0	0	0	0	0	0	3	0	1	0	0	0	0	0	0	0	0	0	13-3	

2018 GAME-BY-GAME REGULAR-SEASON STATISTICS (PACKERS)

						T#	CKLE	S			- 11	TERC	EPTI	ONS			0. Fl	JMB				ST			MIS	C		
DATE	OPPONENT	P/S	TK	S	Α	SK	YDS	TFL	YDS	QBH	NO	YDS	LG	TD	PD	FF	FR	TD	YDS	TK	S	Α	FF	FR	S	Α	W/L	SCORE
09/09	Bears	Р	1	1	0	0.0	0.0	0	0	0	0	0	0	0	0	0	0	0	0	0	0	0	0	0	0	0	W	24-23
09/16	Vikings	P	0	0	0	0.0	0.0	0	0	0	0	0	0	0	0	0	0	0	0	0	0	0	0	0	0	0	T	29-29
09/23	at Redskins	P	0	0	0	0.0	0.0	0	0	0	0	0	0	0	0	0	0	0	0	0	0	0	0	0	0	0	L	17-31
09/30	Bills	P	0	0	0	0.0	0.0	0	0	0	0	0	0	0	0	0	0	0	0	0	0	0	0	0	0	0	W	22-0
10/07	at Lions	P	0	0	0	0.0	0.0	0	0	0	0	0	0	0	0	0	0	0	0	0	0	0	0	0	0	0	L	23-31
10/15	49ers	P	0	0	0	0.0	0.0	0	0	0	0	0	0	0	0	0	0	0	0	0	0	0	0	0	0	0	W	33-30
10/28	at Rams	P	1	0	1	0.0	0.0	0	0	0	0	0	0	0	0	0	0	0	0	0	0	0	0	0	0	0	L	27-29
11/04	at Patriots	P	0	0	0	0.0	0.0	0	0	0	0	0	0	0	0	0	0	0	0	0	0	0	0	0	0	0	L	17-31
11/11	Dolphins	P	1	1	0	1.0	2.0	1	2	1	0	0	0	0	0	0	0	0	0	0	0	0	0	0	0	0	W	31-12
11/15	at Seahawks	P	0	0	0	0.0	0.0	0	0	0	0	0	0	0	0	0	0	0	0	0	0	0	0	0	0	0	L	24-27
11/25	at Vikings	P	3	2	1	0.0	0.0	0	0	0	0	0	0	0	0	0	0	0	0	0	0	0	0	0	0	0	L	17-24
12/02	Cardinals	P	1	1	0	0.0	0.0	0	0	0	0	0	0	0	0	0	0	0	0	0	0	0	0	0	0	0	L	17-20
12/09	Falcons	P	1	1	0	0.0	0.0	0	0	0	0	0	0	0	0	0	0	0	0	0	0	0	0	0	0	0	W	34-20
12/16	at Bears	P	3	2	1	0.5	1.5	0	0	1	0	0	0	0	0	1	0	0	0	0	0	0	0	0	0	0	L	17-24
12/23	at Jets	S	2	0	2	0.0	0.0	0	0	0	0	0	0	0	0	0	0	0	0	0	0	0	0	0	0	0	W	44-38+
12/30	Lions	P	7	3	4	0.0	0.0	0	0	0	0	0	0	0	0	0	0	0	0	0	0	0	0	0	0	0	L	0-31
2018 TO	TALS	16-1	20	11	9	1.5	3.5	1	2	2	0	0	0	0	0	1	0	0	0	0	0	0	0	0	0	0	6-9-1	

⁺ Overtime

						T	ACKLE	S			II.	ITERC	EPTI	ONS			0. FI	UMB				ST			MIS	C		
DATE	OPPONENT	P/S	TK	S	Α	SK	YDS	TFL	YDS	QBH	NO	YDS	LG	TD	PD	FF	FR	TD	YDS	TK	S	Α	FF	FR	S	Α	W/L	SCORE
09/10	Seahawks												INAC	TIVE													W	17-9
09/17	at Falcons												INAC	TIVE													L	23-34
09/24	Bengals	P	0	0	0	0.0	0.0	0	0	0	0	0	0	0	0	0	0	0	0	0	0	0	0	0	0	0	W	27-24+
09/28	Bears												INAC	TIVE													W	35-14
10/08	at Cowboys												INAC	TIVE													W	35-31
10/15	at Vikings												INAC	TIVE													L	10-23
10/22	Saints												INAC	TIVE													L	17-26
11/06	Lions	P	0	0	0	0.0	0.0	0	0	0	0	0	0	0	0	0	0	0	0	0	0	0	0	0	0	0	L	17-30
11/12	at Bears	P	0	0	0	0.0	0.0	0	0	1	0	0	0	0	0	0	0	0	0	0	0	0	0	0	0	0	W	23-16
11/19	Ravens												INAC	TIVE													L	0-23
11/26	at Steelers	P	1	0	1	0.0	0.0	0	0	0	0	0	0	0	0	0	0	0	0	0	0	0	0	0	0	0	L	28-31
12/03	Buccaneers												INAC	TIVE													W	26-20+
12/10	at Browns	P	1	1	0	0.0	0.0	0	0	0	0	0	0	0	0	0	0	0	0	0	0	0	0	0	0	0	W	27-21+
12/17	at Panthers												INAC	TIVE													L	24-31
12/23	Vikings	Р	0	0	0	0.0	0.0	0	0	0	0	0	0	0	0	0	0	0	0	0	0	0	0	0	0	0	L	0-16
12/31	at Lions	Р	0	0	0	0.0	0.0	0	0	0	0	0	0	0	0	0	0	0	0	0	0	0	0	0	0	0	L	11-35
2017 TO	TALS	7-0	2	1	1	0.0	0.0	0	0	1	0	0	0	0	0	0	0	0	0	0	0	0	0	0	0	0	7-9	

^{+ -} Overtime



ARCUS ALLEN

HEIGHT: 6-2 WEIGHT: 215 COLLEGE: Penn State **BORN:** August 7, 1996 BIRTHPLACE Silver Spring, MD HOW ACQUIRED: D5a'18 NFL EXPERIENCE: 4th year

MARCUS ALLEN'S NFL REGULAR SEASON DEFENSIVE STATISTICS

							TA	CKLES				ı	NTERC	EPTI	ONS			0. F	UMB				ST			MIS	SC
DATE	TEAM	GP	GS	TK	S	Α	TFL	YDS	SK	YDS	QBH	NO	YDS	LG	TD	PD	FF	FR	TD	YDS	TK	S	Α	FF	FR	S	Α
2018	Steelers	2	0	2	1	1	0	0	0.0	0.0	0	0	0	0	0	0	0	0	0	0	0	0	0	0	0	0	0
2019	Steelers	1	0	0	0	0	0	0	0.0	0.0	0	0	0	0	0	0	0	0	0	0	0	0	0	0	0	0	0
2020	Steelers	14	2	24	14	10	2	3	0.0	0.0	2	0	0	0	0	0	0	0	0	0	6	5	1	0	0	0	0
2021	Steelers	16	1	7	3	4	0	0	0.0	0.0	0	0	0	0	0	0	0	0	0	0	6	3	3	0	0	0	0
2022	Steelers	1	0	0	0	0	0	0	0.0	0.0	0	0	0	0	0	0	0	0	0	0	0	0	0	0	0	0	0
NFL TO	TALS	34	3	33	18	15	2	3	0.0	0.0	2	0	0	0	0	0	0	0	0	0	12	8	4	0	0	0	0

MARCUS ALLEN'S NFL POSTSEASON DEFENSIVE STATISTICS

																	_							_	_	_	
							T/	ACKLE	S			- 1	NTERC	EPT	IONS			0. F	UMB				ST			MIS	SC
DATE	TEAM	GP	GS	TK	S	Α	TFL	YDS	SK	YDS	QBH	NO	YDS	LG	TD	PD	FF	FR	TD	YDS	TK	S	Α	FF	FR	S	Α
2020	Steelers	1	0	0	0	0	0	0	0.0	0.0	0	0	0	0	0	0	0	0	0	0	0	0	0	0	0	0	0
2021	Steelers	1	0	1	0	1	0	0	0.0	0.0	0	0	0	0	0	0	0	0	0	0	1	0	1	0	0	0	0
NFL TO	TALS	2	0	1	0	1	0	0	0.0	0.0	0	0	0	0	0	0	0	0	0	0	1	0	1	0	0	0	0

SINGLE-GAME HIGHS: DEFENSIVE

Total Tackles 8 at Buffalo Bills, Dec 13, 2020 Tackles For Loss

1 at Cleveland Browns, Jan 03, 2021

7 at Cleveland Browns, Jan 03, 2021 Solo Tackles 6 at Cleveland Browns, Jan 03, 2021 1 at Buffalo Bills, Dec 13, 2020

3 at Baltimore Ravens, Jan 09, 2022 2 vs. Houston Texans, Sep 27, 2020

5 at Buffalo Bills, Dec 13, 2020

Special Teams Tackles

Total Tackles 1 at Kansas City Chiefs, Jan 16, 2022

Special Teams Tackles

1 at Kansas City Chiefs, Jan 16, 2022

2022 GAME-BY-GAME REGULAR-SEASON STATISTICS (STEELERS)

SINGLE-GAME HIGHS - POSTSEASON: DEFENSIVE

						T.	ACKLE	S			II.	ITERC	EPT	ONS			0. F	UMB				ST			MIS	C		
DATE	OPPONENT	P/S	TK	S	Α	SK	YDS	TFL	YDS	QBH	NO	YDS	LG	TD	PD	FF	FR	TD	YDS	TK	S	Α	FF	FR	S	Α	W/L	SCORE
09/11	at Bengals	Р	0	0	0	0.0	0.0	0	0	0	0	0	0	0	0	0	0	0	0	0	0	0	0	0	0	0	W	23-20+
2022 TO	TALS	1-0	0	0	0	0.0	0.0	0	0	0	0	0	0	0	0	0	0	0	0	0	0	0	0	0	0	0	1-0	

^{+ -} Overtime

2021 GAME-BY-GAME REGULAR-SEASON STATISTICS (STEELERS)

						T.	ACKLI	S			ll ll	ITERC	EPTI	ONS			0. F	UMB				ST			MIS	C		
DATE	OPPONENT	P/S	TK	S	Α	SK	YDS	TFL	YDS	QBH	NO	YDS	LG	TD	PD	FF	FR	TD	YDS	TK	S	Α	FF	FR	S	Α	W/L	SCORE
09/12	at Bills	P	0	0	0	0.0	0.0	0	0	0	0	0	0	0	0	0	0	0	0	0	0	0	0	0	0	0	W	23-16
09/19	Raiders	P	0	0	0	0.0	0.0	0	0	0	0	0	0	0	0	0	0	0	0	0	0	0	0	0	0	0	L	17-26
09/26	Bengals	P	0	0	0	0.0	0.0	0	0	0	0	0	0	0	0	0	0	0	0	0	0	0	0	0	0	0	L	10-24
10/03	at Packers	P	0	0	0	0.0	0.0	0	0	0	0	0	0	0	0	0	0	0	0	0	0	0	0	0	0	0	L	17-27
10/10	Broncos	P	0	0	0	0.0	0.0	0	0	0	0	0	0	0	0	0	0	0	0	0	0	0	0	0	0	0	W	27-19
10/17	Seahawks	P	0	0	0	0.0	0.0	0	0	0	0	0	0	0	0	0	0	0	0	0	0	0	0	0	0	0	W	23-20+
10/31	at Browns	P	0	0	0	0.0	0.0	0	0	0	0	0	0	0	0	0	0	0	0	0	0	0	0	0	0	0	W	15-10
11/08	Bears	P	0	0	0	0.0	0.0	0	0	0	0	0	0	0	0	0	0	0	0	0	0	0	0	0	0	0	W	29-27
11/14	Lions	P	0	0	0	0.0	0.0	0	0	0	0	0	0	0	0	0	0	0	0	1	1	0	0	0	0	0	T	16-16
11/21	at Chargers	P	0	0	0	0.0	0.0	0	0	0	0	0	0	0	0	0	0	0	0	1	1	0	0	0	0	0	L	37-41
11/28	at Bengals	P	0	0	0	0.0	0.0	0	0	0	0	0	0	0	0	0	0	0	0	0	0	0	0	0	0	0	L	10-41
12/05	Ravens	P	0	0	0	0.0	0.0	0	0	0	0	0	0	0	0	0	0	0	0	0	0	0	0	0	0	0	W	20-19
12/09	at Vikings	P	1	0	1	0.0	0.0	0	0	0	0	0	0	0	0	0	0	0	0	0	0	0	0	0	0	0	L	28-36
12/19	Titans	P	1	1	0	0.0	0.0	0	0	0	0	0	0	0	0	0	0	0	0	0	0	0	0	0	0	0	W	19-13
12/26	at Chiefs											RESE	RVE,	COV	D-19	9											L	10-36
01/03	Browns	S	4	2	2	0.0	0.0	0	0	0	0	0	0	0	0	0	0	0	0	1	0	1	0	0	0	0	W	26-14
01/09	at Ravens	P	1	0	1	0.0	0.0	0	0	0	0	0	0	0	0	0	0	0	0	3	1	2	0	0	0	0	W	16-13+
2021 TO + - Overtin		16-1	7	3	4	0.0	0.0	0	0	0	0	0	0	0	0	0	0	0	0	6	3	3	0	0	0	0	9-7-1	

2021 GAME-BY-GAME POSTSEASON STATISTICS (STEELERS)

						T.	ACKLE	S			l)	ITERC	EPTI	ONS			0. F	UMB				ST			MIS			
DATE	OPPONENT	P/S	TK	S	Α	SK	YDS	TFL	YDS	QBH	NO	YDS	LG	TD	PD	FF	FR	TD	YDS	TK	S	Α	FF	FR	S	Α	W/L	SCORE
01/16	at Chiefs	P	1	0	1	0.0	0.0	0	0	0	0	0	0	0	0	0	0	0	0	1	0	1	0	0	0	0	L	21-42
2021 TO	TALS	1-0	1	0	1	0.0	0.0	0	0	0	0	0	0	0	0	0	0	0	0	1	0	1	0	0	0	0	0-1	

UPDATED PLAYER BIOS

2020 GAME-BY-GAME POSTSEASON STATISTICS (STEELERS)

						T	ACKL	S			ll ll	ITERC	EPT	ONS			0. F	UMB				ST			MIS	C		
DATE	OPPONENT	P/S	TK	S	Α	SK	YDS	TFL	YDS	QBH	NO	YDS	LG	TD	PD	FF	FR	TD	YDS	TK	S	Α	FF	FR	S	Α	W/L	SCORE
01/10	Browns	Р	0	0	0	0.0	0.0	0	0	0	0	0	0	0	0	0	0	0	0	0	0	0	0	0	0	0	L	37-48
2020 TO	OTALS	1-0	0	0	0	0.0	0.0	0	0	0	0	0	0	0	0	0	0	0	0	0	0	0	0	0	0	0	0-1	



NFL TOTALS

Solo Tackles

YSON ALUALU

HEIGHT: 6-3 WEIGHT: 304 COLLEGE: California BORN: May 12, 1987

BIRTHPLACE Honolulu, HI HOW ACQUIRED: UFA '17 NFL EXPERIENCE: 13th year



1 at Baltimore Ravens, Nov 15, 2015

4 vs. Cleveland Browns, Dec 31, 2017

1 vs. Baltimore Ravens, Sep 25, 2016

2 at New York Giants, Sep 14, 2020

1 at Miami Dolphins, Dec 16, 2012

...1 more at 1.

...3 more at 2.

Longest Opponent's Fumble Return 7 at Indianapolis Colts, Nov 13, 2011

TYSON ALUALU'S NEL REGULAR SEASON DEFENSIVE STATISTICS TΕΔΜ 2010 Jaguars 16 16 38 7 3 3 2 6 6 6 1 4 4 0 3.5 24.5 0 40 45 0 2.5 2011 Jaguars 16 16 21 19 8.5 8 4 9 5 10 6 1 0 0 1 0 0 0 34 2012 Jaguars 16 16 11 3.5 21.5 0 0 0 42 12 1.5 0 2013 Jaquars 16 16 9 17 8 8 14 12.5 000000 000000 0 0 1 0 0 0 0 13 2014 Jaguars 0 2.0 0 0 16 3 3.0 13 26 18 27 2.0 17.0 0 0 0 1 0 2015 Jaguars 16 36 31 0 0 1 0 10 28 2.5 2016 Jaguars 14 14.0 2017 Steelers 39 25 27 4.0 27.0 0 0 16 5 2018 Steelers 15 22 12 10 0.0 0.0 0 0 0 0 0 0 5 41 21 20 8.0 3 0 2019 Steelers 16 15 1.0 10 38 21 2.0 18.0 5 0 0 2020 Steelers 15 17 16 0 0 0 0 0 0.0 0.0 0 0 2021 Steelers 0 2022 Steelers 0 0 0 0.0 0.0 0 0 0 0 0 0

	TYSON ALUALU'S NFL POSTSEASON DEFENSIVE STATISTICS																										
	TACKLES INTERCEPTIONS O. FUMB ST																	MI	SC								
DATE	TEAM	GP	GS	TK	S	Α	TFL	YDS	SK	YDS	QBH	NO	YDS	LG	TD	PD	FF	FR	TD	YDS	TK	S	Α	FF	FR	S	Α
2017	Steelers	1	0	1	1	0	0	0	0.0	0.0	0	0	0	0	0	0	0	0	0	0	0	0	0	0	0	0	0
2020	Steelers	1	1	3	2	1	0	0	0.0	0.0	0	0	0	0	0	0	0	0	0	0	0	0	0	0	0	0	0
2021	Steelers	0	0	0	0	0	0	0	0.0	0.0	0	0	0	0	0	0	0	0	0	0	0	0	0	0	0	0	0
NFL TO	TALS	2	1	4	3	1	0	0	0.0	0.0	0	0	0	0	0	0	0	0	0	0	0	0	0	0	0	0	0

154.0

151 45

SINGLE-GAME HIGHS: DEFENSIVE

Fumble Recoveries

Tackles For Loss

Special Teams Tackles

Total Tackles 8 vs. Cleveland Browns, Dec 31, 2017 7 at Jacksonville Jaguars, Nov 18, 2018 ...1 more at 7.

175

6 vs. Cleveland Browns, Dec 31, 2017 6 vs. San Diego Chargers, Oct 20, 2013 ...1 more at 6.

2.0 vs. Cleveland Browns, Dec 31, 2017

Sacks 1.0 at Buffalo Bills, Dec 13, 2020

...19 more at 1.0.

Passes Defensed 1 at Cleveland Browns, Jan 03, 2021 1 at Jacksonville Jaguars, Nov 22, 2020

12 more at 1

Forced Fumbles 1 at Buffalo Bills, Dec 13, 2020

1 vs. Buffalo Bills, Dec 15, 2019

...2 more at 1.

SINGLE-GAME HIGHS - POSTSEASON: DEFENSIVE

Total Tackles 3 vs. Cleveland Browns, Jan 10, 2021 Solo Tackles 2 vs. Cleveland Browns, Jan 10, 2021

1 vs. Jacksonville Jaguars, Jan 14, 2018 1 vs. Jacksonville Jaguars, Jan 14, 2018

SINGLE-GAME HIGHS: RUSHING/RECEIVING

Rush Attempts 1 vs. Buffalo Bills, Oct 25, 2015 Receptions 1 at Tennessee Titans, Dec 06, 2015 1 vs. Miami Dolphins, Sep 20, 2015 16 at Tennessee Titans Dec 06 2015 Receiving Yards

3 vs. Miami Dolphins, Sep 20, 2015 Longest Receptions 16 at Tennessee Titans, Dec 06, 2015

3 vs. Miami Dolphins, Sep 20, 2015 All-Purpose Yards 16 at Tennessee Titans, Dec 06, 2015

12 at Baltimore Ravens, Dec 14, 2014

Kickoff Returns 1 at Baltimore Rayens, Dec 14, 2014 Kickoff Return Yards 12 at Baltimore Ravens, Dec 14, 2014 Longest Kickoff Return 12 at Baltimore Ravens, Dec 14, 2014

1 vs. Baltimore Ravens, Sen 25, 2016 Special Teams Tackles

2022 GAME-BY-GAME REGULAR-SEASON STATISTICS (STEELERS)

						T.	ACKLE	S			ll ll	ITERC	EPT	ONS			0. F	UMB				ST			MIS	C		
DATE	OPPONENT	P/S	TK	S	Α	SK	YDS	TFL	YDS	QBH	NO	YDS	LG	TD	PD	FF	FR	TD	YDS	TK	S	Α	FF	FR	S	Α	W/L	SCORE
09/11	at Bengals	Р	2	0	2	0.0	0.0	0	0	0	0	0	0	0	0	0	0	0	0	0	0	0	0	0	0	0	W	23-20+
2022 TC	TALS	1-0	2	0	2	0.0	0.0	0	0	0	0	0	0	0	0	0	0	0	0	0	0	0	0	0	0	0	1-0	

^{+ -} Overtime

2021 GAME-BY-GAME REGULAR-SEASON STATISTICS (STEELERS)

						T/	ACKLE	S			l l	NTERC	EPTI	DNS	Т	(). FL	JMB				ST			MIS	C		
DATE	OPPONENT	P/S	TK	S	Α	SK	YDS	TFL	YDS	QBH	NO	YDS	LG	TD P	D	FF	FR	TD	YDS	TK	S	Α	FF	FR	S	Α	W/L	SCORE
09/12	at Bills	S	5	2	3	0.0	0.0	0	0	1	0	0	0	0	0	0	0	0	0	0	0	0	0	0	0	0	W	23-16
09/19	Raiders											INJU	JRED	RESER	٧Ē												L	17-26
09/26	Bengals											INJU	JRED	RESER	٧E												L	10-24
10/03	at Packers											INJU	JRED	RESER	٧E												L	17-27
10/10	Broncos											INJU	JRED	RESER	٧E												W	27-19
10/17	Seahawks											INJU	JRED	RESER	٧E												W	23-20+
10/31	at Browns											INJU	JRED I	RESER	VE												W	15-10
11/08	Bears											INJU	JRED I	RESER	VE												W	29-27
11/14	Lions											INJU	JRED I	RESER	VE												T	16-16
11/21	at Chargers											INJU	JRED I	RESER	VE												L	37-41
11/28	at Bengals											INJU	JRED I	RESER	VE												L	10-41
12/05	Ravens											INJU	JRED I	RESER	VE												W	20-19
12/09	at Vikings											INJU	JRED I	RESER	VE												L	28-36
12/19	Titans											INJU	JRED I	RESER	VE												W	19-13
12/26	at Chiefs											INJU	JRED I	RESER	VE												L	10-36
01/03	Browns											INJU	JRED I	RESER	VE												W	26-14
01/09	at Ravens											INJU	JRED	RESER	٧E												W	16-13+
2021 TO	TALS	1-1	5	2	3	0.0	0.0	0	0	1	0	0	0	0	0	0	0	0	0	0	0	0	0	0	0	0	9-7-1	

^{+ -} Overtime

2020 GAME-BY-GAME REGULAR-SEASON STATISTICS (STEELERS)

						T/	CKLES	5			IN	TERC	EPTI	ONS			0. FI	UMB				ST.			MIS	C		
DATE	OPPONENT	P/S	TK	S	Α	SK	YDS	TFL	YDS	QBH	NO	YDS	LG	TD	PD	FF	FR	TD	YDS	TK	S	Α	FF	FR	S	Α	W/L	SCORE
09/14	at Giants	S	4	3	1	0.0	0.0	2	4	1	0	0	0	0	0	0	0	0	0	0	0	0	0	0	0	0	W	26-16
09/20	Broncos	P	5	3	2	1.0	10.0	1	10	2	0	0	0	0	1	0	0	0	0	0	0	0	0	0	0	0	W	26-21
09/27	Texans	P	1	1	0	0.0	0.0	0	0	0	0	0	0	0	1	0	0	0	0	0	0	0	0	0	0	0	W	28-21
10/11	Eagles	S	2	0	2	0.0	0.0	0	0	0	0	0	0	0	0	0	0	0	0	0	0	0	0	0	0	0	W	38-29
10/18	Browns	S	2	1	1	0.0	0.0	0	0	0	0	0	0	0	1	0	0	0	0	0	0	0	0	0	0	0	W	38-7
10/25	at Titans	S	2	1	1	0.0	0.0	0	0	0	0	0	0	0	0	0	0	0	0	0	0	0	0	0	0	0	W	27-24
11/01	at Ravens	S	0	0	0	0.0	0.0	0	0	0	0	0	0	0	0	0	0	0	0	0	0	0	0	0	0	0	W	28-24
11/08	at Cowboys											ON IN	ACTI	VE LI	ST												W	24-19
11/15	Bengals	P	3	1	2	0.0	0.0	0	0	0	0	0	0	0	0	0	0	0	0	0	0	0	0	0	0	0	W	36-10
11/22	at Jaguars	S	0	0	0	0.0	0.0	0	0	0	0	0	0	0	1	0	0	0	0	0	0	0	0	0	0	0	W	27-3
12/02	Ravens	S	1	1	0	0.0	0.0	0	0	1	0	0	0	0	0	0	0	0	0	0	0	0	0	0	0	0	W	19-14
12/07	Football Team	P	4	0	4	0.0	0.0	0	0	0	0	0	0	0	0	0	0	0	0	0	0	0	0	0	0	0	L	17-23
12/13	at Bills	P	4	2	2	1.0	8.0	0	0	1	0	0	0	0	0	1	0	0	0	0	0	0	0	0	0	0	L	15-26
12/21	at Bengals	S	5	2	3	0.0	0.0	0	0	0	0	0	0	0	0	0	0	0	0	0	0	0	0	0	0	0	L	17-27
12/27	Colts	S	3	2	1	0.0	0.0	1	2	0	0	0	0	0	0	0	0	0	0	0	0	0	0	0	0	0	W	28-24
01/03	at Browns	S	2	0	2	0.0	0.0	0	0	0	0	0	0	0	1	0	0	0	0	0	0	0	0	0	0	0	L	22-24
2020 TO	TALS	15-10	38	17	21	2.0	18.0	4	16	5	0	0	0	0	5	1	0	0	0	0	0	0	0	0	0	0	12-4	

						TA	CKLES				IN	TERC	EPTI	ONS			0. FI	UMB				ST			MISC			
DATE	OPPONENT	P/S	TK	S	Α	SK	YDS	TFL	YDS	QBH	NO	YDS	LG	TD	PD	FF	FR	TD	YDS	TK	S	Α	FF	FR	S	Α	W/L	SCORE
09/08	at Patriots	Р	3	2	1	0.0	0.0	0	0	0	0	0	0	0	0	0	0	0	0	0	0	0	0	0	0	0	L	3-33
09/15	Seahawks	P	2	2	0	0.0	0.0	0	0	0	0	0	0	0	0	0	0	0	0	0	0	0	0	0	0	0	L	26-28
09/22	at 49ers	P	2	1	1	0.0	0.0	0	0	0	0	0	0	0	0	0	0	0	0	0	0	0	0	0	0	0	L	20-24
09/30	Bengals	P	1	1	0	1.0	8.0	1	8	1	0	0	0	0	0	0	0	0	0	0	0	0	0	0	0	0	W	27-3
10/06	Ravens	P	1	0	1	0.0	0.0	0	0	0	0	0	0	0	0	0	0	0	0	0	0	0	0	0	0	0	L	23-26+
10/13	at Chargers	P	3	1	2	0.0	0.0	0	0	0	0	0	0	0	1	0	0	0	0	0	0	0	0	0	0	0	W	24-17
10/28	Dolphins	S	2	1	1	0.0	0.0	0	0	1	0	0	0	0	0	0	0	0	0	0	0	0	0	0	0	0	W	27-14
11/03	Colts	P	1	1	0	0.0	0.0	0	0	0	0	0	0	0	0	0	0	0	0	0	0	0	0	0	0	0	W	26-24
11/10	Rams	P	4	1	3	0.0	0.0	0	0	0	0	0	0	0	0	0	0	0	0	0	0	0	0	0	0	0	W	17-12
11/14	at Browns	S	4	2	2	0.0	0.0	2	4	0	0	0	0	0	0	0	0	0	0	0	0	0	0	0	0	0	L	7-21
11/24	at Bengals	P	0	0	0	0.0	0.0	0	0	0	0	0	0	0	0	0	0	0	0	0	0	0	0	0	0	0	W	16-10
12/01	Browns	S	4	2	2	0.0	0.0	0	0	0	0	0	0	0	0	0	0	0	0	0	0	0	0	0	0	0	W	20-13
12/08	at Cardinals	S	1	1	0	0.0	0.0	0	0	1	0	0	0	0	0	0	0	0	0	0	0	0	0	0	0	0	W	23-17
12/15	Bills	S	4	2	2	0.0	0.0	0	0	0	0	0	0	0	1	1	0	0	0	0	0	0	0	0	0	0	L	10-17
12/22	at Jets	P	5	1	4	0.0	0.0	1	3	0	0	0	0	0	0	0	0	0	0	0	0	0	0	0	0	0	L	10-16
12/29	at Ravens	Р	4	3	1	0.0	0.0	0	0	0	0	0	0	0	0	0	0	0	0	0	0	0	0	0	0	0	L	10-28
2019 TO	TALS	16-5	41	21	20	1.0	8.0	4	15	3	0	0	0	0	2	1	0	0	0	0	0	0	0	0	0	0	8-8	

^{+ -} Overtime

2018 GAME-BY-GAME REGULAR-SEASON STATISTICS (STEELERS)

						TA	CKLE	S			IN	TERC	EPTI	ONS			0. F	UMB				ST			MIS	C		
DATE	OPPONENT	P/S	TK	S	Α	SK	YDS	TFL	YDS	QBH	NO	YDS	LG	TD	PD	FF	FR	TD	YDS	TK	S	Α	FF	FR	S	Α	W/L	SCORE
09/09	at Browns	Р	1	0	1	0.0	0.0	0	0	0	0	0	0	0	0	0	0	0	0	0	0	0	0	0	0	0	T	21-21
09/16	Chiefs											IN.	IACT	IVE													L	37-42
09/24	at Buccaneers	P	2	1	1	0.0	0.0	0	0	0	0	0	0	0	0	0	0	0	0	0	0	0	0	0	0	0	W	30-27
09/30	Ravens	P	1	0	1	0.0	0.0	0	0	0	0	0	0	0	0	0	0	0	0	0	0	0	0	0	0	0	L	14-26
10/07	Falcons	P	0	0	0	0.0	0.0	0	0	0	0	0	0	0	0	0	0	0	0	0	0	0	0	0	0	0	W	41-17
10/14	at Bengals	P	1	0	1	0.0	0.0	0	0	0	0	0	0	0	0	0	0	0	0	0	0	0	0	0	0	0	W	28-21
10/28	Browns	P	1	1	0	0.0	0.0	1	1	0	0	0	0	0	0	0	0	0	0	0	0	0	0	0	0	0	W	33-18
11/04	at Ravens	P	0	0	0	0.0	0.0	0	0	0	0	0	0	0	0	0	0	0	0	0	0	0	0	0	0	0	W	23-16
11/08	Panthers	P	1	1	0	0.0	0.0	0	0	0	0	0	0	0	0	0	0	0	0	0	0	0	0	0	0	0	W	52-21
11/18	at Jaguars	S	7	5	2	0.0	0.0	0	0	0	0	0	0	0	0	0	0	0	0	0	0	0	0	0	0	0	W	20-16
11/25	at Broncos	S	2	1	1	0.0	0.0	0	0	0	0	0	0	0	0	0	0	0	0	0	0	0	0	0	0	0	L	17-24
12/02	Chargers	P	0	0	0	0.0	0.0	0	0	0	0	0	0	0	0	0	0	0	0	0	0	0	0	0	0	0	L	30-33
12/09	at Raiders	Р	1	1	0	0.0	0.0	0	0	1	0	0	0	0	0	0	0	0	0	0	0	0	0	0	0	0	L	21-24
12/16	Patriots	Р	2	1	1	0.0	0.0	0	0	0	0	0	0	0	0	0	0	0	0	0	0	0	0	0	0	0	W	17-10
12/23	at Saints	Р	1	1	0	0.0	0.0	0	0	0	0	0	0	0	0	0	0	0	0	0	0	0	0	0	0	0	L	28-31
12/30	Bengals	Р	2	0	2	0.0	0.0	0	0	0	0	0	0	0	0	0	0	0	0	0	0	0	0	0	0	0	W	16-13
2018 TO	TALS	15-2	22	12	10	0.0	0.0	1	1	1	0	0	0	0	0	0	0	0	0	0	0	0	0	0	0	0	9-6-1	

2017 GAME-BY-GAME REGULAR-SEASON STATISTICS (STEELERS)

																	•		•									
						T#	CKLES	3			- II	ITERC	EPTI	ONS			0. F	JMB				ST			MIS	C		
DATE	OPPONENT	P/S	TK	S	Α	SK	YDS	TFL	YDS	QBH	NO	YDS	LG	TD	PD	FF	FR	TD	YDS	TK	S	Α	FF	FR	S	Α	W/L	SCORE
09/10	at Browns	P	5	2	3	0.0	0.0	0	0	0	0	0	0	0	0	0	0	0	0	0	0	0	0	0	0	0	W	21-18
09/17	Vikings	S	3	1	2	0.0	0.0	0	0	1	0	0	0	0	0	0	0	0	0	0	0	0	0	0	0	0	W	26-9
09/24	at Bears	S	3	2	1	0.0	0.0	0	0	0	0	0	0	0	0	0	0	0	0	0	0	0	0	0	0	0	L	17-23+
10/01	at Ravens	P	1	- 1	0	0.0	0.0	0	0	0	0	0	0	0	0	0	0	0	0	0	0	0	0	0	0	0	W	26-9
10/08	Jaguars	P	4	2	2	0.0	0.0	0	0	0	0	0	0	0	0	0	0	0	0	0	0	0	0	0	0	0	L	9-30
10/15	at Chiefs	P	0	0	0	0.0	0.0	0	0	0	0	0	0	0	0	0	0	0	0	0	0	0	0	0	0	0	W	19-13
10/22	Bengals	S	4	4	0	1.0	11.0	- 1	11	1	0	0	0	0	0	0	0	0	0	0	0	0	0	0	0	0	W	29-14
10/29	at Lions	S	3	2	1	1.0	1.0	1	1	1	0	0	0	0	1	0	0	0	0	0	0	0	0	0	0	0	W	20-15
11/12	at Colts	P	1	0	1	0.0	0.0	0	0	0	0	0	0	0	0	0	0	0	0	0	0	0	0	0	0	0	W	20-17
11/16	Titans	P	0	0	0	0.0	0.0	0	0	0	0	0	0	0	0	0	0	0	0	0	0	0	0	0	0	0	W	40-17
11/26	Packers	P	1	0	1	0.0	0.0	0	0	0	0	0	0	0	0	0	0	0	0	0	0	0	0	0	0	0	W	31-28
12/04	at Bengals	P	0	0	0	0.0	0.0	0	0	0	0	0	0	0	0	0	0	0	0	0	0	0	0	0	0	0	W	23-20
12/10	Ravens	P	2	2	0	0.0	0.0	0	0	0	0	0	0	0	0	0	0	0	0	0	0	0	0	0	0	0	W	39-38
12/17	Patriots	P	2	2	0	0.0	0.0	0	0	1	0	0	0	0	0	0	0	0	0	0	0	0	0	0	0	0	L	24-27
12/25	at Texans	P	2	1	1	0.0	0.0	0	0	0	0	0	0	0	0	0	0	0	0	0	0	0	0	0	0	0	W	34-6
12/31	Browns	S	8	6	2	2.0	15.0	4	15	2	0	0	0	0	0	0	0	0	0	0	0	0	0	0	0	0	W	28-24
2017 TO	TALS	16-5	39	25	14	4.0	27.0	6	27	6	0	0	0	0	1	0	0	0	0	0	0	0	0	0	0	0	13-3	

^{+ -} Overtime

2016 GAME-BY-GAME REGULAR-SEASON STATISTICS (JAGUARS)

TACKLES INTERCEPTIONS O. FUMB ST MISC																												
						T/	ACKLE	S			IN	TERC	EPTI	ONS			O. Fl	UMB				ST			MIS	0		
DATE	OPPONENT	P/S	TK	S	Α	SK	YDS	TFL	YDS	QBH	NO	YDS	LG	TD	PD	FF	FR	TD	YDS	TK	S	Α	FF	FR	S	Α	W/L	SCORE
09/11	Packers											11	NAC1	ΠVΕ													L	23-27
09/18	at Chargers											11	NAC1	IVE													L	14-38
09/25	Ravens	S	2	1	1	0.0	0.0	0	0	0	0	0	0	0	0	0	0	0	0	1	1	0	0	0	0	0	L	17-19
10/02	Colts	S	2	1	1	1.0	8.0	1	8	1	0	0	0	0	0	0	0	0	0	0	0	0	0	0	0	0	W	30-27
10/16	at Bears	P	2	2	0	0.0	0.0	0	0	1	0	0	0	0	0	0	0	0	0	0	0	0	0	0	0	0	W	17-16
10/23	Raiders	P	2	2	0	0.0	0.0	0	0	0	0	0	0	0	0	0	0	0	0	0	0	0	0	0	0	0	L	16-33
10/27	at Titans	S	3	1	2	0.0	0.0	1	12	0	0	0	0	0	0	0	0	0	0	0	0	0	0	0	0	0	L	22-36
11/06	at Chiefs	S	1	1	0	0.0	0.0	1	1	0	0	0	0	0	0	0	0	0	0	0	0	0	0	0	0	0	L	14-19
11/13	Texans	P	4	4	0	0.0	0.0	0	0	0	0	0	0	0	0	0	0	0	0	0	0	0	0	0	0	0	L	21-24
11/20	at Lions	P	2	1	1	1.0	6.0	1	6	1	0	0	0	0	0	0	0	0	0	0	0	0	0	0	0	0	L	19-26
11/27	at Bills	S	5	4	1	0.5	0.0	1	2	1	0	0	0	0	0	0	0	0	0	0	0	0	0	0	0	0	L	21-28
12/04	Broncos	S	3	3	0	0.0	0.0	1	2	0	0	0	0	0	0	0	0	0	0	0	0	0	0	0	0	0	L	10-20
12/11	Vikings	S	3	3	0	0.0	0.0	0	0	0	0	0	0	0	0	0	0	0	0	0	0	0	0	0	0	0	L	16-25
12/18	at Texans	S	4	3	1	0.0	0.0	0	0	1	0	0	0	0	0	1	0	0	0	0	0	0	0	0	0	0	L	20-21
12/24	Titans	S	2	1	1	0.0	0.0	0	0	0	0	0	0	0	0	0	0	0	0	0	0	0	0	0	0	0	W	38-17
01/01	at Colts	S	1	1	0	0.0	0.0	0	0	1	0	0	0	0	0	0	0	0	0	0	0	0	0	0	0	0	L	20-24
2016 TC	TALS	14-10	36	28	8	2.5	14.0	6	31	6	0	0	0	0	0	1	0	0	0	1	1	0	0	0	0	0	3-13	

2015 GAME-BY-GAME REGULAR-SEASON STATISTICS (JAGUARS)

				TACKLES						IN	TERC	EPTI	ONS			0. FI	JMB				ST			MIS	C			
DATE	OPPONENT	P/S	TK	S	Α	SK	YDS	TFL	YDS	QBH	NO	YDS	LG	TD	PD	FF	FR	TD	YDS	TK	S	Α	FF	FR	S	Α	W/L	SCORE
09/13	Panthers	S	2	2	0	0.0	0.0	0	0	0	0	0	0	0	0	0	0	0	0	0	0	0	0	0	0	0	L	9-20
09/20	Dolphins	S	1	1	0	0.0	0.0	0	0	1	0	0	0	0	0	0	0	0	0	0	0	0	0	0	0	0	W	23-20
09/27	at Patriots	S	1	0	1	0.0	0.0	0	0	0	0	0	0	0	0	0	0	0	0	0	0	0	0	0	0	0	L	17-51
10/04	at Colts	S	2	1	1	0.0	0.0	0	0	0	0	0	0	0	0	0	0	0	0	0	0	0	0	0	0	0	L	13-16+
10/11	at Buccaneers	S	4	4	0	0.0	0.0	1	0	1	0	0	0	0	0	0	0	0	0	0	0	0	0	0	0	0	L	31-38
10/18	Texans	S	1	1	0	0.0	0.0	0	0	0	0	0	0	0	0	0	0	0	0	0	0	0	0	0	0	0	L	20-31
10/25	Bills	S	1	1	0	1.0	9.0	1	9	1	0	0	0	0	0	0	0	0	0	0	0	0	0	0	0	0	W	34-31
11/08	at Jets	P	3	0	3	0.0	0.0	0	0	0	0	0	0	0	0	0	0	0	0	0	0	0	0	0	0	0	L	23-28
11/15	at Ravens	P	2	1	1	0.0	0.0	0	0	0	0	0	0	0	0	0	1	0	0	0	0	0	0	0	0	0	W	22-20
11/19	Titans	S	1	1	0	0.0	0.0	1	3	0	0	0	0	0	0	0	0	0	0	0	0	0	0	0	0	0	W	19-13
11/29	Chargers	P	0	0	0	0.0	0.0	0	0	1	0	0	0	0	0	0	0	0	0	0	0	0	0	0	0	0	L	25-31
12/06	at Titans	S	2	2	0	1.0	8.0	2	9	1	0	0	0	0	0	0	0	0	0	0	0	0	0	0	0	0	L	39-42
12/13	Colts	S	1	1	0	0.0	0.0	0	0	0	0	0	0	0	1	0	0	0	0	0	0	0	0	0	0	0	W	51-16
12/20	Falcons	S	0	0	0	0.0	0.0	0	0	2	0	0	0	0	1	0	0	0	0	0	0	0	0	0	0	0	L	17-23
12/27	at Saints	S	2	2	0	0.0	0.0	1	6	3	0	0	0	0	0	0	0	0	0	0	0	0	0	0	0	0	L	27-38
01/03	at Texans	S	3	1	2	0.0	0.0	0	0	0	0	0	0	0	0	0	0	0	0	0	0	0	0	0	0	0	L	6-30
2015 TO	TALS	16-13	26	18	8	2.0	17.0	6	27	10	0	0	0	0	2	0	1	0	0	0	0	0	0	0	0	0	5-11	1

^{+ -} Overtime

2014 GAME-BY-GAME REGULAR-SEASON STATISTICS (JAGUARS)

				TACKLES K S A SK VDS TEL VDS ORH						IN	TERC	EPTI	ONS			0. F	UMB				ST			MIS	C			
DATE	OPPONENT	P/S	TK	S	Α	SK	YDS	TFL	YDS	QBH	NO	YDS	LG	TD	PD	FF	FR	TD	YDS	TK	S	Α	FF	FR	S	Α	W/L	SCORE
09/07	at Eagles	Р	1	1	0	0.0	0.0	0	0	0	0	0	0	0	0	0	0	0	0	0	0	0	0	0	0	0	L	17-34
09/14	at Redskins	P	7	3	4	0.0	0.0	0	0	0	0	0	0	0	0	0	0	0	0	0	0	0	0	0	0	0	L	10-41
09/21	Colts	P	1	1	0	0.0	0.0	0	0	0	0	0	0	0	0	0	0	0	0	0	0	0	0	0	0	0	L	17-44
09/28	at Chargers	P	0	0	0	0.0	0.0	0	0	1	0	0	0	0	0	0	0	0	0	0	0	0	0	0	0	0	L	14-33
10/05	Steelers	P	2	0	2	0.0	0.0	0	0	0	0	0	0	0	0	0	0	0	0	0	0	0	0	0	0	0	L	9-17
10/12	at Titans	P	0	0	0	0.0	0.0	0	0	0	0	0	0	0	0	0	0	0	0	0	0	0	0	0	0	0	L	14-16
10/19	Browns	P	0	0	0	0.0	0.0	0	0	0	0	0	0	0	0	0	0	0	0	0	0	0	0	0	0	0	W	24-6
10/26	Dolphins	P	3	2	1	0.0	0.0	0	0	1	0	0	0	0	0	0	0	0	0	0	0	0	0	0	0	0	L	13-27
11/02	at Bengals	Р	4	0	4	0.0	0.0	0	0	0	0	0	0	0	0	0	0	0	0	0	0	0	0	0	0	0	L	23-33
11/09	Cowboys	P	1	1	0	0.0	0.0	0	0	0	0	0	0	0	0	0	0	0	0	0	0	0	0	0	0	0	L	17-31
11/23	at Colts	P	1	1	0	0.0	0.0	0	0	0	0	0	0	0	0	0	0	0	0	0	0	0	0	0	0	0	L	3-23
11/30	Giants	P	1	1	0	1.0	1.0	1	1	2	0	0	0	0	0	0	0	0	0	0	0	0	0	0	0	0	W	25-24
12/07	Texans	Р	0	0	0	0.0	0.0	0	0	0	0	0	0	0	0	0	0	0	0	0	0	0	0	0	0	0	L	13-27
12/14	at Ravens	Р	4	1	3	0.0	0.0	0	0	0	0	0	0	0	0	0	0	0	0	0	0	0	0	0	0	0	L	12-20
12/18	Titans	P	1	0	1	0.0	0.0	0	0	0	0	0	0	0	0	0	0	0	0	0	0	0	0	0	0	0	W	21-13
12/28	at Texans	P	4	2	2	1.0	2.0	1	2	1	0	0	0	0	0	0	0	0	0	0	0	0	0	0	0	0	L	17-23
2014 TO	TALS	16-0	30	13	17	2.0	3.0	2	3	5	0	0	0	0	0	0	0	0	0	0	0	0	0	0	0	0	3-13	

2013 GAME-BY-GAME REGULAR-SEASON STATISTICS (JAGUARS)

																			-									
						T/	ACKLE	S			IN	ITERC	EPTI	ONS			0. FI	UMB				ST			MIS	C		
DATE	OPPONENT	P/S	TK	S	Α	SK	YDS	TFL	YDS	QBH	NO	YDS	LG	TD	PD	FF	FR	TD	YDS	TK	S	Α	FF	FR	S	Α	W/L	SCORE
09/08	Chiefs	S	0	0	0	0.0	0.0	0	0	0	0	0	0	0	0	0	0	0	0	0	0	0	0	0	0	0	L	2-28
09/15	at Raiders	S	3	2	1	0.5	2.5	0	0	0	0	0	0	0	0	0	0	0	0	0	0	0	0	0	0	0	L	9-19
09/22	at Seahawks	S	5	2	3	0.0	0.0	0	0	0	0	0	0	0	0	0	0	0	0	0	0	0	0	0	0	0	L	17-45
09/29	Colts	S	1	1	0	1.0	10.0	1	10	2	0	0	0	0	0	0	0	0	0	0	0	0	0	0	0	0	L	3-37
10/06	at Rams	S	3	3	0	0.0	0.0	0	0	0	0	0	0	0	0	0	0	0	0	0	0	0	0	0	0	0	L	20-34
10/13	at Broncos	S	1	1	0	0.0	0.0	0	0	1	0	0	0	0	0	0	0	0	0	0	0	0	0	0	0	0	L	19-35
10/20	Chargers	S	6	6	0	0.0	0.0	0	0	0	0	0	0	0	0	0	0	0	0	0	0	0	0	0	0	0	L	6-24
10/27	49ers	S	3	3	0	0.0	0.0	0	0	0	0	0	0	0	1	0	0	0	0	0	0	0	0	0	0	0	L	10-42
11/10	at Titans	S	3	2	1	0.0	0.0	0	0	0	0	0	0	0	0	0	0	0	0	0	0	0	0	0	0	0	W	29-27
11/17	Cardinals	S	1	1	0	0.0	0.0	0	0	0	0	0	0	0	0	0	0	0	0	0	0	0	0	0	0	0	L	14-27
11/24	at Texans	S	3	3	0	0.0	0.0	0	0	1	0	0	0	0	0	0	0	0	0	0	0	0	0	0	0	0	W	13-6
12/01	at Browns	S	1	1	0	0.0	0.0	1	1	1	0	0	0	0	0	0	0	0	0	0	0	0	0	0	0	0	W	32-28
12/05	Texans	S	3	3	0	0.0	0.0	0	0	2	0	0	0	0	0	0	0	0	0	0	0	0	0	0	0	0	W	27-20
12/15	Bills	S	6	4	2	0.0	0.0	1	1	1	0	0	0	0	0	0	0	0	0	0	0	0	0	0	0	0	L	20-27
12/22	Titans	S	1	1	0	0.0	0.0	0	0	1	0	0	0	0	0	0	0	0	0	0	0	0	0	0	0	0	L	16-20
12/29	at Colts	S	2	0	2	0.0	0.0	0	0	0	0	0	0	0	0	0	0	0	0	0	0	0	0	0	0	0	L	10-30
2013 TO	TALS	16-16	42	33	9	1.5	12.5	3	12	9	0	0	0	0	1	0	0	0	0	0	0	0	0	0	0	0	4-12	

2012 GAME-BY-GAME REGULAR-SEASON STATISTICS (JAGUARS)

				TACKLES							- IN	ITERC	EPTI	ONS			0. Fl	JMB				ST			MIS	C		
DATE	OPPONENT	P/S	TK	S	Α	SK	YDS	TFL	YDS	QBH	NO	YDS	LG	TD	PD	FF	FR	TD	YDS	TK	S	Α	FF	FR	S	Α	W/L	SCORE
09/09	at Vikings	S	4	3	1	1.0	0.0	0	0	1	0	0	0	0	0	0	0	0	0	0	0	0	0	0	0	0	L	23-26+
09/16	Texans	S	6	6	0	0.0	0.0	1	0	0	0	0	0	0	0	0	0	0	0	0	0	0	0	0	0	0	L	7-27
09/23	at Colts	S	2	1	1	0.0	0.0	0	0	0	0	0	0	0	0	0	0	0	0	0	0	0	0	0	0	0	W	22-17
09/30	Bengals	S	3	1	2	0.0	0.0	0	0	0	0	0	0	0	0	0	0	0	0	0	0	0	0	0	0	0	L	10-27
10/07	Bears	S	2	2	0	0.0	0.0	0	0	0	0	0	0	0	0	0	0	0	0	0	0	0	0	0	0	0	L	3-41
10/21	at Raiders	S	1	1	0	0.0	0.0	0	0	0	0	0	0	0	0	0	0	0	0	0	0	0	0	0	0	0	L	23-26+
10/28	at Packers	S	1	1	0	0.0	0.0	0	0	0	0	0	0	0	0	0	0	0	0	0	0	0	0	0	0	0	L	15-24
11/04	Lions	S	3	3	0	0.0	0.0	0	0	0	0	0	0	0	0	0	0	0	0	0	0	0	0	0	0	0	L	14-31
11/08	Colts	S	5	5	0	1.0	6.0	- 1	0	1	0	0	0	0	1	0	0	0	0	0	0	0	0	0	0	0	L	10-27
11/18	at Texans	S	2	2	0	0.0	0.0	0	0	1	0	0	0	0	0	0	0	0	0	0	0	0	0	0	0	0	L	37-43+
11/25	Titans	S	1	1	0	0.0	0.0	0	0	0	0	0	0	0	0	0	0	0	0	0	0	0	0	0	0	0	W	24-19
12/02	at Bills	S	6	1	5	0.0	0.0	0	0	0	0	0	0	0	0	0	0	0	0	0	0	0	0	0	0	0	L	18-34
12/09	Jets	S	3	3	0	0.0	0.0	0	0	0	0	0	0	0	0	0	0	0	0	0	0	0	0	0	0	0	L	10-17
12/16	at Dolphins	S	2	1	1	0.5	5.5	0	0	0	0	0	0	0	0	0	1	0	0	0	0	0	0	0	0	0	L	3-24
12/23	Patriots	S	2	2	0	1.0	10.0	1	0	1	0	0	0	0	0	0	0	0	0	0	0	0	0	0	0	0	L	16-23
12/30	at Titans	S	2	1	1	0.0	0.0	0	0	0	0	0	0	0	0	0	0	0	0	0	0	0	0	0	0	0	L	20-38
2012 TO	TALS	16-16	45	34	11	3.5	21.5	3	0	4	0	0	0	0	1	0	1	0	0	0	0	0	0	0	0	0	2-14	
+ - Overtin	ne																											

2011 GAME-BY-GAME REGULAR-SEASON STATISTICS (JAGUARS)

				TACKLES					IN	TERC	EPTI	ONS			0. FI	UMB				ST			MIS					
DATE	OPPONENT	P/S	TK	S	Α	SK	YDS	TFL	YDS	QBH	NO	YDS	LG	TD	PD	FF	FR	TD	YDS	TK	S	Α	FF	FR	S	Α	W/L	SCORE
09/11	Titans	S	2	1	1	0.0	0.0	0	0	0	0	0	0	0	1	0	0	0	0	0	0	0	0	0	0	0	W	16-14
09/18	at Jets	S	4	4	0	0.0	0.0	0	0	1	0	0	0	0	0	0	0	0	0	0	0	0	0	0	0	0	L	3-32
09/25	at Panthers	S	3	1	2	0.0	0.0	1	0	0	0	0	0	0	0	0	0	0	0	0	0	0	0	0	0	0	L	10-16
10/02	Saints	S	2	2	0	0.0	0.0	0	0	0	0	0	0	0	0	0	0	0	0	0	0	0	0	0	0	0	L	10-23
10/09	Bengals	S	4	0	4	0.0	0.0	0	0	1	0	0	0	0	0	0	0	0	0	0	0	0	0	0	0	0	L	20-30
10/16	at Steelers	S	3	3	0	1.0	3.0	1	0	1	0	0	0	0	0	0	0	0	0	0	0	0	0	0	0	0	L	13-17
10/24	Ravens	S	0	0	0	0.0	0.0	0	0	0	0	0	0	0	0	0	0	0	0	0	0	0	0	0	0	0	W	12-7
10/30	at Texans	S	4	4	0	0.0	0.0	0	0	1	0	0	0	0	0	0	0	0	0	0	0	0	0	0	0	0	L	14-24
11/13	at Colts	S	3	0	3	0.0	0.0	0	0	0	0	0	0	0	0	0	1	0	7	0	0	0	0	0	0	0	W	17-3
11/20	at Browns	S	3	1	2	0.5	3.5	0	0	1	0	0	0	0	0	0	0	0	0	0	0	0	0	0	0	0	L	10-14
11/27	Texans	S	4	1	3	0.0	0.0	0	0	0	0	0	0	0	0	0	0	0	0	0	0	0	0	0	0	0	L	13-20
12/05	Chargers	S	2	2	0	0.0	0.0	0	0	2	0	0	0	0	0	0	0	0	0	0	0	0	0	0	0	0	L	14-38
12/11	Buccaneers	S	3	2	1	1.0	2.0	1	0	1	0	0	0	0	0	1	0	0	0	0	0	0	0	0	0	0	W	41-14
12/15	at Falcons	S	2	0	2	0.0	0.0	0	0	0	0	0	0	0	0	0	0	0	0	0	0	0	0	0	0	0	L	14-41
12/24	at Titans	S	0	0	0	0.0	0.0	0	0	0	0	0	0	0	0	0	0	0	0	0	0	0	0	0	0	0	L	17-23
01/01	Colts	S	1	0	1	0.0	0.0	0	0	0	0	0	0	0	0	0	0	0	0	0	0	0	0	0	0	0	W	19-13
2011 TO	TALS	16-16	40	21	19	2.5	8.5	3	0	8	0	0	0	0	1	1	1	0	7	0	0	0	0	0	0	0	5-11	

2010 GAME-BY-GAME REGULAR-SEASON STATISTICS (JAGUARS)

						T/	CKLE	S			- II	ITERC	EPTI	ONS			0. FI	JMB				ST			MIS	C		
DATE	OPPONENT	P/S	TK	S	Α	SK	YDS	TFL	YDS	QBH	NO	YDS	LG	TD	PD	FF	FR	TD	YDS	TK	S	Α	FF	FR	S	Α	W/L	SCORE
09/12	Broncos	S	3	3	0	1.0	6.0	1	0	1	0	0	0	0	0	0	0	0	0	0	0	0	0	0	0	0	W	24-17
09/19	at Chargers	S	3	2	1	0.0	0.0	0	0	0	0	0	0	0	0	0	0	0	0	0	0	0	0	0	0	0	L	13-38
09/26	Eagles	S	3	2	1	0.5	3.5	0	0	3	0	0	0	0	0	0	0	0	0	0	0	0	0	0	0	0	L	3-28
10/03	Colts	S	0	0	0	0.0	0.0	0	0	0	0	0	0	0	0	0	0	0	0	0	0	0	0	0	0	0	W	31-28
10/10	at Bills	S	3	3	0	0.0	0.0	1	0	0	0	0	0	0	0	0	0	0	0	0	0	0	0	0	0	0	W	36-26
10/18	Titans	S	5	4	1	0.0	0.0	0	0	1	0	0	0	0	0	0	0	0	0	0	0	0	0	0	0	0	L	3-30
10/24	at Chiefs	S	4	1	3	0.0	0.0	0	0	0	0	0	0	0	0	0	0	0	0	0	0	0	0	0	0	0	L	20-42
10/31	at Cowboys	S	2	2	0	1.0	8.0	2	0	1	0	0	0	0	0	0	0	0	0	0	0	0	0	0	0	0	W	35-17
11/14	Texans	S	1	1	0	0.0	0.0	0	0	0	0	0	0	0	0	0	0	0	0	0	0	0	0	0	0	0	W	31-24
11/21	Browns	S	2	2	0	1.0	7.0	1	0	1	0	0	0	0	1	0	0	0	0	0	0	0	0	0	0	0	W	24-20
11/28	at Giants	S	3	1	2	0.0	0.0	1	0	0	0	0	0	0	0	0	0	0	0	0	0	0	0	0	0	0	L	20-24
12/05	at Titans	S	1	1	0	0.0	0.0	0	0	1	0	0	0	0	0	0	0	0	0	0	0	0	0	0	0	0	W	17-6
12/12	Raiders	S	1	1	0	0.0	0.0	0	0	0	0	0	0	0	0	0	0	0	0	0	0	0	0	0	0	0	W	38-31
12/19	at Colts	S	2	2	0	0.0	0.0	0	0	1	0	0	0	0	0	0	0	0	0	0	0	0	0	0	0	0	L	24-34
12/26	Redskins	S	2	2	0	0.0	0.0	1	0	0	0	0	0	0	0	0	0	0	0	0	0	0	0	0	0	0	L	17-20+
01/02	at Texans	S	3	2	1	0.0	0.0	0	0	0	0	0	0	0	0	0	0	0	0	0	0	0	0	0	0	0	L	17-34
2010 TC	TALS	16-16	38	29	9	3.5	24.5	7	0	9	0	0	0	0	1	0	0	0	0	0	0	0	0	0	0	0	8-8	

^{+ -} Overtime



CHRIS BOSWELL

HEIGHT: 6-2 WEIGHT: 185 COLLEGE: Rice BORN: March 16, 1991 BIRTHPLACE Fort Worth, TX HOW ACQUIRED: FA '15 NFL EXPERIENCE: 8th year



			CHRIS	BOSWELL'S I	NFL REGULAR	SEASON KI	CKING STATIS	STICS			
DATE	TEAM	GP	FGM	FGA	PCT.	LG	XP	XPA	PCT.	BLK	PTS
2015	Steelers	12	29	32	90.6	51	26	27	96.3	0	113
2016	Steelers	15	21	25	84.0	49	36	36	100.0	1	99
2017	Steelers	16	35	38	92.1	53	37	39	94.9	1	142
2018	Steelers	15	13	20	65.0	50	43	48	89.6	1	82
2019	Steelers	16	29	31	93.5	51	28	28	100.0	0	115
2020	Steelers	13	19	20	95.0	59	34	38	89.5	0	91
2021	Steelers	17	36	40	90.0	56	27	29	93.1	0	135
2022	Steelers	1	3	4	75.0	53	2	2	100.0	0	11
NFL TO	TALS	105	185	210	88.1	59	233	247	94.3	3	788

	CHRIS BOSWELL'S NFL POSTSEASON KICKING STATISTICS Date team GPI egm foa PCT, LGI XP XPA PCT, BLK PTS														
DATE	TEAM	GP	FGM	FGA	PCT.	LG	ХР	XPA	PCT.	BLK	PTS				
2015	Steelers	2	7	7	100.0	47	1	1	100.0	0	22				
2016	Steelers	3	8	8	100.0	45	3	5	60.0	0	27				
2017	Steelers	1	0	0	0.0	0	6	6	100.0	0	6				
2020	Steelers	1	1	1	100.0	49	2	2	100.0	0	5				
2021	Steelers	1	0	0	0.0	0	3	3	100.0	0	3				
NFL TO	TALS	8	16	16	100.0	49	15	17	88.2	0	63				

	CHRIS BOSWELL'S NFL REGULAR SEASON FIELD-GOAL ACCURACY STATISTICS														
DATE	TEAM	1-19	PCT.	20-29	PCT.	30-39	PCT.	40-49	PCT.	50+	PCT.				
2015	Steelers	1-1	100.0	9-9	100.0	8-8	100.0	9-12	75.0	2-2	100.0				
2016	Steelers	0-0	0.0	2-2	100.0	8-9	88.9	11-12	91.7	0-2	0.0				
2017	Steelers	0-0	0.0	10-10	100.0	12-14	85.7	9-10	90.0	4-4	100.0				
2018	Steelers	0-0	0.0	3-3	100.0	4-6	66.7	5-10	50.0	1-1	100.0				
2019	Steelers	1-1	100.0	11-11	100.0	7-7	100.0	9-10	90.0	1-2	50.0				
2020	Steelers	0-0	0.0	5-5	100.0	6-6	100.0	7-8	87.5	1-1	100.0				
2021	Steelers	0-0	0.0	9-9	100.0	8-9	88.9	11-13	84.6	8-9	88.9				
2022	Steelers	0-0	0.0	1-1	100.0	0-0	0.0	1-1	100.0	1-2	50.0				
NFL TO	TALS	2-2	100.0	50-50	100.0	53-59	89.8	62-76	81.6	18-23	78.3				

		(HRIS BOSW	ELL'S NFL PO	STSEASON F	IELD-GOAL A	CCURACY STA	TISTICS			
DATE	TEAM	1-19	PCT.	20-29	PCT.	30-39	PCT.	40-49	PCT.	50+	PCT.
2015	Steelers	0-0	0.0	1-1	100.0	4-4	100.0	2-2	100.0	0-0	0.0
2016	Steelers	0-0	0.0	2-2	100.0	3-3	100.0	3-3	100.0	0-0	0.0
2017	Steelers	0-0	0.0	0-0	0.0	0-0	0.0	0-0	0.0	0-0	0.0
2020	Steelers	0-0	0.0	0-0	0.0	0-0	0.0	1-1	100.0	0-0	0.0
2021	Steelers	0-0	0.0	0-0	0.0	0-0	0.0	0-0	0.0	0-0	0.0
NFL TO	TALS	0-0	0.0	3-3	100.0	7-7	100.0	6-6	100.0	0-0	0.0

SINGLE-GAME HIGHS: KICKER

.6
.7
20
020
22
19
2

SINGLE-GAME HIGHS - POSTSFASON: KICKER

Points

Kickoff Average

Field Goal Percentage

Field Goals Made 6 at Kansas City Chiefs, Jan 15, 2017 4 at Cincinnati Bengals, Jan 09, 2016

3 at Denver Broncos, Jan 17, 2016 1 vs. Cleveland Browns, Jan 10, 2021 1 at New England Patriots, Jan 22, 2017

...1 more at 1. 6 at Kansas City Chiefs, Jan 15, 2017

Field Goal Attempts 6 at Kansas City Chiefs, Jan 15, 2017 4 at Cincinnati Bengals, Jan 09, 2016 3 at Denver Broncos, Jan 17, 2016

1 vs. Cleveland Browns, Jan 10, 2021 1 at New England Patriots, Jan 22, 2017

Longest Field Goals Made 49 vs. Cleveland Browns, Jan 10, 2021

47 at Denver Broncos, Jan 17, 2016 45 at Kansas City Chiefs, Jan 15, 2017 39 at Cincinnati Bengals, Jan 09, 2016 34 vs. Miami Dolphins, Jan 08, 2017

PATs Made 6 vs. Jacksonville Jaguars, Jan 14, 2018
3 at Kansas City Chiefs. Jan 16, 2022

3 vs. Miami Dolphins, Jan 08, 2017 2 vs. Cleveland Browns, Jan 10, 2021 1 at Denver Broncos, Jan 17, 2016

PAT Attempts 6 vs. Jacksonville Jaguars, Jan 14, 2018 4 vs. Miami Dolphins, Jan 08, 2017

3 at Kansas City Chiefs, Jan 16, 2022 2 vs. Cleveland Browns, Jan 10, 2021 1 at New England Patriots, Jan 22, 2017 ...1 more at 1.

...1 more at 1.

FUJIJENJUN. KICKEK

18 at Kansas City Chiefs, Jan 15, 2017 12 at Cincinnati Bengals, Jan 09, 2016 10 at Denver Broncos, Jan 17, 2016

6 vs. Jacksonville Jaguars, Jan 14, 2018 6 vs. Miami Dolphins, Jan 08, 2017 66.3 at Cincinnati Bengals, Jan 09, 2016 62.0 at Kansas City Chiefs, Jan 15, 2017

60.2 vs. Miami Dolphins, Jan 08, 2017 57.2 at Denver Broncos, Jan 17, 2016 54.2 vs. Cleveland Browns, Jan 10, 2021 Extra Point Attempt Percentage 100.0 vs. Jacksonville Jaguars, Jan 14, 2018

100.0 at Kansas City Chiefs, Jan 15, 2017 100.0 at Cincinnati Bengals, Jan 09, 2016

2022 GAME-BY-GAME REGULAR-SEASON STATISTICS (STEELERS)

				FIELD GOAL	.S			EXT	RA POINTS				
DATE	OPPONENT		FGM	FGA	PCT	LG	XP	XPA	PCT	BLK	PTS	W/L	SCORE
09/11	at Bengals	Р	3	4	75.0	53	2	2	100.0	0	11	W	23-20+
2022 TO	2022 TOTALS		3	4	75.0	53	2	2	100.0	0	11	1-0	
+ - Overtin	me												

2021 GAME-BY-GAME REGULAR-SEASON STATISTICS (STEELERS)

				FIELD GOA	LS			EXT	RA POINTS				
DATE	OPPONENT		FGM	FGA	PCT	LG	XP	XPA	PCT	BLK	PTS	W/L/T	SCORE
09/12	at Bills	Р	3	3	100.0	45	2	2	100.0	0	11	W	23-16
09/19	Raiders	P	1	1	100.0	56	2	2	100.0	0	5	L	17-26
09/26	Bengals	P	1	2	50.0	26	1	1	100.0	0	4	L	10-24
10/03	at Packers	P	1	1	100.0	52	2	2	100.0	0	5	L	17-27
10/10	Broncos	P	2	2	100.0	48	3	3	100.0	0	9	W	27-19
10/17	Seahawks	P	3	3	100.0	52	2	2	100.0	0	11	W	23-20+
10/31	at Browns	Р	1	1	100.0	31	0	0	0.0	0	3	W	15-10
11/08	Bears	Р	3	3	100.0	54	2	3	66.7	0	11	W	29-27
11/14	Lions	Р	3	3	100.0	51	1	1	100.0	0	10	T	16-16
11/21	at Chargers	Р	3	3	100.0	45	4	4	100.0	0	13	L	37-41
11/28	at Bengals	Р	1	1	100.0	40	1	1	100.0	0	4	L	10-41
12/05	Ravens	P	2	2	100.0	53	0	1	0.0	0	6	W	20-19
12/09	at Vikings	P	0	1	0.0	0	2	2	100.0	0	2	L	28-36
12/19	Titans	Р	4	5	80.0	48	1	1	100.0	0	13	W	19-13
12/26	at Chiefs	Р	1	2	50.0	34	1	1	100.0	0	4	L	10-36
01/03	Browns	P	4	4	100.0	50	2	2	100.0	0	14	W	26-14
01/09	at Ravens	P	3	3	100.0	40	1	1	100.0	0	10	W	16-13+
2021 TO	TALS	17	36	40	90.0	56	27	29	93.1	0	135	9-7-1	
+ Overtin	ma		-										

^{+ -} Overtime

				FIELD GOA	LS			EXT	RA POINTS				
DATE	OPPONENT		FGM	FGA	PCT	LG	XP	XPA	PCT	BLK	PTS	W/L	SCORE
09/14	at Giants	Р	2	2	100.0	41	2	3	66.7	0	8	W	26-16
09/20	Broncos	P	1	1	100.0	21	3	3	100.0	0	6	W	26-21
09/27	Texans	P	2	2	100.0	33	2	2	100.0	0	8	W	28-21
10/11	Eagles	P	1	1	100.0	41	5	5	100.0	0	8	W	38-29
10/18	Browns	Р	1	1	100.0	35	5	5	100.0	0	8	W	38-7
10/25	at Titans	Р	2	2	100.0	38	3	3	100.0	0	9	W	27-24
11/01	at Ravens	P	0	0	0.0	0	4	4	100.0	0	4	W	28-24
11/08	at Cowboys	Р	2	2	100.0	59	0	2	0.0	1	6	W	24-19
11/15	Bengals	P	3	3	100.0	45	3	3	100.0	0	12	W	36-10
11/22	at Jaguars	P	2	3	66.7	47	3	3	100.0	0	9	W	27-3
12/02	Ravens	P	2	2	100.0	27	1	2	50.0	0	7	W	19-14
12/07	Football Team					ONII	NACTIVE LIST					L	17-23
12/13	at Bills	P	0	0	0.0	0	1	1	100.0	0	1	L	15-26
12/21	at Bengals	P	1	1	100.0	25	2	2	100.0	0	5	L	17-27
12/27	Colts						NACTIVE LIST					W	28-24
01/03	at Browns						NACTIVE LIST					L	22-24
2020 TO	TALS	13	19	20	95.0	59	34	38	89.5	1	91	12-4	

2019 GAME-BY-GAME REGULAR-SEASON STATISTICS (STEELERS)

				FIELD GOA	iLS			EXT	RA POINTS				
DATE	OPPONENT		FGM	FGA	PCT	LG	XР	XPA	PCT	BLK	PTS	W/L	SCORE
09/08	at Patriots	Р	1	1	100.0	19	0	0	0.0	0	3	L	3-33
09/15	Seahawks	P	2	2	100.0	41	2	2	100.0	0	8	L	26-28
09/22	at 49ers	P	2	2	100.0	46	2	2	100.0	0	8	L	20-24
09/30	Bengals	P	2	2	100.0	49	3	3	100.0	0	9	W	27-3
10/06	Ravens	P	3	3	100.0	41	2	2	100.0	0	11	L	23-26+
10/13	at Chargers	P	1	1	100.0	20	3	3	100.0	0	6	W	24-17
10/28	Dolphins	P	2	3	66.7	42	3	3	100.0	0	9	W	27-14
11/03	Colts	P	4	4	100.0	51	2	2	100.0	0	14	W	26-24
11/10	Rams	P	1	1	100.0	33	2	2	100.0	0	5	W	17-12
11/14	at Browns	P	0	1	0.0	0	1	1	100.0	0	1	L	7-21
11/24	at Bengals	P	3	3	100.0	47	1	1	100.0	0	10	W	16-10
12/01	Browns	P	2	2	100.0	39	2	2	100.0	0	8	W	20-13
12/08	at Cardinals	P	3	3	100.0	37	2	2	100.0	0	11	W	23-17
12/15	Bills	P	1	1	100.0	49	1	1	100.0	0	4	L	10-17
12/22	at Jets	P	1	1	100.0	49	1	1	100.0	0	4	L	10-16
12/29	at Ravens	Р	1	1	100.0	26	1	1	100.0	0	4	L	10-28
2019 TC	TALS	16	29	31	93.5	51	28	28	100.0	0	115	8-8	

^{+ -} Overtime

2018 GAME-BY-GAME REGULAR-SEASON STATISTICS (STEELERS)

				FIELD GOA	LS			EXT	RA POINTS				
DATE	OPPONENT		FGM	FGA	PCT	LG	XP	XPA	PCT	BLK	PTS	W/L/T	SCORE
09/09	at Browns	Р	0	1	0.0	0	3	3	100.0	0	3	T	21-21
09/16	Chiefs	P	0	1	0.0	0	3	4	75.0	0	3	L	37-42
09/24	at Buccaneers	P	1	2	50.0	38	3	4	75.0	0	6	W	30-27
09/30	Ravens	P	2	2	100.0	39	0	0	0.0	0	6	L	14-26
10/07	Falcons	P	0	0	0.0	0	5	6	83.3	0	5	W	41-17
10/14	at Bengals	P	2	2	100.0	24	2	2	100.0	0	8	W	28-21
10/28	Browns	P	1	1	100.0	42	4	4	100.0	0	7	W	33-18
11/04	at Ravens	P	1	1	100.0	29	2	3	66.7	0	5	W	23-16
11/08	Panthers	P	1	1	100.0	50	7	7	100.0	0	10	W	52-21
11/18	at Jaguars	P	0	0	0.0	0	2	2	100.0	0	2	W	20-16
11/25	at Broncos	P	1	2	50.0	41	2	2	100.0	0	5	L	17-24
12/02	Chargers	P	1	1	100.0	48	3	4	75.0	0	6	L	30-33
12/09	at Raiders	P	0	2	0.0	0	3	3	100.0	0	3	L	21-24
12/16	Patriots	P	1	2	50.0	48	2	2	100.0	0	5	W	17-10
12/23	at Saints	P	2	2	100.0	49	2	2	100.0	0	8	L	28-31
12/30	Bengals					DID	NOT PLAY					W	16-13
2018 TO	TALS	15	13	20	65.0	50	43	48	89.6	0	82	9-6-1	

2017 GAME-BY-GAME REGULAR-SEASON STATISTICS (STEELERS)

				FIELD GOA	LS			EXT	RA POINTS				
DATE	OPPONENT		FGM	FGA	PCT	LG	XP	XPA	PCT	BLK	PTS	W/L	SCORE
09/10	at Browns	Р	0	0	0.0	0	3	3	100.0	0	3	W	21-18
09/17	Vikings	P	4	4	100.0	46	2	2	100.0	0	14	W	26-9
09/24	at Bears	P	1	2	50.0	32	2	2	100.0	0	5	L	17-23+
10/01	at Ravens	P	2	3	66.7	49	2	2	100.0	0	8	W	26-9
10/08	Jaguars	P	3	3	100.0	34	0	0	0.0	0	9	L	9-30
10/15	at Chiefs	P	1	1	100.0	24	2	2	100.0	0	5	W	19-13
10/22	Bengals	P	5	5	100.0	49	2	2	100.0	0	17	W	29-14
10/29	at Lions	P	2	2	100.0	38	2	2	100.0	0	8	W	20-15
11/12	at Colts	P	2	3	66.7	41	0	1	0.0	1	6	W	20-17
11/16	Titans	P	4	4	100.0	50	4	4	100.0	0	16	W	40-17
11/26	Packers	P	1	1	100.0	53	2	3	66.7	0	5	W	31-28
12/04	at Bengals	P	3	3	100.0	38	2	2	100.0	0	11	W	23-20
12/10	Ravens	P	4	4	100.0	52	3	3	100.0	0	15	W	39-38
12/17	Patriots	Р	1	1	100.0	51	3	3	100.0	0	6	L	24-27
12/25	at Texans	Р	2	2	100.0	36	4	4	100.0	0	10	W	34-6
12/31	Browns	Р	0	0	0.0	0	4	4	100.0	0	4	W	28-24
2017 TO	TALS	16	35	38	92 1	53	37	39	94 9	1	142	13-3	

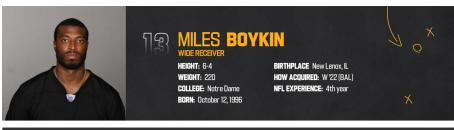
^{+ -} Overtime

				FIELD GOA	LS			EXT	RA POINTS				
DATE	OPPONENT		FGM	FGA	PCT	LG	XP	XPA	PCT	BLK	PTS	W/L	SCORE
09/12	at Redskins	P	1	1	100.0	46	5	5	100.0	0	8	W	38-16
09/18	Bengals	P	1	1	100.0	49	3	3	100.0	0	6	W	24-16
09/25	at Eagles	P	1	2	50.0	40	0	0	0.0	0	3	L	3-34
10/02	Chiefs	P	0	0	0.0	0	5	5	100.0	0	5	W	43-14
10/09	Jets	P	1	1	100.0	47	4	4	100.0	0	7	W	31-13
10/16	at Dolphins	P	0	0	0.0	0	1	1	100.0	0	1	L	15-30
10/23	Patriots	P	3	5	60.0	46	1	1	100.0	0	10	L	16-27
11/06	at Ravens	P	0	0	0.0	0	2	2	100.0	0	2	L	14-21
11/13	Cowboys	P	2	3	66.7	39	0	0	0.0	0	6	L	30-35
11/20	at Browns	P	3	3	100.0	33	1	1	100.0	0	10	W	24-9
11/24	at Colts	P	0	0	0.0	0	4	4	100.0	0	4	W	28-7
12/04	Giants					1	INACTIVE					W	24-14
12/11	at Bills	P	2	2	100.0	39	3	3	100.0	0	9	W	27-20
12/18	at Bengals	P	6	6	100.0	49	0	0	0.0	0	18	W	24-20
12/25	Ravens	Р	1	1	100.0	36	4	4	100.0	0	7	W	31-27
01/01	Browns	Р	0	0	0.0	0	3	3	100.0	0	3	W	27-24+
2016 TO	OTALS	15	21	25	84.0	49	36	36	100.0	0	99	11-5	

^{+ -} Overtime

				FIELD GOA	LS			EXT	RA POINTS							
DATE	OPPONENT		FGM	FGA	PCT	LG	XР	XPA	PCT	BLK	PTS	W/L	SCORE			
09/10	at Patriots					NOT	T ON ROSTER					L	21-28			
09/20	49ers					NOT	T ON ROSTER					W	43-18			
09/27	at Rams					NOT	T ON ROSTER					W	12-6			
10/01	Ravens					NOT	T ON ROSTER					L	20-23+			
10/12	at Chargers	Р	1	1	100.0	47	3	3	100.0	0	6	W	24-20			
10/18	Cardinals	Р	4	4 4 100.0 51 1 1 100.0 0 13 2 2 100.0 36 1 1 100.0 0 7												
10/25	at Chiefs	Р	2	2 2 100.0 36 1 1 100.0 0												
11/01	Bengals	P	1	1 1 100.0 32 1 1 100.0 0												
11/08	Raiders	P	3	4	75.0	38	3	3	100.0	0	12	W	38-35			
11/15	Browns	P	3	3	100.0	34	1	2	50.0	0	10	W	30-9			
11/29	at Seahawks	P	3	3	100.0	44	1	1	100.0	0	10	L	30-39			
12/06	Colts	P	3	4	75.0	51	4	4	100.0	0	13	W	45-10			
12/13	at Bengals	P	4	4	100.0	47	3	3	100.0	0	15		33-20			
12/20	Broncos	P	2	2	100.0	41	4	4	100.0	0	10	W	34-27			
12/27	at Ravens	P	1	1	100.0	34	2	2	100.0	0	5	L	17-20			
01/03	at Browns	Р	2	3	66.7	39	2	2	100.0	0	8	W	28-12			
2015 TO	TALS	12	29	32	90.6	51	26	27	96.3	0	113	10-6				

^{+ -} Overtime



COMMUNITY SERVICE

- ♦ Participated in Crucial Catch PSA to encourage fans to get early detection cancer screenings (2020)
- Joined teammates to converse and play games (virtually) during the Ravens' A Purple Evening, the team's annual event dedicated to female fans (2020)
- ♦ Hosted virtual meet & greets with fans to raise money for the United Way's COVID-19 Relief Fund (2020)
- Attended the Ravens' annual Holiday Helpers event at Target to shop for gifts with Baltimore youth in need (2019)
- Supported teammates Willie Snead IV and former teammate Seth Roberts at their Turkey Giveaway at Zion Baptist Church for Baltimore City residents during Thanksgiving (2019)
- ♦ Supported children of service members at Fort Meade by participating in the Ravens' Salute to Service Military Kids Clinic (2019)
- Alongside teammates, participated in the St. John Baptist 5K Run, Walk and Roll/Walk for Bobbi Engram Foundation, hosted by tight ends coach Bobby Engram (2019)
- Signed autographs and played games at the Ravens' A Purple Evening, the team's annual event dedicated to female fans (2019)
- Participated as a celebrity bowler in Anthony Levine Sr.'s Celebrity Bowling Night to benefit his 4every1 Foundation (2019)
- Participated in the organization-wide day of service, Caw to Action a celebration of the NFL's Huddle for 100 initiative (2019)
- + Participated in Anthony Levine Sr.'s 10th Annual Home Run Derby & Softball Game with Ravens teammates (2019)
- Participated in the Ravens' Signature Project with M&T Bank to renovate the facility and visit with children at the Webster Kendrick Boys & Girls Club
 in Baltimore (2019)

			MILES	BOYKIN'S I	IFL REGULA	IR SEASON I	RUSHING/	RECEIVIN	G STATISTIC	:S			
					REC	EIVING				RU:	SHING		
DATE	TEAM	GP	GS	NO.	YDS.	AVG.	LG	TD	NO.	YDS.	AVG.	LG	TD
2019	Ravens	16	11	13	198	15.2	50	3	0	0	0.0	0	0
2020	Ravens	16	13	19	266	14.0	43t	4	0	0	0.0	0	0
2021	Ravens	8	0	1	6	6.0	6	0	0	0	0.0	0	0
2022	Steelers	1	0	0	0	0.0	0	0	0	0	0.0	0	0
NFL TO	TALS	41	24	33	470	14.2	50	7	0	0	0.0	0	0

			MILE	S BOYKIN'	S NFL POST	SEASON RU	SHING/RE	CEIVING	STATISTICS						
	RECEIVING RUSHING ATE TEAM GP GS NO. YDS. AVG. LG TD NO. YDS. AVG. LG TD														
DATE	TEAM	GP	GS	NO.	TD	NO.	YDS.	AVG.	LG	TD					
2019	Ravens	1	0	3	26	8.7	13	0	0	0	0.0	0	0		
2020	Ravens	2	2	3	20	6.7	11	0	0	0	0.0	0	0		
NFL TO	TALS	3	2	6	46	7.7	13	0	0	0	0.0	0	0		

			MILES I	BOYKIN'S NF	L REGULA	R SEASON	RETURN STA	ATISTICS				
			KICKOFF	RETURNS					PUNT RETUR	RNS		
DATE	TEAM	RET.	YDS.	AVG.	LG	TD	NO.	FC	YDS.	AVG.	LG	TD
2019	Ravens	0	0	0.0	0	0	0	0	0	0.0	0	0
2020	Ravens	0	0	0.0	0	0	0	0	0	0.0	0	0
2021	Ravens	0	0	0.0	0	0	0	0	0	0.0	0	0
2022	Steelers	0	0	0.0	0	0	0	0	0	0.0	0	0
NFL TO	TALS	0	0	0.0	0	0	0	0	0	0.0	0	0

			MILE	S BOYKIN'S	NFL POSTS	SEASON R	RETURN STATI	STICS							
	KICKOFF RETURNS PUNT RETURNS														
DATE	TEAM	RET.	YDS.	AVG.	LG	TD	NO.	FC	YDS.	AVG.	LG	TD			
2019	Ravens	0	0	0.0	0	0	0	0	0	0.0	0	0			
2020	Ravens	0	0	0.0	0	0	0	0	0	0.0	0	0			
NFL TO	TALS	0	0	0.0	0	0	0	0	0	0.0	0	0			

SINGLE-GAME HIGHS: RECEIVING

Receptions 4 at Houston Texans, Sep 20, 2020

3 vs. Cleveland Browns, Sep 13, 2020

...1 more at 3.

Receiving Yards 55 at Seattle Seahawks, Oct 20, 2019 54 at Los Angeles Rams, Nov 25, 2019

Receiving Average 12.3 vs. Cleveland Browns, Sep 13, 2020 10.7 vs. Cleveland Browns, Sep 29, 2019

Longest Receptions 50 at Seattle Seahawks, Oct 20, 2019 43t at Cincinnati Bengals, Jan 03, 2021

Receiving TDs 1 at Cincinnati Bengals, Jan 03, 2021

1 vs. Jacksonville Jaguars, Dec 20, 2020

...5 more at 1.

All-Purpose Yards 55 at Seattle Seahawks, Oct 20, 2019

54 at Los Angeles Rams, Nov 25, 2019

Special Teams Tackles 2 at Cincinnati Bengals, Sep 11, 2022 1 at Cleveland Browns, Dec 14, 2020

...1 more at 1.

Most TDs 1 at Cincinnati Bengals, Jan 03, 2021

1 vs. Jacksonville Jaguars, Dec 20, 2020

...5 more at 1.

Miscellaneous Tackles 1 at Washington Football Team, Oct 04, 2020

SINGLE-GAME HIGHS - POSTSEASON: RECEIVING

Receptions 3 at Buffalo Bills, Jan 16, 2021

Receiving Yards

3 vs. Tennessee Titans, Jan 11, 2020 26 vs. Tennessee Titans, Jan 11, 2020 20 at Buffalo Bills, Jan 16, 2021

Receiving Average 8.7 vs. Tennessee Titans, Jan 11, 2020 6.7 at Buffalo Bills, Jan 16, 2021

Longest Receptions

13 vs. Tennessee Titans, Jan 11, 2020 11 at Buffalo Bills, Jan 16, 2021 9 vs. Tennessee Titans, Jan 11, 2020 5 at Buffalo Bills, Jan 16, 2021 4 at Buffalo Bills. Jan 16, 2021

...1 more at 4.

All-Purpose Yards 26 vs. Tennessee Titans, Jan 11, 2020

20 at Buffalo Bills, Jan 16, 2021 Miscellaneous Tackles 1 at Tennessee Titans, Jan 10, 2021

1 vs. Tennessee Titans, Jan 10, 2021 1 vs. Tennessee Titans, Jan 11, 2020

2022 GAME-BY-GAME REGULAR-SEASON STATISTICS (STEELERS)

				REC	EIVING				RU:	SHING				
DATE	OPPONENT	P/S	NO.	YDS.	AVG.	LG	TD	NO.	YDS.	AVG.	LG	TD	W/L	SCORE
09/11	at Bengals	Р	0	0	0.0	0	0	0	0	0.0	0	0	W	23-20+
2022 TOTALS		1-0	0	0	0.0	0	0	0	0	0.0	0	0	1-0	
+ - Overtime														

2021 GAME-BY-GAME REGULAR-SEASON STATISTICS (RAVENS)

				REC	EIVING			RUSHING						
DATE	OPPONENT	P/S	NO.	YDS.	AVG.	LG	TD	NO.	YDS.	AVG.	LG	TD	W/L	SCORE
09/13	at Raiders					II.	JURED RES	ERVE					L	27-33+
09/19	Chiefs					II.	JURED RES	ERVE					W	36-35
09/26	at Lions			INJURED RESERVE										
10/03	at Broncos			INJURED RESERVE - DESIGNATED FOR RETURN										23-7
10/11	Colts	P	0	0	0.0	0	0	0	0	0.0	0	0	W	31-25+
10/17	Chargers	P	1	6	6.0	6	0	0	0	0.0	0	0	W	34-6
10/24	Bengals	P	0	0	0.0	0	0	0	0	0.0	0	0	L	17-41
11/07	Vikings	P	0	0	0.0	0	0	0	0	0.0	0	0	W	34-31+
11/11	at Dolphins	Р	0	0	0.0	0	0	0	0	0.0	0	0	L	10-22
11/21	at Bears					0	N INACTIVE	LIST					W	16-13
11/28	Browns					0	N INACTIVE	LIST					W	16-10
12/05	at Steelers					0	N INACTIVE	LIST					L	19-20
12/12	at Browns					0	N INACTIVE	LIST					L	22-24
12/19	Packers	P	0	0	0.0	0	0	0	0	0.0	0	0	L	30-31
12/26	at Bengals	Р	0	0	0.0	0	0	0	0	0.0	0	0	L	21-41
01/02	Rams			ON INACTIVE LIST									L	19-20
01/09	Steelers	Р	0	0	0.0	0	0	0	0	0.0	0	0	L	13-16+
2021 TOTALS		8-0	1	6	6.0	6	0	0	0	0.0	0	0	8-9	

^{+ -} Overtime

2020 GAME-BY-GAME REGULAR-SEASON STATISTICS (RAVENS)

				REC	EIVING		RUSHING							
DATE	OPPONENT	P/S	NO.	YDS.	AVG.	LG	TD	NO.	YDS.	AVG.	LG	TD	W/L	SCORE
09/13	Browns	S	3	37	12.3	25	0	0	0	0.0	0	0	W	38-6
09/20	at Texans	S	4	38	9.5	14	0	0	0	0.0	0	0	W	33-16
09/28	Chiefs	P	1	8	8.0	8	0	0	0	0.0	0	0	L	20-34
10/04	at Football	S	2	28	14.0	15	0	0	0	0.0	0	0	W	31-17
	Team													
10/11	Bengals	P	0	0	0.0	0	0	0	0	0.0	0	0	W	27-3
10/18	at Eagles	S	1	11	11.0	11	0	0	0	0.0	0	0	W	30-28
11/01	Steelers	S	2	20	10.0	14	1	0	0	0.0	0	0	L	24-28
11/08	at Colts	S	1	11	11.0	11	0	0	0	0.0	0	0	W	24-10
11/15	at Patriots	S	0	0	0.0	0	0	0	0	0.0	0	0	L	17-23
11/22	Titans	P	0	0	0.0	0	0	0	0	0.0	0	0	L	24-30+
12/02	at Steelers	S	0	0	0.0	0	0	0	0	0.0	0	0	L	14-19
12/08	Cowboys	s	1	38	38.0	38t	1	0	0	0.0	0	0	W	34-17
12/14	at Browns	s	1	15	15.0	15	0	0	0	0.0	0	0	W	47-42
12/20	Jaguars	s	1	4	4.0	4t	1	0	0	0.0	0	0	W	40-14
12/27	Giants	s	1	13	13.0	13	0	0	0	0.0	0	0	W	27-13
01/03	at Bengals	s	1	43	43.0	43t	1	0	0	0.0	0	0	W	38-3
	2020 TOTALS		19	266	14.0	43T	4	0	0	0.0	0	0	11-5	
+ - Overtin	ne													

2019 GAME-BY-GAME REGULAR-SEASON STATISTICS (RAVENS)

			` '											
			RECEIVING						RU:	HING				
DATE	OPPONENT	P/S	NO.	YDS.	AVG.	LG	TD	NO.	YDS.	AVG.	LG	TD	W/L	SCORE
09/08	at Dolphins	S	1	5	5.0	5t	1	0	0	0.0	0	0	W	59-10
09/15	Cardinals	S	1	11	11.0	11	0	0	0	0.0	0	0	W	23-17
09/22	at Chiefs	S	0	0	0.0	0	0	0	0	0.0	0	0	L	28-33
09/29	Browns	S	3	32	10.7	18	1	0	0	0.0	0	0	L	25-40
10/06	at Steelers	S	0	0	0.0	0	0	0	0	0.0	0	0	W	26-23+
10/13	Bengals	S	2	28	14.0	18	0	0	0	0.0	0	0	W	23-17
10/20	at Seahawks	P	2	55	27.5	50	0	0	0	0.0	0	0	W	30-16
11/03	Patriots	S	0	0	0.0	0	0	0	0	0.0	0	0	W	37-20
11/10	at Bengals	Р	0	0	0.0	0	0	0	0	0.0	0	0	W	49-13
11/17	Texans	S	0	0	0.0	0	0	0	0	0.0	0	0	W	41-7
11/25	at Rams	S	2	54	27.0	39	0	0	0	0.0	0	0	W	45-6
12/01	49ers	P	0	0	0.0	0	0	0	0	0.0	0	0	W	20-17
12/08	at Bills	S	0	0	0.0	0	0	0	0	0.0	0	0	W	24-17
12/12	Jets	P	1	5	5.0	5t	1	0	0	0.0	0	0	W	42-21
12/22	at Browns	Р	1	8	8.0	8	0	0	0	0.0	0	0	W	31-15
12/29	Steelers	S	0	0	0.0	0	0	0	0	0.0	0	0	W	28-10
2019 TO	TALS	16-11	13	198	15.2	50	3	0	0	0.0	0	0	14-2	

^{+ -} Overtime



BIRTHPLACE Pembroke Pines, FL HOW ACQUIRED: 01'19 NFL EXPERIENCE: 4th year

COMMUNITY

- ♦ Serves on the Steelers Social Justice Committee
- ▶ Was honored as the Steelers recipient of the 2021 Ed Block Courage Award

1 at Cincinnati Bengals, Nov 24, 2019

				DE	/IN B	USH	'S NF	L RE(GULA	R SEA	SON I)EFE	NSIVE	STA	TIST	ICS											
							TAC	KLES				l l	NTERC	EPT	IONS			O. Fl	JMB				ST			MIS	C
DATE	TEAM	GP	GS	TK	S	Α	TFL	YDS	SK	YDS	QBH	NO	YDS	LG	TD	PD	FF	FR	TD	YDS	TK	S	Α	FF	FR	S	Α
2019	Steelers	16	15	109	72	37	9	17	1.0	9.0	2	2	6	6	0	4	1	4	1	20	0	0	0	0	0	0	0
2020	Steelers	5	5	26	16	10	0	0	1.0	6.5	2	0	0	0	0	3	0	0	0	0	0	0	0	0	0	0	0
2021	Steelers	14	14	70	41	29	2	18	2.0	18.0	4	0	0	0	0	4	1	1	0	0	0	0	0	0	0	0	0
2022	Steelers	1	1	5	2	3	0	0	0.0	0.0	0	0	0	0	0	0	0	0	0	0	0	0	0	0	0	0	0
NFL TO	TALS	36	35	210	131	79	11	35	4.0	33.5	8	2	6	6	0	11	2	5	1	20	0	0	0	0	0	0	0

					DE	VIN	BUSH	I'S NI	EL PO	STSE	SON	DEFE	NSIVE	STA	TIST	ICS											
							T/	ACKLE	S				NTERO	EPT	IONS			0. F	UMB				ST			MIS	C
DATE	TEAM	GP	GS	TK	S	Α	TFL	YDS	SK	YDS	QBH	NO	YDS	LG	TD	PD	FF	FR	TD	YDS	TK	S	Α	FF	FR	S	A
2020	Steelers	0	0	0	0	0	0	0	0.0	0.0	0	0	0	0	0	0	0	0	0	0	0	0	0	0	0	0	0
2021	Steelers	1	1	- 1	1	0	0	0	0.0	0.0	0	1	10	10	0	1	0	0	0	0	0	0	0	0	0	0	0
NFL TO	TALS	1	1	1	1	0	0	0	0.0	0.0	0	1	10	10	0	1	0	0	0	0	0	0	0	0	0	0	0

SINGLE-GAME HIGHS: DEFENSIVE

Total Tackles	12 at Baltimore Ravens, Dec 29, 2019	Fumble Recoveries	2 at San Francisco 49ers, Sep 22, 2019
	11 at New England Patriots, Sep 08, 2019		1 vs. Seattle Seahawks, Oct 17, 2021
Solo Tackles	11 at Baltimore Ravens, Dec 29, 2019		2 more at 1.
	7 at San Francisco 49ers, Sep 22, 2019	Tackles For Loss	3 vs. Cincinnati Bengals, Sep 30, 2019
	1 more at 7.		2 vs. Buffalo Bills, Dec 15, 2019
Sacks	1.0 vs. Denver Broncos, Oct 10, 2021	Interceptions	1 at Los Angeles Chargers, Oct 13, 2019
	1.0 at Green Bay Packers, Oct 03, 2021		1 vs. Baltimore Ravens, Oct 06, 2019
	1 more at 1.0.	Interception Return Yards	6 at Los Angeles Chargers, Oct 13, 2019
Passes Defensed	2 at Minnesota Vikings, Dec 09, 2021	Longest Opponent's Fumble Retu	urn 11 vs. Seattle Seahawks, Sep 15, 2019
	2 vs. Denver Broncos, Sep 20, 2020		9 at Los Angeles Chargers, Oct 13, 2019
Forced Fumbles	1 at Buffalo Bills, Sep 12, 2021		

SINGLE-GAME HIGHS - POSTSEASON: DEFENSIVE

Total Tackles	1 at Kansas City Chiefs, Jan 16, 2022	Interceptions	1 at Kansas City Chiefs, Jan 16, 2022
Solo Tackles	1 at Kansas City Chiefs, Jan 16, 2022	Interception Return Yards	10 at Kansas City Chiefs, Jan 16, 2022
Passes Defensed	1 at Kansas City Chiefs, Jan 16, 2022		

					1	ACKL	ES			- 1	ITERC	EPT	IONS			0. F	UMB				ST			MIS	C		
DATE OPPONENT	P/S	TK		S A	SK	YDS	TFL	YDS	QBH	NO	YDS	LG	TD	PD	FF	FR	TD	YDS	TK	S	Α	FF	FR	S	Α	W/L	SCORE
09/11 at Bengals	S	5	5	2 3	0.0	0.0	0	0	0	0	0	0	0	0	0	0	0	0	0	0	0	0	0	0	0	W	23-20+
2022 TOTALS	1-1	5	;	2 3	0.0	0.0	0	0	0	0	0	0	0	0	0	0	0	0	0	0	0	0	0	0	0	1-0	

						TA	CKLES				IN	TERC	PTI	ONS			0. Fl	JMB				ST.			MIS	C		
DATE	OPPONENT	P/S	TK	S	Α	SK	YDS	TFL	YDS	QBH	NO	YDS	LG	TD	PD	FF	FR	TD	YDS	TK	S	Α	FF	FR	S	Α	W/L	SCORE
09/12	at Bills	S	10	6	4	0.0	0.0	0	0	0	0	0	0	0	0	1	0	0	0	0	0	0	0	0	0	0	W	23-16
09/19	Raiders										(N IN	ACTI	VE L	ST												L	17-26
09/26	Bengals	S	2	0	2	0.0	0.0	0	0	0	0	0	0	0	0	0	0	0	0	0	0	0	0	0	0	0	L	10-24
10/03	at Packers	S	6	5	1	1.0	6.0	1	6	2	0	0	0	0	0	0	0	0	0	0	0	0	0	0	0	0	L	17-27
10/10	Broncos	S	1	1	0	1.0	12.0	1	12	2	0	0	0	0	0	0	0	0	0	0	0	0	0	0	0	0	W	27-19
10/17	Seahawks	S	6	3	3	0.0	0.0	0	0	0	0	0	0	0	0	0	1	0	0	0	0	0	0	0	0	0	W	23-20+
10/31	at Browns	S	5	3	2	0.0	0.0	0	0	0	0	0	0	0	0	0	0	0	0	0	0	0	0	0	0	0	W	15-10
11/08	Bears	S	3	2	1	0.0	0.0	0	0	0	0	0	0	0	1	0	0	0	0	0	0	0	0	0	0	0	W	29-27
11/14	Lions	S	9	5	4	0.0	0.0	0	0	0	0	0	0	0	0	0	0	0	0	0	0	0	0	0	0	0	T	16-16
11/21	at Chargers	S	4	4	0	0.0	0.0	0	0	0	0	0	0	0	0	0	0	0	0	0	0	0	0	0	0	0	L	37-41
11/28	at Bengals	S	5	2	3	0.0	0.0	0	0	0	0	0	0	0	0	0	0	0	0	0	0	0	0	0	0	0	L	10-41
12/05	Ravens	S	2	2	0	0.0	0.0	0	0	0	0	0	0	0	0	0	0	0	0	0	0	0	0	0	0	0	W	20-19
12/09	at Vikings	S	8	3	5	0.0	0.0	0	0	0	0	0	0	0	2	0	0	0	0	0	0	0	0	0	0	0	L	28-36
12/19	Titans	S	5	3	2	0.0	0.0	0	0	0	0	0	0	0	1	0	0	0	0	0	0	0	0	0	0	0	W	19-13
12/26	at Chiefs										R	ESER\	/E/C	OVID)-19												L	10-36
01/03	Browns										R	ESER\	/E/C	OVID)-19												W	26-14
01/09	at Ravens	S	4	2	2	0.0	0.0	0	0	0	0	0	0	0	0	0	0	0	0	0	0	0	0	0	0	0	W	16-13+
2021 TO	TALS	14-14	70	41	29	2.0	18.0	2	18	4	0	0	0	0	4	1	1	0	0	0	0	0	0	0	0	0	9-7-1	

2020 GAME-BY-GAME REGULAR-SEASON STATISTICS (STEELERS)

						TA	CKLE	S			ll.	ITERC	EPTI	ONS			0. F	JMB				ST.			MIS	C		
DATE	OPPONENT	P/S	TK	S	Α	SK	YDS	TFL	YDS	QBH	NO	YDS	LG	TD	PD	FF	FR	TD	YDS	TK	S	Α	FF	FR	S	Α	W/L	SCORE
09/14	at Giants	S	7	5	2	0.0	0.0	0	0	0	0	0	0	0	0	0	0	0	0	0	0	0	0	0	0	0	W	26-16
09/20	Broncos	S	7	6	1	0.0	0.0	0	0	0	0	0	0	0	2	0	0	0	0	0	0	0	0	0	0	0	W	26-21
09/27	Texans	S	4	2	2	0.5	3.0	0	0	1	0	0	0	0	1	0	0	0	0	0	0	0	0	0	0	0	W	28-21
10/11	Eagles	S	3	1	2	0.0	0.0	0	0	0	0	0	0	0	0	0	0	0	0	0	0	0	0	0	0	0	W	38-29
10/18	Browns	S	5	2	3	0.5	3.5	0	0	1	0	0	0	0	0	0	0	0	0	0	0	0	0	0	0	0	W	38-7
10/25	at Titans											DID	NOT	PLA'	Υ												W	27-24
11/01	at Ravens											DID	NOT	PLA'	Υ												W	28-24
11/08	at Cowboys											DID	NOT	PLA'	Υ												W	24-19
11/15	Bengals											DID	NOT	PLA'	Υ												W	36-10
11/22	at Jaguars											DID	NOT	PLA'	Υ												W	27-3
12/02	Ravens											DID	NOT	PLA'	Υ												W	19-14
12/07	Football Team											DID	NOT	PLA'	Υ												L	17-23
12/13	at Bills											DID	NOT	PLA'	Υ												L	15-26
12/21	at Bengals											DID	NOT	PLA'	Υ												L	17-27
12/27	Colts											DID	NOT	PLA'	Υ												W	28-24
01/03	at Browns											DID	NOT	PLA'	Y												L	22-24
2020 TO	TALS	5-5	26	16	10	1.0	6.5	0	0	2	0	0	0	0	3	0	0	0	0	0	0	0	0	0	0	0	12-4	

						TA	CKLES				- IN	ITERC	ЕРТІ	ONS			0. F	UMB				ST			MIS	C		
DATE	OPPONENT	P/S	TK	S	Α	SK	YDS	TFL	YDS	QBH	NO	YDS	LG	TD	PD	FF	FR	TD	YDS	TK	S	Α	FF	FR	S	Α	W/L	SCORE
09/08	at Patriots	S	11	7	4	0.0	0.0	0	0	0	0	0	0	0	0	0	0	0	0	0	0	0	0	0	0	0	L	3-33
09/15	Seahawks	P	7	3	4	0.0	0.0	0	0	0	0	0	0	0	0	0	1	0	11	0	0	0	0	0	0	0	L	26-28
09/22	at 49ers	S	10	7	3	0.0	0.0	0	0	0	0	0	0	0	0	0	2	0	0	0	0	0	0	0	0	0	L	20-24
09/30	Bengals	S	9	6	3	1.0	9.0	3	13	1	0	0	0	0	1	0	0	0	0	0	0	0	0	0	0	0	W	27-3
10/06	Ravens	S	8	5	3	0.0	0.0	0	0	0	1	0	0	0	1	0	0	0	0	0	0	0	0	0	0	0	L	23-26+
10/13	at Chargers	S	7	4	3	0.0	0.0	0	0	0	1	6	6	0	1	0	1	1	9	0	0	0	0	0	0	0	W	24-17
10/28	Dolphins	S	7	6	1	0.0	0.0	0	0	0	0	0	0	0	0	0	0	0	0	0	0	0	0	0	0	0	W	27-14
11/03	Colts	S	7	4	3	0.0	0.0	1	0	0	0	0	0	0	1	0	0	0	0	0	0	0	0	0	0	0	W	26-24
11/10	Rams	S	3	2	1	0.0	0.0	0	0	0	0	0	0	0	0	0	0	0	0	0	0	0	0	0	0	0	W	17-12
11/14	at Browns	S	6	2	4	0.0	0.0	1	1	0	0	0	0	0	0	0	0	0	0	0	0	0	0	0	0	0	L	7-21
11/24	at Bengals	S	4	3	1	0.0	0.0	0	0	1	0	0	0	0	0	1	0	0	0	0	0	0	0	0	0	0	W	16-10
12/01	Browns	S	7	5	2	0.0	0.0	1	0	0	0	0	0	0	0	0	0	0	0	0	0	0	0	0	0	0	W	20-13
12/08	at Cardinals	S	2	0	2	0.0	0.0	0	0	0	0	0	0	0	0	0	0	0	0	0	0	0	0	0	0	0	W	23-17
12/15	Bills	S	4	4	0	0.0	0.0	2	2	0	0	0	0	0	0	0	0	0	0	0	0	0	0	0	0	0	L	10-17
12/22	at Jets	S	5	3	2	0.0	0.0	1	1	0	0	0	0	0	0	0	0	0	0	0	0	0	0	0	0	0	L	10-16
12/29	at Ravens	S	12	11	1	0.0	0.0	0	0	0	0	0	0	0	0	0	0	0	0	0	0	0	0	0	0	0	L	10-28
2019 TO + - Overtin		16-15	109	72	37	1.0	9.0	9	17	2	2	6	6	0	4	1	4	1	20	0	0	0	0	0	0	0	8-8	



กก CHASE CLAYPOOL

HEIGHT: 6-4 WEIGHT: 238 COLLEGE: Notre Dame BORN: July 7, 1998 BIRTHPLACE Abbotsford, British Columbia, Canada HOW ACQUIRED: 02'20 NFL EXPERIENCE: 3rd year

			CHASE C	LAYPOOL'S	NFL REGUL	AR SEASON	RUSHING/	RECEIVIN	IG STATISTI	cs			
							RU:	SHING					
DATE	TEAM	GP	GS	NO.	YDS.	AVG.	LG	TD	NO.	YDS.	AVG.	LG	TD
2020	Steelers	16	6	62	873	14.1	84t	9	10	16	1.6	8	2
2021	Steelers	15	13	59	860	14.6	59	2	14	96	6.9	25	0
2022	Steelers	1	1	4	18	4.5	6	0	6	36	6.0	15	0
NFL TO	TALS	32	20	125	1,751	14.0	84T	11	30	148	4.9	25	2

			CHASE	CLAYPOO	L'S NFL POS	STSEASON R	USHING/R	ECEIVING	STATISTICS						
	RECEIVING RUSHING														
DATE	TEAM	GP	GS	NO.	YDS.	AVG.	LG	TD	NO.	YDS.	AVG.	LG	TD		
2020	Steelers	1	1	5	59	11.8	29t	2	0	0	0.0	0	0		
2021	Steelers	1	1	3	25	8.3	16	0	0	0	0.0	0	0		
NFL TO	TALS	2	2	8	84	10.5	29T	2	0	0	0.0	0	0		

			CHASE C	LAYPOOL'S N	IFL REGUL	AR SEASON	N RETURN S	TATISTICS				
			KICKOFF	RETURNS			PUNT RETU	RNS				
DATE	TEAM	RET.	YDS.	AVG.	LG	TD	NO.	FC	YDS.	AVG.	LG	TD
2020	Steelers	0	0	0.0	0	0	0	0	0	0.0	0	0
2021	Steelers	0	0	0.0	0	0	0	0	0	0.0	0	0
2022	Steelers	0	0	0.0	0	0	0	0	0	0.0	0	0
NFL TO	TALS	0	0	0.0	0	0	0	0	0	0.0	0	0

			CHASE	CLAYPOOL	S NFL POST	ISEASON	RETURN STAT	ISTICS							
	KICKOFF RETURNS PUNT RETURNS TE TEAM PET VIS AVG. LG. TD. NO. EC. VIS AVG. LG.														
DATE	TEAM	RET.	YDS.	AVG.	LG	TD	NO.	FC	YDS.	AVG.	LG	TD			
2020	Steelers	0	0	0.0	0	0	0	0	0	0.0	0	0			
2021	Steelers	0	0	0.0	0	0	0	0	0	0.0	0	0			
NFL TO	TALS	0	0	0.0	0	0	0	0	0	0.0	0	0			

SINGLE-GAME HIGHS: RUSHING/RECEIVING

Rush Attempts	6 at Cincinnati Bengals, Sep 11, 2022 3 at Baltimore Ravens, Jan 09, 2022	Receiving Average	29.3 vs. Denver Broncos, Sep 20, 2020 27.3 at Cincinnati Bengals, Nov 28, 2021
	1 more at 3.	Longest Receptions	84t vs. Denver Broncos, Sep 20, 2020
Rushing Yards	36 at Cincinnati Bengals, Sep 11, 2022		59 vs. Denver Broncos, Oct 10, 2021
	33 at Baltimore Ravens, Jan 09, 2022	Receiving TDs	3 vs. Philadelphia Eagles, Oct 11, 2020
Longest Runs	25 at Buffalo Bills, Sep 12, 2021		2 vs. Cincinnati Bengals, Nov 15, 2020
	17 at Baltimore Ravens, Jan 09, 2022	All-Purpose Yards	130 vs. Denver Broncos, Oct 10, 2021
Rushing TDs	1 vs. Cleveland Browns, Oct 18, 2020		116 vs. Philadelphia Eagles, Oct 11, 2020
	1 vs. Philadelphia Eagles, Oct 11, 2020	Special Teams Tackles	3 vs. Denver Broncos, Sep 20, 2020
Receptions	9 vs. Cincinnati Bengals, Sep 26, 2021		1 at Cleveland Browns, Jan 03, 2021
	8 at Minnesota Vikings, Dec 09, 2021		2 more at 1.
	1 more at 8.	Most TDs	4 vs. Philadelphia Eagles, Oct 11, 2020
Receiving Yards	130 vs. Denver Broncos, Oct 10, 2021		2 vs. Cincinnati Bengals, Nov 15, 2020
	110 vs. Philadelphia Eagles, Oct 11, 2020		

SINGLE-GAME HIGHS - POSTSEASON - RECEIVING

	SINGLE-GAME FIGH	13 - PUSISEASUN. KECEIV	ING
Receptions	5 vs. Cleveland Browns, Jan 10, 2021	Receiving TDs	2 vs. Cleveland Browns, Jan 10, 2021
	3 at Kansas City Chiefs, Jan 16, 2022	All-Purpose Yards	59 vs. Cleveland Browns, Jan 10, 2021
Receiving Yards	59 vs. Cleveland Browns, Jan 10, 2021		25 at Kansas City Chiefs, Jan 16, 2022
	25 at Kansas City Chiefs, Jan 16, 2022	Most TDs	2 vs. Cleveland Browns, Jan 10, 2021
Receiving Average	11.8 vs. Cleveland Browns, Jan 10, 2021		
	8.3 at Kansas City Chiefs, Jan 16, 2022		
Longest Receptions	29t vs. Cleveland Browns, Jan 10, 2021		
	16 at Kansas City Chiefs, Jan 16, 2022		
	15 vs. Cleveland Browns, Jan 10, 2021		
	7t vs. Cleveland Browns, Jan 10, 2021		
	7 vs. Cleveland Browns, Jan 10, 2021		

100-YARD RECEIVING GAMES (3): REGULAR SEASON

DATE	TEAM	NO.	YDS.	AVG.	LG	TD
10/11/20	EAGLES	7	110	15.7	35t	3
01/03/21	at Browns	5	101	20.2	41	1
10/10/21	BRONCOS	5	130	26.0	59	1

2022 GAME-BY-GAME REGULAR-SEASON STATISTICS (STEELERS)

				REC	EIVING				RU	SHING				
DATE	OPPONENT	P/S	NO.	YDS.	AVG.	LG	TD	NO.	YDS.	AVG.	LG	TD	W/L	SCORE
09/11	at Bengals	S	4	18	4.5	6	0	6	36	6.0	15	0	W	23-20+
2022 TOTALS 1-1		4	18	4.5	6	0	6	36	6.0	15	0	1-0		

^{+ -} Overtime

2021 GAME-BY-GAME REGULAR-SEASON STATISTICS (STEELERS)

				REC	EIVING				RU:	SHING				
DATE	OPPONENT	P/S	NO.	YDS.	AVG.	LG	TD	NO.	YDS.	AVG.	LG	TD	W/L/T	SCORE
09/12	at Bills	Р	3	45	15.0	22	0	1	25	25.0	25	0	W	23-16
09/19	Raiders	S	3	70	23.3	52	0	1	-3	-3.0	-3	0	L	17-26
09/26	Bengals	S	9	96	10.7	29	0	0	0	0.0	0	0	L	10-24
10/03	at Packers					01	NINACTIV	/E LIST					L	17-27
10/10	Broncos	S	5	130	26.0	59	1	0	0	0.0	0	0	W	27-19
10/17	Seahawks	S	2	17	8.5	12	0	0	0	0.0	0	0	W	23-20+
10/31	at Browns	S	4	45	11.3	16	0	2	16	8.0	16	0	W	15-10
11/08	Bears	S	3	30	10.0	26	0	2	13	6.5	11	0	W	29-27
11/14	Lions					01	N INACTIV	/E LIST					T	16-16
11/21	at Chargers	S	5	93	18.6	37	0	2	1	0.5	3	0	L	37-41
11/28	at Bengals	S	3	82	27.3	41	0	0	0	0.0	0	0	L	10-41
12/05	Ravens	Р	2	52	26.0	40	0	1	2	2.0	2	0	W	20-19
12/09	at Vikings	S	8	93	11.6	38	0	1	2	2.0	2	0	L	28-36
12/19	Titans	S	0	12	0.0	12	0	1	7	7.0	7	0	W	19-13
12/26	at Chiefs	S	4	41	10.3	24	0	0	0	0.0	0	0	L	10-36
01/03	Browns	S	3	17	5.7	8	0	0	0	0.0	0	0	W	26-14
01/09	at Ravens	S	5	37	7.4	10	1	3	33	11.0	17	0	W	16-13+
2021 TO	TALS	15-13	59	860	14.6	59	2	14	96	6.9	25	0	9-7-1	

^{+ -} Overtime

				RECEIVING					RU:	SHING				
DATE	OPPONENT	P/S	NO.	YDS.	AVG.	LG	TD	NO.	YDS.	AVG.	LG	TD	W/L	SCORE
09/14	at Giants	Р	2	39	19.5	28	0	1	8	8.0	8	0	W	26-16
09/20	Broncos	Р	3	88	29.3	84t	1	0	0	0.0	0	0	W	26-21
09/27	Texans	P	1	24	24.0	24	0	0	0	0.0	0	0	W	28-21
10/11	Eagles	S	7	110	15.7	35t	3	3	6	2.0	3	1	W	38-29
10/18	Browns	Р	4	74	18.5	36	0	2	7	3.5	4	1	W	38-7
10/25	at Titans	S	1	-2	-2.0	-2	0	0	0	0.0	0	0	W	27-24
11/01	at Ravens	Р	5	42	8.4	10	1	0	0	0.0	0	0	W	28-24
11/08	at Cowboys	Р	8	69	8.6	14	0	1	4	4.0	4	0	W	24-19
11/15	Bengals	Р	4	56	14.0	15	2	2	-3	-1.5	0	0	W	36-10
11/22	at Jaguars	Р	4	59	14.8	31t	1	0	0	0.0	0	0	W	27-3
12/02	Ravens	Р	6	52	8.7	22	0	0	0	0.0	0	0	W	19-14
12/07	Football Team	S	2	38	19.0	30	0	0	0	0.0	0	0	L	17-23
12/13	at Bills	S	3	15	5.0	6	0	0	0	0.0	0	0	L	15-26
12/21	at Bengals	Р	3	54	18.0	37	0	1	-6	-6.0	-6	0	L	17-27
12/27	Colts	S	4	54	13.5	34	0	0	0	0.0	0	0	W	28-24
01/03	at Browns	S	5	101	20.2	41	1	0	0	0.0	0	0	L	22-24
2020 TO	020 TOTALS 1		62	873	14.1	84T	9	10	16	1.6	8	2	12-4	





HEIGHT: 6-5 WEIGHT: 298 COLLEGE: Michigan BORN: March 28, 1996 BIRTHPLACE Tarpon Springs, FL HOW ACQUIRED: UFA '22 NFL EXPERIENCE: 5th year



				MASON COLE'S NFL REGULAR SEASON STATISTICS
DATE	TEAM	GP	GS	
2018	Cardinals	16	16	
2019	Cardinals	16	2	
2020	Cardinals	14	14	
2021	Vikings	14	7	
2022	Steelers	1	1	
NFL TO	TALS	61	40	

Ì	OPPONENT	P/S	W/L	SC
	at Bengals	S	W	23
2 TOT/	ALS	1-1	1-0	



HEIGHT: 6-4

WEIGHT: 327 COLLEGE: lowa BORN: September 13, 1997 BIRTHPLACE Warren, OH

HOW ACQUIRED: UFA '22

	JAMES DANIELS' NEL REGULAR SEASON STATISTICS										
DATE	TEAM	GP	GS								
2018	Bears	16	10								
2019	Bears	16	16								
2020	Bears	5	5								
2021	Bears	17	17								
2022	Steelers	1	1								
NFL TO	TALS	55	49								

	JAMES DANIELS' NFL POSTSEASON STATISTICS									
DATE	TEAM	GP	GS							
2018	Bears	1	1							
2020	Bears	0	0							
NFL TO	TALS	1	1							

DATE	OPPONENT	P/S	W/L	SC
09/11	at Bengals	S	W	23-2
2022 TO	TALS	1-1	1-0	





HEIGHT: 6-6 WEIGHT: 318 COLLEGE: Idaho BORN: September 15, 1991 BIRTHPLACE Asotin, WA HOW ACQUIRED: TR '22 (MIN) NFL EXPERIENCE: 6th year



COMMUNITY SERVICE

- ♦ Rode the 14-mile Dolphins Ride in the 2020 Dolphins Cancer Challenge
- Annually participated in the AARP Foundation Million Meal Pack to pack more than one million meals in a single day for older adults in the South Florida community
- ♦ In 2019, packed meals with the Parkland community following the shooting at Marjory Stoneman Douglas High School
- ◆ Participated in the 2019 DCC 5K
- Participated in the 2018 Dolphins Cancer Challenge Golf Tournament
- ◆ Fished in the 2017 Fins Weekend Fishing Tournament

	JESSE DAVIS' NFL REGULAR SEASON STATISTICS									
DATE	TEAM	GP	GS							
2017	Dolphins	16	10							
2018	Dolphins	16	16							
2019	Dolphins	15	15							
2020	Dolphins	15	14							
2021	Dolphins	17	16							
2022	Vikings	0	0							
NFL TO	TALS	79	71							

2022 GAME-BY-GAME REGULAR-SEASON STATISTICS (VIKINGS)

DATE	OPPONENT	P/S		W/L	SCORE
09/11	Packers		DID NOT PLAY	W	23-7
2022 TO	PIATO	0-0		1-0	





				KEVIN DOTSON'S NFL REGULAR SEASON STATISTICS
DATE	TEAM	GP	GS	
2020	Steelers	13	4	
2021	Steelers	9	9	
2022	Steelers	1	1	
NFL TO	TALS	23	14	

				KEVIN DOTSON'S NFL POSTSEASON STATISTICS
DATE	TEAM	GP	GS	
2020	Steelers	1	0	
2021	Steelers	0	0	
NFL TO	TALS	1	0	

W/L	W/L
W	W
1-0	1-0
	- 1



SA TERRELL EDMUNDS

HEIGHT: 6-1 WEIGHT: 217 COLLEGE: Virginia Tech BORN: January 20, 1997 BIRTHPLACE Danville, VA HOW ACQUIRED: D1'18 NFL EXPERIENCE: 5th year

COMMUNITY

Helped My Brother's Keeper Outreach Center pack a truck for Texas relief full of water and non-perishables.

TERRELL EDMUNDS' NFL REGULAR SEASON DEFENSIVE STATISTICS 0 0 0 0 0 9 1.0 2018 5 0 0 0 0 3 0 0 0 0 0 0 0 0 0 0 0 0 0 Steelers 16 15 73 52 21 9.0 3 1 1 0 7 35 35 0 4 3 8 6 0 0 0 0 0 1 0 0 0 0 0 0 0 0 0 0 0 0 0 2 0 0 0 0 0 0 0 0 0 105 68 71 46 0.0 0 2010 Steelers 16 16 34 22 26 1 2 0.0 0 7 0 2 2 0 12 17 11 1.0 2020 Steelers 15 15 0 89 63 15 2021 Steelers 17 8 29 1.0 13.0 5 0 0.0 0.0 2022 Steelers 6 **NFL TOTALS** 65 61 341 12 56 3.0 33.0 21

TERRELL EDMUNDS' NFL POSTSEASON DEFENSIVE STATISTICS 3 6 0 1 0 0 0 0 0 0 0 2020 Steelers 0.0 0 0 0 0 0 0 0 0 2021 Steelers 0.0 0.0 **NFL TOTALS** 0.0

SINGLE-GAME HIGHS: DEFENSIVE

Total Tackles	11 vs. Buffalo Bills, Dec 15, 2019	Tackles For Loss	2 vs. Tennessee Titans, Dec 19, 2021
	11 vs. Seattle Seahawks, Sep 15, 2019		2 vs. Detroit Lions, Nov 14, 2021
Solo Tackles	10 vs. Buffalo Bills, Dec 15, 2019		1 more at 2.
	8 vs. Seattle Seahawks, Sep 15, 2019	Interceptions	2 at Jacksonville Jaguars, Nov 22, 2020
	1 more at 8.		1 at Baltimore Ravens, Jan 09, 2022
Sacks	1.0 vs. Detroit Lions, Nov 14, 2021		2 more at 1.
	1.0 vs. Denver Broncos, Sep 20, 2020	Interception Return Yards	35 at Tampa Bay Buccaneers, Sep 24, 2018
	1 more at 1.0.		15 vs. Cincinnati Bengals, Sep 26, 2021
Passes Defensed	3 at Baltimore Ravens, Jan 09, 2022	Special Teams Tackles	1 vs. Cincinnati Bengals, Dec 30, 2018
	2 at Jacksonville Jaguars, Nov 22, 2020		1 vs. Los Angeles Chargers, Dec 02, 2018
	1 more at 2.		3 more at 1.
Fumble Recoveries	1 vs. Baltimore Ravens, Sep 30, 2018		

SINGLE-GAME HIGHS - POSTSEASON: DEFENSIVE

Total Tackles	6 at Kansas City Chiefs, Jan 16, 2022	Passes Defensed	1 vs. Cleveland Browns, Jan 10, 2021
	6 vs. Cleveland Browns, Jan 10, 2021	Tackles For Loss	1 vs. Cleveland Browns, Jan 10, 2021
Solo Tackles	6 at Kaneae City Chiofe Jan 16, 2022		

3 vs. Cleveland Browns, Jan 10, 2021

							ACKLE	ES			ll ll	NTERC	EPTI	ONS			0. F	UMB				ST			MIS			
DATE	OPPONENT	P/S	TK	S	Α	SK	YDS	TFL	YDS	QBH	NO	YDS	LG	TD	PD	FF	FR	TD	YDS	TK	S	Α	FF	FR	S	Α	W/L	SCORE
09/11	at Bengals	S	6	5	1	0.0	0.0	0	0	0	0	0	0	0	0	0	0	0	0	0	0	0	0	0	0	0	W	23-20+
2022 TO	TALS	1-1	6	5	1	0.0	0.0	0	0	0	0	0	0	0	0	0	0	0	0	0	0	0	0	0	0	0	1-0	

						TA	CKLES				- IN	ITERC	EPTI	ONS		(0. FL	JMB				ST			MIS	C		
DATE	OPPONENT	P/S	TK	S	Α	SK	YDS	TFL	YDS	QBH	NO	YDS	LG	TD	PD	FF	FR	TD	YDS	TK	S	Α	FF	FR	S	Α	W/L	SCORE
09/12	at Bills	S	5	4	1	0.0	0.0	0	0	0	0	0	0	0	0	0	0	0	0	0	0	0	0	0	0	0	W	23-16
09/19	Raiders	S	6	5	1	0.0	0.0	2	2	0	0	0	0	0	0	0	0	0	0	0	0	0	0	0	0	0	L	17-26
09/26	Bengals	S	5	2	3	0.0	0.0	1	0	0	1	15	15	0	1	0	0	0	0	0	0	0	0	0	0	0	L	10-24
10/03	at Packers	S	7	6	1	0.0	0.0	0	0	0	0	0	0	0	0	0	0	0	0	0	0	0	0	0	0	0	L	17-27
10/10	Broncos	S	7	4	3	0.0	0.0	0	0	0	0	0	0	0	0	0	0	0	0	0	0	0	0	0	0	0	W	27-19
10/17	Seahawks	S	3	2	1	0.0	0.0	0	0	0	0	0	0	0	0	0	0	0	0	0	0	0	0	0	0	0	W	23-20+
10/31	at Browns	S	5	4	1	0.0	0.0	0	0	0	0	0	0	0	0	0	0	0	0	0	0	0	0	0	0	0	W	15-10
11/08	Bears	S	4	4	0	0.0	0.0	0	0	0	0	0	0	0	0	0	0	0	0	0	0	0	0	0	0	0	W	29-27
11/14	Lions	S	5	4	1	1.0	13.0	2	16	1	0	0	0	0	1	0	0	0	0	0	0	0	0	0	0	0	T	16-16
11/21	at Chargers	S	4	3	1	0.0	0.0	0	0	0	0	0	0	0	0	0	0	0	0	0	0	0	0	0	0	0	L	37-41
11/28	at Bengals	S	6	5	1	0.0	0.0	1	4	0	0	0	0	0	0	0	0	0	0	0	0	0	0	0	0	0	L	10-41
12/05	Ravens	S	4	3	1	0.0	0.0	0	0	0	0	0	0	0	0	0	0	0	0	0	0	0	0	0	0	0	W	20-19
12/09	at Vikings	S	5	4	1	0.0	0.0	0	0	0	0	0	0	0	1	0	0	0	0	0	0	0	0	0	0	0	L	28-36
12/19	Titans	S	10	7	3	0.0	0.0	2	7	0	0	0	0	0	0	0	0	0	0	0	0	0	0	0	0	0	W	19-13
12/26	at Chiefs	S	5	2	3	0.0	0.0	0	0	0	0	0	0	0	0	0	0	0	0	0	0	0	0	0	0	0	L	10-36
01/03	Browns	S	5	1	4	0.0	0.0	0	0	0	0	0	0	0	0	0	0	0	0	0	0	0	0	0	0	0	W	26-14
01/09	at Ravens	S	3	3	0	0.0	0.0	0	0	0	1	0	0	0	3	0	0	0	0	0	0	0	0	0	0	0	W	16-13+
2021 TO		17-17	89	63	26	1.0	13.0	8	29	1	2	15	15	0	6	0	0	0	0	0	0	0	0	0	0	0	9-7-1	

2020 GAME-BY-GAME REGULAR-SEASON STATISTICS (STEELERS)

																	,		,									
						TA	CKLES	8			- IN	ITERC	EPTI	ONS			0. FI	UMB				ST			MIS	C		
DATE	OPPONENT	P/S	TK	S	Α	SK	YDS	TFL	YDS	QBH	NO	YDS	LG	TD	PD	FF	FR	TD	YDS	TK	S	Α	FF	FR	S	Α	W/L	SCORE
09/14	at Giants	S	8	7	1	0.0	0.0	0	0	0	0	0	0	0	0	0	0	0	0	0	0	0	0	0	0	0	W	26-16
09/20	Broncos	S	4	2	2	1.0	11.0	1	11	1	0	0	0	0	1	0	0	0	0	0	0	0	0	0	0	0	W	26-21
09/27	Texans	S	4	4	0	0.0	0.0	0	0	0	0	0	0	0	0	0	0	0	0	0	0	0	0	0	0	0	W	28-21
10/11	Eagles	Р	5	5	0	0.0	0.0	0	0	0	0	0	0	0	1	0	0	0	0	0	0	0	0	0	0	0	W	38-29
10/18	Browns	S	2	- 1	1	0.0	0.0	0	0	0	0	0	0	0	1	0	0	0	0	0	0	0	0	0	0	0	W	38-7
10/25	at Titans	S	2	2	0	0.0	0.0	0	0	0	0	0	0	0	2	0	0	0	0	0	0	0	0	0	0	0	W	27-24
11/01	at Ravens	S	2	2	0	0.0	0.0	0	0	0	0	0	0	0	0	0	0	0	0	0	0	0	0	0	0	0	W	28-24
11/08	at Cowboys	Р	5	3	2	0.0	0.0	0	0	0	0	0	0	0	0	0	0	0	0	0	0	0	0	0	0	0	W	24-19
11/15	Bengals	S	8	5	3	0.0	0.0	0	0	0	0	0	0	0	0	0	0	0	0	0	0	0	0	0	0	0	W	36-10
11/22	at Jaguars	S	4	2	2	0.0	0.0	0	0	0	2	11	7	0	2	0	0	0	0	0	0	0	0	0	0	0	W	27-3
12/02	Ravens	S	4	3	1	0.0	0.0	0	0	0	0	0	0	0	0	0	0	0	0	0	0	0	0	0	0	0	W	19-14
12/07	Football Team	S	5	3	2	0.0	0.0	0	0	0	0	0	0	0	1	0	0	0	0	0	0	0	0	0	0	0	L	17-23
12/13	at Bills	S	8	3	5	0.0	0.0	0	0	0	0	0	0	0	0	0	0	0	0	0	0	0	0	0	0	0	L	15-26
12/21	at Bengals	S	3	2	1	0.0	0.0	0	0	0	0	0	0	0	0	0	0	0	0	0	0	0	0	0	0	0	L	17-27
12/27	Colts	Р	4	2	2	0.0	0.0	0	0	0	0	0	0	0	0	0	0	0	0	0	0	0	0	0	0	0	W	28-24
01/03	at Browns											ON IN	ACTI	VE LI	ST												L	22-24
2020 TO	TALS	15-12	68	46	22	1.0	11.0	1	11	1	2	11	7	0	8	0	0	0	0	0	0	0	0	0	0	0	12-4	

2019 GAME-BY-GAME REGULAR-SEASON STATISTICS (STEELERS)

																	•											
						TA	CKLES	<u> </u>			- 11	ITERC	EPT	ONS			0. F	UMB			- 1	ST			MIS	С		
DATE	OPPONENT	P/S	TK	S	Α	SK	YDS	TFL	YDS	QBH	NO	YDS	LG	TD	PD	FF	FR	TD	YDS	TK	S	Α	FF	FR	S	Α	W/L	SCORE
09/08	at Patriots	S	7	5	2	0.0	0.0	0	0	0	0	0	0	0	0	0	0	0	0	0	0	0	0	0	0	0	L	3-33
09/15	Seahawks	S	11	8	3	0.0	0.0	0	0	0	0	0	0	0	1	0	0	0	0	0	0	0	0	0	0	0	L	26-28
09/22	at 49ers	S	10	7	3	0.0	0.0	0	0	2	0	0	0	0	0	0	0	0	0	0	0	0	0	0	0	0	L	20-24
09/30	Bengals	S	4	1	3	0.0	0.0	0	0	0	0	0	0	0	0	0	0	0	0	0	0	0	0	0	0	0	W	27-3
10/06	Ravens	S	5	4	1	0.0	0.0	0	0	0	0	0	0	0	0	0	0	0	0	0	0	0	0	0	0	0	L	23-26+
10/13	at Chargers	S	5	3	2	0.0	0.0	0	0	0	0	0	0	0	1	0	0	0	0	0	0	0	0	0	0	0	W	24-17
10/28	Dolphins	S	4	3	1	0.0	0.0	0	0	0	0	0	0	0	0	0	0	0	0	0	0	0	0	0	0	0	W	27-14
11/03	Colts	S	8	4	4	0.0	0.0	0	0	0	0	0	0	0	0	0	0	0	0	0	0	0	0	0	0	0	W	26-24
11/10	Rams	S	8	4	4	0.0	0.0	1	0	0	0	0	0	0	1	0	0	0	0	0	0	0	0	0	0	0	W	17-12
11/14	at Browns	S	3	3	0	0.0	0.0	0	0	0	0	0	0	0	0	0	0	0	0	0	0	0	0	0	0	0	L	7-21
11/24	at Bengals	S	5	3	2	0.0	0.0	0	0	0	0	0	0	0	0	0	0	0	0	0	0	0	0	0	0	0	W	16-10
12/01	Browns	S	6	4	2	0.0	0.0	0	0	0	0	0	0	0	0	0	0	0	0	0	0	0	0	0	0	0	W	20-13
12/08	at Cardinals	S	7	6	1	0.0	0.0	1	7	0	0	0	0	0	0	0	0	0	0	0	0	0	0	0	0	0	W	23-17
12/15	Bills	S	11	10	1	0.0	0.0	0	0	0	0	0	0	0	0	0	0	0	0	0	0	0	0	0	0	0	L	10-17
12/22	at Jets	S	4	1	3	0.0	0.0	0	0	0	0	0	0	0	0	0	0	0	0	0	0	0	0	0	0	0	L	10-16
12/29	at Ravens	S	7	5	2	0.0	0.0	0	0	0	0	0	0	0	0	0	0	0	0	0	0	0	0	0	0	0	L	10-28
2019 TO	TALS	16-16	105	71	34	0.0	0.0	2	7	2	0	0	0	0	3	0	0	0	0	0	0	0	0	0	0	0	8-8	

o comme

						TA	CKLES	S			IN	TERC	EPTI	ONS			O. Fl	JMB				ST			MIS	C		
DATE	OPPONENT	P/S	TK	S	Α	SK	YDS	TFL	YDS	QBH	NO	YDS	LG	TD	PD	FF	FR	TD	YDS	TK	S	Α	FF	FR	S	Α	W/L	SCORE
09/09	at Browns	S	0	0	0	0.0	0.0	0	0	1	0	0	0	0	1	0	0	0	0	0	0	0	0	0	0	0	T	21-21
09/16	Chiefs	Р	3	3	0	0.0	0.0	0	0	0	0	0	0	0	0	0	0	0	0	1	1	0	0	0	0	0	L	37-42
09/24	at Buccaneers	S	1	1	0	0.0	0.0	0	0	0	1	35	35	0	1	0	0	0	0	0	0	0	0	0	0	0	W	30-27
09/30	Ravens	S	7	4	3	0.0	0.0	0	0	0	0	0	0	0	0	0	1	0	0	0	0	0	0	0	0	0	L	14-26
10/07	Falcons	S	7	5	2	0.0	0.0	0	0	0	0	0	0	0	0	0	0	0	0	0	0	0	0	0	0	0	W	41-17
10/14	at Bengals	S	3	3	0	0.0	0.0	0	0	0	0	0	0	0	0	0	0	0	0	0	0	0	0	0	0	0	W	28-21
10/28	Browns	S	3	2	1	0.0	0.0	0	0	0	0	0	0	0	0	0	0	0	0	1	1	0	0	0	0	0	W	33-18
11/04	at Ravens	S	4	2	2	0.0	0.0	0	0	0	0	0	0	0	1	0	0	0	0	0	0	0	0	0	0	0	W	23-16
11/08	Panthers	S	4	3	1	0.0	0.0	0	0	0	0	0	0	0	0	0	0	0	0	0	0	0	0	0	0	0	W	52-21
11/18	at Jaguars	S	4	3	1	0.0	0.0	0	0	1	0	0	0	0	0	0	0	0	0	0	0	0	0	0	0	0	W	20-16
11/25	at Broncos	S	8	8	0	0.0	0.0	0	0	0	0	0	0	0	0	0	0	0	0	1	0	1	0	0	0	0	L	17-24
12/02	Chargers	S	7	5	2	1.0	9.0	1	9	1	0	0	0	0	1	0	0	0	0	1	0	1	0	0	0	0	L	30-33
12/09	at Raiders	S	7	4	3	0.0	0.0	0	0	0	0	0	0	0	0	0	0	0	0	0	0	0	0	0	0	0	L	21-24
12/16	Patriots	S	7	2	5	0.0	0.0	0	0	0	0	0	0	0	0	0	0	0	0	0	0	0	0	0	0	0	W	17-10
12/23	at Saints	S	4	4	0	0.0	0.0	0	0	0	0	0	0	0	0	0	0	0	0	0	0	0	0	0	0	0	L	28-31
12/30	Bengals	S	4	3	1	0.0	0.0	0	0	0	0	0	0	0	0	0	0	0	0	- 1	1	0	0	0	0	0	W	16-13
2018 TC	TALS	16-15	73	52	21	1.0	9.0	1	9	3	1	35	35	0	4	0	1	0	0	5	3	2	0	0	0	0	9-6-1	





COLLEGE: Alahama BORN: November 17, 1996 NFL EXPERIENCE: 5th year

COMMUNITY

- Raised \$59,000 for KidsVoice last season through his Unshackled Foundation tackle campaign
- Worked with UPMC Children's Hospital of Pittsburgh Family Connection Center to have a holiday cookie decorating party. Also partnered with Giant Eagle to provide the families who attend groceries and gift cards
- Hosted a bike giveaway, providing 35 bikes to youth serviced by KidsVoice. In addition to the bikes, the youth also received helmets and shoes.

			MI	NKA	ł FITZ	PATR	ICK'S	NFL	REG	ULAR	SEAS	ON D	EFEN	SIVE	STAT	ISTI	CS										
							TAC	KLES					NTERO	CEPTI	ONS			0. F	UMB				ST			MIS	C
DATE	TEAM	GP	GS	TK	S	Α	TFL	YDS	SK	YDS	QBH	NO	YDS	LG	TD	PD	FF	FR	TD	YDS	TK	S	Α	FF	FR	S	Α
2018	Dolphins	16	11	79	50	29	2	5	0.0	0.0	0	2	64	50t	1	9	0	0	0	0	1	1	0	0	0	0	0
2019	Dolphins	2	2	11	7	4	0	0	0.0	0.0	0	0	0	0	0	0	1	1	0	0	1	1	0	0	0	0	0
							W	ent fro	m Mi	ami to	Pitts	burgh															
2019	Steelers	14	14	57	36	21	1	1	0.0	0.0	1	5	130	96t	1	9	1	2	1	79	0	0	0	0	0	0	0
2019	TOTAL	16	16	68	43	25	1	1	0.0	0.0	1	5	130	96t	1	9	2	3	1	79	1	1	0	0	0	0	0
2020	Steelers	16	16	79	60	19	1	1	0.0	0.0	0	4	77	37	1	11	1	1	0	-1	0	0	0	0	0	0	0
2021	Steelers	16	16	124	84	40	1	1	0.0	0.0	0	2	18	18	0	7	1	1	0	-1	0	0	0	0	0	0	0
2022	Steelers	1	1	14	10	4	0	0	0.0	0.0	0	1	31	31t	1	1	0	0	0	0	0	0	0	0	0	0	0
NFL TO	TALS	65	60	364	247	117	5	8	0.0	0.0	1	14	320	96T	4	37	4	5	1	77	2	2	0	0	0	0	0

			ا	MIN	KAŀ	l Fil	IZPAT	RICK'	S NF	L POS	TSEAS	ON I	DEFEN	ISIVE	STA	TISTI	CS										
							T/	ACKLE	S			I	NTER	CEPT	ONS			0. F	UMB				ST			MIS	C
DATE	TEAM	GP	GS	TK	S	Α	TFL	YDS	SK	YDS	QBH	NO	YDS	LG	TD	PD	FF	FR	TD	YDS	TK	S	Α	FF	FR	S	Α
2020	Steelers	1	1	6	4	2	0	0	0.0	0.0	0	0	0	0	0	0	0	0	0	0	0	0	0	0	0	0	0
2021	Steelers	1	1	6	5	1	0	0	0.0	0.0	0	0	0	0	0	0	0	0	0	0	0	0	0	0	0	0	0
NFL TO	TALS	2	2	12	9	3	0	0	0.0	0.0	0	0	0	0	0	0	0	0	0	0	0	0	0	0	0	0	0

SINGLE-GAME HIGHS: DEFENSIVE

Total Tackles 14 at Cincinnati Bengals, Sep 11, 2022 Tackles For Loss 1 vs. Denver Broncos, Oct 10, 2021 14 vs. Tennessee Titans, Dec 19, 2021 1 at Cincinnati Bengals, Dec 21, 2020 Solo Tackles 12 vs. Tennessee Titans, Dec 19, 2021 ...3 more at 1. 10 at Cincinnati Bengals, Sep 11, 2022 Interceptions 2 at Jacksonville Jaguars, Nov 22, 2020 Passes Defensed 2 vs. Baltimore Ravens, Dec 02, 2020 2 vs. Miami Dolphins, Oct 28, 2019 2 at Jacksonville Jaguars, Nov 22, 2020 Interception Return Yards 96 vs. Indianapolis Colts, Nov 03, 2019 ...6 more at 2. 50 at Minnesota Vikings, Dec 16, 2018 Forced Fumbles 1 vs. Seattle Seahawks, Oct 17, 2021 Special Teams Tackles 1 vs. Baltimore Ravens, Sep 08, 2019 1 at Baltimore Ravens, Nov 01, 2020 1 vs. Detroit Lions, Oct 21, 2018 ...2 more at 1. Longest Opponent's Fumble Return 43 vs. Los Angeles Rams, Nov 10, 2019 1 vs. Tennessee Titans, Dec 19, 2021 36 at Cincinnati Bengals, Nov 24, 2019 **Fumble Recoveries** 1 at Dallas Cowbovs, Nov 08, 2020 ...3 more at 1.

SINGLE-GAME HIGHS - POSTSEASON: DEFENSIVE

Total Tackles Solo Tackles 6 at Kansas City Chiefs, Jan 16, 2022 5 at Kansas City Chiefs, Jan 16, 2022 6 vs. Cleveland Browns, Jan 10, 2021 4 vs. Cleveland Browns, Jan 10, 2021

2022 GAME-BY-GAME REGULAR-SEASON STATISTICS (STEELERS)

						T/	ACKLE	S				NTER	CEPTI	ONS			0. F	UMB				ST			MIS	SC		
DATE	OPPONENT	P/S	TK	S	Α	SK	YDS	TFL	YDS	QBH	NO	YDS	LG	TD	PD	FF	FR	TD	YDS	TK	S	Α	FF	FR	S	Α	W/L	SCORE
09/11	at Bengals	S	14	10	4	0.0	0.0	0	0	0	1	31	31	1	1	0	0	0	0	0	0	0	0	0	0	0	W	23-20+
2022 TO	TALS	1-1	14	10	4	0.0	0.0	0	0	0	1	31	31T	1	1	0	0	0	0	0	0	0	0	0	0	0	1-0	

+ - Overtime

						TA	CKLES				- IN	ITERC	EPTI	ONS			0. Fl	JMB				ST			MIS	C		
DATE	OPPONENT	P/S	TK	S	Α	SK	YDS	TFL	YDS	QBH	NO	YDS	LG	TD	PD	FF	FR	TD	YDS	TK	S	Α	FF	FR	S	Α	W/L	SCORE
09/12	at Bills	S	10	6	4	0.0	0.0	0	0	0	0	0	0	0	0	0	0	0	0	0	0	0	0	0	0	0	W	23-16
09/19	Raiders	S	6	4	2	0.0	0.0	0	0	0	0	0	0	0	0	0	0	0	0	0	0	0	0	0	0	0	L	17-26
09/26	Bengals	S	4	3	1	0.0	0.0	0	0	0	0	0	0	0	0	0	0	0	0	0	0	0	0	0	0	0	L	10-24
10/03	at Packers	S	8	6	2	0.0	0.0	0	0	0	0	0	0	0	0	0	0	0	0	0	0	0	0	0	0	0	L	17-27
10/10	Broncos	S	10	5	5	0.0	0.0	1	1	0	0	0	0	0	0	0	0	0	0	0	0	0	0	0	0	0	W	27-19
10/17	Seahawks	S	9	7	2	0.0	0.0	0	0	0	0	0	0	0	0	1	0	0	0	0	0	0	0	0	0	0	W	23-20+
10/31	at Browns	S	4	3	1	0.0	0.0	0	0	0	0	0	0	0	1	0	0	0	0	0	0	0	0	0	0	0	W	15-10
11/08	Bears	S	8	8	0	0.0	0.0	0	0	0	0	0	0	0	0	0	0	0	0	0	0	0	0	0	0	0	W	29-27
11/14	Lions	S	5	2	3	0.0	0.0	0	0	0	0	0	0	0	0	0	0	0	0	0	0	0	0	0	0	0	T	16-16
11/21	at Chargers										F	ESER\	/E/C	OVID	-19												L	37-41
11/28	at Bengals	S	9	5	4	0.0	0.0	0	0	0	1	18	18	0	1	0	0	0	0	0	0	0	0	0	0	0	L	10-41
12/05	Ravens	S	9	7	2	0.0	0.0	0	0	0	1	0	0	0	1	0	0	0	0	0	0	0	0	0	0	0	W	20-19
12/09	at Vikings	S	6	3	3	0.0	0.0	0	0	0	0	0	0	0	1	0	0	0	0	0	0	0	0	0	0	0	L	28-36
12/19	Titans	S	14	12	2	0.0	0.0	0	0	0	0	0	0	0	0	0	1	0	-1	0	0	0	0	0	0	0	W	19-13
12/26	at Chiefs	S	12	5	7	0.0	0.0	0	0	0	0	0	0	0	1	0	0	0	0	0	0	0	0	0	0	0	L	10-36
01/03	Browns	S	4	3	1	0.0	0.0	0	0	0	0	0	0	0	1	0	0	0	0	0	0	0	0	0	0	0	W	26-14
01/09	at Ravens	S	6	5	1	0.0	0.0	0	0	0	0	0	0	0	1	0	0	0	0	0	0	0	0	0	0	0	W	16-13+
2021 TO	TALS	16-16	124	84	40	0.0	0.0	1	1	0	2	18	18	0	7	1	1	0	-1	0	0	0	0	0	0	0	9-7-1	

^{+ -} Overtime

2020 GAME-BY-GAME REGULAR-SEASON STATISTICS (STEELERS)

						TA	CKLE	S			IN	TERC	EPTI	ONS			0. F	UMB				ST			MIS	C		
DATE	OPPONENT	P/S	TK	S	Α	SK	YDS	TFL	YDS	QBH	NO	YDS	LG	TD	PD	FF	FR	TD	YDS	TK	S	Α	FF	FR	S	Α	W/L	SCORE
09/14	at Giants	S	2	2	0	0.0	0.0	0	0	0	0	0	0	0	0	0	0	0	0	0	0	0	0	0	0	0	W	26-16
09/20	Broncos	S	6	4	2	0.0	0.0	0	0	0	0	0	0	0	0	0	0	0	0	0	0	0	0	0	0	0	W	26-21
09/27	Texans	S	5	5	0	0.0	0.0	0	0	0	0	0	0	0	0	0	0	0	0	0	0	0	0	0	0	0	W	28-21
10/11	Eagles	S	4	3	1	0.0	0.0	0	0	0	0	0	0	0	0	0	0	0	0	0	0	0	0	0	0	0	W	38-29
10/18	Browns	S	1	0	1	0.0	0.0	0	0	0	1	33	33	1	1	0	0	0	0	0	0	0	0	0	0	0	W	38-7
10/25	at Titans	S	5	3	2	0.0	0.0	0	0	0	0	0	0	0	0	0	0	0	0	0	0	0	0	0	0	0	W	27-24
11/01	at Ravens	S	7	4	3	0.0	0.0	0	0	0	0	0	0	0	1	1	0	0	0	0	0	0	0	0	0	0	W	28-24
11/08	at Cowboys	S	6	5	1	0.0	0.0	0	0	0	1	7	7	0	2	0	1	0	-1	0	0	0	0	0	0	0	W	24-19
11/15	Bengals	S	6	6	0	0.0	0.0	0	0	0	0	0	0	0	0	0	0	0	0	0	0	0	0	0	0	0	W	36-10
11/22	at Jaguars	S	5	3	2	0.0	0.0	0	0	0	2	37	37	0	2	0	0	0	0	0	0	0	0	0	0	0	W	27-3
12/02	Ravens	S	3	3	0	0.0	0.0	0	0	0	0	0	0	0	2	0	0	0	0	0	0	0	0	0	0	0	W	19-14
12/07	Football Team	S	3	2	1	0.0	0.0	0	0	0	0	0	0	0	1	0	0	0	0	0	0	0	0	0	0	0	L	17-23
12/13	at Bills	S	6	4	2	0.0	0.0	0	0	0	0	0	0	0	0	0	0	0	0	0	0	0	0	0	0	0	L	15-26
12/21	at Bengals	S	7	6	1	0.0	0.0	1	1	0	0	0	0	0	0	0	0	0	0	0	0	0	0	0	0	0	L	17-27
12/27	Colts	S	8	6	2	0.0	0.0	0	0	0	0	0	0	0	1	0	0	0	0	0	0	0	0	0	0	0	W	28-24
01/03	at Browns	S	5	4	1	0.0	0.0	0	0	0	0	0	0	0	1	0	0	0	0	0	0	0	0	0	0	0	L	22-24
2020 TO	TALS	16-16	79	60	19	0.0	0.0	1	1	0	4	77	37	1	11	1	1	0	-1	0	0	0	0	0	0	0	12-4	

2019 GAME-BY-GAME REGULAR-SEASON STATISTICS (DOLPHINS/STEELERS)

				20.	10 1	W/11111		artitii	. ILLU	оын	OLI	0011	01/111	01100	, ,,	, O LI		0/0	ILLLL	.itoj								
						TA	CKLE	S			l II	NTER	CEPTI	DNS		(D. FI	JMB			\$				MIS	C		
DATE	OPPONENT	P/S	TK	S	Α	SK	YDS	TFL	YDS	QBH	NO	YDS	LG	TD	PD	FF	FR	TD	YDS	TK	S	Α	FF	FR	S	Α	W/L	SCORE
09/08	Ravens	S	5	3	2	0.0	0.0	0	0	0	0	0	0	0	0	0	0	0	0	1	1	0	0	0	0	0	L	10-59
09/15	Patriots	S	6	4	2	0.0	0.0	0	0	0	0	0	0	0	0	1	1	0	0	0	0	0	0	0	0	0	L	0-43
										١	Vent f	rom D	olphii	ns to	Ste	elers.												
09/22	at 49ers	S	5	4	1	0.0	0.0	0	0	1	1	14	14	0	1	1	0	0	0	0	0	0	0	0	0	0	L	20-24
09/30	Bengals	S	4	2	2	0.0	0.0	0	0	0	0	0	0	0	0	0	0	0	0	0	0	0	0	0	0	0	W	27-3
10/06	Ravens	S	7	6	1	0.0	0.0	0	0	0	0	0	0	0	1	0	0	0	0	0	0	0	0	0	0	0	L	23-26+
10/13	at Chargers	S	5	5	0	0.0	0.0	0	0	0	0	0	0	0	1	0	0	0	0	0	0	0	0	0	0	0	W	24-17
10/28	Dolphins	S	2	1	1	0.0	0.0	0	0	0	2	6	6	0	2	0	0	0	0	0	0	0	0	0	0	0	W	27-14
11/03	Colts	S	7	4	3	0.0	0.0	0	0	0	1	96	96	1	1	0	0	0	0	0	0	0	0	0	0	0	W	26-24
11/10	Rams	S	4	3	1	0.0	0.0	0	0	0	1	14	14	0	2	0	1	1	43	0	0	0	0	0	0	0	W	17-12
11/14	at Browns	S	2	0	2	0.0	0.0	0	0	0	0	0	0	0	0	0	0	0	0	0	0	0	0	0	0	0	L	7-21
11/24	at Bengals	S	6	1	5	0.0	0.0	0	0	0	0	0	0	0	0	0	1	0	36	0	0	0	0	0	0	0	W	16-10
12/01	Browns	S	3	2	1	0.0	0.0	0	0	0	0	0	0	0	1	0	0	0	0	0	0	0	0	0	0	0	W	20-13
12/08	at Cardinals	S	1	1	0	0.0	0.0	1	1	0	0	0	0	0	0	0	0	0	0	0	0	0	0	0	0	0	W	23-17
12/15	Bills	S	2	2	0	0.0	0.0	0	0	0	0	0	0	0	0	0	0	0	0	0	0	0	0	0	0	0	L	10-17
12/22	at Jets	S	5	2	3	0.0	0.0	0	0	0	0	0	0	0	0	0	0	0	0	0	0	0	0	0	0	0	L	10-16
12/29	at Ravens	S	4	3	- 1	0.0	0.0	0	0	0	0	0	0	0	0	0	0	0	0	0	0	0	0	0	0	0	L	10-28
2019 TC	TALS	16-16	68	43	25	0.0	0.0	1	1	1	5	130	96T	1	9	2	3	1	79	1	1	0	0	0	0	0	8-8	


^{+ -} Overtime

2018 GAME-BY-GAME REGULAR-SEASON STATISTICS (DOLPHINS)

						TA	CKLE	S			ll ll	NTERC	CEPTIO	DNS			0. FL	JMB				ST			MIS	C		
DATE	OPPONENT	P/S	TK	S	Α	SK	YDS	TFL	YDS	QBH	NO	YDS	LG	TD	PD	FF	FR	TD	YDS	TK	S	Α	FF	FR	S	Α	W/L	SCORE
09/09	Titans	Р	6	3	3	0.0	0.0	0	0	0	0	0	0	0	1	0	0	0	0	0	0	0	0	0	0	0	W	27-20
09/16	at Jets	P	3	2	1	0.0	0.0	0	0	0	0	0	0	0	0	0	0	0	0	0	0	0	0	0	0	0	W	20-12
09/23	Raiders	S	10	2	8	0.0	0.0	0	0	0	0	0	0	0	0	0	0	0	0	0	0	0	0	0	0	0	W	28-20
09/30	at Patriots	S	10	4	6	0.0	0.0	0	0	0	1	14	14	0	2	0	0	0	0	0	0	0	0	0	0	0	L	7-38
10/07	at Bengals	P	5	4	- 1	0.0	0.0	1	4	0	0	0	0	0	0	0	0	0	0	0	0	0	0	0	0	0	L	17-27
10/14	Bears	S	3	2	1	0.0	0.0	0	0	0	0	0	0	0	1	0	0	0	0	0	0	0	0	0	0	0	W	31-28+
10/21	Lions	P	2	2	0	0.0	0.0	0	0	0	0	0	0	0	0	0	0	0	0	1	1	0	0	0	0	0	L	21-32
10/25	at Texans	P	4	2	2	0.0	0.0	0	0	0	0	0	0	0	0	0	0	0	0	0	0	0	0	0	0	0	L	23-42
11/04	Jets	S	6	3	3	0.0	0.0	0	0	0	0	0	0	0	0	0	0	0	0	0	0	0	0	0	0	0	W	13-6
11/11	at Packers	S	2	1	1	0.0	0.0	0	0	0	0	0	0	0	1	0	0	0	0	0	0	0	0	0	0	0	L	12-31
11/25	at Colts	S	3	3	0	0.0	0.0	0	0	0	0	0	0	0	0	0	0	0	0	0	0	0	0	0	0	0	L	24-27
12/02	Bills	S	5	4	1	0.0	0.0	0	0	0	0	0	0	0	2	0	0	0	0	0	0	0	0	0	0	0	W	21-17
12/09	Patriots	S	7	6	1	0.0	0.0	0	0	0	0	0	0	0	0	0	0	0	0	0	0	0	0	0	0	0	W	34-33
12/16	at Vikings	S	6	6	0	0.0	0.0	0	0	0	1	50	50	1	2	0	0	0	0	0	0	0	0	0	0	0	L	17-41
12/23	Jaguars	S	5	5	0	0.0	0.0	1	1	0	0	0	0	0	0	0	0	0	0	0	0	0	0	0	0	0	L	7-17
12/30	at Bills	S	2	1	1	0.0	0.0	0	0	0	0	0	0	0	0	0	0	0	0	0	0	0	0	0	0	0	L	17-42
2018 TC	TALS	16-11	79	50	29	0.0	0.0	2	5	0	2	64	50T	1	9	0	0	0	0	1	1	0	0	0	0	0	7-9	

^{+ -} Overtime





HEIGHT: 6-5 WEIGHT: 258 COLLEGE: Penn State **BORN:** October 25, 1998

BIRTHPLACE Merrimac, MA HOW ACQUIRED: D2 '21 NFL EXPERIENCE: 2nd year



COMMUNITY SERVICE

- Provided a holiday shopping trip for kids from the North Hills area
- As a rookie, helped with Tomlins Thanksgiving distribution, distributed backpacks for a back to school event with the Charlie Batch Foundation, and packed nonperishables for Greater Pittsburgh Community Food Bank
- Served as the keynote speaker for the Brockway Youth Sports Luncheon

PAT FREIERMUTH'S NFL REGULAR SEASON RUSHING/RECEIVING STATISTICS

					REC	EIVING				RUS	SHING		
DATE	TEAM	GP	GS	NO.	YDS.	AVG.	LG	TD	NO.	YDS.	AVG.	LG	TD
2021	Steelers	16	9	60	497	8.3	24	7	0	0	0.0	0	0
2022	Steelers	1	1	5	75	15.0	31	0	0	0	0.0	0	0
NFL TO	TALS	17	10	65	572	8.8	31	7	0	0	0.0	0	0

PAT FREIERMUTH'S NFL POSTSEASON RUSHING/RECEIVING STATISTICS

					REC	EIVING				RU	SHING		
DATE	TEAM	GP	GS	NO.	YDS.	AVG.	LG	TD	NO.	YDS.	AVG.	LG	TD
2021	Steelers	1	1	4	25	6.3	9	0	0	0	0.0	0	0
NFL TO	TALS	1	1	4	25	6.3	9	0	0	0	0.0	0	0

PAT FREIFRMUTH'S NEL REGULAR SEASON RETURN STATISTICS

			VICVOE	RETURNS					DIINT DETIII	RNS		
DATE	TEAM	RET.	YDS.	AVG.	LG	TD	NO.	FC	YDS.	AVG.	LG	TD
2021	Steelers	0	0	0.0	0	0	0	0	0	0.0	0	0
2022	Steelers	0	0	0.0	0	0	0	0	0	0.0	0	0
NFL TO	TALS	0	0	0.0	0	0	0	0	0	0.0	0	0

PAT FREIERMUTH'S NEL POSTSEASON RETURN STATISTICS

			KICKOFF	RETURNS					PUNT RETUR	RNS		
DATE	TEAM	RET.	YDS.	AVG.	LG	TD	NO.	FC	YDS.	AVG.	LG	TD
2021	Steelers	0	0	0.0	0	0	0	0	0	0.0	0	0
NFL TO	TALS	0	0	0.0	0	0	0	0	0	0.0	0	0

SINGLE-GAME HIGHS: RECEIVING

Receptions	7 vs. Seattle Seahawks, Oct 17, 2021	Receiving TDs	2 vs. Chicago Bears, Nov 08, 2021
	6 at Baltimore Ravens, Jan 09, 2022		1 at Minnesota Vikings, Dec 09, 2021
Receiving Yards	75 at Cincinnati Bengals, Sep 11, 2022		4 more at 1.
	58 vs. Seattle Seahawks, Oct 17, 2021	All-Purpose Yards	75 at Cincinnati Bengals, Sep 11, 2022
Receiving Average	15.0 at Cincinnati Bengals, Sep 11, 2022		58 vs. Seattle Seahawks, Oct 17, 2021
	11.0 at Cleveland Browns, Oct 31, 2021	Most TDs	2 vs. Chicago Bears, Nov 08, 2021
Longest Receptions	31 at Cincinnati Bengals, Sep 11, 2022		1 at Minnesota Vikings, Dec 09, 2021

26 at Cincinnati Bengals, Sep 11, 2022 ...4 more at 1.

Miscellaneous Tackles 1 vs. Cleveland Browns, Jan 03, 2022

SINGLE-GAME HIGHS - POSTSEASON: RECEIVING

Receptions 4 at Kansas City Chiefs, Jan 16, 2022 Longest Receptions 9 at Kansas City Chiefs, Jan 16, 2022 8 at Kansas City Chiefs, Jan 16, 2022 Receiving Yards 25 at Kansas City Chiefs, Jan 16, 2022 Receiving Average

6.3 at Kansas City Chiefs, Jan 16, 2022 5 at Kansas City Chiefs, Jan 16, 2022 3 at Kansas City Chiefs, Jan 16, 2022

> All-Purpose Yards 25 at Kansas City Chiefs, Jan 16, 2022

				REC	EIVING				RU:	SHING				
DATE	OPPONENT	P/S	NO.	YDS.	AVG.	LG	TD	NO.	YDS.	AVG.	LG	TD	W/L	SCORE
09/11	at Bengals	S	5	75	15.0	31	0	0	0	0.0	0	0	W	23-20+
2022 TO	TALS	1-1	5	75	15.0	31	0	0	0	0.0	0	0	1-0	
+ - Overtir	ne													

			RECEIVING RUSHING											
DATE	OPPONENT	P/S	NO.	YDS.	AVG.	LG	TD	NO.	YDS.	AVG.	LG	TD	W/L/T	SCORE
09/12	at Bills	S	1	24	24.0	24	0	0	0	0.0	0	0	W	23-16
09/19	Raiders	S	4	36	9.0	14	0	0	0	0.0	0	0	L	17-26
09/26	Bengals	P	3	22	7.3	15	1	0	0	0.0	0	0	L	10-24
10/03	at Packers	S	1	11	11.0	11	0	0	0	0.0	0	0	L	17-27
10/10	Broncos	P	2	7	3.5	4	0	0	0	0.0	0	0	W	27-19
10/17	Seahawks	P	7	58	8.3	12	0	0	0	0.0	0	0	w	23-20+
10/31	at Browns	Р	4	44	11.0	22	1	0	0	0.0	0	0	W	15-10
11/08	Bears	S	5	43	8.6	13	2	0	0	0.0	0	0	w	29-27
11/14	Lions	S	5	31	6.2	10	0	0	0	0.0	0	0	Т	16-16
11/21	at Chargers	S	4	11	2.8	5t	1	0	0	0.0	0	0	L	37-41
11/28	at Bengals	S	4	40	10.0	15t	1	0	0	0.0	0	0	L	10-41
12/05	Ravens	S	3	26	8.7	17	0	0	0	0.0	0	0	W	20-19
12/09	at Vikings	Р	2	32	16.0	17	1	0	0	0.0	0	0	L	28-36
12/19	Titans	S	4	37	9.3	14	0	0	0	0.0	0	0	w	19-13
12/26	at Chiefs					10	INACTIV	E LIST					L	10-36
01/03	Browns	Р	5	22	4.4	12	0	0	0	0.0	0	0	w	26-14
01/09	at Ravens	Р	6	53	8.8	14	0	0	0	0.0	0	0	w	16-13+
2021 TO	OTALS	16-9	60	497	8.3	24	7	0	0	0.0	0	0	9-7-1	

^{+ -} Overtime



RI ZACH GENTRY

HEIGHT: 6-8
WEIGHT: 265
COLLEGE: Michigan
BORN: September 10, 1996

BIRTHPLACE Albuquerque, NM HOW ACQUIRED: D5 '19 NFL EXPERIENCE: 4th year



			ZACH G	ENTRY'S N	IFL REGULA	R SEASON R	USHING/	RECEIVING	G STATISTIC	S					
	RECEIVING RUSHING														
DATE	TEAM	GP	GS	NO.	YDS.	AVG.	LG	TD	NO.	YDS.	AVG.	LG	TD		
2019	Steelers	4	0	1	4	4.0	4	0	0	0	0.0	0	0		
2020	Steelers	2	1	0	0	0.0	0	0	0	0	0.0	0	0		
2021	Steelers	17	12	19	167	8.8	25	0	0	0	0.0	0	0		
2022	Steelers	1	0	2	40	20.0	32	0	0	0	0.0	0	0		
NFL TO	TALS	24	13	22	211	9.6	32	0	0	0	0.0	0	0		

	ZACH GENTRY'S NFL POSTSEASON RUSHING/RECEIVING STATISTICS													
					REC	EIVING				RU:	SHING			
DATE	TEAM	GP	GS	NO.	YDS.	AVG.	LG	TD	NO.	YDS.	AVG.	LG	TD	
2020	Steelers	0	0	0	0	0.0	0	0	0	0	0.0	0	0	
2021	Steelers	1	0	4	33	8.3	11	0	0	0	0.0	0	0	
NFL TO	TALS	1	0	4	33	8.3	11	0	0	0	0.0	0		

			ZACH G	ENTRY'S NF	L REGULAR	SEASON I	RETURN STA	TISTICS				
			KICKOFF	RETURNS					PUNT RETUR	RNS		
DATE	TEAM	RET.	YDS.	AVG.	LG	TD	NO.	FC	YDS.	AVG.	LG	TD
2019	Steelers	0	0	0.0	0	0	0	0	0	0.0	0	0
2020	Steelers	0	0	0.0	0	0	0	0	0	0.0	0	0
2021	Steelers	0	0	0.0	0	0	0	0	0	0.0	0	0
2022	Steelers	0	0	0.0	0	0	0	0	0	0.0	0	0
NFL TO	TALS	0	0	0.0	0	0	0	0	0	0.0	0	0

			ZACH	I GENTRY'S I	NFL POSTS	EASON RE	TURN STATIS	STICS				
			KICKOFF	RETURNS					PUNT RETUR	RNS		
DATE	TEAM	RET.	YDS.	AVG.	LG	TD	NO.	FC	YDS.	AVG.	LG	TD
2020	Steelers	0	0	0.0	0	0	0	0	0	0.0	0	0
2021	Steelers	0	0	0.0	0	0	0	0	0	0.0	0	0
NFL TO	TALS	0	0	0.0	0	0	0	0	0	0.0	0	0

SINGLE-GAME HIGHS: RECEIVING

Longest Receptions Receptions 4 at Baltimore Ravens, Jan 09, 2022 32 at Cincinnati Bengals, Sep 11, 2022 4 at Kansas City Chiefs, Dec 26, 2021 25 at Baltimore Ravens, Jan 09, 2022 Receiving Yards 40 at Cincinnati Bengals, Sep 11, 2022 All-Purpose Yards 40 at Cincinnati Bengals, Sep 11, 2022 39 at Baltimore Ravens, Jan 09, 2022 39 at Baltimore Ravens, Jan 09, 2022 1 more at 39 1 more at 39 13.0 at Cleveland Browns, Oct 31, 2021 Miscellaneous Tackles 1 at Kansas City Chiefs, Dec 26, 2021 Receiving Average 9.8 at Baltimore Ravens, Jan 09, 2022 1 at San Francisco 49ers, Sep 22, 2019

SINGLE-GAME HIGHS - POSTSEASON: RECEIVING

Receptions 4 at Kansas City Chiefs, Jan 16, 2022
Receiving Yards 33 at Kansas City Chiefs, Jan 16, 2022
Receiving Average 8.3 at Kansas City Chiefs, Jan 16, 2022

Longest Receptions 11 at Kansas City Chiefs, Jan 16, 2022 10 at Kansas City Chiefs, Jan 16, 2022

7 at Kansas City Chiefs, Jan 16, 2022 5 at Kansas City Chiefs, Jan 16, 2022 33 at Kansas City Chiefs, Jan 16, 2022

2022 GAME-BY-GAME REGULAR-SEASON STATISTICS (STEELERS)

All-Purpose Yards

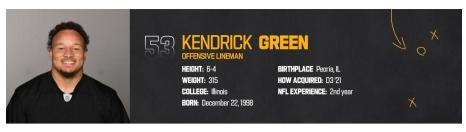
				REC	EIVING			RUSHING						
DATE	OPPONENT	P/S	NO.	YDS.	AVG.	LG	TD	NO.	YDS.	AVG.	LG	TD	W/L	SCORE
09/11	at Bengals	Р	2	40	20.0	32	0	0	0	0.0	0	0	W	23-20+
2022 TO	2022 TOTALS		2	40	20.0	32	0	0	0	0.0	0	0	1-0	
+ - Overtir	- Overtime													

				REC	EIVING				RU:	SHING				
DATE	OPPONENT	P/S	NO.	YDS.	AVG.	LG	TD	NO.	YDS.	AVG.	LG	TD	W/L/T	SCORE
09/12	at Bills	Р	1	-2	-2.0	-2	0	0	0	0.0	0	0	W	23-16
09/19	Raiders	P	0	0	0.0	0	0	0	0	0.0	0	0	L	17-26
09/26	Bengals	S	0	0	0.0	0	0	0	0	0.0	0	0	L	10-24
10/03	at Packers	Р	1	10	10.0	10	0	0	0	0.0	0	0	L	17-27
10/10	Broncos	S	1	13	13.0	13	0	0	0	0.0	0	0	W	27-19
10/17	Seahawks	S	0	0	0.0	0	0	0	0	0.0	0	0	W	23-20+
10/31	at Browns	S	3	39	13.0	24	0	0	0	0.0	0	0	W	15-10
11/08	Bears	S	0	0	0.0	0	0	0	0	0.0	0	0	W	29-27
11/14	Lions	Р	0	0	0.0	0	0	0	0	0.0	0	0	T	16-16
11/21	at Chargers	P	0	0	0.0	0	0	0	0	0.0	0	0	L	37-41
11/28	at Bengals	s	1	10	10.0	10	0	0	0	0.0	0	0	L	10-41
12/05	Ravens	S	2	10	5.0	5	0	0	0	0.0	0	0	W	20-19
12/09	at Vikings	s	0	0	0.0	0	0	0	0	0.0	0	0	L	28-36
12/19	Titans	s	1	17	17.0	17	0	0	0	0.0	0	0	W	19-13
12/26	at Chiefs	S	4	31	7.8	12	0	0	0	0.0	0	0	L	10-36
01/03	Browns	s	1	0	0.0	0	0	0	0	0.0	0	0	W	26-14
01/09	at Ravens	s	4	39	9.8	25	0	0	0	0.0	0	0	W	16-13+
2021 TO	TALS	17-12	19	167	8.8	25	0	0	0	0.0	0	0	9-7-1	
+ - Overtim	e													

2020 GAME-BY-GAME REGULAR-SEASON STATISTICS (STEELERS)

				REC	EIVING				RUS	HING				
DATE	OPPONENT	P/S	NO.	YDS.	AVG.	LG	TD	NO.	YDS.	AVG.	LG	TD	W/L	SCORE
09/14	at Giants					01	N INACTIVE	LIST					W	26-16
09/20	Broncos					01	N INACTIVE	LIST					W	26-21
09/27	Texans					01	NINACTIVE	LIST					W	28-21
10/11	Eagles						INACTIVE						W	38-29
10/18	Browns					01	N INACTIVE	LIST					W	38-7
10/25	at Titans					01	N INACTIVE	LIST					W	27-24
11/01	at Ravens					01	NINACTIVE	LIST					W	28-24
11/08	at Cowboys					01	N INACTIVE	LIST					W	24-19
11/15	Bengals	P	0	0	0.0	0	0	0	0	0.0	0	0	W	36-10
11/22	at Jaguars	S	0	0	0.0	0	0	0	0	0.0	0	0	W	27-3
12/02	Ravens						DID NOT PL	AY					W	19-14
12/07	Football Team						DID NOT PL	AY					L	17-23
12/13	at Bills						DID NOT PL	AY					L	15-26
12/21	at Bengals						DID NOT PL	AY					L	17-27
12/27	Colts						DID NOT PL	AY					W	28-24
01/03	at Browns						DID NOT PL	AY					L	22-24
2020 TO	TALS	2-1	0	0	0.0	0	0	0	0	0.0	0	0	12-4	

				REC	EIVING				RUS	HING				
DATE	OPPONENT	P/S	NO.	YDS.	AVG.	LG	TD	NO.	YDS.	AVG.	LG	TD	W/L	SCORE
09/08	at Patriots					C	N INACTIVE	LIST					L	3-33
09/15	Seahawks						INACTIVE						L	26-28
09/22	at 49ers	Р	0	0	0.0	0	0	0	0	0.0	0	0	L	20-24
09/30	Bengals	P	0	0	0.0	0	0	0	0	0.0	0	0	W	27-3
10/06	Ravens						INACTIVE						L	23-26+
10/13	at Chargers	P	0	0	0.0	0	0	0	0	0.0	0	0	W	24-17
10/28	Dolphins						INACTIVE						W	27-14
11/03	Colts						INACTIVE						W	26-24
11/10	Rams						INACTIVE						W	17-12
11/14	at Browns						INACTIVE						L	7-21
11/24	at Bengals						INACTIVE						W	16-10
12/01	Browns						INACTIVE						W	20-13
12/08	at Cardinals						INACTIVE						W	23-17
12/15	Bills	P	1	4	4.0	4	0	0	0	0.0	0	0	L	10-17
12/22	at Jets						INACTIVE						L	10-16
12/29	at Ravens	İ				C	N INACTIVE	LIST					L	10-28
2019 TO	TALS	4-0	1	4	4.0	4	0	0	0	0.0	0	0	8-8	



				KENDRICK GREEN'S NFL REGULAR SEASON STATISTICS
DATE	TEAM	GP	GS	
2021	Steelers	15	15	
2022	Steelers	0	0	
NFL TO	TALS	15	15	

				KENDRICK GREEN'S NFL POSTSEASON STATISTICS
DATE	TEAM	GP	GS	
2021	Steelers	0	0	
NFL TO	TALS	0	0	

DATE OPPONEN	T P/S		W/L	SCORE
09/11 at Bengals		ON INACTIVE LIST	W	23-20+
2022 TOTALS	0-0		1-0	
+ - Overtime				



COMMUNITY

- His foundation partnered with Lowes to help renovate his childhood shelter Helped installed new appliances in the facility
- Helped pack and sort food for North Texas Food Bank
- ♦ Recorded videos to sick children staying at the Children's Hospital of Mobile, Alabama
- Da' Bigger Picture Foundation supports underserved families with areas of focus in education, homelessness, addressing hunger and utilizing sports
 a platform to develop life skills.

NAJEE HARRIS' NFL REGULAR SEASON RUSHING/RECEIVING STATISTICS 2021 Steelers 17 307 1,200 3.9 37t 6.3 25t 467 2022 Steelers 10 23 2.3 11 NFL TOTALS 18 317 37T 470 25T 1,223 3.9 6.2

	NAJEE HARRIS' NFL POSTSEASON RUSHING/RECEIVING STATISTICS													
						REC	EIVING							
DATE	TEAM	GP	GS	NO.	YDS.	AVG.	LG	TD	NO.	YDS.	AVG.	LG	TD	
2021	Steelers	1	1	12	29	2.4	8	0	2	-1	-0.5	0	0	
NFL TO	FL TOTALS 1 1				29	2.4	8	0	2	-1	-0.5	0	0	

	NAJEE HARRIS' NFL REGULAR SEASON RETURN STATISTICS													
			KICKOFF	RETURNS				PUNT RETUR	RNS					
DATE	TEAM	RET.	YDS.	AVG.	LG	TD	NO.	FC	YDS.	AVG.	LG	TD		
2021	Steelers	0	0	0.0	0	0	0	0	0	0.0	0	0		
2022	Steelers	0	0	0.0	0	0	0	0	0	0.0	0	0		
NFL TO	TALS	0	0	0.0	0	0	0	0	0	0.0	0	0		

			NAJ	EE HARRIS'	NFL POSTS	EASON I	RETURN STATIS	STICS				
			KICKOFF	RETURNS				PUNT RETU	RNS			
DATE	TEAM	RET.	YDS.	AVG.	LG	TD	NO.	FC	YDS.	AVG.	LG	TD
2021	2021 Steelers 0 0 0.0 0						0	0	0	0.0	0	0
NFL TO	TALS	0	0	0.0	0	0	0	0	0	0.0	0	0

SINGLE-GAME HIGHS: RUSHING/RECEIVING

Rush Attempts	28 vs. Cleveland Browns, Jan 03, 2022	Receiving Average	9.7 at Cleveland Browns, Oct 31, 2021
	26 vs. Detroit Lions, Nov 14, 2021		8.6 vs. Las Vegas Raiders, Sep 19, 2021
	1 more at 26.	Longest Receptions	25t vs. Las Vegas Raiders, Sep 19, 2021
Rushing Yards	188 vs. Cleveland Browns, Jan 03, 2022		21 vs. Cincinnati Bengals, Sep 26, 2021
	122 vs. Denver Broncos, Oct 10, 2021	Receiving TDs	1 at Minnesota Vikings, Dec 09, 2021
Rushing Average	6.7 vs. Cleveland Browns, Jan 03, 2022		1 vs. Seattle Seahawks, Oct 17, 2021
	5.3 vs. Denver Broncos, Oct 10, 2021		1 more at 1.
Longest Runs	37t vs. Cleveland Browns, Jan 03, 2022	All-Purpose Yards	206 vs. Cleveland Browns, Jan 03, 2022
	30 vs. Cleveland Browns, Jan 03, 2022		142 vs. Denver Broncos, Oct 10, 2021
Rushing TDs	1 vs. Cleveland Browns, Jan 03, 2022		1 more at 142.
	1 at Minnesota Vikings, Dec 09, 2021	Most TDs	2 at Minnesota Vikings, Dec 09, 2021
	5 more at 1.		1 at Cincinnati Bengals, Sep 11, 2022
Receptions	14 vs. Cincinnati Bengals, Sep 26, 2021		8 more at 1.
	6 vs. Seattle Seahawks, Oct 17, 2021	Miscellaneous Tackles	1 at Minnesota Vikings, Dec 09, 2021
	1 more at 6.		1 at Cincinnati Bengals, Nov 28, 2021
Receiving Yards	102 vs. Cincinnati Bengals, Sep 26, 2021		1 more at 1.
	46 vs. Seattle Seahawks, Oct 17, 2021		
Receiving Yards	•		1 more at 1.

SINGLE-GAME HIGHS - POSTSEASON: RUSHING/RECEIVING

Rush Attempts 12 at Kansas City Chiefs, Jan 16, 2022
Rushing Yards 29 at Kansas City Chiefs, Jan 16, 2022
Rushing Average 2.4 at Kansas City Chiefs, Jan 16, 2022

Longest Runs 8 at Kansas City Chiefs, Jan 16, 2022 4 at Kansas City Chiefs, Jan 16, 2022

4 at Kansas City Chiefs, Jan 16, 2022 4 at Kansas City Chiefs, Jan 16, 2022

...1 more at 4.

Receptions 2 at Kansas City Chiefs, Jan 16, 2022 All-Purpose Yards 28 at Kansas City Chiefs, Jan 16, 2022

100-YARD RECEIVING GAMES (1): REGULAR SEASON

DATE	TEAM	NO.	YDS.	AVG.	LG	TD
09/26/21	BENGALS	14	102	7.3	21	0
		100 \	ADD DIICUING CAMES (2	/· DECILIAD CEVCUM		

100-YARD RUSHING GAMES (3): REGULAR SEASON

DATE	TEAM	ATT.	YDS.	AVG.	LG	TD
10/10/21	BRONCOS	23	122	5.3	20	1
11/14/21	LIONS	26	105	4.0	12	0
01/03/22	BROWNS	28	188	6.7	37t	1

2022 GAME-BY-GAME REGULAR-SEASON STATISTICS (STEELERS)

				RU	SHING				REC	EIVING				
DATE	OPPONENT	P/S	NO.	YDS.	AVG.	LG	TD	NO.	YDS.	AVG.	LG	TD	W/L	SCORE
09/11	at Bengals	S	10	23	2.3	11	0	2	3	1.5	2	1	W	23-20+
2022 TO	2022 TOTALS 1		10	23	2.3	11	0	2	3	1.5	2	1	1-0	
+ - Overtin	ne													

									•	•				
				RU:	SHING				REC	EIVING				
DATE	OPPONENT	P/S	NO.	YDS.	AVG.	LG	TD	NO.	YDS.	AVG.	LG	TD	W/L/T	SCORE
09/12	at Bills	S	16	45	2.8	18	0	1	4	4.0	4	0	W	23-16
09/19	Raiders	S	10	38	3.8	14	0	5	43	8.6	25t	1	L	17-26
09/26	Bengals	S	14	40	2.9	20	0	14	102	7.3	21	0	L	10-24
10/03	at Packers	S	15	62	4.1	11	1	6	29	4.8	9	0	L	17-27
10/10	Broncos	S	23	122	5.3	20	1	2	20	10.0	14	0	W	27-19
10/17	Seahawks	S	24	81	3.4	10	0	6	46	7.7	12	1	W	23-20+
10/31	at Browns	S	26	91	3.5	11	1	3	29	9.7	20	0	W	15-10
11/08	Bears	S	22	62	2.8	13	1	3	16	5.3	9	0	W	29-27
11/14	Lions	S	26	105	4.0	12	0	4	28	7.0	10	0	T	16-16
11/21	at Chargers	S	12	39	3.3	12	1	5	20	4.0	7	0	L	37-41
11/28	at Bengals	S	8	23	2.9	5	0	3	14	4.7	12	0	L	10-41
12/05	Ravens	S	21	71	3.4	13	0	5	36	7.2	18	0	W	20-19
12/09	at Vikings	S	20	94	4.7	23	1	3	10	3.3	6	1	L	28-36
12/19	Titans	S	12	18	1.5	7	0	2	8	4.0	5	0	W	19-13
12/26	at Chiefs	S	19	93	4.9	21	0	5	17	3.4	6	0	L	10-36
01/03	Browns	S	28	188	6.7	37t	1	3	18	6.0	13	0	W	26-14
01/09	at Ravens	S	11	28	2.5	15	0	4	27	6.8	11	0	W	16-13+
2021 TC	TALS	17-17	307	1,200	3.9	37T	7	74	467	6.3	25T	3	9-7-1	



RESSLEY HARVIN III

PUNTER

HEIGHT: 6-0 WEIGHT: 255 COLLEGE: Georgia Tech BORN: September 17, 1998 BIRTHPLACE Alcolu, SC HOW ACQUIRED: D7b '21 NFL EXPERIENCE: 2nd year



	PRESSLEY HARVIN III'S NFL REGULAR SEASON PUNTING STATISTICS														
DATE	TEAM	GP	NO.	YDS.	AVG.	OPP. RET.	YDS.	NET YDS.	AVG.	ТВ	IN20	LG	ВК		
2021	Steelers	15	70	2,982	42.6	27	261	2,661	38.0	3	25	64	0		
2022	Steelers	1	8	388	48.5	5	31	337	42.1	1	1	60	0		
NFL TO	TALS	16	78	3,370	43.2	32	292	2,998	38.4	4	26	64	0		

PRESSLEY HARVIN III'S NFL POSTSEASON PUNTING STATISTICS													
DATE	TEAM	GP	NO.	YDS.	AVG.	OPP. RET.	YDS.	NET YDS.	AVG.	ТВ	IN20	LG	ВК
2021	Steelers	1	7	348	49.7	4	62	286	40.9	0	1	56	0
NFL TO	TALS	1	7	348	49.7	4	62	286	40.9	0	1	56	0

SINGLE-GAME HIGHS: PUNTER

Punts 8 at Cincinnati Bengals, Sep 11, 2022 8 at Baltimore Ravens, Jan 09, 2022 Gross Punting Yards 388 at Cincinnati Bengals, Sep 11, 2022

335 vs. Seattle Seahawks, Oct 17, 2021 49.3 vs. Las Vegas Raiders, Sep 19, 2021 48.5 at Cincinnati Bengals, Sep 11, 2022

Net Punting Yards 337 at Cincinnati Bengals, Sep 11, 2022 298 at Baltimore Ravens, Jan 09, 2022 Net Punting Avg 47.0 at Los Angeles Chargers, Nov 21, 2021

46.5 vs. Denver Broncos, Oct 10, 2021 64 vs. Baltimore Ravens, Dec 05, 2021 63 vs. Denver Broncos, Oct 10, 2021 4 vs. Seattle Seahawks, Oct 17, 2021 3 at Baltimore Ravens, Jan 09, 2022

...2 more at 3.

Special Teams Tackles 1 vs. Detroit Lions, Nov 14, 2021

SINGLE-GAME HIGHS - POSTSEASON: PUNTER

Punts 7 at Kansas City Chiefs, Jan 16, 2022 Gross Punting Yards 348 at Kansas City Chiefs, Jan 16, 2022 Gross Punting Avg 49.7 at Kansas City Chiefs, Jan 16, 2022 Net Punting Yards 286 at Kansas City Chiefs, Jan 16, 2022

Gross Punting Avg

Net Punting Avg Longest Punts Inside the 20

Longest Punts

Incide the 20

40.9 at Kansas City Chiefs, Jan 16, 2022 56 at Kansas City Chiefs, Jan 16, 2022 1 at Kansas City Chiefs, Jan 16, 2022

2022 GAME-BY-GAME REGULAR-SEASON STATISTICS (STEELERS)

						OPP.		NET							
DATE	OPPONENT		NO.	YDS.	AVG.	RET.	YDS.	YDS.	AVG	TB	IN20	LG	BK	W/L	SCORE
09/11	at Bengals	P	8	388	48.5	5	31	337	42.1	1	1	60	0	W	23-20+
2022 TO	TALS	1	8	388	48.5	5	31	337	42.1	1	1	60	0	1-0	
+ - Overtin	me														

						OPP.		NET							
DATE	OPPONENT		NO.	YDS.	AVG.	RET.	YDS.	YDS.	AVG	TB	IN20	LG	BK	W/L/T	SCORE
09/12	at Bills	P	5	207	41.4	1	1	206	41.2	0	2	51	0	W	23-16
09/19	Raiders	P	4	197	49.3	2	26	171	42.8	0	3	59	0	L	17-26
09/26	Bengals	P	4	162	40.5	2	9	153	38.3	0	1	50	0	L	10-24
10/03	at Packers	P	3	102	34.0	1	0	102	34.0	0	1	45	0	L	17-27
10/10	Broncos	P	2	119	59.5	2	26	93	46.5	0	0	63	0	W	27-19
10/17	Seahawks	P	7	335	47.9	3	20	295	42.1	1	4	58	0	W	23-20+
10/31	at Browns	P	4	176	44.0	2	1	175	43.8	0	1	56	0	W	15-10
11/08	Bears	P	5	196	39.2	0	0	176	35.2	1	2	46	0	W	29-27
11/14	Lions	P	6	280	46.7	3	71	189	31.5	1	3	61	0	T	16-16
11/21	at Chargers	P	1	46	46.0	1	-1	47	47.0	0	0	46	0	L	37-41
11/28	at Bengals	P	5	190	38.0	2	17	173	34.6	0	2	42	0	L	10-41
12/05	Ravens	P	5	217	43.4	2	12	205	41.0	0	1	64	0	W	20-19
12/09	at Vikings	P	6	258	43.0	3	31	227	37.8	0	1	49	0	L	28-36
12/19	Titans	P	5	199	39.8	2	48	151	30.2	0	1	51	0	W	19-13
12/26	at Chiefs						ON INACT	IVE LIST						L	10-36
01/03	Browns						ON INACT	IVE LIST						W	26-14
01/09	at Ravens	P	8	298	37.3	1	0	298	37.3	0	3	49	0	W	16-13+
2021 TO	TALS	15	70	2,982	42.6	27	261	2,661	38.0	3	25	64	0	9-7-1	
+ - Overtin	ne												- 1		

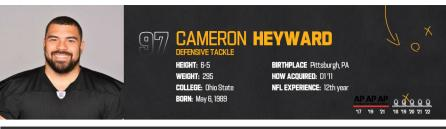




				J.C. HASSENAUER'S NFL REGULAR SEASON STATISTICS
DATE	TEAM	GP	GS	
2018	Falcons	0	0	
2019	Steelers	0	0	
2020	Steelers	15	4	
2021	Steelers	13	3	
2022	Steelers	1	0	
NFL TO	TALS	29	7	

				J.C. HASSENAUER'S NFL POSTSEASON STATISTICS
DATE	TEAM	GP	GS	
2020 2021	Steelers	1	0	
2021	Steelers	1	1	
NFL TO	TALS	2	1	

DATE	OPPONENT	P/S	W/L	SCORE
09/11	at Bengals	P	W	23-20+
2022 TO	TALS	1-0	1-0	



COMMUNITY

- ◆ Three-time Steelers Walter Payton Man of the Year (2015, 2018, 2021)
- + Created his foundation, The Heyward House, in 2015, which supports Pittsburghers in need through a variety of programs and partnerships.
- Began the Rufus and Judy Jordan Literacy Program in 2020, and as part of the program, built Little Free Libraries where he stocks books in underserved communities.
- ♦ Built the Heyward Performance Center field house for his high school, Peachtree Ridge, in 2020.
- Created a birthday club, Cam's Birthday Bash, where every year on his birthday, he throws a birthday party at Dave and Buster's complete with food, games and gifts, for children who often don't get the opportunity to celebrate their birthdays.
- Through Craig's Closet, a program he named after his father, high school boys in the Pittsburgh area with free dress clothes for interviews, internships, banquets, and more.
- Partners with Blessings in a Backpack to provide backpacks of food for students to take home over the weekend.
- Began Voices of Hope Scholarship to provide brain tumor patients, or the family members of those affected by a brain tumor diagnosis, the
 opportunity to pursue a post-secondary education.
- Annually treats 200 families per year to Thanksgiving dinner through his food distribution with Greater Pittsburgh Food Bank.
- → Has donated \$150,000 over the last two seasons to the Steelers Social Justice Fund.
- ♦ Serves on the Steelers Social Justice Committee and led one of the Social Justice Film Series nights.

			CA	MER	ON H	EYWA	RD'S	NFL	REGU	LAR SE	EASON	DEF	ENSI	VE S	TATI	STIC	S									
								CKLES					ITERC	EPT	ONS			0. F	UMB			ST			MIS	C
DATE	TEAM	GP	GS	TK	S	Α	TFL	YDS	SK	YDS	QBH	NO	YDS	LG	TD	PD	FF	FR	TD	YDS	TK S	Α	FF	FR	S	Α
2011	Steelers	16	0	11	10	1	0	0	1.0	8.0	3	0	0	0	0	1	1	0	0	0	0 0	0	0	0	0	0
2012	Steelers	16	0	20	13	7	2	0	1.5	5.0	3	0	0	0	0	0	0	0	0	0	0 0	0	0	0	0	0
2013	Steelers	16	13	59	35	24	7	51	5.0	41.0	10	0	0	0	0	7	0	1	0	8	0 0	0	0	0	0	0
2014	Steelers	16	16	53	33	20	11	54	7.5	47.0	16	0	0	0	0	4	0	0	0	0	0 0	0	0	0	0	0
2015	Steelers	16	16	54	39	15	15	69	7.0	35.0	13	0	0	0	0	2	1	0	0	0	0 0	0	0	0	0	0
2016	Steelers	7	7	21	17	4	4	18	3.0	16.0	5	0	0	0	0	4	0	1	0	1	0 0	0	0	0	0	0
2017	Steelers	15	15	45	30	15	16	78	12.0	71.0	22	0	0	0	0	3	2	1	0	0	0 0	0	0	0	0	0
2018	Steelers	16	16	51	29	22	10	55	8.0	60.0	18	0	0	0	0	3	1	1	0	0	0 0	0	0	0	0	0
2019	Steelers	16	16	83	51	32	11	53	9.0	61.0	23	0	0	0	0	6	1	1	0	0	0 0	0	0	0	0	0
2020	Steelers	15	15	54	30	24	7	20	4.0	28.5	19	1	0	0	0	3	0	0	0	0	0 0	0	0	0	0	0
2021	Steelers	17	17	89	53	36	15	58	10.0	55.5	17	1	0	0	0	9	1	1	0	0	0 0	0	0	0	0	0
2022	Steelers	1	1	2	2	0	1	5	1.0	5.0	3	0	0	0	0	0	0	1	0	0	0 0	0	0	0	0	0
NFL TO	TALS	167	132	542	342	200	99	461	69.0	433.0	152	2	0	0	0	42	7	7	0	9	0 0	0	0	0	0	0

				CAM	ERO	N F	łEYW	ARD'S	NFL	POST	SEASO)N D	EFENS	IVE	STAT	ISTIC	S										
	TACKLES INTERCEPTIONS OFUND ST MISC														C												
DATE	1 Steelers 1 0 4 3 1 0 0 0.0 0.0 0 0 0 0 0 0 0 0 0 0 0 0 0														Α												
2011	ATE TEAM GP GS TK S A TFL VDS SK VDS 0BH NO VDS LG TD PD FF FR TD VDS TK S A FF FR S A 011 Steelers 1 0 4 3 1 0 0 0 0.0 0.0 0 0 0 0 0 0 0 0 0 0 0 0														0												
2014	Steelers	1	1	2	2	0	0	0	0.0	0.0	2	0	0	0	0	0	0	0	0	0	0	0	0	0	0	0	0
2015	Steelers	2	2	1	1	0	0	0	1.0	11.0	4	0	0	0	0	0	1	0	0	0	0	0	0	0	0	0	0
2017	Steelers	1	1	1	1	0	1	2	0.0	0.0	0	0	0	0	0	0	0	0	0	0	0	0	0	0	0	0	0
2020	Steelers	1	1	1	1	0	0	0	0.0	0.0	0	0	0	0	0	1	0	0	0	0	0	0	0	0	0	0	0
2021	Steelers	1	1	4	2	2	0	0	0.0	0.0	0	0	0	0	0	0	1	0	0	0	0	0	0	0	0	0	0
NFL TO	TALS	7	6	13	10	3	1	2	1.0	11.0	6	0	0	0	0	1	2	0	0	0	0	0	0	0	0	0	0

SINGLE-GAME HIGHS: DEFENSIVE

Total Tackles	10 vs. Miami Dolphins, Dec 08, 2013 9 vs. Seattle Seahawks, Oct 17, 2021 1 more at 9.	Fumble Recoveries	1 at Cincinnati Bengals, Sep 11, 2022 1 at Buffalo Bills, Sep 12, 2021 5 more at 1.
Solo Tackles	7 vs. Kansas City Chiefs, Oct 02, 2016 7 vs. Baltimore Ravens, Oct 01, 2015 1 more at 7.	Tackles For Loss	3 vs. Kansas City Chiefs, Oct 02, 2016 2 at Baltimore Ravens, Jan 09, 2022 19 more at 2.
Sacks	3.0 vs. Kansas City Chiefs, Oct 02, 2016 2.5 vs. Cincinnati Bengals, Sep 30, 2019	Interceptions	1 vs. Chicago Bears, Nov 08, 2021 1 at New York Giants, Sep 14, 2020
Passes Defensed	2 vs. Cleveland Browns, Jan 03, 2022 2 vs. Denver Broncos, Oct 10, 2021 5 more at 2.	Longest Opponent's Fumble Return	8 at Cleveland Browns, Nov 24, 2013 1 vs. Cincinnati Bengals, Sep 18, 2016
Forced Fumbles	1 at Buffalo Bills, Sep 12, 2021 1 vs. Cincinnati Bengals, Sep 30, 2019		

...5 more at 1.

SINGLE-GAME HIGHS - POSTSEASON: DEFENSIVE

Total Tackles 4 at Kansas City Chiefs, Jan 16, 2022 4 at Denver Broncos, Jan 08, 2012

2 vs. Baltimore Ravens, Jan 03, 2015 1 vs. Cleveland Browns, Jan 10, 2021

1 vs. Jacksonville Jaguars, Jan 14, 2018

...1 more at 1.

Solo Tackles 3 at Denver Broncos, Jan 08, 2012

2 at Kansas City Chiefs, Jan 16, 2022 2 vs. Baltimore Ravens, Jan 03, 2015

1 vs. Cleveland Browns, Jan 10, 2021

1 vs. Jacksonville Jaguars, Jan 14, 2018

...1 more at 1.

Sacks 1.0 at Cincinnati Bengals, Jan 09, 2016

Passes Defensed 1 v

Forced Fumbles

Tackles For Loss

Kickoff Return Yards

Longest Kickoff Return

1 vs. Cleveland Browns, Jan 10, 2021 1 at Kansas City Chiefs, Jan 16, 2022

1 at Cincinnati Bengals, Jan 09, 2016

1 vs. Jacksonville Jaguars, Jan 14, 2018

SINGLE-GAME HIGHS: RUSHING/RECEIVING

All-Purpose Yards 11 vs. Baltimore Ravens, Oct 20, 2013 8 at Cleveland Browns, Nov 24, 2013

8 at Cleveland Browns, Nov 24, 2013 Kickoff Returns 1 vs. Baltimore Ravens, Oct 20, 2013 11 vs. Baltimore Ravens, Oct 20, 2013

11 vs. Baltimore Ravens, Oct 20, 2013

2022 GAME-BY-GAME REGULAR-SEASON STATISTICS (STEELERS)

						T/	ACKLE	S			ll ll	ITERC	EPT	ONS			0. F	UMB				ST			MIS	C		
DATE OPPONENT	P/S	TI	(S	Α	SK	YDS	TFL	YDS	QBH	NO	YDS	LG	TD	PD	FF	FR	TD	YDS	TK	S	Α	FF	FR	S	Α	W/L	SCORE
09/11 at Bengals	S	:	2	2	0	1.0	5.0	1	5	3	0	0	0	0	0	0	1	0	0	0	0	0	0	0	0	0	W	23-20+
2022 TOTALS	1-1	1	2	2	0	1.0	5.0	1	5	3	0	0	0	0	0	0	1	0	0	0	0	0	0	0	0	0	1-0	
+ - Overtime																												

2021 GAME-BY-GAME REGULAR-SEASON STATISTICS (STEELERS)

						TA	CKLES				l II	NTERC	EPTI	ONS		-	0. FI	JMB				ST			MIS	C		
DATE	OPPONENT	P/S	TK	S	Α	SK	YDS	TFL	YDS	QBH	NO	YDS	LG	TD	PD	FF	FR	TD	YDS	TK	S	Α	FF	FR	S	Α	W/L	SCORE
09/12	at Bills	S	4	2	2	1.0	6.0	1	6	1	0	0	0	0	2	1	1	0	0	0	0	0	0	0	0	0	W	23-16
09/19	Raiders	S	7	4	3	0.0	0.0	1	0	0	0	0	0	0	1	0	0	0	0	0	0	0	0	0	0	0	L	17-26
09/26	Bengals	S	5	1	4	0.0	0.0	0	0	0	0	0	0	0	0	0	0	0	0	0	0	0	0	0	0	0	L	10-24
10/03	at Packers	S	8	5	3	0.0	0.0	1	1	1	0	0	0	0	0	0	0	0	0	0	0	0	0	0	0	0	L	17-27
10/10	Broncos	S	3	2	1	0.0	0.0	0	0	0	0	0	0	0	2	0	0	0	0	0	0	0	0	0	0	0	W	27-19
10/17	Seahawks	S	9	6	3	1.0	8.0	2	12	1	0	0	0	0	0	0	0	0	0	0	0	0	0	0	0	0	W	23-20+
10/31	at Browns	S	4	3	1	0.5	2.5	0	0	2	0	0	0	0	0	0	0	0	0	0	0	0	0	0	0	0	W	15-10
11/08	Bears	S	2	2	0	0.0	0.0	0	0	3	1	0	0	0	1	0	0	0	0	0	0	0	0	0	0	0	W	29-27
11/14	Lions	S	5	3	2	2.0	18.0	2	18	2	0	0	0	0	0	0	0	0	0	0	0	0	0	0	0	0	T	16-16
11/21	at Chargers	S	2	2	0	0.0	0.0	0	0	0	0	0	0	0	1	0	0	0	0	0	0	0	0	0	0	0	L	37-41
11/28	at Bengals	S	8	3	5	1.0	6.0	1	6	1	0	0	0	0	0	0	0	0	0	0	0	0	0	0	0	0	L	10-41
12/05	Ravens	S	4	3	1	1.0	3.0	2	5	1	0	0	0	0	0	0	0	0	0	0	0	0	0	0	0	0	W	20-19
12/09	at Vikings	S	6	3	3	0.0	0.0	1	2	0	0	0	0	0	0	0	0	0	0	0	0	0	0	0	0	0	L	28-36
12/19	Titans	S	6	2	4	0.5	5.0	0	0	1	0	0	0	0	0	0	0	0	0	0	0	0	0	0	0	0	W	19-13
12/26	at Chiefs	S	6	3	3	1.0	4.0	1	4	1	0	0	0	0	0	0	0	0	0	0	0	0	0	0	0	0	L	10-36
01/03	Browns	S	4	4	0	1.0	1.0	1	1	2	0	0	0	0	2	0	0	0	0	0	0	0	0	0	0	0	W	26-14
01/09	at Ravens	S	6	5	1	1.0	2.0	2	3	1	0	0	0	0	0	0	0	0	0	0	0	0	0	0	0	0	W	16-13+
2021 TO	TALS	17-17	89	53	36	10.0	55.5	15	58	17	1	0	0	0	9	1	1	0	0	0	0	0	0	0	0	0	9-7-1	

^{+ -} Overtime

						T/	ACKLES	3			- 10	ITERC	EPTI	ONS			0. Fl	JMB				ST			MIS	2		
DATE	OPPONENT	P/S	TK	S	Α	SK	YDS	TFL	YDS	QBH	NO	YDS	LG	TD	PD	FF	FR	TD	YDS	TK	S	Α	FF	FR	S	Α	W/L	SCORE
09/08	at Patriots	S	7	3	4	0.0	0.0	0	0	0	0	0	0	0	0	0	0	0	0	0	0	0	0	0	0	0	L	3-33
09/15	Seahawks	S	3	3	0	0.0	0.0	1	0	0	0	0	0	0	1	0	0	0	0	0	0	0	0	0	0	0	L	26-28
09/22	at 49ers	S	5	4	1	0.0	0.0	1	1	0	0	0	0	0	0	0	0	0	0	0	0	0	0	0	0	0	L	20-24
09/30	Bengals	S	6	4	2	2.5	23.0	1	11	3	0	0	0	0	0	1	0	0	0	0	0	0	0	0	0	0	W	27-3
10/06	Ravens	S	4	4	0	1.0	3.0	1	3	2	0	0	0	0	0	0	0	0	0	0	0	0	0	0	0	0	L	23-26+
10/13	at Chargers	S	3	2	1	0.0	0.0	0	0	0	0	0	0	0	0	0	0	0	0	0	0	0	0	0	0	0	W	24-17
10/28	Dolphins	S	6	3	3	1.0	4.0	1	4	2	0	0	0	0	1	0	0	0	0	0	0	0	0	0	0	0	W	27-14
11/03	Colts	S	6	4	2	0.0	0.0	0	0	1	0	0	0	0	0	0	0	0	0	0	0	0	0	0	0	0	W	26-24
11/10	Rams	S	3	2	1	1.0	10.0	1	10	3	0	0	0	0	2	0	0	0	0	0	0	0	0	0	0	0	W	17-12
11/14	at Browns	S	6	5	1	0.0	0.0	1	1	1	0	0	0	0	0	0	0	0	0	0	0	0	0	0	0	0	L	7-21
11/24	at Bengals	S	6	2	4	1.0	8.0	1	8	5	0	0	0	0	0	0	0	0	0	0	0	0	0	0	0	0	W	16-10
12/01	Browns	S	6	3	3	0.5	1.0	1	3	1	0	0	0	0	0	0	1	0	0	0	0	0	0	0	0	0	W	20-13
12/08	at Cardinals	S	3	2	1	1.0	5.0	1	5	1	0	0	0	0	0	0	0	0	0	0	0	0	0	0	0	0	W	23-17
12/15	Bills	S	9	5	4	0.0	0.0	0	0	1	0	0	0	0	1	0	0	0	0	0	0	0	0	0	0	0	L	10-17
12/22	at Jets	S	6	2	4	0.0	0.0	0	0	1	0	0	0	0	0	0	0	0	0	0	0	0	0	0	0	0	L	10-16
12/29	at Ravens	S	4	3	1	1.0	7.0	1	7	2	0	0	0	0	1	0	0	0	0	0	0	0	0	0	0	0	L	10-28
2019 TC	TALS	16-16	83	51	32	9.0	61.0	11	53	23	0	0	0	0	6	1	1	0	0	0	0	0	0	0	0	0	8-8	

^{+ -} Overtime

						T/	CKLES	\$			IN	TERC	EPTI	ONS			0. F	UMB				ST			MIS	C		
DATE	OPPONENT	P/S	TK	S	Α	SK	YDS	TFL	YDS	QBH	NO	YDS	LG	TD	PD	FF	FR	TD	YDS	TK	S	Α	FF	FR	S	Α	W/L	SCORE
09/09	at Browns	S	7	5	2	1.0	11.0	1	11	1	0	0	0	0	0	0	0	0	0	0	0	0	0	0	0	0	T	21-21
09/16	Chiefs	S	3	3	0	0.0	0.0	0	0	2	0	0	0	0	0	1	0	0	0	0	0	0	0	0	0	0	L	37-42
09/24	at Buccaneers	S	1	1	0	0.0	0.0	1	0	1	0	0	0	0	0	0	0	0	0	0	0	0	0	0	0	0	W	30-27
09/30	Ravens	S	5	2	3	0.0	0.0	0	0	0	0	0	0	0	0	0	0	0	0	0	0	0	0	0	0	0	L	14-26
10/07	Falcons	S	3	2	1	1.5	8.5	1	6	2	0	0	0	0	0	0	0	0	0	0	0	0	0	0	0	0	W	41-17
10/14	at Bengals	S	0	0	0	0.0	0.0	0	0	0	0	0	0	0	0	0	0	0	0	0	0	0	0	0	0	0	W	28-21
10/28	Browns	S	1	0	1	0.0	0.0	0	0	0	0	0	0	0	0	0	0	0	0	0	0	0	0	0	0	0	W	33-18
11/04	at Ravens	S	1	0	1	0.0	0.0	0	0	2	0	0	0	0	0	0	0	0	0	0	0	0	0	0	0	0	W	23-16
11/08	Panthers	S	3	2	1	2.0	15.0	2	15	2	0	0	0	0	0	0	0	0	0	0	0	0	0	0	0	0	W	52-21
11/18	at Jaguars	S	5	4	1	1.0	7.0	2	8	1	0	0	0	0	0	0	1	0	0	0	0	0	0	0	0	0	W	20-16
11/25	at Broncos	S	3	2	1	0.5	3.5	0	0	1	0	0	0	0	1	0	0	0	0	0	0	0	0	0	0	0	L	17-24
12/02	Chargers	S	4	1	3	0.0	0.0	1	0	2	0	0	0	0	1	0	0	0	0	0	0	0	0	0	0	0	L	30-33
12/09	at Raiders	S	6	4	2	0.0	0.0	0	0	0	0	0	0	0	0	0	0	0	0	0	0	0	0	0	0	0	L	21-24
12/16	Patriots	S	4	1	3	0.0	0.0	0	0	2	0	0	0	0	0	0	0	0	0	0	0	0	0	0	0	0	W	17-10
12/23	at Saints	S	3	0	3	0.0	0.0	0	0	0	0	0	0	0	1	0	0	0	0	0	0	0	0	0	0	0	L	28-31
12/30	Bengals	S	2	2	0	2.0	15.0	2	15	2	0	0	0	0	0	0	0	0	0	0	0	0	0	0	0	0	W	16-13
2018 TO	TALS	16-16	51	29	22	8.0	60.0	10	55	18	0	0	0	0	3	1	1	0	0	0	0	0	0	0	0	0	9-6-1	

2017 GAME-BY-GAME REGULAR-SEASON STATISTICS (STEELERS)

						TA	CKLES				II.	ITERC	EPTI	ONS			0. F	UMB				ST			MIS	C		
DATE	OPPONENT	P/S	TK	S	Α	SK	YDS	TFL	YDS	QBH	NO	YDS	LG	TD	PD	FF	FR	TD	YDS	TK	S	Α	FF	FR	S	Α	W/L	SCORE
09/10	at Browns	S	3	1	2	1.0	4.0	1	4	1	0	0	0	0	0	0	0	0	0	0	0	0	0	0	0	0	W	21-18
09/17	Vikings	S	6	2	4	0.0	0.0	1	0	2	0	0	0	0	0	0	0	0	0	0	0	0	0	0	0	0	W	26-9
09/24	at Bears	S	3	3	0	0.0	0.0	0	0	0	0	0	0	0	0	0	0	0	0	0	0	0	0	0	0	0	L	17-23+
10/01	at Ravens	S	4	3	1	2.0	14.0	2	14	2	0	0	0	0	0	1	1	0	0	0	0	0	0	0	0	0	W	26-9
10/08	Jaguars	S	2	1	1	0.0	0.0	0	0	1	0	0	0	0	0	0	0	0	0	0	0	0	0	0	0	0	L	9-30
10/15	at Chiefs	S	2	2	0	0.0	0.0	0	0	1	0	0	0	0	0	0	0	0	0	0	0	0	0	0	0	0	W	19-13
10/22	Bengals	S	4	4	0	1.0	1.0	2	1	1	0	0	0	0	0	0	0	0	0	0	0	0	0	0	0	0	W	29-14
10/29	at Lions	S	3	3	0	1.0	11.0	2	12	2	0	0	0	0	0	0	0	0	0	0	0	0	0	0	0	0	W	20-15
11/12	at Colts	S	2	1	1	0.0	0.0	0	0	2	0	0	0	0	0	0	0	0	0	0	0	0	0	0	0	0	W	20-17
11/16	Titans	S	3	2	1	2.0	23.0	2	23	3	0	0	0	0	0	0	0	0	0	0	0	0	0	0	0	0	W	40-17
11/26	Packers	S	6	3	3	2.0	7.0	2	7	3	0	0	0	0	0	0	0	0	0	0	0	0	0	0	0	0	W	31-28
12/04	at Bengals	S	1	1	0	0.0	0.0	1	1	0	0	0	0	0	1	0	0	0	0	0	0	0	0	0	0	0	W	23-20
12/10	Ravens	S	1	0	1	0.0	0.0	0	0	0	0	0	0	0	1	0	0	0	0	0	0	0	0	0	0	0	W	39-38
12/17	Patriots	S	1	1	0	1.0	8.0	1	8	2	0	0	0	0	1	0	0	0	0	0	0	0	0	0	0	0	L	24-27
12/25	at Texans	S	4	3	1	2.0	3.0	2	8	2	0	0	0	0	0	1	0	0	0	0	0	0	0	0	0	0	W	34-6
12/31	Browns											IN.	ACT	VΕ													W	28-24
2017 TO	TALS	15-15	45	30	15	12.0	71.0	16	78	22	0	0	0	0	3	2	1	0	0	0	0	0	0	0	0	0	13-3	

2016 GAME-BY-GAME REGULAR-SEASON STATISTICS (STEELERS)

																	10.		,									
						T/	ACKLE	S			- II	ITERC	EPTI	IONS			0. F	UMB				ST			MIS	C		
DATE	OPPONENT	P/S	TK	S	Α	SK	YDS	TFL	YDS	QBH	NO	YDS	LG	TD	PD	FF	FR	TD	YDS	TK	S	Α	FF	FR	S	Α	W/L	SCORE
09/12	at Redskins	S	2	1	1	0.0	0.0	0	0	0	0	0	0	0	0	0	0	0	0	0	0	0	0	0	0	0	W	38-16
09/18	Bengals	S	2	2	0	0.0	0.0	0	0	0	0	0	0	0	2	0	1	0	1	0	0	0	0	0	0	0	W	24-16
09/25	at Eagles	S	5	4	1	0.0	0.0	0	0	0	0	0	0	0	0	0	0	0	0	0	0	0	0	0	0	0	L	3-34
10/02	Chiefs	S	7	7	0	3.0	16.0	3	16	3	0	0	0	0	2	0	0	0	0	0	0	0	0	0	0	0	W	43-14
10/09	Jets	S	1	1	0	0.0	0.0	0	0	1	0	0	0	0	0	0	0	0	0	0	0	0	0	0	0	0	W	31-13
10/16	at Dolphins											ONIN	IACT	IVE I	IST												L	15-30
10/23	Patriots											- 1	NAC.	TIVE													L	16-27
11/06	at Ravens	S	2	1	1	0.0	0.0	1	2	1	0	0	0	0	0	0	0	0	0	0	0	0	0	0	0	0	L	14-21
11/13	Cowboys	S	2	1	1	0.0	0.0	0	0	0	0	0	0	0	0	0	0	0	0	0	0	0	0	0	0	0	L	30-35
2016 TC	TALS	7-7	21	17	4	3.0	16.0	4	18	5	0	0	0	0	4	0	1	0	1	0	0	0	0	0	0	0	4-5	

						TA	ACKLES				- 11	NTERC	EPTI	ONS			0. Fl	JMB				ST			MIS	2		
DATE	OPPONENT	P/S	TK	S	Α	SK	YDS	TFL	YDS	QBH	NO	YDS	LG	TD	PD	FF	FR	TD	YDS	TK	S	Α	FF	FR	S	Α	W/L	SCORE
09/10	at Patriots	S	4	1	3	0.0	0.0	0	0	0	0	0	0	0	0	0	0	0	0	0	0	0	0	0	0	0	L	21-28
09/20	49ers	S	5	5	0	1.0	7.0	2	11	1	0	0	0	0	0	0	0	0	0	0	0	0	0	0	0	0	W	43-18
09/27	at Rams	S	1	0	1	0.0	0.0	0	0	0	0	0	0	0	0	0	0	0	0	0	0	0	0	0	0	0	W	12-6
10/01	Ravens	S	7	7	0	1.0	0.0	2	15	1	0	0	0	0	0	1	0	0	0	0	0	0	0	0	0	0	L	20-23+
10/12	at Chargers	S	1	1	0	0.0	0.0	0	0	2	0	0	0	0	0	0	0	0	0	0	0	0	0	0	0	0	W	24-20
10/18	Cardinals	S	2	2	0	0.0	0.0	2	5	2	0	0	0	0	0	0	0	0	0	0	0	0	0	0	0	0	W	25-13
10/25	at Chiefs	S	4	3	1	1.0	5.0	1	5	1	0	0	0	0	0	0	0	0	0	0	0	0	0	0	0	0	L	13-23
11/01	Bengals	S	3	1	2	0.0	0.0	1	1	0	0	0	0	0	1	0	0	0	0	0	0	0	0	0	0	0	L	10-16
11/08	Raiders	S	8	6	2	0.0	0.0	1	0	0	0	0	0	0	0	0	0	0	0	0	0	0	0	0	0	0	W	38-35
11/15	Browns	S	3	2	1	1.0	3.0	2	8	1	0	0	0	0	0	0	0	0	0	0	0	0	0	0	0	0	W	30-9
11/29	at Seahawks	S	3	1	2	1.0	8.0	1	8	2	0	0	0	0	0	0	0	0	0	0	0	0	0	0	0	0	L	30-39
12/06	Colts	S	2	1	1	0.0	0.0	0	0	0	0	0	0	0	0	0	0	0	0	0	0	0	0	0	0	0	W	45-10
12/13	at Bengals	S	2	2	0	1.0	4.0	1	4	1	0	0	0	0	1	0	0	0	0	0	0	0	0	0	0	0	W	33-20
12/20	Broncos	S	2	1	1	1.0	8.0	1	8	2	0	0	0	0	0	0	0	0	0	0	0	0	0	0	0	0	W	34-27
12/27	at Ravens	S	6	5	1	0.0	0.0	1	4	0	0	0	0	0	0	0	0	0	0	0	0	0	0	0	0	0	L	17-20
01/03	at Browns	S	1	1	0	0.0	0.0	0	0	0	0	0	0	0	0	0	0	0	0	0	0	0	0	0	0	0	W	28-12
2015 TO	TALS	16-16	54	39	15	7.0	35.0	15	69	13	0	0	0	0	2	1	0	0	0	0	0	0	0	0	0	0	10-6	

						т/	CKLES	:			IN	TERC	FPTI	ONS			n F	UMB	Ė			ST			MIS	c I		
DATE	OPPONENT	P/S	TK	S	Α	SK	YDS	TFL	YDS	OBH	NO	YDS	LG		PD	FF	FR	TD	YDS	TK	S		FF	FR	S	Α	W/L	SCORE
				3	A	J.				Ч ВП			LG	טו	FD	FF	FR	עו	TUS		_	A	FF	FR	-	A		
09/07	Browns	S	4	3	- 1	1.0	6.0	2	8	- 1	0	0	0	0	0	0	0	0	미	0	0	U	U	미	0	미	W	30-27
09/11	at Ravens	S	7	2	5	0.0	0.0	0	0	0	0	0	0	0	0	0	0	0	0	0	0	0	0	0	0	0	L	6-26
09/21	at Panthers	S	1	1	0	0.0	0.0	0	0	2	0	0	0	0	0	0	0	0	0	0	0	0	0	0	0	0	W	37-19
09/28	Buccaneers	S	2	2	0	1.0	15.0	2	19	1	0	0	0	0	0	0	0	0	0	0	0	0	0	0	0	0	L	24-27
10/05	at Jaguars	S	1	0	1	0.0	0.0	0	0	0	0	0	0	0	0	0	0	0	0	0	0	0	0	0	0	0	W	17-9
10/12	at Browns	S	4	2	2	1.0	7.0	1	7	1	0	0	0	0	0	0	0	0	0	0	0	0	0	0	0	0	L	10-31
10/20	Texans	S	3	3	0	0.0	0.0	0	0	0	0	0	0	0	0	0	0	0	0	0	0	0	0	0	0	0	W	30-23
10/26	Colts	S	0	0	0	0.0	0.0	0	0	0	0	0	0	0	1	0	0	0	0	0	0	0	0	0	0	0	W	51-34
11/02	Ravens	S	2	2	0	0.0	0.0	1	2	1	0	0	0	0	0	0	0	0	0	0	0	0	0	0	0	0	W	43-23
11/09	at Jets	S	6	4	2	1.0	0.0	1	0	2	0	0	0	0	0	0	0	0	0	0	0	0	0	0	0	0	L	13-20
11/17	at Titans	S	2	1	1	0.0	0.0	0	0	1	0	0	0	0	0	0	0	0	0	0	0	0	0	0	0	0	W	27-24
11/30	Saints	S	4	3	1	0.0	0.0	1	4	1	0	0	0	0	1	0	0	0	0	0	0	0	0	0	0	0	L	32-35
12/07	at Bengals	S	4	1	3	1.0	2.0	1	0	1	0	0	0	0	0	0	0	0	0	0	0	0	0	0	0	0	W	42-21
12/14	at Falcons	S	2	1	1	0.0	0.0	0	0	1	0	0	0	0	1	0	0	0	0	0	0	0	0	0	0	0	W	27-20
12/21	Chiefs	S	4	2	2	1.5	10.0	- 1	7	3	0	0	0	0	0	0	0	0	0	0	0	0	0	0	0	0	W	20-12
12/28	Bengals	S	7	6	1	1.0	7.0	- 1	7	1	0	0	0	0	1	0	0	0	0	0	0	0	0	0	0	0	W	27-17
2014 TO	TALS	16-16	53	33	20	7.5	47.0	11	54	16	0	0	0	0	4	0	0	0	0	0	0	0	0	0	0	0	11-5	

2013 GAME-BY-GAME REGULAR-SEASON STATISTICS (STEELERS)

																	-											
						TA	CKLES	S			- 16	ITERC	EPTI	ONS			0. F	UMB				ST			MIS	C		
DATE	OPPONENT	P/S	TK	S	Α	SK	YDS	TFL	YDS	QBH	NO	YDS	LG	TD	PD	FF	FR	TD	YDS	TK	S	Α	FF	FR	S	Α	W/L	SCORE
09/08	Titans	Р	1	1	0	0.0	0.0	0	0	0	0	0	0	0	0	0	0	0	0	0	0	0	0	0	0	0	L	9-16
09/16	at Bengals	P	0	0	0	0.0	0.0	0	0	2	0	0	0	0	1	0	0	0	0	0	0	0	0	0	0	0	L	10-20
09/22	Bears	S	1	- 1	0	0.0	0.0	0	0	0	0	0	0	0	0	0	0	0	0	0	0	0	0	0	0	0	L	23-40
09/29	at Vikings	P	0	0	0	0.0	0.0	0	0	0	0	0	0	0	1	0	0	0	0	0	0	0	0	0	0	0	L	27-34
10/13	at Jets	S	2	- 1	1	0.0	0.0	0	0	1	0	0	0	0	0	0	0	0	0	0	0	0	0	0	0	0	W	19-6
10/20	Ravens	S	1	- 1	0	0.0	0.0	0	0	0	0	0	0	0	0	0	0	0	0	0	0	0	0	0	0	0	W	19-16
10/27	at Raiders	S	6	3	3	0.0	0.0	0	0	0	0	0	0	0	1	0	0	0	0	0	0	0	0	0	0	0	L	18-21
11/03	at Patriots	S	5	2	3	1.0	8.0	1	8	2	0	0	0	0	0	0	0	0	0	0	0	0	0	0	0	0	L	31-55
11/10	Bills	S	6	5	1	1.0	11.0	1	11	1	0	0	0	0	0	0	0	0	0	0	0	0	0	0	0	0	W	23-10
11/17	Lions	S	6	5	1	0.0	0.0	0	0	0	0	0	0	0	2	0	0	0	0	0	0	0	0	0	0	0	W	37-27
11/24	at Browns	S	2	1	1	1.0	7.0	1	7	1	0	0	0	0	0	0	1	0	8	0	0	0	0	0	0	0	W	27-11
11/28	at Ravens	S	7	2	5	0.0	0.0	1	8	0	0	0	0	0	0	0	0	0	0	0	0	0	0	0	0	0	L	20-22
12/08	Dolphins	S	10	7	3	1.0	8.0	1	8	1	0	0	0	0	1	0	0	0	0	0	0	0	0	0	0	0	L	28-34
12/15	Bengals	S	3	1	2	0.0	0.0	0	0	0	0	0	0	0	0	0	0	0	0	0	0	0	0	0	0	0	W	30-20
12/22	at Packers	S	6	3	3	0.0	0.0	0	0	0	0	0	0	0	1	0	0	0	0	0	0	0	0	0	0	0	W	38-31
12/29	Browns	S	3	2	1	1.0	7.0	2	9	2	0	0	0	0	0	0	0	0	0	0	0	0	0	0	0	0	W	20-7
2013 TO	TALS	16-13	59	35	24	5.0	41.0	7	51	10	0	0	0	0	7	0	1	0	8	0	0	0	0	0	0	0	8-8	

2012 GAME-BY-GAME REGULAR-SEASON STATISTICS (STEELERS)

						T#	ACKLE	S			IN	TERC	EPTI	ONS			0. F	UMB				ST			MIS	C		
DATE	OPPONENT	P/S	TK	S	Α	SK	YDS	TFL	YDS	QBH	NO	YDS	LG	TD	PD	FF	FR	TD	YDS	TK	S	Α	FF	FR	S	Α	W/L	SCORE
09/09	at Broncos	Р	3	2	1	0.0	0.0	0	0	0	0	0	0	0	0	0	0	0	0	0	0	0	0	0	0	0	L	19-31
09/16	Jets	P	1	1	0	1.0	3.0	1	0	1	0	0	0	0	0	0	0	0	0	0	0	0	0	0	0	0	W	27-10
09/23	at Raiders	P	0	0	0	0.0	0.0	0	0	0	0	0	0	0	0	0	0	0	0	0	0	0	0	0	0	0	L	31-34
10/07	Eagles	Р	0	0	0	0.0	0.0	0	0	0	0	0	0	0	0	0	0	0	0	0	0	0	0	0	0	0	W	16-14
10/11	at Titans	Р	1	0	1	0.0	0.0	0	0	0	0	0	0	0	0	0	0	0	0	0	0	0	0	0	0	0	L	23-26
10/21	at Bengals	P	1	1	0	0.0	0.0	0	0	0	0	0	0	0	0	0	0	0	0	0	0	0	0	0	0	0	W	24-17
10/28	Redskins	P	3	2	1	0.0	0.0	0	0	0	0	0	0	0	0	0	0	0	0	0	0	0	0	0	0	0	W	27-12
11/04	at Giants	P	0	0	0	0.0	0.0	0	0	0	0	0	0	0	0	0	0	0	0	0	0	0	0	0	0	0	W	24-20
11/12	Chiefs	P	0	0	0	0.0	0.0	0	0	0	0	0	0	0	0	0	0	0	0	0	0	0	0	0	0	0	W	16-13+
11/18	Ravens	Р	2	2	0	0.0	0.0	0	0	0	0	0	0	0	0	0	0	0	0	0	0	0	0	0	0	0	L	10-13
11/25	at Browns	Р	1	1	0	0.0	0.0	0	0	0	0	0	0	0	0	0	0	0	0	0	0	0	0	0	0	0	L	14-20
12/02	at Ravens	Р	0	0	0	0.0	0.0	0	0	0	0	0	0	0	0	0	0	0	0	0	0	0	0	0	0	0	W	23-20
12/09	Chargers	P	1	1	0	0.0	0.0	0	0	1	0	0	0	0	0	0	0	0	0	0	0	0	0	0	0	0	L	24-34
12/16	at Cowboys	P	1	1	0	0.0	0.0	0	0	0	0	0	0	0	0	0	0	0	0	0	0	0	0	0	0	0	L	24-27+
12/23	Bengals	Р	2	1	1	0.0	0.0	1	0	0	0	0	0	0	0	0	0	0	0	0	0	0	0	0	0	0	L	10-13
12/30	Browns	Р	4	1	3	0.5	2.0	0	0	1	0	0	0	0	0	0	0	0	0	0	0	0	0	0	0	0	W	24-10
2012 TO	TALS	16-0	20	13	7	1.5	5.0	2	0	3	0	0	0	0	0	0	0	0	0	0	0	0	0	0	0	0	8-8	

^{+ -} Overtime

						TA	CKLE	S			IN	TERC	EPTI	ONS		-	0. F	UMB				ST			MIS	C		
DATE	OPPONENT	P/S	TK	S	Α	SK	YDS	TFL	YDS	QBH	NO	YDS	LG	TD	PD	FF	FR	TD	YDS	TK	S	Α	FF	FR	S	Α	W/L	SCORE
09/11	at Ravens	P	1	1	0	0.0	0.0	0	0	0	0	0	0	0	0	0	0	0	0	0	0	0	0	0	0	0	L	7-35
09/18	Seahawks	P	0	0	0	0.0	0.0	0	0	0	0	0	0	0	0	0	0	0	0	0	0	0	0	0	0	0	W	24-0
09/25	at Colts	P	0	0	0	0.0	0.0	0	0	0	0	0	0	0	0	0	0	0	0	0	0	0	0	0	0	0	W	23-20
10/02	at Texans	P	2	2	0	0.0	0.0	0	0	1	0	0	0	0	0	0	0	0	0	0	0	0	0	0	0	0	L	10-17
10/09	Titans	P	2	2	0	1.0	8.0	0	0	1	0	0	0	0	0	1	0	0	0	0	0	0	0	0	0	0	W	38-17
10/16	Jaguars	P	0	0	0	0.0	0.0	0	0	0	0	0	0	0	0	0	0	0	0	0	0	0	0	0	0	0	W	17-13
10/23	at Cardinals	P	0	0	0	0.0	0.0	0	0	0	0	0	0	0	0	0	0	0	0	0	0	0	0	0	0	0	W	32-20
10/30	Patriots	P	0	0	0	0.0	0.0	0	0	0	0	0	0	0	0	0	0	0	0	0	0	0	0	0	0	0	W	25-17
11/06	Ravens	P	0	0	0	0.0	0.0	0	0	0	0	0	0	0	0	0	0	0	0	0	0	0	0	0	0	0	L	20-23
11/13	at Bengals	P	0	0	0	0.0	0.0	0	0	0	0	0	0	0	0	0	0	0	0	0	0	0	0	0	0	0	W	24-17
11/27	at Chiefs	P	2	2	0	0.0	0.0	0	0	0	0	0	0	0	0	0	0	0	0	0	0	0	0	0	0	0	W	13-9
12/04	Bengals	P	1	0	1	0.0	0.0	0	0	0	0	0	0	0	0	0	0	0	0	0	0	0	0	0	0	0	W	35-7
12/08	Browns	P	0	0	0	0.0	0.0	0	0	1	0	0	0	0	0	0	0	0	0	0	0	0	0	0	0	0	W	14-3
12/19	at 49ers	P	0	0	0	0.0	0.0	0	0	0	0	0	0	0	1	0	0	0	0	0	0	0	0	0	0	0	L	3-20
12/24	Rams	P	3	3	0	0.0	0.0	0	0	0	0	0	0	0	0	0	0	0	0	0	0	0	0	0	0	0	W	27-0
01/01	at Browns	P	0	0	0	0.0	0.0	0	0	0	0	0	0	0	0	0	0	0	0	0	0	0	0	0	0	0	W	13-9
2011 TO	TALS	16-0	11	10	1	1.0	8.0	0	0	3	0	0	0	0	1	1	0	0	0	0	0	0	0	0	0	0	12-4	



ূপু CONNOR HEYWARD

TIGHT END/FULLBACK

HEIGHT: 6-0 WEIGHT: 230

COLLEGE: Michigan State BORN: January 22, 1999 BIRTHPLACE Duluth, GA HOW ACQUIRED: D6'22 NFL EXPERIENCE: R




| CONNOR HEYWARD'S NFL REGULAR SEASON RUSHING/RECEIVING STATISTICS | REGEIVING | RUSHING | RUSH

			CONNOR	HEYWARD'S	NFL REGUI	LAR SEASO	N RETURN :	STATISTICS				
			KICKOFF	RETURNS					PUNT RETU	RNS		
DATE	TEAM	RET.	YDS.	AVG.	LG	TD	NO.	FC	YDS.	AVG.	LG	TD
2022	Steelers	0	0	0.0	0	0	0	0	0	0.0	0	0
NFL TO	TALS	0	0	0.0	0	0	0	0	0	0.0	0	0

				REC	EIVING				RU:	SHING				
DATE	OPPONENT	P/S	NO.	YDS.	AVG.	LG	TD	NO.	YDS.	AVG.	LG	TD	W/L	SCORE
09/11	at Bengals	Р	0	0	0.0	0	0	0	0	0.0	0	0	W	23-20+
2022 TO	TALS	1-0	0	0	0.0	0	0	0	0	0.0	0	0	1-0	

^{+ -} Overtime





HEIGHT: 6-4 WEIGHT: 242 COLLEGE: Charlotte **BORN:** August 7, 1997

BIRTHPLACE Wilmington, NC HOW ACQUIRED: D3'20 NFL EXPERIENCE: 3rd year

COMMUNITY

Foundation supports development in physical and family involvement, athletic participation, academic support, social/emotional support, and family involvement

Has hosted youth football camps during the past two off-season's

Donated backpacks and school supplies to Clairton Elementary school last season.

Serves on the Steelers Social Justice Committee and led one of the Social Justice Film Series nights.

			I	ALEX	HIG	HSM	IITH'S	NFL	REGU	LAR S	EASON	N DE	FENSI	VE S	TATI	STIC	S										
							TA	CKLES	\$				NTERC	EPT	IONS			O. Fl	JMB				ST			MIS	SC
DATE	TEAM	GP	GS	TK	S	Α	TFL	YDS	SK	YDS	QBH	NO	YDS	LG	TD	PD	FF	FR	TD	YDS	TK	S	Α	FF	FR	S	Α
2020	Steelers	16	5	42	26	16	5	22	2.0	16.0	6	- 1	2	2	0	1	0	0	0	0	6	4	2	0	0	0	0
2021	Steelers	16	16	74	46	28	15	54	6.0	35.5	15	0	0	0	0	0	1	0	0	0	0	0	0	0	0	0	0
2022	Steelers	1	1	9	6	3	2	14	3.0	23.0	4	0	0	0	0	0	1	0	0	0	0	0	0	0	0	0	0
NFL TO	TALS	33	22	125	78	47	22	90	11.0	74.5	25	1	2	2	0	1	2	0	0	0	6	4	2	0	0	0	0

				AL	EX	HIG	HSM	ITH'S	NFL	POSTS	EASO	N DE	FENSI	VE S	TATI	STICS	;										
							L	ACKLE	S				NTERO	CEPT	IONS			0. F	UMB				ST			MIS	SC
DATE	TEAM	GP	GS	TK	S	Α	TFL	YDS	SK	YDS	QBH	NO	YDS	LG	TD	PD	FF	FR	TD	YDS	TK	S	Α	FF	FR	S	Α
2020	Steelers	1	1	2	1	1	0	0	0.0	0.0	0	0	0	0	0	0	0	0	0	0	0	0	0	0	0	0	0
2021	Steelers	1	1	3	2	1	1	10	1.0	10.0	1	0	0	0	0	0	0	0	0	0	0	0	0	0	0	0	0
NFL TO	TALS	2	2	5	3	2	1	10	1.0	10.0	1	0	0	0	0	0	0	0	0	0	0	0	0	0	0	0	0

SINGLE-GAME HIGHS: DEFENSIVE

Total Tackles	11 vs. Detroit Lions, Nov 14, 2021	Tackles For Loss	3 vs. Cleveland Browns, Jan 03, 2022
	9 at Cincinnati Bengals, Sep 11, 2022		2 at Cincinnati Bengals, Sep 11, 2022
	1 more at 9.		4 more at 2.
Solo Tackles	8 vs. Detroit Lions, Nov 14, 2021	Interceptions	1 at Baltimore Ravens, Nov 01, 2020
	7 vs. Cleveland Browns, Jan 03, 2022	Interception Return Yards	2 at Baltimore Ravens, Nov 01, 2020
Sacks	3.0 at Cincinnati Bengals, Sep 11, 2022	Special Teams Tackles	3 vs. Cleveland Browns, Oct 18, 2020
	2.0 vs. Cleveland Browns, Jan 03, 2022		1 vs. Indianapolis Colts, Dec 27, 2020
Passes Defensed	1 at Baltimore Ravens, Nov 01, 2020		2 more at 1.

Passes Defensed 1 at Baltimore Ravens, Nov 01, 2020 Forced Fumbles 1 at Cincinnati Bengals, Sep 11, 2022 1 at Kansas City Chiefs, Dec 26, 2021

SINGLE-GAME HIGHS - POSTSEASON: DEFENSIVE

Total Tackles 3 at Kansas City Chiefs, Jan 16, 2022 1.0 at Kansas City Chiefs, Jan 16, 2022 2 vs. Cleveland Browns, Jan 10, 2021 1 at Kansas City Chiefs, Jan 16, 2022 Tackles For Loss 2 at Kansas City Chiefs, Jan 16, 2022 Solo Tackles

1 vs. Cleveland Browns, Jan 10, 2021

2022 GAME-BY-GAME REGULAR-SEASON STATISTICS (STEELERS)

																	-		-									
							ACKLE	S			- 11	NTERC	EPT	IONS			0. F	UMB				ST			MIS	C		
DATE	OPPONENT	P/S	TK	S	Α	SK	YDS	TFL	YDS	QBH	NO	YDS	LG	TD	PD	FF	FR	TD	YDS	TK	S	Α	FF	FR	S	Α	W/L	SCORE
09/11	at Bengals	S	9	6	3	3.0	23.0	2	14	4	0	0	0	0	0	1	0	0	0	0	0	0	0	0	0	0	W	23-20+
2022 TO	TALS.	1-1	9	6	3	3.0	23.0	2	14	4	0	0	n	0	0	1	0	Ω	0	0	n	n	n	n	n	0	1-0	

+ - Overtime

						T/	CKLES	3			IN	TERC	EPTI	ONS		-	0. Fl	JMB				ST			MIS	C		
DATE	OPPONENT	P/S	TK	S	Α	SK	YDS	TFL	YDS	QBH	NO	YDS	LG	TD	PD	FF	FR	TD	YDS	TK	S	Α	FF	FR	S	Α	W/L	SCORE
09/12	at Bills	S	4	3	1	0.0	0.0	0	0	0	0	0	0	0	0	0	0	0	0	0	0	0	0	0	0	0	W	23-16
09/19	Raiders	S	4	3	1	0.0	0.0	1	4	0	0	0	0	0	0	0	0	0	0	0	0	0	0	0	0	0	L	17-26
09/26	Bengals										(NI NC	ACTI	VE LI	ST												L	10-24
10/03	at Packers	S	5	2	3	0.0	0.0	0	0	0	0	0	0	0	0	0	0	0	0	0	0	0	0	0	0	0	L	17-27
10/10	Broncos	S	1	1	0	0.0	0.0	0	0	0	0	0	0	0	0	0	0	0	0	0	0	0	0	0	0	0	W	27-19
10/17	Seahawks	S	7	2	5	1.5	15.5	2	9	4	0	0	0	0	0	0	0	0	0	0	0	0	0	0	0	0	W	23-20+
10/31	at Browns	S	4	1	3	0.0	0.0	1	1	0	0	0	0	0	0	0	0	0	0	0	0	0	0	0	0	0	W	15-10
11/08	Bears	S	3	0	3	0.0	0.0	0	0	2	0	0	0	0	0	0	0	0	0	0	0	0	0	0	0	0	W	29-27
11/14	Lions	S	11	8	3	0.0	0.0	2	9	1	0	0	0	0	0	0	0	0	0	0	0	0	0	0	0	0	T	16-16
11/21	at Chargers	S	6	3	3	1.5	6.0	- 1	4	3	0	0	0	0	0	0	0	0	0	0	0	0	0	0	0	0	L	37-41
11/28	at Bengals	S	5	3	2	0.0	0.0	2	8	0	0	0	0	0	0	0	0	0	0	0	0	0	0	0	0	0	L	10-41
12/05	Ravens	S	3	3	0	0.0	0.0	2	3	0	0	0	0	0	0	0	0	0	0	0	0	0	0	0	0	0	W	20-19
12/09	at Vikings	S	1	- 1	0	0.0	0.0	- 1	0	0	0	0	0	0	0	0	0	0	0	0	0	0	0	0	0	0	L	28-36
12/19	Titans	S	4	4	0	0.0	0.0	0	0	1	0	0	0	0	0	0	0	0	0	0	0	0	0	0	0	0	W	19-13
12/26	at Chiefs	S	5	2	3	1.0	0.0	0	0	1	0	0	0	0	0	1	0	0	0	0	0	0	0	0	0	0	L	10-36
01/03	Browns	S	7	7	0	2.0	14.0	3	16	2	0	0	0	0	0	0	0	0	0	0	0	0	0	0	0	0	W	26-14
01/09	at Ravens	S	4	3	1	0.0	0.0	0	0	1	0	0	0	0	0	0	0	0	0	0	0	0	0	0	0	0	W	16-13+
2021 TO	TALS	16-16	74	46	28	6.0	35.5	15	54	15	0	0	0	0	0	1	0	0	0	0	0	0	0	0	0	0	9-7-1	

+ - Overtime

						T/	CKLES	S			- II	ITERC	EPTI	ONS			0. FI	JMB				ST			MIS	C		
DATE	OPPONENT	P/S	TK	S	Α	SK	YDS	TFL	YDS	QBH	NO	YDS	LG	TD	PD	FF	FR	TD	YDS	TK	S	Α	FF	FR	S	Α	W/L	SCORE
09/14	at Giants	Р	1	1	0	0.0	0.0	0	0	0	0	0	0	0	0	0	0	0	0	0	0	0	0	0	0	0	W	26-16
09/20	Broncos	P	0	0	0	0.0	0.0	0	0	0	0	0	0	0	0	0	0	0	0	0	0	0	0	0	0	0	W	26-21
09/27	Texans	P	1	1	0	0.0	0.0	1	1	0	0	0	0	0	0	0	0	0	0	0	0	0	0	0	0	0	W	28-21
10/11	Eagles	P	1	1	0	0.0	0.0	0	0	0	0	0	0	0	0	0	0	0	0	0	0	0	0	0	0	0	W	38-29
10/18	Browns	P	0	0	0	0.0	0.0	0	0	0	0	0	0	0	0	0	0	0	0	3	2	1	0	0	0	0	W	38-7
10/25	at Titans	P	4	3	1	0.0	0.0	0	0	0	0	0	0	0	0	0	0	0	0	0	0	0	0	0	0	0	W	27-24
11/01	at Ravens	P	2	0	2	0.0	0.0	0	0	0	1	2	2	0	1	0	0	0	0	0	0	0	0	0	0	0	W	28-24
11/08	at Cowboys	P	2	2	0	1.0	6.0	1	6	1	0	0	0	0	0	0	0	0	0	1	1	0	0	0	0	0	W	24-19
11/15	Bengals	P	1	1	0	0.0	0.0	1	1	0	0	0	0	0	0	0	0	0	0	0	0	0	0	0	0	0	W	36-10
11/22	at Jaguars	P	2	2	0	0.0	0.0	0	0	0	0	0	0	0	0	0	0	0	0	0	0	0	0	0	0	0	W	27-3
12/02	Ravens	P	1	0	1	0.0	0.0	0	0	0	0	0	0	0	0	0	0	0	0	1	0	1	0	0	0	0	W	19-14
12/07	Football Team	S	5	2	3	0.0	0.0	0	0	0	0	0	0	0	0	0	0	0	0	0	0	0	0	0	0	0	L	17-23
12/13	at Bills	S	1	1	0	0.0	0.0	1	4	1	0	0	0	0	0	0	0	0	0	0	0	0	0	0	0	0	L	15-26
12/21	at Bengals	S	5	3	2	0.0	0.0	0	0	1	0	0	0	0	0	0	0	0	0	0	0	0	0	0	0	0	L	17-27
12/27	Colts	S	7	3	4	0.0	0.0	0	0	2	0	0	0	0	0	0	0	0	0	1	1	0	0	0	0	0	W	28-24
01/03	at Browns	S	9	6	3	1.0	10.0	1	10	1	0	0	0	0	0	0	0	0	0	0	0	0	0	0	0	0	L	22-24
2020 TO	OTALS	16-5	42	26	16	2.0	16.0	5	22	6	1	2	2	0	1	0	0	0	0	6	4	2	0	0	0	0	12-4	





				MY	LES J	ACK'	S NFL	. REG	ULAR	SEAS	SON D	EFEI	NSIVE	STAT	ISTI	CS											
							TAC	KLES					NTER	CEPTI	ONS			0. Fl	JMB				ST			MIS	C
DATE	TEAM	GP	GS	TK	S	Α	TFL	YDS	SK	YDS	QBH	NO	YDS	LG	TD	PD	FF	FR	TD	YDS	TK	S	Α	FF	FR	S	Α
2016	Jaguars	16	10	22	16	6	1	1	0.5	0.0	2	0	0	0	0	2	0	0	0	0	2	2	0	0	0	0	0
2017	Jaguars	16	16	90	66	24	5	11	2.0	11.5	5	0	0	0	0	3	0	1	1	81	0	0	0	0	0	0	0
2018	Jaguars	16	16	107	75	32	1	11	2.5	15.0	4	1	32	32t	1	1	1	1	0	0	0	0	0	0	0	0	0
2019	Jaguars	11	11	66	42	24	3	13	0.5	4.0	2	1	14	14	0	4	0	0	0	0	0	0	0	0	0	0	0
2020	Jaguars	14	14	118	72	46	6	11	1.0	6.0	2	1	0	0	0	5	1	2	0	16	0	0	0	0	0	0	0
2021	Jaguars	16	16	108	62	46	3	5	0.0	0.0	2	0	0	0	0	0	0	0	0	0	0	0	0	0	0	0	0
2022	Steelers	1	1	10	6	4	1	3	0.0	0.0	0	0	0	0	0	1	0	0	0	0	0	0	0	0	0	0	0
NFL TO	TALS	90	84	521	339	182	20	55	6.5	36.5	17	3	46	32T	1	16	2	4	1	97	2	2	0	0	0	0	0

					MYL	ES.	JACK'	'S NFI	L POS	TSEAS	SON D	EFE	ISIVE	STAT	ISTI	CS											
							TA	CKLES	}				NTERC	EPTI	ONS			0. F	UMB				ST			MI	SC
DATE	TEAM	GP	GS	TK	S	Α	TFL	YDS	SK	YDS	QBH	NO	YDS	LG	TD	PD	FF	FR	TD	YDS	TK	S	Α	FF	FR	S	Α
2017	Jaguars	3	3	19	16	3	2	8	1.0	7.0	2	1	0	0	0	3	1	1	0	0	0	0	0	0	0	0	0
NFL TO	TALS	3	3	19	16	3	2	8	1.0	7.0	2	1	0	0	0	3	1	1	0	0	0	0	0	0	0	0	0

SINGLE-GAME HIGHS: DEFENSIVE

	SINGLE-GAME I	HIGHS: DEFENSIVE	
Total Tackles	14 at Houston Texans, Sep 10, 2017	Tackles For Loss	1 at Cincinnati Bengals, Sep 11, 2022
	13 at Tennessee Titans, Dec 06, 2018		1 vs. Buffalo Bills, Nov 07, 2021
Solo Tackles	8 vs. Indianapolis Colts, Sep 13, 2020		18 more at 1.
	8 at Tennessee Titans, Dec 06, 2018	Interceptions	1 at Cincinnati Bengals, Oct 04, 2020
	3 more at 8.		1 at Cincinnati Bengals, Oct 20, 2019
Sacks	1.0 vs. Indianapolis Colts, Sep 13, 2020		1 more at 1.
	1.0 at Tennessee Titans, Dec 06, 2018	Interception Return Yards	32 at New York Giants, Sep 09, 2018
	3 more at 1.0.		14 at Cincinnati Bengals, Oct 20, 2019
Passes Defensed	2 at Cincinnati Bengals, Oct 20, 2019	Special Teams Tackles	1 vs. Houston Texans, Nov 13, 2016
	2 at Carolina Panthers, Oct 06, 2019		1 at Chicago Bears, Oct 16, 2016
Forced Fumbles	1 vs. Houston Texans, Nov 08, 2020	Longest Opponent's Fumble Return	81 at New York Jets, Oct 01, 2017
	1 at Buffalo Bills, Nov 25, 2018		16 at Green Bay Packers, Nov 15, 2020
Fumble Recoveries	1 at Minnesota Vikings, Dec 06, 2020		
	1 at Green Bay Packers, Nov 15, 2020		
	2 more at 1.		

SINGLE-GAME HIGHS - POSTSEASON: DEFENSIVE

Total Tackles	7 at New England Patriots, Jan 21, 2018	Forced Fumbles	1 at New England Patriots, Jan 21, 2018
	6 at Pittsburgh Steelers, Jan 14, 2018	Fumble Recoveries	1 at New England Patriots, Jan 21, 2018
	6 vs. Buffalo Bills, Jan 07, 2018	Tackles For Loss	1 at Pittsburgh Steelers, Jan 14, 2018
Solo Tackles	6 at New England Patriots, Jan 21, 2018		1 vs. Buffalo Bills, Jan 07, 2018
	5 at Pittsburgh Steelers, Jan 14, 2018	Interceptions	1 at Pittsburgh Steelers, Jan 14, 2018
	5 vs. Buffalo Bills, Jan 07, 2018		
Sacks	1.0 vs. Buffalo Bills, Jan 07, 2018		
Paccas Dafancad	2 vs. Ruffalo Rills, Ian 07, 2018		

1 at Pittsburgh Steelers, Jan 14, 2018

																			-									
						T	ACKL	ES			- 1	ITERC	EPT	ONS			0. F	UMB				ST			MIS	C		
DATE	OPPONENT	P/S	TK	S	Α	SK	YDS	TFL	YDS	QBH	NO	YDS	LG	TD	PD	FF	FR	TD	YDS	TK	S	Α	FF	FR	S	Α	W/L	SCORE
09/11	at Bengals	S	10	6	4	0.0	0.0	1	3	0	0	0	0	0	1	0	0	0	0	0	0	0	0	0	0	0	W	23-20+
2022 TO	OTALS	1-1	10	6	4	0.0	0.0	1	3	0	0	0	0	0	1	0	0	0	0	0	0	0	0	0	0	0	1-0	

2021 GAME-BY-GAME REGULAR-SEASON STATISTICS (JAGUARS)

						TA	CKLES	S			- IN	ITERC	EPTI	ONS			0. F	JMB				T			MIS	C		
DATE	OPPONENT	P/S	TK	S	Α	SK	YDS	TFL	YDS	QBH	NO	YDS	LG	TD	PD	FF	FR	TD	YDS	TK	S	Α	FF	FR	S	Α	W/L	SCORE
09/12	at Texans	S	9	6	3	0.0	0.0	1	4	0	0	0	0	0	0	0	0	0	0	0	0	0	0	0	0	0	L	21-37
09/19	Broncos	S	6	3	3	0.0	0.0	0	0	0	0	0	0	0	0	0	0	0	0	0	0	0	0	0	0	0	L	13-23
09/26	Cardinals	S	10	6	4	0.0	0.0	0	0	0	0	0	0	0	0	0	0	0	0	0	0	0	0	0	0	0	L	19-31
09/30	at Bengals	S	7	2	5	0.0	0.0	0	0	0	0	0	0	0	0	0	0	0	0	0	0	0	0	0	0	0	L	21-24
10/10	Titans	S	4	2	2	0.0	0.0	0	0	0	0	0	0	0	0	0	0	0	0	0	0	0	0	0	0	0	L	19-37
10/17	Dolphins											IN	ACT	IVE													W	23-20
10/31	at Seahawks	S	8	5	3	0.0	0.0	1	0	0	0	0	0	0	0	0	0	0	0	0	0	0	0	0	0	0	L	7-31
11/07	Bills	S	7	5	2	0.0	0.0	1	1	1	0	0	0	0	0	0	0	0	0	0	0	0	0	0	0	0	W	9-6
11/14	at Colts	S	4	4	0	0.0	0.0	0	0	1	0	0	0	0	0	0	0	0	0	0	0	0	0	0	0	0	L	17-23
11/21	49ers	S	12	5	7	0.0	0.0	0	0	0	0	0	0	0	0	0	0	0	0	0	0	0	0	0	0	0	L	10-30
11/28	Falcons	S	8	4	4	0.0	0.0	0	0	0	0	0	0	0	0	0	0	0	0	0	0	0	0	0	0	0	L	14-21
12/05	at Rams	S	7	3	4	0.0	0.0	0	0	0	0	0	0	0	0	0	0	0	0	0	0	0	0	0	0	0	L	7-37
12/12	at Titans	S	9	6	3	0.0	0.0	0	0	0	0	0	0	0	0	0	0	0	0	0	0	0	0	0	0	0	L	0-20
12/19	Texans	S	6	5	1	0.0	0.0	0	0	0	0	0	0	0	0	0	0	0	0	0	0	0	0	0	0	0	L	16-30
01/02	at Patriots	S	6	4	2	0.0	0.0	0	0	0	0	0	0	0	0	0	0	0	0	0	0	0	0	0	0	0	L	10-50
01/09	Colts	S	5	2	3	0.0	0.0	0	0	0	0	0	0	0	0	0	0	0	0	0	0	0	0	0	0	0	W	26-11
2021 TO	TALS	15-15	108	62	46	0.0	0.0	3	5	2	0	0	0	0	0	0	0	0	0	0	0	0	0	0	0	0	3-13	

2020 GAME-BY-GAME REGULAR-SEASON STATISTICS (JAGUARS)

																	•		•									
						TA	CKLES				- IN	ITERC	EPT	IONS			0. F	UMB				ST			MIS	C		
DATE	OPPONENT	P/S	TK	S	Α	SK	YDS	TFL	YDS	QBH	NO	YDS	LG	TD	PD	FF	FR	TD	YDS	TK	S	Α	FF	FR	S	Α	W/L	SCORE
09/13	Colts	S	11	8	3	1.0	6.0	1	6	2	0	0	0	0	0	0	0	0	0	0	0	0	0	0	0	0	W	27-20
09/20	at Titans	S	11	5	6	0.0	0.0	0	0	0	0	0	0	0	1	0	0	0	0	0	0	0	0	0	0	0	L	30-33
09/24	Dolphins	S	11	7	4	0.0	0.0	0	0	0	0	0	0	0	0	0	0	0	0	0	0	0	0	0	0	0	L	13-31
10/04	at Bengals	S	4	3	1	0.0	0.0	0	0	0	1	0	0	0	1	0	0	0	0	0	0	0	0	0	0	0	L	25-33
10/11	at Texans											IN	ACT	IVE												- 1	L	14-30
10/18	Lions	S	4	3	1	0.0	0.0	1	1	0	0	0	0	0	0	0	0	0	0	0	0	0	0	0	0	0	L	16-34
10/25	at Chargers											IN	ACT	IVE												- 1	L	29-39
11/08	Texans	S	11	6	5	0.0	0.0	1	2	0	0	0	0	0	1	1	0	0	0	0	0	0	0	0	0	0	L	25-27
11/15	at Packers	S	8	3	5	0.0	0.0	0	0	0	0	0	0	0	0	0	1	0	16	0	0	0	0	0	0	0	L	20-24
11/22	Steelers	S	5	3	2	0.0	0.0	1	0	0	0	0	0	0	0	0	0	0	0	0	0	0	0	0	0	0	L	3-27
11/29	Browns	S	9	3	6	0.0	0.0	1	1	0	0	0	0	0	0	0	0	0	0	0	0	0	0	0	0	0	L	25-27
12/06	at Vikings	S	11	6	5	0.0	0.0	0	0	0	0	0	0	0	0	0	1	0	0	0	0	0	0	0	0	0	L	24-27+
12/13	Titans	S	10	7	3	0.0	0.0	1	1	0	0	0	0	0	0	0	0	0	0	0	0	0	0	0	0	0	L	10-31
12/20	at Ravens	S	10	7	3	0.0	0.0	0	0	0	0	0	0	0	1	0	0	0	0	0	0	0	0	0	0	0	L	14-40
12/27	Bears	S	8	6	2	0.0	0.0	0	0	0	0	0	0	0	0	0	0	0	0	0	0	0	0	0	0	0	L	17-41
01/03	at Colts	S	5	5	0	0.0	0.0	0	0	0	0	0	0	0	1	0	0	0	0	0	0	0	0	0	0	0	L	14-28
2020 TC	TALS	14-14	118	72	46	1.0	6.0	6	11	2	1	0	0	0	5	1	2	0	16	0	0	0	0	0	0	0	1-15	

^{+ -} Overtime

2019 GAME-BY-GAME REGULAR-SEASON STATISTICS (JAGUARS)

						TA	CKLE	S			IN	TERC	EPTI	ONS			0. F	UMB				ST			MIS	C		
DATE	OPPONENT	P/S	TK	S	Α	SK	YDS	TFL	YDS	QBH	NO	YDS	LG	TD	PD	FF	FR	TD	YDS	TK	S	Α	FF	FR	S	Α	W/L	SCORE
09/08	Chiefs	S	2	2	0	0.0	0.0	0	0	0	0	0	0	0	0	0	0	0	0	0	0	0	0	0	0	0	L	26-40
09/15	at Texans	S	7	4	3	0.5	4.0	0	0	1	0	0	0	0	0	0	0	0	0	0	0	0	0	0	0	0	L	12-13
09/19	Titans	S	2	2	0	0.0	0.0	1	1	0	0	0	0	0	0	0	0	0	0	0	0	0	0	0	0	0	W	20-7
09/29	at Broncos	S	6	3	3	0.0	0.0	0	0	0	0	0	0	0	0	0	0	0	0	0	0	0	0	0	0	0	W	26-24
10/06	at Panthers	S	9	3	6	0.0	0.0	1	12	0	0	0	0	0	2	0	0	0	0	0	0	0	0	0	0	0	L	27-34
10/13	Saints	S	8	3	5	0.0	0.0	0	0	0	0	0	0	0	0	0	0	0	0	0	0	0	0	0	0	0	L	6-13
10/20	at Bengals	S	5	3	2	0.0	0.0	0	0	0	1	14	14	0	2	0	0	0	0	0	0	0	0	0	0	0	W	27-17
10/27	Jets	S	4	3	1	0.0	0.0	0	0	0	0	0	0	0	0	0	0	0	0	0	0	0	0	0	0	0	W	29-15
11/03	Texans	S	7	6	1	0.0	0.0	0	0	0	0	0	0	0	0	0	0	0	0	0	0	0	0	0	0	0	L	3-26
11/17	at Colts	S	9	7	2	0.0	0.0	0	0	1	0	0	0	0	0	0	0	0	0	0	0	0	0	0	0	0	L	13-33
11/24	at Titans	S	7	6	1	0.0	0.0	1	0	0	0	0	0	0	0	0	0	0	0	0	0	0	0	0	0	0	L	20-42
12/01	Buccaneers											11	IAC1	IVE													L	11-28
12/08	Chargers											DID	NOT	PLA	Y												L	10-45
12/15	at Raiders											DID	NOT	PLA	Y												W	20-16
12/22	at Falcons											INJUR	ED F	ESE	RVE												L	12-24
12/29	Colts											INJUR	ED F	ESE	RVE												W	38-20
2019 TO	TALS	11-11	66	42	24	0.5	4.0	3	13	2	1	14	14	0	4	0	0	0	0	0	0	0	0	0	0	0	6-10	

2018 GAME-BY-GAME REGULAR-SEASON STATISTICS (JAGUARS)

						TA	CKLES				l II	NTERC	EPTI	ONS			0. FI	UMB				ST			MIS	C		
DATE	OPPONENT	P/S	TK	S	Α	SK	YDS	TFL	YDS	QBH	NO	YDS	LG	TD	PD	FF	FR	TD	YDS	TK	S	Α	FF	FR	S	Α	W/L	SCORE
09/09	at Giants	S	10	7	3	0.0	0.0	0	0	0	1	32	32	1	1	0	0	0	0	0	0	0	0	0	0	0	W	20-15
09/16	Patriots	S	8	7	1	0.0	0.0	0	0	0	0	0	0	0	0	0	0	0	0	0	0	0	0	0	0	0	W	31-20
09/23	Titans	S	3	2	1	0.0	0.0	0	0	0	0	0	0	0	0	0	0	0	0	0	0	0	0	0	0	0	L	6-9
09/30	Jets	S	5	4	1	0.0	0.0	0	0	0	0	0	0	0	0	0	0	0	0	0	0	0	0	0	0	0	W	31-12
10/07	at Chiefs	S	10	5	5	0.0	0.0	0	0	0	0	0	0	0	0	0	0	0	0	0	0	0	0	0	0	0	L	14-30
10/14	at Cowboys	S	5	3	2	0.0	0.0	0	0	0	0	0	0	0	0	0	0	0	0	0	0	0	0	0	0	0	L	7-40
10/21	Texans	S	6	5	1	0.0	0.0	0	0	0	0	0	0	0	0	0	0	0	0	0	0	0	0	0	0	0	L	7-20
10/28	Eagles	S	5	2	3	1.0	11.0	1	11	1	0	0	0	0	0	0	0	0	0	0	0	0	0	0	0	0	L	18-24
11/11	at Colts	S	3	3	0	0.0	0.0	0	0	0	0	0	0	0	0	0	0	0	0	0	0	0	0	0	0	0	L	26-29
11/18	Steelers	S	1	1	0	0.0	0.0	0	0	0	0	0	0	0	0	0	0	0	0	0	0	0	0	0	0	0	L	16-20
11/25	at Bills	S	4	3	1	0.0	0.0	0	0	1	0	0	0	0	0	1	0	0	0	0	0	0	0	0	0	0	L	21-24
12/02	Colts	S	10	7	3	0.0	0.0	0	0	0	0	0	0	0	0	0	1	0	0	0	0	0	0	0	0	0	W	6-0
12/06	at Titans	S	13	8	5	1.0	0.0	0	0	1	0	0	0	0	0	0	0	0	0	0	0	0	0	0	0	0	L	9-30
12/16	Redskins	S	6	5	1	0.0	0.0	0	0	0	0	0	0	0	0	0	0	0	0	0	0	0	0	0	0	0	L	13-16
12/23	at Dolphins	S	8	7	1	0.0	0.0	0	0	0	0	0	0	0	0	0	0	0	0	0	0	0	0	0	0	0	W	17-7
12/30	at Texans	S	10	6	4	0.5	4.0	0	0	1	0	0	0	0	0	0	0	0	0	0	0	0	0	0	0	0	L	3-20
2018 TO	TALS	16-16	107	75	32	2.5	15.0	1	11	4	1	32	32T	1	1	1	1	0	0	0	0	0	0	0	0	0	5-11	

2017 GAME-BY-GAME REGULAR-SEASON STATISTICS (JAGUARS)

						T/	CKLES				IN	TERC	EPTI	ONS			O. Fl	JMB				ST			MIS	C		
DATE	OPPONENT	P/S	TK	S	Α	SK	YDS	TFL	YDS	QBH	NO	YDS	LG	TD	PD	FF	FR	TD	YDS	TK	S	Α	FF	FR	S	Α	W/L	SCORE
09/10	at Texans	S	14	8	6	0.0	0.0	1	1	0	0	0	0	0	0	0	0	0	0	0	0	0	0	0	0	0	W	29-7
09/17	Titans	S	6	5	1	1.0	4.0	1	4	1	0	0	0	0	0	0	0	0	0	0	0	0	0	0	0	0	L	16-37
09/24	Ravens	S	4	4	0	0.0	0.0	0	0	0	0	0	0	0	0	0	0	0	0	0	0	0	0	0	0	0	W	44-7
10/01	at Jets	S	9	8	1	0.0	0.0	1	4	1	0	0	0	0	0	0	1	1	81	0	0	0	0	0	0	0	L	20-23+
10/08	at Steelers	S	9	5	4	0.0	0.0	0	0	0	0	0	0	0	0	0	0	0	0	0	0	0	0	0	0	0	W	30-9
10/15	Rams	S	6	5	1	0.0	0.0	1	1	0	0	0	0	0	0	0	0	0	0	0	0	0	0	0	0	0	L	17-27
10/22	at Colts	S	8	4	4	1.0	7.5	0	0	2	0	0	0	0	1	0	0	0	0	0	0	0	0	0	0	0	W	27-0
11/05	Bengals	S	1	1	0	0.0	0.0	0	0	0	0	0	0	0	0	0	0	0	0	0	0	0	0	0	0	0	W	23-7
11/12	Chargers	S	9	8	1	0.0	0.0	1	1	0	0	0	0	0	0	0	0	0	0	0	0	0	0	0	0	0	W	20-17+
11/19	at Browns	S	2	1	1	0.0	0.0	0	0	0	0	0	0	0	1	0	0	0	0	0	0	0	0	0	0	0	W	19-7
11/26	at Cardinals	S	3	3	0	0.0	0.0	0	0	0	0	0	0	0	0	0	0	0	0	0	0	0	0	0	0	0	L	24-27
12/03	Colts	S	5	3	2	0.0	0.0	0	0	0	0	0	0	0	0	0	0	0	0	0	0	0	0	0	0	0	W	30-10
12/10	Seahawks	S	6	5	1	0.0	0.0	0	0	0	0	0	0	0	0	0	0	0	0	0	0	0	0	0	0	0	W	30-24
12/17	Texans	S	2	1	1	0.0	0.0	0	0	0	0	0	0	0	1	0	0	0	0	0	0	0	0	0	0	0	W	45-7
12/24	at 49ers	S	3	3	0	0.0	0.0	0	0	0	0	0	0	0	0	0	0	0	0	0	0	0	0	0	0	0	L	33-44
12/31	at Titans	S	3	2	1	0.0	0.0	0	0	1	0	0	0	0	0	0	0	0	0	0	0	0	0	0	0	0	L	10-15
2017 TC	TALS	16-16	90	66	24	2.0	11.5	5	11	5	0	0	0	0	3	0	1	1	81	0	0	0	0	0	0	0	10-6	

⁺ Overtime

2016 GAME-BY-GAME REGULAR-SEASON STATISTICS (JAGUARS)

																	4		,									
						T/	ACKLE	S			- 11	ITERC	EPTI	ONS			0. F	UMB				ST			MIS	C		
DATE	OPPONENT	P/S	TK	S	Α	SK	YDS	TFL	YDS	QBH	NO	YDS	LG	TD	PD	FF	FR	TD	YDS	TK	S	Α	FF	FR	S	Α	W/L	SCORE
09/11	Packers	P	0	0	0	0.0	0.0	0	0	0	0	0	0	0	0	0	0	0	0	0	0	0	0	0	0	0	L	23-27
09/18	at Chargers	P	2	2	0	0.0	0.0	0	0	0	0	0	0	0	0	0	0	0	0	0	0	0	0	0	0	0	L	14-38
09/25	Ravens	P	0	0	0	0.0	0.0	0	0	0	0	0	0	0	0	0	0	0	0	0	0	0	0	0	0	0	L	17-19
10/02	Colts	S	4	3	1	0.0	0.0	0	0	0	0	0	0	0	1	0	0	0	0	0	0	0	0	0	0	0	W	30-27
10/16	at Bears	S	1	1	0	0.0	0.0	0	0	0	0	0	0	0	0	0	0	0	0	1	1	0	0	0	0	0	W	17-16
10/23	Raiders	S	1	1	0	0.0	0.0	0	0	0	0	0	0	0	0	0	0	0	0	0	0	0	0	0	0	0	L	16-33
10/27	at Titans	S	0	0	0	0.0	0.0	0	0	0	0	0	0	0	0	0	0	0	0	0	0	0	0	0	0	0	L	22-36
11/06	at Chiefs	S	1	1	0	0.0	0.0	0	0	0	0	0	0	0	0	0	0	0	0	0	0	0	0	0	0	0	L	14-19
11/13	Texans	S	2	2	0	0.0	0.0	0	0	1	0	0	0	0	0	0	0	0	0	1	1	0	0	0	0	0	L	21-24
11/20	at Lions	P	3	2	1	0.0	0.0	1	1	0	0	0	0	0	0	0	0	0	0	0	0	0	0	0	0	0	L	19-26
11/27	at Bills	S	5	2	3	0.5	0.0	0	0	1	0	0	0	0	0	0	0	0	0	0	0	0	0	0	0	0	L	21-28
12/04	Broncos	S	1	1	0	0.0	0.0	0	0	0	0	0	0	0	0	0	0	0	0	0	0	0	0	0	0	0	L	10-20
12/11	Vikings	P	1	0	1	0.0	0.0	0	0	0	0	0	0	0	0	0	0	0	0	0	0	0	0	0	0	0	L	16-25
12/18	at Texans	P	1	1	0	0.0	0.0	0	0	0	0	0	0	0	0	0	0	0	0	0	0	0	0	0	0	0	L	20-21
12/24	Titans	S	0	0	0	0.0	0.0	0	0	0	0	0	0	0	0	0	0	0	0	0	0	0	0	0	0	0	W	38-17
01/01	at Colts	S	0	0	0	0.0	0.0	0	0	0	0	0	0	0	1	0	0	0	0	0	0	0	0	0	0	0	L	20-24
2016 TO	OTALS	16-10	22	16	6	0.5	0.0	1	1	2	0	0	0	0	2	0	0	0	0	2	2	0	0	0	0	0	3-13	



TO DIONTAE JOHNSON

HEIGHT: 5-10 WEIGHT: 183 COLLEGE: Toledo BORN: July 5, 1996 BIRTHPLACE Ruskin, FL HOW ACQUIRED: D3a'19 NFL EXPERIENCE: 4th year



<u>Q</u> '21

	DIONTAE JOHNSON'S NFL REGULAR SEASON RUSHING/RECEIVING STATISTICS														
	RECEIVING RUSHING														
DATE	TEAM	GP	GS	TD	NO.	YDS.	AVG.	LG	TD						
2019	Steelers	16	12	59	680	11.5	45t	5	4	41	10.3	17	0		
2020	Steelers	15	13	88	923	10.5	47	7	3	15	5.0	9	0		
2021			14	107	1,161	10.9	50t	8	5	53	10.6	25	0		
2022	Steelers	1	1	7	55	7.9	25	0	0	0	0.0	0	0		
NFL TO	TALS	48	40	261	2,819	10.8	50T	20	12	109	9.1	25	0		

	DIONTAE JOHNSON'S NFL POSTSEASON RUSHING/RECEIVING STATISTICS														
	RECEIVING RUSHING														
DATE	TEAM	GP	GS	The second secon											
2020	Steelers	1	1	11	117	10.6	19	0	0	0	0.0	0	0		
2021	Steelers	1	1	5	34	6.8	13t	1	0	0	0.0	0	0		
NFL TO	TALS	2	2	16	151	9.4	19	1	0	0	0.0	0	0		

	DIONTAE JOHNSON'S NFL REGULAR SEASON RETURN STATISTICS													
			KICKOFF	RETURNS				PUNT RETU	RNS					
DATE	TEAM	RET.	YDS.	AVG.	LG	TD	NO.	FC	YDS.	AVG.	LG	TD		
2019	Steelers	0	0	0.0	0	0	20	7	248	12.4	85t	1		
2020	Steelers	1	24	24.0	24	0	8	2	58	7.3	18	0		
2021	Steelers	0	0	0.0	0	0	0	0	0	0.0	0	0		
2022	Steelers	0	0	0.0	0	0	0	0	0	0.0	0	0		
NFL TO	TALS	1	24	24.0	24	0	28	9	306	10.9	85T	1		

	DIONTAE JOHNSON'S NFL POSTSEASON RETURN STATISTICS													
			KICKOFF	RETURNS				PUNT RETUR	RNS					
DATE	TEAM	RET.	YDS.	AVG.	TD	NO.	FC	YDS.	AVG.	LG	TD			
2020	Steelers	0	0	0.0	0	0	0	0	0	0.0	0	0		
2021	Steelers	0	0	0.0	0	0	0	0	0	0.0	0	0		
NFL TO	NFL TOTALS 0			0.0	0	0	0	0	0	0.0	0	0		

SINGLE-GAME HIGHS: RUSHING/RECEIVING

Rush Attempts	2 vs. Chicago Bears, Nov 08, 2021	Longest Kickoff Return	24 vs. Denver Broncos, Sep 20, 2020
	1 vs. Tennessee Titans, Dec 19, 2021	Fair Catches	3 vs. Buffalo Bills, Dec 15, 2019
	9 more at 1.		2 at Cincinnati Bengals, Nov 24, 2019
Rushing Yards	25 vs. Seattle Seahawks, Oct 17, 2021	Punt Return Yards	86 at Arizona Cardinals, Dec 08, 2019
	17 vs. Cleveland Browns, Dec 01, 2019		40 at New York Jets, Dec 22, 2019
Longest Runs	25 vs. Seattle Seahawks, Oct 17, 2021	Longest Punt Return	85t at Arizona Cardinals, Dec 08, 2019
	17 vs. Cleveland Browns, Dec 01, 2019		18 vs. Denver Broncos, Sep 20, 2020
Receptions	12 at Jacksonville Jaguars, Nov 22, 2020	Punt Returns	4 at Cincinnati Bengals, Nov 24, 2019
	9 at Cincinnati Bengals, Nov 28, 2021		3 at New York Giants, Sep 14, 2020
	4 more at 9.		2 more at 3.
Receiving Yards	116 vs. Cincinnati Bengals, Nov 15, 2020	Punt Return TDs	1 at Arizona Cardinals, Dec 08, 2019
	111 at Jacksonville Jaguars, Nov 22, 2020	Punt Return Average	13.3 at New York Jets, Dec 22, 2019
Receiving Average	32.0 at Cleveland Browns, Jan 03, 2021		7.3 vs. Los Angeles Rams, Nov 10, 2019
	19.3 vs. Cincinnati Bengals, Nov 15, 2020	Most TDs	2 vs. Baltimore Ravens, Dec 05, 2021
Longest Receptions	50 at Cleveland Browns, Oct 31, 2021		2 at Tennessee Titans, Oct 25, 2020
	50t vs. Denver Broncos, Oct 10, 2021		1 more at 2.
Receiving TDs	2 vs. Baltimore Ravens, Dec 05, 2021	Miscellaneous Tackles	1 at Green Bay Packers, Oct 03, 2021
	2 at Tennessee Titans, Oct 25, 2020		1 at Cincinnati Bengals, Dec 21, 2020
All-Purpose Yards	162 at Arizona Cardinals, Dec 08, 2019		2 more at 1.
	141 vs. Denver Broncos, Sep 20, 2020	Longest Own Fumble Return	4 vs. Indianapolis Colts, Dec 27, 2020
Kickoff Returns	1 vs. Denver Broncos, Sep 20, 2020		

Kickoff Return Yards 24 vs. Denver Broncos, Sep 20, 2020

+ - Overtime

SINGLE-GAME HIGHS - POSTSEASON: RECEIVING

Receptions 11 vs. Cleveland Browns, Jan 10, 2021 5 at Kansas City Chiefs, Jan 16, 2022

Receiving Yards 117 vs. Cleveland Browns, Jan 10, 2021 34 at Kansas City Chiefs, Jan 16, 2022

Receiving Average 10.6 vs. Cleveland Browns, Jan 10, 2021 6.8 at Kansas City Chiefs, Jan 16, 2022

Longest Receptions 19 vs. Cleveland Browns, Jan 10, 2021

15 vs. Cleveland Browns, Jan 10, 2021 15 vs. Cleveland Browns, Jan 10, 2021 15 vs. Cleveland Browns, Jan 10, 2021 13t at Kansas City Chiefs, Jan 16, 2022 Receiving TDs

1 at Kansas City Chiefs, Jan 16, 2022 All-Purpose Yards 117 vs. Cleveland Browns, Jan 10, 2021

34 at Kansas City Chiefs, Jan 16, 2022 Most TDs 1 at Kansas City Chiefs, Jan 16, 2022

100-YARD RECEIVING GAMES (5): REGULAR SEASON

DATE	TEAM	NO.	YDS.	AVG.	LG	TD
11/15/20	BENGALS	6	116	19.3	46	1
11/22/20	at Jaguars	12	111	9.3	23	0
09/19/21	RAIDERS	9	105	11.7	41	0
11/21/21	at Chargers	7	101	14.4	32	1
12/05/21	RAVENS	8	105	13.1	29t	2

100-YARD RECEIVING GAMES (1): POSTSEASON

DATE	TEAM	NO.	YDS.	AVG.	LG	TD
01/10/21	BROWNS	11	117	10.6	19	0

2022 GAME-BY-GAME REGULAR-SEASON STATISTICS (STEELERS)

				RECEIVING					RU:	SHING				
DATE	OPPONENT	P/S	NO.	NO. YDS. AVG. LG TD				NO.	YDS.	AVG.	LG	TD	W/L	SCORE
09/11	at Bengals	S	7	55	7.9	25	0	0	0	0.0	0	0	W	23-20+
2022 TC	TALS	1-1	7	55	7.9	25	0	0	0	0.0	0	0	1-0	

2021 GAME-BY-GAME REGULAR-SEASON STATISTICS (STEELERS)

			RECEIVING						RU:	SHING				
DATE	OPPONENT	P/S	NO.	YDS.	AVG.	LG	TD	NO.	YDS.	AVG.	LG	TD	W/L/T	SCORE
09/12	at Bills	S	5	36	7.2	14	1	0	0	0.0	0	0	W	23-16
09/19	Raiders	S	9	105	11.7	41	0	0	0	0.0	0	0	L	17-26
09/26	Bengals					ON	INACTIVE	LIST					L	10-24
10/03	at Packers	S	9	92	10.2	45t	1	0	0	0.0	0	0	L	17-27
10/10	Broncos	S	2	72	36.0	50t	1	0	0	0.0	0	0	W	27-19
10/17	Seahawks	S	9	71	7.9	23	0	1	25	25.0	25	0	W	23-20+
10/31	at Browns	S	6	98	16.3	50	0	0	0	0.0	0	0	W	15-10
11/08	Bears	P	5	56	11.2	22	0	2	11	5.5	11	0	W	29-27
11/14	Lions	S	7	83	11.9	36	0	0	0	0.0	0	0	Т	16-16
11/21	at Chargers	S	7	101	14.4	32	1	0	0	0.0	0	0	L	37-41
11/28	at Bengals	S	9	95	10.6	16	0	0	0	0.0	0	0	L	10-41
12/05	Ravens	S	8	105	13.1	29t	2	0	0	0.0	0	0	W	20-19
12/09	at Vikings	S	5	76	15.2	37	0	1	7	7.0	7	0	L	28-36
12/19	Titans	S	5	38	7.6	16	0	1	10	10.0	10	0	W	19-13
12/26	at Chiefs	S	6	51	8.5	18	1	0	0	0.0	0	0	L	10-36
01/03	Browns	S	8	31	3.9	10	1	0	0	0.0	0	0	W	26-14
01/09	at Ravens	P	7	51	7.3	16	0	0	0	0.0	0	0	w	16-13+
2021 TO	TALS	16-14	107	1,161	10.9	50T	8	5	53	10.6	25	0	9-7-1	

				REC	EIVING			RUSHING						
DATE	OPPONENT	P/S	NO.	YDS.	AVG.	LG	TD	NO.	YDS.	AVG.	LG	TD	W/L	SCORE
09/14	at Giants	S	6	57	9.5	18	0	0	0	0.0	0	0	W	26-16
09/20	Broncos	S	8	92	11.5	28t	1	0	0	0.0	0	0	W	26-21
09/27	Texans	S	0	0	0.0	0	0	1	9	9.0	9	0	W	28-21
10/11	Eagles	S	1	-2	-2.0	-2	0	0	0	0.0	0	0	W	38-29
10/18	Browns					10	INACTIV	VE LIST					W	38-7
10/25	at Titans	S	9	80	8.9	14	2	0	0	0.0	0	0	W	27-24
11/01	at Ravens	S	1	6	6.0	6	0	0	0	0.0	0	0	W	28-24
11/08	at Cowboys	S	6	77	12.8	42	0	1	4	4.0	4	0	W	24-19
11/15	Bengals	S	6	116	19.3	46	1	0	0	0.0	0	0	W	36-10
11/22	at Jaguars	S	12	111	9.3	23	0	0	0	0.0	0	0	W	27-3
12/02	Ravens	S	8	46	5.8	11	0	0	0	0.0	0	0	W	19-14
12/07	Football Team	P	8	71	8.9	17	1	0	0	0.0	0	0	L	17-23
12/13	at Bills	S	4	40	10.0	17	0	0	0	0.0	0	0	L	15-26
12/21	at Bengals	S	8	59	7.4	23t	1	0	0	0.0	0	0	L	17-27
12/27	Colts	S	8	74	9.3	39t	1	1	2	2.0	2	0	W	28-24
01/03	at Browns	Р	3	96	32.0	47	0	0	0	0.0	0	0	L	22-24
2020 TO	TALS	15-13	88	923	10.5	47	7	3	15	5.0	9	0	12-4	

				REC	EIVING			RU:	SHING					
DATE	OPPONENT	P/S	NO.	YDS.	AVG.	LG	TD	NO.	YDS.	AVG.	LG	TD	W/L	SCORE
09/08	at Patriots	Р	3	25	8.3	9	0	0	0	0.0	0	0	L	3-33
09/15	Seahawks	P	1	17	17.0	17	0	0	0	0.0	0	0	L	26-28
09/22	at 49ers	S	3	52	17.3	39t	1	1	6	6.0	6	0	L	20-24
09/30	Bengals	S	6	77	12.8	43t	1	0	0	0.0	0	0	W	27-3
10/06	Ravens	S	5	27	5.4	13	0	0	0	0.0	0	0	L	23-26+
10/13	at Chargers	S	2	14	7.0	7	0	0	0	0.0	0	0	W	24-17
10/28	Dolphins	S	5	84	16.8	45t	1	0	0	0.0	0	0	W	27-14
11/03	Colts	S	1	3	3.0	3	0	1	2	2.0	2	0	W	26-24
11/10	Rams	S	4	64	16.0	30	0	0	0	0.0	0	0	W	17-12
11/14	at Browns	S	2	17	8.5	13	0	0	0	0.0	0	0	L	7-21
11/24	at Bengals	P	3	29	9.7	14	0	0	0	0.0	0	0	W	16-10
12/01	Browns	S	1	14	14.0	14	0	1	17	17.0	17	0	W	20-13
12/08	at Cardinals	S	6	60	10.0	18	1	1	16	16.0	16	0	W	23-17
12/15	Bills	P	5	62	12.4	29	0	0	0	0.0	0	0	L	10-17
12/22	at Jets	S	8	81	10.1	29t	1	0	0	0.0	0	0	L	10-16
12/29	at Ravens	S	4	54	13.5	21	0	0	0	0.0	0	0	L	10-28
2019 TO + - Overtin		16-12	59	680	11.5	45T	5	4	41	10.3	17	0	8-8	

2021 GAME-BY-GAME REGULAR-SEASON STATISTICS (STEELERS)

				KICKOFF	RETURNS					PUNT RETU	IRNS				
DATE	OPPONENT	P/S	RET	YDS	AVG	LG	TD	NO	FC	YDS	AVG	LG	TD	W/L	SCORE
09/12	at Bills	S	0	0	0.0	0	0	0	0	0	0.0	0	0	W	23-16
09/19	Raiders	S	0	0	0.0	0	0	0	0	0	0.0	0	0	L	17-26
09/26	Bengals						ON INA	CTIVE LIST						L	10-24
10/03	at Packers	S	0	0	0.0	0	0	0	0	0	0.0	0	0	L	17-27
10/10	Broncos	S	0	0	0.0	0	0	0	0	0	0.0	0	0	W	27-19
10/17	Seahawks	S	0	0	0.0	0	0	0	0	0	0.0	0	0	W	23-20+
10/31	at Browns	s	0	0	0.0	0	0	0	0	0	0.0	0	0	W	15-10
11/08	Bears	P	0	0	0.0	0	0	0	0	0	0.0	0	0	W	29-27
11/14	Lions	s	0	0	0.0	0	0	0	0	0	0.0	0	0	T	16-16
11/21	at Chargers	S	0	0	0.0	0	0	0	0	0	0.0	0	0	L	37-41
11/28	at Bengals	S	0	0	0.0	0	0	0	0	0	0.0	0	0	L	10-41
12/05	Ravens	S	0	0	0.0	0	0	0	0	0	0.0	0	0	W	20-19
12/09	at Vikings	S	0	0	0.0	0	0	0	0	0	0.0	0	0	L	28-36
12/19	Titans	S	0	0	0.0	0	0	0	0	0	0.0	0	0	W	19-13
12/26	at Chiefs	S	0	0	0.0	0	0	0	0	0	0.0	0	0	L	10-36
01/03	Browns	S	0	0	0.0	0	0	0	0	0	0.0	0	0	W	26-14
01/09	at Ravens	P	0	0	0.0	0	0	0	0	0	0.0	0	0	W	16-13+
2021 TO	TALS	16-14	0	0	0.0	0	0	0	0	0	0.0	0	0	9-7	
+ - Overtin	ne														

				KICKOFI	F RETURNS										
DATE	OPPONENT	P/S	RET	YDS	AVG	LG	TD	NO	FC	YDS	AVG	LG	TD	W/L	SCORE
09/14	at Giants	S	0	0	0.0	0	0	3	1	13	4.3	12	0	W	26-16
09/20	Broncos	S	1	24	24.0	24	0	2	0	25	12.5	18	0	W	26-21
09/27	Texans	S	0	0	0.0	0	0	0	1	0	0.0	0	0	W	28-21
10/11	Eagles	S	0	0	0.0	0	0	2	0	12	6.0	6	0	W	38-29
10/18	Browns						ON INA	CTIVE LIST		W	38-7				
10/25	at Titans	S	0	0	0.0	0	0	0	0	0	0.0	0	0	W	27-24
11/01	at Ravens	S	0	0	0.0	0	0	0	0	0	0.0	0	0	W	28-24
11/08	at Cowboys	S	0	0	0.0	0	0	0	0	0	0.0	0	0	W	24-19
11/15	Bengals	S	0	0	0.0	0	0	0	0	0	0.0	0	0	W	36-10
11/22	at Jaguars	S	0	0	0.0	0	0	0	0	0	0.0	0	0	W	27-3
12/02	Ravens	S	0	0	0.0	0	0	0	0	0	0.0	0	0	W	19-14
12/07	Football Team	P	0	0	0.0	0	0	0	0	0	0.0	0	0	L	17-23
12/13	at Bills	S	0	0	0.0	0	0	0	0	0	0.0	0	0	L	15-26
12/21	at Bengals	S	0	0	0.0	0	0	0	0	0	0.0	0	0	L	17-27
12/27	Colts	S	0	0	0.0	0	0	1	0	8	8.0	8	0	W	28-24
01/03	at Browns	P	0	0	0.0	0	0	0	0	0	0.0	0	0	L	22-24
2020 TO	2020 TOTALS		1	24	24.0	24	0	8	2	58	7.3	18	0	12-4	

				KICKOFF	RETURNS										
DATE	OPPONENT	P/S	RET	YDS	AVG	LG	TD	NO	FC	YDS	AVG	LG	TD	W/L	SCORE
09/08	at Patriots	Р	0	0	0.0	0	0	0	0	0	0.0	0	0	L	3-33
09/15	Seahawks	Р	0	0	0.0	0	0	1	0	11	11.0	11	0	L	26-28
09/22	at 49ers	S	0	0	0.0	0	0	0	0	0	0.0	0	0	L	20-24
09/30	Bengals	S	0	0	0.0	0	0	0	0	0	0.0	0	0	W	27-3
10/06	Ravens	S	0	0	0.0	0	0	0	0	0	0.0	0	0	L	23-26+
10/13	at Chargers	S	0	0	0.0	0	0	0	0	0	0.0	0	0	W	24-17
10/28	Dolphins	S	0	0	0.0	0	0	0	0	0	0.0	0	0	W	27-14
11/03	Colts	S	0	0	0.0	0	0	0	0	0	0.0	0	0	W	26-24
11/10	Rams	S	0	0	0.0	0	0	3	0	22	7.3	14	0	W	17-12
11/14	at Browns	S	0	0	0.0	0	0	1	1	10	10.0	10	0	L	7-21
11/24	at Bengals	Р	0	0	0.0	0	0	4	2	21	5.3	7	0	W	16-10
12/01	Browns	S	0	0	0.0	0	0	2	0	14	7.0	13	0	W	20-13
12/08	at Cardinals	S	0	0	0.0	0	0	2	1	86	43.0	85t	1	W	23-17
12/15	Bills	Р	0	0	0.0	0	0	2	3	20	10.0	13	0	L	10-17
12/22	at Jets	S	0	0	0.0	0	0	3	0	40	13.3	17	0	L	10-16
12/29	at Ravens	S	0	0	0.0	0	0	2	0	24	12.0	13	0	L	10-28
2019 TC	2019 TOTALS		0	0	0.0	0	0	20	7	248	12.4	85T	1	8-8	

^{+ -} Uvertime





				JA	MIF	JO	NES'	NFL	REGU	ILAR S	EASO	N DE	FENSI	VE S	TATIS	STICS	;										
				TK S A TFL			TA	CKLE	S			I	NTERC	EPTI	DNS			0. F	JMB				ST			MIS	C
DATE	TEAM	GP	GS	TK	S	Α	TFL	YDS	SK	YDS	QBH	NO	YDS	LG	TD	PD	FF	FR	TD	YDS	TK	S	Α	FF	FR	S	Α
2020	Texans	0	0	0	0	0	0	0	0.0	0.0	0	0	0	0	0	0	0	0	0	0	0	0	0	0	0	0	0
2021	Steelers	3	1	1	1	0	0	0	0.0	0.0	1	0	0	0	0	0	0	0	0	0	2	2	0	0	0	0	0
			·				,	Went i	rom l	Pittsbu	irgh to	L.A.	Rams.														
2021	Rams	10	0	3	1	2	0	0	0.0	0.0	1	0	0	0	0	0	0	0	0	0	2	2	0	0	0	0	0
							Ŵ	ent fr	om L	A. Rai	ns to Ĵ	acks	onville														
2021	Jaguars	2	0	2	1	1	0	0	0.0	0.0	0	0	0	0	0	0	0	0	0	0	0	0	0	0	0	0	0
2021	TOTAL	15	1	6	3	3	0	0	0.0	0.0	2	0	0	0	0	0	0	0	0	0	4	4	0	0	0	0	0
2022	Jaguars	0	0	0	0	0	0	0	0.0	0.0	0	0	0	0	0	0	0	0	0	0	0	0	0	0	0	0	0
NFL TO	TALS	15	1	6	3	3	0	0	0.0	0.0	2	0	0	0	0	0	0	0	0	0	4	4	0	0	0	0	

SINGLE-GAME HIGHS: DEFENSIVE

Total Tackles 2 at New England Patriots, Jan 02, 2022 1 at Cincinnati Bengals, Sep 11, 2022

...4 more at 1.

Solo Tackles 1 at Cincinnat

1 at Cincinnati Bengals, Sep 11, 2022

1 at New England Patriots, Jan 02, 2022

...2 more at 1.

Passes Defensed 1 at Cincinnati Bengals, Sep 11, 2022 Special Teams Tackles 1 at Cincinnati Bengals, Sep 11, 2022

1 at Cincinnati Bengals, Sep 11, 2022 1 vs. Tennessee Titans, Nov 07, 2021

3 more at 1

2021 GAME-BY-GAME REGULAR-SEASON STATISTICS (STEELERS/RAMS/JAGUARS)

			TACKLES							INTERCEPTIONS						ST					MIS	C						
DATE	OPPONENT	P/S	TK	S	Α	SK	YDS	TFL	YDS	QBH	NO	YDS	LG	TD	PD	FF	FR	TD	YDS	TK	S	Α	FF	FR	S	Α	W/L	SCORE
09/12	at Bills	Р	0	0	0	0.0	0.0	0	0	0	0	0	0	0	0	0	0	0	0	0	0	0	0	0	0	0	W	23-16
09/19	Raiders	P	1	1	0	0.0	0.0	0	0	1	0	0	0	0	0	0	0	0	0	1	1	0	0	0	0	0	L	17-26
09/26	Bengals	S	0	0	0	0.0	0.0	0	0	0	0	0	0	0	0	0	0	0	0	- 1	1	0	0	0	0	0	L	10-24
											Wer	nt from				ams										- 1		
10/03	Cardinals											ONI	NAC'	TIVE I	LIST												L	20-37
10/07	at Seahawks	Р	0	0	0	0.0	0.0	0	0	0	0	0	0	0	0	0	0	0	0	0	0	0	0	0	0	0	W	26-17
10/17	at Giants	P	1	0	1	0.0	0.0	0	0	1	0	0	0	0	0	0	0	0	0	1	1	0	0	0	0	0	W	38-11
10/24	Lions	P	1	1	0	0.0	0.0	0	0	0	0	0	0	0	0	0	0	0	0	0	0	0	0	0	0	0	W	28-19
10/31	at Texans	P	0	0	0	0.0	0.0	0	0	0	0	0	0	0	0	0	0	0	0	0	0	0	0	0	0	0	W	38-22
11/07	Titans	P	0	0	0	0.0	0.0	0	0	0	0	0	0	0	0	0	0	0	0	1	1	0	0	0	0	0	L	16-28
11/15	at 49ers	P	0	0	0	0.0	0.0	0	0	0	0	0	0	0	0	0	0	0	0	0	0	0	0	0	0	0	L	10-31
11/28	at Packers	Р	0	0	0	0.0	0.0	0	0	0	0	0	0	0	0	0	0	0	0	0	0	0	0	0	0	0	L	28-36
12/05	Jaguars	Р	1	0	1	0.0	0.0	0	0	0	0	0	0	0	0	0	0	0	0	0	0	0	0	0	0	0	W	37-7
12/13	at Cardinals	Р	0	0	0	0.0	0.0	0	0	0	0	0	0	0	0	0	0	0	0	0	0	0	0	0	0	0	W	30-23
12/21	Seahawks	Р	0	0	0	0.0	0.0	0	0	0	0	0	0	0	0	0	0	0	0	0	0	0	0	0	0	0	W	20-10
12/26	at Vikings											DII	D NO	T PL/	AΥ ˙											- 1	W	30-23
			l								Wer	nt fron	Ran	ns to	Jag	uars										- 1		
01/02	at Patriots	P	2	1	1	0.0	0.0	0	0	0	0	0	0	0	0	0	0	0	0	0	0	0	0	0	0	0	L	10-50
01/09	Colts	P	0	0	0	0.0	0.0	0	0	0	0	0	0	0	0	0	0	0	0	0	0	0	0	0	0	0	W	26-11
2021 TO	2021 TOTALS		6	3	3	0.0	0.0	0	0	2	0	0	0	0	0	0	0	0	0	4	4	0	0	0	0	0	10-7	





HEIGHT: 6-2 WEIGHT: 222

COLLEGE: Southern Utah BORN: May 10, 1993

BIRTHPLACE Henderson, NV HOW ACQUIRED: D4'16 NFL EXPERIENCE: 7th year

				MILE	s ki	LLEE	BREW	'S NFI	L REC	GULAF	R SEAS	SON	DEFE	NSIVE	STA	TISTI	CS										
					-																						
							TA	CKLES					INTER	CEPTI	ONS			0. F	UMB				ST			MIS	C
DATE	TEAM	GP	GS	TK	S	Α	TFL	YDS	SK	YDS	QBH	NO	YDS	LG	TD	PD	FF	FR	TD	YDS	TK	S	Α	FF	FR	S	Α
2016	Lions	16	0	20	15	5	0	0	0.0	0.0	0	1	7	7	0	1	0	0	0	0	8	8	0	0	0	0	0
2017	Lions	16	3	31	25	6	1	4	0.0	0.0	1	1	35	35t	1	5	1	0	0	0	7	7	0	0	0	0	0
2018	Lions	16	0	0	0	0	0	0	0.0	0.0	0	0	0	0	0	0	0	0	0	0	7	5	2	0	0	0	0
2019	Lions	15	1	5	5	0	0	0	0.0	0.0	0	0	0	0	0	0	0	0	0	0	15	13	2	0	0	0	0
2020	Lions	15	0	0	0	0	0	0	0.0	0.0	0	0	0	0	0	0	0	0	0	0	12	10	2	0	0	0	0
2021	Steelers	17	0	6	5	1	1	0	0.0	0.0	0	0	0	0	0	0	0	0	0	0	7	4	3	0	0	0	0
2022	Steelers	1	0	0	0	0	0	0	0.0	0.0	0	0	0	0	0	0	0	0	0	0	0	0	0	0	0	0	0
NFL TO	TALS	96	4	62	50	12	2	4	0.0	0.0	1	2	42	35T	1	6	1	0	0	0	56	47	9	0	0	0	0

				MI	LES	KI	LLEBF	REW'S	NFL	POST	SEASO	N DI	FENS	IVE S	STATI	STIC	S										
							T	ACKLE	S				NTERO	CEPTI	ONS			0. F	UMB				ST			MIS	SC
DATE	TEAM	GP	GS	TK	S	Α	TFL	YDS	SK	YDS	QBH	NO	YDS	LG	TD	PD	FF	FR	TD	YDS	TK	S	Α	FF	FR	S	Α
2016	Lions	1	0	1	1	0	0	0	0.0	0.0	0	0	0	0	0	0	0	0	0	0	0	0	0	0	0	0	0
2021	Steelers	1	0	1	0	1	0	0	0.0	0.0	0	0	0	0	0	0	0	0	0	0	2	1	1	0	0	0	0
NFL TO	TALS	2	0	2	1	1	0	0	0.0	0.0	0	0	0	0	0	0	0	0	0	0	2	1	1	0	0	0	0

SINGLE-GAME HIGHS: DEFENSIVE

Total Tackles	8 vs. Atlanta Falcons, Sep 24, 2017	Tackles For Loss	1 at Minnesota Vikings, Dec 09, 2021
	5 vs. Jacksonville Jaguars, Nov 20, 2016		1 vs. Arizona Cardinals, Sep 10, 2017
Solo Tackles	7 vs. Atlanta Falcons, Sep 24, 2017	Interceptions	1 vs. Arizona Cardinals, Sep 10, 2017
	4 vs. Minnesota Vikings, Nov 24, 2016		1 at New Orleans Saints, Dec 04, 2016
	1 more at 4.	Interception Return Yards	35 vs. Arizona Cardinals, Sep 10, 2017
Passes Defensed	2 at Minnesota Vikings, Oct 01, 2017		7 at New Orleans Saints, Dec 04, 2016
	2 vs. Arizona Cardinals, Sep 10, 2017	Special Teams Tackles	2 at Cleveland Browns, Oct 31, 2021
Forced Fumbles	1 at New Orleans Saints, Oct 15, 2017		2 at Green Bay Packers, Oct 03, 2021
			11 more at 2.

SINGLE-GAME HIGHS - POSTSEASON: DEFENSIVE

Total Tackles 1 at Kansas City Chiefs, Jan 16, 2022 Special Teams Tackles 2 at Kansas City Chiefs, Jan 16, 2022

1 at Seattle Seahawks, Jan 07, 2017 1 at Seattle Seahawks, Jan 07, 2017

Solo Tackles

2022 GAME-BY-GAME REGULAR-SEASON STATISTICS (STEELERS)

						T/	ACKLI	ES			l II	ITERC	EPT	IONS			0. F	UMB				ST			MIS	C		
DATE	OPPONENT	P/S	TK	S	Α	SK	YDS	TFL	YDS	QBH	NO	YDS	LG	TD	PD	FF	FR	TD	YDS	TK	S	Α	FF	FR	S	Α	W/L	SCORE
09/11	at Bengals	Р	0	0	0	0.0	0.0	0	0	0	0	0	0	0	0	0	0	0	0	0	0	0	0	0	0	0	W	23-20+
2022 TO	PINT	1-0	n	n	n	0.0	0.0	n	n	n	n	n	n	n	n	n	n	n	n	n	n	n	n	n	n	n	1-0	

2022 TOTALS + - Overtime

						T.	ACKL	S			ll ll	ITERC	EPTI	ONS			0. F	UMB				ST			MIS	C		
DATE	OPPONENT	P/S	TK	S	Α	SK	YDS	TFL	YDS	QBH	NO	YDS	LG	TD	PD	FF	FR	TD	YDS	TK	S	Α	FF	FR	S	Α	W/L	SCORE
09/12	at Bills	P	0	0	0	0.0	0.0	0	0	0	0	0	0	0	0	0	0	0	0	0	0	0	0	0	0	0	W	23-16
09/19	Raiders	P	0	0	0	0.0	0.0	0	0	0	0	0	0	0	0	0	0	0	0	0	0	0	0	0	0	0	L	17-26
09/26	Bengals	P	0	0	0	0.0	0.0	0	0	0	0	0	0	0	0	0	0	0	0	0	0	0	0	0	0	0	L	10-24
10/03	at Packers	P	0	0	0	0.0	0.0	0	0	0	0	0	0	0	0	0	0	0	0	2	1	1	0	0	0	0	L	17-27
10/10	Broncos	P	0	0	0	0.0	0.0	0	0	0	0	0	0	0	0	0	0	0	0	0	0	0	0	0	0	0	W	27-19
10/17	Seahawks	P	0	0	0	0.0	0.0	0	0	0	0	0	0	0	0	0	0	0	0	1	0	1	0	0	0	0	W	23-20+
10/31	at Browns	P	0	0	0	0.0	0.0	0	0	0	0	0	0	0	0	0	0	0	0	2	2	0	0	0	0	0	W	15-10
11/08	Bears	P	0	0	0	0.0	0.0	0	0	0	0	0	0	0	0	0	0	0	0	0	0	0	0	0	0	0	W	29-27
11/14	Lions	P	1	1	0	0.0	0.0	0	0	0	0	0	0	0	0	0	0	0	0	0	0	0	0	0	0	0	T	16-16
11/21	at Chargers	P	0	0	0	0.0	0.0	0	0	0	0	0	0	0	0	0	0	0	0	1	1	0	0	0	0	0	L	37-41
11/28	at Bengals	P	0	0	0	0.0	0.0	0	0	0	0	0	0	0	0	0	0	0	0	0	0	0	0	0	0	0	L	10-41
12/05	Ravens	P	0	0	0	0.0	0.0	0	0	0	0	0	0	0	0	0	0	0	0	1	0	1	0	0	0	0	W	20-19
12/09	at Vikings	P	2	2	0	0.0	0.0	1	0	0	0	0	0	0	0	0	0	0	0	0	0	0	0	0	0	0	L	28-36
12/19	Titans	P	1	1	0	0.0	0.0	0	0	0	0	0	0	0	0	0	0	0	0	0	0	0	0	0	0	0	W	19-13
12/26	at Chiefs	P	0	0	0	0.0	0.0	0	0	0	0	0	0	0	0	0	0	0	0	0	0	0	0	0	0	0	L	10-36
01/03	Browns	P	0	0	0	0.0	0.0	0	0	0	0	0	0	0	0	0	0	0	0	0	0	0	0	0	0	0	W	26-14
01/09	at Ravens	P	2	1	1	0.0	0.0	0	0	0	0	0	0	0	0	0	0	0	0	0	0	0	0	0	0	0	W	16-13+
2021 TO	TALS	17-0	6	5	1	0.0	0.0	1	0	0	0	0	0	0	0	0	0	0	0	7	4	3	0	0	0	0	9-7-1	

+ - Overtime

2020 GAME-BY-GAME REGULAR-SEASON STATISTICS (LIONS)

																			.,									
						T	ACKL	ES			- 11	ITERC	EPTI	ONS		1	0. Fl	JMB				ST.			MIS	0		
DATE	OPPONENT	P/S	TK	S	Α	SK	YDS	TFL	YDS	QBH	NO	YDS	LG	TD	PD	FF	FR	TD	YDS	TK	S	Α	FF	FR	S	Α	W/L	SCORE
09/13	Bears	P	0	0	0	0.0	0.0	0	0	0	0	0	0	0	0	0	0	0	0	0	0	0	0	0	0	0	L	23-27
09/20	at Packers	P	0	0	0	0.0	0.0	0	0	0	0	0	0	0	0	0	0	0	0	0	0	0	0	0	0	0	L	21-42
09/27	at Cardinals	P	0	0	0	0.0	0.0	0	0	0	0	0	0	0	0	0	0	0	0	1	1	0	0	0	0	0	W	26-23
10/04	Saints	P	0	0	0	0.0	0.0	0	0	0	0	0	0	0	0	0	0	0	0	2	2	0	0	0	0	0	L	29-35
10/18	at Jaguars	P	0	0	0	0.0	0.0	0	0	0	0	0	0	0	0	0	0	0	0	2	0	2	0	0	0	0	W	34-16
10/25	at Falcons											ON	INAC	TIVE	LIST	Γ											W	23-22
11/01	Colts	P	0	0	0	0.0	0.0	0	0	0	0	0	0	0	0	0	0	0	0	1	1	0	0	0	0	0	L	21-41
11/08	at Vikings	P	0	0	0	0.0	0.0	0	0	0	0	0	0	0	0	0	0	0	0	1	1	0	0	0	0	0	L	20-34
11/15	Football Team	P	0	0	0	0.0	0.0	0	0	0	0	0	0	0	0	0	0	0	0	1	1	0	0	0	0	0	W	30-27
11/22	at Panthers	P	0	0	0	0.0	0.0	0	0	0	0	0	0	0	0	0	0	0	0	1	1	0	0	0	0	0	L	0-20
11/26	Texans	P	0	0	0	0.0	0.0	0	0	0	0	0	0	0	0	0	0	0	0	0	0	0	0	0	0	0	L	25-41
12/06	at Bears	P	0	0	0	0.0	0.0	0	0	0	0	0	0	0	0	0	0	0	0	1	1	0	0	0	0	0	W	34-30
12/13	Packers	P	0	0	0	0.0	0.0	0	0	0	0	0	0	0	0	0	0	0	0	0	0	0	0	0	0	0	L	24-31
12/20	at Titans	P	0	0	0	0.0	0.0	0	0	0	0	0	0	0	0	0	0	0	0	1	1	0	0	0	0	0	L	25-46
12/26	Buccaneers	P	0	0	0	0.0	0.0	0	0	0	0	0	0	0	0	0	0	0	0	1	1	0	0	0	0	0	L	7-47
01/03	Vikings	P	0	0	0	0.0	0.0	0	0	0	0	0	0	0	0	0	0	0	0	0	0	0	0	0	0	0	L	35-37
2020 TO	OTALS	15-0	0	0	0	0.0	0.0	0	0	0	0	0	0	0	0	0	0	0	0	12	10	2	0	0	0	0	5-11	

2019 GAME-BY-GAME REGULAR-SEASON STATISTICS (LIONS)

						T.	ACKLI	ES			- II	ITERC	EPTI	ONS			0. F	JMB				ST			MISC	1		
DATE	OPPONENT	P/S	TK	S	Α	SK	YDS	TFL	YDS	QBH	NO	YDS	LG	TD	PD	FF	FR	TD	YDS	TK	S	Α	FF	FR	S	Α	W/L	SCORE
09/08	at Cardinals	Р	0	0	0	0.0	0.0	0	0	0	0	0	0	0	0	0	0	0	0	2	2	0	0	0	0	0	T	27-27+
09/15	Chargers	P	0	0	0	0.0	0.0	0	0	0	0	0	0	0	0	0	0	0	0	0	0	0	0	0	0	0	W	13-10
09/22	at Eagles	P	0	0	0	0.0	0.0	0	0	0	0	0	0	0	0	0	0	0	0	2	2	0	0	0	0	0	W	27-24
09/29	Chiefs	Р	0	0	0	0.0	0.0	0	0	0	0	0	0	0	0	0	0	0	0	0	0	0	0	0	0	0	L	30-34
10/14	at Packers	P	0	0	0	0.0	0.0	0	0	0	0	0	0	0	0	0	0	0	0	1	1	0	0	0	0	0	L	22-23
10/20	Vikings	P	0	0	0	0.0	0.0	0	0	0	0	0	0	0	0	0	0	0	0	2	2	0	0	0	0	0	L	30-42
10/27	Giants	P	2	2	0	0.0	0.0	0	0	0	0	0	0	0	0	0	0	0	0	2	1	1	0	0	0	0	W	31-26
11/03	at Raiders	P	0	0	0	0.0	0.0	0	0	0	0	0	0	0	0	0	0	0	0	1	1	0	0	0	0	0	L	24-31
11/10	at Bears												INA	CTIV	E												L	13-20
11/17	Cowboys	P	0	0	0	0.0	0.0	0	0	0	0	0	0	0	0	0	0	0	0	1	1	0	0	0	0	0	L	27-35
11/24	at Redskins	P	0	0	0	0.0	0.0	0	0	0	0	0	0	0	0	0	0	0	0	0	0	0	0	0	0	0	L	16-19
11/28	Bears	P	0	0	0	0.0	0.0	0	0	0	0	0	0	0	0	0	0	0	0	1	1	0	0	0	0	0	L	20-24
12/08	at Vikings	P	0	0	0	0.0	0.0	0	0	0	0	0	0	0	0	0	0	0	0	0	0	0	0	0	0	0	L	7-20
12/15	Buccaneers	P	0	0	0	0.0	0.0	0	0	0	0	0	0	0	0	0	0	0	0	1	1	0	0	0	0	0	L	17-38
12/22	at Broncos	P	0	0	0	0.0	0.0	0	0	0	0	0	0	0	0	0	0	0	0	1	0	1	0	0	0	0	L	17-27
12/29	Packers	S	3	3	0	0.0	0.0	0	0	0	0	0	0	0	0	0	0	0	0	1	1	0	0	0	0	0	L	20-23
2019 TO	TALS	15-1	5	5	0	0.0	0.0	0	0	0	0	0	0	0	0	0	0	0	0	15	13	2	0	0	0	0	3-12-1	

+ - Overtime

						T/	ACKLE	ES			- II	ITERC	EPTI	ONS			0. F	UMB				ST			MISC	;		
DATE	OPPONENT	P/S	TK	S	Α	SK	YDS	TFL	YDS	QBH	NO	YDS	LG	TD	PD	FF	FR	TD	YDS	TK	S	Α	FF	FR	S	Α	W/L	SCORE
09/10	Jets	Р	0	0	0	0.0	0.0	0	0	0	0	0	0	0	0	0	0	0	0	0	0	0	0	0	0	0	L	17-48
09/16	at 49ers	P	0	0	0	0.0	0.0	0	0	0	0	0	0	0	0	0	0	0	0	0	0	0	0	0	0	0	L	27-30
09/23	Patriots	P	0	0	0	0.0	0.0	0	0	0	0	0	0	0	0	0	0	0	0	1	1	0	0	0	0	0	W	26-10
09/30	at Cowboys	P	0	0	0	0.0	0.0	0	0	0	0	0	0	0	0	0	0	0	0	0	0	0	0	0	0	0	L	24-26
10/07	Packers	P	0	0	0	0.0	0.0	0	0	0	0	0	0	0	0	0	0	0	0	0	0	0	0	0	0	0	W	31-23
10/21	at Dolphins	P	0	0	0	0.0	0.0	0	0	0	0	0	0	0	0	0	0	0	0	1	0	1	0	0	0	0	W	32-21
10/28	Seahawks	P	0	0	0	0.0	0.0	0	0	0	0	0	0	0	0	0	0	0	0	0	0	0	0	0	0	0	L	14-28
11/04	at Vikings	P	0	0	0	0.0	0.0	0	0	0	0	0	0	0	0	0	0	0	0	1	0	1	0	0	0	0	L	9-24
11/11	at Bears	P	0	0	0	0.0	0.0	0	0	0	0	0	0	0	0	0	0	0	0	0	0	0	0	0	0	0	L	22-34
11/18	Panthers	P	0	0	0	0.0	0.0	0	0	0	0	0	0	0	0	0	0	0	0	0	0	0	0	0	0	0	W	20-19
11/22	Bears	P	0	0	0	0.0	0.0	0	0	0	0	0	0	0	0	0	0	0	0	0	0	0	0	0	0	0	L	16-23
12/02	Rams	P	0	0	0	0.0	0.0	0	0	0	0	0	0	0	0	0	0	0	0	2	2	0	0	0	0	0	L	16-30
12/09	at Cardinals	P	0	0	0	0.0	0.0	0	0	0	0	0	0	0	0	0	0	0	0	0	0	0	0	0	0	0	W	17-3
12/16	at Bills	P	0	0	0	0.0	0.0	0	0	0	0	0	0	0	0	0	0	0	0	0	0	0	0	0	0	0	L	13-14
12/23	Vikings	P	0	0	0	0.0	0.0	0	0	0	0	0	0	0	0	0	0	0	0	0	0	0	0	0	0	0	L	9-27
12/30	at Packers	P	0	0	0	0.0	0.0	0	0	0	0	0	0	0	0	0	0	0	0	2	2	0	0	0	0	0	W	31-0
2018 TO	TALS	16-0	0	0	0	0.0	0.0	0	0	0	0	0	0	0	0	0	0	0	0	7	5	2	0	0	0	0	6-10	

						T#	CKLE	S			- II	ITERO	EPTIC	ONS			0. FI	UMB				ST			MIS	C		
DATE	OPPONENT	P/S	TK	S	Α	SK	YDS	TFL	YDS	QBH	NO	YDS	LG	TD	PD	FF	FR	TD	YDS	TK	S	Α	FF	FR	S	Α	W/L	SCORE
09/10	Cardinals	Р	2	2	0	0.0	0.0	1	4	0	1	35	35	1	2	0	0	0	0	1	1	0	0	0	0	0	W	35-23
09/18	at Giants	P	4	3	1	0.0	0.0	0	0	0	0	0	0	0	1	0	0	0	0	0	0	0	0	0	0	0	W	24-10
09/24	Falcons	S	8	7	1	0.0	0.0	0	0	0	0	0	0	0	0	0	0	0	0	1	1	0	0	0	0	0	L	26-30
10/01	at Vikings	S	3	3	0	0.0	0.0	0	0	0	0	0	0	0	2	0	0	0	0	0	0	0	0	0	0	0	W	14-7
10/08	Panthers	S	2	1	1	0.0	0.0	0	0	0	0	0	0	0	0	0	0	0	0	0	0	0	0	0	0	0	L	24-27
10/15	at Saints	P	2	1	1	0.0	0.0	0	0	0	0	0	0	0	0	1	0	0	0	0	0	0	0	0	0	0	L	38-52
10/29	Steelers	P	2	2	0	0.0	0.0	0	0	0	0	0	0	0	0	0	0	0	0	0	0	0	0	0	0	0	L	15-20
11/06	at Packers	P	1	1	0	0.0	0.0	0	0	0	0	0	0	0	0	0	0	0	0	1	1	0	0	0	0	0	W	30-17
11/12	Browns	P	1	1	0	0.0	0.0	0	0	0	0	0	0	0	0	0	0	0	0	0	0	0	0	0	0	0	W	38-24
11/19	at Bears	P	1	1	0	0.0	0.0	0	0	0	0	0	0	0	0	0	0	0	0	0	0	0	0	0	0	0	W	27-24
11/23	Vikings	P	2	2	0	0.0	0.0	0	0	1	0	0	0	0	0	0	0	0	0	1	1	0	0	0	0	0	L	23-30
12/03	at Ravens	P	3	1	2	0.0	0.0	0	0	0	0	0	0	0	0	0	0	0	0	0	0	0	0	0	0	0	L	20-44
12/10	at Buccaneers	P	0	0	0	0.0	0.0	0	0	0	0	0	0	0	0	0	0	0	0	1	1	0	0	0	0	0	W	24-21
12/16	Bears	P	0	0	0	0.0	0.0	0	0	0	0	0	0	0	0	0	0	0	0	0	0	0	0	0	0	0	W	20-10
12/24	at Bengals	P	0	0	0	0.0	0.0	0	0	0	0	0	0	0	0	0	0	0	0	0	0	0	0	0	0	0	L	17-26
12/31	Packers	Р	0	0	0	0.0	0.0	0	0	0	0	0	0	0	0	0	0	0	0	2	2	0	0	0	0	0	W	35-11
2017 TC	TALS	16-3	31	25	6	0.0	0.0	1	4	1	1	35	35T	1	5	1	0	0	0	7	7	0	0	0	0	0	9-7	

																	•		•									
						TA	ACKLE	S			- 11	ITERC	EPTI	ONS			0. F	UMB				ST			MIS	0		
DATE	OPPONENT	P/S	TK	S	Α	SK	YDS	TFL	YDS	QBH	NO	YDS	LG	TD	PD	FF	FR	TD	YDS	TK	S	Α	FF	FR	S	Α	W/L	SCORE
09/11	at Colts	Р	0	0	0	0.0	0.0	0	0	0	0	0	0	0	0	0	0	0	0	0	0	0	0	0	0	0	W	39-35
09/18	Titans	P	0	0	0	0.0	0.0	0	0	0	0	0	0	0	0	0	0	0	0	0	0	0	0	0	0	0	L	15-16
09/25	at Packers	Р	0	0	0	0.0	0.0	0	0	0	0	0	0	0	0	0	0	0	0	0	0	0	0	0	0	0	L	27-34
10/02	at Bears	Р	1	1	0	0.0	0.0	0	0	0	0	0	0	0	0	0	0	0	0	0	0	0	0	0	0	0	L	14-17
10/09	Eagles	Р	0	0	0	0.0	0.0	0	0	0	0	0	0	0	0	0	0	0	0	0	0	0	0	0	0	0	W	24-23
10/16	Rams	Р	0	0	0	0.0	0.0	0	0	0	0	0	0	0	0	0	0	0	0	0	0	0	0	0	0	0	W	31-28
10/23	Redskins	Р	1	0	1	0.0	0.0	0	0	0	0	0	0	0	0	0	0	0	0	0	0	0	0	0	0	0	W	20-17
10/30	at Texans	Р	2	1	1	0.0	0.0	0	0	0	0	0	0	0	0	0	0	0	0	2	2	0	0	0	0	0	L	13-20
11/06	at Vikings	P	0	0	0	0.0	0.0	0	0	0	0	0	0	0	0	0	0	0	0	2	2	0	0	0	0	0	W	22-16+
11/20	Jaguars	Р	5	4	1	0.0	0.0	0	0	0	0	0	0	0	0	0	0	0	0	0	0	0	0	0	0	0	W	26-19
11/24	Vikings	Р	4	4	0	0.0	0.0	0	0	0	0	0	0	0	0	0	0	0	0	- 1	1	0	0	0	0	0	W	16-13
12/04	at Saints	Р	2	2	0	0.0	0.0	0	0	0	1	7	7	0	1	0	0	0	0	- 1	1	0	0	0	0	0	W	28-13
12/11	Bears	Р	0	0	0	0.0	0.0	0	0	0	0	0	0	0	0	0	0	0	0	0	0	0	0	0	0	0	W	20-17
12/18	at Giants	Р	1	0	1	0.0	0.0	0	0	0	0	0	0	0	0	0	0	0	0	1	1	0	0	0	0	0	L	6-17
12/26	at Cowboys	Р	0	0	0	0.0	0.0	0	0	0	0	0	0	0	0	0	0	0	0	1	1	0	0	0	0	0	L	21-42
01/01	Packers	Р	4	3	1	0.0	0.0	0	0	0	0	0	0	0	0	0	0	0	0	0	0	0	0	0	0	0	L	24-31
2016 TC	TALS	16-0	20	15	5	0.0	0.0	0	0	0	1	7	7	0	1	0	0	0	0	8	8	0	0	0	0	0	9-7	

^{+ -} Overtime



CHRISTIAN KUNTZ

HEIGHT: 6-1 WEIGHT: 228 COLLEGE: Duquesne BORN: April 13, 1994 BIRTHPLACE Pittsburgh, PA HOW ACQUIRED: FA '20 NFL EXPERIENCE: 2nd year

X

CHRISTIAN KUNTZ'S NFL REGULAR SEASON STATISTICS

DATE	TEAM	GP
2021	Steelers	17
2022	Steelers	1
NFL TO	TALS	18

CHRISTIAN KUNTZ'S NFL POSTSEASON STATISTICS

DATE	TEAM	GP
2021	Steelers	1
NFL TO	TALS	1

CHRISTIAN KUNTZ'S NFL REGULAR SEASON DEFENSIVE STATISTICS

							T/	ACKLE	S			- 1	NTERO	EPT	IONS			0. F	UMB				ST			MIS	SC
DATE	TEAM	GP	GS	TK	S	Α	TFL	YDS	SK	YDS	QBH	NO	YDS	LG	TD	PD	FF	FR	TD	YDS	TK	S	Α	FF	FR	S	Α
2021	Steelers	17	0	0	0	0	0	0	0.0	0.0	0	0	0	0	0	0	0	0	0	0	2	2	0	0	0	0	0
2022	Steelers	1	0	0	0	0	0	0	0.0	0.0	0	0	0	0	0	0	0	0	0	0	0	0	0	0	0	0	0
NFL TO	TALS	18	0	0	0	0	0	0	0.0	0.0	0	0	0	0	0	0	0	0	0	0	2	2	0	0	0	0	0

CHRISTIAN KUNTZ'S NFL POSTSEASON DEFENSIVE STATISTICS

							T	ACKLE	S				NTERC	EPTI	ONS			0. F	UMB				ST			MI	SC
DATE	TEAM	GP	GS	TK	S	Α	TFL	YDS	SK	YDS	QBH	NO	YDS	LG	TD	PD	FF	FR	TD	YDS	TK	S	Α	FF	FR	S	Α
2021	Steelers	1	0	0	0	0	0	0	0.0	0.0	0	0	0	0	0	0	0	0	0	0	0	0	0	0	0	0	0
NFL TO	TALS	1	0	0	0	0	0	0	0.0	0.0	0	0	0	0	0	0	0	0	0	0	0	0	0	0	0	0	0

SINGLE-GAME HIGHS: DEFENSIVE

Special Teams Tackles

1 vs. Denver Broncos, Oct 10, 2021 1 at Green Bay Packers, Oct 03, 2021

2022 GAME-BY-GAME REGULAR-SEASON STATISTICS (STEELERS)

OPPONENT		W/L	SCO
at Bengals	Р	W	23-
TOTALS	1	1-0	

^{+ -} Overtime

						T.	ACKLE	S			l II	NTERC	EPT	IONS			0. F	UMB			1	ST			MIS	C		
DATE	OPPONENT	P/S	TK	S	Α	SK	YDS	TFL	YDS	QBH	NO	YDS	LG	TD	PD	FF	FR	TD	YDS	TK	S	Α	FF	FR	S	Α	W/L	SCORE
09/11	at Bengals	Р	0	0	0	0.0	0.0	0	0	0	0	0	0	0	0	0	0	0	0	0	0	0	0	0	0	0	W	23-20+
2022 TO	TALS	1-0	0	0	0	0.0	0.0	0	0	0	0	0	0	0	0	0	0	0	0	0	0	0	0	0	0	0	1-0	

^{+ -} Overtime

						T.	ACKLE	S			ll ll	ITERC	EPTI	ONS			0. F	UMB				ST			MISC	;		
DATE	OPPONENT	P/S	TK	S	Α	SK	YDS	TFL	YDS	QBH	NO	YDS	LG	TD	PD	FF	FR	TD	YDS	TK	S	Α	FF	FR	S	Α	W/L	SCORE
09/12	at Bills	Р	0	0	0	0.0	0.0	0	0	0	0	0	0	0	0	0	0	0	0	0	0	0	0	0	0	0	W	23-16
09/19	Raiders	P	0	0	0	0.0	0.0	0	0	0	0	0	0	0	0	0	0	0	0	0	0	0	0	0	0	0	L	17-26
09/26	Bengals	P	0	0	0	0.0	0.0	0	0	0	0	0	0	0	0	0	0	0	0	0	0	0	0	0	0	0	L	10-24
10/03	at Packers	P	0	0	0	0.0	0.0	0	0	0	0	0	0	0	0	0	0	0	0	1	1	0	0	0	0	0	L	17-27
10/10	Broncos	P	0	0	0	0.0	0.0	0	0	0	0	0	0	0	0	0	0	0	0	1	1	0	0	0	0	0	W	27-19
10/17	Seahawks	P	0	0	0	0.0	0.0	0	0	0	0	0	0	0	0	0	0	0	0	0	0	0	0	0	0	0	W	23-20+
10/31	at Browns	P	0	0	0	0.0	0.0	0	0	0	0	0	0	0	0	0	0	0	0	0	0	0	0	0	0	0	W	15-10
11/08	Bears	P	0	0	0	0.0	0.0	0	0	0	0	0	0	0	0	0	0	0	0	0	0	0	0	0	0	0	W	29-27
11/14	Lions	P	0	0	0	0.0	0.0	0	0	0	0	0	0	0	0	0	0	0	0	0	0	0	0	0	0	0	T	16-16
11/21	at Chargers	P	0	0	0	0.0	0.0	0	0	0	0	0	0	0	0	0	0	0	0	0	0	0	0	0	0	0	L	37-41
11/28	at Bengals	Р	0	0	0	0.0	0.0	0	0	0	0	0	0	0	0	0	0	0	0	0	0	0	0	0	0	0	L	10-41
12/05	Ravens	P	0	0	0	0.0	0.0	0	0	0	0	0	0	0	0	0	0	0	0	0	0	0	0	0	0	0	W	20-19
12/09	at Vikings	P	0	0	0	0.0	0.0	0	0	0	0	0	0	0	0	0	0	0	0	0	0	0	0	0	0	0	L	28-36
12/19	Titans	P	0	0	0	0.0	0.0	0	0	0	0	0	0	0	0	0	0	0	0	0	0	0	0	0	0	0	W	19-13
12/26	at Chiefs	Р	0	0	0	0.0	0.0	0	0	0	0	0	0	0	0	0	0	0	0	0	0	0	0	0	0	0	L	10-36
01/03	Browns	Р	0	0	0	0.0	0.0	0	0	0	0	0	0	0	0	0	0	0	0	0	0	0	0	0	0	0	W	26-14
01/09	at Ravens	Р	0	0	0	0.0	0.0	0	0	0	0	0	0	0	0	0	0	0	0	0	0	0	0	0	0	0	W	16-13+
2021 TO	TALS	17-0	0	0	0	0.0	0.0	0	0	0	0	0	0	0	0	0	0	0	0	2	2	0	0	0	0	0	9-7-1	

^{+ -} Overtime

2021 GAME-BY-GAME POSTSEASON STATISTICS (STEELERS)

						T.	ACKL	ES			l II	NTERC	EPT	IONS			0. F	UMB				ST			MIS	;		
DATE	OPPONENT	P/S	TK	S	Α	SK	YDS	TFL	YDS	QBH	NO	YDS	LG	TD	PD	FF	FR	TD	YDS	TK	S	Α	FF	FR	S	Α	W/L	SCORE
01/16	at Chiefs	Р	0	0	0	0.0	0.0	0	0	0	0	0	0	0	0	0	0	0	0	0	0	0	0	0	0	0	L	21-42
2021 TO	TALS	1-0	0	n	n	0.0	0.0	0	0	0	0	0	0	n	U	n	n	0	n	U	n	U	n	U	0	n	0-1	





				DEN	IAR	VIN	LEAL	'S NF	L RE(GULAF	R SEAS	ON I	DEFEN	ISIVE	STA	TISTI	CS										
							T	ACKLE	S			I	NTER	CEPTI	ONS			0. F	UMB				ST			MIS	C
DATE	TEAM	GP	GS	TK	S	Α	TFL	YDS	SK	YDS	QBH	NO	YDS	LG	TD	PD	FF	FR	TD	YDS	TK	S	Α	FF	FR	S	Α
2022	Steelers	1	0	- 1	0	1	0	0	0.0	0.0	0	0	0	0	0	0	0	0	0	0	0	0	0	0	0	0	0
NFL TO	TALS	1	0	1	0	1	0	0	0.0	0.0	0	0	0	0	0	0	0	0	0	0	0	0	0	0	0	0	0

						T	ACKLI	ES			l I	ITERC	EPT	ONS			0. F	UMB				ST			MIS	C		
DATE	OPPONENT	P/S	TK	S	Α	SK	YDS	TFL	YDS	QBH	NO	YDS	LG	TD	PD	FF	FR	TD	YDS	TK	S	Α	FF	FR	S	Α	W/L	SCORE
09/11	at Bengals	P	1	0	1	0.0	0.0	0	0	0	0	0	0	0	0	0	0	0	0	0	0	0	0	0	0	0	W	23-20+
2022 TO	TALS	1-0	1	0	1	0.0	0.0	0	0	0	0	0	0	0	0	0	0	0	0	0	0	0	0	0	0	0	1-0	

^{+ -} Overtime



92 ISAIAHH LOUDERMILK

HEIGHT: 6-7 WEIGHT: 293 COLLEGE: Wisconsin BORN: October 10, 1997 BIRTHPLACE Howard, KS HOW ACQUIRED: 05 '21 NFL EXPERIENCE: 2nd year

ISAIAHH LOUDERMILK'S NFL REGULAR SEASON DEFENSIVE STATISTICS YDS 0 0 0 LG 0 0 GS TK S A 2 23 16 7 0 0 0 0 2 23 16 7 YDS SK YDS 0 1.0 0.0 0 0.0 0.0 0 1.0 0.0 **QBH**0 0 0 **FF** 0 0 FR 0 0 **TD**0 0 0 TK S A 0 0 0 0 0 0 0 0 0 9 0 0 0 0 0 0 0 0 2021 Steelers 15 2022 Steelers 0 NEL TOTALS 15

				SAIA	\HH	LO	UDEF	RMILK	'S NI	L PO	STSEA	SON	DEFE	ISIVI	E ST/	ATIST	ICS										
							T	ACKLE	S				NTERO	EPTI	ONS			0. F	UMB				ST			MIS	SC
DATE	TEAM	GP	GS	TK	S	Α	TFL	YDS	SK	YDS	QBH	NO	YDS	LG	TD	PD	FF	FR	TD	YDS	TK	S	Α	FF	FR	S	Α
2021	Steelers	1	0	3	1	2	0	0	0.0	0.0	0	0	0	0	0	0	0	0	0	0	0	0	0	0	0	0	0
NFL TO	TALS	1	0	3	1	2	0	0	0.0	0.0	0	0	0	0	0	0	0	0	0	0	0	0	0	0	0	0	0

SINGLE-GAME HIGHS: DEFENSIVE

 Total Tackles
 6 at Kansas City Chiefs, Dec 26, 2021
 Sacks
 1.0 at Cleveland Browns, Oct 31, 2021

 4 vs. Tennessee Titans, Dec 19, 2021
 Passes Defensed
 1 vs. Cleveland Browns, Jan 03, 2022

 Solo Tackles
 4 vs. Tennessee Titans, Dec 19, 2021
 1 at Cincinnati Bengals, Nov 28, 2021

 3 at Kansas City Chiefs, Dec 26, 2021
 ... more at 1.

SINGLE-GAME HIGHS - POSTSEASON: DEFENSIVE

Total Tackles 3 at Kansas City Chiefs, Jan 16, 2022 Solo Tackles 1 at Kansas City Chiefs, Jan 16, 2022

2022 GAME-BY-GAME REGULAR-SEASON STATISTICS (STEELERS)

						T.	ACKLE	ES			- 11	ITERC	EPTI	ONS			0. F	UMB				ST			MIS	C		
DATE	OPPONENT	P/S	TK	S	Α	SK	YDS	TFL	YDS	QBH	NO	YDS	LG	TD	PD	FF	FR	TD	YDS	TK	S	Α	FF	FR	S	Α	W/L	SCORE
09/11	at Bengals											ONI	NAC'	TIVE	LIST												W	23-20+
2022 TO			0	0	0	0.0	0.0	0	0	0	0	0	0	0	0	0	0	0	0	0	0	0	0	0	0	0	1-0	

+ - Overtime

						T/	ACKLE	S			IN	ITERC	EPTI	ONS			0. Fl	UMB				ST			MIS	C		
DATE	OPPONENT	P/S	TK	S	Α	SK	YDS	TFL	YDS	QBH	NO	YDS	LG	TD	PD	FF	FR	TD	YDS	TK	S	Α	FF	FR	S	Α	W/L	SCORE
09/12	at Bills											ONIN	NACT	IVE L	IST												W	23-16
09/19	Raiders	P	1	0	1	0.0	0.0	0	0	0	0	0	0	0	0	0	0	0	0	0	0	0	0	0	0	0	L	17-26
09/26	Bengals	P	1	1	0	0.0	0.0	0	0	0	0	0	0	0	0	0	0	0	0	0	0	0	0	0	0	0	L	10-24
10/03	at Packers	P	0	0	0	0.0	0.0	0	0	0	0	0	0	0	1	0	0	0	0	0	0	0	0	0	0	0	L	17-27
10/10	Broncos	P	0	0	0	0.0	0.0	0	0	0	0	0	0	0	0	0	0	0	0	0	0	0	0	0	0	0	W	27-19
10/17	Seahawks	P	1	1	0	0.0	0.0	0	0	0	0	0	0	0	0	0	0	0	0	0	0	0	0	0	0	0	W	23-20+
10/31	at Browns	Р	2	2	0	1.0	0.0	0	0	0	0	0	0	0	0	0	0	0	0	0	0	0	0	0	0	0	W	15-10
11/08	Bears	P	0	0	0	0.0	0.0	0	0	0	0	0	0	0	0	0	0	0	0	0	0	0	0	0	0	0	W	29-27
11/14	Lions	P	2	2	0	0.0	0.0	0	0	0	0	0	0	0	0	0	0	0	0	0	0	0	0	0	0	0	T	16-16
11/21	at Chargers											ONIN	NACT	IVE L	IST												L	37-41
11/28	at Bengals	P	1	0	1	0.0	0.0	0	0	0	0	0	0	0	1	0	0	0	0	0	0	0	0	0	0	0	L	10-41
12/05	Ravens	P	1	1	0	0.0	0.0	0	0	0	0	0	0	0	0	0	0	0	0	0	0	0	0	0	0	0	W	20-19
12/09	at Vikings	P	2	1	1	0.0	0.0	0	0	0	0	0	0	0	0	0	0	0	0	0	0	0	0	0	0	0	L	28-36
12/19	Titans	P	4	4	0	0.0	0.0	0	0	0	0	0	0	0	0	0	0	0	0	0	0	0	0	0	0	0	W	19-13
12/26	at Chiefs	S	6	3	3	0.0	0.0	0	0	0	0	0	0	0	0	0	0	0	0	0	0	0	0	0	0	0	L	10-36
01/03	Browns	S	1	0	1	0.0	0.0	0	0	0	0	0	0	0	1	0	0	0	0	0	0	0	0	0	0	0	W	26-14
01/09	at Ravens	P	1	1	0	0.0	0.0	0	0	0	0	0	0	0	0	0	0	0	0	0	0	0	0	0	0	0	W	16-13+
2021 TO	OTALS	15-2	23	16	7	1.0	0.0	0	0	0	0	0	0	0	3	0	0	0	0	0	0	0	0	0	0	0	9-7-1	



			I	ARTH	UR I	MAU	LET'S	NFL	REGU	ILAR S	EASO	N DE	FENS	IVE S	TATI	STIC	S										
							TA	CKLES				ll ll	NTERC	EPTI	ONS			0. F	UMB				ST			MIS	C
DATE	TEAM	GP	GS	TK	S	Α	TFL	YDS	SK	YDS	QBH	NO	YDS	LG	TD	PD	FF	FR	TD	YDS	TK	S	Α	FF	FR	S	Α
2017	Saints	6	0	0	0	0	0	0	0.0	0.0	0	0	0	0	0	0	0	0	0	0	1	1	0	0	0	0	0
2018	Colts	5	1	9	6	3	0	0	0.0	0.0	0	0	0	0	0	0	0	0	0	0	0	0	0	0	0	0	0
2019	Jets	12	6	37	25	12	5	11	0.0	0.0	0	1	13	13	0	2	0	0	1	0	1	1	0	0	1	0	0
2020	Jets	11	5	23	19	4	0	0	1.0	3.0	1	1	20	20	0	5	0	0	0	0	6	4	2	0	0	0	0
2021	Steelers	16	2	46	37	9	5	15	0.0	0.0	2	0	0	0	0	1	1	0	0	0	1	1	0	0	0	0	0
2022	Steelers	1	0	3	3	0	0	0	1.0	7.0	1	0	0	0	0	0	1	0	0	0	0	0	0	0	0	0	0
NFL TO	TALS	51	14	118	90	28	10	26	2.0	10.0	4	2	33	20	0	8	2	0	1	0	9	7	2	0	1	0	0

				Al	RTH	JR	MAU	LET'S	NFL I	POSTS	EASO	N DE	FENSI	VE S	TATI:	STICS	6										
							T	ACKLE	S				NTER	CEPT	IONS			0. F	UMB				ST			MIS	SC
DATE	TEAM	GP	GS	TK	S	Α	TFL	YDS	SK	YDS	QBH	NO	YDS	LG	TD	PD	FF	FR	TD	YDS	TK	S	Α	FF	FR	S	Α
2017	Saints	2	0	0	0	0	0	0	0.0	0.0	0	0	0	0	0	0	0	0	0	0	0	0	0	0	0	0	0
2021	Steelers	1	0	0	0	0	0	0	0.0	0.0	0	0	0	0	0	0	0	0	0	0	1	0	1	0	0	0	0
NFL TO	TALS	3	0	0	0	0	0	0	0.0	0.0	0	0	0	0	0	0	0	0	0	0	1	0	1	0	0	0	0

SINGLE-GAME HIGHS: DEFENSIVE

Total Tackles	8 vs. Pittsburgh Steelers, Dec 22, 2019	Interceptions	1 vs. Las Vegas Raiders, Dec 06, 2020
	7 at Buffalo Bills, Dec 29, 2019		1 at Buffalo Bills, Dec 29, 2019
	1 more at 7.	Interception Return Yards	20 vs. Las Vegas Raiders, Dec 06, 2020
Solo Tackles	6 at Buffalo Bills, Dec 29, 2019		13 at Buffalo Bills, Dec 29, 2019
	5 vs. Tennessee Titans, Dec 19, 2021	Special Teams Tackles	2 at Seattle Seahawks, Dec 13, 2020
	2 more at 5.		1 at Buffalo Bills, Sep 12, 2021
Passes Defensed	3 vs. Cleveland Browns, Dec 27, 2020		6 more at 1.
	1 vs. Denver Broncos, Oct 10, 2021	Special Teams Fumble Recoverie	es 1 at New England Patriots, Sep 22, 2019
	4 more at 1.		
Forced Fumbles	1 at Cincinnati Bengals, Sep 11, 2022		
	1 vs. Tennessee Titans, Dec 19, 2021		
Tackles For Loss	3 vs. Oakland Raiders, Nov 24, 2019		
	2 at Green Bay Packers, Oct 03, 2021		
	1 more at 2.		

SINGLE-GAME HIGHS - POSTSEASON: DEFENSIVE

Special Teams Tackles 1 at Kansas City Chiefs, Jan 16, 2022

																	•											
						T.	ACKLE	ES			l II	ITERC	EPT	ONS			0. F	UMB				ST			MIS	C		
DATE	OPPONENT	P/S	TK	S	Α	SK	YDS	TFL	YDS	QBH	NO	YDS	LG	TD	PD	FF	FR	TD	YDS	TK	S	Α	FF	FR	S	Α	W/L	SCORE
09/11	at Bengals	Р	3	3	0	1.0	7.0	0	0	1	0	0	0	0	0	1	0	0	0	0	0	0	0	0	0	0	W	23-20+
2022 TO	TALS.	1-0	3	3	0	1 0	7.0	0	0	1	0	0	n	n	0	1	0	0	0	n	n	n	n	n	0	n	1-0	

						T#	CKLE	S			IN	TERC	EPTI	ONS			0. F	JMB				ST			MIS	C		
DATE	OPPONENT	P/S	TK	S	Α	SK	YDS	TFL	YDS	QBH	NO	YDS	LG	TD	PD	FF	FR	TD	YDS	TK	S	Α	FF	FR	S	Α	W/L	SCORE
09/12	at Bills	P	2	1	1	0.0	0.0	0	0	0	0	0	0	0	0	0	0	0	0	1	1	0	0	0	0	0	W	23-16
09/19	Raiders	P	0	0	0	0.0	0.0	0	0	0	0	0	0	0	0	0	0	0	0	0	0	0	0	0	0	0	L	17-26
09/26	Bengals	P	2	2	0	0.0	0.0	1	2	0	0	0	0	0	0	0	0	0	0	0	0	0	0	0	0	0	L	10-24
10/03	at Packers	P	4	3	1	0.0	0.0	2	5	0	0	0	0	0	0	0	0	0	0	0	0	0	0	0	0	0	L	17-27
10/10	Broncos	S	2	1	1	0.0	0.0	0	0	0	0	0	0	0	1	0	0	0	0	0	0	0	0	0	0	0	W	27-19
10/17	Seahawks	P	3	3	0	0.0	0.0	1	3	0	0	0	0	0	0	0	0	0	0	0	0	0	0	0	0	0	W	23-20+
10/31	at Browns	P	4	3	1	0.0	0.0	0	0	0	0	0	0	0	0	0	0	0	0	0	0	0	0	0	0	0	W	15-10
11/08	Bears	P	4	4	0	0.0	0.0	0	0	0	0	0	0	0	0	0	0	0	0	0	0	0	0	0	0	0	W	29-27
11/14	Lions	P	0	0	0	0.0	0.0	0	0	0	0	0	0	0	0	0	0	0	0	0	0	0	0	0	0	0	T	16-16
11/21	at Chargers	P	3	3	0	0.0	0.0	0	0	1	0	0	0	0	0	0	0	0	0	0	0	0	0	0	0	0	L	37-41
11/28	at Bengals	P	6	3	3	0.0	0.0	0	0	0	0	0	0	0	0	0	0	0	0	0	0	0	0	0	0	0	L	10-41
12/05	Ravens	P	2	1	1	0.0	0.0	0	0	0	0	0	0	0	0	0	0	0	0	0	0	0	0	0	0	0	W	20-19
12/09	at Vikings	P	1	1	0	0.0	0.0	0	0	0	0	0	0	0	0	0	0	0	0	0	0	0	0	0	0	0	L	28-36
12/19	Titans	P	5	5	0	0.0	0.0	0	0	0	0	0	0	0	0	1	0	0	0	0	0	0	0	0	0	0	W	19-13
12/26	at Chiefs	S	4	3	1	0.0	0.0	0	0	0	0	0	0	0	0	0	0	0	0	0	0	0	0	0	0	0	L	10-36
01/03	Browns											RESEF	RVE/	COVII	D-19												W	26-14
01/09	at Ravens	P	4	4	0	0.0	0.0	1	5	1	0	0	0	0	0	0	0	0	0	0	0	0	0	0	0	0	W	16-13+
2021 TO	TALS	16-2	46	37	9	0.0	0.0	5	15	2	0	0	0	0	1	1	0	0	0	1	1	0	0	0	0	0	9-7-1	

+ - Overtime

2020 GAME-BY-GAME REGULAR-SEASON STATISTICS (JETS)

																	•		•									
						T/	CKLE	S			- IN	TERC	EPTI	ONS			O. Fl	UMB				ST			MIS	C		
DATE	OPPONENT	P/S	TK	S	Α	SK	YDS	TFL	YDS	QBH	NO	YDS	LG	TD	PD	FF	FR	TD	YDS	TK	S	Α	FF	FR	S	Α	W/L	SCORE
09/13	at Bills	Р	0	0	0	0.0	0.0	0	0	0	0	0	0	0	0	0	0	0	0	0	0	0	0	0	0	0	L	17-27
09/20	49ers	Р	0	0	0	0.0	0.0	0	0	0	0	0	0	0	0	0	0	0	0	1	0	1	0	0	0	0	L	13-31
09/27	at Colts											INJU	RED F	RESER	RVE												L	7-36
10/01	Broncos											INJU	RED F	RESER	RVE												L	28-37
10/11	Cardinals											NOT	ONI	ROST	ER												L	10-30
10/18	at Dolphins											NOT	ONI	ROST	ER												L	0-24
10/25	Bills											NOT	ONI	ROST	ER												L	10-18
11/01	at Chiefs											INJU	RED F	RESER	RVE												L	9-35
11/09	Patriots											INJU	RED F	RESER	RVE												L	27-30
11/29	Dolphins	S	5	4	1	0.0	0.0	0	0	0	0	0	0	0	1	0	0	0	0	0	0	0	0	0	0	0	L	3-20
12/06	Raiders	S	0	0	0	0.0	0.0	0	0	0	1	20	20	0	1	0	0	0	0	1	1	0	0	0	0	0	L	28-31
12/13	at Seahawks	Р	3	3	0	0.0	0.0	0	0	0	0	0	0	0	0	0	0	0	0	2	1	1	0	0	0	0	L	3-40
12/20	at Rams	S	2	2	0	0.0	0.0	0	0	0	0	0	0	0	0	0	0	0	0	0	0	0	0	0	0	0	W	23-20
12/27	Browns	S	5	4	1	0.0	0.0	0	0	0	0	0	0	0	3	0	0	0	0	0	0	0	0	0	0	0	W	23-16
01/03	at Patriots	S	2	1	1	0.0	0.0	0	0	0	0	0	0	0	0	0	0	0	0	0	0	0	0	0	0	0	L	14-28
2020 TO	TALS	8-5	17	14	3	0.0	0.0	0	0	0	1	20	20	0	5	0	0	0	0	4	2	2	0	0	0	0	2-13	

2019 GAME-BY-GAME REGULAR-SEASON STATISTICS (JETS)

						TA	CKLE	S			II.	ITERC	EPTI	ONS			0. F	UMB				ST			MIS	C		
DATE	OPPONENT	P/S	TK	S	Α	SK	YDS	TFL	YDS	QBH	NO	YDS	LG	TD	PD	FF	FR	TD	YDS	TK	S	Α	FF	FR	S	Α	W/L/T	SCORE
09/08	Bills	P	0	0	0	0.0	0.0	0	0	0	0	0	0	0	0	0	0	0	0	0	0	0	0	0	0	0	L	16-17
09/16	Browns	P	0	0	0	0.0	0.0	0	0	0	0	0	0	0	0	0	0	0	0	0	0	0	0	0	0	0	L	3-23
09/22	at Patriots	P	1	1	0	0.0	0.0	0	0	0	0	0	0	0	0	0	0	1	0	0	0	0	0	1	0	0	L	14-30
10/06	at Eagles	P	0	0	0	0.0	0.0	0	0	0	0	0	0	0	0	0	0	0	0	1	1	0	0	0	0	0	L	6-31
10/13	Cowboys	P	0	0	0	0.0	0.0	0	0	0	0	0	0	0	0	0	0	0	0	0	0	0	0	0	0	0	W	24-22
10/21	Patriots											DID	NOT	PLA	Υ												L	0-33
10/27	at Jaguars											DID	NOT	PLA	Υ												L	15-29
11/03	at Dolphins	P	1	1	0	0.0	0.0	0	0	0	0	0	0	0	0	0	0	0	0	0	0	0	0	0	0	0	L	18-26
11/10	Giants	S	5	3	2	0.0	0.0	0	0	0	0	0	0	0	0	0	0	0	0	0	0	0	0	0	0	0	W	34-27
11/17	at Redskins	S	2	0	2	0.0	0.0	0	0	0	0	0	0	0	0	0	0	0	0	0	0	0	0	0	0	0	W	34-17
11/24	Raiders	S	7	5	2	0.0	0.0	3	5	0	0	0	0	0	0	0	0	0	0	0	0	0	0	0	0	0	W	34-3
12/01	at Bengals	S	6	5	1	0.0	0.0	0	0	0	0	0	0	0	1	0	0	0	0	0	0	0	0	0	0	0	L	6-22
12/08	Dolphins											11	NACT	IVE													W	22-21
12/12	at Ravens											11	NACT	IVE													L	21-42
12/22	Steelers	S	8	4	4	0.0	0.0	0	0	0	0	0	0	0	0	0	0	0	0	0	0	0	0	0	0	0	W	16-10
12/29	at Bills	S	7	6	1	0.0	0.0	2	6	0	1	13	13	0	1	0	0	0	0	0	0	0	0	0	0	0	W	13-6
2019 TO	TALS	12-6	37	25	12	0.0	0.0	5	11	0	1	13	13	0	2	0	0	1	0	1	1	0	0	1	0	0	7-9	

						T.	ACKLE	S			l II	NTERC	EPTI	DNS		(D. FL	JMB				ST			MIS	C		
DATE	OPPONENT	P/S	TK	S	Α	SK	YDS	TFL	YDS	QBH	NO	YDS	LG	TD P	D	FF	FR	TD	YDS	TK	S	Α	FF	FR	S	Α	W/L	SCORE
09/09	Bengals											NO [*]	ГОΝ	ROSTE	R												L	23-34
09/16	at Redskins											NO [*]	ГОΝ	ROSTE	R												W	21-9
09/23	at Eagles											NO [*]	ГОΝ	ROSTE	R												L	16-20
09/30	Texans	P	0	0	0	0.0	0.0	0	0	0	0	0	0	0	0	0	0	0	0	0	0	0	0	0	0	0	L	34-37+
10/04	at Patriots	S	5	2	3	0.0	0.0	0	0	0	0	0	0	0	0	0	0	0	0	0	0	0	0	0	0	0	L	24-38
10/14	at Jets												INAC	TIVE													L	34-42
10/21	Bills												INAC	TIVE													W	37-5
10/28	at Raiders	P	3	3	0	0.0	0.0	0	0	0	0	0	0	0	0	0	0	0	0	0	0	0	0	0	0	0	W	42-28
11/11	Jaguars	P	1	1	0	0.0	0.0	0	0	0	0	0	0	0	0	0	0	0	0	0	0	0	0	0	0	0	W	29-26
11/18	Titans	P	0	0	0	0.0	0.0	0	0	0	0	0	0	0	0	0	0	0	0	0	0	0	0	0	0	0	W	38-10
11/25	Dolphins											NO [*]	ГОΝ	ROSTE	R												W	27-24
12/02	at Jaguars													ROSTE													L	0-6
12/09	at Texans											NO [*]	ГОΝ	ROSTE	R												W	24-21
12/16	Cowboys											NO [*]	ГОΝ	ROSTE	R												W	23-0
12/23	Giants													ROSTE													W	28-27
12/30	at Titans											NO [*]	ГОΝ	ROSTE	R												W	33-17
12/30 at Titans NOT ON ROSTER 2018 TOTALS 5-1 9 6 3 0.0 0.0 0 0 0 0 0 0 0 0											0	0	0	0	0	0	0	0	0	0	10-6							

^{+ -} Overtime

						T.	ACKLE	S			l)	ITERC	EPTI	ONS		-	D. Fl	JMB				ST			MIS	C		
DATE	OPPONENT	P/S	TK	S	Α	SK	YDS	TFL	YDS	QBH	NO	YDS	LG	TD	PD	FF	FR	TD	YDS	TK	S	Α	FF	FR	S	Α	W/L	SCORE
09/24	at Panthers	P	0	0	0	0.0	0.0	0	0	0	0	0	0	0	0	0	0	0	0	0	0	0	0	0	0	0	W	34-13
10/15	Lions											DII	ON C	T PL	٩Y												W	52-38
10/22	at Packers											DII	ON C	T PL	٩Y												W	26-17
10/29	Bears											DII	ON C	T PL	٩Y												W	20-12
11/05	Buccaneers											DII	ON C	T PL	٩Y												W	30-10
11/12	at Bills											PRA	CTIC	E SQ	UAD												W	47-10
11/19	Redskins		l									PRA	CTIC	E SQ	UAD											- 1	W	34-31+
11/26	at Rams											PRA	CTIC	E SQ	UAD												L	20-26
12/03	Panthers	P	0	0	0	0.0	0.0	0	0	0	0	0	0	0	0	0	0	0	0	0	0	0	0	0	0	0	W	31-21
12/07	at Falcons	P	0	0	0	0.0	0.0	0	0	0	0	0	0	0	0	0	0	0	0	1	1	0	0	0	0	0	L	17-20
12/17	Jets	P	0	0	0	0.0	0.0	0	0	0	0	0	0	0	0	0	0	0	0	0	0	0	0	0	0	0	W	31-19
12/24	Falcons	P	0	0	0	0.0	0.0	0	0	0	0	0	0	0	0	0	0	0	0	0	0	0	0	0	0	0	W	23-13
12/31	at Buccaneers	P	0	0	0	0.0	0.0	0	0	0	0	0	0	0	0	0	0	0	0	0	0	0	0	0	0	0	L	24-31
2017 TO	TALS	6-0	0	0	0	0.0	0.0	0	0	0	0	0	0	0	0	0	0	0	0	1	1	0	0	0	0	0	10-3	

^{+ -} Overtime



DAN MOORE JR.

HEIGHT: 6-5

WEIGHT: 315 COLLEGE: Texas A&M BORN: September 28, 1998 BIRTHPLACE Beaumont, TX HOW ACQUIRED: D4a '21 NFL EXPERIENCE: 2nd year



DAN MOORE JR.'S NFL REGULAR SEASON STATISTICS DATE TEAM GP GS 2021 Steelers 16 16 2022 Steelers 1 1 NFL TOTALS 17 17

				DAN MOORE JR.'S NFL POSTSEASON STATISTICS
DATE	TEAM	GP	GS	
2021	Steelers	1	1	
NFL TO	TALS	1	1	

2022 GAME-BY-GAME REGULAR-SEASON STATISTICS (STEELERS)

				TACKLES TK S A SK YDS TFL YDS OBH				NTERC	EPT	IONS			0. F	UMB				ST			MIS	C						
DATE	OPPONENT	P/S	TK	S	Α	SK	YDS	TFL	YDS	QBH	NO	YDS	LG	TD	PD	FF	FR	TD	YDS	TK	S	Α	FF	FR	S	Α	W/L	SCORE
09/11	at Bengals	S	0	0	0	0.0	0.0	0	0	0	0	0	0	0	0	0	0	0	0	0	0	0	0	0	0	0	W	23-20+
2022 TO	DTALS	1-1	0	0	0	0.0	0.0	0	0	0	0	0	0	0	0	0	0	0	0	0	0	0	0	0	0	0	1-0	
+ Overtin	mo																											

DATE O	PPONENT	P/S	W/L	S
09/11 at	t Bengals	S	W	23
2022 TOTAL	LS	1-1	1-0	
+ - Overtime				



27 TRE NORWOOD

DEFENSIVE BACK

HEIGHT: 6-0 WEIGHT: 194 COLLEGE: Oklahoma BORN: April 19, 1999 BIRTHPLACE Fort Smith, AR HOW ACQUIRED: D7a '21 NFL EXPERIENCE: 2nd year

				TRE	NOI	RWO	DOD'S	S NFL	REGI	JLAR	SEASC	N DI	EFENS	IVE	STAT	ISTIC	S										
							TA	CKLES				- I	NTERC	EPT	ONS			0. F	UMB				ST			MIS	SC
DATE	TEAM	GP	GS	TK	S	Α	TFL	YDS	SK	YDS	QBH	NO	YDS	LG	TD	PD	FF	FR	TD	YDS	TK	S	Α	FF	FR	S	Α
2021	Steelers	17	3	35	30	5	2	4	0.0	0.0	0	1	0	0	0	4	0	0	0	0	3	2	1	0	0	0	0
2022	Steelers	1	1	1	0	1	0	0	0.0	0.0	0	0	0	0	0	0	0	0	0	0	0	0	0	0	0	0	0
NFL TO	TALS	18	4	36	30	6	2	4	0.0	0.0	0	1	0	0	0	4	0	0	0	0	3	2	1	0	0	0	0

				I	RE I	NOF	RWOO	D'S N	IFL P	OSTSI	EASON	DEF	ENSIV	E ST	ATIS	TICS											
	TACKLES INTERCEPTIONS O. FUMB ST MIS															SC											
DATE	TEAM	GP	GS	TK	S	Α	TFL	YDS	SK	YDS	QBH	NO	YDS	LG	TD	PD	FF	FR	TD	YDS	TK	S	Α	FF	FR	S	Α
2021	Steelers	1	0	2	0	2	0	0	0.0	0.0	0	0	0	0	0	2	0	0	0	0	0	0	0	0	0	0	0
NFL TO	TALS	1	0	2	0	2	0	0	0.0	0.0	0	0	0	0	0	2	0	0	0	0	0	0	0	0	0	0	0

SINGLE-GAME HIGHS: DEFENSIVE

 Total Tackles
 7 at Los Angeles Chargers, Nov 21, 2021
 Tackles For Loss
 1 at Cincinnati Bengals, Nov 28, 2021

 5 at Buffalo Bills, Sep 12, 2021
 1 vs. Seattle Seahawks, Oct 17, 2021

 Solo Tackles
 6 at Los Angeles Chargers, Nov 21, 2021
 Interceptions
 1 vs. Cleveland Browns, Jan 03, 2022

 4 at Buffalo Bills, Sep 12, 2021
 Special Teams Tackles
 1 at Baltimore Ravens, Jan 09, 2022

Passes Defensed 2 vs. Detroit Lions, Nov 14, 2021 1 vs. Baltimore Ravens, Dec 05, 2021

1 vs. Cleveland Browns, Jan 03, 2022 ...1 more at 1.

...1 more at 1.

SINGLE-GAME HIGHS - POSTSEASON: DEFENSIVE

Total Tackles 2 at Kansas City Chiefs, Jan 16, 2022 Passes Defensed 2 at Kansas City Chiefs, Jan 16, 2022

2022 GAME-BY-GAME REGULAR-SEASON STATISTICS (STEELERS)

						T.	ACKLE	S			ll ll	ITERC	EPTI	ONS			0. F	UMB				ST			MIS	C		
DATE	OPPONENT	P/S	TK	S	Α	SK	YDS	TFL	YDS	QBH	NO	YDS	LG	TD	PD	FF	FR	TD	YDS	TK	S	Α	FF	FR	S	Α	W/L	SCORE
09/11	at Bengals	S	1	0	1	0.0	0.0	0	0	0	0	0	0	0	0	0	0	0	0	0	0	0	0	0	0	0	W	23-20+
2022 TO	TALS	1-1	1	0	1	0.0	0.0	0	0	0	0	0	0	0	0	0	0	0	0	0	0	0	0	0	0	0	1-0	

+ - Overtime

						T.A	CKLE	S			IN	ITERC	EPTI	ONS			0. F	UMB				ST			MISC	;		
DATE	OPPONENT	P/S	TK	S	Α	SK	YDS	TFL	YDS	QBH	NO	YDS	LG	TD	PD	FF	FR	TD	YDS	TK	S	Α	FF	FR	S	Α	W/L	SCORE
09/12	at Bills	S	5	4	1	0.0	0.0	0	0	0	0	0	0	0	0	0	0	0	0	1	1	0	0	0	0	0	W	23-16
09/19	Raiders	Р	1	1	0	0.0	0.0	0	0	0	0	0	0	0	0	0	0	0	0	0	0	0	0	0	0	0	L	17-26
09/26	Bengals	Р	3	3	0	0.0	0.0	0	0	0	0	0	0	0	0	0	0	0	0	0	0	0	0	0	0	0	L	10-24
10/03	at Packers	Р	0	0	0	0.0	0.0	0	0	0	0	0	0	0	0	0	0	0	0	0	0	0	0	0	0	0	L	17-27
10/10	Broncos	P	2	2	0	0.0	0.0	0	0	0	0	0	0	0	0	0	0	0	0	0	0	0	0	0	0	0	W	27-19
10/17	Seahawks	P	3	3	0	0.0	0.0	1	4	0	0	0	0	0	1	0	0	0	0	0	0	0	0	0	0	0	W	23-20+
10/31	at Browns	P	2	2	0	0.0	0.0	0	0	0	0	0	0	0	0	0	0	0	0	0	0	0	0	0	0	0	W	15-10
11/08	Bears	P	1	1	0	0.0	0.0	0	0	0	0	0	0	0	0	0	0	0	0	0	0	0	0	0	0	0	W	29-27
11/14	Lions	S	1	1	0	0.0	0.0	0	0	0	0	0	0	0	2	0	0	0	0	0	0	0	0	0	0	0	T	16-16
11/21	at Chargers	S	7	6	1	0.0	0.0	0	0	0	0	0	0	0	0	0	0	0	0	0	0	0	0	0	0	0	L	37-41
11/28	at Bengals	P	1	1	0	0.0	0.0	1	0	0	0	0	0	0	0	0	0	0	0	0	0	0	0	0	0	0	L	10-41
12/05	Ravens	P	3	1	2	0.0	0.0	0	0	0	0	0	0	0	0	0	0	0	0	1	0	1	0	0	0	0	W	20-19
12/09	at Vikings	Р	1	1	0	0.0	0.0	0	0	0	0	0	0	0	0	0	0	0	0	0	0	0	0	0	0	0	L	28-36
12/19	Titans	Р	1	1	0	0.0	0.0	0	0	0	0	0	0	0	0	0	0	0	0	0	0	0	0	0	0	0	W	19-13
12/26	at Chiefs	P	1	1	0	0.0	0.0	0	0	0	0	0	0	0	0	0	0	0	0	0	0	0	0	0	0	0	L	10-36
01/03	Browns	P	3	2	1	0.0	0.0	0	0	0	1	0	0	0	1	0	0	0	0	0	0	0	0	0	0	0	W	26-14
01/09	at Ravens	P	0	0	0	0.0	0.0	0	0	0	0	0	0	0	0	0	0	0	0	1	1	0	0	0	0	0	W	16-13+
2021 TC	TALS	17-3	35	30	5	0.0	0.0	2	4	0	1	0	0	0	4	0	0	0	0	3	2	1	0	0	0	0	9-7-1	



COMMUNITY

- NFL Waterboys Unites professional athletes and fans in support of a single shared cause: providing clean, accessible drinking water to communities in need.
- In March 2020, donated 100,00 meals to Greater Cleveland Food Bank
- 2018 and 2019 hosted Christmas shopping for youth

...1 more at 1.5.

- Participated in Thanksgiving drives
- Lighthouse Youth Services System of care for 0-24 to guide and trace progress over time (mental health service, youth housing, emergency shelter, community juvenile justice services, residential treatment and foster care and adoption)
- Freestore Foodbank Provides meals to hungry children and families
- Hosts a youth football camp at former school Ragsdale High School
- Children's Camp in Guam in 2018 and 2020 with Zach Banner

			l	ARR\	/ OGL	JNJO	BI'S	NFL	REGUI	AR SE	ASON	DEF	ENSIV	E SI	ATIS	TICS	;										
							TA	CKLE:	3			- 11	NTERC	EPT	ONS			0. F	JMB				ST			MIS	C
DATE																FR	S	Α									
2017	2017 Browns 14 1 32 17 15 4 21 1.0 7.0 3 0 0 0 0 0 0 0 0 0 0 0 0 0 0 0 0															0	0										
2018	018 Browns 16 16 52 33 19 10 53 5.5 51.5 15 0 0 0 0 0 1 0 0 0 0 0 0 0 0 0 0															0	0										
2019	Browns	15	15	50	35	15	10	55	5.5	40.0	13	0	0	0	0	- 1	0	0	0	0	0	0	0	0	0	0	0
2020	Browns	15	15	46	23	23	5	15	2.5	18.0	6	0	0	0	0	0	1	0	0	0	0	0	0	0	0	0	0
2021	Bengals	16	16	49	29	20	12	55	7.0	51.5	16	0	0	0	0	0	0	0	0	0	0	0	0	0	0	0	0
2022	Steelers	1	1	4	3	1	1	0	0.0	0.0	1	0	0	0	0	0	0	0	0	0	0	0	0	0	0	0	0
NFL TO	TALS	77	64	233	140	93	42	199	21.5	168.0	54	0	0	0	0	1	2	0	0	0	0	0	0	0	0	0	0

				LA	RRY	/ 00	GUNJO	DBI'S	NFL	POSTS	EASO	N DE	FENS	IVE S	TATI	STIC	S										
							T/	ACKLE	S			I	NTERO	EPTI	ONS			0. F	UMB				ST			MIS	C
DATE	TEAM	GP	GS	TK	S	Α	TFL	YDS	SK	YDS	QBH	NO	YDS	LG	TD	PD	FF	FR	TD	YDS	TK	S	Α	FF	FR	S	Α
2020	Browns	2	2	4	1	3	0	0	0.0	0.0	0	0	0	0	0	0	0	0	0	0	0	0	0	0	0	0	0
2021	Bengals	1	1	0	0	0	0	0	0.0	0.0	0	0	0	0	0	0	0	1	0	11	0	0	0	0	0	0	0
NFL TO	TALS	3	3	4	1	3	0	0	0.0	0.0	0	0	0	0	0	0	0	1	0	11	0	0	0	0	0	0	0

SINGLE-GAME HIGHS: DEFENSIVE

To	otal Tackles	9 vs. Cincinnati Bengals, Dec 08, 2019	Passes Defensed	1 at Denver Broncos, Nov 03, 2019
		8 vs. New York Jets, Sep 20, 2018	Forced Fumbles	1 at Baltimore Ravens, Sep 13, 2020
S	olo Tackles	5 at Baltimore Ravens, Oct 24, 2021		1 at Baltimore Ravens, Dec 30, 2018
		5 at Cincinnati Bengals, Dec 29, 2019	Tackles For Loss	2 vs. San Francisco 49ers, Dec 12, 2021
S	acks	2.0 at New Orleans Saints, Sep 16, 2018		2 at Baltimore Ravens, Oct 24, 2021
		1.5 at Denver Broncos, Dec 19, 2021		7 more at 2

SINGLE-GAME HIGHS - POSTSEASON: DEFENSIVE

Total Tackles	3 at Pittsburgh Steelers, Jan 10, 2021	Fumble Recoveries 1 vs. Las Vegas Raiders, Jan 15, 2022
	1 at Kansas City Chiefs, Jan 17, 2021	Longest Opponent's Fumble Return 11 vs. Las Vegas Raiders, Jan 15, 2022
Solo Tackles	1 at Kansas City Chiefs, Jan 17, 2021	

							T	ACKL	ES			- 1	ITERC	EPTI	IONS			0. F	UMB				ST			MIS	C		
E	DATE	OPPONENT	P/S	TK	S	Α	SK	YDS	TFL	YDS	QBH	NO	YDS	LG	TD	PD	FF	FR	TD	YDS	TK	S	Α	FF	FR	S	Α	W/L	SCORE
C	09/11	at Bengals	S	4	3	1	0.0	0.0	1	0	1	0	0	0	0	0	0	0	0	0	0	0	0	0	0	0	0	W	23-20+
2	2022 TO	TALS	1-1	4	3	1	0.0	0.0	1	0	1	0	0	0	0	0	0	0	0	0	0	0	0	0	0	0	0	1-0	

						TA	CKLES				IN	ITERC	EPTI	ONS			0. F	JMB				ST			MIS	C		
DATE	OPPONENT	P/S	TK	S	Α	SK	YDS	TFL	YDS	QBH	NO	YDS	LG	TD	PD	FF	FR	TD	YDS	TK	S	Α	FF	FR	S	Α	W/L	SCORE
09/12	Vikings	S	6	4	2	1.0	9.0	2	12	1	0	0	0	0	0	0	0	0	0	0	0	0	0	0	0	0	W	27-24+
09/19	at Bears	S	4	1	3	0.0	0.0	1	5	0	0	0	0	0	0	0	0	0	0	0	0	0	0	0	0	0	L	17-20
09/26	at Steelers	S	3	2	1	0.0	0.0	1	0	0	0	0	0	0	0	0	0	0	0	0	0	0	0	0	0	0	W	24-10
09/30	Jaguars	S	3	2	1	0.0	0.0	0	0	0	0	0	0	0	0	0	0	0	0	0	0	0	0	0	0	0	W	24-21
10/10	Packers	S	0	0	0	0.0	0.0	0	0	0	0	0	0	0	0	0	0	0	0	0	0	0	0	0	0	0	L	22-25+
10/17	at Lions	S	3	2	1	0.0	0.0	0	0	0	0	0	0	0	0	0	0	0	0	0	0	0	0	0	0	0	W	34-11
10/24	at Ravens	S	6	5	1	1.5	5.5	2	5	2	0	0	0	0	0	0	0	0	0	0	0	0	0	0	0	0	W	41-17
10/31	at Jets	S	5	3	2	1.0	5.0	1	5	2	0	0	0	0	0	0	0	0	0	0	0	0	0	0	0	0	L	31-34
11/07	Browns	S	2	1	1	0.0	0.0	0	0	0	0	0	0	0	0	0	0	0	0	0	0	0	0	0	0	0	L	16-41
11/21	at Raiders	S	2	0	2	0.0	0.0	0	0	1	0	0	0	0	0	0	0	0	0	0	0	0	0	0	0	0	W	32-13
11/28	Steelers	S	1	1	0	0.0	0.0	0	0	1	0	0	0	0	0	0	0	0	0	0	0	0	0	0	0	0	W	41-10
12/05	Chargers	S	2	1	1	1.0	9.0	1	9	2	0	0	0	0	0	0	0	0	0	0	0	0	0	0	0	0	L	22-41
12/12	49ers	S	4	3	1	1.0	9.0	2	10	1	0	0	0	0	0	0	0	0	0	0	0	0	0	0	0	0	L	23-26+
12/19	at Broncos	S	4	1	3	1.5	14.0	1	9	3	0	0	0	0	0	0	0	0	0	0	0	0	0	0	0	0	W	15-10
12/26	Ravens	S	0	0	0	0.0	0.0	0	0	1	0	0	0	0	0	0	0	0	0	0	0	0	0	0	0	0	W	41-21
01/02	Chiefs	S	4	3	1	0.0	0.0	1	0	2	0	0	0	0	0	0	0	0	0	0	0	0	0	0	0	0	W	34-31
01/09	at Browns											DID	NOT	PLA'	Y												L	16-21
2021 TO + - Overtin		16-16	49	29	20	7.0	51.5	12	55	16	0	0	0	0	0	0	0	0	0	0	0	0	0	0	0	0	10-7	

2020 GAME-BY-GAME REGULAR-SEASON STATISTICS (BROWNS)

																	<u>. </u>											
						TA	CKLE	S			IN	ITERC	EPTI	ONS			0. F	UMB				ST			MIS	C		
DATE	OPPONENT	P/S	TK	S	Α	SK	YDS	TFL	YDS	QBH	NO	YDS	LG	TD	PD	FF	FR	TD	YDS	TK	S	Α	FF	FR	S	Α	W/L	SCORE
09/13	at Ravens	S	3	3	0	0.0	0.0	1	2	0	0	0	0	0	0	1	0	0	0	0	0	0	0	0	0	0	L	6-38
09/17	Bengals	S	1	0	1	0.0	0.0	0	0	0	0	0	0	0	0	0	0	0	0	0	0	0	0	0	0	0	W	35-30
09/27	Football Team	S	4	2	2	0.0	0.0	1	0	0	0	0	0	0	0	0	0	0	0	0	0	0	0	0	0	0	W	34-20
10/04	at Cowboys	S	2	0	2	0.0	0.0	0	0	0	0	0	0	0	0	0	0	0	0	0	0	0	0	0	0	0	W	49-38
10/11	Colts											IN.	IACT	IVE													W	32-23
10/18	at Steelers	S	5	4	1	0.0	0.0	1	3	0	0	0	0	0	0	0	0	0	0	0	0	0	0	0	0	0	L	7-38
10/25	at Bengals	S	4	2	2	0.0	0.0	0	0	0	0	0	0	0	0	0	0	0	0	0	0	0	0	0	0	0	W	37-34
11/01	Raiders	S	4	2	2	0.0	0.0	0	0	0	0	0	0	0	0	0	0	0	0	0	0	0	0	0	0	0	L	6-16
11/15	Texans	S	2	1	1	0.5	2.5	0	0	1	0	0	0	0	0	0	0	0	0	0	0	0	0	0	0	0	W	10-7
11/22	Eagles	S	3	0	3	0.5	5.0	0	0	1	0	0	0	0	0	0	0	0	0	0	0	0	0	0	0	0	W	22-17
11/29	at Jaguars	S	3	2	1	0.0	0.0	0	0	0	0	0	0	0	0	0	0	0	0	0	0	0	0	0	0	0	W	27-25
12/06	at Titans	S	2	1	1	1.0	7.0	1	7	1	0	0	0	0	0	0	0	0	0	0	0	0	0	0	0	0	W	41-35
12/14	Ravens	S	4	2	2	0.0	0.0	0	0	0	0	0	0	0	0	0	0	0	0	0	0	0	0	0	0	0	L	42-47
12/20	at Giants	S	3	1	2	0.5	3.5	- 1	3	2	0	0	0	0	0	0	0	0	0	0	0	0	0	0	0	0	W	20-6
12/27	at Jets	S	4	2	2	0.0	0.0	0	0	0	0	0	0	0	0	0	0	0	0	0	0	0	0	0	0	0	L	16-23
01/03	Steelers	S	2	1	1	0.0	0.0	0	0	1	0	0	0	0	0	0	0	0	0	0	0	0	0	0	0	0	W	24-22
2020 TO	TALS	15-15	46	23	23	2.5	18.0	5	15	6	0	0	0	0	0	1	0	0	0	0	0	0	0	0	0	0	11-5	

2019 GAME-BY-GAME REGULAR-SEASON STATISTICS (BROWNS)

														• • • • • • • • • • • • • • • • • • • •			,		,									
						T/	CKLES	3			- 11	ITERC	EPT	ONS			0. FI	UMB				ST			MIS	C		
DATE	OPPONENT	P/S	TK	S	Α	SK	YDS	TFL	YDS	QBH	NO	YDS	LG	TD	PD	FF	FR	TD	YDS	TK	S	Α	FF	FR	S	Α	W/L	SCORE
09/08	Titans	S	4	3	1	1.0	10.0	- 1	10	1	0	0	0	0	0	0	0	0	0	0	0	0	0	0	0	0	L	13-43
09/16	at Jets	S	4	2	2	0.0	0.0	0	0	1	0	0	0	0	0	0	0	0	0	0	0	0	0	0	0	0	W	23-3
09/22	Rams	S	3	2	1	1.0	9.0	- 1	9	1	0	0	0	0	0	0	0	0	0	0	0	0	0	0	0	0	L	13-20
09/29	at Ravens	S	4	4	0	1.0	0.0	- 1	2	1	0	0	0	0	0	0	0	0	0	0	0	0	0	0	0	0	W	40-25
10/07	at 49ers	S	3	3	0	0.0	0.0	2	8	1	0	0	0	0	0	0	0	0	0	0	0	0	0	0	0	0	L	3-31
10/13	Seahawks	S	1	1	0	0.0	0.0	0	0	1	0	0	0	0	0	0	0	0	0	0	0	0	0	0	0	0	L	28-32
10/27	at Patriots	S	3	3	0	0.0	0.0	0	0	0	0	0	0	0	0	0	0	0	0	0	0	0	0	0	0	0	L	13-27
11/03	at Broncos	S	3	3	0	1.0	7.0	1	7	1	0	0	0	0	1	0	0	0	0	0	0	0	0	0	0	0	L	19-24
11/10	Bills	S	2	1	1	0.0	0.0	0	0	1	0	0	0	0	0	0	0	0	0	0	0	0	0	0	0	0	W	19-16
11/14	Steelers	S	1	1	0	1.0	10.0	1	10	2	0	0	0	0	0	0	0	0	0	0	0	0	0	0	0	0	W	21-7
11/24	Dolphins											DID	NOT	PLA'	Υ												W	41-24
12/01	at Steelers	S	3	1	2	0.0	0.0	0	0	0	0	0	0	0	0	0	0	0	0	0	0	0	0	0	0	0	L	13-20
12/08	Bengals	S	9	4	5	0.5	4.0	0	0	3	0	0	0	0	0	0	0	0	0	0	0	0	0	0	0	0	W	27-19
12/15	at Cardinals	S	4	2	2	0.0	0.0	1	3	0	0	0	0	0	0	0	0	0	0	0	0	0	0	0	0	0	L	24-38
12/22	Ravens	S	0	0	0	0.0	0.0	0	0	0	0	0	0	0	0	0	0	0	0	0	0	0	0	0	0	0	L	15-31
12/29	at Bengals	S	6	5	1	0.0	0.0	2	6	0	0	0	0	0	0	0	0	0	0	0	0	0	0	0	0	0	L	23-33
2019 TC	TALS	15-15	50	35	15	5.5	40.0	10	55	13	0	0	0	0	1	0	0	0	0	0	0	0	0	0	0	0	6-10	

2018 GAME-BY-GAME REGULAR-SEASON STATISTICS (BROWNS)

						TA	CKLES				- 11	NTERC	EPTI	ONS			O. Fl	JMB				ST			MIS	C		
DATE	OPPONENT	P/S	TK	S	Α	SK	YDS	TFL	YDS	QBH	NO	YDS	LG	TD	PD	FF	FR	TD	YDS	TK	S	Α	FF	FR	S	Α	W/L	SCORE
09/09	Steelers	S	7	3	4	1.0	10.0	1	10	1	0	0	0	0	0	0	0	0	0	0	0	0	0	0	0	0	T	21-21
09/16	at Saints	S	3	3	0	2.0	21.0	2	21	2	0	0	0	0	0	0	0	0	0	0	0	0	0	0	0	0	L	18-21
09/20	Jets	S	8	4	4	0.0	0.0	2	5	0	0	0	0	0	0	0	0	0	0	0	0	0	0	0	0	0	W	21-17
09/30	at Raiders	S	3	3	0	0.0	0.0	1	0	2	0	0	0	0	0	0	0	0	0	0	0	0	0	0	0	0	L	42-45+
10/07	Ravens	S	0	0	0	0.0	0.0	0	0	3	0	0	0	0	0	0	0	0	0	0	0	0	0	0	0	0	w	12-9+
10/14	Chargers	S	4	3	1	0.5	6.0	0	0	1	0	0	0	0	0	0	0	0	0	0	0	0	0	0	0	0	L	14-38
10/21	at Buccaneers	S	2	1	1	0.5	3.5	0	0	1	0	0	0	0	0	0	0	0	0	0	0	0	0	0	0	0	L	23-26+
10/28	at Steelers	S	2	2	0	0.0	0.0	0	0	0	0	0	0	0	0	0	0	0	0	0	0	0	0	0	0	0	L	18-33
11/04	Chiefs	S	2	2	0	0.0	0.0	- 1	1	1	0	0	0	0	0	0	0	0	0	0	0	0	0	0	0	0	L	21-37
11/11	Falcons	S	4	2	2	0.5	3.0	0	0	2	0	0	0	0	0	0	0	0	0	0	0	0	0	0	0	0	w	28-16
11/25	at Bengals	S	3	2	1	0.0	0.0	1	4	0	0	0	0	0	0	0	0	0	0	0	0	0	0	0	0	0	w	35-20
12/02	at Texans	S	0	0	0	0.0	0.0	0	0	0	0	0	0	0	0	0	0	0	0	0	0	0	0	0	0	0	L	13-29
12/09	Panthers	S	4	0	4	0.0	0.0	0	0	0	0	0	0	0	0	0	0	0	0	0	0	0	0	0	0	0	W	26-20
12/15	at Broncos	S	3	3	0	0.0	0.0	0	0	1	0	0	0	0	0	0	0	0	0	0	0	0	0	0	0	0	W	17-16
12/23	Bengals	S	4	4	0	1.0	8.0	2	12	1	0	0	0	0	0	0	0	0	0	0	0	0	0	0	0	0	W	26-18
12/30	at Ravens	S	3	1	2	0.0	0.0	0	0	0	0	0	0	0	0	1	0	0	0	0	0	0	0	0	0	0	L	24-26
2018 TO	TALS	16-16	52	33	19	5.5	51.5	10	53	15	0	0	0	0	0	1	0	0	0	0	0	0	0	0	0	0	7-8-1	

+ - Overtime

2017 GAME-BY-GAME REGULAR-SEASON STATISTICS (BROWNS)

						TA	CKLES	3			IN	TERC	EPTI	ONS			0. F	UMB				ST			MIS	C		
DATE	OPPONENT	P/S	TK	S	Α	SK	YDS	TFL	YDS	QBH	NO	YDS	LG	TD	PD	FF	FR	TD	YDS	TK	S	Α	FF	FR	S	Α	W/L	SCORE
09/10	Steelers	P	4	2	2	0.0	0.0	0	0	0	0	0	0	0	0	0	0	0	0	0	0	0	0	0	0	0	L	18-21
09/17	at Ravens	P	0	0	0	0.0	0.0	0	0	1	0	0	0	0	0	0	0	0	0	0	0	0	0	0	0	0	L	10-24
09/24	at Colts	P	2	0	2	0.0	0.0	0	0	0	0	0	0	0	0	0	0	0	0	0	0	0	0	0	0	0	L	28-31
10/01	Bengals	P	3	1	2	0.0	0.0	1	5	0	0	0	0	0	0	0	0	0	0	0	0	0	0	0	0	0	L	7-31
10/08	Jets	P	1	1	0	0.0	0.0	0	0	1	0	0	0	0	0	0	0	0	0	0	0	0	0	0	0	0	L	14-17
10/15	at Texans	P	1	1	0	0.0	0.0	0	0	0	0	0	0	0	0	0	0	0	0	0	0	0	0	0	0	0	L	17-33
10/22	Titans	P	1	0	1	0.0	0.0	0	0	0	0	0	0	0	0	0	0	0	0	0	0	0	0	0	0	0	L	9-12+
10/29	Vikings											11	IACT	IVE												- 1	L	16-33
11/12	at Lions											ON IN	ACT	VE L	ST											- 1	L	24-38
11/19	Jaguars	P	5	2	3	0.0	0.0	0	0	0	0	0	0	0	0	0	0	0	0	0	0	0	0	0	0	0	L	7-19
11/26	at Bengals	P	0	0	0	0.0	0.0	0	0	0	0	0	0	0	0	0	0	0	0	0	0	0	0	0	0	0	L	16-30
12/03	at Chargers	P	3	2	1	0.0	0.0	1	4	0	0	0	0	0	0	0	0	0	0	0	0	0	0	0	0	0	L	10-19
12/10	Packers	S	2	1	1	0.0	0.0	0	0	0	0	0	0	0	0	0	0	0	0	0	0	0	0	0	0	0	L	21-27+
12/17	Ravens	Р	4	3	1	0.0	0.0	0	0	0	0	0	0	0	0	0	0	0	0	0	0	0	0	0	0	0	L	10-27
12/24	at Bears	Р	4	3	1	1.0	7.0	2	12	1	0	0	0	0	0	0	0	0	0	0	0	0	0	0	0	0	L	3-20
12/31	at Steelers	Р	2	1	1	0.0	0.0	0	0	0	0	0	0	0	0	0	0	0	0	0	0	0	0	0	0	0	L	24-28
2017 TO	TALS	14-1	32	17	15	1.0	7.0	4	21	3	0	0	0	0	0	0	0	0	0	0	0	0	0	0	0	0	0-16	
+ - Overtin	ne																											





HEIGHT: 6-6 WEIGHT: 320

COLLEGE: Western Michigan BORN: August 8, 1997 BIRTHPLACE Southfield, MI HOW ACQUIRED: D3b'18 NFL EXPERIENCE: 5th year

×

				CHUKWUMA OKORAFOR'S NFL REGULAR SEASON STATISTICS
DATE	TEAM	GP	GS	
2018	Steelers	13	3	
2019	Steelers	1	1	
2020	Steelers	16	15	
2021	Steelers	16	16	
2022	Steelers	1	1	
NFL TO	TALS	47	36	

				CHUKWUMA OKORAFOR'S NFL POSTSEASON STATISTICS
DATE	TEAM	GP	GS	
2020	Steelers	1	1	
2021	Steelers	1	1	
NFL TO	TALS	2	2	

DATE	OPPONENT	P/S	W/L	SCO
09/11	at Bengals	S	W	23-2
2022 TO	TALS	1-1	1-0	



GUNNER OLSZEWSKI

HEIGHT: 6-0 WEIGHT: 190 COLLEGE: Bemidji State BORN: November 26, 1996 BIRTHPLACE Alvin, TX HOW ACQUIRED: UFA '22 NFL EXPERIENCE: 4th year



	Columber Olszewski's NFL regular season rushing/receiving Statistics Receiving Rushing Rushing Rushing												
					REC	EIVING				RU:	SHING		
DATE	TEAM	GP	GS	NO.	YDS.	AVG.	LG	TD	NO.	YDS.	AVG.	LG	TD
2019	Patriots	8	0	2	34	17.0	29	0	0	0	0.0	0	0
2020	Patriots	13	2	5	62	12.4	38t	1	5	23	4.6	12	0
2021	Patriots	16	0	2	31	15.5	22	0	1	9	9.0	9	0
2022	Steelers	1	0	0	0	0.0	0	0	0	0	0.0	0	0
NFL TO	TALS	38	2	9	127	14.1	38T	1	6	32	5.3	12	0

			GUNNEI	R OLSZEWS	KI'S NFL PO	STSEASON	RUSHING,	/RECEIVIN	IG STATISTI	CS			
					REC	EIVING				RU:	SHING		
DATE	TEAM	GP	GS	NO.	YDS.	AVG.	LG	TD	NO.	YDS.	AVG.	LG	TD
2019	Patriots	0	0	0	0	0.0	0	0	0	0	0.0	0	0
2021	Patriots	1	0	0	0	0.0	0	0	0	0	0.0	0	0
NFL TO	TALS	1	0	0	0	0.0	0	0	0	0	0.0	0	0

			GUNNER (ILSZEWSKI'S	NFL REGI	ILAR SEAS	ON RETURN	STATISTIC	:S			
			KICKOFF	RETURNS					PUNT RETU	RNS		
DATE	TEAM	RET.	YDS.	AVG.	LG	TD	NO.	FC	YDS.	AVG.	LG	TD
2019	Patriots	0	0	0.0	0	0	20	16	179	9.0	22	0
2020	Patriots	18	418	23.2	33	ol	20	11	346	17.3	70t	1
2021	Patriots	18	416	23.1	37	0	26	10	309	11.9	27	0
2022	Steelers	1	1	1.0	1	0	1	1	20	20.0	20	0
NFL TO	TALS	37	835	22.6	37	0	67	38	854	12.7	70T	1

			GUNNER	OLSZEWSK	I'S NFL PO	STSEASON	RETURN ST	ATISTICS				
			KICKOFF	RETURNS					PUNT RETUR	RNS		
DATE	TEAM	RET.	YDS.	AVG.	LG	TD	NO.	FC	YDS.	AVG.	LG	TD
2019	Patriots	0	0	0.0	0	0	0	0	0	0.0	0	0
2021	Patriots	5	103	20.6	26	0	0	0	0	0.0	0	0
NFL TO	TALS	5	103	20.6	26	0	0	0	0	0.0	0	0

SINGLE-GAME HIGHS: RUSHING/RECEIVING

	SINGLE-GAME HIGHS	: KUSHING/ KECEIVING	
Rush Attempts	3 at New York Jets, Nov 09, 2020	Longest Kickoff Return	37 vs. Tennessee Titans, Nov 28, 2021
	1 vs. Buffalo Bills, Dec 26, 2021		33 vs. San Francisco 49ers, Oct 25, 2020
	2 more at 1.	Fair Catches	5 at Washington Redskins, Oct 06, 2019
Rushing Yards	16 at New York Jets, Nov 09, 2020		4 vs. Jacksonville Jaguars, Jan 02, 2022
	9 vs. Buffalo Bills, Dec 26, 2021	Punt Return Yards	145 at Los Angeles Chargers, Dec 06, 2020
Longest Runs	12 at New York Jets, Nov 09, 2020		80 at Los Angeles Chargers, Oct 31, 2021
	9 vs. Buffalo Bills, Dec 26, 2021	Longest Punt Return	70t at Los Angeles Chargers, Dec 06, 2020
Receptions	2 vs. New York Jets, Jan 03, 2021		61 at Los Angeles Chargers, Dec 06, 2020
	2 vs. New York Giants, Oct 10, 2019	Punt Returns	8 vs. New York Jets, Sep 22, 2019
Receiving Yards	38 at Los Angeles Chargers, Dec 06, 2020		5 at Los Angeles Rams, Dec 10, 2020
	34 vs. New York Giants, Oct 10, 2019	Punt Return TDs	1 at Los Angeles Chargers, Dec 06, 2020
Longest Receptions	38t at Los Angeles Chargers, Dec 06, 2020	Punt Return Average	48.3 at Los Angeles Chargers, Dec 06, 2020
	29 vs. New York Giants, Oct 10, 2019		20.0 at Los Angeles Chargers, Oct 31, 2021
Receiving TDs	1 at Los Angeles Chargers, Dec 06, 2020	Kickoff Return Average	28.0 vs. Tennessee Titans, Nov 28, 2021
All-Purpose Yards	183 at Los Angeles Chargers, Dec 06, 2020		25.8 vs. San Francisco 49ers, Oct 25, 2020
	155 vs. San Francisco 49ers, Oct 25, 2020	Special Teams Tackles	3 vs. Jacksonville Jaguars, Jan 02, 2022
Kickoff Returns	6 vs. San Francisco 49ers, Oct 25, 2020		2 at Atlanta Falcons, Nov 18, 2021
	4 at New York Jets, Nov 09, 2020	Most TDs	2 at Los Angeles Chargers, Dec 06, 2020
Kickoff Return Yards	155 vs. San Francisco 49ers, Oct 25, 2020		
	100 at New York Jets, Nov 09, 2020		

SINGLE-GAME HIGHS - POSTSEASON: RUSHING/RECEIVING

All-Purpose Yards Kickoff Returns Kickoff Return Yards

+ - Overtime

103 at Buffalo Bills, Jan 15, 2022 5 at Buffalo Bills, Jan 15, 2022 103 at Buffalo Bills, Jan 15, 2022

Longest Kickoff Return

26 at Buffalo Bills, Jan 15, 2022 25 at Buffalo Bills, Jan 15, 2022 21 at Buffalo Bills, Jan 15, 2022 16 at Buffalo Bills, Jan 15, 2022

15 at Buffalo Bills, Jan 15, 2022 Kickoff Return Average 20.6 at Buffalo Bills, Jan 15, 2022 1 at Buffalo Bills, Jan 15, 2022

Special Teams Tackles

2022 GAME-BY-GAME REGULAR-SEASON STATISTICS (STEELERS)

				REC	EIVING				RU:	SHING				
DATE	OPPONENT	P/S	NO.	YDS.	AVG.	LG	TD	NO.	YDS.	AVG.	LG	TD	W/L	SCORE
09/11	at Bengals	Р	0	0	0.0	0	0	0	0	0.0	0	0	W	23-20+
2022 TO	2022 TOTALS 1-0		0	0	0.0	0	0	0	0	0.0	0	0	1-0	

2021 GAME-BY-GAME REGULAR-SEASON STATISTICS (PATRIOTS)

				REC	EIVING				RUS	HING				
DATE	OPPONENT	P/S	NO.	YDS.	AVG.	LG	TD	NO.	YDS.	AVG.	LG	TD	W/L	SCORE
09/12	Dolphins	Р	0	0	0.0	0	0	0	0	0.0	0	0	L	16-17
09/19	at Jets	Р	0	0	0.0	0	0	0	0	0.0	0	0	W	25-6
09/26	Saints	Р	0	0	0.0	0	0	0	0	0.0	0	0	L	13-28
10/03	Buccaneers	Р	0	0	0.0	0	0	0	0	0.0	0	0	L	17-19
10/10	at Texans	Р	0	0	0.0	0	0	0	0	0.0	0	0	W	25-22
10/17	Cowboys	Р	0	0	0.0	0	0	0	0	0.0	0	0	L	29-35+
10/24	Jets	Р	1	22	22.0	22	0	0	0	0.0	0	0	W	54-13
10/31	at Chargers	Р	0	0	0.0	0	0	0	0	0.0	0	0	W	27-24
11/07	at Panthers	Р	0	0	0.0	0	0	0	0	0.0	0	0	W	24-6
11/14	Browns					01	NINACTIV	E LIST					W	45-7
11/18	at Falcons	Р	0	0	0.0	0	0	0	0	0.0	0	0	W	25-0
11/28	Titans	Р	0	0	0.0	0	0	0	0	0.0	0	0	W	36-13
12/06	at Bills	Р	0	0	0.0	0	0	0	0	0.0	0	0	W	14-10
12/18	at Colts	Р	0	0	0.0	0	0	0	0	0.0	0	0	L	17-27
12/26	Bills	Р	0	0	0.0	0	0	1	9	9.0	9	0	L	21-33
01/02	Jaguars	Р	1	9	9.0	9	0	0	0	0.0	0	0	W	50-10
01/09	at Dolphins	Р	0	0	0.0	0	0	0	0	0.0	0	0	L	24-33
2021 TO	TALS	16-0	2	31	15.5	22	0	1	9	9.0	9	0	10-7	

2020 GAME-BY-GAME REGULAR-SEASON STATISTICS (PATRIOTS)

			RECEIVING RUSHING											
DATE	OPPONENT	P/S	NO.	YDS.	AVG.	LG	TD	NO.	YDS.	AVG.	LG	TD	W/L	SCORE
09/13	Dolphins					INJ	URED RES	SERVE					W	21-11
09/20	at Seahawks					INJ	URED RES	SERVE					L	30-35
09/27	Raiders					INJ	URED RES	SERVE					W	36-20
10/05	at Chiefs					INJ	URED RES	SERVE					L	10-26
10/18	Broncos					INJ	URED RES	ERVE					L	12-18
10/25	49ers					INJ	URED RES	SERVE					L	6-33
11/01	at Bills					INJ	URED RES	SERVE					L	21-24
11/09	at Jets					INJ	URED RES	ERVE					W	30-27
11/15	Ravens					INJ	URED RES	SERVE					W	23-17
11/22	at Texans	Р	0	0	0.0	0	0	0	0	0.0	0	0	L	20-27
11/29	Cardinals	Р	0	0	0.0	0	0	1	1	1.0	1	0	W	20-17
12/06	at Chargers	Р	1	38	38.0	38t	1	0	0	0.0	0	0	W	45-0
12/10	at Rams	P	0	0	0.0	0	0	0	0	0.0	0	0	L	3-24
12/20	at Dolphins	Р	0	0	0.0	0	0	0	0	0.0	0	0	L	12-22
12/28	Bills	Р	0	0	0.0	0	0	0	0	0.0	0	0	L	9-38
01/03	Jets	Р	2	14	7.0	12	0	0	0	0.0	0	0	W	28-14
2020 TO	TALS	7-0	3	52	17.3	38T	1	1	1	1.0	1	0	7-9	

2019 GAME-BY-GAME REGULAR-SEASON STATISTICS (PATRIOTS)

				REC	EIVING				RUS	SHING				
DATE	OPPONENT	P/S	NO.	YDS.	AVG.	LG	TD	NO.	YDS.	AVG.	LG	TD	W/L	SCORE
09/08	Steelers	P	0	0	0.0	0	0	0	0	0.0	0	0	W	33-3
09/15	at Dolphins	P	0	0	0.0	0	0	0	0	0.0	0	0	W	43-0
09/22	Jets	P	0	0	0.0	0	0	0	0	0.0	0	0	W	30-14
09/29	at Bills	P	0	0	0.0	0	0	0	0	0.0	0	0	W	16-10
10/06	at Redskins	P	0	0	0.0	0	0	0	0	0.0	0	0	W	33-7
10/10	Giants	P	2	34	17.0	29	0	0	0	0.0	0	0	W	35-14
10/21	at Jets	P	0	0	0	0	0.0	0	0	W	33-0			
10/27	Browns	P	0	0	0.0	0	0	0	0	0.0	0	0	W	27-13
11/03	at Ravens						INACTIV	Έ					L	20-37
11/17	at Eagles						INACTIV	Έ					W	17-10
11/24	Cowboys					IN	JURED RES	SERVE					W	13-9
12/01	at Texans					IN	JURED RES	SERVE					L	22-28
12/08	Chiefs					IN	JURED RES	SERVE					L	16-23
12/15	at Bengals					IN	JURED RES	SERVE					W	34-13
12/21	Bills					IN	JURED RES	SERVE					W	24-17
12/29	Dolphins					IN	JURED RES	SERVE					L	24-27
2019 TO	019 TOTALS		2	34	17.0	29	0	0	0	0.0	0	0	12-4	

2021 GAME-BY-GAME REGULAR-SEASON STATISTICS (PATRIOTS)

									•	,					
				KICKOFI	F RETURNS					PUNT RET	JRNS				
DATE	OPPONENT	P/S	RET	YDS	AVG	LG	TD	NO	FC	YDS	AVG	LG	TD	W/L	SCORE
09/12	Dolphins	Р	1	17	17.0	17	0	3	0	20	6.7	14	0	L	16-17
09/19	at Jets	P	0	0	0.0	0	0	0	1	0	0.0	0	0	W	25-6
09/26	Saints	P	0	0	0.0	0	0	3	1	30	10.0	18	0	L	13-28
10/03	Buccaneers	P	0	0	0.0	0	0	2	0	17	8.5	11	0	L	17-19
10/10	at Texans	P	3	65	21.7	26	0	1	1	13	13.0	13	0	W	25-22
10/17	Cowboys	P	2	47	23.5	24	0	1	0	23	23.0	23	0	L	29-35+
10/24	Jets	P	2	57	28.5	31	0	2	0	30	15.0	17	0	W	54-13
10/31	at Chargers	P	1	26	26.0	26	0	4	0	80	20.0	27	0	W	27-24
11/07	at Panthers	P	1	30	30.0	30	0	2	0	35	17.5	18	0	W	24-6
11/14	Browns						ON INA	CTIVE LIST						W	45-7
11/18	at Falcons	P	0	0	0.0	0	0	3	1	17	5.7	17	0	W	25-0
11/28	Titans	P	3	84	28.0	37	0	2	0	23	11.5	15	0	W	36-13
12/06	at Bills	P	0	0	0.0	0	0	0	1	0	0.0	0	0	W	14-10
12/18	at Colts	P	1	20	20.0	20	0	1	1	1	1.0	1	0	L	17-27
12/26	Bills	P	2	19	9.5	17	0	0	0	0	0.0	0	0	L	21-33
01/02	Jaguars	P	1	27	27.0	27	0	0	4	0	0.0	0	0	W	50-10
01/09	at Dolphins	P	1	24	24.0	24	0	2	0	20	10.0	11	0	L	24-33
2021 TO	TALS	16-0	18	416	23.1	37	0	26	10	309	11.9	27	0	10-7	

+ - Overtime

2020 GAME-BY-GAME REGULAR-SEASON STATISTICS (PATRIOTS)

				KICKOFI	F RETURNS					PUNT RET	URNS				
DATE	OPPONENT	P/S	RET	YDS	AVG	LG	TD	NO	FC	YDS	AVG	LG	TD	W/L	SCORE
09/13	Dolphins						INJURE	D RESERVE						W	21-11
09/20	at Seahawks						INJURE	D RESERVE						L	30-35
09/27	Raiders						INJURE	D RESERVE						W	36-20
10/05	at Chiefs						INJURE	D RESERVE						L	10-26
10/18	Broncos						INJURE	D RESERVE						L	12-18
10/25	49ers						INJURE	D RESERVE						L	6-33
11/01	at Bills						INJURE	D RESERVE						L	21-24
11/09	at Jets						INJURE	D RESERVE						W	30-27
11/15	Ravens						INJURE	D RESERVE						W	23-17
11/22	at Texans	P	1	12	12.0	12	0	2	2	3	1.5	3	0	L	20-27
11/29	Cardinals	P	0	0	0.0	0	0	2	1	67	33.5	58	0	W	20-17
12/06	at Chargers	P	0	0	0.0	0	0	3	1	145	48.3	70t	1	W	45-0
12/10	at Rams	P	0	0	0.0	0	0	5	1	47	9.4	21	0	L	3-24
12/20	at Dolphins	P	0	0	0.0	0	0	2	0	16	8.0	13	0	L	12-22
12/28	Bills	P	0	0	0.0	0	0	1	0	5	5.0	5	0	L	9-38
01/03	Jets	P	1	21	21.0	21	0	3	0	36	12.0	17	0	W	28-14
2020 TO	PIATO	7-0	2	33	16.5	21	n	18	5	310	17.7	70T	1	7-9	

2019 GAME-BY-GAME REGULAR-SEASON STATISTICS (PATRIOTS)

				KICKOFF	RETURNS					PUNT RETI	JRNS				
DATE	OPPONENT	P/S	RET	YDS	AVG	LG	TD	NO	FC	YDS	AVG	LG	TD	W/L	SCORE
09/08	Steelers	P	0	0	0.0	0	0	2	3	35	17.5	20	0	W	33-3
09/15	at Dolphins	P	0	0	0.0	0	0	3	3	9	3.0	6	0	W	43-0
09/22	Jets	P	0	0	0.0	0	0	8	1	44	5.5	13	0	W	30-14
09/29	at Bills	P	0	0	0.0	0	0	0	1	0	0.0	0	0	W	16-10
10/06	at Redskins	P	0	0	0.0	0	0	3	5	49	16.3	19	0	W	33-7
10/10	Giants	P	0	0	0.0	0	0	1	1	10	10.0	10	0	W	35-14
10/21	at Jets	P	0	0	0.0	0	0	2	1	24	12.0	22	0	W	33-0
10/27	Browns	P	0	0	0.0	0	0	1	1	8	8.0	8	0	W	27-13
11/03	at Ravens						İN	ACTIVE						L	20-37
11/17	at Eagles						IN	ACTIVE						W	17-10
11/24	Cowboys						INJURE	D RESERVE						W	13-9
12/01	at Texans						INJURE	D RESERVE						L	22-28
12/08	Chiefs						INJURE	D RESERVE						L	16-23
12/15	at Bengals						INJURE	D RESERVE						W	34-13
12/21	Bills						INJURE	D RESERVE						W	24-17
12/29	Dolphins	I					INJURE	D RESERVE						L	24-27
2019 TO	TALS	8-0	0	0	0.0	0	0	20	16	179	9.0	22	0	12-4	



GEORGE PICKENS

HEIGHT: 6-3 WEIGHT: 200 COLLEGE: Georgia BORN: March 4, 2001 BIRTHPLACE Hoover, AL HOW ACQUIRED: D2'22 NFL EXPERIENCE: R

TATISTICS

GEORGE PICKENS' NFL REGULAR SEASON RUSHING/RECEIVING STATISTICS RECEIVING RUSHING DATE TEAM GP GS NO. YDS. AVG. LG TD NO. YDS. AVG. LG TD 2022 Steelers 1 1 1 3 3.0 3 0 0 0.0 0

			GEORGE	PICKENS' N	FL REGULA	IR SEASON	I RETURN ST	ATISTICS				
			KICKOFF	RETURNS					PUNT RETU	RNS		
DATE	TEAM	RET.	YDS.	AVG.	LG	TD	NO.	FC	YDS.	AVG.	LG	TD
2022	Steelers	0	0	0.0	0	0	0	0	0	0.0	0	0
NFL TO	TALS	0	0	0.0	0	0	0	0	0	0.0	0	0

SINGLE-GAME HIGHS: RECEIVING

Receptions 1 at Cincinnati Bengals, Sep 11, 2022 Receiving Yards 3 at Cincinnati Bengals, Sep 11, 2022 Longest Receptions All-Purpose Yards 3 at Cincinnati Bengals, Sep 11, 2022

II-Purpose Yards 3 at Cincinnati Bengals, Sep 11, 2022

				REC	EIVING				RU:	SHING				
DATE	OPPONENT	P/S	NO.	YDS.	AVG.	LG	TD	NO.	YDS.	AVG.	LG	TD	W/L	SCORE
09/11	at Bengals	S	1	3	3.0	3	0	0	0	0.0	0	0	W	23-20+
2022 TO	DTALS	1-1	1	3	3.0	3	0	0	0	0.0	0	0	1-0	





HEIGHT: 6-3 WEIGHT: 220 COLLEGE: Pittsburgh BORN: June 6, 1998 BIRTHPLACE Oakhurst, NJ HOW ACQUIRED: D1 '22 NFL EXPERIENCE: R



				KENNY PIO	CKETT'S NFL	. REGULAR	SEASON I	PASSING S	TATISTIC	S				
DATE	TEAM	GP	GS	ATT.	CMP.	PCT.	YDS	AVG.	TD	INT.	LG	SK	LST	RATE
2022	Steelers	0	0	0	0	0.0	0	0.0	0	0	0	0	0	0.0
TOTALS	3	0	0	0	0	0.0	0	0.0	0	0	0	0	0	0.0

				KENNY PICKETT'S NFL REGULAR SEASON RUSHING S	TATISTICS	
DATE	TEAM	NO.	YDS.	AVG.	LG	TD
2022	Steelers	0	0	0.0	0	0
TOTALS	S	0	0	0.0	0	0

			KEN	NY PICK	ETT'S N	FL REGI	JLAR SI	EASON	PASSI	NG/RU	SHIN	G STA	TISTIC	S					
	PASSING TO THE PASSIN															RU:	SHING		
DATE	TEAM	GP	GS	ATT.	CMP.	PCT.	YDS	AVG.	TD	INT.	LG	SK	LST	RATE	NO.	YDS.	AVG.	LG	TD
2022	Steelers	0	0	0	0	0.0	0	0.0	0	0	0	0	0	0.0	0	0	0.0	0	0
TOTALS	3	0	0	0	0	0.0	0	0.0	0	0	0	0	0	0.0	0	0	0.0	0	0

						P/	SSING							RUSHIN	G			
DATE OPPONEN	T P/S	ATT	CMP	YDS	PCT	Y/A	Y/C	TD	INT	LG	SK/YD	RATE	ATT	YDS	LG	TD	W/L	SCORE
09/11 at Bengals			DID NOT PLAY (NON-INJURY)														W	23-20+
2022 TOTALS	0-0	0	0	0	0.0	0.0	0.0	0	0	0	0/0	0.0	0	0	0	0	1-0	



JAMES PIERRE

HEIGHT: 6-2 WEIGHT: 185 COLLEGE: Florida Atlantic BORN: September 16, 1996 BIRTHPLACE Deerfield Beach, FL HOW ACQUIRED: UDFA '20 NFL EXPERIENCE: 3rd year

X

				JAN	IES I	PIE	RRE'S	S NFL	REG	ULAR	SEASC	ON D	EFENS	SIVE	STAT	ISTIC	CS										
							T/	CKLE	S			I	NTERO	EPT	IONS			0. F	UMB				ST			MIS	SC
DATE	TEAM	GP	GS	TK	S	Α	TFL	YDS	SK	YDS	QBH	NO	YDS	LG	TD	PD	FF	FR	TD	YDS	TK	S	Α	FF	FR	S	Α
2020	Steelers	16	0	1	- 1	0	1	1	0.0	0.0	0	0	0	0	0	0	0	0	0	0	9	6	3	0	0	0	0
2021	Steelers	17	4	37	34	3	0	0	0.0	0.0	0	1	0	0	0	4	1	0	0	0	10	3	7	2	0	0	0
2022	Steelers	1	0	0	0	0	0	0	0.0	0.0	0	0	0	0	0	0	0	0	0	0	0	0	0	0	0	0	0
NFL TO	TALS	34	4	38	35	3	1	1	0.0	0.0	0	- 1	0	0	0	4	1	0	0	0	19	9	10	2	0	0	0

				J	AM	ES F	PIERF	E'S N	IFL P	OSTSE	ASON	DEF	ENSIV	E ST	ATIS	TICS											
						T/	CKLE	S			I	NTERO	EPTI	ONS			0. F	UMB				ST			MIS	C	
DATE	TEAM	GP	GS	TK	S	Α	TFL	YDS	SK	YDS	QBH	NO	YDS	LG	TD	PD	FF	FR	TD	YDS	TK	S	Α	FF	FR	S	A
2020	Steelers	1	0	0	0	0	0	0	0.0	0.0	0	0	0	0	0	1	0	0	0	0	2	2	0	0	0	0	0
2021	Steelers	0	0	0	0	0	0	0	0.0	0.0	0	0	0	0	0	0	0	0	0	0	0	0	0	0	0	0	0
NFL TO	TALS	1	0	0	0	0	0	0	0.0	0.0	0	0	0	0	0	1	0	0	0	0	2	2	0	0	0	0	0

SINGLE-GAME HIGHS: DEFENSIVE

Total Tackles 6 vs. Denver Broncos, Oct 10, 2021 Tackles For Loss 1 at Jacksonville Jaguars, Nov 22, 2020 6 vs. Las Vegas Raiders, Sep 19, 2021 Interceptions 1 vs. Denver Broncos, Oct 10, 2021 ...1 more at 6. Special Teams Tackles 2 vs. Detroit Lions, Nov 14, 2021 Solo Tackles 6 vs. Denver Broncos, Oct 10, 2021 2 at Tennessee Titans, Oct 25, 2020 Special Teams Forced Fumbles 1 vs. Tennessee Titans, Dec 19. 2021 6 vs. Las Vegas Raiders, Sep 19, 2021 ...1 more at 6. 1 vs. Chicago Bears, Nov 08, 2021 Passes Defensed 2 vs. Denver Broncos, Oct 10, 2021

1 vs. Cincinnati Bengals, Sep 26, 2021
...1 more at 1.

1 vs. Seattle Seahawks, Oct 17, 2021

SINGLE-GAME HIGHS - POSTSEASON: DEFENSIVE

Passes Defensed 1 vs. Cleveland Browns, Jan 10, 2021 Special Teams Tackles 2 vs. Cleveland Browns, Jan 10, 2021

2022 GAME-BY-GAME REGULAR-SEASON STATISTICS (STEELERS)

						T.	ACKLI	S			ll ll	ITERC	EPTI	IONS			0. F	UMB				ST			MIS	C		
DATE	OPPONENT	P/S	TK	S	Α	SK	YDS	TFL	YDS	QBH	NO	YDS	LG	TD	PD	FF	FR	TD	YDS	TK	S	Α	FF	FR	S	Α	W/L	SCORE
09/11	at Bengals	Р	0	0	0	0.0	0.0	0	0	0	0	0	0	0	0	0	0	0	0	0	0	0	0	0	0	0	W	23-20+
2022 TO	TALS	1-0	0	n	U	0.0	0.0	U	0	0	0	U	0	0	U	U	n	0	U	0	U	U	n	U	U	U	1-0	

^{+ -} Overtime

						T.A	CKLE	S			- 10	TERC	EPTI	ONS			0. F	UMB				ST			MIS	C		
DATE	OPPONENT	P/S	TK	S	Α	SK	YDS	TFL	YDS	QBH	NO	YDS	LG	TD	PD	FF	FR	TD	YDS	TK	S	Α	FF	FR	S	Α	W/L	SCORE
09/12	at Bills	Р	6	6	0	0.0	0.0	0	0	0	0	0	0	0	1	0	0	0	0	1	0	1	0	0	0	0	W	23-16
09/19	Raiders	S	6	6	0	0.0	0.0	0	0	0	0	0	0	0	0	0	0	0	0	1	0	1	0	0	0	0	L	17-26
09/26	Bengals	P	0	0	0	0.0	0.0	0	0	0	0	0	0	0	1	0	0	0	0	1	1	0	0	0	0	0	L	10-24
10/03	at Packers	P	1	1	0	0.0	0.0	0	0	0	0	0	0	0	0	0	0	0	0	0	0	0	0	0	0	0	L	17-27
10/10	Broncos	S	6	6	0	0.0	0.0	0	0	0	1	0	0	0	2	0	0	0	0	0	0	0	0	0	0	0	W	27-19
10/17	Seahawks	P	3	2	1	0.0	0.0	0	0	0	0	0	0	0	0	1	0	0	0	1	0	1	0	0	0	0	W	23-20+
10/31	at Browns	Р	0	0	0	0.0	0.0	0	0	0	0	0	0	0	0	0	0	0	0	0	0	0	0	0	0	0	W	15-10
11/08	Bears	Р	1	1	0	0.0	0.0	0	0	0	0	0	0	0	0	0	0	0	0	1	1	0	1	0	0	0	W	29-27
11/14	Lions	P	5	4	1	0.0	0.0	0	0	0	0	0	0	0	0	0	0	0	0	2	0	2	0	0	0	0	T	16-16
11/21	at Chargers	S	5	5	0	0.0	0.0	0	0	0	0	0	0	0	0	0	0	0	0	0	0	0	0	0	0	0	L	37-41
11/28	at Bengals	S	4	3	1	0.0	0.0	0	0	0	0	0	0	0	0	0	0	0	0	0	0	0	0	0	0	0	L	10-41
12/05	Ravens	P	0	0	0	0.0	0.0	0	0	0	0	0	0	0	0	0	0	0	0	1	0	1	0	0	0	0	W	20-19
12/09	at Vikings	P	0	0	0	0.0	0.0	0	0	0	0	0	0	0	0	0	0	0	0	0	0	0	0	0	0	0	L	28-36
12/19	Titans	P	0	0	0	0.0	0.0	0	0	0	0	0	0	0	0	0	0	0	0	1	1	0	1	0	0	0	W	19-13
12/26	at Chiefs	P	0	0	0	0.0	0.0	0	0	0	0	0	0	0	0	0	0	0	0	0	0	0	0	0	0	0	L	10-36
01/03	Browns	P	0	0	0	0.0	0.0	0	0	0	0	0	0	0	0	0	0	0	0	0	0	0	0	0	0	0	W	26-14
01/09	at Ravens	P	0	0	0	0.0	0.0	0	0	0	0	0	0	0	0	0	0	0	0	1	0	1	0	0	0	0	W	16-13+
2021 TO		17-4	37	34	3	0.0	0.0	0	0	0	1	0	0	0	4	1	0	0	0	10	3	7	2	0	0	0	9-7-1	
+ - Overtin	me																											

						T.	ACKLI	ES			- II	ITERC	EPTI	ONS			0. F	UMB				ST			MIS	C		
DATE	OPPONENT	P/S	TK	S	Α	SK	YDS	TFL	YDS	QBH	NO	YDS	LG	TD	PD	FF	FR	TD	YDS	TK	S	Α	FF	FR	S	Α	W/L	SCORE
09/14	at Giants	Р	0	0	0	0.0	0.0	0	0	0	0	0	0	0	0	0	0	0	0	0	0	0	0	0	0	0	W	26-16
09/20	Broncos	P	0	0	0	0.0	0.0	0	0	0	0	0	0	0	0	0	0	0	0	0	0	0	0	0	0	0	W	26-21
09/27	Texans	P	0	0	0	0.0	0.0	0	0	0	0	0	0	0	0	0	0	0	0	0	0	0	0	0	0	0	W	28-21
10/11	Eagles	P	0	0	0	0.0	0.0	0	0	0	0	0	0	0	0	0	0	0	0	1	1	0	0	0	0	0	W	38-29
10/18	Browns	P	0	0	0	0.0	0.0	0	0	0	0	0	0	0	0	0	0	0	0	1	1	0	0	0	0	0	W	38-7
10/25	at Titans	P	0	0	0	0.0	0.0	0	0	0	0	0	0	0	0	0	0	0	0	2	2	0	0	0	0	0	W	27-24
11/01	at Ravens	P	0	0	0	0.0	0.0	0	0	0	0	0	0	0	0	0	0	0	0	0	0	0	0	0	0	0	W	28-24
11/08	at Cowboys	P	0	0	0	0.0	0.0	0	0	0	0	0	0	0	0	0	0	0	0	1	1	0	0	0	0	0	W	24-19
11/15	Bengals	P	0	0	0	0.0	0.0	0	0	0	0	0	0	0	0	0	0	0	0	0	0	0	0	0	0	0	W	36-10
11/22	at Jaguars	P	1	1	0	0.0	0.0	1	1	0	0	0	0	0	0	0	0	0	0	1	1	0	0	0	0	0	W	27-3
12/02	Ravens	P	0	0	0	0.0	0.0	0	0	0	0	0	0	0	0	0	0	0	0	1	0	1	0	0	0	0	W	19-14
12/07	Football Team	P	0	0	0	0.0	0.0	0	0	0	0	0	0	0	0	0	0	0	0	0	0	0	0	0	0	0	L	17-23
12/13	at Bills	P	0	0	0	0.0	0.0	0	0	0	0	0	0	0	0	0	0	0	0	0	0	0	0	0	0	0	L	15-26
12/21	at Bengals	P	0	0	0	0.0	0.0	0	0	0	0	0	0	0	0	0	0	0	0	0	0	0	0	0	0	0	L	17-27
12/27	Colts	P	0	0	0	0.0	0.0	0	0	0	0	0	0	0	0	0	0	0	0	1	0	1	0	0	0	0	W	28-24
01/03	at Browns	Р	0	0	0	0.0	0.0	0	0	0	0	0	0	0	0	0	0	0	0	1	0	1	0	0	0	0	L	22-24
2020 TO	TALS	16-0	1	1	0	0.0	0.0	1	1	0	0	0	0	0	0	0	0	0	0	9	6	3	0	0	0	0	12-4	





REGULAR SEASON COMPARISON: DEFENSIVE - NEW ENGLAND PATRIOTS

			1	TACKLES									MISC	
DATE OPP	W/L	GP/GS	TOT	SOLO	ASST	SACK	YDS.	INT	TFL	PD	QBH	TD	FF	FR
10/18/20 DEN @ NE	W	S	5	3	2	2.0	11.0	0	2	0	3	0	0	0
TOTALS	1/0	1/1	5	3	2	2.0	11.0	0	2	0	3	0	0	0

				MA	LIK	REE	D'S N	FL RI	GULA	R SEAS	ON D	EFEN	ISIVE	STA	TISTI	cs											
							TA	CKLE	S			l II	NTERC	EPT	IONS			0. F	UMB				ST			MIS	SC
DATE	TEAM	GP	GS	TK	S	Α	TFL	YDS	SK	YDS	QBH	NO	YDS	LG	TD	PD	FF	FR	TD	YDS	TK	S	Α	FF	FR	S	Δ
2019	Broncos	15	8	24	15	9	4	13	2.0	11.0	5	0	0	0	0	1	0	1	0	0	3	1	2	0	0	0	0
2020	Broncos	16	13	51	32	19	8	37	8.0	61.5	17	0	0	0	0	1	1	0	0	0	2	2	0	0	0	0	0
2021	Broncos	14	13	44	23	21	3	14	5.5	37.5	9	0	0	0	0	2	2	1	0	0	0	0	0	0	0	0	0
2022	Broncos	0	0	0	0	0	0	0	0.0	0.0	0	0	0	0	0	0	0	0	0	0	0	0	0	0	0	0	0
NFL TO	TALS	45	34	119	70	49	15	64	15.5	110.0	31	0	0	0	0	4	3	2	0	0	5	3	2	0	0	0	(

SINGLE-GAME HIGHS: DEFENSIVE

Total Tackles	9 vs. Philadelphia Eagles, Nov 14, 2021 7 at Pittsburgh Steelers, Oct 10, 2021 1 more at 7.	Forced Fumbles	1 vs. Washington Football Team, Oct 31, 2021 1 at Pittsburgh Steelers, Oct 10, 2021 1 more at 1.
Solo Tackles	5 vs. Philadelphia Eagles, Nov 14, 2021	Fumble Recoveries	1 at New York Giants, Sep 12, 2021
	5 vs. New Orleans Saints, Nov 29, 2020		1 at Indianapolis Colts, Oct 27, 2019
Sacks	2.0 vs. Washington Football Team, Oct 31, 2021	Tackles For Loss	2 vs. Miami Dolphins, Nov 22, 2020
	2.0 vs. Kansas City Chiefs, Oct 25, 2020		2 vs. Kansas City Chiefs, Oct 25, 2020
Passes Defensed	1 at Los Angeles Chargers, Jan 02, 2022	Special Teams Tackles	1 at New York Jets, Oct 01, 2020
	1 vs. Washington Football Team, Oct 31, 2021		1 vs. Tennessee Titans, Sep 14, 2020
	2 more at 1.		3 more at 1.

2022 GAME-BY-GAME REGULAR-SEASON STATISTICS (BRONCOS)

					1	ACKL	ES			l II	NTERC	EPTI	ONS			0. F	UMB			S	T		M	ISC		
DATE	OPPONENT	P/S	TK	S	SK	YDS	TFL	YDS	QBH	NO	YDS	LG	TD	PD	FF	FR	TD	YDS	TK	S	A F	F FF	3	A	W/L	SCORE
09/12	at Seahawks										DII	D NO	T PL	AY											L	16-17
2022 TO	TALS		0	0 (0.0	0.0	0	0	0	0	0	0	0	0	0	0	0	0	0	0	0	0 (ıl (0	0-1	

2021 GAME-BY-GAME REGULAR-SEASON STATISTICS (BRONCOS)

						TA	CKLES	3			IN	TERC	EPTI	ONS		-	0. FI	UMB				ST			MIS	C		
DATE	OPPONENT	P/S	TK	S	Α	SK	YDS	TFL	YDS	QBH	NO	YDS	LG	TD	PD	FF	FR	TD	YDS	TK	S	Α	FF	FR	S	Α	W/L	SCORE
09/12	at Giants	S	1	0	1	0.0	0.0	0	0	0	0	0	0	0	0	0	1	0	0	0	0	0	0	0	0	0	W	27-13
09/19	at Jaguars	P	2	0	2	0.0	0.0	0	0	0	0	0	0	0	0	0	0	0	0	0	0	0	0	0	0	0	W	23-13
09/26	Jets	S	4	2	2	1.0	6.0	1	6	2	0	0	0	0	0	0	0	0	0	0	0	0	0	0	0	0	W	26-0
10/03	Ravens	S	0	0	0	0.0	0.0	0	0	1	0	0	0	0	0	0	0	0	0	0	0	0	0	0	0	0	L	7-23
10/10	at Steelers	S	7	4	3	1.0	9.0	0	0	1	0	0	0	0	0	1	0	0	0	0	0	0	0	0	0	0	L	19-27
10/17	Raiders	S	1	1	0	0.0	0.0	0	0	0	0	0	0	0	0	0	0	0	0	0	0	0	0	0	0	0	L	24-34
10/21	at Browns	S	4	1	3	0.0	0.0	0	0	0	0	0	0	0	0	0	0	0	0	0	0	0	0	0	0	0	L	14-17
10/31	Football Team	S	3	3	0	2.0	19.0	1	6	2	0	0	0	0	1	1	0	0	0	0	0	0	0	0	0	0	W	17-10
11/07	at Cowboys										(ON IN	ACTI	VE LI	ST												W	30-16
11/14	Eagles	S	9	5	4	1.0	2.0	1	2	1	0	0	0	0	0	0	0	0	0	0	0	0	0	0	0	0	L	13-30
11/28	Chargers	S	2	0	2	0.5	1.5	0	0	2	0	0	0	0	0	0	0	0	0	0	0	0	0	0	0	0	W	28-13
12/05	at Chiefs	S	4	2	2	0.0	0.0	0	0	0	0	0	0	0	0	0	0	0	0	0	0	0	0	0	0	0	L	9-22
12/12	Lions											DID	NOT	PLA\	′												W	38-10
12/19	Bengals		l								R	ESER'	VE/C	OVID	-19												L	10-15
12/26	at Raiders		ĺ								R	ESER'	VE/C	OVID	-19											- 1	L	13-17
01/02	at Chargers		ĺ								R	ESER'	VE/C	OVID	-19											- 1	L	13-34
01/08	Chiefs										R	ESER'	VE/C	OVID	-19											- 1	L	24-28
2021 TO	TALS	11-10	37	18	19	5.5	37.5	3	14	9	0	0	0	0	1	2	1	0	0	0	0	0	0	0	0	0	7-10	

2020 GAME-BY-GAME REGULAR-SEASON STATISTICS (BRONCOS)

						TA	CKLES	S			IN	ITERC	EPTI	ONS		-	0. FI	JMB				ŝΤ			MIS	C		
DATE	OPPONENT	P/S	TK	S	Α	SK	YDS	TFL	YDS	QBH	NO	YDS	LG	TD	PD	FF	FR	TD	YDS	TK	S	Α	FF	FR	S	Α	W/L	SCORE
09/14	Titans	Р	2	1	1	0.0	0.0	0	0	0	0	0	0	0	0	0	0	0	0	1	1	0	0	0	0	0	L	14-16
09/20	at Steelers	P	2	2	0	0.0	0.0	0	0	0	0	0	0	0	1	0	0	0	0	0	0	0	0	0	0	0	L	21-26
09/27	Buccaneers	P	2	1	1	0.0	0.0	0	0	0	0	0	0	0	0	0	0	0	0	0	0	0	0	0	0	0	L	10-28
10/01	at Jets	S	4	2	2	0.0	0.0	1	0	0	0	0	0	0	0	0	0	0	0	1	1	0	0	0	0	0	W	37-28
10/18	at Patriots	S	5	3	2	2.0	11.0	2	11	3	0	0	0	0	0	0	0	0	0	0	0	0	0	0	0	0	W	18-12
10/25	Chiefs	S	5	4	1	2.0	12.0	2	12	2	0	0	0	0	0	0	0	0	0	0	0	0	0	0	0	0	L	16-43
11/01	Chargers	S	3	2	1	1.0	3.0	1	3	1	0	0	0	0	0	0	0	0	0	0	0	0	0	0	0	0	W	31-30
11/08	at Falcons	S	1	1	0	0.0	0.0	0	0	3	0	0	0	0	0	0	0	0	0	0	0	0	0	0	0	0	L	27-34
11/15	at Raiders	S	3	1	2	0.0	0.0	0	0	0	0	0	0	0	0	0	0	0	0	0	0	0	0	0	0	0	L	12-37
11/22	Dolphins	S	6	4	2	1.5	12.5	2	11	3	0	0	0	0	0	0	0	0	0	0	0	0	0	0	0	0	W	20-13
11/29	Saints	S	7	5	2	0.0	0.0	0	0	0	0	0	0	0	0	0	0	0	0	0	0	0	0	0	0	0	L	3-31
12/06	at Chiefs	S	2	2	0	0.0	0.0	0	0	0	0	0	0	0	0	0	0	0	0	0	0	0	0	0	0	0	L	16-22
12/13	at Panthers	S	2	0	2	0.0	0.0	0	0	0	0	0	0	0	0	0	0	0	0	0	0	0	0	0	0	0	W	32-27
12/19	Bills	S	1	1	0	0.0	0.0	0	0	1	0	0	0	0	0	0	0	0	0	0	0	0	0	0	0	0	L	19-48
12/27	at Chargers	S	5	3	2	1.0	20.0	0	0	2	0	0	0	0	0	1	0	0	0	0	0	0	0	0	0	0	L	16-19
01/03	Raiders	S	1	0	1	0.5	3.0	0	0	2	0	0	0	0	0	0	0	0	0	0	0	0	0	0	0	0	L	31-32
2020 TO	TALS	16-13	51	32	19	8.0	61.5	8	37	17	0	0	0	0	1	1	0	0	0	2	2	0	0	0	0	0	5-11	

2019 GAME-BY-GAME REGULAR-SEASON STATISTICS (BRONCOS)

																	•		•									
						T/	ACKLE	S			IN	ITERC	EPTI	ONS			0. F	UMB			- 1	ST			MIS	C		
DATE	OPPONENT	P/S	TK	S	Α	SK	YDS	TFL	YDS	QBH	NO	YDS	LG	TD	PD	FF	FR	TD	YDS	TK	S	Α	FF	FR	S	Α	W/L	SCORE
09/09	at Raiders	P	1	1	0	0.0	0.0	0	0	0	0	0	0	0	0	0	0	0	0	0	0	0	0	0	0	0	L	16-24
09/15	Bears	P	0	0	0	0.0	0.0	0	0	0	0	0	0	0	0	0	0	0	0	1	1	0	0	0	0	0	L	14-16
09/22	at Packers	P	0	0	0	0.0	0.0	0	0	0	0	0	0	0	0	0	0	0	0	0	0	0	0	0	0	0	L	16-27
09/29	Jaguars	P	2	2	0	1.0	7.0	1	7	1	0	0	0	0	0	0	0	0	0	0	0	0	0	0	0	0	L	24-26
10/06	at Chargers	S	2	2	0	0.0	0.0	0	0	2	0	0	0	0	0	0	0	0	0	0	0	0	0	0	0	0	W	20-13
10/13	Titans	S	2	1	1	0.0	0.0	0	0	0	0	0	0	0	0	0	0	0	0	1	0	1	0	0	0	0	W	16-0
10/17	Chiefs	S	4	3	1	0.0	0.0	1	2	0	0	0	0	0	0	0	0	0	0	0	0	0	0	0	0	0	L	6-30
10/27	at Colts	S	3	2	1	0.0	0.0	0	0	1	0	0	0	0	0	0	1	0	0	0	0	0	0	0	0	0	L	13-15
11/03	Browns	S	3	3	0	0.0	0.0	1	0	0	0	0	0	0	1	0	0	0	0	0	0	0	0	0	0	0	W	24-19
11/17	at Vikings	S	1	0	1	0.0	0.0	0	0	0	0	0	0	0	0	0	0	0	0	0	0	0	0	0	0	0	L	23-27
11/24	at Bills	S	2	0	2	0.0	0.0	0	0	0	0	0	0	0	0	0	0	0	0	0	0	0	0	0	0	0	L	3-20
12/01	Chargers	S	2	0	2	0.0	0.0	0	0	0	0	0	0	0	0	0	0	0	0	0	0	0	0	0	0	0	W	23-20
12/08	at Texans											- 1	NAC ¹	TIVE												- 1	W	38-24
12/15	at Chiefs	Р	1	0	1	0.0	0.0	0	0	0	0	0	0	0	0	0	0	0	0	0	0	0	0	0	0	0	L	3-23
12/22	Lions	Р	1	1	0	1.0	4.0	1	4	1	0	0	0	0	0	0	0	0	0	0	0	0	0	0	0	0	W	27-17
12/29	Raiders	Р	0	0	0	0.0	0.0	0	0	0	0	0	0	0	0	0	0	0	0	1	0	1	0	0	0	0	W	16-15
2019 TO	TALS	15-8	24	15	9	2.0	11.0	4	13	5	0	0	0	0	1	0	1	0	0	3	1	2	0	0	0	0	7-9	



				MAR	K R	OBI	NSO	N'S NI	FL RE	GULA	R SEA	SON	DEFE	NSIV	E ST	ATIST	ICS										
							T	ACKLE	S				NTER	CEPT	IONS			0. F	UMB				ST			MI	SC
DATE	TEAM	GP	GS	TK	S	Α	TFL	YDS	SK	YDS	QBH	NO	YDS	LG	TD	PD	FF	FR	TD	YDS	TK	S	Α	FF	FR	S	Α
2022	Steelers	0	0	0	0	0	0	0	0.0	0.0	0	0	0	0	0	0	0	0	0	0	0	0	0	0	0	0	0
NFL TO	TALS	0	0	0	0	0	0	0	0.0	0.0	0	0	0	0	0	0	0	0	0	0	0	0	0	0	0	0	0

						T	ACKLI	ES			l I	NTERC	EPT	IONS			0. F	UMB				ST			MIS	C		
DATE	OPPONENT	P/S	TK	S	Α	SK	YDS	TFL	YDS	QBH	NO	YDS	LG	TD	PD	FF	FR	TD	YDS	TK	S	Α	FF	FR	S	Α	W/L	SCORE
09/11	at Bengals											ONI	NAC	TIVE	LIST												W	23-20+
2022 TO	TALS		0	0	0	0.0	0.0	0	0	0	0	0	0	0	0	0	0	0	0	0	0	0	0	0	0	0	1-0	

^{+ -} Overtime





HEIGHT: 6-5 WEIGHT: 235 COLLEGE: Oklahoma State BORN: June 17, 1995 BIRTHPLACE Rock Hill, SC HOW ACQUIRED: D3a'18 NFL EXPERIENCE: 5th year



			M	ASON RUD	OOLPH'S NI	FL REGULA	R SEASON	PASSING S	STATISTI	CS				
DATE	TEAM	GP	GS	ATT.	CMP.	PCT.	YDS	AVG.	TD	INT.	LG	SK	LST	RATE
2018	Steelers	0	0	0	0	0.0	0	0.0	0	0	0	0	0	0.0
2019	Steelers	10	8	283	176	62.2	1,765	6.2	13	9	76t	15	124	82.0
2020	Steelers	5	1	43	25	58.1	324	7.5	2	1	47	1	8	87.7
2021	Steelers	2	1	58	35	60.3	277	4.8	1	1	36	0	0	70.8
2022	Steelers	0	0	0	0	0.0	0	0.0	0	0	0	0	0	0.0
TOTALS	3	17	10	384	236	61.5	2,366	6.2	16	11	76T	16	132	80.9

				MASON R	UDOLPH'S	NFL POSTS	EASON P	ASSING ST	ATISTICS					
DATE	TEAM	GP	GS	ATT.	CMP.	PCT.	YDS	AVG.	TD	INT.	LG	SK	LST	RATE
2020	Steelers	0	0	0	0	0.0	0	0.0	0	0	0	0	0	0.0
2021	Steelers	0	0	0	0	0.0	0	0.0	0	0	0	0	0	0.0
TOTALS	S	0	0	0	0	0.0	0	0.0	0	0	0	0	0	0.0

			MAS	ON RUDOLPH'S NFL REGULAR SEASON RUSHING	STATISTICS	
DATE	TEAM	NO.	YDS.	AVG.	LG	TD
2018	Steelers	0	0	0.0	0	0
2019	Steelers	21	42	2.0	13	0
2020	Steelers	7	-6	-0.9	1	0
2021	Steelers	5	53	10.6	26	0
2022	Steelers	0	0	0.0	0	0
TOTALS	3	33	89	2.7	26	0

				MASON RUDOLPH'S NFL POSTSEASON RUSHING S	STATISTICS	
DATE	TEAM	NO.	YDS.	AVG.	LG	TD
2020	Steelers	0	0	0.0	0	0
2021	Steelers	0	0	0.0	0	0
TOTALS	S	0	0	0.0	0	0

			MASO	ON RUDO	OLPH'S	NFL RE	GULAR S	EASON	PASS	ING/R	USHIN	G STA	ATISTIC	S					
								PASS	ING							RUS	SHING		
DATE	TEAM	GP	GS	ATT.	CMP.	PCT.	YDS	AVG.	TD	INT.	LG	SK	LST	RATE	NO.	YDS.	AVG.	LG	TD
2018	Steelers	0	0	0	0	0.0	0	0.0	0	0	0	0	0	0.0	0	0	0.0	0	0
2019	Steelers	10	8	283	176	62.2	1,765	6.2	13	9	76t	15	124	82.0	21	42	2.0	13	0
2020	Steelers	5	1	43	25	58.1	324	7.5	2	1	47	1	8	87.7	7	-6	-0.9	1	0
2021	Steelers	2	1	58	35	60.3	277	4.8	1	1	36	0	0	70.8	5	53	10.6	26	0
2022	Steelers	0	0	0	0	0.0	0	0.0	0	0	0	0	0	0.0	0	0	0.0	0	0
TOTALS	6	17	10	384	236	61.5	2,366	6.2	16	11	76T	16	132	80.9	33	89	2.7	26	0

			MA	SON RU	DOLPH'	S NFL P	OSTSE	ASON P	ASSIN	IG/RUS	HING	STAT	ISTICS						
								PASS	ING							RUS	SHING		
DATE	TEAM	GP	GS	ATT.	CMP.	PCT.	YDS	AVG.	TD	INT.	LG	SK	LST	RATE	NO.	YDS.	AVG.	LG	TD
2020	Steelers	0	0	0	0	0.0	0	0.0	0	0	0	0	0	0.0	0	0	0.0	0	0
2021	Steelers	0	0	0	0	0.0	0	0.0	0	0	0	0	0	0.0	0	0	0.0	0	0
TOTALS	3	0	0	0	0	0.0	0	0.0	0	0	0	0	0	0.0	0	0	0.0	0	0

SINGLE-GAME HIGHS: QUARTERBACK

Pass Attempts 50 vs. Detroit Lions, Nov 14, 2021 Completion Percentage 85.7 vs. Cincinnati Bengals, Sep 30, 2019 44 at Cleveland Browns, Nov 14, 2019 74.3 vs. Indianapolis Colts. Nov 03, 2019 Passer Rating Pass Completions 30 vs. Detroit Lions, Nov 14, 2021 124.6 vs. Cincinnati Bengals, Sep 30, 2019 26 vs. Indianapolis Colts, Nov 03, 2019 104.0 at New York Jets, Dec 22, 2019 Yards Passing 315 at Cleveland Browns, Jan 03, 2021 Rush Attempts 4 vs. Detroit Lions, Nov 14, 2021 251 vs. Miami Dolphins, Oct 28, 2019 4 at Cincinnati Bengals, Nov 24, 2019 TD Passes 2 at Cleveland Browns, Jan 03, 2021 ...1 more at 4. 2 vs. Miami Dolphins, Oct 28, 2019 Rushing Yards 36 vs. Detroit Lions, Nov 14, 2021 17 at Kansas City Chiefs, Dec 26, 2021

...3 more at 2.

76t at San Francisco 49ers, Sep 22, 2019 26 vs. Detroit Lions, Nov 14, 2021 Long Passes Longest Runs 47 at Cleveland Browns, Jan 03, 2021 17 at Kansas City Chiefs, Dec 26, 2021

300-YARD PASSING GAMES (1): REGULAR SEASON

DATE	TEAM	NO.	YDS.	AVG.	LG	TD
01/03/21	at Browns	22	315	14.3	47	2

2022 GAME-BY-GAME REGULAR-SEASON STATISTICS (STEELERS)

						PA	ASSING							RUSHIN	G			
DATE OPPONENT	P/S	ATT	CMP	YDS	PCT	Y/A	Y/C	TD	INT	LG	SK/YD	RATE	ATT	YDS	LG	TD	W/L	SCORE
09/11 at Bengals								ON IN	ACTIVE	LIST							W	23-20+
2022 TOTALS	0-0	0	0	0	0.0	0.0	0.0	0	0	0	0/0	0.0	0	0	0	0	1-0	

2021 GAME-BY-GAME REGULAR-SEASON STATISTICS (STEELERS)

							P.A	ASSING						RUSHIN	IG			
DATE	OPPONENT	P/S	ATT	CMP	YDS	PCT	Y/A	Y/C 1	TD II	NT LG	SK/YD	RATE	ATT	YDS	LG	TD	W/L/T	SCORE
09/12	at Bills							DID NOT	PLAY	(NON-INJI	JRY)						W	23-16
09/19	Raiders							DID NOT	PLAY	(NON-INJI	JRY)						L	17-26
09/26	Bengals							DID NOT	PLAY	(NON-INJI	JRY)						L	10-24
10/03	at Packers							DID NOT	PLAY	(NON-INJI	JRY)						L	17-27
10/10	Broncos							DID NOT	PLAY	(NON-INJI	JRY)						W	27-19
10/17	Seahawks							DID NOT	PLAY	(NON-INJI	JRY)						W	23-20+
10/31	at Browns							DID NOT	PLAY	(NON-INJI	JRY)						W	15-10
11/08	Bears							DID NOT	PLAY	(NON-INJI	JRY)						W	29-27
11/14	Lions	S	50	30	242	60.0	4.8	8.1	1	1 36	0/0	70.6	4	36	26	0	T	16-16
11/21	at Chargers							DID NOT	PLAY	(NON-INJI	JRY)						L	37-41
11/28	at Bengals							DID NOT	PLAY	(NON-INJI	JRY)						L	10-41
12/05	Ravens							DID NOT	PLAY	(NON-INJI	JRY)						W	20-19
12/09	at Vikings							DID NOT	PLAY	(NON-INJI	JRY)						L	28-36
12/19	Titans							DID NOT	PLAY	(NON-INJI	JRY)						W	19-13
12/26	at Chiefs	P	8	5	35	62.5	4.4	7.0	0	0 12	0/0	72.4	1	17	17	0	L	10-36
01/03	Browns							DID NOT	PLAY	(NON-INJI	JRY)						W	26-14
01/09	at Ravens							DID NOT	PLAY	(NON-INJI	JRY)						W	16-13+
2021 TO + - Overtin		2-1	58	35	277	60.3	4.8	7.9	1	1 36	0/0	70.8	5	53	26	0	9-7-1	

							P/	ASSING							RUSHIN	IG			
DATE	OPPONENT	P/S	ATT	CMP	YDS	PCT	Y/A	Y/C	TD	INT	LG	SK/YD	RATE	ATT	YDS	LG	TD	W/L	SCORE
09/14	at Giants							DID NO.	T PLAY	(NON	INJURY	')						W	26-16
09/20	Broncos							DID NO	T PLAY	(NON	INJURY)						W	26-21
09/27	Texans							DID NO	T PLAY	(NON	INJURY)						W	28-21
10/11	Eagles							DID NO	T PLAY	(NON	INJURY)						W	38-29
10/18	Browns	P	1	1	6	100.0	6.0	6.0	0	0	6	0/0	91.7	3	-3	-1	0	W	38-7
10/25	at Titans							DID NO	T PLAY	(NON	INJURY)						W	27-24
11/01	at Ravens							DID NO	T PLAY	(NON	INJURY)						W	28-24
11/08	at Cowboys	P	3	2	3	66.7	1.0	1.5	0	0	2	0/0	70.1	0	0	0	0	W	24-19
11/15	Bengals	P	0	0	0	0.0	0.0	0.0	0	0	0	0/0	0.0	0	0	0	0	W	36-10
11/22	at Jaguars	P	0	0	0	0.0	0.0	0.0	0	0	0	0/0	0.0	3	-4	-1	0	W	27-3
12/02	Ravens							DID NO	T PLAY	(NON	INJURY	')						W	19-14
12/07	Football Team							DID NO	T PLAY	(NON	INJURY)						L	17-23
12/13	at Bills							DID NO	T PLAY	(NON	INJURY	r)						L	15-26
12/21	at Bengals							DID NO	T PLAY	(NON	INJURY	r)						L	17-27
12/27	Colts							DID NO	T PLAY	(NON	INJURY)						W	28-24
01/03	at Browns	S	39	22	315	56.4	8.1	14.3	2	1	47	1/8	89.2	1	1	1	0	L	22-24
2020 TO	OTALS	5-1	43	25	324	58.1	7.5	13.0	2	1	47	1/8	87.7	7	-6	1	0	12-4	

							P/	ASSING							RUSHII	IG			
DATE	OPPONENT	P/S	ATT	CMP	YDS	PCT	Y/A	Y/C	TD	INT	LG	SK/YD	RATE	ATT	YDS	LG	TD	W/L	SCORE
09/08	at Patriots							DID NO	OT PLA	AY (NO	N-INJU	RY)						L	3-33
09/15	Seahawks	Р	19	12	112	63.2	5.9	9.3	2	1	45	0/0	92.4	1	7	7	0	L	26-28
09/22	at 49ers	S	27	14	174	51.9	6.4	12.4	2	1	76t	2/14	81.4	4	15	7	0	L	20-24
09/30	Bengals	S	28	24	229	85.7	8.2	9.5	2	0	43t	0/0	124.6	3	-3	-1	0	W	27-3
10/06	Ravens	S	20	13	131	65.0	6.6	10.1	1	0	35t	1/11	100.2	0	0	0	0	L	23-26+
10/13	at Chargers								INA	ACTIVE								W	24-17
10/28	Dolphins	S	36	20	251	55.6	7.0	12.6	2	1	45t	2/15	84.4	0	0	0	0	W	27-14
11/03	Colts	S	35	26	191	74.3	5.5	7.3	1	1	40	1/8	84.3	3	5	7	0	W	26-24
11/10	Rams	S	38	22	242	57.9	6.4	11.0	1	0	34	3/11	85.6	2	-1	0	0	W	17-12
11/14	at Browns	S	44	23	221	52.3	5.0	9.6	1	4	22	4/43	36.3	2	15	13	0	L	7-21
11/24	at Bengals	S	16	8	85	50.0	5.3	10.6	0	1	35	1/13	39.8	4	4	2	0	W	16-10
12/01	Browns							DID NO	OT PLA	AY (NO	N-INJU	RY)						W	20-13
12/08	at Cardinals							DID NO	OT PLA	AY (NO	N-INJU	RY)						W	23-17
12/15	Bills							DID NO	OT PLA	AY (NO	N-INJU	RY)						L	10-17
12/22	at Jets	Р	20	14	129	70.0	6.5	9.2	1	0	29t	1/9	104.0	2	0	5	0	L	10-16
12/29	at Ravens								DID N	IOT PL	AY							L	10-28
2019 TO	TALS	10-8	283	176	1 765	62.2	6.2	10 0	13	9	76T	15/124	82 0	21	42	13	0	8-8	

⁺ Overtime

							PA	SSING						RUSHIN	IG			
DATE	OPPONENT	P/S	ATT	CMP	YDS	PCT	Y/A	Y/C	TD I	NT LG	SK/YD	RATE	ATT	YDS	LG	TD	W/L/T	SCORE
09/09	at Browns								INAC	TIVE							T	21-21
09/16	Chiefs								INAC	TIVE							L	37-42
09/24	at Buccaneers								INAC	TIVE							W	30-27
09/30	Ravens								INAC	TIVE							L	14-26
10/07	Falcons								INAC	TIVE							W	41-17
10/14	at Bengals								INAC	TIVE							W	28-21
10/28	Browns								INAC	TIVE							W	33-18
11/04	at Ravens								INAC	TIVE							W	23-16
11/08	Panthers								INAC	TIVE							W	52-21
11/18	at Jaguars								INAC	TIVE							W	20-16
11/25	at Broncos								INAC	TIVE							L	17-24
12/02	Chargers								INAC	TIVE							L	30-33
12/09	at Raiders								INAC	TIVE							L	21-24
12/16	Patriots								INAC	TIVE							W	17-10
12/23	at Saints								INAC	TIVE							L	28-31
12/30	Bengals							(ON INAC	TIVE LIST							W	16-13
2018 TO	TALS	0-0	0	0	0	0.0	0.0	0.0	0	0 0	0/0	0.0	0	0	0	0	9-6-1	



	TRENT SCOTT'S NFL REGULAR SEASON STATISTICS										
DATE	TEAM	GP	GS								
2018	Chargers	9	1								
2019	Chargers	16	9								
2020	Panthers	14	4								
2021	Panthers	14	5								
2022	Steelers	1	0								
NFL TO	TALS	54	19								

	TRENT SCOTT'S NFL POSTSEASON STATISTICS											
DATE	TEAM	GP	GS									
2018	Chargers	2	0									
NFL TO	TALS	2	0									

	OPPONENT	P/S	W/L	
11	at Bengals	P	W	
022 TC	TALS	1-0	1-0	
Ouartin				

2021 GAME-BY-GAME REGULAR-SEASON STATISTICS (PANTHERS)

DATE	OPPONENT	P/S		W/L	SCORE
09/12	Jets	P		W	19-14
09/19	Saints		ON INACTIVE LIST	W	26-7
09/23	at Texans	P		W	24-9
10/03	at Cowboys	P		L	28-36
10/10	Eagles	P		L	18-21
10/17	Vikings	P		L	28-34+
10/24	at Giants	P		L	3-25
10/31	at Falcons	S		w	19-13
11/07	Patriots	S		L	6-24
11/14	at Cardinals	S		W	34-10
11/21	Football Team	P		L	21-27
11/28	at Dolphins	S		L	10-33
12/12	Falcons		RESERVE/COVID-19	L	21-29
12/19	at Bills		ON INACTIVE LIST	L	14-31
12/26	Buccaneers	P		L	6-32
01/02	at Saints	P		L	10-18
01/09	at Buccaneers	S		L	17-41
2021 TO	TALS	14-5		5-12	
+ - Overtin	ne				

DATE	OPPONENT	P/S		W/L	SCORE
09/13	Raiders		DID NOT PLAY (NON-INJURY)	L	30-34
09/20	at Buccaneers	P		L	17-31
09/27	at Chargers		INJURED RESERVE	W	21-16
10/04	Cardinals	Р		w	31-21
10/11	at Falcons	Р		w	23-16
10/18	Bears	Р		L	16-23
10/25	at Saints	Р		L	24-27
10/29	Falcons	Р		L	17-25
11/08	at Chiefs	Р		L	31-33
11/15	Buccaneers	S		L	23-46
11/22	Lions	S		W	20-0
11/29	at Vikings	P		L	27-28
12/13	Broncos	P		L	27-32
12/19	at Packers	S		L	16-24
12/27	at Football	S		W	20-13
	Team				
01/03	Saints	13-4	INJURED RESERVE	L	7-33
2020 TO	2020 TOTALS			5-11	

2019 GAME-BY-GAME REGULAR-SEASON STATISTICS (CHARGERS)

Г	P/S	W/L	SC
	S	W	3
	S	L	
	S	L	
olphins	S	W	
ncos	S	L	
eelers	S	L	
t Titans	S	L	
t Bears	P	W	
ackers	P	W	
at Raiders	S	L	
Chiefs	S	L	
at Broncos	P	L	
at Jaguars	P	W	
Vikings	P	L	
Raiders	P	L	
at Chiefs	P	L	
TALS	16-9	5-11	

+ - Overtime

2018 GAME-BY-GAME REGULAR-SEASON STATISTICS (CHARGERS)

DATE	OPPONENT	P/S		W/L	SCORE
09/09	Chiefs		PRACTICE SQUAD	L	28-38
09/16	at Bills		DID NOT PLAY (NON-INJURY)	W	31-20
09/23	at Rams	Р		L	23-35
09/30	49ers	Р		w	29-27
10/07	Raiders	S		w	26-10
10/14	at Browns	Р		w	38-14
10/21	Titans		INACTIVE	w	20-19
11/04	at Seahawks		INACTIVE	W	25-17
11/11	at Raiders		INACTIVE	W	20-6
11/18	Broncos		INACTIVE	L	22-23
11/25	Cardinals		INACTIVE	w	45-10
12/02	at Steelers	P		w	33-30
12/09	Bengals	P		w	26-21
12/13	at Chiefs	P		w	29-28
12/22	Ravens	P		L	10-22
12/30	at Broncos	P		w	23-9
2018 TC	TALS	9-1		12-4	

2018 GAME-BY-GAME POSTSEASON STATISTICS (CHARGERS)

OP!	PONENT P/S	W/L	SC
)6 at F	Ravens P	W	23-
/13 at F	Patriots P	L	28-4
10 TOTALS	2-0	1.1	





HEIGHT: 5-10 WEIGHT: 176 COLLEGE: Kansas BORN: March 31, 1997 BIRTHPLACE Houston, TX HOW ACQUIRED: FA '21 NFL EXPERIENCE: 3rd year



	STEVEN SIMS' NFL REGULAR SEASON RUSHING/RECEIVING STATISTICS													
	RECEIVING RUSHING													
DATE	TEAM	GP	GS	NO.	YDS.	AVG.	LG	TD	NO.	YDS.	AVG.	LG	TD	
2019	Redskins	16	2	34	310	9.1	65	4	9	85	9.4	65t	1	
2020	Football Team	12	2	27	265	9.8	30	1	1	18	18.0	18	0	
2021	Steelers	1	0	0	0	0.0	0	0	0	0	0.0	0	0	
2022	Steelers	0	0	0	0	0.0	0	0	0	0	0.0	0	0	
NFL TO	TALS	29	4	61	575	9.4	65	5	10	103	10.3	65T	1	

	STEVEN SIMS' NFL POSTSEASON RUSHING/RECEIVING STATISTICS													
	RECEIVING RUSHING													
DATE	TEAM	GP	GS	NO.	YDS.	AVG.	LG	TD	NO.	YDS.	AVG.	LG	TD	
2020	Football Team	1	0	3	33	11.0	12	1	1	4	4.0	4	0	
2021	Steelers	0	0	0.0	0	0	0	0	0.0	0	0			
NFL TO	TALS	1	0	3	33	11.0	12	1	1	4	4.0	4	0	

	STEVEN SIMS' NFL REGULAR SEASON RETURN STATISTICS														
	KICKOFF RETURNS PUNT RETURNS														
DATE	TEAM	RET.	YDS.	AVG.	LG	TD	NO.	FC	YDS.	AVG.	LG	TD			
2019	Redskins	32	819	25.6	91t	1	6	4	26	4.3	11	0			
2020	Football Team	3	42	14.0	20	0	24	19	160	6.7	22	0			
2021	Steelers	0	0	0.0	0	0	0	0	0	0.0	0	0			
2022	Steelers	0	0	0.0	0	0	0	0	0	0.0	0	0			
NFL TO	TALS	35	861	24.6	91T	1	30	23	186	6.2	22	0			

	STEVEN SIMS' NFL POSTSEASON RETURN STATISTICS													
	KICKOFF RETURNS PUNT RETURNS													
DATE	TEAM	RET.	YDS.	AVG.	LG	TD	NO.	FC	YDS.	AVG.	LG	TD		
2020	Football Team	0	0	0.0	0	0	0	1	0	0.0	0	0		
2021	Steelers	0	0	0.0	0	0	0	0	0	0.0	0	0		
NFL TO	TALS	0	0	0.0	0	0	0	1	0	0.0	0	0		

SINGLE-GAME HIGHS: RUSHING/RECEIVING

Rush Attempts	3 vs. Dallas Cowboys, Sep 15, 2019	Kickoff Return Yards	143 vs. New York Jets, Nov 17, 2019
	2 vs. New York Giants, Dec 22, 2019		124 vs. Detroit Lions, Nov 24, 2019
Rushing Yards	65 vs. New England Patriots, Oct 06, 2019	Longest Kickoff Return	91t vs. Detroit Lions, Nov 24, 2019
	18 at Philadelphia Eagles, Jan 03, 2021		45 vs. Chicago Bears, Sep 23, 2019
Longest Runs	65t vs. New England Patriots, Oct 06, 2019	Kickoff Return TDs	1 vs. Detroit Lions, Nov 24, 2019
	18 at Philadelphia Eagles, Jan 03, 2021	Fair Catches	5 at San Francisco 49ers, Dec 13, 2020
Rushing TDs	1 vs. New England Patriots, Oct 06, 2019		4 at Pittsburgh Steelers, Dec 07, 2020
Receptions	6 vs. New York Giants, Dec 22, 2019	Punt Return Yards	36 at San Francisco 49ers, Dec 13, 2020
	5 at Detroit Lions, Nov 15, 2020		23 at Cleveland Browns, Sep 27, 2020
	2 more at 5.	Longest Punt Return	22 at San Francisco 49ers, Dec 13, 2020
Receiving Yards	81 at Dallas Cowboys, Dec 29, 2019		20 at Philadelphia Eagles, Jan 03, 2021
	64 vs. New York Giants, Dec 22, 2019	Punt Returns	5 vs. Philadelphia Eagles, Sep 13, 2020
Receiving Average	17.7 at Arizona Cardinals, Sep 20, 2020		3 at Cleveland Browns, Sep 27, 2020
	16.7 vs. Philadelphia Eagles, Sep 13, 2020		1 more at 3.
Longest Receptions	65 at Dallas Cowboys, Dec 29, 2019	Punt Return Average	7.7 at Cleveland Browns, Sep 27, 2020
	32 vs. New York Giants, Dec 22, 2019		4.0 at Carolina Panthers, Dec 01, 2019
Receiving TDs	2 vs. New York Giants, Dec 22, 2019	Kickoff Return Average	34.0 vs. Chicago Bears, Sep 23, 2019
	1 vs. Cincinnati Bengals, Nov 22, 2020		29.7 vs. Philadelphia Eagles, Dec 15, 2019
	2 more at 1.	Most TDs	2 vs. New York Giants, Dec 22, 2019
All-Purpose Yards	149 vs. New York Jets, Nov 17, 2019		1 vs. Cincinnati Bengals, Nov 22, 2020
	142 vs. Philadelphia Eagles, Dec 15, 2019		4 more at 1.
Kickoff Returns	6 vs. New York Jets, Nov 17, 2019	Miscellaneous Tackles	1 vs. Carolina Panthers, Dec 27, 2020
	3 at Arizona Cardinals, Sep 20, 2020		
	5 more at 3.		

SINGLE-GAME HIGHS - POSTSEASON: RUSHING/RECEIVING

Rush Attempts 1 vs. Tampa Bay Buccaneers, Jan 09, 2021 Longest Receptions 12 vs. Tampa Bay Buccaneers, Jan 09, 2021 4 vs. Tampa Bay Buccaneers, Jan 09, 2021 4 vs. Tampa Bay Buccaneers, Jan 09, 2021 Rushing Yards Longest Runs Receptions 3 vs. Tampa Bay Buccaneers, Jan 09, 2021 Receiving TDs Receiving Yards 33 vs. Tampa Bay Buccaneers, Jan 09, 2021 All-Purpose Yards Receiving Average 11.0 vs. Tampa Bay Buccaneers, Jan 09, 2021 Fair Catches

11t vs. Tampa Bay Buccaneers, Jan 09, 2021 10 vs. Tampa Bay Buccaneers, Jan 09, 2021 1 vs. Tampa Bay Buccaneers, Jan 09, 2021 37 vs. Tampa Bay Buccaneers, Jan 09, 2021 1 vs. Tampa Bay Buccaneers, Jan 09, 2021 1 vs. Tampa Bay Buccaneers, Jan 09, 2021

2022 GAME-BY-GAME REGULAR-SEASON STATISTICS (STEELERS)

Most TDs

		RECEIVING					RUSHING						
DATE OPPONENT	P/S	NO.	YDS.	AVG.	LG	TD	NO.	YDS.	AVG.	LG	TD	W/L	SCORE
09/11 at Bengals			ON INACTIVE LIST									W	23-20+
2022 TOTALS	0-0	0	0	0.0	0	0	0	0	0.0	0	0	1-0	
+ - Overtime													

2021 GAME-BY-GAME REGULAR-SEASON STATISTICS (STEELERS)

				REC	EIVING									
DATE	OPPONENT	P/S	NO.	YDS.	AVG.	LG	TD	NO.	YDS.	AVG.	LG	TD	W/L/T	SCORE
09/12	at Bills					PI	RACTICE SO	QUAD					W	23-16
09/19	Raiders					PI	RACTICE SO	QUAD					L	17-26
09/26	Bengals					PI	RACTICE SO	QUAD					L	10-24
10/03	at Packers					PI	RACTICE SO	QUAD					L	17-27
10/10	Broncos			PRACTICE SQUAD										27-19
10/17	Seahawks			PRACTICE SQUAD										23-20+
10/31	at Browns					PI	RACTICE SO	QUAD					w	15-10
11/08	Bears					PI	RACTICE SO	QUAD					W	29-27
11/14	Lions					PI	RACTICE SO	QUAD					T	16-16
11/21	at Chargers					PI	RACTICE SO	QUAD					L	37-41
11/28	at Bengals					PI	RACTICE SO	QUAD					L	10-41
12/05	Ravens					PI	RACTICE SO	QUAD					W	20-19
12/09	at Vikings					PI	RACTICE SO	QUAD					L	28-36
12/19	Titans					PI	RACTICE SO	QUAD					W	19-13
12/26	at Chiefs					PRACT	ICE SQUAD	/COVID-19					L	10-36
01/03	Browns			PRACTICE SQUAD/COVID-19									w	26-14
01/09	at Ravens					PI	RACTICE SO	QUAD					w	16-13+
2021 TO	TALS	0-0	0	0	0.0	0	0	0	0	0.0	0	0	9-7-1	

2020 GAME-BY-GAME REGULAR-SEASON STATISTICS (FOOTBALL TEAM)

				REC	EIVING				RU:	SHING				
DATE	OPPONENT	P/S	NO.	YDS.	AVG.	LG	TD	NO.	YDS.	AVG.	LG	TD	W/L	SCORE
09/13	Eagles					1	NOT ON ROS	STER					W	27-17
09/20	at Cardinals	S	3	53	17.7	30	0	0	0	0.0	0	0	L	15-30
09/27	at Browns	P	0	0	0.0	0	0	0	0	0.0	0	0	L	20-34
10/04	Ravens					0	N INACTIVE	LIST					L	17-31
10/11	Rams						DID NOT PL	.AY					L	10-30
10/18	at Giants						DID NOT PL	AY					L	19-20
10/25	Cowboys						DID NOT PL	_AY					W	25-3
11/08	Giants	P	1	4	4.0	4	0	0	0	0.0	0	0	L	20-23
11/15	at Lions	P	5	46	9.2	23	0	0	0	0.0	0	0	L	27-30
11/22	Bengals	Р	3	13	4.3	7	1	0	0	0.0	0	0	W	20-9
11/26	at Cowboys	P	1	8	8.0	8	0	0	0	0.0	0	0	W	41-16
12/07	at Steelers	P	4	17	4.3	9	0	0	0	0.0	0	0	W	23-17
12/13	at 49ers	Р	1	5	5.0	5	0	0	0	0.0	0	0	W	23-15
12/20	Seahawks	P	1	11	11.0	11	0	0	0	0.0	0	0	L	15-20
12/27	Panthers	Р	4	52	13.0	23	0	0	0	0.0	0	0	L	13-20
01/03	at Eagles	Р	1	6	6.0	6	0	1	18	18.0	18	0	W	20-14
2020 TO	TALS	11-1	24	215	9.0	30	1	1	18	18.0	18	0	7-9	

2019 GAME-BY-GAME REGULAR-SEASON STATISTICS (REDSKINS)

			RECEIVING RU						RU	SHING				
DATE	OPPONENT	P/S	NO.	YDS.	AVG.	LG	TD	NO.	YDS.	AVG.	LG	TD	W/L	SCORE
09/08	at Eagles	Р	0	0	0.0	0	0	0	0	0.0	0	0	L	27-32
09/15	Cowboys	P	1	3	3.0	3	0	3	16	5.3	8	0	L	21-31
09/23	Bears	P	2	24	12.0	13	0	0	0	0.0	0	0	L	15-31
09/29	at Giants	Р	0	0	0.0	0	0	0	0	0.0	0	0	L	3-24
10/06	Patriots	P	2	1	0.5	5	0	1	65	65.0	65t	1	L	7-33
10/13	at Dolphins	P	0	0	0.0	0	0	1	1	1.0	1	0	W	17-16
10/20	49ers	Р	3	5	1.7	6	0	1	0	0.0	0	0	L	0-9
10/24	at Vikings	P	0	0	0.0	0	0	0	0	0.0	0	0	L	9-19
11/03	at Bills	Р	1	12	12.0	12	0	0	0	0.0	0	0	L	9-24
11/17	Jets	Р	2	6	3.0	9	0	0	0	0.0	0	0	L	17-34
11/24	Lions	P	0	0	0.0	0	0	0	0	0.0	0	0	W	19-16
12/01	at Panthers	Р	3	29	9.7	14	0	0	0	0.0	0	0	W	29-21
12/08	at Packers	Р	4	40	10.0	13	0	0	0	0.0	0	0	L	15-20
12/15	Eagles	S	5	45	9.0	19	1	0	0	0.0	0	0	L	27-37
12/22	Giants	Р	6	64	10.7	32	2	2	9	4.5	14	0	L	35-41+
12/29	at Cowboys					1	NOT ON RO	STER					L	16-47
2019 TO + - Overtin		15-1	29	229	7.9	32	3	8	91	11.4	65T	1	3-13	

2021 GAME-BY-GAME REGULAR-SEASON STATISTICS (STEELERS)

				KICKUE	RETURNS				•	PUNT RETU	IDNIC				
DATE	OPPONENT	P/S	RET	YDS	AVG	LG	TD	NO	FC	YDS	AVG	LG	TD	W/L	SCORE
09/12	at Bills	F/3	KLI	103	AVO	LU		CE SOUAD	FU	100	AVO	LU	וטו	W	23-16
09/19	Raiders							CE SOUAD						ï	17-26
09/26	Bengals							CE SOUAD						ī	10-24
10/03	at Packers							CE SOUAD						ī	17-27
10/10	Broncos							CE SOUAD						w	27-19
10/17	Seahawks							CE SOUAD						W	23-20+
10/31	at Browns						PRACTI	CE SOUAD						W	15-10
11/08	Bears						PRACTI	CE SQUAD						W	29-27
11/14	Lions						PRACTI	CE SQUAD						T	16-16
11/21	at Chargers						PRACTI	CE SQUAD						L	37-41
11/28	at Bengals						PRACTI	CE SQUAD						L	10-41
12/05	Ravens						PRACTI	CE SQUAD						W	20-19
12/09	at Vikings						PRACTI	CE SQUAD						L	28-36
12/19	Titans						PRACTI	CE SQUAD						W	19-13
12/26	at Chiefs					PI	RACTICE SO	UAD/COVII	D-19					L	10-36
01/03	Browns					PI	RACTICE SO	UAD/COVII	D-19					W	26-14
01/09 at Ravens							PRACTI	CE SQUAD						W	16-13+
2021 TC	2021 TOTALS		0	0	0.0	0	0	0	0	0	0.0	0	0	9-7	
+ - Overtin	ne														

2020 GAME-BY-GAME REGULAR-SEASON STATISTICS (FOOTBALL TEAM)

				KICKOF	F RETURNS					PUNT RET	URNS				
DATE	OPPONENT	P/S	RET	YDS	AVG	LG	TD	NO	FC	YDS	AVG	LG	TD	W/L	SCORE
09/13	Eagles						NOT 0	N ROSTER						W	27-17
09/20	at Cardinals	S	3	42	14.0	20	0	2	1	16	8.0	12	0	L	15-30
09/27	at Browns	P	0	0	0.0	0	0	3	1	23	7.7	19	0	L	20-34
10/04	Ravens						ON INA	CTIVE LIST						L	17-31
10/11	Rams						DID N	OT PLAY						L	10-30
10/18	at Giants						DID N	OT PLAY						L	19-20
10/25	Cowboys						DID N	OT PLAY						W	25-3
11/08	Giants	P	0	0	0.0	0	0	1	1	12	12.0	12	0	L	20-23
11/15	at Lions	P	0	0	0.0	0	0	1	3	0	0.0	0	0	L	27-30
11/22	Bengals	P	0	0	0.0	0	0	2	1	13	6.5	10	0	W	20-9
11/26	at Cowboys	P	0	0	0.0	0	0	2	0	15	7.5	10	0	W	41-16
12/07	at Steelers	P	0	0	0.0	0	0	1	4	9	9.0	9	0	W	23-17
12/13	at 49ers	P	0	0	0.0	0	0	2	5	36	18.0	22	0	W	23-15
12/20	Seahawks	P	0	0	0.0	0	0	2	0	-1	-0.5	0	0	L	15-20
12/27	Panthers	P	0	0	0.0	0	0	1	2	0	0.0	0	0	L	13-20
01/03	at Eagles	P	0	0	0.0	0	0	2	1	20	10.0	20	0	W	20-14
2020 TO	PIATO	11 1	2	42	140	20	0	10	10	1/12	7.5	22	0	7.0	

2019 GAME-BY-GAME REGULAR-SEASON STATISTICS (REDSKINS)

							PUNT RETU	JRNS							
DATE	OPPONENT	P/S	RET	YDS	AVG	LG	TD	NO	FC	YDS	AVG	LG	TD	W/L	SCORE
09/08	at Eagles	Р	3	46	15.3	19	0	0	0	0	0.0	0	0	L	27-32
09/15	Cowboys	Р	1	20	20.0	20	0	0	0	0	0.0	0	0	L	21-31
09/23	Bears	Р	3	102	34.0	45	0	0	0	0	0.0	0	0	L	15-31
09/29	at Giants	Р	2	37	18.5	19	0	0	0	0	0.0	0	0	L	3-24
10/06	Patriots	Р	0	0	0.0	0	0	0	0	0	0.0	0	0	L	7-33
10/13	at Dolphins	Р	1	21	21.0	21	0	0	0	0	0.0	0	0	W	17-16
10/20	49ers	Р	3	63	21.0	24	0	0	0	0	0.0	0	0	L	0-9
10/24	at Vikings	Р	2	54	27.0	31	0	0	0	0	0.0	0	0	L	9-19
11/03	at Bills	Р	3	56	18.7	22	0	0	0	0	0.0	0	0	L	9-24
11/17	Jets	Р	6	143	23.8	30	0	0	0	0	0.0	0	0	L	17-34
11/24	Lions	Р	2	124	62.0	91t	1	0	0	0	0.0	0	0	W	19-16
12/01	at Panthers	Р	0	0	0.0	0	0	3	0	12	4.0	6	0	W	29-21
12/08	at Packers	Р	1	19	19.0	19	0	1	1	6	6.0	6	0	L	15-20
12/15	Eagles	S	3	89	29.7	41	0	2	1	8	4.0	11	0	L	27-37
12/22	Giants	P	1	25	25.0	25	0	0	1	0	0.0	0	0	L	35-41+
12/29	12/29 at Cowboys NOT				NOT OI	T ON ROSTER						L	16-47		
2019 TC	TALS	15-1	31	799	25.8	91T	1	6	3	26	4.3	11	0	3-13	

^{+ -} Uvertime





HEIGHT: 5-10 WEIGHT: 224 COLLEGE: Kentucky BORN: February 26, 1998 BIRTHPLACE Columbus, 0H HOW ACQUIRED: D4'19 NFL EXPERIENCE: 4th year

COMMUNITY

- Participates in Salvation Army Project Bundle Up
 Served as a comboir for the served as a comboir for the
- ♦ Served as a co-chair for the Salvation Army 2022 Topgolf Classic to benefit Salvation Army Project Bundle Up

			BENNY S	NELL JR.'S	NFL REGUL	AR SEASON	RUSHING	/RECEIVI	NG STATIST	ICS			
					RU:	SHING				REC	EIVING		
DATE	TEAM	GP	GS	NO.	YDS.	AVG.	LG	TD	NO.	YDS.	AVG.	LG	TD
2019	Steelers	13	2	108	426	3.9	23	2	3	23	7.7	14	0
2020	Steelers	16	3	111	368	3.3	30	4	10	61	6.1	14	0
2021	Steelers	17	0	36	98	2.7	9	0	2	13	6.5	7	0
2022	Steelers	1	0	0	0	0.0	0	0	0	0	0.0	0	0
NFL TO	TALS	47	5	255	892	3.5	30	6	15	97	6.5	14	0

			BENN	/ SNELL JR	'S NFL POS	TSEASON RI	JSHING/F	RECEIVING	STATISTICS				
						REC	EIVING						
DATE	TEAM	GP	GS	NO.	YDS.	AVG.	LG	TD	NO.	YDS.	AVG.	LG	TD
2020	Steelers	1	0	2	13	6.5	11	0	1	4	4.0	4	0
2021	Steelers	1	0	2	15	7.5	8	0	2	16	8.0	11	0
NFL TO	TALS	2	0	4	28	7.0	11	0	3	20	6.7	11	0

			BENNY S	NELL JR.'S N	IFL REGUL	AR SEASON	I RETURN S	TATISTICS				
				PUNT RETUR	RNS							
DATE	TEAM	RET.	YDS.	AVG.	LG	TD	NO.	FC	YDS.	AVG.	LG	TD
2019	Steelers	1	8	8.0	8	0	0	0	0	0.0	0	0
2020	Steelers	0	0	0.0	0	0	0	0	0	0.0	0	0
2021	Steelers	0	0	0.0	0	0	0	0	0	0.0	0	0
2022	Steelers	0	0	0.0	0	0	0	0	0	0.0	0	0
NFL TO	TALS	1	8	8.0	8	0	0	0	0	0.0	0	0

			BENNY	SNELL JR.'	S NFL POST	ISEASON I	RETURN STAT	TISTICS				
			KICKOFF	RETURNS				PUNT RETU	RNS			
DATE	TEAM	RET.	YDS.	AVG.	LG	TD	NO.	FC	YDS.	AVG.	LG	TD
2020	Steelers	0	0	0.0	0	0	0	0	0	0.0	0	0
2021	Steelers	0	0	0.0	0	0	0	0	0	0.0	0	0
NFL TO	TALS	0	0	0.0	0	0	0	0	0	0.0	0	0

SINGLE-GAME HIGHS: RUSHING/RECEIVING

Rush Attempts	21 at Cincinnati Bengals, Nov 24, 2019	Longest Receptions	14 at Cincinnati Bengals, Dec 21, 2020
	19 at New York Giants, Sep 14, 2020		14 at Los Angeles Chargers, Oct 13, 2019
Rushing Yards	113 at New York Giants, Sep 14, 2020	All-Purpose Yards	113 at New York Giants, Sep 14, 2020
	98 at Cincinnati Bengals, Nov 24, 2019		107 at Cincinnati Bengals, Dec 21, 2020
Rushing Average	6.0 at New York Giants, Sep 14, 2020	Kickoff Returns	1 at Baltimore Ravens, Dec 29, 2019
	5.1 at Baltimore Ravens, Dec 29, 2019	Kickoff Return Yards	8 at Baltimore Ravens, Dec 29, 2019
Longest Runs	30 at New York Giants, Sep 14, 2020	Longest Kickoff Return	8 at Baltimore Ravens, Dec 29, 2019
	29 at Cincinnati Bengals, Dec 21, 2020	Special Teams Tackles	2 at Cincinnati Bengals, Sep 11, 2022
Rushing TDs	1 at Cincinnati Bengals, Dec 21, 2020		2 vs. Cleveland Browns, Jan 03, 2022
	1 at Jacksonville Jaguars, Nov 22, 2020		1 more at 2.
	4 more at 1.	Most TDs	1 at Cincinnati Bengals, Dec 21, 2020
Receptions	3 at Cincinnati Bengals, Dec 21, 2020		1 at Jacksonville Jaguars, Nov 22, 2020
	3 vs. Baltimore Ravens, Dec 02, 2020		4 more at 1.
Receiving Yards	33 vs. Baltimore Ravens, Dec 02, 2020	Miscellaneous Tackles	1 at Cleveland Browns, Jan 03, 2021
	23 at Cincinnati Bengals, Dec 21, 2020		
Receiving Average	11.0 vs. Baltimore Ravens, Dec 02, 2020		

7.7 at Cincinnati Bengals, Dec 21, 2020

SINGLE-GAME HIGHS - POSTSEASON: RUSHING/RECEIVING

 Rush Attempts
 2 at Kansas City Chiefs, Jan 16, 2022
 Receiving Yards
 16 at Kansas City Chiefs, Jan 16, 2022

 Rushing Yards
 2 vs. Cleveland Browns, Jan 10, 2021
 4 vs. Cleveland Browns, Jan 10, 2021

 Rushing Yards
 15 at Kansas City Chiefs, Jan 16, 2022
 Longest Receptions
 11 at Kansas City Chiefs, Jan 16, 2022

 13 vs. Cleveland Browns, Jan 10, 2021
 5 at Kansas City Chiefs, Jan 16, 2022

 Longest Runs
 11 vs. Cleveland Browns, Jan 10, 2021
 4 vs. Cleveland Browns, Jan 10, 2021

8 at Kansas City Chiefs, Jan 16, 2022 All-Purpose Yards 31 at Kansas City Chiefs, Jan 16, 2022 7 at Kansas City Chiefs, Jan 16, 2022 17 vs. Cleveland Browns, Jan 10, 2021

2 vs. Cleveland Browns, Jan 10, 2021 Longest Own Fumble Return 9 at Kansas City Chiefs, Jan 16, 2022

Receptions 2 at Kansas City Chiefs, Jan 16, 2022

1 vs. Cleveland Browns, Jan 10, 2021

100-YARD RUSHING GAMES (1): REGULAR SEASON

DATE	TEAM	ATT.	YDS.	AVG.	LG	TD
09/14/20	at Giants	19	113	5.9	30	0

2022 GAME-BY-GAME REGULAR-SEASON STATISTICS (STEELERS)

				RU:	SHING				REC	EIVING				
DATE	OPPONENT	P/S	NO.	YDS.	AVG.	LG	TD	NO.	YDS.	AVG.	LG	TD	W/L	SCORE
09/11	at Bengals	Р	0	0	0.0	0	0	0	0	0.0	0	0	W	23-20+
2022 TO	TALS	1-0	0	0	0.0	0	0	0	0	0.0	0	0	1-0	

^{+ -} Overtime

2021 GAME-BY-GAME REGULAR-SEASON STATISTICS (STEELERS)

				RU:	SHING				REC	EIVING				
DATE	OPPONENT	P/S	NO.	YDS.	AVG.	LG	TD	NO.	YDS.	AVG.	LG	TD	W/L/T	SCORE
09/12	at Bills	P	0	0	0.0	0	0	0	0	0.0	0	0	W	23-16
09/19	Raiders	P	2	1	0.5	1	0	0	0	0.0	0	0	L	17-26
09/26	Bengals	P	0	0	0.0	0	0	0	0	0.0	0	0	L	10-24
10/03	at Packers	P	1	0	0.0	0	0	0	0	0.0	0	0	L	17-27
10/10	Broncos	P	5	20	4.0	9	0	0	0	0.0	0	0	W	27-19
10/17	Seahawks	P	0	0	0.0	0	0	0	0	0.0	0	0	W	23-20+
10/31	at Browns	P	0	0	0.0	0	0	1	7	7.0	7	0	W	15-10
11/08	Bears	P	2	6	3.0	5	0	0	0	0.0	0	0	W	29-27
11/14	Lions	P	1	4	4.0	4	0	0	0	0.0	0	0	T	16-16
11/21	at Chargers	P	2	7	3.5	4	0	0	0	0.0	0	0	L	37-41
11/28	at Bengals	P	2	5	2.5	4	0	0	0	0.0	0	0	L	10-41
12/05	Ravens	P	2	13	6.5	8	0	0	0	0.0	0	0	W	20-19
12/09	at Vikings	P	1	-2	-2.0	-2	0	0	0	0.0	0	0	L	28-36
12/19	Titans	P	0	0	0.0	0	0	0	0	0.0	0	0	W	19-13
12/26	at Chiefs	P	5	20	4.0	8	0	1	6	6.0	6	0	L	10-36
01/03	Browns	Р	1	2	2.0	2	0	0	0	0.0	0	0	W	26-14
01/09	at Ravens	Р	12	22	1.8	9	0	0	0	0.0	0	0	W	16-13+
2021 TO	OTALS	17-0	36	98	2.7	9	0	2	13	6.5	7	0	9-7-1	

^{+ -} Overtime

				RU	SHING				REC	EIVING				
DATE	OPPONENT	P/S	NO.	YDS.	AVG.	LG	TD	NO.	YDS.	AVG.	LG	TD	W/L	SCORE
09/14	at Giants	P	19	113	5.9	30	0	0	0	0.0	0	0	W	26-16
09/20	Broncos	Р	3	5	1.7	3	0	1	-4	-4.0	-4	0	W	26-21
09/27	Texans	P	7	11	1.6	4	0	0	0	0.0	0	0	W	28-21
10/11	Eagles	P	7	19	2.7	8	0	0	0	0.0	0	0	W	38-29
10/18	Browns	P	6	17	2.8	5	1	1	4	4.0	4	0	W	38-7
10/25	at Titans	P	2	2	1.0	1t	1	0	0	0.0	0	0	W	27-24
11/01	at Ravens	P	0	0	0.0	0	0	0	0	0.0	0	0	W	28-24
11/08	at Cowboys	P	3	1	0.3	3	0	0	0	0.0	0	0	W	24-19
11/15	Bengals	P	3	12	4.0	8	0	0	0	0.0	0	0	W	36-10
11/22	at Jaguars	P	7	15	2.1	5	1	0	0	0.0	0	0	W	27-3
12/02	Ravens	S	16	60	3.8	13	0	3	33	11.0	13	0	W	19-14
12/07	Football Team	S	8	5	0.6	4	0	2	5	2.5	4	0	L	17-23
12/13	at Bills	P	3	14	4.7	7	0	0	0	0.0	0	0	L	15-26
12/21	at Bengals	S	18	84	4.7	29	1	3	23	7.7	14	0	L	17-27
12/27	Colts	P	6	0	0.0	2	0	0	0	0.0	0	0	W	28-24
01/03	at Browns	Р	3	10	3.3	6	0	0	0	0.0	0	0	L	22-24
2020 TO	TALS	16-3	111	368	3.3	30	4	10	61	6.1	14	0	12-4	

				RU:	SHING				REC	EIVING				
DATE	OPPONENT	P/S	NO.	YDS.	AVG.	LG	TD	NO.	YDS.	AVG.	LG	TD	W/L	SCORE
09/08	at Patriots	Р	0	0	0.0	0	0	0	0	0.0	0	0	L	3-33
09/15	Seahawks	P	1	23	23.0	23	0	0	0	0.0	0	0	L	26-28
09/22	at 49ers	P	3	6	2.0	4	0	0	0	0.0	0	0	L	20-24
09/30	Bengals	P	2	1	0.5	1	0	0	0	0.0	0	0	W	27-3
10/06	Ravens	P	0	0	0.0	0	0	0	0	0.0	0	0	L	23-26+
10/13	at Chargers	P	17	75	4.4	20	0	1	14	14.0	14	0	W	24-17
10/28	Dolphins	P	5	13	2.6	5	0	0	0	0.0	0	0	W	27-14
11/03	Colts						INACTIV	Έ					W	26-24
11/10	Rams						INACTIV	Έ					W	17-12
11/14	at Browns						INACTIV	Έ					L	7-21
11/24	at Bengals	S	21	98	4.7	21	0	1	5	5.0	5	0	W	16-10
12/01	Browns	P	16	63	3.9	14	1	1	4	4.0	4	0	W	20-13
12/08	at Cardinals	P	16	41	2.6	9	0	0	0	0.0	0	0	W	23-17
12/15	Bills	P	2	1	0.5	2 0		0	0	0.0	0	0	L	10-17
12/22	at Jets	Р	7	14	2.0	6	0	0	0	0.0	0	0	L	10-16
12/29	at Ravens	S	18	91	5.1	19 1		0	0	0.0	0	0	L	10-28
2019 TC	TALS	13-2	108	426	3.9	23	2	3	23	7.7	14	0	8-8	





HEIGHT: 6-1

WEIGHT: 229 COLLEGE: Western Michigan BORN: December 14, 1995

BIRTHPLACE Oak Park, IL HOW ACQUIRED: FA '19 NFL EXPERIENCE: 4th year

	X	
E STATISTICS		

	ROBERT SPILLANE'S NFL REGULAR SEASON DEFENSIVE STATISTICS															IISTI	CS										
TACKLES												NTER	CEPTIO	ONS			0. FL	IMB				ST			MIS	C	
DATE	TEAM	GP	GS	TK	S	Α	TFL	YDS	SK	YDS	QBH	NO	YDS	LG	TD	PD	FF	FR	TD	YDS	TK	S	Α	FF	FR	S	Α
2018	Titans	2	0	0	0	0	0	0	0.0	0.0	0	0	0	0	0	0	0	0	0	0	0	0	0	0	0	0	0
2019	Titans	0	0	0	0	0	0	0	0.0	0.0	0		0	0	0	0	0	0	0	0	0	0	0	0	0	0	0
	Went from Tennessee to Pittsburgh.																										
2019	Steelers	8	0	1	1	0	0	0	0.0	0.0	0	0	0	0	0	0	0	0	0	0	10	7	3	0	0	0	0
2019	TOTAL	8	0	1	1	0	0	0	0.0	0.0	0	0	0	0	0	0	0	0	0	0	10	7	3	0	0	0	0
2020	Steelers	12	7	43	37	6	4	21	2.0	15.0	3	1	33	33t	1	4	0	1	0	0	2	2	0	0	0	0	0
2021	Steelers	14	4	45	23	22	2	4	0.0	0.0	0	0	0	0	0	0	0	0	0	0	11	6	5	0	0	0	0
2022	Steelers	1	0	5	3	2	0	0	1.0	0.0	1	0	0	0	0	0	0	0	0	0	0	0	0	0	0	0	0
NFL TO	TALS	37	11	94	64	30	6	25	3.0	15.0	4	1	33	33T	1	4	0	1	0	0	23	15	8	0	0	0	0

				RO	BER	T SI	PILLA	NE'S I	NFL I	POSTS	EASOI	N DE	FENSI	VE S	TATI:	STIC	6										
							TA	CKLES	3				NTERC	EPT	ONS			0. F	JMB				ST			MIS	SC
DATE	TEAM	GP	GS	TK	S	Α	TFL	YDS	SK	YDS	QBH	NO	YDS	LG	TD	PD	FF	FR	TD	YDS	TK	S	Α	FF	FR	S	Α
2020	Steelers	1	1	9	6	3	0	0	0.0	0.0	0	0	0	0	0	0	0	0	0	0	0	0	0	0	0	0	0
2021	Steelers	1	1	5	5	0	0	0	0.0	0.0	0	0	0	0	0	0	0	0	0	0	0	0	0	0	0	0	0
NFL TO	TALS	2	2	14	11	3	0	0	0.0	0.0	0	0	0	0	0	0	0	0	0	0	0	0	0	0	0	0	0

SINGLE-GAME HIGHS: DEFENSIVE

Total Tackles 13 at Kansas City Chiefs, Dec 26, 2021 11 at Baltimore Ravens, Nov 01, 2020

Solo Tackles 10 at Baltimore Ravens, Nov 01, 2020 7 vs. Las Vegas Raiders, Sep 19, 2021 1.0 at Cincinnati Bengals, Sep 11, 2022 Sacks

1.0 vs. Washington Football Team, Dec 07, 2020 ...1 more at 1.0.

Passes Defensed

2 vs. Washington Football Team, Dec 07, 2020 2 at Baltimore Ravens, Nov 01, 2020

Fumble Recoveries 1 at Baltimore Ravens, Nov 01, 2020

Tackles For Loss

Interceptions

Special Teams Tackles

1 at Baltimore Ravens, Nov 01, 2020 Interception Return Yards 33 at Baltimore Ravens, Nov 01, 2020 4 at Cincinnati Bengals, Nov 24, 2019 2 at Los Angeles Chargers, Nov 21, 2021

1 vs. Cleveland Browns, Jan 03, 2022

1 vs. Las Vegas Raiders, Sep 19, 2021

...4 more at 2.

...4 more at 1.

SINGLE-GAME HIGHS - POSTSEASON: DEFENSIVE

9 vs. Cleveland Browns, Jan 10, 2021 Total Tackles

5 at Kansas City Chiefs, Jan 16, 2022

Solo Tackles

6 vs. Cleveland Browns, Jan 10, 2021 5 at Kansas City Chiefs, Jan 16, 2022

2022 GAME-BY-GAME REGULAR-SEASON STATISTICS (STEELERS)

							ACKL	:5			- 11	HERC	EP II	ONS			0. F	NWR				SI			MIS	C		
DATE	OPPONENT	P/S	TK	S	Α	SK	YDS	TFL	YDS	QBH	NO	YDS	LG	TD	PD	FF	FR	TD	YDS	TK	S	Α	FF	FR	S	Α	W/L	SCORE
09/11	at Bengals	Р	5	3	2	1.0	0.0	0	0	1	0	0	0	0	0	0	0	0	0	0	0	0	0	0	0	0	W	23-20+
2022 TO	DTALS	1-0	5	3	2	1.0	0.0	0	0	1	0	0	0	0	0	0	0	0	0	0	0	0	0	0	0	0	1-0	

+ - Overtime

						TA	CKLE	S			IN.	TERCI	EPTI	ONS		- 1	0. FI	JMB				ST			MIS	C		
DATE	OPPONENT	P/S	TK	S	Α	SK	YDS	TFL	YDS	QBH	NO	YDS	LG	TD	PD	FF	FR	TD	YDS	TK	S	Α	FF	FR	S	Α	W/L	SCORE
09/12	at Bills										(NI NC	ACTI	VE L	ST												W	23-16
09/19	Raiders	S	10	7	3	0.0	0.0	1	2	0	0	0	0	0	0	0	0	0	0	2	0	2	0	0	0	0	L	17-26
09/26	Bengals	P	0	0	0	0.0	0.0	0	0	0	0	0	0	0	0	0	0	0	0	0	0	0	0	0	0	0	L	10-24
10/03	at Packers	P	0	0	0	0.0	0.0	0	0	0	0	0	0	0	0	0	0	0	0	1	1	0	0	0	0	0	L	17-27
10/10	Broncos	P	2	1	1	0.0	0.0	0	0	0	0	0	0	0	0	0	0	0	0	0	0	0	0	0	0	0	W	27-19
10/17	Seahawks	P	2	0	2	0.0	0.0	0	0	0	0	0	0	0	0	0	0	0	0	1	1	0	0	0	0	0	W	23-20+
10/31	at Browns	P	1	0	1	0.0	0.0	0	0	0	0	0	0	0	0	0	0	0	0	1	1	0	0	0	0	0	W	15-10
11/08	Bears	P	0	0	0	0.0	0.0	0	0	0	0	0	0	0	0	0	0	0	0	0	0	0	0	0	0	0	W	29-27
11/14	Lions	P	0	0	0	0.0	0.0	0	0	0	0	0	0	0	0	0	0	0	0	2	1	1	0	0	0	0	T	16-16
11/21	at Chargers	P	1	1	0	0.0	0.0	0	0	0	0	0	0	0	0	0	0	0	0	2	1	1	0	0	0	0	L	37-41
11/28	at Bengals	P	1	1	0	0.0	0.0	0	0	0	0	0	0	0	0	0	0	0	0	0	0	0	0	0	0	0	L	10-41
12/05	Ravens										R	ESER'	VE/C	OVID)-19												W	20-19
12/09	at Vikings											IN	IACT	IVE													L	28-36
12/19	Titans	P	3	1	2	0.0	0.0	0	0	0	0	0	0	0	0	0	0	0	0	1	0	1	0	0	0	0	W	19-13
12/26	at Chiefs	S	13	5	8	0.0	0.0	0	0	0	0	0	0	0	0	0	0	0	0	0	0	0	0	0	0	0	L	10-36
01/03	Browns	S	8	4	4	0.0	0.0	1	2	0	0	0	0	0	0	0	0	0	0	0	0	0	0	0	0	0	W	26-14
01/09	at Ravens	S	4	3	1	0.0	0.0	0	0	0	0	0	0	0	0	0	0	0	0	1	1	0	0	0	0	0	W	16-13+
2021 TO		14-4	45	23	22	0.0	0.0	2	4	0	0	0	0	0	0	0	0	0	0	11	6	5	0	0	0	0	9-7-1	

2020 GAME-BY-GAME REGULAR-SEASON STATISTICS (STEELERS)

																			.,									
						T/	ACKLE	S			- 1	NTERC	EPTI	ONS			0. F	UMB				ST			MIS	C		
DATE	OPPONENT	P/S	TK	S	Α	SK	YDS	TFL	YDS	QBH	NO	YDS	LG	TD	PD	FF	FR	TD	YDS	TK	S	Α	FF	FR	S	Α	W/L	SCORE
09/14	at Giants	P	0	0	0	0.0	0.0	0	0	0	0	0	0	0	0	0	0	0	0	1	1	0	0	0	0	0	W	26-16
09/20	Broncos	P	0	0	0	0.0	0.0	0	0	0	0	0	0	0	0	0	0	0	0	0	0	0	0	0	0	0	W	26-21
09/27	Texans	P	0	0	0	0.0	0.0	0	0	0	0	0	0	0	0	0	0	0	0	0	0	0	0	0	0	0	W	28-21
10/11	Eagles	P	0	0	0	0.0	0.0	0	0	0	0	0	0	0	0	0	0	0	0	0	0	0	0	0	0	0	W	38-29
10/18	Browns	P	5	4	1	0.0	0.0	1	6	0	0	0	0	0	0	0	0	0	0	1	1	0	0	0	0	0	W	38-7
10/25	at Titans	S	3	2	1	0.0	0.0	0	0	0	0	0	0	0	0	0	0	0	0	0	0	0	0	0	0	0	W	27-24
11/01	at Ravens	S	11	10	1	0.0	0.0	1	0	0	1	33	33	1	2	0	1	0	0	0	0	0	0	0	0	0	W	28-24
11/08	at Cowboys	S	6	6	0	0.0	0.0	0	0	0	0	0	0	0	0	0	0	0	0	0	0	0	0	0	0	0	W	24-19
11/15	Bengals	S	5	4	1	1.0	6.0	1	6	1	0	0	0	0	0	0	0	0	0	0	0	0	0	0	0	0	W	36-10
11/22	at Jaguars	S	4	3	1	0.0	0.0	0	0	0	0	0	0	0	0	0	0	0	0	0	0	0	0	0	0	0	W	27-3
12/02	Ravens	S	6	6	0	0.0	0.0	0	0	0	0	0	0	0	0	0	0	0	0	0	0	0	0	0	0	0	W	19-14
12/07	Football Team	S	3	2	1	1.0	9.0	1	9	2	0	0	0	0	2	0	0	0	0	0	0	0	0	0	0	0	L	17-23
12/13	at Bills											DID	NOT	PLA\	1												L	15-26
12/21	at Bengals											DID	NOT	PLA\	1												L	17-27
12/27	Colts											DID	NOT	PLA\	1												W	28-24
01/03	at Browns											DID	NOT	PLA\	1												L	22-24
2020 TO	TALS	12-7	43	37	6	2.0	15.0	4	21	3	1	33	33T	1	4	0	1	0	0	2	2	0	0	0	0	0	12-4	

2019 GAME-BY-GAME REGULAR-SEASON STATISTICS (TITANS/STEELERS)

																	-		•		-,								
						T.	ACKLE	S				INTE	RCE	PTIC	ONS			0. Fl	JMB				ST			MIS	C		
DATE	OPPONENT	P/S	TK	S	Α	SK	YDS	TFL	YDS	QBH	NC) YD	S	LG	TD	PD	FF	FR	TD	YDS	TK	S	Α	FF	FR	S	Α	W/L	SCORE
09/08	at Browns											N	TOI	ON I	ROST	ER												W	43-13
09/15	Colts											N	TOI	ON I	ROST	ER												L	17-19
09/19	at Jaguars											N	TOI	ON I	ROST	ER												L	7-20
09/29	at Falcons											N	TOI	ON I	ROST	ER												W	24-10
10/06	Bills											N	TOI	ON I	ROST	ER												L	7-14
10/13	at Broncos											N	TOI	ON I	ROST	ER												L	0-16
10/20	Chargers											N	TOI	ON I	ROST	ER												W	23-20
10/27	Buccaneers														ROST													W	27-23
											We	ent fro	om 1	Titar	ıs to	Stee	elers												
11/03	Colts											PI	RAC	TICE	E SQI	JAD												W	26-24
11/10	Rams	P	0	0	0	0.0	0.0	0	0	0	(0	0	0	0	0	0	0	0	0	2	2	0	0	0	0	0	W	17-12
11/14	at Browns	P	0	0	0	0.0	0.0	0	0	0	(0	0	0	0	0	0	0	0	0	1	1	0	0	0	0	0	L	7-21
11/24	at Bengals	P	0	0	0	0.0	0.0	0	0	0	(0	0	0	0	0	0	0	0	0	4	1	3	0	0	0	0	W	16-10
12/01	Browns	P	0	0	0	0.0	0.0	0	0	0	(0	0	0	0	0	0	0	0	0	0	0	0	0	0	0	0	W	20-13
12/08	at Cardinals	P	0	0	0	0.0	0.0	0	0	0	(0	0	0	0	0	0	0	0	0	2	2	0	0	0	0	0	W	23-17
12/15	Bills	P	0	0	0	0.0	0.0	0	0	0	(0	0	0	0	0	0	0	0	0	0	0	0	0	0	0	0	L	10-17
12/22	at Jets	Р	0	0	0	0.0	0.0	0	0	0	(0	0	0	0	0	0	0	0	0	0	0	0	0	0	0	0	L	10-16
12/29	at Ravens	Р	1	1	0	0.0	0.0	0	0	0	(0	0	0	0	0	0	0	0	0	1	1	0	0	0	0	0	L	10-28
2019 TO	TALS	8-0	1	1	0	0.0	0.0	0	0	0	(0	0	0	0	0	0	0	0	0	10	7	3	0	0	0	0	9-8	

2018 GAME-BY-GAME REGULAR-SEASON STATISTICS (TITANS)

						T.	ACKLE	S				INTERC	EPTIC	DNS		-	0. Fl	JMB				ST			MIS	C		
DATE	OPPONENT	P/S	TK	S	Α	SK	YDS	TFL	YDS	QBH	N	O YDS	LG	TD F	D	FF	FR	TD	YDS	TK	S	Α	FF	FR	S	Α	W/L	SCORE
09/16	Texans											PRA	CTICE	SQU	ΑD												W	20-17
09/23	at Jaguars											PRA	CTICE	SQU	ΑD												W	9-6
09/30	Eagles											PRA	CTICE	SQU	ΑD												W	26-23+
10/07	at Bills											PRA	CTICE	SQU	ΑD												L	12-13
10/14	Ravens	P	0	0	0	0.0	0.0	0	0	0		0 0	0	0	0	0	0	0	0	0	0	0	0	0	0	0	L	0-21
10/21	at Chargers	P	0	0	0	0.0	0.0	0	0	0		0 0	0	0	0	0	0	0	0	0	0	0	0	0	0	0	L	19-20
11/05	at Cowboys											PRA	CTICE	SQU	ΑD												W	28-14
11/11	Patriots											PRA	CTICE	SQU	ΑD												W	34-10
11/18	at Colts											NO ³	ONI	ROSTI	ER												L	10-38
11/26	at Texans											NO ⁻	ONI	ROSTI	ER												L	17-34
12/02	Jets											NO ⁻	ONI	ROSTI	ER												W	26-22
12/06	Jaguars											NO ³	ONI	ROSTI	ER												W	30-9
12/16	at Giants											NO ⁻	ONI	ROSTI	ER												W	17-0
12/22	Redskins											NO ⁻	ONI	ROSTI	ER												W	25-16
12/30	Colts											NO ³	ONI	ROSTI	ER												L	17-33
2018 TO	TALS	2-0	0	0	0	0.0	0.0	0	0	0		0 0	0	0	0	0	0	0	0	0	0	0	0	0	0	0	9-6	



20 CAMERON SUTTON

HEIGHT: 5-11 WEIGHT: 188 COLLEGE: Tennessee BORN: February 27, 1995 BIRTHPLACE Jonesboro, GA HOW ACQUIRED: D3a'17 NFL EXPERIENCE: 6th year

			C	AME	RON S	UTT	ON'S	NFLI	REGU	LAR S	SEASO	N DI	FENS	IVE	STAT	ISTI	CS										
							TAC	KLES				l I	NTERC	EPT	IONS			0. F	UMB				ST			MIS	C
DATE	TEAM	GP	GS	TK	S	Α	TFL	YDS	SK	YDS	QBH	NO	YDS	LG	TD	PD	FF	FR	TD	YDS	TK	S	Α	FF	FR	S	Α
2017	Steelers	5	1	5	4	1	0	0	0.0	0.0	0	0	0	0	0	1	0	0	0	0	0	0	0	0	0	0	0
2018	Steelers	15	1	19	18	1	0	0	0.0	0.0	2	1	0	0	0	3	0	0	0	0	3	2	1	1	0	0	0
2019	Steelers	16	0	16	13	3	2	2	1.0	1.0	1	1	26	26	0	5	0	0	0	0	0	0	0	0	0	0	0
2020	Steelers	16	6	29	26	3	1	4	1.0	0.0	0	1	0	0	0	8	3	1	0	0	1	1	0	0	0	0	0
2021	Steelers	16	16	52	44	8	4	13	0.0	0.0	0	2	4	4	0	6	1	0	0	0	0	0	0	0	0	0	0
2022	Steelers	1	1	3	2	1	0	0	0.0	0.0	0	1	0	0	0	2	0	0	0	0	0	0	0	0	0	0	0
NFL TO	TALS	69	25	124	107	17	7	19	2.0	1.0	3	6	30	26	0	25	4	1	0	0	4	3	1	1	0	0	0

				CAI	MEI	RON	I SUT	TON'S	NFL	POST	SEASO	N DE	EFENS	IVE S	STAT	ISTIC	S										
							T/	ACKLE	S				NTERC	EPTI	ONS			0. F	UMB				ST			MIS	SC
DATE	TEAM	GP	GS	TK	S	Α	TFL	YDS	SK	YDS	QBH	NO	YDS	LG	TD	PD	FF	FR	TD	YDS	TK	S	Α	FF	FR	S	Α
2017	Steelers	1	0	0	0	0	0	0	0.0	0.0	0	0	0	0	0	0	0	0	0	0	0	0	0	0	0	0	0
2020	Steelers	1	1	2	2	0	0	0	0.0	0.0	0	0	0	0	0	1	0	0	0	0	0	0	0	0	0	0	0
2021	Steelers	1	1	5	5	0	1	4	0.0	0.0	0	0	0	0	0	0	0	0	0	0	0	0	0	0	0	0	0
NFL TO	TALS	3	2	7	7	0	1	4	0.0	0.0	0	0	0	0	0	1	0	0	0	0	0	0	0	0	0	0	0

SINGLE-GAME HIGHS: DEFENSIVE

Total Tackles	10 at Los Angeles Chargers, Nov 21, 2021	Tackles For Loss	2 at Buffalo Bills, Sep 12, 2021
	5 at Baltimore Ravens, Jan 09, 2022		1 at Los Angeles Chargers, Nov 21, 2021
	2 more at 5.		4 more at 1.
Solo Tackles	7 at Los Angeles Chargers, Nov 21, 2021	Interceptions	1 at Cincinnati Bengals, Sep 11, 2022
	5 at Baltimore Ravens, Jan 09, 2022		1 at Baltimore Ravens, Jan 09, 2022
	2 more at 5.		4 more at 1.
Sacks	1.0 vs. Cleveland Browns, Oct 18, 2020	Interception Return Yards	26 at Los Angeles Chargers, Oct 13, 2019
	1.0 vs. Cleveland Browns, Dec 01, 2019		4 at Los Angeles Chargers, Nov 21, 2021
Passes Defensed	3 at Los Angeles Chargers, Oct 13, 2019	Special Teams Tackles	1 at Dallas Cowboys, Nov 08, 2020
	2 at Cincinnati Bengals, Sep 11, 2022		1 vs. Cincinnati Bengals, Dec 30, 2018
	4 more at 2.		2 more at 1.
Forced Fumbles	1 vs. Tennessee Titans, Dec 19, 2021	Special Teams Forced Fumble	s 1 vs. Kansas City Chiefs, Sep 16, 2018
	1 vs. Cincinnati Bengals, Nov 15, 2020		
	2 more at 1		

SINGLE-GAME HIGHS - POSTSEASON: DEFENSIVE

Total Tackles	5 at Kansas City Chiefs, Jan 16, 2022	Passes Defensed	1 vs. Cleveland Browns, Jan 10, 2021
	2 vs. Cleveland Browns, Jan 10, 2021	Tackles For Loss	1 at Kansas City Chiefs, Jan 16, 2022
Solo Tackles	5 at Kansas City Chiefs, Jan 16, 2022		

2022 GAME-BY-GAME REGULAR-SEASON STATISTICS (STEELERS)

					T	ACKLI	ES			- 11	NTERC	EPT	IONS			0. F	UMB				ST			MIS	C		
DATE OPPONENT	P/S	TK		S A	SK	YDS	TFL	YDS	QBH	NO	YDS	LG	TD	PD	FF	FR	TD	YDS	TK	S	Α	FF	FR	S	Α	W/L	SCORE
09/11 at Bengals	S	3	1 2	2 1	0.0	0.0	0	0	0	- 1	0	0	0	2	0	0	0	0	0	0	0	0	0	0	0	W	23-20+
2022 TOTALS	1-1	3	1 2	2 1	0.0	0.0	0	0	0	1	0	0	0	2	0	0	0	0	0	0	0	0	0	0	0	1-0	

+ - Overtime

Fumble Recoveries 1 at Buffalo Bills, Dec 13, 2020

2 vs. Cleveland Browns, Jan 10, 2021

						TA	CKLE	S			IN	TERC	EPTI	ONS			0. Fl	JMB				ST			MIS	C		
DATE	OPPONENT	P/S	TK	S	Α	SK	YDS	TFL	YDS	QBH	NO	YDS	LG	TD	PD	FF	FR	TD	YDS	TK	S	Α	FF	FR	S	Α	W/L	SCORE
09/12	at Bills	S	5	5	0	0.0	0.0	2	9	0	0	0	0	0	2	0	0	0	0	0	0	0	0	0	0	0	W	23-16
09/19	Raiders	S	3	2	1	0.0	0.0	0	0	0	0	0	0	0	0	0	0	0	0	0	0	0	0	0	0	0	L	17-26
09/26	Bengals	S	2	2	0	0.0	0.0	0	0	0	0	0	0	0	0	0	0	0	0	0	0	0	0	0	0	0	L	10-24
10/03	at Packers	S	1	1	0	0.0	0.0	0	0	0	0	0	0	0	1	0	0	0	0	0	0	0	0	0	0	0	L	17-27
10/10	Broncos											ONIN	IACT	IVE L	IST												W	27-19
10/17	Seahawks	S	3	2	1	0.0	0.0	0	0	0	0	0	0	0	0	0	0	0	0	0	0	0	0	0	0	0	W	23-20+
10/31	at Browns	S	3	3	0	0.0	0.0	1	2	0	0	0	0	0	0	0	0	0	0	0	0	0	0	0	0	0	W	15-10
11/08	Bears	S	3	3	0	0.0	0.0	0	0	0	0	0	0	0	0	0	0	0	0	0	0	0	0	0	0	0	W	29-27
11/14	Lions	S	0	0	0	0.0	0.0	0	0	0	0	0	0	0	0	0	0	0	0	0	0	0	0	0	0	0	T	16-16
11/21	at Chargers	S	10	7	3	0.0	0.0	1	2	0	1	4	4	0	1	0	0	0	0	0	0	0	0	0	0	0	L	37-41
11/28	at Bengals	S	4	3	1	0.0	0.0	0	0	0	0	0	0	0	0	0	0	0	0	0	0	0	0	0	0	0	L	10-41
12/05	Ravens	S	4	4	0	0.0	0.0	0	0	0	0	0	0	0	0	0	0	0	0	0	0	0	0	0	0	0	W	20-19
12/09	at Vikings	S	4	4	0	0.0	0.0	0	0	0	0	0	0	0	1	0	0	0	0	0	0	0	0	0	0	0	L	28-36
12/19	Titans	S	3	2	1	0.0	0.0	0	0	0	0	0	0	0	0	1	0	0	0	0	0	0	0	0	0	0	W	19-13
12/26	at Chiefs	S	0	0	0	0.0	0.0	0	0	0	0	0	0	0	0	0	0	0	0	0	0	0	0	0	0	0	L	10-36
01/03	Browns	S	2	1	1	0.0	0.0	0	0	0	0	0	0	0	0	0	0	0	0	0	0	0	0	0	0	0	W	26-14
01/09	at Ravens	S	5	5	0	0.0	0.0	0	0	0	1	0	0	0	1	0	0	0	0	0	0	0	0	0	0	0	W	16-13+
2021 TO	TALS	16-16	52	44	8	0.0	0.0	4	13	0	2	4	4	0	6	1	0	0	0	0	0	0	0	0	0	0	9-7-1	

+ - Overtime

2020 GAME-BY-GAME REGULAR-SEASON STATISTICS (STEELERS)

																	10		,									
						T/	ACKLE	S			- IN	TERC	EPTI	ONS			0. F	UMB				ST			MIS	C		
DATE	OPPONENT	P/S	TK	S	Α	SK	YDS	TFL	YDS	QBH	NO	YDS	LG	TD	PD	FF	FR	TD	YDS	TK	S	Α	FF	FR	S	Α	W/L	SCORE
09/14	at Giants	Р	1	0	1	0.0	0.0	0	0	0	0	0	0	0	0	0	0	0	0	0	0	0	0	0	0	0	W	26-16
09/20	Broncos	Р	1	0	1	0.0	0.0	0	0	0	0	0	0	0	0	0	0	0	0	0	0	0	0	0	0	0	W	26-21
09/27	Texans	Р	0	0	0	0.0	0.0	0	0	0	0	0	0	0	0	0	0	0	0	0	0	0	0	0	0	0	W	28-21
10/11	Eagles	Р	0	0	0	0.0	0.0	0	0	0	0	0	0	0	0	0	0	0	0	0	0	0	0	0	0	0	W	38-29
10/18	Browns	P	2	2	0	1.0	0.0	0	0	0	1	0	0	0	1	0	0	0	0	0	0	0	0	0	0	0	W	38-7
10/25	at Titans	P	4	4	0	0.0	0.0	0	0	0	0	0	0	0	2	0	0	0	0	0	0	0	0	0	0	0	W	27-24
11/01	at Ravens	P	2	2	0	0.0	0.0	0	0	0	0	0	0	0	0	1	0	0	0	0	0	0	0	0	0	0	W	28-24
11/08	at Cowboys	S	3	3	0	0.0	0.0	0	0	0	0	0	0	0	0	1	0	0	0	1	1	0	0	0	0	0	W	24-19
11/15	Bengals	S	4	4	0	0.0	0.0	1	4	0	0	0	0	0	0	1	0	0	0	0	0	0	0	0	0	0	W	36-10
11/22	at Jaguars	P	3	2	1	0.0	0.0	0	0	0	0	0	0	0	1	0	0	0	0	0	0	0	0	0	0	0	W	27-3
12/02	Ravens	P	1	1	0	0.0	0.0	0	0	0	0	0	0	0	0	0	0	0	0	0	0	0	0	0	0	0	W	19-14
12/07	Football Team	S	3	3	0	0.0	0.0	0	0	0	0	0	0	0	1	0	0	0	0	0	0	0	0	0	0	0	L	17-23
12/13	at Bills	S	2	2	0	0.0	0.0	0	0	0	0	0	0	0	2	0	1	0	0	0	0	0	0	0	0	0	L	15-26
12/21	at Bengals	P	0	0	0	0.0	0.0	0	0	0	0	0	0	0	1	0	0	0	0	0	0	0	0	0	0	0	L	17-27
12/27	Colts	S	1	1	0	0.0	0.0	0	0	0	0	0	0	0	0	0	0	0	0	0	0	0	0	0	0	0	W	28-24
01/03	at Browns	S	2	2	0	0.0	0.0	0	0	0	0	0	0	0	0	0	0	0	0	0	0	0	0	0	0	0	L	22-24
2020 TC	TALS	16-6	29	26	3	1.0	0.0	1	4	0	1	0	0	0	8	3	1	0	0	1	1	0	0	0	0	0	12-4	

2019 GAME-BY-GAME REGULAR-SEASON STATISTICS (STEELERS)

						T#	CKLE	S			IN	TERC	EPTI	ONS			0. F	UMB				ST			MIS			
DATE	OPPONENT	P/S	TK	S	Α	SK	YDS	TFL	YDS	QBH	NO	YDS	LG	TD	PD	FF	FR	TD	YDS	TK	S	Α	FF	FR	S	Α	W/L	SCORE
09/08	at Patriots	Р	- 1	1	0	0.0	0.0	0	0	0	0	0	0	0	0	0	0	0	0	0	0	0	0	0	0	0	L	3-33
09/15	Seahawks	Р	3	3	0	0.0	0.0	1	1	0	0	0	0	0	0	0	0	0	0	0	0	0	0	0	0	0	L	26-28
09/22	at 49ers	Р	0	0	0	0.0	0.0	0	0	0	0	0	0	0	0	0	0	0	0	0	0	0	0	0	0	0	L	20-24
09/30	Bengals	P	2	1	1	0.0	0.0	0	0	0	0	0	0	0	1	0	0	0	0	0	0	0	0	0	0	0	W	27-3
10/06	Ravens	P	0	0	0	0.0	0.0	0	0	0	0	0	0	0	1	0	0	0	0	0	0	0	0	0	0	0	L	23-26+
10/13	at Chargers	P	1	1	0	0.0	0.0	0	0	0	1	26	26	0	3	0	0	0	0	0	0	0	0	0	0	0	W	24-17
10/28	Dolphins	P	0	0	0	0.0	0.0	0	0	0	0	0	0	0	0	0	0	0	0	0	0	0	0	0	0	0	W	27-14
11/03	Colts	P	1	1	0	0.0	0.0	0	0	0	0	0	0	0	0	0	0	0	0	0	0	0	0	0	0	0	W	26-24
11/10	Rams	P	2	1	1	0.0	0.0	0	0	0	0	0	0	0	0	0	0	0	0	0	0	0	0	0	0	0	W	17-12
11/14	at Browns	P	1	1	0	0.0	0.0	0	0	0	0	0	0	0	0	0	0	0	0	0	0	0	0	0	0	0	L	7-21
11/24	at Bengals	P	1	0	1	0.0	0.0	0	0	0	0	0	0	0	0	0	0	0	0	0	0	0	0	0	0	0	W	16-10
12/01	Browns	P	1	1	0	1.0	1.0	1	1	1	0	0	0	0	0	0	0	0	0	0	0	0	0	0	0	0	W	20-13
12/08	at Cardinals	P	1	1	0	0.0	0.0	0	0	0	0	0	0	0	0	0	0	0	0	0	0	0	0	0	0	0	W	23-17
12/15	Bills	P	1	1	0	0.0	0.0	0	0	0	0	0	0	0	0	0	0	0	0	0	0	0	0	0	0	0	L	10-17
12/22	at Jets	P	0	0	0	0.0	0.0	0	0	0	0	0	0	0	0	0	0	0	0	0	0	0	0	0	0	0	L	10-16
12/29	at Ravens	P	1	1	0	0.0	0.0	0	0	0	0	0	0	0	0	0	0	0	0	0	0	0	0	0	0	0	L	10-28
2019 TO	TALS	16-0	16	13	3	1.0	1.0	2	2	1	1	26	26	0	5	0	0	0	0	0	0	0	0	0	0	0	8-8	

^{+ -} Overtime

						T/	CKLE	S			IN	TERC	EPTI	ONS			0. F	UMB				ST			MIS	0		
DATE	OPPONENT	P/S	TK	S	Α	SK	YDS	TFL	YDS	QBH	NO	YDS	LG	TD	PD	FF	FR	TD	YDS	TK	S	Α	FF	FR	S	Α	W/L	SCORE
09/09	at Browns	P	2	2	0	0.0	0.0	0	0	0	1	0	0	0	2	0	0	0	0	0	0	0	0	0	0	0	T	21-21
09/16	Chiefs	S	2	2	0	0.0	0.0	0	0	0	0	0	0	0	0	0	0	0	0	1	1	0	1	0	0	0	L	37-42
09/24	at Buccaneers	P	0	0	0	0.0	0.0	0	0	0	0	0	0	0	0	0	0	0	0	0	0	0	0	0	0	0	W	30-27
09/30	Ravens	P	3	3	0	0.0	0.0	0	0	0	0	0	0	0	0	0	0	0	0	0	0	0	0	0	0	0	L	14-26
10/07	Falcons	P	4	4	0	0.0	0.0	0	0	0	0	0	0	0	0	0	0	0	0	1	1	0	0	0	0	0	W	41-17
10/14	at Bengals	P	5	5	0	0.0	0.0	0	0	0	0	0	0	0	1	0	0	0	0	0	0	0	0	0	0	0	W	28-21
10/28	Browns	P	0	0	0	0.0	0.0	0	0	0	0	0	0	0	0	0	0	0	0	0	0	0	0	0	0	0	W	33-18
11/04	at Ravens	P	0	0	0	0.0	0.0	0	0	0	0	0	0	0	0	0	0	0	0	0	0	0	0	0	0	0	W	23-16
11/08	Panthers	P	0	0	0	0.0	0.0	0	0	0	0	0	0	0	0	0	0	0	0	0	0	0	0	0	0	0	W	52-21
11/18	at Jaguars	P	0	0	0	0.0	0.0	0	0	0	0	0	0	0	0	0	0	0	0	0	0	0	0	0	0	0	W	20-16
11/25	at Broncos	P	0	0	0	0.0	0.0	0	0	0	0	0	0	0	0	0	0	0	0	0	0	0	0	0	0	0	L	17-24
12/02	Chargers											- 1	NAC [*]	ΓΙΥΕ													L	30-33
12/09	at Raiders	P	0	0	0	0.0	0.0	0	0	0	0	0	0	0	0	0	0	0	0	0	0	0	0	0	0	0	L	21-24
12/16	Patriots	P	2	1	1	0.0	0.0	0	0	0	0	0	0	0	0	0	0	0	0	0	0	0	0	0	0	0	W	17-10
12/23	at Saints	P	0	0	0	0.0	0.0	0	0	0	0	0	0	0	0	0	0	0	0	0	0	0	0	0	0	0	L	28-31
12/30	Bengals	P	1	1	0	0.0	0.0	0	0	2	0	0	0	0	0	0	0	0	0	1	0	1	0	0	0	0	W	16-13
2018 TO	TALS	15-1	19	18	1	0.0	0.0	0	0	2	1	0	0	0	3	0	0	0	0	3	2	1	1	0	0	0	9-6-1	

						T	ACKL	ES			ı	NTERC	EPT	ONS			0. F	UMB				ST			MIS	C		
DATE	OPPONENT	P/S	TK		A	SK	YDS	TFL	YDS	QBH	NO	YDS	LG	TD	PD	FF	FR	TD	YDS	TK	S	Α	FF	FR	S	Α	W/L	SCORE
11/26	Packers										DID	NOT	PLAY	(NOI	N-IN	JURY)										W	31-28
12/04	at Bengals	P	() (0	0.0	0.0	0	0	0	0	0	0	0	1	0	0	0	0	0	0	0	0	0	0	0	W	23-20
12/10	Ravens	P	2	2 2	0	0.0	0.0	0	0	0	0	0	0	0	0	0	0	0	0	0	0	0	0	0	0	0	W	39-38
12/17	Patriots	S	3	1 2	1	0.0	0.0	0	0	0	0	0	0	0	0	0	0	0	0	0	0	0	0	0	0	0	L	24-27
12/25	at Texans	P	() (0	0.0	0.0	0	0	0	0	0	0	0	0	0	0	0	0	0	0	0	0	0	0	0	W	34-6
12/31	Browns	P	0) (0	0.0	0.0	0	0	0	0	0	0	0	0	0	0	0	0	0	0	0	0	0	0	0	W	28-24
2017 TO	TALS	5-1	5	, 4	1	0.0	0.0	0	0	0	0	0	0	0	1	0	0	0	0	0	0	0	0	0	0	0	5-1	





HEIGHT: 6-2 WEIGHT: 220 COLLEGE: North Carolina BORN: August 20, 1994

BIRTHPLACE Mentor, OH HOW ACQUIRED: UFA '22



COMMUNITY

- Pledged \$10,000 to Allen Robinson's Within Reach Foundation
 Serves on the Pittsburgh Steelers Social Justice Committee

			N	IITCH TRUE	BISKY'S NF	L REGULA	R SEASON F	ASSING S	TATISTIC	S				
DATE	TEAM	GP	GS	ATT.	CMP.	PCT.	YDS	AVG.	TD	INT.	LG	SK	LST	RATE
2017	Bears	12	12	330	196	59.4	2,193	6.6	7	7	70	31	196	77.5
2018	Bears	14	14	434	289	66.6	3,223	7.4	24	12	70t	24	143	95.4
2019	Bears	15	15	516	326	63.2	3,138	6.1	17	10	53	38	234	83.0
2020	Bears	10	9	297	199	67.0	2,055	6.9	16	8	53	18	125	93.5
2021	Bills	6	0	8	6	75.0	43	5.4	0	1	15	0	0	47.4
2022	Steelers	1	1	38	21	55.3	194	5.1	1	0	32	1	2	78.2
TOTALS	3	58	51	1,623	1,037	63.9	10,846	6.7	65	38	70T	112	700	86.8

				MITCH 1	RUBISKY'S	NFL POST	SEASON P	ASSING ST	ATISTICS					
DATE	TEAM	GP	GS	ATT.	CMP.	PCT.	YDS	AVG.	TD	INT.	LG	SK	LST	RATE
2018	Bears	1	1	43	26	60.5	303	7.0	1	0	45	2	12	89.6
2020	Bears	1	1	29	19	65.5	199	6.9	1	0	28	1	8	96.8
2021	Bills	1	0	0	0	0.0	0	0.0	0	0	0	0	0	0.0
TOTALS	S	3	2	72	45	62.5	502	7.0	2	0	45	3	20	92.5

			MI	TCH TRUBISKY'S NFL REGULAR SEASON RUSHING	STATISTICS	
DATE	TEAM	NO.	YDS.	AVG.	LG	TD
2017	Bears	41	248	6.0	46	2
2018	Bears	68	421	6.2	39	3
2019	Bears	48	193	4.0	23t	2
2020	Bears	33	195	5.9	45	1
2021	Bills	13	24	1.8	22	1
2022	Steelers	3	9	3.0	6	0
TOTALS	i	206	1,090	5.3	46	9

				MITCH TRUBISKY'S NFL POSTSEASON RUSHING	STATISTICS	
DATE	TEAM	NO.	YDS.	AVG.	LG	TD
2018	Bears	3	9	3.0	6	0
2020	Bears	3	10	3.3	7	0
2021	Bills	3	-2	-0.7	0	0
TOTALS	S	9	17	1.9	7	0

			MITC	H TRUBI	SKY'S N	IFL REG	IULAR SE	ASON I	PASSI	NG/RU	JSHIN	G STAI	ISTICS	6					
								PASSI	NG							RU:	SHING		
DATE	TEAM	GP	GS	ATT.	CMP.	PCT.	YDS	AVG.	TD	INT.	LG	SK	LST	RATE	NO.	YDS.	AVG.	LG	TD
2017	Bears	12	12	330	196	59.4	2,193	6.6	7	7	70	31	196	77.5	41	248	6.0	46	2
2018	Bears	14	14	434	289	66.6	3,223	7.4	24	12	70t	24	143	95.4	68	421	6.2	39	3
2019	Bears	15	15	516	326	63.2	3,138	6.1	17	10	53	38	234	83.0	48	193	4.0	23t	2
2020	Bears	10	9	297	199	67.0	2,055	6.9	16	8	53	18	125	93.5	33	195	5.9	45	1
2021	Bills	6	0	8	6	75.0	43	5.4	0	1	15	0	0	47.4	13	24	1.8	22	1
2022	Steelers	1	1	38	21	55.3	194	5.1	1	0	32	1	2	78.2	3	9	3.0	6	0
TOTALS	3	58	51	1,623	1,037	63.9	10,846	6.7	65	38	70T	112	700	86.8	206	1,090	5.3	46	9

			MI	TCH TRU	IBISKY'S	S NFL P	OSTSE/	ISON PA	ISSIN	G/RUS	HING	STATI	STICS						
								PASS	ING							RUS	SHING		
DATE	TEAM	GP	GS	ATT.	CMP.	PCT.	YDS	AVG.	TD	INT.	LG	SK	LST	RATE	NO.	YDS.	AVG.	LG	TD
2018	Bears	1	1	43	26	60.5	303	7.0	1	0	45	2	12	89.6	3	9	3.0	6	0
2020	Bears	1	1	29	19	65.5	199	6.9	1	0	28	1	8	96.8	3	10	3.3	7	0
2021	Bills	1	0	0	0	0.0	0	0.0	0	0	0	0	0	0.0	3	-2	-0.7	0	0
TOTALS	;	3	2	72	45	62.5	502	7.0	2	0	45	3	20	92.5	9	17	1.9	7	0

SINGLE-GAME HIGHS: OUARTERBACK

Pass Attempts 54 vs. New Orleans Saints, Oct 20, 2019 Passer Rating 154.6 vs. Tampa Bay Buccaneers, Sep 30, 2018 53 at Green Bay Packers, Dec 15, 2019 148.6 vs. Detroit Lions, Nov 11, 2018 Pass Completions 34 vs. New Orleans Saints, Oct 20, 2019 Rush Attempts 10 vs. Dallas Cowboys, Dec 05, 2019 33 vs. Green Bay Packers, Jan 03, 2021 10 vs. Minnesota Vikings, Nov 18, 2018 Yards Passing 355 vs. Detroit Lions, Nov 11, 2018 Rushing Yards 81 vs. New England Patriots, Oct 21, 2018 354 vs. Tampa Bay Buccaneers, Sep 30, 2018 63 vs. Dallas Cowboys, Dec 05, 2019 TD Passes 6 vs. Tamna Bay Buccaneers, Sen 30, 2018. Rushing Average 6.3 vs. Dallas Cowboys, Dec 05, 2019 3 vs. Houston Texans, Dec 13, 2020 6.3 vs. Cleveland Browns, Dec 24, 2017 ...8 more at 3. 46 at New Orleans Saints, Oct 29, 2017 Longest Runs 70t vs. New York Jets, Oct 28, 2018 45 at Atlanta Falcons, Sep 27, 2020 Long Passes 70 vs. Carolina Panthers, Oct 22, 2017 Rushing TDs 1 vs. Houston Texans, Oct 03, 2021 Completion Percentage 86.2 at San Francisco 49ers, Dec 23, 2018 1 at Jacksonville Jaguars, Dec 27, 2020 80.6 at Washington Redskins, Sep 23, 2019 ...7 more at 1.

SINGLE-GAME HIGHS - POSTSEASON: QUARTERBACK

Pass Attempts	43 vs. Philadelphia Eagles, Jan 06, 2019 29 at New Orleans Saints, Jan 10, 2021	Completion Percentage	65.5 at New Orleans Saints, Jan 10, 2021 60.5 vs. Philadelphia Eagles, Jan 06, 2019
Pass Completions	26 vs. Philadelphia Eagles, Jan 06, 2019	Passer Rating	96.8 at New Orleans Saints, Jan 10, 2021
	19 at New Orleans Saints, Jan 10, 2021		89.6 vs. Philadelphia Eagles, Jan 06, 2019
Yards Passing	303 vs. Philadelphia Eagles, Jan 06, 2019	Rush Attempts	3 vs. New England Patriots, Jan 15, 2022
	199 at New Orleans Saints, Jan 10, 2021		3 at New Orleans Saints, Jan 10, 2021
TD Passes	1 at New Orleans Saints, Jan 10, 2021		3 vs. Philadelphia Eagles, Jan 06, 2019
	1 vs. Philadelphia Eagles, Jan 06, 2019	Rushing Yards	10 at New Orleans Saints, Jan 10, 2021
Long Passes	45 vs. Philadelphia Eagles, Jan 06, 2019		9 vs. Philadelphia Eagles, Jan 06, 2019
	34 vs. Philadelphia Eagles, Jan 06, 2019	Longest Runs	7 at New Orleans Saints, Jan 10, 2021
	31 vs. Philadelphia Eagles, Jan 06, 2019		6 vs. Philadelphia Eagles, Jan 06, 2019
	28 at New Orleans Saints, Jan 10, 2021		4 vs. Philadelphia Eagles, Jan 06, 2019
	27 vs. Philadelphia Eagles, Jan 06, 2019		2 at New Orleans Saints, Jan 10, 2021
			1 at New Orleans Saints, Jan 10, 2021

300-YARD PASSING GAMES (7): REGULAR SEASON

DATE	TEAM	NO.	YDS.	AVG.	LG	TD
12/16/17	at Lions	31	314	10.1	22	1
09/30/18	BUCCANEERS	19	354	18.6	47	6
10/14/18	at Dolphins	22	316	14.4	54	3
10/21/18	PATRIOTS	26	333	12.8	54	2
11/11/18	LIONS	23	355	15.4	55	3
11/28/19	at Lions	29	338	11.7	35	3
12/15/19	at Packers	29	334	11.5	34	1
		200 VADD DA	CCINC CAMES (4). I	OCTOTACON		

300-YARD PASSING GAMES (1): POSTSEASON

DATE	TEAM	NO.	YDS.	AVG.	LG	TD
01/06/19	EAGLES	26	303	11.7	45	1

2022 GAME-BY-GAME REGULAR-SEASON STATISTICS (STEELERS)

							P.A	SSING							RUSHIN	IG			
DATE	OPPONENT	P/S	ATT	CMP	YDS	PCT	Y/A	Y/C	TD	INT	LG	SK/YD	RATE	ATT	YDS	LG	TD	W/L	SCORE
09/11	at Bengals	S	38	21	194	55.3	5.1	9.2	1	0	32	1/2	78.2	3	9	6	0	W	23-20+
2022 TO	TALS	1-1	38	21	194	55.3	5.1	9.2	1	0	32	1/2	78.2	3	9	6	0	1-0	
+ - Overtin	ne																		

							PA	SSING							KUSHII	16			
DATE	OPPONENT	P/S	ATT	CMP	YDS	PCT	Y/A	Y/C	TD	INT	LG	SK/YD	RATE	ATT	YDS	LG	TD	W/L	SCORE
09/12	Steelers							DID NO	T PLA	NON) Y	I-INJU	RY)	-					L	16-23
09/19	at Dolphins	P	0	0	0	0.0	0.0	0.0	0	0	0	0/0	0.0	2	-2	-1	0	W	35-0
09/26	Football Team	P	1	1	1	100.0	1.0	1.0	0	0	1	0/0	79.2	4	19	22	0	W	43-21
10/03	Texans	P	1	1	8	100.0	8.0	8.0	0	0	8	0/0	100.0	4	10	8	1	W	40-0
10/10	at Chiefs							DID NO	T PLA	Y (NON	I-INJU	RY)						W	38-20
10/18	at Titans							DID NO	T PLA	Y (NON	I-INJU	RY)						L	31-34
10/31	Dolphins							DID NO	T PLA	Y (NON	I-INJU	RY)						W	26-11
11/07	at Jaguars								DID N	IOT PLA	١Y							L	6-9
11/14	at Jets								DID N	IOT PLA	١Y							W	45-17
11/21	Colts	P	5	3	19	60.0	3.8	6.3	0	1	8	0/0	28.3	0	0	0	0	L	15-41
11/25	at Saints	P	0	0	0	0.0	0.0	0.0	0	0	0	0/0	0.0	0	0	0	0	W	31-6
12/06	Patriots							DID NO	T PLA	10N) Y	I-INJU	RY)						L	10-14
12/12	at Buccaneers							DID NO	T PLA	10N) Y	I-INJU	RY)						L	27-33+
12/19	Panthers							DID NO	T PLA	Y (NON	I-INJU	RY)						W	31-14
12/26	at Patriots							DID NO	T PLA	Y (NON	I-INJU	RY)						W	33-21
01/02	Falcons							DID NO	T PLA	Y (NON	I-INJU	RY)					- 1	W	29-15
01/09	Jets	Р	1	1	15	100.0	15.0	15.0	0	0	15	0/0	118.8	3	-3	-1	0	W	27-10
2021 TC	TALS	6-0	8	6	43	75.0	5.4	7.2	0	1	15	0/0	47.4	13	24	22	1	11-6	
+ - Overtin	ne																		

							P/	ASSING							RUSHIN	lG			
DATE	OPPONENT	P/S	ATT	CMP	YDS	PCT	Y/A	Y/C	TD	INT	LG	SK/YD	RATE	ATT	YDS	LG	TD	W/L	SCORE
09/13	at Lions	S	36	20	242	55.6	6.7	12.1	3	0	27t	1/28	104.2	3	26	20	0	W	27-23
09/20	Giants	S	28	18	190	64.3	6.8	10.6	2	2	28t	4/21	78.0	4	16	12	0	W	17-13
09/27	at Falcons	S	22	13	128	59.1	5.8	9.8	1	1	19	2/9	71.8	1	45	45	0	W	30-26
10/04	Colts							DID NO										L	11-19
10/08	Buccaneers							DID NO										W	20-19
10/18	at Panthers							DID NO										W	23-16
10/26	at Rams							DID NO	OT PLA	Y (NO	N-INJL	IRY)						L	10-24
11/01	Saints	P	0	0	0	0.0	0.0	0.0	0	0	0	0/0	0.0	1	3	3	0	L	23-26+
11/08	at Titans							(N INA	CTIVE	LIST							L	17-24
11/16	Vikings							(N INA	CTIVE	LIST							L	13-19
11/29	at Packers	S	46	26	242	56.5	5.3	9.3	3	2	20	3/13	74.7	3	10	11	0	L	25-41
12/06	Lions	S	34	26	267	76.5	7.9	10.3	1	0	21	2/18	108.3	3	6	3	0	L	30-34
12/13	Texans	S	33	24	267	72.7	8.1	11.1	3	0	35	3/26	126.7	4	23	9	0	W	36-7
12/20	at Vikings	S	21	15	202	71.4	9.6	13.5	1	1	35	1/4	97.7	8	34	8	0	W	33-27
12/27	at Jaguars	S	35	24	265	68.6	7.6	11.0	2	1	30	1/2	97.9	2	10	6t	1	W	41-17
01/03	Packers	S	42	33	252	78.6	6.0	7.6	0	1	53	1/4	81.7	4	22	13	0	L	16-35
2020 TC	TALS	10-9	297	199	2,055	67.0	6.9	10.3	16	8	53	18/125	93.5	33	195	45	1	8-8	

^{+ -} Overtime

2019 GAME-BY-GAME REGULAR-SEASON STATISTICS (BEARS)

							P.A	ASSING							RUSHII	NG			
DATE	OPPONENT	P/S	ATT	CMP	YDS	PCT	Y/A	Y/C	TD	INT	LG	SK/YD	RATE	ATT	YDS	LG	TD	W/L	SCORE
09/05	Packers	S	45	26	228	57.8	5.1	8.8	0	1	27	5/20	62.1	3	11	7	0	L	3-10
09/15	at Broncos	S	27	16	120	59.3	4.4	7.5	0	0	25	0/0	70.0	1	8	8	0	W	16-14
09/23	at Redskins	S	31	25	231	80.6	7.5	9.2	3	1	36t	3/23	116.5	1	2	2	0	W	31-15
09/29	Vikings	S	3	2	9	66.7	3.0	4.5	0	0	6	0/0	70.1	0	0	0	0	W	16-6
10/06	at Raiders								IN.	ACTIV	E							L	21-24
10/20	Saints	S	54	34	251	63.0	4.6	7.4	2	0	28	2/16	86.3	0	0	0	0	L	25-36
10/27	Chargers	S	35	23	253	65.7	7.2	11.0	0	1	35	4/27	75.1	4	10	11	0	L	16-17
11/03	at Eagles	S	21	10	125	47.6	6.0	12.5	0	0	53	3/23	66.6	2	15	8	0	L	14-22
11/10	Lions	S	23	16	173	69.6	7.5	10.8	3	0	33	5/28	131.0	3	8	3	0	W	20-13
11/17	at Rams	S	43	24	190	55.8	4.4	7.9	1	1	19	1/2	65.1	1	4	4	0	L	7-17
11/24	Giants	S	41	25	278	61.0	6.8	11.1	1	2	49	2/8	69.0	7	18	12	1	W	19-14
11/28	at Lions	S	38	29	338	76.3	8.9	11.7	3	1	35	1/7	118.1	4	4	2	0	W	24-20
12/05	Cowboys	S	31	23	244	74.2	7.9	10.6	3	1	33	2/13	115.5	10	63	23t	1	W	31-24
12/15	at Packers	S	53	29	334	54.7	6.3	11.5	1	2	34	3/15	64.5	4	29	9	0	L	13-21
12/22	Chiefs	S	34	18	157	52.9	4.6	8.7	0	0	20	3/24	65.4	6	20	8	0	L	3-26
12/29	at Vikings	S	37	26	207	70.3	5.6	8.0	0	0	32	4/28	84.0	2	1	1	0	W	21-19
2019 TO	TALS	15-15	516	326	3,138	63.2	6.1	9.6	17	10	53	38/234	83.0	48	193	23T	2	8-8	

2018 GAME-BY-GAME REGULAR-SEASON STATISTICS (BEARS)

							P.A	ASSING							RUSHIN	lG			
DATE	OPPONENT	P/S	ATT	CMP	YDS	PCT	Y/A	Y/C	TD	INT	LG	SK/YD	RATE	ATT	YDS	LG	TD	W/L	SCORE
09/09	at Packers	S	35	23	171	65.7	4.9	7.4	0	0	33	4/16	77.2	7	32	9	1	L	23-24
09/17	Seahawks	S	34	25	200	73.5	5.9	8.0	2	2	18	2/15	83.0	5	24	17	0	W	24-17
09/23	at Cardinals	S	35	24	220	68.6	6.3	9.2	0	1	39	3/26	73.5	2	8	7	0	W	16-14
09/30	Buccaneers	S	26	19	354	73.1	13.6	18.6	6	0	47	1/10	154.6	3	53	26	0	W	48-10
10/14	at Dolphins	S	31	22	316	71.0	10.2	14.4	3	1	54	2/13	122.5	8	47	28	0	L	28-31+
10/21	Patriots	S	50	26	333	52.0	6.7	12.8	2	2	54	2/14	69.8	6	81	39	1	L	31-38
10/28	Jets	S	29	16	220	55.2	7.6	13.8	2	0	70t	2/4	102.7	6	51	13	0	W	24-10
11/04	at Bills	S	20	12	135	60.0	6.8	11.3	1	1	26	1/9	76.0	1	6	6	0	W	41-9
11/11	Lions	S	30	23	355	76.7	11.8	15.4	3	0	55	1/7	148.6	3	18	8	1	W	34-22
11/18	Vikings	S	31	20	165	64.5	5.3	8.3	1	2	18t	1/5	61.9	10	43	13	0	W	25-20
11/22	at Lions								INA	ACTIVE								W	23-16
12/02	at Giants								INA	ACTIVE								L	27-30+
12/09	Rams	S	30	16	110	53.3	3.7	6.9	1	3	17	1/10	33.3	6	23	13	0	W	15-6
12/16	Packers	S	28	20	235	71.4	8.4	11.8	2	0	30	1/3	120.4	3	16	14	0	W	24-17
12/23	at 49ers	S	29	25	246	86.2	8.5	9.8	1	0	43	3/11	113.5	5	3	3	0	W	14-9
12/30	at Vikings	S	26	18	163	69.2	6.3	9.1	0	0	40	0/0	85.9	3	16	12	0	W	24-10
2018 TO	TALS	14-14	434	289	3,223	66.6	7.4	11.2	24	12	70T	24/143	95.4	68	421	39	3	12-4	

^{+ -} Overtime

							P#	SSING							RUSHIN	IG			
DATE	OPPONENT	P/S	ATT	CMP	YDS	PCT	Y/A	Y/C	TD	INT	LG	SK/YD	RATE	ATT	YDS	LG	TD	W/L	SCORE
09/10	Falcons							DID NO	T PLA	10N) Y	N-INJU	IRY)	-					L	17-23
09/17	at Buccaneers							DID NO	T PLA	Y (NOI	N-INJU	IRY)						L	7-29
09/24	Steelers							DID NO	T PLA	Y (NOI	N-INJU	IRY)						W	23-17+
09/28	at Packers							DID NO	T PLA	Y (NOI	N-INJU	IRY)						L	14-35
10/09	Vikings	S	25	12	128	48.0	5.1	10.7	1	1	20t	1/7	60.1	3	22	13	0	L	17-20
10/15	at Ravens	S	16	8	113	50.0	7.1	14.1	1	0	27t	4/23	94.0	4	32	19	0	W	27-24+
10/22	Panthers	S	7	4	107	57.1	15.3	26.8	0	0	70	4/22	101.8	5	3	7	0	W	17-3
10/29	at Saints	S	32	14	164	43.8	5.1	11.7	0	1	45	2/14	46.9	3	53	46	0	L	12-20
11/12	Packers	S	35	21	297	60.0	8.5	14.1	1	0	46t	5/29	97.0	0	0	0	0	L	16-23
11/19	Lions	S	30	18	179	60.0	6.0	9.9	1	0	22	1/3	88.1	6	53	19	0	L	24-27
11/26	at Eagles	S	33	17	147	51.5	4.5	8.6	0	2	19	2/13	38.3	4	12	11	0	L	3-31
12/03	49ers	S	15	12	102	80.0	6.8	8.5	1	0	21	2/17	117.2	4	19	9	0	L	14-15
12/10	at Bengals	S	32	25	271	78.1	8.5	10.8	1	0	36	2/21	112.4	2	5	4t	1	W	33-7
12/16	at Lions	S	46	31	314	67.4	6.8	10.1	1	3	22	2/8	66.8	2	3	5	0	L	10-20
12/24	Browns	S	23	14	193	60.9	8.4	13.8	0	0	40	5/32	87.8	7	44	14	1	W	20-3
12/31	at Vikings	S	36	20	178	55.6	4.9	8.9	0	0	30	1/7	69.0	1	2	2	0	L	10-23
2017 TC	TALS	12-12	330	196	2,193	59.4	6.6	11.2	7	7	70	31/196	77.5	41	248	46	2	5-11	



COMMUNITY

Hosts a golf tournament to raise funds for his foundation

10 at San Francisco 49ers, Dec 07, 2020

10 at Miami Dolphins, Sep 20, 2020

- Volunteered at Buffalo City Mission, a shelter that provides shelter, hot meals, counseling and recuperative care to the homeless by serving meals.
- Reads to children at daycares and centers
- Levi Wallace Foundation: Helping to bridge the gap in marginalized communities by providing the youth with impactful opportunities, resources, and
 programs that will not only maximize their potential, but directly highlight their growth.

				LEVI	WAL	LACI	E'S N	FL RE	GULA	IR SE	ASON	DEFE	NSIV	E ST	ATIS	TICS											
							TAC	KLES				ll ll	ITERC	EPT	ONS			0. F	UMB				ST			MIS	C
DATE	DATE TEAM GP GS TK S A TFL YDS QBH NO YDS LG TD PD FF RF TD YDS TK S A FF FR D QD O															Α											
2018	2018 Bills 7 7 37 24 13 1 1 0.0 0.0 1 0 0 0 0 3 0 0 0 0 0 0 0 0 0 0 0 0 0															0											
2018 Bills 7 7 37 24 13 1 1 0.0 0.0 1 0 0 0 3 0 0 0 0 0 0 0 0 0 0 0 0 0 0															0												
2020	Bills	12	12	48	34	14	1	2	0.0	0.0	1	2	0	0	0	8	0	0	0	0	0	0	0	0	0	0	0
2021	Bills	17	17	58	47	11	1	4	0.0	0.0	0	2	29	15	0	10	0	1	0	0	0	0	0	0	0	0	0
2022	Steelers	1	0	3	2	1	0	0	0.0	0.0	0	0	0	0	0	1	0	0	0	0	0	0	0	0	0	0	0
NFL TO	TALS	53	52	222	173	49	7	11	0.0	0.0	2	6	31	15	0	31	0	1	0	0	0	0	0	0	0	0	0

					EVI	WA	LLACE	'S NF	L PO	STSEA	SON I	DEFE	NSIVE	STA	TIST	ICS											
	TACKLES INTERCEPTIONS O, FUMB ST MIS DATE TEAM GP GS TK S A TFL YDS ND QBH NO YDS LG TD PD FF FR TD YDS TK S A FF FR S														SC												
DATE	TEAM	GP	GS	TK	S	Α	TFL	YDS	SK	YDS	QBH	NO	YDS	LG	TD	PD	FF	FR	TD	YDS	TK	S	Α	FF	FR	S	Α
2019	Bills	0	0	0	0	0	0	0	0.0	0.0	0	0	0	0	0	0	0	0	0	0	0	0	0	0	0	0	0
2020	Bills	3	3	12	8	4	2	11	1.0	11.0	1	0	0	0	0	0	1	0	0	0	0	0	0	0	0	0	0
2021	Bills	2	2	11	8	3	1	2	0.0	0.0	0	1	0	0	0	1	0	0	0	0	0	0	0	0	0	0	0
NFL TO	TALS	5	5	23	16	7	3	13	1.0	11.0	1	1	0	0	0	1	1	0	0	0	0	0	0	0	0	0	0

SINGLE-GAME HIGHS: DEFENSIVE

Tackles For Loss

1 at Jacksonville Jaguars, Nov 07, 2021

1 vs. New York Jets. Sep 13, 2020

Solo Tackles Passes Defensed	8 at New York Giants, Sep 15, 2019 7 at San Francisco 49ers, Dec 07, 20203 more at 7. 3 vs. Pittsburgh Steelers, Dec 13, 2020 2 at Miami Dolphins, Sep 19, 20211 more at 2.	Interceptions Interception Return	ı Yards	5 more at 1. 1 at New York Jets, Nov 14, 2021 1 at Miami Dolphins, Sep 19, 2021 4 more at 1. 15 at New York Jets, Nov 14, 2021 14 at Miami Dolphins, Sep 19, 2021
Fumble Recoveries	s 1 at Jacksonville Jaguars, Nov 07, 2021			
	SINGLE-GAME HIGHS	6 - POSTSEASON: DEFEN	ISIVE	
Total Tackles	6 at Kansas City Chiefs, Jan 23, 2022	Forced Fumbles	1 vs. Ir	ndianapolis Colts, Jan 09, 2021
	6 vs. Baltimore Ravens, Jan 16, 2021	Tackles For Loss	1 at Ka	ansas City Chiefs, Jan 23, 2022
	5 vs. New England Patriots, Jan 15, 2022		1 vs. E	Baltimore Ravens, Jan 16, 2021
	3 at Kansas City Chiefs, Jan 24, 2021		1 vs. lr	ndianapolis Colts, Jan 09, 2021
	3 vs. Indianapolis Colts, Jan 09, 2021	Interceptions	1 vs. N	lew England Patriots, Jan 15, 2022
Solo Tackles	4 at Kansas City Chiefs, Jan 23, 2022			
	4 vs. New England Patriots, Jan 15, 2022			
	3 vs. Baltimore Ravens, Jan 16, 2021			
	3 vs. Indianapolis Colts, Jan 09, 2021			
	2 at Kansas City Chiefs, Jan 24, 2021			
Sacks	1.0 vs. Baltimore Ravens, Jan 16, 2021			
Passes Defensed	1 vs. New England Patriots, Jan 15, 2022			

2022 GAME-BY-GAME REGULAR-SEASON STATISTICS (STEELERS)

																	•		•									
						T	ACKLI	ES			ll.	ITERC	EPT	ONS			0. F	UMB				ST			MIS	C		
DATE	OPPONENT	P/S	TK	S	Α	SK	YDS	TFL	YDS	QBH	NO	YDS	LG	TD	PD	FF	FR	TD	YDS	TK	S	Α	FF	FR	S	Α	W/L	SCORE
09/11	at Bengals	Р	3	2	1	0.0	0.0	0	0	0	0	0	0	0	1	0	0	0	0	0	0	0	0	0	0	0	W	23-20+
2022 TO	TALS	1-0	3	2	1	0.0	0.0	0	0	0	0	0	0	0	1	0	0	0	0	0	0	0	0	0	0	0	1-0	
+ - Overtin	ne																											

Total Tackles

						TA	CKLES	3			IN	TERC	EPTI	ONS			0. Fl	JMB				ST			MIS	C		
DATE	OPPONENT	P/S	TK	S	Α	SK	YDS	TFL	YDS	QBH	NO	YDS	LG	TD	PD	FF	FR	TD	YDS	TK	S	Α	FF	FR	S	Α	W/L	SCORE
09/12	Steelers	S	4	4	0	0.0	0.0	0	0	0	0	0	0	0	1	0	0	0	0	0	0	0	0	0	0	0	L	16-23
09/19	at Dolphins	S	2	2	0	0.0	0.0	0	0	0	1	14	14	0	2	0	0	0	0	0	0	0	0	0	0	0	W	35-0
09/26	Football Team	S	2	2	0	0.0	0.0	0	0	0	0	0	0	0	0	0	0	0	0	0	0	0	0	0	0	0	W	43-21
10/03	Texans	S	2	2	0	0.0	0.0	0	0	0	0	0	0	0	1	0	0	0	0	0	0	0	0	0	0	0	W	40-0
10/10	at Chiefs	S	6	5	1	0.0	0.0	0	0	0	0	0	0	0	0	0	0	0	0	0	0	0	0	0	0	0	W	38-20
10/18	at Titans	S	3	3	0	0.0	0.0	0	0	0	0	0	0	0	1	0	0	0	0	0	0	0	0	0	0	0	L	31-34
10/31	Dolphins	S	5	5	0	0.0	0.0	0	0	0	0	0	0	0	1	0	0	0	0	0	0	0	0	0	0	0	W	26-11
11/07	at Jaguars	S	7	6	1	0.0	0.0	1	4	0	0	0	0	0	1	0	1	0	0	0	0	0	0	0	0	0	L	6-9
11/14	at Jets	S	2	2	0	0.0	0.0	0	0	0	1	15	15	0	1	0	0	0	0	0	0	0	0	0	0	0	W	45-17
11/21	Colts	S	4	3	1	0.0	0.0	0	0	0	0	0	0	0	0	0	0	0	0	0	0	0	0	0	0	0	L	15-41
11/25	at Saints	S	3	1	2	0.0	0.0	0	0	0	0	0	0	0	0	0	0	0	0	0	0	0	0	0	0	0	W	31-6
12/06	Patriots	S	3	1	2	0.0	0.0	0	0	0	0	0	0	0	0	0	0	0	0	0	0	0	0	0	0	0	L	10-14
12/12	at Buccaneers	S	2	1	1	0.0	0.0	0	0	0	0	0	0	0	0	0	0	0	0	0	0	0	0	0	0	0	L	27-33+
12/19	Panthers	S	4	4	0	0.0	0.0	0	0	0	0	0	0	0	1	0	0	0	0	0	0	0	0	0	0	0	W	31-14
12/26	at Patriots	S	1	1	0	0.0	0.0	0	0	0	0	0	0	0	0	0	0	0	0	0	0	0	0	0	0	0	W	33-21
01/02	Falcons	S	5	3	2	0.0	0.0	0	0	0	0	0	0	0	1	0	0	0	0	0	0	0	0	0	0	0	W	29-15
01/09	Jets	S	3	2	1	0.0	0.0	0	0	0	0	0	0	0	0	0	0	0	0	0	0	0	0	0	0	0	W	27-10
2021 TO	TALS	17-17	58	47	11	0.0	0.0	1	4	0	2	29	15	0	10	0	1	0	0	0	0	0	0	0	0	0	11-6	

2020 GAME-BY-GAME REGULAR-SEASON STATISTICS (BILLS)

																	•		•									
						TA	CKLE	S			IN	TERC	EPTI	ONS			0. F	UMB				ST			MIS	C		
DATE	OPPONENT	P/S	TK	S	Α	SK	YDS	TFL	YDS	QBH	NO	YDS	LG	TD	PD	FF	FR	TD	YDS	TK	S	Α	FF	FR	S	Α	W/L	SCORE
09/13	Jets	S	2	2	0	0.0	0.0	1	2	0	0	0	0	0	0	0	0	0	0	0	0	0	0	0	0	0	W	27-17
09/20	at Dolphins	S	10	7	3	0.0	0.0	0	0	0	0	0	0	0	1	0	0	0	0	0	0	0	0	0	0	0	W	31-28
09/27	Rams	S	9	6	3	0.0	0.0	0	0	0	1	0	0	0	1	0	0	0	0	0	0	0	0	0	0	0	W	35-32
10/04	at Raiders	S	1	0	1	0.0	0.0	0	0	0	0	0	0	0	0	0	0	0	0	0	0	0	0	0	0	0	W	30-23
10/13	at Titans											DID	NOT	PLA'	Υ												L	16-42
10/19	Chiefs											DID	NOT	PLA'	Υ												L	17-26
10/25	at Jets											DID	NOT	PLA'	Υ												W	18-10
11/01	Patriots	S	2	2	0	0.0	0.0	0	0	0	0	0	0	0	0	0	0	0	0	0	0	0	0	0	0	0	W	24-21
11/08	Seahawks	S	0	0	0	0.0	0.0	0	0	0	0	0	0	0	1	0	0	0	0	0	0	0	0	0	0	0	W	44-34
11/15	at Cardinals											DID	NOT	PLA'	Υ												L	30-32
11/29	Chargers	S	7	3	4	0.0	0.0	0	0	0	0	0	0	0	0	0	0	0	0	0	0	0	0	0	0	0	W	27-17
12/07	at 49ers	S	10	7	3	0.0	0.0	0	0	1	0	0	0	0	0	0	0	0	0	0	0	0	0	0	0	0	W	34-24
12/13	Steelers	S	1	1	0	0.0	0.0	0	0	0	1	0	0	0	3	0	0	0	0	0	0	0	0	0	0	0	W	26-15
12/19	at Broncos	S	2	2	0	0.0	0.0	0	0	0	0	0	0	0	1	0	0	0	0	0	0	0	0	0	0	0	W	48-19
12/28	at Patriots	S	1	1	0	0.0	0.0	0	0	0	0	0	0	0	1	0	0	0	0	0	0	0	0	0	0	0	W	38-9
01/03	Dolphins	S	3	3	0	0.0	0.0	0	0	0	0	0	0	0	0	0	0	0	0	0	0	0	0	0	0	0	W	56-26
2020 TC	TALS	12-12	48	34	14	0.0	0.0	1	2	1	2	0	0	0	8	0	0	0	0	0	0	0	0	0	0	0	13-3	

2019 GAME-BY-GAME REGULAR-SEASON STATISTICS (BILLS)

																	٠,-		-,									
						TA	CKLES	3			IN	TERC	EPTI	ONS			0. F	UMB				ST			MIS	C		
DATE	OPPONENT	P/S	TK	S	Α	SK	YDS	TFL	YDS	QBH	NO	YDS	LG	TD	PD	FF	FR	TD	YDS	TK	S	Α	FF	FR	S	Α	W/L	SCORE
09/08	at Jets	S	5	4	1	0.0	0.0	0	0	0	0	0	0	0	2	0	0	0	0	0	0	0	0	0	0	0	W	17-16
09/15	at Giants	S	8	8	0	0.0	0.0	0	0	0	0	0	0	0	1	0	0	0	0	0	0	0	0	0	0	0	W	28-14
09/22	Bengals	S	2	2	0	0.0	0.0	0	0	0	0	0	0	0	0	0	0	0	0	0	0	0	0	0	0	0	W	21-17
09/29	Patriots	S	6	4	2	0.0	0.0	0	0	0	0	0	0	0	1	0	0	0	0	0	0	0	0	0	0	0	L	10-16
10/06	at Titans	S	3	2	1	0.0	0.0	0	0	0	0	0	0	0	0	0	0	0	0	0	0	0	0	0	0	0	W	14-7
10/20	Dolphins	S	7	7	0	0.0	0.0	0	0	0	0	0	0	0	1	0	0	0	0	0	0	0	0	0	0	0	W	31-21
10/27	Eagles	S	4	4	0	0.0	0.0	1	1	0	0	0	0	0	1	0	0	0	0	0	0	0	0	0	0	0	L	13-31
11/03	Redskins	S	4	3	1	0.0	0.0	0	0	0	0	0	0	0	0	0	0	0	0	0	0	0	0	0	0	0	W	24-9
11/10	at Browns	S	8	7	1	0.0	0.0	1	3	0	0	0	0	0	0	0	0	0	0	0	0	0	0	0	0	0	L	16-19
11/17	at Dolphins	S	4	3	1	0.0	0.0	0	0	0	0	0	0	0	0	0	0	0	0	0	0	0	0	0	0	0	W	37-20
11/24	Broncos	S	4	4	0	0.0	0.0	1	0	0	0	0	0	0	0	0	0	0	0	0	0	0	0	0	0	0	W	20-3
11/28	at Cowboys	S	6	5	1	0.0	0.0	0	0	0	0	0	0	0	1	0	0	0	0	0	0	0	0	0	0	0	W	26-15
12/08	Ravens	S	4	4	0	0.0	0.0	0	0	0	0	0	0	0	0	0	0	0	0	0	0	0	0	0	0	0	L	17-24
12/15	at Steelers	S	6	5	1	0.0	0.0	0	0	0	1	0	0	0	1	0	0	0	0	0	0	0	0	0	0	0	W	17-10
12/21	at Patriots	S	3	2	1	0.0	0.0	1	0	0	0	0	0	0	0	0	0	0	0	0	0	0	0	0	0	0	L	17-24
12/29	Jets	S	2	2	0	0.0	0.0	0	0	0	1	2	2	0	1	0	0	0	0	0	0	0	0	0	0	0	L	6-13
2019 TO	TALS	16-16	76	66	10	0.0	0.0	4	4	0	2	2	2	0	9	0	0	0	0	0	0	0	0	0	0	0	10-6	

						TA	CKLES				IN.	TERCI	EPTI	ONS			D. FL	IMB				ST			MIS	C		
DATE	OPPONENT	P/S	TK	S	Α	SK	YDS T	FL Y	DS	QBH	NO	YDS	LG	TD	PD	FF	FR	TD \	'DS	TK	S	Α	FF	FR	S	Α	W/L	SCORE
09/09	at Ravens											PRAC'	TICE	SQU	AD												L	3-47
09/16	Chargers										- 1	PRAC'	TICE	SQU	ΑD												L	20-31
09/23	at Vikings										- 1	PRAC'	TICE	SQU	ΑD												W	27-6
09/30	at Packers										- 1	PRAC'	TICE	SQU	AD												L	0-22
10/07	Titans										- 1	PRAC'	TICE	SQU	AD												W	13-12
10/14	at Texans										- 1	PRAC'	TICE	SQU	AD												L	13-20
10/21	at Colts										- 1	PRAC'	TICE	SQU	AD												L	5-37
10/29	Patriots										- 1	PRAC'	TICE	SQU	AD												L	6-25
11/04	Bears										- 1	PRAC'	TICE	SQU	AD												L	9-41
11/11	at Jets	S	1	0	1	0.0	0.0	0	0	0	0	0	0	0	1	0	0	0	0	0	0	0	0	0	0	0	W	41-10
11/25	Jaguars	S	5	4	1	0.0	0.0	0	0	0	0	0	0	0	0	0	0	0	0	0	0	0	0	0	0	0	W	24-21
12/02	at Dolphins	S	4	2	2	0.0	0.0	0	0	0	0	0	0	0	0	0	0	0	0	0	0	0	0	0	0	0	L	17-21
12/09	Jets	S	6	5	1	0.0	0.0	0	0	0	0	0	0	0	1	0	0	0	0	0	0	0	0	0	0	0	L	23-27
12/16	Lions	S	6	3	3	0.0	0.0	1	1	0	0	0	0	0	0	0	0	0	0	0	0	0	0	0	0	0	W	14-13
12/23	at Patriots	S	8	4	4	0.0	0.0	0	0	0	0	0	0	0	0	0	0	0	0	0	0	0	0	0	0	0	L	12-24
12/30	Dolphins	S	7	6	1	0.0	0.0	0	0	1	0	0	0	0	1	0	0	0	0	0	0	0	0	0	0	0	W	42-17
2018 TO	TALS	7-7	37	24	13	0.0	0.0	1	1	1	0	0	0	0	3	0	0	0	0	0	0	0	0	0	0	0	6-10	



SIN JAYLEN WARREN

RUNNING BACK
HEIGHT: 5-8 BIRTHPLA

WEIGHT: 215 COLLEGE: Oklahoma State BORN: November 1, 1998 BIRTHPLACE Cottonwoods Heights, UT HOW ACQUIRED: UDFA '22 NFL EXPERIENCE: R



| JAYLEN WARREN'S NFL REGULAR SEASON RUSHING/RECEIVING STATISTICS | | RUSHING | RECEIVING | | RUSHING | | RECEIVING | RECEIVING | RECEIVING | RECEIVING | RECEIVING | RECEIVING | RECEIVING | RECEIVING | RECEIVING | RECEIVING | RECEIVING | RECEIVING | RECEIVING | RECEIVING | RECEIVING | RECEIVING | RECEIVING | RECEIVING | RECEIVING | RECEIVING | RECEIVING | RECEIVING | RECEIVING | RECEIVING | RECEIVING | RECEIVING | RECEIVING | RECEIVING | RECEIVING | RECEIVING | RECEIVING | RECEIVING | RECEIVING | RECEIVING | RECEIVING | RECEIVING | RECEIVING | RECEIVING | RECEIVING | RECEIVING | RECEIVING | RECEIVING | RECEIVING | RECEIVING | RECEIVING | RECEIVING | RECEIVING | RECEIVING | RECEIVING | RECEIVING | RECEIVING | RECEIVING | RECEIVING | RECEIVING | RECEIVING | RECEIVING | RECEIVING | RECEIVING | RECEIVING | RECEIVING | RECEIVING | RECEIVING | RECEIVING | RECEIVING | RECEIVING | RECEIVING | RECEIVING | RECEIVING | RECEIVING | RECEIVING | RECEIVING | RECEIVING | RECEIVING | RECEIVING | RECEIVING | RECEIVING | RECEIVING | RECEIVING | RECEIVING | RECEIVING | RECEIVING | RECEIVING | RECEIVING | RECEIVING | RECEIVING | RECEIVING | RECEIVING | RECEIVING | RECEIVING | RECEIVING | RECEIVING | RECEIVING | RECEIVING | RECEIVING | RECEIVING | RECEIVING | RECEIVING | RECEIVING | RECEIVING | RECEIVING | RECEIVING | RECEIVING | RECEIVING | RECEIVING | RECEIVING | RECEIVING | RECEIVING | RECEIVING | RECEIVING | RECEIVING | RECEIVING | RECEIVING | RECEIVING | RECEIVING | RECEIVING | RECEIVING | RECEIVING | RECEIVING | RECEIVING | RECEIVING | RECEIVING | RECEIVING | RECEIVING | RECEIVING | RECEIVING | RECEIVING | RECEIVING | RECEIVING

			JAYLEN 1	WARREN'S N	FL REGULA	AR SEASO	N RETURN ST	ATISTICS				
			KICKOFF	RETURNS					PUNT RETUR	RNS		
DATE	TEAM	RET.	YDS.	AVG.	LG	TD	NO.	FC	YDS.	AVG.	LG	TD
2022	Steelers	0	0	0.0	0	0	0	0	0	0.0	0	0
NFL TO	TALS	0	0	0.0	0	0	0	0	0	0.0	0	0

SINGLE-GAME HIGHS: RUSHING/RECEIVING

Rush Attempts 3 at Cincinnati Bengals, Sep 11, 2022 Rushing Yards 7 at Cincinnati Bengals, Sep 11, 2022 Longest Runs 3 at Cincinnati Bengals, Sep 11, 2022

2 at Cincinnati Bengals, Sep 11, 2022

...1 more at 2.

All-Purpose Yards 7 at Cincinnati Bengals, Sep 11, 2022

				RU:	SHING				REC	EIVING				
DATE	OPPONENT	P/S	NO.	YDS.	AVG.	LG	TD	NO.	YDS.	AVG.	LG	TD	W/L	SCORE
09/11	at Bengals	Р	3	7	2.3	3	0	0	0	0.0	0	0	W	23-20+
2022 TO	TALS	1-0	3	7	2.3	3	0	0	0	0.0	0	0	1-0	





HEIGHT: 6-2 WEIGHT: 234 COLLEGE: Wisconsin BORN: November 7, 1992 BIRTHPLACE Pewaukee, WI HOW ACQUIRED: UFA '20 NFL EXPERIENCE: 7th year



			DEREK	WATT'S N	FL REGULAR	SEASON R	USHING/R	ECEIVING	STATISTICS	;			
					RU:	SHING				REC	EIVING		
DATE	TEAM	GP	GS	NO.	YDS.	AVG.	LG	TD	NO.	YDS.	AVG.	LG	TD
2016	Chargers	16	2	2	4	2.0	2	0	4	83	20.8	53	0
2017	Chargers	16	4	6	24	4.0	17	0	2	35	17.5	23	0
2018	Chargers	16	5	4	11	2.8	8	0	1	2	2.0	2	0
2019	Chargers	16	2	7	10	1.4	3	1	3	32	10.7	21	0
2020	Steelers	12	0	0	0	0.0	0	0	0	0	0.0	0	0
2021	Steelers	17	4	1	1	1.0	1	0	3	15	5.0	9	0
2022	Steelers	1	0	0	0	0.0	0	0	0	0	0.0	0	0
NFL TO	TALS	94	17	20	50	2.5	17	1	13	167	12.8	53	0

			DER	REK WATT'S	NFL POSTS	EASON RUS	HING/REC	EIVING S	TATISTICS				
					RU:	SHING				REC	EIVING		
DATE	TEAM	GP	GS	NO.	YDS.	AVG.	LG	TD	NO.	YDS.	AVG.	LG	TD
2018	Chargers	2	0	0	0	0.0	0	0	1	1	1.0	1	0
2020	Steelers	1	0	2	2	1.0	2	0	0	0	0.0	0	0
2021	Steelers	1	0	0	0	0.0	0	0	0	0	0.0	0	0
NFL TO	TALS	4	0	2	2	1.0	2	0	1	1	1.0	1	0

			DEREK	WATT'S NFL	REGULAR	SEASON R	ETURN STAT	ISTICS				
			KICKOFF	RETURNS					PUNT RETUR	RNS		
DATE	TEAM	RET.	YDS.	AVG.	LG	TD	NO.	FC	YDS.	AVG.	LG	TD
2016	Chargers	0	0	0.0	0	0	0	0	0	0.0	0	0
2017	Chargers	0	0	0.0	0	0	0	0	0	0.0	0	0
2018	Chargers	0	0	0.0	0	ol	0	0	0	0.0	0	0
2019	Chargers	0	0	0.0	0	0	0	0	0	0.0	0	0
2020	Steelers	0	0	0.0	0	0	0	0	0	0.0	0	0
2021	Steelers	0	0	0.0	0	0	0	0	0	0.0	0	0
2022	Steelers	0	0	0.0	0	0	0	0	0	0.0	0	0
NFL TO	TALS	0	0	0.0	0	0	0	0	0	0.0	0	0

			DER	EK WATT'S N	IFL POSTSE	ASON RET	URN STATIS	TICS				
			KICKOFF	RETURNS					PUNT RETUR	RNS		
DATE	TEAM	RET.	YDS.	AVG.	LG	TD	NO.	FC	YDS.	AVG.	LG	TD
2018	Chargers	0	0	0.0	0	0	0	0	0	0.0	0	0
2020	Steelers	0	0	0.0	0	0	0	0	0	0.0	0	0
2021	Steelers	0	0	0.0	0	0	0	0	0	0.0	0	0
NFL TO	TALS	0	0	0.0	0	0	0	0	0	0.0	0	0

SINGLE-GAME HIGHS: RUSHING/RECEIVING

All-Purpose Yards

Rush Attempts	2 at Jacksonville Jaguars, Dec 08, 2019
	2 vs. Indianapolis Colts, Sep 08, 2019

...2 more at 2.

 Rushing Yards
 17 vs. Buffalo Bills, Nov 19, 2017

 8 at Deriver Broncos, Dec 30, 2018

 Longest Runs
 17 vs. Buffalo Bills, Nov 19, 2017

 8 at Deriver Broncos, Dec 30, 2018

 Rushing TDs
 1 at Jacksonville Jaguars, Dec 08, 2019

Receptions 1 vs. Detroit Lions, Nov 14, 2021 1 vs. Chicago Bears, Nov 08, 2021

...11 more at 1.

Receiving Yards 53 at Denver Broncos, Oct 30, 2016

23 at New York Jets, Dec 24, 2017

Longest Receptions 53 at Denver Broncos, Oct 30, 2016

23 at New York Jets, Dec 24, 2017 53 at Denver Broncos, Oct 30, 2016

26 at New York Jets, Dec 24, 2017
Special Teams Tackles 5 at Oakland Raiders, Nov 07, 2019
3 vs. Cleveland Browns, Jan 03, 2022

Most TDs 1 at Jacksonville Jaguars, Dec 08, 2019
Miscellaneous Tackles 1 at Oakland Raiders, Oct 09, 2016

SINGLE-GAME HIGHS - POSTSEASON: RUSHING/RECEIVING

Rush Attempts 2 vs. Cleveland Browns, Jan 10, 2021 Rushing Yards 2 vs. Cleveland Browns, Jan 10, 2021 Longest Runs 2 vs. Cleveland Browns, Jan 10, 2021 Receptions 1 at Baltimore Ravens, Jan 06, 2019 Receiving Yards 1 at Baltimore Ravens, Jan 06, 2019
Longest Receptions 1 at Baltimore Ravens, Jan 06, 2019
All-Purpose Yards 2 vs. Cleveland Browns, Jan 10, 2021

Special Teams Tackles 2 at Kansas City Chiefs, Jan 16, 2022 1 vs. Cleveland Browns, Jan 10, 2021

1 at Baltimore Ravens, Jan 06, 2019

2022 GAME-BY-GAME REGULAR-SEASON STATISTICS (STEELERS)

				RU:	SHING				REC	EIVING				
DATE	OPPONENT	P/S	NO.	YDS.	AVG.	LG	TD	NO.	YDS.	AVG.	LG	TD	W/L	SCORE
09/11	at Bengals	Р	0	0	0.0	0	0	0	0	0.0	0	0	W	23-20+
2022 TO	TALS	1-0	0	0	0.0	0	0	0	0	0.0	0	0	1-0	

^{+ -} Overtime

2021 GAME-BY-GAME REGULAR-SEASON STATISTICS (STEELERS)

				RUS	HING				RECI	EIVING				
DATE	OPPONENT	P/S	NO.	YDS.	AVG.	LG	TD	NO.	YDS.	AVG.	LG	TD	W/L/T	SCORE
09/12	at Bills	Р	0	0	0.0	0	0	0	0	0.0	0	0	W	23-16
09/19	Raiders	Р	0	0	0.0	0	0	0	0	0.0	0	0	L	17-26
09/26	Bengals	P	0	0	0.0	0	0	1	3	3.0	3	0	L	10-24
10/03	at Packers	Р	0	0	0.0	0	0	0	0	0.0	0	0	L	17-27
10/10	Broncos	P	0	0	0.0	0	0	0	0	0.0	0	0	W	27-19
10/17	Seahawks	S	0	0	0.0	0	0	0	0	0.0	0	0	W	23-20+
10/31	at Browns	Р	0	0	0.0	0	0	0	0	0.0	0	0	W	15-10
11/08	Bears	S	0	0	0.0	0	0	1	3	3.0	3	0	W	29-27
11/14	Lions	Р	0	0	0.0	0	0	1	9	9.0	9	0	Т	16-16
11/21	at Chargers	Р	0	0	0.0	0	0	0	0	0.0	0	0	L	37-41
11/28	at Bengals	Р	0	0	0.0	0	0	0	0	0.0	0	0	L	10-41
12/05	Ravens	S	0	0	0.0	0	0	0	0	0.0	0	0	w	20-19
12/09	at Vikings	Р	0	0	0.0	0	0	0	0	0.0	0	0	L	28-36
12/19	Titans	Р	0	0	0.0	0	0	0	0	0.0	0	0	W	19-13
12/26	at Chiefs	Р	0	0	0.0	0	0	0	0	0.0	0	0	L	10-36
01/03	Browns	Р	1	1	1.0	1	0	0	0	0.0	0	0	w	26-14
01/09	at Ravens	S	0	0	0.0	0	0	0	0	0.0	0	0	W	16-13+
2021 TO	TALS	17-4	1	1	1.0	1	0	3	15	5.0	9	0	9-7-1	

^{+ -} Overtime

				RUS	HING				REC	EIVING				
DATE	OPPONENT	P/S	NO.	YDS.	AVG.	LG	TD	NO.	YDS.	AVG.	LG	TD	W/L	SCORE
09/14	at Giants	P	0	0	0.0	0	0	0	0	0.0	0	0	W	26-16
09/20	Broncos	Р	0	0	0.0	0	0	0	0	0.0	0	0	W	26-21
09/27	Texans	P	0	0	0.0	0	0	0	0	0.0	0	0	W	28-21
10/11	Eagles						INACTIV	√E					W	38-29
10/18	Browns	Р	0	0	0.0	0	0	0	0	0.0	0	0	W	38-7
10/25	at Titans					0	N INACTIV	E LIST					W	27-24
11/01	at Ravens					DID NO	T PLAY (N	ON-INJURY)					W	28-24
11/08	at Cowboys					0	N INACTIV	E LIST					W	24-19
11/15	Bengals	P	0	0	0.0	0	0	0	0	0.0	0	0	W	36-10
11/22	at Jaguars	Р	0	0	0.0	0	0	0	0	0.0	0	0	W	27-3
12/02	Ravens	Р	0	0	0.0	0	0	0	0	0.0	0	0	W	19-14
12/07	Football Team	Р	0	0	0.0	0	0	0	0	0.0	0	0	L	17-23
12/13	at Bills	Р	0	0	0.0	0	0	0	0	0.0	0	0	L	15-26
12/21	at Bengals	Р	0	0	0.0	0	0	0	0	0.0	0	0	L	17-27
12/27	Colts	Р	0	0	0.0	0	0	0	0	0.0	0	0	W	28-24
01/03	at Browns	Р	0	0	0.0	0	0	0	0	0.0	0	0	L	22-24
2020 TO	TALS	12-0	0	0	0.0	0	0	0	0	0.0	0	0	12-4	

2019 GAME-BY-GAME REGULAR-SEASON STATISTICS (CHARGERS)

				RU:	SHING				REC	EIVING				
DATE	OPPONENT	P/S	NO.	YDS.	AVG.	LG	TD	NO.	YDS.	AVG.	LG	TD	W/L	SCORE
09/08	Colts	Р	2	4	2.0	2	0	0	0	0.0	0	0	W	30-24+
09/15	at Lions	P	0	0	0.0	0	0	1	3	3.0	3	0	L	10-13
09/22	Texans	P	1	-1	-1.0	-1	0	0	0	0.0	0	0	L	20-27
09/29	at Dolphins	P	0	0	0.0	0	0	1	21	21.0	21	0	W	30-10
10/06	Broncos	P	0	0	0.0	0	0	1	8	8.0	8	0	L	13-20
10/13	Steelers	P	0	0	0.0	0	0	0	0	0.0	0	0	L	17-24
10/20	at Titans	P	0	0	0.0	0	0	0	0	0.0	0	0	L	20-23
10/27	at Bears	P	1	2	2.0	2	0	0	0	0.0	0	0	W	17-16
11/03	Packers	P	0	0	0.0	0	0	0	0	0.0	0	0	W	26-11
11/07	at Raiders	P	1	1	1.0	1	0	0	0	0.0	0	0	L	24-26
11/18	Chiefs	S	0	0	0.0	0	0	0	0	0.0	0	0	L	17-24
12/01	at Broncos	P	0	0	0.0	0	0	0	0	0.0	0	0	L	20-23
12/08	at Jaguars	Р	2	4	2.0	3	1	0	0	0.0	0	0	W	45-10
12/15	Vikings	S	0	0	0.0	0	0	0	0	0.0	0	0	L	10-39
12/22	Raiders	P	0	0	0.0	0	0	0	0	0.0	0	0	L	17-24
12/29	at Chiefs	P	0	0	0.0	0	0	0	0	0.0	0	0	L	21-31
2019 TC	TALS	16-2	7	10	1.4	3	1	3	32	10.7	21	0	5-11	

^{+ -} Overtime

2018 GAME-BY-GAME REGULAR-SEASON STATISTICS (CHARGERS)

										•				
				RUS	SHING				REC	EIVING				
DATE	OPPONENT	P/S	NO.	YDS.	AVG.	LG	TD	NO.	YDS.	AVG.	LG	TD	W/L	SCORE
09/09	Chiefs	Р	1	1	1.0	1	0	0	0	0.0	0	0	L	28-38
09/16	at Bills	Р	0	0	0.0	0	0	0	0	0.0	0	0	W	31-20
09/23	at Rams	Р	0	0	0.0	0	0	0	0	0.0	0	0	L	23-35
09/30	49ers	P	0	0	0.0	0	0	0	0	0.0	0	0	W	29-27
10/07	Raiders	Р	0	0	0.0	0	0	0	0	0.0	0	0	W	26-10
10/14	at Browns	Р	0	0	0.0	0	0	0	0	0.0	0	0	W	38-14
10/21	Titans	P	0	0	0.0	0	0	0	0	0.0	0	0	W	20-19
11/04	at Seahawks	S	0	0	0.0	0	0	0	0	0.0	0	0	W	25-17
11/11	at Raiders	S	2	2	1.0	2	0	0	0	0.0	0	0	W	20-6
11/18	Broncos	P	0	0	0.0	0	0	0	0	0.0	0	0	L	22-23
11/25	Cardinals	S	0	0	0.0	0	0	0	0	0.0	0	0	W	45-10
12/02	at Steelers	Р	0	0	0.0	0	0	0	0	0.0	0	0	W	33-30
12/09	Bengals	P	0	0	0.0	0	0	1	2	2.0	2	0	W	26-21
12/13	at Chiefs	S	0	0	0.0	0	0	0	0	0.0	0	0	W	29-28
12/22	Ravens	S	0	0	0.0	0	0	0	0	0.0	0	0	L	10-22
12/30	at Broncos	Р	1	8	8.0	8	0	0	0	0.0	0	0	W	23-9
2018 TO	TALS	16-5	4	11	2.8	8	0	1	2	2.0	2	0	12-4	

2017 GAME-BY-GAME REGULAR-SEASON STATISTICS (CHARGERS)

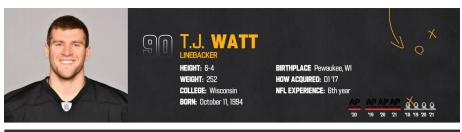
				RU:	SHING				REC	EIVING				
DATE	OPPONENT	P/S	NO.	YDS.	AVG.	LG	TD	NO.	YDS.	AVG.	LG	TD	W/L	SCORE
09/11	at Broncos	S	0	0	0.0	0	0	0	0	0.0	0	0	L	21-24
09/17	Dolphins	S	1	0	0.0	0	0	0	0	0.0	0	0	L	17-19
09/24	Chiefs	P	0	0	0.0	0	0	0	0	0.0	0	0	L	10-24
10/01	Eagles	P	0	0	0.0	0	0	0	0	0.0	0	0	L	24-26
10/08	at Giants	P	0	0	0.0	0	0	0	0	0.0	0	0	W	27-22
10/15	at Raiders	P	0	0	0.0	0	0	0	0	0.0	0	0	W	17-16
10/22	Broncos	P	0	0	0.0	0	0	0	0	0.0	0	0	W	21-0
10/29	at Patriots	S	0	0	0.0	0	0	0	0	0.0	0	0	L	13-21
11/12	at Jaguars	P	0	0	0.0	0	0	1	12	12.0	12	0	L	17-20+
11/19	Bills	P	2	17	8.5	17	0	0	0	0.0	0	0	W	54-24
11/23	at Cowboys	P	0	0	0.0	0	0	0	0	0.0	0	0	W	28-6
12/03	Browns	P	0	0	0.0	0	0	0	0	0.0	0	0	W	19-10
12/10	Redskins	P	1	2	2.0	2	0	0	0	0.0	0	0	W	30-13
12/16	at Chiefs	P	0	0	0.0	0	0	0	0	0.0	0	0	L	13-30
12/24	at Jets	S	1	3	3.0	3	0	1	23	23.0	23	0	W	14-7
12/31	Raiders	Р	1	2	2.0	2	0	0	0	0.0	0	0	W	30-10
2017 TO	TALS	16-4	6	24	4.0	17	0	2	35	17.5	23	0	9-7	

^{+ -} Overtime

2016 GAME-BY-GAME REGULAR-SEASON STATISTICS (CHARGERS)

				RUS	SHING				REC	EIVING				
DATE	OPPONENT	P/S	NO.	YDS.	AVG.	LG	TD	NO.	YDS.	AVG.	LG	TD	W/L	SCORE
09/11	at Chiefs	P	0	0	0.0	0	0	0	0	0.0	0	0	L	27-33+
09/18	Jaguars	S	0	0	0.0	0	0	0	0	0.0	0	0	W	38-14
09/25	at Colts	P	0	0	0.0	0	0	1	6	6.0	6	0	L	22-26
10/02	Saints	P	0	0	0.0	0	0	0	0	0.0	0	0	L	34-35
10/09	at Raiders	P	1	2	2.0	2	0	0	0	0.0	0	0	L	31-34
10/13	Broncos	P	0	0	0.0	0	0	1	8	8.0	8	0	W	21-13
10/23	at Falcons	P	0	0	0.0	0	0	0	0	0.0	0	0	W	33-30+
10/30	at Broncos	P	0	0	0.0	0	0	1	53	53.0	53	0	L	19-27
11/06	Titans	P	0	0	0.0	0	0	0	0	0.0	0	0	W	43-35
11/13	Dolphins	P	0	0	0.0	0	0	0	0	0.0	0	0	L	24-31
11/27	at Texans	S	0	0	0.0	0	0	0	0	0.0	0	0	W	21-13
12/04	Buccaneers	P	1	2	2.0	2	0	0	0	0.0	0	0	L	21-28
12/11	at Panthers	P	0	0	0.0	0	0	0	0	0.0	0	0	L	16-28
12/18	Raiders	P	0	0	0.0	0	0	0	0	0.0	0	0	L	16-19
12/24	at Browns	P	0	0	0.0	0	0	1	16	16.0	16	0	L	17-20
01/01	Chiefs	P	0	0	0.0	0	0	0	0	0.0	0	0	L	27-37
2016 TC	OTALS	16-2	2	4	2.0	2	0	4	83	20.8	53	0	5-11	

^{+ -} Overtime



COMMUNITY

- ◆ Participates in Salvation Army Project Bundle Up
- ◆ Continuously works with 412 Food Rescue to help deliver food to members of the community.
- Partners with UPMC Children's Hospital to raise money from a designed beanie.
- ♦ Donated blankets and books during the holidays to children staying at Children's Hospital

			,		,			,	0																		
				Ī.	J. W	ATT'S	NFL	REG	ULAR :	SEASO	N DEF	ENSI	VE ST	ATIS	TICS	5											
							TA	CKLE	S			- 11	NTERC	EPT	IONS			0. F	UMB				ST			MIS	C
DATE	TEAM	GP	GS	TK	S	Α	TFL	YDS	SK	YDS	QBH	NO	YDS	LG	TD	PD	FF	FR	TD	YDS	TK	S	Α	FF	FR	S	A
2017	Steelers	15	15	52	39	13	10	42	7.0	36.0	13	1	17	17	0	7	1	0	0	0	2	1	1	0	0	0	0
2018	Steelers	16	16	68	50	18	12	63	13.0	87.0	21	0	0	0	0	3	6	0	0	0	0	0	0	0	0	0	0
2019	Steelers	16	16	55	35	20	14	56	14.5	104.0	36	2	7	7	0	8	8	4	0	0	0	0	0	0	0	0	0
2020	Steelers	15	15	53	43	10	23	119	15.0	112.5	41	1	0	0	0	7	2	0	0	0	0	0	0	0	0	0	0
2021	Steelers	15	15	64	48	16	21	100	22.5	111.5	39	0	0	0	0	7	5	3	0	0	0	0	0	0	0	0	0
2022	Steelers	1	1	6	6	0	3	8	1.0	4.0	1	1	0	0	0	2	0	0	0	0	0	0	0	0	0	0	0
NFL TO	TALS	78	78	298	221	77	83	388	73.0	455.0	151	5	24	17	0	34	22	7	0	0	2	1	1	0	0	0	0

					Ī.	J. V	VATT':	S NFL	POS	TSEAS	ON DE	FENS	SIVE S	TATI	STIC	S											
							T	ACKLE	S			I	NTERC	EPTI	ONS			0. F	UMB				ST			MIS	C
DATE	TEAM	GP	GS	TK	S	Α	TFL	YDS	SK	YDS	QBH	NO	YDS	LG	TD	PD	FF	FR	TD	YDS	TK	S	Α	FF	FR	S	Α
2017	Steelers	1	1	2	1	1	0	0	0.0	0.0	2	0	0	0	0	1	0	0	0	0	0	0	0	0	0	0	0
2020	Steelers	1	1	3	2	1	1	1	0.0	0.0	0	0	0	0	0	1	0	0	0	0	0	0	0	0	0	0	0
2021	Steelers	1	1	3	3	0	2	16	1.0	14.0	3	0	0	0	0	1	0	1	1	26	0	0	0	0	0	0	0
NFL TO	TALS	3	3	8	6	2	3	17	1.0	14.0	5	0	0	0	0	3	0	1	1	26	0	0	0	0	0	0	0

SINGLE-GAME HIGHS: DEFENSIVE

Forced Fumbles	2 vs. Miami Dolphins, Oct 28, 2019	interception Return Tarus	7 at San Francisco 49ers. Sep 22, 2019
Forced Fumbles		intorooption restain rando	
. IIII Joionboa	3 at Dallas Cowboys, Nov 08, 2020	Interception Return Yards	17 at Cleveland Browns, Sep 10, 2017
Passes Defensed	3 vs. Seattle Seahawks, Oct 17, 2021		3 more at 1.
	3.5 vs. Baltimore Ravens, Dec 05, 2021		1 at New York Giants, Sep 14, 2020
Sacks	4.0 vs. Cleveland Browns, Jan 03, 2022	Interceptions	1 at Cincinnati Bengals, Sep 11, 2022
	4 more at 6.		10 more at 3.
	6 at Cincinnati Bengals, Sep 11, 2022		3 at Cincinnati Bengals, Sep 11, 2022
Solo Tackles	1 more at 8. 7 at Cleveland Browns, Sep 09, 2018	Tackles For Loss	5 more at 1. 4 at Cleveland Browns, Sep 09, 2018
	8 vs. Atlanta Falcons, Oct 07, 2018		1 at Cleveland Browns, Oct 31, 2021
Total Tackles	10 at Cleveland Browns, Sep 09, 2018	Fumble Recoveries	1 vs. Tennessee Titans, Dec 19, 2021

Forced Fumbles	2 vs. Miami Dolphins, Oct 28, 2019	7 at	San Francisco 49ers, Sep 22, 2019
	2 vs. Cincinnati Bengals, Dec 30, 2018	Special Teams Tackles 1 vs.	Tennessee Titans, Nov 16, 2017
	1 more at 2.	1 at	Cleveland Browns, Sep 10, 2017
	SINGLE-GAME HIGHS - P	OSTSEASON: DEFENSIVE	
Total Tackles	3 at Kansas City Chiefs, Jan 16, 2022	Fumble Recoveries	1 at Kansas City Chiefs, Jan 16, 2022
	3 vs. Cleveland Browns, Jan 10, 2021	Tackles For Loss	2 at Kansas City Chiefs, Jan 16, 2022
	2 vs. Jacksonville Jaguars, Jan 14, 2018		1 vs. Cleveland Browns, Jan 10, 2021
Solo Tackles	3 at Kansas City Chiefs, Jan 16, 2022	Longest Opponent's Fumble Retu	rn 26 at Kansas City Chiefs, Jan 16, 2022
	2 vs. Cleveland Browns, Jan 10, 2021		
	1 vs. Jacksonville Jaguars, Jan 14, 2018		
Sacks	1.0 at Kansas City Chiefs, Jan 16, 2022		
Passes Defensed	1 at Kansas City Chiefs, Jan 16, 2022		
	1 vs. Cleveland Browns, Jan 10, 2021		
	1 vs. Jacksonville Jaguars, Jan 14, 2018		

						T	ACKL	S			II.	ITERC	EPT	ONS			0. F	UMB				ST			MIS	C		
DATE	OPPONENT	P/S	TK	S	Α	SK	YDS	TFL	YDS	QBH	NO	YDS	LG	TD	PD	FF	FR	TD	YDS	TK	S	Α	FF	FR	S	Α	W/L	SCORE
09/11	at Bengals	S	6	6	0	1.0	4.0	3	8	1	1	0	0	0	2	0	0	0	0	0	0	0	0	0	0	0	W	23-20+
2022 TO	TALS	1-1	6	6	0	1.0	4.0	3	8	1	1	0	0	0	2	0	0	0	0	0	0	0	0	0	0	0	1-0	

						T/	CKLES				IN	TERCI	EPTI	IONS			0. F	UMB			5	T			MIS	C		
DATE	OPPONENT	P/S	TK	S	Α	SK	YDS	TFL	YDS	QBH	NO	YDS	LG	TD	PD	FF	FR	TD	YDS	TK	S	Α	FF	FR	S	Α	W/L	SCORE
09/12	at Bills	S	3	3	0	2.0	10.0	1	5	5	0	0	0	0	0	1	0	0	0	0	0	0	0	0	0	0	W	23-16
09/19	Raiders	S	4	3	1	1.0	1.0	0	0	1	0	0	0	0	0	1	0	0	0	0	0	0	0	0	0	0	L	17-26
09/26	Bengals										0	N INA	CTIV	E LIS	Т												L	10-24
10/03	at Packers	S	4	3	1	2.0	6.0	2	6	2	0	0	0	0	0	0	1	0	0	0	0	0	0	0	0	0	L	17-27
10/10	Broncos	S	3	3	0	0.0	0.0	1	4	2	0	0	0	0	0	0	0	0	0	0	0	0	0	0	0	0	W	27-19
10/17	Seahawks	S	7	6	1	2.0	13.0	3	14	2	0	0	0	0	3	1	0	0	0	0	0	0	0	0	0	0	W	23-20+
10/31	at Browns	S	6	4	2	1.5	7.5	1	5	3	0	0	0	0	0	0	1	0	0	0	0	0	0	0	0	0	W	15-10
11/08	Bears	S	7	4	3	3.0	13.0	3	13	3	0	0	0	0	1	0	0	0	0	0	0	0	0	0	0	0	W	29-27
11/14	Lions	S	5	3	2	1.0	6.0	2	7	2	0	0	0	0	0	0	0	0	0	0	0	0	0	0	0	0	T	16-16
11/21	at Chargers										0	N INA	CTIV	E LIS	Т												L	37-41
11/28	at Bengals	S	2	1	1	0.0	0.0	0	0	0	0	0	0	0	0	0	0	0	0	0	0	0	0	0	0	0	L	10-41
12/05	Ravens	S	6	5	1	3.5	12.0	3	8	6	0	0	0	0	0	1	0	0	0	0	0	0	0	0	0	0	W	20-19
12/09	at Vikings	S	1	0	1	0.0	0.0	0	0	1	0	0	0	0	0	0	0	0	0	0	0	0	0	0	0	0	L	28-36
12/19	Titans	S	5	4	1	1.5	15.0	1	10	4	0	0	0	0	0	0	1	0	0	0	0	0	0	0	0	0	W	19-13
12/26	at Chiefs	S	1	1	0	0.0	0.0	0	0	0	0	0	0	0	0	0	0	0	0	0	0	0	0	0	0	0	L	10-36
01/03	Browns	S	5	5	0	4.0	25.0	3	25	5	0	0	0	0	2	0	0	0	0	0	0	0	0	0	0	0	W	26-14
01/09	at Ravens	S	5	3	2	1.0	3.0	1	3	3	0	0	0	0	1	1	0	0	0	0	0	0	0	0	0	0	W	16-13+
2021 TO	TALS	15-15	64	48	16	22.5	111.5	21	100	39	0	0	0	0	7	5	3	0	0	0	0	0	0	0	0	0	9-7-1	
	ne .																											

2020 GAME-BY-GAME REGULAR-SEASON STATISTICS (STEELERS)

						TA	CKLES				IN	TERC	EPTI	ONS			0. F	UMB				ST.			MIS	C		
DATE	OPPONENT	P/S	TK	S	Α	SK	YDS	TFL	YDS	QBH	NO	YDS	LG	TD	PD	FF	FR	TD	YDS	TK	S	Α	FF	FR	S	Α	W/L	SCORE
09/14	at Giants	S	1	1	0	0.0	0.0	1	1	2	1	0	0	0	2	0	0	0	0	0	0	0	0	0	0	0	W	26-16
09/20	Broncos	S	4	3	1	2.5	20.0	2	16	4	0	0	0	0	0	0	0	0	0	0	0	0	0	0	0	0	W	26-21
09/27	Texans	S	4	4	0	1.0	11.0	2	16	4	0	0	0	0	0	0	0	0	0	0	0	0	0	0	0	0	W	28-21
10/11	Eagles	S	3	3	0	1.0	8.0	3	13	3	0	0	0	0	0	0	0	0	0	0	0	0	0	0	0	0	W	38-29
10/18	Browns	S	3	2	1	0.0	0.0	1	1	1	0	0	0	0	0	0	0	0	0	0	0	0	0	0	0	0	W	38-7
10/25	at Titans	S	5	4	1	1.0	7.0	3	13	2	0	0	0	0	1	0	0	0	0	0	0	0	0	0	0	0	W	27-24
11/01	at Ravens	S	5	3	2	1.0	0.0	0	0	5	0	0	0	0	0	0	0	0	0	0	0	0	0	0	0	0	W	28-24
11/08	at Cowboys	S	1	0	1	0.5	8.5	0	0	3	0	0	0	0	3	0	0	0	0	0	0	0	0	0	0	0	W	24-19
11/15	Bengals	S	4	4	0	2.0	15.0	2	15	4	0	0	0	0	0	0	0	0	0	0	0	0	0	0	0	0	W	36-10
11/22	at Jaguars	S	2	2	0	0.0	0.0	0	0	2	0	0	0	0	0	0	0	0	0	0	0	0	0	0	0	0	W	27-3
12/02	Ravens	S	6	4	2	2.0	12.0	3	14	3	0	0	0	0	0	0	0	0	0	0	0	0	0	0	0	0	W	19-14
12/07	Football Team	S	6	5	1	1.0	7.0	2	9	4	0	0	0	0	0	1	0	0	0	0	0	0	0	0	0	0	L	17-23
12/13	at Bills	S	2	1	1	0.0	0.0	0	0	2	0	0	0	0	1	0	0	0	0	0	0	0	0	0	0	0	L	15-26
12/21	at Bengals	S	4	4	0	1.0	11.0	3	17	1	0	0	0	0	0	0	0	0	0	0	0	0	0	0	0	0	L	17-27
12/27	Colts	S	3	3	0	2.0	13.0	1	4	1	0	0	0	0	0	1	0	0	0	0	0	0	0	0	0	0	W	28-24
01/03	at Browns										0	N INA	CTIV	E LIS	T												L	22-24
2020 TO	TALS	15-15	53	43	10	15.0	112.5	23	119	41	1	0	0	0	7	2	0	0	0	0	0	0	0	0	0	0	12-4	

2019 GAME-BY-GAME REGULAR-SEASON STATISTICS (STEELERS)

																•			•									
						T/	CKLES				- IN	ITERC	EPT	IONS			0. F	UMB			S	T			MIS	С		
DATE	OPPONENT	P/S	TK	S	Α	SK	YDS	TFL	YDS	QBH	NO	YDS	LG	TD	PD	FF	FR	TD	YDS	TK	S	A F	F	FR	S	Α	W/L	SCORE
09/08	at Patriots	S	2	1	1	0.0	0.0	1	3	3	0	0	0	0	0	0	0	0	0	0	0	0	0	0	0	0	L	3-33
09/15	Seahawks	S	6	3	3	1.0	8.0	1	8	1	0	0	0	0	0	1	0	0	0	0	0	0	0	0	0	0	L	26-28
09/22	at 49ers	S	2	2	0	0.0	0.0	0	0	2	1	7	7	0	2	0	1	0	0	0	0	0	0	0	0	0	L	20-24
09/30	Bengals	S	2	1	1	1.5	9.0	1	5	3	0	0	0	0	0	0	1	0	0	0	0	0	0	0	0	0	W	27-3
10/06	Ravens	S	5	4	1	1.0	6.0	3	8	1	0	0	0	0	0	0	0	0	0	0	0	0	0	0	0	0	L	23-26+
10/13	at Chargers	S	3	0	3	0.5	2.0	0	0	4	0	0	0	0	1	0	0	0	0	0	0	0	0	0	0	0	W	24-17
10/28	Dolphins	S	3	3	0	2.0	16.0	0	0	3	0	0	0	0	0	2	1	0	0	0	0	0	0	0	0	0	W	27-14
11/03	Colts	S	3	2	1	1.5	13.0	1	9	3	0	0	0	0	0	0	0	0	0	0	0	0	0	0	0	0	W	26-24
11/10	Rams	S	5	4	1	2.0	15.0	1	8	2	0	0	0	0	0	1	0	0	0	0	0	0	0	0	0	0	W	17-12
11/14	at Browns	S	4	2	2	1.0	4.0	1	4	2	0	0	0	0	1	0	0	0	0	0	0	0	0	0	0	0	L	7-21
11/24	at Bengals	S	2	2	0	1.0	9.0	1	1	1	0	0	0	0	1	1	0	0	0	0	0	0	0	0	0	0	W	16-10
12/01	Browns	S	2	1	1	1.0	6.0	1	6	3	0	0	0	0	0	0	0	0	0	0	0	0	0	0	0	0	W	20-13
12/08	at Cardinals	S	2	1	1	0.0	0.0	1	1	1	- 1	0	0	0	1	0	0	0	0	0	0	0	0	0	0	0	W	23-17
12/15	Bills	S	4	3	1	0.5	4.0	2	3	2	0	0	0	0	1	1	0	0	0	0	0	0	0	0	0	0	L	10-17
12/22	at Jets	S	5	2	3	1.0	8.0	0	0	3	0	0	0	0	0	1	1	0	0	0	0	0	0	0	0	0	L	10-16
12/29	at Ravens	S	5	4	1	0.5	4.0	0	0	2	0	0	0	0	1	1	0	0	0	0	0	0	0	0	0	0	L	10-28
2019 TO	TALS	16-16	55	35	20	14.5	104.0	14	56	36	2	7	7	0	8	8	4	0	0	0	0	0	0	0	0	0	8-8	

						TA	CKLES				- IN	ITERC	EPTI	ONS		-	0. Fl	JMB				ST			MIS	C		
DATE	OPPONENT	P/S	TK	S	Α	SK	YDS	TFL	YDS	QBH	NO	YDS	LG	TD	PD	FF	FR	TD	YDS	TK	S	Α	FF	FR	S	Α	W/L	SCORE
09/09	at Browns	S	10	7	3	3.0	16.0	4	19	3	0	0	0	0	0	0	0	0	0	0	0	0	0	0	0	0	T	21-21
09/16	Chiefs	S	2	1	1	0.0	0.0	0	0	1	0	0	0	0	0	0	0	0	0	0	0	0	0	0	0	0	L	37-42
09/24	at Buccaneers	S	4	2	2	0.0	0.0	0	0	2	0	0	0	0	0	0	0	0	0	0	0	0	0	0	0	0	W	30-27
09/30	Ravens	S	4	3	1	0.0	0.0	0	0	0	0	0	0	0	0	0	0	0	0	0	0	0	0	0	0	0	L	14-26
10/07	Falcons	S	8	6	2	3.0	25.0	3	14	6	0	0	0	0	0	1	0	0	0	0	0	0	0	0	0	0	W	41-17
10/14	at Bengals	S	2	1	1	0.0	0.0	0	0	0	0	0	0	0	1	0	0	0	0	0	0	0	0	0	0	0	W	28-21
10/28	Browns	S	7	5	2	1.0	4.0	2	6	1	0	0	0	0	0	0	0	0	0	0	0	0	0	0	0	0	W	33-18
11/04	at Ravens	S	5	4	1	0.0	0.0	0	0	0	0	0	0	0	0	0	0	0	0	0	0	0	0	0	0	0	W	23-16
11/08	Panthers	S	1	1	0	1.0	12.0	0	0	2	0	0	0	0	0	1	0	0	0	0	0	0	0	0	0	0	W	52-21
11/18	at Jaguars	S	6	6	0	2.0	11.0	1	11	1	0	0	0	0	0	2	0	0	0	0	0	0	0	0	0	0	W	20-16
11/25	at Broncos	S	1	1	0	0.0	0.0	0	0	0	0	0	0	0	0	0	0	0	0	0	0	0	0	0	0	0	L	17-24
12/02	Chargers	S	1	1	0	0.0	0.0	0	0	1	0	0	0	0	0	0	0	0	0	0	0	0	0	0	0	0	L	30-33
12/09	at Raiders	S	4	2	2	0.0	0.0	0	0	0	0	0	0	0	1	0	0	0	0	0	0	0	0	0	0	0	L	21-24
12/16	Patriots	S	3	3	0	1.0	7.0	1	7	3	0	0	0	0	0	0	0	0	0	0	0	0	0	0	0	0	W	17-10
12/23	at Saints	S	3	3	0	1.0	6.0	1	6	1	0	0	0	0	1	0	0	0	0	0	0	0	0	0	0	0	L	28-31
12/30	Bengals	S	7	4	3	1.0	6.0	0	0	0	0	0	0	0	0	2	0	0	0	0	0	0	0	0	0	0	W	16-13
2018 TO	TALS	16-16	68	50	18	13.0	87.0	12	63	21	0	0	0	0	3	6	0	0	0	0	0	0	0	0	0	0	9-6-1	

						T/	ACKLES	3			IN	TERC	EPTI	ONS		1	0. F	UMB				ST			MIS	C		
DATE	OPPONENT	P/S	TK	S	Α	SK	YDS	TFL	YDS	QBH	NO	YDS	LG	TD	PD	FF	FR	TD	YDS	TK	S	Α	FF	FR	S	Α	W/L	SCORE
09/10	at Browns	S	6	5	1	2.0	11.0	2	11	2	1	17	17	0	1	0	0	0	0	1	1	0	0	0	0	0	W	21-18
09/17	Vikings	S	2	0	2	0.0	0.0	0	0	0	0	0	0	0	1	0	0	0	0	0	0	0	0	0	0	0	W	26-9
09/24	at Bears											IN	IACT	IVE													L	17-23+
10/01	at Ravens	S	4	4	0	0.0	0.0	1	3	0	0	0	0	0	1	0	0	0	0	0	0	0	0	0	0	0	W	26-9
10/08	Jaguars	S	6	5	1	1.0	3.0	2	5	1	0	0	0	0	0	0	0	0	0	0	0	0	0	0	0	0	L	9-30
10/15	at Chiefs	S	1	1	0	0.0	0.0	0	0	0	0	0	0	0	0	0	0	0	0	0	0	0	0	0	0	0	W	19-13
10/22	Bengals	S	6	5	1	1.0	7.0	1	7	3	0	0	0	0	0	0	0	0	0	0	0	0	0	0	0	0	W	29-14
10/29	at Lions	S	2	1	1	0.0	0.0	0	0	0	0	0	0	0	1	0	0	0	0	0	0	0	0	0	0	0	W	20-15
11/12	at Colts	S	3	3	0	0.0	0.0	0	0	0	0	0	0	0	0	0	0	0	0	0	0	0	0	0	0	0	W	20-17
11/16	Titans	S	1	0	1	0.0	0.0	0	0	0	0	0	0	0	1	0	0	0	0	1	0	1	0	0	0	0	W	40-17
11/26	Packers	S	4	3	1	1.0	6.0	1	6	1	0	0	0	0	1	0	0	0	0	0	0	0	0	0	0	0	W	31-28
12/04	at Bengals	S	1	0	1	0.0	0.0	0	0	0	0	0	0	0	0	0	0	0	0	0	0	0	0	0	0	0	W	23-20
12/10	Ravens	S	4	4	0	1.0	8.0	1	4	3	0	0	0	0	0	1	0	0	0	0	0	0	0	0	0	0	W	39-38
12/17	Patriots	S	2	2	0	0.0	0.0	0	0	0	0	0	0	0	0	0	0	0	0	0	0	0	0	0	0	0	L	24-27
12/25	at Texans	S	2	0	2	0.0	0.0	0	0	0	0	0	0	0	1	0	0	0	0	0	0	0	0	0	0	0	W	34-6
12/31	Browns	S	8	6	2	1.0	1.0	2	6	3	0	0	0	0	0	0	0	0	0	0	0	0	0	0	0	0	W	28-24
2017 TC	TALS	15-15	52	39	13	7.0	36.0	10	42	13	1	17	17	0	7	1	0	0	0	2	1	1	0	0	0	0	13-3	

^{+ -} Overtime



KELLO **WITHERSPOON**

HEIGHT: 6-2 WEIGHT: 195 COLLEGE: Colorado BORN: March 21, 1995

BIRTHPLACE Sacramento, CA HOW ACQUIRED: TR'21 (SEA) NFL EXPERIENCE: 6th year



AHKELLO WITHERSPOON'S NFL REGULAR SEASON DEFENSIVE STATISTICS 32 37 28 19 0 0 0 1 0 0 0 2017 49ers 12 0 0.0 0.0 2 42 23 0 0 0 1 0 0 0 0 0 00000 0 0 0 0 4 7 4 3 1 0 0 1 7 4 9 4 9 0 0 0 0 0 0 0 0 0 0 0 0 0 0 0 0 0 0 2018 49ers 1/ 12 30 0 2 1 0.0 0.0 0 0 0 0 0 0 0 1 0 0 0 24 25t 2010 10ore 10 8 0.0 0.0 1 25 0 2020 16 14 0.0 0.0 0 0 0 0 10arc 11 4 0 0 0 15 0.0 0.0 45 41 2021 Steelers 9 3 2 0.0 0.0 0 0 0 2022 Steelers 0 0 0 0 8 NFL TOTALS 57 0.0

			Al	łKEI	LLO	WII	THERS	SPOOI	N'S N	FL PO)STSE/	ASON	DEFE	NSI	VE S	TATIS	TICS										
							T/	ACKLE	S				NTERO	EPT	IONS			0. F	UMB				ST			MIS	SC
DATE	TEAM	GP	GS	TK	S	Α	TFL	YDS	SK	YDS	QBH	NO	YDS	LG	TD	PD	FF	FR	TD	YDS	TK	S	Α	FF	FR	S	Α
2019	49ers	3	1	1	1	0	0	0	0.0	0.0	0	0	0	0	0	0	0	0	0	0	3	1	2	0	0	0	0
2021	Steelers	1	1	2	2	0	0	0	0.0	0.0	0	0	0	0	0	0	0	0	0	0	0	0	0	0	0	0	0
NFL TO	TALS	4	2	3	3	0	0	0	0.0	0.0	0	0	0	0	0	0	0	0	0	0	3	1	2	0	0	0	0

SINGLE-GAME HIGHS: DEFENSIVE

Total Tackles 8 at Cincinnati Bengals, Sep 11, 2022 Intercentions 2 at Minnesota Vikings, Dec 09, 2021 7 at Arizona Cardinals, Dec 26, 2020 1 at Cincinnati Bengals, Sep 11, 2022 7 at Arizona Cardinals, Dec 26, 2020 Solo Tackles ...5 more at 1. 45 at Minnesota Vikings, Dec 09, 2021 6 at Cincinnati Bengals, Sep 11, 2022 Interception Return Yards Passes Defensed 3 vs. Cleveland Browns, Jan 03, 2022 25 at Tampa Bay Buccaneers, Sep 08, 2019 3 at Minnesota Vikings, Dec 09, 2021 Special Teams Tackles 1 at New England Patriots, Oct 25, 2020 ...1 more at 3. Special Teams Fumble Recoveries 1 at Minnesota Vikings, Sep 09, 2018 Forced Fumbles 1 at Los Angeles Rams, Dec 31, 2017 1 at Cincinnati Bengals, Nov 28, 2021 Tackles For Loss

SINGLE-GAME HIGHS - POSTSEASON: DEFENSIVE

2 at Kansas City Chiefs, Jan 16, 2022 2 vs. Green Bay Packers, Jan 19, 2020 Total Tackles Special Teams Tackles 1 vs. Minnesota Vikings, Jan 11, 2020 1 at Kansas City Chiefs, Feb 02, 2020

2 at Kansas City Chiefs, Jan 16, 2022 Solo Tackles

...1 more at 1.

1 vs. Minnesota Vikings, Jan 11, 2020

1 at Arizona Cardinals, Dec 26, 2020

2022 GAME-BY-GAME REGULAR-SEASON STATISTICS (STEELERS)

							ACKLE	S			ll.	ITERC	EPTI	ONS			0. F	UMB				ST			MIS			
DATE	OPPONENT	P/S	TK	S	Α	SK	YDS	TFL	YDS	QBH	NO	YDS	LG	TD	PD	FF	FR	TD	YDS	TK	S	Α	FF	FR	S	Α	W/L	SCORE
09/11	at Bengals	S	8	6	2	0.0	0.0	0	0	0	- 1	0	0	0	1	0	0	0	0	0	0	0	0	0	0	0	W	23-20+
2022 TO	TALS	1-1	8	6	2	0.0	0.0	0	0	0	1	0	0	0	1	0	0	0	0	0	0	0	0	0	0	0	1-0	

+ - Overtime

						T#	CKLE	S			- IN	TERC	EPTI	DNS			O. Fl	JMB				ST			MIS	C		
DATE	OPPONENT	P/S	TK	S	Α	SK	YDS	TFL	YDS	QBH	NO	YDS	LG	TD	PD	FF	FR	TD	YDS	TK	S	Α	FF	FR	S	Α	W/L	SCORE
09/12	at Bills											II NO	NACT	IVE L	IST												W	23-16
09/19	Raiders	P	0	0	0	0.0	0.0	0	0	0	0	0	0	0	0	0	0	0	0	0	0	0	0	0	0	0	L	17-26
09/26	Bengals											II NO	NACT	IVE L	IST												L	10-24
10/03	at Packers											II NO	NACT	IVE L	IST												L	17-27
10/10	Broncos											II NO	NACT	IVE L	IST												W	27-19
10/17	Seahawks											II NO	NACT	IVE L	IST												W	23-20+
10/31	at Browns											II NO	NACT	IVE L	IST												W	15-10
11/08	Bears											II NO	NACT	IVE L	IST												W	29-27
11/14	Lions											II NO	NACT	IVE L	IST												T	16-16
11/21	at Chargers	Р	2	2	0	0.0	0.0	0	0	0	0	0	0	0	0	0	0	0	0	0	0	0	0	0	0	0	L	37-41
11/28	at Bengals	Р	1	1	0	0.0	0.0	1	1	0	0	0	0	0	1	0	0	0	0	0	0	0	0	0	0	0	L	10-41
12/05	Ravens	Р	5	5	0	0.0	0.0	0	0	0	0	0	0	0	1	0	0	0	0	0	0	0	0	0	0	0	W	20-19
12/09	at Vikings	Р	4	4	0	0.0	0.0	0	0	0	2	45	41	0	3	0	0	0	0	0	0	0	0	0	0	0	L	28-36
12/19	Titans	S	2	2	0	0.0	0.0	0	0	0	0	0	0	0	0	0	0	0	0	0	0	0	0	0	0	0	W	19-13
12/26	at Chiefs	Р	0	0	0	0.0	0.0	0	0	0	0	0	0	0	1	0	0	0	0	0	0	0	0	0	0	0	L	10-36
01/03	Browns	P	0	0	0	0.0	0.0	0	0	0	1	0	0	0	3	0	0	0	0	0	0	0	0	0	0	0	W	26-14
01/09	at Ravens	S	1	0	1	0.0	0.0	0	0	0	0	0	0	0	0	0	0	0	0	0	0	0	0	0	0	0	W	16-13+
2021 TO	TALS	9-2	15	14	1	0.0	0.0	1	1	0	3	45	41	0	9	0	0	0	0	0	0	0	0	0	0	0	9-7-1	

+ - Overtime

2020 GAME-BY-GAME REGULAR-SEASON STATISTICS (49ERS)

																	٠,		.,									
						T/	CKLE	S			II.	TERC	EPTI	ONS			0. F	JMB				ST			MIS	C		
DATE	OPPONENT	P/S	TK	S	Α	SK	YDS	TFL	YDS	QBH	NO	YDS	LG	TD	PD	FF	FR	TD	YDS	TK	S	Α	FF	FR	S	Α	W/L	SCORE
09/13	Cardinals	P	1	1	0	0.0	0.0	0	0	0	0	0	0	0	0	0	0	0	0	0	0	0	0	0	0	0	L	20-24
09/20	at Jets	S	5	3	2	0.0	0.0	0	0	0	0	0	0	0	0	0	0	0	0	0	0	0	0	0	0	0	W	31-13
09/27	at Giants											ON IN	NACT	IVE L	IST												W	36-9
10/04	Eagles											ON IN	NACT	IVE L	IST												L	20-25
10/11	Dolphins	P	3	2	1	0.0	0.0	0	0	0	0	0	0	0	0	0	0	0	0	0	0	0	0	0	0	0	L	17-43
10/18	Rams	P	0	0	0	0.0	0.0	0	0	0	0	0	0	0	0	0	0	0	0	0	0	0	0	0	0	0	W	24-16
10/25	at Patriots	P	0	0	0	0.0	0.0	0	0	0	0	0	0	0	0	0	0	0	0	1	1	0	0	0	0	0	W	33-6
11/01	at Seahawks	P	0	0	0	0.0	0.0	0	0	0	0	0	0	0	0	0	0	0	0	0	0	0	0	0	0	0	L	27-37
11/05	Packers											- 1	NAC ¹	ΓΙΥΕ													L	17-34
11/15	at Saints											ON IN			IST												L	13-27
11/29	at Rams											- 1	NAC [*]	ΓΙΥΕ													W	23-20
12/07	Bills	P	0	0	0	0.0	0.0	0	0	0	0	0	0	0	0	0	0	0	0	0	0	0	0	0	0	0	L	24-34
12/13	Football Team	P	1	1	0	0.0	0.0	0	0	0	0	0	0	0	0	0	0	0	0	0	0	0	0	0	0	0	L	15-23
12/20	at Cowboys	S	1	1	0	0.0	0.0	0	0	0	0	0	0	0	2	0	0	0	0	0	0	0	0	0	0	0	L	33-41
12/26	at Cardinals	S	7	7	0	0.0	0.0	1	1	0	1	0	0	0	1	0	0	0	0	0	0	0	0	0	0	0	W	20-12
01/03	Seahawks	S	1	1	0	0.0	0.0	0	0	0	0	0	0	0	1	0	0	0	0	0	0	0	0	0	0	0	L	23-26
2020 TO	OTALS	11-4	19	16	3	0.0	0.0	1	1	0	1	0	0	0	4	0	0	0	0	1	1	0	0	0	0	0	6-10	

2019 GAME-BY-GAME REGULAR-SEASON STATISTICS (49ERS)

						T/	ACKLE	S			I	NTERC	EPTI	ONS			0. F	UMB				ST			MIS	C		
DATE	OPPONENT	P/S	TK	S	Α	SK	YDS	TFL	YDS	QBH	NO	YDS	LG	TD	PD	FF	FR	TD	YDS	TK	S	Α	FF	FR	S	Α	W/L	SCORE
09/08	at Buccaneers	S	2	2	0	0.0	0.0	0	0	0	1	25	25	1	3	0	0	0	0	0	0	0	0	0	0	0	W	31-17
09/15	at Bengals	S	5	3	2	0.0	0.0	0	0	0	0	0	0	0	2	0	0	0	0	0	0	0	0	0	0	0	W	41-17
09/22	Steelers	S	2	2	0	0.0	0.0	1	2	0	0	0	0	0	0	0	0	0	0	0	0	0	0	0	0	0	W	24-20
10/07	Browns											- 1	NACT	IVE													W	31-3
10/13	at Rams											- 1	NACT	IVE													W	20-7
10/20	at Redskins											- 1	NACT	IVE													W	9-0
10/27	Panthers											- 1	NACT	IVE													W	51-13
10/31	at Cardinals											- 1	NACT	IVE													W	28-25
11/11	Seahawks											- 1	NACT	IVE													L	24-27+
11/17	Cardinals	P	0	0	0	0.0	0.0	0	0	0	0	0	0	0	0	0	0	0	0	0	0	0	0	0	0	0	W	36-26
11/24	Packers	P	0	0	0	0.0	0.0	0	0	0	0	0	0	0	0	0	0	0	0	0	0	0	0	0	0	0	W	37-8
12/01	at Ravens	S	3	3	0	0.0	0.0	0	0	0	0	0	0	0	0	0	0	0	0	0	0	0	0	0	0	0	L	17-20
12/08	at Saints	S	5	4	1	0.0	0.0	0	0	0	0	0	0	0	1	0	0	0	0	0	0	0	0	0	0	0	W	48-46
12/15	Falcons	S	4	3	1	0.0	0.0	0	0	0	0	0	0	0	0	0	0	0	0	0	0	0	0	0	0	0	L	22-29
12/21	Rams	S	2	2	0	0.0	0.0	0	0	0	0	0	0	0	1	0	0	0	0	0	0	0	0	0	0	0	W	34-31
12/29	at Seahawks	S	5	5	0	0.0	0.0	0	0	0	0	0	0	0	2	0	0	0	0	0	0	0	0	0	0	0	W	26-21
2019 TO		10-8	28	24	4	0.0	0.0	1	2	0	1	25	25T	1	9	0	0	0	0	0	0	0	0	0	0	0	13-3	

- Overtime

						T/	ACKLE	S			- 10	TERC	EPTI	ONS			0. F	UMB				ST			MIS	C		
DATE	OPPONENT	P/S	TK	S	Α	SK	YDS	TFL	YDS	QBH	NO	YDS	LG	TD	PD	FF	FR	TD	YDS	TK	S	Α	FF	FR	S	Α	W/L/T	SCORE
09/09	at Vikings	S	1	0	1	0.0	0.0	0	0	0	0	0	0	0	1	0	0	0	0	0	0	0	0	1	0	0	L	16-24
09/16	Lions	S	4	3	1	0.0	0.0	0	0	0	0	0	0	0	0	0	0	0	0	0	0	0	0	0	0	0	W	30-27
09/23	at Chiefs	P	5	5	0	0.0	0.0	0	0	0	0	0	0	0	0	0	0	0	0	0	0	0	0	0	0	0	L	27-38
09/30	at Chargers	S	4	4	0	0.0	0.0	0	0	0	0	0	0	0	0	0	0	0	0	0	0	0	0	0	0	0	L	27-29
10/07	Cardinals	S	3	3	0	0.0	0.0	0	0	0	0	0	0	0	0	0	0	0	0	0	0	0	0	0	0	0	L	18-28
10/15	at Packers	P	0	0	0	0.0	0.0	0	0	0	0	0	0	0	0	0	0	0	0	0	0	0	0	0	0	0	L	30-33
10/21	Rams	S	2	2	0	0.0	0.0	0	0	0	0	0	0	0	1	0	0	0	0	0	0	0	0	0	0	0	L	10-39
10/28	at Cardinals	S	1	1	0	0.0	0.0	0	0	0	0	0	0	0	0	0	0	0	0	0	0	0	0	0	0	0	L	15-18
11/01	Raiders	S	1	1	0	0.0	0.0	0	0	0	0	0	0	0	0	0	0	0	0	0	0	0	0	0	0	0	W	34-3
11/12	Giants	S	3	2	1	0.0	0.0	0	0	0	0	0	0	0	1	0	0	0	0	0	0	0	0	0	0	0	L	23-27
11/25	at Buccaneers	S	4	4	0	0.0	0.0	0	0	0	0	0	0	0	0	0	0	0	0	0	0	0	0	0	0	0	L	9-27
12/02	at Seahawks	S	4	4	0	0.0	0.0	0	0	0	0	0	0	0	1	0	0	0	0	0	0	0	0	0	0	0	L	16-43
12/09	Broncos	S	4	1	3	0.0	0.0	0	0	0	0	0	0	0	0	0	0	0	0	0	0	0	0	0	0	0	W	20-14
12/16	Seahawks	S	1	0	1	0.0	0.0	0	0	0	0	0	0	0	0	0	0	0	0	0	0	0	0	0	0	0	W	26-23+
12/23	Bears											DID	NOT	Γ PLA	·Υ ·												L	9-14
12/30	at Rams		ĺ									DID	NOT	Γ PLA	·Υ												L	32-48
2018 TO	TALS	14-12	37	30	7	0.0	0.0	0	0	0	0	0	0	0	4	0	0	0	0	0	0	0	0	1	0	0	4-12	
+ Overtin																												

						TA	CKLE	S			- IN	TERC	EPTI	ONS			0. F	UMB				ST			MIS	C		
DATE	OPPONENT	P/S	TK	S	Α	SK	YDS	TFL	YDS	QBH	NO	YDS	LG	TD	PD	FF	FR	TD	YDS	TK	S	Α	FF	FR	S	Α	W/L	SCORE
09/10	Panthers											- 1	NAC [*]	ΓΙΥΕ													L	3-23
09/17	at Seahawks											II NO	NACT	IVE L	IST												L	9-12
09/21	Rams											II NO	NACT	IVE L	IST												L	39-41
10/01	at Cardinals											- 1	NAC [*]	ΓΙΥΕ													L	15-18+
10/08	at Colts	P	1	1	0	0.0	0.0	0	0	0	0	0	0	0	0	0	0	0	0	0	0	0	0	0	0	0	L	23-26+
10/15	at Redskins	Р	2	1	1	0.0	0.0	0	0	0	0	0	0	0	0	0	0	0	0	0	0	0	0	0	0	0	L	24-26
10/22	Cowboys	Р	3	3	0	0.0	0.0	0	0	0	0	0	0	0	0	0	0	0	0	0	0	0	0	0	0	0	L	10-40
10/29	at Eagles	S	3	3	0	0.0	0.0	0	0	0	1	19	19	0	1	0	0	0	0	0	0	0	0	0	0	0	L	10-33
11/05	Cardinals	S	4	3	1	0.0	0.0	0	0	0	0	0	0	0	0	0	0	0	0	0	0	0	0	0	0	0	L	10-20
11/12	Giants	S	3	3	0	0.0	0.0	0	0	0	0	0	0	0	1	0	0	0	0	0	0	0	0	0	0	0	W	31-21
11/26	Seahawks	S	1	1	0	0.0	0.0	0	0	0	0	0	0	0	1	0	0	0	0	0	0	0	0	0	0	0	L	13-24
12/03	at Bears	S	1	1	0	0.0	0.0	0	0	0	0	0	0	0	0	0	0	0	0	0	0	0	0	0	0	0	W	15-14
12/10	at Texans	S	3	2	1	0.0	0.0	0	0	0	0	0	0	0	0	0	0	0	0	0	0	0	0	0	0	0	W	26-16
12/17	Titans	S	4	4	0	0.0	0.0	0	0	0	0	0	0	0	1	0	0	0	0	0	0	0	0	0	0	0	W	25-23
12/24	Jaguars	S	3	2	1	0.0	0.0	0	0	0	1	23	23	0	2	0	0	0	0	0	0	0	0	0	0	0	W	44-33
12/31	at Rams	S	4	4	0	0.0	0.0	0	0	0	0	0	0	0	1	1	0	0	0	0	0	0	0	0	0	0	W	34-13
2017 TO	TALS	12-9	32	28	4	0.0	0.0	0	0	0	2	42	23	0	7	1	0	0	0	0	0	0	0	0	0	0	6-10	
+ - Overtin	ne																											



COMMUNITY

- Partnered with the Educational Partnership to provide school supplies to Pittsburgh Mifflin Elementary
 Promotes the importance of reading by going to schools (physically and virtually) to read to them.

			(CHRIS	s wo	ORM	LEY'S	NFL	REGU	LAR S	EASON	I DE	FENSI	VE S	TATI	STIC	S										
							TA	CKLES	S				NTERC	EPT	IONS			O. FU	MB				ST			MIS	SC
DATE	TEAM	GP	GS	TK	S	Α	TFL	YDS	SK	YDS	QBH	NO	YDS	LG	TD	PD	FF	FR	TD	YDS	TK	S	Α	FF	FR	S	Α
2017	Ravens	7	2	5	5	0	0	0	0.0	0.0	1	0	0	0	0	0	0	0	0	0	0	0	0	0	0	0	0
2018	Ravens	16	6	16	13	3	2	7	1.0	6.0	2	0	0	0	0	5	0	0	0	0	0	0	0	0	0	0	0
2019	Ravens	16	7	33	17	16	2	9	1.5	7.0	6	0	0	0	0	2	0	0	0	0	0	0	0	0	0	0	0
2020	Steelers	13	1	8	3	5	1	9	1.0	9.0	3	0	0	0	0	0	0	0	0	0	0	0	0	0	0	0	0
2021	Steelers	15	14	51	29	22	6	47	7.0	55.5	10	0	0	0	0	3	1	0	0	0	0	0	0	0	0	0	0
2022	Steelers	1	0	2	1	1	1	1	0.0	0.0	0	0	0	0	0	0	0	0	0	0	0	0	0	0	0	0	0
NFL TO	TALS	68	30	115	68	47	12	73	10.5	77.5	22	0	0	0	0	10	1	0	0	0	0	0	0	0	0	0	0

				Cŀ	IRI:	s w	ORM	LEY'S	NFL	POSTS	EASO	N DE	FENSI	VE S	TATI	STIC	S										
							T	ACKLE	S				NTERO	EPTI	ONS			0. F	UMB				ST			MIS	SC
DATE	TEAM	GP	GS	TK	S	Α	TFL	YDS	SK	YDS	QBH	NO	YDS	LG	TD	PD	FF	FR	TD	YDS	TK	S	Α	FF	FR	S	Α
2018	Ravens	1	0	2	2	0	0	0	0.0	0.0	0	0	0	0	0	0	0	0	0	0	0	0	0	0	0	0	0
2019	Ravens	1	1	3	2	1	0	0	0.0	0.0	0	0	0	0	0	0	0	0	0	0	0	0	0	0	0	0	0
2020	Steelers	1	0	0	0	0	0	0	0.0	0.0	0	0	0	0	0	0	0	0	0	0	0	0	0	0	0	0	0
2021	Steelers	1	1	2	2	0	1	1	0.0	0.0	1	0	0	0	0	0	0	0	0	0	0	0	0	0	0	0	0
NFL TO	TALS	4	2	7	6	1	1	1	0.0	0.0	1	0	0	0	0	0	0	0	0	0	0	0	0	0	0	0	0

SINGLE-GAME HIGHS: DEFENSIVE

Total Tackles	7 at Baltimore Ravens, Jan 09, 2022	Passes Defensed	2 vs. Buffalo Bills, Sep 09, 2018
	5 vs. Tennessee Titans, Dec 19, 2021		1 at Baltimore Ravens, Jan 09, 2022
	2 more at 5.		7 more at 1.
Solo Tackles	4 vs. Tennessee Titans, Dec 19, 2021	Forced Fumbles	1 at Green Bay Packers, Oct 03, 2021
	3 at Baltimore Ravens, Jan 09, 2022	Tackles For Loss	2 vs. Baltimore Ravens, Dec 05, 2021
	7 more at 3.		2 at Cincinnati Bengals, Nov 10, 2019
Sacks	2.5 vs. Baltimore Ravens, Dec 05, 2021		
	1.0 at Baltimore Ravens, Jan 09, 2022		
	6 more at 1.0.		

SINGLE-GAME HIGHS - POSTSEASON: DEFENSIVE

Total Tackle	es 3 vs. Tennessee Titans, Jan 11, 2020	Tackles For Loss	1 at Kansas City Chiefs, Jan 16, 2022
	2 at Kansas City Chiefs, Jan 16, 2022		
	2 vs. Los Angeles Chargers, Jan 06, 2019		
Solo Tackle	s 2 at Kansas City Chiefs, Jan 16, 2022		
	2 vs. Tennessee Titans, Jan 11, 2020		
	2 vs. Los Angeles Chargers, Jan 06, 2019		

						T	ACKLE	S			II.	NTERC	EPTI	ONS			0. F	UMB				ST			MIS	C		
DATE	OPPONENT	P/S	TK	S	Α	SK	YDS	TFL	YDS	QBH	NO	YDS	LG	TD	PD	FF	FR	TD	YDS	TK	S	Α	FF	FR	S	Α	W/L	SCORE
09/11	at Bengals	Р	2	1	1	0.0	0.0	1	1	0	0	0	0	0	0	0	0	0	0	0	0	0	0	0	0	0	W	23-20+
2022 TO	TALS	1-0	2	1	1	0.0	0.0	1	1	0	0	0	0	0	0	0	0	0	0	0	0	0	0	0	0	0	1-0	

						T#	CKLES				IN	ITERC	EPTI	ONS			0. Fl	JMB				ST			MIS	C		
DATE	OPPONENT	P/S	TK	S	Α	SK	YDS	TFL	YDS	QBH	NO	YDS	LG	TD	PD	FF	FR	TD	YDS	TK	S	Α	FF	FR	S	Α	W/L	SCORE
09/12	at Bills	Р	1	0	1	0.0	0.0	0	0	0	0	0	0	0	0	0	0	0	0	0	0	0	0	0	0	0	W	23-16
09/19	Raiders	S	1	1	0	0.0	0.0	0	0	0	0	0	0	0	1	0	0	0	0	0	0	0	0	0	0	0	L	17-26
09/26	Bengals	S	4	2	2	0.0	0.0	0	0	0	0	0	0	0	0	0	0	0	0	0	0	0	0	0	0	0	L	10-24
10/03	at Packers	S	4	3	1	0.0	0.0	0	0	0	0	0	0	0	0	1	0	0	0	0	0	0	0	0	0	0	L	17-27
10/10	Broncos	S	1	1	0	0.0	0.0	0	0	0	0	0	0	0	0	0	0	0	0	0	0	0	0	0	0	0	W	27-19
10/17	Seahawks	S	5	2	3	0.5	7.5	0	0	1	0	0	0	0	1	0	0	0	0	0	0	0	0	0	0	0	W	23-20+
10/31	at Browns	S	4	2	2	1.0	5.0	1	5	1	0	0	0	0	0	0	0	0	0	0	0	0	0	0	0	0	W	15-10
11/08	Bears	S	1	0	1	0.0	0.0	0	0	0	0	0	0	0	0	0	0	0	0	0	0	0	0	0	0	0	W	29-27
11/14	Lions	S	3	2	1	0.0	0.0	0	0	0	0	0	0	0	0	0	0	0	0	0	0	0	0	0	0	0	T	16-16
11/21	at Chargers	S	4	3	1	0.0	0.0	0	0	0	0	0	0	0	0	0	0	0	0	0	0	0	0	0	0	0	L	37-41
11/28	at Bengals	S	4	2	2	1.0	12.0	1	12	1	0	0	0	0	0	0	0	0	0	0	0	0	0	0	0	0	L	10-41
12/05	Ravens	S	5	3	2	2.5	19.0	2	18	3	0	0	0	0	0	0	0	0	0	0	0	0	0	0	0	0	W	20-19
12/09	at Vikings	S	2	1	1	0.0	0.0	0	0	2	0	0	0	0	0	0	0	0	0	0	0	0	0	0	0	0	L	28-36
12/19	Titans	S	5	4	1	1.0	8.0	1	8	1	0	0	0	0	0	0	0	0	0	0	0	0	0	0	0	0	W	19-13
12/26	at Chiefs										DID N	OT PL	AY (I	NON-	INJ	URY)											L	10-36
01/03	Browns										F	RESER	VE/C	OVID)-19												W	26-14
01/09	at Ravens	S	7	3	4	1.0	4.0	1	4	1	0	0	0	0	1	0	0	0	0	0	0	0	0	0	0	0	W	16-13+
2021 TO	TALS	15-14	51	29	22	7.0	55.5	6	47	10	0	0	0	0	3	1	0	0	0	0	0	0	0	0	0	0	9-7-1	

2020 GAME-BY-GAME REGULAR-SEASON STATISTICS (STEELERS)

																	,		,									
						T.	ACKLE	S			ll.	ITERC	EPTI	ONS			0. F	UMB				ST			MIS	C		
DATE	OPPONENT	P/S	TK	S	Α	SK	YDS	TFL	YDS	QBH	NO	YDS	LG	TD	PD	FF	FR	TD	YDS	TK	S	Α	FF	FR	S	Α	W/L	SCORE
09/14	at Giants	Р	0	0	0	0.0	0.0	0	0	0	0	0	0	0	0	0	0	0	0	0	0	0	0	0	0	0	W	26-16
09/20	Broncos	P	1	1	0	0.0	0.0	0	0	0	0	0	0	0	0	0	0	0	0	0	0	0	0	0	0	0	W	26-21
09/27	Texans	P	1	0	1	0.0	0.0	0	0	0	0	0	0	0	0	0	0	0	0	0	0	0	0	0	0	0	W	28-21
10/11	Eagles	P	0	0	0	0.0	0.0	0	0	0	0	0	0	0	0	0	0	0	0	0	0	0	0	0	0	0	W	38-29
10/18	Browns	P	1	0	1	0.0	0.0	0	0	1	0	0	0	0	0	0	0	0	0	0	0	0	0	0	0	0	W	38-7
10/25	at Titans	P	0	0	0	0.0	0.0	0	0	1	0	0	0	0	0	0	0	0	0	0	0	0	0	0	0	0	W	27-24
11/01	at Ravens											DI	D NO	T PL/	٩Y												W	28-24
11/08	at Cowboys											DI	D NO	T PL/	٩Y												W	24-19
11/15	Bengals											DI	D NO	T PL/	٩Y												W	36-10
11/22	at Jaguars	P	0	0	0	0.0	0.0	0	0	0	0	0	0	0	0	0	0	0	0	0	0	0	0	0	0	0	W	27-3
12/02	Ravens	P	2	1	1	0.0	0.0	0	0	0	0	0	0	0	0	0	0	0	0	0	0	0	0	0	0	0	W	19-14
12/07	Football Team	P	1	0	1	0.0	0.0	0	0	0	0	0	0	0	0	0	0	0	0	0	0	0	0	0	0	0	L	17-23
12/13	at Bills	P	0	0	0	0.0	0.0	0	0	0	0	0	0	0	0	0	0	0	0	0	0	0	0	0	0	0	L	15-26
12/21	at Bengals	P	0	0	0	0.0	0.0	0	0	0	0	0	0	0	0	0	0	0	0	0	0	0	0	0	0	0	L	17-27
12/27	Colts	P	0	0	0	0.0	0.0	0	0	0	0	0	0	0	0	0	0	0	0	0	0	0	0	0	0	0	W	28-24
01/03	at Browns	S	2	1	1	1.0	9.0	1	9	1	0	0	0	0	0	0	0	0	0	0	0	0	0	0	0	0	L	22-24
2020 TC	TALS	13-1	8	3	5	1.0	9.0	1	9	3	0	0	0	0	0	0	0	0	0	0	0	0	0	0	0	0	12-4	

2019 GAME-BY-GAME REGULAR-SEASON STATISTICS (RAVENS)

						TA	CKLE	S			- 11	TERC	EPTI	ONS			0. F	UMB				ST			MIS	C		
DATE	OPPONENT	P/S	TK	S	Α	SK	YDS	TFL	YDS	QBH	NO	YDS	LG	TD	PD	FF	FR	TD	YDS	TK	S	Α	FF	FR	S	Α	W/L	SCORE
09/08	at Dolphins	S	0	0	0	0.0	0.0	0	0	1	0	0	0	0	0	0	0	0	0	0	0	0	0	0	0	0	W	59-10
09/15	Cardinals	P	0	0	0	0.0	0.0	0	0	0	0	0	0	0	0	0	0	0	0	0	0	0	0	0	0	0	W	23-17
09/22	at Chiefs	P	0	0	0	0.0	0.0	0	0	1	0	0	0	0	0	0	0	0	0	0	0	0	0	0	0	0	L	28-33
09/29	Browns	S	1	1	0	0.0	0.0	0	0	0	0	0	0	0	1	0	0	0	0	0	0	0	0	0	0	0	L	25-40
10/06	at Steelers	P	1	0	1	0.0	0.0	0	0	0	0	0	0	0	0	0	0	0	0	0	0	0	0	0	0	0	W	26-23+
10/13	Bengals	S	2	1	1	0.0	0.0	0	0	0	0	0	0	0	0	0	0	0	0	0	0	0	0	0	0	0	W	23-17
10/20	at Seahawks	P	2	1	1	0.0	0.0	0	0	1	0	0	0	0	0	0	0	0	0	0	0	0	0	0	0	0	W	30-16
11/03	Patriots	P	2	0	2	0.0	0.0	0	0	0	0	0	0	0	0	0	0	0	0	0	0	0	0	0	0	0	W	37-20
11/10	at Bengals	S	4	3	1	1.0	7.0	2	9	2	0	0	0	0	0	0	0	0	0	0	0	0	0	0	0	0	W	49-13
11/17	Texans	P	2	1	1	0.0	0.0	0	0	0	0	0	0	0	0	0	0	0	0	0	0	0	0	0	0	0	W	41-7
11/25	at Rams	P	2	1	1	0.0	0.0	0	0	0	0	0	0	0	0	0	0	0	0	0	0	0	0	0	0	0	W	45-6
12/01	49ers	S	4	2	2	0.5	0.0	0	0	1	0	0	0	0	1	0	0	0	0	0	0	0	0	0	0	0	W	20-17
12/08	at Bills	P	2	0	2	0.0	0.0	0	0	0	0	0	0	0	0	0	0	0	0	0	0	0	0	0	0	0	W	24-17
12/12	Jets	S	3	3	0	0.0	0.0	0	0	0	0	0	0	0	0	0	0	0	0	0	0	0	0	0	0	0	W	42-21
12/22	at Browns	P	4	3	1	0.0	0.0	0	0	0	0	0	0	0	0	0	0	0	0	0	0	0	0	0	0	0	W	31-15
12/29	Steelers	S	4	1	3	0.0	0.0	0	0	0	0	0	0	0	0	0	0	0	0	0	0	0	0	0	0	0	W	28-10
2019 TO		16-7	33	17	16	1.5	7.0	2	9	6	0	0	0	0	2	0	0	0	0	0	0	0	0	0	0	0	14-2	

+ - Overtime

2018 GAME-BY-GAME REGULAR-SEASON STATISTICS (RAVENS)

						- 17	ACKLE	S			IN	IERC	EPII	ONS			0. H	NMR				51			MIS	C		
DATE	OPPONENT	P/S	TK	S	Α	SK	YDS	TFL	YDS	QBH	NO	YDS	LG	TD	PD	FF	FR	TD	YDS	TK	S	Α	FF	FR	S	Α	W/L	SCORE
09/09	Bills	Р	1	1	0	0.0	0.0	0	0	0	0	0	0	0	2	0	0	0	0	0	0	0	0	0	0	0	W	47-3
09/13	at Bengals	S	2	2	0	0.0	0.0	1	1	0	0	0	0	0	0	0	0	0	0	0	0	0	0	0	0	0	L	23-34
09/23	Broncos	S	1	1	0	0.0	0.0	0	0	0	0	0	0	0	0	0	0	0	0	0	0	0	0	0	0	0	W	27-14
09/30	at Steelers	P	0	0	0	0.0	0.0	0	0	0	0	0	0	0	1	0	0	0	0	0	0	0	0	0	0	0	W	26-14
10/07	at Browns	S	1	1	0	0.0	0.0	0	0	0	0	0	0	0	0	0	0	0	0	0	0	0	0	0	0	0	L	9-12+
10/14	at Titans	S	1	1	0	1.0	6.0	1	6	1	0	0	0	0	0	0	0	0	0	0	0	0	0	0	0	0	W	21-0
10/21	Saints	S	3	3	0	0.0	0.0	0	0	0	0	0	0	0	0	0	0	0	0	0	0	0	0	0	0	0	L	23-24
10/28	at Panthers	S	1	0	1	0.0	0.0	0	0	0	0	0	0	0	0	0	0	0	0	0	0	0	0	0	0	0	L	21-36
11/04	Steelers	Р	1	0	1	0.0	0.0	0	0	0	0	0	0	0	1	0	0	0	0	0	0	0	0	0	0	0	L	16-23
11/18	Bengals	Р	1	1	0	0.0	0.0	0	0	0	0	0	0	0	0	0	0	0	0	0	0	0	0	0	0	0	W	24-21
11/25	Raiders	Р	1	1	0	0.0	0.0	0	0	0	0	0	0	0	1	0	0	0	0	0	0	0	0	0	0	0	W	34-17
12/02	at Falcons	Р	0	0	0	0.0	0.0	0	0	0	0	0	0	0	0	0	0	0	0	0	0	0	0	0	0	0	W	26-16
12/09	at Chiefs	Р	0	0	0	0.0	0.0	0	0	0	0	0	0	0	0	0	0	0	0	0	0	0	0	0	0	0	L	24-27+
12/16	Buccaneers	P	2	1	1	0.0	0.0	0	0	0	0	0	0	0	0	0	0	0	0	0	0	0	0	0	0	0	W	20-12
12/22	at Chargers	Р	0	0	0	0.0	0.0	0	0	0	0	0	0	0	0	0	0	0	0	0	0	0	0	0	0	0	W	22-10
12/30	Browns	Р	1	1	0	0.0	0.0	0	0	1	0	0	0	0	0	0	0	0	0	0	0	0	0	0	0	0	W	26-24
2018 TO	TALS	16-6	16	13	3	1.0	6.0	2	7	2	0	0	0	0	5	0	0	0	0	0	0	0	0	0	0	0	10-6	

2017 GAME-BY-GAME REGULAR-SEASON STATISTICS (RAVENS)

						T.	ACKL	ES			I	NTERC	EPTI	ONS			0. Fl	JMB				ST			MIS	C		
DATE	OPPONENT	P/S	TK	S	Α	SK	YDS	TFL	YDS	QBH	NO		LG		PD	FF	FR	TD	YDS	TK	S	Α	FF	FR	S	Α	W/L	SCORE
09/10	at Bengals													TIVE													W	20-0
09/17	Browns												INAC	TIVE													W	24-10
09/24	at Jaguars												INAC	TIVE													L	7-44
10/01	Steelers												INAC	TIVE													L	9-26
10/08	at Raiders	P	1	1	0	0.0	0.0	0	0	0	0	0	0	0	0	0	0	0	0	0	0	0	0	0	0	0	W	30-17
10/15	Bears	S	2	2	0	0.0	0.0	0	0	1	0	0	0	0	0	0	0	0	0	0	0	0	0	0	0	0	L	24-27+
10/22	at Vikings	S	1	1	0	0.0	0.0	0	0	0	0	0	0	0	0	0	0	0	0	0	0	0	0	0	0	0	L	16-24
10/26	Dolphins	P	1	1	0	0.0	0.0	0	0	0	0	0	0	0	0	0	0	0	0	0	0	0	0	0	0	0	W	40-0
11/05	at Titans	P	0	0	0	0.0	0.0	0	0	0	0	0	0	0	0	0	0	0	0	0	0	0	0	0	0	0	L	20-23
11/19	at Packers											ONI	NAC'	TIVE L	IST												W	23-0
11/27	Texans												INAC	TIVE													W	23-16
12/03	Lions												INAC	TIVE													W	44-20
12/10	at Steelers	P	0	0	0	0.0	0.0	0	0	0	0	0	0	0	0	0	0	0	0	0	0	0	0	0	0	0	L	38-39
12/17	at Browns												INAC	TIVE													W	27-10
12/23	Colts												INAC	TIVE													W	23-16
12/31	Bengals	Р	0	0	0	0.0	0.0	0	0	0	0	0	0	0	0	0	0	0	0	0	0	0	0	0	0	0	L	27-31
2017 TC	TALS	7-2	5	5	0	0.0	0.0	0	0	1	0	0	0	0	0	0	0	0	0	0	0	0	0	0	0	0	9-7	

^{+ -} Uvertime

VON 1. LOST 0						MIKE TOMLII	U (S CANET)	* RUSHING		NO.	YDS	AV	G	LONG	
						MIKE TOMLI		C. Claypool		6	36	6.	0	15	
/11	w :	23-20 (OT)		at Cincinn	ati		65,841	N. Harris		10	23	2.		11	
		2022	TEAM STA	TISTICS				M. Trubisky		3	9	3.		6	
						PIT	OPP.	J. Warren		3	7	2.	3	3	
RST DOWNS						13	32	TEAM		22	75	3.	4	15	
	tushina					4	5	OPPONENTS		34	133	3.	9	31	
	assing					8	22								
	enalty					1	5	* RECEIVING		TAR 12	NO. 7	YDS	AVG 7.0	LONG 25	
	hird Down-Mad	e/Att				4/15	8/16	D. Johnson		10	5	55 75	15.0	25 31	
	hird Down Effic					26.7%	50.0%	P. Freiermuth		6				6	
	ourth Down-Ma					0/0	1/3	C. Claypool		3	4	18 3	4.0	3	
	ourth Down Effi					0.0%	33.3%	G. Pickens		2	2	40	20.0	32	
TAL NET YARD		oichoy				267	432	Z. Gentry		2	2		1.0	2	
	vg. Per Game					267.0	432.0	N. Harris				3			
	otal Plays					61	94	M. Boykin		1	0	0	0.0	0	
	vg. Per Play					4.4	4.6	J. Warren		1	0	0	0.0	0	
T YARDS RUSH						75	133	TEAM		37	21	194	9.2	32	
	vg. Per Game					75.0	133.0	OPPONENTS		53	33	338	10.2	24	
	otal Rushes					22	34	* INTERCEPT	IONS	NO.	YDS	AV	ic.	LONG	
	va. Per Rush					3.4	3.9	M. Fitzpatric		1	31	31		31t	
T YARDS PASS						192	299	T. Watt		i	0	0.		0	
	vg. Per Game					192.0	299.0	C. Sutton		i	ů.	0.		Ď.	
	acked/Yards Lo	net				1/2	7/39	A. Witherspo	n.	i	o o	0.		0	
	iross Yards	Jac				194	338	TEAM	/II	4	31	7.		311	
	ttempts/Compl	otiono				38/21	53/33	IEAW		-	31	,.		311	
	ct. of Completi					55.3%	62.3%	* FUMBLES		FUM	LST	FI		REC	
	lad Intercepted	UII				0.0.0	4	D. Johnson		1	0	0		1	
INTS/AVERAGE						8/48.5	3/52.7	TEAM		1	0	0		1	
	: let Puntina Ave:					42.1	39.3	OPPONENTS		2	1	0		0	
INT RETURN/AV		aye				1/20.0	5/6.2								
CKOFF RETURN						1/1.0	0/0	* PUNTING		NO.	YDS AV		TB	IN LO	
TERCEPTION RE						4/7.8	0/0.0	P. Harvin III		8	388 48		1	1 60	
NALTIES/YARD						4/7.8 8/59	4/27	TEAM		8	388 48		1	1 60	
MBLES/BALL L								OPPONENTS		3	158 52	.7 39.3	1	1 58	ð
MBLES/BALL LI UCHDOWNS	USI					1/0	2/1 2	* PUNT RETI	DNC	RET	FC	YDS	AVG	LONG	
	tushina					0	0	G. Olszewski	KHO	1	1	20	20.0	20	
						1	2	TEAM		1	1	20	20.0	20	
	assing							OPPONENTS		5	1	31	6.2	10	
	leturns					1	0			3		31	0.2	10	
TRA POINTS/A'						2/2 0/0	0/1 1/1	* KICKOFF R	TURNS	NO.	YDS	AV	G	LONG	
								G. Olszewski		1	1	1.	0	1	
LD GOALS/ATT						3/4	2/3	TEAM		1	1	1.	0	1	
G. TIME OF PO	SSESSION					22:32	37:28	* FIELD GOA	•					10.10	
CORE BY PERIO	ODS	01	02	03	04	OT	PTS	C Boswell	.S	1-19 0/0	20-29 1/1	30- 0/		40-49 1/1	
AM		10	7	0	3	3	23	TEAM		0/0	1/1	0/		1/1	
PONENTS		3	3	8	6	0	20								
								OPPONENTS		0/0	1/2	0/	U	0/0	
ORING Boswell	TD 0	RU 0	PA RT 0 0	K-PA1	FG 3/4	2PT S 0 0	PTS	C. Boswell: (2	0G. 48G 5	5LU. 53G)					
	1	0	0 1			0 0	11	OPP: (59G, 2	G, 29WL)	, ,					
Fitzpatrick	1	0	1 0	0/0	0/0		6								
Harris	1 2	0	1 0	0/0	0/0	0 0	6	2-Pt Conv: T	n u-u, upp	1-1					
AM	2	0		2/2	3/4		23								
PONENTS	_	•		0/1 C Housear	2/3	1 0	20 ODD 1 0 EUM	LOST: D. Johnso	. 1/0 TM 1	/0. ODD 2/1					
ASSING	ilitii 3.0, A. Mau			C. Heywar	YDS YDS	CMP%	, UPP 1.0 FUM/		TD%	/U, UPP 2/1	INT%	LONG S	SACK	LOST	RATIN
Trubisky			88	21	194	55.3	7US/		2.6	0	0.0	32	1	2	78.2
AM				21	194	55.3	5.		2.6	0	0.0	32	1	2	78.2

		2022 REG	GULAR SE		BURGH S UGH WEE	TEELERS DEFENS K 1)	IVE STAT	rs			
POS.	PLAYER	TKL.	AST.	TOTAL	TFL	SACKS/YDS.	PR	FR	FF	INT./YDS.	PD
S	M. Fitzpatrick	10	4	14	0	0.0/0.0	0	0	0	1/31	1
LB	M. Jack	6	4	10	1	0.0/0.0	0	0	0	0/0	1
LB	A. Highsmith	6	3	9	2	3.0/23.0	4	0	1	0/0	0
CB	A. Witherspoon	6	2	8	0	0.0/0.0	0	0	0	1/0	1
LB	T. Watt	6	0	6	3	1.0/4.0	1	0	0	1/0	2
S	T. Edmunds	5	1	6	0	0.0/0.0	0	0	0	0/0	0
LB	R. Spillane	3	2	5	0	1.0/0.0	1	0	0	0/0	0
LB	D. Bush	2	3	5	0	0.0/0.0	0	0	0	0/0	0
DT	L. Ogunjobi	3	1	4	1	0.0/0.0	1	0	0	0/0	0
CB	A. Maulet	3	0	3	0	1.0/7.0	1	0	1	0/0	0
CB	C. Sutton	2	1	3	0	0.0/0.0	0	0	0	1/0	2
CB	L. Wallace	2	1	3	0	0.0/0.0	0	0	0	0/0	1
DT	C. Heyward	2	0	2	1	1.0/5.0	3	1	0	0/0	0
DL	C. Wormley	1	1	2	1	0.0/0.0	0	0	0	0/0	0
DE	T. Alualu	0	2	2	0	0.0/0.0	0	0	0	0/0	0
DT	M. Adams Sr.	1	0	1	0	0.0/0.0	0	0	0	0/0	0
LB	J. Jones	1	0	1	0	0.0/0.0	0	0	0	0/0	1
DE	D. Leal	0	1	1	0	0.0/0.0	0	0	0	0/0	0
DB	T. Norwood	0	1	1	0	0.0/0.0	0	0	0	0/0	0
OLB	M. Reed	0	1	1	0	0.0/0.0	0	0	0	0/0	0
	STEELERS TOTALS	59	28	87	9	7.0/39.0	11	1	2	4/31	9
	OPP. TOTALS	37	15	52	4	1.0/2.0	5	0	1	0/0	4

Ast.=Assist, TFL=Tackle for a Loss, PR=Pressures, Int.=Interception, FR=Fumble Recovery, FF=Forced Fumble, PD=Pass Defense

202	2 STEELERS SP	ECIA	L TE	AMS
POS.	PLAYER	TKL.	AST.	COMB
WR	Boykin, Miles	2	0	2
RB	Snell Jr., Benny	2	0	2
LB	Jones, Jamir	1	0	1
TE/FB	Heyward, Connor	0	1	1
	TOTALS	5	1	6

			DEFE	NSIVE STAT	S BY R	ANK			
SACKS		INTERCEPTIO	NS	TACKLES FOR	LOSS	PASSES DEFEN	SED	PRESSURE	S
PLAYER	NO.	PLAYER	NO.	PLAYER	NO.	PLAYER	NO.	PLAYER	NO.
A. Highsmith	3.0	M. Fitzpatrick	1	T. Watt	3	C. Sutton	2	A. Highsmith	4
C. Heyward	1.0	C. Sutton	1	A. Highsmith	2	T. Watt	2	C. Heyward	3
A. Maulet	1.0	T. Watt	1	C. Heyward	1	M. Fitzpatrick	1	A. Maulet	1
R. Spillane	1.0	A. Witherspoon	1	M. Jack	1	M. Jack	- 1	L. Ogunjobi	1
T. Watt	1.0			L. Ogunjobi	1	J. Jones	1	R. Spillane	1
				C. Wormley	1	L. Wallace	- 1	T. Watt	1
						A. Witherspoon	1		

	(AS OF SEP 13, 2022, 10:47 AM EDT)										
PLAYER	TACKLES	SOLO	ASSISTS	FOR FUMBLES	FUMBLE REC	BLKD FG	BLKD PAT	BLKD PUNT			
Miles Boykin	2	2	0	0	0	0	0	0			
Benny Snell Jr.	2	2	0	0	0	0	0	0			
Connor Heyward	1	0	1	0	0	0	0	0			
Jamir Jones	1	1	0	0	0	0	0	0			
Minkah Fitzpatrick	0	0	0	0	0	0	1	0			
2022 TOTALS	6	5	1	0	0	0	1	0			

	2022 REGULAR SEASON													
							OFFENSE							
DATE	OPPONENT	WR				RG			RB		WR	WR		FB
9/11	at Cincinnati	G. Pickens	D. Moore Jr.	K. Dotson	M. Cole	J. Daniels	C. Okorafor	P. Freiermuth	N. Harris	M. Trubisky	C. Claypool	D. Johnson		-
9/18	New England	-	-	-	-	-	-	-	-	-	-	-		
9/22	at Cleveland	-	-	-	-	-	-	-	-	-	-	-		
10/2	N.Y. Jets	-	-	-	-		-	-	-	-	-	-		-
10/9	at Buffalo	-	-	-			-	-	-	-	-	-		
10/16	Tampa Bay	-	-	-	-	-	-	-	-	-	-	-		-
10/23	at Miami	-	-	-	-	-	-	-	-	-	-	-		
10/30	at Philadelphia	-	-	-			-	-	-	-	-	-		-
11/13	New Orleans	-	-	-			-	-	-	-	-	-		
11/20	Cincinnati	-	-	-	-	-	-	-	-	-	-	-		
11/28	at Indianapolis	-	-	-	-	-	-	-	-	-	-	-		
12/4	at Atlanta	-	-	-	-		-	-	-	-	-	-		
12/11	Baltimore	-	-	-			-	-	-	-	-	-		
12/18	at Carolina	-	-	-	-	-	-	-	-	-	-	-		-
12/24	Las Vegas	-	-	-	-	-	-	-	-	-	-	-		
1/1	at Baltimore	-	-	-	-	-	-	-	-	-	-	-		
1/8	Cleveland	-	-	-		-	-	-	-	-	-	-		

	2022 REGULAR SEASON DEFENSE												
DATE	OPPONENT	DT	NT	DL	LOLB	LILB	RILB	ROLB	LCB	FS	SS	RCB	NICKEL
9/11	at Cincinnati	C. Heyward		L. Ogunjobi	T. Watt	D. Bush	M. Jack	A. Highsmith	A. Witherspoon	M. Fitzpatrick	T. Edmunds	C. Sutton	T. Norwood
9/18	New England	-	-	-	-	-	-	-	-	-	-	-	-
9/22	at Cleveland	-	-	-	-	-	-	-	-	-	-	-	-
10/2	N.Y. Jets	-	-	-	-	-	-	-	-	-	-	-	
10/9	at Buffalo	-		-	-	-	-	-	-	-	-	-	-
10/16	Tampa Bay	-	-	-	-	-	-	-	-	-	-	-	-
10/23	at Miami	-	-	-	-	-	-	-	-	-	-	-	-
10/30	at Philadelphia	-	-	-	-	-	-	-	-	-	-	-	
11/13	New Orleans	-	-	-	-	-	-	-	-	-	-	-	-
11/20	Cincinnati	-		-	-	-	-	-	-	-	-	-	-
11/28	at Indianapolis	-	-	-	-	-	-	-	-	-	-	-	-
12/4	at Atlanta	-	-	-	-	-	-	-	-	-	-	-	-
12/11	Baltimore	-	-	-	-	-	-	-	-	-	-	-	-
12/18	at Carolina	-		-	-	-	-	-	-	-	-	-	-
12/24	Las Vegas	-		-	-	-	-	-	-	-	-	-	-
1/1	at Baltimore	-	-	-	-	-	-	-	-	-	-	-	-
1/8	Cleveland	-	-	-	-	-	-	-	-	-	-	-	-

Rookies underlined

				2022	DECIII	AD CE	ASON PI	TTCDIII	DCH ST	EEI EDG	DIAVE	DDADT	ICIDAT	ION							
	@ CIN	NE	@ CLE		@ BUF	TB	@ MIA		NO	CIN	@ IND	@ ATL	BAL	@ CAR	LV	@ BAL	CLE				
PLAYERS	9/11	9/18	9/22	10/2	10/9	10/16	_	10/30		11/20	11/28	12/4	12/11	12/18	12/24	1/1	1/8	GP	GS	DNP	IN
Montravius Adams Sr.	P	- 10	3/22	10/2	10/9	10/10	10/23	10/30	11/13	11/20	11/20	12/4	12/11	12/10	12/24	- 1/1	1/0	1/56	0/7	0	0
Marcus Allen	P	-	-	-	-	-		-	-	-	-	-	-	-	-	-	-	1/34	0/3	0	0
Tyson Alualu	P	<u> </u>			-	-	-			-			<u> </u>	-			1	1/175	0/111	0	0
Chris Boswell	P	-			-		-	-	-	<u> </u>		-	H.	-			1	1/105	0/0	0	0
Miles Boykin	P	-	-	-			-	-	-	· ·		-	H.	-	-	-	1	1/41	0/24	0	0
Devin Bush	LILB	-	-	-	-	-	· ·			-		-	<u> </u>	-	-	-	1	1/36	1/35	0	0
Chase Claypool	WR	-	-	-		-	-	-		-		-	<u> </u>	-	-	-	1	1/32	1/20	0	0
Mason Cole	C	-			-	-	-	-		· ·			<u> </u>	-			i.	1/61	1/40	0	0
James Daniels	RG	-		-	-			-	-	-			-	-	-	-	1	1/55	1/49	0	0
Carlos Davis	PS	-	-	-		-		-		-		-	-	-	-	-	1	0/11	0/0	0	0
Kevin Dotson	LG	-	-	-	-	-		-		-	-	-		-	-	-	1	1/23	1/14	0	0
William Dunkle	PS	<u> </u>	<u> </u>	<u> </u>	÷		<u> </u>	-	<u> </u>	i i	<u> </u>	-	H:	<u> </u>	-	<u> </u>	H.	0/0	0/0	0	0
Terrell Edmunds	SS	-	-	-			<u> </u>		-	<u> </u>	-	-	i i	-	-	<u> </u>	1	1/65	1/61	0	0
Minkah Fitzpatrick	FS	-	-	-		-	-	-	-	-	-	-	i i	-	-	-	1	1/65	1/60	0	0
Pat Freiermuth	TE	-		-	-			-	-	-			-				-	1/17	1/10	0	0
Zach Gentry	P	-	-	-		-	-	-	-	-	-	-	H	-	-	-	÷	1/24	0/13	0	0
Nate Gilliam	Active	<u> </u>	-	-	-	-	H	-	-	-	-	-	H:-	<u> </u>		-	i .	0/0	0/13	0	0
	SI	H		H	-	-	H		-	-	H:	<u> </u>	H:			-	Ė	0/15	0/0	0	1
Kendrick Green Najee Harris	RB	 	-	H	-	-	-			-	<u> </u>		+-		-	-	-	1/18	1/18	0	0
	- KB	-	-	-	-	-	-	-	-	-	-	-	-	-	-	-	-	1/18	0/0	0	0
Pressley Harvin III J.C. Hassenauer	P	-	-	-	-	-	-	-	-	-	-	-	-	-	-	-	-	1/16	0/0	0	0
Cameron Heyward	DT	-	-	-	-	-	-	-	-	-	-	-	-	-	-	-	-	1/167	1/132	0	0
	P	ļ.	<u> </u>		-	-	<u> </u>		-	-		-	ļ.,	-		-	Ė				
Connor Heyward	ROLB	-	-	-		-	-	-	-	-		-	ļ.,	-		-	-	1/1	0/0 1/22	0	0
Alex Highsmith	-	-					-	-	-			-		-			_	1/90			0
Myles Jack	RILB	-	-	-	-	-	-	-	-	-		-	-	-	-	-	-		1/84	0	
Diontae Johnson	WR	<u> </u>	-	-	-	-	-	-	-	-	-	-	-	-	-	-	_	1/48	1/40	0	0
Karl Joseph	IR	-	-				-		-	-		-		-	-	-	-	0/65	0/49	0	0
Damontae Kazee	IR P				-		-			_		-					_	0/69		0	0
Miles Killebrew		-	-	-	-	-	-	-			-	-	-	-	-	-	-	1/96	0/4	0	0
Christian Kuntz	P	-	-	-	-	-		-	-		-	-	-	-	-	-	-	1/18	0/0	0	0
DeMarvin Leal	P		-	-	-	-		-			-	-	-	-		-	-	1/1	0/0	0	0
John Leglue	PS	-	-	-	-	-	-	-	-	-	-	-	-	-	-	-	-	0/6	0/5	0	0
Isaiahh Loudermilk	SI	-	-	-	-	-									-	-	-	0/15	0/2	0	1
Arthur Maulet	P	-	-	-	-	-		-	-	-	-	-	-	-	-	-	-	1/51	0/14	0	0
Anthony McFarland Jr.	PS	-	-	-	-	-		-			-	-	-	-	-	-	-	0/13	0/0	0	0
Anthony Miller	IR	-	-	-	-	-		-	· ·		-	-	-		-	-	-	0/49	0/17	0	0
Dan Moore Jr.	LT	-	-	-	-	-	-	•		-		-		-	-	-	-	1/17	1/17	0	0
Tre Norwood	FS	-	-	-	-	-		-	-	-	-	-	-	-	-	-	-	1/18	1/4	0	0
Larry Ogunjobi	DE	-	-	-	-	-		-	-		-	-	-		-	-	-	1/77	1/64	0	0
Chukwuma Okorafor	RT	-	-	-	-	-	-	-	-	-	-	-	<u> </u>		-	-	-	1/47	1/36	0	0
Gunner Olszewski	P	-	-	-	-	-	-	-			-	-	-	-	-	-		1/38	0/2	0	0
George Pickens	WR	-		-	-	-	-	•				-		-	-		-	1/1	1/1	0	0
Kenny Pickett	X	-	-	-	-	-	-	-			-	-	-	-	-	-		0/0	0/0	1	0
James Pierre	P		-	-	-	-		-			-	-	-	-	-	-		1/34	0/4	0	0
Carlins Platel	IR	-	-	-	-	-		-			-		-		-	-	-	0/0	0/0	0	0
Hamilcar Rashed	PSI	-		-	-	-		-			· ·		<u> </u>		-	-		0/1	0/0	0	0
Elijah Riley	PS	-	-	-	-	-		-	-		-	-			-	-	-	0/13	0/7	0	0
Mark Robinson	SI	-	-	-	-	-	-	-			-	-	-	-	-	-		0/0	0/0	0	1
Mason Rudolph	SI	-	-	-	-	-		-	-	-	-	-	-	-	-	-	-	0/17	0/10	0	1
Delontae Scott	PS	-	-	-	-	-		-	-	-	-		-	-	-	-	-	0/1	0/0	0	0
Trent Scott	P	-	-	-	-	-		-	-				<u> </u>	-		-	-	1/54	0/19	0	0
Steven Sims	SI	-	-	-	-	-		-	-			•	· ·			-	-	0/29	0/4	0	1
Benny Snell Jr.	P	-	-	-	-	-	-	-		-	-	-	-	-	-	-	-	1/47	0/5	0	0
Robert Spillane	P	-	-	-	-	-	-	-	-	-	-	-	-	-	-	-	-	1/37	0/11	0	0
Cameron Sutton	RCB	-	-	-	-	-		-			-	-			-	-	-	1/69	1/25	0	0
Mitch Trubisky	QB	-	-	-	-	-		-	-	-	-	-	-	-	-	-		1/58	1/51	0	0
Levi Wallace	P	-	-	-	-	-	-	-	-	-	-	-	-	-	-	-	-	1/53	0/52	0	0
Jaylen Warren	P	-	-	-	-	-	-	-	-		-	-	-		-	-	-	1/1	0/0	0	0
Derek Watt	Р	-	-	-	-	-	-	-	-	-	-	-	-		-	-	-	1/94	0/17	0	0
T.J. Watt	LOLB	-	-	-	-	-		-	-		-	-	-	-	-	-	-	1/78	1/78	0	0
Cody White	PS	-	-	-	-	-		-	-		-	-	-		-	-	-	0/15	0/0	0	0
Ahkello Witherspoon	LCB	-	-	-	-	-	-	-	-	-	-	-	-	-	-	-	-	1/57	1/36	0	0
Chris Wormley	P	-	-	-	-	-		-	-	-	-	-	-	-	-	-	-	1/68	0/30	0	0

CAPS-Starter, P-Player was a substitution, SI=On Inactive List, X=Did Not Play (Non-injury), IR=Injured Reserve, PS=Practice Squad, PSI=Practice Squad Injured, NOT=Not on Roster, *=With Other Team

INDIVIDUAL SINGLE-GAME F	HIGHS		OPPONENT	DATE
RUSHING				
Rushing Yards	36	Chase Claypool	at Bengals	09/1
Rushing Attempts	10	Najee Harris	at Bengals	09/1
Rushing Average	2.3	Najee Harris	at Bengals	09/1
RECEIVING				
Pass Receptions	7	Diontae Johnson	at Bengals	09/1
Receiving Yards	75	Pat Freiermuth	at Bengals	09/1
Fouchdown Receptions	1	Najee Harris	at Bengals	09/1
PASSING				
Passes Attempted	38	Mitch Trubisky	at Bengals	09/1
Passes Completed	21	Mitch Trubisky	at Bengals	09/1
Passing Yards	194	Mitch Trubisky	at Bengals	09/1
/ards Per Attempt	5.1	Mitch Trubisky	at Bengals	09/1
Touchdown Passes	1	Mitch Trubisky	at Bengals	09/1
PUNT RETURNS				
Punt Returns	1	Gunner Olszewski	at Bengals	09/1
Punt Return Yards	20	Gunner Olszewski	at Bengals	09/1
KICKOFF RETURNS				
Cickoff Returns	1	Gunner Olszewski	at Bengals	09/1
Cickoff Return Yards	1	Gunner Olszewski	at Bengals	09/1
PUNTS		Guillei Giszewski	at beligais	09/1
Punts	8	Pressley Harvin III	at Bengals	09/1
Punts Inside the 20	1 48.5	Pressley Harvin III	at Bengals	09/1
Punting Average	48.5	Pressley Harvin III	at Bengals	09/1
INTERCEPTIONS				
nterceptions Made	1	Minkah Fitzpatrick	at Bengals	09/1
		Cameron Sutton	at Bengals	09/1
		T.J. Watt	at Bengals	09/1
NT Return Yards	01	Ahkello Witherspoon	at Bengals	09/1
	31	Minkah Fitzpatrick	at Bengals	09/1
TACKLES				
Tackles	14	Minkah Fitzpatrick	at Bengals	09/1
Sacks	3.0	Alex Highsmith	at Bengals	09/1
SCORING				
Touchdowns	1	Najee Harris	at Bengals	09/1
Field Goals Attempted	4	Chris Boswell	at Bengals	09/1
Field Goals Made	3	Chris Boswell	at Bengals	09/1
MISC. YARDS				
fards From Scrimmage	75	Pat Freiermuth	at Bengals	09/1
Combined Net Yards	75	Pat Freiermuth	at Bengals	09/1
Sombined Net Tards		1 dt i leiciniutii	at beligats	09/1
LONGEST PLAYS			OPPONENT	DATE
			OF FOREIGN	DATE
RUSHING				
Run From Scrimmage	15	Chase Claypool	at Bengals	09/1
RECEIVING				
Pass Reception	32	Zach Gentry	at Bengals	09/1
Touchdown Reception	1	Najee Harris	at Bengals	09/1
PASSING				
	32	Minch Toubisho		***
assing Long		Mitch Trubisky Mitch Trubisky	at Bengals	09/1 09/1
Touchdown Pass Long	1	INITICE TEUDISKY	at Bengals	09/1
RETURNS				
Punt Return	20	Gunner Olszewski	at Bengals	09/1
Cickoff Return	1	Gunner Olszewski	at Bengals	09/1
nterception Return	31	Minkah Fitzpatrick	at Bengals	09/1
Longest INT Return for TD	31	Minkah Fitzpatrick	at Bengals	09/1
KICKING				
Punt	60	Pressley Harvin III	at Bengals	09/1
Field Goal	53	Chris Boswell	at Bengals	09/1
Field Goal Attempt	55	Chris Boswell	at Bengals	09/1

OPPONENT SINGLE-GAME HIGHS			OPPONENT	DATE
RUSHING				
tushing Yards	82	Joe Mixon	at Bengals	09/1
ushing Attempts	27	Joe Mixon	at Bengals	09/1
	21	Jue Mixuli	at beligals	09/1
RECEIVING				
ass Receptions	10	Ja'Marr Chase	at Bengals	09/1
eceiving Yards	129	Ja'Marr Chase	at Bengals	09/1
ouchdown Receptions	1	Tyler Boyd	at Bengals	09/1
		Ja'Marr Chase	at Bengals	09/1
PASSING				
asses Attempted	53	Joe Burrow	at Bengals	09/1
asses Completed	33	Joe Burrow	at Bengals	09/1
assing Yards	338	Joe Burrow	at Bengals	09/1
ards Per Attempt	6.4	Joe Burrow	at Bengals	09/1
ouchdown Passes	2	Joe Burrow	at Bengals	09/1
terceptions Thrown	4	Joe Burrow	at Bengals	09/1
UNT RETURNS				
unt Returns	5	Trent Taylor	at Bengals	09/1
int Return Yards	31	Trent Taylor	at Bengals	09/1
ICKOFF RETURNS				
PUNTS				
unts	3	Kevin Huber	at Bengals	09/1
unts Inside the 20	1	Kevin Huber	at Bengals	09/1
unting Average	52.7	Kevin Huber	at Bengals	09/1
NTERCEPTIONS			·	
ACKLES				
ickles	8	Mike Hilton	at Bengals	09/1
	-	Germaine Pratt	at Bengals	09/1
		Logan Wilson	at Bengals	09/1
icks	1.0	B.J. Hill	at Bengals	09/1
CORING				
ouchdowns	1	Tyler Boyd	at Bengals	09/1
oucndowns		Ja'Marr Chase	at Bengals at Bengals	09/1
eld Goals Attempted	3	Evan McPherson	at Bengals	09/1
eld Goals Made	2	Evan McPherson	at Bengals	09/1
		Evali wici nerson	at beligais	03/1
MISC. YARDS				
ards From Scrimmage	145	Joe Mixon	at Bengals	09/1
ombined Net Yards	145	Joe Mixon	at Bengals	09/1
PPONENTS LONGEST PLAYS			OPPONENT	DATE
RUSHING				
un From Scrimmage	31	Joe Mixon	at Bengals	09/1
-	31	JOE MIXON	at Bengais	09/1
RECEIVING				
ass Reception	24	Ja'Marr Chase	at Bengals	09/1
ouchdown Reception	6	Ja'Marr Chase	at Bengals	09/1
ASSING				
assing Long	24	Joe Burrow	at Bengals	09/1
ussing Long ouchdown Pass Long	6	Joe Burrow Joe Burrow	at Bengals at Bengals	09/1
<u> </u>		Joe bullow	at Deliyais	09/1
ETURNS				
ınt Return	10	Trent Taylor	at Bengals	09/1
ICKING				
unt	58	Kevin Huber	at Bengals	09/1
eld Goal	59	Evan McPherson	at Bengals	09/1
eld Goal Attempt	59	Evan McPherson	at Bengals at Bengals	09/1
			at beligate	

178

2022 REGULAR SEASON BIG YARDAGE GAMES [none]

	2022 OPPONENTS BIG YARDAGE GAMES											
	100-YARD PASS RECEIVERS											
DATE	OPPONENT	PLAYER	REC.	YDS.	AVG.	LG	TD					
9/11	at Bengals	Ja'Marr Chase	10	129	12.9	24	1					
		300-YARD PASS	SERS									
DATE	OPPONENT	PLAYER	ATT.	YDS.	COMP.	LG	TD					
9/11	at Bengals	Joe Burrow	53	338	33	24	2					

	2022 REGULAR SEASON - BIG PASS PLAYS (20+ YARDS)												
DATE	OPPONENT	QTR	STEELERS PLAYER	YDS.	DOWN	RESULT	QTR	OPP. PLAYER	YDS.	DOWN	RESULT		
09/11	at Cincinnati	1	M. Trubisky -> P. Freiermuth	31	1-10-CIN 34	Field Goal	2	J. Burrow -> J. Chase	21	1-10-CIN 35	Field Goal		
		2	M. Trubisky -> Z. Gentry	32	1-10-CIN 41	Touchdown	3	J. Burrow -> J. Chase	24	2-14-PIT 28	Touchdown		
		5	M. Trubisky -> D. Johnson	25	1-10-PIT 20	Missed FG	4	J. Burrow -> T. Boyd	22	2-8-CIN 38	Interception		
		5	M. Trubisky -> P. Freiermuth	26	3-1-PIT 29	Field Goal	5	J. Burrow -> H. Hurst	20	3-3-PIT 33	Missed FG		
09/18	New England		-			-		-		-	-		
09/22	at Cleveland		-			-		-		-	-		
10/02	N.Y. Jets		-	-	-	-		-		-			
10/09	at Buffalo		-	-	-	-		-		-			
10/16	Tampa Bay	-	-			-	-	-		_			
10/23	at Miami	-	-			-	-	-		_			
10/30	at Philadelphia	-	-			-	-	-		_			
11/13	New Orleans		-			-	-	-	-	-			
11/20	Cincinnati		-	-		-	-	-	-	-			
11/28	at Indianapolis	-				-	-	-		-			
12/04	at Atlanta		-			-		-		-			
12/11	Baltimore		-			-		-		-			
12/18	at Carolina		-			-	-	-		-			
12/24	Las Vegas		-			-	-	-		-			
01/01	at Baltimore		-			-	-	-		-			
01/08	Cleveland	-	-			-	-	-		-	-		

TOTALS 4 - 114 (28.5), 0 TDS 4 - 87 (21.8), 0 TDS

			20	22 REGU	LAR SEASON - BI	G RUN PLAYS (10+ YAF	RDS)			
DATE	OPPONENT	QTR	STEELERS PLAYER	YDS.	DOWN	RESULT	QTR	OPP. PLAYER	YDS.	DOWN	RESULT
09/11	at Cincinnati	2 4 5	Chase Claypool Najee Harris Chase Claypool	15 11 12	2-7-PIT 44 1-10-PIT 23 1-10-PIT 45	Touchdown Punt Missed FG	2 4	Joe Mixon Joe Burrow	31 23	4-1-PIT 35 1-10-CIN 48	Field Goal Downs
09/18	New England	-	-		-			-	-	-	-
09/22	at Cleveland		-		-			-	-	-	-
10/02	N.Y. Jets	-	-		-			-	-	-	-
10/09	at Buffalo	-	-		-	-	-	-		-	-
10/16	Tampa Bay	-	-		-			-	-	-	-
10/23	at Miami	-	-		-			-	-	-	-
10/30	at Philadelphia	-	-		-	-	-	-		-	-
11/13	New Orleans	-	-		-			-	-	-	-
11/20	Cincinnati	-	-		-			-		-	-
11/28	at Indianapolis	-	-		-	-		-	-	-	-
12/04	at Atlanta	-	-		-			-	-	-	-
12/11	Baltimore		-		-			-	-	-	-
12/18	at Carolina	-	-		-	-	-	-	-	-	-
12/24	Las Vegas	-	-		-	-		-	-	-	
01/01	at Baltimore	-	-		-			-		-	-
01/08	Cleveland	-	-		-	-	-	-	-	-	-

TOTALS 3 - 38 (12.7), 0 TDS 2 - 54 (27.0), 0 TDS

		RUSHES				RECEPTION	NS S			RETURNS		
DATE OPPONENT	GAIN	PLAYER	QTR	RESULT	GAIN	PLAYER	QTR	RESULT	GAIN	PLAYER	QTR	RESUL'
09/11 at Cincinnati	15	Chase Claypool	2	TD	31	Pat Freiermuth	1	FG	31t	Minkah Fitzpatrick (INT)	1	INT
	11	Najee Harris	4	Punt	32	Zach Gentry	2	TD				
	12	Chase Claypool	5	Miss FG	25	Diontae Johnson	5	Miss FG				
					26	Pat Freiermuth	5	FG				
09/18 New England		-				-				-		
09/22 at Cleveland		-				-				-		
10/02 N.Y. Jets		-				-		-	-			
10/09 at Buffalo		-				-				-		
10/16 Tampa Bay		-				-				-		
10/23 at Miami		-				-		-	-			
10/30 at Philadelphia		-				-		-	-			
11/13 New Orleans		-				-						
11/20 Cincinnati		-				-		-	-			
11/28 at Indianapolis		-				-		-	-			
12/04 at Atlanta		-				-			-			
12/11 Baltimore		-		-		-		-				
12/18 at Carolina	-	-	-	-	-	-		-	-		-	-
12/24 Las Vegas	-	-		-		-		-	-			-
01/01 at Baltimore		-				-		-		-		-
01/08 Cleveland				-		-		-	-			

		STI	EELERS OPPONENTS 2	022 RE	GULAR SEA	ASON -	BIG PLAYS: RUSH 10+,	RECEP	TIONS 20+	, RETUF	RNS 30+		
			RUSHES				RECEPTIONS	S			RETURNS		
DATE	OPPONENT	GAIN	PLAYER	QTR	RESULT	GAIN	PLAYER	QTR	RESULT	GAIN	PLAYER	QTR	RESULT
09/11	at Cincinnati	31 23	Joe Mixon Joe Burrow	2 4	FG Downs	21 24 22 20	Ja'Marr Chase Ja'Marr Chase Tyler Boyd Hayden Hurst	2 3 4 5	FG TD INT Miss FG				
09/18	New England						-						
09/22	at Cleveland						-						
10/02	N.Y. Jets						-						
10/09	at Buffalo		-		-		-		-		-		
10/16	Tampa Bay				-		-		-		-		-
10/23	at Miami		-		-		-		-		-		-
10/30	at Philadelphia		-				-				-		
11/13	New Orleans		-				-		-		-		-
11/20	Cincinnati	-	-		-		-		-		-		-
11/28	at Indianapolis		-				-		-		-		
12/04	at Atlanta		-		-		-		-		-		-
12/11	Baltimore		-				-		-		-		-
12/18	at Carolina						-		-		-		-
12/24	Las Vegas		-		-		-		-		-		-
01/01	at Baltimore		-		-		-		-		-		-
01/08	Cleveland		-				-		-		-		

^{&#}x27; - result within the same drive

	2022 REGULAR	SEASON	I - 30+ Y	ARD KICKOFF/10+ YA	RD PUN	T/10+ YARD BL	OCKED KI	CK RE	TURNS/	20+ YARD INTERCE	PTION/10+	YARD FUMBL	.E
DATE	OPPONENT	QTR	RETURN	STEELERS PLAYER	YDS.	DOWN	RESULT	QTR	RETURN	OPP. PLAYER	YDS.	DOWN	RESULT
09/11	at Cincinnati	1	INT	Minkah Fitzpatrick	31T	PIT 35	Field	3	Punt	Trent Taylor	10	PIT 46	Touchdow
		4	Punt	Gunner Olszewski	20	CIN 45	Goal						
							Field						
							Goal						
09/18	New England	-		-		-				-	-	-	-
09/22	at Cleveland			-		-				-			-
10/02	N.Y. Jets	-		-		-	-						-
10/09	at Buffalo	-		-		-	-					-	-
10/16	Tampa Bay	-		-		-	-			-	-	-	-
10/23	at Miami			-		-				-	-		
10/30	at Philadelphia			-		-				-	-		
11/13	New Orleans	-		-	-	-			-	-		-	
11/20	Cincinnati			-		-				-	-		
11/28	at Indianapolis	-		-		-	-			-		-	-
12/04	at Atlanta	-		-		-	-			-	-	-	-
12/11	Baltimore			-		-			-	-			
12/18	at Carolina	-		-		-	-						-
12/24	Las Vegas			-	-	-				-			
01/01	at Baltimore			-		-			-	-			
01/08	Cleveland	-		-		-			-	-		-	-
TOTAL	S	2 - 5	1 (25.5),	1 TDS				1 - 1	0 (10.0)	, O TDS			

^{1 - 10 (10.0), 0} TDS

											2022	REGUL	A	R SE	AS	ON									
Ī	WEEK	1: ST	EELE	RS 23, BE	NGAL	S 20																SE	PTE	MBER	11, 2022
н		_					_	_	_	_			_							_	_				,
н	→ 👣		R5											IEB 📒	NEAL										
1	RECD	LOST		OBTAINED	BEGAN	PLAYS	YDS	PEN	NET	1ST	ENDED	GIVEN UP		RECD	LOST	POSS	OBTAINED	BEGAN	PLAYS	YDS	PEN	NET	1ST	ENDED	GIVEN UP
1	15:00	13:31	1:29	Kickoff	PIT 25	3	9	0	9	0	PIT 34	Punt	1	13:31	12:43	0:48	Punt	CIN 22	2	-5	0	-5	0	CIN 17	Interception
2	07:17	05:47	1:30	Kickoff	PIT 25	3	5	0	5	0	PIT 30	Punt	2	12:43	07:17	5:26	Kickoff	CIN 25	10	34	0	34	3	PIT 41	Field Goal
3	04:22	02:25	1:57	Fumble	CIN 34	5	32	0	32	1	CIN 2	Field Goal	3	05:47	04:22	1:25	Punt	CIN 35	3	1	-2	-1	1	CIN 43	Fumble
4	13:08	08:46	4:22	Interception	PIT 41	7	57	2	59	4	CIN 1	Touchdown	4	02:25	13:08	4:17	Kickoff	CIN 25	9	36	0	36	3	PIT 39	Interception
5	05:24			Interception	PIT 8	3	6	0	6	0	PIT 14	Punt	5	08:46	05:24	3:22	Kickoff	CIN 25	6	32	0	32	2	PIT 43	Interception
6	00:14	00:00	0:14	Kickoff	PIT 25	1	-1	0	-1	0	PIT 25	End Half	6	04:01	00:14	3:47	Punt	CIN 35	9	62	-5	57	2	PIT 8	Field Goal
7	12:57	10:25	2:32	Punt	PIT 9	6	7	0	7	1	PIT 16	Punt	7	15:00	12:57	2:03	Kickoff	CIN 25	3	8	0	8	0	CIN 33	Punt
8	04:41	00:21	4:20	Kickoff	PIT 25	6	23	-10	13	1	PIT 38	Punt	8	10:25	04:41	5:44	Punt	PIT 46	9	46	0	46	4	PIT 2	Touchdown
9	13:21	11:13	2:08	Punt	CIN 45	7	15	0	15	1	CIN 30	Field Goal	9	00:21	13:21	2:00	Punt	CIN 9	3	6	0	6	0	CIN 15	Punt
1	0 08:16	06:05	2:11	Interception	PIT 23	4	17	0	17	1	PIT 40	Punt	10	11:13	08:16	2:57	Kickoff	CIN 25	8	39	0	39	2	PIT 36	Interception
1	1 01:51	01:27	0:24	Downs	PIT 17	3	2	0	2	0	PIT 19	Punt	11	06:05	01:51	4:14	Punt	CIN 30	12	62	6	68	5	PIT 2	Downs
1	2 00:02	00:00	0:02	Kickoff		0	0	0	0	0		End Half	12	01:27	00:02	1:25	Punt	CIN 40	9	49	11	60	5	PIT 6	Touchdown
1	3 10:00	08:21	1:39	Kickoff	PIT 25	3	7	0	7	0	PIT 32	Punt	13	08:21	03:32	4:49	Punt	CIN 25	9	52	12	64	4	PIT 11	Missed FG
1	4 03:32	02:22	1:10	Missed FG	PIT 20	6	43	0	43	2	CIN 37	Missed FG	14	02:22	00:56	1:26	Missed FG	CIN 45	5	5	0	5	1		Punt
1	5 00:56	00:00	0:56	Punt	PIT 20	8	45	0	45	2	CIN 35	Field Goal									•				

							2022	REGULAI	R SEASO	N							
					STEE	LERS							OPPO	NENT			
			FIRS	T HALF			SECO			FIRS	T HALF			SECO	ND HALF		
DATE	OPPONENT	PLAYS	YDS	TIME	RESULT	PLAYS	YDS	TIME	RESULT	PLAYS	YDS	TIME	RESULT	PLAYS	YDS	TIME	RESULT
09/11	at Bengals	3	9	1:29	Punt	6	7	2:32	Punt	2	-5	0:48	INT	3	8	2:03	Punt

STEEL	ERS																					
		STARTING	POSS	L	L						D1/ F0					D.W.10				L.	000050	DT0/D000
	OPPONENT	QB		עוו		2-PT				MFG		PUNT			SAF		HF		PTS			PTS/POSS
	at Cincinnati	Trubisky	15	1	2	0	0	3	4	1	0	8	0	0	0	0	2	0	16	6.7	26.7	1.07
	New England		-																			
	at Cleveland		-																			
	N.Y. Jets																					
	at Buffalo		-												-							
	Tampa Bay														-							
	at Miami																					
	at Philadelphia		-																			
	New Orleans		-																			
	Cincinnati																					
	at Indianapolis		-										-		-							
	at Atlanta														-							
	Baltimore																					
	at Carolina																					
	Las Vegas	-	-		-								-		-				-			
	at Baltimore	-	-		-								-		-				-			
1/8	Cleveland																					
	2022 TOTALS		15	1	2	0	0	3	4	1	0	8	0	0	0	0	2	0	16	6.7	26.7	1.07

OPPO	NENT		(4	S C	OF SI	P 13	2022,	10:	47 A	M ED	T)									2022	REGULA	AR SEASON
OPPO	NENTS																					
DATE	OPPONENT	STARTING QB	POSS	TD	PAT	2-PT	M-2PT	FG	FGA	MFG	BK-FG	PUNT	INT	FUM	SAF	DWNS	HF	GM	PTS	TD%	SCORE%	PTS/POSS
9/11	at Cincinnati	J. Burrow	14	2	1	1	1	2	3	1	0	3	4	1	0	1	0	0	20	14.3	28.6	1.43
9/18	New England										-										-	
9/22	at Cleveland										-										-	
10/2	N.Y. Jets									-	-										-	
10/9	at Buffalo									-	-	-			-	-					-	
10/16	Tampa Bay									-	-	-			-	-					-	
10/23	at Miami									-	-	-			-	-					-	
10/30	at Philadelphia									-	-	-			-	-					-	
11/13	New Orleans									-	-	-			-	-					-	
11/20	Cincinnati									-	-	-			-	-					-	
11/28	at Indianapolis									-	-	-			-	-					-	
12/4	at Atlanta									-	-	-			-	-					-	
12/11	Baltimore									-	-	-			-	-					-	
12/18	at Carolina									-	-	-			-	-					-	
12/24	Las Vegas	-								-	-				-			-			-	
1/1	at Baltimore	-								-	-				-			-			-	
1/8	Cleveland									-	-	-			-	-		-			-	
	2022 TOTALS		14	2	1	1	1	2	3	1	0	3	4	1	0	1	0	0	20	14.3	28.6	1.43

				STEE	LERS 20	22 REGULAR	SEASON SO	CORING DRIVES		
DATE	OPPONENT	ACQUIRED	DRIVE START	PLAYS	YARDS	QITIME	FIRST DOWNS	SCORING PLAY	PIT	OPP
09/11	at Cincinnati	Fumble	CIN 34	5	32	Q1 1:57	1	C. Boswell: 20-yard FG	10	3
		Interception	PIT 41	7	59	Q2 4:22	4	N. Harris: 1-yard pass from M. Trubisky	17	3
		Punt	CIN 45	7	15	Q4 2:08	1	C. Boswell: 48-yard FG	20	14
		Punt	PIT 20	8	45	OTI0:56	2	C. Boswell: 53-yard FG	23	20
	AVG			6.8	37.8	2:20	2.0			

			S	TEELERS (PPONE	NTS 2022 RE	GULAR SEA	SON SCORING DRIVES		
DATE	OPPONENT	ACOUIRED	DRIVE START	PLAYS	VADDE	OITIME	FIRST	SCORING PLAY	DIT	OPP
09/11	at Cincinnati	Kickoff	CIN 25	10	34	0115:26	2	E. McPherson: 59-yard FG	7	3
09/11	at Gilicilliau	Punt	CIN 35	9	57	0213:47	2	E. McPherson: 26-yard FG	17	6
		Punt	PIT 46	9	46	Q3 5:44	4	T. Boyd: 2-yard pass from J. Burrow	17	14
		Punt	CIN 40	9	60	Q4 1:25	5	J. Chase: 6-yard pass from J. Burrow	20	20
	AVG			9.3	49.3	4:05	3.5			

			S	TEELERS O	PPONE	NTS 2022 REC	GULAR SEA	SON SCORING DRIVES		
DATE	OPPONENT	ACQUIRED	DRIVE Start	PLAYS	YARDS	Q TIME	FIRST Downs	SCORING PLAY	PIT	OPP
09/11	at Cincinnati	Kickoff	CIN 25	10	34	Q1 5:26	3	E. McPherson: 59-yard FG	7	3
		Punt	CIN 35	9	57	Q2 3:47	2	E. McPherson: 26-yard FG	17	6
		Punt	PIT 46	9	46	Q3 5:44	4	T. Boyd: 2-yard pass from J. Burrow	17	14
		Punt	CIN 40	9	60	Q4 1:25	5	J. Chase: 6-yard pass from J. Burrow	20	20
09/18	New England	-	-	-	-	-		-		-
09/22	at Cleveland	-	-	-	-	-		-	-	
10/02	N.Y. Jets	-	-	-	-	-	-	••	-	
10/09	at Buffalo	-	-	-	-	-	-	••	-	
10/16	Tampa Bay	-	-	-	-	-	-		-	
10/23	at Miami	-	-	-	-	-	-		-	
10/30	at Philadelphia	-	-	-	-	-	-		-	-
11/13	New Orleans	-	-	-	-	-			-	
11/20	Cincinnati	-	-	-	-	-			-	
11/28	at Indianapolis	-	-	-	-				-	-
12/04	at Atlanta	-	-	-	-				-	
12/11	Baltimore	-	-	-	-	-		-	-	
12/18	at Carolina	-	-	-	-	-	-	••	-	
12/24	Las Vegas	-	-	-	-	-	-		-	-
01/01	at Baltimore	-	-	-	-	-		-	-	
01/08	Cleveland	-	-	-	-	-		-	-	
	AVG			9.3	49.3	4:05	3.5			
	TOTALS			37	197	16:22	14			

STEEL	ERS			(AS	OF SEP 13, 2022, 10:47 AM EDT)			2022 : REGULAR SEASON
PLAYS	3		NET Y	ARDS		TIME		
DATE	OPPONENT	PLAYS	DATE	OPPONENT	NET YARDS	DATE	OPPONENT	TIME
9/11	at Cincinnati	8 (field goal)	9/11	at Cincinnati	59 (touchdown) [PEN: 2, GROSS: 57]	9/11	at Cincinnati	4:22 (touchdown)
9/18	New England	-	9/18	New England	-	9/18	New England	
9/22	at Cleveland	-	9/22	at Cleveland	-	9/22	at Cleveland	
10/2	N.Y. Jets	-	10/2	N.Y. Jets	-	10/2	N.Y. Jets	
10/9	at Buffalo	-	10/9	at Buffalo	-	10/9	at Buffalo	
10/16	Tampa Bay	-	10/16	Tampa Bay	-	10/16	Tampa Bay	
10/23	at Miami	-	10/23	at Miami	-	10/23	at Miami	
10/30	at Philadelphia	-	10/30	at Philadelphia	-	10/30	at Philadelphia	
11/13	New Orleans	-	11/13	New Orleans	-	11/13	New Orleans	-
11/20	Cincinnati	-	11/20	Cincinnati	-	11/20	Cincinnati	-
11/28	at Indianapolis	-	11/28	at Indianapolis	-	11/28	at Indianapolis	
12/4	at Atlanta	-	12/4	at Atlanta	-	12/4	at Atlanta	-
12/11	Baltimore	-	12/11	Baltimore	-	12/11	Baltimore	-
12/18	at Carolina	-	12/18	at Carolina	-	12/18	at Carolina	-
12/24	Las Vegas	-	12/24	Las Vegas	-	12/24	Las Vegas	-
1/1	at Baltimore	-	1/1	at Baltimore		1/1	at Baltimore	-
1/8	Cleveland	-	1/8	Cleveland		1/8	Cleveland	-

OPPOI	NENT				(AS OF SEP 13, 2022, 10:47 AM EDT)		2021 :	REGULAR SEASON
PLAYS	3		NET Y	ARDS		TIME		
DATE	OPPONENT	PLAYS	DATE	OPPONENT	NET YARDS	DATE	OPPONENT	TIME
12/19	Tennessee	19 (field goal)	12/5	Baltimore	99 (touchdown) [PEN: 5, GROSS: 94]	12/5	Baltimore	10:27 (touchdown)
1/3	Cleveland	17 (touchdown)	11/21	at L.A. Chargers	98 (touchdown) [PEN: 0, GROSS: 98]	12/19	Tennessee	10:17 (field goal)
12/5	Baltimore	16 (touchdown)	9/12	at Buffalo	91 (touchdown) [PEN: -5, GROSS: 96]	12/26	at Kansas City	8:10 (touchdown)
12/26	at Kansas City	14 (touchdown)	11/8	Chicago	89 (field goal) [PEN: -15, GROSS: 104]	11/28	at Cincinnati	7:35 (touchdown)
11/28	at Cincinnati	14 (touchdown)	10/31	at Cleveland	86 (touchdown) [PEN: 5, GROSS: 81]	10/10	Denver	7:26 (touchdown)
10/10	Denver	14 (touchdown)	11/14	Detroit	85 (touchdown) [PEN: 0, GROSS: 85]	11/21	at L.A. Chargers	6:54 (touchdown)
10/3	at Green Bay	13 (field goal)	11/28	at Cincinnati	84 (touchdown) [PEN: 6, GROSS: 78]	10/31	at Cleveland	6:51 (field goal)
10/3	at Green Bay	13 (touchdown)	9/19	Las Vegas	82 (touchdown) [PEN: 0, GROSS: 82]	9/19	Las Vegas	6:23 (field goal)
9/19	Las Vegas	13 (field goal)	12/9	at Minnesota	78 (touchdown) [PEN: -10, GROSS: 88]	9/26	Cincinnati	6:13 (field goal)
10/31	at Cleveland	13 (field goal)	10/3	at Green Bay	76 (field goal) [PEN: 5, GROSS: 71]	10/3	at Green Bay	5:54 (punt)
9/12	at Buffalo	13 (touchdown)	1/3	Cleveland	76 (touchdown) [PEN: 26, GROSS: 50]	9/12	at Buffalo	5:39 (touchdown)
11/14	Detroit	12 (field goal)	10/10	Denver	75 (touchdown) [PEN: -10, GROSS: 85]	12/9	at Minnesota	5:19 (touchdown)
12/9	at Minnesota	12 (touchdown)	10/17	Seattle	75 (touchdown) [PEN: 3, GROSS: 72]	10/17	Seattle	5:05 (touchdown)
11/21	at L.A. Chargers	12 (touchdown)	9/26	Cincinnati	75 (touchdown) [PEN: 15, GROSS: 60]	11/8	Chicago	4:59 (field goal)
11/8	Chicago	12 (field goal)	12/26	at Kansas City	74 (touchdown) [PEN: 0, GROSS: 74]	1/3	Cleveland	4:38 (touchdown)
11/21	at L.A. Chargers	12 (touchdown)	1/9	at Baltimore	68 (touchdown) [PEN: 0, GROSS: 68]	11/14	Detroit	4:22 (punt)
10/17	Seattle	10 (touchdown)	12/19	Tennessee	65 (downs) [PEN: 0, GROSS: 65]	1/9	at Baltimore	4:13 (interception)
9/26	Cincinnati	10 (field goal)		-	-		-	
1/9	at Baltimore	8 (interception)		-	-		-	
1/9	at Baltimore	8 (field goal)			-			

DATE	OPPONENT	OFFENSE	DEFENSE
09/11	at Cincinnati	FG - 20 yards TD - Pass	FG - 26 yards TD - Pass Downs TD - Pass Missed FG
09/18	New England	-	-
09/22	at Cleveland	-	-
10/02	N.Y. Jets	-	-
10/09	at Buffalo	-	-
10/16	Tampa Bay	-	-
10/23	at Miami	-	-
10/30	at Philadelphia	-	-
11/13	New Orleans	-	-
11/20	Cincinnati	-	-
11/28	at Indianapolis	-	-
12/04	at Atlanta	-	-
12/11	Baltimore	-	-
12/18	at Carolina	-	-
12/24	Las Vegas	-	-
01/01	at Baltimore	-	-
01/08	Cleveland	-	-

	OFFENSE	DEFENSE
Inside the 20	2	5
Scores	2	3
Touchdowns	1	2
Field Goals	1	1
Total Points in 20	10	17
Fumbles	0	0
Interceptions	0	0
Missed Field Goals	0	1
Lost on Downs	0	1
End of Half/Game	0	0
TDs Outside	0	0
Red-Zone Percentage	50.0	40.0

					STEE	LERS 20	22 REG	ULAR SI	EASON I	NSIDE 2	20 EFFI	CIENCY						
								STEE	ELERS									
						Miss			Blk/				D	rive End	s		Score	
Date	Opponent	Pos	TD	PAT	2-Pt.	PAT	FG	FGA	MFG	INT	Fum	Dwns	Half	Game	Pts	TD%	Pct.	Pts/Poss
09/11	at Cincinnati	2	1	1	0	0	1	1	0	0	0	0	0	0	10	50.0	100.0	5.0
09/18	New England			-		-							-	-		-		
09/22	at Cleveland			-	-	-			-	-	-	-	-	-		-	-	
10/02	N.Y. Jets			-	-	-			-			-	-	-		-		
10/09	at Buffalo			-		-							-	-		-		
10/16	Tampa Bay		-	-	-	-		-	-			-	-	-	-	-		
10/23	at Miami			-		-							-	-		-		
10/30	at Philadelphia			-	-	-			-			-	-	-		-		
11/13	New Orleans		-	-	-	-			-			-	-	-	-	-		
11/20	Cincinnati			-	-	-						-	-	-		-		
11/28	at Indianapolis		-	-	-	-	-	-	-	-	-	-	-	-	-	-	-	
12/04	at Atlanta			-	-	-						-	-	-		-		
12/11	Baltimore			-	-	-					-	-	-	-	-	-		
12/18	at Carolina		-	-	-	-	-	-	-	-	-	-	-	-	-	-	-	-
12/24	Las Vegas			-		-							-	-		-		
01/01	at Baltimore		-	-	-	-	-	-	-	-	-	-	-	-	-	-	-	
01/08	Cleveland			-		-			-					-				
	TOTALS	2	1	1	0	0	1	1	0	0	0	0	0	0	10	50.0	100.0	5.0

			0	PPON	ENT 2	022 R	EGUL	AR SE	ASON	INSI	DE 20	EFFIC	IENC	1				
							-	OPPO										
						Miss			Blk/				Di	rive En	ds		Score	
Date	Opponent	Pos	TD	PAT	2-Pt.	PAT	FG	FGA	MFG	INT	Fum	Dwns	Half	Game	Pts	TD%	Pct.	Pts/Poss
09/11	at Cincinnati	5	2	0	1	1	1	2	1	0	0	1	0	0	17	40.0	60.0	3.4
09/18	New England							-					-		-	-	-	
09/22	at Cleveland							-					-		-	-	-	
10/02	N.Y. Jets							-					-		-	-		
10/09	at Buffalo												-		-	-		
10/16	Tampa Bay	-		-		-		-	-	-			-	-	-	-	-	-
10/23	at Miami			-				-		-						-		-
10/30	at Philadelphia			-			-	-					-		-	-	-	-
11/13	New Orleans						-	-					-		-	-	-	-
11/20	Cincinnati			-				-		-						-		-
11/28	at Indianapolis			-				-								-		-
12/04	at Atlanta							-								-		-
12/11	Baltimore							-								-		-
12/18	at Carolina															-		-
12/24	Las Vegas	-							-					-				-
01/01	at Baltimore	-							-					-				-
01/08	Cleveland															-		-
	TOTALS	5	2	0	1	1	1	2	1	0	0	1	0	0	17	40.0	60.0	3.4

										EGULA	R SE	ASON	YARDS	GAIN	ED BY	DOWN									
								LERS											OPPO						
		1	ST DO	WN	2	ND DO	WN	31	RD DO	WN	4	TH DO	WN	1	ST DO	WN	2	ND DO	WN	31	RD DO	WN	4	TH DO	WN
Date	Opponent	Att	Yds	Avg	Att	Yds	Avg	Att	Yds	Avg	Att	Yds	Avg	Att	Yds	Avg	Att	Yds	Avg	Att	Yds	Avg	Att	Yds	Avg
09/11	at Cincinnati	26	123	4.7	20	85	4.3	15	59	3.9	0	0	0.0	43	166	3.9	32	146	4.6	16	89	5.6	3	31	10.3
09/18	New England		-			-			-			-			-			-			-			-	
09/22	at Cleveland																	-			-				
10/02	N.Y. Jets								-			-						-			-				
10/09	at Buffalo		-			-			-			-			-			-			-			-	
10/16	Tampa Bay																	-			-				
10/23	at Miami																				-				
10/30	at Philadelphia		-						-			-			-			-			-			-	
11/13	New Orleans																	-			-				
11/20	Cincinnati																				-				
11/28	at Indianapolis		-						-			-			-			-			-			-	
12/04	at Atlanta																	-			-				
12/11	Baltimore																				-				
12/18	at Carolina																	-			-				
12/24	Las Vegas		-			-			-			-			-			-			-			-	
01/01	at Baltimore		-						-			-			-			-			-				
01/08	Cleveland																	-			-				
	TOTALS	26	123	4.7	20	85	4.3	15	59	3.9	0	0	0.0	43	166	3.9	32	146	4.6	16	89	5.6	3	31	10.3

			STEE	LERS 2022	REGULAR SE	ASON THIRE	DOWN EFFI	CIENCY				
					STE	ELERS						
Date	Opponent	3rd & 1	3rd & 2	3rd & 3	3rd & 4	3rd & 5	3rd & 6	3rd & 7	3rd & 8	3rd & 9	3rd & 10+	Total
09/11	at Cincinnati	1/1	2/4	0 / 1	0/2	1/2	0/0	0/0	0 / 1	0/0	0 / 4	4 / 15
09/18	New England	-	-	-	-			-			-	
09/22	at Cleveland	-	-	-	-	-	-	-	-	-	-	
10/02	N.Y. Jets		-	-	-							
10/09	at Buffalo	-	-	-	-	-	-	-				
10/16	Tampa Bay	-	-	-	-	-	-	-	-	-	-	
10/23	at Miami		-	-	-							
10/30	at Philadelphia		-	-	-							
11/13	New Orleans	-	-	-	-	-		-	-	-	-	
11/20	Cincinnati		-	-	-		-	-		-		
11/28	at Indianapolis	-	-	-	-	-	-	-				
12/04	at Atlanta	-	-	-	-	-		-	-	-	-	
12/11	Baltimore		-	-	-		-	-		-		
12/18	at Carolina		-	-								
12/24	Las Vegas	-	-	-	-			-		-	-	
01/01	at Baltimore	-	-	-	-	-	-	-	-	-	-	
01/08	Cleveland		-	-	-		-	-				
	TOTALS	1/1	2/4	0 / 1	0/2	1/2	0/0	0/0	0/1	0/0	0 / 4	4 / 15
		100.0%	50.0%	0.0%	0.0%	50.0%	0.0%	0.0%	0.0%	0.0%	0.0%	26.7%
		3RD &	1-3: 3 / 6 =	50.0%	3RD 8	4-6: 1 / 4 =	25.0%		3RD & 7-10+	: 0 / 5 = 0.0	%	

					OPP	ONENT						
Date	Opponent	3rd & 1	3rd & 2	3rd & 3	3rd & 4	3rd & 5	3rd & 6	3rd & 7	3rd & 8	3rd & 9	3rd & 10+	Total
09/11	at Cincinnati	1/1	2/2	1/2	1/2	2/2	0/2	1/1	0/2	0/0	0/2	8 / 16
09/18	New England	-		-	-	-	-	-	-		-	
09/22	at Cleveland	-			-	-			-			
10/02	N.Y. Jets	-	-	-	-	-	-	-	-			
10/09	at Buffalo	-	-	-	-	-	-	-	-		-	
10/16	Tampa Bay	-	-		-	-	-	-	-			
10/23	at Miami	-	-	-	-	-	-	-	-			
10/30	at Philadelphia	-	-	-	-	-	-	-	-	-	-	-
11/13	New Orleans	-	-	-	-	-		-	-			
11/20	Cincinnati	-			-	-						
11/28	at Indianapolis	-	-	-	-	-	-	-	-	-		-
12/04	at Atlanta	-			-	-						
12/11	Baltimore	-			-	-						
12/18	at Carolina	-	-	-	-	-	-	-	-	-		-
12/24	Las Vegas	-	-	-	-	-	-	-	-			
01/01	at Baltimore	-	-	-	-	-	-	-	-			
01/08	Cleveland	-	-	-	-	-	-	-	-	-		-
	TOTALS	1/1	2/2	1/2	1/2	2/2	0/2	1/1	0/2	0/0	0/2	8 / 16
		100.0%	100.0%	50.0%	50.0%	100.0%	0.0%	100.0%	0.0%	0.0%	0.0%	50.0%
		3RD 8	1-3:4/5=	80.0%	3RD 8	4-6:3/6=	50.0%	3	RD & 7-10+:	1 / 5 = 20.0	%	

				2022	REGULAR SI	EASON FOU	RTH DOWN	EFFICIENCY					
				STEE	LERS					OPPO	NENT		
Date	Opponent	4th & 1	4th & 2	4th & 3	4th & 4	4th & 5+	Total	4th & 1	4th & 2	4th & 3	4th & 4	4th & 5+	Total
09/11	at Cincinnati	0/0	0/0	0/0	0/0	0/0	0/0	1/1	0/1	0/0	0/0	0/1	1/3
09/18	New England	-	-	-	-	-	-	-	-	-			-
09/22	at Cleveland	-	-	-	-	-	-	-	-	-	-	-	-
10/02	N.Y. Jets	-	-	-	-	-			-	-			-
10/09	at Buffalo	-	-	-	-	-	-		-	-			-
10/16	Tampa Bay	-	-	-	-	-	-	-	-	-	-		-
10/23	at Miami	-	-	-	-	-	-		-	-			-
10/30	at Philadelphia	-	-	-	-	-		-	-	-		-	
11/13	New Orleans	-	-	-	-	-	-	-	-	-	-		-
11/20	Cincinnati	-	-	-	-	-		-	-	-		-	
11/28	at Indianapolis	-	-	-		-			-				
12/04	at Atlanta	-	-	-	-	-	-	-	-	-	-	-	-
12/11	Baltimore	-	-	-	-	-		-	-	-		-	-
12/18	at Carolina	-	-	-	-	-			-	-			-
12/24	Las Vegas	-	-	-	-	-	-	-	-	-		-	-
01/01	at Baltimore	-	-	-	-	-	-	-	-	-	-	-	-
01/08	Cleveland	-		-		-		-	-			-	
	TOTALS	0/0	0/0	0/0	0/0	0/0	0/0	1/1	0/1	0/0	0/0	0/1	1/3
		0.0%	0.0%	0.0%	0.0%	0.0%	0.0%	100.0%	0.0%	0.0%	0.0%	0.0%	33.3%

2022 REGULAR SEASON PITTSBURGH STEELERS DEFENSIVE SUMMARIES (THROUGH WEEK 1) SEPTEMBER 11, 2022 STEELERS @ CINCINNATI BENGALS W 23-20 (OT)

TOP TACKLERS		SACKS		INTS		FORCED FUMBLES		RECOVERED FU	IMBLES
PLAYER	NO.	PLAYER	NO.	PLAYER	NO.	PLAYER	NO.	PLAYER	NO.
M. Fitzpatrick	14	A. Highsmith	3.0	M. Fitzpatrick	1	A. Highsmith	1	C. Heyward	1
M. Jack	10	C. Heyward	1.0	C. Sutton	1	A. Maulet	1		
A. Highsmith	9	A. Maulet	1.0	T. Watt	1				
A. Witherspoon	8	R. Spillane	1.0	A. Witherspoon	1				
T. Edmunds	6	T. Watt	1.0	•					
T. Watt	6								
D. Bush	5								
R. Spillane	5								
L. Ogunjobi	4								
A. Maulet	3								
C. Sutton	3								
L. Wallace	3								
T. Alualu	2								
C. Heyward	2								
C. Wormley	2								
M. Adams Sr.	1								
J. Jones	1								
D. Leal	1								
T. Norwood	1								
M. Reed	1								

					(AS	OF SEP 13, 2022, 10:47 AM EDT)			202	22 : F	REG	ULA	R SE	AS	NC
DATE	OPPONENT	TT	SOLO	ASST	SACKS	SACK YDS	INTS	INT YDS	PD	DTD	DS	TFL	QBH	FF	FR
9/11	at Cincinnati	87	59	28	7	39.0	4	31.0	9	1	0	9	11	2	1
9/18	New England					-	-					-			-
9/22	at Cleveland					-	-					-			-
10/2	N.Y. Jets					-	-					-			-
10/9	at Buffalo					-	-					-			-
10/16	Tampa Bay					-	-					-			-
10/23	at Miami					-	-					-			-
10/30	at Philadelphia					-	-					-			-
11/13	New Orleans					-	-	-				-		-	
11/20	Cincinnati					-	-	-				-		-	
11/28	at Indianapolis					-	-	-				-		-	
12/4	at Atlanta		-			-	-	-				-		-	
12/11	Baltimore					-	-	-				-		-	
12/18	at Carolina					-	-	-				-		-	
12/24	Las Vegas					-	-	-				-		-	
1/1	at Baltimore					-	-	-				-		-	-
1/8	Cleveland					-	-	-				-		-	-
	2022 TOTALS	87	59	28	7	39.0	4	31.0	9	1	0	9	11	2	1

	AMERICAN FO	OTBALL CONFERENCE	E			
		OFFENSE			DEFENSE	
Dalain and Davison	TOTAL	RUSH	PASS	TOTAL	RUSH	PASS
Baltimore Ravens	4	2 5	6	13 *1	*1	16 *1
Buffalo Bills	3 6	5 11	5 4	^1 9	6	13
	10	3	15	3	5	3
Cleveland Browns	11	7	10	3 4	8	4
Denver Broncos		16	16	15	15	11
	8	*1	14	8	4	10
Indianapolis Colts	15	10	12	10	12	9
Jacksonville Jaguars		8	2	14	10	14
Las Vegas Raiders	5	13	3	6	9	7
Los Angeles Chargers		9	*1	11	14	6
Miami Dolphins		15	9	7	7	8
New England Patriots		6	7	2	11	2
New York Jets	14	12	11	16	13	15
Pittsburgh Steelers	12	14	8	12	16	5
Tennessee Titans	9	4	13	5	2	12
	NATIONAL FO	OTBALL CONFERENCE				
		OFFENSE			DEFENSE	
	TOTAL	RUSH	PASS	TOTAL	RUSH	PASS
Arizona Cardinals	4	4	5	7	11	4
Atlanta Falcons	14	16	8	13	15	9
Carolina Panthers	15	12	13	*1	10	2
Chicago Bears	12	7	14	3	12	*1
Dallas Cowboys	*1	3	2	10	8	10
Detroit Lions	11	11	9	15	16	13
Green Bay Packers	6	10	4	5	7	5
Los Angeles Rams	5	14	3	9	3	12
Minnesota Vikings	7	9	6	16	14	14
New Orleans Saints	13	8	16	4	2	7
New York Giants	16	13	15	11	13	8
Philadelphia Eagles		*1	12	6	6	6
San Francisco 49ers	3	2	7	2	4	3
Seattle Seahawks	9	5	11	14	9	16
Tampa Bay Buccaneers		15	*1	8	*1	11
Washington Commanders	10	6	10	12	5	15
wasnington Commanders		FOOTBALL LEAGUE	10	12		15
wasnington commanders	NATIONAL	FOOTBALL LEAGUE OFFENSE			DEFENSE	
	NATIONAL TOTAL	FOOTBALL LEAGUE OFFENSE RUSH	PASS	TOTAL	DEFENSE RUSH	PASS
Arizona Cardinals	NATIONAL TOTAL 8	OFFENSE RUSH	PASS 10	TOTAL 11	DEFENSE RUSH 20	PASS 7
Arizona Cardinals	NATIONAL TOTAL 8 29	FOOTBALL LEAGUE OFFENSE RUSH 10 31	PASS 10 16	TOTAL 11 26	DEFENSE RUSH 20 27	PASS 7 18
Arizona Cardinals Atlanta Falcons Baltimore Ravens	NATIONAL TOTAL 8 29 6	OFFENSE RUSH	PASS 10	TOTAL 11 26 25	DEFENSE RUSH 20	PASS 7 18 32
Arizona Cardinals Atlanta Falcons Baltimore Ravens Buffalo Bills	NATIONAL TOTAL 8 29 6 5	FOOTBALL LEAGUE OFFENSE RUSH 10 31 3 6	PASS 10 16 13	TOTAL 11 26 25 *1	DEFENSE RUSH 20 27 *1	PASS 7 18
Arizona Cardinals Atlanta Falcons Baltimore Ravens Buffalo Bills Carolina Panthers	NATIONAL TOTAL 8 29 6	FOOTBALL LEAGUE OFFENSE RUSH 10 31 3	PASS 10 16 13 9	TOTAL 11 26 25	DEFENSE RUSH 20 27 *1 13	PASS 7 18 32 *1 4
Arizona Cardinals Atlanta Falcons Baltimore Ravens Buffalo Bills	NATIONAL TOTAL 8 29 6 5 30	FOOTBALL LEAGUE OFFENSE RUSH 10 31 3 6 20	PASS 10 16 13 9 29	TOTAL 11 26 25 *1 2	DEFENSE RUSH 20 27 *1 13	PASS 7 18 32 *1 4
Arizona Cardinals Atlanta Falcons Baltimore Ravens Buffalo Bills Carolina Panthers Chicago Bears Cincinnati Bengals	NATIONAL TOTAL 8 29 6 5 30 24	FOOTBALL LEAGUE OFFENSE RUSH 10 31 3 6 20 14	PASS 10 16 13 9 29 30	TOTAL 11 26 25 *1 2 6	DEFENSE RUSH 20 27 *1 13 18 23 T	PASS 7 18 32 *1 4 3
Arizona Cardinals Atlanta Falcons Baltimore Ravens Buffalo Bills Carolina Panthers Chicago Bears Chicago Bears Clicinantal Benglas Cleveland Browns	NATIONAL 8 29 6 5 30 24 13	FOOTBALL LEAGUE OFFENSE RUSH 10 31 3 6 20 14 23	PASS 10 16 13 9 29 30 7	TOTAL 11 26 25 *1 2 6 18 5	DEFENSE RUSH 20 27 *1 13 18 23 1	PASS 7 18 32 *1 4 3 26 5
Arizona Cardinals Atlanta Falcons Baltimore Ravens Buffalo Bills Carolina Panthers Chicago Bears Cincinnati Bengals	NATIONAL 8 29 6 5 30 24 13 18	FOOTBALL LEAGUE OFFENSE RUSH 10 31 3 6 20 14 23 4	PASS 10 16 13 9 29 30 7 27	TOTAL 11 26 25 *1 2 6 18 5	DEFENSE RUSH 20 27 *1 13 18 23 1 5	PASS 7 18 32 *1 4 3 26
Arizona Cardinals Atlanta Falcons Baltimore Ravens Buffalo Bills Carolina Panthers Chicago Bears Cincinnati Bengals Cieveland Browns Dallas Cowboys	NATIONAL 8 29 6 5 30 24 13 18 *1 19	FOOTBALL LEAGUE OFFENSE RUSH 10 31 3 6 20 14 23 4	PASS 10 16 13 9 29 30 7 27 27	TOTAL 11 26 25 *1 2 6 18 5 T 19	DEFENSE RUSH 20 27 *1 13 18 23 1 5	PASS 7 18 32 *1 4 - 3 26 5 20
Arizona Cardinals Atlanta Falcons Baltimore Ravens Buffalo Bills Carolina Panthers Chicago Bears Cincinnati Bengals Cleveland Browns Dallas Cowboys Denver Broncos	NATIONAL 8 29 6 5 30 24 13 18 *1 19 22	FOOTBALL LEAGUE OFFENSE RUSH 10 31 3 6 20 14 23 4 9 13	PASS 10 16 13 9 29 30 7 27 2 19	TOTAL 11 26 25 *1 2 6 18 5 T 19 8	DEFENSE RUSH 20 27 *1 13 18 23 1 5 12 16 15	PASS 7 18 32 *1 4
Arizona Cardinals Atlanta Falcons Baltimore Ravens Buffalo Bills Carolina Panthers Chicago Bears Cincinnati Bengals Cleveland Browns Dallas Cowboys Denver Broncos Detroit Lions	NATIONAL 8 29 6 5 30 24 13 18 *1 19 22 10	FOOTBALL LEAGUE OFFENSE RUSH 10 31 3 6 20 14 23 4 9 13 19 18 32	PASS 10 16 13 9 29 30 7 27 2 19	TOTAL 11 26 25 *1 2 6 18 5 T 19 8 29	DEFENSE RUSH 20 27 *1 13 18 23 1 5 12 16 15 28	PASS 7 18 32 *1 4 - 3 26 5 20 8 24
Arizona Cardinals Atlanta Falcons Baltimore Ravens Buffalo Bills Carolina Panthers Chicago Bears Cincinnati Bengals Cleveland Browns Dallas Cowboys Denver Broncos Detroit Lions Green Bay Packers	NATIONAL 8 29 6 5 30 24 13 18 *1 19 22 10 32	FOOTBALL LEAGUE OFFENSE RUSH 10 31 3 6 6 20 14 23 4 9 13 19 18	PASS 10 16 13 9 29 30 7 27 2 19 18 8	TOTAL 11 26 25 *1 2 6 18 5 T 19 8 29 9	DEFENSE RUSH 20 27 *1 13 18 23 1 5 12 16 15 28	PASS 7 18 32 *1 4 - 3 26 5 20 8 24 10
Arizona Cardinals Atlanta Falcons Baltimore Ravens Buffalo Bills Carolina Panthers Chicago Bears Cincinnati Bengals Cleveland Browns Dallas Cowboys Denver Broncos Detroit Lions Green Bay Packers Houston Texans	NATIONAL TOTAL 8 29 6 5 30 24 13 18 *1 19 22 10 32 16 27	FOOTBALL LEAGUE OFFENSE RUSH 10 31 3 6 20 14 23 4 9 13 19 18 32 2 22	PASS 10 16 13 9 29 30 7 27 2 19 18 8 28 26 22	TOTAL 11 26 25 *1 2 6 18 5 T 19 8 29 9 31 16 20	DEFENSE RUSH 20 27 *11 13 18 23 1 5 12 16 15 28 11 31 10 23 1	PASS 7 18 32 *1 4 3 26 5 20 8 24 10 23 19 -17
Arizona Cardinals Atlanta Falcons Baltimore Ravens Buffalo Bills Carolina Panthers Chicago Bears Cincinnati Bengals Cleveland Browns Dallas Cowboys Denver Broncos Detroit Lions Green Bay Packers Houston Texans Indianapolis Colts Jacksorville Jaguars Kansas City Chiefs	NATIONAL TOTAL 8 29 6 5 30 24 13 18 *1 19 22 10 32 16 27 3	FOOTBALL LEAGUE OFFENSE RUSH 10 31 3 6 20 14 23 4 9 13 19 18 32 2 2 22 16	PASS 10 16 13 9 29 30 7 7 27 2 19 18 8 28 26 22 4	TOTAL 11 26 25 *1 2 6 18 5 T 19 8 29 9 31 16 20 27	DEFENSE RUSH 20 27 *1 13 18 23 1 16 15 28 11 31 10 23 1 21	PASS 7 18 32 *1 4 - 3 26 5 20 8 24 10 23 19 - 17 27
Arizona Cardinals Atlanta Falcons Baltimore Ravens Buffalo Bills Carolina Panthers Chicago Bears Chicago Bears Cliceland Browns Dallas Cowboys Denver Broncos Detroit Lions Green Bay Packers Houston Texans Indianapolis Colts Jacksonville Jaguars Kansas City Chiefs Las Vegas Raiders	NATIONAL 8 29 6 5 30 24 13 18 *1 19 22 10 32 16 27 3 11	FOOTBALL LEAGUE OFFENSE RUSH 10 31 3 6 20 14 23 4 9 13 19 18 32 2 22 22 16 28	PASS 10 16 13 9 29 30 7 27 2 19 18 8 28 26 22 4	TOTAL 11 26 25 *1 2 6 18 5 T 19 8 29 9 31 16 20 27	DEFENSE RUSH 20 27 *1 13 18 23 1 5 12 16 15 28 11 31 10 23 1 21 19	PASS 7 18 32 *1 - 3 26 5 20 8 24 10 23 19 - 17 27 13
Arizona Cardinals Atlanta Falcons Baltimore Ravens Buffalo Bills Carolina Panthers Chicago Bears Chicago Bears Cleveland Browns Dallas Cowboys Derroit Lions Green Bay Packers Houston Texans Indianapolis Colts Jacksonville Jaguars Kansas City Chiefs Las Vegas Raiders Los Angeles Chargers	NATIONAL 8 29 6 5 30 24 13 18 *1 19 22 10 32 16 27 3 11 4	FOOTBALL LEAGUE OFFENSE RUSH 10 31 3 6 20 14 23 4 9 13 19 18 32 2 22 16 28 21	PASS 10 16 13 9 29 30 7 27 2 19 18 8 28 26 22 4 6 2	TOTAL 11 26 25 *1 2 6 18 5 T 19 8 29 9 31 16 20 27 14 T 23	DEFENSE RUSH 20 27 *1 13 18 23 1 5 12 16 15 28 11 31 10 23 1 19 30	PASS 7 18 32 *1 4 - 3 26 5 20 8 24 10 23 19 - 17 27 13 12
Arizona Cardinals Atlanta Falcons Baltimore Ravens Buffalo Bills Carolina Panthers Chicago Bears Cincinnati Bengals Cleveland Browns Dallas Cowboys Denver Broncos Detroit Lions Green Bay Packers Houston Texans Indianapolis Colts Jacksorville Jaguars Kansas City Chiefs Las Vegas Raiders Los Angeles Chargers Los Angeles Chargers Los Angeles Rams	NATIONAL 8 29 6 5 30 24 13 18 *1 19 22 10 32 16 27 3 11 4 9	FOOTBALL LEAGUE OFFENSE RUSH 10 31 3 6 20 14 23 4 9 13 19 18 32 2 22 22 21 6 28 21	PASS 10 16 13 9 29 30 7 27 2 19 18 8 28 26 22 4 6 6 2 5	TOTAL 11 26 25 *1 2 6 18 5 T 19 8 29 9 31 16 20 27 14 T 23	DEFENSE RUSH 20 27 *1 13 18 23 1 16 15 28 11 31 10 23 1 19 30 6	PASS 7 18 32 *1 4 - 3 26 5 20 8 24 10 23 19 - 17 27 13 12 22
Arizona Cardinals Atlanta Falcons Baltimore Ravens Buffalo Bills Carolina Panthers Chicago Bears Cincinnati Bengals Cleveland Browns Dallas Cowboys Denver Broncos Detroit Lions Green Bay Packers Houston Texans Indianapolis Colts Jacksonville Jaguars Kanass City Chiefs Las Vegas Raiders Los Angeles Chargers Los Angeles Chargers Los Angeles Rams Miami Dolphins	NATIONAL 8 29 6 5 30 24 13 18 *1 19 22 10 32 16 27 3 11 4 9 25	FOOTBALL LEAGUE OFFENSE RUSH 10 31 3 6 20 14 23 4 9 13 19 18 32 2 22 26 26 28 21 25 30	PASS 10 16 13 9 29 30 7 27 29 18 8 28 26 22 4 6 2 5 17	TOTAL 11 26 25 *1 2 6 18 5 T 19 8 29 9 31 16 20 27 14 T 23 17	DEFENSE RUSH 20 27 *1 13 18 23 1 5 12 16 15 28 11 31 10 23 1 19 30 6 14	PASS 7 18 32 *1 4 - 3 26 5 20 8 24 10 23 19 - 17 27 13 12 22 16
Arizona Cardinals Atlanta Falcons Baltimore Ravens Buffalo Bills Carolina Panthers Chicago Bears Chicago Bears Cleveland Browns Dallas Cowboys Detroit Lions Green Bay Packers Houston Texans Indianapolis Colts Jacksonville Jaguars Kansas City Chiefs Las Vegas Raiders Los Angeles Rams Miami Dolphins Minnesola Vikings	NATIONAL 8 29 6 5 30 24 13 18 *1 19 22 10 32 16 27 3 11 4 9 25 12	FOOTBALL LEAGUE OFFENSE RUSH 10 31 3 6 20 14 23 4 9 13 13 19 18 32 2 22 26 16 28 21 25 30 17	PASS 10 16 13 9 29 30 7 27 2 19 18 8 28 26 22 4 6 2 5 17 11	TOTAL 11 26 25 *1 2 6 18 5 T 19 8 29 9 31 16 20 27 14 T 23 17 15 30	DEFENSE RUSH 20 27 *1 13 18 23 1 5 12 16 15 28 11 31 10 23 1 21 19 30 6 14 26	PASS 7 18 32 *1 4 3 26 5 20 8 24 10 23 19 - 17 27 13 12 22 16 28
Arizona Cardinals Atlanta Falcons Baltimore Ravens Buffalo Bills Carolina Panthers Chicago Bears Cincinnati Bengals Cleveland Browns Dallas Cowboys Denver Broncos Detroit Lions Green Bay Packers Houston Texans Indianapolis Colts Jacksonville Jaguars Kansas City Chiefs Las Vegas Raiders Los Angeles Chargers Los Angeles Chargers Los Angeles Rams Miami Dolphins Minnesota Vikings New England Patriots	NATIONAL 8 29 6 5 30 24 13 18 *1 19 22 10 32 16 27 3 11 4 9 25 12 15	FOOTBALL LEAGUE OFFENSE RUSH 10 31 3 6 20 14 23 4 9 13 19 18 32 2 2 22 21 25 30 17 8	PASS 10 16 13 9 29 30 7 27 2 19 18 8 28 26 22 4 6 6 2 5 17 11 14	TOTAL 11 26 25 *1 2 6 18 5 T 19 8 29 9 31 16 20 27 14 T 23 17 15 30 4	DEFENSE RUSH 20 27 11 13 18 23 17 16 15 28 11 31 10 23 17 19 30 6 14 26 22	PASS 7 18 32 *1 4 - 3 26 5 20 8 24 10 23 11 17 27 13 12 22 16 28 2
Arizona Cardinals Atlanta Falcons Baltimore Ravens Buffalo Bills Carolina Panthers Cincinnati Bengals Cleveland Browns Dallas Cowboys Denver Broncos Detroit Lions Green Bay Packers Houston Texans Indianapolis Colts Jacksonville Jaguars Kansas City Chiefs Las Vegas Raiders Los Angeles Chargers Los Angeles Rams Miami Dolphins Minnesota Vikings New England Patriotis New Orleans Saints	NATIONAL 8 29 6 5 30 24 13 18 *1 19 22 10 32 16 27 3 11 4 9 25 12 15 28	FOOTBALL LEAGUE OFFENSE RUSH 10 31 3 6 20 14 23 4 9 13 19 18 32 2 22 22 16 28 21 25 30 17 8 15	PASS 10 10 16 13 3 9 9 29 30 7 7 2 2 19 9 18 8 28 26 6 2 2 4 4 6 6 2 5 17 11 14 32	TOTAL 11 26 25 *1 2 6 18 5 T 19 8 29 9 31 16 20 27 14 T 23 17 15 30 4 7	DEFENSE RUSH 20 27 *1 13 18 23 1 16 15 28 11 10 23 1 19 30 6 14 26 22 4	PASS 7 18 32 *1 4 3 26 5 20 8 24 10 23 19 17 27 13 12 22 16 28 24 10 27 13
Arizona Cardinals Atlanta Falcons Baltimore Ravens Buffalo Bills Carolina Panthers Chicago Bears Chicago Bears Cleveland Browns Dallas Cowboys Detroit Lions Green Bay Packers Houston Texans Indianapolis Colts Jacksonville Jaguars Kansas City Chiefs Las Vegas Raiders Los Angeles Chargers Los Angeles Chargers Miami Dolphins Minnesota Vikings New England Patriots New Orleans Saints New Pork Giants New York Giants	NATIONAL 8 29 6 5 30 24 13 18 *1 19 22 10 32 16 27 3 11 4 9 25 12 15 28 31	FOOTBALL LEAGUE OFFENSE RUSH 10 31 3 6 20 14 23 4 9 13 31 19 18 32 2 22 16 28 21 25 30 17 8 15	PASS 10 10 16 13 3 9 29 30 0 7 7 27 2 18 8 8 28 8 26 6 22 4 4 4 6 2 2 5 17 11 14 4 32 31	TOTAL 11 26 25 *1 2 6 18 5 T 19 8 29 9 31 16 20 27 14 T 23 17 15 30 4 7	DEFENSE RUSH 20 27 *1 13 18 23 1 5 12 16 15 28 11 31 10 23 17 21 19 30 6 14 26 22 4	PASS 7 18 32 *1 4 - 3 26 5 20 8 24 10 23 19 - 17 27 13 12 22 24 16 28 2 14 15
Arizona Cardinals Atlanta Falcons Baltimore Ravens Buffalo Bills Carolina Panthers Chicago Bears Cincinnati Bengals Cleveland Browns Dallas Cowboys Denver Broncos Detroit Lions Green Bay Packers Houston Texans Indianapolis Colts Jacksonville Jaguars Kansas City Chiefs Las Vegas Raiders Los Angeles Chargers Los Angeles Rams Miami Dolphins Minnesota Vikings New England Patriots New Orleans Saints New York Glants New York Glants New York Glants New York Glants	NATIONAL 8 29 6 5 30 24 13 18 **1 19 22 10 32 16 27 3 11 4 9 25 12 15 28 31	FOOTBALL LEAGUE OFFENSE RUSH 10 31 3 6 20 14 23 4 9 13 19 18 32 2 22 22 21 16 28 21 25 30 17 8 15 24	PASS 10 10 16 13 9 9 29 9 30 7 7 27 7 27 19 18 8 28 26 6 22 4 4 6 6 2 5 17 7 11 14 32 31 20	TOTAL 11 26 25 *1 2 6 18 5 T 19 8 29 31 16 20 27 14 T 23 17 15 30 4 7 21 32	DEFENSE RUSH 20 27 11 13 18 23 17 16 15 28 11 31 10 23 17 19 30 6 14 26 22 4 25 29	PASS 7 18 32 *1 4 3 26 5 20 8 24 100 23 19 7 27 13 12 22 16 28 2 14 15 30
Arizona Cardinals Atlanta Falcons Baltimore Ravens Buffalo Bills Carolina Panthers Chicago Bears Cincinnati Bengals Cleveland Browns Dallas Cowboys Denver Broncos Detroit Lions Green Bay Packers Houston Texans Indianapolis Colts Jacksonville Jaguars Kanasa City Chiefs Las Vegas Raiders Los Angeles Chargers Los Angeles Chargers Miami Dolphins Minnesota Vikings New England Patriots New Orleans Saints New Orleans Saints New Orleans Saints New Orleans Saints New Orleafes New Vork Giants	NATIONAL 8 29 6 5 30 24 13 18 *1 19 22 10 32 16 27 3 11 4 9 25 12 15 28 31 26 14	FOOTBALL LEAGUE OFFENSE RUSH 10 31 3 6 20 14 23 4 9 13 19 18 32 2 22 16 28 21 16 28 21 25 30 17 8 15 24 27	PASS 10 10 16 6 13 9 29 9 30 0 7 7 27 2 19 18 8 26 22 2 4 6 6 2 2 5 17 11 14 32 31 1 20 25	TOTAL 11 26 25 *1 2 6 18 5 T 19 8 29 9 31 16 20 27 14 T 23 17 15 30 4 7 21 32	DEFENSE RUSH 20 27 11 13 18 23 16 15 28 11 10 23 1 19 30 6 14 26 22 4 25 29 9	PASS 7 18 32 *1 4 3 26 5 20 8 24 10 23 19 17 27 13 12 22 16 28 2 14 15 30 11
Arizona Cardinals Atlanta Falcons Baltimore Ravens Buffalo Bills Carolina Panthers Chicago Bears Chicago Bears Cleveland Browns Dallas Cowboys Denver Broncos Detroit Lions Green Bay Packers Houston Texans Indianapolis Colts Jacksonville Jaguars Kansas City Chiefs Las Vegas Raiders Los Angeles Chargers Los Angeles Chargers Los Angeles Chargers New England Patriots New England Patriots New Orleans Saints New York Giants New York Giants New York Giants New York Giants New York Jesles Phitsburgh Steelers	NATIONAL 8 29 6 5 30 24 13 18 *1 19 22 10 32 16 27 3 11 4 9 25 12 15 28 31 26 14 23	FOOTBALL LEAGUE OFFENSE RUSH 10 31 3 6 20 14 23 4 9 13 19 18 32 2 22 16 28 21 25 30 17 8 15 24 27 *1	PASS 10 10 16 13 3 9 29 30 0 7 7 27 2 1 11 14 4 2 31 1 20 5 15 15 15 10 10 10 10 10 10 10 10 10 10 10 10 10	TOTAL 11 26 25 *1 2 6 18 5 T 19 8 29 9 31 16 20 27 14 T 23 17 15 30 4 7 21 32 10 24	DEFENSE RUSH 20 27 *1 13 18 23 1 5 12 16 15 28 11 31 10 23 1 21 19 30 6 14 26 22 29 32	PASS 7 18 32 *1 4 - 3 26 5 20 8 24 10 23 19 - 17 27 13 12 22 16 28 2 14 15 30 11 9
Arizona Cardinals Atlanta Falcons Baltimore Ravens Buffalo Bills Carolina Panthers Chicago Bears Cincinnati Bengals Cleveland Browns Dallas Cowboys Denver Broncos Detroit Lions Green Bay Packers Houston Texans Indianapolis Colts Jacksonville Jaguars Kansas City Chiefs Las Vegas Raiders Los Angeles Chargers Los Angeles Chargers Los Angeles Rams Miami Dolphins Minnesota Vikings New Orleans Saints New Orleans Saints New York Jets Philadelphia Eagles Phitabelph Steelers San Francisco 49ers	NATIONAL 8 29 6 5 30 24 13 18 **1 19 22 10 32 16 6 27 3 11 4 9 25 12 15 28 31 26 14 23 7	FOOTBALL LEAGUE OFFENSE RUSH 10 31 3 6 20 14 23 4 9 13 19 18 32 2 2 22 26 16 28 21 25 30 17 8 15 24 27 *1 29 7	PASS 10 10 16 13 9 9 29 9 30 7 7 27 7 19 18 8 28 26 6 22 2 4 4 6 6 2 25 17 7 11 14 32 2 31 12 20 25 15 12	TOTAL 11 26 25 *1 2 6 18 5 T 19 8 29 31 16 20 27 14 T 23 17 15 30 4 7 21 32 10 24 3	DEFENSE RUSH 20 27 11 13 18 23 17 16 16 15 28 11 31 10 23 17 19 30 6 14 26 22 4 25 29 9 32 7	PASS 7 18 32 *1 4 3 26 5 20 8 24 10 23 19 7 27 13 12 22 16 28 2 14 15 30 11 9 6
Arizona Cardinals Atlanta Falcons Baltimore Ravens Buffalo Bills Carolina Panthers Chicago Bears Cincinnati Bengals Cleveland Browns Dallas Cowboys Denver Broncos Detroit Lions Green Bay Packers Houston Texans Indianapolis Colts Jacksonville Jaguars Kanasa City Chiefs Las Vegas Raiders Los Angeles Chargers Los Angeles Chargers Miami Dolphins Minnesota Vikings New England Patriots New Orleans Saints New Orleans Saints New Orleans Saints New Ork Giants New Ork Giants New York Giants New Orleans Eagles Pittsburgh Steelers San Francisco 49ers Seattle Seahawks	NATIONAL 8 29 6 5 30 24 13 18 *11 19 22 10 32 16 27 3 11 4 9 25 12 15 28 31 12 4 21 7 20	FOOTBALL LEAGUE OFFENSE RUSH 10 31 3 6 20 14 23 4 9 13 19 18 32 2 2 22 16 28 21 25 30 17 8 15 24 27 *1 29 7	PASS 10 10 16 6 13 9 29 9 30 0 7 7 27 27 19 18 8 28 26 6 22 2 14 14 32 31 1 2 2 5 15 12 23 23	TOTAL 11 26 25 *1 2 6 18 5 T 19 8 29 9 31 16 20 27 14 T 23 17 15 30 4 7 21 32 10 24 3	DEFENSE RUSH 20 27 11 13 18 23 16 15 28 11 10 23 1 19 30 6 14 26 22 4 25 29 9 32 7 17	PASS 7 18 32 *1 4 3 26 5 20 8 24 10 23 19 17 27 13 12 22 16 28 2 14 15 30 11 9 6 31
Arizona Cardinals Atlanta Falcons Baltimore Ravens Buffalo Bills Carolina Panthers Chicago Bears Chicago Bears Cleveland Browns Dallas Cowboys Denver Broncos Detroit Lions Green Bay Packers Houston Texans Indianapolis Colts Jacksonville Jaguars Kansas City Chiefs Las Vegas Raiders Los Angeles Chargers Los Angeles Chargers New Diphins Minnesota Vikings New England Patriots New Orleans Saints New York Glants New York Glants New York Jets Philadelphia Eagles Pittsburgh Steelers San Francisco Agers Seattle Seahawks Tampa Bay Buccaneers	NATIONAL 8 29 6 5 30 24 13 18 *1 19 22 10 32 16 27 3 11 4 9 25 12 15 28 31 26 14 23 7	FOOTBALL LEAGUE OFFENSE RUSH 10 31 3 6 20 14 23 4 9 13 19 18 32 2 22 26 26 28 21 25 30 17 8 15 24 27 *1 29 7	PASS 10 10 16 13 3 9 29 30 0 7 7 27 27 19 18 8 8 26 22 4 4 6 6 22 2 5 17 11 14 2 31 20 25 15 12 2 3 3 *1	TOTAL 11 26 25 *1 2 6 18 5 T 19 8 29 9 31 16 20 27 14 T 23 17 15 30 4 7 21 32 10 24 3 28 13	DEFENSE RUSH 20 27 *1 13 18 23 1 16 15 28 11 10 23 1 19 30 6 14 26 22 2 4 25 29 32 7 17 3	PASS 7 18 32 *1 4 - 3 26 5 20 8 24 10 23 19 - 17 27 13 12 22 16 28 2 14 15 30 11 9 6 31 21
Arizona Cardinals Atlanta Falcons Baltimore Ravens Buffalo Bills Carolina Panthers Chicago Bears Cincinnati Bengals Cleveland Browns Dallas Cowboys Denver Broncos Detroit Lions Green Bay Packers Houston Texans Indianapolis Colts Jacksonville Jaguars Kansas City Chiefs Las Vegas Raiders Los Angeles Chargers Los Angeles Chargers Los Angeles Rams Miami Dolphins Minnesota Vikings New Orleans Saints New Orleans Saints New York Jets Philadelphia Eagles Phitaburgh Steelers San Francisco 49ers Seattle Seahawks Tampa Bay Buccaneers Tennessee Titans	NATIONAL 8 29 6 5 30 24 13 18 **1 19 22 10 32 16 27 3 11 4 9 25 12 15 28 31 26 14 23 7 20 2 17	FOOTBALL LEAGUE OFFENSE RUSH 10 31 3 6 20 14 23 4 9 13 19 18 32 2 2 22 26 16 28 21 25 30 17 8 15 24 27 *1 29 7 11 26 5	PASS 10 10 16 13 9 9 29 9 30 7 7 27 7 27 19 18 8 28 26 6 22 2 31 12 20 25 5 15 12 23 3 11 24	TOTAL 11 26 25 *1 2 6 18 5 T 19 8 29 31 16 20 27 14 T 23 17 15 30 4 7 21 32 10 24 3 28 13 12	DEFENSE RUSH 20 27 11 13 18 23 15 12 16 15 28 11 31 10 23 17 19 30 6 14 26 22 4 25 29 9 9 32 7 17 3 2	PASS 7 18 32 *1 4 3 26 5 20 8 24 10 23 19 7 27 13 12 22 16 28 2 14 15 30 11 9 6 31 21 25
Arizona Cardinals Atlanta Falcons Baltimore Ravens Buffalo Bills Carolina Panthers Chicago Bears Chicago Bears Cleveland Browns Dallas Cowboys Denver Broncos Detroit Lions Green Bay Packers Houston Texans Indianapolis Colts Jacksonville Jaguars Kansas City Chiefs Las Vegas Raiders Los Angeles Chargers Los Angeles Chargers New Diphins Minnesota Vikings New England Patriots New Orleans Saints New York Glants New York Glants New York Jets Philadelphia Eagles Pittsburgh Steelers San Francisco Agers Seattle Seahawks Tampa Bay Buccaneers	NATIONAL 8 29 6 5 30 24 13 18 *1 19 22 10 32 16 27 3 11 4 9 25 12 15 28 31 26 14 23 7 20 2 17 21	FOOTBALL LEAGUE OFFENSE RUSH 10 31 3 6 20 14 23 4 9 13 19 18 32 2 22 26 26 28 21 25 30 17 8 15 24 27 *1 29 7	PASS 10 10 16 6 13 9 29 9 30 0 7 7 27 27 19 18 8 28 26 6 22 2 4 4 6 6 2 5 17 11 1 4 32 31 1 20 0 5 15 12 23 *1 24 21 24	TOTAL 11 26 25 *1 2 6 18 5 T 19 8 29 9 31 16 20 27 14 T 23 17 15 30 4 7 21 32 10 24 3 28 13	DEFENSE RUSH 20 27 *1 13 18 23 1 16 15 28 11 10 23 1 19 30 6 14 26 22 2 4 25 29 32 7 17 3	PASS 7 18 32 *1 4 3 26 5 20 8 24 10 23 19 17 27 13 12 22 16 28 2 14 15 30 11 9 6 31

								2	022 REGU	LAR SEASON									
		NFL										AFC							
			OF	FENSE			DEI	ENSE					OF	ENSE			DEI	ENSE	
DATE	OPPONENT	TOTAL	RUSH	IPASS	*POINTS SCORED		RUSH	PASS	*POINTS Scored	DATE	OPPONENT	TOTAL	RUSH	PASS	*POINTS	TOTAL	RUSH	PASS	*POINTS SCORED
09/11	at Cincinnati	27	26	24	T-12	28	23	28	T-12	09/11	at Cincinnati	16	13	15	6	15	14	14	T-6
09/18	New England	-	-	-	-				-	09/18	New England	-	-	-	-	-	-	-	
09/22	@ Cleveland	-	-	-	-					09/22	@ Cleveland		-	-	-		-	-	
10/02	N.Y. Jets	-	-	-	-				-	10/02	N.Y. Jets	-	-	-	-	-	-	-	
10/09	@ Buffalo	-	-	-	-					10/09	@ Buffalo		-	-					
10/16	Tampa Bay	-	-	-						10/16	Tampa Bay		-	-					
10/23	@ Miami	-	-	-						10/23	@ Miami			-					
10/30	@ Philadelphia	-	-	-	-				-	10/30	@ Philadelphia		-	-					
[bye]		-	-	-	-					[bye]									
11/20	Cincinnati	-	-	-	-					11/20	Cincinnati		-	-					
11/28	@ Indianapolis	-	-	-	-				-	11/28	@ Indianapolis		-	-					
12/04	@ Atlanta	-	-	-						12/04	@ Atlanta		-	-					
12/11	Baltimore	-	-	-	-				-	12/11	Baltimore		-	-		-			
12/18	@ Carolina	-	-	-						12/18	@ Carolina			-					
12/24	Las Vegas	-	-	-	-					12/24	Las Vegas		-	-					
01/01	@ Baltimore	-	-	-						01/01	@ Baltimore		-	-					
01/08	Cleveland	-	-	-	-	-			-	01/08	Cleveland		-	-		-		-	

^{*}Points per game

			201	a DECL	II AD CI	A CON I	OTEEL EI	00 0 4 8 4	F DV C	ABAT OF	TENCE							
	09/11	09/18		10/02	10/09	10/16	10/23	10/30	11/13	11/20	11/28	12/04	12/11	12/18	12/24	01/01	01/08	
	@	09/10	@	10/02	@	10/10	@	@	11/13	11/20	@	@	12/11	@	12/24	@	01/00	
	CIN	NE	CLE	NYJ	BUF	TB	MIA	PHI	NO	CIN	IND	ATL	BAL	CAR	LV	BAL	CLE	Totals
FIRST DOWNS																		
Total	13																	13
Rushing	4																	4
Passing	8																	8
Penalty	1																	1
THIRD DOWNS																		
Attempts	15																	15
Converted	4																	4
Percentage	26.7%																	26.7%
	20.7.0																	
FOURTH DOWNS	0																	0
Attempts	0																	0
Converted	0																	0
Percentage	- 0																	
TOT. OFFENSE																		
Net Yards	267																	267
Plays	61																	61
Avg./Play	4.4																	4.4
RUSHING																		
Net Yards	75																	75
Rush. Att.	22																	22
Avg./Att.	3.4																	3.4
PASSING																		
Net Yards	192																	192
Attempts	38																	38
Completions	21																	21
Intercepted	0																	0
Gross Yards	194																	194
Sacked	1.0																	1.0
Yards Lost	2																	2
			_															
ADVANCES	00																	
Rushes	22																	22
Completions	21																	21
Totals	43																	43
Total Drives	15																	15
PENALTIES																		
Number	8																	8
Yards	59																	59
FUMBLES																		
Number	1																	1
Lost	0																	Ö
PUNTING																		
	388																	388
Yards	388 8																	388 8
Punts	42.1																	8 42.1
Net Avg.																		
Gross Avg.	48.5																	48.5
SCORING																		
Points	23																	23
Q1	10																	10
Q2	7																	7
Q3	0																	0
Q4	3																	3
ОТ	3																	3
TD Rushing	0																	0
TD Passing	1																	1
TD KO Returns	0																	0
TD Punt Returns	0																	0
TD Sp. Teams	0																	0
TD Def. Returns	1																	1
FG Attempts	4																	4
FG Made	3																	3
Safety	0																	0
2-Pt Attempts	0																	Ō
2-Pt Made	0																	Ō
Time of Possession	26:17																	26:17
51 1 0336331011																		

			202	2 PFGI	II AR SE	ASON 9	STEEL EL	RS GAM	F-RV-G	AME DE	FFNSF							
	09/11	09/18	09/22	10/02	10/09	10/16	10/23	10/30	11/13	11/20	11/28	12/04	12/11	12/18	12/24	01/01	01/08	
	@	NE	@	ND/ 1	@	TD	@	@		OIN	@	@		@		@	01.5	T
FIRST DOWNS	CIN	NE	CLE	NYJ	BUF	TB	MIA	PHI	NO.	CIN	IND	ATL	BAL	CAR	LV	BAL	CLE	Totals
Total	32																	32
Rushing	5																	5
Passing	22																	22
Penalty	5																	5
THIRD DOWNS																		
Attempts	16																	16
	8																	8
Converted	50.0%																	50.0%
Percentage	30.0%																	30.0%
FOURTH DOWNS																		_
Attempts	3																	3
Converted	1																	1
Percentage	33.3%																	33.3%
TOT. OFFENSE																		
Net Yards	432																	432
Plays	94																	94
Avg./Play	4.6																	4.6
RUSHING																		
Net Yards	133																	133
Rush. Att.	34																	34
Avg./Att.	3.9																	3.9
PASSING																		
PASSING Net Yards	299																	299
Attempts	53																	53
Completions	33																	33
Intercepted	4																	4
Gross Yards	338																	338
Sacked	7.0																	7.0
Sacked Yards Lost	39																	39
	39																	39
ADVANCES																		
Rushes	34																	34
Completions	33																	33
Totals	67																	67
Total Drives	14																	14
PENALTIES PENALTIES																		
Number	4																	4
Yards	27																	27
FUMBLES																		
Number	2																	2
Lost	1																	1
PUNTING																		
Yards	158																	158
rarus Punts	3																	3
	39.3																	39.3
Net Avg.	52.7																	52.7
Gross Avg.	JZ./																	32.7
SCORING	20																	20
Points	20																	20
Q1	3																	3
Q2	3																	3
Q3	8																	8
Q4	6																	6
OT	0																	0
TD Rushing	0																	0
TD Passing	2																	2
TD KO Returns	0																	0
TD Punt Returns	0																	0
TD Sp. Teams	0																	0
																		0
TD Def. Returns	0																	
TD Def. Returns FG Attempts	3																	3
TD Def. Returns FG Attempts FG Made	3 2																	2
TD Def. Returns FG Attempts FG Made Safety	3 2 0																	2
TD Def. Returns FG Attempts FG Made Safety 2-Pt Attempts	3 2 0 1																	2 0 1
TD Def. Returns FG Attempts FG Made Safety	3 2 0																	2

		2022 REGULAR SEASON - DEFENSIVE TAKEAWAYS				
DATE	OPPONENT	TAKEAWAY	QTR.	SCORE	YD-LINE	RESULT
09/11	at Cincinnati	M. Fitzpatrick INT (J. Burrow)	1	7-0	CIN-31	TD
		C. Heyward FR (A. Highsmith FF)	1	7-3	CIN-34	FG
		T. Watt INT (J. Burrow)	2	10-3	PIT-41	TD
		C. Sutton INT (J. Burrow)	2	17-3	PIT-15	Punt
		A. Witherspoon INT (J. Burrow)	4	20-14	PIT-23	Punt
09/18	New England	-	-	-		-
09/22	at Cleveland	-	-	-		-
10/02	N.Y. Jets	-				-
10/09	at Buffalo	-				-
10/16	Tampa Bay	-	-	-		-
10/23	at Miami	-		-	-	-
10/30	at Philadelphia	-				-
11/13	New Orleans	-	-	-		-
11/20	Cincinnati	-		-	-	-
11/28	at Indianapolis	-		-	-	-
12/04	at Atlanta	-				-
12/11	Baltimore		-	-	-	-
12/18	at Carolina		-	-	-	-
12/24	Las Vegas	-				-
01/01	at Baltimore	-	-			-
01/08	Cleveland		-	-	-	-

		2022 REGULAR SEASON - OFFENSIVE GIVEAWAYS				
DATE	OPPONENT	TAKEAWAY	QTR.	SCORE	YD-LINE	RESULT
09/11	at Cincinnati	None				
09/18	New England	-	-	-	-	-
09/22	at Cleveland		-	-	-	-
10/02	N.Y. Jets	-	-			-
10/09	at Buffalo	-	-			-
10/16	Tampa Bay			-	-	-
10/23	at Miami		-	-		-
10/30	at Philadelphia		-		-	-
11/13	New Orleans		-	-	-	-
11/20	Cincinnati		-	-		-
11/28	at Indianapolis		-	-	-	-
12/04	at Atlanta		-	-	-	-
12/11	Baltimore		-	-		-
12/18	at Carolina		-	-		
12/24	Las Vegas		-	-		-
01/01	at Baltimore		-	-	-	-
01/08	Cleveland		-	-		-

	2022 REGULAR SEAS	SON - TURNOVERS
Offense:	0 Giveaways 0 Points (0 TD, 0 FG)	Ratio
Defense:	5 Takeaways 17 Points (2 TD, 1 FG)	+5 (5 takes, 0 gives)
Special Teams:	0 Giveaways 0 Points (0 TD, 0 FG)	Points Off Turnovers Ratio
	0 Takeaways 0 Points (0 TD, 0 FG)	+17 (17 scored, 0 allowed)

		FOR	CED TURNO	'ERS		TURN	OVERS CONV	ERTED		OUT	COME
DATE	OPPONENT	FUM	INTS	TOTAL	TD	FG	PTS.	PTS. PCT.	TD PCT.	NET DIFF.	RESULT
00/11	Pittsburgh	1	4	5	2	1	17	60.0	66.7	+5	W
09/11	at Cincinnati	0	0	0	0	0	0	0.0	0.0	-5	L
09/18	New England	-		-	-	-		-		-	-
09/22	at Cleveland	-		-						-	-
10/02	N.Y. Jets	-		-				-		-	-
10/09	at Buffalo	-		-	-	-		-		-	-
10/16	Tampa Bay	-		-				-		-	-
10/23	at Miami	-		-						-	-
10/30	at Philadelphia	-		-	-			-		-	-
11/13	New Orleans	-		-				-		-	-
11/20	Cincinnati	-		-						-	-
11/28	at Indianapolis	-		-	-	-		-	-	-	-
12/04	at Atlanta	-		-	-		-	-	-	-	-
12/11	Baltimore	-		-						-	-
12/18	at Carolina	-		-						-	-
12/24	Las Vegas	-	-	-	-	-	-	-	-	-	-
01/01	at Baltimore	-		-						-	-
01/08	Cleveland	-		-						-	-
	STEELERS	1	4	5	2	1	17	60.0	66.7	+5	1-0
	OPPONENTS	0	0	0	0	0	0	0.0	0.0	-5	0-1

			2022 R	EGULAR SE	ASON INDI	VIDUAL GAI	ME-BY-GA	ME STATS					
PASSING:							INY PICK						
DATE OPP.	ATT	CMP	YDS	CMP%	Y/A	Y/C	TD	TD%	INT	INT%	LG	SK/YD	RATE
09/11 at Cincinnati						DID NOT F	PLAY (NON	I-INJURY)					
09/18 New England													
09/22 at Cleveland													
10/02 N.Y. Jets													
10/09 at Buffalo													
10/16 Tampa Bay													
10/23 at Miami													
10/30 at Philadelphia													
11/13 New Orleans													
11/20 Cincinnati													
11/28 at Indianapolis													
12/04 at Atlanta													
12/11 Baltimore													
12/18 at Carolina													
12/24 Las Vegas													
01/01 at Baltimore													
01/08 Cleveland													
TOTALS	0	0	0	0.0%	0.0	0.0	0	0.0%	0	0.0%		0/0	0.0
PASSING:							ON RUDO						
DATE OPP.	ATT	CMP	YDS	CMP%	Y/A	Y/C	TD	TD%	INT	INT%	LG	SK/YD	RATE
09/11 at Cincinnati						ON I	NACTIVE I	LIST					
09/18 New England													

PASSING:						MA	SON RUDO	LPH					
DATE OPP.	ATT	CMP	YDS	CMP%	Y/A	Y/C	TD	TD%	INT	INT%	LG	SK/YD	RATE
09/11 at Cincinnati						ON	INACTIVE	LIST					
09/18 New England													
09/22 at Cleveland													
10/02 N.Y. Jets													
10/09 at Buffalo													
10/16 Tampa Bay													
10/23 at Miami													
10/30 at Philadelphia													
11/13 New Orleans													
11/20 Cincinnati													
11/28 at Indianapolis													
12/04 at Atlanta													
12/11 Baltimore													
12/18 at Carolina													
12/24 Las Vegas													
01/01 at Baltimore													
01/08 Cleveland													
TOTALS	0	0	0	0.0%	0.0	0.0	0	0.0%	0	0.0%		0/0	0.0

PASSIN	IG:						MIT	CH TRUBI	SKY					
DATE	OPP.	ATT	CMP	YDS	CMP%	Y/A	Y/C	TD	TD%	INT	INT%	LG	SK/YD	RATE
09/11	at Cincinnati	38	21	194	55.3%	5.1	9.2	1	2.6%	0	0.0%	32	1/2	78.2
09/22	at Cleveland													
10/02	N.Y. Jets													
10/09	at Buffalo													
10/16	Tampa Bay													
10/23	at Miami													
10/30	at Philadelphia													
11/13	New Orleans													
11/20	Cincinnati													
11/28	at Indianapolis													
	at Atlanta													
12/11	Baltimore													
12/18	at Carolina													
12/24	Las Vegas													
01/01	at Baltimore													
01/08	Cleveland													
TOTAL	S	38	21	194	55.3%	5.1	9.2	1	2.6%	0	0.0%	32	1/2	78.2

2022 REGULAR SEASON INDIVIDUAL GAME-BY-GAME STATS RUSHING: CHASE CLAYPOOL NAJEE HARRIS MITCH TRUBISKY																
RUSHING:			CHA	SE CLAY	POOL			NA	JEE HAR	RIS			MIT	CH TRUB	ISKY	
DATE OPP.		NO.	YDS	AVG	LG	TD	NO.	YDS	AVG	LG	TD	NO.	YDS	AVG	LG	TD
09/11 at Cincinnati		6	36	6.0	15	0	10	23	2.3	11	0	3	9	3.0	6	0
09/18 New England																
09/22 at Cleveland																
10/02 N.Y. Jets																
10/09 at Buffalo																
10/16 Tampa Bay																
10/23 at Miami																
10/30 at Philadelph	ia															
11/13 New Orleans																
11/20 Cincinnati																
11/28 at Indianapol	is															
12/04 at Atlanta																
12/11 Baltimore																
12/18 at Carolina																
12/24 Las Vegas																
01/01 at Baltimore																
01/08 Cleveland																
TOTALS		6	36	6.0	15	0	10	23	2.3	11	0	3	9	3.0	6	0

RUSHII	NG:		JAY	LEN WAR	REN	
DATE	OPP.	NO.	YDS	AVG	LG	TD
09/11	at Cincinnati	3	7	2.3	3	0
09/18	New England					
09/22	at Cleveland					
10/02	N.Y. Jets					
10/09	at Buffalo					
10/16	Tampa Bay					
10/23	at Miami					
10/30	at Philadelphia					
11/13	New Orleans					
11/20	Cincinnati					
11/28	at Indianapolis					
12/04	at Atlanta					
12/11	Baltimore					
12/18	at Carolina					
12/24	Las Vegas					
01/01	at Baltimore					
01/08	Cleveland					
TOTAL	S	3	7	2.3	3	0

			2022 F	REGULA	R SEASO	N INDIVI	DUAL GA	ME-BY-0	SAME ST	TATS					
RECEIVING:		CHA:	SE CLAYE	OOL			PAT	FREIERM	UTH			ZA	CH GENT	RY	
DATE OPP.	NO.	YDS	AVG	LG	TD	NO.	YDS	AVG	LG	TD	NO.	YDS	AVG	LG	TD
09/11 at Cincinnati	4	18	4.5	6	0	5	75	15.0	31	0	2	40	20.0	32	0
09/18 New England															
09/22 at Cleveland															
10/02 N.Y. Jets															
10/09 at Buffalo															
10/16 Tampa Bay															
10/23 at Miami															
10/30 at Philadelphia															
11/13 New Orleans															
11/20 Cincinnati															
11/28 at Indianapolis															
12/04 at Atlanta															
12/11 Baltimore															
12/18 at Carolina															
12/24 Las Vegas															
01/01 at Baltimore															
01/08 Cleveland															
TOTALS	4	18	4.5	6	0	5	75	15.0	31	0	2	40	20.0	32	0

RECEIVING:		NA	JEE HARI	RIS			DION.	TAE JOH	NSON			GEO	RGE PICK	ENS	
DATE OPP.	NO.	YDS	AVG	LG	TD	NO.	YDS	AVG	LG	TD	NO.	YDS	AVG	LG	TD
09/11 at Cincinnati	2	3	1.5	2	1	7	55	7.9	25	0	1	3	3.0	3	0
09/18 New England															
09/22 at Cleveland															
10/02 N.Y. Jets															
10/09 at Buffalo															
10/16 Tampa Bay															
10/23 at Miami															
10/30 at Philadelphia															
11/13 New Orleans															
11/20 Cincinnati															
11/28 at Indianapolis															
12/04 at Atlanta															
12/11 Baltimore															
12/18 at Carolina															
12/24 Las Vegas															
01/01 at Baltimore															
01/08 Cleveland															
TOTALS	2	3	1.5	2	1	7	55	7.9	25	0	1	3	3.0	3	0

						202	2 RE	GUL	AR :	SEA	102	I IN	DIV	IDU	AL I	DEFE	NSI	VE G	AME	-BY	-GA	ME	STA	TS												
							S AD												ALU/												BUS					4
DATE OPP.							SKY																													
09/11 at Cincinnati	1	0	1	0	0	0.0	0.0	0	0	0	0	0	0	2	2	0	0	0.0	0.0	0	0	0	0	0	2	3	5	0	0	0.0	0.0	0	0	0	0 0	
09/18 New England																																				
09/22 at Cleveland																																				٦
10/02 N.Y. Jets																																				٦
10/09 at Buffalo																																				٦
10/16 Tampa Bay																																				٦
10/23 at Miami																																				٦
10/30 at Philadelphia																																				٦
11/13 New Orleans																																				٦
11/20 Cincinnati																																				
11/28 at Indianapolis																																				٦
12/04 at Atlanta																																				7
12/11 Baltimore																																				٦
12/18 at Carolina																																				٦
12/24 Las Vegas																																				٦
01/01 at Baltimore																																				٦
01/08 Cleveland																																				٦
TOTALS	1	0	1	0	0	0.0	0.0	0	0	0	0	0	0	2	2	0	0	0.0	0.0	0	0	0	0	0	2	3	5	0	0	0.0	0.0	0	0	0	0 0	

				I	ERRE	LLE	EDML	JND	S							MII	NKA	H FI	TZP/	ATRI	ICK							C/	ME	RON	HEY	WAF	D		
DATE OPP.	S	Α	TK	TFL	TFLY	SK	SKY	INT	FR	FF	PR	PD	S	Α	TK	TFL	TFLY	SK	SKY	INT	T FR	FF	PR	PD	S	Α	ΤK	TFL	TFL	/ SK	SKY	INT	FR	FF F	PR PD
09/11 at Cincinnati	5	1	6	0	0	0.0	0.0	0	0	0	0	0	10	4	14	0	0	0.0	0.0	1	0	0	0	1	2	0	2	1	5	1.0	5.0	0	1	0	3 0
09/18 New England																																			
09/22 at Cleveland																																			
10/02 N.Y. Jets																																			
10/09 at Buffalo																																			
10/16 Tampa Bay																																			
10/23 at Miami																																			
10/30 at Philadelphia																																			
11/13 New Orleans																																			
11/20 Cincinnati																																			
11/28 at Indianapolis																																			
12/04 at Atlanta																																			
12/11 Baltimore																																			
12/18 at Carolina																																			
12/24 Las Vegas																																			
01/01 at Baltimore																																			
01/08 Cleveland																																			
TOTALS	5	1	6	0	0	0.0	0.0	0	0	0	0	0	10	4	14	0	0	0.0	0.0	1	0	0	0	1	2	0	2	1	5	1.0	5.0	0	1	0	3 0

					ALE)	(HI	GHSN	IITH									ΜY	LES	JAC	CK									D	EM.	ARV	IN L	EAL			
DATE OPP.	S	Α	TK																							Α	TK	TF				SKY	INT	FR	FF	PR PC
09/11 at Cincinnati	6	3	9	2	14	3.0	23.0	0	0	1	4	0	6	4	10	1	3	0.0	0.0	0	0	0	0	1	0	1	1	0		0	0.0	0.0	0	0	0	0 0
09/18 New England													Π												Т											
09/22 at Cleveland													Т												Т											
10/02 N.Y. Jets													Г																							
10/09 at Buffalo													Т												Т											
10/16 Tampa Bay													Т												Т											
10/23 at Miami													Т												Т											
10/30 at Philadelphia													Г																							
11/13 New Orleans													Т																							
11/20 Cincinnati													Т												Т											
11/28 at Indianapolis													Т												Т											
12/04 at Atlanta													Т												Т											
12/11 Baltimore													Т												Т											
12/18 at Carolina													Т																							
12/24 Las Vegas													Г												Т											
01/01 at Baltimore													Т												Т											
01/08 Cleveland													Τ												Т											
TOTALS	6	3	9	2	14	3.0	23.0	0	0	1	4	0	6	4	10	1	3	0.0	0.0	0	0	0	0	1	0	1	1	0		0	0.0	0.0	0	0	0	0 0

					ARTI	HUR	MAL	LET									TRE	NO	RWO	OD_									ARE	<u> YO</u>	GUN.	<u>Job</u>			
DATE OPP.							CSKY																												
09/11 at Cincinnati	3	0	3	0	0	1.0	7.0	0	0	1	1	0	0	1	1	0	0	0.0	0.0	0	0	0	0	0	3	1	4	1	0	0.0	0.0	0	0	0	1 0
09/18 New England																																			
09/22 at Cleveland																																			
10/02 N.Y. Jets																																			
10/09 at Buffalo																																			
10/16 Tampa Bay																																			
10/23 at Miami																																			
10/30 at Philadelphia																																			
11/13 New Orleans																																			
11/20 Cincinnati																																			
11/28 at Indianapolis																																			
12/04 at Atlanta																																			
12/11 Baltimore																																			
12/18 at Carolina																																			
12/24 Las Vegas																																			
01/01 at Baltimore																																			
01/08 Cleveland																																			
TOTALS	3	0	3	0	0	1.0	7.0	0	0	1	1	0	0	1	1	0	0	0.0	0.0	0	0	0	0	0	3	1	4	1	0	0.0	0.0	0	0	0	1 0

					ROBE													CAM																LAC					
DATE OPP.	S	Α	TK	TFL	TFL	Y S	K SK	(Y I	NT	FR	FF	PR	PD												PR	PD					TFL						FF	PR P	D
09/11 at Cincinnati	3	2	5	0	0	1.	0 0.	0	0	0	0	1	0	2	1	3	0	0	0.	0 0	.0	1	0	0	0	2	2	1	3	0	0	0	.0 0	.0	0	0	0	0 1	Ĺ
09/18 New England																																							
09/22 at Cleveland																																							٦
10/02 N.Y. Jets																																							٦
10/09 at Buffalo																																							٦
10/16 Tampa Bay																																							٦
10/23 at Miami																																							٦
10/30 at Philadelphia																																							٦
11/13 New Orleans																																							٦
11/20 Cincinnati																																							٦
11/28 at Indianapolis																																							٦
12/04 at Atlanta																																							
12/11 Baltimore																																							
12/18 at Carolina																																							٦
12/24 Las Vegas																																							٦
01/01 at Baltimore																																							٦
01/08 Cleveland																																							
TOTALS	3	2	5	0	0	1.	0 0.	0	0	0	0	1	0	2	1	3	0	0	0.	0 0	.0	1	0	0	0	2	2	1	3	0	0	0	.0 0	.0	0	0	0	0 1	ī

						T.J.	. W/	ATT									AH	KELI	LO I	NIT	HER	SPO	DON								CHR	IS V	VOR	MLE	Υ			
DATE OPP.	S	Α	ΤK	TFL	TFL	Y S	K S	KY	INT	FR	FF	PR	PD	S	A	TK	TFI	LTF								PD	S	Α	TK	TFL	TFL'	Y SI	(SK	Y IN	T FF	FF	PR	PD
09/11 at Cincinnati	6	0	6	3	8	1	.0 4	1.0	1	0	0	1	2	6	2	8	0	0	C	0.0	0.0	1	0	0	0	1	1	1	2	1	1	0.	0 0.	0 0	0	0	0	0
09/18 New England																																						
09/22 at Cleveland																																						
10/02 N.Y. Jets														П																								
10/09 at Buffalo																																						
10/16 Tampa Bay																																						
10/23 at Miami																																						
10/30 at Philadelphia																																						
11/13 New Orleans																																						
11/20 Cincinnati																																						
11/28 at Indianapolis																																						
12/04 at Atlanta																																						
12/11 Baltimore																																						
12/18 at Carolina																																						
12/24 Las Vegas																																						
01/01 at Baltimore																																						
01/08 Cleveland																																						
TOTALS	6	0	6	3	8	1	.0 4	4.0	1	0	0	1	2	6	2	8	0	0	0	0.0	0.0	1	0	0	0	1	1	1	2	1	1	0.	0 0.	0 0	0	0	0	0

	2022	REGULAR SEASON INDIVI	DUAL GAME-BY-GAME ST	ATS	
FUMBLE RETURNS:			CAMERON HEYWARD		
DATE OPP.	NO.	YDS	AVG	LG	TD
09/11 at Cincinnati	1	0	0.0	-	0
09/18 New England					
09/22 at Cleveland					
10/02 N.Y. Jets					
10/09 at Buffalo					
10/16 Tampa Bay					
10/23 at Miami					
10/30 at Philadelphia					
11/13 New Orleans					
11/20 Cincinnati					
11/28 at Indianapolis					
12/04 at Atlanta					
12/11 Baltimore					
12/18 at Carolina					
12/24 Las Vegas					
01/01 at Baltimore					
01/08 Cleveland					
TOTALS	1	0	0.0		0

				2022	REGUL	AR SE	ASON	INDIVII	DUAL (GAME-	-BY-GA	ME ST	ATS							
INTERCEPTION RETURNS:	M	IINKAL	I FITZF	PATRIC	CK C		CAME	RON SI	JTTON			I.	J. WAT	Т		AH	KELLO	WITH	<u>ERSPO</u>	ON
DATE OPP.	NO.	YDS	AVG	LG	TD	NO.	YDS	AVG	LG	TD	NO.	YDS	AVG	LG	TD	NO.	YDS	AVG	LG	TD
09/11 at Cincinnati	1	31	31.0	31t	1	1	0	0.0	-	0	1	0	0.0	-	0	1	0	0.0		0
09/18 New England																				
09/22 at Cleveland																				
10/02 N.Y. Jets																				
10/09 at Buffalo																				
10/16 Tampa Bay																				
10/23 at Miami																				
10/30 at Philadelphia																				
11/13 New Orleans																				
11/20 Cincinnati																				
11/28 at Indianapolis																				
12/04 at Atlanta																				
12/11 Baltimore																				
12/18 at Carolina																				
12/24 Las Vegas																				
01/01 at Baltimore																				
01/08 Cleveland																				
TOTALS	1	31	31.0	31T	1	1	0	0.0		0	1	0	0.0		0	1	0	0.0		0

			2022 R	EGULAR SE	ASON INDIV	IDUAL SPEC	IAL TEAMS	GAME-BY-0	SAME STAT	S			
		<u> </u>	IILES BOYK	<u>N</u>	MINK	AH FITZPAT	TRICK	CON	INOR HEYW	<u>ARD</u>	BE	NNY SNELL	JR.
DATE	OPP.	TKL	AST	TOT	TKL	AST	TOT	TKL	AST	TOT	TKL	AST	TOT
09/11	at Cincinnati	2	0	2	0	0	0	0	1	1	2	0	2
09/18	New England												
09/22	at Cleveland												
10/02	N.Y. Jets												
10/09	at Buffalo												
10/16	Tampa Bay												
10/23	at Miami												
10/30	at Philadelphia												
11/13	New Orleans												
11/20	Cincinnati												
11/28	at Indianapolis												
12/04	at Atlanta												
12/11	Baltimore												
12/18	at Carolina												
12/24	Las Vegas												
01/01	at Baltimore												
01/08	Cleveland												
TOTAL	S	2	0	2	0	0	0	0	1	1	2	0	2

		2022 REGUL	AR SEASON IND	IVIDUAL GAME	-BY-GAME STAT	S		
PASSING:				PRESSLEY	HARVIN III			
DATE OPP.	NO.	YDS	AVG	ТВ	IN 20	LG	NET	BLK
09/11 at Cincinnati	8	388	48.5	1	1	60	42.1	0
09/18 New England								
09/22 at Cleveland								
10/02 N.Y. Jets								
10/09 at Buffalo								
10/16 Tampa Bay								
10/23 at Miami								
10/30 at Philadelphia								
11/13 New Orleans								
11/20 Cincinnati								
11/28 at Indianapolis								
12/04 at Atlanta								
12/11 Baltimore								
12/18 at Carolina								
12/24 Las Vegas								
01/01 at Baltimore								
01/08 Cleveland								
TOTALS	8	388	48.5	1	1	60	42.1	0

	2022 REGULAR SEASON INDIVIDUAL GAME-BY-GAME STATS												
FIELD G	OALS:	<u>CHRIS BOSWELL</u>											
DATE	OPP.	0-19	20-29	30-39	40-49	50+	TOTAL	FGM	FGA	PCT	LG		
09/11	at Cincinnati	0/0	1/1	0/0	1/1	1/2	3/4	3	4	75.0%	53		
09/18	New England												
09/22	at Cleveland												
10/02	N.Y. Jets												
10/09	at Buffalo												
10/16	Tampa Bay												
10/23	at Miami												
10/30	at Philadelphia												
11/13	New Orleans												
11/20	Cincinnati												
11/28	at Indianapolis												
12/04	at Atlanta												
12/11	Baltimore												
12/18	at Carolina												
12/24	Las Vegas												
01/01	at Baltimore												
01/08	Cleveland												
TOTALS	3	0/0	1/1	0/0	1/1	1/2	3/4	3	4	75.0%	53		

	2022 REGULAR SEASON INDIVIDUAL GAME-BY-GAME STATS											
KICKOF	F RETURNS:	GUNNER OLSZEWSKI										
DATE	OPP.	NO.	YDS	AVG	LG	FC	TD					
09/11	at Cincinnati	1	1	1.0	1	0	0					
09/18	New England											
09/22	at Cleveland											
10/02	N.Y. Jets											
10/09	at Buffalo											
10/16	Tampa Bay											
10/23	at Miami											
10/30	at Philadelphia											
11/13	New Orleans											
11/20	Cincinnati											
11/28	at Indianapolis											
12/04	at Atlanta											
12/11	Baltimore											
12/18	at Carolina											
	Las Vegas											
01/01	at Baltimore											
01/08	Cleveland											
TOTALS	3	1	1	1.0	1	0	0					

2022 REGULAR SEASON INDIVIDUAL GAME-BY-GAME STATS											
PUNT RETURNS:	<u>GUNNER OLSZEWSKI</u>										
DATE OPP.	NO.	YDS	AVG	LG	FC	TD					
09/11 at Cincinnati	1	20	20.0	20	1	0					
09/18 New England											
09/22 at Cleveland											
10/02 N.Y. Jets											
10/09 at Buffalo											
10/16 Tampa Bay											
10/23 at Miami											
10/30 at Philadelphia											
11/13 New Orleans											
11/20 Cincinnati											
11/28 at Indianapolis											
12/04 at Atlanta											
12/11 Baltimore											
12/18 at Carolina											
12/24 Las Vegas											
01/01 at Baltimore											
01/08 Cleveland											
TOTALS	1	20	20.0	20	1	0					



WEEK 1

Pittsburgh Steelers 23, Cincinnati Bengals 20 (OT) 65,841 ③ Paycor Stadium ③ Sep 11, 2022



Pittsburgh Steelers	10	7	0	3	3 —	23
Cincinnati Bengals	3	3	8	6	0 —	20

									SCOR	ING DRIVES								
TEAM	QTR	TIME	SCC	RING PI	LAY												PIT	CIN
Steelers	1	12:43			tzpatrick 31 yd. interception return (C.Boswell kick)										7	0		
Bengals	1	07:17		lcPherso													7	3
Steelers	1	02:25		oswell 2													10	3
Steelers	2	08:46								Boswell kick) (7-59, 4:22)							17	3
Bengals	2	00:14		lcPherso													17	6 14
Bengals	3	04:41								ow-Mi.Thomas pass) (9-46, 5:44)							20	14
Steelers	4	11:13 00:02		oswell 4													20	20
Bengals Steelers	OT	00:02								olocked) (9-60, 1:25)							23	20
Steelers	UI	00.00	С.В	oswell 5	3 ya. r	ieia c	ıbor	(8-45,	0:56)	<u></u>							23	20
		PITTSB	URGI	H STEEL	ERS.					C	INCIN	NAT	I BENG	ALS				
PASSING		ATT	CP	YDS :	SK/YD	TD	LG	INT	RTG	PASSING	ATT	СР	YDS	SK/YD	TD	LG	INT	RTG
Mitch Trubisky	,	38	21	194	1/2	1	32		78.2		53	33	338	7/39	2	24	4	61.7
TOTAL		38	21	194	1/2	1	32		78.2		53	33	338	7/39	2	24	4	61.7
101712		00		20.	-/-	_	-	0	10.2			00	000	., 00	_		•	02.1
RUSHING			ATT	YDS	5	AVG		LG	TD	RUSHING		ATT	YD	S	AVG		LG	TD
Chase Claypoo	ol		6	36	3	6.0		15	0	Joe Mixon		27	8	2	3.0		31	0
Najee Harris			10	23	3	2.3		11	0	Joe Burrow		6	4	7	7.8		23	0
Mitch Trubisky	,		3	9		3.0		6	0			1		4	4.0		4	0
Jaylen Warren			3	7		2.3		3	0			34	13	3	3.9		31	0
TOTAL			22	75	5	3.4		15	0)								
RECEIVING			NO	YDS		AVG		LG	TD	RECEIVING		NO	YDS	6	AVG		LG	TD
Diontae Johns	on		7	55		7.9		25	0) Ja'Marr Chase		10	129	9 :	12.9		24	1
Pat Freiermuth	1		5	75		L5.0		31	0	Joe Mixon		7	63	3	9.0		18	0
Chase Claypoo	ol		4	18		4.5		6	0	Hayden Hurst		5	46	3	9.2		20	0
Zach Gentry			2	40	- :	20.0		32	0	Tyler Boyd		4	33	3	8.3		22	1
Najee Harris			2	3		1.5		2	1	Samaje Perine		3	33	3 :	11.0		14	0
George Picken	S		1	3		3.0		3	0			2	2	7 :	13.5		18	0
TOTAL			21	194		9.2		32	1			1		5	5.0		5	0
										Drew Sample		1		2	2.0		2	0
										TOTAL		33	338	3	10.2		24	2
TOP DEFENSE		то	Т	SOLO	AST	SCI	K	YDS	INT	TOP DEFENSE	то	Т	SOLO	AST	SC	K	YDS	INT
Minkah Fitzpat	rick	1.	4	10	4	0.0	О	0.0	1	Mike Hilton		3	8	0	0.	0	0.0	0
Myles Jack		1	0	6	4	0.0	С	0.0	0	Logan Wilson		3	6	2	0.	0	0.0	0
Alex Highsmith	1		9	6	3	3.0	0	23.0	0	Germaine Pratt		3	4	4	0.	0	0.0	0
FIELD GOALS		FGM/I	FGA F	PERCENT				PE	SULTS	FIELD GOALS	FGM/F	GA P	ERCEN	т			PE	SULTS
Chris Boswell		I GHI/ I	3-4	75.0		20G	48G		J, 53G			2-3	66.			59G		29WL
TOTAL			3-4	75.0		,	700	, JJL	, JJU	TOTAL		2-3	66.			oou,	_00,	
· JIAL			J-T	75.0						·VIAL			00.	-				

Team Statistics	Steelers	Bengals
First Downs	13	32
3rd-Down Eff. (Made/Att/Pct)	4/15/27%	8/16/50%
4th-Down Eff. (Made/Att/Pct)	0/0/0%	1/3/33%
Total Net Yards	267	432
Total Plays	61	94
Yards Per Play	4.4	4.6
Rushes/Net Yards	22/75	34/133
Net Passing	192	299
Pass Attempts/Completions	38/21	53/33
Had Intercepted	0	4
Sacked/Yards Lost	1/2	7/39
Punts/Average	8/48.5	3/52.7
Penalties/Yards	8/59	4/27
Fumbles/Lost	1/0	2/1
Possession Time	26:17	43:43

THE LAST TIME THE STEELERS/OPPONENT

Overtime Game Won

By Steelers - Pittsburgh 23, Cincinnati 20, 9/11/22 By Opponent - Chicago 23, Pittsburgh 17, 9/24/17

Home - Pittsburgh 16, Detroit 16, 11/14/21 Away - Pittsburgh 21, at Cleveland 21, 9/9/18

By Steelers - Pittsburgh 27, St. Louis 0, 12/24/11 By Opponent - Jacksonville 9, Pittsburgh 0, 9/18/06

Kickoff Returned for a TD

By Steelers – JuJu Smith Schuster (96 yards) vs. Cleveland, 12/31/17 By Opponent – Jacoby Jones (108 yards) vs. Baltimore, 11/2/14

Punt Returned for a TD

By Steelers - Diontae Johnson (85 yards) vs. Arizona, 12/8/19 By Opponent - Desmond King II vs. L.A. Chargers, 12/12/18

Intercepted Pass Returned for a TD

By Steelers - Minkah Fitzpatrick (31 yards) at Cincinnati, 9/11/22 By Opponent – Mike Hilton (24 yards) at Cincinnati, 11/28/21

Fumble Returned for a TD

By Steelers – Minkah Fitzpatrick (43 yards) vs. L.A. Rams, 11/10/19 By Opponent - DeAndre Houston-Carson (25 yards) vs. Chicago, 11/8/21

Blocked Punt

By Steelers - Miles Killebrew at L.A. Chargers, 11/21/21 By Opponent - Javorius Allen at Baltimore, 11/6/16

Blocked Punt for a TD

By Steelers - Ulysees Gilbert III (8 yards) at Buffalo, 9/12/21 By Opponent - Chris Moore (14 yards) at Baltimore, 11/6/16

Blocked Field Goal

By Steelers - J.J. Fort at New Orleans, 12/23/18 By Opponent – Justin Simmons at Denver, 11/25/18

Blocked Field Goal for a TD

By Steelers — Bob O'Neill (73 yards) vs. Chicago Cardinals, 10/13/57 By Opponent - Chris Moore (14 yards) at Baltimore, 11/6/16

Blocked PAT

By Steelers - Minkah Fitzpatrick at Cincinnati, 9/11/22 By Opponent - Tyrone Crawford at Dallas, 11/8/20



Minkah Fitzpatrick Intercepted Pass for a TD 10/7/18 vs. Atlanta

Safety Scored

By Steelers - vs. Denver (Sam Martin tackled in endzone by Derek Watt), 9/20/20

By Opponent — at Baltimore Rayens (Devlin Hodges called for intentional grounding in the endzone), 12/29/19

Two 100-Yard Rushers in Same Game

By Steelers - at Carolina (Le'Veon Bell 147, LeGarrette Blount 118),

By Opponent - None

200 Yards Rushing

By Steelers - Le'Veon Bell (236 yards) at Buffalo, 12/11/16 By Opponent - Dalvin Cook (205 yards) at Minnesota, 12/9/21

By Steelers – Ben Roethlisberger (308 yards) at Minnesota, 12/9/21 By Opponent – Joe Burrow (338 yards) at Cincinnati, 9/11/22

400 Yards Passing

By Steelers – Ben Roethlisberger (402 yards) at Denver, 11/25/18 By Opponent – Ryan Fitzpatrick (411 yards) at Tampa Bay, 9/24/18

By Steelers – Ben Roethlisberger (506 yards) vs. Baltimore, 12/10/17 By Opponent - None

200 Yards Receiving

By Steelers - Markus Wheaton [201 yards] at Seattle, 11/29/15 By Opponent – A.J. Green (224 yards) at Cincinnati, 12/7/14

Four TD Passes

By Steelers – Ben Roethlisberger vs. Cincinnati, 11/15/20 By Opponent - Derek Carr vs. Oakland, 11/8/15

Five TD Passes

By Steelers – Ben Roethlisberger vs. Carolina, 11/8/18 By Opponent - Russell Wilson at Seattle, 11/29/15

By Steelers - Ben Roethlisberger vs. Baltimore, 11/2/14 By Opponent - Patrick Mahomes vs. Kansas City, 9/16/18

Three TD Receptions

By Steelers - Chase Claypool vs. Philadelphia, 10/11/20 By Opponent – Doug Baldwin at Seattle, 11/29/15

Four TD Receptions

By Steelers - Roy Jefferson vs. Atlanta, 11/3/68 By Opponent - Don Beebe at Buffalo, 9/8/91

Three TDs Rushing

By Steelers - Le'Veon Bell at Buffalo, 12/11/16 By Opponent - Arlen Harris vs. St. Louis, 10/26/03

Four Field Goals

By Steelers – Chris Boswell vs. Cleveland, 1/3/22 By Opponent - Justin Tucker vs. Baltimore, 9/30/18

Five Field Goals

By Steelers – Chris Boswell at Cincinnati, 10/22/17 By Opponent - Matt Prater at Detroit, 10/29/17

THE LAST TIME THE STEELERS/OPPONENT

Six Field Goals

By Steelers - Chris Boswell at Cincinnati, 12/18/16 By Opponent - Todd Peterson vs. Seattle, 9/26/99

Three Interceptions

By Steelers - Darren Perry at Cleveland, 9/11/94 By Opponent – Dick Anderson (4) at Miami, 12/3/73

Four Interceptions

By Steelers - Jack Butler vs. Washington, 12/13/53 By Opponent – Dick Anderson at Miami, 12/3/73

Three Sacks

By Steelers - Alex Highsmith at Cincinnati, 9/11/22 By Opponent – Terrell Suggs at Baltimore, 9/11/11

Four Sacks

By Steelers - T.J. Watt vs. Cleveland, 1/3/22

By Opponent - Alfred Williams vs. Cincinnati, 10/16/94

By Steelers - Joe Greene at Houston, 12/10/72

By Opponent - None

Gained 500 Yards of Total Offense

By Steelers – 527 (75 rush, 452 pass) at Denver, 11/25/18

By Opponent - 533 (159 rush, 374 pass) at L.A. Chargers, 11/21/21

Limited Team to Under 100 Yards of Total Offense

By Steelers - 98 (81 rush, 17 pass), 10/29/06 at Oakland

By Opponent - 53 (36 rush, 17 pass), 9/10/89 vs. Cleveland

Three Interceptions (TEAM)

By Steelers - at Arizona, 12/8/19

By Opponent – at Tennessee, 10/25/20

Four Interceptions (TEAM)

By Steelers – at Cincinnati, 9/11/22

By Opponent - vs. Buffalo, 12/15/19

Five Interceptions (TEAM)

By Steelers: 12/5/93 vs. New England By Opponent: 10/8/17 vs. Jacksonville

Five Takeaways (TEAM)

By Steelers - (5) at Cincinnati (4 INT, 1 FUM), 9/11/22

By Opponent - (5) vs. Buffalo (4 INT, 1 FUM), 12/15/19

Six Takeaways (TEAM)

By Steelers - (7) at Tennessee (3 INT, 4 FUM), 9/19/10

By Opponent - (6) at Cleveland (4 INT, 2 FUM), 9/9/18

Two 100-Yard Receivers in Same Game

By Steelers – at New Orleans (Brown 185, Smith-Schuster 115),

By Opponent – vs. Kansas City (Kelce 109, Watkins 100), 9/16/18

100 Yards Rushing

By Steelers - vs. Cleveland (31-190), 1/3/22

By Opponent – at Cincinnati (34-133), 9/11/22

200 Yards Rushing

By Steelers: at Buffalo (42-240), 12/11/16

By Opponent: at Baltimore (36-249), 1/9/22

100-Yard Rusher and 100-Yard Receiver

By Steelers - vs. Denver (Harris 122, Claypool 130), 11/28/19 By Opponent - at Cincinnati (Mixon 165, Higgins 114), 11/28/21

100-Yard Rusher and Two 100-Yard Receivers

By Steelers – at Cincinnati (Conner 111, Smith-Schuster 111, Brown 105) 10/7/18

By Opponent – at New England (Ridley 115, Gronkowski 143, Dobson 130), 11/3/13

100-Yard Rusher, 300-Yard Passer and 100-Yard Receiver

By Steelers – at Cleveland (Conner 135, Roethlisberger 335, Smith-Schuster 119), 9/9/18

By Opponent – vs. Dallas (Elliott 114, Prescott 319, Bryant 116), 1/13/16

100-Yard Rusher, 300-Yard Passer and Two 100-Yard Receivers

By Steelers – at Cincinnati (Conner 111, Smith-Schuster 111, Brown 105, Roethlisberger 369), 10/14/18

By Opponent – at New England (Ridley 115, Brady 432, Gronkowski 143, Dobson 130), 11/3/13

100-Yard Rusher and 300-Yard Passer

By Steelers - vs. Indianapolis (D. Williams 134, Roethlisberger 364),

By Opponent – at New England (Ridley 115, Brady 432), 11/3/13

100-Yard Receiver and 300-Yard Passe

By Steelers – vs. Cincinnati (Harris 116, Roethlisberger 318), 9/26/21 By Opponent – at L.A. Chargers (Allen 112, Herbert 382), 11/21/21

Two 100-Yard Receivers and 300-Yard Passer

By Steelers - at New Orleans (Brown 185, Smith-Schuster 115, Roethlisberger 462), 12/23/18

By Opponent – vs. Kansas City (Kelce 109, Watkins 100, Mahomes 326), 9/16/18

100-Yard Rusher, 100-Yard Receiver,

200-Yard Receiver and 400-Yard Passer

By Steelers: vs. Atlanta (Zereoue 123, Burress 253, Ward 139, Maddox 473), 11/10/02

By Opponent - None

100-Yard Rusher, Two 100-Yard Receivers and 400-Yard Passer

By Steelers: vs. Atlanta (Zereoue 123, Burress 253, Ward 139, Maddox 473), 11/10/02

By Opponent: at New England (Ridley 115, Gronkowski 143, Dobson 130, Brady 432), 11/3/13

Three 100-Yard Receivers and 300-Yard Passer

By Steelers: vs. Chicago Cardinals (Orr 205, McClairen 139, Tracy 106, Layne 409), 12/13/58

By Opponent – at St. Louis (D. Williams 114, Conrad 133, Smith 105, Hart 353), 11/10/68

Three Rushing Touchdowns

By Steelers – vs. Cleveland (Connor 1, Claypool 1, Snell 1), 10/18/20 By Opponent – at Cincinnati (Mixon 2, Burrow 1), 11/28/21

Four Rushing Touchdowns

By Steelers - Detroit (Bettis 3, Roethlisberger 1), 1/1/06

By Opponent – at San Diego (McGee 2, Anderson 1, Spencer 1), 12/8/85

THE LAST TIME THE STEELERS/OPPONENT.

Five Rushing Touchdowns

By Steelers – at Kansas City (Bettis 2, Stewart 2, Pegram 1), 11/3/96 By Opponent – at Cleveland (Hanulak 3, Morrison 1, Reynolds 1), 12/12/54

Three Touchdown Passes

By Steelers - at L.A. Chargers (Roethlisberger 3), 11/21/21 By Opponent – at L.A. Chargers (Herbert 3), 11/21/21

Four Touchdown Passes

By Steelers - vs. Cincinnati (Roethlisberger 4), 11/15/20 By Opponent – at Oakland (Carr 4), 11/18/15

Five Touchdown Passes

By Steelers - vs. Carolina (Roethlisberger 5), 11/8/18 By Opponent – at Seattle (Wilson 5), 11/29/15

Six Touchdown Passes

By Steelers - vs. Baltimore (Roethlisberger 6), 11/2/14 By Opponent – vs. Kansas City (Mahomes 6), 9/16/18

By Steelers - at Jacksonville (6-40), 11/18/18 By Opponent - vs. Baltimore (6-34), 11/20/05

By Steelers - at Cincinnati (7-39), 9/11/22 By Opponent - at Cleveland (8-60), 12/20/09

Eight or more Sacks

By Steelers - vs. Cleveland (9-46), 1/3/22 By Opponent – at Cleveland (8-60), 12/20/09

Two Opponent Fumble Recoveries

By Steelers - vs. Cincinnati (Snell 1, Nelson 1), 11/15/20 By Opponent - at New Orleans (Okafor 1, Davis 1), 12/23/18

Three Opponent Fumble Recoveries

By Steelers – vs. Tennessee (Fitzpatrick 1, Watt 1, Haden 1), 12/19/21 By Opponent – at Cleveland (Schobert 2, Peppers 1), 9/9/18

Shutout on Road

By Steelers - at Cleveland (41-0), 12/24/05 By Opponent - at Baltimore (0-27), 11/26/06

Shutout at Home

By Steelers - vs. St. Louis (27-0), 12/24/11 By Opponent - vs. Baltimore (0-16), 9/3/00

Overtime Win away from Pittsburgh

By Steelers - at Cincinnati (23-20), 9/11/22 By Opponent - at Dallas (27-24), 12/16/12

Overtime Win in Pittsburgh

By Steelers - vs. Seattle (23-20), 10/17/21 By Opponent – vs. Baltimore (23-20), 10/1/15

By Steelers - vs. Atlanta (41-17), 10/17/18 By Opponent – at Cincinnati (41-10), 11/28/21

By Steelers - vs. Carolina (52-21), 11/8/18 By Opponent – at New England (55-31), 11/3/13

Two-Point Conversion

By Steelers – at Minnesota (Roethlisberger - Johnson pass), 12/9/21 By Opponent – vs. Denver (Driskel-Fant pass), 9/20/20

Missed Point-After-Touchdown Attempt

By Steelers – vs. Chicago (Chris Boswell missed kick), 11/8/21 By Opponent – at Buffalo (Tyler Bass missed wide right), 12/13/20