







# Steelers vs. Ravens

Sunday, Dec. 11 1 p.m. ET Pittsburgh, PA Acrisure Stadium TABLE OF CONTENTS **Steelers** 

# PITTSBURGH STEELERS COMMUNICATIONS

Burt Lauten - Senior Director of Communications Michael Bertsch - Communications Manager Angela Tegnelia - Communications Coordinator MacKaiya Cherry - Communications Assistant/Social Media Emily Mears - Communications Intern



# UPMC ROONEY SPORTS COMPLEX

# PITTSBURGH STEELERS

3400 South Water Street • Pittsburgh, PA 15203 412-432-7820

# PITTSBURGH STEELERS GAME RELEASE WEEK 15

# CAROLINA PANTHERS

GAME INFORMATION						
Sunday, Dec. 18 1 p.m. ET	Bank of America Stadium Charlotte, NC Capacity 74,867 // FieldTurf					
 CBS Locally KDKA-TV	Greg Gumble (play-by-play) Adam Archuleta (analysis) AJ Ross (sideline)					
Steelers Radio Network (48 affiliates) 102.5 WDVE-FM (Pittsburgh) 970 WBGG-AM (Pittsburgh)	Bill Hillgrove (play-by-play) Craig Wolfley (analysis) Missi Matthews (sideline) Max Starks (sideline)					
THE CERT	70					

THE SERIES						
II-Time	Steelers lead, 6-1	Last: Steele	rs Win, 52-21 (Nov. 8, 2018)			
ome	Steelers lead, 4-0	Last: Steele	rs Win, 52-21 (Nov. 8, 2018)			
way	Steelers lead, 2-1	Last: Steele	rs Win, 37-19 (Sept. 21, 2014)			
layoffs						
	ome way	II-Time Steelers lead, 6-1 ome Steelers lead, 4-0 way Steelers lead, 2-1	Il-Time Steelers lead, 6-1 Last: Steele ome Steelers lead, 4-0 Last: Steele way Steelers lead, 2-1 Last: Steele			

THE COACHES							
	Head Coach At Franchise Overall vs. Opp						
Steelers	Mike Tomlin	159-93-2 (16)	159-93-2 (16)	3-0			
Panthers	Steve Wilks	7-17 (2)	0-0				

CUMMUNICATIONS STAFF					
Senior Director of	Burt Lauten	lautenb@steelers.nfl.com			
Communications		412-432-7821			
Communications	Michael Bertsch	bertschm@steelers.nfl.com			
Manager		412-432-7822			
Communications	Angela Tegnelia	tegneliaa@steelers.nfl.com			
Coordinator		412-432-7820			
Communications	MacKaiya Cherry	cherrym@steelers.nfl.com			
Assistant/Social Media		412-432-7893			
Communications	Emily Mears	mearse@steelers.nfl.com			
Intern		412-432-7800 x6019			

202	22 REGUL	AR SEASON	SCHEDUL	E (5-8)
Day	Date	Opponent	TV	Time/Result
Sun.	Sept. 11	at Cincinnati	•	W, 23-20 (ot)
Sun.	Sept. 18	New England	•	L, 14-17
Thur.	Sept. 22	at Cleveland	-	L, 17-29
Sun.	Oct. 2	N.Y. Jets	•	L, 20-24
Sun.	0ct. 9	at Buffalo*	•	L, 3-38
Sun.	Oct. 16	Tampa Bay*	<b>FOX</b>	W, 20-18
Sun.	Oct. 23	at Miami*	12	L, 10-16
Sun.	Oct. 30	at Philadelphia*	0	L, 13-35
		BYE WEEK		
Sun.	Nov. 13	New Orleans*	FOX	W, 20-10
Sun.	Nov. 20	Cincinnati*	•	L, 30-37
Mon.	Nov. 28	at Indianapolis	ESPIT	W, 24-17
Sun.	Dec. 4	at Atlanta*	•	W, 19-16
Sun.	Dec. 11	Baltimore*	•	L, 14-16
Sun.	Dec. 18	at Carolina*	•	1 p.m.
Sat.	Dec. 24	Las Vegas	<b>WETWORK</b>	8:15 p.m.
Sun.	Jan. 1	at Baltimore*	•	1 p.m.
TBD	TBD	Cleveland*		TBD
* *Times and TV network may change due to flexible scheduling				

ı	* *Times and	1 TV network	may change	due to flexib	le scheduling
П					

# NOTE: All times are Eastern

Home games in **BOLD** 

2022 POSTSEASON SCHEDULE					
Day Date Game					
SatMon.	Jan. 14-16	Wildcard Playoff Games			
Sun.	Jan. 22	Divisional Playoff Games			
Sun.	Jan. 29	Conference Championships			
Sun.	Feb. 12	Super Bowl LVII (Glendale, AZ)			

WHAT'S INSIDE							
3	Covering The Steelers	54	Numerical Roster	195	Big Plays (GBG)	220	Weekly Team Rankings
4	Connections	55	Positional Roster	196	Opp. (GBG)	221-22	Offense (GBG)/Defense (GBG)
5	Countdown to Kickoff	56	Roster by Experience	197	Big Returns/Opp.	223-24	Turnover Chart
6-9	Series History vs. Panthers	57	How the Steelers Were Built	198-00	Drive Charts	225-26	Ind. GBG (Passing)
10-15	Team Notes	58	Depth Chart	201	Opening Drives	227	Ind. GBG (Rushing)
16-19	Rookie QB/First Time Starter	59-60	Transactions	202	Drive Production (GBG)	228-29	Ind. GBG (Receiving)
19-25	Mike Tomlin Notes	61-184	Updated Player Bios	203	Opp. Drive Production (GBG)	230-31	Ind. GBG (Defense)
20	Mike Tomlin's Record When	185	Results/Team Statistics	204-06	Scoring Drives/Opp.	232	Ind. GBG (Fumble Returns)
25-26	Team Offense Notes	186	Defensive Statistics	207-08	Longest Drives/Opp.	233	Ind. GBG (Int. Returns)
26-34	Individual Offense Notes	187	Special Teams Tackles	209-10	Red-Zone Efficiency	234-35	Ind. GBG (Special Teams)
34-38	Team Defense Notes	188	Game-by-Game Starters	211	Yards Gained by Down	236	Ind. GBG (Punting)
39-48	Individual Defense Notes	189	Participation	212	Third Down Eff./Opp.	237	Ind. GBG (Field Goals)
48-50	Individual Special Teams Notes	190-91	Individual Game Highs	213	Fourth Down Eff./Opp.	238	Ind. GBG (Kickoff Returns)
51	NFL Standings	192	Big Yardage Games	214-17	Defensive Summaries	239	Ind. GBG (Punt Returns)
52	Steelers Record When	193	Big Pass Plays (20+)	218	Defensive Stats (GBG)	240-52	Game Summaries
53	Alphabetical Roster	194	Big Run Plays (10+)	219	Team Rankings	253-55	The Last Time

#### **WEEKLY MEDIA SCHEDULE**

The Steelers will make head coach Mike Tomlin available for a press conference at Noon on Tuesday, Dec. 13. Tomlin will be available in the new media work room at the UPMC Rooney Sports Complex.

#### Tuesday, Dec. 13

- · Mike Tomlin press conference: Noon
- No player availability: day off

#### Wednesday, Dec. 14

- Pre-practice open locker room: 10:45 11 a.m.
- Practice: 12:15 2:15 p.m.
- · Mike Tomlin available upon request after practice on the field
- Post-practice open locker room: 2:15 2:45 p.m.

#### Thursday, Dec. 15

- Pre-practice open locker room: 10:45 11 a.m.
- Matt Canada, Tervl Austin available after walk thru, approx, 11:45 a.m.
- Practice: 12:15 p.m. 2:15 p.m.
- Post-practice open locker room: 2:15 2:45 p.m.

#### Friday, Dec. 16

- Practice: 10:30 a.m. 12:30 p.m.
- Post-practice open locker room: 12:30 1:15 p.m.
- . Mike Tomlin available upon request after practice on the field

#### Saturday, Dec. 17

· No media availability: day before game

#### Sunday, Sun. 18

Pittsburgh Steelers at Carolina Panthers: 1 p.m. (CBS, locally KDKA-TV)

\*Schedule subject to change

#### PITTSBURGH STEELERS ON OMG

- The Steelers media website is www.NFLOMG.com. Please follow the link and click on the Steelers logo to access the team's page.
- For general access to the NFL OMG site, use the following user name (steelersmedia) and password (steelersmedia).
- · For customized access to the NFL OMG site, please email Michael Bertsch at BertschM@steelers.nfl.com, Angela Tegnelia at TegneliaA@steelers.nfl.com and/or Emily Mears at MearsE@steelers.nfl.com. An account will be setup that utilizes your email address as your username and "SteelersMedia" as your password.
- The Steelers interactive site will contain the complete 2022 Media Guide, all weekly game releases, player bios and rosters, Steelers staff information and bios, weekly flip cards, a game tracker, all Steelers team and individual records and statistics, Steelers historical information, daily press releases and transcripts and much more
- The game releases and media guide are updated weekly during the season and available in a PDF format. Team notes, player bios, team and individual records, miscellaneous stats and game summaries are updated following each game and posted on the site.
- On gamedays, the site will host live statistics, updated player notes, postgame quotes and more. It is an easy-to use, one-stop shop for all media needs and information regarding the Steelers.
- Starting in 2022, the Steelers Communications department will accept credential requests through https://www.nflomg.com/members/main/credentialing for all home games. The credential site will be available 24 hours a day, seven days a week. The site serves as the team's only media credentialing system. A credential must be requested by an editor through the website in order to cover Steelers' home games. Emailed requests will not be accepted.

# STEELERS RADIO COVERAGE

For the 24th consecutive year, WDVE-FM (102.5) and WBGG-AM (970) are carrving all Steelers games.

Additionally, Steelers games can be heard on a 48-station network spanning Pennsylvania, West Virginia, Ohio, Maryland, New York and South Carolina. All Steelers games will be broadcast in both English and Spanish on Steelers.com.

For the 29th straight season, Bill Hillgrove serves as the "Voice of the Steelers" and handles play-by-play duties for the broadcast. Joining Hillgrove for his 21st season is former Steelers offensive lineman Craig Wolfley, who provides analysis. In her fourth year, Missi Matthews will be on the sideline throughout the regular season. Former Steelers offensive lineman Max Starks will provide sideline analysis.

Fans in Mexico can also listen to Steelers broadcasts on Grupo Imagen and games are heard on www.steelers.com/espanol. Stations on the Steelers Radio Network include:

PENNSYLVANIA (MORE)

Uniontown-WMBS (590)

Washington-WJPA (1450)

Williamsport-WCXR (99.3)

Williamsport-WZXR (103.7)

Cumberland-WR0E (106.1)

Hagerstown-WHAG (1410)

Fremont-WOHF (92.1)

Marietta-WJAW (630)

Vienna-WDMX (100.1)

Fairmont-WRLF (94.3)

Fairmont-WMMN (920)

New Martinsville-WXCR (92.3)

**WEST VIRGINIA** 

Youngstown-WNIO (1390)

MARYLAND

оню

VIRGINIA

#### FLAGSHIP STATIONS

WDVE-FM (102.5), WBGG-AM (970)

#### AFFILIATES

#### PENNSYLVANIA Altoona-WVAM (1430)

Altoona-WRKY (104.9) Beaver Falls-WBVP (1230)

Beaver Falls-WMBA (1460) Bedford-WBVE (107.5)

Butler-WISR (680) Chambersburg-WCHA (800)

Clarendon-WKNB (104.3)

Clarion-WCCR (92.7)

Cooperstown-WUUZ (107.7) DuBois-WIFT (102.1)

DuBois-WKFT (101.3)

Erie-WRKT (104.9) Johnstown-WNTJ (1490)

Johnstown-WRKW (99.1) Latrobe-WCNS (1480)

Milton-WVLY (100.9) Saegertown-WUZZ (94.3)

Somerset-WNTI (990)

Starview-WONN (92.7)

# State College-WQWK (1450) NFLCOMMUNICATIONS.COM

· Journalists worldwide have access to the dedicated media website featuring news from the NFL and its teams. Daily releases, statistics, domestic and international NFL updates and other information about the NFL are available.

#### OFFICIAL STEELERS WEBSITE

Media and fans can read about the latest Steelers news on the official Steelers website. The site, www.steelers.com, features breaking news statistics, player biographies and much more.

#### STEELERS NATION HD RADIO

- Steelers Nation Radio is a 24-hour/day HD radio station dedicated specifically to the Pittsburgh Steelers. It can be heard on www.steelers.com, the official Steelers app or the iheart app on your smartphone, and at 102.5 WDVE HD2.
- A daily schedule of what is on Steelers Nation HD Radio is available at www. facebook com/steelersnationradio

# @STEELERSPRDEPT

The Steelers Communications Department has created a Twitter account for media to follow for news and information. The department's Twitter account is the primary platform for how the team disseminates news and information including press releases, media advisories, practice and media availability times and more.

CONNECTIONS Steelers

#### **FORMER STEELERS/PANTHERS**

- Pittsburgh OL Trent Scott played for Carolina from 2020-21.
- Steelers wide receivers coach Frisman Jackson served as the wide receivers coach (2020) and passing game coordinator (2021) for the Panthers before coming to Pittsburgh.
- Pittsburgh offensive line coach Pat Meyer served in the same position for Carolina from 2020-21.
- Carolina Vice President of Football Administration Samir Suleiman served as Pittsburgh's Football Administration Coordinator for seven years (2013-19). He managed salary cap, negotiated player contracts, arranged team logistics and scouting.

#### NFL CONNECTIONS

- Steelers CB Arthur Maulet was teammates with Panthers QB P.J. Walker at the Indianapolis Colts in 2018.
- Steelers QB Mitch Trubisky and OL James Daniels played with Panthers K Eddy Piñeiro and LB Joel lyiegbuniwe at the Chicago Bears from 2019-20.
- Pittsburgh CB William Jackson III was teammates with Panthers K Eddy Piñeiro and DT Matt lonnidis at Washington in 2021.
- Steelers CB Arthur Maulet was teammates with Panthers OB Sam Darnold, DE Henry Anderson and LB Frankie Luvu at the New York Jets from 2019-20.
- Pittsburgh LB Myles Jack played with Carolina WR Laviska Shenault Jr. and CB C.J. Henderson in Jacksonville from 2020-21. Pittsburgh DT Larry Ogunjobi played in Cleveland with Carolina WR Rashard
- Higgins (2017-20), CB T.J. Carrie (2018-19), G Austin Corbett (2018-19) and S Juston Rurris (2019)
- Steelers C Mason Cole was teammates with Panthers S Xavier Woods at the Minnesota Vikings in 2021.
- Pittsburgh S Karl Joseph played with Carolina CB T.J. Carrie for the Raiders from 2016-17 and for the Browns in 2019.
- Steelers LB Myles Jack played with Panthers LB Damien Wilson in Jacksonville in 2021.
- Steelers CB William Jackson III and Panthers G Michael Jordan were teammates at the Cincinnati Bengals from 2019-20.
- Pittsburgh OL Jesse Davis and Carolina T Larnel Coleman were teammates at Miami in 2021.
- Steelers guarterbacks coach Mike Sullivan served as the offensive coordinator for the New York Giants while Panthers offensive coordinator served as head coach from 2016-17

#### **COLLEGE CONNECTIONS**

- Steelers TE Pat Freiermuth played at Penn State with Panthers DE Yetur Gross-Matos from 2018-19 and Panthers LB Brandon Smith from 2019-20.
- Steelers LB Robert Spillane and Panthers TE Giovanni Ricci were teammates at Western Michigan from 2016-17.
- Pittsburgh LB Malik Reed and Carolina G Austin Corbett played together at Nevada from 2014-17.
- Carolina T Taylor Moton played at Western Michigan with Pittsburgh LB Robert Spillane from 2014-16 and Pittsburgh OL Chukwuma Okorafor in 2015.
- Steelers RB Benny Snell Jr. played with Panthers DT Marguan McCall at Kentucky in 2018
- Pittsburgh DT Montravius Adams Sr. played with Carolina DT Derrick Brown at Auburn in 2016.
- Panthers C/G Bradley Bozeman played at Alabama with Steelers S Minkah Fitzpatrick, CB Levi Wallace and C J.C. Hassenauer from 2015-17. Bozeman also played with Steelers RB Najee Harris in 2017.
- · Pittsburgh WR Miles Boykin and LB Jamir Jones were teammates with Carolina TE Tommy Tremble at Notre Dame in 2018.
- Steelers LB Mark Robinson and Panthers OB Matt Corral played together at Ole Miss from 2020-21.

### AREA CONNECTIONS

- Steelers DT Larry Ogunjobi is from Greensboro, N.C., a little over an hour outside of Charlotte, N.C. where the Panthers are located.
- Pittsburgh QB Mason Rudolph is from Rock Hill, S.C., under an hour outside of Charlotte, N.C. where the Panthers are located.
- Carolina S Kenny Robinson is from Wilkinsburg, Pa., just 20 minutes outside of Pittsburgh
- Steelers RB Najee Harris and Panthers CB T.J. Carrie are both from Antioch, Calif.
- Pittsburgh CB Ahkello Witherspoon and Carolina LB Shag Thompson are both from Sacramento, Calif.
- · Panthers offensive coordinator Ben McAdoo served as a graduate assistant at the University of Pittsburgh in 2003.
- · Panthers owner David Tepper is a Pittsburgh native. He graduated from the University of Pittsburgh in 1978 and was a partner of the Steelers ownership group for nine years before purchasing the Panthers.

	COUNTDOWN TO KICKOFF		COUNTDOWN TO KICKOFF
			Pittsburgh is 29-15 (.659) in the regular season when starting a rookie
1982	The Steelers rank in the top three in sacks dating back to the start of every season since 1982 (except 2021).		quarterback since the 1970 AFL-NFL merger. The Steelers' 29 regular-season
	Pittsburgh recorded its 500th regular-season win since the 1970 AFL-NFL	29	victories when starting a rookie quarterback are tied for the most since the
	merger in Week 13 at Atlanta.The Steelers are 500-318-4 (.611) during the		1970 AFL-NFL merger.
500	regular season since the 1970 AFL-NFL merger. Pittsburgh's 500 victories		S Minkah Fitzpatrick's 20 total takeaways (15 interceptions and five
	since the 1970 AFL-NFL merger are the most in the League.	50	fumble recoveries) are the third-most in the NFL since the start of the 2019
	RB Najee Harris opened his NFL career with 430 regular-season scrimmage		season.
420	touches (347 rushes and 83 receptions) without a fumble, which was the		Pittsburgh's 19 victories in one-score games are the second-most in the
430	seventh-most scrimmage touches (sixth among RBs) without a fumble to	19	NFL since the start of the 2020 season. The Steelers' .672 (19-9-1) winning
	open a career in NFL history.	13	percentage in one-score games is the third-highest in the NFL since the start
	RB <b>Najee Harris</b> opened his NFL career with with 428 regular-season rushes		of the 2020 season (min. 20 games).
428	without a fumble, which is the fifth-most rushes without a fumble to open	10.0	LB <b>Alex Highsmith</b> has recorded 13.0 sacks in his last 16 games, which
	a career in NFL history.	13.0	dates back to Week 16 of the 2021 season. His 13.0 sacks are tied for the
	WR <b>Diontae Johnson</b> has played in 60 career games for the Steelers. He		fourth-most in the NFL over the span.
321	has registered 321 catches for 3,411 yards and 20 TDs. His 321 receptions are	10+	The Steelers have won four games when trailing at halftime by 10+ points since the start of the 2020 season, which is the most in the NFL.
	the most by a player in franchise history and 12th-most in NFL history over		LB <b>Alex Highsmith</b> has registered 10.0 sacks this season, which is tied for
	their first 60 career games.	10.0	the ninth-most in the NFL. He has also recorded four forced fumbles, which
300+	Pittsburgh has allowed 300+ passing yards in a game six times since the start of the 2019 season, which is tied for the second-fewest in the NFL.	10.0	is tied for the most in the League.
	WR <b>Diontae Johnson</b> reached 300 career receptions in his 56th game in		The Steelers have won eight games when trailing at the end of the third
300	the NFL, which was the fewest games needed to reach 300 receptions in	8	quarter since the start of 2020, which is the most in the NFL.
000	franchise history and tied for the 11th-fewest game in League history.		DT Cameron Heyward has registered at least 7.0 sacks in a season six
	Mike Tomlin became the 24th, and fourth active, head coach in NFL his-	7.0+	different times in his career, which is tied for the eighth-most by a defensive
250	tory to coach in 250 regular-season games. He also became the sixth head		tackle since 1982.
630	coach to coach in 250 regular-season games with one franchise since the	7	Pittsburgh has won seven games when trailing at halftime since the start of
	1970 AFL-NFL merger.	1	the 2020 season, which is tied for the third-most in the NFL.
	With a win in Week 15 at Carolina, <b>Mike Tomlin</b> would become the 17th	5	Mike Tomlin is one of five active NFL head coaches to defeat at least 31
160	head coach in NFL history to reach 160 career wins. He will have registered	_	current NFL franchises (lone exception is Pittsburgh).
	160 victories in 254 games coached, which is tied for the fourth-fewest	_	LB <b>Alex Highsmith</b> has recorded five strip sacks in his last 16 games, which
	games coached in League history to reach 160 wins (Bill Belichick).	5	dates back to Week 16 of the 2021 season. His five strip sacks are the most
142.3	Pittsburgh has averaged 142.3 yards rushing/game since Week 8, which is the 10th-best in the League over the span.		in the NFL over the span.  DT <b>Cameron Heyward</b> was selected as a defensive captain for the eighth
	Mike Tomlin recorded 157 regular-season victories in his first 250 career		consecutive year (2015-22). Only four players in franchise history have been
	games coached, which are the most by a head coach in their first 250 career	4	selected captain more than Heyward Ben Roethlisberger (13), Sam Davis
157	games since the 1970 AFL-NFL merger and fourth-most by a head coach in		(11), Andy Russell (10) and Mike Webster (nine).
	NFL history.		S Minkah Fitzpatrick became the fourth player in NFL history with
	QB <b>Kenny Pickett</b> enters Sunday's game with a streak of 129 consecutive	4TH	an interception return for TD in four of his first five seasons, joining Nate
129	passes without an interception, which is the sixth-longest active streak in		Clements, Pro Football Hall of Famer Ken Houston and Deion Jones.
ILS	the NFL. He has not thrown an interception since the fourth quarter of Week	3RD	S <b>Minkah Fitzpatrick's</b> five defensive TDs rank tied for third in the NFL
	8 at Philadelphia.	JALD	among active players.
101	Pittsburgh is 121-74-2 (.619) in regular-season games against the NFC since	SND	Pittsburgh enters Sunday's game with a six-game winning streak vs.
121	the 1970 AFL-NFL merger. The Steelers' 121 regular-season victories against		Carolina, which is the second-longest active streak for the Steelers.
	the NFC is the most among AFC teams since the 1970 AFL-NFL merger.	3	RB Najee Harris is one of three RBs in the NFL with 1,900 or more rushing
113	TE <b>Pat Freiermuth's</b> 113 receptions are the most by a TE in franchise history and 11th-most in NFL history over their first 28 career games.		yards and 600 or more receiving yards since the start of the 2021 season.  QB <b>Kenny Pickett</b> is one of two QBs in the NFL to start each of the past five
45:	Pittsburgh has 104 takeaways in the regular season since the start of the	5	weeks and not throw an interception. Jared Goff (Detroit) is the other signal
104	2019 campaign, which is the second-most in the NFL in that span.	"	caller to accomplish the feat.
	With 0.5 sacks on Sunday at Carolina, LB <b>T.J. Watt</b> — appearing in his 84th		LB <b>T.J. Watt</b> is off to a record-setting pace for sacks to open his NFL career.
75	career game — can become the third-fastest player to reach 75.0 NFL sacks	1ST	He has averaged 0.90 sacks/game since entering the League back in 2017,
	since 1982 (Reggie White, 65 games; J.J. Watt, 83 games).		which is the best in NFL history (min. 80 games played).
75	TE <b>Pat Freiermuth</b> is one of two tight ends in the League this season with		LB <b>T.J. Watt</b> is the first player since 1982 with 70.0 or more sacks and six
13	at least five games of at least 75 yards receiving (Travis Kelce, 7).	1	or more interceptions in his first six NFL seasons. He joins Pro Football Hall
	LB <b>T.J. Watt's</b> 74.5 career sacks, third-most in franchise history and sixth-	1	of Famer Lawrence Taylor as the only players to accomplish the feat in their
74.5	most in NFL history over first six seasons, are the third-most over a player's		first 100 games since 1982.
	first 83 career regular-season games in NFL history.	.857	Pittsburgh's .857 regular-season winning percentage vs. Carolina is the
72.0	DT <b>Cameron Heyward's</b> 73.0 career sacks are the most by a Steelers defending the standard steelers defend the standard steelers defend the standard steelers defending the standard steelers defend the		highest over any NFL opponent since the 1970 AFL-NFL merger
73.0	sive lineman since 1982, third-most by an active defensive tackle, fifth-most line franchico hictory and fourth, most by a Steeler since 1982	.654	Mike Tomlin's .654 regular-season winning percentage against the NFC
-	in franchise history and fourth-most by a Steeler since 1982.  During his career, <b>Mike Tomlin's</b> regular-season record against the NFC is		is the fifth-highest by an AFC head coach in NFL history (min. 50 games).
42	42-22-1 (.654). Tomlin's 42 regular-season victories against the NFC are the	.619	Pittsburgh's .619 regular-season winning percentage against the NFC is the highest among AFC teams since the 1970 AFL-NFL merger.
46	sixth-most by an AFC coach in NFL history.	<u> </u>	Pittsburgh owns the NFL's second-best record in the month of December
<b>—</b>	Pittsburgh's 39 victories in one-score games are the most in the NFL since	.597	with a 120-81 (.597) mark since the 1970 AFL-NFL merger.
	the start of the 2017 season (six more than any other team in the League).		The second of th
39	The Steelers' 645 (39-21-2) winning percentage in one-score games is the		

The Steelers' .645 (39-21-2) winning percentage in one-score games is the highest in the NFL since the start of the 2017 season (min. 45 games).

#### STEELERS-PANTHERS SERIES HISTORY

- Sunday's game will mark the eighth regular-season meeting between the Steelers and Panthers.
- the 1970 AFL-NFL merger (Houston Texans).

### FEWEST REGULAR-SEASON MEETINGS VS. OPPONENT SINCE 1970 AFL-NFL MERGER

RANK	TEAM	WINS
1.	Carolina Panthers	7
	Houston Texans	7
3.	N.Y. Giants	11
	Arizona Cardinals	11
5.	Washington Commanders	12
	Tampa Bay Buccaneers	12

- The Steelers own a five-game lead in the regular-season series (6-1).
- · Sunday's game will mark the fourth regular-season meeting between the Steelers and Panthers in Charlotte.
- The three road meetings with Carolina are tied for the fewest of any opponent since the 1970 AFL-NFL merger (Houston Texans and Washington Commanders).

#### FEWEST REGULAR-SEASON ROAD MEETINGS VS. OPPONENT SINCE 1970 AFL-NFL MERGER

RANK	TEAM	WINS
1.	Carolina Panthers	3
	Houston Texans	3
	Washington Commanders	3
4.	Detroit Lions	5
5.	L.A. Rams	6
	Minnesota Vikings	6
	Chicago Bears	6

#### 2022 STATS COMPARISON

	STEELERS	PANTHERS
Total Games	13	13
Total Drives	142	147
Total Drives per Game	10.9	11.3
First downs	259	203
Rushing 1st downs	87	89
Passing 1st downs	148	98
1st downs from penalties	24	16
3rd down eff. (Made-Att-Pct)	70-175-40%	45-157-29%
4th down eff. (Made-Att-Pct)	9-13-69%	10-18-56%
Total Net Yards	4,125	3,824
Avg. Yards per Game	317.3	294.2
Total Plays	838	749
Yards per play	4.9	5.1
Net Yards Rushing	1469	1624
Rush Attempts	350	361
Yards per rush	4.20	4.50
Net Yards Passing	2656	2200
Sacks-Yards lost	34-219	28-187
Gross Yards	2875	2387
Comp-Att-Pct	293-454-65%	210-360-58%
Yards per pass	5.85	6.11
Interceptions thrown	13	10
Punts (Num-Yds)	58-2553	63-3082
Punts blocked	0	0
Net Punting Avg Yds	40.5	44.5
Gross Punting Avg Yds	44.0	48.9

- The Steelers own a one-game lead in the regular-season series (2-1) in Charlotte.
- Sunday's game will be the sixth regular-season meeting between the two teams in the month of December.
- The seven meetings with Carolina are tied for the fewest of any opponent since The Steelers own a three-game advantage in the regular-season series (4-1) in the month of December.
  - Sunday's game will be the third regular-season meeting in Charlotte between the two teams in the month of December.
  - · The Steelers and Panthers have split the two regular-season meetings in Charlotte in the month of December.
  - Pittsburgh's .857 regular-season winning percentage vs. Carolina is the highest over any NFL opponent since the 1970 AFL-NFL merger.

#### HIGHEST REGULAR-SEASON WINNING PERCENTAGE VS. ANY NEL OPPONENT SINCE 1970 AFL-NFL MERGER

RANK	TEAM	W	L	T	WIN PCT.
1.	Carolina Panthers	6	1	0	.857
2.	Atlanta Falcons	13	2	1	.844
3.	Tampa Bay Buccaneers	10	2	0	.833
4.	Detroit Lions	10	2	1	.808.
5.	Indianapolis Colts	20	5	0	.800

• Pittsburgh's .667 regular-season road winning percentage vs. Carolina is tied for the fourth-highest over any NFL opponent since the 1970 AFL-NFL merger.

#### HIGHEST REGULAR-SEASON ROAD WINNING PERCENTAGE VS. ANY NFL OPPONENT SINCE 1970 AFL-NFL MERGER

RANK	TEAM	W	L	T	WIN PCT.
1.	Tampa Bay Buccaneers	6	1	0	.857
2.	Atlanta Falcons	6	2	0	.750
3.	N.Y. Giants	5	2	0	.714
4.	Carolina Panthers	2	1	0	.667
	N.Y. Jets	10	5	0	.667
	Washington Commanders	2	1	0	.667
	Houston Texans	2	1	0	.667

	STEELERS	PANTHERS	
Total Return Yds (no Kickoffs)	251	386	
Punt Returns (Num-Yds)	22-126	27-197	
Kickoff Returns (Num-Yds)	21-449	25-587	
Int. Returns (Num-Yds)	14-125	10-189	
Penalties-Yards	74-532	79-670	
Turnovers	17	16	
Fumbles lost	4	6	
Interceptions thrown	13	10	
Total Net Yards	4,125	3,824	
Touchdowns	21	27	
Rushing	11	13	
Passing	9	11	
Interceptions	1	2	
Kickoff Returns	0	0	
Fumble Returns	0	1	
Punt Returns	0	0	
Defensive/Special Teams TDs	1	3	
Extra Points (Made-Att)	21-21	22-27	
Kicking (Made-Att)	19-19	21-23	
2Pt Conversions (Made-Att)	2-2	1-4	
Safeties	0	0	
Kickoffs (Num-EZ-TB)	57-29-18	65-45-36	
Field Goals (Made-Att)	26-33	25-27	
FGs Blocked - PATs Blocked	1-0	0-0	
Goal to Go (Made-Att-Pct)	15-19-79%	7-10-70%	
Red Zone (Made-Att-Pct)	20-41-49%	18-34-53%	

 Pittsburgh enters Sunday's game with a six-game winning streak vs. Carolina, which is the second-longest active streak for the Steelers.

# LONGEST STEELERS ACTIVE WINNING VS. OPPONENT

RANK	TEAM	VICTORIES
1.	Indianapolis Colts	8
2.	Carolina Panthers	6
3.	Arizona Cardinals	4
	L.A. Rams	4
	Tennessee Titans	4

#### **INSIDE THE SERIES**

CATEGORY	RECORD
Series History	Started in 1996
Overall	Steelers lead, 6-1
In Pittsburgh	Steelers lead, 4-0
At Carolina	Steelers lead, 2-1
Neutral	
Overall Regular Season	Steelers lead, 6-1
In Pittsburgh	Steelers lead, 4-0
At Carolina	Steelers lead, 2-1
Neutral	
Streak	Pittsburgh won last six meetings
Last Regular-Season Game	W, 52-21 (Nov. 8, 2018 in Pittsburgh)
Postseason Series	
In Pittsburgh	
At Carolina	
Last Postseason Game	

ALL-TIME SERIES RESULTS							
Steelers lead, 6-1 (H: 4-0, A: 2-1)							
Date Site Wk Result							
11/08/2018	Н	10	W, 52-21				
09/21/2014	A	3	W, 37-19				
12/23/2010	Н	16	W, 27-3				
12/17/2006	A	15	W, 37-3				
12/15/2002	Н	15	W, 30-14				
12/26/1999	Н	16	W, 30-20				
12/22/1996	12/22/1996 A 17 L, 18-14						
indicates road game							

!	STEELERS VS. P	ANTHERS S	UPE!	RLA"	TIVES
		Passing Yards			
	Name	Date	Site	Wk	Result
328	Ben Roethlisberger	11/08/2018	Н	10	W, 52-21
320	Ben Roethlisberger	12/23/2010	Н	16	W, 27-3
209	Tommy Maddox	12/15/2002	Н	15	W, 30-14
	Pa	ass Completions			
22	Ben Roethlisberger	12/23/2010	Н	16	W, 27-3
	Ben Roethlisberger	09/21/2014	Α	3	W, 37-19
	Ben Roethlisberger	11/08/2018	Н	10	W, 52-21
		Pass Attempts			
33	Tommy Maddox	12/15/2002 12/23/2010	Н	15	W, 30-14
32	Ben Roethlisberger	Н	16	W, 27-3	
30	Ben Roethlisberger	09/21/2014	Α	3	W, 37-19
	Pas	sing Touchdowr	ıs		
5	Ben Roethlisberger	11/08/2018	Н	10	W, 52-21
2	Ben Roethlisberger	09/21/2014	Α	3	W, 37-19
		Long Pass			
75	Ben Roethlisberger	11/08/2018	Н	10	W, 52-21
47	Tommy Maddox	12/15/2002	Н	15	W, 30-14
43	Ben Roethlisberger	12/23/2010	Н	16	W, 27-3
	Completion Pe	ercentage (min.	14 pass	att.)	
0.88	Ben Roethlisberger	11/08/2018	Н	10	W, 52-21
73.3	Ben Roethlisberger	09/21/2014	Α	3	W, 37-19
68.8	Ben Roethlisberger	12/23/2010	Н	16	W, 27-3
	Passer Ra	ating (min. 14 pa	ss att.	)	
158.3	Ben Roethlisberger	11/08/2018	Н	10	W, 52-21
112.6	Ben Roethlisberger	09/21/2014	Α	3	W, 37-19
111.5	Ben Roethlisberger	12/23/2010	Н	16	W, 27-3
		Rushing Yards			
147	Le'Veon Bell	09/21/2014	Α	3	W, 37-19
137	Jerome Bettis	12/26/1999	Н	16	W, 30-20
132	Willie Parker	12/17/2006	Α	15	W, 37-3
	Ru	ushing Attempts			
33	Jerome Bettis	12/26/1999	Н	16	W, 30-20
23	Willie Parker	12/17/2006	Α	15	W, 37-3
21	Le'Veon Bell	09/21/2014	Α	3	W, 37-19
	Rus	hing Touchdow	15		
2	Jerome Bettis	12/26/1999	Н	16	W, 30-20
		Long Rush			
81	Le'Veon Bell	09/21/2014	Α	3	W, 37-19
50	LeGarrette Blount	09/21/2014	Α	3	W, 37-19
41	Willie Parker	12/17/2006	Α	15	W, 37-3
		Receptions			
10	Antonio Brown	09/21/2014	Α	3	W, 37-19
7	Andre Hastings	12/22/1996	Α	17	L, 18-14
6	Amos Zereoue	12/15/2002	Н	15	W, 30-14
	Plaxico Burress	12/15/2002	Н	15	W, 30-14
	Antonio Brown	11/08/2018	Н	10	W, 52-21
	·	Receiving Yards	•		
120	Plaxico Burress	12/15/2002	Н	15	W, 30-14
104	Mike Wallace	12/23/2010	Н	16	W, 27-3
	+	11 111			+

	STEELERS VS. PAI	NTHERS S	UPEI	RLAT	'IVES				
	Receiving Touchdowns								
2	Antonio Brown	09/21/2014	Α	3	W, 37-19				
	Lon	Reception							
75	JuJu Smith-Schuster	11/08/2018	Н	10	W, 52-21				
53	Antonio Brown	11/08/2018	Н	10	W, 52-21				
47	Plaxico Burress	12/15/2002	Н	15	W, 30-14				
	Scrimmage Yards								
157	Le'Veon Bell	09/21/2014	Α	3	W, 37-19				
134	Jerome Bettis	12/26/1999	Н	16	W, 30-20				
132	Willie Parker	12/17/2006	Α	15	W, 37-3				
	AII-P	urpose Yards							
157	Le'Veon Bell	09/21/2014	Α	3	W, 37-19				
134	Jerome Bettis	12/26/1999	Н	16	W, 30-20				
132	Willie Parker	12/17/2006	Α	15	W, 37-3				
		Tackles							
10	Jon Bostic	11/08/2018	Н	10	W, 52-21				
8	James Farrior	12/17/2006	Α	15	W, 37-3				
	Ryan Mundy	12/23/2010	Н	16	W, 27-3				
		Sacks							
2.5	Jason Gildon	12/15/2002	Н	15	W, 30-14				
2.0	Cameron Heyward	11/08/2018	Н	10	W, 52-21				
1.5	Brett Keisel	12/17/2006	Α	15	W, 37-3				
	Int	erceptions							
1	Six different players								
	Last: Vince Williams	11/08/2018	Н	10	W, 52-21				
	Most	Points Scored	İ						
52	11/08/2018		Н	10	W, 52-21				
37	09/21/2014		Α	3	W, 37-19				
	12/17/2006		Α	15	W, 37-3				
	Fewes	t Points Score	d						
14	12/22/1996		Α	17	L, 18-14				
27	12/23/2010		Н	16	W, 27-3				
30	12/15/2002		Н	15	W, 30-14				
	12/26/1999		Н	16	W, 30-20				
	Most F	oints Allowe	d						
21	11/08/2018		Н	10	W, 52-21				
20	12/26/1999		Н	16	W, 30-20				
19	09/21/2014		Α	3	W, 37-19				
	Fewest	Points Allow	ed		,				
3	12/23/2010		Н	16	W, 27-3				
	12/17/2006		Α	15	W, 37-3				
14	12/15/2002		Н	15	W, 30-14				
		Margin of Vict	ory						
34	12/17/2006		A	15	W, 37-3				
31	11/08/2018		Н	10	W, 52-21				
24	12/23/2010		Н	16	W, 27-3				
		Margin of Def	eat						
4	12/22/1996		Α	17	L, 18-14				



# 2018 WEEK 10 Carolina Panthers 21, Pittsburgh Steelers 52

62,881 ③ Heinz Field ③ Nov 8, 2018



Carolina Panthers ...... 7 0 52 Pittsburgh Steelers ...... 21 10 14

	SCORING DRIVES							
TEAM	QTR	TIME	SCORING PLAY	CAR	PIT			
Panthers	1	10:29	C.McCaffrey 20 yd. pass from C.Newton (G.Gano kick) (9-75, 4:31)	7	0			
Steelers	1	10:18	J.Smith-Schuster 75 yd. pass from B.Roethlisberger (C.Boswell kick) (1-75, 0:11)	Smith-Schuster 75 yd. pass from B.Roethlisberger (C.Boswell kick) (1-75, 0:11) 7				
Steelers	1	10:05	05 V.Williams 17 yd. interception return (C.Boswell kick) 7					
Steelers	1	04:35	.Conner 2 yd. run (C.Boswell kick) (8-61, 4:21) 7					
Steelers	2	09:46	C.Boswell 50 yd. Field Goal (9-60, 5:01)					
Panthers	2	05:04	C.McCaffrey 25 yd. pass from C.Newton (G.Gano kick) (9-73, 4:42)					
Steelers	2	03:08	A.Brown 53 yd. pass from B.Roethlisberger (C.Boswell kick) (4-75, 1:56)	14	31			
Steelers	3	08:18	V.McDonald 12 yd. pass from B.Roethlisberger (C.Boswell kick) (12-75, 6:42)	14	38			
Steelers	3	00:18	J.James 8 yd. pass from B.Roethlisberger (C.Boswell kick) (11-65, 5:48)	14	45			
Steelers	4	14:55	J.Samuels 6 yd. pass from B.Roethlisberger (C.Boswell kick) (2-9, 0:15)	Samuels 6 vd. pass from B.Roethlisberger (C.Boswell kick) (2-9, 0:15)				
Panthers	4	05:35	C.McCaffrey 1 yd. run (G.Gano kick) (7-58, 3:51)	21	52			
		CAF	ROLINA PANTHERS PITTSRIIRGH STEFLERS					

Pantners 4 0	S.SS C.IVIC	Carrey 1	ya. run (	i.Gano	KICK)	(7-58, 3:5	1)						2.	L 32
	CAROLIN	A PANTHI	ERS					PITTSE	BURG	H STE	ELERS			
PASSING	ATT CF	YDS S	K/YD TI	) LG	INT	RTG	PASSING	ATT	CP	YDS	SK/YD	TD L	G INT	RTG
Cam Newton	29 23	193	5/46	2 25t	1	103.0	Ben Roethlisberger	25	22	328	1/6	5 75	5t 0	158.3
TOTAL	29 23	193	5/46	2 25T	1	103.0	Joshua Dobbs	2	1	-3	0/0	0 -	3 0	56.2
							TOTAL	27	23	325	1/6	5 75	T 0	156.4
RUSHING	ATT	YDS	A\	/G	LG	TD	RUSHING		ATT	Y	DS	AVG	LG	TD
Christian McCaffrey	14	77	' 5	.5	21	1	James Conner		13		65	5.0	15	1
Cam Newton	2	10	) 5	.0	8	0	Ben Roethlisberger		3		27	9.0	18	0
DJ Moore	1	. 5		.0	5	0	Stevan Ridley		8		26	3.3	9	0
Alex Armah	2	3	3 1	.5	3	0	JuJu Smith-Schuster		1		13	13.0	13	0
Curtis Samuel	1			.0	1	0	Jaylen Samuels		5		7	1.4	5	0
C.J. Anderson	2	-1	0	.5	3	0	TOTAL		30	1	38	4.6	18	1
TOTAL	22	95	5 4	.3	21	1								
RECEIVING	NO	YDS	AV	G	LG	TD	RECEIVING		NO	YE	S	AVG	LG	TD
Christian McCaffrey	5	61	12.	2	25t	2	Antonio Brown		6	9	96	16.0	53t	1
Greg Olsen	4	40	10.	0	14	0	Vance McDonald		4	4	14	11.0	19	1
DJ Moore	4	20	5.	0	11	0	JuJu Smith-Schuster		3	9	90	30.0	75t	1
Curtis Samuel	4	18	4.	5	11	0	Jaylen Samuels		3	2	22	7.3	14	1
Devin Funchess	3	32	10.	7	15	0	Ryan Switzer		2	3	31	15.5	18	0
Jarius Wright	3	22	7.	3	9	0	Roosevelt Nix		2	1	.7	8.5	11	0
TOTAL	23	193	8.	4	25T	2	Darrius Heyward-Bey	/	1		9	9.0	9	0
							James Conner		1		8	8.0	8	0
							Jesse James		1		8	8.0	8t	1
							TOTAL		23	32	25	14.1	75T	5
TOP DEFENSE	TOT	SOLO	AST	SCK	YDS	INT	TOP DEFENSE	Т	OT	SOLO	AST	SCK	YDS	INT
Eric Reid	9	6	3	0.0	0.0	0	Jon Bostic		10	6	4	0.0	0.0	0 (
Luke Kuechly	8	5	3	0.0	0.0	0	Javon Hargrave		6	6	0	0.0	0.0	0
James Bradberry	6	5	1	0.0	0.0	0	Coty Sensabaugh		5	4	1	0.0	0.0	0
FIELD GOALS	FG	M/FGA	PERC	ENT	R	ESULTS	FIELD GOALS		FGN	//FGA	PI	RCENT	R	ESULTS
	No Fie	eld Goals					Chris Boswell			1-1		100.0		(50)
							TOTAL			1-1		100.0		

Team Statistics	<b>Panthers</b>	Steelers
First Downs	18	25
3rd-Down Eff. (Made/Att/Pct)	4/11/36%	8/11/73%
4th-Down Eff. (Made/Att/Pct)	1/1/100%	0/0/0%
Total Net Yards	242	457
Total Plays	56	58
Yards Per Play	4.3	7.9
Rushes/Net Yards	22/95	30/138
Net Passing	147	319
Pass Attempts/Completions	29/23	27/23
Had Intercepted	1	0
Sacked/Yards Lost	5/46	1/6
Punts/Average	5/41.0	2/40.0
Penalties/Yards	5/42	1/24
Fumbles/Lost	2/1	1/0
Possession Time	29:25	30:35

9

#### SINCE THE 1970 AFL-NFL MERGER

- Pittsburgh recorded its 500th regular-season win since the 1970 AFL-NFL merger in Week 13 at Atlanta
- The Steelers are 500-318-4 (.611) during the regular season since the 1970 AFL-NFL merger.
- · The Steelers are the only team with at least 485 regular-season wins since the 1970 AFL-NFL merger.
- Pittsburgh's 500 victories since the 1970 AFL-NFL merger are the most in the MOST REGULAR-SEASON HOME WINS SINCE 1970 AFL-NFL MERGER League.

#### MOST REGULAR-SEASON WINS SINCE 1970 AFL-NFL MERGER

RANK	TEAM	WINS
1.	Pittsburgh Steelers	500
2.	Dallas Cowboys	481
3.	New England Patriots	472
4.	Miami Dolphins	469
5.	Minnesota Vikings	461

highest in the League.

#### **BEST REGULAR-SEASON WIN PERCENTAGE SINCE 1970 AFL-NFL** MERGER

RANK	TEAM	W	L	T	WIN PCT.
1.	Pittsburgh Steelers	500	318	4	.611
2.	Dallas Cowboys	481	341	0	.585
3.	New England Patriots	472	349	0	.575
4.	Miami Dolphins	469	351	2	.572
5.	Baltimore Ravens	242	187	1	.564

- · The Steelers own the second-best regular-season road record in the NFL with a 207-202-2 mark (.506) since the 1970 AFL-NFL merger.
- . The Steelers are one of five teams (Dallas, 212; New England, 205; San Francisco 205 and Miami, 200) with at least 200 regular-season road wins since the 1970 AFL-NFL merger.
- · Pittsburgh's 207 regular-season road victories since the 1970 AFL-NFL merger are the second-most in the League.

#### MOST REGULAR-SEASON ROAD WINS SINCE 1970 AFL-NFL MERGER

RANK	TEAM	WINS
1.	Dallas Cowboys	212
2.	Pittsburgh Steelers	207
3.	New England Patriots	205
	San Francisco 49ers	205
5.	Miami Dolphins	200

• Pittsburgh's .506 regular-season road winning percentage since the 1970 AFL-NFL merger is the second-highest in the League.

#### **BEST REGULAR-SEASON ROAD WIN PERCENTAGE SINCE 1970 AFL-NFL** MERGER

RANK	TEAM	W	L	T	WIN PCT.
1.	Dallas Cowboys	212	198	0	.517
2.	Pittsburgh Steelers	207	202	2	.506
3.	San Francisco 49ers	205	205	1	.500
	New England Patriots	205	205	0	.500
5.	Miami Dolphins	200	211	1	.487

- The Steelers own the best regular-season home record in the NFL with a 293-116-2 mark (.715) since 1970.
- The Steelers are the only team with at least 280 regular-season home wins since the 1970 AFL-NFL merger.
- Pittsburgh's 293 regular-season home victories since the 1970 AFL-NFL merger are the most in the League.

RANK	TEAM	WINS
1.	Pittsburgh Steelers	293
2.	Minnesota Vikings	275
3.	Denver Broncos	274
4.	Miami Dolphins	269
	Dallas Cowboys	269

• Pittsburgh's .715 regular-season home winning percentage since the 1970 AFL-NFL merger is the highest in the League.

### • Pittsburgh's .611 winning percentage since the 1970 AFL-NFL merger is the BEST REGULAR-SEASON HOME WIN PERCENTAGE SINCE 1970 AFL-NFL MERGER

RANK	TEAM	W	L	T	WIN PCT.
1.	Pittsburgh Steelers	293	116	2	.715
2.	Baltimore Ravens	147	67	1	.686
3.	Denver Broncos	274	134	4	.671
4.	Minnesota Vikings	275	136	1	.669
5.	Miami Dolphins	269	140	1	.657

#### KINGS OF THE NFC

- Pittsburgh is 121-74-2 (.619) in regular-season games against the NFC since the 1970 AFL-NFL merger.
- The Steelers' 121 regular-season victories against the NFC is the most among AFC teams since the 1970 AFL-NFL merger.

#### MOST REGULAR-SEASON WINS BY AFC TEAM VS. NFC SINCE 1970 AFL-NFL MERGER

RANK	TEAM	WINS
1.	Pittsburgh Steelers	121
2.	Miami Dolphins	119
3.	Denver Broncos	112
4.	New England Patriots	107
	Kansas City Chiefs	107

· Pittsburgh's .619 regular-season winning percentage against the NFC is the highest among AFC teams since the 1970 AFL-NFL merger.

### BEST REGULAR-SEASON WIN PERCENTAGE BY AFC TEAM VS. NFC SINCE 1970 AFL-NFL MERGER

RANK	TEAM	W	L	T	WIN PCT.
1.	Pittsburgh Steelers	121	74	2	.619
2.	Baltimore Ravens	64	42	1	.603
3.	Miami Dolphins	119	79	0	.601
4.	Kansas City Chiefs	107	78	2	.578
5.	Denver Broncos	112	88	2	.559

· Pittsburgh is 48-49 (.495) in regular-season road games against the NFC since the 1970 AFL-NFL merger.

• The Steelers' 48 regular-season road victories against the NFC are the fourthmost among AFC teams since the 1970 AFL-NFL merger.

#### MOST REGULAR-SEASON ROAD WINS BY AFC TEAM VS. NFC SINCE 1970 AFI-NEI MERGER

RANK	TEAM	WINS
1.	Miami Dolphins	54
2.	Tennessee Titans	52
3.	New England Patriots	51
4.	Pittsburgh Steelers	48
5.	Las Vegas Raiders	47

• Pittsburgh's .495 regular-season road winning percentage against the NFC is the fourth-highest among AFC teams since the 1970 AFL-NFL merger (min. 75 games).

#### BEST REGULAR-SEASON ROAD WIN PERCENTAGE BY AFC TEAM VS. NFC SINCE 1970 AFL-NFL MERGER (MIN. 75 GAMES)

RANK	TEAM	W	L	T	WIN PCT.	
1.	Miami Dolphins	54	47	0	.535	
2.	New England Patriots	51	46	0	.526	
3.	Tennessee Titans	52	49	0	.515	
4.	Pittsburgh Steelers	48	49	0	.495	
5.	Kansas City Chiefs	45	48	1	.484	

- Pittsburgh is 73-25-2 (.740) in regular-season home games against the NFC since the 1970 AFL-NFL merger.
- The Steelers' 73 regular-season home victories against the NFC is the most among AFC teams since the 1970 AFL-NFL merger.

#### MOST REGULAR-SEASON HOME WINS BY AFC TEAM VS. NFC SINCE 1970 AFL-NFL MERGER

RANK	TEAM	WINS
1.	Pittsburgh Steelers	73
2.	Denver Broncos	69
3.	Miami Dolphins	65
4.	Kansas City Chiefs	62
5.	Buffalo Bills	61
	Cincinnati Bengals	61

• Pittsburgh's .740 regular-season home winning percentage against the NFC is the highest among AFC teams since the 1970 AFL-NFL merger (min. 75 games).

#### BEST REGULAR-SEASON HOME WIN PERCENTAGE BY AFC TEAM VS. NFC SINCE 1970 AFL-NFL MERGER (MIN. 75 GAMES)

RANK	TEAM	W	L	T	WIN PCT.
1.	Pittsburgh Steelers	73	25	2	.740
2.	Denver Broncos	69	33	0	.676
3.	Kansas City Chiefs	62	30	1	.674
4.	Miami Dolphins	65	32	0	.670
5.	Cincinnati Bengals	61	35	3	.631

### STEELERS SCHEDULE

- Pittsburgh is 295-176-2 (.626) in regular-season games against the opponents on its 2022 schedule.
- The Steelers have a winning record in the regular season against 12 of their 14 opponents.

TEAM	RECORD	LAST TIME	DATE
Cincinnati Bengals	66-39	L, 30-37	11/20/2022
New England Patriots	15-14	L, 14-17	09/18/2022
Cleveland Browns	68-30-1	L, 17-29	09/22/2022
N.Y. Jets	18-7	L, 20-24	10/02/2022
Buffalo Bills	15-11	L, 3-38	10/09/2022
Tampa Bay Buccaneers	10-2	W, 20-18	10/16/2022
Miami Dolphins	13-12	L, 10-16	10/23/2022
Philadelphia Eagles	5-9	L, 13-35	10/30/2022
New Orleans Saints	7-6	W, 20-10	11/13/2022
Indianapolis Colts	20-5	W, 24-17	11/28/2022
Atlanta Falcons	13-2-1	W, 19-16	12/04/2022
Baltimore Ravens	29-24	L, 16-14	12/11/2022
Carolina Panthers	6-1	W, 52-21	11/08/2018
Las Vegas Raiders	10-14	L, 17-26	09/19/2021
Total	295-176-2	L, 16-14 (vs. BLT)	12/11/2022

#### **CLOCK TURNS TO DECEMBER**

- Pittsburgh owns the NFL's second-best record in the month of December with a 120-81 (.597) mark since the 1970 AFL-NFL merger.
- · The Steelers have been undefeated in December six times (1972, 1976, 1978, 2004, 2014 and 2016).
- Pittsburgh's 120 victories in the month of December are the third-most since the 1970 AFL-NFL merger.

#### MOST DECEMBER VICTORIES SINCE THE 1970 AFL-NFL MERGER

RANK	TEAM	VICTORIES
1.	Green Bay Packers	125
2.	San Francisco 49ers	121
3.	Pittsburgh Steelers	120
4.	New England Patriots	116
5.	Miami Dolphins	115

• The Steelers' .596 winning percentage in the month of December is the thirdhighest since the 1970 AFL-NFL merger.

#### HIGHEST DECEMBER WINNING PERCENTAGE SINCE THE 1970 AFL-NFL MERGER

RANK	TEAM	W	L	T	WIN PCT.
1.	Green Bay Packers	125	72	2	.634
2.	Pittsburgh Steelers	120	81	0	.597
3.	San Francisco 49ers	121	82	0	.596
4.	New England Patriots	116	82	0	.586
5.	Baltimore Ravens	65	46	0	.586

- · Pittsburgh is 45-51 (.469) in December road games since the 1970 AFL-NFL
- · Pittsburgh is 75-30 (.714) in December home games since the 1970 AFL-NFL
- · The Steelers' 75 home victories in the month of December are the second-most since the 1970 AFL-NFL merger.

### MOST DECEMBER HOME VICTORIES SINCE THE 1970 AFL-NFL MERGER

RANK	TEAM	VICTORIES
1.	Miami Dolphins	80
2.	Pittsburgh Steelers	75
3.	San Francisco 49ers	72
4.	Kansas City Chiefs	70
5.	Cincinnati Bengals	69

 Pittsburgh's .714 home winning percentage in the month of December is the
 BEST DECEMBER HOME WIN PERCENTAGE SINCE 2007 fourth-highest since the 1970 AFL-NFL merger.

#### HIGHEST DECEMBER HOME WINNING PERCENTAGE SINCE THE 1970 AFI-NEI MERGER

RANK	TEAM	W	L	T	WIN PCT.
1.	Green Bay Packers	68	21	0	.764
2.	Baltimore Ravens	45	17	0	.726
3.	Kansas City Chiefs	70	27	1	.719
4.	Pittsburgh Steelers	75	30	0	.714
5.	San Francisco 49ers	72	32	0	.692
	New England Patriots	63	28	0	.692

- Pittsburgh owns a 42-26 (.618) record in the month of December since 2007.
- The Steelers' 42 victories in the month of December since 2007 are tied for the third-most in the NFL over the span.

#### MOST DECEMBER VICTORIES SINCE 2007

RANK	TEAM	WINS
1.	New England Patriots	48
2.	Green Bay Packers	46
3.	Pittsburgh Steelers	42
	Indianapolis Colts	42
	L.A. Chargers	42
	Philadelphia Eagles	42

• Pittsburgh's .618 winning percentage in the month of December since 2007 is tied for the fifth-highest in the NFL over the span.

#### **BEST DECEMBER WIN PERCENTAGE SINCE 2007**

RANK	TEAM	W	L	T	WIN PCT.
1.	New England Patriots	48	18	0	.727
2.	Green Bay Packers	46	18	0	.719
3.	Indianapolis Colts	42	24	0	.636
4.	Philadelphia Eagles	42	25	0	.627
5.	Pittsburgh Steelers	42	26	0	.618
	L.A. Chargers	42	26	0	.618

- Pittsburgh is 14-15 (..483) in December road games since 2007.
- Pittsburgh owns a 28-11 (.718) home record in the month of December since
- The Steelers' 28 home victories in the month of December since 2007 are tied for the most in the NFL over the span.

#### MOST DECEMBER HOME VICTORIES SINCE 2007

RANK	TEAM	WINS
1.	Pittsburgh Steelers	28
	Green Bay Packers	28
3.	Baltimore Ravens	26
	Seattle Seahawks	26
5.	New England Patriots	25

· Pittsburgh's .718 home winning percentage in the month of December since 2007 is the fifth-highest in the NFL over the span.

RANK	TEAM	W	L	T	WIN PCT.
1.	Green Bay Packers	28	5	0	.848
2.	Indianapolis Colts	22	7	0	.759
3.	New England Patriots	25	8	0	.758
4.	San Francisco 49ers	23	8	0	.742
5.	Pittsburgh Steelers	28	11	0	.718

#### DON'T LEAVE EARLY

- The Steelers have played nine games decided by one score (eight points or less)
- Pittsburgh beat Cincinnati, 23-20, in OT in Week 1, lost to New England, 17-14. in Week 2, lost to N.Y. Jets. 24-20, in Week 4, beat Tampa Bay. 20-18, in Week 6, lost at Miami, 16-10, in Week 7, lost vs. Cincinnati, 37-30, in Week 11, beat Indianapolis, 24-17, in Week 12, beat Atlanta, 19-16, in Week 13 and lost vs. Baltimore, 16-14, in Week 14.
- · Pittsburgh has played games decided by one score (eight points or less) in each of the last four weeks.
- Pittsburgh's nine one-score games are tied for the sixth-most in the NFL this

#### MOST ONE-SCORE GAMES IN 2022

RANK	TEAM	GAMES
1.	Denver Broncos	11
2.	Atlanta Falcons	10
	N.Y. Giants	10
	L.A. Chargers	10
	Las Vegas Raiders	10
6.	Pittsburgh Steelers	9
	Indianapolis Colts	9
	Minnesota Vikings	9
	Baltimore Ravens	9
10.	Nine teams tied with	8

· Pittsburgh's 20 one-score games are tied for the third-most in the NFL since the start of the 2021 season.

#### MOST ONE-SCORE GAMES SINCE 2021

RANK	TEAM	GAMES
1.	Minnesota Vikings	23
2.	Baltimore Ravens	21
3.	Pittsburgh Steelers	20
	L.A. Chargers	20
5.	Atlanta Falcons	19
	Las Vegas Raiders	19

- · The Steelers own a 12-7-1 (.625) record in one-score games since the start of the 2021 season.
- · Pittsburgh's 12 victories in one-score games are the second-most in the NFL since the start of the 2021 season.

#### MOST VICTORIES IN ONE-SCORE GAMES SINCE 2021

RANK	TEAM	WINS
1.	Minnesota Vikings	15
2.	Pittsburgh Steelers	12
3.	Tennessee Titans	11
	Atlanta Falcons	11
	Baltimore Ravens	11
	L.A. Chargers	11

highest in the NFL since the start of the 2021 season (min. 15 games).

#### HIGHEST WIN PERCENTAGE IN ONE-SCORE GAMES SINCE 2021 (MIN. 15 GAMES)

RANK	TEAM	W	L	T	WIN PCT.
1.	Tennessee Titans	11	5	0	.688
2.	N.Y. Giants	10	5	1	.656
3.	Minnesota Vikings	15	8	0	.652
4.	Pittsburgh Steelers	12	7	1	.625
	Kansas City Chiefs	10	6	0	.625

• Pittsburgh's 29 one-score games are tied for the third-most in the NFL since the start of the 2020 season.

#### MOST ONE-SCORE GAMES SINCE 2020

RANK	TEAM	GAMES
1.	Minnesota Vikings	33
2.	L.A. Chargers	32
3.	Pittsburgh Steelers	29
	Atlanta Falcons	29
5.	Las Vegas Raiders	28

- The Steelers own a 19-9-1 (.672) record in one-score games since the start of the 2020 season.
- Pittsburgh's 19 victories in one-score games are the second-most in the NFL since the start of the 2020 season.

#### MOST VICTORIES IN ONE-SCORE GAMES SINCE 2020

RANK	TEAM	WINS
1.	Minnesota Vikings	21
2.	Pittsburgh Steelers	19
3.	Tennessee Titans	18
	Kansas City Chiefs	18
5.	L.A. Chargers	16

• The Steelers' .672 winning percentage in one-score games is the third-highest in the NFL since the start of the 2020 season (min. 20 games).

#### HIGHEST WIN PERCENTAGE IN ONE-SCORE GAMES SINCE 2020 (MIN. 20 GAMES)

RANK	TEAM	W	L	T	WIN PCT.
1.	Tennessee Titans	18	7	0	.720
	Kansas City Chiefs	18	7	0	.720
3.	Pittsburgh Steelers	19	9	1	.672
4.	Tampa Bay Buccaneers	13	7	0	.650
5.	Minnesota Vikings	21	12	0	.636

Pittsburgh's 62 one-score games are the most in the NFL since the start of the 2017 season.

#### MOST ONE-SCORE GAMES SINCE 2017

RANK	TEAM	GAMES
1.	Pittsburgh Steelers	62
2.	Seattle Seahawks	60
3.	L.A. Chargers	58
4.	Atlanta Falcons	54
5.	Chicago Bears	53

• The Steelers' .625 winning percentage in one-score games is tied for the fourthstart of the 2017 season.

#### MOST VICTORIES IN ONE-SCORE GAMES SINCE 2017

RANK	TEAM	WINS
1.	Pittsburgh Steelers	39
2.	Seattle Seahawks	33
3.	Tennessee Titans	31
	Minnesota Vikings	31
	Kansas City Chiefs	31

 The Steelers' .645 winning percentage in one-score games is the second-highest in the NFL since the start of the 2017 season (min. 45 games).

#### HIGHEST WIN PERCENTAGE IN ONE-SCORE GAMES SINCE 2017 (MIN. 45 GAMES)

RANK	TEAM	W	L	T	WIN PCT.
1.	Tennessee Titans	31	17	0	.646
2.	Pittsburgh Steelers	39	21	2	.645
3.	Green Bay Packers	30	18	1	.622
4.	Kansas City Chiefs	31	20	0	.608
5.	Minnesota Vikings	31	20	1	.606

#### HALFTIME GOT YOU DOWN

 Pittsburgh has won seven games when trailing at halftime since the start of the 2020 season, which is tied for the third-most in the NFL over the span.

#### MOST VICTORIES WHEN TRAILING AT HALFTIME SINCE 2020

RANK	TEAM	WINS
1.	Kansas City Chiefs	12
2.	Tampa Bay Buccaneers	9
3.	Pittsburgh Steelers	7
	Tennessee Titans	7
	L.A. Chargers	7
	Dallas Cowboys	7

· Pittsburgh has won four games in which it trailed by 10 or more points at halftime since the start of the 2020 season, which is the most in the League.

#### MOST VICTORIES WHEN TRAILING BY 10+ POINTS AT HALFTIME SINCE 2020

RANK	TEAM	WINS
1.	Pittsburgh Steelers	4
2.	Tampa Bay Buccaneers	3
3.	Eight teams tied with	2

• Pittsburgh's .400 winning percentage in games in which it trailed by 10 or more points at halftime is the highest in the NFL since the start of the 2020 season.

#### BEST WIN PERCENTAGE WHEN TRAILING BY 10+ POINTS AT HALFTIME **SINCE 2020**

RANK	TEAM	W	L	T	WIN PCT.
1.	Pittsburgh Steelers	4	6	0	.400
2.	Kansas City Chiefs	2	4	0	.333
	Arizona Cardinals	2	4	0	.333
4.	Tampa Bay Buccaneers	3	7	0	.300
5.	Miami Dolphins	2	5	0	.286

• Pittsburgh has won five games in which it trailed by 10 or more points in the second half since the start of the 2020 season, which is tied for the second-most in the League.

RANK	TEAM	WINS
1.	Minnesota Vikings	6
2.	Pittsburgh Steelers	5
	Tampa Bay Buccaneers	5
4.	Four teams tied with	4

• Pittsburgh's .278 winning percentage in games in which it trailed by 10 or more points in the second half is the fourth-highest in the NFL since the start of the 2020 season.

#### BEST WIN PERCENTAGE WHEN TRAILING BY 10+ POINTS IN SECOND **HALF SINCE 2020**

RANK	TEAM	W	L	T	WIN PCT.
1.	Kansas City Chiefs	4	5	0	.444
2.	Tampa Bay Buccaneers	5	11	0	.313
3.	Minnesota Vikings	6	14	0	.300
4.	Pittsburgh Steelers	5	13	0	.278
5.	Baltimore Ravens	3	8	0	.273

• The Steelers have won six games in which they trailed by 10 or more points since the start of the 2020 season, which is tied for the fourth-most in the NFL over the span.

#### MOST VICTORIES WHEN TRAILING BY 10+ POINTS SINCE 2020

RANK	TEAM	WINS
1.	Kansas City Chiefs	7
	Minnesota Vikings	7
	Tampa Bay Buccaneers	7
4.	Pittsburgh Steelers	6
	Tennessee Titans	6
	Philadelphia Eagles	6
	Las Vegas Raiders	6

· Pittsburgh's .273 winning percentage in games in which it trailed by 10 or more points is tied for the seventh-highest in the NFL since the start of the 2020 season.

#### BEST WIN PERCENTAGE WHEN TRAILING BY 10+ POINTS SINCE 2020

RANK	TEAM	W	L	T	WIN PCT.
1.	Kansas City Chiefs	7	6	0	.538
2.	Tampa Bay Buccaneers	7	11	0	.389
3.	Tennessee Titans	6	11	0	.353
4.	Minnesota Vikings	7	14	0	.333
5.	Las Vegas Raiders	6	14	0	.300
6.	Buffalo Bills	2	5	0	.286
7.	Pittsburgh Steelers	6	16	0	.273
	Baltimore Ravens	3	8	0	.273
9.	Green Bay Packers	4	11	0	.267
10.	Arizona Cardinals	5	15	0	.250
	Philadelphia Eagles	6	18	0	.250

#### **FOURTH OUARTER IS WINNING TIME**

 The Steelers have won nine games when trailing at the end of the third guarter since the start of the 2020 season, which is the most in the NFL over the span.

#### MOST VICTORIES WHEN TRAILING AFTER 3RD QUARTER SINCE 2020

RANK	TEAM	WINS
1.	Pittsburgh Steelers	9
2.	L.A. Chargers	7
	Kansas City Chiefs	7
4.	Chicago Bears	6
	Minnesota Vikings	6
	Tampa Bay Buccaneers	6

· Pittsburgh's .352 winning percentage when trailing at the end of the third quarter is the third-highest in the NFL since the start of the 2020 season.

#### REST WIN PERCENTAGE WHEN TRAILING AT HALFTIME SINCE 2020

RANK	TEAM	W	L	T	WIN PCT.
1.	Kansas City Chiefs	7	3	0	.700
2.	Baltimore Ravens	5	9	0	.357
3.	Pittsburgh Steelers	9	17	1	.352
4.	L.A. Chargers	7	13	0	.350
5.	Tampa Bay Buccaneers	6	14	0	.300

#### **FOURTH OUARTER EXPLOSION**

 Pittsburgh has scored 229 points in the fourth quarter since the start of the 2021 season, which is the fourth-most in the NFL.

#### MOST FOURTH-OUARTER POINTS SINCE 2021

RANK	TEAM	PTS
1.	New Orleans Saints	252
	Dallas Cowboys	252
3.	L.A. Chargers	241
4.	Pittsburgh Steelers	229
5.	Cincinnati Bengals	225

• Pittsburgh owns a 51-point scoring margin (229-178) in the fourth quarter since the start of the 2021 season, which is the seventh-best in the NFL.

#### LARGEST FOURTH-QUARTER SCORING MARGIN SINCE 2021

RANK	TEAM	MARGIN
1.	Dallas Cowboys	+104
2.	New England Patriots	+86
3.	Tampa Bay Buccaneers	+62
4.	Cincinnati Bengals	+60
5.	Buffalo Bills	+59
6.	New Orleans Saints	+56
7.	Pittsburgh Steelers	+51
8.	Minnesota Vikings	+31
9.	San Francisco 49ers	+30
10.	Denver Broncos	+27

#### **STEELERS 2022 TEAM CAPTAINS**

- The Steelers selected five players to serve as team captains for the 2022 season determined by a vote of their teammates.
- QB Mitch Trubisky and RB Najee Harris were selected to serve as offensive captains, DT Cameron Heyward and LB T.J. Watt were picked to serve as defensive captains and S Miles Killebrew was chosen to serve as the special teams captain.
- Heyward was selected as a captain for the eighth consecutive year (2015-22).
- · Only four players in franchise history have been selected captain more than Heyward -- Ben Roethlisberger (13), Sam Davis (11), Andy Russell (10) and Mike • Pittsburgh's 168 regular-season home victories during the free agency era (since Webster (nine).
- · Watt was named captain for the second time in his career.
- · Harris, Killebrew and Trubisky were each named captain for the first time.

#### WINNING ERA OF FREE AGENCY

- · Pittsburgh has the third-best regular-season record in the NFL during the free agency era (since 1993) with a 297-178-3 (.624) mark.
- The Steelers are one of three teams (New England, 319; Green Bay, 302) with at least 275 regular-season wins since 1993.

#### MOST REGIII AR-SEASON WINS IN THE ERFE AGENCY FRA

RANK	TEAM	WINS
1.	New England Patriots	319
2.	Green Bay Packers	302
3.	Pittsburgh Steelers	297
4.	Kansas City Chiefs	273
5.	Indianapolis Colts	270

 Pittsburgh's .624 regular-season winning percentage during the free agency era (since 1993) is the third-highest in the League.

#### BEST REGULAR-SEASON WIN PERCENTAGE IN THE FREE AGENCY ERA

RANK	TEAM	W	L	T	WIN PCT.
1.	New England Patriots	319	158	0	.669
2.	Green Bay Packers	302	174	2	.634
3.	Pittsburgh Steelers	297	178	3	.624
4.	Kansas City Chiefs	273	205	0	.571
5.	Indianapolis Colts	270	207	1	.566

· Pittsburgh's 129 regular-season road victories during the free agency era (since 1993) are the second-most in the League.

#### MOST REGULAR-SEASON ROAD WINS IN THE FREE AGENCY ERA

RANK	TEAM	WINS
1.	New England Patriots	143
2.	Pittsburgh Steelers	129
3.	Philadelphia Eagles	123
4.	Green Bay Packers	122
5.	New Orleans Saints	120

· Pittsburgh's .542 regular-season road winning percentage during the free agency era (since 1993) is the second-highest in the League.

#### REST REGILI AR-SEASON ROAD RECORD IN THE EREE AGENCY FRA

RANK	TEAM	W	L	T	WIN PCT.
1.	New England Patriots	143	95	0	.601
2.	Pittsburgh Steelers	129	109	1	.542
3.	Philadelphia Eagles	123	114	2	.519
4.	Green Bay Packers	122	118	0	.508
5.	New Orleans Saints	120	119	0	.502

1993) are the third-most in the League.

#### MOST REGULAR-SEASON HOME WINS IN THE FREE AGENCY ERA

RANK	TEAM	WINS
1.	Green Bay Packers	180
2.	New England Patriots	176
3.	Pittsburgh Steelers	168
4.	Minnesota Vikings	160
5.	Kansas City Chiefs	157

Pittsburgh's .707 regular-season home winning percentage during the free agency era (since 1993) is the third-highest in the League.

#### BEST REGULAR-SEASON HOME RECORD IN THE FREE AGENCY ERA

RANK	TEAM	W	L	T	WIN PCT.
1.	Green Bay Packers	180	56	2	.761
2.	New England Patriots	176	63	0	.736
3.	Pittsburgh Steelers	168	69	2	.707
4.	Baltimore Ravens	147	67	1	.686
5.	Minnesota Vikings	160	79	0	.669

### THE STANDARD IS THE STANDARD

· Pittsburgh has recorded 18 consecutive seasons with a .500 record or better, which is the longest active streak in the NFL and the longest streak in team history (previous record was 13, 1972-1984).

#### MOST ACTIVE CONSECUTIVE NON-LOSING SEASONS

RANK	TEAM	SEASONS	YEARS
1.	Pittsburgh Steelers	18	2004-21
2.	Kansas City Chiefs	10	2013-22
3.	Tennessee Titans	6	2016-21
4.	L.A. Rams	5	2017-21

#### MOST CONSECUTIVE NON-LOSING SEASONS SINCE 1970 AFL-NFL MERGER

RANK	TEAM	SEASONS	YEARS
1.	New England Patriots	19	2001-19
2.	Pittsburgh Steelers	18	2004-21
3.	San Francisco 49ers	16	1983-98
	Dallas Cowboys	16	1970-85
5.	Miami Dolphins	15	1989-2003
6.	Pittsburgh Steelers	13	1972-84
	Green Bay Packers	13	1992-2004

#### STEELERS WITH A STARTING ROOKIE OUARTERBACK

- Pittsburgh is 29-15 (.659) in the regular season when starting a rookie guarterback since the 1970 AFL-NFL merger.
- The Steelers' 29 regular-season victories when starting a rookie quarterback are tied for the most since the 1970 AFL-NFL merger.

#### MOST REGULAR-SEASON WINS WITH ROOKIE STARTING QB SINCE 1970 AFL-NFL MERGER

RANK	TEAM	WINS
1.	Pittsburgh Steelers	29
	Indianapolis Colts	29
3.	Chicago Bears	28
	New England Patriots	28
5.	Buffalo Bills	27

- Pittsburgh's .659 regular-season winning percentage when starting a rookie quarterback is the second-highest since the 1970 AFL-NFL merger.
- Only four franchises have a winning record when starting a rookie guarterback since the 1970 AFL-NFL merger.

#### **BEST REGULAR-SEASON WIN PERCENTAGE WITH ROOKIE STARTING OR** SINCE 1970 AFL-NFL MERGER

RANK	TEAM	W	L	T	WIN PCT.
1.	Baltimore Ravens	23	11	0	.676
2.	Pittsburgh Steelers	29	15	0	.659
3.	Seattle Seahawks	19	15	0	.559
4.	Miami Dolphins	26	25	0	.510
5.	Green Bay Packers	9	10	2	.475

- · NFL starting rookie quarterbacks are 12-29 (.293) against Carolina, including 4-15 (.211) on the road.
- · The four rookie signal callers to defeat the Panthers in Charlotte are Christian Ponder (2011), Russell Wilson (2012), Dwayne Haskins (2019) and Mac Jones
- Here's a look at how those four rookie quarterbacks performed at Carolina.

#### WINNING ROOKIE STARTING OB AT CAROLINA

PLAYER	DATE	W-L	C-A-Y	TD-INT	RTG
Mac Jones	11/07/2021	W, 24-6	12-18-139	1-1	85.2
Dwayne Haskins	12/01/2019	W, 29-21	13-25-147	0-0	69.9
Russell Wilson	10/07/2012	W, 16-12	19-25-221	1-2	82.3
Christian Ponder	10/30/2011	W, 24-21	18-28-236	1-0	102.7

• Here's a look at other notable rookie quarterbacks vs. Carolina.

#### OTHER NOTABLE ROOKIE STARTING OB AT CAROLINA

PLAYER	DATE	W-L	C-A-Y	TD-INT	RTG
Matt Ryan	09/28/2008	L, 24-9	21-41-158	0-0	60.8
Justin Herbert	09/27/2020	L, 21-16	35-49-330	1-1	88.0
Kyler Murray	09/22/2019	L, 38-20	30-43-173	2-2	73.1
Peyton Manning	12/27/1998	L, 27-19	17-23-225	1-2	56.6

#### NFL ROOKIE OB RECORDS VS. CAROLINA

CATEGORY	NAME	STAT
Completions	Justin Herbert, 2020	35
Attempts	Mike Glennon, 2013	51
Completion Percentage	Baker Mayfield, 2018	81.8%
Passing Yards	Gardner Minshew, 2019	374
Passing TDs	Kyler Murray, 2019	2
	Gardner Minshew, 2019	2
	Teddy Bridgewater, 2014	2
	Jameis Winston, 2015	2
	Jeff Garcia, 1999	2
	Sam Bradford, 2010	2
	Zach Wilson, 2021	2
Passer Rating	Baker Mayfield, 2018	126.9
Passing Yards/Attempt	Baker Mayfield, 2018	10.82

- Pittsburgh is 16-5 (.762) in regular-season home games when starting a rookie quarterback since the 1970 AFL-NFL merger.
- The Steelers' .762 regular-season home winning percentage when starting a rookie quarterback is the third-highest since the 1970 AFL-NFL merger.

#### BEST REGULAR-SEASON HOME WIN PERCENTAGE WITH ROOKIE STARTING OB SINCE 1970 AFL-NFL MERGER

RANK	TEAM	W	L	T	WIN PCT.
1.	Baltimore Ravens	14	3	0	.824
3.	Pittsburgh Steelers	16	5	0	.762
2.	Seattle Seahawks	13	4	0	.765
4.	Miami Dolphins	16	9	0	.640
5.	Atlanta Falcons	13	8	0	.619

- Pittsburgh is 13-10 (.565) in regular-season road games when starting a rookie quarterback since the 1970 AFL-NFL merger.
- The Steelers' .565 regular-season road winning percentage when starting a rookie guarterback is the highest since the 1970 AFL-NFL merger.
- · Pittsburgh and Baltimore are the only franchises with an above .500 road record when starting a rookie quarterback since the 1970 AFL-NFL merger.

#### BEST REGULAR-SEASON ROAD WIN PERCENTAGE WITH ROOKIE STARTING OB SINCE 1970 AFL-NFL MERGER

RANK	TEAM	W	L	T	WIN PCT.
1.	Pittsburgh Steelers	13	10	0	.565
2.	Baltimore Ravens	9	8	0	.529
3.	Kansas City Chiefs	5	5	0	.500
4.	Washington Commanders	10	11	0	.476
5.	Miami Dolphins	10	16	0	.385

- QB **Kenny Pickett** became the fourth rookie quarterback to pick up a victory in their first start at home since the 1970 AFL-NFL merger.
- · Pittsburgh improved to 4-2 (.667) in franchise history when a rookie quarterback made their first start at home since the 1970 AFL-NFL merger.

<b>Date</b> 10/09/2022	Opponent	Result					
10/09/2022		Kesuit	Comp-Att	Comp. Pct.	Yards	TD	INT
10/07/2022	at Bills	L, 3-38	34-52	65.4	327	0	1
09/11/2022	at Bengals	W, 23-20 (ot)	21-38	55.3	194	1	0
10/13/2019	at Chargers	W, 24-17	15-20	75.0	132	1	1
09/22/2019	at 49ers	L, 20-24	14-27	51.9	174	2	1
10/25/2015	at Chiefs	L, 13-23	16-29	55.2	209	1	2
10/01/2015	vs. Ravens	L, 20-23	19-26	73.1	124	1	0
11/18/2012	vs. Ravens	L, 10-13	18-39	46.2	199	0	1
11/29/2009	at Ravens	L, 17-20	12-26	46.2	145	1	1
11/06/2005	at Packers	W, 20-10	9-16	56.3	65	0	1
09/26/2004	at Dolphins	W, 13-3	12-22	54.5	163	1	1
10/06/2002	at Saints	L, 29-32	22-38	57.9	268	3	1
09/03/2000	vs. Ravens	L, 0-16	17-38	44.7	199	0	0
08/31/1997	vs. Cowboys	L, 7-37	13-28	46.4	104	1	1
09/01/1996	at Jaguars	L, 9-24	9-17	52.9	83	0	0
09/05/1993	vs. 49ers	L, 13-24	4-11	36.4	46	0	2
10/20/1991	vs. Seahawks	L, 7-27	14-22	63.6	184	1	1
10/09/1988	at Cardinals	L, 14-31	8-20	40.0	114	0	0
10/04/1987	at Falcons	W, 28-12	12-23	52.2	164	1	1
10/13/1986	at Bengals	L, 22-24	12-33	36.4	191	0	0
11/24/1985	vs. Redskins	L, 23-30	15-35	42.9	224	2	3
09/02/1984	vs. Chiefs	L, 27-37	11-17	64.7	225	2	1
12/13/1981	vs. Bengals	L, 10-17	15-30	50.0	137	1	2
10/26/1980	at Browns	L, 26-27	18-37	48.6	310	0	1
10/17/1976	vs. Bengals	W, 23-6	5-12	41.7	58	0	1
12/03/1973	at Dolphins	L, 26-30	0-7	0	0	0	3
09/20/1970	vs. Oilers	L, 7-19	4-16	25.0	70	0	1
10/26/1969	vs. Redskins	L, 7-14	11-28	39.3	156	1	2
	+	-				2	1
		L, 24-34	12-26	46.2	159	1	3
10/16/1966	vs. Eagles	L, 14-31	10-28	35.7	105	1	2
1		+ -			276	2	3
	vs. Redskins		1-7	14.3	15	0	2
11/15/1964	vs. Redskins	L, 0-30	4-15	26.7	69	0	1
09/16/1962	at Lions	L, 7-45	4-12	33.3	83	1	1
10/23/1960	at Redskins	T, 27-27	14-28	50.0	265	2	0
10/12/1958	vs. Eagles	W, 24-3	10-20	50.0	81	0	1
	,		2-4	50.0	25	0	0
09/29/1957	vs. Redskins	· ·	15-32	46.9	249	3	0
			6-14	42.9		2	1
			-			1	0
	vs. Redskins	L, 9-17	23-43	53.5	238	0	3
		<u> </u>				-	2
	09/22/2019 10/25/2015 10/01/2015 11/18/2012 11/29/2009 11/06/2005 09/26/2004 10/06/2002 09/03/2000 08/31/1997 09/01/1996 09/05/1993 10/20/1991 10/09/1988 10/04/1987 10/13/1986 11/24/1985 09/02/1984 10/26/1980 10/16/1966 10/05/1968 10/01/1967 10/16/1966 10/16/1966 11/21/1965 11/15/1964 09/16/1962 10/23/1960 10/12/1958	09/22/2019 at 49ers 10/25/2015 at Chiefs 10/01/2015 vs. Ravens 11/18/2012 vs. Ravens 11/129/2009 at Ravens 11/06/2005 at Packers 09/26/2004 at Dolphins 10/06/2002 at Saints 09/30/2000 vs. Ravens 08/31/1997 vs. Cowboys 09/01/1996 at Jaguars 09/05/1993 vs. 49ers 10/20/1991 vs. Seahawks 10/20/1991 vs. Seahawks 10/04/1987 at Falcons 10/13/1986 at Bengals 11/24/1985 vs. Redskins 12/13/1981 vs. Bengals 11/24/1985 vs. Redskins 12/13/1973 at Dolphins 10/26/1980 at Browns 10/17/1976 vs. Bengals 11/05/1968 at Browns 10/05/1968 at Browns 10/05/1968 vs. Redskins 10/05/1968 vs. Redskins 10/05/1968 at Browns 10/16/1966 vs. Eagles 09/25/1966 vs. Redskins 11/15/1964 vs. Redskins 11/15/1964 vs. Redskins 11/21/1965 vs. Redskins 11/21/1955 vs. Redskins 11/20/21/1956 vs. Redskins 11/20/21/1956 vs. Redskins 11/20/21/1956 vs. Redskins 11/20/21/1956 vs. Redskins 11/29/1953 vs. Redskins 09/30/1956 vs. Redskins 11/29/1953 vs. Redskins 09/28/1952 vs. Eagles	09/22/2019         at 49ers         L, 20-24           10/25/2015         at Chiefs         L, 13-23           10/01/2015         vs. Ravens         L, 20-23           11/18/2012         vs. Ravens         L, 10-13           11/29/2009         at Ravens         L, 17-20           11/06/2005         at Packers         W, 20-10           09/26/2004         at Dolphins         W, 13-3           10/06/2002         at Saints         L, 29-32           09/03/2000         vs. Ravens         L, 0-16           08/31/1997         vs. Cowboys         L, 7-37           09/01/1996         at Jaguars         L, 9-24           09/05/1993         vs. Cowboys         L, 7-37           09/05/1999         vs. 49ers         L, 13-24           10/09/1988         at Cardinals         L, 7-27           10/09/1988         at Cardinals         L, 7-27           10/13/1986         at Bengals         L, 22-24           11/24/1985         vs. Redskins         L, 22-33           09/02/1984         vs. Chiefs         L, 27-37           12/13/1981         vs. Bengals         L, 10-17           10/26/1980         at Browns         L, 26-27           10/17/1	09/22/2019         at 49ers         L, 20-24         14-27           10/25/2015         at Chiefs         L, 13-23         16-29           10/01/2015         vs. Ravens         L, 20-23         19-26           11/18/2012         vs. Ravens         L, 10-13         18-39           11/29/2009         at Ravens         L, 10-13         18-39           11/29/2009         at Ravens         L, 17-20         12-26           11/06/2005         at Packers         W, 20-10         9-16           09/26/2004         at Dolphins         W, 13-3         12-22           10/06/2002         at Saints         L, 29-32         22-38           09/03/2000         vs. Ravens         L, 0-16         17-38           08/31/1997         vs. Cowboys         L, 7-37         13-28           09/01/1996         at Jaguars         L, 9-24         9-17           09/05/1993         vs. A9ers         L, 13-24         4-11           10/20/1991         vs. Seahawks         L, 7-27         14-22           10/04/1987         at Eacloss         W, 28-12         12-23           10/13/1986         at Bengals         L, 14-31         8-20           10/14/1985         vs. Redskins	09/22/2019         at 49ers         L, 20-24         14-27         51.9           10/25/2015         at Chiefs         L, 13-23         16-29         55.2           10/01/2015         vs. Ravens         L, 20-23         19-26         73.1           11/18/2012         vs. Ravens         L, 10-13         18-39         46.2           11/29/2009         at Ravens         L, 17-20         12-26         46.2           11/06/2005         at Packers         W, 20-10         9-16         56.3           09/26/2004         at Dolphins         W, 13-3         12-22         54.5           10/06/2002         at Saints         L, 29-32         22-38         57.9           09/03/2000         vs. Ravens         L, 0-16         17-38         44.7           08/31/1997         vs. Cowboys         L, 7-37         13-28         46.4           09/01/1996         at Jaguars         L, 9-24         9-17         52.9           09/05/1993         vs. A9ers         L, 13-24         4-11         36.4           10/20/1991         vs. Seahawks         L, 7-27         14-22         63.6           10/20/1998         at Gardinals         L, 14-31         8-20         40.0	09/22/2019	09/22/2019   at 49ers   L, 20-24   14-27   51.9   174   2   10/25/2015   at Chiefs   L, 13-23   16-29   55.2   209   1   10/01/2015   vs. Ravens   L, 20-23   19-26   73.1   124   1   11/18/2012   vs. Ravens   L, 10-13   18-39   46.2   199   0   0   11/29/2009   at Ravens   L, 17-20   12-26   46.2   145   1   11/06/2005   at Packers   W, 20-10   9-16   56.3   65   0   09/26/2004   at Dolphins   W, 13-3   12-22   54.5   163   1   10/06/2002   at Saints   L, 29-32   22-38   57.9   268   3   09/09/20000   vs. Ravens   L, 0-16   17-38   44.7   199   0   0   0   0   0   0   0   0   0

# indicates Steelers victory

### WHEN QB MAKING FIRST START FOR STEELERS

- Pittsburgh owns a 10-31-1 (.250) record since 1952 when its quarterback makes his Steelers starting debut, including 5-14-1 (.275) mark on the road.
- The 10 signal callers to pick up victories in their first career start with the franchise include: Mitch Trubisky (2022), Devlin Hodges (2019), Charlie Batch (2005), Ben Roethlisberger (2004), Steve Bono (1987), Mike Kruczek (1976), Bobby Layne (1958), Earl Morrall (1957), Jack Scarbath (1956) and Ted Marchibroda (1956).
- The five signal callers to pick up road victories in their first career start with the franchise include: Mitch Trubisky (2022), Devlin Hodges (2019), Charlie Batch (2005), Ben Roethlisberger (2004) and Steve Bono (1987).
- QB Kenny Pickett completed 34-of-52 passes (65.4 percent) for 327 yards, one interception and a 74.8 rating in Week 5 at Buffalo.
- Pickett set franchise records for pass completions, pass attempts and passing yards by quarterbacks in Steelers starting debut.

#### FRANCHISE QB RECORDS IN TEAM STARTING DEBUT

CATEGORY	NAME	STAT
Completions	Kenny Pickett	34
Attempts	Kenny Pickett	52
Completion Percentage	Devlin Hodges	75.0%
Passing Yards	Kenny Pickett	327
Passing TDs	Tommy Maddox	3
	Earl Morrall	3
Quarterback Rating	Ted Marchibroda	120.0
Passing Yards/Attempt	Ron Smith	11.50

	STE	ELERS WIT	H A FIRST-	TIME STAF	RTING QB (S	INCE 1952)		
Player	Date	Opponent	Result	Comp-Att	Comp. Pct.	Yards	TD	INT
Kenny Pickett	10/09/2022	at Bills	L, 3-38	34-52	65.4	327	0	1
Devlin Hodges	10/13/2019	at Chargers	W, 24-17	15-20	75.0	132	1	1
Mason Rudolph	09/22/2019	at 49ers	L, 20-24	14-27	51.9	174	2	1
Landry Jones	10/25/2015	at Chiefs	L, 13-23	16-29	55.2	209	1	2
Dennis Dixon	11/29/2009	at Ravens	L, 17-20	12-26	46.2	145	1	1
Ben Roethlisberger	09/26/2004	at Dolphins	W, 13-3	12-22	54.5	163	1	1
Kordell Stewart	08/31/1997	vs. Cowboys	L, 7-37	13-28	46.4	104	1	1
Jim Miller	09/01/1996	at Jaguars	L, 9-24	9-17	52.9	83	0	0
Neil O'Donnell	10/20/1991	vs. Seahawks	L, 7-27	14-22	63.6	184	1	1
Steve Bono	10/04/1987	at Falcons	W, 28-12	12-23	52.2	164	1	1
Bubby Brister	10/13/1986	at Bengals	L, 22-24	12-33	36.4	191	0	0
Scott Campbell	11/24/1985	vs. Redskins	L, 23-30	15-35	42.9	224	2	3
Mark Malone	12/13/1981	vs. Bengals	L, 10-17	15-30	50.0	137	1	2
Cliff Stoudt	10/26/1980	at Browns	L, 26-27	18-37	48.6	310	0	1
Mike Kruczek	10/17/1976	vs. Bengals	W, 23-6	5-12	41.7	58	0	1
Joe Gilliam	12/03/1973	at Dolphins	L, 26-30	0-7	0	0	0	3
Terry Bradshaw	09/20/1970	vs. Oilers	L, 7-19	4-16	25.0	70	0	1
Terry Hanratty	10/26/1969	vs. Redskins	L, 7-14	11-28	39.3	156	1	2
Kent Nix	10/01/1967	at Eagles	L, 24-34	12-26	46.2	159	1	3
Ron Smith	09/25/1966	vs. Redskins	L, 27-33	12-24	50.0	276	2	3
Tom Wade	11/21/1965	vs. Redskins	L, 3-31	1-7	14.3	15	0	2
Bill Nelsen	11/15/1964	vs. Redskins	L, 0-30	4-15	26.7	69	0	1
Rudy Bukich	10/23/1960	at Redskins	T, 27-27	14-28	50.0	265	2	0
Len Dawson	12/01/1957	at Eagles	L, 6-7	2-4	50.0	25	0	0
Ted Marchibroda	09/30/1956	vs. Redskins	W, 30-13	6-10	60.0	83	1	0
Bill Mackrides	11/29/1953	vs. Redskins	L, 9-17	23-43	53.5	238	0	3
Jim Finks	09/28/1952	vs. Eagles	L, 25-31	13-24	54.2	235	1	2
indicates Steelers victo	ry							

# STEELERS WITH A FIRST-TIME STARTING QB

- Pittsburgh owns a 5-21-1 (.204) all-time record with a first-time starting quarterback. The five signal callers to register victories in their first career starts include: Devlin Hodges (2019), Ben Roethlisberger (2004), Steve Bono (1987), Mike Kruczek (1976) and Ted Marchibroda (1956).
- QB Kenny Pickett completed 34-of-52 passes (65.4 percent) for 327 yards, one interception and a 74.8 rating in Week 5 at Buffalo.
- · Pickett set franchise records for pass completions, pass attempts and passing yards in first career start.

#### FRANCHISE OB RECORDS IN CAREER STARTING DEBUT

CATEGORY	NAME	STAT
Completions	Kenny Pickett	34
Attempts	Kenny Pickett	52
Completion Percentage	Devlin Hodges	75.0%
Passing Yards	Kenny Pickett	327
Passing TDs	Mason Rudolph	2
	Ron Smith	2
	Rudy Bukich	2
	Scott Campbell	2
Quarterback Rating	Ted Marchibroda	120.0
Passing Yards/Attempt	Ron Smith	11.50

- · Pickett's 34 completions are the most by a rookie quarterback in their first career start since the 1970 NFL-AFL merger (previous record was 32, Sam Bradford, St. Louis Rams, vs. Arizona Cardinals in 2010).
- · Pickett's 52 pass attempts are tied for the third-most by a rookie quarterback in their first career start since the 1970 NFL-AFL merger (record is 55, Sam Bradford, St. Louis Rams, vs. Arizona Cardinals in 2010).

· Pickett's 327 passing yards are the eighth-most by a rookie quarterback in their first career start since the 1970 NFL-AFL merger (record is 422, Cam Newton, Carolina Panthers, at Arizona Cardinals in 2011).

#### NFL ROOKIE OB RECORDS IN CAREER STARTING DEBUT

CATEGORY	NAME	STAT
Completions	Kenny Pickett, 2022	34
Attempts	Sam Bradford, 2010	55
Completion Percentage	Marcus Mariota, 2015	86.7%
Passing Yards	Cam Newton, 2011	422
Passing TDs	Marcus Mariota, 2015	4
	Todd Bouman, 2001	4
Quarterback Rating	Marcus Mariota, 2015	158.3
Passing Yards/Attempt	Dennis Shaw	15.10

#### KENNY PICKETT RANKS IN NFL ROOKIE QB CAREER STARTING DEBUT

CATEGORY	STAT	RANK
Completions	34	1st
Attempts	52	2nd
Passing Yards	327	8th

#### WHEN FACING TOM BRADY WITH A ROOKIE OB

- Rookie guarterbacks have started 30 games vs. Tom Brady over his 23-year NFL career and own a 7-23 (.233) record.
- The seven rookie signal callers to lead their teams to victories over a Tom Bradvled team include Kenny Pickett (2022), Brock Purdy (2022), Geno Smith (2013), Russell Wilson (2012), Colt McCoy (2010), Mark Sanchez (2009) and Ben Roethlisberger (2004).
- Pickett snapped Brady's 12-game winning streak when starting against a rookie OBs. The last rookie to ever beat Brady was Geno Smith in Week 7, 2013. The first rookie to ever beat Brady was the last QB the Steelers drafted in the 1st round, Ben Roethlisberger in Week 8, 2004.
- · Brady is 10-4 in his career against quarterbacks making their 1st or 2nd career start. The losses include Week 14, 2022 at San Francisco (Brock Purdy), Week 6, 2022 vs. Pittsburgh (Kenny Pickett), Week 2, 2009 at N.Y. Jets (Mark Sanchez) and Week 12, 2015 at Denver Broncos (Brock Osweiler). Ironically, three of the four signal callers were making their 2nd career start (Purdy made his first career start).

#### WINNING ROOKIE OB VS. TOM BRADY

PLAYER	DATE	RESULT	C-A-YDS-TD-INT
Brock Purdy	12/11/2022	vs. TB (W, 35-7)	16-21-185-2-0
Kenny Pickett	11/16/2022	vs. TB (W, 20-18)	11-18-67-1-0
Geno Smith, NYJ	10/20/2013	vs. NE (W, 30-27)	17-33-233-1-1
Russell Wilson, SEA	10/14/2012	vs. NE (W, 24-23)	16-27-293-3-0
Colt McCoy, CLE	11/07/2010	vs. NE (W, 34-14)	14-19-174-0-0
Mark Sanchez, NYJ	09/20/2009	vs. NE (W, 16-9)	14-22-163-1-0
Ben Roethlisberger	10/31/2004	vs. NE (W, 34-20)	18-24-196-2-0

#### **WALKOFF WIN**

- Pittsburgh defeated Cincinnati in Week 1 after K Chris Boswell connected on a 53-yard field goal in overtime to win the game, 23-20.
- The Steelers played in three overtime games in 2021. Pittsburgh went 2-0-1 in those games.
- The Steelers four overtime games are tied for the second-most in the NFL since the start of the 2021 season.

#### **MOST OT GAMES SINCE 2021**

TEAM	GAMES
Las Vegas Raiders	7
Pittsburgh Steelers	4
Baltimore Ravens	4
Indianapolis Colts	4
Cincinnati Bengals	4
Tennessee Titans	4
Minnesota Vikings	4
	Pittsburgh Steelers Baltimore Ravens Indianapolis Colts Cincinnati Bengals Tennessee Titans

• Pittsburgh's .875 winning percentage in overtime games is the highest in the NFL since the start of the 2021 season (min. four games).

#### HIGHEST OT WIN PERCENTAGE SINCE 2021 (MIN. FOUR GAMES)

RANK	TEAM	RECORD	WIN PCT.
1.	Pittsburgh Steelers	3-0-1	.875
2.	Las Vegas Raiders	6-1	.857
3.	Baltimore Ravens	2-2	.500
	Tennessee Titans	2-2	.500
	Minnesota Vikings	2-2	.500

• The Steelers are 26-21-4 (.541) in overtime games in franchise history (14-4-2. .750, at home) and to 8-4-2 (.682) at Acrisure Stadium.

#### **TOMLIN GETS TO 31**

- Mike Tomlin is one of four active NFL head coaches with over 150 victories and one of five active NFL head coaches to defeat at least 31 current NFL franchises
- With a victory in Week 10 vs. New Orleans, Tomlin has registered victories against 31 of the 32 NFL teams (lone exception is Pittsburgh).
- Tomlin became 14th head coach in NFL history to accomplish that feat.
- · Four of the 14 head coaches to defeat 31 of the current NFL franchises, Tomlin, Bill Cowher, Marvin Lewis and Sean Payton, only coached with one team.

MOST DIFFERENT CURRENT FRANCHISES DEFEATED				
Regular Season Only				
Coach	Teams Defeated	Teams Missing		
Bill Belichick	32			
Tony Dungy	32			
John Fox	32			
Bill Parcells	32			
Andy Reid	32			
Mike Shanahan	32			
Mike Tomlin	31	Steelers		
Bruce Arians	31	Steelers		
Pete Carroll	31	Seahawks		
Bill Cowher	31	Steelers		
John Harbaugh	31	Ravens		
Mike Holmgren	31	Washington		
Marvin Lewis	31	Bengals		
Sean Payton	31	Saints		
Marty Schottenheimer	31	Ravens		
Tom Coughlin	30	Chargers, Colts		
Jeff Fisher	30	Chargers, Titans		
Joe Gibbs	30	Ravens, Washington		
Mike McCarthy	30	Packers, Steelers		
Wade Phillips	30	Broncos, Cowboys		
Ron Rivera	30	Broncos, Chiefs		
George Seifert	30	Jaguars, Texans		
Dick Vermeil	30	Chiefs, Eagles		
indicates active coach				

#### **TOMLIN T-160 COACH**

- With a win in Week 15 at Carolina, Mike Tomlin would become the 17th head coach in NFL history to reach 160 career wins.
- · Tomlin will have registered 160 victories in 254 games coached, which is tied for the fourth-fewest games coached in League history to reach 160 wins.

#### FEWEST GAMES COACHED TO 160 CAREER VICTORIES

RANK	PLAYER	GAMES
1.	Don Shula	219
2.	George Halas	236
3.	Curly Lambeau	243
4.	Bill Belichick	254
5.	Marty Schottenheimer	257
Mike Tomli	n has 159 career wins in 253 games coached	

TOMLIN'S RECOR	_		
Overall	159	93	2
Home	90	36	1
Away	69	57	1
In overtime	9	7	2
Grass	125	68	2
Turf	34	25	0
Indoors	13	6	0
Outdoors	146	87	2
AFC	117	71	1
AFC North	63	30	1
AFC East	15	19	0
AFC South	24	7	0
AFC West	15	15	0
NFC	42	22	1
NFC North	9	6	1
NFC East	10	7	0
NFC South	11	4	0
NFC West	12	5	0
Playoffs	8	9	0
Wild Card	2	5	0
Divisional	3	2	0
Title Game	2	1	0
Super Bowl	1	1	0
On Sunday Night Football	18	14	0
On Monday Night Football	19	3	0
On Thursday Night Football	8	9	0
On Saturday	1	0	0
On Sunday at 1 pm ET	85	39	2
On Sunday at 4:25 pm ET	26	27	1
In September	28	25	1
In October	41	19	0
In November	41	22	1
In December	42	26	0
In January	7	1	0
Coming off a loss	56	33	0
Coming off a win	93	53	1
Coming off a tie	0	2	0
Opponent Coming off a loss	71	47	1
Opponent Coming off a win	77	40	0
Opponent Coming off a tie	1	0	0
Coming off a Bye	12	4	0
Opponent coming off a Bye	9	7	1
Scoring first	98	34	2
Opponent scores first	61	59	0
Leading at any point	157	55	2
Trailing at any point	92	92	1
Leading at halftime	112	22	1
Tied at halftime	13	9	1
Trailing at halftime	33	62	0
Decided by 3 points or fewer	35	29	2
Decided by 7 points or fewer	79	58	2
Decided by 8 pts or fewer	86	59	2
*Opp. Missed Playoffs	94	51	2
*Opp. Lost Wild Card	24	15	0
*Opp. Lost Divisional Playoff	27	11	0
*Opp. Lost Title Game	8	7	0
*Opp. Lost Super Bowl	4	3	0
*Opp. Won Super Bowl	2	6	0

TOMLIN'S RECORD	WE	IEN	
Leading after three quarters	121	17	1
Tied after three quarters	11	8	0
Trailing after three quarters	27	68	1
Scoring 40+ points	11	0	0
Scoring 30-39 points	37	9	0
Scoring 20-29 points	82	28	1
Scoring 0-19 points	29	56	1
Allowing 40+ points	0	5	0
Allowing 30-39 points	5	25	0
Allowing 20-29 points	46	46	1
Allowing 0-19 Points	109	16	1
3 days rest	7	8	0
4 days rest	1	1	0
5 days rest	13	8	1
6 days rest	88	60	0
7 days rest	16	2	0
9 days rest	12	4	0
10 days rest	1	1	0
12 days rest	0	1	0
13 days rest	9	3	0
14 days rest	2	0	0
Opp. 3 days rest	7	8	0
''' /	9	8	0
Opp. 5 days rest			
Opp. 6 days rest	100	56	0
Opp. 7 days rest	15	3	0
Opp. 8 days rest	1	0	0
Opp. 9 days rest	6	5	0
Opp. 10 days rest	2	1	0
Opp. 13 days rest	8	7	1
Opp. 14 days rest	1	0	0
Outrushing opponent	111	24	0
Getting outrushed	47	69	2
Rushing Yards tied	1	0	0
Passing for more yards	50	37	0
Passing for fewer yards	109	56	2
Outgaining opponent	122	41	2
Outgained by opponent	37	52	0
Clear	137	83	1
Rain	19	7	1
Snow	3	3	0
Below 32-degrees	14	7	0
Above 32-degrees	145	86	2
Winning time of possession	119	40	2
Losing time of possession	40	53	0
Scoring a defensive TD	29	2	0
Allowing a defensive TD	7	13	0
Scoring a special teams TD	11	0	0
Allowing a special teams TD	6	7	0
Fewer penalty yards	86	53	1
More penalty yards	73	40	1
Winning turnover battle	90	14	0
Losing turnover battle	26	60	2
Tied turnover battled	43	19	0
-1 Turnovers	20	25	0
-2 Turnovers	3	14	0
-3 Turnovers	3	10	1
-4 Turnovers	0	8	0
-5 Turnovers	0	1	1
	•	•	<u> </u>

TOMLIN'S RECORD	WE	IEN	
-7 Turnovers	0	2	0
+1 Turnovers	40	11	0
+2 Turnovers	31	2	0
+3 Turnovers	11	1	0
+4 Turnovers	6	0	0
+5 Turnovers	1	0	0
+6 Turnovers	1	0	0
100-yard rusher	53	8	2
100-yard receiver	62	41	1
200-yard passer	119	68	2
200-yard rusher	2	0	0
200-yard receiver	2	1	0
300-yard passer	38	27	1
400-yard passer	4	7	0
500-yard passer	3	0	0
Opp. 100-yard rusher	13	24	2
Opp. 100-yard receiver	42	34	1
Opp. 200-yard passer	91	60	0
Opp. 200-yard rusher	0	2	0
Opp. 200-yard receiver	2	0	0
Opp. 300-yard passer	21	21	0
Opp. 400-yard passer	4	1	0
Opp. 500-yard passer	0	0	0
Rookie Starting QB	6	6	0
Vs. Rookie Starting QB	23	4	0
Arizona Cardinals	3	1	0
Atlanta Falcons	4	0	0
Baltimore Ravens	16	15	0
Buffalo Bills	5	2	0
	)	3	U
Carolina Panthers	3	0	0
		_	
Carolina Panthers	3	0	0
Carolina Panthers Chicago Bears	3	<b>0</b>	0
Carolina Panthers Chicago Bears Cincinnati Bengals	3 1 23	<b>0</b> 3 9	0 0
Carolina Panthers Chicago Bears Cincinnati Bengals Cleveland Browns	3 1 23 24	0 3 9 5	0 0 0
Carolina Panthers Chicago Bears Cincinnati Bengals Cleveland Browns Dallas Cowboys	3 1 23 24 2	0 3 9 5 2	0 0 0 1
Carolina Panthers Chicago Bears Cincinnati Bengals Cleveland Browns Dallas Cowboys Denver Broncos	3 1 23 24 2 4	0 3 9 5 2 3	0 0 0 1 0
Carolina Panthers Chicago Bears Cincinnati Bengals Cleveland Browns Dallas Cowboys Denver Broncos Detroit Lions	3 1 23 24 2 4 3	0 3 9 5 2 3 0	0 0 0 1 0 0
Carolina Panthers Chicago Bears Cincinnati Bengals Cleveland Browns Dallas Cowboys Denver Broncos Detroit Lions Green Bay Packers	3 1 23 24 2 4 3 3	0 3 9 5 2 3 0	0 0 0 1 0 0 1
Carolina Panthers Chicago Bears Cincinnati Bengals Cleveland Browns Dallas Cowboys Denver Broncos Detroit Lions Green Bay Packers Houston Texans	3 1 23 24 2 4 3 3 4	0 3 9 5 2 3 0 1	0 0 0 1 0 0 1 0
Carolina Panthers Chicago Bears Cincinnati Bengals Cleveland Browns Dallas Cowboys Denver Broncos Detroit Lions Green Bay Packers Houston Texans	3 1 23 24 2 4 3 3 4 8	0 3 9 5 2 3 0 1 1	0 0 0 1 0 0 1 0 0
Carolina Panthers Chicago Bears Cincinnati Bengals Cleveland Browns Dallas Cowboys Denver Broncos Detroit Lions Green Bay Packers Houston Texans Indianapolis Colts Jacksonville Jaguars	3 1 23 24 2 4 3 3 4 8 5	0 3 9 5 2 3 0 1 1 1 2	0 0 0 1 0 0 1 0 0 0
Carolina Panthers Chicago Bears Cincinnati Bengals Cleveland Browns Dallas Cowboys Denver Broncos Detroit Lions Green Bay Packers Houston Texans Indianapolis Colts Jacksonville Jaguars Kansas City Chiefs	3 1 23 24 2 4 3 3 4 8 5	0 3 9 5 2 3 0 1 1 1 2 4	0 0 0 1 0 0 1 0 0 0 0 0
Carolina Panthers Chicago Bears Cincinnati Bengals Cleveland Browns Dallas Cowboys Denver Broncos Detroit Lions Green Bay Packers Houston Texans Indianapolis Colts Jacksonville Jaguars Kansas City Chiefs Las Vegas Raiders	3 1 23 24 2 4 3 3 4 8 5 5	0 3 9 5 2 3 0 1 1 1 2 4 5	0 0 0 1 0 0 1 0 0 0 0 0 0 0 0 0 0
Carolina Panthers Chicago Bears Cincinnati Bengals Cleveland Browns Dallas Cowboys Denver Broncos Detroit Lions Green Bay Packers Houston Texans Indianapolis Colts Jacksonville Jaguars Kansas City Chiefs Las Vegas Raiders L.A. Chargers	3 1 23 24 2 4 3 3 4 8 5 5 5 2 4	0 3 9 5 2 3 0 1 1 1 2 4 5 3	0 0 0 1 0 0 0 1 0 0 0 0 0 0 0 0 0 0 0 0
Carolina Panthers Chicago Bears Cincinnati Bengals Cleveland Browns Dallas Cowboys Denver Broncos Detroit Lions Green Bay Packers Houston Texans Indianapolis Colts Jacksonville Jaguars Kansas City Chiefs Las Vegas Raiders L.A. Chargers L.A. Rams	3 1 23 24 2 4 3 3 4 8 5 5 5 2 4 4	0 3 9 5 2 3 0 1 1 1 1 2 4 5 3 0	0 0 0 1 0 0 1 0 0 0 0 0 0 0 0 0
Carolina Panthers Chicago Bears Cincinnati Bengals Cleveland Browns Dallas Cowboys Denver Broncos Detroit Lions Green Bay Packers Houston Texans Indianapolis Colts Jacksonville Jaguars Kansas City Chiefs Las Vegas Raiders L.A. Chargers L.A. Rams Miami Dolphins	3 1 23 24 2 4 3 3 4 8 5 5 5 2 4 4	0 3 9 5 2 3 0 1 1 1 2 4 5 3 0 3	0 0 0 1 0 0 0 1 0 0 0 0 0 0 0 0 0 0 0 0
Carolina Panthers Chicago Bears Cincinnati Bengals Cleveland Browns Dallas Cowboys Denver Broncos Detroit Lions Green Bay Packers Houston Texans Indianapolis Colts Jacksonville Jaguars Kansas City Chiefs Las Vegas Raiders L.A. Chargers L.A. Rams Miami Dolphins Minnesota Vikings	3 1 23 24 2 4 3 3 4 8 5 5 5 2 4 4 4 4 2 2 4 3 4 8 5 5 4 4 4 4 4 4 4 4 4 4 4 4 4 4 4 4	0 3 9 5 2 3 0 1 1 1 1 2 4 5 3 0 3 0 3 0 3	0 0 0 1 0 0 0 0 0 0 0 0 0 0 0 0 0 0 0 0
Carolina Panthers Chicago Bears Cincinnati Bengals Cleveland Browns Dallas Cowboys Denver Broncos Detroit Lions Green Bay Packers Houston Texans Indianapolis Colts Jacksonville Jaguars Kansas City Chiefs Las Vegas Raiders L.A. Chargers L.A. Rams Miami Dolphins Minnesota Vikings New England Patriots	3 1 23 24 2 4 3 3 4 8 5 5 5 2 4 4 4 4 2 3 3	0 3 9 5 2 3 0 1 1 1 1 2 4 5 3 0 3 0 3 0 3 0 3 0 0 3 0 0 3 0 0 3 0 0 0 3 0	0 0 0 1 0 0 0 0 0 0 0 0 0 0 0 0 0 0 0 0
Carolina Panthers Chicago Bears Cincinnati Bengals Cleveland Browns Dallas Cowboys Denver Broncos Detroit Lions Green Bay Packers Houston Texans Indianapolis Colts Jacksonville Jaguars Kansas City Chiefs Las Vegas Raiders L.A. Chargers L.A. Rams Miami Dolphins Minnesota Vikings New England Patriots New Orleans Saints	3 1 23 24 2 4 3 3 4 8 5 5 5 2 4 4 4 4 2 2 1 1 1 1 1 1 1 1 1 1 1 1 1	0 3 9 5 2 3 0 1 1 1 1 2 4 5 3 0 0 3 0 3 0 0 3 2 8 8 8 9 8 9 8 9 8 8 9 8 8 8 8 8 8 8 8	0 0 0 1 0 0 0 0 0 0 0 0 0 0 0 0 0 0 0 0
Carolina Panthers Chicago Bears Cincinnati Bengals Cleveland Browns Dallas Cowboys Denver Broncos Detroit Lions Green Bay Packers Houston Texans Indianapolis Colts Jacksonville Jaguars Kansas City Chiefs Las Vegas Raiders L.A. Chargers L.A. Chargers L.A. Rams Miami Dolphins Minnesota Vikings New England Patriots N.Y. Giants	3 1 23 24 2 4 3 3 4 8 5 5 5 2 4 4 4 2 3 3 1 3 3 4 5 5 1 3 1 3 1 3 1 3 1 3 1 3 1 3 1 3 1 3	0 3 9 5 2 3 0 1 1 1 2 4 5 3 0 3 2 8 8 3	0 0 0 1 0 0 0 0 0 0 0 0 0 0 0 0 0 0 0 0
Carolina Panthers Chicago Bears Cincinnati Bengals Cleveland Browns Dallas Cowboys Denver Broncos Detroit Lions Green Bay Packers Houston Texans Indianapolis Colts Jacksonville Jaguars Kansas City Chiefs Las Vegas Raiders L.A. Chargers L.A. Rams Miami Dolphins Minnesota Vikings New England Patriots New Orleans Saints N.Y. Giants N.Y. Jets	3 1 23 24 2 4 3 3 4 8 5 5 5 2 4 4 4 4 2 3 3 3 3 3 4 8 5 3 3 1 1 3 3 3 1 1 3 3 3 3 3 3 3 3 3 3	3 9 5 2 3 0 1 1 1 2 4 5 3 0 3 2 8 3 1 5 5 5 6 7 8 8 8 8 8 8 8 8 8 8 8 8 8	0 0 0 1 0 0 0 0 0 0 0 0 0 0 0 0 0 0 0 0
Carolina Panthers Chicago Bears Cincinnati Bengals Cleveland Browns Dallas Cowboys Denver Broncos Detroit Lions Green Bay Packers Houston Texans Indianapolis Colts Jacksonville Jaguars Kansas City Chiefs Las Vegas Raiders L.A. Chargers L.A. Rams Miami Dolphins Minnesota Vikings New England Patriots New Orleans Saints N.Y. Giants N.Y. Jets Philadelphia Eagles	3 1 23 24 2 4 3 3 4 8 5 5 5 2 4 4 4 4 2 3 3 3 3 4 8 5 5 2 4 4 3 3 3 3 3 3 3 3 3 3 3 3 3 3 3 3 3	3 9 5 2 3 0 1 1 1 2 4 5 3 0 3 2 8 8 3 1 5 5 5 6 7 8 8 8 8 8 8 8 8 8 8 8 8 8	0 0 0 1 0 0 0 0 0 0 0 0 0 0 0 0 0 0 0 0
Carolina Panthers Chicago Bears Cincinnati Bengals Cleveland Browns Dallas Cowboys Denver Broncos Detroit Lions Green Bay Packers Houston Texans Indianapolis Colts Jacksonville Jaguars Kansas City Chiefs Las Vegas Raiders L.A. Chargers L.A. Rams Miami Dolphins Minnesota Vikings New England Patriots New Orleans Saints N.Y. Giants N.Y. Jets Philadelphia Eagles San Francisco 49ers	3 1 23 24 2 4 3 3 4 8 5 5 5 2 4 4 4 2 3 3 3 4 8 5 2 2 4 2 2 4 2 2 4 3 3 3 3 3 3 3 3 3 3 3	3 9 5 2 3 0 1 1 1 2 4 5 3 0 3 2 8 3 1 5 5 6 7 8 8 8 8 8 8 8 8 8 8 8 8 8	0 0 0 1 0 0 0 0 0 0 0 0 0 0 0 0 0 0 0 0
Carolina Panthers Chicago Bears Cincinnati Bengals Cleveland Browns Dallas Cowboys Denver Broncos Detroit Lions Green Bay Packers Houston Texans Indianapolis Colts Jacksonville Jaguars Kansas City Chiefs Las Vegas Raiders L.A. Chargers L.A. Chargers L.A. Rams Miami Dolphins Minnesota Vikings New England Patriots New Orleans Saints N.Y. Giants N.Y. Jets Philadelphia Eagles San Francisco 49ers Seattle Seahawks	1 23 24 2 4 3 3 4 8 8 5 5 5 2 4 4 4 4 2 2 3 1 3 3 2 2 2 3 3	3 9 5 2 3 0 1 1 1 2 4 4 5 3 0 3 2 8 3 1 5 5 5 6 7 8 8 8 9 9 9 9 9 9 9 9 9 9 9 9 9	0 0 0 1 0 0 0 0 0 0 0 0 0 0 0 0 0 0 0 0
Carolina Panthers Chicago Bears Cincinnati Bengals Cleveland Browns Dallas Cowboys Denver Broncos Detroit Lions Green Bay Packers Houston Texans Indianapolis Colts Jacksonville Jaguars Kansas City Chiefs Las Vegas Raiders L.A. Chargers L.A. Rams Miami Dolphins Minnesota Vikings New England Patriots New Orleans Saints N.Y. Giants N.Y. Jets Philadelphia Eagles San Francisco 49ers Seattle Seahawks Tampa Bay Buccaneers	1 23 24 2 4 3 3 4 8 8 5 5 5 2 4 4 4 4 2 2 3 1 3 3 2 2 2 3 3 3 3	3 9 5 2 3 0 1 1 1 2 4 4 5 3 0 3 2 8 3 1 5 5 3 2 1 3 4 4 5 5 6 7 8 8 8 8 8 8 8 8 8 8 8 8 8	0 0 0 1 0 0 0 0 0 0 0 0 0 0 0 0 0 0 0 0

#### TOMLIN IN HIS FIRST 250 CAREER NFL GAMES COACHED

- Mike Tomlin became the 24th, and fourth active, head coach in NFL history to coach in 250 regular-season games.
- with one franchise since the 1970 AFL-NFL merger.

#### MOST REGULAR-SEASON GAMES COACHED WITH ONE NFL FRANCHISE **SINCE 1970**

RANK	COACH, TEAM	GAMES
1.	Bill Belichick, New England Patriots	365
2.	Chuck Noll, Pittsburgh Steelers	342
3.	Tom Landry, Dallas Cowboys	280
4.	Jeff Fisher, Tennessee Titans	262
5.	Marvin Lewis, Cincinnati Bengals	256
6.	Mike Tomlin, Pittsburgh Steelers	254

· Tomlin's 157 regular-season victories in his first 250 games are the fourth-most in NFL history.

#### MOST REGULAR-SEASON VICTORIES IN FIRST 250 CAREER GAMES **COACHED IN NFL HISTORY**

RANK	COACH. TEAM	WINS
1.	Don Shula	179
2.	George Halas	171
3.	Curly Lambeau	166
4.	Mike Tomlin	157
5.	Bill Belichick	156
	Marty Schottenheimer	156
7.	Bud Grant	155
8.	Joe Gibbs	154
9.	Mike Holmgren	153
10.	Sean Payton	152
	Chuck Knox	152
	Paul Brown	152

· Tomlin's 157 regular-season victories in his first 250 games are the most since the 1970 AFL-NFL merger.

#### MOST REGULAR-SEASON VICTORIES IN FIRST 250 CAREER GAMES **COACHED SINCE 1970 AFL-NFL MERGER**

RANK	COACH. TEAM	WINS
1.	Mike Tomlin	157
2.	Marty Schottenheimer	156
	Bill Belichick	156
4.	Joe Gibbs	154
5.	Mike Holmgren	153
6.	Sean Payton	152
	Chuck Knox	152
8.	Bill Cowher	149
	Mike McCarthy	149
	Mike Shanahan	149

#### **TOMLIN AMONG THE BEST**

- Mike Tomlin has led Pittsburgh to a 159-93-2 (.630) record in the regular season since becoming the team's head coach in 2007.
- Tomlin also became the sixth head coach to coach in 250 regular-season games Tomlin ranks 12th in NFL history with a regular-season record of 66 games over .500.

#### MOST GAMES ABOVE .500 BY HEAD COACH IN NFL HISTORY

COACH	GAMES > .500
Marty Schottenheimer, 1984-2006	74
John Madden, 1969-1978	71
Tony Dungy, 1996-2008	70
George Allen, 1966-1977	69
Mike Tomlin, 2007-2022	66
	Marty Schottenheimer, 1984-2006 John Madden, 1969-1978 Tony Dungy, 1996-2008 George Allen, 1966-1977

- · Tomlin, Bill Belichick, Andy Reid and Marty Schottenheimer are the only coaches in NFL history with career records of 60 or more games over .500 not in the Pro Football Hall of Fame.
- Tomlin's 159 regular-season victories are the third-most in the NFL since 2007.

#### **NFL HEAD COACH RECORDS SINCE 2007**

RANK	COACH	RECORD		SUPER BOWL APPS.
1.	Bill Belichick	185-68	13	6
2.	Andy Reid	163-90-1	11	2
3.	Mike Tomlin	159-93-2	10	2
4.	John Harbaugh	146-92	9	1
5.	Mike McCarthy	145-87-2	10	1

· His 159 regular-season victories are tied for the third-most among active coaches in the NFL.

#### MOST REGULAR-SEASON WINS BY AN ACTIVE NEL HEAD COACH

RANK	COACH	WINS
1.	Bill Belichick	296
2.	Andy Reid	243
3.	Mike Tomlin	159
	Pete Carroll	159
5.	Mike McCarthy	153

· Tomlin's 159 regular-season victories are tied for the 17th-most in NFL history.

### MOST REGULAR-SEASON WINS BY HEAD COACH IN NFL HISTORY

RANK	COACH	WINS
16.	Mike Holmgren	161
17.	Mike Tomlin	159
	Pete Carroll	159
19.	Bud Grant	158
20.	Joe Gibbs	154

• Tomlin's .630 regular-season win percentage is the 13th-highest in NFL history (minimum 100 games).

#### HEAD COACH WIN PERCENTAGE IN NFL HISTORY (MIN. 100 GAMES)

RANK	COACH	W	L	T	WIN PCT.
1.	John Madden	103	32	7	.759
2.	Vince Lombardi	96	34	6	.738
3.	George Allen	116	47	5	.712
4.	Blanton Collier	76	34	2	.691
5.	George Halas	318	148	31	.682
6.	Don Shula	328	156	6	.677
7.	Tony Dungy	139	69	0	.668
8.	Bill Belichick	296	149	0	.665
9.	George Seifert	114	62	0	.648
10.	Andy Reid	243	138	1	.637
11.	Curly Lambeau	226	132	22	.631
	Sean Payton	152	89	0	.631
13.	Mike Tomlin	159	93	2	.630

• Tomlin's .630 regular-season win percentage is the third-highest among active NFL head coaches (min. 100 games).

#### **ACTIVE HEAD COACH WINNING PERCENTAGE (MIN. 100 GAMES)**

RANK	COACH	W	L	T	WIN PCT.
1.	Bill Belichick	296	149	0	.665
2.	Andy Reid	243	138	1	.637
3.	Mike Tomlin	159	93	2	.630
4.	Mike McCarthy	153	95	2	.616
5.	John Harbaugh	146	92	0	.613

#### TOMLIN VS. NFC

- During his career, Mike Tomlin's regular-season record against the NFC is 42-22-1 (.654).
- · Tomlin's 42 regular-season victories against the NFC are the sixth-most by an AFC coach in NFL history.

#### MOST REGULAR-SEASON WINS VS. NFC BY AFC HEAD COACH IN NFL HISTORY

RANK	COACH	WINS
1.	Bill Belichick	74
2.	Don Shula	67
3.	Marty Schottenheimer	52
4.	Chuck Noll	45
5.	Jeff Fisher	44
6.	Mike Tomlin	42
7.	John Harbaugh	39
8.	Marvin Lewis	37
9.	Mike Shanahan	36
10	Bill Cowher	34

· Tomlin's .654 regular-season winning percentage against the NFC is the fifthhighest by an AFC head coach in NFL history (min. 50 games).

#### BEST REGULAR-SEASON WIN PERCENTAGE VS. NFC BY AFC HEAD COACH IN NFL HISTORY (MIN. 50 GAMES)

RANK	COACH	W	L	T	WIN PCT.
1.	Don Shula	67	22	0	.753
2.	Marty Schottenheimer	52	25	0	.675
3.	Jeff Fisher	44	22	0	.667
4.	Bill Belichick	74	39	0	.655
5.	Mike Tomlin	42	22	1	.654
6.	John Harbaugh	39	22	0	.639
7.	Bill Cowher	34	22	1	.605
8.	Marvin Lewis	37	24	3	.602
9.	Chuck Noll	45	30	0	.600
	Mike Shanahan	36	24	0	.600

- Tomlin's regular-season road record against the NFC is 17-15 (.531).
- Tomlin's 17 regular-season road victories against the NFC are the sixth-most by an AFC head coach in NFL history.

### MOST REGULAR-SEASON ROAD WINS VS. NFC BY AFC HEAD COACH IN NFL HISTORY

RANK	COACH	WINS
1.	Bill Belichick	36
2.	Don Shula	31
3.	Marty Schottenheimer	24
4.	Jeff Fisher	22
5.	Chuck Noll	18
6.	Mike Tomlin	17
7.	Marvin Lewis	16
	John Harbaugh	16
9.	Mike Shanahan	15
10.	Bill Cowher	13
	Tom Flores	13
	Andy Reid	13

 Tomlin's .531 regular-season road winning percentage against the NFC is the fifth-highest by an AFC head coach in NFL history (min. 25 games).

#### BEST REGULAR-SEASON ROAD WIN PERCENTAGE VS. NFC BY AFC HEAD COACH IN NFL HISTORY (MIN. 25 GAMES)

RANK	COACH	W	L	T	WIN PCT.
1.	Jeff Fisher	22	10	0	.688
2.	Don Shula	31	15	0	.674
3.	Bill Belichick	36	20	0	.643
4.	Marty Schottenheimer	24	14	0	.632
5.	Mike Tomlin	17	15	0	.531
6.	John Harbaugh	16	15	0	.516
7.	Mike Shanahan	15	15	0	.500
	Marvin Lewis	16	16	0	.500
9.	Bill Cowher	13	14	0	.481
10.	Chuck Noll	18	20	0	.474

• Tomlin's regular-season home record against the NFC is 25-7-1 (.773).

• Tomlin's 25 regular-season home victories against the NFC are the fifth-most by an AFC head coach in NFL history.

#### MOST REGULAR-SEASON HOME WINS VS. NFC BY AFC HEAD COACH IN NEI HISTORY

RANK	COACH	WINS
1.	Bill Belichick	38
2.	Don Shula	36
3.	Marty Schottenheimer	28
4.	Chuck Noll	27
5.	Mike Tomlin	25
6.	John Harbaugh	23
7.	Jeff Fisher	22
8.	Bill Cowher	21
	Marvin Lewis	21
	Mike Shanahan	21

• Tomlin's .773 regular-season home winning percentage against the NFC is the second-highest by an AFC coach in NFL history (min. 25 games).

#### **BEST REGULAR-SEASON HOME WIN PERCENTAGE VS. AFC BY HEAD COACH IN NFL HISTORY (MIN. 25 GAMES)**

RANK	COACH	W	L	T	WIN PCT.
1.	Don Shula	36	7	0	.837
2.	Mike Tomlin	25	7	1	.773
3.	John Harbaugh	23	7	0	.767
4.	Chuck Noll	27	10	0	.730
5.	Marty Schottenheimer	28	11	0	.718
6.	Bill Cowher	21	8	1	.717
7.	Marvin Lewis	21	8	3	.703
8.	Mike Shanahan	21	9	0	.700
9.	Marv Levy	19	9	0	.679
10.	Bill Belichick	38	19	0	.667

• Tomlin's 42 regular-season victories against the NFC are the second-most by an AFC head coach since 2007.

#### MOST REGULAR-SEASON WINS VS. NFC BY AFC HEAD COACH SINCE 2007

RANK	COACH	WINS
1.	Bill Belichick	45
2.	Mike Tomlin	42
3.	John Harbaugh	39
4.	Andy Reid	30
5.	Marvin Lewis	25

Pittsburgh's 42 regular-season victories against the NFC under Tomlin are tied for the second-most among AFC teams since 2007.

### MOST REGULAR-SEASON WINS VS. NFC BY AFC TEAM SINCE 2007

RANK	TEAM	WINS
1.	New England Patriots	45
2.	Pittsburgh Steelers	42
	Baltimore Ravens	42
4.	Kansas City Chiefs	41
5.	Tennessee Titans	39

· Tomlin's .654 regular-season winning percentage against the NFC is the fourthhighest by an AFC head coach since 2007 (min. 25 games).

#### BEST REGULAR-SEASON WIN PERCENTAGE VS. NFC BY AFC COACH SINCE 2007 (MIN. 25 GAMES)

RANK	COACH	W	L	T	WIN PCT.
1.	Andy Reid	30	11	0	.732
2.	Bill Belichick	45	20	0	.692
3.	Sean McDermott	17	8	0	.680
4.	Mike Tomlin	42	22	1	.654
5.	John Harbaugh	39	22	0	.639

· Pittsburgh's .654 regular-season winning percentage against the AFC under Tomlin is the second-highest among AFC teams since 2007.

#### **BEST REGULAR-SEASON WIN PERCENTAGE VS. NFC SINCE 2007**

RANK	TEAM	W	L	T	WIN PCT.
1.	New England Patriots	45	20	0	.692
2.	Pittsburgh Steelers	42	22	1	.654
3.	Baltimore Ravens	42	23	0	.646
4.	Kansas City Chiefs	41	24	0	.631
5.	Tennessee Titans	39	26	0	.600

· Tomlin's 17 regular-season road victories against the NFC is the second-highest by an AFC head coach since 2007.

#### MOST REGULAR-SEASON ROAD WINS VS. NFC BY AFC COACH SINCE 2007

RANK	COACH	WINS
1.	Bill Belichick	23
2.	Mike Tomlin	17
3.	John Harbaugh	16
4.	Andy Reid	13
5.	Marvin Lewis	11
	Gary Kubiak	11

· Pittsburgh's 17 regular-season road victories against the NFC under Tomlin are tied for the fourth-most among AFC teams since 2007.

#### MOST REGULAR-SEASON ROAD WINS VS. NFC BY AFC TEAM SINCE 2007

RANK	TEAM	WINS
1.	New England Patriots	23
2.	Tennessee Titans	21
3.	Kansas City Chiefs	18
4.	Pittsburgh Steelers	17
	Indianapolis Colts	17
	Baltimore Ravens	17

• Tomlin's .531 regular-season road winning percentage against the NFC is the third-highest by an AFC head coach since 2007 (min. 20 games).

#### BEST REGULAR-SEASON ROAD WIN PERCENTAGE VS. NFC BY AFC COACH SINCE 2007 (MIN. 20 GAMES)

RANK	COACH	W	L	T	WIN PCT.
1.	Bill Belichick	23	9	0	.719
2.	Andy Reid	13	8	0	.619
3.	Mike Tomlin	17	15	0	.531
4.	John Harbaugh	16	15	0	.516
5.	Marvin Lewis	11	13	0	.458

· Pittsburgh's .531 regular-season road winning percentage against the NFC under Tomlin is the fifth-highest among AFC teams since 2007.

#### **BEST REGULAR-SEASON ROAD WIN PERCENTAGE VS. AFC SINCE 2007**

RANK	TEAM	W	L	T	WIN PCT.
1.	New England Patriots	23	9	0	.719
2.	Tennessee Titans	21	12	0	.636
3.	Indianapolis Colts	17	14	0	.548
4.	Kansas City Chiefs	18	15	0	.545
5.	Pittsburgh Steelers	17	15	0	.531

· Tomlin's 25 regular-season home victories against the NFC is the highest by an AFC head coach since 2007.

#### MOST REGULAR-SEASON HOME WINS VS. NFC BY AFC COACH SINCE 2007

RANK	COACH	WINS
1.	Mike Tomlin	25
2.	John Harbaugh	23
3.	Bill Belichick	22
4.	Andy Reid	17
5.	Marvin Lewis	14

· Pittsburgh's 25 regular-season home victories against the AFC under Tomlin are tied for the most among AFC teams since 2007.

#### MOST REGULAR-SEASON HOME WINS VS. NFC BY AFC TEAM SINCE 2007

RANK	TEAM	WINS
1.	Pittsburgh Steelers	25
	Baltimore Ravens	25
3.	Kansas City Chiefs	23
4.	New England Patriots	22
	Denver Broncos	22

• Tomlin's .773 regular-season home winning percentage against the NFC is the second-highest by an AFC head coach since 2007 (min. 20 games).

#### BEST REGULAR-SEASON HOME WIN PERCENTAGE VS. NFC BY AFC COACH SINCE 2007 (MIN. 20 GAMES)

RANK	COACH	W	L	T	WIN PCT.
1.	Andy Reid	17	3	0	.850
2.	Mike Tomlin	25	7	1	.773
3.	John Harbaugh	23	7	0	.767
4.	Bill Belichick	22	11	0	.667
5.	Marvin Lewis	14	7	3	.646

• Pittsburgh's .773 regular-season home winning percentage against the NFC under Tomlin is the second-highest among AFC teams since 2007.

#### BEST REGULAR-SEASON HOME WIN PERCENTAGE VS. NFC BY AFC TEAM **SINCE 2007**

RANK	TEAM	W	L	T	WIN PCT.
1.	Baltimore Ravens	25	7	0	.781
2.	Pittsburgh Steelers	25	7	1	.773
3.	Kansas City Chiefs	23	9	0	.719
4.	Denver Broncos	22	10	0	.688
5.	New England Patriots	22	11	0	.667

• Including the postseason, Tomlin has a .649 winning percentage (43-23-1) against the NFC during his 16 years.

#### **TOMLIN T-150 COACH**

- Mike Tomlin is the 20th head coach in NFL history to reach 150 career wins.
- · Tomlin registered 150 career victories in the fourth-fewest game in League

#### **FEWEST GAMES COACHED TO 150 CAREER VICTORIES**

RANK	PLAYER	GAMES
1.	Don Shula	204
2.	George Halas	223
3.	Curly Lambeau	228
4.	Mike Tomlin	232
5.	Bud Grant	239

#### WIN NO. 140

- Mike Tomlin earned his 140th regular-season win with the Steelers in the 28-24 victory at Baltimore in Week 8 of 2020.
- The game was Tomlin's 215th of his regular-season tenure, tying him with Curly Lambeau for the third-fewest games by an NFL head coach to secure 140 wins.

#### **FEWEST NFL GAMES COACHED TO 140 WINS**

RANK	HEAD COACH	TEAMS	GAMES
1.	Don Shula	Baltimore-Miami	185
2.	George Halas	Chicago	210
3.	Mike Tomlin	Pittsburgh	215
	Curly Lambeau	Green Bay	215
5.	Joe Gibbs	Washington	216

#### **TOMLIN IN 15**

- In his first 15 seasons as the head coach of the Steelers, Mike Tomlin has an extensive list of accomplishments.
- · Tomlin's 154 regular-season wins in his first 15 seasons rank as the most wins in team history for any coach in his first 15 campaigns, and his two Super Bowl appearances rank second in the franchise for a coach in his first 15 seasons.
- Tomlin's 10 postseason berths rank tied for first in a coach's first 15 seasons with the Steelers and his seven division titles rank tied for second.

#### STEELERS HEAD COACHES RECORD THROUGH 15 SEASONS

RANK	COACH	RECORD	YEARS
1.	Mike Tomlin	154-85-1 (.643)	2007-21
2.	Bill Cowher	149-90-1 (.623)	1992-2006
3.	Chuck Noll	133-81-1 (.621)	1969-1983
RANK	COACH	SUPER BOWL APP.	TITLES
1.	Chuck Noll	4 (1974, '75, '78, '79)	4 (1974, '75, '78, '79)
2.	Mike Tomlin	2 (2008, '10)	1 (2008)
	Bill Cowher	2 (1995, 2006)	1 (2006)
RANK	COACH	PLAYOFF APP.	YEARS
1.	Mike Tomlin	10	2007-08, '10-11, '14-17, '20-'21
	Bill Cowher	10	1992-97, 2001-02, '04-'05
	Chuck Noll	10	1972-79, 1982-83
RANK	COACH	DIVISION TITLES	YEARS
1.	Bill Cowher	8 (AFC Central/North)	1992, '94-97, 2001, '02, '04
2.	Mike Tomlin	7 (AFC North)	2007-08, ′10, ′14, ′16-17, ′20
	Chuck Noll	7 (AFC Central)	1972, '74-79

#### **AMONG COACHES IN FIRST 15 YEARS**

- Mike Tomlin earned his 154th regular-season victory in Week 18 of 2021 at Baltimore, and accumulated a 154-85-2 regular-season record in his first 15 seasons as a head coach in the NFL (2007-21).
- · Tomlin's 154 regular-season victories are tied Pro Football Hall of Famer Don Shula (1963-77) for the most in a coach's first 15 career seasons.

#### MOST WINS AMONG NEL HEAD COACHES DURING FIRST 15 SEASONS

RANK	COACH	YEARS	WINS
1.	Mike Tomlin	2007-21	154
	Don Shula	1963-77	154
3.	Sean Payton	2006-21	152*
4.	Bill Cowher	1992-2006	149
5.	Bill Belichick	1991-95, 2000-09	148
*Does not include 2012 suspended season in 15 seasons count			

• Tomlin's .643 regular-season winning percentage is the seventh-highest by a MOST RUSH ATTEMPTS/GAME IN THE NFL SINCE WEEK 8 head coach in his first 15 career seasons.

#### BEST WIN PERCENTAGE AMONG NFL HEAD COACHES DURING FIRST 15 SEASONS

RANK	COACH	YEARS	WIN PCT.
1.	George Halas	1920-29, 1933-37	.762
2.	Don Shula	1963-77	.751
3.	Curly Lambeau	1921-35	.693
4.	Steve Owen	1930-44	.667
5.	Paul Brown	1946-60	.648
6.	Bud Grant	1967-81	.647
7.	Mike Tomlin	2007-21	.643
8.	Sean Payton	2006-21	.631*
9.	Marty Schottenheimer	1984-98	.630
10.	Chuck Knox	1973-87	.628

\*Does not include 2012 suspended season in 15 seasons count

#### RUNNING GAME, RUNNING WELL

- Pittsburgh rushed for 154 yards on 37 carries (4.2 avg.) at Atlanta in Week 13. The Steelers rushed for 172 yards on 36 carries (4.8 avg.) at Indianapolis in Week 12. The Steelers have rushed for over 100 yards in five of their last six games. Pittsburgh has rushed for 854 yards on 184 carries (4.6 avg) in the six-game span.
- The Steelers rushing attack has improved significantly over the last six games.

#### **RUSH OFFENSE BREAKDOWN**

	WEEKS 1-7 (RK)	WEEKS 8-14 (RK)
Rushes	166 (22nd)	184 (14th)
Rushes/Game	23.7 (24th)	30.7 (9th)
Rush Yards	615 (25th)	854 (12th)
Rush Yards/Game	87.9 (27th)	142.3 (10th)
Yds/Rush	3.7 (28th)	4.6 (11th)
10+ Runs	19 (t-18th)	23 (9th)
10+ Run Pct.	11.4% (17th)	12.5% (12th)
Rush TDs	4 (t-23rd)	7 (t-9th)
First Downs by Rush	34 (t-26th)	53 (8th)
First Downs by Rush Pct.	20.5% (t-27th)	28.8% (8th)

• Pittsburgh has averaged 142.3 yards rushing/game since Week 8, which is the 10th-best in the League over the span.

#### MOST RUSHING YARDS/GAME IN THE NFL SINCE WEEK 8

RANK	TEAM	RUSH YDS/GM
1.	Chicago Bears	198.7
2.	Dallas Cowboys	171.0
3.	Baltimore Ravens	169.0
4.	Philadelphia Eagles	167.4
5.	Atlanta Falcons	161.3
6.	Carolina Panthers	151.5
7.	Buffalo Bills	147.3
8.	Washington Commanders	146.5
9.	Green Bay Packers	143.0
10.	Pittsburgh Steelers	142.3

· Pittsburgh has averaged 30.7 rush attempts/game since Week 8, which is the ninth-best in the League over the span.

RANK	TEAM	RUSH ATT/GM
1.	Washington Commanders	36.7
2.	Chicago Bears	35.5
3.	Carolina Panthers	35.0
4.	Baltimore Ravens	34.7
5.	Dallas Cowboys	34.0
6.	Cleveland Browns	31.8
	San Francisco 49ers	31.8
8.	Atlanta Falcons	31.2
9.	Pittsburgh Steelers	30.7
10.	Philadelphia Eagles	29.7

 Pittsburgh has registered a first down on 28.8% of its running plays since Week 8, which is the seventh-highest in the League over the span.

#### HIGHEST PERCENTAGE OF RUSHES RESULTING IN FIRST DOWN IN THE NFL SINCE WEEK 8

RANK	TEAM	IST%
1.	Philadelphia Eagles	36.1
2.	Baltimore Ravens	33.2
3.	Chicago Bears	31.9
4.	Buffalo Bills	30.2
5.	Dallas Cowboys	29.9
6.	Cincinnati Bengals	29.8
7.	Pittsburgh Steelers	28.8
8.	Atlanta Falcons	27.3
9.	Las Vegas Raiders	26.7
	San Francisco 49ers	26.7

· Pittsburgh has registered 23 runs of 10 or more yards since Week 8, which is the ninth-most in the League over the span.

#### MOST RUNS OF 10+ YARDS IN THE NFL SINCE WEEK 8

RANK	TEAM	10+ YDS
1.	Philadelphia Eagles	38
2.	Dallas Cowboys	35
3.	Chicago Bears	32
4.	Baltimore Ravens	30
5.	Buffalo Bills	28
6.	Atlanta Falcons	26
7.	San Francisco 49ers	25
8.	Cleveland Browns	24
9.	Pittsburgh Steelers	23
10.	Green Bay Packers	21
	Las Vegas Raiders	21
	Carolina Panthers	21

#### **LIMITING SACKS**

· Since the start of the 2019 season, Pittsburgh fourth in sacks allowed per pass attempt (4.9%).

#### NFL FEWEST SACKS ALLOWED PER PASS ATTEMPT SINCE 2019

RANK	TEAM	SACKS ALLOWED PCT.
1.	Kansas City Chiefs	3.9
2.	Tampa Bay Buccaneers	4.1
3.	Dallas Cowboys	4.8
4.	Pittsburgh Steelers	4.9
5.	L.A. Chargers	5.0

· Pittsburgh has allowed 118 sacks since the start of the 2019 season, which is the fifth-fewest in the NFL over the span.

#### **NFL FEWEST SACKS ALLOWED SINCE 2019**

RANK	TEAM	SACKS ALLOWED
1.	Kansas City Chiefs	98
2.	Tampa Bay Buccaneers	110
3.	Green Bay Packers	114
4.	Dallas Cowboys	116
5.	Pittsburgh Steelers	118

• The Steelers have not allowed a sack in 10 games since the start of the 2019 season, which is tied for the seventh-most games without allowing a sack in the NFL over the span.

#### MOST NFL GAMES WITHOUT ALLOWING A SACK SINCE 2019

RANK	TEAM	GAMES
1.	Tampa Bay Buccaneers	15
2.	New Orleans Saints	13
	Kansas City Chiefs	13
4.	Dallas Cowboys	11
	Detroit Lions	11
	Las Vegas Raiders	11
7.	Pittsburgh Steelers	10
	Buffalo Bills	10
	L.A. Rams	10
	Green Bay Packers	10
	San Francisco 49ers	10

#### PICKETT NO LONGER ON THE FENCE

• QB Kenny Pickett is one of two QBs in the League to start each of the past five weeks and not throw an interception. Jared Goff (Detroit) is the only other signall caller in the League to accomplish the feat.

#### PICKETT'S FIRST FOUR STARTS VS. LAST FIVE STARTS

CATEGORY	FIRST FOUR	LAST FIVE*
W-L Record	1-3	3-2
Completions/Game	25.5	15.8
Completion Percentage	67.1%	61.2%
Passing Yards/Game	210.5	167.0
Passing Yards/Attempt	5.54	6.47
Passing Yards/Completion	8.25	10.57
Interception Pct.	3.3%	0.0%
Interceptions	5	0
Passer Rating	71.8	85.3
20+ Yard Completions	4	11
50+ Yard Completions	0	1

Pickett enters Sunday's game with a streak of 129 consecutive passes without an

\*includes Week 14 vs. Baltimore when left game in first quarter

Philadelphia.

interception, which is the sixth-longest active streak in the NFL. · Pickett has not thrown an interception since the fourth quarter of Week 8 at

#### MOST CONSECUTIVE PASSES WITHOUT AN INTERCEPTION, ACTIVE

RANK	PLAYER	ATT.	LAST INT
1.	Trevor Lawrence, Jacksonville	181	10/30/2022 (Q4)
	Jared Goff, Detroit	181	11/06/2022 (Q3)
3.	Mac Jones, New England	156	10/30/2022 (Q2)
4.	C.J. Beathard, Jacksonville	144	10/21/2018 (Q3)
5.	Jimmy Garoppolo, San Francisco	141	10/23/2022 (Q2)
6.	Kenny Pickett, Pittsburgh	128	10/30/2022 (Q4)

· Pickett's streak of 129 consecutive passes without an interception is the 17thlongest streak by an NFL rookie since 2000.

#### MOST CONSECUTIVE PASSES WITHOUT AN INTERCEPTION BY ROOKIE **OB SINCE 2000**

RANK	PLAYER	ATT.	START	END
1.	Kyler Murray, Arizona	211	09/29/2019	11/10/2019
2.	Dak Prescott, Dallas	176	09/11/2016	10/16/2016
	Derek Carr, Oakland	176	11/30/2014	12/28/2014
4.	Dak Prescott, Dallas	171	10/30/2016	12/11/2016
5.	Sam Bradford, St. Louis	169	10/10/2010	11/21/2010
6.	Nick Foles, Philadelphia	168	11/18/2012	12/13/2012
7.	Gardner Minshew, Jacksonville	163	09/08/2019	10/13/2019
8.	Mike Glennon, Tampa Bay	158	10/13/2013	11/11/2013
9.	Zach Wilson, N.Y. Jets	156	12/05/2021	01/09/2022
10.	Tua Tagovailoa, Miami	152	10/18/2020	12/13/2020
11.	Joe Burrow, Cincinnati	151	10/25/2020	11/22/2020
12.	Bruce Gradkowski, Tampa Bay	147	10/15/2006	11/13/2006
13.	Ryan Tannehill, Miami	139	11/25/2012	12/30/2012
14.	Trevor Lawrence, Jacksonville	136	10/31/2021	11/28/2021
15.	Carson Wentz, Philadelphia	134	09/11/2016	10/09/2016
	Jameis Winston, Tampa Bay	134	10/04/2015	11/15/2015
17.	Kenny Pickett, Pittsburgh	129	11/13/2022	12/04/2022

 Pickett's streak of 129 consecutive passes without an interception is the 14th FRANCHISE OB RECORDS IN TEAM STARTING DEBUT longest streak in the NFL this season.

#### MOST CONSECUTIVE PASSES WITHOUT AN INTERCEPTION IN 2022

RANK	PLAYER	ATT.
1.	Tom Brady, Tampa Bay	399
2.	Tua Tagovailoa, Miami	193
3.	Jared Goff, Detroit	181*
	Trevor Lawrence, Jacksonville	181*
5.	Jacoby Brissett, Cleveland	165
6.	Mac Jones, New England	156*
7.	Aaron Rodgers, Green Bay	155
8.	Daniel Jones, N.Y. Giants	153
9.	Justin Herbert, L.A. Chargers 150	
10.	Jalen Hurts, Philadelphia	149
11.	Joe Burrow, Cincinnati	146
12.	Jimmy Garoppolo, San Francisco	141*
13.	Ryan Tannehill, Tennessee	135
14.	Kenny Pickett, Pittsburgh 129*	
*indicates active streak		

### MOST CONSECUTIVE PASSES WITHOUT AN INTERCEPTION IN FRANCHISE HISTORY (SPANS SEASONS)

RANK	PLAYER	ATT.	START	END
1.	Ben Roethlisberger	207	11/10/2013	12/15/2013
2.	Bubby Brister	178	09/10/1989	11/05/1989
3.	Ben Roethlisberger	174	10/10/2021	11/28/2021
4.	Ben Roethlisberger	173	12/05/2010	09/11/2011
5.	Ben Roethlisberger	165	11/30/2014	12/28/2014
6.	Ben Roethlisberger	162	11/06/2016	12/04/2016
7.	Kordell Stewart	159	10/29/2001	12/02/2001
8.	Neil O'Donnell	149	09/20/1992	11/01/1992
9.	Neil O'Donnell	147	12/11/1994	10/19/1995
10.	Ben Roethlisberger	146	10/12/2014	11/09/2014
	Kenny Pickett	129	10/30/2022	-

#### MOST CONSECUTIVE PASSES WITHOUT AN INTERCEPTION IN FRANCHISE HISTORY (SINGLE SEASON)

RANK	PLAYER	ATT.	START	END
1.	Ben Roethlisberger	207	11/10/2013	12/15/2013
2.	Bubby Brister	178	09/10/1989	11/05/1989
3.	Ben Roethlisberger	174	10/10/2021	11/28/2021
4.	Ben Roethlisberger	165	11/30/2014	12/28/2014
5.	Ben Roethlisberger	162	11/06/2016	12/04/2016
6.	Kordell Stewart	159	10/29/2001	12/02/2001
7.	Ben Roethlisberger	158	12/05/2010	01/02/2011
8.	Neil O'Donnell	149	09/20/1992	11/01/1992
9.	Ben Roethlisberger	146	10/12/2014	11/09/2014
10.	Kent Graham	145	10/12/2014	11/09/2014
	Kenny Pickett	129	10/30/2022	-

- Pickett completed 25-of-42 passes (59.5 percent) for 265 yards, one TD and an 85.9 rating in Week 11 vs. Cincinnati. He threw a 24-yard TD pass to WR George Pickens with 1:52 left in the second quarter that tied the game, 17-17.
- · Pickett registered five completions of 20+ yards vs. Cincinnati, which is a careerbest for the rookie signal caller.
- The five completions of 20+ yards is the most for a Steelers' quarterback since Week 16 of 2018 when Ben Roethlisberger has six at New Orleans.
- Pickett completed 34-of-52 passes (65.4 percent) for 327 yards, one interception and a 74.8 rating in first career start (Week 5 at Buffalo).
- Pickett set franchise records for pass completions, pass attempts and passing vards in first career start.

CATEGORY	NAME	STAT
Completions	Kenny Pickett	34
Attempts	Kenny Pickett	52
Completion Percentage	Devlin Hodges	75.0%
Passing Yards	Kenny Pickett	327
Passing TDs	Tommy Maddox	3
	Earl Morrall	3
Quarterback Rating	Ted Marchibroda	120.0
Passing Yards/Attempt	Ron Smith	11.50

#### FRANCHISE OB RECORDS IN CAREER STARTING DEBUT

CATEGORY	NAME	STAT
Completions	Kenny Pickett	34
Attempts	Kenny Pickett	52
Completion Percentage	Devlin Hodges	75.0%
Passing Yards	Kenny Pickett	327
Passing TDs	Mason Rudolph	2
	Ron Smith	2
	Rudy Bukich	2
	Scott Campbell	2
Quarterback Rating	Ted Marchibroda	120.0
Passing Yards/Attempt	Ron Smith	11.50

- Pickett's 34 completions are the most by a rookie guarterback in their first career start since the 1970 NFL-AFL merger (previous record was 32, Sam Bradford, St. Louis Rams, vs. Arizona Cardinals in 2010).
- · Pickett's 52 pass attempts are tied for the third-most by a rookie quarterback in their first career start since the 1970 NFL-AFL merger (record is 55, Sam Bradford, St. Louis Rams, vs. Arizona Cardinals in 2010).
- Pickett's 327 passing yards are the eighth-most by a rookie guarterback in their first career start since the 1970 NFL-AFL merger (record is 422, Cam Newton, Carolina Panthers, at Arizona Cardinals in 2011).

#### NFL ROOKIE OB RECORDS IN CAREER STARTING DEBUT

CATEGORY	NAME	STAT
Completions	Kenny Pickett, 2022	34
Attempts	Sam Bradford, 2010	55
Completion Percentage	Marcus Mariota, 2015	86.7%
Passing Yards	Cam Newton, 2011	422
Passing TDs	Marcus Mariota, 2015	4
	Todd Bouman, 2001	4
Quarterback Rating	Marcus Mariota, 2015	158.3
Passing Yards/Attempt	Dennis Shaw	15.10

#### KENNY PICKETT RANKS IN NFL ROOKIE QB CAREER STARTING DEBUT

CATEGORY	STAT	RANK
Completions	34	1st
Attempts	52	2nd
Passing Yards	327	8th

- Pickett completed 11-of-18 passes (61.1 percent) for 67 yards, one TD and an 87.0 rating in Week 6 vs. Tampa Bay prior to leaving the game with an injury in the third quarter.
- · Pickett threw a six-yard TD pass to RB Najee Harris on the Steelers opening drive of the game to give Pittsburgh a 7-0 lead with 7:38 remaining in the first quarter.
- · Pickett was the 29th rookie quarterback to start vs. Tom Brady over his 23-year NFL career and rookie signal callers are 7-23 (.233) record vs. Brady.

- The seven rookie signal callers to lead their teams to victories over a Tom Bradyled team include Brock Purdy (2022), Kenny Pickett (2022), Geno Smith (2013), Russell Wilson (2012), Colt McCov (2010), Mark Sanchez (2009) and Ben Roethlisberger (2004).
- Pickett snapped Brady's 12-game winning streak when starting against a rookie quarterback. The last rookie quarterback to ever beat Brady was Geno Smith in Week 7, 2013. The first rookie to ever beat Brady was the last guarterback the Steelers drafted in the 1st round, Ben Roethlisberger in Week 8, 2004.
- Brady is 10-4 (.714) in his career against guarterbacks making their first or second career start. The losses include vs. San Francisco (Brock Purdy), vs. Pittsburgh (Kenny Pickett), Week 2, 2009 at N.Y. Jets (Mark Sanchez) and Week 12, 2015 at Denver Broncos (Brock Osweiler). Ironically, all three of the four signal callers were making their second career start (Purdy made his first).
- Pickett completed 32-of-44 passes (72.7 percent) for 257 yards, one TD, three interceptions and a 66.2 rating in Week 7 at Miami. He threw a seven-yard TD pass to WR George Pickens that cut Miami's lead to 13-10 with 1:50 left in the second guarter. The TD pass was the second of his career (and second in as
- Pickett completed all eight of his pass attempts for 64 yards on the scoring drive.
- Pickett completed 10-of-11 for 80 yards and a TD in the second guarter against the Dolphins.

#### **PICKETT BY HALF VS. MIAMI IN WEEK 7**

CATEGORY	FIRST HALF	SECOND HALF
Completions	13	19
Attempts	16	28
Completion Percentage	81.3	67.9%
Passing Yards	98	159
Passing TDs	1	0
Passing Yards/Attempt	6.1	8.4

- · Pickett made his NFL debut in Week 4 vs. N.Y. Jets. He entered the game following halftime and completed 10-of-13 passes (76.9 percent) for 120 yards and a 65.1 rating.
- Pickett registered a one-vard TD run (the first of his career) with 7:22 remaining in the third guarter that gave the Steelers a 13-10 lead.
- · Pickett became the first quarterback since the 1970 AFL-NFL merger to have multiple rushing TDs in his first career game
- · Pickett registered a two-vard TD run (the second of his career) with 13:41 remaining in the fourth quarter that gave the Steelers a 20-10 lead.
- · Pickett is the first rookie quarterback in franchise history with multiple rushing TDs in a single game.
- Pickett is the fifth quarterback in franchise history with multiple rushing TDs in a single game and first since Kordell Stewart at San Diego Chargers (12/24/2000).
- Pickett joins Kordell Stewart (six times), Bubby Brister (once), Mark Malone (once) and Terry Bradshaw (three times) as quarterbacks in franchise history with multiple rushing TDs in a single game.

#### **NAJEE HARRIS (ING) OPPOSING DEFENSES**

- RB Najee Harris has improved over Weeks 10-14 (vs. New Orleans, vs. Cincinnati, at Indianapolis, at Atlanta and vs. Baltimore). He has rushed for 343 yards on 79 carries (4.3 per rush) and four TDs. Harris was injured in the first half in Week 12 at Indianapolis.
- Harris recorded 17 carries for 86 yards (5.1 avg.) while adding six receiving yards on one reception (6.0 avg.) at Atlanta.

#### HARRIS WEEKS 10-14 VS. HARRIS WEEKS 1-8 (FOLLOWING BYE WEEK)

	WEEKS 10-14	WEEKS 1-8
Rushes/Game	15.80	13.50
Rush Yards/Game	68.60	45.13
Yards/Rush	4.3	3.3
Rushing TDs/Game	0.80	0.13
Rushing 1st downs/Game	2.80	1.88
Yds before Contact/Rush	1.22	0.46
Yds after Contact/Rush	3.40	2.89
10+ Yards Runs	6	9
10+ Yards Runs/Game	1.20	1.12

- Harris recorded 10 carries for 35 yards (3.5 avg.) while adding four receiving yards on one reception (4.0 avg.) at Indianapolis. He registered a six-yard TD run with 7:46 remaining in the second guarter that gave the Steelers a 13-0 lead. The TD run was his fourth of the season and 11th of his career.
- Harris led the team with 20 carries for 90 yards (4.5 avg.) while adding 26 receiving yards on four receptions (6.5 avg.) in Week 11 vs. Cincinnati. He registered a 19-yard TD run with 12:58 remaining in the second guarter that tied the game, 10-10. Harris added a one-yard TD run with 0:45 remaining in the fourth guarter that cut the Bengals lead to 37-30.
- Harris' 19-yard TD run was the longest TD of the season for the Steelers at the time (Pickens' 24-yard TD catch just before halftime surpassed).
- Harris registered his fourth and fifth scrimmage TD of the season and 14th and 15th of his career. He recorded his second and third rushing TDs of the season and ninth and 10th of his career.
- Harris connected with QB Kenny Pickett for a six-yard TD pass that gave the Steelers a 7-0 lead with 7:38 left in the first quarter in Week 6 vs. Tampa Bay.
- Harris went 430 scrimmage touches (347 rushes and 83 receptions) to open his career without a fumble, which was tied for the seventh-most scrimmage touches (sixth among running backs) without a fumble to open a career in NFL
- Harris' only career fumble came when the Steelers were attempting multiple laterals on the final play of the Week 3 loss at Cleveland.

#### MOST CONSECUTIVE SCRIMMAGE TOUCHES TO BEGIN CAREER WITHOUT FUMBLE (SINCE 1991)

RANK	PLAYER	TOUCHES	START	END
1.	Jamaal Williams	747	09/10/2017	12/05/2021
2.	Phillip Lindsay	724	09/09/2018	Active
3.	James White	631	09/29/2014	11/09/2020
4.	BenJarvus Green-Ellis	590	10/12/2008	09/23/2012
5.	Marvin Jones Jr.	547	09/30/2012	Active
6.	Jerick McKinnon	433	09/07/2014	10/01/2017
7.	Najee Harris	430	09/12/2021	09/22/2022
	Darnay Scott	430	09/04/1994	12/29/2002
9.	Deion Branch	409	09/09/2002	09/26/2010
10.	Cordarrelle Patterson	401	09/08/2013	09/19/2021

- · Harris led the team with 20 carries for a season-best 99 yards (5.0 avg.), including a season-long 36-yard run in Week 10 vs. New Orleans.
- · His 56 rushing yards (on five carries) was the most by a Steelers running back in a first quarter since James Conner had 62 yards (on eight carries) in Week 5 of 2018 vs. Atlanta.
- · Harris registered a 36-yard rush in the first quarter, which was the Steelers' longest run of the season and longest run since Harris had a career-best 37-yard TD run in Week 17 vs. Cleveland in 2021.
- Harris registered his first career regular-season fumble on a running play.
- · Harris had 428 career rushes before his first fumble on a rush, which is the fifthmost rushes without a fumble to open a career in NFL history.

#### MOST CONSECUTIVE RUSHES TO BEGIN CAREER WITHOUT FUMBLE (SINCE 1991)

RANK	PLAYER	RUSHES	START	END
1.	Phillip Lindsay	637	09/09/2018	Active
2.	Saquon Barkley	606	09/09/2018	12/19/2021
3.	Jamaal Williams	603	09/10/2017	12/05/2021
4.	BenJarvus Green-Ellis	560	10/20/2008	09/23/2012
5.	Najee Harris	428	09/12/2021	11/13/2022
6.	Scottie Graham	364	12/20/1992	11/16/1997
7.	Darrell Henderson Jr.	396	09/08/2019	Active
8.	Jerick McKinnon	334	09/07/2014	10/01/2017
9.	Jackie Battle	326	12/23/2007	12/28/2014
10.	C.J. Anderson	320	10/27/2013	12/28/2015

• Harris is one of three players in the NFL with 1,900 or more rushing yards and 600 or more receiving yards since the start of the 2021 season.

#### PLAYERS WITH 1,900+ RUSH YARDS, 600+ REC. YARDS SINCE 2021

PLAYER. TEAM	RUSH YDS	REC YDS
Najee Harris, Pittsburgh Steelers	1,904	632
Joe Mixon, Cincinnati Bengals	1,906	638
Josh Jacobs, Las Vegas Raiders	2,274	694

· Harris is one of two players in franchise history with 1,900 or more rushing yards and 600 or more receiving yards in the first two years in the NFL.

#### STEELERS WITH 1,900+ RUSH YARDS, 600+ REC. YARDS IN FIRST TWO YEARS IN THE NEL

PLAYER, TEAM	RUSH YDS	REC YDS
Najee Harris, Pittsburgh Steelers	1,904	632
Le'Veon Bell, Pittsburgh Steelers	2,221	1,253

- · Harris is the second player in franchise history (Le'Veon Bell, 2,283 and 1,323) with 1,900 or more rushing yards and 600 or more receiving yards in their first 30 career games played.
- Harris is the 12th player in the NFL with 1,900 or more rushing yards and 600 or more receiving yards in their first 30 career games played since 2010.

#### PLAYERS WITH 1,900+ RUSH YARDS, 600+ REC. YARDS IN FIRST 30 **CAREER GAMES PLAYED SINCE 2010**

PLAYER, TEAM	RUSH YDS	REC YDS
Le'Veon Bell, Pittsburgh Steelers	2,283	1,323
Jonathan Taylor, Indianapolis Colts	2,795	635
Saquon Barkley, N.Y. Giants	2,316	1,219
Dalvin Cook, Minnesota Vikings	2,154	912
Leonard Fournette, Jacksonville Jaguars	2,331	804
Kareem Hunt, Kansas City Chiefs	2,230	932
Eddie Lacy, Green Bay Packers	2,217	658
DeMarco Murray, Dallas Cowboys	2,019	617
Ezekiel Elliott, Dallas Cowboys	3,094	787
Ryan Matthews, San Diego Chargers	2,028	731
Arian Foster, Houston Texans	2,356	1,049
Najee Harris, Pittsburgh Steelers	1,904	632

· Harris' 2,536 scrimmage yards are the seventh-most by a running back in the NFL since the start of the 2021 season.

#### MOST SCRIMMAGE YARDS BY RUNNING BACK SINCE 2021

RANK	PLAYER. TEAM	YDS
1.	Jonathan Taylor, Indianapolis Colts	3,162
2.	Josh Jacobs, Las Vegas Raiders	2,968
3.	Austin Ekeler, L.A. Chargers	2,815
4.	Nick Chubb, Cleveland Browns	2,758
5.	Derek Henry, Tennessee Titans	2,610
6.	Joe Mixon, Cincinnati Bengals	2,544
7.	Najee Harris, Pittsburgh Steelers	2,536
8.	Dalvin Cook, Minnesota Vikings	2,503
9.	Aaron Jones, Green Bay Packers	2,365
10.	Alvin Kamara, New Orleans Saints	2,320

- Harris rushed for a career-high 188 yards on 28 carries, including a 37-yard TD run with 0:51 remaining in the fourth quarter that extended the Steelers lead. 26-14. in Week 17 of 2021 vs. Cleveland.
- Harris caught 14 passes for 102 yards and rushed for 40 yards on 14 carries vs. Cincinnati in Week 3 of 2021.
- · His 14 receptions are the most in franchise history by a running back and tied for the third-most in Steelers history by any player.

#### MOST RECEPTIONS BY RUNNING BACK IN SINGLE-GAME FRANCHISE HISTORY

RANK	PLAYER	REC.
1.	Najee Harris vs. Cincinnati, 9/26/2021	14
2.	Jaylen Samuels vs. Indianapolis, 11/3/2019	13
3.	Le'Veon Bell vs. Green Bay, 11/26/2017	12
4.	Franco Harris vs. Cincinnati, 9/19/1982	11
5.	Le'Veon Bell vs. New England, 10/23/2016	10
	Le'Veon Bell vs. Jacksonville, 10/8/2017	10

#### MOST RECEPTIONS IN SINGLE-GAME FRANCHISE HISTORY

RANK	PLAYER	REC.
1.	Antonio Brown vs. Oakland, 11/8/2015	17
2.	Antonio Brown vs. Denver, 12/20/2015	16
3.	Najee Harris vs. Cincinnati, 9/26/2021	14
	Antonio Brown vs. Dallas, 11/13/2016	14
	Antonio Brown at New Orleans, 12/23/2018	14
	Courtney Hawkins vs. Tennessee, 11/1/1998	14

· His 14 receptions are tied for the seventh-most in League history by a running back.

#### MOST RECEPTIONS IN SINGLE-GAME NEL HISTORY

RANK	PLAYER	REC.
1.	Clark Gaines vs. San Francisco, 9/21/1980	17
2.	William Andrews vs. Pittsburgh, 11/15/1981	15
	Austin Ekeler vs. Denver, 10/6/2019	15
	Alvin Kamara at Atlanta, 9/23/2018	15
	Christian McCaffrey at Indianapolis, 12/22/2019	15
	Ricky Young vs. New England, 12/16/1979	15
t-7.	Najee Harris vs. Cincinnati, 9/26/2021	14

 Harris' 14 catches are tied with Saguon Barkley (September 16, 2018) and Roy Helu (November 6, 2011) for the most receptions by a rookie running back in single-game NFL history.

#### MOST RECEPTIONS BY ROOKIE RUNNING BACK IN SINGLE-GAME NEL HISTORY

RANK	PLAYER	REC.
1.	Najee Harris vs. Cincinnati, 9/26/2021	14
	Saquon Barkley at Dallas, 9/16/2018	14
	Roy Helu vs. San Francisco, 9/26/2011	14
4.	LaDainian Tomlinson vs. Arizona, 11/25/2001	13
5.	Four players tied with	12

- · Harris registered the sixth 100-yard receiving game by a running back in franchise history. It marked the first 100-yard receiving game by a running back since Le'Veon Bell vs. Cincinnati on Dec. 4, 2017.
- · Harris is the fourth running back in franchise history to post a 100-yard receiving

#### MOST RECEIVING VARDS BY RUNNING BACK IN SINGLE-GAME FRANCHISE HISTORY

RANK	PLAYER	YDS
1.	Le'Veon Bell vs. New Orleans, 11/30/2014	159
2.	French Fuqua vs. Cleveland, 11/29/1970	116
3.	Le'Veon Bell at Cincinnati, 12/4/2017	106
4.	Isaac Redman at Tennessee, 10/11/2012	105
5.	Najee Harris vs. Cincinnati, 9/26/2021	102

#### FREIERMUTH, FLYING HIGH

- TE Pat Freiermuth caught three passes for 33 yards (11.0 avg.), including a 10-yard TD reception in Week 14 vs. Baltimore.
- Freiermuth caught three passes for 76 yards (25.3 avg.), including a career-long 57-yard reception in Week 13 at Atlanta.
- His 57-vard reception snapped the Steelers' 21-game streak without a 50+ vard pass play for the Steelers. The 21-game streak without a 50+ yard pass play was the second-longest active streak in the NFL.
- · His 57-yard catch was the longest reception by a Pittsburgh tight end since Vance McDonald's 75-yard reception against the Buccaneers in 2018. It was the second-longest reception Steelers' tight end in the Mike Tomlin era.
- His 57-yard catch was the second-longest reception by a Pittsburgh tight end since 2000.

#### **LONGEST RECEPTION BY STEELERS TIGHT END SINCE 2000**

RANK	PLAYER	YDS
1.	Heath Miller at Miami, 09/07/2006	87
2.	Vance McDonald at Tampa Bay, 09/24/2018	75
3.	Pat Freiermuth at Atlanta, 12/04/2022	57
4.	Jesse James at Baltimore, 11/04/2018	51
5.	Heath Miller at Minnesota, 12/18/2005	50

· Freiermuth's 57-yard catch is the third-longest reception by a tight end this season.

#### **LONGEST RECEPTION BY NFL TIGHT END IN 2022**

RANK	PLAYER	YDS
1.	T.J. Hockenson vs. Seattle, Week 4	81
2.	T.J. Hockenson vs. Miami, Week 8	58
3.	Pat Freiermuth at Atlanta, Week 13	57
4.	Ross Dwelley at L.A. Rams, Week 8	56
5.	Jonnu Smith at Cleveland, Week 6	53

- Freiermuth caught a team-high eight passes for 79 yards (9.9 avg.), including a 27-yard grab, in Week 11 vs. Cincinnati.
- Freiermuth recorded a team-high eight receptions for a team-high 75 vards. including a 21-vard reception on fourth down in the fourth quarter at Miami in
- · Freiermuth is one of two tight ends in the League this season with at least five games of at least 75 yards receiving (Travis Kelce, seven).
- Freiermuth has registered five games of 75 or more receiving yards, which is the second-most NFL tight ends this season.

#### **MOST 75-YARD RECEIVING GAMES BY TE IN 2022**

RANK	PLAYER	GAMES
1.	Travis Kelce, Kansas City Chiefs	7
2.	Pat Freiermuth, Pittsburgh Steelers	5
3.	Mark Andrews, Baltimore Ravens	4
4.	Dallas Goedert, Philadelphia Eagles	3
	George Kittle, San Francisco 49ers	3
	T.J. Hockenson, Minnesota Vikings	3

 His 113 receptions are the most by a tight end in franchise history over their first 28 career games played.

#### MOST RECEPTIONS BY STEELERS TIGHT END IN FIRST 28 GAMES

RANK	PLAYER	REC.
1.	Pat Freiermuth	113
2.	Eric Green	82
3.	Heath Miller	68
4.	Jesse James	62
5.	Mark Bruener	38
	Bennie Cunningham	38

- Freiermuth was the 10th tight end in NFL history to reach 100 career receptions in 25 games or less.
- · Freiermuth reached 100 career receptions in his 25th game in the NFL, which is the 10th-fewest games needed to reach 100 yards in NFL history.
- · His 113 receptions are the 11th-most by a tight end in NFL history over their first 28 career games played.

#### MOST RECEPTIONS BY NFL TIGHT END IN FIRST 28 GAMES

RANK	PLAYER	REC.
1.	Kellen Winslow, Cleveland Browns	146
2.	Jordan Reed, Washington Commanders	142
	Kellen Winslow, San Diego Chargers	142
4.	Jeremy Shockey, N.Y. Giants	139
5.	Keith Jackson, Philadelphia Eagles	137
6.	Jordan Matthews, Philadelphia Eagles	128
7.	Evan Engram, N.Y. Giants	126
8.	Aaron Hernandez, New England Patriots	124
9.	Travis Kelce, Kansas City Chiefs	121
10.	Charle Young, Philadelphia Eagles	118
11.	Pat Freiermuth, Pittsburgh Steelers	113

- Freiermuth reached 1,000 receiving yards in his 26th career games, which is tied for the fastest by a tight end in franchise history (Eric Green).
- Freiermuth is the 38th different TE in NFL history to accomplish the feat in their first 26 career games.
- · His 1,127 receiving yards are the most by a tight end in franchise history over their first 28 career games played.

#### MOST RECEIVING YARDS BY STEELERS TIGHT END IN FIRST 28 GAMES

RANK	PLAYER	YDS
1.	Pat Freiermuth	1,127
2.	Eric Green	1,028
3.	Heath Miller	815
4.	Bennie Cunningham	687
5.	Jesse James	521

- · Freiermuth caught a 10-yard TD pass from QB Kenny Pickett in the fourth quarter of Week 14 that cut the Ravens' lead to 16-14. The TD catch was his second of the season and ninth of his career.
- His nine TD receptions are tied for the seventh-most among tight ends since the start of the 2021 season.

#### MOST TD RECEPTIONS BY TIGHT END SINCE 2021

RANK	PLAYER	TDS
1.	Travis Kelce, Kansas City Chiefs	21
2.	Mark Andrews, Baltimore Ravens	14
3.	Dawson Knox, Buffalo Bills	12
4.	Hunter Henry, Cincinnati Bengals	11
	Dalton Schultz, Dallas Cowboys	11
6.	George Kittle, San Francisco 49ers	10
7.	Pat Freiermuth, Pittsburgh Steelers	9
	Zach Ertz, Arizona Cardinals	9
	Juwan Johnson, New Orleans Saints	9
10.	T.J. Hockenson, Minnesota Vikings	8

• His nine TD catches are the third-most by a tight end in franchise history over their first 28 career games played.

#### MOST TD RECEPTIONS BY STEELERS TIGHT END IN FIRST 28 GAMES

RANK	PLAYER	TDS
1.	Eric Green	14
2.	Heath Miller	10
3.	Pat Freiermuth	9
4.	Jesse James	6
5.	Adrian Cooper	5
	Bennie Cunningham	5

- In Week 1 at Cincinnati, Freiermuth had five catches for a career-high 75 yards, LONGEST STREAK WITH 5+ RECEPTIONS IN FRANCHISE HISTORY including a career-best 31-yard grab. His 15.0 yards/catch was also a career high.
- Freiermuth was the first Steelers tight end to average at least 15 yards/reception with five catches since Jesse James on Sept. 16, 2018 vs. Kansas City. James caught five passes for 138 yards.

#### JOHNSON LEADS WIDE RECEIVER CORP

- WR Diontae Johnson caught six passes for 82 yards (13.7 avg.), including a season-long 27-yard reception in the fourth guarter vs. Baltimore in Week 14.
- Johnson caught five passes for 60 yards (12.0 avg.), including a 20-yard reception, in Week 13 at Atlanta.
- Johnson's 41 games with five or more receptions are the fifth-most in the NFL since he entered the NFL in 2019.

#### MOST 5+ RECEPTION GAMES SINCE 2019

RANK	PLAYER	GAME5
1.	Cooper Kupp	47
2.	Davante Adams	46
3.	Travis Kelce	44
4.	Stefon Diggs	43
5.	Diontae Johnson	41

 His 32 games with five or more receptions and 50 or more receiving yards are the eighth-most in the NFL since he entered the NFL in 2019.

#### MOST 5+ RECEPTION, 50+ RECEIVING YARD GAMES SINCE 2019

RANK	PLAYER	GAMES
1.	Cooper Kupp	41
	Travis Kelce	41
3.	Stefon Diggs	39
	Davante Adams	39
5.	Tyreek Hill	34
	Chris Godwin	34
7.	Keenan Allen	33
8.	Diontae Johnson	32
9.	Tyler Lockett	31
10.	Mark Andrews	30
	DeAndre Hopkins	30
	Justin Jefferson	30

 His 18 games with five or more receptions and 50 or more receiving yards are tied for the sixth-most in the NFL since the start of the 2021 season.

#### MOST 5+ RECEPTION, 50+ RECEIVING YARD GAMES SINCE 2021

RANK	PLAYER	GAMES
1.	Cooper Kupp	24
2.	Justin Jefferson	22
3.	Stefon Diggs	21
	Davante Adams	21
5.	Michael Pittman	19
6.	Diontae Johnson	18
	Travis Kelce	18
	Tyreek Hill	18
	Mark Andrews	18
10.	CeeDee Lamb	17
	Chris Godwin	17
	Amon-Ra St. Brown	17

- · Johnson recorded five or more catches in 15 straight games, which was the longest active streak in the NFL, before it ended in Week 4 vs. N.Y. Jets.
- The 15-game streak was the second-longest streak in franchise history.

RANK	PLAYER	GAMES
1.	Antonio Brown, 2013-15	36
2.	Diontae Johnson, 2021-22	15
3.	Antonio Brown, 2018	13
4.	Antonio Brown, 2015-16	11
5.	Hines Ward, 2002	8

• The 15-game streak was the tied for the 14th-longest streak in NFL history.

#### LONGEST NFL STREAK WITH 5+ RECEPTIONS

RANK	PLAYER	GAMES
1.	Antonio Brown	36
2.	Cooper Kupp	23
	DeAndre Hopkins	23
4.	Michael Thomas	20
	Jarvis Landry	20
6.	Laveranues Coles	19
7.	Jimmy Smith	18
	Sterling Sharpe	18
9.	Davante Adams	17
	Pierre Garcon	17
	Herman Moore	17
	Jerry Rice	17
t-14.	Diontae Johnson, Pittsburgh Steelers	15

- · Johnson has now played in 60 career games for the Steelers. He has registered 321 catches for 3,411 yards and 20 TDs.
- Johnson's 321 receptions are the most by a player in franchise history over their FEWEST GAMES TO 3,000 RECEIVING YARDS IN FRANCHISE HISTORY first 60 career games played.

### MOST RECEPTIONS IN FIRST 60 GAMES FRANCHISE HISTORY

RANK	PLAYER	REC.
1.	Diontae Johnson	321
2.	JuJu Smith-Schuster	318
3.	Antonio Brown	302
	Le'Veon Bell	302
5.	Santonio Holmes	235

· Johnson's 321 receptions are the 12th-most by a player in NFL history over their first 60 career games played.

#### MOST RECEPTIONS IN FIRST 60 GAMES IN NFL HISTORY

RANK	PLAYER	REC.
1.	Michael Thomas	442
2.	Odell Beckham Jr.	397
3.	Julio Jones	372
	Anquan Boldin	372
5.	Jarvis Landry	368
6.	Christian McCaffrey	365
7.	Keenan Allen	359
8.	Cooper Kupp	334
9.	Larry Fitzgerald	330
10.	A.J. Green	329
11.	Alvin Kamara	326
12.	Diontae Johnson	321

· Johnson reached 300 career receptions in his 56th game in the NFL, which was the fewest games needed to reach 300 receptions in franchise history and tied for the 11th-fewest game in League history.

#### FEWEST GAMES TO 300 CAREER RECEPTIONS IN NFL HISTORY

RANK	PLAYER	GP
1.	Michael Thomas	45
	Odell Beckham Jr.	45
3.	Anquan Boldin	47
4.	Christian McCaffrey	48
5.	Jarvis Landry	49
6.	Keenan Allen	51
	Julio Jones	51
8.	Alvin Kamara	53
9.	Stefon Diggs	55
	A.J. Green	55
11.	Diontae Johnson	56
	Larry Fitzgerald	56
	Cooper Kupp	56

 Johnson eclipsed 3,000 career receiving yards in his 52nd game in the NFL, which was tied for the sixth-fewest games needed to reach 3,000 yards in franchise history.

RANK	PLAYER	GP
1.	JuJu Smith-Schuster	44
2.	Mike Wallace	45
3.	Antonio Brown	48
4.	Plaxico Burris	50
5.	Santonio Holmes	51
6.	Diontae Johnson	52
	Louis Lipps	52
8.	Ron Shanklin	64
9.	Lynn Swann	65
10.	Charles Johnson	69

· Johnson's 3,411 receiving yards are the seventh-most by a player in franchise history over their first 60 career games played.

#### MOST RECEIVING YARDS IN FIRST 60 GAMES FRANCHISE HISTORY

RANK	PLAYER	YDS
1.	Antonio Brown	4,190
2.	Santonio Holmes	3,835
3.	Mike Wallace	3,822
4.	JuJu Smith-Schuster	3,819
5.	Louis Lipps	3,507
6.	Plaxico Burress	3,476
7.	Diontae Johnson	3,411
8.	Ron Shanklin	2,834
9.	Lynn Swann	2,803
10.	Eric Green	2,630

Steelers

season.

#### MOST RECEPTIONS SINCE 2021

RANK	PLAYER	REC.
1.	Cooper Kupp	220
2.	Tyreek Hill	211
3.	Justin Jefferson	207
4.	Davante Adams	205
5.	Stefon Diggs	197
6.	Diontae Johnson	174
7.	Travis Kelce	173
8.	Amon-Ra St. Brown	172
9.	Chris Godwin	171
10.	Mark Andrews	165

· Johnson's 321 receptions are the ninth-most in the NFL since he entered the League in 2019.

#### **MOST RECEPTIONS SINCE 2019**

RANK	PLAYER	REC.
1.	Cooper Kupp	406
2.	Davante Adams	403
3.	Stefon Diggs	387
4.	Travis Kelce	375
5.	Tyreek Hill	356
6.	Keenan Allen	344
7.	Tyler Lockett	326
8.	Chris Godwin	322
9.	Diontae Johnson	321
10.	DeAndre Hopkins	310

- In 2021 Johnson registered the ninth 100-reception season in franchise history.
- Johnson was the fourth wide receiver in franchise history with 100 receptions
- Johnson's 107 receptions were the sixth-most in single-season franchise history.

#### MOST RECEPTIONS IN SINGLE-SEASON IN FRANCHISE HISTORY

RANK	PLAYER, YEAR	REC.
1.	Antonio Brown, 2015	136
2.	Antonio Brown, 2014	129
3.	Hines Ward, 2002	112
4.	JuJu Smith-Schuster, 2018	111
5.	Diontae Johnson, 2021	107
6.	Antonio Brown, 2013	110
7.	Antonio Brown, 2016	106
8.	Antonio Brown, 2018	104
9.	Antonio Brown, 2017	101
10.	JuJu Smith-Schuster, 2020	97

- · Johnson registered his first career 1,000-yard receiving season in 2021. He recorded the 31st 1,000-yard receiving season in franchise history. Johnson is the 13th player in franchise history to register a 1,000-yard receiving season.
- · Johnson was the fourth Steelers' wideout with multiple TD grabs in the fourth quarter of a game in franchise history and first since Antonio Brown in Week 13 of 2014 vs. New Orleans.

#### Johnson's 174 receptions are the sixth-most in the NFL since the start of the 2021 MOST FOURTH-OUARTER TD RECEPTIONS IN SINGLE-GAME FRANCHISE HISTORY

RANK	PLAYER	TDS
1.	Diontae Johnson vs. Baltimore, 12/5/2021	2
	Vance McDonald vs. Seattle, 9/15/2019	2
	Antonio Brown vs. New Orleans, 11/30/2014	2
	Mike Wallace vs. New England, 11/14/2010	2

#### PICK(ENS) OF THE LITTER

- WR George Pickens caught three passes for 78 yards (26.0 avg.), including a season-long 42-yard reception in Week 14 vs. Baltimore.
- Pickens has caught 40 passes for 590 yards and two TDs in 2022.
- Pickens' 40 receptions are the 11th-most by a player in franchise history over their first 13 career games played.

#### MOST RECEPTIONS BY STEELERS PLAYER IN FIRST 13 GAMES

RANK	PLAYER	REC.
1.	Najee Harris	60
2.	Chase Claypool	50
	Troy Edwards	50
4.	JuJu Smith-Schuster	49
5.	Eli Rogers	48
6.	Pat Freiermuth	45
	Le'Veon Bell	45
8.	Diontae Johnson	42
	Louis Lipps	42
	Antwaan Randle-El	42
11.	George Pickens	40

· His 590 receiving yards are the eighth-most by a player in franchise history over their first 13 career games played.

#### MOST RECEIVING YARDS BY STEELERS PLAYER IN FIRST 13 GAMES

RANK	PLAYER	YDS
1.	Louis Lipps	828
2.	Martavis Bryant	780
3.	JuJu Smith-Schuster	774
4.	Ron Shanklin	688
5.	Chase Claypool	664
6.	Eli Rogers	594
7.	Troy Edwards	593
8.	George Pickens	590
9.	Santonio Holmes	585
10.	Mike Wallace	530

· Pickens needs 10 receptions this week to move into a tie for the sixth-most catches through 14 games in franchise history.

#### **MOST RECEPTIONS BY STEELERS PLAYER IN FIRST 14 GAMES**

RANK	PLAYER	REC.
1.	Najee Harris	62
2.	JuJu Smith-Schuster	58
3.	Troy Edwards	55
4.	Chase Claypool	53
5.	Le'Veon Bell	51
6.	Eli Rogers	50
7.	Pat Freiermuth	49
8.	Diontae Johnson	47
9.	Louis Lipps	45
10.	Antwaan Randle El	43
	George Pickens	40
indicates or	nly 13 games played	

 Pickens needs 101 vards receiving this week to move into a tie for the fifth-most
 ROOKIE WIDE RECEIVERS WITH 100-YD REC. GAME receiving yards through 14 games in franchise history.

#### MOST RECEIVING YARDS BY STEELERS PLAYER IN FIRST 14 GAMES

RANK	PLAYER	YDS.
1.	JuJu Smith-Schuster	917
2.	Louis Lipps	860
3.	Martavis Bryant	811
4.	Chase Claypool	718
5.	Ron Shanklin	691
6.	Troy Edwards	651
7.	Santonio Holmes	610
8.	Mike Wallace	609
9.	Eli Rogers	605
10.	George Pickens	590
*indicates	only 13 games played	

- Pickens caught three passes for 57 yards (19.0 avg.), including a 35-yard grab at Indianapolis in Week 12. He connected with QB Kenny Pickett for a twopoint reception with 9:55 remaining in the fourth guarter that gave the Steelers a 24-17 lead.
- Pickens caught four passes for 83 yards (20.8 avg.), including a 33-yard grab and 24-vard TD reception. He connected with OB Kenny Pickett for a 24-vard TD pass with 1:52 left in the second quarter that tied the game, 17-17. The 24-yard TD reception was the second of his career and longest passing TD by the Steelers this season.
- · Pickens caught three passes for 32 yards, and added a career-long 22-yard run and one-vard TD rush in Week 10 vs. New Orleans.
- · He registered a one-yard TD run with 5:06 remaining in the first quarter that gave the Steelers a 7-0 lead over the Saints.
- Pickens recorded his first career rushing TD and second career scrimmage TD.
- · Pickens caught six passes for a team-high 83 yards, including a 29-yard reception, in Week 5 at Buffalo.
- · Pickens caught six passes for 102 yards in Week 4 vs. N.Y. Jets. He set singlegame career highs in both receptions and receiving yards.
- Pickens recorded the first 100-yard receiving game by a Steelers wideout since Diontae Johnson in 2021 vs. Baltimore (12/05/21).
- Pickens registered the first 100-vard receiving game by a Steelers rookie since Naiee Harris in 2021 vs. Cincinnati (09/26/21). Pickens recorded the first 100-yard receiving game by a Steelers rookie wideout
- since Chase Claypool in 2020 at Cleveland (01/03/21).
- Pickens is the sixth player (fifth wideout) in franchise history to register a 100yard receiving game prior to Week 5 of his rookie season.

#### STEELERS WITH 100-YD REC. GAME BEFORE WEEK 5 OF ROOKIE SEASON

YEAR	PLAYER, OPP.	REC	YDS	TD
2022, Week 4	George Pickens vs. N.Y. Jets	6	102	0
2021, Week 3	Najee Harris vs. Cincinnati Bengals	14	102	0
2009, Week 3	Mike Wallace at Cincinnati Bengals	7	102	0
1987, Week 3	Joey Clinkscales at Atlanta Falcons	6	150	1
1984, Week 1	Louis Lipps vs. Kansas City Chiefs	6	183	2
1970, Week 2	Ron Shanklin at Denver Broncos	6	123	0

· Pickens is one of six rookie wide receivers to register a 100-yard receiving game this season.

WEEK	PLAYER, OPP.	REC	YDS	TD
Week 13	Garrett Wilson at Minnesota	8	162	0
Week 12	Christian Watson at Philadelphia	4	110	1
Week 11	Treylon Burks at Green Bay	7	111	0
Week 11	Wan'Dale Robinson vs. Detroit	9	100	0
Week 11	Chris Olave vs. L.A. Rams	5	102	1
Week 10	Christian Watson vs. Dallas	4	107	3
Week 8	Garrett Wilson vs. New England	6	115	0
Week 7	Chris Olave at Arizona Cardinals	7	106	0
Week 4	George Pickens vs. N.Y. Jets	6	102	0
Week 3	Chris Olave at Carolina Panthers	9	147	0
Week 2	Garrett Wilson at Cleveland Browns	8	102	2

#### STACKING UP SACKS

- The Steelers have registered a sack in 100 of their last 105 games, dating back to Nov. 6, 2016 at Baltimore (LB T.J. Watt did not play in four of the five games without a sack).
- Pittsburgh has recorded a sack in 230 of Mike Tomlin's 254 career games as head coach.
- The Steelers rank in the top three in sacks dating back to the start of every season since 1982 (except 2021).

#### MOST SACKS DATING BACK

YEAR	SACKS	NFL RANK	SECOND IN NFL
2020-	136	1st	Tampa Bay, 133
2019-	190	1st	Tampa Bay, 180
2018-	242	1st	New Orleans, 225
2017-	298	1st	L.A. Rams, 268
2016-	336	1st	L.A. Rams, 299
2015-	384	1st	L.A. Rams, 340
2014-	417	1st	L.A. Rams, 380
2013-	451	1st	L.A. Rams, 433
2012-	488	1st	L.A. Rams, 485
2011-	523	2nd	L.A. Rams, 524 (1st)
2010-	571	1st	L.A. Rams, 567
2009-	618	1st	L.A. Rams, 592
2008-	669	1st	Minnesota, 623
2007-	705	1st	Minnesota, 661
2006-	744	1st	Philadelphia, 697
2005-	791	1st	L.A. Rams, 728
2004-	832	1st	Philadelphia, 773
2003-	867	1st	Philadelphia, 811
2002-	917	1st	Philadelphia, 867
2001-	972	1st	Philadelphia, 912
2000-	1,011	1st	Philadelphia, 962
1999-	1,050	1st	Philadelphia, 999
1998-	1,091	1st	L.A. Rams, 1,044
1997-	1,139	1st	Philadelphia, 1,084
1996-	1,190	1st	Philadelphia, 1,124
1995-	1,232	1st	Philadelphia, 1,172
1994-	1,287	1st	Philadelphia, 1,214
1993-	1,329	1st	Philadelphia, 1,250
1992-	1,365	1st	Philadelphia, 1,305
1991-	1,403	1st	Philadelphia, 1,360
1990-	1,437	1st	Philadelphia, 1,437
1989-	1,468	1st	Philadelphia, 1,467
1988-	1,487	2nd	Philadelphia, 1,509 (1st)
1987-	1,513	2nd	Philadelphia, 1,566 (1st)
1986-	1,556	2nd	Philadelphia, 1,619 (1st)
1985-	1,592	2nd	Philadelphia, 1,672 (1st)
1984-	1,639	2nd	Philadelphia, 1,732 (1st)
1983-	1,689	3rd	Philadelphia, 1,768 (1st)
1982-	1,723	3rd	Philadelphia, 1,798 (1st)

- franchise in a season opener. The Steelers also registered 7.0 in 2018 (at Cleveland), 2017 (at Cleveland), 1990 (at Cleveland) and 1983 (vs. Denver).
- Pittsburgh has registered 27 strip sacks since the start of the 2019 season, which MOST GAMES WITH 5.0 SACKS SINCE 2019 is the fourth-most in the NFL over the span.

#### **MOST STRIP SACKS SINCE 2019**

RANK	TEAM	STRIP SACKS
1.	Arizona Cardinals	32
2.	Tampa Bay Buccaneers	29
3.	Philadelphia Eagles	28
4.	Pittsburgh Steelers	27
5.	Dallas Cowboys	26

• The Steelers have registered at least 1.0 sacks in 57 games since the start of the MOST GAMES WITH 7.0 SACKS SINCE 2019 2019 season, which is tied for the fourth-most in the NFL over the span.

#### MOST GAMES WITH 1.0 SACK SINCE 2019

RANK	TEAM	GAMES
1.	Tampa Bay Buccaneers	59
2.	New Orleans Saints	58
	San Francisco 49ers	58
4.	Pittsburgh Steelers	57
	Miami Dolphins	57
	Dallas Cowboys	57
	Indianapolis Colts	57

• The Steelers have registered at least 2.0 sacks in 49 games since the start of the 2019 season, which is tied for the most in the NFL over the span.

#### MOST GAMES WITH 2.0 SACKS SINCE 2019

RANK	TEAM	GAMES
1.	Pittsburgh Steelers	49
	L.A. Rams	49
3.	New Orleans Saints	48
	San Francisco 49ers	48
5.	Dallas Cowboys	47

• The Steelers have registered at least 3.0 sacks in 34 games since the start of the 2019 season, which is tied for the second-most in the NFL over the span.

#### **MOST GAMES WITH 3.0 SACKS SINCE 2019**

RANK	TEAM	GAMES
1.	L.A. Rams	36
2.	Pittsburgh Steelers	34
	New Orleans Saints	34
	Tampa Bay Buccaneers	34
5.	Washington Commanders	31
	Philadelphia Eagles	31

• Pittsburgh has recorded at least 4.0 sacks in 24 games since the start of the 2019, which is the most in the NFL over the span.

#### MOST GAMES WITH 4.0 SACKS SINCE 2019

RANK	TEAM	GAMES
1.	Pittsburgh Steelers	24
2.	Tampa Bay Buccaneers	20
3.	L.A. Rams	19
	Washington Commanders	19
5.	Five teams tied with	16

• The Steelers' 7.0 sacks vs. Cincinnati in Week 1 are tied for the most by the • The Steelers have registered 5.0 or more sacks in 13 games since the start of the 2019 season, which is the second-most in the NFL over the span.

RANK	TEAM	GAMES
1.	Tampa Bay Buccaneers	14
2.	Pittsburgh Steelers	13
3.	L.A. Rams	12
4.	Dallas Cowboys	10
	Philadelphia Eagles	10

• The Steelers have registered 7.0 or more sacks in five games since the start of the 2019 season, which is the most in the NFL over the span.

RANK	TEAM	GAMES
1.	Pittsburgh Steelers	5
2.	Philadelphia Eagles	4
3.	New Orleans Saints	3
	Buffalo Bills	3
5.	Seven teams tied with	2

- · Pittsburgh's NFL record streak of 75 consecutive regular-season games with a sack came to an end in Week 3 of 2021 vs. Cincinnati.
- The Steelers' streak started on Nov. 6, 2016 at Baltimore.
- Pittsburgh's previous game that did not include a defensive sack came on Oct. 23, 2016 vs. New England.

#### STEELERS LONGEST STREAK OF CONSECUTIVE GAMES WITH AT LEAST 1 SACK

RANK	DATES	STRK
1.	Nov. 6, 2016 - Sept. 19, 2021	75
2.	Nov. 3, 2008 - Nov. 8, 2010	33
3.	Jan. 2, 2005 - Nov. 19, 2006	27
4.	Dec. 21, 1997 - Nov. 14, 1999	26
	Sept. 13, 1992 - Nov. 28, 1993	26

 The previous NFL record for consecutive games with at least 1.0 sack was 69 games by Tampa Bay (Oct. 10, 1999 to Nov. 9, 2003). Head coach Mike Tomlin was on the Buccaneers staff during the final three seasons of the streak.

#### LONGEST STREAK OF CONSECUTIVE GAMES WITH AT LEAST 1 SACK IN NEL HISTORY

RANK	TEAM (YEARS)	GAMES
1.	Pittsburgh Steelers (2016-2021)	75
2.	Tampa Bay Buccaneers (1999-2003)	69
3.	New Orleans Saints (1994-98)	60
	Washington Commanders (1984-87)	60
5.	Arizona Cardinals (2015-19)	59

#### BLITZBURGH

- · In the Week 1 victory at Cincinnati, Pittsburgh became the first team with four or more interceptions, five or more takeaways, 7.0 or more sacks and an interception return for TD in the same game since Atlanta in Week 12 of 2002.
- The Steelers had not previously accomplished this feat in franchise history and no team in the NFL has done it Week 1 since 1967 (Detroit).
- · The Steelers are the first team in the NFL to record 50 or more sacks in five consecutive seasons since Washington, Chicago and Dallas (1983-87).
- · Pittsburgh is the fourth team to accomplish the feat since sacks became an official statistic in 1982.
- The five-year streak with 50 or more sacks is tied for the longest in NFL history.

#### NEL MOST CONSECUTIVE 50-SACK SEASONS SINCE 1982

RANK	TEAM	SEASONS
1.	Pittsburgh Steelers (2017-21)	5
	Washington (1983-87)	5
	Chicago Bears (1983-87)	5
	Dallas Cowboys (1983-87)	5
5.	N.Y. Giants (1985-88)	4
	Philadelphia Eagles (1984-87)	4
	San Francisco 49ers (1983-86)	4
	L.A. Raiders (1983-86)	4

• The Steelers have eclipsed the 50-sack plateau 11 times since sacks became an official statistic in 1982. No NFL team has registered more 50-sack seasons over that span.

#### **NFL MOST 50-SACK SEASONS SINCE 1982**

RANK	TEAM	SEASONS
1.	Pittsburgh Steelers	11
2.	Philadelphia Eagles	10
3.	New Orleans Saints	9
	L.A. Rams	9
5.	N.Y. Giants	7

- Pittsburgh led the NFL with 55.0 sacks in 2021. The Steelers have led the League in sacks in each of the previous five seasons (2017-21). The Steelers are the first team in NFL history to lead the NFL in sacks in four straight seasons, let alone
- Pittsburgh registered 9.0 sacks in Week 17 of 2021 vs. Cleveland, which is the most since Oct. 21, 2001 at Tampa Bay when the Steelers had a franchise-tying record 10 and tied for the fifth-most in franchise history.

#### MOST STEELERS SACKS IN SINGLE-GAME SINCE 1982

RANK	OPP., DATE	SACKS
1.	at Cincinnati, 11/29/1992	10.0
	at Tampa Bay, 10/21/2001	10.0
	at Arizona, 11/30/1997	10.0
	vs. Cincinnati, 10/13/1996	10.0
5.	vs. Cleveland, 1/3/2022	9.0
	at Cincinnati, 10/13/1996	9.0

#### STEELERS GROUND THE PASSING GAME

Atlanta QB Marcus Mariota completed just 54.2% of his passes (13-of-24) in Week 13. Pittsburgh has limited 30 opponents at or below a 60.0 completion percentage since the start of the 2019 season, which is the most in the NFL over the span.

### MOST GAMES WITH 60.0 OR LESS OPPONENT COMPLETION **PERCENTAGE SINCE 2019**

RANK	TEAM	GAMES
1.	Pittsburgh Steelers	30
2.	New Orleans Saints	29
3.	New England Patriots	27
4.	Cincinnati Bengals	26
	Buffalo Bills	26

- · Baltimore QB Tyler Huntley and QB Anthony Brown combined to throw for just 104 yards in Week 14 (94 net yards). The 94 net passing yards allowed is the fewest since Week 10 of the 2021 season (77 vs. Detroit).
- The Steelers have held 29 opponents under 200 passing yards since the start of the 2019 season, which is tied for the fifth-most in the NFL over the span.

#### MOST GAMES WITH 200 OR LESS PASSING YARDS ALLOWED SINCE 2019

RANK	TEAM	GAMES
1.	San Francisco 49ers	35
2.	Buffalo Bills	34
3.	New England Patriots	32
4.	Denver Broncos	30
5.	Pittsburgh Steelers	29
	L.A. Chargers	29

- · Atlanta QB Marcus Mariota threw for just 167 yards in Week 13 and New Orleans OB Andy Dalton threw for just 174 yards in Week 10 of 2022.
- Pittsburgh has held 56 opponents under 300 passing yards since the start of the 2019 season, which is tied for the second-most in the NFL over the span.

#### MOST GAMES WITH 300 OR LESS PASSING YARDS ALLOWED SINCE 2019

RANK	TEAM	GAMES
1.	New Orleans Saints	57
2.	Pittsburgh Steelers	56
	Green Bay Packers	56
4.	L.A. Chargers	55
	San Francisco 49ers	55

 Pittsburgh has allowed 300 or more passing yards in a game just six times since the start of the 2019 season, which is tied for the second-fewest in the NFL over the span. The teams to throw for 300 yards against the Steelers over their last 62 games, include Cincinnati (2022), Buffalo (2022), L.A. Chargers (2021), Las Vegas Raiders (2021), New England (2019) and L.A. Chargers (2019).

#### FEWEST 300-YARD+ PASSING YARDS ALLOWED SINCE 2019

RANK	TEAM	GAMES
1.	New Orleans Saints	5
2.	Pittsburgh Steelers	6
	Green Bay Packers	6
4.	L.A. Chargers	7
	New England Patriots	7
	San Francisco 49ers	7

### STEELERS TAKEAWAYS

- · Pittsburgh forced five turnovers at Cincinnati in Week 1, which is the most turnovers forced by the Steelers since Sept. 22, 2019 at San Francisco.
- The five takeaways are tied for the most by the franchise in a season opener. The Steelers also registered five in 2007 (at Cleveland), 1992 (at Houston Oilers) and 1980 (vs. Houston Oilers).
- Pittsburgh has registered 104 takeaways since the start of the 2019 season. which is the second-most in the NFL over the span.

#### **NFL MOST TAKEAWAYS SINCE 2019**

RANK	TEAM	TAKEAWAYS
1.	New England Patriots	107
2.	Pittsburgh Steelers	104
3.	Buffalo Bills	101
4.	Minnesota Vikings	97
5.	Dallas Cowboys	96

· Pittsburgh has registered 312 points off turnovers since the start of the 2019 season, which is the sixth-most in the NFL over the span.

#### NEL MOST POINTS OFF THRNOVERS SINCE 2019

RANK	TEAM	PTS OFF TO
1.	Tampa Bay Buccaneers	368
2.	Dallas Cowboys	349
3.	New England Patriots	345
4.	Baltimore Ravens	325
5.	Green Bay Packers	324
6.	Pittsburgh Steelers	312

season, which is the eighth-most in the NFL over the span.

#### NFL MOST GAMES WITH AT LEAST ONE TAKEAWAY SINCE 2019

RANK	TEAM	GAMES
1.	Minnesota Vikings	51
	Seattle Seahawks	51
	Baltimore Ravens	51
4.	New England Patriots	50
	Tampa Bay Buccaneers	50
	Buffalo Bills	50
7.	Indianapolis Colts	49
8.	Pittsburgh Steelers	48
9.	Kansas City Chiefs	47
10.	Tennessee Titans	46
	L.A. Chargers	46
	Miami Dolphins	46
	San Francisco 49ers	46

· The Steelers have forced multiple turnovers in 35 games since the start of the 2019 season, which leads the NFL over the span.

#### **NFL MOST GAMES WITH MULTIPLE TAKEAWAYS SINCE 2019**

RANK	TEAM	GAMES
1.	Pittsburgh Steelers	35
2.	Indianapolis Colts	30
3.	New England Patriots	29
	Seattle Seahawks	29
	Dallas Cowboys	29

· Pittsburgh has forced three or more turnovers in 12 different games since the start of the 2019 season, which is tied for the fourth-most in the NFL over the span.

#### **MOST GAMES WITH THREE TAKEAWAYS SINCE 2019**

RANK	TEAM	GAMES
1.	New England Patriots	16
2.	Dallas Cowboys	14
3.	New Orleans Saints	13
4.	Pittsburgh Steelers	12
	Tennessee Titans	12
	Arizona Cardinals	12
	Minnesota Vikings	12

· Pittsburgh has forced four or more turnovers in seven different games since the start of the 2019 season, which is the fourth-most in the NFL over the span.

#### MOST GAMES WITH FOUR TAKEAWAYS SINCE 2019

RANK	TEAM	GAMES
1.	New England Patriots	9
	Dallas Cowboys	9
2.	Buffalo Bills	8
4.	Pittsburgh Steelers	7
5.	Tampa Bay Buccaneers	6
	San Francisco 49ers	6

- The Steelers have forced a turnover in 48 games since the start of the 2019 Pittsburgh picked off Cincinnati QB Joe Burrow six times in the two meetings with the Bengals in 2022 and eight times in the last three meetings.
  - · Burrow has not thrown more than three interceptions against any other opponent in his NFL career.
  - The six interceptions this season against Burrow by the Steelers came from five different players (T.J. Watt. 2: Minkah Fitzpatrick: Ahkello Witherspoon: Cameron Sutton: Levi Wallace).
  - · Pittsburgh's six interceptions of Burrow this season are tied for the third-most vs. an opposing QB in a single season for the Steelers since the 1970 AFL-NFL merger. The only quarterbacks with more interceptions against Pittsburgh in a single season are Cleveland's Brian Sipe (seven in 1981) and Houston's Dan Pastorini (seven in 1977).

#### MOST INTERCEPTIONS VS. PITTSBURGH IN A SEASON SINCE 1970 AFL-NFL MERGER

RANK	QUARTERBACK, TEAM (YEAR)	INT
1.	Brian Sipe, Cleveland (1981)	7
	Dan Pastorini, Houston Oilers (1977)	7
3.	Joe Burrow, Cincinnati (2022)	6
	Vinny Testaverde, Cleveland (1994)	6
	Warren Moon, Houston Oilers (1991)	6
	Brian Sipe, Cleveland (1983)	6
	Ken Stabler, Houston Oilers (1980)	6
	Mike Phipps, Cleveland Browns (1973)	6

- · Pittsburgh picked off Burrow four times in Week 1. The four interceptions are tied for the second-most by the franchise in a season opener. The Steelers registered five in 1992 (at Houston Oilers) and 1980 (vs. Houston Oilers).
- Pittsburgh registered four interceptions in a game for the first time since Nov. 22, 2020 (at Jacksonville).
- S Minkah Fitzpatrick, LB T.J. Watt, CB Ahkello Witherspoon and CB Cam. Sutton all registered interceptions against the Bengals.
- The Steelers had not had four different players registered interceptions in the same game since Nov. 16, 2017, at Tennessee (Robert Golden, Mike Hilton, Sean Davis and Coty Sensabaugh).
- The Steelers have picked off Burrow six times over their last three meetings with the former No. 1 overall pick of the NFL draft. The six interceptions for Burrow against Pittsburgh are the most for him against any single opponent in the League.

### NEL MOST INTERCEPTIONS OF OR JOE BURROW

RANK	TEAM	INT
1.	Pittsburgh Steelers	8
2.	Chicago Bears	3
	Cleveland Browns	3
4.	Green Bay Packers	2
	Baltimore Ravens	2
	L.A. Chargers	2

• Pittsburgh has recorded 14 interceptions in 2022, which is tied for the second- **WATT WAS MISSING** most in the NFL.

#### **NFL MOST INTERCEPTIONS IN 2022**

RANK	TEAM	INT
1.	Philadelphia Eagles	15
2.	Pittsburgh Steelers	14
	San Francisco 49ers	14
	Baltimore Ravens	14
5.	Buffalo Bills	13

 Pittsburgh has recorded 65 interceptions since the start of the 2019 season. which is the second-most in the NFL over the span.

#### **NFL MOST INTERCEPTIONS SINCE 2019**

RANK	TEAM	INT
1.	New England Patriots	78
2.	Pittsburgh Steelers	65
3.	Buffalo Bills	61
4.	Minnesota Vikings	60
5.	Green Bay Packers	56

• Pittsburgh has recovered 36 opponent fumbles since the start of the 2019 season, which is tied for the fifth-most in the NFL over the span.

#### **NFL MOST FUMBLE RECOVERIES SINCE 2019**

RANK	TEAM	FR
1.	Tampa Bay Buccaneers	42
2.	Dallas Cowboys	41
3.	Baltimore Ravens	38
4.	Arizona Cardinals	37
5.	Pittsburgh Steelers	36
	Indianapolis Colts	36

· Pittsburgh has registered 55 forced fumbles since the start of the 2019 season, which is tied for the fifth-most in the NFL over the span.

#### **NFL MOST FORCED FUMBLES SINCE 2019**

RANK	TEAM	FF
1.	San Francisco 49ers	63
2.	Arizona Cardinals	61
3.	Tampa Bay Buccaneers	58
4.	Baltimore Ravens	57
5.	Pittsburgh Steelers	55
	Dallas Cowboys	55

#### PITTSBURGH 311

- Pittsburgh limited Baltimore to only 309 yards of total offense in Week 14.
- The Steelers have held 28 opponents to 311 total yards or less since the start of the 2019 season, which is tied for the fourth-most in the NFL over the span.

# MOST GAMES OF 311 YARDS ALLOWED OR LESS SINCE 2019

RANK	TEAM	GAMES
1.	San Francisco 49ers	39
2.	Buffalo Bills	34
3.	Philadelphia Eagles	29
4.	Pittsburgh Steelers	28
	Baltimore Ravens	28
	New England Patriots	28

- LB T.J. Watt returned in Week 10 vs. New Orleans. He missed seven games this season (and 11 games in his career due to injury). The Steelers dropped 10 of those 11 games without Watt, including six of the seven games in 2022 (lone victory came in Week 6 vs. Tampa Bay).
- Pittsburgh is 4-2 this season when Watt plays. He played in Week 1 at Cincinnati, Week 10 vs. New Orleans, Week 11 vs. Cincinnati, Week 12 at Indianapolis, Week 13 at Atlanta and Week 14 vs. Baltimore.

#### STEELERS WITH WATT VS. WITHOUT WATT IN 2022

	WATT	WATT(LESS)
Points allowed per Game	19.3	25.3
Rushing 1st downs per Game	5.8	6.4
3rd down eff.	33.3	42.3
4th down eff.	50.0	77.8
Avg. Total Yards per Game	321.8	389.9
Yards per play	5.08	6.19
Avg. Rush Yards per Game	115.8	115.7
Yards per rush	4.14	4.29
Avg. Pass Yards per Game	206.0	274.1
Comp-Att-Pct	20.0-32.5-61.5	24.43-36.71-66.5%
Yards per Pass Attempt	6.86	8.07
Strip Sacks per Game	0.67	0.14
Passes Defensed per Game	4.67	4.86
Forced Fumbles per Game	1.00	0.29
Fumble Recoveries per Game	0.33	0.14
Interceptions per Game	1.67	0.57
Takeaways per Game	2.00	0.71
QB Hits per Game	5.50	3.29
Sacks per Game	2.83	1.14
TFLs per Game	3.83	3.29
Opp. Pct. of Pass Attempts Int.	5.1	1.6
Opp. Pct. of Pass Attempts Sack	8.7	3.3
Opp. Passer Rating	76.0	100.3

# 11 GAMES WITHOUT T.J. WATT SINCE 2017

DATE	OPP. (SCORE)	SACKS	QBH	TFL	PA
10/30/2022	at Philadelphia (L, 13-35)	3.0	4	4	35
10/23/2022	at Miami (L, 10-16)	0.0	1	4	16
10/16/2022	vs. Tampa Bay (W, 20-18)	2.0	5	4	18
10/09/2022	at Buffalo (L, 3-38)	0.0	2	1	38
10/02/2022	vs. N.Y. Jets (L, 20-24)	1.0	6	5	24
09/22/2022	at Cleveland (L, 17-29)	2.0	4	3	29
09/18/2022	New England (L, 14-17)	0.0	3	1	17
11/21/2021	at L.A. Chargers (L, 37-41)	2.0	5	2	41
09/26/2021	vs. Cincinnati (L, 10-24)	0.0	0	2	24
01/03/2021	at Cleveland (L, 22-24)	4.0	4	6	24
09/24/2017	at Chicago (L, 17-23)	2.0	3	7	23
Steelers witho	ut Watt (1-10)	1.5	3.4	3.5	26.3
Steelers with \	Watt (53-24-2)	3.5	7.1	5.9	20.4

DATE	OPP. (SCORE)	TOT. DEF.	RUSH DEF.
10/30/2022	at Philadelphia (L, 13-35)	53-401-7.6	20-111-5.6
10/23/2022	at Miami (L, 10-16)	62-372-6.0	27-111-4.1
10/16/2022	vs. Tampa Bay (W, 20-18)	68-304-4.5	26-75-2.9
10/09/2022	at Buffalo (L, 3-38)	54-552-10.2	18-120-6.7
10/02/2022	vs. N.Y. Jets (L, 20-24)	67-348-5.2	29-98-3.4
09/22/2022	at Cleveland (L, 17-29)	71-376-5.3	38-171-4.5
09/18/2022	New England (L, 14-17)	66-376-5.7	31-124-4.0
11/21/2021	at L.A. Chargers (L, 37-41)	69-533-7.7	26-159-6.1
09/26/2021	vs. Cincinnati (L, 10-24)	42-268-6.4	24-96-4.0
01/03/2021	at Cleveland (L, 22-24)	62-358-5.8	31-192-6.2
09/24/2017	at Chicago (L, 17-23)	62-306-4.9	38-222-4.9
Steelers witho	ut Watt (1-10)	61.5-381.3-6.3	28.0-134.5-4.8
Steelers with \	Watt (53-24-2)	63.2-230.6-5.1	26.2-111.7-4.3

# TAKE DOWN FOR WATT

- LB T.J. Watt was placed on the Injured/Reserved List on Sept. 15 and missed seven games before returning to the lineup in Week 10 vs. New Orleans. He registered four tackles (two solo) and one quarterback hit.
- Watt registered six tackles (two solo), 0.5 sack, one QB hit, one interception and two passes defensed in Week 11 vs. Cincinnati. He shared a sack with LB Alex Highsmith of QB Joe Burrow.
- · Watt is the first player since 1982 with 70.0 or more sacks and six or more interceptions in his first six NFL seasons.
- Watt joins Pro Football Hall of Famer Lawrence Taylor as the only players to accomplish the feat in their first 100 games since 1982.

### 70.0 SACKS, SIX INTERCEPTIONS IN FIRST 100 CAREER GAMES

PLAYER	SACKS	INT
T.J. Watt	73.5	6
Lawrence Taylor	73.5	7

· Watt is the only player to accomplish the feat in their first 80 games since 1982.

#### 70.0 SACKS, SIX INTERCEPTIONS IN FIRST 80 CAREER GAMES

PLAYER	SACKS	INT
T.J. Watt	73.5	6

• Watt is one of three players since 1982 to register 70.0 or more sacks and 13 takeaways in their first 100 career games.

#### 70.0 SACKS, 13 TAKEAWAYS IN FIRST 100 CAREER GAMES

PLAYER	SACKS	TAKEAWAYS
T.J. Watt	73.5	13
J.J. Watt	87.5	14
lared Allen	73.0	14

• With 0.5 sack on Sunday at Carolina, Watt – appearing in his 84th career game - can become the third-fastest player to reach 75.0 NFL sacks since 1982, when the individual sack became an official statistic, trailing only Pro Football Hall of Famer Reggie White (65 games) and his brother J.J. Watt (83 games).

#### FEWEST GAMES TO 75.0 SACKS IN NFL CAREER - SINCE 1982

RANK	PLAYER	GAMES
1.	Reggie White	65
2.	J.J. Watt	83
3.	Bruce Smith	85
4.	Von Miller	90
	T.J. Watt	83
*indicates only 74.5 sacks		

 Watt is off to a record-setting pace for sacks to open his NFL career. He has averaged 0.90 sacks/game since entering the League back in 2017, which is the best in NFL history (min. 80 games played).

# SACKS PER GAME LEADERS IN NFL HISTORY (MIN. 80 GAMES PLAYED)

RANK	PLAYER	SACKS/GM
1.	T.J. Watt	0.90
2.	Myles Garrett	0.88
3.	Reggie White	0.85
4.	Mark Gastineau	0.83
5.	Lawrence Taylor	0.79
6.	DeMarcus Ware	0.78
7.	Dexter Manley	0.77
	Von Miller	0.77
9.	Derrick Thomas	0.75
	Aaron Donald	0.75

- Watt registered six tackles (all solo), three for loss, two passes defensed, one interception, one quarterback hit and 1.0 sack at Cincinnati in Week 1 before leaving the game with an injury.
- Watt led the NFL with 22.5 sacks, tied with Pro Football Hall of Famer Michael Strahan (22.5 sacks in 2001) for the most in a season since 1982, when the individual sack became an official statistic.
- Watt became the second player since 1982 with at least 13.0 sacks in four consecutive NFL seasons (2018-21), joining Pro Football Hall of Famer Reggie White (1985-88: 1990-93).
- · Watt also joined White (1987-88) and Mark Gastineau (1983-84) as the only players to lead the NFL in sacks in back-to-back seasons.
- Watt was the fifth player to reach 22.0 sacks in a single season since 1982, when the individual sack became an official NFL statistic.

#### **NFL SINGLE-SEASON SACK LEADERS**

RANK	PLAYER, YEAR	SACKS
1.	T.J. Watt, 2021	22.5
	Michael Strahan, 2001	22.5
3.	Jared Allen, 2011	22.0
	Mark Gastineau, 1984	22.0
	Justin Houston, 2014	22.0
6.	Chris Doleman, 1989	21.0
	Reggie White, 1987	21.0
8.	Aaron Donald, 2018	20.5
	Lawrence Taylor, 1986	20.5
	J.J. Watt, 2012	20.5
	J.J. Watt, 2014	20.5

- Watt was the 12th player (13th season) to reach 20.0 sacks in a single season since 1982, when the individual sack became an official NFL statistic.
- Watt's 22.5 sacks led the NFL in 2021, despite missing two full games and portions of four others.

# **NFL SACK LEADERS IN 2021**

RANK	PLAYER	SACKS
1.	T.J. Watt	22.5
2.	Robert Quinn	18.5
3.	Myles Garrett	16.0
4.	Nick Bosa	15.5
5.	Trey Hendrickson	14.0

• Watt led the NFL in 2021 with 1.50 sacks per game (min. 12 games).

#### SACKS/GAME LEADERS IN 2021 (MIN. 12 GAMES)

RANK	PLAYER	SACKS/GM
1.	T.J. Watt	1.50
2.	Robert Quinn	1.16
3.	Myles Garrett	0.94
	Nick Bosa	0.91
5.	Trey Hendrickson	0.88

• Watt's average of 1.50 sacks per game in 2021 was the second-highest in single season NFL history (min. 12 games).

#### SINGLE-SEASON SACKS/GAME LEADERS NFL HISTORY (MIN. 12 GAMES)

RANK	PLAYER, YEAR	SACKS/GM
1.	Reggie White, 1987	1.75
2.	T.J. Watt, 2021	1.50
3.	Shawne Merriman, 2006	1.42
4.	Michael Strahan, 2001	1.41
5.	Justin Houston, 2014	1.38
	Mark Gastineau, 1984	1.38
	Jared Allen, 2011	1.38

- Watt has sacked QB Baker Mayfield 8.5 times in his career, more than he's sacked any other quarterback. Watt has brought down 34 different passers in his career, including 20 more than once.
- Below is a look at his career regular-season sacks by quarterback:

		, ,
SACKS	PLAYER	MOST RECENT
8.5	Baker Mayfield	vs. Cleveland, Jan. 3, 2022
5.5	Lamar Jackson	vs. Baltimore, Dec. 5, 2021
3.5	Jeff Driskel	vs. Denver, Sept. 20, 2020
3.5	Joe Burrow	vs. Cincinnati, Nov. 20, 2022
3.0	Jared Goff	vs. Detroit, Nov. 14, 2021
3.0	Justin Fields	vs. Chicago, Nov. 8, 2021
3.0	Philip Rivers	vs. Indianapolis, Dec. 27, 2020
3.0	Blake Bortles	at Jacksonville, Nov. 18, 2018
3.0	Matt Ryan	vs. Atlanta, Oct. 7, 2018
3.0	Tyrod Taylor	at Cleveland, Sept. 9, 2018
3.0	DeShone Kizer	vs. Cleveland, Dec. 31, 2017
2.5	Josh Allen	at Buffalo, Sept. 12, 2022
2.5	Ryan Tannehill	vs. Tennessee. Dec. 19, 2021
2.5	Robert Griffin III	vs. Baltimore, Dec. 2, 2020
2.5	Andy Dalton	vs. Cincinnati, Sept. 30, 2019
2.0	Geno Smith	vs. Seattle, Oct. 17, 2021
2.0	Aaron Rodgers	at Green Bay, Oct. 3, 2021
2.0	Ryan Finley	at Cincinnati, Dec. 21, 2020
2.0	Ryan Fitzpatrick	vs. Miami, Oct. 28, 2019
1.5	Brian Hoyer	vs. Indianapolis, Nov. 3, 2019
1.0	Anthony Brown	vs. Baltimore, Dec. 11, 2022
1.0	Tyler Huntley	at Baltimore, Jan. 9, 2021
1.0	Derek Carr	vs. Las Vegas, Sept. 19, 2021
1.0	Alex Smith	vs. Washington, Dec. 7, 2020
1.0	Carson Wentz	vs. Philadelphia, Oct. 11, 2020
1.0	Deshaun Watson	vs. Houston, Sept. 27, 2020
1.0	Sam Darnold	at N.Y. Jets, Dec. 22, 2019
1.0	Russell Wilson	vs. Seattle, Sept. 15, 2019
1.0	Drew Brees	at New Orleans, Dec. 23, 2018
1.0	Tom Brady	vs. New England, Dec. 16, 2018
1.0	Cam Newton	at Carolina, Nov. 8, 2018
1.0	Joe Flacco	vs. Baltimore, Dec. 10, 2017
1.0	Brett Hundley	vs. Green Bay, Nov. 26, 2017
0.5	Garrett Gilbert	at Dallas, Nov. 8, 2020

- · Watt registered 22.5 sacks, 21 tackles for loss and 39 guarterback hits in 2021 -- all led the NFL.
- · Watt was the seventh player to lead the NFL in sacks, tackles for loss and quarterback hits in the same season since 2006 when quarterback hits became an officially recognized statistic.
- Five of the seven players, including Watt, captured NFL Defensive Player of the

#### LED THE NFL IN SACKS, TACKLES FOR LOSS AND QUARTERBACK HITS

YEAR	PLAYER	SACKS	TFL	QB HITS
2021	T.J. Watt	22.5	21	39
2018	Aaron Donald	20.5	25	41
2017	Chandler Jones	17.0	28	33
2015	J.J. Watt	17.5	29	50
2014	J.J. Watt	20.5	29	51
2012	J.J. Watt	20.5	39	43
2008	DeMarcus Ware	20.0	27	30
NFL Defensive Player of the Year				

- · Watt has recorded at least 1.5 sacks in 20 career games.
- · Watt has registered at least 2.0 sacks in 16 career games.
- Watt has recorded at least 3.0 sacks in five career games.
- · Watt registered five tackles, including a career-high 4.0 sacks, three tackles for loss, two passes defensed and five OB hits in Week 17 vs. Cleveland.

#### MOST SACKS IN SINGLE-GAME FRANCHISE HISTORY

RANK	PLAYER	SACKS
1.	Joe Greene (12/10/72 at Houston)	5.0
2.	Chad Brown (10/13/96 vs. Cincinnati)	4.5
	L.C. Greenwood (11/25/79 vs. Cleveland)	4.5
4.	T.J. Watt (1/3/22 vs. Cleveland)	4.0
	Joey Porter (10/14/01 at Tampa Bay)	4.0
	Jerrol Williams (12/22/91 vs. Cleveland)	4.0
	Edmund Nelson (9/16/84 vs. L.A. Rams)	4.0
8.	T.J. Watt (12/5/21 vs. Baltimore)	3.5
	James Harrison (11/5/07 vs. Baltimore)	3.5
	Keith Willis (10/23/83 at Seattle)	3.5

· Watt reached the 70.0 sack plateau in his 76th career game, which is the thirdfewest games to that total in NFL history.

#### **FEWEST GAMES TO 70 SACKS IN NFL CAREER - SINCE 1982**

RANK	PLAYER	GP	DATE
1.	Reggie White	57	12/18/1988 Phi at Dal
2.	J.J. Watt	75	11/29/2015 Hou vs NO
3.	T.J. Watt	76	1/3/2022 Pit vs Cle
4.	Derrick Thomas	82	9/18/1994 KC at Atl
5.	Von Miller	83	11/27/2016 Den vs KC
	Bruce Smith	83	11/26/1990 Buf at Hou
7.	DeMarcus Ware	84	10/10/2010 Dal vs Ten
8.	Richard Dent	86	11/13/1988 Chi at Was
9.	Leslie O'Neal	87	9/12/1993 SD at Den
	Andre Tippett	87	11/13/1988 NE at NYJ

 Watt eclipsed the 60.0 sack plateau in his 69th career game, which is the fourthfewest games to that total in NFL history.

#### FEWEST GAMES TO 60 SACKS IN NFL CAREER - SINCE 1982

RANK	PLAYER	GP	DATE
1.	Reggie White	50	10/30/1988 Phi vs Atl
2.	J.J. Watt	66	9/20/2015 Hou at Car
3.	Derrick Thomas	67	10/3/1993 KC vs Oak
4.	T.J. Watt	69	11/8/2021 Pit vs Chi
5.	Von Miller	72	1/3/2016 Den vs SD
6.	DeMarcus Ware	73	11/15/2009 Dal at GB
	Justin Houston	73	12/4/2016 KC at Atl
8.	Andre Tippett	74	11/15/1987 NE vs Dal
9.	Richard Dent	75	12/27/1987 Chi vs LAR
	Bruce Smith	75	9/24/1990 Buf at NYJ

· Watt eclipsed the 50.0 sack plateau in his 63rd career game, which ranks tied with Bruce Smith for 11th-fastest to 50 or more sacks in the NFL since 1982.

### FEWEST GAMES TO 50 SACKS IN NFL CAREER - SINCE 1982

RANK	PLAYER	GP	DATE
1.	Reggie White	40	12/20/1987 Phi at NYJ
2.	Derrick Thomas	54	10/18/1992 KC at Dal
3.	Myles Garrett	57	10/17/2021 Ari at Cle
4.	Von Miller	58	9/17/2015 Den at KC
5.	Dwight Freeney	61	12/18/2005 Ind vs SD
	Justin Houston	61	9/17/2015 KC vs Den
	J.J. Watt	61	12/7/2014 Hou at Jax
8.	Aldon Smith	62	9/27/2020 Dal at Sea
	DeMarcus Ware	62	12/14/2008 Dal vs NYG
	Tim Harris	62	9/16/1990 GB vs Chi
11.	T.J. Watt	63	9/12/2021 Pit at BUF
	Bruce Smith	63	10/22/1989 Buf vs NYJ

• Watt's 74.5 career sacks are the third-most over a player's first 83 career regularseason games in NFL history.

#### MOST SACKS IN NFL HISTORY OVER FIRST 82 REGULAR-SEASON GAMES

RANK	PLAYER	SACKS
1.	Reggie White	91.0
2.	J.J. Watt	76.0
3.	T.J. Watt	74.5
4.	Von Miller	72.5
5.	Myles Garrett	70.5
	Bruce Smith	70.5

· Watt's 25.0 sacks are tied for the fourth-most in the NFL since the start of the 2021 season.

#### **NFL SACK LEADERS SINCE 2021**

RANK	PLAYER	SACKS
1.	Nick Bosa	30.0
2.	Myles Garrett	28.0
3.	Matt Judon	25.5
4.	T.J. Watt	25.0
	Micah Parsons	25.0

· Watt has 15.0 sacks in the second half and overtime since the start of the 2021 season, which is tied for the third-most in the NFL over the span.

#### MOST SACKS IN SECOND HALF/OVERTIME SINCE 2021

RANK	PLAYER	SACKS
1.	Nick Bosa	18.5
2.	Myles Garrett	16.0
3.	T.J. Watt	15.0
	Trey Hendrickson	15.0
5.	Micah Parsons	13.5

Watt's 40.0 sacks are tied for the NFL lead since the start of the 2020 season.

#### **NFL SACK LEADERS SINCE 2020**

RANK	PLAYER	SACKS
1.	T.J. Watt	40.0
	Myles Garrett	40.0
3.	Trey Hendrickson	33.5
	Haason Redick	33.5
5.	Matt Judon	31.5

Watt's 54.5 sacks lead the NFL since the start of the 2019 season.

# **NFL SACK LEADERS SINCE 2019**

RANK	PLAYER	SACKS
1.	T.J. Watt	54.5
2.	Myles Garrett	50.0
3.	Aaron Donald	43.5
4.	Cameron Jordan	41.0
	Matt Judon	41.0

Watt's 67.5 sacks lead the NFL since the start of the 2018 season.

#### **NFL SACK LEADERS SINCE 2018**

RANK	PLAYER	SACKS
1.	T.J. Watt	67.5
2.	Aaron Donald	64.0
3.	Myles Garrett	63.5
4.	Cameron Jordan	53.0
5.	Chris Jones	52.0

· Watt's 74.5 career sacks are the second-most NFL since the start of the 2017 season.

#### **NFL SACK LEADERS SINCE 2017**

RANK	PLAYER	SACKS
1.	Aaron Donald	75.0
2.	T.J. Watt	74.5
3.	Myles Garrett	70.5
4.	Cameron Jordan	66.0
5.	Chandler Jones	65.0

· Watt ranks in the top 10 for the most sacks over any two, three, four and fiveyear span in NFL history.

YEARS	SACKS	NFL RANK (LEADER)
2020-21 (two-year)	37.5	5th (Mark Gastineau, 41.0)
2019-21 (three-year)	52.0	t-3rd (Reggie White, 57.0)
2018-21 (four-year)	65.0	5th (Reggie White, 70.0)
2017-21 (five-year)	72.0	t-8th (Reggie White, 82.0)

· Watt is the third player in NFL history with at least 14.5 sacks in three consecutive seasons, joining Jared Allen (2007-09) and Reggie White (1986-88).

- Watt's 22.5 sacks in 2021, not only led the NFL but are the most in single-season
   MOST SACKS IN FIRST FIVE SEASONS IN NFL HISTORY franchise history (James Harrison, 16.0, 2008). His previous single-season high in sacks was 15.0 in 2020.
- Watt's 15.0 sacks in 2020 rank tied for third in single-season franchise history. His 14.5 sacks in 2019 rank fifth and his 13.0 sacks in 2018 rank tied for 10th in a season by a Steelers' defender since the statistic became official in 1982.
- · Watt is the only player in franchise history with 13.0 sacks or more in multiple

#### STEELERS SINGLE-SEASON SACK LEADERS

RANK	PLAYER. YEAR	SACKS
1.	T.J. Watt, 2021	22.5
2.	James Harrison, 2008	16.0
3.	T.J. Watt, 2020	15.0
	Mike Merriweather, 1984	15.0
5.	T.J. Watt, 2019	14.5
6.	Kevin Greene, 1994	14.0
	Keith Willis, 1983	14.0
8.	LaMarr Woodley, 2009	13.5
	Jason Gildon, 2000	13.5
10.	T.J. Watt, 2018	13.0
	Chad Brown, 1996	13.0

· Watt, who has registered at least 13.0 sacks in four of his five seasons in the NFL, is already tied for the fourth-most 13.0 or more sack seasons in League history.

#### MOST SEASONS WITH 13.0+ SACKS IN NFL HISTORY

RANK	PLAYER	SEASONS
1.	Reggie White	9
2.	Bruce Smith	7
3.	Kevin Greene	6
4.	T.J. Watt	4
	Nine players tied with	4

· Watt's 74.5 sacks are the third-most in franchise history.

#### STEELERS CAREER SACK LEADERS

RANK	PLAYER, YEARS	SACKS
1.	James Harrison, 2002, 2004-12, 2014-17	80.5
2.	Jason Gildon, 1994-2003	77.0
3.	T.J. Watt, 2017-22	74.5
4.	L.C. Greenwood, 1969-81	73.5
5.	Cameron Heyward, 2011-22	73.0
6.	Joe Greene, 1969-81	66.0
7.	Joey Porter, 1999-2006	60.0
8.	Keith Willis, 1982-91	59.0
9.	LaMarr Woodley, 2007-13	57.0
10.	Greg Lloyd, 1998-97	53.5

· Watt has collected 74.5 sacks over his first six seasons in the NFL, which is the most by a Steelers player in their first six seasons in the League.

#### MOST SACKS BY STEELER IN FIRST SIX NEL SEASONS

RANK	PLAYER, YEARS	SACKS
1.	T.J. Watt, 2017-22	74.5
2.	LaMarr Woodley, 2007-12	54.0
3.	Joey Porter, 1999-2004	42.5
4.	Keith Willis, 1982-87	40.5
5.	Bud Dupree, 2015-20	39.5

· Watt (72.0) is the third player since 1982 to record at least 70 sacks over his first five seasons, joining Reggie White (81) and J.J. Watt (74.5).

RANK	PLAYER, YEARS	SACKS
1.	Reggie White, 1985-1989	81.0
2.	J.J. Watt, 2011-15	74.5
3.	T.J. Watt, 2017-21	72.0
4.	Derrick Thomas, 1989-93	66.0
5.	DeMarcus Ware, 2005-09	64.5

· Watt (74.5) is the seventh player since 1982 to record at least 74.5 sacks over his first six seasons.

#### MOST SACKS IN FIRST SIX SEASONS IN NFL HISTORY

RANK	PLAYER. YEARS	SACKS
1.	Reggie White, 1985-1990	95.0
2.	DeMarcus Ware, 2005-10	80.0
3.	Derrick Thomas, 1989-94	77.0
4.	Bruce Smith, 1985-1990	76.5
5.	J.J. Watt, 2011-15	76.0
6.	T.J. Watt, 2017-22	74.5
7.	Von Miller, 2011-16	73.5
8.	Aaron Donald, 2014-19	72.0
	Richard Dent, 1983-88	72.0
	Jared Allen, 2004-09	72.0

· Watt (four seasons) has joined Pro Football Hall of Famers Reggie White (four) as the only players to record at least 13 sacks in four of their first five seasons since 1982, when the individual sack became an official NFL statistic. Watt recorded 13 sacks in 2018, 14.5 sacks in 2019, 15.0 sacks in 2020 and 16.0 sacks in 2021.

#### NFL PLAYERS WITH FOUR OR MORE 13.0+ SACK SEASONS IN FIRST FIVE VEARS

PLAYER	YEARS
Reggie White	4 (1985-88)
T.J. Watt	4 (2018-21)

· Watt is the only active player in the NFL with at least 13.0 sacks in each of the last four seasons.

## NFL PLAYERS WITH FOUR STRAIGHT 13.0+ SACK SEASONS

PLAYER	YEARS
Reggie White	4 (1990-93)
Reggie White	4 (1985-88)
T.J. Watt	4 (2018-21)

### PLAYERS WITH 4 SACKS, 3 TFL AND 2 PD IN GAME SINCE 2005

# **PLAYER** T.J. Watt, Pittsburgh vs. Cleveland (Jan. 3, 2022) Justin Houston, Kansas City at Philadelphia (Sept. 19, 2013) Shaun Phillips, San Diego vs. Arizona (Oct. 3, 2010)

#### PLAYERS WITH 3 TFL, 3 PDS, 2.0 SACKS, 1 FF IN GAME SINCE 2005

T.J. Watt, Pittsburgh vs. Seattle (Oct. 17, 2021)	
13. Watt, Fittsburgh V3. Scattle (Oct. 17, 2021)	
Justin Houston, Kansas City at Philadelphia (Sept. 19, 2013)	

 Watt is the fourth player in the NFL to register at least three passes defensed, 2.0 sacks and one forced fumble in the same game since 2005.

#### PLAYERS WITH 3 PDS, 2.0 SACKS, 1 FF IN GAME SINCE 2005

PLAYER
T.J. Watt, Pittsburgh vs. Seattle (Oct. 17, 2021)
Anthony Lanier, Washington vs. Arizona (Dec. 17, 2017)
Alex Brown, Chicago at Tampa Bay (Nov. 27, 2005)
Justin Houston, Kansas City at Philadelphia (Sept. 19, 2003)

- · Watt has recorded 51.5 sacks in 43 career games at Acrisure Stadium. He has collected at least half a sack in 29 of the last 33 home games.
- No player (Derrick Thomas had 49.5) has registered more sacks over the first 43 career home games in NFL history.

#### MOST SACKS IN NFL HISTORY OVER FIRST 43 CAREER HOME GAMES

RANK	PLAYER	SACKS
1.	T.J. Watt	51.5
2.	Derrick Thomas	49.5
3.	Reggie White	47.0
4.	J.J. Watt	40.5
5.	Jared Allen	39.0

# T.J. (S)WATT THE QUARTERBACK

• LB T.J. Watt's has registered 155 QB hits since entering the NFL in 2017, which is the second-most in the League over the span.

#### **NFL QUARTERBACK HIT LEADERS SINCE 2017**

RANK	PLAYER	QB HITS
1.	Aaron Donald	156
2.	T.J. Watt	155
3.	Matt Judon	143
4.	Myles Garrett	135
5.	Chris Jones	125

Watt's 142 OB hits lead the NFL since the start of the 2018 season.

# **NFL QUARTERBACK HIT LEADERS SINCE 2018**

RANK	PLAYER	QB HITS
1.	T.J. Watt	142
2.	Aaron Donald	129
3.	Matt Judon	124
4.	Myles Garrett	117
5.	Chris Jones	112

· Watt's 121 OB hits lead the NFL since the start of the 2019 season.

# **NFL QUARTERBACK HIT LEADERS SINCE 2019**

RANK	PLAYER	QB HITS
1.	T.J. Watt	121
2.	Matt Judon	104
3.	Nick Bosa	93
4.	Aaron Donald	88
	Myles Garrett	88

· Watt's 85 QB hits lead the NFL since the start of the 2020 season.

#### **NFL QUARTERBACK HIT LEADERS SINCE 2020**

RANK	PLAYER	QB HITS
1.	T.J. Watt	85
2.	Trey Hendrickson	74
3.	Matt Judon	71
4.	Myles Garrett	70
5.	Maxx Crosby	69

· Watt's 155 QB hits are the second-most over a player's first 83 career regularseason games in NFL history.

### MOST OB HITS IN NFL HISTORY OVER FIRST 83 REGULAR-SEASON GAMES

RANK	PLAYER	QB HITS
1.	J.J. Watt	213
2.	T.J. Watt	155
3.	Aaron Donald	152
4.	Von Miller	144
5.	Joey Bosa	135

# T.J. WATT KNOWS THE TFL

• LB T.J. Watt's has registered 84 tackles for loss since entering the NFL in 2017, which is the second-most in the League over the span.

#### **NFL TFL LEADERS SINCE 2017**

RANK	PLAYER	TFLS
1.	Aaron Donald	103
2.	T.J. Watt	84
3.	Cameron Jordan	83
4.	Matt Judon	75
5.	Myles Garrett	73

 Watt's 74 tackles for loss are the second-most in NFL since the start of the 2018 season.

#### **NFL TFL LEADERS SINCE 2018**

RANK	PLAYER	TFLS
1.	Aaron Donald	88
2.	T.J. Watt	74
3.	Cameron Jordan	66
4.	Myles Garrett	64
5.	Maxx Crosby	62

· Watt's 62 tackles for loss are the second-most in the NFL since the start of the 2019 season.

# **NFL TFL LEADERS SINCE 2019**

RANK	PLAYER	TFLS
1.	Aaron Donald	63
2.	T.J. Watt	62
	Maxx Crosby	62
4.	Nick Bosa	52
	Myles Garrett	52

Watt's 48 tackles for loss lead the NFL since the start of the 2020 season.

#### **NFL TFL LEADERS SINCE 2020**

RANK	PLAYER	TFL
1.	T.J. Watt	48
2.	Maxx Crosby	46
3.	Aaron Donald	43
4.	Myles Garrett	41
5.	Roquan Smith	38

 Watt's 84 TFL are the fifth-most over a player's first 83 career regular-season games in NFL history.

#### MOST TFL IN NFL HISTORY OVER FIRST 83 REGULAR-SEASON GAMES

RANK	PLAYER	TFL
1.	J.J. Watt	133
2.	Aaron Donald	102
3.	Von Miller	93
4.	Lavonte David	88
5.	T.J. Watt	84

# **WATT WRESTLES AWAY THE FOOTBALL**

 LB T.J. Watt's has registered 23 forced fumbles since entering the NFL in 2017, which is the most in the League over the span.

#### **NFL FORCED FUMBLE LEADERS SINCE 2017**

RANK	PLAYER	FF
1.	T.J. Watt	23
2.	Aaron Donald	20
	Chandler Jones	20
4.	Shaquille Leonard	17
	Yannick Ngakoue	17
	Khalil Mack	17

· Watt's 23 career forced fumbles are the second-most by a Steelers player since 1994.

#### STEELERS FORCED FUMBLE LEADERS SINCE 1994

RANK	PLAYER	GP	FF
1.	James Harrison	177	32
2.	T.J. Watt	83	23
3.	Joey Porter	122	18
	Jason Gildon	158	18
5.	Levon Kirkland	144	14

· Watt's 22 forced fumbles lead the NFL since the start of the 2018 season.

# **NFL FORCED FUMBLE LEADERS SINCE 2018**

RANK	PLAYER	FF
1.	T.J. Watt	22
2.	Chandler Jones	18
3.	Shaquille Leonard	17
4.	Khalil Mack	16
5.	Aaron Donald	15

Watt's 16 forced fumbles lead the NEL since the start of the 2019 season.

#### **NFL FORCED FUMBLE LEADERS SINCE 2019**

RANK	PLAYER	FF
1.	T.J. Watt	16
2.	Chandler Jones	15
3.	Shaquille Leonard	13
4.	Shaquil Barrett	12
5.	Marlon Humphrey	11
	Yannick Ngakoue	11
	Haason Reddick	11
	Aaron Donald	11

 Watt's 23 career forced fumbles are tied for the third-most over a player's first 83 career regular-season games.

### MOST FORCED FUMBLES IN NFL HISTORY OVER FIRST 83 REGULAR-**SEASON GAMES**

RANK	PLAYER	FF
1.	Dwight Freeney	29
2.	Robert Mathis	26
3.	T.J. Watt	23
	John Abraham	23
	DeMarcus Ware	23

· Watt's seven fumble recoveries are the second-most in the NFL since the start of the 2019 season.

#### **NFL FUMBLE RECOVERIES LEADERS SINCE 2019**

RANK	PLAYER	FR
1.	Vonn Bell	8
2.	T.J. Watt	7
	Chandler Jones	7
4.	Justin Houston	6
	DeForest Buckner	6
	Devin White	6
	Khalil Mack	6
	Kyle Van Noy	6

· Watt's 28 combined interceptions (five), forced fumbles (16) and fumble recoveries (seven) are tied for the most in the NFL since the start of the 2019 season.

# NFL COMBINED (INT, FF, FR) LEADERS SINCE 2019

RANK	PLAYER	INT.	FF	FR	TOT.
1.	T.J. Watt	5	16	7	28
	Shaquille Leonard	10	13	5	28
3.	J.C. Jackson	22	1	2	25
4.	Minkah Fitzpatrick	15	4	5	24
	Xavien Howard	17	3	4	24

#### **LET MY CAMERON GO**

• DT Cameron Heyward's 73.0 career sacks are the most by a Steelers' defensive lineman since 1982, third-most by an active NFL defensive tackle, fifth-most in franchise history and fourth-most by a Steeler since 1982.

### STEELERS DEFENSIVE LINEMAN CAREER SACK LEADERS SINCE 1982

RANK	PLAYER, YEARS	SACKS
1.	Cameron Heyward, 2011-22	73.0
2.	Keith Willis, 1982-91	59.0
3.	Aaron Smith, 1999-2011	44.0
4.	Stephon Tuitt, 2014-20	34.5
5.	Brett Keisel, 2002-14	30.0

#### STEELERS CAREER SACK LEADERS

RANK	PLAYER. YEARS	SACKS
1.	James Harrison, 2002, 2004-12, 2014-17	80.5
2.	Jason Gildon, 1994-2003	77.0
3.	T.J. Watt, 2017-22	74.5
4.	L.C. Greenwood, 1969-81	73.5
5.	Cameron Heyward, 2011-22	73.0
6.	Joe Greene, 1969-81	66.0
7.	Joey Porter, 1999-2006	60.0
8.	Keith Willis, 1982-91	59.0
9.	LaMarr Woodley, 2007-13	57.0
10.	Greg Lloyd, 1998-97	53.5

#### **ACTIVE NFL SACK LEADERS BY DEFENSIVE TACKLES**

RANK	PLAYER	SACKS
1.	Aaron Donald	103.0
2.	Calais Campbell	99.0
3.	Cameron Heyward	73.0
4.	Ndamukong Suh	71.0
5.	Fletcher Cox	64.0

· Heyward's 106 tackles for loss are the fourth-most by an active NFL defensive tackle.

#### **ACTIVE NEL TEL LEADERS BY DEFENSIVE TACKLES**

RANK	PLAYER	TFL
1.	Calais Campbell	165
2.	Aaron Donald	160
3.	Ndamukong Suh	130
4.	Cameron Heyward	106
5.	Fletcher Cox	84

Heyward's 592 tackles are the fourth-most by an active NFL defensive tackle.

#### **ACTIVE NFL TACKLE LEADERS BY DEFENSIVE TACKLES**

RANK	PLAYER	TACKLES
1.	Calais Campbell	797
2.	Linval Joseph	654
3.	Ndamukong Suh	596
4.	Cameron Heyward	592
5.	Aaron Donald	490

Heyward's 44 passes defended rank second among active NFL defensive tackles.

#### **ACTIVE NFL PASSES DEFENDED LEADERS BY DEFENSIVE TACKLES**

RANK	PLAYER	PDS
1.	Calais Campbell	57
2.	Cameron Heyward	44
3.	Ndamukong Suh	38
4.	Chris Jones	33
5.	DeForest Buckner	19
	Jordan Phillips	19
	Jeffrey Simmons	19

· Heyward's 278 tackles lead the NFL among defensive tackles since the start of the 2019 season.

#### **NFL TACKLE LEADERS BY DEFENSIVE TACKLES SINCE 2019**

RANK	PLAYER	TACKLES
1.	Cameron Heyward	278
2.	Christian Wilkins	267
3.	Jonathan Allen	245
4.	DeForest Buckner	244
5.	Grady Jarrett	228

 Heyward's 20 passes defended lead all defensive tackles in the NFL since the start of the 2019 season

### NFL PASSES DEFENDED LEADERS BY DEFENSIVE TACKLES SINCE 2019

RANK	PLAYER	PDS
1.	Cameron Heyward	20
2.	Jeffrey Simmons	19
3.	Chris Jones	17
4.	Derrick Brown	14
5.	Christian Wilkins	13
	Shy Tuttle	13

· Heyward's 28.0 sacks are the fourth-most among defensive tackles in the NFL since the start of the 2019 season.

#### NFL SACK LEADERS BY DEFENSIVE TACKLES SINCE 2019

RANK	PLAYER	SACKS
1.	Aaron Donald	43.5
2.	Chris Jones	36.5
3.	DeForest Buckner	29.5
4.	Cameron Heyward	28.0
5.	Quinnen Williams	26.5

• Heyward's 41 tackles for loss are the second-most among defensive tackles in the NFL since the start of the 2019 season.

# NFL TACKLES FOR LOSS LEADERS BY DEFENSIVE TACKLES SINCE 2019

RANK	PLAYER	TFLS
1.	Aaron Donald	63
2.	Cameron Heyward	41
3.	DeForest Buckner	35
	Jonathan Allen	35
5.	Grady Jarrett	33
	Quinnen Williams	33

- · Heyward registered his 10th sack of the 2021 season in Week 18 at Baltimore, which secured his second career (had 12.0 in 2017) double-digit sack season.
- · Heyward is the only defensive lineman in franchise history with 9.0 or more sacks in at least four seasons.

#### STEELERS DEFENSIVE LINEMAN SINGLE-SEASON SACK LEADERS

RANK	PLAYER, YEAR	SACKS
1.	Keith Willis, 1983	14.0
2.	Cameron Heyward, 2017	12.0
	Keith Willis, 1986	12.0
4.	Stephon Tuitt, 2020	11.0
5.	Cameron Heyward, 2021	10.0
6.	Cameron Heyward, 2019	9.0
7.	Ray Seals, 1995	8.5
8.	Cameron Heyward, 2018	8.0
	Aaron Smith, 2004	8.0
	Kimo von Oelhoffen, 2003	8.0
	Aaron Smith, 2001	8.0

defensive tackle since 1982.

#### MOST 7.0+ SACK SEASONS BY DEFENSIVE TACKLE SINCE 1982

RANK	PLAYER, YEARS	SEASONS
1.	John Randle	12
2.	Steve McMichael	9
3.	Aaron Donald	8
4.	Calais Campbell	7
	Warren Sapp	7
	Henry Thomas	7
	Trevor Pryce	7
8.	Cameron Heyward	6
	Geno Atkins	6
	Ray Childress	6
	Justin Smith	6

#### FITZPATRICK DOES IT AGAIN

- S Minkah Fitzpatrick recorded 11 tackles (six solo) vs. Baltimore in Week 14. lt was his second game this season with 10 or more tackles (Week 1 at Cincinnati, 14). Fitzpatrick has registered 10 or more tackles in eight career games.
- · Fitzpatrick registered seven tackles (five solo), one tackle for loss, one interception and one pass defensed in the Week 13 victory at Atlanta. He intercepted a pass from Atlanta QB Marcus Mariota at the Falcons' 20-yard line and returned it to the six-yard line before stepping out of bounds (secured Pittsburgh's victory as it came on the Falcons final drive of the game).
- Fitzpatrick registered his fourth interception of the season and 17th of his career.
- Fitzpatrick's four interceptions are tied for the fourth-most in the NFL this season.

#### **NFL INTERCEPTION LEADERS IN 2022**

RANK	PLAYER	INT
1.	C.J. Gardner-Johnson	6
	Tariq Woolen	6
3.	Harrison Smith	5
4.	Minkah Fitzpatrick	4
	Six other players tied with	4

- Fitzpatrick posted his third season for the Steelers with at least four interceptions.
- Fitzpatrick's 20 total takeaways (15 interceptions and five fumble recoveries) are the third-most in the NFL since the start of the 2019 season.

#### NFL TAKEAWAY (INT AND FR) LEADERS SINCE 2019

RANK	PLAYER	INT.	FR	TOT.
1.	J.C. Jackson	22	2	24
2.	Xavien Howard	17	4	21
3.	Minkah Fitzpatrick	15	5	20
4.	Tyrann Mathieu	15	4	19
	Justin Simmons	17	2	19

· Fitzpatrick's 15 interceptions are tied for the fifth-most in the NFL since the start of the 2019 season

#### **NFL INTERCEPTION LEADERS SINCE 2019**

RANK	PLAYER	INTS
1.	J.C. Jackson	22
2.	Trevon Diggs	17
	Xavien Howard	17
	Justin Simmons	17
5.	Minkah Fitzpatrick	15
	Tyrann Mathieu	15
	Quandre Diggs	15

 Heyward's six seasons of 7.0 or more sacks are tied for the eighth-most by a
 Fitzpatrick's 24 combined interceptions (15), forced fumbles (four) and fumble recoveries (five) are tied for the fourth-most in the NFL since the start of the 2019 season

#### NFL COMBINED (INT. FF. FR) LEADERS SINCE 2019

RANK	PLAYER	INT.	FF	FR	TOT.
1.	T.J. Watt	5	16	7	28
	Shaquille Leonard	10	13	5	28
3.	J.C. Jackson	22	1	2	25
4.	Minkah Fitzpatrick	15	4	5	24
	Xavien Howard	17	3	4	24

- · Fitzpatrick registered eight tackles (five solo), two passes defensed and one interception in Week 4 vs. N.Y. Jets. He intercepted QB Zach Wilson at the Jets' 38-yard line and returned it to the four-yard line (Steelers scored three plays later to take a 13-10 lead in the third quarter).
- · Fitzpatrick recorded six tackles (two solo), one pass defensed and one interception in Week 2 vs. New England. He intercepted a pass from Patriots' QB Mac Jones at the Steelers' 21-yard line and returned it 13 yards.
- Fitzpatrick was the first Steelers player with an interception in each of the first two games of the season since Troy Polamalu in 2010.
- Fitzpatrick is the 10th player in franchise history to pick off passes in each of the Steelers first two games.
- · Fitzpatrick recorded 14 tackles (10 solo), one interception return for TD, one pass defensed and blocked the Bengals game-wining PAT to send the game into overtime in Week 1.
- Fitzpatrick intercepted a pass from Cincinnati OB Joe Burrow at the Bengals' 31yard line and returned it for a TD that gave the Steelers a 7-0 first-guarter lead.
- He became the fourth player in NFL history with an interception return for TD in four of his first five seasons, joining Nate Clements, Pro Football Hall of Famer Ken Houston and Deion Jones.
- Fitzpatrick's five defensive TDs rank tied for third in the NFL among active players.

### NEL ACTIVE DEFENSIVE TOUCHDOWN LEADERS

RANK	PLAYER	TDS
1.	Marcus Peters	7
2.	Eddie Jackson	6
3.	Minkah Fitzpatrick	5
	Deion Jones	5
5.	10 players tied with	4

Fitzpatrick's five defensive TDs lead the NFL since he entered the League in 2018.

# **NFL DEFENSIVE TOUCHDOWN LEADERS SINCE 2018**

RANK	PLAYER	TDS
1.	Minkah Fitzpatrick	5
2.	Marcus Peters	4
	Eddie Jackson	4
	Darius Slay	4
	Denzel Ward	4

• Fitzpatrick has two career multi-interception games (2018-22).

#### ALEX(ANDER) THE GREAT

• LB Alex Highsmith has registered 10.0 sacks this season, which is tied for the ninth-most in the NFI

#### NEL SACK LEADERS IN 2022

RANK	PLAYER	SACKS
1.	Nick Bosa	14.5
2.	Matt Judon	13.5
3.	Micah Parsons	12.0
	Myles Garrett	12.0
5.	Maxx Crosby	11.5
6.	Chris Jones	11.0
	Quinnen Williams	11.0
8.	Brian Burns	10.5
9.	Alex Highsmith	10.0
	Haason Reddick	10.0

· Highsmith has recorded four forced fumbles this season, which is tied for the most in the League.

#### **NFL FORCED FUMBLE LEADERS IN 2022**

RANK	PLAYER	FF
1.	Alex Highsmith	4
	Coby Bryant	4
3.	Seven players are tied with	3

· Highsmith has registered four strip sacks this season, which is the most in the League.

# **NFL STRIP SACKS LEADER IN 2022**

RANK	PLAYER	STRIP SACKS
1.	Alex Highsmith	4
2.	Darrell Taylor	3
	Haason Reddick	3
	Micah Parsons	3
	Bradley Chubb	3

- · Highsmith has recorded 13.0 sacks in his last 16 games, which dates back to Week 16 of the 2021 season.
- · His 13.0 sacks are tied for the fourth-most in the NFL over the span.

#### **NFL SACK LEADERS SINCE WEEK 16 OF 2021**

RANK	PLAYER	SACKS
1.	Nick Bosa	15.0
2.	Maxx Crosby	14.5
3.	Matt Judon	13.5
4.	Alex Highsmith	13.0
	Micah Parsons	13.0
	Myles Garrett	13.0
	Chris Jones	13.0

- · Highsmith has also recorded five strip sacks in his last 16 games, which dates back to Week 16 of the 2021 season.
- · His five strip sacks are the most in the NFL over the span.

#### NEL STRIP SACK LEADERS SINCE WEEK 16 OF 2021

RANK	PLAYER	STRIP SACKS
1.	Alex Highsmith	5
2.	Trevis Gipson	3
	Jadeveon Clowney	3
	Hasson Reddick	3
	Darrell Taylor	3
	Micah Parsons	3
	Bradley Chubb	3

- Highsmith recorded six tackles (four solo), 1.0 sack, two OB hits and one forced fumble at Indianapolis in Week 12.
- · Highsmith registered five tackles (three solo), 2.0 sacks, one tackle for loss, one OB hits and one forced fumble in Week 10 vs. New Orleans.
- · Highsmith recorded nine tackles (six solo), 3.0 sacks, four QB hits, two tackles for loss and one forced fumble in the Week 1 victory at Cincinnati.
- · His 3.0 sacks and four QB hits were both career highs.
- Highsmith registered 2.0 sacks, tackle for loss, three OB hits and forced fumble in the first half against the Bengals, including a forced fumble that led to a DT Cam Heyward fumble recovery.
- Highsmith recorded eight tackles (six solo), 1.5 sacks, two OB hits and two tackles for loss in the Week 3 loss at Cleveland.
- · Highsmith recorded his second multi-sack game of the season and fifth of his career (last came at Cincinnati in Week 1).

#### **NEW JACK CITY**

- LB Mvles Jack leads the Steelers with 100 tackles.
- His 100 tackles are tied for the seventh-most through 13 games played in franchise history (even though Jack has played in just 12 games this season).

#### MOST TACKLES THROUGH 13 GAMES IN FRANCHISE HISTORY

RANK	PLAYER. YEAR	TACKLES
1.	James Farrior, 2003	106
2.	Lawrence Timmons, 2010	105
	James Farrior, 2006	105
4.	Lawrence Timmons, 2014	103
	Lawrence Timmons, 2013	103
	Earl Holmes, 2001	103
7.	Myles Jack, 2022	100*
	James Farrior, 2008	100
*indicates only 12 games played		

· Jack needs eight stops this week to equal the fifth-most tackles through 14 games played in franchise history.

#### MOST TACKLES THROUGH 14 GAMES IN FRANCHISE HISTORY

RANK	PLAYER, YEAR	TACKLES
1.	Lawrence Timmons, 2010	118
2.	James Farrior, 2003	116
3.	James Farrior, 2006	113
4.	James Farrior, 2008	112
5.	Lawrence Timmons, 2014	108
	Lawrence Timmons, 2013	108
	Earl Holmes, 2000	108
	James Farrior, 2005	108
	Myles Jack, 2022	100
*indicates	only 12 games played	

· Jack has registered 10 or more tackles in four of the first 12 games this season (Bengals, 10: Patriots, 13: Browns, 12: Dolphins 10).

#### MOST DOUBLE DIGIT TACKLE GAMES IN SINGLE-SEASON FRANCHISE HISTORY

RANK	PLAYER. YEAR	TACKLES
1.	Lawrence Timmons, 2014	7
2.	James Farrior, 2008	7
	James Farrior, 2003	7
4.	Lawrence Timmons, 2010	6
5.	Three players tied with	5
t-8.	Myles Jack, 2022	4

- Jack is the first player in franchise history with 10 or more tackles in the first three games of a season.
- Jack is the first Steelers player with 10 or more tackles in three consecutive games since James Farrior in 2008.
- Jack is the third player in franchise history with 10 or more tackles in three consecutive games (Earl Holmes, 2001, and James Farrior, 2006, 2008, 2008).
- Jack and Jonathan Owens (Houston) are the only players in the NFL with 10 or more tackles in each of the first three games this season.

#### **WIZARD OF BOZ**

- K **Chris Boswell** was placed on the Injured/Reserved List on Nov. 10 and missed five games before returning to the lineup in Week 14 vs. Baltimore.
- Boswell connected on field goals of 55 and 25-yards in Week 6 vs. Tampa Bay.
- Since joining the Steelers in 2015, Boswell is 194-of-223 field goal attempts (87.0%), including 85-of-107 (79.4%) on attempts of 40 yards or longer.
- Boswell ranks fourth in field goal percentage (87.0%) among all NFL kickers with at least 200 field goal attempts since the start of the 2015 season.

#### FG PERCENTAGE LEADERS SINCE 2015 (MIN. 200 ATTEMPTS)

RANK	KICKER	M-A	FG%
1.	Justin Tucker	257-281	91.5
2.	Graham Gano	185-210	88.1
3.	Robbie Gould	197-224	87.9
4.	Chris Boswell	194-223	87.0
5.	Jason Myers	185-215	86.0

- · Boswell connected on field goals of 51 and 59-yards in Week 4 vs. N.Y. Jets. He registered the second game of his career with multiple field goals of 50 yards or longer (Nov. 8, 2021 vs. Chicago).
- Boswell is one of five kickers in the NFL with multiple field goals of 50 yards or longer in a single game since the start of the 2021 season.
- Boswell connected on three field goals (20, 48 and 53 yards) at Cincinnati in Week 1, including the 53-varder with 0:00 remaining in overtime that gave the Steelers a 23-20 victory.
- Boswell's 87.0 field goal percentage is the highest in Steelers history among kickers with at least 200 field goal attempts.

#### STEELERS ALL-TIME FG PERCENTAGE LEADERS (MIN. 200 ATTEMPTS)

RANK	KICKER, YEARS	FGM-FGA	FG%
1.	Chris Boswell, 2015-current	194-223	87.0
2.	Jeff Reed, 2002-10	204-249	81.9
3.	Gary Anderson, 1982-94	309-395	78.2
4.	Roy Gerela, 1971-78	146-227	64.3

 Boswell became the third player in team history with at least 150 field goals made in Week 2 of 2021.

#### STEELERS ALL-TIME FG MADE LEADERS

RAN	NK KICKER. YEARS	FGM
1.	Gary Anderson, 1982-94	309
2.	Jeff Reed, 2002-10	204
3.	Chris Boswell, 2015-current	194
4.	Roy Gerela, 1971-78	146
5.	Shaun Suisham, 2010-14	124

- Boswell has registered 32 career games with three or more field goals made.
- Boswell has connected on four or more field goals in a single game 12 times in his career.
- Boswell made a franchise record 25 consecutive field goals, which was the longest active streak in the NFL when it ended in Week 11 of 2020 at Jacksonville.
- Boswell's streak of 20 consecutive field goals made was snapped in Week 14 at Minnesota. His 20 consecutive field goals made is the fourth-longest in franchise

#### MOST CONSECUTIVE FG IN STEELERS HISTORY

RANK	KICKER. YEARS	CONSECUTIVE FGS
1.	Chris Boswell, 2019-20	25
2.	Shaun Suisham, 2013-14	24
3.	Jeff Reed, 2004-05	22
4.	Chris Boswell, 2021	20
5.	Gary Anderson, 1994	19
	Jeff Reed, 2007-08	19
7.	Gary Anderson, 1985	18
8.	Chris Boswell, 2016-17	17
	Norm Johnson, 1997	17
10.	Chris Boswell, 2017	16
	Shaun Suisham, 2012-13	16

# **BOZ FROM 50-PLUS**

- K Chris Boswell connected on a 55-vard field goal with 4:12 remaining in the second quarter that gave the Steelers a 10-6 lead in Week 6 vs. Tampa Bay.
- Boswell connected on field goals of 51 and 59-yards in Week 4 vs. N.Y. Jets. He registered the second game of his career with multiple field goals of 50 yards or longer (Nov. 8, 2021 vs. Chicago).
- Boswell is one of five kickers in the NFL with multiple field goals of 50 yards or longer in a single game since the start of the 2021 season.
- Boswell has connected on 20 of his last 23 field goals of 50+ yards, including 15 of his last 17.
- Boswell's recent streak of nine straight made field goals of 50+ yards was the longest such streak in franchise history.

# MOST CONSECUTIVE FG MADE FROM 50+ YARDS IN STEELERS HISTORY

RANK	KICKER, SPAN	STREAK
1.	Chris Boswell, 11/03/2019 - 12/5/2021	9
2.	Chris Boswell, 11/16/2017 - 11/08/2018	5
3.	Jeff Reed, 12/01/2002 - 10/17/2004	4
4.	Kris Brown, 11/12/2000 - 10/14/2001	3

 Boswell's nine straight made field goals of 50+ yards was tied for the 10th
LONGEST FG IN FRANCHISE HISTORY longest such streak in the NFL since the start of the 1983 season.

#### MOST CONSECUTIVE FG MADE FROM 50+ YARDS SINCE 1983

RANK	KICKER. TEAM (SPAN)	STREAK
1.	Stephen Hauschka, Sea-Buf (9/20/2015-11/19/2017)	13
2.	Robbie Gould, Chi (11/18/2010 - 10/10/2013)	12
	Blair Walsh, Min (09/09/2012 - 09/29/2013)	12
	Justin Tucker, Bal (12/27/2015 - 12/18/2016)	12
	Matt Prater, Det (01/03/2016 - 09/24/2017)	12
5.	Younghoe Koo, Atl (12/08/2019 - 10/31/2021)	11
	Tony Zendejas, Hou-LAN (11/13/1988 - 10/31/1993)	11
7.	Jason Hanson, Det (11/22/2007 - 11/08/2009)	10
	Jason Sanders, Mia (10 12/01/2019 - 11/29/2020)	10
	Ryan Longwell, Min (09/14/2008 - 10/23/2011)	10
10.	Chris Boswell, Pit (11/03/2019 - 12/5/2021)	9
	Adam Vinatieri, Ind (10/04/2015 - 10/09/2016)	9
	Justin Tucker, Bal (10/15/2017 - 11/18/2018)	9
	Matt Bryant, Atl (11/11/2010 - 11/10/2013)	9
	Matt Bryant, Atl (11/05/2017 - 11/18/2018)	9
15.	Morten Andersen, Atl (10/01/1995 - 10/20/1996)	8
	Phil Dawson, SF (11/10/2013 - 10/13/2014)	8
	Robbie Gould, Chi-SF (12/20/2015 - 11/12/2018)	8
	Harrison Butker, KC (12/01/2019 - 10/17/2021)	8
	Brandon McManus, Den (09/27/2020 - 12/06/2020)	8
	Stephen Gostkowski, NE (12/01/2013 - 11/15/2015)	8

- Boswell has made 22-of-27 (81.5%) field goal attempts in his NFL career from 50 yards or further, including franchise-best 59-yards in Week 9 of 2020 at AT&T Stadium against Dallas and Week 4 of 2022 at Acrisure Stadium against N.Y. Jets.
- No kicker made a field goal of at least 50 yards in the first nine seasons of Acrisure Stadium (2001-09). Prior to Boswell joining the Steelers in 2015, Acrisure Stadium witnessed just four field goals of at least 50 yards.
- Boswell has 18 field goals of at least 50 yards at Acrisure Stadium in his career.
- Boswell's 22 field goals made from 50-plus yards are the most in Steelers history (Gary Anderson and Jeff Reed shared the previous franchise record with eight).

### HIGHEST 50+ YARD FG PERCENTAGE FRANCHISE HISTORY (MIN. 15 50+ FGA)

RANK	PLAYER	FG-FGA	PCT.
1.	Chris Boswell	22-27	81.5
2.	Jeff Reed	8-17	47.1
3.	Gary Anderson	8-27	29.6

### HIGHEST 50+ YARD FG PERCENTAGE DURING SUPER BOWL ERA (MIN. 20 50+ FGA)

RANK	PLAYER	FG-FGA	PCT.
1.	Jeff Wilkins	20-24	83.3
2.	Chris Boswell	22-27	81.5
	Daniel Carlson	22-27	81.5
4.	Younghoe Koo	19-24	79.2
5.	Stephen Gostkowski	32-43	74.4

RANK	PLAYER (DATE, OPP.)	FG
1.	Chris Boswell (10/2/22 vs. N.Y. Jets)	59
	Chris Boswell (11/8/20 at Dallas)	59
3.	Chris Boswell (9/19/21 vs. Las Vegas)	56
4.	Chris Boswell (10/16/22 vs. Tampa Bay)	55
	Gary Anderson (11/25/84 vs. San Diego)	55
	Kris Brown (10/14/01 at Kansas City)	55
7.	Chris Boswell (11/8/21 vs. Chicago)	54
	Gary Anderson (12/8/91 at Houston)	54
9.	Chris Boswell (9/1/22 at Cincinnati)	53
	Chris Boswell (12/5/21 vs. Baltimore)	53
	Chris Boswell (11/26/17 vs. Green Bay)	53
	Gary Anderson (10/21/84 at Indianapolis)	53
	Jeff Reed (11/8/10 at Cincinnati)	53
	Jeff Reed (9/21/08 at Philadelphia)	53
	Shaun Suisham (11/9/14 at N.Y. Jets)	53

#### **LONGEST FG IN ACRISURE STADIUM HISTORY**

RANK	PLAYER, TEAM (DATE, OPP.)	FG
1.	Chris Boswell, Pittsburgh (10/2/22 vs. N.Y. Jets)	59
2.	Chris Boswell, Pittsburgh (9/19/21 vs. Las Vegas)	56
3.	Chris Boswell (10/16/22 vs. Tampa Bay)	55
4.	Chris Boswell, Pittsburgh (11/8/21 vs. Chicago)	54
5.	Chris Boswell, Pittsburgh (12/5/21 vs. Baltimore)	53
	Chris Boswell, Pittsburgh (11/26/17 vs. Green Bay)	53
	Dan Bailey, Dallas (11/13/16 at Pittsburgh)	53
8.	Chris Boswell, Pittsburgh (9/18/22 vs. New England)	52
	Chris Boswell, Pittsburgh (11/8/21 vs. Chicago)	52
	Chris Boswell, Pittsburgh (10/17/21 vs. Seattle)	52
	Chris Boswell, Pittsburgh (12/10/17 vs. Baltimore)	52
	Jeff Reed, Pittsburgh (9/12/10 vs. Atlanta)	52
	Justin Tucker, Baltimore (10/1/15 at Pittsburgh)	52

 Boswell has made five field goals of 50 yards or longer in 2022 (on six attempts), which is tied for the eighth-most in the NFL this season.

## MOST 50+ YARD FIELD GOALS IN 2022

RANK	KICKER	FGM
1.	Daniel Carlson	9
2.	Brett Maher	8
3.	Chase McLaughlin	7
4.	Justin Tucker	6
	Brandon McManus	6
	Younghoe Koo	6
	Greg Zuerlein	6
8.	Chris Boswell	5
	Four other players tied with	5

• Boswell has made 13 field goals of 50 yards or longer since the start of the 2021 season, which is the third-most in the NFL over the span.

#### MOST 50+ YARD FIELD GOALS SINCE 2021

RANK	KICKER	FGM
1.	Daniel Carlson	15
2.	Evan McPherson	14
3.	Chris Boswell	13
4.	Justin Tucker	12
	Graham Gano	12

 Boswell made eight field goals of 50 yards or longer in 2021 — the most by a Steelers kicker in a single season and second-most in the NFL.

# MOST 50+ YARD FIELD GOALS IN SINGLE-SEASON STEELERS HISTORY

RANK	KICKER, YEAR	FGM
1.	Chris Boswell, 2021	8
2.	Chris Boswell, 2022	4
	Chris Boswell, 2017	4
4.	Chris Boswell, 2015	2
	Kris Brown, 2001	2
	Jeff Reed, 2010	2
	Jeff Reed, 2004	2

 His eight 50+-yard field goals in 2021 were tied for the fifth-most in an NFL single season since 2000.

# MOST 50+ YARD FIELD GOALS SINCE 2000

RANK	KICKER, YEAR	FGM
1.	Brandon McManus, 2020	10
	Justin Tucker, 2016	10
	Blaire Walsh, 2012	10
4.	Evan McPherson, 2021	9
t-5.	Chris Boswell, 2021	8

AMERICAN FOOTBALL CONFERENCE												
EAST DIVISION												
TEAM	W	L	Т	PCT	PF	PA	NET PTS	HOME	AWAY	CONF	DIV	STREAK
Buffalo Bills	10	3	0	.769	353	221	132	5-1-0	5-2-0	7-2-0	2-2-0	Won 4
Miami Dolphins	8	5	0	.615	316	312	4	5-1-0	3-4-0	6-3-0	2-1-0	Lost 2
New England Patriots	7	6	0	.538	276	239	37	3-3-0	4-3-0	5-3-0	2-2-0	Won 1
New York Jets	7	6	0	.538	264	243	21	3-3-0	4-3-0	5-5-0	2-3-0	Lost 2
NORTH DIVISION												
TEAM	W	L	Т	PCT	PF	PA	NET PTS	HOME	AWAY	CONF	DIV	STREAK
Baltimore Ravens	9	4	0	.692	301	250	51	4-2-0	5-2-0	6-3-0	3-0-0	Won 2
Cincinnati Bengals	9	4	0	.692	335	265	70	5-1-0	4-3-0	6-3-0	2-3-0	Won 5
Cleveland Browns	5	8	0	.385	300	323	-23	3-3-0	2-5-0	3-7-0	2-2-0	Lost 1
Pittsburgh Steelers	5	8	0	.385	227	293	-66	2-4-0	3-4-0	2-7-0	1-3-0	Lost 1
		_	_	.000	LL,	270	00	2 7 0	0 4 0	2,0	100	LOST 1
SOUTH DIVISION												
TEAM	W	L	Т	PCT	PF 2/11	PA 276	NET PTS	HOME 2-2-0	AWAY	CONF 5-4-0	2-1-0	STREAK
Tennessee Titans	7	6	0	.538	241	276	-35	3-3-0	4-3-0	5-4-0	3-1-0	Lost 3
Jacksonville Jaguars	5	8	0	.385	294 209	294 298	-89	3-3-0 2-4-0	2-5-0 2-4-1	5-4-0 4-5-1	2-2-0 1-3-1	Won 1 Lost 3
Indianapolis Colts	1	ļ.,	1	.115	209	-	-89	2-4-0 0-5-1	1-6-0	-	1-3-1	
Houston Texans	<u> </u>	11	'	.115	ZII	314	-103	0-5-1	1-6-0	1-6-1	1-1-1	Lost 8
WEST DIVISION												
TEAM	W	L	Т	PCT	PF	PA	NET PTS	HOME	AWAY	CONF	DIV	STREAK
Kansas City Chiefs	10	3	0	.769	384	298	86	5-1-0	5-2-0	6-3-0	4-0-0	Won 1
Los Angeles Chargers	7	6	0	.538	295	326	-31	3-3-0	4-3-0	5-4-0	2-3-0	Won 1
Las Vegas Raiders	5	8	0	.385	308	313	-5	3-2-0	2-6-0	4-5-0	3-2-0	Lost 1
Denver Broncos	3	10	0	.231	194	238	-44	2-4-0	1-6-0	2-8-0	0-4-0	Lost 5
				ı	NATIONAL I	FOOTBALL	CONFEREN	CE				
EAST DIVISION												
TEAM	W	L	Т	PCT	PF	PA	NET PTS	HOME	AWAY	CONF	DIV	STREAK
Philadelphia Eagles	12	1	0	.923	386	248	138	6-1-0	6-0-0	7-1-0	3-1-0	Won 4
Dallas Cowboys	10	3	0	.769	360	229	131	7-1-0	3-2-0	7-3-0	3-1-0	Won 4
Washington Commanders	7	5	1	.577	253	256	-3	3-3-0	4-2-1	4-4-1	1-2-1	Tie 1
New York Giants	7	5	1	.577	267	300	-33	4-3-1	3-2-0	3-5-1	0-3-1	Lost 1
NORTH DIVISION												
TEAM	W	L	Т	PCT	PF	PA	NET PTS	HOME	AWAY	CONF	DIV	STREAK
Minnesota Vikings	10	3	0	.769	312	313	-1	6-1-0	4-2-0	6-3-0	3-1-0	Lost 1
Detroit Lions	6	7	0	.462	349	347	2	4-4-0	2-3-0	5-4-0	3-1-0	Won 2
Green Bay Packers	5	8	0	.385	263	302	-39	3-3-0	2-5-0	4-5-0	2-2-0	Won 1
Chicago Bears	3	10	0	.231	270	333	-63	2-4-0	1-6-0	1-8-0	0-4-0	Lost 6
SOUTH DIVISION												
TEAM	W	L	Т	PCT	PF	PA	NET PTS	HOME	AWAY	CONF	DIV	STREAK
Tampa Bay Buccaneers	6	7	0	.462	224	254	-30	4-3-0	2-4-0	6-3-0	3-1-0	Lost 1
Carolina Panthers	5	8	0	.385	260	290	-30	4-3-0	1-5-0	4-5-0	3-1-0	Won 2
Atlanta Falcons	5	8	0	.385	288	312	-24	4-3-0	1-5-0	4-5-0	1-3-0	Lost 2
New Orleans Saints	4	9	0	.308	265	297	-32	3-4-0	1-5-0	3-6-0	1-3-0	Lost 2
WEST DIVISION												
TEAM	W	L	Т	PCT	PF	PA	NET PTS	HOME	AWAY	CONF	DIV	STREAK
San Francisco 49ers	9	4	0	.692	317	197	120	6-1-0	3-3-0	7-2-0	4-0-0	Won 6
Seattle Seahawks	7	6	0	.538	342	334	8	3-3-0	4-3-0	5-5-0	3-1-0	Lost 1
Los Angeles Rams	4	9	0	.308	218	296	-78	3-5-0	1-4-0	3-7-0	1-4-0	Won 1
Arizona Cardinals	4	9	0	.308	277	348	-71	1-7-0	3-2-0	3-6-0	1-4-0	Lost 3
	1				1				1			

STEFLERS 2	022 REGULAR SEA	SON RECORD WHEN	
OTELERO 2	2022 SEASON		2022 SEASON
CATEGORY	W-L	CATEGORY	W-L
STEELERS AT ACRISURE STADIUM	2-4	IN SEPTEMBER	1-2
STEELERS ON THE ROAD	3-4	IN OCTOBER	1-4
STEELERS ON GRASS	2-7	IN NOVEMBER	2-1
STEELERS ON ARTIFICIAL TURF	3-1	IN DECEMBER	1-1
STEELERS IN DOMES	0-0	IN JANUARY	0-0
STEELERS IN RETRACTABLE ROOF STADIUMS	0-0		
STEELERS OUTDOORS	0-1	ON SUNDAY NIGHT	0-1
STEELERS INDOORS	0-0	ON THURSDAY NIGHT	0-1
ACRISURE STADIUM ROOF OPEN	0-0	ON MONDAY NIGHT	1-0
ACRISURE STADIUM ROOF CLOSED	0-0	ON SATURDAY	0-0
STEELERS SCORE FIRST	4-0	DAY GAMES	4-6
OPPONENT SCORES FIRST	1-8	KICKOFF AT 12:00 EST	0-0
STEELERS SCORE ON FIRST POSSESSION	3-0	KICKOFF AT 3:00/3:05/3:15/3:35 EST	0-0
STEELERS SCORE 20 OR MORE POINTS	4-2	NIGHT GAMES	1-2
STEELERS SCORE 19 OR LESS POINTS	1-6		
STEELERS ALLOW 20 OR MORE	1-5	VS. AFC NORTH OVERALL	1-3
STEELERS ALLOW 19 OR LESS POINTS	4-3	VS. AFC NORTH AT HOME	0-2
		VS. AFC NORTH ON THE ROAD	1-1
STEELERS LEAD AFTER 1ST QUARTER	5-0		
STEELERS TRAIL AFTER 1ST QUARTER	0-7	VS. AFC	2-7
SCORE TIED AFTER 1ST QUARTER	0-1	VS. AFC EAST	0-4
STEELERS LEAD AT HALFTIME	4-2	VS. AFC SOUTH	1-0
STEELERS TRAIL AT HALFTIME	0-6	VS. AFC WEST	0-0
SCORE TIED AT HALFTIME	1-0		
STEELERS LEAD AFTER 3RD QUARTER	3-1	VS. NFC	3-1
STEELERS TRAIL AFTER 3RD QUARTER	1-7	VS. NFC EAST	0-1
SCORE TIED AFTER 3RD QUARTER	1-0	VS. NFC SOUTH	3-0
GAME GOES TO OVERTIME	1-0	VS. NFC NORTH	0-0
		VS. NFC WEST	0-0
STEELERS HAVE + TURNOVER RATIO	4-1		
STEELERS HAVE - TURNOVER RATIO	0-6		
TURNOVER RATIO EVEN	1-1		
STEELERS HAVE 30:00+TOP	3-4		
STEELERS HAVE LESS THAN 30:00 TOP	2-4		
STEELERS HAVE 100-YARD RUSHER	0-0		
STEELERS HAVE 300 NET PASSING YARDS	0-1		
STEELERS HAVE 1 100-YARD RECEIVER	0-1		
STEELERS HAVE 2 100-YARD RECEIVERS	0-0		
STEELERS WIN COIN TOSS	1-4		
STEELERS LOSE COIN TOSS	4-4		

NO.	NAME	POS	нт	WT	DOB	EXP	COLLEGE	HOMETOWN	HOW ACQ
57	Adams Sr., Montravius	DT	6-4	304	7/24/1995	6	Auburn	Vienna, GA	FA '21
27	Allen, Marcus	LB	6-2	215	8/7/1996	4	Penn State	Silver Spring, MD	D5a '18
94	Alualu, Tyson	DE	6-3	304	5/12/1987	13	California	Honolulu. HI	UFA '17
94	Boswell, Chris	K	6-2	185	3/16/1991	8	Rice	Fort Worth, TX	FA '15
13	Boykin, Miles	WR	6-4	220	10/12/1996	4	Notre Dame	New Lenox, IL	W '22 (BAL)
55	Bush, Devin	LB	5-11	234	7/18/1998	4	Michigan	Pembroke Pines. FL	D1 '19
61	Cole, Mason	OL.	6-5	298	3/28/1996	5	Michigan	Tarpon Springs, FL	UFA '22
78	Daniels, James	OL.	6-4	327	9/13/1997	5	lowa	Warren, OH	UFA '22
77	Davis, Jesse	OL.	6-6	318	9/15/1991	6	Idaho	Asotin, WA	TR '22 (MIN)
69	Dotson, Kevin	0L	6-4	321	9/18/1996	3	Louisiana	Plaquemine, LA	D4b '20
34	Edmunds, Terrell	S	6-1	217	1/20/1997	5	Virginia Tech	Danville, VA	D1 '18
39	Fitzpatrick, Minkah	S	6-1	207	11/17/1996	5	Alabama	Old Bridge, NJ	TR '19 (MIA)
88	Freiermuth, Pat	TE	6-5	258	10/25/1998	2	Penn State	Merrimac, MA	D2 '21
81	Gentry, Zach	TE	6-8	265	9/10/1996	4	Michigan	Albuquerque, NM	D5 '19
53	Green, Kendrick	G	6-4	315	12/22/1998	2	Illinois	Peoria, IL	D3 '21
22	Harris, Najee	RB	6-1	242	3/9/1998	2	Alabama	Antioch, CA	D1 '21
6	Harvin III, Pressley	P	6-0	255	9/17/1998	2	Georgia Tech	Alcolu, SC	D7b '21
60	Hassenauer, J.C.	Ċ	6-2	295	9/15/1995	3	Alahama	Woodbury, MN	FA '19
97	Heyward, Cameron	DT	6-5	295	5/6/1989	12	Ohio State	Pittsburgh, PA	D1 '11
83	Heyward, Connor	TE/FB	6-0	230	1/22/1999	R	Michigan State	Duluth, GA	D6 '22
56	Highsmith, Alex	LB	6-4	242	8/7/1997	3	Charlotte	Wilmington, NC	D3 '20
51	Jack, Myles	LB	6-1	255	9/3/1995	7	UCLA	Scottsdale, AZ	FA '22
16	Jackson, Josh	DB	6-0	196	4/3/1996	4	lowa	Corinth, Texas	FA '22
18	Johnson, Diontae	WR	5-10	183	7/5/1996	4	Toledo	Ruskin, FL	D3a '19
48	Jones, Jamir	LB	6-3	255	6/14/1998	2	Notre Dame	Rochester, NY	W '22 (JAX)
23	Kazee, Damontae	S	5-11	174	6/5/1993	6	San Diego State	San Bernardino, CA	FA '22
28	Killebrew, Miles	S	6-2	222	5/10/1993	7	Southern Utah	Henderson, NV	D4 '16
46	Kuntz, Christian	LS	6-1	228	4/13/1994	2	Duquesne	Pittsburgh, PA	FA '20
98	Leal. DeMarvin	DE	6-4	290	7/1/2000	R	Texas A&M	San Antonio, TX	D3 '22
92	Loudermilk, Isaiahh	DT	6-7	293	10/10/1997	2	Wisconsin	Howard, KS	D5 '21
35	Maulet, Arthur	CB	5-10	190	7/13/1993	6	Memphis	New Orleans, LA	FA '21
65	Moore Jr., Dan	OT	6-5	315	9/28/1998	2	Texas A&M	Beaumont, TX	D4a '21
21	Norwood, Tre	DB	6-0	194	4/19/1999	2	Oklahoma	Fort Smith, AR	D7a '21
99	Ogunjobi, Larry	DT	6-3	305	6/3/1994	6	Charlotte	Greensboro, NC	FA '22
76	Okorafor, Chukwuma	0L	6-6	320	8/8/1997	5	Western Michigan	Southfield, MI	D3b '18
89	Olszewski, Gunner	WR	6-0	190	11/26/1996	4	Bemidji State	Alvin, TX	UFA '22
14	Pickens, George	WR	6-3	200	3/4/2001	R	Georgia	Hoover, AL	D2 '22
8	Pickett, Kenny	QB	6-3	220	6/6/1998	R	Pittsburgh	Oakhurst, NJ	D1 '22
42	Pierre, James	CB	6-2	185	9/16/1996	3	Florida Atlantic	Deerfield Beach, FL	UDFA '20
50	Reed, Malik	OLB	6-2	235	8/5/1996	4	Nevada	Dothan, AL	TR '22 (DEN)
93	Robinson, Mark	LB	5-11	235	8/14/1999	R	Mississippi	Leesburg, GA	D7a '22
2	Rudolph, Mason	QB	6-5	235	6/17/1995	5	Oklahoma State	Rock Hill, SC	D3a '18
72	Scott, Trent	0L	6-5	320	1/25/1994	5	Grambling State	Huntsville, AL	FA '22
82	Sims, Steven	WR	5-10	176	3/31/1997	3	Kansas	Houston, TX	FA '21
24	Snell Jr., Benny	RB	5-10	224	2/26/1998	4	Kentucky	Columbus, OH	D4 '19
41	Spillane, Robert	LB	6-1	229	12/14/1995	4	Western Michigan	Oak Park, IL	FA '19
20	Sutton, Cameron	CB	5-11	188	2/27/1995	6	Tennessee	Jonesboro, GA	D3a '17
10	Trubisky, Mitch	QB	6-2	220	8/20/1994	6	North Carolina	Mentor, OH	UFA '22
29	Wallace, Levi	CB	6-0	179	6/12/1995	5	Alabama	Tucson, AZ	UFA '22
30	Warren, Jaylen	RB	5-8	215	11/1/1998	R	Oklahoma State	Cottonwoods Heights, UT	UDFA '22
44	Watt, Derek	FB	6-2	234	11/7/1992	7	Wisconsin	Pewaukee, WI	UFA '20
90	Watt, T.J.	LB	6-4	252	10/11/1994	6	Wisconsin	Pewaukee, WI	D1 '17
95	Wormley, Chris	DL	6-5	300	10/25/1993	6	Michigan	Toledo, OH	TR '20 (BAL)
Injured R	eserve (7)								
19	Austin III. Calvin	WR	5-9	162	3/24/1999	R	Memphis	Memphis, TN	D4 '22
17	Jackson III, William	CB	6-0	196	10/27/1992	6	Houston	Houston, TX	TR '22 (WAS)
38	Joseph, Karl	S	5-10	200	9/8/1993	7	West Virginia	Orlando, FL	FA '21 `
33	McNichols, Jeremy	RB	5-9	205	12/26/1995	2	Boise State	Santa Margarita, Calif.	FA '20
17	Miller, Anthony	WR	5-11	199	10/9/1994	5	Memphis	Memphis, TN	FA '21
30	Platel, Carlins	DB	6-1	205	8/15/1999	R	South Carolina	Everett, MA	UDFA '22
25	Witherspoon, Ahkello	CB	6-2	195	3/21/1995	6	Colorado	Sacramento, CA	TR '21 (SEA)
Denstina	Squad (16)						•		
96	Anenih, David	LB	6-2	245	8/15/1999	R	Houston	Arlington, Texas	FA '22
84		WR	6-1	198	12/11/1996	2	Louisiana-Lafayette	Ackerman, Miss.	FA '22 FA '22
73	Bradley, Ja'Marcus Davis, Carlos	DT	6-2	320	8/22/1996	3	Nebraska	Blue Springs, MO	D7 '20
33	Dawson, Duke	CB	5-10	198	10/13/1995	4	Florida	Cross City, FL	FA '22
68	Dunkle, William	G	6-5	330	12/30/1999	R	San Diego State	Chula Vista, CA	FA '22 FA '22
45	Egbule, Emeke	OLB	6-2	245	10/13/1996	4	Houston	Houston, Texas	FA '22
45 40	Gilbert, Mark	CB	6-1	192	6/1/1997	2	Duke	Favetteville, NC	FA 22 FA '22
38	Huntley, Jason	RB	5-9	195	4/20/1998	2	New Mexico State	Arlington, Texas	D5 '20
38 74	Leglue, John	OL.	6-7	310	4/20/1998	2	Tulane	Allexandria, LA	FA '20
74 62	Legiue, John McCollum, Ryan	C	6-5	300	3/4/1998	2	Texas A&M		W '22 (DET)
26	McFarland Jr., Anthony	RB	5-8	193	3/4/1998	3	Maryland Maryland	Spring, TX Hyattsville, MD	D4a '20
37	Riley, Elijah	S	5-8 6-0	205	6/12/1999	3	Army	Port Jefferson, NY	W '22 (NYJ)
49	Russell, Chapelle	LB	6-1	230	1/20/1998	3	Temple	Lakewood, NJ	W 22 (NYJ) FA '22
49 15	White, Cody	WR	6-3	230	1/20/199/	2	Michigan State	Novi. MI	FA '22 FA '20
		TE	6-4	235		R	Michigan State UT Martin		FA '22
87 79	Williams, Rodney	DT			4/10/2000	3		Memphis, TN	
/9	Wren, Renell	UΙ	6-5	315	10/23/1995	3	Arizona State	St. Louis, MO	FA '22

COACHING STAFF

HEAD COACH: Mike Tomlin
ASSISTANTS: John Mitchell (Asst. Head Coach); Teryl Austin (Defensive Coordinator); Matt Canada (Offensive Coordinator); Danny Smith (Special Teams Coordinator);
Brian Flores (Senior Defensive Assistant); Grady Brown (Secondary); Karl Dunbar (Defensive Line); Eddie Faulkner (Running Backs); Frisman Jackson (Wide Receivers); Pat
Meyer (Offensive Line); Jerry Olsavsky (Inside Linebackers); Alfredo Roberts (Tight Ends); Mike Sullivan (Quarterbacks); David Corley (Assistant Quarterbacks); David Corley (Assistant Quarterbacks); Denzel Martin
(Assistant Outside Linebackers); Isaac Williams (Assistant Outside Linebackers); Matt Tomsho (Quality Control); Garrett Giemont
(Senior Conditioning Coordinator); Marcel Pastoor (Head Strength & Conditioning Coach); Rodain Delus (Strength & Conditioning Assistant)

NO.	NAME	POS	нт	WT	DOB	EXP	COLLEGE	HOMETOWN	HOW ACO
2	Rudolph, Mason	QB	6-5	235	6/17/1995	5	Oklahoma State	Rock Hill, SC	D3a '18
		P P	6-0	255	9/17/1998	2			D7b '21
6	Harvin III, Pressley		0-0				Georgia Tech	Alcolu, SC	
8	Pickett, Kenny	QB	6-3	220	6/6/1998	R	Pittsburgh	Oakhurst, NJ	D1 '22
9	Boswell, Chris	K	6-2	185	3/16/1991	8	Rice	Fort Worth, TX	FA '15
10	Trubisky, Mitch	QB	6-2	220	8/20/1994	6	North Carolina	Mentor, OH	UFA '22
13	Boykin, Miles	WR	6-4	220	10/12/1996	4	Notre Dame	New Lenox, IL	W '22 (BAL)
14	Pickens, George	WR	6-3	200	3/4/2001	R	Georgia	Hoover, AL	D2 '22
16	Jackson, Josh	DB	6-0	196	4/3/1996	4	lowa	Corinth, Texas	FA '22
18	Johnson, Diontae	WR	5-10	183	7/5/1996	4	Toledo	Ruskin, FL	D3a '19
20	Sutton, Cameron	CB	5-11	188	2/27/1995	6	Tennessee	Jonesboro, GA	D3a '17
21	Norwood, Tre	DB	6-0	194	4/19/1999	2	Oklahoma	Fort Smith, AR	D7a '21
22	Harris, Najee	RB	6-1	242	3/9/1998	2	Alabama	Antioch, CA	D1 '21
23	Kazee, Damontae	S	5-11	174	6/5/1993	6	San Diego State	San Bernardino, CA	FA '22
24	Snell Jr., Benny	RB	5-10	224 215	2/26/1998	4	Kentucky	Columbus, OH	D4 '19
27	Allen, Marcus	LB	6-2		8/7/1996		Penn State	Silver Spring, MD	D5a '18
28	Killebrew, Miles	S	6-2	222	5/10/1993	7	Southern Utah	Henderson, NV	D4 '16
29	Wallace, Levi	CB	6-0	179	6/12/1995	5	Alabama	Tucson, AZ	UFA '22
30	Warren, Jaylen	RB	5-8	215	11/1/1998	R	Oklahoma State	Cottonwoods Heights, UT	UDFA '22
34	Edmunds, Terrell	S	6-1	217	1/20/1997	5	Virginia Tech	Danville, VA	D1 '18
35	Maulet, Arthur	CB	5-10	190	7/13/1993	6	Memphis	New Orleans, LA	FA '21
39	Fitzpatrick, Minkah	S	6-1	207	11/17/1996	5	Alabama	Old Bridge, NJ	TR '19 (MIA)
41	Spillane, Robert	LB	6-1	229	12/14/1995	4	Western Michigan	Oak Park, IL	FA '19 `
42	Pierre, James	CB	6-2	185	9/16/1996	3	Florida Atlantic	Deerfield Beach, FL	UDFA '20
44	Watt, Derek	FB	6-2	234	11/7/1992	7	Wisconsin	Pewaukee, WI	UFA '20
46	Kuntz, Christian	LS	6-1	228	4/13/1994	2	Duquesne	Pittsburgh, PA	FA '20
48	Jones, Jamir	LB	6-3	255	6/14/1998	2	Notre Dame	Rochester, NY	W '22 (JAX)
50	Reed, Malik	OLB	6-2	235	8/5/1996	4	Nevada	Dothan, AL	TR '22 (DEN)
51	Jack, Myles	LB	6-1	255	9/3/1995	7	UCLA	Scottsdale, AZ	FA '22
53	Green, Kendrick	G	6-4	315	12/22/1998	2	Illinois	Peoria, IL	D3 '21
55	Bush, Devin	LB	5-11	234	7/18/1998	4	Michigan	Pembroke Pines, FL	D1 '19
56	Highsmith, Alex	LB	6-4	242	8/7/1997	3	Charlotte	Wilmington, NC	D3 '20
57	Adams Sr., Montravius	DT	6-4	304	7/24/1995	6	Auburn	Vienna, GA	FA '21
60	Hassenauer, J.C.	С	6-2	295	9/15/1995	3	Alabama	Woodbury, MN	FA '19
61	Cole, Mason	0L	6-5	298	3/28/1996	5	Michigan	Tarpon Springs, FL	UFA '22
65	Moore Jr., Dan	OT	6-5	315	9/28/1998	2	Texas A&M	Beaumont, TX	D4a '21
69	Dotson, Kevin	OL.	6-4	321	9/18/1996	3	Louisiana	Plaquemine, LA	D4b '20
72	Scott, Trent	OL OL	6-5	321	1/25/1994	5	Grambling State	Huntsville, AL	FA '22
76	Okorafor, Chukwuma	0L	6-6	320	8/8/1997	5	Western Michigan	Southfield, MI	D3b '18
77	Davis, Jesse	0L	6-6	318	9/15/1991	6	Idaho	Asotin, WA	TR '22 (MIN)
78	Daniels, James	0L	6-4	327	9/13/1997	5	lowa	Warren, OH	UFA '22
81	Gentry, Zach	TE	6-8	265	9/10/1996	4	Michigan	Albuquerque, NM	D5 '19
82	Sims, Steven	WR	5-10	176	3/31/1997	3	Kansas	Houston, TX	FA '21
83	Heyward, Connor	TE/FB	6-0	230	1/22/1999	R	Michigan State	Duluth, GA	D6 '22
88	Freiermuth, Pat	TE	6-5	258	10/25/1998	2	Penn State	Merrimac, MA	D2 '21
89	Olszewski, Gunner	WR	6-0	190	11/26/1996	4	Bemidji State	Alvin, TX	UFA '22
90	Watt, T.J.	LB	6-4	252	10/11/1994	6	Wisconsin	Pewaukee, WI	D1 '17
92	Loudermilk, Isaiahh	DT	6-7	293	10/10/1997	2	Wisconsin	Howard, KS	D5 '21
93	Robinson, Mark	LB	5-11	235	8/14/1999	R	Mississippi	Leesburg, GA	D7a '22
94	Alualu, Tyson	DF	6-3	304	5/12/1987	13	California	Honolulu, HI	UFA '17
95	Wormley, Chris	DL	6-5	300	10/25/1993	6	Michigan	Toledo, OH	TR '20 (BAL)
97	Heyward, Cameron	DT	6-5	295	5/6/1989	12	Ohio State	Pittsburgh, PA	D1 '11
98	Leal, DeMarvin	DE	6-4	290	7/1/2000	R	Texas A&M	San Antonio, TX	D3 '22
99	Ogunjobi, Larry	DT	6-3	305	6/3/1994	6	Charlotte	Greensboro, NC	FA '22
Inius - I	Peneryo (7)						•		
	Reserve (7) Miller, Anthony	WR	5-11	199	10/9/1994	5	Memphis	Manadia TN	FA '21
17								Memphis, TN	
17	Jackson III, William	CB	6-0	196	10/27/1992	6	Houston	Houston, TX	TR '22 (WAS)
19	Austin III, Calvin	WR	5-9	162	3/24/1999	R	Memphis	Memphis, TN	D4 '22
25	Witherspoon, Ahkello	CB	6-2	195	3/21/1995	6	Colorado	Sacramento, CA	TR '21 (SEA)
30	Platel, Carlins	DB	6-1	205	8/15/1999	R	South Carolina	Everett, MA	UDFA '22
33	McNichols, Jeremy	RB	5-9	205	12/26/1995	2	Boise State	Santa Margarita, Calif.	FA '20
38	Joseph, Karl	S	5-10	200	9/8/1993	7	West Virginia	Orlando, FL	FA '21
	•						-		
D	C						•		
	Squad (16)								E . 10 C
15	White, Cody	WR	6-3	215	11/28/1998	2	Michigan State	Novi, MI	FA '20
26	McFarland Jr., Anthony	RB	5-8	193	3/4/1999	3	Maryland	Hyattsville, MD	D4a '20
33	Dawson, Duke	CB	5-10		10/13/1995	4	Florida	Cross City, FL	FA '22
37	Riley, Elijah	S	6-0	205	6/12/1998	3	Army	Port Jefferson, NY	W '22 (NYJ)
38	Huntley, Jason	RB	5-9	195	4/20/1998	2	New Mexico State	Arlington, Texas	D5 '20
40	Gilbert, Mark	CB	6-1	192	6/1/1997	2	Duke	Fayetteville, NC	FA '22
45	Egbule, Emeke	OLB	6-2	245	10/13/1996	4	Houston	Houston, Texas	FA '22
49	Russell, Chapelle	LB	6-1	230	1/20/1997	3	Temple	Lakewood, NJ	FA '22
62	McCollum, Ryan	C	6-5	300	3/4/1998	2	Texas A&M	Spring, TX	W '22 (DET)
68	Dunkle, William	G	6-5	330	12/30/1999	R	San Diego State	Chula Vista, CA	FA '22
73	Dunkie, William Davis, Carlos	DT		320	8/22/1996	3	Nehraska	Blue Springs, MO	D7 '20
			6-2						
74	Leglue, John	0L	6-7	310	4/17/1996	2	Tulane	Alexandria, LA	FA '20
79	Wren, Renell	DT	6-5	315	10/23/1995	3	Arizona State	St. Louis, MO	FA '22
84	Bradley, Ja'Marcus	WR	6-1	198	12/11/1996	2	Louisiana-Lafayette	Ackerman, Miss.	FA '22
87	Williams, Rodney	TE	6-4	235	4/10/2000	R	UT Martin	Memphis, TN	FA '22
96	Anenih, David	LB	6-2	245	8/15/1999	R	Houston	Arlington, Texas	FA '22
COACHI	NG STAFF								

HEAD COACH: Mike Tomlin

ASSISTANTS: John Mitchell (Asst. Head Coach); Teryl Austin (Defensive Coordinator); Matt Canada (Offensive Coordinator); Danny Smith (Special Teams Coordinator);
Brian Flores (Senior Defensive Assistant); Grady Brown (Secondary); Karl Dunbar (Defensive Line); Eddie Faulkner (Running Backs); Frisman Jackson (Wide Receivers); Pat
Meyer (Offensive Line); Jerry Olsavsky (Inside Linebackers); Alfredo Roberts (Tight Ends); Mike Sullivan (Quarterbacks); David Corley (Assistant Quarterbacks); Denzel Martin
(Assistant Outside Linebackers); Isaac Williams (Assistant Outside Linebackers); Mart Tomsho (Quality Control); Garrett Giemont
(Senior Conditioning Coordinator); Marcel Pastoor (Head Strength & Conditioning Coach); Rodain Delus (Strength & Conditioning Assistant)

QUARTERBACKS (3)			
2 Mason Rudolph 10 Mitch Trubisky		8 Kenny Pickett Q	В
RUNNING BACKS (4)			
22 Najee Harris 30 Jaylen Warren	RB RB	24 Benny Snell Jr. R 44 Derek Watt F	
WIDE RECEIVERS (5)			
13 Miles Boykin 18 Diontae Johnson 89 Gunner Olszewski	WR	14 George Pickens W 82 Steven Sims W	R R
TIGHT ENDS (3)			
81 Zach Gentry		83 Connor Heyward TE/F	В
OFFENSIVE LINE (9)			
53 Kendrick Green 61 Mason Cole 69 Kevin Dotson 76 Chukwuma Okorafor 78 James Daniels	. OL . OL . OL	60 J.C. Hassenauer	T L
LINEBACKERS (9)			
27 Marcus Allen 48 Jamir Jones 51 Myles Jack 56 Alex Highsmith 93 Mark Robinson	LB LB LB	41 Robert Spillane       L         50 Malik Reed       OL         55 Devin Bush       L         90 T.J. Watt       L	B B
DEFENSIVE BACKS (10)			
16 Josh Jackson	DB S S	20 Cameron Sutton         C           23 Damontae Kazee         C           29 Levi Wallace         C           35 Arthur Maulet         C           42 James Pierre         C	S B B
DEFENSIVE LINE (7)			
57 Montravius Adams Sr. 94 Tyson Alualu 97 Cameron Heyward 99 Larry Ogunjobi	DE DT	92 Isaiahh Loudermilk D 95 Chris Wormley D 98 DeMarvin Leal D	L
SPECIALISTS (3)			
6 Pressley Harvin III 46 Christian Kuntz		9 Chris Boswell	K

			202	22 PIT	TSBURGH	STE	ELERS	EXPERIENCE (AS O	F DECEMBER 18, 2022	2)				
NO	NAME	POS	HT	WT			EXP	COLLEGE	HOMETOWN	HOW ACQ	GP	GS	DPN	INA
0.1	Tyson Alualu	DE	6.3	304	05/12/87	35		RTEENTH SEASON (1) California	Honolulu, HI	UFA '17	13	2	0	0
							T۱	WELFTH SEASON (1)						
97	Cameron Heyward	DT	6-5	295	05/06/89	33	12	Ohio State	Pittsburgh, PA	D1 '11	13	13	0	0
9	Chris Boswell	K	6-2	185	03/16/91	31	8	Rice	Fort Worth, TX	FA '15	8	0	0	1
44	Derek Watt	FB	6-2	234	11/07/92	30	7	Wisconsin	Pewaukee, WI	UFA '20	13	3	0	0
38		S	5-10	200	09/08/93	29	7	West Virginia	Orlando, FL	FA '21	0	0	0	0
28	Miles Killebrew	S	6-2	222	05/10/93	29	7	Southern Utah	Henderson, NV	D4 '16	13	0	0	0
51	Myles Jack	LB	6-1	255	09/03/95	27	7	UCLA SIXTH SEASON (11)	Scottsdale, AZ	FA '22	12	12	1	0
	Ahkello Witherspoon	CB	6-2	195	03/21/95	27	6	Colorado	Sacramento, CA	TR '21 (SEA)	4	4	0	7
	Arthur Maulet Cameron Sutton	CB	5-10	190	07/13/93	29	6	Memphis	New Orleans, LA	FA '21 D3a '17	13	6	0	0
20 95	Cameron Sutton Chris Wormley	CB DL	5-11 6-5	300	10/25/93	27	6	Tennessee Michigan	Jonesboro, GA Toledo, OH	TR '20 (BAL)	13	11	0	0
	Damontae Kazee	S	5-11	174	06/05/93	29	6	San Diego State	San Bernardino, CA	FA '22	5	3	0	0
77	Jesse Davis	0L	6-6	318	09/15/91	31	6	Idaho	Asotin, WA	TR '22 (MIN)	10	0	2	0
99	Larry Ogunjobi Mitch Trubisky	DT OB	6-3	305 220	06/03/94 08/20/94	28	6	Charlotte North Carolina	Greensboro, NC Mentor, OH	FA '22 UFA '22	12	12	7	0
57	Montravius Adams Sr.	DT	6-4	304	07/24/95	27	6	Auburn	Vienna, GA	FA '21	13	5	0	0
90	T.J. Watt	LB	6-4	252	10/11/94	28	6	Wisconsin	Pewaukee, WI	D1 '17	6	6	0	0
17	William Jackson III	CB	6-0	196	10/27/92	30	6	Houston FIFTH SEASON (9)	Houston, TX	TR '22 (WAS)	4	4	0	4
17	Anthony Miller	WR	5-11	199	10/09/94	28	5	Memphis	Memphis, TN	FA '21	0	0	0	0
76	Chukwuma Okorafor	0L	6-6	320	08/08/97	25	5	Western Michigan	Southfield, MI	D3b '18	13	13	0	0
78 29	James Daniels	OL CB	6-4	327 179	09/13/97	25 27	5	lowa	Warren, OH	UFA '22	13	13	0	0
61	Levi Wallace Mason Cole	OF	6-0	298	06/12/95	26	5	Alabama Michigan	Tucson, AZ Tarpon Springs, FL	UFA '22 UFA '22	11	6	0	2
2	Mason Rudolph	QB	6-5	235	06/17/95	27	5	Oklahoma State	Rock Hill, SC	D3a '18	0	0	0	13
	Minkah Fitzpatrick	S	6-1	207	11/17/96	26	5	Alabama	Old Bridge, NJ	TR '19 (MIA)	11	11	0	2
	Terrell Edmunds Trent Scott	S OL	6-1	217 320	01/20/97 01/25/94	25 28	5	Virginia Tech Grambling State	Danville, VA Huntsville, AL	D1 '18 FA '22	12	12	0	0
							FC	OURTH SEASON (12)					-	
	Benny Snell Jr.	RB	5-10	224	02/26/98	24	4	Kentucky	Columbus, OH	D4 '19	13	0	0	0
55 18	Devin Bush Diontae Johnson	LB WR	5-11 5-10	234 183	07/18/98 07/05/96	24 26	4	Michigan Toledo	Pembroke Pines, FL Ruskin, FL	D1 '19 D3a '19	13	13	0	0
33	Duke Dawson	CB	5-10	198	10/13/95	27	4	Florida	Cross City, FL	FA '22	0	0	0	0
45	Emeke Egbule	OLB	6-2	245	10/13/96	26	4	Houston	Houston, Texas	FA '22	0	0	0	0
89	Gunner Olszewski	WR	6-0	190	11/26/96	26	4	Bemidji State	Alvin, TX	UFA '22	12	1	0	1
16 50	Josh Jackson Malik Reed	OLB	6-0	196	04/03/96 08/05/96	26 26	4	lowa Nevada	Corinth, Texas Dothan, AL	FA '22 TR '22 (DEN)	11	2	0	5
27	Marcus Allen	LB	6-2	215	08/07/96	26	4	Penn State	Silver Spring, MD	D5a '18	13	0	0	0
13	Miles Boykin	WR	6-4	220	10/12/96	26	4	Notre Dame	New Lenox, IL	W '22 (BAL)	12	0	0	1
41 81	Robert Spillane Zach Gentry	LB TE	6-1	229	12/14/95 09/10/96	26 26	4	Western Michigan Michigan	Oak Park, IL Albuquerque, NM	FA '19 D5 '19	12	10	0	0
							1	THIRD SEASON (10)						
56 26	Alex Highsmith	LB RB	6-4 5-8	242 193	08/07/97	25 23	3	Charlotte Maryland	Wilmington, NC Hvattsville, MD	D3 '20 D4a '20	13	13	0	0
73	Anthony McFarland Jr. Carlos Davis	DT	6-2	320	03/04/99	26	3	Nebraska	Blue Springs, MO	D4a 20 D7 '20	1	0	0	0
	Chapelle Russell	LB	6-1	230	01/20/97	25	3	Temple	Lakewood, NJ	FA '22	0	0	0	0
37	Elijah Riley	S	6-0	205	06/12/98	24	3	Army	Port Jefferson, NY	W '22 (NYJ)	1	0	1	1
60 42	J.C. Hassenauer James Pierre	C	6-2	295 185	09/15/95	27 26	3	Alabama Florida Atlantic	Woodbury, MN Deerfield Beach, FL	FA '19 UDFA '20	13	2	0	0
69	Kevin Dotson	OL	6-4	321	09/18/96	26	3	Louisiana	Plaguemine, LA	D4b '20	13	13	0	0
79	Renell Wren	DT	6-5	315	10/23/95	27	3	Arizona State	St. Louis, MO	FA '22	0	0	0	0
82	Steven Sims	WR	5-10	176	03/31/97	25	3	Kansas ECOND SEASON (16)	Houston, TX	FA '21	8	1	0	5
46	Christian Kuntz	LS	6-1	228	04/13/94	28	2	Duquesne (10)	Pittsburgh, PA	FA '20	13	0	0	0
15	Cody White	WR	6-3	215	11/28/98	24	2	Michigan State	Novi, MI	FA '20	1	1	0	0
65 92	Dan Moore Jr. Isaiahh Loudermilk	DT	6-5	315 293	09/28/98	24 25	2	Texas A&M Wisconsin	Beaumont, TX Howard, KS	D4a '21 D5 '21	13	13	0	0
84	Ja'Marcus Bradley	WR	6-1	198	12/11/96	26	2	Louisiana-Lafayette	Ackerman, Miss.	FA '22	0	0	0	6
48	Jamir Jones	LB	6-3	255	06/14/98	24	2	Notre Dame	Rochester, NY	W '22 (JAX)	1	0	0	0
38	Jason Huntley	RB	5-9	195	04/20/98	24	2	New Mexico State	Arlington, Texas	D5 '20	0	0	0	0
74	Jeremy McNichols John Leglue	RB OL	5-9 6-7	205 310	12/26/95 04/17/96	26 26	2	Boise State Tulane	Santa Margarita, Calif. Alexandria. LA	FA '20 FA '20	0	0	0	0
53	Kendrick Green	G	6-4	315	12/22/98	23	2	Illinois	Peoria, IL	D3 '21	0	0	0	13
40	Mark Gilbert	CB	6-1	192	06/01/97	25	2	Duke	Fayetteville, NC	FA '22	0	0	0	0
22	Najee Harris Pat Freiermuth	RB TE	6-1	242	03/09/98	24	2	Alabama Penn State	Antioch, CA Merrimac, MA	D1 '21 D2 '21	13 12	13	0	0
6	Pressley Harvin III	P	6-0	255	09/17/98	24	2	Georgia Tech	Alcolu, SC	D7b '21	13	0	0	0
62	Ryan McCollum	C	6-5	300	03/04/98	24	2	Texas A&M	Spring, TX	W '22 (DET)	0	0	0	0
21	Tre Norwood	DB	6-0	194	04/19/99	23	2	Oklahoma ROOKIE (11)	Fort Smith, AR	D7a '21	13	3	0	0
19	Calvin Austin III	WR	5-9	162	03/24/99	23	R	Memphis	Memphis, TN	D4 '22	0	0	0	0
30	Carlins Platel	DB	6-1	205	08/15/99	23	R	South Carolina	Everett, MA	UDFA '22	0	0	0	0
83	Connor Heyward	TE/FB	6-0	230	01/22/99	23	R	Michigan State	Duluth, GA	D6 '22	13	0	0	0
96 98	David Anenih DeMarvin Leal	LB DE	6-2	245	08/15/99 07/01/00	23	R	Houston Texas A&M	Arlington, Texas San Antonio, TX	FA '22 D3 '22	7	0	0	0
14	George Pickens	WR	6-3	200	03/04/01	21	R	Georgia	Hoover, AL	D2 '22	13	8	0	0
	Jaylen Warren	RB	5-8	215	11/01/98	24	R	Oklahoma State	Cottonwoods Heights, UT	UDFA '22	12	0	0	1
30		OB	6-3	220	06/06/98	24	R	Pittsburgh	Oakhurst, NJ	D1 '22	10	9	3	0
8	Kenny Pickett		5.11	225	00/14/00	າາ	D	Micciccippi	Loochura CA	D7a '22	- 1	0		
	Kenny Pickett Mark Robinson Rodney Williams	LB TF	5-11 6-4	235	08/14/99 04/10/00	23 22	R R	Mississippi UT Martin	Leesburg, GA Memphis, TN	D7a '22 FA '22	1 0	0	0	11

# ROSTER/HOW BUILT

YEAR	DRAFTEES (26)	FREE AGENTS (18)	COLLEGE FREE AGENTS (2)	TRADES/WAIVERS (5)
2022	QB Kenny Pickett (1) WR George Pickens (2) DE DeMarvin Leal (3) TE/FB Connor Heyward (6) LB Mark Robinson (7a)	OL Mason Cole (UFA '22) OL James Daniels (UFA '22) LB Myles Jack (FA '22) S Damontae Kazee (FA '22) TT Larry Ogunjobi (FA '22) WR Gunner Olszewski (UFA '22) OL Trent Scott (FA '22) QB Mitch Trubisky (UFA '22) CB Levi Wallace (UFA '22)	RB Jaylen Warren (UDFA '22)	WR Miles Boykin (W '22 BAL) LB Jamir Jones (W '22 JAX) OLB Malik Reed (TR '22 DEN)
2021	RB Najee Harris (1) TE Pat Freiermuth (2) G Kendrick Green (3) OT Dan Moore Jr. (4a) DT Isaiahh Loudermilk (5) DB Tre Norwood (7a) P Pressley Harvin III (7b)	DT Montravius Adams Sr. (FA '21) CB Arthur Maulet (FA '21) WR Steven Sims (FA '21)		
2020	LB Alex Highsmith (3) OL Kevin Dotson (4)	LS Christian Kuntz (FA '20) FB Derek Watt (UFA '20)	CB James Pierre (UDFA '20)	DL Chris Wormley (TR '20 BAL)
2019	LB Devin Bush (1) WR Diontae Johnson (3) RB Benny Snell Jr. (4) TE Zach Gentry (5)	C J.C. Hassenauer (FA '19) LB Robert Spillane (FA '19)		S Minkah Fitzpatrick (TR '19 MIA)
2018	S Terrell Edmunds (1) OL Chukwuma Okorafor (3) QB Mason Rudolph (3) LB Marcus Allen (5)			
2017	LB T.J. Watt (1) CB Cameron Sutton (3)	DE Tyson Alualu (UFA '17)		
2016	S Miles Killebrew (4)			
2015		K Chris Boswell (FA '15)		
2011	DT Cameron Heyward (1)			

		(As of	December 13, 2022)	
		(	OFFENSE	
WR	14 George Pickens	13 Mile	s Boykin	
WR	18 Diontae Johnson	82 Stev	en Sims	89 Gunner Olszewski
LT	65 Dan Moore Jr.	72 Tren	t Scott	
LG	69 Kevin Dotson	53 Kend	drick Green	
C	61 Mason Cole	60 J.C.	Hassenauer	
RG	78 James Daniels			
RT	76 Chukwuma Okorafor	77 Jess	e Davis	
TE	88 Pat Freiermuth	81 Zach	n Gentry	83 Connor Heyward
QB	8 Kenny Pickett	10 Mitc	h Trubisky	2 Mason Rudolph
RB	22 Najee Harris	30 Jayle	en Warren	24 Benny Snell Jr.
FB	44 Derek Watt	·		•
			DEFENSE	
DE	99 Larry Ogunjobi	95 Chris	s Wormley	
DT	97 Cameron Heyward		arvin Leal	92 Isaiahh Loudermilk
NT	57 Montravius Adams Sr.		on Alualu	
LOLB	90 T.J. Watt	50 Mali		
LILB	55 Devin Bush		ert Spillane	
RILB	51 Myles Jack		cus Allen	93 Mark Robinson
ROLB	56 Alex Highsmith	48 Jam		<u>so man nosmoon</u>
LCB	29 Levi Wallace		es Pierre	
RCB	20 Cameron Sutton		n Jackson	
SS	34 Terrell Edmunds		s Killebrew	
FS	39 Minkah Fitzpatrick		ontae Kazee	21 Tre Norwood
NB	35 Arthur Maulet	25 Duiii	ontac Nazec	21 He Norwood
		9	SPECIALISTS	
K	9 Chris Boswell			
Н	6 Pressley Harvin III			
P	6 Pressley Harvin III			
LS	46 Christian Kuntz			
PR	82 Steven Sims		er Olszewski	
KR	82 Steven Sims	89 Gunn	er Olszewski	
		PRON	UNCIATION GUIDE	
	Alualu			mah-LETT
	iermuth			0-gun-joe-bee
	Harris			Chuck-W00-muh oh-K0R-uh-fo
	ssenauer			0-sheh-sk
	tae Kazee			Spuh-LANE
	illebrew			truh-BISS-kee

DeMarvin Leal ..... lee-AL

# ROSTER/TRANSACTIONS

DATE	POS.	PLAYER	TRANSACTION	POS.		TRANSACTION
12/7		Emeke Egbule	Signed to Practice Squad	RB	Master Teague	Released from Practice Squad
12/3	DL	DeMarvin Leal	Activated from Reserve/Injured List	CB	Ahkello Witherspoon	Placed on Reserve/Injured List
11/29	DT	Renell Wren	Signed to Practice Squad	WR	Josh Malone	Released from Practice Squad
	WR		. Restored to Practice Squad	RB	Cody White	Restored to Practice Squad
11/28			. Elevated to Active/Inactive Roster	WR	Cody White	Elevated to Active/Inactive Roster
11/23		Master Teague	Signed to Practice Squad	DT	Renell Wren	Released from Practice Squad
11/20				Di	Renen Wien	Neicasca Ironi i ractice Squaa
44 (00	WR	Ja'Marcus Bradley	Signed to Practice Squad			
11/22		Quincy Wilson	Released from Practice Squad			
11/15		Hamilcar Rashed	Released from Practice Squad			
11/12		Elijah Riley	Elevated to Active/Inactive Roster	LB	T.J. Watt	Activated from Reserve/Injured List
	CB	William Jackson III	Placed on Reserve/Injured List			
11/10	S	Damontae Kazee	Activated from Reserve/Injured List	K	Chris Boswell	Placed on Reserve/Injured List
11/9	K	Matthew Wright	Signed from Kansas City Practice Squad			
11/8		Josh Malone	Signed to Practice Squad	LB	Ryan Anderson	Released
, -	K	Nick Sciba	Released from Practice Squad		,	
11/1		Chase Claypool	Traded for a 2023 second-round pick from the Chicago Bears	СВ	William Jackson III	Acquired along with a conditional 2025 seventh-round pick from the Washington Commanders for a conditional 2025 sixth-round pick
10/31	. DT	Carlos Davis	Restored to Practice Squad	K	Nick Sciba	Restored to Practice Squad
10/29	K	Nick Sciba	Signed to Practice Squad	WR	Josh Malone	Released from Practice Squad
.,	K	Nick Sciba	Elevated to Active/Inactive Roster	DT	Carlos Davis	Elevated to Active/Inactive Roster
10/18		Jason Huntley	Signed to Practice Squad	S	Scott Nelson	Released from Practice Squad
10/ 10	WR	Josh Malone	Signed to Practice Squad	J	Scott Neison	Neicasca Ironi i ractice Squaa
10/16				CB	Ouines Wilson	Destared to Dresting Caused
10/16		Elijah Riley	Restored to Practice Squad	CB	Quincy Wilson	Restored to Practice Squad
10/15		DeMarvin Leal	Placed on Reserve/Injured List	CB	Josh Jackson	Promoted to 53-man Roster
	CB	Quincy Wilson	Elevated to Active/Inactive Roster	S	Elijah Riley	Elevated to Active/Inactive Roster
10/12	CB	Duke Dawson Jr.	Signed to Practice Squad	RB	Jason Huntley	Released from Practice Squad
10/11		David Anenih	Signed to Practice Squad			
10/9		Josh Jackson	Restored to Practice Squad	CB	Elijah Riley	Restored to Practice Squad
10/8		Ryan Anderson	Signed to 53-man roster	CB	Josh Jackson	Elevated to Active/Inactive Roster
_0/0	S		Elevated to Active/Inactive Roster	LB	David Anenih	Released
10/5		Elijah Riley				
10/5		Jordan Berry	Released from Practice Squad	WR	Jaquarii Roberson	Released from Practice Squad
10/4		Ryan McCollum	Signed to Practice Squad	S	Scott Nelson	Signed to Practice Squad
10/2	LB	Ryan Anderson	Restored to Practice Squad	CB	Josh Jackson	Restored to Practice Squad
10/1	LB	Ryan Anderson	Elevated to Active/Inactive Roster	CB	Josh Jackson	Elevated to Active/Inactive Roster
9/30		Mark Gilbert	Signed to Practice Squad	С	Ryan McCollum	Released from Practice Squad
9/27		Jordan Berry	Signed to Practice Squad	LB	Delontae Scott	Released from Practice Squad
		Delontae Scott		LD	Delontae Scott	Neleaseu Iroili Fractice Squau
9/23			Restored to Practice Squad			
9/22		Delontae Scott	Elevated to Active/Inactive Roster			
9/21		Quincy Wilson	Signed to Practice Squad			
9/20	WR	Jaquarii Roberson	Signed to Practice Squad	CB	Mark Gilbert	Released from Practice Squad
9/18	LB	Delontae Scott	Restored to Practice Squad			
9/17		Delontae Scott	Elevated to Active/Inactive Roster			
9/15		David Anenih	Signed to 53-man roster (off Tennessee Practice	LB	T.J. Watt	Placed on Reserve/Injured List
3/13	LU	David Alicilii	Squad)	LD	1.5. Watt	rideed on Neserve, injured List
9/13	LD	Ryan Anderson	Signed to Practice Squad	WR	Jaquarii Roberson	Released from Practice Squad
9/13				VVIX	Jaquaiii Nobelsoii	Neleaseu IIOIII Fractice Squau
	TE	Justin Rigg	Released from Practice Squad			
9/7	WR	Jaquarii Roberson	Signed to Practice Squad	LB	Hamilcar Rashed	Placed on Practice Squad/Injured List
9/5	S	Andrew Adams	Signed to Practice Squad	CB	Josh Jackson	Signed to Practice Squad
	LB	Delontae Scott	Signed to Practice Squad			
9/2	RB	Jason Huntley	Signed to Practice Squad	DT	Renell Wren	Signed to Practice Squad
9/1	LB	Marcus Allen	Signed to 53-man roster	T	Trent Scott	Signed to 53-man roster
	WR	Calvin Austin	Placed on Reserve/Injured List	S	Damontae Kazee	Placed on Reserve/Injured List
	CB	Mark Gilbert	Signed to Practice Squad	LB	Chapelle Russell	Signed to Practice Squad
	TE	Justin Rigg	Signed to Practice Squad		Gridpene ridecen	oignou to i raotioo oquad
0/04				MID	0 14 / 14/1- 14 -	Circuit to Deserting Council
8/31			. Signed to Practice Squad	WR	Cody White	Signed to Practice Squad
	G	William Dunkle	Signed to Practice Squad	OL	John Leglue	Signed to Practice Squad
	С	Ryan McCollum	Signed to Practice Squad	DT	Carlos Davis	Signed to Practice Squad
	LB	Hamilcar Rashed	Signed to Practice Squad	S	Elijah Riley	Signed to Practice Squad
8/30	T	Trent Scott	Released	RB	Anthony McFarland Jr.	Released
	S	Elijah Riley	Released	CB	Chris Steele	Released
	DB					
		Linden Stenhens				Released
		Linden Stephens Khalil Davis	Released	DT	Carlos Davis	Released Released
	DT	Khalil Davis	Released Released	DT NT	Carlos Davis Donovan Jeter	Released
	DT DE	Khalil Davis Henry Mondeaux	Released Released Released	DT NT LB	Carlos Davis Donovan Jeter Ron'Dell Carter	Released Released
	DT DE LB	Khalil Davis Henry Mondeaux Buddy Johnson	Released Released Released Released	DT NT LB LB	Carlos Davis Donovan Jeter Ron'Dell Carter Hamilcar Rashed	Released Released Released
	DT DE LB LB	Khalil Davis Henry Mondeaux Buddy Johnson Delontae Scott	Released Released Released Released Released	DT NT LB LB LB	Carlos Davis Donovan Jeter Ron'Dell Carter Hamilcar Rashed James Vaughters	Released Released Released Released
	DT DE LB LB G	Khalil Davis Henry Mondeaux Buddy Johnson Delontae Scott William Dunkle	Released Released Released Released Released Released	DT NT LB LB LB T	Carlos Davis Donovan Jeter Ron'Dell Carter Hamilcar Rashed James Vaughters Adrian Ealy	Released Released Released Released Released
	DT DE LB LB G	Khalil Davis Henry Mondeaux Buddy Johnson Delontae Scott	Released Released Released Released Released	DT NT LB LB LB T	Carlos Davis Donovan Jeter Ron'Dell Carter Hamilcar Rashed James Vaughters	Released Released Released Released
	DT DE LB LB G	Khalil Davis Henry Mondeaux Buddy Johnson Delontae Scott William Dunkle	Released Released Released Released Released Released	DT NT LB LB LB T	Carlos Davis Donovan Jeter Ron'Dell Carter Hamilcar Rashed James Vaughters Adrian Ealy	Released Released Released Released Released
	DT DE LB LB G T	Khalil Davis Henry Mondeaux Buddy Johnson Delontae Scott William Dunkle Chaz Green	Released Released Released Released Released Released Released	DT NT LB LB LB T OL RB	Carlos Davis Donovan Jeter Ron'Dell Carter Hamilcar Rashed James Vaughters Adrian Ealy John Leglue Max Borghi	Released Released Released Released Released Released Released Released
	DT DE LB LB G T C	Khalil Davis Henry Mondeaux Buddy Johnson Delontae Scott William Dunkle Chaz Green Ryan McCollum Kevin Rader	Released Released Released Released Released Released Released Released Released	DT NT LB LB LB T OL RB TE	Carlos Davis Donovan Jeter Ron'Dell Carter Hamilcar Rashed James Vaughters Adrian Ealy John Leglue Max Borghi Jace Sternberger	Released Released Released Released Released Released Released Released
	DT DE LB LB G T C TE WR	Khalil Davis Henry Mondeaux Buddy Johnson Delontae Scott William Dunkle Chaz Green Ryan McCollum Kevin Rader Tyler Snead	Released Released Released Released Released Released Released Released Released	DT NT LB LB LB T OL RB TE WR	Carlos Davis Donovan Jeter Ron'Dell Carter Hamilcar Rashed James Vaughters Adrian Ealy John Leglue Max Borghi Jace Sternberger Tyler Vaughns	Released Released Released Released Released Released Released Released Released Released
	DT DE LB LB G T C TE WR WR	Khalil Davis Henny Mondeaux Buddy Johnson Delontae Scott William Dunkle Chaz Green Ryan McCollum Kevin Rader Tyler Snead Cody White	Released	DT NT LB LB LB T OL RB TE WR DB	Carlos Davis Donovan Jeter Ron'Dell Carter Hamilcar Rashed James Vaughters Adrian Ealy John Leglue Max Borghi Jace Sternberger Tyler Vaughns Carlins Platel	Released Released Released Released Released Released Released Released Released
	DT DE LB LB G T C TE WR WR	Khalil Davis Henry Mondeaux Buddy Johnson Delontae Scott William Dunkle Chaz Green Ryan McCollum Kevin Rader Tyler Snead Cody White Jesse Davis	Released	DT NT LB LB LB T OL RB TE WR DB LB	Carlos Davis Donovan Jeter Ron'Dell Carter Hamilcar Rashed James Vaughters Adrian Ealy John Leglue Max Borghi Jace Stemberger Tyler Vaughns Carlins Platel Marcus Allen	Released Released Released Released Released Released Released Released Released Waived/Injured Released
	DT DE LB LB G T C TE WR WR T CB	Khalil Davis Henry Mondeaux Buddy Johnson Delontae Scott William Dunkle Chaz Green Ryan McCollum Kevin Rader Tyler Snead Cody White Jesse Davis Justin Layne	Released	DT NT LB LB LB T OL RB TE WR DB	Carlos Davis Donovan Jeter Ron'Dell Carter Hamilcar Rashed James Vaughters Adrian Ealy John Leglue Max Borghi Jace Sternberger Tyler Vaughns Carlins Platel	Released Released Released Released Released Released Released Released Released
	DT DE LB LB G T C TE WR WR T CB LB	Khalil Davis Henry Mondeaux Buddy Johnson Delontae Scott William Dunkle Chaz Green Ryan McCollum Kevin Rader Tyler Snead Cody White Jesse Davis Justin Layne Malik Reed	Released Acquired via Trade (MIN) Released	DT NT LB LB LB T OL RB TE WR DB LB T	Carlos Davis Donovan Jeter Ron'Dell Carter Hamilcar Rashed James Vaughters Adrian Ealy John Leglue Max Borghi Jace Sternberger Tyler Vaughns Carlins Platel Marcus Allen Joe Haeg	Released
8/23	DT DE LB LB G T C TE WR WR T CB LB	Khalil Davis Henry Mondeaux Buddy Johnson Delontae Scott William Dunkle Chaz Green Ryan McCollum Kevin Rader Tyler Snead Cody White Jesse Davis Justin Layne Malik Reed Genard Avery	Released Acquired via Trade (MIN) Released Acquired via Trade (DEN) Released	DT NT LB LB LB T OL RB TE WR DB LB T	Carlos Davis Donovan Jeter Ron'Dell Carter Hamilicar Rashed James Vaughters Adrian Ealy John Leglue Max Borghi Jace Stemberger Tyler Vaughns Carlins Platel Marcus Allen Joe Hæg Christian Blake	Released
8/23	DT DE LB LB G T C TE WR WR T CB LB LB	Khalil Davis Henry Mondeaux Buddy Johnson Delontae Scott William Dunkle Chaz Green Ryan McCollum Kevin Rader Tyler Snead Cody White Jesse Davis Justin Layne Malik Reed Genard Avery	Released Acquired via Trade (MIN) Released	DT NT LB LB LB T OL RB TE WR DB LB T	Carlos Davis Donovan Jeter Ron'Dell Carter Hamilicar Rashed James Vaughters Adrian Ealy John Leglue Max Borghi Jace Stemberger Tyler Vaughns Carlins Platel Marcus Allen Joe Hæg Christian Blake	Released
8/23	DT DE LB LB G T C TE WR WR T CB LB LB RB	Khalil Davis Henry Mondeaux Buddy Johnson Delontae Scott William Dunkle Chaz Green Ryan McCollum Kevin Rader Tyler Snead Cody White Jesse Davis Justin Layne Malik Reed Genard Avery Mataeo Durant	Released Acquired via Trade (MIN) Released Acquired via Trade (DEN) Released	DT NT LB LB LB T OL RB TE WR DB LB T	Carlos Davis Donovan Jeter Ron'Dell Carter Hamilcar Rashed James Vaughters Adrian Ealy John Leglue Max Borghi Jace Sternberger Tyler Vaughns Carlins Platel Marcus Allen Joe Haeg	Released
	DT DE LB LB G T C TE WR WR T CB LB LB RB K	Khalil Davis Henry Mondeaux Buddy Johnson Delontae Scott William Dunkle Chaz Green Ryan McCollum Kevin Rader Tyler Snead Cody White Jesse Davis Justin Layne Malik Reed Genard Avery Mataeo Durant Nick Sciba	Released	DT NT LB LB LB T OL RB TE WR DB LB T	Carlos Davis Donovan Jeter Ron'Dell Carter Hamilicar Rashed James Vaughters Adrian Ealy John Leglue Max Borghi Jace Sternberger Tyler Vaughns Carlins Platel Marcus Allen Joe Haeg Christian Blake Christ Oladokun	Released
8/22	DT DE LB LB G T C TE WR T CB LB LB RB K T	Khalil Davis Henry Mondeaux Buddy Johnson Delontae Scott William Dunkle Chaz Green Ryan McCollum Kevin Rader Tyler Snead Cody White Jesse Davis Justin Layne Malik Reed Genard Avery Mataeo Durant Nick Sciba Adrian Ealy	Released Signed to one-year contract	DT NT LB LB LB T OL RB TE WR DB LB T	Carlos Davis Donovan Jeter Ron'Dell Carter Hamilicar Rashed James Vaughters Adrian Ealy John Leglue Max Borghi Jace Sternberger Tyler Vaughns Carlins Platel Marcus Allen Joe Haeg Christian Blake Chris Oladokun  Jordan Tucker	Released
8/22 8/18	DT DE LB LB G T C TE WR T CB LB LB RB K T RB	Khalil Davis Henry Mondeaux Buddy Johnson Delontae Scott William Dunkle Chaz Green Ryan McCollum Kevin Rader Tyler Snead Cody White Jesse Davis Justin Layne Malik Reed Genard Avery Mataeo Durant Nick Sciba Adrian Ealy Max Borghi	Released Sequired via Trade (MIN) Released Released Signed to one-year contract Signed to one-year contract	DT NT LB LB LB T OL RB TE WR DB LB T	Carlos Davis Donovan Jeter Ron'Dell Carter Hamilicar Rashed James Vaughters Adrian Ealy John Leglue Max Borghi Jace Sternberger Tyler Vaughns Carlins Platel Marcus Allen Joe Haeg Christian Blake Chris Oladokun  Jordan Tucker Master Teague	Released Waived/Injured Released Released Released Released Released
8/22 8/18	DT DE LB LB G T C TE WR T CB LB LB RB K T RB C	Khalil Davis Henry Mondeaux Buddy Johnson Delontae Scott William Dunkle Chaz Green Ryan McCollum Kevin Rader Tyler Snead Cody White Jesse Davis Justin Layne Malik Reed Genard Avery Mataeo Durant Nick Sciba Adrian Ealy Max Borghi May Borghi Ryan McCollum	Released Sequired via Trade (MIN) Released Released Signed to one-year contract Signed to one-year contract Claimed of Waivers (DET)	DT NT LB LB LB T OL RB TE WR DB LB T WR QB	Carlos Davis Donovan Jeter Ron'Dell Carter Hamilicar Rashed James Vaughters Adrian Ealy John Leglue Max Borghi Jace Stemberger Tyler Vaughns Carlins Platel Marcus Allen Joe Haeg Christian Blake Chris Oladokun Jordan Tucker Master Teague Nate Gilliam	Released Waived/Injured Waived/Injured Waived/Injured Waived/Injured
8/22 8/18	DT DE LB LB G T C TE WR WR T CB LB LB RB K T RB C G	Khalil Davis Henry Mondeaux Buddy Johnson Delontae Scott William Dunkle Chaz Green Ryan McCollum Kevin Rader Tyler Snead Cody White Jesse Davis Justin Layne Malik Reed Genard Avery Mataeo Durant Nick Sciba Adrian Ealy Max Borghi Ryan McCollum William Dunkle	Released	DT NT LB LB LB T OL RB TE WR DB LB T	Carlos Davis Donovan Jeter Ron'Dell Carter Hamilicar Rashed James Vaughters Adrian Ealy John Leglue Max Borghi Jace Sternberger Tyler Vaughns Carlins Platel Marcus Allen Joe Haeg Christian Blake Chris Oladokun  Jordan Tucker Master Teague	Released Waived/Injured Released Released Released Released Released
8/22 8/18	DT DE LB LB G T C TE WR T CB LB LB RB K T RB C	Khalil Davis Henry Mondeaux Buddy Johnson Delontae Scott William Dunkle Chaz Green Ryan McCollum Kevin Rader Tyler Snead Cody White Jesse Davis Justin Layne Malik Reed Genard Avery Mataeo Durant Nick Sciba Adrian Ealy Max Borghi May Borghi Ryan McCollum	Released Sequired via Trade (MIN) Released Released Signed to one-year contract Signed to one-year contract Claimed of Waivers (DET)	DT NT LB LB LB T OL RB TE WR DB LB T WR QB	Carlos Davis Donovan Jeter Ron'Dell Carter Hamilicar Rashed James Vaughters Adrian Ealy John Leglue Max Borghi Jace Stemberger Tyler Vaughns Carlins Platel Marcus Allen Joe Haeg Christian Blake Chris Oladokun Jordan Tucker Master Teague Nate Gilliam	Released Waived/Injured Waived/Injured Waived/Injured Waived/Injured
8/22 8/18 8/16	DT DE LB LB G T C TE WR WR T CB LB LB RB K T RB C G WR	Khalil Davis Henry Mondeaux Buddy Johnson Delontae Scott William Dunkle Chaz Green Ryan McCollum Kevin Rader Tyler Snead Cody White Jesse Davis Justin Layne Malik Reed Genard Avery Mataeo Durant Nick Sciba Adrian Ealy Max Borghi Ryan McCollum William Dunkle Anthony Miller	Released Resered Reserved Reserved/Injured List	DT NT LB LB LB T OL RB TE WR DB LB T WR QB	Carlos Davis Donovan Jeter Ron'Dell Carter Hamilicar Rashed James Vaughters Adrian Ealy John Leglue Max Borghi Jace Sternberger Tyler Vaughns Carlins Platel Marcus Allen Joe Haeg Christian Blake Chris Oladokun Jordan Tucker Master Teague Nate Gilliam Karl Joseph	Released Waived/Injured Released Waived/Waived/Injured Waived Waived/Injured Waived Waived Hare
8/22 8/18 8/16	DT DE LB LB G T C C TE WR WR T CB LB LB RB K T RB C G WR LB	Khalil Davis Henry Mondeaux Buddy Johnson Delontae Scott William Dunkle Chaz Green Ryan McCollum Kevin Rader Tyler Snead Cody White Jesse Davis Justin Layne Malik Reed Genard Avery Mataeo Durant Nick Sciba Adrian Ealy Max Borghi Ryan McCollum William Dunkle Anthony Miller Anthony Miller Tuzar Skipper	Released Seleased Released Released Comparied via Trade (DEN) Released Rele	DT NT LB LB LB T OL RB TE WR DB LB T T RB G S	Carlos Davis Donovan Jeter Ron'Dell Carter Hamilicar Rashed James Vaughters Adrian Ealy John Leglue Max Borghi Jace Sternberger Tyler Vaughns Carlins Platel Marcus Allen Joe Haeg Christian Blake Chris Oladokun  Jordan Tucker Master Teague Nate Gilliam Karl Joseph James Vaughters	Released Waived/Injured Released Waived Waived Waived Waived Placed on Reserve/Injured List Signed to one-year contract
8/22 8/18 8/16	DT DE LB LB G T C TE WR WR T CB LB LB RB K T RB C G WR LB LB LB	Khalil Davis Henry Mondeaux Buddy Johnson Delontae Scott William Dunkle Chaz Green Ryan McCollum Kevin Rader Tyler Snead Cody White Jesse Davis Justin Layne Malik Reed Genard Avery Mataeo Durant Nick Sciba Adrian Ealy Max Borghi Ryan McCollum William Dunkle Anthony Miller Tuzar Skipper	Released Rel	DT NT LB LB LB T OL RB TE WR DB LB T WR QB	Carlos Davis Donovan Jeter Ron'Dell Carter Hamilicar Rashed James Vaughters Adrian Ealy John Leglue Max Borghi Jace Stemberger Tyler Vaughns Carlins Platel Marcus Allen Joe Haeg Christian Blake Chris Oladokun  Jordan Tucker Master Teague Nate Gilliam Karl Joseph James Vaughters Ulysees Gilbert III	Released Waived/Injured Released Waived/Injured Waived Waived Waived Waived Waived bo one-year contract Waived/Injured
8/23 8/22 8/18 8/16 8/15 8/11	DT DE LB LB C T C TE WR T C CB LB LB LB C C G WR LB LB WR WR T C CB WR WR T C CB LB LB WR	Khalil Davis Henry Mondeaux Buddy Johnson Delontae Scott William Dunkle Chaz Green Ryan McCollum Kevin Rader Tyler Snead Cody White Jesse Davis Justin Layne Malik Reed Genard Avery Mataeo Durant Nick Sciba Adrian Ealy Max Borghi Ryan McCollum William Dunkle Anthony Miller Tuzar Skipper Hamilicar Rashed Javon McKinley	Released Rel	DT NT LB LB LB T OL RB TE WR DB LB T T RB G S S	Carlos Davis Donovan Jeter Ron'Dell Carter Hamilicar Rashed James Vaughters Adrian Ealy John Leglue Max Borghi Jace Stemberger Tyler Vaughns Carlins Platel Marcus Allen Jore Haeg Christian Blake Chris Oladokun  Jordan Tucker Master Teague Nate Gilliam Karl Joseph James Vaughters Ulysees Gilbert III Christian Blake	Released Waived/injured Released Waived Waived Waived Waived Vaived Vaive
8/22 8/18 8/16 8/15	DT DE LB LB C TE WR T C CB LB LB RB K T RB C G WR LB LB LB WR DE	Khalil Davis Henry Mondeaux Buddy Johnson Delontae Scott William Dunkle Chaz Green Ryan McCollum Kevin Rader Tyler Snead Cody White Jesse Davis Justin Layne Malik Reed Genard Avery Mataeo Durant Nick Sciba Adrian Ealy Max Borghi Ryan McCollum William Dunkle Anthony Miller Tuzar Skipper Hamilcar Rashed Javon McKinley Tyson Alualu	Released Rel	DT NT LB LB LB T OL RB TE WR DB LB T WR QB	Carlos Davis Donovan Jeter Ron'Dell Carter Hamilicar Rashed James Vaughters Adrian Ealy John Leglue Max Borghi Jace Stemberger Tyler Vaughns Carlins Platel Marcus Allen Joe Haeg Christian Blake Chris Oladokun  Jordan Tucker Master Teague Nate Gilliam Karl Joseph James Vaughters Ulysees Gilbert III	Released Waived/Injured Released Waived/Injured Waived Waived Waived Waived Waived bo one-year contract Waived/Injured
8/22 8/18 8/16 8/15 8/11	DT DE LB LB C T C TE WR T C CB LB LB LB C C G WR LB LB WR WR T C CB WR WR T C CB LB LB WR	Khalil Davis Henry Mondeaux Buddy Johnson Delontae Scott William Dunkle Chaz Green Ryan McCollum Kevin Rader Tyler Snead Cody White Jesse Davis Justin Layne Malik Reed Genard Avery Mataeo Durant Nick Sciba Adrian Ealy Max Borghi Ryan McCollum William Dunkle Anthony Miller Tuzar Skipper Hamilcar Rashed Javon McKinley Tyson Alualu Ron'Dell Carter	Released Rel	DT NT LB LB LB T OL RB TE WR DB LB T WR QB	Carlos Davis Donovan Jeter Ron Dell Carter Hamilicar Rashed James Vaughters Adrian Ealy John Leglue Max Borghi Jace Stemberger Tyler Vaughns Carlins Platel Marcus Allen Joe Haeg Christian Blake Chris Oladokun Jordan Tucker Master Teague Nate Gilliam Karl Joseph James Vaughters Ulysees Gilbert III Christian Blake T.D. Moultry	Released Waived/Injured Released Signed to one-year contract Waived/Injured Signed to one-year contract Waived/Injured
8/22 8/18 8/16 8/15 8/11	DT DE LB LB C TE WR T C CB LB LB RB K T RB C G WR LB LB LB WR DE	Khalil Davis Henry Mondeaux Buddy Johnson Delontae Scott William Dunkle Chaz Green Ryan McCollum Kevin Rader Tyler Snead Cody White Jesse Davis Justin Layne Malik Reed Genard Avery Mataeo Durant Nick Sciba Adrian Ealy Max Borghi Ryan McCollum William Dunkle Anthony Miller Tuzar Skipper Hamilcar Rashed Javon McKinley Tyson Alualu	Released Rel	DT NT LB LB LB T OL RB TE WR DB LB T T RB G S S	Carlos Davis Donovan Jeter Ron'Dell Carter Hamilicar Rashed James Vaughters Adrian Ealy John Leglue Max Borghi Jace Stemberger Tyler Vaughns Carlins Platel Marcus Allen Jore Haeg Christian Blake Chris Oladokun  Jordan Tucker Master Teague Nate Gilliam Karl Joseph James Vaughters Ulysees Gilbert III Christian Blake	Released Waived/injured Released Waived Waived Waived Waived Vaived Vaive
8/22 8/18 8/16 8/15 8/11 8/8	DT DE LB LB LB G T C TE WWR T C CB LB	Khalil Davis Henry Mondeaux Buddy Johnson Delontae Scott William Dunkle Chaz Green Ryan McCollum Kevin Rader Tyler Snead Cody White Jesse Davis Justin Layne Malik Reed Genard Avery Mataeo Durant Nick Sciba Adrian Ealy Max Borghi Ryan McCollum William Dunkle Anthony Miller Tuzar Skipper Hamilcar Rashed Javon McKinley Tyson Alualu Ron'Dell Carter	Released Rel	DT NT LB LB LB T OL RB TE WR DB LB T WR QB	Carlos Davis Donovan Jeter Ron Dell Carter Hamilicar Rashed James Vaughters Adrian Ealy John Leglue Max Borghi Jace Stemberger Tyler Vaughns Carlins Platel Marcus Allen Joe Haeg Christian Blake Chris Oladokun Jordan Tucker Master Teague Nate Gilliam Karl Joseph James Vaughters Ulysees Gilbert III Christian Blake T.D. Moultry	Released Waived/Injured Released Signed to one-year contract Waived/Injured Signed to one-year contract Waived/Injured

LB Mark Robinson Drafted in Thr round of 2022 NFL Draft (225th overall)  A/29 WR George Pickens Drafted in 2nd round of 2022 NFL Draft (225th overall)  A/28 B Kenny Pickett Drafted in 1st round of 2022 NFL Draft (20th overall)  A/25 S Terrell Edmunds Signed to ne-year contract  A/29 UR Signed to ne-year exclusive rights tender  A/26 S Terrell Edmunds Signed to ne-year exclusive rights tender  A/27 B LB Robert Spillane  A/27 B S Signed to ne-year exclusive rights tender  A/28 LB Robert Spillane  A/28 LB Robert Spillane  A/29 S S Genard Avery  Signed to one-year exclusive rights tender  A/29 S S Genard Avery  Signed to one-year exclusive rights tender  A/29 S S Genard Avery  Signed to one-year restricted free agent tender  A/29 S S Genard Avery  Signed to one-year contract  A/29 S S Genard Avery  Signed to one-year contract  A/20 S S Genard Avery  Signed to Signed to one-year contract  A/20 S S Genard Avery  Signed to Signed to one-year contract  A/20 S S Genard Avery  Signed to Signed S							
Released Servery McNicholos Signed to one-pear contract 6/23 Co Renny Pichett 6/24 Co Renny Pichett 6/25 Mines Pichett 6/26 Will Turn Stopper 6/26 Lis Turn Stopper 6/26 Lis Turn Stopper 6/27 Lis Tur	8/1	WR	Javon McKinley	Signed to one-year contract	LB	Tyree Johnson	Waived
7.19 Doug Costin	7/26	DE	Tyson Alualu	Placed on Active/PUP List	S	Minkah Fitzpatrick	Placed on Active/NFI List
7.19 D Cougl Costin   Signed to one-year contract   7.20 O Marry Picket   Signed to one-year contract   7.21 D Larry Ogunpub.   7.22 C Larry Ogunpub.   7.22 C Larry Ogunpub.   7.22 C Larry Ogunpub.   7.23 C Larry Ogunpub.   7.24 D Larry Ogunpub.   7.25 C Larry Ogunpub.   7.26 Marry Ogunpub.   7.26 Marry Ogunpub.   7.27 C Larry Ogunpub.   7.28 C Larry Ogunpub.   7.28 C Larry Ogunpub.   7.29 C Larry Ogunpub.   7.20 C Larry Ogunpub.   7.20 C Larry Ogunpub.   7.20 D Larry Ogunpub.   7.			Jeremy McNichols		RB	Trey Edmunds	
6/23 (P. Kemiry Pickett 6/20 CP Larry Quantion) 6/25 Sa Methelin Rizupatifold 6/26 Sa Methelin Rizupatifold 6/26 Sa Methelin Rizupatifold 6/26 Sa Methelin Rizupatifold 6/27 CP Les Turas Silipper 6/28 CP Les Turas Silipper 6/29 CP Les Turas Silipper 6/20 CP Les Turas Silipper 6/20 CP Dethorin Lesi 6/20 CP Dethorin	7/19					.,	
6.72 I Di Lany Ggunjobh Signed to one-year contract 6.6 Will Calvin Nashin Calvin Nashin Signed to flow-year contract 6.7 S Ministry Calvin Nashin Signed to flow-year contract 6.7 Will Calvin Nashin Signed to flow-year contract 6.8 Will Calvin Nashin Signed to Signed Sign							
6,145 S. Minkain Fitzpatrick Sighed to four-year contract 6/2 LB Tizzar Shipper 6/2 LB Signed to conveyar contract 6/2 LB Tizzar Shipper 6/2 LB Shipped to four-year contract 6/2 LB Tizzar Shipper 6/2 LB Shipped to four-year contract 6/2 LB Tizzar Shipper 6/2 LB Shipped to four-year contract 6/3 LB Shipped to four-year contract 6/4 LB Shipped to							
6,6 MR Calvin Austin Signed to foreywar contract 6,7 LB Turs-Sisper Sisper Sisper Signed to oneywar contract 6,7 LB Turs-Sisper Signed to oneywar contract 6,7 LB Turs-Sisper Signed to oneywar contract 7,7 LB Turs-Sisper Signed to oneywar contract 7,7 LB Turs-Sisper Signed to oneywar contract 7,8 LB Turs-Sisper Signed to oneywar contract 7,9 LB Turs-Sisper Signed to oneywar contract 7,9 LB Turs-Sisper Signed to four-ywar contract 7,9 LB Turs-Sisper Signed to four-ywar contract 7,10 L							
6/2 LB Turar Skipper of Lint Retrod Valved For Description Furth Retrod Valved For Valved For Description Furth Retrod Valved For Valv							
6.1 DE Stephon Tutt 57.20 ID Tirrow Mason 57.20 ID Tirrow Mason 57.20 ID Tirrow Mason 57.20 ID Tirrow Mason 57.20 ID DeMarvin Leal 58.60 September 1.50 Sept							
5/34 DT Tever Mason 5/20 DL Debray in Leaf 5/							
5,20   D.   DeMarrin Leaf   Signed to foreyser contract   D8   Carlins Plated   Signed to oneyser contract   WR   Pier S-nead   Signed to oneyser contract   WR   Pier S-nead   Signed to oneyser contract   WR   Pier S-nead   Signed to foreyser contract   Signed to forey							
Sylenged to non-year contract   MR   Notes Schola   Sylenged to non-year contract   MR   Notes Scholars   Sylenged to non-year contract   MR   Notes Scholars   Sylenged to non-year contract   MR   Notes Scholars   Sylenged to non-year contract   Sylenged to non-year contract   Sylenged to four-year contract   Sylenged to four-year contract   Sylenged to four-year contract   Sylenged to Scholars   Sylenged to four-year contract   Sylenged to Scholars   Syleng							
K Nok Scha Signed to one-year contract K Sam Siloman Navied War Tyler Senaed Signed to one-year contract K Sam Siloman Navied War Robe Bussey Waked War Robe War Robe Bussey Waked Or Bussey Waked Signed to one-year contract Use Signed to non-year cont	5/20	DL	DeMarvin Leal	Signed to four-year contract			
K Sam Slorana Waived Spring to four-year contract LB Mark Robinson Spring to four-year contract CB Spring to four-ye	5/16	DT	Trevon Mason	Signed to one-year contract	DB	Carlins Platel	Signed to one-year contract
K Sam Slorana Waived Straft Port Port Heyward Signed to four-year contract LB Mark Robinson Signed to four-year contract Signed to four-year contract CB Mark Robinson Signed to four-year contract CB Mark Robinson Signed to four-year contract CB Signed Seeney/Future Contract CB Sig		K	Nick Sciba	Signed to one-year contract	WR	Tyler Snead	Signed to one-year contract
5.14 FFB Connor Heyward  GB CMS Glodekum  GB GMS		K	Sam Sloman	Waived	WR	Rico Bussev	
Q 6 Chris Oladokun Signed to four-year contract OL Trent Scott Signed to one-year contract Character Signed to Character Signed Sig	5/14						
5.13 WR George Pickens Signed to four-year contract G Maked G Waked G	,						,,,,,,,,,,,,,,,,,,,,,,,,,,,,,,,,,,,,,,,
G Malcolim Pridgegen  Walved	5/13				ΟI	Trent Scott	Signed to one-year contract
Samplane	0, 10					mont occit	oignos to one your contract
C 8 Isaiah Johnson Neiver Growth Communication of Control Regree of the Institute of Communication of Control Regree of the Institute of Communication of Commu	E/10				I D	Todray Scalos	Waiyad
5.73 S Damontae Kazee Signed to one-year contract  1.	3/ 10				LU	regray ocales	Walved
Special Commons   Special Co	F (0						
DL Donovan Jeter Agreed to terms C Chris Owens Agreed to terms Agreed to terms C Chris Owens Agreed to terms Agreed to terms Agreed to terms C Chris Owens Agreed to terms Agreed to							• • • • •
LB T.D. Mouttry Agreed to terms OL Jordan Tucker Agreed to terms Agreed to terms OL Jordan Tucker Agreed to terms Agreed to terms OL Jordan Tucker Agreed to terms Agreed to t	5/1						
CB Chris Steele Agreed to terms RB Jaylew Warren Agreed to terms RB Jaylew Warren Agreed to terms CB Brown Warren CB Brown War							
R B Jaylen Warren Agreed to terms Drafted in Athr round of 2022 NFL Draft (138th TE/FB Connor Hybrid Province) Drafted in Athr round of 2022 NFL Draft (138th TE/FB Connor Hybrid Drafted in R6th round of 2022 NFL Draft (129th overall) Draft (208th overall) Drafted in 7th round of 2022 NFL Draft (225th overall) Draft (241st overal							
War   Calvin Austin   Dirafted in 4th round of 2022 NFL Draft (128th overall)   Drafted in 17th round of 2022 NFL Draft (225th overall)   Drafted in 17th round of 2022 NFL Draft (225th overall)   Drafted in 17th round of 2022 NFL Draft (225th overall)   Drafted in 17th round of 2022 NFL Draft (25th overall)   Drafted in 17th round of 2022 NFL Draft (20th overall)   Drafted in 18th round o				Agreed to terms		Jordan Tucker	Agreed to terms
War   Calvin Austin   Dirafted in 4th round of 2022 NFL Draft (128th overall)   Drafted in 17th round of 2022 NFL Draft (225th overall)   Drafted in 17th round of 2022 NFL Draft (225th overall)   Drafted in 17th round of 2022 NFL Draft (225th overall)   Drafted in 17th round of 2022 NFL Draft (25th overall)   Drafted in 17th round of 2022 NFL Draft (20th overall)   Drafted in 18th round o		RB	Jaylen Warren	Agreed to terms	CB	Bryce Watts	Agreed to terms
LB Mark Robinson Drafted in Thr round of 2022 NFL Draft (225th overall) Drafted in 7th round of 2022 NFL Draft (225th overall) Drafted in 7th round of 2022 NFL Draft (225th overall) Drafted in 7th round of 2022 NFL Draft (52nd Draft (34st overall) Drafted in 7th round of 2022 NFL Draft (52nd Draft (34st overall) Drafted in 7th round of 2022 NFL Draft (52nd Draft (34st overall) Drafted in 7th round of 2022 NFL Draft (20th overall) Drafted in 1st round of 2022 NFL Draft (20th o	4/30				TE/FE		Drafted in 6th round of 2022 NFL
Le B Mark Robinson Drafted in 7th round of 2022 NFL Draft (225th overall)  Very W George Pickens Drafted in 12nd round of 2022 NFL Draft (52nd DL DeMarvin Leal Drafted in 3th round of 2022 NFL Draft (52nd DL DeMarvin Leal Drafted in 3th round of 2022 NFL Draft (20th overall)  Very B W George Pickens Drafted in 12nd round of 2022 NFL Draft (20th overall)  Very B W George Pickens Drafted in 13th round of 2022 NFL Draft (20th overall)  Very B W George Pickens Drafted in 13th round of 2022 NFL Draft (20th overall)  Very B W George Pickens Drafted in 13th round of 2022 NFL Draft (20th overall)  Very B W George Pickens Drafted in 13th round of 2022 NFL Draft (20th overall)  Very B W George Pickens Drafted in 13th round of 2022 NFL Draft (20th overall)  Very B W George Pickens Drafted in 13th round of 2022 NFL Draft (20th overall)  Very B W George Pickens Drafted in 13th round of 2022 NFL Draft (20th overall)  Very B W George Pickens Drafted in 13th round of 2022 NFL Draft (20th overall)  Very B W George Pickens Drafted in 13th round of 2022 NFL Draft (20th overall)  Very B W George Pickens Drafted In 13th round of 2022 NFL Draft (20th overall)  Very B W George Pickens Draft Signed to none-year contract  Very B George Pickens Draft Signed to none-year contract  Very B W George Pickens Draft Signed to two-year contract  Very B W George Pickens Draft Signed to two-year contract  Very B W George Pickens Draft Signed to two-year contract  Very B W George Pickens Draft Signed to two-year contract  Very B W George Pickens Drafted In 12th Pickens Draft Signed Reserve/Future Contract  Very B W George Pickens Drafted In 12th Pickens Draft Signed Reserve/Future Contract  Very B W George Pickens Drafted In 12th Pickens Draft Signed Reserve/Future Contract  Very B W George Pickens Drafted In 12th Pickens Draft Signed Reserve/Future Contract  Very B W George Pickens Drafted Future Contract  Very B W George Pickens Drafted Future Contract  Very B W George Pickens Draft Signed Reserve/Future Contract  Very B W George Pickens Drafted							
4/29 WR George Pickens Drafted in 2nd round of 2022 NFL Draft (52nd overall) Draft (all 2014 overall) Draft (all 2014 overall) Draft (all 3nd round of 2022 Draft (52nd overall) Draft (all 3nd round of 2022 Draft (54th overall) Draft (all 3nd round of 2022 Draft (54th overall) Draft (all 3nd round of 2022 Draft (54th overall) Draft (all 4nd round) 4/28 S Renary Pickett Signed to one-year exclusive rights tender Signed to one-year exclusive rights tender Signed to one-year restricted reagent tender Signed to one-year restricted reagent tender Signed to one-year restricted reagent tender Signed to one-year contract Signed to two-year contract Cl Mason Cole Signed to two-year contract Signed to two-year contract Cl Mason Cole Signed to two-year contract Signed to two-year contract Signed to two-year contract LB Joe Schobert Released 3/16 RB Dwayen Haskins IT, Signed to one-year restricted free agent tender Signed to two-year contract Signed to two-year contract Signed to two-year contract Cl Mason Cole Signed to two-year contract Signed to two-year contract Signed to two-year contract Cl Levi Wallace Signed to two-year contract Signed Reserve/Future Contract RB Trey Edmunds Signed Reserve/Future Contract RB Signed Reserve/Future C		LB	Mark Robinson		QB	Chris Oladokun	Drafted in 7th round of 2022 NFL
4.29 WR George Pickens Profited in 3rd round of 2022 NFL Draft (52nd overall) Prafted in 3rd round of 2022 NFL Draft (52nd overall) Praft (64th overall) Pra							Draft (241st overall)
voerall)  Votated in 1st round of 2022 NFL Draft (20th overall)  Votate in 1st round of 2022 NFL Draft (20th overall collection of 2022 N	4/29	WR	George Pickens		DL	DeMarvin Leal	Drafted in 3rd round of 2022 NFL
4.28 6 8 Kenny Pickett Drafted in 1st round of 2022 NFL Draft (20th overall) 4.27 5 Terrell Edmunds Signed to one-year exclusive rights tender Signed to one-year restricted free agent tender Signed to one-year restricted free agent tender Signed to one-year contract Signed to two-year contract Signed Sig				overall)			Draft (84th overall)
overall)  Ferrell Edmunds  Signed to one-year contract  Signed to one-year exclusive rights tender  Signed to one-year contract  Signed to one-year contract  Signed to one-year contract  Signed to two-year contract  CB Levi Wallace  Signed to two-year contract  Signed to two-year contract  CB Levi Wallace  Signed to two-year contract  Signed to two-year contract  CB Arthur Maulet  Signed to two-year contract  Signed to two-year contract  CB Arthur Maulet  Signed to two-year contract  Signed Reserve/Future Contract  Signed Reserve/Future Contract  Tyll Li Chiavaria Signed Reserve/Future Contract  Display Signed Reserve/Future	4/28	QB	Kenny Pickett				
4/19 LB Marcus Allen Signed to one-year exclusive rights tender (A/8 LB Robert Spillane Signed to one-year exclusive rights tender (A/8 LB Robert Spillane Signed to one-year exclusive rights tender (A/8 LB Robert Spillane Signed to one-year exclusive rights tender (A/8 LB Robert Spillane Signed to one-year exclusive rights tender (A/8 LB Robert Spillane Signed to two-year contract (A/8 LB Robert Spillane Spi							
4/19 LB Marcus Allen Signed to one-year exclusive rights tender (AP) LB Robert Spillane Signed to one-year exclusive rights tender (AP) LB Robert Spillane Signed to one-year exclusive rights tender (AP) Spillane Signed to one-year exclusive rights tender (AP) Spillane Signed to one-year exclusive rights tender (AP) Spillane Signed to two-year contract (AP) Spillane Spil	4/25	S	Terrell Edmunds	Signed to one-year contract			
4/12   C   J.C. Hassenauer   Signed to one-year exclusive rights tender			Marcus Allen		WR	Miles Boykin	Claimed off waivers (BAL)
4,88 LB Robert Spillane Signed to one-year contract S Karl Joseph Signed to one-year contract S, 2,25 CB Ankello Witherspoon Signed to two-year contract S, 2,22 DL Montravius Adams Signed to two-year contract S, 2,22 DL Mitchell Trubisky Signed to two-year contract S, 2,22 DL Mitchell Trubisky Signed to two-year contract S, 2,22 DL Mitchell Trubisky Signed to two-year contract B, 2,24 DL Mitchell Trubisky Signed to two-year contract B, 2,24 DL Mitchell Trubisky Signed to two-year contract B, 2,24 DL Mitchell Trubisky Signed to two-year contract B, 2,24 DL Mitchell Trubisky Signed to two-year contract B, 2,24 DL Mitchell Trubisky Signed to two-year contract B, 2,24 DL Mitchell Trubisky Signed to two-year contract B, 2,24 DL Mitchell Trubisky Signed to two-year contract B, 2,24 DL Mitchell Trubisky Signed to two-year contract C, 2,24 DL Mitchell Trubisky Signed to two-year contract C, 2,24 DL Mitchell Trubisky Signed to two-year contract C, 2,24 DL Mitchell Trubisky Signed Reserve/Future Contract S, 2,24 DL Mitchell Trubisky Signed Reserve/Future Contract C, 2,24 DL Mitch							
3/31 LB Genard Avery 3/25 CB Alkhello Withersports 3/26 Nighel to two-year contract 3/26 Nighello Withersports 3/21 WR Gunner Olszewski 3/22 WR Gunner Olszewski 3/26 DE Mexiko Signed to two-year contract 0 LB Joe Schobert 3/26 DE Joe Schobert 3/27 LB John Simon 3/26 Signed to two-year contract 1/27 LB John Simon 1/28 PC Gunner Olszewski 1/29 LB John Simon 1/20 PC Gunneron Niziaki 1/20 PC Gunneron Niziaki 1/20 PC Gunneron Niziaki 1/20 PC Gunneron Niziaki 1/21 TC Chaz Green 1/21 TC Chaz Green 1/22 LB John Simon 1/23 Signed Reserve/Future Contract 1/24 LT Chaz Green 1/29 LS Christian Kuntz 1/20 PC Gunneron Niziaki							
3/22 DL Montravius Adam Signed to two-year contract 3/21 WR Gunner Oiszewski Signed to two-year contract 0.1 Mason Cole Signed to two-year contract 0.2 Levi Wallace Signed to two-year contract 0.3/16 SD Dwayne Haskins Jr. Signed to two-year contract 0.4 Mason Cole Signed to two-year contract 0.5 Levi Wallace Signed to two-year contract 0.6 Levi Wallace Signed to two-year contract 0.7/16 SD Dwayne Haskins Jr. Signed to two-year contract 0.7/16 SD Miles Killebrew Signed to two-year contract 0.7/16 SD Miles Killebrew Signed to two-year contract 0.7/17 Levi Wallace Signed to two-year contract 0.7/18 Signed Reserve/Future Contract 0.7/19 SD Miles Killebrew Signed Reserve/Future Contract 0.7/26 P Cameron Nizalet 0.7/27 Levi WR Anthony Miller Signed Reserve/Future Contract 0.7/21 T Char Green Signed Reserve/Future Contract 0.7/22 Signed Reserve/Future Contract 0.7/22 Signed Reserve/Future Contract 0.7/21 Steven Sims Sr. Signed Reserve/Future Contract 0.7/22 Signed Reserve/Future Contract 0.7/23 Signed Reserve/Future Contract 0.7/24 Signed Reserve/Future Contract 0.7/25 Signed Reserve/Future Contract 0.7/26 Signed Reserve/Future Contract 0.7/27 Mill Davis Signed Reserve/Future Contract 0.7/27 Mill Smith Schuster 0.7/2					c	Karl Joseph	Signed to one year contract
3,721 WR Guner Olszewski 3,717 QB Mitchell Trubisky 3,715 QB Mitchell Trubisky 3,715 QB Mitchell Trubisky 3,715 QB Mitchell Trubisky 3,715 S Miles Killebrew 3,716 QB Dwayne Haskins Jr. 3,715 S Miles Killebrew 3,716 QB Dwayne Haskins Jr. 3,715 S Miles Killebrew 3,716 QB Dwayne Haskins Jr. 3,716 QB Dwayne Haskins Jr. 3,716 S Miles Killebrew 3,716 QB Dwayne Haskins Jr. 3,716 S Miles Killebrew 3,716 QB Dwayne Haskins Jr. 3,716 S Miles Killebrew 3,716 QB Dwayne Haskins Jr. 3,716 S Miles Killebrew 3,716 QB Dwayne Haskins Jr. 3,716 S Miles Killebrew 3,716 QB Dwayne Haskins Jr. 3,716 S Miles Killebrew 3,716 QB Dwayne Haskins Jr. 3,716 S Miles Killebrew 3,716 QB Dwayne Haskins Jr. 3,716 QB Dwayne Haskins Jr. 3,717 QB Dwayne Haskins Jr. 3,717 QB Dwayne Haskins Jr. 3,718 QB Dwayne Haskins Jr					3	кан зоверн	Signed to one-year contract
3/21 WR Gunner Olszewski Signed to two-year contract G James Daniels Signed to three-year contract Signed to two-year contract Signed to two-year contract Signed to two-year contract C James Daniels Signed to two-year contract Signed to two-year contract Signed Reserve/Future Contract WR Steven Sims Sr. Signed Reserve/Future Contract DB Isaiah Johnson Signed Reserve/Future Contract WR Steven Sims Sr. Signed Reserve/Future Contract WR Steven Sims Sr. Signed Reserve/Future Contract WR Steven Sims Sr. Signed Reserve/Future Contract G Malcolm Pridgeon Signed Reserve/Future Contract G Malcolm Pridgeon Signed Reserve/Future Contract LB Delontae Scott Signed Reserve/Future Contract LB Delontae Scott Signed Reserve/Future Contract LB Delontae Scott Signed Reserve/Future Contract LS Delontae Scott Signed Reserve/Future Contract Signed Reser	3/25	CB					
3,117 QB Mitchell Trubisity Signed to two-year contract							
Oil Mason Cole Signed to three-year contract CB Lew Wallace Signed to two-year contract Signed Lew Wallace Signed Lew Wallace Signed Lew Signed Reserve/Future Contract War Steven Sims Sr. Signed Reserve/Future Contract War Rico Bussey Signed Reserve/Future Contract G Malcolm Pridgeon Signed Reserve/Future Contract LB Delontae Scott Signed Reserve/Future Contract K Signed Reserve/Future Contract LB Delontae Scott Signed Reserve/Future Contract LS Res Stenharra Signed Reserve/Future Contract DB Linden Stephens Signed Reserve/Future Contract S Donovan Stiner Signed Reserve/Future Contract LS Res Stenharra Signed Reserve/Future Contract War Tyler Vaughns Signed Reserve/Future Contract S Donovan Stiner Signed Reserve/Future Contract LS Res Stenharra Signed Reserve/Future Contract War Tyler Vaughns Released from Practice Squad War Diontae Johnson Activated from the Reserve/COVID List B Devin Bush Activated from the Reserve/COVID List B Dev	3/21	WR					
CB	3/17		Mitchell Trubisky	Signed to two-year contract			
3/16 S Dwayne Haskins Jr. Signed to one-year restricted free agent tender T Zach Banner Released 3/14 T Chukwuma Okorafor Signed to two-year contract 3/14 T Chukwuma Okorafor Signed to two-year contract 3/14 T Chukwuma Okorafor Signed to two-year contract 1/26 P Cameron Nizialek Signed Reserve/Future Contract 1/27 L Cameron Nizialek Signed Reserve/Future Contract 1/21 T Chaz Green Signed Reserve/Future Contract 1/19 L Christian Kuntz Signed to one-year contract 1/19 L Christian Kuntz Signed to one-year contract 1/19 DE Daniel Archibong Signed Reserve/Future Contract 1/18 DE Daniel Archibong Signed Reserve/Future Contract DT Khalil Davis Signed Reserve/Future Contract B C Malcolm Pridgeon Signed Reserve/Future Contract C Malcolm Pridgeon Signed Reserve/Future Contract DT Khalil Davis Signed Reserve/Future Contract B Delontae Scott Signed Reserve/Future Contract C Malcolm Pridgeon Signed Reserve/Future Contract DT Khalil Davis Signed Reserve/Future Cont		OL	Mason Cole	Signed to three-year contract	LB	Joe Schobert	Released
3/14 T Chukwuma Okorafor Signed to two-year contract 1/27 LB John Simon Signed Reserve/Future Contract 1/28 P Cameron Nizalek Signed Reserve/Future Contract 1/29 WR Anthony Miller Signed Reserve/Future Contract 1/21 T Chaz Green Signed Reserve/Future Contract 1/21 T Chaz Green Signed Reserve/Future Contract 1/21 T Chaz Green Signed Reserve/Future Contract 1/21 S Christian Kuntz Signed to one-year contract 1/28 DE Daniel Archibony Signed Reserve/Future Contract 1/29 LS Christian Kuntz Signed Reserve/Future Contract 1/29 LS Christian Kuntz Signed Reserve/Future Contract 1/20 LS Christian Kuntz Signed Reserve/Future Contract 1/20 LS Christian Kuntz Signed Reserve/Future Contract 1/21 S DE Daniel Archibony Signed Reserve/Future Contract 1/22 MR Steven Sims Sr. Signed Reserve/Future Contract 1/23 MR Signed Reserve/Future Contract 1/24 S Mam Sioman Signed Reserve/Future Contract 1/25 MR Signed Reserve/Future Contract 1/25 MR Julu Smith-Schuster 1/24 K S Mam Sioman Signed Reserve/Future Contract 1/25 MR Julu Smith-Schuster 1/24 K S Mam Sioman Signed Reserve/Future Contract 1/25 MR Julu Smith-Schuster 1/26 James Pierre Placed on Reserve/Covid List 1/27 MR James Washington Activated from the Reserve/Covid List 1/28 MR James Washington Activated from the Reserve/Covid List 1/29 MR James Washington Placed on Reserve/Covid List 1/20 MR Diontae Johnson Activated from the Reserve/Covid List 1/20 MR Diontae Johnson Placed on Reserve/Covid List 1/20 MR Diontae Johnson Placed on Reserve/Covid List 1/20 MR Damion Willis MR Released from Practice Squad 1/20 MR Diontae Johnson Placed on Reserve/Covid List 1/20 MR Damion Willis Placed from the Reserve/Covid List 1/20 MR Damion Willis Activated from the Reserve/Covid List 1/20 MR Damion Willis Activated from the Reserve/Covid List 1/20 MR Damion Willis Activated from the		CB	Levi Wallace	Signed to two-year contract			
3/14 T Chulwuma Okorafor 1/27 LB John Simon 1/28 P Cameron Nizialek Signed Reserve/Future Contract 1/29 P Cameron Nizialek Signed Reserve/Future Contract 1/24 WR Anthony Miller 1/24 WR Anthony Miller 1/25 P Cameron Nizialek Signed Reserve/Future Contract 1/26 P Cameron Nizialek Signed Reserve/Future Contract 1/27 T Chaz Green 1/28 Signed Reserve/Future Contract 1/29 LS Christian Kuntz 1/29 LS Christian Kuntz 1/29 LS Christian Kuntz 1/29 LS Christian Kuntz 1/20 LS Signed Reserve/Future Contract 1/20 LS Christian Kuntz 1/20 LS Christian Kuntz 1/20 LS Christian Kuntz 1/20 LS Signed Reserve/Future Contract 1/20 LS Christian Kuntz 1/20 LS Signed Reserve/Future Contract 1/20 LS Christian Kuntz 1/20 LS Signed Reserve/Future Contract 1/20 LS Christian Kuntz 1/20 LS Signed Reserve/Future Contract 1/20 LS Christian Kuntz 1/20 LS Signed Reserve/Future Contract 1/20 LS Signed	3/16	QB	Dwayne Haskins Jr.	Signed to one-year restricted free agent tender	T	Zach Banner	Released
3/14 T Chukwuma Okorafor Signed to three-year contract 1/26 P Cameron Nizialek Signed Reserve/Future Contract 1/26 P Cameron Nizialek Signed Reserve/Future Contract 1/21 T Chaż Green Signed Reserve/Future Contract 1/19 LS Christian Kuntz Signed Reserve/Future Contract WR Steven Sims Sr. Signed Reserve/Future Contract 1/18 DE Daniel Archibong Signed Reserve/Future Contract DI Khalil Davis Signed Reserve/Future Contract G Malcolm Pridgeon Signed Reserve/Future Contract K Sam Sloman Signed Reserve/Future Contract LS Rex Sunahara L/14 K Sam Sloman Signed to Practice Squad L/15 WR Julu Smith-Schuster Activated from Reserve/CovID List LB Buddy Johnson Placed on Reserve/CovID List LB Buddy Johnson Placed on Practice Squad LS Joe Haden Activated from the Reserve/CovID List LB Buddy Johnson Placed on Reserve/CovID List LS Sam Sloman Signed to Practice Squad LS Sam Sloman Released from Practice Squad RS Sam Slo	3/15	S	Miles Killebrew	Signed to two-year contract			
1/26 P Cameron Nizialek 1/26 Y Cameron Nizialek 1/26 Y Cameron Nizialek 1/26 Y Cameron Nizialek 1/27 T Chaz Green 1/27 T Chaz Green 1/28 Signed Reserve/Future Contract 1/29 T Chaz Green 1/20 Signed Reserve/Future Contract 1/20 T Chaz Green 1/20 Signed Reserve/Future Contract 1/20 Signed Reserve/Future Contract 1/20 Signed Reserve/Future Contract 1/20 Signed Reserve/Future Contract 1/21 D Source Signed Reserve/Future Contract 1/20 D Daniel Archibong 1/20 Signed Reserve/Future Contract 1/21 D Daniel Archibong 1/20 Signed Reserve/Future Contract 1/20 D Daniel Archibong 1/20 Signed Reserve/Future Contract 1/20 Signed Reserve/Future Contra			Chukwuma Okorafor		CB	Arthur Maulet	Signed to two-year contract
1/24 WR Anthony Millis Signed Reserve/Future Contract 1/24 IT Chaz Green Signed Reserve/Future Contract 1/25 IT Chaz Green Signed Reserve/Future Contract 1/26 IT Chaz Green Signed Reserve/Future Contract 1/27 IT Chaz Green Signed Reserve/Future Contract 1/28 DE Christian Kuntz Signed to one-year contract WR Steven Sims Sr. 1/28 DE Daniel Archibong Signed Reserve/Future Contract DT Khaill Davis Signed Reserve/Future Contract G Malcolm Pridgeon Signed Reserve/Future Contract K Sam Sloman Signed Reserve/Future Contract K Sam Sloman Signed Reserve/Future Contract B Delontae Scott Signed Reserve/Future Contract K Sam Sloman Signed Reserve/Future Contract B Delontae Scott Signed Reserve/Future Contract C S Denovan Stiner Signed Reserve/Future Contract Signed Reserve/Futu							
1/24 T Chaz Green Signed Reserve/Future Contract 1/19 LS Christian Kuntz Signed Reserve/Future Contract 1/19 LS Christian Kuntz Signed to one-year contract 1/18 DE Daniel Archibong Signed Reserve/Future Contract 1/19 De Daniel Archibong Signed Reserve/COVID List 1/10 De Daniel Archibong Signed Reserve/COVID List 1/10 De Daniel Archibong Reserve/COVID List							
1/21 T Chaz Green Signed Reserve/Future Contract DB Isaiah Johnson Signed Reserve/Future Contract WR Steven Sims Sr. Signed Reserve/Future Contract WR Rico Bussey Signed Reserve/Future Contract DT Khaill Davis Signed Reserve/Future Contract G Nate Gilliam Signed Reserve/Future Contract LB Delontae Scott Signed Reserve/Future Contract LS Rex Sunahara Signed Reserve/Future Contract DB Linde Stephens Signed Reserve/Future Contract LS Rex Sunahara Signed Reserve/Future Contract WR Tyler Vaughns Signed Reserve/Future Contract LS Rex Sunahara Signed Reserve/Future Contract WR Tyler Vaughns Signed Reserve/Future Contract LS Rex Sunahara Signed Reserve/Future Contract WR Tyler Vaughns Signed Reserve/Future Contract LS Reserve/Future Contract WR Tyler Vaughns Released from Practice Squad WR Tyler Vaughns Released from Practice Squad WR Tyler Vaughns Released from Practice Squad LS Released From Practice Squad WR Tyler Vaughns Released from Practice Squad LS Released MR Tyler Vaughns Released from Practice Squad RS Released WR Tyler Vaughns Released from Practice Squad Released MR Tyler Vaughns Released from Practice Squad Released MR Tyler Vaughns Released from Practice Squad Reserve/CoVID List Buddy Johnson Placed on Reserve/CoVID List Buddy Johnson Placed on Reserve/CoVID List Buddy Johnson Released from Practice Squad Reserve/CoVID List Buddy Johnson Placed on Reserve/CoVID List Buddy Johnson Placed on Reserve/CoVID List Buddy Johnson Placed on Reserve/							
1,19   LS   Christian Kuntz   Signed to one-year contract   WR   Steven Sims St.   Signed Reserve/Future Contract   G   Nate Gilliam   Signed Reserve/Future Contract   LB   Delontae Scott   Signed Reserve/Future Contract   Signed Reserve/Future Contra					DD	Troy Edmundo	Cidned Become /Future Contract
WR Steven Sims Sr. Signed Reserve/Future Contract 1/18 DE Daniel Archibong Signed Reserve/Future Contract DT Khaili Davis Signed Reserve/Future Contract G Malcolm Pridgeon Signed Reserve/Future Contract G Malcolm Pridgeon Signed Reserve/Future Contract K Sam Sloman Signed Reserve/Future Contract LB Delontae Scott Signed Reserve/CovID List LB Delontae Scott Signed Reserve/CovID List LB Daniel Archibons List LB Daniel Archibons Activated from the Reserve/CovID List LB Daniel Archibons Released from Practice Squad LB Daniel Archibons Released from Practice Squad LB Daniel Archibons Restored to Practice Squad LB Daniel Archibons Restored to Practice Squad LB Daniel Archibons Restored to Practice Squad LB Daniel Archibons Released from Practice Squad LB Devin Bush Activated from the Reserve/CovID List LB Devin Bush Activated from the Reserve/CovID List LB Devin B							
1/18 DE Daniel Archibong Signed Reserve/Future Contract DT Khalil Davis Signed Reserve/Future Contract G Nate Gilliam Signed Reserve/Future Contract LB Delontae Scott Signed Reserve/Future Contract S Donovan Stiner Signed Reserve/Future Contract LB Delontae Scott Signed Reserve/Fut	1/19				DD	ISalah JuliiSuh	Signed Reserve/ Future Contract
DT Khalil Davis Signed Reserve/Future Contract G Malcolm Pridgeon Signed Reserve/Future Contract K Sam Sloman Signed Reserve/Future Contract E Jace Sternberger Signed Reserve/Future Contract LS Rex Sunahara Signed Reserve/Future Contract REVEAUND RESERVE/Future Cont	4 /40	WK			14/15	D: D	0:- 15 /5-1 0 1
G Malcolm Pridgeon Signed Reserve/Future Contract K Sam Sloman Signed Reserve/Future Contract K Sam Sloman Signed Reserve/Future Contract TE Jace Stemberger Signed Reserve/Future Contract S Donovan Stiner Signed Reserve/Future Contract LS Rex Sunahara Signed Reserve/Future Contract RS Agm Sloman Signed to Practice Squad LS Sam Sloman Signed to Practice Squad LS Sam Sloman Released from Practice Squad LS CB Joe Haden Activated from the Reserve/COVID List RS Diontae Johnson Activated from the Reserve/COVID List RS Agm Sloman Signed to Practice Squad LS Sam Sloman Signed to Practice Squad LS Buddy Johnson Placed on Reserve/COVID List RS Buddy Johnson Released from Practice Squad LS Released Sam Sloman Signed to Practice Squad LS Buddy Johnson Released from Practice Squad LS Buddy Johnson Placed on Reserve/COVID List RS Rico Bussey Released from Practice Squad LS Buddy Johnson Placed on Reserve/COVID List LS Daniel Archibong Restored to Practice Squad RS Released from Practice Squad RS Placed on Reserve/COVID List LS Daniel Archibong Restored to Practice Squad RS Daniel	1/18						
K. Sam Sloman Signed Reserve/Future Contract TE Jace Stemberger Signed Reserve/Future Contract LS Rex Sunahara Signed Reserve/Future Contract LS Sam Sloman Signed Reserve/Future Contract LS Sam Sloman Signed to Practice Squad LY14 K Sam Sloman Signed to Practice Squad LY13 WR Julu Smith-Schuster Placed on Reserve/COVID 19 List LB Buddy Johnson Placed on Practice Squad LY13 WR James Washington Activated from the Reserve/COVID List LB Buddy Johnson Placed on Practice Squad LY8 CB Joe Haden Activated from the Reserve/COVID List WR James Washington Activated from the Reserve/COVID List WR James Washington DL Isaiah Buggs Released WR James Washington Activated from the Reserve/COVID List WR Jointae Johnson Activated from the Reserve/COVID List WR Jointae Johnson Activated from the Reserve/COVID List WR Diontae Johnson Placed on Reserve/Injured List WR Rico Bussey Released from Practice Squad WR Diontae Johnson Placed on Reserve/COVID 19 List LB Damion Willis Released from Practice Squad WR Diontae Johnson Placed on Reserve/COVID 19 List LB Joe Schobert Activated from the Reserve/COVID List LB Devin Bush Activated from the Reserve/COVID List RB Anthony Miller Reserve/COVID Practice Squad WR Anthony Miller Reserve/COVID Practice Squad WR Anthony Miller Reserve/COVID Practice Squad WR Steven Sims Sr. Restored to Practice Squad WR Steven Sims Sr. Restored to Practice Squad WR Steven Sims Sr. Restored to							
TE Jace Stemberger Signed Reserve/Future Contract LS Rex Sunahara Signed Reserve/Future Contract LY15 WR Julu Smith-Schuster Activated from Reserve/Injured List P Corliss Waitman Released Released from Practice Squad RS James Pierre Placed on Reserve/COVID 19 List LS Buddy Johnson List LY10 WR Tyler Vaughns Signed Reserve/Future Contract RS Julu Smith-Schuster Placed on Reserve/COVID List LS Buddy Johnson List LS Buddy Johnson Placed on Practice Squad RS Sam Sloman Released from Practice Squad RS Released RS Tyler Vaughns Released from Practice Squad RS Released RS Tyler Vaughns Released from Practice Squad RS Released RS Tyler Vaughns Released from Practice Squad RS Released RS Tyler Vaughns Released from Practice Squad RS Diontae Johnson Activated from the Reserve/COVID List RS Dudy Johnson Placed on Reserve/COVID List RS Dudy Johnson Placed on Reserve/COVID List RS Dudy Johnson Released from Practice Squad RS Dudy Johnson Placed on Reserve/COVID List RS Dudy Johnson Released from Practice Squad RS Dudy Johnson RS Restored to Practice Squad RS Steven Sims Sr. Restored to Practice Squad RS Steven Sims Sr. Restored to Practice Squad RS Sam Sloman Released from Practice Squad RS Sam Sloman RS Restored to Practice Squad RS Sam Sloman RS Sam Sloman Released from Practic			Malcolm Pridgeon				
LS Rex Sunahara Signed Reserve/Future Contract WR Tyler Vaughns Signed Reserve/Future Contract 1,14 WR Jul Smith-Schuster Activated from Reserve/Injured List P Corliss Waitman Released from Practice Squad WR Tyler Vaughns Released from Practice Squad WR Tyler Vaughns Released from Practice Squad Squames Washington Activated from the Reserve/COVID List LB Buddy Johnson Placed on Practice Squad COVID List LB Buddy Johnson Placed on Practice Squad WR Tyler Vaughns Signed to Practice Squad K Sam Sloman Released from Practice Squad Activated from the Reserve/COVID List WR Diontae Johnson Activated from the Reserve/COVID List WR Diontae Johnson Activated from the Reserve/COVID List G Reshad Coward Elevated to the Active/Inactive Released from Practice Squad WR Tyler Vaughns Released from Practice Squad WR Diontae Johnson Activated from the Reserve/COVID List G Nate Gilliam Signed to Practice Squad WR Diontae Johnson Placed on Reserve/Injured List WR Rico Bussey Released from Practice Squad WR Diontae Johnson Placed on Reserve/COVID 19 List WR Rico Bussey Released from Practice Squad WR Diontae Johnson Placed on Reserve/COVID 19 List LB Daniel Archibong Restored to Practice Squad WR Diontae Johnson Placed on Reserve/COVID 19 List LB Dewin Bush Activated from the Reserve/COVID List T Zach Banner Activated from the Reserve/COVID							Signed Reserve/Future Contract
LS Rex Sunahara Signed Reserve/Future Contract 1/15 WR Julu Smith-Schuster Activated from Reserve/Injured List 1/14 K Sam Sloman Signed to Practice Squad 1/14 K Sam Sloman Signed to Practice Squad 1/15 WR James Washington Signed to Practice Squad 1/16 WR Tyler Vaughns Signed to Practice Squad 1/17 WR Tyler Vaughns Signed to Practice Squad 1/18 WR Tyler Vaughns Signed to Practice Squad 1/10 WR Tyler		TE				Donovan Stiner	Signed Reserve/Future Contract
1/15 WR Julu Smith-Schuster Activated from Reserve/Injured List  1/14 K Sam Sloman Signed to Practice Squad  1/15 WR James Pierre Placed on Reserve/COVID 19 List  1/16 WR Tyler Vaughns Signed to Practice Squad  1/17 WR James Washington Activated from the Reserve/COVID List  1/18 CB James Washington Activated from the Reserve/COVID List  1/19 WR Tyler Vaughns Signed to Practice Squad K Sam Sloman Released from Practice Squad Released from Practice Squad WR Diontae Johnson Activated from the Reserve/COVID List  1/19 WR James Washington Placed on Reserve/COVID List WR Diontae Johnson Activated from the Reserve/COVID List G Rashaad Coward Elevated to the Active/Inactive Squad WR Tyler Vaughns Released from Practice Squad Released Roman Signed to Practice Squad WR Diontae Johnson Activated from the Reserve/COVID List WR Rico Bussey Released from Practice Squad WR Diontae Johnson Placed on Reserve/COVID List WR Rico Bussey Released from Practice Squad WR Diontae Johnson Placed on Reserve/COVID List WR Rico Bussey Released from Practice Squad Released from Practice Squad WR Diontae Johnson Placed on Reserve/COVID List WR Rico Bussey Released from Practice Squad WR Diontae Johnson Placed on Reserve/COVID List WR Rico Bussey Released from Practice Squad List Devin Bush Activated from the Reserve/COVID List Devin Bush Released from Practice Squad P Cameron Nizialek Released from Practice Squad Released from Practice Squad P Cameron Nizialek Released from Practice Squad Released from Practice Squad P Cameron Nizialek Released from Practice Squad Released from Practice Squad P Cameron Nizialek Released from Practice Squad Released from Practice Squad P Cameron Nizialek Released from Practice Squad Released from Practice Squad P Cameron Nizialek Released from Practice Squad Released from Practice Squad P Cameron Nizialek Released f		LS			WR		Signed Reserve/Future Contract
1/14 K Sam Sloman Signed to Practice Squad CB James Pierre Placed on Reserve/COVID 19 List 1/13 WR James Washington Activated from the Reserve/COVID List 1/10 WR Tyler Vaughns Signed to Practice Squad K Sam Sloman Released from Practice Squad COVID 19 List 1/10 WR Tyler Vaughns Signed to Practice Squad K Sam Sloman Released from Practice Squad Activated from the Reserve/COVID List WR Diontae Johnson Activated from the Reserve/COVID List G Rashaad Coward Elevated to the Active/Inactive Roserve/COVID 19 List G Rashaad Coward Signed to Practice Squad WR Tyler Vaughns Released from Practice Squad 1/7 WR Diontae Johnson Activated from the Reserve/COVID 19 List G Rashaad Coward Signed to Practice Squad WR Diontae Johnson Activated from the Reserve/COVID 19 List G Rashaad Coward Signed to Practice Squad WR Rico Bussey Released from Practice Squad WR Diontae Johnson Placed on Reserve/Injured List WR Rico Bussey Released from Practice Squad WR Diontae Johnson Placed on Reserve/COVID 19 List Daniel Archibong Restored to Practice Squad WR Diontae Johnson Placed on Reserve/COVID 19 List Daniel Archibong Restored to Practice Squad WR Diontae Johnson Placed on Reserve/COVID 19 List Debvin Bush Activated from the Reserve/COVID List Debvin Bu	1/15						
CB James Pierre Placed on Reserve/COVID 19 List 1,713 WR Tyler Vaughns Signed to Practice Squad List New Tyler Vaughns Signed to Practice Squad New Tyler Vaughns Signed to Practice S					WR		
1/13 WR James Washington Activated from the Reserve/COVID List LB Buddy Johnson List 1/10 WR Tyler Vaughns Signed to Practice Squad K Sam Sloman Released from Practice Squad Activated from the Reserve/COVID List WR Diontae Johnson Activated from the Reserve/COVID List G Rashaad Coward Elevated to the Active/Inactive Squad WR Tyler Vaughns Released from Practice Squad 1/7 WR Diontae Johnson Activated from the Reserve/COVID List G Rashaad Coward Signed to Practice Squad 1/7 WR Diontae Johnson Activated from the Reserve/COVID List WR Rico Bussey Released from Practice Squad 1/8 DL Daniel Archibong Restored to Practice Squad 1/8 Devin Bush Activated from the Reserve/COVID List DB Arthur Maulet Activated from the Reserve/C							
1/10 WR Tyler Vaughns Signed to Practice Squad K Sam Sloman Released from Practice Squad Activated from the Reserve/COVID List WR Diontae Johnson Activated from the Reserve/COVID List G Rashaad Coward Elevated to the Active/Inactive Roserve/CoVID List WR Diontae Johnson Activated from the Reserve/COVID List G Rashaad Coward Elevated to the Active/Inactive Roserve/CoVID List G Rashaad Coward Elevated to the Active/Inactive Roserve/CoVID List G Rashaad Coward Elevated to the Active/Inactive Roserve/CoVID List G Rashaad Coward Elevated to the Active/Inactive Roserve/CoVID List G Rashaad Coward Elevated to the Active/Inactive Roserve/CoVID List G Rashaad Coward Signed to Practice Squad WR Diontae Johnson Activated from the Reserve/COVID List WR Rico Bussey Released from Practice Squad WR Diontae Johnson Placed on Reserve/COVID 19 List Doe Haden Placed on Reserve/COVID 19 List LB Joe Schobert Activated from the Reserve/COVID LIST T Zach Banner Activated from the Reserve/COVID LB Devin Bush Activated from the Reserve/COVID LIST T Zach Banner Activated from the Reserve/COVID LB Arthory Miller Restored to Practice Squad WR Tyler Vaughns Restored to Practice Squad WR Tyler Vaughns Restored to Practice Squad WR Tyler Vaughns Restored to Practice Squad P Cameron Nizialek Released from Practice Squad LB Jacob Tuioti-Mariner Terminated his own Practice Squad K Sam Sloman Released from Practice Squad WR Tyler Vaughns Restored to the Active Roster as a COVID-19 Replacement WR Damion Willis List	1/13				LB	Buddy Johnson	Placed on Practice Squad/COVID 19
1/10 WR Tyler Vaughns Signed to Practice Squad K Sam Sloman Released from Practice Squac WR James Washington Placed on Reserve/COVID 19 List G Rashaad Coward Elevated to the Active/Inactive Nature of Fractice Squad Sloman Signed to Practice Squad Sloman Signed to Practice Squad WR Tyler Vaughns Released from Practice Squad Released from Practice Squad WR Diontae Johnson Activated from the Reserve/COVID List G Rashaad Coward Elevated to the Active/Inactive Released from Practice Squad WR Diontae Johnson Activated from the Reserve/COVID List WR Rico Bussey Released from Practice Squad WR Damion Willis Released from Practice Squad WR Diontae Johnson Placed on Reserve/COVID 19 List WR Rico Bussey Released from Practice Squad WR Diontae Johnson Placed on Reserve/COVID 19 List C Rendrick Green Placed on Reserve/COVID 19 List LB Joe Schobert Activated from the Reserve/COVID List DB Arthur Maulet Activated from the Reserve/COVID List DB Arthur Maulet Activated from the Reserve/COVID List DB Arthur Maulet Activated from the Reserve/COVID List WR Anthony Miller Restored to Practice Squad WR Steven Sims Sr. Restored to Practice Squad WR Steven Sims Sr. Released from Practice Squad P Cameron Nizialek Released from Practice Squad Reserved to Practice Squad P Cameron Nizialek Released from Practice Squad F Cameron Nizialek Released from Practice Squad P Cameron Nizialek Released from Practice Squad Elevated to the Active/Inactive Roc COVID-19 Replacement WR Damion Willis Placed on Practice Squad COVID-19 Replacement School Practice Squad P Damion Willis Placed on Practice Squad P P Cameron Nizialek P Placed on Practice Squad P P Cameron Nizialek P Placed on Practice Squad P P Cameron Nizialek P Placed on Practice Squad P P Cameron Nizialek P Placed on Practice Squad P P Placed O	2, 10		ooaaniiigtoii				
1/8 CB   Joe Haden	1/10	WR	Tyler Vaughns	Signed to Practice Squart	K	Sam Sloman	
WR James Washington Placed on Reserve/COVID 19 List G Rashaad Coward Elevated to the Active/Inactive Roll Signed to Practice Squad  K Sam Sloman Signed to Practice Squad  LB Buddy Johnson Placed on Reserve/COVID List WR Rico Bussey Released from Practice Squad  WR Damion Willis Released from Practice Squad  L6 DL Daniel Archibong Restored to Practice Squad  L7 CB Joe Haden Placed on Reserve/COVID 19 List  L7 CB Joe Haden Placed on Reserve/COVID 19 List  L8 Devin Bush Activated from the Reserve/COVID List  DL Chris Wormley Activated from the Reserve/COVID List  DL Chris Wormley Activated from the Reserve/COVID List  DL Chris Wormley Activated from the Reserve/COVID List  DL Anthony Miller Restored to Practice Squad  L7 WR Anthony Miller Restored to Practice Squad  WR Steven Sims Sr. Restored to Practice Squad  K Sam Sloman Released from Practice Squad  Released from Practice Squad  Restored to Practice Squad  Released from Practice Squad  Restored to Practice Squad  Restored to Practice Squad  Restored to Practice Squad  Released from Practice Squad							
DL Isaiah Buggs Released K Sam Sloman Signed to Practice Squad  1/7 WR Diontae Johnson Activated from the Reserve/COVID List LB Buddy Johnson Placed on Reserve/Injured List WR Rico Bussey Released from Practice Squad  1/6 DL Daniel Archibong Restored to Practice Squad C Kendrick Green Placed on Reserve/COVID 19 List  1/5 CB Joe Haden Placed on Reserve/COVID 19 List DL Chris Wormley Activated from the Reserve/COVID 19 List DL Chris Wormley Activated from the Reserve/COVID 19 List DL Chris Wormley Activated from the Reserve/COVID List DL Chris Wormley Activ	_, _						
K Sam Sloman Signed to Practice Squad  1/7 WR Diontae Johnson Activated from the Reserve/COVID List G Nate Gilliam Signed to Practice Squad  LB Buddy Johnson Placed on Reserve/Injured List WR Rico Bussey Released from Practice Squad  WR Daniel Archibong Restored to Practice Squad  VR Diontae Johnson Placed on Reserve/COVID 19 List  LS Daniel Archibong Restored to Practice Squad  VR Diontae Johnson Placed on Reserve/COVID 19 List  LS Joe Schobert Activated from the Reserve/COVID 19 List  LS Joe Schobert Activated from the Reserve/COVID List  DL Chris Wormley Activated from the Reserve/COVID List  DL Devin Bush Activated from the Reserve/COVID List  RB Anthony McFarland Jr. Activated from the Reserve/COVID List  LY4 WR Anthony McFarland Jr. Activated from the Reserve/COVID List  WR Tyler Vaughns Restored to Practice Squad  K Sam Sloman Released from Practice Squad  LB Jacob Tuioth-Mariner Terminated his own Practi							
1.77 WR Diontae Johnson Activated from the Reserve/COVID List G Nate Gilliam Signed to Practice Squad Relaxed from Practice Squad WR Damion Willis Released from Practice Squad WR Diontae Johnson Placed on Reserve/COVID 19 List C Rendrick Green Placed on Reserve/COVID 19 List U De North Willis Devin Bush Activated from the Reserve/COVID 19 List Devin Bush Activated from the Reserve/COVID List DB Anthur Maulet Activated from the Reserve/COVID List D					VVII.	Tyler vaugillis	neicuseu nom riactice squau
Buddy Johnson   Placed on Reserve/Injured List   WR   Rico Bussey   Released from Practice Squad	1/7				0	Note Cillia	Cidned to Breation County
WR Damion Willis Released from Practice Squad  1/6 DL Daniel Archibong Restored to Practice Squad  C Kendrick Green Placed on Reserve/COVID 19 List  1/5 CB Joe Haden Placed on Reserve/COVID 19 List  DL Chris Wormley Activated from the Reserve/COVID List  B Devin Bush Activated from the Reserve/COVID List  DL Anthony MicFarland Ir. Activated from the Reserve/COVID List  1/4 WR Anthony Miller Restored to Practice Squad  WR Tyler Vaughns Restored to Practice Squad  K Sam Sloman Released from Practice Squad  Restored to the Activated from the Reserve/COVID List  Restored to Practice Squad  Released from Practice Squad  B Joe Schobert Activated from the Reserve/COVID List  T Zach Banner Activated from the Reserve/COVID List  Activated from the Reserve/COVID List  DB Arthur Maulet Activated from the Reserve/COVID List  Arthony Miller Restored to Practice Squad  WR Steven Sims Sr. Restored to Practice Squad  Released from Practice Squad  LB Jacob Tuicti-Hariner Terminated his own Practice Squad  Terminated his own Practice Squad  COVID-19 Replacement  K Sam Sloman Signed to Practice Squad  WR Damion Willis Placed on Practice Squad/COVID-19 Replacement	1//						
1/6     DL Daniel Archibong C C Kendrick Green     Restored to Practice Squad     WR Diontae Johnson     Placed on Reserve/COVID 19 List       1/5     CB Joe Haden     Placed on Reserve/COVID 19 List     LB Joe Schobert     Activated from the Reserve/COVID List     T Zach Banner     Activated from the Reserve/COVID List     T Zach Banner     Activated from the Reserve/COVID List     DB Arthur Maulet     Activated from the Reserve/COVID List       RB Anthony Miller     Restored to Practice Squad     WR Steven Sims Sr.     Restored to Practice Squad       WR Tyler Vaughns     Restored to Practice Squad     P Cameron Nizialek     Released from Practice Squad       K Sam Sloman     Released from Practice Squad     LB Jacob Tuioti-Mariner     Terminated his own Practice Squad       1/3     G Rashaad Coward     Elevated to the Active/Inactive Roster as a COVID-19 Replacement     RB     Trey Edmunds     Elevated to Active/Inactive Roster as a COVID-19 Replacement       K Sam Sloman     Signed to Practice Squad     WR Damion Willis     Placed on Practice Squad/COUL51					WR	KICO BUSSEY	Released from Practice Squad
C Kendrick Green Placed on Reserve/COVID 19 List  1/5 CB Joe Haden Placed on Reserve/COVID 19 List							
1,5 CB   Joe Haden   Placed on Reserve/COVID 19 List   LB   Joe Schobert   Activated from the Reserve/COVID List   LB   Joe Schobert   Activated from the Reserve/COVID List   LB   Devin Bush   Activated from the Reserve/COVID List   DB   Arthur Maulet   Activated from the Re	1/6				WR	Diontae Johnson	Placed on Reserve/COVID 19 List
DL Chris Wormley Activated from the Reserve/COVID List LB Devin Bush Activated from the Reserve/COVID List RB Anthony McFarland Jr. Activated from the Reserve/COVID List RB Anthony McFarland Jr. Activated from the Reserve/COVID List VMR Anthony Miller Restored to Practice Squad WR Tyler Vaughns Restored to Practice Squad VMR Tyler Vaughns Restored to Practice Squad VMR Sam Sloman Released from Practice Squad LB Jacob Tuioti-Mariner Terminated his own Practice Squad LS Jacob T		С	Kendrick Green	Placed on Reserve/COVID 19 List			
DL Chris Wormley Activated from the Reserve/COVID List LB Devin Bush Activated from the Reserve/COVID List RB Anthony McFarland Jr. Activated from the Reserve/COVID List RB Anthony McFarland Jr. Activated from the Reserve/COVID List VMR Anthony Miller Restored to Practice Squad WR Tyler Vaughns Restored to Practice Squad VMR Tyler Vaughns Restored to Practice Squad VMR Sam Sloman Released from Practice Squad LB Jacob Tuioti-Mariner Terminated his own Practice Squad LS Jacob T	1/5	CB			LB	Joe Schobert	Activated from the Reserve/COVID List
RB Activated from the Reserve/COVID List RB Anthony McFarland Jr. Activated from the Reserve/COVID List Anthony Miller Restored to Practice Squad RF Tyler Vaughns Restored to Practice Squad RF Sam Sloman Released from Practice Squad RF Sam Sloman Signed to Practice Roster as a COVID-19 Replacement RF Sam Sloman Signed to Practice Squad RF Damion Willis Placed on Practice Squad/COVID-19 Replacement RF Sam Sloman Signed to Practice Squad					T	Zach Banner	Activated from the Reserve/COVID List
R8 Anthony McFarland Jr. Activated from the Reserve/COVID List  VR Anthony Millier Restored to Practice Squad  WR Tyler Vaughns Restored to Practice Squad  K Sam Sloman Released from Practice Squad  LB Jacob Tuioti-Mariner Terminated his own Practice Squad  LB Jacob Tuioti-Mariner Terminated his own Practice Squad  LB Trey Edmunds  Elevated to Active/Inactive Roster as a COVID-19 Replacement  K Sam Sloman Signed to Practice Squad  WR Damion Willis  Placed on Practice Squad  Damion Willis  Placed on Practice Squad/COVIL-19 Replacement					DB		Activated from the Reserve/COVID List
1/4     WR WR WR 1/2     WR VIEW Lights     Restored to Practice Squad     WR Restored to Practice Squad     WR Priver Vaughns     Steven Sims Sr. Restored to Practice Squad     Released from Practice Squad     Practice Squad     Released from Practice Squad     Released from Practice Squad     LB Jacob Tuioti-Mariner     Terminated his own Practice Squad       1/3     G     Rashaad Coward     Elevated to the Active/Inactive Roster as a COVID-19 Replacement     RB     Trey Edmunds     Elevated to Active/Inactive Roster Roster Active/Inactive Roster Ro							
WR Tyler Vaughns Restored to Practice Squad P Cameron Nizialek Released from Practice Squad K Sam Sloman Released from Practice Squad LB Jacob Tuiott-Mariner Terminated his own Practice Squad  1/3 G Rashaad Coward Elevated to the Active/Inactive Roster as a COVID-19 Replacement  K Sam Sloman Signed to Practice Squad WR Damion Willis Placed on Practice Squad/COLIST	1/4				WR	Steven Sims Sr	Restored to Practice Squad
K Sam Sloman Released from Practice Squad LB Jacob Tuioti-Mariner Terminated his own Practice Scontract  1/3 G Rashaad Coward Elevated to the Active/Inactive Roster as a RB Trey Edmunds Elevated to Active/Inactive RoSter as a COVID-19 Replacement  K Sam Sloman Signed to Practice Squad WR Damion Willis Placed on Practice Squad/COV List	-/ -						
1/3 G Rashaad Coward Elevated to the Active/Inactive Roster as a RB Trey Edmunds Elevated to Active/Inactive Roster as a COVID-19 Replacement  K Sam Sloman Signed to Practice Squad WR Damion Willis Placed on Practice Squad/COV							
1/3     G     Rashaad Coward     Elevated to the Active/Inactive Roster as a COVID-19 Replacement     RB     Trey Edmunds     Elevated to Active/Inactive Roster as a COVID-19 Replacement       K     Sam Sloman     Signed to Practice Squad     WR     Damion Willis     Placed on Practice Squad/CO' List		ĸ	Sam Sioman	Released from Practice Squad	LB	Jacob Tuloti-Mariner	
COVID-19 Replacement COVID-19 Replacement  K Sam Sloman Signed to Practice Squad WR Damion Willis Placed on Practice Squad/CO' List	1 /2	^	Dhd C	Florested to the Astrony (In 1977)	00	Torri Edward	
K Sam Sloman Signed to Practice Squad WR Damion Willis Placed on Practice Squad/CO List	1/3	G	Rashaad Coward	Lievated to the Active/Inactive Roster as a	КB	rrey Edmunds	Elevated to Active/Inactive Roster as
List			0 01		14.7	D . 11/2	
		K	Sam Sloman	Signed to Practice Squad	WR	Damion Willis	Placed on Practice Squad/COVID 19
WD D : OL L L D L LC D II O L		WD	D : 01 1 :	D			LIST
WR Darrius Shepherd Released from Practice Squad							
	1/1				S	Karl Joseph	Restored to the Practice Squad
LB Tegray Scales Signed from Cincinnati Practice Squad		LD	Tegray Scales	Signed from Cincinnati Practice Squad			



# 77 MONTRAVIUS ADAMS SR.

DEFENSIVE TACKLE

HEIGHT: 6-4 WEIGHT: 304 COLLEGE: Auburn BORN: July 24, 1995 BIRTHPLACE Vienna, GA HOW ACQUIRED: FA 21 NFL EXPERIENCE: 6th year

# REGULAR SEASON COMPARISON: DEFENSIVE - CAROLINA PANTHERS

			1	ACKLES									MISC	
DATE OPP	W/L	GP/GS	TOT	SOLO	ASST	SACK	YDS.	INT	TFL	PD	QBH	TD	FF	FR
11/10/19 GB vs. CAR	Ŵ	Р	2	1	1	0.0	0.0	0	0	1	0	0	0	1
TOTALS	1/0	1/0	2	1	1	0.0	0.0	0	0	1	0	0	0	1

			MON	TRAV	/IUS	ADA	MS S	SR.'S	NFL	REGU	LAR S	EASO	N DEI	ENS	IVE S	TAT	ISTIC	CS.									
							TA	CKLES				ı II	NTERC	EPTI	ONS			O. Fl	JMB				ST		П	MIS	C
DATE	TEAM	GP	GS	TK	S	Α	TFL	YDS	SK	YDS	QBH	NO	YDS	LG	TD	PD	FF	FR	TD	YDS	TK	S	Α	FF	FR	S	Α
2017	Packers	7	0	2	1	1	0	0	0.0	0.0	1	0	0	0	0	0	0	0	0	0	0	0	0	0	0	0	0
2018 Packers 16 1 20 11 9 1 2 1.5 3.5 0 0 0 0 0 0 1 0 0 0 0 0 0 0 0 0 0 0 0																											
2019	Packers	14	2	11	4	7	0	0	0.0	0.0	2	0	0	0	0	3	0	1	0	0	0	0	0	0	0	0	0
2020	Packers	8	0	11	6	5	2	1	0.0	0.0	0	0	0	0	0	0	0	0	0	0	0	0	0	0	0	0	0
2021	Patriots	0	0	0	0	0	0	0	0.0	0.0	0	0	0	0	0	0	0	0	0	0	0	0	0	0	0	0	0
							Wen	t from	New	Engla	nd to N	lew O	rleans														
2021	Saints	5	1	7	1	6	1	2	0.0		0		0	0	0	1	0	0	0	0	0	0	0	0	0	0	0
							We	nt from	n Nev	v Orlea	ins to	Pittsb	urgh.														
2021	Steelers	5	3	8	6	2	1	3	0.0	0.0	3	0	0	0	0	1	0	0	0	0	0	0	0	0	0	0	0
2021	TOTAL	10	4	15	7	8	2	5	0.0	0.0	3	0	0	0	0	2	0	0	0	0	0	0	0	0	0	0	0
2022	Steelers	13	5	20	9	11	1	2	0.0	0.0	0	0	0	0	0	1	0	0	0	0	0	0	0	0	0	0	0
NFL TO	TALS	68	12	79	38	41	6	10	1.5	3.5	6	0	0	0	0	6	1	1	0	0	0	0	0	0	0	0	0

			MO	DNTI	RAV	IUS	ADA	MS SI	R.'S I	NFL PO	OSTSE	ASON	I DEFI	ENSI	IE S	IATIS	TICS										
							T	ACKLE	S				NTERO	EPTI	ONS			0. F	UMB				ST			MIS	SC
DATE	TEAM	GP	GS	TK	S	Α	TFL	YDS	SK	YDS	QBH	NO	YDS	LG	TD	PD	FF	FR	TD	YDS	TK	S	Α	FF	FR	S	Α
2019	Packers	2	0	0	0	0	0	0	0.0	0.0	1	0	0	0	0	0	0	0	0	0	0	0	0	0	0	0	0
2020	Packers	0	0	0	0	0	0	0	0.0	0.0	0	0	0	0	0	0	0	0	0	0	0	0	0	0	0	0	0
2021	Steelers	1	0	2	2	0	1	10	1.0	10.0	1	0	0	0	0	0	0	0	0	0	0	0	0	0	0	0	0
NFL TO	TALS	3	0	2	2	0	1	10	1.0	10.0	2	0	0	0	0	0	0	0	0	0	0	0	0	0	0	0	0

#### SINGLE-GAME HIGHS: DEFENSIVE

Forced Fumbles

Fumble Recoveries

Tackles For Loss

1 at Chicago Bears, Dec 16, 2018

2 at New York Jets, Dec 23, 2018

2 at Chicago Bears, Dec 16, 2018

1 vs. Carolina Panthers, Nov 10, 2019

Total Tackles 7 vs. Detroit Lions, Dec 30, 2018

5 at Los Angeles Chargers, Nov 03, 2019 Solo Tackles 5 at Los Angeles Chargers, Nov 03, 2019

4 vs. Detroit Lions, Dec 30, 2018

1.0 vs. Miami Dolphins, Nov 11, 2018

0.5 at Chicago Bears, Dec 16, 2018

Passes Defensed 1 vs. Baltimore Ravens, Dec 05, 2021

1 at Washington Football Team, Oct 10, 2021

...3 more at 1.

# SINGLE-GAME HIGHS - POSTSEASON: DEFENSIVE

 Total Tackles
 2 at Kansas City Chiefs, Jan 16, 2022
 Sacks
 1.0 at Kansas City Chiefs, Jan 16, 2022

 Solo Tackles
 2 at Kansas City Chiefs, Jan 16, 2022
 Tackles For Loss
 1 at Kansas City Chiefs, Jan 16, 2022

# 2022 GAME-BY-GAME REGULAR-SEASON STATISTICS (STEELERS)

						T/	CKLE	S			- IN	ITERC	EPTI	ONS			0. F	UMB				ST			MIS	C		
DATE	OPPONENT	P/S	TK	S	Α	SK	YDS	TFL	YDS	QBH	NO	YDS	LG	TD	PD	FF	FR	TD	YDS	TK	S	Α	FF	FR	S	Α	W/L	SCORE
09/11	at Bengals	Р	1	1	0	0.0	0.0	0	0	0	0	0	0	0	0	0	0	0	0	0	0	0	0	0	0	0	W	23-20+
09/18	Patriots	P	1	0	1	0.0	0.0	0	0	0	0	0	0	0	0	0	0	0	0	0	0	0	0	0	0	0	L	14-17
09/22	at Browns	P	0	0	0	0.0	0.0	0	0	0	0	0	0	0	1	0	0	0	0	0	0	0	0	0	0	0	L	17-29
10/02	Jets	S	2	2	0	0.0	0.0	0	0	0	0	0	0	0	0	0	0	0	0	0	0	0	0	0	0	0	L	20-24
10/09	at Bills	Р	0	0	0	0.0	0.0	0	0	0	0	0	0	0	0	0	0	0	0	0	0	0	0	0	0	0	L	3-38
10/16	Buccaneers	P	1	0	1	0.0	0.0	0	0	0	0	0	0	0	0	0	0	0	0	0	0	0	0	0	0	0	W	20-18
10/23	at Dolphins	P	2	1	1	0.0	0.0	0	0	0	0	0	0	0	0	0	0	0	0	0	0	0	0	0	0	0	L	10-16
10/30	at Eagles	P	0	0	0	0.0	0.0	0	0	0	0	0	0	0	0	0	0	0	0	0	0	0	0	0	0	0	L	13-35
11/13	Saints	S	2	1	1	0.0	0.0	0	0	0	0	0	0	0	0	0	0	0	0	0	0	0	0	0	0	0	W	20-10
11/20	Bengals	P	2	1	1	0.0	0.0	1	2	0	0	0	0	0	0	0	0	0	0	0	0	0	0	0	0	0	L	30-37
11/28	at Colts	S	3	1	2	0.0	0.0	0	0	0	0	0	0	0	0	0	0	0	0	0	0	0	0	0	0	0	W	24-17
12/04	at Falcons	S	3	0	3	0.0	0.0	0	0	0	0	0	0	0	0	0	0	0	0	0	0	0	0	0	0	0	W	19-16
12/11	Ravens	S	3	2	1	0.0	0.0	0	0	0	0	0	0	0	0	0	0	0	0	0	0	0	0	0	0	0	L	14-16
2022 TO	TALS	13-5	20	9	11	0.0	0.0	1	2	0	0	0	0	0	1	0	0	0	0	0	0	0	0	0	0	0	5-8	

Sacks

# 2021 GAME-BY-GAME REGULAR-SEASON STATISTICS (PATRIOTS/SAINTS/STEELERS)

		DID NOT PLAY   Went from Patriots to Saints   Saints																										
DATE	OPPONENT	P/S	TK	S	Α	SK	YDS	TFL	YDS	QBH	NO	YDS	LG	TD	PD	FF	FR	TD	YDS	TK	S	Α	FF	FR	S	Α	W/L	SCORE
09/12	Dolphins																										L	16-17
00/10											Wer					ints.												7.00
09/19	at Panthers		١.							ام									ام					ام		ا	L	7-26
09/26	at Patriots	Р	1	0	1	0.0	0.0	0	0	0	U					0	U	U	0	U	0	U	U	U	0	미	W	28-13
10/03	Giants														IS I												L	21-27+
10/10	at Football Team	Р	3	1	2	0.0	0.0	1	2	0	0	0	0	0	1	0	0	0	0	0	0	0	0	이	0	0	W	33-22
10/25	at Seahawks	s	2	0	2	0.0	0.0	0	0	o	0	0	0	0	0	0	0	0	0	0	0	0	0	0	0	o	W	13-10
10/31	Buccaneers	P	1	0	1	0.0	0.0	0	0	0	0	0	0	0	0	0	0	0	0	0	0	0	0	ol	0	0	W	36-27
11/07	Falcons		l	1 0 1 0.0 0.0 0 0 0 0 0 0 0 0 0 0 0 0 0															25-27									
11/14	at Titans	Р	0	0	0	0.0	0.0	0	0	0	0	0	0	0	ol	0	0	0	ol	0	0	0	0	ol	0	ol	L	21-23
11/21	at Eagles											PRA	CTIC	E SOL	IAD				- 1					- 1		- 1	L	29-40
11/25	Bills		l									PRA	CTIC	E SOL	IAD											- 1	L	6-31
			l								Wen	t from	Sain	ts to	Stee	elers										- 1		
12/05	Ravens	S	2	1	1	0.0	0.0	0	0	0	0	0	0	0	1	0	0	0	0	0	0	0	0	0	0	0	W	20-19
12/09	at Vikings	Р	2	1	1	0.0	0.0	1	3	2	0	0	0	0	0	0	0	0	0	0	0	0	0	0	0	0	L	28-36
12/19	Titans											RESE	RVE/	COVII	D-19	1											W	19-13
12/26	at Chiefs	Р	2	2	0	0.0	0.0	0	0	1	0	0	0	0	0	0	0	0	0	0	0	0	0	0	0	0	L	10-36
01/03	Browns	S	0	0	0	0.0	0.0	0	0	0	0	0	0	0	0	0	0	0	0	0	0	0	0	0	0	0	W	26-14
01/09	at Ravens	S	2	2	0	0.0	0.0	0	0	0	0	0	0	0	0	0	0	0	0	0	0	0	0	0	0	0	W	16-13+
2021 TO	TALS	10-4	15	7	8	0.0	0.0	2	5	3	0	0	0	0	2	0	0	0	0	0	0	0	0	0	0	0	8-9	
+ - Overtin	ne																											

# 2020 GAME-BY-GAME REGULAR-SEASON STATISTICS (PACKERS)

						T.	ACKLE	S			IN	TERC	EPTI	ONS			0. F	UMB				ST			MIS	C		
DATE	OPPONENT	P/S	TK	S	Α	SK	YDS	TFL	YDS	QBH	NO	YDS	LG	TD	PD	FF	FR	TD	YDS	TK	S	Α	FF	FR	S	Α	W/L	SCORE
09/13	at Vikings										G/	AME II	NAC	IVE/	INJ	JRY											W	43-34
09/20	Lions	P	1	0	1	0.0	0.0	0	0	0	0	0	0	0	0	0	0	0	0	0	0	0	0	0	0	0	W	42-21
09/27	at Saints	P	1	0	1	0.0	0.0	0	0	0	0	0	0	0	0	0	0	0	0	0	0	0	0	0	0	0	W	37-30
10/05	Falcons	P	1	0	1	0.0	0.0	0	0	0	0	0	0	0	0	0	0	0	0	0	0	0	0	0	0	0	W	30-16
10/18	at Buccaneers	P	4	3	1	0.0	0.0	1	0	0	0	0	0	0	0	0	0	0	0	0	0	0	0	0	0	0	L	10-38
10/25	at Texans	Р	1	0	1	0.0	0.0	0	0	0	0	0	0	0	0	0	0	0	0	0	0	0	0	0	0	0	W	35-20
11/01	Vikings	P	0	0	0	0.0	0.0	0	0	0	0	0	0	0	0	0	0	0	0	0	0	0	0	0	0	0	L	22-28
11/05	at 49ers	P	2	2	0	0.0	0.0	1	1	0	0	0	0	0	0	0	0	0	0	0	0	0	0	0	0	0	W	34-17
11/15	Jaguars	P	1	1	0	0.0	0.0	0	0	0	0	0	0	0	0	0	0	0	0	0	0	0	0	0	0	0	W	24-20
11/22	at Colts										G/	AME II	NACT	IVE/	INJÜ	JRY											L	31-34+
11/29	Bears											INJU	IRED	RESE	RVE												W	41-25
12/06	Eagles											INJU	IRED	RESE	RVE												W	30-16
12/13	at Lions											INJU	IRED	RESE	RVE												W	31-24
12/19	Panthers											INJU	IRED	RESE	RVE												W	24-16
12/27	Titans		l									INJU	IRED	RESE	RVE											- 1	W	40-14
01/03	at Bears		l									INJU	IRED	RESE	RVE											- 1	W	35-16
2020 TO		8-0	11	6	5	0.0	0.0	2	1	0	0	0	0	0	0	0	0	0	0	0	0	0	0	0	0	0	13-3	
+ - Overtin	ne																											

# 2019 GAME-BY-GAME REGULAR-SEASON STATISTICS (PACKERS)

						-01	o un			IIL IVE	401	01				,,,,	٠,,		-110/									
						T.	ACKL	ES			IN	TERC	EPTI	ONS			0. F	UMB				ST			MIS	C		
DATE	OPPONENT	P/S	TK	S	Α	SK	YDS	TFL	YDS	QBH	NO	YDS	LG	TD	PD	FF	FR	TD	YDS	TK	S	Α	FF	FR	S	Α	W/L	SCORE
09/05	at Bears	S	- 1	1	0	0.0	0.0	0	0	0	0	0	0	0	0	0	0	0	0	0	0	0	0	0	0	0	W	10-3
09/15	Vikings	S	1	0	1	0.0	0.0	0	0	0	0	0	0	0	0	0	0	0	0	0	0	0	0	0	0	0	W	21-16
09/22	Broncos		l								G	AME II	NACT	TIVE/	INJÜ	JRY											W	27-16
09/26	Eagles		l								G	AME II	NACT	TIVE/	INJL	JRY											L	27-34
10/06	at Cowboys	P	0	0	0	0.0	0.0	0	0	0	0	0	0	0	0	0	0	0	0	0	0	0	0	0	0	0	W	34-24
10/14	Lions	P	0	0	0	0.0	0.0	0	0	0	0	0	0	0	1	0	0	0	0	0	0	0	0	0	0	0	W	23-22
10/20	Raiders	P	2	1	1	0.0	0.0	0	0	0	0	0	0	0	0	0	0	0	0	0	0	0	0	0	0	0	W	42-24
10/27	at Chiefs	P	0	0	0	0.0	0.0	0	0	0	0	0	0	0	1	0	0	0	0	0	0	0	0	0	0	0	W	31-24
11/03	at Chargers	P	3	1	2	0.0	0.0	0	0	0	0	0	0	0	0	0	0	0	0	0	0	0	0	0	0	0	L	11-26
11/10	Panthers	P	2	1	1	0.0	0.0	0	0	0	0	0	0	0	1	0	1	0	0	0	0	0	0	0	0	0	W	24-16
11/24	at 49ers	P	1	0	1	0.0	0.0	0	0	0	0	0	0	0	0	0	0	0	0	0	0	0	0	0	0	0	L	8-37
12/01	at Giants	P	1	0	1	0.0	0.0	0	0	0	0	0	0	0	0	0	0	0	0	0	0	0	0	0	0	0	W	31-13
12/08	Redskins	P	0	0	0	0.0	0.0	0	0	0	0	0	0	0	0	0	0	0	0	0	0	0	0	0	0	0	W	20-15
12/15	Bears	P	0	0	0	0.0	0.0	0	0	0	0	0	0	0	0	0	0	0	0	0	0	0	0	0	0	0	W	21-13
12/23	at Vikings	P	0	0	0	0.0	0.0	0	0	0	0	0	0	0	0	0	0	0	0	0	0	0	0	0	0	0	W	23-10
12/29	at Lions	P	0	0	0	0.0	0.0	0	0	0	0	0	0	0	0	0	0	0	0	0	0	0	0	0	0	0	W	23-20
2019 TO	TALS	14-2	11	4	7	0.0	0.0	0	0	0	0	0	0	0	3	0	1	0	0	0	0	0	0	0	0	0	13-3	

# 2018 GAME-BY-GAME REGULAR-SEASON STATISTICS (PACKERS)

						T/	CKLE	S			- IN	TERC	EPTI	ONS			0. F	UMB				ST			MIS	C		
DATE	OPPONENT	P/S	TK	S	Α	SK	YDS	TFL	YDS	QBH	NO	YDS	LG	TD	PD	FF	FR	TD	YDS	TK	S	Α	FF	FR	S	Α	W/L	SCORE
09/09	Bears	P	1	1	0	0.0	0.0	0	0	0	0	0	0	0	0	0	0	0	0	0	0	0	0	0	0	0	W	24-23
09/16	Vikings	P	0	0	0	0.0	0.0	0	0	0	0	0	0	0	0	0	0	0	0	0	0	0	0	0	0	0	T	29-29
09/23	at Redskins	P	0	0	0	0.0	0.0	0	0	0	0	0	0	0	0	0	0	0	0	0	0	0	0	0	0	0	L	17-31
09/30	Bills	P	0	0	0	0.0	0.0	0	0	0	0	0	0	0	0	0	0	0	0	0	0	0	0	0	0	0	W	22-0
10/07	at Lions	P	0	0	0	0.0	0.0	0	0	0	0	0	0	0	0	0	0	0	0	0	0	0	0	0	0	0	L	23-31
10/15	49ers	P	0	0	0	0.0	0.0	0	0	0	0	0	0	0	0	0	0	0	0	0	0	0	0	0	0	0	W	33-30
10/28	at Rams	P	1	0	1	0.0	0.0	0	0	0	0	0	0	0	0	0	0	0	0	0	0	0	0	0	0	0	L	27-29
11/04	at Patriots	P	0	0	0	0.0	0.0	0	0	0	0	0	0	0	0	0	0	0	0	0	0	0	0	0	0	0	L	17-31
11/11	Dolphins	Р	1	1	0	1.0	2.0	1	2	1	0	0	0	0	0	0	0	0	0	0	0	0	0	0	0	0	W	31-12
11/15	at Seahawks	Р	0	0	0	0.0	0.0	0	0	0	0	0	0	0	0	0	0	0	0	0	0	0	0	0	0	0	L	24-27
11/25	at Vikings	Р	3	2	1	0.0	0.0	0	0	0	0	0	0	0	0	0	0	0	0	0	0	0	0	0	0	0	L	17-24
12/02	Cardinals	Р	1	1	0	0.0	0.0	0	0	0	0	0	0	0	0	0	0	0	0	0	0	0	0	0	0	0	L	17-20
12/09	Falcons	Р	1	1	0	0.0	0.0	0	0	0	0	0	0	0	0	0	0	0	0	0	0	0	0	0	0	0	W	34-20
12/16	at Bears	Р	3	2	1	0.5	1.5	0	0	1	0	0	0	0	0	1	0	0	0	0	0	0	0	0	0	0	L	17-24
12/23	at Jets	S	2	0	2	0.0	0.0	0	0	0	0	0	0	0	0	0	0	0	0	0	0	0	0	0	0	0	W	44-38+
12/30	Lions	P	7	3	4	0.0	0.0	0	0	0	0	0	0	0	0	0	0	0	0	0	0	0	0	0	0	0	L	0-31
2018 TO	TALS	16-1	20	11	9	1.5	3.5	1	2	2	0	0	0	0	n	1	0	n	0	U	n	U	U	U	n	U	6-9-1	

<sup>+</sup> Overtime

# 2017 GAME-BY-GAME REGULAR-SEASON STATISTICS (PACKERS)

						T	ACKLI	ES			II	ITERC	EPTI	ONS			0. F	UMB				ST			MIS	C		
DATE	OPPONENT	P/S	TK	S	Α	SK	YDS	TFL	YDS	QBH	NO	YDS	LG	TD	PD	FF	FR	TD	YDS	TK	S	Α	FF	FR	S	Α	W/L	SCORE
09/10	Seahawks												INAC	TIVE													W	17-9
09/17	at Falcons												INAC	TIVE													L	23-34
09/24	Bengals	P	0	0	0	0.0	0.0	0	0	0	0	0	0	0	0	0	0	0	0	0	0	0	0	0	0	0	W	27-24+
09/28	Bears												INAC	TIVE													W	35-14
10/08	at Cowboys												INAC	TIVE													W	35-31
10/15	at Vikings												INAC	TIVE													L	10-23
10/22	Saints												INAC	TIVE													L	17-26
11/06	Lions	Р	0	0	0	0.0	0.0	0	0	0	0	0	0	0	0	0	0	0	0	0	0	0	0	0	0	0	L	17-30
11/12	at Bears	Р	0	0	0	0.0	0.0	0	0	1	0	0	0	0	0	0	0	0	0	0	0	0	0	0	0	0	W	23-16
11/19	Ravens												INAC	TIVE													L	0-23
11/26	at Steelers	P	1	0	1	0.0	0.0	0	0	0	0	0	0	0	0	0	0	0	0	0	0	0	0	0	0	0	L	28-31
12/03	Buccaneers												INAC	TIVE													W	26-20+
12/10	at Browns	P	1	1	0	0.0	0.0	0	0	0	0	0	0	0	0	0	0	0	0	0	0	0	0	0	0	0	W	27-21+
12/17	at Panthers												INAC	TIVE												- 1	L	24-31
12/23	Vikings	P	0	0	0	0.0	0.0	0	0	0	0	0	0	0	0	0	0	0	0	0	0	0	0	0	0	0	L	0-16
12/31	at Lions	Р	0	0	0	0.0	0.0	0	0	0	0	0	0	0	0	0	0	0	0	0	0	0	0	0	0	0	L	11-35
2017 TO	TALS	7-0	2	1	1	0.0	0.0	0	0	1	0	0	0	0	0	0	0	0	0	0	0	0	0	0	0	0	7-9	

<sup>+ -</sup> Overtime



2018

2019

2020

2021

2022

NFL TOTALS

Steelers

Steelers

Steelers

Steelers

Steelers

2

14

16

13

46

5 at Buffalo Bills, Dec 13, 2020

33 18

# MARCUS ALLEN

HEIGHT: 6-2 WEIGHT: 215 COLLEGE: Penn State BORN: August 7, 1996

> 0.0 0.0 0.0 0.0

0.0 0.0 BIRTHPLACE Silver Spring, MD HOW ACQUIRED: 05a'18 NFL EXPERIENCE: 4th year

3 at Baltimore Ravens, Jan 09, 2022



				N	IAR	CUS	S ALLI	EN'S I	NFL F	POSTS	EASON	I DEF	ENSI	IE S	IATIS	TICS											
					T	ACKLE	S			- 1	NTERO	EPT	IONS			0. F	UMB				ST			MI	SC		
DATE	TEAM	GP	GS	TK	S	Α	TFL	YDS	SK	YDS	QBH	NO	YDS	LG	TD	PD	FF	FR	TD	YDS	TK	S	Α	FF	FR	S	Α
2020	Steelers	1	0	0	0	0	0	0	0.0	0.0	0	0	0	0	0	0	0	0	0	0	0	0	0	0	0	0	0
2021	Steelers	1	0	1	0	1	0	0	0.0	0.0	0	0	0	0	0	0	0	0	0	0	1	0	1	0	0	0	0
NFL TO	TALS	2	0	1	0	1	0	0	0.0	0.0	0	0	0	0	0	0	0	0	0	0	1	0	1	0	0	0	0

0.0

#### SINGLE-GAME HIGHS: DEFENSIVE

Total Tackles 8 at Buffalo Bills, Dec 13, 2020 Tackles For Loss 1 at Cleveland Browns, Jan 03, 2021 7 at Cleveland Browns, Jan 03, 2021 1 at Buffalo Bills, Dec 13, 2020 3 vs. Cincinnati Bengals, Nov 20, 2022 Solo Tackles 6 at Cleveland Browns, Jan 03, 2021 Special Teams Tackles

#### SINGLE-GAME HIGHS - POSTSEASON: DEFENSIVE

Total Tackles 1 at Kansas City Chiefs, Jan 16, 2022 Special Teams Tackles 1 at Kansas City Chiefs, Jan 16, 2022

# 2022 GAME-RY-GAME REGILIAR-SEASON STATISTICS (STEELERS)

						202	L WITH	11L D	· will		uon	III OL				,,,,	, , , ,		,									
						T.	ACKLE	ES			II.	ITERC	EPTI	ONS			0. F	JMB				ST			MIS	C		
DATE	OPPONENT	P/S	TK	S	Α	SK	YDS	TFL	YDS	QBH	NO	YDS	LG	TD	PD	FF	FR	TD	YDS	TK	S	Α	FF	FR	S	Α	W/L	SCORE
09/11	at Bengals	P	0	0	0	0.0	0.0	0	0	0	0	0	0	0	0	0	0	0	0	0	0	0	0	0	0	0	W	23-20+
09/18	Patriots	P	0	0	0	0.0	0.0	0	0	0	0	0	0	0	0	0	0	0	0	1	1	0	0	0	0	0	L	14-17
09/22	at Browns	P	0	0	0	0.0	0.0	0	0	0	0	0	0	0	0	0	0	0	0	0	0	0	0	0	0	0	L	17-29
10/02	Jets	P	0	0	0	0.0	0.0	0	0	0	0	0	0	0	0	0	0	0	0	0	0	0	0	0	0	0	L	20-24
10/09	at Bills	P	0	0	0	0.0	0.0	0	0	0	0	0	0	0	0	0	0	0	0	0	0	0	0	0	0	0	L	3-38
10/16	Buccaneers	P	0	0	0	0.0	0.0	0	0	0	0	0	0	0	0	0	0	0	0	- 1	0	1	0	0	0	0	W	20-18
10/23	at Dolphins	P	0	0	0	0.0	0.0	0	0	0	0	0	0	0	0	0	0	0	0	0	0	0	0	0	0	0	L	10-16
10/30	at Eagles	P	0	0	0	0.0	0.0	0	0	0	0	0	0	0	0	0	0	0	0	2	2	0	0	0	0	0	L	13-35
11/13	Saints	P	0	0	0	0.0	0.0	0	0	0	0	0	0	0	0	0	0	0	0	0	0	0	0	0	0	0	W	20-10
11/20	Bengals	P	0	0	0	0.0	0.0	0	0	0	0	0	0	0	0	0	0	0	0	3	2	1	0	0	0	0	L	30-37
11/28	at Colts	P	0	0	0	0.0	0.0	0	0	0	0	0	0	0	0	0	0	0	0	- 1	0	1	0	0	0	0	W	24-17
12/04	at Falcons	P	0	0	0	0.0	0.0	0	0	0	0	0	0	0	0	0	0	0	0	- 1	1	0	0	0	0	0	W	19-16
12/11	Ravens	P	0	0	0	0.0	0.0	0	0	0	0	0	0	0	0	0	0	0	0	- 1	1	0	0	0	0	0	L	14-16
2022 TO	TALS	13-0	0	0	0	0.0	0.0	0	0	0	0	0	0	0	0	0	0	0	0	10	7	3	0	0	0	0	5-8	

# 2021 GAME-BY-GAME REGULAR-SEASON STATISTICS (STEELERS)

						T	ACKLE	S			ll ll	ITERC	EPTI	ONS			0. F	UMB				ST			MISC	;		
DATE	OPPONENT	P/S	TK	S	Α	SK	YDS	TFL	YDS	QBH	NO	YDS	LG	TD	PD	FF	FR	TD	YDS	TK	S	Α	FF	FR	S	Α	W/L	SCORE
09/12	at Bills	P	0	0	0	0.0	0.0	0	0	0	0	0	0	0	0	0	0	0	0	0	0	0	0	0	0	0	W	23-16
09/19	Raiders	P	0	0	0	0.0	0.0	0	0	0	0	0	0	0	0	0	0	0	0	0	0	0	0	0	0	0	L	17-26
09/26	Bengals	P	0	0	0	0.0	0.0	0	0	0	0	0	0	0	0	0	0	0	0	0	0	0	0	0	0	0	L	10-24
10/03	at Packers	P	0	0	0	0.0	0.0	0	0	0	0	0	0	0	0	0	0	0	0	0	0	0	0	0	0	0	L	17-27
10/10	Broncos	P	0	0	0	0.0	0.0	0	0	0	0	0	0	0	0	0	0	0	0	0	0	0	0	0	0	0	W	27-19
10/17	Seahawks	P	0	0	0	0.0	0.0	0	0	0	0	0	0	0	0	0	0	0	0	0	0	0	0	0	0	0	W	23-20+
10/31	at Browns	P	0	0	0	0.0	0.0	0	0	0	0	0	0	0	0	0	0	0	0	0	0	0	0	0	0	0	W	15-10
11/08	Bears	P	0	0	0	0.0	0.0	0	0	0	0	0	0	0	0	0	0	0	0	0	0	0	0	0	0	0	W	29-27
11/14	Lions	P	0	0	0	0.0	0.0	0	0	0	0	0	0	0	0	0	0	0	0	- 1	1	0	0	0	0	0	T	16-16
11/21	at Chargers	P	0	0	0	0.0	0.0	0	0	0	0	0	0	0	0	0	0	0	0	- 1	1	0	0	0	0	0	L	37-41
11/28	at Bengals	P	0	0	0	0.0	0.0	0	0	0	0	0	0	0	0	0	0	0	0	0	0	0	0	0	0	0	L	10-41
12/05	Ravens	P	0	0	0	0.0	0.0	0	0	0	0	0	0	0	0	0	0	0	0	0	0	0	0	0	0	0	W	20-19
12/09	at Vikings	P	1	0	1	0.0	0.0	0	0	0	0	0	0	0	0	0	0	0	0	0	0	0	0	0	0	0	L	28-36
12/19	Titans	P	1	1	0	0.0	0.0	0	0	0	0	0	0	0	0	0	0	0	0	0	0	0	0	0	0	0	W	19-13
12/26	at Chiefs											RESE	RVE/	COVI	D-19	9											L	10-36
01/03	Browns	S	4	2	2	0.0	0.0	0	0	0	0	0	0	0	0	0	0	0	0	1	0	1	0	0	0	0	W	26-14
01/09	at Ravens	Р	1	0	1	0.0	0.0	0	0	0	0	0	0	0	0	0	0	0	0	3	1	2	0	0	0	0	W	16-13+
2021 TO	TALS.	16-1	7	3	4	0.0	0.0	0	0	0	n	0	Ω	Ω	n	Ω	n	n	0	6	3	3	n	n	n	n	9-7-1	

<sup>2021</sup> TOTALS + - Overtime

# 2021 GAME-BY-GAME POSTSEASON STATISTICS (STEELERS)

						T.	ACKLE	ES			l II	ITERC	EPT	IONS			0. F	UMB				ST			MIS	C		
DATE	OPPONENT	P/S	TK	S	Α	SK	YDS	TFL	YDS	QBH	NO	YDS	LG	TD	PD	FF	FR	TD	YDS	TK	S	Α	FF	FR	S	Α	W/L	SCORE
01/16	at Chiefs	Р	1	0	1	0.0	0.0	0	0	0	0	0	0	0	0	0	0	0	0	1	0	1	0	0	0	0	L	21-42
2021 TC	TALS	1-0	1	0	1	0.0	0.0	0	0	0	0	0	0	0	0	0	0	0	0	1	0	1	0	0	0	0	0-1	

# 2020 GAME-BY-GAME POSTSEASON STATISTICS (STEELERS)

																-			-									
						T	ACKL	ES			l II	ITERC	EPT	IONS			0. F	UMB				ST			MIS	C		
DATE	OPPONENT	P/S	TK	S	Α	SK	YDS	TFL	YDS	QBH	NO	YDS	LG	TD	PD	FF	FR	TD	YDS	TK	S	Α	FF	FR	S	Α	W/L	SCORE
01/10	Browns	P	0	0	0	0.0	0.0	0	0	0	0	0	0	0	0	0	0	0	0	0	0	0	0	0	0	0	L	37-48
2020 TO	PINTO	1-0	l n	n	n	0.0	0.0	n	n	n	0	0	n	n	n	n	n	n	n	0	n	Λ	n	n	n	n	0-1	



# YSON ALUALU

HEIGHT: 6-3 WEIGHT: 304 COLLEGE: California BORN: May 12, 1987

BIRTHPLACE Honolulu, HI HOW ACQUIRED: UFA '17 NFL EXPERIENCE: 13th year

# REGULAR SEASON COMPARISON: DEFENSIVE - CAROLINA PANTHERS

				T.	ACKLES									MISC	
DATE	OPP	W/L	GP/GS	TOT	SOLO	ASST	SACK	YDS.	INT	TFL	PD	QBH	TD	FF	FR
9/25/11	JAX @ CAR	L	S	3	1	2	0.0	0.0	0	1	0	0	0	0	0
9/13/15	JAX vs. CAR	L	S	2	2	0	0.0	0.0	0	0	0	0	0	0	0
11/8/18	PIT vs. CAR	W	P	1	1	0	0.0	0.0	0	0	0	0	0	0	0
TOTALS		1/2	3/2	6	4	2	0.0	0.0	0	1	0	0	0	0	0

				TYSO	N AL	UALU	'S N	FL RE	GULAI	R SEAS	ON DI	FEN	SIVE	STAT	ISTI	CS										
							TA	CKLES				- IN	ITERC	EPTI	ONS			0. F	UMB			ST			MIS	SC
DATE	TEAM	GP	GS	TK	S	Α	TFL	YDS	SK	YDS	QBH	NO	YDS	LG	TD	PD	FF	FR	TD	YDS	TK :	S A	FF	FR	S	Α
2010	Jaguars	16	16	38	29	9	7	0	3.5	24.5	9	0	0	0	0	1	0	0	0	0	0	0 0	0	0	0	0
2011	Jaguars	16	16	40	21	19	3	0	2.5	8.5	8	0	0	0	0	1	1	1	0	7	0	0 0	0	0	0	0
2012	Jaguars	16	16	45	34	11	3	0	3.5	21.5	4	0	0	0	0	1	0	1	0	0	0	0 0	0	0	0	0
2013	Jaguars	16	16	42	33	9	3	12	1.5	12.5	9	0	0	0	0	1	0	0	0	0	0	0 0	0	0	0	0
2014	Jaguars	16	0	30	13	17	2	3	2.0	3.0	5	0	0	0	0	0	0	0	0	0	0	o lo	0	0	0	0
2015	Jaguars	16	13	26	18	8	6	27	2.0	17.0	10	0	0	0	0	2	0	1	0	0	0	0 0	0	0	0	0
2016	Jaguars	14	10	36	28	8	6	31	2.5	14.0	6	0	0	0	0	0	1	0	0	0	1	1 0	0	0	0	0
2017	Steelers	16	5	39	25	14	6	27	4.0	27.0	6	0	0	0	0	1	0	0	0	0	0	0 0	0	0	0	0
2018	Steelers	15	2	22	12	10	1	1	0.0	0.0	1	0	0	0	0	0	0	0	0	0	0	o lo	0	0	0	0
2019	Steelers	16	5	41	21	20	4	15	1.0	8.0	3	0	0	0	0	2	1	0	0	0	0	0 0	0	0	0	0
2020	Steelers	15	10	38	17	21	4	16	2.0	18.0	5	0	0	0	0	5	1	0	0	0	0	o lo	0	0	0	0
2021	Steelers	2	2	5	2	3	0	0	0.0	0.0	1	0	0	0	0	0	0	0	0	0	0	0 0	0	0	0	0
2022	Steelers	13	2	11	5	6	0	0	0.5	3.0	2	0	0	0	0	1	0	0	0	0	0	0 0	0	0	0	0
NFL TO	TALS	187	113	413	258	155	45	132	25.0	157.0	69	0	0	0	0	15	4	3	0	7	1	1 0	0	0	0	0

				Ī	YSC	)N	ALUAL	U'S N	IFL P	OSTSE	ASON	DEF	ENSIV	E ST	ATIS	TICS											
							T/	ACKLE	S				NTERO	EPTI	ONS			0. F	UMB				ST			MIS	C
DATE	TEAM	GP	GS	TK	S	Α	TFL	YDS	SK	YDS	QBH	NO	YDS	LG	TD	PD	FF	FR	TD	YDS	TK	S	Α	FF	FR	S	Α
2017	Steelers	1	0	1	1	0	0	0	0.0	0.0	0	0	0	0	0	0	0	0	0	0	0	0	0	0	0	0	0
2020	Steelers	1	1	3	2	1	0	0	0.0	0.0	0	0	0	0	0	0	0	0	0	0	0	0	0	0	0	0	0
2021	Steelers	0	0	0	0	0	0	0	0.0	0.0	0	0	0	0	0	0	0	0	0	0	0	0	0	0	0	0	0
NFL TO	TALS	2	1	4	3	1	0	0	0.0	0.0	0	0	0	0	0	0	0	0	0	0	0	0	0	0	0	0	0

### SINGLE-GAME HIGHS: DEFENSIVE

**Fumble Recoveries** 

Tackles For Loss

Special Teams Tackles

Total Tackles	8 vs. Cleveland Browns, Dec 31, 2017
	7 at Jacksonville Jaguars, Nov 18, 2018

...1 more at 7.

Solo Tackles 6 vs. Cleveland Browns, Dec 31, 2017 6 vs. San Diego Chargers, Oct 20, 2013

...1 more at 6.

2.0 vs. Cleveland Browns, Dec 31, 2017

1.0 at Buffalo Bills, Dec 13, 2020 ...19 more at 1.0.

Passes Defensed 1 at Cleveland Browns, Jan 03, 2021

1 at Jacksonville Jaguars, Nov 22, 2020

Forced Fumbles 1 at Buffalo Bills, Dec 13, 2020 1 vs. Buffalo Bills, Dec 15, 2019

...2 more at 1.

# SINGLE-GAME HIGHS - POSTSEASON: DEFENSIVE

66

Total Tackles 3 vs. Cleveland Browns, Jan 10, 2021

1 vs. Jacksonville Jaguars, Jan 14, 2018

Solo Tackles 2 vs. Cleveland Browns, Jan 10, 2021

1 vs. Jacksonville Jaguars, Jan 14, 2018

1 at Baltimore Ravens, Nov 15, 2015 1 at Miami Dolphins, Dec 16, 2012

4 vs. Cleveland Browns, Dec 31, 2017

1 vs. Baltimore Ravens, Sep 25, 2016

2 at New York Giants, Sep 14, 2020

1 more at 1

...3 more at 2.

Longest Opponent's Fumble Return 7 at Indianapolis Colts, Nov 13, 2011

Receiving Yards

# SINGLE-GAME HIGHS: RUSHING/RECEIVING

Rush Attempts 1 vs. Buffalo Bills, Oct 25, 2015
Receptions 1 at Tennessee Titans, Dec 06, 2015

1 at Tennessee Titans, Dec 06, 2015 1 vs. Miami Dolphins, Sep 20, 2015 16 at Tennessee Titans, Dec 06, 2015

3 vs. Miami Dolphins, Sep 20, 2015
Longest Receptions 16 at Tennessee Titans, Dec 06, 2015
3 vs. Miami Dolphins, Sep 20, 2015
16 at Tennessee Titans, Dec 06, 2015
12 at Baltimore Ravens, Dec 14, 2014

Kickoff Returns

1 at Baltimore Ravens, Dec 14, 2014
Kickoff Return Yards

1 at Baltimore Ravens, Dec 14, 2014
Longest Kickoff Return

1 at Baltimore Ravens, Dec 14, 2014
Longest Rickles

1 vs. Baltimore Ravens, Sep 25, 2016

# 2022 GAME-BY-GAME REGULAR-SEASON STATISTICS (STEELERS)

						T.	ACKLI	ES			II.	ITERC	EPTI	ONS			0. F	UMB				ST			MIS	;		
DATE	OPPONENT	P/S	TK	S	Α	SK	YDS	TFL	YDS	QBH	NO	YDS	LG	TD	PD	FF	FR	TD	YDS	TK	S	Α	FF	FR	S	Α	W/L	SCORE
09/11	at Bengals	Р	1	0	1	0.0	0.0	0	0	0	0	0	0	0	0	0	0	0	0	0	0	0	0	0	0	0	W	23-20+
09/18	Patriots	S	2	0	2	0.0	0.0	0	0	1	0	0	0	0	0	0	0	0	0	0	0	0	0	0	0	0	L	14-17
09/22	at Browns	S	3	3	0	0.0	0.0	0	0	0	0	0	0	0	0	0	0	0	0	0	0	0	0	0	0	0	L	17-29
10/02	Jets	P	0	0	0	0.0	0.0	0	0	0	0	0	0	0	0	0	0	0	0	0	0	0	0	0	0	0	L	20-24
10/09	at Bills	Р	0	0	0	0.0	0.0	0	0	0	0	0	0	0	0	0	0	0	0	0	0	0	0	0	0	0	L	3-38
10/16	Buccaneers	P	1	1	0	0.0	0.0	0	0	0	0	0	0	0	0	0	0	0	0	0	0	0	0	0	0	0	W	20-18
10/23	at Dolphins	P	1	0	1	0.0	0.0	0	0	0	0	0	0	0	0	0	0	0	0	0	0	0	0	0	0	0	L	10-16
10/30	at Eagles	P	0	0	0	0.0	0.0	0	0	0	0	0	0	0	0	0	0	0	0	0	0	0	0	0	0	0	L	13-35
11/13	Saints	P	0	0	0	0.0	0.0	0	0	0	0	0	0	0	0	0	0	0	0	0	0	0	0	0	0	0	W	20-10
11/20	Bengals	P	1	1	0	0.0	0.0	0	0	0	0	0	0	0	1	0	0	0	0	0	0	0	0	0	0	0	L	30-37
11/28	at Colts	P	0	0	0	0.0	0.0	0	0	0	0	0	0	0	0	0	0	0	0	0	0	0	0	0	0	0	W	24-17
12/04	at Falcons	Р	1	0	1	0.0	0.0	0	0	0	0	0	0	0	0	0	0	0	0	0	0	0	0	0	0	0	W	19-16
12/11	Ravens	Р	1	0	1	0.5	3.0	0	0	1	0	0	0	0	0	0	0	0	0	0	0	0	0	0	0	0	L	14-16
2022 TO	TALS	13-2	11	5	6	0.5	3.0	0	0	2	0	0	0	0	1	0	0	0	0	0	0	0	0	0	0	0	5-8	

<sup>+ -</sup> Overtime

# 2021 GAME-BY-GAME REGULAR-SEASON STATISTICS (STEELERS)

						T	ACKLE	S			ll.	ITERC	EPTI	ONS		0. F	UMB				ST			MIS	C		
DATE	OPPONENT	P/S	TK	S	Α	SK	YDS	TFL	YDS	QBH	NO	YDS	LG	TD P	F	F FR	TD	YDS	TK	S	Α	FF	FR	S	Α	W/L	SCORE
09/12	at Bills	S	5	2	3	0.0	0.0	0	0	1	0	0	0	0	0 0	0 0	0	0	0	0	0	0	0	0	0	W	23-16
09/19	Raiders											INJU	RED	RESER\	/E											L	17-26
09/26	Bengals											INJU	RED	RESER\	/E											L	10-24
10/03	at Packers											INJU	RED	RESER\	/E											L	17-27
10/10	Broncos											INJU	RED	RESER\	/E											W	27-19
10/17	Seahawks											INJU	RED	RESER\	/E											W	23-20+
10/31	at Browns											INJU	RED	RESER\	/E											W	15-10
11/08	Bears											INJU	RED	RESER\	/E											W	29-27
11/14	Lions											INJU	RED	RESER\	/E											T	16-16
11/21	at Chargers											INJU	RED	RESER\	/E											L	37-41
11/28	at Bengals		l									INJU	RED	RESER\	/E											L	10-41
12/05	Ravens											INJU	RED	RESER\	/E											W	20-19
12/09	at Vikings											INJU	RED	RESER\	/E											L	28-36
12/19	Titans		l									INJU	RED	RESER\	/E											W	19-13
12/26	at Chiefs		ĺ									INJU	RED	RESER\	/E											L	10-36
01/03	Browns		l									INJU	RED	RESER\	/E											W	26-14
01/09	at Ravens											INJU	RED	RESER\	/E											W	16-13+
2021 TC	TALS	1-1	5	2	3	0.0	0.0	0	0	1	0	0	0	0	0 0	0 0	0	0	0	0	0	0	0	0	0	9-7-1	

<sup>+ -</sup> Overtime

# 2020 GAME-BY-GAME REGULAR-SEASON STATISTICS (STEELERS)

						T/	CKLES	3			- II	ITERC	EPTI	ONS			0. F	JMB				ST			MIS	;		
DATE	OPPONENT	P/S	TK	S	Α	SK	YDS	TFL	YDS	QBH	NO	YDS	LG	TD	PD	FF	FR	TD	YDS	TK	S	Α	FF	FR	S	Α	W/L	SCORE
09/14	at Giants	S	4	3	1	0.0	0.0	2	4	1	0	0	0	0	0	0	0	0	0	0	0	0	0	0	0	0	W	26-16
09/20	Broncos	P	5	3	2	1.0	10.0	1	10	2	0	0	0	0	1	0	0	0	0	0	0	0	0	0	0	0	W	26-21
09/27	Texans	P	1	1	0	0.0	0.0	0	0	0	0	0	0	0	1	0	0	0	0	0	0	0	0	0	0	0	W	28-21
10/11	Eagles	S	2	0	2	0.0	0.0	0	0	0	0	0	0	0	0	0	0	0	0	0	0	0	0	0	0	0	W	38-29
10/18	Browns	S	2	1	1	0.0	0.0	0	0	0	0	0	0	0	1	0	0	0	0	0	0	0	0	0	0	0	W	38-7
10/25	at Titans	S	2	1	1	0.0	0.0	0	0	0	0	0	0	0	0	0	0	0	0	0	0	0	0	0	0	0	W	27-24
11/01	at Ravens	S	0	0	0	0.0	0.0	0	0	0	0	0	0	0	0	0	0	0	0	0	0	0	0	0	0	0	W	28-24
11/08	at Cowboys											ON IN	ACTI	VE L	ST												W	24-19
11/15	Bengals	P	3	1	2	0.0	0.0	0	0	0	0	0	0	0	0	0	0	0	0	0	0	0	0	0	0	0	W	36-10
11/22	at Jaguars	S	0	0	0	0.0	0.0	0	0	0	0	0	0	0	1	0	0	0	0	0	0	0	0	0	0	0	W	27-3
12/02	Ravens	S	1	1	0	0.0	0.0	0	0	1	0	0	0	0	0	0	0	0	0	0	0	0	0	0	0	0	W	19-14
12/07	Football Team	P	4	0	4	0.0	0.0	0	0	0	0	0	0	0	0	0	0	0	0	0	0	0	0	0	0	0	L	17-23
12/13	at Bills	P	4	2	2	1.0	8.0	0	0	1	0	0	0	0	0	1	0	0	0	0	0	0	0	0	0	0	L	15-26
12/21	at Bengals	S	5	2	3	0.0	0.0	0	0	0	0	0	0	0	0	0	0	0	0	0	0	0	0	0	0	0	L	17-27
12/27	Colts	S	3	2	1	0.0	0.0	1	2	0	0	0	0	0	0	0	0	0	0	0	0	0	0	0	0	0	W	28-24
01/03	at Browns	S	2	0	2	0.0	0.0	0	0	0	0	0	0	0	1	0	0	0	0	0	0	0	0	0	0	0	L	22-24
2020 TO	TALS	15-10	38	17	21	2.0	18.0	4	16	5	0	0	0	0	5	1	0	0	0	0	0	0	0	0	0	0	12-4	

# 2019 GAME-BY-GAME REGULAR-SEASON STATISTICS (STEELERS)

						TA	CKLE	S			IN	TERC	EPTI	ONS			0. Fl	UMB				ST			MIS	C		
DATE	OPPONENT	P/S	TK	S	Α	SK	YDS	TFL	YDS	QBH	NO	YDS	LG	TD	PD	FF	FR	TD	YDS	TK	S	Α	FF	FR	S	Α	W/L	SCORE
09/08	at Patriots	P	3	2	1	0.0	0.0	0	0	0	0	0	0	0	0	0	0	0	0	0	0	0	0	0	0	0	L	3-33
09/15	Seahawks	P	2	2	0	0.0	0.0	0	0	0	0	0	0	0	0	0	0	0	0	0	0	0	0	0	0	0	L	26-28
09/22	at 49ers	P	2	1	1	0.0	0.0	0	0	0	0	0	0	0	0	0	0	0	0	0	0	0	0	0	0	0	L	20-24
09/30	Bengals	P	1	1	0	1.0	8.0	1	8	1	0	0	0	0	0	0	0	0	0	0	0	0	0	0	0	0	W	27-3
10/06	Ravens	P	1	0	1	0.0	0.0	0	0	0	0	0	0	0	0	0	0	0	0	0	0	0	0	0	0	0	L	23-26+
10/13	at Chargers	Р	3	1	2	0.0	0.0	0	0	0	0	0	0	0	1	0	0	0	0	0	0	0	0	0	0	0	W	24-17
10/28	Dolphins	S	2	1	1	0.0	0.0	0	0	1	0	0	0	0	0	0	0	0	0	0	0	0	0	0	0	0	W	27-14
11/03	Colts	P	1	1	0	0.0	0.0	0	0	0	0	0	0	0	0	0	0	0	0	0	0	0	0	0	0	0	W	26-24
11/10	Rams	P	4	1	3	0.0	0.0	0	0	0	0	0	0	0	0	0	0	0	0	0	0	0	0	0	0	0	W	17-12
11/14	at Browns	S	4	2	2	0.0	0.0	2	4	0	0	0	0	0	0	0	0	0	0	0	0	0	0	0	0	0	L	7-21
11/24	at Bengals	P	0	0	0	0.0	0.0	0	0	0	0	0	0	0	0	0	0	0	0	0	0	0	0	0	0	0	W	16-10
12/01	Browns	S	4	2	2	0.0	0.0	0	0	0	0	0	0	0	0	0	0	0	0	0	0	0	0	0	0	0	W	20-13
12/08	at Cardinals	S	1	1	0	0.0	0.0	0	0	1	0	0	0	0	0	0	0	0	0	0	0	0	0	0	0	0	W	23-17
12/15	Bills	S	4	2	2	0.0	0.0	0	0	0	0	0	0	0	1	1	0	0	0	0	0	0	0	0	0	0	L	10-17
12/22	at Jets	P	5	1	4	0.0	0.0	1	3	0	0	0	0	0	0	0	0	0	0	0	0	0	0	0	0	0	L	10-16
12/29	at Ravens	P	4	3	1	0.0	0.0	0	0	0	0	0	0	0	0	0	0	0	0	0	0	0	0	0	0	0	L	10-28
2019 TO	TALS	16-5	41	21	20	1.0	8.0	4	15	3	0	0	n	U	2	1	n	n	0	U	U	U	U	U	0	U	8-8	

<sup>+ -</sup> Overtime

# 2018 GAME-BY-GAME REGULAR-SEASON STATISTICS (STEELERS)

																			.,									
						TA	CKLES	S			- 11	ITERC	EPTI	ONS			0. F	UMB				ST			MIS	C		
DATE	OPPONENT	P/S	TK	S	Α	SK	YDS	TFL	YDS	QBH	NO	YDS	LG	TD	PD	FF	FR	TD	YDS	TK	S	Α	FF	FR	S	Α	W/L	SCORE
09/09	at Browns	Р	1	0	1	0.0	0.0	0	0	0	0	0	0	0	0	0	0	0	0	0	0	0	0	0	0	0	T	21-21
09/16	Chiefs											- 11	IAC1	IVE													L	37-42
09/24	at Buccaneers	Р	2	1	1	0.0	0.0	0	0	0	0	0	0	0	0	0	0	0	0	0	0	0	0	0	0	0	W	30-27
09/30	Ravens	Р	1	0	1	0.0	0.0	0	0	0	0	0	0	0	0	0	0	0	0	0	0	0	0	0	0	0	L	14-26
10/07	Falcons	Р	0	0	0	0.0	0.0	0	0	0	0	0	0	0	0	0	0	0	0	0	0	0	0	0	0	0	W	41-17
10/14	at Bengals	Р	1	0	1	0.0	0.0	0	0	0	0	0	0	0	0	0	0	0	0	0	0	0	0	0	0	0	W	28-21
10/28	Browns	Р	1	1	0	0.0	0.0	- 1	1	0	0	0	0	0	0	0	0	0	0	0	0	0	0	0	0	0	W	33-18
11/04	at Ravens	Р	0	0	0	0.0	0.0	0	0	0	0	0	0	0	0	0	0	0	0	0	0	0	0	0	0	0	W	23-16
11/08	Panthers	Р	1	1	0	0.0	0.0	0	0	0	0	0	0	0	0	0	0	0	0	0	0	0	0	0	0	0	W	52-21
11/18	at Jaguars	S	7	5	2	0.0	0.0	0	0	0	0	0	0	0	0	0	0	0	0	0	0	0	0	0	0	0	W	20-16
11/25	at Broncos	S	2	1	1	0.0	0.0	0	0	0	0	0	0	0	0	0	0	0	0	0	0	0	0	0	0	0	L	17-24
12/02	Chargers	Р	0	0	0	0.0	0.0	0	0	0	0	0	0	0	0	0	0	0	0	0	0	0	0	0	0	0	L	30-33
12/09	at Raiders	P	1	1	0	0.0	0.0	0	0	1	0	0	0	0	0	0	0	0	0	0	0	0	0	0	0	0	L	21-24
12/16	Patriots	P	2	1	1	0.0	0.0	0	0	0	0	0	0	0	0	0	0	0	0	0	0	0	0	0	0	0	W	17-10
12/23	at Saints	Р	1	1	0	0.0	0.0	0	0	0	0	0	0	0	0	0	0	0	0	0	0	0	0	0	0	0	L	28-31
12/30	Bengals	Р	2	0	2	0.0	0.0	0	0	0	0	0	0	0	0	0	0	0	0	0	0	0	0	0	0	0	W	16-13
2018 TO	TALS	15-2	22	12	10	0.0	0.0	1	1	1	0	0	0	0	0	0	0	0	0	0	0	0	0	0	0	0	9-6-1	

# 2017 GAME-BY-GAME REGULAR-SEASON STATISTICS (STEELERS)

																	•		•									
						T/	CKLE	S			IN	ITERC	EPTI	ONS			0. F	UMB				ST			MIS	C		
DATE	OPPONENT	P/S	TK	S	Α	SK	YDS	TFL	YDS	QBH	NO	YDS	LG	TD	PD	FF	FR	TD	YDS	TK	S	Α	FF	FR	S	Α	W/L	SCORE
09/10	at Browns	Р	5	2	3	0.0	0.0	0	0	0	0	0	0	0	0	0	0	0	0	0	0	0	0	0	0	0	W	21-18
09/17	Vikings	S	3	1	2	0.0	0.0	0	0	1	0	0	0	0	0	0	0	0	0	0	0	0	0	0	0	0	W	26-9
09/24	at Bears	S	3	2	1	0.0	0.0	0	0	0	0	0	0	0	0	0	0	0	0	0	0	0	0	0	0	0	L	17-23+
10/01	at Ravens	Р	1	1	0	0.0	0.0	0	0	0	0	0	0	0	0	0	0	0	0	0	0	0	0	0	0	0	W	26-9
10/08	Jaguars	Р	4	2	2	0.0	0.0	0	0	0	0	0	0	0	0	0	0	0	0	0	0	0	0	0	0	0	L	9-30
10/15	at Chiefs	Р	0	0	0	0.0	0.0	0	0	0	0	0	0	0	0	0	0	0	0	0	0	0	0	0	0	0	W	19-13
10/22	Bengals	S	4	4	0	1.0	11.0	1	11	1	0	0	0	0	0	0	0	0	0	0	0	0	0	0	0	0	W	29-14
10/29	at Lions	S	3	2	1	1.0	1.0	1	1	1	0	0	0	0	1	0	0	0	0	0	0	0	0	0	0	0	W	20-15
11/12	at Colts	Р	1	0	1	0.0	0.0	0	0	0	0	0	0	0	0	0	0	0	0	0	0	0	0	0	0	0	W	20-17
11/16	Titans	Р	0	0	0	0.0	0.0	0	0	0	0	0	0	0	0	0	0	0	0	0	0	0	0	0	0	0	W	40-17
11/26	Packers	Р	1	0	1	0.0	0.0	0	0	0	0	0	0	0	0	0	0	0	0	0	0	0	0	0	0	0	W	31-28
12/04	at Bengals	Р	0	0	0	0.0	0.0	0	0	0	0	0	0	0	0	0	0	0	0	0	0	0	0	0	0	0	W	23-20
12/10	Ravens	Р	2	2	0	0.0	0.0	0	0	0	0	0	0	0	0	0	0	0	0	0	0	0	0	0	0	0	W	39-38
12/17	Patriots	Р	2	2	0	0.0	0.0	0	0	1	0	0	0	0	0	0	0	0	0	0	0	0	0	0	0	0	L	24-27
12/25	at Texans	Р	2	1	1	0.0	0.0	0	0	0	0	0	0	0	0	0	0	0	0	0	0	0	0	0	0	0	W	34-6
12/31	Browns	S	8	6	2	2.0	15.0	4	15	2	0	0	0	0	0	0	0	0	0	0	0	0	0	0	0	0	W	28-24
2017 TO	DTALS	16-5	39	25	14	4.0	27.0	6	27	6	0	0	0	0	1	0	0	0	0	0	0	0	0	0	0	0	13-3	
± - Overtin	me																											

<sup>+ -</sup> Overtime

# 2016 GAME-BY-GAME REGULAR-SEASON STATISTICS (JAGUARS)

						T/	ACKLE	S			IN	TERC	EPTI	ONS			0. Fl	JMB				ST			MIS	C		
DATE	OPPONENT	P/S	TK	S	Α	SK	YDS	TFL	YDS	QBH	NO	YDS	LG	TD	PD	FF	FR	TD	YDS	TK	S	Α	FF	FR	S	Α	W/L	SCORE
09/11	Packers											- 11	NACT	IVE													L	23-27
09/18	at Chargers											- 11	NACT	IVE													L	14-38
09/25	Ravens	S	2	1	1	0.0	0.0	0	0	0	0	0	0	0	0	0	0	0	0	1	1	0	0	0	0	0	L	17-19
10/02	Colts	S	2	1	1	1.0	8.0	1	8	1	0	0	0	0	0	0	0	0	0	0	0	0	0	0	0	0	W	30-27
10/16	at Bears	P	2	2	0	0.0	0.0	0	0	1	0	0	0	0	0	0	0	0	0	0	0	0	0	0	0	0	W	17-16
10/23	Raiders	P	2	2	0	0.0	0.0	0	0	0	0	0	0	0	0	0	0	0	0	0	0	0	0	0	0	0	L	16-33
10/27	at Titans	S	3	1	2	0.0	0.0	1	12	0	0	0	0	0	0	0	0	0	0	0	0	0	0	0	0	0	L	22-36
11/06	at Chiefs	S	1	1	0	0.0	0.0	1	1	0	0	0	0	0	0	0	0	0	0	0	0	0	0	0	0	0	L	14-19
11/13	Texans	P	4	4	0	0.0	0.0	0	0	0	0	0	0	0	0	0	0	0	0	0	0	0	0	0	0	0	L	21-24
11/20	at Lions	P	2	1	1	1.0	6.0	1	6	1	0	0	0	0	0	0	0	0	0	0	0	0	0	0	0	0	L	19-26
11/27	at Bills	S	5	4	1	0.5	0.0	1	2	1	0	0	0	0	0	0	0	0	0	0	0	0	0	0	0	0	L	21-28
12/04	Broncos	S	3	3	0	0.0	0.0	1	2	0	0	0	0	0	0	0	0	0	0	0	0	0	0	0	0	0	L	10-20
12/11	Vikings	S	3	3	0	0.0	0.0	0	0	0	0	0	0	0	0	0	0	0	0	0	0	0	0	0	0	0	L	16-25
12/18	at Texans	S	4	3	1	0.0	0.0	0	0	1	0	0	0	0	0	1	0	0	0	0	0	0	0	0	0	0	L	20-21
12/24	Titans	S	2	1	1	0.0	0.0	0	0	0	0	0	0	0	0	0	0	0	0	0	0	0	0	0	0	0	W	38-17
01/01	at Colts	S	1	1	0	0.0	0.0	0	0	1	0	0	0	0	0	0	0	0	0	0	0	0	0	0	0	0	L	20-24
2016 TO	OTALS	14-10	36	28	8	2.5	14.0	6	31	6	0	0	0	0	0	1	0	0	0	1	1	0	0	0	0	0	3-13	

# 2015 GAME-BY-GAME REGULAR-SEASON STATISTICS (JAGUARS)

						T/	CKLE	S			IN	ITERC	EPTI	ONS			0. F	UMB				ST			MIS	C		
DATE	OPPONENT	P/S	TK	S	Α	SK	YDS	TFL	YDS	QBH	NO	YDS	LG	TD	PD	FF	FR	TD	YDS	TK	S	Α	FF	FR	S	Α	W/L	SCORE
09/13	Panthers	S	2	2	0	0.0	0.0	0	0	0	0	0	0	0	0	0	0	0	0	0	0	0	0	0	0	0	L	9-20
09/20	Dolphins	S	1	1	0	0.0	0.0	0	0	1	0	0	0	0	0	0	0	0	0	0	0	0	0	0	0	0	W	23-20
09/27	at Patriots	S	1	0	1	0.0	0.0	0	0	0	0	0	0	0	0	0	0	0	0	0	0	0	0	0	0	0	L	17-51
10/04	at Colts	S	2	1	1	0.0	0.0	0	0	0	0	0	0	0	0	0	0	0	0	0	0	0	0	0	0	0	L	13-16+
10/11	at Buccaneers	S	4	4	0	0.0	0.0	1	0	1	0	0	0	0	0	0	0	0	0	0	0	0	0	0	0	0	L	31-38
10/18	Texans	S	1	1	0	0.0	0.0	0	0	0	0	0	0	0	0	0	0	0	0	0	0	0	0	0	0	0	L	20-31
10/25	Bills	S	1	1	0	1.0	9.0	1	9	1	0	0	0	0	0	0	0	0	0	0	0	0	0	0	0	0	W	34-31
11/08	at Jets	P	3	0	3	0.0	0.0	0	0	0	0	0	0	0	0	0	0	0	0	0	0	0	0	0	0	0	L	23-28
11/15	at Ravens	P	2	1	1	0.0	0.0	0	0	0	0	0	0	0	0	0	1	0	0	0	0	0	0	0	0	0	W	22-20
11/19	Titans	S	1	1	0	0.0	0.0	1	3	0	0	0	0	0	0	0	0	0	0	0	0	0	0	0	0	0	W	19-13
11/29	Chargers	P	0	0	0	0.0	0.0	0	0	1	0	0	0	0	0	0	0	0	0	0	0	0	0	0	0	0	L	25-31
12/06	at Titans	S	2	2	0	1.0	8.0	2	9	1	0	0	0	0	0	0	0	0	0	0	0	0	0	0	0	0	L	39-42
12/13	Colts	S	1	1	0	0.0	0.0	0	0	0	0	0	0	0	1	0	0	0	0	0	0	0	0	0	0	0	W	51-16
12/20	Falcons	S	0	0	0	0.0	0.0	0	0	2	0	0	0	0	1	0	0	0	0	0	0	0	0	0	0	0	L	17-23
12/27	at Saints	S	2	2	0	0.0	0.0	1	6	3	0	0	0	0	0	0	0	0	0	0	0	0	0	0	0	0	L	27-38
01/03	at Texans	S	3	1	2	0.0	0.0	0	0	0	0	0	0	0	0	0	0	0	0	0	0	0	0	0	0	0	L	6-30
2015 TO	TALS	16-13	26	18	8	2.0	17.0	6	27	10	0	0	0	0	2	0	1	0	0	0	0	0	0	0	0	0	5-11	

<sup>+</sup> Overtime

# 2014 GAME-BY-GAME REGULAR-SEASON STATISTICS (JAGUARS)

																	•		•									
						TA	CKLE	S			- IV	TERC	EPTI	ONS			0. F	UMB				ST			MIS	C		
DATE	OPPONENT	P/S	TK	S	Α	SK	YDS	TFL	YDS	QBH	NO	YDS	LG	TD	PD	FF	FR	TD	YDS	TK	S	Α	FF	FR	S	Α	W/L	SCORE
09/07	at Eagles	P	1	1	0	0.0	0.0	0	0	0	0	0	0	0	0	0	0	0	0	0	0	0	0	0	0	0	L	17-34
09/14	at Redskins	P	7	3	4	0.0	0.0	0	0	0	0	0	0	0	0	0	0	0	0	0	0	0	0	0	0	0	L	10-41
09/21	Colts	P	1	1	0	0.0	0.0	0	0	0	0	0	0	0	0	0	0	0	0	0	0	0	0	0	0	0	L	17-44
09/28	at Chargers	P	0	0	0	0.0	0.0	0	0	1	0	0	0	0	0	0	0	0	0	0	0	0	0	0	0	0	L	14-33
10/05	Steelers	P	2	0	2	0.0	0.0	0	0	0	0	0	0	0	0	0	0	0	0	0	0	0	0	0	0	0	L	9-17
10/12	at Titans	P	0	0	0	0.0	0.0	0	0	0	0	0	0	0	0	0	0	0	0	0	0	0	0	0	0	0	L	14-16
10/19	Browns	P	0	0	0	0.0	0.0	0	0	0	0	0	0	0	0	0	0	0	0	0	0	0	0	0	0	0	W	24-6
10/26	Dolphins	P	3	2	1	0.0	0.0	0	0	1	0	0	0	0	0	0	0	0	0	0	0	0	0	0	0	0	L	13-27
11/02	at Bengals	P	4	0	4	0.0	0.0	0	0	0	0	0	0	0	0	0	0	0	0	0	0	0	0	0	0	0	L	23-33
11/09	Cowboys	P	1	1	0	0.0	0.0	0	0	0	0	0	0	0	0	0	0	0	0	0	0	0	0	0	0	0	L	17-31
11/23	at Colts	P	1	1	0	0.0	0.0	0	0	0	0	0	0	0	0	0	0	0	0	0	0	0	0	0	0	0	L	3-23
11/30	Giants	P	1	1	0	1.0	1.0	1	1	2	0	0	0	0	0	0	0	0	0	0	0	0	0	0	0	0	W	25-24
12/07	Texans	P	0	0	0	0.0	0.0	0	0	0	0	0	0	0	0	0	0	0	0	0	0	0	0	0	0	0	L	13-27
12/14	at Ravens	P	4	1	3	0.0	0.0	0	0	0	0	0	0	0	0	0	0	0	0	0	0	0	0	0	0	0	L	12-20
12/18	Titans	P	1	0	1	0.0	0.0	0	0	0	0	0	0	0	0	0	0	0	0	0	0	0	0	0	0	0	W	21-13
12/28	at Texans	P	4	2	2	1.0	2.0	1	2	1	0	0	0	0	0	0	0	0	0	0	0	0	0	0	0	0	L	17-23
2014 TC	TALS	16-0	30	13	17	2.0	3.0	2	3	5	0	0	0	0	0	0	0	0	0	0	0	0	0	0	0	0	3-13	

# 2013 GAME-BY-GAME REGULAR-SEASON STATISTICS (JAGUARS)

						T/	ACKLE	S			IN	ITERC	EPTI	ONS			0. Fl	JMB				ST			MIS	C		
DATE	OPPONENT	P/S	TK	S	Α	SK	YDS	TFL	YDS	QBH	NO	YDS	LG	TD	PD	FF	FR	TD	YDS	TK	S	Α	FF	FR	S	Α	W/L	SCORE
09/08	Chiefs	S	0	0	0	0.0	0.0	0	0	0	0	0	0	0	0	0	0	0	0	0	0	0	0	0	0	0	L	2-28
09/15	at Raiders	S	3	2	1	0.5	2.5	0	0	0	0	0	0	0	0	0	0	0	0	0	0	0	0	0	0	0	L	9-19
09/22	at Seahawks	S	5	2	3	0.0	0.0	0	0	0	0	0	0	0	0	0	0	0	0	0	0	0	0	0	0	0	L	17-45
09/29	Colts	S	1	1	0	1.0	10.0	1	10	2	0	0	0	0	0	0	0	0	0	0	0	0	0	0	0	0	L	3-37
10/06	at Rams	S	3	3	0	0.0	0.0	0	0	0	0	0	0	0	0	0	0	0	0	0	0	0	0	0	0	0	L	20-34
10/13	at Broncos	S	1	1	0	0.0	0.0	0	0	1	0	0	0	0	0	0	0	0	0	0	0	0	0	0	0	0	L	19-35
10/20	Chargers	S	6	6	0	0.0	0.0	0	0	0	0	0	0	0	0	0	0	0	0	0	0	0	0	0	0	0	L	6-24
10/27	49ers	S	3	3	0	0.0	0.0	0	0	0	0	0	0	0	1	0	0	0	0	0	0	0	0	0	0	0	L	10-42
11/10	at Titans	S	3	2	1	0.0	0.0	0	0	0	0	0	0	0	0	0	0	0	0	0	0	0	0	0	0	0	W	29-27
11/17	Cardinals	S	1	1	0	0.0	0.0	0	0	0	0	0	0	0	0	0	0	0	0	0	0	0	0	0	0	0	L	14-27
11/24	at Texans	S	3	3	0	0.0	0.0	0	0	1	0	0	0	0	0	0	0	0	0	0	0	0	0	0	0	0	W	13-6
12/01	at Browns	S	1	1	0	0.0	0.0	1	1	1	0	0	0	0	0	0	0	0	0	0	0	0	0	0	0	0	W	32-28
12/05	Texans	S	3	3	0	0.0	0.0	0	0	2	0	0	0	0	0	0	0	0	0	0	0	0	0	0	0	0	W	27-20
12/15	Bills	S	6	4	2	0.0	0.0	1	1	1	0	0	0	0	0	0	0	0	0	0	0	0	0	0	0	0	L	20-27
12/22	Titans	S	1	1	0	0.0	0.0	0	0	1	0	0	0	0	0	0	0	0	0	0	0	0	0	0	0	0	L	16-20
12/29	at Colts	S	2	0	2	0.0	0.0	0	0	0	0	0	0	0	0	0	0	0	0	0	0	0	0	0	0	0	L	10-30
2013 TO	TALS	16-16	42	33	9	1.5	12.5	3	12	9	0	0	0	0	1	0	0	0	0	0	0	0	0	0	0	0	4-12	

# 2012 GAME-BY-GAME REGULAR-SEASON STATISTICS (JAGUARS)

						TA	CKLES	•			IN	ITERC	EPTI	ONS		1	O. Fl	JMB				ST			MIS	C		
DATE	OPPONENT	P/S	TK	S	Α	SK	YDS	TFL	YDS	QBH	NO	YDS	LG	TD	PD	FF	FR	TD	YDS	TK	S	Α	FF	FR	S	Α	W/L	SCORE
09/09	at Vikings	S	4	3	1	1.0	0.0	0	0	1	0	0	0	0	0	0	0	0	0	0	0	0	0	0	0	0	L	23-26+
09/16	Texans	S	6	6	0	0.0	0.0	1	0	0	0	0	0	0	0	0	0	0	0	0	0	0	0	0	0	0	L	7-27
09/23	at Colts	S	2	1	1	0.0	0.0	0	0	0	0	0	0	0	0	0	0	0	0	0	0	0	0	0	0	0	W	22-17
09/30	Bengals	S	3	1	2	0.0	0.0	0	0	0	0	0	0	0	0	0	0	0	0	0	0	0	0	0	0	0	L	10-27
10/07	Bears	S	2	2	0	0.0	0.0	0	0	0	0	0	0	0	0	0	0	0	0	0	0	0	0	0	0	0	L	3-41
10/21	at Raiders	S	1	1	0	0.0	0.0	0	0	0	0	0	0	0	0	0	0	0	0	0	0	0	0	0	0	0	L	23-26+
10/28	at Packers	S	1	1	0	0.0	0.0	0	0	0	0	0	0	0	0	0	0	0	0	0	0	0	0	0	0	0	L	15-24
11/04	Lions	S	3	3	0	0.0	0.0	0	0	0	0	0	0	0	0	0	0	0	0	0	0	0	0	0	0	0	L	14-31
11/08	Colts	S	5	5	0	1.0	6.0	1	0	1	0	0	0	0	1	0	0	0	0	0	0	0	0	0	0	0	L	10-27
11/18	at Texans	S	2	2	0	0.0	0.0	0	0	1	0	0	0	0	0	0	0	0	0	0	0	0	0	0	0	0	L	37-43+
11/25	Titans	S	1	1	0	0.0	0.0	0	0	0	0	0	0	0	0	0	0	0	0	0	0	0	0	0	0	0	W	24-19
12/02	at Bills	S	6	1	5	0.0	0.0	0	0	0	0	0	0	0	0	0	0	0	0	0	0	0	0	0	0	0	L	18-34
12/09	Jets	S	3	3	0	0.0	0.0	0	0	0	0	0	0	0	0	0	0	0	0	0	0	0	0	0	0	0	L	10-17
12/16	at Dolphins	S	2	1	1	0.5	5.5	0	0	0	0	0	0	0	0	0	1	0	0	0	0	0	0	0	0	0	L	3-24
12/23	Patriots	S	2	2	0	1.0	10.0	1	0	1	0	0	0	0	0	0	0	0	0	0	0	0	0	0	0	0	L	16-23
12/30	at Titans	S	2	1	1	0.0	0.0	0	0	0	0	0	0	0	0	0	0	0	0	0	0	0	0	0	0	0	L	20-38
2012 TO	TALS	16-16	45	34	11	3.5	21.5	3	0	4	0	0	0	0	1	0	1	0	0	0	0	0	0	0	0	0	2-14	

<sup>+ -</sup> Overtime

# 2011 GAME-BY-GAME REGULAR-SEASON STATISTICS (JAGUARS)

						TA	CKLE	\$			IN	ITERC	EPTI	ONS			0. Fl	JMB				ST			MIS	C		
DATE	OPPONENT	P/S	TK	S	Α	SK	YDS	TFL	YDS	QBH	NO	YDS	LG	TD	PD	FF	FR	TD	YDS	TK	S	Α	FF	FR	S	Α	W/L	SCORE
09/11	Titans	S	2	1	1	0.0	0.0	0	0	0	0	0	0	0	1	0	0	0	0	0	0	0	0	0	0	0	W	16-14
09/18	at Jets	S	4	4	0	0.0	0.0	0	0	1	0	0	0	0	0	0	0	0	0	0	0	0	0	0	0	0	L	3-32
09/25	at Panthers	S	3	1	2	0.0	0.0	1	0	0	0	0	0	0	0	0	0	0	0	0	0	0	0	0	0	0	L	10-16
10/02	Saints	S	2	2	0	0.0	0.0	0	0	0	0	0	0	0	0	0	0	0	0	0	0	0	0	0	0	0	L	10-23
10/09	Bengals	S	4	0	4	0.0	0.0	0	0	1	0	0	0	0	0	0	0	0	0	0	0	0	0	0	0	0	L	20-30
10/16	at Steelers	S	3	3	0	1.0	3.0	1	0	1	0	0	0	0	0	0	0	0	0	0	0	0	0	0	0	0	L	13-17
10/24	Ravens	S	0	0	0	0.0	0.0	0	0	0	0	0	0	0	0	0	0	0	0	0	0	0	0	0	0	0	W	12-7
10/30	at Texans	S	4	4	0	0.0	0.0	0	0	1	0	0	0	0	0	0	0	0	0	0	0	0	0	0	0	0	L	14-24
11/13	at Colts	S	3	0	3	0.0	0.0	0	0	0	0	0	0	0	0	0	1	0	7	0	0	0	0	0	0	0	W	17-3
11/20	at Browns	S	3	1	2	0.5	3.5	0	0	1	0	0	0	0	0	0	0	0	0	0	0	0	0	0	0	0	L	10-14
11/27	Texans	S	4	1	3	0.0	0.0	0	0	0	0	0	0	0	0	0	0	0	0	0	0	0	0	0	0	0	L	13-20
12/05	Chargers	S	2	2	0	0.0	0.0	0	0	2	0	0	0	0	0	0	0	0	0	0	0	0	0	0	0	0	L	14-38
12/11	Buccaneers	S	3	2	1	1.0	2.0	1	0	1	0	0	0	0	0	1	0	0	0	0	0	0	0	0	0	0	W	41-14
12/15	at Falcons	S	2	0	2	0.0	0.0	0	0	0	0	0	0	0	0	0	0	0	0	0	0	0	0	0	0	0	L	14-41
12/24	at Titans	S	0	0	0	0.0	0.0	0	0	0	0	0	0	0	0	0	0	0	0	0	0	0	0	0	0	0	L	17-23
01/01	Colts	S	1	0	1	0.0	0.0	0	0	0	0	0	0	0	0	0	0	0	0	0	0	0	0	0	0	0	W	19-13
2011 TO	TALS	16-16	40	21	19	2.5	8.5	3	0	8	0	0	0	0	1	1	1	0	7	0	0	0	0	0	0	0	5-11	

# 2010 GAME-BY-GAME REGULAR-SEASON STATISTICS (JAGUARS)

																	•		•									
						T#	CKLE	S			- IN	ITERC	EPTI	ONS			0. FI	UMB				ST			MISC			
DATE	OPPONENT	P/S	TK	S	Α	SK	YDS	TFL	YDS	QBH	NO	YDS	LG	TD	PD	FF	FR	TD	YDS	TK	S	Α	FF	FR	S	Α	W/L	SCORE
09/12	Broncos	S	3	3	0	1.0	6.0	1	0	1	0	0	0	0	0	0	0	0	0	0	0	0	0	0	0	0	W	24-17
09/19	at Chargers	S	3	2	1	0.0	0.0	0	0	0	0	0	0	0	0	0	0	0	0	0	0	0	0	0	0	0	L	13-38
09/26	Eagles	S	3	2	1	0.5	3.5	0	0	3	0	0	0	0	0	0	0	0	0	0	0	0	0	0	0	0	L	3-28
10/03	Colts	S	0	0	0	0.0	0.0	0	0	0	0	0	0	0	0	0	0	0	0	0	0	0	0	0	0	0	W	31-28
10/10	at Bills	S	3	3	0	0.0	0.0	1	0	0	0	0	0	0	0	0	0	0	0	0	0	0	0	0	0	0	W	36-26
10/18	Titans	S	5	4	1	0.0	0.0	0	0	1	0	0	0	0	0	0	0	0	0	0	0	0	0	0	0	0	L	3-30
10/24	at Chiefs	S	4	1	3	0.0	0.0	0	0	0	0	0	0	0	0	0	0	0	0	0	0	0	0	0	0	0	L	20-42
10/31	at Cowboys	S	2	2	0	1.0	8.0	2	0	1	0	0	0	0	0	0	0	0	0	0	0	0	0	0	0	0	W	35-17
11/14	Texans	S	1	1	0	0.0	0.0	0	0	0	0	0	0	0	0	0	0	0	0	0	0	0	0	0	0	0	W	31-24
11/21	Browns	S	2	2	0	1.0	7.0	1	0	1	0	0	0	0	1	0	0	0	0	0	0	0	0	0	0	0	W	24-20
11/28	at Giants	S	3	1	2	0.0	0.0	1	0	0	0	0	0	0	0	0	0	0	0	0	0	0	0	0	0	0	L	20-24
12/05	at Titans	S	1	1	0	0.0	0.0	0	0	1	0	0	0	0	0	0	0	0	0	0	0	0	0	0	0	0	W	17-6
12/12	Raiders	S	1	1	0	0.0	0.0	0	0	0	0	0	0	0	0	0	0	0	0	0	0	0	0	0	0	0	W	38-31
12/19	at Colts	S	2	2	0	0.0	0.0	0	0	1	0	0	0	0	0	0	0	0	0	0	0	0	0	0	0	0	L	24-34
12/26	Redskins	S	2	2	0	0.0	0.0	1	0	0	0	0	0	0	0	0	0	0	0	0	0	0	0	0	0	0	L	17-20+
01/02	at Texans	S	3	2	1	0.0	0.0	0	0	0	0	0	0	0	0	0	0	0	0	0	0	0	0	0	0	0	L	17-34
2010 TO	TALS	16-16	38	29	9	3.5	24.5	7	0	9	0	0	0	0	1	0	0	0	0	0	0	0	0	0	0	0	8-8	

<sup>+ -</sup> Overtime



# CHRIS BOSWELL

HEIGHT: 6-2 WEIGHT: 185 COLLEGE: Rice BORN: March 16, 1991 BIRTHPLACE Fort Worth, TX HOW ACQUIRED: FA 15 NFL EXPERIENCE: 8th year



# REGULAR SEASON COMPARISON: KICKING - CAROLINA PANTHERS

DATE OP	P W/L	. GP/GS	FGM	FGA	PCT	LONG	XPM	XPA	PTS	1-19	20-29	30-39	40-49	50+	KO	TB
11/8/18 PIT	vs. CAR W	Р	1	1	100%	50	7	7	10	0-0	0-0	0-0	0-0	1-1	9	4
TOTALS	1/0	1/0	1	1	100%	50	7	7	10	0-0	0-0	0-0	0-0	1-1	9	4

			CHRIS	BOSWELL'S I	NFL REGULAR	SEASON KI	CKING STATIS	STICS			
DATE	TEAM	GP	FGM	FGA	PCT.	LG	XP	XPA	PCT.	BLK	PTS
2015	Steelers	12	29	32	90.6	51	26	27	96.3	0	113
2016	Steelers	15	21	25	84.0	49	36	36	100.0	1	99
2017	Steelers	16	35	38	92.1	53	37	39	94.9	1	142
2018	Steelers	15	13	20	65.0	50	43	48	89.6	1	82
2019	Steelers	16	29	31	93.5	51	28	28	100.0	0	115
2020	Steelers	13	19	20	95.0	59	34	38	89.5	0	91
2021	Steelers	17	36	40	90.0	56	27	29	93.1	0	135
2022	Steelers	8	12	17	70.6	59	11	11	100.0	1	47
NFL TO	TALS	112	194	223	87.0	59	242	256	94.5	4	824

			CHR	IS BOSWELL'	S NFL POSTSE	ASON KICKI	NG STATISTI	CS			
DATE	TEAM	GP	FGM	FGA	PCT.	LG	ХP	XPA	PCT.	BLK	PTS
2015	Steelers	2	7	7	100.0	47	1	1	100.0	0	22
2016	Steelers	3	8	8	100.0	45	3	5	60.0	0	27
2017	Steelers	1	0	0	0.0	0	6	6	100.0	0	6
2020	Steelers	1	1	1	100.0	49	2	2	100.0	0	5
2021	Steelers	1	0	0	0.0	0	3	3	100.0	0	3
NFL TO	TALS	8	16	16	100.0	49	15	17	88.2	0	63

		CH	RIS BOSWEL	L'S NFL REGI	JLAR SEASOI	I FIELD-GOAI	ACCURACY	STATISTICS			
DATE	TEAM	1-19	PCT.	20-29	PCT.	30-39	PCT.	40-49	PCT.	50+	PCT.
2015	Steelers	1-1	100.0	9-9	100.0	8-8	100.0	9-12	75.0	2-2	100.0
2016	Steelers	0-0	0.0	2-2	100.0	8-9	88.9	11-12	91.7	0-2	0.0
2017	Steelers	0-0	0.0	10-10	100.0	12-14	85.7	9-10	90.0	4-4	100.0
2018	Steelers	0-0	0.0	3-3	100.0	4-6	66.7	5-10	50.0	1-1	100.0
2019	Steelers	1-1	100.0	11-11	100.0	7-7	100.0	9-10	90.0	1-2	50.0
2020	Steelers	0-0	0.0	5-5	100.0	6-6	100.0	7-8	87.5	1-1	100.0
2021	Steelers	0-0	0.0	9-9	100.0	8-9	88.9	11-13	84.6	8-9	88.9
2022	Steelers	0-0	0.0	3-3	100.0	2-3	66.7	2-5	40.0	5-6	83.3
NFL TO	TALS	2-2	100.0	52-52	100.0	55-62	88.7	63-80	78.8	22-27	81.5

		(	HRIS BOSW	ELL'S NFL PO	STSEASON FI	ELD-GOAL AC	CURACY STA	TISTICS			
DATE	TEAM	1-19	PCT.	20-29	PCT.	30-39	PCT.	40-49	PCT.	50÷	PCT.
2015	Steelers	0-0	0.0	1-1	100.0	4-4	100.0	2-2	100.0	0-0	0.0
2016	Steelers	0-0	0.0	2-2	100.0	3-3	100.0	3-3	100.0	0-0	0.0
2017	Steelers	0-0	0.0	0-0	0.0	0-0	0.0	0-0	0.0	0-0	0.0
2020	Steelers	0-0	0.0	0-0	0.0	0-0	0.0	1-1	100.0	0-0	0.0
2021	Steelers	0-0	0.0	0-0	0.0	0-0	0.0	0-0	0.0	0-0	0.0
NFL TO	TALS	0-0	0.0	3-3	100.0	7-7	100.0	6-6	100.0	0-0	0.0

#### SINGLE-GAME HIGHS: KICKER

Field Goals Made 6 at Cincinnati Bengals, Dec 18, 2016 Points 18 at Cincinnati Bengals, Dec 18, 2016 5 vs. Cincinnati Bengals, Oct 22, 2017 17 vs. Cincinnati Bengals, Oct 22, 2017 Field Goal Attempts 6 at Cincinnati Bengals, Dec 18, 2016 Special Teams Tackles 1 vs. Baltimore Ravens, Oct 06, 2019 5 vs. Tennessee Titans, Dec 19, 2021 1 vs. Cleveland Browns, Oct 28, 2018 ...2 more at 5. ...5 more at 1. Longest Field Goals Made 59 vs. New York Jets. Oct 02, 2022 Kickoff Average 68.0 vs. Kansas City Chiefs, Oct 02, 2016 59 at Dallas Cowboys, Nov 08, 2020 67.4 vs. Minnesota Vikings, Sep 17, 2017 Longest Field Goals Attempt 59 vs. New York Jets, Oct 02, 2022 ...1 more at 67.4. 59 at Dallas Cowboys, Nov 08, 2020 Extra Point Attempt Percentage 100.0 vs. Cleveland Browns, Oct 18, 2020 PATs Made 7 vs. Carolina Panthers, Nov 08, 2018 100.0 vs. Philadelphia Eagles, Oct 11, 2020 5 vs. Cleveland Browns, Oct 18, 2020 ...3 more at 100.0. Field Goal Percentage 100.0 vs. Cleveland Browns, Jan 03, 2022 4 more at 5 7 vs. Carolina Panthers, Nov 08, 2018 PAT Attempts 100.0 vs. Indianapolis Colts, Nov 03, 2019 6 vs. Atlanta Falcons, Oct 07, 2018 ...7 more at 100.0.

SINGLE-GAME HIGHS - POSTSEASON: KICKER 6 at Kansas City Chiefs, Jan 15, 2017 Field Goals Made PAT Attemnts 6 vs. Jacksonville Jaguars, Jan 14, 2018 4 at Cincinnati Bengals, Jan 09, 2016 4 vs. Miami Dolphins, Jan 08, 2017 3 at Denver Broncos, Jan 17, 2016 3 at Kansas City Chiefs, Jan 16, 2022 1 vs. Cleveland Browns, Jan 10, 2021 2 vs. Cleveland Browns, Jan 10, 2021 1 at New England Patriots, Jan 22, 2017 1 at New England Patriots, Jan 22, 2017 1 more at 1 1 more at 1 Field Goal Attempts 6 at Kansas City Chiefs, Jan 15, 2017 Points 18 at Kansas City Chiefs, Jan 15, 2017 4 at Cincinnati Bengals, Jan 09, 2016 12 at Cincinnati Bengals, Jan 09, 2016 3 at Denver Broncos, Jan 17, 2016 10 at Denver Broncos, Jan 17, 2016 1 vs. Cleveland Browns, Jan 10, 2021 6 vs. Jacksonville Jaguars, Jan 14, 2018 1 at New England Patriots, Jan 22, 2017 6 vs. Miami Dolphins, Jan 08, 2017 1 more at 1 Kickoff Average 66.3 at Cincinnati Bengals, Jan 09, 2016 Longest Field Goals Made 49 vs. Cleveland Browns, Jan 10, 2021 62.0 at Kansas City Chiefs, Jan 15, 2017 47 at Denver Broncos, Jan 17, 2016 60.2 vs. Miami Dolphins, Jan 08, 2017 45 at Kansas City Chiefs, Jan 15, 2017 57.2 at Denver Broncos, Jan 17, 2016 39 at Cincinnati Bengals, Jan 09, 2016 54.2 vs. Cleveland Browns, Jan 10, 2021 34 vs. Miami Dolphins, Jan 08, 2017 Extra Point Attempt Percentage 100.0 vs. Jacksonville Jaguars, Jan 14, 2018 Longest Field Goals Attempt 49 vs. Cleveland Browns, Jan 10, 2021 Field Goal Percentage 100.0 at Kansas City Chiefs, Jan 15, 2017 47 at Denver Broncos, Jan 17, 2016 100.0 at Cincinnati Bengals, Jan 09, 2016 45 at Kansas City Chiefs, Jan 15, 2017 43 at Kansas City Chiefs, Jan 15, 2017 43 at Kansas City Chiefs, Jan 15, 2017 ...1 more at 43. 6 vs. Jacksonville Jaguars, Jan 14, 2018 PATs Made 3 at Kansas City Chiefs Ian 16 2022 3 vs. Miami Dolphins, Jan 08, 2017 2 vs. Cleveland Browns, Jan 10, 2021

## 2022 GAME-BY-GAME REGULAR-SEASON STATISTICS (STEELERS)

1 at Denver Broncos, Jan 17, 2016

				FIELD GOA	LS			EXT	RA POINTS				
DATE	OPPONENT		FGM	FGA	PCT	LG	XP	XPA	PCT	BLK	PTS	W/L	SCORE
09/11	at Bengals	Р	3	4	75.0	53	2	2	100.0	0	11	W	23-20+
09/18	Patriots	Р	2	2	100.0	52	0	0	0.0	0	6	L	14-17
09/22	at Browns	Р	1	2	50.0	34	2	2	100.0	0	5	L	17-29
10/02	Jets	P	2	2	100.0	59	2	2	100.0	0	8	L	20-24
10/09	at Bills	P	1	3	33.3	29	0	0	0.0	0	3	L	3-38
10/16	Buccaneers	P	2	2	100.0	55	2	2	100.0	0	8	W	20-18
10/23	at Dolphins	P	1	1	100.0	45	1	1	100.0	0	4	L	10-16
10/30	at Eagles					ON IN	ACTIVE LIST					L	13-35
11/13	Saints					DID	NOT PLAY					W	20-10
11/20	Bengals					INJUR	ED RESERVE					L	30-37
11/28	at Colts					INJUR	ED RESERVE					W	24-17
12/04	at Falcons					INJUR	ED RESERVE					W	19-16
12/11	Ravens	P	0	1	0.0	0	2	2	100.0	0	2	L	14-16
2022 TO	TALS	8	12	17	70.6	59	11	11	100 0	0	47	5-8	

				FIELD GOA	LS			EXT	RA POINTS				
DATE	OPPONENT		FGM	FGA	PCT	LG	XP	XPA	PCT	BLK	PTS	W/L/T	SCORE
09/12	at Bills	P	3	3	100.0	45	2	2	100.0	0	11	W	23-16
09/19	Raiders	P	1	1	100.0	56	2	2	100.0	0	5	L	17-26
09/26	Bengals	P	1	2	50.0	26	1	1	100.0	0	4	L	10-24
10/03	at Packers	P	1	1	100.0	52	2	2	100.0	0	5	L	17-27
10/10	Broncos	P	2	2	100.0	48	3	3	100.0	0	9	W	27-19
10/17	Seahawks	P	3	3	100.0	52	2	2	100.0	0	11	W	23-20+
10/31	at Browns	P	1	1	100.0	31	0	0	0.0	0	3	W	15-10
11/08	Bears	P	3	3	100.0	54	2	3	66.7	0	11	W	29-27
11/14	Lions	P	3	3	100.0	51	1	1	100.0	0	10	T	16-16
11/21	at Chargers	P	3	3	100.0	45	4	4	100.0	0	13	L	37-41
11/28	at Bengals	P	1	1	100.0	40	1	1	100.0	0	4	L	10-41
12/05	Ravens	P	2	2	100.0	53	0	1	0.0	0	6	W	20-19
12/09	at Vikings	P	0	1	0.0	0	2	2	100.0	0	2	L	28-36
12/19	Titans	P	4	5	80.0	48	1	1	100.0	0	13	W	19-13
12/26	at Chiefs	P	1	2	50.0	34	1	1	100.0	0	4	L	10-36
01/03	Browns	Р	4	4	100.0	50	2	2	100.0	0	14	W	26-14
01/09	at Ravens	Р	3	3	100.0	40	1	1	100.0	0	10	W	16-13+
2021 TO		17	36	40	90.0	56	27	29	93.1	0	135	9-7-1	

# 2020 GAME-BY-GAME REGULAR-SEASON STATISTICS (STEELERS)

				FIELD GOA	LS			EXT	RA POINTS				
DATE	OPPONENT		FGM	FGA	PCT	LG	XP	XPA	PCT	BLK	PTS	W/L	SCORE
09/14	at Giants	Р	2	2	100.0	41	2	3	66.7	0	8	W	26-16
09/20	Broncos	P	1	1	100.0	21	3	3	100.0	0	6	W	26-21
09/27	Texans	Р	2	2	100.0	33	2	2	100.0	0	8	W	28-21
10/11	Eagles	P	1	1	100.0	41	5	5	100.0	0	8	W	38-29
10/18	Browns	P	1	1	100.0	35	5	5	100.0	0	8	W	38-7
10/25	at Titans	P	2	2	100.0	38	3	3	100.0	0	9	W	27-24
11/01	at Ravens	P	0	0	0.0	0	4	4	100.0	0	4	W	28-24
11/08	at Cowboys	P	2	2	100.0	59	0	2	0.0	1	6	W	24-19
11/15	Bengals	P	3	3	100.0	45	3	3	100.0	0	12	W	36-10
11/22	at Jaguars	P	2	3	66.7	47	3	3	100.0	0	9	W	27-3
12/02	Ravens	P	2	2	100.0	27	1	2	50.0	0	7	W	19-14
12/07	Football Team					II NO	NACTIVE LIST					L	17-23
12/13	at Bills	P	0	0	0.0	0	1	1	100.0	0	1	L	15-26
12/21	at Bengals	P	1	1	100.0	25	2	2	100.0	0	5	L	17-27
12/27	Colts					II NO	NACTIVE LIST					W	28-24
01/03	at Browns					II NO	NACTIVE LIST					L	22-24
2020 TO	TALS	13	19	20	95.0	59	34	38	89.5	1	91	12-4	

# 2019 GAME-BY-GAME REGULAR-SEASON STATISTICS (STEELERS)

				FIELD GOA	LS			EXT	RA POINTS				
DATE	OPPONENT		FGM	FGA	PCT	LG	XP	XPA	PCT	BLK	PTS	W/L	SCORE
09/08	at Patriots	Р	1	1	100.0	19	0	0	0.0	0	3	L	3-33
09/15	Seahawks	P	2	2	100.0	41	2	2	100.0	0	8	L	26-28
09/22	at 49ers	P	2	2	100.0	46	2	2	100.0	0	8	L	20-24
09/30	Bengals	P	2	2	100.0	49	3	3	100.0	0	9	W	27-3
10/06	Ravens	P	3	3	100.0	41	2	2	100.0	0	11	L	23-26+
10/13	at Chargers	P	1	1	100.0	20	3	3	100.0	0	6	W	24-17
10/28	Dolphins	P	2	3	66.7	42	3	3	100.0	0	9	W	27-14
11/03	Colts	P	4	4	100.0	51	2	2	100.0	0	14	W	26-24
11/10	Rams	P	1	1	100.0	33	2	2	100.0	0	5	W	17-12
11/14	at Browns	P	0	1	0.0	0	1	1	100.0	0	1	L	7-21
11/24	at Bengals	P	3	3	100.0	47	1	1	100.0	0	10	W	16-10
12/01	Browns	P	2	2	100.0	39	2	2	100.0	0	8	W	20-13
12/08	at Cardinals	P	3	3	100.0	37	2	2	100.0	0	11	W	23-17
12/15	Bills	Р	1	1	100.0	49	1	1	100.0	0	4	L	10-17
12/22	at Jets	P	1	1	100.0	49	1	1	100.0	0	4	L	10-16
12/29	at Ravens	P	1	1	100.0	26	1	1	100.0	0	4	L	10-28
2019 TO	TALS	16	29	31	93.5	51	28	28	100.0	0	115	8-8	

				FIELD GOA	LS			EXT	RA POINTS				
DATE	OPPONENT		FGM	FGA	PCT	LG	ΧP	XPA	PCT	BLK	PTS	W/L/T	SCORE
09/09	at Browns	P	0	1	0.0	0	3	3	100.0	0	3	T	21-21
09/16	Chiefs	P	0	1	0.0	0	3	4	75.0	0	3	L	37-42
09/24	at Buccaneers	P	1	2	50.0	38	3	4	75.0	0	6	W	30-27
09/30	Ravens	P	2	2	100.0	39	0	0	0.0	0	6	L	14-26
10/07	Falcons	P	0	0	0.0	0	5	6	83.3	0	5	W	41-17
10/14	at Bengals	P	2	2	100.0	24	2	2	100.0	0	8	W	28-21
10/28	Browns	P	1	1	100.0	42	4	4	100.0	0	7	W	33-18
11/04	at Ravens	P	1	1	100.0	29	2	3	66.7	0	5	W	23-16
11/08	Panthers	P	1	1	100.0	50	7	7	100.0	0	10	W	52-21
11/18	at Jaguars	P	0	0	0.0	0	2	2	100.0	0	2	W	20-16
11/25	at Broncos	P	1	2	50.0	41	2	2	100.0	0	5	L	17-24
12/02	Chargers	P	1	1	100.0	48	3	4	75.0	0	6	L	30-33
12/09	at Raiders	P	0	2	0.0	0	3	3	100.0	0	3	L	21-24
12/16	Patriots	P	1	2	50.0	48	2	2	100.0	0	5	W	17-10
12/23	at Saints	P	2	2	100.0	49	2	2	100.0	0	8	L	28-31
12/30	Bengals					DID	NOT PLAY					W	16-13
2018 TC	TALS	15	13	20	65.0	50	43	48	89.6	0	82	9-6-1	

				FIELD GOA	LS			EXT	RA POINTS				
DATE	OPPONENT		FGM	FGA	PCT	LG	XP	XPA	PCT	BLK	PTS	W/L	SCORE
09/10	at Browns	Р	0	0	0.0	0	3	3	100.0	0	3	W	21-18
09/17	Vikings	Р	4	4	100.0	46	2	2	100.0	0	14	W	26-9
09/24	at Bears	Р	1	2	50.0	32	2	2	100.0	0	5	L	17-23+
10/01	at Ravens	P	2	3	66.7	49	2	2	100.0	0	8	W	26-9
10/08	Jaguars	P	3	3	100.0	34	0	0	0.0	0	9	L	9-30
10/15	at Chiefs	P	1	1	100.0	24	2	2	100.0	0	5	W	19-13
10/22	Bengals	P	5	5	100.0	49	2	2	100.0	0	17	W	29-14
10/29	at Lions	P	2	2	100.0	38	2	2	100.0	0	8	W	20-15
11/12	at Colts	Р	2	3	66.7	41	0	1	0.0	1	6	W	20-17
11/16	Titans	Р	4	4	100.0	50	4	4	100.0	0	16	W	40-17
11/26	Packers	Р	1	1	100.0	53	2	3	66.7	0	5	W	31-28
12/04	at Bengals	Р	3	3	100.0	38	2	2	100.0	0	11	W	23-20
12/10	Ravens	P	4	4	100.0	52	3	3	100.0	0	15	W	39-38
12/17	Patriots	P	1	1	100.0	51	3	3	100.0	0	6	L	24-27
12/25	at Texans	Р	2	2	100.0	36	4	4	100.0	0	10	W	34-6
12/31	Browns	Р	0	0	0.0	0	4	4	100.0	0	4	W	28-24
2017 TO	TALS	16	35	38	92.1	53	37	39	94.9	1	142	13-3	

<sup>+</sup> Overtime

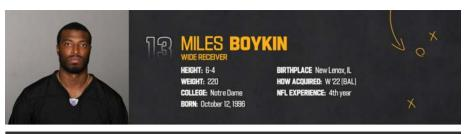
# 2016 GAME-BY-GAME REGULAR-SEASON STATISTICS (STEELERS)

				FIELD GOA	LS			EXT	RA POINTS				
DATE	OPPONENT		FGM	FGA	PCT	LG	XP	XPA	PCT	BLK	PTS	W/L	SCORE
09/12	at Redskins	Р	1	1	100.0	46	5	5	100.0	0	8	W	38-16
09/18	Bengals	P	1	1	100.0	49	3	3	100.0	0	6	W	24-16
09/25	at Eagles	P	1	2	50.0	40	0	0	0.0	0	3	L	3-34
10/02	Chiefs	P	0	0	0.0	0	5	5	100.0	0	5	W	43-14
10/09	Jets	P	1	1	100.0	47	4	4	100.0	0	7	W	31-13
10/16	at Dolphins	P	0	0	0.0	0	1	1	100.0	0	1	L	15-30
10/23	Patriots	P	3	5	60.0	46	1	1	100.0	0	10	L	16-27
11/06	at Ravens	P	0	0	0.0	0	2	2	100.0	0	2	L	14-21
11/13	Cowboys	P	2	3	66.7	39	0	0	0.0	0	6	L	30-35
11/20	at Browns	P	3	3	100.0	33	1	1	100.0	0	10	W	24-9
11/24	at Colts	P	0	0	0.0	0	4	4	100.0	0	4	W	28-7
12/04	Giants						INACTIVE					W	24-14
12/11	at Bills	P	2	2	100.0	39	3	3	100.0	0	9	W	27-20
12/18	at Bengals	P	6	6	100.0	49	0	0	0.0	0	18	W	24-20
12/25	Ravens	P	1	1	100.0	36	4	4	100.0	0	7	W	31-27
01/01	Browns	P	0	0	0.0	0	3	3	100.0	0	3	W	27-24+
2016 TO	TALS	15	21	25	84.0	49	36	36	100.0	0	99	11-5	

<sup>+ -</sup> Overtime

				FIELD GOA	LS			EXT	RA POINTS				
DATE	OPPONENT		FGM	FGA	PCT	LG	XP	XPA	PCT	BLK	PTS	W/L	SCORE
09/10	at Patriots					NOT	ON ROSTER					L	21-28
09/20	49ers					NOT	ON ROSTER					W	43-18
09/27	at Rams					NOT	ON ROSTER					W	12-6
10/01	Ravens					NOT	ON ROSTER					L	20-23+
10/12	at Chargers	P	1	1	100.0	47	3	3	100.0	0	6	W	24-20
10/18	Cardinals	P	4	4	100.0	51	1	1	100.0	0	13	W	25-13
10/25	at Chiefs	P	2	2	100.0	36	1	1	100.0	0	7	L	13-23
11/01	Bengals	P	1	1	100.0	32	1	1	100.0	0	4	L	10-16
11/08	Raiders	P	3	4	75.0	38	3	3	100.0	0	12	W	38-35
11/15	Browns	P	3	3	100.0	34	1	2	50.0	0	10	W	30-9
11/29	at Seahawks	P	3	3	100.0	44	1	1	100.0	0	10	L	30-39
12/06	Colts	P	3	4	75.0	51	4	4	100.0	0	13	W	45-10
12/13	at Bengals	P	4	4	100.0	47	3	3	100.0	0	15	W	33-20
12/20	Broncos	P	2	2	100.0	41	4	4	100.0	0	10	W	34-27
12/27	at Ravens	P	1	1	100.0	34	2	2	100.0	0	5	L	17-20
01/03	at Browns	P	2	3	66.7	39	2	2	100.0	0	8	W	28-12
2015 TO	TALS	12	29	32	90.6	51	26	27	96.3	0	113	10-6	

<sup>+ -</sup> Overtime



#### **COMMUNITY SERVICE**

- ♦ Participated in Crucial Catch PSA to encourage fans to get early detection cancer screenings (2020)
- Joined teammates to converse and play games (virtually) during the Ravens' A Purple Evening, the team's annual event dedicated to female fans (2020)
- ♦ Hosted virtual meet & greets with fans to raise money for the United Way's COVID-19 Relief Fund (2020)
- Attended the Ravens' annual Holiday Helpers event at Target to shop for gifts with Baltimore youth in need (2019)
- Supported teammates Willie Snead IV and former teammate Seth Roberts at their Turkey Giveaway at Zion Baptist Church for Baltimore City residents during Thanksgiving (2019)
- Supported children of service members at Fort Meade by participating in the Ravens' Salute to Service Military Kids Clinic (2019)
   Supported children of service members at Fort Meade by participating in the Ravens' Salute to Service Military Kids Clinic (2019)
- Alongside teammates, participated in the St. John Baptist 5K Run, Walk and Roll/Walk for Bobbi Engram Foundation, hosted by tight ends coach Bobby Engram (2019)
- Signed autographs and played games at the Ravens' A Purple Evening, the team's annual event dedicated to female fans (2019)
- Participated as a celebrity bowler in Anthony Levine Sr.'s Celebrity Bowling Night to benefit his 4every1 Foundation (2019)
- Participated in the organization-wide day of service, Caw to Action a celebration of the NFL's Huddle for 100 initiative (2019)
   Participated in Anthony Levine Sr.'s 10th Annual Home Run Derby & Softball Game with Ravens teammates (2019)
- Participated in the Ravens' Signature Project with M&T Bank to renovate the facility and visit with children at the Webster Kendrick Boys & Girls Club
  in Baltimore (2019)

			MILES	BOYKIN'S I	NFL REGULA	IR SEASON I	RUSHING/	RECEIVING	G STATISTIC	:S			
					REC	EIVING				RU:	SHING		
DATE	TEAM	GP	GS	NO.	YDS.	AVG.	LG	TD	NO.	YDS.	AVG.	LG	TD
2019	Ravens	16	11	13	198	15.2	50	3	0	0	0.0	0	0
2020	Ravens	16	13	19	266	14.0	43t	4	0	0	0.0	0	0
2021	Ravens	8	0	1	6	6.0	6	0	0	0	0.0	0	0
2022	Steelers	12	0	1	11	11.0	11	0	0	0	0.0	0	0
NFL TO	TALS	52	24	34	481	14.1	50	7	0	0	0.0	0	0

			MILI	ES BOYKIN'	S NFL POST	SEASON RU	SHING/RE	CEIVING	STATISTICS				
					REC	EIVING				RU:	SHING		
DATE	TEAM	GP	GS	NO.	YDS.	AVG.	LG	TD	NO.	YDS.	AVG.	LG	TD
2019	Ravens	1	0	3	26	8.7	13	0	0	0	0.0	0	0
2020	Ravens	2	2	3	20	6.7	11	0	0	0	0.0	0	0
NFL TO	TALS	3	2	6	46	7.7	13	0	0	0	0.0	0	0

			MILES I	BOYKIN'S NF	L REGULA	R SEASON	RETURN STA	ATISTICS				
			KICKOFF	RETURNS					PUNT RETUR	RNS		
DATE	TEAM	RET.	YDS.	AVG.	LG	TD	NO.	FC	YDS.	AVG.	LG	TD
2019	Ravens	0	0	0.0	0	0	0	0	0	0.0	0	0
2020	Ravens	0	0	0.0	0	0	0	0	0	0.0	0	0
2021	Ravens	0	0	0.0	0	0	0	0	0	0.0	0	0
2022	Steelers	0	0	0.0	0	0	0	0	0	0.0	0	0
NFL TO	TALS	0	0	0.0	0	0	0	0	0	0.0	0	0

			MILE	S BOYKIN'S	NFL POSTS	SEASON R	ETURN STATI	STICS				
			KICKOFF	RETURNS					PUNT RETUR	RNS		
DATE	TEAM	RET.	YDS.	AVG.	LG	TD	NO.	FC	YDS.	AVG.	LG	TD
2019	Ravens	0	0	0.0	0	0	0	0	0	0.0	0	0
2020	Ravens	0	0	0.0	0	0	0	0	0	0.0	0	0
NFL TO	TALS	0	0	0.0	0	0	0	0	0	0.0	0	0

Receiving TDs

Receiving Yards

#### SINGLE-GAME HIGHS: RECEIVING

Receptions 4 at Houston Texans, Sep 20, 2020

3 vs. Cleveland Browns, Sep 13, 2020

...1 more at 3.

Receiving Yards 55 at Seattle Seahawks, Oct 20, 2019

54 at Los Angeles Rams, Nov 25, 2019
Receiving Average 12.3 vs. Cleveland Browns, Sep 13, 2020
10 7 vs. Cleveland Browns, Sep 29, 2019

Longest Receptions 50 at Seattle Seahawks, Oct 20, 2019

43t at Cincinnati Bengals, Jan 03, 2021 1 at Cincinnati Bengals, Jan 03, 2021

1 vs. Jacksonville Jaguars, Dec 20, 2020

...5 more at 1.

All-Purpose Yards

Most TDs

55 at Seattle Seahawks, Oct 20, 2019 54 at Los Angeles Rams, Nov 25, 2019

Special Teams Tackles 2 vs. New England Patriots, Sep 18, 2022 2 at Clincinnati Bengals, Sep 11, 2022

1 at Cincinnati Bengals, Jan 03, 2021

1 vs. Jacksonville Jaguars, Dec 20, 2020 5 more at 1

Miscellaneous Tackles 1 at Washington Football Team, Oct 04, 2020

.....

SINGLE-GAME HIGHS - POSTSFASON: RECEIVING

Receptions 3 at Buffalo Bills, Jan 16, 2021

3 vs. Tennessee Titans, Jan 11, 2020 26 vs. Tennessee Titans, Jan 11, 2020 20 at Buffalo Bills, Jan 16, 2021

Receiving Average 8.7 vs. Tennessee Titans, Jan 11, 2020 6.7 at Buffalo Bills, Jan 16, 2021

Longest Receptions

13 vs. Tennessee Titans, Jan 11, 2020 11 at Buffalo Bills, Jan 16, 2021 9 vs. Tennessee Titans, Jan 11, 2020 5 at Buffalo Bills, Jan 16, 2021 4 at Buffalo Bills, Jan 16, 2021

...1 more at 4.

All-Purpose Yards 26 vs. Tennessee Titans, Jan 11, 2020 20 at Buffalo Bills, Jan 16, 2021

Miscellaneous Tackles 1 at Tennessee Titans, Jan 10, 2021 1 vs. Tennessee Titans, Jan 11, 2020

2022 GAME-BY-GAME REGULAR-SEASON STATISTICS (STEELERS)

				REC	EIVING				RU:	SHING				
DATE	OPPONENT	P/S	NO.	YDS.	AVG.	LG	TD	NO.	YDS.	AVG.	LG	TD	W/L	SCORE
09/11	at Bengals	Р	0	0	0.0	0	0	0	0	0.0	0	0	W	23-20+
09/18	Patriots	P	0	0	0.0	0	0	0	0	0.0	0	0	L	14-17
09/22	at Browns	P	0	0	0.0	0	0	0	0	0.0	0	0	L	17-29
10/02	Jets	Р	0	0	0.0	0	0	0	0	0.0	0	0	L	20-24
10/09	at Bills	P	1	11	11.0	11	0	0	0	0.0	0	0	L	3-38
10/16	Buccaneers	Р	0	0	0.0	0	0	0	0	0.0	0	0	W	20-18
10/23	at Dolphins	Р	0	0	0.0	0	0	0	0	0.0	0	0	L	10-16
10/30	at Eagles	P	0	0	0.0	0	0	0	0	0.0	0	0	L	13-35
11/13	Saints	Р	0	0	0.0	0	0	0	0	0.0	0	0	W	20-10
11/20	Bengals	Р	0	0	0.0	0	0	0	0	0.0	0	0	L	30-37
11/28	at Colts					10	N INACTIVI	E LIST					W	24-17
12/04	at Falcons	Р	0	0	0.0	0	0	0	0	0.0	0	0	W	19-16
12/11	Ravens	Р	0	0	0.0	0	0	0	0	0.0	0	0	L	14-16
2022 TO	TALS	12-0	1	11	11.0	11	0	0	0	0.0	0	0	5-8	
⊥ - Overtin	ma													

#### 2021 GAME-BY-GAME REGULAR-SEASON STATISTICS (RAVENS)

				REC	EIVING				RUS	SHING				
DATE	OPPONENT	P/S	NO.	YDS.	AVG.	LG	TD	NO.	YDS.	AVG.	LG	TD	W/L	SCORE
09/13	at Raiders					IN	JURED RES	ERVE					L	27-33+
09/19	Chiefs					IN	JURED RES	ERVE					W	36-35
09/26	at Lions					IN	JURED RES	ERVE					W	19-17
10/03	at Broncos				INJUR	ED RESER	VE - DESIGN	IATED FOR	RETURN				W	23-7
10/11	Colts	P	0	0	0.0	0	0	0	0	0.0	0	0	W	31-25+
10/17	Chargers	Р	1	6	6.0	6	0	0	0	0.0	0	0	W	34-6
10/24	Bengals	P	0	0	0.0	0	0	0	0	0.0	0	0	L	17-41
11/07	Vikings	P	0	0	0.0	0	0	0	0	0.0	0	0	W	34-31+
11/11	at Dolphins	Р	0	0	0.0	0	0	0	0	0.0	0	0	L	10-22
11/21	at Bears					01	NINACTIVE	LIST					W	16-13
11/28	Browns					01	N INACTIVE	LIST					W	16-10
12/05	at Steelers					01	N INACTIVE	LIST					L	19-20
12/12	at Browns					01	NINACTIVE	LIST					L	22-24
12/19	Packers	P	0	0	0.0	0	0	0	0	0.0	0	0	L	30-31
12/26	at Bengals	Р	0	0	0.0	0	0	0	0	0.0	0	0	L	21-41
01/02	Rams					01	NINACTIVE	LIST					L	19-20
01/09	Steelers	Р	0	0	0.0	0	0	0	0	0.0	0	0	L	13-16+
2021 TO	TALS	8-0	1	6	6.0	6	0	0	0	0.0	0	0	8-9	

# 2020 GAME-BY-GAME REGULAR-SEASON STATISTICS (RAVENS)

				REC	EIVING				RUS	HING				
DATE	OPPONENT	P/S	NO.	YDS.	AVG.	LG	TD	NO.	YDS.	AVG.	LG	TD	W/L	SCORE
09/13	Browns	S	3	37	12.3	25	0	0	0	0.0	0	0	W	38-6
09/20	at Texans	S	4	38	9.5	14	0	0	0	0.0	0	0	W	33-16
09/28	Chiefs	Р	1	8	8.0	8	0	0	0	0.0	0	0	L	20-34
10/04	at Football Team	S	2	28	14.0	15	0	0	0	0.0	0	0	W	31-17
10/11	Bengals	Р	0	0	0.0	0	0	0	0	0.0	0	0	W	27-3
10/18	at Eagles	S	1	11	11.0	11	0	0	0	0.0	0	0	W	30-28
11/01	Steelers	S	2	20	10.0	14	1	0	0	0.0	0	0	L	24-28
11/08	at Colts	S	1	11	11.0	11	0	0	0	0.0	0	0	W	24-10
11/15	at Patriots	S	0	0	0.0	0	0	0	0	0.0	0	0	L	17-23
11/22	Titans	Р	0	0	0.0	0	0	0	0	0.0	0	0	L	24-30+
12/02	at Steelers	S	0	0	0.0	0	0	0	0	0.0	0	0	L	14-19
12/08	Cowboys	S	1	38	38.0	38t	1	0	0	0.0	0	0	W	34-17
12/14	at Browns	S	1	15	15.0	15	0	0	0	0.0	0	0	W	47-42
12/20	Jaguars	S	1	4	4.0	4t	1	0	0	0.0	0	0	W	40-14
12/27	Giants	S	1	13	13.0	13	0	0	0	0.0	0	0	W	27-13
01/03	at Bengals	S	1	43	43.0	43t	1	0	0	0.0	0	0	W	38-3
2020 TO		16-13	19	266	14.0	43T	4	0	0	0.0	0	0	11-5	

# 2019 GAME-BY-GAME REGULAR-SEASON STATISTICS (RAVENS)

				REC	EIVING				RUS	HING				
DATE	OPPONENT	P/S	NO.	YDS.	AVG.	LG	TD	NO.	YDS.	AVG.	LG	TD	W/L	SCORE
09/08	at Dolphins	S	1	5	5.0	5t	1	0	0	0.0	0	0	W	59-10
09/15	Cardinals	S	1	11	11.0	11	0	0	0	0.0	0	0	W	23-17
09/22	at Chiefs	S	0	0	0.0	0	0	0	0	0.0	0	0	L	28-33
09/29	Browns	S	3	32	10.7	18	1	0	0	0.0	0	0	L	25-40
10/06	at Steelers	S	0	0	0.0	0	0	0	0	0.0	0	0	W	26-23+
10/13	Bengals	S	2	28	14.0	18	0	0	0	0.0	0	0	W	23-17
10/20	at Seahawks	P	2	55	27.5	50	0	0	0	0.0	0	0	W	30-16
11/03	Patriots	S	0	0	0.0	0	0	0	0	0.0	0	0	W	37-20
11/10	at Bengals	Р	0	0	0.0	0	0	0	0	0.0	0	0	W	49-13
11/17	Texans	S	0	0	0.0	0	0	0	0	0.0	0	0	W	41-7
11/25	at Rams	S	2	54	27.0	39	0	0	0	0.0	0	0	W	45-6
12/01	49ers	P	0	0	0.0	0	0	0	0	0.0	0	0	W	20-17
12/08	at Bills	S	0	0	0.0	0	0	0	0	0.0	0	0	W	24-17
12/12	Jets	P	1	5	5.0	5t	1	0	0	0.0	0	0	W	42-21
12/22	at Browns	P	1	8	8.0	8	0	0	0	0.0	0	0	W	31-15
12/29	Steelers	S	0	0	0.0	0	0	0	0	0.0	0	0	W	28-10
2019 TO	TALS	16-11	13	198	15.2	50	3	0	0	0.0	0	0	14-2	

<sup>+ -</sup> Overtime



# COMMUNITY

- ♦ Serves on the Steelers Social Justice Committee
- ♦ Was honored as the Steelers recipient of the 2021 Ed Block Courage Award

1 at Buffalo Bills, Sep 12, 2021 1 at Cincinnati Bengals, Nov 24, 2019

				DEV	/IN B	USH'	S NFL	. REG	ULAF	R SEAS	ON D	EFEN	ISIVE	STA	ISTI	CS											
							TAC	(LES				ı II	NTERC	EPT	ONS			0. F	JMB				ST			MIS	SC
DATE	TEAM	GP	GS	TK	S	Α	TFL	YDS	SK	YDS	QBH	NO	YDS	LG	TD	PD	FF	FR	TD	YDS	TK	S	Α	FF	FR	S	Α
2019	Steelers	16	15	109	72	37	9	17	1.0	9.0	2	2	6	6	0	4	1	4	1	20	0	0	0	0	0	0	0
2020	Steelers	5	5	26	16	10	0	0	1.0	6.5	2	0	0	0	0	3	0	0	0	0	0	0	0	0	0	0	0
2021	Steelers	14	14	70	41	29	2	18	2.0	18.0	4	0	0	0	0	4	1	1	0	0	0	0	0	0	0	0	0
2022	Steelers	13	13	72	40	32	2	0	0.0	0.0	2	0	0	0	0	2	0	0	0	0	0	0	0	0	0	0	0
NFL TO	TALS	48	47	277	169	108	13	35	4.0	33.5	10	2	6	6	0	13	2	5	1	20	0	0	0	0	0	0	0

					DE۱	/IN	BUSH	I'S NI	L PO	STSEA	SON	DEFE	NSIVE	STA	TIST	CS											
							T/	ACKLE	S				NTERO	EPT	IONS			0. F	UMB				ST			MIS	SC
DATE	TEAM	GP	GS	TK	S	Α	TFL	YDS	SK	YDS	QBH	NO	YDS	LG	TD	PD	FF	FR	TD	YDS	TK	S	Α	FF	FR	S	Α
2020	Steelers	0	0	0	0	0	0	0	0.0	0.0	0	0	0	0	0	0	0	0	0	0	0	0	0	0	0	0	0
2021	Steelers	1	1	1	1	0	0	0	0.0	0.0	0	1	10	10	0	1	0	0	0	0	0	0	0	0	0	0	0
NFL TO	TALS	1	1	1	1	0	0	0	0.0	0.0	0	1	10	10	0	1	0	0	0	0	0	0	0	0	0	0	0

#### SINGLE-GAME HIGHS: DEFENSIVE

Total Tackles	12 at Baltimore Ravens, Dec 29, 2019	Fumble Recoveries	2 at San Francisco 49ers, Sep 22, 2019
	11 at Cleveland Browns, Sep 22, 2022		1 vs. Seattle Seahawks, Oct 17, 2021
	1 more at 11.		2 more at 1.
Solo Tackles	11 at Baltimore Ravens, Dec 29, 2019	Tackles For Loss	3 vs. Cincinnati Bengals, Sep 30, 2019
	7 at San Francisco 49ers, Sep 22, 2019		2 vs. Buffalo Bills, Dec 15, 2019
	1 more at 7.	Interceptions	1 at Los Angeles Chargers, Oct 13, 2019
Sacks	1.0 vs. Denver Broncos, Oct 10, 2021		1 vs. Baltimore Ravens, Oct 06, 2019
	1.0 at Green Bay Packers, Oct 03, 2021	Interception Return Yards	6 at Los Angeles Chargers, Oct 13, 2019
	1 more at 1.0.	Longest Opponent's Fumble Re	eturn 11 vs. Seattle Seahawks, Sep 15, 2019
Passes Defensed	2 at Minnesota Vikings, Dec 09, 2021		9 at Los Angeles Chargers, Oct 13, 2019
	2 vs. Denver Broncos, Sep 20, 2020		

# SINGLE-GAME HIGHS - POSTSEASON: DEFENSIVE

Total Tackles 1 at Kansas City Chiefs, Jan 16, 2022 Interceptions 1 at Kansas City Chiefs, Jan 16, 2022
Solo Tackles 1 at Kansas City Chiefs, Jan 16, 2022 Interception Return Yards 10 at Kansas City Chiefs, Jan 16, 2022
Passes Defensed 1 at Kansas City Chiefs, Jan 16, 2022

# 2022 GAME-BY-GAME REGULAR-SEASON STATISTICS (STEELERS)

						TA	CKLE	S			- IN	TERC	EPTI	ONS			0. F	UMB				ST			MIS	C		
DATE	OPPONENT	P/S	TK	S	Α	SK	YDS	TFL	YDS	QBH	NO	YDS	LG	TD	PD	FF	FR	TD	YDS	TK	S	Α	FF	FR	S	Α	W/L	SCORE
09/11	at Bengals	S	5	2	3	0.0	0.0	0	0	0	0	0	0	0	0	0	0	0	0	0	0	0	0	0	0	0	W	23-20+
09/18	Patriots	S	4	2	2	0.0	0.0	0	0	0	0	0	0	0	0	0	0	0	0	0	0	0	0	0	0	0	L	14-17
09/22	at Browns	S	11	6	5	0.0	0.0	0	0	0	0	0	0	0	0	0	0	0	0	0	0	0	0	0	0	0	L	17-29
10/02	Jets	S	6	5	1	0.0	0.0	0	0	1	0	0	0	0	0	0	0	0	0	0	0	0	0	0	0	0	L	20-24
10/09	at Bills	S	4	3	1	0.0	0.0	0	0	0	0	0	0	0	0	0	0	0	0	0	0	0	0	0	0	0	L	3-38
10/16	Buccaneers	S	6	4	2	0.0	0.0	0	0	0	0	0	0	0	0	0	0	0	0	0	0	0	0	0	0	0	W	20-18
10/23	at Dolphins	S	6	5	1	0.0	0.0	1	0	0	0	0	0	0	1	0	0	0	0	0	0	0	0	0	0	0	L	10-16
10/30	at Eagles	S	2	0	2	0.0	0.0	0	0	0	0	0	0	0	0	0	0	0	0	0	0	0	0	0	0	0	L	13-35
11/13	Saints	S	3	2	1	0.0	0.0	0	0	0	0	0	0	0	0	0	0	0	0	0	0	0	0	0	0	0	W	20-10
11/20	Bengals	S	7	2	5	0.0	0.0	0	0	0	0	0	0	0	0	0	0	0	0	0	0	0	0	0	0	0	L	30-37
11/28	at Colts	S	8	2	6	0.0	0.0	0	0	0	0	0	0	0	1	0	0	0	0	0	0	0	0	0	0	0	W	24-17
12/04	at Falcons	S	4	3	1	0.0	0.0	0	0	1	0	0	0	0	0	0	0	0	0	0	0	0	0	0	0	0	W	19-16
12/11	Ravens	S	6	4	2	0.0	0.0	1	0	0	0	0	0	0	0	0	0	0	0	0	0	0	0	0	0	0	L	14-16
2022 TO	TALS	13-13	72	40	32	0.0	0.0	2	0	2	0	0	0	0	2	0	0	0	0	0	0	0	0	0	0	0	5-8	

<sup>+ -</sup> Overtime

Forced Fumbles

						т,	CKLES				- 10	TERM		ONC			, ,	UMB	_			ST		_	MIC			
								•				TERC										<u> </u>			MIS	L		
DATE	OPPONENT	P/S	TK	S	Α	SK	YDS	TFL	YDS	QBH	NO	YDS	LG	TD	PD	FF	FR	TD	YDS	TK	S	Α	FF	FR	S	Α	W/L	SCORE
09/12	at Bills	S	10	6	4	0.0	0.0	0	0	0	0	0	0	0	0	1	0	0	0	0	0	0	0	0	0	0	W	23-16
09/19	Raiders											NI NC	ACTI	VE L	ST												L	17-26
09/26	Bengals	S	2	0	2	0.0	0.0	0	0	0	0	0	0	0	0	0	0	0	0	0	0	0	0	0	0	0	L	10-24
10/03	at Packers	S	6	5	1	1.0	6.0	1	6	2	0	0	0	0	0	0	0	0	0	0	0	0	0	0	0	0	L	17-27
10/10	Broncos	S	1	1	0	1.0	12.0	1	12	2	0	0	0	0	0	0	0	0	0	0	0	0	0	0	0	0	W	27-19
10/17	Seahawks	S	6	3	3	0.0	0.0	0	0	0	0	0	0	0	0	0	1	0	0	0	0	0	0	0	0	0	W	23-20+
10/31	at Browns	S	5	3	2	0.0	0.0	0	0	0	0	0	0	0	0	0	0	0	0	0	0	0	0	0	0	0	W	15-10
11/08	Bears	S	3	2	1	0.0	0.0	0	0	0	0	0	0	0	1	0	0	0	0	0	0	0	0	0	0	0	W	29-27
11/14	Lions	S	9	5	4	0.0	0.0	0	0	0	0	0	0	0	0	0	0	0	0	0	0	0	0	0	0	0	T	16-16
11/21	at Chargers	S	4	4	0	0.0	0.0	0	0	0	0	0	0	0	0	0	0	0	0	0	0	0	0	0	0	0	L	37-41
11/28	at Bengals	S	5	2	3	0.0	0.0	0	0	0	0	0	0	0	0	0	0	0	0	0	0	0	0	0	0	0	L	10-41
12/05	Ravens	S	2	2	0	0.0	0.0	0	0	0	0	0	0	0	0	0	0	0	0	0	0	0	0	0	0	0	W	20-19
12/09	at Vikings	S	8	3	5	0.0	0.0	0	0	0	0	0	0	0	2	0	0	0	0	0	0	0	0	0	0	0	L	28-36
12/19	Titans	S	5	3	2	0.0	0.0	0	0	0	0	0	0	0	1	0	0	0	0	0	0	0	0	0	0	0	W	19-13
12/26	at Chiefs										F	ESER!	/E/C	OVID	)-19												L	10-36
01/03	Browns										F	ESER	/E/C	OVID	-19												W	26-14
01/09	at Ravens	S	4	2	2	0.0	0.0	0	0	0	0	0	0	0	0	0	0	0	0	0	0	0	0	0	0	0	W	16-13+
2021 TO	TALS	14-14	70	41	29	2.0	18.0	2	18	4	0	0	0	0	4	1	1	0	0	0	0	0	0	0	0	0	9-7-1	

# 2020 GAME-BY-GAME REGULAR-SEASON STATISTICS (STEELERS)

						TA	CKLE	S			- II	ITERC	EPTI	ONS			0. F	UMB				šΤ			MIS	C		
DATE	OPPONENT	P/S	TK	S	Α	SK	YDS	TFL	YDS	QBH	NO	YDS	LG	TD	PD	FF	FR	TD	YDS	TK	S	Α	FF	FR	S	Α	W/L	SCORE
09/14	at Giants	S	7	5	2	0.0	0.0	0	0	0	0	0	0	0	0	0	0	0	0	0	0	0	0	0	0	0	W	26-16
09/20	Broncos	S	7	6	1	0.0	0.0	0	0	0	0	0	0	0	2	0	0	0	0	0	0	0	0	0	0	0	W	26-21
09/27	Texans	S	4	2	2	0.5	3.0	0	0	1	0	0	0	0	1	0	0	0	0	0	0	0	0	0	0	0	W	28-21
10/11	Eagles	S	3	1	2	0.0	0.0	0	0	0	0	0	0	0	0	0	0	0	0	0	0	0	0	0	0	0	W	38-29
10/18	Browns	S	5	2	3	0.5	3.5	0	0	1	0	0	0	0	0	0	0	0	0	0	0	0	0	0	0	0	W	38-7
10/25	at Titans											DID	NOT	PLA'	Υ												W	27-24
11/01	at Ravens											DID	NOT	PLA'	Υ												W	28-24
11/08	at Cowboys											DID	NOT	PLA'	Υ												W	24-19
11/15	Bengals											DID	NOT	PLA'	Υ												W	36-10
11/22	at Jaguars											DID	NOT	PLA'	Υ												W	27-3
12/02	Ravens											DID	NOT	PLA'	Υ												W	19-14
12/07	Football Team											DID	NOT	PLA'	Υ												L	17-23
12/13	at Bills											DID	NOT	PLA'	Υ												L	15-26
12/21	at Bengals											DID	NOT	PLA'	Υ												L	17-27
12/27	Colts											DID	NOT	PLA'	Υ												W	28-24
01/03	at Browns											DID	NOT	PLA'	Y												L	22-24
2020 TO	TALS	5-5	26	16	10	1.0	6.5	0	0	2	0	0	0	0	3	0	0	0	0	0	0	0	0	0	0	0	12-4	

						TA	CKLES	•			- IN	ITERC	EPT	ONS			0. F	UMB				ST			MIS	C		
DATE	OPPONENT	P/S	TK	S	Α	SK	YDS	TFL	YDS	QBH	NO	YDS	LG	TD	PD	FF	FR	TD	YDS	TK	S	Α	FF	FR	S	Α	W/L	SCORE
09/08	at Patriots	S	11	7	4	0.0	0.0	0	0	0	0	0	0	0	0	0	0	0	0	0	0	0	0	0	0	0	L	3-33
09/15	Seahawks	Р	7	3	4	0.0	0.0	0	0	0	0	0	0	0	0	0	1	0	11	0	0	0	0	0	0	0	L	26-28
09/22	at 49ers	S	10	7	3	0.0	0.0	0	0	0	0	0	0	0	0	0	2	0	0	0	0	0	0	0	0	0	L	20-24
09/30	Bengals	S	9	6	3	1.0	9.0	3	13	1	0	0	0	0	1	0	0	0	0	0	0	0	0	0	0	0	W	27-3
10/06	Ravens	S	8	5	3	0.0	0.0	0	0	0	1	0	0	0	1	0	0	0	0	0	0	0	0	0	0	0	L	23-26+
10/13	at Chargers	S	7	4	3	0.0	0.0	0	0	0	1	6	6	0	1	0	1	1	9	0	0	0	0	0	0	0	W	24-17
10/28	Dolphins	S	7	6	1	0.0	0.0	0	0	0	0	0	0	0	0	0	0	0	0	0	0	0	0	0	0	0	W	27-14
11/03	Colts	S	7	4	3	0.0	0.0	1	0	0	0	0	0	0	1	0	0	0	0	0	0	0	0	0	0	0	W	26-24
11/10	Rams	S	3	2	1	0.0	0.0	0	0	0	0	0	0	0	0	0	0	0	0	0	0	0	0	0	0	0	W	17-12
11/14	at Browns	S	6	2	4	0.0	0.0	1	1	0	0	0	0	0	0	0	0	0	0	0	0	0	0	0	0	0	L	7-21
11/24	at Bengals	S	4	3	1	0.0	0.0	0	0	1	0	0	0	0	0	1	0	0	0	0	0	0	0	0	0	0	W	16-10
12/01	Browns	S	7	5	2	0.0	0.0	1	0	0	0	0	0	0	0	0	0	0	0	0	0	0	0	0	0	0	W	20-13
12/08	at Cardinals	S	2	0	2	0.0	0.0	0	0	0	0	0	0	0	0	0	0	0	0	0	0	0	0	0	0	0	W	23-17
12/15	Bills	S	4	4	0	0.0	0.0	2	2	0	0	0	0	0	0	0	0	0	0	0	0	0	0	0	0	0	L	10-17
12/22	at Jets	S	5	3	2	0.0	0.0	1	1	0	0	0	0	0	0	0	0	0	0	0	0	0	0	0	0	0	L	10-16
12/29	at Ravens	S	12	11	1	0.0	0.0	0	0	0	0	0	0	0	0	0	0	0	0	0	0	0	0	0	0	0	L	10-28
2019 TO		16-15	109	72	37	1.0	9.0	9	17	2	2	6	6	0	4	1	4	1	20	0	0	0	0	0	0	0	8-8	
+ - Overtin	ne																											



HEIGHT: 6-5 WEIGHT: 298 COLLEGE: Michigan BORN: March 28, 1996

BIRTHPLACE Tarpon Springs, FL HOW ACQUIRED: UFA 22 NFL EXPERIENCE: 5th year



#### MASON COLE'S NFL REGULAR SEASON STATISTICS **DATE** 2018 TEAM 16 2 14 7 13 Cardinals 16 2019 Cardinals 16 2020 Cardinals 14 2021 Vikings 14 2022 Steelers 13 **NFL TOTALS** 52

DATE	OPPONENT	P/S	W/L	SCORI
09/11	at Bengals	S	W	23-20-
09/18	Patriots	S	L	14-17
09/22	at Browns	S	L	17-29
10/02	Jets	S	L	20-24
10/09	at Bills	S	L	3-38
10/16	Buccaneers	S	W	20-18
10/23	at Dolphins	S	L	10-16
10/30	at Eagles	S	L	13-35
11/13	Saints	S	W	20-10
11/20	Bengals	S	L	30-37
11/28	at Colts	S	W	24-17
12/04	at Falcons	S	W	19-16
12/11	Ravens	S	L	14-16
2022 TO	TALS	13-13	5-8	

<sup>+ -</sup> Overtime



# 70 JAMES DANIELS

HEIGHT: 6-4 WEIGHT: 327 COLLEGE: lowa

BORN: September 13, 1997

BIRTHPLACE Warren, OH HOW ACQUIRED: UFA '22

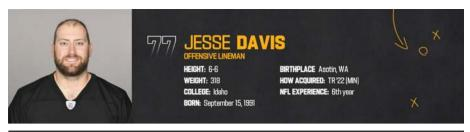
\*

#### JAMES DANIELS' NFL REGULAR SEASON STATISTICS DATE TEAM 2018 Bears 16 10 2019 Bears 16 16 2020 Bears 2021 Bears 17 17 2022 Steelers 13 13 **NFL TOTALS** 61

				JAMES DANIELS' NFL POSTSEASON STATISTICS
DATE	TEAM	GP	GS	
2018	Bears	1	1	
2020	Bears	0	0	
NFL TO	TALS	1	1	

DATE	OPPONENT	P/S	W/L	
9/11	at Bengals	S	W	
9/18	Patriots	S	L	
19/22	at Browns	S	L	
0/02	Jets	S	L	
0/09	at Bills	S	L	
0/16	Buccaneers	S	W	
0/23	at Dolphins	S	L	
0/30	at Eagles	S	L	
1/13	Saints	S	w	
1/20	Bengals	S	L	
11/28	at Colts	S	W	
12/04	at Falcons	S	W	
2/11	Ravens	S	L	
2022 TO	TALS	13-13	5-8	

<sup>+ -</sup> Overtime



# **COMMUNITY SERVICE**

- ♦ Rode the 14-mile Dolphins Ride in the 2020 Dolphins Cancer Challenge
- Annually participated in the AARP Foundation Million Meal Pack to pack more than one million meals in a single day for older adults in the South Florida community
- In 2019, packed meals with the Parkland community following the shooting at Marjory Stoneman Douglas High School
- ◆ Participated in the 2019 DCC 5K
- Participated in the 2018 Dolphins Cancer Challenge Golf Tournament
- Fished in the 2017 Fins Weekend Fishing Tournament

				JESSE DAVIS' NFL REGULAR SEASON STATISTICS
DATE	TEAM	GP	GS	
2017	Dolphins	16	10	
2018	Dolphins	16	16	
2019	Dolphins	15	15	
2020	Dolphins	15	14	
2021	Dolphins	17	16	
2022	Vikings	0	0	
	•			Went from Minnesota to Pittsburgh.
2022	Steelers	10	0	•
2022	TOTAL	10	0	
NFL TO	TALS	89	71	

DATE	OPPONENT	P/S		W/L	SCORE
09/11	Packers		DID NOT PLAY	W	23-7
			Went from Vikings to Steelers.		
09/18	Patriots		DID NOT PLAY (NON-INJURY)	L	14-17
09/22	at Browns		DID NOT PLAY (NON-INJURY)	L	17-29
10/02	Jets	P		L	20-24
10/09	at Bills	P		L	3-38
10/16	Buccaneers	P		w	20-18
10/23	at Dolphins	P		L	10-16
10/30	at Eagles	P		L	13-35
11/13	Saints	P		w	20-10
11/20	Bengals	P		L	30-37
11/28	at Colts	P		w	24-17
12/04	at Falcons	P		w	19-16
12/11	Ravens	P		L	14-16
2022 TC	TALS	10-0		5-8	





				KEVIN DOTSON'S NFL REGULAR SEASON STATISTICS
DATE	TEAM	GP	GS	
2020	Steelers	13	4	
2021	Steelers	9	9	
2022	Steelers	13	13	
NFL TO	TALS	35	26	

				KEVIN DOTSON'S NFL POSTSEASON STATISTICS
DATE	TEAM	GP	GS	
2020	Steelers	1	0	
2021	Steelers	0	0	
NFL TO	TALS	1	0	

		D. ( 0
DATE	OPPONENT	P/S
09/11	at Bengals	S
09/18	Patriots	S
09/22	at Browns	S
10/02	Jets	S
10/09	at Bills	S
10/16	Buccaneers	S
10/23	at Dolphins	S
10/30	at Eagles	S
11/13	Saints	S
11/20	Bengals	S
11/28	at Colts	S
12/04	at Falcons	S
12/11	Ravens	S
2022 TO	TALS	13-13

<sup>+ -</sup> Overtime



# 图A TERRELL EDMUNDS

HEIGHT: 6-1 WEIGHT: 217 COLLEGE: Virginia Tech BORN: January 20, 1997 BIRTHPLACE Danville, VA HOW ACQUIRED: 01'18 NFL EXPERIENCE: 5th year



## COMMUNITY

Helped My Brother's Keeper Outreach Center pack a truck for Texas relief full of water and non-perishables. Co-authored a children's book with his brothers called My Brother's Keeper

11 vs. Buffalo Bills, Dec 15, 2019

Fumble Recoveries 1 vs. Baltimore Ravens, Sep 30, 2018

3 vs. Cleveland Browns, Jan 10, 2021

### REGULAR SEASON COMPARISON: DEFENSIVE - CAROLINA PANTHERS

				Т	ACKLES									MISC	
DATE 0	PP	W/L	GP/GS	TOT	SOLO	ASST	SACK	YDS.	INT	TFL	PD	QBH	TD	FF	FR
11/8/18 P	IT vs. CAR	W	S	4	3	1	0.0	0.0	0	0	0	0	0	0	0
TOTALS		1/0	1/1	4	3	1	0.0	0.0	0	0	0	0	0	0	0

			Ī	ERRE	LL EC	MUN	DS' I	IFL R	EGU	LAR SI	EASON	l DEI	ENSI	VE S	TATI	STIC	S										
	TACKLES INTERCEPTIONS O. FUMB ST MIS															SC											
DATE	TEAM	GP	GS	TK	S	Α	TFL	YDS	SK	YDS	QBH	NO	YDS	LG	TD	PD	FF	FR	TD	YDS	TK	S	Α	FF	FR	S	Α
2018	Steelers	16	15	73	52	21	1	9	1.0	9.0	3	1	35	35	0	4	0	1	0	0	5	3	2	0	0	0	0
2019	Steelers	16	16	105	71	34	2	7	0.0	0.0	2	0	0	0	0	3	0	0	0	0	0	0	0	0	0	0	0
2020	Steelers	15	12	68	46	22	1	11	1.0	11.0	1	2	11	7	0	8	0	0	0	0	0	0	0	0	0	0	0
2021	Steelers	17	89	63	26	8	29	1.0	13.0	1	2	15	15	0	6	0	0	0	0	0	0	0	0	0	0	0	
2022	Steelers	12	12	55	30	25	2	9	1.0	7.0	1	0	0	0	0	3	0	0	0	0	0	0	0	0	0	0	0
NFL TO	TALS	76	72	390	262	128	14	65	4.0	40.0	8	5	61	35	0	24	0	1	0	0	5	3	2	0	0	0	0

				TEI	RRE	LL I	EDML	INDS'	NFL	POST	SEASO	N DI	FENS	IVE S	TATI	STIC	S										
							T	ACKLE	S				NTERO	EPTI	ONS			0. F	UMB				ST			MIS	C
DATE	TEAM	GP	GS	TK	S	Α	TFL	YDS	SK	YDS	QBH	NO	YDS	LG	TD	PD	FF	FR	TD	YDS	TK	S	Α	FF	FR	S	Α
2020	Steelers	1	1	6	3	3	1	1	0.0	0.0	0	0	0	0	0	1	0	0	0	0	0	0	0	0	0	0	0
2021	Steelers	1	1	6	6	0	0	0	0.0	0.0	0	0	0	0	0	0	0	0	0	0	0	0	0	0	0	0	0
NFL TO	TALS	2	2	12	9	3	1	1	0.0	0.0	0	0	0	0	0	1	0	0	0	0	0	0	0	0	0	0	0

# SINGLE-GAME HIGHS: DEFENSIVE

Tackles For Loss

2 vs. Tennessee Titans, Dec 19, 2021

Solo Tackles	11 vs. Seattle Seahawks, Sep 15, 2019 10 vs. Buffalo Bills. Dec 15, 2019		2 vs. Detroit Lions, Nov 14, 2021 1 more at 2.
	8 vs. Seattle Seahawks, Sep 15, 2019	Interceptions	2 at Jacksonville Jaguars, Nov 22, 2020
	1 more at 8.		1 at Baltimore Ravens, Jan 09, 2022
Sacks	1.0 vs. Detroit Lions, Nov 14, 2021		2 more at 1.
	1.0 vs. Denver Broncos, Sep 20, 20201 more at 1.0.	Interception Return Yards	35 at Tampa Bay Buccaneers, Sep 24, 2018 15 vs. Cincinnati Bengals, Sep 26, 2021
Passes Defensed	3 at Baltimore Ravens, Jan 09, 2022	Special Teams Tackles	1 vs. Cincinnati Bengals, Dec 30, 2018
	2 at Miami Dolphins, Oct 23, 2022		1 vs. Los Angeles Chargers, Dec 02, 2018
	2 more at 2.		3 more at 1.

#### SINGLE-GAME HIGHS - POSTSEASON: DEFENSIVE

<b>Total Tackles</b>	6 at Kansas City Chiefs, Jan 16, 2022	Passes Defensed	1 vs. Cleveland Browns, Jan 10, 2021
	6 vs. Cleveland Browns, Jan 10, 2021	Tackles For Loss	1 vs. Cleveland Browns, Jan 10, 2021
Solo Tackles	6 at Kansas City Chiefs, Jan 16, 2022		

Total Tackles

						TA	CKLE:	3			IN	TERC	EPTI	ONS		-	0. F	UMB				ST			MIS	C		
DATE	OPPONENT	P/S	TK	S	Α	SK	YDS	TFL	YDS	QBH	NO	YDS	LG	TD	PD	FF	FR	TD	YDS	TK	S	Α	FF	FR	S	Α	W/L	SCORE
09/11	at Bengals	S	6	5	1	0.0	0.0	0	0	0	0	0	0	0	0	0	0	0	0	0	0	0	0	0	0	0	W	23-20+
09/18	Patriots	S	4	3	1	0.0	0.0	0	0	0	0	0	0	0	1	0	0	0	0	0	0	0	0	0	0	0	L	14-17
09/22	at Browns	S	2	1	1	0.0	0.0	0	0	0	0	0	0	0	0	0	0	0	0	0	0	0	0	0	0	0	L	17-29
10/02	Jets	S	1	0	1	0.0	0.0	0	0	0	0	0	0	0	0	0	0	0	0	0	0	0	0	0	0	0	L	20-24
10/09	at Bills											ON IN	ACTI	VE L	IST												L	3-38
10/16	Buccaneers	S	10	6	4	0.0	0.0	1	2	0	0	0	0	0	0	0	0	0	0	0	0	0	0	0	0	0	W	20-18
10/23	at Dolphins	S	5	2	3	0.0	0.0	0	0	0	0	0	0	0	2	0	0	0	0	0	0	0	0	0	0	0	L	10-16
10/30	at Eagles	S	4	2	2	0.0	0.0	0	0	0	0	0	0	0	0	0	0	0	0	0	0	0	0	0	0	0	L	13-35
11/13	Saints	S	2	0	2	0.0	0.0	0	0	0	0	0	0	0	0	0	0	0	0	0	0	0	0	0	0	0	W	20-10
11/20	Bengals	S	2	2	0	0.0	0.0	0	0	0	0	0	0	0	0	0	0	0	0	0	0	0	0	0	0	0	L	30-37
11/28	at Colts	S	6	4	2	1.0	7.0	1	7	1	0	0	0	0	0	0	0	0	0	0	0	0	0	0	0	0	W	24-17
12/04	at Falcons	S	4	2	2	0.0	0.0	0	0	0	0	0	0	0	0	0	0	0	0	0	0	0	0	0	0	0	W	19-16
12/11	Ravens	S	9	3	6	0.0	0.0	0	0	0	0	0	0	0	0	0	0	0	0	0	0	0	0	0	0	0	L	14-16
2022 TO	2022 TOTALS 12-12		55	30	25	1.0	7.0	2	9	1	0	0	0	0	3	0	0	0	0	0	0	0	0	0	0	0	5-8	
+ - Overtin	+ - Overtime																											

#### 2021 GAME-BY-GAME REGULAR-SEASON STATISTICS (STEELERS)

						T#	CKLES	3			IN	TERC	EPTI	ONS			0. F	UMB				ST			MIS	C		
DATE	OPPONENT	P/S	TK	S	Α	SK	YDS	TFL	YDS	QBH	NO	YDS	LG	TD	PD	FF	FR	TD	YDS	TK	S	Α	FF	FR	S	Α	W/L	SCORE
09/12	at Bills	S	5	4	1	0.0	0.0	0	0	0	0	0	0	0	0	0	0	0	0	0	0	0	0	0	0	0	W	23-16
09/19	Raiders	S	6	5	1	0.0	0.0	2	2	0	0	0	0	0	0	0	0	0	0	0	0	0	0	0	0	0	L	17-26
09/26	Bengals	S	5	2	3	0.0	0.0	1	0	0	1	15	15	0	1	0	0	0	0	0	0	0	0	0	0	0	L	10-24
10/03	at Packers	S	7	6	1	0.0	0.0	0	0	0	0	0	0	0	0	0	0	0	0	0	0	0	0	0	0	0	L	17-27
10/10	Broncos	S	7	4	3	0.0	0.0	0	0	0	0	0	0	0	0	0	0	0	0	0	0	0	0	0	0	0	W	27-19
10/17	Seahawks	S	3	2	1	0.0	0.0	0	0	0	0	0	0	0	0	0	0	0	0	0	0	0	0	0	0	0	W	23-20+
10/31	at Browns	S	5	4	1	0.0	0.0	0	0	0	0	0	0	0	0	0	0	0	0	0	0	0	0	0	0	0	W	15-10
11/08	Bears	S	4	4	0	0.0	0.0	0	0	0	0	0	0	0	0	0	0	0	0	0	0	0	0	0	0	0	W	29-27
11/14	Lions	S	5	4	1	1.0	13.0	2	16	1	0	0	0	0	1	0	0	0	0	0	0	0	0	0	0	0	T	16-16
11/21	at Chargers	S	4	3	1	0.0	0.0	0	0	0	0	0	0	0	0	0	0	0	0	0	0	0	0	0	0	0	L	37-41
11/28	at Bengals	S	6	5	1	0.0	0.0	1	4	0	0	0	0	0	0	0	0	0	0	0	0	0	0	0	0	0	L	10-41
12/05	Ravens	S	4	3	1	0.0	0.0	0	0	0	0	0	0	0	0	0	0	0	0	0	0	0	0	0	0	0	W	20-19
12/09	at Vikings	S	5	4	1	0.0	0.0	0	0	0	0	0	0	0	1	0	0	0	0	0	0	0	0	0	0	0	L	28-36
12/19	Titans	S	10	7	3	0.0	0.0	2	7	0	0	0	0	0	0	0	0	0	0	0	0	0	0	0	0	0	W	19-13
12/26	at Chiefs	S	5	2	3	0.0	0.0	0	0	0	0	0	0	0	0	0	0	0	0	0	0	0	0	0	0	0	L	10-36
01/03	Browns	S	5	1	4	0.0	0.0	0	0	0	0	0	0	0	0	0	0	0	0	0	0	0	0	0	0	0	W	26-14
01/09	at Ravens	S	3	3	0	0.0	0.0	0	0	0	1	0	0	0	3	0	0	0	0	0	0	0	0	0	0	0	W	16-13+
2021 TO	TALS	17-17	89	63	26	1.0	13.0	8	29	1	2	15	15	0	6	0	0	0	0	0	0	0	0	0	0	0	9-7-1	

# 2020 GAME-BY-GAME REGULAR-SEASON STATISTICS (STEELERS)

																	•		•									
						TA	CKLES	S			IN	ITERC	EPTI	ONS			0. F	UMB				ST			MIS	C		
DATE	OPPONENT	P/S	TK	S	Α	SK	YDS	TFL	YDS	QBH	NO	YDS	LG	TD	PD	FF	FR	TD	YDS	TK	S	Α	FF	FR	S	Α	W/L	SCORE
09/14	at Giants	S	8	7	1	0.0	0.0	0	0	0	0	0	0	0	0	0	0	0	0	0	0	0	0	0	0	0	W	26-16
09/20	Broncos	S	4	2	2	1.0	11.0	1	11	1	0	0	0	0	1	0	0	0	0	0	0	0	0	0	0	0	W	26-21
09/27	Texans	S	4	4	0	0.0	0.0	0	0	0	0	0	0	0	0	0	0	0	0	0	0	0	0	0	0	0	W	28-21
10/11	Eagles	Р	5	5	0	0.0	0.0	0	0	0	0	0	0	0	1	0	0	0	0	0	0	0	0	0	0	0	W	38-29
10/18	Browns	S	2	1	1	0.0	0.0	0	0	0	0	0	0	0	1	0	0	0	0	0	0	0	0	0	0	0	W	38-7
10/25	at Titans	S	2	2	0	0.0	0.0	0	0	0	0	0	0	0	2	0	0	0	0	0	0	0	0	0	0	0	W	27-24
11/01	at Ravens	S	2	2	0	0.0	0.0	0	0	0	0	0	0	0	0	0	0	0	0	0	0	0	0	0	0	0	W	28-24
11/08	at Cowboys	Р	5	3	2	0.0	0.0	0	0	0	0	0	0	0	0	0	0	0	0	0	0	0	0	0	0	0	W	24-19
11/15	Bengals	S	8	5	3	0.0	0.0	0	0	0	0	0	0	0	0	0	0	0	0	0	0	0	0	0	0	0	W	36-10
11/22	at Jaguars	S	4	2	2	0.0	0.0	0	0	0	2	11	7	0	2	0	0	0	0	0	0	0	0	0	0	0	W	27-3
12/02	Ravens	S	4	3	1	0.0	0.0	0	0	0	0	0	0	0	0	0	0	0	0	0	0	0	0	0	0	0	W	19-14
12/07	Football Team	S	5	3	2	0.0	0.0	0	0	0	0	0	0	0	1	0	0	0	0	0	0	0	0	0	0	0	L	17-23
12/13	at Bills	S	8	3	5	0.0	0.0	0	0	0	0	0	0	0	0	0	0	0	0	0	0	0	0	0	0	0	L	15-26
12/21	at Bengals	S	3	2	1	0.0	0.0	0	0	0	0	0	0	0	0	0	0	0	0	0	0	0	0	0	0	0	L	17-27
12/27	Colts	Р	4	2	2	0.0	0.0	0	0	0	0	0	0	0	0	0	0	0	0	0	0	0	0	0	0	0	W	28-24
01/03	at Browns											ON IN	ACTI	VE L	ST												L	22-24
2020 TO	TALS	15-12	68	46	22	1.0	11.0	1	11	1	2	11	7	0	8	0	0	0	0	0	0	0	0	0	0	0	12-4	

						TA	CKLES				- 1	NTERC	EPTI	IONS			O. Fl	JMB				ST			MIS	C		
DATE	OPPONENT	P/S	TK	S	Α	SK	YDS	TFL	YDS	QBH	NO	YDS	LG	TD	PD	FF	FR	TD	YDS	TK	S	Α	FF	FR	S	Α	W/L	SCORE
09/08	at Patriots	S	7	5	2	0.0	0.0	0	0	0	0	0	0	0	0	0	0	0	0	0	0	0	0	0	0	0	L	3-33
09/15	Seahawks	S	11	8	3	0.0	0.0	0	0	0	0	0	0	0	1	0	0	0	0	0	0	0	0	0	0	0	L	26-28
09/22	at 49ers	S	10	7	3	0.0	0.0	0	0	2	0	0	0	0	0	0	0	0	0	0	0	0	0	0	0	0	L	20-24
09/30	Bengals	S	4	1	3	0.0	0.0	0	0	0	0	0	0	0	0	0	0	0	0	0	0	0	0	0	0	0	W	27-3
10/06	Ravens	S	5	4	1	0.0	0.0	0	0	0	0	0	0	0	0	0	0	0	0	0	0	0	0	0	0	0	L	23-26+
10/13	at Chargers	S	5	3	2	0.0	0.0	0	0	0	0	0	0	0	1	0	0	0	0	0	0	0	0	0	0	0	W	24-17
10/28	Dolphins	S	4	3	1	0.0	0.0	0	0	0	0	0	0	0	0	0	0	0	0	0	0	0	0	0	0	0	W	27-14
11/03	Colts	S	8	4	4	0.0	0.0	0	0	0	0	0	0	0	0	0	0	0	0	0	0	0	0	0	0	0	W	26-24
11/10	Rams	S	8	4	4	0.0	0.0	1	0	0	0	0	0	0	1	0	0	0	0	0	0	0	0	0	0	0	W	17-12
11/14	at Browns	S	3	3	0	0.0	0.0	0	0	0	0	0	0	0	0	0	0	0	0	0	0	0	0	0	0	0	L	7-21
11/24	at Bengals	S	5	3	2	0.0	0.0	0	0	0	0	0	0	0	0	0	0	0	0	0	0	0	0	0	0	0	W	16-10
12/01	Browns	S	6	4	2	0.0	0.0	0	0	0	0	0	0	0	0	0	0	0	0	0	0	0	0	0	0	0	W	20-13
12/08	at Cardinals	S	7	6	1	0.0	0.0	1	7	0	0	0	0	0	0	0	0	0	0	0	0	0	0	0	0	0	W	23-17
12/15	Bills	S	11	10	1	0.0	0.0	0	0	0	0	0	0	0	0	0	0	0	0	0	0	0	0	0	0	0	L	10-17
12/22	at Jets	S	4	1	3	0.0	0.0	0	0	0	0	0	0	0	0	0	0	0	0	0	0	0	0	0	0	0	L	10-16
12/29	at Ravens	S	7	5	2	0.0	0.0	0	0	0	0	0	0	0	0	0	0	0	0	0	0	0	0	0	0	0	L	10-28
2019 TC	TALS	16-16	105	71	34	0.0	0.0	2	7	2	0	0	0	0	3	0	0	0	0	0	0	0	0	0	0	0	8-8	

																	•		•									
						TA	CKLE	S			IN	ITERC	EPT	ONS		-	0. Fl	UMB				ST			MIS	0		
DATE	OPPONENT	P/S	TK	S	Α	SK	YDS	TFL	YDS	QBH	NO	YDS	LG	TD	PD	FF	FR	TD	YDS	TK	S	Α	FF	FR	S	Α	W/L	SCORE
09/09	at Browns	S	0	0	0	0.0	0.0	0	0	1	0	0	0	0	1	0	0	0	0	0	0	0	0	0	0	0	T	21-21
09/16	Chiefs	P	3	3	0	0.0	0.0	0	0	0	0	0	0	0	0	0	0	0	0	1	1	0	0	0	0	0	L	37-42
09/24	at Buccaneers	S	1	1	0	0.0	0.0	0	0	0	1	35	35	0	1	0	0	0	0	0	0	0	0	0	0	0	W	30-27
09/30	Ravens	S	7	4	3	0.0	0.0	0	0	0	0	0	0	0	0	0	1	0	0	0	0	0	0	0	0	0	L	14-26
10/07	Falcons	S	7	5	2	0.0	0.0	0	0	0	0	0	0	0	0	0	0	0	0	0	0	0	0	0	0	0	W	41-17
10/14	at Bengals	S	3	3	0	0.0	0.0	0	0	0	0	0	0	0	0	0	0	0	0	0	0	0	0	0	0	0	W	28-21
10/28	Browns	S	3	2	1	0.0	0.0	0	0	0	0	0	0	0	0	0	0	0	0	1	1	0	0	0	0	0	W	33-18
11/04	at Ravens	S	4	2	2	0.0	0.0	0	0	0	0	0	0	0	1	0	0	0	0	0	0	0	0	0	0	0	W	23-16
11/08	Panthers	S	4	3	1	0.0	0.0	0	0	0	0	0	0	0	0	0	0	0	0	0	0	0	0	0	0	0	W	52-21
11/18	at Jaguars	S	4	3	1	0.0	0.0	0	0	1	0	0	0	0	0	0	0	0	0	0	0	0	0	0	0	0	W	20-16
11/25	at Broncos	S	8	8	0	0.0	0.0	0	0	0	0	0	0	0	0	0	0	0	0	1	0	1	0	0	0	0	L	17-24
12/02	Chargers	S	7	5	2	1.0	9.0	1	9	1	0	0	0	0	1	0	0	0	0	1	0	1	0	0	0	0	L	30-33
12/09	at Raiders	S	7	4	3	0.0	0.0	0	0	0	0	0	0	0	0	0	0	0	0	0	0	0	0	0	0	0	L	21-24
12/16	Patriots	S	7	2	5	0.0	0.0	0	0	0	0	0	0	0	0	0	0	0	0	0	0	0	0	0	0	0	W	17-10
12/23	at Saints	S	4	4	0	0.0	0.0	0	0	0	0	0	0	0	0	0	0	0	0	0	0	0	0	0	0	0	L	28-31
12/30	Bengals	S	4	3	1	0.0	0.0	0	0	0	0	0	0	0	0	0	0	0	0	1	1	0	0	0	0	0	W	16-13
2018 TO	PIATO	16-15	73	52	21	1.0	9.0	1	q	3	1	35	35	n	4	n	1	Λ	n	5	3	2	Λ	n	n	n	9-6-1	





# COMMUNITY

- Raised \$59,000 for KidsVoice last season through his Unshackled Foundation tackle campaign
- Worked with UPMC Children's Hospital of Pittsburgh Family Connection Center to have a holiday cookie decorating party. Also partnered with Giant Eagle to provide the families who attend groceries and gift cards
- + Hosted a bike giveaway, providing 35 bikes to youth serviced by KidsVoice. In addition to the bikes, the youth also received helmets and shoes.

#### MINKAH FITZPATRICK'S NFL REGULAR SEASON DEFENSIVE STATISTICS 11 0.0 Dolphins 0.0 50t Dolphins 0.0 n mi to Pittsburgh m Mia Steelers 0.0 TOTAL 0.0 0.0 96t 0 0 0 0 Steelers 0.0 0.0 0 0 1 -1 0 0 0 2 -1 Steelers 0.0 0.0 Steelers 0.0 0.0 3/1 **NFL TOTALS** 70 423 0.0 0.0 96T

				MIN	KAŀ	l FII	IZPAI	'RICK'	S NF	L POS	TSEAS	ON I	DEFEN	SIVE	STA	TIST	CS										
							T/	ACKLE	S				NTERO	EPT	IONS			0. F	UMB				ST			MIS	C
DATE	TEAM	GP	GS	TK	S	Α	TFL	YDS	SK	YDS	QBH	NO	YDS	LG	TD	PD	FF	FR	TD	YDS	TK	S	Α	FF	FR	S	Α
2020	Steelers	1	1	6	4	2	0	0	0.0	0.0	0	0	0	0	0	0	0	0	0	0	0	0	0	0	0	0	0
2021	Steelers	1	1	6	5	1	0	0	0.0	0.0	0	0	0	0	0	0	0	0	0	0	0	0	0	0	0	0	0
NFL TO	TALS	2	2	12	9	3	0	0	0.0	0.0	0	0	0	0	0	0	0	0	0	0	0	0	0	0	0	0	0

#### SINGLE-GAME HIGHS: DEFENSIVE

Total Tackles	14 at Cincinnati Bengals, Sep 11, 2022	Tackles For Loss	1 at Atlanta Falcons, Dec 04, 2022
	14 vs. Tennessee Titans, Dec 19, 2021		1 vs. Denver Broncos, Oct 10, 2021
Solo Tackles	12 vs. Tennessee Titans, Dec 19, 2021		4 more at 1.
	10 at Cincinnati Bengals, Sep 11, 2022	Interceptions	2 at Jacksonville Jaguars, Nov 22, 2020
Passes Defensed	2 vs. New York Jets, Oct 02, 2022		2 vs. Miami Dolphins, Oct 28, 2019
	2 vs. Baltimore Ravens, Dec 02, 2020	Interception Return Yards	96 vs. Indianapolis Colts, Nov 03, 2019
	7 more at 2.		50 at Minnesota Vikings, Dec 16, 2018
Forced Fumbles	1 vs. Seattle Seahawks, Oct 17, 2021	Special Teams Tackles	1 vs. Baltimore Ravens, Sep 08, 2019
	1 at Baltimore Ravens, Nov 01, 2020		1 vs. Detroit Lions, Oct 21, 2018
	2 more at 1.	Longest Opponent's Fumble Return	n 43 vs. Los Angeles Rams, Nov 10, 2019
Fumble Recoveries	1 vs. Tennessee Titans, Dec 19, 2021		36 at Cincinnati Bengals, Nov 24, 2019
	1 at Dallas Cowboys, Nov 08, 2020		
	3 more at 1.		

#### SINGLE-GAME HIGHS - POSTSEASON: DEFENSIVE

Total Tackles 6 at Kansas City Chiefs, Jan 16, 2022 Solo Tackles 5 at Kansas City Chiefs, Jan 16, 2022 6 vs. Cleveland Browns, Jan 10, 2021 4 vs. Cleveland Browns, Jan 10, 2021

						т.	CKLE:	•			- 10	TEDO	EDT	ONC			A F	HAD	_			ST		_	MIC	^		
						IA		_				TERC						UMB				<u> </u>			MIS	ւ		
DATE	OPPONENT	P/S	TK	S	Α	SK	YDS	TFL	YDS	QBH	NO	YDS	LG	TD	PD	FF	FR	TD	YDS	TK	S	Α	FF	FR	S	Α	W/L	SCORE
09/11	at Bengals	S	14	10	4	0.0	0.0	0	0	0	1	31	31	1	1	0	0	0	0	0	0	0	0	0	0	0	W	23-20+
09/18	Patriots	S	6	2	4	0.0	0.0	0	0	0	1	13	13	0	1	0	0	0	0	0	0	0	0	0	0	0	L	14-17
09/22	at Browns	S	4	2	2	0.0	0.0	0	0	0	0	0	0	0	0	0	0	0	0	0	0	0	0	0	0	0	L	17-29
10/02	Jets	S	8	5	3	0.0	0.0	0	0	0	1	34	34	0	2	0	0	0	0	0	0	0	0	0	0	0	L	20-24
10/09	at Bills	S	1	0	1	0.0	0.0	0	0	1	0	0	0	0	0	0	0	0	0	0	0	0	0	0	0	0	L	3-38
10/16	Buccaneers											ON IN	IACT	IVE L	IST												W	20-18
10/23	at Dolphins	S	6	4	2	0.0	0.0	0	0	0	0	0	0	0	1	0	0	0	0	0	0	0	0	0	0	0	L	10-16
10/30	at Eagles	S	6	5	1	0.0	0.0	0	0	0	0	0	0	0	1	0	0	0	0	0	0	0	0	0	0	0	L	13-35
11/13	Saints											ON IN	IACT	IVE L	IST												W	20-10
11/20	Bengals	S	3	1	2	0.0	0.0	0	0	0	0	0	0	0	1	0	0	0	0	0	0	0	0	0	0	0	L	30-37
11/28	at Colts	S	7	5	2	0.0	0.0	0	0	0	0	0	0	0	0	0	0	0	0	0	0	0	0	0	0	0	W	24-17
12/04	at Falcons	S	7	5	2	0.0	0.0	1	4	0	1	16	16	0	1	0	0	0	0	0	0	0	0	0	0	0	W	19-16
12/11	Ravens	S	11	6	5	0.0	0.0	0	0	0	0	0	0	0	0	0	0	0	0	0	0	0	0	0	0	0	L	14-16
2022 TO	TALS	11-11	73	45	28	0.0	0.0	1	4	1	4	94	34	1	8	0	0	0	0	0	0	0	0	0	0	0	5-8	

						TA	CKLES				IN	ITERC	EPTI	ONS		-	0. Fl	JMB				ST			MIS	C		
DATE	OPPONENT	P/S	TK	S	Α	SK	YDS	TFL	YDS	QBH	NO	YDS	LG	TD	PD	FF	FR	TD	YDS	TK	S	Α	FF	FR	S	Α	W/L	SCORE
09/12	at Bills	S	10	6	4	0.0	0.0	0	0	0	0	0	0	0	0	0	0	0	0	0	0	0	0	0	0	0	W	23-16
09/19	Raiders	S	6	4	2	0.0	0.0	0	0	0	0	0	0	0	0	0	0	0	0	0	0	0	0	0	0	0	L	17-26
09/26	Bengals	S	4	3	1	0.0	0.0	0	0	0	0	0	0	0	0	0	0	0	0	0	0	0	0	0	0	0	L	10-24
10/03	at Packers	S	8	6	2	0.0	0.0	0	0	0	0	0	0	0	0	0	0	0	0	0	0	0	0	0	0	0	L	17-27
10/10	Broncos	S	10	5	5	0.0	0.0	1	1	0	0	0	0	0	0	0	0	0	0	0	0	0	0	0	0	0	W	27-19
10/17	Seahawks	S	9	7	2	0.0	0.0	0	0	0	0	0	0	0	0	1	0	0	0	0	0	0	0	0	0	0	W	23-20+
10/31	at Browns	S	4	3	1	0.0	0.0	0	0	0	0	0	0	0	1	0	0	0	0	0	0	0	0	0	0	0	W	15-10
11/08	Bears	S	8	8	0	0.0	0.0	0	0	0	0	0	0	0	0	0	0	0	0	0	0	0	0	0	0	0	W	29-27
11/14	Lions	S	5	2	3	0.0	0.0	0	0	0	0	0	0	0	0	0	0	0	0	0	0	0	0	0	0	0	T	16-16
11/21	at Chargers										R	RESER\	/E/C	OVID	-19												L	37-41
11/28	at Bengals	S	9	5	4	0.0	0.0	0	0	0	1	18	18	0	1	0	0	0	0	0	0	0	0	0	0	0	L	10-41
12/05	Ravens	S	9	7	2	0.0	0.0	0	0	0	1	0	0	0	1	0	0	0	0	0	0	0	0	0	0	0	W	20-19
12/09	at Vikings	S	6	3	3	0.0	0.0	0	0	0	0	0	0	0	1	0	0	0	0	0	0	0	0	0	0	0	L	28-36
12/19	Titans	S	14	12	2	0.0	0.0	0	0	0	0	0	0	0	0	0	1	0	-1	0	0	0	0	0	0	0	W	19-13
12/26	at Chiefs	S	12	5	7	0.0	0.0	0	0	0	0	0	0	0	1	0	0	0	0	0	0	0	0	0	0	0	L	10-36
01/03	Browns	S	4	3	1	0.0	0.0	0	0	0	0	0	0	0	1	0	0	0	0	0	0	0	0	0	0	0	W	26-14
01/09	at Ravens	S	6	5	1	0.0	0.0	0	0	0	0	0	0	0	1	0	0	0	0	0	0	0	0	0	0	0	W	16-13+
2021 TO	TALS	16-16	124	84	40	0.0	0.0	1	1	0	2	18	18	0	7	1	1	0	-1	0	0	0	0	0	0	0	9-7-1	

<sup>+ -</sup> Overtime

#### 2020 GAME-BY-GAME REGULAR-SEASON STATISTICS (STEELERS)

														•			,		,									
						TA	CKLE	S			IN	TERC	EPTI	ONS			0. F	UMB				ST			MISC	;		
DATE	OPPONENT	P/S	TK	S	Α	SK	YDS	TFL	YDS	QBH	NO	YDS	LG	TD	PD	FF	FR	TD	YDS	TK	S	Α	FF	FR	S	Α	W/L	SCORE
09/14	at Giants	S	2	2	0	0.0	0.0	0	0	0	0	0	0	0	0	0	0	0	0	0	0	0	0	0	0	0	W	26-16
09/20	Broncos	S	6	4	2	0.0	0.0	0	0	0	0	0	0	0	0	0	0	0	0	0	0	0	0	0	0	0	W	26-21
09/27	Texans	S	5	5	0	0.0	0.0	0	0	0	0	0	0	0	0	0	0	0	0	0	0	0	0	0	0	0	W	28-21
10/11	Eagles	S	4	3	1	0.0	0.0	0	0	0	0	0	0	0	0	0	0	0	0	0	0	0	0	0	0	0	W	38-29
10/18	Browns	S	1	0	1	0.0	0.0	0	0	0	1	33	33	1	1	0	0	0	0	0	0	0	0	0	0	0	W	38-7
10/25	at Titans	S	5	3	2	0.0	0.0	0	0	0	0	0	0	0	0	0	0	0	0	0	0	0	0	0	0	0	W	27-24
11/01	at Ravens	S	7	4	3	0.0	0.0	0	0	0	0	0	0	0	1	1	0	0	0	0	0	0	0	0	0	0	W	28-24
11/08	at Cowboys	S	6	5	1	0.0	0.0	0	0	0	1	7	7	0	2	0	1	0	-1	0	0	0	0	0	0	0	W	24-19
11/15	Bengals	S	6	6	0	0.0	0.0	0	0	0	0	0	0	0	0	0	0	0	0	0	0	0	0	0	0	0	W	36-10
11/22	at Jaguars	S	5	3	2	0.0	0.0	0	0	0	2	37	37	0	2	0	0	0	0	0	0	0	0	0	0	0	W	27-3
12/02	Ravens	S	3	3	0	0.0	0.0	0	0	0	0	0	0	0	2	0	0	0	0	0	0	0	0	0	0	0	W	19-14
12/07	Football Team	S	3	2	1	0.0	0.0	0	0	0	0	0	0	0	1	0	0	0	0	0	0	0	0	0	0	0	L	17-23
12/13	at Bills	S	6	4	2	0.0	0.0	0	0	0	0	0	0	0	0	0	0	0	0	0	0	0	0	0	0	0	L	15-26
12/21	at Bengals	S	7	6	1	0.0	0.0	1	1	0	0	0	0	0	0	0	0	0	0	0	0	0	0	0	0	0	L	17-27
12/27	Colts	S	8	6	2	0.0	0.0	0	0	0	0	0	0	0	1	0	0	0	0	0	0	0	0	0	0	0	W	28-24
01/03	at Browns	S	5	4	1	0.0	0.0	0	0	0	0	0	0	0	1	0	0	0	0	0	0	0	0	0	0	0	L	22-24
2020 TO	TALS	16-16	79	60	19	0.0	0.0	1	1	0	4	77	37	1	11	1	1	0	-1	0	0	0	0	0	0	0	12-4	

# 2019 GAME-BY-GAME REGULAR-SEASON STATISTICS (DOLPHINS/STEELERS)

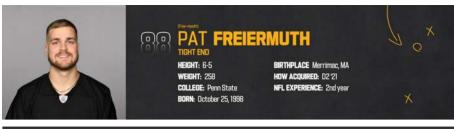
				20.	13 (	ALVINIE	י וע	uniiii	. ILLU	ULAN	JLM	JUIT	JIMII	J110	١, د	ULI		J/ J	ILLLL	·NJ								
						TA	CKLE	S			- 11	ITER	CEPTIO	ONS			). Fl	JMB				ST			MIS			
DATE	OPPONENT	P/S	TK	S	Α	SK	YDS	TFL	YDS	QBH	NO	YDS	LG	TD	PD	FF	FR	TD	YDS	TK	S	Α	FF	FR	S	Α	W/L	SCORE
09/08	Ravens	S	5	3	2	0.0	0.0	0	0	0	0	0	0	0	0	0	0	0	0	1	1	0	0	0	0	0	L	10-59
09/15	Patriots	S	6	4	2	0.0	0.0	0	0	0	0	0	0	0	0	1	1	0	0	0	0	0	0	0	0	0	L	0-43
										٧	Vent f	rom D	olphir	ıs to	Ste	elers.												
09/22	at 49ers	S	5	4	1	0.0	0.0	0	0	1	1	14	14	0	1	1	0	0	0	0	0	0	0	0	0	0	L	20-24
09/30	Bengals	S	4	2	2	0.0	0.0	0	0	0	0	0	0	0	0	0	0	0	0	0	0	0	0	0	0	0	W	27-3
10/06	Ravens	S	7	6	1	0.0	0.0	0	0	0	0	0	0	0	1	0	0	0	0	0	0	0	0	0	0	0	L	23-26+
10/13	at Chargers	S	5	5	0	0.0	0.0	0	0	0	0	0	0	0	1	0	0	0	0	0	0	0	0	0	0	0	W	24-17
10/28	Dolphins	S	2	- 1	1	0.0	0.0	0	0	0	2	6	6	0	2	0	0	0	0	0	0	0	0	0	0	0	W	27-14
11/03	Colts	S	7	4	3	0.0	0.0	0	0	0	1	96	96	1	1	0	0	0	0	0	0	0	0	0	0	0	W	26-24
11/10	Rams	S	4	3	1	0.0	0.0	0	0	0	1	14	14	0	2	0	1	1	43	0	0	0	0	0	0	0	W	17-12
11/14	at Browns	S	2	0	2	0.0	0.0	0	0	0	0	0	0	0	0	0	0	0	0	0	0	0	0	0	0	0	L	7-21
11/24	at Bengals	S	6	1	5	0.0	0.0	0	0	0	0	0	0	0	0	0	1	0	36	0	0	0	0	0	0	0	W	16-10
12/01	Browns	S	3	2	1	0.0	0.0	0	0	0	0	0	0	0	1	0	0	0	0	0	0	0	0	0	0	0	W	20-13
12/08	at Cardinals	S	1	1	0	0.0	0.0	1	1	0	0	0	0	0	0	0	0	0	0	0	0	0	0	0	0	0	W	23-17
12/15	Bills	S	2	2	0	0.0	0.0	0	0	0	0	0	0	0	0	0	0	0	0	0	0	0	0	0	0	0	L	10-17
12/22	at Jets	S	5	2	3	0.0	0.0	0	0	0	0	0	0	0	0	0	0	0	0	0	0	0	0	0	0	0	L	10-16
12/29	at Ravens	S	4	3	1	0.0	0.0	0	0	0	0	0	0	0	0	0	0	0	0	0	0	0	0	0	0	0	L	10-28
2019 TO	TALS	16-16	68	43	25	0.0	0.0	1	1	1	5	130	96T	1	9	2	3	1	79	1	1	0	0	0	0	0	8-8	

<sup>+ -</sup> Overtime

# 2018 GAME-BY-GAME REGULAR-SEASON STATISTICS (DOLPHINS)

						TA	CKLE	S			- 1	ITERO	EPTI	ONS			0. FL	JMB				ST			MIS	C		
DATE	OPPONENT	P/S	TK	S	Α	SK	YDS	TFL	YDS	QBH	NO	YDS	LG	TD	PD	FF	FR	TD	YDS	TK	S	Α	FF	FR	S	Α	W/L	SCORE
09/09	Titans	P	6	3	3	0.0	0.0	0	0	0	0	0	0	0	1	0	0	0	0	0	0	0	0	0	0	0	W	27-20
09/16	at Jets	P	3	2	1	0.0	0.0	0	0	0	0	0	0	0	0	0	0	0	0	0	0	0	0	0	0	0	W	20-12
09/23	Raiders	S	10	2	8	0.0	0.0	0	0	0	0	0	0	0	0	0	0	0	0	0	0	0	0	0	0	0	W	28-20
09/30	at Patriots	S	10	4	6	0.0	0.0	0	0	0	1	14	14	0	2	0	0	0	0	0	0	0	0	0	0	0	L	7-38
10/07	at Bengals	P	5	4	1	0.0	0.0	1	4	0	0	0	0	0	0	0	0	0	0	0	0	0	0	0	0	0	L	17-27
10/14	Bears	S	3	2	1	0.0	0.0	0	0	0	0	0	0	0	1	0	0	0	0	0	0	0	0	0	0	0	W	31-28+
10/21	Lions	P	2	2	0	0.0	0.0	0	0	0	0	0	0	0	0	0	0	0	0	1	1	0	0	0	0	0	L	21-32
10/25	at Texans	Р	4	2	2	0.0	0.0	0	0	0	0	0	0	0	0	0	0	0	0	0	0	0	0	0	0	0	L	23-42
11/04	Jets	S	6	3	3	0.0	0.0	0	0	0	0	0	0	0	0	0	0	0	0	0	0	0	0	0	0	0	W	13-6
11/11	at Packers	S	2	1	1	0.0	0.0	0	0	0	0	0	0	0	1	0	0	0	0	0	0	0	0	0	0	0	L	12-31
11/25	at Colts	S	3	3	0	0.0	0.0	0	0	0	0	0	0	0	0	0	0	0	0	0	0	0	0	0	0	0	L	24-27
12/02	Bills	S	5	4	1	0.0	0.0	0	0	0	0	0	0	0	2	0	0	0	0	0	0	0	0	0	0	0	W	21-17
12/09	Patriots	S	7	6	1	0.0	0.0	0	0	0	0	0	0	0	0	0	0	0	0	0	0	0	0	0	0	0	W	34-33
12/16	at Vikings	S	6	6	0	0.0	0.0	0	0	0	1	50	50	1	2	0	0	0	0	0	0	0	0	0	0	0	L	17-41
12/23	Jaguars	S	5	5	0	0.0	0.0	1	1	0	0	0	0	0	0	0	0	0	0	0	0	0	0	0	0	0	L	7-17
12/30	at Bills	S	2	1	1	0.0	0.0	0	0	0	0	0	0	0	0	0	0	0	0	0	0	0	0	0	0	0	L	17-42
2018 TO		16-11	79	50	29	0.0	0.0	2	5	0	2	64	50T	1	9	0	0	0	0	1	1	0	0	0	0	0	7-9	

<sup>+ -</sup> Overtime



# **COMMUNITY SERVICE**

- ◆ Provided a holiday shopping trip for kids from the North Hills area
- As a rookie, helped with Tomlins Thanksgiving distribution, distributed backpacks for a back to school event with the Charlie Batch Foundation, and packed nonperishables for Greater Pittsburgh Community Food Bank
- ◆ Served as the keynote speaker for the Brockway Youth Sports Luncheon

#### PAT FREIERMUTH'S NFL REGULAR SEASON RUSHING/RECEIVING STATISTICS TEAM 2021 Steelers 60 497 8.3 24 0 0.0 0 0 16 2022 Steelers 12 53 630 57 0 0.0 0 0 NFL TOTALS 1,127 10.0

			PAT F	REIERMUTH	I'S NFL POS	TSEASON R	USHING/F	RECEIVING	G STATISTICS	;			
					REC	EIVING				RU:	SHING		
DATE	TEAM	GP	GS	NO.	YDS.	AVG.	LG	TD	NO.	YDS.	AVG.	LG	TD
2021	Steelers	1	1	4	25	6.3	9	0	0	0	0.0	0	0
NFL TO	TALS	1	1	4	25	6.3	9	0	0	0	0.0	0	0

PAT FREIERMUTH'S NFL REGULAR SEASON RETURN STATISTICS												
			KICKOFF	RETURNS				PUNT RETU	RNS			
DATE TEAM RET. YDS. AVG. LG TD NO. FC YDS. AVG. LG												TD
2021	Steelers	0	0	0.0	0	0	0	0	0	0.0	0	0
2022			0	0.0	0	0	0	0	0	0.0	0	0
NFL TO	TALS	0	0	0.0	0	0	0	0	0	0.0	0	0

	PAT FREIERMUTH'S NFL POSTSEASON RETURN STATISTICS													
			KICKOFF			PUNT RETU	RNS							
DATE	TEAM	RET.	YDS.	AVG.	LG	TD	NO.	FC	YDS.	AVG.	LG	TD		
2021	Steelers	0	0.0	0	0	0	0	0	0.0	0	0			
NFL TO	TALS	0	0	0.0	0	0	0	0	0	0.0	0	0		

#### SINGLE-GAME HIGHS: RECEIVING

Receptions	8 vs. Cincinnati Bengals, Nov 20, 2022	Receiving TDs	2 vs. Chicago Bears, Nov 08, 2021
	8 at Miami Dolphins, Oct 23, 2022		1 vs. Baltimore Ravens, Dec 11, 2022
Receiving Yards	85 vs. New York Jets, Oct 02, 2022		6 more at 1.
	79 vs. Cincinnati Bengals, Nov 20, 2022	All-Purpose Yards	85 vs. New York Jets, Oct 02, 2022
Receiving Average	25.3 at Atlanta Falcons, Dec 04, 2022		79 vs. Cincinnati Bengals, Nov 20, 2022
	15.0 at Cincinnati Bengals, Sep 11, 2022	Most TDs	2 vs. Chicago Bears, Nov 08, 2021
Longest Receptions	57 at Atlanta Falcons, Dec 04, 2022		1 vs. Baltimore Ravens, Dec 11, 2022
	31 at Cincinnati Bengals, Sep 11, 2022		6 more at 1.
		Miscellaneous Tackles	1 vs. Cleveland Browns, Jan 03, 2022

	SINGLE-GAME HIGH	IS - POSTSEASON: RECEIVI	NG
Receptions	4 at Kansas City Chiefs, Jan 16, 2022	Longest Receptions	9 at Kansas City Chiefs, Jan 16, 2022
Receiving Yards	25 at Kansas City Chiefs, Jan 16, 2022		8 at Kansas City Chiefs, Jan 16, 2022
Receiving Average	6.3 at Kansas City Chiefs, Jan 16, 2022		5 at Kansas City Chiefs, Jan 16, 2022
			3 at Kansas City Chiefs, Jan 16, 2022
		All-Purpose Yards	25 at Kansas City Chiefs, Jan 16, 2022

				RECEIVING					RUS	HING				
DATE	OPPONENT	P/S	NO.	YDS.	AVG.	LG	TD	NO.	YDS.	AVG.	LG	TD	W/L	SCORE
09/11	at Bengals	S	5	75	15.0	31	0	0	0	0.0	0	0	W	23-20+
09/18	Patriots	S	4	22	5.5	8t	1	0	0	0.0	0	0	L	14-17
09/22	at Browns	S	2	41	20.5	26	0	0	0	0.0	0	0	L	17-29
10/02	Jets	S	7	85	12.1	24	0	0	0	0.0	0	0	L	20-24
10/09	at Bills	P	2	12	6.0	8	0	0	0	0.0	0	0	L	3-38
10/16	Buccaneers					10	INACTIV	VE LIST					W	20-18
10/23	at Dolphins	P	8	75	9.4	21	0	0	0	0.0	0	0	L	10-16
10/30	at Eagles	P	4	57	14.3	21	0	0	0	0.0	0	0	L	13-35
11/13	Saints	S	4	36	9.0	12	0	0	0	0.0	0	0	W	20-10
11/20	Bengals	P	8	79	9.9	27	0	0	0	0.0	0	0	L	30-37
11/28	at Colts	P	3	39	13.0	17	0	0	0	0.0	0	0	W	24-17
12/04	at Falcons	S	3	76	25.3	57	0	0	0	0.0	0	0	W	19-16
12/11	Ravens	S	3	33	11.0	14	1	0	0	0.0	0	0	L	14-16
2022 TO	22 TOTALS 12-7		53	630	11.9	57	2	0	0	0.0	0	0	5-8	

<sup>+ -</sup> Overtime

				REC	EIVING			RUS	HING					
DATE	OPPONENT	P/S	NO.	YDS.	AVG.	LG	TD	NO.	YDS.	AVG.	LG	TD	W/L/T	SCORE
09/12	at Bills	S	1	24	24.0	24	0	0	0	0.0	0	0	W	23-16
09/19	Raiders	S	4	36	9.0	14	0	0	0	0.0	0	0	L	17-26
09/26	Bengals	Р	3	22	7.3	15	1	0	0	0.0	0	0	L	10-24
10/03	at Packers	S	1	11	11.0	11	0	0	0	0.0	0	0	L	17-27
10/10	Broncos	P	2	7	3.5	4	0	0	0	0.0	0	0	W	27-19
10/17	Seahawks	Р	7	58	8.3	12	0	0	0	0.0	0	0	W	23-20+
10/31	at Browns	P	4	44	11.0	22	1	0	0	0.0	0	0	W	15-10
11/08	Bears	S	5	43	8.6	13	2	0	0	0.0	0	0	W	29-27
11/14	Lions	S	5	31	6.2	10	0	0	0	0.0	0	0	T	16-16
11/21	at Chargers	S	4	11	2.8	5t	1	0	0	0.0	0	0	L	37-41
11/28	at Bengals	S	4	40	10.0	15t	1	0	0	0.0	0	0	L	10-41
12/05	Ravens	S	3	26	8.7	17	0	0	0	0.0	0	0	W	20-19
12/09	at Vikings	P	2	32	16.0	17	1	0	0	0.0	0	0	L	28-36
12/19	Titans	S	4	37	9.3	14	0	0	0	0.0	0	0	W	19-13
12/26	at Chiefs					10	N INACTIVI	E LIST					L	10-36
01/03	Browns	Р	5	22	4.4	12	0	0	0	0.0	0	0	W	26-14
01/09	at Ravens	Р	6	53	8.8	14	0	0	0	0.0	0	0	W	16-13+
2021 TO	TALS	16-9	60	497	8.3	24	7	0	0	0.0	0	0	9-7-1	

<sup>+ -</sup> Overtime



# രൂ ZACH GENTRY

HEIGHT: 6-8
WEIGHT: 265
COLLEGE: Michigan
BORN: September 10, 1996

BIRTHPLACE Albuquerque, NM HOW ACQUIRED: 05'19 NFL EXPERIENCE: 4th year



	ZACH GENTRY'S NFL REGULAR SEASON RUSHING/RECEIVING STATISTICS													
						RUS	SHING							
DATE														
2019	Steelers	4	0	1	4	4.0	4	0	0	0	0.0	0	0	
2020	Steelers	2	1	0	0	0.0	0	0	0	0	0.0	0	0	
2021	Steelers	17	12	19	167	8.8	25	0	0	0	0.0	0	0	
2022	Steelers	13	10	16	104	6.5	32	0	0	0	0.0	0	0	
NFL TO	TALS	36	23	36	275	7.6	32	0	0	0	0.0	0	0	

	ZACH GENTRY'S NFL POSTSEASON RUSHING/RECEIVING STATISTICS													
	RECEIVING RUSHING													
DATE	TEAM	GP	GS	NO.	YDS.	AVG.	YDS.	AVG.	LG	TD				
2020	Steelers	0	0	0	0	0.0	0	0	0	0	0.0	0	0	
2021	Steelers	1	0	4	33	8.3	11	0	0	0	0.0	0	0	
NFL TO	TALS	1	0	4	33	8.3	11	0	0	0	0.0	0	0	

	ZACH GENTRY'S NFL REGULAR SEASON RETURN STATISTICS												
			KICKOFF	RETURNS				PUNT RETUR	RNS				
DATE	TEAM	RET.	YDS.	AVG.	TD	NO.	FC	YDS.	AVG.	LG	TD		
2019	Steelers	0	0	0.0	0	0	0	0	0	0.0	0	0	
2020	Steelers	0	0	0.0	0	0	0	0	0	0.0	0	0	
2021	Steelers	0	0	0.0	0	0	0	0	0	0.0	0	0	
2022	Steelers	0	0	0.0	0	0	0	0	0	0.0	0	0	
NFL TO	TALS	0	0	0.0	0	0	0	0	0	0.0	0	0	

	ZACH GENTRY'S NFL POSTSEASON RETURN STATISTICS												
			KICKOFF	RETURNS				PUNT RETUR	RNS				
DATE	TEAM	RET.	YDS.	AVG.	TD	NO.	FC	YDS.	AVG.	LG	TD		
2020	Steelers	0	0	0.0	0	0	0	0	0	0.0	0	0	
2021	2021 Steelers 0 0 0.0 0							0	0	0.0	0	0	
NFL TO	TALS	0	0	0.0	0	0	0	0	0	0.0	0	0	

# SINGLE-GAME HIGHS: RECEIVING

5 at Buffalo Bills, Oct 09, 2022 Longest Receptions 32 at Cincinnati Bengals, Sep 11, 2022 Receptions 4 at Baltimore Ravens, Jan 09, 2022 25 at Baltimore Ravens, Jan 09, 2022 ...1 more at 4. All-Purpose Yards 43 at Buffalo Bills, Oct 09, 2022 43 at Buffalo Bills, Oct 09, 2022 40 at Cincinnati Bengals, Sep 11, 2022 Receiving Yards 40 at Cincinnati Bengals, Sep 11, 2022 Miscellaneous Tackles 1 at Kansas City Chiefs, Dec 26, 2021 Receiving Average 13.0 at Cleveland Browns, Oct 31, 2021 1 at San Francisco 49ers, Sep 22, 2019 9.8 at Baltimore Ravens, Jan 09, 2022

### SINGLE-GAME HIGHS - POSTSEASON: RECEIVING

Receptions 4 at Kansas City Chiefs, Jan 16, 2022 Longest Receptions 11 at Kansas City Chiefs, Jan 16, 2022 10 at Kansas City Chiefs, Jan 16, 2022 10 at Kansas City Chiefs, Jan 16, 2022 7 at Kansas City Chiefs, Jan 16, 2022 7 at Kansas City Chiefs, Jan 16, 2022 5 at Kansas City Chiefs, Jan 16, 2022 14 II-Purpose Yards 33 at Kansas City Chiefs, Jan 16, 2022 15 at Kansas City Chiefs, Jan 16, 2022 16 at Kansas City Chiefs, Jan 16, 2022 16 at Kansas City Chiefs, Jan 16, 2022 17 at Kansas City Chiefs, Jan 16, 2022 18 at Kansa

				REC	EIVING				RU:	SHING				
DATE	OPPONENT	P/S	NO.	YDS.	AVG.	LG	TD	NO.	YDS.	AVG.	LG	TD	W/L	SCORE
09/11	at Bengals	Р	2	40	20.0	32	0	0	0	0.0	0	0	W	23-20+
09/18	Patriots	S	0	0	0.0	0	0	0	0	0.0	0	0	L	14-17
09/22	at Browns	S	0	0	0.0	0	0	0	0	0.0	0	0	L	17-29
10/02	Jets	Р	1	2	2.0	2	0	0	0	0.0	0	0	L	20-24
10/09	at Bills	S	5	43	8.6	11	0	0	0	0.0	0	0	L	3-38
10/16	Buccaneers	S	1	4	4.0	4	0	0	0	0.0	0	0	W	20-18
10/23	at Dolphins	S	2	0	0.0	4	0	0	0	0.0	0	0	L	10-16
10/30	at Eagles	S	1	3	3.0	3	0	0	0	0.0	0	0	L	13-35
11/13	Saints	P	0	0	0.0	0	0	0	0	0.0	0	0	W	20-10
11/20	Bengals	S	2	8	4.0	9	0	0	0	0.0	0	0	L	30-37
11/28	at Colts	S	1	-4	-4.0	-4	0	0	0	0.0	0	0	W	24-17
12/04	at Falcons	S	1	8	8.0	8	0	0	0	0.0	0	0	W	19-16
12/11	Ravens	S	0	0	0.0	0	0	0	0	0.0	0	0	L	14-16
2022 TO	TALS	13-10	16	104	6.5	32	0	0	0	0.0	0	0	5-8	

<sup>+ -</sup> Overtime

# 2021 GAME-BY-GAME REGULAR-SEASON STATISTICS (STEELERS)

				RECEIVING					RUS	HING				
DATE	OPPONENT	P/S	NO.	YDS.	AVG.	LG	TD	NO.	YDS.	AVG.	LG	TD	W/L/T	SCORE
09/12	at Bills	P	1	-2	-2.0	-2	0	0	0	0.0	0	0	W	23-16
09/19	Raiders	P	0	0	0.0	0	0	0	0	0.0	0	0	L	17-26
09/26	Bengals	S	0	0	0.0	0	0	0	0	0.0	0	0	L	10-24
10/03	at Packers	P	1	10	10.0	10	0	0	0	0.0	0	0	L	17-27
10/10	Broncos	S	1	13	13.0	13	0	0	0	0.0	0	0	W	27-19
10/17	Seahawks	S	0	0	0.0	0	0	0	0	0.0	0	0	W	23-20+
10/31	at Browns	S	3	39	13.0	24	0	0	0	0.0	0	0	W	15-10
11/08	Bears	S	0	0	0.0	0	0	0	0	0.0	0	0	W	29-27
11/14	Lions	Р	0	0	0.0	0	0	0	0	0.0	0	0	T	16-16
11/21	at Chargers	P	0	0	0.0	0	0	0	0	0.0	0	0	L	37-41
11/28	at Bengals	S	1	10	10.0	10	0	0	0	0.0	0	0	L	10-41
12/05	Ravens	S	2	10	5.0	5	0	0	0	0.0	0	0	W	20-19
12/09	at Vikings	S	0	0	0.0	0	0	0	0	0.0	0	0	L	28-36
12/19	Titans	S	1	17	17.0	17	0	0	0	0.0	0	0	W	19-13
12/26	at Chiefs	S	4	31	7.8	12	0	0	0	0.0	0	0	L	10-36
01/03	Browns	S	1	0	0.0	0	0	0	0	0.0	0	0	W	26-14
01/09	at Ravens	S	4	39	9.8	25	0	0	0	0.0	0	0	W	16-13+
2021 TO	TALS	17-12	19	167	8.8	25	0	0	0	0.0	0	0	9-7-1	

<sup>+ -</sup> Overtime

				REC	EIVING			RUS	HING						
DATE	OPPONENT	P/S	NO.	YDS.	AVG.	LG	TD	NO.	YDS.	AVG.	LG	TD	W/L	SCORE	
09/14	at Giants					C	N INACTIVE	LIST					W	26-16	
09/20	Broncos					C	N INACTIVE	LIST					W	26-21	
09/27	Texans					C	N INACTIVE	LIST					W	28-21	
10/11	Eagles						INACTIVE						W	38-29	
10/18	Browns			ON INACTIVE LIST ON INACTIVE LIST											
10/25	at Titans			ON INACTIVE LIST											
11/01	at Ravens			ON INACTIVE LIST											
11/08	at Cowboys			ON INACTIVE LIST											
11/15	Bengals	Р	0	ON INACTIVE LIST W ON INACTIVE LIST W 0 0.0 0 0 0 0.0 0 0 W											
11/22	at Jaguars	S	0	0	0.0	0	0	0	0	0.0	0	0	W	27-3	
12/02	Ravens						DID NOT PL	AY					W	19-14	
12/07	Football Team						DID NOT PL	AY					L	17-23	
12/13	at Bills						DID NOT PL	AY					L	15-26	
12/21	at Bengals			DID NOT PLAY									L	17-27	
12/27	Colts			DID NOT PLAY									W	28-24	
01/03	at Browns						DID NOT PL	AY					L	22-24	
2020 TO	PIATO	2-1	n	n	0.0	n	n	n	n	0.0	n	n	12-4		

				REC	EIVING				RU:	SHING				
DATE	OPPONENT	P/S	NO.	YDS.	AVG.	LG	TD	NO.	YDS.	AVG.	LG	TD	W/L	SCORE
09/08	at Patriots					C	N INACTIVI	E LIST					L	3-33
09/15	Seahawks						INACTIV	/E					L	26-28
09/22	at 49ers	P	0	0	0.0	0	0	0	0	0.0	0	0	L	20-24
09/30	Bengals	Р	0	0	0.0	0	0	0	0	0.0	0	0	W	27-3
10/06	Ravens						INACTIV	/E					L	23-26+
10/13	at Chargers	Р	0	0	0.0	0	0	0	0	0.0	0	0	W	24-17
10/28	Dolphins						INACTIV	/E					W	27-14
11/03	Colts						INACTIV	/E					W	26-24
11/10	Rams						INACTIV	/E					W	17-12
11/14	at Browns						INACTIV	/E					L	7-21
11/24	at Bengals						INACTIV	/E					W	16-10
12/01	Browns						INACTIV	/E					W	20-13
12/08	at Cardinals						INACTIV	/E					W	23-17
12/15	Bills	Р	1	4	4.0	4	0	0	0	0.0	0	0	L	10-17
12/22	at Jets						INACTIV	/E					L	10-16
12/29	at Ravens					(	N INACTIVE	E LIST					L	10-28
2019 TO + - Overtin		4-0	1	4	4.0	4	0	0	0	0.0	0	0	8-8	



# KENDRICK GREEN

HEIGHT: 6-4 WEIGHT: 315 COLLEGE: Illinois BORN: December 22, 1998 BIRTHPLACE Peoria, IL HOW ACQUIRED: 03'21 NFL EXPERIENCE: 2nd year



# KENDRICK GREEN'S NFL REGULAR SEASON STATISTICS

DATE	TEAM	GP	GS
2021	Steelers	15	15
2022	Steelers	0	0
NFL TO	TALS	15	15

# KENDRICK GREEN'S NFL POSTSEASON STATISTICS

DATE	TEAM	GP	GS
2021	Steelers	0	0
NFL TO	TALS	0	0

DATE	OPPONENT	P/S		W/L	SCORE
09/11	at Bengals		ON INACTIVE LIST	W	23-20+
09/18	Patriots		ON INACTIVE LIST	L	14-17
09/22	at Browns		INACTIVE	L	17-29
10/02	Jets		ON INACTIVE LIST	L	20-24
10/09	at Bills		ON INACTIVE LIST	L	3-38
10/16	Buccaneers		ON INACTIVE LIST	W	20-18
10/23	at Dolphins		ON INACTIVE LIST	L	10-16
10/30	at Eagles		ON INACTIVE LIST	L	13-35
11/13	Saints		ON INACTIVE LIST	W	20-10
11/20	Bengals		ON INACTIVE LIST	L	30-37
11/28	at Colts		ON INACTIVE LIST	w	24-17
12/04	at Falcons		ON INACTIVE LIST	w	19-16
12/11	Ravens		ON INACTIVE LIST	L	14-16
2022 TO	TALS	0-0		5-8	
+ - Overtin	ne				



## COMMUNITY

- His foundation partnered with Lowes to help renovate his childhood shelter Helped installed new appliances in the facility
- Helped pack and sort food for North Texas Food Bank
- ♦ Recorded videos to sick children staying at the Children's Hospital of Mobile, Alabama
- Da' Bigger Picture Foundation supports underserved families with areas of focus in education, homelessness, addressing hunger and utilizing sports
  a platform to develop life skills.

#### NAJEE HARRIS' NFL REGULAR SEASON RUSHING/RECEIVING STATISTICS 2021 Steelers 17 307 1,200 3.9 37t 74 6.3 25t 467 2022 Steelers 13 187 704 3.8 36 32 165 5.2 14 NFL TOTALS 37T 12 30 30 494 1.904 3.9 106 632 6.0 25T

			NAJ	EE HARRIS'	NFL POSTS	EASON RUS	HING/RE	CEIVING S	TATISTICS				
					RU:	SHING				REC	EIVING		
DATE	TEAM	GP	GS	NO.	YDS.	AVG.	LG	TD	NO.	YDS.	AVG.	LG	TD
2021	Steelers	1	1	12	29	2.4	8	0	2	-1	-0.5	0	0
NFL TO	TALS	1	1	12	29	2.4	8	0	2	-1	-0.5	0	0

			NAJEE	HARRIS' NF	L REGULAR	SEASON I	RETURN STA	TISTICS					
	KICKOFF RETURNS PUNT RETURNS												
DATE	TEAM	RET.	YDS.	AVG.	LG	TD	NO.	FC	YDS.	AVG.	LG	TD	
2021	Steelers	0	0	0.0	0	0	0	0	0	0.0	0	0	
2022	Steelers	0	0	0.0	0	0	0	0	0	0.0	0	0	
NFL TO	TALS	0	0	0.0	0	0	0	0	0	0.0	0	0	

			NAJ	EE HARRIS'	NFL POSTS	EASON	RETURN STATIS	STICS				
			KICKOF	F RETURNS					PUNT RETU	RNS		
DATE	TEAM	RET.	YDS.	AVG.	LG	TD	NO.	FC	YDS.	AVG.	LG	TD
2021	Steelers	0	0	0.0	0	0	0	0	0	0.0	0	0
NFL TO	TALS	0	0	0.0	0	0	0	0	0	0.0	0	0

# SINGLE-GAME HIGHS: RUSHING/RECEIVING

Rush Attempts	28 vs. Cleveland Browns, Jan 03, 2022	Receiving Average	9.7 at Cleveland Browns, Oct 31, 2021
	26 vs. Detroit Lions, Nov 14, 20211 more at 26.	Longest Receptions	8.6 vs. Las Vegas Raiders, Sep 19, 2021 25t vs. Las Vegas Raiders, Sep 19, 2021
Rushing Yards	188 vs. Cleveland Browns, Jan 03, 2022		21 vs. Cincinnati Bengals, Sep 26, 2021
	122 vs. Denver Broncos, Oct 10, 2021	Receiving TDs	1 at Minnesota Vikings, Dec 09, 2021
Rushing Average	6.7 vs. Cleveland Browns, Jan 03, 2022		1 vs. Seattle Seahawks, Oct 17, 2021
	5.3 vs. Denver Broncos, Oct 10, 2021		1 more at 1.
Longest Runs	37t vs. Cleveland Browns, Jan 03, 2022	All-Purpose Yards	206 vs. Cleveland Browns, Jan 03, 2022
	36 vs. New Orleans Saints, Nov 13, 2022		142 vs. Denver Broncos, Oct 10, 2021
Rushing TDs	2 vs. Cincinnati Bengals, Nov 20, 2022		1 more at 142.
	1 vs. Baltimore Ravens, Dec 11, 2022	Most TDs	2 vs. Cincinnati Bengals, Nov 20, 2022
	9 more at 1.		2 at Minnesota Vikings, Dec 09, 2021
Receptions	14 vs. Cincinnati Bengals, Sep 26, 2021	Miscellaneous Tackles	1 at Minnesota Vikings, Dec 09, 2021
	6 at Philadelphia Eagles, Oct 30, 2022		1 at Cincinnati Bengals, Nov 28, 2021
	2 more at 6.		1 more at 1.
Receiving Yards	102 vs. Cincinnati Bengals, Sep 26, 2021		

46 vs. Seattle Seahawks, Oct 17, 2021

01/03/22

BROWNS

# SINGLE-GAME HIGHS - POSTSEASON: RUSHING/RECEIVING

Rush Attempts 12 at Kansas City Chiefs, Jan 16, 2022
Rushing Yards 29 at Kansas City Chiefs, Jan 16, 2022
Rushing Average 2.4 at Kansas City Chiefs, Jan 16, 2022

Longest Runs 8 at Kansas City Chiefs, Jan 16, 2022 4 at Kansas City Chiefs, Jan 16, 2022

4 at Kansas City Chiefs, Jan 16, 2022 4 at Kansas City Chiefs, Jan 16, 2022

37t

...1 more at 4.

Receptions 2 at Kansas City Chiefs, Jan 16, 2022 All-Purpose Yards 28 at Kansas City Chiefs, Jan 16, 2022

#### 100-YARD RECEIVING GAMES (1): REGULAR SEASON

DATE	TEAM	NO.	YDS.	AVG.	LG	TD
09/26/21	BENGALS	14	102	7.3	21	0
		100-YARD RUS	HING GAMES (3): REGUL	AR SEASON		
DATE	TEAM	ATT.	YDS.	AVG.	LG	TD
10/10/21	BRONCOS	23	122	5.3	20	1
11/14/21	LIONS	26	105	4.0	12	n

# 2022 GAME-BY-GAME REGULAR-SEASON STATISTICS (STEELERS)

				RU:	SHING				REC	EIVING				
DATE	OPPONENT	P/S	NO.	YDS.	AVG.	LG	TD	NO.	YDS.	AVG.	LG	TD	W/L	SCORE
09/11	at Bengals	S	10	23	2.3	11	0	2	3	1.5	2	1	W	23-20+
09/18	Patriots	S	15	49	3.3	8	0	5	40	8.0	14	0	L	14-17
09/22	at Browns	S	15	56	3.7	10	1	3	5	1.7	9	0	L	17-29
10/02	Jets	S	18	74	4.1	16	0	0	0	0.0	0	0	L	20-24
10/09	at Bills	S	11	20	1.8	6	0	3	16	5.3	9	0	L	3-38
10/16	Buccaneers	S	14	42	3.0	14	0	2	7	3.5	6t	1	W	20-18
10/23	at Dolphins	S	17	65	3.8	16	0	3	15	5.0	12	0	L	10-16
10/30	at Eagles	S	8	32	4.0	18	0	6	26	4.3	9	0	L	13-35
11/13	Saints	S	20	99	5.0	36	0	0	0	0.0	0	0	W	20-10
11/20	Bengals	S	20	90	4.5	19t	2	4	26	6.5	12	0	L	30-37
11/28	at Colts	S	10	35	3.5	8	1	1	4	4.0	4	0	W	24-17
12/04	at Falcons	S	17	86	5.1	14	0	1	6	6.0	6	0	W	19-16
12/11	Ravens	S	12	33	2.8	8	1	2	17	8.5	10	0	L	14-16
2022 TO	TALS	13-13	187	704	3.8	36	5	32	165	5.2	14	2	5-8	

				RU	SHING				REC	EIVING				
DATE	OPPONENT	P/S	NO.	YDS.	AVG.	LG	TD	NO.	YDS.	AVG.	LG	TD	W/L/T	SCORE
09/12	at Bills	S	16	45	2.8	18	0	1	4	4.0	4	0	W	23-16
09/19	Raiders	S	10	38	3.8	14	0	5	43	8.6	25t	1	L	17-26
09/26	Bengals	S	14	40	2.9	20	0	14	102	7.3	21	0	L	10-24
10/03	at Packers	S	15	62	4.1	11	1	6	29	4.8	9	0	L	17-27
10/10	Broncos	S	23	122	5.3	20	1	2	20	10.0	14	0	W	27-19
10/17	Seahawks	s	24	81	3.4	10	0	6	46	7.7	12	1	W	23-20-
10/31	at Browns	S	26	91	3.5	11	1	3	29	9.7	20	0	W	15-10
11/08	Bears	S	22	62	2.8	13	1	3	16	5.3	9	0	W	29-27
11/14	Lions	s	26	105	4.0	12	0	4	28	7.0	10	0	T	16-16
11/21	at Chargers	S	12	39	3.3	12	1	5	20	4.0	7	0	L	37-41
11/28	at Bengals	s	8	23	2.9	5	0	3	14	4.7	12	0	L	10-41
12/05	Ravens	s	21	71	3.4	13	0	5	36	7.2	18	0	W	20-19
12/09	at Vikings	S	20	94	4.7	23	1	3	10	3.3	6	1	L	28-36
12/19	Titans	s	12	18	1.5	7	0	2	8	4.0	5	0	W	19-13
12/26	at Chiefs	s	19	93	4.9	21	0	5	17	3.4	6	0	L	10-36
01/03	Browns	s	28	188	6.7	37t	1	3	18	6.0	13	0	W	26-14
01/09	at Ravens	s	11	28	2.5	15	0	4	27	6.8	11	0	W	16-13
2021 TC	TALS	17-17	307	1,200	3.9	37T	7	74	467	6.3	25T	3	9-7-1	



# PRESSLEY HARVIN III

HEIGHT: 6-0

WEIGHT: 255
COLLEGE: Georgia Tech
BORN: September 17, 1998

BIRTHPLACE Alcolu, SC HOW ACQUIRED: D7b 21 NFL EXPERIENCE: 2nd year



			P	RESSLEY HA	RVIN III'S N	IFL REGULA	R SEASON	I PUNTING STA	TISTICS				
DATE	TEAM	GP	NO.	YDS.	AVG.	OPP. RET.	YDS.	NET Yds.	AVG.	ТВ	IN20	LG	ВК
2021	Steelers	15	70	2,982	42.6	27	261	2,661	38.0	3	25	64	0
2022	Steelers	13	58	2,553	44.0	21	117	2,356	40.6	4	17	69	0
NFL TO	TALS	28	128	5,535	43.2	48	378	5,017	39.2	7	42	69	0

				PRESSLEY	HARVIN III'	S NFL POST	SEASON PU	INTING STATI	STICS				
DATE	TEAM	GP	NO.	YDS.	AVG.	OPP. RET.	YDS.	NET YDS.	AVG.	ТВ	IN20	LG	ВК
2021	Steelers	1	7	348	49.7	4	62	286	40.9	0	1	56	0
NFL TO	TALS	1	7	348	49.7	4	62	286	40.9	0	1	56	0

#### SINGLE-GAME HIGHS: PUNTER

Punts 8 at Cincinnati Bengals, Sep 11, 2022 8 at Baltimore Ravens, Jan 09, 2022 Gross Punting Yards 388 at Cincinnati Bengals, Sep 11, 2022

335 vs. Seattle Seahawks, Oct 17, 2021
Gross Punting Avg 51.5 vs. New England Patriots, Sep 18, 2022
49.3 vs. Las Vegas Raiders, Sep 19, 2021

Net Punting Yards 337 at Cincinnati Bengals, Sep 11, 2022 298 at Baltimore Ravens, Jan 09, 2022 Net Punting Avg 43.8 at Cleveland Browns, Oct 31, 2021 43.0 at Philadelphia Eagles, Oct 30, 2022

43.0 at Philadelphia Eagles, Oct 30, 2022 69 at Buffalo Bills, Oct 09, 2022 69 vs. New England Patriots, Sep 18, 2022

4 vs. Seattle Seahawks, Oct 17, 2021 3 at Baltimore Ravens, Jan 09, 2022

...2 more at 3.

Special Teams Tackles 1 vs. Detroit Lions, Nov 14, 2021

### SINGLE-GAME HIGHS - POSTSEASON: PUNTER

Punts 7 at Kansas City Chiefs, Jan 16, 2022 Gross Punting Yards 348 at Kansas City Chiefs, Jan 16, 2022 Gross Punting Avg 49.7 at Kansas City Chiefs, Jan 16, 2022 Net Punting Yards 286 at Kansas City Chiefs, Jan 16, 2022

Net Punting Avg Longest Punts Inside the 20

Longest Punts

Incide the 20

40.9 at Kansas City Chiefs, Jan 16, 2022 56 at Kansas City Chiefs, Jan 16, 2022 1 at Kansas City Chiefs, Jan 16, 2022

						OPP.		NET							
DATE	OPPONENT		NO.	YDS.	AVG.	RET.	YDS.	YDS.	AVG	TB	IN20	LG	BK	W/L	SCORE
09/11	at Bengals	P	8	388	48.5	5	31	337	42.1	1	1	60	0	W	23-20+
09/18	Patriots	P	4	206	51.5	3	21	165	41.3	1	0	69	0	L	14-17
09/22	at Browns	P	5	212	42.4	2	11	201	40.2	0	1	48	0	L	17-29
10/02	Jets	P	4	158	39.5	0	0	158	39.5	0	2	51	0	L	20-24
10/09	at Bills	P	4	163	40.8	0	0	163	40.8	0	1	69	0	L	3-38
10/16	Buccaneers	P	5	221	44.2	3	14	207	41.4	0	2	53	0	W	20-18
10/23	at Dolphins	P	6	251	41.8	1	1	250	41.7	0	2	57	0	L	10-16
10/30	at Eagles	P	4	180	45.0	2	8	172	43.0	0	1	55	0	L	13-35
11/13	Saints	P	3	123	41.0	0	0	123	41.0	0	2	48	0	W	20-10
11/20	Bengals	P	6	273	45.5	4	22	251	41.8	0	2	56	0	L	30-37
11/28	at Colts	P	4	182	45.5	0	0	162	40.5	1	2	54	0	W	24-17
12/04	at Falcons	P	2	85	42.5	0	0	85	42.5	0	1	47	0	W	19-16
12/11	Ravens	P	3	111	37.0	1	9	82	27.3	1	0	48	0	L	14-16
2022 TC	TALS	13	58	2,553	44.0	21	117	2,356	40.6	4	17	69	0	5-8	

						OPP.		NET							
DATE	OPPONENT		NO.	YDS.	AVG.	RET.	YDS.	YDS.	AVG	TB	IN20	LG	BK	W/L/T	SCORE
09/12	at Bills	P	5	207	41.4	1	1	206	41.2	0	2	51	0	W	23-16
09/19	Raiders	P	4	197	49.3	2	26	171	42.8	0	3	59	0	L	17-26
09/26	Bengals	P	4	162	40.5	2	9	153	38.3	0	1	50	0	L	10-24
10/03	at Packers	P	3	102	34.0	1	0	102	34.0	0	1	45	0	L	17-27
10/10	Broncos	P	2	119	59.5	2	26	93	46.5	0	0	63	0	W	27-19
10/17	Seahawks	P	7	335	47.9	3	20	295	42.1	1	4	58	0	W	23-20+
10/31	at Browns	P	4	176	44.0	2	1	175	43.8	0	1	56	0	W	15-10
11/08	Bears	P	5	196	39.2	0	0	176	35.2	1	2	46	0	W	29-27
11/14	Lions	P	6	280	46.7	3	71	189	31.5	1	3	61	0	Т	16-16
11/21	at Chargers	P	1	46	46.0	1	-1	47	47.0	0	0	46	0	L	37-41
11/28	at Bengals	P	5	190	38.0	2	17	173	34.6	0	2	42	0	L	10-41
12/05	Ravens	P	5	217	43.4	2	12	205	41.0	0	1	64	0	W	20-19
12/09	at Vikings	P	6	258	43.0	3	31	227	37.8	0	1	49	0	L	28-36
12/19	Titans	P	5	199	39.8	2	48	151	30.2	0	1	51	0	W	19-13
12/26	at Chiefs						ON INACT	IVE LIST						L	10-36
01/03	Browns						ON INACT	IVE LIST						W	26-14
01/09	at Ravens	P	8	298	37.3	1	0	298	37.3	0	3	49	0	W	16-13+
2021 TC	TALS	15	70	2.982	42.6	27	261	2.661	38.0	3	25	64	0	9-7-1	

<sup>+ -</sup> Overtime





HEIGHT: 6-2 WEIGHT: 295 COLLEGE: Alabama BORN: September 15, 1995

BIRTHPLACE Woodbury, MN HOW ACQUIRED: FA 19 NFL EXPERIENCE: 3rd year



#### J.C. HASSENAUER'S NFL REGULAR SEASON STATISTICS **GS** 0 0 DATE TEAM 2018 Falcons 0 2019 Steelers 0 2020 Steelers 15 4 2021 Steelers 13 2022 Steelers 13 0 **NFL TOTALS**

				J.C. HASSENAUER'S NFL POSTSEASON STATISTICS
DATE	TEAM	GP	GS	
2020	Steelers	1	0	
2021	Steelers	1	1	
NFL TO	TALS	2	1	

DATE	OPPONENT	P/S	W/L	
09/11	at Bengals	Р	W	
09/18	Patriots	P	L	
19/22	at Browns	P	L	
10/02	Jets	P	L	
10/09	at Bills	P	L	
10/16	Buccaneers	P	W	
10/23	at Dolphins	P	L	
10/30	at Eagles	P	L	
11/13	Saints	P	w	
11/20	Bengals	P	L	
11/28	at Colts	P	W	
12/04	at Falcons	P	W	
12/11	Ravens	P	L	
2022 TO	TALS	13-0	5-8	

<sup>+ -</sup> Overtime



### COMMUNITY

- ◆ Three-time Steelers Walter Payton Man of the Year (2015, 2018, 2021)
- ◆ Created his foundation, The Heyward House, in 2015, which supports Pittsburghers in need through a variety of programs and partnerships.
- Began the Rufus and Judy Jordan Literacy Program in 2020, and as part of the program, built Little Free Libraries where he stocks books in underserved communities.
- ♦ Built the Heyward Performance Center field house for his high school, Peachtree Ridge, in 2020.
- Created a birthday club, Cam's Birthday Bash, where every year on his birthday, he throws a birthday party at Dave and Buster's complete with food, games and gifts, for children who often don't get the opportunity to celebrate their birthdays.
- Through Craig's Closet, a program he named after his father, high school boys in the Pittsburgh area with free dress clothes for interviews, internships, banquets, and more.
- + Partners with Blessings in a Backpack to provide backpacks of food for students to take home over the weekend.
- Began Voices of Hope Scholarship to provide brain tumor patients, or the family members of those affected by a brain tumor diagnosis, the
  opportunity to pursue a post-secondary education.
- Annually treats 200 families per year to Thanksgiving dinner through his food distribution with Greater Pittsburgh Food Bank.
- → Has donated \$150,000 over the last two seasons to the Steelers Social Justice Fund.
- ♦ Serves on the Steelers Social Justice Committee and led one of the Social Justice Film Series nights.

#### REGULAR SEASON COMPARISON: DEFENSIVE - CAROLINA PANTHERS

				T	ACKLES									MISC	
DATE	OPP	W/L	GP/GS	TOT	SOLO	ASST	SACK	YDS.	INT	TFL	PD	QBH	TD	FF	FR
9/21/14	PIT @ CAR	W	S	1	1	0	0.0	0.0	0	0	0	2	0	0	0
11/8/18	PIT vs. CAR	W	S	3	2	1	2.0	15.0	0	2	0	2	0	0	0
TOTALS		2/0	2/2	4	3	1	2.0	15.0	0	2	0	4	0	0	0

			CA	MER	ON H	EYW <i>i</i>	IRD'S	NFL	REGU	LAR SE	ASON	DEF	ENSI	VE S	TATI	STIC	S									
							TAC	CKLES				IN	ITERC	EPTI	ONS			0. F	UMB			ST			MIS	C
DATE	TEAM	GP	GS	TK	S	Α	TFL	YDS	SK	YDS	QBH	NO	YDS	LG	TD	PD	FF	FR	TD	YDS	TK S	A	FF	FR	S	Α
2011	Steelers	16	0	11	10	1	0	0	1.0	8.0	3	0	0	0	0	1	1	0	0	0	0 0	0	0	0	0	0
2012	Steelers	16	0	20	13	7	2	0	1.5	5.0	3	0	0	0	0	0	0	0	0	0	0 0	0	0	0	0	0
2013	Steelers	16	13	59	35	24	7	51	5.0	41.0	10	0	0	0	0	7	0	1	0	8	0 0	0	0	0	0	0
2014	Steelers	16	16	53	33	20	11	54	7.5	47.0	16	0	0	0	0	4	0	0	0	0	0 0	0	0	0	0	0
2015	Steelers	16	16	54	39	15	15	69	7.0	35.0	13	0	0	0	0	2	1	0	0	0	0 0	0	0	0	0	0
2016	Steelers	7	7	21	17	4	4	18	3.0	16.0	5	0	0	0	0	4	0	1	0	1	0 0	0	0	0	0	0
2017	Steelers	15	15	45	30	15	16	78	12.0	71.0	22	0	0	0	0	3	2	1	0	0	0 0	0	0	0	0	0
2018	Steelers	16	16	51	29	22	10	55	8.0	60.0	18	0	0	0	0	3	1	1	0	0	0 0	0	0	0	0	0
2019	Steelers	16	16	83	51	32	11	53	9.0	61.0	23	0	0	0	0	6	1	1	0	0	0 0	0	0	0	0	0
2020	Steelers	15	15	54	30	24	7	20	4.0	28.5	19	1	0	0	0	3	0	0	0	0	0 0	0	0	0	0	0
2021	Steelers	17	17	89	53	36	15	58	10.0	55.5	17	1	0	0	0	9	1	1	0	0	0 0	0	0	0	0	0
2022	Steelers	13	13	52	29	23	8	30	5.0	25.0	14	0	0	0	0	3	1	1	0	0	0 0	0	0	0	0	0
2018         Steelers         16         16         51         29         22         10         55         8.0         60.0         18         0 <td>0</td>														0												

				CAM	ERO	N F	łEYW	ARD'S	NFL	POST	SEASO	N DI	EFENS	IVE	STAT	ISTIC	CS										
							T/	CKLES	S			l I	NTERO	EPT	IONS			0. FI	JMB				ST			MIS	C
DATE	TEAM	GP	GS	TK	S	Α	TFL	YDS	SK	YDS	QBH	NO	YDS	LG	TD	PD	FF	FR	TD	YDS	TK	S	Α	FF	FR	S	Α
2011	2011 Steelers 1 0 4 3 1 0 0 0.0 0.0 0 0 0 0 0 0 0 0 0 0 0 0 0																										
2014	2011 Steelers 1 0 4 3 1 0 0 0.0 0.0 0 0 0 0 0 0 0 0 0 0 0 0 0															0											
2015	Steelers	2	2	1	1	0	0	0	1.0	11.0	4	0	0	0	0	0	1	0	0	0	0	0	0	0	o	0	0
2017	Steelers	1	1	1	1	0	1	2	0.0	0.0	0	0	0	0	0	0	0	0	0	0	0	0	0	0	ol	0	0
2020	Steelers	1	1	1	1	ol	0	0	0.0	0.0	0	0	0	ol	0	1	ol	0	ol	ol	0	ol	ol	ol	ol	0	0
2021	Steelers	1	1	4	2	2	0	0	0.0	0.0	0	0	0	0	0	0	1	0	0	0	0	0	0	0	0	0	0
NFL TO	TALS	7	6	13	10	3	1	2	1.0	11.0	6	0	0	0	0	1	2	0	0	0	0	0	0	0	0	0	0

#### SINGLE-GAME HIGHS: DEFENSIVE

Total Tackles 10 vs. Miami Dolphins, Dec 08, 2013 9 vs. Seattle Seahawks, Oct 17, 2021

...1 more at 9.

Solo Tackles 7 vs. Kansas City Chiefs, Oct 02, 2016

7 vs. Baltimore Ravens, Oct 01, 2015

Sacks 3.0 vs. Kansas City Chiefs, Oct 02, 2016 2.5 vs. Cincinnati Bengals, Sep 30, 2019

2 vs. Cleveland Browns, Jan 03, 2022 Passes Defensed

> 2 vs. Denver Broncos, Oct 10, 2021 ...5 more at 2.

Forced Fumbles 1 at Buffalo Bills, Oct 09, 2022

1 at Buffalo Bills, Sep 12, 2021

...6 more at 1.

Fumble Recoveries

1 at Cincinnati Bengals, Sep 11, 2022 1 at Buffalo Bills, Sep 12, 2021

...5 more at 1.

3 vs. Kansas City Chiefs, Oct 02, 2016 2 vs. Cincinnati Bengals, Nov 20, 2022

...20 more at 2.

1 vs. Chicago Bears, Nov 08, 2021 1 at New York Giants, Sep 14, 2020

Longest Opponent's Fumble Return 8 at Cleveland Browns, Nov 24, 2013

1 vs. Cincinnati Bengals, Sep 18, 2016

### SINGLE-GAME HIGHS - POSTSEASON: DEFENSIVE

Total Tackles 4 at Kansas City Chiefs, Jan 16, 2022

4 at Denver Broncos, Jan 08, 2012 2 vs. Baltimore Ravens, Jan 03, 2015 1 vs. Cleveland Browns, Jan 10, 2021 1 vs. Jacksonville Jaguars, Jan 14, 2018

...1 more at 1.

Solo Tackles 3 at Denver Broncos, Jan 08, 2012

2 at Kansas City Chiefs, Jan 16, 2022 2 vs. Baltimore Ravens, Jan 03, 2015 1 vs. Cleveland Browns, Jan 10, 2021 1 vs. Jacksonville Jaguars, Jan 14, 2018

...1 more at 1.

Sacks 1.0 at Cincinnati Rengals, Jan 09, 2016

Kickoff Return Yards

Tackles For Loss

Intercentions

Paccas Dafancad 1 vs. Cleveland Browns, Jan 10, 2021 1 at Kansas City Chiefs, Jan 16, 2022 Forced Fumbles

1 at Cincinnati Bengals, Jan 09, 2016 Tackles For Loss 1 vs. Jacksonville Jaguars, Jan 14, 2018

### SINGLE-GAME HIGHS: RUSHING/RECEIVING

All-Purpose Yards 11 vs. Baltimore Ravens, Oct 20, 2013 8 at Cleveland Browns, Nov 24, 2013

Longest Kickoff Return

11 vs. Baltimore Ravens, Oct 20, 2013 11 vs. Baltimore Ravens, Oct 20, 2013

Kickoff Returns 1 vs. Baltimore Ravens, Oct 20, 2013

#### 2022 GAME-BY-GAME REGULAR-SEASON STATISTICS (STEELERS)

						T#	CKLES	3			IN	TERC	EPTI	ONS			0. F	UMB				ST			MIS	C		
DATE	OPPONENT	P/S	TK	S	Α	SK	YDS	TFL	YDS	QBH	NO	YDS	LG	TD	PD	FF	FR	TD	YDS	TK	S	Α	FF	FR	S	Α	W/L	SCORE
09/11	at Bengals	S	2	2	0	1.0	5.0	1	5	3	0	0	0	0	0	0	1	0	0	0	0	0	0	0	0	0	W	23-20+
09/18	Patriots	S	5	3	2	0.0	0.0	0	0	0	0	0	0	0	1	0	0	0	0	0	0	0	0	0	0	0	L	14-17
09/22	at Browns	S	7	4	3	0.0	0.0	1	2	0	0	0	0	0	0	0	0	0	0	0	0	0	0	0	0	0	L	17-29
10/02	Jets	S	2	0	2	0.0	0.0	0	0	0	0	0	0	0	0	0	0	0	0	0	0	0	0	0	0	0	L	20-24
10/09	at Bills	S	5	1	4	0.0	0.0	0	0	0	0	0	0	0	1	1	0	0	0	0	0	0	0	0	0	0	L	3-38
10/16	Buccaneers	S	3	2	1	1.0	5.0	1	5	2	0	0	0	0	0	0	0	0	0	0	0	0	0	0	0	0	W	20-18
10/23	at Dolphins	S	5	4	1	0.0	0.0	1	1	0	0	0	0	0	0	0	0	0	0	0	0	0	0	0	0	0	L	10-16
10/30	at Eagles	S	2	2	0	1.0	5.0	1	5	2	0	0	0	0	0	0	0	0	0	0	0	0	0	0	0	0	L	13-35
11/13	Saints	S	3	2	1	0.0	0.0	0	0	0	0	0	0	0	0	0	0	0	0	0	0	0	0	0	0	0	W	20-10
11/20	Bengals	S	7	4	3	1.0	3.0	2	5	2	0	0	0	0	0	0	0	0	0	0	0	0	0	0	0	0	L	30-37
11/28	at Colts	S	1	0	1	0.0	0.0	0	0	3	0	0	0	0	0	0	0	0	0	0	0	0	0	0	0	0	W	24-17
12/04	at Falcons	S	4	2	2	1.0	7.0	1	7	1	0	0	0	0	1	0	0	0	0	0	0	0	0	0	0	0	W	19-16
12/11	Ravens	S	6	3	3	0.0	0.0	0	0	1	0	0	0	0	0	0	0	0	0	0	0	0	0	0	0	0	L	14-16
2022 TO	TALS	13-13	52	29	23	5.0	25.0	8	30	14	0	0	0	0	3	1	1	0	0	0	0	0	0	0	0	0	5-8	

+ - Overtime

#### 2021 GAME-BY-GAME REGULAR-SEASON STATISTICS (STEELERS)

						IA	CKLES				II.	HEKU	EPII	UNS			U. FI	NMR				51			MIS	U		
DATE	OPPONENT	P/S	TK	S	Α	SK	YDS	TFL	YDS	QBH	NO	YDS	LG	TD	PD	FF	FR	TD	YDS	TK	S	Α	FF	FR	S	Α	W/L	SCORE
09/12	at Bills	S	4	2	2	1.0	6.0	1	6	1	0	0	0	0	2	1	1	0	0	0	0	0	0	0	0	0	W	23-16
09/19	Raiders	S	7	4	3	0.0	0.0	1	0	0	0	0	0	0	1	0	0	0	0	0	0	0	0	0	0	0	L	17-26
09/26	Bengals	S	5	1	4	0.0	0.0	0	0	0	0	0	0	0	0	0	0	0	0	0	0	0	0	0	0	0	L	10-24
10/03	at Packers	S	8	5	3	0.0	0.0	1	1	1	0	0	0	0	0	0	0	0	0	0	0	0	0	0	0	0	L	17-27
10/10	Broncos	S	3	2	1	0.0	0.0	0	0	0	0	0	0	0	2	0	0	0	0	0	0	0	0	0	0	0	W	27-19
10/17	Seahawks	S	9	6	3	1.0	8.0	2	12	1	0	0	0	0	0	0	0	0	0	0	0	0	0	0	0	0	W	23-20+
10/31	at Browns	S	4	3	1	0.5	2.5	0	0	2	0	0	0	0	0	0	0	0	0	0	0	0	0	0	0	0	W	15-10
11/08	Bears	S	2	2	0	0.0	0.0	0	0	3	1	0	0	0	1	0	0	0	0	0	0	0	0	0	0	0	W	29-27
11/14	Lions	S	5	3	2	2.0	18.0	2	18	2	0	0	0	0	0	0	0	0	0	0	0	0	0	0	0	0	T	16-16
11/21	at Chargers	S	2	2	0	0.0	0.0	0	0	0	0	0	0	0	1	0	0	0	0	0	0	0	0	0	0	0	L	37-41
11/28	at Bengals	S	8	3	5	1.0	6.0	1	6	1	0	0	0	0	0	0	0	0	0	0	0	0	0	0	0	0	L	10-41
12/05	Ravens	S	4	3	1	1.0	3.0	2	5	1	0	0	0	0	0	0	0	0	0	0	0	0	0	0	0	0	W	20-19
12/09	at Vikings	S	6	3	3	0.0	0.0	1	2	0	0	0	0	0	0	0	0	0	0	0	0	0	0	0	0	0	L	28-36
12/19	Titans	S	6	2	4	0.5	5.0	0	0	1	0	0	0	0	0	0	0	0	0	0	0	0	0	0	0	0	W	19-13
12/26	at Chiefs	S	6	3	3	1.0	4.0	1	4	1	0	0	0	0	0	0	0	0	0	0	0	0	0	0	0	0	L	10-36
01/03	Browns	S	4	4	0	1.0	1.0	1	1	2	0	0	0	0	2	0	0	0	0	0	0	0	0	0	0	0	W	26-14
01/09	at Ravens	S	6	5	1	1.0	2.0	2	3	1	0	0	0	0	0	0	0	0	0	0	0	0	0	0	0	0	W	16-13+
2021 TO	TALS.	17-17	89	53	36	10 0	55.5	15	58	17	1	0	0	U	9	1	1	n	0	0	n	n	n	n	n	n	9-7-1	

+ - Overtime

						TA	CKLES	8			IN	ITERC	EPTI	ONS			0. F	UMB				ST			MIS	C		
DATE	OPPONENT	P/S	TK	S	Α	SK	YDS	TFL	YDS	QBH	NO	YDS	LG	TD	PD	FF	FR	TD	YDS	TK	S	Α	FF	FR	S	Α	W/L	SCORE
09/08	at Patriots	S	7	3	4	0.0	0.0	0	0	0	0	0	0	0	0	0	0	0	0	0	0	0	0	0	0	0	L	3-33
09/15	Seahawks	S	3	3	0	0.0	0.0	1	0	0	0	0	0	0	1	0	0	0	0	0	0	0	0	0	0	0	L	26-28
09/22	at 49ers	S	5	4	1	0.0	0.0	1	1	0	0	0	0	0	0	0	0	0	0	0	0	0	0	0	0	0	L	20-24
09/30	Bengals	S	6	4	2	2.5	23.0	1	11	3	0	0	0	0	0	1	0	0	0	0	0	0	0	0	0	0	W	27-3
10/06	Ravens	S	4	4	0	1.0	3.0	1	3	2	0	0	0	0	0	0	0	0	0	0	0	0	0	0	0	0	L	23-26+
10/13	at Chargers	S	3	2	1	0.0	0.0	0	0	0	0	0	0	0	0	0	0	0	0	0	0	0	0	0	0	0	W	24-17
10/28	Dolphins	S	6	3	3	1.0	4.0	- 1	4	2	0	0	0	0	1	0	0	0	0	0	0	0	0	0	0	0	W	27-14
11/03	Colts	S	6	4	2	0.0	0.0	0	0	1	0	0	0	0	0	0	0	0	0	0	0	0	0	0	0	0	W	26-24
11/10	Rams	S	3	2	1	1.0	10.0	- 1	10	3	0	0	0	0	2	0	0	0	0	0	0	0	0	0	0	0	W	17-12
11/14	at Browns	S	6	5	1	0.0	0.0	- 1	1	1	0	0	0	0	0	0	0	0	0	0	0	0	0	0	0	0	L	7-21
11/24	at Bengals	S	6	2	4	1.0	8.0	1	8	5	0	0	0	0	0	0	0	0	0	0	0	0	0	0	0	0	W	16-10
12/01	Browns	S	6	3	3	0.5	1.0	1	3	1	0	0	0	0	0	0	1	0	0	0	0	0	0	0	0	0	W	20-13
12/08	at Cardinals	S	3	2	1	1.0	5.0	1	5	1	0	0	0	0	0	0	0	0	0	0	0	0	0	0	0	0	W	23-17
12/15	Bills	S	9	5	4	0.0	0.0	0	0	1	0	0	0	0	1	0	0	0	0	0	0	0	0	0	0	0	L	10-17
12/22	at Jets	S	6	2	4	0.0	0.0	0	0	1	0	0	0	0	0	0	0	0	0	0	0	0	0	0	0	0	L	10-16
12/29	at Ravens	S	4	3	1	1.0	7.0	- 1	7	2	0	0	0	0	1	0	0	0	0	0	0	0	0	0	0	0	L	10-28
2010 TO	TALC	16 16	02	E1	22	0.0	61.0	11	E2	22	n	0	0	0	-	- 1	- 1	0	0	0	0	0	0	n	0	n	0 0	

<sup>+</sup> Overtime

# 2018 GAME-BY-GAME REGULAR-SEASON STATISTICS (STEELERS)

																			.,									
						TA	CKLES	3			- II	ITERC	EPTI	ONS			0. F	UMB				ŝΤ			MIS	C		
DATE	OPPONENT	P/S	TK	S	Α	SK	YDS	TFL	YDS	QBH	NO	YDS	LG	TD	PD	FF	FR	TD	YDS	TK	S	Α	FF	FR	S	Α	W/L	SCORE
09/09	at Browns	S	7	5	2	1.0	11.0	- 1	11	1	0	0	0	0	0	0	0	0	0	0	0	0	0	0	0	0	T	21-21
09/16	Chiefs	S	3	3	0	0.0	0.0	0	0	2	0	0	0	0	0	1	0	0	0	0	0	0	0	0	0	0	L	37-42
09/24	at Buccaneers	S	1	1	0	0.0	0.0	1	0	1	0	0	0	0	0	0	0	0	0	0	0	0	0	0	0	0	W	30-27
09/30	Ravens	S	5	2	3	0.0	0.0	0	0	0	0	0	0	0	0	0	0	0	0	0	0	0	0	0	0	0	L	14-26
10/07	Falcons	S	3	2	1	1.5	8.5	1	6	2	0	0	0	0	0	0	0	0	0	0	0	0	0	0	0	0	W	41-17
10/14	at Bengals	S	0	0	0	0.0	0.0	0	0	0	0	0	0	0	0	0	0	0	0	0	0	0	0	0	0	0	W	28-21
10/28	Browns	S	1	0	1	0.0	0.0	0	0	0	0	0	0	0	0	0	0	0	0	0	0	0	0	0	0	0	W	33-18
11/04	at Ravens	S	1	0	1	0.0	0.0	0	0	2	0	0	0	0	0	0	0	0	0	0	0	0	0	0	0	0	W	23-16
11/08	Panthers	S	3	2	1	2.0	15.0	2	15	2	0	0	0	0	0	0	0	0	0	0	0	0	0	0	0	0	W	52-21
11/18	at Jaguars	S	5	4	1	1.0	7.0	2	8	1	0	0	0	0	0	0	1	0	0	0	0	0	0	0	0	0	W	20-16
11/25	at Broncos	S	3	2	1	0.5	3.5	0	0	1	0	0	0	0	1	0	0	0	0	0	0	0	0	0	0	0	L	17-24
12/02	Chargers	S	4	1	3	0.0	0.0	1	0	2	0	0	0	0	1	0	0	0	0	0	0	0	0	0	0	0	L	30-33
12/09	at Raiders	S	6	4	2	0.0	0.0	0	0	0	0	0	0	0	0	0	0	0	0	0	0	0	0	0	0	0	L	21-24
12/16	Patriots	S	4	1	3	0.0	0.0	0	0	2	0	0	0	0	0	0	0	0	0	0	0	0	0	0	0	0	W	17-10
12/23	at Saints	S	3	0	3	0.0	0.0	0	0	0	0	0	0	0	1	0	0	0	0	0	0	0	0	0	0	0	L	28-31
12/30	Bengals	S	2	2	0	2.0	15.0	2	15	2	0	0	0	0	0	0	0	0	0	0	0	0	0	0	0	0	W	16-13
2018 TO	TALS	16-16	51	29	22	8.0	60.0	10	55	18	0	0	0	0	3	1	1	0	0	0	0	0	0	0	0	0	9-6-1	

# 2017 GAME-BY-GAME REGULAR-SEASON STATISTICS (STEELERS)

																			-									
						TA	CKLES				- II	ITERC	EPTI	ONS			0. F	UMB				ST			MIS	C		
DATE	OPPONENT	P/S	TK	S	Α	SK	YDS	TFL	YDS	QBH	NO	YDS	LG	TD	PD	FF	FR	TD	YDS	TK	S	Α	FF	FR	S	Α	W/L	SCORE
09/10	at Browns	S	3	1	2	1.0	4.0	1	4	1	0	0	0	0	0	0	0	0	0	0	0	0	0	0	0	0	W	21-18
09/17	Vikings	S	6	2	4	0.0	0.0	1	0	2	0	0	0	0	0	0	0	0	0	0	0	0	0	0	0	0	W	26-9
09/24	at Bears	S	3	3	0	0.0	0.0	0	0	0	0	0	0	0	0	0	0	0	0	0	0	0	0	0	0	0	L	17-23+
10/01	at Ravens	S	4	3	1	2.0	14.0	2	14	2	0	0	0	0	0	1	1	0	0	0	0	0	0	0	0	0	W	26-9
10/08	Jaguars	S	2	1	1	0.0	0.0	0	0	1	0	0	0	0	0	0	0	0	0	0	0	0	0	0	0	0	L	9-30
10/15	at Chiefs	S	2	2	0	0.0	0.0	0	0	1	0	0	0	0	0	0	0	0	0	0	0	0	0	0	0	0	W	19-13
10/22	Bengals	S	4	4	0	1.0	1.0	2	1	1	0	0	0	0	0	0	0	0	0	0	0	0	0	0	0	0	W	29-14
10/29	at Lions	S	3	3	0	1.0	11.0	2	12	2	0	0	0	0	0	0	0	0	0	0	0	0	0	0	0	0	W	20-15
11/12	at Colts	S	2	1	1	0.0	0.0	0	0	2	0	0	0	0	0	0	0	0	0	0	0	0	0	0	0	0	W	20-17
11/16	Titans	S	3	2	1	2.0	23.0	2	23	3	0	0	0	0	0	0	0	0	0	0	0	0	0	0	0	0	W	40-17
11/26	Packers	S	6	3	3	2.0	7.0	2	7	3	0	0	0	0	0	0	0	0	0	0	0	0	0	0	0	0	W	31-28
12/04	at Bengals	S	1	1	0	0.0	0.0	1	1	0	0	0	0	0	1	0	0	0	0	0	0	0	0	0	0	0	W	23-20
12/10	Ravens	S	1	0	1	0.0	0.0	0	0	0	0	0	0	0	1	0	0	0	0	0	0	0	0	0	0	0	W	39-38
12/17	Patriots	S	1	1	0	1.0	8.0	1	8	2	0	0	0	0	1	0	0	0	0	0	0	0	0	0	0	0	L	24-27
12/25	at Texans	S	4	3	1	2.0	3.0	2	8	2	0	0	0	0	0	1	0	0	0	0	0	0	0	0	0	0	W	34-6
12/31	Browns											IN	ACT	ΙVΕ													W	28-24
2017 TO	TALS	15-15	45	30	15	12 0	71 0	16	78	22	0	0	n	0	3	2	1	U	0	0	n	n	n	U	n	n	13-3	

<sup>+ -</sup> Overtime

						T/	ACKLE	S			- II	ITERC	EPT	IONS			0. F	UMB				ST			MIS	C		
DATE	OPPONENT	P/S	TK	S	Α	SK	YDS	TFL	YDS	QBH	NO	YDS	LG	TD	PD	FF	FR	TD	YDS	TK	S	Α	FF	FR	S	Α	W/L	SCORE
09/12	at Redskins	S	2	1	1	0.0	0.0	0	0	0	0	0	0	0	0	0	0	0	0	0	0	0	0	0	0	0	W	38-16
09/18	Bengals	S	2	2	0	0.0	0.0	0	0	0	0	0	0	0	2	0	1	0	1	0	0	0	0	0	0	0	W	24-16
09/25	at Eagles	S	5	4	1	0.0	0.0	0	0	0	0	0	0	0	0	0	0	0	0	0	0	0	0	0	0	0	L	3-34
10/02	Chiefs	S	7	7	0	3.0	16.0	3	16	3	0	0	0	0	2	0	0	0	0	0	0	0	0	0	0	0	W	43-14
10/09	Jets	S	1	1	0	0.0	0.0	0	0	1	0	0	0	0	0	0	0	0	0	0	0	0	0	0	0	0	W	31-13
10/16	at Dolphins											ONIN	IACT	IVE I	IST												L	15-30
10/23	Patriots											- 11	NAC'	TIVE													L	16-27
11/06	at Ravens	S	2	1	1	0.0	0.0	1	2	1	0	0	0	0	0	0	0	0	0	0	0	0	0	0	0	0	L	14-21
11/13	Cowboys	S	2	1	1	0.0	0.0	0	0	0	0	0	0	0	0	0	0	0	0	0	0	0	0	0	0	0	L	30-35
2016 TO	TALS	7-7	21	17	4	3.0	16.0	4	18	5	0	0	0	0	4	0	1	0	1	0	0	0	0	0	0	0	4-5	

						TA	CKLES	3			IN	TERC	EPTI	ONS			0. F	JMB				ST			MIS	С		
DATE	OPPONENT	P/S	TK	S	Α	SK	YDS	TFL	YDS	QBH	NO	YDS	LG	TD	PD	FF	FR	TD	YDS	TK	S	Α	FF	FR	S	Α	W/L	SCORE
09/10	at Patriots	S	4	1	3	0.0	0.0	0	0	0	0	0	0	0	0	0	0	0	0	0	0	0	0	0	0	0	L	21-28
09/20	49ers	S	5	5	0	1.0	7.0	2	11	1	0	0	0	0	0	0	0	0	0	0	0	0	0	0	0	0	W	43-18
09/27	at Rams	S	1	0	1	0.0	0.0	0	0	0	0	0	0	0	0	0	0	0	0	0	0	0	0	0	0	0	W	12-6
10/01	Ravens	S	7	7	0	1.0	0.0	2	15	1	0	0	0	0	0	1	0	0	0	0	0	0	0	0	0	0	L	20-23+
10/12	at Chargers	S	1	1	0	0.0	0.0	0	0	2	0	0	0	0	0	0	0	0	0	0	0	0	0	0	0	0	W	24-20
10/18	Cardinals	S	2	2	0	0.0	0.0	2	5	2	0	0	0	0	0	0	0	0	0	0	0	0	0	0	0	0	W	25-13
10/25	at Chiefs	S	4	3	1	1.0	5.0	- 1	5	1	0	0	0	0	0	0	0	0	0	0	0	0	0	0	0	0	L	13-23
11/01	Bengals	S	3	1	2	0.0	0.0	1	1	0	0	0	0	0	1	0	0	0	0	0	0	0	0	0	0	0	L	10-16
11/08	Raiders	S	8	6	2	0.0	0.0	1	0	0	0	0	0	0	0	0	0	0	0	0	0	0	0	0	0	0	W	38-35
11/15	Browns	S	3	2	1	1.0	3.0	2	8	1	0	0	0	0	0	0	0	0	0	0	0	0	0	0	0	0	W	30-9
11/29	at Seahawks	S	3	1	2	1.0	8.0	1	8	2	0	0	0	0	0	0	0	0	0	0	0	0	0	0	0	0	L	30-39
12/06	Colts	S	2	1	1	0.0	0.0	0	0	0	0	0	0	0	0	0	0	0	0	0	0	0	0	0	0	0	W	45-10
12/13	at Bengals	S	2	2	0	1.0	4.0	1	4	1	0	0	0	0	1	0	0	0	0	0	0	0	0	0	0	0	W	33-20
12/20	Broncos	S	2	1	1	1.0	8.0	1	8	2	0	0	0	0	0	0	0	0	0	0	0	0	0	0	0	0	W	34-27
12/27	at Ravens	S	6	5	1	0.0	0.0	- 1	4	0	0	0	0	0	0	0	0	0	0	0	0	0	0	0	0	0	L	17-20
01/03	at Browns	S	1	1	0	0.0	0.0	0	0	0	0	0	0	0	0	0	0	0	0	0	0	0	0	0	0	0	W	28-12
2015 TC	TALS	16-16	54	39	15	7.0	35.0	15	69	13	0	0	0	0	2	1	0	0	0	0	0	0	0	0	0	0	10-6	

<sup>+</sup> Overtime

# 2014 GAME-BY-GAME REGULAR-SEASON STATISTICS (STEELERS)

						T#	CKLE	S			IN	TERC	EPTI	ONS		-	0. F	UMB				ST			MIS	C		
DATE	OPPONENT	P/S	TK	S	Α	SK	YDS	TFL	YDS	QBH	NO	YDS	LG	TD	PD	FF	FR	TD	YDS	TK	S	Α	FF	FR	S	Α	W/L	SCORE
09/07	Browns	S	4	3	1	1.0	6.0	2	8	1	0	0	0	0	0	0	0	0	0	0	0	0	0	0	0	0	W	30-27
09/11	at Ravens	S	7	2	5	0.0	0.0	0	0	0	0	0	0	0	0	0	0	0	0	0	0	0	0	0	0	0	L	6-26
09/21	at Panthers	S	1	1	0	0.0	0.0	0	0	2	0	0	0	0	0	0	0	0	0	0	0	0	0	0	0	0	W	37-19
09/28	Buccaneers	S	2	2	0	1.0	15.0	2	19	1	0	0	0	0	0	0	0	0	0	0	0	0	0	0	0	0	L	24-27
10/05	at Jaguars	S	1	0	1	0.0	0.0	0	0	0	0	0	0	0	0	0	0	0	0	0	0	0	0	0	0	0	W	17-9
10/12	at Browns	S	4	2	2	1.0	7.0	1	7	1	0	0	0	0	0	0	0	0	0	0	0	0	0	0	0	0	L	10-31
10/20	Texans	S	3	3	0	0.0	0.0	0	0	0	0	0	0	0	0	0	0	0	0	0	0	0	0	0	0	0	W	30-23
10/26	Colts	S	0	0	0	0.0	0.0	0	0	0	0	0	0	0	1	0	0	0	0	0	0	0	0	0	0	0	W	51-34
11/02	Ravens	S	2	2	0	0.0	0.0	1	2	1	0	0	0	0	0	0	0	0	0	0	0	0	0	0	0	0	W	43-23
11/09	at Jets	S	6	4	2	1.0	0.0	1	0	2	0	0	0	0	0	0	0	0	0	0	0	0	0	0	0	0	L	13-20
11/17	at Titans	S	2	1	1	0.0	0.0	0	0	1	0	0	0	0	0	0	0	0	0	0	0	0	0	0	0	0	W	27-24
11/30	Saints	S	4	3	1	0.0	0.0	1	4	1	0	0	0	0	1	0	0	0	0	0	0	0	0	0	0	0	L	32-35
12/07	at Bengals	S	4	1	3	1.0	2.0	1	0	1	0	0	0	0	0	0	0	0	0	0	0	0	0	0	0	0	W	42-21
12/14	at Falcons	S	2	1	1	0.0	0.0	0	0	1	0	0	0	0	1	0	0	0	0	0	0	0	0	0	0	0	W	27-20
12/21	Chiefs	S	4	2	2	1.5	10.0	1	7	3	0	0	0	0	0	0	0	0	0	0	0	0	0	0	0	0	W	20-12
12/28	Bengals	S	7	6	1	1.0	7.0	1	7	1	0	0	0	0	1	0	0	0	0	0	0	0	0	0	0	0	W	27-17
2014 TO	TALS	16-16	53	33	20	7.5	47.0	11	54	16	0	0	0	0	4	0	0	0	0	0	0	0	0	0	0	0	11-5	

# 2013 GAME-BY-GAME REGULAR-SEASON STATISTICS (STEELERS)

						T/	CKLES	S			- II	ITERC	EPT	ONS			0. FI	JMB				ŝΤ			MIS	C		
DATE	OPPONENT	P/S	TK	S	Α	SK	YDS	TFL	YDS	QBH	NO	YDS	LG	TD	PD	FF	FR	TD	YDS	TK	S	Α	FF	FR	S	Α	W/L	SCORE
09/08	Titans	P	1	1	0	0.0	0.0	0	0	0	0	0	0	0	0	0	0	0	0	0	0	0	0	0	0	0	L	9-16
09/16	at Bengals	P	0	0	0	0.0	0.0	0	0	2	0	0	0	0	1	0	0	0	0	0	0	0	0	0	0	0	L	10-20
09/22	Bears	S	1	1	0	0.0	0.0	0	0	0	0	0	0	0	0	0	0	0	0	0	0	0	0	0	0	0	L	23-40
09/29	at Vikings	P	0	0	0	0.0	0.0	0	0	0	0	0	0	0	1	0	0	0	0	0	0	0	0	0	0	0	L	27-34
10/13	at Jets	S	2	1	1	0.0	0.0	0	0	1	0	0	0	0	0	0	0	0	0	0	0	0	0	0	0	0	W	19-6
10/20	Ravens	S	1	1	0	0.0	0.0	0	0	0	0	0	0	0	0	0	0	0	0	0	0	0	0	0	0	0	W	19-16
10/27	at Raiders	S	6	3	3	0.0	0.0	0	0	0	0	0	0	0	1	0	0	0	0	0	0	0	0	0	0	0	L	18-21
11/03	at Patriots	S	5	2	3	1.0	8.0	1	8	2	0	0	0	0	0	0	0	0	0	0	0	0	0	0	0	0	L	31-55
11/10	Bills	S	6	5	1	1.0	11.0	1	11	1	0	0	0	0	0	0	0	0	0	0	0	0	0	0	0	0	W	23-10
11/17	Lions	S	6	5	1	0.0	0.0	0	0	0	0	0	0	0	2	0	0	0	0	0	0	0	0	0	0	0	W	37-27
11/24	at Browns	S	2	1	1	1.0	7.0	1	7	1	0	0	0	0	0	0	1	0	8	0	0	0	0	0	0	0	W	27-11
11/28	at Ravens	S	7	2	5	0.0	0.0	1	8	0	0	0	0	0	0	0	0	0	0	0	0	0	0	0	0	0	L	20-22
12/08	Dolphins	S	10	7	3	1.0	8.0	1	8	1	0	0	0	0	1	0	0	0	0	0	0	0	0	0	0	0	L	28-34
12/15	Bengals	S	3	1	2	0.0	0.0	0	0	0	0	0	0	0	0	0	0	0	0	0	0	0	0	0	0	0	W	30-20
12/22	at Packers	S	6	3	3	0.0	0.0	0	0	0	0	0	0	0	1	0	0	0	0	0	0	0	0	0	0	0	W	38-31
12/29	Browns	S	3	2	1	1.0	7.0	2	9	2	0	0	0	0	0	0	0	0	0	0	0	0	0	0	0	0	W	20-7
2013 TC	TALS	16-13	59	35	24	5.0	41.0	7	51	10	0	0	0	0	7	0	1	0	8	0	0	0	0	0	0	0	8-8	

						T/	CKLE	S			IN	TERC	EPTI	ONS			0. F	UMB				ST			MIS	C		
DATE	OPPONENT	P/S	TK	S	Α	SK	YDS	TFL	YDS	QBH	NO	YDS	LG	TD	PD	FF	FR	TD	YDS	TK	S	Α	FF	FR	S	Α	W/L	SCORE
09/09	at Broncos	Р	3	2	1	0.0	0.0	0	0	0	0	0	0	0	0	0	0	0	0	0	0	0	0	0	0	0	L	19-31
09/16	Jets	P	1	1	0	1.0	3.0	1	0	1	0	0	0	0	0	0	0	0	0	0	0	0	0	0	0	0	W	27-10
09/23	at Raiders	P	0	0	0	0.0	0.0	0	0	0	0	0	0	0	0	0	0	0	0	0	0	0	0	0	0	0	L	31-34
10/07	Eagles	P	0	0	0	0.0	0.0	0	0	0	0	0	0	0	0	0	0	0	0	0	0	0	0	0	0	0	W	16-14
10/11	at Titans	P	1	0	1	0.0	0.0	0	0	0	0	0	0	0	0	0	0	0	0	0	0	0	0	0	0	0	L	23-26
10/21	at Bengals	P	1	1	0	0.0	0.0	0	0	0	0	0	0	0	0	0	0	0	0	0	0	0	0	0	0	0	W	24-17
10/28	Redskins	P	3	2	1	0.0	0.0	0	0	0	0	0	0	0	0	0	0	0	0	0	0	0	0	0	0	0	W	27-12
11/04	at Giants	P	0	0	0	0.0	0.0	0	0	0	0	0	0	0	0	0	0	0	0	0	0	0	0	0	0	0	W	24-20
11/12	Chiefs	P	0	0	0	0.0	0.0	0	0	0	0	0	0	0	0	0	0	0	0	0	0	0	0	0	0	0	W	16-13+
11/18	Ravens	P	2	2	0	0.0	0.0	0	0	0	0	0	0	0	0	0	0	0	0	0	0	0	0	0	0	0	L	10-13
11/25	at Browns	P	1	1	0	0.0	0.0	0	0	0	0	0	0	0	0	0	0	0	0	0	0	0	0	0	0	0	L	14-20
12/02	at Ravens	P	0	0	0	0.0	0.0	0	0	0	0	0	0	0	0	0	0	0	0	0	0	0	0	0	0	0	W	23-20
12/09	Chargers	P	1	1	0	0.0	0.0	0	0	1	0	0	0	0	0	0	0	0	0	0	0	0	0	0	0	0	L	24-34
12/16	at Cowboys	P	1	1	0	0.0	0.0	0	0	0	0	0	0	0	0	0	0	0	0	0	0	0	0	0	0	0	L	24-27+
12/23	Bengals	P	2	1	1	0.0	0.0	1	0	0	0	0	0	0	0	0	0	0	0	0	0	0	0	0	0	0	L	10-13
12/30	Browns	P	4	1	3	0.5	2.0	0	0	1	0	0	0	0	0	0	0	0	0	0	0	0	0	0	0	0	W	24-10
2012 TO	TALS	16-0	20	13	7	1.5	5.0	2	0	3	0	0	0	0	0	0	0	0	0	0	0	0	0	0	0	0	8-8	

						T/	ACKLE	S			- 11	ITERC	EPTI	ONS			0. F	UMB				ST			MIS	C		
DATE	OPPONENT	P/S	TK	S	Α	SK	YDS	TFL	YDS	QBH	NO	YDS	LG	TD	PD	FF	FR	TD	YDS	TK	S	Α	FF	FR	S	Α	W/L	SCORE
09/11	at Ravens	Р	1	1	0	0.0	0.0	0	0	0	0	0	0	0	0	0	0	0	0	0	0	0	0	0	0	0	L	7-35
09/18	Seahawks	P	0	0	0	0.0	0.0	0	0	0	0	0	0	0	0	0	0	0	0	0	0	0	0	0	0	0	W	24-0
09/25	at Colts	P	0	0	0	0.0	0.0	0	0	0	0	0	0	0	0	0	0	0	0	0	0	0	0	0	0	0	W	23-20
10/02	at Texans	P	2	2	0	0.0	0.0	0	0	1	0	0	0	0	0	0	0	0	0	0	0	0	0	0	0	0	L	10-17
10/09	Titans	P	2	2	0	1.0	8.0	0	0	1	0	0	0	0	0	1	0	0	0	0	0	0	0	0	0	0	W	38-17
10/16	Jaguars	P	0	0	0	0.0	0.0	0	0	0	0	0	0	0	0	0	0	0	0	0	0	0	0	0	0	0	W	17-13
10/23	at Cardinals	P	0	0	0	0.0	0.0	0	0	0	0	0	0	0	0	0	0	0	0	0	0	0	0	0	0	0	W	32-20
10/30	Patriots	P	0	0	0	0.0	0.0	0	0	0	0	0	0	0	0	0	0	0	0	0	0	0	0	0	0	0	W	25-17
11/06	Ravens	P	0	0	0	0.0	0.0	0	0	0	0	0	0	0	0	0	0	0	0	0	0	0	0	0	0	0	L	20-23
11/13	at Bengals	P	0	0	0	0.0	0.0	0	0	0	0	0	0	0	0	0	0	0	0	0	0	0	0	0	0	0	W	24-17
11/27	at Chiefs	P	2	2	0	0.0	0.0	0	0	0	0	0	0	0	0	0	0	0	0	0	0	0	0	0	0	0	W	13-9
12/04	Bengals	P	1	0	1	0.0	0.0	0	0	0	0	0	0	0	0	0	0	0	0	0	0	0	0	0	0	0	W	35-7
12/08	Browns	P	0	0	0	0.0	0.0	0	0	1	0	0	0	0	0	0	0	0	0	0	0	0	0	0	0	0	W	14-3
12/19	at 49ers	P	0	0	0	0.0	0.0	0	0	0	0	0	0	0	1	0	0	0	0	0	0	0	0	0	0	0	L	3-20
12/24	Rams	Р	3	3	0	0.0	0.0	0	0	0	0	0	0	0	0	0	0	0	0	0	0	0	0	0	0	0	W	27-0
01/01	at Browns	Р	0	0	0	0.0	0.0	0	0	0	0	0	0	0	0	0	0	0	0	0	0	0	0	0	0	0	W	13-9
2011 TO	TALS	16-0	11	10	1	1.0	8.0	0	0	3	0	0	0	0	1	1	0	0	0	0	0	0	0	0	0	0	12-4	



# ଭୁକ CONNOR **HEYWARD**

TIGHT END/FULLBACK

HEIGHT: 6-0 WEIGHT: 230 COLLEGE: Michigan State BORN: January 22, 1999 BIRTHPLACE Duluth, GA HOW ACQUIRED: 06 22 NFL EXPERIENCE: R



			CONNOR	HEYWARD':	S NFL REGU	LAR SEASON	N RUSHIN	G/RECEIV	ING STATIST	ICS			
					REC	EIVING				RUS	SHING		
DATE	TEAM	GP	GS	NO.	YDS.	AVG.	LG	TD	NO.	YDS.	AVG.	LG	TD
2022	Steelers	13	0	9	106	11.8	45	1	0	0	0.0	0	0
NFL TO	TALS	13	0	9	106	11.8	45	1	0	0	0.0	0	0

			CONNOR	HEYWARD'S	NFL REGUI	LAR SEASO	ON RETURN S	STATISTICS				
			KICKOFF	RETURNS					PUNT RETU	RNS		
DATE	TEAM	RET.	YDS.	AVG.	LG	TD	NO.	FC	YDS.	AVG.	LG	TD
2022	Steelers	0	0	0.0	0	0	0	0	0	0.0	0	0
NFL TO	TALS	0	0	0.0	0	0	0	0	0	0.0	0	0

#### SINGLE-GAME HIGHS: RECEIVING

Receptions 2 vs. New Orleans Saints, Nov 13, 2022

2 vs. Tampa Bay Buccaneers, Oct 16, 2022

...1 more at 2.

Receiving Yards 49 vs. Tampa Bay Buccaneers, Oct 16, 2022

12 at Buffalo Bills, Oct 09, 2022

Longest Receptions 45 vs. Tampa Bay Buccaneers, Oct 16, 2022

17t at Atlanta Falcons, Dec 04, 2022

All-Purpose Yards 49 vs. Tampa Bay Buccaneers, Oct 16, 2022

12 at Buffalo Bills, Oct 09, 2022

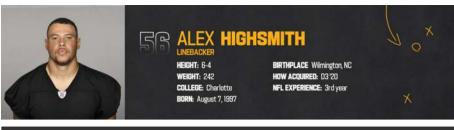
Special Teams Tackles 2 at Philadelphia Eagles, Oct 30, 2022

1 at Atlanta Falcons, Dec 04, 2022

...4 more at 1.

Most TDs 1 at Atlanta Falcons, Dec 04, 2022

				REC	EIVING				RU:	SHING				
DATE	OPPONENT	P/S	NO.	YDS.	AVG.	LG	TD	NO.	YDS.	AVG.	LG	TD	W/L	SCORE
09/11	at Bengals	Р	0	0	0.0	0	0	0	0	0.0	0	0	W	23-20+
09/18	Patriots	P	0	0	0.0	0	0	0	0	0.0	0	0	L	14-17
09/22	at Browns	P	0	0	0.0	0	0	0	0	0.0	0	0	L	17-29
10/02	Jets	P	0	0	0.0	0	0	0	0	0.0	0	0	L	20-24
10/09	at Bills	P	2	12	6.0	7	0	0	0	0.0	0	0	L	3-38
10/16	Buccaneers	P	2	49	24.5	45	0	0	0	0.0	0	0	W	20-18
10/23	at Dolphins	P	1	6	6.0	6	0	0	0	0.0	0	0	L	10-16
10/30	at Eagles	P	0	0	0.0	0	0	0	0	0.0	0	0	L	13-35
11/13	Saints	P	2	9	4.5	8	0	0	0	0.0	0	0	W	20-10
11/20	Bengals	P	0	0	0.0	0	0	0	0	0.0	0	0	L	30-37
11/28	at Colts	P	0	0	0.0	0	0	0	0	0.0	0	0	W	24-17
12/04	at Falcons	P	1	17	17.0	17t	1	0	0	0.0	0	0	W	19-16
12/11	Ravens	P	1	13	13.0	13	0	0	0	0.0	0	0	L	14-16
2022 TO	TALS	13-0	9	106	11.8	45	1	0	0	0.0	0	0	5-8	



#### COMMUNITY

Foundation supports development in physical and family involvement, athletic participation, academic support, social/emotional support, and family involvement

Has hosted youth football camps during the past two off-season's

Donated backpacks and school supplies to Clairton Elementary school last season.

Serves on the Steelers Social Justice Committee and led one of the Social Justice Film Series nights.

			I	ALEX	HIGH	SMI	TH'S	NFL	REGUI	AR SE	ASON	DEFI	NSIV	E ST	ATIS	TICS	;										
							TA	CKLE:	3				NTERC	EPT	IONS			0. F	UMB				ST			MI	SC
DATE	TEAM	GP	GS	TK	S	Α	TFL	YDS	SK	YDS	QBH	NO	YDS	LG	TD	PD	FF	FR	TD	YDS	TK	S	Α	FF	FR	S	Α
2020	Steelers	16	5	42	26	16	5	22	2.0	16.0	6	1	2	2	0	1	0	0	0	0	6	4	2	0	0	0	0
2021	Steelers	16	16	74	46	28	15	54	6.0	35.5	15	0	0	0	0	0	1	0	0	0	0	0	0	0	0	0	0
2022	Steelers	13	13	47	28	19	8	52	10.0	74.0	15	0	0	0	0	1	4	0	0	0	0	0	0	0	0	0	0
NFL TO	TALS	45	34	163	100	63	28	128	18.0	125.5	36	1	2	2	0	2	5	0	0	0	6	4	2	0	0	0	0

				AL	EX	HIG	HSM	ITH'S	NFL	POSTS	EASO	N DE	FENSI	VE S	TATI	STICS	6										
							T	ACKLE	S				NTERO	EPT	IONS			0. F	UMB				ST			MIS	SC
DATE	TEAM	GP	GS	TK	S	Α	TFL	YDS	SK	YDS	QBH	NO	YDS	LG	TD	PD	FF	FR	TD	YDS	TK	S	Α	FF	FR	S	Α
2020	Steelers	1	1	2	1	1	0	0	0.0	0.0	0	0	0	0	0	0	0	0	0	0	0	0	0	0	0	0	0
2021	Steelers	1	1	3	2	1	1	10	1.0	10.0	1	0	0	0	0	0	0	0	0	0	0	0	0	0	0	0	0
NFL TO	TALS	2	2	5	3	2	1	10	1.0	10.0	1	0	0	0	0	0	0	0	0	0	0	0	0	0	0	0	0

#### SINGLE-GAME HIGHS: DEFENSIVE

Total Tackles	11 vs. Detroit Lions, Nov 14, 2021 9 at Cincinnati Bengals, Sep 11, 2022 1 more at 9.	Tackles For Loss	3 vs. Cleveland Browns, Jan 03, 2022 2 at Cleveland Browns, Sep 22, 2022 5 more at 2.
Solo Tackles	8 vs. Detroit Lions, Nov 14, 2021	Interceptions	1 at Baltimore Ravens, Nov 01, 2020
	7 vs. Cleveland Browns, Jan 03, 2022	Interception Return Yards	2 at Baltimore Ravens, Nov 01, 2020
Sacks	3.0 at Cincinnati Bengals, Sep 11, 2022	Special Teams Tackles	3 vs. Cleveland Browns, Oct 18, 2020
	2.0 vs. New Orleans Saints, Nov 13, 2022		1 vs. Indianapolis Colts, Dec 27, 2020
	1 more at 2.0.		2 more at 1.

...1 more at 2.0.

Passes Defensed 1 at Baltimore Ravens, Nov 01, 2020 Forced Fumbles 1 at Indianapolis Colts, Nov 28, 2022 1 vs. New Orleans Saints, Nov 13, 2022

...3 more at 1.

## SINGLE-GAME HIGHS - POSTSEASON: DEFENSIVE

3 at Kansas City Chiefs, Jan 16, 2022 **Total Tackles** Sacks 1.0 at Kansas City Chiefs, Jan 16, 2022 2 vs. Cleveland Browns, Jan 10, 2021 Tackles For Loss 1 at Kansas City Chiefs, Jan 16, 2022 Solo Tackles 2 at Kansas City Chiefs, Jan 16, 2022

1 vs. Cleveland Browns, Jan 10, 2021

						TA	CKLES				- IN	ITERC	EPT	IONS			0. F	UMB				ST			MIS	C		
DATE	OPPONENT	P/S	TK	S	Α	SK	YDS	TFL	YDS	QBH	NO	YDS	LG	TD	PD	FF	FR	TD	YDS	TK	S	Α	FF	FR	S	Α	W/L	SCORE
09/11	at Bengals	S	9	6	3	3.0	23.0	2	14	4	0	0	0	0	0	1	0	0	0	0	0	0	0	0	0	0	W	23-20+
09/18	Patriots	S	3	2	1	0.0	0.0	0	0	1	0	0	0	0	0	0	0	0	0	0	0	0	0	0	0	0	L	14-17
09/22	at Browns	S	8	6	2	1.5	11.0	2	12	2	0	0	0	0	0	0	0	0	0	0	0	0	0	0	0	0	L	17-29
10/02	Jets	S	4	1	3	1.0	4.0	1	4	1	0	0	0	0	0	0	0	0	0	0	0	0	0	0	0	0	L	20-24
10/09	at Bills	S	1	1	0	0.0	0.0	1	4	0	0	0	0	0	0	0	0	0	0	0	0	0	0	0	0	0	L	3-38
10/16	Buccaneers	S	1	1	0	1.0	9.0	0	0	1	0	0	0	0	1	1	0	0	0	0	0	0	0	0	0	0	W	20-18
10/23	at Dolphins	S	1	0	1	0.0	0.0	0	0	0	0	0	0	0	0	0	0	0	0	0	0	0	0	0	0	0	L	10-16
10/30	at Eagles	S	4	2	2	0.0	0.0	1	10	0	0	0	0	0	0	0	0	0	0	0	0	0	0	0	0	0	L	13-35
11/13	Saints	S	5	3	2	2.0	17.0	1	8	1	0	0	0	0	0	1	0	0	0	0	0	0	0	0	0	0	W	20-10
11/20	Bengals	S	1	0	1	0.5	3.0	0	0	3	0	0	0	0	0	0	0	0	0	0	0	0	0	0	0	0	L	30-37
11/28	at Colts	S	6	4	2	1.0	7.0	0	0	2	0	0	0	0	0	1	0	0	0	0	0	0	0	0	0	0	W	24-17
12/04	at Falcons	S	1	1	0	0.0	0.0	0	0	0	0	0	0	0	0	0	0	0	0	0	0	0	0	0	0	0	W	19-16
12/11	Ravens	S	3	1	2	0.0	0.0	0	0	0	0	0	0	0	0	0	0	0	0	0	0	0	0	0	0	0	L	14-16
2022 TO	TALS.	13-13	47	28	19	10 0	74 0	8	52	15	0	0	n	0	1	4	n	n	0	Ω	n	n	n	n	Ω	n	5-8	

						T/	CKLES	3			IN	TERC	EPTI	ONS		-	0. Fl	JMB				ST			MIS	C		
DATE	OPPONENT	P/S	TK	S	Α	SK	YDS	TFL	YDS	QBH	NO	YDS	LG	TD	PD	FF	FR	TD	YDS	TK	S	Α	FF	FR	S	Α	W/L	SCORE
09/12	at Bills	S	4	3	1	0.0	0.0	0	0	0	0	0	0	0	0	0	0	0	0	0	0	0	0	0	0	0	W	23-16
09/19	Raiders	S	4	3	1	0.0	0.0	1	4	0	0	0	0	0	0	0	0	0	0	0	0	0	0	0	0	0	L	17-26
09/26	Bengals										(	NI NC	ACTI	VE LI	ST												L	10-24
10/03	at Packers	S	5	2	3	0.0	0.0	0	0	0	0	0	0	0	0	0	0	0	0	0	0	0	0	0	0	0	L	17-27
10/10	Broncos	S	1	1	0	0.0	0.0	0	0	0	0	0	0	0	0	0	0	0	0	0	0	0	0	0	0	0	W	27-19
10/17	Seahawks	S	7	2	5	1.5	15.5	2	9	4	0	0	0	0	0	0	0	0	0	0	0	0	0	0	0	0	W	23-20+
10/31	at Browns	S	4	1	3	0.0	0.0	1	1	0	0	0	0	0	0	0	0	0	0	0	0	0	0	0	0	0	W	15-10
11/08	Bears	S	3	0	3	0.0	0.0	0	0	2	0	0	0	0	0	0	0	0	0	0	0	0	0	0	0	0	W	29-27
11/14	Lions	S	11	8	3	0.0	0.0	2	9	1	0	0	0	0	0	0	0	0	0	0	0	0	0	0	0	0	T	16-16
11/21	at Chargers	S	6	3	3	1.5	6.0	- 1	4	3	0	0	0	0	0	0	0	0	0	0	0	0	0	0	0	0	L	37-41
11/28	at Bengals	S	5	3	2	0.0	0.0	2	8	0	0	0	0	0	0	0	0	0	0	0	0	0	0	0	0	0	L	10-41
12/05	Ravens	S	3	3	0	0.0	0.0	2	3	0	0	0	0	0	0	0	0	0	0	0	0	0	0	0	0	0	W	20-19
12/09	at Vikings	S	1	1	0	0.0	0.0	- 1	0	0	0	0	0	0	0	0	0	0	0	0	0	0	0	0	0	0	L	28-36
12/19	Titans	S	4	4	0	0.0	0.0	0	0	1	0	0	0	0	0	0	0	0	0	0	0	0	0	0	0	0	W	19-13
12/26	at Chiefs	S	5	2	3	1.0	0.0	0	0	1	0	0	0	0	0	1	0	0	0	0	0	0	0	0	0	0	L	10-36
01/03	Browns	S	7	7	0	2.0	14.0	3	16	2	0	0	0	0	0	0	0	0	0	0	0	0	0	0	0	0	W	26-14
01/09	at Ravens	S	4	3	1	0.0	0.0	0	0	1	0	0	0	0	0	0	0	0	0	0	0	0	0	0	0	0	W	16-13+
2021 TO	TALS	16-16	74	46	28	6.0	35.5	15	54	15	0	0	0	0	0	1	0	0	0	0	0	0	0	0	0	0	9-7-1	

+ - Overtime

						т,	CKLES				II.	TEDC	HOTE	ONE			0 E	UMB	_			ет		_	MIS			
						1 8	UNLE				III	TERC				_	_	_				ST			_	-		
DATE	OPPONENT	P/S	TK	S	Α	SK	YDS	TFL	YDS	QBH	NO	YDS	LG	TD	PD	FF	FR	TD	YDS	TK	S	Α	FF	FR	S	Α	W/L	SCORE
09/14	at Giants	P	1	1	0	0.0	0.0	0	0	0	0	0	0	0	0	0	0	0	0	0	0	0	0	0	0	0	W	26-16
09/20	Broncos	P	0	0	0	0.0	0.0	0	0	0	0	0	0	0	0	0	0	0	0	0	0	0	0	0	0	0	W	26-21
09/27	Texans	P	1	1	0	0.0	0.0	1	1	0	0	0	0	0	0	0	0	0	0	0	0	0	0	0	0	0	W	28-21
10/11	Eagles	P	1	1	0	0.0	0.0	0	0	0	0	0	0	0	0	0	0	0	0	0	0	0	0	0	0	0	W	38-29
10/18	Browns	P	0	0	0	0.0	0.0	0	0	0	0	0	0	0	0	0	0	0	0	3	2	1	0	0	0	0	W	38-7
10/25	at Titans	P	4	3	1	0.0	0.0	0	0	0	0	0	0	0	0	0	0	0	0	0	0	0	0	0	0	0	W	27-24
11/01	at Ravens	P	2	0	2	0.0	0.0	0	0	0	1	2	2	0	1	0	0	0	0	0	0	0	0	0	0	0	W	28-24
11/08	at Cowboys	P	2	2	0	1.0	6.0	1	6	1	0	0	0	0	0	0	0	0	0	1	1	0	0	0	0	0	W	24-19
11/15	Bengals	P	1	1	0	0.0	0.0	1	1	0	0	0	0	0	0	0	0	0	0	0	0	0	0	0	0	0	W	36-10
11/22	at Jaguars	P	2	2	0	0.0	0.0	0	0	0	0	0	0	0	0	0	0	0	0	0	0	0	0	0	0	0	W	27-3
12/02	Ravens	P	1	0	1	0.0	0.0	0	0	0	0	0	0	0	0	0	0	0	0	1	0	1	0	0	0	0	W	19-14
12/07	Football Team	S	5	2	3	0.0	0.0	0	0	0	0	0	0	0	0	0	0	0	0	0	0	0	0	0	0	0	L	17-23
12/13	at Bills	S	1	1	0	0.0	0.0	1	4	1	0	0	0	0	0	0	0	0	0	0	0	0	0	0	0	0	L	15-26
12/21	at Bengals	S	5	3	2	0.0	0.0	0	0	1	0	0	0	0	0	0	0	0	0	0	0	0	0	0	0	0	L	17-27
12/27	Colts	S	7	3	4	0.0	0.0	0	0	2	0	0	0	0	0	0	0	0	0	1	1	0	0	0	0	0	W	28-24
01/03	at Browns	S	9	6	3	1.0	10.0	1	10	1	0	0	0	0	0	0	0	0	0	0	0	0	0	0	0	0	L	22-24
2020 TO	OTALS	16-5	42	26	16	2.0	16.0	5	22	6	1	2	2	0	1	0	0	0	0	6	4	2	0	0	0	0	12-4	





#### REGULAR SEASON COMPARISON: DEFENSIVE - CAROLINA PANTHERS

			TA	ACKLES									MISC	
DATE OPP	W/L	GP/GS	TOT	SOLO	ASST	SACK	YDS.	INT	TFL	PD	QBH	TD	FF	FR
10/6/19 JAX	@ CAR L	S	9	3	6	0.0	0.0	0	1	2	0	0	0	0
TOTALS	0/1	1/1	9	3	6	0.0	0.0	0	1	2	0	0	0	0

				MY	LES J	ACK'	S NFL	. REG	ULAF	R SEAS	ON D	EFEN	ISIVE	STAT	ISTI	CS										
							TAC	KLES				I	NTER	CEPTI	ONS			0. F	UMB			ST			MIS	SC
DATE	TEAM	GP	GS	TK	S	Α	TFL	YDS	SK	YDS	QBH	NO	YDS	LG	TD	PD	FF	FR	TD	YDS	TK S	Α	FF	FR	S	Α
2016	Jaguars	16	10	22	16	6	1	1	0.5	0.0	2	0	0	0	0	2	0	0	0	0	2 2	0	0	0	0	0
2017	Jaguars	16	16	90	66	24	5	11	2.0	11.5	5	0	0	0	0	3	0	1	1	81	0 0	0	0	0	0	0
2018	Jaguars	16	16	107	75	32	1	11	2.5	15.0	4	1	32	32t	1	1	1	1	0	0	0 0	0	0	0	0	0
2019	Jaguars	11	11	66	42	24	3	13	0.5	4.0	2	1	14	14	0	4	0	0	0	0	0 0	0	0	0	0	0
2020	Jaguars	14	14	118	72	46	6	11	1.0	6.0	2	1	0	0	0	5	1	2	0	16	0 0	0	0	0	0	0
2021	Jaguars	16	16	108	62	46	3	5	0.0	0.0	2	0	0	0	0	0	0	0	0	0	0 0	0	0	0	0	0
2022	Steelers	12	12	100	59	41	3	5	0.0	0.0	1	0	0	0	0	3	0	0	0	0	0 0	0	0	0	0	0
NFL TO	TALS	101	95	611	392	219	22	57	6.5	36.5	18	3	46	32T	1	18	2	4	1	97	2 2	0	0	0	0	0

					MYL	ES.	JACK	'S NFI	L POS	STSEA	SON D	EFE	ISIVE	STAT	ISTI	CS											
							TA	CKLES	3				NTERC	EPT	ONS			0. F	UMB				ST			MIS	SC
DATE	TEAM	GP	GS	TK	S	Α	TFL	YDS	SK	YDS	QBH	NO	YDS	LG	TD	PD	FF	FR	TD	YDS	TK	S	Α	FF	FR	S	Α
2017	Jaguars	3	3	19	16	3	2	8	1.0	7.0	2	1	0	0	0	3	1	1	0	0	0	0	0	0	0	0	0
NFL TO	TALS	3	3	19	16	3	2	8	1.0	7.0	2	1	0	0	0	3	1	1	0	0	0	0	0	0	0	0	0

# SINGLE-GAME HIGHS: DEFENSIVE

	DOCTORAGON DEFENDING	
, Nov 15, 2020		
Dec 06, 2020		
25, 2018		
Nov 08, 2020		16 at Green Bay Packers, Nov 15, 2020
Oct 06, 2019	Longest Opponent's Fumble Return	81 at New York Jets, Oct 01, 2017
, Oct 20, 2019		1 at Chicago Bears, Oct 16, 2016
	Special Teams Tackles	1 vs. Houston Texans, Nov 13, 2016
s, Dec 06, 2018		14 at Cincinnati Bengals, Oct 20, 2019
ts, Sep 13, 2020	Interception Return Yards	32 at New York Giants, Sep 09, 2018
		1 more at 1.
Dec 06, 2018		1 at Cincinnati Bengals, Oct 20, 2019
, Sep 13, 2020	Interceptions	1 at Cincinnati Bengals, Oct 04, 2020
		19 more at 1.
triots, Sep 18, 2022		1 at Cincinnati Bengals, Sep 11, 2022
Sep 10, 2017	Tackles For Loss	1 vs. New England Patriots, Sep 18, 2022
		•

#### SINGLE-GAME HIGHS - POSTSEASON: DEFENSIVE

Total Tackles	7 at New England Patriots, Jan 21, 2018	Forced Fumbles	1 at New England Patriots, Jan 21, 2018
	6 at Pittsburgh Steelers, Jan 14, 2018	Fumble Recoveries	1 at New England Patriots, Jan 21, 2018
	6 vs. Buffalo Bills, Jan 07, 2018	Tackles For Loss	1 at Pittsburgh Steelers, Jan 14, 2018
Solo Tackles	6 at New England Patriots, Jan 21, 2018		1 vs. Buffalo Bills, Jan 07, 2018
	5 at Pittsburgh Steelers, Jan 14, 2018	Interceptions	1 at Pittsburgh Steelers, Jan 14, 2018
	5 vs. Buffalo Bills, Jan 07, 2018		
Sacks	1.0 vs. Buffalo Bills, Jan 07, 2018		
Passes Defensed	2 vs. Buffalo Bills, Jan 07, 2018		
	1 at Pittsburgh Steelers, Jan 14, 2018		

						TA	CKLES	•			- 11	ITERC	EPT	IONS			0. F	UMB				ST			MIS	C		
DATE	OPPONENT	P/S	TK	S	Α	SK	YDS	TFL	YDS	QBH	NO	YDS	LG	TD	PD	FF	FR	TD	YDS	TK	S	Α	FF	FR	S	Α	W/L	SCORE
09/11	at Bengals	S	10	6	4	0.0	0.0	1	3	0	0	0	0	0	1	0	0	0	0	0	0	0	0	0	0	0	W	23-20+
09/18	Patriots	S	13	6	7	0.0	0.0	1	0	0	0	0	0	0	0	0	0	0	0	0	0	0	0	0	0	0	L	14-17
09/22	at Browns	S	12	7	5	0.0	0.0	0	0	0	0	0	0	0	0	0	0	0	0	0	0	0	0	0	0	0	L	17-29
10/02	Jets	S	9	5	4	0.0	0.0	0	0	1	0	0	0	0	0	0	0	0	0	0	0	0	0	0	0	0	L	20-24
10/09	at Bills	S	6	4	2	0.0	0.0	0	0	0	0	0	0	0	0	0	0	0	0	0	0	0	0	0	0	0	L	3-38
10/16	Buccaneers	S	8	6	2	0.0	0.0	0	0	0	0	0	0	0	1	0	0	0	0	0	0	0	0	0	0	0	W	20-18
10/23	at Dolphins	S	10	7	3	0.0	0.0	0	0	0	0	0	0	0	0	0	0	0	0	0	0	0	0	0	0	0	L	10-16
10/30	at Eagles	S	4	2	2	0.0	0.0	0	0	0	0	0	0	0	0	0	0	0	0	0	0	0	0	0	0	0	L	13-35
11/13	Saints										DID N	OT PL	AY (	NON-	INJI	JRY)											W	20-10
11/20	Bengals	S	9	5	4	0.0	0.0	0	0	0	0	0	0	0	1	0	0	0	0	0	0	0	0	0	0	0	L	30-37
11/28	at Colts	S	7	5	2	0.0	0.0	0	0	0	0	0	0	0	0	0	0	0	0	0	0	0	0	0	0	0	W	24-17
12/04	at Falcons	S	5	2	3	0.0	0.0	0	0	0	0	0	0	0	0	0	0	0	0	0	0	0	0	0	0	0	W	19-16
12/11	Ravens	S	7	4	3	0.0	0.0	1	2	0	0	0	0	0	0	0	0	0	0	0	0	0	0	0	0	0	L	14-16
2022 TO	TALS	12-12	100	59	41	0.0	0.0	3	5	1	0	0	0	0	3	0	0	0	0	0	0	0	0	0	0	0	5-8	

<sup>2022</sup> TOTALS + - Overtime

# 2021 GAME-BY-GAME REGULAR-SEASON STATISTICS (JAGUARS)

						TA	CKLES				II.	ITERC	EPTI	ONS			0. F	UMB				ST			MIS	C		
DATE	OPPONENT	P/S	TK	S	Α	SK	YDS	TFL	YDS	QBH	NO	YDS	LG	TD	PD	FF	FR	TD	YDS	TK	S	Α	FF	FR	S	Α	W/L	SCORE
09/12	at Texans	S	9	6	3	0.0	0.0	1	4	0	0	0	0	0	0	0	0	0	0	0	0	0	0	0	0	0	L	21-37
09/19	Broncos	S	6	3	3	0.0	0.0	0	0	0	0	0	0	0	0	0	0	0	0	0	0	0	0	0	0	0	L	13-23
09/26	Cardinals	S	10	6	4	0.0	0.0	0	0	0	0	0	0	0	0	0	0	0	0	0	0	0	0	0	0	0	L	19-31
09/30	at Bengals	S	7	2	5	0.0	0.0	0	0	0	0	0	0	0	0	0	0	0	0	0	0	0	0	0	0	0	L	21-24
10/10	Titans	S	4	2	2	0.0	0.0	0	0	0	0	0	0	0	0	0	0	0	0	0	0	0	0	0	0	0	L	19-37
10/17	Dolphins											IN	ACT	IVE													W	23-20
10/31	at Seahawks	S	8	5	3	0.0	0.0	1	0	0	0	0	0	0	0	0	0	0	0	0	0	0	0	0	0	0	L	7-31
11/07	Bills	S	7	5	2	0.0	0.0	1	1	1	0	0	0	0	0	0	0	0	0	0	0	0	0	0	0	0	W	9-6
11/14	at Colts	S	4	4	0	0.0	0.0	0	0	1	0	0	0	0	0	0	0	0	0	0	0	0	0	0	0	0	L	17-23
11/21	49ers	S	12	5	7	0.0	0.0	0	0	0	0	0	0	0	0	0	0	0	0	0	0	0	0	0	0	0	L	10-30
11/28	Falcons	S	8	4	4	0.0	0.0	0	0	0	0	0	0	0	0	0	0	0	0	0	0	0	0	0	0	0	L	14-21
12/05	at Rams	S	7	3	4	0.0	0.0	0	0	0	0	0	0	0	0	0	0	0	0	0	0	0	0	0	0	0	L	7-37
12/12	at Titans	S	9	6	3	0.0	0.0	0	0	0	0	0	0	0	0	0	0	0	0	0	0	0	0	0	0	0	L	0-20
12/19	Texans	S	6	5	1	0.0	0.0	0	0	0	0	0	0	0	0	0	0	0	0	0	0	0	0	0	0	0	L	16-30
01/02	at Patriots	S	6	4	2	0.0	0.0	0	0	0	0	0	0	0	0	0	0	0	0	0	0	0	0	0	0	0	L	10-50
01/09	Colts	S	5	2	3	0.0	0.0	0	0	0	0	0	0	0	0	0	0	0	0	0	0	0	0	0	0	0	W	26-11
2021 TC	TALS	15-15	108	62	46	0.0	0.0	3	5	2	0	0	0	0	0	0	0	0	0	0	0	0	0	0	0	0	3-13	

# 2020 GAME-BY-GAME REGULAR-SEASON STATISTICS (JAGUARS)

						TA	CKLES	•			IN	ITERC	EPTI	ONS			0. F	UMB				ST			MIS	C		
DATE	OPPONENT	P/S	TK	S	Α	SK	YDS	TFL	YDS	QBH	NO	YDS	LG	TD	PD	FF	FR	TD	YDS	TK	S	Α	FF	FR	S	Α	W/L	SCORE
09/13	Colts	S	11	8	3	1.0	6.0	1	6	2	0	0	0	0	0	0	0	0	0	0	0	0	0	0	0	0	W	27-20
09/20	at Titans	S	11	5	6	0.0	0.0	0	0	0	0	0	0	0	1	0	0	0	0	0	0	0	0	0	0	0	L	30-33
09/24	Dolphins	S	11	7	4	0.0	0.0	0	0	0	0	0	0	0	0	0	0	0	0	0	0	0	0	0	0	0	L	13-31
10/04	at Bengals	S	4	3	1	0.0	0.0	0	0	0	1	0	0	0	1	0	0	0	0	0	0	0	0	0	0	0	L	25-33
10/11	at Texans											IN	ACT	VΕ													L	14-30
10/18	Lions	S	4	3	1	0.0	0.0	1	1	0	0	0	0	0	0	0	0	0	0	0	0	0	0	0	0	0	L	16-34
10/25	at Chargers											IN	ACT	VΕ													L	29-39
11/08	Texans	S	11	6	5	0.0	0.0	1	2	0	0	0	0	0	1	1	0	0	0	0	0	0	0	0	0	0	L	25-27
11/15	at Packers	S	8	3	5	0.0	0.0	0	0	0	0	0	0	0	0	0	1	0	16	0	0	0	0	0	0	0	L	20-24
11/22	Steelers	S	5	3	2	0.0	0.0	1	0	0	0	0	0	0	0	0	0	0	0	0	0	0	0	0	0	0	L	3-27
11/29	Browns	S	9	3	6	0.0	0.0	1	1	0	0	0	0	0	0	0	0	0	0	0	0	0	0	0	0	0	L	25-27
12/06	at Vikings	S	11	6	5	0.0	0.0	0	0	0	0	0	0	0	0	0	1	0	0	0	0	0	0	0	0	0	L	24-27+
12/13	Titans	S	10	7	3	0.0	0.0	1	1	0	0	0	0	0	0	0	0	0	0	0	0	0	0	0	0	0	L	10-31
12/20	at Ravens	S	10	7	3	0.0	0.0	0	0	0	0	0	0	0	1	0	0	0	0	0	0	0	0	0	0	0	L	14-40
12/27	Bears	S	8	6	2	0.0	0.0	0	0	0	0	0	0	0	0	0	0	0	0	0	0	0	0	0	0	0	L	17-41
01/03	at Colts	S	5	5	0	0.0	0.0	0	0	0	0	0	0	0	1	0	0	0	0	0	0	0	0	0	0	0	L	14-28
2020 TO	TALS	14-14	118	72	46	1.0	6.0	6	11	2	1	0	0	0	5	1	2	0	16	0	0	0	0	0	0	0	1-15	

<sup>+ -</sup> Overtime

# 2019 GAME-BY-GAME REGULAR-SEASON STATISTICS (JAGUARS)

						TA	CKLES	S			- IN	ITERC	EPTI	ONS			0. Fl	UMB				ST			MIS	C		
DATE	OPPONENT	P/S	TK	S	Α	SK	YDS	TFL	YDS	QBH	NO	YDS	LG	TD	PD	FF	FR	TD	YDS	TK	S	Α	FF	FR	S	Α	W/L	SCORE
09/08	Chiefs	S	2	2	0	0.0	0.0	0	0	0	0	0	0	0	0	0	0	0	0	0	0	0	0	0	0	0	L	26-40
09/15	at Texans	S	7	4	3	0.5	4.0	0	0	1	0	0	0	0	0	0	0	0	0	0	0	0	0	0	0	0	L	12-13
09/19	Titans	S	2	2	0	0.0	0.0	1	1	0	0	0	0	0	0	0	0	0	0	0	0	0	0	0	0	0	W	20-7
09/29	at Broncos	S	6	3	3	0.0	0.0	0	0	0	0	0	0	0	0	0	0	0	0	0	0	0	0	0	0	0	W	26-24
10/06	at Panthers	S	9	3	6	0.0	0.0	1	12	0	0	0	0	0	2	0	0	0	0	0	0	0	0	0	0	0	L	27-34
10/13	Saints	S	8	3	5	0.0	0.0	0	0	0	0	0	0	0	0	0	0	0	0	0	0	0	0	0	0	0	L	6-13
10/20	at Bengals	S	5	3	2	0.0	0.0	0	0	0	1	14	14	0	2	0	0	0	0	0	0	0	0	0	0	0	W	27-17
10/27	Jets	S	4	3	1	0.0	0.0	0	0	0	0	0	0	0	0	0	0	0	0	0	0	0	0	0	0	0	W	29-15
11/03	Texans	S	7	6	1	0.0	0.0	0	0	0	0	0	0	0	0	0	0	0	0	0	0	0	0	0	0	0	L	3-26
11/17	at Colts	S	9	7	2	0.0	0.0	0	0	1	0	0	0	0	0	0	0	0	0	0	0	0	0	0	0	0	L	13-33
11/24	at Titans	S	7	6	1	0.0	0.0	1	0	0	0	0	0	0	0	0	0	0	0	0	0	0	0	0	0	0	L	20-42
12/01	Buccaneers											- 11	IACT	IVE													L	11-28
12/08	Chargers											DID	NOT	PLA	Υ												L	10-45
12/15	at Raiders											DID	NOT	PLA	Υ												W	20-16
12/22	at Falcons											INJUR	ED R	ESE	RVE												L	12-24
12/29	Colts											INJUR	ED R	ESEF	RVE												W	38-20
2019 TO	TALS	11-11	66	42	24	0.5	4.0	3	13	2	1	14	14	0	4	0	0	0	0	0	0	0	0	0	0	0	6-10	

# 2018 GAME-BY-GAME REGULAR-SEASON STATISTICS (JAGUARS)

						TA	CKLES	6			- 11	ITERC	EPTI	DNS			O. FI	UMB			5	ST			MIS	C		
DATE	OPPONENT	P/S	TK	S	Α	SK	YDS	TFL	YDS	QBH	NO	YDS	LG	TD	PD	FF	FR	TD	YDS	TK	S	Α	FF	FR	S	Α	W/L	SCORE
09/09	at Giants	S	10	7	3	0.0	0.0	0	0	0	1	32	32	1	1	0	0	0	0	0	0	0	0	0	0	0	W	20-15
09/16	Patriots	S	8	7	1	0.0	0.0	0	0	0	0	0	0	0	0	0	0	0	0	0	0	0	0	0	0	0	W	31-20
09/23	Titans	S	3	2	1	0.0	0.0	0	0	0	0	0	0	0	0	0	0	0	0	0	0	0	0	0	0	0	L	6-9
09/30	Jets	S	5	4	1	0.0	0.0	0	0	0	0	0	0	0	0	0	0	0	0	0	0	0	0	0	0	0	W	31-12
10/07	at Chiefs	S	10	5	5	0.0	0.0	0	0	0	0	0	0	0	0	0	0	0	0	0	0	0	0	0	0	0	L	14-30
10/14	at Cowboys	S	5	3	2	0.0	0.0	0	0	0	0	0	0	0	0	0	0	0	0	0	0	0	0	0	0	0	L	7-40
10/21	Texans	S	6	5	1	0.0	0.0	0	0	0	0	0	0	0	0	0	0	0	0	0	0	0	0	0	0	0	L	7-20
10/28	Eagles	S	5	2	3	1.0	11.0	1	11	1	0	0	0	0	0	0	0	0	0	0	0	0	0	0	0	0	L	18-24
11/11	at Colts	S	3	3	0	0.0	0.0	0	0	0	0	0	0	0	0	0	0	0	0	0	0	0	0	0	0	0	L	26-29
11/18	Steelers	S	1	1	0	0.0	0.0	0	0	0	0	0	0	0	0	0	0	0	0	0	0	0	0	0	0	0	L	16-20
11/25	at Bills	S	4	3	1	0.0	0.0	0	0	1	0	0	0	0	0	1	0	0	0	0	0	0	0	0	0	0	L	21-24
12/02	Colts	S	10	7	3	0.0	0.0	0	0	0	0	0	0	0	0	0	1	0	0	0	0	0	0	0	0	0	W	6-0
12/06	at Titans	S	13	8	5	1.0	0.0	0	0	1	0	0	0	0	0	0	0	0	0	0	0	0	0	0	0	0	L	9-30
12/16	Redskins	S	6	5	1	0.0	0.0	0	0	0	0	0	0	0	0	0	0	0	0	0	0	0	0	0	0	0	L	13-16
12/23	at Dolphins	S	8	7	1	0.0	0.0	0	0	0	0	0	0	0	0	0	0	0	0	0	0	0	0	0	0	0	W	17-7
12/30	at Texans	S	10	6	4	0.5	4.0	0	0	1	0	0	0	0	0	0	0	0	0	0	0	0	0	0	0	0	L	3-20
2018 TO	TALS	16-16	107	75	32	2.5	15.0	1	11	4	1	32	32T	1	1	1	1	0	0	0	0	0	0	0	0	0	5-11	

# 2017 GAME-BY-GAME REGULAR-SEASON STATISTICS (JAGUARS)

						TA	CKLES	3			IN	TERC	EPTI	ONS			0. FI	JMB				ST			MIS	C		
DATE	OPPONENT	P/S	TK	S	Α	SK	YDS	TFL	YDS	QBH	NO	YDS	LG	TD	PD	FF	FR	TD	YDS	TK	S	Α	FF	FR	S	Α	W/L	SCORE
09/10	at Texans	S	14	8	6	0.0	0.0	1	1	0	0	0	0	0	0	0	0	0	0	0	0	0	0	0	0	0	W	29-7
09/17	Titans	S	6	5	1	1.0	4.0	1	4	1	0	0	0	0	0	0	0	0	0	0	0	0	0	0	0	0	L	16-37
09/24	Ravens	S	4	4	0	0.0	0.0	0	0	0	0	0	0	0	0	0	0	0	0	0	0	0	0	0	0	0	W	44-7
10/01	at Jets	S	9	8	1	0.0	0.0	1	4	1	0	0	0	0	0	0	1	1	81	0	0	0	0	0	0	0	L	20-23+
10/08	at Steelers	S	9	5	4	0.0	0.0	0	0	0	0	0	0	0	0	0	0	0	0	0	0	0	0	0	0	0	W	30-9
10/15	Rams	S	6	5	1	0.0	0.0	1	1	0	0	0	0	0	0	0	0	0	0	0	0	0	0	0	0	0	L	17-27
10/22	at Colts	S	8	4	4	1.0	7.5	0	0	2	0	0	0	0	1	0	0	0	0	0	0	0	0	0	0	0	W	27-0
11/05	Bengals	S	1	1	0	0.0	0.0	0	0	0	0	0	0	0	0	0	0	0	0	0	0	0	0	0	0	0	W	23-7
11/12	Chargers	S	9	8	1	0.0	0.0	1	1	0	0	0	0	0	0	0	0	0	0	0	0	0	0	0	0	0	W	20-17+
11/19	at Browns	S	2	1	1	0.0	0.0	0	0	0	0	0	0	0	1	0	0	0	0	0	0	0	0	0	0	0	W	19-7
11/26	at Cardinals	S	3	3	0	0.0	0.0	0	0	0	0	0	0	0	0	0	0	0	0	0	0	0	0	0	0	0	L	24-27
12/03	Colts	S	5	3	2	0.0	0.0	0	0	0	0	0	0	0	0	0	0	0	0	0	0	0	0	0	0	0	W	30-10
12/10	Seahawks	S	6	5	1	0.0	0.0	0	0	0	0	0	0	0	0	0	0	0	0	0	0	0	0	0	0	0	W	30-24
12/17	Texans	S	2	1	1	0.0	0.0	0	0	0	0	0	0	0	1	0	0	0	0	0	0	0	0	0	0	0	W	45-7
12/24	at 49ers	S	3	3	0	0.0	0.0	0	0	0	0	0	0	0	0	0	0	0	0	0	0	0	0	0	0	0	L	33-44
12/31	at Titans	S	3	2	1	0.0	0.0	0	0	1	0	0	0	0	0	0	0	0	0	0	0	0	0	0	0	0	L	10-15
2017 TO	TALS	16-16	90	66	24	2.0	11.5	5	11	5	0	0	0	0	3	0	1	1	81	0	0	0	0	0	0	0	10-6	

#### - Overtime

# 2016 GAME-BY-GAME REGULAR-SEASON STATISTICS (JAGUARS)

						T/	ACKLE	S			- II	ITERC	EPTI	ONS			0. F	UMB				ST			MISC	;		
DATE	OPPONENT	P/S	TK	S	Α	SK	YDS	TFL	YDS	QBH	NO	YDS	LG	TD	PD	FF	FR	TD	YDS	TK	S	Α	FF	FR	S	Α	W/L	SCORE
09/11	Packers	P	0	0	0	0.0	0.0	0	0	0	0	0	0	0	0	0	0	0	0	0	0	0	0	0	0	0	L	23-27
09/18	at Chargers	P	2	2	0	0.0	0.0	0	0	0	0	0	0	0	0	0	0	0	0	0	0	0	0	0	0	0	L	14-38
09/25	Ravens	P	0	0	0	0.0	0.0	0	0	0	0	0	0	0	0	0	0	0	0	0	0	0	0	0	0	0	L	17-19
10/02	Colts	S	4	3	1	0.0	0.0	0	0	0	0	0	0	0	1	0	0	0	0	0	0	0	0	0	0	0	W	30-27
10/16	at Bears	S	1	1	0	0.0	0.0	0	0	0	0	0	0	0	0	0	0	0	0	1	1	0	0	0	0	0	W	17-16
10/23	Raiders	S	1	1	0	0.0	0.0	0	0	0	0	0	0	0	0	0	0	0	0	0	0	0	0	0	0	0	L	16-33
10/27	at Titans	S	0	0	0	0.0	0.0	0	0	0	0	0	0	0	0	0	0	0	0	0	0	0	0	0	0	0	L	22-36
11/06	at Chiefs	S	1	1	0	0.0	0.0	0	0	0	0	0	0	0	0	0	0	0	0	0	0	0	0	0	0	0	L	14-19
11/13	Texans	S	2	2	0	0.0	0.0	0	0	1	0	0	0	0	0	0	0	0	0	1	1	0	0	0	0	0	L	21-24
11/20	at Lions	P	3	2	1	0.0	0.0	1	1	0	0	0	0	0	0	0	0	0	0	0	0	0	0	0	0	0	L	19-26
11/27	at Bills	S	5	2	3	0.5	0.0	0	0	1	0	0	0	0	0	0	0	0	0	0	0	0	0	0	0	0	L	21-28
12/04	Broncos	S	1	1	0	0.0	0.0	0	0	0	0	0	0	0	0	0	0	0	0	0	0	0	0	0	0	0	L	10-20
12/11	Vikings	P	1	0	1	0.0	0.0	0	0	0	0	0	0	0	0	0	0	0	0	0	0	0	0	0	0	0	L	16-25
12/18	at Texans	P	1	1	0	0.0	0.0	0	0	0	0	0	0	0	0	0	0	0	0	0	0	0	0	0	0	0	L	20-21
12/24	Titans	S	0	0	0	0.0	0.0	0	0	0	0	0	0	0	0	0	0	0	0	0	0	0	0	0	0	0	W	38-17
01/01	at Colts	S	0	0	0	0.0	0.0	0	0	0	0	0	0	0	1	0	0	0	0	0	0	0	0	0	0	0	L	20-24
2016 TO	PIATE	16-10	22	16	6	0.5	0.0	- 1	1	2	0	n	n	n	2	n	n	n	0	2	2	Λ	n	n	Λ	n	2-12	



				JOS	H JA	CKS	ON'S	NFL	REGU	ILAR S	EASO	N DE	FENS	IVE S	TATI	STIC	S										
							TA	CKLES				I	NTERC	EPTI	ONS			0. Fl	JMB				ST			MIS	C
DATE	TEAM	GP	GS	TK	S	Α	TFL	YDS	SK	YDS	QBH	NO	YDS	LG	TD	PD	FF	FR	TD	YDS	TK	S	Α	FF	FR	S	Α
2018	Packers	16	10	45	35	10	1	1	0.0	0.0	0	0	0	0	0	10	0	0	0	0	4	4	0	0	1	0	0
2019	Packers	14	0	6	6	0	0	0	0.0	0.0	0	0	0	0	0	0	0	0	0	0	5	5	0	0	0	0	0
2020	Packers	12	5	24	21	3	1	1	0.0	0.0	0	0	0	0	0	2	0	0	0	0	2	0	2	0	0	0	0
2021	Packers	0	0	0	0	0	0	0	0.0	0.0	0	0	0	0	0	0	0	0	0	0	0	0	0	0	0	0	0
							W	ent fro	m Gr	een Ba	y to Ka	insas	City.														
2021	Chiefs	2	0	3	1	2	0	0	0.0	0.0	0	0	0	0	0	0	0	0	0	0	1	0	1	0	0	0	0
2021	TOTAL	2	0	3	1	2	0	0	0.0	0.0	0	0	0	0	0	0	0	0	0	0	1	0	1	0	0	0	0
2022	Steelers	4	1	6	5	1	0	0	0.0	0.0	0	0	0	0	0	0	0	1	0	0	0	0	0	0	0	0	0
NFL TO	TALS	48	16	84	68	16	2	2	0.0	0.0	0	0	0	0	0	12	0	1	0	0	12	9	3	0	1	0	0

				J	DSI	l JA	CKSO	N'S N	IFL P	OSTSE	ASON	DEF	ENSIN	/E ST	ATIS	TICS											
							T/	ACKLE	S				NTERO	EPTI	ONS			0. F	UMB				ST			MIS	SC
DATE	TEAM	GP	GS	TK	S	Α	TFL	YDS	SK	YDS	QBH	NO	YDS	LG	TD	PD	FF	FR	TD	YDS	TK	S	Α	FF	FR	S	Α
2019	Packers	1	0	0	0	0	0	0	0.0	0.0	0	0	0	0	0	0	0	0	0	0	1	1	0	0	0	0	0
2020	Packers	0	0	0	0	0	0	0	0.0	0.0	0	0	0	0	0	0	0	0	0	0	0	0	0	0	0	0	0
2021	Chiefs	0	0	0	0	0	0	0	0.0	0.0	0	0	0	0	0	0	0	0	0	0	0	0	0	0	0	0	0
NFL TO	TALS	1	0	0	0	0	0	0	0.0	0.0	0	0	0	0	0	0	0	0	0	0	1	1	0	0	0	0	0

#### SINGLE-GAME HIGHS: DEFENSIVE

 Total Tackles
 9 at Minnesota Vikings, Nov 25, 2018
 Tackles For Loss
 1 at Houston Texans, Oct 25, 2020

 7 vs. Buffalo Bills, Sep 30, 2018
 1 vs. Chicago Bears, Sep 09, 2018

 Solo Tackles
 7 at Minnesota Vikings, Nov 25, 2018
 Special Teams Tackles
 2 at San Francisco 49ers, Nov 24, 2019

 5 at Tampa Bay Buccaneers, Oct 18, 2020
 1 vs. Pittsburgh Steelers, Dec 26, 2021

 Passes Defensed
 2 vs. Atlanta Falcons, Dec 09, 2018
 ...9 more at 1.

Special Teams Fumble Recoveries 1 at Chicago Bears, Dec 16, 2018

2 at New England Patriots, Nov 04, 2018

...2 more at 2.

1 at Buffalo Bills, Oct 09, 2022

SINGLE-GAME HIGHS - POSTSEASON: DEFENSIVE

Special Teams Tackles

Fumble Recoveries

1 at San Francisco 49ers, Jan 19, 2020

						T.	ACKLE	S			II.	NTERC	EPTI	ONS			0.	FUME				ST			MIS	C		
DATE	OPPONENT	P/S	TK	S	Α	SK	YDS	TFL	YDS	QBH	NO	YDS	LG	TD	PD	FF	FR	TD	YDS	TK	S	Α	FF	FR	S	Α	W/L	SCORE
09/11	at Bengals											PRA	CTIC	E SQ	UAD												W	23-20+
09/18	Patriots											PRA	CTIC	E SQ	UAD												L	14-17
09/22	at Browns											PRA	CTIC	E SQ	UAD												L	17-29
10/02	Jets	P	0	0	0	0.0	0.0	0	0	0	0	0	0	0	0	(	0 (	0	0	0	0	0	0	0	0	0	L	20-24
10/09	at Bills	P	2	1	1	0.0	0.0	0	0	0	0	0	0	0	0	(	) 1	0	0	0	0	0	0	0	0	0	L	3-38
10/16	Buccaneers	S	4	4	0	0.0	0.0	0	0	0	0	0	0	0	0	(	0 (	0	0	0	0	0	0	0	0	0	W	20-18
10/23	at Dolphins	P	0	0	0	0.0	0.0	0	0	0	0	0	0	0	0	(	0 (	0	0	0	0	0	0	0	0	0	L	10-16
10/30	at Eagles											ONI	NAC'	ΓIVE	LIST												L	13-35
11/13	Saints										DID	NOT F	PLAY	(NOI	۱-IN	JUR	(Y)										W	20-10
11/20	Bengals											ONI	NAC'	ΓΙΥΕ	LIST												L	30-37
11/28	at Colts											ONI	NAC'	ΓΙΥΕ	LIST												W	24-17
12/04	at Falcons											ONI	NAC'	ΓIVE	LIST												W	19-16
12/11	Ravens											ONI	NAC'	TIVE	LIST												L	14-16
2022 TO	TALS	4-1	6	5	1	0.0	0.0	0	0	0	0	0	0	0	0	0	1	0	0	0	0	0	0	0	0	0	5-8	

# 2021 GAME-BY-GAME REGULAR-SEASON STATISTICS (PACKERS/CHIEFS)

						T.	ACKLI	ES			ı	NTERC	EPTI	DNS		(	). FL	IMB				ST			MIS	C		
DATE	OPPONENT	P/S	TK	S	Α	SK	YDS	TFL	YDS	QBH	NO	YDS	LG	TD P	D	FF	FR	TD Y	DS	ΤK	S	Α	FF	FR	S	Α	W/L	SCORE
09/12	at Saints											NO <sup>1</sup>	T ON	ROSTE	R												L	3-38
09/20	Lions											NO <sup>3</sup>	T ON	ROSTE	R												W	35-17
09/26	at 49ers											NO <sup>3</sup>	T ON	ROSTE	R												W	30-28
10/03	Steelers											NO <sup>3</sup>	T ON	ROSTE	R												W	27-17
10/10	at Bengals											NO <sup>3</sup>	T ON	ROSTE	R												W	25-22+
10/17	at Bears											NO <sup>-</sup>	T ON	ROSTE	R												W	24-14
10/24	Football Team											NO <sup>-</sup>	T ON	ROSTE	R												W	24-10
											We	nt from				efs.												
11/01	Giants											PRA	CTIC	E SQUA	۸D												W	20-17
11/07	Packers											PRA	CTIC	E SQUA	۸D												W	13-7
11/14	at Raiders											PRA	CTIC	E SQUA	۸D												W	41-14
11/21	Cowboys											PRA	CTIC	E SQUA	۸D												W	19-9
12/05	Broncos											PRA	CTIC	E SQUA	۸D												W	22-9
12/12	Raiders	P	1	0	1	0.0	0.0	0	0	0	0	0	0	0	0	0	0	0	0	0	0	0	0	0	0	0	W	48-9
12/16	at Chargers											PRA	CTIC	E SQUA	۸D												W	34-28+
12/26	Steelers	P	2	1	1	0.0	0.0	0	0	0	0	0	0	0	0	0	0	0	0	1	0	1	0	0	0	0	W	36-10
01/02	at Bengals											PRA	CTIC	E SQUA	۸Ď											- 1	L	31-34
01/08	at Broncos		l									PRA	CTIC	E SQUA	۸D											- 1	W	28-24
2021 TO	TALS	2-0	3	1	2	0.0	0.0	0	0	0	0	0	0	0	0	0	0	0	0	1	0	1	0	0	0	0	15-2	
+ - Overtin	ne																											

#### 2020 GAME-RY-GAME REGULAR-SEASON STATISTICS (PACKERS)

							WI III		CO LIE	IL IVL	иоы	01	.00.		0				,									
						TA	CKLE	S			II.	TERC	EPTI	ONS			0. F	UMB				ST			MIS	C		
DATE	OPPONENT	P/S	TK	S	Α	SK	YDS	TFL	YDS	QBH	NO	YDS	LG	TD	PD	FF	FR	TD	YDS	TK	S	Α	FF	FR	S	Α	W/L	SCORE
09/13	at Vikings	Р	0	0	0	0.0	0.0	0	0	0	0	0	0	0	0	0	0	0	0	0	0	0	0	0	0	0	W	43-34
09/20	Lions	Р	0	0	0	0.0	0.0	0	0	0	0	0	0	0	1	0	0	0	0	0	0	0	0	0	0	0	W	42-21
09/27	at Saints	Р	0	0	0	0.0	0.0	0	0	0	0	0	0	0	0	0	0	0	0	0	0	0	0	0	0	0	W	37-30
10/05	Falcons	Р	2	2	0	0.0	0.0	0	0	0	0	0	0	0	0	0	0	0	0	0	0	0	0	0	0	0	W	30-16
10/18	at Buccaneers	S	6	5	1	0.0	0.0	0	0	0	0	0	0	0	0	0	0	0	0	0	0	0	0	0	0	0	L	10-38
10/25	at Texans	S	4	4	0	0.0	0.0	1	1	0	0	0	0	0	0	0	0	0	0	0	0	0	0	0	0	0	W	35-20
11/01	Vikings	S	5	4	1	0.0	0.0	0	0	0	0	0	0	0	0	0	0	0	0	0	0	0	0	0	0	0	L	22-28
11/05	at 49ers	S	4	4	0	0.0	0.0	0	0	0	0	0	0	0	1	0	0	0	0	0	0	0	0	0	0	0	W	34-17
11/15	Jaguars	S	3	2	1	0.0	0.0	0	0	0	0	0	0	0	0	0	0	0	0	0	0	0	0	0	0	0	W	24-20
11/22	at Colts	Р	0	0	0	0.0	0.0	0	0	0	0	0	0	0	0	0	0	0	0	- 1	0	1	0	0	0	0	L	31-34+
11/29	Bears										G/	ME IN	IACT	IVE/I	NJÚ	RY										- 1	W	41-25
12/06	Eagles										G/	ME IN	IACT	IVE/I	NJU	RY											W	30-16
12/13	at Lions	Р	0	0	0	0.0	0.0	0	0	0	0	0	0	0	0	0	0	0	0	0	0	0	0	0	0	0	W	31-24
12/19	Panthers											- 1	NAC'	ΓΙΥΕ													W	24-16
12/27	Titans	Р	0	0	0	0.0	0.0	0	0	0	0	0	0	0	0	0	0	0	0	- 1	0	1	0	0	0	0	W	40-14
01/03	at Bears											- 1	NAC'	ΓΙΥΕ													W	35-16
2020 TO	TALS	12-5	24	21	3	0.0	0.0	1	1	0	0	0	0	0	2	0	0	0	0	2	0	2	0	0	0	0	13-3	
+ - Overtin	ne																											

																	•		•									
						T	ACKL	ES			ll.	ITERC	EPTI	ONS			0. F	UMB				ST			MIS	C		
DATE	OPPONENT	P/S	TK	S	Α	SK	YDS	TFL	YDS	QBH	NO	YDS	LG	TD	PD	FF	FR	TD	YDS	TK	S	Α	FF	FR	S	Α	W/L	SCORE
09/05	at Bears	P	0	0	0	0.0	0.0	0	0	0	0	0	0	0	0	0	0	0	0	0	0	0	0	0	0	0	W	10-3
09/15	Vikings	P	0	0	0	0.0	0.0	0	0	0	0	0	0	0	0	0	0	0	0	0	0	0	0	0	0	0	W	21-16
09/22	Broncos	P	1	1	0	0.0	0.0	0	0	0	0	0	0	0	0	0	0	0	0	0	0	0	0	0	0	0	W	27-16
09/26	Eagles	P	0	0	0	0.0	0.0	0	0	0	0	0	0	0	0	0	0	0	0	0	0	0	0	0	0	0	L	27-34
10/06	at Cowboys	P	2	2	0	0.0	0.0	0	0	0	0	0	0	0	0	0	0	0	0	0	0	0	0	0	0	0	W	34-24
10/14	Lions	P	0	0	0	0.0	0.0	0	0	0	0	0	0	0	0	0	0	0	0	0	0	0	0	0	0	0	W	23-22
10/20	Raiders	P	1	1	0	0.0	0.0	0	0	0	0	0	0	0	0	0	0	0	0	0	0	0	0	0	0	0	W	42-24
10/27	at Chiefs	P	0	0	0	0.0	0.0	0	0	0	0	0	0	0	0	0	0	0	0	0	0	0	0	0	0	0	W	31-24
11/03	at Chargers												INAC	TIVE													L	11-26
11/10	Panthers												INAC	TIVE													W	24-16
11/24	at 49ers	P	0	0	0	0.0	0.0	0	0	0	0	0	0	0	0	0	0	0	0	2	2	0	0	0	0	0	L	8-37
12/01	at Giants	P	1	1	0	0.0	0.0	0	0	0	0	0	0	0	0	0	0	0	0	1	1	0	0	0	0	0	W	31-13
12/08	Redskins	P	1	1	0	0.0	0.0	0	0	0	0	0	0	0	0	0	0	0	0	0	0	0	0	0	0	0	W	20-15
12/15	Bears	P	0	0	0	0.0	0.0	0	0	0	0	0	0	0	0	0	0	0	0	1	1	0	0	0	0	0	W	21-13
12/23	at Vikings	P	0	0	0	0.0	0.0	0	0	0	0	0	0	0	0	0	0	0	0	1	1	0	0	0	0	0	W	23-10
12/29	at Lions	P	0	0	0	0.0	0.0	0	0	0	0	0	0	0	0	0	0	0	0	0	0	0	0	0	0	0	W	23-20
2010 TO	TALC	14.0	6	6	0	0.0	0.0	0	0	0	0	0	0	0	n	0	0	0	0		_	0	0	n l	0	n	12 2	

						TA	CKLE:	S			- 11	TERC	EPTI	ONS			0. Fl	UMB				ST			MIS	C		
DATE	OPPONENT	P/S	TK	S	Α	SK	YDS	TFL	YDS	QBH	NO	YDS	LG	TD	PD	FF	FR	TD	YDS	TK	S	Α	FF	FR	S	Α	W/L/T	SCORE
09/09	Bears	S	3	3	0	0.0	0.0	1	1	0	0	0	0	0	0	0	0	0	0	0	0	0	0	0	0	0	W	24-23
09/16	Vikings	P	3	3	0	0.0	0.0	0	0	0	0	0	0	0	0	0	0	0	0	1	1	0	0	0	0	0	T	29-29
09/23	at Redskins	P	3	2	1	0.0	0.0	0	0	0	0	0	0	0	0	0	0	0	0	0	0	0	0	0	0	0	L	17-31
09/30	Bills	S	5	4	1	0.0	0.0	0	0	0	0	0	0	0	2	0	0	0	0	0	0	0	0	0	0	0	W	22-0
10/07	at Lions	S	2	2	0	0.0	0.0	0	0	0	0	0	0	0	1	0	0	0	0	0	0	0	0	0	0	0	L	23-31
10/15	49ers	P	1	1	0	0.0	0.0	0	0	0	0	0	0	0	0	0	0	0	0	1	1	0	0	0	0	0	W	33-30
10/28	at Rams	P	0	0	0	0.0	0.0	0	0	0	0	0	0	0	0	0	0	0	0	0	0	0	0	0	0	0	L	27-29
11/04	at Patriots	P	2	0	2	0.0	0.0	0	0	0	0	0	0	0	2	0	0	0	0	0	0	0	0	0	0	0	L	17-31
11/11	Dolphins	S	6	5	1	0.0	0.0	0	0	0	0	0	0	0	0	0	0	0	0	1	1	0	0	0	0	0	W	31-12
11/15	at Seahawks	S	2	2	0	0.0	0.0	0	0	0	0	0	0	0	0	0	0	0	0	0	0	0	0	0	0	0	L	24-27
11/25	at Vikings	S	8	5	3	0.0	0.0	0	0	0	0	0	0	0	0	0	0	0	0	0	0	0	0	0	0	0	L	17-24
12/02	Cardinals	S	2	2	0	0.0	0.0	0	0	0	0	0	0	0	1	0	0	0	0	0	0	0	0	0	0	0	L	17-20
12/09	Falcons	S	2	2	0	0.0	0.0	0	0	0	0	0	0	0	2	0	0	0	0	1	1	0	0	0	0	0	W	34-20
12/16	at Bears	S	5	3	2	0.0	0.0	0	0	0	0	0	0	0	0	0	0	0	0	0	0	0	0	1	0	0	L	17-24
12/23	at Jets	P	0	0	0	0.0	0.0	0	0	0	0	0	0	0	1	0	0	0	0	0	0	0	0	0	0	0	W	44-38+
12/30	Lions	S	1	1	0	0.0	0.0	0	0	0	0	0	0	0	1	0	0	0	0	0	0	0	0	0	0	0	L	0-31
2018 TO	TALS	16-10	45	35	10	0.0	0.0	1	1	0	0	0	0	0	10	0	0	0	0	4	4	0	0	1	0	0	6-9-1	

<sup>+ -</sup> Overtime

# 2021 GAME-BY-GAME POSTSEASON STATISTICS (CHIEFS)

						T.	ACKLI	ES			I	NTERC	EPTI	IONS			0. F	UMB				ST			MIS	C		
DATE	OPPONENT	P/S	TK	S	Α	SK	YDS	TFL	YDS	QBH	NO	YDS	LG	TD	PD	FF	FR	TD	YDS	TK	S	Α	FF	FR	S	Α	W/L	SCORE
01/16	Steelers											PRA	CTIC	E SC	UAD												W	42-21
01/23	Bills											NO	T ON	ROS	TER												W	42-36+
2021 TO	PIAT		n	n	n	0.0	0.0	n	n	n	n	n	Λ	n	n	n	Λ	n	n	n	n	Λ	n	n	n	n	2-0	

#### 2021 TOTALS + - Overtime

# 2020 GAME-BY-GAME POSTSEASON STATISTICS (PACKERS)

						T	ACKLI	ES			- 1	NTERC	EPT	ONS			0. F	UMB				ST			MIS	3		
DATE	OPPONENT	P/S	TK	S	Α	SK	YDS	TFL	YDS	QBH	NO	YDS	LG	TD	PD	FF	FR	TD	YDS	TK	S	Α	FF	FR	S	Α	W/L	SCORE
01/16	Rams												INAC	TIVE													W	32-18
01/24	Buccaneers												INAC	TIVE													L	26-31
2020 TC	TALS		0	0	0	0.0	0.0	0	0	0	0	0	0	0	0	0	0	0	0	0	0	0	0	0	0	0	1-1	

# 2019 GAME-BY-GAME POSTSEASON STATISTICS (PACKERS)

						T	ACKLE	S			ı	NTERC	EPTI	ONS			0. F	UMB				ST			MIS	C		
DATE	OPPONENT	P/S	TK	S	Α	SK	YDS	TFL	YDS	QBH	NO	YDS	LG	TD	PD	FF	FR	TD	YDS	TK	S	Α	FF	FR	S	Α	W/L	SCORE
01/12	Seahawks										(	AME I	NAC'	TIVE.	/INJ	JRY											W	28-23
01/19	at 49ers	P	0	0	0	0.0	0.0	0	0	0	0	0	0	0	0	0	0	0	0	1	1	0	0	0	0	0	L	20-37
2019 TO	2 IATO	1-0	n	n	n	0.0	0.0	n	n	n	n	n	n	Λ	n	n	n	n	n	1	1	n	n	n	n	n	1-1	



# DIONTAE JOHNSON

HEIGHT: 5-10 WEIGHT: 183 COLLEGE: Toledo BORN: July 5, 1996 BIRTHPLACE Ruskin, FL. HOW ACQUIRED: 03a'19 NFL EXPERIENCE: 4th year



			DIONTAE	JOHNSON'	S NFL REGU	LAR SEASOI	N RUSHING	/RECEIVI	NG STATIST	ICS			
					REC	EIVING				RU	SHING		
DATE	TEAM	GP	GS	NO.	YDS.	AVG.	LG	TD	NO.	YDS.	AVG.	LG	TD
2019	Steelers	16	12	59	680	11.5	45t	5	4	41	10.3	17	0
2020	Steelers	15	13	88	923	10.5	47	7	3	15	5.0	9	0
2021	Steelers	16	14	107	1,161	10.9	50t	8	5	53	10.6	25	0
2022	Steelers	13	13	67	647	9.7	37	0	6	23	3.8	8	0
NFL TO	TALS	60	52	321	3.411	10.6	50T	20	18	132	7.3	25	0

			DIONTA	E JOHNSO	N'S NFL PO	STSEASON F	RUSHING/I	RECEIVIN	G STATISTIC	S			
					REC	EIVING				RU:	SHING		
DATE	TEAM	GP	GS	NO.	YDS.	AVG.	LG	TD	NO.	YDS.	AVG.	LG	TD
2020	Steelers	1	1	11	117	10.6	19	0	0	0	0.0	0	0
2021	Steelers	1	1	5	34	6.8	13t	1	0	0	0.0	0	0
NFL TO	TALS	2	2	16	151	9.4	19	1	0	0	0.0	0	0

			DIONTAE	JOHNSON'S	NFL REGU	LAR SEASO	N RETURN	STATISTIC	5			
			KICKOFF	RETURNS					PUNT RETU	RNS		
DATE	TEAM	RET.	YDS.	AVG.	LG	TD	NO.	FC	YDS.	AVG.	LG	TD
2019	Steelers	0	0	0.0	0	0	20	7	248	12.4	85t	1
2020	Steelers	1	24	24.0	24	0	8	2	58	7.3	18	0
2021	Steelers	0	0	0.0	0	0	0	0	0	0.0	0	0
2022	Steelers	0	0	0.0	0	0	0	0	0	0.0	0	0
NFL TO	TALS	1	24	24.0	24	0	28	9	306	10.9	85T	1

			DIONTA	E JOHNSON'	S NFL POS	STSEASON	RETURN STA	TISTICS				
			KICKOFF	RETURNS					PUNT RETUR	RNS		
DATE	TEAM	RET.	YDS.	AVG.	LG	TD	NO.	FC	YDS.	AVG.	LG	TD
2020	Steelers	0	0	0.0	0	0	0	0	0	0.0	0	0
2021	Steelers	0	0	0.0	0	0	0	0	0	0.0	0	0
NFL TO	TALS	0	0	0.0	0	0	0	0	0	0.0	0	0

# SINGLE-GAME HIGHS: RUSHING/RECEIVING

	******		
Rush Attempts	2 vs. Tampa Bay Buccaneers, Oct 16, 2022	Longest Kickoff Return	24 vs. Denver Broncos, Sep 20, 2020
	2 vs. New York Jets, Oct 02, 2022	Fair Catches	3 vs. Buffalo Bills, Dec 15, 2019
	1 more at 2.		2 at Cincinnati Bengals, Nov 24, 2019
Rushing Yards	25 vs. Seattle Seahawks, Oct 17, 2021	Punt Return Yards	86 at Arizona Cardinals, Dec 08, 2019
	17 vs. Cleveland Browns, Dec 01, 2019		40 at New York Jets, Dec 22, 2019
Longest Runs	25 vs. Seattle Seahawks, Oct 17, 2021	Longest Punt Return	85t at Arizona Cardinals, Dec 08, 2019
	17 vs. Cleveland Browns, Dec 01, 2019		18 vs. Denver Broncos, Sep 20, 2020
Receptions	12 at Jacksonville Jaguars, Nov 22, 2020	Punt Returns	4 at Cincinnati Bengals, Nov 24, 2019
	9 at Cincinnati Bengals, Nov 28, 2021		3 at New York Giants, Sep 14, 2020
	4 more at 9.		2 more at 3.
Receiving Yards	116 vs. Cincinnati Bengals, Nov 15, 2020	Punt Return TDs	1 at Arizona Cardinals, Dec 08, 2019
	111 at Jacksonville Jaguars, Nov 22, 2020	Punt Return Average	13.3 at New York Jets, Dec 22, 2019
Receiving Average	32.0 at Cleveland Browns, Jan 03, 2021		7.3 vs. Los Angeles Rams, Nov 10, 2019
	19.3 vs. Cincinnati Bengals, Nov 15, 2020	Most TDs	2 vs. Baltimore Ravens, Dec 05, 2021
Longest Receptions	50 at Cleveland Browns, Oct 31, 2021		2 at Tennessee Titans, Oct 25, 2020
	50t vs. Denver Broncos, Oct 10, 2021		1 more at 2.
Receiving TDs	2 vs. Baltimore Ravens, Dec 05, 2021	Miscellaneous Tackles	1 at Green Bay Packers, Oct 03, 2021
	2 at Tennessee Titans, Oct 25, 2020		1 at Cincinnati Bengals, Dec 21, 2020
All-Purpose Yards	162 at Arizona Cardinals, Dec 08, 2019		2 more at 1.
	141 vs. Denver Broncos, Sep 20, 2020	Longest Own Fumble Return	4 vs. Indianapolis Colts, Dec 27, 2020
Kickoff Returns	1 vs. Denver Broncos, Sep 20, 2020		

Kickoff Return Yards 24 vs. Denver Broncos, Sep 20, 2020

#### SINGLE-GAME HIGHS - POSTSEASON: RECEIVING

Receptions 11 vs. Cleveland Browns, Jan 10, 2021 5 at Kansas City Chiefs, Jan 16, 2022

6.8 at Kansas City Chiefs, Jan 16, 2022 Longest Receptions 19 vs. Cleveland Browns, Jan 10, 2021

15 vs. Cleveland Browns, Jan 10, 2021 15 vs. Cleveland Browns, Jan 10, 2021 15 vs. Cleveland Browns, Jan 10, 2021 13t at Kansas City Chiefs, Jan 16, 2022 Receiving TDs 1

1 at Kansas City Chiefs, Jan 16, 2022 117 vs. Cleveland Browns, Jan 10, 2021

34 at Kansas City Chiefs, Jan 16, 2022

Most TDs 1 at Kansas City Chiefs, Jan 16, 2022

#### 100-YARD RECEIVING GAMES (5): REGULAR SEASON

DATE	TEAM	NO.	YDS.	AVG.	LG	TD
11/15/20	BENGALS	6	116	19.3	46	1
11/22/20	at Jaguars	12	111	9.3	23	0
09/19/21	RAIDERS	9	105	11.7	41	0
11/21/21	at Chargers	7	101	14.4	32	1
12/05/21	RAVENS	8	105	13.1	29t	2

## 100-YARD RECEIVING GAMES (1): POSTSEASON

DATE	TEAM	NO.	YDS.	AVG.	LG	TD
01/10/21	BROWNS	11	117	10.6	19	0

# 2022 GAME-BY-GAME REGULAR-SEASON STATISTICS (STEELERS)

				REC	EIVING				RUS	HING				
DATE	OPPONENT	P/S	NO.	YDS.	AVG.	LG	TD	NO.	YDS.	AVG.	LG	TD	W/L	SCORE
09/11	at Bengals	S	7	55	7.9	25	0	0	0	0.0	0	0	W	23-20+
09/18	Patriots	S	6	57	9.5	17	0	0	0	0.0	0	0	L	14-17
09/22	at Browns	s	8	84	10.5	16	0	0	0	0.0	0	0	L	17-29
10/02	Jets	S	2	11	5.5	6	0	2	11	5.5	8	0	L	20-24
10/09	at Bills	s	5	60	12.0	23	0	0	0	0.0	0	0	L	3-38
10/16	Buccaneers	s	5	28	5.6	9	0	2	8	4.0	5	0	W	20-18
10/23	at Dolphins	S	5	42	8.4	14	0	1	3	3.0	3	0	L	10-16
10/30	at Eagles	s	5	35	7.0	14	0	0	0	0.0	0	0	L	13-35
11/13	Saints	s	4	63	15.8	36	0	0	0	0.0	0	0	W	20-10
11/20	Bengals	s	4	21	5.3	8	0	1	1	1.0	1	0	L	30-37
11/28	at Colts	s	5	49	9.8	11	0	0	0	0.0	0	0	W	24-17
12/04	at Falcons	s	5	60	12.0	20	0	0	0	0.0	0	0	W	19-16
12/11	Ravens	s	6	82	13.7	37	0	0	0	0.0	0	0	L	14-16
2022 TO	TALS	13-13	67	647	9.7	37	0	6	23	3.8	8	0	5-8	

<sup>+ -</sup> Overtime

				REC	EIVING				RU	SHING				
DATE	OPPONENT	P/S	NO.	YDS.	AVG.	LG	TD	NO.	YDS.	AVG.	LG	TD	W/L/T	SCORE
09/12	at Bills	S	5	36	7.2	14	1	0	0	0.0	0	0	W	23-16
09/19	Raiders	s	9	105	11.7	41	0	0	0	0.0	0	0	L	17-26
09/26	Bengals					ON	INACTIV	E LIST					L	10-24
10/03	at Packers	S	9	92	10.2	45t	1	0	0	0.0	0	0	L	17-27
10/10	Broncos	s	2	72	36.0	50t	1	0	0	0.0	0	0	W	27-19
10/17	Seahawks	s	9	71	7.9	23	0	1	25	25.0	25	0	W	23-20+
10/31	at Browns	s	6	98	16.3	50	0	0	0	0.0	0	0	W	15-10
11/08	Bears	P	5	56	11.2	22	0	2	11	5.5	11	0	W	29-27
11/14	Lions	s	7	83	11.9	36	0	0	0	0.0	0	0	T	16-16
11/21	at Chargers	s	7	101	14.4	32	1	0	0	0.0	0	0	L	37-41
11/28	at Bengals	S	9	95	10.6	16	0	0	0	0.0	0	0	L	10-41
12/05	Ravens	S	8	105	13.1	29t	2	0	0	0.0	0	0	W	20-19
12/09	at Vikings	s	5	76	15.2	37	0	1	7	7.0	7	0	L	28-36
12/19	Titans	S	5	38	7.6	16	0	1	10	10.0	10	0	W	19-13
12/26	at Chiefs	S	6	51	8.5	18	1	0	0	0.0	0	0	L	10-36
01/03	Browns	s	8	31	3.9	10	1	0	0	0.0	0	0	W	26-14
01/09	at Ravens	P	7	51	7.3	16	0	0	0	0.0	0	0	W	16-13-
2021 TC	TALS	16-14	107	1,161	10.9	50T	8	5	53	10.6	25	0	9-7-1	

				REC	EIVING				RUS	HING				
DATE	OPPONENT	P/S	NO.	YDS.	AVG.	LG	TD	NO.	YDS.	AVG.	LG	TD	W/L	SCORE
09/14	at Giants	S	6	57	9.5	18	0	0	0	0.0	0	0	W	26-16
09/20	Broncos	S	8	92	11.5	28t	1	0	0	0.0	0	0	W	26-21
09/27	Texans	S	0	0	0.0	0	0	1	9	9.0	9	0	W	28-21
10/11	Eagles	S	1	-2	-2.0	-2	0	0	0	0.0	0	0	W	38-29
10/18	Browns					40	INACTIV	VE LIST					W	38-7
10/25	at Titans	S	9	80	8.9	14	2	0	0	0.0	0	0	W	27-24
11/01	at Ravens	S	1	6	6.0	6	0	0	0	0.0	0	0	W	28-24
11/08	at Cowboys	S	6	77	12.8	42	0	1	4	4.0	4	0	W	24-19
11/15	Bengals	S	6	116	19.3	46	1	0	0	0.0	0	0	W	36-10
11/22	at Jaguars	S	12	111	9.3	23	0	0	0	0.0	0	0	W	27-3
12/02	Ravens	S	8	46	5.8	11	0	0	0	0.0	0	0	W	19-14
12/07	Football Team	Р	8	71	8.9	17	1	0	0	0.0	0	0	L	17-23
12/13	at Bills	S	4	40	10.0	17	0	0	0	0.0	0	0	L	15-26
12/21	at Bengals	S	8	59	7.4	23t	1	0	0	0.0	0	0	L	17-27
12/27	Colts	S	8	74	9.3	39t	1	1	2	2.0	2	0	W	28-24
01/03	at Browns	Р	3	96	32.0	47	0	0	0	0.0	0	0	L	22-24
2020 TO	TALS	15-13	88	923	10.5	47	7	3	15	5.0	9	0	12-4	

# 2019 GAME-BY-GAME REGULAR-SEASON STATISTICS (STEELERS)

				REC	EIVING				RU:	SHING				
DATE	OPPONENT	P/S	NO.	YDS.	AVG.	LG	TD	NO.	YDS.	AVG.	LG	TD	W/L	SCORE
09/08	at Patriots	P	3	25	8.3	9	0	0	0	0.0	0	0	L	3-33
09/15	Seahawks	Р	1	17	17.0	17	0	0	0	0.0	0	0	L	26-28
09/22	at 49ers	S	3	52	17.3	39t	1	1	6	6.0	6	0	L	20-24
09/30	Bengals	S	6	77	12.8	43t	1	0	0	0.0	0	0	W	27-3
10/06	Ravens	S	5	27	5.4	13	0	0	0	0.0	0	0	L	23-26+
10/13	at Chargers	S	2	14	7.0	7	0	0	0	0.0	0	0	W	24-17
10/28	Dolphins	S	5	84	16.8	45t	1	0	0	0.0	0	0	W	27-14
11/03	Colts	S	1	3	3.0	3	0	1	2	2.0	2	0	W	26-24
11/10	Rams	S	4	64	16.0	30	0	0	0	0.0	0	0	W	17-12
11/14	at Browns	S	2	17	8.5	13	0	0	0	0.0	0	0	L	7-21
11/24	at Bengals	Р	3	29	9.7	14	0	0	0	0.0	0	0	W	16-10
12/01	Browns	S	1	14	14.0	14	0	1	17	17.0	17	0	W	20-13
12/08	at Cardinals	S	6	60	10.0	18	1	1	16	16.0	16	0	W	23-17
12/15	Bills	Р	5	62	12.4	29	0	0	0	0.0	0	0	L	10-17
12/22	at Jets	s	8	81	10.1	29t	1	0	0	0.0	0	0	L	10-16
12/29	at Ravens	S	4	54	13.5	21	0	0	0	0.0	0	0	L	10-28
<b>2019 TO</b> + - Overtin		16-12	59	680	11.5	45T	5	4	41	10.3	17	0	8-8	

				KICKOFI	F RETURNS					PUNT RETU	JRNS				
DATE	OPPONENT	P/S	RET	YDS	AVG	LG	TD	NO	FC	YDS	AVG	LG	TD	W/L	SCORE
09/12	at Bills	S	0	0	0.0	0	0	0	0	0	0.0	0	0	W	23-16
09/19	Raiders	S	0	0	0.0	0	0	0	0	0	0.0	0	0	L	17-26
09/26	Bengals						ON INA	CTIVE LIST						L	10-24
10/03	at Packers	S	0	0	0.0	0	0	0	0	0	0.0	0	0	L	17-27
10/10	Broncos	S	0	0	0.0	0	0	0	0	0	0.0	0	0	W	27-19
10/17	Seahawks	S	0	0	0.0	0	0	0	0	0	0.0	0	0	W	23-20+
10/31	at Browns	S	0	0	0.0	0	0	0	0	0	0.0	0	0	W	15-10
11/08	Bears	P	0	0	0.0	0	0	0	0	0	0.0	0	0	W	29-27
11/14	Lions	S	0	0	0.0	0	0	0	0	0	0.0	0	0	T	16-16
11/21	at Chargers	S	0	0	0.0	0	0	0	0	0	0.0	0	0	L	37-41
11/28	at Bengals	S	0	0	0.0	0	0	0	0	0	0.0	0	0	L	10-41
12/05	Ravens	S	0	0	0.0	0	0	0	0	0	0.0	0	0	W	20-19
12/09	at Vikings	S	0	0	0.0	0	0	0	0	0	0.0	0	0	L	28-36
12/19	Titans	S	0	0	0.0	0	0	0	0	0	0.0	0	0	W	19-13
12/26	at Chiefs	S	0	0	0.0	0	0	0	0	0	0.0	0	0	L	10-36
01/03	Browns	S	0	0	0.0	0	0	0	0	0	0.0	0	0	W	26-14
01/09	at Ravens	P	0	0	0.0	0	0	0	0	0	0.0	0	0	W	16-13+
2021 TO	TALS	16-14	0	0	0.0	0	0	0	0	0	0.0	0	0	9-7	

				KICKOF	F RETURNS					PUNT RETI	JRNS				
DATE	OPPONENT	P/S	RET	YDS	AVG	LG	TD	NO	FC	YDS	AVG	LG	TD	W/L	SCORE
09/14	at Giants	S	0	0	0.0	0	0	3	1	13	4.3	12	0	W	26-16
09/20	Broncos	S	1	24	24.0	24	0	2	0	25	12.5	18	0	W	26-21
09/27	Texans	S	0	0	0.0	0	0	0	1	0	0.0	0	0	W	28-21
10/11	Eagles	S	0	0	0.0	0	0	2	0	12	6.0	6	0	W	38-29
10/18	Browns						ON INA	CTIVE LIST						W	38-7
10/25	at Titans	S	0	0	0.0	0	0	0	0	0	0.0	0	0	W	27-24
11/01	at Ravens	S	0	0	0.0	0	0	0	0	0	0.0	0	0	W	28-24
11/08	at Cowboys	S	0	0	0.0	0	0	0	0	0	0.0	0	0	W	24-19
11/15	Bengals	S	0	0	0.0	0	0	0	0	0	0.0	0	0	W	36-10
11/22	at Jaguars	S	0	0	0.0	0	0	0	0	0	0.0	0	0	W	27-3
12/02	Ravens	S	0	0	0.0	0	0	0	0	0	0.0	0	0	W	19-14
12/07	Football Team	P	0	0	0.0	0	0	0	0	0	0.0	0	ol	L	17-23
12/13	at Bills	S	0	0	0.0	0	0	0	0	0	0.0	0	ol	L	15-26
12/21	at Bengals	S	0	0	0.0	0	0	0	0	0	0.0	0	o	L	17-27
12/27	Colts	S	0	0	0.0	0	0	1	0	8	8.0	8	0	W	28-24
01/03	at Browns	Р	0	0	0.0	0	0	0	0	0	0.0	0	0	L	22-24
2020 TC	TALS	15-13	1	24	24.0	24	0	8	2	58	7.3	18	0	12-4	

				KICKOF	RETURNS					<b>PUNT RET</b>	URNS				
DATE	OPPONENT	P/S	RET	YDS	AVG	LG	TD	NO	FC	YDS	AVG	LG	TD	W/L	SCORE
09/08	at Patriots	P	0	0	0.0	0	0	0	0	0	0.0	0	0	L	3-33
09/15	Seahawks	P	0	0	0.0	0	0	1	0	11	11.0	11	0	L	26-28
09/22	at 49ers	S	0	0	0.0	0	0	0	0	0	0.0	0	0	L	20-24
09/30	Bengals	S	0	0	0.0	0	0	0	0	0	0.0	0	0	W	27-3
10/06	Ravens	S	0	0	0.0	0	0	0	0	0	0.0	0	0	L	23-26+
10/13	at Chargers	s	0	0	0.0	0	0	0	0	0	0.0	0	0	W	24-17
10/28	Dolphins	s	0	0	0.0	0	0	0	0	0	0.0	0	0	W	27-14
11/03	Colts	s	0	0	0.0	0	0	0	0	0	0.0	0	0	W	26-24
11/10	Rams	s	0	0	0.0	0	0	3	0	22	7.3	14	0	W	17-12
11/14	at Browns	s	0	0	0.0	0	0	1	1	10	10.0	10	0	L	7-21
11/24	at Bengals	P	0	0	0.0	0	0	4	2	21	5.3	7	0	W	16-10
12/01	Browns	s	0	0	0.0	0	0	2	0	14	7.0	13	0	W	20-13
12/08	at Cardinals	s	0	0	0.0	0	0	2	1	86	43.0	85t	1	W	23-17
12/15	Bills	P	0	0	0.0	0	0	2	3	20	10.0	13	0	L	10-17
12/22	at Jets	s	0	0	0.0	0	0	3	0	40	13.3	17	0	L	10-16
12/29	at Ravens	S	0	0	0.0	0	0	2	0	24	12.0	13	0	L	10-28
2019 TO	TALS	16-12	0	0	0.0	0	0	20	7	248	12.4	85T	1	8-8	

<sup>+ -</sup> Overtime



				JA	MIF	l JO	NES	NFL	REGL	ILAR S	EASO	N DEI	ENSI	VE S	IATIS	TICS	;										
							T.	ACKLE	S			III	ITERC	EPTI	DNS			O. FL	IMB				ST			MIS	C
DATE	TEAM	GP	GS	TK	S	Α	TFL	YDS	SK	YDS	QBH	NO	YDS	LG	TD	PD	FF	FR	TD	YDS	TK	S	Α	FF	FR	S	Α
2021 Steelers 3 1 1 1 0 0 0 0 0 0 0 1 0 0 0 0 0 0 0 0													0	0	0	0											
2021	Steelers	3	1	1	1	0				0.0	1			0	0	0	0	0	0	0	2	2	0	0	0	0	0
					į.	Ţ,		Went	from	Pittsbu	rgh to	L.A.	lams.								į.	Ċ	Ċ				
2021	Rams	10	0	3	1	2	0	0	0.0	0.0	1	0	0	0	0	0	0	0	0	0	2	2	0	0	0	0	0
							١	Went fi	om L	.A. Ran	ns to J	ackso	nville														
2021	Jaguars	2	0	2	1	1	0	0	0.0	0.0	0	0	0	0	0	0	0	0	0	0	0	0	0	0	0	0	0
2021	TOTAL	15	1	6	3	3	0	0	0.0	0.0	2	0	0	0	0	0	0	0	0	0	4	4	0	0	0	0	0
2022	Jaguars	0	0	0	0	0	0		0.0	0.0	0	0	0	0	0	0	0	0	0	0	0	0	0	0	0	0	0
	-						Ì	Nent fr	om J	ackson	ville to	Pitts	burah														
2022	Steelers	1	0	5	3	2	0		0.0	0.0	0	0	0	0	0	1	0	0	0	0	3	3	0	0	0	0	0
2022	TOTAL	1	0	5	3	2	0	0	0.0	0.0	0	0	0	0	0	1	0	0	0	0	3	3	0	0	0	0	0
NFL TO	TALS	16	1	11	6	5	0	0	0.0	0.0	2	0	0	0	0	1	0	0	0	0	7	7	0	0	0	0	0

#### SINGLE-GAME HIGHS: DEFENSIVE

Total Tackles 2 at Cleveland Browns, Sep 22, 2022

2 at New England Patriots, Jan 02, 2022 2 at Cleveland Browns, Sep 22, 2022

1 at Pittsburgh Steelers, Sep 18, 2022

...3 more at 1.

Solo Tackles

Passes Defensed

1 at Cincinnati Bengals, Sep 11, 2022

Special Teams Tackles 1 vs. Cincinnati Bengals, Nov 20, 2022 1 at Pittsburgh Steelers, Oct 02, 2022

...5 more at 1.

# 2022 GAME-BY-GAME REGULAR-SEASON STATISTICS (STEELERS)

						T.	ACKLE	S			- 1	ITERC	EPT	ONS			0. F	UMB				ST			MIS	C		
DATE	OPPONENT	P/S	TK	S	Α	SK	YDS	TFL	YDS	QBH	NO	YDS	LG	TD	PD	FF	FR	TD	YDS	TK	S	Α	FF	FR	S	Α	W/L	SCORE
11/20	Bengals	Р	0	0	0	0.0	0.0	0	0	0	0	0	0	0	0	0	0	0	0	1	1	0	0	0	0	0	L	30-37
2022 TO	TALS	1-0	0	0	0	0.0	0.0	0	0	0	0	0	0	0	0	0	0	0	0	1	1	0	0	0	0	0	0-1	

# 2021 GAME-BY-GAME REGULAR-SEASON STATISTICS (STEELERS/RAMS/JAGUARS)

						T.	ACKLE	ES			- 11	ITERC	EPTI	ONS			0. F	UMB				ST			MIS	C		
DATE	OPPONENT	P/S	TK	S	Α	SK	YDS	TFL	YDS	QBH	NO	YDS	LG	TD	PD	FF	FR	TD	YDS	TK	S	Α	FF	FR	S	Α	W/L	SCORE
09/12	at Bills	Р	0	0	0	0.0	0.0	0	0	0	0	0	0	0	0	0	0	0	0	0	0	0	0	0	0	0	W	23-16
09/19	Raiders	P	1	1	0	0.0	0.0	0	0	1	0	0	0	0	0	0	0	0	0	1	1	0	0	0	0	0	L	17-26
09/26	Bengals	S	0	0	0	0.0	0.0	0	0	0	0	0	0	0	0	0	0	0	0	1	1	0	0	0	0	0	L	10-24
											Wei	nt fron																
10/03	Cardinals											ONI	NACT														L	20-37
10/07	at Seahawks	Р	0	0	0	0.0	0.0	0	0	0	0	0	0	0	0	0	0	0	0	0	0	0	0	0	0	0	W	26-17
10/17	at Giants	Р	1	0	1	0.0	0.0	0	0	1	0	0	0	0	0	0	0	0	0	1	1	0	0	0	0	0	W	38-11
10/24	Lions	Р	1	1	0	0.0	0.0	0	0	0	0	0	0	0	0	0	0	0	0	0	0	0	0	0	0	0	W	28-19
10/31	at Texans	P	0	0	0	0.0	0.0	0	0	0	0	0	0	0	0	0	0	0	0	0	0	0	0	0	0	0	W	38-22
11/07	Titans	P	0	0	0	0.0	0.0	0	0	0	0	0	0	0	0	0	0	0	0	1	1	0	0	0	0	0	L	16-28
11/15	at 49ers	P	0	0	0	0.0	0.0	0	0	0	0	0	0	0	0	0	0	0	0	0	0	0	0	0	0	0	L	10-31
11/28	at Packers	P	0	0	0	0.0	0.0	0	0	0	0	0	0	0	0	0	0	0	0	0	0	0	0	0	0	0	L	28-36
12/05	Jaguars	P	1	0	1	0.0	0.0	0	0	0	0	0	0	0	0	0	0	0	0	0	0	0	0	0	0	0	W	37-7
12/13	at Cardinals	Р	0	0	0	0.0	0.0	0	0	0	0	0	0	0	0	0	0	0	0	0	0	0	0	0	0	0	W	30-23
12/21	Seahawks	Р	0	0	0	0.0	0.0	0	0	0	0	0	0	0	0	0	0	0	0	0	0	0	0	0	0	0	W	20-10
12/26	at Vikings		l									DI	D NO	T PL	٩Y												W	30-23
	-		l								Wei	nt fron	n Ran	ns to	Jag	uars												
01/02	at Patriots	P	2	1	1	0.0	0.0	0	0	0	0	0	0	0	0	0	0	0	0	0	0	0	0	0	0	0	L	10-50
01/09	Colts	P	0	0	0	0.0	0.0	0	0	0	0	0	0	0	0	0	0	0	0	0	0	0	0	0	0	0	W	26-11
2021 TO	TALS	15-1	6	3	3	0.0	0.0	0	0	2	0	0	0	0	0	0	0	0	0	4	4	0	0	0	0	0	10-7	



#### REGULAR SEASON COMPARISON: DEFENSIVE - CAROLINA PANTHERS

			T	ACKLES									MISC	
DATE OPP	W/L	GP/GS	TOT	SOLO	ASST	SACK	YDS.	INT	TFL	PD	QBH	TD	FF	FR
9/16/18 ATL vs. CAR	W	S	3	3	0	0.0	0.0	0	0	0	0	0	0	0
12/23/18 ATL @ CAR	W	S	4	3	1	0.0	0.0	0	0	1	0	0	0	0
11/17/19 ATL @ CAR	W	S	3	3	0	0.0	0.0	1	0	1	0	0	0	0
12/8/19 ATL vs. CAR	W	S	2	1	1	0.0	0.0	2	0	2	0	0	0	0
10/3/21 DAL vs. CAR	W	S	4	3	1	0.0	0.0	0	0	0	0	0	0	0
TOTALS	5/0	5/5	16	13	3	0.0	0.0	3	0	4	0	0	0	0

			[	OMAC	NTAE	KAZ	EE'S	NFL	REGU	LAR S	SEASO	N DI	FENS	IVE	STAT	ISTI	CS										
							TAC	KLES				II.	NTERC	EPT	IONS			0. F	JMB				ST			MI	SC
DATE	TEAM         GP         GS         TK         S         A         TFL         YDS         SK         YDS         QBH         NO         YDS         LG         TD         PD         FF         FR         TD         YDS           Falcons         16         1         18         10         8         0         0         0.0         0															TK	S	Α	FF	FR	S	Α					
2017	Falcons	16	1	18	10	8	0	0	0.0	0.0	0	0	0	0	0	0	1	0	0	0	5	4	1	1	0	0	0
2018	Falcons	16	15	80	58	22	1	1	0.0	0.0	0	7	54	33	0	10	1	0	0	0	2	2	0	0	0	0	0
2019	Falcons	16	14	69	42	27	2	1	0.0	0.0	0	3	53	22	0	3	0	0	0	0	5	4	1	1	0	0	0
2020	Falcons	4	4	20	17	3	0	0	0.0	0.0	0	0	0	0	0	0	1	0	0	0	0	0	0	0	0	0	0
2021	Cowboys	17	15	51	34	17	0	0	0.0	0.0	0	2	8	8	0	4	2	0	0	0	1	1	0	0	0	0	0
2022	Steelers	5	3	10	7	3	0	0	0.0	0.0	0	1	2	2	0	1	0	0	0	0	1	0	1	0	0	0	0
NFL TO	TALS	74	52	248	168	80	3	2	0.0	0.0	0	13	117	33	0	18	5	0	0	0	14	11	3	2	0	0	0

				DA	MO	NT/	AE KA	ZEE'S	NFL	POSTS	SEASO	N DE	EFENS	IVE S	STATI	STIC	S										
							T	ACKLE	S			- 1	NTERC	CEPT	IONS			0. F	UMB				ST			MI	SC
DATE	TEAM	GP	GS	TK	S	Α	TFL	YDS	SK	YDS	QBH	NO	YDS	LG	TD	PD	FF	FR	TD	YDS	TK	S	Α	FF	FR	S	Α
2017	Falcons	2	0	0	0	0	0	0	0.0	0.0	0	0	0	0	0	0	0	0	0	0	3	3	0	1	0	0	0
2021	Cowboys	1	1	8	3	5	0	0	0.0	0.0	0	0	0	0	0	0	0	0	0	0	0	0	0	0	0	0	0
NFL TO	TALS	3	1	8	3	5	0	0	0.0	0.0	0	0	0	0	0	0	0	0	0	0	3	3	0	1	0	0	0

# SINGLE-GAME HIGHS: DEFENSIVE

Total Tackles	9 vs. Tampa Bay Buccaneers, Nov 24, 2019	Interceptions	2 vs. Carolina Panthers, Dec 08, 2019
	9 vs. New Orleans Saints, Sep 23, 20181 more at 9.		1 vs. New Orleans Saints, Nov 13, 202210 more at 1.
Solo Tackles	7 at Dallas Cowboys, Sep 20, 2020	Interception Return Yards	43 vs. Carolina Panthers, Dec 08, 2019
	7 vs. Cincinnati Bengals, Sep 30, 2018		33 at Cleveland Browns, Nov 11, 2018
	1 more at 7.	Special Teams Tackles	2 at Philadelphia Eagles, Jan 08, 2022
Passes Defensed	2 vs. Carolina Panthers, Dec 08, 2019		2 vs. Philadelphia Eagles, Sep 15, 2019
	1 vs. New Orleans Saints, Nov 13, 2022		1 more at 2.
	15 more at 1.	Special Teams Forced Fumbles	1 vs. Carolina Panthers, Dec 08, 2019
Forced Fumbles	1 vs. Washington Football Team, Dec 26, 2021		1 at Chicago Bears, Sep 10, 2017
	1 at Tampa Bay Buccaneers, Sep 09, 20213 more at 1.		
Tackles For Loss	2 vs. Los Angeles Rams, Oct 20, 2019		
100,000 1 01 2000	1 vs. New York Giants, Oct 22, 2018		
	SINGIF-GAME HIGHS - P	OSTSFASON: DEFENSIVE	
	Office diffic frame	OOIOLIIOOIII DLI LIIOITE	
Total Tackles	9 vs. San Francisco 49ers, Jan 16, 2022	Special Teams Tackles	3 at Los Angeles Rams, Jan 06, 2018

Solo Tackles

5 vs. San Francisco 49ers, Jan 16, 2022

Special Teams Forced Fumbles 1 at Los Angeles Rams, Jan 06, 2018

							TACKL	ES			II.	NTERC	EPTI	ONS			0. FI	JMB				ST			MIS	C		
DATE	OPPONENT	P/S	TI	( :	S A	SK	YDS	TFL	YDS	QBH	NO	YDS	LG	TD	PD	FF	FR	TD	YDS	TK	S	Α	FF	FR	S	Α	W/L	SCORE
09/11	at Bengals											INJL	IRED	RESE	RVE												W	23-20+
09/18	Patriots											INJU	IRED	RESE	RVE												L	14-17
09/22	at Browns											INJU	IRED	RESE	RVE												L	17-29
10/02	Jets											INJL	IRED	RESE	RVE												L	20-24
10/09	at Bills											INJL	IRED	RESE	RVE												L	3-38
10/16	Buccaneers											INJL	IRED	RESE	RVE												W	20-18
10/23	at Dolphins											INJL	IRED	RESE	RVE												L	10-16
10/30	at Eagles											INJL	IRED	RESE	RVE												L	13-35
11/13	Saints											INJL	IRED	RESE	RVE												W	20-10
11/20	Bengals	P	٠	1 1	0 1	0.0	0.0	0	0	0	0	0	0	0	0	0	0	0	0	0	0	0	0	0	0	0	L	30-37
11/28	at Colts	P	٠	1	1 (	0.0	0.0	0	0	0	0	0	0	0	0	0	0	0	0	0	0	0	0	0	0	0	W	24-17
12/04	at Falcons	S	٠	1	1 (	0.0	0.0	0	0	0	0	0	0	0	0	0	0	0	0	0	0	0	0	0	0	0	W	19-16
12/11	Ravens	S	:	3	2 1	0.0	0.0	0	0	0		0	0	0	0	0	0	0	0	1	0	1	0	0	0	0	L	14-16
2022 TO	TALS	4-2	(	6	4 2	0.0	0.0	0	0	0	0	0	0	0	0	0	0	0	0	1	0	1	0	0	0	0	5-8	
+ - Overtin	ne																											

#### 2021 GAME-BY-GAME REGULAR-SEASON STATISTICS (COWBOYS)

						TA	CKLE	S			IN	TERC	EPTI	ONS			0. Fl	UMB				ST			MIS	C		
DATE	OPPONENT	P/S	TK	S	Α	SK	YDS	TFL	YDS	QBH	NO	YDS	LG	TD	PD	FF	FR	TD	YDS	TK	S	Α	FF	FR	S	Α	W/L	SCORE
09/09	at Buccaneers	S	2	2	0	0.0	0.0	0	0	0	0	0	0	0	1	1	0	0	0	0	0	0	0	0	0	0	L	29-31
09/19	at Chargers	S	2	1	1	0.0	0.0	0	0	0	1	0	0	0	1	0	0	0	0	0	0	0	0	0	0	0	W	20-17
09/27	Eagles	S	3	1	2	0.0	0.0	0	0	0	0	0	0	0	1	0	0	0	0	0	0	0	0	0	0	0	W	41-21
10/03	Panthers	S	4	3	1	0.0	0.0	0	0	0	0	0	0	0	0	0	0	0	0	0	0	0	0	0	0	0	W	36-28
10/10	Giants	S	3	3	0	0.0	0.0	0	0	0	0	0	0	0	0	0	0	0	0	0	0	0	0	0	0	0	W	44-20
10/17	at Patriots	S	3	3	0	0.0	0.0	0	0	0	0	0	0	0	0	0	0	0	0	0	0	0	0	0	0	0	W	35-29+
10/31	at Vikings	S	2	2	0	0.0	0.0	0	0	0	0	0	0	0	0	0	0	0	0	0	0	0	0	0	0	0	W	20-16
11/07	Broncos	S	1	0	1	0.0	0.0	0	0	0	0	0	0	0	0	0	0	0	0	0	0	0	0	0	0	0	L	16-30
11/14	Falcons	Р	2	2	0	0.0	0.0	0	0	0	0	0	0	0	0	0	0	0	0	0	0	0	0	0	0	0	W	43-3
11/21	at Chiefs	Р	1	1	0	0.0	0.0	0	0	0	0	0	0	0	0	0	0	0	0	0	0	0	0	0	0	0	L	9-19
11/25	Raiders	S	4	3	1	0.0	0.0	0	0	0	0	0	0	0	0	0	0	0	0	0	0	0	0	0	0	0	L	33-36+
12/02	at Saints	S	2	1	1	0.0	0.0	0	0	0	1	8	8	0	1	0	0	0	0	0	0	0	0	0	0	0	W	27-17
12/12	at Football	S	3	2	1	0.0	0.0	0	0	0	0	0	0	0	0	0	0	0	0	0	0	0	0	0	0	0	W	27-20
	Team																											
12/19	at Giants	S	7	3	4	0.0	0.0	0	0	0	0	0	0	0	0	0	0	0	0	0	0	0	0	0	0	0	W	21-6
12/26	Football Team	S	5	3	2	0.0	0.0	0	0	0	0	0	0	0	0	1	0	0	0	0	0	0	0	0	0	0	W	56-14
01/02	Cardinals	S	1	0	1	0.0	0.0	0	0	0	0	0	0	0	0	0	0	0	0	0	0	0	0	0	0	0	L	22-25
01/08	at Eagles	S	6	4	2	0.0	0.0	0	0	0	0	0	0	0	0	0	0	0	0	1	1	0	0	0	0	0	W	51-26
2021 TO	TALS	17-15	51	34	17	0.0	0.0	0	0	0	2	8	8	0	4	2	0	0	0	1	1	0	0	0	0	0	12-5	

<sup>+ -</sup> Overtime

# 2020 GAME-BY-GAME REGULAR-SEASON STATISTICS (FALCONS)

																	•		•									
						T#	CKLE	S			11	TERC	EPTI	ONS		(	). FL	JMB				ST			MIS	C		
DATE	OPPONENT	P/S	TK	S	Α	SK	YDS	TFL	YDS	QBH	NO	YDS	LG	TD	PD	FF	FR	TD	YDS	TK	S	Α	FF	FR	S	Α	W/L	SCORE
09/13	Seahawks	S	4	4	0	0.0	0.0	0	0	0	0	0	0	0	0	0	0	0	0	0	0	0	0	0	0	0	L	25-38
09/20	at Cowboys	S	8	7	1	0.0	0.0	0	0	0	0	0	0	0	0	0	0	0	0	0	0	0	0	0	0	0	L	39-40
09/27	Bears	S	3	3	0	0.0	0.0	0	0	0	0	0	0	0	0	1	0	0	0	0	0	0	0	0	0	0	L	26-30
10/05	at Packers	S	5	3	2	0.0	0.0	0	0	0	0	0	0	0	0	0	0	0	0	0	0	0	0	0	0	0	L	16-30
10/11	Panthers											INJU	RED I	RESER	RVE												L	16-23
10/18	at Vikings											INJU	RED I	RESER	RVE												W	40-23
10/25	Lions											INJU	RED I	RESER	RVE												L	22-23
10/29	at Panthers											INJU	RED I	RESE	RVE												W	25-17
11/08	Broncos											INJU	RED I	RESER	RVE												W	34-27
11/22	at Saints											INJU	RED I	RESE	RVE												L	9-24
11/29	Raiders											INJU	RED I	RESE	RVE												W	43-6
12/06	Saints											INJU	RED I	RESE	RVE												L	16-21
12/13	at Chargers											INJU	RED I	RESE	RVE												L	17-20
12/20	Buccaneers											INJU	RED I	RESE	RVE												L	27-31
12/27	at Chiefs											INJU	RED I	RESER	RVE												L	14-17
01/03	at Buccaneers											INJU	RED I	RESER	RVE												L	27-44
2020 TO	TALS	4-4	20	17	3	0.0	0.0	0	0	0	0	0	0	0	0	1	0	0	0	0	0	0	0	0	0	0	4-12	

# 2019 GAME-BY-GAME REGULAR-SEASON STATISTICS (FALCONS)

						TA	CKLES	3			IN	TERC	EPTI	ONS			0. F	UMB				ST			MIS	C		
DATE	OPPONENT	P/S	TK	S	Α	SK	YDS	TFL	YDS	QBH	NO	YDS	LG	TD	PD	FF	FR	TD	YDS	TK	S	Α	FF	FR	S	Α	W/L	SCORE
09/08	at Vikings	P	1	1	0	0.0	0.0	0	0	0	0	0	0	0	0	0	0	0	0	0	0	0	0	0	0	0	L	12-28
09/15	Eagles	S	6	3	3	0.0	0.0	0	0	0	0	0	0	0	0	0	0	0	0	2	1	1	0	0	0	0	W	24-20
09/22	at Colts	S	6	4	2	0.0	0.0	0	0	0	0	0	0	0	0	0	0	0	0	0	0	0	0	0	0	0	L	24-27
09/29	Titans	S	1	1	0	0.0	0.0	0	0	0	0	0	0	0	0	0	0	0	0	0	0	0	0	0	0	0	L	10-24
10/06	at Texans	S	2	0	2	0.0	0.0	0	0	0	0	0	0	0	0	0	0	0	0	0	0	0	0	0	0	0	L	32-53
10/13	at Cardinals	S	4	2	2	0.0	0.0	0	0	0	0	0	0	0	0	0	0	0	0	0	0	0	0	0	0	0	L	33-34
10/20	Rams	S	8	6	2	0.0	0.0	2	1	0	0	0	0	0	0	0	0	0	0	0	0	0	0	0	0	0	L	10-37
10/27	Seahawks	S	5	5	0	0.0	0.0	0	0	0	0	0	0	0	0	0	0	0	0	1	1	0	0	0	0	0	L	20-27
11/10	at Saints	P	5	2	3	0.0	0.0	0	0	0	0	0	0	0	0	0	0	0	0	1	1	0	0	0	0	0	W	26-9
11/17	at Panthers	S	3	3	0	0.0	0.0	0	0	0	1	10	10	0	1	0	0	0	0	0	0	0	0	0	0	0	W	29-3
11/24	Buccaneers	S	9	2	7	0.0	0.0	0	0	0	0	0	0	0	0	0	0	0	0	0	0	0	0	0	0	0	L	22-35
11/28	Saints	S	4	3	1	0.0	0.0	0	0	0	0	0	0	0	0	0	0	0	0	0	0	0	0	0	0	0	L	18-26
12/08	Panthers	S	2	1	1	0.0	0.0	0	0	0	2	43	22	0	2	0	0	0	0	1	1	0	1	0	0	0	W	40-20
12/15	at 49ers	S	7	4	3	0.0	0.0	0	0	0	0	0	0	0	0	0	0	0	0	0	0	0	0	0	0	0	W	29-22
12/22	Jaguars	S	1	1	0	0.0	0.0	0	0	0	0	0	0	0	0	0	0	0	0	0	0	0	0	0	0	0	W	24-12
12/29	at Buccaneers	S	5	4	1	0.0	0.0	0	0	0	0	0	0	0	0	0	0	0	0	0	0	0	0	0	0	0	W	28-22+
2019 TO	TALS	16-14	69	42	27	0.0	0.0	2	1	0	3	53	22	0	3	0	0	0	0	5	4	1	1	0	0	0	7-9	

# 2018 GAME-BY-GAME REGULAR-SEASON STATISTICS (FALCONS)

						TA	CKLES	S			IN	TERC	EPTI	ONS			0. FI	JMB				ST			MIS	C		
DATE	OPPONENT	P/S	TK	S	Α	SK	YDS	TFL	YDS	QBH	NO	YDS	LG	TD	PD	FF	FR	TD	YDS	TK	S	Α	FF	FR	S	Α	W/L	SCORE
09/06	at Eagles	Р	2	2	0	0.0	0.0	0	0	0	0	0	0	0	1	0	0	0	0	1	1	0	0	0	0	0	L	12-18
09/16	Panthers	S	3	3	0	0.0	0.0	0	0	0	0	0	0	0	0	0	0	0	0	0	0	0	0	0	0	0	W	31-24
09/23	Saints	S	9	7	2	0.0	0.0	0	0	0	0	0	0	0	0	0	0	0	0	1	1	0	0	0	0	0	L	37-43+
09/30	Bengals	S	7	7	0	0.0	0.0	0	0	0	1	23	23	0	1	0	0	0	0	0	0	0	0	0	0	0	L	36-37
10/07	at Steelers	S	6	5	1	0.0	0.0	0	0	0	1	0	0	0	1	1	0	0	0	0	0	0	0	0	0	0	L	17-41
10/14	Buccaneers	S	4	3	1	0.0	0.0	0	0	0	1	-4	-4	0	1	0	0	0	0	0	0	0	0	0	0	0	W	34-29
10/22	Giants	S	5	3	2	0.0	0.0	1	1	0	0	0	0	0	1	0	0	0	0	0	0	0	0	0	0	0	W	23-20
11/04	at Redskins	S	5	3	2	0.0	0.0	0	0	0	1	0	0	0	1	0	0	0	0	0	0	0	0	0	0	0	W	38-14
11/11	at Browns	S	3	1	2	0.0	0.0	0	0	0	1	33	33	0	1	0	0	0	0	0	0	0	0	0	0	0	L	16-28
11/18	Cowboys	S	5	2	3	0.0	0.0	0	0	0	0	0	0	0	0	0	0	0	0	0	0	0	0	0	0	0	L	19-22
11/22	at Saints	S	5	4	1	0.0	0.0	0	0	0	1	0	0	0	1	0	0	0	0	0	0	0	0	0	0	0	L	17-31
12/02	Ravens	S	6	3	3	0.0	0.0	0	0	0	0	0	0	0	0	0	0	0	0	0	0	0	0	0	0	0	L	16-26
12/09	at Packers	S	5	4	1	0.0	0.0	0	0	0	0	0	0	0	0	0	0	0	0	0	0	0	0	0	0	0	L	20-34
12/16	Cardinals	S	6	4	2	0.0	0.0	0	0	0	0	0	0	0	0	0	0	0	0	0	0	0	0	0	0	0	W	40-14
12/23	at Panthers	S	4	3	1	0.0	0.0	0	0	0	0	0	0	0	1	0	0	0	0	0	0	0	0	0	0	0	W	24-10
12/30	at Buccaneers	S	5	4	1	0.0	0.0	0	0	0	1	2	2	0	1	0	0	0	0	0	0	0	0	0	0	0	W	34-32
2018 TO	TALS	16-15	80	58	22	0.0	0.0	- 1	1	0	7	54	33	0	10	1	0	0	0	2	2	0	0	0	0	0	7-9	

<sup>+</sup> Overtime

# 2017 GAME-BY-GAME REGULAR-SEASON STATISTICS (FALCONS)

																			,									
						T/	ACKLE	S			II.	ITERC	EPTI	ONS			0. F	UMB				ST			MIS	0		
DATE	OPPONENT	P/S	TK	S	Α	SK	YDS	TFL	YDS	QBH	NO	YDS	LG	TD	PD	FF	FR	TD	YDS	TK	S	Α	FF	FR	S	Α	W/L	SCORE
09/10	at Bears	Р	1	1	0	0.0	0.0	0	0	0	0	0	0	0	0	0	0	0	0	- 1	1	0	1	0	0	0	W	23-17
09/17	Packers	Р	0	0	0	0.0	0.0	0	0	0	0	0	0	0	0	0	0	0	0	0	0	0	0	0	0	0	W	34-23
09/24	at Lions	Р	0	0	0	0.0	0.0	0	0	0	0	0	0	0	0	0	0	0	0	0	0	0	0	0	0	0	W	30-26
10/01	Bills	S	9	4	5	0.0	0.0	0	0	0	0	0	0	0	0	1	0	0	0	0	0	0	0	0	0	0	L	17-23
10/15	Dolphins	P	0	0	0	0.0	0.0	0	0	0	0	0	0	0	0	0	0	0	0	0	0	0	0	0	0	0	L	17-20
10/22	at Patriots	P	0	0	0	0.0	0.0	0	0	0	0	0	0	0	0	0	0	0	0	0	0	0	0	0	0	0	L	7-23
10/29	at Jets	P	0	0	0	0.0	0.0	0	0	0	0	0	0	0	0	0	0	0	0	0	0	0	0	0	0	0	W	25-20
11/05	at Panthers	P	0	0	0	0.0	0.0	0	0	0	0	0	0	0	0	0	0	0	0	0	0	0	0	0	0	0	L	17-20
11/12	Cowboys	P	0	0	0	0.0	0.0	0	0	0	0	0	0	0	0	0	0	0	0	0	0	0	0	0	0	0	W	27-7
11/20	at Seahawks	P	1	1	0	0.0	0.0	0	0	0	0	0	0	0	0	0	0	0	0	1	1	0	0	0	0	0	W	34-31
11/26	Buccaneers	P	5	3	2	0.0	0.0	0	0	0	0	0	0	0	0	0	0	0	0	0	0	0	0	0	0	0	W	34-20
12/03	Vikings	P	2	1	1	0.0	0.0	0	0	0	0	0	0	0	0	0	0	0	0	0	0	0	0	0	0	0	L	9-14
12/07	Saints	P	0	0	0	0.0	0.0	0	0	0	0	0	0	0	0	0	0	0	0	2	1	1	0	0	0	0	W	20-17
12/18	at Buccaneers	P	0	0	0	0.0	0.0	0	0	0	0	0	0	0	0	0	0	0	0	1	1	0	0	0	0	0	W	24-21
12/24	at Saints	P	0	0	0	0.0	0.0	0	0	0	0	0	0	0	0	0	0	0	0	0	0	0	0	0	0	0	L	13-23
12/31	Panthers	Р	0	0	0	0.0	0.0	0	0	0	0	0	0	0	0	0	0	0	0	0	0	0	0	0	0	0	W	22-10
2017 TO	TALS	16-1	18	10	8	0.0	0.0	0	0	0	0	0	0	n	n	1	U	0	0	- 5	4	1	1	U	n	U	10-6	





HEIGHT: 6-2 Weight: 222

WEIGHT: 222 COLLEGE: Southern Utah BORN: May 10, 1993 BIRTHPLACE Henderson, NV HOW ACQUIRED: D4'16 NFL EXPERIENCE: 7th year

#### REGULAR SEASON COMPARISON: DEFENSIVE - CAROLINA PANTHERS

				Т	ACKLES									MISC	
DATE	OPP	W/L	GP/GS	TOT	SOLO	ASST	SACK	YDS.	INT	TFL	PD	QBH	TD	FF	FR
10/8/17	DET vs. CAR	L	S	2	1	1	0.0	0.0	0	0	0	0	0	0	0
TOTALS		0/1	1/1	2	1	1	0.0	0.0	0	0	0	0	0	0	0

			N	IILE	S KI	LLEB	REW	'S NF	L RE	GULAI	R SEA	SON	DEFE	NSIVI	E STA	TIST	ICS										
							TA	CKLES					INTER	CEPTI	ONS			0. F	UMB				ST			MIS	SC
DATE	TEAM	GP	GS	TK	S	Α	TFL	YDS	SK	YDS	QBH	NO	YDS	LG	TD	PD	FF	FR	TD	YDS	TK	S	Α	FF	FR	S	Α
2016	Lions	16	0	20	15	5	0	0	0.0	0.0	0	- 1	7	7	0	1	0	0	0	0	8	8	0	0	0	0	0
2017	Lions	16	3	31	25	6	1	4	0.0	0.0	1	1	35	35t	1	5	1	0	0	0	7	7	0	0	0	0	0
2018	Lions	16	0	0	0	0	0	0	0.0	0.0	0	0	0	0	0	0	0	0	0	0	7	5	2	0	0	0	0
2019	Lions	15	1	5	5	0	0	0	0.0	0.0	0	0	0	0	0	0	0	0	0	0	15	13	2	0	0	0	0
2020	Lions	15	0	0	0	0	0	0	0.0	0.0	0	0	0	0	0	0	0	0	0	0	12	10	2	0	0	0	0
2021	Steelers	17	0	6	5	1	1	0	0.0	0.0	0	0	0	0	0	0	0	0	0	0	7	4	3	0	0	0	0
2022	Steelers	13	0	0	0	0	0	0	0.0	0.0	0	0	0	0	0	0	0	0	0	0	3	1	2	0	0	0	0
NFL TO	TALS	108	4	62	50	12	2	4	0.0	0.0	1	2	42	35T	1	6	1	0	0	0	59	48	11	0	0	0	0

				MI	LES	KIL	LEBR	EW'S	NFL	POSTS	SEASO	N DE	FENS	IVE S	TATI	STIC	S										
							T/	CKLE	S				NTERO	EPTI	ONS			0. F	UMB				ST			MIS	C
DATE	TEAM	GP	GS	TK	S	Α	TFL	YDS	SK	YDS	QBH	NO	YDS	LG	TD	PD	FF	FR	TD	YDS	TK	S	Α	FF	FR	S	Α
2016	Lions	1	0	1	1	0	0	0	0.0	0.0	0	0	0	0	0	0	0	0	0	0	0	0	0	0	0	0	0
2021	Steelers	1	0	1	0	1	0	0	0.0	0.0	0	0	0	0	0	0	0	0	0	0	2	1	1	0	0	0	0
NFL TO	TALS	2	0	2	1	1	0	0	0.0	0.0	0	0	0	0	0	0	0	0	0	0	2	1	1	0	0	0	0

#### SINGLE-GAME HIGHS: DEFENSIVE

**Total Tackles** 8 vs. Atlanta Falcons, Sep 24, 2017 Tackles For Loss 1 at Minnesota Vikings, Dec 09, 2021 5 vs. Jacksonville Jaguars, Nov 20, 2016 1 vs. Arizona Cardinals, Sep 10, 2017 Solo Tackles 7 vs. Atlanta Falcons, Sep 24, 2017 Interceptions 1 vs. Arizona Cardinals, Sep 10, 2017 1 at New Orleans Saints, Dec 04, 2016 4 vs. Minnesota Vikings, Nov 24, 2016 ...1 more at 4. Interception Return Yards 35 vs. Arizona Cardinals, Sep 10, 2017 2 at Minnesota Vikings, Oct 01, 2017 7 at New Orleans Saints, Dec 04, 2016 Passes Defensed 2 vs. Arizona Cardinals, Sep 10, 2017 2 at Cleveland Browns, Oct 31, 2021 Special Teams Tackles Forced Fumbles 1 at New Orleans Saints, Oct 15, 2017 2 at Green Bay Packers, Oct 03, 2021 ...11 more at 2.

#### SINGLE-GAME HIGHS - POSTSEASON: DEFENSIVE

Total Tackles 1 at Kansas City Chiefs, Jan 16, 2022 Special Teams Tackles 2 at Kansas City Chiefs, Jan 16, 2022

1 at Seattle Seahawks, Jan 07, 2017

Solo Tackles 1 at Seattle Seahawks, Jan 07, 2017

						T	ACKL	ES			ll ll	ITERC	EPTI	ONS			0. F	UMB				ST			MIS	C		
DATE	OPPONENT	P/S	TK	S	Α	SK	YDS	TFL	YDS	QBH	NO	YDS	LG	TD	PD	FF	FR	TD	YDS	TK	S	Α	FF	FR	S	Α	W/L	SCORE
09/11	at Bengals	P	0	0	0	0.0	0.0	0	0	0	0	0	0	0	0	0	0	0	0	0	0	0	0	0	0	0	W	23-20+
09/18	Patriots	Р	0	0	0	0.0	0.0	0	0	0	0	0	0	0	0	0	0	0	0	0	0	0	0	0	0	0	L	14-17
09/22	at Browns	P	0	0	0	0.0	0.0	0	0	0	0	0	0	0	0	0	0	0	0	1	1	0	0	0	0	0	L	17-29
10/02	Jets	P	0	0	0	0.0	0.0	0	0	0	0	0	0	0	0	0	0	0	0	0	0	0	0	0	0	0	L	20-24
10/09	at Bills	P	0	0	0	0.0	0.0	0	0	0	0	0	0	0	0	0	0	0	0	0	0	0	0	0	0	0	L	3-38
10/16	Buccaneers	P	0	0	0	0.0	0.0	0	0	0	0	0	0	0	0	0	0	0	0	1	0	1	0	0	0	0	W	20-18
10/23	at Dolphins	P	0	0	0	0.0	0.0	0	0	0	0	0	0	0	0	0	0	0	0	1	0	1	0	0	0	0	L	10-16
10/30	at Eagles	P	0	0	0	0.0	0.0	0	0	0	0	0	0	0	0	0	0	0	0	0	0	0	0	0	0	0	L	13-35
11/13	Saints	P	0	0	0	0.0	0.0	0	0	0	0	0	0	0	0	0	0	0	0	0	0	0	0	0	0	0	W	20-10
11/20	Bengals	P	0	0	0	0.0	0.0	0	0	0	0	0	0	0	0	0	0	0	0	0	0	0	0	0	0	0	L	30-37
11/28	at Colts	P	0	0	0	0.0	0.0	0	0	0	0	0	0	0	0	0	0	0	0	0	0	0	0	0	0	0	W	24-17
12/04	at Falcons	P	0	0	0	0.0	0.0	0	0	0	0	0	0	0	0	0	0	0	0	0	0	0	0	0	0	0	W	19-16
12/11	Ravens	P	0	0	0	0.0	0.0	0	0	0	0	0	0	0	0	0	0	0	0	0	0	0	0	0	0	0	L	14-16
2022 TO	TALS	13-0	0	n	n	0.0	0.0	0	0	0	0	0	n	n	n	0	n	0	n	3	1	2	n	n	0	n	5-8	

						T.	ACKLE	ES			l)	ITERC	EPTI	ONS			0. F	JMB				ST			MIS	C		
DATE	OPPONENT	P/S	TK	S	Α	SK	YDS	TFL	YDS	QBH	NO	YDS	LG	TD	PD	FF	FR	TD	YDS	TK	S	Α	FF	FR	S	Α	W/L	SCORE
09/12	at Bills	Р	0	0	0	0.0	0.0	0	0	0	0	0	0	0	0	0	0	0	0	0	0	0	0	0	0	0	W	23-16
09/19	Raiders	P	0	0	0	0.0	0.0	0	0	0	0	0	0	0	0	0	0	0	0	0	0	0	0	0	0	0	L	17-26
09/26	Bengals	P	0	0	0	0.0	0.0	0	0	0	0	0	0	0	0	0	0	0	0	0	0	0	0	0	0	0	L	10-24
10/03	at Packers	P	0	0	0	0.0	0.0	0	0	0	0	0	0	0	0	0	0	0	0	2	1	1	0	0	0	0	L	17-27
10/10	Broncos	P	0	0	0	0.0	0.0	0	0	0	0	0	0	0	0	0	0	0	0	0	0	0	0	0	0	0	W	27-19
10/17	Seahawks	P	0	0	0	0.0	0.0	0	0	0	0	0	0	0	0	0	0	0	0	1	0	1	0	0	0	0	W	23-20+
10/31	at Browns	P	0	0	0	0.0	0.0	0	0	0	0	0	0	0	0	0	0	0	0	2	2	0	0	0	0	0	W	15-10
11/08	Bears	P	0	0	0	0.0	0.0	0	0	0	0	0	0	0	0	0	0	0	0	0	0	0	0	0	0	0	W	29-27
11/14	Lions	P	1	1	0	0.0	0.0	0	0	0	0	0	0	0	0	0	0	0	0	0	0	0	0	0	0	0	T	16-16
11/21	at Chargers	P	0	0	0	0.0	0.0	0	0	0	0	0	0	0	0	0	0	0	0	- 1	1	0	0	0	0	0	L	37-41
11/28	at Bengals	P	0	0	0	0.0	0.0	0	0	0	0	0	0	0	0	0	0	0	0	0	0	0	0	0	0	0	L	10-41
12/05	Ravens	P	0	0	0	0.0	0.0	0	0	0	0	0	0	0	0	0	0	0	0	- 1	0	1	0	0	0	0	W	20-19
12/09	at Vikings	P	2	2	0	0.0	0.0	1	0	0	0	0	0	0	0	0	0	0	0	0	0	0	0	0	0	0	L	28-36
12/19	Titans	P	1	1	0	0.0	0.0	0	0	0	0	0	0	0	0	0	0	0	0	0	0	0	0	0	0	0	W	19-13
12/26	at Chiefs	P	0	0	0	0.0	0.0	0	0	0	0	0	0	0	0	0	0	0	0	0	0	0	0	0	0	0	L	10-36
01/03	Browns	P	0	0	0	0.0	0.0	0	0	0	0	0	0	0	0	0	0	0	0	0	0	0	0	0	0	0	W	26-14
01/09	at Ravens	P	2	1	1	0.0	0.0	0	0	0	0	0	0	0	0	0	0	0	0	0	0	0	0	0	0	0	W	16-13+
2021 TO	TALS	17-0	6	5	1	0.0	0.0	1	0	0	0	0	0	0	0	0	0	0	0	7	4	3	0	0	0	0	9-7-1	

#### + - Overtime

## 2020 GAME-BY-GAME REGULAR-SEASON STATISTICS (LIONS)

						T	ACKL	ES			- IN	ITERC	EPTI	ONS			0. F	UMB			5	Τ			MIS	C		
DATE	OPPONENT	P/S	TK	S	Α	SK	YDS	TFL	YDS	QBH	NO	YDS	LG	TD	PD	FF	FR	TD	YDS	TK	S	Α	FF	FR	S	Α	W/L	SCORE
09/13	Bears	Р	0	0	0	0.0	0.0	0	0	0	0	0	0	0	0	0	0	0	0	0	0	0	0	0	0	0	L	23-27
09/20	at Packers	Р	0	0	0	0.0	0.0	0	0	0	0	0	0	0	0	0	0	0	0	0	0	0	0	0	0	0	L	21-42
09/27	at Cardinals	Р	0	0	0	0.0	0.0	0	0	0	0	0	0	0	0	0	0	0	0	1	1	0	0	0	0	0	W	26-23
10/04	Saints	P	0	0	0	0.0	0.0	0	0	0	0	0	0	0	0	0	0	0	0	2	2	0	0	0	0	0	L	29-35
10/18	at Jaguars	P	0	0	0	0.0	0.0	0	0	0	0	0	0	0	0	0	0	0	0	2	0	2	0	0	0	0	W	34-16
10/25	at Falcons											ON	NAC	TIVE	LIST												W	23-22
11/01	Colts	P	0	0	0	0.0	0.0	0	0	0	0	0	0	0	0	0	0	0	0	1	1	0	0	0	0	0	L	21-41
11/08	at Vikings	P	0	0	0	0.0	0.0	0	0	0	0	0	0	0	0	0	0	0	0	1	1	0	0	0	0	0	L	20-34
11/15	Football Team	P	0	0	0	0.0	0.0	0	0	0	0	0	0	0	0	0	0	0	0	1	1	0	0	0	0	0	W	30-27
11/22	at Panthers	P	0	0	0	0.0	0.0	0	0	0	0	0	0	0	0	0	0	0	0	1	1	0	0	0	0	0	L	0-20
11/26	Texans	P	0	0	0	0.0	0.0	0	0	0	0	0	0	0	0	0	0	0	0	0	0	0	0	0	0	0	L	25-41
12/06	at Bears	P	0	0	0	0.0	0.0	0	0	0	0	0	0	0	0	0	0	0	0	1	1	0	0	0	0	0	W	34-30
12/13	Packers	P	0	0	0	0.0	0.0	0	0	0	0	0	0	0	0	0	0	0	0	0	0	0	0	0	0	0	L	24-31
12/20	at Titans	P	0	0	0	0.0	0.0	0	0	0	0	0	0	0	0	0	0	0	0	1	1	0	0	0	0	0	L	25-46
12/26	Buccaneers	P	0	0	0	0.0	0.0	0	0	0	0	0	0	0	0	0	0	0	0	1	1	0	0	0	0	0	L	7-47
01/03	Vikings	Р	0	0	0	0.0	0.0	0	0	0	0	0	0	0	0	0	0	0	0	0	0	0	0	0	0	0	L	35-37
2020 TO	TALS	15-0	0	0	0	0.0	0.0	0	0	0	0	0	0	0	0	0	0	0	0	12	10	2	0	0	0	0	5-11	

# 2019 GAME-BY-GAME REGULAR-SEASON STATISTICS (LIONS)

						T.	ACKLI	ES			- II	ITERC	EPTI	ONS			0. F	JMB				Τ			MISC	1		
DATE	OPPONENT	P/S	TK	S	Α	SK	YDS	TFL	YDS	QBH	NO	YDS	LG	TD	PD	FF	FR	TD	YDS	TK	S	Α	FF	FR	S	Α	W/L	SCORE
09/08	at Cardinals	Р	0	0	0	0.0	0.0	0	0	0	0	0	0	0	0	0	0	0	0	2	2	0	0	0	0	0	T	27-27+
09/15	Chargers	P	0	0	0	0.0	0.0	0	0	0	0	0	0	0	0	0	0	0	0	0	0	0	0	0	0	0	W	13-10
09/22	at Eagles	P	0	0	0	0.0	0.0	0	0	0	0	0	0	0	0	0	0	0	0	2	2	0	0	0	0	0	W	27-24
09/29	Chiefs	Р	0	0	0	0.0	0.0	0	0	0	0	0	0	0	0	0	0	0	0	0	0	0	0	0	0	0	L	30-34
10/14	at Packers	P	0	0	0	0.0	0.0	0	0	0	0	0	0	0	0	0	0	0	0	1	1	0	0	0	0	0	L	22-23
10/20	Vikings	P	0	0	0	0.0	0.0	0	0	0	0	0	0	0	0	0	0	0	0	2	2	0	0	0	0	0	L	30-42
10/27	Giants	P	2	2	0	0.0	0.0	0	0	0	0	0	0	0	0	0	0	0	0	2	1	1	0	0	0	0	W	31-26
11/03	at Raiders	P	0	0	0	0.0	0.0	0	0	0	0	0	0	0	0	0	0	0	0	1	1	0	0	0	0	0	L	24-31
11/10	at Bears												INA	CTIV	E												L	13-20
11/17	Cowboys	P	0	0	0	0.0	0.0	0	0	0	0	0	0	0	0	0	0	0	0	1	1	0	0	0	0	0	L	27-35
11/24	at Redskins	P	0	0	0	0.0	0.0	0	0	0	0	0	0	0	0	0	0	0	0	0	0	0	0	0	0	0	L	16-19
11/28	Bears	P	0	0	0	0.0	0.0	0	0	0	0	0	0	0	0	0	0	0	0	1	1	0	0	0	0	0	L	20-24
12/08	at Vikings	P	0	0	0	0.0	0.0	0	0	0	0	0	0	0	0	0	0	0	0	0	0	0	0	0	0	0	L	7-20
12/15	Buccaneers	P	0	0	0	0.0	0.0	0	0	0	0	0	0	0	0	0	0	0	0	1	1	0	0	0	0	0	L	17-38
12/22	at Broncos	Р	0	0	0	0.0	0.0	0	0	0	0	0	0	0	0	0	0	0	0	1	0	1	0	0	0	0	L	17-27
12/29	Packers	S	3	3	0	0.0	0.0	0	0	0	0	0	0	0	0	0	0	0	0	1	1	0	0	0	0	0	L	20-23
2019 TO	TALS	15-1	5	5	0	0.0	0.0	0	0	0	0	0	0	0	0	0	0	0	0	15	13	2	0	0	0	0	3-12-1	

#### + - Overtime

						T/	ACKLE	S			ll ll	ITERC	EPTI	ONS			0. F	UMB				ST			MIS	;		
DATE	OPPONENT	P/S	TK	S	Α	SK	YDS	TFL	YDS	QBH	NO	YDS	LG	TD	PD	FF	FR	TD	YDS	TK	S	Α	FF	FR	S	Α	W/L	SCORE
09/10	Jets	Р	0	0	0	0.0	0.0	0	0	0	0	0	0	0	0	0	0	0	0	0	0	0	0	0	0	0	L	17-48
09/16	at 49ers	P	0	0	0	0.0	0.0	0	0	0	0	0	0	0	0	0	0	0	0	0	0	0	0	0	0	0	L	27-30
09/23	Patriots	P	0	0	0	0.0	0.0	0	0	0	0	0	0	0	0	0	0	0	0	1	1	0	0	0	0	0	W	26-10
09/30	at Cowboys	P	0	0	0	0.0	0.0	0	0	0	0	0	0	0	0	0	0	0	0	0	0	0	0	0	0	0	L	24-26
10/07	Packers	P	0	0	0	0.0	0.0	0	0	0	0	0	0	0	0	0	0	0	0	0	0	0	0	0	0	0	W	31-23
10/21	at Dolphins	P	0	0	0	0.0	0.0	0	0	0	0	0	0	0	0	0	0	0	0	1	0	1	0	0	0	0	W	32-21
10/28	Seahawks	P	0	0	0	0.0	0.0	0	0	0	0	0	0	0	0	0	0	0	0	0	0	0	0	0	0	0	L	14-28
11/04	at Vikings	P	0	0	0	0.0	0.0	0	0	0	0	0	0	0	0	0	0	0	0	1	0	1	0	0	0	0	L	9-24
11/11	at Bears	P	0	0	0	0.0	0.0	0	0	0	0	0	0	0	0	0	0	0	0	0	0	0	0	0	0	0	L	22-34
11/18	Panthers	P	0	0	0	0.0	0.0	0	0	0	0	0	0	0	0	0	0	0	0	0	0	0	0	0	0	0	W	20-19
11/22	Bears	P	0	0	0	0.0	0.0	0	0	0	0	0	0	0	0	0	0	0	0	0	0	0	0	0	0	0	L	16-23
12/02	Rams	P	0	0	0	0.0	0.0	0	0	0	0	0	0	0	0	0	0	0	0	2	2	0	0	0	0	0	L	16-30
12/09	at Cardinals	P	0	0	0	0.0	0.0	0	0	0	0	0	0	0	0	0	0	0	0	0	0	0	0	0	0	0	W	17-3
12/16	at Bills	P	0	0	0	0.0	0.0	0	0	0	0	0	0	0	0	0	0	0	0	0	0	0	0	0	0	0	L	13-14
12/23	Vikings	P	0	0	0	0.0	0.0	0	0	0	0	0	0	0	0	0	0	0	0	0	0	0	0	0	0	0	L	9-27
12/30	at Packers	P	0	0	0	0.0	0.0	0	0	0	0	0	0	0	0	0	0	0	0	2	2	0	0	0	0	0	W	31-0
2018 TO	TALS	16-0	0	0	0	0.0	0.0	0	0	0	0	0	0	0	0	0	0	0	0	7	5	2	0	0	0	0	6-10	

						T/	ACKLE	S			l I	NTERC	EPTIC	DNS			0. F					ST			MIS	C		
DATE	OPPONENT	P/S	TK	S	Α	SK	YDS	TFL	YDS	QBH	NO	YDS	LG	TD	PD	FF	FR	TD	YDS	TK	S	Α	FF	FR	S	Α	W/L	SCORE
09/10	Cardinals	Р	2	2	0	0.0	0.0	1	4	0	1	35	35	1	2	0	0	0	0	1	1	0	0	0	0	0	W	35-23
09/18	at Giants	P	4	3	1	0.0	0.0	0	0	0	0	0	0	0	1	0	0	0	0	0	0	0	0	0	0	0	W	24-10
09/24	Falcons	S	8	7	1	0.0	0.0	0	0	0	0	0	0	0	0	0	0	0	0	1	1	0	0	0	0	0	L	26-30
10/01	at Vikings	S	3	3	0	0.0	0.0	0	0	0	0	0	0	0	2	0	0	0	0	0	0	0	0	0	0	0	W	14-7
10/08	Panthers	S	2	1	1	0.0	0.0	0	0	0	0	0	0	0	0	0	0	0	0	0	0	0	0	0	0	0	L	24-27
10/15	at Saints	P	2	1	1	0.0	0.0	0	0	0	0	0	0	0	0	1	0	0	0	0	0	0	0	0	0	0	L	38-52
10/29	Steelers	P	2	2	0	0.0	0.0	0	0	0	0	0	0	0	0	0	0	0	0	0	0	0	0	0	0	0	L	15-20
11/06	at Packers	P	1	1	0	0.0	0.0	0	0	0	0	0	0	0	0	0	0	0	0	1	1	0	0	0	0	0	W	30-17
11/12	Browns	P	1	1	0	0.0	0.0	0	0	0	0	0	0	0	0	0	0	0	0	0	0	0	0	0	0	0	W	38-24
11/19	at Bears	P	1	1	0	0.0	0.0	0	0	0	0	0	0	0	0	0	0	0	0	0	0	0	0	0	0	0	W	27-24
11/23	Vikings	P	2	2	0	0.0	0.0	0	0	1	0	0	0	0	0	0	0	0	0	1	1	0	0	0	0	0	L	23-30
12/03	at Ravens	P	3	1	2	0.0	0.0	0	0	0	0	0	0	0	0	0	0	0	0	0	0	0	0	0	0	0	L	20-44
12/10	at Buccaneers	P	0	0	0	0.0	0.0	0	0	0	0	0	0	0	0	0	0	0	0	1	1	0	0	0	0	0	W	24-21
12/16	Bears	P	0	0	0	0.0	0.0	0	0	0	0	0	0	0	0	0	0	0	0	0	0	0	0	0	0	0	W	20-10
12/24	at Bengals	Р	0	0	0	0.0	0.0	0	0	0	0	0	0	0	0	0	0	0	0	0	0	0	0	0	0	0	L	17-26
12/31	Packers	Р	0	0	0	0.0	0.0	0	0	0	0	0	0	0	0	0	0	0	0	2	2	0	0	0	0	0	W	35-11
2017 TO	TALS	16-3	31	25	6	0.0	0.0	1	4	1	1	35	35T	1	5	1	0	0	0	7	7	0	0	0	0	0	9-7	

																	•		•									
						T/	CKLE	S			- IN	ITERC	EPTI	ONS			0. F	UMB				ST			MIS	0		
DATE	OPPONENT	P/S	TK	S	Α	SK	YDS	TFL	YDS	QBH	NO	YDS	LG	TD	PD	FF	FR	TD	YDS	TK	S	Α	FF	FR	S	Α	W/L	SCORE
09/11	at Colts	P	0	0	0	0.0	0.0	0	0	0	0	0	0	0	0	0	0	0	0	0	0	0	0	0	0	0	W	39-35
09/18	Titans	P	0	0	0	0.0	0.0	0	0	0	0	0	0	0	0	0	0	0	0	0	0	0	0	0	0	0	L	15-16
09/25	at Packers	P	0	0	0	0.0	0.0	0	0	0	0	0	0	0	0	0	0	0	0	0	0	0	0	0	0	0	L	27-34
10/02	at Bears	P	1	1	0	0.0	0.0	0	0	0	0	0	0	0	0	0	0	0	0	0	0	0	0	0	0	0	L	14-17
10/09	Eagles	P	0	0	0	0.0	0.0	0	0	0	0	0	0	0	0	0	0	0	0	0	0	0	0	0	0	0	W	24-23
10/16	Rams	P	0	0	0	0.0	0.0	0	0	0	0	0	0	0	0	0	0	0	0	0	0	0	0	0	0	0	W	31-28
10/23	Redskins	P	1	0	1	0.0	0.0	0	0	0	0	0	0	0	0	0	0	0	0	0	0	0	0	0	0	0	W	20-17
10/30	at Texans	P	2	1	1	0.0	0.0	0	0	0	0	0	0	0	0	0	0	0	0	2	2	0	0	0	0	0	L	13-20
11/06	at Vikings	P	0	0	0	0.0	0.0	0	0	0	0	0	0	0	0	0	0	0	0	2	2	0	0	0	0	0	W	22-16+
11/20	Jaguars	P	5	4	1	0.0	0.0	0	0	0	0	0	0	0	0	0	0	0	0	0	0	0	0	0	0	0	W	26-19
11/24	Vikings	P	4	4	0	0.0	0.0	0	0	0	0	0	0	0	0	0	0	0	0	1	1	0	0	0	0	0	W	16-13
12/04	at Saints	Р	2	2	0	0.0	0.0	0	0	0	1	7	7	0	1	0	0	0	0	1	1	0	0	0	0	0	W	28-13
12/11	Bears	P	0	0	0	0.0	0.0	0	0	0	0	0	0	0	0	0	0	0	0	0	0	0	0	0	0	0	W	20-17
12/18	at Giants	P	1	0	1	0.0	0.0	0	0	0	0	0	0	0	0	0	0	0	0	1	1	0	0	0	0	0	L	6-17
12/26	at Cowboys	Р	0	0	0	0.0	0.0	0	0	0	0	0	0	0	0	0	0	0	0	1	1	0	0	0	0	0	L	21-42
01/01	Packers	Р	4	3	1	0.0	0.0	0	0	0	0	0	0	0	0	0	0	0	0	0	0	0	0	0	0	0	L	24-31
2016 TO	TALS	16-0	20	15	5	0.0	0.0	0	0	0	1	7	7	0	1	0	0	0	0	8	8	0	0	0	0	0	9-7	

<sup>-</sup> Overtime



TEAM

Steelers

Steelers

2021

2022

NFL TOTALS

# AR CHRISTIAN KUNTZ

HEIGHT: 6-1 WEIGHT: 228 COLLEGE: Duquesne BORN: April 13, 1994 BIRTHPLACE Pittsburgh, PA HOW ACQUIRED: FA 20 NFL EXPERIENCE: 2nd year



# CHRISTIAN KUNTZ'S NFL REGULAR SEASON STATISTICS GP 17 13 30

			CHRISTIAN KUNTZ'S NFL POSTSEASON STATISTICS
DATE	TEAM	GP	
2021	Steelers	1	
NFL TO	TALS	1	

			C	HRI	STL	AN I	KUNT	Z'S N	FL RE	GULA	R SEA	SON	DEFE	NSIV	E ST	ATIST	ICS										
							T	ACKLE	S				NTERO	EPT	IONS			0. F	UMB				ST			MIS	C
DATE	TEAM	GP	GS	TK	S	Α	TFL	YDS	SK	YDS	QBH	NO	YDS	LG	TD	PD	FF	FR	TD	YDS	TK	S	Α	FF	FR	S	Α
2021	Steelers	17	0	0	0	0	0	0	0.0	0.0	0	0	0	0	0	0	0	0	0	0	2	2	0	0	0	0	0
2022	Steelers	13	0	0	0	0	0	0	0.0	0.0	0	0	0	0	0	0	0	0	0	0	0	0	0	0	0	0	0
NFL TO	TALS	30	0	0	0	0	0	0	0.0	0.0	0	0	0	0	0	0	0	0	0	0	2	2	0	0	0	0	0

				CH	IRIS	TIA	N KU	NTZ'S	NFL	POST	SEASO	N DE	FENS	IVE S	TAT	ISTIC	S										
							T	ACKLE	S				NTERO	EPTI	ONS			0. F	UMB				ST			MI	SC
DATE	TEAM	GP	GS	TK	S	Α	TFL	YDS	SK	YDS	QBH	NO	YDS	LG	TD	PD	FF	FR	TD	YDS	TK	S	Α	FF	FR	S	Α
2021	Steelers	1	0	0	0	0	0	0	0.0	0.0	0	0	0	0	0	0	0	0	0	0	0	0	0	0	0	0	0
NFL TO	TALS	1	0	0	0	0	0	0	0.0	0.0	0	0	0	0	0	0	0	0	0	0	0	0	0	0	0	0	0

#### SINGLE-GAME HIGHS: DEFENSIVE

Special Teams Tackles

1 vs. Denver Broncos, Oct 10, 2021 1 at Green Bay Packers, Oct 03, 2021

	OPPONENT		
	at Bengals	Р	
3	Patriots	P	
22	at Browns	P	
)2	Jets	P	
9	at Bills	P	
5	Buccaneers	P	
3	at Dolphins	P	
30	at Eagles	P	
3	Saints	Р	
0	Bengals	Р	
28	at Colts	P	
04	at Falcons	P	
1	Ravens	P	
TO	TALS	13	

						T	ACKL	ES			l)	ITERC	EPTI	ONS			0. F	UMB				ST			MIS	C		
DATE	OPPONENT	P/S	TK	S	Α	SK	YDS	TFL	YDS	QBH	NO	YDS	LG	TD	PD	FF	FR	TD	YDS	TK	S	Α	FF	FR	S	Α	W/L	SCORE
09/11	at Bengals	P	0	0	0	0.0	0.0	0	0	0	0	0	0	0	0	0	0	0	0	0	0	0	0	0	0	0	W	23-20+
09/18	Patriots	P	0	0	0	0.0	0.0	0	0	0	0	0	0	0	0	0	0	0	0	0	0	0	0	0	0	0	L	14-17
09/22	at Browns	P	0	0	0	0.0	0.0	0	0	0	0	0	0	0	0	0	0	0	0	0	0	0	0	0	0	0	L	17-29
10/02	Jets	P	0	0	0	0.0	0.0	0	0	0	0	0	0	0	0	0	0	0	0	0	0	0	0	0	0	0	L	20-24
10/09	at Bills	P	0	0	0	0.0	0.0	0	0	0	0	0	0	0	0	0	0	0	0	0	0	0	0	0	0	0	L	3-38
10/16	Buccaneers	P	0	0	0	0.0	0.0	0	0	0	0	0	0	0	0	0	0	0	0	0	0	0	0	0	0	0	W	20-18
10/23	at Dolphins	P	0	0	0	0.0	0.0	0	0	0	0	0	0	0	0	0	0	0	0	0	0	0	0	0	0	0	L	10-16
10/30	at Eagles	P	0	0	0	0.0	0.0	0	0	0	0	0	0	0	0	0	0	0	0	0	0	0	0	0	0	0	L	13-35
11/13	Saints	P	0	0	0	0.0	0.0	0	0	0	0	0	0	0	0	0	0	0	0	0	0	0	0	0	0	0	W	20-10
11/20	Bengals	P	0	0	0	0.0	0.0	0	0	0	0	0	0	0	0	0	0	0	0	0	0	0	0	0	0	0	L	30-37
11/28	at Colts	P	0	0	0	0.0	0.0	0	0	0	0	0	0	0	0	0	0	0	0	0	0	0	0	0	0	0	W	24-17
12/04	at Falcons	P	0	0	0	0.0	0.0	0	0	0	0	0	0	0	0	0	0	0	0	0	0	0	0	0	0	0	W	19-16
12/11	Ravens	P	0	0	0	0.0	0.0	0	0	0	0	0	0	0	0	0	0	0	0	0	0	0	0	0	0	0	L	14-16
2022 TO	TALS	13-0	0	n	U	0.0	0.0	0	0	0	0	U	n	n	U	U	n	n	0	0	U	U	n	U	0	U	5-8	

<sup>2022</sup> TOTALS + - Overtime

#### 2021 GAME-BY-GAME REGULAR-SEASON STATISTICS (STEELERS)

						T.	ACKLI	S			II.	ITERC	EPTI	ONS			0. F	UMB				ST			MIS	C		
DATE	OPPONENT	P/S	TK	S	Α	SK	YDS	TFL	YDS	QBH	NO	YDS	LG	TD	PD	FF	FR	TD	YDS	TK	S	Α	FF	FR	S	Α	W/L	SCORE
09/12	at Bills	P	0	0	0	0.0	0.0	0	0	0	0	0	0	0	0	0	0	0	0	0	0	0	0	0	0	0	W	23-16
09/19	Raiders	P	0	0	0	0.0	0.0	0	0	0	0	0	0	0	0	0	0	0	0	0	0	0	0	0	0	0	L	17-26
09/26	Bengals	P	0	0	0	0.0	0.0	0	0	0	0	0	0	0	0	0	0	0	0	0	0	0	0	0	0	0	L	10-24
10/03	at Packers	P	0	0	0	0.0	0.0	0	0	0	0	0	0	0	0	0	0	0	0	1	1	0	0	0	0	0	L	17-27
10/10	Broncos	P	0	0	0	0.0	0.0	0	0	0	0	0	0	0	0	0	0	0	0	1	1	0	0	0	0	0	W	27-19
10/17	Seahawks	P	0	0	0	0.0	0.0	0	0	0	0	0	0	0	0	0	0	0	0	0	0	0	0	0	0	0	W	23-20+
10/31	at Browns	P	0	0	0	0.0	0.0	0	0	0	0	0	0	0	0	0	0	0	0	0	0	0	0	0	0	0	W	15-10
11/08	Bears	P	0	0	0	0.0	0.0	0	0	0	0	0	0	0	0	0	0	0	0	0	0	0	0	0	0	0	W	29-27
11/14	Lions	P	0	0	0	0.0	0.0	0	0	0	0	0	0	0	0	0	0	0	0	0	0	0	0	0	0	0	T	16-16
11/21	at Chargers	P	0	0	0	0.0	0.0	0	0	0	0	0	0	0	0	0	0	0	0	0	0	0	0	0	0	0	L	37-41
11/28	at Bengals	P	0	0	0	0.0	0.0	0	0	0	0	0	0	0	0	0	0	0	0	0	0	0	0	0	0	0	L	10-41
12/05	Ravens	P	0	0	0	0.0	0.0	0	0	0	0	0	0	0	0	0	0	0	0	0	0	0	0	0	0	0	W	20-19
12/09	at Vikings	P	0	0	0	0.0	0.0	0	0	0	0	0	0	0	0	0	0	0	0	0	0	0	0	0	0	0	L	28-36
12/19	Titans	P	0	0	0	0.0	0.0	0	0	0	0	0	0	0	0	0	0	0	0	0	0	0	0	0	0	0	W	19-13
12/26	at Chiefs	P	0	0	0	0.0	0.0	0	0	0	0	0	0	0	0	0	0	0	0	0	0	0	0	0	0	0	L	10-36
01/03	Browns	P	0	0	0	0.0	0.0	0	0	0	0	0	0	0	0	0	0	0	0	0	0	0	0	0	0	0	W	26-14
01/09	at Ravens	P	0	0	0	0.0	0.0	0	0	0	0	0	0	0	0	0	0	0	0	0	0	0	0	0	0	0	W	16-13+
2021 TC	TALS	17-0	0	0	0	0.0	0.0	0	0	0	0	0	0	0	0	0	0	0	0	2	2	0	0	0	0	0	9-7-1	

<sup>+ -</sup> Overtime

# 2021 GAME-BY-GAME POSTSEASON STATISTICS (STEELERS)

						T.	ACKLE	S			- 1	ITERC	EPTI	ONS			0. F	UMB				ST			MIS	C		
DATE	OPPONENT	P/S	TK	S	Α	SK	YDS	TFL	YDS	QBH	NO	YDS	LG	TD	PD	FF	FR	TD	YDS	TK	S	Α	FF	FR	S	Α	W/L	SCORE
01/16	at Chiefs	Р	0	0	0	0.0	0.0	0	0	0	0	0	0	0	0	0	0	0	0	0	0	0	0	0	0	0	L	21-42
2021 TO	PIATO	1-0	n	n	n	0.0	0.0	n	n	0	n	0	n	n	n	n	n	n	n	n	n	n	n	n	n	n	0-1	



				DEN	IAR	VIN	LEAL	'S NF	L REC	GULAF	R SEAS	ON E	DEFEN	SIVE	STA	TISTI	CS										
							T.	ACKLE	S			ı	NTERO	EPT	IONS			0. F	UMB				ST			MIS	SC
DATE	TEAM	GP	GS	TK	S	Α	TFL	YDS	SK	YDS	QBH	NO	YDS	LG	TD	PD	FF	FR	TD	YDS	TK	S	Α	FF	FR	S	Α
2022	Steelers	7	1	9	5	4	1	0	0.0	0.0	0	0	0	0	0	3	0	0	0	0	0	0	0	0	0	0	0
NFL TO	TALS	7	1	9	5	4	1	0	0.0	0.0	0	0	0	0	0	3	0	0	0	0	0	0	0	0	0	0	0

# SINGLE-GAME HIGHS: DEFENSIVE

Total Tackles 4 vs. New York Jets, Oct 02, 2022

2 vs. New England Patriots, Sep 18, 2022

Solo Tackles 2 vs. New York Jets, Oct 02, 2022 1 at Buffalo Bills, Oct 09, 2022

...2 more at 1.

Passes Defensed 2 at Buffalo Bills, Oct 09, 2022

1 vs. New England Patriots, Sep 18, 2022

Tackles For Loss 1 vs. New York Jets, Oct 02, 2022

						T	ACKL	ES			ll.	ITERC	EPTI	ONS		-	0. FI	UMB				ST			MIS	C		
DATE	OPPONENT	P/S	TK	S	Α	SK	YDS	TFL	YDS	QBH	NO	YDS	LG	TD	PD	FF	FR	TD	YDS	TK	S	Α	FF	FR	S	Α	W/L	SCORE
09/11	at Bengals	Р	1	0	1	0.0	0.0	0	0	0	0	0	0	0	0	0	0	0	0	0	0	0	0	0	0	0	W	23-20+
09/18	Patriots	P	2	1	1	0.0	0.0	0	0	0	0	0	0	0	1	0	0	0	0	0	0	0	0	0	0	0	L	14-17
09/22	at Browns	P	1	1	0	0.0	0.0	0	0	0	0	0	0	0	0	0	0	0	0	0	0	0	0	0	0	0	L	17-29
10/02	Jets	P	4	2	2	0.0	0.0	1	0	0	0	0	0	0	0	0	0	0	0	0	0	0	0	0	0	0	L	20-24
10/09	at Bills	S	1	1	0	0.0	0.0	0	0	0	0	0	0	0	2	0	0	0	0	0	0	0	0	0	0	0	L	3-38
10/16	Buccaneers											INJU	IRED	RESE	RVE												W	20-18
10/23	at Dolphins											INJU	IRED	RESE	RVE												L	10-16
10/30	at Eagles											INJU	IRED	RESE	RVE												L	13-35
11/13	Saints											INJU	IRED	RESE	RVE												W	20-10
11/20	Bengals											INJU	IRED	RESE	RVE												L	30-37
11/28	at Colts											INJU	IRED	RESE	RVE												W	24-17
12/04	at Falcons	P	0	0	0	0.0	0.0	0	0	0	0	0	0	0	0	0	0	0	0	0	0	0	0	0	0	0	W	19-16
12/11	Ravens	P	0	0	0	0.0	0.0	0	0	0	0	0	0	0	0	0	0	0	0	0	0	0	0	0	0	0	L	14-16
2022 TO	TALS	7-1	9	5	4	0.0	0.0	1	0	0	0	0	0	0	3	0	0	0	0	0	0	0	0	0	0	0	5-8	

<sup>+ -</sup> Overtime





HEIGHT: 6-7

HEIGHT: 6-7
WEIGHT: 293
COLLEGE: Wisconsin
BORN: October 10, 1997

BIRTHPLACE Howard, KS HOW ACQUIRED: 05 '21 NFL EXPERIENCE: 2nd year

# ISAIAHH LOUDERMILK'S NFL REGULAR SEASON DEFENSIVE STATISTICS

																										_	
							TA	CKLES				- 1	NTERC	EPT	IONS			0. F	<b>JMB</b>				ST			MIS	SC
DATE	TEAM	GP	GS	TK	S	Α	TFL	YDS	SK	YDS	QBH	NO	YDS	LG	TD	PD	FF	FR	TD	YDS	TK	S	Α	FF	FR	S	Α
2021	Steelers	15	2	23	16	7	0	0	1.0	0.0	0	0	0	0	0	3	0	0	0	0	0	0	0	0	0	0	0
2022	Steelers	7	3	5	2	3	0	0	0.0	0.0	0	0	0	0	0	0	0	0	0	0	0	0	0	0	0	0	0
NFL TO	TALS	22	5	28	18	10	0	0	1.0	0.0	0	0	0	0	0	3	0	0	0	0	0	0	0	0	0	0	0

## ISAIAHH LOUDERMILK'S NFL POSTSEASON DEFENSIVE STATISTICS

							T/	ACKLE	S			- 1	NTERC	EPTI	ONS			0. F	UMB				ST			MI	SC
DATE	TEAM	GP	GS	TK	S	Α	TFL	YDS	SK	YDS	QBH	NO	YDS	LG	TD	PD	FF	FR	TD	YDS	TK	S	Α	FF	FR	S	Α
2021	Steelers	1	0	3	1	2	0	0	0.0	0.0	0	0	0	0	0	0	0	0	0	0	0	0	0	0	0	0	0
NFL TO	TALS	1	0	3	1	2	0	0	0.0	0.0	0	0	0	0	0	0	0	0	0	0	0	0	0	0	0	0	0

#### SINGLE-GAME HIGHS: DEFENSIVE

 Total Tackles
 6 at Kansas City Chiefs, Dec 26, 2021
 Sacks
 1.0 at Cleveland Browns, Oct 31, 2021

 Solo Tackles
 4 vs. Tennessee Titans, Dec 19, 2021
 Passes Defensed
 1 vs. Cleveland Browns, Jan 03, 2022

 Solo Tackles
 4 vs. Tennessee Titans, Dec 19, 2021
 1 at Cincinnati Bengals, Nov 28, 2021

 3 at Kansas City Chiefs, Dec 26, 2021
 ...1 more at 1.

#### SINGLE-GAME HIGHS - POSTSEASON: DEFENSIVE

Total Tackles 3 at Kansas City Chiefs, Jan 16, 2022 Solo Tackles 1 at Kansas City Chiefs, Jan 16, 2022

#### 2022 GAME-BY-GAME REGULAR-SEASON STATISTICS (STEELERS)

						T.	ACKLE	ES			II.	ITERC	EPTI	ONS			0. F	UMB				ST			MIS	C		
DATE	OPPONENT	P/S	TK	S	Α	SK	YDS	TFL	YDS	QBH	NO	YDS	LG	TD	PD	FF	FR	TD	YDS	TK	S	Α	FF	FR	S	Α	W/L	SCORE
09/11	at Bengals											ONI	NAC'	TIVE	LIST												W	23-20+
09/18	Patriots											ONI	NAC'	TIVE	LIST												L	14-17
09/22	at Browns												INAC	TIVE													L	17-29
10/02	Jets											ONI	NAC'	TIVE	LIST												L	20-24
10/09	at Bills											ONI	NAC'	TIVE	LIST												L	3-38
10/16	Buccaneers	S	2	1	1	0.0	0.0	0	0	0	0	0	0	0	0	0	0	0	0	0	0	0	0	0	0	0	W	20-18
10/23	at Dolphins	S	0	0	0	0.0	0.0	0	0	0	0	0	0	0	0	0	0	0	0	0	0	0	0	0	0	0	L	10-16
10/30	at Eagles	S	3	1	2	0.0	0.0	0	0	0	0	0	0	0	0	0	0	0	0	0	0	0	0	0	0	0	L	13-35
11/13	Saints	P	0	0	0	0.0	0.0	0	0	0	0	0	0	0	0	0	0	0	0	0	0	0	0	0	0	0	W	20-10
11/20	Bengals	P	0	0	0	0.0	0.0	0	0	0	0	0	0	0	0	0	0	0	0	0	0	0	0	0	0	0	L	30-37
11/28	at Colts	P	0	0	0	0.0	0.0	0	0	0	0	0	0	0	0	0	0	0	0	0	0	0	0	0	0	0	W	24-17
12/04	at Falcons											ONI	NAC'	TIVE	LIST												W	19-16
12/11	Ravens	Р	0	0	0	0.0	0.0	0	0	0	0	0	0	0	0	0	0	0	0	0	0	0	0	0	0	0	L	14-16
2022 TO	OTALS	7-3	5	2	3	0.0	0.0	0	0	0	0	0	0	0	0	0	0	0	0	0	0	0	0	0	0	0	5-8	

<sup>+ -</sup> Overtime

						TA	CKLE	S			IN	TERC	EPTI	ONS			0. F	UMB				ST			MISC	;		
DATE	OPPONENT	P/S	TK	S	Α	SK	YDS	TFL	YDS	QBH	NO	YDS	LG	TD	PD	FF	FR	TD	YDS	TK	S	Α	FF	FR	S	Α	W/L	SCORE
09/12	at Bills											ON IN	IACT	IVE L	IST												W	23-16
09/19	Raiders	P	1	0	1	0.0	0.0	0	0	0	0	0	0	0	0	0	0	0	0	0	0	0	0	0	0	0	L	17-26
09/26	Bengals	P	1	1	0	0.0	0.0	0	0	0	0	0	0	0	0	0	0	0	0	0	0	0	0	0	0	0	L	10-24
10/03	at Packers	P	0	0	0	0.0	0.0	0	0	0	0	0	0	0	1	0	0	0	0	0	0	0	0	0	0	0	L	17-27
10/10	Broncos	P	0	0	0	0.0	0.0	0	0	0	0	0	0	0	0	0	0	0	0	0	0	0	0	0	0	0	W	27-19
10/17	Seahawks	P	1	1	0	0.0	0.0	0	0	0	0	0	0	0	0	0	0	0	0	0	0	0	0	0	0	0	W	23-20+
10/31	at Browns	P	2	2	0	1.0	0.0	0	0	0	0	0	0	0	0	0	0	0	0	0	0	0	0	0	0	0	W	15-10
11/08	Bears	P	0	0	0	0.0	0.0	0	0	0	0	0	0	0	0	0	0	0	0	0	0	0	0	0	0	0	W	29-27
11/14	Lions	P	2	2	0	0.0	0.0	0	0	0	0	0	0	0	0	0	0	0	0	0	0	0	0	0	0	0	T	16-16
11/21	at Chargers											ON IN	IACT	IVE L	IST												L	37-41
11/28	at Bengals	P	1	0	1	0.0	0.0	0	0	0	0	0	0	0	1	0	0	0	0	0	0	0	0	0	0	0	L	10-41
12/05	Ravens	P	1	1	0	0.0	0.0	0	0	0	0	0	0	0	0	0	0	0	0	0	0	0	0	0	0	0	W	20-19
12/09	at Vikings	P	2	1	1	0.0	0.0	0	0	0	0	0	0	0	0	0	0	0	0	0	0	0	0	0	0	0	L	28-36
12/19	Titans	P	4	4	0	0.0	0.0	0	0	0	0	0	0	0	0	0	0	0	0	0	0	0	0	0	0	0	W	19-13
12/26	at Chiefs	S	6	3	3	0.0	0.0	0	0	0	0	0	0	0	0	0	0	0	0	0	0	0	0	0	0	0	L	10-36
01/03	Browns	S	1	0	1	0.0	0.0	0	0	0	0	0	0	0	1	0	0	0	0	0	0	0	0	0	0	0	W	26-14
01/09	at Ravens	P	1	1	0	0.0	0.0	0	0	0	0	0	0	0	0	0	0	0	0	0	0	0	0	0	0	0	W	16-13+
2021 TC	TALS	15-2	23	16	7	1.0	0.0	0	0	0	0	0	0	0	3	0	0	0	0	0	0	0	0	0	0	0	9-7-1	

<sup>+ -</sup> Overtime



			ı	ARTH	UR M	AUL	ET'S N	NFL R	EGU	LAR S	EASON	I DE	FENS	IVE S	STATI	STIC	S										
							TAC	KLES				II.	NTERO	EPT	IONS			0. F	UMB				ST			MIS	SC
DATE	TEAM	GP	GS	TK	S	Α	TFL	YDS	SK	YDS	QBH	NO	YDS	LG	TD	PD	FF	FR	TD	YDS	TK	S	Α	FF	FR	S	Α
2017	Saints	6	0	0	0	0	0	0	0.0	0.0	0	0	0	0	0	0	0	0	0	0	1	1	0	0	0	0	0
2018	Colts	5	1	9	6	3	0	0	0.0	0.0	0	0	0	0	0	0	0	0	0	0	0	0	0	0	0	0	0
2019	Jets	12	6	37	25	12	5	11	0.0	0.0	0	1	13	13	0	2	0	0	1	0	1	1	0	0	1	0	0
2020	Jets	11	5	23	19	4	0	0	1.0	3.0	1	1	20	20	0	5	0	0	0	0	6	4	2	0	0	0	0
2021	Steelers	16	2	46	37	9	5	15	0.0	0.0	2	0	0	0	0	1	1	0	0	0	1	1	0	0	0	0	0
2022	Steelers	13	6	40	27	13	2	9	2.0	12.0	2	0	0	0	0	2	1	0	0	0	10	7	3	0	0	0	0
NFL TO	TALS	63	20	155	114	41	12	35	3.0	15.0	5	2	33	20	0	10	2	0	1	0	19	14	5	0	1	0	0

				AF	RTHI	JR	MAU	LET'S	NFL I	POSTS	EASO	N DE	FENSI	VE S	TATI:	STIC	5										
							T.	ACKLE	S			- 1	NTERO	CEPT	IONS			0. F	UMB				ST			MIS	SC
DATE	TEAM	GP	GS	TK	S	Α	TFL	YDS	SK	YDS	QBH	NO	YDS	LG	TD	PD	FF	FR	TD	YDS	TK	S	Α	FF	FR	S	Α
2017	Saints	2	0	0	0	0	0	0	0.0	0.0	0	0	0	0	0	0	0	0	0	0	0	0	0	0	0	0	0
2021	Steelers	1	0	0	0	0	0	0	0.0	0.0	0	0	0	0	0	0	0	0	0	0	1	0	1	0	0	0	0
NFL TO	TALS	3	0	0	0	0	0	0	0.0	0.0	0	0	0	0	0	0	0	0	0	0	1	0	1	0	0	0	0

	SINGLE-GAME	HIGHS: DEFENSIVE	
Total Tackles	8 vs. Pittsburgh Steelers, Dec 22, 2019 7 vs. New York Jets, Oct 02, 2022 2 more at 7.	Tackles For Loss	3 vs. Oakland Raiders, Nov 24, 2019 2 at Green Bay Packers, Oct 03, 2021 1 more at 2.
Solo Tackles	6 at Buffalo Bills, Dec 29, 2019 5 vs. Cincinnati Bengals, Nov 20, 2022 4 more at 5.	Interceptions Interception Return Yards	1 vs. Las Vegas Raiders, Dec 06, 2020 1 at Buffalo Bills, Dec 29, 2019 20 vs. Las Vegas Raiders, Dec 06, 2020
Sacks	1.0 at Indianapolis Colts, Nov 28, 2022 1.0 at Cincinnati Bengals, Sep 11, 2022	Special Teams Tackles	13 at Buffalo Bills, Dec 29, 2019 4 at Indianapolis Colts, Nov 28, 2022
Passes Defensed	3 vs. Cleveland Browns, Dec 27, 2020 1 vs. New Orleans Saints, Nov 13, 2022 6 more at 1.	Special Teams Fumble Recoverie	2 vs. Baltimore Ravens, Dec 11, 2022 2 more at 2. s 1 at New England Patriots, Sep 22, 2019
Forced Fumbles	1 at Cincinnati Bengals, Sep 11, 2022 1 vs. Tennessee Titans, Dec 19, 2021		<b>.</b>
	CINCLE CAME INCHE	DOCTOFACON, DEFENCIVE	

#### SINGLE-GAME HIGHS - POSTSEASON: DEFENSIVE

Special Teams Tackles

1 at Kansas City Chiefs, Jan 16, 2022

						TA	CKLE	S			- IN	TERC	EPTI	ONS			0. F	UMB				ST			MIS	C		
DATE	OPPONENT	P/S	TK	S	Α	SK	YDS	TFL	YDS	QBH	NO	YDS	LG	TD	PD	FF	FR	TD	YDS	TK	S	Α	FF	FR	S	Α	W/L	SCORE
09/11	at Bengals	P	3	3	0	1.0	7.0	0	0	1	0	0	0	0	0	1	0	0	0	0	0	0	0	0	0	0	W	23-20+
09/18	Patriots	S	2	- 1	1	0.0	0.0	0	0	0	0	0	0	0	0	0	0	0	0	0	0	0	0	0	0	0	L	14-17
09/22	at Browns	P	1	0	1	0.0	0.0	0	0	0	0	0	0	0	0	0	0	0	0	0	0	0	0	0	0	0	L	17-29
10/02	Jets	P	7	5	2	0.0	0.0	0	0	0	0	0	0	0	1	0	0	0	0	0	0	0	0	0	0	0	L	20-24
10/09	at Bills	S	4	3	1	0.0	0.0	0	0	0	0	0	0	0	0	0	0	0	0	1	1	0	0	0	0	0	L	3-38
10/16	Buccaneers	S	3	2	1	0.0	0.0	0	0	0	0	0	0	0	0	0	0	0	0	0	0	0	0	0	0	0	W	20-18
10/23	at Dolphins	S	4	2	2	0.0	0.0	1	4	0	0	0	0	0	0	0	0	0	0	0	0	0	0	0	0	0	L	10-16
10/30	at Eagles	S	2	1	1	0.0	0.0	0	0	0	0	0	0	0	0	0	0	0	0	0	0	0	0	0	0	0	L	13-35
11/13	Saints	P	1	0	1	0.0	0.0	0	0	0	0	0	0	0	1	0	0	0	0	2	2	0	0	0	0	0	W	20-10
11/20	Bengals	S	6	5	1	0.0	0.0	0	0	0	0	0	0	0	0	0	0	0	0	1	1	0	0	0	0	0	L	30-37
11/28	at Colts	P	6	4	2	1.0	5.0	1	5	1	0	0	0	0	0	0	0	0	0	4	1	3	0	0	0	0	W	24-17
12/04	at Falcons	P	0	0	0	0.0	0.0	0	0	0	0	0	0	0	0	0	0	0	0	0	0	0	0	0	0	0	W	19-16
12/11	Ravens	P	1	1	0	0.0	0.0	0	0	0	0	0	0	0	0	0	0	0	0	2	2	0	0	0	0	0	L	14-16
2022 TO	TALS	13-6	40	27	13	2.0	12.0	2	9	2	0	0	0	0	2	1	0	0	0	10	7	3	0	0	0	0	5-8	

<sup>+ -</sup> Overtime

						T#	CKLE	S			IN	TERC	EPTI	ONS			0. F	JMB				ST			MIS	C		
DATE	OPPONENT	P/S	TK	S	Α	SK	YDS	TFL	YDS	QBH	NO	YDS	LG	TD	PD	FF	FR	TD	YDS	TK	S	Α	FF	FR	S	Α	W/L	SCORE
09/12	at Bills	P	2	1	1	0.0	0.0	0	0	0	0	0	0	0	0	0	0	0	0	1	1	0	0	0	0	0	W	23-16
09/19	Raiders	P	0	0	0	0.0	0.0	0	0	0	0	0	0	0	0	0	0	0	0	0	0	0	0	0	0	0	L	17-26
09/26	Bengals	P	2	2	0	0.0	0.0	1	2	0	0	0	0	0	0	0	0	0	0	0	0	0	0	0	0	0	L	10-24
10/03	at Packers	P	4	3	1	0.0	0.0	2	5	0	0	0	0	0	0	0	0	0	0	0	0	0	0	0	0	0	L	17-27
10/10	Broncos	S	2	1	1	0.0	0.0	0	0	0	0	0	0	0	1	0	0	0	0	0	0	0	0	0	0	0	W	27-19
10/17	Seahawks	P	3	3	0	0.0	0.0	1	3	0	0	0	0	0	0	0	0	0	0	0	0	0	0	0	0	0	W	23-20+
10/31	at Browns	P	4	3	1	0.0	0.0	0	0	0	0	0	0	0	0	0	0	0	0	0	0	0	0	0	0	0	W	15-10
11/08	Bears	P	4	4	0	0.0	0.0	0	0	0	0	0	0	0	0	0	0	0	0	0	0	0	0	0	0	0	W	29-27
11/14	Lions	P	0	0	0	0.0	0.0	0	0	0	0	0	0	0	0	0	0	0	0	0	0	0	0	0	0	0	T	16-16
11/21	at Chargers	P	3	3	0	0.0	0.0	0	0	1	0	0	0	0	0	0	0	0	0	0	0	0	0	0	0	0	L	37-41
11/28	at Bengals	P	6	3	3	0.0	0.0	0	0	0	0	0	0	0	0	0	0	0	0	0	0	0	0	0	0	0	L	10-41
12/05	Ravens	P	2	1	1	0.0	0.0	0	0	0	0	0	0	0	0	0	0	0	0	0	0	0	0	0	0	0	W	20-19
12/09	at Vikings	P	1	1	0	0.0	0.0	0	0	0	0	0	0	0	0	0	0	0	0	0	0	0	0	0	0	0	L	28-36
12/19	Titans	P	5	5	0	0.0	0.0	0	0	0	0	0	0	0	0	1	0	0	0	0	0	0	0	0	0	0	W	19-13
12/26	at Chiefs	S	4	3	1	0.0	0.0	0	0	0	0	0	0	0	0	0	0	0	0	0	0	0	0	0	0	0	L	10-36
01/03	Browns											RESEF	RVE/0	COVII	D-19												W	26-14
01/09	at Ravens	P	4	4	0	0.0	0.0	1	5	1	0	0	0	0	0	0	0	0	0	0	0	0	0	0	0	0	W	16-13+
2021 TO	TALS	16-2	46	37	9	0.0	0.0	5	15	2	0	0	0	0	1	1	0	0	0	1	1	0	0	0	0	0	9-7-1	

#### + - Overtime

#### 2020 GAME-BY-GAME REGULAR-SEASON STATISTICS (JETS)

																			•									
						T#	CKLE	S			- IV	TERC	EPTI	ONS			0. F	UMB				ST			MIS	C		
DATE	OPPONENT	P/S	TK	S	Α	SK	YDS	TFL	YDS	QBH	NO	YDS	LG	TD	PD	FF	FR	TD	YDS	TK	S	Α	FF	FR	S	Α	W/L	SCORE
09/13	at Bills	Р	0	0	0	0.0	0.0	0	0	0	0	0	0	0	0	0	0	0	0	0	0	0	0	0	0	0	L	17-27
09/20	49ers	Р	0	0	0	0.0	0.0	0	0	0	0	0	0	0	0	0	0	0	0	1	0	1	0	0	0	0	L	13-31
09/27	at Colts											INJU	RED F	RESE	RVE												L	7-36
10/01	Broncos											INJU	RED F	RESE	RVE												L	28-37
10/11	Cardinals											NOT	ONI	ROST	ER												L	10-30
11/22	at Chargers											INJU	RED F	RESE	RVE												L	28-34
10/25	Bills											NOT	ONI	ROST	ER												L	10-18
11/01	at Chiefs											INJU	RED F	RESE	RVE												L	9-35
11/09	Patriots											INJU	RED F	RESE	RVE												L	27-30
11/29	Dolphins	S	5	4	1	0.0	0.0	0	0	0	0	0	0	0	1	0	0	0	0	0	0	0	0	0	0	0	L	3-20
12/06	Raiders	S	0	0	0	0.0	0.0	0	0	0	1	20	20	0	1	0	0	0	0	1	1	0	0	0	0	0	L	28-31
12/13	at Seahawks	Р	3	3	0	0.0	0.0	0	0	0	0	0	0	0	0	0	0	0	0	2	1	1	0	0	0	0	L	3-40
12/20	at Rams	S	2	2	0	0.0	0.0	0	0	0	0	0	0	0	0	0	0	0	0	0	0	0	0	0	0	0	W	23-20
12/27	Browns	S	5	4	1	0.0	0.0	0	0	0	0	0	0	0	3	0	0	0	0	0	0	0	0	0	0	0	W	23-16
01/03	at Patriots	S	2	1	1	0.0	0.0	0	0	0	0	0	0	0	0	0	0	0	0	0	0	0	0	0	0	0	L	14-28
2020 TO	TALS	8-5	17	14	3	0.0	0.0	0	0	0	1	20	20	0	5	0	0	0	0	4	2	2	0	0	0	0	2-13	

# 2019 GAME-BY-GAME REGULAR-SEASON STATISTICS (JETS)

						TA	CKLE	S			II.	ITERC	EPTI	ONS			0. F	UMB				ST			MIS	C		
DATE	OPPONENT	P/S	TK	S	Α	SK	YDS	TFL	YDS	QBH	NO	YDS	LG	TD	PD	FF	FR	TD	YDS	TK	S	Α	FF	FR	S	Α	W/L/T	SCORE
09/08	Bills	P	0	0	0	0.0	0.0	0	0	0	0	0	0	0	0	0	0	0	0	0	0	0	0	0	0	0	L	16-17
09/16	Browns	P	0	0	0	0.0	0.0	0	0	0	0	0	0	0	0	0	0	0	0	0	0	0	0	0	0	0	L	3-23
09/22	at Patriots	P	1	1	0	0.0	0.0	0	0	0	0	0	0	0	0	0	0	1	0	0	0	0	0	1	0	0	L	14-30
10/06	at Eagles	P	0	0	0	0.0	0.0	0	0	0	0	0	0	0	0	0	0	0	0	1	1	0	0	0	0	0	L	6-31
10/13	Cowboys	P	0	0	0	0.0	0.0	0	0	0	0	0	0	0	0	0	0	0	0	0	0	0	0	0	0	0	W	24-22
10/21	Patriots											DID	NOT	PLA	Υ												L	0-33
10/27	at Jaguars											DID	NOT	PLA	Υ												L	15-29
11/03	at Dolphins	P	1	1	0	0.0	0.0	0	0	0	0	0	0	0	0	0	0	0	0	0	0	0	0	0	0	0	L	18-26
11/10	Giants	S	5	3	2	0.0	0.0	0	0	0	0	0	0	0	0	0	0	0	0	0	0	0	0	0	0	0	W	34-27
11/17	at Redskins	S	2	0	2	0.0	0.0	0	0	0	0	0	0	0	0	0	0	0	0	0	0	0	0	0	0	0	W	34-17
11/24	Raiders	S	7	5	2	0.0	0.0	3	5	0	0	0	0	0	0	0	0	0	0	0	0	0	0	0	0	0	W	34-3
12/01	at Bengals	S	6	5	1	0.0	0.0	0	0	0	0	0	0	0	1	0	0	0	0	0	0	0	0	0	0	0	L	6-22
12/08	Dolphins											11	NAC1	IVE													W	22-21
12/12	at Ravens											11	NAC1	IVE													L	21-42
12/22	Steelers	S	8	4	4	0.0	0.0	0	0	0	0	0	0	0	0	0	0	0	0	0	0	0	0	0	0	0	W	16-10
12/29	at Bills	S	7	6	1	0.0	0.0	2	6	0	1	13	13	0	1	0	0	0	0	0	0	0	0	0	0	0	W	13-6
2019 TO	TALS	12-6	37	25	12	0.0	0.0	5	11	0	1	13	13	0	2	0	0	1	0	1	1	0	0	1	0	0	7-9	

						T/	ACKLE	S			- IN	ITERCI	EPTIO	ONS			0. Fl	JMB				ST			MIS	C		
DATE	OPPONENT	P/S	TK	S	Α	SK	YDS	TFL	YDS	QBH	NO	YDS	LG	TD	PD	FF	FR	TD	YDS	TK	S	Α	FF	FR	S	Α	W/L	SCORE
09/09	Bengals											NOT	ON	ROST	ER												L	23-34
09/16	at Redskins											NOT	ON	ROST	ER												W	21-9
09/23	at Eagles											NOT	ON	ROST	ER												L	16-20
09/30	Texans	P	0	0	0	0.0	0.0	0	0	0	0	0	0	0	0	0	0	0	0	0	0	0	0	0	0	0	L	34-37+
10/04	at Patriots	S	5	2	3	0.0	0.0	0	0	0	0	0	0	0	0	0	0	0	0	0	0	0	0	0	0	0	L	24-38
10/14	at Jets											- 1	NAC'	TIVE													L	34-42
10/21	Bills											- 1	NAC'	TIVE													W	37-5
10/28	at Raiders	P	3	3	0	0.0	0.0	0	0	0	0	0	0	0	0	0	0	0	0	0	0	0	0	0	0	0	W	42-28
11/11	Jaguars	P	1	1	0	0.0	0.0	0	0	0	0	0	0	0	0	0	0	0	0	0	0	0	0	0	0	0	W	29-26
11/18	Titans	P	0	0	0	0.0	0.0	0	0	0	0	0	0	0	0	0	0	0	0	0	0	0	0	0	0	0	W	38-10
11/25	Dolphins											NOT	ON	ROST	ER												W	27-24
12/02	at Jaguars											NOT	ON	ROST	ER												L	0-6
12/09	at Texans											NOT	ON	ROST	ER												W	24-21
12/16	Cowboys											NOT	ON	ROST	ER												W	23-0
12/23	Giants											NOT	ON	ROST	ER												W	28-27
12/30	at Titans											NOT	ON	ROST	ER												W	33-17
2018 TO	TALS	5-1	9	6	3	0.0	0.0	0	0	0	0	0	0	0	0	0	0	0	0	0	0	0	0	0	0	0	10-6	

<sup>+ -</sup> Overtime

						T.	ACKLI	S			ll ll	ITERC	EPTI	ONS		(	D. FI	UMB				ST			MIS	C		
DATE	OPPONENT	P/S	TK	S	Α	SK	YDS	TFL	YDS	QBH	NO	YDS	LG	TD	PD	FF	FR	TD	YDS	TK	S	Α	FF	FR	S	Α	W/L	SCORE
09/24	at Panthers	Р	0	0	0	0.0	0.0	0	0	0	0	0	0	0	0	0	0	0	0	0	0	0	0	0	0	0	W	34-13
10/15	Lions											DII	ON C	T PL/	ΑY												W	52-38
10/22	at Packers											DII	ON C	T PL/	٩Y												W	26-17
10/29	Bears											DII	ON C	T PL/	λY												W	20-12
11/05	Buccaneers											DII	ON C	T PL/	λY												W	30-10
11/12	at Bills											PRA	CTIC	E SQI	JAD												W	47-10
11/19	Redskins											PRA	CTIC	E SQI	JAD												W	34-31+
11/26	at Rams											PRA	CTIC	E SQI	JAD												L	20-26
12/03	Panthers	Р	0	0	0	0.0	0.0	0	0	0	0	0	0	0	0	0	0	0	0	0	0	0	0	0	0	0	W	31-21
12/07	at Falcons	Р	0	0	0	0.0	0.0	0	0	0	0	0	0	0	0	0	0	0	0	1	1	0	0	0	0	0	L	17-20
12/17	Jets	Р	0	0	0	0.0	0.0	0	0	0	0	0	0	0	0	0	0	0	0	0	0	0	0	0	0	0	W	31-19
12/24	Falcons	Р	0	0	0	0.0	0.0	0	0	0	0	0	0	0	0	0	0	0	0	0	0	0	0	0	0	0	W	23-13
12/31	at Buccaneers	P	0	0	0	0.0	0.0	0	0	0	0	0	0	0	0	0	0	0	0	0	0	0	0	0	0	0	L	24-31
2017 TO	TALS	6-0	0	0	0	0.0	0.0	0	0	0	0	0	0	0	0	0	0	0	0	1	1	0	0	0	0	0	10-3	

<sup>+ -</sup> Overtime



# RE DAN MOORE JR.

HEIGHT: 6-5

WEIGHT: 315
COLLEGE: Texas AGM
BORN: September 28, 1998

BIRTHPLACE Beaumont, TX HOW ACQUIRED: D4a 21 NFL EXPERIENCE: 2nd year



# DAN MOORE JR.'S NFL REGULAR SEASON STATISTICS

DATE	TEAM	GP	GS
2021	Steelers	16	16
2022	Steelers	13	13
NFL TO	TALS	29	29

# DAN MOORE JR.'S NFL POSTSEASON STATISTICS

DATE	TEAM	GP	GS
2021	Steelers	1	1
NEL TO	TALS	1	1


# 2022 GAME-BY-GAME REGULAR-SEASON STATISTICS (STEELERS)

																	•											
						T	ACKL	ES			l)	ITERC	EPTI	ONS			0. F	UMB				ST			MIS	:		
DATE	OPPONENT	P/S	TK	S	Α	SK	YDS	TFL	YDS	QBH	NO	YDS	LG	TD	PD	FF	FR	TD	YDS	TK	S	Α	FF	FR	S	Α	W/L	SCORE
09/11	at Bengals	S	0	0	0	0.0	0.0	0	0	0	0	0	0	0	0	0	0	0	0	0	0	0	0	0	0	0	W	23-20+
09/18	Patriots	S	0	0	0	0.0	0.0	0	0	0	0	0	0	0	0	0	0	0	0	0	0	0	0	0	0	0	L	14-17
09/22	at Browns	S	0	0	0	0.0	0.0	0	0	0	0	0	0	0	0	0	0	0	0	0	0	0	0	0	0	0	L	17-29
10/02	Jets	S	0	0	0	0.0	0.0	0	0	0	0	0	0	0	0	0	0	0	0	0	0	0	0	0	0	0	L	20-24
10/09	at Bills	S	0	0	0	0.0	0.0	0	0	0	0	0	0	0	0	0	0	0	0	0	0	0	0	0	0	0	L	3-38
10/16	Buccaneers	S	0	0	0	0.0	0.0	0	0	0	0	0	0	0	0	0	0	0	0	0	0	0	0	0	0	0	W	20-18
10/23	at Dolphins	S	0	0	0	0.0	0.0	0	0	0	0	0	0	0	0	0	0	0	0	0	0	0	0	0	0	0	L	10-16
10/30	at Eagles	S	0	0	0	0.0	0.0	0	0	0	0	0	0	0	0	0	0	0	0	0	0	0	0	0	0	0	L	13-35
11/13	Saints	S	0	0	0	0.0	0.0	0	0	0	0	0	0	0	0	0	0	0	0	0	0	0	0	0	0	0	W	20-10
11/20	Bengals	S	0	0	0	0.0	0.0	0	0	0	0	0	0	0	0	0	0	0	0	0	0	0	0	0	0	0	L	30-37
11/28	at Colts	S	0	0	0	0.0	0.0	0	0	0	0	0	0	0	0	0	0	0	0	0	0	0	0	0	0	0	W	24-17
12/04	at Falcons	S	0	0	0	0.0	0.0	0	0	0	0	0	0	0	0	0	0	0	0	0	0	0	0	0	0	0	W	19-16
12/11	Ravens	S	0	0	0	0.0	0.0	0	0	0	0	0	0	0	0	0	0	0	0	0	0	0	0	0	0	0	L	14-16
2022 TO	TALS	13-13	0	0	0	0.0	0.0	0	0	0	0	0	0	0	0	0	0	0	0	0	0	0	0	0	0	0	5-8	

<sup>+ -</sup> Overtime

E	OPPONENT	P/S	W/L	
11	at Bengals	S	W	ı
9/18	Patriots	S	L	l
9/22	at Browns	S	L	
0/02	Jets	S	L	
0/09	at Bills	S	L	
10/16	Buccaneers	S	W	١
10/23	at Dolphins	S	L	١
10/30	at Eagles	S	L	١
11/13	Saints	S	W	ı
11/20	Bengals	S	L	ı
11/28	at Colts	S	W	
12/04	at Falcons	S	W	١
12/11	Ravens	S	L	ı
2022 TO	TALS	13-13	5-8	ı
+ - Overtim	ne			





DEFENSIVE BACK

HEIGHT: 6-0 WEIGHT: 194 COLLEGE: Oklahoma BORN: April 19, 1999 BIRTHPLACE Fort Smith, AR HOW ACQUIRED: 07a 21 NFL EXPERIENCE: 2nd year

PERIENCE: 2nd year	×
	^

				TRE	NO	RWO	OOD'S	S NFL	REGI	JLAR :	SEASC	)N DI	EFENS	IVE	STAT	ISTIC	S										
							T#	CKLES	3			I	NTERC	EPT	IONS			0. F	UMB				ST			MIS	C
DATE	TEAM	GP	GS	TK	S	Α	TFL	YDS	SK	YDS	QBH	NO	YDS	LG	TD	PD	FF	FR	TD	YDS	TK	S	Α	FF	FR	S	Α
2021	Steelers	17	3	35	30	5	2	4	0.0	0.0	0	1	0	0	0	4	0	0	0	0	3	2	1	0	0	0	0
2022	Steelers	13	3	19	16	3	2	3	0.0	0.0	0	0	0	0	0	0	0	0	0	0	2	1	1	0	0	0	0
NFL TO	TALS	30	6	54	46	8	4	7	0.0	0.0	0	1	0	0	0	4	0	0	0	0	5	3	2	0	0	0	0

				I	RE I	NOF	RWOO	D'S N	IFL P	OSTSI	EASON	I DEF	ENSIV	E ST	ATIS	TICS											
							T/	ACKLE	S				NTERC	EPTI	ONS			0. F	UMB				ST			MIS	SC
DATE	TEAM	GP	GS	TK	S	Α	TFL	YDS	SK	YDS	QBH	NO	YDS	LG	TD	PD	FF	FR	TD	YDS	TK	S	Α	FF	FR	S	Α
2021	Steelers	1	0	2	0	2	0	0	0.0	0.0	0	0	0	0	0	2	0	0	0	0	0	0	0	0	0	0	0
NFL TO	TALS	1	0	2	0	2	0	0	0.0	0.0	0	0	0	0	0	2	0	0	0	0	0	0	0	0	0	0	0

#### SINGLE-GAME HIGHS: DEFENSIVE

Total Tackles 7 vs. New York Jets, Oct 02, 2022 7 at Los Angeles Chargers, Nov 21, 2021

6 at Los Angeles Chargers, Nov 21, 2021

5 vs. Tampa Bay Buccaneers, Oct 16, 2022

...1 more at 5.

Passes Defensed 2 vs. Detroit Lions, Nov 14, 2021

1 vs. Cleveland Browns, Jan 03, 2022

...1 more at 1.

Tackles For Loss 2 vs. New York Jets, Oct 02, 2022

1 at Cincinnati Bengals, Nov 28, 2021

...1 more at 1.

Interceptions 1 vs. Cleveland Browns, Jan 03, 2022 Special Teams Tackles 1 at Baltimore Ravens, Jan 09, 2022

1 vs. Baltimore Ravens, Dec 05, 2021

...1 more at 1.

#### SINGLE-GAME HIGHS - POSTSEASON: DEFENSIVE

Total Tackles 2 at Kansas City Chiefs, Jan 16, 2022 Passes Defensed 2 at Kansas City Chiefs, Jan 16, 2022

#### 2022 GAME-BY-GAME REGULAR-SEASON STATISTICS (STEELERS)

						T#	CKLE	S			- IV	TERC	EPTI	ONS			0. F	UMB				ST			MIS	C		
DATE	OPPONENT	P/S	TK	S	Α	SK	YDS	TFL	YDS	QBH	NO	YDS	LG	TD	PD	FF	FR	TD	YDS	TK	S	Α	FF	FR	S	Α	W/L	SCORE
09/11	at Bengals	S	1	0	1	0.0	0.0	0	0	0	0	0	0	0	0	0	0	0	0	0	0	0	0	0	0	0	W	23-20+
09/18	Patriots	P	1	1	0	0.0	0.0	0	0	0	0	0	0	0	0	0	0	0	0	0	0	0	0	0	0	0	L	14-17
09/22	at Browns	P	0	0	0	0.0	0.0	0	0	0	0	0	0	0	0	0	0	0	0	0	0	0	0	0	0	0	L	17-29
10/02	Jets	P	7	5	2	0.0	0.0	2	3	0	0	0	0	0	0	0	0	0	0	0	0	0	0	0	0	0	L	20-24
10/09	at Bills	S	2	2	0	0.0	0.0	0	0	0	0	0	0	0	0	0	0	0	0	1	1	0	0	0	0	0	L	3-38
10/16	Buccaneers	S	5	5	0	0.0	0.0	0	0	0	0	0	0	0	0	0	0	0	0	0	0	0	0	0	0	0	W	20-18
10/23	at Dolphins	P	2	2	0	0.0	0.0	0	0	0	0	0	0	0	0	0	0	0	0	0	0	0	0	0	0	0	L	10-16
10/30	at Eagles	P	0	0	0	0.0	0.0	0	0	0	0	0	0	0	0	0	0	0	0	0	0	0	0	0	0	0	L	13-35
11/13	Saints	P	1	1	0	0.0	0.0	0	0	0	0	0	0	0	0	0	0	0	0	1	0	1	0	0	0	0	W	20-10
11/20	Bengals	P	0	0	0	0.0	0.0	0	0	0	0	0	0	0	0	0	0	0	0	0	0	0	0	0	0	0	L	30-37
11/28	at Colts	P	0	0	0	0.0	0.0	0	0	0	0	0	0	0	0	0	0	0	0	0	0	0	0	0	0	0	W	24-17
12/04	at Falcons	P	0	0	0	0.0	0.0	0	0	0	0	0	0	0	0	0	0	0	0	0	0	0	0	0	0	0	W	19-16
12/11	Ravens	Р	0	0	0	0.0	0.0	0	0	0	0	0	0	0	0	0	0	0	0	0	0	0	0	0	0	0	L	14-16
2022 TO	TALS	13-3	19	16	3	0.0	0.0	2	3	0	0	0	0	0	0	0	0	0	0	2	1	1	0	0	0	0	5-8	

Solo Tackles

						T#	CKLE	S			IN	TERC	EPTI	ONS			0. F	UMB				ST			MIS	C		
DATE	OPPONENT	P/S	TK	S	Α	SK	YDS	TFL	YDS	QBH	NO	YDS	LG	TD	PD	FF	FR	TD	YDS	TK	S	Α	FF	FR	S	Α	W/L	SCORE
09/12	at Bills	S	5	4	1	0.0	0.0	0	0	0	0	0	0	0	0	0	0	0	0	1	1	0	0	0	0	0	W	23-16
09/19	Raiders	Р	1	1	0	0.0	0.0	0	0	0	0	0	0	0	0	0	0	0	0	0	0	0	0	0	0	0	L	17-26
09/26	Bengals	Р	3	3	0	0.0	0.0	0	0	0	0	0	0	0	0	0	0	0	0	0	0	0	0	0	0	0	L	10-24
10/03	at Packers	P	0	0	0	0.0	0.0	0	0	0	0	0	0	0	0	0	0	0	0	0	0	0	0	0	0	0	L	17-27
10/10	Broncos	P	2	2	0	0.0	0.0	0	0	0	0	0	0	0	0	0	0	0	0	0	0	0	0	0	0	0	W	27-19
10/17	Seahawks	P	3	3	0	0.0	0.0	1	4	0	0	0	0	0	1	0	0	0	0	0	0	0	0	0	0	0	W	23-20+
10/31	at Browns	P	2	2	0	0.0	0.0	0	0	0	0	0	0	0	0	0	0	0	0	0	0	0	0	0	0	0	W	15-10
11/08	Bears	P	1	1	0	0.0	0.0	0	0	0	0	0	0	0	0	0	0	0	0	0	0	0	0	0	0	0	W	29-27
11/14	Lions	S	1	1	0	0.0	0.0	0	0	0	0	0	0	0	2	0	0	0	0	0	0	0	0	0	0	0	T	16-16
11/21	at Chargers	S	7	6	1	0.0	0.0	0	0	0	0	0	0	0	0	0	0	0	0	0	0	0	0	0	0	0	L	37-41
11/28	at Bengals	P	1	1	0	0.0	0.0	1	0	0	0	0	0	0	0	0	0	0	0	0	0	0	0	0	0	0	L	10-41
12/05	Ravens	P	3	1	2	0.0	0.0	0	0	0	0	0	0	0	0	0	0	0	0	1	0	1	0	0	0	0	W	20-19
12/09	at Vikings	P	1	1	0	0.0	0.0	0	0	0	0	0	0	0	0	0	0	0	0	0	0	0	0	0	0	0	L	28-36
12/19	Titans	P	1	1	0	0.0	0.0	0	0	0	0	0	0	0	0	0	0	0	0	0	0	0	0	0	0	0	W	19-13
12/26	at Chiefs	P	1	1	0	0.0	0.0	0	0	0	0	0	0	0	0	0	0	0	0	0	0	0	0	0	0	0	L	10-36
01/03	Browns	P	3	2	1	0.0	0.0	0	0	0	1	0	0	0	1	0	0	0	0	0	0	0	0	0	0	0	W	26-14
01/09	at Ravens	P	0	0	0	0.0	0.0	0	0	0	0	0	0	0	0	0	0	0	0	1	1	0	0	0	0	0	W	16-13+
2021 TO + - Overtim		17-3	35	30	5	0.0	0.0	2	4	0	1	0	0	0	4	0	0	0	0	3	2	1	0	0	0	0	9-7-1	



### COMMUNITY

- NFL Waterboys Unites professional athletes and fans in support of a single shared cause: providing clean, accessible drinking water to communities in need.
- ♦ In March 2020, donated 100,00 meals to Greater Cleveland Food Bank
- ♦ 2018 and 2019 hosted Christmas shopping for youth
- ◆ Participated in Thanksgiving drives
- ★ Lighthouse Youth Services System of care for 0-24 to guide and trace progress over time (mental health service, youth housing, emergency shelter, community juvenile justice services, residential treatment and foster care and adoption)
- ◆ Freestore Foodbank Provides meals to hungry children and families
- Hosts a youth football camp at former school Ragsdale High School
- ♦ Children's Camp in Guam in 2018 and 2020 with Zach Banner

#### REGULAR SEASON COMPARISON: DEFENSIVE - CAROLINA PANTHERS

				T	ACKLES									MISC	
DATE	OPP	W/L	GP/GS	TOT	SOLO	ASST	SACK	YDS.	INT	TFL	PD	QBH	TD	FF	FR
12/9/18	CLV vs. CAR	W	S	4	0	4	0.0	0.0	0	0	0	0	0	0	0
TOTALS		1/0	1/1	4	0	4	0.0	0.0	0	0	0	0	0	0	0

	LARRY OGUNJOBI'S NFL REGULAR SEASON DEFENSIVE STATISTICS																										
							TA	CKLES				ll ll	ITERC	EPTI	ONS			0. F	JMB				ST			MIS	C
DATE TEAM GP GS TK S A TFL YDS SK YDS QBH NO YDS LG TD PD FF FR TD YDS TK S A FF FR															S	Α											
DATE         TEAM         GP         GS         TK         S         A         TFL         YDS         QBH         NO         YDS         LG         TD         PD         FF         RTD         YDS         TK         S         A         FF         FI           2017         Browns         14         1         32         17         15         4         21         1.0         7.0         3         0															0	0	0										
2018	Browns	16	16	52	33	19	10	53	5.5	51.5	15	0	0	0	0	0	1	0	0	0	0	0	0	0	0	0	0
2019	Browns	15	15	50	35	15	10	55	5.5	40.0	13	0	0	0	0	1	0	0	0	0	0	0	0	0	0	0	0
2020	Browns	15	15	46	23	23	5	15	2.5	18.0	6	0	0	0	0	0	1	0	0	0	0	0	0	0	0	0	0
2021	Bengals	16	16	49	29	20	12	55	7.0	51.5	16	0	0	0	0	0	0	0	0	0	0	0	0	0	0	0	0
2022	Steelers	12	12	33	17	16	3	3	0.5	4.0	8	0	0	0	0	0	0	0	0	0	0	0	0	0	0	0	0
NFL TO	TALS	88	75	262	154	108	44	202	22.0	172.0	61	0	0	0	0	1	2	0	0	0	0	0	0	0	0	0	0

				LA	RRY	/ 01	GUNJ	OBI'S	NFL	POSTS	SEASO	N DE	FENS	IVE S	TATI	STIC	S										
							T	ACKLE	S			I	NTERO	EPTI	ONS			0. F	UMB				ST			MIS	C
DATE	TEAM	GP	GS	TK	S	Α	TFL	YDS	SK	YDS	QBH	NO	YDS	LG	TD	PD	FF	FR	TD	YDS	TK	S	Α	FF	FR	S	Α
2020	Browns	2	2	4	1	3	0	0	0.0	0.0	0	0	0	0	0	0	0	0	0	0	0	0	0	0	0	0	0
2021	Bengals	1	1	0	0	0	0	0	0.0	0.0	0	0	0	0	0	0	0	1	0	11	0	0	0	0	0	0	0
NFL TO	TALS	3	3	4	1	3	0	0	0.0	0.0	0	0	0	0	0	0	0	1	0	11	0	0	0	0	0	0	0

#### SINGLE-GAME HIGHS: DEFENSIVE

Total Tackles	9 vs. Cincinnati Bengals, Dec 08, 2019	Passes Defensed	1 at Denver Broncos, Nov 03, 2019
	8 vs. New York Jets, Sep 20, 2018	Forced Fumbles	1 at Baltimore Ravens, Sep 13, 2020
Solo Tackles	5 at Baltimore Ravens, Oct 24, 2021		1 at Baltimore Ravens, Dec 30, 2018
	5 at Cincinnati Bengals, Dec 29, 2019	Tackles For Loss	2 vs. San Francisco 49ers, Dec 12, 2021
Sacks	2.0 at New Orleans Saints, Sep 16, 2018		2 at Baltimore Ravens, Oct 24, 2021
	1.5 at Denver Broncos, Dec 19, 2021		7 more at 2.

#### ...1 more at 1.5.

#### SINGLE-GAME HIGHS - POSTSEASON: DEFENSIVE

Total Tackles	3 at Pittsburgh Steelers, Jan 10, 2021	Fumble Recoveries	1 vs. Las Vegas Raiders, Jan 15, 2022
	1 at Kansas City Chiefs, Jan 17, 2021	Longest Opponent's Fumble Retur	n 11 vs. Las Vegas Raiders, Jan 15, 2022
Solo Tackles	1 at Kansas City Chiefs, Jan 17, 2021		

						TA	CKLE	S			IN	TERC	EPTI	ONS			0. F	UMB				ST			MIS	C		
DATE	OPPONENT	P/S	TK	S	Α	SK	YDS	TFL	YDS	QBH	NO	YDS	LG	TD	PD	FF	FR	TD	YDS	TK	S	Α	FF	FR	S	Α	W/L	SCORE
09/11	at Bengals	S	4	3	1	0.0	0.0	1	0	1	0	0	0	0	0	0	0	0	0	0	0	0	0	0	0	0	W	23-20+
09/18	Patriots	S	3	0	3	0.0	0.0	0	0	0	0	0	0	0	0	0	0	0	0	0	0	0	0	0	0	0	L	14-17
09/22	at Browns	S	2	0	2	0.5	4.0	0	0	2	0	0	0	0	0	0	0	0	0	0	0	0	0	0	0	0	L	17-29
10/02	Jets	S	3	1	2	0.0	0.0	0	0	2	0	0	0	0	0	0	0	0	0	0	0	0	0	0	0	0	L	20-24
10/09	at Bills	S	0	0	0	0.0	0.0	0	0	0	0	0	0	0	0	0	0	0	0	0	0	0	0	0	0	0	L	3-38
10/16	Buccaneers	S	4	3	1	0.0	0.0	1	0	2	0	0	0	0	0	0	0	0	0	0	0	0	0	0	0	0	W	20-18
10/23	at Dolphins	S	3	2	1	0.0	0.0	0	0	0	0	0	0	0	0	0	0	0	0	0	0	0	0	0	0	0	L	10-16
10/30	at Eagles											ON IN	ACT	IVE L	IST												L	13-35
11/13	Saints	S	3	1	2	0.0	0.0	0	0	0	0	0	0	0	0	0	0	0	0	0	0	0	0	0	0	0	W	20-10
11/20	Bengals	S	1	0	1	0.0	0.0	0	0	1	0	0	0	0	0	0	0	0	0	0	0	0	0	0	0	0	L	30-37
11/28	at Colts	S	5	3	2	0.0	0.0	0	0	0	0	0	0	0	0	0	0	0	0	0	0	0	0	0	0	0	W	24-17
12/04	at Falcons	S	4	4	0	0.0	0.0	1	3	0	0	0	0	0	0	0	0	0	0	0	0	0	0	0	0	0	W	19-16
12/11	Ravens	S	1	0	1	0.0	0.0	0	0	0	0	0	0	0	0	0	0	0	0	0	0	0	0	0	0	0	L	14-16
2022 TO	TALS	12-12	33	17	16	0.5	4.0	3	3	8	0	0	0	0	0	0	0	0	0	0	0	0	0	0	0	0	5-8	

<sup>+ -</sup> Overtime

# 2021 GAME-BY-GAME REGULAR-SEASON STATISTICS (BENGALS)

						TA	CKLES				IN	ITERCI	EPTI	ONS			0. F	UMB				ST			MIS	C		
DATE	OPPONENT	P/S	TK	S	Α	SK	YDS	TFL	YDS	QBH	NO	YDS	LG	TD	PD	FF	FR	TD	YDS	TK	S	Α	FF	FR	S	Α	W/L	SCORE
09/12	Vikings	S	6	4	2	1.0	9.0	2	12	1	0	0	0	0	0	0	0	0	0	0	0	0	0	0	0	0	W	27-24+
09/19	at Bears	S	4	1	3	0.0	0.0	1	5	0	0	0	0	0	0	0	0	0	0	0	0	0	0	0	0	0	L	17-20
09/26	at Steelers	S	3	2	1	0.0	0.0	1	0	0	0	0	0	0	0	0	0	0	0	0	0	0	0	0	0	0	W	24-10
09/30	Jaguars	S	3	2	1	0.0	0.0	0	0	0	0	0	0	0	0	0	0	0	0	0	0	0	0	0	0	0	W	24-21
10/10	Packers	S	0	0	0	0.0	0.0	0	0	0	0	0	0	0	0	0	0	0	0	0	0	0	0	0	0	0	L	22-25+
10/17	at Lions	S	3	2	1	0.0	0.0	0	0	0	0	0	0	0	0	0	0	0	0	0	0	0	0	0	0	0	W	34-11
10/24	at Ravens	S	6	5	1	1.5	5.5	2	5	2	0	0	0	0	0	0	0	0	0	0	0	0	0	0	0	0	W	41-17
10/31	at Jets	S	5	3	2	1.0	5.0	- 1	5	2	0	0	0	0	0	0	0	0	0	0	0	0	0	0	0	0	L	31-34
11/07	Browns	S	2	- 1	1	0.0	0.0	0	0	0	0	0	0	0	0	0	0	0	0	0	0	0	0	0	0	0	L	16-41
11/21	at Raiders	S	2	0	2	0.0	0.0	0	0	1	0	0	0	0	0	0	0	0	0	0	0	0	0	0	0	0	W	32-13
11/28	Steelers	S	1	- 1	0	0.0	0.0	0	0	1	0	0	0	0	0	0	0	0	0	0	0	0	0	0	0	0	W	41-10
12/05	Chargers	S	2	1	1	1.0	9.0	1	9	2	0	0	0	0	0	0	0	0	0	0	0	0	0	0	0	0	L	22-41
12/12	49ers	S	4	3	1	1.0	9.0	2	10	1	0	0	0	0	0	0	0	0	0	0	0	0	0	0	0	0	L	23-26+
12/19	at Broncos	S	4	- 1	3	1.5	14.0	- 1	9	3	0	0	0	0	0	0	0	0	0	0	0	0	0	0	0	0	W	15-10
12/26	Ravens	S	0	0	0	0.0	0.0	0	0	1	0	0	0	0	0	0	0	0	0	0	0	0	0	0	0	0	W	41-21
01/02	Chiefs	S	4	3	1	0.0	0.0	- 1	0	2	0	0	0	0	0	0	0	0	0	0	0	0	0	0	0	0	W	34-31
01/09											DID	NOT	PLA	′ ′				,							- 1	L	16-21	
2021 TO	TALS	16-16	49	29	20	7.0	51.5	12	55	16	0	0	0	0	0	0	0	0	0	0	0	0	0	0	0	0	10-7	

<sup>+ -</sup> Overtime

# 2020 GAME-BY-GAME REGULAR-SEASON STATISTICS (BROWNS)

																	-											
						TA	CKLE	S			IN	ITERC	EPTI	ONS			0. F	UMB				ST			MIS	C		
DATE	OPPONENT	P/S	TK	S	Α	SK	YDS	TFL	YDS	QBH	NO	YDS	LG	TD	PD	FF	FR	TD	YDS	TK	S	Α	FF	FR	S	Α	W/L	SCORE
09/13	at Ravens	S	3	3	0	0.0	0.0	1	2	0	0	0	0	0	0	1	0	0	0	0	0	0	0	0	0	0	L	6-38
09/17	Bengals	S	1	0	- 1	0.0	0.0	0	0	0	0	0	0	0	0	0	0	0	0	0	0	0	0	0	0	0	W	35-30
09/27	Football Team	S	4	2	2	0.0	0.0	1	0	0	0	0	0	0	0	0	0	0	0	0	0	0	0	0	0	0	W	34-20
10/04	at Cowboys	S	2	0	2	0.0	0.0	0	0	0	0	0	0	0	0	0	0	0	0	0	0	0	0	0	0	0	W	49-38
10/11	Colts											IN.	IACT	IVE												- 1	W	32-23
10/18	at Steelers	S	5	4	1	0.0	0.0	1	3	0	0	0	0	0	0	0	0	0	0	0	0	0	0	0	0	0	L	7-38
10/25	at Bengals	S	4	2	2	0.0	0.0	0	0	0	0	0	0	0	0	0	0	0	0	0	0	0	0	0	0	0	W	37-34
11/01	Raiders	S	4	2	2	0.0	0.0	0	0	0	0	0	0	0	0	0	0	0	0	0	0	0	0	0	0	0	L	6-16
11/15	Texans	S	2	1	1	0.5	2.5	0	0	1	0	0	0	0	0	0	0	0	0	0	0	0	0	0	0	0	W	10-7
11/22	Eagles	S	3	0	3	0.5	5.0	0	0	1	0	0	0	0	0	0	0	0	0	0	0	0	0	0	0	0	W	22-17
11/29	at Jaguars	S	3	2	1	0.0	0.0	0	0	0	0	0	0	0	0	0	0	0	0	0	0	0	0	0	0	0	W	27-25
12/06	at Titans	S	2	1	1	1.0	7.0	1	7	1	0	0	0	0	0	0	0	0	0	0	0	0	0	0	0	0	W	41-35
12/14	Ravens	S	4	2	2	0.0	0.0	0	0	0	0	0	0	0	0	0	0	0	0	0	0	0	0	0	0	0	L	42-47
12/20	at Giants	S	3	1	2	0.5	3.5	1	3	2	0	0	0	0	0	0	0	0	0	0	0	0	0	0	0	0	W	20-6
12/27	at Jets	S	4	2	2	0.0	0.0	0	0	0	0	0	0	0	0	0	0	0	0	0	0	0	0	0	0	0	L	16-23
01/03	Steelers	S	2	1	1	0.0	0.0	0	0	1	0	0	0	0	0	0	0	0	0	0	0	0	0	0	0	0	W	24-22
2020 TO	TALS	15-15	46	23	23	2.5	18.0	5	15	6	0	0	0	0	0	1	0	0	0	0	0	0	0	0	0	0	11-5	1

# 2019 GAME-BY-GAME REGULAR-SEASON STATISTICS (BROWNS)

						I A	CKLES				- 11	HERC	EPII	ONS			0. H	NMR				SI			MIS	C		
DATE	OPPONENT	P/S	TK	S	Α	SK	YDS	TFL	YDS	QBH	NO	YDS	LG	TD	PD	FF	FR	TD	YDS	TK	S	Α	FF	FR	S	Α	W/L	SCORE
09/08	Titans	S	4	3	1	1.0	10.0	1	10	1	0	0	0	0	0	0	0	0	0	0	0	0	0	0	0	0	L	13-43
09/16	at Jets	S	4	2	2	0.0	0.0	0	0	1	0	0	0	0	0	0	0	0	0	0	0	0	0	0	0	0	W	23-3
09/22	Rams	S	3	2	1	1.0	9.0	1	9	1	0	0	0	0	0	0	0	0	0	0	0	0	0	0	0	0	L	13-20
09/29	at Ravens	S	4	4	0	1.0	0.0	1	2	1	0	0	0	0	0	0	0	0	0	0	0	0	0	0	0	0	W	40-25
10/07	at 49ers	S	3	3	0	0.0	0.0	2	8	1	0	0	0	0	0	0	0	0	0	0	0	0	0	0	0	0	L	3-31
10/13	Seahawks	S	1	1	0	0.0	0.0	0	0	1	0	0	0	0	0	0	0	0	0	0	0	0	0	0	0	0	L	28-32
10/27	at Patriots	S	3	3	0	0.0	0.0	0	0	0	0	0	0	0	0	0	0	0	0	0	0	0	0	0	0	0	L	13-27
11/03	at Broncos	S	3	3	0	1.0	7.0	1	7	1	0	0	0	0	1	0	0	0	0	0	0	0	0	0	0	0	L	19-24
11/10	Bills	S	2	1	1	0.0	0.0	0	0	1	0	0	0	0	0	0	0	0	0	0	0	0	0	0	0	0	W	19-16
11/14	Steelers	S	1	1	0	1.0	10.0	1	10	2	0	0	0	0	0	0	0	0	0	0	0	0	0	0	0	0	W	21-7
11/24	Dolphins											DID	NOT	PLA	Υ												W	41-24
12/01	at Steelers	S	3	1	2	0.0	0.0	0	0	0	0	0	0	0	0	0	0	0	0	0	0	0	0	0	0	0	L	13-20
12/08	Bengals	S	9	4	5	0.5	4.0	0	0	3	0	0	0	0	0	0	0	0	0	0	0	0	0	0	0	0	W	27-19
12/15	at Cardinals	S	4	2	2	0.0	0.0	1	3	0	0	0	0	0	0	0	0	0	0	0	0	0	0	0	0	0	L	24-38
12/22	Ravens	S	0	0	0	0.0	0.0	0	0	0	0	0	0	0	0	0	0	0	0	0	0	0	0	0	0	0	L	15-31
12/29	at Bengals	S	6	5	1	0.0	0.0	2	6	0	0	0	0	0	0	0	0	0	0	0	0	0	0	0	0	0	L	23-33
2019 TO	TALS	15-15	50	35	15	5.5	40.0	10	55	13	0	0	0	0	1	0	0	0	0	0	0	0	0	0	0	0	6-10	

# 2018 GAME-BY-GAME REGULAR-SEASON STATISTICS (BROWNS)

						T/	CKLES	5			- IN	ITERC	EPTI	ONS			0. Fl	JMB				ST			MIS	C		
DATE	OPPONENT	P/S	TK	S	Α	SK	YDS	TFL	YDS	QBH	NO	YDS	LG	TD	PD	FF	FR	TD	YDS	TK	S	Α	FF	FR	S	Α	W/L	SCORE
09/09	Steelers	S	7	3	4	1.0	10.0	1	10	1	0	0	0	0	0	0	0	0	0	0	0	0	0	0	0	0	T	21-21
09/16	at Saints	S	3	3	0	2.0	21.0	2	21	2	0	0	0	0	0	0	0	0	0	0	0	0	0	0	0	0	L	18-21
09/20	Jets	S	8	4	4	0.0	0.0	2	5	0	0	0	0	0	0	0	0	0	0	0	0	0	0	0	0	0	W	21-17
09/30	at Raiders	S	3	3	0	0.0	0.0	1	0	2	0	0	0	0	0	0	0	0	0	0	0	0	0	0	0	0	L	42-45+
10/07	Ravens	S	0	0	0	0.0	0.0	0	0	3	0	0	0	0	0	0	0	0	0	0	0	0	0	0	0	0	W	12-9+
10/14	Chargers	S	4	3	1	0.5	6.0	0	0	1	0	0	0	0	0	0	0	0	0	0	0	0	0	0	0	0	L	14-38
10/21	at Buccaneers	S	2	1	1	0.5	3.5	0	0	1	0	0	0	0	0	0	0	0	0	0	0	0	0	0	0	0	L	23-26+
10/28	at Steelers	S	2	2	0	0.0	0.0	0	0	0	0	0	0	0	0	0	0	0	0	0	0	0	0	0	0	0	L	18-33
11/04	Chiefs	S	2	2	0	0.0	0.0	1	1	1	0	0	0	0	0	0	0	0	0	0	0	0	0	0	0	0	L	21-37
11/11	Falcons	S	4	2	2	0.5	3.0	0	0	2	0	0	0	0	0	0	0	0	0	0	0	0	0	0	0	0	W	28-16
11/25	at Bengals	S	3	2	1	0.0	0.0	1	4	0	0	0	0	0	0	0	0	0	0	0	0	0	0	0	0	0	W	35-20
12/02	at Texans	S	0	0	0	0.0	0.0	0	0	0	0	0	0	0	0	0	0	0	0	0	0	0	0	0	0	0	L	13-29
12/09	Panthers	S	4	0	4	0.0	0.0	0	0	0	0	0	0	0	0	0	0	0	0	0	0	0	0	0	0	0	W	26-20
12/15	at Broncos	S	3	3	0	0.0	0.0	0	0	1	0	0	0	0	0	0	0	0	0	0	0	0	0	0	0	0	W	17-16
12/23	Bengals	S	4	4	0	1.0	8.0	2	12	1	0	0	0	0	0	0	0	0	0	0	0	0	0	0	0	0	W	26-18
12/30	at Ravens	S	3	1	2	0.0	0.0	0	0	0	0	0	0	0	0	1	0	0	0	0	0	0	0	0	0	0	L	24-26
2018 TO	TALS	16-16	52	33	19	5.5	51.5	10	53	15	0	0	0	0	0	1	0	0	0	0	0	0	0	0	0	0	7-8-1	

# + - Overtime

# 2017 GAME-BY-GAME REGULAR-SEASON STATISTICS (BROWNS)

						TA	CKLES	S			IN	TERC	EPTI	ONS			O. Fl	JMB				ST			MIS	C		
DATE	OPPONENT	P/S	TK	S	Α	SK	YDS	TFL	YDS	QBH	NO	YDS	LG	TD	PD	FF	FR	TD	YDS	TK	S	Α	FF	FR	S	Α	W/L	SCORE
09/10	Steelers	Р	4	2	2	0.0	0.0	0	0	0	0	0	0	0	0	0	0	0	0	0	0	0	0	0	0	0	L	18-21
09/17	at Ravens	P	0	0	0	0.0	0.0	0	0	1	0	0	0	0	0	0	0	0	0	0	0	0	0	0	0	0	L	10-24
09/24	at Colts	Р	2	0	2	0.0	0.0	0	0	0	0	0	0	0	0	0	0	0	0	0	0	0	0	0	0	0	L	28-31
10/01	Bengals	Р	3	1	2	0.0	0.0	1	5	0	0	0	0	0	0	0	0	0	0	0	0	0	0	0	0	0	L	7-31
10/08	Jets	Р	1	1	0	0.0	0.0	0	0	1	0	0	0	0	0	0	0	0	0	0	0	0	0	0	0	0	L	14-17
10/15	at Texans	Р	1	1	0	0.0	0.0	0	0	0	0	0	0	0	0	0	0	0	0	0	0	0	0	0	0	0	L	17-33
10/22	Titans	P	1	0	1	0.0	0.0	0	0	0	0	0	0	0	0	0	0	0	0	0	0	0	0	0	0	0	L	9-12+
10/29	Vikings											IN.	IACT	IVE													L	16-33
11/12	at Lions											ON IN	ACTI	VE L	IST												L	24-38
11/19	Jaguars	Р	5	2	3	0.0	0.0	0	0	0	0	0	0	0	0	0	0	0	0	0	0	0	0	0	0	0	L	7-19
11/26	at Bengals	Р	0	0	0	0.0	0.0	0	0	0	0	0	0	0	0	0	0	0	0	0	0	0	0	0	0	0	L	16-30
12/03	at Chargers	Р	3	2	1	0.0	0.0	1	4	0	0	0	0	0	0	0	0	0	0	0	0	0	0	0	0	0	L	10-19
12/10	Packers	S	2	1	1	0.0	0.0	0	0	0	0	0	0	0	0	0	0	0	0	0	0	0	0	0	0	0	L	21-27+
12/17	Ravens	Р	4	3	1	0.0	0.0	0	0	0	0	0	0	0	0	0	0	0	0	0	0	0	0	0	0	0	L	10-27
12/24	at Bears	Р	4	3	1	1.0	7.0	2	12	1	0	0	0	0	0	0	0	0	0	0	0	0	0	0	0	0	L	3-20
12/31	at Steelers	Р	2	1	1	0.0	0.0	0	0	0	0	0	0	0	0	0	0	0	0	0	0	0	0	0	0	0	L	24-28
2017 TO	TALS	14-1	32	17	15	1.0	7.0	4	21	3	0	0	0	0	0	0	0	0	0	0	0	0	0	0	0	0	0-16	

<sup>+ -</sup> Overtime





HEIGHT: 6-6 WEIGHT: 320

COLLEGE: Western Michigan BORN: August 8, 1997 BIRTHPLACE Southfield, MI HOW ACQUIRED: 03b 18 NFL EXPERIENCE: 5th year



#### CHUKWUMA OKORAFOR'S NFL REGULAR SEASON STATISTICS DATE TEAM 2018 Steelers 13 3 2019 Steelers 2020 Steelers 16 15 2021 Steelers 16 13 2022 Steelers 13 **NFL TOTALS** 48

				CHUKWUMA OKORAFOR'S NFL POSTSEASON STATISTICS
DATE	TEAM	GP	GS	
2020 2021	Steelers	1	1	
2021	Steelers	1	1	
NFL TO	TALS	2	2	

DATE	OPPONENT	P/S	W/L	
9/11	at Bengals	S	W	
9/18	Patriots	S	L	
19/22	at Browns	S	L	
0/02	Jets	S	L	
0/09	at Bills	S	L	
0/16	Buccaneers	S	W	
0/23	at Dolphins	S	L	
0/30	at Eagles	S	L	
1/13	Saints	S	w	
1/20	Bengals	S	L	
11/28	at Colts	S	W	
12/04	at Falcons	S	W	
2/11	Ravens	S	L	
2022 TO	TALS	13-13	5-8	

<sup>+ -</sup> Overtime



# INER OLSZEWSKI

HEIGHT: 6-0 WEIGHT: 190 COLLEGE: Bemidji State BORN: November 26, 1996

BIRTHPLACE Alvin, TX HOW ACQUIRED: UFA '22 NFL EXPERIENCE: 4th year



		G	UNNER O	LSZEWSKI	'S NFL REG	ULAR SEASO	N RUSHIN	G/RECEIV	ING STATIS	TICS				
					REC	EIVING				RU:	SHING			
DATE	TEAM GP GS NO. YDS. AVG. LG TD NO. YDS. AVG. LG													
2019	Patriots	8	0	2	34	17.0	29	0	0	0	0.0	0	0	
2020	Patriots	13	2	5	62	12.4	38t	1	5	23	4.6	12	0	
2021	Patriots	16	0	2	31	15.5	22	0	1	9	9.0	9	0	
2022	Steelers	12	1	4	50	12.5	31	0	5	29	5.8	18	0	
NFL TO	TALS	49	3	13	177	13.6	38T	1	11	61	5.5	18	0	

			GUNNEI	R OLSZEWS	KI'S NFL PO	STSEASON	RUSHING,	/RECEIVIN	IG STATISTI	CS			
					REC	EIVING				RUS	SHING		
DATE	TEAM	GP	GS	NO.	YDS.	AVG.	LG	TD	NO.	YDS.	AVG.	LG	TD
2019	Patriots	0	0	0	0	0.0	0	0	0	0	0.0	0	0
2021	Patriots	1	0	0	0	0.0	0	0	0	0	0.0	0	0
NFL TO	TALS	1	0	0	0	0.0	0	0	0	0	0.0	0	0

			GUNNER (	OLSZEWSKI'S	NFL REGI	ILAR SEAS	ON RETURN	STATISTIC	S			
			KICKOFF	RETURNS					PUNT RETU	RNS		
DATE	TEAM	RET.	YDS.	AVG.	LG	TD	NO.	FC	YDS.	AVG.	LG	TD
2019	Patriots	0	0	0.0	0	0	20	16	179	9.0	22	0
2020	Patriots	18	418	23.2	33	0	20	11	346	17.3	70t	1
2021	Patriots	18	416	23.1	37	0	26	10	309	11.9	27	0
2022	Steelers	3	46	15.3	27	0	8	5	55	6.9	20	0
NFL TO	TALS	39	880	22.6	37	0	74	42	889	12.0	70T	1

			GUNNER	OLSZEWSK	I'S NFL PO	STSEASON	I RETURN ST	ATISTICS				
			KICKOFF	RETURNS					PUNT RETUR	RNS		
DATE	TEAM	RET.	YDS.	AVG.	LG	TD	NO.	FC	YDS.	AVG.	LG	TD
2019	Patriots	0	0	0.0	0	0	0	0	0	0.0	0	0
2021	Patriots	5	103	20.6	26	0	0	0	0	0.0	0	0
NFL TO	TALS	5	103	20.6	26	0	0	0	0	0.0	0	0

# SINGLE-GAME HIGHS: RUSHING/RECEIVING

Rush Attempts	3 at New York Jets, Nov 09, 2020
	2 at Atlanta Falcons, Dec 04, 2022
Rushing Yards	18 vs. New England Patriots, Sep 18, 2022
	16 at New York Jets, Nov 09, 2020
Longest Runs	18 vs. New England Patriots, Sep 18, 2022
	12 at New York Jets, Nov 09, 2020
Receptions	2 vs. Cincinnati Bengals, Nov 20, 2022
	2 vs. New York Jets, Jan 03, 2021
	1 more at 2.
Receiving Yards	39 vs. Cincinnati Bengals, Nov 20, 2022
	38 at Los Angeles Chargers, Dec 06, 2020
Longest Receptions	38t at Los Angeles Chargers, Dec 06, 2020
	31 vs. Cincinnati Bengals, Nov 20, 2022
Receiving TDs	1 at Los Angeles Chargers, Dec 06, 2020
All-Purpose Yards	183 at Los Angeles Chargers, Dec 06, 2020
	155 vs. San Francisco 49ers, Oct 25, 2020
Kickoff Returns	6 vs. San Francisco 49ers, Oct 25, 2020
	4 at New York Jets, Nov 09, 2020
Kickoff Return Yards	155 vs. San Francisco 49ers, Oct 25, 2020
	100 at New York Jets, Nov 09, 2020

Longest Kickoff Return 37 vs. Tennessee Titans, Nov 28, 2021 33 vs. San Francisco 49ers, Oct 25, 2020 Fair Catches 5 at Washington Redskins, Oct 06, 2019 4 vs. Jacksonville Jaguars, Jan 02, 2022 145 at Los Angeles Chargers, Dec 06, 2020 Punt Return Yards 80 at Los Angeles Chargers, Oct 31, 2021 Longest Punt Return 70t at Los Angeles Chargers, Dec 06, 2020 61 at Los Angeles Chargers, Dec 06, 2020 Punt Returns 8 vs. New York Jets, Sep 22, 2019 5 at Los Angeles Rams, Dec 10, 2020 Punt Return TDs 1 at Los Angeles Chargers, Dec 06, 2020 Punt Return Average 48.3 at Los Angeles Chargers, Dec 06, 2020 20.0 at Los Angeles Chargers, Oct 31, 2021 Kickoff Return Average 28.0 vs. Tennessee Titans, Nov 28, 2021 25.8 vs. San Francisco 49ers. Oct 25, 2020 Special Teams Tackles 3 vs. Jacksonville Jaguars, Jan 02, 2022 2 at Atlanta Falcons, Nov 18, 2021 Most TDs 2 at Los Angeles Chargers, Dec 06, 2020

# SINGLE-GAME HIGHS - POSTSEASON: RUSHING/RECEIVING

All-Purpose Yards Kickoff Returns Kickoff Return Yards 103 at Buffalo Bills, Jan 15, 2022 5 at Buffalo Bills, Jan 15, 2022 103 at Buffalo Bills, Jan 15, 2022 Longest Kickoff Return

26 at Buffalo Bills, Jan 15, 2022 25 at Buffalo Bills, Jan 15, 2022 21 at Buffalo Bills, Jan 15, 2022 16 at Buffalo Bills, Jan 15, 2022

Kickoff Return Average Special Teams Tackles 15 at Buffalo Bills, Jan 15, 2022 20.6 at Buffalo Bills, Jan 15, 2022 1 at Buffalo Bills, Jan 15, 2022

#### 2022 GAME-BY-GAME REGULAR-SEASON STATISTICS (STEELERS)

				RECEIVING					RU	SHING				
DATE	OPPONENT	P/S	NO.	YDS.	AVG.	LG	TD	NO.	YDS.	AVG.	LG	TD	W/L	SCORE
09/11	at Bengals	Р	0	0	0.0	0	0	0	0	0.0	0	0	W	23-20+
09/18	Patriots	P	0	0	0.0	0	0	1	18	18.0	18	0	L	14-17
09/22	at Browns	P	0	0	0.0	0	0	0	0	0.0	0	0	L	17-29
10/02	Jets	Р	0	0	0.0	0	0	1	0	0.0	0	0	L	20-24
10/09	at Bills					0	N INACTIV	/E LIST					L	3-38
10/16	Buccaneers	P	0	0	0.0	0	0	0	0	0.0	0	0	W	20-18
10/23	at Dolphins	P	0	0	0.0	0	0	0	0	0.0	0	0	L	10-16
10/30	at Eagles	P	0	0	0.0	0	0	0	0	0.0	0	0	L	13-35
11/13	Saints	P	1	4	4.0	4	0	0	0	0.0	0	0	W	20-10
11/20	Bengals	Р	2	39	19.5	31	0	0	0	0.0	0	0	L	30-37
11/28	at Colts	S	0	0	0.0	0	0	1	9	9.0	9	0	W	24-17
12/04	at Falcons	P	0	0	0.0	0	0	2	2	1.0	2	0	W	19-16
12/11	Ravens	Р	1	7	7.0	7	0	0	0	0.0	0	0	L	14-16
2022 TO	OTALS	12-1	4	50	12.5	31	0	5	29	5.8	18	0	5-8	

<sup>+ -</sup> Overtime

# 2021 GAME-BY-GAME REGULAR-SEASON STATISTICS (PATRIOTS)

				REC	EIVING				RUS	HING				
DATE	OPPONENT	P/S	NO.	YDS.	AVG.	LG	TD	NO.	YDS.	AVG.	LG	TD	W/L	SCORE
09/12	Dolphins	P	0	0	0.0	0	0	0	0	0.0	0	0	L	16-17
09/19	at Jets	P	0	0	0.0	0	0	0	0	0.0	0	0	W	25-6
09/26	Saints	Р	0	0	0.0	0	0	0	0	0.0	0	0	L	13-28
10/03	Buccaneers	P	0	0	0.0	0	0	0	0	0.0	0	0	L	17-19
10/10	at Texans	Р	0	0	0.0	0	0	0	0	0.0	0	0	W	25-22
10/17	Cowboys	Р	0	0	0.0	0	0	0	0	0.0	0	0	L	29-35+
10/24	Jets	P	1	22	22.0	22	0	0	0	0.0	0	0	W	54-13
10/31	at Chargers	Р	0	0	0.0	0	0	0	0	0.0	0	0	W	27-24
11/07	at Panthers	Р	0	0	0.0	0	0	0	0	0.0	0	0	W	24-6
11/14	Browns					01	N INACTIV	CTIVE LIST						45-7
11/18	at Falcons	Р	0	0	0.0	0	0	0	0	0.0	0	0	W	25-0
11/28	Titans	Р	0	0	0.0	0	0	0	0	0.0	0	0	W	36-13
12/06	at Bills	P	0	0	0.0	0	0	0	0	0.0	0	0	W	14-10
12/18	at Colts	Р	0	0	0.0	0	0	0	0	0.0	0	0	L	17-27
12/26	Bills	Р	0	0	0.0	0	0	1	9	9.0	9	0	L	21-33
01/02	Jaguars	Р	1	9	9.0	9	0	0	0	0.0	0	0	W	50-10
01/09	at Dolphins	Р	0	0	0.0	0	0	0	0	0.0	0	0	L	24-33
2021 TO	TALS	16-0	2	31	15.5	22	0	1	9	9.0	9	0	10-7	

<sup>+ -</sup> Overtime

#### 2020 GAME-BY-GAME REGULAR-SEASON STATISTICS (PATRIOTS)

			RECEIVING RUSHING												
DATE	OPPONENT	P/S	NO.	YDS.	AVG.	LG	TD	NO.	YDS.	AVG.	LG	TD	W/L	SCORE	
09/13	Dolphins					INJ	URED RES	ERVE					W	21-11	
09/20	at Seahawks					INJ	URED RES	ERVE					L	30-35	
09/27	Raiders					INJ	URED RES	ERVE					W	36-20	
10/05	at Chiefs					INJ	URED RES	ERVE					L	10-26	
10/18	Broncos					INJ	URED RES	ERVE					L	12-18	
10/25	49ers					INJ	URED RES	ERVE					L	6-33	
11/01	at Bills			INJURED RESERVE INJURED RESERVE											
11/09	at Jets					INJ	URED RES	ERVE					W	30-27	
11/15	Ravens			INJURED RESERVE INJURED RESERVE											
11/22	at Texans	Р	0	0	0.0	0	0	0	0	0.0	0	0	L	20-27	
11/29	Cardinals	Р	0	0	0.0	0	0	1	1	1.0	1	0	W	20-17	
12/06	at Chargers	Р	1	38	38.0	38t	1	0	0	0.0	0	0	W	45-0	
12/10	at Rams	Р	0	0	0.0	0	0	0	0	0.0	0	0	L	3-24	
12/20	at Dolphins	Р	0	0	0.0	0	0	0	0	0.0	0	0	L	12-22	
12/28	Bills	Р	0	0	0.0	0	0	0	0	0.0	0	0	L	9-38	
01/03	Jets	Р	2	14	7.0	12	0	0	0	0.0	0	0	W	28-14	
2020 TO	TALS	7-0	3	52	17.3	38T	1	1	1	1.0	1	0	7-9		

# 2019 GAME-BY-GAME REGULAR-SEASON STATISTICS (PATRIOTS)

				REC	EIVING				RUS	SHING				
DATE	OPPONENT	P/S	NO.	YDS.	AVG.	LG	TD	NO.	YDS.	AVG.	LG	TD	W/L	SCORE
09/08	Steelers	P	0	0	0.0	0	0	0	0	0.0	0	0	W	33-3
09/15	at Dolphins	P	0	0	0.0	0	0	0	0	0.0	0	0	W	43-0
09/22	Jets	P	0	0	0.0	0	0	0	0	0.0	0	0	W	30-14
09/29	at Bills	P	0	0	0.0	0	0	0	0	0.0	0	0	W	16-10
10/06	at Redskins	P	0	0	0.0	0	0	0	0	0.0	0	0	W	33-7
10/10	Giants	P	2	34	17.0	29	0	0	0	0.0	0	0	W	35-14
10/21	at Jets	P	0	0	0.0	0	0	0	0	0.0	0	0	W	33-0
10/27	Browns	P	0											
11/03	at Ravens		INACTIVE											20-37
11/17	at Eagles						INACTIV	Έ					W	17-10
11/24	Cowboys					IN	JURED RES	SERVE					W	13-9
12/01	at Texans					IN	JURED RES	SERVE					L	22-28
12/08	Chiefs					IN	INJURED RESERVE						L	16-23
12/15	at Bengals		INJURED RESERVE										W	34-13
12/21	Bills					IN	JURED RES	SERVE					W	24-17
12/29	Dolphins					IN	JURED RES	SERVE					L	24-27
2019 TO	TALS	8-0	2	34	17.0	29	0	0	0	0.0	0	0	12-4	

# 2021 GAME-BY-GAME REGULAR-SEASON STATISTICS (PATRIOTS)

									•						
				KICKOFI	F RETURNS					PUNT RET	JRNS				
DATE	OPPONENT	P/S	RET	YDS	AVG	LG	TD	NO	FC	YDS	AVG	LG	TD	W/L	SCORE
09/12	Dolphins	Р	1	17	17.0	17	0	3	0	20	6.7	14	0	L	16-17
09/19	at Jets	P	0	0	0.0	0	0	0	1	0	0.0	0	0	W	25-6
09/26	Saints	P	0	0	0.0	0	0	3	1	30	10.0	18	0	L	13-28
10/03	Buccaneers	P	0	0	0.0	0	0	2	0	17	8.5	11	0	L	17-19
10/10	at Texans	P	3	65	21.7	26	0	1	1	13	13.0	13	0	W	25-22
10/17	Cowboys	P	2	47	23.5	24	0	1	0	23	23.0	23	0	L	29-35+
10/24	Jets	P	2	57	28.5	31	0	2	0	30	15.0	17	0	W	54-13
10/31	at Chargers	P	1	26	26.0	26	0	4	0	80	20.0	27	0	W	27-24
11/07	at Panthers	P	1	30	30.0	30	0	2	0	35	17.5	18	0	W	24-6
11/14	Browns						ON INA	CTIVE LIST						W	45-7
11/18	at Falcons	P	0	0	0.0	0	0	3	1	17	5.7	17	0	W	25-0
11/28	Titans	P	3	84	28.0	37	0	2	0	23	11.5	15	0	W	36-13
12/06	at Bills	P	0	0	0.0	0	0	0	1	0	0.0	0	0	W	14-10
12/18	at Colts	P	1	20	20.0	20	0	1	1	1	1.0	1	0	L	17-27
12/26	Bills	P	2	19	9.5	17	0	0	0	0	0.0	0	0	L	21-33
01/02	Jaguars	Р	1	27	27.0	27	0	0	4	0	0.0	0	0	W	50-10
01/09	at Dolphins	Р	1	24	24.0	24	0	2	0	20	10.0	11	0	L	24-33
2021 TO	TALS	16-0	18	416	23.1	37	0	26	10	309	11.9	27	0	10-7	

#### + - Overtime

# 2020 GAME-BY-GAME REGULAR-SEASON STATISTICS (PATRIOTS)

				KICKOFI	F RETURNS					<b>PUNT RET</b>	URNS				
DATE	OPPONENT	P/S	RET	YDS	AVG	LG	TD	NO	FC	YDS	AVG	LG	TD	W/L	SCORE
09/13	Dolphins						INJURE	D RESERVE						W	21-11
09/20	at Seahawks						INJURE	D RESERVE						L	30-35
09/27	Raiders						INJURE	D RESERVE						W	36-20
10/05	at Chiefs						INJURE	D RESERVE						L	10-26
10/18	Broncos						INJURE	D RESERVE						L	12-18
10/25	49ers						INJURE	D RESERVE						L	6-33
11/01	at Bills						INJURE	D RESERVE						L	21-24
11/09	at Jets						INJURE	D RESERVE						W	30-27
11/15	Ravens						INJURE	D RESERVE						W	23-17
11/22	at Texans	P	1	12	12.0	12	0	2	2	3	1.5	3	0	L	20-27
11/29	Cardinals	P	0	0	0.0	0	0	2	1	67	33.5	58	0	W	20-17
12/06	at Chargers	P	0	0	0.0	0	0	3	1	145	48.3	70t	1	W	45-0
12/10	at Rams	P	0	0	0.0	0	0	5	1	47	9.4	21	0	L	3-24
12/20	at Dolphins	P	0	0	0.0	0	0	2	0	16	8.0	13	0	L	12-22
12/28	Bills	P	0	0	0.0	0	0	1	0	5	5.0	5	0	L	9-38
01/03	Jets	P	1	21	21.0	21	0	3	0	36	12.0	17	0	W	28-14
2020 TO	PIATO	7-0	2	33	16.5	21	n	18	5	319	17 7	70T	1	7-9	

# 2019 GAME-BY-GAME REGULAR-SEASON STATISTICS (PATRIOTS)

				KICKOFF	RETURNS					PUNT RETI	IRNS				
DATE	OPPONENT	P/S	RET	YDS	AVG	LG	TD	NO	FC	YDS	AVG	LG	TD	W/L	SCORE
09/08	Steelers	P	0	0	0.0	0	0	2	3	35	17.5	20	0	W	33-3
09/15	at Dolphins	P	0	0	0.0	0	0	3	3	9	3.0	6	0	W	43-0
09/22	Jets .	P	0	0	0.0	0	o	8	1	44	5.5	13	o	W	30-14
09/29	at Bills	P	0	0	0.0	0	0	0	1	0	0.0	0	0	W	16-10
10/06	at Redskins	P	0	0	0.0	0	0	3	5	49	16.3	19	0	W	33-7
10/10	Giants	P	0	0	0.0	0	0	1	1	10	10.0	10	0	W	35-14
10/21	at Jets	P	0	0	0.0	0	0	2	1	24	12.0	22	0	W	33-0
10/27	Browns	P	0	0	0.0	0	0	1	1	8	8.0	8	0	W	27-13
11/03	at Ravens	I					İN	ACTIVE						L	20-37
11/17	at Eagles	I					IN	ACTIVE						W	17-10
11/24	Cowboys	I					INJURE	D RESERVE						W	13-9
12/01	at Texans						INJURE	D RESERVE						L	22-28
12/08	Chiefs						INJURE	D RESERVE						L	16-23
12/15	at Bengals						INJURE	D RESERVE						W	34-13
12/21	Bills						INJURE	D RESERVE						W	24-17
12/29	Dolphins						INJURE	D RESERVE						L	24-27
2019 TC	TALS	8-0	0	0	0.0	0	0	20	16	179	9.0	22	0	12-4	



# GEORGE PICKENS

HEIGHT: 6-3 WEIGHT: 200 COLLEGE: Georgia BORN: March 4, 2001

BIRTHPLACE Hoover, AL HOW ACQUIRED: 02 22 NFL EXPERIENCE: R

GEORGE PICKENS' NFL REGULAR SEASON RUSHING/RECEIVING STATISTICS Steelers 13 40 590 14.8 42 24 8.0 22 NFL TOTALS 13 8 40 590 14.8 42 24 8.0 22

			GEORGE	PICKENS' N	FL REGULA	AR SEASOI	N RETURN ST	ATISTICS				
			KICKOFF	RETURNS					PUNT RETU	RNS		
DATE	TEAM	RET.	YDS.	AVG.	LG	TD	NO.	FC	YDS.	AVG.	LG	TD
2022	Steelers	0	0	0.0	0	0	0	0	0	0.0	0	0
NFL TO	TALS	0	0	0.0	0	0	0	0	0	0.0	0	0

#### SINGLE-GAME HIGHS: RUSHING/RECEIVING

Rush Attempts 2 vs. New Orleans Saints, Nov 13, 2022

1 vs. Tampa Bay Buccaneers, Oct 16, 2022 23 vs. New Orleans Saints, Nov 13, 2022

1 vs. Tampa Bay Buccaneers, Oct 16, 2022 Longest Runs 22 vs. New Orleans Saints, Nov 13, 2022

> 1t vs. New Orleans Saints, Nov 13, 2022 ...1 more at 1.

6 at Miami Dolphins, Oct 23, 2022

Receptions 6 at Buffalo Bills, Oct 09, 2022

1 more at 6

Rushing Yards

Receiving Yards 102 vs. New York Jets, Oct 02, 2022

83 vs. Cincinnati Bengals, Nov 20, 2022

...1 more at 83.

Receiving Average 26.0 vs. Baltimore Ravens, Dec 11, 2022

20.8 vs. Cincinnati Bengals, Nov 20, 2022 Longest Receptions 42 vs. Baltimore Ravens, Dec 11, 2022

36 at Cleveland Browns, Sep 22, 2022

Receiving TDs 1 vs. Cincinnati Bengals, Nov 20, 2022 1 at Miami Dolphins, Oct 23, 2022

All-Purpose Yards 102 vs. New York Jets, Oct 02, 2022 83 vs. Cincinnati Bengals, Nov 20, 2022

...1 more at 83.

1 vs. Cincinnati Bengals, Nov 20, 2022 Most TDs 1 vs. New Orleans Saints, Nov 13, 2022

...1 more at 1.

#### 100-YARD RECEIVING GAMES (1): REGULAR SEASON

DATE	TEAM	NO.	YDS.	AVG.	LG	TD
10/02/22	JETS	6	102	17.0	27	0

				REC	EIVING			RU:	SHING					
DATE	OPPONENT	P/S	NO.	YDS.	AVG.	LG	TD	NO.	YDS.	AVG.	LG	TD	W/L	SCORE
09/11	at Bengals	S	1	3	3.0	3	0	0	0	0.0	0	0	W	23-20+
09/18	Patriots	P	1	23	23.0	23	0	0	0	0.0	0	0	L	14-17
09/22	at Browns	P	3	39	13.0	36	0	0	0	0.0	0	0	L	17-29
10/02	Jets	S	6	102	17.0	27	0	0	0	0.0	0	0	L	20-24
10/09	at Bills	P	6	83	13.8	29	0	0	0	0.0	0	0	L	3-38
10/16	Buccaneers	S	3	27	9.0	14	0	1	1	1.0	1	0	W	20-18
10/23	at Dolphins	P	6	61	10.2	30	1	0	0	0.0	0	0	L	10-16
10/30	at Eagles	S	0	0	0.0	0	0	0	0	0.0	0	0	L	13-35
11/13	Saints	S	3	32	10.7	14	0	2	23	11.5	22	1	W	20-10
11/20	Bengals	S	4	83	20.8	33	1	0	0	0.0	0	0	L	30-37
11/28	at Colts	P	3	57	19.0	35	0	0	0	0.0	0	0	W	24-17
12/04	at Falcons	S	1	2	2.0	2	0	0	0	0.0	0	0	W	19-16
12/11	Ravens	S	3	78	26.0	42	0	0	0	0.0	0	0	L	14-16
2022 TO	TALS.	13-8	40	590	14.8	42	2	3	24	8.0	22	1	5-8	



# RENNY PICKETT

HEIGHT: 6-3 WEIGHT: 220 COLLEGE: Pittsburgh BORN: June 6, 1998 BIRTHPLACE Oakhurst, NJ HOW ACQUIRED: 01'22 NFL EXPERIENCE: R



			I	KENNY PIC	KETT'S NFL	. REGULAR	SEASON P	ASSING ST	ATISTICS					
DATE	TEAM	GP	GS	ATT.	CMP.	PCT.	YDS	AVG.	TD	INT.	LG	SK	LST	RATE
2022	Steelers	10	9	294	191	65.0	1,797	6.1	4	8	57	24	161	74.9
TOTALS	3	10	9	294	191	65.0	1,797	6.1	4	8	57	24	161	74.9

				KENNY PICKETT'S NFL REGULAR SEASON RUSHING S	TATISTICS	
DATE	TEAM	NO.	YDS.	AVG.	LG	TD
2022	Steelers	44	225	5.1	23	3
TOTALS	3	44	225	5.1	23	3

			KEN	NY PICK	ETT'S N	FL REGI	ULAR SE	ASON P	ASSI	IG/RUS	SHIN	G STA	TISTICS	;					
								PASSI	NG							RU:	SHING		
DATE	TEAM	GP	GS	ATT.	CMP.	PCT.	YDS	AVG.	TD	INT.	LG	SK	LST	RATE	NO.	YDS.	AVG.	LG	TD
2022	Steelers	10	9	294	191	65.0	1,797	6.1	4	8	57	24	161	74.9	44	225	5.1	23	3
TOTALS	3	10	9	294	191	65.0	1,797	6.1	4	8	57	24	161	74.9	44	225	5.1	23	3

# SINGLE-GAME HIGHS: QUARTERBACK

Pass Attempts	52 at Buffalo Bills, Oct 09, 2022 44 at Miami Dolphins, Oct 23, 2022	Passer Rating	90.9 at Atlanta Falcons, Dec 04, 2022 87.5 at Indianapolis Colts, Nov 28, 2022
Pass Completions	34 at Buffalo Bills, Oct 09, 2022	Rush Attempts	8 vs. New Orleans Saints, Nov 13, 2022
	32 at Miami Dolphins, Oct 23, 2022		7 at Atlanta Falcons, Dec 04, 2022
Yards Passing	327 at Buffalo Bills, Oct 09, 2022		1 more at 7.
	265 vs. Cincinnati Bengals, Nov 20, 2022	Rushing Yards	51 vs. New Orleans Saints, Nov 13, 2022
TD Passes	1 at Atlanta Falcons, Dec 04, 2022		37 at Philadelphia Eagles, Oct 30, 2022
	1 vs. Cincinnati Bengals, Nov 20, 2022	Rushing Average	6.4 vs. New Orleans Saints, Nov 13, 2022
	2 more at 1.		5.3 at Philadelphia Eagles, Oct 30, 2022
Long Passes	57 at Atlanta Falcons, Dec 04, 2022	Longest Runs	23 vs. New Orleans Saints, Nov 13, 2022
	36 vs. New Orleans Saints, Nov 13, 2022		16 at Miami Dolphins, Oct 23, 2022
Completion Percentage	72.7 at Miami Dolphins, Oct 23, 2022	Rushing TDs	2 vs. New York Jets, Oct 02, 2022
	71.4 at Indianapolis Colts, Nov 28, 2022		1 vs. New Orleans Saints, Nov 13, 2022

#### 300-YARD PASSING GAMES (1): REGULAR SEASON

			•	•		
DATE	TEAM	NO.	YDS.	AVG.	LG	TD
10/09/22	at Bills	34	327	9.6	29	0

							P.A	ASSING							RUSHIN	1G			
DATE	OPPONENT	P/S	ATT	CMP	YDS	PCT	Y/A	Y/C	TD	INT	LG	SK/YD	RATE	ATT	YDS	LG	TD	W/L	SCORE
09/11	at Bengals							DID NO	T PLA	Y (NO	N-INJL	JRY)	-					W	23-20+
09/18	Patriots							DID NO	T PLA	Y (NO	N-INJU	JRY)						L	14-17
09/22	at Browns							DID NO	T PLA	Y (NO	N-INJL	JRY)						L	17-29
10/02	Jets	P	13	10	120	76.9	9.2	12.0	0	3	27	0/0	65.1	6	15	7	2	L	20-24
10/09	at Bills	S	52	34	327	65.4	6.3	9.6	0	1	29	3/17	74.8	1	10	10	0	L	3-38
10/16	Buccaneers	S	18	11	67	61.1	3.7	6.1	1	0	14	1/12	87.0	2	16	10	0	W	20-18
10/23	at Dolphins	S	44	32	257	72.7	5.8	8.0	1	3	30	2/11	66.2	3	20	16	0	L	10-16
10/30	at Eagles	S	38	25	191	65.8	5.0	7.6	0	1	25	6/38	66.9	7	37	11	0	L	13-35
11/13	Saints	S	30	18	199	60.0	6.6	11.1	0	0	36	6/37	79.7	8	51	23	1	W	20-10
11/20	Bengals	S	42	25	265	59.5	6.3	10.6	1	0	33	2/16	85.9	2	14	14	0	L	30-37
11/28	at Colts	S	28	20	174	71.4	6.2	8.7	0	0	35	3/23	87.5	6	32	9	0	W	24-17
12/04	at Falcons	S	28	16	197	57.1	7.0	12.3	1	0	57	0/0	90.9	7	14	9	0	W	19-16
12/11	Ravens	S	1	0	0	0.0	0.0	0.0	0	0	0	1/7	39.6	2	16	13	0	L	14-16
2022 TO	22 TOTALS 10-9		294	191	1,797	65.0	6.1	9.4	4	8	57	24/161	74.9	44	225	23	3	5-8	





HEIGHT: 6-2 WEIGHT: 185 COLLEGE: Florida Atlantic BORN: September 16, 1996 BIRTHPLACE Deerfield Beach, FL HOW ACQUIRED: UDFA 20 NFL EXPERIENCE: 3rd year

×

# JAMES PIERRE'S NFL REGULAR SEASON DEFENSIVE STATISTICS

							T/	CKLE	S			l l	NTERC	EPT	IONS			0. F	UMB				ST			MI	SC
DATE	TEAM	GP	GS	TK	S	Α	TFL	YDS	SK	YDS	QBH	NO	YDS	LG	TD	PD	FF	FR	TD	YDS	TK	S	Α	FF	FR	S	Α
2020	Steelers	16	0	1	1	0	1	1	0.0	0.0	0	0	0	0	0	0	0	0	0	0	9	6	3	0	0	0	0
2021	Steelers	17	4	37	34	3	0	0	0.0	0.0	0	1	0	0	0	4	1	0	0	0	10	3	7	2	0	0	0
2022	Steelers	13	2	17	14	3	0	0	0.0	0.0	0	1	0	0	0	3	0	0	0	0	5	4	1	0	1	0	0
NFL TOT	ALS	46	6	55	49	6	1	1	0.0	0.0	0	2	0	0	0	7	1	0	0	0	24	13	11	2	1	0	0

#### JAMES PIERRE'S NFL POSTSEASON DEFENSIVE STATISTICS

							T	ACKLE	S			Ī	NTERC	EPT	IONS			0. F	UMB				ST		Ť	MIS	C
DATE	TEAM	GP	GS	TK	S	Α	TFL	YDS	SK	YDS	QBH	NO	YDS	LG	TD	PD	FF	FR	TD	YDS	TK	S	Α	FF	FR	S	A
2020	Steelers	1	0	0	0	0	0	0	0.0	0.0	0	0	0	0	0	1	0	0	0	0	2	2	0	0	0	0	0
2021	Steelers	0	0	0	0	0	0	0	0.0	0.0	0	0	0	0	0	0	0	0	0	0	0	0	0	0	0	0	0
NFL TO	TALS	1	0	0	0	0	0	0	0.0	0.0	0	0	0	0	0	1	0	0	0	0	2	2	0	0	0	0	0

#### SINGLE-GAME HIGHS: DEFENSIVE

 Total Tackles
 6 vs. Denver Broncos, Oct 10, 2021
 Tackles For Loss
 1 at Jacksonville Jaguars, Nov 22, 2020

 6 vs. Las Vegas Raiders, Sep 19, 2021
 Interceptions
 1 vs. Denver Broncos, Oct 10, 2021

 ... more at 6.
 Special Teams Tackles
 2 vs. Detroit Lions, Nov 14, 2021

 Solo Tackles
 6 vs. Denver Broncos, Oct 10, 2021
 2 at Tennessee Titans, Oct 25, 2020

Solo Tackles 6 vs. Denver Broncos, Oct 10, 2021 2 at Tennessee Titans, Oct 25, 2020 6 vs. Las Vegas Raiders, Sep 19, 2021 Special Teams Forced Fumbles 1 vs. Tennessee Titans, Dec 19, 2021

...1 more at 6. 1 vs. Chicago Bears, Nov 08, 2021 2 vs. Denver Broncos, Oct 10, 2021

1 at Philadelphia Eagles, Oct 30, 2022

...3 more at 1.

Passes Defensed

Forced Fumbles 1 vs. Seattle Seahawks, Oct 17, 2021

### SINGLE-GAME HIGHS - POSTSEASON: DEFENSIVE

Passes Defensed 1 vs. Cleveland Browns, Jan 10, 2021 Special Teams Tackles 2 vs. Cleveland Browns, Jan 10, 2021

						T/	CKLE	S			- 11	ITERC	EPTI	ONS			0. F	UMB				ST			MIS	C		
DATE	OPPONENT	P/S	TK	S	Α	SK	YDS	TFL	YDS	QBH	NO	YDS	LG	TD	PD	FF	FR	TD	YDS	TK	S	Α	FF	FR	S	Α	W/L/T	SCORE
09/11	at Bengals	P	0	0	0	0.0	0.0	0	0	0	0	0	0	0	0	0	0	0	0	0	0	0	0	0	0	0	W	23-20+
09/18	Patriots	P	0	0	0	0.0	0.0	0	0	0	0	0	0	0	0	0	0	0	0	1	1	0	0	0	0	0	L	14-17
09/22	at Browns	P	0	0	0	0.0	0.0	0	0	0	0	0	0	0	0	0	0	0	0	2	2	0	0	0	0	0	L	17-29
10/02	Jets	P	0	0	0	0.0	0.0	0	0	0	0	0	0	0	0	0	0	0	0	0	0	0	0	1	0	0	L	20-24
10/09	at Bills	P	5	5	0	0.0	0.0	0	0	0	0	0	0	0	1	0	0	0	0	0	0	0	0	0	0	0	L	3-38
10/16	Buccaneers	S	3	2	1	0.0	0.0	0	0	0	0	0	0	0	0	0	0	0	0	0	0	0	0	0	0	0	W	20-18
10/23	at Dolphins	S	3	3	0	0.0	0.0	0	0	0	0	0	0	0	0	0	0	0	0	0	0	0	0	0	0	0	L	10-16
10/30	at Eagles	P	2	2	0	0.0	0.0	0	0	0	0	0	0	0	1	0	0	0	0	0	0	0	0	0	0	0	L	13-35
11/13	Saints	P	0	0	0	0.0	0.0	0	0	0	0	0	0	0	0	0	0	0	0	1	0	1	0	0	0	0	W	20-10
11/20	Bengals	P	0	0	0	0.0	0.0	0	0	0	0	0	0	0	0	0	0	0	0	1	1	0	0	0	0	0	L	30-37
11/28	at Colts	P	0	0	0	0.0	0.0	0	0	0	1	0	0	0	1	0	0	0	0	0	0	0	0	0	0	0	W	24-17
12/04	at Falcons	P	1	1	0	0.0	0.0	0	0	0	0	0	0	0	0	0	0	0	0	0	0	0	0	0	0	0	W	19-16
12/11	Ravens	Р	3	1	2	0.0	0.0	0	0	0	0	0	0	0	0	0	0	0	0	0	0	0	0	0	0	0	L	14-16
2022 TO	TALS	13-2	17	14	3	0.0	0.0	0	0	0	1	0	0	0	3	0	0	0	0	5	4	1	0	1	0	0	5-8	

<sup>+ -</sup> Overtime

						T#	CKLE	S			- 16	TERC	EPTI	ONS			0. F	UMB				ST			MIS	0		
DATE	OPPONENT	P/S	TK	S	Α	SK	YDS	TFL	YDS	QBH	NO	YDS	LG	TD	PD	FF	FR	TD	YDS	TK	S	Α	FF	FR	S	Α	W/L	SCORE
09/12	at Bills	P	6	6	0	0.0	0.0	0	0	0	0	0	0	0	1	0	0	0	0	1	0	1	0	0	0	0	W	23-16
09/19	Raiders	S	6	6	0	0.0	0.0	0	0	0	0	0	0	0	0	0	0	0	0	1	0	1	0	0	0	0	L	17-26
09/26	Bengals	P	0	0	0	0.0	0.0	0	0	0	0	0	0	0	1	0	0	0	0	1	1	0	0	0	0	0	L	10-24
10/03	at Packers	P	1	1	0	0.0	0.0	0	0	0	0	0	0	0	0	0	0	0	0	0	0	0	0	0	0	0	L	17-27
10/10	Broncos	S	6	6	0	0.0	0.0	0	0	0	1	0	0	0	2	0	0	0	0	0	0	0	0	0	0	0	W	27-19
10/17	Seahawks	P	3	2	1	0.0	0.0	0	0	0	0	0	0	0	0	1	0	0	0	1	0	1	0	0	0	0	W	23-20+
10/31	at Browns	P	0	0	0	0.0	0.0	0	0	0	0	0	0	0	0	0	0	0	0	0	0	0	0	0	0	0	W	15-10
11/08	Bears	P	1	1	0	0.0	0.0	0	0	0	0	0	0	0	0	0	0	0	0	- 1	1	0	1	0	0	0	W	29-27
11/14	Lions	P	5	4	1	0.0	0.0	0	0	0	0	0	0	0	0	0	0	0	0	2	0	2	0	0	0	0	T	16-16
11/21	at Chargers	S	5	5	0	0.0	0.0	0	0	0	0	0	0	0	0	0	0	0	0	0	0	0	0	0	0	0	L	37-41
11/28	at Bengals	S	4	3	1	0.0	0.0	0	0	0	0	0	0	0	0	0	0	0	0	0	0	0	0	0	0	0	L	10-41
12/05	Ravens	P	0	0	0	0.0	0.0	0	0	0	0	0	0	0	0	0	0	0	0	- 1	0	1	0	0	0	0	W	20-19
12/09	at Vikings	P	0	0	0	0.0	0.0	0	0	0	0	0	0	0	0	0	0	0	0	0	0	0	0	0	0	0	L	28-36
12/19	Titans	P	0	0	0	0.0	0.0	0	0	0	0	0	0	0	0	0	0	0	0	- 1	1	0	1	0	0	0	W	19-13
12/26	at Chiefs	P	0	0	0	0.0	0.0	0	0	0	0	0	0	0	0	0	0	0	0	0	0	0	0	0	0	0	L	10-36
01/03	Browns	P	0	0	0	0.0	0.0	0	0	0	0	0	0	0	0	0	0	0	0	0	0	0	0	0	0	0	W	26-14
01/09	at Ravens	P	0	0	0	0.0	0.0	0	0	0	0	0	0	0	0	0	0	0	0	1	0	1	0	0	0	0	W	16-13+
2021 TC	TALS	17-4	37	34	3	0.0	0.0	0	0	0	1	0	0	0	4	1	0	0	0	10	3	7	2	0	0	0	9-7-1	

2021 TOTALS + - Overtime

																	,		,									
							ACKLE				- II	ITERC	EPTI	ONS			0. Fl	JMB				ST			MIS			
DATE	OPPONENT	P/S	TK	S	Α	SK	YDS	TFL	YDS	QBH	NO	YDS	LG	TD	PD	FF	FR	TD	YDS	TK	S	Α	FF	FR	S	Α	W/L	SCORE
09/14	at Giants	Р	0	0	0	0.0	0.0	0	0	0	0	0	0	0	0	0	0	0	0	0	0	0	0	0	0	0	W	26-16
09/20	Broncos	P	0	0	0	0.0	0.0	0	0	0	0	0	0	0	0	0	0	0	0	0	0	0	0	0	0	0	W	26-21
09/27	Texans	P	0	0	0	0.0	0.0	0	0	0	0	0	0	0	0	0	0	0	0	0	0	0	0	0	0	0	W	28-21
10/11	Eagles	P	0	0	0	0.0	0.0	0	0	0	0	0	0	0	0	0	0	0	0	- 1	1	0	0	0	0	0	W	38-29
10/18	Browns	P	0	0	0	0.0	0.0	0	0	0	0	0	0	0	0	0	0	0	0	- 1	1	0	0	0	0	0	W	38-7
10/25	at Titans	P	0	0	0	0.0	0.0	0	0	0	0	0	0	0	0	0	0	0	0	2	2	0	0	0	0	0	W	27-24
11/01	at Ravens	P	0	0	0	0.0	0.0	0	0	0	0	0	0	0	0	0	0	0	0	0	0	0	0	0	0	0	W	28-24
11/08	at Cowboys	P	0	0	0	0.0	0.0	0	0	0	0	0	0	0	0	0	0	0	0	1	1	0	0	0	0	0	W	24-19
11/15	Bengals	P	0	0	0	0.0	0.0	0	0	0	0	0	0	0	0	0	0	0	0	0	0	0	0	0	0	0	W	36-10
11/22	at Jaguars	P	1	1	0	0.0	0.0	1	1	0	0	0	0	0	0	0	0	0	0	1	1	0	0	0	0	0	W	27-3
12/02	Ravens	P	0	0	0	0.0	0.0	0	0	0	0	0	0	0	0	0	0	0	0	1	0	1	0	0	0	0	W	19-14
12/07	Football Team	P	0	0	0	0.0	0.0	0	0	0	0	0	0	0	0	0	0	0	0	0	0	0	0	0	0	0	L	17-23
12/13	at Bills	P	0	0	0	0.0	0.0	0	0	0	0	0	0	0	0	0	0	0	0	0	0	0	0	0	0	0	L	15-26
12/21	at Bengals	P	0	0	0	0.0	0.0	0	0	0	0	0	0	0	0	0	0	0	0	0	0	0	0	0	0	0	L	17-27
12/27	Colts	P	0	0	0	0.0	0.0	0	0	0	0	0	0	0	0	0	0	0	0	1	0	1	0	0	0	0	W	28-24
01/03	at Browns	P	0	0	0	0.0	0.0	0	0	0	0	0	0	0	0	0	0	0	0	1	0	1	0	0	0	0	L	22-24
2020 TO	TALS	16-0	1	1	0	0.0	0.0	1	1	0	0	0	0	0	0	0	0	0	0	9	6	3	0	0	0	0	12-4	



#### REGULAR SEASON COMPARISON: DEFENSIVE - CAROLINA PANTHERS

			1	ACKLES									MISC	
DATE OPP	W/L	GP/GS	TOT	SOLO	ASST	SACK	YDS.	INT	TFL	PD	QBH	TD	FF	FR
12/13/20 DEN @ CAR	W	S	2	0	2	0.0	0.0	0	0	0	0	0	0	0
TOTALS	1/0	1/1	2	0	2	0.0	0.0	0	0	0	0	0	0	0

				MA	LIK	REEI	D'S N	IFL RI	GULA	R SEAS	ON D	EFEN	SIVE	STAI	ISTI	CS											
							T/	ACKLE	S			II.	ITERC	EPT	ONS			O. FU	МВ				ST		П	MIS	SC
DATE	TEAM	GP	GS	TK	S	Α	TFL	YDS	SK	YDS	QBH	NO	YDS	LG	TD	PD	FF	FR '	ΓD	YDS	TK	S	Α	FF	FR	S	Α
2019	Broncos	15	8	24	15	9	4	13	2.0	11.0	5	0	0	0	0	1	0	1	0	0	3	1	2	0	0	0	0
2020	Broncos	16	13	51	32	19	8	37	8.0	61.5	17	0	0	0	0	1	1	0	0	0	2	2	0	0	0	0	0
2021	Broncos	14	13	44	23	21	3	14	5.5	37.5	9	0	0	0	0	2	2	1	0	0	0	0	0	0	0	0	0
2022	Broncos	0	0	0	0	0	0			0.0	0	0	0	0	0	0	0	0	0	0	0	0	0	0	0	0	0
							Ì	Went f	rom D	enver to	Pittsh	urgh.															
2022	Steelers	11	2	24	8	16	1	5	1.0	5.0	4	0	0	0	0	2	0	0	0	0	0	0	0	0	0	0	0
2022	TOTAL	11	2	24	8	16	1	5	1.0	5.0	4	0	0	0	0	2	0	0	0	0	0	0	0	0	0	0	0
NFL TO	TALS	56	36	143	78	65	16	69	16.5	115.0	35	0	0	0	0	6	3	2	0	0	5	3	2	0	0	0	0

### SINGLE-GAME HIGHS: DEFENSIVE

Total Tackles	9 vs. Philadelphia Eagles, Nov 14, 2021 7 at Pittsburgh Steelers, Oct 10, 2021 1 more at 7.	Forced Fumbles	1 vs. Washington Football Team, Oct 31, 2021 1 at Pittsburgh Steelers, Oct 10, 2021 1 more at 1.
Solo Tackles	5 vs. Philadelphia Eagles, Nov 14, 2021 5 vs. New Orleans Saints, Nov 29, 2020	Fumble Recoveries	1 at New York Giants, Sep 12, 2021 1 at Indianapolis Colts, Oct 27, 2019
Sacks	2.0 vs. Washington Football Team, Oct 31, 2021 2.0 vs. Kansas City Chiefs, Oct 25, 2020	Tackles For Loss	2 vs. Miami Dolphins, Nov 22, 2020 2 vs. Kansas City Chiefs, Oct 25, 2020
Passes Defensed	1 at Philadelphia Eagles, Oct 30, 2022 1 vs. Tampa Bay Buccaneers, Oct 16, 2022 4 more at 1.	Special Teams Tackles	1 at New York Jets, Oct 01, 2020 1 vs. Tennessee Titans, Sep 14, 2020 3 more at 1.

						TA	CKLE	S			IN	TERC	EPTI	ONS			0. Fl	JMB				ST			MIS	;		
DATE	OPPONENT	P/S	TK	S	Α	SK	YDS	TFL	YDS	QBH	NO	YDS	LG	TD	PD	FF	FR	TD	YDS	TK	S	Α	FF	FR	S	Α	W/L	SCORE
09/12	at Seahawks											DID	NOT	PLA	Υ												L	16-17
										V	Vent f	rom E	ronc	os to	Ste	elers	<b>S</b> .											
09/18	Patriots	P	4	2	2	0.0	0.0	0	0	1	0	0	0	0	0	0	0	0	0	0	0	0	0	0	0	0	L	14-17
09/22	at Browns	S	2	1	1	0.0	0.0	0	0	0	0	0	0	0	0	0	0	0	0	0	0	0	0	0	0	0	L	17-29
10/02	Jets	S	1	0	1	0.0	0.0	0	0	1	0	0	0	0	0	0	0	0	0	0	0	0	0	0	0	0	L	20-24
10/09	at Bills	P	1	0	1	0.0	0.0	0	0	0	0	0	0	0	0	0	0	0	0	0	0	0	0	0	0	0	L	3-38
10/16	Buccaneers	P	5	2	3	0.0	0.0	0	0	0	0	0	0	0	1	0	0	0	0	0	0	0	0	0	0	0	W	20-18
10/23	at Dolphins	P	0	0	0	0.0	0.0	0	0	1	0	0	0	0	0	0	0	0	0	0	0	0	0	0	0	0	L	10-16
10/30	at Eagles	P	4	2	2	1.0	5.0	1	5	1	0	0	0	0	1	0	0	0	0	0	0	0	0	0	0	0	L	13-35
11/13	Saints	P	0	0	0	0.0	0.0	0	0	0	0	0	0	0	0	0	0	0	0	0	0	0	0	0	0	0	W	20-10
11/20	Bengals	P	1	0	1	0.0	0.0	0	0	0	0	0	0	0	0	0	0	0	0	0	0	0	0	0	0	0	L	30-37
11/28	at Colts	P	4	0	4	0.0	0.0	0	0	0	0	0	0	0	0	0	0	0	0	0	0	0	0	0	0	0	W	24-17
12/04	at Falcons	P	1	1	0	0.0	0.0	0	0	0	0	0	0	0	0	0	0	0	0	0	0	0	0	0	0	0	W	19-16
12/11	Ravens											ONIN	IACT	IVE L	IST												L	14-16
2022 TO	TALS	11-2	23	8	15	1.0	5.0	1	5	4	0	0	0	0	2	0	0	0	0	0	0	0	0	0	0	0	4-9	

### 2021 GAME-BY-GAME REGULAR-SEASON STATISTICS (BRONCOS)

																	•		,									
						TA	CKLE	S			- IN	ITERC	EPT	ONS			0. F	UMB				ST			MIS	C		
DATE	OPPONENT	P/S	TK	S	Α	SK	YDS	TFL	YDS	QBH	NO	YDS	LG	TD	PD	FF	FR	TD	YDS	TK	S	Α	FF	FR	S	Α	W/L	SCORE
09/12	at Giants	S	1	0	1	0.0	0.0	0	0	0	0	0	0	0	0	0	1	0	0	0	0	0	0	0	0	0	W	27-13
09/19	at Jaguars	Р	2	0	2	0.0	0.0	0	0	0	0	0	0	0	0	0	0	0	0	0	0	0	0	0	0	0	W	23-13
09/26	Jets	S	4	2	2	1.0	6.0	1	6	2	0	0	0	0	0	0	0	0	0	0	0	0	0	0	0	0	W	26-0
10/03	Ravens	S	0	0	0	0.0	0.0	0	0	1	0	0	0	0	0	0	0	0	0	0	0	0	0	0	0	0	L	7-23
10/10	at Steelers	S	7	4	3	1.0	9.0	0	0	1	0	0	0	0	0	1	0	0	0	0	0	0	0	0	0	0	L	19-27
10/17	Raiders	S	1	1	0	0.0	0.0	0	0	0	0	0	0	0	0	0	0	0	0	0	0	0	0	0	0	0	L	24-34
10/21	at Browns	S	4	1	3	0.0	0.0	0	0	0	0	0	0	0	0	0	0	0	0	0	0	0	0	0	0	0	L	14-17
10/31	Football Team	S	3	3	0	2.0	19.0	1	6	2	0	0	0	0	1	1	0	0	0	0	0	0	0	0	0	0	W	17-10
11/07	at Cowboys											ON IN	ACT	VE L	IST												W	30-16
11/14	Eagles	S	9	5	4	1.0	2.0	1	2	1	0	0	0	0	0	0	0	0	0	0	0	0	0	0	0	0	L	13-30
11/28	Chargers	S	2	0	2	0.5	1.5	0	0	2	0	0	0	0	0	0	0	0	0	0	0	0	0	0	0	0	W	28-13
12/05	at Chiefs	S	4	2	2	0.0	0.0	0	0	0	0	0	0	0	0	0	0	0	0	0	0	0	0	0	0	0	L	9-22
12/12	Lions											DID	NOT	PLA'	Υ												W	38-10
12/19	Bengals										F	RESER	VE/C	OVID	)-19												L	10-15
12/26	at Raiders										F	RESER	VE/C	OVID	)-19												L	13-17
01/02	at Chargers										F	RESER	VE/C	OVID	)-19												L	13-34
01/08	Chiefs										F	RESER	VE/C	OVID	)-19												L	24-28
2021 TO	TALS	11-10	37	18	19	5.5	37.5	3	14	9	0	0	0	0	1	2	1	0	0	0	0	0	0	0	0	0	7-10	

### 2020 GAME-BY-GAME REGULAR-SEASON STATISTICS (BRONCOS)

																			-									
						T/	CKLE	S			IN	ITERC	EPTI	ONS		1	0. F	UMB				ST.			MIS	C		
DATE	OPPONENT	P/S	TK	S	Α	SK	YDS	TFL	YDS	QBH	NO	YDS	LG	TD	PD	FF	FR	TD	YDS	TK	S	Α	FF	FR	S	Α	W/L	SCORE
09/14	Titans	Р	2	1	1	0.0	0.0	0	0	0	0	0	0	0	0	0	0	0	0	1	1	0	0	0	0	0	L	14-16
09/20	at Steelers	P	2	2	0	0.0	0.0	0	0	0	0	0	0	0	1	0	0	0	0	0	0	0	0	0	0	0	L	21-26
09/27	Buccaneers	P	2	1	1	0.0	0.0	0	0	0	0	0	0	0	0	0	0	0	0	0	0	0	0	0	0	0	L	10-28
10/01	at Jets	S	4	2	2	0.0	0.0	1	0	0	0	0	0	0	0	0	0	0	0	1	1	0	0	0	0	0	W	37-28
10/18	at Patriots	S	5	3	2	2.0	11.0	2	11	3	0	0	0	0	0	0	0	0	0	0	0	0	0	0	0	0	W	18-12
10/25	Chiefs	S	5	4	1	2.0	12.0	2	12	2	0	0	0	0	0	0	0	0	0	0	0	0	0	0	0	0	L	16-43
11/01	Chargers	S	3	2	1	1.0	3.0	1	3	1	0	0	0	0	0	0	0	0	0	0	0	0	0	0	0	0	W	31-30
11/08	at Falcons	S	1	1	0	0.0	0.0	0	0	3	0	0	0	0	0	0	0	0	0	0	0	0	0	0	0	0	L	27-34
11/15	at Raiders	S	3	1	2	0.0	0.0	0	0	0	0	0	0	0	0	0	0	0	0	0	0	0	0	0	0	0	L	12-37
11/22	Dolphins	S	6	4	2	1.5	12.5	2	11	3	0	0	0	0	0	0	0	0	0	0	0	0	0	0	0	0	W	20-13
11/29	Saints	S	7	5	2	0.0	0.0	0	0	0	0	0	0	0	0	0	0	0	0	0	0	0	0	0	0	0	L	3-31
12/06	at Chiefs	S	2	2	0	0.0	0.0	0	0	0	0	0	0	0	0	0	0	0	0	0	0	0	0	0	0	0	L	16-22
12/13	at Panthers	S	2	0	2	0.0	0.0	0	0	0	0	0	0	0	0	0	0	0	0	0	0	0	0	0	0	0	W	32-27
12/19	Bills	S	1	1	0	0.0	0.0	0	0	1	0	0	0	0	0	0	0	0	0	0	0	0	0	0	0	0	L	19-48
12/27	at Chargers	S	5	3	2	1.0	20.0	0	0	2	0	0	0	0	0	1	0	0	0	0	0	0	0	0	0	0	L	16-19
01/03	Raiders	S	1	0	1	0.5	3.0	0	0	2	0	0	0	0	0	0	0	0	0	0	0	0	0	0	0	0	L	31-32
2020 TC	TALS	16-13	51	32	19	8.0	61.5	8	37	17	0	0	0	0	1	1	0	0	0	2	2	0	0	0	0	0	5-11	

### 2019 GAME-BY-GAME REGULAR-SEASON STATISTICS (BRONCOS)

						T/	ACKLE	S			- IN	ITERC	EPTI	ONS			0. Fl	JMB				ST			MIS	C		
DATE	OPPONENT	P/S	TK	S	Α	SK	YDS	TFL	YDS	QBH	NO	YDS	LG	TD	PD	FF	FR	TD	YDS	TK	S	Α	FF	FR	S	Α	W/L	SCORE
09/09	at Raiders	P	1	1	0	0.0	0.0	0	0	0	0	0	0	0	0	0	0	0	0	0	0	0	0	0	0	0	L	16-24
09/15	Bears	P	0	0	0	0.0	0.0	0	0	0	0	0	0	0	0	0	0	0	0	1	1	0	0	0	0	0	L	14-16
09/22	at Packers	P	0	0	0	0.0	0.0	0	0	0	0	0	0	0	0	0	0	0	0	0	0	0	0	0	0	0	L	16-27
09/29	Jaguars	P	2	2	0	1.0	7.0	1	7	1	0	0	0	0	0	0	0	0	0	0	0	0	0	0	0	0	L	24-26
10/06	at Chargers	S	2	2	0	0.0	0.0	0	0	2	0	0	0	0	0	0	0	0	0	0	0	0	0	0	0	0	W	20-13
10/13	Titans	S	2	1	1	0.0	0.0	0	0	0	0	0	0	0	0	0	0	0	0	1	0	1	0	0	0	0	W	16-0
10/17	Chiefs	S	4	3	1	0.0	0.0	1	2	0	0	0	0	0	0	0	0	0	0	0	0	0	0	0	0	0	L	6-30
10/27	at Colts	S	3	2	1	0.0	0.0	0	0	1	0	0	0	0	0	0	1	0	0	0	0	0	0	0	0	0	L	13-15
11/03	Browns	S	3	3	0	0.0	0.0	1	0	0	0	0	0	0	1	0	0	0	0	0	0	0	0	0	0	0	W	24-19
11/17	at Vikings	S	1	0	1	0.0	0.0	0	0	0	0	0	0	0	0	0	0	0	0	0	0	0	0	0	0	0	L	23-27
11/24	at Bills	S	2	0	2	0.0	0.0	0	0	0	0	0	0	0	0	0	0	0	0	0	0	0	0	0	0	0	L	3-20
12/01	Chargers	S	2	0	2	0.0	0.0	0	0	0	0	0	0	0	0	0	0	0	0	0	0	0	0	0	0	0	W	23-20
12/08	at Texans											- 11	NACT	ΓΙΥΕ													W	38-24
12/15	at Chiefs	P	1	0	1	0.0	0.0	0	0	0	0	0	0	0	0	0	0	0	0	0	0	0	0	0	0	0	L	3-23
12/22	Lions	P	1	1	0	1.0	4.0	1	4	1	0	0	0	0	0	0	0	0	0	0	0	0	0	0	0	0	W	27-17
12/29	Raiders	Р	0	0	0	0.0	0.0	0	0	0	0	0	0	0	0	0	0	0	0	1	0	1	0	0	0	0	W	16-15
2019 TO	PIATO	15-8	24	15	q	2 በ	11 0	4	13	5	n	n	n	n	1	n	1	n	n	3	1	2	n	n	n	n	7-9	



				MAR	K R	OBI	NSO	N'S NI	FL RE	GULA	R SEA	SON	DEFE	NSIV	E ST	ATIST	ICS										
							T	ACKLE	S				NTER	CEPT	IONS			0. F	UMB				ST			MI	SC
DATE	TEAM	GP	GS	TK	S	Α	TFL	YDS	SK	YDS	QBH	NO	YDS	LG	TD	PD	FF	FR	TD	YDS	TK	S	Α	FF	FR	S	A
2022	Steelers	1	0	0	0	0	0	0	0.0	0.0	0	0	0	0	0	0	0	0	0	0	0	0	0	0	0	0	0
NFL TO	TALS	1	0	0	0	0	0	0	0.0	0.0	0	0	0	0	0	0	0	0	0	0	0	0	0	0	0	0	0

						T.	ACKLE	S			- 1	NTERC	EPTI	DNS			o. Fl	UMB				ST			MI	SC			
DATE	OPPONENT	P/S	TK	S	Α	SK	YDS	TFL	YDS	QBH	NO	YDS	LG	TD	PD	FF	FR	TD	YDS	TK	S	Α	FF	FR	S	Α	V	V/L	SCORE
09/11	at Bengals											ONI	INACT	IVE I	LIST													W	23-20+
09/18	Patriots											ONI	INACT	IVE I	LIST													L	14-17
09/22	at Browns												INAC	TIVE														L	17-29
10/02	Jets											ONI	INACT	IVE I	LIST													L	20-24
10/09	at Bills											ONI	INACT	IVE I	LIST													L	3-38
10/16	Buccaneers	Р	0	0	0	0.0	0.0	0	0	0	0	0	0	0	0	0	0	0	0	0	0	0	0	0	0	0	1	W	20-18
10/23	at Dolphins											ONI	NAC <sub>1</sub>	IVE I	LIST													L	10-16
10/30	at Eagles											ONI	NACT	IVE I	LIST												1	L	13-35
11/13	Saints											ONI	NACT	IVE I	LIST												1	W	20-10
11/20	Bengals											ONI	INACT	IVE I	LIST													L	30-37
11/28	at Colts										DID	NOT	PLAY	(NON	I-IN.	JURY)	)										'	W	24-17
12/04	at Falcons											ONI	INACT	IVE I	LIST												'	W	19-16
12/11	Ravens											ONI	INACT	IVE I	LIST													L	14-16
2022 TO	TALS	1-0	0	0	0	0.0	0.0	0	0	0	0	0	0	0	0	0	0	0	0	0	0	0	0	0	0	0	5	5-8	

<sup>+ ·</sup> Overtime





HEIGHT: 6-5 WEIGHT: 235 COLLEGE: Oklahoma State BORN: June 17, 1995 BIRTHPLACE Rock Hill, SC HOW ACQUIRED: D3a'18 NFL EXPERIENCE: 5th year



			N	IASON RUI	OOLPH'S N	FL REGULA	R SEASON	PASSING :	STATISTIC	CS				
DATE	TEAM	GP	GS	ATT.	CMP.	PCT.	YDS	AVG.	TD	INT.	LG	SK	LST	RATE
2018	Steelers	0	0	0	0	0.0	0	0.0	0	0	0	0	0	0.0
2019	Steelers	10	8	283	176	62.2	1,765	6.2	13	9	76t	15	124	82.0
2020	Steelers	5	1	43	25	58.1	324	7.5	2	1	47	1	8	87.7
2021	Steelers	2	1	58	35	60.3	277	4.8	1	1	36	0	0	70.8
2022	Steelers	0	0	0	0	0.0	0	0.0	0	0	0	0	0	0.0
TOTALS	6	17	10	384	236	61.5	2,366	6.2	16	11	76T	16	132	80.9

				MASON R	UDOLPH'S	NFL POSTS	EASON PA	SSING ST	ATISTICS					
DATE	TEAM	GP	GS	ATT.	CMP.	PCT.	YDS	AVG.	TD	INT.	LG	SK	LST	RATE
2020	Steelers	0	0	0	0	0.0	0	0.0	0	0	0	0	0	0.0
2021	Steelers	0	0	0	0	0.0	0	0.0	0	0	0	0	0	0.0
TOTALS	S	0	0	0	0	0.0	0	0.0	0	0	0	0	0	0.0

			MASC	N RUDOLPH'S NFL REGULAR SEASON RUSHING	STATISTICS	
DATE	TEAM	NO.	YDS.	AVG.	LG	TD
2018	Steelers	0	0	0.0	0	0
2019	Steelers	21	42	2.0	13	0
2020	Steelers	7	-6	-0.9	1	0
2021	Steelers	5	53	10.6	26	0
2022	Steelers	0	0	0.0	0	0
TOTALS	3	33	89	2.7	26	0

				MASON RUDOLPH'S NFL POSTSEASON RUSHING S	TATISTICS	
DATE	TEAM	NO.	YDS.	AVG.	LG	TD
2020	Steelers	0	0	0.0	0	0
2021	Steelers	0	0	0.0	0	0
TOTALS	S	0	0	0.0	0	0

			MASO	N RUDO	OLPH'S	NFL RE	GULAR S	EASON	PASS	ING/R	USHIN	G STA	ITISTIC	S					
								PASS	ING							RUS	SHING		
DATE	TEAM	GP	GS	ATT.	CMP.	PCT.	YDS	AVG.	TD	INT.	LG	SK	LST	RATE	NO.	YDS.	AVG.	LG	TD
2018	Steelers	0	0	0	0	0.0	0	0.0	0	0	0	0	0	0.0	0	0	0.0	0	0
2019	Steelers	10	8	283	176	62.2	1,765	6.2	13	9	76t	15	124	82.0	21	42	2.0	13	0
2020	Steelers	5	1	43	25	58.1	324	7.5	2	1	47	1	8	87.7	7	-6	-0.9	1	0
2021	Steelers	2	1	58	35	60.3	277	4.8	1	1	36	0	0	70.8	5	53	10.6	26	0
2022	Steelers	0	0	0	0	0.0	0	0.0	0	0	0	0	0	0.0	0	0	0.0	0	0
TOTALS	;	17	10	384	236	61.5	2,366	6.2	16	11	76T	16	132	80.9	33	89	2.7	26	0

			MA	SON RU	DOLPH'	S NFL P	OSTSE	ASON P	ASSIN	IG/RUS	HING	STAT	ISTICS						
								PASS	ING							RU:	SHING		
DATE	TEAM	GP	GS	ATT.	CMP.	PCT.	YDS	AVG.	TD	INT.	LG	SK	LST	RATE	NO.	YDS.	AVG.	LG	TD
2020	Steelers	0	0	0	0	0.0	0	0.0	0	0	0	0	0	0.0	0	0	0.0	0	0
2021	Steelers	0	0	0	0	0.0	0	0.0	0	0	0	0	0	0.0	0	0	0.0	0	0
TOTALS	3	0	0	0	0	0.0	0	0.0	0	0	0	0	0	0.0	0	0	0.0	0	0

17 at Kansas City Chiefs, Dec 26, 2021

47 at Cleveland Browns, Jan 03, 2021

### SINGLE-GAME HIGHS: QUARTERBACK

Pass Attempts 50 vs. Detroit Lions, Nov 14, 2021 Completion Percentage 85.7 vs. Cincinnati Bengals, Sep 30, 2019 44 at Cleveland Browns, Nov 14, 2019 74.3 vs. Indianapolis Colts. Nov 03, 2019 Passer Rating Pass Completions 30 vs. Detroit Lions, Nov 14, 2021 124.6 vs. Cincinnati Bengals, Sep 30, 2019 26 vs. Indianapolis Colts, Nov 03, 2019 104.0 at New York Jets, Dec 22, 2019 Yards Passing 315 at Cleveland Browns, Jan 03, 2021 Rush Attempts 4 vs. Detroit Lions, Nov 14, 2021 251 vs. Miami Dolphins, Oct 28, 2019 4 at Cincinnati Bengals, Nov 24, 2019 TD Passes 2 at Cleveland Browns, Jan 03, 2021 ...1 more at 4. 2 vs. Miami Dolphins, Oct 28, 2019 Rushing Yards 36 vs. Detroit Lions, Nov 14, 2021 ...3 more at 2. 17 at Kansas City Chiefs, Dec 26, 2021 76t at San Francisco 49ers, Sep 22, 2019 26 vs. Detroit Lions, Nov 14, 2021 Long Passes Longest Runs

#### 300-YARD PASSING GAMES (1): REGULAR SEASON

DATE	TEAM	NO.	YDS.	AVG.	LG	TD
01/03/21	at Browns	22	315	14.3	47	2

### 2022 GAME-BY-GAME REGULAR-SEASON STATISTICS (STEELERS)

							PA	SSING							RUSHIN	1G			
DATE	OPPONENT	P/S	ATT	CMP	YDS	PCT	Y/A	Y/C	TD	INT L	.G	SK/YD	RATE	ATT	YDS	LG	TD	W/L	SCORE
09/11	at Bengals							(	OANI NC	TIVE LIS	ST							W	23-20+
09/18	Patriots							(	OANI NC	TIVE LIS	ST							L	14-17
09/22	at Browns								INA	CTIVE								L	17-29
10/02	Jets							(	OANI NC	TIVE LIS	ST							L	20-24
10/09	at Bills							(	OANI NC	TIVE LIS	ST							L	3-38
10/16	Buccaneers							(	OANI NC	TIVE LIS	ST							W	20-18
10/23	at Dolphins							(	OANI NC	TIVE LIS	ST							L	10-16
10/30	at Eagles							(	OANI NC	TIVE LIS	ST							L	13-35
11/13	Saints							(	OANI NC	TIVE LIS	ST							W	20-10
11/20	Bengals							(	OANI NC	TIVE LIS	ST							L	30-37
11/28	at Colts							(	OANI NC	TIVE LIS	ST							W	24-17
12/04	at Falcons									TIVE LIS								W	19-16
12/11	Ravens							(	OANI NC	TIVE LIS	ST							L	14-16
2022 TC	022 TOTALS 0-0		0	0	0	0.0	0.0	0.0	0	0	0	0/0	0.0	0	0	0	0	5-8	
+ - Overtir	ne																		

#### 2021 GAME-BY-GAME REGULAR-SEASON STATISTICS (STEELERS)

											_ `							
							PA	SSING						RUSHIN	IG			
DATE	OPPONENT	P/S	ATT	CMP	YDS	PCT	Y/A	Y/C TD	INT	LG	SK/YD	RATE	ATT	YDS	LG	TD	W/L/T	SCORE
09/12	at Bills							DID NOT PL	LAY (N	ION-INJUR	Y)						W	23-16
09/19	Raiders							DID NOT PL	LAY (N	ION-INJUR	Y)						L	17-26
09/26	Bengals							DID NOT PL	LAY (N	ION-INJUR	Y)						L	10-24
10/03	at Packers							DID NOT PL	LAY (N	ION-INJUR	(Y)						L	17-27
10/10	Broncos							DID NOT PL	LAY (N	ION-INJUR	Y)						W	27-19
10/17	Seahawks							DID NOT PL	LAY (N	ION-INJUR	Y)						W	23-20+
10/31	at Browns							DID NOT PL	LAY (N	ION-INJUR	Y)						W	15-10
11/08	Bears							DID NOT PL	LAY (N	ION-INJUR	Y)						W	29-27
11/14	Lions	S	50	30	242	60.0	4.8	8.1 1	1	36	0/0	70.6	4	36	26	0	T	16-16
11/21	at Chargers							DID NOT PL	LAY (N	ION-INJUR	Y)						L	37-41
11/28	at Bengals							DID NOT PL	LAY (N	ION-INJUR	Y)						L	10-41
12/05	Ravens							DID NOT PL	LAY (N	ION-INJUR	Y)						W	20-19
12/09	at Vikings							DID NOT PL	LAY (N	ION-INJUR	Y)						L	28-36
12/19	Titans							DID NOT PL	LAY (N	ION-INJUR	Y)						W	19-13
12/26	at Chiefs	P	8	5	35	62.5	4.4	7.0 0	0	12	0/0	72.4	1	17	17	0	L	10-36
01/03	Browns							DID NOT PL	LAY (N	ION-INJUR	Y)						W	26-14
01/09	at Ravens							DID NOT PL	LAY (N	ION-INJUR	Y)						W	16-13+
2021 TO	TALS	2-1	58	35	277	60.3	4.8	7.9 1	1	36	0/0	70.8	5	53	26	0	9-7-1	
+ - Overtin	ne																	

							P P	ASSING							KUSHIN	16			
DATE	OPPONENT	P/S	ATT	CMP	YDS	PCT	Y/A	Y/C	TD	INT	LG	SK/YD	RATE	ATT	YDS	LG	TD	W/L	SCORE
09/14	at Giants							DID NO	T PLA	Y (NON	-INJUR	Y)						W	26-16
09/20	Broncos							DID NO	T PLA	Y (NON	-INJUR	Y)						W	26-21
09/27	Texans							DID NO	T PLA	Y (NON	-INJUR	Y)						W	28-21
10/11	Eagles							DID NO	T PLA	Y (NON	-INJUR	Y)						W	38-29
10/18	Browns	P	1	1	6	100.0	6.0	6.0	0	0	6	0/0	91.7	3	-3	-1	0	W	38-7
10/25	at Titans							DID NO	T PLA	Y (NON	-INJUR	Y)						W	27-24
11/01	at Ravens							DID NO	T PLA	Y (NON	-INJUR	Y)						W	28-24
11/08	at Cowboys	P	3	2	3	66.7	1.0	1.5	0	0	2	0/0	70.1	0	0	0	0	W	24-19
11/15	Bengals	P	0	0	0	0.0	0.0	0.0	0	0	0	0/0	0.0	0	0	0	0	W	36-10
11/22	at Jaguars	P	0	0	0	0.0	0.0	0.0	0	0	0	0/0	0.0	3	-4	-1	0	W	27-3
12/02	Ravens							DID NO	T PLA	Y (NON	-INJUR	Y)						W	19-14
12/07	Football Team							DID NO	T PLA	Y (NON	-INJUR	Y)						L	17-23
12/13	at Bills							DID NO	T PLA	Y (NON	-INJUR	Y)						L	15-26
12/21	at Bengals							DID NO	T PLA	Y (NON	-INJUR	Y)						L	17-27
12/27	Colts							DID NO	T PLA	Y (NON	-INJUR	Y)						W	28-24
01/03	at Browns	S	39	22	315	56.4	8.1	14.3	2	1	47	1/8	89.2	1	1	1	0	L	22-24
2020 TO	TALS	5-1	43	25	324	58.1	7.5	13.0	2	1	47	1/8	87.7	7	-6	1	0	12-4	

				PASSING									RUSHING						
DATE	OPPONENT	P/S	ATT	CMP	YDS	PCT	Y/A	Y/C	TD	INT	LG	SK/YD	RATE	ATT	YDS	LG	TD	W/L	SCORE
09/08	at Patriots							DID N	OT PLA	Y (NO	N-INJU	RY)						L	3-33
09/15	Seahawks	P	19	12	112	63.2	5.9	9.3	2	1	45	0/0	92.4	1	7	7	0	L	26-28
09/22	at 49ers	S	27	14	174	51.9	6.4	12.4	2	1	76t	2/14	81.4	4	15	7	0	L	20-24
09/30	Bengals	S	28	24	229	85.7	8.2	9.5	2	0	43t	0/0	124.6	3	-3	-1	0	W	27-3
10/06	Ravens	S	20	13	131	65.0	6.6	10.1	1	0	35t	1/11	100.2	0	0	0	0	L	23-26+
10/13	at Chargers								INA	CTIVE								W	24-17
10/28	Dolphins	S	36	20	251	55.6	7.0	12.6	2	1	45t	2/15	84.4	0	0	0	0	W	27-14
11/03	Colts	S	35	26	191	74.3	5.5	7.3	1	1	40	1/8	84.3	3	5	7	0	W	26-24
11/10	Rams	S	38	22	242	57.9	6.4	11.0	1	0	34	3/11	85.6	2	-1	0	0	W	17-12
11/14	at Browns	S	44	23	221	52.3	5.0	9.6	1	4	22	4/43	36.3	2	15	13	0	L	7-21
11/24	at Bengals	S	16	8	85	50.0	5.3	10.6	0	1	35	1/13	39.8	4	4	2	0	W	16-10
12/01	Browns							DID N	OT PLA	Y (NO	N-INJU	RY)						W	20-13
12/08	at Cardinals							DID N	OT PLA	Y (NO	N-INJU	RY)						W	23-17
12/15	Bills							DID N	OT PLA	Y (NO	N-INJU	RY)						L	10-17
12/22	at Jets	P	20	14	129	70.0	6.5	9.2	1	0	29t	1/9	104.0	2	0	5	0	L	10-16
12/29	2/29 at Ravens DID NOT PLAY													L	10-28				
2019 TO	2019 TOTALS 10-8			176	1,765	62.2	6.2	10.0	13	9	76T	15/124	82.0	21	42	13	0	8-8	
+ - Overtin	ne																		

				PASSING									RUSHING					
DATE	OPPONENT	P/S	ATT	CMP	YDS	PCT	Y/A	Y/C	TD	INT LG	SK/YD	RATE	ATT	YDS	LG	TD	W/L/T	SCORE
09/09	at Browns								INA	CTIVE							T	21-21
09/16	Chiefs								INA	CTIVE							L	37-42
09/24	at Buccaneers								INA	CTIVE							W	30-27
09/30	Ravens			INACTIVE										L	14-26			
10/07	Falcons			INACTIVE								W	41-17					
10/14	at Bengals			INACTIVE									W	28-21				
10/28	Browns			INACTIVE										W	33-18			
11/04	at Ravens								INA	CTIVE							W	23-16
11/08	Panthers								INA	CTIVE							W	52-21
11/18	at Jaguars								INA	CTIVE							W	20-16
11/25	at Broncos								INA	CTIVE							L	17-24
12/02	Chargers								INA	CTIVE							L	30-33
12/09	at Raiders								INA	CTIVE							L	21-24
12/16	Patriots			INACTIVE								W	17-10					
12/23	at Saints			INACTIVE								L	28-31					
12/30	Bengals								ON INA	CTIVE LIST							W	16-13
2018 TOTALS		0-0	0	0	0	0.0	0.0	0.0	0	0 0	0/0	0.0	0	0	0	0	9-6-1	



TRENT SCOTT'S NFL REGULAR SEASON STATISTICS									
DATE	TEAM	GP	GS						
2018	Chargers	9	1						
2019	Chargers	16	9						
2020	Panthers	14	4						
2021	Panthers	14	5						
2022	Steelers	5	0						
NFL TO	TALS	58	19						

TRENT SCOTT'S NFL POSTSEASON STATISTICS											
DATE	TEAM	GP	GS								
2018	Chargers	2	0								
NFL TO	TALS	2	0								

DATE	OPPONENT	P/S		W/L	SCORE
09/11	at Bengals	Р		W	23-20+
09/18	Patriots		DID NOT PLAY (NON-INJURY)	L	14-17
09/22	at Browns		DID NOT PLAY (NON-INJURY)	L	17-29
10/02	Jets		DID NOT PLAY (NON-INJURY)	L	20-24
10/09	at Bills		DID NOT PLAY (NON-INJURY)	L	3-38
10/16	Buccaneers	P		W	20-18
10/23	at Dolphins		DID NOT PLAY (NON-INJURY)	L	10-16
10/30	at Eagles	P		L	13-35
11/13	Saints	P		W	20-10
11/20	Bengals		DID NOT PLAY (NON-INJURY)	L	30-37
11/28	at Colts		DID NOT PLAY (NON-INJURY)	w	24-17
12/04	at Falcons	P		w	19-16
12/11	Ravens		DID NOT PLAY (NON-INJURY)	L	14-16
2022 TO	TALS	5-0		5-8	
+ - Overtin	ne				

DATE	OPPONENT	P/S		W/L	SCORE
09/12	Jets	Р		W	19-14
09/19	Saints		ON INACTIVE LIST	W	26-7
09/23	at Texans	P		W	24-9
10/03	at Cowboys	P		L	28-36
10/10	Eagles	P		L	18-21
10/17	Vikings	P		L	28-34+
10/24	at Giants	Р		L	3-25
10/31	at Falcons	S		w	19-13
11/07	Patriots	S		L	6-24
11/14	at Cardinals	S		W	34-10
11/21	Football Team	P		L	21-27
11/28	at Dolphins	S		L	10-33
12/12	Falcons		RESERVE/COVID-19	L	21-29
12/19	at Bills		ON INACTIVE LIST	L	14-31
12/26	Buccaneers	P		L	6-32
01/02	at Saints	P		L	10-18
01/09	at Buccaneers	S		L	17-41
2021 TO	TALS	14-5		5-12	

DATE	OPPONENT	P/S		W/L	SCORE
09/13	Raiders		DID NOT PLAY (NON-INJURY)	L	30-34
09/20	at Buccaneers	P		L	17-31
09/27	at Chargers		INJURED RESERVE	W	21-16
10/04	Cardinals	Р		W	31-21
10/11	at Falcons	Р		W	23-16
10/18	Bears	P		L	16-23
10/25	at Saints	P		L	24-27
10/29	Falcons	P		L	17-25
11/08	at Chiefs	P		L	31-33
11/15	Buccaneers	S		L	23-46
11/22	Lions	S		w	20-0
11/29	at Vikings	P		L	27-28
12/13	Broncos	P		L	27-32
12/19	at Packers	S		L	16-24
12/27	at Football	S		w	20-13
	Team				
01/03	Saints		INJURED RESERVE	L	7-33
2020 TO	TALS	13-4		5-11	

### 2019 GAME-BY-GAME REGULAR-SEASON STATISTICS (CHARGERS)

ts			W/L	SC
	S		W	30
Lions	S		L	1
Texans	S		L	
at Dolphins	S		w	
Broncos	S		L	
Steelers	S		L	1
at Titans	S		L	2
at Bears	Р		w	1
Packers	Р		w	2
at Raiders	S		L	2
Chiefs	S		L	1
at Broncos	Р		L	2
at Jaguars	Р		w	4
Vikings	Р		L	1
Raiders	Р		L	1
at Chiefs	Р		L	2
ALS	16-9		5-11	
a a a a a a a a a a a a a a a a a a a	at Dolphins Broncos Steelers at Titans at Bears Packers at Raiders Chiefs at Broncos at Jaguars Visings Raiders at Chiefs	at Dolphins         S           Broncos         S           Steelers         S           Steelers         S           at Titans         S           at Bears         P           ackers         P           at Raiders         S           Chiefs         S           at Broncos         P           at Jaguars         P           Vikings         P           Raiders         P           at Chiefs         P	at Dolphins S Streeters S Streeters S Streeters S Streeters P Packers P Streeters S S Streeters P S S S S S S S S S S S S S S S S S S S	at Dolphins         S           Storelors         L           Steelers         S           Let Titans         L           at Bears         P           Packers         P           We at Raiders         S           Liter         L           Liter         L

### 2018 GAME-BY-GAME REGULAR-SEASON STATISTICS (CHARGERS)

			, ,		
DATE	OPPONENT	P/S		W/L	SCORE
09/09	Chiefs		PRACTICE SQUAD	L	28-38
09/16	at Bills		DID NOT PLAY (NON-INJURY)	w	31-20
09/23	at Rams	Р		L	23-35
09/30	49ers	Р		w	29-27
10/07	Raiders	S		w	26-10
10/14	at Browns	P		w	38-14
10/21	Titans		INACTIVE	w	20-19
11/04	at Seahawks		INACTIVE	w	25-17
11/11	at Raiders		INACTIVE	w	20-6
11/18	Broncos		INACTIVE	L	22-23
11/25	Cardinals		INACTIVE	w	45-10
12/02	at Steelers	P		w	33-30
12/09	Bengals	P		w	26-21
12/13	at Chiefs	P		w	29-28
12/22	Ravens	P		L	10-22
12/30	at Broncos	P		w	23-9
2018 TO	TALS	9-1		12-4	

### 2018 GAME-BY-GAME POSTSEASON STATISTICS (CHARGERS)

OPPONENT		P/S	W/L	SCORE
	at Ravens	Р	W	23-17
	at Patriots	P	L	28-41
n	2 IAT	2-0	1-1	





# REGULAR SEASON COMPARISON: RECEIVING - CAROLINA PANTHERS

DATE OPP	W/L	GP/GS	REC	YDS.	AVG.	TD	LG	TGTS	YAC
12/1/19 WAS @ CAR	W	P	3	29	9.7	0	14	4	6
12/27/20 WAS vs. CAR	L	P	4	52	13.0	0	23	6	16
TOTALS	1/1	2/0	7	81	11.6	0	23	10	22

STEVEN SIMS' NFL REGULAR SEASON RUSHING/RECEIVING STATISTICS														
	RECEIVING RUSHING													
DATE	TEAM	GP	GS	NO.	YDS.	AVG.	LG	TD	NO.	YDS.	AVG.	LG	TD	
2019	Redskins	16	2	34	310	9.1	65	4	9	85	9.4	65t	1	
2020	Football Team	12	2	27	265	9.8	30	1	1	18	18.0	18	0	
2021	Steelers	1	0	0	0	0.0	0	0	0	0	0.0	0	0	
2022	Steelers	8	1	9	53	5.9	15	0	10	35	3.5	11	0	
NFL TO	TALS	5	70	628	9.0	65	5	20	138	6.9	65T	1		

			STE	VEN SIMS'	NFL POSTS	EASON RUS	HING/REC	EIVING S	TATISTICS					
	RECEIVING RUSHING													
DATE	TEAM	GP	GS	NO.	YDS.	AVG.	LG	TD	NO.	YDS.	AVG.	LG	TD	
2020	Football Team	1	0	3	33	11.0	12	1	1	4	4.0	4	0	
2021	Steelers	0	0	0	0.0	0	0	0	0	0.0	0	0		
NFL TO	TALS	1	0	3	33	11.0	12	1	1	4	4.0	4	0	

			STEVE	I SIMS' NFL	REGULAR S	SEASON RI	ETURN STATI	STICS							
	KICKOFF RETURNS PUNT RETURNS  PAGE TEAM PET YES AND LC TO NO EC YES AND LC TO														
DATE	TEAM	RET.	YDS.	AVG.	LG	TD	NO.	FC	YDS.	AVG.	LG	TD			
2019	Redskins	32	819	25.6	91t	1	6	4	26	4.3	11	0			
2020	Football Team	3	42	14.0	20	0	24	19	160	6.7	22	0			
2021	Steelers	0	0	0.0	0	0	0	0	0	0.0	0	0			
2022	Steelers	15	388	25.9	89	0	14	7	71	5.1	24	0			
NFL TO	TALS	50	1,249	25.0	91T	1	44	30	257	5.8	24	0			

			STE	VEN SIMS' N	FL POSTSE	ASON RE	TURN STATIS	TICS						
	KICKOFF RETURNS PUNT RETURNS													
DATE	TEAM	RET.	YDS.	AVG.	LG	TD	NO.	FC	YDS.	AVG.	LG	TD		
2020	Football Team	0	0	0.0	0	0	0	1	0	0.0	0	0		
2021	Steelers	0	0	0.0	0	0	0	0	0	0.0	0	0		
NFL TO	TALS	0	0	0.0	0	0	0	1	0	0.0	0	0		

#### SINGLE-GAME HIGHS: RUSHING/RECEIVING

Rush Attempts 3 at Atlanta Falcons, Dec 04, 2022 Kickoff Return Yards 154 vs. Cincinnati Bengals, Nov 20, 2022 3 vs. Dallas Cowboys, Sep 15, 2019 143 vs. New York Jets. Nov 17, 2019 Rushing Yards 65 vs. New England Patriots, Oct 06, 2019 Longest Kickoff Return 91t vs. Detroit Lions, Nov 24, 2019 21 at Philadelphia Eagles, Oct 30, 2022 89 vs. Tampa Bay Buccaneers, Oct 16, 2022 Longest Runs 65t vs. New England Patriots, Oct 06, 2019 Kickoff Return TDs 1 vs. Detroit Lions, Nov 24, 2019 18 at Philadelphia Eagles, Jan 03, 2021 Fair Catches 5 at San Francisco 49ers, Dec 13, 2020 Rushing TDs 1 vs. New England Patriots, Oct 06, 2019 4 at Pittsburgh Steelers, Dec 07, 2020 Receptions 6 vs. New York Giants, Dec 22, 2019 Punt Return Yards 36 at San Francisco 49ers, Dec 13, 2020 5 at Detroit Lions, Nov 15, 2020 23 vs. Tampa Bay Buccaneers, Oct 16, 2022 2 more at 5 1 more at 23 Receiving Yards 81 at Dallas Cowboys, Dec 29, 2019 Longest Punt Return 24 vs. Tampa Bay Buccaneers, Oct 16, 2022 22 at San Francisco 49ers, Dec 13, 2020 64 vs. New York Giants, Dec 22, 2019 Receiving Average 17.7 at Arizona Cardinals, Sep 20, 2020 Punt Returns 5 vs. Philadelphia Fagles, Sep 13, 2020 16.7 vs. Philadelphia Eagles, Sep 13, 2020 3 at Indianapolis Colts, Nov 28, 2022 Longest Receptions 65 at Dallas Cowboys, Dec 29, 2019 ...3 more at 3. 32 vs. New York Giants, Dec 22, 2019 Punt Return Average 7.7 vs. Tampa Bay Buccaneers, Oct 16, 2022 Receiving TDs 2 vs. New York Giants, Dec 22, 2019 7.7 at Cleveland Browns, Sep 27, 2020 1 vs. Cincinnati Bengals, Nov 22, 2020 Kickoff Return Average 37.3 vs. Tampa Bay Buccaneers, Oct 16, 2022 ...2 more at 1. 34.0 vs. Chicago Bears, Sep 23, 2019 All-Purpose Yards 167 vs. Cincinnati Bengals, Nov 20, 2022 Most TDs 2 vs. New York Giants, Dec 22, 2019 149 vs. New York Jets, Nov 17, 2019 1 vs. Cincinnati Bengals, Nov 22, 2020 Kickoff Returns 7 vs. Cincinnati Bengals, Nov 20, 2022 ...4 more at 1.

#### SINGLE-GAME HIGHS - POSTSEASON: RUSHING/RECEIVING

Miscellaneous Tackles 1 vs. Carolina Panthers, Dec 27, 2020

Rush Attempts	1 vs. Tampa Bay Buccaneers, Jan 09, 2021	Longest Receptions	12 vs. Tampa Bay Buccaneers, Jan 09, 2021
Rushing Yards	4 vs. Tampa Bay Buccaneers, Jan 09, 2021		11t vs. Tampa Bay Buccaneers, Jan 09, 2021
Longest Runs	4 vs. Tampa Bay Buccaneers, Jan 09, 2021		10 vs. Tampa Bay Buccaneers, Jan 09, 2021
Receptions	3 vs. Tampa Bay Buccaneers, Jan 09, 2021	Receiving TDs	1 vs. Tampa Bay Buccaneers, Jan 09, 2021
Receiving Yards	33 vs. Tampa Bay Buccaneers, Jan 09, 2021	All-Purpose Yards	37 vs. Tampa Bay Buccaneers, Jan 09, 2021
Receiving Average	11.0 vs. Tampa Bay Buccaneers, Jan 09, 2021	Fair Catches	1 vs. Tampa Bay Buccaneers, Jan 09, 2021
		Most TDs	1 vs. Tampa Bay Buccaneers, Jan 09, 2021

6 vs. New York Jets, Nov 17, 2019

#### 2022 GAME-BY-GAME REGULAR-SEASON STATISTICS (STEELERS)

									(	,				
				REC	EIVING				RU	SHING				
DATE	OPPONENT	P/S	NO.	YDS.	AVG.	LG	TD	NO.	YDS.	AVG.	LG	TD	W/L	SCORE
09/11	at Bengals					01	INACTIVI	LIST					W	23-20+
09/18	Patriots					01	NINACTIVE	LIST					L	14-17
09/22	at Browns						INACTIV	Έ					L	17-29
10/02	Jets					01	NINACTIVE	LIST					L	20-24
10/09	at Bills	P	0	0	0.0	0	0	0	0	0.0	0	0	L	3-38
10/16	Buccaneers	P	0	0	0.0	0	0	1	-5	-5.0	-5	0	W	20-18
10/23	at Dolphins					01	NINACTIVI	LIST					L	10-16
10/30	at Eagles	P	2	-1	-0.5	2	0	2	21	10.5	11	0	L	13-35
11/13	Saints	s	1	15	15.0	15	0	2	2	1.0	3	0	W	20-10
11/20	Bengals	P	0	0	0.0	0	0	1	-3	-3.0	-3	0	L	30-37
11/28	at Colts	P	2	9	4.5	6	0	0	0	0.0	0	0	W	24-17
12/04	at Falcons	P	0	0	0.0	0	0	3	19	6.3	10	0	W	19-16
12/11	Ravens	P	4	30	7.5	11	0	1	1	1.0	1	0	L	14-16
2022 TO	TALS	8-1	9	53	5.9	15	0	10	35	3.5	11	0	5-8	

<sup>+ -</sup> Overtime

				REC	EIVING				RU:	SHING				
DATE	OPPONENT	P/S	NO.	YDS.	AVG.	LG	TD	NO.	YDS.	AVG.	LG	TD	W/L/T	SCORE
09/12	at Bills					P	RACTICE	SQUAD					W	23-16
09/19	Raiders					P	RACTICE	SQUAD					L	17-26
09/26	Bengals					P	RACTICE	SQUAD					L	10-24
10/03	at Packers					P	RACTICE	SQUAD					L	17-27
10/10	Broncos					P	RACTICE	SQUAD					w	27-19
10/17	Seahawks					P	RACTICE	SQUAD					W	23-20+
10/31	at Browns					P	RACTICE	SQUAD					W	15-10
11/08	Bears			PRACTICE SQUAD										
11/14	Lions			PRACTICE SQUAD										
11/21	at Chargers					P	RACTICE	SQUAD					L	37-41
11/28	at Bengals					P	RACTICE	SQUAD					L	10-41
12/05	Ravens					P	RACTICE	SQUAD					W	20-19
12/09	at Vikings					P	RACTICE	SQUAD					L	28-36
12/19	Titans					P	RACTICE	SQUAD					w	19-13
12/26	at Chiefs					PRACT	ICE SQUA	AD/COVID-19					L	10-36
01/03	Browns		PRACTICE SQUAD/COVID-19										w	26-14
01/09	at Ravens					P	RACTICE	SQUAD					w	16-13+
2021 TO	TALS	0-0	0	0 0 0.0 0 0 0 0 0.0 0 9										
+ - Overtin	ne													

# 2020 GAME-BY-GAME REGULAR-SEASON STATISTICS (FOOTBALL TEAM)

				REC	EIVING				RU:	SHING				
DATE	OPPONENT	P/S	NO.	YDS.	AVG.	LG	TD	NO.	YDS.	AVG.	LG	TD	W/L	SCORE
09/13	Eagles					1	NOT ON ROS	STER					W	27-17
09/20	at Cardinals	S	3	53	17.7	30	0	0	0	0.0	0	0	L	15-30
09/27	at Browns	P	0	0	0.0	0	0	0	0	0.0	0	0	L	20-34
10/04	Ravens					0	N INACTIVE	LIST					L	17-31
10/11	Rams						DID NOT PL	.AY					L	10-30
10/18	at Giants						DID NOT PL	AY					L	19-20
10/25	Cowboys			DID NOT PLAY									W	25-3
11/08	Giants	P	1	1 4 4.0 4 0 0 0 0.0 0										20-23
11/15	at Lions	P	5	46	9.2	23	0	0	0	0.0	0	0	L	27-30
11/22	Bengals	P	3	13	4.3	7	1	0	0	0.0	0	0	W	20-9
11/26	at Cowboys	P	1	8	8.0	8	0	0	0	0.0	0	0	W	41-16
12/07	at Steelers	P	4	17	4.3	9	0	0	0	0.0	0	0	W	23-17
12/13	at 49ers	P	1	5	5.0	5	0	0	0	0.0	0	0	W	23-15
12/20	Seahawks	P	1	11	11.0	11	0	0	0	0.0	0	0	L	15-20
12/27	Panthers	P	4	52	13.0	23	0	0	0	0.0	0	0	L	13-20
01/03	at Eagles	P	1	6	6.0	6	0	1	18	18.0	18	0	W	20-14
2020 TO	TALS	11-1	24	215	9.0	30	1	1	18	18.0	18	0	7-9	

### 2019 GAME-BY-GAME REGULAR-SEASON STATISTICS (REDSKINS)

				REC	EIVING				RU	SHING				
DATE	OPPONENT	P/S	NO.	YDS.	AVG.	LG	TD	NO.	YDS.	AVG.	LG	TD	W/L	SCORE
09/08	at Eagles	Р	0	0	0.0	0	0	0	0	0.0	0	0	L	27-32
09/15	Cowboys	P	1	3	3.0	3	0	3	16	5.3	8	0	L	21-31
09/23	Bears	Р	2	24	12.0	13	0	0	0	0.0	0	0	L	15-31
09/29	at Giants	P	0	0	0.0	0	0	0	0	0.0	0	0	L	3-24
10/06	Patriots	Р	2	1	0.5	5	0	1	65	65.0	65t	1	L	7-33
10/13	at Dolphins	Р	0	0	0.0	0	0	1	1	1.0	1	0	W	17-16
10/20	49ers	Р	3	5	1.7	6	0	1	0	0.0	0	0	L	0-9
10/24	at Vikings	P	0	0	0.0	0	0	0	0	0.0	0	0	L	9-19
11/03	at Bills	Р	1	12	12.0	12	0	0	0	0.0	0	0	L	9-24
11/17	Jets	Р	2	6	3.0	9	0	0	0	0.0	0	0	L	17-34
11/24	Lions	Р	0	0	0.0	0	0	0	0	0.0	0	0	W	19-16
12/01	at Panthers	Р	3	29	9.7	14	0	0	0	0.0	0	0	W	29-21
12/08	at Packers	P	4	40	10.0	13	0	0	0	0.0	0	0	L	15-20
12/15	Eagles	S	5	45	9.0	19	1	0	0	0.0	0	0	L	27-37
12/22	Giants	P	6	64	10.7	32	2	2	9	4.5	14	0	L	35-41+
12/29	at Cowboys					1	OT ON RO	OSTER					L	16-47
<b>2019 TC</b> + - Overtin		15-1	29	229	7.9	32	3	8	91	11.4	65T	1	3-13	

				KICKOFI	F RETURNS					PUNT RETU	JRNS				
DATE	OPPONENT	P/S	RET	YDS	AVG	LG	TD	NO	FC	YDS	AVG	LG	TD	W/L	SCORE
09/12	at Bills						PRACTI	CE SQUAD						W	23-16
09/19	Raiders						PRACTI	CE SQUAD						L	17-26
09/26	Bengals						PRACTI	CE SQUAD						L	10-24
10/03	at Packers						PRACTI	CE SQUAD						L	17-27
10/10	Broncos						PRACTI	CE SQUAD						W	27-19
10/17	Seahawks						PRACTI	CE SQUAD						W	23-20+
10/31	at Browns						PRACTI	CE SQUAD						W	15-10
11/08	Bears			PRACTICE SQUAD										W	29-27
11/14	Lions						PRACTI	CE SQUAD						T	16-16
11/21	at Chargers						PRACTI	CE SQUAD						L	37-41
11/28	at Bengals						PRACTI	CE SQUAD						L	10-41
12/05	Ravens						PRACTI	CE SQUAD						W	20-19
12/09	at Vikings						PRACTI	CE SQUAD						L	28-36
12/19	Titans						PRACTI	CE SQUAD						W	19-13
12/26	at Chiefs					PI	RACTICE SO	QUAD/COVID	)-19					L	10-36
01/03	Browns					PI	RACTICE SO	UAD/COVII	)-19					W	26-14
01/09	at Ravens						PRACTI	CE SQUAD						W	16-13+
2021 TO	TALS	0-0	0	0	0.0	0	0	0	0	0	0.0	0	0	9-7	

UPDATED PLAYER BIOS

# 2020 GAME-BY-GAME REGULAR-SEASON STATISTICS (FOOTBALL TEAM)

				KICKOF	F RETURNS					<b>PUNT RET</b>	URNS				
DATE	OPPONENT	P/S	RET	YDS	AVG	LG	TD	NO	FC	YDS	AVG	LG	TD	W/L	SCORE
09/13	Eagles						NOT OI	N ROSTER						W	27-17
09/20	at Cardinals	S	3	42	14.0	20	0	2	1	16	8.0	12	0	L	15-30
09/27	at Browns	P	0	0	0.0	0	0	3	1	23	7.7	19	0	L	20-34
10/04	Ravens						ON INA	CTIVE LIST						L	17-31
10/11	Rams						DID N	OT PLAY						L	10-30
10/18	at Giants						DID N	OT PLAY						L	19-20
10/25	Cowboys						DID N	OT PLAY						W	25-3
11/08	Giants	P	0	0	0.0	0	0	1	1	12	12.0	12	0	L	20-23
11/15	at Lions	P	0	0	0.0	0	0	1	3	0	0.0	0	0	L	27-30
11/22	Bengals	P	0	0	0.0	0	0	2	1	13	6.5	10	0	W	20-9
11/26	at Cowboys	P	0	0	0.0	0	0	2	0	15	7.5	10	0	W	41-16
12/07	at Steelers	P	0	0	0.0	0	0	1	4	9	9.0	9	0	W	23-17
12/13	at 49ers	P	0	0	0.0	0	0	2	5	36	18.0	22	0	W	23-15
12/20	Seahawks	P	0	0	0.0	0	0	2	0	-1	-0.5	0	0	L	15-20
12/27	Panthers	P	0	0	0.0	0	0	1	2	0	0.0	0	0	L	13-20
01/03	at Eagles	P	0	0	0.0	0	0	2	1	20	10.0	20	0	W	20-14
2020 TO	TALS	11-1	3	42	14.0	20	0	19	19	143	7.5	22	0	7-9	

# 2019 GAME-BY-GAME REGULAR-SEASON STATISTICS (REDSKINS)

				KICKOF	F RETURNS				I	PUNT RETU	JRNS				
DATE	OPPONENT	P/S	RET	YDS	AVG	LG	TD	NO	FC	YDS	AVG	LG	TD	W/L	SCORE
09/08	at Eagles	Р	3	46	15.3	19	0	0	0	0	0.0	0	0	L	27-32
09/15	Cowboys	P	1	20	20.0	20	0	0	0	0	0.0	0	0	L	21-31
09/23	Bears	P	3	102	34.0	45	0	0	0	0	0.0	0	0	L	15-31
09/29	at Giants	P	2	37	18.5	19	0	0	0	0	0.0	0	0	L	3-24
10/06	Patriots	P	0	0	0.0	0	0	0	0	0	0.0	0	0	L	7-33
10/13	at Dolphins	P	1	21	21.0	21	0	0	0	0	0.0	0	0	W	17-16
10/20	49ers	P	3	63	21.0	24	0	0	0	0	0.0	0	0	L	0-9
10/24	at Vikings	P	2	54	27.0	31	0	0	0	0	0.0	0	0	L	9-19
11/03	at Bills	P	3	56	18.7	22	0	0	0	0	0.0	0	0	L	9-24
11/17	Jets	P	6	143	23.8	30	0	0	0	0	0.0	0	0	L	17-34
11/24	Lions	P	2	124	62.0	91t	1	0	0	0	0.0	0	0	W	19-16
12/01	at Panthers	P	0	0	0.0	0	0	3	0	12	4.0	6	0	W	29-21
12/08	at Packers	P	1	19	19.0	19	0	1	1	6	6.0	6	0	L	15-20
12/15	Eagles	S	3	89	29.7	41	0	2	1	8	4.0	11	0	L	27-37
12/22	Giants	P	1	25	25.0	25	0	0	1	0	0.0	0	0	L	35-41+
12/29	at Cowboys						NOT O	N ROSTER						L	16-47
2019 TC	TALS	15-1	31	799	25.8	91T	1	6	3	26	4.3	11	0	3-13	

<sup>+ -</sup> Overtime





HEIGHT: 5-10 WEIGHT: 224 COLLEGE: Kentucky **BORN:** February 26, 1998 BIRTHPLACE Columbus, OH HOW ACQUIRED: D4'19 NFL EXPERIENCE: 4th year



# COMMUNITY

- Participates in Salvation Army Project Bundle Up
   Served as a co-chair for the Salvation Army 2022 Topgolf Classic to benefit Salvation Army Project Bundle Up

			BENNY S	SNELL JR.'S	NFL REGUL	AR SEASON	RUSHING	A/RECEIVI	NG STATIST	ICS			
					RU:	SHING				REC	EIVING		
DATE	TEAM	GP	GS	NO.	TD	NO.	YDS.	AVG.	LG	TD			
2019	Steelers	13	2	108	426	3.9	23	2	3	23	7.7	14	0
2020	Steelers	16	3	111	368	3.3	30	4	10	61	6.1	14	0
2021	Steelers	17	0	36	98	2.7	9	0	2	13	6.5	7	0
2022	Steelers	13	0	20	90	4.5	16	1	2	17	8.5	11	0
NFL TO	TALS	59	5	275	982	3.6	30	7	17	114	6.7	14	0

			BENNY	SNELL JR.	'S NFL POS	TSEASON RI	USHING/F	RECEIVING	STATISTICS	;			
					RU:	SHING				REC	EIVING		
DATE	TEAM	GP	GS	NO.	YDS.	AVG.	LG	TD	NO.	YDS.	AVG.	LG	TD
2020	Steelers	1	0	2	13	6.5	11	0	1	4	4.0	4	0
2021	Steelers	1	0	2	15	7.5	8	0	2	16	8.0	11	0
NFL TO	TALS	2	0	4	28	7.0	11	0	3	20	6.7	11	0

			BENNY S	NELL JR.'S N	IFL REGUL	AR SEASOI	N RETURN S	TATISTICS				
			KICKOFF	RETURNS					PUNT RETUR	RNS		
DATE	TEAM	RET.	YDS.	AVG.	LG	TD	NO.	FC	YDS.	AVG.	LG	TD
2019	Steelers	1	8	8.0	8	0	0	0	0	0.0	0	0
2020	Steelers	0	0	0.0	0	0	0	0	0	0.0	0	0
2021	Steelers	0	0	0.0	0	0	0	0	0	0.0	0	0
2022	Steelers	2	15	7.5	8	0	0	0	0	0.0	0	0
NFL TO	TALS	3	23	7.7	8	0	0	0	0	0.0	0	0

			BENNY	SNELL JR.'	S NFL POST	SEASON I	RETURN STAT	ISTICS				
			KICKOFF	RETURNS					PUNT RETUR	RNS		
DATE	TEAM	RET.	YDS.	AVG.	LG	TD	NO.	FC	YDS.	AVG.	LG	TD
2020	Steelers	0	0	0.0	0	0	0	0	0	0.0	0	0
2021	Steelers	0	0	0.0	0	0	0	0	0	0.0	0	0
NFL TO	TALS	0	0	0.0	0	0	0	0	0	0.0	0	0

# SINGLE-GAME HIGHS: RUSHING/RECEIVING

Rush Attempts	21 at Cincinnati Bengals, Nov 24, 2019	Longest Receptions	14 at Cincinnati Bengals, Dec 21, 2020
	19 at New York Giants, Sep 14, 2020		14 at Los Angeles Chargers, Oct 13, 2019
Rushing Yards	113 at New York Giants, Sep 14, 2020	All-Purpose Yards	113 at New York Giants, Sep 14, 2020
	98 at Cincinnati Bengals, Nov 24, 2019		107 at Cincinnati Bengals, Dec 21, 2020
Rushing Average	6.0 at New York Giants, Sep 14, 2020	Kickoff Returns	1 at Baltimore Ravens, Dec 29, 2019
	5.2 at Indianapolis Colts, Nov 28, 2022	Kickoff Return Yards	8 at Baltimore Ravens, Dec 29, 2019
Longest Runs	30 at New York Giants, Sep 14, 2020	Longest Kickoff Return	8 at Miami Dolphins, Oct 23, 2022
	29 at Cincinnati Bengals, Dec 21, 2020		8 at Baltimore Ravens, Dec 29, 2019
Rushing TDs	1 at Indianapolis Colts, Nov 28, 2022	Special Teams Tackles	2 vs. New Orleans Saints, Nov 13, 2022
	1 at Cincinnati Bengals, Dec 21, 2020		2 at Cincinnati Bengals, Sep 11, 2022
	5 more at 1.		2 more at 2.
Receptions	3 at Cincinnati Bengals, Dec 21, 2020	Most TDs	1 at Indianapolis Colts, Nov 28, 2022
	3 vs. Baltimore Ravens, Dec 02, 2020		1 at Cincinnati Bengals, Dec 21, 2020
Receiving Yards	33 vs. Baltimore Ravens, Dec 02, 2020		5 more at 1.
	23 at Cincinnati Bengals, Dec 21, 2020	Miscellaneous Tackles	1 at Cleveland Browns, Jan 03, 2021
Receiving Average	11.0 vs. Baltimore Ravens, Dec 02, 2020		
	7.7 at Cincinnati Bengals, Dec 21, 2020		

1 vs. Cleveland Browns, Jan 10, 2021

### SINGLE-GAME HIGHS - POSTSEASON: RUSHING/RECEIVING

Rush Attempts 2 at Kansas City Chiefs, Jan 16, 2022 Receiving Yards 16 at Kansas City Chiefs, Jan 16, 2022 4 vs. Cleveland Browns, Jan 10, 2021 4 vs. Cleveland Browns, Jan 10, 2021 13 t Kansas City Chiefs, Jan 16, 2022 Longest Receptions 11 at Kansas City Chiefs, Jan 16, 2022 5 at Kansas City Chiefs, Jan 16, 2022

 Longest Runs
 11 vs. Cleveland Browns, Jan 10, 2021
 4 vs. Cleveland Browns, Jan 10, 2021

 8 at Kansas City Chiefs, Jan 16, 2022
 All-Purpose Yards
 31 at Kansas City Chiefs, Jan 16, 2022

 7 at Kansas City Chiefs, Jan 16, 2022
 17 vs. Cleveland Browns, Jan 10, 2021

2 vs. Cleveland Browns, Jan 10, 2021 Longest Own Fumble Return 9 at Kansas City Chiefs, Jan 16, 2022

Receptions 2 at Kansas City Chiefs, Jan 16, 2022

#### 100-YARD RUSHING GAMES (1): REGULAR SEASON

			. ,			
DATE	TEAM	ATT.	YDS.	AVG.	LG	TD
00/14/20	at Ciante	10	112	5.0	20	0

#### 2022 GAME-BY-GAME REGULAR-SEASON STATISTICS (STEELERS)

				RU	SHING				REC	EIVING				
DATE	OPPONENT	P/S	NO.	YDS.	AVG.	LG	TD	NO.	YDS.	AVG.	LG	TD	W/L	SCORE
09/11	at Bengals	P	0	0	0.0	0	0	0	0	0.0	0	0	W	23-20+
09/18	Patriots	P	0	0	0.0	0	0	0	0	0.0	0	0	L	14-17
09/22	at Browns	P	0	0	0.0	0	0	0	0	0.0	0	0	L	17-29
10/02	Jets	P	0	0	0.0	0	0	0	0	0.0	0	0	L	20-24
10/09	at Bills	P	0	0	0.0	0	0	0	0	0.0	0	0	L	3-38
10/16	Buccaneers	P	0	0	0.0	0	0	0	0	0.0	0	0	W	20-18
10/23	at Dolphins	P	0	0	0.0	0	0	0	0	0.0	0	0	L	10-16
10/30	at Eagles	P	0	0	0.0	0	0	0	0	0.0	0	0	L	13-35
11/13	Saints	P	0	0	0.0	0	0	0	0	0.0	0	0	W	20-10
11/20	Bengals	P	0	0	0.0	0	0	0	0	0.0	0	0	L	30-37
11/28	at Colts	Р	12	62	5.2	16	1	1	6	6.0	6	0	W	24-17
12/04	at Falcons	P	6	24	4.0	6	0	1	11	11.0	11	0	W	19-16
12/11	Ravens	Р	2	4	2.0	3	0	0	0	0.0	0	0	L	14-16
2022 TO	TALS	13-0	20	90	4.5	16	1	2	17	8.5	11	0	5-8	

<sup>+ -</sup> Overtime

				RUS	HING				REC	EIVING				
DATE	OPPONENT	P/S	NO.	YDS.	AVG.	LG	TD	NO.	YDS.	AVG.	LG	TD	W/L/T	SCORE
09/12	at Bills	Р	0	0	0.0	0	0	0	0	0.0	0	0	W	23-16
09/19	Raiders	P	2	1	0.5	1	0	0	0	0.0	0	0	L	17-26
09/26	Bengals	P	0	0	0.0	0	0	0	0	0.0	0	0	L	10-24
10/03	at Packers	Р	1	0	0.0	0	0	0	0	0.0	0	0	L	17-27
10/10	Broncos	Р	5	20	4.0	9	0	0	0	0.0	0	0	W	27-19
10/17	Seahawks	Р	0	0	0.0	0	0	0	0	0.0	0	0	W	23-20+
10/31	at Browns	Р	0	0	0.0	0	0	1	7	7.0	7	0	W	15-10
11/08	Bears	Р	2	6	3.0	5	0	0	0	0.0	0	0	W	29-27
11/14	Lions	Р	1	4	4.0	4	0	0	0	0.0	0	0	T	16-16
11/21	at Chargers	P	2	7	3.5	4	0	0	0	0.0	0	0	L	37-41
11/28	at Bengals	Р	2	5	2.5	4	0	0	0	0.0	0	0	L	10-41
12/05	Ravens	Р	2	13	6.5	8	0	0	0	0.0	0	0	W	20-19
12/09	at Vikings	P	1	-2	-2.0	-2	0	0	0	0.0	0	0	L	28-36
12/19	Titans	Р	0	0	0.0	0	0	0	0	0.0	0	0	W	19-13
12/26	at Chiefs	Р	5	20	4.0	8	0	1	6	6.0	6	0	L	10-36
01/03	Browns	P	1	2	2.0	2	0	0	0	0.0	0	0	W	26-14
01/09	at Ravens	Р	12	22	1.8	9	0	0	0	0.0	0	0	W	16-13+
2021 TO	TALS	17-0	36	98	2.7	9	0	2	13	6.5	7	0	9-7-1	

				RU:	SHING				REC	EIVING				
DATE	OPPONENT	P/S	NO.	YDS.	AVG.	LG	TD	NO.	YDS.	AVG.	LG	TD	W/L	SCORE
09/14	at Giants	Р	19	113	5.9	30	0	0	0	0.0	0	0	W	26-16
09/20	Broncos	P	3	5	1.7	3	0	1	-4	-4.0	-4	0	W	26-21
09/27	Texans	Р	7	11	1.6	4	0	0	0	0.0	0	0	W	28-21
10/11	Eagles	Р	7	19	2.7	8	0	0	0	0.0	0	0	W	38-29
10/18	Browns	P	6	17	2.8	5	1	1	4	4.0	4	0	W	38-7
10/25	at Titans	P	2	2	1.0	1t	1	0	0	0.0	0	0	W	27-24
11/01	at Ravens	Р	0	0	0.0	0	0	0	0	0.0	0	0	W	28-24
11/08	at Cowboys	P	3	1	0.3	3	0	0	0	0.0	0	0	W	24-19
11/15	Bengals	P	3	12	4.0	8	0	0	0	0.0	0	0	W	36-10
11/22	at Jaguars	Р	7	15	2.1	5	1	0	0	0.0	0	0	W	27-3
12/02	Ravens	S	16	60	3.8	13	0	3	33	11.0	13	0	W	19-14
12/07	Football Team	S	8	5	0.6	4	0	2	5	2.5	4	0	L	17-23
12/13	at Bills	Р	3	14	4.7	7	0	0	0	0.0	0	0	L	15-26
12/21	at Bengals	S	18	84	4.7	29	1	3	23	7.7	14	0	L	17-27
12/27	Colts	P	6	0	0.0	2	0	0	0	0.0	0	0	W	28-24
01/03	at Browns	Р	3	10	3.3	6	0	0	0	0.0	0	0	L	22-24
2020 TO	TALS	16-3	111	368	3.3	30	4	10	61	6.1	14	0	12-4	

				RU:	SHING				REC	EIVING				
DATE	OPPONENT	P/S	NO.	YDS.	AVG.	LG	TD	NO.	YDS.	AVG.	LG	TD	W/L	SCORE
09/08	at Patriots	P	0	0	0.0	0	0	0	0	0.0	0	0	L	3-33
09/15	Seahawks	P	1	23	23.0	23	0	0	0	0.0	0	0	L	26-28
09/22	at 49ers	P	3	6	2.0	4	0	0	0	0.0	0	0	L	20-24
09/30	Bengals	P	2	1	0.5	1	0	0	0	0.0	0	0	W	27-3
10/06	Ravens	P	0	0	0.0	0	0	0	0	0.0	0	0	L	23-26+
10/13	at Chargers	P	17	75	4.4	20	0	1	14	14.0	14	0	W	24-17
10/28	Dolphins	P	5	13	2.6	5	0	0	0	0.0	0	0	W	27-14
11/03	Colts						INACTIV	/E					W	26-24
11/10	Rams						INACTIV	/E					W	17-12
11/14	at Browns						INACTIV	/E					L	7-21
11/24	at Bengals	S	21	98	4.7	21	0	1	5	5.0	5	0	W	16-10
12/01	Browns	P	16	63	3.9	14	1	1	4	4.0	4	0	W	20-13
12/08	at Cardinals	P	16	41	2.6	9	0	0	0	0.0	0	0	W	23-17
12/15	Bills	P	2	1	0.5	2	0	0	0	0.0	0	0	L	10-17
12/22	at Jets	P	7	14	2.0	6	0	0	0	0.0	0	0	L	10-16
12/29	at Ravens	S	18	91	5.1	19	1	0	0	0.0	0	0	L	10-28
2019 TC	OTALS	13-2	108	426	3.9	23	2	3	23	7.7	14	0	8-8	

0

0 0

0

0

0



TΕΔΜ

Titans

Titans

Steelers

TOTAL

Steelers

Steelers

Steelers

2018

2019

2019

2019

2020

2021

2022

NFL TOTALS

# BERT SPILLANE

HEIGHT: 6-1 WEIGHT: 229

ROBERT SPILLANE'S NEL REGULAR SE

0

24 17

0

0 0 0

41

130 85 45

7 43 37 6 4

4 45 23 22 2 4 0.0 0.0 0 0 0 0 0 0

COLLEGE: Western Michigan BORN: December 14, 1995

0 0.0 0 0.0

0.0 0.0

21 2.0 15.0

1.0 0.0 2 0

0 0.0

26 3.0 15.0

0.0

0.0 Went from Tennessee

to Pittsburgh

33 33t

33 331

0 0 0 0 0 0

5

BIRTHPLACE Dak Park IL HOW ACQUIRED: FA'19 NFL EXPERIENCE: 4th year

ľ											Ē						
ASI	ON D	EFEN	SIVE	STA	IISTI	CS											
		INTER	CEPTI	ONS			0. F	UMB				ST			MI	SC	i
ВН	NO	YDS	LG	TD	PD	FF	FR	TD	YDS	TK	S	Α	FF	FR	S	Α	
0	0	0	0	0	0	0	0	0	0	0	0	0	0	0	0	0	
0	0	0	0	0	0	0	0	0	0	0	0	0	0	0	0	0	

0 1 0 0 0 0 0 0 0 0 0

0

0

n

2

11

3 0 5 0 0 0 0 0 0 0 0

				RO	BER	T S	PILLA	NE'S I	NFL	POSTS	EASO	N DE	ENSI	VE S	TATI	STIC	S										
							TA	CKLES	•				NTERC	EPT	IONS			0. F	UMB				ST			MI:	SC
DATE	TEAM	GP	GS	TK	S	Α	TFL	YDS	SK	YDS	QBH	NO	YDS	LG	TD	PD	FF	FR	TD	YDS	TK	S	Α	FF	FR	S	Α
2020	Steelers	1	1	9	6	3	0	0	0.0	0.0	0	0	0	0	0	0	0	0	0	0	0	0	0	0	0	0	0
2021	Steelers	1	1	5	5	0	0	0	0.0	0.0	0	0	0	0	0	0	0	0	0	0	0	0	0	0	0	0	0
NFL TO	TALS	2	2	14	11	3	0	0	0.0	0.0	0	0	0	0	0	0	0	0	0	0	0	0	0	0	0	0	0

#### SINGLE-GAME HIGHS: DEFENSIVE

Interceptions

Interception Return Yards

Special Teams Tackles

Total Tackles 13 at Kansas City Chiefs, Dec 26, 2021 11 at Baltimore Ravens, Nov 01. 2020 Solo Tackles 10 at Baltimore Ravens, Nov 01, 2020

2

0 0 0 0 0 0

12

14

12

48

7 vs. Las Vegas Raiders, Sep 19, 2021 Sacks 1.0 at Cincinnati Bengals, Sep 11, 2022

1.0 vs. Washington Football Team, Dec 07, 2020 ...1 more at 1.0.

Passes Defensed 2 at Buffalo Bills, Oct 09, 2022

2 vs. Washington Football Team, Dec 07, 2020

1 more at 2

Fumble Recoveries 1 at Baltimore Ravens, Nov 01, 2020

Tackles For Loss 1 vs. Cincinnati Bengals, Nov 20, 2022 1 vs. New Orleans Saints, Nov 13, 2022

...6 more at 1.

1 at Baltimore Ravens, Nov 01, 2020 33 at Baltimore Ravens, Nov 01, 2020 4 at Cincinnati Bengals, Nov 24, 2019 2 at Los Angeles Chargers, Nov 21, 2021

...4 more at 2.

#### SINGLE-GAME HIGHS - POSTSEASON: DEFENSIVE

Total Tackles 9 vs. Cleveland Browns, Jan 10, 2021 Solo Tackles 6 vs. Cleveland Browns, Jan 10, 2021 5 at Kansas City Chiefs, Jan 16, 2022 5 at Kansas City Chiefs, Jan 16, 2022

						I A	UNLE	3			IIV	ILEKU	EPII	OM2			U. F	UMIP				91			MIP			
DATE	OPPONENT	P/S	TK	S	Α	SK	YDS	TFL	YDS	QBH	NO	YDS	LG	TD	PD	FF	FR	TD	YDS	TK	S	Α	FF	FR	S	Α	W/L	SCORE
09/11	at Bengals	Р	5	3	2	1.0	0.0	0	0	1	0	0	0	0	0	0	0	0	0	0	0	0	0	0	0	0	W	23-20+
09/18	Patriots	P	6	3	3	0.0	0.0	0	0	0	0	0	0	0	0	0	0	0	0	1	1	0	0	0	0	0	L	14-17
09/22	at Browns	P	2	2	0	0.0	0.0	0	0	0	0	0	0	0	0	0	0	0	0	0	0	0	0	0	0	0	L	17-29
10/02	Jets	P	1	0	1	0.0	0.0	0	0	0	0	0	0	0	0	0	0	0	0	0	0	0	0	0	0	0	L	20-24
10/09	at Bills	P	0	0	0	0.0	0.0	0	0	0	0	0	0	0	2	0	0	0	0	0	0	0	0	0	0	0	L	3-38
10/16	Buccaneers	P	5	3	2	0.0	0.0	0	0	0	0	0	0	0	1	0	0	0	0	0	0	0	0	0	0	0	W	20-18
10/23	at Dolphins	P	3	0	3	0.0	0.0	0	0	0	0	0	0	0	0	0	0	0	0	0	0	0	0	0	0	0	L	10-16
10/30	at Eagles	P	4	3	1	0.0	0.0	0	0	0	0	0	0	0	0	0	0	0	0	0	0	0	0	0	0	0	L	13-35
11/13	Saints	S	7	5	2	0.0	0.0	1	0	0	0	0	0	0	0	0	0	0	0	0	0	0	0	0	0	0	W	20-10
11/20	Bengals	P	5	2	3	0.0	0.0	1	1	0	0	0	0	0	1	0	0	0	0	1	1	0	0	0	0	0	L	30-37
11/28	at Colts											ON IN	IACT	IVE L	IST												W	24-17
12/04	at Falcons	P	1	1	0	0.0	0.0	0	0	1	0	0	0	0	0	0	0	0	0	0	0	0	0	0	0	0	W	19-16
12/11	Ravens	Р	2	2	0	0.0	0.0	0	0	0	0	0	0	0	0	0	0	0	0	0	0	0	0	0	0	0	L	14-16
2022 TO	OTALS	12-1	41	24	17	1.0	0.0	2	1	2	0	0	0	0	4	0	0	0	0	2	2	0	0	0	0	0	5-8	

						TA	CKLE	S			IN'	TERCI	EPTI	ONS			0. F	UMB				ST			MIS	C		
DATE	OPPONENT	P/S	TK	S	Α	SK	YDS	TFL	YDS	QBH	NO	YDS	LG	TD	PD	FF	FR	TD	YDS	TK	S	Α	FF	FR	S	Α	W/L	SCORE
09/12	at Bills										(	NI NC	ACTI	VE LI	ST												W	23-16
09/19	Raiders	S	10	7	3	0.0	0.0	1	2	0	0	0	0	0	0	0	0	0	0	2	0	2	0	0	0	0	L	17-26
09/26	Bengals	P	0	0	0	0.0	0.0	0	0	0	0	0	0	0	0	0	0	0	0	0	0	0	0	0	0	0	L	10-24
10/03	at Packers	P	0	0	0	0.0	0.0	0	0	0	0	0	0	0	0	0	0	0	0	1	1	0	0	0	0	0	L	17-27
10/10	Broncos	P	2	1	1	0.0	0.0	0	0	0	0	0	0	0	0	0	0	0	0	0	0	0	0	0	0	0	W	27-19
10/17	Seahawks	P	2	0	2	0.0	0.0	0	0	0	0	0	0	0	0	0	0	0	0	1	1	0	0	0	0	0	W	23-20+
10/31	at Browns	Р	1	0	1	0.0	0.0	0	0	0	0	0	0	0	0	0	0	0	0	1	1	0	0	0	0	0	W	15-10
11/08	Bears	Р	0	0	0	0.0	0.0	0	0	0	0	0	0	0	0	0	0	0	0	0	0	0	0	0	0	0	W	29-27
11/14	Lions	Р	0	0	0	0.0	0.0	0	0	0	0	0	0	0	0	0	0	0	0	2	1	1	0	0	0	0	T	16-16
11/21	at Chargers	Р	1	1	0	0.0	0.0	0	0	0	0	0	0	0	0	0	0	0	0	2	1	1	0	0	0	0	L	37-41
11/28	at Bengals	Р	1	1	0	0.0	0.0	0	0	0	0	0	0	0	0	0	0	0	0	0	0	0	0	0	0	0	L	10-41
12/05	Ravens										R	ESER'	VE/C	OVID	-19												W	20-19
12/09	at Vikings											IN	ACT	IVE													L	28-36
12/19	Titans	P	3	1	2	0.0	0.0	0	0	0	0	0	0	0	0	0	0	0	0	1	0	1	0	0	0	0	W	19-13
12/26	at Chiefs	S	13	5	8	0.0	0.0	0	0	0	0	0	0	0	0	0	0	0	0	0	0	0	0	0	0	0	L	10-36
01/03	Browns	S	8	4	4	0.0	0.0	1	2	0	0	0	0	0	0	0	0	0	0	0	0	0	0	0	0	0	W	26-14
01/09	at Ravens	S	4	3	1	0.0	0.0	0	0	0	0	0	0	0	0	0	0	0	0	1	1	0	0	0	0	0	W	16-13+
2021 TO + - Overtin		14-4	45	23	22	0.0	0.0	2	4	0	0	0	0	0	0	0	0	0	0	11	6	5	0	0	0	0	9-7-1	

### 2020 GAME-BY-GAME REGULAR-SEASON STATISTICS (STEELERS)

																	,		,									
						T#	CKLE	S			- II	NTERC	EPTI	ONS			0. F	UMB	1			šΤ			MIS	C		
DATE	OPPONENT	P/S	TK	S	Α	SK	YDS	TFL	YDS	QBH	NO	YDS	LG	TD	PD	FF	FR	TD	YDS	TK	S	Α	FF	FR	S	Α	W/L	SCORE
09/14	at Giants	Р	0	0	0	0.0	0.0	0	0	0	0	0	0	0	0	0	0	0	0	1	1	0	0	0	0	0	W	26-16
09/20	Broncos	Р	0	0	0	0.0	0.0	0	0	0	0	0	0	0	0	0	0	0	0	0	0	0	0	0	0	0	W	26-21
09/27	Texans	Р	0	0	0	0.0	0.0	0	0	0	0	0	0	0	0	0	0	0	0	0	0	0	0	0	0	0	W	28-21
10/11	Eagles	Р	0	0	0	0.0	0.0	0	0	0	0	0	0	0	0	0	0	0	0	0	0	0	0	0	0	0	W	38-29
10/18	Browns	Р	5	4	1	0.0	0.0	1	6	0	0	0	0	0	0	0	0	0	0	1	1	0	0	0	0	0	W	38-7
10/25	at Titans	S	3	2	1	0.0	0.0	0	0	0	0	0	0	0	0	0	0	0	0	0	0	0	0	0	0	0	W	27-24
11/01	at Ravens	S	11	10	1	0.0	0.0	1	0	0	1	33	33	1	2	0	1	0	0	0	0	0	0	0	0	0	W	28-24
11/08	at Cowboys	S	6	6	0	0.0	0.0	0	0	0	0	0	0	0	0	0	0	0	0	0	0	0	0	0	0	0	W	24-19
11/15	Bengals	S	5	4	1	1.0	6.0	1	6	1	0	0	0	0	0	0	0	0	0	0	0	0	0	0	0	0	W	36-10
11/22	at Jaguars	S	4	3	1	0.0	0.0	0	0	0	0	0	0	0	0	0	0	0	0	0	0	0	0	0	0	0	W	27-3
12/02	Ravens	S	6	6	0	0.0	0.0	0	0	0	0	0	0	0	0	0	0	0	0	0	0	0	0	0	0	0	W	19-14
12/07	Football Team	S	3	2	1	1.0	9.0	1	9	2	0	0	0	0	2	0	0	0	0	0	0	0	0	0	0	0	L	17-23
12/13	at Bills											DID	NOT	PLA\	1												L	15-26
12/21	at Bengals											DID	NOT	PLA\	1												L	17-27
12/27	Colts											DID	NOT	PLA\	1												W	28-24
01/03	at Browns											DID	NOT	PLAY	1												L	22-24
2020 TO	TALS	12-7	43	37	6	2.0	15.0	4	21	3	1	33	33T	1	4	0	1	0	0	2	2	0	0	0	0	0	12-4	

### 2019 GAME-BY-GAME REGULAR-SEASON STATISTICS (TITANS/STEELERS)

					_												•		7								_		
							ACKLE					INTE	KCE	PH	JNS			-	UMB				ST			MIS	C		
DATE	OPPONENT	P/S	TK	S	Α	SK	YDS	TFL	YDS	QBH	NC	O YD	S	LG	TD	PD	FF	FR	TD	YDS	TK	S	Α	FF	FR	S	Α	W/L	SCORE
09/08	at Browns											N	IOT	ON I	ROST	ER												W	43-13
09/15	Colts											N	IOT	ON I	ROST	ER												L	17-19
09/19	at Jaguars											N	TOI	ON I	ROST	ER												L	7-20
09/29	at Falcons											N	TOI	ON I	ROST	ER												W	24-10
10/06	Bills											N	TOI	ON I	ROST	ER												L	7-14
10/13	at Broncos											N	TOI	ON I	ROST	ER												L	0-16
10/20	Chargers											N	TOI	ON I	ROST	ER												W	23-20
10/27	Buccaneers											N	TOI	ON I	ROST	ER												W	27-23
			l								We	ent fro	om 1	Titar	ıs to	Stee	elers												
11/03	Colts											PI	RAC	TICE	SQL	JAD												W	26-24
11/10	Rams	P	0	0	0	0.0	0.0	0	0	0	(	0	0	0	0	0	0	0	0	0	2	2	0	0	0	0	0	W	17-12
11/14	at Browns	P	0	0	0	0.0	0.0	0	0	0	(	0	0	0	0	0	0	0	0	0	1	1	0	0	0	0	0	L	7-21
11/24	at Bengals	P	0	0	0	0.0	0.0	0	0	0	(	0	0	0	0	0	0	0	0	0	4	1	3	0	0	0	0	W	16-10
12/01	Browns	P	0	0	0	0.0	0.0	0	0	0	(	0	0	0	0	0	0	0	0	0	0	0	0	0	0	0	0	W	20-13
12/08	at Cardinals	P	0	0	0	0.0	0.0	0	0	0	(	0	0	0	0	0	0	0	0	0	2	2	0	0	0	0	0	W	23-17
12/15	Bills	Р	0	0	0	0.0	0.0	0	0	0	(	0	0	0	0	0	0	0	0	0	0	0	0	0	0	0	0	L	10-17
12/22	at Jets	Р	0	0	0	0.0	0.0	0	0	0	(	0	0	0	0	0	0	0	0	0	0	0	0	0	0	0	0	L	10-16
12/29	at Ravens	Р	1	1	0	0.0	0.0	0	0	0	(	0	0	0	0	0	0	0	0	0	1	1	0	0	0	0	0	L	10-28
2019 TO	TALS	8-0	1	1	0	0.0	0.0	0	0	0	(	0	0	0	0	0	0	0	0	0	10	7	3	0	0	0	0	9-8	

# 2018 GAME-BY-GAME REGULAR-SEASON STATISTICS (TITANS)

						T.	ACKLE	S				NTERC	EPTIO	DNS			0. FL	JMB				ST			MIS	C		
DATE	OPPONENT	P/S	TK	S	Α	SK	YDS	TFL	YDS	QBH	NO	YDS	LG	TD F	D	FF	FR	TD	YDS	TK	S	Α	FF	FR	S	Α	W/L	SCORE
09/16	Texans											PRA	CTICE	SQU.	ΑD												W	20-17
09/23	at Jaguars											PRA	CTICE	SQU	ΑD												W	9-6
09/30	Eagles											PRA	CTICE	SQU	ΑD												W	26-23+
10/07	at Bills											PRA	CTICE	SQU	ΑD												L	12-13
10/14	Ravens	P	0	0	0	0.0	0.0	0	0	0	0	0	0	0	0	0	0	0	0	0	0	0	0	0	0	0	L	0-21
10/21	at Chargers	P	0	0	0	0.0	0.0	0	0	0	0	0	0	0	0	0	0	0	0	0	0	0	0	0	0	0	L	19-20
11/05	at Cowboys											PRA	CTICE	SQU	ΑD												W	28-14
11/11	Patriots											PRA	CTICE	SQU	ΑD												W	34-10
11/18	at Colts											NOT	ON	ROSTI	R												L	10-38
11/26	at Texans											NOT	ON	ROSTI	R												L	17-34
12/02	Jets											NOT	ON	ROSTI	R												W	26-22
12/06	Jaguars											NOT	ON	ROSTI	R												W	30-9
12/16	at Giants											NOT	ON	ROSTI	R												W	17-0
12/22	Redskins											NOT	ON	ROSTI	R												W	25-16
12/30	Colts											NOT	ON	ROSTI	R												L	17-33
2018 TO	TALS	2-0	0	0	0	0.0	0.0	0	0	0	0	0	0	0	0	0	0	0	0	0	0	0	0	0	0	0	9-6	



# **20 CAMERON SUTTON**

HEIGHT: 5-11 WEIGHT: 188 COLLEGE: Tennessee BORN: February 27, 1995 BIRTHPLACE Jonesboro, GA HOW ACQUIRED: 03a 17 NFL EXPERIENCE: 6th year



							TAC	KLES				- 1	NTERC	EPTI	IONS			0. F	UMB				ST			MI	SC
DATE	TEAM	GP	GS	TK	S	Α	TFL	YDS	SK	YDS	QBH	NO	YDS	LG	TD	PD	FF	FR	TD	YDS	TK	S	Α	FF	FR	S	Α
2017	Steelers	5	1	5	4	1	0	0	0.0	0.0	0	0	0	0	0	1	0	0	0	0	0	0	0	0	0	0	0
2018	Steelers	15	1	19	18	1	0	0	0.0	0.0	2	1	0	0	0	3	0	0	0	0	3	2	1	1	0	0	0
2019	Steelers	16	0	16	13	3	2	2	1.0	1.0	1	1	26	26	0	5	0	0	0	0	0	0	0	0	0	0	0
2020	Steelers	16	6	29	26	3	1	4	1.0	0.0	0	1	0	0	0	8	3	1	0	0	1	1	0	0	0	0	0
2021	Steelers	16	16	52	44	8	4	13	0.0	0.0	0	2	4	4	0	6	1	0	0	0	0	0	0	0	0	0	0
2022	Steelers	12	11	33	31	2	1	1	0.0	0.0	0	2	26	26	0	11	0	0	0	0	0	0	0	0	0	0	0
NFL TO	TALS	80	35	154	136	18	8	20	2.0	1.0	3	7	56	26	0	34	4	1	0	0	4	3	1	1	0	0	0

### CAMERON SUTTON'S NFL POSTSEASON DEFENSIVE STATISTICS

							T/	CKLE	S			ı	NTERO	EPTI	ONS			0. F	UMB				ST			MIS	SC
DATE	TEAM	GP	GS	TK	S	Α	TFL	YDS	SK	YDS	QBH	NO	YDS	LG	TD	PD	FF	FR	TD	YDS	TK	S	Α	FF	FR	S	Α
2017	Steelers	1	0	0	0	0	0	0	0.0	0.0	0	0	0	0	0	0	0	0	0	0	0	0	0	0	0	0	0
2020	Steelers	1	1	2	2	0	0	0	0.0	0.0	0	0	0	0	0	1	0	0	0	0	0	0	0	0	0	0	0
2021	Steelers	1	1	5	5	0	1	4	0.0	0.0	0	0	0	0	0	0	0	0	0	0	0	0	0	0	0	0	0
NFL TO	TALS	3	2	7	7	0	1	4	0.0	0.0	0	0	0	0	0	1	0	0	0	0	0	0	0	0	0	0	0

#### SINGLE-GAME HIGHS: DEFENSIVE

Total Tackles 10 at Los Angeles Chargers, Nov 21, 2021 Tackles For Loss 2 at Buffalo Bills, Sep 12, 2021 5 at Cleveland Browns, Sep 22, 2022 1 at Buffalo Bills, Oct 09, 2022

3 more at 5

Solo Tackles 7 at Los Angeles Chargers, Nov 21, 2021 Interceptions 1 vs. New York Jets, Oct 02, 2022 5 at Cleveland Browns, Sep 22, 2022 1 at Cincinnati Bengals, Sep 11, 2022

5 at Cieveland Browns, Sep 22, 2022 1 at Cincinnati Bengais, Sep 11, 2022 ...3 more at 5. ...5 more at 1.

Sacks 1.0 vs. Cleveland Browns, Oct 18, 2020 Interception Return Yards 26 at Los Angeles Chargers, Oct 13, 2019 4 at Los Angeles Chargers, Nov 21, 2021

Passes Defensed 3 at Los Angeles Chargers, Oct 13, 2019 Special Teams Tackles 1 at Dallas Cowboys, Nov 08, 2020
2 at Philadelphia Eagles, Oct 30, 2022 1 vs. Cincinnati Bengals, Dec 30, 2018

...5 more at 2. ...2 more at 1.

Forced Fumbles 1 vs. Tennessee Titans, Dec 19, 2021 Special Teams Forced Fumbles 1 vs. Kansas C

1 vs. Tennessee Titans, Dec 19, 2021 Special Teams Forced Fumbles 1 vs. Kansas City Chiefs, Sep 16, 2018 1 vs. Cincinnati Bengals, Nov 15, 2020

...2 more at 1.

Fumble Recoveries 1 at Buffalo Bills, Dec 13, 2020

#### SINGLE-GAME HIGHS - POSTSEASON: DEFENSIVE

Total Tackles 5 at Kansas City Chiefs, Jan 16, 2022 Passes Defensed 1 vs. Cleveland Browns, Jan 10, 2021

2 vs. Cleveland Browns, Jan 10, 2021 Tackles For Loss 1 at Kansas City Chiefs, Jan 16, 2022
Solo Tackles 5 at Kansas City Chiefs, Jan 16, 2022

2 vs. Cleveland Browns, Jan 10, 2021

						T#	CKLE	S			- IN	ITERC	EPTI	ONS			0. F	UMB				ST			MIS	C		
DATE	OPPONENT	P/S	TK	S	Α	SK	YDS	TFL	YDS	QBH	NO	YDS	LG	TD	PD	FF	FR	TD	YDS	TK	S	Α	FF	FR	S	Α	W/L	SCORE
09/11	at Bengals	S	3	2	1	0.0	0.0	0	0	0	1	0	0	0	2	0	0	0	0	0	0	0	0	0	0	0	W	23-20+
09/18	Patriots	S	3	3	0	0.0	0.0	0	0	0	0	0	0	0	1	0	0	0	0	0	0	0	0	0	0	0	L	14-17
09/22	at Browns	S	5	5	0	0.0	0.0	0	0	0	0	0	0	0	1	0	0	0	0	0	0	0	0	0	0	0	L	17-29
10/02	Jets	S	1	1	0	0.0	0.0	0	0	0	1	26	26	0	1	0	0	0	0	0	0	0	0	0	0	0	L	20-24
10/09	at Bills	S	4	4	0	0.0	0.0	1	1	0	0	0	0	0	0	0	0	0	0	0	0	0	0	0	0	0	L	3-38
10/16	Buccaneers											N IN	NACT	IVE L	IST												W	20-18
10/23	at Dolphins	P	1	1	0	0.0	0.0	0	0	0	0	0	0	0	1	0	0	0	0	0	0	0	0	0	0	0	L	10-16
10/30	at Eagles	S	4	4	0	0.0	0.0	0	0	0	0	0	0	0	2	0	0	0	0	0	0	0	0	0	0	0	L	13-35
11/13	Saints	S	2	2	0	0.0	0.0	0	0	0	0	0	0	0	0	0	0	0	0	0	0	0	0	0	0	0	W	20-10
11/20	Bengals	S	3	3	0	0.0	0.0	0	0	0	0	0	0	0	0	0	0	0	0	0	0	0	0	0	0	0	L	30-37
11/28	at Colts	S	1	1	0	0.0	0.0	0	0	0	0	0	0	0	1	0	0	0	0	0	0	0	0	0	0	0	W	24-17
12/04	at Falcons	S	4	3	1	0.0	0.0	0	0	0	0	0	0	0	1	0	0	0	0	0	0	0	0	0	0	0	W	19-16
12/11	Ravens	S	2	2	0	0.0	0.0	0	0	0	0	0	0	0	1	0	0	0	0	0	0	0	0	0	0	0	L	14-16
2022 TO	TALS	12-11	33	31	2	0.0	0.0	1	1	0	2	26	26	0	11	0	0	0	0	0	0	0	0	0	0	0	5-8	

						TA	CKLE	S			IN	TERC	EPTI	ONS		- 1	0. F	UMB				ST			MIS	C		
DATE	OPPONENT	P/S	TK	S	Α	SK	YDS	TFL	YDS	QBH	NO	YDS	LG	TD	PD	FF	FR	TD	YDS	TK	S	Α	FF	FR	S	Α	W/L	SCORE
09/12	at Bills	S	5	5	0	0.0	0.0	2	9	0	0	0	0	0	2	0	0	0	0	0	0	0	0	0	0	0	W	23-16
09/19	Raiders	S	3	2	1	0.0	0.0	0	0	0	0	0	0	0	0	0	0	0	0	0	0	0	0	0	0	0	L	17-26
09/26	Bengals	S	2	2	0	0.0	0.0	0	0	0	0	0	0	0	0	0	0	0	0	0	0	0	0	0	0	0	L	10-24
10/03	at Packers	S	1	- 1	0	0.0	0.0	0	0	0	0	0	0	0	1	0	0	0	0	0	0	0	0	0	0	0	L	17-27
10/10	Broncos											N IN	NACT	IVE L	IST												W	27-19
10/17	Seahawks	S	3	2	1	0.0	0.0	0	0	0	0	0	0	0	0	0	0	0	0	0	0	0	0	0	0	0	W	23-20+
10/31	at Browns	S	3	3	0	0.0	0.0	1	2	0	0	0	0	0	0	0	0	0	0	0	0	0	0	0	0	0	W	15-10
11/08	Bears	S	3	3	0	0.0	0.0	0	0	0	0	0	0	0	0	0	0	0	0	0	0	0	0	0	0	0	W	29-27
11/14	Lions	S	0	0	0	0.0	0.0	0	0	0	0	0	0	0	0	0	0	0	0	0	0	0	0	0	0	0	T	16-16
11/21	at Chargers	S	10	7	3	0.0	0.0	1	2	0	1	4	4	0	1	0	0	0	0	0	0	0	0	0	0	0	L	37-41
11/28	at Bengals	S	4	3	1	0.0	0.0	0	0	0	0	0	0	0	0	0	0	0	0	0	0	0	0	0	0	0	L	10-41
12/05	Ravens	S	4	4	0	0.0	0.0	0	0	0	0	0	0	0	0	0	0	0	0	0	0	0	0	0	0	0	W	20-19
12/09	at Vikings	S	4	4	0	0.0	0.0	0	0	0	0	0	0	0	1	0	0	0	0	0	0	0	0	0	0	0	L	28-36
12/19	Titans	S	3	2	1	0.0	0.0	0	0	0	0	0	0	0	0	1	0	0	0	0	0	0	0	0	0	0	W	19-13
12/26	at Chiefs	S	0	0	0	0.0	0.0	0	0	0	0	0	0	0	0	0	0	0	0	0	0	0	0	0	0	0	L	10-36
01/03	Browns	S	2	1	1	0.0	0.0	0	0	0	0	0	0	0	0	0	0	0	0	0	0	0	0	0	0	0	W	26-14
01/09	at Ravens	S	5	5	0	0.0	0.0	0	0	0	1	0	0	0	1	0	0	0	0	0	0	0	0	0	0	0	W	16-13+
2021 TO		16-16	52	44	8	0.0	0.0	4	13	0	2	4	4	0	6	1	0	0	0	0	0	0	0	0	0	0	9-7-1	

### 2020 GAME-BY-GAME REGULAR-SEASON STATISTICS (STEELERS)

						T/	ACKLE	S			- IN	ITERC	EPTI	ONS			0. F	UMB				ST			MIS	C		
DATE	OPPONENT	P/S	TK	S	Α	SK	YDS	TFL	YDS	QBH	NO	YDS	LG	TD	PD	FF	FR	TD	YDS	TK	S	Α	FF	FR	S	Α	W/L	SCORE
09/14	at Giants	Р	1	0	1	0.0	0.0	0	0	0	0	0	0	0	0	0	0	0	0	0	0	0	0	0	0	0	W	26-16
09/20	Broncos	P	1	0	1	0.0	0.0	0	0	0	0	0	0	0	0	0	0	0	0	0	0	0	0	0	0	0	W	26-21
09/27	Texans	P	0	0	0	0.0	0.0	0	0	0	0	0	0	0	0	0	0	0	0	0	0	0	0	0	0	0	W	28-21
10/11	Eagles	P	0	0	0	0.0	0.0	0	0	0	0	0	0	0	0	0	0	0	0	0	0	0	0	0	0	0	W	38-29
10/18	Browns	P	2	2	0	1.0	0.0	0	0	0	1	0	0	0	1	0	0	0	0	0	0	0	0	0	0	0	W	38-7
10/25	at Titans	P	4	4	0	0.0	0.0	0	0	0	0	0	0	0	2	0	0	0	0	0	0	0	0	0	0	0	W	27-24
11/01	at Ravens	P	2	2	0	0.0	0.0	0	0	0	0	0	0	0	0	1	0	0	0	0	0	0	0	0	0	0	W	28-24
11/08	at Cowboys	S	3	3	0	0.0	0.0	0	0	0	0	0	0	0	0	1	0	0	0	1	1	0	0	0	0	0	W	24-19
11/15	Bengals	S	4	4	0	0.0	0.0	1	4	0	0	0	0	0	0	1	0	0	0	0	0	0	0	0	0	0	W	36-10
11/22	at Jaguars	P	3	2	1	0.0	0.0	0	0	0	0	0	0	0	1	0	0	0	0	0	0	0	0	0	0	0	W	27-3
12/02	Ravens	P	1	1	0	0.0	0.0	0	0	0	0	0	0	0	0	0	0	0	0	0	0	0	0	0	0	0	W	19-14
12/07	Football Team	S	3	3	0	0.0	0.0	0	0	0	0	0	0	0	1	0	0	0	0	0	0	0	0	0	0	0	L	17-23
12/13	at Bills	S	2	2	0	0.0	0.0	0	0	0	0	0	0	0	2	0	1	0	0	0	0	0	0	0	0	0	L	15-26
12/21	at Bengals	P	0	0	0	0.0	0.0	0	0	0	0	0	0	0	1	0	0	0	0	0	0	0	0	0	0	0	L	17-27
12/27	Colts	S	1	1	0	0.0	0.0	0	0	0	0	0	0	0	0	0	0	0	0	0	0	0	0	0	0	0	W	28-24
01/03	at Browns	S	2	2	0	0.0	0.0	0	0	0	0	0	0	0	0	0	0	0	0	0	0	0	0	0	0	0	L	22-24
2020 TC	TALS	16-6	29	26	3	1.0	0.0	1	4	0	1	0	0	0	8	3	1	0	0	1	1	0	0	0	0	0	12-4	

# 2019 GAME-BY-GAME REGULAR-SEASON STATISTICS (STEELERS)

																	•		•									
						T/	CKLE	S			IN	TERC	EPTI	ONS			0. F	UMB				ST			MIS	C		
DATE	OPPONENT	P/S	TK	S	Α	SK	YDS	TFL	YDS	QBH	NO	YDS	LG	TD	PD	FF	FR	TD	YDS	TK	S	Α	FF	FR	S	Α	W/L	SCORE
09/08	at Patriots	P	1	1	0	0.0	0.0	0	0	0	0	0	0	0	0	0	0	0	0	0	0	0	0	0	0	0	L	3-33
09/15	Seahawks	P	3	3	0	0.0	0.0	1	1	0	0	0	0	0	0	0	0	0	0	0	0	0	0	0	0	0	L	26-28
09/22	at 49ers	P	0	0	0	0.0	0.0	0	0	0	0	0	0	0	0	0	0	0	0	0	0	0	0	0	0	0	L	20-24
09/30	Bengals	P	2	1	1	0.0	0.0	0	0	0	0	0	0	0	1	0	0	0	0	0	0	0	0	0	0	0	W	27-3
10/06	Ravens	P	0	0	0	0.0	0.0	0	0	0	0	0	0	0	1	0	0	0	0	0	0	0	0	0	0	0	L	23-26+
10/13	at Chargers	P	1	1	0	0.0	0.0	0	0	0	1	26	26	0	3	0	0	0	0	0	0	0	0	0	0	0	W	24-17
10/28	Dolphins	P	0	0	0	0.0	0.0	0	0	0	0	0	0	0	0	0	0	0	0	0	0	0	0	0	0	0	W	27-14
11/03	Colts	P	1	1	0	0.0	0.0	0	0	0	0	0	0	0	0	0	0	0	0	0	0	0	0	0	0	0	W	26-24
11/10	Rams	P	2	1	1	0.0	0.0	0	0	0	0	0	0	0	0	0	0	0	0	0	0	0	0	0	0	0	W	17-12
11/14	at Browns	P	1	1	0	0.0	0.0	0	0	0	0	0	0	0	0	0	0	0	0	0	0	0	0	0	0	0	L	7-21
11/24	at Bengals	P	1	0	1	0.0	0.0	0	0	0	0	0	0	0	0	0	0	0	0	0	0	0	0	0	0	0	W	16-10
12/01	Browns	P	1	1	0	1.0	1.0	1	1	1	0	0	0	0	0	0	0	0	0	0	0	0	0	0	0	0	W	20-13
12/08	at Cardinals	P	1	1	0	0.0	0.0	0	0	0	0	0	0	0	0	0	0	0	0	0	0	0	0	0	0	0	W	23-17
12/15	Bills	P	1	1	0	0.0	0.0	0	0	0	0	0	0	0	0	0	0	0	0	0	0	0	0	0	0	0	L	10-17
12/22	at Jets	P	0	0	0	0.0	0.0	0	0	0	0	0	0	0	0	0	0	0	0	0	0	0	0	0	0	0	L	10-16
12/29	at Ravens	Р	1	1	0	0.0	0.0	0	0	0	0	0	0	0	0	0	0	0	0	0	0	0	0	0	0	0	L	10-28
2019 TO	TALS	16-0	16	13	3	1.0	1.0	2	2	1	1	26	26	0	5	0	0	0	0	0	0	0	0	0	0	0	8-8	

#### + - Overtime

						TA	CKLE	S			IN	TERC	EPTI	ONS			0. F	UMB				ST			MIS	;		
DATE	OPPONENT	P/S	TK	S	Α	SK	YDS	TFL	YDS	QBH	NO	YDS	LG	TD	PD	FF	FR	TD	YDS	TK	S	Α	FF	FR	S	Α	W/L	SCORE
09/09	at Browns	P	2	2	0	0.0	0.0	0	0	0	1	0	0	0	2	0	0	0	0	0	0	0	0	0	0	0	T	21-21
09/16	Chiefs	S	2	2	0	0.0	0.0	0	0	0	0	0	0	0	0	0	0	0	0	1	1	0	1	0	0	0	L	37-42
09/24	at Buccaneers	P	0	0	0	0.0	0.0	0	0	0	0	0	0	0	0	0	0	0	0	0	0	0	0	0	0	0	W	30-27
09/30	Ravens	P	3	3	0	0.0	0.0	0	0	0	0	0	0	0	0	0	0	0	0	0	0	0	0	0	0	0	L	14-26
10/07	Falcons	P	4	4	0	0.0	0.0	0	0	0	0	0	0	0	0	0	0	0	0	1	1	0	0	0	0	0	W	41-17
10/14	at Bengals	P	5	5	0	0.0	0.0	0	0	0	0	0	0	0	1	0	0	0	0	0	0	0	0	0	0	0	W	28-21
10/28	Browns	P	0	0	0	0.0	0.0	0	0	0	0	0	0	0	0	0	0	0	0	0	0	0	0	0	0	0	W	33-18
11/04	at Ravens	P	0	0	0	0.0	0.0	0	0	0	0	0	0	0	0	0	0	0	0	0	0	0	0	0	0	0	W	23-16
11/08	Panthers	P	0	0	0	0.0	0.0	0	0	0	0	0	0	0	0	0	0	0	0	0	0	0	0	0	0	0	W	52-21
11/18	at Jaguars	P	0	0	0	0.0	0.0	0	0	0	0	0	0	0	0	0	0	0	0	0	0	0	0	0	0	0	W	20-16
11/25	at Broncos	P	0	0	0	0.0	0.0	0	0	0	0	0	0	0	0	0	0	0	0	0	0	0	0	0	0	0	L	17-24
12/02	Chargers											- 1	NAC'	TIVE													L	30-33
12/09	at Raiders	P	0	0	0	0.0	0.0	0	0	0	0	0	0	0	0	0	0	0	0	0	0	0	0	0	0	0	L	21-24
12/16	Patriots	P	2	1	1	0.0	0.0	0	0	0	0	0	0	0	0	0	0	0	0	0	0	0	0	0	0	0	W	17-10
12/23	at Saints	P	0	0	0	0.0	0.0	0	0	0	0	0	0	0	0	0	0	0	0	0	0	0	0	0	0	0	L	28-31
12/30	Bengals	P	1	1	0	0.0	0.0	0	0	2	0	0	0	0	0	0	0	0	0	1	0	1	0	0	0	0	W	16-13
2018 TO	TALS	15-1	19	18	1	0.0	0.0	0	0	2	1	0	0	0	3	0	0	0	0	3	2	1	1	0	0	0	9-6-1	

																	•											
				TACKLES								NTERC	EPT	IONS			0. F	UMB				ST			MIS	C		
DATE	OPPONENT	P/S	TK	S	Α	SK	YDS	TFL	YDS	QBH	NO	YDS	LG	TD	PD	FF	FR	TD	YDS	TK	S	Α	FF	FR	S	Α	W/L	SCORE
11/26	Packers										DID	NOT F	PLAY	(NO	N-IN	JURY	)										W	31-28
12/04	at Bengals	P	0	0	0	0.0	0.0	0	0	0	0	0	0	0	1	0	0	0	0	0	0	0	0	0	0	0	W	23-20
12/10	Ravens	P	2	2	0	0.0	0.0	0	0	0	0	0	0	0	0	0	0	0	0	0	0	0	0	0	0	0	W	39-38
12/17	Patriots	S	3	2	1	0.0	0.0	0	0	0	0	0	0	0	0	0	0	0	0	0	0	0	0	0	0	0	L	24-27
12/25	at Texans	P	0	0	0	0.0	0.0	0	0	0	0	0	0	0	0	0	0	0	0	0	0	0	0	0	0	0	W	34-6
12/31	Browns	P	0	0	0	0.0	0.0	0	0	0	0	0	0	0	0	0	0	0	0	0	0	0	0	0	0	0	W	28-24
2017 TO	TALS.	5-1	5	4	1	0.0	0.0	0	0	0	0	0	n	Ω	1	n	0	n	0	n	n	n	n	0	n	n	5-1	1





HEIGHT: 6-2 WEIGHT: 220 COLLEGE: North Carolina BORN: August 20, 1994

BIRTHPLACE Mentor, OH HOW ACQUIRED: UFA 22



# COMMUNITY

- Pledged \$10,000 to Allen Robinson's Within Reach Foundation
   Serves on the Pittsburgh Steelers Social Justice Committee

### REGULAR SEASON COMPARISON: PASSING - CAROLINA PANTHERS

DATE OPP	W/L	GP/GS	С	ATT	YDS.	AVG.	TD	LG	INT	SK	SKYD	RTG
10/22/17 CHI vs. CAR	Ŵ	S	4	7	107	15.3	0	70	0	4	22	101.8
TOTALS	1/0	1/1	4	7	107	15.3	0	70	0	4	22	

			N	IITCH TRUE	SISKY'S NF	L REGULA	R SEASON P	ASSING S	TATISTIC	S				
DATE	DATE TEAM GP GS ATT. CMP. PCT. YDS AVG. TD INT. LG SK LST RJ													
2017	Bears	12	12	330	196	59.4	2,193	6.6	7	7	70	31	196	77.5
2018	Bears	14	14	434	289	66.6	3,223	7.4	24	12	70t	24	143	95.4
2019	Bears	15	15	516	326	63.2	3,138	6.1	17	10	53	38	234	83.0
2020	Bears	10	9	297	199	67.0	2,055	6.9	16	8	53	18	125	93.5
2021	Bills	6	0	8	6	75.0	43	5.4	0	1	15	0	0	47.4
2022	Steelers	6	4	158	100	63.3	1,073	6.8	4	5	45	10	58	78.4
TOTALS	3	63	54	1,743	1,116	64.0	11,725	6.7	68	43	70T	121	756	86.2

				MITCH TR	UBISKY'S I	IFL POSTS	EASON PA	SSING STA	TISTICS					
DATE	TEAM	GP	GS	ATT.	CMP.	PCT.	YDS	AVG.	TD	INT.	LG	SK	LST	RATE
2018	Bears	1	1	43	26	60.5	303	7.0	1	0	45	2	12	89.6
2020	Bears	1	1	29	19	65.5	199	6.9	1	0	28	1	8	96.8
2021	Bills	1	0	0	0	0.0	0	0.0	0	0	0	0	0	0.0
TOTALS	3	3	2	72	45	62.5	502	7.0	2	0	45	3	20	92.5

			N	MITCH TRUBISKY'S NFL REGULAR SEASON RUSHING S	STATISTICS	
DATE	TEAM	NO.	YDS.	AVG.	LG	TD
2017	Bears	41	248	6.0	46	2
2018	Bears	68	421	6.2	39	3
2019	Bears	48	193	4.0	23t	2
2020	Bears	33	195	5.9	45	1
2021	Bills	13	24	1.8	22	1
2022	Steelers	13	29	2.2	9	1
TOTALS	3	216	1,110	5.1	46	10

				MITCH TRUBISKY'S NFL POSTSEASON RUSH	IING STATISTICS	
DATE	TEAM	NO.	YDS.	AVG.	LG	TD
2018	Bears	3	9	3.0	6	0
2020	Bears	3	10	3.3	7	0
2021	Bills	3	-2	-0.7	0	0
TOTALS	S	9	17	1.9	7	0

			MITC	H TRUBI	SKY'S N	IFL REG	IULAR SE	ASON I	PASSI	NG/RI	JSHIN	G STAI	ISTIC	ŝ					
								PASSI	NG							RU:	SHING		
DATE	TEAM	GP	GS	ATT.	CMP.	PCT.	YDS	AVG.	TD	INT.	LG	SK	LST	RATE	NO.	YDS.	AVG.	LG	TD
2017	Bears	12	12	330	196	59.4	2,193	6.6	7	7	70	31	196	77.5	41	248	6.0	46	2
2018	Bears	14	14	434	289	66.6	3,223	7.4	24	12	70t	24	143	95.4	68	421	6.2	39	3
2019	Bears	15	15	516	326	63.2	3,138	6.1	17	10	53	38	234	83.0	48	193	4.0	23t	2
2020	Bears	10	9	297	199	67.0	2,055	6.9	16	8	53	18	125	93.5	33	195	5.9	45	1
2021	Bills	6	0	8	6	75.0	43	5.4	0	1	15	0	0	47.4	13	24	1.8	22	1
2022	Steelers	6	4	158	100	63.3	1,073	6.8	4	5	45	10	58	78.4	13	29	2.2	9	1
TOTALS	TOTALS 63 54 1,743 1,116 64.0 11,725 6.7 68 43 70T 121 756 86.2 216 1,110 5.1 46 10									10									

			MI	TCH TRU	IBISKY'S	NFL P	OSTSEA	SON PA	SSIN	G/RUS	HING	STATI	STICS						
								PASS	ING							RUS	SHING		
DATE	TEAM	GP	GS	ATT.	CMP.	PCT.	YDS	AVG.	TD	INT.	LG	SK	LST	RATE	NO.	YDS.	AVG.	LG	TD
2018	Bears	1	1	43	26	60.5	303	7.0	- 1	0	45	2	12	89.6	3	9	3.0	6	0
2020	Bears	1	1	29	19	65.5	199	6.9	1	0	28	1	8	96.8	3	10	3.3	7	0
2021	Bills	1	0	0	0	0.0	0	0.0	0	0	0	0	0	0.0	3	-2	-0.7	0	0
TOTALS	3	3	2	72	45	62.5	502	7.0	2	0	45	3	20	92.5	9	17	1.9	7	0

# SINGLE-GAME HIGHS: QUARTERBACK

		-	
Pass Attempts	54 vs. New Orleans Saints, Oct 20, 2019	Passer Rating	154.6 vs. Tampa Bay Buccaneers, Sep 30, 2018
	53 at Green Bay Packers, Dec 15, 2019		148.6 vs. Detroit Lions, Nov 11, 2018
Pass Completions	34 vs. New Orleans Saints, Oct 20, 2019	Rush Attempts	10 vs. Dallas Cowboys, Dec 05, 2019
	33 vs. Green Bay Packers, Jan 03, 2021		10 vs. Minnesota Vikings, Nov 18, 2018
Yards Passing	355 vs. Detroit Lions, Nov 11, 2018	Rushing Yards	81 vs. New England Patriots, Oct 21, 2018
	354 vs. Tampa Bay Buccaneers, Sep 30, 2018		63 vs. Dallas Cowboys, Dec 05, 2019
TD Passes	6 vs. Tampa Bay Buccaneers, Sep 30, 2018	Rushing Average	6.3 vs. Dallas Cowboys, Dec 05, 2019
	3 vs. Houston Texans, Dec 13, 2020		6.3 vs. Cleveland Browns, Dec 24, 2017
	8 more at 3.	Longest Runs	46 at New Orleans Saints, Oct 29, 2017
Long Passes	70t vs. New York Jets, Oct 28, 2018		45 at Atlanta Falcons, Sep 27, 2020
	70 vs. Carolina Panthers, Oct 22, 2017	Rushing TDs	1 vs. Houston Texans, Oct 03, 2021
Completion Percentage	86.2 at San Francisco 49ers, Dec 23, 2018		1 at Jacksonville Jaguars, Dec 27, 2020
	80.6 at Washington Redskins, Sep 23, 2019		7 more at 1.

# SINGLE-GAME HIGHS - POSTSEASON: QUARTERBACK

		•	
Pass Attempts	43 vs. Philadelphia Eagles, Jan 06, 2019	Completion Percentage	65.5 at New Orleans Saints, Jan 10, 2021
	29 at New Orleans Saints, Jan 10, 2021		60.5 vs. Philadelphia Eagles, Jan 06, 2019
Pass Completions	26 vs. Philadelphia Eagles, Jan 06, 2019	Passer Rating	96.8 at New Orleans Saints, Jan 10, 2021
	19 at New Orleans Saints, Jan 10, 2021		89.6 vs. Philadelphia Eagles, Jan 06, 2019
Yards Passing	303 vs. Philadelphia Eagles, Jan 06, 2019	Rush Attempts	3 vs. New England Patriots, Jan 15, 2022
	199 at New Orleans Saints, Jan 10, 2021		3 at New Orleans Saints, Jan 10, 2021
TD Passes	1 at New Orleans Saints, Jan 10, 2021		3 vs. Philadelphia Eagles, Jan 06, 2019
	1 vs. Philadelphia Eagles, Jan 06, 2019	Rushing Yards	10 at New Orleans Saints, Jan 10, 2021
Long Passes	45 vs. Philadelphia Eagles, Jan 06, 2019		9 vs. Philadelphia Eagles, Jan 06, 2019
	34 vs. Philadelphia Eagles, Jan 06, 2019	Longest Runs	7 at New Orleans Saints, Jan 10, 2021
	31 vs. Philadelphia Eagles, Jan 06, 2019		6 vs. Philadelphia Eagles, Jan 06, 2019
	28 at New Orleans Saints, Jan 10, 2021		4 vs. Philadelphia Eagles, Jan 06, 2019
	27 vs. Philadelphia Eagles, Jan 06, 2019		2 at New Orleans Saints, Jan 10, 2021
			1 at New Orleans Saints, Jan 10, 2021

# 300-YARD PASSING GAMES (7): REGULAR SEASON

DAIL	IEAM	NU.	YDS.	AVG.	LG	עו
12/16/17	at Lions	31	314	10.1	22	1
09/30/18	BUCCANEERS	19	354	18.6	47	6
10/14/18	at Dolphins	22	316	14.4	54	3
10/21/18	PATRIOTS	26	333	12.8	54	2
11/11/18	LIONS	23	355	15.4	55	3
11/28/19	at Lions	29	338	11.7	35	3
12/15/19	at Packers	29	334	11.5	34	1
		300-YARD PA	SSING GAMES (1): F	POSTSEASON		

DATE	TEAM	NO.	YDS.	AVG.	LG	TD
01/06/19	EAGLES	26	303	11.7	45	1

			PASSING												RUSHIN	G			
DATE	OPPONENT	P/S	ATT	CMP	YDS	PCT	Y/A	Y/C	TD	INT	LG	SK/YD	RATE	ATT	YDS	LG	TD	W/L	SCORE
09/11	at Bengals	S	38	21	194	55.3	5.1	9.2	1	0	32	1/2	78.2	3	9	6	0	W	23-20+
09/18	Patriots	S	33	21	168	63.6	5.1	8.0	1	1	23	3/16	73.8	1	7	7	0	L	14-17
09/22	at Browns	S	32	20	207	62.5	6.5	10.4	0	0	36	1/3	81.1	2	7	6	1	L	17-29
10/02	Jets	S	13	7	84	53.8	6.5	12.0	0	1	26	3/26	41.8	1	1	1	0	L	20-24
10/09	at Bills							DID NO	T PLA	Y (NON	-INJUF	RY)						L	3-38
10/16	Buccaneers	P	12	9	144	75.0	12.0	16.0	1	0	45	1/6	142.4	6	5	9	0	W	20-18
10/23	at Dolphins							DID NO										L	10-16
10/30	at Eagles							DID NO	T PLA	Y (NON	-INJUF	RY)						L	13-35
11/13	Saints							DID NO	T PLA	Y (NON	-INJUF	RY)						W	20-10
11/20	Bengals							DID NO										L	30-37
11/28	at Colts							DID NO	T PLA	Y (NON	-INJUF	RY)						W	24-17
12/04	at Falcons							DID NO	T PLA	Y (NON	-INJUF	RY)						W	19-16
12/11	Ravens	Р	30	22	276	73.3	9.2	12.5	1	3	42	1/5	73.1	0	0	0	0	L	14-16
2022 TO	TALS	6-4	158	100	1,073	63.3	6.8	10.7	4	5	45	10/58	78.4	13	29	9	1	5-8	

							PA	SSING							RUSHIN	NG .			
DATE	OPPONENT	P/S	ATT	CMP	YDS	PCT	Y/A	Y/C	TD	INT	LG	SK/YD	RATE	ATT	YDS	LG	TD	W/L	SCORE
09/12	Steelers							DID NO	T PLA	Y (NON	-INJUR	<b>(</b> )						L	16-23
09/19	at Dolphins	P	0	0	0	0.0	0.0	0.0	0	0	0	0/0	0.0	2	-2	-1	0	W	35-0
09/26	Football Team	P	1	1	1	100.0	1.0	1.0	0	0	1	0/0	79.2	4	19	22	0	W	43-21
10/03	Texans	P	1	1	8	100.0	8.0	8.0	0	0	8	0/0	100.0	4	10	8	1	W	40-0
10/10	at Chiefs							DID NO	T PLA	Y (NON	-INJUR	<b>(</b> )						W	38-20
10/18	at Titans							DID NO	T PLA	Y (NON	-INJUR	<b>(</b> )						L	31-34
10/31	Dolphins							DID NO	T PLA	Y (NON	-INJUR	<b>(</b> )						W	26-11
11/07	at Jaguars								DID N	OT PLA	Y							L	6-9
11/14	at Jets								DID N	OT PLA	Y							W	45-17
11/21	Colts	P	5	3	19	60.0	3.8	6.3	0	1	8	0/0	28.3	0	0	0	0	L	15-41
11/25	at Saints	P	0	0	0	0.0	0.0	0.0	0	0	0	0/0	0.0	0	0	0	0	W	31-6
12/06	Patriots										-INJUR							L	10-14
12/12	at Buccaneers							DID NO	T PLA	Y (NON	-INJUR	()						L	27-33+
12/19	Panthers							DID NO	T PLA	Y (NON	-INJUR	<b>(</b> )						W	31-14
12/26	at Patriots							DID NO	T PLA	Y (NON	-INJUR	<b>(</b> )						W	33-21
01/02	Falcons							DID NO	T PLA	Y (NON	-INJUR	<b>(</b> )						W	29-15
01/09	Jets	Р	1	1	15	100.0	15.0	15.0	0	0	15	0/0	118.8	3	-3	-1	0	W	27-10
2021 TO	TALS	6-0	8	6	43	75.0	5.4	7.2	0	1	15	0/0	47.4	13	24	22	1	11-6	

#### + - Overtime

# 2020 GAME-BY-GAME REGULAR-SEASON STATISTICS (BEARS)

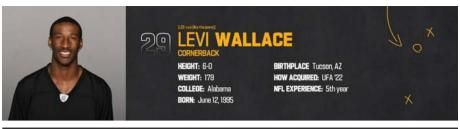
							P/	ASSING							RUSHII	<b>VG</b>			
DATE	OPPONENT	P/S	ATT	CMP	YDS	PCT	Y/A	Y/C	TD	INT	LG	SK/YD	RATE	ATT	YDS	LG	TD	W/L	SCORE
09/13	at Lions	S	36	20	242	55.6	6.7	12.1	3	0	27t	1/28	104.2	3	26	20	0	W	27-23
09/20	Giants	S	28	18	190	64.3	6.8	10.6	2	2	28t	4/21	78.0	4	16	12	0	W	17-13
09/27	at Falcons	S	22	13	128	59.1	5.8	9.8	1	1	19	2/9	71.8	1	45	45	0	W	30-26
10/04	Colts							DID NO	OT PLA	AY (NO	N-INJL	IRY)						L	11-19
10/08	Buccaneers							DID NO	OT PLA	AY (NO	N-INJL	IRY)						W	20-19
10/18	at Panthers							DID NO	OT PLA	AY (NO	N-INJL	IRY)						W	23-16
10/26	at Rams							DID NO	OT PLA	AY (NO	N-INJL	IRY)						L	10-24
11/01	Saints	P	0	0	0	0.0	0.0	0.0	0	0	0	0/0	0.0	1	3	3	0	L	23-26+
11/08	at Titans							(	N INA	CTIVE	LIST							L	17-24
11/16	Vikings							(	N INA	CTIVE	LIST							L	13-19
11/29	at Packers	S	46	26	242	56.5	5.3	9.3	3	2	20	3/13	74.7	3	10	11	0	L	25-41
12/06	Lions	S	34	26	267	76.5	7.9	10.3	1	0	21	2/18	108.3	3	6	3	0	L	30-34
12/13	Texans	S	33	24	267	72.7	8.1	11.1	3	0	35	3/26	126.7	4	23	9	0	W	36-7
12/20	at Vikings	S	21	15	202	71.4	9.6	13.5	1	1	35	1/4	97.7	8	34	8	0	W	33-27
12/27	at Jaguars	S	35	24	265	68.6	7.6	11.0	2	1	30	1/2	97.9	2	10	6t	1	W	41-17
01/03	Packers	S	42	33	252	78.6	6.0	7.6	0	1	53	1/4	81.7	4	22	13	0	L	16-35
2020 TC	TALS	10-9	297	199	2,055	67.0	6.9	10.3	16	8	53	18/125	93.5	33	195	45	1	8-8	
	no																		

# 2019 GAME-BY-GAME REGULAR-SEASON STATISTICS (BEARS)

							P/	ASSING							RUSHII	NG			
DATE	OPPONENT	P/S	ATT	CMP	YDS	PCT	Y/A	Y/C	TD	INT	LG	SK/YD	RATE	ATT	YDS	LG	TD	W/L	SCORE
09/05	Packers	S	45	26	228	57.8	5.1	8.8	0	1	27	5/20	62.1	3	11	7	0	L	3-10
09/15	at Broncos	S	27	16	120	59.3	4.4	7.5	0	0	25	0/0	70.0	1	8	8	0	W	16-14
09/23	at Redskins	S	31	25	231	80.6	7.5	9.2	3	1	36t	3/23	116.5	1	2	2	0	W	31-15
09/29	Vikings	S	3	2	9	66.7	3.0	4.5	0	0	6	0/0	70.1	0	0	0	0	W	16-6
10/06	at Raiders								IN.	ACTIV	E							L	21-24
10/20	Saints	S	54	34	251	63.0	4.6	7.4	2	0	28	2/16	86.3	0	0	0	0	L	25-36
10/27	Chargers	S	35	23	253	65.7	7.2	11.0	0	1	35	4/27	75.1	4	10	11	0	L	16-17
11/03	at Eagles	S	21	10	125	47.6	6.0	12.5	0	0	53	3/23	66.6	2	15	8	0	L	14-22
11/10	Lions	S	23	16	173	69.6	7.5	10.8	3	0	33	5/28	131.0	3	8	3	0	W	20-13
11/17	at Rams	S	43	24	190	55.8	4.4	7.9	1	1	19	1/2	65.1	1	4	4	0	L	7-17
11/24	Giants	S	41	25	278	61.0	6.8	11.1	1	2	49	2/8	69.0	7	18	12	1	W	19-14
11/28	at Lions	S	38	29	338	76.3	8.9	11.7	3	1	35	1/7	118.1	4	4	2	0	W	24-20
12/05	Cowboys	S	31	23	244	74.2	7.9	10.6	3	1	33	2/13	115.5	10	63	23t	1	W	31-24
12/15	at Packers	S	53	29	334	54.7	6.3	11.5	1	2	34	3/15	64.5	4	29	9	0	L	13-21
12/22	Chiefs	S	34	18	157	52.9	4.6	8.7	0	0	20	3/24	65.4	6	20	8	0	L	3-26
12/29	at Vikings	S	37	26	207	70.3	5.6	8.0	0	0	32	4/28	84.0	2	1	1	0	W	21-19
2019 TO	OTALS	15-15	516	326	3.138	63.2	6.1	9.6	17	10	53	38/234	83.0	48	193	23T	2	8-8	

								.000								••			
DATE	OPPONENT	P/S	ATT	CMP	YDS	PCT	Y/A	Y/C	TD	INT	LG	SK/YD	RATE	ATT	YDS	LG	TD	W/L	SCORE
09/09	at Packers	S	35	23	171	65.7	4.9	7.4	0	0	33	4/16	77.2	7	32	9	1	L	23-24
09/17	Seahawks	S	34	25	200	73.5	5.9	8.0	2	2	18	2/15	83.0	5	24	17	0	W	24-17
09/23	at Cardinals	S	35	24	220	68.6	6.3	9.2	0	1	39	3/26	73.5	2	8	7	0	W	16-14
09/30	Buccaneers	S	26	19	354	73.1	13.6	18.6	6	0	47	1/10	154.6	3	53	26	0	W	48-10
10/14	at Dolphins	S	31	22	316	71.0	10.2	14.4	3	1	54	2/13	122.5	8	47	28	0	L	28-31+
10/21	Patriots	S	50	26	333	52.0	6.7	12.8	2	2	54	2/14	69.8	6	81	39	1	L	31-38
10/28	Jets	S	29	16	220	55.2	7.6	13.8	2	0	70t	2/4	102.7	6	51	13	0	W	24-10
11/04	at Bills	S	20	12	135	60.0	6.8	11.3	1	1	26	1/9	76.0	1	6	6	0	W	41-9
11/11	Lions	S	30	23	355	76.7	11.8	15.4	3	0	55	1/7	148.6	3	18	8	1	W	34-22
11/18	Vikings	S	31	20	165	64.5	5.3	8.3	1	2	18t	1/5	61.9	10	43	13	0	W	25-20
11/22	at Lions								IN	ACTIVE								W	23-16
12/02	at Giants								IN	ACTIVE								L	27-30+
12/09	Rams	S	30	16	110	53.3	3.7	6.9	1	3	17	1/10	33.3	6	23	13	0	W	15-6
12/16	Packers	S	28	20	235	71.4	8.4	11.8	2	0	30	1/3	120.4	3	16	14	0	W	24-17
12/23	at 49ers	S	29	25	246	86.2	8.5	9.8	1	0	43	3/11	113.5	5	3	3	0	W	14-9
12/30	at Vikings	S	26	18	163	69.2	6.3	9.1	0	0	40	0/0	85.9	3	16	12	0	W	24-10
2018 TO	TALS	14-14	434	289	3,223	66.6	7.4	11.2	24	12	70T	24/143	95.4	68	421	39	3	12-4	
+ - Overtin	ne																		

							P.A	SSING							RUSHII	<b>NG</b>			
DATE	OPPONENT	P/S	ATT	CMP	YDS	PCT	Y/A	Y/C	TD	INT	LG	SK/YD	RATE	ATT	YDS	LG	TD	W/L	SCORE
09/10	Falcons							DID NO	T PLAY	(NOI	N-INJU	RY)						L	17-23
09/17	at Buccaneers							DID NO	T PLAY	(NOI	N-INJU	RY)						L	7-29
09/24	Steelers							DID NO	T PLAY	(NOI	N-INJU	RY)						W	23-17+
09/28	at Packers							DID NO	T PLA	(NO	N-INJU	RY)						L	14-35
10/09	Vikings	S	25	12	128	48.0	5.1	10.7	1	1	20t	1/7	60.1	3	22	13	0	L	17-20
10/15	at Ravens	S	16	8	113	50.0	7.1	14.1	1	0	27t	4/23	94.0	4	32	19	0	W	27-24+
10/22	Panthers	S	7	4	107	57.1	15.3	26.8	0	0	70	4/22	101.8	5	3	7	0	W	17-3
10/29	at Saints	S	32	14	164	43.8	5.1	11.7	0	1	45	2/14	46.9	3	53	46	0	L	12-20
11/12	Packers	S	35	21	297	60.0	8.5	14.1	1	0	46t	5/29	97.0	0	0	0	0	L	16-23
11/19	Lions	S	30	18	179	60.0	6.0	9.9	1	0	22	1/3	88.1	6	53	19	0	L	24-27
11/26	at Eagles	S	33	17	147	51.5	4.5	8.6	0	2	19	2/13	38.3	4	12	11	0	L	3-31
12/03	49ers	S	15	12	102	80.0	6.8	8.5	1	0	21	2/17	117.2	4	19	9	0	L	14-15
12/10	at Bengals	S	32	25	271	78.1	8.5	10.8	1	0	36	2/21	112.4	2	5	4t	1	W	33-7
12/16	at Lions	S	46	31	314	67.4	6.8	10.1	1	3	22	2/8	66.8	2	3	5	0	L	10-20
12/24	Browns	S	23	14	193	60.9	8.4	13.8	0	0	40	5/32	87.8	7	44	14	1	W	20-3
12/31	at Vikings	S	36	20	178	55.6	4.9	8.9	0	0	30	1/7	69.0	1	2	2	0	L	10-23
2017 TO	PIATO	12-12	330	196	2 1 9 3	59 4	6.6	11 2	7	7	70	31/196	77.5	41	248	46	2	5-11	



### COMMUNITY

Hosts a golf tournament to raise funds for his foundation

10 at San Francisco 49ers, Dec 07, 2020

10 at Miami Dolphins, Sep 20, 2020

- ♦ Volunteered at Buffalo City Mission, a shelter that provides shelter, hot meals, counseling and recuperative care to the homeless by serving meals.
- ♦ Reads to children at daycares and centers
- Levi Wallace Foundation: Helping to bridge the gap in marginalized communities by providing the youth with impactful opportunities, resources, and
  programs that will not only maximize their potential, but directly highlight their growth.

#### REGULAR SEASON COMPARISON: DEFENSIVE - CAROLINA PANTHERS

			1	TACKLES									MISC	
DATE OPP	W/L	GP/GS	TOT	SOLO	ASST	SACK	YDS.	INT	TFL	PD	QBH	TD	FF	FR
12/19/21 BUF vs. CAR	W	S	4	4	0	0.0	0.0	0	0	1	0	0	0	0
TOTALS	1/0	1/1	4	4	0	0.0	0.0	0	0	1	0	0	0	0

				LEVI	WAL	LACI	'S N	FL RE	GULA	IR SE	ASON	DEFI	ENSIV	E ST	ATIS	TICS											
	TACKLES   INTERCEPTIONS OF FUNDS   ST   MISS   ST   ST   ST   ST   ST   ST   ST														SC												
DATE	TEAM	GP         GS         TK         S         A         TFL         YDS         SK         VDS         QBH         NO         YDS         LG         TD         PD         FF         R         TD         YDS         TK         S         A         FF         FR         S         A           7         7         37         24         13         1         0.0         0.0         1         0																									
2018	Bills	7	7	37	24	13	1	1	0.0	0.0	1	0	0	0	0	3	0	0	0	0	0	0	0	0	0	0	0
2019	Bills	16	16	76	66	10	4	4	0.0	0.0	0	2	2	2	0	9	0	0	ol	0	0	0	0	0	0	0	0
2020	Bills	12	12	48	34	14	1	2	0.0	0.0	1	2	0	0	0	8	0	0	ol	0	0	0	0	0	0	0	0
2021	Bills	17	17	58	47	11	1	4	0.0	0.0	0	2	29	15	0	10	0	1	ol	0	0	0	0	0	0	0	0
2022	TACKLES     NITERGEPTIONS   O,FUMB   ST   MISC.														0												
NFL TO	TALS	63	58	258	198	60	7	11	0.0	0.0	2	9	34	15	0	41	0	1	0	0	0	0	0	0	0	0	0

				ļ	LEVI	WA	LLACE	'S NF	L PO	STSEA	ISON I	DEFE	NSIVE	STA	TIST	ICS											
							TA	CKLES	3				NTERO	EPTI	ONS			0. F	UMB				ST			MIS	sc
DATE	TEAM	GP	GS	TK	S	Α	TFL	YDS	SK	YDS	QBH	NO	YDS	LG	TD	PD	FF	FR	TD	YDS	TK	S	Α	FF	FR	S	Α
2019	Bills	0	0	0	0	0	0	0	0.0	0.0	0	0	0	0	0	0	0	0	0	0	0	0	0	0	0	0	0
2020	Bills	3	3	12	8	4	2	11	1.0	11.0	1	0	0	0	0	0	1	0	0	0	0	0	0	ol	0	0	0
2021	Bills	2	2	11	8	3	1	2	0.0	0.0	0	1	0	0	0	1	0	0	0	0	0	0	0	ol	0	0	0
NFL TO	TALS	5	5	23	16	7	3	13	1.0	11.0	1	1	0	0	0	1	1	0	0	0	0	0	0	0	0	0	0

#### SINGLE-GAME HIGHS: DEFENSIVE

Tackles For Loss

Solo Tackles	8 at New York Giants, Sep 15, 2019		5 more at 1.	
	7 at San Francisco 49ers, Dec 07, 2020	Interceptions	1 vs. Cincinnati Bengals, Nov 20, 2022	
	3 more at 7.		1 vs. New Orleans Saints, Nov 13, 2022	
Passes Defensed	3 vs. New Orleans Saints, Nov 13, 2022		7 more at 1.	
	3 vs. Pittsburgh Steelers, Dec 13, 2020	Interception Return	Yards 15 at New York Jets, Nov 14, 2021	
Fumble Recoverie	es 1 at Jacksonville Jaguars, Nov 07, 2021		14 at Miami Dolphins, Sep 19, 2021	
	SINGLE-GAME HIG	HS - POSTSEASON: DEFEN	SIVE	
Total Tackles	6 at Kansas City Chiefs, Jan 23, 2022	Forced Fumbles	1 vs. Indianapolis Colts, Jan 09, 2021	
	6 vs. Baltimore Ravens, Jan 16, 2021	Tackles For Loss	1 at Kansas City Chiefs, Jan 23, 2022	
	5 vs. New England Patriots, Jan 15, 2022		1 vs. Baltimore Ravens, Jan 16, 2021	
	3 at Kansas City Chiefs, Jan 24, 2021		1 vs. Indianapolis Colts, Jan 09, 2021	
	3 vs. Indianapolis Colts, Jan 09, 2021	Interceptions	1 vs. New England Patriots, Jan 15, 2022	
Solo Tackles	4 at Kansas City Chiefs, Jan 23, 2022			
	4 vs. New England Patriots, Jan 15, 2022			
	3 vs. Baltimore Ravens, Jan 16, 2021			
	3 vs. Indianapolis Colts, Jan 09, 2021			
	2 at Kansas City Chiefs, Jan 24, 2021			
Sacks	1.0 vs. Baltimore Ravens, Jan 16, 2021			

Passes Defensed 1 vs. New England Patriots, Jan 15, 2022

Total Tackles

1 at Jacksonville Jaguars, Nov 07, 2021

1 vs. New York Jets, Sep 13, 2020

						TA	CKLE	S			IN	TERC	EPTI	ONS			0. F	JMB				ST			MIS	C		
DATE	OPPONENT	P/S	TK	S	Α	SK	YDS	TFL	YDS	QBH	NO	YDS	LG	TD	PD	FF	FR	TD	YDS	TK	S	Α	FF	FR	S	Α	W/L	SCORE
09/11	at Bengals	Р	3	2	1	0.0	0.0	0	0	0	0	0	0	0	1	0	0	0	0	0	0	0	0	0	0	0	W	23-20+
09/18	Patriots	Р	1	1	0	0.0	0.0	0	0	0	0	0	0	0	0	0	0	0	0	0	0	0	0	0	0	0	L	14-17
09/22	at Browns	P	3	2	1	0.0	0.0	0	0	0	0	0	0	0	1	0	0	0	0	0	0	0	0	0	0	0	L	17-29
10/02	Jets	S	3	1	2	0.0	0.0	0	0	0	0	0	0	0	0	0	0	0	0	0	0	0	0	0	0	0	L	20-24
10/09	at Bills	S	3	2	1	0.0	0.0	0	0	0	1	0	0	0	2	0	0	0	0	0	0	0	0	0	0	0	L	3-38
10/16	Buccaneers											ON IN	ACT	IVE L	IST												W	20-18
10/23	at Dolphins	S	3	2	1	0.0	0.0	0	0	0	0	0	0	0	0	0	0	0	0	0	0	0	0	0	0	0	L	10-16
10/30	at Eagles											ON IN	ACT	IVE L	IST												L	13-35
11/13	Saints	S	5	5	0	0.0	0.0	0	0	0	1	0	0	0	3	0	0	0	0	0	0	0	0	0	0	0	W	20-10
11/20	Bengals	S	4	3	1	0.0	0.0	0	0	0	1	3	3	0	2	0	0	0	0	0	0	0	0	0	0	0	L	30-37
11/28	at Colts	S	5	3	2	0.0	0.0	0	0	0	0	0	0	0	2	0	0	0	0	0	0	0	0	0	0	0	W	24-17
12/04	at Falcons	P	6	3	3	0.0	0.0	0	0	0	0	0	0	0	0	0	0	0	0	0	0	0	0	0	0	0	W	19-16
12/11	Ravens	Р	3	3	0	0.0	0.0	0	0	0	0	0	0	0	0	0	0	0	0	0	0	0	0	0	0	0	L	14-16
2022 TO	TALS	11-6	39	27	12	0.0	0.0	0	0	0	3	3	3	0	11	0	0	0	0	0	0	0	0	0	0	0	5-8	

<sup>+ -</sup> Overtime

### 2021 GAME-BY-GAME REGULAR-SEASON STATISTICS (BILLS)

						TA	CKLE	S			IN	TERC	ЕРТІ	ONS			0. F	UMB				ST			MIS	0		
DATE	OPPONENT	P/S	TK	S	Α	SK	YDS	TFL	YDS	QBH	NO	YDS	LG	TD	PD	FF	FR	TD	YDS	TK	S	Α	FF	FR	S	Α	W/L	SCORE
09/12	Steelers	S	4	4	0	0.0	0.0	0	0	0	0	0	0	0	1	0	0	0	0	0	0	0	0	0	0	0	L	16-23
09/19	at Dolphins	S	2	2	0	0.0	0.0	0	0	0	1	14	14	0	2	0	0	0	0	0	0	0	0	0	0	0	W	35-0
09/26	Football Team	S	2	2	0	0.0	0.0	0	0	0	0	0	0	0	0	0	0	0	0	0	0	0	0	0	0	0	W	43-21
10/03	Texans	S	2	2	0	0.0	0.0	0	0	0	0	0	0	0	1	0	0	0	0	0	0	0	0	0	0	0	W	40-0
10/10	at Chiefs	S	6	5	1	0.0	0.0	0	0	0	0	0	0	0	0	0	0	0	0	0	0	0	0	0	0	0	W	38-20
10/18	at Titans	S	3	3	0	0.0	0.0	0	0	0	0	0	0	0	1	0	0	0	0	0	0	0	0	0	0	0	L	31-34
10/31	Dolphins	S	5	5	0	0.0	0.0	0	0	0	0	0	0	0	1	0	0	0	0	0	0	0	0	0	0	0	W	26-11
11/07	at Jaguars	S	7	6	1	0.0	0.0	1	4	0	0	0	0	0	1	0	1	0	0	0	0	0	0	0	0	0	L	6-9
11/14	at Jets	S	2	2	0	0.0	0.0	0	0	0	1	15	15	0	1	0	0	0	0	0	0	0	0	0	0	0	W	45-17
11/21	Colts	S	4	3	1	0.0	0.0	0	0	0	0	0	0	0	0	0	0	0	0	0	0	0	0	0	0	0	L	15-41
11/25	at Saints	S	3	1	2	0.0	0.0	0	0	0	0	0	0	0	0	0	0	0	0	0	0	0	0	0	0	0	W	31-6
12/06	Patriots	S	3	1	2	0.0	0.0	0	0	0	0	0	0	0	0	0	0	0	0	0	0	0	0	0	0	0	L	10-14
12/12	at Buccaneers	S	2	1	1	0.0	0.0	0	0	0	0	0	0	0	0	0	0	0	0	0	0	0	0	0	0	0	L	27-33+
12/19	Panthers	S	4	4	0	0.0	0.0	0	0	0	0	0	0	0	1	0	0	0	0	0	0	0	0	0	0	0	W	31-14
12/26	at Patriots	S	1	1	0	0.0	0.0	0	0	0	0	0	0	0	0	0	0	0	0	0	0	0	0	0	0	0	W	33-21
01/02	Falcons	S	5	3	2	0.0	0.0	0	0	0	0	0	0	0	1	0	0	0	0	0	0	0	0	0	0	0	W	29-15
01/09	Jets	S	3	2	1	0.0	0.0	0	0	0	0	0	0	0	0	0	0	0	0	0	0	0	0	0	0	0	W	27-10
2021 TO	TALS	17-17	58	47	11	0.0	0.0	1	4	0	2	29	15	0	10	0	1	0	0	0	0	0	0	0	0	0	11-6	

<sup>+ -</sup> Overtime

# 2020 GAME-BY-GAME REGULAR-SEASON STATISTICS (BILLS)

						TA	CKLE:	S			IN	TERC	EPTI	ONS			0. Fl	UMB				ST			MIS	C		
DATE	OPPONENT	P/S	TK	S	Α	SK	YDS	TFL	YDS	QBH	NO	YDS	LG	TD	PD	FF	FR	TD	YDS	TK	S	Α	FF	FR	S	Α	W/L	SCORE
09/13	Jets	S	2	2	0	0.0	0.0	1	2	0	0	0	0	0	0	0	0	0	0	0	0	0	0	0	0	0	W	27-17
09/20	at Dolphins	S	10	7	3	0.0	0.0	0	0	0	0	0	0	0	1	0	0	0	0	0	0	0	0	0	0	0	W	31-28
09/27	Rams	S	9	6	3	0.0	0.0	0	0	0	1	0	0	0	1	0	0	0	0	0	0	0	0	0	0	0	W	35-32
10/04	at Raiders	S	1	0	1	0.0	0.0	0	0	0	0	0	0	0	0	0	0	0	0	0	0	0	0	0	0	0	W	30-23
10/13	at Titans											DID	NOT	PLA	Υ												L	16-42
10/19	Chiefs											DID	NOT	PLA	Υ												L	17-26
10/25	at Jets											DID	NOT	PLA	Y												W	18-10
11/01	Patriots	S	2	2	0	0.0	0.0	0	0	0	0	0	0	0	0	0	0	0	0	0	0	0	0	0	0	0	W	24-21
11/08	Seahawks	S	0	0	0	0.0	0.0	0	0	0	0	0	0	0	1	0	0	0	0	0	0	0	0	0	0	0	W	44-34
11/15	at Cardinals											DID	NOT	PLA	Υ												L	30-32
11/29	Chargers	S	7	3	4	0.0	0.0	0	0	0	0	0	0	0	0	0	0	0	0	0	0	0	0	0	0	0	W	27-17
12/07	at 49ers	S	10	7	3	0.0	0.0	0	0	1	0	0	0	0	0	0	0	0	0	0	0	0	0	0	0	0	W	34-24
12/13	Steelers	S	1	1	0	0.0	0.0	0	0	0	1	0	0	0	3	0	0	0	0	0	0	0	0	0	0	0	W	26-15
12/19	at Broncos	S	2	2	0	0.0	0.0	0	0	0	0	0	0	0	1	0	0	0	0	0	0	0	0	0	0	0	W	48-19
12/28	at Patriots	S	1	1	0	0.0	0.0	0	0	0	0	0	0	0	1	0	0	0	0	0	0	0	0	0	0	0	W	38-9
01/03	Dolphins	S	3	3	0	0.0	0.0	0	0	0	0	0	0	0	0	0	0	0	0	0	0	0	0	0	0	0	W	56-26
2020 TC	TALS	12-12	48	34	14	0.0	0.0	1	2	1	2	0	0	0	8	0	0	0	0	0	0	0	0	0	0	0	13-3	

						TA	CKLE	S			IN	TERC	EPTI	ONS			0. Fl	JMB				ST			MISC	;		
DATE	OPPONENT	P/S	TK	S	Α	SK	YDS	TFL	YDS	QBH	NO	YDS	LG	TD	PD	FF	FR	TD	YDS	TK	S	Α	FF	FR	S	Α	W/L	SCORE
09/08	at Jets	S	5	4	1	0.0	0.0	0	0	0	0	0	0	0	2	0	0	0	0	0	0	0	0	0	0	0	W	17-16
09/15	at Giants	S	8	8	0	0.0	0.0	0	0	0	0	0	0	0	1	0	0	0	0	0	0	0	0	0	0	0	W	28-14
09/22	Bengals	S	2	2	0	0.0	0.0	0	0	0	0	0	0	0	0	0	0	0	0	0	0	0	0	0	0	0	W	21-17
09/29	Patriots	S	6	4	2	0.0	0.0	0	0	0	0	0	0	0	1	0	0	0	0	0	0	0	0	0	0	0	L	10-16
10/06	at Titans	S	3	2	1	0.0	0.0	0	0	0	0	0	0	0	0	0	0	0	0	0	0	0	0	0	0	0	W	14-7
10/20	Dolphins	S	7	7	0	0.0	0.0	0	0	0	0	0	0	0	1	0	0	0	0	0	0	0	0	0	0	0	W	31-21
10/27	Eagles	S	4	4	0	0.0	0.0	1	1	0	0	0	0	0	1	0	0	0	0	0	0	0	0	0	0	0	L	13-31
11/03	Redskins	S	4	3	1	0.0	0.0	0	0	0	0	0	0	0	0	0	0	0	0	0	0	0	0	0	0	0	W	24-9
11/10	at Browns	S	8	7	1	0.0	0.0	1	3	0	0	0	0	0	0	0	0	0	0	0	0	0	0	0	0	0	L	16-19
11/17	at Dolphins	S	4	3	1	0.0	0.0	0	0	0	0	0	0	0	0	0	0	0	0	0	0	0	0	0	0	0	W	37-20
11/24	Broncos	S	4	4	0	0.0	0.0	1	0	0	0	0	0	0	0	0	0	0	0	0	0	0	0	0	0	0	W	20-3
11/28	at Cowboys	S	6	5	1	0.0	0.0	0	0	0	0	0	0	0	1	0	0	0	0	0	0	0	0	0	0	0	W	26-15
12/08	Ravens	S	4	4	0	0.0	0.0	0	0	0	0	0	0	0	0	0	0	0	0	0	0	0	0	0	0	0	L	17-24
12/15	at Steelers	S	6	5	1	0.0	0.0	0	0	0	1	0	0	0	1	0	0	0	0	0	0	0	0	0	0	0	W	17-10
12/21	at Patriots	S	3	2	1	0.0	0.0	1	0	0	0	0	0	0	0	0	0	0	0	0	0	0	0	0	0	0	L	17-24
12/29	Jets	S	2	2	0	0.0	0.0	0	0	0	1	2	2	0	1	0	0	0	0	0	0	0	0	0	0	0	L	6-13
2019 TO	TALS	16-16	76	66	10	0.0	0.0	4	4	0	2	2	2	0	9	0	0	0	0	0	0	0	0	0	0	0	10-6	

						TA	CKLE	S			IN.	TERCI	EPTI	DNS			O. FL	IMB				ST			MIS	C		
DATE	OPPONENT	P/S	TK	S	Α	SK	YDS	TFL	YDS	QBH	NO	YDS	LG	TD	PD	FF	FR	TD	YDS	TK	S	Α	FF	FR	S	Α	W/L	SCORE
09/09	at Ravens											PRAC	TICE	SQU	AD												L	3-47
09/16	Chargers										- 1	PRAC	TICE	SQUA	ΑD												L	20-31
09/23	at Vikings										- 1	PRAC	TICE	SQUA	ΑD												W	27-6
09/30	at Packers										- 1	PRAC	TICE	SQUA	ΑD												L	0-22
10/07	Titans										- 1	PRAC	TICE	SQUA	ΑD												W	13-12
10/14	at Texans										- 1	PRAC	TICE	SQU	ΑD												L	13-20
10/21	at Colts											PRAC															L	5-37
10/29	Patriots											PRAC															L	6-25
11/04	Bears										- 1	PRAC	TICE	SQU	AD .												L	9-41
11/11	at Jets	S	1	0	1	0.0	0.0	0	0	0	0	0	0	0	1	0	0	0	0	0	0	0	0	0	0	0	W	41-10
11/25	Jaguars	S	5	4	1	0.0	0.0	0	0	0	0	0	0	0	0	0	0	0	0	0	0	0	0	0	0	0	W	24-21
12/02	at Dolphins	S	4	2	2	0.0	0.0	0	0	0	0	0	0	0	0	0	0	0	0	0	0	0	0	0	0	0	L	17-21
12/09	Jets	S	6	5	1	0.0	0.0	0	0	0	0	0	0	0	1	0	0	0	0	0	0	0	0	0	0	0	L	23-27
12/16	Lions	S	6	3	3	0.0	0.0	1	1	0	0	0	0	0	0	0	0	0	0	0	0	0	0	0	0	0	W	14-13
12/23	at Patriots	S	8	4	4	0.0	0.0	0	0	0	0	0	0	0	0	0	0	0	0	0	0	0	0	0	0	0	L	12-24
12/30	Dolphins	S	7	6	1	0.0	0.0	0	0	1	0	0	0	0	1	0	0	0	0	0	0	0	0	0	0	0	W	42-17
2018 TC	TALS	7-7	37	24	13	0.0	0.0	1	1	1	0	0	0	0	3	0	0	0	0	0	0	0	0	0	0	0	6-10	



# JAYLEN WARREN

HEIGHT: 5-8

WEIGHT: 215 COLLEGE: Oklahoma State BORN: November 1, 1998

BIRTHPLACE Cottonwoods Heights, UT HOW ACQUIRED: UDFA '22 NFL EXPERIENCE: R



# JAYLEN WARREN'S NFL REGULAR SEASON RUSHING/RECEIVING STATISTICS

					RU	SHING				REC	EIVING		
DATE	TEAM	GP	GS	NO.	YDS.	AVG.	LG	TD	NO.	YDS.	AVG.	LG	TD
2022	Steelers	12	0	42	206	4.9	21	0	20	167	8.4	26	0
NFL TO	TALS	12	0	42	206	4.9	21	0	20	167	8.4	26	0

### JAYLEN WARREN'S NFL REGULAR SEASON RETURN STATISTICS

			KICKOFF	RETURNS					PUNT RETU	RNS		
DATE	TEAM	RET.	YDS.	AVG.	LG	TD	NO.	FC	YDS.	AVG.	LG	TD
2022	Steelers	0	0	0.0	0	0	0	0	0	0.0	0	0
NFL TO	TALS	0	0	0.0	0	0	0	0	0	0.0	0	0

#### SINGLE-GAME HIGHS: RUSHING/RECEIVING

Rush Attempts 9 vs. New Orleans Saints, Nov 13, 2022

6 at Philadelphia Eagles, Oct 30, 2022 50 at Philadelphia Eagles, Oct 30, 2022

Rushing Yards 37 vs. New Orleans Saints, Nov 13, 2022

Rushing Average 4.1 vs. New Orleans Saints, Nov 13, 2022 Longest Runs 21 vs. New Orleans Saints, Nov 13, 2022 19 at Philadelphia Eagles, Oct 30, 2022

Receptions 4 at Buffalo Bills, Oct 09, 2022

3 vs. New Orleans Saints, Nov 13, 2022

1 more at 3

Receiving Yards 40 vs. New Orleans Saints, Nov 13, 2022

39 at Buffalo Bills, Oct 09, 2022

Receiving Average 13.3 vs. New Orleans Saints, Nov 13, 2022 9.8 at Buffalo Bills, Oct 09, 2022

Longest Receptions 26 vs. New Orleans Saints, Nov 13, 2022

15 at Philadelphia Eagles, Oct 30, 2022 All-Purpose Yards 77 vs. New Orleans Saints, Nov 13, 2022

75 at Philadelphia Eagles, Oct 30, 2022

				RU:	SHING				REC	EIVING				
DATE	OPPONENT	P/S	NO.	YDS.	AVG.	LG	TD	NO.	YDS.	AVG.	LG	TD	W/L	SCORE
09/11	at Bengals	Р	3	7	2.3	3	0	0	0	0.0	0	0	W	23-20+
09/18	Patriots	P	4	15	3.8	6	0	1	0	0.0	0	0	L	14-17
09/22	at Browns	P	4	30	7.5	10	0	1	3	3.0	3	0	L	17-29
10/02	Jets	P	3	18	6.0	14	0	1	4	4.0	4	0	L	20-24
10/09	at Bills	P	5	24	4.8	12	0	4	39	9.8	13	0	L	3-38
10/16	Buccaneers	P	2	2	1.0	1	0	0	0	0.0	0	0	W	20-18
10/23	at Dolphins	P	2	7	3.5	4	0	2	17	8.5	10	0	L	10-16
10/30	at Eagles	P	6	50	8.3	19	0	3	25	8.3	15	0	L	13-35
11/13	Saints	Р	9	37	4.1	21	0	3	40	13.3	26	0	W	20-10
11/20	Bengals	P	0	0	0.0	0	0	1	9	9.0	9	0	L	30-37
11/28	at Colts					0	N INACTIV	/E LIST					W	24-17
12/04	at Falcons	Р	1	5	5.0	5	0	2	14	7.0	7	0	W	19-16
12/11	Ravens	P	3	11	3.7	8	0	2	16	8.0	14	0	L	14-16
2022 TO	TALS	12-0	42	206	4.9	21	0	20	167	8.4	26	0	5-8	





HEIGHT: 6-2 WEIGHT: 234 COLLEGE: Wisconsin BORN: November 7, 1992

BIRTHPLACE Pewaukee, WI HOW ACQUIRED: UFA '20 NFL EXPERIENCE: 7th year



			DEREK	( WATT'S N	FL REGULAR	SEASON R	USHING/R	ECEIVING	STATISTICS	;			
					RU:	SHING				REC	EIVING		
DATE	TEAM	GP	GS	NO.	YDS.	AVG.	LG	TD	NO.	YDS.	AVG.	LG	TD
2016	Chargers	16	2	2	4	2.0	2	0	4	83	20.8	53	0
2017	Chargers	16	4	6	24	4.0	17	0	2	35	17.5	23	0
2018	Chargers	16	5	4	11	2.8	8	0	1	2	2.0	2	0
2019	Chargers	16	2	7	10	1.4	3	1	3	32	10.7	21	0
2020	Steelers	12	0	0	0	0.0	0	0	0	0	0.0	0	0
2021	Steelers	17	4	1	1	1.0	1	0	3	15	5.0	9	0
2022	Steelers	13	3	5	15	3.0	4	0	5	11	2.2	5	1
NFL TO	TALS	106	20	25	65	2.6	17	1	18	178	9.9	53	1

			DER	EK WATT'S	NFL POSTS	EASON RUS	HING/REC	EIVING S	TATISTICS				
					RU:	SHING				REC	EIVING		
DATE	TEAM	GP	GS	NO.	YDS.	AVG.	LG	TD	NO.	YDS.	AVG.	LG	TD
2018	Chargers	2	0	0	0	0.0	0	0	1	1	1.0	1	0
2020	Steelers	1	0	2	2	1.0	2	0	0	0	0.0	0	0
2021	Steelers	1	0	0	0	0.0	0	0	0	0	0.0	0	0
NFL TO	TALS	4	0	2	2	1.0	2	0	1	1	1.0	1	0

			DERE	( WATT'S NFL	REGULAR	SEASON R	RETURN STAT	TISTICS				
			KICKOFF	RETURNS					PUNT RETUR	RNS		
DATE	TEAM	RET.	YDS.	AVG.	LG	TD	NO.	FC	YDS.	AVG.	LG	TD
2016	Chargers	0	0	0.0	0	0	0	0	0	0.0	0	0
2017	Chargers	0	0	0.0	0	0	0	0	0	0.0	0	0
2018	Chargers	0	0	0.0	0	0	0	0	0	0.0	0	0
2019	Chargers	0	0	0.0	0	0	0	0	0	0.0	0	0
2020	Steelers	0	0	0.0	0	0	0	0	0	0.0	0	0
2021	Steelers	0	0	0.0	0	0	0	0	0	0.0	0	0
2022	Steelers	0	0	0.0	0	0	0	0	0	0.0	0	0
NFL TO	TALS	0	0	0.0	0	0	0	0	0	0.0	0	0

			DER	EK WATT'S N	FL POSTSE	ASON RET	URN STATIS	TICS				
			KICKOFF	RETURNS					PUNT RETUR	RNS		
DATE	TEAM	RET.	YDS.	AVG.	LG	TD	NO.	FC	YDS.	AVG.	LG	TD
2018	Chargers	0	0	0.0	0	0	0	0	0	0.0	0	0
2020	Steelers	0	0	0.0	0	0	0	0	0	0.0	0	0
2021	Steelers	0	0	0.0	0	0	0	0	0	0.0	0	0
NFL TO	TALS	0	0	0.0	0	0	0	0	0	0.0	0	0

#### SINGLE-GAME HIGHS: RUSHING/RECEIVING

Rush Attempts	2 vs. New Orleans Saints,	Nov 13,	2022
	2 at Jacksonville Jaguars,	Dec 08,	2019

...3 more at 2.

17 vs. Buffalo Bills, Nov 19, 2017 Rushing Yards 8 at Denver Broncos, Dec 30, 2018 Longest Runs 17 vs. Buffalo Bills, Nov 19, 2017 8 at Denver Broncos, Dec 30, 2018 Rushing TDs 1 at Jacksonville Jaguars, Dec 08, 2019

2 at Philadelphia Eagles, Oct 30, 2022 Receptions 1 at Buffalo Bills, Oct 09, 2022

...13 more at 1. Receiving Yards

53 at Denver Broncos, Oct 30, 2016 23 at New York Jets, Dec 24, 2017

Longest Receptions

Receiving TDs All-Purpose Yards

Special Teams Tackles

Miscellaneous Tackles

53 at Denver Broncos, Oct 30, 2016 23 at New York Jets, Dec 24, 2017

1 at Philadelphia Eagles, Oct 30, 2022 53 at Denver Broncos, Oct 30, 2016 26 at New York Jets, Dec 24, 2017

5 at Oakland Raiders, Nov 07, 2019 3 vs. Cleveland Browns, Jan 03, 2022 1 at Philadelphia Eagles, Oct 30, 2022 1 at Jacksonville Jaguars, Dec 08, 2019

1 at Oakland Raiders, Oct 09, 2016

UPDATED PLAYER BIOS Steelers

### SINGLE-GAME HIGHS - POSTSEASON: RUSHING/RECEIVING

Rush Attempts 2 vs. Cleveland Browns, Jan 10, 2021 Rushing Yards 2 vs. Cleveland Browns, Jan 10, 2021 Longest Runs 2 vs. Cleveland Browns, Jan 10, 2021 Receptions 1 at Baltimore Ravens, Jan 06, 2019 Receiving Yards 1 at Baltimore Ravens, Jan 06, 2019
Longest Receptions 1 at Baltimore Ravens, Jan 06, 2019
All-Purpose Yards 2 vs. Cleveland Browns, Jan 10, 2021
1 at Baltimore Ravens, Jan 06, 2019

Special Teams Tackles 2 at Kansas City Chiefs, Jan 16, 2022 1 vs. Cleveland Browns, Jan 10, 2021

### 2022 GAME-BY-GAME REGULAR-SEASON STATISTICS (STEELERS)

				RUS	SHING				REC	EIVING				
DATE	OPPONENT	P/S	NO.	YDS.	AVG.	LG	TD	NO.	YDS.	AVG.	LG	TD	W/L	SCORE
09/11	at Bengals	Р	0	0	0.0	0	0	0	0	0.0	0	0	W	23-20+
09/18	Patriots	P	1	2	2.0	2	0	0	0	0.0	0	0	L	14-17
09/22	at Browns	P	0	0	0.0	0	0	0	0	0.0	0	0	L	17-29
10/02	Jets	P	0	0	0.0	0	0	0	0	0.0	0	0	L	20-24
10/09	at Bills	S	0	0	0.0	0	0	1	1	1.0	1	0	L	3-38
10/16	Buccaneers	P	0	0	0.0	0	0	0	0	0.0	0	0	W	20-18
10/23	at Dolphins	S	0	0	0.0	0	0	0	0	0.0	0	0	L	10-16
10/30	at Eagles	P	0	0	0.0	0	0	2	6	3.0	5	1	L	13-35
11/13	Saints	P	2	5	2.5	3	0	0	0	0.0	0	0	W	20-10
11/20	Bengals	S	0	0	0.0	0	0	0	0	0.0	0	0	L	30-37
11/28	at Colts	P	1	4	4.0	4	0	1	1	1.0	1	0	W	24-17
12/04	at Falcons	P	1	4	4.0	4	0	1	3	3.0	3	0	W	19-16
12/11	Ravens	P	0	0	0.0	0	0	0	0	0.0	0	0	L	14-16
2022 TO	OTALS	13-3	5	15	3.0	4	0	5	11	2.2	5	1	5-8	

<sup>+ -</sup> Overtime

### 2021 GAME-BY-GAME REGULAR-SEASON STATISTICS (STEELERS)

				RU:	HING				REC	EIVING				
DATE	OPPONENT	P/S	NO.	YDS.	AVG.	LG	TD	NO.	YDS.	AVG.	LG	TD	W/L/T	SCORE
09/12	at Bills	Р	0	0	0.0	0	0	0	0	0.0	0	0	W	23-16
09/19	Raiders	Р	0	0	0.0	0	0	0	0	0.0	0	0	L	17-26
09/26	Bengals	P	0	0	0.0	0	0	1	3	3.0	3	0	L	10-24
10/03	at Packers	P	0	0	0.0	0	0	0	0	0.0	0	0	L	17-27
10/10	Broncos	Р	0	0	0.0	0	0	0	0	0.0	0	0	W	27-19
10/17	Seahawks	S	0	0	0.0	0	0	0	0	0.0	0	0	W	23-20+
10/31	at Browns	P	0	0	0.0	0	0	0	0	0.0	0	0	W	15-10
11/08	Bears	S	0	0	0.0	0	0	1	3	3.0	3	0	W	29-27
11/14	Lions	P	0	0	0.0	0	0	1	9	9.0	9	0	T	16-16
11/21	at Chargers	P	0	0	0.0	0	0	0	0	0.0	0	0	L	37-41
11/28	at Bengals	Р	0	0	0.0	0	0	0	0	0.0	0	0	L	10-41
12/05	Ravens	S	0	0	0.0	0	0	0	0	0.0	0	0	W	20-19
12/09	at Vikings	P	0	0	0.0	0	0	0	0	0.0	0	0	L	28-36
12/19	Titans	Р	0	0	0.0	0	0	0	0	0.0	0	0	W	19-13
12/26	at Chiefs	P	0	0	0.0	0	0	0	0	0.0	0	0	L	10-36
01/03	Browns	Р	1	1	1.0	1	0	0	0	0.0	0	0	W	26-14
01/09	at Ravens	S	0	0	0.0	0	0	0	0	0.0	0	0	W	16-13+
2021 TC + - Overtin		17-4	1	1	1.0	1	0	3	15	5.0	9	0	9-7-1	

				RU:	SHING				REC	EIVING				
DATE	OPPONENT	P/S	NO.	YDS.	AVG.	LG	TD	NO.	YDS.	AVG.	LG	TD	W/L	SCORE
09/14	at Giants	Р	0	0	0.0	0	0	0	0	0.0	0	0	W	26-16
09/20	Broncos	P	0	0	0.0	0	0	0	0	0.0	0	0	W	26-21
09/27	Texans	P	0	0	0.0	0	0	0	0	0.0	0	0	W	28-21
10/11	Eagles						INACTIV	/E					W	38-29
10/18	Browns	P	0	0	0.0	0	0	0	0	0.0	0	0	W	38-7
10/25	at Titans					0	N INACTIV	E LIST					W	27-24
11/01	at Ravens					DID NO	T PLAY (N	ON-INJURY)					W	28-24
11/08	at Cowboys					0	N INACTIV	E LIST					W	24-19
11/15	Bengals	P	0	0	0.0	0	0	0	0	0.0	0	0	W	36-10
11/22	at Jaguars	P	0	0	0.0	0	0	0	0	0.0	0	0	W	27-3
12/02	Ravens	P	0	0	0.0	0	0	0	0	0.0	0	0	W	19-14
12/07	Football Team	P	0	0	0.0	0	0	0	0	0.0	0	0	L	17-23
12/13	at Bills	P	0	0	0.0	0	0	0	0	0.0	0	0	L	15-26
12/21	at Bengals	P	0	0	0.0	0	0	0	0	0.0	0	0	L	17-27
12/27	Colts	P	0	0	0.0	0	0	0	0	0.0	0	0	W	28-24
01/03	at Browns	Р	0	0	0.0	0	0	0	0	0.0	0	0	L	22-24
2020 TO	TALS	12-0	0	0	0.0	0	0	0	0	0.0	0	0	12-4	

# 2019 GAME-BY-GAME REGULAR-SEASON STATISTICS (CHARGERS)

				RU:	SHING				REC	EIVING				
DATE	OPPONENT	P/S	NO.	YDS.	AVG.	LG	TD	NO.	YDS.	AVG.	LG	TD	W/L	SCORE
09/08	Colts	Р	2	4	2.0	2	0	0	0	0.0	0	0	W	30-24+
09/15	at Lions	P	0	0	0.0	0	0	1	3	3.0	3	0	L	10-13
09/22	Texans	P	1	-1	-1.0	-1	0	0	0	0.0	0	0	L	20-27
09/29	at Dolphins	P	0	0	0.0	0	0	1	21	21.0	21	0	W	30-10
10/06	Broncos	P	0	0	0.0	0	0	1	8	8.0	8	0	L	13-20
10/13	Steelers	P	0	0	0.0	0	0	0	0	0.0	0	0	L	17-24
10/20	at Titans	P	0	0	0.0	0	0	0	0	0.0	0	0	L	20-23
10/27	at Bears	P	1	2	2.0	2	0	0	0	0.0	0	0	W	17-16
11/03	Packers	P	0	0	0.0	0	0	0	0	0.0	0	0	W	26-11
11/07	at Raiders	P	1	1	1.0	1	0	0	0	0.0	0	0	L	24-26
11/18	Chiefs	S	0	0	0.0	0	0	0	0	0.0	0	0	L	17-24
12/01	at Broncos	P	0	0	0.0	0	0	0	0	0.0	0	0	L	20-23
12/08	at Jaguars	Р	2	4	2.0	3	1	0	0	0.0	0	0	W	45-10
12/15	Vikings	S	0	0	0.0	0	0	0	0	0.0	0	0	L	10-39
12/22	Raiders	P	0	0	0.0	0	0	0	0	0.0	0	0	L	17-24
12/29	at Chiefs	P	0	0	0.0	0	0	0	0	0.0	0	0	L	21-31
2019 TC	TALS	16-2	7	10	1.4	3	1	3	32	10.7	21	0	5-11	

<sup>+ -</sup> Overtime

### 2018 GAME-BY-GAME REGULAR-SEASON STATISTICS (CHARGERS)

									-	-				
				RU:	SHING				REC	EIVING				
DATE	OPPONENT	P/S	NO.	YDS.	AVG.	LG	TD	NO.	YDS.	AVG.	LG	TD	W/L	SCORE
09/09	Chiefs	Р	1	1	1.0	1	0	0	0	0.0	0	0	L	28-38
09/16	at Bills	Р	0	0	0.0	0	0	0	0	0.0	0	0	W	31-20
09/23	at Rams	P	0	0	0.0	0	0	0	0	0.0	0	0	L	23-35
09/30	49ers	P	0	0	0.0	0	0	0	0	0.0	0	0	W	29-27
10/07	Raiders	Р	0	0	0.0	0	0	0	0	0.0	0	0	W	26-10
10/14	at Browns	P	0	0	0.0	0	0	0	0	0.0	0	0	W	38-14
10/21	Titans	P	0	0	0.0	0	0	0	0	0.0	0	0	W	20-19
11/04	at Seahawks	S	0	0	0.0	0	0	0	0	0.0	0	0	W	25-17
11/11	at Raiders	S	2	2	1.0	2	0	0	0	0.0	0	0	W	20-6
11/18	Broncos	P	0	0	0.0	0	0	0	0	0.0	0	0	L	22-23
11/25	Cardinals	S	0	0	0.0	0	0	0	0	0.0	0	0	W	45-10
12/02	at Steelers	P	0	0	0.0	0	0	0	0	0.0	0	0	W	33-30
12/09	Bengals	P	0	0	0.0	0	0	1	2	2.0	2	0	W	26-21
12/13	at Chiefs	S	0	0	0.0	0	0	0	0	0.0	0	0	W	29-28
12/22	Ravens	S	0	0	0.0	0	0	0	0	0.0	0	0	L	10-22
12/30	at Broncos	Р	1	8	8.0	8	0	0	0	0.0	0	0	W	23-9
2018 TO	TALS	16-5	4	11	2.8	8	0	1	2	2.0	2	0	12-4	

### 2017 GAME-BY-GAME REGULAR-SEASON STATISTICS (CHARGERS)

				DIII	SHING				DEC	EIVING				
DATE	OPPONENT	P/S	NO.	YDS.	AVG.	LG	TD	NO.	YDS.	AVG.	LG	TD	W/L	SCORE
09/11	at Broncos	S	0	0	0.0	0	0	0	0	0.0	0	0	L	21-24
09/17	Dolphins	S	1	0	0.0	0	0	0	0	0.0	0	0	L	17-19
09/24	Chiefs	P	0	0	0.0	0	0	0	0	0.0	0	0	L	10-24
10/01	Eagles	P	0	0	0.0	0	0	0	0	0.0	0	o	L	24-26
10/08	at Giants	P	0	0	0.0	0	0	0	0	0.0	0	0	W	27-22
10/15	at Raiders	P	0	0	0.0	0	0	0	0	0.0	0	0	W	17-16
10/22	Broncos	P	0	0	0.0	0	0	0	0	0.0	0	0	W	21-0
10/29	at Patriots	S	0	0	0.0	0	0	0	0	0.0	0	0	L	13-21
11/12	at Jaguars	P	0	0	0.0	0	0	1	12	12.0	12	0	L	17-20+
11/19	Bills	P	2	17	8.5	17	0	0	0	0.0	0	0	W	54-24
11/23	at Cowboys	P	0	0	0.0	0	0	0	0	0.0	0	o	W	28-6
12/03	Browns	P	0	0	0.0	0	0	0	0	0.0	0	0	W	19-10
12/10	Redskins	P	1	2	2.0	2	0	0	0	0.0	0	0	W	30-13
12/16	at Chiefs	P	0	0	0.0	0	0	0	0	0.0	0	0	L	13-30
12/24	at Jets	S	1	3	3.0	3	0	1	23	23.0	23	0	W	14-7
12/31	Raiders	P	1	2	2.0	2	0	0	0	0.0	0	0	W	30-10
2017 TO	TALS	16-4	6	24	4.0	17	0	2	35	17.5	23	0	9-7	

<sup>+ -</sup> Overtime

# 2016 GAME-BY-GAME REGULAR-SEASON STATISTICS (CHARGERS)

				RUS	SHING				REC	EIVING				
DATE	OPPONENT	P/S	NO.	YDS.	AVG.	LG	TD	NO.	YDS.	AVG.	LG	TD	W/L	SCORE
09/11	at Chiefs	P	0	0	0.0	0	0	0	0	0.0	0	0	L	27-33+
09/18	Jaguars	S	0	0	0.0	0	0	0	0	0.0	0	0	W	38-14
09/25	at Colts	P	0	0	0.0	0	0	1	6	6.0	6	0	L	22-26
10/02	Saints	P	0	0	0.0	0	0	0	0	0.0	0	0	L	34-35
10/09	at Raiders	P	1	2	2.0	2	0	0	0	0.0	0	0	L	31-34
10/13	Broncos	P	0	0	0.0	0	0	1	8	8.0	8	0	W	21-13
10/23	at Falcons	P	0	0	0.0	0	0	0	0	0.0	0	0	W	33-30+
10/30	at Broncos	P	0	0	0.0	0	0	1	53	53.0	53	0	L	19-27
11/06	Titans	P	0	0	0.0	0	0	0	0	0.0	0	0	W	43-35
11/13	Dolphins	P	0	0	0.0	0	0	0	0	0.0	0	0	L	24-31
11/27	at Texans	S	0	0	0.0	0	0	0	0	0.0	0	0	W	21-13
12/04	Buccaneers	P	1	2	2.0	2	0	0	0	0.0	0	0	L	21-28
12/11	at Panthers	P	0	0	0.0	0	0	0	0	0.0	0	0	L	16-28
12/18	Raiders	P	0	0	0.0	0	0	0	0	0.0	0	0	L	16-19
12/24	at Browns	P	0	0	0.0	0	0	1	16	16.0	16	0	L	17-20
01/01	Chiefs	P	0	0	0.0	0	0	0	0	0.0	0	0	L	27-37
2016 TO	TALS	16-2	2	4	2.0	2	0	4	83	20.8	53	0	5-11	

<sup>+ -</sup> Overtime



# COMMUNITY

- ♦ Participates in Salvation Army Project Bundle Up
- ♦ Continuously works with 412 Food Rescue to help deliver food to members of the community.
- Partners with UPMC Children's Hospital to raise money from a designed beanie.
- ♦ Donated blankets and books during the holidays to children staying at Children's Hospital

#### REGULAR SEASON COMPARISON: DEFENSIVE - CAROLINA PANTHERS

				1	ACKLES									MISC	
DATE	OPP	W/L	GP/GS	TOT	SOLO	ASST	SACK	YDS.	INT	TFL	PD	QBH	TD	FF	FR
11/8/18	PIT vs. CAR	W	S	1	1	0	1.0	12.0	0	0	0	2	0	1	0
TOTALS		1/0	1/1	1	1	0	1.0	12.0	0	0	0	2	0	1	0

				I.	J. W	ATT'S	NFL	. REGI	ULAR :	SEASOI	N DEF	ENSI	VE ST	ATIS	TICS	;											
							TA	CKLE	s				NTERC	EPT	IONS			0. F	υмв				T	-		MIS	C
DATE	TEAM	GP	GS	TK	S	Α	TFL	YDS	SK	YDS	QBH	NO	YDS	LG	TD	PD	FF	FR	TD	YDS	TK	S	A	FF	FR	S	A
2017	Steelers	15	15	52	39	13	10	42	7.0	36.0	13	1	17	17	0	7	1	0	0	0	2	1	1	0	0	0	0
2018	Steelers	16	16	68	50	18	12	63	13.0	87.0	21	0	0	0	0	3	6	0	0	0	0	0	0	0	0	0	0
2019	Steelers	16	16	55	35	20	14	56	14.5	104.0	36	2	7	7	0	8	8	4	0	0	0	0	0	0	0	0	0
2020	Steelers	15	15	53	43	10	23	119	15.0	112.5	41	1	0	0	0	7	2	0	0	0	0	0	0	0	0	0	0
2021	Steelers	15	15	64	48	16	21	100	22.5	111.5	39	0	0	0	0	7	5	3	0	0	0	0	0	0	0	0	0
2022	Steelers	6	6	27	18	9	4	12	2.5	11.0	5	2	0	0	0	4	1	0	0	0	0	0	0	0	0	0	0
NFL TO	TALS	83	83	319	233	86	84	392	74.5	462.0	155	6	24	17	0	36	23	7	0	0	2	1	1	0	0	0	0

					I.	J. \	NATT'	S NFL	POS	TSEAS	ON DE	FEN	SIVE S	TATI	STIC	S											
							T.	ACKLE	S				NTERC	EPTI	ONS			0. F	UMB				ST			MI	SC
DATE	TEAM	GP	GS	TK	S	Α	TFL	YDS	SK	YDS	QBH	NO	YDS	LG	TD	PD	FF	FR	TD	YDS	TK	S	Α	FF	FR	S	Α
2017	Steelers	1	1	2	1	1	0	0	0.0	0.0	2	0	0	0	0	1	0	0	0	0	0	0	0	0	0	0	0
2020	Steelers	1	1	3	2	1	1	1	0.0	0.0	0	0	0	0	0	1	0	0	0	0	0	0	0	0	0	0	0
2021	Steelers	1	1	3	3	0	2	16	1.0	14.0	3	0	0	0	0	1	0	1	1	26	0	0	0	0	0	0	0
NFL TO	TALS	3	3	8	6	2	3	17	1.0	14.0	5	0	0	0	0	3	0	1	1	26	0	0	0	0	0	0	0

#### SINGLE-GAME HIGHS: DEFENSIVE

Total Tackles	10 at Cleveland Browns, Sep 09, 2018	Fumble Recoveries	1 vs. Tennessee Titans, Dec 19, 2021
	8 vs. Atlanta Falcons, Oct 07, 2018		1 at Cleveland Browns, Oct 31, 2021
	1 more at 8.		5 more at 1.
Solo Tackles	7 at Cleveland Browns, Sep 09, 2018	Tackles For Loss	4 at Cleveland Browns, Sep 09, 2018
	6 at Cincinnati Bengals, Sep 11, 2022		3 at Cincinnati Bengals, Sep 11, 2022
	4 more at 6.		10 more at 3.
Sacks	4.0 vs. Cleveland Browns, Jan 03, 2022	Interceptions	1 vs. Cincinnati Bengals, Nov 20, 2022
	3.5 vs. Baltimore Ravens, Dec 05, 2021		1 at Cincinnati Bengals, Sep 11, 2022
Passes Defensed	3 vs. Seattle Seahawks, Oct 17, 2021		4 more at 1.
	3 at Dallas Cowboys, Nov 08, 2020	Interception Return Yards	17 at Cleveland Browns, Sep 10, 2017
Forced Fumbles	2 vs. Miami Dolphins, Oct 28, 2019		7 at San Francisco 49ers, Sep 22, 2019
	2 vs. Cincinnati Bengals, Dec 30, 2018	Special Teams Tackles	1 vs. Tennessee Titans, Nov 16, 2017
	1 more at 2.		1 at Cleveland Browns, Sep 10, 2017

	SINGLE-GAME HIGHS - P	OSTSEASON: DEFENSIVE	
Total Tackles	3 at Kansas City Chiefs, Jan 16, 2022	Fumble Recoveries	1 at Kansas City Chiefs, Jan 16, 2022
	3 vs. Cleveland Browns, Jan 10, 2021	Tackles For Loss	2 at Kansas City Chiefs, Jan 16, 2022
	2 vs. Jacksonville Jaguars, Jan 14, 2018		1 vs. Cleveland Browns, Jan 10, 2021
Solo Tackles	3 at Kansas City Chiefs, Jan 16, 2022	Longest Opponent's Fumble Return	26 at Kansas City Chiefs, Jan 16, 2022
	2 vs. Cleveland Browns, Jan 10, 2021		
	1 vs. Jacksonville Jaguars, Jan 14, 2018		
Sacks	1.0 at Kansas City Chiefs, Jan 16, 2022		
Passes Defensed	1 at Kansas City Chiefs, Jan 16, 2022		
	1 vs. Cleveland Browns, Jan 10, 2021		
	1 vs. Jacksonville Jaguars, Jan 14, 2018		

						T/	CKLE	S			- IN	ITERC	EPTI	ONS		(	). FU	IMB				ST			MIS	C		
DATE	OPPONENT	P/S	TK	S	Α	SK	YDS	TFL	YDS	QBH	NO	YDS	LG	TD	PD	FF	FR	TD	YDS	TK	S	Α	FF	FR	S	Α	W/L	SCORE
09/11	at Bengals	S	6	6	0	1.0	4.0	3	8	1	1	0	0	0	2	0	0	0	0	0	0	0	0	0	0	0	W	23-20+
09/18	Patriots											INJUF	RED F	RESER	VE												L	14-17
09/22	at Browns											INJUF	RED F	RESER	٧E												L	17-29
10/02	Jets											INJUF	RED F	RESER	VΕ												L	20-24
10/09	at Bills											INJUF	RED F	RESER	VΕ												L	3-38
10/16	Buccaneers											INJUF	RED F	RESER	VΕ												W	20-18
10/23	at Dolphins											INJUF	RED F	RESER	VΕ												L	10-16
10/30	at Eagles											INJUF	RED F	RESER	٧E												L	13-35
11/13	Saints											INJUF	RED F	RESER	VΕ												W	20-10
11/20	Bengals	S	6	2	4	0.5	3.0	0	0	1	1	0	0	0	2	0	0	0	0	0	0	0	0	0	0	0	L	30-37
11/28	at Colts	S	3	2	1	0.0	0.0	0	0	1	0	0	0	0	0	1	0	0	0	0	0	0	0	0	0	0	W	24-17
12/04	at Falcons	S	3	3	0	0.0	0.0	0	0	0	0	0	0	0	0	0	0	0	0	0	0	0	0	0	0	0	W	19-16
12/11	Ravens	S	5	3	2	1.0	4.0	1	4	1	0	0	0	0	0	0	0	0	0	0	0	0	0	0	0	0	L	14-16
2022 TO	TALS	5-5	23	16	7	2.5	11.0	4	12	4	2	0	0	0	4	1	0	0	0	0	0	0	0	0	0	0	5-8	

<sup>+ -</sup> Overtime

### 2021 GAME-BY-GAME REGULAR-SEASON STATISTICS (STEELERS)

						T.	CKLES				- IN	ITERC	EPT	IONS		(	). Fl	JMB				ST			MIS	C		
DATE	OPPONENT	P/S	TK	S	Α	SK	YDS	TFL	YDS	QBH	NO	YDS	LG	TD	PD	FF	FR	TD	YDS	TK	S	Α	FF	FR	S	Α	W/L	SCORE
09/12	at Bills	S	3	3	0	2.0	10.0	1	5	5	0	0	0	0	0	1	0	0	0	0	0	0	0	0	0	0	W	23-16
09/19	Raiders	S	4	3	1	1.0	1.0	0	0	1	0	0	0	0	0	1	0	0	0	0	0	0	0	0	0	0	L	17-26
09/26	Bengals										0	N INA	CTIV	E LIS	T												L	10-24
10/03	at Packers	S	4	3	1	2.0	6.0	2	6	2	0	0	0	0	0	0	1	0	0	0	0	0	0	0	0	0	L	17-27
10/10	Broncos	S	3	3	0	0.0	0.0	1	4	2	0	0	0	0	0	0	0	0	0	0	0	0	0	0	0	0	W	27-19
10/17	Seahawks	S	7	6	1	2.0	13.0	3	14	2	0	0	0	0	3	1	0	0	0	0	0	0	0	0	0	0	W	23-20+
10/31	at Browns	S	6	4	2	1.5	7.5	1	5	3	0	0	0	0	0	0	1	0	0	0	0	0	0	0	0	0	W	15-10
11/08	Bears	S	7	4	3	3.0	13.0	3	13	3	0	0	0	0	1	0	0	0	0	0	0	0	0	0	0	0	W	29-27
11/14	Lions	S	5	3	2	1.0	6.0	2	7	2	0	0	0	0	0	0	0	0	0	0	0	0	0	0	0	0	T	16-16
11/21	at Chargers										0	N INA	CTIV	E LIS	Т												L	37-41
11/28	at Bengals	S	2	1	1	0.0	0.0	0	0	0	0	0	0	0	0	0	0	0	0	0	0	0	0	0	0	0	L	10-41
12/05	Ravens	S	6	5	1	3.5	12.0	3	8	6	0	0	0	0	0	1	0	0	0	0	0	0	0	0	0	0	W	20-19
12/09	at Vikings	S	1	0	1	0.0	0.0	0	0	1	0	0	0	0	0	0	0	0	0	0	0	0	0	0	0	0	L	28-36
12/19	Titans	S	5	4	1	1.5	15.0	1	10	4	0	0	0	0	0	0	1	0	0	0	0	0	0	0	0	0	W	19-13
12/26	at Chiefs	S	1	1	0	0.0	0.0	0	0	0	0	0	0	0	0	0	0	0	0	0	0	0	0	0	0	0	L	10-36
01/03	Browns	S	5	5	0	4.0	25.0	3	25	5	0	0	0	0	2	0	0	0	0	0	0	0	0	0	0	0	W	26-14
01/09	at Ravens	S	5	3	2	1.0	3.0	1	3	3	0	0	0	0	1	1	0	0	0	0	0	0	0	0	0	0	W	16-13+
2021 TC	TALS	15-15	64	48	16	22.5	111.5	21	100	39	0	0	0	0	7	5	3	0	0	0	0	0	0	0	0	0	9-7-1	

<sup>+ -</sup> Overtime

# 2020 GAME-BY-GAME REGULAR-SEASON STATISTICS (STEELERS)

																			.,									
						T#	INTERCEPTIONS						0. F	UMB		ST					MIS	C						
DATE	OPPONENT	P/S	TK	S	Α	SK	YDS	TFL	YDS	QBH	NO	YDS	LG	TD	PD	FF	FR	TD	YDS	TK	S	A I	FF	FR	S	Α	W/L	SCORE
09/14	at Giants	S	1	1	0	0.0	0.0	1	1	2	1	0	0	0	2	0	0	0	0	0	0	0	0	0	0	0	W	26-16
09/20	Broncos	S	4	3	1	2.5	20.0	2	16	4	0	0	0	0	0	0	0	0	0	0	0	0	0	0	0	0	W	26-21
09/27	Texans	S	4	4	0	1.0	11.0	2	16	4	0	0	0	0	0	0	0	0	0	0	0	0	0	0	0	0	W	28-21
10/11	Eagles	S	3	3	0	1.0	8.0	3	13	3	0	0	0	0	0	0	0	0	0	0	0	0	0	0	0	0	W	38-29
10/18	Browns	S	3	2	1	0.0	0.0	1	1	1	0	0	0	0	0	0	0	0	0	0	0	0	0	0	0	0	W	38-7
10/25	at Titans	S	5	4	1	1.0	7.0	3	13	2	0	0	0	0	1	0	0	0	0	0	0	0	0	0	0	0	W	27-24
11/01	at Ravens	S	5	3	2	1.0	0.0	0	0	5	0	0	0	0	0	0	0	0	0	0	0	0	0	0	0	0	W	28-24
11/08	at Cowboys	S	1	0	1	0.5	8.5	0	0	3	0	0	0	0	3	0	0	0	0	0	0	0	0	0	0	0	W	24-19
11/15	Bengals	S	4	4	0	2.0	15.0	2	15	4	0	0	0	0	0	0	0	0	0	0	0	0	0	0	0	0	W	36-10
11/22	at Jaguars	S	2	2	0	0.0	0.0	0	0	2	0	0	0	0	0	0	0	0	0	0	0	0	0	0	0	0	W	27-3
12/02	Ravens	S	6	4	2	2.0	12.0	3	14	3	0	0	0	0	0	0	0	0	0	0	0	0	0	0	0	0	W	19-14
12/07	Football Team	S	6	5	1	1.0	7.0	2	9	4	0	0	0	0	0	1	0	0	0	0	0	0	0	0	0	0	L	17-23
12/13	at Bills	S	2	1	1	0.0	0.0	0	0	2	0	0	0	0	1	0	0	0	0	0	0	0	0	0	0	0	L	15-26
12/21	at Bengals	S	4	4	0	1.0	11.0	3	17	1	0	0	0	0	0	0	0	0	0	0	0	0	0	0	0	0	L	17-27
12/27	Colts	S	3	3	0	2.0	13.0	1	4	1	0	0	0	0	0	1	0	0	0	0	0	0	0	0	0	0	W	28-24
01/03	at Browns		l					0	ON INACTIVE LIST														- 1	L	22-24			
2020 TO	TALS	15-15	53	43	10	15.0	112.5	23	119	41	1	0	0	0	7	2	0	0	0	0	0	0	0	0	0	0	12-4	

			TACKLES							IN			ST					MIS	C									
DATE	OPPONENT	P/S	TK	S	Α	SK	YDS	TFL	YDS	QBH	NO	YDS	LG	TD	PD	FF	FR	TD	YDS	TK	S	Α	FF	FR	S	Α	W/L	SCORE
09/08	at Patriots	S	2	1	1	0.0	0.0	1	3	3	0	0	0	0	0	0	0	0	0	0	0	0	0	0	0	0	L	3-33
09/15	Seahawks	S	6	3	3	1.0	8.0	1	8	1	0	0	0	0	0	1	0	0	0	0	0	0	0	0	0	0	L	26-28
09/22	at 49ers	S	2	2	0	0.0	0.0	0	0	2	1	7	7	0	2	0	1	0	0	0	0	0	0	0	0	0	L	20-24
09/30	Bengals	S	2	1	1	1.5	9.0	1	5	3	0	0	0	0	0	0	1	0	0	0	0	0	0	0	0	0	W	27-3
10/06	Ravens	S	5	4	1	1.0	6.0	3	8	1	0	0	0	0	0	0	0	0	0	0	0	0	0	0	0	0	L	23-26+
10/13	at Chargers	S	3	0	3	0.5	2.0	0	0	4	0	0	0	0	1	0	0	0	0	0	0	0	0	0	0	0	W	24-17
10/28	Dolphins	S	3	3	0	2.0	16.0	0	0	3	0	0	0	0	0	2	1	0	0	0	0	0	0	0	0	0	W	27-14
11/03	Colts	S	3	2	1	1.5	13.0	1	9	3	0	0	0	0	0	0	0	0	0	0	0	0	0	0	0	0	W	26-24
11/10	Rams	S	5	4	1	2.0	15.0	1	8	2	0	0	0	0	0	1	0	0	0	0	0	0	0	0	0	0	W	17-12
11/14	at Browns	S	4	2	2	1.0	4.0	1	4	2	0	0	0	0	1	0	0	0	0	0	0	0	0	0	0	0	L	7-21
11/24	at Bengals	S	2	2	0	1.0	9.0	1	1	1	0	0	0	0	1	1	0	0	0	0	0	0	0	0	0	0	W	16-10
12/01	Browns	S	2	1	1	1.0	6.0	1	6	3	0	0	0	0	0	0	0	0	0	0	0	0	0	0	0	0	W	20-13
12/08	at Cardinals	S	2	1	1	0.0	0.0	1	1	1	1	0	0	0	1	0	0	0	0	0	0	0	0	0	0	0	W	23-17
12/15	Bills	S	4	3	1	0.5	4.0	2	3	2	0	0	0	0	1	1	0	0	0	0	0	0	0	0	0	0	L	10-17
12/22	at Jets	S	5	2	3	1.0	8.0	0	0	3	0	0	0	0	0	1	1	0	0	0	0	0	0	0	0	0	L	10-16
12/29	at Ravens	S	5	4	1	0.5	4.0	0	0	2	0	0	0	0	1	1	0	0	0	0	0	0	0	0	0	0	L	10-28
2019 TOTALS		16-16	55	35	20	14.5	104.0	14	56	36	2	7	7	0	8	8	4	0	0	0	0	0	0	0	0	0	8-8	

<sup>+ -</sup> Overtime


# 2018 GAME-BY-GAME REGULAR-SEASON STATISTICS (STEELERS)

						TA	CKLES				- IN	ITERC	EPTI	ONS			0. Fl	JMB				ST			MIS	C		
DATE	OPPONENT	P/S	TK	S	Α	SK	YDS	TFL	YDS	QBH	NO	YDS	LG	TD	PD	FF	FR	TD	YDS	TK	S	Α	FF	FR	S	Α	W/L	SCORE
09/09	at Browns	S	10	7	3	3.0	16.0	4	19	3	0	0	0	0	0	0	0	0	0	0	0	0	0	0	0	0	T	21-21
09/16	Chiefs	S	2	1	1	0.0	0.0	0	0	1	0	0	0	0	0	0	0	0	0	0	0	0	0	0	0	0	L	37-42
09/24	at Buccaneers	S	4	2	2	0.0	0.0	0	0	2	0	0	0	0	0	0	0	0	0	0	0	0	0	0	0	0	W	30-27
09/30	Ravens	S	4	3	1	0.0	0.0	0	0	0	0	0	0	0	0	0	0	0	0	0	0	0	0	0	0	0	L	14-26
10/07	Falcons	S	8	6	2	3.0	25.0	3	14	6	0	0	0	0	0	1	0	0	0	0	0	0	0	0	0	0	W	41-17
10/14	at Bengals	S	2	1	1	0.0	0.0	0	0	0	0	0	0	0	1	0	0	0	0	0	0	0	0	0	0	0	W	28-21
10/28	Browns	S	7	5	2	1.0	4.0	2	6	1	0	0	0	0	0	0	0	0	0	0	0	0	0	0	0	0	W	33-18
11/04	at Ravens	S	5	4	1	0.0	0.0	0	0	0	0	0	0	0	0	0	0	0	0	0	0	0	0	0	0	0	W	23-16
11/08	Panthers	S	1	1	0	1.0	12.0	0	0	2	0	0	0	0	0	1	0	0	0	0	0	0	0	0	0	0	W	52-21
11/18	at Jaguars	S	6	6	0	2.0	11.0	1	11	1	0	0	0	0	0	2	0	0	0	0	0	0	0	0	0	0	W	20-16
11/25	at Broncos	S	1	1	0	0.0	0.0	0	0	0	0	0	0	0	0	0	0	0	0	0	0	0	0	0	0	0	L	17-24
12/02	Chargers	S	1	1	0	0.0	0.0	0	0	1	0	0	0	0	0	0	0	0	0	0	0	0	0	0	0	0	L	30-33
12/09	at Raiders	S	4	2	2	0.0	0.0	0	0	0	0	0	0	0	1	0	0	0	0	0	0	0	0	0	0	0	L	21-24
12/16	Patriots	S	3	3	0	1.0	7.0	1	7	3	0	0	0	0	0	0	0	0	0	0	0	0	0	0	0	0	W	17-10
12/23	at Saints	S	3	3	0	1.0	6.0	1	6	1	0	0	0	0	1	0	0	0	0	0	0	0	0	0	0	0	L	28-31
12/30	Bengals	S	7	4	3	1.0	6.0	0	0	0	0	0	0	0	0	2	0	0	0	0	0	0	0	0	0	0	W	16-13
2018 TO	TALS	16-16	68	50	18	13.0	87.0	12	63	21	0	0	0	0	3	6	0	0	0	0	0	0	0	0	0	0	9-6-1	

# 2017 GAME-BY-GAME REGULAR-SEASON STATISTICS (STEELERS)

																	•		•									
						T#	CKLES	8			IN	TERC	EPTI	ONS			0. F	UMB				ST			MIS	C		
DATE	OPPONENT	P/S	TK	S	Α	SK	YDS	TFL	YDS	QBH	NO	YDS	LG	TD	PD	FF	FR	TD	YDS	TK	S	Α	FF	FR	S	Α	W/L	SCORE
09/10	at Browns	S	6	5	1	2.0	11.0	2	11	2	1	17	17	0	1	0	0	0	0	1	1	0	0	0	0	0	W	21-18
09/17	Vikings	S	2	0	2	0.0	0.0	0	0	0	0	0	0	0	1	0	0	0	0	0	0	0	0	0	0	0	W	26-9
09/24	at Bears		l									- IN	IACT	IVE												- 1	L	17-23+
10/01	at Ravens	S	4	4	0	0.0	0.0	1	3	0	0	0	0	0	1	0	0	0	0	0	0	0	0	0	0	0	W	26-9
10/08	Jaguars	S	6	5	1	1.0	3.0	2	5	1	0	0	0	0	0	0	0	0	0	0	0	0	0	0	0	0	L	9-30
10/15	at Chiefs	S	1	1	0	0.0	0.0	0	0	0	0	0	0	0	0	0	0	0	0	0	0	0	0	0	0	0	W	19-13
10/22	Bengals	S	6	5	1	1.0	7.0	- 1	7	3	0	0	0	0	0	0	0	0	0	0	0	0	0	0	0	0	W	29-14
10/29	at Lions	S	2	1	1	0.0	0.0	0	0	0	0	0	0	0	1	0	0	0	0	0	0	0	0	0	0	0	W	20-15
11/12	at Colts	S	3	3	0	0.0	0.0	0	0	0	0	0	0	0	0	0	0	0	0	0	0	0	0	0	0	0	W	20-17
11/16	Titans	S	1	0	1	0.0	0.0	0	0	0	0	0	0	0	1	0	0	0	0	- 1	0	1	0	0	0	0	W	40-17
11/26	Packers	S	4	3	1	1.0	6.0	1	6	1	0	0	0	0	1	0	0	0	0	0	0	0	0	0	0	0	W	31-28
12/04	at Bengals	S	1	0	1	0.0	0.0	0	0	0	0	0	0	0	0	0	0	0	0	0	0	0	0	0	0	0	W	23-20
12/10	Ravens	S	4	4	0	1.0	8.0	1	4	3	0	0	0	0	0	1	0	0	0	0	0	0	0	0	0	0	W	39-38
12/17	Patriots	S	2	2	0	0.0	0.0	0	0	0	0	0	0	0	0	0	0	0	0	0	0	0	0	0	0	0	L	24-27
12/25	at Texans	S	2	0	2	0.0	0.0	0	0	0	0	0	0	0	1	0	0	0	0	0	0	0	0	0	0	0	W	34-6
12/31	Browns	S	8	6	2	1.0	1.0	2	6	3	0	0	0	0	0	0	0	0	0	0	0	0	0	0	0	0	W	28-24
2017 TO	TALS	15-15	52	39	13	7.0	36.0	10	42	13	1	17	17	0	7	1	0	0	0	2	1	1	0	0	0	0	13-3	

<sup>+ -</sup> Overtime



#### COMMUNITY

- Partnered with the Educational Partnership to provide school supplies to Pittsburgh Mifflin Elementary
- Promotes the importance of reading by going to schools (physically and virtually) to read to them.

#### REGULAR SEASON COMPARISON: DEFENSIVE - CAROLINA PANTHERS

			1	ACKLES									MISC	
DATE OPP	W/L	GP/GS	TOT	SOLO	ASST	SACK	YDS.	INT	TFL	PD	QBH	TD	FF	FR
10/28/18 BLT @ CAR	Ĺ	S	1	0	1	0.0	0.0	0	0	0	0	0	0	0
TOTALS	0/1	1/1	1	0	1	0.0	0.0	0	0	0	0	0	0	0

			(	CHRIS	S WC	ORM	LEY'S	NFL	REGU	LAR S	EASO	I DEI	FENSI	VE S	TATI	STIC	S										
							TA	CKLES	S			II.	NTERC	EPT	IONS			0. F	UMB				ST			MIS	C
DATE	TEAM	GP	GS	TK	S	Α	TFL	YDS	SK	YDS	QBH	NO	YDS	LG	TD	PD	FF	FR	TD	YDS	TK	S	Α	FF	FR	S	Α
2017	Ravens	7	2	5	5	0	0	0	0.0	0.0	1	0	0	0	0	0	0	0	0	0	0	0	0	0	0	0	0
2018	Ravens	16	6	16	13	3	2	7	1.0	6.0	2	0	0	0	0	5	0	0	0	0	0	0	0	0	0	0	0
2019	Ravens	16	7	33	17	16	2	9	1.5	7.0	6	0	0	0	0	2	0	0	0	0	0	0	0	0	0	0	0
2020	Steelers	13	1	8	3	5	1	9	1.0	9.0	3	0	0	0	0	0	0	0	0	0	0	0	0	0	0	0	0
2021	Steelers	15	14	51	29	22	6	47	7.0	55.5	10	0	0	0	0	3	1	0	0	0	0	0	0	0	0	0	0
2022	Steelers	13	1	29	13	16	3	4	0.5	3.0	1	0	0	0	0	0	1	1	0	0	0	0	0	0	0	0	0
NFL TO	TALS	80	31	142	80	62	14	76	11.0	80.5	23	0	0	0	0	10	2	1	0	0	0	0	0	0	0	0	0

				Cŀ	IRIS	S W	ORMI	EY'S	NFL	POSTS	EASO	N DE	FENSI	VE S	TATI	STIC	5										
							T/	ACKLE	S			- 1	NTERC	EPT	IONS			0. F	UMB				ST			MIS	SC
DATE	TEAM	GP	GS	TK	S	Α	TFL	YDS	SK	YDS	QBH	NO	YDS	LG	TD	PD	FF	FR	TD	YDS	TK	S	Α	FF	FR	S	Α
2018	Ravens	1	0	2	2	0	0	0	0.0	0.0	0	0	0	0	0	0	0	0	0	0	0	0	0	0	0	0	0
2019	Ravens	1	1	3	2	1	0	0	0.0	0.0	0	0	0	0	0	0	0	0	0	0	0	0	0	0	0	0	0
2020	Steelers	1	0	0	0	0	0	0	0.0	0.0	0	0	0	0	0	0	0	0	0	0	0	0	0	0	0	0	0
2021	Steelers	1	1	2	2	0	1	1	0.0	0.0	1	0	0	0	0	0	0	0	0	0	0	0	0	0	0	0	0
NFL TO	TALS	4	2	7	6	1	1	1	0.0	0.0	1	0	0	0	0	0	0	0	0	0	0	0	0	0	0	0	0

## SINGLE-GAME HIGHS: DEFENSIVE

<b>Total Tackles</b>	7 at Baltimore Ravens, Jan 09, 2022	Passes Defensed	2 vs. Buffal
	5 at Cleveland Browns, Sep 22, 2022		1 at Baltime
	3 more at 5.		7 more at
Solo Tackles	4 vs. Tennessee Titans, Dec 19, 2021	Forced Fumbles	1 vs. Baltim

4 vs. Tennessee Titans, Dec 19, 2021 3 at Baltimore Ravens, Jan 09, 2022

...7 more at 3. 2.5 vs. Baltimore Ravens, Dec 05, 2021

1.0 at Baltimore Ravens, Jan 09, 2022

...6 more at 1.0.

Sacks

Solo Tackles

2 vs. Buffalo Bills. Sep 09, 2018

nore Ravens, Jan 09, 2022

at 1.

Forced Fumbles 1 vs. Baltimore Ravens, Dec 11, 2022 1 at Green Bay Packers, Oct 03, 2021 Tackles For Loss

2 vs. Baltimore Ravens, Dec 05, 2021 2 at Cincinnati Bengals, Nov 10, 2019

#### SINGLE-GAME HIGHS - POSTSEASON: DEFENSIVE

Total Tackles Tackles For Loss 1 at Kansas City Chiefs, Jan 16, 2022 3 vs. Tennessee Titans, Jan 11, 2020

> 2 at Kansas City Chiefs, Jan 16, 2022 2 vs. Los Angeles Chargers, Jan 06, 2019

2 at Kansas City Chiefs, Jan 16, 2022

2 vs. Tennessee Titans, Jan 11, 2020

2 vs. Los Angeles Chargers, Jan 06, 2019

#### 2022 GAME-BY-GAME REGULAR-SEASON STATISTICS (STEELERS)

						TA	CKLE	S			IN	TERC	EPTI	ONS			0. F	UMB				ST			MIS	C		
DATE	OPPONENT	P/S	TK	S	Α	SK	YDS	TFL	YDS	QBH	NO	YDS	LG	TD	PD	FF	FR	TD	YDS	TK	S	Α	FF	FR	S	Α	W/L	SCORE
09/11	at Bengals	Р	3	1	2	0.0	0.0	1	1	0	0	0	0	0	0	0	0	0	0	0	0	0	0	0	0	0	W	23-20+
09/18	Patriots	P	2	1	1	0.0	0.0	0	0	0	0	0	0	0	0	0	0	0	0	0	0	0	0	0	0	0	L	14-17
09/22	at Browns	P	5	2	3	0.0	0.0	0	0	0	0	0	0	0	0	0	0	0	0	0	0	0	0	0	0	0	L	17-29
10/02	Jets	P	4	2	2	0.0	0.0	1	3	0	0	0	0	0	0	0	0	0	0	0	0	0	0	0	0	0	L	20-24
10/09	at Bills	P	0	0	0	0.0	0.0	0	0	0	0	0	0	0	0	0	0	0	0	0	0	0	0	0	0	0	L	3-38
10/16	Buccaneers	P	3	2	1	0.0	0.0	1	0	0	0	0	0	0	0	0	0	0	0	0	0	0	0	0	0	0	W	20-18
10/23	at Dolphins	P	1	1	0	0.0	0.0	0	0	0	0	0	0	0	0	0	0	0	0	0	0	0	0	0	0	0	L	10-16
10/30	at Eagles	S	0	0	0	0.0	0.0	0	0	0	0	0	0	0	0	0	0	0	0	0	0	0	0	0	0	0	L	13-35
11/13	Saints	P	2	1	1	0.0	0.0	0	0	0	0	0	0	0	0	0	0	0	0	0	0	0	0	0	0	0	W	20-10
11/20	Bengals	P	2	1	1	0.0	0.0	0	0	0	0	0	0	0	0	0	0	0	0	0	0	0	0	0	0	0	L	30-37
11/28	at Colts	P	2	0	2	0.0	0.0	0	0	0	0	0	0	0	0	0	1	0	0	0	0	0	0	0	0	0	W	24-17
12/04	at Falcons	P	2	1	1	0.0	0.0	0	0	0	0	0	0	0	0	0	0	0	0	0	0	0	0	0	0	0	W	19-16
12/11	Ravens	Р	3	1	2	0.5	3.0	0	0	1	0	0	0	0	0	1	0	0	0	0	0	0	0	0	0	0	L	14-16
2022 TO	TALS	13-1	29	13	16	0.5	3.0	3	4	1	0	0	0	0	0	1	1	0	0	0	0	0	0	0	0	0	5-8	

<sup>+ -</sup> Overtime

#### 2021 GAME-BY-GAME REGULAR-SEASON STATISTICS (STEELERS)

						TA	CKLES	3			IN	TERC	EPTI	ONS			0. F	UMB				ST			MIS	С		
DATE	OPPONENT	P/S	TK	S	Α	SK	YDS	TFL	YDS	QBH	NO	YDS	LG	TD	PD	FF	FR	TD	YDS	TK	S	Α	FF	FR	S	Α	W/L	SCORE
09/12	at Bills	P	1	0	1	0.0	0.0	0	0	0	0	0	0	0	0	0	0	0	0	0	0	0	0	0	0	0	W	23-16
09/19	Raiders	S	1	1	0	0.0	0.0	0	0	0	0	0	0	0	1	0	0	0	0	0	0	0	0	0	0	0	L	17-26
09/26	Bengals	S	4	2	2	0.0	0.0	0	0	0	0	0	0	0	0	0	0	0	0	0	0	0	0	0	0	0	L	10-24
10/03	at Packers	S	4	3	1	0.0	0.0	0	0	0	0	0	0	0	0	1	0	0	0	0	0	0	0	0	0	0	L	17-27
10/10	Broncos	S	1	1	0	0.0	0.0	0	0	0	0	0	0	0	0	0	0	0	0	0	0	0	0	0	0	0	W	27-19
10/17	Seahawks	S	5	2	3	0.5	7.5	0	0	1	0	0	0	0	1	0	0	0	0	0	0	0	0	0	0	0	W	23-20+
10/31	at Browns	S	4	2	2	1.0	5.0	1	5	1	0	0	0	0	0	0	0	0	0	0	0	0	0	0	0	0	W	15-10
11/08	Bears	S	1	0	1	0.0	0.0	0	0	0	0	0	0	0	0	0	0	0	0	0	0	0	0	0	0	0	W	29-27
11/14	Lions	S	3	2	1	0.0	0.0	0	0	0	0	0	0	0	0	0	0	0	0	0	0	0	0	0	0	0	T	16-16
11/21	at Chargers	S	4	3	1	0.0	0.0	0	0	0	0	0	0	0	0	0	0	0	0	0	0	0	0	0	0	0	L	37-41
11/28	at Bengals	S	4	2	2	1.0	12.0	1	12	1	0	0	0	0	0	0	0	0	0	0	0	0	0	0	0	0	L	10-41
12/05	Ravens	S	5	3	2	2.5	19.0	2	18	3	0	0	0	0	0	0	0	0	0	0	0	0	0	0	0	0	W	20-19
12/09	at Vikings	S	2	1	1	0.0	0.0	0	0	2	0	0	0	0	0	0	0	0	0	0	0	0	0	0	0	0	L	28-36
12/19	Titans	S	5	4	1	1.0	8.0	1	8	1	0	0	0	0	0	0	0	0	0	0	0	0	0	0	0	0	W	19-13
12/26	at Chiefs									1	DID N	OT PL	AY (	NON-	-INJI	URY)											L	10-36
01/03	Browns										F	ESER	VE/C	OVIE	)-19												W	26-14
01/09	at Ravens	S	7	3	4	1.0	4.0	1	4	1	0	0	0	0	1	0	0	0	0	0	0	0	0	0	0	0	W	16-13+
2021 TC	TALS	15-14	51	29	22	7.0	55.5	6	47	10	0	0	0	0	3	- 1	0	0	0	0	0	0	0	0	0	0	9-7-1	

<sup>+ -</sup> Overtime

# 2020 GAME-BY-GAME REGULAR-SEASON STATISTICS (STEELERS)

						T	ACKLE	ES			ll.	ITERC	EPTI	ONS			D. FI	JMB				ST			MIS	C		
DATE	OPPONENT	P/S	TK	S	Α	SK	YDS	TFL	YDS	QBH	NO	YDS	LG	TD	PD	FF	FR	TD	YDS	TK	S	Α	FF	FR	S	Α	W/L	SCORE
09/14	at Giants	P	0	0	0	0.0	0.0	0	0	0	0	0	0	0	0	0	0	0	0	0	0	0	0	0	0	0	W	26-16
09/20	Broncos	P	1	1	0	0.0	0.0	0	0	0	0	0	0	0	0	0	0	0	0	0	0	0	0	0	0	0	W	26-21
09/27	Texans	P	1	0	1	0.0	0.0	0	0	0	0	0	0	0	0	0	0	0	0	0	0	0	0	0	0	0	W	28-21
10/11	Eagles	P	0	0	0	0.0	0.0	0	0	0	0	0	0	0	0	0	0	0	0	0	0	0	0	0	0	0	W	38-29
10/18	Browns	P	1	0	1	0.0	0.0	0	0	1	0	0	0	0	0	0	0	0	0	0	0	0	0	0	0	0	W	38-7
10/25	at Titans	P	0	0	0	0.0	0.0	0	0	1	0	0	0	0	0	0	0	0	0	0	0	0	0	0	0	0	W	27-24
11/01	at Ravens											DI	D NO	T PL/	٩Y												W	28-24
11/08	at Cowboys											DI	D NO	T PL/	٩Y												W	24-19
11/15	Bengals											DI	D NO	T PL/	٩Y												W	36-10
11/22	at Jaguars	P	0	0	0	0.0	0.0	0	0	0	0	0	0	0	0	0	0	0	0	0	0	0	0	0	0	0	W	27-3
12/02	Ravens	P	2	1	1	0.0	0.0	0	0	0	0	0	0	0	0	0	0	0	0	0	0	0	0	0	0	0	W	19-14
12/07	Football Team	P	1	0	1	0.0	0.0	0	0	0	0	0	0	0	0	0	0	0	0	0	0	0	0	0	0	0	L	17-23
12/13	at Bills	P	0	0	0	0.0	0.0	0	0	0	0	0	0	0	0	0	0	0	0	0	0	0	0	0	0	0	L	15-26
12/21	at Bengals	P	0	0	0	0.0	0.0	0	0	0	0	0	0	0	0	0	0	0	0	0	0	0	0	0	0	0	L	17-27
12/27	Colts	P	0	0	0	0.0	0.0	0	0	0	0	0	0	0	0	0	0	0	0	0	0	0	0	0	0	0	W	28-24
01/03	at Browns	S	2	1	1	1.0	9.0	1	9	1	0	0	0	0	0	0	0	0	0	0	0	0	0	0	0	0	L	22-24
2020 TC	TALS	13-1	8	3	5	1.0	9.0	1	9	3	0	0	0	0	0	0	0	0	0	0	0	0	0	0	0	0	12-4	

## 2019 GAME-BY-GAME REGULAR-SEASON STATISTICS (RAVENS)

						TA	CKLE	S			IN	TERC	EPTI	ONS			0. F	UMB				ST			MIS	;		
DATE	OPPONENT	P/S	TK	S	Α	SK	YDS	TFL	YDS	QBH	NO	YDS	LG	TD	PD	FF	FR	TD	YDS	TK	S	Α	FF	FR	S	Α	W/L	SCORE
09/08	at Dolphins	S	0	0	0	0.0	0.0	0	0	1	0	0	0	0	0	0	0	0	0	0	0	0	0	0	0	0	W	59-10
09/15	Cardinals	P	0	0	0	0.0	0.0	0	0	0	0	0	0	0	0	0	0	0	0	0	0	0	0	0	0	0	W	23-17
09/22	at Chiefs	P	0	0	0	0.0	0.0	0	0	1	0	0	0	0	0	0	0	0	0	0	0	0	0	0	0	0	L	28-33
09/29	Browns	S	1	1	0	0.0	0.0	0	0	0	0	0	0	0	1	0	0	0	0	0	0	0	0	0	0	0	L	25-40
10/06	at Steelers	P	1	0	1	0.0	0.0	0	0	0	0	0	0	0	0	0	0	0	0	0	0	0	0	0	0	0	W	26-23+
10/13	Bengals	S	2	1	1	0.0	0.0	0	0	0	0	0	0	0	0	0	0	0	0	0	0	0	0	0	0	0	W	23-17
10/20	at Seahawks	P	2	1	1	0.0	0.0	0	0	1	0	0	0	0	0	0	0	0	0	0	0	0	0	0	0	0	W	30-16
11/03	Patriots	P	2	0	2	0.0	0.0	0	0	0	0	0	0	0	0	0	0	0	0	0	0	0	0	0	0	0	W	37-20
11/10	at Bengals	S	4	3	1	1.0	7.0	2	9	2	0	0	0	0	0	0	0	0	0	0	0	0	0	0	0	0	W	49-13
11/17	Texans	P	2	1	1	0.0	0.0	0	0	0	0	0	0	0	0	0	0	0	0	0	0	0	0	0	0	0	W	41-7
11/25	at Rams	P	2	1	1	0.0	0.0	0	0	0	0	0	0	0	0	0	0	0	0	0	0	0	0	0	0	0	W	45-6
12/01	49ers	S	4	2	2	0.5	0.0	0	0	1	0	0	0	0	1	0	0	0	0	0	0	0	0	0	0	0	W	20-17
12/08	at Bills	P	2	0	2	0.0	0.0	0	0	0	0	0	0	0	0	0	0	0	0	0	0	0	0	0	0	0	W	24-17
12/12	Jets	S	3	3	0	0.0	0.0	0	0	0	0	0	0	0	0	0	0	0	0	0	0	0	0	0	0	0	W	42-21
12/22	at Browns	P	4	3	1	0.0	0.0	0	0	0	0	0	0	0	0	0	0	0	0	0	0	0	0	0	0	0	W	31-15
12/29	Steelers	S	4	1	3	0.0	0.0	0	0	0	0	0	0	0	0	0	0	0	0	0	0	0	0	0	0	0	W	28-10
2019 TC	TALS	16-7	33	17	16	1.5	7.0	2	9	6	0	0	0	0	2	0	0	0	0	0	0	0	0	0	0	0	14-2	

<sup>+ -</sup> Overtime

#### 2018 GAME-BY-GAME REGULAR-SEASON STATISTICS (RAVENS)

						T#	CKLE	S			- IN	TERC	EPTI	ONS			0. F	UMB				ST			MIS	C		
DATE	OPPONENT	P/S	TK	S	Α	SK	YDS	TFL	YDS	QBH	NO	YDS	LG	TD	PD	FF	FR	TD	YDS	TK	S	Α	FF	FR	S	Α	W/L	SCORE
09/09	Bills	Р	1	1	0	0.0	0.0	0	0	0	0	0	0	0	2	0	0	0	0	0	0	0	0	0	0	0	W	47-3
09/13	at Bengals	S	2	2	0	0.0	0.0	1	1	0	0	0	0	0	0	0	0	0	0	0	0	0	0	0	0	0	L	23-34
09/23	Broncos	S	1	1	0	0.0	0.0	0	0	0	0	0	0	0	0	0	0	0	0	0	0	0	0	0	0	0	W	27-14
09/30	at Steelers	P	0	0	0	0.0	0.0	0	0	0	0	0	0	0	1	0	0	0	0	0	0	0	0	0	0	0	W	26-14
10/07	at Browns	S	1	1	0	0.0	0.0	0	0	0	0	0	0	0	0	0	0	0	0	0	0	0	0	0	0	0	L	9-12+
10/14	at Titans	S	1	1	0	1.0	6.0	1	6	1	0	0	0	0	0	0	0	0	0	0	0	0	0	0	0	0	W	21-0
10/21	Saints	S	3	3	0	0.0	0.0	0	0	0	0	0	0	0	0	0	0	0	0	0	0	0	0	0	0	0	L	23-24
10/28	at Panthers	S	1	0	1	0.0	0.0	0	0	0	0	0	0	0	0	0	0	0	0	0	0	0	0	0	0	0	L	21-36
11/04	Steelers	P	1	0	1	0.0	0.0	0	0	0	0	0	0	0	1	0	0	0	0	0	0	0	0	0	0	0	L	16-23
11/18	Bengals	P	1	1	0	0.0	0.0	0	0	0	0	0	0	0	0	0	0	0	0	0	0	0	0	0	0	0	W	24-21
11/25	Raiders	P	1	1	0	0.0	0.0	0	0	0	0	0	0	0	1	0	0	0	0	0	0	0	0	0	0	0	W	34-17
12/02	at Falcons	P	0	0	0	0.0	0.0	0	0	0	0	0	0	0	0	0	0	0	0	0	0	0	0	0	0	0	W	26-16
12/09	at Chiefs	Р	0	0	0	0.0	0.0	0	0	0	0	0	0	0	0	0	0	0	0	0	0	0	0	0	0	0	L	24-27+
12/16	Buccaneers	P	2	1	1	0.0	0.0	0	0	0	0	0	0	0	0	0	0	0	0	0	0	0	0	0	0	0	W	20-12
12/22	at Chargers	P	0	0	0	0.0	0.0	0	0	0	0	0	0	0	0	0	0	0	0	0	0	0	0	0	0	0	W	22-10
12/30	Browns	P	1	1	0	0.0	0.0	0	0	1	0	0	0	0	0	0	0	0	0	0	0	0	0	0	0	0	W	26-24
2018 TO	TALS	16-6	16	13	3	1.0	6.0	2	7	2	0	0	0	0	5	0	0	0	0	0	0	0	0	0	0	0	10-6	

<sup>+</sup> Overtime

#### 2017 GAME-BY-GAME REGULAR-SEASON STATISTICS (RAVENS)

																				.,									
						T	ACKL	S			П	INT	TERC	EPTI	DNS			0. F	JMB				ST			MIS	C		
DATE	OPPONENT	P/S	TK	S	Α	SK	YDS	TFL	YDS	QBH	N	۱ ۱	YDS	LG	TD	PD	FF	FR	TD	YDS	TK	S	Α	FF	FR	S	Α	W/L	SCORE
09/10	at Bengals												- 1	NAC	TIVE													W	20-0
09/17	Browns												- 1	NAC	TIVE													W	24-10
09/24	at Jaguars												- 1	NAC	TIVE													L	7-44
10/01	Steelers												- 1	NAC	TIVE													L	9-26
10/08	at Raiders	P	1	1	0	0.0	0.0	0	0	0	1	0	0	0	0	0	0	0	0	0	0	0	0	0	0	0	0	W	30-17
10/15	Bears	S	2	2	0	0.0	0.0	0	0	1		0	0	0	0	0	0	0	0	0	0	0	0	0	0	0	0	L	24-27+
10/22	at Vikings	S	1	1	0	0.0	0.0	0	0	0	1	0	0	0	0	0	0	0	0	0	0	0	0	0	0	0	0	L	16-24
10/26	Dolphins	P	1	1	0	0.0	0.0	0	0	0	1	0	0	0	0	0	0	0	0	0	0	0	0	0	0	0	0	W	40-0
11/05	at Titans	P	0	0	0	0.0	0.0	0	0	0	1	0	0	0	0	0	0	0	0	0	0	0	0	0	0	0	0	L	20-23
11/19	at Packers												II NO	NACT	IVE I	JSŤ												W	23-0
11/27	Texans												- 1	NAC	TIVE													W	23-16
12/03	Lions												- 1	NAC	TIVE													W	44-20
12/10	at Steelers	P	0	0	0	0.0	0.0	0	0	0	1	0	0	0	0	0	0	0	0	0	0	0	0	0	0	0	0	L	38-39
12/17	at Browns												- 1	NAC	TIVE													W	27-10
12/23	Colts												- 1	NAC	TIVE													W	23-16
12/31	Bengals	P	0	0	0	0.0	0.0	0	0	0	1	0	0	0	0	0	0	0	0	0	0	0	0	0	0	0	0	L	27-31
2017 TO	OTALS	7-2	5	5	0	0.0	0.0	0	0	1	Г	0	0	0	0	0	0	0	0	0	0	0	0	0	0	0	0	9-7	

<sup>+ -</sup> Overtime

PITTSBURGI	U OTEEI EI	DC / DE	CIII AI	D CEV	SON I	WEEK 1	y TUDO	IIIGH SIIN	DAV IANI	ADV 0 2022						
		NO / NL	GULA	1 JLA	3014 1	WEEK 10				* RUSHING	NO.	YDS	AVG		ONG	TE
WON 5, LOST 8							M	KE TOMLIN	(13 GAMES)	N. Harris	187	704	3.8	3	36	5
09/11	W L	23-20	(OT)			Cincinnati			65,841	K. Pickett	44	225	5.1		23	3
09/18	Ĺ	17-29				v England Sleveland			67,307 67.431	J. Warren	42	206 90	4.9		21	0
10/02	Ĺ	20-24				. Jets			66,578	B. Snell Jr. C. Claypool	20	90 55	4.5		16 15	1
10/09	L	3-38				uffalo			70,764	S. Sims	10	35	3.5		11	0
10/16	W	20-18				npa Bay			67,307	A. McFarland Jr.	6	30	5.0	1	14	Ö
10/23	L	10-16				Miami Philadelph			66,224 69.879	M. Trubisky	13	29	2.2		9	1
11/13	w	20-10				v Orleans	ia		66,544	G. Olszewski	5	29 24	5.8		18	0
11/20	Ë	30-37				cinnati			66,401	G. Pickens D. Johnson	3 6	24	8.0 3.8		22 8	1
11/28	W	24-17				ndianapol	is		65,982	D. Watt	5	15	3.0		4	0
12/04	W	19-16				tlanta			70,325	M. Allen	1	4	4.0		4	Ö
12/11	L	14-16	-			timore			66,326	TEAM	350	1,469	4.2		36	11
			2022	TEAM :	STATI	STICS		DIT.	000	OPPONENTS	357	1,505	4.2	4	14	7
FIRST DOWNS								259	OPP. 256	* RECEIVING	TAR 113	NO.	YDS 647	AVG 9.7	LONG	TD
	Rushing							87	80	D. Johnson P. Freiermuth	82	67 53	630	9.7 11.9	57	0
	Passing							148	158	G. Pickens	64	40	590	14.8	42	2
	Penalty							24	18	C. Claypool	50	32	311	9.7	26	1
	Third Down							70/175 40.0%	65/169 38.5%	N. Harris	40	32	165	5.2	14	2
	Third Down Fourth Dow							40.0% 9/13	38.5% 12/19	J. Warren	23	20	167	8.4	26	0
	Fourth Dow							69.2%	63.2%	Z. Gentry	20	16 9	104 53	6.5 5.9	32	0
TOTAL NET YA	RDS		,					4,125	4,660	S. Sims C. Heyward	16 10	9	106	11.8	15 45	0
	Avg. Per Ga							317.3	358.5	G. Olszewski	6	4	50	12.5	31	1
	Total Plays							838	821	D. Watt	5	5	11	2.2	5	1
NET VARRE BU	Avg. Per Pla	ay						4.9	5.7 1.505	B. Snell Jr.	2	2	17	8.5	11	0
NET YARDS RU	Avg. Per Ga	ame						1,469 113.0	115.8	A. McFarland Jr.	2	2	11	5.5	12	0
	Total Rushe	es						350	357	M. Boykin	2	1	11	11.0	11	0
	Avg. Per Ru	ısh						4.2	4.2	C. White TEAM	436	293	2,875	9.8	57	0
NET YARDS PA								2,656	3,155	OPPONENTS	427	269	3,307	12.3	98t	24
	Avg. Per Ga Sacked/Yar	ame						204.3 34/219	242.7 25/152	* INTERCEPTIONS	NO.		AVG			TD
	Gross Yards							2.875	3.307	M. Fitzpatrick	NU.	YDS 94	23.5		NG R4	1
	Attempts/C	Completio	ins					454/293	439/269	L. Wallace	3	3	1.0		3	ò
	Pct. of Com	npletion						64.5%	61.3%	C. Sutton	2	26	13.0		26	0
	Had Interce	epted						13	. 14	T. Watt	2	0	0.0		0	0
PUNTS/AVERA	GE Net Punting							58/44.0 40.6	51/46.5 41.3	D. Kazee	1	2	2.0		2	0
PUNT RETURN/		j Average						22/5.7	21/5.6	J. Pierre A. Witherspoon	i	0	0.0		0	0
KICKOFF RETUR	RN/AVG.							21/21.4	35/24.7	TEAM	14	125	8.9		34	1
INTERCEPTION	RETURN/AV	/G.						14/8.9	13/7.2	OPPONENTS	13	94	7.2	3	3	0
PENALTIES/YA								74/532	76/562	* FUMBLES	FUM	LST	FF	D	EC	TD
FUMBLES/BALL TOUCHDOWNS	LLOST							13/4 21	12/3 32	J. Pierre	70M	1	0		1	
IUUCHDUWNS	Rushing							11	7	G. Olszewski	2	1	0		0	0
	Passing							9	24	N. Harris	2	1	0		0	0
	Returns							1	1	K. Pickett D. Johnson	3	1	0		0	0
EXTRA POINTS	/ATTEMPTS							19/19	27/29	D. Johnson M. Cole	i	0	0		0	0
TWO POINT CO		ATT.						2/2 26/33	1/2 24/28	C. Okorafor	Ö	0	0		1	Ö
FIELD GOALS/A AVG. TIME OF F	ITTEMPTS POSSESSION							30:38	29:22	J. Warren	1	0	0		1	0
								00.00	PTS	S. Sims	2	0	0		2	0
* SCORE BY PE TEAM	KIUUS		<b>Q1</b> 50	<b>Q2</b> 92	2	<b>Q3</b> 22	<b>Q4</b> 60	3		M. Trubisky TEAM	0 13	0	0		7	0
OPPONENTS			69	96		59	69	0		OPPONENTS	12	3	0		3	
SCORING		TD I	RU	PA	RT	K-PAT	FG	2PT S	PTS	* PUNTING	NO.	YDS AVG	NET	TB I		LG B
C. Boswell		0	0	0	0	11/11	12/17	0 0	47	P. Harvin III	NU. 58	2,553 44.0	NEI 0 40.6	4 1		69 O
M. Wright			0	0	0	7/7	12/14	0 0	43	TEAM	58	2,553 44.0		4 1	7	69 0
N. Harris G. Pickens			5 1	2	0	0/0	0/0	0 0	42 20	OPPONENTS	51	2,373 46.5		7 2	:0	65 0
K. Pickett			3	0	0	0/0	0/0	0 0	18	* PUNT RETURNS	RET	EC	YDS	AVG	LONG	TD
P. Freiermuth			0	2	0	0/0	0/0	0 0	12	S. Sims	14	7	71	5.1	24	0
N. Sciba			0	0	0	1/1	2/2	0 0	7	G. Olszewski	8	5	55	6.9	20	0
C. Claypool			0	1	0	0/0	0/0	0 0	6	TEAM	22	12	126	5.7	24	0
M. Fitzpatrick			0	0	1	0/0	0/0	0 0	6	OPPONENTS	21	20	117	5.6	16	0
C. Heyward B. Snell Jr.			1	0	0	0/0 0/0	0/0 0/0	0 0	6	* KICKOFF RETURNS	NO.	YDS	AVG	LO	ONG	TD
M. Trubisky		1	i	0	0	0/0	0/0	0 0	6	S. Sims	15	388	25.9	8	39	0
D. Watt			0	1	0	0/0	0/0	0 0	6	G. Olszewski	3	46	15.3		27	0
D. Johnson			0	0	0	0/0	0/0	1 0	2	B. Snell Jr. J. Pierre	2	15 0	7.5 0.0		8 0	0
TEAM			11 7	9	1	19/19	26/33	2 0	227	TEAM	21	449	21.4		19	0
OPPONENTS		32	/	24	1	27/29	24/28	1 0	293	OPPONENTS	35	866	24.7		19	0
										* FIELD GOALS	1-19	20-29	30-3	9 40	-49	50+
										C. Boswell	0/0	3/3	2/3	2	1/5	5/6
										N. Sciba	0/0	1/1	1/1		//0	0/0
										M. Wright TEAM	0/0	1/1 5/5	5/6 8/10		/6 /11	1/1
										OPPONENTS	0/0	6/7	6/6		/11	6/8

2-Pt Conv: G. Pickens 1, D. Johnson 1, TM 2-2, OPP 1-2

SACKS: A. Highsmith 10.0, C. Heyward 5.0, T. Watt 2.5, A. Maulet 2.0, T. Edmunds 1.0, C. Davis 1.0, M. Reed 1.0, R. Spillane 1.0, T. Alualu 0.5, L. Ogunjobi 0.5, C. Wormley 0.5, TM 25.0, OPP 34.0 FUM/LOST: K. Pickett 3/1, N. Harris 2/1, G. Oliszewski 2/1, S. Sims 2/0, J. Pierre 1/1, J. Warren 1/0, D. Johnson 1/0, M. Cole 1/0, TM 13/4, OPP 12/3

* PASSING	ATT	CMP	YDS	CMP%	YDS/ATT	TD	TD%	INT	INT%	LONG	SACK	LOST	RATING
K. Pickett	294	191	1,797	65.0	6.1	4	1.4	8	2.7	57	24	161	74.9
M. Trubisky	158	100	1,073	63.3	6.8	4	2.5	5	3.2	45	10	58	78.4
N. Harris	1	1	4	100.0	4.0	0	0.0	0	0.0	4	0	0	83.3
C. Claypool	1	1	1	100.0	1.0	1	100.0	0	0.0	1t	0	0	118.8
TEAM	454	293	2,875	64.5	6.3	9	2.0	13	2.9	57	34	219	76.9
ODDONENTO	130	260	2 207	61.3	7.5	2.4	5.5	1/	2.2	091	25	152	90.5

		2022 RE	GULAR SE		BURGH S JGH WEEI	TEELERS DEFENS ( 14)	IVE STA	ΓS			
POS.	PLAYER	TKL.	AST.	TOTAL	TFL	SACKS/YDS.	PR	FR	FF	INT./YDS.	PD
LB	M. Jack	59	41	100	3	0.0/0.0	1	0	0	0/0	3
S	M. Fitzpatrick	45	28	73	1	0.0/0.0	1	0	0	4/94	8
LB	D. Bush	40	32	72	2	0.0/0.0	2	0	0	0/0	2
S	T. Edmunds	30	25	55	2	1.0/7.0	1	0	0	0/0	3
DT	C. Heyward	29	23	52	8	5.0/25.0	14	1	1	0/0	3
LB	A. Highsmith	28	19	47	8	10.0/74.0	15	0	4	0/0	1
LB	R. Spillane	24	17	41	2	1.0/0.0	2	0	0	0/0	4
CB	A. Maulet	27	13	40	2	2.0/12.0	2	0	1	0/0	2
CB	L. Wallace	27	12	39	0	0.0/0.0	0	0	0	3/3	11
CB	C. Sutton	31	2	33	1	0.0/0.0	0	0	0	2/26	11
DT	L. Ogunjobi	17	16	33	3	0.5/4.0	8	0	0	0/0	0
DL	C. Wormley	13	16	29	3	0.5/3.0	1	1	1	0/0	0
LB	T. Watt	18	9	27	4	2.5/11.0	5	0	1	2/0	4
OLB	M. Reed	8	16	24	1	1.0/5.0	4	0	0	0/0	2
CB	A. Witherspoon	17	3	20	0	0.0/0.0	0	0	0	1/0	2
DT	M. Adams Sr.	9	11	20	1	0.0/0.0	0	0	0	0/0	1
DB	T. Norwood	16	3	19	2	0.0/0.0	0	0	0	0/0	0
CB	J. Pierre	14	3	17	0	0.0/0.0	0	0	0	1/0	3
DE	T. Alualu	5	6	11	0	0.5/3.0	2	0	0	0/0	1
S	D. Kazee	7	3	10	0	0.0/0.0	0	0	0	1/2	1
DE	D. Leal	5	4	9	1	0.0/0.0	0	0	0	0/0	3
DB	J. Jackson	5	1	6	0	0.0/0.0	0	1	0	0/0	0
LB	J. Jones	3	2	5	0	0.0/0.0	0	0	0	0/0	1
DT	I. Loudermilk	2	3	5	0	0.0/0.0	0	0	0	0/0	0
LB	R. Anderson	1	0	1	1	0.0/0.0	0	0	0	0/0	0
DT	C. Davis	1	0	1	1	1.0/8.0	1	0	0	0/0	0
S	E. Riley	1	0	1	0	0.0/0.0	0	0	0	0/0	0
	STEELERS TOTALS	482	308	790	46	25.0/152.0	59	3	8	14/125	66
Ast.=Ass	OPP. TOTALS sist, TFL=Tackle for a Loss, PR=Pressur	520 es, Int.=Interception,	339 FR=Fumble Reco	859 overy, FF=Forced F	58 umble, PD=Pa:	<b>34.0/219.0</b> ss Defense	69	2	5	13/94	63

POS. PLAYER TKL. AST. COMB. LB Allen, Marcus 3 10 СВ Maulet, Arthur 7 3 10 0 WR Boykin, Miles 8 8 RB Snell Jr., Benny 4 3 7

2022 STEELERS SPECIAL TEAMS

4 TE/FB Heyward, Connor 6 CB Pierre, James 1 5 Jones, Jamir LB 3 0 3 3 3 FB Watt, Derek 0 Killebrew, Miles S LB Spillane, Robert 2 0 2 Wright, Matthew 2 DB Norwood, Tre WR Olszewski, Gunner 1 2 - 1 2 RB Warren, Jaylen 1 Kazee, Damontae

TOTALS

46 20 66

			DEFE	NSIVE STATS	BY R	ANK			
SACKS		INTERCEPTIO	NS	TACKLES FOR	LOSS	PASSES DEFEN	SED	PRESSURE	S
PLAYER	NO.	PLAYER	NO.	PLAYER	NO.	PLAYER	NO.	PLAYER	NO.
A. Highsmith	10.0	M. Fitzpatrick	4	C. Heyward	8	C. Sutton	11	A. Highsmith	15
C. Heyward	5.0	L. Wallace	3	A. Highsmith	8	L. Wallace	11	C. Heyward	14
T. Watt	2.5	C. Sutton	2	T. Watt	4	M. Fitzpatrick	8	L. Ogunjobi	8
A. Maulet	2.0	T. Watt	2	M. Jack	3	R. Spillane	4	T. Watt	5
C. Davis	1.0	D. Kazee	1	L. Ogunjobi	3	T. Watt	4	M. Reed	4
T. Edmunds	1.0	J. Pierre	1	C. Wormley	3	T. Edmunds	3	T. Alualu	2
M. Reed	1.0	A. Witherspoon	1	D. Bush	2	C. Heyward	3	D. Bush	2
R. Spillane	1.0			T. Edmunds	2	M. Jack	3	A. Maulet	2
T. Alualu	0.5			A. Maulet	2	D. Leal	3	R. Spillane	2
L. Ogunjobi	0.5			T. Norwood	2	J. Pierre	3	C. Davis	1
C. Wormley	0.5			R. Spillane	2	D. Bush	2	T. Edmunds	1
				M. Adams Sr.	1	A. Maulet	2	M. Fitzpatrick	1
				R. Anderson	1	M. Reed	2	M. Jack	1
				C. Davis	1	A. Witherspoon	2	C. Wormley	1
				M. Fitzpatrick	1	M. Adams Sr.	1		
				D. Leal	1	T. Alualu	1		
				M. Reed	1	A. Highsmith	1		
				C. Sutton	1	J. Jones	1		
						D. Kazee	1		

		(1	AS OF DEC 13,	2022, 4:15 AM PST)			2022 : R	EGULAR SEASON
PLAYER	TACKLES	SOLO	ASSISTS	FOR FUMBLES	FUMBLE REC	BLKD FG	BLKD PAT	BLKD PUNT
Marcus Allen	10	7	3	0	0	0	0	0
Arthur Maulet	10	7	3	0	0	0	0	0
Miles Boykin	8	8	0	0	0	0	0	0
Benny Snell Jr.	7	4	3	0	0	0	0	0
Connor Heyward	6	2	4	0	0	0	0	0
James Pierre	5	4	1	0	1	0	0	0
Jamir Jones	3	3	0	0	0	0	0	0
Miles Killebrew	3	1	2	0	0	0	0	0
Derek Watt	3	3	0	0	0	0	0	0
Tre Norwood	2	1	1	0	0	0	0	0
Gunner Olszewski	2	1	1	0	0	0	0	0
Robert Spillane	2	2	0	0	0	0	0	0
Jaylen Warren	2	1	1	0	0	0	0	0
Matthew Wright	2	2	0	0	0	0	0	0
Damontae Kazee	1	0	1	0	0	0	0	0
Minkah Fitzpatrick	0	0	0	0	0	0	1	0
DeMarvin Leal	0	0	0	0	0	1	0	0
Isaiahh Loudermilk	0	0	0	0	0	1	0	0
Steven Sims	0	0	0	0	2	0	0	0
2022 TOTALS	66	46	20	0	3	2	1	0

						21	D22 REGULAR S	EASON						
							OFFENSE							
DATE	OPPONENT	WR				RG	RT		RB	QB	WR	WR		FB
9/11	at Cincinnati	G. Pickens	D. Moore Jr.	K. Dotson	M. Cole	J. Daniels	C. Okorafor	P. Freiermuth	N. Harris	M. Trubisky	C. Claypool	D. Johnson		-
9/18	New England	-	D. Moore Jr.	K. Dotson	M. Cole	J. Daniels	C. Okorafor	P. Freiermuth	N. Harris	M. Trubisky	C. Claypool	D. Johnson	Z. Gentry	
9/22	at Cleveland	-	D. Moore Jr.	K. Dotson	M. Cole	J. Daniels	C. Okorafor	P. Freiermuth	N. Harris	M. Trubisky	C. Claypool	D. Johnson	Z. Gentry	
10/2	N.Y. Jets	G. Pickens	D. Moore Jr.	K. Dotson	M. Cole	J. Daniels	C. Okorafor	P. Freiermuth	N. Harris	M. Trubisky	C. Claypool	D. Johnson	-	-
10/9	at Buffalo	-	D. Moore Jr.	K. Dotson	M. Cole	J. Daniels	C. Okorafor	Z. Gentry	N. Harris	K. Pickett	C. Claypool	D. Johnson		D. Watt
10/16	Tampa Bay	G. Pickens	D. Moore Jr.	K. Dotson	M. Cole	J. Daniels	C. Okorafor	Z. Gentry	N. Harris	K. Pickett	C. Claypool	D. Johnson		
10/23	at Miami	-	D. Moore Jr.	K. Dotson	M. Cole	J. Daniels	C. Okorafor	Z. Gentry	N. Harris	K. Pickett	C. Claypool	D. Johnson	-	D. Watt
10/30	at Philadelphia	G. Pickens	D. Moore Jr.	K. Dotson	M. Cole	J. Daniels	C. Okorafor	Z. Gentry	N. Harris	K. Pickett	C. Claypool	D. Johnson		-
11/13	New Orleans	G. Pickens	D. Moore Jr.	K. Dotson	M. Cole	J. Daniels	C. Okorafor	P. Freiermuth	N. Harris	K. Pickett	S. Sims	D. Johnson	-	-
11/20	Cincinnati	G. Pickens	D. Moore Jr.	K. Dotson	M. Cole	J. Daniels	C. Okorafor	Z. Gentry	N. Harris	K. Pickett	-	D. Johnson		D. Watt
11/28	at Indianapolis	C. White	D. Moore Jr.	K. Dotson	M. Cole	J. Daniels	C. Okorafor	Z. Gentry	N. Harris	K. Pickett	G. Olszewski	D. Johnson	-	-
12/4	at Atlanta	G. Pickens	D. Moore Jr.	K. Dotson	M. Cole	J. Daniels	C. Okorafor	P. Freiermuth	N. Harris	K. Pickett	-	D. Johnson	-	Z. Gentry
12/11	Baltimore	G. Pickens	D. Moore Jr.	K. Dotson	M. Cole	J. Daniels	C. Okorafor	P. Freiermuth	N. Harris	K. Pickett	D. Johnson	-		Z. Gentry
12/18	at Carolina	-	-	-	-	-	-	-	-	-	-	-	-	-
12/24	Las Vegas	-	-	-	-	-	-	-	-	-	-	-		-
1/1	at Baltimore	-	-	-		-	-	-	-		-	-		
1/8	Cleveland	-	-	-	-	-	-	-	-	-	-	-	-	-

	2022 REGULAR SEASON													
							DEFE	NSE						
DATE	OPPONENT				LOLB	LILB	RILB	ROLB	LCB			RCB	NICKEL	
9/11	at Cincinnati	C. Heyward	-	L. Ogunjobi	T. Watt	D. Bush	M. Jack	A. Highsmith	A. Witherspoon	M. Fitzpatrick	T. Edmunds	C. Sutton	T. Norwood	
9/18	New England	C. Heyward	T. Alualu	L. Ogunjobi	-	D. Bush	M. Jack	A. Highsmith	A. Witherspoon	M. Fitzpatrick	T. Edmunds	C. Sutton	A. Maulet	
9/22	at Cleveland	C. Heyward	T. Alualu	L. Ogunjobi	M. Reed	D. Bush	M. Jack	A. Highsmith	A. Witherspoon	M. Fitzpatrick	T. Edmunds	C. Sutton	-	-
10/2	N.Y. Jets	C. Heyward	M. Adams Sr.	L. Ogunjobi	M. Reed	D. Bush	M. Jack	A. Highsmith	L. Wallace	M. Fitzpatrick	T. Edmunds	C. Sutton		
10/9	at Buffalo	C. Heyward	-	L. Ogunjobi	D. Leal	D. Bush	M. Jack	A. Highsmith	L. Wallace	M. Fitzpatrick	T. Norwood	C. Sutton	A. Maulet	-
10/16	Tampa Bay	C. Heyward	I. Loudermilk	L. Ogunjobi	-	D. Bush	M. Jack	A. Highsmith	J. Pierre	T. Norwood	T. Edmunds	J. Jackson	A. Maulet	-
10/23	at Miami	C. Heyward	I. Loudermilk	L. Ogunjobi	-	D. Bush	M. Jack	A. Highsmith	L. Wallace	M. Fitzpatrick	T. Edmunds	J. Pierre	A. Maulet	-
10/30	at Philadelphia	C. Heyward	I. Loudermilk	C. Wormley	-	D. Bush	M. Jack	A. Highsmith	A. Witherspoon	M. Fitzpatrick	T. Edmunds	C. Sutton	A. Maulet	-
11/13	New Orleans	C. Heyward	M. Adams Sr.	L. Ogunjobi	T. Watt	D. Bush	R. Spillane	A. Highsmith	L. Wallace	D. Kazee	T. Edmunds	C. Sutton		-
11/20	Cincinnati	C. Heyward	-	L. Ogunjobi	T. Watt	D. Bush	M. Jack	A. Highsmith	L. Wallace	M. Fitzpatrick	T. Edmunds	C. Sutton	A. Maulet	
11/28	at Indianapolis	C. Heyward	M. Adams Sr.	L. Ogunjobi	T. Watt	D. Bush	M. Jack	A. Highsmith	L. Wallace	M. Fitzpatrick	T. Edmunds	C. Sutton	A. Maulet	-
12/4	at Atlanta	C. Heyward	M. Adams Sr.	L. Ogunjobi	T. Watt	D. Bush	M. Jack	A. Highsmith	-	M. Fitzpatrick	T. Edmunds	C. Sutton	D. Kazee	-
12/11	Baltimore	C. Heyward	M. Adams Sr.	L. Ogunjobi	T. Watt	D. Bush	M. Jack	A. Highsmith	-	M. Fitzpatrick	T. Edmunds	C. Sutton		D. Kazee
12/18	at Carolina	-	-	-	-	-	-	-	-	_	-	-	-	-
12/24	Las Vegas	-	-	-	-	-	-	-	-	-	-	-	-	-
1/1	at Baltimore	-	-	-	-	-	-	-	-	-	-	-	-	-
1/8	Cleveland	-	-	-	-		-	-	-	-	-	-	-	-

Rookies underlined

				2022	REGIII	AR SEA	SON PI	TTSRIII	RGH ST	FFI FR	ΕΡΙ ΔΥΙ	FR PAR	TICIPA	TION							
	@ CIN	NE	@ CLE	NYJ	@ BUF	ТВ	@ MIA			CIN	@ IND		BAL	@ CAR	LV	@ BAL	CLE				
PLAYERS	9/11	9/18	9/22	10/2	10/9	10/16	10/23	10/30	11/13	11/20	11/28	12/4	12/11	12/18	12/24	1/1	1/8	GP	GS	DNP	IN
Montravius Adams Sr.	Р	Р	Р	NT	Р	Р	P	Р	NT	Р	NT	NT	NT	-	-		-	13/68	5/12	0	0
Marcus Allen	P	P	P	P	P	P	P	Р	Р	Р	Р	Р	P	-	-		-	13/46	0/3	0	0
Tyson Alualu	P	NT	NT	P	P	P	P	Р	Р	Р	Р	Р	P	-	-		-	13/187	2/113	0	0
David Anenih	٨	Α	SI	SI	Active	PS	PS	PS	PS	PS	PS	PS	PS	-	-		-	0/0	0/0	0	2
Chris Boswell	P	Р	Р	Р	Р	Р	Р	SI	Active	IR	IR	IR	Р	-			-	8/112	0/0	0	1
Miles Boykin	P	Р	Р	Р	Р	Р	Р	Р	Р	Р	SI	Р	Р	-			-	12/52	0/24	0	1
Devin Bush	LILB	LILB	LILB	LILB	LILB	LILB	LILB	LILB	LILB	LILB	LILB	LILB	LILB	-			-	13/48	13/47	0	0
Mason Cole	С	С	С	С	С	С	С	С	С	С	С	С	С	-			-	13/73	13/52	0	0
James Daniels	RG	RG	RG	RG	RG	RG	RG	RG	RG	RG	RG	RG	RG	-			-	13/67	13/61	0	0
Carlos Davis	PS	PS	PS	PS	PS	PS	PS	Р	PS	PS	PS	PS	PS	-			-	1/12	0/0	0	0
Jesse Davis	Α	Х	Χ	P	Р	Р	P	Р	Р	Р	Р	Р	Р	-			-	10/89	0/71	2	0
Kevin Dotson	LG	LG	LG	LG	LG	LG	LG	LG	LG	LG	LG	LG	LG	-	-	-	-	13/35	13/26	0	0
William Dunkle	PS	PS	PS	PS	PS	PS	PS	PS	PS	PS	PS	PS	PS	-	-	-	-	0/0	0/0	0	0
Terrell Edmunds	SS	SS	SS	SS	SI	SS	SS	SS	SS	SS	SS	SS	SS	-			-	12/76	12/72	0	1
Emeke Egbule	Α	۸	٨	٨	٨	٨	^	۸	۸	٨	٨	۸	PS	-			-	0/32	0/0	0	0
Minkah Fitzpatrick	FS	FS	FS	FS	FS	SI	FS	FS	SI	FS	FS	FS	FS	-			-	11/75	11/70	0	2
Pat Freiermuth	TE	TE	TE	TE	Р	SI	P	Р	TE	Р	Р	TE	TE	-			-	12/28	7/16	0	1
Zach Gentry	P	TE	TE	P	TE	TE	TE	TE	P	TE	TE	TE	TE	-			-	13/36	10/23	0	0
Kendrick Green	SI	SI	SI	SI	SI	SI	SI	SI	SI	SI	SI	SI	SI	-		-	-	0/15	0/15	0	13
Najee Harris	RB	RB	RB	RB	RB	RB	RB	RB	RB	RB	RB	RB	RB	-			-	13/30	13/30	0	0
Pressley Harvin III	P	P	P	P	P	P	P	P	P	P	P	P	P		-			13/28	0/0	0	0
J.C. Hassenauer	P	P	P	P	P	P	P	P	P	P	P	P	P	-	-		-	13/41	0/7	0	0
	DT	DT	DT	DT	DT	DT	DT	DT	DT	DT	DT	DT	DT	-	i i	H:	-	13/179	13/144	0	0
Cameron Heyward	P	P	P	P	P	P	P	P P	P	P	P P	P P	P	-	-	-	-			0	0
Connor Heyward														-		<u> </u>	-	13/13	0/0	-	
Alex Highsmith	ROLB	ROLB	ROLB	ROLB	ROLB	ROLB	ROLB	ROLB	ROLB	ROLB	ROLB	ROLB	ROLB	-	-	-		13/45	13/34	0	0
Jason Huntley		PS	PS	PS	PS		PS	PS	PS	PS	PS	PS	PS	-			-	0/1	0/0	0	0
Myles Jack	RILB	RILB	RILB	RILB	RILB	RILB	RILB	RILB	X	RILB	RILB	RILB	RILB	-			-	12/101	12/95	1	0
William Jackson III	٨	^	^	^	^	^	^	Α	^	٨	Α	۸.	IR	-			-	0/75	0/64	0	0
Josh Jackson	PS	PS	PS	P	P	DB	P	SI	X	SI	SI	SI	SI	-	-		-	4/48	1/16	1	5
Diontae Johnson	WR	WR	WR	WR	WR	WR	WR	WR	WR	WR	WR	WR	WR	-		٠	-	13/60	13/52	0	0
Karl Joseph	IR	IR	IR	IR	IR	IR	IR	IR	IR	IR	IR	IR	IR	-	-		-	0/65	0/49	0	0
Damontae Kazee	IR	IR	IR	IR	IR	IR	IR	IR	S	Р	Р	FS	FS	-	-		-	5/74	3/52	0	0
Miles Killebrew	P	P	P	P	P	P	P	P	P	P	P	P	P	-	-	-	-	13/108	0/4	0	0
Christian Kuntz	P	P	P	P	P	P	P	Р	P	Р	Р	Р	P	-	-		-	13/30	0/0	0	0
DeMarvin Leal	P	P	P	P	DT	IR	IR	IR	IR	IR	IR	Р	P	-	-		-	7/7	1/1	0	0
John Leglue	PS	PS	PS	PS	PS	PS	PS	PS	PS	PS	PS	PS	PS	-			-	0/6	0/5	0	0
Isaiahh Loudermilk	SI	SI	SI	SI	SI	DT	DT	DT	Р	Р	P	SI	P	-		-	-	7/22	3/5	0	6
Arthur Maulet	P	LB	Р	Р	LB	LB	LB	LB	Р	LB	Р	Р	P	-		-	-	13/63	6/20	0	0
Anthony McFarland Jr.	PS	PS	PS	PS	PS	PS	PS	PS	PS	PS	Р	PS	PS	-			-	1/14	0/0	0	0
Jeremy McNichols	Α.	Α.	Α.	Α.	۸	٨	Α.	٨	٨	۸	٨	Α.	IR	-			-	0/33	0/0	0	0
Anthony Miller	IR	IR	IR	IR	IR	IR	IR	IR	IR	IR	IR	IR	IR	-		-	-	0/49	0/17	0	0
Dan Moore Jr.	LT	LT	LT	LT	LT	LT	LT	LT	LT	LT	LT	LT	LT					13/29	13/29	0	0
Tre Norwood	FS	Р.	P P	P	FS	FS	P P	P	Р.	Р.	Р.	P	P					13/30	3/6	0	0
Larry Ogunjobi	DE	DE	DE	DE	DE	DE	DE	SI	DE	DE	DE	DE	DE					12/88	12/75	0	1
Chukwuma Okorafor	RT	RT	RT	RT	RT	RT	RT	RT	RT	RT	RT	RT	RT		-			13/59	13/48	0	0
Gunner Olszewski	P	P	P	P	SI	P	P	P	P	P	WR	P	P	-	-	<u> </u>	-	12/49	1/3	0	1
George Pickens	WR	P	P	WR	P	WR	P	WR	WR	WR	P	WR	WR	-	-	-	-	13/13	8/8	0	0
	X	X	X	P	OB	QB	OB		OB	OB	QB	QB	OB	-	<u> </u>	<u> </u>	-	10/10	9/9	3	0
Kenny Pickett	P	P	P	P	-			QB	-	_			-		· ·	_	-			-	
James Pierre				-	P	LCB	LCB	P	P	P	P	P	P		-		-	13/46	2/6	0	0
Carlins Platel	IR	IR	IR	IR	IR	IR	IR	IR	IR	IR	IR	IR	IR	-			-	0/0	0/0	0	0
Malik Reed	٨	P	LOLB	LOLB	P	P	P	P	P	Р	P	P	SI		-		-	11/56	2/36	0	1
Elijah Riley	PS	PS	PS	PS	X	P	PS	PS	SI	PS	PS	PS	PS	-	-		-	1/14	0/7	1	1
Mark Robinson	SI	SI	SI	SI	SI	P	SI	SI	SI	SI	Χ	SI	SI	-		-	-	1/1	0/0	1	11
Mason Rudolph	SI	SI	SI	SI	SI	SI	SI	SI	SI	SI	SI	SI	SI	-	-		-	0/17	0/10	0	13
Trent Scott	P	X	X	X	X	P	X	P	P	Χ	Х	Р	X	-		-	-	5/58	0/19	8	0
Steven Sims	SI	SI	SI	SI	P	P	SI	P	WR	Р	Р	Р	P	-	-		-	8/37	1/5	0	5
Benny Snell Jr.	P	Р	P	P	Р	Р	P	Р	P	Р	Р	Р	Р	-	-		-	13/59	0/5	0	0
Robert Spillane	P	P	P	P	P	Р	P	Р	LILB	Р	SI	Р	Р	-	-	-	-	12/48	1/12	0	1
Cameron Sutton	RCB	RCB	RCB	RCB	RCB	SI	P	RCB	RCB	RCB	RCB	RCB	RCB	-	-	-	-	12/80	11/35	0	1
Mitch Trubisky	QB	QB	QB	QB	Х	Р	Х	Х	Х	Х	Х	Х	Р	-	-		-	6/63	4/54	7	0
Levi Wallace	Р	Р	Р	RCB	RCB	SI	RCB	SI	RCB	RCB	RCB	Р	Р	-	-		-	11/63	6/58	0	2
Jaylen Warren	Р	Р	Р	P	P	P	P	Р	P	Р	SI	Р	Р	-	-		-	12/12	0/0	0	1
Derek Watt	P	P	P	P	FB	P	FB	P	P	FB	P	P	P	-	-		-	13/106	3/20	0	0
T.J. Watt	LOLB	IR.	IR.	IR.	IR	IR.	IR	IR.	LB	LOLB	LOLB	LOLB	LOLB		-		-	6/83	6/83	0	0
Cody White	PS	PS	PS	PS	PS	PS	PS	PS	PS	PS	WR	PS	PS		-	-		1/16	1/1	0	0
	LCB	LCB	LCB	SI	SI	SI	SI	LCB	SI	SI	SI	IR	IR	-	-	-	-	4/60	4/39	0	7
				1 01	J JI	01	01				UI							7,00	7/07	-	+-
Ahkello Witherspoon Chris Wormley		P	P	P	P	P	P	DE.	P	P	P	P	P				-	13/90	1/21	η.	Ι (1
Chris Wormley Renell Wren	P	P PS	P PS	P PS	P PS	P PS	P PS	DE PS	P PS	P PS	Ρ ,	P PS	P PS	-		-	-	13/80 0/12	1/31	0	0

LEGEND: CAPS-Starter, P-Player was a substitution, SI=On inactive List, X-Did Not Play (Non-injury), IR-injured Reserve, PS-Practice Squad, NOT=Not on Roster, \*=With Other Team CAPS-Starter, P-Player was a substitution, SI=On inactive List, X-Did Not Play (Non-injury), IR-injured Reserve, PS-Practice Squad, NOT=Not on Roster, \*=With Other Team CAPS-Starter, PS-Practice Squad, NOT=Not on Roster, \*=With Other Team CAPS-Starter, PS-Practice Squad, NOT=Not on Roster, \*=With Other Team CAPS-Starter, PS-Practice Squad, NOT=Not on Roster, \*=With Other Team CAPS-Starter, PS-Practice Squad, NOT=Not on Roster, \*=With Other Team CAPS-Starter, PS-Practice Squad, NOT=Not on Roster, \*=With Other Team CAPS-Starter, PS-Practice Squad, NOT=Not on Roster, \*=With Other Team CAPS-Starter, PS-Practice Squad, NOT=Not on Roster, \*=With Other Team CAPS-Starter, PS-Practice Squad, NOT=Not on Roster, \*=With Other Team CAPS-Starter, PS-Practice Squad, NOT=Not on Roster, \*=With Other Team CAPS-Starter, PS-Practice Squad, NOT=Not on Roster, \*=With Other Team CAPS-Starter, PS-Practice Squad, NOT=Not on Roster, \*=With Other Team CAPS-Starter, PS-Practice Squad, NOT=Not on Roster, \*=With Other Team CAPS-Starter, PS-Practice Squad, NOT=Not on Roster, \*=With Other Team CAPS-Starter, PS-Practice Squad, NOT=Not on Roster, \*=With Other Team CAPS-Starter, PS-Practice Squad, NOT=Not on Roster, \*=With Other Team CAPS-Starter, PS-Practice Squad, NOT=Not on Roster, \*=With Other Team CAPS-Starter, PS-Practice Squad, NOT=Not on Roster, \*=With Other Team CAPS-Starter, PS-Practice Squad, NOT=Not on Roster, \*=With Other Team CAPS-Starter, PS-Practice Squad, NOT=Not on Roster, \*=With Other Team CAPS-Starter, PS-Practice Squad, NOT=Not on Roster, \*=With Other Team CAPS-Starter, PS-Practice Squad, NOT=Not on Roster, \*=With Other Team CAPS-Starter, PS-Practice Squad, NOT=Not on Roster, \*=With Other Team CAPS-Starter, PS-Practice Squad, NOT=Not on Roster, \*=With Other Team CAPS-Starter, PS-Practice Squad, NOT=Not on Roster, \*=With Other Team CAPS-Starter, PS-Pra

INDIVIDUAL SINGLE-GAN	ME HIGHS		OPPONENT	DAT
RUSHING Rushing Yards	00	National Louis	us Osinto	11/1
Rushing Attempts	99 20	Najee Harris Najee Harris	vs. Saints vs. Bengals	11/1
	6.4	Najee Harris	vs. Saints vs. Saints	11/1
Rushing Average Rushing Touchdowns	2	Kenny Pickett Najee Harris	vs. Saints vs. Bengals	11/2
		Kenny Pickett	vs. Jets	10/0
RECEIVING Pass Receptions	8	Pat Freiermuth	vs. Bengals	11/2
		Pat Freiermuth	at Dolphins	10/2
Receiving Yards	102	Diontae Johnson George Pickens	at Browns vs. Jets	09/2 10/0
Touchdown Receptions	1	Pat Freiermuth	vs. Ravens	12/1
		Connor Heyward George Pickens	at Falcons vs. Bengals	12/0
		Derek Watt	at Eagles	10/3
		George Pickens	at Dolphins vs. Buccaneers	10/2
		Chase Claypool Najee Harris	vs. Buccaneers	10/
		Pat Freiermuth	vs. Patriots	09/
PASSING		Najee Harris	at Bengals	09/
Passes Attempted	52	Kenny Pickett	at Bills	10/0
Passes Completed	34	Kenny Pickett	at Bills	10/0
Completion Percentage Passing Yards	73.3 327	Mitch Trubisky Kenny Pickett	vs. Ravens at Bills	12/
Yards Per Attempt	12.0	Mitch Trubisky	vs. Buccaneers	10/
Touchdown Passes	1	Mitch Trubisky Kenny Pickett	vs. Ravens at Falcons	12/
		Kenny Pickett	vs. Bengals	11/2
		Chase Claypool	at Eagles	10/3
		Kenny Pickett Kenny Pickett	at Dolphins vs. Buccaneers	10/2
		Mitch Trubisky	vs. Buccaneers	10/1
		Mitch Trubisky Mitch Trubisky	vs. Patriots at Bengals	09/1
Interceptions Thrown	3	Mitch Trubisky	vs. Ravens	12/1
		Kenny Pickett Kenny Pickett	at Dolphins vs. Jets	10/2
PUNT RETURNS		Kenny Pickett	vs. Jets	10/0
Punt Returns	3	Steven Sims	at Colts	11/2
		Gunner Olszewski	at Dolphins	10/2
		Steven Sims Gunner Olszewski	vs. Buccaneers vs. Jets	10/1
Punt Return Yards	23	Steven Sims	vs. Buccaneers	10/1
KICKOFF RETURNS				
Kickoff Returns	7	Steven Sims	vs. Bengals	11/2
Kickoff Return Yards PUNTS	154	Steven Sims	vs. Bengals	11/2
Punts	8	Pressley Harvin III	at Bengals	09/1
Punts Inside the 20	2	Pressley Harvin III	at Colts	11/2
		Pressley Harvin III	vs. Bengals	11/2
		Pressley Harvin III Pressley Harvin III	vs. Saints at Dolphins	11/1
		Pressley Harvin III	vs. Buccaneers	10/1
Punting Average	51.5	Pressley Harvin III Pressley Harvin III	vs. Jets vs. Patriots	10/0
INTERCEPTIONS				
INTERCEPTIONS Interceptions Made	1	Minkah Fitzpatrick	at Falcons	12/0
		James Pierre	at Colts	11/2
		Minkah Fitzpatrick James Pierre Levi Wallace T.J. Watt	at Colts vs. Bengals	11/2 11/2
		James Pierre Levi Wallace T.J. Watt Damontae Kazee	at Colts vs. Bengals vs. Bengals vs. Saints	11/2 11/2 11/2 11/1
		James Pierre Levi Wallace T.J. Watt Damontae Kazee Levi Wallace	at Colts vs. Bengals vs. Bengals vs. Saints vs. Saints	11/2 11/2 11/2 11/2 11/1
		James Pierre Levi Wallace T.J. Watt Damontae Kazee Levi Wallace Levi Wallace Minkah Fitzpatrick	at Cotts vs. Bengals vs. Bengals vs. Seints vs. Saints at Bille vs. Jets	11/2 11/2 11/2 11/3 11/1 11/1 10/0 10/0
		James Pierre Levi Wallace T.J. Watt Damontae Kazee Levi Wallace Levi Wallace Minkah Fitzpatrick Cameron Sutton	at Cotts vs. Bengals vs. Bengals vs. Saints vs. Saints st. Saints at Bills vs. Jets vs. Jets	11/2 11/2 11/2 11/2 11/1 11/1 10/( 10/(
		James Pierre Levi Wallace T.J. Watt Damontae Kazee Levi Wallace Levi Wallace Mirkah Fitzpatrick Cameron Sutton Mirkah Fitzpatrick Mirkah Fitzpatrick Mirkah Fitzpatrick	at Colts vs. Bengals vs. Bengals vs. Sengals vs. Saints vs. Saints at Bills vs. Lets vs. Jets vs. Jets	11/2 11/2 11/2 11/2 11/1 11/1 10/0 10/0
		James Pierre Levi Wallace T.J. Watt Damontae Kazee Levi Wallace Levi Wallace Mirkah Fitzpatrick Cameron Sutton Mirkah Fitzpatrick Cameron Sutton Mirkah Fitzpatrick Cameron Sutton	at Cotts vs. Bengals vs. Bengals vs. Saints vs. Saints vs. Saints at Bills vs. Jets vs. Jets vs. Jets at Bengals at Bengals at Bengals	11/2 11/2 11/2 11/2 11/2 11/1 11/1 11/1
Interceptions Made	1	James Pierre Levi Wallace T.J. Watt Damontae Kazee Levi Wallace Levi Wallace Mirkah Fitzpatrick Cameron Sutton Mirkah Fitzpatrick Cameron Sutton T.J. Watt Ahkello Witherspoon	at Cotts vs. Bengals vs. Bengals vs. Saints vs. Saints vs. Saints sat Bills vs. Jets vs. Jets vs. Jets at Bengals at Bengals at Bengals at Bengals at Bengals at Bengals	11/2 11/2 11/2 11/2 11/7 11/7 11/7 11/7
Interceptions Made		James Pierre Levi Wallace T.J. Watt Damontae Kazee Levi Wallace Levi Wallace Mirkah Fitzpatrick Cameron Sutton Mirkah Fitzpatrick Mirkah Fitzpatrick Cameron Sutton T.J. Watt	at Cots vs. Bengals vs. Bengals vs. Saints vs. Saints vs. Saints at Bills vs. Jets vs. Jets s. Patriots at Bengals at Bengals at Bengals at Bengals	11/2 11/2 11/2 11/2 11/7 11/7 11/7 11/7
Interceptions Made  INT Return Yards  TACKLES	1 34	James Pierre Levi Wallace T.J. Watt Damontae Kazee Levi Wallace Levi Wallace Minkah Fitzpatrick Cameron Sutton Minkah Fitzpatrick Cameron Sutton J. Watt Ahkello Witherspoon Minkah Fitzpatrick	at Colts vs. Bengals vs. Bengals vs. Saints vs. Saints vs. Saints af Bills vs. Jets vs. Jets sy. Patriots af Bengals af Bengals af Bengals af Bengals sy Bengals af Bengals sy Bengals sy Bengals sy Bengals sy Bengals sy Bengals sy Bengals sy Bengals sy Bengals	11/2 11/2 11/2 11/2 11/7 11/7 11/7 10/0 10/0 10/0 09/7 09/7 09/7 09/7 10/0 10/0 10/0 10/0 10/0 10/0 10/0 10
Interceptions Made  INT Return Yards TACKLES Tackles	34	James Pierre Levi Wallace T.J. Watt Damontae Kazee Levi Wallace Levi Wallace Mirkah Fitzpatrick Cameron Sutton Mirkah Fitzpatrick Mirkah Fitzpatrick Cameron Sutton T.J. Watt Alikello Witherspoon Mirkah Fitzpatrick Mirkah Fitzpatrick Mirkah Fitzpatrick Mirkah Fitzpatrick Mirkah Fitzpatrick Mirkah Fitzpatrick	ar Cots vs. Bengals vs. Sengals vs. Saints vs. Saints vs. Saints at Bills vs. Jets vs. Patriots at Bengals at Bengals at Bengals at Dengals at Dengals at Dengals at Dengals at Dengals at Bengals at Bengals at Bengals	11/2 11/2 11/2 11/2 11/7 11/7 10/7 10/7 10/7 10/7 10/7 10/7
Interceptions Made  INT Return Yards TACKLES Tackles	1 34	James Pierre Levi Wallace T.J. Watt Damontae Kazee Levi Wallace Levi Wallace Minkah Fitzpatrick Cameron Sutton Minkah Fitzpatrick Cameron Sutton J. Watt Ahkello Witherspoon Minkah Fitzpatrick	at Colts vs. Bengals vs. Bengals vs. Saints vs. Saints vs. Saints af Bills vs. Jets vs. Jets sy. Patriots af Bengals af Bengals af Bengals af Bengals sy Bengals af Bengals sy Bengals sy Bengals sy Bengals sy Bengals sy Bengals sy Bengals sy Bengals sy Bengals	11/2 11/2 11/2 11/2 11/7 11/7 10/7 10/7 10/7 10/7 10/7 10/7
INT Return Yards TACKLES Tackles Sacks SCORING	34	James Pierre Levi Wallace T.J. Watt Damontae Kazee Levi Wallace Levi Wallace Minkah Fitzpatrick Cameron Sutton Minkah Fitzpatrick Cameron Sutton J. Watt Ankelo Witherspoon Minkah Fitzpatrick Minkah Fitzpatrick Minkah Fitzpatrick Minkah Fitzpatrick Minkah Fitzpatrick Alket Witherspoon Minkah Fitzpatrick Minkah Fitzpatrick Minkah Fitzpatrick	at Cotts vs. Bengals vs. Sengals vs. Saints vs. Saints vs. Saints af Bills vs. Jets vs. Jets vs. Jets vs. Patriots at Bengals	11/2 11/2 11/2 11/1 11/1 11/1 10/1 10/1
Interceptions Made  INT Return Yards  TACKLES  Tackles Sacks SCORING Touchdowns	1 34 14 3.0 2	James Pierre Levi Wallace T.J. Watt Damontae Kazee Levi Wallace Levi Wallace Minkah Fitzpatrick Cameron Sutton Minkah Fitzpatrick Cameron Sutton Minkah Fitzpatrick Cameron Sutton T.J. Watt Ahkeolo Witherspoon Minkah Fitzpatrick Minkah Fitzpatrick Akeulo Witherspoon Minkah Fitzpatrick Minkah Fitzpatrick Minkah Fitzpatrick Alex Highsmith	at Cotts  vs. Bengals vs. Sengals vs. Saints vs. Saints vs. Saints af Bills vs. Jets vs. Jets vs. Patriots at Bengals at Bengals at Bengals at Bengals at Bengals at Bengals vs. Jets	11/2 11/2 11/2 11/2 11/2 11/2 10/2 10/2
Interceptions Made  INT Return Yards  TACKLES TackleS Sacks SCORING Touchdowns	1 34 14 3.0	James Pierre Levi Wallace T.J. Watt Damontae Kazee Levi Wallace Levi Wallace Levi Wallace Mirkah Fitzpatrick Cameron Sutton Mirkah Fitzpatrick Mirkah Fitzpatrick Mirkah Fitzpatrick Mirkah Fitzpatrick Mirkah Fitzpatrick Cameron Sutton T.J. Watt Alikello Witherspoon Mirkah Fitzpatrick Alex Highenrith Najee Harris Kenny Pickett Matthew Wright	at Cots vs. Bengals vs. Bengals vs. Saints vs. Saints vs. Saints at Bills vs. Jets vs. Jets vs. Patriots at Bengals vs. Jets vs. Jets	11/2 11/2 11/2 11/2 11/1 11/1 10/0 10/0
INT Return Yards TACKLES TACKLES TACKLES TACKLES TOUCHOME SOCIET TOUCHOWNS Field Goals Attempted	34 14 3.0 2	James Pierre Levi Wallace T.J. Watt Damontae Kazee Levi Wallace Levi Wallace Levi Wallace Mirkah Fitzpatrick Cameron Sutton Mirkah Fitzpatrick Mirkah Fitzpatrick Cameron Sutton T.J. Watt Alkkello Witherspoon Mirkah Fitzpatrick Alkello Witherspoon Mirkah Fitzpatrick Alkello Witherspoon Mirkah Fitzpatrick Alke Highamith Najee Harris Kenny Pickett Matthew Wright Matthew Wright Matthew Wright Chris Boswell	at Cotts vs. Bengals vs. Bengals vs. Saints vs. Saints vs. Saints st. Saints vs. Jets vs. Jets vs. Jets vs. Patriots at Bengals at Bengals at Bengals at Bengals at Bengals vs. Jets vs. Jets vs. Jets vs. Jets st. Bengals at Bengals at Bengals at Bengals st. Jets st	11/2 11/2 11/2 11/1 11/1 11/1 10/1 10/1
INT Return Yards TACKLES Tackles Sacks SCORING Touchdowns Field Goals Attempted	1 34 14 3.0 2	James Pierre Levi Wallace T.J. Watt Damontae Kazee Levi Wallace Levi Wallace Minkah Fitzpatrick Cameron Sutton Minkah Fitzpatrick Cameron Sutton J. Watt Ankeolo Witherspoon Minkah Fitzpatrick Cameron Sutton T.J. Watt Ankeolo Witherspoon Minkah Fitzpatrick Minkah Fitzpatrick Minkah Fitzpatrick Minkah Fitzpatrick Alex Highsmith Najee Harris Kenny Pickett Matthew Wright Matthew Wright Matthew Wright	at Cotts  vs. Bengals vs. Sengals vs. Saints vs. Saints vs. Saints at Bills vs. Jets vs. Jets vs. Jets vs. Patriots at Bengals at Bengals at Bengals at Bengals at Bengals vs. Jets vs. Jets vs. Jets vs. Patriots at Bengals at Bengals vs. Jets strain Sengals vs. Jets at Bengals vs. Jets at Bengals at Bengals vs. Jets at Bengals vs. Jets at Faconts vs. Saints	11/2 11/2 11/2 11/1 11/1 11/1 10/1 10/1
INT Return Yards TACKLES Tackles Sacks SCORING Touchdowns Field Goals Attempted MISC. YARDS	34 14 3.0 2	James Pierre Levi Wallace T.J. Watt Damontae Kazee Levi Wallace Levi Wallace Levi Wallace Mirkah Fitzpatrick Cameron Sutton Mirkah Fitzpatrick Cameron Sutton Mirkah Fitzpatrick Mirkah Fitzpatrick Mirkah Fitzpatrick Mirkah Fitzpatrick Mirkah Fitzpatrick Alkaello Witherspoon Mirkah Fitzpatrick Alkaello Witherspoon Mirkah Fitzpatrick Alex Highsmith Najee Harris Kenny Pickett Matthew Wright	at Cots vs. Bengals vs. Bengals vs. Sengals vs. Saints vs. Saints st. Saints st. Saints st. Saints st. Saints vs. Jets vs. Jets vs. Patriots at Bengals at Falcons	11/2 11/2 11/2 11/2 11/1 11/1 10/1 10/1
INT Return Yards TACKLES TACKL	34 14 3.0 2	James Pierre Levi Wallace T.J. Watt Damontae Kazee Levi Wallace Levi Wallace Levi Wallace Mirkah Fitzpatrick Cameron Sutton Mirkah Fitzpatrick Mirkah Fitzpatrick Cameron Sutton T.J. Watt Alkkello Witherspoon Mirkah Fitzpatrick Alkello Witherspoon Mirkah Fitzpatrick Alkello Witherspoon Mirkah Fitzpatrick Alke Highamith Najee Harris Kenny Pickett Matthew Wright Matthew Wright Matthew Wright Chris Boswell	at Cotts vs. Bengals vs. Bengals vs. Saints vs. Saints vs. Saints st. Saints vs. Jets vs. Jets vs. Jets vs. Patriots at Bengals at Bengals at Bengals at Bengals at Bengals vs. Jets vs. Jets vs. Jets vs. Jets st. Bengals at Bengals at Bengals at Bengals st. Jets st	11/2 11/2 11/2 11/2 11/2 11/2 11/2 10/1 10/1
INT Return Yards TACKLES TACKLES TACKLES Tackles Sacks SCORING Touchdowns Field Goals Attempted Field Goals Made MISC. YARDS YARDS YARDS YARDS YARDS YARDS YARDS YARDS YARDS HOW TO THE TOUCH TO THE TOUCH TO THE TOUCH TO THE TOUCH TO THE TOUCH TO THE TOUCH TOU	1 34 14 3.0 2 4	James Pierre Levi Wallace T.J. Watt Damontae Kazee Levi Wallace Levi Wallace Minkah Fitzpatrick Cameron Sutton Minkah Fitzpatrick Cameron Sutton T.J. Watt Ahkeilo Witherspoon Minkah Fitzpatrick Minkah Fitzpatrick Alex Highemith Najee Harris Kenny Pickett Matthew Wright Najee Harris	at Cotts vs. Bengals vs. Bengals vs. Sengals vs. Saints vs. Saints st. Saints st. Saints vs. Saints st. Saints vs. Jets vs. Jets vs. Patriots at Bengals vs. Jets vs. Jets vs. Saints at Bengals vs. Jets vs. Bengals vs. Jets vs. Bengals vs. Jets vs. Bengals vs. Jets vs. Bengals vs. Jets vs. Saints at Falcons vs. Saints vs. Saints vs. Bengals	11/2 11/2 11/2 11/2 11/1 11/1 10/1 10/1
INT Return Yards TACKLES Tackl	1 34 14 3.0 2 4	James Pierre Levi Wallace T.J. Watt Damontae Kazee Levi Wallace Levi Wallace Minkah Fitzpatrick Cameron Sutton Minkah Fitzpatrick Cameron Sutton T.J. Watt Ahkeilo Witherspoon Minkah Fitzpatrick Minkah Fitzpatrick Alex Highemith Najee Harris Kenny Pickett Matthew Wright Najee Harris	at Cotts vs. Bengals vs. Bengals vs. Sengals vs. Saints vs. Saints st. Saints st. Saints vs. Jets vs. Jets vs. Patriots at Bengals vs. Jets st. Bengals at Bengals at Bengals vs. Jets st. Bengals vs. Jets st. Bengals vs. Jets st. Bengals vs. Jets st. Bengals vs. Bengals	11/2 11/2 11/2 11/2 11/2 11/2 11/2 10/1 10/1
INT Return Yards TACKLES TACKLES Tackles Sacks SCORING Touchdowns Field Goals Attempted  MISC. YARDS Yards From Scrimmage Combined Net Yards RUSHING RUSHING RUSHING RUSHING	34 14 3.0 2 4 4 116 170	James Pierre Levi Wallace T.J. Watt Damontae Kazee Levi Wallace Levi Wallace Levi Wallace Mirkah Fitzpatrick Cameron Sutton Mirkah Fitzpatrick Mirkah Fitzpatrick Mirkah Fitzpatrick Mirkah Fitzpatrick Mirkah Fitzpatrick Mirkah Fitzpatrick Alkeilo Witherspoon Mirkah Fitzpatrick Alkeilo Witherspoon Mirkah Fitzpatrick Alex Highsmith Najee Harris Kenny Pickett Matthew Wright Matthew Wright Matthew Wright Matthew Wright Matthew Wright Najee Harris Steven Sims	at Cots vs. Bengals vs. Bengals vs. Saints vs. Saints vs. Saints at Bills vs. Jets vs. Jets vs. Patriots at Bengals vs. Jets vs. Jets vs. Jets vs. Jets vs. Jets vs. Bengals vs. Jets at Faicons vs. Saints at Bengals vs. Bengals vs. Bengals vs. Bengals vs. Bengals at Bengals at Bengals vs. Bengals vs. Bengals vs. Bengals vs. Bengals vs. Bengals vs. Bengals vs. Bengals vs. Bengals	11/2 11/2 11/2 11/2 11/2 11/2 11/2 11/2
INT Return Yards TACKLES TACKL	1 34 14 3.0 2 4 116 170	James Pierre Levi Wallace T.J. Watt Damontae Kazee Levi Wallace Levi Wallace Mirkah Fitzpatrick Cameron Sutton Mirkah Fitzpatrick Cameron Sutton T.J. Watt Ahkello Witherspoon Mirkah Fitzpatrick Ameron Sutton T.J. Watt Ahkello Witherspoon Mirkah Fitzpatrick Mirkah Fitzpatrick Mirkah Fitzpatrick Mirkah Fitzpatrick Mirkah Fitzpatrick Alex Highamith Najee Harris Kenny Pickett Matthew Wirght Matthew Wirght Matthew Wirght Matthew Wirght Najee Harris Steven Sirns	at Cotts vs. Bengals vs. Bengals vs. Sengals vs. Saints vs. Saints vs. Saints statilitie vs. Jets vs. Patriots at Bengals vs. Jets vs. Patriots vs. Bengals vs. Jets vs. Bengals	11// 11// 11// 11// 11// 11// 11// 11/
INT Return Yards TACKLES TackleS TackleS TackleS Touchdowns Field Goals Attempted Field Goals Made MISC. YARDS Yards From Scrimmage Combined Net Yards LONGEST PLAYS RUSHING Run From Scrimmage Touchdown Run	34 14 3.0 2 4 4 116 170	James Pierre Levi Wallace T.J. Watt Damontae Kazee Levi Wallace Levi Wallace Levi Wallace Mirkah Fitzpatrick Cameron Sutton Mirkah Fitzpatrick Mirkah Fitzpatrick Mirkah Fitzpatrick Mirkah Fitzpatrick Mirkah Fitzpatrick Mirkah Fitzpatrick Alkeilo Witherspoon Mirkah Fitzpatrick Alkeilo Witherspoon Mirkah Fitzpatrick Alex Highsmith Najee Harris Kenny Pickett Matthew Wright Matthew Wright Matthew Wright Matthew Wright Matthew Wright Najee Harris Steven Sims	at Cots vs. Bengals vs. Bengals vs. Saints vs. Saints vs. Saints at Bills vs. Jets vs. Jets vs. Patriots at Bengals vs. Jets vs. Jets vs. Jets vs. Jets vs. Jets vs. Bengals vs. Jets at Faicons vs. Saints at Bengals vs. Bengals vs. Bengals vs. Bengals vs. Bengals at Bengals at Bengals vs. Bengals vs. Bengals vs. Bengals vs. Bengals vs. Bengals vs. Bengals vs. Bengals vs. Bengals	11/2 11/2 11/2 11/2 11/2 11/2 11/2 11/2
INT Return Yards TACKLES TACKLES TACKLES Tackles Sacks SCORING Touchdowns Field Goals Attempted Field Goals Made MISC, YARDS Yards From Scrimmage Combined Net Yards  RUSHING Run From Scrimmage Touchdown Run RECE LIVING	1 34 14 3.0 2 4 4 116 170	James Pierre Levi Wallace T.J. Watt Damontae Kazee Levi Wallace Levi Wallace Levi Wallace Mirkah Fitzpatrick Cameron Sutton Mirkah Fitzpatrick Mirkah Fitzpatrick Mirkah Fitzpatrick Mirkah Fitzpatrick Mirkah Fitzpatrick Mirkah Fitzpatrick Alex Higherspoon Mirkah Fitzpatrick Alex Higherspoon Mirkah Fitzpatrick Alex Higherspoon Mirkah Fitzpatrick Alex Higherspoon Mirkah Fitzpatrick Alex Higherspoon Mirkah Fitzpatrick Alex Higherspoon Mirkah Fitzpatrick Alex Higherspoon Mirkah Fitzpatrick Alex Higherspoon Mirkah Fitzpatrick Alex Higherspoon Mirkah Fitzpatrick Alex Higherspoon Mirkah Fitzpatrick Alex Higherspoon Mirkah Fitzpatrick Alex Higherspoon Mirkah Fitzpatrick Alex Higherspoon Mirkah Fitzpatrick Alex Higherspoon Mirkah Fitzpatrick Alex Higherspoon Mirkah Fitzpatrick Alex Higherspoon Mirkah Fitzpatrick Mirkah Fitzpatrick Alex Higherspoon Mirkah Fitzpatrick Alex Higherspoon Mirkah Fitzpatrick Alex Higherspoon Mirkah Fitzpatrick Mir	at Cotts vs. Bengals vs. Bengals vs. Sengals vs. Saints vs. Saints vs. Saints vs. Saints vs. Jets vs. Jets vs. Patriots at Bengals vs. Jets vs. Jets vs. Jets vs. Jets vs. Bengals vs. Jets vs. Bengals vs. Jets at Falcons vs. Saints at Bengals vs. Bengals vs. Bengals vs. Bengals vs. Bengals vs. Bengals vs. Bengals vs. Bengals vs. Bengals vs. Bengals vs. Bengals vs. Bengals vs. Bengals vs. Bengals vs. Bengals	11/2 11/2 11/2 11/2 11/1 11/1 11/1 10/1 10
INT Return Yards TACKLES Tackl	1 34 14 3.0 2 4 116 170	James Pierre Levi Wallace T.J. Watt Damontae Kazee Levi Wallace Levi Wallace Mirkah Fitzpatrick Cameron Sutton Mirkah Fitzpatrick Cameron Sutton T.J. Watt Ahkello Witherspoon Mirkah Fitzpatrick Ameron Sutton T.J. Watt Ahkello Witherspoon Mirkah Fitzpatrick Mirkah Fitzpatrick Mirkah Fitzpatrick Mirkah Fitzpatrick Mirkah Fitzpatrick Alex Highamith Najee Harris Kenny Pickett Matthew Wirght Matthew Wirght Matthew Wirght Matthew Wirght Najee Harris Steven Sirns	at Cotts vs. Bengals vs. Bengals vs. Sengals vs. Saints vs. Saints vs. Saints statilitie vs. Jets vs. Patriots at Bengals vs. Jets vs. Patriots vs. Bengals vs. Jets vs. Bengals	11/2 11/2 11/2 11/2 11/2 11/2 11/2 11/2
INT Return Yards TACKLES Tackl	1 34 14 3.0 2 4 116 170	James Pierre Levi Wallace T.J. Watt Damontae Kazee Levi Wallace Levi Wallace Mirkah Fitzpatrick Cameron Sutton Mirkah Fitzpatrick Cameton Sutton Mirkah Fitzpatrick Cameton Sutton T.J. Watt Ahkello Witherspoon Mirkah Fitzpatrick Alex Higharnith Najee Harris Kenny Pickett Matthee Wirght Matthew Wirght Matthew Wirght Najee Harris Steven Sirns Najee Harris Steven Sirns	at Cots vs. Bengals vs. Bengals vs. Sengals vs. Saints vs. Saints vs. Saints at Bills vs. Jets vs. Patriots at Bengals vs. Jets vs. Jets vs. Jets vs. Jets vs. Jets vs. Bengals	11// 11// 11// 11// 11// 11// 10// 10//
INT Return Yards TACKLES TackleS TackleS Sacks SCORING Touchdowns Field Goals Made MISC. YARDS Yards From Scrimmage Combined Net Yards LONGEST PLAYS RUSHING Run From Scrimmage Touchdown Reception Touchdown Reception Touchdown Reception PASSING PASSING PASSING	1 34 14 3.0 2 4 4 116 170 36 19 57 24	James Pierre Levi Wallace T.J. Watt Damontae Kazee Levi Wallace Levi Wallace Levi Wallace Mirkah Fitzpatrick Cameron Sutton Mirkah Fitzpatrick Office Wallace Mirkah Fitzpatrick Mirkah Fitzpatrick Mirkah Fitzpatrick Alex Highsmith Aleilo Witherspoon Mirkah Fitzpatrick Alex Highsmith Najee Harris Kenny Pickett Matthew Winght Matthew Winght Matthew Winght Matthew Winght Najee Harris Steven Sims  Najee Harris Steven Sims  Najee Harris Najee Harris Pat Freiemuth George Pickens Kenny Pickett  Najee Harris	at Cots vs. Bengals vs. Bengals vs. Sengals vs. Saints vs. Saints vs. Saints vs. Saints vs. Saints vs. Jets vs. Jets vs. Patriots at Bengals vs. Jets vs. Jets vs. Jets vs. Petrona vs. Saints at Pengals vs. Dets vs. Bengals vs. Bengals vs. Bengals vs. Bengals vs. Bengals vs. Bengals vs. Saints at Bengals vs. Bengals	11/2 11/2 11/2 11/2 11/2 11/2 11/2 11/2
INT Return Yards TACKLES TACKL	1 34 14 3.0 2 4 116 170	James Pierre Levi Wallace T.J. Watt Damontae Kazee Levi Wallace Levi Wallace Mirkah Fitzpatrick Cameron Sutton Mirkah Fitzpatrick Cameton Sutton Mirkah Fitzpatrick Cameton Sutton T.J. Watt Ahkello Witherspoon Mirkah Fitzpatrick Alex Higharnith Najee Harris Kenny Pickett Matthee Wirght Matthew Wirght Matthew Wirght Najee Harris Steven Sirns Najee Harris Steven Sirns	at Cotts vs. Bengals vs. Bengals vs. Sengals vs. Saints vs. Saints sts. Saints vs. Saints vs. Jets vs. Jets vs. Patriots at Bengals vs. Jets vs. Jets vs. Bengals vs. Jets vs. Bengals vs. Jets at Bengals vs. Bengals vs. Jets at Falcons vs. Saints at Bengals vs. Bengals vs. Bengals vs. Bengals vs. Bengals vs. Bengals vs. Bengals vs. Bengals vs. Bengals vs. Bengals vs. Bengals vs. Bengals vs. Bengals vs. Bengals vs. Bengals	11/2 11/2 11/2 11/2 11/2 11/2 11/2 11/2
INT Return Yards TACKLES TACKLES Tackles Sacks SCORING Touchdowns Field Goals Made MISC, YARDS Yards From Scrimmage Combined Net Yards LONGEST PLAYS RUSHING RUSHING RUSHING RUSHING Pass Reception Fouchdown Run RECEIVING Pass Reception Fouchdown Run RECEIVING Pass Reception Fouchdown Run Form Scrimmage Touchdown Run RECEIVING Pass Reception Fouchdown Reception Fouc	1 34 14 3.0 2 4 4 116 170 36 19 57 24	James Pierre Levi Wallace T.J. Watt Damontae Kazee Levi Wallace Levi Wallace Levi Wallace Mirkah Fitzpatrick Cameron Sutton Mirkah Fitzpatrick Office Wallace Mirkah Fitzpatrick Mirkah Fitzpatrick Mirkah Fitzpatrick Alex Highsmith Aleilo Witherspoon Mirkah Fitzpatrick Alex Highsmith Najee Harris Kenny Pickett Matthew Winght Matthew Winght Matthew Winght Matthew Winght Najee Harris Steven Sims  Najee Harris Steven Sims  Najee Harris Najee Harris Pat Freiemuth George Pickens Kenny Pickett  Najee Harris	at Cots vs. Bengals vs. Bengals vs. Sengals vs. Saints vs. Saints vs. Saints vs. Saints vs. Saints vs. Jets vs. Jets vs. Patriots at Bengals vs. Jets vs. Jets vs. Jets vs. Petrona vs. Saints at Pengals vs. Dets vs. Bengals vs. Bengals vs. Bengals vs. Bengals vs. Bengals vs. Bengals vs. Saints at Bengals vs. Bengals	12/d 11/2/ 11/2 11/2 11/2 11/2 11/1 11/1

Lappet III Plants for To   31   Minish Finganton.   al Brogate	Kickoff Return Interception Return		teven Sims Iinkah Fitzpatrick	vs. Buccaneers vs. Jets	10/16
Peach   Peac					09/11
Preside place   11	KICKING				
Field Goal   99	Punt	69 F	ressley Harvin III	at Bills	10/09 09/18
Proposed   Proposed	Field Goal	59 (	ressley Harvin III thris Boswell	vs. Patriots vs. Jets	10/02
Record   170	Field Goal Attempt	59 (	hris Boswell	vs. Jets	10/02
Record   170					
Name		E HIGHS		OPPONENT	DATE
Raching Artury   27					
Rubbing Average	Rushing Yards Rushing Attempts				12/11 09/11
Augustion Taylor   at Colon	Rushing Average	8.7	Miles Sanders	at Eagles	10/30
Miles Sarders	Rushing Touchdowns	1			12/11
Junes Cook					10/30
Net Chubb   at Browns   Paristric   Var Pari			James Cook	at Bills	10/09
Comparison   Com			Breece Hall	vs. Jets	10/02 09/22
Pass Receptions				vs. Patriots	09/18
Receiving Yards	RECEIVING				
PASSING				at Bengals	09/11
Pass Attempted	Receiving Yards Touchdown Recentions				10/09
Passes Attempted   S3   Joe Burrow   at Bengals			A.J. Brown	at Eagles	10/30
Passet Completed   33   Joe Burrow   at Bengals					
Campletin Percentage	Passes Attempted	53	Joe Burrow	at Bengals	09/11
Passing Yards         424         Josh Allen         at Bills           Touchdom Passes         4         Joe Burrow         vs. Bengals           Touchdom Passes         4         Joe Malen         at Bills           Interceptions Thrown         4         Joe Burrow         at Bengals           PUNT RETURNS         V         Bengals           Part Returns         5         Treat Taylor         at Bengals           Pant Returns         5         Treat Taylor         at Bengals           RICKOFF RETURNS         W         Bengals           Kickoff Returns         5         Treat Taylor         at Bengals           Kickoff Returns         5         Treat Taylor         at Bengals           Rickoff Returns         6         Toomas Morstead         at Delphins           Putts Isside the 20         4         Toomas Morstead         at Delphins           Putts Isside the 20         4         Toomas Morstead         at Delphins           Interception Similar         at Bengals         at Delphins           Interception Similar         at Delphins         at Delphins           Interception Similar         at Delphins         at Delphins           Interception Similar         at Delphins         <	Completion Percentage		Joe Burrow	at Bengals at Fanles	09/11 10/30
Touchown Passes	Passing Yards	424	Josh Allen	at Bills	10/09
Jalen Hurts					10/09
Teter ceptions Thrown	Touchdown Passes	4			11/20
Punt Return			Josh Allen	at Bills	10/09
Punt Return Yards		4	Joe Burrow	at Bengals	09/11
Punt Return Yards		5	Trent Taylor	at Rongale	09/11
Rickoff Returns   5				at Bengals	09/11
Victor   V	KICKOFF RETURNS				
Punts			Trayveon Williams	vs. Bengals	11/20
Punts   6   Thomas Morstead   at Dolphins		124	Trayveon Williams	vs. Bengals	11/20
Punts   Access   S. 0. Sam Martin   at Billis		-	Thomas Maretand	et Delphine	10/23
Punting Average   \$5.0   Sam Martin   at Bills			Thomas Morstead  Thomas Morstead	at Dolphins	10/23
Interceptions Made		55.0	Sam Martin	at Bills	10/09
NIT Return Yards   33   Jevon Holland   at Dolphins					
Tackles	Interceptions Made	2 22	Lamarcus Joyner	vs. Jets	10/02 10/23
Tackles         15         Rasharn Evans         at Folions           Sacks         2.0         Yannick Makoue         at Colts           *** Type Hendrickson         vs. Bengals           *** SCORING           *** Touchdowns         3         Samje Perine         vs. Bengals           A.J. Brown         at Eagles           Field Goals Attempted         4         Ryan Succop         vs. Buccaneers           Field Goals Attempted         4         Ryan Succop         vs. Buccaneers           *** Hill Goals Attempted         4         Ryan Succop         vs. Buccaneers           *** Hill Goals Attempted         4         Ryan Succop         vs. Buccaneers           *** Hill Goals Attempted         4         Ryan Succop         vs. Buccaneers           *** Hill Goals Attempted         4         Ryan Succop         vs. Buccaneers           *** Hill Goals Attempted         4         Ryan Succop         vs. Buccaneers           *** Hill Goals Attempted         4         Ryan Succop         vs. Buccaneers           *** Proposition of Command Command         171         Gabe Davis         at Bills           *** Reception Fall From Summand		33	Sevon Honand	at bolphilis	10/23
Try Hendrickson   vs. Bengals		15	Rashaan Evans	at Falcons	12/04
Secont   S	Sacks	2.0			11/28
Semily   Parish   P					11/20
Touchdowns	SCORING		outon margrare	ur Edgico	10/00
Field Goals Attempted		3	Samaje Perine	vs. Bengals	11/20
Field Gals Made			A.J. Brown	at Eagles	10/30
Yards From Scrimmage         171         Gabe Davis         at Bills           Combined Net Yards         171         Gabe Davis         at Bills           OPPONENTS           RUSHING           Run From Scrimmage         44         J.K. Dobbins         vs. Ravens           Touchdown Run         24         James Cook         at Bills           RECEIVING           Pass Reception         98         Gabe Davis         at Bills           Touchdown Reception         98         Gabe Davis         at Bills           PASSING           PASSING           PASSING           Passing Long         98         Josh Allen         at Bills           Touchdown Pass Long         98         Josh Allen         at Bills           Touchdown Pass Long         98         Josh Allen         at Bills           FETURNS           Longest Opponent's Fumble Return         10         Avonte Maddox         at Eagles           Pant Return         16         Myles Bryant         vs. Partiots           Kickoff Return         99         Dallis Flowers         at Colts           Interception Return					10/16
Combined Net Yards         171         Gabe Davis         at Bills           OPPONENT           RUSHING           Rus From Scrimmage         44         J.K. Dobbins         vs. Ravens           Touchdown Run         24         James Cook         at Bills           RECEIVING           Pass Reception         98         Gabe Davis         at Bills           Touchdown Reception         98         Gabe Davis         at Bills           PASSING           Passing Long         98         Josh Allen         at Bills           Touchdown Pass Long         98         Josh Allen         at Bills           Touchdown Pass Long         98         Josh Allen         at Bills           Longest Opponent's Fumble Return         10         Avonte Maddox         at Eagles           Punt Return         16         Myles Byant         vs Patriotis           Kickoff Return         89         Dallis Flowers         at Colts           Interception Return         33         Jevon Holland         at Dolphins	MISC. YARDS				
OPPONENTS LONGEST PLAYS           RUSHING           Run From Scrimmage         44         J.K. Dobbins         vs. Ravens           Touchdown Run         24         James Cook         at Bills           RECEIVING           Pass Reception         98         Gabe Davis         at Bills           Touchdown Reception         98         Gabe Davis         at Bills           Passing Long         98         Josh Allen         at Bills           Touchdown Pass Long         98         Josh Allen         at Bills           Touchdown Pass Long         98         Josh Allen         at Bills           RETIURIS           Longest Opponent's Fumble Return         10         Avonte Maddoux         at Eagles           Very Part Outs         vs. Partiots           Kickoff Return         99         Dallis Frowers         at Colfs           Interception Return         33         Jevon Holland         at Dolphins	Yards From Scrimmage				10/09
Run From Scrimmage	Combined Net Yards	171	Gabe Davis	at Bills	10/09
Run From Scrimmage	OPPONENTS LONGEST PI	LAYS		OPPONENT	DATE
Run From Scrimmage         44         J.K. Dobbins         vs. Ravens           Touchdown Run         24         James Cook         at Bills           RECEIVING         V         at Bills           Pass Reception         98         Gabe Davis         at Bills           Touchdown Reception         98         Sabe Davis         at Bills           Passing Company         98         Josh Allen         at Bills           Touchdown Pass Long         98         Josh Allen         at Bills           Team In Interest Component's Fumble Return         10         Avonte Maddov         at Eagles           Very Part Return         15         Myles Bryant         vs. Partiots           Kickoff Neturn         99         Dalisi Frovers         at Colts           Interception Return         31         Jevon Holland         at Dolphins					
Touchdown Run   24   James Cook   at Bills	Run From Scrimmage	44		vs. Ravens	12/11
Pass Reception   98   Gabe Davis   at Bills	Touchdown Run	24	James Cook	at Bills	10/09
Touchdown Reception   98   Gabe Davis   at Bills	KLOLIVINO				
PASSING           Passing long         98         Josh Allen         at Bills           Touchdown Pass Long         98         Josh Allen         at Bills           RETURNS           Longest Opponent's Fumble Return         10         Avonte Maddox         at Eagles           Punt Return         16         Myles Bryant         vs. Patriots           Kickoff Return         89         Dallis Flowers         at Colts           Interception Return         33         Jevon Holland         at Dolphins           KICKING         KICKING	Pass Reception Touchdown Reception	98 98		at Bills at Bills	10/09
Passing Long         98         Josh Allen         at Bills           Touchdown Pass Long         98         Josh Allen         at Bills           RETURNS           Longest Opponent's Fumble Return         10         Avonte Maddox         at Eagles           Punt Return         16         Myles Byrant         v.v. Patriots           Kickoff Return         89         Dallis Flowers         at Colts           Interception Return         33         Jevon Holland         at Dolphins           KICKING         KICKING				ut omo	10/0:
Touchdown Pass Long   98	Passing Long				10/09
Longset Opponent's Fumble Return         10         Avonte Maddox         at Eugles           Paul Return         16         Myles Byrant         v. Patriots           Kickoff Return         89         Dallis Flomers         at Colts           Interception Return         33         Jevon Holland         at Dolphins           KICKING         ***         ***	Touchdown Pass Long	98	Josh Allen	at Bills	10/09
Punt Return         16         Myles Bryant         vs. Patriots           Kickoff Return         89         Dallis Flowers         at Colts           interception Return         33         Jevon Holland         at Dolphins           KICKING					
Kickoff Return 89 Dallis Flowers at Colts Interception Return 33 Jevon Holland at Dolphins KICKING					10/30
KICKING	Kickoff Return	89	Dallis Flowers	at Colts	11/28
ROUNTO		33	Jevon Holland	at Dolphins	10/23
Punt 65 Drue Chrisman vs. Bengals	Months	65	Drue Chrisman	us December	11/20
Punt         65         Drue Chrisman         vs. Bengals           Field Goal         59         Evan McPherson         at Bengals				vs. Bengals at Bengals	11/20
Field Goal Attempt 59 Chase McLaughlin at Colts	Field Goal Attempt	59	Chase McLaughlin	at Colts	11/28
Evan McPherson at Bengals			Evan McPherson	at Bengals	09/11

		2022 REGULAR SEASON BIG		ES			
DATE	OPPONENT	100-YARD PASS RE					
DATE	OPPONENT	PLAYER	REC.	YDS.	AVG.	LG	TD
10/2	vs. Jets	George Pickens	6	102	17.0	27	0
		300-YARD PASS					
DATE	OPPONENT	PLAYER	ATT.	YDS.	COMP.	LG	TD
10/9	at Bills	Kenny Pickett	52	327	34	29	0
		2022 OPPONENTS BIG YA					
DATE	ODDONENT	100-YARD PASS RE Player		WD 0	****		
DATE	OPPONENT		<b>REC.</b> 10	YDS. 129	AVG. 12.9	<b>LG</b> 24	<b>TD</b> 1
9/11	at Bengals	Ja'Marr Chase					1
9/18	vs. Patriots	Nelson Agholor	6	110	18.3	44T	1
9/22	at Browns	Amari Cooper	7	101	14.4	32	1
10/9	at Bills	Gabe Davis	3	171	57.0	98T	2
10/9	at Bills	Stefon Diggs	8	102	12.8	41	1
10/30	at Eagles	A.J. Brown	6	156	26.0	43	3
11/20	vs. Bengals	Tee Higgins	9	148	16.4	33	0
		100-YARD RUSH	HERS				
DATE	OPPONENT	PLAYER	ATT.	YDS.	AVG.	LG	TD
9/22	at Browns	Nick Chubb	23	113	4.9	36	1
12/11	vs. Ravens	J.K. Dobbins	15	120	8.0	44	1
		300-YARD PASS	SERS				
DATE	OPPONENT	PLAYER	ATT.	YDS.	COMP.	LG	TD
9/11	at Bengals	Joe Burrow	53	338	33	24	2
10/9	at Bills	Josh Allen	31	424	20	98T	4
11/20	vs. Bengals	Joe Burrow	39	355	24	33	4

			202	2 REGULAI	R SEASON - B	IG PASS PLA	YS (2	0+ YARDS)			
DATE	OPPONENT	QTR	STEELERS PLAYER	YDS.	DOWN	RESULT	QTR	OPP. PLAYER	YDS.	DOWN	RESULT
09/11	at Cincinnati	1	M. Trubisky -> P. Freiermuth	31	1-10-CIN 34	Field Goal	2	J. Burrow -> J. Chase	21	1-10-CIN 35	Field Goal
		2	M. Trubisky -> Z. Gentry	32	1-10-CIN 41	Touchdown	3	J. Burrow -> J. Chase	24	2-14-PIT 28	Touchdown
		5	M. Trubisky -> D. Johnson	25	1-10-PIT 20	Missed FG	4	J. Burrow -> T. Boyd	22	2-8-CIN 38	Interception
		5	M. Trubisky -> P. Freiermuth	26	3-1-PIT 29	Field Goal	5	J. Burrow -> H. Hurst	20	3-3-PIT 33	Missed FG
09/18	New England	2	M. Trubisky -> G. Pickens	23	1-10-PIT 25	End Half	2	M. Jones -> J. Meyers	24	3-26-NE 18	Punt
							2	M. Jones -> N. Agholor	44T	3-3-PIT 44	Touchdown
							3	M. Jones -> N. Agholor	25	1-10-NE 17	Punt
09/22	at Cleveland	1	M. Trubisky -> G. Pickens	36	2-3-PIT 46	Touchdown	3	J. Brissett -> A. Cooper	28	2-9-CLE 15	Field Goal
		2	M. Trubisky -> C. Claypool	20	1-10-PIT 37	End Half	4	J. Brissett -> A. Cooper	32	3-1-CLE 29	Touchdown
		4	M. Trubisky -> P. Freiermuth	26	1-10-PIT 33	Field Goal					
10/02	N.Y. Jets	2	M. Trubisky -> G. Pickens	26	2-16-PIT 19	Field Goal	1	Z. Wilson -> E. Moore	20	3-7-NYJ 33	Touchdown
		2	M. Trubisky -> P. Freiermuth	24	1-10-PIT 15	Punt	2	Z. Wilson -> E. Moore	28	2-7-PIT 44	Touchdown
		4	K. Pickett -> G. Pickens	26	3-3-PIT 43	Interception	2	Z. Wilson -> T. Conklin	26	2-10-NYJ 9	Punt
		4	K. Pickett -> G. Pickens	27	1-10-PIT 25	Interception	4	Z. Wilson -> G. Wilson	35	3-6-NYJ 23	Touchdown
							4	Z. Wilson -> C. Davis	22	4-7-PIT 39	Touchdown
10/09	at Buffalo	2	K. Pickett -> G. Pickens	29	3-5-BUF 49	Missed FG	1	J. Allen -> G. Davis	98T	3-10-BUF 2	Touchdown
		3	K. Pickett -> D. Johnson	23	1-10-PIT 25	Downs	1	J. Allen -> K. Shakir	31	2-10-BUF 35	Field Goal
		3	K. Pickett -> C. Claypool	20	3-8-PIT 42	Missed FG	2	J. Allen -> I. Hodgins	26	3-4-BUF 8	Interception
							2	J. Allen -> Q. Morris	26	3-11-BUF 33	Interception
							2	J. Allen -> G. Davis	62T	1-10-BUF 38	Touchdown
							2	J. Allen -> K. Shakir	20	2-7-BUF 26	Touchdown Touchdown
							4	J. Allen -> K. Shakir	24T	3-5-PIT 24	Touchdown
						Touchdown		J. Allen -> S. Diggs	41	1-10-BUF 35	Field Goal
10/16	Tampa Bay	4	M. Trubisky -> C. Heyward	45	3-6-PIT 44	End Game	1	T. Brady -> M. Evans	20	2-10-TB 41	Field Goal
		4	M. Trubisky -> C. Claypool	26	3-11-PIT 36	Ellu Gallie	3	T. Brady -> C. Godwin	22	2-15-TB 41	Field Goal
		_				T		T. Brady -> C. Godwin	28	2-7-TB 42	
10/23	at Miami	2	K. Pickett -> G. Pickens	30	2-14-PIT 10	Touchdown	1	T. Tagovailoa -> J. Waddle	20	2-19-MIA 20	Touchdown
		4	K. Pickett -> P. Freiermuth	21	4-6-PIT 32	Interception	2	T. Tagovailoa -> J. Waddle	25	2-5-MIA 40	Field Goal Field Goal
							2	T. Tagovailoa -> T. Sherfield T. Tagovailoa -> T. Hill	32 21	1-10-MIA 15 3-6-PIT 49	Field Goal
							3	T. Tagovailoa -> J. Waddle	25	3-6-PIT 49 3-2-MIA 36	Downs
10/00	- Dhiladalahia	1	If Distress D. Essissonals	01	0.7.0111.00	Touchdown	1				Touchdown
10/30	at Philadelphia	3	K. Pickett -> P. Freiermuth K. Pickett -> C. Claypool	21 25	2-7-PHI 39 1-20-PIT 27	Field Goal	2	J. Hurts -> A. Brown J. Hurts -> A. Brown	39T 27T	2-10-PIT 39 3-8-PIT 27	Touchdown
		3	K. Pickett -> C. Claypool	23	1-20-P11 27	r ieiu ouai	2	J. Hurts -> A. Brown	271 29T	1-10-PIT 29	Touchdown
							3	J. Hurts -> Z. Pascal	34T	1-10-PIT 34	Touchdown
							4	J. Hurts -> A. Brown	43	1-10-PHI 46	Touchdown
							4	G. Minshew -> Z. Pascal	23	3-3-PHI 19	End Game
11/13	New Orleans	3	K. Pickett -> D. Johnson	36	1-10-PIT 44	Field Goal		NONE			
11,10	nen oneano	4	K. Pickett -> J. Warren	26	2-8-NO 42	Touchdown		HONE			
11/20	Cincinnati	1	K. Pickett -> G. Pickens	22	2-5-PIT 40	Field Goal	1	J. Burrow -> H. Hurst	21	1-10-CIN 43	Field Goal
11/20	Omcilliati	2	K. Pickett -> G. Pickens	24T	3-9-CIN 24	Touchdown	i	J. Burrow -> J. Mixon	24	2-9-CIN 46	Touchdown
		2	K. Pickett -> P. Freiermuth	27	1-10-CIN 41	Field Goal	1	J. Burrow -> S. Perine	29T	2-9-PIT 29	Touchdown
		4	K. Pickett -> G. Pickens	33	3-4-PIT 28	Punt	2	J. Burrow -> T. Higgins	24	3-4-CIN 14	Touchdown
		4	K. Pickett -> G. Olszewski	31	1-10-CIN 40	Touchdown	3	J. Burrow -> T. Higgins	33	2-2-PIT 39	Touchdown
							4	J. Burrow -> T. Boyd	27	1-10-CIN 7	Touchdown
							4	J. Burrow -> T. Irwin	32	1-10-CIN 34	Touchdown
11/28	at Indianapolis	2	K. Pickett -> G. Pickens	35	1-10-PIT 21	Touchdown	3	M. Ryan -> J. Woods	28	3-6-PIT 35	Touchdown
	,						4	M. Ryan -> M. Pittman Jr.	28	1-10-IND 7	Downs
12/04	at Atlanta	2	K. Pickett -> P. Freiermuth	57	3-4-PIT 31	Touchdown	2	M. Mariota -> D. London	37	1-10-ATL 25	Field Goal
		2	K. Pickett -> D. Johnson	20	1-10-PIT 25	Field Goal					
12/11	Baltimore	1	M. Trubisky -> G. Pickens	42	1-10-BAL 49	Touchdown	1	T. Huntley -> D. Robinson	23	1-10-BAL 49	Field Goal
		2	M. Trubisky -> G. Pickens	25	1-10-PIT 36	Interception	2	T. Huntley -> D. Jackson	25	3-7-BAL 32	Field Goal
		4	M. Trubisky -> D. Johnson	37	2-10-PIT 25	Touchdown		,			
12/18	at Carolina		_		_	-		_			-
12/24	Las Vegas		-			-		_			
01/01	at Baltimore	-					-	-			-
01/08	Cleveland		-					-			-
TOTALS	Oicveialiu			-				1,418 (29.5), 9 TDS			
IUIALS		34 -	977 (28.7), 1 TDS				48 -	1,410 (23.5), 9 105			

			2	022 REG	ULAR SEASON - E	BIG RUN PLAYS	(10+ YA	ARDS)			
DATE	OPPONENT	QTR	STEELERS PLAYER	YDS.	DOWN	RESULT	QTR	OPP. PLAYER	YDS.	DOWN	RESULT
09/11	at Cincinnati	2	Chase Claypool	15	2-7-PIT 44	Touchdown	2	Joe Mixon	31	4-1-PIT 35	Field Goal
		4	Najee Harris	11	1-10-PIT 23	Punt	4	Joe Burrow	23	1-10-CIN 48	Downs
		5	Chase Claypool	12	1-10-PIT 45	Missed FG					= 10
09/18	New England	3	Gunner Olszewski	18	2-10-PIT 39	Touchdown	4	Damien Harris	16	1-10-PIT 43	End Game
09/22	at Cleveland	1	Najee Harris	10	1-10-CLE 48	Missed FG Touchdown	1	Nick Chubb	13	2-9-CLE 26	Punt
		2	Jaylen Warren Chase Claypool	10 11	2-6-CLE 44 2-9-CLE 26	Touchdown	2	Nick Chubb Kareem Hunt	36 11	1-10-PIT 48 2-7- 50	Touchdown Downs
		2	Najee Harris	10	1-10-CLE 15	Touchdown	4	Nick Chubb	16	1-10-PIT 39	Touchdown
10/02	N.Y. Jets	2	Jaylen Warren	14	2-7-PIT 48	Field Goal	2	Breece Hall	16	2-10-PIT 44	Interception
10/02	N.T. Jets	2	Najee Harris	13	1-10-NYJ 38	Field Goal	4	Breece Hall	16	1-10-PIT 17	Touchdown
		3	Najee Harris	16	1-10-PIT 32	Touchdown		Diccoc Hall	10		
10/09	at Buffalo	3	Kenny Pickett	10	2-10-BUF 24	Missed FG	1	Josh Allen	16	1-10-PIT 34	Field Goal
10,03	at barraro	4	Jaylen Warren	10	2-9-PIT 36	Downs	2	Devin Singletary	23	1-10-BUF 47	Touchdown
		4	Jaylen Warren	12	2-2-PIT 40	Downs	3	Josh Allen	21	3-4-BUF 45	Fumble
			•				4	James Cook	24T	1-10-PIT 24	Touchdown
10/16	Tampa Bay	1	Kenny Pickett	10	3-11-TB 21	Touchdown	1	Leonard Fournette	13	1-10-TB 28	Field Goal
		2	Najee Harris	14	2-4-PIT 25	Field Goal					
10/23	at Miami	2	Kenny Pickett	16	3-12-MIA 38	Touchdown	1	Raheem Mostert	12	1-10-PIT 35	Field Goal
		2	Najee Harris	12	1-10-MIA 22	Touchdown	1	Raheem Mostert	11	1-10-PIT 23	Field Goal
		3	Najee Harris	16	1-10-PIT 18	Punt	4	Raheem Mostert	12	2-1-MIA 24	Punt
10/30	at Philadelphia	1	Jaylen Warren	12	2-13-PIT 44	Touchdown	3	Miles Sanders	21	2-10-PHI 25	Touchdown
		1 2	Kenny Pickett	11	1-10-PHI 18	Touchdown Field Goal	3	Miles Sanders	10	1-10-PIT 44	Touchdown Punt
		3	Steven Sims	10 10	1-20-PIT 25	Field Goal	4	Miles Sanders Miles Sanders	14	3-24-PHI 39	Touchdown
		3	Jaylen Warren Najee Harris	18	2-5-PHI 27 1-10-PIT 24	Fumble	-	wiles Sanders	11T	1-10-PIT 11	Touchidown
		4	Steven Sims	11	2-9-PHI 47	Fumble					
		4	Jaylen Warren	19	2-16-PHI 42	Interception					
11/13	New Orleans	1	Najee Harris	36	2-3-PIT 44	Field Goal	2	Alvin Kamara	14	1-10-NO 34	Field Goal
,	new oncome	2	Kenny Pickett	12	1-10-PIT 29	End Half		/ III ramara			
		3	Kenny Pickett	23	1-10-PIT 15	Missed FG					
		3	George Pickens	22	1-10-NO 43	Missed FG					
		3	Najee Harris	10	1-10-PIT 34	Field Goal					
		4	Jaylen Warren	21	3-8-PIT 39	End Game					
11/20	Cincinnati	2	Kenny Pickett	14	3-3-CIN 33	Touchdown		NONE			
		2	Najee Harris	19T	2-10-CIN 19	Touchdown					
		4	Najee Harris	13	1-10-CIN 47	Punt					
11/28	at Indianapolis	1	Anthony McFarland	14	2-10-50	Field Goal	2	Jonathan Taylor	10	1-10-IND 25	Field Goal
		2	Jr.	16	1-10-IND 49	Field Goal	3	Jonathan Taylor	13	1-10-IND 43	Fumble
		4	Benny Snell Jr.	13	2-1-IND 37	Touchdown	4	Matt Ryan	14	2-17-PIT 40	Downs
			Benny Snell Jr.			F1 11 0 1	_				E: !! 0 !
12/04	at Atlanta	1	Steven Sims	10	2-7-PIT 31	Field Goal	2	Tyler Allgeier	20	1-10-ATL 26	Field Goal
		2	Najee Harris	13	2-4-ATL 40	Field Goal Field Goal	3	Cordarrelle Patterson	11 22	1-10-ATL 41	Touchdown Touchdown
		3	Najee Harris	14	1-10-PIT 45	rieiu Godi	3	Cordarrelle	22	1-10-PIT 48	Touchidown
								Patterson			
12/11	Baltimore	1	Kenny Pickett	13	2-7-PIT 26	Punt	1	J.K. Dobbins	44	1-10-PIT 48	Touchdown
12/11	Daltimore		itemity i lekett	10	2711120		2	Gus Edwards	16	1-10-BAL 41	Downs
							2	Tyler Huntley	11	2-16-PIT 49	Downs
							3	J.K. Dobbins	11	2-7-BAL 4	Punt
							4	J.K. Dobbins	14	1-10-PIT 46	Field Goal
12/18	at Carolina	-		-	-	-	-	-	-	-	-
12/24	Las Vegas	-	-	-		-		-	-	-	-
01/01	at Baltimore	-		-	-	-	-	-	-		-
01/08	Cleveland			_		-	-	-	_	_	-

01/08 Cleveland TOTALS 42 - 594 (14.1), 1 TDS 33 - 566 (17.2), 2 TDS

			RUSHES				RECEPTIO	NS			RETURNS		
DATE	OPPONENT	GAIN	PLAYER	QTR	RESULT	GAIN	PLAYER	QTR	RESULT	GAIN	PLAYER	QTR	<b>RESULT</b>
09/11	at Cincinnati	15	Chase Claypool	2	TD	31	Pat Freiermuth	1	FG	31t	Minkah Fitzpatrick (INT)	1	INT
		11	Najee Harris	4	Punt	32	Zach Gentry	2	TD				
		12	Chase Claypool	5	Miss FG	25	Diontae Johnson	5	Miss FG				
						26	Pat Freiermuth	5	FG				
09/18	New England	18	Gunner Olszewski	3	TD	23	George Pickens	2	Half				
09/22	at Cleveland	10	Najee Harris	1	Miss FG	36	George Pickens	1	TD				
		10	Jaylen Warren	2'	TD	20	Chase Claypool	2	Half				
		11	Chase Claypool	2'	TD	26	Pat Freiermuth	4	FG				
		10	Najee Harris	2	TD								
10/02	N.Y. Jets	14	Jaylen Warren	2'	FG	26	George Pickens	2	FG	34	Minkah Fitzpatrick (INT)	3	INT
		13	Najee Harris	2'	FG	24	Pat Freiermuth	2	Punt				
		16	Najee Harris	3	TD	26	George Pickens	4	INT				
			-			27	George Pickens	4	INT				
10/09	at Buffalo	10	Kenny Pickett	3	Miss FG	29	George Pickens	2	Miss FG				
		10	Jaylen Warren	4	Downs	23	Diontae Johnson	3	Downs				
		12	Jaylen Warren	4	Downs	20	Chase Claypool	3	Miss FG				
10/16	Tampa Bay	10	Kenny Pickett	1	TD	45	Connor Heyward	4	TD	89	Steven Sims (KR)	3	FG
		14	Najee Harris	2	FG	26	Chase Claypool	4	Game		,		
10/23	at Miami	16	Kenny Pickett	2'	TD	30	George Pickens	2	TD				
		12	Najee Harris	2'	TD	21	Pat Freiermuth	4	INT				
		16	Najee Harris	3	Punt								
10/30	at Philadelphia	12	Jaylen Warren	1'	TD	21	Pat Freiermuth	1	TD				
10,00	at i illiaacipilla	11	Kenny Pickett	1'	TD	25	Chase Claypool	3	FG				
		10	Steven Sims	2	FG		onace oraypoor	-					
		10	Jaylen Warren	3	FG								
		18	Najee Harris	3'	Fumble								
		11	Steven Sims	4'	Fumble								
		19	Jaylen Warren	4	INT								
11/13	New Orleans	36	Najee Harris	1	FG	36	Diontae Johnson	3	FG			+	
11/13	New Offeatis	12	Kenny Pickett	2	Half	26	Jaylen Warren	4	TD				
		23	Kenny Pickett	3'	Miss FG		Dayicii Walleli		''				
		22	George Pickens	3'	Miss FG								
		10	Najee Harris	3	FG								
		21	Jaylen Warren	4	Game								
11/20	Cincinnati	14	Kenny Pickett	2'	TD	22	George Pickens	1	FG	37	Steven Sims (KR)	1	TD
11/20	Ciricilliati	19t	Najee Harris	2'	TD	24t	George Pickens	2	TD	3,	Steven Sims (KK)	'	
		13	Najee Harris	4	Punt	27	Pat Freiermuth	2	FG				
		10	ivajee nams	7	l unt	33	George Pickens	4	Punt				
						31	Gunner Olszewski	4	TD				
11/28	at Indianapolis	14	Anthony McFarland Jr.	1	FG	35	George Pickens	2	TD			+	
11/20	at iliulaliapolis	16	Benny Snell Jr.	2	FG	33	George Fickers	2	10				
		13	Benny Snell Jr.	4	TD								
12/04	at Atlanta	10	Steven Sims	1'	FG	57	Pat Freiermuth	2	TD				
12/04	at Atlanta	13		2'	FG	20	Diontae Johnson	2	FG				
		14	Najee Harris	3	FG	20	Diontae Jonnson	4	FG				
10/11	D. III	13	Najee Harris	1	Punt	42	D: 1	1	TD			-	
12/11	Baltimore	13	Kenny Pickett	'	Punt		George Pickens	2					
						25	George Pickens		INT				
						37	Diontae Johnson	4	TD			-	
12/18	at Carolina	-	-		-	-	-				-	-	-
12/24	Las Vegas	-	-		-	-	-	-			-		-
01/01	at Baltimore		-			-	-	-			-		
01/08	Cleveland		-				-						

<sup>&#</sup>x27; - result within the same drive

			STEELERS OPPONENTS RUSHES				RECEPTION				RETURNS		
ATE	OPPONENT	CAIN	PLAYER	OTR	RESULT	CAIN	PLAYER		RESULT	CAIN	PLAYER	ОТВ	RESUL
9/11	at Cincinnati	31	Joe Mixon	2	FG	21	Ja'Marr Chase	2	FG	GAIN	PLATER	VIK	KESUL
19/11	at Cilicilliati	23	Joe Burrow	4	Downs	24	Ja'Marr Chase	3	TD				
		20	JUE BUILDW	7	DOWNS	22	Tyler Boyd	4	INT				
						20	Hayden Hurst	5	Miss FG				
9/18	New England	16	Damien Harris	4	Game	24	Jakobi Meyers	2	Punt	37	Kyle Dugger (KR)	2	Punt
15/10	ivew Liigialiu	10	Dailliell Hallis	7	Guine	44t	Nelson Agholor	2	TD	٥,	Kyle Dugger (KK)	-	1 dine
						25	Nelson Agholor	3	Punt				
9/22	at Cleveland	13	Nick Chubb	1	Punt	28	Amari Cooper	3	FG				
19/22	at Glevelallu	36	Nick Chubb	i	TD	32	Amari Cooper	4	TD				
		11	Kareem Hunt	2	Downs	52	Alliali Goopei	"	10				
		16	Nick Chubb	4	TD								
0/02	N.Y. Jets	16	Breece Hall	2	INT	20	Elijah Moore	1'	TD				
0,02	14.1.0003	16	Breece Hall	4	TD	28	Elijah Moore	2'	TD				
			Diccoc Hall			26	Tyler Conklin	2	Punt				
						35	Garrett Wilson	4'	TD				
						22	Corey Davis	4	TD				
0/09	at Buffalo	16	Josh Allen	1	FG	98t	Gabe Davis	1	TD	34	Khalil Shakir (KR)	1	FG
0,00	a. Duridio	23	Devin Singletary	2	TD	31	Khalil Shakir	i	FG	١.	Tanam onakii (Kit)	1.	
		21	Josh Allen	3	Fumble	26	Isaiah Hodgins	2'	INT				
		24t	James Cook	4	TD	26	Ouintin Morris	2'	INT				
			ounico ocon			62t	Gabe Davis	2	TD				
						20	Khalil Shakir	2'	TD				
						24t	Khalil Shakir	2'	TD				
						41	Stefon Diggs	4	TD				
0/16	Tampa Bay	13	Leonard Fournette	1	FG	20	Mike Evans	1	FG				
0,10	rampa bay		Econara i odinette			22	Chris Godwin	1	FG				
						28	Chris Godwin	3	FG				
10/23	at Miami	12	Raheem Mostert	1'	FG	20	Jaylen Waddle	1	TD	33	Jevon Holland (INT)	4	INT
		11	Raheem Mostert	1'	FG	25	Jaylen Waddle	1	FG		(,		
		12	Raheem Mostert	4	Punt	32	Trent Sherfield	2'	FG				
						21	Tyreek Hill	2'	FG				
						25	Jaylen Waddle	3	Downs				
10/30	at Philadelphia	21	Miles Sanders	3'	TD	39t	A.J. Brown	1	TD				
		10	Miles Sanders	3'	TD	27t	A.J. Brown	2	TD				
		14	Miles Sanders	3	Punt	29t	A.J. Brown	2	TD				
		11t	Miles Sanders	4	TD	34t	Zach Pascal	3	TD				
						43	A.J. Brown	4	TD				
						23	Zach Pascal	4	Game				
11/13	New Orleans	14	Alvin Kamara	2	FG					31	Rashid Shaheed (KR)	2	Punt
11/20	Cincinnati					21	Hayden Hurst	1	FG	42	Trayveon Williams (KR)	3	FG
						24	Joe Mixon	1'	TD		' ' '		
						29t	Samaje Perine	1'	TD				
						24	Tee Higgins	2	TD				
						33	Tee Higgins	3	TD				
						27	Tyler Boyd	4'	TD				
						32	Trenton Irwin	4	TD				
11/28	at Indianapolis	10	Jonathan Taylor	2	FG	28	Jelani Woods	3	TD	33	Isaiah Rodgers Sr. (KR)	1	INT
		13	Jonathan Taylor	3	Fumble	28	Michael Pittman Jr.	4	Downs	45	Isaiah Rodgers Sr. (KR)	2	Miss F
		14	Matt Ryan	4	Downs					89	Dallis Flowers (KR)	3	TD
2/04	at Atlanta	20	Tyler Allgeier	2	FG	37	Drake London	2	FG				
		11	Cordarrelle Patterson	3'	TD								
		22	Cordarrelle Patterson	3	TD								
2/11	Baltimore	44	J.K. Dobbins	1	TD	23	Demarcus Robinson	1	FG				
		16	Gus Edwards	2'	Downs	25	DeSean Jackson	2	FG				
		11	Tyler Huntley	2'	Downs								
		11	J.K. Dobbins	3	Punt								
		14	J.K. Dobbins	4	FG								
2/18	at Carolina						-		-		-	-	-
2/24	Las Vegas				-		-		-		-		
1/01	at Baltimore		-				-		-		-	-	-
1/08	Cleveland					-					-		

<sup>01/08</sup> Cleveland
' - result within the same drive

	2022 REGULAI	R SEASON	- 30+ Y	ARD KICKOFF/10+ YA	ARD PUI	NT/10+ YARD B	LOCKED KICI	K RET	URNS/2	0+ YARD INTERCEPT	ION/10+	YARD FUMBL	E
DATE	OPPONENT	QTR F	RETURN	STEELERS PLAYER	YDS.	DOWN	RESULT	QTR	RETURN	OPP. PLAYER	YDS.	DOWN	RESULT
09/11	at Cincinnati	1 4	INT Punt	Minkah Fitzpatrick Gunner Olszewski	<b>31T</b> 20	PIT 35 CIN 45	Field Goal Field Goal	3	Punt	Trent Taylor	10	PIT 46	Touchdown
09/18	New England			NONE				2	KO	Kyle Dugger	37	PIT 20	Punt
								2	Punt	Myles Bryant	16	NE 26	Touchdown
09/22	at Cleveland			NONE						NONE			
10/02	N.Y. Jets	2	INT	Cameron Sutton	26	PIT 30	Field Goal			NONE			
		3	INT	Minkah Fitzpatrick	34	NYJ 4	Touchdown						
		3	Punt	Gunner Olszewski	10	PIT 18	Touchdown						
10/09	at Buffalo			NONE				1	KO	Khalil Shakir	34	BUF 35	Punt
10/16	Tampa Bay	3	KO	Steven Sims	89	PIT 35	Field Goal			NONE			
		3	Punt	Steven Sims	24	PIT 48	Punt						
10/23	at Miami	4	Punt	Gunner Olszewski	10	PIT 23	Punt	4	INT	Jevon Holland	33	PIT 49	Punt
10/30	at Philadelphia	2	Punt	Steven Sims	10	PIT 22	Punt	4	FUM	Avonte Maddox	10	PHI 46	Touchdown
11/13	New Orleans			NONE				2	KO	Rashid Shaheed	31	PIT 11	Punt
11/20	Cincinnati	1	Punt	Steven Sims	10	PIT 5	Punt	1	Punt	Trent Taylor	11	CIN 43	Field Goal
		2	KO	Steven Sims	37	PIT 35	Touchdown	3	KO	Trayveon Williams	42	CIN 35	Punt
11/28	at Indianapolis	1	Punt	Steven Sims	18	PIT 39	Field Goal	1	KO	Isaiah Rodgers Sr.	33	IND 38	Punt
								3	KO	Isaiah Rodgers Sr.	45	PIT 35	Touchdown
								3	KO	Dallis Flowers	89	IND 35	Punt
12/04	at Atlanta			NONE						NONE			
12/11	Baltimore			NONE						NONE			
12/18	at Carolina			-		-			-			-	
12/24	Las Vegas	-		-			-			-		-	-
01/01	at Baltimore			-		-				-		-	
01/08	Cleveland			-		-				-			-

TOTALS 12 - 319 (26.6), 1 TDS 12 - 391 (32.6), 0 TDS

											2022	REGUL	A	R SE	AS	NC									
W	EEK 1	: ST	EELE	RS 23, BEI	NGALS	20																SE	PTE	MBER	11, 2022
	<b>≫ 5</b> 77	EELE	RS											er BE	NGAL										
#	RECD	LOST	POSS	OBTAINED	BEGAN	PLAYS	YDS	PEN	NET	1ST	ENDED	GIVEN UP		RECD	LOST	POSS	OBTAINED	BEGAN	<b>PLAYS</b>	YDS	PEN	NET	1ST	ENDED	GIVEN UP
1	15:00	13:31	1:29	Kickoff	PIT 25	3	9	0	9	0	PIT 34	Punt	1	13:31	12:43	0:48	Punt	CIN 22	2	-5	0	-5	0	CIN 17	Interception
2	07:17	05:47	1:30	Kickoff	PIT 25	3	5	0	5	0	PIT 30	Punt	2	12:43	07:17	5:26	Kickoff	CIN 25	10	34	0	34	3	PIT 41	Field Goal
3	04:22	2 02:25 1:57 Fumble CIN 34 5 32 0 32 1 CIN 2 Field Goal 3 05 8 08:46 4:22 Interception PIT 41 7 57 2 59 4 CIN 1 Touchdown 4 02															Punt	CIN 35	3	1	-2	-1	1	CIN 43	Fumble
4	13:08	B 08:46 4:22 Interception PIT 41 7 57 2 59 4 CIN 1 Touchdown 4 02															Kickoff	CIN 25	9	36	0	36	3	PIT 39	Interception
5	05:24	4 04:01 1:23 Interception PIT 8 3 6 0 6 0 PIT 14 Punt 5 08															Kickoff	CIN 25	6	32	0	32	2	PIT 43	Interception
6	00:14	14 00:00 0:14 Kickoff PIT 25 1 -1 0 -1 0 PIT 25 End Half 6 0-															Punt	CIN 35	9	62	-5	57	2	PIT 8	Field Goal
7	12:57	10:25	2:32	Punt	PIT 9	6	7	0	7	1	PIT 16	Punt	7	15:00	12:57	2:03	Kickoff	CIN 25	3	8	0	8	0	CIN 33	Punt
8	04:41	00:21	4:20	Kickoff	PIT 25	6	23	-10	13	1	PIT 38	Punt	8	10:25	04:41	5:44	Punt	PIT 46	9	46	0	46	4	PIT 2	Touchdown
9	13:21	11:13	2:08	Punt	CIN 45	7	15	0	15	1	CIN 30	Field Goal	9	00:21	13:21	2:00	Punt	CIN 9	3	6	0	6	0	CIN 15	Punt
10	08:16	06:05	2:11	Interception	PIT 23	4	17	0	17	1	PIT 40	Punt	10	11:13	08:16	2:57	Kickoff	CIN 25	8	39	0	39	2	PIT 36	Interception
11	01:51	01:27	0:24	Downs	PIT 17	3	2	0	2	0	PIT 19	Punt	11	06:05	01:51	4:14	Punt	CIN 30	12	62	6	68	5	PIT 2	Downs
12	00:02	00:00	0:02	Kickoff		0	0	0	0	0		End Half	12	01:27	00:02	1:25	Punt	CIN 40	9	49	11	60	5	PIT 6	Touchdown
13	10:00	08:21	1:39	Kickoff	PIT 25	3	7	0	7	0	PIT 32	Punt	13	08:21	03:33	4:48	Punt	CIN 25	9	52	12	64	4	PIT 11	Missed FG
14	03:33	02:22	1:11	Missed FG	PIT 20	6	43	0	43	2	CIN 37	Missed FG	14	02:22	00:56	1:26	Missed FG	CIN 45	5	5	0	5	1		Punt
15	00:56	00:00	0:56	Punt	PIT 20	8	45	0	45	2	CIN 35	Field Goal	П												

٧	VEEK	2: ST	EELE	RS 14, P <i>A</i>	TRIOT	TS 17																SEF	TEI	MBER	18, 2022
П														🔫 PA											
				OBTAINED	BEGAN	PLAYS	YDS	PEN	NET	1ST	ENDED	GIVEN UP	#				OBTAINED	BEGAN	PLAYS	YDS	PEN	NET	1ST	ENDED	GIVEN UP
1	15:00	13:27	1:33	Kickoff	PIT 25			0	6	0	PIT 31	Punt	1	13:27	06:42	6:45	Punt	NE 20	13	76	-5	71	4	PIT 9	Field Goal
2	06:42	01:38	5:04	Kickoff	PIT 25	9	33	0	33	3	NE 42	Interception	01:38	00:42	0:56	Interception	NE 39	3	5	0	5	0	NE 44	Interception	
3	00:42	08:35	7:07	Interception	PIT 34		53	-5	48	4	NE 18	Field Goal	08:35	06:25	2:10	Kickoff	NE 34		28	-20		0	NE 42	Punt	
4	06:25	03:08	3:17	Punt	PIT 20	6	20	-5	15	1	PIT 35	Punt	4	03:08	00:22	2:46	Punt	NE 26	8	74	0	74	3	PIT 44	Touchdown
5	00:22	00:00	0:22	Kickoff	PIT 25	4	19	0	19	1	PIT 44	End Half	5	15:00	09:17	5:43	Kickoff	NE 25	11	46	-5	41	3	PIT 34	Missed FG
6	09:17	05:44	3:33	Missed FG	PIT 42	7	25	0	25	2	NE 33	Field Goal	6	05:44	03:58	1:46	Kickoff	NE 17	4	31	-5	26	1	NE 43	Punt
7	02:47	14:58	2:49	Kickoff	PIT 25	9	75	0	75	5	NE 8	Touchdown	7	03:58	02:47	1:11	Muffed Punt	PIT 10	3	10	0	10	1	PIT 2	Touchdown
8	10:49	09:40	1:09	Punt	PIT 11	3	4	0	4	0	PIT 15	Punt	8	14:58	10:49	4:09	Kickoff	NE 28	7	42	-10	32	2	PIT 40	Punt
9	08:03	06:33	1:30	Punt	PIT 20	3	8	0	8	0	PIT 28	Punt	9	09:40	08:03	1:37	Punt		3	8	0	8	0	PIT 42	Punt
													10	06:33	00:00	6:33	Punt	NE 30	13	56	-10	46	4	PIT 21	End Game

١	VEEK 3	3: STI	EELEI	RS 17, BR	OWNS	29																SEF	TEI	MBER:	22, 2022
	<b>ॐ 5</b> ∏	BELE												i B											
#	RECD	LOST	POSS	OBTAINED	BEGAN			PEN	NET	1ST	ENDED	GIVEN UP	#	RECD	LOST	POSS	OBTAINED	BEGAN	PLAYS	YDS	PEN	NET	1ST	ENDED	GIVEN UP
1	13:00	11:04	1:56	Punt	PIT 20	4	18	0	18	1	PIT 38	Punt	1	15:00	13:00	2:00	Kickoff	CLE 25	5	14	0	14	1	CLE 39	Punt
2	08:37	05:55	2:42	Punt	CLE 48	5	16	0	16	1	CLE 32	Missed FG	2	11:04	08:37	2:27	Punt	CLE 23	3	-5	5	0	0	CLE 23	Punt
3	02:54	14:55	2:59	Kickoff	PIT 25	7	75	0	75	4	CLE 5	Touchdown	3	05:55	02:54	3:01	Missed FG	CLE 40	7	60	0	60	3	PIT 11	Touchdown
4	08:58	03:50	5:08	Kickoff	PIT 25	10	75	0	75	6	CLE 1	Touchdown	4	14:55	08:58	5:57	Kickoff	CLE 21	12	79	0	79	6	PIT 7	Touchdown
5	00:30	00:00	0:30	Downs	PIT 32	4	20	5	25	2	CLE 43	End Half	5	03:50	00:30	3:20	Kickoff	CLE 12	9	57	0	57	3	PIT 31	Downs
6	15:00	09:33	5:27	Kickoff	PIT 16	10	43	-5	38	3	CLE 46	Punt	6	09:33	02:31	7:02	Punt	CLE 14	14	80	-10	70	4	PIT 16	Field Goal
7	02:31	01:04	1:27	Kickoff	PIT 25	3	7	0	7	0	PIT 32	Punt	7	01:04	09:29	6:35	Punt	CLE 20	11	80	0	80	4	PIT 1	Touchdown
8	09:29	08:32	0:57	Kickoff	PIT 25	3	0	-5	-5	0	PIT 20	Punt	8	08:32	05:29	3:03	Punt	CLE 39	5	9	0	9	1	CLE 48	Punt
9	05:29	04:18	1:11	Punt	PIT 6	3	4	0	4	0	PIT 10	Punt	9	04:18	03:13	1:05	Punt	CLE 49	3	-7	0	-7	0	CLE 42	Punt
1	0 03:13	01:48	1:25	Punt	PIT 20	7	59	4	63	3	CLE 17	Field Goal	10	01:48	00:09	1:39	Kickoff	PIT 46	3	9	0	9	0	PIT 37	Punt
1	1 00:09	00:00	0:09	Punt	PIT 4	1	-2	0	-2	0	PIT 4	Fumble	г												

W	EEK 4	1: ST	EELE	RS 20, JE1	TS 24																		00	TOBER	2, 2022
	<b>∌ 5</b> 7													🖘 <mark>🎩</mark>											
#	RECD	LOST	<b>POSS</b>	OBTAINED	BEGAN	PLAYS	YDS	PEN	NET	1ST	ENDED	GIVEN UP		RECD	LOST	POSS	OBTAINED	BEGAN	PLAYS	YDS	PEN	NET	1ST	ENDED	GIVEN UP
1	15:00	09:57	5:03	Kickoff	PIT 25	8	35	-5	30	2	NYJ 45	Punt	1	09:57	07:41	2:16	Punt	NYJ 9	3	9	0	9	0	NYJ 18	Punt
2	07:41	07:35	0:06	Punt	PIT 23	1	0	0	0	0	PIT 23	Interception	2	07:35	04:03	3:32	Interception	PIT 36	7	16	0	16	1	PIT 20	Field Goal
3	04:03	02:05	1:58	Kickoff	PIT 25	3	9	0	9	0	PIT 34	Punt	3	02:05	12:37	4:28	Punt	NYJ 30	9	70	0	70	4	PIT 2	Touchdown
4	12:37	08:30	4:07	Kickoff	PIT 25	10	52	-10	42	3	NYJ 33	Field Goal	4	08:30	07:33	0:57	Kickoff	NYJ 40	3	2	0	2	0	NYJ 42	Punt
5	07:33	05:22	2:11	Punt	PIT 15	4	21	-5	16	1	PIT 31	Punt	5	05:22	03:43	1:39	Punt	NYJ 9	5	22	0	22	1	NYJ 31	Punt
6	03:43	02:32	1:11	Punt	PIT 34	3	-10	-5	-15	0	PIT 19	Punt	6	02:32	00:20	2:12	Punt	NYJ 46	7	20	5	25	2	PIT 29	Interception
7	00:20	00:00	0:20	Interception	PIT 30	3	14	15	29	2	NYJ 41	Field Goal	7	15:00	13:53	1:07	Kickoff	NYJ 25	3	1	0	1	0	NYJ 26	Punt
8	13:53	10:59	2:54	Punt	PIT 22	6	14	15	29	2	NYJ 49	Interception	8	10:59	08:45	2:14	Interception	NYJ 11	4	19	0	19	1	NYJ 30	Interception
9	08:45	07:18	1:27	Interception	NYJ 4	3	4	0	4	1	NYJ 1	Touchdown	9	07:18	05:07	2:11	Kickoff	NYJ 25	6	28	-5	23	1	NYJ 48	Punt
	05:07			Punt	PIT 18	12	87	-5	82	6	NYJ 2	Touchdown	10	13:36	07:31	6:05	Kickoff	NYJ 19	11	91	-10	81	4	PIT 5	Touchdown
11	07:31	03:34	3:57	Kickoff	PIT 25	7	39	0	39	2	NYJ 36	Interception	11	03:34	00:16	3:18	Interception	NYJ 35	10	70	-5	65	5	PIT 2	Touchdown
12	00:16	00:00	0:16	Kickoff	PIT 25	2	27	0	27	1	NYJ 48	Interception													

W	EEK !	5: ST	EELE	RS 3, BILL	S 38																		OC	TOBEF	R 9, 2022
	<b>≫ 5</b> T	EELE	RS											<b>≈</b> 311	LS										
#	RECD	LOST	POSS	OBTAINED	BEGAN	PLAYS	YDS	PEN	NET	1ST	ENDED	GIVEN UP	#	RECD	LOST	POSS	OBTAINED	BEGAN	PLAYS	YDS	PEN	NET	1ST	ENDED	<b>GIVEN UP</b>
1	11:56	05:38	6:18	Missed FG	PIT 39	12	50	0	50	4	BUF 11	Field Goal	1	15:00	13:56	1:04	Kickoff	BUF 2	3	98	0	98	1	BUF 2	Touchdow
2	02:41	00:34	2:07	Kickoff	PIT 25	3	14	-10	4	0	PIT 29	Punt	2	13:56	11:56	2:00	Muffed Kickoff	PIT 21	4	0	-10	-10	0	PIT 31	Missed FG
3	11:25	09:39	1:46	Interception	PIT 20	3	8	0	8	0	PIT 28	Punt	3	05:38	02:41	2:57	Kickoff	BUF 35	7	48	0	48	2	PIT 17	Field Goal
4	09:29	07:53	1:36	Kickoff	PIT 25	3	2	0	2	0	PIT 27	Punt	4	00:34	11:25	4:09	Punt		9	78	-1	77	3	PIT 21	Interception
5	07:20	03:39	3:41	Kickoff	PIT 25	9	60	0	60	3	BUF 15	Missed FG	5	09:39	09:29	0:10	Punt	BUF 38	1	62	0	62	1	BUF 38	Touchdow
6	01:02	00:15	0:47	Kickoff	PIT 27	2	5	5	10	1	PIT 37	Interception	6	07:53	07:20	0:33	Punt	BUF 47	2	38	15	53	3	PIT 15	Touchdow
7	15:00	10:38	4:22	Kickoff	PIT 25	8	48	7	55	3	BUF 20	Downs	7	03:39	01:02	2:37	Missed FG	BUF 23	8	77	0	77	4	PIT 24	Touchdow
8	05:19	00:00	5:19	Fumble	PIT 20	10	73	-20	53	4	BUF 27	Missed FG	8	00:15	00:00	0:15	Interception	BUF 38	2	-1	-5	-6	0	BUF 33	End Half
9	14:03	10:16	3:47	Kickoff	PIT 25	10	45	0	45	4	BUF 30	Downs	9	10:38	05:19	5:19	Downs	BUF 20	10	75	4	79	5	PIT 1	Fumble
10	08:26	07:27	0:59	Punt	PIT 20	3	0	0	0	0	PIT 20	Punt	10	15:00	14:03	0:57	Missed FG	BUF 35	2	65	0	65	2	PIT 24	Touchdow
11	06:26															1:50	Downs	BUF 30	3	9	0	9	0	BUF 39	Punt
														07:27			Punt	BUF 46		5	0	5	0	PIT 49	

I	WEEK	6: ST	EELEI	RS 20, BU	ICCAN	EERS '	18															(	СТ	OBER	16, 2022
ı														<b>9</b> 🕕											
1	# RECI	LOST	POSS	OBTAINED	BEGAN	PLAYS	YDS	PEN	NET	1ST	ENDED	GIVEN UP	#		LOST	POSS	OBTAINED	BEGAN	PLAYS	YDS	PEN	NET	1ST	ENDED	GIVEN UP
Γ	1 14:0:	07:38	6:24	Punt	PIT 34	11	56	10	66	5	TB 6	Touchdown	1	15:00			Kickoff	TB 25	3	1	0	1	0	TB 26	Punt
ı	2 02:5	01:25	1:25		PIT 13		-9	0	-9	0	PIT 4	Punt		07:38			Kickoff	TB 28	12	55	5	60	4	PIT 12	Field Goal
Γ	3 11:0	04:07	6:54		PIT 19		54	-10	44	3	TB 37	Field Goal	3	01:25	11:01		Punt	TB 46	11	50	-5	45	4	PIT 9	Field Goal
-	4 02:4	02:02	Punt	PIT 26	3	PIT 28	Punt	4	04:07	02:42	1:25	Kickoff	TB 25	3	8	0	8	0	TB 33	Punt					
	5 00:4	00:23	0:23	Punt	PIT 14	3	PIT 15	Punt	5	02:02	00:46	1:16	Punt	TB 25	5	9	0	9	1	TB 34	Punt				
ľ	6 15:0	13:55	Kickoff	TB 12	4	TB 7	Field Goal	6	00:23	00:00	0:23	Punt	TB 49	4	15	0	15	1	PIT 36	Field Goal					
	7 07:2	04:14	3:10	Kickoff	PIT 25	6	26	-10	16	1	PIT 41	Punt	7	13:55	07:24	6:31	Kickoff	TB 25	14	64	5	69	5	PIT 6	Field Goal
-	8 02:0	02:07 00:30 1:37 Punt PIT 48 3 5 0 5 0 TB 47 Punt													02:07	2:07	Punt	TB 15	3	16	-7	9	0	TB 24	Punt
Γ	9 13:3	09:55	3:43	Punt	PIT 29	8	71	0	71	3	TB 6	Touchdown	9	00:30	13:38	1:52	Punt	TB 17	3	8	0	8	0	TB 25	Punt
ı	10 04:3	00:00	4:38	Kickoff	PIT 25	10	46	0	46	3	TB 27	End Game	10	09:55	04:38	5:17	Kickoff	TB 27	14	78	-5	73	5	PIT 11	Touchdown

٧	VEEK :	7: ST	EELEI	RS 10, DC	LPHIN	IS 16																C	СТ	OBER:	23, 2022
П													-	<b>ℱ</b> [] []											
#	RECD	LOST	POSS	OBTAINED	BEGAN	PLAYS	YDS	PEN	NET	1ST	ENDED	GIVEN UP			LOST		OBTAINED	BEGAN	PLAYS	YDS	PEN	NET	1ST	ENDED	GIVEN UP
1	10:45	09:31	1:14	Kickoff	PIT 25	3	7	0	7	0	PIT 32	Punt	1	15:00	10:45	4:15	Kickoff	MIA 29	9	76	-5	71	5	PIT 8	Touchdown
2	05:32	04:39	0:53	Kickoff	PIT 25	2	6	0	6	0	PIT 31	Interception	2	09:31	05:32	3:59	Punt	MIA 35	8	59	0	59	3	PIT 6	Field Goal
3	02:27	11:44	5:43	Kickoff	PIT 25	12	48	0	48	3	MIA 27	Field Goal	04:39	02:27	2:12	Interception	MIA 47	7	30	0	30	2	PIT 23	Field Goal	
4	09:19	01:50	7:29	Punt	PIT 14	13	96	-10	86	6	MIA 7	Touchdown	11:44	09:19	2:25	Kickoff	MIA 25	6	15	0	15	1	MIA 40	Punt	
5	00:02	00:00	0:02	Kickoff		0	0	0	0		End Half	01:50	00:02	1:48	Kickoff	MIA 15	8	66	-10	56	2	PIT 29	Field Goal		
6	15:00	12:48	2:12	Kickoff	PIT 27	3	-2	0	-2	0	PIT 25	Punt	6	12:48	08:37	4:11	Punt	MIA 28	8	58	0	58	2	PIT 14	Downs
7	08:37	06:18	2:19	Downs	PIT 15	5	21	0	21	1	PIT 36	Punt	7	06:18	04:48	1:30	Punt	MIA 21	3	3	0	3	0	MIA 24	Punt
8	04:48	01:57	2:51	Punt	PIT 39	3	10	-15	-5	0	PIT 34	Punt	8	01:57	00:37	1:20	Punt	MIA 30	3	9	0	9	0	MIA 39	Punt
9	00:37	13:54	1:43	Punt	PIT 18	4	25	0	25	1	PIT 43	Punt	9	13:54	11:53	2:01	Punt	MIA 12	4	22	0	22	1	MIA 34	Punt
10	11:53															2:19	Punt	MIA 15	5	28	0	28	1	MIA 43	Punt
11	07:56	02:57	4:59	Punt	PIT 18	12	62	-10	52	5	MIA 30	Interception	11	02:57	02:31	0:26	Interception	PIT 49	3	7	0	7	0	PIT 42	Punt
13	02:31	00:18	2:13	Punt	PIT 13	10	62	0	62	3	MIA 25	Interception	12	00:18	00:00	0:18	Interception	MIA 20	1	-1	0	-1	0	MIA 20	End Game

I	WE	EK 8	: STI	ELE	RS 13, E <i>A</i>	AGLES	35																(	CT	OBER	30, 2022
ı	•													-	Ø 🔥											
ı	F F	RECD	LOST	POSS	OBTAINED	BEGAN	PLAYS	YDS	PEN	NET	1ST	ENDED	GIVEN UP		RECD	LOST	POSS	OBTAINED	BEGAN	PLAYS	YDS	PEN	NET	1ST	ENDED	GIVEN UP
Г	1 1	5:00	13:09	1:51	Kickoff	PIT 25	3	-7	0	-7	0	PIT 18	Punt	1	13:09	09:23	3:46	Punt	PHI 32	9	68	0	68	3	PIT 39	Touchdown
	2 0	9:23	01:57	7:26	Kickoff	PIT 25	13	84	6	PHI 1	Touchdown	2	01:57	12:48	4:09	Kickoff	PHI 21	11	74	5	79	4	PIT 27	Touchdown		
П	3 1	2:48	10:02	2:46	Kickoff	PIT 17	3	6	0	PIT 18	Punt	3	10:02	07:47	2:15	Punt	PHI 39	3	0	0	0	0	PHI 39	Punt		
	1 0	7:47	07:22	0:25	Punt	PIT 22	3	0	0	PIT 22	Punt	4	07:22	06:13	1:09	Punt	PHI 40	3	60	0	60	3	PIT 29	Touchdown		
1	5 0	06:13	01:02	5:11	Kickoff	PIT 35	12	55	3	PHI 20	Field Goal	5	01:02	00:25	0:37	Kickoff	PHI 35	4	-1	0	-1	1	PHI 34	Punt		
ı	5 0	0:25	00:00	0:25	Punt	PIT 22	2	-9	0	-9	0	PIT 24	End Half	6	15:00	12-53	2:07	Kickoff	PHI 25	5	75	0	75	4	PIT 34	Touchdown
ď	7 1	2-53	05:55	6.58	Kickoff	PIT 25	15	74	-10	64	4	DHI 11	Field Goal	7	05:55			Kickoff	PHI 40		28	-15	13			Punt
h			13:30		Punt	PIT 1	8	49		63	4		Fumble	8	13:30	12:35	0.55	Fumble	PHI 46	2	54	0	54	2	PIT 11	Touchdown
В			09:24		Kickoff	PIT 25	7	19	5	24	2		Punt		09:24			Punt	PHI 10		2	-5	-3	0	PHI 7	Punt
			04:18		Punt	PIT 49	6	31	0	31	2		Interception		04:18			Interception	PHI 12		41	0	41	2		End Game

W	EEK	10: S	TEELI	ERS 20, S	AINTS	10																NO	OVE	MBER	13, 2022
	<b>ॐ 5</b> T													ф <mark>\$</mark> Д											
#	RECD	LOST	POSS	OBTAINED	BEGAN	PLAYS	YDS	PEN	NET	1ST	ENDED	GIVEN UP		RECD	LOST	POSS	OBTAINED	BEGAN	PLAYS	YDS	PEN	NET	1ST	ENDED	GIVEN UP
1	15:00	13:04	1:56	Kickoff	PIT 25	6	21	0	21	1	PIT 46	Punt	1	13:04	10:59	2:05	Punt	NO 9	3	4	-4	0	0	NO 9	Punt
2	10:59	05:06	5:53	Punt	PIT 43	12	46	11	57	5	NO 1	Touchdown	2	05:06	02:11	2:55	Kickoff	NO 10	5	28	0	28	1	NO 38	Punt
3	02:11	14:17	2:54	Punt	PIT 20	8	50	15	65	2	NO 15	Field Goal	3	14:17	12:38	1:39	Kickoff	NO 28	4	15	0	15	1	NO 43	Punt
4	12:38				PIT 11		7	0	7	0	PIT 18	Punt		10:44			Punt	NO 34	9	40	0	40			Field Goal
5	06:40	01:53	4:47	Kickoff	PIT 25	9	26	5	31	3	NO 44	Punt	5	01:53	00:19	1:34	Punt	NO 29	6	56	15	71	4	PIT 15	Touchdown
6	00:19	00:00	0:19	Kickoff	PIT 29	2	5	0	5	1	PIT 41	End Half	6	15:00	13:34	1:26	Kickoff	NO 35	3	8	-10	-2	0	NO 33	Punt
7	13:34	08:55	4:39	Punt	PIT 15	10	59	5	64	4	NO 21	Missed FG	7	08:55	05:05	3:50	Missed FG	NO 29	6	16	-5	11	1	NO 40	Punt
8	05:05	13:43	6:22	Punt	PIT 2	11	78	5	83	5	NO 15	Field Goal	8	13:43	12:16	1:27	Kickoff	NO 25	3	5	0	5	0	NO 30	Interception
9	12:16	08:38	3:38	Interception	NO 44	8	40	4	44	4	NO 1	Touchdown	9	08:38	07:44	0:54	Kickoff	NO 25	4	9	0	9	0	NO 34	Downs
10	07:44	05:33	2:11	Downs	NO 34	4	4	0	4	0	NO 30	Missed FG	10	05:33	04:23	1:10	Missed FG	NO 38	3	1	0	1	0	NO 39	Interception
11	04:23	00:00	4.23	Interception	PIT 26	10	43	0	43	3	NO 29	Fnd Game													

W	EEK 1	1: S	TEELI	ERS 30, BI	ENGAL	S 37																N	OVE	MBER	20, 2022
	<b>ॐ 5</b> 11													er BE											
#	RECD	LOST	POSS	OBTAINED	BEGAN	PLAYS	YDS	PEN	NET	1ST	ENDED	GIVEN UP		RECD	LOST	POSS	OBTAINED	BEGAN	PLAYS	YDS	PEN	NET	1ST	ENDED	GIVEN UP
1	12:57	11:03	1:54	Punt	PIT 5	3	7	0	7	0	PIT 12	Punt	1	15:00	12:57	2:03	Kickoff	CIN 38	3	7	-5	2	0	CIN 40	Punt
2	08:54	04:37	4:17	Kickoff	PIT 35	9	41	0	41	2	CIN 24	Field Goal	2	11:03	08:54	2:09	Punt	CIN 43	5	30	0	30	1	PIT 27	Field Goal
3	00:39	12:58	2:41	Kickoff	PIT 44	8	56	0	56	3	CIN 19	Touchdown	3	04:37	00:39	3:58	Kickoff	CIN 21	6	64	15	79	3	PIT 29	Touchdown
4	06:38	01:47	4:51	Kickoff	PIT 35	10	59	6	65	4	CIN 24	Touchdown	4	12:58	06:38	6:20	Kickoff	CIN 8	10	92	0	92	5	PIT 11	Touchdown
5	00:31	00:00	0:31	Interception	PIT 44	5	49	-5	44	2	CIN 12	Field Goal	5	01:47	00:31	1:16	Kickoff	CIN 24	6	29	0	29	2	PIT 47	Interception
6	15:00	13:27	1:33	Kickoff	PIT 25	3	1	0	1	0	PIT 26	Punt	6	13:27	11:44	1:43	Punt	CIN 30	4	10	0	10	1	CIN 40	Punt
7	11:44	10:07	1:37	Punt	PIT 9	3	6	0	6	0	PIT 15	Punt	7	10:07	07:02	3:05	Punt	CIN 41	7	59	0	59	3	PIT 1	Touchdown
8	07:02	05:27	1:35	Kickoff	PIT 24	3	6	0	6	0	PIT 30	Punt	8	05:27	05:23	0:04	Punt	CIN 23	1	0	0	0	0	CIN 23	Interception
9	05:23	04:28	0:55	Interception	CIN 21	4	6	0	6	0	CIN 15	Field Goal	9	04:28	00:31	3:57	Kickoff	CIN 42	9	22	0	22	2	PIT 36	Field Goal
10	00:31	12:31	3:00	Kickoff	PIT 22	6	27	0	27	1	PIT 49	Punt	10	12:31	11:35	0:56	Punt	CIN 10	3	2	-5	-3	0	CIN 7	Punt
11	11:35	09:33	2:02	Punt	CIN 47	4	20	-15	5	1	CIN 42	Punt	11	09:33	04:30	5:03	Punt	CIN 7	8	93	0	93	5	PIT 6	Touchdown
12	04:30	03:35	0:55	Kickoff	PIT 27	4	1	0	1	0	PIT 28	Downs	12	03:35	03:18	0:17	Downs	PIT 28	4	2	0	2	0	PIT 26	Field Goal
13	03:18	00:45	2:33	Kickoff	PIT 28	9	72	0	72	4	CIN 1	Touchdown	13	00:45	00:00	0:45	Kickoff	PIT 38	2	-2	0	-2	0	PIT 39	End Game

Ī	WEE	K 1	2: S1	ΓEEL	ERS 24, C	OLTS '	17																NO	OVE	MBER	28, 2022
ı															<b>ひ co</b>											
I	F RE	CD	LOST	POSS	OBTAINED	BEGAN	PLAYS	YDS	PEN	NET	1ST	ENDED	GIVEN UP	#	RECD	LOST	POSS	OBTAINED	BEGAN	PLAYS	YDS	PEN	NET	1ST	ENDED	GIVEN UP
Г	15:	:00	09:27	5:33	Kickoff	PIT 25	10	58	-10	48	3	IND 27	Field Goal	1	09:27	09:09	0:18	Kickoff	IND 34	2	0	0	0	0	IND 34	Interception
2	09:	:09	04:58	4:11	Interception	IND 38	6	0	0	0	1	IND 38	Punt	2	04:58	03:00	1:58	Punt	IND 20	3	0	0	0	0	IND 20	Punt
[	03:	:00	14:09	3:51	Punt	PIT 39	8	2	IND 34	Field Goal		14:09			Kickoff	IND 30	3	6	0	6	0	IND 36	Punt			
4	13:	:17	07:46	5:31	Punt	PIT 21	10	79	0	79	5	IND 6	Touchdown	4	07:46	03:48	3:58	Kickoff	IND 25	10	42	0	42	3	PIT 33	Field Goal
1	03:	:48	00:56	2:52	Kickoff	PIT 25	12	68	0	68	5	IND 7	Field Goal	5	00:56	00:00	0:56	Kickoff	IND 41	6	23	-5	18	1	PIT 41	Missed FG
-	13:	:04	11:55	1:09	Kickoff	PIT 25	3	9	0	9	0	PIT 34	Punt	6	15:00	13:04	1:56	Kickoff	PIT 19	4	19	0	19	2	PIT 2	Touchdown
1	04:	:29	02:57	1:32	Fumble	PIT 7	3	8	0	8	0	PIT 15	Punt	7	11:55	04:29	7:26	Punt	IND 12	16	72	9	81	7	PIT 1	Fumble
8	00:	:16	09:55	5:21	Kickoff	PIT 25	11	60	15	75	5	IND 2	Touchdown		02:57				IND 45	6	55	0	55		PIT 6	Touchdown
9			03:52		Punt	PIT 27	6	16	0	16	1	PIT 43	Punt	9	09:55	07:50	2:05	Kickoff	IND 25	3	0	0	0	0	IND 25	Punt
1	0 00:	:24	00:00	0:24	Downs	PIT 27	1	-2	0	-2	0	PIT 27	End Game	10	03:52	00:24	3:28	Punt	IND 7	11	67	0	67	3	PIT 26	Downs

١	WEEK	13: 8	TEEL	ERS 19, F	ALCO	NS 16																	DEC	EMBE	R 4, 2022
п														F F											
	RECD			OBTAINED	BEGAN	PLAYS	YDS	PEN	NET	1ST	ENDED	GIVEN UP	#	RECD	LOST	POSS	OBTAINED	BEGAN	PLAYS	YDS	PEN	NET	1ST	ENDED	GIVEN UP
1	15:00	07:33	7:27	Kickoff	PIT 25	16	52	-5	47	4	ATL 28	Field Goal	1	07:33	03:57	3:36	Kickoff	ATL 21	7	38	-15	23	2	ATL 44	Punt
2	03:57	13:34	5:23	Punt	PIT 14	12	58	0	58	4	ATL 28	Field Goal	2	13:34	09:15	4:19	Kickoff	ATL 26	8	42	0	42	3	PIT 32	Field Goal
3	09:15	07:06	2:09	Kickoff	PIT 25		80	-5	75	2	ATL 17	Touchdown	3	07:06	05:05	2:01	Kickoff	ATL 25	5	42	0	42	1	PIT 33	Field Goal
4	05:05	01:29	3:36	Kickoff	PIT 25	9	45	0	45	3	ATL 30	Field Goal	4	01:29	00:29	1:00	Kickoff	ATL 25	5	21	0	21	2	ATL 46	Punt
5	00:29	00:00	0:29	Punt	PIT 14	1	4	0	4	0	PIT 14	End Half	5	15:00	12:22	2:38	Kickoff	ATL 26	6	15	-5	10	1	ATL 36	Punt
6	12:22	04:46	7:36	Punt	PIT 10	14	71	4	75	6	ATL 15	Field Goal	6	04:46	00:43	4:03	Kickoff	ATL 25	8	70	5	75	5	PIT 7	Touchdown
7	00:43	14:48	0:55	Kickoff	PIT 25	3	2	0	2	0	PIT 27	Punt	7	14:48	05:27	9:21	Punt	ATL 26	16	78	-14	64	4	PIT 10	Field Goal
8	05:27	00:42	4:45	Kickoff	PIT 25	9	40	-5	35	3	ATL 40	Punt	8	00:42	00:35	0:07	Punt	ATL 2	1	0	0	0	0	ATL 2	Interception
9	00:35	00:00	0:35	Interception	ATL 4	1	-1	0	-1	0	ATL 4	End Game	г						_						

٧	VEEK	14: S	TEEL	ERS 14, I	RAVEN	IS 16																DE	CEN	MBER	11, 2022
п														« RA											
#	RECD	LOST	POSS	OBTAINED	BEGAN	PLAYS	YDS	PEN	NET	1ST	ENDED	GIVEN UP	#	RECD	LOST	POSS	OBTAINED	BEGAN	PLAYS	YDS	PEN	NET	1ST	ENDED	GIVEN UP
1	13:31	10:24	3:07	Punt	PIT 23	5	15	0	15	1	PIT 38	Punt	1	15:00	13:31	1:29	Kickoff	BAL 25	3	9	0	9	0	BAL 34	Punt
2	04:46	03:16	1:30	Kickoff	PIT 25	3	6	0	6	0	PIT 31	Punt	2	10:24	04:46	5:38	Punt	BAL 25	11	51	0	51	3	PIT 24	Field Goal
3	02:31	00:13	2:18	Kickoff	PIT 36	5	58	6	64	4	BAL 1	Touchdown	3	03:16	02:31	0:45	Punt	PIT 48	2	48	0	48	2	PIT 4	Touchdown
4	11:37	05:35	6:02	Downs	PIT 36	9	37	10	47	3	BAL 17	Interception	4	00:13	11:37	3:36	Kickoff	BAL 23	7	41	0	41	2	PIT 34	Downs
5	01:03	00:21	0:42	Kickoff	PIT 25	5	52	0	52	3	BAL 23	Interception	5	05:35	01:03	4:32	Interception	BAL 29	10	49	5	54	3	PIT 17	Field Goal
6	15:00	10:49	4:11	Kickoff	PIT 25	6	27	0	27	1	BAL 48	Punt	6	00:21	00:00	0:21	Interception	BAL 8	1	-1	0	-1	0	BAL 8	End Half
7	07:18	03:03	4:15	Punt	PIT 11	7	43	0	43	4	BAL 46	Interception	7	10:49	07:18	3:31	Punt	BAL 20	6	34	0	34	2	PIT 46	Punt
8	00:21	11:14	4:07	Punt	PIT 32	9	31	15	46	3	BAL 22	Missed FG	8	03:03	00:21	2:42	Interception	BAL 1	5	11	0	11	1	BAL 12	Punt
9	03:19	02:30	0:49	Kickoff	PIT 25	5	60	15	75	4	BAL 10	Touchdown	9	11:14	03:19	7:55	Missed FG	BAL 30	13	57	0	57	4	PIT 13	Field Goal
_													10	02:30	00:00	2:30	Kickoff	BAL 21	6	8	0	8	1	BAL 30	End Game

							2022	REGULAI	R SEASO	N							
					STEE	LERS							OPPO	NENT			
			FIRS	T HALF			SECO	ND HALF			FIRS	ST HALF			SECO	ND HALF	:
DATE	OPPONENT	PLAYS	YDS	TIME	RESULT	PLAYS	YDS	TIME	RESULT	PLAYS	YDS	TIME	RESULT	PLAYS	YDS	TIME	RESULT
09/11	at Bengals	3	9	1:29	Punt	6	7	2:32	Punt	2	-5	0:48	INT	3	8	2:03	Punt
09/18	Patriots	3	6	1:33	Punt	7	25	3:33	FG	13	71	6:45	FG	11	41	5:43	Miss FG
09/22	at Browns	4	18	1:56	Punt	10	38	5:27	Punt	5	14	2:00	Punt	14	70	7:02	FG
10/02	Jets	8	30	5:03	Punt	6	29	2:54	INT	3	9	2:16	Punt	3	1	1:07	Punt
10/09	at Bills	12	50	6:18	FG	8	55	4:22	Downs	3	98	1:04	TD	10	79	5:19	FUM
10/16	Buccaneers	11	66	6:24	TD	4	5	1:05	FG	3	1	0:58	Punt	14	69	6:31	FG
10/23	at Dolphins	3	7	1:14	Punt	3	-2	2:12	Punt	9	71	4:15	TD	8	58	4:11	Downs
10/30	at Eagles	3	-7	1:51	Punt	15	64	6:58	FG	9	68	3:46	TD	5	75	2:07	TD
11/13	Saints	6	21	1:56	Punt	10	64	4:39	Miss FG	3	0	2:05	Punt	3	-2	1:26	Punt
11/20	Bengals	3	7	1:54	Punt	3	1	1:33	Punt	3	2	2:03	Punt	4	10	1:43	Punt
11/28	at Colts	10	48	5:33	FG	3	9	1:09	Punt	2	0	0:18	INT	4	19	1:56	TD
12/04	at Falcons	16	47	7:27	FG	14	75	7:36	FG	7	23	3:36	Punt	6	10	2:38	Punt
12/11	Ravens	5	15	3:07	Punt	6	27	4:11	Punt	3	9	1:29	Punt	6	34	3:31	Punt

STEEL	ERS																					
DATE		STARTING	D000			0 DT	M-2PT	FG	F0.4	MEG	BK-FG	DUNT			SAF	DWNO	HE		ВТО	TDO	000050	DTO/DOOG
	OPPONENT	QB	PUSS	עיי	PAI	<u> </u>				MFG	-10			· Oiti	UAI	Alle		-	PTS			PTS/POSS
	at Cincinnati	Trubisky	15	1	2	0	0	3	4	1	0	8	0	0	0	0	2	0	16	6.7	26.7	1.07
	New England	Trubisky	9	1	1_	1_	1	2	2	0_	0	4	1	1_	0	0	1	0	14	11.1	33.3	1.56
9/22	at Cleveland	Trubisky	11	2	2	0	0	1	2	1	0	5	0	1	0	0	1	0	17	18.2	27.3	1.55
	N.Y. Jets	Trubisky	12	2	2	0	0	2	2	0	0	4	4	0	0	0	0	0	20	16.7	33.3	1.67
	at Buffalo	Pickett	11	0	0	0	0	1	3	2	0	4	1	1	0	3	0	0	3	0.0	9.1	0.27
10/16	Tampa Bay	Pickett	10	2	2	0	0	2	2	0	0	5	0	0	0	0	0	1	20	20.0	40.0	2.00
	at Miami	Pickett	12	1	1	0	0	1	1	0	0	6	3	0	0	0	1	0	10	8.3	16.7	0.83
	at Philadelphia	Pickett	10	1	1	0	0	2	2	0	0	4	1	1	0	0	1	0	13	10.0	30.0	1.30
	New Orleans	Pickett	11	2	2	0	0	2	4	2	0	3	0	0	0	0	1	1	20	18.2	36.4	1.82
	Cincinnati	Pickett	13	3	3	0	0	3	3	0	0	6	0	0	0	1	0	0	30	23.1	46.2	2.31
11/28	at Indianapolis	Pickett	10	2	2	1	1	3	3	0	0	4	0	0	0	0	0	1	24	20.0	50.0	2.40
12/4	at Atlanta	Pickett	9	1	1	0	0	4	4	0	0	2	0	0	0	0	1	1	19	11.1	55.6	2.11
	Baltimore	Pickett	9	2	2	0	0	0	1	1	1	3	3	0	0	0	0	0	14	22.2	22.2	1.56
12/18	at Carolina		-		-		-	-	-	-		-					-		-	-		-
12/24	Las Vegas		-						-		-						-		-			-
1/1	at Baltimore		-						-								-					
1/8	Cleveland		-						-		-						-				-	
	2022 TOTALS		142	20	21	2	2	26	33	7	1	58	13	4	0	4	8	4	220	14.1	32.4	1.55

OPPOI	NENT			(AS	OF E	EC 1	3, 2022	, 4:	15 A	M PS	T)									2022	: REGULA	AR SEASON
OPPOI	NENTS																					
DATE	OPPONENT	STARTING QB	POSS	TD	PAT	2-PT	M-2PT	FG	FGA	MFG	BK-FG	PUNT	INT	FUM	SAF	DWNS	HF	GM	PTS	TD%	SCORE%	PTS/POSS
9/11	at Cincinnati	J. Burrow	14	2	1	1	1	2	3	1	0	3	4	1	0	1	0	0	20	14.3	28.6	1.43
9/18	New England	M. Jones	10	2	2	0	0	1	2	1	0	4	1	0	0	0	0	1	17	20.0	30.0	1.70
9/22	at Cleveland	J. Brissett	10	3	2	0	0	1	1	0	0	5	0	0	0	1	0	0	23	30.0	40.0	2.30
10/2	N.Y. Jets	Z. Wilson	11	3	3	0	0	1	1	0	0	5	2	0	0	0	0	0	24	27.3	36.4	2.18
10/9	at Buffalo	J. Allen	13	5	5	0	0	1	2	1	1	2	1	1	0	0	1	1	38	38.5	46.2	2.92
10/16	Tampa Bay	T. Brady	10	1	0	1	0	4	4	0	0	5	0	0	0	0	0	0	18	10.0	50.0	1.80
10/23	at Miami	T. Tagovailoa	12	1	1	0	0	3	3	0	0	6	0	0	0	1	0	1	16	8.3	33.3	1.33
10/30	at Philadelphia	J. Hurts	10	5	5	0	0	0	0	0	0	4	0	0	0	0	0	1	35	50.0	50.0	3.50
11/13	New Orleans	A. Dalton	10	1	1	0	0	1	1	0	0	5	2	0	0	1	0	0	10	10.0	20.0	1.00
11/20	Cincinnati	J. Burrow	13	4	4	0	0	3	3	0	0	3	2	0	0	0	0	1	37	30.8	53.8	2.85
11/28	at Indianapolis	M. Ryan	10	2	2	0	0	1	2	1	1	3	1	1	0	1	0	0	17	20.0	30.0	1.70
12/4	at Atlanta	M. Mariota	8	1	1	0	0	3	3	0	0	3	1	0	0	0	0	0	16	12.5	50.0	2.00
12/11	Baltimore	T. Huntley	10	1	1	0	0	3	3	0	0	3	0	0	0	1	1	1	16	10.0	40.0	1.60
12/18	at Carolina	-																	-		-	
12/24	Las Vegas	-																	-		-	
1/1	at Baltimore	-																	-		-	
1/8	Cleveland																		-		-	
	2022 TOTALS		141	31	28	2	1	24	28	4	2	51	14	3	0	6	2	6	287	22.0	39.0	2.04

				STEE	LERS 20	22 REGULAR	SEASON S	CORING DRIVES		
DATE	ODDONENT	ACOUIRED	DRIVE	DLAVO	YARDS	OITIME	FIRST	COORING DI AV	PIT	OPP
<b>DATE</b> 09/11	OPPONENT at Cincinnati	Fumble	CIN 34	5	32	Q1 1:57	DOWNS 1	SCORING PLAY C. Boswell: 20-vard FG	10	3
09/11	at Gincinnati	Interception	PIT 41	5 7	52 59	0214:22	4	N. Harris: 1-yard pass from M. Trubisky	17	3
		Punt	CIN 45	7	15	Q4 2:08	1	C. Boswell: 48-yard FG	20	14
		Punt	PIT 20	8	45	OTI0:56	2	C. Boswell: 53-yard FG	23	20
09/18	New England	Interception	PIT 34	16	48	Q1 7:07	4	Q2: C. Boswell: 36-yard FG	3	3
05/10	New Lilyland	Missed FG	PIT 42	7	25	0313:33	2	C. Boswell: 52-yard FG	6	10
		Kickoff	PIT 25	9	75	0312:49	5	Q4: P. Freiermuth: 8-yard pass from M. Trubisky	14	17
00/22	at Cleveland	Kickoff	PIT 25	7	75	Q1 2:59	4	Q2: N. Harris: 5-yard run	7	7
09/22	at Glevelallu	Kickoff	PIT 25	10	75	0215:08	6	M. Trubisky: 1-yard run	14	13
		Punt	PIT 20	7	63	Q4 1:25	3	C. Boswell: 34-yard FG	17	23
10/02	N.Y. Jets	Kickoff	PIT 25	10	42	Q2 4:07	3	C. Boswell: 51-yard FG	3	10
10/02	N.T. Jets	Interception	PIT 30	3	29	0210:20	2	C. Boswell: 51-yard FG	6	10
		Interception	NYJ 4	3	4	Q3 1:27	1	K. Pickett: 1-yard run	13	10
		Punt	PIT 18	12	82	Q3 6:31	6	Q4: K. Pickett: 2-yard run	20	10
10/09	at Buffalo	Missed FG	PIT 39	12	50	Q1 6:18	4	C. Boswell: 29-yard FG	3	7
10/16		Punt	PIT 34	11	66	Q1 6:24	5		7	0
10/16	Tampa Bay	Kickoff	PIT 19	12	44	Q2 6:54	3	N. Harris: 6-yard pass from K. Pickett C. Boswell: 55-yard FG	10	6
		Kickoff	TB 12	4	5	Q2 0:34 Q3 1:05	0	C. Boswell: 25-yard FG	13	9
		Punt	PIT 29	8	71	Q4 3:43	3	C. Claypool: 6-yard pass from M. Trubisky	20	12
10/23	at Miami	Kickoff	PIT 25	12	48	0115:43	3	Q2: C. Boswell: 45-yard FG	3	13
10/23	at Miami	Punt	PIT 25	13	48 86	Q2 7:29	6	G. Pickens: 7-yard pass from K. Pickett	10	13
10/00	1 DU 1 1 1 1 1		PIT 25	13	75		6		7	7
10/30	at Philadelphia	Kickoff Kickoff	PIT 25	13	75 45	Q1 7:26 Q2 5:11	3	D. Watt: 1-yard pass from C. Claypool N. Sciba: 38-yard FG	10	21
		Kickoff	PIT 25	15	45 64	Q3 6:58	4	N. Sciba: 38-yard FG N. Sciba: 29-yard FG	13	28
11/10	N 01									
11/13	New Orleans	Punt	PIT 43	12 8	57	Q1 5:53	5 2	G. Pickens: 1-yard run	7	0
		Punt Punt	PIT 20 PIT 2	8 11	65 83	Q1 2:54 Q3 6:22	5	Q2: M. Wright: 33-yard FG Q4: M. Wright: 33-yard FG	10 13	0 10
		Interception	NO 44	8	44	Q4 3:38	4	K. Pickett: 1-yard run	20	10
11/20	Cincinnati	Kickoff	PIT 35	9	41	Q1 4:17	2	M. Wright: 42-yard FG	3	3
11/20	Cincinnati	Kickoff	PIT 44	8	56	01 2:41	3	Q2: N. Harris: 19-yard run	10	10
		Kickoff	PIT 35	10	65	Q2 4:51	4	G. Pickens: 24-yard pass from K. Pickett	17	17
		Interception	PIT 44	5	44	Q2 0:31	2	M. Wright: 30-yard FG	20	17
		Interception	CIN 21	4	6	Q3 0:55	0	M. Wright: 34-yard FG	23	24
		Kickoff	PIT 28	9	72	Q4 2:33	4	N. Harris: 1-yard run	30	37
11/28	at Indianapolis	Kickoff	PIT 25	10	48	01 5:33	3	M. Wright: 45-yard FG	3	0
11/20	at iliulaliapolis	Punt	PIT 39	8	27	01 3:51	2	Q2: M. Wright: 52-yard FG	6	0
		Punt	PIT 21	10	79	Q2 5:31	5	N. Harris: 6-yard run	13	ő
		Kickoff	PIT 25	12	68	0212:52	5	M. Wright: 25-yard FG	16	3
		Kickoff	PIT 25	11	75	Q3 5:21	5	Q4: B. Snell Jr.: 2-yard run	24	17
12/04	at Atlanta	Kickoff	PIT 25	16	47	Q1 7:27	4	M. Wright: 46-yard FG	3	0
12,04		Punt	PIT 14	12	58	0115:23	4	Q2: M. Wright: 46-yard FG	6	ő
		Kickoff	PIT 25	4	75	Q2 2:09	2	C. Heyward: 17-yard pass from K. Pickett	13	3
		Kickoff	PIT 25	9	45	Q2 3:36	3	M. Wright: 48-yard FG	16	6
		Punt	PIT 10	14	75	Q3 7:36	6	M. Wright: 33-yard FG	19	6
12/11	Baltimore	Kickoff	PIT 36	5	64	Q1 2:18	4	N. Harris: 1-yard run	7	10
		Kickoff	PIT 25	5	75	Q4 0:49	4	P. Freiermuth: 10-yard pass from M. Trubisky	14	16
	AVG			9.2	54.2	4:06	3.5	, , , , , , , , , , , , , , , , , , , ,		

				STEELERS O	PPONEN	TS 2022 RE	GULAR SEAS	SON SCORING DRIVES		
DATE	OPPONENT	ACQUIRED	DRIVE Start	PLAYS	YARDS	Q TIME	FIRST Downs	SCORING PLAY	PIT	OPP
09/11	at Cincinnati	Kickoff	CIN 25	10	34	Q1 5:26	3	E. McPherson: 59-yard FG	7	3
		Punt	CIN 35	9	57	Q2 3:47	2	E. McPherson: 26-yard FG	17	6
		Punt	PIT 46	9	46	Q3 5:44	4	T. Boyd: 2-yard pass from J. Burrow	17	14
		Punt	CIN 40	9	60	Q4 1:25	5	J. Chase: 6-yard pass from J. Burrow	20	20
09/18	New England	Punt	NE 20	13	71	Q1 6:45	4	N. Folk: 28-yard FG	0	3
	-	Punt	NE 26	8	74	Q2 2:46	3	N. Agholor: 44-yard pass from M. Jones	3	10
		Muffed Punt	PIT 10	3	10	Q3 1:11	1	D. Harris: 2-yard run	6	17
09/22	at Cleveland	Missed FG	CLE 40	7	60	Q1 3:01	3	A. Cooper: 11-yard pass from J. Brissett	0	7
		Kickoff	CLE 21	12	79	Q2 5:57	6	D. Njoku: 7-yard pass from J. Brissett	7	13
		Punt	CLE 14	14	70	Q3 7:02	4	C. York: 34-yard FG	14	16
		Punt	CLE 20	11	80	Q3 6:35	4	Q4: N. Chubb: 1-yard run	14	23
10/02	N.Y. Jets	Interception	PIT 36	7	16	01 3:32	1	G. Zuerlein: 38-vard FG	0	3
		Punt	NYJ 30	9	70	Q1 4:28	4	Q2: Z. Wilson: 2-yard pass from B. Berrios	0	10
		Kickoff	NYJ 19	11	81	Q4 6:05	4	C. Davis: 5-yard pass from Z. Wilson	20	17
		Interception	NYJ 35	10	65	Q4 3:18	5	B. Hall: 2-yard run	20	24
10/09	at Buffalo	Kickoff	BUF 2	3	98	Q1 1:04	1	G. Davis: 98-yard pass from J. Allen	0	7
		Kickoff	BUF 35	7	48	Q1 2:57	2	T. Bass: 35-yard FG	3	10
		Punt	BUF 38	1	62	Q2 0:10	1	G. Davis: 62-yard pass from J. Allen	3	17
		Punt	BUF 47	2	53	Q2 0:33	3	S. Diggs: 15-yard pass from J. Allen	3	24
		Missed FG	BUF 23	8	77	0212:37	4	K. Shakir: 24-yard pass from J. Allen	3	31
		Missed FG	BUF 35	2	65	Q4 0:57	2	J. Cook: 24-yard run	3	38
10/16	Tampa Bay	Kickoff	TB 28	12	60	Q1 4:48	4	R. Succop: 30-yard FG	7	3
		Punt	TB 46	11	45	Q1 5:24	4	Q2: R. Succop: 27-yard FG	7	6
		Punt	TB 49	4	15	Q2 0:23	1	R. Succop: 54-yard FG	10	9
		Kickoff	TB 25	14	69	Q3 6:31	5	R. Succop: 24-yard FG	13	12
		Kickoff	TB 27	14	73	Q4 5:17	5	L. Fournette: 11-yard pass from T. Brady	20	18
10/23	at Miami	Kickoff	MIA 29	9	71	Q1 4:15	5	R. Mostert: 8-yard pass from T. Tagovailoa	0	7
		Punt	MIA 35	8	59	Q1 3:59	3	J. Sanders: 24-yard FG	0	10
		Interception	MIA 47	7	30	Q1 2:12	2	J. Sanders: 42-yard FG	0	13
		Kickoff	MIA 15	8	56	Q2 1:48	2	J. Sanders: 47-yard FG	10	16

# SCORING DRIVES

10/30	at Philadelphia	Punt	PHI 32	9	68	Q1 3:46	3	A. Brown: 39-yard pass from J. Hurts	0	7
		Kickoff	PHI 21	11	79	Q1 4:09	4	Q2: A. Brown: 27-yard pass from J. Hurts	7	14
		Punt	PHI 40	3	60	Q2 1:09	3	A. Brown: 29-yard pass from J. Hurts	7	21
		Kickoff	PHI 25	5	75	Q3 2:07	4	Z. Pascal: 34-yard pass from J. Hurts	10	28
		Fumble	PHI 46	2	54	Q4 0:55	2	M. Sanders: 11-yard run	13	35
11/13	New Orleans	Punt	NO 34	9	40	Q2 4:04	3	W. Lutz: 44-yard FG	10	3
		Punt	NO 29	6	71	Q2 1:34	4	J. Johnson: 15-yard pass from A. Dalton	10	10
11/20	Cincinnati	Punt	CIN 43	5	30	Q1 2:09	1	E. McPherson: 45-yard FG	0	3
		Kickoff	CIN 21	6	79	Q1 3:58	3	S. Perine: 29-yard pass from J. Burrow	3	10
		Kickoff	CIN 8	10	92	Q2 6:20	5	S. Perine: 11-yard pass from J. Burrow	10	17
		Punt	CIN 41	7	59	Q3 3:05	3	T. Irwin: 1-yard pass from J. Burrow	20	24
		Kickoff	CIN 42	9	22	Q3 3:57	2	E. McPherson: 54-yard FG	23	27
		Punt	CIN 7	8	93	Q4 5:03	5	S. Perine: 6-yard pass from J. Burrow	23	34
		Downs	PIT 28	4	2	Q4 0:17	0	E. McPherson: 44-yard FG	23	37
11/28	at Indianapolis	Kickoff	IND 25	10	42	Q2 3:58	3	C. McLaughlin: 51-yard FG	13	3
		Kickoff	PIT 19	4	19	Q3 1:56	2	J. Taylor: 2-yard run	16	10
		Punt	IND 45	6	55	Q3 2:41	3	M. Pittman Jr.: 6-yard pass from M. Ryan	16	17
12/04	at Atlanta	Kickoff	ATL 26	8	42	Q2 4:19	3	Y. Koo: 50-yard FG	6	3
		Kickoff	ATL 25	5	42	Q2 2:01	1	Y. Koo: 51-yard FG	13	6
		Kickoff	ATL 25	8	75	Q3 4:03	5	M. Pruitt: 7-yard pass from M. Mariota	19	13
		Punt	ATL 26	16	64	Q4 9:21	4	Y. Koo: 28-yard FG	19	16
12/11	Baltimore	Punt	BAL 25	11	51	Q1 5:38	3	J. Tucker: 42-yard FG	0	3
		Punt	PIT 48	2	48	Q1 0:45	2	J. Dobbins: 4-yard run	0	10
		Interception	BAL 29	10	54	Q2 4:32	3	J. Tucker: 35-yard FG	7	13
		Missed FG	BAL 30	13	57	Q4 7:55	4	J. Tucker: 30-yard FG	7	16
	AVG			8.0	56.9	3:37	3.1			

				STEELERS (	PPONE	NTS 2022 REC	GULAR SEA	SON SCORING DRIVES		
DATE	ODDONENT	ACOUIRED	DRIVE Start	DI AVO	YARDS	OITIME	FIRST DOWNS	COODING DI AV	DIT	ODD
09/11	opponent at Cincinnati	Kickoff	CIN 25	PLAYS 10	34	01 5:26	3	SCORING PLAY E. McPherson: 59-yard FG	<b>PIT</b> 7	OPP 3
09/11	at Gilicilliati	Punt	CIN 25	9	57	Q2 3:47	2	E. McPherson: 26-yard FG	17	6
		Punt	PIT 46	9	46	Q3 5:44	4	T. Boyd: 2-yard pass from J. Burrow	17	14
		Punt	CIN 40	9	60	Q4 1:25	5	J. Chase: 6-yard pass from J. Burrow	20	20
09/18	New England	Punt	NE 20	13	71	Q1 6:45	4	N. Folk: 28-yard FG	0	3
		Punt	NE 26	8	74	Q2 2:46	3	N. Agholor: 44-yard pass from M. Jones	3	10
		Muffed Punt	PIT 10	3	10	Q3 1:11	1	D. Harris: 2-yard run	6	17
09/22	at Cleveland	Missed FG	CLE 40	7	60	Q1 3:01	3	A. Cooper: 11-yard pass from J. Brissett	0	7
		Kickoff Punt	CLE 21 CLE 14	12 14	79 70	Q2 5:57	6 4	D. Njoku: 7-yard pass from J. Brissett	7 14	13
		Punt	CLE 14	11	80	Q3 7:02 Q3 6:35	4	C. York: 34-yard FG Q4: N. Chubb: 1-yard run	14	16 23
10/02	N.Y. Jets	Interception	PIT 36	7	16	Q1 3:32	1	G. Zuerlein: 38-yard FG	0	3
10/02	14.1. 3613	Punt	NYJ 30	9	70	Q1 4:28	4	Q2: Z. Wilson: 2-yard pass from B. Berrios	0	10
		Kickoff	NYJ 19	11	81	Q4 6:05	4	C. Davis: 5-yard pass from Z. Wilson	20	17
		Interception	NYJ 35	10	65	Q4 3:18	5	B. Hall: 2-yard run	20	24
10/09	at Buffalo	Kickoff	BUF 2	3	98	Q1 1:04	1	G. Davis: 98-yard pass from J. Allen	0	7
		Kickoff	BUF 35	7	48	Q1 2:57	2	T. Bass: 35-yard FG	3	10
		Punt	BUF 38	1	62	Q2 0:10	1	G. Davis: 62-yard pass from J. Allen	3	17
		Punt Missed FG	BUF 47 BUF 23	2	53 77	Q2 0:33 Q2 2:37	3 4	S. Diggs: 15-yard pass from J. Allen K. Shakir: 24-yard pass from J. Allen	3	24 31
		Missed FG	BUF 35	2	65	Q4 0:57	2	J. Cook: 24-yard run	3	38
10/16	Tampa Bay	Kickoff	TB 28	12	60	Q1 4:48	4	R. Succop: 30-yard FG	7	3
10/10	таптра вау	Punt	TB 46	11	45	Q1 5:24	4	Q2: R. Succop: 27-yard FG	7	6
		Punt	TB 49	4	15	Q2 0:23	1	R. Succop: 54-yard FG	10	9
		Kickoff	TB 25	14	69	Q3 6:31	5	R. Succop: 24-yard FG	13	12
		Kickoff	TB 27	14	73	Q4 5:17	5	L. Fournette: 11-yard pass from T. Brady	20	18
10/23	at Miami	Kickoff	MIA 29	9	71	Q1 4:15	5	R. Mostert: 8-yard pass from T. Tagovailoa	0	7
		Punt	MIA 35	8	59	Q1 3:59	3	J. Sanders: 24-yard FG	0	10
		Interception	MIA 47 MIA 15	7 8	30 56	Q1 2:12	2	J. Sanders: 42-yard FG	0 10	13
10/20	-+ Dhiladalahia	Kickoff		9		Q2 1:48	3	J. Sanders: 47-yard FG	0	16 7
10/30	at Philadelphia	Punt Kickoff	PHI 32 PHI 21	11	68 79	Q1 3:46 Q1 4:09	4	A. Brown: 39-yard pass from J. Hurts Q2: A. Brown: 27-yard pass from J. Hurts	7	14
		Punt	PHI 40	3	60	Q2 1:09	3	A. Brown: 29-yard pass from J. Hurts	7	21
		Kickoff	PHI 25	5	75	Q3 2:07	4	Z. Pascal: 34-yard pass from J. Hurts	10	28
		Fumble	PHI 46	2	54	Q4 0:55	2	M. Sanders: 11-yard run	13	35
11/13	New Orleans	Punt	NO 34	9	40	Q2 4:04	3	W. Lutz: 44-yard FG	10	3
		Punt	NO 29	6	71	Q2 1:34	4	J. Johnson: 15-yard pass from A. Dalton	10	10
11/20	Cincinnati	Punt	CIN 43	5	30	Q1 2:09	1	E. McPherson: 45-yard FG	0	3
		Kickoff	CIN 21	6	79	Q1 3:58	3	S. Perine: 29-yard pass from J. Burrow	3	10
		Kickoff Punt	CIN 8 CIN 41	10 7	92 59	Q2 6:20	5 3	S. Perine: 11-yard pass from J. Burrow	10 20	17 24
		Kickoff	CIN 41	9	22	Q3 3:05 Q3 3:57	2	T. Irwin: 1-yard pass from J. Burrow E. McPherson: 54-yard FG	23	27
		Punt	CIN 7	8	93	Q4 5:03	5	S. Perine: 6-yard pass from J. Burrow	23	34
		Downs	PIT 28	4	2	Q4 0:17	Ō	E. McPherson: 44-yard FG	23	37
11/28	at Indianapolis	Kickoff	IND 25	10	42	Q2 3:58	3	C. McLaughlin: 51-yard FG	13	3
		Kickoff	PIT 19	4	19	Q3 1:56	2	J. Taylor: 2-yard run	16	10
		Punt	IND 45	6	55	Q3 2:41	3	M. Pittman Jr.: 6-yard pass from M. Ryan	16	17
12/04	at Atlanta	Kickoff	ATL 26	8	42	Q2 4:19	3	Y. Koo: 50-yard FG	6	3
		Kickoff	ATL 25	5	42	Q2 2:01	1	Y. Koo: 51-yard FG	13	6
		Kickoff	ATL 25	8	75	Q3 4:03	5	M. Pruitt: 7-yard pass from M. Mariota	19	13
10/11	Deltierere	Punt	ATL 26	16 11	64 51	Q4 9:21	3	Y. Koo: 28-yard FG	19	16
12/11	Baltimore	Punt Punt	BAL 25 PIT 48	11 2	51 48	Q1 5:38 Q1 0:45	2	J. Tucker: 42-yard FG J. Dobbins: 4-yard run	0	3 10
		Interception	BAL 29	10	48 54	Q2 4:32	3	J. Tucker: 35-yard FG	7	13
		Missed FG	BAL 30	13	57	Q4 7:55	4	J. Tucker: 30-yard FG	7	16
12/18	at Carolina	-	-	-	-			-	<u> </u>	-
12/24	Las Vegas	_	_		-			-		-
01/01	at Baltimore	-						-		
								-		
01/08	Cleveland	-								
01/08	Cleveland AVG			8.0	56.9	3:37	3.1	-		

STEEL	ERS				(AS OF DEC 13, 2022, 4:15 AM PST)		2022 :	REGULAR SEASON
PLAYS	3		NET Y	ARDS		TIME		
DATE	OPPONENT	PLAYS	DATE	OPPONENT	NET YARDS	DATE	OPPONENT	TIME
12/4	at Atlanta	16 (field goal)	10/23	at Miami	86 (touchdown) [PEN: -10, GROSS: 96]	12/4	at Atlanta	7:36 (field goal)
9/18	New England	16 (field goal)	11/13	New Orleans	83 (field goal) [PEN: 5, GROSS: 78]	10/23	at Miami	7:29 (touchdown)
10/30	at Philadelphia	15 (field goal)	10/2	N.Y. Jets	82 (touchdown) [PEN: -5, GROSS: 87]	10/30	at Philadelphia	7:26 (touchdown)
10/23	at Miami	13 (touchdown)	11/28	at Indianapolis	79 (touchdown) [PEN: 0, GROSS: 79]	9/18	New England	7:07 (field goal)
10/2	N.Y. Jets	12 (touchdown)	9/18	New England	75 (touchdown) [PEN: 0, GROSS: 75]	10/16	Tampa Bay	6:54 (field goal)
10/9	at Buffalo	12 (downs)	12/11	Baltimore	75 (touchdown) [PEN: 15, GROSS: 60]	10/2	N.Y. Jets	6:31 (touchdown)
11/13	New Orleans	12 (touchdown)	12/4	at Atlanta	75 (touchdown) [PEN: -5, GROSS: 80]	11/13	New Orleans	6:22 (field goal)
11/28	at Indianapolis	12 (field goal)	12/4	at Atlanta	75 (field goal) [PEN: 4, GROSS: 71]	10/9	at Buffalo	6:18 (field goal)
10/16	Tampa Bay	12 (field goal)	10/30	at Philadelphia	75 (touchdown) [PEN: -9, GROSS: 84]	12/11	Baltimore	6:02 (interception)
10/9	at Buffalo	12 (field goal)	9/22	at Cleveland	75 (touchdown) [PEN: 0, GROSS: 75]	11/28	at Indianapolis	5:33 (field goal)
9/22	at Cleveland	10 (punt)	9/22	at Cleveland	75 (touchdown) [PEN: 0, GROSS: 75]	9/22	at Cleveland	5:27 (punt)
9/22	at Cleveland	10 (touchdown)	11/20	Cincinnati	72 (touchdown) [PEN: 0, GROSS: 72]	11/20	Cincinnati	4:51 (touchdown)
11/20	Cincinnati	10 (touchdown)	10/16	Tampa Bay	71 (touchdown) [PEN: 0, GROSS: 71]	9/11	at Cincinnati	4:22 (touchdown)
12/11	Baltimore	9 (interception)	10/9	at Buffalo	60 (missed fg) [PEN: 0, GROSS: 60]	12/18	at Carolina	-
12/11	Baltimore	9 (missed fg)	9/11	at Cincinnati	59 (touchdown) [PEN: 2, GROSS: 57]	12/24	Las Vegas	-
9/11	at Cincinnati	8 (field goal)	12/18	at Carolina		1/1	at Baltimore	-
12/18	at Carolina	-	12/24	Las Vegas	-	1/8	Cleveland	-
12/24	Las Vegas	-	1/1	at Baltimore			-	-
1/1	at Baltimore		1/8	Cleveland			-	-
1/8	Cleveland		-	-			-	-

OPPOI	NENT				(AS OF DEC 13, 2022, 4:15 AM PST)		2021 :	REGULAR SEASON
PLAYS	3		NET Y	ARDS		TIME		
DATE	OPPONENT	PLAYS	DATE	OPPONENT	NET YARDS	DATE	OPPONENT	TIME
12/19	Tennessee	19 (field goal)	12/5	Baltimore	99 (touchdown) [PEN: 5, GROSS: 94]	12/5	Baltimore	10:27 (touchdown)
1/3	Cleveland	17 (touchdown)	11/21	at L.A. Chargers	98 (touchdown) [PEN: 0, GROSS: 98]	12/19	Tennessee	10:17 (field goal)
12/5	Baltimore	16 (touchdown)	9/12	at Buffalo	91 (touchdown) [PEN: -5, GROSS: 96]	12/26	at Kansas City	8:10 (touchdown)
12/26	at Kansas City	14 (touchdown)	11/8	Chicago	89 (field goal) [PEN: -15, GROSS: 104]	11/28	at Cincinnati	7:35 (touchdown)
11/28	at Cincinnati	14 (touchdown)	10/31	at Cleveland	86 (touchdown) [PEN: 5, GROSS: 81]	10/10	Denver	7:26 (touchdown)
10/10	Denver	14 (touchdown)	11/14	Detroit	85 (touchdown) [PEN: 0, GROSS: 85]	11/21	at L.A. Chargers	6:54 (touchdown)
10/3	at Green Bay	13 (field goal)	11/28	at Cincinnati	84 (touchdown) [PEN: 6, GROSS: 78]	10/31	at Cleveland	6:51 (field goal)
10/3	at Green Bay	13 (touchdown)	9/19	Las Vegas	82 (touchdown) [PEN: 0, GROSS: 82]	9/19	Las Vegas	6:23 (field goal)
9/19	Las Vegas	13 (field goal)	12/9	at Minnesota	78 (touchdown) [PEN: -10, GROSS: 88]	9/26	Cincinnati	6:13 (field goal)
10/31	at Cleveland	13 (field goal)	10/3	at Green Bay	76 (field goal) [PEN: 5, GROSS: 71]	10/3	at Green Bay	5:54 (punt)
9/12	at Buffalo	13 (touchdown)	1/3	Cleveland	76 (touchdown) [PEN: 26, GROSS: 50]	9/12	at Buffalo	5:39 (touchdown)
11/14	Detroit	12 (field goal)	10/10	Denver	75 (touchdown) [PEN: -10, GROSS: 85]	12/9	at Minnesota	5:19 (touchdown)
12/9	at Minnesota	12 (touchdown)	10/17	Seattle	75 (touchdown) [PEN: 3, GROSS: 72]	10/17	Seattle	5:05 (touchdown)
11/21	at L.A. Chargers	12 (touchdown)	9/26	Cincinnati	75 (touchdown) [PEN: 15, GROSS: 60]	11/8	Chicago	4:59 (field goal)
11/8	Chicago	12 (field goal)	12/26	at Kansas City	74 (touchdown) [PEN: 0, GROSS: 74]	1/3	Cleveland	4:38 (touchdown)
11/21	at L.A. Chargers	12 (touchdown)	1/9	at Baltimore	68 (touchdown) [PEN: 0, GROSS: 68]	11/14	Detroit	4:22 (punt)
10/17	Seattle	10 (touchdown)	12/19	Tennessee	65 (downs) [PEN: 0, GROSS: 65]	1/9	at Baltimore	4:13 (interception)
9/26	Cincinnati	10 (field goal)		-	-			
1/9	at Baltimore	8 (interception)		-	-			
1/9	at Baltimore	8 (field goal)		-	-		-	-

DATE	OPPONENT	OFFENSE	DEFENSE
09/11	at Cincinnati	FG - 20 yards	FG - 26 yards
		TD - Pass	TD - Pass
			Downs
			TD - Pass
			Missed FG
09/18	New England	FG - 36 yards	FG - 28 yards
		TD - Pass	TD - Run
			End of Game
09/22	at Cleveland	TD - Run	TD - Pass
		TD - Run	TD - Pass
		FG - 34 yards	FG - 34 yards
			TD - Run
10/02	N.Y. Jets	TD - Run	TD - Pass
		TD - Run	TD - Pass
			TD - Run
10/09	at Buffalo	FG - 29 yards	Missed FG
		Missed FG	FG - 35 yards
		Downs	TD - Pass
		Downs	Fumble
10/16	Tampa Bay	TD - Pass	FG - 30 yards
		FG - 25 yards	FG - 27 yards
		TD - Pass	FG - 24 yards TD - Pass
10/23	at Miami	TD - Pass	TD - Pass
		Interception	FG - 24 yards
			Downs
10/30	at Philadelphia	TD - Pass	TD - Run
		FG - 38 yards	
		FG - 29 yards	
11/13	New Orleans	TD - Run	TD - Pass
		FG - 33 yards	
		Missed FG FG - 33 yards	
		TD - Run	
11/20	Cincinnati	TD - Run	TD - Pass
11/20	Cincinnati	TD - Run TD - Pass	TD - Pass TD - Pass
		FG - 30 yards	TD - Pass
		FG - 34 yards	10 1 833
		TD - Run	
11/28	at Indianapolis	TD - Run	TD - Run
11/20	at indianapons	FG - 25 yards	Fumble
		TD - Run	TD - Pass
12/04	at Atlanta	TD - Pass	TD - Pass
.2,04	a. Atlanta	FG - 33 yards	FG - 28 yards
		End of Game	10 20 Julus
12/11	Baltimore	TD - Run	TD - Run
12/11	Dattillore	Interception	FG - 35 yards
		Missed FG	FG - 30 yards
		TD - Pass	
12/18	at Carolina	-	-
12/24	Las Vegas	-	-
01/01	at Baltimore	-	=
01/08	Cleveland		-
01700	Sicretaria		

	OFFENSE	DEFENSE
Inside the 20	41	39
Scores	33	32
Touchdowns	20	21
Field Goals	13	11
Total Points in 20	181	178
Fumbles	0	2
Interceptions	2	0
Missed Field Goals	3	2
Lost on Downs	2	2
End of Half/Game	1	1
TDs Outside	0	10
Red-Zone Percentage	48.8	53.8

	STEELERS 2022 REGULAR SEASON INSIDE 20 EFFICIENCY																	
								STEI	ELERS									
						Miss			Blk/				D	rive End	ls		Score	
Date	Opponent	Pos	TD	PAT	2-Pt.	PAT	FG	FGA	MFG	INT	Fum	Dwns	Half	Game	Pts	TD%	Pct.	Pts/Poss
09/11	at Cincinnati	2	1	1	0	0	1	1	0	0	0	0	0	0	10	50.0	100.0	5.0
09/18	New England	2	1	0	1	0	1	1	0	0	0	0	0	0	11	50.0	100.0	5.5
09/22	at Cleveland	3	2	2	0	0	1	1	0	0	0	0	0	0	17	66.7	100.0	5.7
10/02	N.Y. Jets	2	2	2	0	0	0	0	0	0	0	0	0	0	14	100.0	100.0	7.0
10/09	at Buffalo	4	0	0	0	0	1	2	1	0	0	2	0	0	3	0.0	25.0	0.8
10/16	Tampa Bay	3	2	2	0	0	1	1	0	0	0	0	0	0	17	66.7	100.0	5.7
10/23	at Miami	2	1	1	0	0	0	0	0	1	0	0	0	0	7	50.0	50.0	3.5
10/30	at Philadelphia	3	1	1	0	0	2	2	0	0	0	0	0	0	13	33.3	100.0	4.3
11/13	New Orleans	5	2	2	0	0	2	3	1	0	0	0	0	0	20	40.0	80.0	4.0
11/20	Cincinnati	5	3	3	0	0	2	2	0	0	0	0	0	0	27	60.0	100.0	5.4
11/28	at Indianapolis	3	2	1	1	0	1	1	0	0	0	0	0	0	18	66.7	100.0	6.0
12/04	at Atlanta	3	1	1	0	0	1	1	0	0	0	0	0	1	10	33.3	66.7	3.3
12/11	Baltimore	4	2	2	0	0	0	1	1	1	0	0	0	0	14	50.0	50.0	3.5
12/18	at Carolina		-	-	-	-		-	-			-	-	-	-	-		
12/24	Las Vegas			-	-	-			-				-	-				
01/01	at Baltimore		-	-	-	-	-	-	-		-	-	-	-	-	-	-	-
01/08	Cleveland			-	-	-			-					-		-		
	TOTALS	41	20	18	2	0	13	16	3	2	0	2	0	1	181	48.8	80.5	4.4

OPPONENT 2022 REGULAR SEASON INSIDE 20 EFFICIENCY																		
OPPONENT																		
						Miss			Blk/				Drive Ends				Score	
Date	Opponent	Pos	TD	PAT	2-Pt.	PAT	FG	FGA	MFG	INT	Fum	Dwns	Half	Game	Pts	TD%	Pct.	Pts/Poss
09/11	at Cincinnati	5	2	0	1	1	1	2	1	0	0	1	0	0	17	40.0	60.0	3.4
09/18	New England	3	1	1	0	0	1	1	0	0	0	0	0	1	10	33.3	66.7	3.3
09/22	at Cleveland	4	3	2	0	1	1	1	0	0	0	0	0	0	23	75.0	100.0	5.8
10/02	N.Y. Jets	3	3	3	0	0	0	0	0	0	0	0	0	0	21	100.0	100.0	7.0
10/09	at Buffalo	4	1	1	0	0	1	2	1	0	1	0	0	0	10	25.0	50.0	2.5
10/16	Tampa Bay	4	1	0	0	0	3	3	0	0	0	0	0	0	15	25.0	100.0	3.8
10/23	at Miami	3	1	1	0	0	1	1	0	0	0	1	0	0	10	33.3	66.7	3.3
10/30	at Philadelphia	1	1	1	0	0	0	0	0	0	0	0	0	0	7	100.0	100.0	7.0
11/13	New Orleans	1	1	1	0	0	0	0	0	0	0	0	0	0	7	100.0	100.0	7.0
11/20	Cincinnati	3	3	3	0	0	0	0	0	0	0	0	0	0	21	100.0	100.0	7.0
11/28	at Indianapolis	3	2	2	0	0	0	0	0	0	1	0	0	0	14	66.7	66.7	4.7
12/04	at Atlanta	2	1	1	0	0	1	1	0	0	0	0	0	0	10	50.0	100.0	5.0
12/11	Baltimore	3	1	1	0	0	2	2	0	0	0	0	0	0	13	33.3	100.0	4.3
12/18	at Carolina																	
12/24	Las Vegas							-	-					-				
01/01	at Baltimore							-	-					-				
01/08	Cleveland								-					-				
	TOTALS	39	21	17	1	2	11	13	2	0	2	2	0	1	178	53.8	82.1	4.6


									22 RE	GULA	R SEA	SON	YARDS	GAIN	ED BY	DOWN									
	STEELERS																	OPPOI	NENT						
		1	ST DOV	VN	2	ND DO	VN	3R	ED DO	WN	41	TH DO	WN	18	ST DOV	M	2	ND DO	VN	3	RD DO	MN	4	TH DO	WN
Date	Opponent	Att	Yds	Avg	Att	Yds	Avg	Att	Yds	Avg	Att	Yds	Avg	Att	Yds	Avg	Att	Yds	Avg	Att	Yds	Avg	Att	Yds	Avg
09/11	at Cincinnati	26	123	4.7	20	85	4.3	15	59	3.9	0	0	0.0	43	166	3.9	32	146	4.6	16	89	5.6	3	31	10.3
09/18	New England	24	107	4.5	19	84	4.4	15	52	3.5	0	0	0.0	26	131	5.0	23	107	4.7	17	138	8.1	0	0	0.0
09/22	at Cleveland	28	177	6.3	18	116	6.4	9	15	1.7	0	0	0.0	29	174	6.0	22	119	5.4	16	70	4.4	4	13	3.3
10/02	N.Y. Jets	29	162	5.6	18	77	4.3	12	59	4.9	1	2	2.0	27	91	3.4	24	126	5.3	15	109	7.3	1	22	22.0
10/09	at Buffalo	34	201	5.9	20	84	4.2	15	79	5.3	3	0	0.0	27	243	9.0	18	111	6.2	9	198	22.0	0	0	0.0
10/16	Tampa Bay	23	69	3.0	22	64	2.9	15	136	9.1	1	1	1.0	29	115	4.0	23	143	6.2	14	37	2.6	2	9	4.5
10/23	at Miami	29	139	4.8	24	115	4.8	14	62	4.4	2	25	12.5	28	204	7.3	19	93	4.9	14	75	5.4	1	0	0.0
10/30	at Philadelphia	30	134	4.5	24	151	6.3	12	0	0.0	3	13	4.3	25	197	7.9	15	86	5.7	12	113	9.4	1	5	5.0
11/13	New Orleans	37	158	4.3	24	128	5.3	17	86	5.1	1	7	7.0	19	87	4.6	13	47	3.6	12	52	4.3	1	0	0.0
11/20	Cincinnati	27	136	5.0	23	91	4.0	17	124	7.3	1	0	0.0	31	166	5.4	25	206	8.2	9	36	4.0	0	0	0.0
11/28	at Indianapolis	29	139	4.8	24	136	5.7	14	48	3.4	0	0	0.0	27	125	4.6	20	101	5.1	12	58	4.8	3	6	2.0
12/04	at Atlanta	29	140	4.8	24	121	5.0	12	90	7.5	0	0	0.0	25	182	7.3	17	86	5.1	10	39	3.9	1	2	2.0
12/11	Baltimore	28	176	6.3	17	109	6.4	8	44	5.5	0	0	0.0	27	173	6.4	19	82	4.3	13	52	4.0	2	2	1.0
12/18	at Carolina											-									-				
12/24	Las Vegas											-									-				
01/01	at Baltimore											-						-			-				
01/08	Cleveland											-									-				
	TOTALS	373	1,861	5.0	277	1,361	4.9	175	854	4.9	12	48	4.0	363	2,054	5.7	270	1,453	5.4	169	1,066	6.3	19	90	4.7

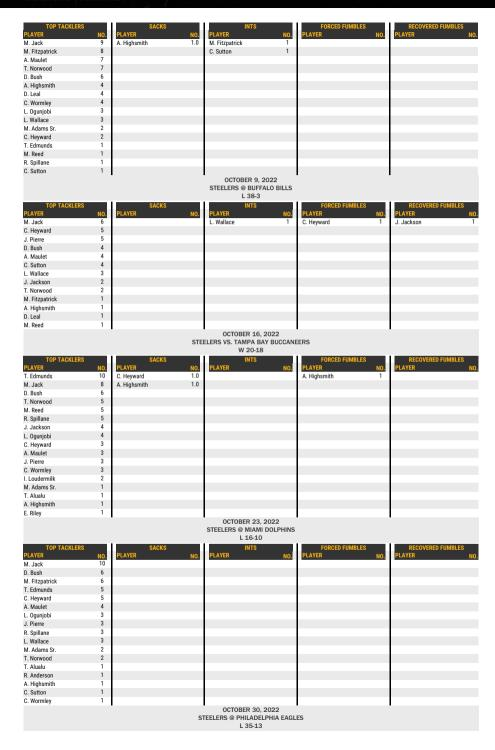
			S	TEELERS 202	2 REGULAR S	SEASON THIE	RD DOWN EFI	FICIENCY				
					S.	TEELERS						
Date	Opponent	3rd & 1	3rd & 2	3rd & 3	3rd & 4	3rd & 5	3rd & 6	3rd & 7	3rd & 8	3rd & 9	3rd & 10+	Total
09/11	at Cincinnati	1/1	2/4	0/1	0/2	1/2	0/0	0/0	0/1	0/0	0 / 4	4 / 15
09/18	New England	3/3	0 / 1	2/2	1/3	0/0	0/0	0 / 1	0/2	0/0	2/3	8 / 15
09/22	at Cleveland	0/0	0/0	0/2	0/0	0/3	0/0	0/0	0/1	1/1	0/2	1/9
10/02	N.Y. Jets	1/2	0/0	1/1	2/3	0 / 1	1/1	0/0	1/2	0/0	0/2	6 / 12
10/09	at Buffalo	0/0	0/0	1/1	1/2	1/1	0/3	0/0	1/3	0/1	1/4	5 / 15
10/16	Tampa Bay	0/0	0/0	0/0	1/1	0/3	2/2	0 / 1	0/1	0/0	4/7	7 / 15
10/23	at Miami	0/1	2/2	0/3	0/2	0/0	0/0	0/0	0/0	0/0	2/6	4 / 14
10/30	at Philadelphia	1/1	0/2	0/1	0 / 1	0 / 1	0/0	0/2	0/0	0/1	0/3	1 / 12
11/13	New Orleans	4/4	1/2	1/1	0/0	0 / 1	2/2	0/1	1/1	0/1	0/4	9 / 17
11/20	Cincinnati	2/2	0/0	1/1	1/3	0/0	0/0	2/4	1/1	1/3	0/3	8 / 17
11/28	at Indianapolis	1/2	3/5	0/0	0/0	1/1	1/1	0/1	0/0	1/1	0/3	7 / 14
12/04	at Atlanta	3/3	0/0	1/1	1/1	0 / 1	0/0	0/1	1/2	0/0	0/3	6 / 12
12/11	Baltimore	1/1	0/0	0/0	1/3	0/1	0/0	0/0	0/0	2/2	0/1	4/8
12/18	at Carolina	-	-	-	-	-	-	-	-	-	-	-
12/24	Las Vegas	-	-		-		-	-			-	-
01/01	at Baltimore	-	-	-	-	-	-	-		-	-	-
01/08	Cleveland	-	-	-	-	-	-	-	-	-	-	-
	TOTALS	17 / 20	8 / 16	7 / 14	8 / 21	3 / 15	6/9	2 / 11	5 / 14	5 / 10	9 / 45	70 / 175
		85.0%	50.0%	50.0%	38.1%	20.0%	66.7%	18.2%	35.7%	50.0%	20.0%	40.0%
		3RD &	1-3: 32 / 50 :	64.0%	3RD &	4-6: 17 / 45 =	37.8%	31	RD & 7-10+: 2	21 / 80 = 26.	3%	

OPPONENT 2022 REGULAR SEASON THIRD DOWN EFFICIENCY OPPONENT													
Date	Opponent	3rd & 1	3rd & 2	3rd & 3	3rd & 4	3rd & 5	3rd & 6	3rd & 7	3rd & 8	3rd & 9	3rd & 10+	Total	
09/11	at Cincinnati	1/1	2/2	1/2	1/2	2/2	0/2	1/1	0/2	0/0	0/2	8 / 16	
09/18	New England	1/1	2/3	2/2	1/1	0/2	0/0	2/2	0/1	1/2	0/3	9 / 17	
09/22	at Cleveland	3 / 5	0/1	1/2	1/1	0/0	0/0	0/0	0/1	1/2	0/4	6 / 16	
10/02	N.Y. Jets	0/0	0/0	0/0	0/0	3/3	2/3	1/2	0/1	0 / 1	0/5	6 / 15	
10/09	at Buffalo	0/0	0/0	0/0	2/3	1/2	0/0	0/0	0/0	0 / 1	2/3	5/9	
10/16	Tampa Bay	1/3	2/3	0/0	1/2	0/0	0/0	0/1	0/0	0 / 1	0 / 4	4 / 14	
10/23	at Miami	0/0	1/2	2/4	0/1	0/0	1/1	0/1	0/2	0/0	0/3	4 / 14	
10/30	at Philadelphia	2/2	1/1	1/1	1/1	0/0	1/1	0/0	1/1	0 / 1	0/4	7 / 12	
11/13	New Orleans	0 / 1	0/0	0/0	1/1	0/1	0/0	1/2	0/0	0/2	1/5	3 / 12	
11/20	Cincinnati	1/1	0/0	0/0	1/1	1/1	0/0	0/1	0/1	0 / 1	0/3	3/9	
11/28	at Indianapolis	2/3	0/0	0/2	0/2	0/0	1/2	0/1	0/0	0/0	0/2	3 / 12	
12/04	at Atlanta	2/2	1/1	0 / 1	0/0	0/0	0/0	0/0	0/0	0/0	0/6	3 / 10	
12/11	Baltimore	1/1	0/1	1/1	1/3	0/1	0/1	1/2	0/0	0 / 1	0/2	4 / 13	
12/18	at Carolina	-	-	-	-	-	-	-	-	-	-	-	
12/24	Las Vegas	-	-	-	-		-	-	-	-			
01/01	at Baltimore	-	-		-		-	-		-	-		
01/08	Cleveland	-	-	-	-	-	-	-	-	-	-	-	
	TOTALS	14 / 20	9 / 14	8 / 15	10 / 18	7 / 12	5 / 10	6 / 13	1/9	2 / 12	3 / 46	65 / 169	
		70.0%	64.3%	53.3%	55.6%	58.3%	50.0%	46.2%	11.1%	16.7%	6.5%	38.5%	
3RD & 1-3: 31 / 49 = 63.3% 3RD & 4-6: 22 / 40 = 55.0% 3RD & 7-10+: 12 / 80 = 15.0%											0%		

	2022 REGULAR SEASON FOURTH DOWN EFFICIENCY													
				STEE			OPPO	NENT						
Date	Opponent	4th & 1	4th & 2	4th & 3	4th & 4	4th & 5+	Total	4th & 1	4th & 2	4th & 3	4th & 4	4th & 5+	Total	
09/11	at Cincinnati	0/0	0/0	0/0	0/0	0/0	0/0	1/1	0 / 1	0/0	0/0	0 / 1	1/3	
09/18	New England	0/0	0/0	0/0	0/0	0/0	0/0	0/0	0/0	0/0	0/0	0/0	0/0	
09/22	at Cleveland	0/0	0/0	0/0	0/0	0/0	0/0	3/3	0 / 1	0/0	0/0	0/0	3 / 4	
10/02	N.Y. Jets	1/1	0/0	0/0	0/0	0/0	1/1	0/0	0/0	0/0	0/0	1/1	1/1	
10/09	at Buffalo	0/0	0/0	0/0	0/0	0/3	0/3	0/0	0/0	0/0	0/0	0/0	0/0	
10/16	Tampa Bay	1/1	0/0	0/0	0/0	0/0	1/1	2/2	0/0	0/0	0/0	0/0	2/2	
10/23	at Miami	1/1	0/0	0/0	0/0	1/1	2/2	0/0	0/0	0 / 1	0/0	0/0	0/1	
10/30	at Philadelphia	2/2	1/1	1/1	0/0	0/0	4/4	0/0	1/1	0/0	0/0	0/0	1/1	
11/13	New Orleans	0/0	1/1	0/0	0/0	0/0	1/1	0 / 1	0/0	0/0	0/0	0/0	0/1	
11/20	Cincinnati	0/0	0/0	0/0	0/0	0 / 1	0/1	0/0	0/0	0/0	0/0	0/0	0/0	
11/28	at Indianapolis	0/0	0/0	0/0	0/0	0/0	0/0	1/1	0/0	1/2	0/0	0/0	2/3	
12/04	at Atlanta	0/0	0/0	0/0	0/0	0/0	0/0	1/1	0/0	0/0	0/0	0/0	1/1	
12/11	Baltimore	0/0	0/0	0/0	0/0	0/0	0/0	1/2	0/0	0/0	0/0	0/0	1/2	
12/18	at Carolina	-		-	-	-			-	-	-	-		
12/24	Las Vegas	-	-	-	-	-	-		-	-	-	-		
01/01	at Baltimore	-	-	-	-	-	-		-	-	-	-		
01/08	Cleveland	-		-	-	-			-	-	-	-		
	TOTALS	5/5	2/2	1/1	0 / 0	1/5	9 / 13	9 / 11	1/3	1/3	0/0	1/2	12 / 19	
		100.0%	100.0%	100.0%	0.0%	20.0%	69.2%	81.8%	33.3%	33.3%	0.0%	50.0%	63.2%	

DEFENSIVE SUMMARIES







TOP TACKLERS PLAYER	NO.	SACKS PLAYER	NO.	INTS PLAYER	NO.	FORCED FUMBLES PLAYER NO.	RECOVERED FUMBLES PLAYER NO.
M. Fitzpatrick	7	C. Heyward	1.0	M. Fitzpatrick	NU.	PERTER NO.	FEATER NO.
L. Wallace	6	G. Heywalu	1.0	W. Fitzpatrick			
M. Jack	5						
D. Bush	4						
T. Edmunds	4						
C. Heyward	4						
L. Ogunjobi	4						
C. Sutton	4						
M. Adams Sr.	3						
T. Watt	3						
C. Wormley	2						
T. Alualu	1						
A. Highsmith	1						
D. Kazee	1						
J. Pierre	1						
M. Reed	1						
R. Spillane	1						
R. Spillatte	٠,			DECEMBER 11, 20		l	
				TEELERS VS. BALTIMOR		ie .	
			-	L 16-14	L RAVER	13	
TOP TACKLERS		SACKS		INTS		FORCED FUMBLES	RECOVERED FUMBLES
PLAYER	NO.	PLAYER	NO.	PLAYER	NO.	PLAYER NO.	PLAYER NO.
M. Fitzpatrick	11	T. Watt	1.0	TEATER	NU.	C. Wormley 1	TEXTER NO.
T. Edmunds	9	T. Alualu	0.5			o. Worning	
M. Jack	7	C. Wormley	0.5				
D. Bush	6	G. Worniey	0.0				
C. Heyward	6						
T. Watt	5						
M. Adams Sr.	3						
A. Highsmith	3						
D. Kazee	3						
J. Pierre	3						
L. Wallace	3						
C. Wormley	3						
R. Spillane	2						
C. Sutton	2						
T. Alualu	1						
J. Jones	1						
A. Maulet	1						
L. Ogunjobi	1						

(11 11 11 11 11 11 11 11 11 11 11 11 11												2022	022 : REGULAR SEASON			
DATE	OPPONENT	TT	SOLO	ASST	SACKS	SACK YDS	INTS	INT YDS	PD	DTD	DS	TFL	QBH	FF	FR	
9/11	at Cincinnati	87	58	29	7	39.0	4	31.0	9	1	0	9	11	2	1	
9/18	New England	65	34	31	0	0.0	1	13.0	5	0	0	1	3	0	0	
9/22	at Cleveland	75	48	27	2	15.0	0	0.0	4	0	0	3	4	0	0	
10/2	N.Y. Jets	63	35	28	1	4.0	2	60.0	4	0	0	5	6	0	0	
10/9	at Buffalo	39	27	12	0	0.0	1	0.0	8	0	0	2	1	1	1	
10/16	Tampa Bay	65	45	20	2	14.0	0	0.0	4	0	0	4	5	1	0	
10/23	at Miami	57	37	20	0	0.0	0	0.0	5	0	0	4	1	0	0	
10/30	at Philadelphia	47	32	15	3	18.0	0	0.0	5	0	0	4	4	0	0	
11/13	New Orleans	44	28	16	2	17.0	2	2.0	5	0	0	2	2	1	0	
11/20	Cincinnati	61	32	29	2	9.0	2	3.0	8	0	0	4	7	0	0	
11/28	at Indianapolis	65	35	30	3	19.0	1	0.0	5	0	0	2	8	2	1	
12/4	at Atlanta	52	33	19	1	7.0	1	16.0	3	0	0	3	3	0	0	
12/11	Baltimore	70	38	32	2	10.0	0	0.0	1	0	0	3	4	1	0	
12/18	at Carolina		-	-	-	-		-				-		-		
12/24	Las Vegas		-	-	-	-		-				-		-		
1/1	at Baltimore	-	-		-	-		-		-	-	-				
1/8	Cleveland	-	-		-	-		-		-	-	-				
	2022 TOTALS	790	482	308	25	152.0	14	125.0	66	1	0	46	59	8	3	

	AMERICAN FOO	TBALL CONFERENC	Ε			
	T0741	OFFENSE	D400	T0741	DEFENSE	D400
Baltimore Ravens	TOTAL 4	RUSH 2	PASS 6	<b>TOTAL</b> 13	*1	PASS 16
Buffalo Bills		5	5	*1	6	*1
Cincinnati Bengals		11	4	9	3	13
Cleveland Browns		3	15	3	5	3
Denver Broncos		7	10	4	8	4
Houston Texans		16	16	15	15	11
Indianapolis Colts		*1	14	8	4	10
Jacksonville Jaguars		10	12	10	12	9
Kansas City Chiefs		8	2	14	10	14
Las Vegas Raiders		13	3	6	9	7
Los Angeles Chargers		9	*1	11	14	6
Miami Dolphins		15	9	7	7	8
New England Patriots	7	6	7	2	11	2
New York Jets	14	12	11	16	13	15
Pittsburgh Steelers	12	14	8	12	16	5
Tennessee Titans	9	4	13	5	2	12
	NATIONAL FOO	TBALL CONFERENC	E			
		OFFENSE			DEFENSE	
	TOTAL	RUSH	PASS	TOTAL	RUSH	PASS
Arizona Cardinals		4	5	7	11	4
Atlanta Falcons		16	8	13	15	9
Carolina Panthers		12	13	*1	10	2
Chicago Bears		7	14	3	12	*1
Dallas Cowboys		3	2	10	8	10
Detroit Lions		11 10	9 4	15	16 7	13
Green Bay Packers		14	3	5 9	3	5 12
Los Angeles Rams		9	6	16	14	14
New Orleans Saints		8	16	4	2	7
New York Giants		13	15	11	13	8
Philadelphia Eagles		*1	12	6	6	6
San Francisco 49ers		2	7	2	4	3
Seattle Seahawks		5	11	14	9	16
Tampa Bay Buccaneers		15	*1	8	*1	11
	10	6	10	12	5	15
Washington Commanders		6 FOOTBALL LEAGUE	10	12	5	15
		-	10	12	DEFENSE	15
		OOTBALL LEAGUE	10 PASS	12 TOTAL		15 PASS
	NATIONAL F	OFFENSE			DEFENSE	
Washington Commanders	NATIONAL F	OOTBALL LEAGUE OFFENSE RUSH	PASS	TOTAL	DEFENSE RUSH	PASS
Washington Commanders	NATIONAL F  TOTAL  8 29	OOTBALL LEAGUE OFFENSE RUSH 10	PASS 10	TOTAL 11	DEFENSE RUSH 20	PASS 7
Washington Commanders	TOTAL  8 29 6 5	OOTBALL LEAGUE OFFENSE RUSH 10 31 3 6	PASS 10 16 13 9	TOTAL 11 26 25 *1	DEFENSE RUSH 20 27	<b>PASS</b> 7 18
Washington Commanders	**NATIONAL F  **TOTAL**  8	OOTBALL LEAGUE OFFENSE RUSH 10 31 3 6	PASS 10 16 13 9	TOTAL 11 26 25 *1 2	DEFENSE RUSH 20 27 *1 13	PASS 7 18 32 *1 4
Washington Commanders  Arizona Cardinals  Atlanta Falcons  Baltimore Ravens  Buffalo Bills  Carolina Panthers  Chicago Bears	NATIONAL F TOTAL 8 29 6 5 30 24	OFFENSE RUSH 10 31 3 6 20	PASS 10 16 13 9 29 30	TOTAL 11 26 25 *1 2 6	DEFENSE RUSH 20 27 *1 13 18 23	PASS 7 18 32 *1 4 T 3
Washington Commanders  Arizona Cardinals  Atlanta Falcons  Baltimore Ravens  Buffalo Bills  Carolina Parthers  Chicago Bears  Cincinnati Bengals	NATIONAL F TOTAL 8 29 6 5 5 30 24 13	OFFENSE RUSH 10 31 3 6 20 14 23	PASS 10 16 13 9 29 30 7	TOTAL 11 26 25 *1 2 6 18	20 27 *1 13 18 23 5	PASS 7 18 32 *1 4 T 3 26
Washington Commanders  Arizona Cardinals  Atlanta Falcons  Baltimore Ravens  Buffalo Bills  Carolina Panthers  Chicago Bears  Chicago Bears  Clicinanti Bengals  Cleveland Browns	NATIONAL F  TOTAL  8 29 6 5 30 24 13 18	OOTBALL LEAGUE OFFENSE RUSH 10 31 3 6 20 14 23	PASS 10 16 13 9 29 30 7 27	TOTAL 11 26 25 *1 2 6 18 5	DEFENSE RUSH 20 27 *1 13 18 23 5	PASS 7 18 32 *1 4 T 3 26 5
Washington Commanders  Arizona Cardinals  Atlanta Falcons  Baltimore Ravens  Buffalo Bills  Carolina Panthers  Chicago Bears  Cincinnati Bengals  Cleveland Browns  Dallas Cowboys	NATIONAL F TOTAL  8 29 6 5 30 24 13 18 *1	OTBALL LEAGUE OFFENSE RUSH 10 31 3 6 20 14 23 4	PASS 10 16 13 9 29 30 7 27 27	TOTAL 11 26 25 *1 2 6 18 5 T 19	DEFENSE RUSH 20 27 *1 13 18 23 5 12	PASS 7 18 32 *1 4 T 3 26 5 20
Washington Commanders  Arizona Cardinals  Atlanta Falcons  Baltimore Ravens  Buffalo Bills  Carolina Panthers  Chicago Bears  Cincinnati Bengals  Cleveland Browns  Dallas Cowboys  Denver Broncos	NATIONAL F  TOTAL  8 29 6 5 30 24 13 18 *1 19	ODTBALL LEAGUE  OFFENSE  RUSH  10  31  3  6  20  14  23  4	PASS 10 16 13 9 29 30 7 27 2 19	TOTAL  11 26 25 *1 2 6 18 5 T 19 8	DEFENSE RUSH 20 27 *1 13 18 23 5 12 16	PASS 7 18 32 *1 4 T 3 26 5 20 8
Washington Commanders  Arizona Cardinals  Atlanta Falcons  Baltimore Ravens  Buffalo Bills  Carolina Panthers  Chicago Bears  Cincinnati Bengals  Cleveland Browns  Dallas Cowboys  Denver Broncos  Detroit Lions	NATIONAL F  TOTAL  8 29 6 5 30 24 13 18 *1 19 22	OOTBALL LEAGUE  OFFENSE  RUSH  10  31  3  6  20  14  23  4  9  13  19	PASS 10 16 13 9 29 30 7 27 2 19 18	TOTAL 11 26 25 *1 2 6 18 5 T 19 8 29	DEFENSE RUSH 20 27 *1 13 18 23 5 12 16 15 28	PASS 7 18 32 *1 4 T 3 26 5 20 8 24
Washington Commanders  Arizona Cardinals  Atlanta Falcons  Baltimore Ravens  Buffalo Bills  Carolina Panthers  Chicago Bears  Clincinnati Bengals  Cliclevaland Browns  Dallas Cowboys  Denver Broncos  Detroit Lions  Green Bay Packers	NATIONAL F  TOTAL  8 29 6 5 30 24 13 18 *1 19 22 10	OOTBALL LEAGUE  OFFENSE  RUSH  10  31  3  6  20  14  23  4  9  13  19  18	PASS 10 16 13 9 29 30 7 27 2 19 18 8	TOTAL 11 26 25 *1 2 6 18 5 T 19 8 29 9	DEFENSE RUSH 20 27 *1 13 18 23 5 12 16 15 28	PASS 7 18 32 *1 4 T 3 26 5 20 8 24 10
Washington Commanders  Arizona Cardinals  Atlanta Falcons  Baltimore Ravens  Buffalo Bills  Carolina Panthers  Chicago Bears  Cincinnati Bengals  Cleveland Browns  Dallas Cowboys  Denver Broncos  Detroit Lions  Green Bay Packers  Houston Texans	NATIONAL F  TOTAL  8 29 6 5 30 24 13 18 *1 19 22 10 32	OOTBALL LEAGUE  OFFENSE  RUSH  10  31  3  6  20  14  23  4  9  13  19  18	PASS 10 16 13 9 29 30 7 27 2 19 18 8 28	TOTAL  11 26 25 *1 2 6 18 5 T 19 8 29 9 31	DEFENSE RUSH 20 27 *1 13 18 23 5 12 16 15 28 11 31	PASS 7 18 32 *1 4 T 3 26 5 20 8 24 10 23
Washington Commanders  Arizona Cardinals  Atlanta Falcons  Baltimore Ravens  Buffalo Bills  Carolina Panthers  Chicago Bears  Cincinnati Bengals  Cleveland Browns  Dallas Cowboys  Denver Broncos  Detroit Lions  Green Bay Packers  Houston Texans  Indianapolis Colts	NATIONAL F TOTAL  8 29 6 5 30 24 13 18 *1 19 22 10 32 16	OOTBALL LEAGUE  OFFENSE  RUSH  10  31  3  6  20  14  4  9  13  19  18  32  2	PASS 10 16 13 9 29 30 7 27 2 19 18 8 28 26	TOTAL  11 26 25 *1 2 6 18 5 7 19 8 29 9 31 16	DEFENSE RUSH 20 27 *1 13 18 23 5 12 16 15 28 11 31 10	PASS 7 18 32 *1 4 T 3 26 5 20 8 24 10 23 19
Washington Commanders  Arizona Cardinals  Atlanta Falcons  Baltimore Ravens  Buffalo Bills  Carolina Panthers  Chicago Bears  Clincinnati Bengals  Clincinnati Bengals  Cleveland Browns  Dallas Cowboys  Denver Broncos  Detroit Lions  Green Bay Packers  Houston Texans  Indianapolis Colts  Jacksonville Jaguars	NATIONAL F  TOTAL  8 29 6 5 30 24 13 18 *1 19 22 10 32 16 27	OOTBALL LEAGUE  OFFENSE  RUSH  10  31  3  6  20  14  23  4  9  13  19  18  32  2  22	PASS 10 16 13 9 29 30 7 27 2 19 18 8 8 28 26 22	TOTAL 11 26 25 *1 2 6 18 5 T 19 8 29 9 31 16 20	DEFENSE RUSH 20 27 *11 13 18 23 5 12 16 15 28 111 31 10 23	PASS 7 18 32 *1 4 T 3 26 5 20 8 24 10 23 19 T 17
Washington Commanders  Arizona Cardinals  Atlanta Falcons  Baltimore Ravens  Buffalo Bills  Carolina Panthers  Chicago Bears  Cincinnati Bengals  Cleveland Browns  Dallas Cowboys  Denver Broncos  Detroit Lions  Green Bay Packers  Houston Texans  Indianapolis Colts  Jacksonville Jaguars  Kansas City Chiefs	NATIONAL 6  TOTAL  8 29 6 5 30 24 13 18 8 19 22 10 32 16 27 3	OOTBALL LEAGUE  OFFENSE  RUSH  10  31  3  6  20  14  23  4  9  13  19  18  32  2  22  22	PASS 10 16 13 9 29 30 7 27 2 19 18 8 28 26 22 4	TOTAL  11 26 25 *1 2 6 18 5 T 19 8 29 9 31 16 20 27	DEFENSE RUSH 20 27 *1 13 18 23 5 12 16 15 28 11 31 10 23 21	PASS 7 18 32 *1 1 3 26 5 20 8 24 10 23 17 17 27
Washington Commanders  Arizona Cardinals  Atlanta Falcons  Baltimore Ravens  Buffalo Bills  Carolina Parthers  Chicago Bears  Cincinnati Bengals  Cleveland Browns  Dallas Cowboys  Denver Broncos  Detroit Lions  Green Bay Packers  Houston Texans  Indianapolis Colts  Jacksonville Jaguars  Kansas City Chiefs  Las Vegas Raiders	NATIONAL F TOTAL  8 29 6 5 30 24 13 18 *1 19 22 10 27 36 27 3 11	ODTBALL LEAGUE  OFFENSE  RUSH  10  31  3 6  20  14  23  4  9 13 19 18 32 2 22 22 16 28	PASS 10 16 13 9 29 30 7 27 2 19 18 8 28 26 22 4	TOTAL  11 26 25 *1 2 6 18 5 T 19 8 29 9 31 16 20 27	DEFENSE RUSH 20 27 *1 13 18 23 5 12 16 15 28 11 31 10 23 21	PASS 7 18 32 *1 4 T 3 26 5 20 8 24 10 23 19 T 17 27 13
Washington Commanders  Arizona Cardinals  Atlanta Falcons  Baltimore Ravens  Buffalo Bills  Carolina Panthers  Chicago Bears  Clincinnati Bengals  Clicinnati Bengals  Cleveland Browns  Dallas Cowboys  Derver Broncos  Detroit Lions  Green Bay Packers  Houston Texans  Indianapolis Colts  Jacksonville Jaguars  Kansas City Chiefs  Las Vegas Raiders  Los Angeles Chargers	NATIONAL #  TOTAL  8 29 6 5 30 24 13 18 *1 19 22 10 32 16 27 3 11 4	ODTBALL LEAGUE  OFFENSE  RUSH  10  31  3  6  20  14  23  4  9  13  19  18  32  2  22  16  28  21	PASS 10 16 13 9 30 7 27 19 18 8 8 28 26 22 4 6 2	TOTAL  11  26  25  *1  2  6  18  5  T 19  8  29  9  31  16  20  27  14  T 23	DEFENSE RUSH 20 27 *11 13 18 23 5 12 16 15 28 11 31 10 23 21 19 30	PASS 7 18 32 *1 4 T 3 26 5 20 8 24 10 23 19 T 17 27 13 12
Washington Commanders  Arizona Cardinals  Atlanta Falcons  Baltimore Ravens  Buffalo Bills  Carolina Panthers  Chicago Bears  Cincinnati Bengals  Cleveland Browns  Dallas Cowboys  Denver Broncos  Detroit Lions  Green Bay Packers  Houston Texans  Indianapolis Colts  Jacksonville Jaguars  Kansa City Chiefs  Las Vegas Raiders  Los Angeles Chargers  Los Angeles Chargers  Los Angeles Chargers  Los Angeles Chargers	NATIONAL 6  TOTAL  8 29 6 5 30 24 13 18 8 19 22 10 32 16 27 3 11 4 9	ODTBALL LEAGUE  OFFENSE  RUSH  10  31  3 6  20  14  23  4  9 13 19 18 32 2 22 22 16 28	PASS 10 16 13 9 29 30 7 27 2 19 18 8 28 26 22 4 6 6 2 5	TOTAL  11 26 25 *1 2 6 18 5 T 19 8 29 9 31 16 20 27 14 T 23 17	DEFENSE RUSH 20 27 *1 13 18 23 5 12 16 15 28 11 31 10 23 21 19 30 6	PASS 7 18 32 *1 4 T 3 26 5 20 8 24 10 23 10 23 T 17 27 13 12 22
Washington Commanders  Arizona Cardinals  Atlanta Falcons  Baltimore Ravens  Buffalo Bills  Carolina Panthers  Chicago Bears  Cincinnati Bengals  Cleveland Browns  Dallas Cowboys  Denver Broncos  Detroit Lions  Green Bay Packers  Houston Texans  Indianapolis Colts  Jacksonville Jaguars  Kansas City Chiefs  Las Vegas Raiders  Los Angeles Chargers  Los Angeles Rams  Miami Dolphins	NATIONAL F TOTAL  8 29 6 5 30 24 13 18 *1 19 22 10 32 16 27 3 11 4 9 25	ODTBALL LEAGUE  OFFENSE RUSH  10  31  3  6 20 14  23  4  9 13 19 18 32 2 22 22 22 26 26 26 26 27 28	PASS 10 16 13 9 30 7 27 19 18 8 8 28 26 22 4 6 2	TOTAL  11 26 25 *1 2 6 18 5 T 19 8 29 9 31 16 20 27 14 T 23 17	DEFENSE RUSH 20 27 11 13 18 23 5 12 16 15 28 11 10 23 21 19 30 6 14	PASS 7 18 322 *1 4 T 3 26 5 20 8 24 10 23 19 T 7 27 13 12 22 22 16
Washington Commanders  Arizona Cardinals  Altanta Falcons  Baltimore Ravens  Buffalo Bills  Carolina Panthers  Chicago Bears  Clincinnati Bengals  Clincinnati Bengals  Cleveland Browns  Dallas Cowboys  Denver Broncos  Detroit Lions  Green Bay Packers  Houston Texans  Indianapolis Cotls  Jacksonville Jaguars  Kansas City Chiefs  Las Vegas Raiders  Los Angeles Chargers  Los Angeles Rams  Minnesota Vikings	NATIONAL #  TOTAL  8 29 6 5 30 24 13 18 *1 19 22 10 32 16 27 3 11 4 9 25 12	ODTBALL LEAGUE  OFFENSE RUSH 10 31 36 6 20 14 23 4 9 13 19 18 32 2 22 26 26 28 21 25 30	PASS 10 16 13 9 29 30 7 27 2 19 18 8 28 26 22 4 6 2 2 5 17	TOTAL  11 26 25 *1 2 6 18 5 T 19 8 29 9 31 16 20 27 14 T 23 17	DEFENSE RUSH 20 27 *1 13 18 23 5 12 16 15 28 11 31 10 23 21 19 30 6	PASS 7 18 32 *1 4 T 3 26 5 20 8 24 10 23 10 23 T 17 27 13 12 22
Washington Commanders  Arizona Cardinals  Atlanta Falcons  Baltimore Ravens  Buffalo Bills  Carolina Panthers  Chicago Bears  Cincinnati Bengals  Cleveland Browns  Dallas Cowboys  Denver Broncos  Detroit Lions  Green Bay Packers  Houston Texans  Indianapolis Colts  Jacksonville Jaguars  Kansas City Chiefs  Las Vegas Raiders  Los Angeles Chargers  Los Angeles Rams  Miami Dolphins	NATIONAL 6  TOTAL  8 29 6 5 30 24 13 18 8*1 19 22 10 32 16 27 3 11 4 9 25 12	ODTBALL LEAGUE  OFFENSE RUSH  10  31  3  6  20  144  23  4  9  13  19  18  32  2  22  26  6  28  21  25  30  17	PASS 10 16 13 9 29 30 7 27 2 19 18 8 28 26 22 4 6 2 5 17 11	TOTAL  11 26 25 *1 2 6 18 5 T 19 8 29 9 31 16 20 27 14 T 23 17 15 30	DEFENSE RUSH 20 27 *1 13 18 23 5 12 16 15 28 11 31 10 23 21 19 30 6 14	PASS 7 18 32 *1 4 T 26 5 20 8 8 24 10 23 19 T 17 27 13 12 22 16 28
Washington Commanders  Arizona Cardinals  Atlanta Falcons  Baltimore Ravens Buffalo Bills  Carolina Panthers  Chicago Bears  Clincinnati Bengals  Cleveland Browns  Dallas Cowboys  Denver Broncos  Detroit Lions  Green Bay Packers  Houston Texans  Indianapolis Colts  Jacksonville Jaguars  Kansas City Chiefs  Las Vegas Raiders  Los Angeles Chargers  Los Angeles Chargers  Los Angeles Rams  Miami Dolphins  Minnesota Vikings  New England Partiots	NATIONAL F TOTAL  8 29 6 5 30 24 13 18 *1 19 22 10 32 16 27 3 11 4 9 25 12 15 28	ODTBALL LEAGUE  OFFENSE RUSH 10 31 36 620 144 23 4 9 13 19 18 32 2 22 22 22 26 16 28 21 25 30 17 8	PASS 10 16 13 9 29 30 7 27 2 19 18 8 28 26 22 4 6 6 2 5 17 11 14	TOTAL  11 26 25 *1 2 6 18 5 T 19 8 29 31 16 20 27 14 T 23 17 15 30 4	DEFENSE RUSH 20 27 11 13 18 23 5 12 16 15 28 11 31 10 23 21 19 30 6 14 26 22	PASS 7 18 32 *1 4 T 3 26 5 20 8 24 10 23 11 7 7 7 13 12 22 16 28 2
Washington Commanders  Arizona Cardinals  Atlanta Falcons  Baltimore Ravens  Buffalo Bills  Carolina Panthers  Chicago Bears  Cincinnati Bengals  Cleveland Browns  Dallas Cowboys  Denver Broncos  Detroit Lions  Green Bay Packers  Houston Texans  Indianapolis Colts  Jacksonville Jaguars  Kansas City Chiefs  Las Vegas Raiders  Los Angeles Chargers  Los Angeles Rams  Miami Dolphins  Minnessta Vikings  New England Patriots  New Orleans Saints	NATIONAL #  TOTAL  8 29 6 5 30 24 13 18 *1 19 22 10 32 16 27 3 11 4 9 25 12 15 28 31	ODTBALL LEAGUE  OFFENSE  RUSH  10  31  36  6  20  14  23  4  9  13  19  18  32  2  22  21  6  28  21  25  30  17  8	PASS 10 16 13 9 29 30 7 27 22 19 18 8 28 26 22 4 6 22 5 17 11 14 32	TOTAL  11 26 25 *1 2 6 18 5 T 19 8 29 9 31 16 20 27 14 T 23 17 15 30 4 7	DEFENSE RUSH 20 27 11 13 18 23 5 12 16 15 28 11 10 23 21 19 30 6 14 26 22 4	PASS 7 18 322 *1 4 T 3 26 5 20 8 24 10 23 19 T 7 27 13 12 22 22 16 28 2 14
Washington Commanders  Arizona Cardinals  Altanta Falcons  Baltimore Ravens Buffalo Bills  Carolina Panthers  Chicago Bears  Clincinnati Bengals  Clicinnati Bengals  Cleveland Browns  Dallas Cowboys  Derver Broncos  Detroit Lions  Green Bay Packers  Houston Texans  Indianapolis Colts  Jacksonville Jaguars  Kansas City Chiefs  Las Vegas Raiders  Los Angeles Chargers  Los Angeles Rams  Minneosta Vikings  New England Patriots  New Orleans Saints	NATIONAL 6  TOTAL  8 29 6 5 30 24 13 18 8*1 19 22 16 27 3 11 4 9 25 12 15 28 31	ODTBALL LEAGUE  OFFENSE RUSH  10  31  3  6  20  144  23  4  9  13  19  18  32  2  22  16  28  21  25  30  17  8  15  24	PASS 10 16 13 9 29 30 7 27 2 19 18 8 28 26 22 4 6 2 5 17 11 14 32 31	TOTAL  11 26 25 *1 2 6 18 5 T 19 8 29 9 31 16 20 27 14 T 23 17 15 30 4 7	DEFENSE RUSH 20 27 *1 13 18 23 5 12 16 15 28 11 31 10 23 21 19 30 6 14 26 22 4	PASS 7 18 32 *1 4 T 3 26 5 20 8 24 10 23 31 19 T 17 27 13 12 22 26 28 2 14 15
Washington Commanders  Arizona Cardinals  Atlanta Falcons  Baltimore Ravens Buffalo Bills  Carolina Panthers  Chicago Bears  Clincinnati Bengals  Cleveland Browns  Dallas Cowboys  Denver Broncos  Detroit Lions  Green Bay Packers  Houston Texans  Indianapolis Colts  Jacksonville Jaguars  Kansas City Chiefs  Las Vegas Raiders  Los Angeles Chargers  Los Angeles Chargers  Los Angeles Rams  Miami Dolphins  Minnesota Vikings  New Orleans Saints  New York Giants  New York Giants  New York Giants  New York Giants  New York Jets	NATIONAL #  TOTAL  8 29 6 5 30 24 13 18 *1 19 22 10 32 16 27 3 11 4 9 25 12 12 12 13 18 41 19 19 22 10 10 11 11 11 11 11 11 11 11 11 11 11	### COURT   CO	PASS 10 16 13 9 29 30 7 27 19 18 8 28 26 22 4 6 2 5 17 11 14 32 31	TOTAL  11 26 25 *1 2 6 18 5 T 19 8 29 31 16 20 27 14 T 23 17 15 30 4 7 21	DEFENSE RUSH 20 27 11 13 18 23 5 12 16 15 28 11 31 10 23 21 19 30 6 14 26 22 4 25 29	PASS 7 18 32 *1 4 T 3 26 5 20 8 24 10 23 11 7 27 13 12 22 16 28 2 14 15 30
Washington Commanders  Arizona Cardinals  Atlanta Falcons  Baltimore Ravens Buffalo Bills  Carolina Panthers  Chicago Bears  Clincinnati Bengals  Cleveland Browns  Dallas Cowboys  Denver Broncos  Detroit Lions  Green Bay Packers  Houston Texans  Indianapolis Colts  Jacksonville Jaguars  Kansas City Chiefs  Las Vegas Raiders  Los Angeles Chargers  Los Angeles Chargers  Los Angeles Rams  Miami Dolphins  Minnesota Vikings  New Orleans Saints  New Orleans Saints  New York Jets  New York Jets  New York Jets  Philadelphia Eagles  Phitabelphia Eagles  Phitabelph Steelers  San Francisco 49ers	NATIONAL 6  TOTAL  8 29 6 5 30 24 13 18 8*1 19 22 16 27 3 11 4 9 25 12 15 28 31 26 14 23 7	### COURT   CO	PASS 10 16 13 9 29 30 7 27 2 19 18 8 8 28 26 22 4 6 2 2 5 17 11 14 32 31 20 25	TOTAL  11 26 25 *1 2 6 18 5 T 19 8 29 9 31 16 20 27 14 T 23 17 15 30 4 7 21 32	DEFENSE RUSH 20 27 11 13 18 23 5 12 16 15 28 11 10 23 21 19 30 6 14 26 22 4 25 29	PASS 7 18 322 *1 4 T 3 26 5 20 8 24 10 23 19 T 7 27 13 12 22 22 16 28 2 14 15 30 11
Washington Commanders  Arizona Cardinals  Altanta Falcons  Baltimore Ravens Buffalo Bills  Carolina Panthers  Chicago Bears  Clincinnati Bengals  Clincinnati Bengals  Clincinnati Bengals  Clincinnati Bengals  Cleveland Browns  Dallas Cowboys  Denver Broncos  Detroit Lions  Green Bay Packers  Houston Texans  Indianapolis Colts  Jacksonville Jaguars  Kansas City Chiefs  Las Vegas Raiders  Los Angeles Chargers  Los Angeles Rams  Minnesota Vikings  New England Patriots  New Orleans Saints  New Vork Giants  New Orleans Saints  New Vork Jets  Phitadelphia Eagles  Pittsburgh Steelers	NATIONAL 6  TOTAL  8 29 6 5 30 24 13 18 8*1 19 22 16 27 3 11 4 9 25 12 15 28 31 26 14 23 7	ODTBALL LEAGUE  OFFENSE RUSH  10  31  3  6  20  14  4  9  13  19  18  32  2  22  26  26  27  8  17  8  15  24  27  *1	PASS 10 16 13 9 29 30 7 27 27 29 18 8 28 26 22 4 6 2 5 17 11 14 32 31 20 25 15	TOTAL  11 26 25 *1 2 6 18 5 T 19 8 29 9 31 16 20 27 14 T 23 17 15 30 4 7 21 32 10 24	DEFENSE RUSH 20 27 *1 13 18 23 5 12 16 15 28 11 10 23 21 19 30 6 14 26 22 4 25 29 9	PASS 7 18 32 *1 4 T 3 26 5 20 8 24 10 23 19 T 17 27 13 12 22 16 28 2 14 15 30 11 9
Washington Commanders  Arizona Cardinals  Atlanta Falcons  Baltimore Ravens Buffalo Bills  Carolina Panthers  Chicago Bears  Clincinnati Bengals  Cleveland Browns  Dallas Cowboys  Denver Broncos  Detroit Lions  Green Bay Packers  Houston Texans  Indianapolis Colts  Jacksonville Jaguars  Kansas City Chiefs  Las Vegas Raiders  Los Angeles Chargers  Los Angeles Chargers  Los Angeles Rams  Miami Dolphins  Minnesota Vikings  New Orleans Saints  New Orleans Saints  New York Jets  New York Jets  New York Jets  Philadelphia Eagles  Phitabelphia Eagles  Phitabelph Steelers  San Francisco 49ers	NATIONAL #  TOTAL  8 29 6 5 30 24 13 18 *1 19 22 10 27 32 16 27 31 11 4 9 25 12 15 28 31 26 4 23 7	### COUTBALL LEAGUE  OFFENSE  RUSH  10  31  3  6  20  14  4  9  13  19  18  32  2  22  22  16  28  21  25  30  17  8  15  24  27  11  29  7	PASS 10 16 13 9 29 30 7 27 19 18 8 28 26 22 4 6 2 5 17 11 14 32 31 20 25 15	TOTAL  11  26  25  *1  2  6  18  5  T 19  8  29  31  16  20  27  14  T 23  17  15  30  4  7  21  32  10  24  3	DEFENSE RUSH 20 27 11 13 18 23 5 12 16 15 28 11 31 10 23 21 19 30 6 14 25 29 9 9 32 7	PASS 7 18 32 *1 4 T 3 26 5 20 8 24 10 23 11 7 7 13 12 22 16 28 2 14 15 30 11 9 6
Washington Commanders  Arizona Cardinals  Atlanta Falcons  Baltimore Ravens Buffalo Bills  Carolina Panthers  Chicago Bears  Clincinati Bengals  Cleveland Browns  Dallas Cowboys  Derver Broncos  Detroit Lions  Green Bay Packers  Houston Texans  Indianapolis Colts  Jacksonville Jaguars  Kansas City Chiefs  Las Vegas Raiders  Los Angeles Chargers  Los Milami Dolphins  Miami Dolphins  Miami Dolphins  Miemestat Vikings  New Orleans Saints  New Orleans Saints  New York Jets  Philadelphia Eagles  Phitsburgh Steelers  San Francisco 49ers  San Francisco 49ers  Sattles Baybuccaeers  Tennessee Titans	NATIONAL #  TOTAL  8 29 6 5 30 24 13 18 8*1 19 22 16 27 3 11 4 9 25 12 15 28 31 26 14 23 7 20 2	### CONTRACT LEAGUE  OFFENSE  RUSH  10  31  36  6  20  14  4  23  4  9  13  19  18  32  2  22  22  22  26  16  28  21  17  8  15  24  27  *1  29  7  11  26  5	PASS 10 16 13 9 29 30 7 27 19 18 8 28 26 22 4 6 2 5 17 11 14 32 25 15 12 23 1 11 24	TOTAL  11 26 25 *1 2 6 18 5 T 19 8 29 31 16 20 27 14 T 23 17 15 30 4 7 21 32 10 24 3 28 13	DEFENSE RUSH 20 27 11 13 18 23 5 12 16 15 28 11 31 10 23 21 19 30 6 14 26 22 4 25 29 9 32 7 17	PASS 7 18 32 *1 4 T 3 26 5 20 8 24 10 23 11 7 27 13 12 22 16 28 2 14 15 30 11 9 6 31 21 25
Washington Commanders  Arizona Cardinals  Altanta Falcons  Baltimore Ravens Buffalo Bills  Carolina Panthers  Chicago Bears  Clincinnati Bengals  Detroit Lions  Green Bay Packers  Houston Texans  Indianapolis Colts  Jacksonville Jaguars  Kansas City Chiefs  Las Vegas Raiders  Los Angeles Rams  Miami Dolphins  Minnesota Vikings  New England Patriots  New Orleans Saints  New York Jets  Pittsburgh Steelers  San Francisco 49ers  Seattle Seahawks  Tampa Bay Buccaneers	NATIONAL #  TOTAL  8 29 6 5 30 24 13 18 *1 19 22 10 32 16 27 3 11 4 9 25 12 15 28 31 12 26 14 23 7 20 2 17 21	### COUTBALL LEAGUE  OFFENSE  RUSH  10  31  3  6  20  14  4  9  13  19  18  32  2  22  22  16  28  21  25  30  17  8  15  24  27  11  29  7	PASS 10 16 13 9 29 30 7 27 2 19 18 8 8 28 26 22 4 6 2 2 5 17 11 14 32 31 20 25 15 12 23 *1	TOTAL  11 26 25 *1 2 6 18 5 T 19 8 29 9 31 16 20 27 14 T 23 17 15 30 4 7 21 32 10 24 3 28 13	DEFENSE RUSH 20 27 11 13 18 23 18 23 16 15 28 11 10 23 21 19 30 6 14 26 22 25 29 32 7 17	PASS 7 18 32 *1 4 T 3 26 5 20 8 24 10 23 19 T 17 27 13 12 22 16 28 2 14 15 30 11 9 6 31 21

								2	022 REGU	LAR SEASON									
		NFL										AFC							
			OF	FENSE			DEI	FENSE					OF	ENSE		DEFENSE			
DATE	OPPONENT	L		L	*POINTS	L	L	L	*POINTS	DATE	OPPONENT	L			*POINTS			L	*POINTS
09/11	at Cincinnati	27	26	24	SCORED T-12	28	23	28	T-12	09/11	at Cincinnati	16	13	15	SCORED 6	15	14	14	T-6
		30			T-12	_				-		16	-	-	T-10				
09/18	New England		26	28		T-25	22	30	T-12	09/18	New England		12	16		T-13	14	15	6
09/22	at Cleveland	31	23	28	19	24	28	22	18	09/22	at Cleveland	16	11	16	10	12	14	12	9
10/02	N.Y. Jets	30	23	28	T-23	24	24	21	15	10/02	N.Y. Jets	16	10	16	T-12	12	14	11	6
10/09	at Buffalo	28	29	23	30	30	23	T-30	T-25	10/09	at Buffalo	14	15	13	14	16	13	T-14	13
10/16	Tampa Bay	29	28	25	30	29	18	30	T-23	10/16	Tampa Bay	14	14	14	15	15	11	15	11
10/23	at Miami	30	27	24	31	28	18	29	22	10/23	at Miami	15	13	13	15	15	10	14	11
10/30	at Philadelphia	28	25	24	32	29	16	31	24	10/30	at Philadelphia	14	11	13	16	15	9	16	13
[bye]		28	27	23	31	29	16	31	23	[bye]		14	13	12	15	15	10	16	12
11/13	New Orleans	28	22	T-24	31	27	6	30	T-20	11/13	New Orleans	14	9	T-13	15	14	4	15	T-11
11/20	Cincinnati	27	22	23	28	28	7	32	26	11/20	Cincinnati	13	9	11	13	15	4	16	14
11/28	at Indianapolis	28	21	25	28	25	6	30	24	11/28	at Indianapolis	14	9	13	13	13	4	15	13
12/04	at Atlanta	26	16	24	28	24	7	28	19	12/04	at Atlanta	13	7	13	13	12	5	13	11
12/11	Baltimore	26	19	24	27	22	15	24	14	12/11	Baltimore	13	8	13	13	11	11	12	8
12/18	@ Carolina	-	-	-	-					12/18	@ Carolina		-	-	-		-	-	
12/24	Las Vegas	-	-	-	-	-				12/24	Las Vegas		-	-	-		-	-	
01/01	@ Baltimore	-	-	-	-				-	01/01	@ Baltimore		-	-	-	-			-
01/08	Cleveland	-	-	-	-	-				01/08	Cleveland		-	-		-	-	-	

<sup>\*</sup>Points per game

			21	122 DECI	II AD CE	A CON C	TEEL EDG	CAME D	V CAME	OFFEN	oe .						
	09/11	09/18	09/22	10/02	10/09	10/16	10/23	10/30	11/13	11/20	11/28	12/04	12/11	12/18 12/2	4 01/01	01/08	
	@	03/10	@	10/02	@	10/10	@	@	,	11,20	@	@		@	@	01,00	
	CÎN	NE	CLE	NYJ	BÜF	TB	MIA	PHI	NO	CIN	IND	ATL	BAL	CAR LV	BAL	CLE	Totals
FIRST DOWNS																	
Total	13	16	20	20	23	15	19	21	28	17	22	22	23				259
Rushing	4	5	9	7	2	3	4	10	13	5	11	11	3				87
Passing	8 1	11 0	10 1	11 2	19 2	11 1	14 1	9 2	9 6	10 2	10 1	10 1	16 4				148 24
Penalty	- 1	U	- 1			- 1	- '		0		- 1	- 1	4				
THIRD DOWNS		4.5	•	10	4.5	4.5		10	47	47		10	•				475
Attempts	15	15	9	12	15	15 7	14	12	17 9	17	14 7	12	8				175
Converted	4 26.7%	8 53.3%	1 11.1%	6 50.0%	5 33.3%	46.7%	4 28.6%	1 8.3%	52.9%	8 47.1%	50.0%	6 50.0%	50.0%				70 40.0%
Percentage	20.7%	33.3%	11.1%	50.0%	33.3%	40.7%	28.0%	8.3%	52.9%	47.1%	50.0%	50.0%	50.0%				40.0%
FOURTH DOWNS		0	0	1	3	1	2	4	1	1	0	0	0				13
Attempts	0	0	0	1	0	1	2	4	1	0	0	0	0				9
Converted Percentage	0	0	0	100.0%	0.0%	100.0%	100.0%	100.0%	100.0%	0.0%	0	0	0				69.2%
	- 0	- 0	- 0	100.0%	0.0%	100.0%	100.0%	100.0%	100.0%	0.0%	- 0	- 0	-				07.2%
TOT. OFFENSE	267	243	308	297	364	270	341	302	379	351	323	351	329				4,125
Net Yards	61	58	55	60	72	61	69	70	79	68	67	65	53				838
Plays	4.4	4.2	5.6	5.0	5.1	4.4	4.9	4.3	4.8	5.2	4.8	5.4	6.2				4.9
Avg./Play	7.7	7.2	0.0	0.0	0.1	7.7	7.7	4.0	4.0	0.2	7.0	0.4	0.2				
RUSHING Not Vordo	75	91	104	119	54	77	95	144	217	102	172	154	65				1.469
Net Yards	22	22	22	31	17	29	23	24	43	24	36	37	20				350
Rush. Att. Avg./Att.	3.4	4.1	4.7	3.8	3.2	2.7	4.1	6.0	5.0	4.3	4.8	4.2	3.3				4.2
	0.4	7.1	7.,	0.0	0.2	2.7	7.1	0.0	0.0	7.0	7.0	7.2	0.0				7.2
PASSING Net Yards	192	152	204	178	310	193	246	158	162	249	151	197	264				2,656
Attempts	38	33	32	26	52	30	44	40	30	42	28	28	31				454
Completions	21	21	20	17	34	20	32	27	18	25	20	16	22				293
Intercepted	0	1	0	4	1	0	3	1	0	0	0	0	3				13
Gross Yards	194	168	207	204	327	211	257	196	199	265	174	197	276				2.875
Sacked	1.0	3.0	1.0	3.0	3.0	2.0	2.0	6.0	6.0	2.0	3.0	0.0	2.0				34.0
Yards Lost	2	16	3	26	17	18	11	38	37	16	23	0	12				219
ADVANCES																	
Rushes	22	22	22	31	17	29	23	24	43	24	36	37	20				350
Completions	21	21	20	17	34	20	32	27	18	25	20	16	22				293
Totals	43	43	42	48	51	49	55	51	61	49	56	53	42				643
Total Drives	15	9	11	12	11	10	12	10	11	13	10	9	9				142
PENALTIES																	
Number	8	3	5	8	6	7	5	9	3	8	3	7	2				74
Yards	59	20	25	55	54	45	40	60	40	70	19	30	15				532
FUMBLES																	
Number	1	1	2	2	1	1	0	2	1	1	0	1	0				13
Lost	0	1	1	0	1	0	0	1	0	0	0	0	0				4
PUNTING																	
Yards	388	206	212	158	163	221	251	180	123	273	182	85	111				2,553
Punts	8	4	5	4	4	5	6	4	3	6	4	2	3				58
Net Avg.	42.1	41.3	40.2	39.5	40.8	41.4	41.7	43.0	41.0	41.8	40.5	42.5	27.3				40.6
Gross Avg.	48.5	51.5	42.4	39.5	40.8	44.2	41.8	45.0	41.0	45.5	45.5	42.5	37.0				44.0
SCORING																	
Points	23	14	17	20	3	20	10	13	20	30	24	19	14				227
Q1	10	0	0	0	3	7	0	7	7	3	3	3	7				50
Q2	7	3	14	6	0	3	10	3	3	17	13	13	0				92
Q3	0	3	0	7	0	3	0	3	0	3	0	3	0				22
Q4	3	8	3	7	0	7	0	0	10	7	8	0	7				60
OT	3	0	0	0	0	0	0	0	0 2	0	0	0	0				3
TD Rushing	1	0 1	2	0	0	2	1	0 1	0	2	2		1				11 9
TD Passing	0	0	0	0	0	0	0	0	0	0	0	1 0	0				0
TD KO Returns	0	0	0	0	0	0	0	0	0	0	0	0	0				0
TD Punt Returns TD Sp. Teams	0	0	0	0	0	0	0	0	0	0	0	0	0				0
	1	0	0	0	0	0	0	0	0	0	0	0	0				1
TD Def. Returns FG Attempts	4	2	2	2	3	2	1	2	4	3	3	4	1				33
FG Made	3	2	1	2	1	2	i	2	2	3	3	4	Ö				26
Safety	0	0	Ö	0	Ö	0	Ö	0	0	0	0	0	0				0
2-Pt Attempts	Ö	1	Ö	Ö	Ö	Ö	Ö	Ö	Ö	0	1	Ö	0				2
2-Pt Made	0	1	0	0	0	0	0	0	0	0	1	0	0				2
Time of Possession	26:18	26:24	23:51	30:01	36:08	29:59	33:16	34:18	38:56	28:24	34:22	32:55	27:01				401:53
																-	

Company   Comp				20	22 DECI	II AD CE	A COM CT	TEEL EDG	CAME	DV CAN	IE DEEE	MOE							
Commontage		09/11	09/18										12/04	12/11	12/18	12/24	01/01	01/08	
Civil   No.   Civil   No.			03710		10,02		10/10			,	11/20			12,		12,24		01,00	
Total   32   18   22   19   21   20   17   20   10   22   19   18   18   256   Rushing   5   8   10   5   4   77   5   6   1   3   6   8   12   80   70   70   70   70   70   70   70			NE		NYJ		TB			NO	CIN			BAL		LV		CLE	Totals
Rushing   S	FIRST DOWNS																		
Passing																			
Penalty   S																			
THIND DOWNS																			
Attempts		5	U	U	2	2	2	U	1	1	1	2	1	1					18
Converted   8						_													
Percentage																			
FOLKET HOWNS   Attempts																			
Attempts		50.0%	52.9%	37.5%	40.0%	55.6%	28.6%	28.6%	58.3%	25.0%	33.3%	25.0%	30.0%	30.8%					38.5%
Converted   1						•						•		•					
Percentage																			
No.   Part																			
Net Yards		33.3%	U	73.0%	100.0%	U	100.0%	0.0%	100.0%	0.0%		00.7 %	100.0%	30.0%					03.2 %
Plays		422	276	276	240	EEO	204	272	401	106	400	200	206	200					4 660
Mod. Piley																			
Net Yards Net Ya																			
Net Yards		4.0	0.7	0.0	0.2	10.2	4.0	0.0	7.0	7.1	0.0	4.7	0.0	0.1					0.7
Rusch Art. 34 31 38 29 18 26 27 20 15 24 25 28 42 357 Avg. Art. 39 40 45 34 67 29 41. 56 19 26 44 52 51 4.2 PASSING  Net Yards 299 252 205 250 432 229 261 290 157 346 180 160 94 Attempts 53 35 31 37 36 40 35 30 28 39 34 24 17 439 Completions 33 21 21 19 92 25 25 21 20 17 24 22 13 11 Completions 33 22 21 19 9 22 25 21 20 17 24 22 13 11 Completions 33 25 22 20 26 4 432 243 261 308 174 355 199 167 104 Sacked 7,0 0,0 2,0 1,0 0,0 1,0 10 10 18 17 9 19 7 10 10 14 Gross Yards 33 8 252 20 15 4 43 20 243 261 308 174 355 199 167 104 Sacked 7,0 0,0 2,0 1,0 0,0 1,0 10 18 17 9 19 7 10 10 152 AVAVACES  Rushes 34 31 38 29 18 26 27 20 15 24 25 28 42 20 354 30 30 28 39 34 24 17  Rushes 34 31 38 29 18 26 27 20 10 30 30 20 20 30 30 20 20 30 30 20 20 30 30 20 20 30 30 20 20 30 30 20 20 30 30 20 20 30 30 20 20 30 30 20 20 30 30 20 20 30 30 20 20 30 30 20 30 20 30 30 20 30 30 30 30 30 30 30 30 30 30 30 30 30		133	124	171	98	120	75	111	111	29	62	110	146	215					1 505
Arg JART   3.9																			
PASSING																			
Net Yards											_		-						-
Attempts 53 35 31 37 36 40 35 30 28 30 34 24 17 4339 Completions 33 21 21 19 22 25 21 20 17 24 25 13 11 269 Intercepted 4 1 0 2 1 1 0 0 0 0 2 2 1 0 1 0 14 Gross Yards 338 252 20 254 432 243 21 3 11 1 269 31 14 Gross Yards 33 21 25 220 254 432 243 25 1 30 1 1 0 1 14 Gross Yards 39 0 15 4 0 14 0 18 17 9 19 7 10 152 ASAcked 7.0 0 0 2.0 1.0 0.0 2.0 1.0 0.0 3.0 1.0 2.0 2.0 3.0 1.0 2.0 25.0 Yards Lost 39 0 15 4 0 14 0 18 17 9 19 7 10 152 ASACKED STAND SACKED		299	252	205	250	432	229	261	290	157	346	180	160	94					3,155
Completions   33   21   21   19   22   25   21   20   17   24   22   13   11   269     Intercepted   4																			
Intercepted		33	21	21	19	22	25	21	20	17	24	22	13	11					269
Sacked 7.0 0.0 2.0 1.0 0.0 2.0 1.0 0.0 2.0 0.0 3.0 2.0 2.0 3.0 1.0 2.0 25.5 yeards Lost 39 0 15 4 0 14 0 18 17 9 19 7 10 152  ADVANCES  Rushes 34 31 38 29 18 26 27 20 15 24 25 28 42 357  Completions 33 21 21 19 22 25 21 20 17 24 22 13 11 2669  Totals 67 52 59 48 40 51 48 40 32 48 47 41 53 626  Totals 67 52 59 48 40 51 48 40 32 48 47 41 53 626  Total Drives 1 14 10 10 11 13 10 12 10 10 10 13 10 14 15  PENALTIES  Number 4 7 7 5 7 5 6 5 8 8 10 6 2 6 5 7 7 4 40 98 46 562  TURBLES  Number 2 7 5 5 24 64 28 42 80 60 74 44 20 48 46 562  TURBLES  Number 2 1 0 0 0 1 1 1 0 0 0 0 0 0 0 0 0 0 0 0		4	1	0	2	1	0	0	0	2	2	1	1	0					14
Yards Lost         39         0         15         4         0         14         0         18         17         9         19         7         10           ADVANCES         Name           Rushes         34         31         38         29         18         26         27         20         15         24         25         28         42         357           Completions         33         21         21         19         22         25         21         20         17         24         22         13         11         269           Totals         67         52         59         48         40         51         48         40         32         48         47         41         53         626         66         66         76 <td>Gross Yards</td> <td>338</td> <td>252</td> <td>220</td> <td>254</td> <td>432</td> <td>243</td> <td>261</td> <td>308</td> <td>174</td> <td>355</td> <td>199</td> <td>167</td> <td>104</td> <td></td> <td></td> <td></td> <td></td> <td>3,307</td>	Gross Yards	338	252	220	254	432	243	261	308	174	355	199	167	104					3,307
ADVANCES   Rushes																			
Rushes 34 31 38 29 18 26 27 20 17 24 25 28 42 357 Completions 33 21 21 19 22 25 21 20 17 24 25 28 42 11 26 69 Totals 67 52 59 48 40 51 48 40 32 48 47 41 53 626 Total Drives 14 10 10 11 13 3 10 12 10 10 13 10 8 10 111 13 10 12 10 10 10 13 10 8 10 111 13 10 12 10 10 10 13 10 8 10 111 13 10 12 10 10 10 13 10 8 10 111 14 15 3 626 Total Drives 7 55 24 64 28 42 30 60 74 44 20 2 48 46 562 76 Arack 7 55 24 64 28 42 30 60 74 44 20 2 48 46 562 Total Drives 8 10 10 11 1 1 1 1 1 1 1 1 1 1 1 1 1 1	Yards Lost	39	0	15	4	0	14	0	18	17	9	19	7	10					152
Completions   33   21   21   19   22   25   21   20   17   24   22   13   11   269     Totals   67   52   59   48   40   51   48   40   32   44   47   41   53     Totals   67   52   59   48   40   51   48   40   32   44   47   41   53     Totals   70   70   70   70   70     Totals   70   70   70   70     Totals   70   70   70   70   70     Totals   70   70   70   70     Totals   70   70   70   70   70     Totals   70   70   70   70     Totals   70   70   70   70   70     Totals   70   70   70   70     Totals   70   70   70   70     Totals   70   70   70   70   70   70     Totals   70   70   70   70   70   70     Totals   70   70   70   70   70   70   70     Totals   70   70   70   70   70   70   70   7	ADVANCES																		
Totals   67   52   59   48   40   51   48   40   32   48   47   41   53   52   54   54   54   54   54   54   54	Rushes																		
Total Drives																			
PENALTIES   Number																			
Number		14	10	10	- 11	13	10	12	10	10	13	10	8	10					141
Yards         27         55         24         64         28         42         30         60         74         44         20         48         46         562           FUMBLES Number         2         0         0         1         1         1         0         0         2         0         3         0         2         12           Lost         1         0         0         0         1         1         0         0         0         0         1         0         0         3         0         2         12           Lost         1         0			-	-	-	-	,	-		10	,	•	,	-					-, l
Number																			
Number		21	55	24	04	28	42	30	00	/4	44	20	48	40					302
Lost		_				_	_			_	_								
Punting   Tards																			
Yards         158         166         203         225         110         230         256         183         25         162         150         137         124         2,373           Punts         3         4         5         5         2         5         6         4         5         3         3         3         3         3         3         3         3         3         3         3         3         3         3         3         3         11         84.3         51.8         14.3         44.0         45.3         41		- 1	U	- 0			- 0	U	U	U	U		U	U					3
Punts         3         4         5         5         2         5         6         4         5         3         3         3         3         3         3         3         3         3         3         3         3         3         3         3         41.3         41.3         41.3         41.3         41.3         41.3         41.3         41.3         41.3         45.5         45.8         51.8		150	144	202	225	110	220	256	100	250	160	150	107	104					2 272
Net Avg																			
Gross Ävg. 52,7 41.5 40.6 47.0 55.0 46.0 42.7 45.8 51.8 54.0 50.0 45.7 41.3 46.5 SCORING Points 20 17 29 24 38 18 16 35 10 37 17 16 16 16 293 Q1 3 7 6 7 21 6 3 14 10 0 10 0 0 0 10 0 0 10 0 0 10 0 1																			
SCORING   Points   20   17   29   24   38   18   16   35   10   37   17   16   16   293																			
Points							. 3.0		. 3.0										
QT QT QT QT QT QT QT QT QT QT QT QT QT Q		20	17	29	24	38	18	16	35	10	37	17	16	16					293
Q2         3         7         6         7         21         6         3         14         10         7         3         6         3         96           Q3         8         7         3         0         0         3         0         7         0         10         14         7         0         59           Q4         6         0         13         14         7         6         0         7         0         10         0         3         3         69           OT         0																			
Q3																			
04 6 0 13 14 7 6 0 7 7 0 10 0 3 3 3 69   OT OT 0 0 0 0 0 0 0 0 0 0 0 0 0 0 0 0 0			7		0	0			7			14	7						
TD Rushing 0 1 1 1 1 1 0 0 0 1 0 0 1 0 1 0 1 7  TD Passing 2 1 2 2 4 1 1 1 4 1 4 1 1 1 0 0 0 0 7  TD Fassing 0 0 0 0 0 0 0 0 0 0 0 0 0 0 0 0 0 0 0								0		0									
TD Passing 2 1 2 2 4 1 1 1 4 1 4 1 1 0 0 24  TD KO Returns 0 0 0 0 0 0 0 0 0 0 0 0 0 0 0 0 0 0 0								-											
TD KO Returns 0 0 0 0 0 0 0 0 0 0 0 0 0 0 0 0 0 0 0																			
TD Punl Returns 0 0 0 0 0 0 0 0 0 0 0 0 0 0 0 0 0 0 0																			
TO Sp. Teams 0 0 0 0 0 0 0 0 0 0 0 0 0 0 0 0 0 0 0																			
TO Def. Returns				•				•		-									
FG Attempts 3 2 1 1 2 4 3 0 1 3 2 3 3 28 FG Made 2 1 1 1 4 3 0 1 3 1 3 3 3 24 Safety 0 0 0 0 0 0 0 0 0 0 0 0 0 0 0 0 0 0 0				•				•		•									
FG Made 2 1 1 1 1 4 3 0 1 3 1 3 3 24 Safety 0 0 0 0 0 0 0 0 0 0 0 0 0 0 0 0 0 0 2 2 2-Pt Attempts 1 0 0 0 0 0 0 0 0 0 0 0 0 0 0 0 1 2 2-Pt Made 1 0 0 0 0 0 0 0 0 0 0 0 0 1																			
Safety         0 <td></td> <td></td> <td></td> <td></td> <td></td> <td>_</td> <td></td>						_													
Corty         2           2-Pt Attempts         1         0         0         0         0         0         0         0         0         0         0         2         2         2-Pt Made         1         0         0         0         0         0         0         0         0         0         0         1         1         1         1         0 <td></td> <td></td> <td></td> <td></td> <td></td> <td></td> <td></td> <td></td> <td></td> <td></td> <td></td> <td></td> <td></td> <td></td> <td></td> <td></td> <td></td> <td></td> <td></td>																			
2-Pt Made 1 0 0 0 0 0 0 0 0 0 0 0 0 1		-		•		-	-	•	•										
		1					0												

	2022 REGULAR SEASON - DEFENSIVE TAKEAWAYS ATE OPPONENT TAKEAWAY QTR. SCORE YD-LINE RESULT													
DATE	OPPONENT	TAKEAWAY	QTR.	SCORE	YD-LINE	RESULT								
09/11	at Cincinnati	M. Fitzpatrick INT (J. Burrow)	1	7-0	CIN-31	TD								
		C. Heyward FR (A. Highsmith FF)	1	7-3	CIN-34	FG								
		T. Watt INT (J. Burrow)	2	10-3	PIT-41	TD								
		C. Sutton INT (J. Burrow)	2	17-3	PIT-15	Punt								
		A. Witherspoon INT (J. Burrow)	4	20-14	PIT-23	Punt								
09/18	New England	M. Fitzpatrick INT (M. Jones)	1	0-3	PIT-21	FG								
09/22	at Cleveland	None												
10/02	N.Y. Jets	C. Sutton INT (Z. Wilson)	2	3-10	PIT-4	FG								
		M. Fitzpatrick INT (Z. Wilson)	3	6-10	NYJ-38	TD								
10/09	at Buffalo	L. Wallace INT (J. Allen: touchback)	2	3-10	PIT-(-2)	Punt								
		J. Jackson FR (C. Heyward FF: touchback)	3	3-31	PIT-(-5)	Missed FG								
10/16	Tampa Bay	None												
10/23	at Miami	None												
10/30	at Philadelphia	None												
11/13	New Orleans	D. Kazee INT (A. Dalton)	4	13-10	NO-46	TD								
		L. Wallace INT (A. Dalton)	4	20-10	PIT-26	EOG								
11/20	Cincinnati	L. Wallace INT (J. Burrow)	2	17-17	PIT-41	FG								
		T. Watt INT (J. Burrow)	3	20-24	CIN-21	FG								
11/28	at Indianapolis	J. Pierre INT (M. Ryan)	1	3-0	IND-38	Punt								
		C. Wormley FR (M. Ryan fumble)	3	16-10	PIT-7	Punt								
12/04	at Atlanta	M. Fitzpatrick INT (M. Mariota)	4	19-16	ATL-20	EOG								
12/11	Baltimore	None												
12/18	at Carolina		-	-	-	-								
12/24	Las Vegas	=	-		-	-								
01/01	at Baltimore	-	-		-	-								
01/08	Cleveland		-	-	-	-								

		2022 REGULAR SEASON - OFFENSIVE GIVEAWAYS				
DATE	OPPONENT	TAKEAWAY	QTR.	SCORE	YD-LINE	RESULT
09/11	at Cincinnati	None				
09/18	New England	M. Trubisky INT (J. Mills)	1	0-3	NE-26	INT
09/22	at Cleveland	N. Harris fumble (D. Ward FR)	4	17-29	PIT-(-1)	TD
10/02	N.Y. Jets	M. Trubisky INT (L. Joyner)	1	0-0	PIT-40	FG
		K. Pickett INT (J. Whitehead)	3	6-10	NYJ-11	INT
		K. Pickett INT (M. Carter II)	4	20-17	NYJ-35	TD
		K. Pickett INT (L. Joyner)	4	20-24	End Zone	EOG
10/09	at Buffalo	K. Pickett INT (K. Elam)	2	3-31	BUF-38	End of Half
10/16	Tampa Bay	None				
10/23	at Miami	K. Pickett INT (J. Bethel)	1	0-10	MIA-36	FG
		K. Pickett INT (J. Holland)	4	10-16	MIA-18	Punt
		K. Pickett INT (N. Igbinoghene: touchback)	4	10-16	MIA-(-1)	EOG
10/30	at Philadelphia	K. Pickett fumble (J. Hargrave FF; A. Maddox FR)	4	13-28	PHI-36	TD
		K. Pickett INT (C. Gardner-Johnson)	4	13-35	PHI-(-2)	EOG
11/13	New Orleans	None				
11/20	Cincinnati	None				
11/28	at Indianapolis	None				
12/04	at Atlanta	None				
12/11	Baltimore	M. Trubisky INT (R. Smith)	2	7-10	BLT-10	FG
		M. Trubisky INT (P. Queen)	2	7-13	BLT-8	End of Half
		M. Trubisky INT (M. Williams: touchback)	3	7-13	BLT-1	Punt
12/18	at Carolina	-	-		-	-
12/24	Las Vegas	-	-		-	-
01/01	at Baltimore	-	-		-	-
01/08	Cleveland	-	-			-

		2022 REGULAR SEASON - SPECIAL TEAMS/MISC GIVEAWAY	/S			
DATE	OPPONENT	TAKEAWAY	QTR.	SCORE	YD-LINE	RESULT
09/18	New England	G. Olszewski; B. Schooler FR	3	6-10	PIT-20	TD

	2022 REGULAR SEA	ASON - TURNOVERS
Offense:	15 Giveaways 29 Points (3 TD, 3 FG)	Ratio
Defense:	17 Takeaways 43 Points (4 TD, 5 FG)	+1 (17 takes, 16 gives)
Special	1 Giveaway	
Teams:	7 Points (1 TD, 0 FG)	Points Off Turnovers Ratio
	0 Takeaways	+7 (43 scored, 36 allowed)

		FOR	CED TURNO	/ERS		TURN	OVERS CON	VERTED		оитс	OME
DATE	OPPONENT	FUM	INTS	TOTAL	TD	FG	PTS.	PTS. PCT.	TD PCT.	NET DIFF.	RESULT
20/11	Pittsburgh	1	4	5	2	1	17	60.0	66.7	+5	W
09/11	at Cincinnati	0	0	0	0	0	0	0.0	0.0	-5	L
09/18	Pittsburgh	0	1	1	0	1	3	100.0	0.0	-1	L
J9/ I8	New England	1	1	2	1	0	7	50.0	100.0	+1	W
09/22	Pittsburgh	0	0	0	0	0	0	0.0	0.0	-1	L
19/22	at Cleveland	1	0	1	1	0	6	100.0	100.0	+1	W
0/02	Pittsburgh	0	2	2	1	1	10	100.0	50.0	-2	L
0/02	N.Y. Jets	0	4	4	1	1	10	50.0	50.0	+2	W
0/09	Pittsburgh	1	1	2	0	0	0	0.0	0.0	0	L
0/09	at Buffalo	1	1	2	0	0	0	0.0	0.0	0	W
0/16	Pittsburgh	0	0	0	0	0	0	0.0	0.0	0	W
10/16	Tampa Bay	0	0	0	0	0	0	0.0	0.0	0	L
0/23	Pittsburgh	0	0	0	0	0	0	0.0	0.0	-3	L
0/23	at Miami	0	3	3	0	1	3	33.3	0.0	+3	W
0/30	Pittsburgh	0	0	0	0	0	0	0.0	0.0	-2	L
0/30	at Philadelphia	1	1	2	1	0	7	50.0	100.0	+2	W
1/13	Pittsburgh	0	2	2	1	0	7	50.0	100.0	+2	W
1/13	New Orleans	0	0	0	0	0	0	0.0	0.0	-2	L
11/20	Pittsburgh	0	2	2	0	2	6	100.0	0.0	+2	L
11/20	Cincinnati	0	0	0	0	0	0	0.0	0.0	-2	W
1/28	Pittsburgh	1	1	2	0	0	0	0.0	0.0	+2	W
1/28	at Indianapolis	0	0	0	0	0	0	0.0	0.0	-2	L
2/04	Pittsburgh	0	1	1	0	0	0	0.0	0.0	+1	W
2/04	at Atlanta	0	0	0	0	0	0	0.0	0.0	-1	L
2/11	Pittsburgh	0	0	0	0	0	0	0.0	0.0	-3	L
12/11	Baltimore	0	3	3	0	1	3	33.3	0.0	+3	W
2/18	at Carolina	-	-	-	-	-	-	-	-	-	-
2/24	Las Vegas	-	-	-	-	-	-	-	-	-	-
01/01	at Baltimore	-	-	-	-	-	-	-		-	
01/08	Cleveland	-	-	-	-	-	-	-		-	-
	STEELERS	3	14	17	4	5	43	52.9	44.4	0	5-8
	OPPONENTS	4	13	17	4	3	36	41.2	57.1	0	8-5

INDIVIDUAL GAG	JIAIO. P	AOOIN	J	3 7								อน	16166
			2022 F	REGULAR SEA	ASON IND								
PASSING:							SE CLAY						
DATE OPP.	ATT	CMP	YDS	CMP%	Y/A	Y/C	TD	TD%	INT	INT%	LG	SK/YD	RATE
09/11 at Cincinnati 09/18 New England	0	0	0	0.0%	0.0	0.0	0	0.0%	0	0.0%	0	0/0	0.0
09/22 at Cleveland	0	0	0	0.0%	0.0	0.0	0	0.0%	0	0.0%	0	0/0	0.0
10/02 N.Y. Jets	0	0	0	0.0%	0.0	0.0	0	0.0%	0	0.0%	0	0/0	0.0
10/09 at Buffalo	0	0	0	0.0%	0.0	0.0	0	0.0%	0	0.0%	0	0/0	0.0
10/16 Tampa Bay	0	0	0	0.0%	0.0	0.0	0	0.0%	0	0.0%	0	0/0	0.0
10/23 at Miami	0	0	0	0.0%	0.0	0.0	0	0.0%	0	0.0%	0	0/0	0.0
10/30 at Philadelphia	1	1	1	100.0%	1.0	1.0	1	100.0%	0	0.0%	1t	0/0	118.8
11/13 New Orleans							Bears						
11/20 Cincinnati							Bears						
11/28 at Indianapolis							Bears						
12/04 at Atlanta							Bears						
12/11 Baltimore							Bears						
12/18 at Carolina													
12/24 Las Vegas													
01/01 at Baltimore													
01/08 Cleveland													
TOTALS	1	1	1	100.0%	1.0	1.0	1	100.0%	0	0.0%	1T	0/0	118.8
PASSING:							AJEE HAR						
DATE OPP.	ATT	CMP	YDS	CMP%	Y/A	Y/C	TD	TD%	INT	INT%	LG	SK/YD	RATE
09/11 at Cincinnati	0	0	0	0.0%	0.0	0.0	0	0.0%	0	0.0%	0	0/0	0.0
09/18 New England 09/22 at Cleveland	0	0	0	0.0%	0.0	0.0	0	0.0%	0	0.0%	0	0/0	0.0
10/02 N.Y. Jets	0	0	0	0.0%	0.0	0.0	0	0.0%	0	0.0%	0	0/0	0.0
10/02 N.T. Sets 10/09 at Buffalo	0	0	0	0.0%	0.0	0.0	0	0.0%	0	0.0%	0	0/0	0.0
10/16 Tampa Bay	0	0	0	0.0%	0.0	0.0	0	0.0%	0	0.0%	0	0/0	0.0
10/23 at Miami	0	0	0	0.0%	0.0	0.0	0	0.0%	0	0.0%	0	0/0	0.0
10/30 at Philadelphia	1	1	4	100.0%	4.0	4.0	0	0.0%	0	0.0%	4	0/0	83.3
11/13 New Orleans	0	0	0	0.0%	0.0	0.0	0	0.0%	0	0.0%	0	0/0	0.0
11/20 Cincinnati	0	0	0	0.0%	0.0	0.0	0	0.0%	0	0.0%	0	0/0	0.0
11/28 at Indianapolis	0	0	0	0.0%	0.0	0.0	0	0.0%	0	0.0%	0	0/0	0.0
12/04 at Atlanta	0	0	0	0.0%	0.0	0.0	0	0.0%	0	0.0%	0	0/0	0.0
12/11 Baltimore	0	0	0	0.0%	0.0	0.0	0	0.0%	0	0.0%	0	0/0	0.0
12/18 at Carolina													
12/24 Las Vegas													
01/01 at Baltimore													
01/08 Cleveland													
TOTALS	1	1	4	100.0%	4.0	4.0	0	0.0%	0	0.0%	4	0/0	83.3
PASSING:		OMB	VDC	OMP94	Y/A		NNY PICK		INT	INITO	10	CK/ND	DATE
DATE OPP. 09/11 at Cincinnati	ATT	CMP	YDS	CMP%	T/A	NOT.	TD PLAV (NO	TD% N-INJURY)	INT	INT%	LG	SK/YD	RATE
09/18 New England								N-INJURY)					
09/22 at Cleveland								N-INJURY)					
10/02 N.Y. Jets	13	10	120	76.9%	9.2	12.0	0	0.0%	3	23.1%	27	0/0	65.1
10/09 at Buffalo	52	34	327	65.4%	6.3	9.6	0	0.0%	1	1.9%	29	3/17	74.8
10/16 Tampa Bay	18	11	67	61.1%	3.7	6.1	1	5.6%	0	0.0%	14	1/12	87.0
10/23 at Miami	44	32	257	72.7%	5.8	8.0	1	2.3%	3	6.8%	30	2/11	66.2
10/30 at Philadelphia	38	25	191	65.8%	5.0	7.6	0	0.0%	1	2.6%	25	6/38	66.9
11/13 New Orleans	30	18	199	60.0%	6.6	11.1	0	0.0%	0	0.0%	36	6/37	79.7
11/20 Cincinnati	42	25	265	59.5%	6.3	10.6	1	2.4%	0	0.0%	33	2/16	85.9
11/28 at Indianapolis	28	20	174	71.4%	6.2	8.7	0	0.0%	0	0.0%	35	3/23	87.5
12/04 at Atlanta	28	16	197	57.1%	7.0	12.3	1	3.6%	0	0.0%	57	0/0	90.9
12/11 Baltimore	1	0	0	0.0%	0.0	0.0	0	0.0%	0	0.0%	0	1/7	39.6
12/18 at Carolina													

DATE	UPP.	ALL	CIVIE	TPO	CIVIF /6	T/A	1/6	עו	10/6	INI	1141 /0	LU	עז אופ	RAIL
09/11	at Cincinnati						DID NOT	PLAY (NO	N-INJURY)					
09/18	New England						DID NOT	PLAY (NO	N-INJURY)					
09/22	at Cleveland						DID NOT	PLAY (NO	N-INJURY)					
10/02	N.Y. Jets	13	10	120	76.9%	9.2	12.0	0	0.0%	3	23.1%	27	0/0	65.1
10/09	at Buffalo	52	34	327	65.4%	6.3	9.6	0	0.0%	1	1.9%	29	3/17	74.8
10/16	Tampa Bay	18	11	67	61.1%	3.7	6.1	1	5.6%	0	0.0%	14	1/12	87.0
10/23	at Miami	44	32	257	72.7%	5.8	8.0	1	2.3%	3	6.8%	30	2/11	66.2
10/30	at Philadelphia	38	25	191	65.8%	5.0	7.6	0	0.0%	1	2.6%	25	6/38	66.9
11/13	New Orleans	30	18	199	60.0%	6.6	11.1	0	0.0%	0	0.0%	36	6/37	79.7
11/20	Cincinnati	42	25	265	59.5%	6.3	10.6	1	2.4%	0	0.0%	33	2/16	85.9
11/28	at Indianapolis	28	20	174	71.4%	6.2	8.7	0	0.0%	0	0.0%	35	3/23	87.5
12/04	at Atlanta	28	16	197	57.1%	7.0	12.3	1	3.6%	0	0.0%	57	0/0	90.9
12/11	Baltimore	1	0	0	0.0%	0.0	0.0	0	0.0%	0	0.0%	0	1/7	39.6
12/18	at Carolina													
12/24	Las Vegas													
01/01	at Baltimore													
01/08	Cleveland													
TOTAL	S	294	191	1,797	65.0%	6.1	9.4	4	1.4%	8	2.7%	57	24/161	74.9

								JUN KUDU					
DATE	OPP.		CMP	YDS	CMP%				TD%	INT	INT%	SK/YD	RATE
09/11	at Cincinnati							INACTIVE					
09/18	New England						ON	INACTIVE					
09/22	at Cleveland							INACTIVE					
10/02	N.Y. Jets							INACTIVE					
10/09	at Buffalo						ON	INACTIVE	LIST				
10/16	Tampa Bay						ON	INACTIVE	LIST				
10/23	at Miami						ON	INACTIVE	LIST				
10/30	at Philadelphia							INACTIVE					
11/13	New Orleans							INACTIVE					
11/20	Cincinnati							INACTIVE					
11/28	at Indianapolis							INACTIVE					
12/04	at Atlanta							INACTIVE					
12/11	Baltimore						ON	INACTIVE	LIST				
12/18	at Carolina												
12/24	Las Vegas												
01/01	at Baltimore												
01/08	Cleveland												
TOTALS		0	0	0	0.0%	0.0	0.0	0	0.0%	0	0.0%	 0/0	0.0

PASSING:						MIT	CH TRUBI	<u>SKY</u>					
DATE OPP.	ATT	CMP	YDS	CMP%	Y/A	Y/C	TD	TD%	INT	INT%	LG	SK/YD	RATE
09/11 at Cincinnati	38	21	194	55.3%	5.1	9.2	1	2.6%	0	0.0%	32	1/2	78.2
09/18 New England	33	21	168	63.6%	5.1	8.0	1	3.0%	1	3.0%	23	3/16	73.8
09/22 at Cleveland	32	20	207	62.5%	6.5	10.4	0	0.0%	0	0.0%	36	1/3	81.1
10/02 N.Y. Jets	13	7	84	53.8%	6.5	12.0	0	0.0%	1	7.7%	26	3/26	41.8
10/09 at Buffalo						DID NOT	PLAY (NOI	V-INJURY)					
10/16 Tampa Bay	12	9	144	75.0%	12.0	16.0	1	8.3%	0	0.0%	45	1/6	142.4
10/23 at Miami						DID NOT	PLAY (NOI	V-INJURY)					
10/30 at Philadelphia						DID NOT	PLAY (NOI	V-INJURY)					
11/13 New Orleans						DID NOT	PLAY (NOI	V-INJURY)					
11/20 Cincinnati						DID NOT	PLAY (NOI	V-INJURY)					
11/28 at Indianapolis						DID NOT	PLAY (NOI	V-INJURY)					
12/04 at Atlanta						DID NOT	PLAY (NOI	V-INJURY)					
12/11 Baltimore	30	22	276	73.3%	9.2	12.5	1	3.3%	3	10.0%	42	1/5	73.1
12/18 at Carolina													
12/24 Las Vegas													
01/01 at Baltimore													
01/08 Cleveland													
TOTALS	158	100	1,073	63.3%	6.8	10.7	4	2.5%	5	3.2%	45	10/58	78.4

			2022	REGULA	R SEASO	N INDIVI	DUAL GA	ME-BY-0	SAME ST	TATS					
RUSHING:		MA	RCUS AL	LEN			CHA	SE CLAYE	POOL			NA.	JEE HAR	RIS	
DATE OPP.	NO.	YDS	AVG	LG	TD	NO.	YDS	AVG	LG	TD	NO.	YDS	AVG	LG	TD
09/11 at Cincinnati	0	0	0.0		0	6	36	6.0	15	0	10	23	2.3	11	0
09/18 New England	0	0	0.0		0	0	0	0.0		0	15	49	3.3	8	0
09/22 at Cleveland	0	0	0.0		0	1	11	11.0	11	0	15	56	3.7	10	1
10/02 N.Y. Jets	0	0	0.0		0	0	0	0.0		0	18	74	4.1	16	0
10/09 at Buffalo	0	0	0.0	-	0	0	0	0.0		0	11	20	1.8	6	0
10/16 Tampa Bay	0	0	0.0		0	1	8	8.0	8	0	14	42	3.0	14	0
10/23 at Miami	0	0	0.0		0	0	0	0.0		0	17	65	3.8	16	0
10/30 at Philadelphia	1	4	4.0	4	0	0	0	0.0		0	8	32	4.0	18	0
11/13 New Orleans	0	0	0.0		0			Bears			20	99	5.0	36	0
11/20 Cincinnati	0	0	0.0	-	0			Bears			20	90	4.5	19t	2
11/28 at Indianapolis	0	0	0.0		0			Bears			10	35	3.5	8	1
12/04 at Atlanta	0	0	0.0		0			Bears			17	86	5.1	14	0
12/11 Baltimore	0	0	0.0		0			Bears			12	33	2.8	8	1
12/18 at Carolina															
12/24 Las Vegas															
01/01 at Baltimore															
01/08 Cleveland															
TOTALS	1	4	4.0	4	0	8	55	6.9	15	0	187	704	3.8	36	5

RUSHING:		DION.	<u>tae Johi</u>				<u>GUNN</u>	ER OLSZ	<u>EWSKI</u>				<u>rge Pick</u>		
DATE OPP.	NO.	YDS	AVG	LG	TD	NO.	YDS	AVG	LG	TD	NO.	YDS	AVG	LG	TD
09/11 at Cincinnati	0	0	0.0	-	0	0	0	0.0		0	0	0	0.0		0
09/18 New England	0	0	0.0	-	0	1	18	18.0	18	0	0	0	0.0		0
09/22 at Cleveland	0	0	0.0		0	0	0	0.0		0	0	0	0.0		0
10/02 N.Y. Jets	2	11	5.5	8	0	1	0	0.0		0	0	0	0.0		0
10/09 at Buffalo	0	0	0.0		0		ON	NACTIVE	LIST		0	0	0.0		0
10/16 Tampa Bay	2	8	4.0	5	0	0	0	0.0		0	1	1	1.0	1	0
10/23 at Miami	1	3	3.0	3	0	0	0	0.0		0	0	0	0.0		0
10/30 at Philadelphia	0	0	0.0	-	0	0	0	0.0		0	0	0	0.0		0
11/13 New Orleans	0	0	0.0		0	0	0	0.0		0	2	23	11.5	22	1
11/20 Cincinnati	1	1	1.0	1	0	0	0	0.0		0	0	0	0.0		0
11/28 at Indianapolis	0	0	0.0	-	0	1	9	9.0	9	0	0	0	0.0		0
12/04 at Atlanta	0	0	0.0		0	2	2	1.0	2	0	0	0	0.0		0
12/11 Baltimore	0	0	0.0	-	0	0	0	0.0		0	0	0	0.0	-	0
12/18 at Carolina															
12/24 Las Vegas															
01/01 at Baltimore															
01/08 Cleveland															
TOTALS	6	23	3.8	8	0	5	29	5.8	18	0	3	24	8.0	22	1

RUSHING:		KE	INY PICK	ETT			ST	EVEN SII	MS			BENI	NY SNELI	L JR.	
DATE OPP.	NO.	YDS	AVG	LG	TD	NO.	YDS	AVG	LG	TD	NO.	YDS	AVG	LG	TD
09/11 at Cincinnati		DID NOT	PLAY (NOI	N-INJURY)	1		ON I	NACTIVE	LIST		0	0	0.0		0
09/18 New England		DID NOT	PLAY (NOI	N-INJURY)	)		ON I	NACTIVE	LIST		0	0	0.0	-	0
09/22 at Cleveland		DID NOT	PLAY (NOI	N-INJURY)	)			INACTIVE			0	0	0.0	-	0
10/02 N.Y. Jets	6	15	2.5	7	2		ON I	NACTIVE	LIST		0	0	0.0	-	0
10/09 at Buffalo	1	10	10.0	10	0	0	0	0.0		0	0	0	0.0		0
10/16 Tampa Bay	2	16	8.0	10	0	1	-5	-5.0	-5	0	0	0	0.0	-	0
10/23 at Miami	3	20	6.7	16	0		ON	NACTIVE	LIST		0	0	0.0		0
10/30 at Philadelphia	7	37	5.3	11	0	2	21	10.5	11	0	0	0	0.0	-	0
11/13 New Orleans	8	51	6.4	23	1	2	2	1.0	3	0	0	0	0.0		0
11/20 Cincinnati	2	14	7.0	14	0	1	-3	-3.0	-3	0	0	0	0.0	-	0
11/28 at Indianapolis	6	32	5.3	9	0	0	0	0.0		0	12	62	5.2	16	1
12/04 at Atlanta	7	14	2.0	9	0	3	19	6.3	10	0	6	24	4.0	6	0
12/11 Baltimore	2	16	8.0	13	0	1	1	1.0	1	0	2	4	2.0	3	0
12/18 at Carolina															
12/24 Las Vegas															
01/01 at Baltimore															
01/08 Cleveland															
TOTALS	44	225	5.1	23	3	10	35	3.5	11	0	20	90	4.5	16	1

RUSHING	<u>6:</u>		MITO	CH TRUB	ISKY			JAYI	LEN WAR	REN			DE	REK WAT	П	
DATE O	OPP.	NO.	YDS	AVG	LG		NO.	YDS	AVG			NO.	YDS	AVG		TD
09/11 a	at Cincinnati	3	9	3.0	6	0	3	7	2.3	3	0	0	0	0.0		0
09/18 N	New England	- 1	7	7.0	7	0	4	15	3.8	6	0	1	2	2.0	2	0
09/22 a	at Cleveland	2	7	3.5	6	1	4	30	7.5	10	0	0	0	0.0		0
10/02 N	N.Y. Jets	1	1	1.0	1	0	3	18	6.0	14	0	0	0	0.0		0
10/09 a	at Buffalo		DID NOT F	PLAY (NOI	V-INJURY)		5	24	4.8	12	0	0	0	0.0		0
10/16 T	Гатра Вау	6	5	0.8	9	0	2	2	1.0	1	0	0	0	0.0		0
10/23 a	at Miami		DID NOT F	PLAY (NOI	V-INJURY)		2	7	3.5	4	0	0	0	0.0		0
10/30 a	at Philadelphia		DID NOT F				6	50	8.3	19	0	0	0	0.0		0
11/13 N	New Orleans		DID NOT F				9	37	4.1	21	0	2	5	2.5	3	0
11/20 C	Cincinnati		DID NOT F				0	0	0.0		0	0	0	0.0		0
11/28 a	at Indianapolis		DID NOT F					ON I	NACTIVE	LIST		- 1	4	4.0	4	0
12/04 a	at Atlanta		DID NOT F	PLAY (NOI	V-INJURY)		1	5	5.0	5	0	1	4	4.0	4	0
12/11 B	Baltimore	0	0	0.0		0	3	11	3.7	8	0	0	0	0.0		0
12/18 a	at Carolina															
12/24 L	as Vegas															
01/01 a	at Baltimore															
01/08 C	Cleveland															
TOTALS		13	29	2.2	9	1	42	206	4.9	21	0	5	15	3.0	4	0

			2022	REGULA	R SEASO	N INDIVI	DUAL GA	ME-BY-0	SAME S	TATS					
RECEIVING:		MI	LES BOY	KIN			CHA	SE CLAY	POOL			PAT	FREIERM	UTH	
DATE OPP.	NO.	YDS	AVG	LG	TD	NO.	YDS	AVG	LG	TD	NO.	YDS	AVG	LG	TD
09/11 at Cincinnati	0	0	0.0		0	4	18	4.5	6	0	5	75	15.0	31	0
09/18 New England	0	0	0.0		0	4	26	6.5	11	0	4	22	5.5	8t	1
09/22 at Cleveland	0	0	0.0		0	3	35	11.7	20	0	2	41	20.5	26	0
10/02 N.Y. Jets	0	0	0.0		0	0	0	0.0		0	7	85	12.1	24	0
10/09 at Buffalo	1	11	11.0	11	0	5	50	10.0	20	0	2	12	6.0	8	0
10/16 Tampa Bay	0	0	0.0		0	7	96	13.7	26	1		ON	NACTIVE	LIST	
10/23 at Miami	0	0	0.0		0	5	41	8.2	12	0	8	75	9.4	21	0
10/30 at Philadelphia	0	0	0.0		0	4	45	11.3	25	0	4	57	14.3	21	0
11/13 New Orleans	0	0	0.0	-	0			Bears			4	36	9.0	12	0
11/20 Cincinnati	0	0	0.0		0			Bears			8	79	9.9	27	0
11/28 at Indianapolis		ON	NACTIVE	LIST				Bears			3	39	13.0	17	0
12/04 at Atlanta	0	0	0.0		0			Bears			3	76	25.3	57	0
12/11 Baltimore	0	0	0.0		0			Bears			3	33	11.0	14	1
12/18 at Carolina															
12/24 Las Vegas															
01/01 at Baltimore															
01/08 Cleveland															
TOTALS	1	11	11.0	11	0	32	311	9.7	26	1	53	630	11.9	57	2

RECEIVING:		ZA	CH GENT	'RY			NA	JEE HAR	RIS			CONN	OR HEY	VARD	
DATE OPP.	NO.	YDS	AVG	LG	TD	NO.	YDS	AVG	LG	TD	NO.	YDS	AVG	LG	TD
09/11 at Cincinnati	2	40	20.0	32	0	2	3	1.5	2	1	0	0	0.0		0
09/18 New England	0	0	0.0		0	5	40	8.0	14	0	0	0	0.0		0
09/22 at Cleveland	0	0	0.0		0	3	5	1.7	9	0	0	0	0.0		0
10/02 N.Y. Jets	1	2	2.0	2	0	0	0	0.0		0	0	0	0.0		0
10/09 at Buffalo	5	43	8.6	11	0	3	16	5.3	9	0	2	12	6.0	7	0
10/16 Tampa Bay	1	4	4.0	4	0	2	7	3.5	6t	1	2	49	24.5	45	0
10/23 at Miami	2	0	0.0	4	0	3	15	5.0	12	0	1	6	6.0	6	0
10/30 at Philadelphia	1	3	3.0	3	0	6	26	4.3	9	0	0	0	0.0		0
11/13 New Orleans	0	0	0.0		0	0	0	0.0	-	0	2	9	4.5	8	0
11/20 Cincinnati	2	8	4.0	9	0	4	26	6.5	12	0	0	0	0.0		0
11/28 at Indianapolis	1	-4	-4.0	-4	0	1	4	4.0	4	0	0	0	0.0		0
12/04 at Atlanta	1	8	8.0	8	0	1	6	6.0	6	0	1	17	17.0	17t	1
12/11 Baltimore	0	0	0.0	-	0	2	17	8.5	10	0	1	13	13.0	13	0
12/18 at Carolina															
12/24 Las Vegas															
01/01 at Baltimore															
01/08 Cleveland															
TOTALS	16	104	6.5	32	0	32	165	5.2	14	2	9	106	11.8	45	1

RECEIVING:		DION.	TAE JOH	NSON			GUNN	ER OLSZ	EWSKI			GEO	RGE PICK	ENS	
DATE OPP.	NO.	YDS	AVG	LG	TD	NO.	YDS	AVG	LG	TD	NO.	YDS	AVG	LG	TD
09/11 at Cincinnati	7	55	7.9	25	0	0	0	0.0		0	1	3	3.0	3	0
09/18 New England	6	57	9.5	17	0	0	0	0.0		0	1	23	23.0	23	0
09/22 at Cleveland	8	84	10.5	16	0	0	0	0.0		0	3	39	13.0	36	0
10/02 N.Y. Jets	2	11	5.5	6	0	0	0	0.0		0	6	102	17.0	27	0
10/09 at Buffalo	5	60	12.0	23	0		ON I	NACTIVE	LIST		6	83	13.8	29	0
10/16 Tampa Bay	5	28	5.6	9	0	0	0	0.0		0	3	27	9.0	14	0
10/23 at Miami	5	42	8.4	14	0	0	0	0.0		0	6	61	10.2	30	1
10/30 at Philadelphia	5	35	7.0	14	0	0	0	0.0	-	0	0	0	0.0	-	0
11/13 New Orleans	4	63	15.8	36	0	1	4	4.0	4	0	3	32	10.7	14	0
11/20 Cincinnati	4	21	5.3	8	0	2	39	19.5	31	0	4	83	20.8	33	1
11/28 at Indianapolis	5	49	9.8	11	0	0	0	0.0		0	3	57	19.0	35	0
12/04 at Atlanta	5	60	12.0	20	0	0	0	0.0		0	1	2	2.0	2	0
12/11 Baltimore	6	82	13.7	37	0	1	7	7.0	7	0	3	78	26.0	42	0
12/18 at Carolina															
12/24 Las Vegas															
01/01 at Baltimore															
01/08 Cleveland															
TOTALS	67	647	9.7	37	0	4	50	12.5	31	0	40	590	14.8	42	2

RECEIVING:		<u>\$1</u>	EVEN SI	<u>MS</u>			BENI	NY SNELI	L JR.			JAY	LEN WAR	REN	
DATE OPP.	NO.	YDS	AVG	LG	TD	NO.	YDS	AVG		TD	NO.	YDS	AVG	LG	TD
09/11 at Cincinnati			INACTIVE			0	0	0.0		0	0	0	0.0		0
09/18 New England		ON	INACTIVE			0	0	0.0		0	1	0	0.0		0
09/22 at Cleveland			INACTIVE			0	0	0.0		0	1	3 3.0 3 4 4.0 4 4 39 9.8 13 0 0.0 2 17 8.5 10 8 25 8.3 15 3 40 13.3 26			
10/02 N.Y. Jets		ON	INACTIVE	LIST		0	0	0.0		0	1	1 3 3.0 3 1 4 4.0 4 4 39 9.8 13 0 0 0.0 2 17 8.5 10 3 25 8.3 15			
10/09 at Buffalo	0	0	0.0		0	0	0	0.0		0	4	39	9.8	13	0
10/16 Tampa Bay	0	0	0.0		0	0	0	0.0		0	0	0	0.0		0
10/23 at Miami		ON	INACTIVE	LIST		0	0	0.0		0	2	17	8.5	10	0
10/30 at Philadelphia	2	-1	-0.5	2	0	0	0	0.0		0	3	25	8.3	15	0
11/13 New Orleans	1	15	15.0	15	0	0	0	0.0		0	3	40	13.3	26	0
11/20 Cincinnati	0	0	0.0		0	0	0	0.0		0	1				0
11/28 at Indianapolis	2	9	4.5	6	0	1	6	6.0	6	0		ONI	NACTIVE	LIST	
12/04 at Atlanta	0	0	0.0		0	1	11	11.0	11	0	2	14	7.0	7	0
12/11 Baltimore	4	30	7.5	11	0	0	0	0.0		0	2	16	8.0	14	0
12/18 at Carolina															
12/24 Las Vegas															
01/01 at Baltimore															
01/08 Cleveland															
TOTALS	9	53	5.9	15	0	2	17	8.5	11	0	20	167	8.4	26	0

<b>RECEIV</b>	ING:		DE	REK WAT	П	
DATE	OPP.	NO.	YDS	AVG	LG	TD
09/11	at Cincinnati	0	0	0.0	-	0
09/18	New England	0	0	0.0	-	0
09/22	at Cleveland	0	0	0.0	-	0
10/02	N.Y. Jets	0	0	0.0	-	0
10/09	at Buffalo	1	1	1.0	1	0
10/16	Tampa Bay	0	0	0.0	-	0
10/23	at Miami	0	0	0.0		0
10/30	at Philadelphia	2	6	3.0	5	1
11/13	New Orleans	0	0	0.0	-	0
11/20	Cincinnati	0	0	0.0	-	0
11/28	at Indianapolis	1	1	1.0	1	0
12/04	at Atlanta	1	3	3.0	3	0
12/11	Baltimore	0	0	0.0	-	0
12/18	at Carolina					
12/24	Las Vegas					
01/01	at Baltimore					
01/08	Cleveland					
TOTAL	S	5	11	2.2	5	1

						2022 RE	GUL	AR	SEA	102	IIN	DIV	IDU	AL	DEF	ENSI\	/E G/	AME	-BY	-GA	ME	ST	ATS												
						VIUS AD											ON A													NDER					
DATE OPP.	S	A	TK	TFL	. TFLY	SK SKY		FR	FF	PR	PD	S	A	TK	TFL	TFLY				FR	FF			S	A	TK	TFL	TFL	/ SI	( SKY	/ IN	T FF	FF	PR	PD
09/11 at Cincinnati	1	0	1	0	0	0.0 0.0	0	0	0	0	0	0	1	1	0	0	0.0	0.0	0	0	0	0	0												
09/18 New England	0	1	1	0	0	0.0 0.0	0	0	0	0	0	0	2	2	0	0	0.0	0.0	0	0	0	1	0					PRA	CTIC	CE SQ	UAD	1			
09/22 at Cleveland	0	0	0	0	0	0.0 0.0	0	0	0	0	1	3	0	3	0	0	0.0	0.0	0	0	0	0	0					PRA	CTIC	CE SQ	UAD	,			
10/02 N.Y. Jets	2	0	2	0	0	0.0 0.0	0	0	0	0	0	0	0	0	0	0	0.0	0.0	0	0	0	0	0					PRA	CTIC	CE SQ	UAD	)			
10/09 at Buffalo	0	0	0	0	0	0.0 0.0	0	0	0	0	0	0	0	0	0	0	0.0	0.0	0	0	0	0	0	0	0	0	0	0	0.0	0.0	0 0	0	0	0	0
10/16 Tampa Bay	0	1	1	0	0	0.0 0.0	0	0	0	0	0	1	0	1	0	0	0.0	0.0	0	0	0	0	0	0	0	0	0	0	0.0	0.0	0 (	0	0	0	0
10/23 at Miami	1	1	2	0	0	0.0 0.0	0	0	0	0	0	0	1	1	0	0	0.0	0.0	0	0	0	0	0	1	0	1	1	1	0.0	0.0	0 0	0	0	0	0
10/30 at Philadelphia	0	0	0	0	0	0.0 0.0	0	0	0	0	0	0	0	0	0	0	0.0	0.0	0	0	0	0	0	0	0	0	0	0	0.0	0.0	0 (	0	0	0	0
11/13 New Orleans	1	1	2	0	0	0.0 0.0	0	0	0	0	0	0	0	0	0	0	0.0	0.0	0	0	0	0	0												
11/20 Cincinnati	1	1	2	1	2	0.0 0.0	0	0	0	0	0	1	0	1	0	0	0.0	0.0	0	0	0	0	1												
11/28 at Indianapolis	1	2	3	0	0	0.0 0.0	0	0	0	0	0	0	0	0	0	0	0.0	0.0	0	0	0	0	0												
12/04 at Atlanta	0	3	3	0	0	0.0 0.0	0	0	0	0	0	0	1	1	0	0	0.0	0.0	0	0	0	0	0												
12/11 Baltimore	2	1	3	0	0	0.0 0.0	0	0	0	0	0	0	1	1	0	0	0.5	3.0	0	0	0	1	0												
12/18 at Carolina																																			
12/24 Las Vegas																																			
01/01 at Baltimore																																			
01/08 Cleveland																																			
TOTALS	9	11	20	1	2	0.0 0.0	0	0	0	0	1	5	6	11	0	0	0.5	3.0	0	0	0	2	1	1	0	1	1	1	0.0	0.0	0	0	0	0	0

					DE	VIN	BUS	Н									TERRE	LLE	DML	IND:	S							MI	NKA	ΗE	TZP/	TR	CK			
DATE OPP.	S	Α	TK	TFL	TFLY	SK	SKY	INT	FR	FF	PR	PD	S	A	TK	TF	L TFLY	SK	SKY	INT	FR	FF	PR	PD		Α	TK	TFL	TFL	/ SI	K SKY	INT	FR	FF	PR	PD
09/11 at Cincinnati	2	3	5	0	0	0.0	0.0	0	0	0	0	0	5	1	6	0	0	0.0	0.0	0	0	0	0	0	10	4	14	0	0	0.	0.0	1	0	0	0	1
09/18 New England	2	2	4	0	0	0.0	0.0	0	0	0	0	0	3	1	4	0	0	0.0	0.0	0	0	0	0	1	2	4	6	0	0	0.	0.0	1	0	0	0	1
09/22 at Cleveland	6	5	11	0	0	0.0	0.0	0	0	0	0	0	1	1	2	0	0	0.0	0.0	0	0	0	0	0	2	2	4	0	0	0.	0.0	0	0	0	0	0
10/02 N.Y. Jets	5	1	6	0	0	0.0	0.0	0	0	0	1	0	0	1	1	0	0	0.0	0.0	0	0	0	0	0	5	3	8	0	0	0.	0.0	1	0	0	0	2
10/09 at Buffalo	3	1	4	0	0	0.0	0.0	0	0	0	0	0					ON II	VACT	IVE L	IST					0	1	1	0	0	0.	0.0	0	0	0	1	0
10/16 Tampa Bay	4	2	6	0	0	0.0	0.0	0	0	0	0	0	6	4	10	1	2	0.0	0.0	0	0	0	0	0					ON I	NAC	TIVE	LIST				$\neg$
10/23 at Miami	5	1	6	1	0	0.0	0.0	0	0	0	0	1	2	3	5	0	0	0.0	0.0	0	0	0	0	2	4	2	6	0	0	0.	0.0	0	0	0	0	1
10/30 at Philadelphia	0	2	2	0	0	0.0	0.0	0	0	0	0	0	2	2	4	0	0	0.0	0.0	0	0	0	0	0	5	1	6	0	0	0.	0.0	0	0	0	0	1
11/13 New Orleans	2	1	3	0	0	0.0	0.0	0	0	0	0	0	0	2	2	0	0	0.0	0.0	0	0	0	0	0					ON I	NAC	TIVE	LIST				
11/20 Cincinnati	2	5	7	0	0	0.0	0.0	0	0	0	0	0	2	0	2	0	0	0.0	0.0	0	0	0	0	0	1	2	3	0	0	0.	0.0	0	0	0	0	1
11/28 at Indianapolis	2	6	8	0	0	0.0	0.0	0	0	0	0	1	4	2	6	1	7	1.0	7.0	0	0	0	1	0	5	2	7	0	0	0.	0.0	0	0	0	0	0
12/04 at Atlanta	3	1	4	0	0	0.0	0.0	0	0	0	1	0	2	2	4	0	0	0.0	0.0	0	0	0	0	0	5	2	7	1	4	0.	0.0	1	0	0	0	1
12/11 Baltimore	4	2	6	1	0	0.0	0.0	0	0	0	0	0	3	6	9	0	0	0.0	0.0	0	0	0	0	0	6	5	11	0	0	0.	0.0	0	0	0	0	0
12/18 at Carolina											_																								_	
12/24 Las Vegas																																				$\neg$
01/01 at Baltimore																																				$\neg$
01/08 Cleveland																																				
TOTALS	40	32	72	2	0	0.0	0.0	0	0	0	2	2	30	25	55	2	9	1.0	7.0	0	0	0	1	3	45	28	73	1	4	0.	0.0	4	0	0	1	8

				C	AMER	ON HEY	WAF	RD.								ALE)	HIG	HSM	TH.									MY	/LE	S JAC	K				
DATE OPP.	S	Α	TK	TFL	TFLY	SK SKY	INT	FR	FF	PR I	PD	S	Α	TK	TFL	TFLY	SK	SKY	INT	FR	FF	PR	PD	S	Α	TK	TFL	TFLY	YS	K SKY	INT	FR	FF	PR	PD
09/11 at Cincinnati	2	0	2	1	5	1.0 5.0	0	1	0	3	0	6	3	9	2	14	3.0	23.0	0	0	1	4	0	6	4	10	1	3	0	0.0	0	0	0	0	1
09/18 New England	3	2	5	0	0	0.0 0.0	0	0	0	0	1	2	1	3	0	0	0.0	0.0	0	0	0	1	0	6	7	13	1	0	0	0.0	0	0	0	0	0
09/22 at Cleveland	4	3	7	1	2	0.0 0.0	0	0	0	0	0	6	2	8	2	12	1.5	11.0	0	0	0	2	0	7	5	12	0	0	0	0.0	0	0	0	0	0
10/02 N.Y. Jets	0	2	2	0	0	0.0 0.0	0	0	0	0	0	1	3	4	1	4	1.0	4.0	0	0	0	1	0	5	4	9	0	0	0	0.0	0	0	0	1	0
10/09 at Buffalo	1	4	5	0	0	0.0 0.0	0	0	1	0	1	1	0	1	1	4	0.0	0.0	0	0	0	0	0	4	2	6	0	0	0	0.0	0	0	0	0	0
10/16 Tampa Bay	2	1	3	1	5	1.0 5.0	0	0	0	2	0	1	0	1	0	0	1.0	9.0	0	0	1	1	1	6	2	8	0	0	0	0.0	0	0	0	0	1
10/23 at Miami	4	1	5	1	1	0.0 0.0	0	0	0	0	0	0	1	1	0	0	0.0	0.0	0	0	0	0	0	7	3	10	0	0	0	0.0	0	0	0	0	0
10/30 at Philadelphia	2	0	2	1	5	1.0 5.0	0	0	0	2	0	2	2	4	1	10	0.0	0.0	0	0	0	0	0	2	2	4	0	0	0	0.0	0	0	0	0	0
11/13 New Orleans	2	1	3	0	0	0.0 0.0	0	0	0	0	0	3	2	5	1	8	2.0	17.0	0	0	1	1	0			L	DID N	OT P	LA	(NON	-INJ	URY,	)		
11/20 Cincinnati	4	3	7	2	5	1.0 3.0	0	0	0	2	0	0	1	1	0	0	0.5	3.0	0	0	0	3	0	5	4	9	0	0	0	0.0	0	0	0	0	1
11/28 at Indianapolis	0	1	1	0	0	0.0 0.0	0	0	0	3	0	4	2	6	0	0	1.0	7.0	0	0	1	2	0	5	2	7	0	0	0	0.0	0	0	0	0	0
12/04 at Atlanta	2	2	4	1	7	1.0 7.0	0	0	0	1	1	1	0	1	0	0	0.0	0.0	0	0	0	0	0	2	3	5	0	0	0	0.0	0	0	0	0	0
12/11 Baltimore	3	3	6	0	0	0.0 0.0	0	0	0	1	0	1	2	3	0	0	0.0	0.0	0	0	0	0	0	4	3	7	1	2	0	0.0	0	0	0	0	0
12/18 at Carolina																															_				$\neg$
12/24 Las Vegas																																			
01/01 at Baltimore																																			$\neg$
01/08 Cleveland																																			$\neg$
TOTALS	29	23	52	8	30	5.0 25.0	0	1	1	14	3	28	19	47	8	52	10.0	74.0	0	0	4	15	1	59	41	100	3	5	0	0.0	0	0	0	1	3

						JOS	НJ	ACI	(SC	N									D.	AMO	TNC.	AE F	(AZ	EE									DEN	ΙAΙ	RVII	N LE	AL				
DATE OPP.	S	Α	TH	CTI							FR	FF	PF	≀ PI	S	A	TI	( T	TFL.	TFLY	SK	SK	Y II	ΙTΙ	FR	FF	PR	PD	S	Α	ΤK	TFL	TFL	Y	SK S	SKY	INT	FR	FF	PR	PD
09/11 at Cincinnati						PRA									Τ					INJU									0	1	1	0	0	0	0.0	0.0	0	0	0	0	0
09/18 New England						PRA									Т					INJU									1	1	2	0	0	0	0.0	0.0	0	0	0	0	1
09/22 at Cleveland					-	PRA	CTI	CE S	QU	4D					Τ				-	INJU	RED	RES	ERV	Έ					1	0	1	0	0	0	0.0	0.0	0	0	0	0	0
10/02 N.Y. Jets	0	0	0	(	)	0	0.	0 0.	0	0	0	0	0	0	Т				-	INJU	RED	RES	ERV	Έ					2	2	4	1	0	0	0.0	0.0	0	0	0	0	0
10/09 at Buffalo	1	1	2	(	)	0	0.	0 0.	0	0	1	0	0	0						INJU	RED	RES	ERV	Έ					1	0	1	0	0	0	0.0	0.0	0	0	0	0	2
10/16 Tampa Bay	4	0	4	1	)	0	0.	0 0.	0	0	0	0	0	0	Т				- 1	INJU	RED	RES	ERV	Έ									INJ	JRE	D R	ESER	RVE				
10/23 at Miami	0	0	0	(	)	0	0.	0 0.	0	0	0	0	0	0	Т					INJU	RED	RES	ERV	Έ									INJ	JRE	D R	ESER	₹VE				
10/30 at Philadelphia					(	II NC	NAC	TIV	ELI	ST					Т				- 1	INJU	RED	RES	ERV	Έ									INJ	JRE	D R	ESER	₹VE				
11/13 New Orleans				DIE	) N	ОТ Р	LA	(N	N-	INJ	URY	)			Т					INJU	RED	RES	ERV	Έ									INJ	JRE	D R	ESER	₹VE				
11/20 Cincinnati					- (	II NC	NAC	TIV	ELI	ST					0	1	1	Т	0	0	0.0	0.0	) (	)	0	0	0	0					INJ	JRE	D R	ESER	₹VE				
11/28 at Indianapolis					- (	II NC	NAC	TIV	ELI	ST					1	0	1	T	0	0	0.0	0.0	) (	)	0	0	0	0					INJ	JRЕ	D R	ESER	₽VE				
12/04 at Atlanta					- (	II NC	NAC	TIV	ELI	ST					1	0	1	Т	0	0	0.0	0.0	) (	)	0	0	0	0	0	0	0	0	0	0	0.0	0.0	0	0	0	0	0
12/11 Baltimore					(	II NC	NAC	TIV	ELI	ST					2	1	3	Т	0	0	0.0	0.0	) (	)	0	0	0	0	0	0	0	0	0	0	0.0	0.0	0	0	0	0	0
12/18 at Carolina															$\top$																			_		_					
12/24 Las Vegas															Т																										
01/01 at Baltimore																																		_							
01/08 Cleveland															Т																			Т							
TOTALS	5	1	6	1	)	0	0.	0 0.	0	0	1	0	0	0	4	2	6	1	0	0	0.0	0.0	) (	0	0	0	0	0	5	4	9	1	0	0	0.0	0.0	0	0	0	0	3

				IS	AIAH	HL	OUDE	RM	LK								ARTI	IUR	MAU	LET									TRE	NC	RWO	OD.				
DATE OPP.	S		TK	TFL	.TFL\	/ SI	( SKY	INT	FR	FF	PR	PD	S		TK	TFL	TFLY	SK	SKY	INT	FR	FF	PR	PD	S		TK	TFL	TFLY	/ SI	SKY	INT	FR	FF	PR	PD
09/11 at Cincinnati	П						TIVE						3	0	3	0	0	1.0	7.0	0	0	1	1	0	0	1	1	0	0	0.0	0.0	0	0	0	0	0
09/18 New England					ON I	NAC	TIVE	IST					1	1	2	0	0	0.0	0.0	0	0	0	0	0	1	0	1	0	0	0.0	0.0	0	0	0	0	0
09/22 at Cleveland						INA	CTIVE						0	1	1	0	0	0.0	0.0	0	0	0	0	0	0	0	0	0	0	0.0	0.0	0	0	0	0	0
10/02 N.Y. Jets					ON I	NAC	TIVE	IST					5	2	7	0	0	0.0	0.0	0	0	0	0	1	5	2	7	2	3	0.0	0.0	0	0	0	0	0
10/09 at Buffalo					ON I	NAC	TIVE	IST					3	1	4	0	0	0.0	0.0	0	0	0	0	0	2	0	2	0	0	0.0	0.0	0	0	0	0	0
10/16 Tampa Bay	1	1	2	0	0	0.	0.0	0	0	0	0	0	2	1	3	0	0	0.0	0.0	0	0	0	0	0	5	0	5	0	0	0.0	0.0	0	0	0	0	0
10/23 at Miami	0	0	0	0	0	0.	0.0	0	0	0	0	0	2	2	4	1	4	0.0	0.0	0	0	0	0	0	2	0	2	0	0	0.0	0.0	0	0	0	0	0
10/30 at Philadelphia	1	2	3	0	0	0.	0.0	0	0	0	0	0	1	1	2	0	0	0.0	0.0	0	0	0	0	0	0	0	0	0	0	0.0	0.0	0	0	0	0	0
11/13 New Orleans	0	0	0	0	0	0.	0.0	0	0	0	0	0	0	1	1	0	0	0.0	0.0	0	0	0	0	1	1	0	1	0	0	0.0	0.0	0	0	0	0	0
11/20 Cincinnati	0	0	0	0	0	0.	0.0	0	0	0	0	0	5	1	6	0	0	0.0	0.0	0	0	0	0	0	0	0	0	0	0	0.0	0.0	0	0	0	0	0
11/28 at Indianapolis	0	0	0	0	0	0.	0.0	0	0	0	0	0	4	2	6	1	5	1.0	5.0	0	0	0	1	0	0	0	0	0	0	0.0	0.0	0	0	0	0	0
12/04 at Atlanta					ON I	NAC	TIVE	IST					0	0	0	0	0	0.0	0.0	0	0	0	0	0	0	0	0	0	0	0.0	0.0	0	0	0	0	0
12/11 Baltimore	0	0	0	0	0	0.	0.0	0	0	0	0	0	1	0	1	0	0	0.0	0.0	0	0	0	0	0	0	0	0	0	0	0.0	0.0	0	0	0	0	0
12/18 at Carolina																																				
12/24 Las Vegas																																				
01/01 at Baltimore																																				
01/08 Cleveland																																				
TOTALS	2	3	5	0	0	0.	0.0	0	0	0	0	0	27	13	40	2	9	2.0	12.0	0	0	1	2	2	16	3	19	2	3	0.0	0.0	0	0	0	0	0

					LARE	Y OG	UNJ	ЮВІ									JAN	/IES	PIER	RE									М	ALIK	( REE	D				
DATE OPP.	S	A	TK	TFL	TFLY	SK	SKY	INT	FR	FF	PR	PD	S	A	TK	TFL					FR	FF	PR	PD	S	Α	TK	TFL	TFL	/ SK	SKY	INT	FR	FF	PR P	b
09/11 at Cincinnati	3	1	4	1	0	0.0	0.0	0	0	0	1	0	0	0	0	0	0	0.0	0.0	0	0	0	0	0	П					Bror	ncos					٦
09/18 New England	0	3	3	0	0	0.0	0.0	0	0	0	0	0	0	0	0	0	0	0.0	0.0	0	0	0	0	0	2	2	4	0	0	0.0	0.0	0	0	0	1 0	J
09/22 at Cleveland	0	2	2	0	0	0.5	4.0	0	0	0	2	0	0	0	0	0	0	0.0	0.0	0	0	0	0	0	1	1	2	0	0	0.0	0.0	0	0	0	0 0	ī
10/02 N.Y. Jets	1	2	3	0	0	0.0	0.0	0	0	0	2	0	0	0	0	0	0	0.0	0.0	0	0	0	0	0	0	1	1	0	0	0.0	0.0	0	0	0	1 0	ī
10/09 at Buffalo	0	0	0	0	0	0.0	0.0	0	0	0	0	0	5	0	5	0	0	0.0	0.0	0	0	0	0	1	0	1	1	0	0	0.0	0.0	0	0	0	0 0	ī
10/16 Tampa Bay	3	1	4	1	0	0.0	0.0	0	0	0	2	0	2	1	3	0	0	0.0	0.0	0	0	0	0	0	2	3	5	0	0	0.0	0.0	0	0	0	0 1	П
10/23 at Miami	2	1	3	0	0	0.0	0.0	0	0	0	0	0	3	0	3	0	0	0.0	0.0	0	0	0	0	0	0	0	0	0	0	0.0	0.0	0	0	0	1 0	ī
10/30 at Philadelphia					ON I	NACT	IVE L	IST					2	0	2	0	0	0.0	0.0	0	0	0	0	1	2	2	4	1	5	1.0	5.0	0	0	0	1 1	П
11/13 New Orleans	1	2	3	0	0	0.0	0.0	0	0	0	0	0	0	0	0	0	0	0.0	0.0	0	0	0	0	0	0	0	0	0	0	0.0	0.0	0	0	0	0 0	ī
11/20 Cincinnati	0	1	1	0	0	0.0	0.0	0	0	0	1	0	0	0	0	0	0	0.0	0.0	0	0	0	0	0	0	1	1	0	0	0.0	0.0	0	0	0	0 0	J
11/28 at Indianapolis	3	2	5	0	0	0.0	0.0	0	0	0	0	0	0	0	0	0	0	0.0	0.0	1	0	0	0	1	0	4	4	0	0	0.0	0.0	0	0	0	0 0	ī
12/04 at Atlanta	4	0	4	1	3	0.0	0.0	0	0	0	0	0	1	0	1	0	0	0.0	0.0	0	0	0	0	0	1	0	1	0	0	0.0	0.0	0	0	0	0 0	ī
12/11 Baltimore	0	1	1	0	0	0.0	0.0	0	0	0	0	0	1	2	3	0	0	0.0	0.0	0	0	0	0	0					ON I	NAC	TIVE L	IST				٦
12/18 at Carolina																																				٦
12/24 Las Vegas																																				٦
01/01 at Baltimore																																				٦
01/08 Cleveland																																				٦
TOTALS	17	16	33	3	3	0.5	4.0	0	0	0	8	0	14	3	17	0	0	0.0	0.0	1	0	0	0	3	8	15	23	1	5	1.0	5.0	0	0	0	4 2	2

				<u>F</u>	OBE	RT SPIL	LAP	ŧΕ.							(	CAME	RON SUT	ΤΟΙ	N								LEV	I WALLA	CE				
DATE OPP.	S	Α	TK	TFL	TFLY	SK SKY	' IN	T FR	FF	PR	PD	S		TK	TFL	TFLY	SK SKY	INT	FR	FF	PR	PD	S	Α	ΤK	TFL	TFLY	SK SKY	INT	FR	FF	PR	PD
09/11 at Cincinnati	3	2	5	0	0	1.0 0.0	0	0	0	1	0	2	1	3	0	0	0.0 0.0	1	0	0	0	2	2	1	3	0	0	0.0 0.0	0	0	0	0	1
09/18 New England	3	3	6	0	0	0.0 0.0	0	0	0	0	0	3	0	3	0	0	0.0 0.0	0	0	0	0	1	1	0	1	0	0	0.0 0.0	0	0	0	0	0
09/22 at Cleveland	2	0	2	0	0	0.0 0.0	0	0	0	0	0	5	0	5	0	0	0.0 0.0	0	0	0	0	1	2	1	3	0	0	0.0 0.0	0	0	0	0	1
10/02 N.Y. Jets	0	1	1	0	0	0.0 0.0	0	0	0	0	0	1	0	1	0	0	0.0 0.0	1	0	0	0	1	1	2	3	0	0	0.0 0.0	0	0	0	0	0
10/09 at Buffalo	0	0	0	0	0	0.0 0.0	0	0	0	0	2	4	0	4	1	1	0.0 0.0	0	0	0	0	0	2	1	3	0	0	0.0 0.0	1	0	0	0	2
10/16 Tampa Bay	3	2	5	0	0	0.0 0.0	0	0	0	0	1					ON II	IACTIVE L	IST									ON IN	IACTIVE I	IST				
10/23 at Miami	0	3	3	0	0	0.0 0.0	0	0	0	0	0	1	0	1	0	0	0.0 0.0	0	0	0	0	1	2	1	3	0	0	0.0 0.0	0	0	0	0	0
10/30 at Philadelphia	3	1	4	0	0	0.0 0.0	0	0	0	0	0	4	0	4	0	0	0.0 0.0	0	0	0	0	2					ON IN	ACTIVE I	IST				
11/13 New Orleans	5	2	7	1	0	0.0 0.0	0	0	0	0	0	2	0	2	0	0	0.0 0.0	0	0	0	0	0	5	0	5	0	0	0.0 0.0	1	0	0	0	3
11/20 Cincinnati	2	3	5	1	1	0.0 0.0	0	0	0	0	1	3	0	3	0	0	0.0 0.0	0	0	0	0	0	3	1	4	0	0	0.0 0.0	1	0	0	0	2
11/28 at Indianapolis					ON II	IACTIVE	LIS	Г				1	0	1	0	0	0.0 0.0	0	0	0	0	1	3	2	5	0	0	0.0 0.0	0	0	0	0	2
12/04 at Atlanta	1	0	1	0	0	0.0 0.0	0	0	0	1	0	3	1	4	0	0	0.0 0.0	0	0	0	0	1	3	3	6	0	0	0.0 0.0	0	0	0	0	0
12/11 Baltimore	2	0	2	0	0	0.0 0.0	0	0	0	0	0	2	0	2	0	0	0.0 0.0	0	0	0	0	1	3	0	3	0	0	0.0 0.0	0	0	0	0	0
12/18 at Carolina																																	
12/24 Las Vegas																																	П
01/01 at Baltimore																																	П
01/08 Cleveland																																	П
TOTALS	24	17	41	2	1	1.0 0.0	0	0	0	2	4	31	2	33	1	1	0.0 0.0	2	0	0	0	11	27	12	39	0	0	0.0 0.0	3	0	0	0	11

	T.J. WATT AHKELLO WITHERSPOON	CHRIS WORMLEY
DATE OPP.	S A TK TFL TFLY SK SKY INT FR FF PR PD S A TK TFL TFLY SK SKY INT FR FF PR PI	D O A IN ITETIES ON ONE INCIDENT
09/11 at Cincinnati	6 0 6 3 8 1.0 4.0 1 0 0 1 2 6 2 8 0 0 0.0 0.0 1 0 0 0 1	1 1 2 3 1 1 0.0 0.0 0 0 0 0 0
09/18 New England	INJURED RESERVE 2 0 2 0 0 0.0 0.0 0 0 0 0	0 1 1 2 0 0 0.0 0.0 0 0 0 0 0
09/22 at Cleveland	INJURED RESERVE 4 1 5 0 0 0.0 0.0 0 0 0 1	1 2 3 5 0 0 0.0 0.0 0 0 0 0 0
10/02 N.Y. Jets	INJURED RESERVE ON INACTIVE LIST	2 2 4 1 3 0.0 0.0 0 0 0 0 0
10/09 at Buffalo	INJURED RESERVE ON INACTIVE LIST	0 0 0 0 0 0.00.0 0 0 0 0
10/16 Tampa Bay	INJURED RESERVE ON INACTIVE LIST	2 1 3 1 0 0.0 0.0 0 0 0 0 0
10/23 at Miami	INJURED RESERVE ON INACTIVE LIST	1 0 1 0 0 0.0 0.0 0 0 0 0 0
10/30 at Philadelphia	INJURED RESERVE 5 0 5 0 0 0.0 0.0 0 0 0 0	0 0 0 0 0 0 0 0.0 0.0 0 0 0 0 0
11/13 New Orleans	INJURED RESERVE ON INACTIVE LIST	1 1 2 0 0 0.0 0.0 0 0 0 0 0
11/20 Cincinnati	2 4 6 0 0 0.5 3.0 1 0 0 1 2 ON INACTIVE LIST	1 1 2 0 0 0.0 0.0 0 0 0 0 0
11/28 at Indianapolis	2 1 3 0 0 0.0 0.0 0 0 1 1 0 ON INACTIVE LIST	0 2 2 0 0 0.0 0.0 0 1 0 0 0
12/04 at Atlanta	3 0 3 0 0 0.0 0.0 0 0 0 0 0 0 INJURED RESERVE	1 1 2 0 0 0.0 0.0 0 0 0 0 0
12/11 Baltimore	3 2 5 1 4 1.0 4.0 0 0 0 1 0 INJURED RESERVE	1 2 3 0 0 0.5 3.0 0 0 1 1 0
12/18 at Carolina		
12/24 Las Vegas		
01/01 at Baltimore		
01/08 Cleveland		
TOTALS	16 7 23 4 12 2.5 11.0 2 0 1 4 4 17 3 20 0 0 0.0 0.0 1 0 0 0 2	2 13 16 29 3 4 0.5 3.0 0 1 1 1 0

			2022	REGULA	R SEASO	N INDIV	IDUAL GA	ME-BY-	GAME ST	ATS					
FUMBLE RETURNS:		CAME	RON HEY	WARD			<u>J08</u>	H JACK	SON			CHR	IS WORN	ILEY	
DATE OPP.	NO.	YDS	AVG	LG	TD	NO.	YDS	AVG	LG	TD	NO.	YDS	AVG	LG	TD
09/11 at Cincinnati	1	0	0.0		0		PRA	CTICE SQ	UAD		0	0	0.0	-	0
09/18 New England	0	0	0.0		0		PRA	CTICE SQ	UAD		0	0	0.0	-	0
09/22 at Cleveland	0	0	0.0		0		PRA	CTICE SQ	UAD		0	0	0.0		0
10/02 N.Y. Jets	0	0	0.0		0	0	0	0.0		0	0	0	0.0		0
10/09 at Buffalo	0	0	0.0		0	1	0	0.0		0	0	0	0.0	-	0
10/16 Tampa Bay	0	0	0.0		0	0	0	0.0		0	0	0	0.0	-	0
10/23 at Miami	0	0	0.0		0	0	0	0.0		0	0	0	0.0	-	0
10/30 at Philadelphia	0	0	0.0		0		ON I	NACTIVE	LIST		0	0	0.0		0
11/13 New Orleans	0	0	0.0		0		DID NOT F	PLAY (NOI	N-INJURY)		0	0	0.0	-	0
11/20 Cincinnati	0	0	0.0		0		ON I	NACTIVE	LIST		0	0	0.0		0
11/28 at Indianapolis	0	0	0.0		0		ON I	NACTIVE	LIST		1	0	0.0	-	0
12/04 at Atlanta	0	0	0.0		0		ON I	NACTIVE	LIST		0	0	0.0		0
12/11 Baltimore	0	0	0.0		0		ON I	NACTIVE	LIST		0	0	0.0	-	0
12/18 at Carolina															
12/24 Las Vegas															
01/01 at Baltimore															
01/08 Cleveland															
TOTALS	1	0	0.0		0	1	0	0.0		0	1	0	0.0		0

				2022	REGUL	AR SE	ASON	INDIVI	DUAL (	GAME-	BY-GA	ME ST	ATS							
INTERCEPTION RETURNS	<u>}:</u>	<b>JINKA</b> I	H FITZP	ATRIC	K		JAN	IES PIE	RRE			CAME	RON SL	<u> 10TTL</u>			LEV	WALL	ACE	
DATE OPP.	NO.	YDS	AVG	LG	TD	NO.	YDS	AVG	LG	TD	NO.	YDS	AVG	LG	TD	NO.	YDS	AVG	LG	TD
09/11 at Cincinnati	1	31	31.0	31t	1	0	0	0.0		0	1	0	0.0	-	0	0	0	0.0	-	0
09/18 New England	1	13	13.0	13	0	0	0	0.0		0	0	0	0.0	-	0	0	0	0.0		0
09/22 at Cleveland	0	0	0.0	-	0	0	0	0.0		0	0	0	0.0	-	0	0	0	0.0		0
10/02 N.Y. Jets	1	34	34.0	34	0	0	0	0.0		0	1	26	26.0	26	0	0	0	0.0		0
10/09 at Buffalo	0	0	0.0	-	0	0	0	0.0		0	0	0	0.0	-	0	1	0	0.0		0
10/16 Tampa Bay		ON II	NACTIVE	LIST		0	0	0.0		0		ON IN	IACTIVE	LIST			ON IN	IACTIVE	LIST	
10/23 at Miami	0	0	0.0	-	0	0	0	0.0		0	0	0	0.0	-	0	0	0	0.0	-	0
10/30 at Philadelphia	0	0	0.0	-	0	0	0	0.0		0	0	0	0.0	-	0		ON IN	IACTIVE	LIST	
11/13 New Orleans		ON II	NACTIVE	LIST		0	0	0.0		0	0	0	0.0	-	0	1	0	0.0		0
11/20 Cincinnati	0	0	0.0	-	0	0	0	0.0		0	0	0	0.0	-	0	1	3	3.0	3	0
11/28 at Indianapolis	0	0	0.0	-	0	1	0	0.0		0	0	0	0.0	-	0	0	0	0.0	-	0
12/04 at Atlanta	1	16	16.0	16	0	0	0	0.0		0	0	0	0.0	-	0	0	0	0.0		0
12/11 Baltimore	0	0	0.0	-	0	0	0	0.0		0	0	0	0.0	-	0	0	0	0.0		0
12/18 at Carolina																				
12/24 Las Vegas																				
01/01 at Baltimore																				
01/08 Cleveland																				
TOTALS	4	94	23.5	34	1	1	0	0.0		0	2	26	13.0	26	0	3	3	1.0	3	0

INTER	CEPTION			J. WAT			ΛU	VELLO	WITH	EDEDO	ON
DATE	OPP.	NO.	YDS	AVG	LG	TD	NO.	YDS	AVG	LG	TD
09/11	at Cincinnati	1	0	0.0	-	0	1	0	0.0		0
09/18	New England		INJU	RED RES	ERVE		0	0	0.0		0
09/22	at Cleveland		INJU	RED RES	ERVE		0	0	0.0		0
10/02	N.Y. Jets		INJU	RED RES	ERVE			ON IN	IACTIVE	LIST	
10/09	at Buffalo		INJU	RED RES	ERVE			ON IN	IACTIVE	LIST	
10/16	Tampa Bay		INJU	RED RES	ERVE			ON IN	IACTIVE	LIST	
10/23	at Miami		INJU	RED RES	ERVE			ON IN	IACTIVE	LIST	
10/30	at Philadelphia		INJU	RED RES	ERVE		0	0	0.0		0
11/13	New Orleans		INJU	RED RES	ERVE			ON IN	IACTIVE	LIST	
11/20	Cincinnati	1	0	0.0	-	0		ON IN	IACTIVE	LIST	
11/28	at Indianapolis	0	0	0.0	-	0		ON IN	IACTIVE	LIST	
12/04	at Atlanta	0	0	0.0	-	0		INJU	RED RES	ERVE	
12/11	Baltimore	0	0	0.0	-	0		INJU	RED RES	ERVE	
12/18	at Carolina										
12/24	Las Vegas										
01/01	at Baltimore										
01/08	Cleveland										
TOTAL	.S	2	0	0.0		0	1	0	0.0		0

			2022 RI	EGULAR SEA	ASON INDI	VIDUAL SPECIA	AL TEAMS	GAME-BY-0	GAME STAT	S			
		M.	ARCUS ALLI	<u>EN</u>		GENARD AVERY		<u>M</u>	IILES BOYK	N	MINK	AH FITZPA	TRICK
DATE	OPP.	TKL	AST	TOT	TKL	AST	TOT	TKL	AST	TOT	TKL	AST	TOT
09/11	at Cincinnati	0	0	0		-		2	0	2	0	0	0
09/18	New England	1	0	1		Buccaneers		2	0	2	0	0	0
09/22	at Cleveland	0	0	0		Buccaneers		1	0	1	0	0	0
10/02	N.Y. Jets	0	0	0		Buccaneers		0	0	0	0	0	0
10/09	at Buffalo	0	0	0		Buccaneers		0	0	0	0	0	0
10/16	Tampa Bay	0	1	1	1	0	1	1	0	1	ON	INACTIVE L	IST
10/23	at Miami	0	0	0		Buccaneers		0	0	0	0	0	0
10/30	at Philadelphia	2	0	2		Buccaneers		1	0	1	0	0	0
11/13	New Orleans	0	0	0		Buccaneers		0	0	0	ON	INACTIVE L	IST
11/20	Cincinnati	2	1	3		Buccaneers		0	0	0	0	0	0
11/28	at Indianapolis	0	1	1		Buccaneers		ON	INACTIVE L	IST	0	0	0
12/04	at Atlanta	1	0	1		Buccaneers		0	0	0	0	0	0
12/11	Baltimore	1	0	1		Buccaneers		1	0	1	0	0	0
12/18	at Carolina												
12/24	Las Vegas												
01/01	at Baltimore												
01/08	Cleveland												
TOTAL	S	7	3	10	1	0	1	8	0	8	0	0	0

			ERON HEYV			<u>INOR HEYW</u>			IAMIR JONE			<u>MONTAE KA</u>	
DATE	OPP.	TKL	AST	TOT	TKL	AST	TOT	TKL	AST	TOT	TKL	AST	TOT
09/11	at Cincinnati	0	0	0	0	1	1				IN	IURED RESE	RVE
09/18	New England	0	0	0	0	1	1				IN	IURED RESE	RVE
09/22	at Cleveland	0	0	0	0	0	0				IN	IURED RESE	RVE
10/02	N.Y. Jets	0	0	0	0	0	0				IN	IURED RESE	RVE
10/09	at Buffalo	0	0	0	0	0	0				IN	IURED RESE	RVE
10/16	Tampa Bay	0	0	0	0	0	0				IN	IURED RESE	RVE
10/23	at Miami	0	0	0	0	0	0				IN	IURED RESE	RVE
10/30	at Philadelphia	0	0	0	1	1	2				IN	IURED RESE	RVE
11/13	New Orleans	0	0	0	0	0	0				IN	IURED RESE	RVE
11/20	Cincinnati	0	0	0	0	1	1	1	0	1	0	0	0
11/28	at Indianapolis	0	0	0	1	0	1				0	0	0
12/04	at Atlanta	0	0	0	0	0	0				0	0	0
12/11	Baltimore	0	0	0	0	0	0				0	1	1
12/18	at Carolina												
12/24	Las Vegas												
01/01	at Baltimore												
01/08	Cleveland												
TOTALS	3	0	0	0	2	4	6	1	0	1	0	1	1

	MILES KILLEBREW			<u>REW</u>	ISAIA	HH LOUDE	RMILK	AF	THUR MAU	L <u>et</u>	I	RE NORWOO	<u>)D</u>
DATE	OPP.	TKL	AST	TOT	TKL	AST	TOT	TKL	AST	TOT	TKL	AST	TOT
09/11	at Cincinnati	0	0	0		INACTIVE L		0	0	0	0	0	0
09/18	New England	0	0	0	ON	INACTIVE L	IST	0	0	0	0	0	0
09/22	at Cleveland	1	0	1		INACTIVE		0	0	0	0	0	0
10/02	N.Y. Jets	0	0	0	ON	INACTIVE L	.IST	0	0	0	0	0	0
10/09	at Buffalo	0	0	0	ON	ON INACTIVE LIST			0	1	1	0	1
10/16	Tampa Bay	0	1	1	0	0	0	0	0	0	0	0	0
10/23	at Miami	0	1	1	0	0	0	0	0	0	0	0	0
10/30	at Philadelphia	0	0	0	0	0	0	0	0	0	0	0	0
11/13	New Orleans	0	0	0	0	0	0	2	0	2	0	1	1
11/20	Cincinnati	0	0	0	0	0	0	1	0	1	0	0	0
11/28	at Indianapolis	0	0	0	0	0	0	1	3	4	0	0	0
12/04	at Atlanta	0	0	0	ON	INACTIVE L	.IST	0	0	0	0	0	0
12/11	Baltimore	0	0	0	0	0	0	2	0	2	0	0	0
12/18	at Carolina												
12/24	Las Vegas												
01/01	at Baltimore												
01/08	Cleveland												
TOTALS	S	1	2	3	0	0	0	7	3	10	1	1	2

			NER OLSZE			AMES PIERI			TEVEN SIN			NNY SNELL	
DATE	OPP.	TKL	AST	TOT	TKL	AST	TOT	TKL	AST	TOT	TKL	AST	TOT
09/11	at Cincinnati	0	0	0	0	0	0		INACTIVE I		2	0	2
09/18	New England	0	0	0	1	0	1	ON	INACTIVE I	.IST	0	0	0
09/22	at Cleveland	0	0	0	2	0	2	INACTIVE			0	0	0
10/02	N.Y. Jets	0	0	0	0	0	0	ON INACTIVE LIST			0	0	0
10/09	at Buffalo	01	I INACTIVE L	IST	0	0	0	0 0 0			0	0	0
10/16	Tampa Bay	1	0	1	0	0	0	0	0	0	0	0	0
10/23	at Miami	0	0	0	0	0	0	ON	INACTIVE I	.IST	0	1	1
10/30	at Philadelphia	0	1	1	0	0	0	0	0	0	0	0	0
11/13	New Orleans	0	0	0	0	1	1	0	0	0	1	1	2
11/20	Cincinnati	0	0	0	1	0	1	0	0	0	0	0	0
11/28	at Indianapolis	0	0	0	0	0	0	0	0	0	0	1	1
12/04	at Atlanta	0	0	0	0	0	0	0	0	0	1	0	1
12/11	Baltimore	0	0	0	0	0	0	0	0	0	0	0	0
12/18	at Carolina												
12/24	Las Vegas												
01/01	at Baltimore												
01/08	Cleveland												
TOTAL	S	1	1	2	4	1	5	0	0	0	4	3	7

		ROE				YLEN WARR	<u>EN</u>	<u></u>	DEREK WATT	
DATE	OPP.	TKL	AST	TOT	TKL	AST	TOT	TKL	AST	TOT
09/11	at Cincinnati	0	0	0	0	0	0	0	0	0
09/18	New England	1	0	1	0	1	1	0	0	0
09/22	at Cleveland	0	0	0	0	0	0	0	0	0
10/02	N.Y. Jets	0	0	0	0	0	0	0	0	0
10/09	at Buffalo	0	0	0	0	0	0	0	0	0
10/16	Tampa Bay	0	0	0	1	0	1	1	0	1
10/23	at Miami	0	0	0	0	0	0	1	0	1
10/30	at Philadelphia	0	0	0	0	0	0	0	0	0
11/13	New Orleans	0	0	0	0	0	0	0	0	0
11/20	Cincinnati	1	0	1	0	0	0	0	0	0
11/28	at Indianapolis	ON	INACTIVE L	IST	ON	INACTIVE L	IST	0	0	0
12/04	at Atlanta	0	0	0	0	0	0	1	0	1
12/11	Baltimore	0	0	0	0	0	0	0	0	0
12/18	at Carolina									
12/24	Las Vegas									
01/01	at Baltimore									
01/08	Cleveland									
TOTALS	S	2	0	2	1	1	2	3	0	3

2022 REGULAR SEASON INDIVIDUAL GAME-BY-GAME STATS												
PUNTING:				PRESSLEY	' HARVIN III							
DATE OPP.	NO.	YDS	AVG	ТВ	IN 20	LG	NET	BLK				
09/11 at Cincinnati	8	388	48.5	1	1	60	42.1	0				
09/18 New England	4	206	51.5	1	0	69	41.3	0				
09/22 at Cleveland	5	212	42.4	0	1	48	40.2	0				
10/02 N.Y. Jets	4	158	39.5	0	2	51	39.5	0				
10/09 at Buffalo	4	163	40.8	0	1	69	40.8	0				
10/16 Tampa Bay	5	221	44.2	0	2	53	41.4	0				
10/23 at Miami	6	251	41.8	0	2	57	41.7	0				
10/30 at Philadelphia	4	180	45.0	0	1	55	43.0	0				
11/13 New Orleans	3	123	41.0	0	2	48	41.0	0				
11/20 Cincinnati	6	273	45.5	0	2	56	41.8	0				
11/28 at Indianapolis	4	182	45.5	1	2	54	40.5	0				
12/04 at Atlanta	2	85	42.5	0	1	47	42.5	0				
12/11 Baltimore	3	111	37.0	1	0	48	27.3	0				
12/18 at Carolina												
12/24 Las Vegas												
01/01 at Baltimore												
01/08 Cleveland												
TOTALS	58	2,553	44.0	4	17	69	40.6	0				

			202	2 REGULAR SI	EASON INDIVID	UAL GAME-E	BY-GAME STAT	S						
FIELD G	OALS:					CHRIS E	BOSWELL							
DATE	OPP.	0-19	20-29	30-39	40-49	50+	TOTAL	FGM	FGA	PCT	LG			
09/11	at Cincinnati	0/0	1/1	0/0	1/1	1/2	3/4	3	4	75.0%	53			
09/18	New England	0/0	0/0	1/1	0/0	1/1	2/2	2	2	100.0%	52			
09/22	at Cleveland	0/0	0/0	1/1	0/1	0/0	1/2	1	2	50.0%	34			
10/02	N.Y. Jets	0/0	0/0	0/0	0/0	2/2	2/2	2	2	100.0%	59			
10/09	at Buffalo	0/0	1/1	0/1	0/1	0/0	1/3	1	3	33.3%	29			
10/16	Tampa Bay	0/0	1/1	0/0	0/0	1/1	2/2	2	2	100.0%	55			
10/23	at Miami	0/0	0/0	0/0	1/1	0/0	1/1	1	1	100.0%	45			
10/30	at Philadelphia		ON INACTIVE LIST											
11/13	New Orleans					DID NO	OT PLAY							
11/20	Cincinnati					INJURED	RESERVE							
11/28	at Indianapolis					INJURED	RESERVE							
12/04	at Atlanta					INJURED	RESERVE							
12/11	Baltimore	0/0	0/0	0/0	0/1	0/0	0/1	0	1	0.0%	0			
12/18	at Carolina													
12/24	Las Vegas													
01/01	at Baltimore													
01/08	Cleveland													
TOTALS	S	0/0	3/3	2/3	2/5	5/6	12/17	12	17	70.6%	59			

				2022 F	REGULA	R SEAS	N INDIN	/IDUAL (	GAME-B	Y-GAM	E STATS	3						
KICKOFF RETURNS:		GL	JNNER O	LSZEW:	<u>ski</u>				<b>JAMES</b>	PIERRE					STEVE	N SIMS		
DATE OPP.	NO.	YDS	AVG	LG	FC	TD	NO.	YDS	AVG	LG	FC	TD	NO.	YDS	AVG	LG	FC	TD
09/11 at Cincinnati	1	1	1.0	1	0	0	0	0	0.0	0	0	0			ON INACT			
09/18 New England	0	0	0.0	0	0	0	0	0	0.0	0	0	0		(	ON INACT			
09/22 at Cleveland	1	18	18.0	18	0	0	0	0	0.0	0	0	0			INAC	TIVE		
10/02 N.Y. Jets	0	0	0.0	0	0	0	0	0	0.0	0	0	0		(	ON INACT	TIVE LIST		
10/09 at Buffalo		(	ON INAC	TIVE LIS	T		1	0	0.0	0	0	0	1	19	19.0	19	0	0
10/16 Tampa Bay	0	0	0.0	0	0	0	0	0	0.0	0	0	0	3	112	37.3	89	0	0
10/23 at Miami	1	27	27.0	27	0	0	0	0	0.0	0	0	0		ON INACTIVE LIST				
10/30 at Philadelphia	0	0	0.0	0	0	0	0	0	0.0	0	0	0	2	47	23.5	27	0	0
11/13 New Orleans	0	0	0.0	0	0	0	0	0	0.0	0	0	0	1	27	27.0	27	0	0
11/20 Cincinnati	0	0	0.0	0	0	0	0	0	0.0	0	0	0	7	154	22.0	37	0	0
11/28 at Indianapolis	0	0	0.0	0	0	0	0	0	0.0	0	0	0	0	0	0.0	0	0	0
12/04 at Atlanta	0	0	0.0	0	0	0	0	0	0.0	0	0	0	0	0	0.0	0	0	0
12/11 Baltimore	0	0	0.0	0	0	0	0	0	0.0	0	0	0	1	29	29.0	29	0	0
12/18 at Carolina																		
12/24 Las Vegas																		
01/01 at Baltimore																		
01/08 Cleveland																		
TOTALS	3	46	15.3	27	0	0	1	0	0.0	0	0	0	15	388	25.9	89	0	0

<b>KICKOF</b>	F RETURNS:		E	ENNY S	NELL JE	₹.	
DATE	OPP.	NO.	YDS	AVG	LG	FC	TD
09/11	at Cincinnati	0	0	0.0	0	0	0
09/18	New England	0	0	0.0	0	0	0
09/22	at Cleveland	0	0	0.0	0	0	0
10/02	N.Y. Jets	1	7	7.0	7	0	0
10/09	at Buffalo	0	0	0.0	0	0	0
10/16	Tampa Bay	0	0	0.0	0	0	0
10/23	at Miami	1	8	8.0	8	0	0
10/30	at Philadelphia	0	0	0.0	0	0	0
11/13	New Orleans	0	0	0.0	0	0	0
11/20	Cincinnati	0	0	0.0	0	0	0
11/28	at Indianapolis	0	0	0.0	0	0	0
12/04	at Atlanta	0	0	0.0	0	0	0
12/11	Baltimore	0	0	0.0	0	0	0
12/18	at Carolina						
12/24	Las Vegas						
01/01	at Baltimore						
01/08	Cleveland						
TOTAL	S	2	15	7.5	8	0	0

2022 REGULAR SEASON INDIVIDUAL GAME-BY-GAME STATS													
PUNT RETURNS:				<b>GUNNER O</b>	<u>LSZEWSKI</u>					STEVE	N SIMS		
DATE OPP.	L	NO.	YDS	AVG	LG	FC	TD	NO.	YDS	AVG	LG	FC	TD
09/11 at Cincinna	ıti	1	20	20.0	20	1	0			ON INAC			
09/18 New Engla	nd	1	0	0.0	0	0	0			ON INACT	TIVE LIST		
09/22 at Clevelar	ıd	0	0	0.0	0	0	0	INACTIVE					
10/02 N.Y. Jets		3	16	5.3	10	1	0	ON INACTIVE LIST					
10/09 at Buffalo				ON INAC	TIVE LIST			0 0 0.0 0 0 0				0	
10/16 Tampa Bay	,	0	0	0.0	0	0	0	3 23 7.7 24 1					0
10/23 at Miami		3	19	6.3	10	3	0		ON INACTIVE LIST				
10/30 at Philadel	phia	0	0	0.0	0	0	0	1	10	10.0	10	1	0
11/13 New Orlea	18	0	0	0.0	0	0	0	1	3	3.0	3	2	0
11/20 Cincinnati		0	0	0.0	0	0	0	2	16	8.0	10	1	0
11/28 at Indianar	olis	0	0	0.0	0	0	0	3	18	6.0	18	0	0
12/04 at Atlanta		0	0	0.0	0	0	0	2	1	0.5	1	1	0
12/11 Baltimore		0	0	0.0	0	0	0	2	0	0.0	0	1	0
12/18 at Carolina													
12/24 Las Vegas													
01/01 at Baltimor	e												
01/08 Cleveland													
TOTALS		8 55 6.9 20 5 0 14 71 5.1 24 7				0							





0 0

0

14

Baltimore Ravens 16, Pittsburgh Steelers 14 66,326 ③ Acrisure Stadium ③ Dec 11, 2022

Baltimore Ravens ...... 10

Pittsburgh Steelers ...... 7

	SCORING DRIVES										
TEAM	QTR	TIME	SCORING PLAY	BAL	PIT						
Ravens	1	04:46	J.Tucker 42 yd. Field Goal (11-51, 5:38)	3	0						
Ravens	1	02:31	J.Dobbins 4 yd. run (J.Tucker kick) (2-48, 0:45)	10	0						
Steelers	1	00:13	N.Harris 1 yd. run (C.Boswell kick) (5-64, 2:18)	10	7						
Ravens	2	01:03	J.Tucker 35 yd. Field Goal (10-54, 4:32)	13	7						
Ravens	4	03:19	J.Tucker 30 yd. Field Goal (13-57, 7:55)	16	7						
Steelers	4	02:30	P.Freiermuth 10 yd. pass from M.Trubisky (C.Boswell kick) (5-75, 0:49)	16	14						

	BALTIMO	RE RAVI	ENS						PITTSBU	JRGI	I STEE	LERS				
PASSING	ATT CI			TD		INT	RTG	PASSING	ATT	CP		SK/YD	TD	LG	INT	RTG
Tyler Huntley	12 8		1/6	0	25	0	88.2	Mitch Trubisky	30	22	276	1/5	1	42	3	73.1
Anthony Brown	5 3		1/4	0	7	0	65.4	Kenny Pickett	1	0	0	1/7	0	0	0	39.6
TOTAL	17 1:	L 104	2/10	0	25	0	81.5	TOTAL	31	22	276	2/12	1	42	3	69.5
RUSHING	ATT	YD		AVG		LG	TD	RUSHING		ATT	YD		AVG		LG	TD
J.K. Dobbins	15	12		8.0	4	14	1	Najee Harris		12	3	3	2.8		8	1
Gus Edwards	13			5.1		16	0	Kenny Pickett		2		6	8.0		13	0
Tyler Huntley	9			3.4	1	11	0	Jaylen Warren		3		1	3.7		8	0
Patrick Ricard	1			2.0		2	0	Benny Snell Jr.		2		4	2.0		3	0
Kenyan Drake	1			1.0		1	0	Steven Sims		1		1	1.0		1	0
Anthony Brown	3			1.7		-1	0	TOTAL		20	6	5	3.3		13	1
TOTAL	42	21	.5	5.1	4	44	1									
RECEIVING	NO	YDS		AVG		LG	TD	RECEIVING	-	NO	YD		AVG		LG	TD
Demarcus Robinson	5	52		0.4		23	0	Diontae Johnson		6	8:		13.7		37	0
DeSean Jackson	2	34		7.0		25	0	Steven Sims		4	30		7.5		11	0
Mark Andrews	2	17		8.5	1	10	0	George Pickens		3	78		26.0		42	0
Kenyan Drake	2			0.5		1	0	Pat Freiermuth		3	3		11.0		14	1
TOTAL	11	104	4	9.5	2	25	0	Najee Harris		2	1		8.5		10	0
								Jaylen Warren		2	10	3	8.0		14	0
								Connor Heyward		1	13		13.0		13	0
								Gunner Olszewski		1		7	7.0		7	0
								TOTAL		22	27	6 :	12.5		42	1
TOP DEFENSE	TOT	SOLO	AST	SC	K '	YDS	INT	TOP DEFENSE	то	Т	SOLO	AST	SC	K	YDS	INT
Marlon Humphrey	6	5	1	0.	0	0.0	0	Minkah Fitzpatrick	1	1	6	5	0.	0	0.0	0
Chuck Clark	6	4	2	0.	0	0.0	0	Terrell Edmunds	!	9	3	6	0.	0	0.0	0
Patrick Queen	6	3	3	0.	0	0.0	1	Myles Jack		7	4	3	0.	0	0.0	0
FIELD GOALS	FGM/	FGA	PERCEN	IT		RE	SULTS	FIELD GOALS		FGM,	/FGA	PE	RCEN	Т	RE	SULTS
Justin Tucker		3-3	100.	0	42G	, 35G	, 30G	Chris Boswell			0-1		0.0	)		40B
TOTAL		3-3	100.	0				TOTAL			0-1		0.0	)		

Team Statistics	Ravens	Steelers
First Downs	18	23
3rd-Down Eff. (Made/Att/Pct)	4/13/31%	4/8/50%
4th-Down Eff. (Made/Att/Pct)	1/2/50%	0/0/0%
Total Net Yards	309	329
Total Plays	61	53
Yards Per Play	5.1	6.2
Rushes/Net Yards	42/215	20/65
Net Passing	94	264
Pass Attempts/Completions	17/11	31/22
Had Intercepted	0	3
Sacked/Yards Lost	2/10	2/12
Punts/Average	3/41.3	3/37.0
Penalties/Yards	5/46	2/15
Fumbles/Lost	2/0	0/0
Possession Time	32:59	27:01



Pittsburgh Steelers 19, Atlanta Falcons 16 70,325 
Mercedes-Benz Stadium Dec 4, 2022



Pittsburgh Steelers ...... 3 13 3 16 7 Atlanta Falcons ...... 0 6

SCORING DRIVES										
TEAM	QTR	TIME	SCORING PLAY	PIT	ATL					
Steelers	1	07:33	M.Wright 46 yd. Field Goal (16-47, 7:27)	3	0					
Steelers	2	13:34	M.Wright 46 yd. Field Goal (12-58, 5:23)	6	0					
Falcons	2	09:15	Y.Koo 50 yd. Field Goal (8-42, 4:19)	6	3					
Steelers	2	07:06	Co.Heyward 17 yd. pass from K.Pickett (M.Wright kick) (4-75, 2:09)	13	3					
Falcons	2	05:05	Y.Koo 51 yd. Field Goal (5-42, 2:01)	13	6					
Steelers	2	01:29	M.Wright 48 yd. Field Goal (9-45, 3:36)	16	6					
Steelers	3	04:46	M.Wright 33 yd. Field Goal (14-75, 7:36)	19	6					
Falcons	3	00:43	M.Pruitt 7 yd. pass from M.Mariota (Y.Koo kick) (8-75, 4:03)	19	13					
Falcons	4	05:27	Y.Koo 28 yd. Field Goal (16-64, 9:21)	19	16					

	PITTSBUR	GH STE	ELERS						ATLA	NTA	FALCO	NS				
PASSING	ATT C	P YDS	SK/YD	TD	LG I	NT	RTG	PASSING	ATT	CP	YDS	SK/YD	TD	LG	INT	RTG
Kenny Pickett	28 1	6 197	0/0	1	57	0	90.9	Marcus Mariota	24	13	167	1/7	1	37	1	72.7
TOTAL	28 1	6 197	0/0	1	57	0	90.9	TOTAL	24	13	167	1/7	1	37	1	72.7
RUSHING	AT	· Y	os i	AVG	L	à	TD	RUSHING		ATT	YD	S .	AVG		LG	TD
Najee Harris	17		36	5.1	14	1	0	Cordarrelle Patterson		11	6	0	5.5		22	0
Benny Snell Jr.	6	;	24	4.0	(	3	0	Tyler Allgeier		10	5	2	5.2		20	0
Steven Sims	3		19	6.3	10	)	0	Caleb Huntley		4	1	7	4.3		6	0
Kenny Pickett	7		14	2.0	9	9	0	Marcus Mariota		3	1	7	5.7		9	0
Jaylen Warren	1		5	5.0		5	0	TOTAL		28	14	6	5.2		22	0
Derek Watt	1		4	4.0	4	1	0									
Gunner Olszewski	2		2	1.0	- :	2	0									
TOTAL	37	1	54	4.2	14	1	0									
RECEIVING	NO	YD	S A	lVG	L	G	TD	RECEIVING		NO	YD:	6 .	AVG		LG	TD
Diontae Johnson	5	6	0 1	2.0	2	)	0	Drake London		6	95	5 1	5.8		37	0
Pat Freiermuth	3	7	6 2	5.3	5	7	0	Anthony Firkser		2 24		12.0			15	0
Jaylen Warren	2	1	4	7.0		7	0	Olamide Zaccheaus		2	13	3	6.5		10	0
Connor Heyward	1	1	7 1	7.0	17	t	1	Parker Hesse		1	16	3 1	6.0		16	0
Benny Snell Jr.	1	1	1 1	1.0	1:	1	0	Damiere Byrd		1	12	2 1	2.0		12	0
Zach Gentry	1		8	8.0		3	0	MyCole Pruitt		1	7		7.0		7t	1
Najee Harris	1		6	6.0	(	3	0	TOTAL		13	16	7 1	L2.8		37	1
Derek Watt	1			3.0		3	0									
George Pickens	1			2.0		2	0									
TOTAL	16	19	7 1	2.3	5	7	1									
TOP DEFENSE	TOT	SOL0	AST	SCK		DS	INT	TOP DEFENSE	TC		SOL0	AST	SCI		YDS	INT
Minkah Fitzpatrick	7	5	2	0.0		0.0	1			.5	5	10	0.0		0.0	0
Levi Wallace	6	3	3	0.0		0.0	0	Richie Grant		9	4	5	0.0		0.0	0
Myles Jack	5	2	3	0.0	) C	0.0	0	Mykal Walker		8	2	6	0.0	О	0.0	0
FIELD GOALS	FGM/FG/						ULTS	FIELD GOALS	F	GM/F		PERCEN				SULTS
Matthew Wright	4-4			46G,	46G,	48G,	, 33G	Younghoe Koo			3-3	100.		500	i, 510	a, 28G
TOTAL	4-4	100	.0					TOTAL		;	3-3	100.	.0			

Team Statistics	Steelers	Falcons
First Downs	22	18
3rd-Down Eff. (Made/Att/Pct)	6/12/50%	3/10/30%
4th-Down Eff. (Made/Att/Pct)	0/0/0%	1/1/100%
Total Net Yards	351	306
Total Plays	65	53
Yards Per Play	5.4	5.8
Rushes/Net Yards	37/154	28/146
Net Passing	197	160
Pass Attempts/Completions	28/16	24/13
Had Intercepted	0	1
Sacked/Yards Lost	0/0	1/7
Punts/Average	2/42.5	3/45.7
Penalties/Yards	7/30	6/48
Fumbles/Lost	1/0	0/0
Possession Time	32:55	27:05

1 77.9 1 77.9

TD

0

0

1

0

INT 0.0 0 0.0 RESULTS 51G, 59B



### WEEK 12

Pittsburgh Steelers 24, Indianapolis Colts 17 65,982 💿 Lucas Oil Stadium 🕞 Nov 28, 2022



Pittsburgh Steelers ...... 3 24 13 0 8 14 Indianapolis Colts ..... 0 3 0 17

SCORING DRIVES									
QTR	TIME	SCORING PLAY	PIT	IND					
1	09:27	M.Wright 45 yd. Field Goal (10-48, 5:33)	3	0					
2	14:09	M.Wright 52 yd. Field Goal (8-27, 3:51)	6	0					
2	07:46	N.Harris 6 yd. run (M.Wright kick) (10-79, 5:31)	13	0					
2	03:48	C.McLaughlin 51 yd. Field Goal (10-42, 3:58)	13	3					
2	00:56	M.Wright 25 yd. Field Goal (12-68, 2:52)	16	3					
3	13:04	J.Taylor 2 yd. run (C.McLaughlin kick) (4-19, 1:56)	16	10					
3	00:16	M.Pittman 6 yd. pass from M.Ryan (C.McLaughlin kick) (6-55, 2:41)	16	17					
4	09:55	B.Snell 2 yd. run (K.Pickett-G.Pickens pass) (11-75, 5:21)	24	17					
9	1 2 2 2 2 2 3 3	1 09:27 2 14:09 2 07:46 2 03:48 2 00:56 3 13:04 3 00:16	1 09:27 M.Wright 45 yd. Field Goal (10-48, 5:33) 2 14:09 M.Wright 52 yd. Field Goal (8:27, 3:51) 2 07:46 N.Harris 6 yd. run (M.Wright kick) (10-79, 5:31) 2 03:48 C.McLaughlin 51 yd. Field Goal (10-42, 3:58) 2 00:56 M.Wright 25 yd. Field Goal (10-68, 2:52) 3 13:04 J.Taylor 2 yd. run (C.McLaughlin kick) (4:19, 1:56) 3 00:16 M.Pittman 6 yd. pass from M.Ryan (C.McLaughlin kick) (6:55, 2:41)	1     09:27     M.Wright 45 yd. Field Goal (10-48, 5:33)     3       2     14:09     M.Wright 52 yd. Field Goal (8:27, 3:51)     6       2     07:46     N.Harris 6 yd. run (M.Wright kick) (10-79, 5:31)     13       2     03:48     C.McLaughlin 51 yd. Field Goal (10-42, 3:58)     13       2     00:56     M.Wright 25 yd. Field Goal (12-68, 2:52)     16       3     13:04     J.Taylor 2 yd. run (C.McLaughlin kick) (4:19, 1:56)     16       3     00:16     M.Pittman 6 yd. pass from M.Ryan (C.McLaughlin kick) (6:55, 2:41)     16					

				•					, ,	. ,							
	PITTSBU	URGI	H STEE	LERS							INDIA	NAP	OLIS C	OLTS			
PASSING	ATT	CP	YDS	SK/YD	TD	LG	INT	RTG	F	PASSING	ATT	CP	YDS	SK/YD	TD	LG	INT
Kenny Pickett TOTAL	28 28	20 20	174 174	3/23 3/23	0	35 35	0	87.5 87.5		Matt Ryan OTAL	34 34		199 199	3/19 3/19		28 28	1
RUSHING		ATT	YE		AVG		LG	TD	F	RUSHING		ATT	YE		AVG		LG
Benny Snell Jr.		12		32	5.2		16	1	J	onathan Taylor		20		36	4.3		13
Najee Harris		10	3	35	3.5		8	1	N	Matt Ryan		4	2	22	5.5		14
Kenny Pickett		6		32	5.3		9	0	Z	ack Moss		1		2	2.0		2
Anthony McFarland Jr.		6	3	30	5.0		14	0	1	OTAL		25	11	LO	4.4		14
Gunner Olszewski		1		9	9.0		9	0									
Derek Watt		1		4	4.0		4	0									
TOTAL		36	17	72	4.8		16	2									
RECEIVING		NO	YD	S .	AVG		LG	TD	F	RECEIVING		NO	YD	S	AVG		LG
Diontae Johnson		5	4	9	9.8		11	0	J	elani Woods		8	9	8 :	12.3		28
George Pickens		3	5	7 1	9.0		35	0	N	Michael Pittman Jr.		7	6	1	8.7		28
Pat Freiermuth		3	3	9 1	3.0		17	0	J	onathan Taylor		3	1	2	4.0		9
Anthony McFarland Jr.		2	1	1	5.5		12	0	N	No Alie-Cox		2	1	4	7.0		11
Steven Sims		2		9	4.5		6	0	F	Parris Campbell		2	1	4	7.0		8
Benny Snell Jr.		1		6	6.0		6	0	T	OTAL		22	19	9	9.0		28
Najee Harris		1		4	4.0		4	0									
Cody White		1		2	2.0		2	0									
Derek Watt		1		1	1.0		1	0									
Zach Gentry		1			-4.0		-4	0									
TOTAL		20	17	4	8.7		35	0									
TOP DEFENSE	то	Т	SOLO	AST	SC	K	YDS	INT	1	OP DEFENSE	TO	ОТ	SOLO	AST	SCI	K	YD
Devin Bush		8	2	6	0.	0	0.0	0	7	aire Franklin		11	5	6	0.0	О	0.
Minkah Fitzpatrick		7	5	2	0.	0	0.0	0	ŀ	Kenny Moore II		10	7	3	0.0	О	0.
Myles Jack		7	5	2	0.	0	0.0	0	5	Stephon Gilmore		7	4	3	0.0	0	0.
FIELD GOALS	FO	GM/F	GA	PERCEN	IT		RE	SULTS	F	TELD GOALS		FGM	/FGA	PEF	RCENT		
Matthew Wright			3-3	100.	0	450	a, 520	i, 25G	(	Chase McLaughlin			1-2		50.0		5
TOTAL			3-3	100.	.0				1	OTAL			1-2		50.0		

Team Statistics	Steelers	Colts
First Downs	22	19
3rd-Down Eff. (Made/Att/Pct)	7/14/50%	3/12/25%
4th-Down Eff. (Made/Att/Pct)	0/0/0%	2/3/67%
Total Net Yards	323	290
Total Plays	67	62
Yards Per Play	4.8	4.7
Rushes/Net Yards	36/172	25/110
Net Passing	151	180
Pass Attempts/Completions	28/20	34/22
Had Intercepted	0	1
Sacked/Yards Lost	3/23	3/19
Punts/Average	4/45.5	3/50.0
Penalties/Yards	3/19	2/20
Fumbles/Lost	0/0	3/1
Possession Time	34:22	25:38



PASSING

Joe Burrow TOTAL

### WEEK 11

Cincinnati Bengals 37, Pittsburgh Steelers 30 66,401 ③ Acrisure Stadium ③ Nov 20, 2022



Cincinnati Bengals	. 10	7	10	<b>10</b> —	37
Pittsburgh Steelers	3	17	3	7 —	30

			SCORING DRIVES		
TEAM	QTR	TIME	SCORING PLAY	CIN	PIT
Bengals	1	08:54	E.McPherson 45 yd. Field Goal (5-30, 2:09)	3	0
Steelers	1	04:37	M.Wright 42 yd. Field Goal (9-41, 4:17)	3	3
Bengals	1	00:39	S.Perine 29 yd. pass from J.Burrow (E.McPherson kick) (6-79, 3:58)	10	3
Steelers	2	12:58	N.Harris 19 yd. run (M.Wright kick) (8-56, 2:41)	10	10
Bengals	2	06:38	S.Perine 11 yd. pass from J.Burrow (E.McPherson kick) (10-92, 6:20)	17	10
Steelers	2	01:47	G.Pickens 24 yd. pass from K.Pickett (M.Wright kick) (10-65, 4:51)	17	16
Steelers	2	00:00	M.Wright 30 yd. Field Goal (5-44, 0:31)	17	20
Bengals	3	07:02	T.Irwin 1 yd. pass from J.Burrow (E.McPherson kick) (7-59, 3:05)	24	20
Steelers	3	04:28	M.Wright 34 yd. Field Goal (4-6, 0:55)	24	23
Bengals	3	00:31	E.McPherson 54 yd. Field Goal (9-22, 3:57)	27	23
Bengals	4	04:30	S.Perine 6 yd. pass from J.Burrow (E.McPherson kick) (8-93, 5:03)	34	23
Bengals	4	03:18	E.McPherson 44 yd. Field Goal (4-2, 0:17)	37	23
Steelers	4	00:45	N.Harris 1 yd. run (M.Wright kick) (9-72, 2:33)	37	30

RUSHING	ATT	YD	S A	AVG	LG	TD
Samaje Perine	11	3	0	2.7	8	0
Joe Mixon	7	2	0 :	2.9	7	0
Trayveon Williams	2		7	3.5	8	0
Joe Burrow	4		5	1.3	5	0
TOTAL	24	6	2	2.6	8	0
RECEIVING	NO	YDS	. A	VG	LG	TD
Tee Higgins	9	148	16	5.4	33	0
Samaje Perine	4	52	13	3.0	29t	3
Trenton Irwin	3	42	14	1.0	32	1
Joe Mixon	3	42	14	1.0	24	0
Tyler Boyd	2	42	2:	L.0	27	0
Hayden Hurst	2	28	14	1.0	21	0
Trent Taylor	1	1		L.0	1	0
TOTAL	24	355	1	4.8	33	4
TOP DEFENSE	TOT	SOLO	AST	SCK	YDS	INT
Cam Taylor-Britt	12	9	3	0.0	0.0	0
Germaine Pratt	8	6	2	0.0	0.0	0
Logan Wilson	8	5	3	0.0	0.0	ō
FIELD GOALS	FGM/I	FGA	PERCEN	Т	RES	SULTS
Evan McPherson		3-3	100.0	) 4	5G, 54G	, 44G
TOTAL		3-3	100.0	1		

**CINCINNATI BENGALS** 

39 24 355 39 24 355

ATT CP YDS SK/YD TD LG INT

2/9 4 33 2 104.1 2/9 4 33 2 104.1

	PITTSBI	JRGI	H STE	ELERS					
PASSING	ATT	CP	YDS	SK/	YD T	D I	LG	INT	RTG
Kenny Pickett	42	25	265	2/:			33	0	85.9
TOTAL	42	25	265	2/:	16	1 3	33	0	85.9
RUSHING		ATT	ΥI	S	AVC	à	ı	.G	TD
Najee Harris		20	9	90	4.5	5	1	9t	2
Kenny Pickett		2	1	L4	7.0	)	1	L4	0
Diontae Johnson		1		1	1.0	)		1	0
Steven Sims		1		-3	-3.0	)		-3	0
TOTAL		24	10	)2	4.3	3	19	ЭТ	2
RECEIVING		NO	YE	S	AV	G	L	.G	TD
Pat Freiermuth		8	7	9	9.	9	2	27	0
George Pickens		4	8	3	20.	8	3	3	1
Najee Harris		4	2	6	6.	5	1	.2	0
Diontae Johnson		4	2	1	5.	3		8	0
Gunner Olszewski		2	3	9	19.	5	3	31	0
Zach Gentry		2		8	4.	0		9	0
Jaylen Warren		1		9	9.	0		9	0
TOTAL		25	26	5	10.	6	3	33	1
TOP DEFENSE	то	Т	SOLO	AS	T	SCK	١	/DS	INT
Myles Jack		9	5		4	0.0		0.0	0
Cameron Heyward		7	4		3	1.0		3.0	0
Devin Bush		7	2		5	0.0		0.0	0
FIELD GOALS	F	M/F		PER					SULTS
Matthew Wright		;	3-3	1	0.00	4	12G,	300	i, 34G

3-3

100.0

Team Statistics	Bengals	Steelers
First Downs	22	17
3rd-Down Eff. (Made/Att/Pct)	3/9/33%	8/17/47%
4th-Down Eff. (Made/Att/Pct)	0/0/0%	0/1/0%
Total Net Yards	408	351
Total Plays	65	68
Yards Per Play	6.3	5.2
Rushes/Net Yards	24/62	24/102
Net Passing	346	249
Pass Attempts/Completions	39/24	42/25
Had Intercepted	2	0
Sacked/Yards Lost	2/9	2/16
Punts/Average	3/54.0	6/45.5
Penalties/Yards	6/44	8/70
Fumbles/Lost	0/0	1/0
Possession Time	31:36	28:24

TOTAL



New Orleans Saints 10, Pittsburgh Steelers 20 66,544 ③ Acrisure Stadium ③ Nov 13, 2022



New Orleans Saints	0	10	0	0	_	10
Pittsburgh Steelers	7	3	0	10	—	20

									SCORI	NG DRIVES								
TEAM	OTR	TIME		SCORIN	G PLAY												NO	PIT
Steelers	1	05:06				run	(M.W	right	kick) (1	2-57, 5:53)							0	7
Steelers	2	14:17		M.Wrigh													0	10
Saints	2	06:40		W.Lutz						.,							3	10
Saints	2	00:19								W.Lutz kick) (6-71, 1:34)							10	10
Steelers	4	13:43		M.Wrigh													10	13
Steelers	4	08:38								14, 3:38)							10	20
		NEW O	RLE/	ANS SAI	INTS						PITTSB	URGI	H STEE	LERS				
																		_
PASSING		ATT	CP		SK/YD	TD	LG	INT	RTG	PASSING	ATT	CP		SK/YD	TD	LG	INT	RTG
Andy Dalton		27	17	174	2/17	1	18	2	62.9	Kenny Pickett	30	18	199	6/37	0	36	0	79.7
Taysom Hill		1	0	0	0/0	0	0	0	39.6	TOTAL	30	18	199	6/37	0	36	0	79.7
TOTAL		28	17	174	2/17	1	18	2	60.7									
RUSHING		,	ATT	YD:	S.	AVG		LG	TD	RUSHING		ATT	YD:	S	AVG		LG	TD
Alvin Kamara			8	20	3	3.3		14	0	Najee Harris		20	9	9	5.0		36	0
Andy Dalton			3	:	1	0.3		1	0	Kenny Pickett		8	5:	1	6.4		23	1
Taysom Hill			3		1	0.3		1	0	Jaylen Warren		9	3	7	4.1		21	0
Jordan Howard			1	:	1	1.0		1	0	George Pickens		2	2	3	11.5		22	1
TOTAL			15	29	9	1.9		14	0	Derek Watt		2		5	2.5		3	0
										Steven Sims		2	:	2	1.0		3	0
										TOTAL		43	21	7	5.0		36	2
RECEIVING		1	OV	YDS	- 1	AVG		LG	TD	RECEIVING		NO	YDS	6	AVG		LG	TD
Juwan Johnson			5	44		8.8	1	L5t	1	Diontae Johnson		4	63		L5.8		36	0
Chris Olave			3	40	1	3.3		14	0	Pat Freiermuth		4	36	3	9.0		12	0
Jarvis Landry			3	37	1	2.3		17	0	Jaylen Warren		3	40	) :	L3.3		26	0
Alvin Kamara			3	19		6.3		10	0	George Pickens		3	32		L0.7		14	0
Adam Trautman			2	22		1.0		18	0	Connor Heyward		2	9		4.5		8	0
Rashid Shaheed	t		1	12		2.0		12	0	Steven Sims		1	15		L5.0		15	0
TOTAL		:	17	174	1	0.2		18	1	Gunner Olszewski		1		1	4.0		4	0
										TOTAL		18	199	)	11.1		36	0
TOP DEFENSE		TO	Т	SOLO	AST	SC	K	YDS	INT	TOP DEFENSE	TO	Т	SOLO	AST	SCI	K	YDS	INT
P.J. Williams		1:		9	2	0.		0.0	0	Robert Spillane		7	5	2	0.0		0.0	0
Demario Davis			8	3	5	0.	0	0.0	0	Levi Wallace		5	5	0	0.0	О	0.0	1
Tyrann Mathieu			7	5	2	0.	0	0.0	0	Alex Highsmith		5	3	2	2.0	0	17.0	0
FIELD GOALS			FGM	/FGA	PFF	RCEN	Т	RF	SULTS	FIELD GOALS	FGM/	FGA F	PERCEN	Т			RF	SULTS
Wil Lutz				1-1		100.			44G	Matthew Wright		2-4	50.0		3G. 39	9WI		48WL
TOTAL				4.4		400.			.+0	TOTAL		0.4	50.		, o.	J.7L,	cou,	.0716

Tea	m Statis	tics	Saints	Steelers
1-1	100.0		TOTAL	2-4
1-1	100.0	44G	Matthew Wright	2-4
I/FGA	PERCENT	RESULTS	FIELD GOALS	FGM/FGA

2-4

•	0100.0.0
10	28
3/12/25%	9/17/53%
0/1/0%	1/1/100%
186	379
45	79
4.1	4.8
15/29	43/217
157	162
28/17	30/18
2	0
2/17	6/37
5/51.8	3/41.0
10/74	3/40
2/0	1/0
21:04	38:56
	3/12/25% 0/1/0% 186 45 4.1 15/29 157 28/17 2 2/17 5/51.8 10/74 2/0

TOTAL



Pittsburgh Steelers 13, Philadelphia Eagles 35 69,879 ③ Lincoln Financial Field ③ Oct 30, 2022



Pittsburgh Steelers 7	3	3	0 —	13
Philadelphia Eagles 7	14	7	7 <b>—</b>	35

			SCORING DRIVES		
TEAM	QTR	TIME	SCORING PLAY	PIT	PHI
Eagles	1	09:23	A.Brown 39 yd. pass from J.Hurts (J.Elliott kick) (9-68, 3:46)	0	7
Steelers	1	01:57	D.Watt 1 yd. pass from C.Claypool (N.Sciba kick) (13-75, 7:26)	7	7
Eagles	2	12:48	A.Brown 27 yd. pass from J.Hurts (J.Elliott kick) (11-79, 4:09)	7	14
Eagles	2	06:13	A.Brown 29 yd. pass from J.Hurts (J.Elliott kick) (3-60, 1:09)	7	21
Steelers	2	01:02	N.Sciba 38 yd. Field Goal (12-45, 5:11)	10	21
Eagles	3	12:53	Z.Pascal 34 yd. pass from J.Hurts (J.Elliott kick) (5-75, 2:07)	10	28
Steelers	3	05:55	N.Sciba 29 yd. Field Goal (15-64, 6:58)	13	28
Eagles	4	12:35	M.Sanders 11 yd. run (J.Elliott kick) (2-54, 0:55)	13	35

Eagles	4	12.55	IVI	.Sande	ers II yo	u. run	(J.E	IIIOLL P	(ICK) (2-54
		PITTSB	URG	H STEI	ELERS				
PASSING		ATT	СР	YDS	SK/YD	TD	LG	INT	RTG
Kenny Pickett		38	25	191	6/38		25	1	66.9
Najee Harris		1	1	4	0/0		4	0	83.3
Chase Claypoo		1	1	1	0/0		1t	0	118.8
TOTAL		40	27	196	6/38		25	1	76.7
RUSHING			ATT	YE	os	AVG		LG	TD
Jaylen Warren			6	5	50	8.3		19	0
Kenny Pickett			7	3	37	5.3		11	0
Najee Harris			8	3	32	4.0		18	0
Steven Sims			2	2	21	10.5		11	0
Marcus Allen			1		4	4.0		4	0
TOTAL			24	14	14	6.0		19	0
RECEIVING			NO	YD	S	AVG		LG	TD
Najee Harris			6	2	:6	4.3		9	0
Diontae Johnso	n		5	3	5	7.0		14	0
Pat Freiermuth			4	5	7	14.3		21	0
Chase Claypoo	l .		4	4	5	11.3		25	0
Jaylen Warren			3	2	5	8.3		15	0
Derek Watt			2		6	3.0		5	1
Steven Sims			2		1	-0.5		2	0
Zach Gentry			1		3	3.0		3	0
TOTAL			27	19	16	7.3		25	1
TOP DEFENSE		TC	T	SOLO	AST		CK	YDS	
Minkah Fitzpatr			6	5	1		.0	0.0	
Ahkello Withers			5	5	0	0	.0	0.0	0
Cameron Sutto	n		4	4	0	0	.0	0.0	0
FIELD GOALS			FGM	/FGA		RCEN			ESULTS
Nick Sciba				2-2		100.		38	G, 29G
TOTAL				2-2		100.	0		

	PHILAD	ELP	HIA E	AGLES				
PASSING	ATT	СР	YDS	SK/YD	TD	LG	INT	RTG
Jalen Hurts	28	19	285	3/18	4	43	0	140.6
Gardner Minshew	2	1	23	0/0	0	23	0	91.7
TOTAL	30	20	308	3/18	4	43	0	140.0
RUSHING		ATT	Y	DS	AVG		LG	TD
Miles Sanders		9		78	8.7		21	1
Boston Scott		7		21	3.0		8	C
Jalen Hurts		2		10	5.0		8	0
Kenneth Gainwell		1		3	3.0		3	0
Gardner Minshew		1		-1	-1.0		-1	0
TOTAL		20	1	11	5.6		21	1
RECEIVING		NO	YE	S	AVG		LG	TD
A.J. Brown		6	15	56	26.0		43	3
Dallas Goedert		6	6	64	10.7		17	0
DeVonta Smith		5		23	4.6		14	0
Zach Pascal		2	5	57	28.5		34t	1
Kenneth Gainwell		1		8	8.0		8	0
TOTAL		20	30	)8	15.4		43	4
TOP DEFENSE	TO	Т	SOLO	AST	SC	K	YDS	INT
T.J. Edwards	1	2	8	4	0.	.0	0.0	
Kyzir White	1	1	5	6	0.	.0	0.0	
C.J. Gardner-Johnson		8	7	1	1.	.0	11.0	1

FGM/FGA No Field Goals

PERCENT

RESULTS

Team Statistics	Steelers	Eagles
First Downs	21	20
3rd-Down Eff. (Made/Att/Pct)	1/12/8%	7/12/58%
4th-Down Eff. (Made/Att/Pct)	4/4/100%	1/1/100%
Total Net Yards	302	401
Total Plays	70	53
Yards Per Play	4.3	7.6
Rushes/Net Yards	24/144	20/111
Net Passing	158	290
Pass Attempts/Completions	40/27	30/20
Had Intercepted	1	0
Sacked/Yards Lost	6/38	3/18
Punts/Average	4/45.0	4/45.8
Penalties/Yards	9/60	8/60
Fumbles/Lost	2/1	0/0
Possession Time	34:18	25:42

FIELD GOALS



Pittsburgh Steelers 10, Miami Dolphins 16 66,224 ③ Hard Rock Stadium ③ Oct 23, 2022



Pittsburgh Steelers ..... 0 10 0 0 16 Miami Dolphins ...... 13 3 0

									SCORI	NG DRIVES								
TEAM	QTR	TIME		CORING													PIT	MIA
Dolphins	1	10:45								(J.Sanders kick) (9-71, 4:15)							0	7
Dolphins	1	05:32 02:27			s 24 yc												0	10 13
Dolphins Steelers	2	11:44			s 42 yc												3	13
Steelers	2	01:50			II 45 yo												3 10	13
Dolphins	2	00:02			rs 47 yc.					Boswell kick) (13-86, 7:29)							10	16
		PITTSBI	URGI	H STEE	LERS						MIAI	AI D	OLPHIN	IS				
PASSING		ATT	CP	YDS	SK/YD	TD	LG	INT	RTG	PASSING	ATT	СР	YDS	SK/YD	TD	LG	INT	RTG
Kenny Pickett		44	32	257	2/11		30	3	66.2	Tua Tagovailoa	35	21	261	0/0	1	32	0	92.7
TOTAL		44	32	257	2/11		30	3	66.2	TOTAL	35	21	261	0/0	1	32	0	92.7
RUSHING			ATT	YD		AVG		LG	TD	RUSHING		ATT	YD	c	AVG		LG	TD
Najee Harris		,	17		is 55	3.8		16	0	Raheem Mostert		16	79		4.9		12	0
Kenny Pickett			3		20	6.7		16	0	Chase Edmonds		7	1		2.4		9	0
Jaylen Warren			2		7	3.5		4	0	Tua Tagovailoa		4	1!		3.8		7	0
Diontae Johnson	1		1		3	3.0		3	0	TOTAL		27	11:		4.1		12	0
TOTAL	•		23		95	4.1		16	0	IOIAL		21	11.	_	7.1		12	U
RECEIVING			NO	YD	s	AVG		LG	TD	RECEIVING		NO	YDS	:	AVG		LG	TD
Pat Freiermuth			8	7		9.4		21	.0	Tyreek Hill		7	72		10.3		21	0
George Pickens			6	6:		10.2		30	1	Jaylen Waddle		4	88		22.0		25	0
Diontae Johnson	1		5	4:	2	8.4		14	0	Raheem Mostert		4	30	)	7.5		18	1
Chase Claypool			5	4:	1	8.2		12	0	Trent Sherfield		3	44	. 1	4.7		32	0
Najee Harris			3	1	5	5.0		12	0	Mike Gesicki		3	27	,	9.0		18	0
Jaylen Warren			2	1	7	8.5		10	0	TOTAL		21	261	1 :	L2.4		32	1
Zach Gentry			2	- (	0	0.0		4	0									
Connor Heyward	l		1		6	6.0		6	0									
TOTAL			32	25	7	8.0		30	1									
TOP DEFENSE		то	Т	S0L0	AST	SC	K	YDS	INT	TOP DEFENSE	TO	T	SOL0	AST	SCF	(	YDS	INT
Myles Jack		1		7	3	0.		0.0	0	Andrew Van Ginkel		8	5	3	0.0		0.0	0
Devin Bush			6	5	1	0.		0.0	0	Jaelan Phillips		8	4	4	1.5		L1.0	0
Minkah Fitzpatri	ck		6	4	2	0.	.0	0.0	0	Justin Bethel		7	6	1	0.0	)	0.0	1

Team Statistics	Steelers	Dolphins
First Downs	19	17
3rd-Down Eff. (Made/Att/Pct)	4/14/29%	4/14/29%
4th-Down Eff. (Made/Att/Pct)	2/2/100%	0/1/0%
Total Net Yards	341	372
Total Plays	69	62
Yards Per Play	4.9	6.0
Rushes/Net Yards	23/95	27/111
Net Passing	246	261
Pass Attempts/Completions	44/32	35/21
Had Intercepted	3	0
Sacked/Yards Lost	2/11	0/0
Punts/Average	6/41.8	6/42.7
Penalties/Yards	5/40	5/30
Fumbles/Lost	0/0	0/0
Possession Time	33:16	26:44

FIELD GOALS

Jason Sanders

TOTAL

FGM/FGA

3-3

PERCENT

100.0

100.0

RESULTS

24G, 42G, 47G

RESULTS

45G

FIELD GOALS

Chris Boswell

TOTAL

FGM/FGA

1-1

PERCENT

100.0 100.0



Tampa Bay Buccaneers 18, Pittsburgh Steelers 20 67,307 ③ Acrisure Stadium ③ Oct 16, 2022



Tampa Bay Buccaneers ...... 3 18 3 6 3 3 20 Pittsburgh Steelers ...... 7

	SCORING DRIVES												
TEAM	QTR	TIME	SCORING PLAY	ТВ	PIT								
Steelers	1	07:38	N.Harris 6 yd. pass from K.Pickett (C.Boswell kick) (11-66, 6:24)	0	7								
Buccaneers	1	02:50	R.Succop 30 yd. Field Goal (12-60, 4:48)	3	7								
Buccaneers	2	11:01	R.Succop 27 yd. Field Goal (11-45, 5:24)	6	7								
Steelers	2	04:07	C.Boswell 55 yd. Field Goal (12-44, 6:54)	6	10								
Buccaneers	2	00:00	R.Succop 54 yd. Field Goal (4-15, 0:23)	9	10								
Steelers	3	13:55	C.Boswell 25 yd. Field Goal (4-5, 1:05)	9	13								
Buccaneers	3	07:24	R.Succop 24 yd. Field Goal (14-69, 6:31)	12	13								
Steelers	4	09:55	C.Claypool 6 yd. pass from M.Trubisky (C.Boswell kick) (8-71, 3:43)	12	20								
Buccaneers	4	04:38	L.Fournette 11 yd. pass from T.Brady (pass failed) (14-73, 5:17)	18	20								
	TAMBA RAV RIICCANEEDS DITTERIIDEN CTEELEDS												

Steelers	3 13:55 C.Boswell 25 yd. Field Goal (4-5, 1:05)												9	13				
Buccaneers		:24	R.Su	ccop 24	yd. F	ield (	Goal (	14-69,	6:31	)							12	
Steelers		:55	C.Cla	ypool 6	yd. pa	ass t	rom N	1.Trubi:	sky (C	Boswell kick) (8-71, 3	3:43)						12	
Buccaneers	4 04	:38	L.Fou	rnette 1	.1 yd.	pas	s from	T.Brad	dy (pa	ss failed) (14-73, 5:17	7)						18	20
	TAMPA E	BAY E	BUCCA	NEERS							PITTSB	URG	H STEI	LERS				
PASSING	ATT	CP	YDS	SK/YD	TD	LG	INT	RTG		PASSING	ATT	CP	YDS	SK/YD	TD	LG	INT	RTG
Tom Brady	40	25	243	2/14	1	28	0	87.8		Mitch Trubisky	12	9	144	1/6	1	45	0	142.4
TOTAL	40	25	243	2/14	1	28	0	87.8		Kenny Pickett	18		67	1/12		14	0	87.0
										TOTAL	30	20	211	2/18	2	45	0	109.2
RUSHING		ATT	YD		AVG		LG	TD		RUSHING		ATT		os	AVG		LG	TD
Leonard Fournette		21	6	i3	3.0		13	0		Najee Harris		14		12	3.0		14	0
Rachaad White		4		.2	3.0		8	0		Kenny Pickett		2		16	8.0		10	0
Tom Brady		1		0	0.0		0	0		Diontae Johnson		2		8	4.0		5	0
TOTAL		26	7	5	2.9		13	0		Chase Claypool		1		8	8.0		8	0
										Mitch Trubisky		6		5	0.8		9	0
										Jaylen Warren		2		2	1.0		1	0
										George Pickens		1		1	1.0		1	0
										Steven Sims		1		-5	-5.0		-5	0
										TOTAL		29		77	2.7		14	0
RECEIVING		NO	YDS	5 /	AVG		LG	TD		RECEIVING		NO	YD	S	AVG		LG	TD
Chris Godwin		6	95	5 1	5.8		28	0		Chase Claypool		7	g	6	13.7		26	1
Leonard Fournette		6	38	3	6.3		11t	1		Diontae Johnson		5	2	8	5.6		9	0
Mike Evans		4	42	2 1	0.5		20	0		George Pickens		3	2	7	9.0		14	0
Rachaad White		3	11	L	3.7		6	0		Connor Heyward		2	4	9	24.5		45	0
Cade Otton		2	23		1.5		17	0		Najee Harris		2		7	3.5		6t	1
Russell Gage Jr.		2	20		0.0		11	0		Zach Gentry		1		4	4.0		4	0
Cameron Brate		2	14		7.0		8	0		TOTAL		20	21	.1	10.6		45	2
TOTAL		25	243	3	9.7		28	1										
TOP DEFENSE	TO	Т	SOLO	AST	SC	K	YDS	INT		TOP DEFENSE	TO	T	SOLO	AST	S	CK	YDS	INT
Lavonte David	1	2	7	5	0.	0	0.0	0		Terrell Edmunds	1	.0	6	4	0	0.0	0.0	0
Devin White		8	4	4	0.	0	0.0	0		Myles Jack		8	6	2	0	0.0	0.0	0
Jamel Dean		5	5	0	0.	0	0.0	0		Devin Bush		6	4	2	0	0.0	0.0	0
FIELD GOALS	FGM/	FGA P	PERCEN	Т			RE	SULTS		FIELD GOALS		FGM	/FGA	PEI	RCEN	Т	R	ESULTS
Ryan Succop	,	4-4	100.	0	30G.	. 270	i, 540	a, 24G		Chris Boswell			2-2		100.	0	55	G, 25G
TOTAL		4-4	100.	0						TOTAL			2-2		100.	0		

Team Statistics	Buccaneers	Steelers
First Downs	20	15
3rd-Down Eff. (Made/Att/Pct)	4/14/29%	7/15/47%
4th-Down Eff. (Made/Att/Pct)	2/2/100%	1/1/100%
Total Net Yards	304	270
Total Plays	68	61
Yards Per Play	4.5	4.4
Rushes/Net Yards	26/75	29/77
Net Passing	229	193
Pass Attempts/Completions	40/25	30/20
Had Intercepted	0	0
Sacked/Yards Lost	2/14	2/18
Punts/Average	5/46.0	5/44.2
Penalties/Yards	6/42	7/45
Fumbles/Lost	1/0	1/0
Possession Time	30:01	29:59



Pittsburgh Steelers 3, Buffalo Bills 38 70,764 ③ Highmark Stadium ③ Oct 9, 2022



> LG 23 TD 0

21

24t

LG

41

26

98t

31

26

98T

YDS INT

3.0 0 0.0 1

RESULTS

49B, 35G

0.0 0.0 0

0

0 0

TD

Pittsburgh Steelers 3	0	0	0 —	3
Buffalo Bills 10	21	0	7 <b>—</b>	38

	SCORING DRIVES																	
TEAM	QTR	TIME	SC	ORING	PLAY												PIT	BUF
Bills	1	13:56	G.E	Davis 9	98 yd. pa	ss fr	om J.	Allen	(T.Bass	kick) (3-98, 1:04)							0	7
Steelers	1	05:38	C.E	Boswel	I 29 yd. I	Field	Goal	(12-5)	0, 6:18	3)							3	7
Bills	1	02:41	T.B	Bass 3	5 yd. Fiel	d Go	al (7-	48, 2	:57)								3	10
Bills	Bills 2 09:29 G.Davis 62 yd. pass from J.Allen (T.Bass kick) (1-62, 0:10)									3	17							
Bills 2 07:20 S.Diggs 15 yd. pass from J.Allen (T.Bass kick) (2-53, 0:33)									3	24								
Bills	s 2 01:02 K.Shakir 24 vd. pass from J.Allen (T.Bass kick) (8-77, 2:37)									3	31							
Bills	4	14:03	J.C	ook 2	4 yd. run	(T.Ba	ass k	ick) (2	2-65, 0:	57)							3	38
		PITTSBU	JRGH	I STEE	LERS						BU	FFAI	O BIL	LS				
PASSING		ATT	CP	YDS	SK/YD	TD	LG	INT	RTG	PASSING	ATT	CP	YDS	SK/YD	TD	LG	INT	RTG
Kenny Picke	tt	52	34	327	3/17	0	29	1	74.8	Josh Allen	31	20	424	0/0	4	98t	1	134.1
TOTAL		52	34	327	3/17	0	29	1	74.8	Case Keenum	1 5	2	8	0/0	0	5	0	47.9
										TOTAL	36	22	432	0/0	4	98T	1	128.5

	PITTSBUR	GH STEE	LERS				
PASSING	ATT C		SK/YD	TD	LG	INT	RTG
Kenny Pickett	52 3		3/17	0	29	1	74.8
TOTAL	52 3	4 327	3/17	0	29	1	74.8
RUSHING	ATT	YD:	S	AVG		LG	TD
Jaylen Warren	5	2	4	4.8		12	0
Najee Harris	11	20	0	1.8		6	0
Kenny Pickett	1	10	) :	10.0		10	0
TOTAL	17	5	4	3.2		12	0
RECEIVING	NO	YDS		AVG		LG	TD
George Pickens	6	83		L3.8		29	0
Diontae Johnson	5	60		L2.0		23	0
Chase Claypool	5	50		L0.0		20	0
Zach Gentry	5	43		8.6		11	0
laylen Warren	4	39		9.8		13	0
Najee Harris	3	16		5.3		9	0
Pat Freiermuth	2	12		6.0		8	0
Connor Heyward	2	12		6.0		7	0
Miles Boykin	1	11		L1.0		11	0
Derek Watt	1	1		1.0		1	0
TOTAL	34	327	7	9.6		29	0
TOP DEFENSE	TOT	SOLO	AST	SC	K	YDS	INT
Myles Jack	6	4	2	0.	.0	0.0	0
James Pierre	5	5	0	0.	.0	0.0	0
Cameron Heyward	5	1	4	0.	.0	0.0	0
FIELD GOALS	FGM/FGA	PERCEN	Т			RE	SULTS
Chris Boswell	1-3			29	9G. 3		45WL
TOTAL	1-3			2.	_ 4, 5,	,	
	1-0						

Team Statistics	Steelers	Bills
First Downs	23	21
3rd-Down Eff. (Made/Att/Pct)	5/15/33%	5/9/56%
4th-Down Eff. (Made/Att/Pct)	0/3/0%	0/0/0%
Total Net Yards	364	552
Total Plays	72	54
Yards Per Play	5.1	10.2
Rushes/Net Yards	17/54	18/120
Net Passing	310	432
Pass Attempts/Completions	52/34	36/22
Had Intercepted	1	1
Sacked/Yards Lost	3/17	0/0
Punts/Average	4/40.8	2/55.0
Penalties/Yards	6/54	5/28
Fumbles/Lost	1/1	1/1
Possession Time	36:08	23:52



New York Jets 24, Pittsburgh Steelers 20 66,578 
 Acrisure Stadium Oct 2, 2022



New York Jets ...... 3 0 14 Pittsburgh Steelers ..... 0 6 7 7 20

SCORING DRIVES										
TEAM	QTR	TIME	SCORING PLAY	NYJ	PIT					
Jets	1	04:03	G.Zuerlein 38 yd. Field Goal (7-16, 3:32)	3	0					
Jets	2	12:37	Z.Wilson 2 yd. pass from B.Berrios (G.Zuerlein kick) (9-70, 4:28)	10	0					
Steelers	2	08:30	C.Boswell 51 yd. Field Goal (10-42, 4:07)	10	3					
Steelers	2	00:00	C.Boswell 59 yd. Field Goal (3-29, 0:20)	10	6					
Steelers	3	07:18	K.Pickett 1 yd. run (C.Boswell kick) (3-4, 1:27)	10	13					
Steelers	4	13:36	K.Pickett 2 yd. run (C.Boswell kick) (12-82, 6:31)	10	20					
Jets	4	07:31	C.Davis 5 yd. pass from Z.Wilson (G.Zuerlein kick) (11-81, 6:05)	17	20					
Jets	4	00:16	Br.Hall 2 yd. run (G.Zuerlein kick) (10-65, 3:18)	24	20					

Jets	4	00:16	Br	.Hall 2 y	d. run	(G.Zı	erlei	n kick	() (10-65	, 3:18	3)	,
		NEV	V YO	RK JET	S							
PASSING		ATT	СР	YDS :	SK/YD	TD	LG	INT	RTG		PASSING	
Zach Wilson		36	18	252	1/4	1	35	2	59.0		Kenny Picket	t
Braxton Berrios		1	1	2	0/0	1	2t	0	118.8		Mitch Trubisk	cy
TOTAL		37	19	254	1/4	2	35	2	69.0		TOTAL	
RUSHING		-	TTA	YD	S	AVG		LG	TD		RUSHING	
Breece Hall			17	6	3	3.9		16	1		Najee Harris	
Michael Carter			9	1	5	1.7		5	0		Jaylen Warren	n
Zach Wilson			2	1	5	7.5		9	0		Kenny Picket	t
Elijah Moore			1		2	2.0		2	0		Diontae John	son
TOTAL			29	9	В	3.4		16	1		Mitch Trubisk	cy
											Gunner Olsze	wski
											TOTAL	
RECEIVING		1	OV	YDS	;	AVG		LG	TD		RECEIVING	
Corey Davis			5	74		14.8		22	1		Pat Freiermut	th
Elijah Moore			3	53	;	17.7		28	0		George Picke	ns
Tyler Conklin			3	52	!	17.3		26	0		Diontae John	son
Garrett Wilson			2	41		20.5		35	0		Jaylen Warrei	n
Michael Carter			2	14		7.0		11	0		Zach Gentry	
Breece Hall			2	12		6.0		6	0		TOTAL	
Braxton Berrios			1	6		6.0		6	0			
Zach Wilson			1	2		2.0		2t	1			
TOTAL		:	19	254		13.4		35	2			
TOP DEFENSE		TO	Т	SOL0	AST	S	CK	YDS	INT		TOP DEFENSI	Ε
C.J. Mosley		1:	1	5	6	0	.0	0.0	0		Myles Jack	
John Franklin-My	/ers		7	3	4	0	.0	0.0	0		Minkah Fitzpa	atrick
Kwon Alexander			7	2	5	0	.0	0.0	0		Arthur Maule	t
FIELD GOALS			FGM	/FGA	PE	RCEN	ΙT	R	ESULTS		FIELD GOALS	
Greg Zuerlein				1-1		100	.0		38G		Chris Boswel	1
TOTAL				1-1		100	.0				TOTAL	

	PITTSBU	JRG	H STEI	ELERS				
PASSING	ATT	CP	YDS	SK/YI	D TD	LG	INT	RTG
Kenny Pickett	13	10	120	0/0	0 0	27	3	65.1
Mitch Trubisky	13	7	84	3/26	6 0	26	1	41.8
TOTAL	26	17	204	3/20	6 0	27	4	49.7
RUSHING		ATT	YI	DS	AVG		LG	TI
Najee Harris		18		74	4.1		16	(
Jaylen Warren		3		18	6.0		14	(
Kenny Pickett		6		15	2.5		7	
Diontae Johnson		2		11	5.5		8	
Mitch Trubisky		1		1	1.0		1	
Gunner Olszewski		1		0	0.0		0	
TOTAL		31	1:	19	3.8		16	
RECEIVING	1	NO	YD	S	AVG		LG	T
Pat Freiermuth		7		15	12.1		24	
George Pickens		6	10	)2	17.0		27	
Diontae Johnson		2		.1	5.5		6	
Jaylen Warren		1		4	4.0		4	
Zach Gentry		1		2	2.0		2	
TOTAL		17	20	)4	12.0		27	-
TOP DEFENSE	то	Т	SOLO	AST	S	CK	YDS	IN
Myles Jack		9	5	4	C	0.0	0.0	-
Minkah Fitzpatrick		8	5	3		0.0	0.0	
Arthur Maulet		7	5	2	C	0.0	0.0	

FGM/FGA

2-2 2-2

PERCENT

100.0 100.0

RESULTS

51G, 59G

Team Statistics	Jets	Steelers
First Downs	19	20
3rd-Down Eff. (Made/Att/Pct)	6/15/40%	6/12/50%
4th-Down Eff. (Made/Att/Pct)	1/1/100%	1/1/100%
Total Net Yards	348	297
Total Plays	67	60
Yards Per Play	5.2	5.0
Rushes/Net Yards	29/98	31/119
Net Passing	250	178
Pass Attempts/Completions	37/19	26/17
Had Intercepted	2	4
Sacked/Yards Lost	1/4	3/26
Punts/Average	5/47.0	4/39.5
Penalties/Yards	7/64	8/55
Fumbles/Lost	1/0	2/0
Possession Time	29:59	30:01



### WEEK 3

Pittsburgh Steelers 17, Cleveland Browns 29 67,431 ③ FirstEnergy Stadium ③ Sep 22, 2022



Pittsburgh Steelers ..... 0 17 14 0 3 13 29 3 Cleveland Browns ...... 7 6

SCORING DRIVES										
TEAM	QTR	TIME	SCORING PLAY	PIT	CLE					
Browns	1	02:54	A.Cooper 11 yd. pass from J.Brissett (C.York kick) (7-60, 3:01)	0	7					
Steelers	2	14:55	N.Harris 5 yd. run (C.Boswell kick) (7-75, 2:59)	7	7					
Browns	2	08:58	D.Njoku 7 yd. pass from J.Brissett (kick failed, hru) (12-79, 5:57)	7	13					
Steelers	2	03:50	M.Trubisky 1 yd. run (C.Boswell kick) (10-75, 5:08)	14	13					
Browns	3	02:31	C.York 34 yd. Field Goal (14-70, 7:02)	14	16					
Browns	4	09:29	N.Chubb 1 yd. run (C.York kick) (11-80, 6:35)	14	23					
Steelers	4	01:48	C.Boswell 34 yd. Field Goal (7-63, 1:25)	17	23					
Browns	4	00:00	D.Ward fumble recovery in end zone	17	29					

									_								
PASSING	ATT	CP	YDS	SK/YD	TD	LG	INT	RTG	PASSING	ATT	CP	YDS	SK/YD	TD	LG	INT	R1
Mitch Trubisky	32	20	207	1/3	0	36	0	81.1	Jacoby Brissett	31	21	220	2/15	2	32	0	109
TOTAL	32	20	207	1/3	0	36	0	81.1	TOTAL	31	21	220	2/15	2	32	0	109
RUSHING		ATT	YD		AVG		LG	TD	RUSHING		ATT		DS	AVG		LG	T
Najee Harris		15	5		3.7		10	1	Nick Chubb		23		13	4.9		36	
Jaylen Warren		4	3		7.5		10	0	Kareem Hunt		12		47	3.9		11	
Chase Claypool		1	1		11.0		11	0	Jacoby Brissett		3		11	3.7		6	
Mitch Trubisky		2		7	3.5		6	1	TOTAL		38	1	71	4.5		36	
TOTAL		22	10	4	4.7		11	2									
RECEIVING		NO	YD:		AVG		LG	TD	RECEIVING		NO	YE		AVG		LG	Т
Diontae Johnson		8	8		L0.5		16	0	David Njoku		9		39	9.9		19	
George Pickens		3	39		L3.0		36	0	Amari Cooper		7	10	)1	14.4		32	
Chase Claypool		3	3		L1.7		20	0	Kareem Hunt		3		L4	4.7		11	
Najee Harris		3		5	1.7		9	0	Donovan Peoples-Jones		1	1	LO	10.0		10	
Pat Freiermuth		2	4:		20.5		26	0	David Bell		1		6	6.0		6	
Jaylen Warren		1		3	3.0		3	0	TOTAL		21	22	20	10.5		32	
TOTAL		20	20	7 :	10.4		36	0									
TOP DEFENSE	TO	т .	SOLO	AST	SCI	v.	YDS	INT	TOP DEFENSE	то	T	SOLO	AST	c	СК	YDS	S IN
Myles Jack	10		7	5	0.0		0.0	0	Jacob Phillips		7	2			0	3.0	
Devin Bush	1:		6	5	0.0		0.0	0			6	4			0.0	0.0	
Alex Highsmith		3	6	2	1.		11.0	0	Anthony Walker Jr.		6	2			0.0	0.0	
Alex Highsillian	,	,	Ü	-	1	_	11.0	U	Androny Walker 51.		0	-			,.0	0.0	,
FIELD GOALS	F	GM/	FGA	PERC	ENT		RE	SULTS	FIELD GOALS		FGM	/FGA	PE	RCE	NΤ	R	RESULT
Chris Boswell			1-2		50.0		49WF	R, 34G	Cade York			1-1		100	.0		34
TOTAL			1-2		50.0				TOTAL			1-1		100	.0		

Team Statistics	Steelers	Browns
First Downs	20	22
3rd-Down Eff. (Made/Att/Pct)	1/9/11%	6/16/38%
4th-Down Eff. (Made/Att/Pct)	0/0/0%	3/4/75%
Total Net Yards	308	376
Total Plays	55	71
Yards Per Play	5.6	5.3
Rushes/Net Yards	22/104	38/171
Net Passing	204	205
Pass Attempts/Completions	32/20	31/21
Had Intercepted	0	0
Sacked/Yards Lost	1/3	2/15
Punts/Average	5/42.4	5/40.6
Penalties/Yards	5/25	5/24
Fumbles/Lost	2/1	0/0
Possession Time	23-51	36.00



New England Patriots 17, Pittsburgh Steelers 14 67,307 ③ Acrisure Stadium ③ Sep 18, 2022



New England Patriots	3	7	7	0 —	17
Pittsburgh Steelers	0	3	3	8 —	14

TEAM	QTR	TIME	SCC	RING PLA	ΑY													NE	PIT
Patriots	1	06:42	N.F	I.Folk 28 yd. Field Goal (13-71, 6:45)								3	0						
Steelers	2	08:35	C.B	.Boswell 36 yd. Field Goal (16-48, 7:07)									3	3					
Patriots	2	00:22	N.A	Agholor 44 yd. pass from M.Jones (N.Folk kick) (8-74, 2:46)									10	3					
Steelers	3	05:44	C.B	Boswell 52 yd. Field Goal (7-25, 3:33)									10	6					
Patriots	3	02:47		larris 2 yd														17	6
Steelers	4	14:58	P.Fi	reiermuth	8 yd. p	ass f	rom N	1.Trul	oisky (N	1.Trubisky-D.J	ohnson pass)	(9-75, 2:49	9)					17	14
		NEW	ENGL	AND PAT	RIOTS							PITTSB	URGI	H STEE	LERS				
PASSING		А	тт с	P YDS	SK/YD	TD	LG	INT	RTG	PASSII	NG	ATT	CP	YDS	SK/YD	TD	LG	INT	RTG
Mac Jones			35 2	1 252	0/0	1	44t	1	79.7	Mitch 1	Frubisky	33	21	168	3/16	1	23	1	73.8
TOTAL		:	35 2	1 252	0/0	1	44T	1	79.7	TOTAL		33	21	168	3/16	1	23	1	73.8
RUSHING			АТТ	T YD:	s	AVG		LG	TD	RUSHII	NC.		ATT	YD	\$	AVG		LG	TD
Damien Har	rie		15		-	4.7		16	1	Naiee			15	4	-	3.3		8	0
Rhamondre		on	9			5.2		8	0		r Olszewski		1	18		18.0		18	0
Mac Jones	Ottovens	011	7		6	0.9		5	0		Warren		4	1		3.8		6	0
TOTAL			31			4.0		16	1		Frubisky		1		7	7.0		7	0
									_	Derek			1		,	2.0		2	0
										TOTAL			22	9:	1	4.1		18	0
RECEIVING			NO	YDS		AVG		LG	TD	RECEIV	ING		NO	YDS		AVG		LG	TD
Jakobi Meye	ers		9	95		0.6		24	0		e Johnson		6	57		9.5		17	0
Nelson Agh			6	110		.8.3		14t	1	Najee			5	40		8.0		14	0
Kendrick Bo			2	16		8.0		10	0		Clavpool		4	26		6.5		11	0
Damien Har	ris		2	16		8.0		11	0		iermuth		4	22	,	5.5		8t	1
Lil'Jordan H	umphrev		1	11	. 1	1.0		11	0	George	Pickens		1	23	3 :	23.0		23	0
Rhamondre			1	4		4.0		4	0		Warren		1	(	)	0.0		0	0
TOTAL			21	252	1	L2.0	4	4T	1	TOTAL			21	168	3	8.0		23	1
TOP DEFENS	SE		тот	SOLO	AST	SC	ck	YDS	INT	TOP DI	FENSE	TC	T	SOLO	AST	SC	K	YDS	INT
Myles Bryan	nt		9	5	4	0.	.0	0.0	0	Myles	Jack	1	3	6	7	0.	0	0.0	0
Jalen Mills			6	4	2	0.		0.0	1		Spillane		6	3	3	0.		0.0	0
Ja'Whaun B	entley		5	1	4	0.	.0	0.0	0		Fitzpatrick		6	2	4	0.	0	0.0	1
FIELD GOAL	s		FGN	//FGA	PER	CENT		RF	SULTS	FIELD	GOALS		FGM.	/FGA	PE	RCENT		RF	SULTS
Nick Folk			i di	1-2		50.0			52WR	Chris E			i divi)	2-2		100.0			. 52G
TOTAL				1-2		50.0		Lou,	52.WIK	TOTAL				2-2		100.0		500	, ozu
						00.0				IOIAL						200.0			

Team Statistics	<b>Patriots</b>	Steelers
First Downs	18	16
3rd-Down Eff. (Made/Att/Pct)	9/17/53%	8/15/53%
4th-Down Eff. (Made/Att/Pct)	0/0/0%	0/0/0%
Total Net Yards	376	243
Total Plays	66	58
Yards Per Play	5.7	4.2
Rushes/Net Yards	31/124	22/91
Net Passing	252	152
Pass Attempts/Completions	35/21	33/21
Had Intercepted	1	1
Sacked/Yards Lost	0/0	3/16
Punts/Average	4/41.5	4/51.5
Penalties/Yards	7/55	3/20
Fumbles/Lost	0/0	1/1
Possession Time	33:36	26:24



Pittsburgh Steelers 23, Cincinnati Bengals 20 (OT) 65,841 ③ Paycor Stadium ③ Sep 11, 2022



Pittsburgh Steelers	. 10	7	0	3	3 <b>—</b>	23
Cincinnati Bengals	3	3	8	6	0 —	20

SCORING DRIVES								
TEAM OTR TIME SCORING PLAY					PIT	CIN		
Steelers 1 12:43 M.Fitzpatrick 31 yd. interception return (C.Boswell kick)								
Bengals 1 07:17 E.McPherson 59 yd. Field Goal (10-34, 5:26)					7	0		
Steelers 1 02:25 C.Boswell 20 yd. Field Goal (5-32, 1:57)					10	3		
Steelers 2 08:46 N.Harris 1 yd. pass from M.Trubisky (C.Boswell kick) (7-59, 4:22)					17	3		
Bengals 2 00:14 E.McPherson 26 yd. Field Goal (9-57, 3:47)					17	6		
Bengals 3 04:41 T.Boyd 2 yd. pass from J.Burrow (J.Burrow-Mi.Thomas pass) (9-46, 5:44)					17	14		
Steelers 4 11:13 C.Boswell 48 yd. Field Goal (7-15, 2:08)					20	14		
Bengals 4 00:02 J.Chase 6 yd. pass from J.Burrow (kick blocked) (9-60, 1:25)					20	20		
Steelers OT 00:00 C.Boswell 53 yd. Field Goal (8-45, 0:56)					23	20		
PITTSBURGH STEELERS CINCIN	INATI BEN	NGALS						
PASSING ATT CP YDS SK/YD TD LG INT RTG PASSING ATT	CP YDS	CIV (MD	TD	LG	INT	RTG		
	CP YDS 33 338			24	4	61.7		
Mitch Trubisky 38 21 194 1/2 1 32 0 78.2 Joe Burrow 53 TOTAL 38 21 194 1/2 1 32 0 78.2 TOTAL 53					4	61.7		
101AL 38 21 194 1/2 1 32 0 78.2 101AL 53	33 338	5 1/38	2	24	4	61.7		
RUSHING ATT YDS AVG LG TD RUSHING	ATT Y	YDS	AVG		LG	TD		
Chase Claypool 6 36 6.0 15 0 Joe Mixon	27	82	3.0		31	0		
Najee Harris 10 23 2.3 11 0 Joe Burrow	6	47	7.8		23	0		
Mitch Trubisky 3 9 3.0 6 0 Samaje Perine	1	4	4.0		4	0		
	34 1	133	3.9		31	0		
TOTAL 22 75 3.4 15 0								
RECEIVING NO YDS AVG LG TD RECEIVING	NO Y	DS .	AVG		LG	TD		
		29	12.9		24	1		
Pat Freiermuth 5 75 15.0 31 0 Joe Mixon		63	9.0		18	0		
Chase Claypool 4 18 4.5 6 0 Hayden Hurst		46	9.2		20	0		
Zach Gentry 2 40 20.0 32 0 Tyler Boyd		33	8.3		22	1		
Najee Harris 2 3 1.5 2 1 Samaje Perine	3 :	33	11.0		14	0		
George Pickens 1 3 3.0 3 0 Tee Higgins	2	27	13.5		18	0		
TOTAL 21 194 9.2 32 1 Mike D. Thomas	1	5	5.0		5	0		
Drew Sample	1	2	2.0		2	0		
TOTAL	33 3	338	10.2		24	2		
TOP DEFENSE TOT SOLO AST SCK YDS INT TOP DEFENSE TO	T SOLO	O AST	SC	CK	YDS	INT		
	9 6		0		0.0	0		
	8 4		0		0.0	0		
	7 7		-	.0	0.0	0		
	GA PERCE 2-3 66	ENT 6.7			26G.	SULTS		

Team Statistics	Steelers	Bengals
First Downs	13	32
3rd-Down Eff. (Made/Att/Pct)	4/15/27%	8/16/50%
4th-Down Eff. (Made/Att/Pct)	0/0/0%	1/3/33%
Total Net Yards	267	432
Total Plays	61	94
Yards Per Play	4.4	4.6
Rushes/Net Yards	22/75	34/133
Net Passing	192	299
Pass Attempts/Completions	38/21	53/33
Had Intercepted	0	4
Sacked/Yards Lost	1/2	7/39
Punts/Average	8/48.5	3/52.7
Penalties/Yards	8/59	4/27
Fumbles/Lost	1/0	2/1
Possession Time	26:18	43:42

TOTAL

2-3 66.0

Chris Boswell TOTAL

3-4 75.0

#### THE LAST TIME THE STEELERS/OPPONENT

### **Overtime Game Won**

By Steelers - Pittsburgh 23, Cincinnati 20, 9/11/22 By Opponent - Chicago 23, Pittsburgh 17, 9/24/17

Home - Pittsburgh 16, Detroit 16, 11/14/21 Away - Pittsburgh 21, at Cleveland 21, 9/9/18

By Steelers - Pittsburgh 27, St. Louis 0, 12/24/11 By Opponent - Jacksonville 9, Pittsburgh 0, 9/18/06

#### **Kickoff Returned for a TD**

By Steelers – JuJu Smith Schuster (96 yards) vs. Cleveland, 12/31/17 By Opponent – Jacoby Jones (108 yards) vs. Baltimore, 11/2/14

#### **Punt Returned for a TD**

By Steelers - Diontae Johnson (85 yards) vs. Arizona, 12/8/19 By Opponent - Desmond King II vs. L.A. Chargers, 12/12/18

#### **Intercepted Pass Returned for a TD**

By Steelers - Minkah Fitzpatrick (31 yards) at Cincinnati, 9/11/22 By Opponent – Mike Hilton (24 yards) at Cincinnati, 11/28/21

#### **Fumble Returned for a TD**

By Steelers - Minkah Fitzpatrick (43 yards) vs. L.A. Rams, 11/10/19 By Opponent - Denzel Ward (0 yards) at Cleveland, 9/22/22

By Steelers - Miles Killebrew at L.A. Chargers, 11/21/21 By Opponent - Javorius Allen at Baltimore, 11/6/16

### **Blocked Punt for a TD**

By Steelers – Ulysees Gilbert III (8 yards) at Buffalo, 9/12/21 By Opponent – Chris Moore (14 yards) at Baltimore, 11/6/16

#### **Blocked Field Goal**

By Steelers - Cam Heyward at Buffalo, 10/09/22 By Opponent - Calais Campbell vs. Baltimore, 12/11/22

#### **Blocked Field Goal for a TD**

By Steelers — Bob O'Neill (73 yards) vs. Chicago Cardinals, 10/13/57 By Opponent - Chris Moore (14 yards) at Baltimore, 11/6/16

By Steelers - Minkah Fitzpatrick at Cincinnati, 9/11/22 By Opponent - Tyrone Crawford at Dallas, 11/8/20



Minkah Fitzpatrick Intercepted Pass for a TD 10/7/18 vs. Atlanta

#### Safety Scored

By Steelers - vs. Denver (Sam Martin tackled in endzone by Derek Watt), 9/20/20

By Opponent — at Baltimore Rayens (Devlin Hodges called for intentional grounding in the endzone), 12/29/19

#### Two 100-Yard Rushers in Same Game

By Steelers - at Carolina (Le'Veon Bell 147, LeGarrette Blount 118),

By Opponent - None

#### 200 Yards Rushing

By Steelers - Le'Veon Bell (236 yards) at Buffalo, 12/11/16 By Opponent - Dalvin Cook (205 yards) at Minnesota, 12/9/21

By Steelers – Ben Roethlisberger (308 yards) at Minnesota, 12/9/21 By Opponent – Joe Burrow (355 yards) vs. Cincinnati, 11/20/22

#### 400 Yards Passing

By Steelers – Ben Roethlisberger (402 yards) at Denver, 11/25/18 By Opponent – Josh Allen (424 yards) at Buffalo, 10/09/22

#### 500 Yards Passing

By Steelers – Ben Roethlisberger (506 yards) vs. Baltimore, 12/10/17 By Opponent - None

#### 200 Yards Receiving

By Steelers - Markus Wheaton [201 yards] at Seattle, 11/29/15 By Opponent – A.J. Green (224 yards) at Cincinnati, 12/7/14

#### **Four TD Passes**

By Steelers – Ben Roethlisberger vs. Cincinnati, 11/15/20 By Opponent - Joe Burrow vs. Cincinnati, 11/20/22

#### Five TD Passes

By Steelers – Ben Roethlisberger vs. Carolina, 11/8/18 By Opponent - Russell Wilson at Seattle, 11/29/15

By Steelers - Ben Roethlisberger vs. Baltimore, 11/2/14 By Opponent - Patrick Mahomes vs. Kansas City, 9/16/18

#### Three TD Receptions

By Steelers - Chase Claypool vs. Philadelphia, 10/11/20 By Opponent – Samajie Perine vs. Cincinnati, 11/20/22

#### Four TD Receptions

By Steelers - Roy Jefferson vs. Atlanta, 11/3/68 By Opponent - Don Beebe at Buffalo, 9/8/91

#### Three TDs Rushing

By Steelers - Le'Veon Bell at Buffalo, 12/11/16 By Opponent - Arlen Harris vs. St. Louis, 10/26/03

#### **Four Field Goals**

By Steelers – Matthew Wright at Atlanta, 12/4/22 By Opponent - Justin Tucker vs. Baltimore, 9/30/18

#### **Five Field Goals**

By Steelers – Chris Boswell at Cincinnati, 10/22/17 By Opponent - Matt Prater at Detroit, 10/29/17

#### THE LAST TIME THE STEELERS/OPPONENT

#### Six Field Goals

By Steelers - Chris Boswell at Cincinnati, 12/18/16 By Opponent - Todd Peterson vs. Seattle, 9/26/99

#### Three Interceptions

By Steelers - Darren Perry at Cleveland, 9/11/94 By Opponent – Dick Anderson (4) at Miami, 12/3/73

#### **Four Interceptions**

By Steelers - Jack Butler vs. Washington, 12/13/53 By Opponent – Dick Anderson at Miami, 12/3/73

#### **Three Sacks**

By Steelers - Alex Highsmith at Cincinnati, 9/11/22 By Opponent – Terrell Suggs at Baltimore, 9/11/11

#### **Four Sacks**

By Steelers - T.J. Watt vs. Cleveland, 1/3/22

By Opponent - Alfred Williams vs. Cincinnati, 10/16/94

By Steelers - Joe Greene at Houston, 12/10/72

By Opponent - None

#### **Gained 500 Yards of Total Offense**

By Steelers - 527 (75 rush, 452 pass) at Denver, 11/25/18

By Opponent - 552 (120 rush, 432 pass) at Buffalo, 10/09/22

#### Limited Team to Under 100 Yards of Total Offense

By Steelers - 98 (81 rush, 17 pass), 10/29/06 at Oakland By Opponent - 53 (36 rush, 17 pass), 9/10/89 vs. Cleveland

### Three Interceptions (TEAM)

By Steelers - at Arizona, 12/8/19

By Opponent – vs. Baltimore, 12/11/22

#### Four Interceptions (TEAM)

By Steelers – at Cincinnati, 9/11/22

By Opponent - vs. N.Y. Jets, 10/2/22

### **Five Interceptions (TEAM)**

By Steelers: 12/5/93 vs. New England By Opponent: 10/8/17 vs. Jacksonville

#### Five Takeaways (TEAM)

By Steelers - (5) at Cincinnati (4 INT, 1 FUM), 9/11/22

By Opponent - (5) vs. Buffalo (4 INT, 1 FUM), 12/15/19

#### Six Takeaways (TEAM)

By Steelers - (7) at Tennessee (3 INT, 4 FUM), 9/19/10

By Opponent - (6) at Cleveland (4 INT, 2 FUM), 9/9/18

#### **Two 100-Yard Receivers in Same Game**

By Steelers – at New Orleans (Brown 185, Smith-Schuster 115),

By Opponent – at Buffalo (Davis 171, Diggs 102), 10/09/22

#### **100 Yards Rushing**

By Steelers - at Atlanta (37-154), 12/4/22

By Opponent – at Atlanta (28-146), 12/4/22

#### 200 Yards Rushing

By Steelers: vs. New Orleans (43-217), 11/13/22

By Opponent: vs. Baltimore (42-215), 12/11/22

#### 100-Yard Rusher and 100-Yard Receiver

By Steelers - vs. Denver (Harris 122, Claypool 130), 11/28/19 By Opponent – at Cleveland (Chubb 113, Cooper 101), 9/22/22

#### 100-Yard Rusher and Two 100-Yard Receivers

By Steelers – at Cincinnati (Conner 111, Smith-Schuster 111, Brown 105), 10/7/18

By Opponent – at New England (Ridley 115, Gronkowski 143, Dobson 130), 11/3/13

#### 100-Yard Rusher, 300-Yard Passer and 100-Yard Receiver

By Steelers – at Cleveland (Conner 135, Roethlisberger 335, Smith-Schuster 119), 9/9/18

By Opponent – vs. Dallas (Elliott 114, Prescott 319, Bryant 116), 1/13/16

#### 100-Yard Rusher, 300-Yard Passer and Two 100-Yard Receivers

By Steelers – at Cincinnati (Conner 111, Smith-Schuster 111, Brown 105, Roethlisberger 369), 10/14/18

By Opponent – at New England (Ridley 115, Brady 432, Gronkowski 143, Dobson 130), 11/3/13

#### 100-Yard Rusher and 300-Yard Passer

By Steelers - vs. Indianapolis (D. Williams 134, Roethlisberger 364),

By Opponent – at New England (Ridley 115, Brady 432), 11/3/13

### 100-Yard Receiver and 300-Yard Passe

By Steelers – vs. Cincinnati (Harris 116, Roethlisberger 318), 9/26/21 By Opponent – vs. Cincinnati (Higgins 148, Burrow 355), 11/20/22

#### Two 100-Yard Receivers and 300-Yard Passer

By Steelers - at New Orleans (Brown 185, Smith-Schuster 115, Roethlisberger 462), 12/23/18

By Opponent – at Buffalo (Davis 171, Diggs 102, Allen 424), 10/09/22

#### 100-Yard Rusher, 100-Yard Receiver,

### 200-Yard Receiver and 400-Yard Passer

By Steelers: vs. Atlanta (Zereoue 123, Burress 253, Ward 139, Maddox 473), 11/10/02

By Opponent - None

### 100-Yard Rusher, Two 100-Yard Receivers and 400-Yard Passer

By Steelers: vs. Atlanta (Zereoue 123, Burress 253, Ward 139, Maddox 473), 11/10/02

By Opponent: at New England (Ridley 115, Gronkowski 143, Dobson 130, Brady 432), 11/3/13

### Three 100-Yard Receivers and 300-Yard Passer

By Steelers: vs. Chicago Cardinals (Orr 205, McClairen 139, Tracy 106, Layne 409), 12/13/58

By Opponent – at St. Louis (D. Williams 114, Conrad 133, Smith 105, Hart 353), 11/10/68

## **Three Rushing Touchdowns**

By Steelers – vs. Cleveland (Connor 1, Claypool 1, Snell 1), 10/18/20 By Opponent – at Cincinnati (Mixon 2, Burrow 1), 11/28/21

#### **Four Rushing Touchdowns**

By Steelers - Detroit (Bettis 3, Roethlisberger 1), 1/1/06

By Opponent – at San Diego (McGee 2, Anderson 1, Spencer 1), 12/8/85

### THE LAST TIME THE STEELERS/OPPONENT.

#### **Five Rushing Touchdowns**

By Steelers – at Kansas City (Bettis 2, Stewart 2, Pegram 1), 11/3/96 By Opponent – at Cleveland (Hanulak 3, Morrison 1, Reynolds 1), 12/12/54

#### **Three Touchdown Passes**

By Steelers - at L.A. Chargers (Roethlisberger 3), 11/21/21 By Opponent – at L.A. Chargers (Herbert 3), 11/21/21

#### **Four Touchdown Passes**

By Steelers - vs. Cincinnati (Roethlisberger 4), 11/15/20 By Opponent - vs. Cincinnati (Burrow 4), 11/20/22

#### **Five Touchdown Passes**

By Steelers - vs. Carolina (Roethlisberger 5), 11/8/18 By Opponent – at Seattle (Wilson 5), 11/29/15

#### Six Touchdown Passes

By Steelers - vs. Baltimore (Roethlisberger 6), 11/2/14 By Opponent – vs. Kansas City (Mahomes 6), 9/16/18

By Steelers - at Jacksonville (6-40), 11/18/18 By Opponent - vs. New Orleans (6-37), 11/13/22

By Steelers - at Cincinnati (7-39), 9/11/22 By Opponent - at Cleveland (8-60), 12/20/09

#### **Eight or more Sacks**

By Steelers - vs. Cleveland (9-46), 1/3/22 By Opponent - at Cleveland (8-60), 12/20/09

#### Two Opponent Fumble Recoveries

By Steelers - vs. Cincinnati (Snell 1, Nelson 1), 11/15/20 By Opponent - at New Orleans (Okafor 1, Davis 1), 12/23/18

## **Three Opponent Fumble Recoveries**

By Steelers – vs. Tennessee (Fitzpatrick 1, Watt 1, Haden 1), 12/19/21 By Opponent – at Cleveland (Schobert 2, Peppers 1), 9/9/18

#### **Shutout on Road**

By Steelers - at Cleveland (41-0), 12/24/05 By Opponent - at Baltimore (0-27), 11/26/06

#### **Shutout at Home**

By Steelers - vs. St. Louis (27-0), 12/24/11 By Opponent - vs. Baltimore (0-16), 9/3/00

#### **Overtime Win away from Pittsburgh**

By Steelers - at Cincinnati (23-20), 9/11/22 By Opponent - at Dallas (27-24), 12/16/12

#### Overtime Win in Pittsburgh

By Steelers - vs. Seattle (23-20), 10/17/21 By Opponent – vs. Baltimore (23-20), 10/1/15

By Steelers - vs. Atlanta (41-17), 10/17/18 By Opponent – at Cincinnati (41-10), 11/28/21

By Steelers - vs. Carolina (52-21), 11/8/18 By Opponent – at New England (55-31), 11/3/13

#### Two-Point Conversion

By Steelers – at Indianapolis (Pickett - Pickens pass), 11/28/22 By Opponent – vs. Denver (Driskel-Fant pass), 9/20/20

#### Missed Point-After-Touchdown Attempt

By Steelers – vs. Chicago (Chris Boswell missed kick), 11/8/21 By Opponent – at Cleveland (Cade York hit right upright), 9/22/22